

WYOMING

TV-Radio Coverage



Television Information

Televised By CBS Sports Network
Play-by-Play Announcer John Sadak
Color Analyst Randy Cross
Sideline Analyst NA

Radio Broadcast Information

The Cowboy Sports Network (CSN):

- Every Cowboy Football game is broadcast live on the 26 Affiliates of the Cowboy Sports Network
- •Flagship Station, KFBC 1240 AM, Cheyenne, Wyo.

Announcers:

- •Dave Walsh, Play-by-Play (37th year)
- •Kevin McKinney, Color Analyst (23rd year)
- •Reece Monaco, Sideline Reporter (10th year)

Pregame Show:

•Begins 90 minutes prior to kickoff.

Postgame Show:

•Begins immediately after the game

University of Wyoming Fast Facts

General Information

Location: Laramie, Wyo. Founded: 1886 **Enrollment:** 12,450 Edward Seidel President: **Athletics Director:** Tom Burman Brown & Gold Colors: Nickname: Cowboys, Pokes Conference: Mountain West Stadium: Jonah Field at War Memorial Stadium

Capacity: 29,181

Surface: FieldTurf Revolution

2020 Team Information

Offensive Scheme: Pro-Style, West Coast
Defensive Scheme: Tampa 2 (4-3)
Starters Returning: 11 Total

(7 Offense, 4 Defense, 0 Special Teams)

Starters Lost: 13 Total

(4 Offense, 7 Defense, 2 Special Teams

Lettermen Returning: 40 Total

(23 Offense, 17 Defense, 0 Special Teams) **Lettermen Lost:** 28 Total

(8 Offense, 15 Defense, 5 Special Teams)
Other Returners: 34 Total

(17 Offense, 16 Defense, 1 Special Teams)

2020 Signings: 25 Total

(12 Offense, 12 Defense, 1 Special Teams)

Nov. 30, 2020

Wyoming Football Contacts

Tim Harkins, Associate Athletics Director for Media Relations Nick Seeman, Assistant Athletics Director for Media Relations

2020 University of Wyoming Football Game 5: Sat., Dec. 5, 2020, 8:30 p.m., M.T. (7:30 P.T.) Sam Boyd Stadium (36,800), Las Vegas, Nev.



The Wyoming Cowboys

(2020 Record: 2-2, 2-2 in the Mountain West)

Head Coach: Craig Bohl (Nebraska '82) Overall Record: 142-74 (.657), 18th season Record at Wyoming: 38-42 (.475), 7th season Conference Record: 74-51 (.592), 18th season

VS.

(202

The New Mexico Lobos

(2020 Record: 0-5, 0-5 in the Mountain West)

Head Coach: Danny Gonzales (New Mexico '99) Overall Record: 0-5 (.000) 1st season Record at School: 0-5 (.000), 1st season Conference Record: 0-5 (.000), 1st season

2020 Wyoming Football Schedule

		500.07	
<u>Date</u>	<u>Opponent</u>	Time (M.T.)	<u>TV</u>
Sat., Oct. 24	at Nevada*	L 34-37 / 5 p.m.	CBSSN
Fri., Oct. 30	HAWAI'I*	W 31-7 / 7:45 p.m.	FS1
Thu., Nov. 5	at Colorado State*	L 24-34 / 7 p.m.	CBSSN
Sat., Nov. 14	AIR FORCE*	Cancelled / 8 p.m.	CBSSN
Thu., Nov. 19	UTAH STATE*	Cancelled / 7 p.m.	CBSSN
Fri., Nov. 27	at UNLV*	W 45-14 / 2 p.m.	FS1
Sat., Dec. 5	at New Mexico*	8:30 p.m.	CBSSN
Sat., Dec. 12	BOISE STATE*	4 p.m.	CBSSN
Sat., Dec. 19	Mountain West Championship Game+	TBA	FOX or FS1

- Game dates are tentative and subject to change.
- •Game times will be announced at future dates by the Mountain West Conference
- •BOLD AND CAPS Indicate Home games
- *Indicates Mountain West Conference games
- +The Mountain West Football Championship Game will be played at the home stadium of a Mountain West Conference school based on the current MW policy in place to determine the host team.

Wyoming and New Mexico Preview

- •Wyoming will play in the city of Las Vegas, Nev., for the second consecutive week this Saturday as the New Mexico Lobos are playing their home games at Sam Boyd Stadium in Las Vegas due to COVID restrictions in the state of New Mexico. Last Friday, Wyoming played UNLV in Allegiant Stadium in Las Vegas last Friday, defeating the Rebels 45-14.
- •The Cowboys and Lobos have been members of the same conference since 1951 and will be playing each other for the 73rd time this season. Wyoming leads the overall series 39-33. See more on Page 2 of this release.
- •UW Football features one of the best rushing offenses and one of the best rushing defenses in the nation. The Pokes are averaging 238.0 rushing yards per game on offense to rank No. 13 in the nation and are holding opponents to only 104.5 rushing yards per game to rank No. 14 among Football Bowl Subdivision (FBS) teams. See more Wyoming NCAA rankings on Page 2 of this release.

2020 Coaching Staff

Head Coach: Craig Bohl (Nebraska '82)
Overall Record: 141-74 (.656), 18th season
Record at Wyoming: 37-42 (.468), 7th season
Offensive Coaching Staff

Associate Head Coach/Offensive Coordinator/QBs Brent Vigen (North Dakota State '98)

Wide Receivers

Mike Grant (Nebraska '93)

Running Backs/Director of Player Personnel Gordie Haug (Bemidji State '09)

Offensive Run-Game Coordinator/ Offensive Line Bart Miller (New Mexico '07)

Special Teams Coordinator/Tight Ends/Fullbacks Shannon Moore (Black Hills State '00)

<u>Defensive Coaching Staff</u>

Defensive Coordinator/Safeties
Jay Sawvel (Mount Union '93)

Linebackers

Aaron Bohl (MSU Moorhead '16)

Cornerbacks

Benny Boyd (Aurora '00)

Defensive Ends

Marty English (Northern Colorado '86)

Defensive Run-Game Coordinator/DTs/NTs Pete Kaligis (Washington '94)

Administrative Staff
Associate A.D. for Football Operations

Brent Vernon (Missouri '08)

Director of Recruiting

lan McGrew (Tennessee-Martin '15)

Director of On-Campus Recruiting
Thomas Jenkins (Wyoming '18)

2020 Team Captains: The Wyoming Cowboys voted for team captains the final week of fall camp and on Saturday, Oct. 17 head coach **Craig Bohl** announced the Cowboys that were selected as 2020 team captains.

Sophomore quarterback **Sean Chambers** was voted a team captain for the second consecutive season.

The other three Cowboy captains earned the honor for the first time in their careers.

2020 Wyoming Team Captains

#12 Sean Chambers, So., Quarterback #88 Garrett Crall, Sr., Defensive End

#73 Keegan Cryder, Jr., Center

#48 Chad Muma, Jr., Linebacker

Valladay, Cryder and Harris Return After Earning All-Conference Honors

in 2019: Three Wyoming Cowboys return in 2020 after earning All-Mountain West Conference honors in 2019.

Junior running back **Xazavian Valladay** earned First Team All-Mountain West honors as a sophomore in 2019.

He will be joined by returning All-Conference honorees **Keegan Cryder** at center, who earned Second Team All-Conference as a sophomore, and **Logan Harris** at right guard, who earned Honorable Mention All-Mountain West honors as a junior.

UW and UNM Have Been Members of the Same Conference Since 1951:

Wyoming and New Mexico are meeting for the 22nd consecutive season since both became founding members of the Mountain West Conference in 1999. Prior to that, they were founding members of the Western Athletic Conference in 1962. Wyoming and New Mexico have been members of the same conference since 1951, when UNM joined Wyoming in the Skyline Conference.



Xazavian Valladay, Jr., Running Back

Valladay Becomes Only the 12th Cowboy to Rush for 2,000 Career Yards, Ranks Ninth in the NCAA This Season in

Rushing: Wyoming junior running back Xazavian Valladay rushed for 147 yards against Colorado State on Nov. 5, 2020, to become only the 12th Wyoming Cowboy in school history to rush for over 2,000 career yards. Valladay enters this week with 2,165 career rushing yards. Valladay rushed for 409 yards as a redshirt freshman, recorded 1,265 rushing yards as a sophomore and has 491 rushing yards thus far in 2020.

Wyoming's Career Rushing Leaders and 2,000-Yard Rushers

Rk. Player			<u>Years</u>	<u>Yards</u>	Att.	Avg./	Att.	TDs
	1.	Brian Hill	2014-16	4,287 (+2,310)	775	5.5		35
	2.	Devin Moore	2005-08	2,963 (+798)	553	5.4		15
	3.	Ryan Christopherson	1991-94	2,906 (+741)	585	5.0		19
	4.	Wynel Seldon	2005-08	2,672 (+507)	636	4.2		22
	5.	Marques Brigham	1995-98	2,605 (+440)	595	4.4		25
	6.	Shaun Wick	2012-16	2,533 (+368)	516	4.9		21
	7.	Gerald Abraham	1984-87	2,278 (+113)	456	5.0		17
	8.	Derek Armah	2000-03	2,190 (+25)	572	3.8		15
	9.	Kevin Lowe	1981-84	2,188 (+23)	327	6.7		26
	10.	Walt Goffigan	1980-83	2,167 (+2)	448	4.8		26
	11.	Xazavian Valladay	2018-Present	2,165	406	5.3		13
	12.	Alvester Alexander	2009-11	2,127	477	4.5		27
MW NCAA								
Xazavian Valladay's NCAA Rankings Statistic Rank Rank								

Xazavian Valladay's NCAA	Rankings Statistic	Rank	Rank
Rushing Yards per Game	122.8 rushing yards per game	No. 1	No. 9
All-Purpose Yards	141.75 all-purpose yards per game	No. 3	No. 24
Rushing TDs	4 total rushing TDs	No. 5	No. 96

Xazavian Valladay's 2020 Season Game-by-Game

Opponent		Rush Yards	Rush TDs	Long	Avg. Rush	Rec.	Rec. Yards	Rec. TDs		All- Purpose Yards
at Nevada	22	87	0	14	4.0	7	44	0	29	131
Hawai'i	32	163	2	21	5.1	2	32	0	34	195
at CSU	28	147	1	38	5.2	2	0	0	30	147
at UNLV	6	94	1	78	15.7	1	0	0	7	94
Totals	88	491	4	78	5.6	12	76	0	100	567

Running the Ball and Stopping the Run -- Wyoming Ranked Among Nation's Leaders in Rushing Offense and Rushing Defense for Second

Straight Season: The Cowboy rushing attack is averaging 238.0 yards per game in 2020 to rank No. 13 in the nation in rushing offense. Wyoming's rushing attack was also among the best in the nation in 2019. As a team, Wyoming averaged 214.8 rushing yards per game in 2019 to rank No. 2 in the Mountain West and No. 23 in the nation. **Xazavian Valladay** is averaging 122.8 rushing yards per game in 2020 to lead the MW and rank No. 9 in the FBS. He averaged 105.4 yards rushing per game in 2019, which was also No. 1 in the MW and No. 18 in the nation.

Defensively, Wyoming is allowing opponents only 104.5 rushing yards per game in 2020 to rank No. 2 in the MW and No. 14 in the country. In 2019, the Cowboy defense ranked No. 11 in the FBS in rushing defense, allowing opponents only 107.1 rushing yards per outing.

Recent Wyoming-New Mexico Series Marked by Three-Game Winning

Streaks: As the Wyoming Cowboys and New Mexico Lobos prepare to play each other for the 73rd time, this year's meeting will be a first as the two teams will play in Las Vegas, Nev., due to COVID-19 conditions in the state of New Mexico forcing UNM Footbal to play its home games in the state of Nevada.

The recent series between the two schools have been marked by three-game winning streaks. Wyoming is currently on a three-game win streak (2017-19) over the Lobos. Prior to that, UNM won three in a row from 2014-16, and before that the Cowboys won three in a row from 2011-13.

i tili ee ili a 1000 110111 2014 10, alia belole tila	c the covidays viv
 Wyoming leads the overall series 	39-33
 Wyoming trails the Mountain West series 	9-12
•UW's Record vs. New Mexico in Laramie	20-15
•UW's Record vs. New Mexico in Albuquerqu	ue 19-18
•UW's Record vs. New Mexico at Neutral Site	s 0-0

Pokes Have Posted One of the Nation's Longest Current FBS Home

Winning Streaks: The Wyoming Cowboys currently hold a nine-game home winning streak. That ranks the Cowboys among the Top 10 longest current streaks among all 130 Football Bowl Subdivision (FBS) teams according to the official NCAA statistical website at NCAA. org. UW is tied for No. 9 on the list of longest current home winning streaks.

		Current
Tea	m and Rank	Consecutive Home Wins
1.	Clemson	27
2.	Notre Dame	23
	Ohio State	23
4.	Cincinnati	19
5.	Memphis	14
6.	Oregon	12
7.	Florida	11
8.	Liberty	10
9.	Wyoming	9
	BYU	9
	Georgia Souther	n 9
	Marshall	9
	Miami (Ohio)	9

Wyoming Continues Home Success, 21-6 Home Record Since 2016, Winner of Its Last Nine Consecutive

Home Games: The Wyoming Cowboys have been very successful at home over the last five seasons since 2016, most recently defeating the Hawai'i Rainbow Warriors for their 21st home win in their last 27 home games for a winning percentage of 77.8 percent.

The Pokes have also won their last nine (9) consecutive home games, dating back to the last two home games of the 2018 season.

Wyoming's 21 home wins during this stretch began with the first game of the 2016 season when they won a triple overtime thriller over Northern Illinois by a score of 40-34.

The Cowboys went on to post a perfect 6-0 regular season in 2016 before hosting the Mountain West Conference Championship Game, which they lost 24-27 to San Diego State to finish 6-1 at home.

UW also posted a perfect 6-0 regular season home record in 2019.

Here is Wyoming's home record since the beginning of the 2016 season.

	Regular- Season Home	Home Record
Season	Record	2016 MW Championship
2016	6-0	6-1
2017	5-2	
2018	3-3	
2019	6-0	
2020	1-0	
Totals	21-5 (.80	21-6 (.778)



Chad Muma, Jr., Linebacker

Junior Captain Chad Muma Among the Nation's Leading Tacklers, Ranking Seventh:

Cowboy junior middle linebacker and team captain **Chad Muma** has been a key contributor on the Wyoming defense for the last three seasons, but now in his junior season he is making his mark as one of the nation's top defenders.

Muma is currently ranked No. 7 in the nation in tackles, averaging 12.0 tackles per game. He is also No. 2 in the Mountain West in tackles in 2020.

The past two seasons, Muma played alongside middle linebacker **Logan Wilson** and weak-side linebacker **Cassh Maluia**. Both Wilson and Maluia went on to be

selected in the 2020 NFL Draft -- Wilson by the Cincinnati Bengals and Maluia by the New England Patriots. Muma's intelligence and athleticism enabled him to spell both Wilson in the middle and Maluia on the weak side. While Muma came into the 2020 season having started only two games, it is unfair to describe him as a back-up. He ranked sixth on the Cowboy team in tackles in 2019 with 51 total tackles. Muma has shifted to middle linebacker full-time in 2020, and he has already enjoyed an outstanding season. He had a career high 14 total tackles and a career best 10 solo tackles against the Nevada in the season opener. He added seven tackles in Week 2 vs. Hawai'i, and set a new career tackle best with 17 tackles at Colorado State in Week 3. He had his third double-figure tackle game in four games this season at UNLV in Week 4, with 10 total tackles.

Muma has been involved in creating two turnovers for the Cowboy defense during the 2020 season. He forced a fumble versus Nevada and recovered a fumble vs. Hawai'i.

						Г	νIW	NCAA	
Chad Mum	a's 202	0 NCAA R	ankings	Statistic		F	Rank	<u>Rank</u>	
Total Tackle	es		_	12.0 total tack	cles per game	1	No. 2	No. 7	
Solo Tackle	S			5.8 solo tackle	es per game	1	No. 5	No. 21	
Fumbles Recovered			1 total fumble	recovered	1	No. 4	No. 62		
Chad Muma's 2020 Season Game-by-Game									
Opponent	Solo	Assists	Tackles	Sacks-Yds	TFLs-Yds	FF	FR-Yds	Int-Yds	PBUs
at Nevada	10	4	14		1.0-4	1			
Hawai'i	4	3	7				1-0		1
at CSU	3	14	17		1.5-2				
at UNLV	6	4	10	3.0-25	3.5-26				
Totals	23	25	48	3,0-25	6.0-32	1	1-0		1

Muma Named College Sports Madness Mountain West Defensive Player of

the Week: College Sports Madness named its Mountain West Players of the Week on Sunday, Nov. 29 and Wyoming junior linebacker **Chad Muma** was selected as the MW Defensive Player of the Week for his performance in Wyoming's 45-14 win over UNLV last Friday.

Muma led all tacklers in the Wyoming-UNLV game with 10 total tackles. He made a career high 3.5 tackles for loss for 26 yards and added a career high 3.0 sacks for 25 yards. Muma was credited with six solo tackles and four assists on the day.

He was the leader of a Wyoming defense that held UNLV to only 14 points and limited UNLV to 290 yards of total offense (132 rushing yards and 158 passing yards) and only 19 first downs.

On the season, the junior from Lone Tree, Colo., leads Wyoming in total tackles (49), solo tackles (23), assisted tackles (26), sacks (3.0 for 25 yards) and tackles for loss (6.0 for 32 yards). Muma is also tied for the team lead in fumbles recovered (1) and forced fumbles (1).

Muma is tied for No. 6 in the nation in tackles this season, averaging 12.3 tackles per game, and is tied for No. 21 in the country in solo tackles, averaging 5.8 solo tackles per game. He is also averaging 1.5 tackles for loss per game to tie for No. 24 in the NCAA.

Wyoming's Muma Also Named to Pro Football Focus Team of the Week:

Junior linebacker **Chad Muma** was also named to this week's Pro Football Focus (PFF) Team of the Week. Muma was one of only two linebackers named to this week's team by PFF. He joined linebacker Micah McFadden of Indiana in receiving this week's honor.

Wyoming-New Mexico Series Among the Longest for the Cowboys:

Wyoming's series with New Mexico ranks as the fourth longest series vs. any opponent for the Cowboys.

Wyoming's Longest Series	No. of Previous Meetings	2020 Meeting Will be the
vs. Colorado State	111	112th
vs. Utah	83	NA
vs. Brigham Young	78	NA
vs. New Mexico	72	73rd
vs. Utah State	70	71st (Game cancelled)

Passing Game Improving for Pokes

in 2020: The Wyoming Cowboys entered this season hoping to improve their passing game to complement a very potent rushing attack. Through the first four games of the season, that hope is becoming a reality.

Wyoming is averaging 191.2 passing yards per game in 2020 to go with 238.0 rushing yards per game. That compares to 2019 when UW averaged 136.2 passing yards and 215.7 rushing yards per game.

The Cowboys' total offense has also increased from a year ago. In 2020, UW is averaging 429.2 yards per game, while in 2019 Wyoming averaged 351.8.

Two Cowboy Receivers Have Posted 100-Yard Receiving Games in 2020:

Redshirt freshman wide receiver Isaiah Neyor showed his talent in Wyoming's season opener at Nevada, catching three passes for 102 yards. His three catches went for 45 yards, 34 and 23, averaging 34.0 yards per reception. That was Neyor's first 100-yard receiving game.

It was also the first time a Cowboy had recorded a 100-yard receiving game since tight end **Tyree Mayfield** caught four passes for 112 yards in a 35-28 home win over Air Force on Nov. 17, 2018.

In Week 3 of the season, senior wide receiver **Ayden Eberhardt** recorded the first 100-yard receiving game of his career with seven catches for 132 yards. He had five receptions of 10 yards or more, including catches of 12, 15, 17, 21 and 56.

Isaiah Neyor One Reception Shy of Ranking No. 3 in the Nation in

Yards per Reception: Redshirt freshman receiver **Isaiah Neyor** has been one of the most explosive receivers in the nation this season.

Neyor enters this week with seven receptions for 194 yards for an average of 27.7 yards per reception. He isn't ranked nationally this week because he falls under the NCAA minimum of 2.0 catches per game -- he would need eight receptions through four games to meet that minimum.

But if he met the minimum, he would lead the MW and rank No. 3 in the nation in receiving yards per catch (27.7 yards per reception).

Redshirt Freshman QB Levi Williams Records First 300-Yard Passing Game of Career, Ranks No. 15 in Nation in Passing Yards per Completion:

Cowboy quarterback **Levi Williams** recorded the first 300-yard passing game of his career in Wyoming's 24-34 loss to Colorado State on Nov. 5. Williams completed 19 of 31 passes for 321 yards against the Rams. His previous high passing game was 234 passing yards in Wyoming's victory over Georgia State in the 2019 NOVA Home Loans Arizona Bowl. The Arizona Bowl was also Williams' first career start.

Williams currently ranks No. 1 in the Mountain West and No. 15 in the nation in average passing yards per completion, averaging 14.6 yards per pass completion.

Explosive Plays -- 70 Percent of Cowboys' Offense Has Come on Explosive

Plays of 10 Yards or More: The Wyoming offense has created a number of explosive plays of 10 yards or more during the 2020 season. The Cowboys have had 32 running plays of 10 yards or more for a total of 554 yards and 30 pass plays of 10 yards or more for a total of 659 yards. Combined the UW offense has had 62 explosive plays for 1,213 yards. **That 1,213 yards of explosive plays accounts for 70.6 percent of Wyoming's 1,717 total yards this season.**

							Total Offense
	Rushing	Plays of	Passing Pla	ys of	Total		Rush+Pass=Total
<u>Game</u>	10 or Mo	re Yards	10 or More	Yards	Explosi	ve Plays	for Each Game
at Nevada	6 for 7	8 yards	9 for 201 y	/ards	15 for	279 yards	67 plays, 128+233=361
vs. Hawai	10 for 13	1 yards	4 for 81 y	/ards	14 for	212 yards	77 plays, 281+112=393
at CSU	5 for 10	9 yards	12 for 290 y		17 for	399 yards	80 plays, 144+321=465
at UNLV	11 for 23	6 yards	5 for 87 y	/ards	16 for	323 yards	71 plays, 399+ 99=498
Totals	32 for 55	4 yards	30 for 659	yards	62 for 1	1,213 yards	295 plays for 1,717
Individual		-				_	
<u>Players</u>	Nevada	<u>Hawai'i</u>	CSU	UNLV	UNM	BSU	<u>Totals</u>
B. Brenton	NA	NA	NA	R: 3 for 5	1		R: 3 / 51
P. Christensen	NA	NA	NA	P: 1 for 2	1		P: 1 / 21
D. Crow	NA	P: 1 for 25	P: 1 for 17	P: 1 for '	13		P: 3 / 55
A. Eberhardt	P: 1 for 15	P: 1 for 16	P: 5 for 121	P: 2 for 3	38		P: 9 / 190
G. Gentry, wr	P: 1 for 22	NA	NA	NA			P: 1 / 22
I. Neyor, wr	P: 3 for 102	NA	P: 2 for 70	P: 1 for 1	5		P: 6 / 187
J. Marcotte, te	NA	NA	P: 1 for 12	NA			P: 1 / 12
T. Smith, rb	NA	R: 3 for 36	R: 2 for 24	R: 5 for 8	0		R: 10 / 140
X. Valladay, rb	R:4 for 47	R: 6 for 85	R: 3 for 85	R: 1 for 7	8		R: 14 / 295
	P: 2 for 26	P: 1 for 26	P: NA	P: NA			P: 3 / 52
N. Weinman, te	P: 1 for 12	P: 1 for 14	P: 1 for 15	NA			P: 3 / 41
T. Welch, te	P: 1 for 24	NA	P: 2 for 55	NA			P: 3 / 79
L. Williams, qb	R: 2 for 31	R: 1 for 10	R: NA	R: 2 for 2	7		R: 5 / 68
• •	(P: 9 for 201)) (P: 4 for 81)	(P:12 for 290)	(P: 5 for 8	37)		(P: 30 / 659)

Offensive Line Leads the Way for Wyoming's Outstanding Rushing Attack,

Returns Seven Players with Starting Experience: Leading the way for Wyoming's successful rushing attack in 2019 was a dominant group of offensive linemen. Entering the 2020 season, Wyoming had seven O-Linemen returning with starting experience, however senior offensive tackle **Alonzo Velazquez** injured his shoulder in preseason practice and had to undergo surgery. He will be lost for several weeks.

Returning Offensive Linemen	Career Games Played	Career Starts
Logan Harris, OG	39	28
Keegan Cryder, C/OG	29	29
Alonzo Velazquez, OT (Injured for 2020)	24	23
Rudy Stofer, OT	26	21
Eric Abojei, OG	22	15
Frank Crum, OT	16	9
Zach Watts, OG	9	7
Latrell Bible, OT	5	3
Career Totals	170	135

Wyoming Among the Youngest Teams in the Country: The Wyoming Cowboys are one of the youngest teams in the nation this season based on two separate categories: Teams with the Fewest Number of Seniors and Graduate Transfers; and Teams with the Largest Number of Underclassmen (Freshmen and Sophomores). Thanks to David Plati, Associate Athletics Director at the University of Colorado, for compiling the lists below.

		Graduate	=
School	Seniors	Transfers	Total
1. Colorado	9	2	11
2. Clemson	12	0	12
Maryland	11	1	12
4. Wyoming	11	2	13
5. Oregon	13	2	15
6. Bowling Green	16	0	16
Colorado State	14	2	16
East Carolina	12	4	16
	7	Γotal	Freshmen

Graduate

P=Pass Plays, R=Rushing Plays, P in Parenthesis=QB Passing Yards

School	Fr. & So.	(True & Redshirts)	Sophomores	Team Size	Pct.
1. Oregon	81	47 (28/19)	34	110	73.6
East Carolina	83	59 (38/21)	24	115	72.2
3. Clemson	81	51 (29/22)	30	120	67.5
4. Utah	80	60 (40/20)	20	120	66.7
Colorado	69	40 (25/15)	29	105	65.7
6. Kansas State	84	55 (35/20)	29	128	65.6
7. South Carolina	74	54 (38/16)	20	113	65.5
8. Utah State	68	45 (25/20)	23	104	65.4
Bowling Green	69	64 (43/31)	5	106	65.1
10. SMU	94	66 (30/36)	28	146	64.4
11. Wyoming	70	49 (25/24)	21	109	64.2

University of Wyoming Athletics Online

GoWyo.com

Follow Us on Twitter and Instagram wyo_football and wyoathletics





Follow Us on Facebook facebook.com/wyofootball and facebook.com/wyoathletics



University of Wyoming Ticket Information

Tickets to University of Wyoming Football games may be purchased through the UW Athletics Ticket Office.

Only 7,000 fans will be allowed for the 2020 season opener at War Memorial Stadium.

- •Go to GoWyo.com/tickets
- •Email tickets@uwyo.edu
- •Call (307) 766-7220.

University of Wyoming Media Relations Staff

Contacts for Football

Tim Harkins

Associate Athletics Director

Office: (307) 766-2256 Cell: (307) 760-7847 E-Mail: tharkins@uwyo.edu

Nick Seeman

Assistant Athletics Director

Office: (307) 766-2256 Cell: (612) 741-0550 E-Mail: nseeman@uwyo.edu

Media Relations Staff

Media Relations Office Manager:

Diane Dodson

Director of Social Media

John Durgee

Assistant Director of Media Relations:

Amy Dambro

Assistant Director of Media Relations:

Sean O'Sullivan

Assistant Director of Media Relations:

Kevin DeVries

 Media Relations Phone:
 (307) 766-2256

 Media Relations FAX:
 (307) 766-2346

 Press Box Phone:
 (307) 766-2222

Mailing Address:

Athletics Media Relations Office University of Wyoming Department 3414, 1000 E. University Ave. Laramie, WY 82071

Overnight Shipping Address:

Athletics Media Relations Office University of Wyoming 16th and Gibbon Streets Laramie, WY 82071 Attendance at 2020 Wyoming Games Limited to 5,000: University of Wyoming Athletics worked with the Wyoming Department of Health to allow fans at War Memorial Stadium for the re-scheduled 2020 season. The number of fans currently allowed at Wyoming home games is 5,000. Due to limited attendance, tickets will only be available on a single-game basis for the 2020 season. Tickets may be purchased online at GoWyo.com/tickets or by calling (307) 766-7220.

War Memorial Stadium Has Become a Great Home-Field Advantage -- Wyoming Posts Second Perfect 6-0 Regular Season in Four Seasons: Wyoming was a perfect 6-0 in home games for the 2019 season. It was the second time in the Craig Bohl era that Wyoming won all six regular-season home games in a single season. The Cowboys also posted a perfect 6-0 regular-season record in 2016. Prior to that, the Pokes had not won all six of its regular-season home games since 1996.

The Pokes Will Seek Their Fourth Bowl Bid in Five Seasons in 2020 -- That Would be a First in Wyoming Football History: As the 2020 college football season approaches, the Wyoming Cowboys will be seeking their fourth bowl bid in five seasons. That would be a first in Wyoming Football history.

Over the past four seasons, Wyoming has appeared in three bowl games -- the 2016 San Diego County Credit Union Poinsettia Bowl, the 2017 Famous Idaho Potato Bowl and the 2019 NOVA Home Loans Arizona Bowl. That was only the second time in Wyoming history that accomplishment had been achieved. The only other time that UW appeared in three bowls over a four-year period was in the 1987 and '88 Holiday Bowls and the 1990 Copper Bowl.

Wyoming Looking for Fifth Consecutive Bowl-Eligible Season in 2020 -- Cowboys Haven't Accomplished That Since 1995-99: Wyoming has posted four consecutive bowl-eligible records over the past four seasons -- 8-6 in 2016, 8-5 in 2017, 6-6 in 2018 and 8-5 in 2019. UW will be seeking its fifth consecutive bowl-eligible season in 2020. The last time Wyoming posted five consecutive bowl-eligible seasons were 1995-99. Actually, UW posted seven consecutive bowl-eligible seasons from 1993-99. During that seven-season period, Wyoming's records were: 8-4 (1993), 6-6 (1994), 6-5 (1995), 10-2 (1996), 8-5 (1997), 8-3 (1998) and 7-4 (1999).

Cowboys Record Third Eight-Win Season in Bohl Era, First Time Since Paul Roach Era That a Wyoming Coaching Staff Has Accomplished That:

Wyoming's 8-5 record in 2019 marked the third time in the **Craig Bohl coaching era** at Wyoming that the Cowboys won eight games in a single season. The 2016 Cowboys posted an 8-6 record, and the 2017 Pokes ended the season 8-5. The last time a UW football staff posted three eight-win seasons during their coaching tenure was the **Paul Roach era**. Roach's Cowboys posted records of 10-3 in 1987, 11-2 in 1988 and 9-4 in 1990.

The 2020 Wyoming Cowboys in the National Rankings: Here is where the Wyoming Cowboys rank this year among leaders in the Mountain West and the FBS.

<i>y</i>	MW	NCAA
Statistic	Rank	Rank
4.00 sacks per game	No. 3	No. 5
8.5 TFLs per game	No. 2	No. 6
104.5 rush yards/game allowed	No. 2	No. 14
74 total first downs allowed	No. 3	No. 17
34.0 percent	No. 4	No. 21
340.2 yards allowed per game	No. 4	No. 26
23.0 points/game allowed	No. 5	No. 26
238.0 rushing yards/game	No. 2	No. 13
2 total interceptions	No. 3	No. 13
14.43 yards per completion	No. 1	No. 15
5 total turnovers committed	No. 4	No. 20
33:04 minutes per game	No. 2	No. 21
89.5 percent	No. 4	No. 30
33.5 points scored per game	No. 2	No. 32
429.2 yards per game	No. 3	No. 42
Statistic	MW Rank	NCAA Rai
4.4 yards per punt return	No. 6	No. 38
1.75 field goals per game	No. 2	No. 10
	Statistic 4.00 sacks per game 8.5 TFLs per game 104.5 rush yards/game allowed 74 total first downs allowed 34.0 percent 340.2 yards allowed per game 23.0 points/game allowed 238.0 rushing yards/game 2 total interceptions 14.43 yards per completion 5 total turnovers committed 33:04 minutes per game 89.5 percent 33.5 points scored per game 429.2 yards per game Statistic 4.4 yards per punt return	## Statistic ## Rank 4.00 sacks per game

Individual Category (Players Listed Alphabetica	ally) Statistic	MW Rank	NCAA Rank (Top 5)
Dontae Crow, Punt Returns	4.4 yards per punt return	No. 6	No. 38
John Hoyland, Field Goals Made per Game	1.75 field goals per game	No. 2	No. 10
John Hoyland, Field-Goal Percentage	87.5 percent	No. 4	No. 18
John Hoyland, Scoring	9.0 points per game	No. 3	No. 31
Chad Muma, Total Tackles	12.0 total tackles per game	No. 2	No. 7
Chad Muma, Solo Tackles	5.8 solo tackles per game	No. 5	No. 21
Chad Muma, Tackles for Loss	1.5 TFLs per game	No. 5	No. 24
Chad Muma, Sacks	0.75 sacks per game	No. 9	No. 38
Trey Smith, Rushing Yards per Game	5.51 rushing yards per carry	No. 4	No. 50
Xazavian Valladay, Rushing Yards per Game	122.8 rushing yards per game	No. 1	No. 9
Xazavian Valladay, All-Purpose Yards	141.75 all-purpose yards per game	No. 3	No. 24
Xazavian Valladay, Rushing Yards per Carry	5.58 rushing yards per carry	No. 3	No. 45
Levi Williams, Passing Yards per Completion	14.60 yards per pass completion	No. 1	No. 15
Levi Williams, Scoring	9.0 points per game	No. 3	No. 31
Levi Williams, Passing Yards per Attempt	8.07 yards per pass attempt	No. 5	No. 36

Cowboys Have Four Current Players Who Have Rushed for 100 Yards in at Least One Game During Their

Wyoming Careers: The Wyoming Cowboys recorded 11 100-yard rushing games in 2019 and have had three in four games in 2020. Running back Xazavian Valladay has had 10, 100-yard career rushing games, quarterback Sean Chambers has had six, running back Trey Smith has had two and running back Titus Swen has had one.

Wyoming's Top Rushers Career 100-Yard Games as Cowboys

Xazavian Valladay's 100-Yard Rushing Games

- •192 yards at New Mexico, Nov. 24, 2018
- •118 yards vs. Missouri, Aug. 31, 2019
- •127 yards vs. New Mexico, Oct. 19, 2019
- •206 yards vs. Nevada, Oct. 26, 2019
- •124 yards at Boise State, Nov. 9, 2019
- •114 yards at Utah State, Nov. 16, 2019
- •154 yards vs. Colorado State, Nov. 22, 2019
- •204 yards vs. Georgia State, Dec. 31, 2019
- •163 yards vs. Hawai'i, Oct. 30, 2020
- •147 yards vs. Colorado State, Nov. 5, 2020

Sean Chambers' 100-Yard Rushing Games

- •100 yards vs. Utah State, Oct. 20, 2018
- •101 yards at Colorado State, Oct. 26, 2018
- •129 yards vs. San Jose State, Nov. 3, 2018
- •120 yards vs. Missouri, Aug. 31, 2019
- •102 yards vs. UNLV, Sept. 28, 2019
- •117 yards vs. New Mexico, Oct. 19, 2019

Trey Smith's 100-Yard Rushing Games

- •152 yards vs. Idaho, Sept. 14, 2019
- •164 yards at UNLV, Nov. 27, 2020

Titus Swen's 100-Yard Rushing Games

•136 yards vs. UNLV, Sept. 28, 2019

Valladay Makes History, Tying School Record for Single-Game

Carries: Running back Xazavian Valladay rushed for 124 yards at Boise State in 2019 for his third-straight 100 -ard game and was the first 100-yard rusher against the Broncos last season. He did so on 37 carries for the night which tied a school record. Running back Ryan Christopherson was the last Cowboy with 37 carries against NE Louisiana in 1994 and quarterback Steve Cockreham had 37 for the Pokes against Arizona State in 1974.

Valladay's 1,000-Yard Rushing Season in 2019 the Seventh Best in School History and the Fourth by a Wyoming Running Back in the First Six Years of

the Craig Bohl Era: Wyoming running back **Xazavian Valladay** rushed for 154 yards against Colorado State on Friday, Nov. 22, 2019, to surpass the 1,000-yard mark on the season.

Valladay rushed for 100 or more yards in seven of the 12 games he played in during the 2019 season, including rushing for 100 or more yards in five of his last six games, including rushing for 204 yards vs. Georgia State in the 2019 NOVA Home Loans Arizona Bowl victory.

Valladay's 1,000-yard rushing season was the fourth under head coach **Craig Bohl** in six seasons. He joins **Brian Hill**, who rushed for 1,000 yards in 2016 (1,860 yards) and 2015 (1,631), and **Nico Evans**, who rushed for 1,325 yards in 2018, as the three running backs who have posted four 1,000-yard rushing seasons during the Bohl era at Wyoming.

Wyoming Football Single-Season Rushing Leaders

				Avg.	
Rank, Player	Years	Yards	Att.	Att.	TDs
1. Brian Hill	2016	1,860	349	5.3	22
2. Brian Hill	2015	1,631	281	5.8	6
3. Ryan Christopherson	1994	1,455	300	4.9	10
4. Nico Evans	2018	1,325	203	6.5	8
Gerald Abraham	1987	1,305	238	5.5	13
6. Devin Moore	2008	1,301	249	5.2	7
7. Xazavian Valladay	2019	1,265	247	5.1	6
8. Myron Hardeman	1977	1,165	186	6.3	9
9. Dabby Dawson	1988	1,119	151	7.4	9
10. Marques Brigham	1998	1,114	259	4.3	9

Deep Running Back Group Bodes Well for Wyoming's Rushing Attack This

Season: Not only does **Xazavian Valladay** return at running back after having an outstanding sophomore season, but the entire running back group returns for 2020. Here are some details of those returning players.

Returning Running Backs 2019 Statistics Listed Here

Xazavian Valladay (Jr.)	1,265 Rushing Yards, 247 carries, 6 TDs
Sean Chambers (So.)	567 Rushing Yards, 90 carries 10 TDs
Trey Smith (Gr.)	227 Rushing Yards, 44 carries, 3 TDs
Levi Williams (RFr.)	181 Rushing Yards, 40 carries, 2 TDs
Brent Brenton (So.)	172 Rushing Yards, 29 carries, 0 TDs
Jeff Burroughs (Sr.)	15 Rushing Yards, 8 carries, 0 TDs
Alphonzo Andrews Jr. (RFr.)	Redshirted in 2019
Dawaiian McNeely (RFr.)	Redshirted in 2019

Offensive Line Earns Its Place on the Joe Moore Award Honor Roll in 2019:

The Wyoming offensive line was named to the 2019 Joe Moore Award Midseason Honor Roll. UW's offensive line group was one of only two Mountain West schools on the list and was one of only 24 teams nationally named to the Honor Roll.

The Joe Moore Award is the only accolade in college football to honor a position group. It is named after Joe Moore, widely regarded as one of the best offensive line coaches in college football history, most notably for his work at Notre Dame and the University of Pittsburgh.

Coach Moore sent 52 players on to the NFL, including Bill Fralic, Mark May, Russ Grimm, Jimbo Covert, Aaron Taylor and others.

Mr. All Purpose, "X" Among Mountain West Leaders in All-Purpose Yardage for the Second Straight Season: Not only was Cowboy running back Xazavian Valladay (X) the No. 1 rusher in the Mountain West Conference in 2019, but he also led the Mountain West in all-purpose yards and ranked No. 26 in the nation, averaging 124.08 yards per game.

Thus far in the 2020 season, "X" is ranked No. 3 in the MW and No. 24 nationally in all-purpose yardage, averaging 141.75 yards per game.

He recorded 280 all-purpose yards in a 31-3 win over Nevada in 2019. It was the highest all-purpose yardage total in the Mountain West during the 2019 regular season and it was the most by a Cowboy since Brian Hill recorded 302 all-purpose yards against Nevada in 2016. Valladay rushed for a career-high 206 yards and grabbed two catches for 74 yards. Valladay recorded a 53-yard touchdown grab on the first offensive play of the game for the Pokes.

In Wyoming's NOVA Home Loans Arizona Bowl victory, he ran for 204 yards and one touchdown. Valladay also led all Cowboy receivers with three receptions for 91 yards, including a long reception of 63 yards that set up his rushing TD. It was the longest touchdown reception by a Wyoming running back in the Mountain West era of Cowboy Football. He ended the day with 295 all-purpose yards for the game, eclipsing his 280-yard performance vs. Nevada earlier in the season.

		MW	NCAA
Xazavian Valladay's NCAA Rankings	Statistic	Rank	Rank
2019 All-Purpose Yards	124.08 all-purpose yards per game	No. 1	No. 26
2020 All-Purpose Yards	141.75 all-purpose yards per game	No. 3	No. 24

Wyoming Adds Three New Defensive Coaches in 2020: The

Wyoming coaching staff has added three defensive coaches to its staff for the 2020 season.

The Cowboys' new defensive coordinator is **Jay Sawvel**, who previously served as defensive coordinator at the University of Minnesota and Wake Forest University.

Benny Boyd is the new cornerbacks coach for the Poke. Boyd is entering his 19th season as a college coach and most recently coached at Eastern Illinois University.

A familiar face to Wyoming fans returns to the Cowboy Football program this year as **Marty English** returns. English previously coached at Wyoming from 2003-2011. He served as the linebacker coach and defensive coordinator during his first stint in Laramie. He will coach the defensive ends in 2020.

Below are comments from head coach **Craig Bohl** about the Cowboys three new defensive coaches.

Jay Sawvel joined the Wyoming coaching staff in February 2020 as defensive coordinator. He will also coach the Cowboy safeties. He will be entering his 26th season as a college coach in 2020

"Jay comes from the great coaching tree of Jerry Kill and has a long relationship with Coach Kill," said Wyoming head coach Craig Bohl. "I've admired Jay's work through the years. He's an outstanding recruiter, a great secondary coach and an experienced coordinator."

Benny Boyd was announced as the new cornerbacks coach for Wyoming Football in February of 2020. Boyd comes to Wyoming from Eastern Illinois University. He will be entering his 19th season as a college coach.

"Benny (Boyd) is a very capable corners coach and special teams coordinator, as well," said Bohl. "He has demonstrated his skills by molding young men and doing an excellent job of mentoring many players over his long career."

Marty English returned to the Cowboy coaching staff in February of 2020. English will coach the Wyoming defensive ends and recruit the state of Colorado for the Pokes. He previously coached at Wyoming for nine seasons from 2003-11.

"Marty English enjoys a great reputation recruiting the Rocky Mountain area," said Bohl. "He has spent time previously here at Wyoming, at Colorado State and at Northern Colorado. He'll be coaching our defensive ends. He has tremendous defensive experience. Marty will add great value on our defensive staff, and we look forward to his recruiting efforts in the state of Colorado."

Coaching Promotions: Three Wyoming assistant coaches received promotions during the offseason.

Defensive tackles and nose tackles coach **Pete Kaligis** was promoted to Defensive Run-Game Coordinator for Cowboy Football. Kaligis is the longest serving member of the Wyoming coaching staff, entering his 12th consecutive season on the Cowboy coaching staff.

Offensive line coach **Bart Miller** was promoted to Offensive Run-Game Coordinator for UW after doing an outstanding job with the Cowboy offensive line in 2019, which was his first season on the Wyoming coaching staff.

Interim linebackers coach **Aaron Bohl** was promoted to be the Cowboys full-time linebackers coach this offseason. Bohl came to Wyoming in 2017 and served as a graduate assistant in 2017 and '18 before becoming the interim linebackers coach in 2019.

Young Wyoming Defense Has Been Extremely Effective and Balanced in

2020: A young Wyoming defense has been extremely effective and balanced this season.

- •Defensive Line: 81 total tackles, Leads team in Tackles for loss (17.5) and Sacks (9.0)
- •Linebackers: 95 total tackles, Leads team in Turnovers Forced with 3 (1 Int. and 2 FR)
- •Secondary: 98 total tackles, Leads team in Tackles (98) and Passes Defended (9)

	Solo	Assisted	Total						
Player and Position	Tackles	Tackles	Tackles	TFLs	Sacks	Int.	PBU	FR	FF
96 BERTAGNOLE, J	6	15	21	4.5-22	2.5-16			1-0	
94 GODBOUT, Cole	9	9	18	3.0-12	1.0-9		1		
44 JONES, Victor	4	9	13	3.0-20	1.5-15		1		
85 SMITH, Cameron	4	4	8	3.0-9	2.0-7			1-0	1
88 CRALL, Garrett	4	1	5	2.0-11	1.0-2		1		
91 PATE, Jaylen	1	4	5	1.0-2	1.0-2				
98 HOLT, Ravontae	1	3	4	0.5-3					
90 MEYER, Gavin	1	1	2						
93 HARRIS, D.	1	1	2						
95 ROBINSON, Caleb	1	1	2	0.5-1					
61 DAVIS, Jason	0	1	1						_
Defensive Line Totals	32	49	81	17.5	9.0		3	2-0	1

Linebacker Statistics

	Solo	Assisted	Total					
Player and Position	Tackles	Tackles	Tackles	TFLs	Sacks	Int. PBI	J FR	FF
48 MUMA, Chad	23	26	49	6.0-32	3.0-25	1	1-0	1
33 HICKS, Charles	7	17	24	3.0-11	2.0-9	1-47	1-0	
28 GIBBS, Easton	8	11	19	0.5-1				
43 SUIAUNOA, Shae	1	1	2					
36 KUTTERER, B.	0	1	1					
Linebacker Totals	39	56	95	9.5	5.0	1-47 1	2-0	1

Secondary Statistics

	Solo	Assisted	Total				
Player and Position	Tackles	Tackles	Tackles	TFLs	Sacks	Int. PBU FR	FF
5 GANDY, Esaias	14	12	26	3.5-23	1.0-9		
21 COLDON, C.J.	13	4	17	0.5-1		3	
26 SMITH, Braden	9	4	13	2.0-12	1.0-4	1-12	
20 HEARN, Azizi	8	4	12			3	
6 GLINTON, K.	3	4	7	0.5-1		1	
14 WILLIAMS, Miles	5	2	7				
18 BLANKENBAKER, K.	6	1	7			2	
2 MURRAY, C.	3	1	4				
25 HARRINGTON, Blake	1	0	1				
12 STONE, Cameron	1	0	1				
42 WHITE, Isaac	0	1	1	0.5-1			
31 EKELER, Wyett	1	0	1				
11 CARTER, Xavier	1	0	1				_
Secondary Totals	65	33	98	7.0	2.0	1-12 9	

John Hoyland Continues Tradition of Cowboy Kickers From Colorado: Current Wyoming starting place-kicker John Hoyland walked on to the Wyoming Football team this year

Wyoming starting place-kicker **John Hoyland** walked on to the Wyoming Football team this year from Broomfield, Colo., where he played at Legacy High School. Hoyland joins a long line of former Cowboy kickers from the state of Colorado.

Wyoming's recently graduated place-kicker, **Cooper Rothe**, became the leading scorer in University of Wyoming history over his career from 2016-19. But he isn't the only successful UW kicker from Colorado, in fact four of the all-time leading scorers in Wyoming Football history were place-kickers who grew up in Colorado. **Cowboy Kickers From Colorado**

 Ranking Among UW Career Scoring Leaders

 1. Cooper Rothe, pk 2016-19
 342 Points

 3. Cory Wedel, pk 1994-97
 301

 7. Deric Yaussi, pk 2002-05
 219

 9. Stuart Williams, pk 2011-14
 188

John Hoyland, pk 2020-

Hometown
Longmont, Colo.
Burlington, Colo.
Fort Collins, Colo.
Nederland, Colo.
Broomfield, Colo.

2020 Mountain West Conference

Preseason Poll: The Mountain West Conference announced the results of its 2020 Preseason Media Poll and the Wyoming Cowboys were picked to finish second in the Mountain Division by conference media members. The Cowboys received a total of 90 points, including one first-place vote. It is the second time in the last three seasons and the second time in the history of the Mountain West that the Cowboys have been picked to finish second or higher — the other time was 2018 when UW was also selected to finish second.

Boise State is the preseason pick of conference media members to win the Mountain Division. The Broncos received 20 of the 21 first-place votes, with the Cowboys receiving the other first-place vote. Air Force came in third, followed by Utah State in fourth, Colorado State in fifth and New Mexico in sixth.

In the West Division, San Diego State received 19 of 21 first-place votes to garner top honors. Nevada received the other two first-place votes to finish second. Hawai'i came in third, with Fresno State in fourth, San Jose State in fifth and UNLV in sixth.

Team (first-place votes)

Points

Offense

MOUNTAIN DIVISION

Rank

IVALLIK	realif (filist-place votes)	1 011113
1.	Boise State (20)	125
2.	Wyoming (1)	90
3.	Air Force	86
4.	Utah State	60
5.	Colorado State	59
6.	New Mexico	21
W/FST [DIVISION	
VVLJIL	TIVISION	
Rank	Team (first-place votes)	Points
		Points 122
Rank	Team (first-place votes)	
Rank 1.	Team (first-place votes) San Diego State (19)	122
Rank 1. 2.	Team (first-place votes) San Diego State (19) Nevada (2)	122 100
Rank 1. 2. 3.	Team (first-place votes) San Diego State (19) Nevada (2) Hawai'i	122 100 74

Sophomore Linebacker Charles Hicks Named Mountain West Defensive Player of the Week vs. Hawai'i:

University of Wyoming sophomore linebacker **Charles Hicks** has been named the Mountain West Conference Defensive Player of the Week for his performance in Wyoming's 31-7 home victory over Hawai'i last Friday.

Hicks was part of a Cowboy defense that held Hawai'i to only 233 yards of total offense, including 123 rushing yards and 110 passing yards.

With the Wyoming Cowboys leading 17-7 in the fourth quarter and Hawai'i driving, Hicks intercepted a pass and returned it 47 yards to the UH 17-yard line, setting up a Cowboy touchdown four plays later to give UW a 24-7 lead with 8:19 remaining in the game. Hicks also had 2.0 sacks and 2.0 tackles for loss against the Rainbow Warriors. He ended the night with 4 total tackles (3 solos and 1 assist).

This is Hicks first MW Defensive Player of the Week award of his career, and is the first Defensive Player of the Week for the Cowboys this season.

Freshman Place-kicker John Hoyland Named Mountain West Special Teams

Player of the Week vs. Nevada: Wyoming true freshman place-kicker John Hoyland was honored as the MW Special Teams Player of the Week for his performance in the first college game of his career at Nevada on Oct. 24, 2020.

Hoyland was a perfect 4 for 4 in field goals and 2 for 2 in PATs at Nevada. Hoyland connected from 27 and 36 yards in the first half to keep the game a one score game (14-6) at halftime. His third field goal came with only 23 seconds remaining in the game. He came in the game in the pressure-packed situation and converted from 42 yards out to tie the game at 31-31. The fourth field goal attempt for the freshman came in the first overtime from 38 yards to give Wyoming its first lead of the game at 34-31.

Xazavian Valladay and Keegan Cryder Selected to 2020 Mountain West

Preseason All-Conference Team: University of Wyoming juniors **Xazavian Valladay** and **Keegan Cryder** were named to the 2020 Mountain West Preseason All-Conference Football Team. The All-Conference team was selected by media members covering the Mountain West.

Valladay ended his sophomore season of 2019 being named to the All-Mountain West First Team as a running back in voting by conference head coaches and media. Cryder was named to the 2019 All-Mountain West Second Team as a center by the conference coaches and media. The two helped lead the Cowboys to an 8-5 record in 2019 and a 38-17 win over Georgia State in the 2019 NOVA Home Loans Arizona Bowl.

Wyoming is one of six Mountain West schools -- out of 12 conference institutions -- to have at least two players on this year's Preseason All-Mountain West team.

Valladay is coming off a 2019 season in which he rushed for 1,265 yards to lead the Mountain West. He ranked 18th in the nation in rushing yards per game (105.4). The native of Matteson, Ill., also led the MW in all-purpose yards and ranked No. 26 in the nation, averaging 124.08 yards per game.

His 204-yard performance in Wyoming's 38-17 Arizona Bowl victory earned Valladay a spot on the 2019 Associated Press All-Bowl Team. He also caught three passes for 91 yards in the bowl game and scored one touchdown rushing and one receiving while accounting for 295 all-purpose yards. Valladay was one of only three running backs in the nation named to the team, joining Penn State's Journey Brown and Florida's Lamical Perine.

During the 2019 regular season, Cryder played 769 total snaps and led Wyoming with over 100 knockdown blocks. He allowed only 1.0 sack for the entire 2019 season, and he was also called for only one penalty. He was a key to the Wyoming offense ranking No. 2 in the MW and No. 23 in the NCAA in rushing offense, averaging 214.8 rushing yards per game as a team. Cryder helped Wyoming rank No. 4 in the Mountain West and No. 32 in the nation in fewest sacks allowed (1.62 per game).

Cryder and his offensive line teammates paved the way for four different Cowboys to record a total of 12, 100-yard rushing games in 2019. The Wyoming offensive line unit was one of only two Mountain West O-Lines and one of only 24 nationally to be named to the Joe Moore Award Midseason Honor Roll for 2019.

2020 MOUNTAIN WEST FOOTBALL PRESEASON ALL-CONFERENCE TEAM

QB	Hank Bachmeier, Boise State
RB	Xazavian Valladay, Wyoming
RB	Charles Williams, UNLV
WR	Khalil Shakir, Boise State
WR	Warren Jackson, Colorado State
WR	Tre Walker, San José State
OL	Keegan Cryder, Wyoming
OL	Parker Ferguson, Air Force
OL	Nolan Laufenberg, Air Force
OL	John Ojukwu, Boise State
OL	llm Manning, Hawai'i
TE	Trey McBride, Colorado State
<u>Defense</u>	
DL	Scale Igiehon, Boise State
DL	Dom Peterson, Nevada
DL	Cameron Thomas, San Diego State
DL	Keshawn Banks, San Diego State
LB	Demonte Meeks, Air Force
LB	Riley Whimpey, Boise State
LB	Dequan Jackson, Colorado State
LB	Justin Rice, Fresno State
DB	Kekaula Kaniho, Boise State
DB	Avery Williams, Boise State
DB	Darren Hall, San Diego State
DB	Tariq Thompson, San Diego State
Specialist	<u>ts</u>
_	

P	Ryan Stonehouse, Colorado State
PK	Brandon Talton, Nevada
KR	Savon Scarver, Utah State
PR	Avery Williams Roise State



Former Cowboys in the NFL: A total of 16 former Wyoming Cowboys were with NFL teams for the 2020 season. Here are those former Cowboys and the NFL teams they were with in 2020.

Cowboys Currently With NFL Teams

Josh Allen, QB, Buffalo Bills Marcus Epps, S, Philadelphia Eagles Austin Fort, TE, Denver Broncos Rico Gafford, WR, Oakland Raiders Tashaun Gipson, S, Chicago Bears Carl Granderson, DE, New Orleans Saints Tyler Hall, CB, Atlanta Falcons Brian Hill, RB, Atlanta Falcons Jacob Hollister, TE, Seattle Seahawks Cassh Maluia, LB, New England Patriots Mark Nzeocha, LB, San Francisco 49ers Mike Purcell, NT, Denver Broncos Chase Roullier, C, Washington Redskins Logan Wilson, LB, Cincinnati Bengals Andrew Wingard, S, Jacksonville Jaguars Eddie Yarbrough, DE, Minnesota Vikings

Logan Wilson and Cassh Maluia Drafted in 2020 NFL Draft: University of

Wyoming senior linebackers **Logan Wilson** and **Cassh Maluia** were both selected in the 2020 NFL Draft.

Wilson was selected as the first pick in the third round of the 2020 NFL Draft by the Cincinnati Bengals. Wilson became the 10th highest overall NFL Draft pick by a Wyoming Cowboy in school history. He also became the highest NFL Draft pick of a Wyoming Cowboy who also was a native of the state of Wyoming. The previous highest selection in the NFL Draft of a Wyoming native, who also played for the Cowboys, was running back Jerry Hill back in 1961, when he was the seventh selection in the third round by the Baltimore Colts. Hill was a native of Lingle, Wyo.

Wilson's senior season he became recognized as one of the nation's top linebackers. He was selected as one of six national finalists for the 2019 Butkus Award. He earned First Team All-America honors from Pro Football Focus, Second Team All-American from USA Today and Third Team All-American from Associated Press.

Maluia was the 25th pick in the sixth round of the 2020 NFL Draft by the New England Patriots. He joined his linebacker running mate Wilson as a 2020 NFL Draft pick. It is the first time since 2017 that Wyoming had two players selected in the same NFL Draft. In 2017, Wyoming running back Brian Hill was selected by the Atlanta Falcons and offensive lineman Chase Roullier was selected by the Washington Redskins. The last time Wyoming had two players taken in the same NFL Draft at the same position was the 1989 NFL Draft when Wyoming defensive linemen Dave Edeen and Pat Rabold were selected by the Phoenix Cardinals and Buffalo Bills, respectively.

Maluia was a 2019 Honorable Mention All-Mountain West Conference selection.

Maxwell Award Names Xazavian Valladay to Preseason Watch List, Maxwell Award Presented to Most Outstanding Player in College Football:

The Maxwell Football Club announced on July 24 its 2020 watch list for the 84th Maxwell Award presented annually to the most outstanding player in college football. Among the players named to the watch list was University of Wyoming junior running back **Xazavian Valladay**.

Since 1937, the Maxwell Award has been presented to the College Player of the Year. It is named in honor of Robert "Tiny" Maxwell, a former standout at Swarthmore College who went on to become a well-known sportswriter and football official.

Valladay is coming off a 2019 season in which he rushed for 1,265 yards to lead the Mountain West. He ranked 18th in the nation in rushing yards per game (105.4). The native of Matteson, Ill., also led the MW in all-purpose yards and ranked No. 26 in the nation, averaging 124.08 yards per game. Valladay was a First Team All-MW honoree as a sophomore as selected by MW head coaches and media.

He rushed for 100 or more yards seven times in the 12 games he played in 2019, and he rushed for over 200 yards twice. His best games were 206 rushing yards vs. Nevada and 204 against Georgia State in the NOVA Home Loans Arizona Bowl. His 204-yard performance in Wyoming's 38-17 Arizona Bowl victory earned Valladay a spot on the 2019 Associated Press All-Bowl Team. Valladay was one of only three running backs in the nation named to the AP All-Bowl Team, joining Penn State's Journey Brown and Florida's Lamical Perine.

The winner of the 2020 Maxwell Award will be announced as part of the ESPN Home Depot College Football Awards Show on Dec. 10, 2020. The formal presentation of the Maxwell Award will be made at the Maxwell Football Club Awards Gala hosted by Tropicana Hotel & Casino in Atlantic City, N.J., on March 12, 2021.

Xazavian Valladay Selected to Doak Walker Award Preseason Watch List, Award is Presented to the Nation's Top College Running Back: Wyoming junior running back Xazavian Valladay was named to the prestigious Doak Walker Award Preseason Watch List by the PwC SMU Athletic Forum on July 15, 2020. The Forum annually presents the award to the nation's top college running back.

The PwC SMU Athletic Forum Board of Directors will name ten semifinalists for the Doak Walker Award in November. Three finalists, as voted on by the Doak Walker Award National Selection Committee, will be announced later in November. The committee will cast a second vote in December to determine the recipient. The National Selection Committee consists of past recipients, former NFL All-Pro and college All-America running backs, media members and selected special representatives.

The recipient of the 2020 Doak Walker Award will be announced live on The Home Depot College Football Awards Show. The award is named for SMU's three-time All-America running back Doak Walker.

Keegan Cryder Named to Outland Trophy Preseason Watch List, Trophy Honors Nation's Most Outstanding College Interior Lineman: Wyoming junior center Keegan Cryder was recognized as one of the top returning interior linemen in the nation by the Football Writers Association of America (FWAA) on July 21, 2010 as the FWAA announced its 2020 Outland Trophy Watch List. The Outland Trophy is presented annually to the nation's most outstanding interior lineman. This is the 75th Anniversary season of the Outland Trophy.

During the 2019 regular season, Cryder was a key to the Wyoming offense ranking No. 2 in the MW and No. 23 in the NCAA in rushing offense, averaging 214.8 rushing yards per game as a team. Cryder helped Wyoming rank No. 4 in the Mountain West and No. 32 in the nation in fewest sacks allowed (1.62 per game).

The Wyoming offensive line unit was one of only two Mountain West O-Lines and one of only 24 nationally to be named to the Joe Moore Award Midseason Honor Roll for 2019.

Only interior linemen on offense (centers, guards and tackles) and defense (tackles and nose tackles) are eligible for the Outland Trophy. The award is named for the late John Outland, an All-America lineman at Penn at the turn of the 20th century. The recipient of the 75th Outland Trophy will be announced in early December. The official presentation to the winner will be made in Omaha, Neb., at the Outland Trophy Awards Dinner sponsored by Werner Enterprises and produced by the Greater Omaha Sports Committee on Jan. 13, 2021.

Keegan Cryder Earns His Place on 2020 Rimington Trophy Watch List, Trophy Honors Nation's Most Outstanding FBS Center: Wyoming junior center Keegan Cryder has earned a place on this year's Rimington Trophy Watch List. The Rimington Trophy is presented annually to the patient's most outstanding center at the Football Roud.

Trophy is presented annually to the nation's most outstanding center at the Football Bowl Subdivision (FBS) level.

The junior from Littleton, Colo., earned Second Team All-Mountain West Conference honors from MW head coaches and media as a sophomore in 2019. In 2018, he was named a First Team Freshman All-American by the Football Writers Association of America (FWAA).

The Rimington Trophy is presented annually to the most outstanding center in NCAA Division I College Football. Dave Rimington, the award's namesake, was a Consensus First Team All-America center at the University of Nebraska in 1981 and 1982, during which time he became the John Outland Trophy's only two-time winner as the nation's finest college interior lineman.

2020 Final National Polls: Below are the 2020 Associated Press Media Poll and USA Today/Amway Coaches' Poll.

Associated Press Poll

(Rankings As of Nov. 29, 2020)

1. Alabama 2. Notre Dame 3. Ohio State 4. Clemson 5. Texas A&M 6. Florida 7. Cincinnati 8. BYU 9. Miami (Fla.) 10. Indiana 11. Georgia 12. Iowa State 13. Oklahoma 14. Coastal Carolina 15. Marshall 16. Northwestern 17. USC	8-0 9-0 4-0 8-1 6-1 7-1 8-0 9-0 7-1 5-1 6-2 7-2 6-2 9-0 7-0 5-1 3-0
18. Wisconsin	2-1
19. Oklahoma State 20. Louisiana 21. Oregon 22. Tulsa 23. Washington 24. Iowa 25. Liberty	6-2 8-1 3-1 5-1 3-0 4-2 9-1

Others receiving votes: North Carolina 65, Buffalo 56, Texas 39, Auburn 25, Colorado 21, NC State 11, **Boise State 8, San José State 8**, SMU 8, UCF 1, Oregon State 1

•2020 Wyoming opponents and MW teams in bold

Wyoming Opponents/MW Schools Ranked or Receiving Votes in the 2020 College Football Polls: Below are Wyoming's 2020 opponents/MW schools ranked or receiving votes in the current national college football polls. Below is a breakdown.

	2019 Ranked Op	ponents
Wyomin	g	USA/Today
Орр.	Associated Press	Coaches
SJSU	RV / Tie No. 32	RV / No. 34
Boise St.	RV / Tie No. 32	RV / No. 36
Nevada	NA	RV / No. 37

Amway Coaches' Poll Powered by USA Today Rankings As of Nov. 29, 2020)

1. Alabama	8-0
2. Notre Dame	9-0
3. Clemson	8-1
4. Ohio State	4-0
5. Florida	7-1
6. Texas A&M	6-1
7. Cincinnati	8-0
8. BYU	9-0
9. Miami (Fla.)	7-1
10. Georgia	6-2
11. Indiana	5-1
12. Iowa State	7-2
13. Oklahoma	6-2
14. Coastal Carolina	9-0
15. Marshall	7-0
16. USC	3-0
17. Northwestern	5-1
18. Oklahoma State	6-2
19. Wisconsin	2-1
20. Oregon	3-1
21. Louisiana	8-1
22. Tulsa	5-1
23. Washington	3-0
24. lowa	4-2
25. Liberty	9-1

Others receiving votes: Auburn 75, North Carolina 68, Missouri 43, Texas 40, NC State 40, Appalachian State 33, Buffalo 29, Colorado 27, San José State 19, Memphis 17, Boise State 15, Nevada 14, Boston College 10, Army 6, Ole Miss 3, West Virginia 2, UCF 1, Florida Atlantic 1

•2020 Wyoming opponents and MW teams in bold

Pokes in the Polls, Through the Years: Below is a breakdown of the Wyoming Cowboys in the four major college polls through the years. The abbreviations below are: Associated Press (AP), United Press International (UPI), Coaches' Poll (Coaches) and Football Writers Association of America (FWAA). The first column lists a summary of the years Wyoming ended the season in a national poll. The second column lists the highest ranking UW received in any given year.

Wyoming's Season-Ending

Wyoming's High Rankings

V V .	yonining 3 3	Cason-Lin	anig		v v y O I I I	1119 3 1 11g11	Mankings	
Ra	nkings in t	he Nation	ial Polls		in the	National P	Polls	
Year	AP	UPI	Coaches FWAA	Year	AP	UPI	Coaches	FWAA
1950	12th	14th		1950	12th	14th		
1956		16th		1956		16th		
1959	16th			1959	16th			
1961		17th		1961		17th		
1966		15th		1966		15th		
1967	6th	5th		1967	5th	5th		
				1976		20th		
				1987			21st	
1988	20th	21st		1988	10th	10th		
				1990			15th	
				1993			19th	
1996	22nd		22nd	1996	16th		15th	
				1998	25th		25th	
				1999	27th		35th	
2004			38th	2004	34th		38th	
				2005	35th		34th	41st
				2007	44th		37th	39th
				2016	33rd		31st	
				2017			45th	
				2019			35th	

WYOVING FOOTBALL HISTORY AND FACILITIES

2020 Will Mark the 124th Season of Wyoming Football: The 2020 season will mark the 124th season of Wyoming Football. The Cowboys first season was 1893.

Since that first season, there have been only four seasons in which Wyoming has not played football. In 1918, Wyoming had a team but they played no games due to an influenza epidemic. The other three seasons Wyoming did not field a team were 1943, '44 and '45 during World War II.

Wyoming Football's All-Time

Record: The Wyoming Cowboy Football program has played a total of 1,151 games in its history. Wyoming is 37 games under .500 all-time (543 wins to 580 losses), and has played 48 more road games than home games in its history (542 home games to 590 road games). The Cowboys played their 1,000th game on Sept. 6, 2008, against Air Force.

Wyoming All-Time Football Record
543-580-28 (.484) -- 1,151 Total Games
Wyoming All-Time Home Football Record
324-200-18 (.614) -- 542 Home Games
Wyoming All-Time Road Football Record
210-370-10 (.364) -- 590 Road Games
Wyoming Neutral-Site Football Record
9-10-0 (.474) -- 19 Neutral-Site Games

War Memorial Stadium Will Host Its 71st Season in 2020: The 2020 college football season will be the 71st season of War Memorial Stadium

Wyoming has won **66.0 percent** of its games in War Memorial Stadium.

"The War" first opened on Sept. 16, 1950, with UW recording a 61-13 win over Montana State. War Memorial's original capacity was 20,000 in 1950. It was expanded to 25,500 in 1970, and the seating was increased to a capacity of 33,500 in 1977.

Following reconstruction of the upper deck on the West side of War Memorial Stadium in the summer of 2004, the new capacity of War Memorial Stadium was 30,514. With the construction of the Wildcatter Stadium Club & Suites in 2009-10, the current capacity is 29,181.

War Memorial Stadium by Decade

Record in "The War
30- 9-4 (.744)
37- 4-1 (.893)
26- 25-1 (.510)
44- 16-0 (.733)
45- 15-1 (.746)
28- 30-0 (.483)
37- 26-0 (.587)
247-125-7 (.661)

379 Total Games



Mick and Susie McMurry High Altitude Performance Center Benefitting All UW Student-

Athletes: The University of Wyoming held a Grand Opening for the Mick and Susie McMurry High Altitude Performance Center (HAPC) on Aug. 18, 2018. The HAPC is one of the preeminent athletic facilities in the country. It will add 71,000 square feet of new space and will expand the current Curtis and Marian Rochelle

Athletics Center to over 118,000 square feet.

"A successful athletics program generates excitement," Wyoming Gov. Matt Mead said in when fundraising was announced. "This leads to better student recruitment, better alumni support and stronger schools. I recommended \$20 million in matching funds for the expansion and renovation of the Rochelle Athletics Center for these reasons. I thank Marian H. Rochelle for this generous gift and her continued support of the University of Wyoming."

The project is funded by \$24 million in private donations that were raised by UW Athletics and the UW Foundation and \$20 million in state matching approved by Gov. Mead and the Legislature. Overwhelming interest by donors—55 total—saw the fundraising efforts completed ahead of schedule. Marian Rochelle and her family donated \$3 million as a leadership gift to kick off the project, and the combined gifts of Marian Rochelle and her daughter April Brimmer Kunz have since grown to \$4.1 million.

"Mick and Susie McMurry's generosity and their commitment to making the University of Wyoming a premier university in both athletics and academics will be symbolized by the High Altitude Performance Center that will bear their name," says Tom Burman, UW athletics director. "We also want to thank Marian Rochelle and April Brimmer Kunz for their generous lead gift for this project. And we of course want to thank Governor Mead and the members of the Wyoming State Legislature for making funds available to match the private funds that we raised for this facility.

"The High Altitude Performance Center will be one of the best facilities of its kind in all of college athletics. It will provide the student-athletes in all of our sports the athletic training resources to compete with the best in the nation, and it will provide our academic counseling unit exceptional resources to help our student-athletes achieve their educational and career goals."

"The Mick and Susie McMurry High Altitude Performance Center will redefine Cowboy football," says UW Head Football Coach Craig Bohl. "This facility will play a critical role in our vision of recruiting to what we call the Wyoming Profile. That recruiting effort involves attracting a young man who is committed to earning a meaningful degree from an outstanding academic institution and has a laser-like focus to win Mountain West Conference championships. The High Altitude Performance Center will put us at the top of the league in terms of training and academic facilities, which is where we also aspire to be on the field of competition."

The new facility will focus on the unique advantages of training at an altitude of 7,220 feet. From strength and conditioning training, to nutrition, to recovery and rehabilitation services following injuries, the HAPC will serve the needs of all of Wyoming's 400-plus student-athletes.

The facility's design will stay true to the architectural tradition of iconic sandstone buildings featured throughout the UW campus.

Located just beyond the north end zone, the High Altitude Performance Center will enhance the aesthetics of War Memorial Stadium. Due to its location, the HAPC will be highly visible for national television audiences. It will show the commitment that the state of Wyoming has in ensuring Wyoming Athletics continues to successfully compete at the NCAA Division I level -- the highest level of competition in college sports.

The ground level of the HAPC will house both an Olympic sport weight-training area and a separate strength and conditioning center for the Cowboy football team that will overlook Jonah Field. Also on the first floor will be a sports medicine area that will nearly double the size of its previous space, allowing for more effective and efficient treatment of UW student-athletes. The football locker room, like the football strength and conditioning area, will overlook the field and will include a player lounge.

The second floor will include an expansive academic center to house academic counselors, tutoring areas and a computer lab, as well as enhanced and renovated football offices, meeting rooms, a new recruiting lounge and the nutrition center/training table. The theater-style team meeting room will span both the first and second floors.

Construction on the project will begin after the conclusion of the 2016 Cowboy football season. It is estimated that the project will take 18-20 months to complete.

The original Curtis and Marian Rochelle Athletics Center was opened in 2001 at a total cost of \$9.4 million. Fundraising for the RAC included a historic \$4.2 million gift from the Rochelles, which was the largest donation in school history at the time. A total of 167 donors contributed to the original RAC.

HEAD COACH CRAIG BOHL



The 2020 season will mark Craig Bohl's seventh season leading the University of Wyoming Football program and his 18th season as a head coach at the collegiate level. The success that Cowboy Football has enjoyed and the excitement generated around the program under Bohl's direction is just what UW Athletics Director Tom Burman had hoped for when he hired Bohl.

In terms of success, the Cowboys have become regular contenders in the race for the Mountain West Conference title. UW won eight games in 2016, '17 and '19, hosted the 2016 Mountain West Championship Game, earned three bowl bids in four years and won the 2017 Famous Idaho Potato Bowl and 2019 NOVA Home Loans Arizona Bowl. In addition in the 2018 season, the Cowboys earned bowl eligibility. The last time that UW had achieved bowl eligibility in four consecutive seasons were the 1996-99 seasons. Wyoming also had two players, linebackers Logan Wilson and Cassh Maluia, selected in the 2020 NFL Draft, marking the fourth consecutive year that Wyoming has had at least one player selected in the NFL Draft and the fifth year out of the past six NFL Drafts that the Pokes have had a player drafted.

The excitement surrounding Wyoming Football included the extensive coverage of former Cowboy quarterback Josh Allen, who was selected as the No. 7 overall pick in the 2018 NFL Draft by the Buffalo Bills. That marked the highest selection by a Wyoming Cowboy in the history of the program and was the second highest selection by a Mountain West player since Utah's Alex Smith was selected No. 1 in 2005. Leading up to Allen being drafted, Wyoming's Pro Day was covered live by both ESPN and the NFL Network. At the conclusion of the 2017 football season and the 2018 NFL Draft, media coverage of Wyoming Football for the past year was estimated by Joyce

Julius & Associates at over \$159 million.

Cowboy linebacker Logan Wilson was one of six national finalists for the 2019 Butkus Award, honoring the nation's top collegiate linebacker. Wilson earned multiple All-America honors, including being named a First Team All-American by Pro Football Focus. In 2018, Wyoming had two finalists for national awards for the first time in program history. Place-kicker Cooper Rothe was one of three national finalists for the Lou Groza Collegiate Place-Kicker Award, that honors the nation's top collegiate place-kicker each year. Free safety Marcus Epps was one of only three national finalists for the Burlsworth Trophy, which is awarded to the most outstanding football player in America who began his career as a walk-on. Epps went on to be drafted by the Minnesota Vikings in the sixth round of the 2019 NFL Draft. For the third and fourth times in Bohl's tenure as Wyoming's head coach he had a freshman earn Freshman All-America honors from the Football Writers Association of America (FWAA). Cowboy center Keegan Cryder earned the honor in 2018. UW defensive end Solomon Byrd earned the honor in 2019.

When Bohl was hired as head football coach at Wyoming, he was open in saying that he wanted to bring Cowboy Football back to a place of national prominence.

The Cowboy defense ranked No. 11 in the nation in scoring defense and No. 11 in rushing defense in 2019. Wyoming's defense also was No. 6 in the country in red-zone defense and scored three defensive touchdowns to rank No. 12 in the FBS. The UW offense ranked No. 10 in the nation in passing yards per completion, were No. 23 in the country in rushing offense and No. 32 in third-down conversions. That combination of offensive and defensive balance led to an 8-5 record and a victory in the NOVA Home Loans Arizona Bowl.

Wyoming was also one of the best defensive teams in the nation in 2018. The Cowboys ranked No. 19 in the nation in total defense, No. 25 in rushing defense, No. 28 in scoring defense and No. 32 in pass defense.

The 2017 season saw the Cowboys post an 8-5 record and finish second in the MW Mountain Division. The Pokes were led by their defense in 2017, ranking No. 1 in the nation in forcing turnovers (38) and leading the Mountain West and ranking No. 9 in the nation in scoring defense, allowing opponents only 17.5 points per game. Wyoming's defense also ranked No. 1 in fumbles recovered (18), No. 2 in interceptions (20), No. 8 in defensive touchdowns scored, 13th in the NCAA in pass defense, and 23rd in total defense. UW placed second in the Mountain Division and captured the Famous Idaho Potato Bowl in a convincing 37-14 win over Central Michigan.

In 2016, Bohl's team defeated two Top 25 ranked opponents, was named the National Team of the Week by the Football Writers Association of America (FWAA) for one of those wins and received votes itself in the national polls. Wyoming also captured the Mountain Division title of the Mountain West Conference, earned the right to host the 2016 MW Football Championship Game as the highest ranked team in the conference and was invited to the San Diego County Credit Union Poinsettia Bowl. His Cowboys ended the year with an 8-6 record and featured one of the NCAA's top scoring offenses, averaging 35.9 points per game to rank No. 25 in the nation. Bohl was recognized for his turnaround of Cowboy Football by being named the 2016 Mountain West Conference Coach of the Year in voting by conference head coaches and media.

Two Cowboys earned All-America honors in 2016 in running back Brian Hill and center Chase Roullier. Linebacker Logan Wilson earned Freshman All-America honors in 2016, joining Andrew Wingard, who earned Freshman All-America honors a year earlier.

Bohl currently serves on the American Football Coaches Association (AFCA) Board of Trustees, having been elected by a vote of the membership at the 2012 AFCA national convention. He was also appointed to the 13-member NCAA Division I Football Competition Committee in January of 2017. He became a member of the NCAA Football Oversight Committee in August 2020.

Bohl, who was part of building National Championship teams at North Dakota State and Nebraska, was introduced by University of Wyoming Athletics Director Tom Burman as the new head football coach of the Wyoming Cowboys on Sunday, Dec. 8, 2013. Bohl became the 32nd head football coach in University of Wyoming history.

He came to Wyoming after building a national power at North Dakota State as a head coach for 11 seasons from 2003-13. His teams won three consecutive National Championships at the NCAA Football Championship Subdivision (FCS) level in 2011, '12 and '13. NDSU became only the second FCS school in NCAA history to win three consecutive national football titles, tied the FCS record for consecutive wins (24 from 2011-13) and became the first undefeated FCS National Champion since 1996.

Not only did Bohl win three national titles at the FCS level, but he was the linebackers coach at his alma mater, Nebraska, when the Huskers won the 1995 and 1997 National Championships.

The 2013 NDSU team also set a North Dakota State single-season record for wins, posting a perfect 15-0 record. The Bison became the first undefeated FCS National Champion since Marshall went 15-0 to win the 1996 FCS title.

In 2012 and '13, Bohl received both The Sports Network Eddie Robinson FCS National Coach of the Year Award and the American Football Coaches Association (AFCA) FCS National Coach of the Year Award. He became the first coach in the first 27 years of the Eddie Robinson Award to win it in consecutive seasons. In 2013, he also received the Liberty Mutual FCS Coach of the Year Award, which is presented in partnership with the National Football Foundation and College Football Hall of Fame. His other National Coach of the Year honor came in 2006, when he was recognized by the Football Gazette as the FCS National Coach of the Year and the Northwest Region Coach of the Year.

Bohl grew up in Lincoln, Neb., and went on to attend the University of Nebraska where he was a reserve defensive back from 1977 to 1979 under head coach Tom Osborne. Bohl was part of Nebraska's 1979 Orange Bowl and 1980 Cotton Bowl teams.

The 2020 season will be Bohl's 40th year coaching at the college level. Born July 27, 1958, Bohl will be 62 years old when the 2020 season kicks off. He earned his bachelor's degree in business administration from Nebraska in 1982. Bohl's family includes wife Leia, and children Mallory and Morgan, Aaron and Elijah.

Craig Bohl's Career Coaching Honors

2016 Mountain West Conference Coach of the Year

2013 The Sports Network Eddie Robinson FCS National Coach of the Year

America Football Coaches Association (AFCA) FCS National Coach of the Year

Liberty Mutual, National Football Foundation and College Football Hall of Fame FCS National Coach of the Year

AFCA Region 4 Division I FCS Coach of the Year

Missouri Valley Football Conference Bruce Craddock Coach of the Year

2012 The Sports Network Eddie Robinson FCS National Coach of the Year

The American Football Coaches Association (AFCA) FCS National Coach of the Year

Elected to the AFCA Board of Trustees

Missouri Valley Football Conference Bruce Craddock Coach of the Year

2011 Finalist for The Sports Network Eddie Robinson FCS National Coach of the Year

AFCA Region 4 Division I FCS Coach of the Year

Missouri Valley Football Conference Bruce Craddock Coach of the Year

2007 Finalist for The Sports Network Eddie Robinson FCS National Coach of the Year

2006 Football Gazette FCS National Coach of the Year

Football Gazette FCS Northwest Region Coach of the Year Finalist for The Sports Network Eddie Robinson FCS National Coach of the Year

Great West Football Conference Coach of the Year

			Craig Bo	hl's Col	lege H	ead-Coad	hing Re	ecord	
		Ove	rall Record		Confe	rence Reco	rd	Conference	Postseason
Season	School	W	L	%	W	L	%	Finish	<u>Appearance</u>
2020	Wyoming	2	2	.500	2	2	.500		
2019	Wyoming	8	5	.615	4	4	.500	4th in Mountain Div.	Arizona Bowl Champions
2018	Wyoming	6	6	.500	4	4	.500	3rd in Mountain Div.	
2017	Wyoming	8	5	.615	5	3	.625	2nd in Mountain Div.	Idaho Potato Bowl Champions
2016	Wyoming	8	6	.571	6	2	.750	1st in Mountain Div.	Poinsettia Bowl
2015	Wyoming	2	10	.167	2	6	.250	6th in Mountain Div.	
2014	Wyoming	4	8	.333	2	6	.250	T5th in Mountain Div	
2013	North Dakota State	15	0	1.000	8	0	1.000	1st in MVFC	FCS National Champions
2012	North Dakota State	14	1	.933	7	1	.875	1st in MVFC	FCS National Champions
2011	North Dakota State	14	1	.933	7	1	.875	Tie 1st in MVFC	FCS National Champions
2010	North Dakota State	9	5	.643	4	4	.500	Tie 3rd in MVFC	FCS Quarterfinals
2009	North Dakota State	3	8	.273	2	6	.250	6th in MVFC	
2008	North Dakota State	6	5	.545	4	4	.500	Tie 4th in MVFC	
2007	North Dakota State	10	1	.909	3	1	.750	2nd in GWFC	Reclassifying to FCS
2006	North Dakota State	10	1	.909	4	0	1.000	1st in GWFC	Reclassifying to FCS
2005	North Dakota State	7	4	.636	3	2	.600	3rd in GWFC	Reclassifying to FCS
2004	North Dakota State	8	3	.727	2	3	.400	3rd in GWFC	Reclassifying to FCS
2003	North Dakota State	8	3	.727	5	2	.714	2nd in NCC	
Record a	s Head Coach (18 years)	142	74	.657	74	51	.592	4 Titles	3 National Titles

Craig Bohl's College Assistant-Coaching Record

		Ove	rall Rec	ord		Confer	ence Rec	ord	Conference	Postseason			
Season	School	W	L	Т	%	W	L	%	Finish	Appearance			
2002	Nebraska (Def. Coord./LB)	7	7	0	.500	3	5	.375	4th Big 12 North	Independence			
2001	Nebraska (Def. Coord./LB)	11	2	0	.846	7	1	.875	Tie 1st Big 12 N.	Rose Bowl			
2000	Nebraska (Def. Coord./LB)	10	2	0	.833	6	2	.750	2nd Big 12 North	Alamo Bowl C			
4000	ALL LOUS LINE	4.2	4	_	000	_		075	D: 42 CI	E' . B . LCI			

2002	Nebraska (Def. Coord./LB)	7	7	0	.500	3	5	.375	4th Big 12 North	Independence Bowl
2001	Nebraska (Def. Coord./LB)	11	2	0	.846	7	1	.875	Tie 1st Big 12 N.	Rose Bowl
2000	Nebraska (Def. Coord./LB)	10	2	0	.833	6	2	.750	2nd Big 12 North	Alamo Bowl Champions
1999	Nebraska (Linebackers)	12	1	0	.923	7	1	.875	Big 12 Champs	Fiesta Bowl Champions
1998	Nebraska (Linebackers)	9	4	0	.692	5	3	.625	2nd Big 12 North	Holiday Bowl
1997	Nebraska (Linebackers)	13	0	0	1.000	8	0	1.000	Big 12 Champs	National Champs / Orange
1996	Nebraska (Linebackers)	11	2	0	.846	8	0	1.000	Big 12 Runner-up	Orange Bowl Champions
1995	Nebraska (Linebackers)	12	0	0	1.000	7	0	1.000	Big Eight Champs	National Champs / Fiesta
1994	Duke (Def. Coord./LB)	8	4	0	.667	5	3	.625	Tie 3rd ACC	Hall of Fame Bowl
1993	Rice (Defensive Coord.)	6	5	0	.545	3	4	.429	Tie 4th SWC	
1992	Rice (Defensive Coord.)	6	5	0	.545	4	3	.571	Tie 2nd SWC	
1991	Rice (Defensive Coord.)	4	7	0	.364	2	6	.250	8th SWC	
1990	Rice (Defensive Coord.)	5	6	0	.455	3	5	.375	Tie 4th SWC	
1989	Rice (Defensive Coord.)	2	8	1	.227	2	6	.250	Tie 6th SWC	
1988	Wisconsin (Linebackers)	1	10	0	.091	1	7	.125	Tie 9th Big 10	
1987	Wisconsin (Linebackers)	3	8	0	.273	1	7	.125	10th Big 10	
1986	Tulsa (Linebackers)	7	4	0	.636	0	0		Independent	
1985	Tulsa (Linebackers)	6	5	0	.545	5	0	1.000	1st MVC	
1984	North Dakota State (DB)	11	2	0	.846	8	1	.889	1st NCC	National Runner-up
1983	Nebraska (Grad Assistant)	12	1	0	.923	7	0	1.000	1st Big 8	Orange Bowl
1982	Nebraska (Grad Assistant)	12	1	0	.923	7	0	1.000	1st Big 8	Orange Bowl Champions
1981	Nebraska (Grad Assistant)	9	3	0	.750	7	0	1.000	1st Big 8	Orange Bowl
Record as	s Assistant Coach (22 years)	177	87	1	.670	106	54	.663		2 National Titles

Overall Record as a Head Coach Overall Record as a College Assistant Coach 142-74 (.657) in 18 seasons 177-87-1 (.670) in 22 seasons

In The Press Box



Brent VigenAssociate Head Coach
Offensive Coordinator/Quarterbacks

Years at Wyoming: 7th Alma Mater: North Dakota State '98



Aaron Bohl Linebackers

Years at Wyoming: 4th Alma Mater: MSU Moorhead '16



Marty English
Defensive Ends

Years at Wyoming: 10th Alma Mater: Northern Colorado '86

On The Field



Jay Sawvel
Defensive Coordinator/
Safeties
Years at Wyoming: 1st
Alma Mater: Mount Union '93



Benny Boyd
Cornerbacks

Years at Wyoming: 1st Alma Mater: Aurora '00



Mike Grant Wide Receivers

Years at Wyoming: 5th Alma Mater: Nebraska '93



Gordie HaugDirector of Player Personnel/
Running Backs

Years at Wyoming: 7th Alma Mater: Bemidji State '09



Pete Kaligis

Defensive Run-Game Coordinator Defensive Tackles/Nose Tackles

Years at Wyoming: 12th Alma Mater: Washington '94



Bart Miller

Offensive Run-Game Coordinator Offensive Line

Years at Wyoming: 2nd Alma Mater: New Mexico '07



Shannon Moore

Tight Ends/Fullbacks Special Teams Coordinator

Years at Wyoming: 2nd Alma Mater: Black Hills State '00

2020 WYOMING DEPTH CHART (AS OF MONDAY, NOV. 30, 2020)

Defense

Cornerbacks

21 C.J. Coldon (6-1, 178, Jr., Belleville, Ill.)

6 Keonte Glinton (6-0, 185, RFr., Bakersfield, Calif.)

Strong Safeties

26 Braden Smith (5-10, 186, Sr., Lakewood, Colo.)

2 Cameron Murray (6-1, 175, So., Aurora, Colo.)

Free Safeties

5 Esaias Gandy (6-1, 198, Sr., Aurora, Colo.)

14 Miles Williams (6-1, 194, Jr., Oxnard, Calif.)

Cornerbacks

20 Azizi Hearn (6-1, 193, Jr., Oceanside, Calif.)

12 Cameron Stone (5-10, 175, Fr., Rosharon, Texas)

Nickel Backs / Strong-Side (SAM) Linebackers

18 Keyon Blankenbaker (5-10, 175, Jr., Oak Park, Ill.)

6 Keonte Glinton (6-0, 185, RFr., Bakersfield, Calif.)

25 Blake Harrington (5-11, 180, So., Prosper, Texas)

Middle (MIKE) Linebacker

48 Chad Muma (6-3, 227, Jr., Lone Tree, Colo.)

43 Shae Suiaunoa (6-3, 227, RFr., Houston, Texas)

Weak-Side (WILL) Linebackers

33 Charles Hicks (6-3, 228, So., San Diego, Calif.)

28 Easton Gibbs (6-2, 216, RFr., Temecula, Calif.)

Defensive Ends

88 Garrett Crall (6-5, 233, Sr., Hicksville, Ohio)

85 Cameron Smith (6-4, 230, Fr., Parker, Colo.)

Nose Tackles

90 Gavin Meyer (6-4, 240, Fr., Franklin, Wis.)

Justis Borton (6-2, 282, Sr., Wheatland, Wyo.)

Defensive Tackles

Jordan Bertagnole (6-4, 254, RFr., Casper, Wyo.)

95 Caleb Robinson (6-2, 265, Fr., Omaha, Neb.)

Defensive Ends

91 Jaylen Pate (6-3, 241, RFr., Chicago, Ill.)

93 DeVonne Harris (6-4, 217, RFr., Big Lake, Minn.)

Specialists

Place-kickers (Field Goals/PATs)

John Hoyland (5-10, 162, Fr., Broomfield, Colo.)

Luke Glassock (5-10, 170, RFr., Buffalo, Wyo.)

Place-kickers (Kickoffs)

17 Nick Null (5-11, 175, Gr., Bradenton, Fla.)

42 Luke Glassock (5-10, 170, RFr., Buffalo, Wyo.)

Punters

42

17 Nick Null (5-11, 175, Gr., Bradenton, Fla.)

Holders

13 Hank Gibbs (6-5, 217, Fr., Fayetteville, Ark.)

20 Ryan Marquez (6-1, 189, So., Arvada, Colo.)

Long Snappers

45 Read Sunn (6-2, 226, Fr., Arden, N.C.)

Offense

Quarterbacks

15 Levi Williams (6-5, 240, RFr., Canyon Lake, Texas)

3 Gavin Beerup (6-5, 190, Fr., Camarillo, Calif.)

Running Backs

6 Xazavian Valladay (6-0, 196, Jr., Matteson, Ill.)

7 Trey Smith (6-0, 218, Gr., Madison, Miss.)

Fullbacks

80 Parker Christensen (6-2, 225, RFr., Sheridan, Wyo.)

35 Skyler Miller (5-11, 234, Sr., Torrington, Wyo.)

Wide Receivers (X)

8 Dontae Crow (5-9, 178, Sr., Sheridan, Wyo.)

4 Devin Jennings (6-2, 189, RFr., Houston, Texas)

Wide Receivers (Z)

19 Ayden Eberhardt (6-2, 195, Sr., Loveland, Colo.)

5 Isaiah Neyor (6-3, 210, RFr., Fort Worth, Texas)

Tight Ends (Y)

Treyton Welch (6-3, 230, So., Buffalo, Minn.)

Nate Weinman (6-7, 267, Jr., Creston, Ohio) OR

32 Jackson Marcotte (6-7, 257, So., Mt. Carmel, Ill.)

Left Tackles

Latrell Bible (6-4, 295, RFr., Minneapolis, Minn.)

Rudy Stofer (6-6, 300, Jr., Kearney, Neb.)

Left Guards

69 Eric Abojei (6-5, 350, Jr., New Hope, Minn.)

68 Mason Schultz (6-4, 265, RFr., Aurora, Colo.)

Centers

60

73 Keegan Cryder (6-4, 309, Jr., Littleton, Colo.)

Marco Machado (6-4, 312, So., Waco, Neb.)

Right Guards

79 Logan Harris (6-3, 310, Sr., Torrington, Wyo.)

Zach Watts (6-5, 302, So., Windsor, Colo.)

Right Tackles

75 Frank Crum (6-7, 314, So., Laramie, Wyo.)

76 Emmanuel Pregnon (6-6, 265, Fr., Denver, Colo.)

Return Specialists

Punt Returners

8 Dontae Crow (5-9, 178, Sr., Sheridan, Wyo.)

19 Ayden Eberhardt (6-2, 195, Sr., Loveland, Colo.)

Kickoff Returners

No. 1 Tandem

8 Dontae Crow (5-9, 178, Sr., Sheridan, Wyo.)

18 Joshua Cobbs (6-4, 205, Fr., San Antonio, Texas)

No. 2 Tandem

4 Devin Jennings (6-2, 189, RFr., Houston, Texas)

19 Ayden Eberhardt (6-2, 195, Sr., Loveland, Colo.)

2020 Player Participation and Starting History

			Caree	r					2020 Sea	ason				
	2016	2017	2018	2019					UTAH			BOISE	Career	
No.	Players	(G/GS)	(G/GS)	(G/GS)		HAWAI'I	CSU	AFA			UNM	STATE	(G/GS)	
69 23	Eric Abojei, og Alphonso Andrews Jr., rb	RS	12/5 HS	6/6 1/0	GS	GS	GS			GS			22/15 1/0	4
23 74	Blayne Baker, ot	HS	RS	3/0	G	G	G			G			7/0	
96	Jordan Bertagnole, dt	115	HS	RS	G	G	GS			GS			4/2	2
58	Latrell Bible, ot		HS	1/0	G	GS	GS			GS			5/3	3
18	Keyon Blankenbaker, n/lk		12/4	13/11	GS	GS	G						28/17	
76	Justis Borton, nt	2/0	0/0	11/0	G	G	G			G			17/0	
52 24	Jack Boyer, de Brett Brenton, rb	HS HS	RS 1/0	2/0 10/0	G G	G	G			G			4/0 14/0	
24 _9	Alex Brown, wr	ПЭ	HS	2/0	G	G	G			G			5/0	
34	Jeff Burroughs, fb/rb	SQ	4/0	13/1	G	G	G			G			21/1	,
51	Solomon Byrd, de	HS	3/0	12/1									15/1	
12	Sean Chambers, qb	HS	4/3	8/8	GS								13/12	
80	Parker Christensen, fb/te		HS	RS	G	G G	GS			G G			3/2	2
18 21	Joshua Cobbs, wr C.J. Coldon, cb	RS	3/3	HS 3/3	GS	GS GS	GS GS			GS			4/0 10/10	4
55	Claude Cole, dt	HS	RS	10/0	G3	G 3	d3			G3			10/10	4
88	Garrett Crall, de	13/0	12/11	13/13						GS			39/25	1
8	Dontae Crow, wr/p	5/0	10/6	13/0	GS	GS	GS			GS			32/10	4
75	Frank Crum, ot	HS	RS	12/5	GS	GS	GS			GS			16/9	4
73	Keegan Cryder, c/og	RS	12/12	13/13	GS	GS	GS			GS			29/29	29
61 40	Jason Davis, dt Taylor Dodd, cb	RS RS	SQ SQ	2/0 1/0	G	G	G			G			6/0 1/0	
19	Ayden Eberhardt, wr	7/0	3Q 12/2	13/2	GS	GS	GS			GS			36/8	4
31	Wyett Ekeler, fs/ss	770	12/2	HS	43		G			<u> </u>			2/0	
26	Tom Erwin, fb			HS									0/0	
27	Ralph Fawaz, pk/p			HS									0/0	
85	Maeson Gallegos, wr	HS	RS	2/0						G			3/0	_
5 16	Esaias Gandy, fs	13/0 HS	12/0 11/0	12/1 13/2	GS GS	GS GS	GS			GS			41/5 26/4	4
28	Gunner Gentry, wr Easton Gibbs, lb	ПЭ	HS	1/0	G	G	G			G			5/0	
13	Hank Gibbs, gb		113	HS	J	J	J			G			1/0	
42	Luke Glassock, pk/p		HS	RS									0/0	
6	Keonte Glinton, cb		HS	2/0	G	G	GS			GS			6/2	2
94	Cole Godbout, nt	HS	RS	13/5	GS	GS	GS			-			16/8	
25 93	Blake Harrington, n/lb DeVonne Harris, de	HS	RS HS	2/0 RS	G	G	G			G G			4/0 3/0	
93 79	Logan Harris, og	13/13	пз 12/1	11/11	GS	GS				GS			39/28	1
71	Carlos Harrison, ot	13/13	HS	RS	ds	ds				G5			0/0	•
20	Azizi Hearn, cb	RS	ARIZ	13/10	GS	GS	GS			GS			17/14	14
33	Charles Hicks, lb	HS	RS	13/0	GS	GS	GS			GS			17/4	4
87	Chance Hofer, wr	HS	RS	1/0									1/0	
21 98	Jeremy Hollingsworth, rb Ravontae Holt, dt	9/3	HS 12/4	RS RS	GS	GS							0/0 23/9	
96 46	John Hoyland, pk/p	9/3	12/4	HS	GS	GS	GS			GS			23/9 4/4	4
4	Devin Jennings, wr		HS	RS	G	G	G			G			4/0	
44	Victor Jones, de/dt	RS	11/1	10/2	GS	GS	GS						24/6	
36	Brennan Kutterer, Ib	RS	7/0	4/0									11/0	
29	Leevi Lafaele, de	HS	RS	3/0									3/0	
<u>49</u> 50	Teagan Liufau, de Jack Lookabaugh, ot	HS	RS HS	10/1 RS									10/1 0/0	
60	Marco Machado, c	HS	RS	KS 1/0									1/0	
82	Jackson Marcotte, te	HS	1/0	10/1	G	G	G			G			15/1	
20	Ryan Marquez, wr/holder		RS	0/0	G	G	G						3/0	
30	Dawaiian McNeely, rb		HS	RS		G	G			G			3/0	
90	Gavin Meyer, nt	60	60	HS						GS			1/1	1
35 32	Skyler Miller, fb Jahmari, Moore, fb/te	SQ 13/0	SQ 12/0	13/0	G	G	G			G G			14/0 40/0	
32 97	Mario Mora, nt	13/0 HS	12/0 RS	11/0 11/8	G	d	d			d			40/0 11/8	
48	Chad Muma, lb	HS	12/0	13/2	GS	GS	GS			GS			29/6	4
2	Cameron Murray, ss	HS	RS	13/0	G	G	G						16/0	_
5	Isaiah Neyor, wr		HS	1/0	G	G	G			GS			5/1	1
17	Nick Null, p/pk CORN	CORN	CORN	CORN	GS	GS	GS			GS			4/4	4
88	Colin O'Brien, te		HS	JC	GS	GS	G GS			G GS			2/0	4
91 38	Jaylen Pate, de Ray Rabou, Ib	HS	HS RS	RS 9/0	G	GS G	GS G			G G			4/4 13/0	4
36 4	Caleb Roberson, cb	113	HS	RS	U	G	G			J			2/0	
95	Caleb Robinson, dt			HS						G			1/0	
68	Mason Schultz, og		HS	RS									0/0	
26	Braden Smith, ss	12/0	12/0	13/1	GS	GS	GS			GS			41/5	4

2020 Player Participation and Starting History

			Caree	er					2020	Season				
	2015	2016	2017	2018					UTAH			BOISE	Career	Cons
No.	Players	(G/GS)	(G/GS)	(G/GS)	NEV	HAWAI'I	CSU	AFA	STATE	UNLV	UNM	STATE	(G/GS)	GS
85	Cameron Smith, de			HS	G	G	G			G			4/0	
7	Trey Smith, rb LOUIS	LOUIS	LOUIS	4/2	G	G	G			GS			7/3	1
62	Rudy Stofer, ot	RS	12/7	13/13	GS								26/21	
12	Cameron Stone, cb			HS		G	G			G			3/0	
43	Shae Suiaunoa, Ib		HS	2/0	G	G	G			G			6/0	
45	Read Sunn, lb/ls			HS	G	G	G			G			4/0	
2	Titus Swen, rb		HS	6/1									6/1	
6	Xazavian Valladay, rb	RS	12/1	12/9	GS	GS	GS			GS			28/14	10
78	Alonzo Velazquez, ot	10/10	5/5	9/8									24/23	
65	Zach Watts, og	HS	3/3	4/3	G		GS						9/7	
8	Rome Weber, fs	HS	3/0	13/12									16/12	
84	Nate Weinman, te	RS	9/0	9/4	G	G	G			G			22/4	
81	Treyton Welch, te		HS	8/1	GS	GS	GS			G			12/4	
41	Davon Wells-Ross, de	RS	SQ	12/0									12/0	
11	Wyatt Wieland, wr	HS	RS	13/1									13/1	
15	Levi Williams, qb		HS	3/1	G	GS	GS			GS			7/4	4
14	Miles Williams, ss	HS	6/0	13/0	G	G	G			G			23/0	

RS - Redshirted

G - Indicates number of games played that season.

GS- Indicates number of games started that season.

Cons. GS - Indicates <u>current</u> streaks of consecutive games started

2020 Game-by-Game Starters

					,						
Offensive G	iame-by-G	ame Sta	rters								
Game	QB	RB	WR	WR	WR (FB, RB, TE)	TE (WR)	LT	LG	C	RG	RT
at Nevada	Chambers	Valladay	Eberhardt	Crow	Gentry	Welch	Stofer	Abojei	Cryder	Harris	Crum
HAWAI'I	L. Williams	Valladay	Eberhardt	Crow	Gentry	Welch	Bible	Abojei	Cryder	Harris	Crum
at CSU	L. Williams	Valladay	Eberhardt	Crow	Christensen (FB)	Welch	Bible	Abojei	Cryder	Watts	Crum
AIR FORCE	(GAME CAN	CELLED)									
JTAH STATE	(GAME CAN	CELLED)									
at UNLV	L. Williams	Valladay	Eberhardt	Crow	T. Smith (RB)	Neyor (WR)	Bible	Abojei	Cryder	Harris	Crum
nt New Mexico											
ROISE STATE											

Defensive Game-by-Game Starters

Game	CB	FS	SS	CB	NICKEL (SAM)	LB (MIKE)	LB (WILL)	DE	DT	NT	DE
atNevada	Coldon	Gandy	B. Smith	Hearn	Blankenbaker	Muma	Hicks	Jones	Holt	Godbout	Pate
HAWAI'I	Coldon	Gandy	B. Smith	Hearn	Blankenbaker	Muma	Hicks	Jones	Holt	Godbout	Pate
at CSU	Coldon	Gandy	B. Smith	Hearn	Glinton	Muma	Hicks	Jones	Bertagnole	Godbout	Pate
AIR FORCE	(GAME CA	NCELLED)									
UTAH STATE	(GAME CA	NCELLED)									
at UNLV	Coldon	Gandy	B. Smith	Hearn	Glinton	Muma	Hicks	Crall	Bertagnole	Meyer	Pate
at New Mexico											
BOISE STATE											

2020 Season Captains Team Captains

#12 Sean Chambers, So., QB, Kerman, Calif. #88 Garrett Crall, Sr., DE, Hicksville, Ohio #73 Keegan Cryder, Jr., C, Littleton, Colo. #48 Chad Muma, Jr., LB, Lone Tree, Colo.

2020 University of Wyoming Cowboy Football Alphabetical Roster

				Alpr	nabetica	il Roster	
No.	Name	Pos.	Ht.	Wt.	Class	Ex.	Hometown (Last School)
69	Eric Abojei	OG	6-5	350	Jr.	2L	New Hope, Minn. (Robbinsdale Cooper)
74	Blayne Baker	OT	6-5	305	So.	1L	Sheridan, Wyo. (Sheridan)
3	Gavin Beerup	QB	6-5	190	Fr.	HS	Camarillo, Calif. (St. Bonaventure)
	·						
96	Jordan Bertagnole	DT	6-4	254	RFr.	RS	Casper, Wyo. (Natrona County)
58	Latrell Bible	OT	6-4	295	RFr.	RS	Minneapolis, Minn. (Washburn)
18	Keyon Blankenbaker	N/LB	5-10	175	Jr.	2L	Oak Park, III. (Oak Park-River Forest)
57	Brady Bohlinger	LB	6-2	211	Fr.	HS	Windsor, Colo. (Windsor)
87	Akili Bonner	DT	6-4	237	RFr.	RS	Carmichael, Calif. (Jesuit)
76	Justis Borton	NT	6-2	282	Sr.	1L	Wheatland, Wyo. (Wheatland)
52							
	Jack Boyer	DE	6-4	220	So.	SQ	Arvada, Colo. (Arvada West)
22D	Joseph Braasch	RB	6-1	205	Fr.	HS	Columbus, Neb. (Columbus)
24	Brett Brenton	RB	5-10	199	So.	1L	Casper, Wyo. (Natrona County)
9	Alex Brown	WR	6-4	205	RFr.	RS	Spring, Texas (Klein Collins)
34	Jeff Burroughs	FB/RB	6-1	233	Sr.	2L	Yoder, Wyo. (Southeast)
11D	Xavier Carter	CB	6-0	175	Fr.	HS	Manvel, Texas (Manvel)
12	Sean Chambers	QB	6-3	225	So.	1L	Kerman, Calif. (Kerman)
80	Parker Christensen	FB/TE	6-2	225	RFr.	RS	
							Sheridan, Wyo. (Sheridan)
18D	Joshua Cobbs	WR	6-4	205	Fr.	HS	San Antonio, Texas (Wagner)
21	C.J. Coldon	CB	6-1	178	Jr.	2L	Belleville, III. (Althoff Catholic)
30D	Buck Coors	S	5-11	170	Fr.	HS	Loveland, Colo. (Resurrection Christian)
88	Garrett Crall	DE	6-5	233	Sr.	3L	Hicksville, Ohio (Hicksville)
8	Dontae Crow	WR/P	5-9	178	Sr.	3L	Sheridan, Wyo. (Sheridan)
75	Frank Crum	OT	6-7	314	So.	1L	Laramie, Wyo. (Laramie)
73		C/OG		309		2L	
	Keegan Cryder		6-4		Jr.		Littleton, Colo. (Dakota Ridge)
61	Jason Davis	DT	6-3	336	Jr.	SQ	Hershey, Neb. (Hershey)
40	Taylor Dodd	CB	6-2	205	Jr.	SQ	Laramie, Wyo. (Laramie)
36D	Caleb Driskill	FB	6-2	215	Fr.	HS	Gillette, Wyo. (Thunder Basin)
19	Ayden Eberhardt	WR	6-2	195	Sr.	3L	Loveland, Colo. (Loveland)
31	Wyett Ekeler	FS/SS	5-11	189	Fr.	HS	Windsor, Colo. (Windsor)
26D	Tom Erwin	FB	6-3	220	Fr.	HS	York, Neb. (York)
27	Ralph Fawaz	PK/P	6-1	185	Fr.	HS	Cache, Okla. (Cache)
85	Maeson Gallegos	WR	6-2	168	So.	SQ	Casper, Wyo. (Natrona County)
5	Esaias Gandy	FS	6-1	198	Sr.	3L	Aurora, Colo. (Denver South)
16	Gunner Gentry	WR	6-3	208	Jr.	2L	Aurora, Colo. (Grandview)
28	Easton Gibbs	LB	6-2	216	RFr.	RS	Temecula, Calif. (Temecula Valley)
13	Hank Gibbs	QB	6-5	217	Fr.	HS	Fayetteville, Ark. (Fayetteville)
42	Luke Glassock	PK/P	5-10	182	RFr.	RS	Buffalo, Wyo. (Buffalo)
6D	Keonte Glinton	СВ	6-0	185	RFr.	RS	Bakersfield, Calif. (Bakersfield Christian)
94	Cole Godbout	NT	6-4	274	So.	1L	Hudson, Wis. (Hudson)
14D	Tyrese Grant	WR	6-0	160	Fr.	HS	Daingerfield, Texas (Daingerfield)
99	Alonzo Hall	DT	6-5	240	RFr.	RS	Reseda, Calif. (Reseda)
25	Blake Harrington	N/LB	5-11	180	So.	SQ	Prosper, Texas (Prosper)
93	DeVonne Harris	DE	6-4	217	RFr.	RS	Big Lake, Minn. (Big Lake)
79	Logan Harris	OG	6-3	310	Sr.	3L	Torrington, Wyo. (Torrington)
71	Carlos Harrison	OT	6-4	278	RFr.	RS	Carlsbad, Calif. (Carlsbad)
54	Sabastian Harsh	DE	6-3	220	Fr.	HS	Scottsbluff, Neb. (Scottsbluff)
20		CB	6-1	193	Jr.	1L	
	Azizi Hearn						Oceanside, Calif. (University of Arizona)
64	Kohl Herbolsheimer	OG	6-3	275	Fr.	HS	Omaha, Neb. (Millard South)
33	Charles Hicks	LB	6-3	228	So.	1L	San Diego, Calif. (Lincoln)
87D	Chance Hofer	WR	6-0	196	So.	SQ	Green River, Wyo. (Green River)
21D	Jeremy Hollingsworth	RB	5-9	205	RFr.	RS	Longmont, Colo. (Skyline)
98	Ravontae Holt	DT	6-4	287	RJr.	2L	Sacramento, Calif. (Sheldon)
46	John Hoyland	PK/P	5-10	162	Fr.	HS	Broomfield, Colo. (Legacy)
	,						
4	Devin Jennings	WR	6-2	189	RFr.	RS	Houston, Texas (Channelview)
44	Victor Jones	DE/DT	6-4	245	Jr.	2L	Sacramento, Calif. (Inderkum)
22	Trae King	CB	5-9	165	RFr.	HS	Fort Worth, Texas (Nolan Catholic)
36	Brennan Kutterer	LB	6-1	211	Jr.	2L	Dayton, Wyo. (Tongue River)
49	Teagan Liufau	DE	6-3	232	So.	1L	Fort Collins, Colo. (Rocky Mountain)
50	Jack Lookabaugh	OT	6-5	302	RFr.	RS	Coppell, Texas (Coppell)
	3						

🤻 PAGE 18

2020 University of Wyoming Cowboy Football Alphabetical Roster (Continued)

No.	Name	Pos.	Ht.	Wt.	Class	Ex.	Hometown (Last School)
60	Marco Machado	C	6-4	312	So.	SQ	Waco, Neb. (Nebraska Lutheran)
82	Jackson Marcotte	TE	6-7	257	So.	1L	Mt. Carmel, Ill. (Mt. Carmel)
20D	Ryan Marquez	WR/Holder	6-1	189	So.	SQ	Arvada, Colo. (Pomona)
37	Max Mazurie	CB	5-10	177	Fr.	HS	Lander, Wyo. (Lander Valley)
30	Dawaiian McNeely	RB	6-2	203	RFr.	RS	Ceres, Calif. (Central Catholic)
90	Gavin Meyer	DT	6-4	240	Fr.	HS	Franklin, Wis. (Franklin)
86	Nick Miles	TE	6-5	250	Fr.	HS	Parker, Colo. (Chaparral)
35	Skyler Miller	FB	5-11	234	Sr.	1L	Torrington, Wyo. (Torrington)
32	Jahmari Moore	FB/TE	6-2	236	Sr.	3L	Oak Park, III. (Oak Park-River Forest)
48	Chad Muma	LB	6-3	227	Jr.	2L	Lone Tree, Colo. (Legend)
2D	Cameron Murray	SS	6-1	175	So.	1L	Aurora, Colo. (Overland)
29	Chris Ndushabandi	WR	6-0	173	RFr.	RS	Colorado Springs, Colo. (Palmer)
5D	Isaiah Neyor	WR	6-3	210	RFr.	RS	Fort Worth, Texas (Lamar)
17	Nick Null	P/PK	5-11	175	Gr.	TR	Bradenton, Fla. (Cornell University)
88D	Colin O'Brien	TE	6-6	227	So.	JC	Mission Viejo, Calif. (Saddleback C.C., Calif.)
59	Oluwaseyi Omotosho	DE	6-2	225	Fr.	HS	Houston, Texas (George Bush)
91	Jaylen Pate	DE	6-3	241	RFr.	RS	Chicago, Ill. (Lane Tech College Prep)
83	Will Pelissier	WR	6-3	180	Fr.	HS	Big Horn, Wyo. (Big Horn)
76D	Emmanuel Pregnon	OT	6-6	265	Fr.	HS	Denver, Colo. (Thomas Jefferson)
38	Ray Rabou	LB	6-2	212	So.	1L	Buffalo, Wyo. (Buffalo)
63	Duncan Radakovich	DT	6-5	225	Fr.	HS	Cody, Wyo. (Cody)
95	Caleb Robinson	DT	6-2	265	Fr.	HS	Omaha, Neb. (Burke)
68	Mason Schultz	OG	6-4	265	RFr.	RS	Aurora, Colo. (Grandview)
53	Connor Shay	LB	6-2	210	Fr.	HS	Danville, Calif. (Monte Vista)
86D	Braden Siders	DE	6-3	215	Fr.	HS	Thornton, Colo. (Ralston Valley)
26	Braden Smith	SS	5-10	186	Sr.	3L	Lakewood, Colo. (Lakewood)
85D	Cameron Smith	DE	6-4	230	Fr.	HS	Parker, Colo. (Legend)
7	Trey Smith	RB	6-0	218	Gr.	1L	Madison, Miss. (University of Louisville)
62	Rudy Stofer	OT	6-6	300	Jr.	2L	Kearney, Neb. (Kearney)
12D	Cameron Stone	CB	5-10	175	Fr.	HS	Rosharon, Texas (Angleton)
43	Shae Suiaunoa	LB	6-3	227	RFr.	RS	Houston, Texas (Clear Lake)
45	Read Sunn	LB/LS	6-2	226	Fr.	HS	Arden, N.C. (Christ School)
53D	Mana Taimani	OT	6-5	315	Fr.	HS	Antioch, Calif. (Clayton Valley Charter)
9D	Keshaun Taylor	S	6-0	195	Fr.	HS	Denver, Colo. (Thomas Jefferson)
77	Nofoafia Tulafono	OG	6-2	311	Fr.	HS	Victorville, Calif. (Oak Hills)
6	Xazavian Valladay	RB	6-0	196	Jr.	2L	Matteson, III. (Brother Rice)
47	Brent VanderVeen	LB	6-2	190	Fr.	HS	Sedro-Woolley, Wash. (Sedro-Woolley)
78	Alonzo Velazquez	OT	6-6	302	Sr.	3L	Janesville, Wis. (Parker)
65	Zach Watts	OG	6-5	302	So.	1L	Windsor, Colo. (Windsor)
84	Nate Weinman	TE	6-7	267	Jr.	2L	Creston, Ohio (Norwayne)
81	Treyton Welch	TE	6-3	230	So.	1L	Buffalo, Minn. (Buffalo)
42D	Isaac White	S	6-1	195	Fr.	HS	Pottstown, Pa. (Malvern Prep)
11	Wyatt Wieland	WR	6-1	186	So.	1L	Colorado Springs, Colo. (Pine Creek)
15	Levi Williams	QB	6-5	240	RFr.	RS	Canyon Lake, Texas (Smithson Valley)
70	Malik Williams	OT	6-4	265	Fr.	HS	Hayward, Calif. (Hayward)
14	Miles Williams	FS	6-1	194	Jr.	2L	Oxnard, Calif. (Pacifica)

Experience Codes

- 1L One-Year Letterman
- 2L Two-Year Letterman
- 3L Three-Year Letterman
- HS High School Player the Previous Season
- JC Junior College Player the Previous Season
- RS Redshirted Previous Season
- SQ Squad Member Previous Season But Didn't Earn Letter
- TR Transfer From Another Four-Year School

2020 University of Wyoming Cowboy Football

				Nu	ımerical	Roster	,
No.	Name	Pos.	Ht.	Wt.	Class	Ex.	Hometown (Last School)
2D	Cameron Murray	SS S	6-1	175	So.	1L	Aurora, Colo. (Overland)
3	Gavin Beerup	QB	6-5	190	Fr.	HS	Camarillo, Calif. (St. Bonaventure)
4	•	WR	6-2	189	RFr.	RS	
	Devin Jennings						Houston, Texas (Channelview)
5	Esaias Gandy	FS	6-1	198	Sr.	3L	Aurora, Colo. (Denver South)
5D	Isaiah Neyor	WR	6-3	210	RFr.	RS	Fort Worth, Texas (Lamar)
6	Xazavian Valladay	RB	6-0	196	Jr.	2L	Matteson, III. (Brother Rice)
6D	Keonte Glinton	CB	6-0	185	RFr.	RS	Bakersfield, Calif. (Bakersfield Christian)
7	Trey Smith	RB	6-0	218	Gr.	1L	Madison, Miss. (University of Louisville)
8	Dontae Crow	WR/P	5-9	178	Sr.	3L	Sheridan, Wyo. (Sheridan)
9	Alex Brown	WR	6-4	205	RFr.	RS	Spring, Texas (Klein Collins)
9D	Keshaun Taylor	S	6-0	195	Fr.	HS	Denver, Colo. (Thomas Jefferson)
11	Wyatt Wieland	WR	6-1	186	So.	1L	Colorado Springs, Colo. (Pine Creek)
11D	Xavier Carter	CB	6-0	175	Fr.	HS	Manvel, Texas (Manvel)
12	Sean Chambers	QB	6-3	225	So.	1L	Kerman, Calif. (Kerman)
12D	Cameron Stone	CB	5-10	175	Fr.	HS	Rosharon, Texas (Angleton)
13	Hank Gibbs	QB	6-5	217	Fr.	HS	Fayetteville, Ark. (Fayetteville)
14	Miles Williams	FS	6-1	194	Jr.	2L	Oxnard, Calif. (Pacifica)
14D	Tyrese Grant	WR	6-0	160	Fr.	HS	Daingerfield, Texas (Daingerfield)
15	Levi Williams	QB	6-5	240	RFr.	RS	Canyon Lake, Texas (Smithson Valley)
16	Gunner Gentry	WR	6-3	208	Jr.	2L	Aurora, Colo. (Grandview)
17	Nick Null	P/PK	5-11	175	Gr.	TR	Bradenton, Fla. (Cornell University)
18	Keyon Blankenbaker	N/LB	5-10	175	Jr.	2L	Oak Park, Ill. (Oak Park-River Forest)
18D	Joshua Cobbs	WR	6-4	205	Fr.	HS	San Antonio, Texas (Wagner)
19	Ayden Eberhardt	WR	6-2	195	Sr.	3L	_
20	,		6-2 6-1	193	Jr.	3L 1L	Loveland, Colo. (Loveland)
	Azizi Hearn	CB					Oceanside, Calif. (University of Arizona)
20D	Ryan Marquez	WR/Holder	6-1	189	So.	SQ	Arvada, Colo. (Pomona)
21	C.J. Coldon	CB	6-1	178	Jr.	2L	Belleville, Ill. (Althoff Catholic)
21D	Jeremy Hollingsworth	RB	5-9	205	RFr.	RS	Longmont, Colo. (Skyline)
22	Trae King	CB	5-9	165	RFr.	HS	Fort Worth, Texas (Nolan Catholic)
22D	Joseph Braasch	RB	6-1	205	Fr.	HS	Columbus, Neb. (Columbus)
24	Brett Brenton	RB	5-10	199	So.	1L	Casper, Wyo. (Natrona County)
25	Blake Harrington	N/LB	5-11	180	So.	SQ	Prosper, Texas (Prosper)
26	Braden Smith	SS	5-10	186	Sr.	3L	Lakewood, Colo. (Lakewood)
26D	Tom Erwin	FB	6-3	220	Fr.	HS	York, Neb. (York)
27	Ralph Fawaz	PK/P	6-1	185	Fr.	HS	Cache, Okla. (Cache)
28	Easton Gibbs	LB	6-2	216	RFr.	RS	Temecula, Calif. (Temecula Valley)
29	Chris Ndushabandi	WR	6-0	173	RFr.	RS	Colorado Springs, Colo. (Palmer)
30	Dawaiian McNeely	RB	6-2	203	RFr.	RS	Ceres, Calif. (Central Catholic)
30D	Buck Coors	S	5-11	170	Fr.	HS	Loveland, Colo. (Resurrection Christian)
31	Wyett Ekeler	FS/SS	5-11	189	Fr.	HS	Windsor, Colo. (Windsor)
32	Jahmari Moore	FB/TE	6-2	236	Sr.	3L	Oak Park, Ill. (Oak Park-River Forest)
33	Charles Hicks	LB	6-3	228	So.	1L	San Diego, Calif. (Lincoln)
34	Jeff Burroughs	FB/RB	6-1	233	Sr.	2L	Yoder, Wyo. (Southeast)
35	Skyler Miller	FB	5-11	234	Sr.	1L	Torrington, Wyo. (Torrington)
36	Brennan Kutterer	LB	6-1	211	Jr.	2L	Dayton, Wyo. (Tongue River)
36D	Caleb Driskill	FB	6-2	215	Fr.	HS	Gillette, Wyo. (Thunder Basin)
37	Max Mazurie	CB	5-10	177	Fr.	HS	Lander, Wyo. (Lander Valley)
38	Ray Rabou	LB	6-2	212	So.	1L	Buffalo, Wyo. (Buffalo)
40	Taylor Dodd	CB	6-2	205	Jr.	SQ	Laramie, Wyo. (Laramie)
		PK/P					
42	Luke Glassock		5-10	181	RFr.	RS	Buffalo, Wyo. (Buffalo)
42D	Isaac White	S	6-1	195	Fr.	HS	Pottstown, Pa. (Malvern Prep)
43	Shae Suiaunoa	LB	6-3	227	RFr.	RS	Houston, Texas (Clear Lake)
44	Victor Jones	DE/DT	6-4	245	Jr.	2L	Sacramento, Calif. (Inderkum)
45	Read Sunn	LB/LS	6-2	226	Fr.	HS	Arden, N.C. (Christ School)
46	John Hoyland	PK/P	5-10	162	Fr.	HS	Broomfield, Colo. (Legacy)
47	Brent VanderVeen	LB	6-2	190	Fr.	HS	Sedro-Woolley, Wash. (Sedro-Woolley)
48	Chad Muma	LB	6-3	227	Jr.	2L	Lone Tree, Colo. (Legend)
49	Teagan Liufau	DE	6-3	232	So.	1L	Fort Collins, Colo. (Rocky Mountain)

2020 University of Wyoming Cowboy Football Numerical Roster (Continued)

					ai Noste	-	
No.	Name	Pos.	Ht.	Wt.	Class	Ex.	Hometown (Last School)
50	Jack Lookabaugh	OT	6-5	302	RFr.	RS	Coppell, Texas (Coppell)
52	Jack Boyer	DE	6-4	220	So.	SQ	Arvada, Colo. (Arvada West)
53	Connor Shay	LB	6-2	210	Fr.	НŜ	Danville, Calif. (Monte Vista)
53D	Mana Taimani	OT	6-5	315	Fr.	HS	Antioch, Calif. (Clayton Valley Charter)
54	Sabastian Harsh	DE	6-3	220	Fr.	HS	Scottsbluff, Neb. (Scottsbluff)
57	Brady Bohlinger	LB	6-2	211	Fr.	HS	Windsor, Colo. (Windsor)
58	Latrell Bible	OT	6-4	295	RFr.	RS	Minneapolis, Minn. (Washburn)
59	Oluwaseyi Omotosho	DE	6-2	225	Fr.	HS	Houston, Texas (George Bush)
60	Marco Machado	C	6-4	312	So.	SQ	Waco, Neb. (Nebraska Lutheran)
61	Jason Davis	DT	6-3	336	Jr.	SQ	Hershey, Neb. (Hershey)
62	Rudy Stofer	OT	6-6	300	Jr.	2L	Kearney, Neb. (Kearney)
	,		6-5				
63	Duncan Radakovich	DT		225	Fr.	HS	Cody, Wyo. (Cody)
64	Kohl Herbolsheimer	OG	6-3	275	Fr.	HS	Omaha, Neb. (Millard South)
65	Zach Watts	OG	6-5	302	So.	1L	Windsor, Colo. (Windsor)
68	Mason Schultz	OG	6-4	265	RFr.	RS	Aurora, Colo. (Grandview)
69	Eric Abojei	OG	6-5	350	Jr.	2L	New Hope, Minn. (Robbinsdale Cooper)
70	Malik Williams	OT	6-4	265	Fr.	HS	Hayward, Calif. (Hayward)
71	Carlos Harrison	OT	6-4	278	RFr.	RS	Carlsbad, Calif. (Carlsbad)
73	Keegan Cryder	C/OG	6-4	309	Jr.	2L	Littleton, Colo. (Dakota Ridge)
74	Blayne Baker	OT	6-5	305	So.	1L	Sheridan, Wyo. (Sheridan)
75	Frank Crum	OT	6-7	314	So.	1L	Laramie, Wyo. (Laramie)
76	Justis Borton	NT	6-2	282	Sr.	1L	Wheatland, Wyo. (Wheatland)
76D	Emmanuel Pregnon	OT	6-6	265	Fr.	HS	Denver, Colo. (Thomas Jefferson)
77	Nofoafia Tulafono	OG	6-2	311	Fr.	HS	Victorville, Calif. (Oak Hills)
78	Alonzo Velazguez	OT	6-6	302	Sr.	3L	Janesville, Wis. (Parker)
79	Logan Harris	OG	6-3	310	Sr.	3L	Torrington, Wyo. (Torrington)
	3						
80	Parker Christensen	FB/TE	6-2	225	RFr.	RS	Sheridan, Wyo. (Sheridan)
81	Treyton Welch	TE	6-3	230	So.	1L	Buffalo, Minn. (Buffalo)
82	Jackson Marcotte	TE	6-7	257	So.	1L	Mt. Carmel, III. (Mt. Carmel)
83	Will Pelissier	WR	6-3	180	Fr.	HS	Big Horn, Wyo. (Big Horn)
84	Nate Weinman	TE	6-7	267	Jr.	2L	Creston, Ohio (Norwayne)
85	Maeson Gallegos	WR	6-2	168	So.	SQ	Casper, Wyo. (Natrona County)
85D	Cameron Smith	DE	6-4	230	Fr.	HS	Parker, Colo. (Legend)
86	Nick Miles	TE	6-5	250	Fr.	HS	Parker, Colo. (Chaparral)
86D	Braden Siders	DE	6-3	215	Fr.	HS	Thornton, Colo. (Ralston Valley)
87	Akili Bonner	DT	6-4	237	RFr.	RS	Carmichael, Calif. (Jesuit)
87D	Chance Hofer	WR	6-0	196	So.	SQ	Green River, Wyo. (Green River)
88	Garrett Crall	DE	6-5	233	Sr.	3L	Hicksville, Ohio (Hicksville)
88D	Colin O'Brien	TE	6-6	227	So.	JC	Mission Viejo, Calif. (Saddleback C.C., Calif.)
90	Gavin Meyer	DT	6-4	240	Fr.	HS	Franklin, Wis. (Franklin)
91	Jaylen Pate	DE	6-3	241	RFr.	RS	Chicago, Ill. (Lane Tech College Prep)
93	DeVonne Harris	DE	6-4	217	RFr.	RS	
							Big Lake, Minn. (Big Lake)
94	Cole Godbout	NT	6-4	274	So.	1L	Hudson, Wis. (Hudson)
95	Caleb Robinson	DT	6-2	265	Fr.	HS	Omaha, Neb. (Burke)
96	Jordan Bertagnole	DT	6-4	254	RFr.	RS	Casper, Wyo. (Natrona County)
98	Ravontae Holt	DT	6-4	287	RJr.	2L	Sacramento, Calif. (Sheldon)

Pronunciation Guide

<u>Player</u>	<u>Pronunciation</u>
Eric Abojei	uh-BO-jay
Jordan Bertagnole	burt-uh-NO-lee
Keyon Blankenbaker	KEE-on
Keegan Cryder	KEE-gun, CRY-dur
Esaias Gandy	ee-ZAY-us
Keonte Glinton	kee-ON-tay
Cole Godbout	GOOD- bo (Bo rhymes with No)
Ravontae Holt	ruh-VON-tay
Teagan Liufau	LEE-o-fow (Fow rhymes with Wow)
Jackson Marcotte	MAR-cott
Ryan Marquez	MAR-cus

Diarram	Duantingiation
<u>Player</u>	<u>Pronunciation</u>
Dawaiian McNeely	duh-WHY-un (Rhymes with Hawaiian)
Jahmari Moore	juh-MAR-ee
Chad Muma	MOO-muh
Oluwaseyi Omotosho	o-luh-WASH-aye, o-muh-TOE-sho(All long "Os")
Rudy Stofer	STO-fur (Long "O")
Shae Suiaunoa	SUE-ee-ow-noah (Ow Rhymes with Wow)
Mana Taimani	MAAH-nuh, tie-MAAH-nee
Nofoafia Tulafono	nuh-fo-FEE-hu, two-luh-PHONO
Xazavian Valladay	x-ZAVE-ee-un
Nate Weinman	WINE-mun
Wyatt Wieland	WEE-lund

2020 Position-by-Position Analysis

		Backfield (A110
Quart	terbacks	Ht.	Wt.	Cl.
3	Gavin Beerup	6-5	190	Fr.
12	Sean Chambers	6-3	225	So.
15	Levi Williams	6-5	240	RFr.
Runni	ing Backs	Ht.	Wt.	Cl.
22D	Joseph Braasch	6-1	205	Fr.
24	Brett Brenton	5-10	199	So.
21D	Jeremy Hollingsworth	5-9	205	RFr.
30	Dawaiian McNeely	6-2	203	RFr.
7	Trey Smith	6-0	218	Gr.
6	Xazavian Valladay	6-0	196	Jr.
Fullba		Ht.	Wt.	Cl.
34	Jeff Burroughs	6-1	233	Sr.
36D	Caleb Driskill	6-2	215	Fr.
35	Skyler Miller	5-11	234	Sr.
32	Jahmari Moore	6-2	236	Sr.
		Receivers (
	Receivers	Ht.	Wt.	Cl.
9	Alex Brown	6-4	205	RFr.
18D	Joshua Cobbs	6-4	205	Fr.
8	Dontae Crow	5-9	178	Sr.
19	Ayden Eberhardt	6-2	195	Sr.
85	Maeson Gallegos	6-2	168	So.
16	Gunner Gentry	6-3	208	Jr.
14D	Tyrese Grant	6-0	160	Fr.
87D	Chance Hofer	6-0	196	So.
4	Devin Jennings	6-2	189	RFr.
20	Ryan Marquez	6-1	189	So.
5D	Isaiah Neyor	6-3	210	RFr.
29D	Chris Ndushabandi	6-0	173	RFr.
11	Wyatt Wieland	6-1	186	So.
<u>Tight</u>		Ht.	Wt.	Cl.
80	Parker Christensen	6-2	225	RFr.
82	Jackson Marcotte	6-7	257	So.
86	Nick Miles	6-5	250	Fr.
88D	Colin O'Brien	6-6	227	So.
84	Nate Weinman	6-7	267	Jr.
81	Treyton Welch	6-3	230	So.
Comto		nsive Liner		CI
Cente		Ht.	Wt.	Cl.
73 60	Keegan Cryder Marco Machado	6-4 6-4	309 312	Jr. So.
Guard		0-4 Ht.	Wt.	Cl.
69	Eric Abojei	6-5	350	Jr.
79	Logan Harris	6-3	310	Sr.
64	Kohl Herbolsheimer			Fr.
68	Mason Schultz	6-3 6-4	275 265	RFr.
77	Nofoafia Tulafono	6-2	311	Fr.
65	Zach Watts	6-5	302	So.
Tackle		Ht.	Wt.	Cl.
74	Blayne Baker	6-5	305	So.
58	Latrell Bible	6-4	295	RFr.
75	Frank Crum	6-7	314	So.
73 71	Carlos Harrison	6-4	278	RFr.
50	Jack Lookabaugh	6-5	302	RFr.
76D	Emmanuel Pregnon	6-6	265	Fr.
62	Rudy Stofer	6-6	300	Jr.
53D	Mana Taimani	6-5	315	Fr.
78	Alonzo Velazguez	6-6	302	Sr.
70	Malik Williams	6-4	265	Fr.
. •		٠.		

		Secondary	(15)	
	erbacks	Ht.	Wt.	Cl.
11D	Xavier Carter	6-0	175	Fr.
21	C.J. Coldon	6-1	178	Jr.
40	Taylor Dodd	6-2	205	Jr.
6D	Keonte Glinton	6-0	185	RFr.
20D	Azizi Hearn	6-1	193	Jr.
22	Trae King	5-9	165	RFr.
37	Max Mazurie	5-10	177	Fr.
12D	Cameron Stone	5-10	175	Fr.
	g Safeties	Ht.	Wt.	Cl.
2D	Cameron Murray	6-1	175	So.
26	Braden Smith	5-10	186	Sr.
Free S	Safeties	Ht.	Wt.	Cl.
5	Esaias Gandy	6-1	198	Sr.
14	Miles Williams	6-1	194	Jr.
<u>Safeti</u>		Ht.	Wt.	Cl.
31	Wyett Ekeler	5-11	189	Fr.
9D	Keshaun Taylor	6-0	195	Fr.
42D	Isaac White	6-1	195	Fr.
		Linebackers	(11)	
Nicke	ls/SAM Linebackers	Ht.	Wt.	Cl.
18	Keyon Blankenbaker	5-10	175	Jr.
25	Blake Harrington	5-11	180	So.
<u>Lineb</u>	ackers	Ht.	Wt.	Cl.
28	Easton Gibbs	6-2	216	RFr.
33	Charles Hicks	6-3	228	So.
36	Brennan Kutterer	6-1	211	Jr.
48	Chad Muma	6-3	227	Jr.
38	Ray Rabou	6-2	212	So.
53	Connor Shay	6-2	210	Fr.
43	Shae Suiaunoa	6-3	227	RFr.
45	Read Sunn	6-2	226	Fr.
47	Brent VanderVeen	6-2	190	Fr.
	Def	ensive Liner	nen (18)	
Nose	Tackles	Ht.	Wt.	Cl.
76	Justis Borton	6-2	282	Sr.
94	Cole Godbout	6-4	274	So.
Defer	sive Tackles	Ht.	Wt.	Cl.
96	Jordan Bertagnole	6-4	254	RFr.
87	Akili Bonner	6-4	237	RFr.
61	Jason Davis	6-3	336	Jr.
99	Alonzo Hall	6-5	240	RFr.
98	Ravontae Holt	6-4	272	RJr.
44	Victor Jones	6-4	245	Jr.
90	Gavin Meyer	6-4	240	Fr.
95	Caleb Robinson	6-2	265	Fr.
Defer	sive Ends	Ht.	Wt.	Cl.
52	Jack Boyer	6-4	220	So.
88	Garrett Crall	6-5	233	Sr.
93	DeVonne Harris	6-4	217	RFr.
49	Teagan Liufau	6-3	232	So.
59	Oluwaseyi Omotosho		225	Fr.
91	Jaylen Pate	6-3	241	RFr.
86D	Braden Siders	6-3	215	Fr.
85D	Cameron Smith	6-4	230	Fr.
	9	pecial Tean	ns (2)	
Place-	kickers/Punters	Ht.	Wt.	Cl.
42	Luke Glassock	5-10	182	RFr.
17	Nick Null	5-11	175	Gr.

Starters Returning (11)

(7 offense, 4 defense, 0 special teams)

Offensive Starters Returning (7)

No.	Name	Pos.	Ht.	Wt.	Cl.	Ex.	Hometown (Last School)
69	Eric Abojei	OG	6-5	350	Jr.	2L	New Hope, Minn. (Robbinsdale Cooper)
12	Sean Chambers	QB	6-3	225	So.	1L	Kerman, Calif. (Kerman)
73	Keegan Cryder	C/OG	6-4	309	Jr.	2L	Littleton, Colo. (Dakota Ridge)
79	Logan Harris	OG	6-3	310	Sr.	3L	Torrington, Wyo. (Torrington)
62	Rudy Stofer	OT	6-6	300	Jr.	2L	Kearney, Neb. (Kearney)
6	Xazavian Valladay	RB	6-0	196	Jr.	2L	Matteson, Ill. (Brother Rice)
78	Alonzo Velazquez	OT	6-6	302	Sr.	3L	Janesville, Wis. (Parker)

Defensive Starters Returning (4)

No.	Name	Pos.	Ht.	Wt.	Cl.	Ex.	Hometown (Last School)
18	Keyon Blankenbaker	N/LB	5-10	175	Jr.	2L	Oak Park, III. (Oak Park-River Forest)
88	Garrett Crall	DE	6-5	233	Sr.	3L	Hicksville, Ohio (Hicksville)
94	Cole Godbout	NT	6-4	274	So.	1L	Hudson, Wis. (Hudson)
20	Azizi Hearn	CB	6-1	193	Jr.	1L	Oceanside, Calif. (University of Arizona)

Special Teams Starters Returning (0)

No.	Name	Pos.	Ht.	Wt.	Cl.	Ex.	Hometown (Last School)
-----	------	------	-----	-----	-----	-----	------------	--------------

Starters Lost (13)

(4 Offense, 7 Defense, 2 Special Teams)

Offensive Starters Lost (4)

No.	Name	Pos.	Ht.	Wt.	Cl.	Ex.	Hometown (Last School)
25	Austin Conway	WR	5-10	183	Sr.	4L	Aurora, Colo. (Overland)
33	Josh Harshman	TE	6-3	240	RSr.	4L	Casper, Wyo. (Natrona County)
17	Raghib Ismail Jr.	WR	6-0	170	Sr.	2L	Irving, Texas (Cisco C.C., Texas)
13	John Okwoli	WR	6-2	210	Sr.	4L	Phoenix, Ariz. (North Canyon)

Defensive Starters Lost (7)

No.	Name	Pos.	Ht.	Wt.	Cl.	Ex.	Hometown (Last School)
53	Josiah Hall	DE	6-1	236	Sr.	4L	Colorado Springs, Colo. (Falcon)
9	Tyler Hall	CB	5-10	190	Sr.	4L	Hawthorne, Calif. (Junipero Serra)
3	Alijah Halliburton	SS	6-2	190	Sr.	4L	Aurora, Colo. (Overland)
86	Javaree Jackson	DT/NT	6-5	276	Jr.	3L	Wauwatosa, Wis. (Wauwatosa West)
46	Cassh Maluia	LB	6-0	248	Sr.	4L	Compton, Calif. (Paramount)
8	Rome Weber	FS	5-11	188	So.	1L	San Bernardino, Calif. (Cajon)
30	Logan Wilson	LB	6-2	250	Sr.	4L	Casper, Wyo. (Natrona County)

Special Teams Starters Lost (2)

No.	Name	Pos.	Ht.	Wt.	Cl.	Ex.	Hometown (Last School)
41	Ryan Galovich	K/P	6-0	192	Sr.	2L	Corvallis, Ore. (Crescent Valley)
40	Cooper Rothe	K	5-11	178	Sr.	4L	Longmont, Colo. (Longmont)

All positions listed are the positions started in 2019.

Lettermen Returning (39)

(22 Offense, 17 Defense, 0 Special Teams)

Offensive	l attarman	Returning	(22)
Offelisive	rerrennen	Returning	(44)

No.	Name	Pos.	Ht.	Wt.	Cl.	Ex.	Hometown (Last School)
69	Eric Abojei	OG	6-5	350	Jr.	2L	New Hope, Minn. (Robbinsdale Cooper)
74	Blayne Baker	OG	6-5	305	So.	1L	Sheridan, Wyo. (Sheridan)
24	Brett Brenton	RB	5-10	199	So.	1L	Casper, Wyo. (Natrona County)
34	Jeff Burroughs	FB/RB	6-1	233	Sr.	2L	Yoder, Wyo. (Southeast)
12	Sean Chambers	QB	6-3	225	So.	1L	Kerman, Calif. (Kerman)
8	Dontae Crow	WR/P	5-9	178	Sr.	3L	Sheridan, Wyo. (Sheridan)
75	Frank Crum	OT	6-7	314	So.	1L	Laramie, Wyo. (Laramie)
73	Keegan Cryder	C/OG	6-4	309	Jr.	2L	Littleton, Colo. (Dakota Ridge)
19	Ayden Eberhardt	WR	6-2	195	Sr.	3L	Loveland, Colo. (Loveland)
16	Gunner Gentry	WR	6-3	208	Jr.	2L	Aurora, Colo. (Grandview)
79	Logan Harris	OG	6-3	310	Sr.	3L	Torrington, Wyo. (Torrington)
82	Jackson Marcotte	TE	6-7	257	So.	1L	Mt. Carmel, Ill. (Mt. Carmel)
35	Skyler Miller	FB	5-11	234	Sr.	1L	Torrington, Wyo. (Torrington)
32	Jahmari Moore	FB/TE	6-2	236	Sr.	3L	Oak Park, Ill. (Oak Park-River Forest)
7	Trey Smith	RB	6-0	218	Gr.	1L	Madison, Miss. (University of Louisville)
62	Rudy Stofer	OT	6-6	300	Jr.	2L	Kearney, Neb. (Kearney)
6	Xazavian Valladay	RB	6-0	196	Jr.	2L	Matteson, Ill. (Brother Rice)
78	Alonzo Velazquez	OT	6-6	302	Sr.	3L	Janesville, Wis. (Parker)
65	Zach Watts	OG	6-5	302	So.	1L	Windsor, Colo. (Windsor)
84	Nate Weinman	TE	6-7	267	Jr.	2L	Creston, Ohio (Norwayne)
81	Treyton Welch	TE	6-3	230	So.	1L	Buffalo, Minn. (Buffalo)
11	Wyatt Wieland	WR	6-1	186	So.	1L	Colorado Springs, Colo. (Pine Creek)

Defensive Lettermen Returning (17)

No.	Name	Pos.	Ht.	Wt.	Cl.	Ex.	Hometown (Last School)
18	Keyon Blankenbaker	N/LB	5-10	175	Jr.	2L	Oak Park, III. (Oak Park-River Forest)
76	Justis Borton	NT	6-2	282	Sr.	1L	Wheatland, Wyo. (Wheatland)
21	C.J. Coldon	CB	6-1	178	Jr.	2L	Belleville, III. (Althoff Catholic)
88	Garrett Crall	DE	6-5	233	Sr.	3L	Hicksville, Ohio (Hicksville)
5	Esaias Gandy	SS	6-1	198	Sr.	3L	Aurora, Colo. (Denver South)
94	Cole Godbout	NT	6-4	274	So.	1L	Hudson, Wis. (Hudson)
20	Azizi Hearn	CB	6-1	193	Jr.	1L	Oceanside, Calif. (University of Arizona)
33	Charles Hicks	LB	6-3	228	So.	1L	San Diego, Calif. (Lincoln)
98	Ravontae Holt	DT	6-4	287	RJr.	2L	Sacramento, Calif. (Sheldon)
44	Victor Jones	DT/DE	6-4	245	Jr.	2L	Sacramento, Calif. (Inderkum)
36	Brennan Kutterer	LB	6-1	211	Jr.	2L	Dayton, Wyo. (Tongue River)
49	Teagan Liufau	DE	6-3	232	So.	1L	Fort Collins, Colo. (Rocky Mountain)
48	Chad Muma	LB	6-3	227	Jr.	2L	Lone Tree, Colo. (Legend)
2D	Cameron Murray	FS	6-1	175	So.	1L	Aurora, Colo. (Overland)
38	Ray Rabou	LB	6-2	212	So.	1L	Buffalo, Wyo. (Buffalo)
26	Braden Smith	FS	5-10	186	Sr.	3L	Lakewood, Colo. (Lakewood)
14	Miles Williams	SS	6-1	194	Jr.	2L	Oxnard, Calif. (Pacifica)

Special Teams Lettermen Returning (0)

No. Name Pos. Ht. Wt. Cl. Ex. Hometown (Last School)

All positions listed are 2020 projected positions.

Lettermen Lost (29)

(9 offense, 15 defense, 5 special teams)

Offensive Lettermen Lost (9)

No.	Name	Pos.	Ht.	Wt.	Cl.	Ex.	Hometown (Last School)
57	Patrick Arnold	OG/C	6-3	293	Jr.	2L	Omaha, Neb. (Gretna)
25	Austin Conway	WR	5-10	183	Sr.	4L	Aurora, Colo. (Overland)
33	Josh Harshman	TE	6-3	240	RSr.	4L	Casper, Wyo. (Natrona County)
17	Raghib Ismail Jr.	WR	6-0	170	Sr.	2L	Irving, Texas (Cisco C.C., Texas)
13	John Okwoli	WR	6-2	210	Sr.	4L	Phoenix, Ariz. (North Canyon)
55	Gavin Rush	OG	6-3	312	RJr.	2L	Phillips, Neb. (Aurora)
2	Titus Swen	RB	5-11	198	So.	1L	Fort Worth, Texas (Eaton)
18	Tyler Vander Waal	QB	6-4	214	So.	2L	Elk Grove, Calif. (Christian Brothers)
45	Jaylon Watson	FB	6-0	241	Sr.	4L	Broken Bow, Okla. (Broken Bow)

Defensive Lettermen Lost (15)

	= = = = = = = = = = = = = = = = =	J ((. J)					
No.	Name	Pos.	Ht.	Wt.	Cl.	Ex.	Hometown (Last School)
51	Solomon Byrd	DE	6-4	247	So.	1L	Palmdale, Calif. (William J.P. Knight)
55D	Claude Cole	DT	6-4	266	So.	1L	Palo Alto, Calif. (Bellarmine Prep)
77	Gavin Dunayski	DT	6-6	235	Jr.	1L	Puyallup, Wash. (Puyallup)
53	Josiah Hall	DE	6-1	236	Sr.	4L	Colorado Springs, Colo. (Falcon)
9	Tyler Hall	CB	5-10	190	Sr.	4L	Hawthorne, Calif. (Junipero Serra)
3	Alijah Halliburton	SS	6-2	190	Sr.	4L	Aurora, Colo. (Overland)
86	Javaree Jackson	DT/NT	6-5	276	Jr.	3L	Wauwatosa, Wis. (Wauwatosa West)
29	Leevi Lafaele	DE	6-2	224	So.	1L	Sacramento, Calif. (Inderkum)
46	Cassh Maluia	LB	6-0	248	Sr.	4L	Compton, Calif. (Paramount)
97	Mario Mora	NT	6-3	275	So.	1L	Covina, Calif. (Charter Oak)
6D	Jordan Murry	CB	5-10	154	So.	1L	Riverside, Calif. (Murrieta Valley)
8	Rome Weber	FS	5-11	188	So.	1L	San Bernardino, Calif. (Cajon)
41	Davon Wells-Ross	DE	6-5	214	Jr.	1L	Omaha, Neb. (Omaha North)
30	Logan Wilson	LB	6-2	250	Sr.	4L	Casper, Wyo. (Natrona County)
43	Ben Wisdorf	LB	6-1	221	Sr.	4L	Cheyenne, Wyo. (East)

Special Teams Lettermen Lost (5)

No.	Name	Pos.	Ht.	Wt.	Cl.	Ex.	Hometown (Last School)
41	Ryan Galovich	K/P	6-0	192	Sr.	2L	Corvallis, Ore. (Crescent Valley)
99	Jesse Hooper	LS	5-11	204	Jr.	2L	West Jordan, Utah (Summit Academy)
40	Cooper Rothe	K	5-11	178	Sr.	4L	Longmont, Colo. (Longmont)
11D	Nick Szpor	H/QB	6-3	205	Sr.	4L	Fresno, Calif. (Central)
27	Tim Zaleski	Р	6-5	221	Jr.	2L	Oak Lawn, III. (St. Rita)

All positions listed are the positions last played in a game in 2019.

Other Returning Players (32) (16 offense, 15 defense, 1 special teams)

Padchirte	and Cau	adman	Poturning	on Offense	(16)
Keasniris	and Sou	aomen	Keturnina	on Offense	(ID)

No.	Name	Pos.	Ht.	Wt.	Cl.	Ex.	Hometown (Last School)
58	Latrell Bible	C	6-4	295	RFr.	RS	Minneapolis, Minn. (Washburn)
9	Alex Brown	WR	6-4	205	RFr.	RS	Spring, Texas (Klein Collins)
80	Parker Christensen	TE	6-2	225	RFr.	RS	Sheridan, Wyo. (Sheridan)
85	Maeson Gallegos	WR	6-2	168	So.	SQ	Casper, Wyo. (Natrona County)
71	Carlos Harrison	OT	6-4	278	RFr.	RS	Carlsbad, Calif. (Carlsbad)
87D	Chance Hofer	WR	6-0	196	So.	SQ	Green River, Wyo. (Green River)
21D	Jeremy Hollingsworth	RB	5-9	205	RFr.	RS	Longmont, Colo. (Skyline)
4	Devin Jennings	WR	6-2	189	RFr.	RS	Houston, Texas (Channelview)
50	Jack Lookabaugh	OT	6-5	302	RFr.	RS	Coppell, Texas (Coppell)
60	Marco Machado	C	6-4	312	So.	SQ	Waco, Neb. (Nebraska Lutheran)
20	Ryan Marquez	WR/Holder	6-1	189	So.	SQ	Arvada, Colo. (Pomona)
30	Dawaiian McNeely	RB	6-2	203	RFr.	RS	Ceres, Calif. (Central Catholic)
5D	Isaiah Neyor	WR	6-3	210	RFr.	RS	Fort Worth, Texas (Lamar)
29D	Chris Ndushabandi	WR	6-0	173	RFr.	RS	Colorado Springs, Colo. (Palmer)
68	Mason Schultz	OL	6-4	265	RFr.	RS	Aurora, Colo. (Grandview)
15	Levi Williams	QB	6-5	240	RFr.	RS	Canyon Lake, Texas (Smithson Valley)
	58 9 80 85 71 87D 21D 4 50 60 20 30 5D 29D 68	58 Latrell Bible 9 Alex Brown 80 Parker Christensen 85 Maeson Gallegos 71 Carlos Harrison 87D Chance Hofer 21D Jeremy Hollingsworth 4 Devin Jennings 50 Jack Lookabaugh 60 Marco Machado 20 Ryan Marquez 30 Dawaiian McNeely 5D Isaiah Neyor 29D Chris Ndushabandi 68 Mason Schultz	58 Latrell Bible C 9 Alex Brown WR 80 Parker Christensen TE 85 Maeson Gallegos WR 71 Carlos Harrison OT 87D Chance Hofer WR 21D Jeremy Hollingsworth RB 4 Devin Jennings WR 50 Jack Lookabaugh OT 60 Marco Machado C 20 Ryan Marquez WR/Holder 30 Dawaiian McNeely RB 5D Isaiah Neyor WR 29D Chris Ndushabandi WR 68 Mason Schultz OL	58 Latrell Bible C 6-4 9 Alex Brown WR 6-4 80 Parker Christensen TE 6-2 85 Maeson Gallegos WR 6-2 71 Carlos Harrison OT 6-4 87D Chance Hofer WR 6-0 21D Jeremy Hollingsworth RB 5-9 4 Devin Jennings WR 6-2 50 Jack Lookabaugh OT 6-5 60 Marco Machado C 6-4 20 Ryan Marquez WR/Holder 6-1 30 Dawaiian McNeely RB 6-2 5D Isaiah Neyor WR 6-3 29D Chris Ndushabandi WR 6-0 68 Mason Schultz OL 6-4	58 Latrell Bible C 6-4 295 9 Alex Brown WR 6-4 205 80 Parker Christensen TE 6-2 225 85 Maeson Gallegos WR 6-2 168 71 Carlos Harrison OT 6-4 278 87D Chance Hofer WR 6-0 196 21D Jeremy Hollingsworth RB 5-9 205 4 Devin Jennings WR 6-2 189 50 Jack Lookabaugh OT 6-5 302 60 Marco Machado C 6-4 312 20 Ryan Marquez WR/Holder 6-1 189 30 Dawaiian McNeely RB 6-2 203 5D Isaiah Neyor WR 6-3 210 29D Chris Ndushabandi WR 6-0 173 68 Mason Schultz OL 6-4 265	58 Latrell Bible C 6-4 295 RFr. 9 Alex Brown WR 6-4 205 RFr. 80 Parker Christensen TE 6-2 225 RFr. 85 Maeson Gallegos WR 6-2 168 So. 71 Carlos Harrison OT 6-4 278 RFr. 87D Chance Hofer WR 6-0 196 So. 21D Jeremy Hollingsworth RB 5-9 205 RFr. 4 Devin Jennings WR 6-2 189 RFr. 50 Jack Lookabaugh OT 6-5 302 RFr. 60 Marco Machado C 6-4 312 So. 20 Ryan Marquez WR/Holder 6-1 189 So. 30 Dawaiian McNeely RB 6-2 203 RFr. 5D Isaiah Neyor WR 6-3 210 RFr. 29D<	58 Latrell Bible C 6-4 295 RFr. RS 9 Alex Brown WR 6-4 205 RFr. RS 80 Parker Christensen TE 6-2 225 RFr. RS 85 Maeson Gallegos WR 6-2 168 So. SQ 71 Carlos Harrison OT 6-4 278 RFr. RS 87D Chance Hofer WR 6-0 196 So. SQ 21D Jeremy Hollingsworth RB 5-9 205 RFr. RS 4 Devin Jennings WR 6-2 189 RFr. RS 50 Jack Lookabaugh OT 6-5 302 RFr. RS 60 Marco Machado C 6-4 312 So. SQ 20 Ryan Marquez WR/Holder 6-1 189 So. SQ 30 Dawaiian McNeely RB 6-2 <td< td=""></td<>

Redshirts and Squadmen Returning on Defense (15)

No.	Name	Pos.	Ht.	Wt.	Cl.	Ex.	Hometown (Last School)
96	Jordan Bertagnole	DT	6-4	254	RFr.	RS	Casper, Wyo. (Natrona County)
87	Akili Bonner	DT	6-4	237	RFr.	RS	Carmichael, Calif. (Jesuit)
52	Jack Boyer	DE	6-4	220	So.	SQ	Arvada, Colo. (Arvada West)
61	Jason Davis	DT	6-3	336	Jr.	SQ	Hershey, Neb. (Hershey)
40	Taylor Dodd	CB	6-2	205	Jr.	SQ	Laramie, Wyo. (Laramie)
28	Easton Gibbs	LB	6-2	216	RFr.	RS	Temecula, Calif. (Temecula Valley)
6D	Keonte Glinton	N/LB	6-0	185	RFr.	RS	Bakersfield, Calif. (Bakersfield Christian)
99	Alonzo Hall	DT	6-5	240	RFr.	RS	Reseda, Calif. (Reseda)
25	Blake Harrington	N/LB	5-11	180	So.	SQ	Prosper, Texas (Prosper)
93	DeVonne Harris	DE	6-4	217	RFr.	RS	Big Lake, Minn. (Big Lake)
22	Trae King	CB	5-9	165	RFr.	HS	Fort Worth, Texas (Nolan Catholic)
37	Max Mazurie	CB	5-10	177	Fr.	HS	Lander, Wyo. (Lander Valley)
91	Jaylen Pate	DE	6-3	241	RFr.	RS	Chicago, Ill. (Lane Tech College Prep)
43	Shae Suiaunoa	LB	6-3	227	RFr.	RS	Houston, Texas (Clear Lake)
45	Read Sunn	LB/LS	6-2	226	Fr.	HS	Arden, N.C. (Christ School)

Redshirts and So	<u>uadmen Returning</u>	on S	pecial	Teams (1)

No.	Name	Pos.	Ht.	Wt.	Cl.	Ex.	Hometown (Last School)
42	Luke Glassock	K/P	5-10	182	RFr.	RS	Buffalo, Wyo. (Buffalo)

All positions listed are 2020 projected positions.

2020 Signing Class (25) (23 High School Signees, 1 Junior College Signee, 1 Graduate Transfer)

High School Signees (23)

No.	Name	Pos.	Ht.	Wt.	Cl.	Ex.	Hometown (Last School)
3	Gavin Beerup	QB	6-5	190	Fr.	HS	Camarillo, Calif. (St. Bonaventure)
22D	Joseph Braasch	RB	6-1	205	Fr.	HS	Columbus, Neb. (Columbus)
11D	Xavier Carter	CB	6-0	175	Fr.	HS	Manvel, Texas (Manvel)
18D	Joshua Cobbs	WR	6-4	205	Fr.	HS	San Antonio, Texas (Wagner)
36D	Caleb Driskill	FB	6-2	215	Fr.	HS	Gillette, Wyo. (Thunder Basin)
31	Wyett Ekeler	N/LB	5-11	189	Fr.	HS	Windsor, Colo. (Windsor)
14D	Tyrese Grant	WR	6-0	160	Fr.	HS	Daingerfield, Texas (Daingerfield)
64	Kohl Herbolsheimer	OG	6-3	275	Fr.	HS	Omaha, Neb. (Millard South)
90	Gavin Meyer	DT	6-4	240	Fr.	HS	Franklin, Wis. (Franklin)
86	Nick Miles	TE	6-5	250	Fr.	HS	Parker, Colo. (Chaparral)
59	Oluwaseyi Omotosho	DE	6-2	225	Fr.	HS	Houston, Texas (George Bush)
76D	Emmanuel Pregnon	OT	6-6	265	Fr.	HS	Denver, Colo. (Thomas Jefferson)
95	Caleb Robinson	DT	6-2	265	Fr.	HS	Omaha, Neb. (Burke)
53	Connor Shay	LB	6-2	210	Fr.	HS	Danville, Calif. (Monte Vista)
86D	Braden Siders	DE	6-3	215	Fr.	HS	Thornton, Colo. (Ralston Valley)
85D	Cameron Smith	DE	6-4	230	Fr.	HS	Parker, Colo. (Legend)
12D	Cameron Stone	CB	5-10	175	Fr.	HS	Rosharon, Texas (Angleton)
53D	Mana Taimani	OT	6-5	315	Fr.	HS	Antioch, Calif. (Clayton Valley Charter)
9D	Keshaun Taylor	S	6-0	195	Fr.	HS	Denver, Colo. (Thomas Jefferson)
77	Nofoafia Tulafono	OG	6-2	311	Fr.	HS	Victorville, Calif. (Oak Hills)
47	Brent VanderVeen	LB	6-2	190	Fr.	HS	Sedro-Woolley, Wash. (Sedro-Woolley)
42D	Isaac White	S	6-1	195	Fr.	HS	Pottstown, Pa. (Malvern Prep)
70	Malik Williams	OT	6-4	265	Fr.	HS	Hayward, Calif. (Hayward)

Junior College Signees (1)

No.	Name	Pos.	Ht.	Wt.	Cl.	Ex.	Hometown (Last School)
88D	Colin O'Brien	TE	6-6	227	So.	JC	Mission Vieio, Calif. (Saddleback C.C., Calif.)

Graduate Transfers (1)

No.	Name	Pos.	Ht.	Wt.	Cl.	Ex.	Hometown (Last School)
17	Nick Null	P/PK	5-11	175	Gr	TR	Bradenton Fla (Cornell University)

2020 COWBOYS BY CLASS AND STATE

Graduate Transfer (2	2)	Redshirt Freshmen (2	22)		California (18	3)	Mississippi	(1)
Nick Null	P/PK	Jordan Bertagnole	DT		Gavin Beerup	QB	Trey Smith	RB
	RB	Latrell Bible	C		Akili Bonner	DT	Nebraska	(6)
Trey Smith	ΝD	Akili Bonner	DT		Sean Chambers	QB	Joseph Braasch	RB
c : (44)		Alex Brown	WR		Easton Gibbs	LB	Jason Davis	DT
Seniors (11)	NIT	Parker Christensen	TE		Ceonte Glinton	N/LB	Kohl Herbolsheimer	OG
Justis Borton	NT	Easton Gibbs	LB				Marco Machado	C
Jeff Burroughs	FB/RB	Luke Glassock	K/P		Alonzo Hall	DT	Caleb Robinson	DT
Garrett Crall	DE				Carlos Harrison	OT		OT
Dontae Crow	WR/P	Keonte Glinton	N/LB		Azizi Hearn	CB	Rudy Stofer	
Ayden Eberhardt	WR	Alonzo Hall	DT		Charles Hicks	LB	North Caroli	
Esaias Gandy	SS	DeVonne Harris	DE		Ravontae Holt	DT	Read Sunn	LB
Logan Harris	OG	Carlos Harrison	OT		/ictor Jones	DT/DE	Ohio (2)	•
Skyler Miller	FB	Jeremy Hollingsworth			Dawaiian McNeely	RB	Garrett Crall	DE
Jahmari Moore	FB/TE	Devin Jennings	WR		Colin O'Brien	TE	Nate Weinman	TE
Braden Smith	FS	Trae King	CB		Connor Shay	LB	<u>Pennsylvani</u>	<u>a (1)</u>
Alonzo Velazguez	OT	Jack Lookabaugh	OT	N	Mana Taimani	OT	Isaac White	S
'		Dawaiian McNeely	RB		Nofoafia Tulafono	OG	Texas (13	<u>8)</u>
Redshirt Juniors (1)		Isaiah Neyor	WR		Malik Williams	OT	Alex Brown	WR
Ravontae Holt	DT	Chris Ndushabandi	WR		∕liles Williams	SS	Xavier Carter	CB
Navortae Hote	Di	Jaylen Pate	DE		Colorado (21		Joshua Cobbs	WR
Juniors (15)		Mason Schultz	OL	1	ack Boyer	DE .	Tyrese Grant	WR
Eric Abojei	OG	Shae Suiaunoa	LB		Keegan Cryder	C/OG	Blake Harrington	N/LB
,		Levi Williams	QB		Ayden Eberhardt	WR	Devin Jennings	WR
Keyon Blankenbaker	N/LB	Levi vviiidiiis	QD		Nyett Ekeler	N/LB	Trae King	CB
C.J. Coldon	CB	Freshmen (25)			saias Gandv	SS	Jack Lookabaugh	OT
Keegan Cryder	C/OG	Gavin Beerup	QB		,		Isaiah Neyor	WR
Jason Davis	DT	Joseph Braasch			Gunner Gentry	WR	Oluwaseyi Omotosho	
Taylor Dodd	CB		RB		eremy Hollingsworth		,	CB
Gunner Gentry	WR	Xavier Carter	CB		eagan Liufau	DE	Cameron Stone	
Azizi Hearn	CB	Joshua Cobbs	WR		Ryan Marquez	WR	Shae Suiaunoa	LB
Victor Jones	DT/DE	Caleb Driskill	FB		lick Miles	TE	Levi Williams	QB
Brennan Kutterer	LB	Wyett Ekeler	N/LB		Chad Muma	LB	Washington	
Chad Muma	LB	Tyrese Grant	WR		Cameron Murray	FS	Brent VanderVeen	LB
Rudy Stofer	OT	Kohl Herbolsheimer	OG		Chris Ndushabandi	WR	Wisconsin	
Xazavian Valladay	RB	Max Mazurie	CB	E	Emmanuel Pregnon	OT	Cole Godbout	NT
Nate Weinman	TE	Gavin Meyer	DT		Mason Schultz	OL	Gavin Meyer	DT
Miles Williams	SS	Nick Miles	TE	E	Braden Siders	DE	Alonzo Velasquez	OT
		Oluwaseyi Omotosho	DE	E	Braden Smith	FS	Wyoming (18)
Sophomores (20)		Emmanuel Pregnon	OT		Cameron Smith	DE	Blayne Baker	OG
Blayne Baker	OG	Caleb Robinson	DT		Ceshaun Taylor	S	Jordan Bertagnole	DT
Jack Boyer	DE	Connor Shay	LB		ach Watts	OG	Justis Borton	NT
Brett Brenton	RB	Braden Siders	DE	-	Wyatt Wieland	WR	Brett Brenton	RB
Sean Chambers		Cameron Smith	DE	"	Florida (1)	VVIV	Jeff Burroughs	FB/RB
	QB	Cameron Stone	CB		lick Null	P/PK	Parker Christensen	TE
Frank Crum	OT VA/D	Read Sunn	LB		Illinois (6)	171 K	Dontae Crow	WR/P
Maeson Gallegos	WR	Mana Taimani	OT		Keyon Blankenbaker	NI/I D	Frank Crum	OT
Cole Godbout	DT	Keshaun Taylor	S		C.J. Coldon		Taylor Dodd	CB
Blake Harrington	N/LB	Nofoafia Tulafono	OG			CB	Caleb Driskill	FB
Charles Hicks	LB	Brent VanderVeen	LB		ackson Marcotte	TE	Maeson Gallegos	WR
Chance Hofer	WR				ahmari Moore	FB/TE		
Teagan Liufau	DE	Isaac White	S		aylen Pate	DE	Luke Glassock	K/P
Marco Machado	C	Malik Williams	OT	$ \rangle$	Kazavian Valladay	RB	Logan Harris	OG
Jackson Marcotte	TE				Minnesota (4		Chance Hofer	WR
Ryan Marquez	WR			E	iric Abojei	OG	Brennan Kutterer	LB
Cameron Murray	FS			L	atrell Bible	C	Max Mazurie	CB
Colin O'Brien	TE			[DeVonne Harris	DE	Skyler Miller	FB
Ray Rabou	LB			T	reyton Welch	TE	Ray Rabou	LB
Zach Watts	OG				·			
Treyton Welch	TE							
Wyatt Wieland	WR							
vvyatt vvielaliu	VVIX							

New Mexico

Fast Facts

Location: Albuquerque, N.M.

Enrollment: 25,015
Founded: 1889
Athletic Director: Eddie Nunez
Colors: Cherry and Silver

Nickname: Lobos

Conference: Mountain West Conference

Stadium: University Stadium

Capacity: 39,224 Surface: FieldTurf

Series Record vs. New Mexico

The 2020 Meeting Will be the:	73rd
Overall Series Record:	UW leads 38-33
MWC Series Record:	UW trails 9-12
Series Began:	Nov. 29, 1930
UW Record in Laramie:	20-15
UW Record in Albuquerque:	19-18
UW Record at Neutral Sites:	0-0
UW Head Coach Craig Bohl vs.:	3-3
Longest Wyoming Win Streak:	7 (1986-92)
Longest UNM Win Streak:	7 (1969-75)
Largest UW Margin of Victory:	48 (1988)
Largest UNM Margin of Victory:	35 (1971, '00)
Most Points Scored by UW:	59 (1984, '87)
Most Points Scored by UNM:	56 ('16)

_	_
	<u>Site</u>
	, H
	A
	H A
	H H
	A
	H
	A
	Ĥ
	A
	H
11/12/55 W 20-0 A 11/13/93 L 7-10	Α
	Н
	Н
	A
	H
	A
	H
	A
	H A
	H
	A
	Ĥ
	A
	H
	Α
11/20/71 L 14-49 A 10/12/13 W 38-31 F	Н
	Α
	Н
	A
	H
	A
	Н
10/7/78 L 15-19 H 11/24/79 L 3-17* A *Wyoming was later	
11/24/79 L 3-17* A *Wyoming was later 10/4/80 L 21-24 H awarded a win by	ı
11/21/81 W 13-12 A forfeit in the Nov. 24	4

1979 game.

About New Mexico: The Lobos head into the game with an 0-5 overall record after falling to Utah State on the road on Thursday by a score of 41-27. The Lobos have played in either Las Vegas or on the road this season.

New Mexico is allowing 34.6 points per game, while the Lobos are scoring 20.2 points per contest. Offensively, the Lobos average 389.2 yards of total offense rushing for 169.6 yards per game and passing for 219.6 yards per contest. The Lobos allowing 469.6 yards of total offense per game with opponents passing for 208 yards per game and rushing for 161.6 yards.

The Lobo offense is paced by quarterback Trae Hall. He throws for 129.5 yards per game and rushes for 25.5 yards per contest. Running back Bobby Cole rushes for 55.8 yards per game for the season. He leads the team with three touchdowns. Andrew Erickson leads the team with 250 yards receiving. He also has two touchdowns for the season.

The Lobo defense is led by linebacker Brandon Shook with 45 tackles for nine per game. He also has 1.5 tackles for loss on the season. Safety Tavian Combs has 35 tackles for the season. Defensive lineman Joey Noble leads the team with two sacks for the season.

Kicker George Steinkamp is 6-of-11 for the season with a long of 49 yards. Punter Tyson Dyer averages 42 yards per kick this season.

Head Coach Danny Gonzales: Danny Gonzales, a native of Albuquerque is in his first season as head coach at his alma-mater. The new Lobo head coach is certainly familiar with UNM, as a player, staff member and as a Lobo assistant coach, as well as through his time coaching against UNM. He joined his mentor and former coach Rocky Long as Lobo football players returning to coach their alma mater.

Gonzales came to UNM after spending the past two seasons at Arizona State as defensive coordinator, and the previous seven before that as safeties coach and defensive coordinator at San Diego State. In 2018, he was a nominee for the Broyles Award, given to the most outstanding assistant coach in college football.

Gonzales lettered three times with the Lobos and was the 1998 winner of the Chuck Cummings Memorial Award, which is given for morale and spirit, and was the Lobo Club First Team Award winner for unselfish devotion to the team. At UNM, Gonzales played under Dennis Franchione and the aforementioned Long. Gonzales was a part of UNM's 1997 WAC division championship team that went 9-4 and played in the 1997 Insight.com Bowl against Arizona.

After his playing career, he served as a graduate assistant for Long, helping UNM start a school-record seven consecutive bowl eligible seasons from 2001-07. In 2003, Gonzales moved over a few offices to become video coordinator, a role he held from 2003-05. From 2006-08, he coached safeties and special teams.

Pokes' Overtime History: Wyoming has played 17 overtime games in its history. The most recent overtime game the Cowboys played was Oct. 24, 2020. The Cowboys lost at Nevada in that game by a score of 34-37 in a single overtime. Wyoming has played four overtime games at home in War Memorial Stadium. Two of Wyoming's 17 overtime games have been played on neutral sites. The other 11 overtime games have been played on the road.

Date Opponent, Result	V	lyoming Record
Site		
9/7/96 at Iowa State, W 41-38 (1ot)	1-0	Away
12/7/96 vs. BYU, L 25-28 (1ot) #	1-1	Neutral
10/17/98 at UNLV, W 28-25 (1ot)	2-1	Away
11/2/02 at UNLV, L 48-49 (1ot)	2-2	Away
11/6/04 at UNLV, W 53-45 (3ot)	3-2	Away
9/9/06 at Virginia, L 12-13 (1ot)	3-3	Away
9/30/06 at Syracuse, L 34-40 (2ot)	3-4	Away
12/19/09 vs. Fresno State, W 35-28 (2ot) *	4-4	Neutral
9/22/12 at Idaho, W 40-37 (1ot)	5-4	Away
10/6/12 at Nevada, L 28-35 (1ot)	5-5	Away
11/23/13 vs. Hawai'i, W 59-56 (1ot)	6-5	Home
10/18/14 vs. San Jose State, L 20-27 (1ot)	6-6	Home
9/3/16 vs. Northern Illinois, W 40-34 (3ot)	7-6	Home
11/12/16 at UNLV, L 66-69 (3ot)	7-7	Away
9/23/17 vs. Hawai'i, W 28-21 (1ot)	8-7	Home
11/9/19 at Boise State, L 17-20 (1ot)	8-8	Away
10/24/20 at Nevada, L 34-37 (1ot)	8-9	Away

#The overtime game versus BYU was played in the 1996 Western Athletic Conference Championship Game in Las Vegas, Nev.

^{*}The overtime game vs. Fresno State was in the 2009 New Mexico Bowl in Albuquerque

Wyoming Cowboys

Head Coach: Overall Record: Record at Wyoming: Conference Record: Coach vs. Opponent:

Fumbles-Lost

Craig Bohl (Nebraska '79) 142-74 (.657), 18th season 38-42 (.475), 7th season 74-51 (.592), 18th season 3-3 (.571)

Team Captains: #88 Garrett Crall, Sr., DE; #12 Sean Chambers, So., QB; #73 Team Captains: TBD Keegan Cryder, Jr., C; #48 Chad Muma, Jr., LB

2020 Tea	m Statistics	
2020 Offensive Team Statistics	WYO	Opp.
Points Scored Per Game	33.5	23.0
Yards Rushing Per Game	238.0	104.5
Yards Passing Per Game	191.2	235.8
Yards Total Offense Per Game	429.2	340.2
First Downs Per Game	22.5	18.5
Third Down Conversions/Attempts	24/61	17/50
Third Down Conversion Percentage	39%	34%
Average Time of Possession	33:04	26:56
2020 Defensive Team Statistics	WYO	Opp.
Total Sacks By	16	10
Sack yardage	98	66
Interceptions	2	2
Interception Yardage	59	30
2020 Special Team Statistics	WYO	Opp.
Net Punting Average	37.4	43.3
Punt Return Average	4.2	9.2
Kickoff Return Average	16.4	20.8
Field Goals Made/Attempted	7-8	3-5
Field Goal Percentage	.875	.600
2020 Miscellaneous Statistics	WYO	Opp.
Avg. No. of Penalties Per Game	6.1	7.0
Yards Penalties Per Game	45.2	56.5
Francisco I and	4.2	4 4

2020 Individual Statistical Leaders

	2020 ilidividual Statistical Leaders							
		Total		Avg./	Avg./			
2020	Rushing Leaders	Att.	Net Gain	Rush	Game	TD		
#6	Xazavian Valladay, rb	88	491	5.6	122.8	4		
#7	Trey Smith, rb	53	292	5.5	73.0	4		
		_			. ,			

2020 Passing Leaders	Comp. -Att	Comp %		Game	
#15 Levi Williams, qb	52-94	55.3	759	189.8	2/1
#12 Sean Chambers, qb	1-1	100.0	6	6.0	0/0

2020 Receiving Leaders	Rec.	Total Yards	Avg./ Rec.	Avg./ Game	TD
#19 Ayden Eberhardt, wr	14	215	15.4	53.8	0
#6 Xazavian Valladay, rb	12	76	6.3	19.0	0

2020 Leading Tacklers	Solo Tackles	Assisted Tackles	Total Tackles	Avg
#48 Chad Muma, lb	23	26	49	12.3
#5 Esajas Gandy s	1/1	12	26	6.5

2020 Wyoming Schedule/Results (2-2, 2-2 in the Mountain West Conference)

		Time (M.T.)	
Date	Opponent	Results	TV
Oct. 24	at Nevada*	L, 34-37 OT	CBSSN
Oct. 30	HAWAI'I*	W, 31-7	FS1
Nov. 5	at Colorado State*	L, 24-34	CBSSN
Nov. 14	AIR FORCE*	Cancelled	CBSSN
Nov. 19	UTAH STATE*	Cancelled	CBSSN
Nov. 27	at UNLV*	W 45-14	FS1
Dec. 5	at New Mexico	8:30 p.m.	CBSSN
Dec. 12	BOISE STATE*	4 p.m.	CBSSN
Dec. 19	MW Championship	TBA	Fox/FS1

^{*}Indicates Mountain West Conference games

New Mexico Lobos

Head Coach: Overall Record: Record at Current School: **Conference Record:** Coach vs. Opponent:

Danny Gonzales (New Mexico, '98) 0-5 (.000), 1st Season Same 0-5 (.000), 1st season 0-0 (.000)

Fumbles-Lost

2020 Team		
2020 Offensive Team Statistics	UNM	Opp.
Points Scored Per Game	20.2	34.6
Yards Rushing Per Game	169.6	161.6
Yards Passing Per Game	219.6	308.0
Yards Total Öffense Per Game	389.2	469.9
First Downs Per Game	22.4	22.0
Third Down Conversions/Attempts	29/76	33/67
Third Down Conversion Percentage	38%	49%
Average Time of Possession	29:32	30:28
Average Time of Fossession	23.32	30.20
2020 Defensive Team Statistics	UNM	Opp.
Total Sacks By	5	<u>Орр.</u> 13
Sack yardage	31 3	93
Interceptions	3	5
Interception Yardage	53	20
2020 Special Team Statistics	UNM	Opp.
Net Punting Average	38.6	41.9
Punt Return Average	5.8	7.9
Kickoff Return Average	17.7	18.2
Field Goals Made/Attempted	8-14	6-6
Field Goal Percentage '	.571	1.000
<i>g</i> -		
2020 Miscellaneous Statistics	UNM	Opp.
Avg. No. of Penalties Per Game	5.8	6.6
Yards Penalties Per Game	56.2	55.4

2020 Individual Statistical Leaders

10-6

2020 Rushing Leaders	Total Att.	Net Gain		Avg./ Game	TD
#34 Bobby Cole, rb #25 Nathaniel Jones, rb	57 30	279 155	4.9 5.2	55.8 38.8	3
	Comp.		Total	Avg./	Int.

	Comp.		ıotaı	Avg./	inτ./
2020 Passing Leaders	-Att.	Pct.	Yards	Game	TD
#10 Trae Hall, qb	53-101	52.5	518	129.5	3/0
#8 Teveka Tuioti, qb	37-66	56.1	475	237.5	1/4

2020	Receiving Leaders	Rec.	Total Yards	Avg./ Rec.	Avg./ Game	TD
#17	Emmanuel Logan Green, wr	23	222	9.7	44.4	0
#87	Andrew Frickson wr	16	250	15.6	50.0	2

2020 Leading Tacklers	Solo Tackles	Assisted Tackles	Total Tackles	Avg
#46 Brandon Shook, lb	26	19	45	9.0
#16 Tavian Combs db	19	16	35	7.0

2020 New Mexico Scriedule, 1052.... (0-5, 0-5 in the Mountain West Conference) Time (P.T.) 2020 New Mexico Schedule/Results

Date	Opponent	Results
Oct. 24	at Colorado State	Cancelled
Oct. 31	at San Jose State	L, 21-38
Nov. 7	at Hawaii	L, 33-39
Nov. 14	Nevada	L, 20-27
Nov. 20	at Air Force	L, 0-28
Nov. 26	at Utah State	L, 27-41
Dec. 5	Wyoming	7:30 p.m.
Dec. 12	Fresno State	TBA
Dec. 19	MW Championship	TBA

^{*}Indicates Mountain West Conference games



The Mountain West Conference

The Mountain West Conference Celebrating Its 22nd Season in 2020

Wyoming's 2020 MW Players of the Week

<u>Special Teams Player of the Week 1</u> John Hoyland, Fr., K, Broomfield, Colo.

<u>Defensive Player of the Week 2</u> Charles Hicks, So., LB, San Diego, Calif.

Week Seven Schedule

Thursday, December 3

Air Force at Utah State* 7:30 p.m. MT

Friday, December 4

Boise State at UNLV* 6:30 p.m. PT

Saturday, December 5

Hawai'i at San José State* 1 p.m. PT Wyoming vs. New Mexico* 8:30 p.m. MT Colorado St. at San Diego St.* 7:30 p.m. MT Fresno State at Nevada* TBA

Week Five Results

Saturday, November 28

San Diego State at Colorado CU, 20-10 Nevada at Hawai'i* UH, 24-21 San José State at Boise State* Canceled

Friday, November 27

Wyoming at UNLV* WYO, 45-14
San Diego State at Fresno State* Canceled

Thursday, November 26

New Mexico at Utah State* USU, 41-27



Cowboys in the 2020 Mountain West and NCAA Statistical Rankings: Below are where the Wyoming Cowboys rank into the New Mexico contest

3rd Down Conversion Pct (127 ranked)	73	7	0.393	Alabama	0.586 Air Force	0.480
3rd Down Conversion Pct Defense (127 ranked)	21	4	0.340	Wisconsin	0.194 San Diego St.	0.277
4th Down Conversion Pct (126 ranked)	62	8	0.571	Boise St.	1.000 Boise St.	1.000
				Maryland	1.000	
4th Down Conversion Pct Defense (126 ranked)	1	1	0.000		0.000 Wyoming	0.000
				Wisconsin Wyoming	0.000	
Blocked Kicks (28 ranked)	-			Army West Point	7 Boise St.	4
Blocked Kicks Allowed (127 ranked)	1	1		66 teams tied	0 6 teams tied	0
Blocked Punts (12 ranked)	+'	- '	- 0	Kansas St.	4 Boise St.	2
, ,	1	1		95 teams tied	0 8 teams tied	0
Blocked Punts Allowed (126 ranked) Completion Percentage (127 ranked)	105	8		Ohio St.	0.796 Nevada	0.709
	105	8	0.552	Alabama		0.709
Defensive TDs (35 ranked)				Troy	4 San Diego St.	2
Fewest Penalties (127 ranked)	15	3	21	Arizona St.	4 Air Force	18
Fewest Penalties Per Game (127 ranked)	37	5	5.25	Rice	2.67 Air Force	4.50
Fewest Penalty Yards (127 ranked)	14	4	181	Arizona St.	34 Colorado St.	154
Fewest Penalty Yards Per Game (127 ranked)	36	5	45.25		20.00 Hawaii	40.67
First Downs Defense (127 ranked)	17	3	74	Arizona St.	28 Colorado St.	62
First Downs Offense (127 ranked)	98	8	90	UCF	255 Nevada	135
Fumbles Lost (127 ranked)	32	5		5 teams tied	0 San Jose St.	0
Fumbles Recovered (113 ranked)	60	3		UCF	13 New Mexico	6
Kickoff Return Defense (127 ranked)	63	6	20.85	Arizona	10.00 San Jose St.	16.57
Kickoff Returns (125 ranked)	114	12		Wake Forest	34.00 Air Force	32.00
Net Punting (127 ranked)	86	7		Georgia	45.66 Nevada	45.52
Passes Had Intercepted (127 ranked)	13	3		5 teams tied	0 Air Force	0
Passes Intercepted (118 ranked)	97	5		Indiana	16 Hawaii	7
Passing Offense (127 ranked)	102	8	191.2	UCF	373.0 Nevada	331.2
Passing Yards Allowed (127 ranked)	66	9		West Virginia	161.5 San Diego St.	172.5
Passing Yards per Completion (127 ranked)	15	1		Western Mich.	20.04 Wyoming	14.43
Punt Return Defense (127 ranked)	87	8		Utah	-4.00 San Jose St.	0.00
Punt Returns (127 ranked)	94	11		Washington	28.00 Boise St.	17.23
Red Zone Defense (124 ranked)	46	4		Wisconsin	0.500 Air Force	0.600
Red Zone Offense (127 ranked)	30	4	0.895	8 teams tied	1.000 Boise St.	1.000
Rushing Defense (127 ranked)	14	2	104.5	Marshall	65.3 San Diego St.	97.3
Rushing Offense (127 ranked)	13	2	238.0	Air Force	336.5 Air Force	336.5
Sacks Allowed (127 ranked)	86	7	2.50	Buffalo	0.00 Air Force	0.25
Scoring Defense (127 ranked)	26	5	23.0	Marshall	10.1 San Jose St.	15.2
Scoring Offense (127 ranked)	32	2		Buffalo	50.8 Boise St.	40.0
Tackles for Loss Allowed (127 ranked)	101	9	7.25	Buffalo	2.00 Air Force	3.25
Team Passing Efficiency (127 ranked)	94	8	121.42	Western Mich.	207.10 San Jose St.	164.13
Team Passing Efficiency Defense (127 ranked)	54	6		Northwestern	93.76 Fresno St.	106.81
Team Sacks (127 ranked)	5	3	4.00	Fresno St.	5.00 Fresno St.	5.00
Team Tackles for Loss (127 ranked)	6	2		Pittsburgh	10.5 Colorado St.	10.3
Time of Possession (127 ranked)	21	2		Wisconsin	40:15 Air Force	34:23
Total Defense (127 ranked)	26	4		Wisconsin	233.3 San Diego St.	269.8
Total Offense (127 ranked)	42	3		Kent St.	606.5 Fresno St.	467.2
Turnover Margin (127 ranked)	49	4		Wake Forest	2.14 Colorado St.	1.00
Turnovers Gained (126 ranked)	88	5		Syracuse	22 Hawaii	10
	1	1		UCF	22 San Diego St.	10
				001	22 3an Diego 3t.	10
Turnovers Lost (127 ranked)	20	4	5	4 teams tied	1 Colorado St.	2

2020 MOUNTENANT MAST CONTAINANCE STRANDINGS

Team (Coaches/AP)	MW	PF	PA	Hm	Rd	Neu	Pct	Overall	PF	PA	Hm	Rd	Neu	Pct	Streak
San José State (RV/RV)	4-0	117	61	3-0	1-0	0-0	1.000	4-0	117	61	3-0	1-0	0-0	1.000	Won 5
Boise State (RV/RV)	4-0	183	96	2-0	2-0	0-0	1.000	4-1	200	147	2-1	2-0	0-0	.800	Won 2
Nevada (RV/RV)	5-1	182	127	3-0	1-1	1-0	.833	5-1	182	127	3-0	1-1	1-0	.833	Lost 1
Fresno State	3-1	132	94	1-1	2-0	0-0	.750	3-1	132	94	1-1	2-0	0-0	.750	Won 3
San Diego State	3-2	144	77	2-1	1-1	0-0	.600	3-3	154	97	2-1	1-2	0-0	.500	Lost 2
Wyoming	2-2	134	92	1-0	1-2	0-0	.500	2-2	134	92	1-0	1-2	0-0	.500	Won 1
Hawai'i	3-3	146	178	2-1	1-2	0-0	.500	3-3	146	178	2-1	1-2	0-0	.500	Won 1
Air Force	1-2	64	66	1-1	0-1	0-0	.333	2-2	104	73	2-1	0-1	0-0	.500	Won 1
Colorado State	1-2	72	114	1-0	0-2	0-0	.333	1-2	72	114	1-0	0-2	0-0	.333	Lost 1
Utah State	1-4	86	176	1-2	0-2	0-0	.200	1-4	86	176	1-2	0-2	0-0	.200	Won 1
New Mexico	0-5	101	173	0-0	0-4	0-1	.000	0-5	101	173	0-0	0-4	0-1	.000	Lost 14
LINIV	0-5	83	190	0-3	0-2	0-0	000	0-5	83	190	0-3	0-2	0-0	000	Lost 5

Cowboys in the 2020 Mountain West and NCAA Statistical Rankings:Below are where the Wyoming Cowboys rank heading into New Mexico

All Purpose (200 ranked)	Xazavian Valladay	24	3	141 75	D'Wayne Eskridge, Western Mich.	255 00	Bonnie Rivers Fresno St	176.75
	Trey Smith	192		76.50				
Blocked Kicks (5 ranked)					4 players tied	3	Scott Matlock, Boise St. Avery Williams, Boise St.	2
Combined Kick Returns (200 ranked)	Dontae Crow	74	9	194	Jeremiah Haydel, Texas St.	687	Avery Williams, Boise St.	575
Completion Percentage (114 ranked)	Levi Williams	99	8	0.553	Justin Fields, Ohio St.	0.796	Carson Strong, Nevada	0.713
Completions Per Game (100 ranked)	Levi Williams	96	7	13.00	Kedon Slovis, Southern California	31.33	Carson Strong, Nevada	28.50
Field Goal Percentage (101 ranked)	John Hoyland	18	4	0.875	7 players tied	1.000	Cesar Silva, Fresno St. Matt Mercurio, San Jose St.	1.000
Field Goals Per Game (125 ranked)	John Hoyland	10	2	1.75	Alex Hale, Oklahoma St.	2.17	Brandon Talton, Nevada	2.00
Forced Fumbles (70 ranked)	Chad Muma	70	9	0.25	Evan Fields, Arizona St.	2.00	Nico Bolden, New Mexico	0.75
	Cameron Smith	70	9	0.25			David Perales, Fresno St.	0.75
Fumbles Recovered (62 ranked)	Jordan Bertagnole	62	4		Tavante Beckett, Marshall		Quentin Frazier, Hawaii	2
	Charles Hicks	62	4	1	Zach VanValkenburg, Iowa	4	David Perales, Fresno St.	2
	Chad Muma Cameron Smith	62 62	4	1			Michael Shawcroft, San Diego St.	. 2
Interceptions Per Game (106 ranked)	Charles Hicks	106	7		Shakur Brown, Michigan St.	1.0	Jerrick Reed II, New Mexico	0.6
interceptions Fer Game (106 fanked)	Braden Smith	106	7		Merlin Robertson, Arizona St.	1.0	T T	
Kickoff Return TDs (4 ranked)					Trestan Ebner, Baylor Avery Williams, Boise St. Chris Smith, Louisiana	2 2 2		2
Kickoff Returns (80 ranked)	Dontae Crow	54	8		De'Montre Tuggle, Ohio		Savon Scarver, Utah St.	31.4
Passes Defended (31 ranked)		34	J		4 players tied	_	Darren Hall, San Diego St.	1.2
Passing Efficiency (114 ranked)	Levi Williams	89	6		Kaleb Eleby, Western Mich.	_	Nick Starkel, San Jose St.	171.0
Passing TDs (111 ranked)		33			Kyle Trask, Florida		Carson Strong, Nevada	171.6
Passing Yards (130 ranked)	Levi Williams	105	5		Dillon Gabriel, UCF	_	Carson Strong, Nevada	1,973
Passing Yards (130 ranked)	Levi Williams	77	5		Dillon Gabriel, UCF	_	Carson Strong, Nevada	328.8
Passing Yards per Completion (114 ranked)	Levi Williams	15	1		Kaleb Eleby, Western Mich.	_	Levi Williams, Wyoming	14.60
Points Responsible For (196 ranked)	Levi Williams	192	9		Zach Wilson, BYU	_	Carson Strong, Nevada	96
Points Responsible For Per Game (200 ranked)		72	6		Kyle Trask, Florida	_	Carson Strong, Nevada	16.0
onts responsible for tel dame (200 fanked)	John Hoyland	106	9			25.5	Carson Strong, Nevada	10.0
Punt Return TDs (3 ranked)					Derius Davis, TCU		DJ Schramm, Boise St.	1
D D	D				Phillip Brooks, Kansas St.	_	Avery Williams, Boise St.	100
Punt Returns (43 ranked)	Dontae Crow	38	6		Phillip Brooks, Kansas St.	_	Avery Williams, Boise St.	13.3
Punting (86 ranked)	Nick Null	61	5	41.2	Michael Turk, Arizona St.		Tanner Kuljian, San Diego St.	47.3
Receiving TDs (194 ranked)					Jonathan Adams, Jr., Arkansas St. Jaelon Darden, North Texas DeVonta Smith, Alabama	12 12 12		9
Receiving Yards (199 ranked)					Elijah Moore, Ole Miss	1,193	Romeo Doubs, Nevada	788
Receiving Yards Per Game (200 ranked)	Ayden Eberhardt	142	14		Elijah Moore, Ole Miss	149.1	Romeo Doubs, Nevada	131.3
	Isaiah Neyor	172	18					
Receptions Per Game (197 ranked)	Ayden Eberhardt	182	19		Elijah Moore, Ole Miss	_	Khalil Shakir, Boise St.	7.6
Rush Yards Per Carry (160 ranked)	Xazavian Valladay	45	3		Jayden Daniels, Arizona St.	10.09	Toa Taua, Nevada	6.08
D TD . (140 1 1)	Trey Smith	50	4		N. C. Alexandre	47	D : D: E : O:	-
Rushing TDs (142 ranked)	Levi Williams Trey Smith	51 96	3 5		Najee Harris, Alabama	'/	Ronnie Rivers, Fresno St. Andrew Van Buren, Boise St.	7
	Xazavian Valladay	96	5				Third Wan Baren, Beloe Gu	'
Rushing Yards (200 ranked)	Xazavian Valladay Trey Smith	72 173	2	491 292	Sincere McCormick, UTSA	1,345	Greg Bell, San Diego St.	565
Rushing Yards Per Game (200 ranked)	Xazavian Valladay	9	1		Jaret Patterson, Buffalo	230.0	Xazavian Valladay, Wyoming	122.8
<u> </u>	Trey Smith	67	5	73.0			j. j	
Sacks (112 ranked)	Chad Muma	38	9		Zion Tupuola-Fetui, Washington	2.33	Cade Hall, San Jose St.	1.38
	Jordan Bertagnole	84	14					
	Charles Hicks Cameron Smith	112 112	18 18					
	Victor Jones	112	18					
Scoring (196 ranked)	John Hoyland	31	3		Jaret Patterson, Buffalo	24.0	Ronnie Rivers, Fresno St.	13.5
	Levi Williams	31	3	9.0				
	Trey Smith	145	17					
	Xazavian Valladay	145	17	6.0				
Solo Tackles (56 ranked)	Chad Muma	21	5		Evan Fields, Arizona St.		Kyle Harmon, San Jose St.	7.8
Tackles For Loss (57 ranked)	Chad Muma	24	5	1.5	Jermayne Lole, Arizona St.	2.5	Emmanuel Jones, Colorado St. Scott Patchan, Colorado St.	1.8
Total Interceptions (45 ranked)					Shakur Brown, Michigan St.	-	Jerrick Reed II, New Mexico	1.8
Total interceptions (40 falliked)					Brandon Joseph, Northwestern D'Jordan Strong, Coastal Carolina	5 5		3
Total Offense (200 ranked)	Levi Williams	69	5	210.0	Dillon Gabriel, UCF	387.9	Carson Strong, Nevada	315.2
	Xazavian Valladay	120	9					
	Trey Smith	190	18					
Total Points Scored (149 ranked)	John Hoyland Levi Williams	149 149	9		Javonte Williams, North Carolina	108	Brandon Talton, Nevada	56
Total Taaklaa (409 yanka-1)	-	149 7			Even Fielde Arizana Ct	170	Kula Harman Scr. I Ct	100
Total Tackles (498 ranked)	Chad Muma Esaias Gandy	260	2 21	12.0 6.2	Evan Fields, Arizona St.	17.0	Kyle Harmon, San Jose St.	13.0
	Charles Hicks	287	26					
	Cole Godbout	287	26	6.0				
1	Jordan Bertagnole	414	39					
Yards per Pass Attempt (114 ranked) Yards per Reception (200 ranked)	Levi Williams Ayden Eberhardt	36 106	5		Kaleb Eleby, Western Mich. Jaylen Hall, Western Mich.		Jake Haener, Fresno St. Romeo Doubs, Nevada	9.56





Box Score (Final) Wyoming Football Wyoming Cowboys vs Nevada (Oct 24, 2020 at Reno, NV)



Score by Quarters	1	2	3	4	ОТ	01	Total
Wyoming Cowboys	3	3	7	18	3	3	34
Nevada	7	7	14	3	6	6	37

Qtr	Time	Scoring play
1st	06:25	NEV - HORTON, Tory 26 yd pass from STRONG, Carson (TALTON, Brandon kick), 10-78 5:09
	02:38	WYO - HOYLAND, John 27 yd field goal, 5-16 1:23
2nd	14:57	WYO - HOYLAND, John 36 yd field goal, 5-51 1:44
	01:46	NEV - TURNER, Cole 50 yd pass from STRONG, Carson (TALTON, Brandon kick), 1-50 0:08
3rd		NEV - MORROW, Avery 18 yd run (TALTON, Brandon kick), 9-94 4:26
	03:47	NEV - TURNER, Cole 10 yd pass from STRONG, Carson (TALTON, Brandon kick), 10-66 5:05
		WYO - WILLIAMS, Levi 21 yd run (HOYLAND, John kick), 3-65 0:57
4th		WYO - GENTRY, Gunner 22 yd pass from WILLIAMS, Levi (HOYLAND, John kick), 8-65 3:32
	08:30	WYO - WILLIAMS, Levi 8 yd run (WELCH, Treyton pass from WILLIAMS, Levi), 6-59 2:56
	03:26	NEV - TALTON, Brandon 21 yd field goal, 4-5 1:44
	00:23	WYO - HOYLAND, John 42 yd field goal, 11-74 1:07
OT		WYO - HOYLAND, John 38 yd field goal, 4-4 0:00
	15:00	NEV - DOUBS, Romeo 9 yd pass from STRONG, Carson, 4-25 0:00

	WYO	NEV
FIRST DOWNS	19	25
RUSHES-YARDS (NET)	35-128	27-76
PASSING YDS (NET)	233	420
Passes Att-Comp-Int	32-17-1	52-39-0
TOTAL OFFENSE PLAYS-YARDS	67-361	79-496
Fumble Returns-Yards	0-0	0-0
Punt Returns-Yards	1-14	0-0
Kickoff Returns-Yards	2-36	6-116
Interception Returns-Yards	0-0	1-0
Punts (Number-Avg)	6-40.7	5-55.4
Fumbles-Lost	0-0	2-2
Penalties-Yards	2-6	12-101
Possession Time	25:02	34:58
Third-Down Conversions	3 of 16	5 of 13
Fourth-Down Conversions	1 of 1	0 of 1
Red-Zone Scores-Chances	3-3	4-5
Sacks By: Number-Yards	3-23	2-14

RUSHING: Wyoming Cowboys-VALLADAY, X. 22-87; WILLIAMS, Levi 10-40; SMITH, Trey 2-3; CHAMBERS, Sean 1-minus 2. Nevada-LEE, Devonte 18-65; MORROW, Avery 3-23; KING, AJ 2-13; STOVALL, M. 1-1; STRONG, Carson 3-minus 26.

PASSING: Wyoming Cowboys-WILLIAMS, Levi 16-31-1-227; CHAMBERS, Sean 1-1-0-6. Nevada-STRONG, Carson 39-52-0-420.

RECEIVING: Wyoming Cowboys-VALLADAY, X. 7-44; NEYOR, Isaiah 3-102; GENTRY, Gunner 2-28; WELCH, Treyton 1-24; EBERHARDT, A. 1-15; WEINMAN, Nate 1-12; SMITH, Trey 1-6; CROW, Dontae 1-2. Nevada-DOUBS, Romeo 12-117; TURNER, Cole 7-119; STOVALL, M. 5-64; LEE, Devonte 5-16; LOCKHART, J. 4-26; HORTON, Tory 2-40; COOKS, Elijah 2-24; IKAHIHIFO, H. 1-10; MORROW, Avery 1-4.

INTERCEPTIONS: Wyoming Cowboys-None. Nevada-ROBINS, Berdale 1-0

FUMBLES: Wyoming Cowboys-None. Nevada-LEE, Devonte 1-1; STRONG, Carson 1-1.

Wyoming Cowboys (0-1,0-1) vs. Nevada (1-0,1-0) Date: Oct 24, 2020 • Site: Reno, NV • Stadium: Mackay Stadium

Attendance: 250

Kickoff time: 4:05 pm • End of Game: 8:16 pm • Total elapsed time: 4:11 Officials: Referee: Timothy Davis; Umpire: Rico Orsot; Linesman: Eric Carmouche; Line Judge: Jacob W.; Back Judge: Brian Wirfel; Field Judge: Robert Lewis; Side Judge: Keith Claiborne; Center Judge: Bret Bascue; Temperature: 61 • Wind: • Weather: Clear skies

RECAP: Saturday's season opener for the Wyoming Cowboys was an emotional one. On the third play of the game, Wyoming starting quarterback and team captain Sean Chambers suffered an ankle injury that required him to be carted off the field. But after suffering that dramatic loss of their QB, the Cowboys showed incredible heart as they fought back from a 22-point deficit (28-6) with 3:47 remaining in the third quarter to force overtime before falling 37-34 in the first overtime to the Wolf Pack.

The Cowboy defense kept Wyoming in the game in the first half, forcing two Nevada turnovers and making a dramatic goal-line stand. At halftime, UW trailed by only eight points at 14-6. Nevada would come out in the third quarter and score touchdowns on back-to-back drives to take their largest lead at 28-6 late in the third. But from that point forward the Pokes took charge and fought back to tie the game 28-28 at the 8:30 mark of the fourth quarter. Nevada retook the lead at 31-28 with 3:26 remaining in the game, but the Cowboys would drive 74 yards in 11 plays on their final drive of the fourth quarter and true freshman place-kicker John Hoyland would make a 42-yard field goal with 23 seconds remaining in regulation to tie the game at 31-31 and force overtime.

In the first overtime, Wyoming could not convert a first down and Hoyland would come in to kick a 38-yard field goal, his fourth of the game, to give Wyoming its first lead of the game at 34-31. But Nevada quarterback Carson Strong would find wide receiver Romeo Doubs on a nine-yard touchdown pass to win the game 37-31.

After the game, Wyoming head coach Craig Bohl had this to say about the hard-fought game, including commenting about the difficult week faced by Nevada head coach Jay Norvell, whose father Merritt Norvell passed away earlier this week. "First of all I want to give credit to Nevada," said Bohl. "I know Coach (Jay) Norvell has gone through a lot this week. I knew his father. I'm sure his team rallied around Coach Norvell. I thought they (Nevada) played well.


"We got off to a slow start and there are certainly things we need to work on in all three phases of the game. The desire is there but the execution needs to improve. We have a lot to play for this year, and we play a good Hawai'i team in Laramie this next week.

"Football is a game of momentum. Our guys believed. They didn't panic. They played with poise, and the momentum started to swing our way. I can't say enough about our freshman kicker (John Hoyland). I thought he was unbelievable. There are a lot of good things, but there are things we have to work on."





Box Score (Final) Wyoming Football Hawal'l vs Wyoming Cowboys (Oct 30, 2020 at Laramie, Wyo.)



Hawai'i	0	7	0	0	7
Wyoming Cowboys	10	0	7	14	31
Qtr Time Scoring play	/				

1st	12:53	WYO - VALLADAY, X. 18 yd run (HOYLAND, John kick), 5-62 2:07
	09:55	WYO - HOYLAND, John 30 yd field goal, 6-12 2:19
2nd	01:04	UH - HUNTER, Dae Dae 3 yd run (SHIPLEY, M. kick), 6-80 2:35
3rd	04:22	WYO - SMITH, Trey 1 yd run (HOYLAND, John kick), 11-75 4:51
4th	08:19	WYO - VALLADAY, X. 6 yd run (HOYLAND, John kick), 4-17 1:48
	01:48	WYO - SMITH, Trey 2 yd run (HOYLAND, John kick), 8-38 4:38

	UH	WYO
FIRST DOWNS	12	24
RUSHES-YARDS (NET)	31-123	59-281
PASSING YDS (NET)	110	112
Passes Att-Comp-Int	26-11-1	18-9-0
TOTAL OFFENSE PLAYS-YARDS	57-233	77-393
Fumble Returns-Yards	0-0	0-0
Punt Returns-Yards	2-28	3-13
Kickoff Returns-Yards	3-58	2-43
Interception Returns-Yards	0-0	1-47
Punts (Number-Avg)	6-44.8	4-37.8
Fumbles-Lost	1-1	2-1
Penalties-Yards	7-60	5-47
Possession Time	21:45	38:15
Third-Down Conversions	4 of 13	8 of 15
Fourth-Down Conversions	0 of 1	1 of 1
Red-Zone Scores-Chances	1-1	5-7
Sacks By: Number-Yards	1-10	5-32

RUSHING: Hawai'i-RFFD, Miles 7-54; TURNER, Calvin 6-37; HUNTER, Dae Dae 8-22; STOVALL, M. 1-9; CORDEIRO, C. 9-1. Wyoming Cowboys-VALLADAY, X. 32-163; SMITH, Trey 20-89; WILLIAMS, Levi 7-29.

PASSING: Hawai'i-CORDEIRO, C. 11-26-1-110. Wyoming Cowboys-WILLIAMS, Levi 9-18-0-112.

RECEIVING: Hawai'i-SMART, Jared 4-32; TURNER, Calvin 2-24; STOVALL, M. 2-11: BOWENS, Zion 1-47: HUNTER, Dae Dae 1-4; REED, Miles 1-minus 8. Wyoming Cowboys-EBERHARDT, A. 3-26; VALLADAY, X. 2-32; WEINMAN, Nate 2-22; CROW, Dontae 1-25; CHRISTENSEN, P. 1-7.

INTERCEPTIONS: Hawai'i-None. Wyoming Cowboys-HICKS, Charles 1-47.

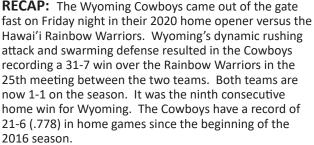
FUMBLES: Hawai'i-CORDEIRO, C. 1-1, Wyoming Cowboys-VALLADAY, X. 1-1; WILLIAMS, Levi 1-0,

Hawai'i (1-1.1-1) vs. Wyoming Cowboys (1-1.1-1)

Date: Oct 30, 2020 • Site: Laramie, Wyo. • Stadium: War Memorial Stadium

Attendance: 6232

Kickoff time: 8:00 pm • End of Game: 11:16 pm • Total elapsed time: 3:16 Officials: Referee: ChristianWatson; Umpire: John Schindler; Linesman: Jeff Hutcheon; Line judge: David Young: Back judge: Robert Lynn; Field judge: Brendon Barnes; Side judge: Danny Hoeft; Center judge: Abram Anaya; Temperature: 36 • Wind: NNE 7mph • Weather: Clear



Cowboy junior running back Xazavian Valladay notched his ninth career 100-yard rushing game and first of the 2020 season. He ended the game with 163 rushing yards on 32 carries. Valladay also caught two passes for 32 yards to end the night with 195 all-purpose yards. The other Cowboy running back who had an outstanding game was graduate transfer Trey Smith, who ran for 89 yards on 20 carries. Both Valladay and Smith each scored two rushing touchdowns.

As a team, the Cowboys ran for 281 yards and had 112 yards passing for 393 yards of total offense. Wyoming's defense held Hawai'i to 233 yards of total offense -- 123 rushing yards and 110 passing.

The defense also forced two turnovers on the night. Junior linebacker Chad Muma recovered a fumble that led to a Cowboy field goal, giving Wyoming a 10-0 lead in the first quarter. Sophomore linebacker Charles Hicks intercepted a pass in the fourth quarter and returned it 47 yards to set up a Wyoming touchdown that extended the Pokes' lead to 24-7.

A total of 6,232 fans attended Friday's game. Wyoming improved its record against Hawai'i to 15 wins and 10 losses. It was the 24th time that the two schools played for the Paniolo Trophy. UW holds the advantage in that portion of the series 15 to nine. The overall series dates back to 1978.

Following the game, Wyoming head coach Craig Bohl shared his thought on the game with media over a Zoom press conference.

"Trey (Smith) really ran hard tonight and made some excellent runs. X (Xazavian Valladay) has a unique ability to put his foot in the ground, be allusive and he has great balance," said Bohl. "To have a one-two punch like that really makes a big, big difference.

"This is one of our trademarks, if we can handle the line of scrimmage, run the football and play good defense that is a winning formula."

Asked what he saw from his team's pass defense on Friday vs. Hawai'i that was different from the defense's performance the week before against Nevada, Bohl responded, "I think we challenged the receivers more tonight. Last week, I thought we were a little bit passive. We were also able to eliminate a lot of their (Hawai'i's) primary runs and that allowed us to get into some different looks and pressure the quarterback. It was a combination of our coverage and our four-man rush."

Bohl was asked if the Charles Hicks' interception felt like a turning point in the game, Bohl said, "I felt like if we could score on that drive it would change the complexion of the game, and it certainly did."







Box Score (Final) Wyoming Football Wyoming Cowboys vs Colorado State (Nov 05, 2020 at Fort Collins, Colo.)



Score by Quarters	1	2	3	4	Total
Wyoming Cowboys	0	14	3	7	24
Colorado State	14	10	7	3	34

Qti	HILLE	3coi ing piay	
1st	12:03	CSU - CAMERON, M. 30 yd interception return (LISS, R. kick)	
	09:13	CSU - McBRIDE, Tr. 29 yd pass from O'BRIEN, P. (LISS, R. kick), 1-29 0:07	
2nd	11:58	CSU - LISS, R. 29 yd field goal, 10-61 3:40	
	08:57	WYO - SMITH, Trey 13 yd run (HOYLAND, John kick), 6-81 2:56	
	05:38	CSU - O'BRIEN, P. 1 yd run (LISS, R. kick), 9-75 3:19	
	02:34	WYO - VALLADAY, X. 2 yd run (HOYLAND, John kick), 6-75 3:04	
3rd	04:24	WYO - HOYLAND, John 25 yd field goal, 11-80 6:02	
	03:18	CSU - McBRIDE, Tr. 38 yd pass from O'BRIEN, P. (LISS, R. kick), 4-53 0:59	
4th	08:18	WYO - WILLIAMS, Levi 3 yd run (HOYLAND, John kick), 8-56 3:22	
	02:46	CSU - LISS, R. 48 yd field goal, 11-46 5:32	

	WYO	CSU
FIRST DOWNS	23	18
RUSHES-YARDS (NET)	48-144	37-87
PASSING YDS (NET)	321	255
Passes Att-Comp-Int	32-19-1	26-18-0
TOTAL OFFENSE PLAYS-YARDS	80-465	63-342
Fumble Returns-Yards	0-0	1-6
Punt Returns-Yards	3-9	2-11
Kickoff Returns-Yards	3-44	2-65
Interception Returns-Yards	0-0	1-30
Punts (Number-Avg)	4-46.0	5-46.0
Fumbles-Lost	2-2	0-0
Penalties-Yards	8-83	6-45
Possession Time	33:33	26:27
Third-Down Conversions	4 of 15	4 of 13
Fourth-Down Conversions	1 of 4	0 of 1
Red-Zone Scores-Chances	4-4	2-3
Sacks By: Number-Yards	3-14	6-41

RUSHING: Wyoming Cowboys-VALLADAY, X. 28-147; SMITH, Trey 7-36; TEAM 1-minus 8; WILLIAMS, Levi 12-minus 31. Colorado State-VIVENS, A. 14-62; McELROY, M. 16-20; O'BRIEN, P. 6-3; WRIGHT, D. 1-2.

PASSING: Wyoming Cowboys-WILLIAMS, Levi 19-31-1-321; TEAM 0-1-0-0. Colorado State-O'BRIEN, P. 18-26-0-255.

RECEIVING: Wyoming Cowboys-EBERHARDT, A. 7-132; NEYOR, Isaiah 3-77; WELCH, Treyton 2-55; CROW, Dontae 2-23; VALLADAY, X. 2-0; WEINMAN, Nate 1-15; MARCOTTE, J. 1-12; JENNINGS, Devin 1-7. Colorado State-WRIGHT, D. 10-146; McBRIDE, Tr. 5-90; SCOTT, E.J. 1-8; McCULLOUCH, T. 1-8; CRAIG-MYERS, N. 1-3.

INTERCEPTIONS: Wyoming Cowboys-None. Colorado State-CAMERON, M. 1-30.

FUMBLES: Wyoming Cowboys-WILLIAMS, Levi 1-1; TEAM 1-1. Colorado State-None.

Wyoming Cowboys (1-2,1-2) vs. Colorado State (1-1,1-1) Date: Nov 05, 2020 • Site: Fort Collins, Colo. • Stadium: Canvas Stadium Attendance:

Kickoff time: 7:05 pm • End of Game: 10:32 • Total elapsed time: 3:27 Officials: Referee: Stephen Baron; Umpire: Rod TUcker; Linesman: Matt Burks; Line judge: John Kilmer; Back judge: David Baldwin; Field judge: John Wisnewski; Side judge: Joseph Martinez; Center judge: Chris Booker; Temperature: • Wind: • Weather:

RECAP: The Wyoming Cowboys came into Thursday night's 112th Edition of the "Border War" looking for their fifth consecutive victory in the series. But a pair of first-quarter turnovers that were converted into 14 points by Colorado State was a deficit that UW could never overcome on way to a 34-24 loss to the Rams in Fort Collins.

There were many outstanding individual performances on the night for the Cowboys, unfortunately they weren't enough to balance out not only the turnovers but also an uncharacteristic eight penalties for 83 yards by Wyoming -- several of them coming at critical times to stop drives. Wyoming entered the game ranked No. 4 in the nation in fewest penalty yards per game at 26.5 yards per game the first two weeks of the season, but had 83 yards in penalties on Thursday night.

Cowboy head coach Craig Bohl acknowledged that the early turnovers and penalties had a big impact on the game, while also giving credit to the way CSU played.

"Colorado State came out with a hard edge and they executed well," said Bohl. "I think we did some things that were uncharacteristic of us. Typically, we've been ahead on the turnover margin and that didn't occur tonight. And I thought we had way more penalties than we normally do.

"When you play a rivalry game you need to be on point and we weren't. We are going to have to take a hard look at our preparation. We have to take ownership of our performance and have some hard conversations about where we're at and how we respond."


Asked how difficult it was to face the early deficit the Cowboys found themselves in, Bohl said, "I was concerned during that early part of the game that the deficit could grow to where it would have been insurmountable, but I thought our guys rallied and kept us in the game. But it seemed like everytime we rallied back they (CSU) answered."

Wyoming junior running back Xazavian Valladay recorded his second consecutive 100-yard rushing game of the season and 10th of his career, rushing for 147 yards on the night. He also surpassed the 2,000-yard career rushing plateau, becoming only the 12th Cowboy in history to accomplish that feat. He now has 2,071 career rushing yards to rank 12th in school history.

Redshirt freshman quarterback Levi Williams also had a career best day passing, completing 19 of 31 passes (.612) for 321 yards. It was his first 300-yard passing game, but Williams was involved in both first quarter turnovers -- one an interception that CSU returned for a pick six and the other a fumble that later led to a touchdown.

Senior wide receiver Ayden Eberhardt was the other Cowboy who had a career best night. Eberhardt caught a career high seven passes for a career best 132 yards. It was the first 100-yard receiving game of Eberhardt's career.

Defensively, Wyoming junior middle linebacker Chad Muma led all defenders in the game with a career high 17 tackles, including 1.5 tackles for loss. Senior safety Esaias Gandy recorded nine tackles, including 1.0 sack and 2.5 tackles for loss, which were career highs.





Box Score (Final) Wyoming Football Wyoming Cowboys vs UNLV (Nov 27, 2020 at Las Vegas, NV)



Score by Quarters	1	2	3	4	Total
Wyoming Cowboys	10	7	21	7	45
UNLV	0	7	0	7	14

Qtr	Time	Scoring play
1st	14:02	WYO - VALLADAY, X. 78 yd run (HOYLAND, John kick), 2-75 0:58
	06:52	WYO - HOYLAND, John 36 yd field goal, 14-54 5:51
2nd	08:00	WYO - WILLIAMS, Levi 15 yd run (HOYLAND, John kick), 9-75 4:15
	00:05	UNLV - GILLIAM, Max 2 yd run (GUTIERREZ, D. kick), 10-98 2:52
3rd	08:27	WYO - WILLIAMS, Levi 1 yd run (HOYLAND, John kick), 9-47 4:43
	05:27	WYO - WILLIAMS, Levi 1 yd run (HOYLAND, John kick), 5-31 2:04
	01:19	WYO - SMITH, Trey 28 yd run (HOYLAND, John kick), 5-56 2:14
4th	07:37	WYO - BRENTON, Brett 19 yd run (HOYLAND, John kick), 8-79 3:55
	04:20	UNLV - BRUMFIELD, Doug 8 yd run (GUTIERREZ, D. kick), 9-75 3:17

	WYO	UNLV
FIRST DOWNS	24	19
RUSHES-YARDS (NET)	57-399	35-132
PASSING YDS (NET)	99	158
Passes Att-Comp-Int	14-8-0	27-15-1
TOTAL OFFENSE PLAYS-YARDS	71-498	62-290
Fumble Returns-Yards	0-0	0-0
Punt Returns-Yards	2-2	1-7
Kickoff Returns-Yards	3-41	2-32
Interception Returns-Yards	1-12	0-0
Punts (Number-Avg)	3-40.7	6-39.0
Fumbles-Lost	0-0	1-1
Penalties-Yards	6-45	3-20
Possession Time	35:26	24:34
Third-Down Conversions	9 of 15	4 of 11
Fourth-Down Conversions	1 of 1	0 of 1
Red-Zone Scores-Chances	5-5	2-2
Sacks By: Number-Yards	5-29	1-1

RUSHING: Wyoming Cowboys-SMITH, Trey 24-164; VALLADAY, X. 6-94; MCNEELY, D. 13-54; WILLIAMS, Levi 8-43; BRENTON, Brett 3-41; JENNINGS, Devin 1-4; TEAM 2-minus 1. UNLV-GILLIAM, Max 12-63; BRUMFIELD, Doug 8-24; WILLIAMS, C. 9-24; REESE, Courtney 2-16; MAGYAR, Chad 2-9; COLLINS, Tyleek 2-minus 4

PASSING: Wyoming Cowboys-WILLIAMS, Levi 8-14-0-99. UNLV-GILLIAM,Max 11-19-1-65; BRUMFIELD,Doug 4-8-0-93.

RECEIVING: Wyoming Cowboys-EBERHARDT, A. 3-42; CHRISTENSEN, P. 1-21; NEYOR, Isaiah 1-15; CROW, Dontae 1-13; SMITH, Trey 1-8; VALLADAY, X. 1-0. UNLV-WILLIAMS, Kyle 4-71; COLLINS, Tyleek 3-34; REESE, Courtney 3-29; FAUOLO SR., G. 2-12; WILLIAMS, C. 2-minus 2; GRIFFIN, Zyell 1-14.

INTERCEPTIONS: Wyoming Cowboys-SMITH, Braden 1-12. UNLV-None.

FUMBLES: Wyoming Cowboys-None. UNLV-GILLIAM, Max 1-1.

Wyoming Cowboys (2-2,2-2) vs. UNLV (0-5,0-5) Date: Nov 27, 2020 • Site: Las Vegas, NV • Stadium: Allegiant Stadium Attendance:

Kickoff time: 1:05pm • End of Game: 4:21 pm • Total elapsed time: 3:16 Officials: Referee: T. Salaam; Umpire: William Bishop; Linesman: Mike Moeller; Line judge: Kelly Deterding; Back judge: Chris Alston; Field judge: Robert Asel; Side judge: Lo van Pham; Center judge: Daniel Scanlan;

RECAP: The Cowboys (2-2 over, 2-2 MW) rushed for 399 yards in a 45-14 road win over UNLV (0-5 overall, 0-5 MW) on Friday afternoon in Allegiant Stadium in Las Vegas. It was the most rushing yards in a game since rushing for 424 yards against San Jose State on Nov. 3, 2018. Wyoming scored six touchdowns on the ground in the contest.

"We talked at halftime about our execution and UNLV good players and we had to make them work hard," UW head coach Craig Bohl. "We reestablished the momentum on the fourth down play and went down and scored and that got thing rolling for us. Our point of attack on the defensive and offensive line were well up to par."

Senior Trey Smith rushed for a career-high 156 yards with one touchdown. He recorded 6.8 yards per carry for the game with a long of 28 yards. Junior Xazavian Valladay added 94 yards and a touchdown from 78 yards a career high. He left the game in the first quarter.

"Our offensive line did a great job of opening up holes," Bohl said. "Trey (Smith) kept his feet moving and made some great runs, it was very heartwarming to see him out there and execute at such a high level."

Freshman quarterback Levi Williams had three rushing touchdowns for the most in a game by a Cowboy since Brian Hill had three against New Mexico on Nov. 26, 2016. He rushed for 44 yards and passed for 99 yards. The Wyoming offense averaged seven yards per play and held onto the ball for over 35 minutes. Wyoming finished the game with 498 yards of total offense for a seasonhigh.

The Pokes defense was stingy all night allowing only 290 yards. Wyoming recorded two turnovers and turned those into points. Wyoming recorded five sacks in the contest. Junior linebacker Chad Muma had three sacks in the game for the most in a contest since Carl Granderson had three against Boise State in 2017. Senior defensive end Garrett Crall made his return and added and sack and two tackles for loss.

"To have two veterans back out there in Garrett Crall and Logan Harris it adds stability and leadership," Bohl said. "Their presence sent steadiness to some of our younger players."

"We knew that UNLV had some weakness and the blitzes our coaches dialed up really allowed Chad (Muma) to make plays. "It is encouraging to see the development from our coaches with our defensive line."

A PAGE 36



Wyoming Football Wyoming Cowboys Individual Season/Career Statistics (as of Nov 30, 2020) All games



	SEASON		CARE	ER	
Rushing VALLADAY, X. SMITH, Trey WILLIAMS, Levi MCNEELY, D. BRENTON, Brett JENNINGS, Devin CHAMBERS, Sean TEAM Total Opponents	4 88 515 24 49 4 53 295 3 29 4 37 156 75 8 3 13 59 5 5 3 3 41 0 4 4 1 4 0 1 1 0 2 2 3 0 9 4 199 1070 118 95	02 5.5 4 28 73.0 31 2.2 6 21 20.2 54 4.2 0 14 18.0 41 13.7 1 19 13.7 4 4.0 0 4 1.0 -2 -2.0 0 -2.0 -9 -3.0 0 -4.5	14 33 21	6 64 2152 31 12 519 50 98 262 59 5 54 7 4 213 4 0 4	avg td lg avg/g 5.3 13 78 76.9 5.4 7 80 64.9 3.4 8 38 37.4 4.2 0 14 18.0 6.5 1 41 15.2 4.0 0 4 1.0 6.0 12 75 68.8
Passing WILLIAMS, Levi	gp effic comp-att-int 4 122.40 52-94-2	pct yds td lg avg/g 55.3 759 1 56 189.8		mp-att-int pct 71-133-4 53.4	yds td lg avg/g
CHAMBERS, Sean	1 150.40 1-1-0 1	00.0 6 0 6 6.0		68-147-3 46.3	1187 10 56 91.3
TEAM	2 0.00 0-1-0 4 121.42 53-96-2	0.0 0 0 0 0.0 55.2 765 1 56 191.2			
Total Opponents		63.4 943 6 50 235.8			
• •					
Receiving EBERHARDT, A.	<u> </u>	<u>td lg avg/g</u> 0 56 53.8	gp no. yo 34 27 42		lg avg/g 56 12.6
VALLADAY, X.		0 26 19.0	28 27 32		63 11.5
NEYOR, Isaiah	4 7 194 27.7	0 45 48.5	5 7 19	94 27.7 0	45 38.8
CROW, Dontae		0 25 15.8	30 11 13		34 4.6
WEINMAN, Nate		0 15 12.2		19 12.2 0	15 2.3
WELCH, Treyton CHRISTENSEN, P.		0 30 19.8 0 21 7.0		79 26.3 0 28 14.0 0	30 7.2 21 7.0
GENTRY, Gunner		1 22 14.0	25 8 15		45 6.3
SMITH, Trey		0 8 3.5		4 7.0 0	8 1.8
MARCOTTÉ, J.		0 12 3.0	15 10 13		25 9.3
JENNINGS, Devin	4 1 7 7.0	0 7 1.8	4 1	7 7.0 0	7 1.8
Total Opponents	4 53 765 14.4 4 83 943 11.4	1 56 191.2 6 50 235.8			
Орронена	4 00 740 11.4	0 00 200.0			
Total Offense		otal avg/g	g plays rush	pass total	avg/g
WILLIAMS, Levi		340 210.0	7 210 262	1102 1364	194.9
VALLADAY, X. SMITH, Trey		491 122.8 292 73.0	28 406 2152 8 97 519	0 2152 0 519	76.9 64.9
MCNEELY, D.	3 13 54 0	54 18.0	3 13 54	0 54	18.0
BRENTON, Brett	3 3 41 0	41 13.7	14 33 213	0 213	15.2
JENNINGS, Devin	4 1 4 0	4 1.0	4 1 4	0 4	1.0
CHAMBERS, Sean	1 2 -2 6	4 4.0	13 297 894	1187 2081	160.1
TEAM Total	2 4 -9 0 4 295 952 765 17	<u>-9 -4.5</u> 717 429.2			
Opponents		361 340.2			
орронение					
Cooring	PAT	roy nood dun oof nto	ناماد الماد	PAT	dun oof nto
Scoring HOYLAND, John	td fg kick rush - 7-8 15-15 -	rcv pass dxp saf pts	td fg kick - 7-8 15-15	rush rcv pass	<u>dxp saf pts</u> 36
WILLIAMS, Levi	6	- 1-1 36	8	1-1	48
VALLADAY, X.	4	24	15		90
SMITH, Trey	4	24	7		42
GENTRY, Gunner BRENTON, Brett	1 -	6 6	1		6 6
WELCH, Treyton		1 2		- 1 -	0
Total	16 7-8 15-15 -	1 1-1 134		•	_
Opponents	12 3-5 11-11 -	92			
Punt Returns CROW, Dontae EBERHARDT, A. Total Opponents	no. yds avg td lg 8 35 4.4 0 14 1 3 3.0 0 3 9 38 4.2 0 14 5 46 9.2 0 27		no. yds avg 9 43 4.8 1 3 3.0	td lg 0 14 0 3	



GOWYO.COM

Wyoming Football Wyoming Cowboys Individual Season/Career Statistics (as of Nov 30, 2020) All games



			SEA	SON								CAREI	ΕR					
Kick Returns		no.	yds	avg	td lo				n	,	yds	avg	td	lg				
CROW, Dontae		8	159		0 32					8	159	19.9	0	32				
MOORE, Jahmari		1		1.0	0 1					1	1	1.0	0	1				
BURROUGHS, Jeff	f	1	4	4.0	0 4					i	4	4.0	0	4				
Total		10	164		0 32	<u>'</u>				'	-	4.0	U	-				
Opponents		13		20.8	0 41													
Interceptions SMITH, Braden		<u>no.</u> 1	<u>yds</u> 12	avg 12.0	td lo				n). 2	<u>yds</u> 39	avg 19.5	td	<u>lg</u> 27				
		•								2 1			-	47				
HICKS, Charles		<u>1</u>	59	47.0 29.5	0 47					I	47	47.0	0	4 /				
Total Opponents		2		15.0	1 30													
•									_	_	uda	a	i.i	la.				
Fumble Returns Total		no.	yds 0	avg 0.0	td l g				n	<u>).</u>	yds	avg	td	lg				
Opponents		1	6	6.0	0 6													
All Purpose	g	rush	rcv	pr	kr	ir	total	avg/g		g	rush 2152	rcv		or O	kr	ir	total	avg/g
VALLADAY, X.	4	491	76	0	0	0	567	141.8		8		322		0	13	0	2487	88.8
SMITH, Trey	4	292	14	0	150	0	306	76.5		8	519	14		0	150	0	533	66.6
CROW, Dontae	4	0	63	35	159	0	257	64.2		0	11	138		3	159	0	351	11.7
EBERHARDT, A.		0	215	3	0	0	218	54.5		4	1	429		3	0	0	433	12.7
NEYOR, Isaiah	4	0	194	0	0	0	194	48.5		5 7	0 262	194 0		0	0	0	194 262	38.8
WILLIAMS, Levi WELCH, Treyton	4	81 0	0 79	0	0	0	81 79	20.2 19.8		1	262	79		0	0	0	202 79	37.4 7.2
MCNEELY, D.	3	54	0	0	0	0	54	18.0		3	54	0		0	0	0	54	18.0
WEINMAN, Nate	4	0	49	0	0	0	49	12.2		1	0	49		0	0	0	49	2.3
HICKS, Charles	4	0	0	0	0	47	47	11.8		6	0	0		0	0	47	47	2.9
BRENTON, Brett	3	41	0	0	0	0	41	13.7		4	213	16		0	0	0	229	16.4
GENTRY, Gunne	2	0	28	0	0	0	28	14.0		5	0	158		0	0	0	158	6.3
CHRISTENSEN,	4	0	28	0	0	0	28	7.0		4	0	28		0	0	0	28	7.0
MARCOTTE, J.	4	0	12	0	0	0	12	3.0		5	0	139		0	0	0	139	9.3
SMITH, Braden	4	0	0	0	0	12	12	3.0		0	0	0		0	0	39	39	1.0
JENNINGS, Devi	4	4	7	0	0	0	11	2.8		4	4	7		0	0	0	11	2.8
BURROUGHS, J	4	0	0	0	4	0	4	1.0	1	0	0	0		0	4	0	4	0.4
MOORE, Jahmar	4	0	0	0	1	0	1	0.2	2	5	0	0		0	1	0	1	0.0
CHAMBERS, Se	1	-2	0	0	0	0	-2	-2.0	1	3	894	0		0	0	0	894	68.8
TEAM	2	-9	0	0	0	0	-9	-4.5										
Total	4	952	765	38	164	59	1978	494.5										
Opponents	4	418	943	46	271	30	1708	427.0										
Fleld Goals		at	t good	d lor	ig blkd	i			а	tt	good	long	blk	d				
HOYLAND, John		{	3	7 4	2 ()				8	7	42		0				
Total					2 (
Opponents		į	5 3	3 4	8 ()												
Punting				no.	yds a	vg Ig	blk		n	٥.	yds	avg	lg bi	k				
NULL, Nick				17	701 41				1	7	701			0				
Total					701 41													
Opponents				22	1010 45	.9 76	0											
Kickoffs		no.	yds a	vg tb	ob					o	yds	avg	tb o	<u>b</u>				
NULL, Nick			632 62						2	6	1632	62.8	1	1				
Total			632 62															
Opponents		18 1	084 60).2 7	1													



Wyoming Football Wyoming Cowboys Individual Season/Career Statistics (as of Nov 30, 2020) All games



SEASON CAREER

## [Defensive Leaders	gp	ua	2	total	+fl	sack	int p	hu	fr	ff	hlk	gp	ua	а	total	tfl	sack	int r	hu	fr	ff blk
	MUMA, Chad	<u> 9</u> 2	23	26	49	6.0	3.0	шц	1	"	"	DIK	29	52	50	102	9.0	4.0	шц	2	"	1
	GANDY, Esaias	4	14	12	26	3.5	1.0	•				•	40	34	28	62	5.5	1.0	•	2	2	1
	HICKS, Charles	4	7	17	24	3.0	2.0	1	•	1	·		16	10	18	28	3.0	2.0	1	_	1	•
	BERTAGNOLE, J	4	6	15	21	4.5	2.5			1			4	6	15	21	4.5	2.5		·	1	
	GIBBS, Easton	4	8	11	19	0.5							5	8	11	19	0.5					
	GODBOUT, Cole	3	9	9	18	3.0	1.0		1				16	29	23	52	9.0	3.0		2		
21 (COLDON, C.J.	4	13	4	17	0.5			3				10	30	10	40	1.5			6	1	
44 J	IONES, Victor	3	4	9	13	3.0	1.5		1				24	19	29	48	6.0	3.0		1		
26 S	SMITH, Braden	4	9	4	13	2.0	1.0	1					40	22	12	34	2.0	1.0	2	1	1	1 .
20 F	HEARN, Azizi	4	8	4	12	0.0			3				17	34	15	49	1.0			7		
8S S	SMITH, Cameron	4	4	4	8	3.0	2.0			1	1		4	4	4	8	3.0	2.0			1	1 .
6D (GLINTON, K.	4	3	4	7	0.5			1				4	3	4	7	0.5			1		
14 V	VILLIAMS, Miles	4	5	2	7	0.0							22	8	5	13	0.0					
	BLANKENBAKER,K.	3	6	1	7	0.0			2				28	66	27	93	0.5			15		1 .
	PATE, Jaylen	4	1	4	5	1.0	1.0						4	1	4	5	1.0	1.0				
	CRALL, Garrett	1	4	1	5	2.0	1.0		1				39	64	67	131	20.0	12.5		6	3	2 .
	MURRAY, C.	3	3	1	4	0.0							3	3	1	4	0.0					
	HOLT, Ravontae	2	1	3	4	0.5							23	13	31	44	3.0	1.0			1	1 .
	MCNEELY, D.	3	2	1	3	0.0							3	2	1	3	0.0					
	SUIAUNOA, Shae	4	1	1	2	0.0							4	1	1	2	0.0					
	ROBINSON, Caleb	1	1	1	2	0.5							1	1	1	2	0.5					
	CHRISTENSEN, P.	4	1	1	2	0.0							4	1	1	2	0.0					
	HARRIS, D.	3	1	1	2	0.0							3	1	1	2	0.0					
	MEYER, Gavin	1	1	1	2	0.0			•		•	•	I	1	1	2	0.0		•	•		
	EKELER, Wyatt	2	1		1	0.0							2			1	0.0				•	
	BRENTON, Brett	3	1		1	0.0			•				14	1		1	0.0					
	KUTTERER, B.	2		1	1	0.0							10		1	 	0.0				•	
	CARTER, Xavier	1	1		1	0.0	•	•	•	•	•	•	1	1		1	0.0		•	٠		
	EBERHARDT, A.	4	1		1	0.0							34	9 1	4	13	0.0				•	1 .
	NEYOR, Isaiah	4	1		1	0.0	•	•	•	•	•	•	5	I		1	0.0		•	•	•	
	DAVIS, Jason HARRINGTON, B.	4	1	1	1	0.0							6 5	1	2	2	0.0		•		•	
		3 1	ı	i 1	1	0.0		•	٠	•		•) 1	ı	1	1	0.0		•		٠	
	WHITE, Issac	3	1	- 1	1	0.0				•			3	1	- 1	1	0.0				•	
	STONE, Cameron FEAM	2	ı		ı	0.0		•	٠	•	•	•	3	ı		ı	0.0			•		•
	Total	4	142	140	282	34	16	2	13	4	2											
	Opponents	4	165	168	333	29	10	2	7	3	4											

Game-by-Game Rushing

2020 GBG Rushing (Att-Yds-TD)

	Iotai	Nevada	Hawaii	CSU	UNLV	UNIVI	RZO
VALLADAY, X. RB	88-491/4	22-87/0	32-163/2	28-147/1	6-94/1		
SMITH, Trey RB	53-292/4	2-3/0	20-89/2	7-36/1	24-164/1		
WILLIAMS, Levi QB	37-81/6	10-40/2	7-29/0	1231/1	8-43/3		
MCNEELY, D. RB	13-54/0	DNP	-	-	13-54/0		
BRENTON, Brett RB	3-41/1	-	DNP	-	3-41/1		
JENNINGS, Devin WR	1-4/0	-	-	-	1-4/0		
CHAMBERS, Sean QB	12/0	12/0	DNP	DNP	DNP		
TEAM	39/0	DNP	DNP	18/0	21/0		

2019 GBG Rushing (Att-Yds-TD)

	Total	MIZZOU	TXST	ldaho	Tulsa	UNLV	SDSU	UNM	Nevada	BSU	USU	CSU	AFA	GSU
VALLADAY, X.	247-1265/6	15-118/1	10-31/0	DNP	5-18/0	13-58/2	16-73/0	33-127/1	26-206/0	37-124/1	25-114/0	27-154/0	14-38/0	26-204/1
CHAMBERS, Sean	90-567/10	12-120/1	8-50/1	11-26/0	11-83/2	12-102/2	13-49/2	18-117/1	5-20/1	DNP	DNP	DNP	DNP	DNP
SWEN, Titus	67-349/1	8-45/0	12-57/0	14-52/0	9-24/0	14-136/1	10-35/0	DNP	DNP	DNP	DNP	DNP		
SMITH, Trey	44-227/3	6-16/1	16-54/0	17-152/2	5-5/0	DNP	DNP	DNP	DNP	DNP	DNP	DNP	DNP	DNP
WILLIAMS, Levi	40-181/2	DNP	DNP	DNP	DNP	DNP	DNP	DNP	DNP	DNP	DNP	13-49/1	15-79/0	12-53/1
BRENTON, Brett	29-172/0	DNP	DNP	DNP	3-9/0	7-82/0	-	2-5/0	6-16/0	-	4-22/0	1-8/0	- 6-30/0	
BURROUGHS, J.	8-15/0	-	-	-	-	-	-	1-1/0	1-0/0	-	1-1/0	-	3-8/0	2-5/0
ANDREWS JR., A.	1-1/0	DNP	DNP	DNP	DNP	DNP	DNP	DNP	1-1/0	DNP	DNP	DNP	DNP	DNP
TEAM	1019/0	12/0	-	36/0	-	24/0	DNP	DNP	11/0	-	12/0	12/0	-	12/0

2018 GBG Rushing (Att-Yds-TD)

	<u>Total</u>	NMSU	WSU	Mizzou	Woff	BSU	Hawai'i	FSU	USU	CSU	SJSU	AFA	UNM
VALLADAY, X.	71-396/3	17-61/0	4-15/0	5-35/0	15-57/0	-	1-3/0	-	1-2/0	-	2-8/0	4-23/1	22-192/2
CHAMBERS, Sean	59-329/2	DNP	DNP	DNP	DNP	DNP	DNP	DNP	19-100/0	22-101/1	17-129/1	11/0	DNP
EBERHARDT, A.	1-1/0	-	-	-	-	-	-	-	-	-	-	-	1-1/0
BRENTON, Brett	1-0/0	DNP	DNP	DNP	DNP	DNP	DNP	DNP	DNP	DNP	DNP	DNP	1-0/0

Game-by-Game Receiving

2020 Receiving GBG (Att-Yds-TD)

	Total	Nevada	Hawaii	CSU	UNLV	UNM	BSU
EBERHARDT, A. WR	14-215/0	1-15/0	3-26/0	7-132/0	3-42/0		
NEYOR, Isaiah WR	7-194/0	3-102/0	-	3-77/0	1-15/0		
WELCH, Treyton TE	3-79/0	1-24/0	-	2-55/0	DNP		
VALLADAY, X. RB	12-76/0	7-44/0	2-32/0	2-0/0	1-0/0		
CROW, Dontae WR	5-63/0	1-2/0	1-25/0	2-23/0	1-13/0		
WEINMAN, Nate TE	4-49/0	1-12/0	2-22/0	1-15/0	DNP		
GENTRY, Gunner WR	2-28/1	2-28/1	-	DNP	DNP		
SMITH, Trey RB	2-14/0	1-6/0	-	-	1-8/0		
MARCOTTE, J. TE	1-12/0	-	-	1-12/0	DNP		
CHRISTENSEN, P. TE	2-28/0	-	1-7/0	-	1-21/0		
JENNINGS, Devin WR	1-7/0	-	-	1-7/0	-		

2019 Receiving GBG (Att-Yds-TD)

	<u>Total</u>	Mizzou	TXST	Idaho	Tulsa	UNLV	SDSU	UNM	Nevada	BSU	USU	CSU	AFA	GSU
VALLADAY, X.	11-211/2	-	-	DNP	-	-	-	1-25/0	2-74/1	2-21/0	3-0/0	-	-	3-91/1
EBERHARDT, A.	8-168/2	1-11/0	1-7/0	-	1-53/1	-	-	-	-	1-12/0	1-14/0	1-14/0	1-6/0	1-51/1
GENTRY, Gunner	6-130/0	-	1-44/0	-	1-13/0	-	1-45/0	-	-	1-14/0	2-14/0	-	-	-
MARCOTTE, J.	9-127/2	1-13/0	1-22/0	1-23/0	-	1-20/1	-	1-6/0	1-25/1	1-6/0	2-12/0	DNP	DNP	DNP
CROW, Dontae	5-70/0	1-11/0	-	11/0	1-34/0	-	DNP	1-11/0	-	-	-	-	-	1-15/0
BRENTON, Brett	2-16/0	DNP	DNP	DNP	-	-	-	-	-	-	1-5/0	-	1-11/0	-

2018 Receiving GBG (Att-Yds-TD)

	Total	NMSU	WSU	Mizzou	Wott	BSU	Hawai'i	FSU	USU	CSU	SJSU	AFA	UNM
EBERHARDT, A.	5-46/0	-	-	-	1-2/0	-	-	1-5/0	1-9/0	-	-	2-30/0	-
VALLADAY, X.	4-35/0	-	-	-	3-23/0	-	-	-	-	-	-	1-12/0	-

2017 Receiving GBG (Att-Yds-TD)

	Total	lowa	GWU	Oregon	Hawai'i	TXST	USU	BSU	UNM	CSU	AFA	FSU	SJSU	CMU
EBERHARDT, A.	5-46/0	-	-	-	1-2/0	-	-	1-5/0	1-9/0	-	-	2-30/0		

Game-by-Game Passing

2020										
#12 Sean Chambers	Att	Comp	Int	Pct	Yards	TD	Long	Sack	Yds	Effic
Nevada	1	1	0	100.0	6	0	6	0	0	150.4
TOTALS	1	1	0	100.0	6	0	6	0	0	150.4
2019										
#12 Sean Chambers	Att	Comp	Int	Pct	Yards	TD	Long	Sack	Yds	Effic
Missouri	16	6	0	37.5	92	0	26	0	0	85.8
Texas State	18	8	1	44.4	103	0	44	1	1	81.4
Idaho	12	4	0	33.3	50	0	23	1	8	68.3
Tulsa	25	9	0	36.0	193	1	53	1	5	114.0
UNLV	12	5	0	41.7	124	2	56	0	0	183.5
San Diego State	14	5	1	35.7	109	1	45	1	3	110.4
New Mexico	15	9	0	60.0	86	1	25	3	24	130.2
Nevada	9	6	1	66.7	158	2	53	0	0	265.2
TOTALS	121	52	3	43.0	915	7	56	7	41	120.6
2018										
#12 Sean Chambers	Att	Comp	Int	Pct	Yards	TD	Long	Sack	Yds	Effic
Utah State	5	3	0	60.0	62	0	47	0	0	164.2
Colorado State	10	7	0	70.0	116	2	43	0	0	233.4
San Jose State	8	4	0	50.0	51	1	20	0	0	144.8
Air Force	2	1	0	50.0	37	0	37	0	0	205.4
TOTALS	25	15	0	60.0	266	3	47	0	0	189.0
2020										
#15 Levi Williams	Att	Comp	Int	Pct	Yards	TD	Long	Sack	Yds	Effic
Nevada	31	16	1	51.6	227	1	45	2	14	117.3
Hawai'i	18	9	0	50.0	112	0	26	0	0	102.3
UNLV	14	8	0	57.1	99	0	27	1	1	116.5
TOTALS	94	52	2	55.3	759	1	56	10	66	122.4
2019										
#15 Levi Williams	Att	Comp	Int	Pct	Yards	TD	Long	Sack	Yds	Effic
Colorado State	2	2	0	100.0	25	0	18	0	0	205.0
Air Force	11	6	1	54.5	84	0	30	2	13	100.5
Georgia State	26	11	1	42.3	234	3	63	1	11	148.3
TOTALS	39	19	2	48.7	343	3	63	3	24	137.7

2020 Game-by-Returning

ZUZU GUIII	CDY	<u>ite taii</u>	11119				
(Att-Yds)	_						
PUNT RETURNS	Total	Nevada	Hawaii	CSU	UNLV	UNM	BSU
CROW, Dontae	8-35	1-14	3-13	2-6	2-2		
EBERHARDT. A.	1-3	-	_	1-3	-		

(Att-Yds)

KICK RETURNS	Total	Nevada	Hawaii	CSU	UNLV	UNM	RZO
CROW, Dontae	8-159	2-36	2-43	2-40	2-40		
BURROUGHS, Jeff	1-4	-	-	1-4	-		
MOORE, Jahmari	1-1	_	_	_	1-1		

2019 Game-by-Returning

KICK RETURNS	Total	Mizzou	TXST	Idaho	Tulsa	UNLV	SDSU	UNM	Nevada	BSU	USU	CSU	AFA	GSU
VALLADAY, X.	1-13	-	-	DNP	-	-	-	-	-	-	-	-	1-13	-
RI ANKENBAKER K	′ 1_1	_	_	_	_	1_1	_	_	_	_	_	_	_	_

2018 Game-by-Returning (Att-Yds)

2017 Game-by-Returning

	ļ	1	t	t	-	1	1	C	k	S	;)	
-			A	17	-		٠,	-	_		10	•

(
PUNT RETURNS	Total	Iowa	GWU	Oregon	Hawai'i	TXST	USU	BSU	UNM	CSU	AFA	FSU	SJSU	CMU
CROW, Dontae	1-8	-	DNP	-	DNP	-	DNP	DNP	-	DNP	DNP	DNP	DNP	1-8

2020 Game-by-Game Tackles (Solo-Assist)

,	Total	Nevada	Hawaii	CSU	UNLV	UNM	BSU
MUMA, Chad LB	23-26/49	10-4	4-3	3-15	6-4		
GANDY, Esaias DB	14-12/26	4-2	2-1	3-7	5-2		
HICKS, Charles LB	7-17/24	2-5	3-1	1-7	1-4		
BERTAGNOLE, J DL	6-15/21	3-0	3-4	0-8	0-3		
GIBBS, Easton LB	8-11/19	4-1	1-2	3-5	0-3		
GODBOUT, Cole DL	9-9/18	4-1	5-2	0-6	DNP		
COLDON, C.J. DB	13-4/17	7-1	1-0	2-3	3-0		
JONES, Victor DL	4-9/13	3-1	1-2	0-6	DNP		
SMITH, Braden DB	9-4/13	2-2	2-0	2-2	3-0		
HEARN, Azizi DB	8-4/12	3-0	0-1	5-2	0-1		
SMITH, Cameron DL4-4/8	1-2	1-0	1-2	1-0			
WILLIAMS, Miles DB5-2/7	3-0	-	0-1	2-1			
GLINTON, K. DB	3-4/7	-	1-1	1-2	1-1		
BLANKENBAKER,K. LB	6-1/7	2-1	3-0	1-0	DNP		
PATE, Jaylen DL	1-4/5	0-1	-	-	1-3		
CRALL, Garrett DL	4-1/5	DNP	DNP	DNP	4-1		
HOLT, Ravontae DL 1-3/4	1-2	0-1	DNP	DNP			
MURRAY, C. DB	3-1/4	1-0	2-1	-	DNP		
MEYER, Gavin DL	1-1/2	DNP	DNP	DNP	1-1		
HARRIS, D. DL	1-1/2	-	1-0	DNP	0-1		
SUIAUNOA, Shae LB1-1/2	1-1	-	-	-			
ROBINSON, Caleb DL	1-1/2	DNP	DNP	DNP	1-1		
HARRINGTON, B. DB	1-0/1	DNP	1-0	-	-		
STONE, Cameron DB	1-0/1	DNP	-	-	1-0		
EKELER, Wyatt LB	1-0/1	DNP	1.	1-0	DNP		
KUTTERER, B. LB	0-1/1	DNP	0-1		DNP		
CARTER, Xavier DB	1-0/1	DNP	DNP	DNP	1-0		
DAVIS, Jason DL	0-1/1	-	0-1	-	-		

2019 Game-by-Game Tackles (Solo-Assist)

(3010 / 133131)															
		Total	Mizzou	TXST	Idaho	Tulsa	UNLV	SDSU	UNM	Nevada	BSU	USU	CSU	AFA	GSU
BLANKENBAKER,K.	38-19	57	4-3	2-4	1-0	4-0	2-1	1-0	8-1	4-1	3-1	4-5	3-1	1-1	1-1
CRALL, Garrett	22-33	55	1-1	1-3	4-4	1-4	3-0	1-2	3-2	1-1	0-3	0-3	0-4	5-5	2-1
MUMÁ, Chad	28-23	51	5-5	1-1	4-0	4-3	4-1	2-1	2-3	3-0	1-0	0-2	0-1	2-6	-
BYRD, Solomon	22-23	45	DNP	0-1	3-2	2-4	3-3	2-2	0-2	4-3	1-2	1-1	2-1	1-0	3-2
WEBÉR, Rome	30-8	38	5-2	1-0	-	3-0	2-0	2-0	2-0	4-0	1-2	8-0	0-3	0-1	2-0
HEARN, Azizi	26-11	37	0-1	1-0	-	5-0	4-1	2-1	2-1	4-1	2-3	1-0	3-0	0-3	2-0
GODBOUT, Cole	20-14	34	0-2	1-1	-	0-1	3-0	2-2	3-2	3-0	2-1	2-0	1-4	2-1	1-0
GANDY, Esaias	13-11	24	4-0	-	3-3	DNP	-	1-0	2-1	-	2-1	0-2	0-1	0-2	1-1
MORA, Mario	8-14	22	1-1	1-4	1-0	0-1	-	2-0	DNP	1-2	0-1	0-3	0-1	DNP	2-1
JONES, Victor	9-11	20	-	0-2	0-2	4-4	2-0	-	-	0-1	DNP	DNP	DNP	2-2	1-0
COLDÓN, C.J.	11-3	14	4-1	6-2	1-0	DNP	DNP	DNP	DNP	DNP	DNP	DNP	DNP	DNP	DNP
WELLS-RÓSS, D.	9-4	13	3-0	-	-	-	3-1	-	DNP	1-1	1-0	0-2	-	-	1-0
SMITH, Braden	6-5	11	-	2-3	2-2	-	-	1-0	-	-	1-0	-	-	-	-
LIUFAÚ, Tegan	7-2	9	-	-	3-1	1-0	-	-	2-1	-	-	-	DNP	DNP	1-0
EBERHARDŤ, A.	6-2	8	-	2-0	-	-	1-0	2-0	-	-	0-1	0-1	1-0	-	-
COLE, Claude	5-1	6	-	DNP	DNP	1-1	-	DNP	1-0	-	-	1-0	-	1-0	1-0
WILLIAMS, Miles	2-2	4	-	-	-	-	0-1	1-0	0-1	-	-	1-0	-	-	-
HICKS, Charles	3-1	4	-	-	-	-	-	1-0	-	1-0	0-1	-	1-0	-	DNP
MURRAY, Cameror	า 1-2	3	-	-	-	-	1-0	-	0-1	-	-	0-1	-	-	-
LAFAELE, Levi	0-1	1	-	-	0-1	DNP	DNP	DNP	DNP	DNP	DNP	DNP	DNP	DNP	DNP
HARRINGTON, B.	0-1	1	DNP	DNP	DNP	DNP	0-1	DNP	DNP	-	DNP	DNP	DNP	DNP	DNP
MOORE, J.	0-1	1	-	-	DNP	DNP	0-1	DNP	-	-	-	-	-	-	-
SUAUNOA, Shae	0-1	1	DNP	DNP	DNP	DNP	DNP	-	DNP	DNP	DNP	-	DNP	DNP	0-1
DAVIS, Jason	0-1	1	DNP	DNP	DNP	DNP	DNP	DNP	DNP	DNP	DNP	DNP	-	DNP	0-1
DNP															

2018 Game-by-Game Tackles (Solo-Assist)

•	Total	NMSU	WSU	Mizzou	Woff	BSU	Hawai'i	FSU	USU	CSU	SJSU	AFA	UNM
CRALL, Garrett	19-19/38	1-0	2-1	2-0	4-2	2-3	-	1-1	2-1	0-1	0-3	4-5	1-2
HOLT, Ravontae	10-21/31	-	2-4	-	0-3	0-1	2-0	0-2	1-0	0-3	0-3	2-3	3-2
BLANKENBAKER,K.	22-7/29	2-0	1-1	2-0	5-0	4-2	6-1	1-0	0-1	0-2	1-0	-	-
JONES, Victor	6-9/15	-	0-1	2-2	1-3	-	1-0	1-2	DNP	-	-	1-1	-
COLDON, C.J.	6-3/9	1-0	2-2	3-1	DNP	DNP	DNP	DNP	DNP	DNP	DNP	DNP	DNP
BYRD, Solomon	2-3/5	DNP	DNP	0-2	DNP	DNP	DNP	DNP	DNP	DNP	1-0	DNP	1-1
SMITH, Braden	3-1/4	1-0	1-0	-	-	-	0-1	-	-	-	1-0	-	-
GANDY, Esaias	3-1/4	-	-	-	-	-	1-0	-	-	1-1	-	-	1-0
MUMA, Chad	1-1/2	-	-	-	-	-	-	-	-	-	1-0	-	0-1
WILLIAMS, Miles	1-1/2	DNP	DNP	DNP	DNP	DNP	-	-	DNP	1-1	-	DNP	-

2017 Game-by-Game Tackles (Solo-Assist)

,	Total	lowa	GWU	Oregon	Hawai'i	TXST	USU	BSU	UNM	CSU	AFA	FSU	SJSU	CMU
CRALL, Garrett	19-14/33	0-1	1-4		1-1	0-4	1-1	1-0	4-0	3-0	1-2	2-0	2-1	3-0
WISDORF, Ben	5-6/11	-	DNP	DNP	-	4-4	-	-	0-1	0-1	-	-	-	1-0
HOLT, Ravontae	2-7/9	-	1-2	0-1	-	-	0-2	1-0	0-2	-	DNP	DNP	DNP	DNP
GANDY, Esaias	4-4/8	-	1-1	-	-	2-1	-	-	1-0	DNP	-	-	-	0-2
SMITH, Braden	4-2/6	-	DNP	-	-	DNP	1-0	-	2-2	-	-	-	-	1-0
BORTON, Justis	0-1/1	DNP	DNP	DNP	DNP	DNP	DNP	DNP	0-1	DNP	DNP	DNP	DNP	DNP

Game-by-Game Tackles for Loss 2020 Game-By-Game Tackles for Loss

(Solo-Assist)

	Total		Nevada	Hawaii	CSU	UNLV	UNM	BSU	
MUMA, Chad LB	4-4	6.0	1.0-4	-	1.5-2	3.5-26			
BERTAGNOLE, J DL	3-3	4.5	1.0-5	2.5-15	0.5-2	0.5-0			
GANDY, Esaias DB	3-1	3.5	-	-	2.5-16	1.0-7			
HICKS, Charles LB	2-2	3.0	-	2.0-9	0.5-1	0.5-1			
GODBOUT, Cole DL	3-0	3.0	2.0-3	1.0-9	-	DNP			
JONES, Victor DL	2-2	3.0	2.0-16	0.5-3	0.5-1	DNP			
SMITH, Cameron DL	2-2	3.0	1.5-8	-	1.5-1	-			
CRALL, Garrett DL	2-0	2.0	DNP	DNP	DNP	2.0-11			
SMITH, Braden DB	2-0	2.0	-	1.0-8	1.0-4	-			
PATE, Jaylen DL	1-0	1.0	-	-	-	1.0-2			
COLDOŇ, C.J. DB	0-1	0.5	-	-	0.5-1	-			
ROBINSON, Caleb DL	0-1	0.5	DNP	DNP	DNP	0.5-1			
GLASSOCK, Luke	0-1	0.5	DNP	DNP	DNP	0.5-1			
GLINTON, K. DB	0-1	0.5	-	-	0.5-1	-			
HOLT, Ravontae DL	0-1	0.5	0.5-3	-	DNP	DNP			
GIBBS, Easton LB	0-1	0.5	-	-	-	0.5-1			

2019 Game-By-Game Tackles for Loss (Solo-Assist)

	Total	Mizzou	TXST	Idaho	Tulsa	UNLV	SDSU	UNM	Nevada	BSU	USU	CSU	AFA	GSU
BYRD, Solomon	7-5/9.5	DNP	-	1.5-13	2.5-17	1.5-5	-	-	2.5-14	0.5-1	-	-	-	1.0-2
CRALL, Garrett	3-6/6.0	-	1.5-15	2.0-11	0.5-2	-	-	1.0-9	-	0.5-1	-	0.5-1	-	-
GODBOUT, Cole	5-2/6.0	-	1.0-10	-	-	1.0-1	-	1.0-1	-	1.0-2	-	2.0-2	-	-
MORA, Mario	2-3/3.5	-	1.5-17	-	-	-	1.0-2	DNP	0.5-1	0.5-2	-	-	DNP	-
JONES, Victor	0-6/3.0	-	0.5-1	0.5-3	1.5-6	-	-	-	0.5-1	DNP	DNP	DNP	-	-
MUMA, Chad	2-2/3.0	-	1.0-1	-	1.5-9	-	-	0.5-0	-	-	-	-	-	-
WELLS-ROSS, D.	2-1/2.5	-	-	-	-	2.0-18	-	DNP	0.5-1	-	-	-	-	-
LIUFAU, Tegan	2-1/2.5	-	-	1.0-1	1.0-9	-	-	0.5-1	-	-	-	DNP	DNP	-
GANDY, Esaias	1-2/2.0	-	-	0.5-1	DNP	-	1.0-1	0.5-1	-	-	-	-	-	-
WEBER, Rome	2-0/2.0	-	-	-	-	-	-	-	-	-	2.0-13	-	-	-
HEARN, Azizi	1-0/1.0	-	-	-	1.0-2	-	-	-	-	-	-	-	-	-
COLDON, C.J.	1-0/1.0	1.0-2	-	-	DNP	DNP	DNP	DNP	DNP	DNP	DNP	DNP	DNP	DNP

2018 Game-By-Game Tackles for Loss (Solo-Assist)

	Total	NMSU	WSU	Mizzou	Woff	BSU	Hawai'i	FSU	USU	CSU	SJSU	AFA	UNM
CRALL, Garrett	4-5/6.5	1.0-7	1.5-1	-	1.0-10	0.5-0	-	0.5-1	1.0-6	-	0.5-2	-	0.5-1
HOLT, Ravontae	1-1/1.5	-	-	-	-	-	-	-	1.0-3	0.5-1	-	-	-
BLANKENBAKER.K.	0-1/0.5	-	-	-	-	-	-	-	-	0.5-1	-	-	-

2017 Game-By-Game Tackles for Loss (Solo-Assist)

•	Total	lowa	GWU	Oregon	Hawai'i	TXST	USU	BSU	UNM	CSU	AFA	FSU	SJSU	CMU
CRALL, Garrett DE	5-1/5.5	-	-		-	0.5-1	1.0-8	-	-	1.0-3	-	-	2.0-10	1.0-1
HOLT, Ravontae DL	1-0/1.0	-	1.0-1	-	-	-	-	-	-	-	DNP	DNP	DNP	DNP

Game-by-Game Sacks 2020 Game-by-Game Sacks

(Solo-Assist)

	Total		Nevada	Hawaii	CSU	UNLV	UNM	BSU
MUMA, Chad LB	3-0	3.0	-	-	-	3.0-25		
BERTAGNOLE, J DL	2-1	2.5	1.0-5	1.5-11	-	-		
HICKS, Charles LB	2-0	2.0	-	2.0-9	-	-		
SMITH, Cameron DL	2-0	2.0	1.0-6	-	1.0-1	-		
JONES, Victor DL	1-1	1.5	1.0-12	0.5-3	-	DNP		
PATE, Jaylen DL	1-0	1.0	-	-	-	1.0-2		
GANDY, Esaias DB	1-0	1.0	-	-	1.0-9	-		
CRALL, Garrett DL	1-0	1.0	DNP	DNP	DNP	1.0-2		
GODBOUT, Cole DL	1-0	1.0	-	1.0-9	-	DNP		
SMITH, Braden DB	1-0	1.0	-	-	1.0-4	-		

2019 Game-by-Game Sacks

_	_	-	_	_	•	۰
(S	ol	ი	-A	ssi	st)	١

	Total	Mizzou	TXST	Idaho	Tulsa	UNLV	SDSU	UNM	Nevada	BSU	USU	CSU	AFA	GSU
BYRD, Solomon	5-3/6.5	DNP	-	1.0-12	2.5-17	-	-	-	2.5-14	0.5-1	-	-	-	-
CRALL, Garrett	3-3/4.5	-	1.5-15	1.5-11	-	-	-	1.0-9	-	0.5-1	-	-	-	-
GODBOUT, Cole	2-0/2.0	-	1.0-10	-	-	-	-	1.0-1	-	-	-	-	-	-
MORA, Mario	1-2/2.0	-	1.5-17	-	-	-	-	DNP	0.5-1	-	-	-	DNP	-
WELLS-ROSS, D.	2-0/2.0	-	-	-	-	2.0-18	-	DNP	-	-	-	-	-	-
JONES, Victor	0-3/1.5	-	0.5-1	0.5-3	0.5-4	-	-	-	-	DNP	DNP	DNP	-	-
LIUFAÜ, Tegan	1-0/1.0	-	-	-	1.0-9	-	-	-	-	-	-	DNP	DNP	-
MUMA, Chad	1-0/1.0	-	-	-	1.0-8	-	-	-	-	-	-	-	-	-
WEBER, Rome	1-0/1.0	-	-	-	-	-	-	-	-	-	1.0-11	-	-	-

2018 Game-by-Game Sacks (Solo-Assist)

(3010 7133131)	Total	NMSU	WSU	Mizzou	Woff	BSU	Hawai'i	FSU	USU	CSU	SJSU	AFA	UNM
CRALL, Garrett	4-1/4.5	1.0-7	-	-	1.0-10	1.0-0	-	-	1.0-6	-	0.5-2	-	-

2017 Game-by-Game Sacks

,	Total	lowa	GWU	Oregon	Hawai'i	TXST	USU	BSU	UNM	CSU	AFA	FSU	SJSU	CMU
CRALL, Garrett DE	2-1/2.5	-	-	-	-	0.5-1	1.0-8	-	-	-	-	-	1.0-5	-
HOLT, Ravontae DL	1-0/1.0	-	1.0-1	-	-	-	-	-	-	-	DNP	DNP	DNP	DNP

CAREER-HIGHS

Rushing

(Att-Yds-TD)

Name	Attempts	Yards	TD's	Long
VALLADAY, Xazavian	37 Boise State, 2019	206 Nevada, 2019	2* Hawai'i, 2020	62 Georgia State, 2019
CHAMBERS, Sean	22 Colorado State, 2018	129 San Jose State, 2018	2* San Diego State, 2019	75 Missouri, 2019
SWEN, Titus	14* UNLV, 2019	136 UNLV, 2019	1 UNLV, 2019	59 UNLV, 2019
SMITH, Trey	24 UNLV, 2020	164 UNLV, 2020	2* Hawai'i, 2020	80 Idaho, 2019
BRENTON, Brett	7 UNLV, 2019	82 UNLV, 2019	1 UNLV, 2020	41 UNLV, 2019
BURROGHS, Jeff	3 Air Force, 2019	8 Air Force, 2019		4 Air Force, 2019
ANDREWS, Alphonzo	1 Nevada, 2019	1 Nevada, 2019		1 Nevada, 2019
MOORE, Jahmari	1 Utah State, 2019	1 Utah State, 2019		1 Utah State, 2019
WILLIAMS, Levi	15 Air Force, 2019	79 Air Force, 2019	3 UNLV, 2020	38 Air Force, 2019
MCNEELY, D.	13 UNLV, 2020	54 UNLV, 2020		14 UNLV, 2020

Receiving (Att-Yds-TD)

Cat	ches	Ya	rds	TD:	S	Lon	q
2	at Colorado State, 2020	34	Tulsa, 2019			34	Tulsa, 2019
7	at Nevada, 2020	91	Georgia State, 2019	1	Georgia State, 2019	63	Georgia State, 2019
7	at Colorado State, 2020	13	2 at Colorado State, 2020	1*	Georgia State, 2019	56	at Colorado State, 2020
2	Utah State, 2019	25	Nevada, 2019	1*	Nevada, 2019	25	Nevada, 2019
2*	at Nevada, 2020	45	San Diego State, 2019	1	at Nevada, 2020	45	San Diego State, 2019
1*	San Diego State, 2019	24	San Diego State, 2019			24	San Diego State, 2019
1	Utah State, 2019	5	Utah State, 2019			5	Utah State, 2019
3*	at Colorado State, 2020	10	2 at Nevada, 2020			45	at Nevada, 2020
2	at Colorado State, 2020	55	at Colorado State, 2020			30	at Colorado State, 2020
2	Hawai'i, 2020	22	Hawai'i, 2020			14	Hawai'i, 2020
1	UNLV, 2020*	21	UNLV, 2020			21	UNLV, 2020
	2 7 7 2 2* 1*	at Nevada, 2020 at Colorado State, 2020 Utah State, 2019 at Nevada, 2020 1* San Diego State, 2019 Utah State, 2019 at Colorado State, 2020 at Colorado State, 2020 Hawai'i, 2020	2 at Colorado State, 2020 34 7 at Nevada, 2020 91 7 at Colorado State, 2020 13; 2 Utah State, 2019 25 2* at Nevada, 2020 45 1* San Diego State, 2019 24 1 Utah State, 2019 5 3* at Colorado State, 2020 10; 2 at Colorado State, 2020 55 2 Hawai'i, 2020 22	2 at Colorado State, 2020 34 Tulsa, 2019 7 at Nevada, 2020 91 Georgia State, 2019 7 at Colorado State, 2020 132 at Colorado State, 2020 2 Utah State, 2019 25 Nevada, 2019 2* at Nevada, 2020 45 San Diego State, 2019 1* San Diego State, 2019 24 San Diego State, 2019 1 Utah State, 2019 5 Utah State, 2019 3* at Colorado State, 2020 102 at Nevada, 2020 2 at Colorado State, 2020 55 at Colorado State, 2020 2 Hawai'i, 2020 22 Hawai'i, 2020	2 at Colorado State, 2020 34 Tulsa, 2019 7 at Nevada, 2020 91 Georgia State, 2019 1 7 at Colorado State, 2020 132 at Colorado State, 2020 1* 2 Utah State, 2019 25 Nevada, 2019 1 2* at Nevada, 2020 45 San Diego State, 2019 1 1* San Diego State, 2019 24 San Diego State, 2019 1 Utah State, 2019 5 Utah State, 2019 1 at Colorado State, 2020 102 at Nevada, 2020 2 at Colorado State, 2020 22 Hawai'i, 2020	2 at Colorado State, 2020 34 Tulsa, 2019 4 Nevada, 2020 91 Georgia State, 2019 1 Georgia State, 2019 1 Georgia State, 2019 1 Georgia State, 2019 2 Utah State, 2019 25 Nevada, 2019 1 Nevada, 2019 2 At Nevada, 2020 45 San Diego State, 2019 1 At Nevada, 2019 24 San Diego State, 2019 1 Utah State, 2019 24 San Diego State, 2019 3 At Colorado State, 2020 3 At Colorado State, 2020 45 San Diego State, 2019 3 At Colorado State, 2020 45 San Diego State, 2019 46 San Diego State, 2019 47 San Diego State, 2019 48 San Diego State, 2019 48 San Diego State, 2019 48 San Diego State, 2019 49 San Diego State, 2019 40 San Diego St	2 at Colorado State, 2020 34 Tulsa, 2019 34 7 at Nevada, 2020 91 Georgia State, 2019 1 Georgia State, 2019 63 7 at Colorado State, 2020 132 at Colorado State, 2020 1* Georgia State, 2019 56 2 Utah State, 2019 25 Nevada, 2019 1* Nevada, 2019 25 2* at Nevada, 2020 45 San Diego State, 2019 1 at Nevada, 2020 45 1* San Diego State, 2019 24 San Diego State, 2019 24 1 Utah State, 2019 5 Utah State, 2019 5 3* at Colorado State, 2020 102 at Nevada, 2020 45 2 at Colorado State, 2020 55 at Colorado State, 2020 30 2 Hawai'i, 2020 22 Hawai'i, 2020 14

Passing (Att-Yds-TD)

Name	Completions	Attempts	Yards	TDs	Long
CHAMBERS, Sean	9* New Mexico, 2019	25 Tulsa, 2019	193 Tulsa, 2019	2* Nevada, 2019	56 UNLV, 2019
WILLIAMS, Levi	19 at Colorado St., 2020	31* at Colorado St., 2020	0 321 at Colorado St., 2020	3 Georgia State, 2019	63 Georgia State, 2019

Returns (Att-Yds)

Punt Returns

Name

CROW, Dontae	2 at Colorado St., 2020	14 at Nevada, 2020		14 at Nevada, 2020
Kick Returns				
Name	Returns	Yards	TDs	Long
Blankenbaker, Keyon	1 UNLV, 2019	1 UNLV, 2019		1 UNLV, 2019

Hawai'i, 2020

TDs

Long

32 Hawai'i, 2020

Yards

43

Career Kicking Field Goals

(Made-ATT)

CROW, Dontae

Extra Points Field Goals Long John Hoyland 15-15 7-8 42

2 UNLV, 2020

Returns

Tac	kles	
(So	o-A	ssist)

(55.57						
Name	Sol		Ass	isted	Tota	l Tackles
CRALL	5	Air Force, 2019	8	Air Force, 2019	10	Air Force, 2019
HOLT	3	New Mexico, 2018	4	Washington St., 2018	6	Washington St., 2018
SMITH	3	UNLV, 2020	3	Texas State, 2019	5	Texas State, 2019
BLANKENBAKER	8	New Mexico, 2019	5	Utah State, 2019	9*	Utah State, 2019
COLDON	7	at Nevada, 2020	3	at Colorado St., 2020	8*	at Nevada, 2020
JONES	4	Tulsa, 2019	6	at Colorado St., 2020	8	Tulsa, 2019
GANDY	5	UNLV, 2020*	6	at Colorado St., 2020	9	at Colorado St., 2020
BYRD	4	Nevada, 2019	4	Tulsa, 2019	7	Nevada, 2019
MUMA	10	at Nevada, 2020	14	at Colorado St., 2020	17	at Colorado St., 2020
WEBER	8	Utah State, 2019	3	Colorado State, 2019	8	Utah State, 2019
WELLS-ROSS	3*	UNLV, 2019	2	Utah State, 2019	4	UNLV, 2019
MORA	2*	Georgia State, 2019	4	Texas State, 2019	5	Texas State, 2019
GODBOUT	5	Hawai'i, 2020		at Colorado St., 2020	7	Hawai'i, 2020
HEARN	5*	at Colorado St., 2020	3*	Air Force, 2019	7	at Colorado St., 2020
LIUFAU	3	Idaho, 2019	1	Idaho, 2019	4	Idaho, 2019
LAFAELE			1	Idaho, 2019	1	Idaho, 2019
COLE	1*	Georgia State, 2019	1	Tulsa, 2019	2	Tulsa, 2019
MURRAY	2	Hawai'i, 2020	1*	Utah State, 2019	Haw	ai'i, 2020
WILLIAMS, Miles	3	at Nevada, 2020	1*	New Mexico, 2019	3	at Nevada, 2020
HICKS	3	Hawai'i, 2020	7	at Colorado St., 2020	8	at Colorado St., 2020
DAVIS	-		1	Georgia State, 2019	1	Georgia State, 2019
SUIAUNOA	1	at Nevada, 2020	1	Georgia State, 2019	1	at Nevada, 2020
GIBBS	4	at Nevada, 2020	5	at Colorado St., 2020	8	at Colorado St., 2020
SMITH, Cameron	1*	at Colorado St., 2020	2*	at Colorado St., 2020	3*	at Colorado St., 2020
BERTAGNOLE	3*	Hawai'i, 2020	8	at Colorado St., 2020	8	at Colorado St., 2020
PATE	1	UNLV, 2020	3	UNLV, 2020	4	UNLV, 2020
GLINTON	1	Hawai'i, 2020	1	Hawai'i, 2020	2	Hawai'i, 2020
	1		1	UNLV, 2020	1	
	1	Hawai'i, 2020		H://: 2020	1	
			1		1	
	1	LINIA/ 2020	1		7	
	1		1			
	1			ONLY, ZUZU	1	
HARRIS HARRINGTON DAVIS KUTTERER ROBINSON MEYER CARTER	1 1 1 1	Hawai'i, 2020 Hawai'i, 2020 UNLV, 2020 UNLV, 2020 UNLV, 2020	1 1 1 1 1	UNLV, 2020 Hawai'i, 2020 Hawai'i, 2020 UNLV, 2020 UNLV, 2020	1 1 1 1 2 2	UNLV, 2020* Hawai'i, 2020 Hawai'i, 2020 Hawai'i, 2020 UNLV, 2020 UNLV, 2020 UNLV, 2020

Tackles for Loss (Solo-Assist)

(3010-733131)			
Name	Tackles for Loss	Yard	s
HOLT	1.0 Gardner-Webb, 2017	1	Gardner-Webb, 2017
CRALL	2.0* UNLV, 2020	15	Texas State, 2019
GANDY	2.5 at Colorado St., 2020	16	at Colorado St., 2020
COLDON	1.0 Missouri, 2019	2	Missouri, 2019
MORA	1.5 Texas State, 2019	17	Texas State, 2019
GODBOUT	2.0 Colorado State, 2019	10	Texas State, 2019
MUMA	3.5 UNLV, 2020	26	UNLV, 2020
JONES	2.0 at Nevada, 2020	16	at Nevada, 2020
BYRD	2.5* Nevada, 2019	17	Tulsa, 2019
LIUFAU	1.0* Tulsa, 2019	9	Tulsa, 2019
HEARN	1.0 Tulsa, 2019	2	Tulsa, 2019
WELLS-ROSS	2.0 UNLV, 2019	18	UNLV, 2019
WEBER	2.0 Utah State, 2019	13	Utah State, 2019
SMITH, Cameron	1.5* at Colorado St., 2020	8	at Nevada, 2020
BERTAGNOLE	2.5 Hawai'i, 2020	15	Hawai'i, 2020
HICKS	2.0 Hawai'i, 2020	9	Hawai'i, 2020
SMITH, Braden	1.0* at Colorado St., 2020	8	Hawai'i, 2020
PATE	1.0 UNLV, 2020	2	UNLV, 2020

Sacks (Solo-Assist)

(Solo-Assist)		
Name	Sacks	Yards
HOLT	1.0 Gardner-Webb, 2017	1 Gardner-Webb, 2017
CRALL	1.5* Idaho, 2019	15 Texas State, 2019
MORA	1.5 Texas State, 2019	17 Texas State, 2019
GODBOUT	1.0* Hawai'i, 2020	10 Texas State, 2019
JONES	1.0 at Nevada, 2020	12 at Nevada, 2020
BYRD	2.5* Nevada, 2019	17 Tulsa, 2019
MUMA	3.0 UNLV, 2020	25 UNLV, 2020
HICKS	2.0 Hawai'i, 2020	9 Hawai'i, 2020
LIUFAU	1.0 Tulsa, 2019	9 Tulsa, 2019
WELLS-ROSS	2.0 UNLV, 2019	18 UNLV, 2019
WEBER	1.0 Utah State, 2019	11 Utah State, 2019
SMITH, Cameron	1.0* at Colorado St., 2020	6 at Nevada, 2020
BERTAGNOLE	1.5 Hawai'i, 2020	11 Hawai'i, 2020
GANDY	1.0 at Colorado St., 2020	9 at Colorado St., 2020
SMITH, BRADEN	1.0 at Colorado St., 2020	4 at Colorado St., 2020
PATE	1.0 UNLV, 2020	2 UNLV, 2020

	First Daying
<u>Scoring</u>	First Downs Wyoming Gained
Wyoming scored	30 first downs: 34 vs. Hawai'i (11/23/13)
60 points or more: 66 vs. UNLV (11/12/16)	25 first downs: 25 vs. Utah State (11/5/16)
50-59 points: 53 vs. UNLV (9/28/19)	20 first downs: 24 vs. UNLV (11/27/20)
40-49 points: 45 vs. UNLV (11/27/20)	15 first downs: 19 vs. Nevada (10/24/20)
30-39 points: 31 vs. Hawai'i (10/30/20)	10 first downs: 12 vs. Air Force (11/30/19)
20-29 points: 24 vs. Colorado State (11/5/20)	Less than 10 first downs: 8 vs. TCU (10/9/10)
10-19 points: 17 vs. Colorado State (11/22/19)	Opponent Gained
Less than 10 points: 6 vs. Air Force (11/30/19) Shutout: 0 vs. TCU (10/9/10)	35 first downs: 35 by Ole Miss (9/25/04) 30 first downs: 33 by Missouri (9/8/18)
Opponent scored	25 first downs: 25 by Nevada
60 points or more: 69 by UNLV (11/12/16)	20 first downs: 22 by Utah State (11/16/19)
50-59 points: 52 by Nebraska (9/10/16)	15 first downs: 19 by UNLV (11/27/20)
40-49 points: 40 by Missouri (9/8/18)	10 first downs: 11 by Utah State (10/20/18)
30-39 points: 34 by Colorado State (11/5/20)	Less than 10 first downs: 6 by New Mexico (11/24/18)
20-29 points: 20 by Air Force (11/30/19)	
10-19 points: 14 by UNLV (11/27/20)	Passing Attempts
Less than 10 points: 7 by Hawai'i (10/30/20)	Wyoming attempted
Shutout: 0 by Gardner-Webb (9/9/17)	65 passes: 67 vs. Air Force (9/19/92) 55 passes: 55 vs. San Diego State (11/19/05)
	50 passes: 52 by Nevada
<u>Rushing</u>	45 passes: 48 vs. Hawai'i (11/23/13)
Wyoming Gained	40 passes: 42 vs. Wofford (9/15/18)
500 yards: 504 vs. Northern Colorado (11/5/49)	35 passes: 36 vs. Utah State (11/16/19)
400 yards: 424 vs. San Jose State (11/3/18)	30 passes: 32 vs. vs. Colorado State (11/5/20)
300 yards: 399 vs. UNLV (11/27/20)	25 passes: 26 vs. Georgia State (12/31/19)
200 yards: 281 vs. Hawai'i (10/30/20) 100 yards: 144 vs. Colorado State (11/5/20)	20 passes: 23 vs. Boise State (11/9/19)
Less than 100 yards: 81 vs. Boise State (9/29/18)	10 passes: 14 vs. UNLV (11/27/20)
Less than 100 yards: -21 vs. Boise State (9/18/10)	Opponent attempted
Opponent Gained	55 passes: 57 by Washington State (9/1/18) 50 passes: 50 by Tulsa (9/21/19)
500 yards: 548 by Wisconsin (10/6/73)	45 passes: 45 by Nevada (10/26/19)
400 yards: 401 by UNLV (11/12/16)	40 passes: 44 by UNLV (9/28/19)
300 yards: 362 by Air Force (11/17/18)	35 passes: 35 by Utah State (11/16/19)
200 yards: 221 by Wofford (9/15/18)	30 passes: 31 by Boise State (11/9/19)
100 yards: 132 by UNLV (11/27/20)	25 passes: 27 by UNLV (11/27/20)
Less than 100 yards: 87 by Colorado State (11/5/20)	20 passes: 23 by Fresno State (11/18/17)
Less than 0 yards: -9 by NMSU (8/25/18)	15 passes: 17 by New Mexico (11/24/18)
	10 passes: 10 by Air Force (10/10/15)
<u>Passing</u>	5 passes: 7 by Air Force (11/30/19)
Wyoming Gained	Less than 5 passes: 4 by Air Force (9/6/08)
500 yards: Never (School record of 499 vs. Houston, 1987)	Pass Completions Wyoming completed
400 yards: 498 vs. Hawai'i (11/23/12) 300 yards: 321 vs. Colorado State (11/5/20)	35 passes: 35 vs. Air Force (9/21/13)
200 yards: 233 vs. Nevada (10/24/20)	30 passes: 30 vs. New Mexico (9/26/15)
100 yards: 99 vs. UNLV (11/27/20)	25 passes: 25 vs. Washington State (9/19/15)
Less than 100 yards: 81 vs. Colorado State (11/22/19)	20 passes: 20 vs. Utah State (11/16/19)
Opponent Gained	15 passes: 19 vs. Colorado State (11/5/20)
500 yards: 587 by Idaho (8/31/96)	10 passes: 11 vs. Georgia State (12/31/19)
400 yards: 420 by Nevada	Less than 10 passes: 8 vs. UNLV (11/27/20)
300 yards: 317 by Utah State (11/16/19)	Opponent completed 35 passes:39 by Nevada
200 yards: 255 by Colorado State (11/5/20)	30 passes: 33 by Texas State (9/7/19)
100 yards: 158 by UNLV (11/27/20)	25 passes: 27 by Nevada (10/26/19)
Less than 100 yards: 34 by New Mexico (11/24/18)	20 passes: 21 by Utah State (11/16/19)
T-+-1 O#	15 passes: 15 by UNLV (11/27/20)
Total Offense	10 passes: 11 by Hawai'i (10/30/20)
Wyoming Gained	Less than 10 passes: 6 by Air Force (11/30/19)
700 yards total offense: 793 vs. Hawai'i (11/23/13) 600 yards total offense: 694 vs. Fresno State (11/1/14)	Total Plays
500 yards total offense: 524 vs. Georgia State (12/31/19)	Wyoming ran 95 offensive plays: 98 vs. Hawai'i (11/23/13)
400 yards total offense: 498 vs. UNLV (11/27/20)	90 offensive plays: 94 vs. New Mexico (11/29/14)
300 yards total offense: 393 vs. Hawai'i (10/30/20)	80 offensive plays: 80 vs. Colorado State (11/5/20)
200 yards total offense: 225 vs. Air Force (11/30/19)	70 offensive plays: 71 vs. UNLV (11/27/20)
100 yards total offense: 183 vs. Oregon (9/16/17)	60 offensive plays: 67 vs. Nevada (10/24/20)
Opponent Gained	50 offensive plays: 51 vs. Air Force (11/30/19
600 yards total offense: 601 by Missouri (9/8/18)	40 offensive plays: 48 vs. Hawai'i (9/23/17)
500 yards total offense: 537 by Missouri (8/31/19)	Opponent ran
400 yards total offense: 496 by Nevada	100 offensive plays: 100 by Ole Miss (9/25/04) 95 offensive plays: 95 by Oregon (9/16/17)
300 yards total offense: 342 by Colorado State (11/5/20)	90 offensive plays: 93 by Oregon (9/10/17)
200 yards total offense: 290 by UNLV (11/27/20)	80 offensive plays: 89 by Boise State (9/29/18)
100 yards total offense: 194 by Utah State (10/20/18) Less Than 100 Yards: 87 by New Mexico (11/24/18)	70 offensive plays: 77 vs. Hawai'i (10/30/20)
Less Itidii IUU Talius. o/ by New Mexico (11/24/18)	60 offensive plays: 62 by UNLV (11/27/20)
	50 offensive plays: 57 by Hawai'i (10/30/20)
	40 offensive plays: 49 by NMSU (8/25/18)

Miscellaneous Team Last Times

Had 400 Total Yards in a Half

Wyoming: 491 vs. Hawai'i, first half (11/23/13) Opponent: 409 by Boise State, first half (11/18/10)

Had 300 Total Yards in a Half

Wyoming: 319 vs. Georgia State, second half (12/31/19)

Opponent: 307 by Missouri, first half (9/8/18)

Seven Turnovers Forced in a Game

Wyoming: 8, Wyoming forced eight Central Michigan Turnovers (12/22/17) (Four Interceptions and Four fumble recoveries)

Opponent: 7, Ohio forced seven Wyoming turnovers (9/22/07) (Five interceptions and two fumble recoveries)

Six Turnovers Forced in a Game

Wyoming: 6 vs. Bowling Green (9/17/11) (Two interceptions and four fumble recoveries)

Opponents: 6, Nebraska forced six Wyoming turnovers (9/10/16) (five interceptions and one fumble recoveries)

Five Turnovers Forced in a Game

Wyoming: 5 vs. Utah State (10/14/17) (Three interception and Two fumble recoveries)

Opponents: 5, Utah forced five Wyoming turnovers (10/11/08) (Three interceptions and two fumble recoveries)

Four Turnovers Forced in a Game

Wyoming: 4 at Iowa (9/2/17) (one interception and three fumbles)

Opponents: 4, Utah State forced four Wyoming turnovers (11/16/19) (three interceptions and one fumble recovery)

Six Interceptions Forced in a Game

Wyoming: NA

Opponent: 6, San Diego State intercepted six passes vs. Wyoming (11/17/01)

Five Interceptions Forced in a Game

Wyoming: 5 vs. New Mexico (10/28/17)

Opponent: 5, Nebraska intercepted five passes vs. Wyoming (9/10/16)

Four Interceptions Forced in a Game

Wyoming: 4 vs. Central Michigan (12/22/17) **Opponents:** 4 by Bowling Green (9/27/08)

Three Interceptions Forced in a Game

Wyoming: 3 vs. UNLV (9/28/19)

Opponents: 3 by Utah State (11/16/19)

Four Fumble Recoveries in a Game

Wyoming: 4 vs. Central Michigan (12/22/17)

Opponent: 4 by Air Force (9/6/08)

Three Fumble Recoveries in a Game

Wyoming: 3 vs. lowa (9/2/17)

Opponent: 3 by Colorado State (11/7/15)

Scored 40 Points in a Half

Wyoming: 42 vs. New Mexico, first half (10/28/17)

Opponent: 42 by Oregon, first half (9/16/17)

Scored 30 Points in a Half

Wyoming: 33 vs. UNLV, first half (9/28/19) Opponent: 30 by UNLV, first half (11/12/16)

Scored 20 Points in a Half

Wyoming: 28 in second half at UNLV (11/27/20)

Opponent: 24 by Colorado State, first half (11/5/20)

Scored 20 Points in a Quarter

Wyoming: 21 vs. UNLV, third quarter (11/27/20)

Opponent: 21 by Utah State, second quarter (11/16/19)

Shutouts

Wyoming shutout an opponent: 27-0 vs. Gardner-Webb (9/9/17)

An opponent shutout Wyoming: 0-45 by TCU (10/9/10)

Had a Shutout in a Half

Wyoming: Wyoming shut out Hawai'i in second half (10/30/20)

Opponent: Air Force shut out Wyoming in the first half (11/30/19)

Tie Games

The last time Wyoming played in a tie game:

28-28 vs. UTEP (9/28/91)

INDIVIDUAL LAST TIMES

200 Yards Rushing

Wyoming: 204 by Xazavian Valladay, Georgia State (12/31/19)

Opponent: 201 Kapri Bibbs, Colorado State (10/19/13)

150 Yards Rushing

Wyoming: 164 by Trey Smith, vs. UNLV (11/27/20) Opponent: 157, Royce Freeman, Oregon (9/16/17)

100 Yards Rushing

Wyoming: 114 by Xazavian Valladay, Utah State (11/16/19) Opponent: 109, D Thompson, Utah State (10/20/18)

Three Players Same Team with 100-yards Rushing

Wyoming: 151 Alvester Alexander, 122 Robert Herron and 119 Austyn Carta-Samuels vs. New Mexico (11/6/10) **Opponent:** NA

Two Players Same Team with 100-yards Rushing
Wyoming: 127 by Xazavian Valladay and 117 by Sean Chambers vs. New Mexico (10/19/19)
Opponent: 128, Kadin Remsberg, Air Force (11/17/18), 116, Cole Fagan, Air Force (11/17/18)

500 Yards Passing

Wyoming: N/A

Opponent: 542 Ryan Fien, Idaho (8/31/96)

400 Yards Passing

Wyoming: 498 Brett Smith vs. Hawai'i (11/23/13) Opponent: 420 Carson Strong, Nevada (10/24/20)

300 Yards Passing

Wyoming: 321 Levi Williams, at Colorado State (11/5/20) Opponent: 394 Gresch Jensen of Texas State (9/7/19)

200 Yards Receiving

Wyoming: 219 Chris McNeill vs. Idaho in overtime (9/22/12)

Opponent: 226 Jimmy Young, TCU (10/25/08)

100 Yards Receiving

Wyoming: 132 Ayden Erberhardt, Colorado State (11/5/20) Opponent: 146 by Dante Wright of Colorado State (11/5/20)

Three Players Same Team with 100-yards Receiving

Wyoming: N/A

Opponent: 171 Tyler Winston, 129 Chandler Jones and 119 Billy Freeman, San Jose State (10/26/13)

Two Players Same Team with 100-yards Receiving

Wyoming: 135 Austin Conway vs. Gardner-Web (9/9/17) 130 C.J. Johnson vs. Gardner-Webb (9/9/17)

Opponent: 109 Alonzo Moore and 105 Jordan Westerkamp of Nebraska (9/10/16)

Three or More Touchdown Passes Thrown

Wyoming: 3 by Levi Williams vs. Georgia State (12/31/19) Opponent: 4 by Carson Stron, Nevada (10/24/20)

Three or More Receiving Touchdowns Wyoming: 3 by Tanner Gentry at UNLV (11/12/16) Opponent: 4 by Chris Gant, Hawai'i (11/23/13)

Four or More Rushing Touchdowns:
Wyoming: 5 by Alvester Alexander vs. Colorado State (11/20/10)
Opponent: 4 by Adam Muema, San Diego State (11/24/12)

Three Rushing Touchdowns:

Wyoming: 3 by Levi Williams, 11/27/20
Opponent: 3 by Royce Freeman, Oregon, 9/16/17

Three Interceptions by One Player in the Same Game
Wyoming: 3 by Shamiel Gary vs. Weber State (9/5/09)

Opponent: NA

Two Interceptions by One Player in the Same Game

Wyoming: 2 by Andrew Wingard vs. New Mexico (10/28/17) Opponent: 2 by Eric Munoz of Utah State (11/16/19)

Three Fumble Recoveries by One Player in the Same Game

Wyoming: NA

Opponent: 3 by Justin Luettgerodt, Brigham Young (11/12/05)

Miscellaneous Individual Last Times

Punt Return for a Touchdown

Wyoming: Austin Conway vs. UNLV, 60 yards (11/12/16)

Kickoff Return for a Touchdown

Wyoming: Tyler Hall vs. Texas State, 95 yards (9/30/17)

Interception Return for a Touchdown

Wyoming: Logan Wilson vs Utah State, 10 yards (11/16/19)

Two Interception Returns for Touchdowns by the Same Team

Wyoming: Marcus Epps vs. Eastern Michigan, 66 yards (9/23/16) Logan Wilson vs. Eastern Michigan, 27 yards (9/23/16)

Fumble Return for a Touchdown

Wyoming: C.J. Coldon vs. Missouri, 30 yards (8/31/19) Recovered Fumble in End Zone for a Touchdown

Wyoming: Logan Wilson vs. UNLV (11/12/16)

Fake Punt for a Touchdown

Wyoming: Brett Ralph vs. Nevada, 35 yards (9/23/00)

Blocked Punt Return for a Touchdown

Wyoming: Ghaali Muhammad vs. Texas, 6 yards (9/12/09)

(Punt blocked by Luke Ruff)

Blocked Field Goal for a Touchdown

Wyoming: N/A

Opponent: Donte Deayon, Boise State, 75 yards (11/22/14)

Opponent: Savon Scarver, Utah State, 99 yards (10/20/18)

Opponent: Marshaun Cameron of Colorado State, 30 yards (11/5/20)

Opponent: Stephen Persley, New Mexico, 6 yards (10/6/01) David Crockett, New Mexico, 17 yards (10/6/01)

Opponent: K Culberson, UC Davis, 21 yards (9/17/16)

Opponent: Shea McClellin, Boise State, (9/18/10)

Opponent: N/A

Opponent: Jon rocquemore, Utah state, 14 yards (10/30/15)

Opponent: Sidney Hodge, UNLV, 53 yards (11/17/12)



Wyoming FootballWyoming Cowboys Combined Team Statistics (as of Nov 30, 2020) All games



Date * Oct 24, 2020 * Oct 30, 2020 * Nov 05, 2020 * Nov 27, 2020	Opponent at Nevada HAWAI'I at Colorado State at UNLV	Score L 34-37 W 31-7 L 24-34 W 45-14	Att. 250 6232 0	Record: All games Conference Non-Conference	Overall 2-2 2-2 0-0	Home 1-0 1-0 0-0	Away 1-2 1-2 0-0	Neutral 0-0 0-0 0-0
Rushing VALLADAY, X. SMITH, Trey WILLIAMS, Levi MCNEELY, D. BRENTON, Brett JENNINGS, Devi Total Opponents	gp att gain loss 4 88 515 24 4 4 53 295 3 2 4 37 156 75 3 13 59 5 3 3 3 41 0 0 4 199 1070 118 9	net avg td I 191 5.6 4 7 192 5.5 4 2 181 2.2 6 2 184 4.2 0 1 14 13.7 1 1 4 4.0 0 1952 4.8 15 7	lg avg/g 18 122.8 73.0 20.2 14 18.0 19 13.7 4 1.0 18 238.0 20 104.5	Team Statistics FIRST DOWNS Rushing Passing Penalty RUSHING YARDAGE Rushing Attempts Average Per Rush Average Per Game TDs Rushing PASSING YARDAGE			WYO 90 54 31 5 952 199 4.8 238.0 15 765	OPP 74 29 37 8 418 130 3.2 104.5 5 943
Passing WILLIAMS, Levi CHAMBERS, Sea TEAM Total Opponents	gp effic comp-att-Int 4 122.40 52-94-2 1 150.40 1-1-0 2 0.00 0-1-0 4 121.42 53-96-2 4 135.89 83-131-2	pct yds td 55.3 759 1 100.0 6 0 0.0 0 0 55.2 765 1 63.4 943 6	56 189.8 6 6.0 0 0.0 56 191.2	Comp-Att-Int Average Per Pass Average Per Catch Average Per Game TDs Passing TOTAL OFFENSE Average Per Play		5	53-96-2 8.0 14.4 191.2 1 1717 5.8	83-131-2 7.2 11.4 235.8 6 1361 5.2
Receiving EBERHARDT, A. VALLADAY, X. NEYOR, Isaiah CROW, Dontae WEINMAN, Nate WELCH, Treyton GENTRY, Gunne CHRISTENSEN, SMITH, Trey MARCOTTE, J.	4 12 76 6.3 4 7 194 27.7 4 5 63 12.6 4 4 49 12.2 4 3 79 26.3 r 2 2 28 14.0	td lg avg/g 0 56 53.8 0 26 19.0 0 45 48.5 0 25 15.8 0 15 12.2 0 30 19.8 1 22 14.0 0 21 7.0 0 8 3.5 0 12 3.0		Average Per Game KICK RETURNS: #-Y PUNT RETURNS: #-Y INT RETURNS: #-Ya FUMBLES-LOST PENALTIES-Yards PUNTS-AVG TIME OF POSSESSI 3RD-DOWN Convers 4TH-DOWN Convers	Yards rds ON/Game ions		429.2 10-164 9-38 2-59 4-3 21-181 17-41.2 33:04 24/61 4/7	340.2 13-271 5-46 2-30 4-4 28-226 22-45.9 26:56 17/50 0/4
JENNINGS, Devi Total Opponents		0 7 1.8 1 56 191.2 6 50 235.8		Interceptions HICKS, Charles SMITH, Braden	no . 1 1	yds avg 47 47.0 12 12.0	td lg 0 47 0 12	
Field Goals HOYLAND, John	fg pct. 01-19 20-29 7-8 87.5 0-0 2-2	30-39 40-49 4-5 1-1	50-99 Ig blk 0-0 42 0	Punting NULL, Nick		yds avg l 701 41.2 5	g tb fc 1 1 5	i20 50+ blk 4 1 0
Scoring WILLIAMS, Levi HOYLAND, John SMITH, Trey VALLADAY, X.	td fg klck rus 6 7-8 15-15 - 4 4	AT h rcv pass dx - 1-1 	xp saf pts 36 36 24 24	Punt Returns CROW, Dontae EBERHARDT, A. Total Opponents	no . 8 1 9 5	yds avg 35 4.4 3 3.0 38 4.2 46 9.2	td lg 0 14 0 3 0 14 0 27	
BRENTON, Brett GENTRY, Gunne WELCH, Treyton Total Opponents	1	 1 - 1 1-1	6 6 2 134 92	Kick Returns CROW, Dontae MOORE, Jahmari BURROUGHS, Jeff Total Opponents	no. 8 1 1 10 13	yds avg 159 19.9 1 1.0 4 4.0 164 16.4 271 20.8	td lg 0 32 0 1 0 4 0 32 0 41	
Score by Quarte Wyoming Cowboy Opponents	ys 23 24 38 4	ын от Total 46 3 134 13 6 92	Ī	All Purpose VALLADAY, X. SMITH, Trey CROW, Dontae EBERHARDT, A. NEYOR, Isaiah Total Opponents	491 292 0 0 0 0 952	215 3 194 0 765 38	kr ir 0 0 0 0 159 0 0 0 0 0 164 59 271 30	total avg/g 567 141.8 306 76.5 257 64.2 218 54.5 194 48.5 1978 494.5 1708 427.0
				Total Offense WILLIAMS, Levi VALLADAY, X. SMITH, Trey MCNEELY, D. BRENTON, Brett Total Opponents	g p 4 4 4 3 3 4 4	blays rush 131 81 88 491 53 292 13 54 3 41 295 952 261 418	759 8 0 4 0 2 0 0 0 765 17	otal avg/g 840 210.0 491 122.8 292 73.0 54 18.0 41 13.7 717 429.2 361 340.2

			Tackles			Sacks	Pass defense			Fumbles		blkd		
##	Defensive Leaders	gp	ua	а	tot	tfl/yds	no-yds	int-yds	brup	qbh	rcv-yds	ff	kick	saf
48	MUMA, Chad	4	23	26	49	6.0-32	3.0-25		1		1-0	1		
5D	GANDY, Esaias	4	14	12	26	3.5-23	1.0-9							
33	HICKS, Charles	4	7	17	24	3.0-11	2.0-9	1-47			1-0			
96	BERTAGNOLE, J	4	6	15	21	4.5-22	2.5-16			1	1-0			
			-											



Wyoming Football Wyoming Cowboys Overall Team Statistics (as of Nov 27, 2020) All games



Team Statistics	WYO	OPP
SCORING	134	92
Points Per Game	33.5	23.0
Points Off Turnovers	27	17
FIRST DOWNS	90	74
Rushing	54	29
Passing	31	37
Penalty	5	8
RUSHING YARDAGE	952	418
Yards gained rushing	1070	564
Yards lost rushing	118	146
Rushing Attempts	199	130
Average Per Rush	4.8	3.2
Average Per Game	238.0	104.5
TDs Rushing	15	5
PASSING YARDAGE	765	943
	53-96-2	83-131-2
Comp-Att-Int	8.0	7.2
Average Per Pass	14.4	11.4
Average Per Catch		
Average Per Game	191.2	235.8
TDs Passing	1	6
TOTAL OFFENSE	1717	1361
Total Plays	295	261
Average Per Play	5.8	5.2
Average Per Game	429.2	340.2
KICK RETURNS: #-Yards	10-164	13-271
PUNT RETURNS: #-Yards	9-38	5-46
INT RETURNS: #-Yards	2-59	2-30
KICK RETURN AVERAGE	16.4	20.8
PUNT RETURN AVERAGE	4.2	9.2
INT RETURN AVERAGE	29.5	15.0
FUMBLES-LOST	4-3	4-4
PENALTIES-Yards	21-181	28-226
Average Per Game	45.2	56.5
PUNTS-Yards	17-701	22-1010
Average Per Punt	41.2	45.9
Net punt average	37.4	43.3
KICKOFFS-Yards	26-1632	18-1084
Average Per Kick	62.8	60.2
Net kick average	41.8	41.4
TIME OF POSSESSION/Game	33:04	26:56
3RD-DOWN Conversions	24/61	17/50
3rd-Down Pct	39%	34%
4TH-DOWN Conversions	4/7	0/4
4th-Down Pct	57%	0%
SACKS BY-Yards	16-98	10-66
MISC YARDS	0	0
TOUCHDOWNS SCORED	16	12
FIELD GOALS-ATTEMPTS	7-8	3-5
ON-SIDE KICKS	0-0	0-0
RED-ZONE SCORES	(17-19) 89%	(9-11) 82%
RED-ZONE TOUCHDOWNS	(12-19) 63%	(7-11) 64%
PAT-ATTEMPTS	(15-15) 100%	(11-11) 100%
ATTENDANCE	6232	250
Games/Avg Per Game	1/6232	3/83
Neutral Site Games	1/0232	0/0

 Score by Quarters
 1st
 2nd
 3rd
 4th
 07
 Total

 Wyoming Cowboys
 23
 24
 38
 46
 3
 134

 Opponents
 21
 31
 21
 13
 6
 92



Wyoming Football Wyoming Cowboys Overall Individual Statistics (as of Nov 30, 2020) All games



Rushing	gp	att	gain	loss	net	avg	td	lg	avg/g
VALLADAY, X.	4	88	515	24	491	5.6	4	78	122.8
SMITH, Trey	4	53	295	3	292	5.5	4	28	73.0
WILLIAMS, Levi	4	37	156	75	81	2.2	6	21	20.2
MCNEELY, D.	3	13	59	5	54	4.2	0	14	18.0
BRENTON, Brett	3	3	41	0	41	13.7	1	19	13.7
JENNINGS, Devin	4	1	4	0	4	4.0	0	4	1.0
CHAMBERS, Sean	1	1	0	2	-2	-2.0	0	0	-2.0
TEAM	2	3	0	9	-9	-3.0	0	0	-4.5
Total	4	199	1070	118	952	4.8	15	78	238.0
Opponents	4	130	564	146	418	3.2	5	32	104.5

Passing	gp	effic	comp-att-int	pct	yds	td	lg	avg/g
WILLIAMS, Levi	4	122.40	52-94-2	55.3	759	1	56	189.8
CHAMBERS, Sean	1	150.40	1-1-0	100.0	6	0	6	6.0
TEAM	2	0.00	0-1-0	0.0	0	0	0	0.0
Total	4	121.42	53-96-2	55.2	765	1	56	191.2
Opponents	4	135.89	83-131-2	63.4	943	6	50	235.8

Receiving	gp	no.	yds	avg	td	lg	avg/g
EBERHARDT, A.	4	14	215	15.4	0	56	53.8
VALLADAY, X.	4	12	76	6.3	0	26	19.0
NEYOR, Isaiah	4	7	194	27.7	0	45	48.5
CROW, Dontae	4	5	63	12.6	0	25	15.8
WEINMAN, Nate	4	4	49	12.2	0	15	12.2
WELCH, Treyton	4	3	79	26.3	0	30	19.8
CHRISTENSEN, P.	4	2	28	14.0	0	21	7.0
GENTRY, Gunner	2	2	28	14.0	1	22	14.0
SMITH, Trey	4	2	14	7.0	0	8	3.5
MARCOTTE, J.	4	1	12	12.0	0	12	3.0
JENNINGS, Devin	4	1	7	7.0	0	7	1.8
Total	4	53	765	14.4	1	56	191.2
Opponents	4	83	943	11.4	6	50	235.8

David Datamas					
Punt Returns	no.	yds	avg	td	<u>lg</u>
CROW, Dontae	8	35	4.4	0	14
EBERHARDT, A.	1	3	3.0	0	3
Total	9	38	4.2	0	14
Opponents	5	46	9.2	0	27
Intercentions		, , al a		لمة	1
Interceptions	no.	yds	avg	td	<u>lg</u>
SMITH, Braden	1	12	12.0	0	12
HICKS, Charles	1	47	47.0	0	47
Total	2	59	29.5	0	47
Opponents	2	30	15.0	1	30
Kick Returns	no.	yds	avg	td	lg
CROW, Dontae	8	159	19.9	0	32
BURROUGHS, Jeff	1	4	4.0	0	4
MOORE, Jahmari	1	1	1.0	0	1
Total	10	164	16.4	0	32
Opponents	13	271	20.8	0	41
Fumble Returns	no.	yds	avg	td	lg
Total	0	0	0.0	0	0
Opponents	1	6	6.0	0	6



Wyoming Football Wyoming Cowboys Overall Individual Statistics (as of Nov 27, 2020) All games



				PAT	•				
Scoring	td	fg	kick	rush	rcv	pass	dxp	saf	pts
WILLIAMS, Levi	6	-	-	-	-	1-1	-	-	36
HOYLAND, John	-	7-8	15-15	-	-	-	-	-	36
SMITH, Trey	4	-	-	-	-	-	-	-	24
VALLADAY, X.	4	-	-	-	-	-	-	-	24
BRENTON, Brett	1	-	-	-	-	-	-	-	6
GENTRY, Gunner	1	-	-	-	-	-	-	-	6
WELCH, Treyton	-	-	-	-	1	-	-	-	2
Total	16	7-8	15-15	-	1	1-1	-	-	134
Opponents	12	3-5	11-11	-	-	-	-	-	92

Total Offense	g	plays	rush	pass	total	avg/g
WILLIAMS, Levi	4	131	81	759	840	210.0
VALLADAY, X.	4	88	491	0	491	122.8
SMITH, Trey	4	53	292	0	292	73.0
MCNEELY, D.	3	13	54	0	54	18.0
BRENTON, Brett	3	3	41	0	41	13.7
JENNINGS, Devin	4	1	4	0	4	1.0
CHAMBERS, Sean	1	2	-2	6	4	4.0
TEAM	2	4	-9	0	-9	-4.5
Total	4	295	952	765	1717	429.2
Opponents	4	261	418	943	1361	340.2

Field Goals	fg	pct. 01-19	20-29	30-39	40-49	50-99	lg	blk
HOYLAND, John	7-8	87.5 0-0	2-2	4-5	1-1	0-0	42	0

FG Sequence	Wyoming Cowboys	Opponents
Nevada	(27),(36),(42),(38)	(21)
Hawai'i	(30),36	44
Colorado State	(25)	45,(29),(48)
LINLV	(36)	_

Numbers in (parentheses) indicate field goal was made.

Punting	no.	yds	avg	lg	tb	fc	i20	50+	blk
NULL, Nick	17	701	41.2	51	1	5	4	1	0
Total	17	701	41.2	51	1	5	4	1	0
Opponents	22	1010	45.9	76	1	5	4	7	0

Kickoffs	no.	yds	avg	tb	ob	retn	net	ydln
NULL, Nick	26	1632	62.8	11	1			
Total	26	1632	62.8	11	1	20.8	41.8	23
Opponents	18	1084	60.2	7	1	16.4	41.4	23



Wyoming Football Wyoming Cowboys Overall Individual Statistics (as of Nov 27, 2020) All games



All Purpose	g	rush	rcv	рг	kr	ir	total	avg/g
VALLADAY, X.	4	491	76	0	0	0	567	141.8
SMITH, Trey	4	292	14	0	0	0	306	76.5
CROW, Dontae	4	0	63	35	159	0	257	64.2
EBERHARDT, A	4	0	215	3	0	0	218	54.5
NEYOR, Isaiah	4	0	194	0	0	0	194	48.5
WILLIAMS, Levi	4	81	0	0	0	0	81	20.2
WELCH, Treyto	3	0	79	0	0	0	79	26.3
MCNEELY, D.	3	54	0	0	0	0	54	18.0
WEINMAN, Nate	3	0	49	0	0	0	49	16.3
HICKS, Charles	4	0	0	0	0	47	47	11.8
BRENTON, Brett	3	41	0	0	0	0	41	13.7
GENTRY, Gunn	2	0	28	0	0	0	28	14.0
O"BRIEN, Colin	1	0	21	0	0	0	21	21.0
SMITH, Braden	4	0	0	0	0	12	12	3.0
MARCOTTE, J.	3	0	12	0	0	0	12	4.0
JENNINGS, Dev	4	4	7	0	0	0	11	2.8
CHRISTENSEN,	4	0	7	0	0	0	7	1.8
BURROUGHS, J	4	0	0	0	4	0	4	1.0
MOORE, Jahma	4	0	0	0	1	0	1	0.2
CHAMBERS, Se	1	-2	0	0	0	0	-2	-2.0
TEAM	2	-9	0	0	0	0	-9	-4.5
Total	4	952	765	38	164	59	1978	494.5
Opponents	4	418	943	46	271	30	1708	427.0



Wyoming Football Wyoming Cowboys Overall Defensive Statistics (as of Nov 30, 2020) All games



			Та	ickles		Sacks	Pass	defens	e	Fumbles	:	blkd	
# Defensive Leaders	gр	ua	а	tot	tfl/yds	no-yds	int-yds	brup	qbh	rcv-yds	ff	kick	saf
48 MUMA, Chad	4	23	26	49	6.0-32	3.0-25		1	-	1-0	1		
5D GANDY, Esaias	4	14	12	26	3.5-23	1.0-9							
33 HICKS, Charles	4	7	17	24	3.0-11	2.0-9	1-47			1-0			
96 BERTAGNOLE, J	4	6	15	21	4.5-22	2.5-16			1	1-0			
28 GIBBS, Easton	4	8	11	19	0.5-1								
94 GODBOUT, Cole	3	9	9	18	3.0-12	1.0-9		1					
21 COLDON, C.J.	4	13	4	17	0.5-1			3					
44 JONES, Victor	3	4	9	13	3.0-20	1.5-15		1	1				
26 SMITH, Braden	4	9	4	13	2.0-12	1.0-4	1-12		1				
20 HEARN, Azizi	4	8	4	12				3					
8S SMITH, Cameron	4	4	4	8	3.0-9	2.0-7				1-0	1		
14 WILLIAMS, Miles	4	5	2	7									
6D GLINTON, K.	4	3	4	7	0.5-1			1					
18 BLANKENBAKER,K.	3	6	1	7				2					
91 PATE, Jaylen	4	1	4	5	1.0-2	1.0-2							
88 CRALL, Garrett	1	4	1	5	2.0-11	1.0-2		1					
98 HOLT, Ravontae	2	1	3	4	0.5-3								
2D MURRAY, C.	3	3	1	4									
30 MCNEELY, D.	3	2	1	3									
90 MEYER, Gavin	1	1	1	2			-						
93 HARRIS, D.	3	1	1	2									
43 SUIAUNOA, Shae	4	1	1	2									
80 CHRISTENSEN, P.	4	1	1	2									
95 ROBINSON, Caleb	1	1	1	2	0.5-1		-						
24 BRENTON, Brett	3	1		1									
19 EBERHARDT, A.	4	1		1									
25 HARRINGTON, B.	3	1		1									
1D STONE, Cameron	3	1		1									
31 EKELER, Wyatt	2	1		1									
36 KUTTERER, B.	2		1	1									
4 WHITE, Issac	1		1	1	0.5-1								
11 CARTER, Xavier	1	1		1									
5 NEYOR, Isaiah	4	1		1									
61 DAVIS, Jason	4		1	1									
TM TEAM	2					-			1				
Total	4	142	140	282	34-162	16-98	2-59	13	4	4-0	2		
Opponents	4	165	168	333	29-119	10-66	2-30	7	7	3-6	4		



Wyoming Football Wyoming Cowboys Team Game-by-Game (as of Nov 27, 2020) All games



TEAM STATISTICS

			Rushin	g		Receiving				Pass	sing			Kid	k Retu	ırns		Pui	nt Retu	urns		tot
Date	Opponent	no.	yds	td	lg	no.	yds	td I	Ig	cmp-att-int	yds	td	Ig	no.	yds	td	lg	no.	yds	td	Ig	off
Oct 24	at Nevada	35	128	2 2	21	17	233	1 4	15	17-32-1	233	1	45	2	36	0	19	1	14	0	14	361
Oct 30	HAWAI'I	59	281	4 2	21	9	112	0 2	26	9-18-0	112	0	26	2	43	0	32	3	13	0	6	393
Nov 05	at Colorado State	48	144	3 3	88	19	321	0 5	6	19-32-1	321	0	56	3	44	0	25	3	9	0	6	465
Nov 27	at UNLV	57	399	6 7	'8	8	99	0 2	27	8-14-0	99	0	27	3	41	0	24	2	2	0	4	498
Wyoming	Cowboys	199	952	15 7	'8	53	765	1 5	6	53-96-2	765	1	56	10	164	0	32	9	38	0	14	1717
		130	418	5 3	32	83	943	6 5	50	83-131-2	943	6	50	13	271	0	41	5	46	0	27	1361

Games: 4 • Avg/rush: 4.8 • Avg/catch: 14.4 • Pass effic: 121.42 • KR avg: 16.4 • PR avg: 4.2 • All purpose avg/game: 494.5 • Total offense avg/gm: 429.2

		Tackles				Fun	nble	Pass I	Defens	е	blkd	PAT A	ttempt	s		off	
Date Opponent	ua	а	total	tfl-yds	no-yds	ff	fr-yds	int-yds	qbh	brup	kick	kick	rush	rcv	saf	t/o	pts
Oct 24 at Nevada	53	24	77	8.0-39	3.0-23	2	2-0	0-0	0	4	0	2-2	0	1	0	3	34
Oct 30 HAWAI'I	33	22	55	7.0-44	5.0-32	0	1-0	1-47	0	4	0	4-4	0	0	0	10	31
Nov 05 at Colorado State	24	66	90	9.0-29	3.0-14	0	0-0	0-0	4	2	0	3-3	0	0	0	0	24
Nov 27 at UNLV	32	28	60	10.0-50	5.0-29	0	1-0	1-12	0	3	0	6-6	0	0	0	14	45
Wyoming Cowboys	142	140	282	34.0-162	16.0-98	2	4-0	2-59	4	13	0	15-15	0	1	0	27	134
	165	168	333	29.0-119	10.0-66	4	3-6	2-30	7	7	0	11-11	0	0	0	17	92

				Pun	ting					Field	Goals			Ki	ckoffs		
Date Opponent	no.	yds	avg	long	blkd	tb	fc	50+	i20	md-att	long	blkd	no.	yds	avg	tb	ob
Oct 24 at Nevada	6	244	40.7	44	0	0	3	0	1	4-4	42	0	7	429	61.3	0	0
Oct 30 HAWAI'I	4	151	37.8	42	0	1	0	0	1	1-2	30	0	6	385	64.2	3	0
Nov 05 at Colorado State	4	184	46.0	51	0	0	1	1	1	1-1	25	0	5	313	62.6	3	0
Nov 27 at UNLV	3	122	40.7	47	0	0	1	0	1	1-1	36	0	8	505	63.1	5	1
Wyoming Cowboys	17	701	41.2	51	0	1	5	1	4	7-8	42	0	26	1632	62.8	11	 1
	22	1010	45.9	76	0	1	5	7	4	3-5	48	0	18	1084	60.2	7	1



Wyoming Football Wyoming Cowboys Opponent Game-by-Game (as of Nov 27, 2020) All games



OPPONENT STATISTICS

			Rushin	g	1	F	Receivir	ıg		Pas	sing			Kic	k Retu	ırns		Pui	nt Ret	urns		tot
Date	Opponent	no.	yds	td	Ig	no.	yds	td	Ig	cmp-att-Int	yds	td	Ig	no.	yds	td	Ig	no.	yds	td	Ig	off
Oct 24	at Nevada	27	76	1	29	39	420	4	50	39-52-0	420	4	50	6	116	0	25	0	0	0	0	496
Oct 30	HAWAI'I	31	123	1	32	11	110	0	47	11-26-1	110	0	47	3	58	0	23	2	28	0	27	233
Nov 05	at Colorado State	37	87	1	30	18	255	2	42	18-26-0	255	2	42	2	65	0	41	2	11	0	11	342
Nov 27	at UNLV	35	132	2	23	15	158	0	35	15-27-1	158	0	35	2	32	0	16	1	7	0	7	290
Opponent	S	130	418	5	32	83	943	6	50	83-131-2	943	6	50	13	271	0	41	5	46	0	27	1361
		199	952	15	78	53	765	1	56	53-96-2	765	1	56	10	164	0	32	9	38	0	14	1717

 $Games: 4 \bullet Avg/rush: 3.2 \bullet Avg/catch: 11.4 \bullet Pass effic: 135.89 \bullet KR avg: 20.8 \bullet PR avg: 9.2 \bullet All purpose avg/game: 427.0 \bullet Total offense avg/gm: 340.2 \bullet Avg/catch: 11.4 \bullet Pass effic: 135.89 \bullet KR avg: 20.8 \bullet PR avg: 9.2 \bullet All purpose avg/game: 427.0 \bullet Total offense avg/gm: 340.2 \bullet Avg/catch: 11.4 \bullet Pass effic: 135.89 \bullet KR avg: 20.8 \bullet PR avg: 9.2 \bullet All purpose avg/game: 427.0 \bullet Total offense avg/gm: 340.2 \bullet Avg/catch: 11.4 \bullet Pass effic: 135.89 \bullet KR avg: 20.8 \bullet PR avg: 9.2 \bullet All purpose avg/game: 427.0 \bullet Total offense avg/gm: 340.2 \bullet Avg/catch: 11.4 \bullet Pass effic: 135.89 \bullet KR avg: 9.2 \bullet Avg/catch: 11.4 \bullet Pass effic: 135.89 \bullet KR avg: 9.2 \bullet Avg/catch: 11.4 \bullet Pass effic: 135.89 \bullet KR avg: 9.2 \bullet Avg/catch: 11.4 \bullet Pass effic: 135.89 \bullet KR avg: 9.2 \bullet Avg/catch: 11.4 \bullet Pass effic: 135.89 \bullet KR avg: 9.2 \bullet Avg/catch: 11.4 \bullet Pass effic: 135.89 \bullet KR avg: 9.2 \bullet Avg/catch: 11.4 \bullet Pass effic: 135.89 \bullet KR avg: 9.2 \bullet Avg/catch: 11.4 \bullet Pass effic: 135.89 \bullet KR avg: 9.2 \bullet Avg/catch: 11.4 \bullet Pass effic: 135.89 \bullet KR avg: 9.2 \bullet Avg/catch: 11.4 \bullet Pass effic: 135.89 \bullet KR avg: 9.2 \bullet Avg/catch: 11.4 \bullet Pass effic: 135.89 \bullet Avg/catch: 11.4 \bullet Avg/c$

		Tackles ua a total tfl-vds r				Fun	nble	Pass	Defens	e	blkd	PAT A	Attempt	s		off	
Date Opponent	ua	а	total	tfl-yds	no-yds	ff	fr-yds	int-yds	qbh	brup	klck	klck	rush	rcv	saf	t/o	pts
Oct 24 at Nevada	42	18	60	6.0-22	2.0-14	0	0-0	1-0	0	2	0	4-4	0	0	0	3	37
Oct 30 HAWAI'I	48	42	90	5.0-19	1.0-10	2	1-0	0-0	0	3	0	1-1	0	0	0	0	7
Nov 05 at Colorado State	41	54	95	14.0-71	6.0-41	2	2-6	1-30	7	2	0	4-4	0	0	0	14	34
Nov 27 at UNLV	34	54	88	4.0-7	1.0-1	0	0-0	0-0	0	0	0	2-2	0	0	0	0	14
Opponents	165	168	333	29.0-119	10.0-66	4	3-6	2-30	7	7	0	11-11	0	0	0	17	92
	142	140	282	34.0-162	16.0-98	2	4-0	2-59	4	13	0	15-15	0	1	0	27	134

					Pun	ting					Field	Goals			Ki	ckoffs		
Date	Opponent	no.	yds	avg	long	blkd	tb	fc	50+	120	md-att	long	blkd	no.	yds	avg	tb	ob
Oct 24	at Nevada	5	277	55.4	76	0	0	0	3	2	1-1	21	0	6	364	60.7	3	1
Oct 30	HAWAI'I	6	269	44.8	53	0	0	1	1	0	0-1	0	0	2	120	60.0	0	0
Nov 05	at Colorado State	5	230	46.0	51	0	1	1	3	2	2-3	48	0	7	437	62.4	4	0
Nov 27	at UNLV	6	234	39.0	45	0	0	3	0	0	0-0	0	0	3	163	54.3	0	0
Oppone	nts	22	1010	45.9	76	0	1	5	7	4	3-5	48	0	18	1084	60.2	7	1
		17	701	41.2	51	0	1	5	1	4	7-8	42	0	26	1632	62.8	11	1



GOWYO.COM

Wyoming Football Wyoming Cowboys Red-Zone Results (as of Nov 27, 2020) All games



Wyoming Cowboys Inside Opponent Red-Zone

				Times	Times	Total		Rush	Pass	FGs		Failed	to sco	re inside	e RZ	
Date	Opponent		Score	In RZ	Scored	Pts	TDs	TDs	TDs	Made	FGA	Down	Int	Fumb	Half	Game
Oct 24, 2020	at Nevada	L	34-37	3	3	14	1	1	0	2	0	0	0	0	0	0
Oct 30, 2020	HAWAI'I	W	31-7	7	5	31	4	4	0	1	1	0	0	1	0	0
Nov 05, 2020	at Colorado State	L	24-34	4	4	24	3	3	0	1	0	0	0	0	0	0
Nov 27, 2020	at UNLV	W	45-14	5	5	31	4	4	0	1	0	0	0	0	0	0
	Totals			19	17	100	12	12	0	5	1	0	0	1	0	0
	17 of 10 (90 5%)									•						

Opponents Inside Wyoming Cowboys Red-Zone

				Times	Times	Total		Rush	Pass	FGs		Falled	to sco	re Inside	RZ	
Date	Opponent		Score	In RZ	Scored	Pts	TDs	TDs	TDs	Made	FGA	Down	Int	Fumb	Half	Game
Oct 24, 2020	at Nevada	L	34-37	5	4	23	3	1	2	1	0	1	0	0	0	0
Oct 30, 2020	HAWAI'I	W	31-7	1	1	7	1	1	0	0	0	0	0	0	0	0
Nov 05, 2020	at Colorado State	L	24-34	3	2	10	1	1	0	1	1	0	0	0	0	0
Nov 27, 2020	at UNLV	W	45-14	2	2	14	2	2	0	0	0	0	0	0	0	0
	Totals			11	9	54	7	5	2	2	1	1	0	0	0	0
	9 of 11 (81.8%)															



Wyoming Football Wyoming Cowboys By-Quarter Statistics (as of Nov 27, 2020) All games



3rd-Down Conversions

Date	Opponent		Score	Overall		1st Q	1st Qtr		2nd Qtr		Ωtr	4th Qtr		Overtime	
Oct 24, 2020	at Nevada	L	34-37	3-16	18.8	0-5	0.0	1-3	33.3	0-2	0.0	2-5	40.0	0-1	0.0
Oct 30, 2020	HAWAI'I	W	31-7	8-15	53.3	1-4	25.0	3-4	75.0	3-4	75.0	1-3	33.3		
Nov 05, 2020	at Colorado State	L	24-34	4-15	26.7	1-5	20.0	0-1	0.0	1-4	25.0	2-5	40.0		
Nov 27, 2020	at UNLV	W	45-14	9-15	60.0	1-4	25.0	2-4	50.0	4-4	100.0	2-3	66.7		
	Wyoming Cowboys			24-61	39.3	3-18	16.7	6-12	50.0	8-14	57.1	7-16	43.8	0-1	0.0
	Opponents			17-50	34.0	2-11	18.2	6-12	50.0	3-10	30.0	6-17	35.3	0-0	0.0

4th-Down Conversions

Date	Opponent	Score	Over	all	1st C	Ωtr	2nd C	Σtr	3rd Q	tr	4th (Ωtr	Overtin	ne
Oct 24, 2020	at Nevada L	34-37	1-1	100.0	0-0	0.0	0-0	0.0	0-0	0.0	1-1	100.0	0-0	0.0
Oct 30, 2020	HAWAI'I W	31-7	1-1	100.0	0-0	0.0	0-0	0.0	0-0	0.0	1-1	100.0		
Nov 05, 2020	at Colorado State L	24-34	1-4	25.0	0-1	0.0	0-0	0.0	0-1	0.0	1-2	50.0		
Nov 27, 2020	at UNLV W	45-14	1-1	100.0	1-1	100.0	0-0	0.0	0-0	0.0	0-0	0.0		
	Wyoming Cowboys		4-7	57.1	1-2	50.0	0-0	0.0	0-1	0.0	3-4	75.0	0-0	0.0
	Opponents		0-4	0.0	0-0	0.0	0-1	0.0	0-1	0.0	0-2	0.0	0-0	0.0

Time of Possession

Date	Opponent		Score	Overall	1st Qtr	2nd Qtr	3rd Qtr	4th Qtr	Overtime
Oct 24, 2020	at Nevada	L	34-37	25:02	8:03	3:51	4:20	8:48	0:00
Oct 30, 2020	HAWAI'I	W	31-7	38:15	11:09	9:19	9:46	8:01	
Nov 05, 2020	at Colorado State	L	24-34	33:33	8:22	7:08	11:24	6:39	
Nov 27, 2020	at UNLV	W	45-14	35:26	8:47	9:23	9:01	8:15	
	Wyoming Cowboys		Total	132:16	36:21	29:41	34:31	31:43	0:00
			Avg.	33:04	9:05	7:25	8:37	7:55	0:00
	Opponents		Total	107:44	23:39	30:19	25:29	28:17	0:00
			Avg.	26:56	5:54	7:34	6:22	7:04	0:00



Wyoming Football Wyoming Cowboys Team Game-by-Game Comparison (as of Nov 27, 2020) All games



		First Downs				Rushing	Passing		Total Offense	Return	Turn-
Opponent	Score	Total	Rush	Pass	Pen	Number-Yards	Comp-Att-Int	Yards	Plays-Yards	Yards	Overs
Nevada	34 - 37	19 / 25	8 / 6	8 / 18	3 / 1	35-128 / 27-76	17-32-1 / 39-52-0	233 / 420	67-361 / 79-496	50 / 116	1 / 2
HAWAI'I	31 - 7	24 / 12	18 / 8	5 / 3	1 / 1	59-281 / 31-123	9-18-0 / 11-26-1	112 / 110	77-393 / 57-233	103 / 86	1 / 2
Colorado State	24 - 34	23 / 18	9/6	13 / 9	1 / 3	48-144 / 37-87	19-32-1 / 18-26-0	321 / 255	80-465 / 63-342	53 / 112	3 / 0
UNLV	45 - 14	24 / 19	19 / 9	5 / 7	0 / 3	57-399 / 35-132	8-14-0 / 15-27-1	99 / 158	71-498 / 62-290	55 / 39	0 / 2
Totals	134 - 92	90 / 74	54 / 29	31 / 37	5 / 8	199-952 / 130-418	53-96-2 / 83-131-2	765 / 943	295-1717 / 261-1361	261 / 353	5/6

	3rd Down	4th Down	Time of	ТОР	Avg	Avg	Avg	Punting	Penalties	
Opponent	Conversions	Conversions	Possession	Margin	Yds/Rush	Yds/Pass	Yds/Play	Number-Avg	Number-Yards	Sacks
Nevada	3-16 / 5-13	1-1 / 0-1	25:02 / 34:58	-9:56	3.7 / 2.8	7.3 / 8.1	5.4 / 6.3	6-40.7 / 5-55.4	2-6 / 12-101	3 / 2
HAWAI'I	8-15 / 4-13	1-1 / 0-1	38:15 / 21:45	16:30	4.8 / 4.0	6.2 / 4.2	5.1 / 4.1	4-37.8 / 6-44.8	5-47 / 7-60	5 / 1
Colorado State	4-15 / 4-13	1-4 / 0-1	33:33 / 26:27	7:06	3.0 / 2.4	10.0 / 9.8	5.8 / 5.4	4-46.0 / 5-46.0	8-83 / 6-45	3 / 6
UNLV	9-15 / 4-11	1-1 / 0-1	35:26 / 24:34	10:52	7.0 / 3.8	7.1 / 5.9	7.0 / 4.7	3-40.7 / 6-39.0	6-45 / 3-20	5 / 1
Totals	24-61 / 17-50	4-7 / 0-4	132:16 / 107:44	24:32	4.8 / 3.2	8.0 / 7.2	5.8 / 5.2	17-41.2 / 22-45.9	21-181 / 28-226	16 / 10

Note: Game totals are displayed in the format TEAM/OPPONENT for each category





INDIVIDUAL GAME HIGHS

Rushes	32	VALLADAY, X. vs Hawai'i (Oct 30, 2020)
Yards Rushing	164	SMITH, Trey at UNLV (Nov 27, 2020)
TD Rushes	3	WILLIAMS, Levi at UNLV (Nov 27, 2020)
Long Rush	78	VALLADAY, X. at UNLV (Nov 27, 2020)
Pass attempts	31	WILLIAMS, Levi at Nevada (Oct 24, 2020)
	31	WILLIAMS, Levi at Colorado State (Nov 05, 2020)
Pass completions	19	WILLIAMS, Levi at Colorado State (Nov 05, 2020)
Yards Passing	321	WILLIAMS, Levi at Colorado State (Nov 05, 2020)
TD Passes	1	WILLIAMS, Levi at Nevada (Oct 24, 2020)
Long Pass	56	WILLIAMS, Levi at Colorado State (Nov 05, 2020)
Receptions	7	VALLADAY, X. at Nevada (Oct 24, 2020)
	7	EBERHARDT, A. at Colorado State (Nov 05, 2020)
Yards Receiving	132	EBERHARDT, A. at Colorado State (Nov 05, 2020)
TD Receptions	1	GENTRY, Gunner at Nevada (Oct 24, 2020)
Long Reception	56	EBERHARDT, A. at Colorado State (Nov 05, 2020)
Field Goals	4	HOYLAND, John at Nevada (Oct 24, 2020)
Long Field Goal	42	HOYLAND, John at Nevada (Oct 24, 2020)
Punts	6	NULL, Nick at Nevada (Oct 24, 2020)
Punting Avg	46.0	NULL, Nick at Colorado State (Nov 05, 2020)
Long Punt	51	NULL, Nick at Colorado State (Nov 05, 2020)
Punts inside 20	1	NULL, Nick at Nevada (Oct 24, 2020)
	1	NULL, Nick vs Hawai'i (Oct 30, 2020)
	1	NULL, Nick at Colorado State (Nov 05, 2020)
	1	NULL, Nick at UNLV (Nov 27, 2020)
Long Punt Return	14	CROW, Dontae at Nevada (Oct 24, 2020)
Long Kickoff Return	32	CROW, Dontae vs Hawai'i (Oct 30, 2020)
Tackles	18	MUMA, Chad at Colorado State (Nov 05, 2020)
Sacks	3.0	MUMA, Chad at UNLV (Nov 27, 2020)
Tackles For Loss	3.5	MUMA, Chad at UNLV (Nov 27, 2020)
Interceptions	1	HICKS, Charles vs Hawai'i (Oct 30, 2020)
	1	SMITH, Braden at UNLV (Nov 27, 2020)





TEAM GAME HIGHS

Durch	F.O.	Haverill (Oct 20, 2020)
Rushes	59	vs Hawai'i (Oct 30, 2020)
Yards Rushing	399	at UNLV (Nov 27, 2020)
Yards Per Rush	7.0	at UNLV (Nov 27, 2020)
TD Rushes	6	at UNLV (Nov 27, 2020)
Pass attempts	32	at Nevada (Oct 24, 2020)
	32	at Colorado State (Nov 05, 2020)
Pass completions	19	at Colorado State (Nov 05, 2020)
Yards Passing	321	at Colorado State (Nov 05, 2020)
Yards Per Pass	10.0	at Colorado State (Nov 05, 2020)
TD Passes	1	at Nevada (Oct 24, 2020)
Total Plays	80	at Colorado State (Nov 05, 2020)
Total Offense	498	at UNLV (Nov 27, 2020)
Yards Per Play	7.0	at UNLV (Nov 27, 2020)
Points	45	at UNLV (Nov 27, 2020)
Sacks By	5	vs Hawai'i (Oct 30, 2020)
	5	at UNLV (Nov 27, 2020)
First Downs	24	vs Hawai'i (Oct 30, 2020)
	24	at UNLV (Nov 27, 2020)
Penalties	8	at Colorado State (Nov 05, 2020)
Penalty Yards	83	at Colorado State (Nov 05, 2020)
Turnovers	3	at Colorado State (Nov 05, 2020)
Interceptions By	1	vs Hawai'i (Oct 30, 2020)
	1	at UNLV (Nov 27, 2020)
Punts	6	at Nevada (Oct 24, 2020)
Punting Avg	46.0	at Colorado State (Nov 05, 2020)
Long Punt	51	at Colorado State (Nov 05, 2020)
Punts inside 20	1	at Nevada (Oct 24, 2020)
	1	vs Hawai'i (Oct 30, 2020)
	1	at Colorado State (Nov 05, 2020)
	1	at UNLV (Nov 27, 2020)
Long Punt Return	14	at Nevada (Oct 24, 2020)





OPPONENT INDIVIDUAL GAME HIGHS

Rushes	18	LEE, Devonte, at Nevada (Oct 24, 2020)
Yards Rushing	65	LEE, Devonte, at Nevada (Oct 24, 2020)
TD Rushes	1	MORROW, Avery, at Nevada (Oct 24, 2020)
	1	HUNTER, Dae Dae, vs Hawai'i (Oct 30, 2020)
	1	O'BRIEN, P., at Colorado State (Nov 05, 2020)
	1	GILLIAM, Max, at UNLV (Nov 27, 2020)
	1	BRUMFIELD, Doug, at UNLV (Nov 27, 2020)
Long Rush	32	REED, Miles, vs Hawai'i (Oct 30, 2020)
Pass attempts	52	STRONG, Carson, at Nevada (Oct 24, 2020)
Pass completions	39	STRONG, Carson, at Nevada (Oct 24, 2020)
Yards Passing	420	STRONG, Carson, at Nevada (Oct 24, 2020)
TD Passes	4	STRONG, Carson, at Nevada (Oct 24, 2020)
Long Pass	50	STRONG, Carson, at Nevada (Oct 24, 2020)
Receptions	12	DOUBS, Romeo, at Nevada (Oct 24, 2020)
Yards Receiving	146	WRIGHT, D., at Colorado State (Nov 05, 2020)
TD Receptions	2	TURNER, Cole, at Nevada (Oct 24, 2020)
	2	McBRIDE, Tr., at Colorado State (Nov 05, 2020)
Long Reception	50	TURNER, Cole, at Nevada (Oct 24, 2020)
Field Goals	2	LISS, R., at Colorado State (Nov 05, 2020)
Long Field Goal	48	LISS, R., at Colorado State (Nov 05, 2020)
Punts	6	STACK, Adam, vs Hawai'i (Oct 30, 2020)
	6	BUTT,Charlton, at UNLV (Nov 27, 2020)
Punting Avg	55.4	DIAZ, Julian, at Nevada (Oct 24, 2020)
Long Punt	76	DIAZ, Julian, at Nevada (Oct 24, 2020)
Punts inside 20	2	DIAZ, Julian, at Nevada (Oct 24, 2020)
	2	STONEHOUSE, R., at Colorado State (Nov 05, 2020)
Long Punt Return	27	STOVALL, M., vs Hawai'i (Oct 30, 2020)
Long Kickoff Return	41	PANNUNZIO, T., at Colorado State (Nov 05, 2020)
Tackles	14	MUASAU, Darius, vs Hawai'i (Oct 30, 2020)
Sacks	2.0	JONES, M., at Colorado State (Nov 05, 2020)
Tackles For Loss	4.0	JONES, M., at Colorado State (Nov 05, 2020)
Interceptions	1	ROBINS, Berdale, at Nevada (Oct 24, 2020)
	1	CAMERON, M., at Colorado State (Nov 05, 2020)





OPPONENT TEAM GAME HIGHS

Rushes	37	at Colorado State (Nov 05, 2020)
Yards Rushing	132	at UNLV (Nov 27, 2020)
Yards Per Rush	4.0	vs Hawai'i (Oct 30, 2020)
TD Rushes	2	at UNLV (Nov 27, 2020)
Pass attempts	52	at Nevada (Oct 24, 2020)
Pass completions	39	at Nevada (Oct 24, 2020) at Nevada (Oct 24, 2020)
Yards Passing	420	at Nevada (Oct 24, 2020) at Nevada (Oct 24, 2020)
Yards Per Pass	9.8	at Colorado State (Nov 05, 2020)
TD Passes	4	at Nevada (Oct 24, 2020)
Total Plays	79	at Nevada (Oct 24, 2020) at Nevada (Oct 24, 2020)
Total Offense	496	at Nevada (Oct 24, 2020) at Nevada (Oct 24, 2020)
	6.3	
Yards Per Play		at Nevada (Oct 24, 2020)
Points	37	at Nevada (Oct 24, 2020)
Sacks By	6	at Colorado State (Nov 05, 2020)
First Downs	25	at Nevada (Oct 24, 2020)
Penalties	12	at Nevada (Oct 24, 2020)
Penalty Yards	101	at Nevada (Oct 24, 2020)
Turnovers	2	at Nevada (Oct 24, 2020)
	2	vs Hawai'i (Oct 30, 2020)
	2	at UNLV (Nov 27, 2020)
Interceptions By	1	at Nevada (Oct 24, 2020)
	1	at Colorado State (Nov 05, 2020)
Punts	6	vs Hawai'i (Oct 30, 2020)
	6	at UNLV (Nov 27, 2020)
Punting Avg	55.4	at Nevada (Oct 24, 2020)
Long Punt	76	at Nevada (Oct 24, 2020)
Punts inside 20	2	at Nevada (Oct 24, 2020)
	2	at Colorado State (Nov 05, 2020)
Long Punt Return	27	vs Hawai'i (Oct 30, 2020)