NEVADA WOLF PACK

2020-21 MEN'S BASKETBALL GAME NOTES

9 NCAA TOURNAMENT APPEARANCES **22 CONFERENCE CHAMPIONSHIPS** 16 NBA DRAFT PICKS | 6 ALL-AMERICANS

SCHEDULE (6-3, 1-1 MW)

GAME 10

Thursday, Dec. 31 - 6 p.m. PT • Rip Griffin Center • Lubbock, Texas

NOVEMBER

Mon.	30	Pacific	W, 70-58
Thu.	26	at Nebraska # (BTN)	W, 69-66
Wed.	25	vs. NDSU #	W, 62-48

DECEMBER

Wed.	2		San Francisco	L, 60-85
Mon.	7		William Jessup	W, 86-64
Fri.	11		at Grand Canyon	L, 77-87
Mon.	14		at San Diego	W, 79-72
Fri.	18	*	Air Force	W, 74-57
Sun.	20	*	Air Force	L, 66-68
Thu.	31	*	at New Mexico % (FS1) 6 p.m.

JANUARY

Sat	17	*	Erospo Stato (CRSSN)	1 n m
Thu.	15	*	Fresno State (FS1)	8 p.m.
Sat.	9	*	at San Diego State (CBSSN)	6 p.m.
Thu.	7	*	at San Diego State (CBSSN)	7 p.m.
Sat.	2	*	at New Mexico % (CBSSN)	7 p.m.

22 * at Wyoming

Sun. 24 * at Wyoming (CBSSN) **TBA** Sun. 31 * UNLV (FS1) **TBA**

FEBRUARY

rue.	2	•	UNLV (CBSSN)	IБА
Fri.	5	*	Boise State (FS1)	TBA
Sun.	7	*	Boise State (FS1)	TBA
Sat.	13	*	at San Jose State	TBA
Mon.	15	*	at San Jose State	5 p.m.
Fri.	19	*	Colorado State (FS1)	TBA
Sun.	21	*	Colorado State (CBSSN)	TBA
Thu.	25	*	at Utah State (FS1)	TBA
Sat	27	*	at Lltah State (FS1)	TRΔ

MARCH

10-13 MW Championship \$

Home games in **bold**

* Mountain West contest

Golden Window Classic (Lincoln, Neb.) % at Lubbock, Texas

\$ Mountain West Championship (Las Vegas, Nev.) All times listed in Pacific Time

MEDIA COVERAGE

TV	FS1
Play-by-Play	Dave Barnett
Analyst	Richie Schueler
Radio	ESPN Radio 94.5 FM
Plav-bv-Plav	John Ramev

NEVADA WOLF PACK 6-3 | 1-1 Mountain West





NEW MEXICO LOBOS 3-2 | 0-2 Mountain West

Nevada (6-3, 1-1 MW) resumes Mountain West play this Thursday and Saturday, taking on New Mexico (3-2, 0-2 MW) in Lubbock, Texas.

Thursday's game will air on Fox Sports 1 while Saturday's contest will be televised by CBS Sports Network. Both games will be on ESPN Radio 94.5 FM with John Ramey on the call.

PLAYING IN TEXAS

This weekend's series will be played at Lubbock Christian University in Lubbock, Texas, due to New Mexico state guidelines prohibiting the Lobos from hosting any athletic competitions.

UP NEXT

5 p.m.

The teams will wrap the series Saturday at 7 p.m. PT on CBS Sports Network. The Pack will again hit the road, visiting San Diego State for games Jan. 7 and 9.

ALL-TIME SERIES

Series	Nevada leads 8-7
Current Streak	W3
Last Meeting	Feb. 18, 2020
	Nevada 88, New Mexico 74
	Albuquerque, N.M.

STAT COMPARISON	NM	NEV
Points per game	74.2	71.4
Points per game allowed	70.0	67.2
Scoring margin	+4.2	+4.2
FG percentage	44.2	44.4
FG percentage allowed	42.1	39.3
3FG percentage	28.9	33.5
3FG percentage allowed	34.7	31.7
FT percentage	61.0	70.9
Rebounds per game	46.2	38.6
Rebounding margin	+15.4	+4.7
Assists per game	12.0	14.4
Assist/Turnover ratio	0.80	1.02
Steals per game	5.6	5.2
Current streak	L2	L1

S

8

Α

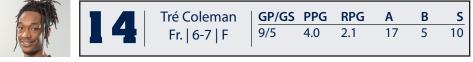
24

В

LAST GAME STARTERS

		Desmond Cambridge	GP/GS	PPG	RPG
	4	R-Jr. 6-4 G	9/9	14.4	4.0





	Zane Meeks	GP/GS	PPG	RPG	Α	В	S
19	Zane Meeks So. 6-9 F	9/5	10.9	6.6	8	3	4

25	Grant Sherfield	GP/GS	PPG	RPG	Α	В	S
4 0	So. 6-2 G	9/9	15.7	3.9	49	0	15

NEVADA COMMUNICATIONS CHAD HARTLEY: Associate AD, Communications | hartleyc@unr.edu | AARON JUAREZ: Director (MBB Contact) | aaronjuarez@unr.edu **KATIE RIHN:** Assistant Director | krihn@unr.edu Legacy Hall/MS 232

20)20-21 NEVADA MI	EN'S	BAS	SKET	BALL	ROSTER
#	Name	Yr.	Pos.	Ht.	Wt.	Hometown/Last School
1	Robby Robinson	Jr.	F	6-8	225	San Diego, Calif. / San Diego City College
3	Alem Huseinovic	Fr.	G	6-4	190	Bosnia and Herzegovina / PHHoenix Prep
4	Desmond Cambridge, Jr.	Jr.	G	6-4	180	Nashville, Tenn. / Brown
5	Warren Washington	So.	F	7-0	215	San Marcos, Calif. / Oregon State
10	Gabe Bansuelo	So.	G	6-1	165	Reno, Nev. / Bishop Manogue HS
11	Kane Milling	So.	G	6-4	180	Nantes, France / CSP Limoges
13	Khristion Courseault	So.	G	6-2	180	Los Angeles, Calif. / Pasadena City College
14	Tre Coleman	Fr.	F	6-7	185	Jeffersonville, Ind. / Jeffersonville HS
15	Zane Meeks	So.	F	6-9	215	Prairie Village, Kan. / Brewster Academy
20	Daniel Foster	Fr.	G	6-6	185	Melbourne, Australia / Golden State Preparatory School
23	DeAndre Henry	Fr.	F	6-7	225	Phoenix, Ariz. / PHHoenix Prep
25	Grant Sherfield	So.	G	6-2	189	Fort Worth, Texas / Wichita State
42	K.J. Hymes	So.	F	6-10	210	Phoenix, Ariz. / Hillcrest Prep
44	Zachary Williams	Sr.	F	6-7	205	Reno, Nev. / South Mountain Community College

NEVADA MEN'S BASKETBALL COACHING STAFF

Head Coach: Steve Alford (Indiana, 1987) - Second season at Nevada, 30th overall

Associate Head Coach: Craig Neal (Georgia Tech, 1988) – Second season

Assistant Coach: Kory Barnett (Indiana, 2012) – Second season **Assistant Coach:** Bil Duany (Indiana, 2009) – Second season

Director of Player Development: Glen Worley (Iowa, 2004) – First season **Director of Operations:** Aubrie Warkentien (Arizona, 2012) – Second season

Video Coordinator: Joe Preston (UCLA, 2019) - Second season

Strength & Conditioning Coach: Matt Eck (Kansas State, 2008 - Nevada, 2010) – 20th season

Pronunciation Guide

Alem Huseinovic Al-um Hu-SEEN-oh-vitch

Gabe Bansuelo Ban-SWAY-low Khristion Courseault Krist-en CORE-salt

K.J. Hymes Hime-zz

Nevada neh-VA-duh (NOT: Neh-VAH-duh; and not UNR or Nevada, Reno for athletics)

PROPER BRANDING

For the purpose of athletics branding, please **<u>DO NOT</u>** refer to the team as Reno, Nevada Reno, or UNR; it is simply "Nevada." When using an abbreviation please use either NV or NEV. The team mascot should be two words, Wolf Pack. Also, pronunciation of the state should be pronounced in the following way: neh-VA-duh.

QUICK FACTS

ABOUT NEVADA
LocationReno, Nev.
Reno/Sparks Population246,846
Enrollment21,657
NicknameWolf Pack (two words)
ColorsNavy Blue and Silver
Conference Mountain West (MW)
PresidentBrian Sandoval
Athletics DirectorDoug Knuth
SWARhonda Lundin Bennett
Athletic Dept. Phone775-784-6900
Ticket Office Phone
WebsiteNevadaWolfPack.com
WebsiteNevadawoiiFack.com
MENIC DACKETDALL CTAFF
MEN'S BASKETBALL STAFF
Head CoachSteve Alford
Alma MaterIndiana '87
Record at Nevada25-15 (Second year)
Career Record612-313 (30th year)
Mountain West Record13-7 (Second year)
Asst. CoachCraig Neal (Georgia Tech '88)
Asst. CoachKory Barnett (Indiana '12)
Asst. Coach
Director of Operations Aubrie Warkentien (Arizona'12)
COMMUNICATIONS
MBB Contact Aaron Juarez
Emailaaronjuarez@unr.edu
Cell(208) 982-0040
PROGRAM HISTORY
First Season1913
All-Time Record
All-Time Conference Record
Conference Tournament Record
NCAA Tournament Appearances 9 (last in 2019)
NCAA Tournament Record6-9
NIT Appearances 5 (last in 2012)
NIT Record5-5
CBI Appearances 3 (last in 2016)
CBI Record5-3
PLAYING IN RENO
ArenaLawlor Events Center
Capacity11,536
Year Built1983
First year for MBB1983-84
Press Row Phone775-784-4404
TEAM INFORMATION
2019-20 Overall Record19-12
2019-20 MW Record/Finish 12-6/3rd
Letterwinners Returning/Lost6/5
Starters Returning/Lost1/4
Newcomers8

LAST TIME OUT

Nevada split its conference-opening two-game series against Air Force Dec. 18 and 20, picking up a 74-57 victory in the opener before dropping the finale, 68-66, at Lawlor Events Center.

Desmond Cambridge, Jr., and Zane Meeks paced the Pack averaging 16.0 points apiece over the two-game series, with Cambridge, Jr., scoring 23 in the opener. Meeks matched his career high with 18 points, on 5-for-11 shooting, in the finale, and grabbed eight rebounds in each contest.

SCOUTING THE LOBOS

New Mexico (3-2, 0-2 MW) had its season-opening three-game winning streak snapped as it was swept in its two-game series at Boise State, Dec. 21 and 23. The Lobos were outscored by an average of 30.5 points over the two losses to the Broncos, dropping the opener, 77-53, then falling, 89-52, in the finale.

Makuach Maluach leads the Lobos with 15.2 points per game and five 3-pointers, while Rod Brown is also averaging double digits in scoring, going for 10.0 points per game.

STRONG STARTS

The Pack has shown this season that it can start games well, leading its opponents at halftime in eight of nine games, and by an average margin of 5.4 points.

The only contest in which Nevada trailed at the break was Dec. 2 against San Francisco, when it faced a 40-32 deficit.

Nevada, however, is 6-2 in the games which it led at halftime, most recently dropping its Dec. 20 series finale against Air Force after holding a 33-24 lead after the opening 20 minutes.

CAMBRIDGE, JR., NAMED MOUNTAIN WEST PLAYER OF THE WEEK

Redshirt junior guard Desmond Cambridge, Jr., became the first member of the Pack to grab a Mountain West weekly honor, being named player of the week for Dec. 14-20.

Cambridge, Jr., averaged 19.7 points and twice hit the 20-point mark as Nevada went 2-1, including a 1-1 start to Mountain West play. From the field, the Nashville, Tenn., native shot 42.6 percent (20-for-47), including 41.4 percent (12-for-29) from 3-point range and a perfect 7-for-7 showing from the line.

He put up a Nevada career-best 27 points on 9-of-19 shooting, including a 7-for-11 effort from behind the arc, in Dec. 14's 79-72 victory at San Diego, and followed that with 23 points in the Mountain West opener against Air Force, Dec. 18.

HEATING UP

Cambridge, Jr., will aim to keep his high-scoring ways going as the Pack returns to action after an 11-day break. Over the past four contests, the Nashville, Tenn., native has shot 43.5 percent from the field (27-for-62) and 42.9 percent (18-for-42) from 3-point range while averaging 20.8 points.

It has been an impressive stretch for the redshirt junior guard, especially after the first five games of the campaign, in which he averaged 9.4 points with FG/3FG percentages of 33.9/18.2.

MEEKS IN DOUBLE DIGITS

MEDIA INFORMATION

SOCIAL MEDIA

Nevada Wolf Pack Athletics Twitter: @NevadaWolfPack Facebook.com/NevadaWolfPack Instagram: NevadaWolfPack

Nevada Men's Basketball Twitter: @NevadaHoops Facebook.com/NevadaMBB Instagram: nevadahoops

ON THE AIR

Head coach Steve Alford will make appearances on the Wolf Pack Coaches Show throughout the season. The Wolf Pack Coaches Show airs Monday nights live in Northern Nevada on ESPN Radio 94.5 FM. The show runs from 6-7 p.m. and features Wolf Pack men's and women's basketball coaches and select appearances from student-athletes.

University of Nevada athletics are also featured each week on "Wolf Pack All Access" on KRNV Channel 4 every Sunday night. The show generally airs at 6:30 p.m. (check listings weekly) and is also available later in the week.

POSTGAME INTERVIEWS

Nevada's locker room is closed to the media. Interview requests should be directed to director of communications Aaron Juarez. Head coach Steve Alford and selected players will be available to the media following a 10-minute cooling off period. All postgame interviews will be conducted virtually for the 2020-21 season.

BRAND USAGE

For the purpose of athletics branding, please do not refer to the team as Reno, Nevada Reno or UNR. Also, pronunciation of the state should be stated in the following way: neh-VA-duh. Sophomore forward Zane Meeks picked up his offensive production in the series against Air Force, averaging 16.0 points and posting his first double digit-scoring performances since joining the starting lineup Dec. 7.

Meeks matched his career high with 18 points in the Dec. 20 finale, going 5-for-11 from the field, and grabbed eight rebounds in each game of the series. He also forced his way to the line, going 14-for-17 (.824) for the series.

Over five games as a starter, Meeks is averaging 10.8 points and 5.8 rebounds, while shooting 50.0 percent (17-for-34) from the field.

WASHINGTON CLAIMING THE PAINT

Redshirt sophomore forward Warren Washington was a force in the paint for the Pack in its series against Air Force, nearly averaging a double-double with 12.0 points and 9.5 rebounds. In Dec. 20's series finale, he grabbed a career-best 12 rebounds.

The transfer from Oregon State, who sat out last season due to NCAA transfer rules, shot 90.9 percent (10-for-11) from the field, highlighted by going 6-for-7 in the opener for 16 points. It's continued a nice rise for Washington, who has scored in double figures in four of the past six contests.

RUNNING THE POINT

Sophomore point guard Grant Sherfield had his streak of scoring in double digits in each of the Pack's first seven games snapped in Dec. 18's conference opener against Air Force, but bounced back with 10 points in the series finale.

Sherfield, a transfer from Wichita State who was granted immediate eligibility for the 2020-21 season, has been a boon to the Pack offense, leading the team in scoring (15.7 ppg) and assists (5.44 apg), a figure which is second in the Mountain West. Sherfield has posted at least six assists in five of the Pack's nine games this season.

STRONG TRANSFER CONTRIBUTION

The Pack has been bolstered this season by the contributions of a trio of transfers, as sophomore guard Grant Sherfield (previously of Wichita State), redshirt junior guard Desmond Cambridge, Jr. (Brown), and redshirt sophomore forward Warren Washington (Oregon State) are three of the team's top four scorers.

All three players have started every game this season for the Pack, and are scoring in double figures. Sherfield leads the way at 17.6 points per game, with Cambridge, Jr., at 14.0 per game and Washington scoring 7.7 per game.

Sherfield, who transferred to Nevada from Wichita State and was granted immediate eligibility ahead of the 2020-21 campaign, needed just two games to create a memorable moment for Wolf Pack fans, pulling up and hitting the game-winning 3-pointer from the top of the arc with six seconds remaining in Nov. 26's 69-66 win at Nebraska.

SEVEN NON-CONFERENCE GAMES WAS KEY

The 2020-21 non-conference campaign had a number of cancellations and postponements across the nation due to the ongoing COVID-19 pandemic, forcing teams to adjust and schedule on the fly, in many cases.

Nevada was able to get seven non-conference games played, with only one being canceled (Dec. 6 at San Francisco). That contest was not canceled due to COVID issues with either team, but due to safety measures put in place by the local health department, barring athletic events.

The Pack went 5-2 in non-conference play, including a key road win at Nebraska Nov. 26. For a team that was breaking in four new starters, and with only one senior on the roster, being able to play seven games gave the Pack the chance to gel and find its identity ahead of the start of Mountain West play Dec. 18 and 20 against Air Force.

TWO FOR 20

For the first time this season, Nevada had teammates each go for at least 20 points in a single game, as Desmond Cambridge, Jr., and Grant Sherfield went for 27 and 25 points, respectively, in the 79-72 win at San Diego on Dec. 14.

Cambridge, Jr.'s 27 was his Nevada career best, and Sherfield's 25 his overall career best.

NEW LOOK PACK

Head coach Steve Alford is transitioning in nearly a whole new starting five in 2020-21, as the Pack returned just one starter from a season ago, junior forward Robby Robinson.

Robinson started all 31 games last year, finishing third on the team with 5.1 rebounds per game and scoring 2.7 points per game.

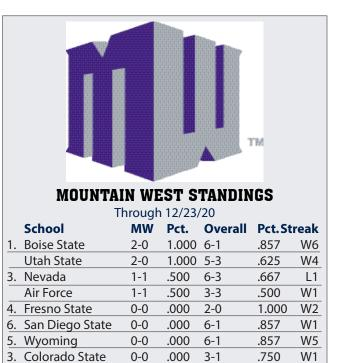
Eligible transfers are expected to play a significant role in the Pack's fortunes in 2020-21, with a trio of such players ready to step in. This trio features redshirt junior guard Desmond Cambridge, Jr., the 2017-18 lvy League Rookie of the Year and Brown's leading scorer that season (17.3 ppg) and in 2018-19 (15.7 ppg), and redshirt sophomore forward Warren Washington (1.3 ppg, 1.4 rpg in 27 games at Oregon State in 2018-19), both of whom sat out last season due to NCAA transfer rules.

Rounding out this group is sophomore point guard Grant Sherfield, who averaged 8.1 points and 2.9 assists over 30 games (12 starts) at Wichita State in 2019-20. Sherfield transferred to Nevada following the campaign, and was granted immediate eligibility for 2020-21, allowing to him jump right into the Pack's rotation.

Adding depth to the Pack this season will be returners in sophomore forward Zane Meeks (6.4 ppg, 3.7 rpg, 43.1 FG pct. in 2019-20), redshirt sophomore forward K.J. Hymes (2019-20 Mountain West Preseason Freshman of the Year, 31 blocks over 31 games last season),

NEVADA DOUBLE-DIGIT PERFORMANCES

Points Grant Sherfield Warren Washington Desmond Cambridge, Jr. Zane Meeks Tré Coleman K.J. Hymes	2020-21 8 4 4 1 1	Career 18 4 50 12 1 4
Rebounds Zane Meeks Robby Robinson Warren Washington	2020-21 1 1 1	Career 1 1
Double-Doubles Zane Meeks	2020-21	Career 1
20-point games Desmond Cambridge, Jr. Grant Sherfield	2020-21 3 2	Career 20 2



AROUND THE MOUNTAIN WEST (times in PST)

.000

.000

.000

1-4

3-2

1-4

.200

.600

.200

W1

L2

L4

0-0

0-2

0-2

Thursday, Dec. 31

10.UNLV

10.New Mexico

San Jose State

Nevada at New Mexico * 6 p.m. Utah State at Air Force * 1 p.m. Boise State at San Jose State * 6:30 p.m.

Saturday, Jan. 2

Nevada at New Mexico * 7 p.m.

Colorado State at San Diego State * 1 p.m.

Utah State at Air Force * 3 p.m.

Wyoming at Fresno State * 4 p.m.

Boise State at San Jose State * 5:30 p.m.

2020-21 STATIS	TICAL R	ANKI	NGS
	Actual	MW	NCAA
Scoring Offense	71.4	7	200
Scoring Defense	67.2	7	120
Field Goal Pct.	44.4	5	163
Field Goal Pct. Defense	39.3	6	62
3-Pt FG Pct.	33.5	8	165
3-Pt FG Pct. Defense	31.7	7	141
Free Throw Pct.	70.9	5	137
Turnovers per game	14.2	7	187
Assists per game	14.4	4	124
Steals per game	5.2	10	271
Assist/Turnover ratio	1.02	6	150

NEVADA WHEN...

	2020-21	MW	Under
	2020-21	14144	Alford
Playing at HOME	3-2	0-0	15-5
Playing on the ROAD	2-1	0-0	6-8
Playing on a NEUTRAL court	1-0	0-0	4-2
Leading at halftime	6-2	0-0	23-7
Trailing at halftime	0-1	0-0	2-7
Tied at halftime	0-0	0-0	0-1
the Wolf Pack	2.0	0.0	0.0
Shoots 50% or higher	2-0	0-0	8-2
Shoots less than 50%	4-3 6-0	0-0 0-0	17-13
Shoots better than opponent Shoots worse than opponent	0-3	0-0	24-3 1-12
Shoots worse than opponent	0-3	0-0	1-12
the opponent			
Shoots 50% or higher	0-1	0-0	0-4
Shoots less than 50%	6-2	0-0	25-11
the Wolf Pack scores			
Under 70 points	2-2	0-0	4-8
70-79 points	3-1	0-0	8-6
80-89 points	1-0	0-0	8-0
90-99 points	0-0	0-0	4-1
100+ points	0-0	0-0	1-0
More bench pts than opp.	4-3	0-0	14-10
Fewer or same bench pts than opp.	2-0	0-0	11-5
the Wolf Pack allows			
Under 70 points	5-1	0-0	15-3
70-79 points	1-0	0-0	9-6
80-89 points	0-2	0-0	1-4
90-99 points	0-0	0-0	0-2
100+ points	0-0	0-0	0-0
Game decided			
By five points or less	1-1	0-0	6-6
By 10 points or less	1-1	0-0	3-5
By 19 points or less	3-0	0-0	11-1
By 20 points or more In overtime	1-1 0-0	0-0 0-0	5-3 1-0
in overtime	0-0	0-0	1-0
Making more FGs than opponent	5-0	0-0	22-5
Making fewer FGs than opponent		0-0	1-9
FGs are equal	1-1	0-0	2-1
Making more 3s than opponent	3-0	0-0	17-6
Making fewer 3s than opponent	3-2	0-0	8-6
3s are equal	0-1	0-0	0-3
Making more FTs than opponent	4-2	0-0	12-4
Making fewer FTs than opponent		0-0	13-10
FTs are equal	0-0	0-0	0-1
	2.4	0.0	10.4
Out-rebounding opponent	3-1	0-0	19-4
Out-rebounded Rebounds are even	3-1 0-1	0-0 0-0	6-10 0-1
Rebourius are even	0-1	0-0	<u>U-1</u>
Committing fewer turnovers	3-3	0-0	10-7
Committing more turnovers	3-0	0-0	13-6
Turnovers are even	0-0	0-0	2-2
	, ,		
Playing in the month of			
November	3-0	0-0	8-3
December	3-3	0-0	6-5
January	0-0	0-0	5-4
February	0-0	0-0	6-2
March	0-0	0-0	0-1

and guard Kane Millings (2.3 ppg in 31 games last year).

THE NEW CLASS

Along with the returners and transfers, the Pack will also be bolstered by a four-man freshman class of forward Tre Coleman (Jeffersonville, Ind. / Jeffersonville HS), guard Daniel Foster (Melbourne, Australia / Golden State Preparatory School), forward DeAndre Henry (Phoenix, Ariz. / PHHoenix Prep), and guard Alem Huseinovic (Bosnia and Herzegovina / PHHoenix Prep).

Coleman, like head coach Steve Alford and associate head coach Craig Neal, was named an Indiana All-Star in 2019-20. As a senior, he led Jeffersonville High School in scoring (15.4 ppg) and blocks (2.3 bpg).

Henry and Huseinovic each come from PHHoenix Prep in Arizona, helping The Fire qualify as one of 20 teams for the Grind Session World Championships. Henry was named to the All Grind Session First Team, and was selected to play in the Grind Session All-Star Game, averaging a double-double of 17.4 points and 11.3 rebounds per game as a senior. Huseinovic, meanwhile, averaged 14.5 points, 3.3 rebounds and 3.4 assists his senior season, shooting 43 percent from 3-point range and 91 percent from the line.

CONFERENCE PLAY CHANGES

Due to adjustments caused by the current COVID-19 pandemic, the 2020-21 Mountain West slate will go from 18 games to 20 games with Nevada playing each team in the league twice. In order to cut down on travel, teams will play one another in a two-game series in the same city.

PACK PICKED SIXTH IN MOUNTAIN WEST PRESEASON POLL

The Nevada men's basketball team was picked for sixth place in a preseason poll of media members covering Mountain West basketball, the conference announced Nov. 11.

- 1. San Diego State (14) 211 points
- 2. Boise State (4) 188
- 3. Utah State (2) 177
- 4. UNLV 160
- 5. Colorado State 141
- 6. Nevada 114
- 7. New Mexico 106
- 8. Fresno State 93
- 9. Wyoming 59
- 10. Air Force 39
- 11. San Jose State 32

WOLF PACK ORIGIN

In the 1921-22 athletic season, a local writer described the spirited play of a Nevada team as a 'pack of wolves'. The name stuck and soon almost every reference to the athletic teams was the Nevada Wolves. In 1923, the students officially designated 'Wolves' as the school's mascot.

Since all teams are a group of players, the word pack followed quickly. In 1928-29, the Nevada student handbook referred to the athletic teams as Wolf Pack and two school songs were adopted, entitled 'The Wolf Pack' and 'Here Comes the Wolf Pack'.

TV/RADIO ROSTER





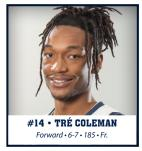






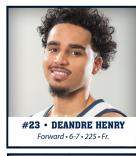






























HEAD COACH STEVE ALFORD



STEVE ALFORD SECOND SEASON

Head Coach

Hometown: Newcastle, Ind.

Birthdate: Nov. 23, 1964 in Franklin, Ind.

Family: Wife – Tanya

Sons – Kory & Bryce Daughter – Kayla

Education: Indiana, 1987

Playing Career:

1983-87 – Indiana University

1987-91 - NBA (Dallas, Golden State)

Honors:

2009, 2010, 2013 Mountain West Coach of the Year 1993, 1994, 1995 Heartland Conference Coach of the Year

Nevada head coach Steve Alford just completed his first season leading the Wolf Pack in 2019-20 and guided the team to a 19-12 record. The Pack posted a 12-6 mark in Mountain West play to finish in a tie for second in the conference standings.

On Jan. 25, 2020 Alford won his 600th career game when Nevada defeated New Mexico 96-74 at Lawlor Events Center. Alford coached the Lobos for six seasons and won 155 games. He is the 16th active NCAA I coach to reach the 600 win mark.

In his 30th season, Alford's career record stands at 612-313, a winning percentage of 66.2, and at 534-283 (.654) in his 26th season as a Division I head coach. With previous Division I stops at Missouri State, Iowa, New Mexico and UCLA, his teams have averaged 21 wins per year with only two losing seasons.

Alford became the first coach to win two Paradise Jam titles as the Pack swept the field winning all three games by double figures in the U.S. Virgin Islands. In 2012 he led his then New Mexico squad to the title. Junior Jalen Harris was the MVP and was joined on the all-tournment team by Jazz Johnson.

Four members of Alford's first Nevada team garnered postseason honors led by Harris. Harris was named to the NABC and USBWA all-district teams after leading the MW in scoring at 21.6 points per game. He was also a MW coaches and media first team selection. Three times he was named the MW Player of the Week and on Feb. 9 was the Oscar Robertson Player of the Week. He scored 30 or more points six times including becoming the first Pack player with four consecutive games of 30 or more points.

Johnson was named to the MW coaches second team and media third team. Senior Nizre Zouzoua was the MW Sixth Man of the Year as selected by the coaches and media. Johnson earned the Sixth Man of the Year honor in 2019. Another of the Pack seniors Lindsey Drew was named the MW coaches defensive team for the second time in his career and was an honorable mention pick by the coaches and media. He was named the MW Player of the Week the first week of the season.

On April 11, 2019, University of Nevada director of athletics Doug Knuth announced the hiring of Alford as the head coach of the nationally ranked Wolf Pack men's basketball program.

Alford, a highly successful coach with 11 NCAA Tournament berths and four Sweet 16 appearances, signed a 10-year deal to lead Nevada.

Alford is no stranger to the Mountain West, having coached New Mexico to four MW regular season titles and two MW tournament championships with six postseason appearances in his six seasons in Albuquerque. With Alford now coaching the Wolf Pack, seven of the last 12 Mountain West championships have been won by Nevada, or Nevada's current coach.

Alford joined the Wolf Pack after five plus seasons at UCLA where he led the Bruins to four NCAA Tournament appearances advancing to the Sweet 16 three times in a four-year span in 2014, 2015 and 2017. The Bruins won the 2014 Pac-12 Tournament. During his tenure at UCLA he posted a record of 124-63.

Nevada will be Alford's fifth Division I head coaching job after making stops at Missouri State (1995-1999), Iowa (1999-2007), New Mexico (2007-2013) and UCLA (2013-2018). He began his collegiate coaching career at Division III Manchester College (1991-1995) and led the team to a runner-up finish in 1995 as the squad ended the year 31-1. The only loss came in the NCAA Division III title game.

In each of his previous coaching jobs he led his team's to NCAA Tournament victories. In 14 seasons his squads advanced to the NCAA Tournament, 11 at the Division I level and three at Division III. In addition to leading UCLA to three Sweet 16 appearances he guided Missouri State to its first Sweet 16 in 1999. Seven times he led squads to the National Invitation Tournament.

A proven winner Alford's teams have won eight conference tournaments, the Big 10 twice (2001, 2006), the Mountain West twice (2012, 2013), Pac-12 (2014) and the Indiana Collegiate Conference (1993, 1994, 1995) three times during his time at Manchester.

No stranger to the MW, Alford led New Mexico to four regular season and two tournament titles in six seasons as the Lobos head coach. In 2009, 2010 and 2013 he was named the MW Coach of the Year. He posted a record of 155-52 at UNM and was 68-26 in conference play. Three of his UNM players; JR Giddens (2008), Darington Hobson (2010) and Kendal Williams (2013) were named MW Player of the Year. The Lobos 30 wins in 2012 and 29 in 2013 are the two highest win totals in program history. The 2012 and 2013 team secured No. 3 seeds in the NCAA Tournament which tied UNM's record for highest seeded team.

In 15 seasons he had led his teams to 20 or more wins and three times 30 or more victories. His 2016-17 UCLA squad posted a 31-5 record with the 28 regular season victories tying the Bruins record for wins.

During his time at UCLA he coached 11 NBA draft selections, seven were chosen in the first round. In 2015 (Kevon Looney), 2014 (Zach Lavine, Jordan Adams, Kyle Anderson), 2017 (Lonzo

HEAD COACH STEVE ALFORD

Ball, TJ Leaf) and 2018 (Aaron Holiday) were all first round selections. While at UNM, JR Giddens and Tony Snell were first round NBA selections.

At Manchester College he earned conference coach of the year honors three times. The 1994-95 team was inducted into the school's hall of fame and in 1999 Alford was inducted into the Manchester Hall of Fame.

As a college senior Alford led Indiana to the 1987 NCAA Championship. The 1983 Indiana Mr. Basketball was a two-time consensus NCAA first-team All-America selection in 1986 and 1987. A three-time first-team Big 10 selection, he was the conference MVP his senior year. He ended is college career as the leading scorer at Indiana and currently ranks second. He played for Hall of Fame coach Bob Knight at Indiana. In 1984 Alford earned an Olympic gold medal playing for the United States in Los Angeles for a team coached by Knight. It was the last United States' amateur team to win Olympic Gold.

In 1997 he was inducted into the Indiana University Hall of Fame and in 2001 was one 15 players named to Indiana's All-Century team.

Following his career at Indiana he was selected 26th overall in 1987 NBA Draft by the Dallas Mavericks. He played four years from 1987-1991 in the NBA for Dallas and Golden State.

He is married to the former Tanya Frost. The couple has two sons Kory and Bryce and a daughter Kayla.



Collea	iate Co	achin	g Record	I
LUIIEU	luie w	ruciiii	u neturu	

College	Year	Overall Record	Conference Record/Finish	Postseason
Manchester	1991-92	4-16	3-11 (Heartland-T6th)	
Manchester	1992-93	20-8	7-5 (Heartland-T2nd)	NCAA III Trny - First Round (0-1)
Manchester	1993-94	23-4	10-2 (Heartland-1st)	NCAA III Trny - First Round (0-1)
Manchester	1994-95	31-1	12-0 (Heartland-1st)	NCAA III Trny - Runner-up (5-1)
Missouri State	1995-96	16-12	11-7 (Missouri Valley-4th)	•
Missouri State	1996-97	24-9	12-6 (Missouri Valley-T2nd)	NIT First Round (0-1)
Missouri State	1997-98	16-16	11-7 (Missouri Valley-T3rd)	
Missouri State	1998-99	22-11	11-7 (Missouri Valley-T2nd)	NCAA Sweet 16 (2-1)
lowa	1999-00	14-16	6-10 (Big Ten-T7th)	
lowa	2000-01	23-12	7-9 (Big Ten-T6th/Big Ten Trny Champs)	NCAA Second Round (1-1)
lowa	2001-02	19-16	5-11 (Big Ten-T8th)	NIT First Round (0-1)
lowa	2002-03	17-14	7-9 (Big Ten-T8th)	NIT Second Round (2-1)
lowa	2003-04	16-13	9-7 (Big Ten-4th)	NIT First Round (0-1)
lowa	2004-05	21-12	7-9 (Big Ten-7th)	NCAA First Round (0-1)
lowa	2005-06	25-9	11-5 (Big Ten-T2nd/Big Ten Trny Champs)	NCAA First Round (0-1)
lowa	2006-07	17-14	9-7 (Big Ten-4th)	
New Mexico	2007-08	24-9	11-5 (Mountain West-3rd)	NIT First Round (0-1)
New Mexico	2008-09	22-12	12-4 (Mountain West-T1st)	NIT Second Round (1-1)
New Mexico	2009-10	30-5	14-2 (Mountain West-1st)	NCAA Second Round (1-1)
New Mexico	2010-11	22-13	8-8 (Mountain West-5th)	NIT Second Round (1-1)
New Mexico	2011-12	28-7	10-4 (Mountain West-T1st/MWC Trny Champs)	NCAA Second Round (1-1)
New Mexico	2012-13	29-6	13-3 (Mountain West-1st/MWC Trny Champs)	NCAA First Round (0-1)
UCLA	2013-14	28-9	12-6 (Pac-12-2nd/Pac-12 Trny Champs)	NCAA Sweet 16 (2-1)
UCLA	2014-15	22-14	11-7 (Pac-12-4th)	NCAA Sweet 16 (2-1)
UCLA	2015-16	15-17	6-12 (Pac-12-10th)	
UCLA	2016-17	31-5	15-3 (Pac-12-3rd)	NCAA Sweet 16 (2-1)
UCLA	2017-18	21-12	11-7 (Pac-12-T3rd)	NCAA First Round (0-1)
UCLA	2018	7-6	n/a	
Nevada	2019-20	19-12	12-6 (Mountain West -T2nd)	
Nevada	2020-21	6-3	1-1	
Totals (30 years)	1991-2020	612-313	273-180	14 NCAA Tournaments (11 at NCAA I level)

ROBBY ROBINSON Junior | 6-8 | 225 | G | San Diego, Calif.



2020-21 SEASON HIGHS

Points	4, 2x, last vs. William Jessup (12/7/20)
FG Made	2, vs. William Jessup (12/7/20)
FG Att.	7, vs. NDSU (11/25/20)
3Pt. FG Made	-
3Pt. FG Att.	1, vs. Pacific (11/30/20)
FT Made	2, vs. NDSU (11/25/20)
FT Att.	2, vs. NDSU (11/25/20)
Rebounds	10, vs. NDSU (11/25/20)
Assists	2, at Nebraska (11/26/20)
Steals	1, 3x, last vs. William Jessup (12/7/20)
Blocks	1, vs. San Francisco (12/2/20)
Minutes	26, at Nebraska (11/26/20)

CAREER I	HIGHS
Points	10, vs. Santa Clara (12/4/19)
FG Made	4, 2x, last vs. Santa Clara (12/4/19)
FG Att.	7, vs. NDSU (11/25/20)
3Pt. FG Made	-
3Pt. FG Att.	2, vs. Utah (11/5/19)
FT Made	4, at San Diego State (1/18/20)
FT Att.	5, at San Diego State (1/18/20)
Rebounds	10, vs. NDSU (11/25/20)
Assists	3, 4x, last at San Diego State (1/18/20)
Steals	2, vs. Utah (11/5/19)
Blocks	2, 3x, last vs. UNLV (1/22/20)
Minutes	30, vs. Utah (11/5/19)

PLAYER NOTES

Grabbed 10 rebounds with four points in season-opening win over North Dakota State (Nov. 25) ... added nine boards in the next day's win at Nebraska (Nov. 26) ... again pulled down nine rebounds, this time against San Francisco (Dec. 2).

2020-21 GAME-BY-GAME

				Tot	al	3-Point	ers	Free throws		Rebounds										
Opponent	Date	GS	MIN	FG-FGA	PCT	3FG-3FGA	PCT	FT-FTA	PCT	OFF	DEF	тот	AVG	PF	A	T/O E	3LK	STL	PTS	AVG
vs North Dakota St.	11/25/2020		19:13	1-7	.143	0-0	.000	2-2	1.000	3	7	10	10.0	4	1	2	0	1	4	4.0
at Nebraska	11/26/2020		26:07	1-2	.500	0-0	.000	0-0	.000	2	7	9	9.5	2	2	0	0	0	2	3.0
Pacific	11/30/2020		17:30	0-3	.000	0-1	.000	0-0	.000	0	5	5	8.0	1	0	1	0	1	0	2.0
San Francisco	12/02/2020		17:46	0-3	.000	0-0	.000	0-0	.000	4	5	9	8.3	3	0	2	1	0	0	1.5
William Jessup	12/07/2020		16:09	2-2	1.000	0-0	.000	0-1	.000	1	3	4	7.4	1	0	2	0	1	4	2.0
at Grand Canyon	12/11/2020		14:34	0-0	.000	0-0	.000	0-0	.000	0	0	0	6.2	4	1	0	0	0	0	1.7
at San Diego	12/14/2020		07:59	0-1	.000	0-0	.000	0-0	.000	0	4	4	5.9	2	0	1	0	0	0	1.4
Air Force	12/18/2020		05:35	0-0	.000	0-0	.000	0-0	.000	0	0	0	5.1	1	0	2	0	0	0	1.3
Air Force	12/20/2020		03:03	0-0	.000	0-0	.000	0-0	.000	0	0	0	4.6	0	0	0	0	0	0	1.1
Totals		0	127:56	4-18	.222	0-1	.000	2-3	.667	10	31	41	4.6	18	4	10	1	3	10	1.1

Robinson's Career Statistics

	Field G	ioals	3-Poi	3-Point		F-Throws		Rebounds								Scoring				
SEASON	TEAM	GP-GS	MIN/AVG	FG-FGA	FG%	3FG-FGA	3FG%	FT-FTA	FT%	OFF	DEF	TOT	AVG	PF-FO	AST	то	BLK	STL	PTS	AVG
2019-20	Nevada	31-31	591/19.1	35-68	.515	0-2	.000	13-24	.542	38	119	157	5.1	65-1	29	20	12	10	83	2.7
2020-21	Nevada	9-0	128/14.2	4-18	.222	0-1	.000	2-3	.667	10	31	41	4.6	18-0	4	10	1	3	10	1.1
тот	ΓAL	40-31	719/18.0	39-86	.453	0-3	.000	15-27	.556	48	150	198	5.0	83-1	33	30	13	13	93	2.3

ALEM HUSEINOVIC Freshman | 6-4 | 190 | G | Bosnia and Herzegovina



2020-21 SEASON HIGHS

Points	7, vs. Pacific (11/30)
FG Made	2, 2x, last at San Diego (12/14)
FG Att.	6, vs. San Francisco (12/2)
3Pt. FG Made	1, 2x, last at San Diego (12/14)
3Pt. FG Att.	3, William Jessup (12/7)
FT Made	4, vs. Pacific (11/30)
FT Att.	4, vs. Pacific (11/30)
Rebounds	2, 2x, last at Grand Canyon (12/11)
Assists	3, vs. William Jessup (12/7)
Steals	1, vs. NDSU (11/25)
Blocks	-
Minutes	17, vs. San Francisco (12/2)

CAREER HIGHS

Points	7, vs. Pacific (11/30/20)
FG Made	2, 2x, last at San Diego (12/14/20)
FG Att.	6, vs. San Francisco (12/2/20)
3Pt. FG Made	1, 2x, last at San Diego (12/14/20)
3Pt. FG Att.	3, William Jessup (12/7/20)
FT Made	4, vs. Pacific (11/30/20)
FT Att.	4, vs. Pacific (11/30/20)
Rebounds	2, vs. William Jessup (12/7/20)
Assists	3, vs. William Jessup (12/7/20)
Steals	1, vs. NDSU (11/25/20)
Blocks	-
Minutes	17, vs. San Francisco (12/2/20)

PLAYER NOTES

Scored seven points, was a perfect 4-for-4 from the line, against Pacific (Nov. 30) ... passed out three assists with five points against William Jessup (Dec. 7).

2020-21 GAME-BY-GAME

			Total		3-Pointers		Free throws			s										
Opponent	Date	GS	MIN	FG-FGA	PCT	3FG-3FGA	PCT	FT-FTA	PCT	OFF	DEF	тот	AVG	PF	Α	T/O E	3LK	STL	PTS	AVG
vs North Dakota St.	11/25/2020		11:05	0-3	.000	0-3	.000	0-0	.000	0	1	1	1.0	0	0	0	0	1	0	0.0
at Nebraska	11/26/2020		08:58	1-2	.500	1-2	.500	0-0	.000	1	1	2	1.5	1	0	0	0	0	3	1.5
Pacific	11/30/2020		13:23	1-3	.333	1-3	.333	4-4	1.000	0	2	2	1.7	0	0	0	0	0	7	3.3
San Francisco	12/02/2020		16:25	1-6	.167	0-1	.000	2-2	1.000	0	0	0	1.3	1	2	0	0	0	4	3.5
William Jessup	12/07/2020		15:56	2-4	.500	1-3	.333	0-0	.000	0	2	2	1.4	3	3	1	0	0	5	3.8
at Grand Canyon	12/11/2020		06:16	0-1	.000	0-0	.000	0-0	.000	0	2	2	1.5	0	0	0	0	0	0	3.2
at San Diego	12/14/2020		11:35	2-3	.667	1-1	1.000	0-0	.000	0	1	1	1.4	2	0	0	0	0	5	3.4
Air Force	12/18/2020		13:04	0-2	.000	0-2	.000	0-0	.000	0	0	0	1.3	3	1	1	0	0	0	3.0
Air Force	12/20/2020		11:52	1-3	.333	0-2	.000	2-2	1.000	1	0	1	1.2	1	0	2	0	0	4	3.1
Totals		0	108:34	8-27	.296	4-17	.235	8-8	1.000	2	9	11	1.2	11	6	4	0	1	28	3.1

Huseinovic's Career Statistics

				Field G	Field Goals 3-Point			F-Thi	Rebounds						Scoring					
SEASON	TEAM	GP-GS	MIN/AVG	FG-FGA	FG%	3FG-FGA	3FG%	FT-FTA	FT%	OFF D)EF	TOT	AVG	PF-FO	AST	то	BLK S	STL	PTS	AVG
2020-21	Nevada	9-0	109/12.1	8-27	.296	4-17	.235	8-8	1.000	2	9	11	1.2	11-0	6	4	0	1	28	3.1
ТОТ	ΓAL	9-0	109/12.1	8-27	.296	4-17	.235	8-8	1.000	2	9	11	1.2	11-0	6	4	0	1	28	3.1

DESMOND CAMBRIDGE, JR.RS Junior | 6-4 | 180 | G | Nashville, Tenn.



2020-21 SEASON HIGHS

Points	27, at San Diego (12/14)
FG Made	9, at San Diego (12/14)
FG Att.	19, at San Diego (12/14)
3Pt. FG Made	7, at San Diego (12/14)
3Pt. FG Att.	13, at Grand Canyon (12/11)
FT Made	4, at Grand Canyon (12/11)
FT Att.	4, at Grand Canton (12/11)
Rebounds	7, vs. Air Force (12/18)
Assists	5, 2x, last vs. Air Force (12/18)
Steals	3, at San Diego (12/14)
Blocks	2, 2x, last vs. Air Force (12/18)
Minutes	36, at Grand Canyon (12/11)

CAREER HIGHS

Points	33, vs. Marist (12/22/17)
FG Made	12, 3x, last at Penn (2/2/18)
FG Att.	24, vs. Cornell (2/9/18)
3Pt. FG Made	7, 5x, last at San Diego (12/14/20)
3Pt. FG Att.	13, 2x, last at Grand Canyon (12/11/20)
FT Made	13, at Columbia (2/23/18)
FT Att.	17, at Columbia (2/23/18)
Rebounds	10, at Columbia (2/23/18)
Assists	5, 2x, last vs. Air Force (12/18/20)
Steals	4, vs. Columbia (2/10/18)
Blocks	5, vs. Stony Brook (12/8/18)
Minutes	39, at Canisius (1/8/19)

PLAYER NOTES

Scored 18 points with five rebounds in win at Nebraska (Nov. 26) ... Passed out five assists to go with seven points against William Jessup (Dec. 7) ... Put together a streak of three-straight 20-point games from Dec. 11-18, averaging 21.3 points on 46.0 percent shooting (23-for-50) and 51.5 percent (17-for-33) from 3-point range ... scored 24 points with six 3-pointers at Grand Canyon (Dec. 11) ... went for a Nevada career-high 27 points with a career high-tying seven triples at San Diego (Dec. 14) ... poured in 23 points with seven rebounds and five assists in Mountain West opener against Air Force (Dec. 18).

2020-21 GAME-BY-GAME

				Tota	al	3-Pointe	ers	Free ti	rows		Rebo	unds								
Opponent	Date	GS	MIN	FG-FGA		3FG-3FGA		FT-FTA	PCT	OFF	DEF	тот	AVG	PF	Α	T/O	BLK	STL	PTS	AVG
vs North Dakota St.	11/25/2020	*	18:40	3-8	.375	2-5	.400	0-0	.000	0	3	3	3.0	4	1	3	0	1	8	8.0
at Nebraska	11/26/2020	*	34:51	7-17	.412	2-11	.182	2-2	1.000	0	5	5	4.0	4	1	3	0	1	18	13.0
Pacific	11/30/2020	*	23:19	3-9	.333	1-6	.167	0-0	.000	0	2	2	3.3	5	3	1	0	0	7	11.0
San Francisco	12/02/2020	*	25:24	3-12	.250	0-5	.000	1-2	.500	0	3	3	3.3	1	4	1	2	1	7	10.0
William Jessup	12/07/2020	*	25:46	3-10	.300	1-6	.167	0-0	.000	1	3	4	3.4	1	5	2	0	0	7	9.4
at Grand Canyon	12/11/2020	*	35:50	7-15	.467	6-13	.462	4-4	1.000	0	4	4	3.5	3	1	2	0	1	24	11.8
at San Diego	12/14/2020	*	33:06	9-19	.474	7-11	.636	2-2	1.000	0	4	4	3.6	2	2	1	0	3	27	14.0
Air Force	12/18/2020	*	34:02	7-16	.438	4-9	.444	5-5	1.000	0	7	7	4.0	1	5	3	2	1	23	15.1
Air Force	12/20/2020	*	26:27	4-12	.333	1-9	.111	0-0	.000	1	3	4	4.0	5	2	0	0	0	9	14.4
Totals		9	257:24	46-118	.390	24-75	.320	14-15	.933	2	34	36	4.0	26	24	16	4	8	130	14.4

Cambridge, Jr.'s Career Statistics

				Field G	oals	3-Poi	nt	F-Thro	ws		Rebo	unds							Sco	ring
SEASON	TEAM	GP-GS	MIN/AVG	FG-FGA	FG%	3FG-FGA	3FG%	FT-FTA	FT%	OFF	DEF	TOT	AVG	PF-FO	AST	то	BLK	STL	PTS	AVG
2017-18	BRN	27-27	809/30.0	160-399	.401	68-203	.335	80-104	.769	25	97	122	4.5	77-6	33	39	27	29	468	17.3
2018-19	BRN	30-30	860/28.7	162-436	.372	76-239	.318	71-92	.772	15	100	115	3.8	71-2	28	52	52	30	471	15.7
2020-21	Nevada	9-9	257/28.6	46-118	.390	24-75	.320	14-15	.933	2	34	36	4.0	26-2	24	16	4	8	130	14.4
TOTAL FO	R Nevada	9-9	257/28.6	46-118	.390	24-75	.320	14-15	.933	2	34	36	4.0	26-2	24	16	4	8	130	14.4
TOT	ΓAL	66-66	1926/29.2	368-953	.386	168-517	.325	165-211	.782	42	231	273	4.1	174-10	85	107	83	67	1069	16.2

F

WARREN WASHINGTON RS Sophomore | 7-0 | 215 | F | San Marcos, Calif.



2020-21 SEASON HIGHS

Points	18, vs. William Jessup (12/7)
FG Made	7, vs. William Jessup (12/7)
FG Att.	10, vs. William Jessup (12/7)
3Pt. FG Made	-
3Pt. FG Att.	1, at Grand Canyon (12/11)
FT Made	6, vs. San Francisco (12/2)
FT Att.	8, 2x, last vs. Air Force (12/18)
Rebounds	12, vs. Air Force (12/20)
Assists	3, vs. Air Force (12/20)
Steals	1, vs. Air Force (12/20)
Blocks	2, vs. NDSU (11/25)
Minutes	29, at Grand Canyon (12/11)

CAREER I	HIGHS
Points	18, vs. William Jessup (12/7/20)
FG Made	7, vs. William Jessup (12/7/20)
FG Att.	10, vs. William Jessup (12/7/20)
3Pt. FG Made	-
3Pt. FG Att.	1, 2x, last at Grand Canyon (12/11/20)
FT Made	6, vs. San Francisco (12/2/20)
FT Att.	8, 2x, last vs. Air Force (12/18/20)
Rebounds	12, vs. Air Force (12/20/20)
Assists	3, vs. Air Force (12/20/20)
Steals	1, vs. Air Force (12/20/20)
Blocks	2, vs. NDSU (11/25/20)
Minutes	29, at Grand Canyon (12/11/20)

PLAYER NOTES

Finished with seven points and seven rebounds against Pacific (Nov. 30) ... Touched double digits in scoring for the first time this season, going for 12 points, and going 6-for-8 from the line against San Francisco (Dec. 2) ... Went 7-for-10 from the field, scoring 18 points with five rebounds against William Jessup (Dec. 7) ... Scored 10 points with four rebounds at Grand Canyon (Dec. 11) ... Went 6-for-7 from the field, finishing with 16 points and seven rebounds against Air Force (Dec. 18) ... Grabbed a career-high 12 rebounds against Air Force (Dec. 20).

2020-21 GAME-BY-GAME

				Tot	al	3-Pointe	ers	Free ti	hrows		Rebo	unds	5							
Opponent	Date	GS	MIN	FG-FGA	PCT	3FG-3FGA	PCT	FT-FTA	PCT	OFF	DEF	TOT	AVG	PF	A	T/O	BLK	STL	PTS	AVG
vs North Dakota St.	11/25/2020	*	22:58	1-4	.250	0-0	.000	0-0	.000	0	5	5	5.0	2	1	0	2	0	2	2.0
at Nebraska	11/26/2020	*	14:17	1-1	1.000	0-0	.000	0-2	.000	1	3	4	4.5	3	0	2	0	0	2	2.0
Pacific	11/30/2020	*	18:27	2-3	.667	0-0	.000	3-4	.750	1	6	7	5.3	3	2	2	1	0	7	3.7
San Francisco	12/02/2020	*	23:18	3-4	.750	0-0	.000	6-8	.750	0	5	5	5.3	1	1	1	1	0	12	5.8
William Jessup	12/07/2020	*	19:05	7-10	.700	0-0	.000	4-6	.667	2	3	5	5.2	0	1	1	1	0	18	8.2
at Grand Canyon	12/11/2020	*	28:39	4-7	.571	0-1	.000	2-2	1.000	1	3	4	5.0	4	0	0	0	0	10	8.5
at San Diego	12/14/2020	*	11:02	1-2	.500	0-0	.000	1-1	1.000	0	2	2	4.6	5	0	4	1	0	3	7.7
Air Force	12/18/2020	*	20:57	6-7	.857	0-0	.000	4-8	.500	1	6	7	4.9	5	0	0	0	0	16	8.8
Air Force	12/20/2020	*	21:59	4-4	1.000	0-0	.000	0-2	.000	4	8	12	5.7	2	3	3	0	1	8	8.7
Totals		9	180:42	29-42	.690	0-1	.000	20-33	.606	10	41	51	5.7	25	8	13	6	1	78	8.7

W	ashin	gton's	Care	eer Stat	istics	;															
					Field G	ioals	3-Poi	nt	F-Thr	ows	I	Rebo	unds	5						Sco	ring
	SEASON	TEAM	GP-GS	MIN/AVG	FG-FGA	FG%	3FG-FGA	3FG%	FT-FTA	FT%	OFF	DEF	тот	AVG	PF-FO	AST	то	BLK	STL	PTS	AVG
	2020-21	Nevada	9-9	181/20.1	29-42	.690	0-1	.000	20-33	.606	10	41	51	5.7	25-2	8	13	6	1	78	8.7
	тот	ΓAL	9-9	181/20.1	29-42	.690	0-1	.000	20-33	.606	10	41	51	5.7	25-2	8	13	6	1	78	8.7

GABE BANSUELO Sophomore | 6-1 | 165 | G | Reno, Nev.



2020-21 SEASON HIGHS

Points	-
FG Made	-
FG Att.	-
3Pt. FG Made	-
3Pt. FG Att.	-
FT Made	-
FT Att.	-
Rebounds	-
Assists	-
Steals	-
Blocks	-
Minutes	2, 2x, last vs. William Jessup (12/7)

CAREER HIGHS

Points	-
FG Made	-
FG Att.	1, 2x, last vs. Santa Clara (12/4/19)
3Pt. FG Made	-
3Pt. FG Att.	1, 2x, last vs. Santa Clara (12/4/19)
FT Made	-
FT Att.	-
Rebounds	-
Assists	-
Steals	-
Blocks	-
Minutes	4. vs. Air Force (2/4/20)s

PLAYER NOTES

Local walk-on who played in nine games, five in Mountain West play, in 2019-20 \dots Has seen limited action in two games in 2020-21.

2020-21 GAME-BY-GAME

#10 BANSUELO, Gabe

				Tota	al	3-Point	ers	Free th	rows	ı	Rebo	und	5							
Opponent	Date	GS	MIN	FG-FGA	PCT	3FG-3FGA	PCT	FT-FTA	PCT	OFF	DEF	тот	AVG	PF	Α.	T/O	BLK	STL	PTS	AVG
San Francisco	12/02/2020		02:11	0-0	.000	0-0	.000	0-0	.000	0	0	0	0.0	0	0	0	0	0	0	0.0
William Jessup	12/07/2020		01:44	0-0	.000	0-0	.000	0-0	.000	0	0	0	0.0	0	0	0	0	0	0	0.0
Totals		0	03:55	0-0	.000	0-0	.000	0-0	.000	0	0	0	0.0	0	0	0	0	0	0	0.0

Bansuelo's Career Statistics

				Field G	ioals	3-Poi	nt	F-Thr	ows	F	Rebo	unds						Scoring
SEASON	TEAM	GP-GS	MIN/AVG	FG-FGA	FG%	3FG-FGA	3FG%	FT-FTA	FT%	OFF	DEF	TOT AVG	PF-FO	AST	то	BLK	STL	PTS AVG
2019-20	Nevada	9-0	16/1.8	0-2	.000	0-2	.000	0-0	.000	0	0	0.0	1-0	0	1	0	0	0.0
2020-21	Nevada	2-0	4/2.0	0-0	.000	0-0	.000	0-0	.000	0	0	0.0	0-0	0	0	0	0	0.0
TOT	ΓAL	11-0	20/1.8	0-2	.000	0-2	.000	0-0	.000	0	0	0.0	1-0	0	1	0	0	0.0

П

KANE MILLING Sophomore | 6-4 | 180 | G | Nantes, France



2020-21 SEASON HIGHS

Points	7, 2x, last at Grand Canyon (12/11)
FG Made	3, vs. NDSU (11/25)
FG Att.	6, 2x, last vs. William Jessup (12/7)
3Pt. FG Made	2, vs. Air Force (12/18)
3Pt. FG Att.	3, 2x, last vs. Air Force (12/20)
FT Made	4, vs. Air Force (12/20)
FT Att.	5, vs. Air Force (12/20)
Rebounds	4, vs. NDSU (11/25)
Assists	4, vs. NDSU (11/25)
Steals	1, 2x, last vs. Air Force (12/18)
Blocks	1, 2x, last vs. William Jessup (12/7)
Minutes	34, vs. NDSU (11/25)

CAREER HIGHS

Points	11, vs. San Jose State (2/8/20)
FG Made	3, 4x, last vs. NDSU (11/25/20)
FG Att.	6, 4x, last vs. William Jessup (12/7/20)
3Pt. FG Made	3, at Air Force (12/7/19)
3Pt. FG Att.	4, 2x, last vs. New Mexico (1/25/20)
FT Made	5, vs. San Jose State (2/8/20)
FT Att.	7, vs. San Jose State (2/8/20)
Rebounds	6, at BYU (12/10/19)
Assists	4, 2x, last vs. NDSU (11/25/20)
Steals	2, 2x, last vs. Air Force (2/4/20)
Blocks	1, 3x, last vs. William Jessup (12/7/20)
Minutes	34, vs. NDSU (11/25/20)

PLAYER NOTES

Scored seven points with four assists in season-opening win over North Dakota State (Nov. 25) ... Went 2-for-4 from the field, 2-for-2 from the line, for seven points at Grand Canyon (Dec. 11) ... Hit a pair of triples for six points against Air Force (Dec. 18).

2020-21 GAME-BY-GAME

				Tota	al	3-Pointe	ers	Free ti	rows		Rebo	unds	5							
Opponent	Date	GS	MIN	FG-FGA	PCT	3FG-3FGA	PCT	FT-FTA	PCT	OFF	DEF	тот	AVG	PF	Α.	T/O	BLK	STL	PTS	AVG
vs North Dakota St.	11/25/2020	*	34:02	3-5	.600	0-1	.000	1-2	.500	0	4	4	4.0	0	4	2	0	1	7	7.0
at Nebraska	11/26/2020	*	15:10	2-3	.667	0-0	.000	0-1	.000	0	3	3	3.5	4	0	0	0	0	4	5.5
Pacific	11/30/2020	*	26:14	1-4	.250	1-2	.500	1-3	.333	0	1	1	2.7	2	2	2	1	0	4	5.0
San Francisco	12/02/2020	*	19:50	0-6	.000	0-1	.000	1-2	.500	0	2	2	2.5	0	0	3	0	0	1	4.0
William Jessup	12/07/2020		21:21	2-6	.333	0-3	.000	0-0	.000	0	2	2	2.4	0	2	1	1	0	4	4.0
at Grand Canyon	12/11/2020		16:49	2-4	.500	1-2	.500	2-2	1.000	0	3	3	2.5	1	0	1	0	0	7	4.5
at San Diego	12/14/2020		09:48	1-4	.250	0-2	.000	0-0	.000	0	1	1	2.3	0	0	0	0	0	2	4.1
Air Force	12/18/2020		20:42	2-3	.667	2-3	.667	0-0	.000	1	1	2	2.3	2	0	1	0	1	6	4.4
Air Force	12/20/2020		26:06	0-4	.000	0-3	.000	4-5	.800	0	0	0	2.0	2	1	1	0	0	4	4.3
Totals		4	190:02	13-39	.333	4-17	.235	9-15	.600	1	17	18	2.0	11	9	11	2	2	39	4.3

Milling's Career Statistics

				Field G	ioals	3-Poi	nt	F-Thr	ows	I	Rebo	unds	5			Scoring				
SEASON	TEAM	GP-GS	MIN/AVG	FG-FGA	FG%	3FG-FGA	3FG%	FT-FTA	FT%	OFF	DEF	тот	AVG	PF-FO	AST	то	BLK	STL	PTS	AVG
2019-20	Nevada	31-0	363/11.7	24-74	.324	12-45	.267	11-20	.550	5	39	44	1.4	38-0	26	18	1	10	71	2.3
2020-21	Nevada	9-4	190/21.1	13-39	.333	4-17	.235	9-15	.600	1	17	18	2.0	11-0	9	11	2	2	39	4.3
тот	ΓAL	40-4	553/13.8	37-113	.327	16-62	.258	20-35	.571	6	56	62	1.6	49-0	35	29	3	12	110	2.8

KHRISTION COURSEAULT RS Sophomore | 6-2 | 180 | G | Los Angeles, Calif.



2020-21 SEASON HIGHS

Points	5, vs. San Francisco (12/2)
FG Made	1, vs. San Francisco (12/2)
FG Att.	1, vs. San Francisco (12/2)
3Pt. FG Made	-
3Pt. FG Att.	-
FT Made	3, vs. San Francisco (12/2)
FT Att.	3, vs. San Francisco (12/2)
Rebounds	-
Assists	-
Steals	-
Blocks	-
Minutes	8, vs. San Francisco (12/2)

CAREER I	HIGHS
Points	5, vs. San Francisco (12/2/20)
FG Made	1, vs. San Francisco (12/2/20)
FG Att.	1, vs. San Francisco (12/2/20)
3Pt. FG Made	-
3Pt. FG Att.	-
FT Made	3, vs. San Francisco (12/2/20)
FT Att.	3, vs. San Francisco (12/2/20)
Rebounds	-
Assists	-
Steals	-
Blocks	-
Minutes	8, vs. San Francisco (12/2/20)

TOTAL

5-0

24/4.7

2-2

1.000

0-0

PLAYER NOTES

Made his Nevada debut Dec. 2 against San Francisco, scoring five points off the bench ... Sat out the 2019-20 campaign as he recovered from a torn ACL.

2020-21 GAME-BY-GAME

#13 COURS	EAULT, KI	hris	tion																	
				Tot	al	3-Pointe	ers	Free t	hrows		Rebo	unds	5							
Opponent	Date	GS	MIN	FG-FGA	PCT	3FG-3FGA	PCT	FT-FTA	PCT	OFF	DEF	TOT	AVG	PF	ΑТ	/0	BLK	STL	PTS	AVG
San Francisco	12/02/2020		07:42	1-1	1.000	0-0	.000	3-3	1.000	0	0	0	0.0	1	0	0	0	0	5	5.0
William Jessup	12/07/2020		02:40	0-0	.000	0-0	.000	0-0	.000	0	0	0	0.0	0	0	0	0	0	0	2.5
at San Diego	12/14/2020		04:30	0-0	.000	0-0	.000	0-0	.000	0	0	0	0.0	0	0	1	0	0	0	1.7
Air Force	12/18/2020		01:13	0-0	.000	0-0	.000	0-0	.000	0	0	0	0.0	0	0	0	0	1	0	1.3
Air Force	12/20/2020		07:38	1-1	1.000	0-0	.000	0-0	.000	0	1	1	0.2	1	1	1	0	1	2	1.4
Totals		0	23:43	2-2	1.000	0-0	.000	3-3	1.000	0	1	1	0.2	2	1	2	0	2	7	1.4

Courseault's Career Statistics Field Goals 3-Point F-Throws Rebounds Scoring SEASON TEAM GP-GS MIN/AVG FG-FGA FG% 3FG-FGA 3FG% FT-FTA FT% OFF DEF TOT AVG PF-FO AST TO BLK STL PTS AVG 2020-21 Nevada 5-0 24/4.7 1.000 0-0 .000 1.000 1 0.2 2-0 2 0 7 1.4 2-2 3-3 0 1

.000

3-3

1.000

0 1

1 0.2

2-0

1 2

0

7 1.4

TRÉ COLEMAN Freshman | 6-7 | 185 | F | Jeffersonville, Ind.



2020-21 SEASON HIGHS

Points	13, vs. NDSU (11/25)
Politis	13, VS. ND30 (11/23)
FG Made	5, vs. NDSU (11/25)
FG Att.	6, at Grand Canyon (12/11)
3Pt. FG Made	3, vs. NDSU (11/25)
3Pt. FG Att.	3, 2x, last vs. William Jessup (12/7)
FT Made	5, at San Diego (12/14)
FT Att.	6, at San Diego (12/14)
Rebounds	6, at San Diego (12/14)
Assists	5, at San Diego (12/14)
Steals	3, vs. NDSU (11/25)
Blocks	1, 4x, last at San Diego (12/14)
Minutes	30, at San Diego (12/14)

Points	13, vs. NDSU (11/25/20)
FG Made	5, vs. NDSU (11/25/20)
FG Att.	6, at Grand Canyon (12/11/20)
3Pt. FG Made	3, vs. NDSU (11/25/20)
3Pt. FG Att.	3, 2x, last vs. William Jessup (12/7/20)
FT Made	5, at San Diego (12/14/20)
FT Att.	6, at San Diego (12/14/20)
Rebounds	6, at San Diego (12/14/20)
Assists	5, at San Diego (12/14/20)

3, vs. NDSU (11/25/20)

1, 4x, last at San Diego (12/14/20) 30, at San Diego (12/14/20)

CAREER HIGHS

Steals

Blocks

Minutes

PLAYER NOTES

As a prep, was named an Indiana All-Star, as were Wolf Pack head coach Steve Alford and associate head coach Craig Neal ... Went 5-for-5 from the field, including hitting all three 3-point attempts, for 13 points in his collegiate debut against North Dakota State (Nov. 25) ... Hit two triples and scored seven points against William Jessup (Dec. 7) ... Posted career highs in free throws made (five) and attempted (six), as well as rebounds (six) and assists (five) at San Diego (Dec. 14).

2020-21 GAME-BY-GAME

				Tot	al	3-Point	ers	Free th	rows		Rebo	und	5							
Opponent	Date	GS	MIN	FG-FGA		3FG-3FGA	PCT	FT-FTA	PCT	OFF				PF	Α	T/O I	BLK	STL	PTS	AVG
vs North Dakota St.	11/25/2020		24:06	5-5	1.000	3-3	1.000	0-1	.000	1	0	1	1.0	0	1	0	1	3	13	13.0
at Nebraska	11/26/2020		28:34	2-3	.667	1-2	.500	0-1	.000	1	1	2	1.5	4	1	4	1	1	5	9.0
Pacific	11/30/2020		22:40	2-2	1.000	0-0	.000	1-5	.200	2	2	4	2.3	0	1	1	0	0	5	7.7
San Francisco	12/02/2020		19:55	0-1	.000	0-1	.000	0-0	.000	0	0	0	1.8	0	2	1	1	0	0	5.8
William Jessup	12/07/2020	*	20:30	2-4	.500	2-3	.667	1-4	.250	1	1	2	1.8	1	3	1	0	1	7	6.0
at Grand Canyon	12/11/2020	*	27:23	0-6	.000	0-2	.000	0-0	.000	1	1	2	1.8	1	0	1	0	2	0	5.0
at San Diego	12/14/2020	*	30:25	0-3	.000	0-1	.000	5-6	.833	1	5	6	2.4	2	5	1	1	1	5	5.0
Air Force	12/18/2020	*	29:10	0-3	.000	0-2	.000	0-2	.000	1	1	2	2.4	1	3	2	0	1	0	4.4
Air Force	12/20/2020	*	19:14	0-1	.000	0-1	.000	1-2	.500	0	0	0	2.1	0	1	2	1	1	1	4.0
Totals		5	221:58	11-28	.393	6-15	.400	8-21	.381	8	11	19	2.1	9	17	13	5	10	36	4.0

Coleman's Career Statistics

			Field G	ioals	3-Poi	nt	F-Thr	ows		Reboun	ds					Sco	oring
SEASON TEAM	GP-GS	MIN/AVG	FG-FGA	FG%	3FG-FGA	3FG%	FT-FTA	FT%	OFF	DEF TO	T AVG	PF-FO	AST	то	BLK ST	L PTS	AVG
2020-21 Nevada	9-5	222/24.7	11-28	.393	6-15	.400	8-21	.381	8	11 1	9 2.1	9-0	17	13	5 1	36	4.0
TOTAL	9-5	222/24.7	11-28	.393	6-15	.400	8-21	.381	8	11 1	9 2.1	9-0	17	13	5 1	36	4.0

ZANE MEEKS Sophomore | 6-9 | 215 | F | Prairie Village, Kan.



2020-21 SEASON HIGHS

Points	18, 2x, last vs. Air Force (12/20)
FG Made	6, vs. Pacific (11/30)
FG Att.	11, vs. Air Force (12/20)
3Pt. FG Made	4, vs. Pacific (11/30)
3Pt. FG Att.	7, vs. Pacific (11/30)
FT Made	7, 2x, last vs. Air Force (12/20)
FT Att.	9, vs. Air Force (12/18)
Rebounds	11, vs. Pacific (11/30)
Assists	2, 3x, last vs. Air Force (12/20)
Steals	2, vs. Air Force (12/20)
Blocks	1, 3x, last vs. Air Force (12/18)
Minutes	34, vs. Air Force (12/20)

CA	R	2 2	R	; []	CHS	
----	---	-----	---	------	-----	--

Points	18, 2x, last vs. Air Force (12/20/20)
FG Made	6, 2x, last vs. Pacific (11/30/20)
FG Att.	11, 2x, last vs. Air Force (12/20)
3Pt. FG Made	4, 4x, last vs. Pacific (11/30/20)
3Pt. FG Att.	8, vs. Santa Clara (12/4/19)
FT Made	7, 2x, last vs. Air Force (12/20/20)
FT Att.	9, vs. Air Force (12/18/20)
Rebounds	11, vs. Pacific (11/30/20)
Assists	2, 9x, last vs. Air Force (12/20/20)
Steals	2, 2x, last vs. Air Force (12/20/20)
Blocks	1, 10x, last vs. Air Force (12/18/20)
Minutes	34, vs. Air Force (12/20/20)

PLAYER NOTES

Scored eight points with five rebounds in win at Nebraska (Nov. 26) ... Posted a double-double of 18 points and 11 rebounds, going 6-for-10 from the field and 4-for-7 from behind the arc, against Pacific (Nov. 30) ... Hit three triples and scored 15 points against San Francisco (Dec. 2) ... Averaged 16.0 points and 8.0 rebounds while shooting a combined 47.1 percent over two-game series against Air Force (Dec. 18 and 20) ... Went for 14 points and eight rebounds in the opener, and closed the series with a career high-matching 18 points to go with eight boards.

2020-21 GAME-BY-GAME

#15	MEEKS.	7ane

	Total		3-Point	ers	Free ti	hrows		Rebo	und	s										
Opponent	Date	GS	MIN	FG-FGA	PCT	3FG-3FGA	PCT	FT-FTA	PCT	OFF	DEF	тот	AVG	PF	Α	T/O	BLK	STL	PTS	AVG
vs North Dakota St.	11/25/2020		16:23	1-8	.125	1-2	.500	0-2	.000	2	4	6	6.0	0	0	1	0	0	3	3.0
at Nebraska	11/26/2020		15:20	4-6	.667	0-2	.000	0-0	.000	1	4	5	5.5	2	1	1	0	0	8	5.5
Pacific	11/30/2020		24:37	6-10	.600	4-7	.571	2-2	1.000	3	8	11	7.3	2	2	1	1	0	18	9.7
San Francisco	12/02/2020		22:24	5-9	.556	3-4	.750	2-2	1.000	5	3	8	7.5	2	1	1	0	0	15	11.0
William Jessup	12/07/2020	*	19:27	4-7	.571	1-2	.500	0-0	.000	0	5	5	7.0	3	0	0	1	1	9	10.6
at Grand Canyon	12/11/2020	*	20:25	2-5	.400	0-2	.000	3-4	.750	3	1	4	6.5	3	2	2	0	0	7	10.0
at San Diego	12/14/2020	*	31:23	3-5	.600	0-0	.000	0-0	.000	0	4	4	6.1	1	0	0	0	0	6	9.4
Air Force	12/18/2020	*	25:47	3-6	.500	1-3	.333	7-9	.778	3	5	8	6.4	4	0	3	1	1	14	10.0
Air Force	12/20/2020	*	33:54	5-11	.455	1-5	.200	7-8	.875	5	3	8	6.6	2	2	4	0	2	18	10.9
Totals		5	209:40	33-67	.493	11-27	.407	21-27	.778	22	37	59	6.6	19	8	13	3	4	98	10.9

Meeks' Career Statistics

	Field Goals					3-Point F-TI			-Throws Rebounds										ring
SEASON TE	AM GP-GS	MIN/AVG	FG-FGA	FG%	3FG-FGA	3FG%	FT-FTA	FT%	OFF	DEF	TOT	AVG	PF-FO	AST	то	BLK	STL	PTS	AVG
2019-20 Nev	vada 31-0	518/16.7	75-174	.431	40-110	.364	9-12	.750	32	84	116	3.7	53-1	23	24	7	8	199	6.4
2020-21 Nev	vada 9-5	210/23.3	33-67	.493	11-27	.407	21-27	.778	22	37	59	6.6	19-0	8	13	3	4	98	10.9
TOTAL	40-5	727/18.2	108-241	.448	51-137	.372	30-39	.769	54	121	175	4.4	72-1	31	37	10	12	297	7.4

DANIEL FOSTER Freshman | 6-6 | 185 | G | Melbourne, Australia



2020-21 SEASON HIGHS Points FG Made FG Att. 3Pt. FG Made 3Pt. FG Att. FT Made FT Att. Rebounds Assists Steals Blocks

Minutes

PLAYER NOTES

Australian import who played for Marcellin College in Bulleen, Victoria in 2019 for coach Brett Atley ... Lettered four times in basketball and twice playing Australian Rules football ... In 2016 the team won the National Schools Championship, in 2016, 2017 and 2019 captured the Association of Grammer Schools Championship ... In 2018 and 2019 he was selected to the Association of Grammer Schools all-conference team.

2020-21 GAME-BY-GAME

PAREER HIGHS Points FG Made FG Att. 3Pt. FG Made 3Pt. FG Att. FT Made FT Att. Rebounds Assists Steals Blocks Minutes -

Foster's Career Statistics

DEANDRE HENRY Freshman | 6-7 | 225 | F | Phoenix, Ariz.



2020-21 SEASON HIGHS

Points	6, 2x, last at San Diego (12/14)
FG Made	3, vs. William Jessup (12/7)
FG Att.	6, vs. William Jessup (12/7)
3Pt. FG Made	-
3Pt. FG Att.	-
FT Made	2, at San Diego (12/14)
FT Att.	3, at San Diego (12/14)
Rebounds	3, at Nebraska (11/26)
Assists	-
Steals	-
Blocks	-
Minutes	9, 2x, last vs. Air Force (12/18)

CAREER I	HIGHS
Points	6, 2x, last at San Diego (12/14/20)
FG Made	3, vs. William Jessup (12/7/20)
FG Att.	6, vs. William Jessup (12/7/20)
3Pt. FG Made	-
3Pt. FG Att.	-
FT Made	2, at San Diego (12/14/20)
FT Att.	3, at San Diego (12/14/20)
Rebounds	3, at Nebraska (11/26/20)
Assists	-
Steals	-
Blocks	-
Minutes	9, last vs. Air Force (12/18/20)

PLAYER NOTES

Scored six points on 3-of-6 shooting against William Jessup (Dec. 7) ... Played his senior year of high school for a PHHoenix Prep Fire team that posted a 35-15 record competing in the Grind Session ... was a first-team All-Grind Session honoree and was selected to play in the Grind Session All-Star Game ... his junior year, averaged a double-double at Mountain Point High School in Phoenix, scoring 12.2 points and grabbing 10.2 rebounds per game.

2020-21 GAME-BY-GAME

#23 HENRY, DE	.,											-								
				Tot	al	3-Pointe	ers	Free th	rows		Rebo	unds	3							
Opponent	Date	GS	MIN	FG-FGA	PCT	3FG-3FGA	PCT	FT-FTA	PCT	OFF	DEF	TOT	AVG	PF	Α	T/O	BLK	STL	PTS	AVG
vs North Dakota St.	11/25/2020		02:04	0-0	.000	0-0	.000	0-0	.000	0	0	0	0.0	0	0	0	0	0	0	0.0
at Nebraska	11/26/2020		03:49	0-0	.000	0-0	.000	0-0	.000	0	3	3	1.5	1	0	0	0	0	0	0.0
William Jessup	12/07/2020		08:29	3-6	.500	0-0	.000	0-0	.000	0	0	0	1.0	0	0	0	0	0	6	2.0
at Grand Canyon	12/11/2020		03:36	2-2	1.000	0-0	.000	0-0	.000	0	0	0	0.8	0	0	0	0	0	4	2.5
at San Diego	12/14/2020		09:02	2-2	1.000	0-0	.000	2-3	.667	0	0	0	0.6	0	0	1	0	0	6	3.2
Air Force	12/18/2020		08:58	2-2	1.000	0-0	.000	0-0	.000	0	1	1	0.7	1	0	1	0	0	4	3.3
Air Force	12/20/2020		03:03	1-2	.500	0-0	.000	0-0	.000	0	1	1	0.7	1	0	0	0	0	2	3.1
Totals		0	39:01	10-14	.714	0-0	.000	2-3	.667	0	5	5	0.7	3	0	2	0	0	22	3.1

Henry's Career Statistics

	Field Goals				3-Po	3-Point F-Throws				ebou	nds								
SEASON	TEAM	GP-GS	MIN/AVG	FG-FGA	FG%	3FG-FGA	3FG%	FT-FTA	FT%	OFF D	EF T	OT AV	PF-FO	AST	то	BLK S	STL	PTS	AVG
2020-21	Nevada	7-0	39/5.6	10-14	.714	0-0	.000	2-3	.667	0	5	5 0.7	3-0	0	2	0	0	22	3.1
ТОТ	ΓAL	7-0	39/5.6	10-14	.714	0-0	.000	2-3	.667	0	5	5 0.7	3-0	0	2	0	0	22	3.1

GRANT SHERFIELD Sophomore | 6-2 | 189 | G | Fort Worth, Texas



2020-21 SEASON HIGHS

Points	25, at San Diego (12/14)
FG Made	9, at San Diego (12/14)
FG Att.	18, at San Diego (12/14)
3Pt. FG Made	2, 5x, last at San Diego (12/14)
3Pt. FG Att.	5, 2x, last at San Diego (12/14)
FT Made	9, at Nebraska (11/26)
FT Att.	12, at Nebraska (11/26)
Rebounds	6, 4x, last at San Diego (12/14)
Assists	9, vs. Air Force (12/18)
Steals	3, 2x, last vs. William Jessup (12/7)
Blocks	-
Minutes	36, 2x, last at San Diego (12/14)

CAREER I	HIGHS
Points	25, at San Diego (12/14/20)
FG Made	9, at San Diego (12/14/20)
FG Att.	18, at San Diego (12/14/20)
3Pt. FG Made	4, at SMU (3/1/20)
3Pt. FG Att.	5, 5x, last at San Diego (12/14/20)
FT Made	11, vs. Texas Southern (11/9/19)
FT Att.	14, vs. Texas Southern (11/9/19)
Rebounds	11, vs. Abilene Christian (12/29/19)
Assists	9, vs. Air Force (12/18/20)
Steals	3, 4x, last vs. William Jessup (12/7/20)
Blocks	1, 3x, last vs. Abilene Christian (12/29/20)
Minutes	36, 2x, last at San Diego (12/14/20)

PLAYER NOTES

Opened his Nevada career with 14 points and four assists against North Dakota State (Nov. 25) ... Hit the game-winning 3-pointer, finished with 19 points, six rebounds, and six assists while going 9-for-12 from the line, in win at Nebraska (Nov. 26) ... Again racked up six rebounds and six assists, this time to go with 17 points, against Pacific (Nov. 30) ... Scored 20 points with eight assists and six rebounds against William Jessup (Dec. 7) ... Passed out five assists to go with 16 points at Grand Canyon (Dec. 11) ... Went for a career-high 25 points on 9-of-18 shooting , with seven assists and six rebounds at San Diego (Dec. 14).

2020-21 GAME-BY-GAME

#25 SHERFIELD, Grant	
----------------------	--

				Tota	ıl	3-Pointe	ers	Free t	hrows	- 1	Rebo	unds	5							
Opponent	Date	GS	MIN	FG-FGA	PCT	3FG-3FGA	PCT	FT-FTA	PCT	OFF	DEF	тот	AVG	PF	Α	T/O	BLK	STL	PTS	AVG
vs North Dakota St.	11/25/2020	*	32:07	5-14	.357	1-2	.500	3-4	.750	0	1	1	1.0	1	4	2	0	1	14	14.0
at Nebraska	11/26/2020	*	35:50	4-13	.308	2-4	.500	9-12	.750	1	5	6	3.5	1	6	6	0	1	19	16.5
Pacific	11/30/2020	*	35:08	6-12	.500	2-3	.667	3-3	1.000	0	6	6	4.3	2	6	4	0	3	17	16.7
San Francisco	12/02/2020	*	28:33	3-10	.300	1-4	.250	5-5	1.000	0	2	2	3.8	1	0	4	0	1	12	15.5
William Jessup	12/07/2020	*	32:03	6-10	.600	2-5	.400	6-8	.750	0	6	6	4.2	0	8	0	0	3	20	16.4
at Grand Canyon	12/11/2020	*	33:42	6-12	.500	2-4	.500	2-3	.667	0	2	2	3.8	1	5	3	0	2	16	16.3
at San Diego	12/14/2020	*	36:08	9-18	.500	2-5	.400	5-5	1.000	0	6	6	4.1	1	7	1	0	2	25	17.6
Air Force	12/18/2020	*	31:47	3-7	.429	1-2	.500	1-1	1.000	0	5	5	4.3	2	9	2	0	1	8	16.4
Air Force	12/20/2020	*	28:43	4-12	.333	0-4	.000	2-3	.667	0	1	1	3.9	2	4	2	0	1	10	15.7
Totals		9	294:01	46-108	.426	13-33	.394	36-44	.818	1	34	35	3.9	11	49	24	0	15	141	15.7

Sherfield's Career Statistics

				Field G	oals	3-Poi	nt	F-Thro	ws		Rebo	unds							Sco	ring
SEASON	TEAM	GP-GS	MIN/AVG	FG-FGA	FG%	3FG-FGA	3FG%	FT-FTA	FT%	OFF	DEF	TOT	AVG	PF-FO	AST	то	BLK	STL	PTS	AVG
2019-20	WSU	30-12	755/25.2	76-215	.353	24-79	.304	67-90	.744	10	80	90	3.0	43-0	87	56	3	25	243	8.1
2020-21	Nevada	9-9	294/32.7	46-108	.426	13-33	.394	36-44	.818	1	34	35	3.9	11-0	49	24	0	15	141	15.7
TOTAL FO	R Nevada	9-9	294/32.7	46-108	.426	13-33	.394	36-44	.818	1	34	35	3.9	11-0	49	24	0	15	141	15.7
TO	ΓAL	39-21	1049/26.9	122-323	.378	37-112	.330	103-134	.769	11	114	125	3.2	54-0	136	80	3	40	384	9.8

K.J. HYMES RS Sophomore | 6-10 | 210 | F | Phoenix, Ariz.



2020-21 SEASON HIGHS

Points	11, vs. NDSU (11/25)
FG Made	4, 2x, last at Grand Canyon (12/11)
FG Att.	7, 2x, last at Grand Canyon (12/11)
3Pt. FG Made	1, 3x, last vs. William Jessup (12/7)
3Pt. FG Att.	3, vs. Pacific (11/30)
FT Made	4, at Nebraska (11/26)
FT Att.	4, 2x, last vs. Air Force (12/20)
Rebounds	8, at Nebraska (11/26)
Assists	2, vs. William Jessup (12/7)
Steals	1, vs. San Francisco (12/2)
Blocks	3, vs. William Jessup (12/7)
Minutes	20, vs. NDSU (11/26)

CAREER I	HIGHS
Points	13, at Colorado State (1/29/20)
FG Made	6, at Colorado State (1/29/20)
FG Att.	7, 3x, last at Grand Canyon (12/11/20)
3Pt. FG Made	1, 5x, last vs. William Jessup (12/7/20)
3Pt. FG Att.	3, vs. Pacific (11/30/20)
FT Made	6, vs. Texas Southern (12/18/19)
FT Att.	7, 2x, last vs. Texas Southern (12/18/19)
Rebounds	8, 2x, last at Nebraska (11/26/20)
Assists	3, vs. San Diego State (2/29/20)
Steals	1, 7x, last vs. San Francisco (12/2/20)
Blocks	4, vs. LMU (11/9/19)
Minutes	21, at Colorado State (1/29/20)

PLAYER NOTES

#42 HYMES, K.J.

Scored 11 points on 4-of-6 shooting, with four rebounds, against North Dakota State (Nov. 25) ... Went 4-for-4 from the line, scored eight points with eight rebounds in win at Nebraska (Nov. 26) ... Grabbed six rebounds with five points against Pacific (Nov. 30) ... Added nine points at Grand Canyon (Dec. 11) ... Scored eight points with three rebounds against Air Force (Dec. 20).

2020-21 GAME-BY-GAME

				Tot	:al	3-Poin	ters	Free to	nrows		Rebou	ınds	5						
Opponent	Date	GS	MIN	FG-FGA	PC	T 3FG-3FGA	PCT	FT-FTA	PCT	OFF	DEF 1	гот	AVG	PF	Α	T/O	BLK	STL	PT:
vs North Dakota St.	11/25/2020	*	19:22	4-6	.667	1-1	1.000	2-2	1.000	0	4	4	4.0	1	1	0	1	0	11
at Nebraska	11/26/2020	*	17:04	2-3	.667	0-0	.000	4-4	1.000	2	6	8	6.0	5	1	5	0	0	8
Pacific	11/30/2020	*	18:42	2-7	.286	1-3	.333	0-0	.000	3	3	6	6.0	1	0	2	0	0	5

TS AVG 11 11.0 8.0 12/02/2020 * 16:32 4 7.0 San Francisco 2-5 .400 .000 0-1 .000 William Jessup at Grand Canyon 12/07/2020 12/11/2020 16:50 2-2 4-7 1.000 .571 1.000 1-2 1-2 .500 0 2 2 4.4 2 2 1 3 0 6 6.8 1 1 2 4.0 3 0 0 0 0 9 7.2 12:46 0-1 .500 at San Diego 12/14/2020 .000 0-0 1 3.6 4 0 15:02 .000 .000 Air Force Air Force .500 2 2 4 3.6 5 0 3 0 0 3 5.8 .500 0 3 3 3.6 3 0 1 1 0 8 6.0 12/18/2020 08:45 1-1 1.000 0-0 .000 1-2 18:01 .750 0-0 .000 2-4 12/20/2020 Totals

Hymes' Career Statistics

				Field G	oals	3-Point F-Throws Rebounds 3FG-FGA 3FG% FT-FTA FT% OFF DEF TOT AVG PF-FO AST TO BLK ST							Scoring							
SEASON	TEAM	GP-GS	MIN/AVG	FG-FGA	FG%	3FG-FGA	3FG%	FT-FTA	FT%	OFF	DEF	TOT	AVG	PF-FO	AST	то	BLK	STL	PTS	AVG
2019-20	Nevada	31-1	430/13.9	41-77	.532	2-6	.333	43-67	.642	39	57	96	3.1	101-4	15	35	31	6	127	4.1
2020-21	Nevada	9-4	143/15.9	20-37	.541	3-8	.375	11-17	.647	8	24	32	3.6	28-2	4	16	6	1	54	6.0
тот	TAL	40-5	573/14.3	61-114	.535	5-14	.357	54-84	.643	47	81	128	3.2	129-6	19	51	37	7	181	4.5

ZACHARY WILLIAMS Freshman | 6-7 | 225 | F | Phoenix, Ariz.



2020-21 SEASON HIGHS Points FG Made FG Att. 3Pt. FG Made 3Pt. FG Att. FT Made FT Att. Rebounds Assists Steals Blocks Minutes

PLAYER NOTES

Local walk-on who played in seven games in his junior year and first season at Nevada (2019-20) ... Appeared in seven games and played 14 minutes during the season.

2020-21 GAME-BY-GAME

Points FG Made FG Att. 1, vs. Santa Clara (12/4/19) 3Pt. FG Made 3Pt. FG Att. FT Made FT Att. Rebounds Assists Steals 1, vs. Valparaiso (11/24/19) Blocks Minutes -

Williams' Career Statistics

	-			Field G	ioals	3-Poi	int	F-Thr	ows	F	Rebou	unds					Scoring
SEASON	TEAM	GP-GS	MIN/AVG	FG-FGA	FG%	3FG-FGA	3FG%	FT-FTA	FT%	OFF	DEF 1	TOT AVG	PF-FO	AST T	O BL	K STL	PTS AVG
2019-20	Nevada	7-0	13/1.9	0-1	.000	0-0	.000	0-0	.000	0	0	0.0	0-0	0	0 (0 1	0 0.0
TOT	ΓAL	7-0	13/1.9	0-1	.000	0-0	.000	0-0	.000	0	0	0.0	0-0	0	0 () 1	0.0

OVERALL STATS



2020-21 Nevada Men's Basketball Combined Team Statistics All games

Page 1/1 as of Dec 21, 2020

Game Records

Came necoras				
Record	Overall	Home	Away	Neutral
ALL GAMES	6-3	3-2	2-1	1-0
CONFERENCE	1-1	1-1	0-0	0-0
NON-CONFERENCE	5-2	2-1	2-1	1-0

Score by Periods				
Team	1st	2nd	ОТ	тот
Nevada	323	320	0	643
Opponents	288	317	0	605

Team Box Score

	DI				Tota	ıl	3-Poi	nt	F-Thr	ow		Reb	ounds	3								
NO.	Player	GP-GS	MIN	AVG	FG-FGA	FG%	3FG-FGA	3FG%	FT-FTA	FT%	OFF	DEF	тот	AVG	PF	DQ	Α	то	BLK	STL	PTS	AVG
25	SHERFIELD, Grant	9-9	294:01	32.7	46-108	.426	13-33	.394	36-44	.818	1	34	35	3.9	11	0	49	24	0	15	141	15.7
4	CAMBRIDGE, Desmond	9-9	257:24	28.6	46-118	.390	24-75	.320	14-15	.933	2	34	36	4.0	26	2	24	16	4	8	130	14.4
15	MEEKS, Zane	9-5	209:40	23.3	33-67	.493	11-27	.407	21-27	.778	22	37	59	6.6	19	0	8	13	3	4	98	10.9
5	WASHINGTON, Warren	9-9	180:42	20.1	29-42	.690	0-1	.000	20-33	.606	10	41	51	5.7	25	2	8	13	6	1	78	8.7
42	HYMES, K.J.	9-4	143:03	15.9	20-37	.541	3-8	.375	11-17	.647	8	24	32	3.6	28	2	4	16	6	1	54	6.0
11	MILLING, Kane	9-4	190:02	21.1	13-39	.333	4-17	.235	9-15	.600	1	17	18	2.0	11	0	9	11	2	2	39	4.3
14	COLEMAN, Tré	9-5	221:58	24.7	11-28	.393	6-15	.400	8-21	.381	8	11	19	2.1	9	0	17	13	5	10	36	4.0
23	HENRY, DeAndre	7-0	39:01	5.6	10-14	.714	0-0	.000	2-3	.667	0	5	5	0.7	3	0	0	2	0	0	22	3.1
3	HUSEINOVIC, Alem	9-0	108:34	12.1	8-27	.296	4-17	.235	8-8	1.000	2	9	11	1.2	11	0	6	4	0	1	28	3.1
13	COURSEAULT, Khristion	5-0	23:43	4.7	2-2	1.000	0-0	.000	3-3	1.000	0	1	1	0.2	2	0	1	2	0	2	7	1.4
1	ROBINSON, Robby	9-0	127:56	14.2	4-18	.222	0-1	.000	2-3	.667	10	31	41	4.6	18	0	4	10	1	3	10	1.1
10	BANSUELO, Gabe	2-0	03:55	2.0	0-0	.000	0-0	.000	0-0	.000	0	0	0	0.0	0	0	0	0	0	0	0	0.0
Tea	m										17	22	39					4				
Tot	al	9	1800		222-500	.444	65-194	.335	134-189	.709	81	266	347	38.6	163	6	130	128	27	47	643	71.4
Op	ponents	9	1800		205-521	.393	78-246	.317	117-169	.692	76	229	305	33.9	170	4	121	113	26	63	605	67.2

Team Statistics

	NEVADA	OPF
Scoring	643	605
Points per game	71.4	67.2
Scoring margin	+4.2	-
Field goals-att	222-500	205-521
Field goal pct	.444	.393
3 point fg-att	65-194	78-246
3-point FG pct	.335	.317
3-pt FG made per game	7.2	8.7
Free throws-att	134-189	117-169
Free throw pct	.709	.692
F-Throws made per game	14.9	13.0
Rebounds	347	305
Rebounds per game	38.6	33.9
Rebounding margin	+4.7	-
Assists	130	121
Assists per game	14.4	13.4
Turnovers	128	113
Turnovers per game	14.2	12.6
Turnover margin	-1.7	-
Assist/turnover ratio	1.0	1.1
Steals	47	63
Steals per game	5.2	7.0
Blocks	27	26
Blocks per game	3.0	2.9
Winning streak	0	-
Home win streak	0	-
Attendance	150	328
Home games-Avg/Game	5-30	3-109
Neutral site-Avg/Game	-	1-0

Team Results

Date	Opponent	Opponent						
11/25/2020	vs North Dakota St.	W	62-48	0				
11/26/2020	at Nebraska	w	69-66	0				
11/30/2020	Pacific	l w	70-58	0				
12/02/2020	San Francisco	L	60-85	50				
12/07/2020	William Jessup	l w	86-64	0				
12/11/2020	at Grand Canyon	L	77-87	328				
12/14/2020	at San Diego	w	79-72	0				
12/18/2020	Air Force	W	74-57	50				
12/20/2020	Air Force	L	66-68	50				

MW STATS



2020-21 Nevada Men's Basketball Combined Team Statistics In Conference games

Page 1/1 as of Dec 20, 2020

Game Records

Record	Overall	Home	Away	Neutral
ALL GAMES	1-0	1-0	0-0	0-0
CONFERENCE	1-0	1-0	0-0	0-0
NON-CONFERENCE	0-0	0-0	0-0	0-0

Score by Periods				
Team	1st	2nd	ОТ	тот
Nevada	41	33	0	74
Onnonents	30	18	0	57

Team Box Score

···	ealli box score																					
Na	Player				Tot	al	3-Poi	int	F-Th	row		Rebo	und	S								
NO.	Piayei	GP-GS	MIN	AVG	FG-FGA	FG%	3FG-FGA	3FG%	FT-FTA	FT%	OFF	DEF	тот	AVG	PF	DQ	Α	то	BLK	STL	PTS	AVG
4	CAMBRIDGE, Desmond	1-1	34:02	34.0	7-16	.438	4-9	.444	5-5	1.000	0	7	7	7.0	1	0	5	3	2	1	23	23.0
5	WASHINGTON, Warren	1-1	20:57	21.0	6-7	.857	0-0	.000	4-8	.500	1	6	7	7.0	5	1	0	0	0	0	16	16.0
15	MEEKS, Zane	1-1	25:47	25.8	3-6	.500	1-3	.333	7-9	.778	3	5	8	8.0	4	0	0	3	1	1	14	14.0
25	SHERFIELD, Grant	1-1	31:47	31.8	3-7	.429	1-2	.500	1-1	1.000	0	5	5	5.0	2	0	9	2	0	1	8	8.0
11	MILLING, Kane	1-0	20:42	20.7	2-3	.667	2-3	.667	0-0	.000	1	1	2	2.0	2	0	0	1	0	1	6	6.0
23	HENRY, DeAndre	1-0	08:58	9.0	2-2	1.000	0-0	.000	0-0	.000	0	1	1	1.0	1	0	0	1	0	0	4	4.0
42	HYMES, K.J.	1-0	08:45	8.7	1-1	1.000	0-0	.000	1-2	.500	2	2	4	4.0	5	1	0	3	0	0	3	3.0
3	HUSEINOVIC, Alem	1-0	13:04	13.1	0-2	.000	0-2	.000	0-0	.000	0	0	0	0.0	3	0	1	1	0	0	0	0.0
14	COLEMAN, Tré	1-1	29:10	29.2	0-3	.000	0-2	.000	0-2	.000	1	1	2	2.0	1	0	3	2	0	1	0	0.0
1	ROBINSON, Robby	1-0	05:35	5.6	0-0	.000	0-0	.000	0-0	.000	0	0	0	0.0	1	0	0	2	0	0	0	0.0
13	COURSEAULT, Khristion	1-0	01:13	1.2	0-0	.000	0-0	.000	0-0	.000	0	0	0	0.0	0	0	0	0	0	1	0	0.0
Tea	m										1	2	3					1				
Tot	al	1	200		24-47	.511	8-21	.381	18-27	.667	9	30	39	39.0	25	2	18	19	3	6	74	74.0
Op	ponents	1	200		19-46	.413	6-17	.353	13-23	.565	4	19	23	23.0	20	1	14	16	1	10	57	57.0

Team Statistics

	NEVADA	OPP
Scoring	74	57
Points per game	74.0	57.0
Scoring margin	+17.0	-
Field goals-att	24-47	19-46
Field goal pct	.511	.413
3 point fg-att	8-21	6-17
3-point FG pct	.381	.353
3-pt FG made per game	8.0	6.0
Free throws-att	18-27	13-23
Free throw pct	.667	.565
F-Throws made per game	18.0	13.0
Rebounds	39	23
Rebounds per game	39.0	23.0
Rebounding margin	+16.0	-
Assists	18	14
Assists per game	18.0	14.0
Turnovers	19	16
Turnovers per game	19.0	16.0
Turnover margin	-3.0	-
Assist/turnover ratio	0.9	0.9
Steals	6	10
Steals per game	6.0	10.0
Blocks	3	1
Blocks per game	3.0	1.0
Winning streak	1	-
Home win streak	1	-
Attendance	50	0
Home games-Avg/Game	1-50	0-0
Neutral site-Avg/Game	-	0-0

Team Results

Date	Opponent		Score	Att.
12/18/2020	Air Force	W	74-57	50

TEAM STATS



2020-21 Nevada Men's Basketball Overall Team Statistics All games

Page 1/1 as of Dec 21, 2020

Team Statistics

	NEVADA	OPP
Scoring	643	605
Points per game	71.4	67.2
Scoring margin	+4.2	-
Field goals-att	222-500	205-521
Field goal pct	.444	.393
3 point fg-att	65-194	78-246
3-point FG pct	.335	.317
3-pt FG made per game	7.2	8.7
Free throws-att	134-189	117-169
Free throw pct	.709	.692
F-Throws made per game	14.9	13.0
Rebounds	347	305
Rebounds per game	38.6	33.9
Rebounding margin	+4.7	-
Assists	130	121
Assists per game	14.4	13.4
Turnovers	128	113
Turnovers per game	14.2	12.6
Turnover margin	-1.7	-
Assist/turnover ratio	1.0	1.1
Steals	47	63
Steals per game	5.2	7.0
Blocks	27	26
Blocks per game	3.0	2.9
Winning streak	0	-
Home win streak	0	-
Attendance	150	328
Home games-Avg/Game	5-30	3-109
Neutral site-Avg/Game	-	1-0

Score by Periods

Team	1st	2nd	ОТ	TOT
Nevada	323	320	0	643
Opponents	288	317	0	605

OVERALL/MW



2020-21 Nevada Men's Basketball Team Overall Conference All games

Page 1/1 as of Dec 21, 2020

Summary

		Overall Statistics										Conference Statistics									
Player	GP-GS	MIN/G	FG%	3FG%	FT%	R/G	A/G	STL	BLK	PTS/G	GP-GS	MIN/G	FG%	3FG%	FT%	R/G	A/G	STL	3LK	PTS/G	
SHERFIELD, Grant	9-9	32.7	.426	.394	.818	3.9	5.4	15	0	15.7	2-2	30.3	.368	.167	.750	3.0	6.5	2	0	9.0	
CAMBRIDGE, Desmond	9-9	28.6	.390	.320	.933	4.0	2.7	8	4	14.4	2-2	30.2	.393	.278	1.000	5.5	3.5	1	2	16.0	
MEEKS, Zane	9-5	23.3	.493	.407	.778	6.6	0.9	4	3	10.9	2-2	29.8	.471	.250	.824	8.0	1.0	3	1	16.0	
WASHINGTON, Warren	9-9	20.1	.690	.000	.606	5.7	0.9	1	6	8.7	2-2	21.5	.909	.000	.400	9.5	1.5	1	0	12.0	
HYMES, K.J.	9-4	15.9	.541	.375	.647	3.6	0.4	1	6	6.0	2-0	13.4	.800	.000	.500	3.5	0.0	0	1	5.5	
MILLING, Kane	9-4	21.1	.333	.235	.600	2.0	1.0	2	2	4.3	2-0	23.4	.286	.333	.800	1.0	0.5	1	0	5.0	
COLEMAN, Tré	9-5	24.7	.393	.400	.381	2.1	1.9	10	5	4.0	2-2	24.2	.000	.000	.250	1.0	2.0	2	1	0.5	
HENRY, DeAndre	7-0	5.6	.714	.000	.667	0.7	0.0	0	0	3.1	2-0	6.0	.750	.000	.000	1.0	0.0	0	0	3.0	
HUSEINOVIC, Alem	9-0	12.1	.296	.235	1.000	1.2	0.7	1	0	3.1	2-0	12.5	.200	.000	1.000	0.5	0.5	0	0	2.0	
COURSEAULT, Khristion	5-0	4.7	1.000	.000	1.000	0.2	0.2	2	0	1.4	2-0	4.4	1.000	.000	.000	0.5	0.5	2	0	1.0	
ROBINSON, Robby	9-0	14.2	.222	.000	.667	4.6	0.4	3	1	1.1	2-0	4.3	.000	.000	.000	0.0	0.0	0	0	0.0	
BANSUELO, Gabe	2-0	2.0	.000	.000	.000	0.0	0.0	0	0	0.0	0-0	0.0	.000	.000	.000	0.0	0.0	0	0	0.0	
Totals	9		.444	.335	.709	38.6	14.4	47	27	71.4	2		.465	.222	.679	37.0	16.0	12	5	70.0	
Opponent	9		.393	.317	.692	33.9	13.4	63	26	67.2	2		.452	.333	.707	24.5	15.0	19	2	62.5	

Scoring

oring																
			Over	all Sta	tistics						Confere	ence S	tatistics			
Player	FG-FGA	FG%	3FG-3FGA	3FG%	FT-FTA	FT%	PTS	PTS/G	FG-FGA	FG%	3FG-3FGA	3FG%	FT-FTA	FT%	PTS	PTS/G
SHERFIELD, Grant	46-108	.426	13-33	.394	36-44	.818	141	15.7	7-19	.368	1-6	.167	3-4	.750	18	9.0
CAMBRIDGE, Desmond	46-118	.390	24-75	.320	14-15	.933	130	14.4	11-28	.393	5-18	.278	5-5	1.000	32	16.0
MEEKS, Zane	33-67	.493	11-27	.407	21-27	.778	98	10.9	8-17	.471	2-8	.250	14-17	.824	32	16.0
WASHINGTON, Warren	29-42	.690	0-1	.000	20-33	.606	78	8.7	10-11	.909	0-0	.000	4-10	.400	24	12.0
HYMES, K.J.	20-37	.541	3-8	.375	11-17	.647	54	6.0	4-5	.800	0-0	.000	3-6	.500	11	5.5
MILLING, Kane	13-39	.333	4-17	.235	9-15	.600	39	4.3	2-7	.286	2-6	.333	4-5	.800	10	5.0
COLEMAN, Tré	11-28	.393	6-15	.400	8-21	.381	36	4.0	0-4	.000	0-3	.000	1-4	.250	1	0.5
HENRY, DeAndre	10-14	.714	0-0	.000	2-3	.667	22	3.1	3-4	.750	0-0	.000	0-0	.000	6	3.0
HUSEINOVIC, Alem	8-27	.296	4-17	.235	8-8	1.000	28	3.1	1-5	.200	0-4	.000	2-2	1.000	4	2.0
COURSEAULT, Khristion	2-2	1.000	0-0	.000	3-3	1.000	7	1.4	1-1	1.000	0-0	.000	0-0	.000	2	1.0
ROBINSON, Robby	4-18	.222	0-1	.000	2-3	.667	10	1.1	0-0	.000	0-0	.000	0-0	.000	0	0.0
BANSUELO, Gabe	0-0	.000	0-0	.000	0-0	.000	0	0.0	0-0	.000	0-0	.000	0-0	.000	0	0.0
Totals	222-500	.444	65-194	.335	134-189	.709	643	71.4	47-101	.465	10-45	.222	36-53	.679	140	70.0
Opponent	205-521	.393	78-246	.317	117-169	.692	605	67.2	42-93	.452	12-36	.333	29-41	.707	125	62.5

Totals

			0\	erall:	Stati	stics						Confe	rence	Sta	tistic	S		
Player	O-REB	D-REB	TOTAL	PF	FO	Α	то	A/TO	HI PTS	O-REB	D-REB	TOTAL	PF	FO	Α	то	A/TO	HI PTS
SHERFIELD, Grant	1	34	35	11	0	49	24	2.0	25	0	6	6	4	0	13	4	3.3	10
CAMBRIDGE, Desmond	2	34	36	26	2	24	16	1.5	27	1	10	11	6	1	7	3	2.3	23
MEEKS, Zane	22	37	59	19	0	8	13	0.6	18	8	8	16	6	0	2	7	0.3	18
WASHINGTON, Warren	10	41	51	25	2	8	13	0.6	18	5	14	19	7	1	3	3	1.0	16
HYMES, K.J.	8	24	32	28	2	4	16	0.3	11	2	5	7	8	1	0	4	0.0	8
MILLING, Kane	1	17	18	11	0	9	11	0.8	7	1	1	2	4	0	1	2	0.5	6
COLEMAN, Tré	8	11	19	9	0	17	13	1.3	13	1	1	2	1	0	4	4	1.0	1
HENRY, DeAndre	0	5	5	3	0	0	2	0.0	6	0	2	2	2	0	0	1	0.0	4
HUSEINOVIC, Alem	2	9	11	11	0	6	4	1.5	7	1	0	1	4	0	1	3	0.3	4
COURSEAULT, Khristion	0	1	1	2	0	1	2	0.5	5	0	1	1	1	0	1	1	1.0	2
ROBINSON, Robby	10	31	41	18	0	4	10	0.4	4	0	0	0	1	0	0	2	0.0	0
BANSUELO, Gabe	0	0	0	0	0	0	0	0.0	0	0	0	0	0	0	0	0	0.0	0
Totals	81	266	347	163	6	130	128	1.0	86	22	52	74	44	3	32	35	0.9	74
Opponent	76	229	305	170	4	121	113	1.1	87	8	41	49	39	2	30	33	0.9	68

SCHEDULE-RESULTS



2020-21 Nevada Men's Basketball Season Schedule/Results & Leaders All games

Page 1/1 as of Dec 21, 2020

Game Records

Record	Overall	Home	Away	Neutral
ALL GAMES	6-3	3-2	2-1	1-0
CONFERENCE	1-1	1-1	0-0	0-0
NON-CONFERENCE	5-2	2-1	2-1	1-0

Team Results

	_				I	
Date	Opponent		Score	Att.	High Points	High Rebounds
11/25/2020	vs North Dakota St.	W	62-48	0	(14) SHERFIELD, Grant	(10) ROBINSON, Robby
11/26/2020	at Nebraska	W	69-66	0	(19) SHERFIELD, Grant	(9) ROBINSON, Robby
11/30/2020	Pacific	W	70-58	0	(18) MEEKS, Zane	(11) MEEKS, Zane
12/02/2020	San Francisco	L	60-85	50	(15) MEEKS, Zane	(9) ROBINSON, Robby
12/07/2020	William Jessup	W	86-64	0	(20) SHERFIELD, Grant	(6) SHERFIELD, Grant
12/11/2020	at Grand Canyon	L	77-87	328	(24) CAMBRIDGE, Desmond	(4) CAMBRIDGE, Desmond
		-				(4) MEEKS, Zane
						(4) WASHINGTON, Warren
12/14/2020	at San Diego	W	79-72	0	(27) CAMBRIDGE, Desmond	(6) SHERFIELD, Grant
						(6) COLEMAN, Tré
12/18/2020	Air Force	W	74-57	50	(23) CAMBRIDGE, Desmond	(8) MEEKS, Zane
12/20/2020	Air Force	L	66-68	50	(18) MEEKS, Zane	(12) WASHINGTON, Warren

NEVADA G-B-G



2020-21 Nevada Men's Basketball Team Game-by-Game All games

Page 1/1 as of Dec 21, 2020

				Tota	I	3-Point	ers	Free thi	rows		Reb	ounds	3							
Opponent	Date	Score		FG-FGA	PCT	3FG-FGA	PCT	FT-FTA	PCT	OFF	DEF	TOT	AVG	PF	Α	то	BLK	STL	PTS	AVG
vs North Dakota St.	11/25/2020	62-48	W	23-60	.383	8-17	.471	8-13	.615	7	31	38	38.0	12	13	10	4	8	62	62.0
at Nebraska	11/26/2020	69-66	W	24-50	.480	6-21	.286	15-22	.682	10	39	49	43.5	27	12	21	1	3	69	65.5
Pacific	11/30/2020	70-58	W	23-53	.434	10-25	.400	14-21	.667	10	37	47	44.7	16	16	14	3	4	70	67.0
San Francisco	12/02/2020	60-85	L	18-57	.316	4-17	.235	20-25	.800	12	27	39	43.3	14	10	16	5	3	60	65.3
William Jessup	12/07/2020	86-64	W	33-61	.541	8-23	.348	12-21	.571	8	29	37	42.0	11	24	9	6	6	86	69.4
at Grand Canyon	12/11/2020	77-87	L	27-59	.458	9-25	.360	14-17	.824	9	19	28	39.7	20	9	10	0	5	77	70.7
at San Diego	12/14/2020	79-72	W	27-59	.458	10-21	.476	15-17	.882	3	32	35	39.0	19	14	13	3	6	79	71.9
Air Force	12/18/2020	74-57	W	24-47	.511	8-21	.381	18-27	.667	9	30	39	39.0	25	18	19	3	6	74	72.1
Air Force	12/20/2020	66-68	L	23-54	.426	2-24	.083	18-26	.692	13	22	35	38.6	19	14	16	2	6	66	71.4
Total		643		222-500	.444	65-194	.335	134-189	.709	81	266	347	38.6	163	130	128	27	47	643	71.4
Opponents		605		205-521	.393	78-246	.317	117-169	.692	76	229	305	33.9	170	121	113	26	63	605	67.2

Nevada Averages

Games Played	Points/ game	FG Pct	3FG Pct	FT Pct	Rebounds/ game	Assists/ game	Turnovers/ game	Assist/Turnover ratio	Steals/ game	Blocks/ game
9	71.4	44.4	33.5	70.9	38.6	14.4	14.2	1.0	5.2	3.0

OPPONENT G-B-G



2020-21 Nevada Men's Basketball Opponents Game-by-Game All games

Page 1/1 **as of Dec 21, 2020**

				Tota	I	3-Point	ers	Free the	rows		Rebo	ounds	6							
Opponent	Date	Score		FG-FGA	PCT	3FG-FGA	PCT	FT-FTA	PCT	OFF	DEF	TOT	AVG	PF	Α	то	BLK	STL	PTS	AVG
vs North Dakota St.	11/25/2020	62-48	W	16-55	.291	6-21	.286	10-14	.714	8	32	40	40.0	17	9	16	3	5	48	48.0
at Nebraska	11/26/2020	69-66	W	18-62	.290	9-41	.220	21-30	.700	11	20	31	35.5	24	13	9	1	12	66	57.0
Pacific	11/30/2020	70-58	W	23-68	.338	6-26	.231	6-16	.375	15	25	40	37.0	20	15	6	4	8	58	57.3
San Francisco	12/02/2020	60-85	L	29-63	.460	15-34	.441	12-17	.706	8	31	39	37.5	21	17	10	4	7	85	64.3
William Jessup	12/07/2020	86-64	W	23-65	.354	10-37	.270	8-9	.889	11	27	38	37.6	18	11	12	1	4	64	64.2
at Grand Canyon	12/11/2020	77-87	L	30-52	.577	9-19	.474	18-23	.783	7	24	31	36.5	15	14	13	5	4	87	68.0
at San Diego	12/14/2020	79-72	W	24-63	.381	11-32	.344	13-19	.684	8	29	37	36.6	16	12	14	6	4	72	68.6
Air Force	12/18/2020	74-57	W	19-46	.413	6-17	.353	13-23	.565	4	19	23	34.9	20	14	16	1	10	57	67.1
Air Force	12/20/2020	66-68	L	23-47	.489	6-19	.316	16-18	.889	4	22	26	33.9	19	16	17	1	9	68	67.2
Total		605		205-521	.393	78-246	.317	117-169	.692	76	229	305	33.9	170	121	113	26	63	605	67.2
Nevada		643		222-500	.444	65-194	.335	134-189	.709	81	266	347	38.6	163	130	128	27	47	643	71.4

Opponents Averages

Games Played	Points/ game	FG Pct	3FG Pct	FT Pct	Rebounds/ game	Assists/ game	Turnovers/ game	Assist/Turnover ratio	Steals/ game	Blocks/ game
9	67.2	39.3	31.7	69.2	33.9	13.4	12.6	1.1	7.0	2.9

PTS-REB-AST



2020-21 Nevada Men's Basketball Points-rebounds-assists All games

Page 1/1 as of Dec 21, 2020

Opponent	Date	Score		1	3	4	5	10	11	13	14	15	23	25
Орроненс	Date	JCUIE		ROBINSON,R	HUSEINOVIC	CAMBRIDGE,	WASHINGTON	BANSUELO,G	MILLING,KA	COURSEAULT	COLEMAN,TR	MEEKS,ZANE	HENRY, DEAN	SHERFIELD,
vs NDSU	11/25/2020	62-48	W	4-10-1	0-1-0	8-3-1	2-5-1	DNP	7-4-4	DNP	13-1-1	3-6-0	0-0-0	14-1-4
at Nebr	11/26/2020	69-66	W	2-9-2	3-2-0	18-5-1	2-4-0	DNP	4-3-0	DNP	5-2-1	8-5-1	0-3-0	19-6-6
UOP	11/30/2020	70-58	W	0-5-0	7-2-0	7-2-3	7-7-2	DNP	4-1-2	DNP	5-4-1	18-11-2	DNP	17-6-6
USF	12/02/2020	60-85	L	0-9-0	4-0-2	7-3-4	12-5-1	0-0-0	1-2-0	5-0-0	0-0-2	15-8-1	DNP	12-2-0
WJ	12/07/2020	86-64	W	4-4-0	5-2-3	7-4-5	18-5-1	0-0-0	4-2-2	0-0-0	7-2-3	9-5-0	6-0-0	20-6-8
at GCU	12/11/2020	77-87	L	0-0-1	0-2-0	24-4-1	10-4-0	DNP	7-3-0	DNP	0-2-0	7-4-2	4-0-0	16-2-5
at SD	12/14/2020	79-72	W	0-4-0	5-1-0	27-4-2	3-2-0	DNP	2-1-0	0-0-0	5-6-5	6-4-0	6-0-0	25-6-7
USAFA	12/18/2020	74-57	W	0-0-0	0-0-1	23-7-5	16-7-0	DNP	6-2-0	0-0-0	0-2-3	14-8-0	4-1-0	8-5-9
USAFA	12/20/2020	66-68	L	0-0-0	4-1-0	9-4-2	8-12-3	DNP	4-0-1	2-1-1	1-0-1	18-8-2	2-1-0	10-1-4
				42										

Opponent	Date	Score		42 HYMES,K.J.
vs NDSU	11/25/2020	62-48	W	11-4-1
at Nebr	11/26/2020	69-66	W	8-8-1
UOP	11/30/2020	70-58	W	5-6-0
USF	12/02/2020	60-85	L	4-2-0
WJ	12/07/2020	86-64	W	6-2-2
at GCU	12/11/2020	77-87	L	9-2-0
at SD	12/14/2020	79-72	W	0-1-0
USAFA	12/18/2020	74-57	W	3-4-0
USAFA	12/20/2020	66-68	L	8-3-0

NEVADA TEAM HIGHS



2020-21 Nevada Men's Basketball Team High/Low Analysis All games

Page 1/4 **as of Dec 21, 2020**

Nevada - Game Highs

Nevada - Game Highs			
POINTS	86		William Jessup (12/07/2020)
	79		at San Diego (12/14/2020)
	77		at Grand Canyon (12/11/2020)
	74		Air Force (12/18/2020)
	70		Pacific (11/30/2020)
FIELD GOALS MADE	33		William Jessup (12/07/2020)
	27		at San Diego (12/14/2020)
	27		at Grand Canyon (12/11/2020)
FIELD GOAL ATTEMPTS	61		William Jessup (12/07/2020)
	60		vs North Dakota St. (N) (11/25/2020)
FIELD GOAL PERCENTAGE	.541	(33-61)	William Jessup (12/07/2020)
	.511	(24-47)	Air Force (12/18/2020)
3 PT FG MADE	10		at San Diego (12/14/2020)
	10		Pacific (11/30/2020)
3 PT FG ATTEMPTS	25		at Grand Canyon (12/11/2020)
	25		Pacific (11/30/2020)
3 PT FG PERCENTAGE	.476	(10-21)	at San Diego (12/14/2020)
	.471	(8-17)	vs North Dakota St. (N) (11/25/2020)
FREE THROWS MADE	20		San Francisco (12/02/2020)
	18		Air Force (12/20/2020)
	18		Air Force (12/18/2020)
FREE THROW ATTEMPTS	27		Air Force (12/18/2020)
	26		Air Force (12/20/2020)
FREE THROW PERCENTAGE	.882		at San Diego (12/14/2020)
	.824	(14-17)	at Grand Canyon (12/11/2020)
REBOUNDS	49		at Nebraska (11/26/2020)
	47		Pacific (11/30/2020)
ASSISTS	24		William Jessup (12/07/2020)
	18		Air Force (12/18/2020)
STEALS	8		vs North Dakota St. (N) (11/25/2020)
	6		Air Force (12/20/2020)
	6		Air Force (12/18/2020)
	6		at San Diego (12/14/2020)
	6		William Jessup (12/07/2020)
BLOCKED SHOTS	6		William Jessup (12/07/2020)
	5		San Francisco (12/02/2020)
TURNOVERS	21		at Nebraska (11/26/2020)
	19		Air Force (12/18/2020)
FOULS	27		at Nebraska (11/26/2020)
	25		Air Force (12/18/2020)

OPP. TEAM HIGHS



2020-21 Nevada Men's Basketball Team High/Low Analysis All games

Page 2/4 **as of Dec 21, 2020**

Opponent - Game Highs

Opponent - Game Highs			
POINTS	87		at Grand Canyon (12/11/2020)
	85		San Francisco (12/02/2020)
	72		at San Diego (12/14/2020)
	68		Air Force (12/20/2020)
	66		at Nebraska (11/26/2020)
FIELD GOALS MADE	30		at Grand Canyon (12/11/2020)
	29		San Francisco (12/02/2020)
FIELD GOAL ATTEMPTS	68		Pacific (11/30/2020)
	65		William Jessup (12/07/2020)
FIELD GOAL PERCENTAGE	.577	(30-52)	at Grand Canyon (12/11/2020)
	.489	(23-47)	Air Force (12/20/2020)
3 PT FG MADE	15		San Francisco (12/02/2020)
	11		at San Diego (12/14/2020)
3 PT FG ATTEMPTS	41		at Nebraska (11/26/2020)
	37		William Jessup (12/07/2020)
3 PT FG PERCENTAGE	.474	(9-19)	at Grand Canyon (12/11/2020)
	.441	(15-34)	San Francisco (12/02/2020)
FREE THROWS MADE	21		at Nebraska (11/26/2020)
	18		at Grand Canyon (12/11/2020)
FREE THROW ATTEMPTS	30		at Nebraska (11/26/2020)
	23		Air Force (12/18/2020)
	23		at Grand Canyon (12/11/2020)
FREE THROW PERCENTAGE	.889		Air Force (12/20/2020)
	.889	(8-9)	William Jessup (12/07/2020)
REBOUNDS	40		Pacific (11/30/2020)
	40		vs North Dakota St. (N) (11/25/2020)
ASSISTS	17		San Francisco (12/02/2020)
	16		Air Force (12/20/2020)
STEALS	12		at Nebraska (11/26/2020)
	10		Air Force (12/18/2020)
BLOCKED SHOTS	6		at San Diego (12/14/2020)
	5		at Grand Canyon (12/11/2020)
TURNOVERS	17		Air Force (12/20/2020)
	16		Air Force (12/18/2020)
	16		vs North Dakota St. (N) (11/25/2020)
FOULS	24		at Nebraska (11/26/2020)
	21		San Francisco (12/02/2020)

NEVADA TEAM LOWS



2020-21 Nevada Men's Basketball Team High/Low Analysis All games

Page 3/4 as of Dec 21, 2020

Nevada - Game Lows

Nevada - Game Lows			
POINTS	60		San Francisco (12/02/2020)
	62		vs North Dakota St. (N) (11/25/2020)
	66		Air Force (12/20/2020)
	69		at Nebraska (11/26/2020)
	70		Pacific (11/30/2020)
FIELD GOALS MADE	18		San Francisco (12/02/2020)
	23		Air Force (12/20/2020)
	23		Pacific (11/30/2020)
	23		vs North Dakota St. (N) (11/25/2020)
FIELD GOAL ATTEMPTS	47		Air Force (12/18/2020)
	50		at Nebraska (11/26/2020)
FIELD GOAL PERCENTAGE	.316	(18-57)	San Francisco (12/02/2020)
	.383	(23-60)	vs North Dakota St. (N) (11/25/2020)
3 PT FG MADE	2		Air Force (12/20/2020)
	4		San Francisco (12/02/2020)
3 PT FG ATTEMPTS	17		San Francisco (12/02/2020)
	17		vs North Dakota St. (N) (11/25/2020)
3 PT FG PERCENTAGE	.083	(2-24)	Air Force (12/20/2020)
	.235	(4-17)	San Francisco (12/02/2020)
FREE THROWS MADE	8		vs North Dakota St. (N) (11/25/2020)
	12		William Jessup (12/07/2020)
FREE THROW ATTEMPTS	13		vs North Dakota St. (N) (11/25/2020)
	17		at San Diego (12/14/2020)
	17		at Grand Canyon (12/11/2020)
FREE THROW PERCENTAGE	.571	(12-21)	William Jessup (12/07/2020)
	.615	(8-13)	vs North Dakota St. (N) (11/25/2020)
REBOUNDS	28		at Grand Canyon (12/11/2020)
	35		Air Force (12/20/2020)
	35		at San Diego (12/14/2020)
ASSISTS	9		at Grand Canyon (12/11/2020)
	10		San Francisco (12/02/2020)
STEALS	3		San Francisco (12/02/2020)
	3		at Nebraska (11/26/2020)
BLOCKED SHOTS	0		at Grand Canyon (12/11/2020)
	1		at Nebraska (11/26/2020)
TURNOVERS	9		William Jessup (12/07/2020)
	10		at Grand Canyon (12/11/2020)
	10		vs North Dakota St. (N) (11/25/2020)
FOULS	11		William Jessup (12/07/2020)
	12		vs North Dakota St. (N) (11/25/2020)

OPP. TEAM LOWS



2020-21 Nevada Men's Basketball Team High/Low Analysis All games

Page 4/4 **as of Dec 21, 2020**

Opponent - Game Lows			
POINTS	48		vs North Dakota St. (N) (11/25/2020)
	57		Air Force (12/18/2020)
	58		Pacific (11/30/2020)
	64		William Jessup (12/07/2020)
	66		at Nebraska (11/26/2020)
FIELD GOALS MADE	16		vs North Dakota St. (N) (11/25/2020)
	18		at Nebraska (11/26/2020)
FIELD GOAL ATTEMPTS	46		Air Force (12/18/2020)
	47		Air Force (12/20/2020)
FIELD GOAL PERCENTAGE	.290	(18-62)	at Nebraska (11/26/2020)
	.291	(16-55)	vs North Dakota St. (N) (11/25/2020)
3 PT FG MADE	6		Air Force (12/20/2020)
	6		Air Force (12/18/2020)
	6		Pacific (11/30/2020)
	6		vs North Dakota St. (N) (11/25/2020)
3 PT FG ATTEMPTS	17		Air Force (12/18/2020)
	19		Air Force (12/20/2020)
	19		at Grand Canyon (12/11/2020)
3 PT FG PERCENTAGE	.220	(9-41)	at Nebraska (11/26/2020)
	.231	(6-26)	Pacific (11/30/2020)
FREE THROWS MADE	6		Pacific (11/30/2020)
	8		William Jessup (12/07/2020)
FREE THROW ATTEMPTS	9		William Jessup (12/07/2020)
	14		vs North Dakota St. (N) (11/25/2020)
FREE THROW PERCENTAGE	.375	(6-16)	Pacific (11/30/2020)
	.565	(13-23)	Air Force (12/18/2020)
REBOUNDS	23		Air Force (12/18/2020)
	26		Air Force (12/20/2020)
ASSISTS	9		vs North Dakota St. (N) (11/25/2020)
	11		William Jessup (12/07/2020)
STEALS	4		at San Diego (12/14/2020)
	4		at Grand Canyon (12/11/2020)
	4		William Jessup (12/07/2020)
BLOCKED SHOTS	1		Air Force (12/20/2020)
	1		Air Force (12/18/2020)
	1		William Jessup (12/07/2020)
	1		at Nebraska (11/26/2020)
TURNOVERS	6		Pacific (11/30/2020)
	9		at Nebraska (11/26/2020)
FOULS	15		at Grand Canyon (12/11/2020)
	16		at San Diego (12/14/2020)

NEVADA PLAYER HIGHS



2020-21 Nevada Men's Basketball Player Highs Analysis All games

Page 1/2 as of Dec 21, 2020

Nevada - Individual Game Highs

Nevada - Individual Game Highs			
POINTS	27		Desmond Cambridge at San Diego (12/14/2020)
	25		Grant Sherfield at San Diego (12/14/2020)
	24		Desmond Cambridge at Grand Canyon (12/11/2020)
	23		Desmond Cambridge vs Air Force (12/18/2020)
	20		Grant Sherfield vs William Jessup (12/07/2020)
FIELD GOALS MADE	9		Grant Sherfield at San Diego (12/14/2020)
	9		Desmond Cambridge at San Diego (12/14/2020)
FIELD GOAL ATTEMPTS	19		Desmond Cambridge at San Diego (12/14/2020)
	18		Grant Sherfield at San Diego (12/14/2020)
FIELD GOAL PERCENTAGE (min 5 made)	1.000	(5-5)	Tré Coleman vs North Dakota St. (N) (11/25/2020)
	.857	(6-7)	Warren Washington vs Air Force (12/18/2020)
3 PT FG MADE	7		Desmond Cambridge at San Diego (12/14/2020)
	6		Desmond Cambridge at Grand Canyon (12/11/2020)
3 PT FG ATTEMPTS	13		Desmond Cambridge at Grand Canyon (12/11/2020)
	11		Desmond Cambridge at San Diego (12/14/2020)
	11		Desmond Cambridge at Nebraska (11/26/2020)
3 PT FG PERCENTAGE (min 2 made)	1.000	(3-3)	Tré Coleman vs North Dakota St. (N) (11/25/2020)
	.750	(3-4)	Zane Meeks vs San Francisco (12/02/2020)
FREE THROWS MADE	9		Grant Sherfield at Nebraska (11/26/2020)
	7		Zane Meeks vs Air Force (12/20/2020)
	7		Zane Meeks vs Air Force (12/18/2020)
FREE THROW ATTEMPTS	12		Grant Sherfield at Nebraska (11/26/2020)
	9		Zane Meeks vs Air Force (12/18/2020)
FREE THROW PERCENTAGE (min 3 made)	1.000	(5-5)	Desmond Cambridge vs Air Force (12/18/2020)
	1.000	(5-5)	Grant Sherfield at San Diego (12/14/2020)
	1.000	(5-5)	Grant Sherfield vs San Francisco (12/02/2020)
	1.000	(4-4)	Desmond Cambridge at Grand Canyon (12/11/2020)
	1.000	(4-4)	Alem Huseinovic vs Pacific (11/30/2020)
	1.000	(4-4)	K.J. Hymes at Nebraska (11/26/2020)
	1.000	(3-3)	Khristion Courseault vs San Francisco (12/02/2020)
	1.000	(3-3)	Grant Sherfield vs Pacific (11/30/2020)
REBOUNDS	12		Warren Washington vs Air Force (12/20/2020)
	11		Zane Meeks vs Pacific (11/30/2020)
ASSISTS	9		Grant Sherfield vs Air Force (12/18/2020)
	8		Grant Sherfield vs William Jessup (12/07/2020)
STEALS	3		Desmond Cambridge at San Diego (12/14/2020)
	3		Grant Sherfield vs William Jessup (12/07/2020)
	3		Grant Sherfield vs Pacific (11/30/2020)
	3		Tré Coleman vs North Dakota St. (N) (11/25/2020)
BLOCKED SHOTS	3		K.J. Hymes vs William Jessup (12/07/2020)
	2		Desmond Cambridge vs Air Force (12/18/2020)
	2		Desmond Cambridge vs San Francisco (12/02/2020)
	2		Warren Washington vs North Dakota St. (N) (11/25/2020)
TURNOVERS	6		Grant Sherfield at Nebraska (11/26/2020)
	5		K.J. Hymes at Nebraska (11/26/2020)
FOULS	5		Desmond Cambridge vs Air Force (12/20/2020)
	5		K.J. Hymes vs Air Force (12/18/2020)
	5		Warren Washington vs Air Force (12/18/2020)
	5		Warren Washington at San Diego (12/14/2020)

OPP. PLAYER HIGHS



2020-21 Nevada Men's Basketball Player Highs Analysis All games

Page 2/2 as of Dec 21, 2020

Opponent - Individual Game Highs

Opponent - Individual Game Highs			
POINTS	27		AJ Walker vs Air Force (12/20/2020)
	22		Frankie Hughes at San Diego (12/14/2020)
	22		Jovan Blacksher Jr. at Grand Canyon (12/11/2020)
	22		Khalil Shabazz vs San Francisco (12/02/2020)
	19		Alessandro Lever at Grand Canyon (12/11/2020)
	19		Daniss Jenkins vs Pacific (11/30/2020)
FIELD GOALS MADE	11		AJ Walker vs Air Force (12/20/2020)
	8		Daniss Jenkins vs Pacific (11/30/2020)
FIELD GOAL ATTEMPTS	18		AJ Walker vs Air Force (12/20/2020)
	18		Daniss Jenkins vs Pacific (11/30/2020)
FIELD GOAL PERCENTAGE (min 5 made)	.714	(5-7)	Oscar Frayer at Grand Canyon (12/11/2020)
	.625	(5-8)	Glen McClintock vs Air Force (12/18/2020)
	.625	(5-8)	Mikey Dixon at Grand Canyon (12/11/2020)
3 PT FG MADE	5		Frankie Hughes at San Diego (12/14/2020)
	4		Khalil Shabazz vs San Francisco (12/02/2020)
3 PT FG ATTEMPTS	12		Jayden DeJoseph vs William Jessup (12/07/2020)
	11		Dalano Banton at Nebraska (11/26/2020)
3 PT FG PERCENTAGE (min 2 made)	1.000	(3-3)	Josh Kunen vs San Francisco (12/02/2020)
	1.000	(2-2)	Oscar Frayer at Grand Canyon (12/11/2020)
FREE THROWS MADE	9		Alessandro Lever at Grand Canyon (12/11/2020)
	9		Teddy Allen at Nebraska (11/26/2020)
FREE THROW ATTEMPTS	13		Teddy Allen at Nebraska (11/26/2020)
	11		Alessandro Lever at Grand Canyon (12/11/2020)
FREE THROW PERCENTAGE (min 3 made)	1.000	(6-6)	Chris Joyce vs Air Force (12/20/2020)
	1.000	(4-4)	Joey Calcaterra at San Diego (12/14/2020)
	1.000	(3-3)	Shamiel Stevenson at Nebraska (11/26/2020)
REBOUNDS	10		Rocky Kreuser vs North Dakota St. (N) (11/25/2020)
	9		Oscar Frayer at Grand Canyon (12/11/2020)
	9		Broc Finstuen vs Pacific (11/30/2020)
ASSISTS	6		Keaton Van Soelen vs Air Force (12/20/2020)
	5		Damari Milstead vs San Francisco (12/02/2020)
	5		Dalano Banton at Nebraska (11/26/2020)
STEALS	5		Teddy Allen at Nebraska (11/26/2020)
	4		Nikc Jackson vs Air Force (12/20/2020)
BLOCKED SHOTS	4		Yauhen Massalski at San Diego (12/14/2020)
	3		Asbjorn Midtgaard at Grand Canyon (12/11/2020)
TURNOVERS	5		AJ Walker vs Air Force (12/20/2020)
	4		Finn Sullivan at San Diego (12/14/2020)
	4		Oscar Frayer at Grand Canyon (12/11/2020)
FOULS	5		Nikc Jackson vs Air Force (12/20/2020)
	5		Nikc Jackson vs Air Force (12/18/2020)
	5		Erik Kinnebrew vs William Jessup (12/07/2020)
	5		Jeremiah Bailey vs Pacific (11/30/2020)

BOX SCORES



Nevada at North Dakota St. 11/25/20 Pinnacle Bank Arena, Lincoln Nevada vs. North Dakota State

NC44

Nevada at Nebraska 11/26/20 Pinnacle Bank Arena, Lincoln Nevada vs. Nebraska

Game Time: 1:03 PM Game Duration: 2:09

levad	a - 62		Re	cord: 1-0	_													
				FG	3P	FT	Re	bou	nds	Fo	uls	ТР	AS	то	ет	Blo	cks	+/-
NO.	Name		Min	M-A	M-A	M-A	OR	DR	TOT	PF	FD		70	.0	٥.	BS	BA	T/-
5	Warren Washington	F	22:58	1-4	0-0	0-0	0	5	5	2	1	2	1	0	0	2	1	8
42	K.J. Hymes	F	19:22	4-6	1-1	2-2	0	4	4	1	4	11	1	0	0	1	1	17
4	Desmond Cambridge	G	18:40	3-8	2-5	0-0	0	3	3	4	0	8	1	3	1	0	0	6
11	Kane Milling	G	34:02	3-5	0-1	1-2	0	4	4	0	3	7	4	2	1	0	0	16
25	Grant Sherfield	G	32:07	5-14	1-2	3-4	0	1	1	1	3	14	4	2	1	0	0	13
15	Zane Meeks		16:23	1-8	1-2	0-2	2	4	6	0	1	3	0	1	0	0	1	-3
1	Robby Robinson		19:13	1-7	0-0	2-2	3	7	10	4	2	4	1	2	1	0	0	6
14	Tré Coleman		24:06	5-5	3-3	0-1	1	0	1	0	3	13	1	0	3	1	0	9
3	Alem Huseinovic		11:05	0-3	0-3	0-0	0	1	1	0	0	0	0	0	1	0	0	-2
23	DeAndre Henry		02:04	0-0	0-0	0-0	0	0	0	0	0	0	0	0	0	0	0	0
Tean	n						1	2	3			0		0				
Tota	ls			23-60	8-17	8-13	7	31	38	12	17	62	13	10	8	4	3	14

1 st FG%	11-29	37.9%
3PT%	6 4-9	44.4%
FT%	3-6	50%
2nd FG%	12-31	38.7%
3PT%	6 4-8	50.0%
FT%	5-7	71.4%
GM FG%	23-60	38.3%
3PT%	6 8-17	47.1%
FT%	8-13	61.5%
Dea	d Ball Rebi	ounds: 3, 0

				FG	3P	FT	Re	bou	nds	Fo	uls	TP		то	от.	Blo	cks	+/-
NO.	Name		Min	M-A	M-A	M-A	OR	DR	TOT	PF	FD	IP	AS	10	31	BS	BA	+/-
5	Warren Washington	F	14:17	1-1	0-0	0-2	1	3	4	3	2	2	0	2	0	0	0	-15
42	K.J. Hymes	F	17:04	2-3	0-0	4-4	2	6	8	5	3	8	1	5	0	0	0	0
4	Desmond Cambridge	G	34:51	7-17	2-11	2-2	0	5	5	4	2	18	1	3	1	0	0	8
11	Kane Milling	G	15:10	2-3	0-0	0-1	0	3	3	4	3	4	0	0	0	0	0	-2
25	Grant Sherfield	G	35:50	4-13	2-4	9-12	1	5	6	1	10	19	6	6	1	0	1	8
1	Robby Robinson		26:07	1-2	0-0	0-0	2	7	9	2	0	2	2	0	0	0	0	12
14	Tré Coleman		28:34	2-3	1-2	0-1	1	1	2	4	2	5	1	4	1	1	0	4
15	Zane Meeks		15:20	4-6	0-2	0-0	1	4	5	2	1	8	1	1	0	0	0	-2
3	Alem Huseinovic		08:58	1-2	1-2	0-0	1	1	2	1	0	3	0	0	0	0	0	-2
23	DeAndre Henry		03:49	0-0	0-0	0-0	0	3	3	1	1	0	0	0	0	0	0	4
Tear	n						1	1	2			0		0				
Tota	ls			24-50	6-21	15-22	10	39	49	27	24	69	12	21	3	1	1	3
													Te	echn	ical	Fou	s::N	ON

_	_			
+/-		Shooti	ng By Pe	eriod
-/-	1 st	FG%	14-27	51.9%
15		3PT%	4-12	33.3%
0		FT%	3-5	60%
8	2 nd	FG%	10-23	43.5%
-2		3PT%	2-9	22.2%
8		FT%	12-17	70.6%
12	GM	FG%	24-50	48.0%
4		3PT%	6-21	28.6%
-2		FT%	15-22	68.2%
-2 4		Dead	Ball Rebo	unds: 3, 0
4				

North	Dakota St 48		Re	cord: 0-	1													
				FG	3P	FT	Re	bou	nds	Fo	uls	TP	• 6	то	СТ	Blo	cks	+/-
NO.	Name		Min	M-A	M-A	M-A	OR	DR	TOT	PF	FD	IP	AS	10	31	BS	ВА	+/-
34	Rocky Kreuser	F	27:09	2-9	1-3	1-2	1	9	10	2	2	6	1	2	0	2	0	-10
3	Tyree Eady	G	32:12	4-10	3-5	0-0	2	2	4	1	0	11	2	3	1	0	0	-15
5	Sam Griesel	G	28:41	3-6	0-2	3-4	0	5	5	2	4	9	2	1	2	0	1	-3
11	Jarius Cook	G	20:47	3-6	1-3	2-2	0	2	2	3	1	9	0	1	1	0	0	-6
23	Maleeck Harden-Hayes	G	25:26	1-5	0-2	3-4	0	4	4	3	3	5	1	2	0	0	1	3
21	Boden Skunberg		21:59	3-8	1-4	0-0	1	3	4	1	0	7	2	1	0	0	1	-13
44	Tyler Witz		12:51	0-4	0-0	1-2	4	3	7	1	2	1	0	1	1	0	0	-4
0	Dezmond McKinney		12:47	0-3	0-1	0-0	0	0	0	2	0	0	0	2	0	0	0	-12
4	Grant Nelson		18:08	0-4	0-1	0-0	0	4	4	2	0	0	1	3	0	1	1	-10
Tear	n				•		0	0	0			0		0				
Tota	ls			16-55	6-21	10-14	8	32	40	17	12	48	9	16	5	3	4	-14
													Te	echn	ical	Fou	ls::N	ONE

s	+/-	Shoot	ing By Pe	eriod
Α	+/-	1st FG%	7-25	28.0%
)	-10	3PT%	3-9	33.3%
)	-15	FT%	3-4	75%
1	-3	2 nd FG%	9-30	30.0%
)	-6	3PT%	3-12	25.0%
1	3	FT%	7-10	70%
1	-13	GM FG%	16-55	29.1%
)	-4	3PT%	6-21	28.6%
)	-12	FT%	10-14	71.4%
1	-10	Dead	Ball Rebo	unds: 4, 0
1	-14			

Nebra	ıska - 66		Re	cord: 1-	1													
				FG	3P	FT	Re	bou	ınds	Fo	uls	TP	40	то	СТ	Blo	cks	+/-
NO.	Name		Min	M-A	M-A	M-A	OR	DR	TOT	PF	FD	IP	AS	10	31	BS	BA	+/-
11	Lat Mayen	F	26:49	2-9	2-9	1-3	0	5	5	4	3	7	1	1	1	0	0	13
0	Teddy Allen	G	28:16	3-11	2-7	9-13	4	2	6	3	7	17	1	0	5	0	1	-9
2	Trey McGowens	G	23:11	0-5	0-3	0-0	1	1	2	4	4	0	2	2	0	0	0	9
34	Thorir Thorbjarnarson	G	28:26	0-4	0-4	0-0	0	4	4	3	0	0	2	0	1	0	0	0
45	Dalano Banton	G	37:07	6-17	3-11	3-4	2	5	7	1	5	18	5	1	1	1	0	-1
4	Shamiel Stevenson		21:13	3-5	0-1	3-3	0	3	3	3	2	9	0	2	0	0	0	-10
10	Kobe Webster		19:41	4-10	2-6	3-4	0	0	0	2	3	13	1	2	3	0	0	-2
24	Yvan Ouedraogo		15:17	0-1	0-0	2-3	3	0	3	4	3	2	1	1	1	0	0	-15
Tear	n						1	0	1			0		0				
Tota	ls			18-62	9-41	21-30	11	20	31	24	27	66	13	9	12	1	1	-3
													To	echn	ical	Fou	ls::N	ONE
	NWP	_	NEB															

Shooti	ng By Pe	riod
1 st FG%	8-32	25.0%
3PT%	4-20	20.0%
FT%	9-14	64.3%
2 nd FG%	10-30	33.3%
3PT%	5-21	23.8%
FT%	12-16	75%
GM FG%	18-62	29.0%
3PT%	9-41	22.0%
FT%	21-30	70.0%
Dead	Ball Rebo	unds: 3, 0

	NWP	NDSU
Biggest lead	14 (2 nd 0:07)	0 (1st 20:00)
Best Scoring Run	7(1 st 5:50)	7(2 nd 18:01)
Lead Changes	()
Times Tied	()
Time with Lead	39:24	00:00

Points from	NWP	NDSU
Turnovers	17	8
Paint	24	16
Second Chance	0	7
Fast Breaks	10	4
Bench	20	8

Period by Period Scoring									
	1st	2nd	TOT						
NWP	29	33	62						
NDSU	20	28	48						

coring
TOT
-00
69
66
99



Official Basketball Box Score - Final Pacific at Nevada

Official Basketball Box Score - Final San Francisco at Nevada

29-63 15-34 12-17 8 31 39 21 14 85 17 10 7 4 5 25

Pacifi	ic - 58		Rec	ord: 1-1	1													
				FG	3P	FT	Re	bou	nds	Fo	uls	ΤP	AS	τ0	ОТ.	Blo	cks	
NO.	Name		Min	M-A	M-A	M-A	OR	DR	TOT	PF	FD	IP	AS	10	51	BS	BA	+/-
13	Jeremiah Bailey	F	34:38	4-9	2-6	2-4	2	6	8	5	4	12	1	1	2	2	0	-7
45	Nigel Shadd	F	12:18	1-2	0-0	0-0	1	2	3	2	0	2	0	2	0	0	0	-8
3	Pierre Crockrell II	G	26:50	1-6	0-2	0-0	0	1	1	0	1	2	3	2	2	0	0	3
4	Daniss Jenkins	G	28:11	8-18	0-4	3-7	2	3	5	0	4	19	2	0	1	0	0	-6
24	Broc Finstuen	G	25:48	4-11	2-4	0-1	4	5	9	4	3	10	2	0	0	1	2	5
1	Jordan Bell		23:22	3-7	2-4	1-2	2	2	4	4	2	9	1	0	2	0	0	-1
22	Jahbril Price-Noel		19:19	0-7	0-4	0-2	1	1	2	2	2	0	3	1	1	0	0	-16
25	Justin Moore		13:10	1-3	0-0	0-0	0	2	2	0	0	2	2	0	0	0	0	-15
10	Jonathan Salazar		06:46	1-2	0-0	0-0	0	0	0	3	0	2	0	0	0	1	0	-8
12	Jervay Green		09:38	0-3	0-2	0-0	0	2	2	0	0	0	1	0	0	0	1	-7
Tear	n						3	1	4			0		0				
Tota	ıls			23-68	6-26	6-16	15	25	40	20	16	58	15	6	8	4	3	-12

,	Shooti	ng By Pe	riod
/-	1st FG%	14-36	38.9%
7	3PT%	5-14	35.7%
8	FT%	2-7	28.6%
3	2 nd FG%	9-32	28.1%
6	3PT%	1-12	8.3%
5	FT%	4-9	44.4%
1	GM FG%	23-68	33.8%
16	3PT%	6-26	23.1%
15	FT%	6-16	37.5%
8	Dead	Ball Rebo	unds: 3, 0
7			

NC	· ·
	Francisco - 85
	Name
10	Josh Kunen
22	Dzmitry Ryuny
34	Taavi Jurkatamm
0	Khalil Shabazz
1	Jamaree Bouyea
5	Julian Rishwain
43	Samba Kane
11	Damari Milstead
31	Jonas Visser
2	Justin Bieker
3	Isaiah Hawthorne
12	Trevante Anderson
14	Anthony Roy
15	Maj Dusanic
Tear	n
Tota	is

Jiais	23-00	0-20	0.10	2	20	40	2	10	36	13	U	0	*	٥	
										T	echr	nical	Fou	ls::N	0
vada - 70	Record: 3-0	0													

MEASO	1a - 70		ne	coru: 3	U													
				FG	3P	FT	Re	bou	nds	Fo	uls	TD	AS	τ0	СТ	Blo	cks	+/-
NO.	Name		Min	M-A	M-A	M-A	OR	DR	TOT	PF	FD	IP	AS	10	31	BS	ВА	+/-
5	Warren Washington	F	18:27	2-3	0-0	3-4	1	6	7	3	3	7	2	2	0	1	0	2
42	K.J. Hymes	F	18:42	2-7	1-3	0-0	3	3	6	1	0	5	0	2	0	0	2	-6
4	Desmond Cambridge	G	23:19	3-9	1-6	0-0	0	2	2	5	1	7	3	1	0	0	0	5
11	Kane Milling	G	26:14	1-4	1-2	1-3	0	1	1	2	3	4	2	2	0	1	0	-1
25	Grant Sherfield	G	35:08	6-12	2-3	3-3	0	6	6	2	4	17	6	4	3	0	1	20
1	Robby Robinson		17:30	0-3	0-1	0-0	0	5	5	1	0	0	0	1	1	0	0	9
14	Tré Coleman		22:40	2-2	0-0	1-5	2	2	4	0	4	5	1	1	0	0	0	4
15	Zane Meeks		24:37	6-10	4-7	2-2	3	8	11	2	3	18	2	1	0	1	1	18
3	Alem Huseinovic		13:23	1-3	1-3	4-4	0	2	2	0	2	7	0	0	0	0	0	9
Tear	n						1	2	3			0		0				
Tota	ls			23-53	10-25	14-21	10	37	47	16	20	70	16	14	4	3	4	12
													Te	chni	cal i	Foul	s::N0	ONE

		riod
1 st FG%	10-26	38.5%
3PT%	6-15	40.0%
FT%	11-16	68.8%
2 nd FG%	13-27	48.1%
3PT%	4-10	40.0%
FT%	3-5	60%
GM FG%	23-53	43.4%
3PT%	10-25	40.0%
FT%	14-21	66.7%

													Te	echn	ical	Fou	ls::N	IONE
Neva	da - 60		Re	cord: 3-	1													
				FG	3P	FT	Re	bou	ınds	Fo	uls	TP	AS	το.		Blo	cks	. ,
NO.	Name		Min	M-A	M-A	M-A	OR	DR	TOT	PF	FD	IP	AS	10	Si	BS	BA	+/-
5	Warren Washington	F	23:18	3-4	0-0	6-8	0	5	5	1	6	12	1	1	0	1	0	-17
42	K.J. Hymes	F	16:32	2-5	0-1	0-1	0	2	2	4	1	4	0	3	1	0	1	-20
4	Desmond Cambridge	G	25:24	3-12	0-5	1-2	0	3	3	1	1	7	4	1	1	2	1	-17
11	Kane Milling	G	19:50	0-6	0-1	1-2	0	2	2	0	2	1	0	3	0	0	1	-21
25	Grant Sherfield	G	28:33	3-10	1-4	5-5	0	2	2	1	2	12	0	4	1	0	0	-25
14	Tré Coleman		19:55	0-1	0-1	0-0	0	0	0	0	1	0	2	1	0	1	0	-14
15	Zane Meeks		22:24	5-9	3-4	2-2	5	3	8	2	3	15	1	1	0	0	0	-9
1	Robby Robinson		17:46	0-3	0-0	0-0	4	5	9	3	1	0	0	2	0	1	0	-4
3	Alem Huseinovic	-	16:25	1-6	0-1	2-2	0	0	0	1	1	4	2	0	0	0	1	-7
13	Khristion Courseault		07:42	1-1	0-0	3-3	0	0	0	1	3	5	0	0	0	0	0	5
10	Gabe Bansuelo	,	02:11	0-0	0-0	0-0	0	0	0	0	0	0	0	0	0	0	0	4
Tear	n						3	5	8			0		0				
Tota	de			18-57	4-17	20-25	12	27	39	14	21	60	10	16	3	5	4	-25

0-0 3-4 6-8 0-0 2-2 0-0 0-0 0-1 0-0 0-0 1-2

Shootii	ng By Pe	riod
1st FG%	9-27	33.3%
3PT%	2-11	18.2%
FT%	12-15	80%
2 nd FG%	9-30	30.0%
3PT%	2-6	33.3%
FT%	8-10	80%
GM FG%	18-57	31.6%
3PT%	4-17	23.5%
FT%	20-25	80.0%
Dead	Ball Rebo	unds: 1, I

	PAC	NEV	Ιī
Biggest lead	5 (1 st 4:13)	12 (2 nd 0:44)	lŧ
Best Scoring Run			

	PAC	NEV	_	
	FAC	INEA	1 6	oints from
Biggest lead	5 (1 st 4:13)	12 (2 nd 0:44)		urnovers
Best Scoring Run	7(1st 7:21)	10(2 nd 9:59)	F	Paint
Lead Changes		10	5	Second Chance
Times Tied		3	F	ast Breaks
Time with Lead	13:11	25:05	E	Bench

oints from	PAC	NEV		Period	by Pe	eriod S	coring
ırnovers	17	9			1st	2nd	TOT
aint	26	20		PAC	٥.	23	
econd Chance	14	8		PAC	35	23	58
st Breaks	5	19	ľ	NEV	37	33	70
ench	13	30		NEV	3/	33	70

Technical Fouls::NONE

	USF	NEV							
			Points from	USF	NEV	Period	hy D	ariod S	coring
Biggest lead	33 (2 nd 4:29)	2 (1 st 19:42)	Turnovers	15	5	renou	1st	2nd	TOT
Best Scoring Run	9(2 nd 17:55)	4(1st 0:59)	Paint	24	22				
Lead Changes	5	5	Second Chance	11	11	USF	40	45	85
Times Tied	4	ļ	Fast Breaks	11	3	NEV	32	28	60
Time with Lead	32:21	04:22	Bench	20	24	NEV	32	28	60

BOX SCORES



Official Basketball Box Score - Final Official Basketball Box Score - Final William Jessup at Nevada 12/07/20 Lawlor Events Center, Reno 2020-21 Men's Basketball

NC44

Nevada at Grand Canyon

Villia	ım Jessup - 64	Re	cord: 0-	4													
			FG	3P	FT	Re	bou	nds	Fo	uls	TP	AS	то	ст	Blo	cks	+/-
NO.	Name	Min	M-A	M-A	M-A	OR	DR	TOT	PF	FD	11-	AS	10	31	BS	BA	+/-
11	Myles Corey	34:28	5-16	1-5	3-4	0	2	2	0	2	14	3	1	3	0	2	-17
20	Tim Strijaous	30:33	5-11	2-5	0-0	0	4	4	3	2	12	2	1	0	0	1	-28
21	Matt Garrison	24:42	1-3	0-1	0-0	1	3	4	3	0	2	1	2	1	0	1	-13
25	Jayden DeJoseph	28:32	5-14	3-12	1-1	0	4	4	1	1	14	1	2	0	0	0	-14
32	Matthew Schmidt	28:26	2-5	0-2	2-2	4	4	8	1	2	6	1	1	0	1	1	-14
22	Jaylen Johnson	20:38	3-7	2-4	0-0	2	2	4	4	1	8	2	1	0	0	1	-1
23	Erik Kinnebrew	15:52	2-7	2-6	0-0	0	4	4	5	0	6	1	2	0	0	0	-11
1	Jordan Adams	02:43	0-1	0-1	0-0	0	1	1	0	0	0	0	0	0	0	0	-4
10	Malik Corey	11:13	0-0	0-0	2-2	0	1	1	1	2	2	0	1	0	0	0	-12
3	Nathan Kasongo	02:53	0-1	0-1	0-0	0	1	1	0	0	0	0	0	0	0	0	4
Tear	n					4	1	5			0		1				•
Tota	ıls		23-65	10-37	8-9	11	27	38	18	10	64	11	12	4	1	6	-22

| Shooting By Period | 141 FG% | 10-33 | 30.3% | 30.3% | 30.3% | 6-21 | 28.6% | FT% | 6-61 | 100% | 2nd FG% | 13-32 | 40.6% | 39T% | 4-16 | 25.0% | FT% | 2-3 | 66.7% | GM FG% | 23-65 | 35.4% | 39T% | 10-37 | 27.0% | FT% | 8-9 | 8.9% | 20.3% | 20.3% | 20.3% | 20.3% | 20.3% | 20.3% | 20.3% | 20.3% | 20.3% | 20.3% | 20.3% | 20.3% | 20.3% | 20.3% | 20.3% | 20.3% | 20.3% | 20.3% | 20.3% | 20.3% | 20.3% | 20.3% | 20.3% | 20.3% | 20.3% | 20.3% | 20.3% | 20.3% | 20.3% | 20.3% | 20.3% | 20.3% | 20.3% | 20.3% | 20.3% | 20.3% | 20.3% | 20.3% | 20.3% | 20.3% | 20.3% | 20.3% | 20.3% | 20.3% | 20.3% | 20.3% | 20.3% | 20.3% | 20.3% | 20.3% | 20.3% | 20.3% | 20.3% | 20.3% | 20.3% | 20.3% | 20.3% | 20.3% | 20.3% | 20.3% | 20.3% | 20.3% | 20.3% | 20.3% | 20.3% | 20.3% | 20.3% | 20.3% | 20.3% | 20.3% | 20.3% | 20.3% | 20.3% | 20.3% | 20.3% | 20.3% | 20.3% | 20.3% | 20.3% | 20.3% | 20.3% | 20.3% | 20.3% | 20.3% | 20.3% | 20.3% | 20.3% | 20.3% | 20.3% | 20.3% | 20.3% | 20.3% | 20.3% | 20.3% | 20.3% | 20.3% | 20.3% | 20.3% | 20.3% | 20.3% | 20.3% | 20.3% | 20.3% | 20.3% | 20.3% | 20.3% | 20.3% | 20.3% | 20.3% | 20.3% | 20.3% | 20.3% | 20.3% | 20.3% | 20.3% | 20.3% | 20.3% | 20.3% | 20.3% | 20.3% | 20.3% | 20.3% | 20.3% | 20.3% | 20.3% | 20.3% | 20.3% | 20.3% | 20.3% | 20.3% | 20.3% | 20.3% | 20.3% | 20.3% | 20.3% | 20.3% | 20.3% | 20.3% | 20.3% | 20.3% | 20.3% | 20.3% | 20.3% | 20.3% | 20.3% | 20.3% | 20.3% | 20.3% | 20.3% | 20.3% | 20.3% | 20.3% | 20.3% | 20.3% | 20.3% | 20.3% | 20.3% | 20.3% | 20.3% | 20.3% | 20.3% | 20.3% | 20.3% | 20.3% | 20.3% | 20.3% | 20.3% | 20.3% | 20.3% | 20.3% | 20.3% | 20.3% | 20.3% | 20.3% | 20.3% | 20.3% | 20.3% | 20.3% | 20.3% | 20.3% | 20.3% | 20.3% | 20.3% | 20.3% | 20.3% | 20.3% | 20.3% | 20.3% | 20.3% | 20.3% | 20.3% | 20.3% | 20.3% | 20.3% | 20.3% | 20.3% | 20.3% | 20.3% | 20.3% | 20.3% | 20.3% | 20.3% | 20.3% | 20.3% | 20.3% | 20.3% | 20.3% | 20.3% | 20.3% | 20.3% | 20.3% | 20.3% | 20.3% | 20.3% | 20.3% | 20.3% | 20.3% | 20.3% | 20.3% | 20.3% | 20.3% | 20.3% | 20.3% | 20.3% | 20.3% | 20.3% | 20.

				FG	3P	FT	Re	bou	nds	Fo	uls	тв	AS	то.	ст	Blo	cks	+/-
NO.	Name		Min	M-A	M-A	M-A	OR	DR	TOT	PF	FD	IP	AS	10	31	BS	ВА	+/-
5	Warren Washington	F	28:39	4-7	0-1	2-2	1	3	4	4	1	10	0	0	0	0	1	1
14	Tré Coleman	F	27:23	0-6	0-2	0-0	1	1	2	1	0	0	0	1	2	0	4	1
15	Zane Meeks	F	20:25	2-5	0-2	3-4	3	1	4	3	2	7	2	2	0	0	0	3
4	Desmond Cambridge	G	35:50	7-15	6-13	4-4	0	4	4	3	5	24	1	2	1	0	0	-7
25	Grant Sherfield	G	33:42	6-12	2-4	2-3	0	2	2	1	2	16	5	3	2	0	0	-10
42	K.J. Hymes		12:46	4-7	0-1	1-2	1	1	2	3	2	9	0	0	0	0	0	-17
11	Kane Milling		16:49	2-4	1-2	2-2	0	3	3	1	2	7	0	1	0	0	0	-10
1	Robby Robinson		14:34	0-0	0-0	0-0	0	0	0	4	0	0	1	0	0	0	0	-7
3	Alem Huseinovic		06:16	0-1	0-0	0-0	0	2	2	0	1	0	0	0	0	0	0	-4
23	DeAndre Henry		03:36	2-2	0-0	0-0	0	0	0	0	0	4	0	0	0	0	0	0
Tear	n		•				3	2	5			0		1				•
Tota	ls			27-59	9-25	14-17	9	19	28	20	15	77	9	10	5	0	5	-10

Shooti	ng By Pe	eriod
1 st FG%	17-31	54.8%
3PT%	6-12	50.0%
FT%	4-7	57.1%
2 nd FG%	10-28	35.7%
3PT%	3-13	23.1%
FT%	10-10	100%
GM FG%	27-59	45.8%
3PT%	9-25	36.0%
FT%	14-17	82.4%
Dead	Ball Rebo	unds: 2, 0

Shooting By Peri 14 FG% 16-28 3PT% 5-10 FT% 6-9 2nd FG% 14-24 3PT% 4-9 FT% 12-14 GM FG% 30-52 3PT% 9-19 FT% 18-23 Dead Ball Babour

50.0% 66.7% 58.3% 44.4% 85.7% 57.7% 47.4% 78.3%

	ia - 86			FG	3P	FT	n.	L	nds	г.	uls					DI-	cks	
				-						-		TP	AS	то	ST			+/-
NO.	Name		Min	M-A	M-A	M-A	OR	DR	TOT	PF	FD				ï	BS	BA	
5	Warren Washington	F	19:05	7-10	0-0	4-6	2	3	5	0	5	18	1	1	0	1	0	14
14	Tré Coleman	F	20:30	2-4	2-3	1-4	1	1	2	1	2	7	3	1	1	0	0	13
15	Zane Meeks	F	19:27	4-7	1-2	0-0	0	5	5	3	1	9	0	0	1	1	0	20
4	Desmond Cambridge	G	25:46	3-10	1-6	0-0	1	3	4	1	2	7	5	2	0	0	0	13
25	Grant Sherfield	G	32:03	6-10	2-5	6-8	0	6	6	0	2	20	8	0	3	0	0	29
42	K.J. Hymes		16:50	2-2	1-1	1-2	0	2	2	2	1	6	2	1	0	3	0	10
1	Robby Robinson		16:09	2-2	0-0	0-1	1	3	4	1	2	4	0	2	1	0	0	1
11	Kane Milling		21:21	2-6	0-3	0-0	0	2	2	0	0	4	2	1	0	1	0	12
3	Alem Huseinovic		15:56	2-4	1-3	0-0	0	2	2	3	2	5	3	1	0	0	0	3
23	DeAndre Henry		08:29	3-6	0-0	0-0	0	0	0	0	0	6	0	0	0	0	1	-1
13	Khristion Courseault		02:40	0-0	0-0	0-0	0	0	0	0	0	0	0	0	0	0	0	-2
10	Gabe Bansuelo		01:44	0-0	0-0	0-0	0	0	0	0	0	0	0	0	0	0	0	-2
Tear	n						3	2	5			0		0				
Tota	ls			33-61	8-23	12-21	8	29	37	11	17	86	24	9	6	6	1	22

+/-	Shootii	ng By Pe	eriod
	1st FG%	14-30	46.7%
14	3PT%	4-14	28.6%
13	FT%	9-17	52.9%
20	2 nd FG%	19-31	61.3%
13	3PT%	4-9	44.4%
29	FT%	3-4	75%
10	GM FG%	33-61	54.1%
1	3PT%	8-23	34.8%
12	FT%	12-21	57.1%
3	Dead	Ball Rebo	unds: 2, 2
-1			
-2			

															.,		0.01
iranc	I Canyon - 87	Re	cord: 4-	0													
			FG	3P	FT	Re	bou	ınds	Fo	uls	ТР	AS	τ0	от.	Blo	cks	+/-
NO.	Name	Min	M-A	M-A	M-A	OR	DR	TOT	PF	FD	IP	AS	10	31	BS	BA	+/-
4	Oscar Frayer F	27:22	5-7	2-2	0-0	1	8	9	4	0	12	1	4	1	2	0	7
25	Alessandro Lever C	31:50	4-7	2-3	9-11	1	2	3	3	5	19	2	2	2	0	0	2
33	Asbjorn Midtgaard C	29:02	2-5	0-0	3-4	1	1	2	0	3	7	1	3	1	3	0	2
3	Mikey Dixon G	24:32	5-8	1-4	0-1	2	3	5	1	2	11	0	2	0	0	0	1
10	Jovan Blacksher Jr. G	37:19	7-14	3-5	5-6	1	2	3	1	5	22	4	1	0	0	0	15
0	Sean Miller-Moore	16:29	1-2	0-1	0-0	0	4	4	2	0	2	2	0	0	0	0	8
30	Gabe McGlothan	11:54	3-3	0-0	1-1	0	4	4	4	3	7	0	1	0	0	0	16
22	Jayden Stone	11:37	2-4	1-3	0-0	0	0	0	0	0	5	1	0	0	0	0	4
1	Dima Zdor	07:14	1-1	0-0	0-0	0	0	0	0	1	2	2	0	0	0	0	0
2	Chance McMillian	02:41	0-1	0-1	0-0	0	0	0	0	0	0	1	0	0	0	0	-5
Tear	n					1	0	1			0		0				
Tota	İs		30-52	9-19	18-23	7	24	31	15	19	87	14	13	4	5	0	10
						•			•			Te	chn	ical	Foul	s::N	ONE

							Tec	chnica	l Fouls
	NEV	GCU	Points from	NEV	GCU	Period	hy D	wind C	corino
Biggest lead	6 (1st 4:34)	13 (2 nd 6:30)	Turnovers	22	14	renou	1st	2nd	TOT
Best Scoring Run	8(2 nd 10:27)	15(2 nd 6:30)	Paint	30	32				
Lead Changes	1	10	Second Chance	5	12	NEV	44	33	77
Times Tied	1	10	Fast Breaks	13	7	GCU	43	44	87
Time with Lead	09:28	25:29	Bench	20	16	GCU	43	44	67

NC44

Official Basketball Box Score - Final **Nevada at San Diego** 12/14/20 Jerny Craip Pavlion, San Diego, CA 2020-21 Men's Basketball

NC44

Air Force at Nevada 12/18/20 Lawlor Events Center, Reno 2020-21 Men's Basketball

Veva	da - 79		Re	cord: 5-	2													
				FG	3P	FT	Re	bοι	nds	Fo	uls	тп	AS	то	ст	Blo	cks	+/-
NO.	Name		Min	M-A	M-A	M-A	OR	DR	TOT	PF	FD	11-	AS	10	31	BS	ВА	+/-
5	Warren Washington	F	11:02	1-2	0-0	1-1	0	2	2	5	1	3	0	4	0	1	1	5
14	Tré Coleman	F	30:25	0-3	0-1	5-6	1	5	6	2	4	5	5	1	1	1	1	9
15	Zane Meeks	F	31:23	3-5	0-0	0-0	0	4	4	1	0	6	0	0	0	0	1	11
4	Desmond Cambridge	G	33:06	9-19	7-11	2-2	0	4	4	2	2	27	2	1	3	0	0	8
25	Grant Sherfield	G	36:08	9-18	2-5	5-5	0	6	6	1	8	25	7	1	2	0	2	8
11	Kane Milling		09:48	1-4	0-2	0-0	0	1	1	0	0	2	0	0	0	0	1	0
42	K.J. Hymes		15:02	0-2	0-1	0-0	0	1	1	4	0	0	0	1	0	1	0	-7
1	Robby Robinson		07:59	0-1	0-0	0-0	0	4	4	2	0	0	0	1	0	0	0	-4
3	Alem Huseinovic		11:35	2-3	1-1	0-0	0	1	1	2	0	5	0	0	0	0	0	-5
23	DeAndre Henry		09:02	2-2	0-0	2-3	0	0	0	0	1	6	0	1	0	0	0	8
13	Khristion Courseault		04:30	0-0	0-0	0-0	0	0	0	0	0	0	0	1	0	0	0	2
Tear	n				•		2	4	6			0		2				
Tota	ils			27-59	10-21	15-17	3	32	35	19	16	79	14	13	6	3	6	7
													_					

	Shooti	ng By Pe	riod	
1 st	FG%	13-32	40.6%	
	3PT%	4-11	36.4%	
	FT%	1-1	100%	
2 nd	FG%	14-27	51.9%	
	3PT%	6-10	60.0%	
	FT%	14-16	87.5%	
GM	FG%	27-59	45.8%	
	3PT%	10-21	47.6%	
	FT%	15-17	88.2%	
	Dead	Ball Rebo	unds: 2, 0	1

																	0	fficials
Air Fo	orce - 57		Re	cord: 2-	3 (0-1)													
				FG	3P	FT	Re	bou	ınds	Fo	uls	TD	AS	то	тэ	Blo	cks	+/-
NO.	Name		Min	M-A	M-A	M-A	OR	DR	TOT	PF	FD	11-	AS	10	31	BS	BA	+/-
22	Nikc Jackson	F	21:37	2-4	0-1	1-6	2	4	6	5	8	5	1	2	2	1	1	-17
44	Keaton Van Soelen	F	38:47	2-5	0-2	5-6	1	2	3	2	5	9	4	3	3	0	0	-17
2	Glen McClintock	G	36:26	5-8	3-4	2-2	0	3	3	4	1	15	2	2	1	0	0	-18
5	Chris Joyce	G	35:20	2-7	0-2	2-4	0	2	2	1	5	6	4	3	0	0	1	-14
10	AJ Walker	G	34:19	5-10	2-4	2-3	0	0	0	4	3	14	2	0	2	0	0	-14
15	Abe Kinrade		04:41	0-0	0-0	1-2	0	1	1	0	2	1	1	1	0	0	0	3
11	Ameka Akaya		15:32	2-8	0-2	0-0	0	2	2	3	0	4	0	2	2	0	1	-3
24	Mason Taylor		09:58	1-2	1-1	0-0	1	2	3	0	1	3	0	1	0	0	0	-3
0	Joseph Octave		03:20	0-2	0-1	0-0	0	0	0	1	0	0	0	1	0	0	0	-2
Tear	n				•		0	3	3			0		1				
Tota	ls			19-46	6-17	13-23	4	19	23	20	25	57	14	16	10	1	3	-17
													Te	echn	ical	Fou	s::N	ONE

-/-	Shooti	ng By Pe	riod
	1st FG%	13-24	54.2%
17	3PT%	4-10	40.0%
17	FT%	9-12	75%
18	2 nd FG%	6-22	27.3%
14	3PT%	2-7	28.6%
14	FT%	4-11	36.4%
3	GM FG%	19-46	41.3%
3	3PT%	6-17	35.3%
3	FT%	13-23	56.5%
-2	Dead	Ball Rebo	unds: 3.

	recinical PoulsNONE																	
San I	Diego - 72	Re	cord: 0	-2														
			FG	3P	FT	Re	bou	ınds	Fo	uls	TP	AS	то	ст	Blo	cks	+/-	łſ
NO.	Name	Min	M-A	M-A	M-A	OR	DR	TOT	PF	FD	ir.	AS	10	31	BS	BA	+/-	H
4	Josh Parrish F	27:19	3-5	0-0	2-2	2	1	3	2	1	8	1	1	0	0	0	8	Н
25	Yauhen Massalski F	23:37	2-5	0-0	1-2	0	6	6	2	3	5	1	1	0	4	1	-11	Н
2	Joey Calcaterra G	26:51	3-12	2-7	4-4	0	2	2	0	2	12	1	3	0	0	1	-8	1
3	Frankie Hughes G	27:08	6-14	5-10	5-8	0	2	2	1	7	22	1	1	1	0	0	-2	Н
5	Finn Sullivan G	32:20	2-10	2-8	0-0	1	4	5	3	3	6	2	4	1	1	0	-10	Н
0	Marion Humphrey	12:46	1-4	0-2	0-0	0	3	3	3	0	2	2	0	1	0	0	-3	
15	Vladimir Pinchuk	16:06	3-4	0-0	0-2	2	4	6	1	2	6	0	0	1	0	1	7	Н
33	Ben Pyle	23:41	3-7	2-4	1-1	1	3	4	3	1	9	4	2	0	1	0	-2	Н
24	Chris Herren Jr.	06:00	0-1	0-1	0-0	0	0	0	1	0	0	0	0	0	0	0	0	-
10	Mikal Gjerde	04:12	1-1	0-0	0-0	0	1	1	0	0	2	0	0	0	0	0	2	
Tea	n					2	3	5			0		2					
Tota	ils		24-63	11-32	13-19	8	29	37	16	19	72	12	14	4	6	3	-7	
						•			•			Te	chn	ical	Fou	s::N	ONE	

Shootii	ng By Pe	riod
1 st FG%	9-30	30.0%
3PT%	2-14	14.3%
FT%	6-10	60%
2 nd FG%	15-33	45.5%
3PT%	9-18	50.0%
FT%	7-9	77.8%
GM FG%	24-63	38.1%
3PT%	11-32	34.4%
FT%	13-19	68.4%
Dead	Rall Rebo	unds: 4. 0

	Technical Fouls::NONE																	
Neva	Nevada - 74 Record: 6-2 (1-0)																	
				FG	3P	FT	Re	bou	nds	Fo	uls	ΤP	• 6	то	от.	Blo	cks	+/-
NO.	Name		Min	M-A	M-A	M-A	OR	DR	TOT	PF	FD	IP	AS	10	31	BS	BA	+/-
5	Warren Washington	F	20:57	6-7	0-0	4-8	1	6	7	5	5	16	0	0	0	0	0	13
14	Tré Coleman	F	29:10	0-3	0-2	0-2	1	1	2	1	1	0	3	2	1	0	0	0
15	Zane Meeks	F	25:47	3-6	1-3	7-9	3	5	8	4	6	14	0	3	1	1	0	20
4	Desmond Cambridge	G	34:02	7-16	4-9	5-5	0	7	7	1	2	23	5	3	1	2	0	12
25	Grant Sherfield	G	31:47	3-7	1-2	1-1	0	5	5	2	1	8	9	2	1	0	1	25
42	K.J. Hymes		08:44	1-1	0-0	1-2	2	2	4	5	3	3	0	3	0	0	0	6
23	DeAndre Henry		08:59	2-2	0-0	0-0	0	1	1	1	1	4	0	1	0	0	0	-6
1	Robby Robinson		05:35	0-0	0-0	0-0	0	0	0	1	0	0	0	2	0	0	0	-5
3	Alem Huseinovic		13:04	0-2	0-2	0-0	0	0	0	3	1	0	1	1	0	0	0	12
11	Kane Milling		20:42	2-3	2-3	0-0	1	1	2	2	0	6	0	1	1	0	0	8
13	Khristion Courseault		01:13	0-0	0-0	0-0	0	0	0	0	0	0	0	0	1	0	0	0
Tear	n						1	2	3			0		1				
Tota	İs			24-47	8-21	18-27	9	30	39	25	20	74	18	19	6	3	1	17
_					•					_		_		_	_			_

_														
/-	Shoot	Shooting By Period												
	1st FG%	14-24	58.3%											
3	3PT%	4-9	44.4%											
)	FT%	9-12	75%											
0	2 nd FG%	10-23	43.5%											
2	3PT%	4-12	33.3%											
5	FT%	9-15	60%											
ì	GM FG%	24-47	51.1%											
3	3PT%	8-21	38.1%											
5	FT%	18-27	66.7%											
2	Dead	Ball Rebo	unds: 4, 0											
3														

Techn	ical	Fouls:	:NONE

	Nevada	USD	Points from
Biggest lead	12 (2 nd 13:06)	5 (2 nd 9:27)	Turnovers
Best Scoring Run	9(2 nd 17:59)	8(2 nd 12:00)	
Lead Changes	9		Second Ch
Times Tied	5		Fast Break
Time with Lead	30:50	04:50	Bench

oints from	Nevada	USD	Period by Period Scoring										
urnovers	8	7		1st	2nd	TOT							
aint	22	16				70							
econd Chance	5	7	Nevada	31	48	79							
ast Breaks	5	3	USD	26	46	72							
lench	13	19	บอม	20	46	12							

							reci	nnicai	rouis
	AFA	NEV	Points from	ΔΕΔ	NEV	Danian	L D		
Biggest lead	0 (1st 20:00)	17 (2 nd 7:37)	Turnovers	21	14	Period	1st	2nd	TOT
Best Scoring Run	10(2 nd 19:15)	9(2 nd 12:49)	Paint	24	24				
Lead Changes	()	Second Chance	0	7	AFA	39	18	57
Times Tied	2		Fast Breaks	7	18	NEV	41	33	74
Time with Lead	00:00	37:28	Bench	8	13	NEV	41	33	74

BOX SCORES



Official Basketball Box Score - Final **Air Force at Nevada** 12/20/20 Lawfor Events Center, Reno 2020-21 Men's Basketball

Game Time: 3:00 PM Game Duration: 2:19 Attendance: 50

Officials: Randy McCall, Deldre Carr, Shawn Lehigh

Air Fo	orce - 68	Re	cord: 3-	3 (1-1)													
			FG	3P	FT		Rebounds		-	Fouls		ΔS	то	ST	-	cks	+/-
NO.	Name	Min	M-A	M-A	M-A	OR	DR	TOT	PF	FD					BS	BA	
22	Nikc Jackson F	21:13	3-3	1-1	0-0	1	4	5	5	4	7	4	3	4	0	0	11
44	Keaton Van Soelen F	36:17	2-6	0-3	2-2	1	4	5	3	2	6	6	0	1	1	0	6
2	Glen McClintock	32:57	2-2	1-1	2-2	0	2	2	2	2	7	1	3	0	0	0	5
5	Chris Joyce C	36:23	5-12	2-7	6-6	1	3	4	4	5	18	2	1	1	0	0	3
10	AJ Walker C	38:33	11-18	2-4	3-4	1	3	4	1	3	27	3	5	3	0	2	2
24	Mason Taylor	09:26	0-4	0-2	0-0	0	1	1	0	0	0	0	0	0	0	0	-7
15	Abe Kinrade	18:47	0-2	0-1	3-4	0	1	1	4	3	3	0	1	0	0	0	-9
11	Ameka Akaya	03:43	0-0	0-0	0-0	0	0	0	0	0	0	0	0	0	0	0	-4
0	Joseph Octave	02:41	0-0	0-0	0-0	0	1	1	0	0	0	0	0	0	0	0	3
Tear	n					0	3	3			0		4				
Tota	ls		23-47	6-19	16-18	4	22	26	19	19	68	16	17	9	1	2	2

Shooti	ng By Period								
1 st FG%	11-25	44.0%							
3PT%	1-8	12.5%							
FT%	1-1	100%							
2 nd FG%	12-22	54.5%							
3PT%	5-11	45.5%							
FT%	15-17	88.2%							
GM FG%	23-47	48.9%							
3PT%	6-19	31.6%							
FT%	16-18	88.9%							
Dead	Ball Rebo	unds: 0, 0							

Taskeisel FaulauMONI

leva	ia - 66		Re	cord: 6-	3 (1-1)															
				FG	3P	FT	Re	bou	nds	Fouls	Fouls		Fouls		40	то	СТ	Blo	cks	+/
NO.	Name		Min	M-A	M-A	M-A	OR	DR	TOT	PF	FD	TP	AS	10	31	BS	BA	+/		
5	Warren Washington	F	21:58	4-4	0-0	0-2	4	8	12	2	2	8	3	3	1	0	0	-		
14	Tré Coleman	F	19:14	0-1	0-1	1-2	0	0	0	0	1	1	1	2	1	1	0	3		
15	Zane Meeks	F	33:54	5-11	1-5	7-8	5	3	8	2	4	18	2	4	2	0	1	4		
4	Desmond Cambridge	G	26:27	4-12	1-9	0-0	1	3	4	5	0	9	2	0	0	0	0	-5		
25	Grant Sherfield	G	28:43	4-12	0-4	2-3	0	1	1	2	4	10	4	2	1	0	0	-4		
42	K.J. Hymes		18:02	3-4	0-0	2-4	0	3	3	3	3	8	0	1	0	1	0	-1		
3	Alem Huseinovic		11:52	1-3	0-2	2-2	1	0	1	1	1	4	0	2	0	0	0	5		
11	Kane Milling		26:06	0-4	0-3	4-5	0	0	0	2	3	4	1	1	0	0	0	-6		
23	DeAndre Henry		03:03	1-2	0-0	0-0	0	1	1	1	0	2	0	0	0	0	0	2		
13	Khristion Courseault		07:38	1-1	0-0	0-0	0	1	1	1	1	2	1	1	1	0	0	0		
1	Robby Robinson		03:03	0-0	0-0	0-0	0	0	0	0	0	0	0	0	0	0	0	-7		
Tear	n						2	2	4			0		0				Т		
Tota	ls			23-54	2-24	18-26	13	22	35	19	19	66	14	16	6	2	1	-2		

Shooti	ng By Pe	eriod
1st FG%	14-30	46.7%
3PT%	2-14	14.3%
FT%	3-4	75%
2 nd FG%	9-24	37.5%
3PT%	0-10	0.0%
FT%	15-22	68.2%
GM FG%	23-54	42.6%
3PT%	2-24	8.3%
FT%	18-26	69.2%
Dead	Ball Rebo	unds: 4, 0

Points from	AFA	NEV		Period by Period Scoring			
Turnovers	15	20			1st	2nd	TOT
Paint	34	36	1	AFA	24	44	68
Second Chance	2	16	1				
Fast Breaks	15	17	1	NEV	33	33	66
Bench	3	20	1				