

# THE UNIVERSITY OF NEW MEXI

2020-21 MEN'S BASKETBALL

WAC Champions: 1964, 1968, 1974, 1978, 1993, 1994, 1996 Six Mountain West Tournament Championships: 2005, 2009, 2010, 2012, 2013, 2014

#### **2020-21 SCHEDULE** OPPONENT DATE TV TIME (MT) Dec. 13 at Rice CUSATV W, 72-61 Dec. 15 vs. OLLU YouTube W, 104,65 Dec. 17 vs. LeTourneau YouTube W, 90-58 Dec. 21 at Boise State\* FS1 L, 53-77 Dec. 23 at Boise State\* CBSSN 1.52-89 Dec. 31 Nevada\* FS1 L, 54-68 Jan. 2 Nevada\* **CBSSN** L, 74-84 Jan. 6 **Utah State\* CBSSN** L, 45-77 Jan. 8 **Utah State\*** L, 46-82 Jan. 13 at Dixie State W, 72-63 lan. 16 at UNLV\* **CBSSN** L. 54-77 Jan. 18 at LINIV\* FS1 L, 46-53 W, 67-51 Jan. 21 San José State\* MWN Jan. 23 San José State\* MWN L, 71-83 Jan. 28 at Fresno State\* CBSSN L, 62-64 (OT) lan. 30 at Fresno State\* L, 55-65 Feb. 3 San Diego State\* FS1 Canceled Feb. 5 San Diego State\* **CRSSN** Canceled Feb. 9 at Colorado State\* FS1 Postponed Feb. 11 at Colorado State\* **CBSSN** Postponed L, 74-83 (OT) Feb. 17 Wyoming\* MWN Feb. 19 Wyoming\* **CBSSN** L, 67-79 Feb. 22 at Air Force\* **CBSSN** W. 73-65 Feb. 24 at Air Force\* MWM L, 55-62 March 3 at Colorado State MWN L, 73-87

#### 2021 MW Championship (Hosted by UNLV)

March10	First Round vs CSU	MWN	5 p.m.
March 11	Quarterfinals	TBA	TBA
March 12	Semifinals	TBA	TBA
March 13	Championship	TBA	TBA

#### Bold denotes home game at The Pit (15,411)

italics denotes tournament

\*denotes Mountain West game

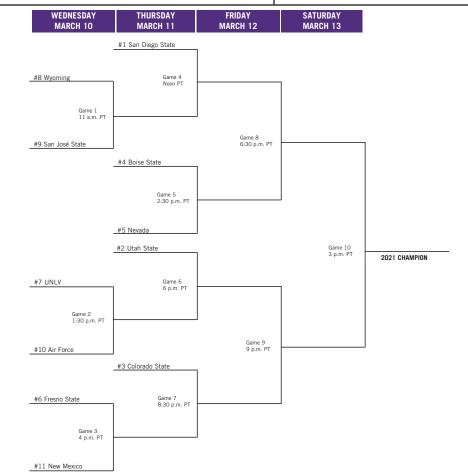
Game times listed are Mountain Time and subject to change

## 2020 Mountain West Championships - First Round



Record	6-15, 2-15 MW
Conference	Mountain West
Head Coach	Paul Weir (York, '04)
Record at UNM	58-62 (Fourth Season)
Career Record	86-68 (Fifth Season)

Media	Information
Tipoff:	4 p.m. PT / 5 p.m. MT
Location:	Thomas & Mack Center
	Las Vegas, Nev
Capacity:	19,522
Live TV:	Mountain West Network
Play-By-Play	Nate Kreckman
Analyst	Marty Fletcher
	770 KKOB-AM
	Lobo Radio Network
Play-By-Play	Robert Portnoy
	Hunter Greene
Live Stats:	



#### LOBOS IN THE FIRST ROUND

The Lobos have played just five games in the first round of the conference tournament in their tenure in the Mountain West and are 2-3 in those games.

The Lobos have faced Fresno State twice in the Mountain West Tournament, the teams have split, 1-1. UNM and Fresno State have seen each other a total of four times throughout program history in the postseason, the Lobos are 3-1 in those meetings.

Last time New Mexico saw the Bulldogs in Las Vegas was almost exactly four years ago on March 9, 2017. Fresno State won the contest, 65-60.

> Chelsea Pitvorec | Associate Director of Athletic Communications Email: cpitvorec@unm.edu | Cell: 352-422-2875

## BY THE NUMBERS (MW)

Updated as of 3/7/2021

Opau	Opaatea as 0, 3,7,2021					
Statistic	All Games - MW	/ MW Games				
Scoring:	64.7 ppg - 10th	60.1 ppg - 10th				
Scoring Defense:	71.10 ppg - 8th	73.4 ppg - 8th				
Scoring Margin:	-6.4 - 9th	-13.2 - 9th				
Field Goal %:	.413 - 10th	.394 - 10th				
Def. Field Goal %:	.438 - 8th	.469 - 9th				
3-Point FG %:	.263 - 11th	.259 - 11th				
Def. 3-Point FG %:	.339 - 7th	.346 - 8th				
Free Throw %:	.594 - 11th	.586 - 11th				
Rebounding Off.:	38.9 rpg - 2nd	34.7 rpg - 6th				
Rebounding Def.:	35.0 rpg - 9th	36.1 rpg - 9th				
Reb. Margin:	+3.9 rpg - 3rd	-1.4 rpg - 8th				
Assists:	12.5 apg - 8th	12.0 apg - 9th				
Turnover Margin:	-1.7 - 10th	-1.8 - 10th				
Asst/TO Ratio:	0.8 A/TO - 9th	0.8 A/TO - 9th				
Steals:	5.6 spg - 8th	5.7 spg - 8th				
Blocks:	4.1 bpg - 2nd	3.4 bpg - 2nd				

#### Kenpom.com

Category	Offense	Defense	D-I Ave
Adj. Efficiency	92.3 328	102.6 191	102.2
Adj. Tempo	67.4	4 242	68.7
Avg. Poss. Length	18.1 261	17.2 161	17.3
	Four Factor	S	
Effective FG%:	43.5 341	52.5 275	50.2
Turnover %:	21.6 304	19.1 147	19.0
Off. Reb. %:	32.6 43	29.8 247	27.9
FTA/FGA:	31.9 166	34.1 244	31.5
Miscella	neous Con	ponents	
3P%:	25.4 346	34.7 230	33.8
2P%:	45.8 305	52.9 275	49.8
FT%:	60.0 345	68.1 55	70.9
Block%:	6.8 36	11.4 49	8.8
Steal%:	11.7 334	7.9 262	9.1
Non-Stl TO%:	10.0 194	11.2 60	9.8
Sty	le Compone	ents	
3PA/FGA:	29.1 326	41.0 289	37.5
A/FGM:	51.5 186	57.9 306	51.8
Point Distrib	ution (% of	f total points	5)
3-Pointers:	20.9 344	33.3 93	31.0
2-Pointers:	61.16	48.6 256	50.8
Free Throws:	18.0 188	18.1 171	18.2
Strei	ngth of Sch	edule	
Components:	104.6 122	101.4 141	102.2
Overall:	+3.2	3 136	0.00
Non-conference:	-5.9	5 284	0.00
	Personnel	V	
Bench Minutes:	37.9	% 38	31.2%
Experience:	1.50 yrs 254		1.75
Minutes Continuity:	20.3	46.0%	
Average Height:	78.0	76.9"	
2-Foul Participation:	29.9	% 100	23.1%

#### LAST TIME OUT

Wednesday and posted the second-most season in one of UNM's most solid conference performances of the season. The Lobos fielded just six scholarship players and four walkons. focus on academics back in Albuquerque.

Senior Makuach Maluach his fourth straight 20+ point game but In the Lobos' second matchup against Air it was the walkons that stole the show.

True freshman Eloy Medina posted his first collegiate points and debuted his sharpshooting skills to Lobo fans, going 2-for-3 from beyond the arc, while sophomore Logan Padgett went 3-for-4 from the floor including Despite not being able to host a Senior

#### MALUACH THIRD TEAM ALL-CONFERENCE

has been named to the All-Mountain West Third Team heading into Wednesday's game. The nod marks the first of his career Maluach's contest followed up just with the exception of earning All-MW Academic honors throughout his career.

STATS STACK UP	No.	
STATISTIC	UNM	FS
Scoring Offense	64.7	65.6
Scoring Defense	71.1	66.8
Scoring Margin	-6.4	-1.1
Field Goal Pct.	.413	.422
Field Goal Pct. Def.	.438	.431
3-Point FG Pct.	.263	.322
3-Point FG Pct. Def.	.339	.344
Free Throw Pct.	.594	.669
Rebounds per Game	38.9	35.6
Rebound Margin	+3.9	+3.0
Steals per game	5.6	6.5
Blocks per game	4.0	2.8
Assists per game	12.5	10.2
Turnovers per game	14.8	13.9
Turnover Margin	-1.7	-1.0
Assist/Turnover Ratio	0.8	0.7

#### A CHANGE IN LEADERSHIP

The UNM athletic department announced on Friday. Feb. 26 that the Lobo men's basketball team will have a change in UNPLAYED SERIES' leadership next year. UNM Director of The Lobos have had two series' either Athletics Eddie Nuñez and Head Coach canceled or postponed this season. UNM was Dr. Paul Weir have agreed to part ways at set to take on San Diego State in Lubbock, the conclusion of the 2020-21 season. Texas on Feb. 3-5 but the series was canceled.

#### **MISSING PLAYERS**

The Lobos took on Colorado State last In UNM's last matchup against Colorado State, the Lobos had several key players points against a Division I team so far this missing from the Lobo bench. In the postgame press conference, Coach Weir discussed that many players were missing in order to

#### registered **THE BIG 6-0**

Force, senior Makuach Maluach racked up his 60th career game scoring in double figures. He has since registered another and now stands at 61 career double-digit games.

#### MALUACH DROPS 30

1-of-2 from deep. Medina entered the game Night inside The Pit in Albuquerque, with six minutes on the season and collected senior Makuach Maluach made the best almost nine on the floor Wednesday, of a tough situation, Maluach scored a career-high 30 points on Friday, Feb. 19 against Wyoming in his final 'home' Senior and four-year Lobo Makuach Maluach contest of the season inside Clune Arena (the home venue of the Air Force Falcons).

> his fifth career double-double which he posted in game one against the Cowboys with 17 points and 12 rebounds.

#### FRESHMAN FOR THREE

In UNM's first contest against Wyoming on Feb. 17, a pair of freshman teamed up for some clutch triples. Freshman Isaiah Marin went 3-for-4 from behind the arc while Colorado Springs native Javonté Johnson hit the tying three at the end of regulation (00:29) to force overtime.

#### 8TH IN THE NATION

The Lobos are currently ranked eighth in the nation, first in the Mountain West, in offensive rebounds per game with 13.48.

#### LOBOS IN THE NATION

Below is a look at how the Lobos rank in some of the national stats:

8th - offensive rebounds/game (13.48) 34th - rebounds per game (38.86)

Weir will continue to coach the Lobos through Following the schedule gap, the Lobos the remainder of the season as a search for headed out to Fort Collins, Colo. Feb. 9-11 his replacement is to begin immediately where they were set to play Colorado State. With both teams warming up, the programs were notified that the county

postponed the game due to COVID-19 (1,157), Phillip McDonald (1,146), David

#### FORFEIT FOR SEEDING

The pair of canceled matchups against San Diego State has ultimately been ruled as two New Mexico forfeits. The two extra losses have been tacked onto UNM's record for Mountain West Tournament seeding purposes only and the two wins have done the same for SDSU. In the eyes of the NCAA, the games never happened and permanent records will not reflect the forfeit wins and losses for either team.

#### ASSISTING LOBOS

In nine of the last 11 games, the Lobos have registered 10 or more assists including a season-most 26 on 31 made baskets on Jan. 23 against San José State. UNM has also collected 20+ assists in two of the last three games.

#### MALUACH IN THE CLUB

Senior Makuach Maluach is officially in the UNM 1,000-point club after hitting his 1,000th and 1,001st career points on a layup and the first basket of the game for UNM against LeTourneau Dec. 17.

So far this season, Maluach has totaled 1,292 career points is 17th in program scoring history. The next player on the Lobos' top scoring list is Kenny Page who amassed 1,387 points in his career. He is 105 points ahead of Maluach.

So far this season, Maluach has passed 18 former Lobo greats in the 1,000-point scoring club including Elijah Brown (1,276), Francis Grant (1,282), Cameron Bairstow (1,239), Marvin "Automatic" Johnson (1,246) who MCGEE & DORSEY OPT OUT holds the UNM record for most points in a game with 50, Tony Danridge (1,260), Mark via social media on Jan. 13 that he decided Walters (1,200), Roman Martinez (1,159), to opt out of the rest of the 2020-21 Charlie Thomas (1,158), Johnny Brown season stating in part "What our team has

issues within the Lobo basketball program. Chiotti (1,145), Ike Williams (1,086), Chad Toppert (1,067), Ira Harge (1,016), Hugh Greenwood (1,006), Ron Becker (1,010), Alex Kirk (1,010) and Rob Loeffel (1,011).

#### 1,000-POINT, 500-REBOUND WATCH

While senior Makuach Maluach is the newest member of the exclusive UNM 1,000-point club, he could also potentially enter into an even more exclusive club, that of the 1,000-point scorers and 500-rebounders, though time may be running out.

Only 18 players in UNM program history have achieved the feat. Maluach currently posts 475 career rebounds and is 25 away from 500. He has racked up 130 so far this limited season.

#### 77 STRAIGHT STARTS

Senior Makuach Maluach has started 77 straight games heading into the Wednesday's contest. He has also surpassed 100 career games and has now played in 120 games.

The UNM program record for most games played in a career is 137.

#### **HEADED HOME**

After spending nearly two months on the road due to COVID-19 regulations in the State of New Mexico, the Lobos have finally been given the ok to return Albuquerque for practice.

Prior to UNM's break due to the cancelation and postponement of the San Diego State and Colorado State series', the Lobos had spent just 14 days at home since Nov. 20.

Redshirt-senior Keith McGee announced

		As of 3	3/8/20	21			
No.	School	Record	Pts.	1st	Prev.	Chg.	H/L
No. 1 2 3 4 5 6 7 8 9 10 11 11 12 13 14 15 16 17 18 19 19 12 2 2 2 2 2 2 2 2 3 4 5 1 2 2 2 2 2 2 2 2 2 2 2 2 2 2 2 2 2 2	School Gonzaga Baylor Illinois Michigan Alabama Iowa Houston Arkansas West Virginia Ohio St. Villanova Kansas Florida State Oklahoma St. Virginia Texas Creighton Loyola-Chicago San Diego St. Purdue Virginia Tech Texas Tech Southern Calif. Oklahoma Oregon	24-0 21-1 20-6 19-3 21-6 20-7 21-3 21-5 18-8 16-5 19-8 15-5 18-7 17-7 17-7	Pts. 775 740 689 687 584 572 483 395 384 383 363 313 312 240 227 176 174 155 116	1st 31 0 0 0 0 0 0 0 0 0 0 0 0 0 0 0 0 0 0	Prev. 1 3 4 2 5 5 8 7 13 5 10 9 14 11 17 20 6 11 2 22 18 2 2 19 18 2 2 5 5 5 5 10 9 12 2 5 5 5 10 9 12 2 5 5 10 9 12 2 5 10 10 10 10 10 10 10 10 10 10 10 10 10	Chg1 1 1 -2 -2 -5 -4 -2 2 -3 5 -5 4 2 4 -2 -4 1 -9 -	H/L 1/2 3/2422/NR 5/NR 3/16 5/188 8/NR 5/18 4/NR 4/NR 4/22 5/17 18/NR 14/NR 19/NR 14/NR 18/NR 18/NR

Others receiving votes: Colorado 68; Brigham Young 39; Wichita St. 26; Connecticut 26; Clemson 25; Tennessee 9; Drake 8; Winthrop 7; St. Bonaventure 7; Michigan St 7; UCLA 3; Toledo 3; Wisconsin 2; North Carolina 2; Florida 2; Colorado St. 1.

#### associated press poli

	As o	f 3/7/2021		
No.	School	Pts.	Rec.	Prev.
1	Gonzaga (61)	24-0	1,573	1
2	Baylor (2)	21-1	1,510	3
3	Illinois	20-6	1,438	4
4	Michigan	19-3	1,382	2
5	lowa	20-7	1,314 1,239	5
6	Alabama	21-6	1,239	8
7	Houston	21-3	1,173	9
2 3 4 5 6 7 8 9	Arkansas	21-5	1,046	3 4 2 5 8 9 12 7
	Ohio State	18-8	1,032	7
10	West Virginia	18-8	919	6
11	Kansas	19-8	873	6 13
12	Oklahoma State	18-7	851	17
13	Texas	17-7	802	15
14	Villanova	16-5	729	10
15	Florida State	15-5	687	11
16	Virginia	17-6	531	21
17	Creighton	18-7	510	14
18	Loyola Chicago	24-4	488	20
19	San Diego State	20-4	462	19
T-20	Texas Tech	17-9	389	18
T-20	Purdue	18-8	389	23
22	Virginia Tech	15-5	266	22
23	Colorado	20-7	209	24
24	Southern California	21-6	175	NR
25	Oklahoma	14-9	172	16

Others receiving votes: BYU 93, Oregon 67, Connecticut 53 Clemson 25, Wisconsin 24, Tennessee 14, Wichita State 13, St. Bonaventure 11, Winthrop 7, Virginia Commonwealth 4, LSU 2, San Diego 1, Michigan State 1, UC Santa Barbara 1

#### *MOUNTAIN WEST STANDINGS* PRESEASAN March 7, 2021

				4-1					
Place	School	MW	MW Pct.	Overall	Overall Pct.	Streak	Place	School (1st Place Votes)	<u>Points</u>
1.	San Diego State	14-3	0.824	20-4	0.833	W11	1.	San Diego State (14)	211
2.	Utah State	15-4	0.789	18-7	0.720	W4	2.	Boise State (4)	188
3.	Colorado State	14-4	0.778	17-5	0.773	L1	3.	Utah State (2)	177
4.	Boise State	14-6	0.700	18-7	0.720	L3	4.	UNLV	160
5.	Nevada	10-7	0.588	15-9	0.625	W1	5.	Colorado State	141
6.	Fresno State	9-11	0.450	11-11	0.500	L1	6.	Nevada	114
7.	UNLV	8-10	0.444	11-14	0.440	L2	7.	New Mexico	106
8.	Wyoming	7-9	0.438	13-14	0.565	W1	8.	Fresno State	93
9.	San José State	3-13		5-15		L4	9.	Wyoming	59
			0.188		0.250		10.	Air Force	39
10.	Air Force	3-17	0.150	5-19	0.208	L2	11.	San José State	32
111.	New Mexico	2-15	0.118	6-15	0.286	12		Juli 1000 otate	32

#### *NEW MEXICO NOTES*

LOBOS RECORD WHEN	<u>OVERALL</u>	mw
Overall At home		
On the road	3-5	1-5
At neutral sites After a win	3-9 2-4	1-9 0-4
After a loss	3-11	2-11
In overtimevs. ranked opponents	0-2	0-2
vs. ranked opponents	0-0	0-0
In Cherry jerseys	2-5	1-5
In Silver jerseysIn White jerseys	0-3 3-6	0-3
In Turquoise jerseys	1-1	0-1
In GOLD jerséys In White/Pink	0-0	0-0
· ·		
Games decided by 1-4 points Games decided by 5-9 points Games decided by 10-19 points Games decided by 20+ points	0-1	0-1
Games decided by 5-9 points	2-3 3 2-6	1-3
Games decided by 20+ points	2-5	0-5
Leading at half		
Trailing at half	0-11	0-11
Tied at half	0-2	0-2
Shooting 50% or better	2-1	1-1
Shooting between 40-49.9%	4-6	1-6
Shooting less than 40% Opponent shoots 50% or better	0-8 r	8-0
Opponent shoots b/w 40-49.9%	6 2-6	2-6
Opponent shoots b/w 30-39.9%	6 3-3	0-3
Opponent shoots less than 30%		
UNM higher FG%Opponent higher FG%	6-2	2-2
Opponent higher FG%   FG% Tied	0-13	0-13 n-n
UNM outrebounds	6-6	2-6
Opponent outreboundsRebounds tied	0-8	0-8
UNM more made free throws	0-1 4-3	0-1
Opponent more made free throw	vs .1-12	1-12
Made free throws tied UNM 3FG% higher	1-0 2-0	0-0 1-0
Opponent 3FG% higher	4-14	1-14
3FG% tied UNM has more fouls		
Opponent has more fouls	4-6	1-6
Fouls are tied	1-1	1-1
UNM more turnovers Opponent more turnovers	2-3	1-10 1-3
Turnovers tied		
Scoring less than 50 points	0-3	0-3
Scoring 50-59 points	0-6	0-6
Scoring 60-69 pointsScoring 70-79 points	1-2	1-2
Scoring 80-89 points		
Scoring 90-99 points	1-0	0-0
Scoring 100+ points	1-0	0-0
Allowing 41-49 points	0-0	0-0
Allowing 50-59 pointsAllowing 60-69 points	2-1	1-1
Allowing 70-79 points	0-4	0-4
Allowing 80-89 points	0-6	0-6
Allowing 90+ points	0-0	0-0
On Monday		
On Tuesday On Wednesday		
On Thursday	2-2	1-2
On Friday On Saturday	0-2	0-2
On Sunday	1-0	0-4
In NovemberIn December		
In January	2-8	1-8
In February In March		
In 8 p.m. or later tipoffs (local).	0-5	0-5

on my mental and physical well-being." 15, 1962 against Cal State-Los Angeles

McGee has been a member of the Lobo **MALUACH'S 100TH GAME** squad for the past three seasons. He has Senior Makuach Maluach registered his amassed 492 career points for the Lobos 100th career game on Sunday, Dec. 13 at with a .387 3FG%. After starting the 2020-21 Rice. Maluach is the only four-year Lobo on season slow, he looked to be starting to hit the squad and has been a member of the his stride in the last three games with double UNM team since HC Paul Weir's first season. figures in two of those three contests.

Also opting out this season but entering Lobo seven-footer Assane Ndiaye has yet the NCAA transfer portal is freshman to play this season. He has been sitting Nolan Dorsey, who also announced out due to COVID-19-related reasons. His intentions via social

#### TURQUOISE JERSEYS

#### SENIOR STEP-UP

Senior Makuach Maluach has always been a force for the Lobos, but not always as the In addition to the six returners, the Lobos leading man. In his senior season, Maluach consistently since the start of 2020-21. has led UNM in scoring in just 25 contests.

have been this season, while he has also sat at the end of the bench throughout

#### REBOUND RECORD

record on Dec. 17 against LeTourneau 2020-21 Lobos. as the Lobos racked up 79 boards. The

experienced this year has had a major impact previous record of 78 was set on Dec.

#### PERSONNEL UPDATE

media. estimated date of return is not yet known.

#### AROUT THE 2020-21 LOBOS

The game on Jan. 13 against Dixie State The 2020-21 Lobos return six letterwinners marked the first time UNM has worn including just one starter in senior Makuach its iconic turquoise jerseys this season Maluach. Maluach, the only four-year Lobo and the Lobos followed it up in game on the squad, has been a prominent feature one against UNLV. The color Turquoise is for UNM since Head Coach Paul Weir's the official alternate color of the Lobos arrival four seasons ago and finished the and represents harmony, friendship and 2019-20 season with his 56th consecutive fellowship in Native American culture. start. The remaining five letterwinners combine for just five starts and an average of 11.0 points throughout last season.

welcome 12 newcomers, half of which are has stepped into the spotlight to lead UNM transfers. Transfers include sophomore point guard Jeremiah Francis III who comes to UNM Maluach has led the Lobos in scoring in 15 out of North Carolina where he played in 16 of their 21 games this season after doing games and scored in double figures three so just 10 times in his entire career prior to times. Francis will be eligible to play this this season. In his 120-game career, Maluach season after an NCAA waiver was approved.

Another newcomer expected to make an In addition, Maluach has posted just five 10+ immediate impact is redshirt-freshman rebound games in his career, three of which Bayron Matos, who arrived last spring and only collected five career double-doubles, the remainder of the 2019-20 season in three of which have come this season. preparation for his first full season in 2020-21.

#### BY THE NUMBERS

UNM broke a 58-year-old rebounding Here is what is returning and missing for the

STARTERS AND	<b>RECORDS</b> · (in o	rder of appeara	nce)		
1	2	3	, 4	5	Rec.
Francis III	Singleton	Maluach	Kuac	Brown	1-0
Francis III	Singleton	Maluach	Kuac	Matos	1-0
Francis III	Singleton	Maluach	Manuel	Brown	1-1
Francis III	Singleton	Maluach	Brown	Matos	1-4
Marin	Singleton	Maluach	Brown	Matos	0-3
Singleton	Johnson	Maluach	Manuel	Matos	0-1
Singleton	Wegscheider	Maluach	Manuel	Brown	1-1
Singleton	Wegscheider	Maluach	Brown	Matos	0-1
Singleton	Wegscheider	Maluach	Manuel	Matos	0-1
Marin	Singleton	Maluach	Kuac	Matos	1-2
Marin	Francis III	Singleton	Johnson	Maluach	0-1
		_			

Stat	Returning.	Lost	% Returning
Points	579	. 1,952.	23%
Rebounds	249	910	21%
Assists	78	416	16%
Blocks	24	71	25%
Steals	48	219	18%
3-Pointers .	64	166	28%
Free Throw	ıs77	440	15%

Republic and Senegal. UNM's nine states represented include Alabama, Alaska, Arizona, Colorado, New Mexico, New York, North Carolina, Ohio and Tennessee.

# RACKING UP THOSE EXPERIENCED HEAD COACHES

poll Based on of NCAA а 2020-21 Division - 1 SIDs, the Lobos are tied for the most former head coaches (at any level) on staff for an NCAA DI team in with four, two of which were with the Lobos last season: Assistant Coach Dan McHale (Eastern Kentucky) and Assistant Coach Ralph Davis (New Mexico Military Institute). Two other former head coaches have been added to the staff this season in Assistant Coach Scott Padgett (Samford) and Special Assistant to the Head Coach Dave Pilipovich (Air Force).

#### TRANSFERS ON THE COURT

The Lobos have a pair of NCAA Division I transfers that have been cleared by the NCAA to play this season, despite competing for their former teams in 2019-20. Jeremiah Francis III (UNC) and Logan Padgett (Samford) are both eligible to play this season.

#### AND AWAY WE GO!

UNM is one of just a few teams in NCAA Division I that Started the season relocating indefinitely due to Covid-19 restrictions. Both New Mexico and New Mexico State, due to local health guidelines in the State of New Mexico, have relocated to allow for the teams to conduct full practice. The Lobos found Levelland, Texas as their home-away-from-home prior to the start of the season where they resided and practiced leading up to the 2020-21 opener.

UNM was only able to hold a handful of practices in Albuquerque as local guidelines continued to change prior to moving to Texas on Nov. 13, which means the Lobos got a much later start than usual in 5-on-5 practice.

#### A DIVERSE ROSTER

This year, the Lobos are tied for second in the nation for most foreign countries and states represented with 15 (9 states and 6 countries, excluding the US). UT Martin leads the country with 17 while the Lobos tie Penn with 15.

The six countries represented by the 2020-21 Lobo squad include Angola, Australia, Canada, Central African Republic, Dominican

#### SERIES HISTORY US FRESNO STATE

Series tied 17-17

Но	me 12-2 (Pit 12-	2), Road 3-14, N	leutral 2-1
12-29-47	Fresno State	57-49	at Fresno
12-30-47	Fresno State	47-43	at Fresno
3-19-85	Fresno State	66-55	at Fresno#
1-7-93	New Mexico	85-64	Albuquerque
2-25-93	Fresno State	71-57	at Fresno
3-11-93	New Mexico	72-48	at Salt Lake*
1-10-94	Fresno State	69-65	at Fresno
2-26-94	New Mexico	82-67	Albuquerque
1-2-95	New Mexico	74-66	Albuquerque
3-2-95	New Mexico	72-69	at Fresno
1-2-96	Fresno State	76-75	at Fresno
3-2-96	New Mexico	86-84	Albuquerque
3-8-96	New Mexico	104-99 (3OT)	Albuquerque*
1-4-99	Fresno State	86-80	at Fresno
2-13-99	New Mexico	83-81	Albuquerque
1-12-13	New Mexico	72-45	Albuquerque
2-13-13	New Mexico	54-48	at Fresno
1-18-14	New Mexico	89-78	at Fresno
3-13-14	New Mexico	93-77	at Las Vegas\$
12-31-14	New Mexico	76-64	Albuquerque
2-28-15	Fresno State	59-55	at Fresno
1-2-16	New Mexico		at Fresno
2-27-16	Fresno State	92-82	Albuquerque
12-28-16	New Mexico	78-73	Albuquerque
2-18-17	Fresno State	71-61	at Fresno
3-9-17	Fresno State	65-60	at Las Vegas\$
1-13-18	Fresno State	89-80	at Fresno
3-3-18	New Mexico	95-86 (OT)	Albuquerque
2-2-19	Fresno State	82-70	at Fresno
2-16-19	Fresno State	81-73	Albuquerque
1-7-20	New Mexico		Albuquerque
2-1-20	Fresno State		at Fresno
1-28-21	Fresno State	64-62 (OT)	at Fresno
1-30-21	Fresno State	65-55	at Fresno

## THE 2020-21 NEW MEXICO LOBOS

PRONOUNCIATION GUIDE  O Isaiah MARINMuhr-IN		MERICAL ROSTER		205	un.	cup @ i	I PO POO	mc.to		WOOL /TCOM
1 BAYRON MATOSBYE-run MAT-ohs	#	NAME	<u> </u>	<u> </u>	YR	EXP @ L				<u>HOOL/TEAM)</u>
2 SAQUAN Singleton	0	Isaiah Marin	6-5 6-9	G	Fr.	HS Com				p Academy) hts C. Acad.)
4 Emmanuel KUAC KWATCH	1	Bayron Matos Saguan Singleton		F	R-Fr.		LO DOMIII			
10 MAKUACH MALUACHmuh-KWATCH mal-a-WATCH	2	1 0	6-6	G	Jr.	TR	Daala			tchinson CC)
13 JAVONTÉ JohnsonJuh-VAHN-tay	3	Keith McGee	6-3	PG	R-Sr.	2L				ins College)
14 Logan PADGETTPAD-jet	4	Emmanuel Kuac	6-7	G	So.	,	<i>,</i> ,,	,	,	s HS (Utah))
22 VALDIR Manuelval-DEER MAN-well	5	Rod Brown	6-8	F	R-Jr.			•		/ichita State)
23 ELOY MEDINA EE-loy muh-DEE-nuh	10	Makuach Maluach	6-7	G/F	Sr.	3L	,	• •		on College)
30 Kurt WEGSCHEIDER VEG-shy-der	11	Jeremiah Francis III	6-1	PG	So.	TR	(	,	•	th Carolina)
35 ASSANE NDIAYEuh-SAHN en-jie	12	Daniel Headdings	6-2	G	R-Fr.	HS				(Wasilla HS)
DU EL ICIDII ITU	13	Javonté Johnson	6-6	G	Fr.		orado Sp			ne Mtn. HS)
BY ELIGIBILITY	14	Logan Padgett		F	So.	TR			,	. (Samford)
<b>Seniors (2)</b> 3 Keith McGee	20	Clay Patterson	6-1	G	R-Jr.	2L				(Fort Lewis)
10 Makuach Maluach	22	Valdir Manuel	6-10		Jr.	TR				um College)
Juniors (6)	23	Eloy Medina	6-3	G	Fr.	HS			•	st Mesa HS)
2 Saquan SingletonG	30	Kurt Wegscheider	6-4	G	So.		•		•	cademy Africa)
5 Rod Brown F	33	Jordan Arroyo	6-7	F	Jr.		uquerqu			itage Acad.)
20 Clay PattersonG	35	Assane Ndiaye	7-1	F	Jr.	TR		Dakar, Ser	negal (Kilgo	ore College)
22 Valdir Manuel F										
33 Jordan Arroyo F		PHABETICAL ROSTER								
35 Assane Ndiaye F	#	<u>name</u>	HT	<i>P05</i>	YR	EXP. @				HOOL/TEAM)
Sophomores (4)	33	Jordan Arroyo	6-7	F	Jr.					itage Acad.)
4 Emmanuel KuacG	5	Rod Brown	6-8	F	R-Jr.	TR Me	mphis, T	enn. (Pearl	River CC/W	/ichita State)
11 Jeremiah Francis IIIPG	11	Jeremiah Francis III	6-1	PG	So.	TR	(	Columbus,	Ohio (Nor	th Carolina)
14 Logan Padgett F	12	Daniel Headdings	6-2	G	R-Fr.	HS		Wasil	la, Alaska (	(Wasilla HS)
30 Kurt WegscheiderG	13	Javonté Johnson	6-6	G	Fr.	HS Cold	rado Sp	rings, Colo	. (Cheyeni	ne Mtn. HS)
Freshmen (5)	4	Emmanuel Kuac	6-7	G	So.	1L Cal	gary, Alb	erta, Cana	da (Kearns	s HS (Utah))
0 Isaiah MarinG	10	Makuach Maluach	6-7	G/F	Sr.	3L	Sydne	y, Australia	(Newingt	on College)
1 Bayron Matos F	22	Valdir Manuel	6-10	) F	Jr.	TR	L	uanda, Ang	gola (Harcı	um College)
12 Daniel Headdings	0	Isaiah Marin	6-5	G	Fr.	HS	Phoe	nix, Ariz (C	ollege Pre	p Academy)
13 Javonté Johnson	1	Bayron Matos	6-9	F	R-Fr.	HS San				hts C. Acad.)
23 Elby Medilla	3	Keith McGee	6-3	PG	R-Sr.	2L				ins College)
HOME STATE/COUNTRY	23	Eloy Medina	6-3	G	Fr.	HS	Alb	uquerque,	N.M. (Wes	st Mesa HS)
Alabama (1)	35	Assane Ndiaye	7-1	F	Jr.	TR				ore College)
14 Logan Padgett F	14	Logan Padgett	6-7	F	So.	TR				. (Samford)
Alaska (1)	20	Clay Patterson	6-1	G	R-Jr.	2L		Rio Rand	cho, N.M.	(Fort Lewis)
12 Daniel HeaddingsG	2	Saquan Singleton	6-6	G	Jr.	TR		Bro	nx, N.Y. (Hu	tchinson CC)
Arizona (1)	30	Kurt Wegscheider	6-4	G	So.	1L Ban	gui, Centra	al African Rep	ublic (NBA Ad	cademy Africa)
0 Isaiah MarinG		· ·						·	•	
Colorado (1)										
13 Javonté JohnsonG										
New Mexico (3)			- 41							
20 Clay PattersonG	=	STARTERS RETURNIN			CD C	D	Dala		FC0/	ETO/
23 Eloy Medina		<b>No. Name</b> LO Makuach Malua		os. /F	<b>GP-G</b> 9		<b>Reb.</b> 4.0	<b>Ast.</b> 1.2	<b>FG%</b> 48.0%	<b>FT%</b> 72.6%
33 Jordan Arroyo F		iviakuacii ivialua	cii d	<i>/</i> I	33-33	9.0	4.0	1.2	40.070	72.076
New York (2) 2 Saguan Singleton		DTHER LETTERWINNE	RS R	ETURNI	NG (5)					
3 Keith McGee		No. Name		os.	GP-G		Reb.	Ast.	FG%	FT%
Ohio (1)	3		G		31-2	5.9	1.6	0.8	47.3	60.0
11 Jeremiah Francis IIIPG	4	Emmanuel Kuac Clay Patterson	G G		19-0 9-0	1.5 0.7	1.3 0.3	0.5 0.3	52.2 00.0	16.7 100.0
Tennessee (1)		30 Kurt Wegscheide			17-2	1.9	1.3	0.3	56.0	57.1
5 Rod Brown F		33 Jordan Arroyo	F		14-1	1.0	1.2	0.1	41.7	66.7
Angola (1)	_	STARTERS LOST (4)			60.6		n. l.		F00/	ET0/
22 Valdir Manuel F	(	No. Name  Zane Martin	G	os.	<b>GP-G</b> : 33-18		<b>Reb.</b> 2.9	<b>Ast.</b> 3.1	<b>FG%</b> 41.5	<b>FT%</b> 70.5
Australia (1)	3				33-20		4.5	0.7	54.5	69.8
10 Makuach MaluachG/F				/F	28-28		5.3	1.3	41.4	71.4
Canada (1)	Ţ	JaQuan Lyle	G		29-28	14.9	4.2	4.6	43.0	74.6
4 Emmanuel KuacG		NTUCD I CTTCDIIINNC	DC I	DET (A)	ncilla	romene	(11)			
Central African Republic (1)		<b>DTHER LETTERWINNE</b> No. Name		<i>131 (4)</i> 0s.	No. 1	COMERS		Pos.	Ехр.	
30 Kurt Wegscheider	4		G			saiah Mari	'n	G G	HS	
Dominican Republic (1)  1 Bayron Matos F		L1 JJ Caldwell	G			Bayron Ma		F	HS	
1 Bayron Matos F Senegal (1)	1	L4 Vante Hendrix	G		2 9	Saquan Sin	gleton	G	TR	
35 Assane Ndiaye F	-	L5 Carlton Bragg	F			Rod Brown		F	TR	
55 / Estatic Nataye						eremiah F Daniel Hea		PG G	TR HS	
						avonté Jol		G	HS	
						ogan Padg		F	TR	
						/aldir Man			TR	
						Eloy Medir		G	HS	
					35 A	Assane Ndi	aye	F	TR	



# Paul Weir

21st Head Coach in UNM Program History Career Record: 86-68

#### **NOTEWORTHY:**

- Named the 21st head coach in program history on April 11, 2017
- First basketball coach to serve as head coach for both New Mexico DI Institutions
- Led 2017-18 Lobos to third in the MW after the team was picked ninth
- Led NMSU to WAC Tournament Championship and NCAA Appearance
- Married to Alma Weir and has two sons, Theodore and Noah

#### Coaching experience

## Head Coach:

New Mexico (2017-present) (58-62)

New Mexico State (2016-17) (28-6)

**Associate Head Coach:** 

New Mexico State (2007-16)

#### **Director of Basketball Operations:**

University of Iowa (2005-07)

**Assistant Coach:** 

Northwestern State (La.) (2004-05)

#### ALMA MATER

York (2004)

#### More notes on coach weir

- Weir's 28-6 record as a first-year head coach in 2016-17 at NMSU tied for the 10th-most wins by a Division I head coach in NCAA history
- His 28 wins in 2016-17 were the most in Division I for first-year head coaches
- Among those 28 wins was an NMSU school record 20-game win streak that was at the time the longest in the nation
- Has three master's degrees in health and human performance, sports psychology and business administration. Recently completed his doctorate
- Played at York University and became starting pointguard for the Lions as a freshman
- Weir arrived at NM State in 2007 after two seasons as the director of basketball operations at Iowa, where he served under former Lobo head coach Steve Alford

## WHAT THEY ARE SAYING ABOUT PAUL WEIR

"New Mexico got a guy in Paul Weir that has paid his dues, and immediately showed he can get things done as the head coach. This hire makes sense because Weir knows the landscape and the expectations at UNM. He's a guy who can coach, recruit and connect with players. That's rare these days." - Jeff Goodman, ESPN

"Paul Weir handled the transition from assistant coach to head coach about as smoothly as it can be handled -- winning 28 games in his first year after being promoted at New Mexico State. It was similar to what Brad Stevens did immediately after being promoted at Butler. So the Lobos have hired an accomplished coach with a great reputation." - Gary Parrish, CBS Sports

## 2020-21 SEASON STATISTICS

Overall record: 6-15 Conf: 2-15 Home: 0-0 Away: 3-8 Neutral: 3-7

					Total		3-Poin	-Point F-Throw		Rebounds												
##	Player	gp-gs	min	avg	fg-fga	fg%	3fg-fga 3	3fg%	ft-fta	ft%	off	def	tot	avg	pf	dq	а	to	blk	stl	pts	avg
10	MALUACH, Makua	21-21	6423	0.6	126-279	.45	23-77	.29	58-84	.69	28	102	130	6.2	53	0	40	54	10	19	333	15.9
02	SINGLETON, Saq	21-21	537 2	5.6	56-136	.41	2-12	.16	56-105	.53	32	67	99	4.7	49	2	74	49	15	20	170	8.1
22	MANUEL, Valdir	20-6	4032	0.2	73-163	.44	6-28	.21	6-13	.46	29	51	80	4.0	30	0	15	25	28	5	158	7.9
05	BROWN, Rod	20-14	468 2	3.4	56-117	.47	0-1	.00	36-57	.63	41	54	95	4.8	43	1	21	36	7	10	148	7.4
01	MATOS, Bayron	20-15	377 1	8.9	50-95	.52	0-0	.00	20-51	.39	42	39	81	4.1	36	0	6	21	11	4	120	6.0
03	MCGEE, Keith	8-0	120 1	5.0	18-42	.42	11-29	.37	0-0	.00	5	12	17	2.1	8	0	5	9	1	2	47	5.9
11	FRANCIS III, Jere	20-10	442 2	2.1	40-132	.30	10-55	.18	25-34	.73	7	33	40	2.0	21	0	41	36	0	13	115	5.8
04	KUAC, Emmanuel	20-5	329 1	6.5	25-80	.31	14-52	.26	6-10	.60	16	51	67	3.4	41	0	9	21	8	12	70	3.5
00	MARIN, Isaiah	18-7	265 1	4.7	21-62	.33	12-33	.36	5-9	.55	6	32	38	2.1	39	2	26	22	0	8	59	3.3
13	JOHNSON, Javont	21-2	246 1	1.7	18-63	.28	5-31	.16	13-19	.68	11	18	29	1.4	21	0	7	4	2	7	54	2.6
30	WEGSCHEIDER,	19-4	238 1	2.5	18-37	.48	3-10	.30	8-11	.72	20	29	49	2.6	20	0	7	12	1	13	47	2.5
14	PADGETT, Logan	7-0	47	6.7	6-14	.42	2-6	.33	1-1	1.000	4	6	10	1.4	3	0	3	2	1	2	15	2.1
23	MEDINA, Eloy	4-0	14	3.5	2-6	.33	2-6	.33	0-0	.00	0	1	1	0.3	0	0	0	0	0	0	6	1.5
12	HEADDINGS, Dan	5-0	20	4.0	2-3	.66	1-2	.50	1-1	1.000	0	1	1	0.2	4	0	3	0	1	0	6	1.2
21	DORSEY, Nolan	8-0	65	8.1	3-10	.30	1-5	.20	0-0	.00	1	4	5	0.6	1	0	2	4	0	2	7	0.9
20	PATTERSON, Cla	8-0	33	4.1	1-8	.12	1-7	.14	1-2	.50	0	3	3	0.4	3	0	3	1	0	1	4	0.5
33	ARROYO, Jordan	2-0	4	2.0	0-0	.00	0-0	.00	0-0	.00	1	0	1	0.5	0	0	0	0	0	0	0	0.0
	Team										40	30	70					15				
	Total	21	4250		515-124	.41	93-354	.26	236-397	.59	283	533	816	38.9	372	5	262	311	851	118	135	64.7
	Opponents	21	4250		530-120	.43	173-510	.33	260-380	.68	209	526	735	35.0	375	-	304	275	621	168	149	71.1

TEAM STATISTICS	NM	OPP
SCORING	1359	1493
Points per game	64.7	71.1
Scoring margin	-6.4	-
FIELD GOALS-ATT	515-1247	530-1209
Field goal pct	.413	.438
3 POINT FG-ATT	93-354	173-510
3-point FG pct	.263	.339
3-pt FG made per gam	4.4	8.2
FREE THROWS-ATT	236-397	260-380
Free throw pct	.594	.684
F-Throws made per ga	11.2	12.4
REBOUNDS	816	735
Rebounds per game	38.9	35.0
Rebounding margin	+3.9	-
ASSISTS	262	304
Assists per game	12.5	14.5
TURNOVERS	311	275
Turnovers per game	14.8	13.1
Turnover margin	-1.7	-
Assist/turnover ratio	8.0	1.1
STEALS	118	168
Steals per game	5.6	8.0
BLOCKS	85	62
Blocks per game	4.0	3.0
ATTENDANCE	0	971
Home games-Avg/Gam	0-0	11-88
Neutral site-Avg/Game	-	10-0

Score by Periods	1st	2nd	ОТ	Totals
New Mexico	602	745	12	1359
Opponents	692	778	23	1493

	Date	Opponent		Score	Att.
	12/13/20	at Rice	W	72-61	0
	12/15/20	vs Our Lady of the Lake	W	104-65	0
	12/17/20	vs LeTourneau	W	90-58	0
*	12/21/20	at Boise St.	L	53-77	0
*	12/23/20	at Boise St.	L	52-89	0
*	12/31/20	vs Nevada	L	54-68	0
*	01/02/21	vs Nevada	L	74-84	0
*	01/06/21	vs Utah State	L	45-77	0
*	01/08/21	vs Utah State	L	46-82	0
	01/13/21	at Dixie St.	W	72-63	771
*	01/16/21	at UNLV	L	54-77	0
*	01/18/21	at UNLV	L	46-53	0
*	01/21/21	vs San José State	W	67-51	0
*	01/23/21	vs San José State	L	71-83	0
*	01/28/21	at Fresno State	Lot	62-64	0
*	01/30/21	at Fresno State	L	55-65	0
*	02/17/21	vs Wyoming	Lot	74-83	0
*	02/19/21	vs Wyoming	L	67-79	0
*	02/22/21	at Air Force	W	73-65	100
*	02/24/21	at Air Force	L	55-62	100
*	03/03/21	at Colorado State	L	73-87	0

<sup>\* -</sup> MW game

## 2020-21 MOUNTAIN WEST STATISTICS

Overall record: 2-15 Conf: 2-15 Home: 0-0 Away: 1-8 Neutral: 1-7

					Total		3-Point		F-Throw		Rebounds											
##	Player	gp-gs	min	avg	fg-fga	fg%	3fg-fga 3	3fg%	ft-fta	ft%	off	def	tot	avg	pf	dq	а	to	blk	stl	pts	avg
10	MALUACH, Makua	17-17	5383	31.6	101-235	.43	19-71	.26	45-64	.70	16	78	94	5.5	46	0	34	49	6	16	266	15.6
22	MANUEL, Valdir	16-5	3342	20.9	56-127	.44	5-23	.21	5-11	.45	19	37	56	3.5	24	0	11	19	22	4	122	7.6
03	MCGEE, Keith	5-0	77 <i>′</i>	15.4	14-28	.50	10-21	.47	0-0	.00	2	6	8	1.6	5	0	2	3	0	2	38	7.6
02	SINGLETON, Saq	17-17	4362	25.6	42-111	.37	2-11	.18	43-84	.51	22	48	70	4.1	41	2	60	44	10	19	129	7.6
05	BROWN, Rod	16-11	3742	23.4	35-85	.41	0-1	.00	30-49	.61	27	37	64	4.0	38	1	16	32	3	10	100	6.3
11	FRANCIS III, Jere	16-6	3602	22.5	35-100	.35	9-38	.23	20-27	.74	6	23	29	1.8	17	0	33	30	0	8	99	6.2
01	MATOS, Bayron	16-13	299	18.7	32-61	.52	0-0	.00	16-42	.38	29	30	59	3.7	32	0	2	12	6	3	80	5.0
23	MEDINA, Eloy	2-0	9	4.5	2-4	.50	2-4	.50	0-0	.00	0	0	0	0.0	0	0	0	0	0	0	6	3.0
04	KUAC,Emmanuel	17-3	275	16.2	16-62	.25	10-43	.23	5-8	.62	12	39	51	3.0	36	0	6	17	6	10	47	2.8
00	MARIN, Isaiah	15-7	234	15.6	14-53	.26	8-28	.28	2-5	.40	5	26	31	2.1	32	1	24	19	0	8	38	2.5
30	WEGSCHEIDER,	16-4	203	12.7	15-29	.51	3-9	.33	6-8	.75	17	24	41	2.6	18	0	6	9	1	8	39	2.4
13	JOHNSON, Javont	17-2	197 °	11.6	12-50	.24	4-26	.15	10-13	.76	9	13	22	1.3	19	0	4	4	2	4	38	2.2
14	PADGETT, Logan	5-0	34	6.8	3-9	.33	1-5	.20	1-1	1.000	2	5	7	1.4	3	0	2	2	1	1	8	1.6
21	DORSEY, Nolan	5-0	44	8.8	3-7	.42	1-4	.25	0-0	.00	1	1	2	0.4	1	0	1	3	0	2	7	1.4
12	${\sf HEADDINGS},  {\sf Dan}$	3-0	15	5.0	1-2	.50	1-2	.50	0-0	.00	0	0	0	0.0	3	0	2	0	1	0	3	1.0
20	PATTERSON, Cla	5-0	17	3.4	0-4	.00	0-4	.00	1-2	.50	0	1	1	0.2	0	0	1	0	0	1	1	0.2
33	ARROYO, Jordan	2-0	4	2.0	0-0	.00	0-0	.00	0-0	.00	1	0	1	0.5	0	0	0	0	0	0	0	0.0
	Team										33	21	54					14				
	Total	17	3450		381-967	.39	75-290	.25	184-314	.58	201	389	590	34.7	315	4	204	257	58	96	102	60.1
	Opponents	17	3450		444-946	.46	131-379	.342	227-329	.69	167	446	613	36.1	302	-	254	227	52	141	124	73.3

NM	OPP
1021	1246
60.1	73.3
-13.2	-
381-967	444-946
.394	.469
75-290	131-379
.259	.346
4.4	7.7
184-314	227-329
.586	.690
10.8	13.4
590	613
34.7	36.1
-1.4	-
204	254
12.0	14.9
257	227
15.1	13.4
-1.8	-
0.8	1.1
96	141
5.6	8.3
58	52
3.4	3.1
0	200
0-0	9-22
-	8-0
	1021 60.1 -13.2 381-967 .394 75-290 .259 4.4 184-314 .586 10.8 590 34.7 -1.4 204 12.0 257 15.1 -1.8 0.8 96 5.6 58 3.4

Score by Periods	1st	2nd	ОТ	Totals
New Mexico	452	557	12	1021
Opponents	585	638	23	1246

	D 1			-	A
_	Date	Opponent		Score	Att.
*	12/21/20	at Boise St.	L	53-77	0
*	12/23/20	at Boise St.	L	52-89	0
*	12/31/20	vs Nevada	L	54-68	0
*	01/02/21	vs Nevada	L	74-84	0
*	01/06/21	vs Utah State	L	45-77	0
*	01/08/21	vs Utah State	L	46-82	0
*	01/16/21	at UNLV	L	54-77	0
*	01/18/21	at UNLV	L	46-53	0
*	01/21/21	vs San José State	W	67-51	0
*	01/23/21	vs San José State	L	71-83	0
*	01/28/21	at Fresno State	Lot	62-64	0
*	01/30/21	at Fresno State	L	55-65	0
*	02/17/21	vs Wyoming	Lot	74-83	0
*	02/19/21	vs Wyoming	L	67-79	0
*	02/22/21	at Air Force	W	73-65	100
*	02/24/21	at Air Force	L	55-62	100
*	03/03/21	at Colorado State	L	73-87	0

<sup>\* -</sup> MW game

## 2020-21 Extended Season Statistics - All Games

RECORD:	0	VERA	LL		HOME			AWA	λY			NEU	JTRA	۱L										
ALL GAMES		6-15			0-0			3-8	3			- ;	3-7		_									
CONFERENCE		2-15			0-0			1-8	3				1-7											
NON-CONFERENCE		4-0			0-0			2-0	)			2	2-0											
			Total		3-Poin	t	F-Thro	) W		Rebo	unds													
## Player gp-gs	min	avg	fg-fga	fg%	3fg-fga	3fg%	ft-fta	ft%	off	def	tot	avg	pf	dq	а	a/g	to	to/g	a/to	blk	blk/g	stl stl/g	pts	avg
10 MALUACH, Makuach 21-21	642	30.6	126-279	.45	23-77	.29	58-84	.69	28	102	130	6.2	53	0	40	1.90	54	2.57	0.74	10	0.48	19 0.90	333	15.9
02 SINGLETON, Saqua 21-21	537	25.6	56-136	.41	2-12	.16	56-105	.53	32	67	99	4.7	49	2	74	3.52	49	2.33	1.51	15	0.71	20 0.95	170	8.1
22 MANUEL, Valdir 20-6	403	20.2	73-163	.44	6-28	.21	6-13	.46	29	51	80	4.0	30	0	15	0.75	25	1.25	0.60	28	1.40	5 0.25	158	7.9
05 BROWN, Rod 20-14	468	23.4	56-117	.47	0-1	.00	36-57	.63	41	54	95	4.8	43	1	21	1.05	36	1.80	0.58	7	0.35	10 0.50	148	7.4
01 MATOS, Bayron 20-15	377	18.9	50-95	.52	0-0	.00	20-51	.39	42	39	81	4.1	36	0	6	0.30	21	1.05	0.29	11	0.55	4 0.20	120	6.0
03 MCGEE, Keith 8-0	120	15.0	18-42	.42	11-29	.37	0-0	.00	5	12	17	2.1	8	0	5	0.63	9	1.13	0.56	1	0.13	20.25	47	5.9
11 FRANCIS III, Jeremia 20-10	442	22.1	40-132	.30	10-55	.18	25-34	.73	7	33	40	2.0	21	0	41	2.05	36	1.80	1.14	0	0.00	13 0.65	115	5.8
04 KUAC, Emmanuel 20-5	329	16.5	25-80	.31	14-52	.26	6-10	.60	16	51	67	3.4	41	0	9	0.45	21	1.05	0.43	8	0.40	12 0.60	70	3.5
00 MARIN, Isaiah 18-7	265	14.7	21-62	.33	12-33	.36	5-9	.55	6	32	38	2.1	39	2	26	1.44	22	1.22	1.18	0	0.00	8 0.44	59	3.3
13 JOHNSON, Javonte 21-2	246	11.7	18-63	.28	5-31	.16	13-19	.68	11	18	29	1.4	21	0	7	0.33	4	0.19	1.75	2	0.10	7 0.33	54	2.6
30 WEGSCHEIDER, Ku 19-4	238	12.5	18-37	.48	3-10	.30	8-11	.72	20	29	49	2.6	20	0	7	0.37	12	0.63	0.58	1	0.05	13 0.68	47	2.5
14 PADGETT, Logan 7-0	47	6.7	6-14	.42	2-6	.33	1-1	1.000	4	6	10	1.4	3	0	3	0.43	2	0.29	1.50	1	0.14	20.29	15	2.1
23 MEDINA, Eloy 4-0	14	3.5	2-6	.33	2-6	.33	0-0	.00	0	1	1	0.3	0	0	0	0.00	0	0.00	0.00	0	0.00	00.00	6	1.5
12 HEADDINGS, Daniel 5-0	20	4.0	2-3	.66	1-2	.50	1-1	1.000	0	1	1	0.2	4	0	3	0.60	0	0.00	99.00	1	0.20	0 0.00	6	1.2
21 DORSEY, Nolan 8-0	65	8.1	3-10	.30	1-5	.20	0-0	.00	1	4	5	0.6	1	0	2	0.25	4	0.50	0.50	0	0.00	20.25	7	0.9
20 PATTERSON, Clay 8-0	33	4.1	1-8	.12	1-7	.14	1-2	.50	0	3	3	0.4	3	0	3	0.38	1	0.13	3.00	0	0.00	10.13	4	0.5
33 ARROYO, Jordan 2-0	4	2.0	0-0	.00	0-0	.00	0-0	.00	1	0	1	0.5	0	0	0	0.00	0	0.00	0.00	0	0.00	0 0.00	0	0.0
Total 21	4250	5	15-1247	.41	93-354	.26	236-397	.59	283	533	816	38.9	372	5	262	12.48	311	14.81	0.84	85	4.05	118 5.62	135	64.7
Opponents 21	4250	5	30-1209	.43	173-510	.33	260-380	.68	209	526	735	35.0	375	-	304	14.48	275	13.10	1.11	62	2.95	168 8.00	149	71.1

#### 2020-21 Season Metrics

##	Player	Min	AST%	EFG%	TS%	Usg%	DRB%	ORB%	TRB%
33	ARROYO, Jordan	4	0.0	.000	.000	0.0	0.0	26.3	13.7
05	BROWN, Rod	468	9.2	.479	.521	18.7	13.2	9.2	11.1
21	DORSEY, Nolan	65	5.5	.350	.350	10.6	7.0	1.6	4.2
11	FRANCIS III,Jeremiah	442	18.0	.341	.391	20.3	8.6	1.7	5.0
12	HEADDINGS, Daniel	20	29.7	.833	.872	8.4	5.7	0.0	2.7
13	JOHNSON, Javonte	246	5.3	.325	.378	15.0	8.4	4.7	6.5
04	KUAC, Emmanuel	329	5.2	.400	.415	15.7	17.8	5.1	11.2
10	MALUACH, Makuach	642	15.2	.493	.527	28.3	18.2	4.6	11.1
22	MANUEL, Valdir	403	8.8	.466	.468	23.6	14.5	7.6	10.9
00	MARIN, Isaiah	265	18.6	.435	.447	16.3	13.8	2.4	7.9
01	MATOS, Bayron	377	3.4	.526	.511	18.0	11.9	11.7	11.8
03	MCGEE, Keith	120	9.1	.560	.560	20.8	11.5	4.4	7.8
23	MEDINA, Eloy	14	0.0	.500	.500	21.0	8.2	0.0	3.9
14	PADGETT, Logan	47	13.3	.500	.519	17.2	14.6	8.9	11.7
20	PATTERSON, Clay	33	15.8	.188	.225	14.7	10.4	0.0	5.0
02	SINGLETON, Saquan	537	27.5	.419	.467	21.1	14.3	6.3	10.1
30	WEGSCHEIDER, Kurt	238	5.5	.527	.562	11.1	14.0	8.8	11.3

Estimated possessions: 1466.2 Team offensive rating (ORtg): 92.7 Team defensive rating (DRtg): 101.8

AST% - An estimate of the pct of teammate field goals assisted while on the floor

EFG% - Effective FG% (adjusts to include additional points from 3FGs)

TS% - True Shooting% (takes into account field goals, 3-point field goals, and free throws

 $\operatorname{\mathsf{Usg}} \%$  - An estimate of the pct of team plays used while on the floor

DRB% - An estimate of the pct of available defensive rebounds grabbed while on the floor

## 2020-21 SEASON STATISTICS

## 2020-21 UNM Team Game-by-Game

				Total	Ĭ	3-Point	ers	Free thr	ows	1	Rebou	ınds							
Opponent	Date	Score		fg-fga	pct	3fg-fga	pct	ft-fta	pct	off	def	tot	avg	pf	а	t/o	blk	stl	pts avg
at Rice	12/13/	72-61	W	29-66	.43	4-17	.23	10-13	.76	19	30	49	49.0		12	15	3	6	72 72.0
vs Our Lady of the Lak	(12/15/	104-65	W	40-67	.59	10-23	.43	14-23	.60	14	34	48	48.5	12	21	14	9	10	104 88.0
vs LeTourneau	12/17/	90-58	W	38-83	.45	2-12	.16	12-24	.50	32	47	79	58.7	10	16	15	4	5	90 88.7
at Boise St.	12/21/	53-77	L	19-56	.33	5-15	.33	10-19	.52	11	18	29	51.2	18	8	13	1	3	53 79.8
at Boise St.	12/23/	52-89	L	18-54	.33	1-9	.11	15-21	.71	10	16	26	46.2	13	3	18	2	4	52 74.2
vs Nevada	12/31/	54-68	L	18-58	.31	3-14	.21	15-35	.42	18	27	45	46.0	23	13	16	3	6	54 70.8
vs Nevada	01/02/	74-84	L	23-51	.45	9-23	.39	19-29	.65	11	17	28	43.4	23	16	8	0	4	74 71.3
vs Utah State	01/06/	45-77	L	15-56	.26	5-21	.23	10-14	.71	9	20	29	41.6	17	5	18	5	7	45 68.0
vs Utah State	01/08/	46-82	L	19-61	.31	5-21	.23	3-4	.75	6	16	22	39.4	17	8	14	4	6	46 65.6
at Dixie St.	01/13/	72-63	W	27-64	.42	2-12	.16	16-23	.69	17	33	50	40.5	19	9	10	11	1	72 66.2
at UNLV	01/16/	54-77	L	17-51	.33	3-18	.16	17-23	.73	11	20	31	39.6	18	13	14	1	4	54 65.1
at UNLV	01/18/	46-53	L	17-49	.34	6-21	.28	6-12	.50	10	26	36	39.3	19	10	20	3	9	46 63.5
vs San José State	01/21/	67-51	W	27-63	.42	3-17	.17	10-13	.76	12	27	39	39.3	14	12	9	3	10	67 63.8
vs San José State	01/23/	71-83	L	31-62	.50	5-17	.29	4-9	.44	14	25	39	39.3	22	26	15	6	3	71 64.3
at Fresno State	01/28/	62-64	Lot	25-61	.41	1-9	.11	11-19	.57	14	29	43	39.5	20	4	18	5	6	62 64.1
at Fresno State	01/30/	55-65	L	23-65	.35	5-23	.21	4-9	.44	19	21	40	39.6	18	8	16	2	7	55 63.6
vs Wyoming	02/17/	74-83	Lot	27-57	.47	7-19	.36	13-28	.46	11	33	44	39.8	24	15	14	3	4	74 64.2
vs Wyoming	02/19/	67-79	L	26-58	.44	3-9	.33	12-22	.54	11	21	32	39.4	21	11	17	6	9	67 64.3
at Air Force	02/22/	73-65	W	30-51	.58	2-9	.22	11-16	.68	10	27	37	39.3	12	22	18	2	7	73 64.8
at Air Force	02/24/	55-62	L	20-50	.40	5-20	.25	10-18	.55	12	28	40	39.3	20	10	21	3	4	55 64.3
at Colorado State	03/03/	73-87	L	26-64	.40	7-25	.28	14-23	.60	12	18	30	38.9	16	20	8	9	3	73 64.7
New Mexico		1359		515-1247	.413	93-354	.263	236-397	.594	283	533	816	38.9	372	262	311	85	118	1359 64.7
Opponents		1493		530-1209	.438	173-510	.339	260-380	.684	209	526	735	35.0	375	304	275	62	168	1493 71.1

Games played: 21 Points/game: 64.7 FG Pct: 41.3 3FG Pct: 26.3 FT Pct: 59.4 Rebounds/game: 38.9 Assists/game: 12.5 Turnovers/game: 14.8 Assist/turnover ratio: 0.8 Steals/game: 5.6 Blocks/game: 4.0

## 2020-21 Opponent Game-by-Game

				Total		3-Point	ers	Free thr	OWS	1	Rebou	ınds						
Opponent	Date	Score		fg-fga	pct	3fg-fga	pct	ft-fta	pct	off	def	tot avg	pf	а	t/o	blk	stl	pts avg
at Rice	12/13/	72-61	W	19-56	.33	13-35	.37	10-16	.62	10	20	30 30.0	15	11	15	0	5	61 61.0
vs Our Lady of the Lal	k 12/15/	104-65	W	23-62	.37	10-28	.35	9-11	.81	6	15	21 25.5	19	13	18	4	7	65 63.0
vs LeTourneau	12/17/	90-58	W	22-79	.27	11-44	.25	3-5	.60	11	21	32 27.7	19	10	8	5	9	58 61.3
at Boise St.	12/21/	53-77	L	30-52	.57	5-15	.33	12-20	.60	8	27	35 29.5	20	19	12	5	10	77 65.2
at Boise St.	12/23/	52-89	L	36-60	.60	11-22	.50	6-9	.66	8	28	36 30.8	20	23	13	4	8	89 70.0
vs Nevada	12/31/	54-68	L	20-52	.38	4-18	.22	24-31	.77	10	32	42 32.7	28	5	15	4	7	68 69.7
vs Nevada	01/02/	74-84	L	25-51	.49	13-25	.52	21-25	.84	8	21	29 32.1	26	17	9	1	5	84 71.7
vs Utah State	01/06/	45-77	L	28-57	.49	4-16	.25	17-21	.81	11	30	41 33.2	12	16	15	10	7	77 72.4
vs Utah State	01/08/	46-82	L	32-63	.50	7-16	.43	11-17	.64	18	35	53 35.4	8	20	17	5	6	82 73.4
at Dixie St.	01/13/	72-63	W	22-66	.33	8-24	.33	11-19	.57	15	24	39 35.8	20	16	7	1	6	63 72.4
at UNLV	01/16/	54-77	L	29-57	.50	10-27	.37	9-12	.75	10	26	36 35.8	18	18	12	2	8	77 72.8
at UNLV	01/18/	46-53	L	18-49	.36	6-20	.30	11-16	.68	9	27	36 35.8	18	8	15	3	8	53 71.2
vs San José State	01/21/	67-51	W	20-50	.40	3-20	.15	8-15	.53	6	27	33 35.6	14	5	15	1	6	51 69.6
vs San José State	01/23/	71-83	L	31-58	.53	10-23	.43	11-23	.47	9	20	29 35.1	15	14	7	0	10	83 70.6
at Fresno State	01/28/	62-64	Lot	21-59	.35	10-30	.33	12-22	.54	13	28	41 35.5	21	14	17	0	11	64 70.1
at Fresno State	01/30/	55-65	L	20-43	.46	7-24	.29	18-24	.75	5	25	30 35.2	13	14	16	3	9	65 69.8
vs Wyoming	02/17/	74-83	Lot	27-67	.40	13-35	.37	16-25	.64	13	27	40 35.5	21	14	10	1	10	83 70.6
vs Wyoming	02/19/	67-79	L	27-56	.48	9-26	.34	16-21	.76	10	25	35 35.4	18	12	17	2	10	79 71.1
at Air Force	02/22/	73-65	W	23-54	.42	6-24	.25	13-19	.68	9	13	22 34.7	16	14	12	2	12	65 70.7
at Air Force	02/24/	55-62	L	22-52	.42	4-13	.30	14-20	.70	6	24	30 34.5	16	14	12	5	10	62 70.3
at Colorado State	03/03/	73-87	L	35-66	.53	9-25	.36	8-9	.88	14	31	45 35.0	18	27	13	4	4	87 71.1
Opponents		1493		530-1209	.438	173-510	.339	260-380	.684	209	526	735 35.0	375	304	275	62	168	1493 71.1
New Mexico		1359		515-1247	.413	93-354	.263	236-397	.594	283	533	816 38.9	372	262	311	85	118	1359 64.7

Games played: 21 Points/game: 71.1 FG Pct: 43.8 3FG Pct: 33.9 FT Pct: 68.4 Rebounds/game: 35.0 Assists/game: 14.5 Turnovers/game: 13.1 Assist/turnover ratio: 1.1 Steals/game: 8.0 Blocks/game: 3.0

## 2020-21 SEASON STATISTICS

# 2020-21 Game-by-Game Highs

Opponent	Date	Score	Points	Rebounds	Assists	Steals	Blocked shots
at Rice	12/13/2	72-61	23-MALUACH, M	12-MALUACH, M	4-SINGLETON, S	3-FRANCIS III,Je	1-SINGLETON, S MCGEE, Keith MATOS, Bayron
vs Our Lady of the Lak	12/15/2	104-6	17-MALUACH, M	10-SINGLETON,	4-SINGLETON, S FRANCIS III, Jer	3-MALUACH, Ma	
vs LeTourneau	12/17/2	90-58	16-MATOS, Bayro	12-MALUACH, M	3-MALUACH, Ma	3-WEGSCHEIDE	1-MANUEL, Valdi MALUACH, Mak BROWN, Rod MATOS, Bayron
at Boise St.	12/21/2	53-77	13-MALUACH, M	4-KUAC, Emman SINGLETON, S	3-SINGLETON, S	1-MCGEE, Keith WEGSCHEIDE KUAC, Emmanu	1-MANUEL, Valdi
at Boise St.	12/23/2	52-89	8-SINGLETON, S MALUACH, Mak BROWN, Rod		1-BROWN, Rod MARIN, Isaiah WEGSCHEIDE	2-MALUACH, Ma SINGLETON, S	1-MALUACH, Ma KUAC, Emmanu
vs Nevada	12/31/2	54-68	15-MALUACH, M	11-BROWN, Rod	4-BROWN, Rod SINGLETON, S	3-SINGLETON, S	1-SINGLETON, S KUAC, Emmanu BROWN, Rod
vs Nevada	01/02/2	74-84	14-MCGEE, Keith	6-MALUACH, Ma	5-MALUACH, Ma	1-FRANCIS III, Je SINGLETON, S MALUACH, Mak MCGEE, Keith	None
vs Utah State	01/06/2	45-77	10-MCGEE, Keith	5-MALUACH, Ma	2-FRANCIS III,Je	2-BROWN, Rod MALUACH, Mak	3-MANUEL, Valdi
vs Utah State at Dixie St.			13-MALUACH, M 17-SINGLETON,		3-FRANCIS III,Je 4-SINGLETON, S		
at UNLV	01/16/2	54-77	13-MALUACH, M	7-MATOS, Bayro	4-FRANCIS III,Je	1-DORSEY, Nola MALUACH, Mak MARIN, Isaiah FRANCIS III,Jer	
at UNLV vs San José State			11-SINGLETON, 25-MALUACH, M		6-SINGLETON, S 5-SINGLETON, S		
vs San José State	01/23/2	71-83	25-MANUEL, Vald	7-MANUEL, Valdi BROWN, Rod	11-SINGLETON,	1-SINGLETON, S MARIN, Isaiah MANUEL, Valdir	4-MANUEL, Valdi
at Fresno State	01/28/2	62-64	24-MALUACH, M	10-SINGLETON,	1-BROWN, Rod SINGLETON, S MALUACH, Mak MANUEL, Valdir	2-MALUACH, Ma	2-MATOS, Bayro
at Fresno State	01/30/2	55-65	11-MALUACH, M	8-WEGSCHEIDE MALUACH, Mak	3-MALUACH, Ma	4-WEGSCHEIDE	1-MANUEL, Valdi SINGLETON, S
vs Wyoming			17-MALUACH, M	12-MALUACH, M	4-SINGLETON, S	MANUEL, Valdir SINGLETON, S MARIN, Isaiah	3-MANUEL, Valdi
vs Wyoming at Air Force			30-MALUACH, M 22-MALUACH, M	7-KUAC, Emman 7-MATOS, Bayro MALUACH, Mak	13-SINGLETON,	2-SINGLETON, S	·
at Air Force at Colorado State			20-MALUACH, M 20-MALUACH, M		3-MALUACH, Ma 5-SINGLETON, S		

#### **MARCH 3, 2021 · NEW MEXICO 73, COLORADO STATE 87 · Fort Collins, Colo.**

Maluach Registers Fourth Straight 20-Point Game; Lobos Fall at CSU

**FORT COLLINS, Colo.** — Behind the fourth straight 20-point game from senior Makuach Maluach, the University of New Mexico men's basketball team fell in style to Colorado State, 87-73, in its last contest of the regular season on Wednesday night. The Lobos racked up the second-most points against a D1 squad this season while four of the 10 Lobos to see the court were walkons.

While Maluach, who moved into 17th in UNM scoring history on the night, went 7-for-16 from the field and 5-for-6 from the free throw line with a triple and eight rebounds, it was the walkons that stole the show. Prior to Wednesday's game, the foursome had combined for just 75 points this season.

Freshman Eloy Medina registered his first collegiate points and debuted his sharp-shooting skills to Lobo fans, going 2-for-3 from beyond the arc, while sophomore Logan Padgett went 3-for-4 from the floor including 1-for-2 from deep. Medina entered the game with six minutes on the season and collected almost nine on the floor Wednesday.

With the loss, the Lobos fall to 6-15, 2-15 MW, while Colorado State improves to 17-4, 14-3 MW.

Colorado State got out to a quick lead on an 11-2 run that caused Lobo head coach Paul Weir to call a timeout.

New Mexico continued battling to make it an eight point game, 18-10 before sophomore Emmanuel Kuac slammed

down the alley-oop, assisted by Maluach, to cause CSU to take its first timeout.

Despite the break in play, the Lobos built on the momentum and went on a 12-2 run to tie the game 20-20.

Colorado State responded with a 21-4 run to reclaim a significant advantage, 41-22, en route to a 47-31 halftime score.

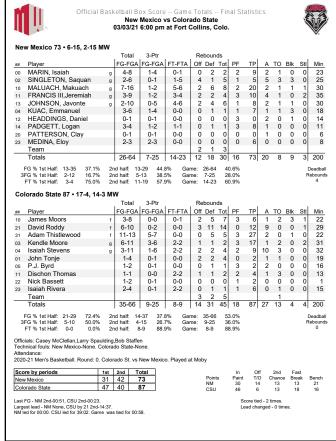
At the break, CSU's Adam Thistlewood had registered 17 of the Rams' 47 points going 7-for-8 from the floor and 3-for-4 from 3-point land.

The Lobos would get no closer than 14 the rest of the way.

Colorado State dominated in the paint and on the boards as the Rams outscored the Lobos 46-30 in the paint and outrebounded 45-30.

New Mexico posted 20 assists for just the fourth time this season and kept the turnovers under 10 with eight, marking just the third time this season the Lobos have kept turnovers under 10. UNM scored 14 points off of CSU's 13 turnovers while CSU was able to get just six.

Wednesday's game marked the final contest of the regular season. The Lobos will await seeding information to determine the date and time of its next contest. The 2021 Mountain West Tournament is scheduled to begin on Wednesday, March 10.



## OPPONENT NUMERICAL ROSTER/STATS

#### FRESNO STATE 2020-21 ROSTER

	JIIV JINIL EVEL	, ei iivə i			
No.	Name	Pos.	Ht.	Cl.	Hometown / Previous School
0	Kyle Harding	G	6-3	So.	Roosevelt, N.Y.
1	Devin Gage	G	6-2	Sr.	Chicago, III.
3	Isaiah Hill	G	6-0	So.	Bakersfield, Calif.
4	Junior Ballard	G	6-3	Jr.	Stockton, Calif. / Modesto Christian School
5	Jordan Campbell	G	6-4	So.	Adelanto, Calif. / Adelanto HS
10	Orlando Robinson	F	7-0	So.	Las Vegas, Nev. / Middlebrooks Academy
11	Christian Gray	F	6-6	R-Sr.	Moreno Valley, Calif. / John W. North HS
13	Deon Stroud	G	6-5	So.	Fresno, Calif. / San Joaquin Memorial HS
20	Alec Hickman	G	6-4	R-Jr.	Riverside, Calif. / Jserra Catholic HS
21	Assane Diouf	С	7-2	So.	Dakar, Senegal
22	Destin Whitaker	G	6-5	Fr.	Romeoville, Ill. / Romeoville HS
23	Leo Colimerio	G/F	6-7	Fr.	Sao Paulo, Brazil / Wasatch Academy (Mount Pleasant, Utah)
25	Anthony Holland	G	6-5	So.	Riverside, Calif. / Notre Dame HS
34	Braxton Meah	С	7-1	Fr.	Fresno, Calif. / San Joaquin Memorial HS / Middlebrooks Academy

#### FRESNO STATE 2020-21 STATISTICS

RECORD:	OVERALL	HOME	AWAY	NEUTRAL
ALL GAMES	11-11	7-5	4-6	0-0
CONFERENCE	9-11	5-5	4-6	0-0
NON-CONFERENCE	2-0	2-0	0-0	0-0

					Total		3-Poir	nt	F-Thro	W		Rebou	ınds									
##	Player	gp-gs	min	avg	fg-fga	fg%	3fg-fga	3fg%	ft-fta	ft%	off	def	tot	avg	pf	dq	а	to	blk	stl	pts	avg
10	ROBINSON, Orlando	22-22	702	31.9	109-245	.445	14-41	.341	88-124	.710	61	137	198	9.0	52	2	47	63	19	21	320	14.5
13	STROUD, Deon	21-14	483	23.0	91-198	.460	19-53	.358	46-75	.613	30	47	77	3.7	56	2	15	46	4	17	247	11.8
03	HILL, Isaiah	22-22	672	30.5	70-173	.405	32-82	.390	49-55	.891	11	58	69	3.1	36	0	73	57	3	27	221	10.0
04	BALLARD, Junior	21-17	515	24.5	44-131	.336	32-102	.314	22-32	.688	8	47	55	2.6	31	0	14	18	3	11	142	6.8
11	GRAY, Christian	16-7	232	14.5	32-55	.582	0-1	.000	29-43	.674	23	31	54	3.4	34	0	6	15	1	1	93	5.8
25	HOLLAND, Anthony	20-19	559	28.0	32-99	.323	21-78	.269	14-18	.778	24	63	87	4.4	51	1	16	14	9	16	99	5.0
05	CAMPBELL, Jordan	21-3	295	14.0	35-83	.422	7-27	.259	19-29	.655	13	36	49	2.3	15	0	9	18	6	10	96	4.6
01	GAGE, Devin	15-3	246	16.4	22-62	.355	5-21	.238	7-13	.538	1	22	23	1.5	22	0	15	22	2	13	56	3.7
20	HICKMAN, Alec	1-0	4	4.0	1-1	1.000	1-1	1.000	0-0	.000	0	0	0	0.0	0	0	0	0	0	0	3	3.0
34	MEAH, Braxton	21-0	210	10.0	24-38	.632	0-0	.000	12-29	.414	26	25	51	2.4	33	1	2	8	11	4	60	2.9
00	HARDING, Kyle	22-2	231	10.5	22-55	.400	8-30	.267	4-13	.308	3	24	27	1.2	22	0	18	27	2	18	56	2.5
22	WHITAKER, Destin	12-0	71	5.9	7-21	.333	6-15	.400	2-2	1.000	1	4	5	0.4	11	0	1	1	0	0	22	1.8
23	COLIMERIO, Leo	17-1	185	10.9	11-22	.500	2-6	.333	3-8	.375	10	9	19	1.1	17	0	9	7	1	6	27	1.6
21	DIOUF, Assane	6-0	21	3.5	1-3	.333	0-0	.000	0-0	.000	0	2	2	0.3	4	0	0	2	1	0	2	0.3
	Team										32	36	68					8				
	Total	0	4426		501-1186	.422	147-457	.322	295-441	.669	243	541	784	0.0	384	6	225	306	62	144	1444	0.0
	Opponents	0	4427		518-1203	.431	156-453	.344	277-374	.741	191	528	719	0.0	405	-	243	284	71	148	1469	0.0

Орропеніз	0 4427	310-1203 .43	31 130-433 .344	211-314	.741 191 320 719 0.0 4	00 - 240 20	4 /1 140	1409 0.0
TEAM STATISTICS	FS	OPP		Date	Opponent		Score	Att.
SCORING	1444	1469	_	11/25/20	WILLIAM JESSUP	W	87-47	0
Points per game	65.6	66.8		12/19/20	FRESNO PACIFIC	W	78-65	0
Scoring margin	-1.1	-	*	12/28/20	at Colorado State	Ĺ	53-75	Ö
FIELD GOALS-ATT	501-1186	518-1203	*	12/30/20	at Colorado State	L	59-81	0
Field goal pct	.422	.431	*	01/02/21	WYOMING	L	74-78	0
3 POINT FG-ATT	147-457	156-453	*	01/04/21	WYOMING	W	81-61	0
3-point FG pct	.322	.344	*	01/08/21	SAN JOSE STATE	W	79-64	0
3-pt FG made per game	6.7	7.1	*	01/10/21	SAN JOSE STATE	W	80-65	0
FREE THROWS-ATT	295-441	277-374	*	01/15/21	at Nevada	L	57-73	50
Free throw pct	.669	.741	*	01/17/21	at Nevada	L	65-79	50
F-Throws made per game	13.4	12.6	*	01/20/21	at Boise St.	L	51-73	0
REBOUNDS	784	719	*	01-28-21	NEW MEXICO	Wot	64-62	0
Rebounds per game	35.6	32.7	*	01/30/21	NEW MEXICO	W	65-55	0
Rebounding margin	+3.0	-	*	02/04/21	UTAH STATE	L	53-69	0
ASSISTS	225	243	*	02/11/21	at Air Force	W	69-63	100
Assists per game	10.2	11.0	*	02/13/21	at Air Force	W	67-64	100
TURNOVERS	306	284	*	02/18/21	SAN DIEGO STATE	L	53-67	0
Turnovers per game	13.9	12.9	*	02/20/21	SAN DIEGO STATE	L	57-75	0
Turnover margin	-1.0		*	02/24/21	at UNLV	W	67-64	50
Assist/turnover ratio	0.7	0.9	*	02/26/21	at UNLV	L	67-68	50
STEALS	144	148	*	03/02/21	at Boise St.	W	67-64	799
Steals per game	6.5	6.7	*	03/06/21	UTAH STATE	L	51-57	0
BLOCKS	62	71						
Blocks per game	2.8	3.2	*	= Conference	ce game			
ATTENDANCE	0	1199						
Home games-Avg/Game	12-0	10-120						
Neutral site-Avg/Game	-	0-0						

 1st
 2nd
 OT
 Totals

 690
 743
 11
 1444

 638
 822
 9
 1469

Score by Periods
Fresno State
Opponents

## 2020-21 OPPONENT MOUNTAIN WEST STATISTICS

RECORD:			ov	ERAL	_L	Н	IOME		Α	WAY			NEU.	TRA	\L	_						
	ALL GA					9-11			5-5			4-6				-0						
	CONFE			_		9-11			5-5			4-6				-0						
	NON-C	ONFE	KENC	E		0-0			0-0			0-0			U	-0						
					Total		3-Poir	nt	F-Thro	)W		Rebou	ınds									
##	Player	gp-gs	min	avg	fg-fga	fg%	3fg-fga	3fg%	ft-fta	ft%	off	def	tot	avg	pf	dq	а	to	blk	stl	pts	avg
10	ROBINSON, Orlando	20-20	654	32.7	98-218	.450	13-40	.325	81-113	.717	56	121	177	8.9	48	2	44	58	18	20	290	14.5
13	STROUD, Deon	19-12	430	22.6	83-182	.456	17-49	.347	41-66	.621	26	44	70	3.7	53	2	12	40	2	15	224	11.8
03	HILL, Isaiah	20-20	625	31.3	60-156	.385	29-77	.377	44-49	.898	11	57	68	3.4	34	0	65	51	2	23	193	9.7
04	BALLARD, Junior	20-16	483	24.2	39-124	.315	30-98	.306	17-27	.630	6	43	49	2.5	28	0	13	17	3	9	125	6.3
11	GRAY, Christian	15-7	220	14.7	30-51	.588	0-1	.000	25-38	.658	21	27	48	3.2	32	0	5	15	1	1	85	5.7
25	HOLLAND, Anthony	18-17	501	27.8	29-86	.337	19-66	.288	14-18	.778	23	48	71	3.9	45	1	16	13	8	13	91	5.1
05	CAMPBELL, Jordan	19-3	268	14.1	31-74	.419	7-26	.269	15-24	.625	12	32	44	2.3	15	0	9	14	5	9	84	4.4
01	GAGE, Devin	13-2	208	16.0	19-53	.358	5-19	.263	5-10	.500	1	15	16	1.2	20	0	10	20	1	11	48	3.7
20	HICKMAN, Alec	1-0	4	4.0	1-1	1.000	1-1	1.000	0-0	.000	0	0	0	0.0	0	0	0	0	0	0	3	3.0
34	MEAH, Braxton	19-0	184	9.7	22-35	.629	0-0	.000	11-22	.500	20	21	41	2.2	30	1	1	8	7	3	55	2.9
00	HARDING, Kyle	20-2	199	10.0	18-48	.375	7-28	.250	1-8	.125	3	16	19	1.0	19	0	16	24	1	14	44	2.2
22	WHITAKER, Destin	11-0	67	6.1	5-18	.278	4-12	.333	2-2	1.000	0	4	4	0.4	9	0	1	1	0	0	16	1.5
23	COLIMERIO, Leo	16-1	172	10.8	8-16	.500	2-4	.500	3-8	.375	7	8	15	0.9	16	0	9	7	1	6	21	1.3
21	DIOUF, Assane	5-0	11	2.2	0-2	.000	0-0	.000	0-0	.000	0	1	1	0.2	2	0	0	1	0	0	0	0.0
	Team										29	35	64					8				
	Total	20	4026		443-1064	.416	134-421	.318	259-385	.673	215	472	687	34.3	351	6	201	277	49	124	1279	64.0
	Opponents	20	4027		478-1074	.445	138-391	.353	263-348	.756	165	478	643	32.2	357	-	223	250	67	130	1357	67.8
						_			_										_			
	AM STATISTICS ORING		1	FS <b>279</b>	OP 135			_	Date 12/28/20		ppone Color		toto						Scor <b>53-7</b>			Att.
	oints per game			54.0	67.				12/20/20		Color						L L		53- <i>1</i> 59-8			0 0
	coring margin			-3.9		-			01/02/21		YOMI		late				L		74-7			0
FIE	ELD ĞOALS-ATT		443-1		478-107				01/04/21		YOMI						W		81-6			0
	eld goal pct			416	.44			*	01/08/21	S	AN JC	SE S	TATE				W		79-6	4		0
	OINT FG-ATT		134-		138-39				01/10/21		AN JC		TATE				W		80-6			0
	point FG pct			318 6.7	.35 6				01/15/21		Neva						L		57-7			50
	pt FG made per game EE THROWS-ATT		259-		263-34				01/17/21 01/20/21		Neva Boise						L		65-7 51-7			50 0
	ree throw pct			673	.75				01/20/21		EW M		<b>1</b>				L Wo		51-7 64-6			0
	Throws made per game			13.0	13				01/30/21		EW M						W		65-5			0
RE	BOUNDS			687	64				02/04/21		TAH S						L		53-6			0
	ebounds per game			34.3	32	.2		*	02/11/21	at	Air Fo	orce					W		69-6	3		100
	ebounding margin			-2.2	00	-			02/13/21		Air Fo			_			W		67-6			100
	SISTS ssists per game			201 10.1	22 11.				02/18/21		AN DI						L		53-6			0
	RNOVERS			277	25				02/20/21 02/24/21		an di : Unl\		SIAII	E			L W		57-7 67-6			0 50
	urnovers per game			13.9	12				02/24/21		UNL						L VV		67-6			50
	urnover margin			-1.3		-			03/02/21		Boise						W		67-6			799
	ssist/turnover ratio			0.7	0.				03/06/21		TAH S						L		51-5			0
	EALS			124	13																	
	teals per game			6.2		.5		* =	Conferer	ice gan	ne											
	OCKS locks per game			49 2.5		67 .4																
	TENDANCE			2.5	119																	
	ome games-Avg/Game		1	0-0	10-12																	
	eutral site-Avg/Game			-	0-																	
Sco	ore by Periods 1	st 2n	d O	Τ Τα	otals																	
		07 66			1279																	
Орј	ponents 60	07 74	1 !	9 ′	1357																	

#### OPPONENT'S LAST TIME OUT

## MARCH 6, 2021 · FRESNO STATE 51, UTAH STATE 57 · Fresno, Calif.

'Dogs edged in defensive dogfight

**FRESNO, Calif.** – The Fresno State men's basketball team lost 57-51 to the Utah State Aggies in a physical dogfight on Saturday night at the Save Mart Center.

Despite the close loss, Fresno State (11-11, 9-11 Mountain West) secured the No. 6 seed for the 2021 Air Force Reserve Mountain West Men's Basketball Championship, which will be played in Las Vegas at the Thomas & Mack Center. Utah State (18-7, 15-4 MW) will be the No. 2 seed in the single-elimination tournament.

The Bulldogs are slated to open with No. 11-seeded New Mexico Lobos in a first-round match-up on Wednesday at 4 p.m. PT on the Mountain West Network and 940 AM ESPN Radio.

How it happened: Fresno State held USU to a season-low 17 first-half points on just 25 percent from the field (6-for-24) before halftime in another solid defensive effort in March, which featured the Bulldogs leading for nearly 30 minutes of the 40-minute affair.

Fresno State sophomore point guard Isaiah Hill scored a game-high 16 points with eight rebounds and five assists, two steals and a block for the Bulldogs, who did not attempt a free throw in the second half.

Meanwhile, sophomore forward Orlando Robinson produced his ninth double-double of the season with 12 points and 11 rebounds in the regular season finale, which finished out the Bulldogs' full 20-game conference schedule.

Uta	ah State 57 • 18-7, 15-4 MW														
			Total	3-Ptr			bound								
##	Player		FG-FGA	FG-FGA	FT-FTA	Off	Def	Tot	PF	TP	Α	TO	Blk	Stl	Min
10	Anderson, Alphonso	f	4-9	1-4	2-4	0	4	4	3	11	1	1	0	0	28
34	Bean,Justin	f	6-11	0-0	1-3	5	7	12	2	13	1	1	0	3	30
23	Queta,Neemias	С	4-10	0-0	5-6	3	8	11	1	13	2	4	4	1	38
24	Worster,Rollie	g	3-9	2-4	1-3	0	4	4	3	9	2	2	0	1	30
44	Anthony,Marco	g	1-4	1-3	0-0	1	0	1	2	3	4	1	1	0	34
02	Bairstow,Sean		1-2	0-1	0-0	0	1	1	0	2	0	0	0	0	7
03	Ashworth, Steven		2-4	2-3	0-0	0	1	1	3	6	3	2	0	2	17
11	Shulga,Max		0-2	0-0	0-0	0	1	1	0	0	1	0	0	1	14
32	Dorius,Trevin		0-1	0-0	0-0	0	0	0	0	0	0	0	0	0	2
	Team					2	_1_	3				1			
	Totals		21-52	6-15	9-16	11	27	38	14	57	14	12	5	8	200
	FG % 1st Half: 1-7 14.3% FT % 1st Half: 4-6 66.7% esno State 51 • 11-11, 9-11 M	2n		5-8 62.9 -10 50.0		ne:	6-15 9-16 bound	5	0.0% 6.3%					K	ebounds 3
##	Player				FT-FTA			Tot	PF	TP	Α	то	Blk	StI	Min
_	ROBINSON, Orlando	,	4-15	2-7	2-2	3	8	11	2	12	1	3	1 1	0	35
10	HILL, Isaiah	f	4-15 6-11	1-3	3-3	1	7	11	2	16	5	5	1	2	36
03	BALLARD, Junior	g	3-7	1-3 2-6	0-0	0	1	1	1	16	0	0	2	2	36
13	STROUD, Deon	g	0-7	0-1	0-0	0	0	0	1	0	1	2	0	0	20
25	HOLLAND, Anthony	g a	2-3	1-2	0-0	0	3	3	3	5	0	0	0	0	28
00	HARDING, Kyle	g	1-1	0-0	0-0	0	0	0	0	2	0	0	0	0	4
05	CAMPBELL, Jordan		1-4	1-3	0-0	1	0	1	1	3	1	0	0	0	10
11	GRAY, Christian		0-1	0-0	3-4	1	2	3	3	3	0	1	0	0	14
23	COLIMERIO, Leo		0-0	0-0	0-0	0	0	0	1	0	0	ò	0	0	3
34	MEAH, Braxton		1-3	0-0	0-0	1	0	1	5	2	0	0	0	o	12
	Team					1	3	4				1			
	Totals		18-52	7-22	8-9	8	24	32	19	51	8	12	4	4	200
Office Tecl Atte	FG % 1st Half: 8-24 33.3% FG % 1st Half: 3-10 30.0% FT % 1st Half: 8-9 88.9% clais: David Hall, Bob Staffen, Chris f hnical fouls: Utah State-None. Fresh ndance:	2n 2n Ras o S	d half: ( tatter tate-COLI	-12 33.: 0-0 0.0	3% Gar 0% Gar o.	ne:	18-52 7-22 8-9	3	4.6% 1.8% 3.9%						Deadball ebounds 0
Γecl	hnical foul on #23 Colimerio; 00.2 se	cs	Unsportsn	nanlike Cor	duct)										
	ore by periods 1s			otal			Points	_	In Paint	Off T/C		2nd Chance	Fa Bre		Bench
	h State 17			57			USU	5	Paint 18	20		hance 12	4		8
Fre	sno State 27		24	51			FS		14	13		5	3		10
arg	FG - USU 2nd-00:38, FS 2nd-00:30. est lead - USU by 6 2nd-00:09, FS by 12 led for 06:40. FS led for 29:58. Game w	1st	-04:42. ied for 03:2:	2.						core tied ad cha			es.		

Fresno State was one of three MW programs, along with Air Force and Boise State, to play a full league schedule this season.

"Fresno State Athletics: The Pride of the Valley" – The Bulldog Foundation creates championship experiences for Fresno State student-athletes as they strive for excellence in the classroom, in competition, and in life. To become a BDF member, please call 559-278-7160.

C!!I	$\Pi$ :	47	Ιí	T de la constant de	<i>l!</i>	ß	íΠ	П	ίĭ	1:	3	3	Ġ
	1		,,,	'			,,,	•	III	''	_	,,	_

	Season	Career at UNM
<b>Double-Digit Scoring Games</b>	4-	64 (04 07)
Makuach Maluach	17	61 (34-27)
Keith McGee Rod Brown	2 6	25 (11-14)
Bayron Matos	3	6 (4-2) 3 (3-0)
Saguan Singleton	3 7	7 (2-5)
Valdir Manuel	6	6 (2-4)
Jeremiah Francis III	4	4 (0-4)
Isaiah Marin	2	2 (1-1)
Kurt Wegscheider	1	1 (0-1)
40-Point Games		
30-Point Games		
Makuach Maluach	1	1 (0-1)
20-Point Games		
Makuach Maluach	6	11 (6-5)
Keith McGee	0	2 (1-1)
Valdir Manuel	1	1 (0-1)
Scoring Leaders		0= (0, 4.6)
Makuach Maluach	15	25 (9-16)
Keith McGee Bayron Matos	2 1	7 (2-5) 1 (1-0)
Rod Brown	1	1 (0-1)
Saquan Singleton	3	3 (1-2)
Valdir Manuel	1	1 (0-1)
10+ Rebound Games		
Makuach Maluach	3	5 (4-1)
Saquan Singleton	2	2 (1-1)
Bayron Matos	1	1 (1-0)
Rod Brown	2	2 (1-1)
Rebounding Leaders	_	. ()
Keith McGee	0	1 (0-1)
Makuach Maluach	10	17 (9-9)
Jordan Arroyo Kurt Wegscheider	0	1 (0-1) 4 (2-2)
Saquan Singleton	3 2 3 3 2	3 (1-2)
Emmanuel Kuac	2	2 (0-2)
Rod Brown	3	3 (1-2)
Valdir Manuel	3	3 (0-3)
Bayron Matos	2	2 (1-1)

<u>Double-Doubles</u> Makuach Maluach Saquan Singleton Bayron Matos Rod Brown	3 3 1 1	5 (4-1) 3 (1-2) 1 (1-0) 1 (0-1)
Assist Leaders Keith McGee Makuach Maluach Saquan Singleton Jeremiah Francis III Rod Brown Isaiah Marin Kurt Wegscheider Valdir Manuel	0 5 12 5 3 1 1	4 (0-4) 14 (1-13) 12 (5-7) 5 (1-4) 3 (0-3) 1 (0-1) 1 (0-1) 1 (0-1)

() Team's record in those games

2020-21	DUNK TRACK	CN .
<u>Player</u>	Overall	MW
Keith McGee	1	-
Bayron Matos	10	6
Emmanuel Kuac	4	4
Valdir Manuel	5	4
Saquan Singleton	1	1
Rod Brown	3	3
Makuach Maluach	4	4

		54	$\eta_{ii}$		7	iii!	$l_i U$	<u> 11</u>	B	li <b>[</b> ]	<u>AKD</u>	JUI	
Total	1	2	3	4	5	6	7	8	9	10	11-15	16-20	21+
Win	0	0	0	0	0	0	0	1	1	0	1	1	2
Loss	Ω	1	Λ	Λ	Λ	Λ	2	Λ	1	2	1	Ω	5

## UNM INDIVIDUAL GAME HIGHS

Points	30		MALUACH, Makuach vs Wyoming (02/19/21)
. 55	25		MANUEL, Valdir vs San José State (01/23/21)
	25		MALUACH, Makuach vs San José State (01/21/21)
	24		MALUACH, Makuach at Fresno State (01/28/21)
	23		MALUACH, Makuach at Rice (12/13/20)
Field Goals Made	12		MANUEL, Valdir vs San José State (01/23/21)
	11		MALUACH, Makuach vs Wyoming (02/19/21)
Field Goal Att.	20		MANUEL, Valdir vs San José State (01/23/21)
	19		MALUACH, Makuach vs Wyoming (02/19/21)
FG Pct (min 5 made)	1.000	(7-7)	MANUEL, Valdir at Air Force (02/22/21)
,	1.000	(6-6)	Rod Brown vs Our Lady of the Lake (12/15/20)
	1.000	(5-5)	MANUEL, Valdir vs Our Lady of the Lake (12/15/20)
3-Point FG Made	4	()	MCGEE, Keith vs Nevada (01/02/21)
	3		MALUACH, Makuach at Air Force (02/24/21)
	3		MARIN, Isaiah vs Wyoming (02/17/21)
	3		KUAC, Emmanuel vs Our Lady of the Lake (12/15/20)
3-Point FG Att.	10		MCGEE, Keith vs Nevada (01/02/21)
5 · 5 · 5 /	9		MALUACH, Makuach at Fresno State (01/30/21)
3-Pt FG Pct (min 2 made)	1.000	(2-2)	FRANCIS III, Jeremiah vs Utah State (01/08/21)
· · · · · · · · · · · · · · · · · · ·	1.000	(2-2)	MALUACH, Makuach at Rice (12/13/20)
Free Throws Made	8	()	BROWN, Rod vs Nevada (12/31/20)
	7		MALUACH, Makuach vs Wyoming (02/19/21)
	7		SINGLETON, Saquan at UNLV (01/16/21)
	7		SINGLETON, Saquan at Dixie St. (01/13/21)
	7		FRANCIS III, Jeremiah vs Nevada (01/02/21)
Free Throw Att.	14		BROWN, Rod vs Nevada (12/31/20)
	10		SINGLETON, Saquan at Dixie St. (01/13/21)
	10		SINGLETON, Saquan vs Nevada (01/02/21)
FT Pct (min 3 made)	1.000	(6-6)	MALUACH, Makuach at Fresno State (01/28/21)
,	1.000	(4-4)	FRANCIS III, Jeremiah at Air Force (02/22/21)
	1.000	(4-4)	MALUACH, Makuach at UNLV (01/16/21)
	1.000	(4-4)	MALUACH, Makuach at Boise St. (12/23/20)
	1.000	(3-3)	MALUACH, Makuach vs San José State (01/21/21)
	1.000	(3-3)	JOHNSON, Javonte at Boise St. (12/23/20)
Rebounds	12	()	MALUACH, Makuach vs Wyoming (02/17/21)
	12		BROWN, Rod at Dixie St. (01/13/21)
	12		MALUACH, Makuach vs LeTourneau (12/17/20)
	12		MALUACH, Makuach at Rice (12/13/20)
Assists	13		SINGLETON, Saquan at Air Force (02/22/21)
	11		SINGLETON, Saguan vs San José State (01/23/21)
Steals	4		WEGSCHEIDER, Kurt at Fresno State (01/30/21)
	4		MALUACH, Makuach vs San José State (01/21/21)
	4		SINGLETON, Saquan at UNLV (01/18/21)
Blocked Shots	4		MANUEL, Valdir vs San José State (01/23/21)
	4		MANUEL, Valdir at Dixie St. (01/13/21)
	4		SINGLETON, Saguan at Dixie St. (01/13/21)
Turnovers	9		SINGLETON, Saquan at Fresno State (01/28/21)
	6		MALUACH, Makuach vs Nevada (01/02/21)
	6		MALUACH, Makuach at Boise St. (12/23/20)
Fouls	5		SINGLETON, Saquan vs Wyoming (02/19/21)
	5		SINGLETON, Saquan vs Wyoming (02/17/21)
	5		BROWN, Rod vs San José State (01/23/21)
	5		MARIN, Isaiah at Dixie St. (01/13/21)

#### New Mexico - Team Game Highs

BOULES			
POINTS	104		vs Our Lady of the Lake (12/15/20)
	90		vs LeTourneau (12/17/20)
	74		vs Wyoming (02/17/21)
	74		vs Nevada (01/02/21)
	73		at Colorado State (03/03/21)
	73		at Air Force (02/22/21)
FIELD GOALS MADE	40		vs Our Lady of the Lake (12/15/20)
	38		vs LeTourneau (12/17/20)
FIELD GOAL ATTEMPTS	83		vs LeTourneau (12/17/20)
	67		vs Our Lady of the Lake (12/15/20)
FIELD GOAL PERCENTAGE	.597	(40-67)	vs Our Lady of the Lake (12/15/20)
	.588	(30-51)	at Air Force (02/22/21)
3 PT FIELD GOALS MADE	10		vs Our Lady of the Lake (12/15/20)
	9		vs Nevada (01/02/21)
3 PT FG ATTEMPTS	25		at Colorado State (03/03/21)
	23		at Fresno State (01/30/21)
	23		vs Nevada (01/02/21)
	23		vs Our Lady of the Lake (12/15/20)
3 PT FG PERCENTAGE	.435	(10-23)	vs Our Lady of the Lake (12/15/20)
	.391	(9-23)	vs Nevada (01/02/21)
FREE THROWS MADE	19		vs Nevada (01/02/21)
	17		at UNLV (01/16/21)
FREE THROW ATTEMPTS	35		vs Nevada (12/31/20)
	29		vs Nevada (01/02/21)
FREE THROW PERCENTAGE	.769	(10-13)	vs San José State (01/21/21)
	.769	(10-13)	at Rice (12/13/20)
REBOUNDS	79	` ,	vs LeTourneau (12/17/20)
	50		at Dixie St. (01/13/21)
ASSISTS	26		vs San José State (01/23/21)
	22		at Air Force (02/22/21)
STEALS	10		vs San José State (01/21/21)
	10		vs Our Lady of the Lake (12/15/20)
BLOCKED SHOTS	11		at Dixie St. (01/13/21)
	9		at Colorado State (03/03/21)
	9		vs Our Lady of the Lake (12/15/20)
TURNOVERS	21		at Air Force (02/24/21)
	20		at UNLV (01/18/21)
FOULS	24		vs Wyoming (02/17/21)
	23		vs Nevada (01/02/21)
	23		vs Nevada (12/31/20)
			- ( /

#### **OPPONENT - TEAM GAME HIGHS**

POINTS	00		-t D-i Ct (40/02/00)
POINTS	89 87		at Boise St. (12/23/20)
	84		at Colorado State (03/03/21)
	83		vs Nevada (01/02/21) vs Wyoming (02/17/21)
	83		vs Wyoming (02/17/21) vs San José State (01/23/21)
FIELD GOALS MADE	36		
FIELD GOALS WADE	35		at Boise St. (12/23/20) at Colorado State (03/03/21)
FIELD GOAL ATTEMPTS	79		vs LeTourneau (12/17/20)
FIELD GOAL ATTEMPTS	79 67		
FIELD COAL DEDCEMAGE	.600	(20,00)	vs Wyoming (02/17/21) at Boise St. (12/23/20)
FIELD GOAL PERCENTAGE		(36-60)	
2 DT FIELD COAL C MADE	.577	(30-52)	at Boise St. (12/21/20)
3 PT FIELD GOALS MADE	13		vs Wyoming (02/17/21)
	13 13		vs Nevada (01/02/21)
A DT EO ATTEMPTO			at Rice (12/13/20)
3 PT FG ATTEMPTS	44		vs LeTourneau (12/17/20)
	35		vs Wyoming (02/17/21)
A DT EO DEDOENTA OF	35	(40.05)	at Rice (12/13/20)
3 PT FG PERCENTAGE	.520	(13-25)	vs Nevada (01/02/21)
	.500	(11-22)	at Boise St. (12/23/20)
FREE THROWS MADE	24		vs Nevada (12/31/20)
	21		vs Nevada (01/02/21)
FREE THROW ATTEMPTS	31		vs Nevada (12/31/20)
	25		vs Wyoming (02/17/21)
	25	(0.0)	vs Nevada (01/02/21)
FREE THROW PERCENTAGE	.889	(8-9)	at Colorado State (03/03/21)
	.840	(21-25)	vs Nevada (01/02/21)
REBOUNDS	53		vs Utah State (01/08/21)
	45		at Colorado State (03/03/21)
ASSISTS	27		at Colorado State (03/03/21)
	23		at Boise St. (12/23/20)
STEALS	12		at Air Force (02/22/21)
	11		at Fresno State (01/28/21)
BLOCKED SHOTS	10		vs Utah State (01/06/21)
	5		at Air Force (02/24/21)
	5		vs Utah State (01/08/21)
	5		at Boise St. (12/21/20)
	5		vs LeTourneau (12/17/20)
TURNOVERS	18		vs Our Lady of the Lake (12/15/20)
	17		vs Wyoming (02/19/21)
	17		at Fresno State (01/28/21)
	17		vs Utah State (01/08/21)
FOULS	28		vs Nevada (12/31/20)
	26		vs Nevada (01/02/21)

#### New Mexico - Team Game Lows

DOINTO	45		111 1 01 1 (04/00/04)
POINTS	45		vs Utah State (01/06/21)
	46		vs Utah State (01/08/21)
	46		at UNLV (01/18/21)
	52		at Boise St. (12/23/20)
	53		at Boise St. (12/21/20)
FIELD GOALS MADE	15		vs Utah State (01/06/21)
	17		at UNLV (01/16/21)
	17		at UNLV (01/18/21)
FIELD GOAL ATTEMPTS	49		at UNLV (01/18/21)
	50		at Air Force (02/24/21)
FIELD GOAL PERCENTAGE	.268	(15-56)	vs Utah State (01/06/21)
	.310	(18-58)	vs Nevada (12/31/20)
3 PT FIELD GOALS MADE	1	` /	at Boise St. (12/23/20)
	1		at Fresno State (01/28/21)
3 PT FG ATTEMPTS	9		at Boise St. (12/23/20)
	9		at Fresno State (01/28/21)
	9		vs Wyoming (02/19/21)
	9		at Air Force (02/22/21)
3 PT FG PERCENTAGE	.111	(1-9)	at Boise St. (12/23/20)
OT TO TEROEININGE	.111	(1-9)	at Fresno State (01/28/21)
FREE THROWS MADE	3	(1-3)	vs Utah State (01/08/21)
TILL THROWS WADE	4		vs San José State (01/23/21)
	4		at Fresno State (01/30/21)
FREE THROW ATTEMPTS	4		vs Utah State (01/08/21)
FREE THROW ATTEMPTS	9		
			vs San José State (01/23/21)
	9	(4= 0=)	at Fresno State (01/30/21)
FREE THROW PERCENTAGE	.429	(15-35)	vs Nevada (12/31/20)
	.444	(4-9)	vs San José State (01/23/21)
	.444	(4-9)	at Fresno State (01/30/21)
REBOUNDS	22		vs Utah State (01/08/21)
	26		at Boise St. (12/23/20)
ASSISTS	3		at Boise St. (12/23/20)
	4		at Fresno State (01/28/21)
STEALS	1		at Dixie St. (01/13/21)
	3		at Boise St. (12/21/20)
	3		vs San José State (01/23/21)
	3		at Colorado State (03/03/21)
BLOCKED SHOTS	0		vs Nevada (01/02/21)
	1		at Boise St. (12/21/20)
	1		at UNLV (01/16/21)
TURNOVERS	8		vs Nevada (01/02/21)
	8		at Colorado State (03/03/21)
FOULS	10		vs LeTourneau (12/17/20)
. 5525	12		vs Our Lady of the Lake (12/15/20)
	12		at Air Force (02/22/21)
	12		at All 1 0106 (02/22/21)

#### OPPONENT - TEAM GAME LOWS

DONTO			0 1 (0) (0) (0)
POINTS	51		vs San José State (01/21/21)
	53		at UNLV (01/18/21)
	58		vs LeTourneau (12/17/20)
	61		at Rice (12/13/20)
	62		at Air Force (02/24/21)
FIELD GOALS MADE	18		at UNLV (01/18/21)
	19		at Rice (12/13/20)
FIELD GOAL ATTEMPTS	43		at Fresno State (01/30/21)
	49	(00 =0)	at UNLV (01/18/21)
FIELD GOAL PERCENTAGE	.278	(22-79)	vs LeTourneau (12/17/20)
	.333	(22-66)	at Dixie St. (01/13/21)
3 PT FIELD GOALS MADE	3		vs San José State (01/21/21)
	4		vs Nevada (12/31/20)
	4		vs Utah State (01/06/21)
	4		at Air Force (02/24/21)
3 PT FG ATTEMPTS	13		at Air Force (02/24/21)
	15		at Boise St. (12/21/20)
3 PT FG PERCENTAGE	.150	(3-20)	vs San José State (01/21/21)
	.222	(4-18)	vs Nevada (12/31/20)
FREE THROWS MADE	3		vs LeTourneau (12/17/20)
	6		at Boise St. (12/23/20)
FREE THROW ATTEMPTS	5		vs LeTourneau (12/17/20)
	9		at Boise St. (12/23/20)
	9		at Colorado State (03/03/21)
FREE THROW PERCENTAGE	.478	(11-23)	vs San José State (01/23/21)
	.533	(8-15)	vs San José State (01/21/21)
REBOUNDS	21		vs Our Lady of the Lake (12/15/20)
	22		at Air Force (02/22/21)
ASSISTS	5		vs Nevada (12/31/20)
	5		vs San José State (01/21/21)
STEALS	4		at Colorado State (03/03/21)
	5		at Rice (12/13/20)
	5		vs Nevada (01/02/21)
BLOCKED SHOTS	0		at Rice (12/13/20)
	0		vs San José State (01/23/21)
	0		at Fresno State (01/28/21)
TURNOVERS	7		at Dixie St. (01/13/21)
	7		vs San José State (01/23/21)
FOULS	8		vs Utah State (01/08/21)
	12		vs Utah State (01/06/21)

#### new mexico As A Team: Scored 100 Points: 104 - vs Our Lady of the Lake (12-15-20) Scored 90-99 Points: 90 - vs LeTourneau (12-17-20) Scored 80-89 Points: 86 - vs San José State (1-21-20) Scored Less Than 50 Points: 46 - at UNLV (1-18-21) 34 - at #25 San Diego State (1-26-13) **Scored Less Than 40 Points:** Won By 40 Points: W, 103-47 - vs Southwest (12-30-18) Won By 30 Points: W, 90-58 - vs LeTourneau (12-17-20) Won By 20 Points: Lost By 20-29 Points: W, 97-68 - vs Wyoming (2-8-20) L, 77-54 - at UNLV (1-16-21) Lost By 30 Points: L, 82-46 - vs Utah State (1-8-21) Shot 65% Or Better: 69.2% (27-39) - at Air Force (1-15-05) Shot 60% Or Better: 64.1% (41-64) - vs Houston Baptist (12-22-19) 34.7% (17-49) - at UNLV (1-18-21) Shot Less Than 35%: Shot Less Than 30%: 26.8% (15-56) - vs Utah State (1-6-21) 61.1% (11-18) - vs UTEP (11-24-18) Shot 60% 3FG Or Better: 28.0% (7-25) - at Colorado State (3-3-21) Shot Less Than 30% 3FG: Made 10 Three-Pointers: 10 (10-23) - vs Our Lady of the Lake (12-15-20) Shot 100% on Free Throws: 100% (14-14) - vs San José State (3-4-20) Shot 95% On Free Throws: 95.5% (21-22) - at Boise State (1-17-17) Shot 85% On Free Throws: 93.8 (15-16) - vs Grand Canyon (12-17-19) Shot Less Than 50% On FTs: 46.4% (13-28) - vs Wyoming (2-17-21) Had 50 Rebounds: 50 - at Dixie State (1-13-21) Had 20 Offensive Rebounds: 32 - vs LeTourneau (12-17-20) Had 40 Assists: 40 - Northern N.M. (11-11-17) Had 20 Assists: 20 - at Colorado State (3-3-21) Had 20 Turnovers: 21 - at Air Force (2-24-21) 9 - vs San José State (1-21-21) Had Less Than 10 Turnovers: Had 10 Steals: 10 - vs San José State (1-21-21) 17 - vs McNeese (11-16-19) Had 15 Steals: 11 - at Dixie State (1-13-21) Had 10 Blocks: Had Two or More 20-Point Scorers: vs San José State (3-4-20) Vance Jackson (26) & Makuach Maluach (22) (7) - at Colorado State (2-28-18) Had 7 Double-Digit Scorers: Had 6 Double-Digit Scorers: (6) - vs Wyoming (1-19-19) Had 5 Double-Digit Scorers: (5) - at UNLV (1-18-20) Had No Double-Digit Scorers: at Boise State (12-23-20) vs LeTourneau (12-17-20) Had Two 10+ Rebounders: Makuach Maluach (12) & Bayron Matos (10) vs Colorado State (3-2-19) Had Three 10+ Rebounders: Carlton Bragg (14), Corey Manigault (11), Makuach Maluach (10) Scored 50 Points In 1st Half: 52 - vs Our Lady of the Lake (12-15-20) 50 - vs LeTourneau (12-17-20) 61 - vs Houston Baptist (12-22-19) Scored 50 Points In 2nd Half: Scored 60 Points In 2nd Half: Scored 20 Or Fewer Points In 1st Half: 19 - at Fresno State (1-28-21) Scored 20 Or Fewer Points In 2nd Half: 18 - at UNLV (1-18-21) (0-10) - vs. Washington State (12-25-15) Failed To Make a 3FG: Defeated a Ranked Team: W, 85-58 - vs No. 5/6 Nevada (1-5-19) Lost To a Ranked Team: L, 85-57 - vs No. 4 San Diego State (1-29-20) Won an OT Game: W, 95-86 vs Fresno State (3-3-18) L, 83-74 vs Wyoming (2-17-21) Lost an OT Game: Won a 20T Game: W, 97-94 vs. UAB (11-21-13) Lost a 2OT Game: L, 73-76 at Dayton (1-1-10) Won a 3OT Game: W, 104-99, Fresno State (3-8-96) Lost a 3OT Game: As An Individual: Luc Longley (17 pts, 14 rebs, 10 assts) Had a Triple-Double: vs. Penn State (3-28-90) Had a Double-Double (Pts/Reb): vs Wyoming (2-17-21) Makuach Maluach (17 pts., 12 rebs.) Saquan Singleton (14 pts & 11 asts) Had a Double-Double (Pts/Asst): vs San José State (1-23-21) Scored 20+ Pts with 10+ Rebs: Makuach Maluach (23 pts & 12 rebs) àt Rice (12-13-20) Scored 20+ Pts with 20+ Rebs: Carlton Bragg (22 pts & 20 rebs) at Wyoming (3-9-19) Makuach Maluach (30) vs Wyoming (2-19-21) Scored 30 Points: Scored 30 Points (MW Only): Makuach Maluach (30) vs Wyoming (2-19-21) Scored 20 Points: at Colorado State (3-3-21) Makuach Maluach (20) Scored 20 Points (MW Only): at Colorado State (3-3-21) Makuach Maluach (20) Had 20 Rebounds: Carlton Bragg (20) at Wyoming (3-9-19) Had 15 Rebounds: Carlton Bragg (17) - vs NM State (12-14-19)

#### VERSUS NEW MEXICO

VEK5U	US NEW MEXICO
As A Team:	
Scored 100 Points:	105 - at Colorado State (1-15-20)
Scored 90 Points:	96 - at Nevada (1-25-20)
Scored 80-89 Points:	87 - at Colorado State (3-3-21)
Scored Less Than 50 Points:	47 - vs Southwest (12-30-18)
Scored Less Than 40 Points:	38 - Wyoming (2-11-12)
Shot 50% Or Better:	53.0% (35-66) - at Colorado State (3-3-21)
Shot Less Than 35%:	33.3% (22-66) - at Dixie State (1-13-21)
Shot Less Than 30%: Shot 60% 3FG Or Better:	27.8% (22-79) - vs LeTourneau (12-17-20) 67.9% (19-28) - at Colorado State (1-15-20)
Shot 50% 3FG Or Better:	52.0% (13-25) - vs Nevada (1-2-21)
Shot Less Than 20% 3FG:	15.0% (3-20) - vs San José State (1-21-21)
Made 15 Three-Pointers	15 (15-33) - vs No. 4 San Diego State (1-29-20)
Made 10 Three-Pointers:	13 (13-35) - vs Wyoming (2-17-21)
Shot 75% On Free Throws:	88.9% (8-9) - at Colorado State (3-3-21)
Shot Less Than 50% On FTs:	47.8% (11-23) - vs San José State (1-23-21)
Had 50 Rebounds:	53 - vs Utah State (1-8-21)
Had 20 Offensive Rebounds:	25 - at New Mexico State (11-17-17)
Had 20 Assists:	27 - at Colorado State (3-3-21)
Had 20 Turnovers: Had Less Than 10 Turnovers:	20 - vs UC Davis (12-29-19) 7 - vs San José State (1-23-21)
Had 10 Steals:	10 - at Air Force (2-24-21)
Had 10 Steals.	10 - at All Force (2-24-21) 10 - vs Utah State (1-6-21)
Had 40-Point and 20-Point So	, , ,
	Jordan Caroline (45) & Marcus Marshall (26)
Had 30-Point and 20-Point So	
	AJ Harris (31) & Terrell Brown (20)
Had Two or More 20-Point So	
	Desmond Cambridge (24) & Grant Sherfield (20)
Had 6 Double-Digit Scorers:	(6) - vs Wyoming (2-17-21)
Had 5 Double-Digit Scorers: Had No Double-Digit Scorers:	(5) - vs San José State (1-23-21) : ULM (12-13-14)
Had Two 10+ Rebounders:	vs Utah State (1-8-21)
nad two 10. Resouracis.	Justin Bean (13) & Neemias Queta (13)
Scored 50+ Points In 1st Half:	
Scored 50+ Points In 2nd Half	
Scored 20 Or Less Points In 1	,
Scored 20 Or Less In 2nd Half	,
Scored 15 Or Less Points In 1	
Failed To Make a 3FG: As An Individual:	(0-7) - New Mexico State (12-16-15)
Had a Triple-Double:	Marvin Coleman (11 pts, 12 rebs, 11 assts)
riad a Triple-Double.	at UNLV (1-18-20)
Had a Double-Double (Pts/Re	
` ,	David Roddy (12 pts, 14 rebs.)
Had a Double-Double (Pts/As	
	UTEP (12-7-16)
Had 20+ Points & 10+ Rebou	
Council 20: Points in Book to	at Boise State (2-23-20)
Scored 30+ Points in Back-to-	-Back Games Vs. UNM: Derrick Marks Boise State
	31 points (1-18-15) & 30 points (2-24-15)
Scored 40 Points:	Jordan Caroline (45) - Nevada (1-7-17)
Scored 40 Points (MW Only):	
Scored 30 Points:	Bryce Hamilton (35) - at UNLV (1-18-20)
Scored 30 Points (MW Only):	
Scored 20 Points:	at Colorado State (3-3-21)
	Adam Thistlewood (27)
Scored 20 Points (MW Only):	
	Adam Thistlewood (27)
Had 20 Rebounds:	Ryan Watkins (22) - Boise State (1-21-14)
Had 15 Rebounds:	Hunter Maldonado (16) - vs Wyoming (2-19-21)
Had 10 Assists:	Isaiah Stevens (10) - at Colorado State (3-3-21)

Omari Moore (8) - vs San José State (3-4-20)

Neemias Queta (5) - vs Utah State (1-6-21)

Had 10 Assists:

Had 5 Steals:

Had 5 Blocks:

Saquan Singleton (13) - at Air Force (2-22-21)

Carlton Bragg (5) - vs McNeese (11-16-19)

Joe Furstinger (5) - vs Boise State (2-6-18)

Had 5 Steals:

Had 5 Blocks:

#### Conference Tournament History

#### Western Athletic Conference

1984 (No. 3 seed) Site: Albuquerque New Mexico 56, Utah 45 Site: El Paso

Site: El Paso

New Mexico 64, BYU 55

UTEP 44, New Mexico 38 (championship)

1985 (No. 3 seed) Site: Albuquerque

New Mexico 62, Colorado State 56

Site: El Paso

San Diego State 98, New Mexico 84

1986 (No. 5 seed at Laramie, Wyo.)

New Mexico 79, BYU 68 Wyoming 56, New Mexico 54

1987 (No. 3 seed at Albuquerque)

New Mexico 92, Colorado State 77

New Mexico 93, BYU 86

Wyoming 64, New Mexico 62 (championship)

1988 (No. 5 seed at Provo, Utah)

UTEP 74, New Mexico 61

1989 (No. 3 seed at Salt Lake City)

New Mexico 74, Air Force 60 UTEP 89, New Mexico 57

1990 (No. 5 seed at El Paso)

UTEP 78, New Mexico 61

1991 (No. 3 seed at Laramie, Wyo.)

Hawai'i 68, New Mexico 67

1992 (No. 3 seed at Fort Collins, Colo.)

New Mexico 89, Wyoming 83 UTEP 83, New Mexico 72

1993 (No. 3 seed at Delta Center / Salt Lake City)

New Mexico 72, Fresno State 48

New Mexico 68, BYU 59

New Mexico 76, UTEP 65 (championship)

1994 (No. 1 seed at Delta Center / Salt Lake City)

New Mexico 61, San Diego State 46

Hawai`i 61, New Mexico 58

1995 (No. 5 seed at Albuquerque) New Mexico 63, Wyoming 56 Utah 86, New Mexico 50

1996 (No. 2 seed at Albuquerque)

New Mexico 94, San Diego State 75 New Mexico 104, Fresno State 99 (3OT)

New Mexico 64, Utah 60 (championship)

1997 (No. 3 seed - Mountain Division - Las Vegas)

New Mexico 103, San Jose State 70 New Mexico 65, Hawai`i 57 Utah 72, New Mexico 70

1998 (No. 2 seed - Mountain Division - Las Vegas)

New Mexico 60, Tulsa 59 New Mexico 80, TCU 73

UNLV 56, New Mexico 51 (championship)

1999 (No. 2 seed - Pacific Division - Las Vegas)

New Mexico 51, Rice 49 New Mexico 57, SMU 56

Utah 60, New Mexico 45 (championship)

#### **Mountain West Conference**

2000 (No. 3 seed at Las Vegas)

BYU 55, New Mexico 43

2001 (No. 4 seed at Las Vegas)

New Mexico 76, Colorado State 65

New Mexico 56, Utah 53

BYU 69, New Mexico 65 (championship)

2002 (No. 6 seed at Las Vegas)

UNLV 120, New Mexico 117 (20T)

2003 (No. 7 seed at Las Vegas)

BYU 71, New Mexico 56

2004 (No. 5 seed at Denver)

UNLV 55, New Mexico 53

2005 (No. 2 seed at Denver)

New Mexico 85, BYU 71

New Mexico 77, San Diego State 67

New Mexico 60, Utah 56 (championship)

2006 (No. 5 seed at Denver)

UNLV 65, New Mexico 64

2007 (No. 9 seed at Las Vegas)

TCU 62, New Mexico 54

2008 (No. 3 seed at Las Vegas)

Utah 82, New Mexico 80 (OT)

2009 (No. 3 seed at Las Vegas)

Wyoming 75, New Mexico 67

2010 (No. 1 seed at Las Vegas)

New Mexico 75, Air Force 69 San Diego State 72, New Mexico 69

2011 (No. 5 seed at Las Veaas)

New Mexico 67, Colorado State 61

BYU 87, New Mexico 76

2012 (No. 2 seed at Las Vegas)

New Mexico 79, Air Force 64

New Mexico 72, UNLV 67

New Mexico 68, San Diego State 59 (championship)

2013 (No. 1 seed at Las Vegas)

New Mexico 59, Wyoming 46

New Mexico 60, San Diego State 50

New Mexico 63, UNLV 56 (championship)

2014 (No. 2 seed at Las Vegas)

New Mexico 93, Fresno State 77

New Mexico 70, Boise State 67

New Mexico 64, San Diego State 58 (championship)

2015 (No. 8 seed at Las Vegas)

New Mexico 61, Air Force 68

2016 (No. 4 seed at Las Vegas)

New Mexico 62, Nevada 64

2017 (No. 5 seed at Las Vegas)

New Mexico 60, Fresno State 65

2018 (No. 3 seed at Las Vegas)

New Mexico 85, Wyoming 75

New Mexico 83, Utah State 68

San Diego State 82, New Mexico 75 (championship)

2019 (No. 7 seed at Las Vegas)

New Mexico 78, Wyoming 68

New Mexico 83, Utah State 91

2020 (No. 7 seed at Las Vegas)

New Mexico 79, San José State 66 New Mexico 70, Utah State 75

# CONFERENCE TOURNAMENT RECORD BREAKDOWN

42 21 / 20 17 1414/

Overall:	
First Round:	
Quarterfinals:	21-13 / 8-10 MW
Semifinals:	
Championship:	6-6 / 4-2 MW
vs. Air Force	3-1 / 2-1 MW
vs. Boise State	1-0 / 1-0 MW
vs. BYU	5-4 / 1-4 MW
vs. Colorado State	
vs. Fresno State	3-1 / 1-1 MW
vs. UNLV	2-4 / 2-3 MW
vs. Nevada	0-1 / 0-1 MW
vs. San Diego State	
vs. TCU	
vs. Utah	
vs. Utah State	
vs. Wyoming	5-3 / 3-1 MW
vs. Hawai`i	1-2
vs. Rice	
vs. San José State	2-0
vs. SMU	
vs. UTEP	1-5
vs. Tulsa	1-0
at Albuquerque	8-2
at Denver	
at El Paso	
at Fort Collins	1-1
at Laramie	1-2
at Las Vegas	
at Provo	
at Salt Lake City	
,	

## LOBO RECORDS IN CONFERENCE TOURNAMENTS

#### INDIVIDUAL

	INDIVIDUAL
FGM	
	12, Ike Williams vs. Brigham Young, March 12, 1993
	12, Ruben Douglas vs. UNLV, March 7, 2002
FGΔ	26, Hunter Greene vs. San Diego State, March 8, 1985
	85.7 (6-7), Will Scott vs. Texas-El Paso, March 13, 1992
10/0   5 made)	85.7 (12-14), Ike Williams vs. Bigham Young, March 12, 1993
	85.7 (12-14), the Williams Vs. Bignant Toding, March 12, 1993 85.7 (6-7), Royce Olney vs. Fresno State, March 8, 1996
	85.7 (6-7), Troy Simons vs. Wyoming, March 8, 2018
	85.7 (6-7), Joe Furstinger vs. Utah State, March 9, 2018
3-Pt. FGM	
	5, Rob Robbins vs. Texas-El Paso, March 8, 1990
	5, Clayton Shields vs. San Diego State, March 7, 1996
	5, Royce Olney vs. San Jose State, March 4, 1997
	5, Tony Snell vs. San Diego State, March 15, 2013
	5, Tony Snell at UNLY, March 16, 2013
3-Pt. FGA	
	71.4 (5-7), Royce Olney vs. San Jose State, March 4, 1997
FTA	19. Company Pointhouse Point State, March 12.014
F1% (8 maae)	
	100.0 (8-8), Charles Smith vs. Fresno State, March 8, 1996
	100.0 (8-8), Ruben Douglas vs. Colorado State, March 8, 2001
Blocks	
Steals	
	6, David Gibson vs. TCU, March 6, 1998
	TEAM 5, Sand Sisser to 1995, march of 255
Points	
3-Ft. FGIVI	12 vs. Fresno State, March 7, 1996
3 Pt 5C4	
	31 vs. Fresno State, March 13, 2014
FTA	
FT% (10 made)	
	26 vs. BYU, March 10, 2005
	6 vs. Fresno State, March 13, 2013
	6 vs. Texas-El Paso, March 13, 1992
Charle	6, vs. Fresno State, March 8, 1996
Steals	
	15 vs. TCU, March 6, 1998



Kenny Thomas WAC Tournament MVP • 1996 & 1998



Danny Granger 2005 MW Tournament MVP



Drew Gordon 2012 MW Tournament MVP



Tony Snell 2013 MW Tournament MVP



Cameron Bairstow 2014 MW Tournament MVP

## WELCOME TO THE PIT, A MILE HIGH AND LOUDER THAN...



"What a terrific atmosphere for college basketball. Great building... Great history... 18,000 screaming fans. It's big time college hoops, baby!" - Dick Vitale, ESPN

"I consider the game we played in Albuquerque in 1978 one of the most exiciting of my career. The Pit is the toughest place to play because of their tremendous atmosphere."

-Jim Boeheim, Syracuse head coach

"When you go into a place like The Pit, there will be challenge different from a regular road game. The crowd can dictate the tempo and momentum. The Pit crowd forces you to be patient."

-Lute Olsen, former Arizona head coach

"A mile high but 37 feet underground, the Pit in Albuquerque has been the site of many mind-blowing college basketball games, including North Carolina State's upset of Houston in '83 and just about any New Mexico home game. The noise created by fans, which has been measured at 125 decibels -- the pain threshold for the human ear is 130 -- is a palpable force."

-Sports Illustrated

- Voted one of "The Top Five Loudest, Most Intimidating Places to Play" by NCAA.com
- Ranked in the top 20 sporting venues of the 20th century by Sports Illustrated
- USA Today ranked The Pit in its "Ten Great Places to Get Pumped for NCAA Action"
- According to Fox Sports, it's one of the top ten "old school" college basketball arenas in the country

## THE GREATEST GAME EVER PLAYED

The Pit was the site of one of the greatest college basketball games ever played. It hosted the 1983 national championship game that saw the NC State Wolfpack upset Hakeem Olajuwon, Clyde Drexler and the Houston Cougars. Coach Jimmy Valvano and the Wolfpack downed the Cougars on a last-second put back by Lorenzo Charles. The iconic shot of the late Valvano running onto the court looking for a hug is one of the lasting images in college basketball history.

- Built in 1966 (\$1.4 million)
- Capacity of 15,411 (previously 18,018)
- \$60 million renovation was completed in 2010
- New floor installed before the 2017-18 season
- Seating includes 40 suites and a club area
- Less than 30 of 345 NCAA Division I basketball programs play in a college-only arena named after a business or organization founded or headquartered in its home state.
- The Lobos have averaged an astounding 15,410 fans the past 49 years, an amazing 95% of capacity
- The Pit has ranked in the top 25 in attendance nationally nearly every season since the 1966-67 season with 35 seasons in the top ten in the NCAA in attendance
- Led the Mountain West in attendance in 10 of the conference's 15 years of existence
- The floor is named Bob King Court in honor of the former head coach who led the Lobos from 1963 to 1972.

## THE 2020-21 LOBO MEN'S BASKETBALL RADIO/TU ROSTER

#### **PLAYERS**



Isaiah Marin G | 6-5/185 | Fr. Phoenix, Ariz.



**Bayron Matos** F | 6-9/215 | R.-Fr. Santo Domingo, D.R.



**Saquan Singleton** G | 6-6/190 | Jr. Bronx, N.Y.



**Keith McGee** PG | 6-3/180 | R-Sr. Rochester, N.Y.



**Emmanuel Kuac** G | 6-7/200 | So. Calgary, Alberta, Canada Memphis, Tenn.



**Rod Brown** F | 6-7/218 | R-Jr.



Makuach Maluach G/F | 6-7/190 | Sr. Sydney, Australia



Jeremiah Francis III PG | 6-1/205 | So. Columbus, Ohio



**Daniel Headdings** G | 6-2/185 | R-Fr. Wasilla, Alaska



Javonté Johnson G | 6-6/190 | Fr. Colorado Springs, Colo.



Logan Padgett F | 6-7/210 | So. Homewood, Ala.



**Clay Patterson** G | 6-1/180 | R-Jr. Rio Rancho, N.M.



Valdir Manuel F | 6-10/225 | Jr. Luanda, Angola



**Eloy Medina** G | 6-3/180 | Fr. Albuquerque, N.M.



**Kurt Wegscheider** G | 6-4/185 | So. Bangui, Central African Rep. Albuquerque, N.M.



Jordan Arroyo F | 6-7/210 | Jr.



**Assane Ndiaye** F | 7-1/240 | Jr. Dakar, Senegal



**Paul Weir Head Coach** 



Dan McHale **Assistant Coach** 



**Scott Padgett Assistant Coach** 



**Ralph Davis Assistant Coach** 



**Dave Pilipovich** Spec. Asst. to the HC



**Robert Edwards** Video Coordinator



**Aki Collins** Dir. of Operations Dir. of Player Development Dir. of Strength/Cond.



Sara Works



**Nick Michael** 



**Gilchrist Schmidt** Athletic Trainer



# Isaiah Marin

6'5" | 190 - Freshman - Guard Phoenix, Ariz. (College Prep Acad.)

#### **NOTEWORTHY:**

- Averaged 17.0 points, 6.0 assists and 4.0 rebounds per game at College Prep Acad.
- Three-time All-Region First Team honoree at Buckeye Union HS in Phoenix
- Averaged 18.0 points, 6.0 assists and 5.0 rebounds per game as a point guard

## 2020-21 GAME-BY-GAME STATISTICS

				Tota	al	3-Poin	ters	Free th	rows	F	Rebou	nds								
Opponent	Date	gs	min	fg-fga	pct	3fg-fga	pct	ft-fta	pct	off	def	tot	avg	pf	а	t/o	blk	stl	pts	avg
vs Our Lady of the La	ak 12/15/		5	1-1	1.00	1-1	1.00	0-0	.00	0	1	1	1.0	1	0	2	0	0	3	3.0
vs LeTourneau	12/17/		11	2-2	1.00	1-1	1.00	0-0	.00	0	2	2	1.5	1	2	0	0	0	5	4.0
at Boise St.	12/21/		4	0-2	.00	0-1	.00	0-2	.00	0	0	0	1.0	1	0	0	0	0	0	2.7
at Boise St.	12/23/		3	0-0	.00	0-0	.00	0-0	.00	0	0	0	8.0	2	1	0	0	0	0	2.0
vs Nevada	12/31/		7	1-1	1.00	0-0	.00	0-0	.00	0	2	2	1.0	2	0	0	0	0	2	2.0
vs Nevada	01/02/		24	1-4	.25	1-2	.50	0-0	.00	3	1	4	1.5	3	4	0	0	0	3	2.2
vs Utah State	01/06/	*	16	0-6	.00	0-1	.00	0-0	.00	1	3	4	1.9	3	1	3	0	0	0	1.9
vs Utah State	01/08/	*	16	0-3	.00	0-2	.00	0-0	.00	0	3	3	2.0	5	1	1	0	1	0	1.6
at Dixie St.	01/13/		15	4-6	.66	2-3	.66	3-4	.75	1	3	4	2.2	5	0	1	0	0	13	2.9
at UNLV	01/16/	*	16	0-3	.00	0-2	.00	0-0	.00	0	1	1	2.1	3	3	2	0	1	0	2.6
at UNLV	01/18/		11	0-4	.00	0-3	.00	0-0	.00	0	0	0	1.9	1	0	3	0	2	0	2.4
vs San José State	01/21/		12	1-4	.25	1-3	.33	2-2	1.00	0	3	3	2.0	2	3	1	0	1	5	2.6
vs San José State	01/23/		9	1-4	.25	1-3	.33	0-0	.00	0	0	0	1.8	1	3	2	0	1	3	2.6
at Fresno State	01/28/		dnp	-	-	-	-	-	-	-	-	-	-	-	-	-	-	-	-	-
at Fresno State	01/30/		dnp	-	-	-	-	-	-	-	-	-	-	-	-	-	-	-	-	-
vs Wyoming	02/17/		30	5-8	.62	3-4	.75	0-0	.00	1	3	4	2.0	3	1	1	0	1	13	3.4
vs Wyoming	02/19/	*	26	1-3	.33	1-1	1.00	0-0	.00	0	3	3	2.1	1	4	3	0	1	3	3.3
at Air Force	02/22/	*	19	0-1	.00	0-0	.00	0-0	.00	0	3	3	2.1	1	1	1	0	0	0	3.1
at Air Force	02/24/	*	18	0-2	.00	0-2	.00	0-0	.00	0	2	2	2.1	2	0	1	0	0	0	2.9
at Colorado State	03/03/	*	23	4-8	.50	1-4	.25	0-1	.00	0	2	2	2.1	2	2	1	0	0	9	3.3
Totals		7	265	21-62	.33	12-33	.36	5-9	.55	6	32	38	2.1	39	26	22	0	8	59	3.3

Games played: 18 Minutes/game: 14.7 Points/game: 3.3 FG Pct: 33.9 3FG Pct: 36.4 FT Pct: 55.6 Rebounds/game: 2.1 Assists/game: 1.4 Turnovers/game: 1.2 Assist/turnover ratio: 1.2 Steals/game: 0.4

# **SEASON HIGHS**......13 (2x) Last time vs Wyon

Points:	
FG:	5 vs Wyoming (2-17-21)
FGA:	
3FG:	3 vs Wyoming (2-17-21)
3FGA:	
FT:	3 at Dixie State (1-13-21)
	4 at Dixie State (1-13-21)
Rebounds:	4 (4x) Last time vs Wyoming (2-17-21)
	4 vs Wyoming (2-19-21)
Blocks:	N/A
Steals:	2 at UNLV (1-18-21)
Minutes Played:	30 vs Wyoming (2-17-21)

## CAREER HIGHS AT UNM

Points:	
FG:	5 vs Wyoming (2-17-21)
FGA:	
3FG:	3 vs Wyoming (2-17-21)
3FGA:	
FT:	3 at Dixie State (1-13-21)
FTA:	4 at Dixie State (1-13-21)
Rebounds:	
	4 vs Wyoming (2-19-21)
Blocks:	N/A
Steals:	2 at UNLV (1-18-21)
Minutes Played:	30 vs Wyoming (2-17-21)

## CAREER STATISTICS

		Total		3-Point		F-Throws		Rebounds											
Season	gp-gs min/avg	fg-fga	pct	fg-fga	pct	ft-fta	pct	off	def	tot	avg	pf	fo	ast	to	blk	stl	pts	avg
2020-2	18-7 265/14.7	21-62	.339	12-33	.364	5-9	.556	6	32	38	2.1	39	2	26	22	0	8	59	3.3
TOTAL	18-7 265/14.7	21-62	.339	12-33	.364	5-9	.556	6	32	38	2.1	39	2	26	22	0	8	59	3.3



# **Bayron Matos**

6'9" | 215 - Redshirt-Freshman - Forward Santo Domingo, Dominican Rep. (Hamilton Heights Christian Acad. (Tenn))

#### **NOTEWORTHY:**

- Ranked No. 3 in the State of Tennessee and No. 16 in the nation after posting the most rebounds in the State of Tennessee.
- Registered the most double-doubles in Tenn. while leading his team to the State Championship in 2018.
- Arrived to UNM in Spring 2020 and redshirted

#### *2020-21 GAME-BY-GAME STATISTICS*

				Tota	al	3-Point	ers	Free th	rows	F	Rebou	nds								
Opponent	Date	gs	min	fg-fga	pct	3fg-fga	pct	ft-fta	pct	off	def	tot	avg	pf	а	t/o	blk	stl	pts	avg
at Rice	12/13/		22	5-9	.55	0-0	.00	0-0	.00	3	2	5	5.0	1	2	4	1	1	10	10.0
vs Our Lady of the La	k 12/15/	*	21	2-2	1.00	0-0	.00	2-2	1.00	2	1	3	4.0	2	2	2	3	0	6	8.0
vs LeTourneau	12/17/		19	7-14	.50	0-0	.00	2-6	.33	6	4	10	6.0	0	0	2	1	0	16	10.7
at Boise St.	12/21/	*	18	2-5	.40	0-0	.00	0-0	.00	0	2	2	5.0	4	0	0	0	0	4	9.0
at Boise St.	12/23/	*	23	2-6	.33	0-0	.00	1-4	.25	4	0	4	4.8	2	0	0	0	0	5	8.2
vs Nevada	12/31/	*	20	1-4	.25	0-0	.00	3-7	.42	5	3	8	5.3	3	0	3	0	1	5	7.7
vs Nevada	01/02/	*	24	3-4	.75	0-0	.00	1-2	.50	2	1	3	5.0	1	1	0	0	0	7	7.6
vs Utah State	01/06/	*	22	0-1	.00	0-0	.00	1-2	.50	1	3	4	4.9	2	0	1	1	0	1	6.8
vs Utah State	01/08/	*	16	1-4	.25	0-0	.00	0-0	.00	1	2	3	4.7	3	0	0	0	0	2	6.2
at Dixie St.	01/13/	*	16	4-9	.44	0-0	.00	0-1	.00	2	2	4	4.6	1	0	1	0	0	8	6.4
at UNLV	01/16/	*	22	2-4	.50	0-0	.00	4-6	.66	3	4	7	4.8	2	0	0	0	0	8	6.5
at UNLV	01/18/	*	22	2-2	1.00	0-0	.00	0-2	.00	1	3	4	4.8	1	0	0	0	0	4	6.3
vs San José State	01/21/		14	3-8	.37	0-0	.00	0-1	.00	2	1	3	4.6	0	0	0	1	1	6	6.3
vs San José State	01/23/		11	2-2	1.00	0-0	.00	1-2	.50	1	1	2	4.4	1	0	1	0	0	5	6.2
at Fresno State	01/28/	*	26	1-2	.50	0-0	.00	1-3	.33	4	0	4	4.4	4	0	1	2	0	3	6.0
at Fresno State	01/30/		11	1-3	.33	0-0	.00	0-0	.00	2	0	2	4.3	3	0	1	0	0	2	5.8
vs Wyoming	02/17/	*	15	2-3	.66	0-0	.00	2-4	.50	0	3	3	4.2	2	0	1	0	0	6	5.8
vs Wyoming	02/19/	*	15	1-2	.50	0-0	.00	0-2	.00	0	0	0	3.9	1	0	0	0	0	2	5.6
at Air Force	02/22/	*	23	6-7	.85	0-0	.00	1-3	.33	1	6	7	4.1	1	0	3	2	1	13	5.9
at Air Force	02/24/	*	17	3-4	.75	0-0	.00	1-4	.25	2	1	3	4.1	2	1	1	0	0	7	6.0
Totals		15	377	50-95	.52	0-0	.00	20-51	.39	42	39	81	4.1	36	6	21	11	4	120	6.0

Games played: 20 Minutes/game: 18.9 Points/game: 6.0 FG Pct: 52.6 FT Pct: 39.2 Rebounds/game: 4.1 Assists/game: 0.3 Turnovers/game: 1.1 Assist/turnover ratio: 0.3 Steals/game: 0.2 Blocks/game: 0.6

# SENSON HITTIS Points: 16 vs LeTourneau (12-17-20) FG: 7 vs LeTourneau (12-17-20) FGA: 14 vs LeTourneau (12-17-20)

 3FGA:
 N/A

 FT:
 3 vs Nevada (12-31-20)

 FTA:
 7 vs Nevada (12-31-20)

 Rebounds:
 10 vs LeTourneau (12-17-20)

 Assists:
 2 (2x) Last time vs Our Lady of the Lake (12-15-20)

 Blocks:
 3 vs Our Lady of the Lake (12-15-20)

 Steals:
 1 (3x) Last time at Air Force (2-22-21)

 Minutes Played:
 26 at Fresno State (1-28-21)

$C_{II}$	ncen mana ar omn
Points:	
FG:	7 vs LeTourneau (12-17-20)
FGA:	14 vs LeTourneau (12-17-20)
3FG:	N/A
3FGA:	N/A
FT:	3 vs Nevada (12-31-20)
	7 vs Nevada (12-31-20)
Rebounds:	10 vs LeTourneau (12-17-20)
Assists:	2 (2x) Last time vs Our Lady of the Lake (12-15-20)
Blocks:	3 vs Our Lady of the Lake (12-15-20)
Steals:	
Minutes Played:	

		Total	3-Point	F-Throws	Rebounds							Scoring
Season	gp-gs min/avg	fg-fga pc	fg-fga pct	ft-fta pct	off def tot a	vg	pf f	o ast	to	blk	stl	pts avg
2020-2	20-15 377/18.9	50-95 .526	0-0 .000	20-51 .392	42 39 81 4	.1	36	) 6	21	11	4	120 6.0
TOTAL	20-15 377/18.9	50-95 .526	0-0 .000	20-51 .392	42 39 81 4	.1	36	) 6	21	11	4	120 6.0



# Saquan Singleton 6'6" | 190 - Junior - Guard Bronx, N.Y. (Hutchinson CC)

- Named 2020 All-Region VI Second Team;
  Named 2020 All-Jayhawk West First Team
  Finished sophomore season as Hutchinson's leading rebounder, assist and steals leader

  - Averaged 11.8 points, 7.2 boards, 4.9 assists and 1.5 steals in 2019-20 Posted a triple-double of 14 points, 13 rebounds and 11 assists at Hutchinson CC 1,000-point, All-League scorer in HS with 15 points per game

				Total		3-Pointers Free throws		F	Rebou	nds										
Opponent	Date	gs	min	fg-fga	pct	3fg-fga	pct	ft-fta	pct	off	def	tot	avg	pf	а	t/o	blk	stl	pts	avg
at Rice	12/13/	*	24	1-3	.33	0-0	.00	2-2	1.00	1	4	5	5.0	2	4	1	1	0	4	4.0
vs Our Lady of the La	k 12/15/	*	22	6-9	.66	0-0	.00	1-2	.50	4	6	10	7.5	2	4	2	0	0	13	8.5
vs LeTourneau	12/17/	*	19	2-5	.40	0-1	.00	3-7	.42	3	5	8	7.7	1	2	1	0	0	7	8.0
at Boise St.	12/21/	*	22	2-3	.66	0-0	.00	1-5	.20	3	1	4	6.8	0	3	2	0	0	5	7.3
at Boise St.	12/23/	*	21	1-8	.12	0-0	.00	6-7	.85	0	0	0	5.4	1	0	2	0	2	8	7.4
vs Nevada	12/31/	*	29	3-9	.33	0-1	.00	2-5	.40	2	3	5	5.3	2	4	1	1	3	8	7.5
vs Nevada	01/02/	*	30	2-5	.40	0-1	.00	6-10	.60	0	2	2	4.9	1	1	0	0	1	10	7.9
vs Utah State	01/06/	*	19	3-8	.37	0-0	.00	3-4	.75	1	1	2	4.5	3	0	2	0	1	9	8.0
vs Utah State	01/08/	*	7	0-3	.00	0-1	.00	0-0	.00	0	0	0	4.0	1	0	1	0	1	0	7.1
at Dixie St.	01/13/	*	36	5-8	.62	0-0	.00	7-10	.70	2	4	6	4.2	3	4	1	4	1	17	8.1
at UNLV	01/16/	*	25	0-0	.00	0-0	.00	7-9	.77	0	5	5	4.3	3	3	3	0	0	7	8.0
at UNLV	01/18/	*	33	4-9	.44	0-0	.00	3-6	.50	2	4	6	4.4	3	6	4	1	4	11	8.3
vs San José State	01/21/	*	28	2-9	.22	0-0	.00	1-2	.50	2	2	4	4.4	1	5	1	0	1	5	8.0
vs San José State	01/23/	*	31	7-9	.77	0-0	.00	0-3	.00	0	2	2	4.2	4	11	1	1	1	14	8.4
at Fresno State	01/28/	*	35	6-9	.66	0-0	.00	2-4	.50	1	9	10	4.6	4	1	9	1	1	14	8.8
at Fresno State	01/30/	*	29	1-8	.12	0-2	.00	4-7	.57	3	3	6	4.7	3	1	5	1	1	6	8.6
vs Wyoming	02/17/	*	29	4-9	.44	2-4	.50	3-8	.37	1	7	8	4.9	5	4	1	0	1	13	8.9
vs Wyoming	02/19/	*	14	1-5	.20	0-1	.00	0-2	.00	0	1	1	4.7	5	1	3	0	0	2	8.5
at Air Force	02/22/	*	33	2-5	.40	0-0	.00	1-2	.50	2	4	6	4.7	1	13	1	0	2	5	8.3
at Air Force	02/24/	*	26	2-6	.33	0-0	.00	3-5	.60	1	3	4	4.7	3	2	5	2	0	7	8.3
at Colorado State	03/03/	*	25	2-6	.33	0-1	.00	1-5	.20	4	1	5	4.7	1	5	3	3	0	5	8.1
Totals		21	537	56-136	.41	2-12	.16	56-105	.53	32	67	99	4.7	49	74	49	15	20	170	8.1

Games played: 21 Minutes/game: 25.6 Points/game: 8.1 FG Pct: 41.2 3FG Pct: 16.7 FT Pct: 53.3

Rebounds/game: 4.7 Assists/game: 3.5 Turnovers/game: 2.3 Assist/turnover ratio: 1.5 Steals/game: 1.0 Blocks/game: 0.7

#### SFOSNN HIGHS

## CORFFR HIGHS OT IINM

	JERJUN MINNIJ	CHIICCII IIIGII 3 AT OIIII
Points:		<b>Points:</b>
FG:	6 vs Our Lady of the Lake (12-15-20)	<b>FG:</b> 6 vs Our Lady of the Lake (12-15-20)
FGA:		<b>FGA:</b>
3FG:	0	<b>3FG:</b> 0
3FGA:	1 (4x) Last time vs Utah State (1-8-21)	<b>3FGA:</b> 1 (4x) Last time vs Utah State (1-8-21)
FT:		<b>FT:</b>
FTA:	10 (2x) Last time at Dixie State (1-13-21)	<b>FTA:</b>
Rebounds:	10 (2x) Last time at Fresno State (1-28-21)	Rebounds:
Assists:	13 at Air Force (2-22-21)	<b>Assists:</b>
Blocks:		<b>Blocks:</b> 4 at Dixie State (1-13-21)
Steals:	3 vs Nevada (12-31-20)	<b>Steals:</b> 3 vs Nevada (12-31-20)
Minutes Played:		Minutes Played:
	(= == ==,	(= = = = )

#### CAREER STATISTICS

		Total	Total 3-Point		F-Thro	Rebounds							Scoring						
Season	gp-gs min/avg	fg-fga	pct	fg-fga	pct	ft-fta	pct	off	def	tot	avg	pf	fo	ast	to	blk	stl	pts	avg
2020-2	21-21 537/25.6	56-136	.412	2-12	.167	56-105	.533	32	67	99	4.7	49	2	74	49	15	20	170	8.1
TOTAL	21-21 537/25.6	56-136	.412	2-12	.167	56-105	.533	32	67	99	4.7	49	2	74	49	15	20	170	8.1



# Keith McGee

Rochester, N.Y. (South Plains College)

6'3" | 180 - Redshirt-Senior - Guard

#### **NOTEWORTHY:**

- Averaged 9.1 ppg in 2018-19 shooting 44 percent from the floor Named 2018 NJCAA Tournament MVP with 20 points, 5 FG, 3-4 3FG, 7-12 FT
- Led South Plains to the 2018 NJCAA Men's National Championship
- Finished 2017-18 shooting 48.6 percent from the field, 44.7 percent from behind the arc while averaging 2.7 assists per game

				Tota	al	3-Poin	ters Free throws		Free throws Rebou		Rebou	ınds								
Opponent	Date	gs	min	fg-fga	pct	3fg-fga	pct	ft-fta	pct	off	def	tot	avg	pf	а	t/o	blk	stl	pts	avg
at Rice	12/13/		15	0-3	.00	0-2	.00	0-0	.00	1	2	3	3.0	0	0	1	1	0	0	0.0
vs Our Lady of the	Lak 12/15/		16	4-7	.57	1-3	.33	0-0	.00	0	3	3	3.0	2	1	1	0	0	9	4.5
vs LeTourneau	12/17/		12	0-4	.00	0-3	.00	0-0	.00	2	1	3	3.0	1	2	4	0	0	0	3.0
at Boise St.	12/21/		12	2-4	.50	2-3	.66	0-0	.00	1	2	3	3.0	0	0	0	0	1	6	3.8
vs Nevada	12/31/		12	1-1	1.00	1-1	1.00	0-0	.00	0	1	1	2.6	1	0	0	0	0	3	3.6
vs Nevada	01/02/		17	5-11	.45	4-10	.40	0-0	.00	0	1	1	2.3	2	0	1	0	1	14	5.3
vs Utah State	01/06/		20	4-7	.57	2-5	.40	0-0	.00	1	1	2	2.3	2	1	1	0	0	10	6.0
vs Utah State	01/08/		16	2-5	.40	1-2	.50	0-0	.00	0	1	1	2.1	0	1	1	0	0	5	5.9
at Fresno State	01/28/		dnp	-	-	-	-	-	-	-	-	-	-	-	-	-	-	-	-	-
at Fresno State	01/30/		dnp	-	-	-	-	-	-	-	-	-	-	-	-	-	-	-	-	-
Totals		0	120	18-42	.42	11-29	.37	0-0	.00	5	12	17	2.1	8	5	9	1	2	47	5.9

Games played: 8 Minutes/game: 15.0 Points/game: 5.9 FG Pct: 42.9 3FG Pct: 37.9

Rebounds/game: 2.1 Assists/game: 0.6 Turnovers/game: 1.1 Assist/turnover ratio: 0.6 Steals/game: 0.3 Blocks/game: 0.1

SEA	SON HIGHS
Points:	14 vs Nevada (1-2-21)
FG:	5 vs Nevada (1-2-21)
FGA:	11 vs Nevada (1-2-21)
3FG:	4 vs Nevada (1-2-21)
3FGA:	10 vs Nevada (1-2-21)
FT:	N/Á
	N/A
Rebounds:	3 (4x) Last time at Boise State (12-21-20)
Assists:	2 vs LeTourneau (12-17-20)
Steals:	1 (2x) Last time vs Nevada (1-2-21)
Minutes Played:	

Points:	25 at San José State (2-26-19)
FG:	10 at San José State (2-26-19)
	19 at San José State (2-26-19)
	6 at Fresno State (2-1-20)
3FGA:	11 at San José State (2-26-19)
FT:	5 at Fresno State (2-2-19)
FTA:	6 at Fresno State (2-2-19)
Rebounds:	6 vs Wyoming (2-8-20)
Assists:	5 (2x) Last time at San José State (2-26-19)
Blocks:	
Steals:	
Minutes Played:	34 vs Nevada (2-18-20)

	$\mathbf{R}$	3	3	Υ.	5		7	L	7	T	Ŀ	1
/	,,,,,,,,,,,,,,,,,,,,,,,,,,,,,,,,,,,,,,,	_	_	, .	_	 - 1				,,,,,,,,,,,,,,,,,,,,,,,,,,,,,,,,,,,,,,,	_	ı

			Total	Total		it	F-Thro	ws	Rebounds						Scor	ing				
Season	gp-gs	min/avg	fg-fga	pct	fg-fga	pct	ft-fta	pct	off	def	tot	avg	pf	fo	ast	to	blk	stl	pts	avg
2018-1	29-12	587/20.2	93-209	.445	42-103	.408	35-44	.795	9	31	40	1.4	53	1	52	51	3	23	263	9.1
2019-2	31-2	495/16.0	71-150	.473	31-85	.365	9-15	.600	17	32	49	1.6	36	1	24	23	3	11	182	5.9
2020-2	8-0	120/15.0	18-42	.429	11-29	.379	0-0	.000	5	12	17	2.1	8	0	5	9	1	2	47	5.9
TOTAL	68-14	1202/17.	182-401	.454	84-217	.387	44-59	.746	31	75	106	1.6	97	2	81	83	7	36	492	7.2



# **Emmanuel Kuac**

6'7" | 200 - Sophomore - Guard Calgary, Alberta, Canada (Kearns HS) 4

#### **NOTEWORTHY:**

- Signed his NLI as the 147th-ranked prospect in the nation as a wing
- Ranked a top-five player in Canada
- Captain of his high school squad as a senior
- Competed with Exum Elite and Gold Gauntlet 17U league
- Cherry & Silver Event Dunk Competition winner

#### *2020-21 GAME-BY-GAME STATISTICS*

				Tota	al	3-Poin	ters	Free th	rows	-	Rebou	ınds								
Opponent	Date	gs	min	fg-fga	pct	3fg-fga	pct	ft-fta	pct	off	def	tot	avg	pf	а	t/o	blk	stl	pts	avg
at Rice	12/13/	*	20	3-6	.50	1-4	.25	1-2	.50	1	6	7	7.0	4	0	2	0	0	8	8.0
vs Our Lady of the La	ak 12/15/	*	18	3-5	.60	3-4	.75	0-0	.00	1	3	4	5.5	0	2	1	2	2	9	8.5
vs LeTourneau	12/17/		16	3-7	.42	0-1	.00	0-0	.00	2	3	5	5.3	1	1	1	0	0	6	7.7
at Boise St.	12/21/		16	1-5	.20	0-2	.00	0-0	.00	1	3	4	5.0	2	0	3	0	1	2	6.3
at Boise St.	12/23/		13	1-1	1.00	1-1	1.00	0-0	.00	0	2	2	4.4	3	0	1	1	0	3	5.6
vs Nevada	12/31/		19	0-4	.00	0-2	.00	0-0	.00	0	2	2	4.0	2	1	0	1	1	0	4.7
vs Nevada	01/02/		8	1-1	1.00	1-1	1.00	0-1	.00	1	0	1	3.6	4	0	1	0	0	3	4.4
vs Utah State	01/06/		12	1-3	.33	1-3	.33	0-0	.00	0	2	2	3.4	2	0	1	0	0	3	4.3
vs Utah State	01/08/		15	0-2	.00	0-2	.00	0-0	.00	0	2	2	3.2	1	0	3	0	1	0	3.8
at UNLV	01/16/		9	0-3	.00	0-2	.00	0-0	.00	2	2	4	3.3	0	1	1	0	0	0	3.4
at UNLV	01/18/		22	2-5	.40	2-5	.40	0-0	.00	1	4	5	3.5	4	0	1	0	1	6	3.6
vs San José State	01/21/		25	0-5	.00	0-4	.00	0-0	.00	1	4	5	3.6	1	0	0	0	0	0	3.3
vs San José State	01/23/		22	1-5	.20	1-3	.33	0-0	.00	1	3	4	3.6	3	0	2	0	0	3	3.3
at Fresno State	01/28/		13	0-1	.00	0-1	.00	0-0	.00	0	1	1	3.4	1	0	0	0	0	0	3.1
at Fresno State	01/30/		8	0-0	.00	0-0	.00	0-0	.00	1	0	1	3.3	2	0	1	0	0	0	2.9
vs Wyoming	02/17/		11	0-1	.00	0-1	.00	3-4	.75	1	0	1	3.1	2	1	0	0	0	3	2.9
vs Wyoming	02/19/	*	22	0-5	.00	0-2	.00	2-3	.66	2	5	7	3.4	3	0	1	1	3	2	2.8
at Air Force	02/22/	*	23	4-7	.57	1-3	.33	0-0	.00	0	3	3	3.3	2	0	0	0	1	9	3.2
at Air Force	02/24/	*	19	2-8	.25	2-7	.28	0-0	.00	1	5	6	3.5	3	2	1	0	2	6	3.3
at Colorado State	03/03/		18	3-6	.50	1-4	.25	0-0	.00	0	1	1	3.4	1	1	1	3	0	7	3.5
Totals		5	329	25-80	31	14-52	26	6-10	60	16	51	67	3 4	41	9	21	8	12	70	3 5

Games played: 20 Minutes/game: 16.5 Points/game: 3.5 FG Pct: 31.3 3FG Pct: 26.9 FT Pct: 60.0 Rebounds/game: 3.4 Assists/game: 0.5 Turnovers/game: 1.1 Assist/turnover ratio: 0.4 Steals/game: 0.6 Blocks/game: 0.4

# 

FG:	4 at Air Force (2-22-21)
FGA:	
3FG:	3 vs Our Lady of the Lake (12-15-20)
3FGA:	7 at Air Force (2-24-21)
FT:	3 vs Wyoming (2-17-21)
FTA:	4 vs Wyoming (2-17-21)
Rebounds:	7 (2x) Last time vs Wyoming (2-19-21)
Assists:	2 (2x) Last time at Air Force (2-24-21)
Blocks:	3 at Colorado State (3-3-21)

 Steals:
 3 vs Wyoming (2-19-21)

 Minutes Played:
 25 vs SJSU (1-21-21)

## CAREER HIGHS AT UNM

	- 1- 1
Points:	. 9 (2x) Last time at Air Force (2-22-21)
FG:	4 at Air Force (2-22-21)
FGA:	. 7 (2x) Last time at Air Force (2-22-21)
3FG:	3 vs Our Lady of the Lake (12-15-20)
3FGA:	7 at Air Force (2-24-21)
FT:	3 vs Wyoming (2-17-21)
FTA:	4 (2x) Last time vs Wyoming (2-17-21)
Rebounds:	7 (2x) Last time vs Wyoming (2-19-21)
	. 2 (3x) Last time at Air Force (2-24-21)
Blocks:	3 at Colorado State (3-3-21)
Steals:	3 vs Wyoming (2-19-21)
	25 vs SJSÜ (1-21-21)

## CAREER STATISTICS

		Total	3-Point	F-Throws	Rebounds			Scoring
Season	gp-gs min/avg	fg-fga pct	fg-fga pct	ft-fta pct	off def tot avg	pf fo as	st to blk stl	pts avg
2019-2	19-0 118/6.2	12-23 .522	3-9 .333	1-6 .167	8 17 25 1.3	3 17 0	5 4 4 3	28 1.5
2020-2	20-5 329/16.5	25-80 .313	14-52 .269	6-10 .600	16 51 67 3.4	41 0 9	9 21 8 12	70 3.5
TOTAL	39-5 447/11.5	37-103 .359	17-61 .279	7-16 .438	24 68 92 2.4	1 58 0 14	4 25 12 15	98 2.5



## **Rod Brown**

6'8" | 218 - Redshirt-Junior - Forward Memphis, Tenn. (Pearl River CC/Wichita State)

#### NOTEWORTHY :

- Helped Pearl River CC to the only NJCAA DI Undefeated season, the No. 1 seed in the national tournament and its second-straight Region XXIII Championship as a sophomore in 2019-20
- Averaged 13.1 points, 6.5 rebounds and 1.3 assists shooting 56.4 percent Voted MVP at the 2017 district and regional tournament in high school
- Two-time UAA All-American on the summer hoops circuit

				Tota	ıl	3-Point	ers	Free th	rows		Rebou	ınds								
Opponent	Date	gs	min	fg-fga	pct	3fg-fga	pct	ft-fta	pct	off	def	tot	avg	pf	а	t/o	blk	stl	pts	avg
at Rice	12/13/	*	25	5-9	.55	0-0	.00	1-1	1.00	4	3	7	7.0	3	3	2	0	0	11	11.0
vs Our Lady of the La	ak 12/15/		18	6-6	1.00	0-0	.00	4-5	.80	1	3	4	5.5	0	0	2	1	0	16	13.5
vs LeTourneau	12/17/	*	18	6-7	.85	0-0	.00	1-2	.50	3	5	8	6.3	1	0	0	1	0	13	13.3
at Boise St.	12/21/	*	19	0-3	.00	0-0	.00	2-2	1.00	1	1	2	5.3	3	1	1	0	0	2	10.5
at Boise St.	12/23/	*	21	4-7	.57	0-0	.00	0-0	.00	0	3	3	4.8	2	1	3	0	0	8	10.0
vs Nevada	12/31/	*	29	3-10	.30	0-0	.00	8-14	.57	5	6	11	5.8	4	4	5	1	1	14	10.7
vs Nevada	01/02/	*	22	2-4	.50	0-0	.00	5-8	.62	2	1	3	5.4	4	2	0	0	0	9	10.4
vs Utah State	01/06/	*	23	1-5	.20	0-0	.00	3-4	.75	1	2	3	5.1	1	1	2	1	2	5	9.8
vs Utah State	01/08/	*	27	2-8	.25	0-0	.00	0-0	.00	1	0	1	4.7	2	0	2	0	0	4	9.1
at Dixie St.	01/13/	*	33	4-10	.40	0-0	.00	0-0	.00	6	6	12	5.4	1	2	0	2	0	8	9.0
at UNLV	01/16/	*	22	3-5	.60	0-0	.00	1-2	.50	2	0	2	5.1	1	0	1	0	0	7	8.8
at UNLV	01/18/		15	0-4	.00	0-0	.00	0-0	.00	1	2	3	4.9	1	2	1	0	1	0	8.1
vs San José State	01/21/	*	32	6-10	.60	0-0	.00	3-4	.75	1	3	4	4.8	2	0	1	0	1	15	8.6
vs San José State	01/23/	*	34	4-8	.50	0-0	.00	2-3	.66	5	2	7	5.0	5	4	2	0	0	10	8.7
at Fresno State	01/28/	*	24	0-3	.00	0-0	.00	1-3	.33	3	2	5	5.0	4	1	3	1	1	1	8.2
at Fresno State	01/30/	*	24	3-5	.60	0-0	.00	0-0	.00	1	4	5	5.0	1	0	0	0	0	6	8.1
vs Wyoming	02/17/		19	3-3	1.00	0-0	.00	2-2	1.00	1	1	2	4.8	1	0	3	0	1	8	8.1
vs Wyoming	02/19/		24	2-5	.40	0-0	.00	1-2	.50	1	4	5	4.8	2	0	2	0	2	5	7.9
at Air Force	02/22/		18	1-2	.50	0-1	.00	0-1	.00	1	3	4	4.8	2	0	2	0	1	2	7.6
at Air Force	02/24/		21	1-3	.33	0-0	.00	2-4	.50	1	3	4	4.8	3	0	4	0	0	4	7.4
Totals		14	468	56-117	.47	0-1	.00	36-57	.63	41	54	95	4.8	43	21	36	7	10	148	7.4

Games played: 20 Minutes/game: 23.4 Points/game: 7.4 FG Pct: 47.9 3FG Pct: 0.0 FT Pct: 63.2

Rebounds/game: 4.8 Assists/game: 1.1 Turnovers/game: 1.8 Assist/turnover ratio: 0.6 Steals/game: 0.5 Blocks/game: 0.4

#### Points: ...... 16 vs Our Lady of the Lake (12-15-20) **3FG:**......0

SEASON HIGHS

**3FGA:**.....1 at Air Force (2-22-21) 

Minutes Played: ......34 vs SJSU (1-23-21)

Points:	16 vs Our Lady of the Lake (12-15-20)
FG:	6 (3x) Last time vs SJSU (1-21-21)
	10 (3x) Last time vs SJSU (1-21-21)
3FG:	Ó
3FGA:	1 at Air Force (2-22-21)
FT:	8 vs Nevada (12-31-20)
FTA:	14 vs Nevada (12-31-20)
Rebounds:	
Assists:	4 (2x) Last time vs SJSU (1-23-21)
Blocks:	
	2 (2x) Last time vs Wyoming (2-19-21)
Minutes Played:	34 vs SJSU (1-23-21)

		Total	Total		3-Point		F-Throws		Rebounds									Scor	ing
Season	gp-gs min/avg	fg-fga	pct	fg-fga	pct	ft-fta	pct	off	def	tot	avg	pf	fo	ast	to	blk	stl	pts	avg
	20-14 468/23.4																		
TOTAL	20-14 468/23.4	56-117	.479	0-1	.000	36-57	.632	41	54	95	4.8	43	1	21	36	7	10	148	7.4



# Makuach Maluach 6'5" | 190 - Senior - Guard/Forward

Sydney, Australia (Newington College)

#### **NOTEWORTHY:**

- Scored a career-high 26 points at Air Force on 2-10-18.
- Ranks 4th all-time in Lobo freshman scoring with 327 points in 2016-17.
- Played prep ball at Newington College in Stanmore, NSW, Australia
- Graduated in 2017
- Member of Australian Junior National Team in the FIBA U18 Oceania **Championships**

				Total		3-Poin	ters	Free th	rows	-	Rebou	ınds							
Opponent	Date	gs	min	fg-fga	pct	3fg-fga	pct	ft-fta	pct	off	def	tot	avg	pf	а	t/o	blk	stl	pts avg
at Rice	12/13/	*	29	8-14	.57	2-2	1.00	5-6	.83	6	6	12	12.0	1	1	2	0	0	23 23.0
vs Our Lady of the Lal	k 12/15/	*	24	6-10	.60	2-3	.66	3-8	.37	1	5	6	9.0	1	0	0	2	3	17 20.0
vs LeTourneau	12/17/	*	21	6-8	.75	0-0	.00	3-4	.75	4	8	12	10.0	1	3	1	1	0	15 18.3
at Boise St.	12/21/	*	27	5-12	.41	1-2	.50	2-3	.66	0	3	3	8.3	3	1	2	0	0	13 17.0
at Boise St.	12/23/	*	25	2-10	.20	0-3	.00	4-4	1.00	0	4	4	7.4	1	0	6	1	2	8 15.2
vs Nevada	12/31/	*	25	6-14	.42	2-6	.33	1-7	.14	1	2	3	6.7	3	1	2	0	0	15 15.2
vs Nevada	01/02/	*	35	6-12	.50	1-5	.20	0-0	.00	2	4	6	6.6	3	5	6	0	1	13 14.9
vs Utah State	01/06/	*	26	3-7	.42	1-1	1.00	0-0	.00	1	4	5	6.4	0	0	3	0	2	7 13.9
vs Utah State	01/08/	*	25	5-11	.45	1-4	.25	2-2	1.00	0	2	2	5.9	1	0	2	2	2	13 13.8
at Dixie St.	01/13/	*	30	5-12	.41	0-1	.00	2-2	1.00	1	5	6	5.9	4	2	2	1	0	12 13.6
at UNLV	01/16/	*	30	4-15	.26	1-5	.20	4-4	1.00	0	1	1	5.5	3	2	1	0	1	13 13.5
at UNLV	01/18/	*	32	3-12	.25	2-7	.28	1-2	.50	0	8	8	5.7	3	1	4	0	0	9 13.2
vs San José State	01/21/	*	36	10-14	.71	2-5	.40	3-3	1.00	1	5	6	5.7	4	3	4	0	4	25 14.1
vs San José State	01/23/	*	35	2-11	.18	1-7	.14	1-1	1.00	0	6	6	5.7	4	6	3	0	0	6 13.5
at Fresno State	01/28/	*	41	9-17	.52	0-1	.00	6-6	1.00	0	5	5	5.7	4	1	3	1	2	24 14.2
at Fresno State	01/30/	*	36	5-17	.29	1-9	.11	0-2	.00	0	8	8	5.8	3	3	0	0	1	11 14.0
vs Wyoming	02/17/	*	36	7-16	.43	0-3	.00	3-7	.42	3	9	12	6.2	4	3	1	0	0	17 14.2
vs Wyoming	02/19/	*	36	11-19	.57	1-1	1.00	7-9	.77	1	4	5	6.1	2	1	4	1	0	30 15.1
at Air Force	02/22/	*	31	8-18	.44	1-3	.33	5-6	.83	4	3	7	6.2	2	2	5	0	0	22 15.4
at Air Force	02/24/	*	32	8-14	.57	3-7	.42	1-2	.50	1	4	5	6.1	4	3	2	0	0	20 15.7
at Colorado State	03/03/	*	30	7-16	.43	1-2	.50	5-6	.83	2	6	8	6.2	2	2	1	1	1	20 15.9
Totals		21	642	126-279	.45	23-77	.29	58-84	.69	28	102	130	6.2	53	40	54	10	19	333 15.9

Games played: 21 Minutes/game: 30.6 Points/game: 15.9 FG Pct: 45.2 3FG Pct: 29.9 FT Pct: 69.0

Rebounds/game: 6.2 Assists/game: 1.9 Turnovers/game: 2.6 Assist/turnover ratio: 0.7 Steals/game: 0.9 Blocks/game: 0.5

Points:	30 vs Wyoming (2-19-21)	Po
FG:	11 vs Wyoming (2-19-21)	FG
FGA:	19 vs Wyoming (2-19-21)	FG
3FG:	3 at Air Force (2-24-21)	3F
3FGA:	9 Last time at Fresno State (1-30-21)	3F
	7 vs Wyoming (2-19-21)	FT
FTA:	9 vs Wyoming (2-19-21)	FT/
Rebounds:	12 (3x) Last time vs Wyoming (2-17-21)	Re
Assists:	6 vs SJSU (1-23-21)	As
Blocks:	2 (2x) Last time vs Utah State (1-8-21)	Blo
Steals:	4 vs SJSU (1-21-21)	Ste
Minutes Played:	41 at Fresno State (1-28-21)	Mi

Points:	30 vs Wyoming (2-19-21)
FG:	11 vs Wyoming (2-19-21)
FGA:	
	6 at Air Force (2-10-18)
3FGA:	
FT:	12 at Wyoming (2-20-18)
FTA:	15 at Wyoming (2-20-18)
Rebounds:	13 vs San José State (1-21-20)
Assists:	6 vs SJSU (1-23-21)
Blocks:	3 (2x) Last time vs San Diego State (2-5-19)
Steals:	4 vs SJSU (1-21-21)
Minutes Played:	41 at Fresno State (1-28-21)

					H														
		Tota	l	3-Poir	nt	F-Thro	WS		Rebo	ounds								Scor	ing
Season	gp-gs min/av	g fg-fga	pct	fg-fga	pct	ft-fta	pct	off	def	tot	avg	pf	fo	ast	to	blk	stl	pts	avg
2017-1	34-15 669/19.	7 117-211	.555	29-63	.460	64-79	.810	37	48	85	2.5	82	3	33	43	8	19	327	9.6
2018-1	32-28 846/26.	1 105-274	.383	44-134	.328	62-89	.697	33	94	127	4.0	71	2	60	60	16	21	316	9.9
2019-2	33-33 895/27.	1 117-244	.480	29-93	.312	53-73	.726	41	92	133	4.0	58	0	38	46	13	27	316	9.6
2020-2	21-21 642/30.	126-279	.452	23-77	.299	58-84	.690	28	102	130	6.2	53	0	40	54	10	19	333	15.9
TOTAL	120-97 3052/25	. 465-100	.461	125-367	.341	237-325	.729	139	336	475	4.0	264	5	171	203	47	86	1292	10.8



# Jeremiah Francis III

6'1" | 205 - Sophomore - Point Guard Columbus, Ohio (North Carolina)

#### **NOTEWORTHY:**

- Saw action in 16 games for the Tar Heels including three starts Scored in double figures twice while at UNC Named OCC Player of the Year in high school Named First Team All-OCC, First Team All-District, First Team All-Ohio
- Named to the Pickerington HS Honor Roll twice

				Total		3-Poin	ters	Free th	rows	F	Rebou	nds	- 1							
Opponent	Date	gs	min	fg-fga	pct	3fg-fga	pct	ft-fta	pct	off	def	tot	avg	pf	а	t/o	blk	stl	pts	avg
at Rice	12/13/	*	30	2-8	.25	0-4	.00	1-2	.50	0	2	2	2.0	2	2	0	0	3	5	5.0
vs Our Lady of the Lal	k 12/15/	*	19	2-13	.15	1-7	.14	1-1	1.00	0	2	2	2.0	1	4	1	0	1	6	5.5
vs LeTourneau	12/17/	*	13	1-3	.33	0-0	.00	0-0	.00	0	3	3	2.3	0	2	2	0	1	2	4.3
at Boise St.	12/21/	*	26	0-5	.00	0-3	.00	0-0	.00	0	2	2	2.3	0	2	4	0	0	0	3.3
at Boise St.	12/23/	*	21	3-8	.37	0-1	.00	0-0	.00	0	1	1	2.0	0	0	0	0	0	6	3.8
vs Nevada	12/31/	*	26	0-5	.00	0-3	.00	0-0	.00	1	4	5	2.5	2	2	3	0	0	0	3.2
vs Nevada	01/02/	*	19	1-6	.16	1-3	.33	7-8	.87	0	3	3	2.6	2	2	0	0	1	10	4.1
vs Utah State	01/06/		18	3-5	.60	1-2	.50	1-2	.50	0	1	1	2.4	0	2	2	0	0	8	4.6
vs Utah State	01/08/		19	3-7	.42	2-2	1.00	0-0	.00	0	0	0	2.1	0	3	2	0	0	8	5.0
at Dixie St.	01/13/	*	20	0-8	.00	0-6	.00	3-4	.75	1	3	4	2.3	1	0	3	0	0	3	4.8
at UNLV	01/16/		22	1-7	.14	0-5	.00	1-2	.50	0	1	1	2.2	0	4	2	0	1	3	4.6
at UNLV	01/18/		13	2-4	.50	0-1	.00	0-0	.00	0	1	1	2.1	2	1	2	0	0	4	4.6
vs San José State	01/21/		4	0-0	.00	0-0	.00	0-0	.00	0	0	0	1.9	0	1	1	0	0	0	4.2
at Fresno State	01/28/		24	4-9	.44	1-3	.33	1-2	.50	1	1	2	1.9	1	0	1	0	1	10	4.6
at Fresno State	01/30/	*	28	4-13	.30	2-7	.28	0-0	.00	1	0	1	1.9	0	1	4	0	1	10	5.0
vs Wyoming	02/17/		30	3-6	.50	1-1	1.00	0-0	.00	1	3	4	2.0	2	3	2	0	0	7	5.1
vs Wyoming	02/19/		20	3-5	.60	0-1	.00	2-4	.50	0	1	1	1.9	2	3	2	0	1	8	5.3
at Air Force	02/22/		30	2-4	.50	0-2	.00	4-4	1.00	0	1	1	1.9	1	4	0	0	1	8	5.4
at Air Force	02/24/		25	3-7	.42	0-2	.00	1-1	1.00	0	2	2	1.9	2	1	4	0	0	7	5.5
at Colorado State	03/03/	*	35	3-9	.33	1-2	.50	3-4	.75	2	2	4	2.0	3	4	1	0	2	10	5.8
Totals		10	442	40-132	.30	10-55	.18	25-34	.73	7	33	40	2.0	21	41	36	0	13	115	5.8

Games played: 20 Minutes/game: 22.1 Points/game: 5.8 FG Pct: 30.3 3FG Pct: 18.2 FT Pct: 73.5

Rebounds/game: 2.0 Assists/game: 2.1 Turnovers/game: 1.8 Assist/turnover ratio: 1.1 Steals/game: 0.7

	SEASON HIGHS
Points:	10 (4x) Last time at Colorado State (3-3-21)
FG:	3 (3x) Last time vs Utah State (1-8-21)
FGA:	13 (2x) Last time at Fresno State (1-30-21)
	2 (2x) Last time at Fresno State (1-30-21)
3FGA:	7 (2x) Last time at Fresno State (1-30-21)
	7 vs Nevada (1-2-21)
FTA:	8 vs Nevada (1-2-21)
Rebounds:	5 vs Nevada (12-31-20)
Assists:	4 (4x) Last time at Colorado State (3-3-21)
Blocks:	N/A
Steals:	3 at Rice (12-13-20)
Minutes Played:	35 at Colorado State (3-3-21)

Points:	10 (4x) Last time at Colorado State (3-3-21)
	3 (3x) Last time vs Utah State (1-8-21)
FGA:	13 (2x) Last time at Fresno State (1-30-21)
3FG:	
3FGA:	
FT:	7 vs Nevada (1-2-21)
FTA:	8 vs Nevada (1-2-21)
Rebounds:	5 vs Nevada (12-31-20)
Assists:	4 (4x) Last time at Colorado State (3-3-21)
Blocks:	N/A
Steals:	3 at Rice (12-13-20)
Minutes Played:	35 at Colorado State (3-3-21)

		Total		3-Poin	t	F-Thro	WS		Rebo	unds								Scor	ing
Season	gp-gs min/avg	fg-fga	pct	fg-fga	pct	ft-fta	pct	off	def	tot	avg	pf	fo	ast	to	blk	stl	pts	avg
2020-2	20-10 442/22.1	40-132	.303	10-55	.182	25-34	.735	7	33	40	2.0	21	0	41	36	0	13	115	5.8
TOTAL	20-10 442/22.1	40-132	.303	10-55	.182	25-34	.735	7	33	40	2.0	21	0	41	36	0	13	115	5.8



# Daniel Headdings

6'2" | 185 - Redshirt-Freshman - Guard Wasilla, Alaska (Wasilla HS) 12

#### **NOTEWORTHY:**

- Averaged 20.4 points, 3.0 assists and 3.0 rebounds per game as a senior in HS
- Helped lead his squad to a pair of regional championships and a state championship
- Has 11 siblings
- Hails from the same hometown as recent graduate and four-year Lobo Dane Kuiper
- Redshirted in 2019-20

## 2020-21 GAME-BY-GAME STATISTICS

				Tota	al l	3-Poin	ters	Free th	rows	1	Rebou	ınds								
Opponent	Date	gs	min	fg-fga	pct	3fg-fga	pct	ft-fta	pct	off	def	tot	avg	pf	а	t/o	blk	stl	pts	avg
vs Our Lady of the L	ak 12/15/		2	0-0	.00	0-0	.00	0-0	.00	0	0	0	0.0	0	1	0	0	0	0	0.0
vs LeTourneau	12/17/		3	1-1	1.00	0-0	.00	1-1	1.00	0	1	1	0.5	1	0	0	0	0	3	1.5
at Boise St.	12/21/		0	1-1	1.00	1-1	1.00	0-0	.00	0	0	0	0.3	0	0	0	0	0	3	2.0
at Boise St.	12/23/		1	0-0	.00	0-0	.00	0-0	.00	0	0	0	0.3	0	0	0	0	0	0	1.5
at Fresno State	01/28/		dnp	-	-	-	-	-	-	-	-	-	-	-	-	-	-	-	-	-
at Fresno State	01/30/		dnp	-	-	-	-	-	-	-	-	-	-	-	-	-	-	-	-	-
at Colorado State	03/03/		14	0-1	.00	0-1	.00	0-0	.00	0	0	0	0.2	3	2	0	1	0	0	1.2
Totals		0	20	2-3	.66	1-2	.50	1-1	1.00	0	1	1	0.2	4	3	0	1	0	6	1.2

Games played: 5 Minutes/game: 4.0 Points/game: 1.2 FG Pct: 66.7 3FG Pct: 50.0 FT Pct: 100.0 Rebounds/game: 0.2 Assists/game: 0.6 Assist/turnover ratio: 99.9

Blocks/game: 0.2

	SEASON HIGHS	CAREL	er Highs at unm
Points:	3 (2x) Last time at Boise State (12-21-20)	Points:	3 (2x) Last time at Boise State (12-21-20)
FG:	1 (2x) Last time at Boise State (12-21-20)	FG:	
FGA:		FGA:	1 (3x) Last time at Colorado State (3-3-21)
3FG:			
3FGA:		3FGA:	1 (2x) Last time at Colorado State (3-3-21)
FT:	1 vs LeTourneau (12-17-20)		1 vs LeTourneau (12-17-20)
FTA:	1 vs LeTourneau (12-17-20)		1 vs LeTourneau (12-17-20)
Rebounds:	1 vs LeTourneau (12-17-20)		1 vs LeTourneau (12-17-20)
Assists:			
			1 at Colorado State (3-3-21)
Steals:	N/Á		N/A
Minutes Played:			

			Tota		3-Poin	ıt	F-Thro	WS		Rebo	unds								Scori	ng
Season	gp-gs	min/avg	fg-fga	pct	fg-fga	pct	ft-fta	pct	off	def	tot	avg	pf	fo	ast	to	blk	stl	pts	avg
2020-2	5-0	20/4.0	2-3	.667	1-2	.500	1-1	1.00	0	1	1	0.2	4	0	3	0	1	0	6	1.2
TOTAL	5-0	20/4.0	2-3	.667	1-2	.500	1-1	1.00	0	1	1	0.2	4	0	3	0	1	0	6	1.2

CAREER STATISTICS



# Javonté Johnson 6'6" | 190 - Freshman - Guard Colorado Springs, Colo. (Cheyenne Mountain HS)

#### **NOTEWORTHY:**

- Named First Team All-State at Cheyenne Mountain HS
- Adidas National Qualifier
- Averaged 22.4 points, 9.6 rebounds and 1.8 steals per game as a junior

2020	-21 GAI	NE-BY-L	THIIE 5	11:11 <i>-</i> 5114	5

				Tota	al	3-Poin	ters	Free th	rows	F	Rebou	ınds								
Opponent	Date	gs	min	fg-fga	pct	3fg-fga	pct	ft-fta	pct	off	def	tot	avg	pf	а	t/o	blk	stl	pts	avg
at Rice	12/13/		9	1-3	.33	0-2	.00	0-0	.00	0	0	0	0.0	1	0	0	0	1	2	2.0
vs Our Lady of the La	ak 12/15/		12	3-3	1.00	1-1	1.00	0-0	.00	0	1	1	0.5	0	2	0	0	1	7	4.5
vs LeTourneau	12/17/		10	1-4	.25	0-1	.00	2-4	.50	2	1	3	1.3	0	1	0	0	1	4	4.3
at Boise St.	12/21/		9	1-4	.25	1-1	1.00	0-0	.00	0	0	0	1.0	3	0	0	0	0	3	4.0
at Boise St.	12/23/		14	2-4	.50	0-1	.00	3-3	1.00	0	1	1	1.0	0	0	1	0	0	7	4.6
vs Nevada	12/31/		7	0-1	.00	0-1	.00	1-2	.50	1	0	1	1.0	0	0	0	0	0	1	4.0
vs Nevada	01/02/		3	0-0	.00	0-0	.00	0-0	.00	0	1	1	1.0	1	0	0	0	0	0	3.4
vs Utah State	01/06/		9	0-3	.00	0-2	.00	2-2	1.00	1	0	1	1.0	2	0	0	0	0	2	3.3
vs Utah State	01/08/		20	0-4	.00	0-3	.00	0-0	.00	0	1	1	1.0	2	1	0	0	0	0	2.9
at Dixie St.	01/13/		18	1-3	.33	0-1	.00	1-2	.50	0	3	3	1.2	1	0	0	0	0	3	2.9
at UNLV	01/16/		17	2-4	.50	2-3	.66	0-0	.00	1	1	2	1.3	2	0	0	0	0	6	3.2
at UNLV	01/18/	*	14	0-3	.00	0-1	.00	0-0	.00	0	0	0	1.2	2	0	2	0	1	0	2.9
vs San José State	01/21/		5	0-2	.00	0-2	.00	0-0	.00	0	0	0	1.1	0	0	0	0	0	0	2.7
vs San José State	01/23/		9	0-0	.00	0-0	.00	0-0	.00	0	2	2	1.1	1	0	0	0	0	0	2.5
at Fresno State	01/28/		8	0-1	.00	0-0	.00	0-0	.00	1	1	2	1.2	0	0	0	0	0	0	2.3
at Fresno State	01/30/		10	2-4	.50	0-1	.00	0-0	.00	1	0	1	1.2	0	1	0	0	0	4	2.4
vs Wyoming	02/17/		17	1-4	.25	1-4	.25	0-0	.00	0	2	2	1.2	3	0	0	0	0	3	2.5
vs Wyoming	02/19/		12	2-4	.50	0-1	.00	0-0	.00	0	0	0	1.2	1	0	0	1	2	4	2.6
at Air Force	02/22/		5	0-0	.00	0-0	.00	0-0	.00	1	0	1	1.2	1	0	0	0	0	0	2.4
at Air Force	02/24/		8	0-2	.00	0-1	.00	0-0	.00	1	0	1	1.2	0	0	0	0	1	0	2.3
at Colorado State	03/03/	*	30	2-10	.20	0-5	.00	4-6	.66	2	4	6	1.4	1	2	1	1	0	8	2.6
Totals		2	246	18-63	.28	5-31	.16	13-19	.68	11	18	29	1.4	21	7	4	2	7	54	2.6

Games played: 21 Minutes/game: 11.7 Points/game: 2.6 FG Pct: 28.6 3FG Pct: 16.1 FT Pct: 68.4 Rebounds/game: 1.4 Assists/game: 0.3 Turnovers/game: 0.2 Assist/turnover ratio: 1.8 Steals/game: 0.3 Blocks/game: 0.1

# Points: 8 at Colorado State (3-3-21) FG: 3 vs Our Lady of the Lake (12-15-20) FGA: 10 at Colorado State (3-3-21) 3FG: 2 at UNLV (1-16-21) 3FGA: 5 at Colorado State (3-3-21) FT: 4 at Colorado State (3-3-21) FTA: 6 at Colorado State (3-3-21) Rebounds: 6 at Colorado State (3-3-21) Assists: 2 (2x) Last time at Colorado State (3-3-21)

# CAREER HIGHS AT UNM

Points:	8 at Colorado State (3-3-21)
FG:	3 vs Our Lady of the Lake (12-15-20)
FGA:	
3FG:	2 at UNLV (1-16-21)
3FGA:	5 at Colorado State (3-3-21)
FT:	4 at Colorado State (3-3-21)
FTA:	6 at Colorado State (3-3-21)
Rebounds:	6 at Colorado State (3-3-21)
Assists:	2 (2x) Last time at Colorado State (3-3-21)
Blocks:	1 (2x) Last time at Colorado State (3-3-21)
Steals:	2 vs Wyoming (2-19-21)
Minutes Played:	

#### *CAREER STATISTICS*

		To	tal	3-Poi	nt	F-Thro	WS		Rebo	unds								Scor	ing
Season	gp-gs min/a	vg fg-f	ja po	t fg-fga	pct	ft-fta	pct	off	def	tot	avg	pf	fo	ast	to	blk	stl	pts	avg
2020-2	21-2 246/11	.7 18-6	3 .28	5-31	.161	13-19	.684	11	18	29	1.4	21	0	7	4	2	7	54	2.6
TOTAL	21-2 246/1	.7 18-6	3 .28	6 5-31	.161	13-19	.684	11	18	29	1.4	21	0	7	4	2	7	54	2.6



# Logan Padgett

6'7" | 210 - Sophomore - Forward Homewood, Ala. (Samford)

#### **NOTEWORTHY:**

- Competed in 33 games as a freshman at Samford, starting eight Averaged 17.6 minutes posting 3.3 rebounds and 2.4 points per game Helped his HS team to area, regional and state championships in 2016 Averaged 18.0 points, 11.0 rebounds and 2.0 assists per game as a senior Averaged 14.0 points, 2.0 assists and 10.0 rebounds in his HS career 2x All-Area, 2x All-Area Tournament

- Also lettered in football

				Tota	1	3-Poin	ters	Free th	rows	-	Rebou	ınds								
Opponent	Date	gs	min	fg-fga	pct	3fg-fga	pct	ft-fta	pct	off	def	tot	avg	pf	а	t/o	blk	stl	pts	avg
vs Our Lady of the L	ak 12/15/		4	0-1	.00	0-0	.00	0-0	.00	1	0	1	1.0	0	1	0	0	1	0	0.0
vs LeTourneau	12/17/		9	3-4	.75	1-1	1.00	0-0	.00	1	1	2	1.5	0	0	0	0	0	7	3.5
at Boise St.	12/21/		5	0-1	.00	0-0	.00	0-0	.00	2	0	2	1.7	0	0	0	0	0	0	2.3
at Boise St.	12/23/		10	0-1	.00	0-1	.00	0-0	.00	0	2	2	1.8	0	0	1	0	0	0	1.8
vs Utah State	01/06/		5	0-3	.00	0-2	.00	0-0	.00	0	1	1	1.6	0	0	0	0	1	0	1.4
vs Utah State	01/08/		3	0-0	.00	0-0	.00	0-0	.00	0	1	1	1.5	0	1	1	1	0	0	1.2
at Fresno State	01/28/		dnp	-	-	-	-	-	-	-	-	-	-	-	-	-	-	-	-	-
at Fresno State	01/30/		dnp	-	-	-	-	-	-	-	-	-	-	-	-	-	-	-	-	-
at Colorado State	03/03/		11	3-4	.75	1-2	.50	1-1	1.00	0	1	1	1.4	3	1	0	0	0	8	2.1
Totals		0	47	6-14	.42	2-6	.33	1-1	1.00	4	6	10	1.4	3	3	2	1	2	15	2.1

Games played: 7 Minutes/game: 6.7 Points/game: 2.1 FG Pct: 42.9 3FG Pct: 33.3 FT Pct: 100.0

Rebounds/game: 1.4 Assists/game: 0.4 Turnovers/game: 0.3 Assist/turnover ratio: 1.5

Steals/game: 0.3 Blocks/game: 0.1

	SEASON HIGHS
Points:	
FG:	
FGA:	4 (2x) Last time at Colorado State (3-3-21)
3FG:	2 vs Utah State (1-6-21)
3FGA:	
FT:	
Rebounds:	
Assists:	
Blocks:	1 vs Utah State (1-8-21)
Steals:	1 (2x) Last time vs Utah State (1-6-21)

Minutes Played: ...... 11 at Colorado State (3-3-21)

Points:	8 at Colorado State (3-3-21)
FG:	3 (2x) Last time at Colorado State (3-3-21)
FGA:	
3FG:	
3FGA:	2 at Colorado State (3-3-21)
FT:	
FTA:	
Rebounds:	2 (3x) Last time at Boise State (12-23-20)
Assists:	
Blocks:	
Steals:	1 (2x) Last time vs Utah State (1-6-21)
Minutes Played:	11 at Colorado State (3-3-21)

			Total		3-Poir	ıt	F-Thro	ws		Rebo	unds								Scor	ing
Season	gp-gs	min/avg	fg-fga	pct	fg-fga	pct	ft-fta	pct	off	def	tot	avg	pf	fo	ast	to	blk	stl	pts	avg
2020-2	7-0	47/6.7	6-14	.429	2-6	.333	1-1	1.00	4	6	10	1.4	3	0	3	2	1	2	15	2.1
TOTAL	7-0	47/6.7	6-14	.429	2-6	.333	1-1	1.00	4	6	10	1.4	3	0	3	2	1	2	15	2.1



# Clay Patterson

6'1" | 180 - Redshirt-Junior - Guard Rio Rancho, N.M. (Rio Rancho HS/Fort Lewis)

#### **NOTEWORTHY:**

- 2016 New Mexico Gatorade Player of the Year while at Rio Rancho Mr. Başketball 2016
- Helped Rio Rancho to New Mexico State Championship in 2016
- New Mexico State Tournament MVP in 2016
- USA Today New Mexico First Team
- Three-time All-District Academic Team honoree

				Tota	al	3-Poin	ters	Free th	rows	F	Rebou	ınds								
Opponent	Date	gs	min	fg-fga	pct	3fg-fga	pct	ft-fta	pct	off	def	tot	avg	pf	а	t/o	blk	stl	pts	avg
at Rice	12/13/		2	0-0	.00	0-0	.00	0-0	.00	0	0	0	0.0	0	0	0	0	0	0	0.0
vs Our Lady of the L	ak 12/15/		7	1-1	1.00	1-1	1.00	0-0	.00	0	0	0	0.0	1	1	0	0	0	3	1.5
vs LeTourneau	12/17/		7	0-3	.00	0-2	.00	0-0	.00	0	2	2	0.7	2	1	1	0	0	0	1.0
at Boise St.	12/21/		4	0-1	.00	0-1	.00	1-2	.50	0	1	1	8.0	0	0	0	0	0	1	1.0
at Boise St.	12/23/		2	0-1	.00	0-1	.00	0-0	.00	0	0	0	0.6	0	0	0	0	0	0	8.0
vs Utah State	01/06/		3	0-1	.00	0-1	.00	0-0	.00	0	0	0	0.5	0	0	0	0	1	0	0.7
at Fresno State	01/28/		dnp	-	-	-	-	-	-	-	-	-	-	-	-	-	-	-	-	-
at Fresno State	01/30/		2	0-0	.00	0-0	.00	0-0	.00	0	0	0	0.4	0	0	0	0	0	0	0.6
at Colorado State	03/03/		6	0-1	.00	0-1	.00	0-0	.00	0	0	0	0.4	0	1	0	0	0	0	0.5
Totals		0	33	1-8	.12	1-7	.14	1-2	.50	0	3	3	0.4	3	3	1	0	1	4	0.5

Games played: 8 Minutes/game: 4.1 Points/game: 0.5 FG Pct: 12.5 3FG Pct: 14.3 FT Pct: 50.0

Rebounds/game: 0.4 Assists/game: 0.4 Turnovers/game: 0.1 Assist/turnover ratio: 3.0 Steals/game: 0.1

	SEASON HIGHS
Points:	3 vs Our Lady of the Lake (12-15-20)
FG:	1 vs Our Lady of the Lake (12-15-20)
FGA:	3 vs LeTourneau (12-17-20)
3FG:	1 vs Our Lady of the Lake (12-15-20)
	2 vs LeTourneau (12-17-20)
	1 at Boise State (12-21-20)
FTA:	2 at Boise State (12-21-20)
Rebounds:	2 vs LeTourneau (12-17-20)
Assists:	
Blocks:	N/A
	1 vs Utah State (1-6-21)
Minutes Played:	7 (2x) Last time vs LeTourneau (12-17-20)

Points:	4 vs San José State (1-21-20)
FG:	1 vs Our Lady of the Lake (12-15-20)
FGA:	3 (2x) Last time vs LeTourneau (12-17-20)
3FG:	1 vs Our Lady of the Lake (12-15-20)
3FGA:	2 (2x) Last time vs LeTourneau (12-17-20)
FT:	4 vs San José State (1-21-20)
FTA:	4 vs San José State (1-21-20)
Rebounds:	2 (2x) Last time vs LeTourneau (12-17-20)
Assists:	1 (7x) Last time at Colorado State (3-3-21)
Blocks:	N/Á
Steals:	
Minutes Played:	7 vs LeTourneau (12-17-20)

T 🖪	:{{:	[]	R 5	ויי	15	7	<b>[5</b>
-----	------	----	-----	-----	----	---	-----------

			Total		3-Poin	t	F-Thro	NS		Rebo	unds								Scori	ing
Season	gp-gs	min/avg	fg-fga	pct	fg-fga	pct	ft-fta	pct	off	def	tot	avg	pf	fo	ast	to	blk	stl	pts	avg
2018-1	3-0	13/4.3	0-4	.000	0-3	.000	2-2	1.00	1	2	3	1.0	0	0	1	0	0	0	2	0.7
2019-2	9-0	21/2.3	0-2	.000	0-2	.000	6-6	1.00	0	3	3	0.3	1	0	3	1	0	1	6	0.7
2020-2	8-0	33/4.1	1-8	.125	1-7	.143	1-2	.500	0	3	3	0.4	3	0	3	1	0	1	4	0.5
TOTAL	20-0	67/3.4	1-14	.071	1-12	.083	9-10	.900	1	8	9	0.5	4	0	7	2	0	2	12	0.6



# **Nolan Dorsey**

6'5" | 185 - Freshman - Point Guard Knightdale, N.C., (Milbrook HS) 21

### **NOTEWORTHY:**

- Helped his Milbrook HS squad to the conference championship in 2018
- Named All-Conference as a junior
- Averaged over 10 assists per game in the summer of 2019 for Big Shots Elite NC
- Honor Roll recipient at Milbrook HS

### 2020-21 GAME-BY-GAME STATISTICS

				Tota		3-Point	ers	Free th	rows	F	Rebou	nds								
Opponent	Date	gs	min	fg-fga	pct	3fg-fga	pct	ft-fta	pct	off	def	tot	avg	pf	а	t/o	blk	stl	pts	avg
vs Our Lady of the	Lak 12/15/		3	0-0	.00	0-0	.00	0-0	.00	0	0	0	0.0	0	0	1	0	0	0	0.0
vs LeTourneau	12/17/		10	0-2	.00	0-1	.00	0-0	.00	0	1	1	0.5	0	1	0	0	0	0	0.0
at Boise St.	12/21/		2	0-0	.00	0-0	.00	0-0	.00	0	0	0	0.3	0	1	0	0	0	0	0.0
at Boise St.	12/23/		14	0-0	.00	0-0	.00	0-0	.00	0	0	0	0.3	0	0	3	0	0	0	0.0
vs Utah State	01/06/		6	0-1	.00	0-1	.00	0-0	.00	0	0	0	0.2	0	0	0	0	0	0	0.0
vs Utah State	01/08/		15	3-6	.50	1-3	.33	0-0	.00	1	1	2	0.5	1	0	0	0	1	7	1.2
at Dixie St.	01/13/		8	0-1	.00	0-0	.00	0-0	.00	0	2	2	0.7	0	0	0	0	0	0	1.0
at UNLV	01/16/		7	0-0	.00	0-0	.00	0-0	.00	0	0	0	0.6	0	0	0	0	1	0	0.9
at Fresno State	01/28/		dnp	-	-	-	-	-	-	-	-	-	-	-	-	-	-	-	-	-
at Fresno State	01/30/		dnp	-	-	-	-	-	-	-	-	-	-	-	-	-	-	-	-	-
Totals		0	65	3-10	.30	1-5	.20	0-0	.00	1	4	5	0.6	1	2	4	0	2	7	0.9

Games played: 8 Minutes/game: 8.1 Points/game: 0.9 FG Pct: 30.0 3FG Pct: 20.0 Rebounds/game: 0.6 Assists/game: 0.3 Turnovers/game: 0.5 Assist/turnover ratio: 0.5 Steals/game: 0.3

<i>5E</i>	ASON HIGHS
Points:	7 vs Utah State (1-8-21)
FG:	3 vs Utah State (1-8-21)
	6 vs Utah State (1-8-21)
3FG:	1 vs Utah State (1-8-21)
3FGA:	3 vs Utah State (1-8-21)
	N/A
FTA:	N/A
Rebounds:	2 (2x) Last time at Dixie State (1-13-21)
Assists:	1 (2x) Last time at Boise State (12-21-20)
Blocks:	N/A
Steals:	
Minutes Played:	15 vs Utah State (1-8-21)

## CAREER HIGHS AT UNM

Points:	7 vs Utah State (1-8-21)
FG:	3 vs Utah State (1-8-21)
FGA:	6 vs Utah State (1-8-21)
3FG:	1 vs Utah State (1-8-21)
3FGA:	3 vs Utah State (1-8-21)
FT:	N/A
FTA:	N/A
Rebounds:	2 (2x) Last time at Dixie State (1-13-21)
Assists:	1 (2x) Last time at Boise State (12-21-20)
	N/Á
Steals:	
Minutes Played:	15 vs Utah State (1-8-21)

77	D) -	<b>.</b>	177	$I \Omega$	
<b>=</b> : /	/ I =				

			Tota	l	3-Poin	t	F-Thro	WS		Rebo	unds								Scor	ing
Season	gp-gs	min/avg	fg-fga	pct	fg-fga	pct	ft-fta	pct	off	def	tot	avg	pf	fo	ast	to	blk	stl	pts	avg
2020-2	8-0	65/8.1	3-10	.300	1-5	.200	0-0	.000	1	4	5	0.6	1	0	2	4	0	2	7	0.9
TOTAL	8-0	65/8.1	3-10	.300	1-5	.200	0-0	.000	1	4	5	0.6	1	0	2	4	0	2	7	0.9



## Valdir Manuel 6'10" | 225 - Junior - Forward Luanda, Angola (Harcum College)

### **NOTEWORTHY:**

- Named to the 2018-19 NCJAA All-American Second Team
- Averaged 21.0 points and 11.0 rebounds per contest in 2019-20
- Finished at Harcum 12th all-time in scoring with 769 points, third in rebounds (504),
- fourth in career blocked shots (107) Helped The Patrick School to the 2017 State Tournament of Champions title
- Competed in the U17 FIBA World Cup
- Helped his U20 Angola National Team to a gold medal in the Afrobasket Championsip

				Tota	1	3-Point	ers	Free th	rows	F	Rebou	ınds								
Opponent	Date	gs	min	fg-fga	pct	3fg-fga	pct	ft-fta	pct	off	def	tot	avg	pf	а	t/o	blk	stl	pts	avg
at Rice	12/13/		13	4-11	.36	1-3	.33	0-0	.00	3	3	6	6.0	2	0	2	0	1	9	9.0
vs Our Lady of the Lal	k 12/15/		17	5-5	1.00	0-0	.00	1-2	.50	1	5	6	6.0	1	2	1	1	0	11	10.0
vs LeTourneau	12/17/	*	15	4-13	.30	0-1	.00	0-0	.00	4	3	7	6.3	0	1	2	1	0	8	9.3
at Boise St.	12/21/		21	2-6	.33	0-1	.00	2-2	1.00	0	2	2	5.3	2	0	1	1	0	6	8.5
at Boise St.	12/23/		10	2-5	.40	0-0	.00	0-1	.00	0	1	1	4.4	0	0	0	0	0	4	7.6
vs Nevada	12/31/		12	2-6	.33	0-0	.00	0-0	.00	1	1	2	4.0	1	0	1	0	0	4	7.0
vs Nevada	01/02/		12	2-4	.50	1-1	1.00	0-0	.00	0	1	1	3.6	2	0	0	0	0	5	6.7
vs Utah State	01/06/		15	0-6	.00	0-3	.00	0-0	.00	0	2	2	3.4	2	0	1	3	0	0	5.9
vs Utah State	01/08/		15	3-7	.42	0-1	.00	1-2	.50	2	2	4	3.4	1	0	0	1	0	7	6.0
at Dixie St.	01/13/		24	4-7	.57	0-1	.00	0-0	.00	2	3	5	3.6	3	1	1	4	0	8	6.2
at UNLV	01/16/		25	5-10	.50	0-1	.00	0-0	.00	1	3	4	3.6	2	0	1	1	0	10	6.5
at UNLV	01/18/	*	26	4-6	.66	2-4	.50	0-0	.00	3	2	5	3.8	2	0	2	2	0	10	6.8
vs San José State	01/21/	*	20	3-8	.37	0-2	.00	0-0	.00	0	4	4	3.8	1	0	0	2	1	6	6.8
vs San José State	01/23/	*	30	12-20	.60	1-2	.50	0-0	.00	4	3	7	4.0	2	1	3	4	1	25	8.1
at Fresno State	01/28/		34	5-15	.33	0-3	.00	0-1	.00	1	3	4	4.0	2	1	0	0	0	10	8.2
at Fresno State	01/30/	*	28	3-9	.33	0-1	.00	0-0	.00	4	1	5	4.1	2	1	2	1	0	6	8.1
vs Wyoming	02/17/	*	28	2-7	.28	0-2	.00	0-3	.00	1	3	4	4.1	2	3	3	3	1	4	7.8
vs Wyoming	02/19/		19	4-9	.44	1-2	.50	0-0	.00	1	1	2	3.9	1	2	0	3	0	9	7.9
at Air Force	02/22/		16	7-7	1.00	0-0	.00	0-0	.00	0	2	2	3.8	1	2	4	0	1	14	8.2
at Air Force	02/24/		23	0-2	.00	0-0	.00	2-2	1.00	1	6	7	4.0	1	1	1	1	0	2	7.9
Totals	-	6	403	73-163	.44	6-28	.21	6-13	.46	29	51	80	4.0	30	15	25	28	5	158	7.9

Games played: 20 Minutes/game: 20.2 Points/game: 7.9 FG Pct: 44.8 3FG Pct: 21.4 FT Pct: 46.2

Rebounds/game: 4.0 Assists/game: 0.8 Turnovers/game: 1.3 Assist/turnover ratio: 0.6 Steals/game: 0.3 Blocks/game: 1.4

# SFOSNN HIGHS

	JERJUH IIIUHJ
Points:	25 vs SJSU (1-23-21)
FG:	12 vs SJSU (1-23-21)
FGA:	20 vs SJSU (1-23-21)
3FG:	2 at UNLV (1-18-21)
3FGA:	4 at UNLV (1-18-21)
FT:	
FTA:	3 vs Wyoming (2-17-21)
Assists:	3 vs Wyoming (2-17-21)
Blocks:	4 (2x) Last time vs SJSU (1-23-21)
Steals:	
Minutes Played:	

## CAREER HIGHS AT UNM

Points:	25 vs SJSU (1-23-21)
FG:	12 vs SJSU (1-23-21)
FGA:	20 vs SJSU (1-23-21)
3FG:	2 at UNLV (1-18-21)
3FGA:	4 at UNLV (1-18-21)
FT:	2 at Boise State (12-21-20)
FTA:	3 vs Wyoming (2-17-21)
Rebounds:	7 (3x) Last time at Air Force (2-24-21)
Assists:	3 vs Wyoming (2-17-21)
	4 (2x) Last time vs SJSU (1-23-21)
Steals:	1 (5x) Last time at Air Force (2-22-21)
Minutes Played:	34 at Fresno State (1-28-21)

		Total		3-Poin	t	F-Thro	WS		Rebo	unds								Scor	ing
Season	gp-gs min/avg	fg-fga	pct	fg-fga	pct	ft-fta	pct	off	def	tot	avg	pf	fo	ast	to	blk	stl	pts	avg
2020-2	20-6 403/20.2	73-163	.448	6-28	.214	6-13	.462	29	51	80	4.0	30	0	15	25	28	5	158	7.9
TOTAL	20-6 403/20.2	73-163	.448	6-28	.214	6-13	.462	29	51	80	4.0	30	0	15	25	28	5	158	7.9



# Eloy Medina

6'3" | 180 - Freshman - Guard Albuquerque, N.M. (West Mesa HS) 23

### **NOTEWORTHY:**

- Averaged 20.7 points, 5.6 rebounds and 1.5 assists at West Mesa HS
- 4x First Team All-District honoree
- Named to the All-Metro Third Team
- Also competed for NM Slam and PB Nation where he helped his squad to a national championship

### 2020-21 GAME-BY-GAME STATISTICS

				Total		3-Point	ers	Free th	rows	I	Rebou	ınds								
Opponent	Date	gs	min	fg-fga	pct	3fg-fga	pct	ft-fta	pct	off	def	tot	avg	pf	а	t/o	blk	stl	pts	avg
vs Our Lady of the L	ak 12/15/		3	0-2	.00	0-2	.00	0-0	.00	0	1	1	1.0	0	0	0	0	0	0	0.0
vs LeTourneau	12/17/		2	0-0	.00	0-0	.00	0-0	.00	0	0	0	0.5	0	0	0	0	0	0	0.0
at Boise St.	12/23/		1	0-1	.00	0-1	.00	0-0	.00	0	0	0	0.3	0	0	0	0	0	0	0.0
at Fresno State	01/28/		dnp	-	-	-	-	-	-	-	-	-	-	-	-	-	-	-	-	-
at Fresno State	01/30/		dnp	-	-	-	-	-	-	-	-	-	-	-	-	-	-	-	-	-
at Colorado State	03/03/		8	2-3	.66	2-3	.66	0-0	.00	0	0	0	0.3	0	0	0	0	0	6	1.5
Totals		0	14	2-6	.33	2-6	.33	0-0	.00	0	1	1	0.3	0	0	0	0	0	6	1.5

Games played: 4 Minutes/game: 3.5 Points/game: 1.5 FG Pct: 33.3 3FG Pct: 33.3 Rebounds/game: 0.3

5	EASON HIGHS
Points:	6 at Colorado State (3-3-21)
FG:	
FGA:	3 at Colorado State (3-3-21)
3FG:	
3FGA:	3 at Colorado State (3-3-21)
FT:	N/Á
FTA:	N/A
Rebounds:	
Assists:	N/Á
Blocks:	N/A
Steals:	N/A

Minutes Played: ...... 8 at Colorado State (3-3-21)

## CAREER HIGHS AT UNM

Points:	6 at Colorado State (3-3-21)
FG:	
FGA:	3 at Colorado State (3-3-21)
3FG:	
3FGA:	
FT:	N/Á
FTA:	N/A
Rebounds:	1 vs Our Lady of the Lake (12-15-20)
Assists:	N/A
Blocks:	N/A
Steals:	N/A
Minutes Played:	

### AREER STATISTICS





# Kurt Wegscheider

6'4" | 185 - Sophomore - Guard

Bangui, Central African Republic (NBA Acad. Africa)

#### **NOTEWORTHY:**

- Enrolled in the NBA Academy Africa since 2017 Named MVP of the BWB Africa All Star Games Participated in the NBA Global Camp in Treviso, Italy Participated in three stages of the European Youth Basketball League in Hungary; helped his team to win the tournament and remain unbeaten
- Participant in NCAA's Next Generation Sunday event at the 2019 Final Four

				Tota	al	3-Point	ers	Free th	rows	F	Rebou	ınds								
Opponent	Date	gs	min	fg-fga	pct	3fg-fga	pct	ft-fta	pct	off	def	tot	avg	pf	а	t/o	blk	stl	pts	avg
at Rice	12/13/		11	0-0	.00	0-0	.00	0-0	.00	0	0	0	0.0	0	0	1	0	0	0	0.0
vs Our Lady of the La			9	1-2	.50	0-1	.00	2-3	.66	0	2	2	1.0	1	1	1	0	2	4	2.0
vs LeTourneau	12/17/		15	2-6	.33	0-0	.00	0-0	.00	3	3	6	2.7	1	0	1	0	3	4	2.7
at Boise St.	12/21/		15	3-4	.75	0-0	.00	2-3	.66	2	0	2	2.5	0	0	0	0	1	8	4.0
at Boise St.	12/23/		19	1-2	.50	0-0	.00	1-2	.50	3	2	5	3.0	2	1	1	0	0	3	3.8
vs Nevada	12/31/		14	1-3	.33	0-0	.00	0-0	.00	1	1	2	2.8	3	1	1	0	0	2	3.5
vs Nevada	01/02/		6	0-0	.00	0-0	.00	0-0	.00	0	0	0	2.4	0	1	0	0	0	0	3.0
vs Utah State	01/06/		4	0-0	.00	0-0	.00	0-0	.00	0	0	0	2.1	0	0	0	0	0	0	2.6
vs Utah State	01/08/		6	0-1	.00	0-1	.00	0-0	.00	0	0	0	1.9	0	1	0	0	0	0	2.3
at UNLV	01/16/		5	0-0	.00	0-0	.00	0-0	.00	1	0	1	1.8	2	0	0	0	0	0	2.1
at UNLV	01/18/		12	0-0	.00	0-0	.00	2-2	1.00	1	1	2	1.8	0	0	0	0	0	2	2.1
vs San José State	01/21/	*	24	2-3	.66	0-1	.00	1-1	1.00	2	4	6	2.2	3	0	0	0	1	5	2.3
vs San José State	01/23/	*	19	2-3	.66	1-2	.50	0-0	.00	0	6	6	2.5	1	1	0	1	0	5	2.5
at Fresno State	01/28/	*	20	0-4	.00	0-1	.00	0-0	.00	1	4	5	2.6	0	0	1	0	1	0	2.4
at Fresno State	01/30/		24	4-6	.66	2-3	.66	0-0	.00	5	3	8	3.0	4	1	1	0	4	10	2.9
vs Wyoming	02/17/	*	10	0-0	.00	0-0	.00	0-0	.00	0	0	0	2.8	0	0	2	0	0	0	2.7
vs Wyoming	02/19/		12	1-1	1.00	0-0	.00	0-0	.00	0	2	2	2.8	3	0	1	0	0	2	2.6
at Air Force	02/22/		2	0-0	.00	0-0	.00	0-0	.00	0	1	1	2.7	0	0	0	0	0	0	2.5
at Air Force	02/24/		11	1-2	.50	0-1	.00	0-0	.00	1	0	1	2.6	0	0	2	0	1	2	2.5
Totals		4	238	18-37	.48	3-10	.30	8-11	.72	20	29	49	2.6	20	7	12	1	13	47	2.5

Games played: 19 Minutes/game: 12.5 Points/game: 2.5 FG Pct: 48.6 3FG Pct: 30.0 FT Pct: 72.7

Rebounds/game: 2.6 Assists/game: 0.4 Turnovers/game: 0.6 Assist/turnover ratio: 0.6 Steals/game: 0.7 Blocks/game: 0.1

Points:	
	4 at Fresno State (1-30-21)
FGA:	6 (2x) Last time at Fresno State (1-30-21)
	2 at Fresno State (1-30-21)
3FGA:	3 at Fresno State (1-30-21)
FT:	2 (2x) Last time at Boise State (12-21-20)
	3 (2x) Last time at Boise State (12-21-20)

Minutes Played: .....24 (2x) Last time at Fresno State (1-30-21)

SEASON HIGHS

## CAREER HIGHS AT UNM

**FGA:**......6 (2x) Last time at Fresno State (1-30-21) **3FGA:**...... 3 at Fresno State (1-30-21) FT:......2 (2x) Last time at Boise State (12-21-20) **FTA:**.....3 (2x) Last time at Boise State (12-21-20) Minutes Played: .....24 (2x) Last time at Fresno State (1-30-21)

		Total	3-Point	F-Throws	Rebounds					Scoring
Season	gp-gs min/avg	fg-fga pct	fg-fga pct	ft-fta pct	off def tot av	g pf	fo ast	to blk	stl	pts avg
2019-2	17-2 139/8.2	14-25 .560	1-7 .143	4-7 .571	8 14 22 1	3 9	1 7	4 0	5	33 1.9
000001	40 4 000440 -									
2020-2	19-4 238/12.5	18-37 .486	3-10 .300	8-11 .727	20 29 49 2	6 20	0 7	12 1	13	47 2.5



# Jordan Arroyo

6'7" | 210 - Junior - Forward

Albuquerque, N.M. (Atrisco Heritage Academy)

### **NOTEWORTHY:**

- Helped lead Atrisco Heritage to the 6A State Championship in 2018
  First Team All-State, First Team All-Metro and First Team All-District
  New Mexico State Tournament MVP
  All-Metro Defensive Player of the Year
  Shot 63 percent from the floor with 13 double-doubles on the season
  National Hispanic Scholar, Four-Year Honor Roll recipient and academic letterman

				Total		3-Point	ers	Free th	rows	1	Rebou	ınds								
Opponent	Date	gs	min	fg-fga	pct	3fg-fga	pct	ft-fta	pct	off	def	tot	avg	pf	а	t/o	blk	stl	pts	avg
at Boise St.	12/23/		2	0-0	.00	0-0	.00	0-0	.00	0	0	0	0.0	0	0	0	0	0	0	0.0
vs Utah State	01/06/		2	0-0	.00	0-0	.00	0-0	.00	1	0	1	0.5	0	0	0	0	0	0	0.0
at Fresno State	01/28/		dnp	-	-	-	-	-	-	-	-	-	-	-	-	-	-	-	-	-
at Fresno State	01/30/		dnp	-	-	-	-	-	-	-	-	-	-	-	-	-	-	-	-	-
Totals		0	4	0-0	.00	0-0	.00	0-0	.00	1	0	1	0.5	0	0	0	0	0	0	0.0

Games played: 2 Minutes/game: 2.0 Rebounds/game: 0.5

Season H	IIGHS	CA	REER HIGHS AT UNM
Points:	•	Points:	6 vs Southwest (12-30-18)
FG:	N/A	FG:	3 vs Southwest (12-30-18)
FGA:	N/A	FGA:	4 vs No. 4 San Diego State (1-29-20)
3FG:	N/A		N/A
3FGA:	N/A		1 vs Wyoming (2-8-20)
FT:	N/A		
FTA:	N/A		4 at NMSU (12-4-18)
Rebounds:	,	Rebounds:	7 vs No. 4 San Diego State (1-29-20)
Assists:	N/A		1 vs No. 4 San Diego State (1-29-20)
Blocks:	N/A		2 at Nevada (1-25-20)
Steals:	N/A		
Minutes Played:	2 at Boise State (12-23-20)		22 at Air Force (2-26-20)

CA	ΚE	Œi	<b>?</b> 5	T!	<i>51</i>	5

			Total		3-Poir	ıt	F-Thro	WS		Rebo	unds								Scor	ing
Season	gp-gs	min/avg	fg-fga	pct	fg-fga	pct	ft-fta	pct	off	def	tot	avg	pf	fo	ast	to	blk	stl	pts	avg
2018-1	12-2	71/5.9	7-9	.778	0-0	.000	3-9	.333	7	6	13	1.1	8	0	0	2	3	2	17	1.4
2019-2	14-1	105/7.5	5-12	.417	0-1	.000	4-6	.667	7	10	17	1.2	10	0	1	3	4	1	14	1.0
2020-2	2-0	4/2.0	0-0	.000	0-0	.000	0-0	.000	1	0	1	0.5	0	0	0	0	0	0	0	0.0
TOTAL	28-3	180/6.4	12-21	.571	0-1	.000	7-15	.467	15	16	31	1.1	18	0	1	5	7	3	31	1.1



## Assane Ndiaye 7'1" | 240 - Junior - Forward Dakar, Senegal (Kilgore College)

447

#### **NOTEWORTHY:**

- Shot 67.4 percent from the floor as a sophomore at Kilgore College
- Scored 66 points on the season over 26 contests at 8.4 minutes per game
- Averaged 2.5 points, 2.4 rebounds, 0.4 assists per game as a sophomore
- Saw action in 23 games as a freshman after missing much of the first season due to injury

### 2020-21 GAME-BY-GAME STATISTICS

SEASON HIGHS	CAREER HIGHS AT UNM
Points:	Points:
FG:N/A	<b>FG</b> :
	FGA: N/A
· ·	3FG:
<b>3FGA:</b> N/A	3FGA: N/A
FT:	FT:N/A
	FTA: N/A
Rebounds:N/A	Rebounds: N/A
<b>Assists:</b>	Assists: N/A
Blocks:N/A	Blocks: N/A
Steals:N/A	Steals: N/A
	Minutes Played:N/A

Game 1 - New Mexico 72. Rice 61 Dec. 13, 2020 | Tudor Fieldhouse

#### Maluach Double-Double Paces Lobos Past Undefeated Rice

HOUSTON, TEXAS — Overcoming early nerves and as much as a five-point deficit in the first half, The University of New Mexico men's basketball team topped the previously-undefeated Rice University Owls on Sunday afternoon by a score of 72-61.

The Lobos open the 2020-21 season 1-0 while Rice falls to 4-1.

Senior Makuach Maluach, who is the lone returning starter for the Lobos and started his 57th consecutive contest on Sunday, kicked off his senior year with his third career double-double. He led the Lobos with 23 points and 12 rebounds including six offensive boards. Sunday also marked his 100th career

Rebounding was the story of the game as New Mexico pulled down 49 rebounds compared to 30 for Rice, including 19 offensive. The last time the Lobos had 20 or more offensive rebounds was in the 2018-19 season.

Maluach was one of three Lobos to score in double figures and was joined by junior Rod Brown who posted 11 points and seven rebounds as well as redshirt-freshman Bayron Matos who collected 10 points and five boards.

Both Matos and Brown were two of six players to make their Lobo debuts on Sunday along with Junior Saquan Singleton, Junior Valdir Manuel, sophomore Jeremiah Francis III and freshman Javonté Johnson

The Lobos, an almost entirely new squad battling first-game jitters against a 4-0 team, went down by five, 15-10 with 9:54 left in the first half after a 7-0 Owl run that was capped by back-to-back threes for the home team.

UNM tied it up on a layup from Singleton and a three from sophomore Emmanuel Kuac, 15-15, before continuing on a 17-3 run over 7:06 to take a Emmanuel Kuac, 15-15 nine-point lead, 27-18.

The Lobos' run was an even scoring effort featuring two points each from Singleton, Kuac, Brown, Francis III and Maluach, capped by back-to-back jumpers from Manuel.

Rice closed the gap to six, 31-25 at the half.

It was Manuel who put the Lobos up by double digits in the second half with a triple with 13:16 left on the clock to put UNM up 45-35.

Rice worked to battle back with a free throw and a layup to make it a sev en-point game with 10:17 left, but Maluach quickly shut down any thought of a comeback with a jumper followed by a three at the top of the circle just 24 seconds apart. With the play, UNM went back up by double digits, 50-38, and Rice called a timeout to regroup.

The UNM defense held tough while its offense pushed forward as the Lobos ultimately stretched the lead to 13 on a jumper by Francis III at 3:45. UNM was up by 13 with 21 seconds left before a three from Rice sophomore Quincy Olivari knocked it down to 10.

Maluach and Olivari finished the game with free throws for the 72-61 final.

Additional standout moments for the Lobos include a career-tying eight points from Kuac, nine points and six rebounds from Manuel and an early appearance for junior walk-on Clay Patterson.

Rice was led by Olivari, who notched 21 points, followed by sophomore Travis Evee who posted 15.

The Lobos are scheduled to return to action on Tuesday, Dec. 15 against Our Lady of the Lake at 5 p.m. MT / 6 p.m. CT in a neutral contest at Rice.

#### Game 2 - New Mexico 104, OLLU 63 Dec. 15, 2020 | Tudor Fieldhouse

#### Lobos Down OLLU 104-65 Tuesday Night

HOUSTON, Texas — In the battle of Patterson Brother vs Patterson brother or Tuesday night, Lobo junior Clay Patterson registered his first career 3-pointer against his brother's team as the UNM men's basketball team routed NAIA Our Lady of the Lake, 104-65. The Saints entered the game coming off of an upset over NCAA DI Texas State and drained 10 from behind the arc as a team, but they were no match for the Lobos' 59.7 percent shooting from

With the win, UNM is now 2-0 on the season while the Saints, which competed in exhibition play Tuesday, remain 1-1.

All 16 members of the Lobo squad in attendance entered the game on Tuesday including UNM debuts for sophomore Logan Padgett, redshirt-freshman Daniel Headdings and freshmen Isaiah Marin, Nolan Dorsey and Eloy Medina

The Lobos hit 100 points for the eighth time in head coach Paul Weir's tenure and now average 88.0 points on the season, second in the Mountain West behind Colorado State (90.0).

The Saints got out to their largest and only lead of the game two minutes in with a 9-5 advantage on a three by junior Ruben Monzon. The Lobos followed with a 13-0 run to make it a nine-point game, 18-9, and the Saints came marching back to cut it to five, 28-23, with 8:37 left in the first half. UNM immediately exploded for a 15-0 run to take a 20-point lead, 43-23, and never looked back as the game never closed to less than double digits again.

Four Lobos scored in double figures on the night including senior Makuach Maluach who led the squad with 17 points and finished just one point shy of 1,000 career points. OLLU was led by Ethan White who scored 25 points on 8-for-13 from the floor including three 3-pointers and also a 6-for-7 mark from the line.

Lobo newcomer Saquan Singleton registered his first double-double as a Lobo with 13 points and 10 rebounds while junior Rod Brown registered 16 points and junior Valdir Manuel collected 11, both for their first double-digit game as a Lobo.

The Lobos collected 48 rebounds on the night nearly matching their opening total of 49 on Sunday, UNM outrebounded 48-21 including 14 offensive boards and boasts the highest rebound average in the Mountain West with 48.5.

The Lobos scored 52 points in each half for their 104-point total. The last time UNM scored 50 points in the first half was on Dec. 30, 2018 against University of the Southwest and on Feb. 8, 2020, UNM registered 57 points in the second half against Wyoming.

The last time UNM scored 100 points was on Dec. 22, 2019 against Houston

The Lobos dominated in the paint with 54 points to OLLU's 20 while 53 points came off of the UNM bench. New Mexico led for 36:15.

UNM is set to return to action on Thursday, Dec. 17 against LeTourneau University in neutral competition at Rice. LeTourneau also competed Tuesday and came away with a 100-63 victory over Howard Payne University.

#### Game 3 - New Mexico 90. LeTourneau 58 Dec. 19, 2020 | Tudor Fieldhouse

#### Maluach Hits 1,000; Lobos Break Program Rebound Record

HOUSTON, Texas — The University of New Mexico men's basketball team outrebounded the LeTourneau YellowJackets 79-32 on Thursday, setting a new program record for rebounds in a game and improving to 3-0 on the season. UNM claimed a 90-58 final with senior Makuach Maluach and redshirt-freshman Bayron Matos leading the Lobos with double-doubles on the day

The 79 rebounds breaks the UNM program-record 78 that was set against Cal State-Los Angeles on Dec. 15, 1962.

Maluach scored his 1,000th career point with the first bucket of the game at the 19:40 mark. He went on to register his fourth career double-double with 15 points and a team-high 12 rebounds. The double-double marks his second of the season, as well as his third straight double-figure scoring game

Matos led the Lobos with 16 points and contributed 10 rebounds for his first career double-double. Junior Rod Brown helped pace UNM with 13 points and eight boards.

The Lobos won the tip and came out of the gate strong, holding LeTourneau scoreless over the first four minutes and jumping out to a 9-0 lead over the first 3:10. Despite several early Lobo turnovers, UNM pressed on and went up by 13, 34-21, with 2:34 left in the first half.

The Lobos closed the first half on a 6-0 run for a 40-21 score at halftime, the largest lead of the first half (19).

At the break, UNM was outrebounding 42-15 and outshooting 42.9-24.3 percent from the floor. Brown racked up 10 of his eventual 13 points to lead UNM through the first half.

The Yellow lackets racked up eight team fouls in the first three and a half minutes of the second half, putting the Lobos in the bonus for 16:30. UNM shot 13 free throws in the second half, making eight, including 3-for-4 from Maluach who struggled from the line on Tuesday.

New Mexico went on its longest run of the game, 10-0, over 2:55 midway through the half that included eight points from Maluach to put UNM up by 23, 59-36. Maluach started the run with a pair of free throws followed by a jumper from sophomore Emmanuel Kuac before Maluach finished it with three straight buckets.

UNM increased the lead to 30 at the 5:34 mark on a second-chance layup by sophomore Kurt Wegscheider and pushed it to a 33-point lead, 79-46, on a Padgett jumper. Padgett scored seven points on the day.

As the clock ticked down, redshirt-sophomore Daniel Headdings registered his first points as a Lobo at the 1:38 mark with a layup and an and-one. The Lobos finished outscoring the YellowJackets 9-5 over the final minutes including back-to-back threes from Padgett and freshman Isaiah Marin.

The Lobos will kick off conference play on Monday, Dec. 21 at Boise State at 7:30 p.m. on FS1. UNM will play game two against the Broncos on Dec. 23 on CBS Sports Network

#### Game #1

#### New Mexico 72 • 1-0, 0-0 MV Player BROWN, Rod SINGLETON, Saquan KUAC, Emmanuel MALUACH, Makuach FRANCIS III, Jeremiah MATOS, Bayron MCGEE, Keith JOHNSON, Javonte PATTERSON, Clay MANUEL, Valdir WEGSCHEIDER Kurl FG-FGA 5-9 1-3 3-6 8-14 2-8 5-9 0-3 1-3 0-0 4-11 0-0 0-0 0-0 1-4 2-2 0-4 0-0 0-2 0-2 0-0 1-3 0-0 7 5 7 12 2 5 3 0 0 6 0 1-1 2-2 1-2 5-6 1-2 0-0 0-0 0-0 0-0 0-0 13 MANUEL, Valdir WEGSCHEIDER, Kurt Team Totals 29-66 4-17 10-13 19 6 200 FG % 1st Half: 15-36 41.7% 2nd half: 14-30 46.7% Game: 29-66 43.9% 3FG % 1st Half: 1-9 11.1% 2nd half: 3-8 37.5% Game: 4-17 23.5%

			Total	3-Ptr		Rel	boun	ds							
ı	Player		FG-FGA	FG-FGA	FT-FTA	Off	Def	Tot	PF	TP	Α	TO	Blk	Stl	Mir
5	Max Fiedler	f	1-5	0-1	0-0	2	4	6	1	2	2	3	0	0	29
2	Tre Clark	f	0-1	0-1	1-2	0	4	4	3	1	0	2	0	2	26
3	Travis Evee	9	5-13	3-10	2-2	0	- 1	- 1	2	15	1	2	0	2	34
1	Chris Mullins	9	0-5	0-3	3-4	2	0	2	5	3	3	3	0	0	23
5	Cavit Ege Havsa	9	1-6	0-1	1-2	0	- 1	- 1	1	3	3	- 1	0	1	19
)	Payton Moore		2-4	1-3	2-4	2	- 1	3	2	7	2	3	0	0	15
1	Quincy Olivari		7-14	6-10	1-2	1	3	4	0	21	0	0	0	0	31
5	Cameron Sheffield		0-0	0-0	0-0	0	0	0	0	0	0	0	0	0	2
1	Riley Abercrombie		3-8	3-6	0-0	2	2	4	1	9	0	0	0	0	21
	Team					1	4	5				- 1			
	Totals		19-56	13-35	10-16	10	20	30	15	61	11	15	0	5	200

uttendance: 1020-21 Men's Basketball. Round: 0. New Mexico vs Rice. Played at Tudor Fieldh des Cord Total

New Mexico	31	41	72
Rice	25	36	61
Last FG - NM 2nd-00:21. RICE			
Last FG - NM 2nd-00:21, RICE: Largest lead - NM by 13 2nd-03		1st-10:1	6.
NM led for 31:17. RICE led for 0			



#### Game #2

			Total	3-Ptr		Rel	boun	ds							
es.	Player		FG-FGA	FG-FGA	FT-FTA	Off	Def	Tot	PF	TP	Α	TO	Blk	Sti	Min
01	Jordan EMBRY	•	3-7	0-1	0-0	- 1	2	3	1	6	2	0	- 1	0	32
05	Ruben MONZON		3-10	2-3	0-0	0	3	3	1	8	0	4	0	2	30
10	Darin MINNIFIELD		0-3	0-1	0-0	0	0	0	4	0	0	3	0	0	16
22	David PATTERSON		1-7	1-6	0-0	- 1	0	1	1	3	2	- 1	- 1	2	21
24	Ethan WHITE		8-13	3-7	6-7	- 1	4	5	1	25	3	3	0	0	28
00	Quenton COLEMAN		1-6	0-1	2-2	0	0	0	2	4	2	2	0	- 1	19
04	Estefan TREVINO		2-5	2-3	0-0	- 1	0	- 1	1	6	2	- 1	0	2	18
12	Xavier WOODINGTON		0-0	0-0	0-0	0	0	0	0	0	0	0	0	0	0+
13	Josh WILLIAMS		1-4	1-4	0-0	- 1	- 1	2	4	3	- 1	2	0	0	9
14	Edvin TEDESJO		1-1	1-1	0-0	0	- 1	- 1	3	3	0	0	2	0	15
15	Carlson Goode		0-1	0-1	0-0	0	- 1	- 1	0	0	0	0	0	0	3
21	Calvin KINTU		3-5	0-0	1-2	0	- 1	- 1	1	7	- 1	2	0	0	9
	Team					- 1	2	3							
	Totals		23-62	10-28	9-11	6	15	21	19	65	13	18	4	7	200
	FG % 1st Half: 10-27 37.0%	21	nd half: 13	3-35 37.	1% Gar	me: 2	23-62	3	7.1%						Deadbal
3	FG % 1st Half: 7-16 43.8%	21	nd half: 3	-12 25.		ne:	10-28		5.7%					B	ebound
	FT % 1st Half: 8-8 100.0%	21	nd half: 1	-3 33	3% Gar	ne:	9-11	8	1.8%						1

			Total	3-Ptr		Rel	boun	ds							
w	Player		FG-FGA	FG-FGA	FT-FTA	Off	Def	Tot	PF	TP	Α	то	Blk	Sti	Min
01	MATOS, Bayron	f	2-2	0-0	2-2	2	1	3	2	6	2	2	3	0	21
02	SINGLETON, Saquan	я	6-9	0-0	1-2	4	6	10	2	13	4	2	0	0	22
04	KUAC, Emmanuel	g	3-5	3-4	0-0	- 1	3	4	0	9	2	- 1	2	2	18
10	MALUACH, Makuach	g	6-10	2-3	3-8	- 1	5	6	1	17	0	0	2	3	24
11	FRANCIS III, Jeremiah	g	2-13	1-7	1-1	0	2	2	1	6	4	- 1	0	- 1	19
00	MARIN, Isaiah		1-1	1-1	0-0	0	- 1	- 1	1	3	0	2	0	0	5
03	MCGEE, Keith		4-7	1-3	0-0	0	3	3	2	9	- 1	- 1	0	0	16
12	HEADDINGS, Daniel		0-0	0-0	0-0	0	0	0	0	0	- 1	0	0	0	2
13	JOHNSON, Javonte		3-3	1-1	0-0	0	- 1	- 1	0	7	2	0	0	- 1	12
14	PADGETT, Logan		0-1	0-0	0-0	- 1	0	- 1	0	0	- 1	0	0	- 1	4
15	Rod Brown		6-6	0-0	4-5	- 1	3	4	0	16	0	2	- 1	0	18
20	PATTERSON, Clay		1-1	1-1	0-0	0	0	0	1	3	- 1	0	0	0	7
21	DORSEY, Nolan		0-0	0-0	0-0	0	0	0	0	0	0	- 1	0	0	3
22	MANUEL, Valdir		5-5	0-0	1-2	- 1	5	6	1	11	2	- 1	- 1	0	17
23	MEDINA, Eloy		0-2	0-2	0-0	0	- 1	- 1	0	0	0	0	0	0	3
30	WEGSCHEIDER, Kurt		1-2	0-1	2-3	0	2	2	1	4	- 1	- 1	0	2	9
	Team					3	- 1	4							
	Totals		40-67	10-23	14-23	14	34	48	12	104	21	14	9	10	200
	FG % 1st Half: 20-36 55.6%	2r	d half: 20	-31 64.	5% Gar	ne: 4	10-67	5	9.7%						Deadba
3	FG % 1st Half: 4-11 36.4%	2r		12 50.			10-23		3.5%					F	Rebound
	FT % 1st Half: 8-14 57.1%	2r	d half: 6	-9 66.	7% Gar	me:	14-23	- 6	0.9%						7

1st 2nd Total

		Fast Break 7 18	Bench 23 53	
Paint 20 54	Paint T/O 20 15 54 27 Score tied -	Paint T/O Chance 20 15 2 54 27 15 Score tied - 1 time.	Paint T/O Chance Break 20 15 2 7 54 27 15 18	Paint T/O Chance Break Bench 20 15 2 7 23 54 27 15 18 53 Score tied - 1 time.

#### Game #3

**	Player		Total	3-Ptr IFG-FGA	ET ETA		boun		DE	TP		то	Blk	Stil	l N
33	Fliah Gerher	f	1-3	0-2	0-0	011	1	1	4	2	0	0	U	1	- "
02	Jordan Pride	9	3-9	0-2	1-2	2	3	5	3	7	1	3	1	2	
04	Andrew Fherhardt	9	7-20	5-16	0-0	ő	3	3	1	19	ó	ő	ó	- 1	
05	Kyle Matthews	9	1-3	1-1	0-0	3	5	8	3	3	2	0	1	ó	
15	Deonte Jackson	9	5-19	2-10	2-3	1	4	5	2	14	5	0	- 1	2	
00	Demarcus Hester	9	0-0	0-0	0-0	o i	0	0	0	0	0	0	ò	0	
01	Kyce Wilson		3-10	2-9	0-0	1	0	1	1	8	1	1	0	2	
11	Warren Richardson		1-9	0-2	0-0	1	1	2	- 1	2	o	0	2	1	-
13	Tave Carter		0-0	0-0	0-0	1	2	3	3	ñ	1	1	ñ	ó	
20	Isaac Stolzenburg		1-2	1-1	0-0	o.	0	0	0	3	o	3	0	n	
24	Walker Blaine		0-3	0-1	0-0	1	0	1	1	ő	0	0	0	ñ	
30	Chermane Sims		0-0	0-0	0-0	o.	0	ò	0	ő	0	0	0	n	
45	Rashard Johnson		0-0	0-0	0-0	0	0	0	0	ő	0	0	0	0	
40	Team		0-1	0.0	0.0	1	2	3		۰		0		۰	
_	Totals		22-79	11-44	3-5	11	21	32	19	58	10	8	- 5	9	21
	FT % 1st Half: 1-1 100.0%	-	nd half: 2	8-4 50.0	0% Gar	me:	3-5	6	0.0%						1
	w Mexico 90 • 3-0, 0-0 MW	-	Total	3-Ptr		Rel	boun	ds							
Nev	w Mexico 90 • 3-0, 0-0 MW		Total FG-FGA	3-Ptr FG-FGA	FT-FTA	Rel Off	boun Def	ds Tot	PF	TP		то		Sti	M
Nev	w Mexico 90 • 3-0, 0-0 MW Player BROWN, Rod	ſ	Total FG-FGA 6-7	3-Ptr FG-FGA 0-0	FT-FTA	Rel Off	boun Def	ds Tot	PF 1	13	0	0	1	0	М
Nev ## 05 22	w Mexico 90 • 3-0, 0-0 MW Player BROWN, Rod MANUEL, Valdir	f	Total FG-FGA 6-7 4-13	3-Ptr FG-FGA 0-0 0-1	FT-FTA 1-2 0-0	Rel Off 3	boun Def 5	ds Tot 8	PF 1 0	13	0	0	1	0	M
Nev 05 22 02	w Mexico 90 • 3-0, 0-0 MW Player BROWN, Rod MANUEL, Valdir SINGLETON, Saquan	f f	Total FG-FGA 6-7 4-13 2-5	3-Ptr FG-FGA 0-0 0-1 0-1	FT-FTA 1-2 0-0 3-7	Rel Off 3 4 3	boun Def 5 3 5	ds Tot 8 7 8	PF 1 0 1 1	13 8 7	1 2	0 2 1	1 1 0	0	
Nev 05 22 02 10	w Mexico 90 • 3-0, 0-0 MW  Player  BROWN, Rod  MANUEL, Valdir  SINGLETON, Saquan  MALUACH, Makuach	f f g	Total FG-FGA 6-7 4-13 2-5 6-8	3-Ptr FG-FGA 0-0 0-1 0-1 0-0	FT-FTA 1-2 0-0 3-7 3-4	Rel Off 3 4 3 4	boun Def 5 3 5	ds Tot 8 7 8	PF 1 0 1 1 1	13 8 7 15	1 2	0 2 1	1 0 1	0	M
Nev 05 22 02 10	W Mexico 90 • 3-0, 0-0 MW Player BROWN, Rod MANUEL, Valdir SINGLETON, Saquan MALUACH, Makuach FRANCIS III, Jeremiah	f f	Total FG-FGA 6-7 4-13 2-5 6-8 1-3	3-Ptr FG-FGA 0-0 0-1 0-1 0-0 0-0	1-2 0-0 3-7 3-4 0-0	Rel Off 3 4 3 4 0	boun Def 5 3 5 8	ds Tot 8 7 8 12	PF 1 0 1 1 1 0	13 8 7 15	0 1 2 3	1 1 2	1 0 1 0	0 0 0 1	M
05 22 02 10 11	w Mexico 90 • 3-0, 0-0 MW Pisyer BROWN, Rod MANUEL, Valdir SINGLETON, Saquan MALUACH, Makuach FRANCIS III, Jeremiah MARIN, Isaish	f f g	Total FG-FGA 6-7 4-13 2-5 6-8 1-3 2-2	3-Ptr FG-FGA 0-0 0-1 0-1 0-0 0-0 1-1	FT-FTA 1-2 0-0 3-7 3-4 0-0 0-0	Rel Off 3 4 3 4 0	boun Def 5 3 5 8 3	ds Tot 8 7 8 12 3	PF 1 0 1 1 0 1 1 0 1	13 8 7 15 2	0 1 2 3 2 2	0 2 1 1 2 0	1 1 0 1 0	0 0 0 1 0	M
Nev 05 22 02 10 11 00 01	w Mexico 90 - 3-0, 0-0 MW Player BROWN, Rod MANUEL, Valdir SINGLETON, Saquan MALUACH, Makuach FRANCIS III, Jeremiah MARIN, Isalah MATOS, Bayron	f f g	Total FG-FGA 6-7 4-13 2-5 6-8 1-3 2-2 7-14	3-Ptr FG-FGA 0-0 0-1 0-1 0-0 0-0 1-1 0-0	FT-FTA 1-2 0-0 3-7 3-4 0-0 0-0 2-6	Rei Off 3 4 3 4 0 0 6	boun Def 5 3 5 8 3 2	ds Tot 8 7 8 12 3 2	PF 1 0 1 1 0 1 0 1 0	13 8 7 15 2 5	0 1 2 3 2 2	0 2 1 1 2 0 2	1 0 1 0 0	0 0 0 1 0 0	M
Nev 05 22 02 10 11 00 01 03	w Mexico 90 • 3-0, 0-0 MW Player BROWN, Rod MANUEL, Valdir SINGLETON, Saguan MALUACH, Makuach FRANCIS III, Jeremiah MARIN, Isaiah MATOS, Bayron MCGEE, Keith	f f g	Total FG-FGA 6-7 4-13 2-5 6-8 1-3 2-2 7-14 0-4	3-Ptr FG-FGA 0-0 0-1 0-1 0-0 0-0 1-1 0-0 0-3	FT-FTA 1-2 0-0 3-7 3-4 0-0 0-0 2-6 0-0	Rei Off 3 4 3 4 0 0 6	5 3 5 8 3 2 4	ds Tot 8 7 8 12 3 2 10 3	PF 1 0 1 1 0 1 0 1 1	13 8 7 15 2 5 16	0 1 2 3 2 2 0 2	0 2 1 1 2 0 2 4	1 0 1 0 0 1 0	0 0 0 0 1 0 0 0 0	M
05 22 02 10 11 00 01 03 04	w Mexico 90 - 3-0, 0-0 MW  Player  BROWN, Rod MANUEL, Valdir SINGLETON, Saquan MALUACH, Makuach FRANCIS III, Jaremiah MARIN, Isalah MARIN, Isalah MATOS, Bayron MCGEE, Kelth KUAC, Emmanuel	f f g	Total FG-FGA 6-7 4-13 2-5 6-8 1-3 2-2 7-14 0-4 3-7	3-Ptr FG-FGA 0-0 0-1 0-1 0-0 0-0 1-1 0-0 0-3 0-1	FT-FTA 1-2 0-0 3-7 3-4 0-0 0-0 2-6 0-0	Rel Off 3 4 3 4 0 0 6 2 2	5 3 5 8 3 2 4 1 3	ds Tot 8 7 8 12 3 2 10 3	PF 1 0 1 1 0 1 1 1 1 1	13 8 7 15 2 5 16 0	0 1 2 3 2 2 0 2	0 2 1 1 2 0 2 4	1 1 0 1 0 0 1 0	0 0 0 0 1 0 0 0 0	M
05 22 02 10 11 00 01 03 04 12	w Mexico 90 - 3-0, 0-0 MW  Player  BROWN, Rod  MANUEL, Valdir  SINGLETON, Saquan  MALUACH, Makusch  FRANCIS III, Jeremiah  MATOS, Bayron  MCGEE, Keith  KUAC, Emmanuel  HEADDINSS, Daniel	f f g	Total FG-FGA 6-7 4-13 2-5 6-8 1-3 2-2 7-14 0-4 3-7 1-1	3-Ptr FG-FGA 0-0 0-1 0-1 0-0 1-1 0-0 0-3 0-1	FT-FTA 1-2 0-0 3-7 3-4 0-0 0-0 2-6 0-0 0-0 1-1	Rel Off 3 4 3 4 0 0 6 2 2	5 3 5 8 3 2 4 1 3	ds Tot 8 7 8 12 3 2 10 3 5	PF 1 0 1 1 0 1 1 1 1 1 1	13 8 7 15 2 5 16 0 6 3	0 1 2 3 2 2 0 2 1 0	0 2 1 1 2 0 2 4 1	1 1 0 1 0 0 1 0 0	0 0 0 0 0 0 0 0 0	M
Nev 05 22 02 10 11 00 01 03 04 12 13	w Mexico 90 - 3-0, 0-0 MW Player BROWN, Rod MANUEL, Valdir SINGLETON, Saquan MALUACH, Makusch FRANCIS III, Jeremiah MARIN, Sasiah MCGEE Keith KUAC, Emmanuel HEADDINGS, Daniel JOHNSON, Javontle	f f g	Total FG-FGA 6-7 4-13 2-5 6-8 1-3 2-2 7-14 0-4 3-7 1-1	3-Ptr FG-FGA 0-0 0-1 0-1 0-0 1-1 0-0 0-3 0-1 0-0	FT-FTA 1-2 0-0 3-7 3-4 0-0 0-0 2-6 0-0 0-0 1-1 2-4	Rel Off 3 4 3 4 0 0 6 2 2 0	5 3 5 8 3 2 4 1 3 1 1	ds Tot 8 7 8 12 3 2 10 3 5	PF 1 0 1 1 1 0 1 1 1 0 0 1 1 1 1 0 0 0 1 1 1 1 0 0 0 1 1 1 1 1 0 0 0 1 1 1 1 1 0 0 0 1 1 1 1 1 0 0 0 1 1 1 1 1 0 0 0 1 1 1 1 1 1 0 0 1	13 8 7 15 2 5 16 0 6 3	0 1 2 3 2 2 0 2 1 0	0 2 1 1 2 0 2 4 1 0	1 1 0 1 0 0 1 0 0	0 0 0 0 0 0 0 0 1	M
Nev 05 22 02 10 11 00 01 03 04 12 13 14	w Mexico 90 * 3-0, 0-0 MW Player BROWN. Rod MANUEL, Valdr MANUEL, Valdr MALLECH, Makuach FRANCIS III, Jeremiah MARIN, Isalah MARIN, Isalah MARIN, Isalah MAROS, Bayron MCGEE, Ketiftuh KUAC, Emmanuel JOHNSON, Javonte PADGETT, Logan	f f g	Total FG-FGA 6-7 4-13 2-5 6-8 1-3 2-2 7-14 0-4 3-7 1-1 1-4 3-4	3-Ptr FG-FGA 0-0 0-1 0-1 0-0 0-0 1-1 0-0 0-3 0-1 0-0 1-1	FT-FTA 1-2 0-0 3-7 3-4 0-0 0-0 2-6 0-0 0-0 1-1 2-4 0-0	Rei Off 3 4 3 4 0 0 6 2 2 0 2	boun Def 5 3 5 8 3 2 4 1 3 1	ds Tot 8 7 8 12 3 2 10 3 5 1	PF 1 0 1 1 1 0 0 0 0 0	13 8 7 15 2 5 16 0 6 3 4 7	0 1 2 3 2 2 0 2 1 0	0 2 1 1 2 0 2 4 1 0 0 0	1 1 0 1 0 0 1 0 0 0 0	0 0 0 0 1 0 0 0 1 0 0	M
Nev 05 22 02 10 11 00 01 03 04 12 13 14 20	w Mexico 90 * 3-0, 0-0 MW  Player  BROWN, Rod  MANUEL, Valdir  SINGLETON, Squan  MALUACH, Makuach  FRANCIS III, Jacemilah  MATOS, Bayron  MACGE, Keith  KUAC, Emmanuel  HEADDINGS, Davonte  JOHNSON, Javonte  PATTERSON, Clay	f f g	Total FG-FGA 6-7 4-13 2-5 6-8 1-3 2-2 7-14 0-4 3-7 1-1 1-4 3-4 0-3	3-Ptr FG-FGA 0-0 0-1 0-1 0-0 1-1 0-0 0-3 0-1 0-0 0-1 1-1 0-0	FT-FTA 1-2 0-0 3-7 3-4 0-0 0-0 2-6 0-0 0-0 1-1 2-4 0-0	Rel Off 3 4 3 4 0 0 6 2 2 0 2	boun Def 5 3 5 8 3 2 4 1 3 1 1	ds Tot 8 7 8 12 3 2 10 3 5 1	PF 1 0 1 1 0 1 1 1 1 0 0 2	13 8 7 15 2 5 16 0 6 3 4 7	0 1 2 3 2 2 0 2 1 0 1	0 2 1 1 2 0 2 4 1 0 0 0	1 1 0 1 0 0 1 0 0 0 0 0 0 0 0	0 0 0 0 0 0 0 0 0 0 0 0 0 0 0 0 0 0 0 0	M
Nev 05 22 02 10 11 00 01 03 04 12 13 14 20 21	w Mexico 90 + 3-0, 0-0 MW Player BROWN, Rod MANUEL, Valdir SINGLE FON, Sequen SINGLE FON, Sequen FRANCIS III, Jeremiah MARIN, Isalah MARIN, Isalah MATOS, Bayron MCGEE, Keith KJAC, Emmaruel HEADDINGS, Danniel JONGCON, Javonte PATTERSON, Clay DORSEY, Nolan	f f g	Total FG-FGA 6-7 4-13 2-5 6-8 1-3 2-2 7-14 0-4 3-7 1-1 1-4 3-4 0-3	3-Ptr FG-FGA 0-0 0-1 0-1 0-0 0-0 1-1 0-0 0-3 0-1 1-1 0-0 0-1	1-2 0-0 3-7 3-4 0-0 0-0 0-0 0-0 1-1 2-4 0-0 0-0	Rel Off 3 4 3 4 0 0 6 2 2 0 2 1 0	5 3 5 8 3 2 4 1 3 1 1 1 2 1	ds Tot 8 7 8 12 3 2 10 3 5 1 3 2 2 1 1	PF 1 0 1 1 0 1 1 1 1 0 0 2 0	13 8 7 15 2 5 16 0 6 3 4 7 0	0 1 2 3 2 2 0 2 1 0 1 0 1	0 2 1 1 2 0 2 4 1 0 0 0 0	1 1 0 1 0 0 1 0 0 0 0 0 0 0	0 0 0 0 0 0 0 0 0 0 0 0 0 0 0 0 0 0 0 0	M
Nev 05 22 02 10 11 00 01 03 04 12 13 14 20 21 23	w Mexico 90 - 3-0, 0-0 MW Player BROWN, Rod MANUEL, Vaddr MANUEL, Vaddr MANUEL, Vaddr MANUEL, Vaddr MARINEL, Vaddr MARINEL, Vaddr MARIN, Isaemish MARIN, Isaem	f f g	Total FG-FGA 6-7 4-13 2-5 6-8 1-3 2-2 7-14 0-4 3-7 1-1 1-4 0-3 0-3 0-0	3-Ptr FG-FGA 0-0 0-1 0-0 0-0 1-1 0-0 0-3 0-1 0-0 0-1 1-1 0-0 0-1 0-0	1-2 0-0 3-7 3-4 0-0 2-6 0-0 1-1 2-4 0-0 0-0 0-0	Rel Off 3 4 3 4 0 0 6 2 2 0 2 1 0 0	boun Def 5 3 5 8 8 3 2 4 1 1 1 1 2 1	ds Tot 8 7 8 12 3 2 10 3 5 1 3 2 2 1 0	PF 1 0 1 1 0 0 1 1 1 0 0 0 0 0 0 0 0	13 8 7 15 2 5 16 0 6 3 4 7 0 0	0 1 2 3 2 2 0 2 1 0 1 0 1	0 2 1 1 2 0 2 4 1 0 0 0 0 1	1 1 0 1 0 0 1 0 0 0 0 0 0 0	0 0 0 0 0 0 0 0 0 0 0 0 0 0 0 0 0 0 0 0	M
Nev 05 22 02 10 11 00 01 03 04 12 13 14 20 21	w Mexico 90 - 3-0, 0-0 MW Player Player BROWN, Rod MANUEL, Valdir MANUEL, Valdir MALUACH, Makusch MALUACH, Makusch MALUACH, Makusch MATOS, Bayron MALUACH, Makusch MATOS, Bayron MATOS,	f f g	Total FG-FGA 6-7 4-13 2-5 6-8 1-3 2-2 7-14 0-4 3-7 1-1 1-4 3-4 0-3	3-Ptr FG-FGA 0-0 0-1 0-1 0-0 0-0 1-1 0-0 0-3 0-1 1-1 0-0 0-1	1-2 0-0 3-7 3-4 0-0 0-0 0-0 0-0 1-1 2-4 0-0 0-0	Rel Off 3 4 3 4 0 0 6 2 2 0 2 1 0 0 0 0 3	bounn Def 5 3 5 8 3 2 2 4 4 1 3 1 1 1 2 2 1 0 3 3	ds Tot 8 7 8 12 3 2 10 3 5 1 3 2 2 2 1 0 6	PF 1 0 1 1 0 1 1 1 1 0 0 2 0	13 8 7 15 2 5 16 0 6 3 4 7 0	0 1 2 3 2 2 0 2 1 0 1 0 1	0 2 1 1 2 0 2 4 1 0 0 0 0	1 1 0 1 0 0 1 0 0 0 0 0 0 0	0 0 0 0 0 0 0 0 0 0 0 0 0 0 0 0 0 0 0 0	M
Nev 05 22 02 10 11 00 01 03 04 12 13 14 20 21 23	w Mexico 90 - 3-0, 0-0 MW Player BROWN, Rod MANUEL, Valder MANUEL, Valder MANUEL, Valder MARIN, Isalah MATOS, Bayton MATOS, Matos MATOS, Matos MATOS, Matos MATOS, MATOS M	f f g	Total  FG-FGA 6-7 4-13 2-5 6-8 1-3 2-2 7-14 3-7 1-1 1-4 3-4 0-3 0-2 0-0 2-6	3-Ptr   FG-FGA	1-2 0-0 3-7 3-4 0-0 0-0 2-6 0-0 0-0 1-1 2-4 0-0 0-0 0-0 0-0	Rel Off 3 4 3 4 0 0 6 2 2 0 2 1 0 0 0 3 2 2 2 1 0 0 0 0 0 0 0 0 0 0 0 0 0 0 0 0	bounn Def 5 3 5 8 3 2 2 4 4 1 3 1 1 1 2 2 1 0 0 3 4 4	ds Tot 8 7 8 12 3 2 10 3 5 1 3 2 2 2 1 0 6 6 6	PF 1 0 1 1 1 0 0 1 1 1 1 0 0 0 2 0 0 1 1	13 8 7 15 2 5 16 0 6 3 4 7 0 0 0 4	0 1 2 3 2 2 0 2 1 0 1 0 1 1	0 2 1 1 2 0 2 4 1 0 0 0 1	1 1 0 0 1 0 0 0 0 0 0 0 0 0	0 0 0 0 0 0 0 0 0 0 0 0 0 0 0 0 0 0 0 0	M
Nev 05 22 02 10 11 00 01 03 04 12 13 14 20 21 23	w Mexico 90 - 3-0, 0-0 MW Player Player BROWN, Rod MANUEL, Valdir MANUEL, Valdir MALUACH, Makusch MALUACH, Makusch MALUACH, Makusch MATOS, Bayron MALUACH, Makusch MATOS, Bayron MATOS,	f f g	Total FG-FGA 6-7 4-13 2-5 6-8 1-3 2-2 7-14 0-4 3-7 1-1 1-4 0-3 0-3 0-0	3-Ptr FG-FGA 0-0 0-1 0-0 0-0 1-1 0-0 0-3 0-1 0-0 0-1 1-1 0-0 0-1 0-0	1-2 0-0 3-7 3-4 0-0 2-6 0-0 1-1 2-4 0-0 0-0 0-0	Rel Off 3 4 3 4 0 0 6 2 2 0 2 1 0 0 0 0 3	bounn Def 5 3 5 8 3 2 2 4 4 1 3 1 1 1 2 2 1 0 3 3	ds Tot 8 7 8 12 3 2 10 3 5 1 3 2 2 2 1 0 6	PF 1 0 1 1 1 0 0 1 1 1 1 0 0 0 2 0 0 1 1	13 8 7 15 2 5 16 0 6 3 4 7 0 0	0 1 2 3 2 2 0 2 1 0 1 0 1	0 2 1 1 2 0 2 4 1 0 0 0 0 1	1 1 0 1 0 0 1 0 0 0 0 0 0 0	0 0 0 0 0 0 0 0 0 0 0 0 0 0 0 0 0 0 0 0	M
Nev 05 22 02 10 11 00 01 03 04 12 13 14 20 21 23 30	w Mexico 90 - 3-0, 0-0 MW Player BROWN, Rod MANUEL, Valder MANUEL,	f f g g g g	Total FG-FGA 6-7 4-13 2-5 6-8 1-3 2-2-14 0-4 3-7 1-1 1-4 3-3 0-2 0-0 2-6 38-83 dd half: 20	3-Ptr FG-FGA 0-0 0-1 0-1 0-0 0-1 1-1 0-0 0-3 0-1 1-1 0-2 0-1 1-1 0-2 0-1 0-2 0-1 1-1 0-2	FT-FTA 1-2 0-0 3-7 3-4 0-0 0-0 0-0 1-1 2-4 0-0 0-0 0-0 0-0 12-24 8% Gai	Rel Off 3 4 4 0 0 6 6 2 2 0 0 0 0 3 3 2 32	bounn Def 5 3 3 5 8 8 3 2 4 4 1 3 3 1 1 1 2 2 1 0 0 3 3 4 4 4 7 38-83	ds Tot 8 7 8 12 3 2 10 3 5 1 1 3 2 2 1 0 6 6 6 7 9	PF 1 0 1 1 1 1 0 0 1 1 1 1 1 0 0 0 1	13 8 7 15 2 5 16 0 6 3 4 7 0 0 0 4	0 1 2 3 2 2 0 2 1 0 1 0 1 1	0 2 1 1 2 0 2 4 1 0 0 0 1	1 1 0 0 1 0 0 0 0 0 0 0 0 0	000000000000000000000000000000000000000	M
Nev 05 22 02 10 11 00 01 03 04 12 13 14 20 21 23 30	w Mexico 90 - 3-0, 0-0 MW Player BROWN, Rod	f f g g g g	Total FG-FGA 6-7 4-13 2-5 6-8 1-3 2-2-14 0-4 3-7 1-1 1-4 3-3 0-2 0-0 2-6 38-83 dd half: 20	3-Ptr FG-FGA 0-0 0-1 0-1 0-0 0-1 1-1 0-0 0-3 0-1 1-1 0-0 0-1 1-1 0-2 0-1 1-1 0-2 0-1 1-1 0-2 0-1 1-1 0-2 0-1 1-1 0-2 0-1 0-1 0-1 0-1 0-1 0-1 0-1 0-1 0-1 0-1	FT-FTA  1-2 0-0 3-7 3-4 0-0 0-0 0-0 0-0 12-1 2-4 0-0 0-0 0-0 0-0 0-0 0-0 0-0 0-0 0-0 0	Rel Off 3 4 4 0 0 6 6 2 2 0 0 0 0 3 3 2 32	5 3 5 8 3 2 4 4 1 3 1 1 1 2 2 1 0 3 3 4 4 47 338-83 2-12	ds Tot 8 7 8 12 3 3 5 1 1 3 3 2 2 1 1 0 6 6 6 79 4 1 1	PF 1 0 1 1 1 0 0 1 1 1 1 0 0 0 0 0 1 1 1 1 1 0 0 0 1 1 1 1 1 0 0 0 0 0 1	13 8 7 15 2 5 16 0 6 3 4 7 0 0 0 4	0 1 2 3 2 2 0 2 1 0 1 0 1 1	0 2 1 1 2 0 2 4 1 0 0 0 1	1 1 0 0 1 0 0 0 0 0 0 0 0 0	000000000000000000000000000000000000000	M

#### Game 4 - New Mexico 53, Boise State 77 Dec. 21, 2020 | ExtraMile Arena

Lobos Drop MW Opener at Boise State

BOISE, Idaho — The University of New Mexico men's basketball team dropped its first Mountain West contest of the season on Monday night by a score of 77-53 against Boise State, the team picked in the league's preseason poll to finish second in the MW. The contest marks the first of a two-game series played across three days.

The Lobos (3-1, 0-1 MW), who have now played four games over a span of nine days, will get a second shot at the Broncos (5-1, 1-0 MW) on Wednesday night at 8 p.m. MT on CBS Sports Network.

Overall, UNM was outshot 57.7-33.9 percent despite an even 33.3 percent (5-15) shooting from behind the arc for both teams. The Lobos, who entered the contest averaging 58.7 rebounds per game, were also outrebounded 35-29 on the night.

The Lobos opened the game on a three from Maluach just 40 seconds in, but the Broncos quickly tied it up, took control and never looked back.

Boise State was up by 10 at the break, 36-26, after UNM had cut a nine-point game back to six. The Broncos ended the half on a dunk off of a fastbreak turnover at the 52-second mark followed by a layup with four seconds left on the clock.

A bright spot for the Lobos in the first half was redshirt-senior Keith McGee, who has been known as a 3-point specialist prior to this season, registered a pair of triples for UNM after having gone just 1-for-8 from behind the arc so far this season.

McGee's fire was extinguished however when he left the game after just 11 minutes on the court due to injury. Maluach and McGee led the Lobos through the first half. Maluach posted seven points on 3-for-7 from the floor and a perfect 1-for-1 from three.

The Lobos tried to close the gap in the second half and even cut the score back to six, 40-34, on a layup from sophomore Kurt Wegscheider, who ultimately registered a career-high eight points on the night.

Six points was as close as UNM would get as Boise State then turned in a 25-5 run over 7:59 to take a commanding 65-39 lead with 6:37 left to play en route to the 24-point final.

Boise State was led by four players to score in double figures including 2020-21 Preseason All-MW Team selection and MW Preseason Player of the Year Alston who racked up 20 with six boards.

While Monday night marked the first game of the season that UNM did not have a player reach a double-double, senior Makuach Maluach did register his fourth straight game scoring in double figures.

Maluach, who has led UNM in scoring in three of its four games so far this season, also now posts 1,027 career points and ranks 30th in UNM program history. He surpassed former Lobo great Ira Harge (1,016) on Monday night.

#### Game 5 - New Mexico 52, Boise State 89 Dec. 23, 2020 | ExtraMile Arena

**Broncos Sweep Lobos in First MW Series** 

BOISE, Idaho — The University of New Mexico men's basketball team endured a rough one on Wednesday night as it fell by a score of 89-52 in game two of the conference series against Boise State in Boise. Bronco and MW Preseason Player of the Year Derrick Alston, Jr. was one of two players to score 22 points against New Mexico en route to the win.

The Lobos (3-2, 0-2 MW) were outshot 33.3-60.0 from the floor and went just 11.1 percent from behind the arc, going 1-for-7 from deep. Boise State (6-1, 2-0 MW) went 11-for-22 (50 percent) from 3-point range.

Not only did Alston collect 22 points, but the redshirt-senior was unstoppable, going a perfect 9-for-9 from the floor including 3-for-3 from three and 1-for-1 from the stripe. The other scoring leader on the floor was Max Rice, son of Boise State head coach Leon Rice, who registered 22 points and a game-high seven rebounds.

The Lobos were led by three players with eight points apiece including senior Makuach Maluach, junior Saquan Singleton and sophomore Jeremiah Francis III. The game marked the fourth time in five games that Maluach has led UNM in scoring while Francis, who did not score against the Broncos in 26 minutes on Monday, registered a new UNM career high.

The Lobos kicked off the matchup with energy, getting out to a three-point lead, 5-2, on a 5-0 run that included a jumper and a free throw from redshirt-freshman Bayron Matos and a jumper by Francis. The home team tied it up, however, and took off on a 28-5 run that never let up.

The Broncos led 52-28 at the break going 6-for-11 from three compared to 0-for-2 from behind the arc for UNM. Boise State dominated in the paint 26-16 while forcing 11 Lobo turnovers, committing seven.

In the second half, Boise State continued to pile on the points and increase its lead however, a disciplined UNM posted just five fouls in the second half compared to 11 for the Broncos. UNM converted the fouls to seven points going 7-for-11 from the stripe.

The Lobos are scheduled to resume conference play on New Year's Eve, Dec. 31, in a home contest hosted at Lubbock Christian University against Nevada. UNM will play the Wolf Pack on Dec. 31 on FS1 at 7 p.m. MT followed by Jan. 2 on CBS Sports Network at 8 p.m.

Game #5

Game 6 - New Mexico 54, Nevada 68 Dec. 31, 2020 | Rip Griffin Center

Brown Double-Double Not Enough as Lobos Fall vs Nevada

LUBBOCK, Texas — Free throw shooting ultimately doomed the Lobos on New Year's Eve Thursday as the UNM men's basketball team fell to Nevada 68-54 inside Rip Griffin Center in Lubbock, Texas. Junior Rod Brown registered his first double-double as a Lobo with 14 points and 11 rebounds, but it wasn't enough for a New Mexico win.

UNM (3-3, 0-3 MW) shot just 42.9 percent from the stripe (15-for-35) leaving 20 points on the floor in a 14-point game. Nevada (7-3, 2-1 MW) went 24-for-31 from the line (77.4 percent) but both defenses were on their game on the night. Each team limited the other to less than 40 percent shooting from the floor as Nevada outshot the Lobos 38.5-31.0 percent.

In addition to Brown's 14 points, senior Makuach Maluach led UNM in scoring for the fifth time in six games this season with 15 points. Nevada was led by a pair of players scoring 20+ points.

The Lobos started out with energy as Maluach hit a three for the first basket of the game just 30 seconds into the contest. It took 1:45 seconds and four turnovers before the Wolf Pack put its first points on the board with a pair of free throws at the 17:43 mark.

The UNM defense held tough and Nevada did not score its first bucket until sophomore Warren Washington slammed a dunk 6:55 into the contest. By that time, the Lobos had amassed a seven-point lead, 9-2, on a 6-0 run.

Nevada tied it up quickly however on a 7-0 run that leveled the game at 9-9. UNM got back out by five on a 3-pointer by senior Keith McGee to lead 14-9 with 10:24 left in the first half

After a 2:02 scoring drought by both teams, Nevada went on am 8-0 run to get ahead by three, 17-14 that the squad never relinquished.

The Lobos ultimately fell behind by 10 at the half, 32-22, marking the third straight game that UNM went into the break down by double figures.

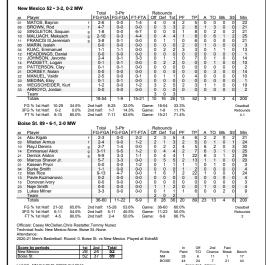
Nevada built on the lead and ran away with the game through the second half.

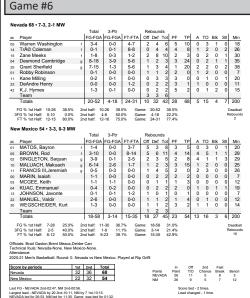
The Lobos and the Wolf Pack will face off once more this season after a day's break. The teams will compete on Saturday, Jan. 2 at 8 p.m. MT / 9 p.m. CT on CBS Sports Network in Lubbock, Texas.

#### Game #4

			Total	3-Ptr			ound							- 1	
ø.	Player			FG-FGA			Def			TP		TO		Stl	Min
1	MATOS, Bayron	f	2-5	0-0	0-0	0	2	2	4	4	0	0	0	0	18
5	BROWN, Rod	f	0-3	0-0	2-2	- 1	1	2	3	2	- 1	- 1	0	0	19
2	SINGLETON, Saquan	g	2-3	0-0	1-5	3	1	4	0	5	3	2	0	0	22
0	MALUACH, Makuach	9	5-12	1-2	2-3	0	3	3	3	13	- 1	2	0	0	27
1	FRANCIS III, Jeremiah	g	0-5	0-3	0-0	0	2	2	0	0	2	4	0	0	26
0	MARIN, Isaiah		0-2	0-1	0-2	0	0	0	1	0	0	0	0	0	4
3	MCGEE, Keith		2-4	2-3	0-0	1	2	3	0	6	0	0	0	- 1	12
4	KUAC, Emmanuel		1-5	0-2	0-0	1	3	4	2	2	0	3	0	1	16
2	HEADDINGS, Daniel		1-1	1-1	0-0	0	0	0	0	3	0	0	0	0	01
3	JOHNSON, Javonte		1-4	1-1	0-0	0	0	0	3	3	0	0	0	0	9
	PADGETT, Logan		0-1	0-0	0-0	2	0	2	0	0	0	0	0	0	5
)	PATTERSON, Clay		0-1	0-1	1-2 0-0	0	1	1	0	1	0	0	0	0	- 1
	DORSEY, Nolan		2-6		2-2	0	2	2	2	6	0		1	0	2
2	MANUEL, Valdir			0-1		2	0		0	8	0	1	0		
)	WEGSCHEIDER, Kurt		3-4	0-0	2-3	1	1	2	0	8	U	U	U	- 1	15
3	FG % 1st Half: 3-9 33	3.3% 2r 5.0% 2r	nd half: 2	5-15 -30 26.7 -6 33.3 -15 60.0	3% Gar	11 me: 1	18 9-56 5-15	29 3: 3:	18 3.9% 3.3% 2.6%	53	8	13	1		Deadb
3	Totals FG % 1st Half: 11-26 42 FG % 1st Half: 3-9 33 FT % 1st Half: 1-4 25	3.3% 2r 5.0% 2r	nd half: 8 nd half: 2	-30 26.7 2-6 33.3	7% Gai 3% Gai	11 me: 1 me: 1	18 9-56 5-15	33 33 55	3.9%	53	8	13	1		Deadb
3	Totals FG % 1st Half: 11-26 42 FG % 1st Half: 3-9 33 FT % 1st Half: 1-4 25	3.3% 2r 5.0% 2r	nd half: 8 nd half: 2 nd half: 9	-30 26.7 3-6 33.3 -15 60.0	7% Gai 3% Gai 0% Gai	me: 1 me: 1 me: 1	18 19-56 5-15 10-19	29 3: 3: 5:	3.9% 3.3% 2.6%	53 TP	8 A	13 TO	1 Blk		Deadb ebour 5
3	Totals FG % 1st Half: 11-26 42 FG % 1st Half: 3-9 33 FT % 1st Half: 1-4 25 ise St. 77 • 5-1, 1-0 MV Player Abu Kigab	8.3% 2r 6.0% 2r V	d half: 8 d half: 2 d half: 9 Total FG-FGA	30 26.3 6 33.3 15 60.0 3-Ptr FG-FGA 0-1	7% Gai 3% Gai 0% Gai	11 me: 1 me: 1 me: 1 Ret Off	18 9-56 5-15 0-19 bound Def	29 3: 5: 5: Tot	3.9% 3.3% 2.6% PF 4	TP 12	A 3	TO 2	Blk 0	Sti 2	Deadb ebour 5 Mir
3	Totals FG % 1st Half: 11-26 42 FG % 1st Half: 3-9 33 FT % 1st Half: 1-4 25 ise St. 77 • 5-1, 1-0 MV Player Abu Kigab Miladen Armus	3.3% 2r 5.0% 2r V	d half: 8 d half: 2 d half: 9 Total FG-FGA 4-7 1-3	30 26. -6 33.3 -15 60.0 3-Ptr FG-FGA 0-1 0-0	7% Gai 3% Gai 0% Gai FT-FTA 4-6 1-2	me: 1 me: 1 me: 1 Ret Off 0 1	18 9-56 5-15 0-19 Def 5 4	33 33 53 53 54 55	3.9% 3.3% 2.6% PF 4	TP 12 3	A 3 1	TO 2 3	Blk 0 2	Sti 2	Mir 26
3	Totals FG % 1st Half: 11-26 42 FG % 1st Half: 3-9 33 FT % 1st Half: 1-4 25 ise St. 77 • 5-1, 1-0 MV Player Abu Kigab Miladen Armus RayJ Dennis	1.3% 2r 1.0% 2r V	rotal FG-FGA 4-7 1-3 7-11	30 26. 6 33. 15 60.0 3-Ptr FG-FGA 0-1 0-0 1-3	7% Gai 3% Gai 0% Gai FT-FTA 4-6 1-2 1-1	11 me: 1 me: 1 me: 1 Off 0 1 1	18 9-56 5-15 0-19 0-19 0-19 0-19 4 2	29 3: 5: 5: Tot 5	3.9% 3.3% 2.6% PF 4 2 2	TP 12 3 16	A 3 1 5	TO 2 3 1	Blk 0 2 0	Stil 2 0 3	Mir 26 36
3	Totals FG % 1st Half: 11-26 42 FG % 1st Half: 3-9 33 FT % 1st Half: 1-4 25 ise St. 77 • 5-1, 1-0 MV Player Abu Klgab Miaden Armus RayJ Dennis Emmanuel Akot	1.3% 2r 1.0% 2r V	d half: 8 ad half: 2 ad half: 9 Total FG-FGA 4-7 1-3 7-11 4-8	30 26: -6 33: -15 60:0 3-Ptr FG-FGA 0-1 0-0 1-3 0-2	7% Gai 3% Gai 0% Gai FT-FTA 4-6 1-2 1-1 4-6	11 me: 1 me: 1 me: 1 Off 0 1 1 2	18 9-56 5-15 0-19 Def 5 4 2 6	3: 3: 5: 5: 5: 5: 5: 5: 8	3.9% 3.3% 2.6% PF 4 2 2 3	TP 12 3 16 12	A 3 1 5 4	TO 2 3 1 4	Blk 0 2 0 2 0 2	Sti 2 0 3 1	Mir 26 36 33
3	Totals FG % 1st Half: 11-26 FG % 1st Half: 3-9 ST FT % 1st Half: 1-4 Sise St. 77 • 5-1, 1-0 MV Player Abu Kigab Miladen Armus RayJ Dennick Emmanuel Akot Derrick Alston	1.3% 2r 1.0% 2r V	rd half: 8 ad half: 2 ad half: 9 Total FG-FGA 4-7 1-3 7-11 4-8 8-13	30 26: -6 33: -15 60:0 3-Ptr FG-FGA 0-1 0-0 1-3 0-2 3-5	7% Gai 3% Gai 0% Gai FT-FTA 4-6 1-2 1-1 4-6 1-3	11 me: 1 Me:	18 9-56 5-15 0-19 0ound Def 5 4 2 6 4	29 3: 5: 5: 5: 5: 5: 5: 5: 6:	3.9% 3.3% 2.6% PF 4 2 2 3 2	TP 12 3 16 12 20	A 3 1 5 4 3	TO 2 3 1 4 2	Blk 0 2 0 2 0	Sti 2 0 3 1 2	Mir 26 36 33
3	Totals FG % 1st Half: 11-26 FG % 1st Half: 3-9 FT % 1st Half: 1-4 Z5 ise St. 77 • 5-1, 1-0 MV Player Abu Kigab Miaden Armus RayJ Dennis Emmanuel Akot Dernick Alston Kasean Pryor	1.3% 2r 6.0% 2r V	Total FG-FGA 4-7 1-3 7-11 4-8 8-13 0-1	30 26.1 26 33.3 -15 60.0 3-Ptr FG-FGA 0-1 0-0 1-3 0-2 3-5 0-1	7% Gai 3% Gai 0% Gai FT-FTA 4-6 1-2 1-1 4-6 1-3 0-0	11 me: 1 Me:	18 9-56 5-15 0-19 0ound Def 5 4 2 6 4 0	29 3: 5: 5: 5: 5: 5: 5: 6: 0	3.9% 3.3% 2.6% PF 4 2 2 3 2	TP 12 3 16 12 20 0	A 3 1 5 4 3 0	TO 2 3 1 4 2 0	Blk 0 2 0 2 0	Stil 2 0 3 1 2 0	Mir 26 36 33
3 3 3 1 1 1 2	Totals FG % 1st Half: 11-26 FG % 1st Half: 3-9 GG % 1st Half: 3-9 GG % 1st Half: 1-4 ZG ise St. 77 • 5-1, 1-0 MV Player Abu Kigab Miladen Armus Emmanuel Akot Kasean Pryor Max Rice	1.3% 2r 6.0% 2r V	Total FG-FGA 4-7 1-3 7-11 4-8 8-13 0-1 3-5	30 26: 26 33: 15 60:0 3-Ptr FG-FGA 0-1 0-0 1-3 0-2 3-5 0-1 1-3	7% Gai 33% Gai 0% Gai 4-6 1-2 1-1 4-6 1-3 0-0 0-0	11 me: 1 Me:	18 9-56 5-15 0-19 0ound Def 5 4 2 6 4 0 1	33 55 55 55 55 56 60 0	3.9% 3.3% 2.6% PF 4 2 2 3 2 1 3	TP 12 3 16 12 20 0 7	A 3 1 5 4 3 0 3	TO 2 3 1 4 2 0 0	Blk 0 2 0 0 0 0 0	Stil 2 0 3 1 2 0 0 0	Mir 26 36 32 21
3 4 4 1 1 1 2 3	Totals FG % 1st Half: 11-26 FG % 1st Half: 3-9 GG % 1st Half: 3-9 GG % 1st Half: 1-4 Z5 ise St. 77 - 5-1, 1-0 MV Player Abu Kigab Mladen Armus RayJ Dennis Emmanuel Akot Dernick Alston Kasean Pryor Max Rice Pawle Kuzmanovic	1.3% 2r 6.0% 2r V	rd half: 8 ad half: 2 ad half: 9 rd half: 9	30 26:36 33:15 60.0 3-Ptr FG-FGA 0-1 0-0 1-3 0-2 3-5 0-1 1-3 0-0	7% Gai 33% Gai 0% Gai 4-6 1-2 1-1 4-6 1-3 0-0 0-0	Ret Off 0 1 1 2 2 0 0 0 0	18 9-56 5-15 0-19 0ound Def 5 4 2 6 4 0 1	29 3: 5: 5: 5: 5: 5: 5: 6: 0: 1: 0:	3.9% 3.3% 2.6% PF 4 2 2 3 2 1 3 1	TP 12 3 16 12 20 0 7	A 3 1 5 4 3 0 3 0 0	TO 2 3 1 4 2 0 0	Blk 0 2 0 2 0 0 0	Stil 2 0 3 1 2 0 0 0	Mir 26 36 33 32 21
3 4 3 0 4 1 1 2 3 5	Totals FG % 1st Half: 11-26 FG % 1st Half: 3-9 FG % 1st Half: 3-9 FF % 1st Half: 1-4 Esies St. 77 • 5-1, 1-0 MV Player Abu Kigab Mladen Armus Emmanuel Akot Kasean Pryor Max Rice Pavle Kuzmanovic Donovan Ivory	1.3% 2r 6.0% 2r V	d half: 8 d half: 2 d half: 9 Total FG-FGA 4-7 1-3 7-11 4-8 8-13 0-1 3-5 1-1 0-0	30 26:33:45 60:0 3-Ptr FG-FGA 0-1 0-0 1-3 0-2 3-5 0-1 1-3 0-0 0-0	7% Gai 3% Gai 0% Gai 0% Gai 1-2 1-1 4-6 1-3 0-0 0-0 0-0	Ret Off 0 1 1 2 2 0 0 0 0 0 0	18 9-56 5-15 0-19 counce Def 5 4 2 6 4 0 1 0 0	29 3: 5: 5: 5: 5: 5: 6: 0: 1: 0: 0: 0:	93.9% 3.3% 2.6% PF 4 2 2 3 2 1 3 1	TP 12 3 16 12 20 0 7 2	A 3 1 5 4 3 0 3 0 0	TO 2 3 1 1 4 2 2 0 0 0 0 0 0 0	Blk 0 2 0 0 0 0 0 0 0 0 0	Sti 2 0 3 1 2 0 0 0 0 0 0	Mir 26 36 33 32 4
3 4 3 1 1 1 2 3 3	Totals  FG % 1st Half: 11-26 42  FG % 1st Half: 3-9 33  FT % 1st Half: 1-4 25  isse St. 77 • 5-1, 1-0 MV  Player  Abu Kigab  Maden Armus  Rammanus  Rammanus	1.3% 2r 6.0% 2r V	Total FG-FGA 4-7 1-3 7-11 4-8 8-13 0-1 3-5 1-1 0-0 0-1	30 26:333.415 60.0 3-Ptr FG-FGA 0-1 0-0 1-3 0-2 3-5 0-1 1-3 0-0 0-0 0-0	7% Gai 33% Gai 0% Gai 1-2 1-1 4-6 1-3 0-0 0-0 0-0 0-0	11 me: 1 me: 1 me: 1 me: 1 1 1 1 1 1 1 1 1 1 1 1 1 1 1 1 1 1 1	18 9-56 5-15 0-19 counce Def 5 4 2 6 4 0 1 0 0 1	29 3: 5: 5: 5: 5: 5: 5: 5: 6: 0: 1: 0: 0: 1:	93.9% 3.3% 2.6% PF 4 2 2 3 2 1 3 1 0 2	TP 12 3 16 12 20 0 7 2	A 3 1 5 4 3 0 3 0 0 0 0	TO 2 3 1 1 4 2 0 0 0 0 0 0 0 0 0	Blk 0 2 2 0 0 0 0 0 0 0 0 0 0 0	Stil 2 0 0 0 0 0 1 1	Mir 266 333 32 21 2 1 5 6
3 4 3 0 4 1 1 2 3 5	Totals  75 % 1st Half: 11-28 42  FG % 1st Half: 3-9 33  FG % 1st Half: 3-9  Sise St. 77 - 5-1, 1-0 MV  Player  Abu Kigab  Miaden Armus  RayJ Dennis  Emmanuel Akot  Denrick Alston  Kasean Pyor  Pavle Kuzmanovic  Donovan Ivoriy  Naje Smith  Lukas Milner	1.3% 2r 6.0% 2r V	d half: 8 d half: 2 d half: 9 Total FG-FGA 4-7 1-3 7-11 4-8 8-13 0-1 3-5 1-1 0-0	30 26:33:45 60:0 3-Ptr FG-FGA 0-1 0-0 1-3 0-2 3-5 0-1 1-3 0-0 0-0	7% Gai 3% Gai 0% Gai 0% Gai 1-2 1-1 4-6 1-3 0-0 0-0 0-0	Ret Off 0 1 1 2 2 0 0 0 0 0 1 1	18 9-56 5-15 0-19 00uno Def 5 4 2 6 4 0 1 0 0 1 3	29 3: 5: 5: 5: 5: 5: 5: 5: 6: 0: 1: 0: 0: 1: 4	93.9% 3.3% 2.6% PF 4 2 2 3 2 1 3 1	TP 12 3 16 12 20 0 7 2	A 3 1 5 4 3 0 3 0 0	TO 2 3 1 1 4 2 2 0 0 0 0 0 0 0	Blk 0 2 0 0 0 0 0 0 0 0 0	Sti 2 0 3 1 2 0 0 0 0 0 0	Mir 26 36 33 32 21
3	Totals  G % 1st Half: 11-28  G % 1st Half: 3-9  Iss St. 77 • 5-1, 1-0 MV  Player  Abu Kigab  Misden Armus  Emmanuel Akot  Derrick Alston  Kasean Pyor  Max Rice  Pavle Kuzmanovic  Pavle Kuzmanovic  Naje Smith  Lukas Milner  Team	1.3% 2r 6.0% 2r V	Total FG-FGA 4-7 1-3 7-11 4-8 8-13 0-1 3-5 1-1 0-0 0-1 2-2	30 26:33.3-15 60.0 3-Ptr FG-FGA 0-1 0-0 1-3 0-2 3-5 0-1 1-3 0-0 0-0 0-0	7% Gai 3% Gai 0% Gai 0% Gai 4-6 1-2 1-1 4-6 1-3 0-0 0-0 0-0 0-0 1-2	Ret Off 0 1 1 2 2 0 0 0 0 0 1 1 1 1 1 1	18 9-56 5-15 0-19 00uno Def 5 4 2 6 4 0 1 0 0 1 3 1	29 3: 3: 5: 5: 5: 5: 5: 5: 6: 0: 1: 0: 0: 1: 4: 2:	PF 4 2 2 3 2 1 3 1 0 2 0	TP 12 3 16 12 20 0 7 2 0 0 5	A 3 1 5 4 3 0 3 0 0 0 0	TO 2 3 1 1 4 2 0 0 0 0 0 0 0 0 0 0	Blk 0 2 0 0 0 0 0 0 0 1	Stil 2 0 0 0 0 0 1 1 1	Min 20 31 32 32 32 31 31 31 31 31 31 31 31 31 31 31 31 31
3 3 3 3 3 3 3 3 3 3 3 3 3 3 3 3 3 3 3 3	Totals	2r 2r V	d half: 8 ad half: 9  Total FG-FGA 4-7 1-3 7-11 4-8 8-13 0-1 3-5 1-1 0-0 0-1 2-2 30-52	30 26:33.3-15 60.0 3-Ptr FG-FGA 0-1 0-0 1-3 0-2 3-5 0-1 1-3 0-0 0-0 0-0 0-0 0-0 5-15	7% Gai 3% Gai 9% Gai 1-2 1-1 4-6 1-3 0-0 0-0 0-0 0-0 1-2	Ret Off 0 1 1 2 2 0 0 0 0 0 1 1 8	18 9-56 5-15 0-19 000unc Def 5 4 2 6 4 0 1 0 0 1 3 1 27	29 33 55 48 Tot 5 5 3 8 6 0 0 1 1 0 0 1 4 2 3 5	3.9% 3.3% 2.6% PF 4 2 2 3 2 1 3 1 0 2 0	TP 12 3 16 12 20 0 7 2	A 3 1 5 4 3 0 3 0 0 0 0	TO 2 3 1 1 4 2 0 0 0 0 0 0 0 0 0	Blk 0 2 2 0 0 0 0 0 0 0 0 0 0 0	Stil 2 0 3 3 1 2 2 0 0 0 1 1 1 10	Mir 26 36 33 32 21 12 200
3	Totals  OS 1st 1std 11-08 42  FG % 1st 1std 12-9 32  FG % 1st 1std 12-9 32  FG % 1st 1std 1-4 25  ise St. 77 - 5-1, 1-0 MV  Player  Abu Kopal  Makdon Amma  Makdon Amma  Makdon Amma  Makdon Amma  Makdon Amma  Makdon Amma  Fernanauel Akot  Denrick Alston  Kasean Pyor  Max Fice  Pavie Kuzmanovic  Denick Solom  Todals	2r V 2r V 1.5% 2r 9 9	d half: 8 d half: 9  Total  FG-FGA 4-7 1-3 7-11 4-8 8-13 0-1 3-5 1-1 0-0 0-1 2-2 30-52	30 26.33.3-15 60.0  3-Ptr FG-FGA 0-1 0-0 1-3 0-2 3-5 0-1 1-3 0-0 0-0 0-0 5-15	7% Gais 7% Gai	Ret Off 0 1 1 2 2 0 0 0 0 1 1 8 8 me: 3	18 9-56 5-15 0-19 00und Def 5 4 2 6 4 0 0 1 0 1 3 1 27	29 33 35 55 55 33 86 60 11 00 14 2 35	3.9% 3.3% 2.6% PF 4 2 2 3 2 1 3 1 0 2 0	TP 12 3 16 12 20 0 7 2 0 0 5	A 3 1 5 4 3 0 3 0 0 0 0	TO 2 3 1 1 4 2 0 0 0 0 0 0 0 0 0 0	Blk 0 2 0 0 0 0 0 0 0 1	Stil 2 0 0 0 0 0 1 1 1 10 10	Mir 26 36 33 32 21 12 200 Deadb
3	Totals  Fig. 1st Half. 11-08 42  Fig. 1st Half. 11-08 42  Fig. 1st Half. 1-4 25  Ise St. 77 - 5-1, 1-0 MW  Player  Player  Abut Kigab  Miladen Amusia  RayJ Dennis  Emmanuel Akot  Denrick Alborn  Max Rice  Denrick Alborn  Max Rice  Denrown Ivory  Nake Rice  Denovan Ivory  Nake Rice  Totals  Fig. 1st Half 1st Alborn  Totals  Fig. 1st Alborn  Totals  Fig. 1st Alborn  Fig. 1st Alborn  Totals  Fig. 1st Alborn  Fig. 1st Alborn  Totals  Fig. 1st Alborn  Fig. 1st Albor	2r 2r V	d half: 8 d half: 9  Total  FG-FGA 4-7 1-3 7-11 4-8 8-13 0-1 3-5 1-1 0-0 0-1 2-2 30-52	30 26.3 26.3 33.3 3.5 60.0 3.6 60.0 1.3 0.0 0.1 1.3 0.0 0.0 0.0 0.0 0.0 0.0 0.0 0	7% Gais	Ret Off 0 1 1 2 2 0 0 0 0 1 1 8 8 me: 3	18 9-56 5-15 0-19 00uno Def 5 4 2 6 4 0 1 0 1 3 1 27 10-52 5-15	29 3: 5: 5: 5: 5: 5: 5: 5: 5: 5: 6: 0: 1: 0: 0: 1: 4: 2: 3: 5: 5: 5: 5: 5: 5: 5: 5: 5: 5: 5: 5: 5:	3.9% 3.3% 2.6% PF 4 2 2 3 2 1 3 1 0 2 0	TP 12 3 16 12 20 0 7 2 0 0 5	A 3 1 5 4 3 0 3 0 0 0 0	TO 2 3 1 1 4 2 0 0 0 0 0 0 0 0 0 0	Blk 0 2 0 0 0 0 0 0 0 1	Stil 2 0 0 0 0 0 1 1 1 10 10	Min 20 21 31 32 22 21 11 201

| In Off 2nd Fast | Paint T/O Chance Break Bench 26 6 4 3 29 42 16 14 18 14





Last FG - NM 2nd-00:02, BOISE 2nd-00:10. Largest lead - NM by 3 1st-19:20, BOISE by 27 2nd-00:10. NM led for 01:21. BOISE led for 37:59. Game, was fied for 00:40.

#### Game 7 - New Mexico 74, Nevada 84 Jan. 2, 2021 | Rip Griffin Center

#### Lobos Make it Close, Nevada Runs Away in Final Minutes

**LUBBOCK, Texas** — With a one-point lead with just 4:50 left to play, the University of New Mexico men's basketball team made it a close one against the Nevada Wolf Pack on Saturday night, but a 15-4 final run by Nevada clinched its victory in an 84-74 final.

The Lobos (3-4, 0-4 MW) showed resilience, stringing together the largest scoring run of the game, 14-0, in the second half, followed later by a 10-0 run for yet another comeback, but Nevada (8-3, 3-1 MW) pulled away with 2:20 left for the win.

UNM had four players score in double figures on the night including redshirt-senior Keith McGee (14), senior Makuach Maluach (13), junior Saquan Singleton (10) and sophomore Jeremiah Francis (10).

The Lobos built a seven-point lead early before Nevada chipped away and took a commanding 13-point lead of its own (35-22) with just 3:25 left in the first half. UNM however, fought back and narrowed the 13-point gap to just three on a 12-2 run over 2:41.

The run was the first of many on the night and was sparked by back-to-back threes from McGee and junior Valdir Manuel. Manuel's triple was his third of the season.

Nevada opened the second half on a 7-1 run until the Wolf Pack's momentum was halted by a Maluach three. Maluach scored five straight points to spark UNM's longest run of the game, 14-0 and the Lobos took a five-point lead (51-46) with 13:20 left. The run included the three from Maluach as well as triples from McGee and freshman Isaiah Marin and three points from junior Saquan Singleton.

The overwhelming 14-0 Lobo run caused Nevada head coach (and former Lobo head coach) Steve Alford to call a timeout.

Out of the huddle, the Wolf Pack's Kane Milling hit back-to-back threes over a span of 46 seconds to reclaim a one-point lead.

The teams battled over the next two and a half minutes with neither getting a significant advantage but Nevada slowly built another near-double figure lead, nine points (69-60) on yet another Milling three at the 7:33 mark.

UNM once again battled back and went on a 10-0 run over 2:43 to take a one-point lead with 4:50 left on the clock.

Nevada quickly responded with 11 straight points to make it 80-70 with 2:20 left and the Lobos were not able to overcome the deficit.

Nevada just outshot the Lobos 49.0-45.1 percent from the floor and narrowly outrebounded UNM 29-28. The Wolf Pack was led by Grant Sherfield who posted 28 points on the night.

The Lobos remain in Lubbock and will be back in action on Wednesday, Jan. 6 when they host Utah State at Rip Griffin Center on CBS Sports Network at 7 p.m. MT / 8 p.m. CT.

The Lobos and the Broncos will face off once more on Wednesday at 8 p.m. MT on CBS Sports Network.

#### Game 8 - New Mexico 45, Utah State 77 Jan. 6, 2021 | Rip Griffin Center

#### Lobos Overpowered by Utah State Wednesday

**LUBBOCK, Texas** — The University of New Mexico men's basketball team dropped its fifth straight game on Wednesday night as the Utah State Aggies continued their win streak, putting together an 18-0 run in the final minutes of the game for a commanding 77-45 victory.

The Lobos (3-5, 0-5 MW) were led for the sixth time this season in scoring by senior Makuach Maluach who was the only Lobo to register double figures with 10 points. He also led UNM in rebounds with five.

Utah State (8-3, 5-0 MW) collected its seventh straight victory on the night and remained undefeated in Mountain West play. The Aggies were led by three players in double figures including Neemias Queta who scored 18 points, going 9-for-10 from the field, while posting a team-best six boards.

Both teams started out strong on defense, neither allowing the other to score until the 16:48 mark when Utah State registered its first points for a 2-0 lead. The Aggies were up 4-0 before junior Rod Brown scored the first Lobo points at the 15:45 mark on a pair of free throws to again make it a two-point game.

UNM went on a 9-0 run shortly thereafter when sophomore Jeremiah Francis III sparked back-to-back-to-back Lobo three pointers. He was followed by a pair from behind the arc from senior Keith McGee and the duo combined for nine points in just 1:38 to take an 11-6 lead at the 13:15 mark.

The five-point lead marked the largest of the night for UNM as Utah State immediately responded with a 5-0 run that tied the score at 11-11. The Aggies didn't stop there.

The 5-0 run evolved into a 35-7 run to close out the half with New Mexico trailing by 23 points (41-18).

The Lobos matched the Aggies for three quarters of the second half but could not make headway on the deficit as Utah State led by 24 points with 5:11 left. Utah State finished with an 18-0 run, ended by a pair of free throws by Lobo freshman Javonté Johnson with 26 seconds left.

The Lobos were outshot on the night 49.1-26.8 percent from the floor and a much more narrow 25.0-23.8 percent from behind the arc. Utah State, which has outrebounded all of its opponents so far this season, outrebounded the Lobos 41-29.

Utah State dominated the paint with 46 points to UNM's 12.

Game #8

Utah State 77 • 8-3, 5-0 MW

After a day of rest and some brief time to regroup, the teams are scheduled to rematch on Friday, Jan. 8 in Lubbock, Texas at 7 p.m. MT / 8 p.m. CT. Fans will be able to watch the game on FS1.

#### Game 9 - New Mexico 46, Utah State 82 Jan. 8, 2021 | Rip Griffin Center

#### New Lobos Break Out in Loss to Utah State

**LUBBOCK**, **Texas** — Despite a disappointing performance in UNM men's basketball's 82-46 loss to Utah State on Friday night, the squad's fifth straight, freshman Nolan Dorsey had a breakout night with seven points in 15 minutes in the second half.

The Lobos (3-6, 0-6 MW) scored just nine points less than the Aggies (9-3, 6-0 MW) in the second half as UNM started four freshmen and a junior after heading into the locker room down by a season-most 27 points.

Utah State jumped out to a 14-point lead in the first 5:38 of the game as UNM went just 1-for-11 to from the floor to open the contest. Utah State hit eight of its first nine shots, including a pair of game-opening, back-to-back threes that set the tone en route to a 20-5 lead at the 11:33 mark.

The Aggies led by 27 at the half (45-18) with redshirt-junior Marco Anthony leading all scorers with 11 points. While the Lobos struggled shooting from the floor (7-29), defensively they did hold Aggie leading-scorer Neemias Queta to just three points in the first half after Queta put up 18 points against the Lobos in game one. He finished with 11 on the night.

The unexpected second-half Lobo starters, which included freshmen Dorsey, Isaiah Marin, Javonté Johnson and Bayron Matos as well as redshirt-junior Rod Brown started the second half with a bang as Dorsey nailed the first shot of the half, a three from the corner, for his first career points.

UNM went 3-for-4 to open the second half but failed to stop the Aggies on the other end as Utah State remained ahead by 23.

The brief flash of Lobo energy was not enough as the Aggies finished the night shooting 50.8 percent (32-63) from the field to UNM's 31.1 percent (19-61). UNM was outrebounded 53-22 overall while Utah State also outperformed the Lobos from behind the arc (43.8-23.8 percent) and in the paint (38-22 points).

Senior Makuach Malauch and Utah State junior Justin Bean led all scorers on the night with 13 points. It marked the sixth time this season that Maluach has led the Lobos in scoring and the seventh time in nine games that he has scored in double figures.

A pair of Aggies posted double-doubles on the night as Bean finished with 13 points and 13 rebounds while Queta finished with 11 points and 13 boards.

Sophomore Jeremiah Francis III was UNM's second-highest scorer as he worked his way out of a shooting slump. Francis went a perfect 2-for-2 from 3-point range and 3-for-7 from the floor for eight noints

The Lobos are set to return to action on Jan. 16 when they travel to UNLV. UNM will take on the Runnin' Rebels at 3:30 p.m. MT on CBS Sports Network.

Game #9

Last FG - USU 2nd-00:25, NM 2nd-01:41. Largest lead - USU by 36 2nd-00:25, NM None. USU led for 39:25. NM led for 00:00. Game was

#### Game #7 Nevada 84 • 8-3, 3-1 MW FG-FGA FG-FG Off Def Tot Min 27 13 24 34 39 13 23 10 Mayer Washington Trĩ Coleman Zane Meeks Desmond Cambridge Grant Sherfield Alem Huseinovic Kane Milling DeAndre Henry K.J. Hymes Team 4-6 2-3 3-4 5-17 6-13 0-1 4-5 0-1 1-1 0-0 0-1 1-2 3-9 5-8 0-1 4-4 0-0 0-0 2-4 1-1 3-4 2-2 11-12 0-0 2-2 0-0 0-0 1 0 0 2 1 0 1 0 0 25-51 13-25 21-25 200 FG % 1st Half: 11-26 42.3% 3FG % 1st Half: 4-13 30.8% FT % 1st Half: 13-17 76.5% 2nd half: 14-25 2nd half: 9-12 2nd half: 8-8 New Mexico 74 • 3-4, 0-4 MW MATOS, Bayron BROWN, Rod SINGLETON, Saquan MALUACH, Makuach 3-4 2-4 2-5 6-12 1-6 1-4 5-11 1-1 0-0 2-4 0-0 Min 24 22 30 35 19 24 17 8 3 12 6 0-0 0-0 0-1 1-5 1-3 1-2 4-10 1-1 0-0 1-1 0-0 1-2 5-8 6-10 0-0 7-8 0-0 0-0 0-1 0-0 0-0 MALUACH, Makuach FRANCIS III, Jeremiah MARIN, Isaiah MCGEE, Keith KUAC, Emmanuel JOHNSON, Javonte MANUEL, Valdir WEGSCHEIDER, Kurt 9-23 200

Off 2nd Fast T/O Chance Break 10 12 12 14 12 15

Points Paint NEVADA 22 NM 22

FG % 1st Half: 12-29 41.4% 2nd half: 11-22 50.0% Game: 23-51 45.1% 3FG % 1st Half: 5-12 41.7% 2nd half: 41-11 38.4% Game: 9-23 39.1% FT % 1st Half: 7-9 77.8% 2nd half: 12-20 60.0% Game: 19-29 65.5%

dance: -21 Men's Basketball. Round: 0. Nevada vs New Mexico. Played at Rip

Last FG - NEVADA 2nd-00:42, NM 2nd-01:10. Largest lead - NEVADA by 13 1st-03:25, NM by 7 1st-16:28. NEVADA led for 28:18. NM led for 09:01. Game was tied for

Player Justin Bean 26 30 21 20 35 15 20 13 2-5 9-10 1-5 1-2 6-11 3-6 0-6 4-7 0-1 0-0 0-0 0-1 2-3 0-0 Justin Bean
Neemias Queta
Brock Miller
Rollie Worster
Marco Anthony
Sean Bairstow
Steven Ashworth
Alphonso Anders
Max Shulga
Szymon Zapala
Karson Stastny
Zahar Vedischev
Trevin Dorlus
Matthew Wickzei
Team 0-2 3-3 0-0 2-2 2-2 4-4 5-6 0-0 0-0 0-0 0-0 0-1 3 10 1 28-57 17-21 200 FG % 1st Half: 14-29 48.3% 3FG % 1st Half: 2-8 25.0% FT % 1st Half: 11-13 84.6% 2nd half: 2nd half: 2nd half: 14-28 2-8 6-8 M Player Min 22 MATOS, Bayron
BROWN, Rod
MARIN, Isaiah
SINGLETON, Saquan
MALUACH, Makuach
MCGEE, Keith
KUAC, Emmanuel
FRANCIS III, Jeremiah
JOHNSON, Javonte
PADGETT, Logan
PATTERSON, Clay
DORSEY, Nolan
MANUEL, Valdir
WEGSCHEIDER, Kurt
ARROYO, Jordan
Team 0-0 0-1 0-0 1-1 2-5 1-3 1-2 0-2 0-2 0-1 0-1 0-3 0-0 23 16 19 26 20 12 18 9 1-5 0-6 3-8 3-7 4-7 1-3 3-5 0-3 0-1 0-1 0-6 0-0 0-0 3-4 0-0 3-4 0-0 0-0 1-2 2-2 0-0 0-0 0-0 0-0 0000 FG% 1st Half: 5-26 19.2% 2nd half: 10-30 33.3% Game: 15-56 28.8% 3FG% 1st Half: 4-9 44.4% 2nd half: 1-12 8.3% Game: 5-21 23.8% FT% 1st Half: 4-8 68.7% 2nd half: 6-8 75.0% Game: 10-14 71.4% Officials: Tommy Nunez, Tony Padilla, David Hall n's Basketball. Round: 0. New Mexico vs Utah St.. Played at Rip Gr Bench 16 25

Hts	nh State 82 • 9-3. 6-0 MW														
0	0.0.0.02 0-0, 0-0		Total	3-Ptr		Rel	hound	lo							
au.	Player				FT-FTA			Tot	PF	TP		то	DIII	Stil	Min
34	Justin Bean	f	6-9	1-2	0-0	8	5	13	1	13	2	2	0	0	25
23	Justin Bean Neemias Queta		5-10	0-0	1-3	3	10	13	1	11	1	2	3	2	25
23	Rrock Miller	С	1-6	1-5	0-0	1	10	13	0	3	3	0	0	0	21
24	Rollie Worster	g	4-7	0-1	0-0	0	4	4	2	8	2	3	0	0	22
44	Marco Anthony	9	5-10	1-1	1-2	3	5	8	1	12	4	3	0	1	31
02	Sean Bairstow	9	2-4	0-1	3-4	0	2	2	- 1	7	0	0	1	0	17
02	Steven Ashworth		3-7	2-4	2-2	0	0	0	- 1	10	5	2	0	1	24
10	Alphonso Anderson		2-4	1-1	2-2	0	1	1	0	7	1	0	0	- 1	16
11	Max Shulga		0-0	0-0	2-2	0	- 1	-1	0	2	- 1	1	0	o o	3
12	Szymon Zapala		0-1	0-0	0-0	0	0	0	0	0	0	0	0	0	3
21	Karson Stastny		1-1	1-1	0-0	0	0	0	0	3	0	0	0	0	1
32	Trevin Dorius		3-4	0-0	0-2	2	3	5	1	6	- 1	2	- 1	- 1	10
	Team					1	3	4		-		2		- 1	
	Totals		32-63	7-16	11-17	18	35	53	8	82	20	17	5	6	200
		_						-			-		-		
	FG % 1st Half: 17-30 56.7% FG % 1st Half: 6-10 60.0%			33 45. 16 16			32-63 7-16		3.8%						Deadball ebounds
	FG % 1st Half: 5-6 83.3%			-11 54:		me: me:			3.6% 4.7%						3
	F1 /6 ISt Hall. 3-0 63.3 /6	21	iu naii. O	*11 04.	570 Ga	me.	11-17	0	+.170						
Ne	w Mexico 46 • 3-6, 0-6 MV	٧													
			Total	3-Ptr			bound								
sax.	Player		FG-FGA	FG-FGA	FT-FTA	Off	Def '	Tot	PF	TP	Α	TO	Blk	Stl	Min
01	MATOS, Bayron	f	1-4	0-0	0-0	- 1	2	3	3	2	0	0	0	0	16
05	BROWN, Rod	f	2-8	0-0	0-0	1	0	- 1	2	4	0	2	0	0	27
00	MARIN, Isaiah	g	0-3	0-2	0-0	0	3	3	5	0	- 1	- 1	0	- 1	16
02	SINGLETON, Saquan	9	0-3	0-1	0-0	0	0	0	1	0	0	- 1	0	- 1	7
10	MALUACH, Makuach	9	5-11	1-4	2-2	0	2	2	1	13	0	2	2	2	25
03	MCGEE, Keith		2-5	1-2	0-0	0	1	-1	0	5	- 1	- 1	0	0	16
04	KUAC, Emmanuel		0-2	0-2	0-0	0	2	2	- 1	0	0	3	0	_1	15
11	FRANCIS III, Jeremiah		3-7	2-2	0-0	0	0	0	0	8	3	2	0	0	19
13	JOHNSON, Javonte		0-4	0-3	0-0	0	1	1	2	0	- 1	0	0	0	20
14	PADGETT, Logan		0-0	0-0	0-0	0	1	-1	0	0	- 1	- 1	- 1	0	3
21	DORSEY, Nolan		3-6	1-3	0-0	1	- 1	2	- 1	7	0	0	0	-1	15
22	MANUEL, Valdir		3-7	0-1	1-2	2	2	4	- 1	7	0	0	- 1	0	15
30	WEGSCHEIDER, Kurt		0-1	0-1	0-0	0	0	0	0	0	- 1	0	0	0	6
_	Team		10.01		3-4	1	_1_	2		- 10	-	1		-	000
	Totals		19-61	5-21	3-4	6	16	22	17	46	8	14	4	6	200
	FG % 1st Half: 7-29 24.1%			-32 37			19-61		1.1%						Deadball
	FG % 1st Half: 3-11 27.3%			-10 20			5-21		3.8%					R	ebounds
	FT % 1st Half: 1-2 50.0%	2r	nd half: 2	2-2 100	0% Ga	me:	3-4	7	5.0%						2
Offi-	ials: Kevin Brill John Higgins.Ra	natu M	eCell												
	nical fouls: Utah State-None Ne														
	ndance:														
2020	0-21 Men's Basketball. Round: 0	New	Mexico vs	Utah St., P	layed at Rip	Grif									
Sco	re by periods	1st		otal					In	Of		2nd		ıst	
Utal	h State	45		82			Points		Paint 38	T/0		hano 16		eak t	Bench 35
Nev	v Mexico	18	28	46			NM		22	14		16		,	35 27
				_								-		-	

Score tied - 0 times. Lead changed - 0 times.

#### Game 10 - New Mexico 72, Dixie State 63 Jan. 14, 2021 | Burns Arena

Lobos Snap Streak With 72-63 Win at Dixie State

ST. GEORGE, Utah — The University of New Mexico men's basketball team snapped a six-loss streak on Wednesday night with a 72-63 victory over Dixie State on the road. The Lobos were led by Junior Saquan Singleton who racked up a UNM career-high 17 points to go along with six rebounds, four assists and four blocks.

Singleton led all scorers on the evening and was one of three Lobos to score in double figures. Freshman Isaiah Marin posted a career-high 13 points followed by senior Makuach Maluach who collected 12. Redshirt-junior Rod Brown finished just two points shy of his second double-double of the season with 12 boards, six of which were offensive, and eight points.

UNM (4-6, 0-6 MW) shot 42.2 percent from the floor and went on a 14-0 run with 10:44 left in the second half to help seal the win. The largest Lobo lead, 16 points, came with 9:55 left after Dixie State (4-3, 0-0 WAC) led for 11:55 early.

Despite making just a pair of threes on the night, the Lobos dominated in the paint 46-22 points and outscored the Trailblazers 45-37 in the second half.

In a very defensive-minded first half, the Lobos and the Trailblazers combined for just 20 points, 10-10, over nearly half of the first half (8:49). Over the next two and a half minutes, Dixie State built an eight-point lead, it's largest of the night, with 6:03 left before the Lobos went on an 8-0 run to tie it with four points from Maluach, two from Brown and another two from Singleton on a fastbreak layup to knot the score 24-24 with 3:01 left in the half.

With 59 seconds left on the clock, Maluach again tied the score at 26 points apiece and the Lobos took a one-point lead just 26 seconds before halftime, 27-26, on a free throw from freshman

The game had seen 10 lead changes and three ties over the first half including 10:59 in the lead for Dixie State to just 5:56 for

Five minutes into the second half, the Lohos remained ahead by just one, 33-32, when junior Valdir Manuel hit a jumper and sparked a 14-0 run that was bookended by Manuel jumpers and included four points from Singleton and back-to-back threes from freshman Marin within 37 seconds.

The Lobos led by a more comfortable 15, 57-32, with 10:44 left

UNM kept the double-digit lead nearly the rest of the contest and as the Trailblazers fouled and attempted to gain on the Lobos, New Mexico hit 13 of their last 14 free throws over the final 4:32 to finish with the nine-point victory.

On the night, the Lobos outshot the Trailblazers 42.2-33.3 percent and outrebounded 50-39. New Mexico also accumulated a season-high 11 blocks on the night including four each from Singleton and Manuel.

The Lobos are scheduled to return to action on Saturday, Jan. 16 when they travel to Las Vegas, Nev. to resume conference play with a pair of contests against UNLV at the Thomas & Mack Center. Saturday's game is scheduled to tip at 3:30 p.m. MT on CBS Sports

The Lobos and the Broncos will face off once more on Wednesday at 8 p.m. MT on CBS Sports Network.

#### Game 11 - New Mexico 54, UNLV 77 Jan. 16, 2021 | Thomas & Mack Center

Lobos Fall at UNLV Saturday

LAS VEGAS, Nev — As the tough 2020-21 season continues, The University of New Mexico men's basketball team dropped its seventh conference game of the season on Saturday, a 77-54 final to UNIV on the road

The Lobos (4-7, 0-7 MW) were hoping for their first conference win of the season over the Runnin' Rebels (3-6, 1-2 MW) after a victory at Dixie State on Wednesday, but 19- and 20-point scoring efforts from key UNLV players squelched the hope for UNM.

Senior Cheikh Mbacke Diong and junior Bryce Hamilton combined for 39 of UNLV's 77 points on the night despite the Lobos' best efforts. Hamilton entered the game as one of UNLV's leading scorers with 20 points per game in conference play, joined by junior David Jenkins, Jr. who posted 25.5 ppg in MW play heading into the contest. The Lobos limited Jenkins Jr. to just nine points on the night, but were not able to contain Hamilton. In the first half however. the pair combined for just nine points.

The Lobos were led by senior Makuach Maluach and junior Valdir Manuel who scored 13 and 10 points, respectively. Redshirt-freshman Bayron Matos nearly registered his second double-double of the season with eight points and seven boards while junior Saguar Singleton posted seven points, five rebounds and three assists.

UNLV got out to a fast 10-point lead, 12-2, in the first five minutes and extended the lead to as much as 15, 22-7, but the run was halted by a three from Lobo freshman Jayonté Johnson.

Johnson's three sparked a 10-point Lobo run to put UNM back in the game. Junior Rod Brown followed just 31 seconds later with a layup and less than a minute after that, Johnson hit another triple to knock the UNLV lead back to seven, 22-15. Maluach capped the run with a jumper to make it a five-point game, 22-17.

UNLY took off again, however, and amassed an 11-point lead at the half 37-26

The Lobos struck first in the second half with a layup from Matos but the Runnin' Rebels ran away with the game for the 23-point

New Mexico and UNLV are set for a rematch on Monday, Jan. 18 at 7:30 p.m. MT / 6:30 p.m. PT on FS1.

#### Game 12 - New Mexico 46, UNLV 53 Jan. 18, 2021 | Thomas & Mack Center

Strong Defense Leads Lobos to Near Upset of Runnin' Rebels Monday

LAS VEGAS, Nev — After falling by 23 points in game one, the University of New Mexico men's basketball team nearly pulled off the upset over UNLV on Monday night as the teams were tied with 5:43 left to play.

The Lobos (4-8, 0-8 MW) led for nearly 25 minutes compared to 9:33 for UNLV (4-6, 2-2 MW). New Mexico led by one point at halftime, marking the first time UNM has led at the break against a conference team this season. With the 53-46 win, UNLV sweeps the series for the third straight season.

After allowing four double-digit scorers in game one including 20 points from UNLV senior Cheikh Mbacke Diong, the Lobo defense stepped up Monday night. UNNM limited the Runnin' Rebels to just two double-figure scorers as UNLV was led by junior Bryce Hamilton with 14 points, 12 of which he scored in the second half.

The Lobos held Mbacke Diong to just six points on the night, all in the final 10 minutes of the game, while also limiting freshman Nick Blake to 10 points after he posted 18 Saturday.

New Mexico was also led by a pair of scorers in double figures in juniors Saquan Singleton and Valdir Manuel. Singleton posted his fourth double-digit game of the season with 11 points and has done so in two of his last three games. He also racked up a game-high and UNM career-most six assists to go along with six rebounds, four steals and a block.

Manuel scored 10 points for his second straight game scoring in double digits while adding five rebounds and two blocks.

In the game that saw seven lead changes and three ties, UNM started strong and built a 10-point lead on an 8-0 run with 12:23 on the clock in the first half.

UNM's run put the Lobos up 13-3 and included four points from redshirt-freshman Bayron Matos.

The Lobos held the lead until UNLV tied it with 3:14 left, 19-19, and the Runnin' Rebels took a four-point lead over the next 2:34, 27-23, with 40 seconds left.

UNM scored the next five points starting with a layup from Singleton.

With one second left on the clock, sophomore Emmanuel Kuac hit a buzzer-beating three to take the narrow one-point advantage, 28-27 at the break.

After UNLV opened the second half with a jumper to reclaim a Arter UNLY Opened the section half with a jumper to rectain a one-point lead, Lobo senior Makuach Maluach and Manuel hit back-to-back threes within 54 seconds to get ahead again by five, which UNM would do just once more before the Runnin' Rebels finished the game on an 11-4 run for the win.

After the teams tied it 42-42 with 5:43 left, UNLV built its largest lead of the game of five, 48-43, with just 2:43 left to play and increased it to seven just less than a minute later before finishing with the seven-point final advantage.

Both UNLV and UNM hit six threes on the night. The Runnin' Rebels scored five in the first half before the Lobos held them to just 1-for-10 from behind the arc in the second half.

The Lobos are set to return to action on Thursday, Jan. 21 when they take on San José State in St. George, Utah. The teams will tip off at Dixie State at 1 p.m. on the Mountain West Network.

#### Game #10

Ne	w Mexico 72 • 4-6, 0-6 MW														
			Total	3-Ptr			boun								
A¥	Player		FG-FGA	FG-FGA	FT-FTA			Tot	PF	TP		TO	Blk		Min
01	MATOS, Bayron	f	4-9	0-0	0-1	2	2	4	1	8	0	1	0	0	16
05	BROWN, Rod	f	4-10	0-0	0-0	6	6	12	1	8	2	0	2	0	33
02	SINGLETON, Saquan	g	5-8	0-0	7-10	2	4	6	3	17	4	1	4	1	36
10	MALUACH, Makuach	g	5-12	0-1	2-2	1	5	6	4	12	2	2	1	0	30
11	FRANCIS III, Jeremiah	g	0-8	0-6	3-4	1	3	4	1	3	0	3	0	0	20
00	MARIN, Isaiah		4-6	2-3	3-4	- 1	3	4	5	13	0	1	0	0	15
13	JOHNSON, Javonte		1-3	0-1	1-2	0	3	3	1	3	0	0	0	0	18
21	DORSEY, Nolan		0-1	0-0	0-0	0	2	2	0	0	0	0	0	0	8
22	MANUEL, Valdir		4-7	0-1	0-0	2	3	5	3	8	- 1	1	4	0	24
	Team					2	2	4				1			
	Totals		27-64	2-12	16-23	17	33	50	19	72	9	10	11	1	200
	FG % 1st Half: 0-4 0.0% FT % 1st Half: 1-4 25.0% kie St. 63 • 4-3, 0-0 WAC		d half: 2 d half: 15	9-8 25.1 i-19 78.1		me: me:	2-12 16-23		6.7% 9.6%						Reboun 4
			Total	3-Ptr			boun	ds							
av	Player		FG-FGA	FG-FGA	FT-FTA	Off	Def	Tot	PF	TP	Α	TO	Blk	Stl	Min
22	Frank Staine	f	4-14	1-7	4-4	3	5	8	4	13	2	2	0	1	35
24	Jacob Nicolds	f	5-7	2-2	0-0	0	2	2	2	12	2	1	0	1	35
50	Jarod Greene	f	1-6	0-0	3-4	3	6	9	1	5	- 1	1	- 1	0	18
12	Cameron Gooden	g	0-8	0-4	2-6	0	- 1	1	0	2	5	0	0	3	34
54	Isaiah Pope	g	2-8	1-4	0-1	0	4	4	4	5	- 1	2	0	0	27
10	Brock Gilbert		0-0	0-0	0-0	0	- 1	1	2	0	2	0	0	1	6
30	Andre Mulibea		6-12	3-4	0-0	2	2	4	2	15	2	0	0	0	19
32	Lleyton Parker		0-1	0-1	0-0	0	0	0	1	0	0	0	0	0	2
44	Hunter Schofield		4-10	1-2	2-4	3	2	5	4	11	- 1	1	0	0	24
	Team					4	- 1	5							
	Totals		22-66	8-24	11-19	15	24	39	20	63	16	7	1	6	200
	FG % 1st Half: 9-28 32.1% IFG % 1st Half: 4-10 40.0% FT % 1st Half: 4-8 50.0%	2n		14 28.0 11 63.0	8% Ga	me: i me: me:	8-24	3	3.3% 3.3% 7.9%						Deadba Reboum 3
Offic	cials: Shawn Lehigh.Crystal Hogan.N														

Last FG - NM 2nd-02:08, DIXIE 2nd-00:00.

Largest lead - NM by 16 2nd-09:55, DIXIE by 8 1st-06:03.

NM led for 24:38, DIXIE led for 11:55. Game, was field for 03:05.

#### Game #11

			Total	3-Ptr			boun	ds .							
w	Player		FG-FGA	FG-FGA			Def			TP			Blk	Stl	Min
01	MATOS, Bayron	f	2-4	0-0	4-6	3	4	7	2	8	0	0	0	0	22
05	BROWN, Rod	f	3-5	0-0	1-2	2	0	2	1	7	0	1	0	0	22
00	MARIN, Isaiah	9	0-3	0-2	0-0	0	- 1	1	3	0	3	2	0	- 1	16
02	SINGLETON, Saquan	g	0-0	0-0	7-9	0	5	5	3	7	3	3	0	0	25
10	MALUACH, Makuach	g	4-15	1-5	4-4	0	- 1	1	3	13	2	1	0	- 1	30
04	KUAC, Emmanuel		0-3	0-2	0-0	2	2	4	0	0	- 1	1	0	0	9
11	FRANCIS III, Jeremiah		1-7	0-5	1-2	0	- 1	1	0	3	4	2	0	- 1	22
13	JOHNSON, Javonte		2-4	2-3	0-0	1	- 1	2	2	6	0	0	0	0	17
21	DORSEY, Nolan		0-0	0-0	0-0	0	0	0	0	0	0	0	0	- 1	7
22	MANUEL, Valdir		5-10	0-1	0-0	- 1	3	4	2	10	0	1	1	0	25
30	WEGSCHEIDER, Kurt		0-0	0-0	0-0	1	0	1	2	0	0	0	0	0	5
	Team					- 1	2	3				3			
	Totals		17-51	3-18	17-23	11	20	31	18	54	13	14	1	4	200
3	FG % 1st Half: 10-28 35.7% FG % 1st Half: 3-9 33.3% FT % 1st Half: 3-4 75.0%	2n	d half: 0	23 30.4 1-9 0.1 1-19 73.1	0% Ga	me: me: me:	3-18	1	3.3% 6.7% 3.9%						Deadball tebound: 3
3	FG % 1st Half: 3-9 33.3%	2n	d half: 0	1-9 0.1	0% Ga	me: me:	3-18	7	6.7%						tebound
3 UN	FG % 1st Half: 3-9 33.3% FT % 1st Half: 3-4 75.0%	2n	d half: 0 d half: 14 Total	i-9 0.i	0% Ga 7% Ga	me: me:	3-18 17-23	1 7 ds	6.7% 3.9%	теІ	A	то	Blk		tebound
3	FG % 1st Haif: 3-9 33.3% FT % 1st Haif: 3-4 75.0% ILV 77 • 3-6, 1-2 MW	2n	d half: 0 d half: 14 Total	1-9 0.1 1-19 73.1	0% Ga 7% Ga	me: me:	3-18 17-23 boun	ds Tot	6.7% 3.9%	TP	A 0	TO 1	Blk 0	F	tebound: 3
3 UN av 10	FG % 1st Half: 3-9 33.3% FT % 1st Half: 3-4 75.0% LV 77 * 3-6, 1-2 MW Player Edoardo Del Cadia	2n 2n	d half: 0 d half: 14 Total FG-FGA	1-9 0.1 1-19 73. 3-Ptr FG-FGA	0% Ga 7% Ga FT-FTA	me: me: Re	3-18 17-23 boun Def	1 7 ds	8.7% 3.9% PF					Sti 0	tebound 3
UN	FG % 1st Half: 3-9 33.3% FT % 1st Half: 3-4 75.0% ILV 77 • 3-6, 1-2 MW	2n 2n f	d half: 0 d half: 14 Total FG-FGA 0-1	3-Ptr FG-FGA	0% Ga 7% Ga FT-FTA 0-0	Re Off	3-18 17-23 boun Def	ds Tot	6.7% 3.9% PF 4	0	0	1	0	Sti	Min 12
30 UN 10 34	FG % 1st Half: 3-9 33.3% FT % 1st Half: 3-4 75.0% ILV 77 • 3-6, 1-2 MW  Player  Edoardo Del Cadia Cheikh Mbacke Diong	2n 2n	d half: 0 d half: 14 Total FG-FGA 0-1 9-11	3-Ptr FG-FGA 0-1 0-1	0% Ga 7% Ga FT-FTA 0-0 2-3	Re Off 0	3-18 17-23 boun Def 3 2	ds Tot 3	8.7% 3.9% PF 4 2	0 20	0	1 2	0	Sti 0 2	Min 12 32
10 34 03	FG % 1st Half: 3-9 33.3% FT % 1st Half: 3-4 75.0% LV 77 • 3-6, 1-2 MW Player Edoardo Del Cadia Cheikh Mbacke Diong Caleb Grill	2m 2m f f g	d half: 0 d half: 14  Total FG-FGA 0-1 9-11 4-8	3-Ptr FG-FGA 0-1 0-1 2-6	0% Ga 7% Ga FT-FTA 0-0 2-3 0-0	Re Off 0 4 0	3-18 17-23 boun Def 3 2	ds Tot 3 6 0 5	PF 4 2 5	0 20 10	1 2	1 2 1	0 1 0	Sti 0 2 2 0 4	Min 12 32 26
34 03 05	FG % 1st Half: 3-9 33.3% FT % 1st Half: 3-4 75.0% ILV 77 • 3-6, 1-2 MW Player Edoardo Del Cadia Cheikh Mbacke Diong Caleb Grill David Jenkins Jr.	2n 2n f f	Total FG-FGA 0-1 9-11 4-8 2-8	3-Ptr FG-FGA 0-1 0-1 2-6 2-5	0% Ga 7% Ga FT-FTA 0-0 2-3 0-0 2-2	Re Off 0 4 0 0	3-18 17-23 boun Def 3 2 0 5	10 7 ds Tot 3 6 0 5 8 0	PF 4 2 5 2	0 20 10 8 19 0	0 1 2 3	1 2 1 2	0 1 0	Sti 0 2 2 0	Min 12 32 26 34
34 03 05 13	FG % tat Halt 3-9 33.3% FT % tat Halt 3-4 75.0% LV 77 • 3-6, 1-2 MW  Player Edoardo Del Cadia Cheikh Mbacke Diong Caleb Grill David Jenkins Jr. Bryce Hamilton	2m 2m f f g	Total FG-FGA 0-1 9-11 4-8 2-8 7-14	3-Ptr FG-FGA 0-1 0-1 2-6 2-5 2-4	0% Ga 7% Ga FT-FTA 0-0 2-3 0-0 2-2 3-5	Re Off 0 4 0 0 3	3-18 17-23 boun Def 3 2 0 5	10 ds Tot 3 6 0 5 8 0 3	PF 4 2 5 2 1	0 20 10 8 19 0 2	0 1 2 3 7	1 2 1 2 2	0 1 0 0	Sti 0 2 2 0 4	Min 12 32 26 34 34
10 34 03 05 13	FG % ist Half: 3-9 33.3% FT % ist Half: 3-4 75.0% LV 77 • 3-6, 1-2 MW Player Edoardo Del Cadia Cheikh Mbacke Diong Caleb Grill David Jenkins Jr. Bryce Hamilton Donavan Yap	2m 2m f f g	Total FG-FGA 0-1 9-11 4-8 2-8 7-14 0-0	3-Ptr FG-FGA 0-1 0-1 2-6 2-5 2-4 0-0	0% Ga 7% Ga FT-FTA 0-0 2-3 0-0 2-2 3-5 0-0	Re Off 0 4 0 0 3	3-18 17-23 boun Def 3 2 0 5 5	10 7 ds Tot 3 6 0 5 8 0	PF 4 2 5 2 1 0	0 20 10 8 19 0	0 1 2 3 7 0	1 2 1 2 2 0	0 1 0 0 0	Stl 0 2 2 0 4 0	Min 12 32 26 34 34 1
30 UN 10 34 03 05 13 00 01	FG % 1st Halt. 3-9 33.3% FT % 1st Halt. 3-9 33.3% FT % 1st Halt. 3-4 75.0% LV 77 - 3-6, 1-2 MW Player Edoardo Del Cadia Cheikh Mbacke Diong Caleb Grill David Jenkins Jr. Bryce Hamilton Donavan Yap Moses Wood	2m 2m f f g	Total FG-FGA 0-1 9-11 4-8 2-8 7-14 0-0 0-2	3-Ptr FG-FGA 0-1 0-1 2-6 2-5 2-4 0-0 0-2	0% Ga 7% Ga FT-FTA 0-0 2-3 0-0 2-2 3-5 0-0 2-2	Re Off 0 4 0 0 3 0 0	3-18 17-23 boun Def 3 2 0 5 5 0 3	10 ds Tot 3 6 0 5 8 0 3	PF 4 2 5 2 1 0 3	0 20 10 8 19 0 2	0 1 2 3 7 0 2	1 2 1 2 2 0 1	0 1 0 0 0 0	Stl 0 2 2 0 4 0 0	Min 12 32 26 34 34 1 26
30 UN 10 34 03 05 13 00 01 15	FG % 1st Haif. 3-9 33.3% FT % 1st Haif. 3-9 75.0% LV 77 • 3-6, 1-2 MW Player Edoardo Del Cadia Cheikh Mbacke Diong Caleb Grill David Jenkins Jr. Bryce Hamilton Donavan Yap Moses Wood	2m 2m f f g	Total FG-FGA 0-1 9-11 4-8 2-8 7-14 0-0 0-2 0-0	3-Ptr FG-FGA 0-1 0-1 2-6 2-5 2-4 0-0 0-2 0-0	0% Ga 7% Ga FT-FTA 0-0 2-3 0-0 2-2 3-5 0-0 2-2 0-0	Re Off 0 4 0 0 3 0 0 0 0 1 1	3-18 17-23 boun Def 3 2 0 5 5 0 3 3 3 3 0	10 ds Tot 3 6 0 5 8 0 3 3	PF 4 2 5 2 1 0 3 0	0 20 10 8 19 0 2	0 1 2 3 7 0 2	1 2 1 2 2 0 1	0 1 0 0 0 0	Stil 0 2 2 0 4 0 0 0 0	Min 12 32 26 34 34 1 26 5
30 UN 10 34 03 05 13 00 01 15 22	FG % tal Halt 3-9 33.3% FT % tal Halt 3-9 33.3% FT % tal Halt 3-4 75.0% LV 77 - 3-6, 1-2 MW Player Edoardo Del Cadia Cheikh Mbacke Diong Caleb Grill David Jenkins Jr. Bryce Hamilton Donavan Yap Moses Wood Reece Brown	2m 2m f f g	Total FG-FGA 0-1 9-11 4-8 2-8 7-14 0-0 2 0-0 7-13	3-Ptr FG-FGA 0-1 0-1 2-6 2-5 2-4 0-0 0-2 0-0 4-8	0% Ga 7% Ga FT-FTA 0-0 2-3 0-0 2-2 3-5 0-0 2-2 0-0 0-0	Re Off 0 4 0 0 3 0 0 0 0 0	3-18 17-23 boun Def 3 2 0 5 5 0 3 3 3	10 ds Tot 3 6 0 5 8 0 3 3 3 3	PF 4 2 5 2 1 0 3 0 1	0 20 10 8 19 0 2 0	0 1 2 3 7 0 2 0 3	1 2 1 2 2 0 1 0 2	0 1 0 0 0 0 1	Sti 0 2 2 0 4 0 0 0 0 0	Min 12 32 26 34 34 1 26 5
30 UN 10 34 03 05 13 00 01 15 22	FG % tst Hair 3-9 33 55% LV 77 - 3-6, 1-2 MW  Player Edoardo Del Cadia Chelkh Mbacke Diong Caleb Grill David Jenkins Jr. Bryce Hamilton Donavan Yap Moses Wood Reece Brown Nick Blake Devin Tillis	2m 2m f f g	Total FG-FGA 0-1 9-11 4-8 2-8 7-14 0-0 2 0-0 7-13	3-Ptr FG-FGA 0-1 0-1 2-6 2-5 2-4 0-0 0-2 0-0 4-8	0% Ga 7% Ga FT-FTA 0-0 2-3 0-0 2-2 3-5 0-0 2-2 0-0 0-0	Re Off 0 4 0 0 3 0 0 0 0 1 1	3-18 17-23 boun Def 3 2 0 5 5 0 3 3 3 3 0	ds Tot 3 6 0 5 8 0 3 3 3 1	PF 4 2 5 2 1 0 3 0	0 20 10 8 19 0 2 0	0 1 2 3 7 0 2 0 3	1 2 1 2 2 0 1 0 2 0	0 1 0 0 0 0 1	Sti 0 2 2 0 4 0 0 0 0 0	Min 12 32 26 34 34 1 26 5 24 6

als: Eric Anderson, Brent Dugas, Verne Harris nical fouls: New Mexico-None. UNLV-None.

Score by periods	1st	2nd	Total	1
New Mexico	26	28	54	Po Nil.
UNLV	37	40	77	UN
Last FG - NM 2nd-04:16, UNLV 2nd-01: Largest lead - NM None, UNLV by 26 2n NM led for 00:00. UNLV led for 38:11. G	d-03:55		or 01:49.	

Off 2nd Fast T/O Chance Break Bench 8 8 6 19 20 9 11 20 Paint 16

#### Game #12

					Total	3-Ptr		Re	boun	ds .							
va	Player				FG-FGA	FG-FGA	FT-FTA	Off	Def	Tot	PF	TP	Α	TO	Blk	Sti	Mir
01	MATOS, Ba	yron		f	2-2	0-0	0-2	- 1	3	4	1	4	0	0	0	0	22
22	MANUEL, V	aldir		f	4-6	2-4	0-0	3	2	5	2	10	0	2	2	0	26
02	SINGLETO	V, Saq	uan	g	4-9	0-0	3-6	2	4	6	3	11	6	4	1	4	33
10	MALUACH,	Makua	ach	g	3-12	2-7	1-2	0	8	8	3	9	- 1	4	0	0	32
13	JOHNSON,	Javon	te	g	0-3	0-1	0-0	0	0	0	2	0	0	2	0	- 1	14
00	MARIN, Isai	ah			0-4	0-3	0-0	0	0	0	1	0	0	3	0	2	11
34	KUAC, Emn	nanuel			2-5	2-5	0-0	1	4	5	4	6	0	- 1	0	- 1	22
05	BROWN, R	bc			0-4	0-0	0-0	1	2	3	1	0	2	- 1	0	1	15
11	FRANCIS II	l,Jeren	niah		2-4	0-1	0-0	0	- 1	- 1	2	4	- 1	2	0	0	13
30	WEGSCHE	DER,	Kurt		0-0	0-0	2-2	1	- 1	2	0	2	0	0	0	0	12
	Team							1	- 1	2				- 1			
	Totals				17-49	6-21	6-12	10	26	36	19	46	10	20	3	9	200
		12-24	50.0%			-25 20.			17-49		1.7%						Deadb
3	FG % 1st Half:	2-7	28.6%			-14 28.			6-21		3.6%					F	Rebour
	FT % 1st Half:	2-5	40.0%	2r	nd half: 4	L-7 57.	1% Gar	ne:	6-12	51	0.0%						- 1

			Total	3-Ptr		Re	boun	ds							
44	Player		FG-FGA	FG-FGA	FT-FTA	Off	Def	Tot	PF	TP	Α	TO	Blk	Sti	Min
10	Edoardo Del Cadia	f	1-5	0-0	2-2	3	1	4	1	4	0	0	0	0	16
34	Cheikh Mbacke Diong	f	1-1	0-0	4-5	4	6	10	2	6	0	3	0	- 1	32
03	Caleb Grill	9	1-5	1-4	0-1	0	3	3	2	3	0	0	0	3	30
05	David Jenkins Jr.	9	3-10	2-6	0-0	0	4	4	3	8	2	3	0	0	31
13	Bryce Hamilton	9	7-15	0-3	0-0	1	4	5	3	14	3	5	0	- 1	34
01	Moses Wood		2-4	2-3	2-3	0	3	3	4	8	1	3	2	- 1	16
15	Reece Brown		0-1	0-0	0-0	0	1	- 1	2	0	0	0	0	0	5
22	Nick Blake		3-7	1-3	3-5	1	3	4	0	10	2	1	- 1	2	22
30	Devin Tillis		0-1	0-1	0-0	0	2	2	1	0	0	0	0	0	14
	Team					0	0	0							
	Totals		18-49	6-20	11-16	9	27	36	18	53	8	15	3	8	200
3	FG % 1st Half: 9-27 33.3% FG % 1st Half: 5-10 50.0% FT % 1st Half: 4-5 80.0%	2r	nd half: 1	-22 40. -10 10. -11 63.	0% Gar	me:	18-49 6-20	3	6.7% 0.0% 8.8%						Deadbal lebound

stein, Chris Rastatter, Eric Curry exico-None. UNLV-None.

2nd Chance 9 6 Last FG - NM 2nd-01:21, UNLV 2nd-01:49. Largest lead - NM by 10 1st-12:23, UNLV by 7 2nd-01:49. NM led for 24:46. UNLV led for 09:34. Game was tied for 05:40.

Game 13 - New Mexico 67, San José State 51 Jan. 21, 2021 | Burns Arena

Lobos Earn First MW Victory over SJSU; Maluach Scores 25

ST. GEORGE, Utah — The University of New Mexico men's basketball team claimed its first conference victory of the season on Thursday afternoon with a 67-51 final against San José State. Senior Makuach Maluach racked up 25 points on the day to go along with six rebounds, four steals and three assists.

Maluach was one of two Lobos to score in double figures as he finished just one point short of his career high while also posting a new career-most steals. He was followed by junior Rod Brown who registered 15 points to go along with four boards.

New Mexico (5-8, 1-8 MW) outshot and outrebounded SJSU (2-11, 0-9 MW) while holding the Spartans' leading scorer, Richard Washington, to just three points on the day. Washington entered the game averaging 21.3 points per game in conference competition but saw reduced minutes on Thursday.

San José State was led instead by senior Ralph Agee (14) and junior Jalen Dalcourt (10).

The game started out slow with both teams shooting under 40 percent in the first half before the Lobos fired 51.9 percent from the floor in the second half en route to a 19-point lead in the final minutes of the contest.

New Mexico dominated the stat sheet in points in the paint (42-26) and second-chance points (12-5). New Mexico forced 15 turnovers while committing just nine, marking the first time the Lobos have had less than 10 turnovers since March 5, 2020.

UNM started out the contest on an 11-4 run to get ahead by seven points at the 13:40 mark, SJSU cut the lead back to three, a minute and a half later but that was as close as the Spartans would get for the remainder of the game.

Both teams were cold from behind the arc through the first 12:11 until Lobo freshman Isaiah Marin hit the first UNM triple of the game to give New Mexico its largest lead of 10, 19-9, with just under eight minutes left in the first half.

New Mexico's largest lead of the first half was 12 before finishing with a 10-point halftime advantage.

The Lobos built a 16-point lead with 10:39 left in the second half but SJSU scored seven straight to reduce UNM's lead to nine with eight minutes. New Mexico's offense continued to dominate and the Lobos went up by as many as 19 through the final minutes.

UNM and SJSU will play game two of their series on Saturday, Jan. 23 at 12 p.m. in St. George, Utah on the Mountain West Network before the Lobos return to Albuquerque for practice.

Game 14 - New Mexico 71, San José State 83 Jan. 23, 2021 | Burns Arena

Lobos Drop Finale to Split with San José State

ST. GEORGE, Utah - Junior Valdir Manuel led a trio of double-digit scorers on Saturday afternoon with 25 points against San José State, but despite the Lobos being up by two at the half, it wasn't enough as SJSU outscored New Mexico 50-36 in the second half for the 83-71 win.

With the loss, UNM is now 5-9 on the season, 1-9 in Mountain West play, while SJSU improves to 3-11, 1-9 MW.

Manuel had a career day and stuffed the stat sheet, racking up a UNM career-high 25 points, tying his UNM career-most seven rebounds while also posting four blocks. Joining him in scoring in double figures were juniors Saquan Singleton and Rod Brown.

Singleton registered his second double-double of the season with 14 points and 11 assists while Brown was close to a double-double with 10 points and seven boards to go along with four assists.

Senior Makuach Maluach also helped lead UNM with six points, six rebounds and six assists. Maluach is now ranked 26th in Lobo scoring history with 1,148 career points.

San José State was led by five players scoring in double figures including four to register 16 points. One Spartan posted a double-double, sophomore Omari Moore, who collected 14 points and 10 rebounds.

The Lobos started the game strong, getting out to an eight-point advantage on an 11-0 run just 5:24 into the contest. Singleton scored four straight points before Manuel hit a jumper, a three and finished the run with a dunk to put UNM up 13-5.

SJSU responded with seven straight points to make it a one-point game and the teams went back-and-forth throughout the half. With the score tied at 33-33 with 1:27 left, Brown scored with a hook shot in the paint to put UNM on top at the half.

Manuel went 6-for-9 from the floor for 13 points and six rebounds in just the first half. The Lobos outshot the Spartans 53.6-46.2

The teams kept it close in the second half until the Spartans went on an 8-2 run to get ahead by seven points with 8:08 on the clock. The Lobos tried to come back, cutting the lead back down to three, but SJSU went on a 17-4 run over 5:23 to put the Spartans up by 16 with 1:54 left on the clock on the way to the win.

Both teams shot 50 percent or just over from the floor on the day, but SJSU connected on 10 from behind the arc to just five for UNM. New Mexico outrebounded San José State 39-29 but committed 15 turnovers to just seven for the Spartans en route to the loss.

The Lobos are set to return to Albuquerque for the first time in nearly two weeks before embarking on their next journey to Fresno State. The Lobos and the Bulldogs are set to face off on Thursday, Jan. 28, at 9 p.m. MT on CBS Sports Network.

#### Game 15 - New Mexico 62, Fresno State 64 (OT) Jan. 28, 2021 | Save Mart Center

Lobos Edged in Overtime Thriller at Fresno State

FRESNO, Calif. — Registering his second 20+ point game in the last three, senior Makuach Maluach went on a first-half run to tie the game for UNM, a tie that would ultimately lead to overtime, but the Lobos fell just short in the final period for a 64-62 loss to Fresno State on the road.

The last time the Lobos (5-10, 1-10 MW) went into overtime was against Fres-no State on March 3, 2018 in head coach Paul Weir's first season, on senior night in The Pit. UNM won that game, 95-86, and is now 2-1 all time against the Bulldogs in overtime.

Both teams scored just 19 points in the first half followed by 34 points apiece in the second before Fresno State (6-6, 4-6 MW) just barely edged UNM, 11-9, in the five-minute overtime period.

Despite the loss, UNM outshot the Bulldogs 41.0 – 35.6 percent from the field and outrebounded 43-41. Fresno State however, hit 10 buckets from behind the arc while the Lobos sunk just one shot from deep.

Maluach led all players on the night and was one of four Lobos to score in double figures. He went 9-for-17 from the floor including a perfect 6-for-6 from the free throw line for 24 points while also collecting five rebounds in a career-high 41 minutes.

Also helping to lead the Lobos was junior Saquan Singleton who posted his second straight double-double with 14 points and 10 rebounds. Junior Valdi Manuel and sophomore Jeremiah Francis III scored 10 points apiece. Manuel's total marked his fourth game in double figures in the last five contests while Francis III has now done so twice on the season.

In a low-scoring first half, the Bulldogs got out to a 10-point advantage through the first 7:43, 12-2. The Lobos responded with a 15-5 run over the next nine minutes to tie it up, 17-17.

The run included an 8-0 run sparked by a Singleton layup followed by three straight Maluach jumpers over 53 seconds, the last of which put the Lobos on top, 17-16.

The teams went into the locker room at the half tied at 19 points apiece shooting a dismal 29.0 (UNM) and 18.5 (FS) percent from the floor.

The Lobos got out to their largest lead of the game, four, at the start of the second half with two straight buckets by Singleton and Maluach, taking a 23-19 lead, but the teams battled throughout the half, neither gaining more than a four-point advantage.

The teams knotted the score seven times in the second half.

With Fresno State up by four and 1:06 left on the clock, the Lobos committed an offensive foul to turn the ball over, forcing Coach Weir to call a timeout. Sophomore Kurt Wegscheider got the steal and Maluach drew a foul, going 2-for-2 at the line to reduce the Bulldog lead to two, 53-51.

Francis III regained possession for UNM with 22 seconds left on a steal and then made the layup to tie up the game and force overtime with 19 seconds left, 53-53.

The game was still tied 58-58 with 2:31 left in the extra period before a Maluach jumper and a Singleton layup within 38 seconds put UNM up by four with 1:05 on the clock, 62-58.

Fresno State junior, Junior Ballard, who racked up 18 points going 4-for-9 from 3-point range, hit a dagger with 58 seconds left to cut the Lobo lead to one before sophomore Deon Stroud went coast-to-coast with the steal and dunk to put Fresno State back up by one, 63-62 with 31 seconds left.

The Lobos fouled and called a timeout but Fresno State's Isaiah Hill went 1-for-2 from the stripe for the 64-62 final score with eight seconds left on the clock.

The Lobos attempted a final shot to win it, but were unable to get the shot off before the buzzer. Fresno State finished the game on a 6-0 run.

In a strong defensive effort, the UNM defense limited Fresno State leading scorer Orlando Robinson, who entered the game averaging 17.5 points ove and 18.0 points in MW play, to just four points in 35 minutes on the night.

The Lobos and the Bulldogs are set for a rematch after just one day of rest. The teams will face off on Saturday, Jan. 30, at 5 p.m. MT on the Mountain West Network.

#### Game #13

#### San José State 51 • 2-11, 0-9 MW | Total | 3-Ptr | Rebounds | FGFGA | F PF TP A TO BIK Stl Min. 0 0 0 1 0 0 7 4 14 1 2 1 1 1 25 0 10 0 2 0 1 1 25 4 7 0 4 0 2 38 0 3 1 1 0 0 0 2 2 38 2 7 1 2 0 2 29 3 6 1 3 0 0 2 4 1 0 0 0 0 0 0 3 0 0 0 0 0 0 0 3 0 4 1 0 0 0 0 0 24 Chase Courtney Trey Smith 20-50 3-20 8-15 6 27 33 14 51 6 200 2nd half: 12-27 44.4% Game: 20-50 40.0% 2nd half: 2-11 18.2% Game: 3-20 15.0% 2nd half: 4-5 80.0% Game: 8-15 53.3% New Mexico 67 • 5-8, 1-8 MW 3-Ptr =G-FGA F 0-0 0-2 0-0 2-5 0-1 1-3 0-0 0-4 0-0 0-2 Min 32 20 28 36 24 12 14 25 4 5 PF TP 2 15 1 6 1 5 4 25 3 5 2 5 0 6 1 0 0 0 0 0 A TO Bik S0 0 1 0 1 0 0 2 1 5 1 0 1 3 4 0 4 0 0 0 0 1 3 1 0 1 0 0 0 0 1 1 0 0 0 0 0 0 MANUEL, Valdir SINGLETON, Saquan MALUACH, Makuach WEGSCHEIDER, Kurt MARIN, Isaiah MATOS, Bayron KUAC, Emmanuel 27-63 3-17 10-13 12 27 39 14 67 12 9 3 10 200 FG % 1st Half: 13-38 36.1% 2nd half: 14-27 51.9% Game: 27-63 42.9% 3FG % 1st Half: 1-10 10.0% 2nd half: 2-7 28.6% Game: 3-17 17.6% FT % 1st Half: 4-6 66.7% 2nd half: 6-7 85.7% Game: 10-13 76.9% Attendance: 2020-21 Men's Basketball. Round: 0. New Mexico vs San Jose St.. Played at Burn

### Game #14

Sa	n José State 83 • 3-11, 1-9 M	w													
			Total	3-Ptr		Rel	oound	ds .							- 1
au.	Player	- 1	FG-FGA	FG-FGA	FT-FTA	Off	Def	Tot	PF	TP	Α	TO	Blk	Stl	Min
35	Ralph Agee	f	7-14	0-0	2-4	3	4	7	4	16	1	2	0	3	33
01	Caleb Simmons	g	1-5	0-4	3-4	2	1	3	2	5	2	- 1	0	1	24
02	Jalen Dalcourt	٩	5-13	2-7	4-6	1	5	6	0	16	3	0	0	0	32
10	Omari Moore	9	7-9	0-0	0-6	3	7	10	2	14	5	3	0	3	40
44	Trey Smith	9	6-12	4-8	0-0	0	0	0	0	16	0	- 1	0	1	40
04	Sebastian Mendoza	- 1	5-5	4-4	2-3	0	2	2	5	16	3	0	0	2	24
05	Hugo Clarkin	- 1	0-0	0-0	0-0	0	0	0	0	0	0	0	0	0	1
40	Chase Courtney	- 1	0-0	0-0	0-0	0	0	0	2	0	0	0	0	0	6
	Team					0	1	1							
	Totals	٦	31-58	10-23	11-23	9	20	29	15	83	14	7	0	10	200
	FG % 1st Half: 12-26 46.2%	2n	d half: 19	.32 59	1% Gar	mer 5	1-58	50	3.4%						leadhall
3	FG % 1st Half: 6-13 46.2%	2n	d half: 4	10 40.0	0% Gar	ne: 1	0-23	43	3.5%						ebounds
	FT % 1st Half: 3-8 37.5% :	2n	d half: 8	15 53.3	3% Gar	me: 1	11-23	47	7.8%						5
Ma	w Mexico 71 • 5-9, 1-9 MW														- 1
Ne	W MEXICO / 1 - 5-9, 1-9 MW		Total	3-Ptr		Pol	noune	do.							- 1
	Player	1			FT-FTA		Def		PF	TP	Α	то	Blk	stil	Min
ea.			4-8	0-0	2-3	5	2	7	5	10	4	2	O O	0	34
05		f	12-20	1-2	0-0	4	3	7	2	25	1	3	4	1	30
		1	7-9	0-0	0-0	0	2	2	4	14	11	1	1	1	31
02		9	2-11	1-7	1-1	0	6	6	4	6	6	3	0	0	35
10		9	2-11	1-7	0-0	0	6	6	1	5	1	0	1	0	19
00	MARIN, Isaiah	9	1-4	1-3	0-0	0	0	0	1	3	3	2	0	1	9
01	MATOS, Bayron	Н	2-2	0-0	1-2	1	1	2	1	5	0	1	0	6	11
	KUAC, Emmanuel	-	1-5	1-3	0-0	1	3	4	3	3	0	2	0	0	22
13	JOHNSON, Javonte	Н	0-0	0-0	0-0	0	2	2	1	0	0	0	0	0	9
13	Team	-	0-0	0-0	0-0	3	0	3	-	٩		1		٩	
_	Totals	+	31-62	5-17	4-9	14	25	39	22	71	26	15	6	3	200
										7 1	20	13	0	-1	
				-34 47.			31-62		0.0%						leadball ebounds
				9-7 28.6 9-5 40.0			4-9		9.4%					н	ebounds 2
	FT 76 ISCHAII. 2-4 00.076 .	211	u man. 2	-0 40.1	770 Gai	iie.	410		4.470						· I
	cials: Brent Meaux,Tony Padilla,Larry														- 1
	hnical fouls: San José State-None. N	÷w	Mexico-N	one.											- 1
	ndance: 0-21 Men's Basketball, Round: 0. Nev	w 1	fexion vs.	San Jose S	t Played:	at Burr									- 1
						Juii									- 1
	ore by periods 1st	I		otal					. In	0		2nd	Fa		
	José State 33	4		33			Points		Paint 38	T/\		Chance 13	Bre 2		Bench 16
Nev	v Mexico 35	_[	36	71			NM		38	5		10	- 1		11
Last	FG - SJSU 2nd-01:54. NM 2nd-00:14.								90	oce tie	4.5	timer			
Laro	est lead - SJSU by 16 2nd-01:54. NM by 8	8 1:	st-14:36.									- 8 tim	es.		- 1
SJŠI	U led for 18:22. NM led for 18:36. Game v	was	s tied for 03	:02.							,				

#### Game #15

ı																
1																
ı	Ne	w Mexico 62 • 5-10, 1-10 M\	N													
ı				Total	3-Ptr			boun	ds							
ı	au	Player		FG-FGA	FG-FGA	FT-FTA	Off	Def	Tot	PF	TP	A	TO	Blk	Stl	Min
ı	01	MATOS, Bayron	f	1-2	0-0	1-3	4	0	4	4	3	0	1	2	0	26
ı	05	BROWN, Rod	f	0-3	0-0	1-3	3	2	5	4	- 1	1	3	1	1	24
ı	10	MALUACH, Makuach	f	9-17	0-1	6-6	0	5	5	4	24	1	3	1	2	41
ı	02	SINGLETON, Saguan	g	6-9	0-0	2-4	- 1	9	10	4	14	1	9	1	- 1	35
ı	30	WEGSCHEIDER, Kurt	9	0-4	0-1	0-0	- 1	4	5	0	0	0	1	0	- 1	20
ı	04	KUAC, Emmanuel		0-1	0-1	0-0	0	1	1	- 1	0	0	0	0	0	13
ı	11	FRANCIS III, Jeremiah		4-9	1-3	1-2	- 1	- 1	2	- 1	10	0	1	0	- 1	24
ı	13	JOHNSON, Javonte		0-1	0-0	0-0	- 1	- 1	2	0	0	0	0	0	0	8
ı	22	MANUEL, Valdir		5-15	0-3	0-1	- 1	3	4	2	10	1	0	0	0	34
ı		Team					2	3	5							
ı		Totals		25-61	1-9	11-19	14	29	43	20	62	4	18	5	6	225
ı		FG % 1et Half: 9-31 29.0%	2	d balf: 13	-26 50 I	1% OT:	3.4		75.09		Game:	25-	04	41.09		Deadhai
ı		FG % 1st Half: 0-3 0.0%			-6 16		0-0		0.09		Game:	1.0		11.15		Rebound
ı		FT % 1st Half: 1-4 25.0%	2r	d half: 7	10 70.0	0% OT:	3-5		80.09	6	Game:	11-	19	57.99		2,1
ı																
ı	Fre	sno State 64 • 6-6, 4-6 MW														
ı				Total	3-Ptr			boun								
ı	av	Player		FG-FGA	FG-FGA	FT-FTA	Off	Def			TP	A	TO	Blk		Min
ı	10	ROBINSON, Orlando	f	1-7	0-2	2-2	4	12	16	3	4	1	3	0	2	35
ı	25	HOLLAND, Anthony	f	3-8	3-8	0-0	0	4	4	3	9	2	- 1	0	- 1	38
ı	03	HILL, Isaiah	g	2-8	2-8	1-4	- 1	4	5	2	7	5	5	0	- 1	37
ı	04	BALLARD, Junior	g	5-13	4-9	4-5	- 1	3	4	2	18	0	1	0	- 1	34
ı	23	COLIMERIO, Leo	g	0-3	0-0	1-2	3	1	4	2	1	1	1	0	- 1	23

0-2 0-2 6-10 1-1 3-5 21-59 10-30 12-22 FG % 1st Half: 5-27 18.5% 2nd half: 13-26 50.0% OT: 3-6 50.0% Game: 21-59 35.6% Deadball SFF % 1st Half: 5-15 33.3% 2nd half: 4-11 36.4% OT: 4-1 25.0% Game: 10-20 33.3% Rebounds FF % 1st Half: 4-6 66.7% 2nd half: 4-11 36.4% OT: 4-5 80.0% Game: 12-22 5-5.5% 5

Officials: Mike Reed, D.G. Nelson, Tommy Nunez Technical fouls: New Mexico-TEAM. Fresno State-STROUD, Deon. Attendance: 14:56-2nd half: Technical foul on New Mexico Head Coach Paul Wei 14:28:2nd half: Technical foul on Fresno State's Deon Stroud

Score by periods	1st	2nd	OT	Total
New Mexico	19	34	9	62
Fresno State	19	34	11	64

| In Off 2nd Fast | Paint T/O Chance Break Bench | 32 16 7 2 20 | 20 20 13 9 25 | Largest lead - NM by 4 2nd-17:43, FS by 10 1st-12:17.

NM led for 09:11. FS led for 27:27. Game was tied for 08:21.

#### Game 16 - New Mexico 55, Fresno State 65 Jan. 30, 2021 | Save Mart Center

Men's Basketball Swept at Fresno State

FRESNO, Calif. — Following a tough, overtime loss against Fresno State on Thursday, The University of New Mexico men's basketball team dropped the series finale with the Bulldogs on Saturday by a score of 65-55. The Lobos kept it close into the final minutes in the game that had five lead changes.

UNM falls to 5-11 (1-11 MW) while Fresno State improves to 7-6, 5-6 in conference play.

The Lobos were led by three players scoring in double figures including senior Makuach Maluach (11 points) and sophomores Jeremiah Francis III and Kurt Wegscheider who collected 10 points apiece. Saturday marks the second straight double-figure scoring game for Francis and Wegscheider's first of his career.

The Lobos got out to an early six-point lead that included a Francis three, but Fresno State responded with a pair of early threes from sophomore Deon Stroud and junior Junior Ballard with in the first five minutes to erase the Lobo advantage and tie the game.

Fresno State eventually hit seven from behind the arc on the night four of which came from Ballard.

New Mexico's Francis went 2-for-4 in the first half from 3-point range to lead UNM with six points, along with Maluach and junior Rod Brown who also registered six points apiece. Fresno State's Ballard went 3-for-5 from deep through the first 20 minutes to lead all players on the floor with nine points.

Through the first half, Maluach posted six points, four rebounds and three assists

For the second straight game, the teams were tied at the half, this time with 28 points.

The Lobos scored four straight to open the second half on junior Valdir Manuel's first points of the game before Fresno State went on a 6-0 run over 1:10, forcing UNM head coach Paul Weir to call a timeout to regroup.

Fresno State extended the run to eight on a pair of free throws out of the timeout to take a four-point lead, 36-32.

UNM scored four straight on a jumper by Francis and a layup from Wegscheider to tie it up for the final time 36-36.

The Bulldogs quickly responded with a five-point lead and they

Another Wegscheider three with 2:36 to go made it a one-possession game, 57-54, but the Bulldogs visited the foul line and went 8-for-8 over the last two minutes for the 10-point final

Fresno State outshot UNM 46.5 – 35.4 percent while the Lobos outrebounded the Bulldogs 40-30 including 19-5 in offensive boards. Fresno State also made 18 free throws to just four for the

New Mexico is set to return to action on Wednesday, Feb. 3 against San Diego State in Lubbock, Texas. The game will be televised on FS1 at 9 p.m. MT.

#### Game 17 - New Mexico 74, Wyoming 83 (OT) Feb. 17, 2021 | Clune Arena

Maluach Double-Double Not Enough, Lobos Drop Series Opener to Wyoming in Overtime

- The University of New Mexico men's basketball USAFA, Colo. -

Senior Makuach Maluach led the Lobos (5-12, 1-12 MW) with his third double-double of the season registering 17 points and 12 rebounds. Maluach hit the 1,200 career points mark and is now tied for 22nd in Lobo scoring history.

Maluach was one of three Lobos to score in double figures including junior Saquan Singleton and freshman Isaiah Marin, both of which posted 13 points. The total marked a new career-best for

Wyoming (11-9, 5-8 MW) went on an early 9-0 run to take a 15-7 lead over UNM but the Lobos quickly closed the gap and overtook the Cowboys with a 10-0 run to the the game and take the lead, 17-15 with 6:54 left in the first half.

The teams tied the game twice more in the half including with one minute left as Singleton hit a pair of free throws to tie it 28-28 and then take a narrow lead, 29-28.

The end of the second half included six straight free throw opportunities as Wyoming committed a foul followed by a pair of technicals from the Wyoming bench. The Lobos made just two of the six however and Wyoming scored five straight points to close the half up by four, 33-29.

On the night, the Lobos missed a total of 15 free throws to finish shooting 46.4 percent from the stripe (16-25).

The teams went back and forth in the second half but with 3:42 left to play, the Cowboys had overcome a seven-point deficit to take a one-point lead on a three from Wyoming's Marcus Williams

Freshman Isaiah Marin, who scored a pair of threes in just over a minute to give UNM the seven-point lead, did it again just one minute after Williams' three to give the Lobos back the lead, 68-66, before another triple from the Cowboys at 1:34 turned the advantage back over to Wyoming, 69-68.

Wyoming increased its lead to three (71-68) on a pair of free throws with 47 seconds left but with 29 seconds left on the clock, Lobo freshman and Colorado Springs native Javonté Johnson made a clutch three to tie the game and send it into overtime.

Johnson hit the three on his homecoming, it marked his fifth 3-pointer of the year.

Wyoming came out of the gate strong in overtime and outscored UNM 12-3 for the nine-point final. The Lobos went cold from the floor going just 1-for-9 from the field including 0-for-4 from 3-point range and 1-for-2 from the stripe.

Six of Wyoming's eight players to see the court finished in double figures on the night. Williams led the Cowboys with 17 points while Kwane Marble III registered their lone double-double with 12 points and 12 boards.

The Lobos and the Cowboys are set for a rematch on Friday at 7 p.m. MT. Fans will be able to watch the game live on CBS Sports Network.

#### Game 18 - New Mexico 67, Wyoming 79 Feb. 19, 2021 | Clune Arena

Big Comeback Falls Short; Maluach Racks up Career-High 30 Points on 'Senior Night'

**USAFA, Colo.** — In its last 'home' game of the season, The University of New Mexico men's basketball team executed a 25-point comeback on the back of a career-high performance from senior Makuach Maluach, but the comeback against the Wyoming Cowboys fell short Friday night as UNM lost 79-67.

Wyoming (12-9, 6-8 MW) jumped out to a 27-point lead (33-6) in the first half before the Lobos (5-13, 1-13 MW) roared back in the second to get as close as two points with under four minutes to go. It was the Cowboys that finished strong, going 12-2 over the remaining 3:49 for the win.

"We started off terrible and we were down big," Maluach said. "I just did my best to give us momentum and make plays."

Maluach scored a career-high 30 points on the night, going 11-for-19 from the floor, and was the only Lobo to score in double figures. Sophomore Emmanuel Kuac led UNM on the boards, matching his career-high seven rebounds.

Four Cowboys finished in double digits including junior Hunter Maldonado who posted a double-double with 14 points and 16 rebounds.

Wyoming started out strong opening on a 21-0 run that was eventually stopped by a layup from Maluach with 13:38 on the clock. Maluach added two more points for UNM just under three minutes later (23-4).

The Lobos had just six points on the board with 7:20 left in the first half as Wyoming had amassed its largest lead of the night, 27 points (33-6).

It was then that the New Mexico offense began to find its rhythm and the Lobos finished the half on an 18-8 run for the 17-point

Maluach scored 16 of UNM's 24 points in the first half with just four other players posting just two points apiece. New Mexico shot 36.7 percent from the field to 50 percent for the Cowboys.

UNM made it interesting in the second half as Maluach set the tone with a triple just 20 seconds into the period to cut the Cowboy lead down to 14.

Wyoming pushed it back to 21 with 14:24 left before UNM went on a 12-2 run over 2:42, sparked by a three from freshman Isaiah Marin, to cut the deficit to 11. The run also included two points from sophomore Jeremiah Francis III and five from junior Valdir Manuel. Manuel's points included the sixth 3-pointer of the season for the big man.

The Lobos didn't let up there. New Mexico remained down by 11 with just under 10 minutes left but outscored Wyoming 17-8 over the next 6:07 to make it a two-point game with 3:49 left on the

Just after the Javonté Johnson jumper that made it 67-65 Cowboys, Wyoming's Kwane Marble II hit a three, sparking a 12-2 run that finished out the game as the Cowboys ran away with the win.

New Mexico is scheduled to remain in Colorado and finish off the regular season with a series against the Air Force Falcons starting Monday, Feb. 22. Game one will air on CBS Sports Network at 7:30 p.m. followed by UNM's regular-season finale on Wednesday at 4 p.m. on the Mountain West Network.

#### Game #16

#### New Mexico 55 • 5-11, 1-11 MW Off Def Tot Player BROWN, Rod G-FGA FG-FGA 3-5 0-0 BROWN, Rod MALUACH, Makuach SINGLETON, Saquan FRANCIS III, Jeremiah MANUEL, Valdir MATOS, Bayron KUAC, Emmanuel JOHNSON, Javonte PATTERSON, Clay WEGSCHEIDER, Kurt Team 5-17 1-8 4-13 3-9 1-3 0-0 2-4 0-0 4-6 23-65 5-23 4-9 7 200 FG % 1st Half: 12-27 44.4% 2nd half: 11-38 28.9% Game: 23-65 35.4% 3FG % 1st Half: 3-8 37.5% 2nd half: 2-15 13.3% Game: 5-23 21.7% FT % 1st Half: 1-3 33.3% 2nd half: 3-6 50.0% Game: 4-9 44.4%

Fre	esno State 65 • 7-6, 5-6 MV	٧													
			Total	3-Ptr		Re	boun	ds							
AV.	Player		FG-FGA	FG-FGA	FT-FTA	Off	Def	Tot	PF	TP	Α	TO	Blk	Sti	Min
10	ROBINSON, Orlando	f	3-5	0-0	0-0	1	4	5	5	6	2	2	3	1	28
25	HOLLAND, Anthony	f	2-8	2-7	4-4	2	3	5	2	10	- 1	- 1	0	2	32
03	HILL, Isaiah	9	1-5	1-4	4-4	0	2	2	1	7	5	5	0	2	29
04	BALLARD, Junior		5-8	4-6	2-2	0	2	2	2	16	2	- 1	0	1	35
13	STROUD, Deon	9	3-7	0-3	7-8	2	5	7	3	13	0	6	0	2	26
00	HARDING, Kyle		3-4	0-1	0-1	0	3	3	0	6	3	1	0	1	16
05	CAMPBELL, Jordan		1-2	0-1	0-0	0	0	0	0	2	0	0	0	0	13
22	WHITAKER, Destin		0-2	0-2	0-0	0	0	0	0	0	0	0	0	0	3
23	COLIMERIO, Leo		0-0	0-0	0-2	0	1	1	0	0	- 1	0	0	0	8
34	MEAH, Braxton		2-2	0-0	1-3	0	0	0	0	5	0	0	0	0	10
	Team					0	5	5							
	Totals		20-43	7-24	18-24	5	25	30	13	65	14	16	3	9	200
	FG % 1st Half: 11-22 50.0%	21	nd half: 9	-21 42.5	9% Gar	me:	20-43	4	6.5%						Deadball
3	FG % 1st Half: 5-13 38.5%			-11 18.			7-24		9.2%					B	ebounds
	FT % 1st Half: 1-5 20.0%	21	nd half: 17	-19 89.	5% Gar	me:	18-24	7	5.0%						3

als: Deron White, Doran Gotschall, Eric Anderson nical fouls: New Mexico-None. Fresno State-None.

Score by periods	1st	2nd	Total			
New Mexico	28	27	55			
Fresno State	28	37	65			

Last FG - NM 2nd-0236, FS 2nd-0538. Largest lead - NM by 6 1st-18:39, FS by 10 2nd-00:02. NM led for 14:31 FS led for 21:35. Game, was tied for 03:32.



### Game #17

				Total	3-Ptr			boun	ds .							
au	Player			FG-FGA	FG-FGA	FT-FTA	Off	Def	Tot	PF	TP	Α	TO	Blk	Stl	Min
33	Graham Ike		f	1-3	0-0	3-4	1	3	4	4	5	1	1	0	0	14
01	Marcus Williams		9	5-15	3-5	4-9	0	4	4	2	17	5	6	0	3	39
03	Kwane Marble II		9	2-6	1-3	7-9	3	9	12	4	12	0	1	0	2	33
24	Hunter Maldonado		9	4-11	1-4	2-2	5	3	8	4	11	4	0	- 1	4	42
53	Xavier DuSell		9	6-14	2-10	0-1	0	1	- 1	2	14	1	0	0	0	39
00	Drake Jeffries			4-8	2-6	0-0	0	3	3	0	10	1	0	0	0	20
10	Hunter Thompson			5-8	4-7	0-0	3	2	5	2	14	2	0	0	0	31
25	Jeremiah Oden			0-2	0-0	0-0	1	2	3	3	0	0	0	0	- 1	7
	Team						0	0	0				2			
	Totals			27-67	13-35	16-25	13	27	40	21	83	14	10	- 1	10	225
	FG % 1st Half: 12-36	33.3%	20	d half 12	L28 46	4% OT:	2.5		66 79	4	Game:	27.4	87	40.39		Deadhal
	FG % 1st Half: 7-18	38.9%			15 33.		1-3		50.09		Game:	13-3		37.19		Rebound
	FT % 1st Half: 2-5	40.0%	2n	d half: 7	-12 58.3	3% OT:	7-8	3	87.59	6	Game:	16-2	25	64.09	6	3,1

Nev	w Mexico 74 • 5-12, 1-12 M\	N													
			Total	3-Ptr			boun								
au	Player		FG-FGA	FG-FGA	FT-FTA	Off	Def	Tot	PF	TP	Α	TO	Blk	StI	Min
01	MATOS, Bayron	f	2-3	0-0	2-4	0	3	3	2	6	0	- 1	0	0	15
22	MANUEL, Valdir	f	2-7	0-2	0-3	1	3	4	2	4	3	3	3	1	28
02	SINGLETON, Saquan	g	4-9	2-4	3-8	1	7	8	5	13	4	1	0	1	29
10	MALUACH, Makuach	g	7-16	0-3	3-7	3	9	12	4	17	3	1	0	0	36
30	WEGSCHEIDER, Kurt	g	0-0	0-0	0-0	0	0	0	0	0	0	2	0	0	10
00	MARIN, Isaiah		5-8	3-4	0-0	1	3	4	3	13	1	1	0	1	30
04	KUAC, Emmanuel		0-1	0-1	3-4	1	0	- 1	2	3	1	0	0	0	11
05	BROWN, Rod		3-3	0-0	2-2	1	1	2	1	8	0	3	0	1	19
11	FRANCIS III, Jeremiah		3-6	1-1	0-0	1	3	4	2	7	3	2	0	0	30
13	JOHNSON, Javonte		1-4	1-4	0-0	0	2	2	3	3	0	0	0	0	17
	Team					2	2	4							
	Totals		27-57	7-19	13-28	11	33	44	24	74	15	14	3	4	225
-	FG % 1st Half: 10-23 43.5%	2n	d half: 16	-25 64.0	0% OT:	1-9		11.19	16	Game:	27-	57	47.49		Deadba
	FG % 1st Half: 3-9 33.3%	2n	d half: 4	-6 66.		0-4		0.09	16	Game:	7-1		36.89		ebound
	FT % 1st Half: 6-17 35.3%	2n	d half: 6	9 66.	7% OT:	1-2		50.09	16	Game:	13-	28	46.49	5	6

ick Batsell, David Hall, Randy McCall ouls: Wyoming-TEAM 2. New Mexico-None.

In Off 2nd Fast
Paint T/O Chance Break Bencl
28 17 12 9 24
34 11 11 8 34 Points UW NM

Last FG - UW OT-02:03, NM OT-02:37. Largest lead - UW by 9 OT-00:39, NM by 7 2nd-11:48. LIV led for 26:05, NM led for 13:36. Game, was field for 05:19.

#### Game #18

Wy	oming 79 • 12-9, 6-	9 MW												
			Total	3-Ptr		Reb	ounds							
##	Player		FG-FGA	FG-FGA	FT-FTA	Off E	Def Tot	PF	TP	Α	TO	Blk	Sti	Min
33	Graham Ike	f	4-7	0-0	2-3	1	4 5	3	10	0	2	0	0	18
01	Marcus Williams	9	4-9	1-4	6-7	0	0 0	3	15	2	4	0	2	33
03	Kwane Marble II	9	5-7	1-1	4-6	1	2 3	4	15	0	5	0	2	24
24	Hunter Maldonado	9	5-9	0-2	4-5	4	12 16	3	14	6	3	0	- 1	38
53	Xavier DuSell	9	3-7	2-5	0-0	0	4 4	4	8	2	2	0	- 1	32
00	Drake Jeffries		3-9	3-8	0-0	0	2 2	0	9	- 1	0	- 1	- 1	31
10	Hunter Thompson		2-6	2-6	0-0	1	1 2	1	6	1	0	1	3	22
25	Jeremiah Oden		1-2	0-0	0-0	0	0 0	0	2	0	0	0	0	2
	Team					3	0 3				_ 1			
	Totals		27-56	9-26	16-21	10	25 35	18	79	12	17	2	10	200
	FG % 1st Half: 15-30			2-26 46.				8.2%						Deadba
3	FG % 1st Half: 6-15			l-11 27.				4.6%					F	Rebound
	FT % 1st Half: 5-8	62.5% 2	nd half: 1	1-13 84.	6% Ga	me: 16	3-21 7	6.2%						3
Ne	w Mexico 67 • 5-13	1-13 MW												

MA	W MIGRICO 67 * 5-13, 1-13 IVIV	v													
			Total	3-Ptr		Re	boun	ds							
**	Player		FG-FGA	FG-FGA	FT-FTA	Off	Def	Tot	PF	TP	Α	TO	Blk	Sti	Min
01	MATOS, Bayron	f	1-2	0-0	0-2	0	0	0	1	2	0	0	0	0	15
00	MARIN, Isaiah	g	1-3	1-1	0-0	0	3	3	1	3	4	3	0	1	26
02	SINGLETON, Saquan	g	1-5	0-1	0-2	0	1	- 1	5	2	1	3	0	0	14
04	KUAC, Emmanuel	g	0-5	0-2	2-3	2	5	7	3	2	0	- 1	- 1	3	22
10	MALUACH, Makuach	g	11-19	1-1	7-9	1	4	5	2	30	1	4	- 1	0	36
05	BROWN, Rod		2-5	0-0	1-2	1	4	5	2	5	0	2	0	2	24
11	FRANCIS III, Jeremiah		3-5	0-1	2-4	0	1	- 1	2	8	3	2	0	1	20
13	JOHNSON, Javonte		2-4	0-1	0-0	0	0	0	1	4	0	0	1	2	12
22	MANUEL, Valdir		4-9	1-2	0-0	1	1	2	1	9	2	0	3	0	19
30	WEGSCHEIDER, Kurt		1-1	0-0	0-0	0	2	2	3	2	0	- 1	0	0	12
	Team					6	0	6				- 1			
	Totals		26-58	3-9	12-22	11	21	32	21	67	11	17	6	9	200
3	FG % 1st Half: 11-30 36.7% FG % 1st Half: 0-2 0.0% FT % 1st Half: 2-6 33.3%	21	d half: 3	5-28 53 3-7 42 3-16 62	9% Gar	me:	26-58 3-9 12-22	3	4.8% 3.3% 4.5%						Deadball lebounds 6

e O'Neill,Kevin Brill,Verne Harris

's Basketball. Round: 0. New Mexico vs Wyoming. Played at Clune Are

Score by periods Wyoming	1st 41	2nd 38	Total 79	Points	Paint	T/O	Chance	Break
New Mexico	24	43	67	UW NM	36 38	14	9 15	6 14

Game 19 - New Mexico 73. Air Force 65 Feb. 22, 2021 | Clune Arena

Team Effort Leads Lobos Past Falcons, 73-65

USAFA, Colo. — The University of New Mexico men's basketball team exhibit. ed a well-rounded effort en route to a 73-65 victory on Monday night. Three Lobos scored in double figures while point guard Saquan Singleton dished 13 assists and UNM outrebounded the Falcons 37-22.

With the win, the Lobos (6-13, 2-13 MW) snap a five-loss streak while Air Force (4-17, 2-15 MW) extends its losing streak to 10 games.

New Mexico was led by senior Makuach Maluach who registered 22 points and seven rebounds. Maluach combined for 52 points over the last two games and has now reached 20th on the UNM all-time scorering list with

Also leading the Lobos was junior Valdir Manuel who posted 14 points on a perfect 7-for-7 performance from the floor along with redshirt-freshman Bayron Matos who scored 13 points (6-7). Matos also helped lead the Lobo rebounding effort with seven boards.

New Mexico posted an outstanding seven dunks on the night as a team from Matos (2), Manuel (1) and Maluach (1), all led by sophomore Emmanuel Kuac who led the Lobos with three dunks. Kuac also tied his career-high nine points on the night.

The Lobos jumped in front early going on a 6-0 run that included a pair of jumpers from Maluach and an emphatic dunk by Kuac. UNM extended the lead to 10-2 before Air Force mounted a comeback attempt that included nine points from junior A.J. Walker and a triple from junior Abe Kinrade

UNM slowly built its lead back up for a seven-point advantage at the half, 32-25.

The Falcons, whose offense relies on the three, fired 12 from deep in the first half, going 4-for-12 from behind the arc, while UNM went 0-4 in the first half.

Air Force opened the second half with six straight points to narrow the Lobo lead to just one, 32-31, forcing UNM head coach Paul Weir to call a timeout.

Maluach made a layup out of the timeout to give UNM a three-point lead but the Falcons extended their run to 19-5 to take a seven-point advantage, 44-37 with 13:03 left to play.

The Lobos clawed back, Maluach hit a three to cut the deficit to four, 40-44. before Matos came behind with the slam dunk just 43 seconds later to make it a two-point game, 44-42. Maluach added a pair of free throws to make it a 7-0 run and tie the game again, 44-44.

Neither team was able to gain a significant lead and the game was tied 54-54 with 6:53 to play before UNM went on another 7-0 run sparked by a Singleton

Kuac then hit a three at the 6:06 mark, followed it immediately with a steal at the other end of the court and brought it right back for his third dunk of the night to make it 61-54 Lobos.

New Mexico was ahead by as many as 10 points as the clock wound down (1:39) on the way to the final eight-point victory.

On the night, UNM outshot Air Force 58.8 - 42.6 percent from the floor mark ing the Lobos' second-highest shot percentage of the season after shooting 59 percent against Our Lady of the Lake.

The Lobos and the Falcons will return to action Wednesday at 4 p.m. on the

#### Game 20 - New Mexico 55, Air Force 62 Feb. 24, 2021 | Clune Arena

Comeback Falls Short; Lobos Split with Air Force

**USAFA, Colo.** — After claiming the win in game one to halt a five-game skid, The University of New Mexico men's basketball team dropped a seven-point final, 62-55, to the Air Force Falcons on Mednesday in the series finale. The Lobos overcame a 16-point deficit, tied the game and took the lead, but were unable to finish

Senior Makuach Maluach registered his third-straight 20+ point game as he led UNM with 20 points going 8-for-14 from the floor and 3-for-7 from beyond the arc. He also led the team in assists with three.

A trio of Lobos scored seven points including redshirt-freshman Bayron Matos, junior Saquan Singleton and sophomore Jeremiah Francis III.

Sophomore Emmanuel Kuac also helped lead the Lobos with six points, six boards, two assists and a pair of steals.

With the loss, the Lobos are now 6-14 on the season, 2-14 in MW play, while Air Force improves to 5-17, 3-15 MW.

Air Force opened with a 15-2 run over the first seven minutes to make it a 13-point game and increased its lead to 16 (27-11) with 8:35 left on the clock. UNM cut the deficit to eight, with 3:16 left in the first half and neither team scored for the remainder of the

Maluach had 10 points at the conclusion of the first half and quickly made it 15. He burst out of the locker room with energy to score five straight points, including one from downtown, forcing Air Force to call a timeout.

Maluach's triple capped a 10-0 run that started at the end of the second half and brought UNM within three at the 17:49 mark, 29-26.

Air Force added one point on a free throw after the timeout before Singleton hit a jumper to bring the game within two. Sophomore Jeremiah Francis III tied it with a driving layup, 30-30 and added another just less than two minutes later to give UNM its first and only lead of the game, 32-30, with 12:04 left.

The total Lobo run was 16-1 over a span of 14:31

The Lobo lead lasted just 30 seconds however as Air Force's Ameka Akaya drained two straight jumpers to tie the game at 32 apiece and give the Falcons back the lead, 34-32.

Air Force built a six-point lead over the next four minutes to lead 46-40 with 6:54 left to play. A 7-2 Falcon run made it an 11-point contest with 2:26 left that UNM could not come back from.

New Mexico got as close as four points with 40 seconds left, but the Falcons closed the game out on five free throws to two for UNM for the seven-point final.

Air Force had just two players score in double figures to one for New Mexico. Both teams finished relatively even on the stat sheet with both shooting in the 40-percentile range, however New Mexico outrebounded Air Force 40-30.

New Mexico is set to return to action in a make-up game against Colorado State on Wednesday, March 3 in Fort Collins. The game will air live on the Mountain West Network, time is TBA.

#### Game 21 - New Mexico 73, Colorado State 87 March 3, 2021 | Moby Arena

Maluach Registers Fourth Straight 20-Point Game; Lobos Fall at

FORT COLLINS, Colo. — Behind the fourth straight 20-point game from senior Makuach Maluach, the University of New Mexico men's basketball team fell in style to Colorado State, 87-73, in its last contest of the regular season on Wednesday night. The Lobos racked up the second-most points against a D1 squad this season while four of the 10 Lobos to see the court were walkons.

While Maluach, who moved into 17th in UNM scoring history on the night, went 7-for-16 from the field and 5-for-6 from the free throw line with a triple and eight rebounds, it was the walkons that stole the show. Prior to Wednesday's game, the foursome had combined for just 75 points this season.

Freshman Eloy Medina registered his first collegiate points and debuted his sharp-shooting skills to Lobo fans, going 2-for-3 from beyond the arc, while sophomore Logan Padgett went 3-for-4 from the floor including 1-for-2 from deep. Medina entered the game with six minutes on the season and collected almost nine on the floor Wednesday.

With the loss, the Lobos fall to 6-15, 2-15 MW, while Colorado State improves to 17-4, 14-3 MW.

Colorado State got out to a quick lead on an 11-2 run that caused Lobo head coach Paul Weir to call a timeout.

New Mexico continued battling to make it an eight point game, 18-10 before sophomore Emmanuel Kuac slammed down the alley-oop, assisted by Maluach, to cause CSU to take its first

Despite the break in play, the Lobos built on the momentum and went on a 12-2 run to tie the game 20-20.

Colorado State responded with a 21-4 run to reclaim a significant advantage, 41-22, en route to a 47-31 halftime score.

At the break, CSU's Adam Thistlewood had registered 17 of the Rams' 47 points going 7-for-8 from the floor and 3-for-4 from 3-point land.

The Lobos would get no closer than 14 the rest of the way.

Colorado State dominated in the paint and on the boards as the Rams outscored the Lobos 46-30 in the paint and outrebounded 45-30.

New Mexico posted 20 assists for just the fourth time this season and kept the turnovers under 10 with eight, marking just the third time this season the Lobos have kept turnovers under 10. UNM scored 14 points off of CSU's 13 turnovers while CSU was able to get just six.

Wednesday's game marked the final contest of the regular season. The Lobos will await seeding information to determine the date and time of its next contest. The 2021 Mountain West Tournament is scheduled to begin on Wednesday, March 10.

#### Game #19 New Mexico 73 • 6-13, 2-13 MW

### | Rebounds Total 3-Ptr FG-FGA FG-FGA | 6-7 0-0 0-1 0-0 2-5 0-0 4-7 1-3 8-18 1-3 1-2 0-1 2-4 0-2 0-0 0-0 7-7 0-0 0-0 0-0 Player MATOS, Bayron PF TP 1 13 1 0 1 5 2 9 2 22 2 2 1 8 1 0 1 14 0 0 MATOS, Bayron MARIN, Isaiah SINGLETON, Saquan KUAC, Emmanuel MALUACH, Makuach BROWN, Rod FRANCIS III,Jeremiah JOHNSON, Javonte MANUEL, Valdir WEGSCHEIDER, Kurt Team

30-51 2-9 11-16 10 27 FG % 1st Half: 14-26 53.8% 3FG % 1st Half: 0-4 0.0% FT % 1st Half: 4-7 57.1% 
 2nd half:
 16-25
 64.0%
 Game:
 30-51
 58.8%

 2nd half:
 2-5
 40.0%
 Game:
 2-9
 22.2%

 2nd half:
 7-9
 77.8%
 Game:
 11-16
 68.8%

AII	FOICE 65 * 4-17, 2-15 IVIVV														
			Total	3-Ptr		Re	boun	ds							
AV.	Player		FG-FGA	FG-FGA	FT-FTA	Off	Def	Tot	PF	TP	Α	TO	Blk	Stl	Min
22	Nikc Jackson	f	1-2	0-0	1-2	0	1	1	1	3	2	1	0	0	15
04	Carter Murphy	g	1-3	0-2	0-0	0	2	2	3	2	4	2	- 1	2	31
05	Chris Joyce	g	7-17	0-6	2-2	2	6	8	3	16	1	3	0	1	38
10	AJ Walker	g	9-19	3-8	5-8	-1	1	2	2	26	3	0	0	2	40
30	Camden Vander Zwaag	g	0-6	0-4	1-2	0	0	0	2	- 1	1	- 1	0	3	32
00	Joseph Octave		1-1	0-0	0-0	0	0	0	0	2	1	1	0	0	5
11	Ameka Akaya		0-1	0-1	0-0	0	0	0	0	0	1	0	0	1	6
15	Abe Kinrade		4-4	3-3	4-5	3	3	6	3	15	0	2	0	2	24
44	Keaton Van Soelen		0-1	0-0	0-0	0	0	0	2	0	1	1	- 1	1	9
	Team					3	0	3				- 1			
	Totals		23-54	6-24	13-19	9	13	22	16	65	14	12	2	12	200
	FG % 1st Half: 9-22 40.9% FG % 1st Half: 3-12 25.0% FT % 1st Half: 4-6 66.7%	2r	nd half: 3	1-32 43.1 -12 25.1 -13 69.1	0% Gar	me:	23-54 6-24 13-19	2	2.6% 5.0% 8.4%						Deadball Rebounds 1,1

is: Nate Harris, Larry Spaulding, Chris Rastatter cal fouls: New Mexico-None. Air Force-None. ance: 100

Score by periods	1st	2nd	Total
New Mexico	32	41	73
Air Force	25	40	65

| In Off 2nd Fast | Points | Paint Ti/O Chance | Break | NM 44 16 9 10 7 | USAFA 32 16 10 7

37 12

7 200

Game #20

Air Force 62 • 5-17,3-15 Mounta

Ne	w Mexico 55 • 6-14,2-14 Mo	un	ta												
			Total	3-Ptr			boun								
au	Player		FG-FGA	FG-FGA	FT-FTA	Off	Def	Tot	PF	TP	Α	TO	Blk	Stl	Min
01	MATOS, Bayron	f	3-4	0-0	1-4	2	- 1	3	2	7	- 1	- 1	0	0	17
00	MARIN, Isaiah	g	0-2	0-2	0-0	0	2	2	2	0	0	1	0	0	18
02	SINGLETON, Saquan	g	2-6	0-0	3-5	1	3	4	3	7	2	5	2	0	26
04	KUAC, Emmanuel	g	2-8	2-7	0-0	1	5	6	3	6	2	1	0	2	19
10	MALUACH, Makuach	g	8-14	3-7	1-2	1	4	5	4	20	3	2	0	0	32
05	BROWN, Rod		1-3	0-0	2-4	1	3	4	3	4	0	4	0	0	21
11	FRANCIS III, Jeremiah		3-7	0-2	1-1	0	2	2	2	7	- 1	4	0	0	25
13	JOHNSON, Javonte		0-2	0-1	0-0	1	0	1	0	0	0	0	0	1	8
22	MANUEL, Valdir		0-2	0-0	2-2	1	6	7	1	2	- 1	1	- 1	0	23
30	WEGSCHEIDER, Kurt		1-2	0-1	0-0	1	0	1	0	2	0	2	0	1	11
	Team					3	2	5							
	Totals		20-50	5-20	10-18	12	28	40	20	55	10	21	3	4	200
3	FG % 1st Half: 8-20 40.0% FG % 1st Half: 2-8 25.0% FT % 1st Half: 3-5 60.0%	2r	nd half: 3	12 25.1 13 53.1	0% Gar	me:	20-50 5-20 10-18	2	0.0% 5.0% 5.6%						Deadbal tebound 2

Player
Ameka Akaya
Nikc Jackson
Carter Murphy
Chris Joyce
AJ Walker
Joseph Octave
Abe Kinrade
Camden Vander Zwaag
Keaton Van Soelen Min 27 30 33 27 34 18 10 13 8 8 2 8 16 18 0 2

Team 14-20 22-52 4-13 

Score by periods Air Force

Last FG - NM 2nd-00:40, USAFA 2nd-01:27. Largest lead - NM by 2 2nd-12:04, USAFA by 16 1st-08:35. NM led for 00:30. USAFA led for 37:00. Game was tied for 02:30

2nd Fast Chance Break 10 2 6 19 Points Paint NM 28 USAFA 36 Off T/O 7 14

5 10 200

#### Game #21

Ne	w Mexico 73 • 6-15, 2-15 MV	V													
			Total	3-Ptr		Re	boun	ds							
AV.	Player		FG-FGA	FG-FGA	FT-FTA	Off	Def	Tot	PF	TP	Α	TO	Blk	Sti	Min
00	MARIN, Isaiah	g	4-8	1-4	0-1	0	2	2	2	9	2	1	0	0	23
02	SINGLETON, Saquan	g	2-6	0-1	1-5	4	- 1	5	1	5	5	3	3	0	25
10	MALUACH, Makuach	g	7-16	1-2	5-6	2	6	8	2	20	2	1	- 1	1	30
11	FRANCIS III, Jeremiah	g	3-9	1-2	3-4	2	2	4	3	10	4	- 1	0	2	35
13	JOHNSON, Javonte	g	2-10	0-5	4-6	2	4	6	1	8	2	- 1	- 1	0	30
04	KUAC, Emmanuel		3-6	1-4	0-0	0	- 1	1	1	7	1	- 1	3	0	18
12	HEADDINGS, Daniel		0-1	0-1	0-0	0	0	0	3	0	2	0	- 1	0	14
14	PADGETT, Logan		3-4	1-2	1-1	0	- 1	1	3	8	1	0	0	0	11
20	PATTERSON, Clay		0-1	0-1	0-0	0	0	0	0	0	1	0	0	0	6
23	MEDINA, Eloy		2-3	2-3	0-0	0	0	0	0	6	0	0	0	0	8
	Team					2	- 1	3							
_	Totals		26-64	7-25	14-23	12	18	30	16	73	20	8	9	3	200
3	FG % 1st Half: 13-35 37.1% FG % 1st Half: 2-12 18.7% FT % 1st Half: 3-4 75.0%	2n	d half: 5	1-29 443 -13 383 1-19 573	5% Gar	me:	26-64 7-25 14-23	2	0.6% 8.0% 0.9%						Deadbal Rebound 4

Colorado State 87 • 17-4, 14-3 MW

1				Total	3-Ptr		Re	boun	ds							
ı	AV.	Player		FG-FGA	FG-FGA	FT-FTA	Off	Def	Tot	PF	TP	Α	TO	Blk	Sti	Min
ı	10	James Moors	f	3-8	0-0	0-1	2	5	7	3	6	1	2	3	1	22
1	21	David Roddy		6-10	0-2	0-0	3	11	14	0	12	9	0	0	1	29
1	31	Adam Thistlewood	f	11-13	5-7	0-0	0	5	5	3	27	2	0	- 1	0	22
1	03	Kendle Moore	9	6-11	3-6	2-2	-1	1	2	3	17	1	2	0	2	31
1	04	Isaiah Stevens	9	3-11	1-6	2-2	2	2	4	2	9	10	3	0	0	32
1	01	John Tonje		1-4	0-1	0-0	2	2	4	0	2	1	- 1	0	0	19
1	05	P.J. Byrd		1-2	0-1	0-0	0	1	1	3	2	2	0	0	0	16
1	11	Dischon Thomas		1-1	0-0	2-2	- 1	1	2	2	4	1	3	0	0	13
1	22	Nick Bassett		1-2	0-1	0-0	0	0	0	1	2	0	0	0	0	1
1	23	Isaiah Rivera		2-4	0-1	2-2	0	1	1	1	6	0	- 1	0	0	15
1		Team					3	2	5				- 1			
ı		Totals		35-66	9-25	8-9	14	31	45	18	87	27	13	4	4	200
l	31	FG % 1st Half: 21-29 FG % 1st Half: 5-10 FT % 1st Half: 0-0	50.0% 2r	nd half: 4 nd half: 8	1-37 37.1 -15 26.1 1-9 88.1	7% Gar	me:	35-66 9-25 8-9	3	3.0% 6.0% 8.9%						Deadball Sebounds 0

by periods	1st	2nd	Total		In	Off	2nd	Fast	
Mexico	31	42	73	Points NM	Paint	T/O	Chance	Break	В
rado State	47	40	87	CSU	30 46	6	13 13	13 18	
G - NM 2nd-00:51, CSU 2nd st lead - NM None, CSU by 2	1 2nd-14:37.						2 times. jed - 0 time	s.	

gest lead - NM None, CSU by 21 2nd-14:37. Hed for 00:00. CSU led for 39:02. Game was tied for 00:5l

## STAT BREAKDOWN: THIS SEASON US UTAH STATE

### New Mexico vs. No. 2 Seed Utah State

RECORD:		0\	/ERA	LL		НОМЕ	<u> </u>		AWA				NEU		\L										
ALL GAMES			0-2			0-0			0-0	)			(	)-2											
CONFERENCE			0-2			0-0			0-0	)			(	)-2											
NON-CONFERENCE			0-0			0-0			0-0	)			(	)-0											
				Total		3-Poir	nt	F-Thr	OW	F	Rebo	ınds													
## Player g	ıp-gs	min	avg	fg-fga	fg%	3fg-fga	3fg%	ft-fta	ft%	off	def	tot	avg	pf	dq	а	a/g	to	to/g	a/to	blk	blk/g	stI stI/g	pts	avg
10 MALUACH, Makuach	2-2	51	25.5	8-18	.44	2-5	.40	2-2	1.000	1	6	7	3.5	1	0	0	0.00	5	2.50	0.00	2	1.00	4 2.00	20	10.0
11 FRANCIS III, Jeremia	2-0	37	18.5	6-12	.50	3-4	.75	1-2	.50	0	1	1	0.5	0	0	5	2.50	4	2.00	1.25	0	0.00	0 0.00	16	8.0
03 MCGEE, Keith	2-0	36	18.0	6-12	.50	3-7	.42	0-0	.00	1	2	3	1.5	2	0	2	1.00	2	1.00	1.00	0	0.00	0 0.00	15	7.5
02 SINGLETON, Saqua	2-2	26	13.0	3-11	.27	0-1	.00	3-4	.75	1	1	2	1.0	4	0	0	0.00	3	1.50	0.00	0	0.00	2 1.00	9	4.5
05 BROWN, Rod	2-2	50	25.0	3-13	.23	0-0	.00	3-4	.75	2	2	4	2.0	3	0	1	0.50	4	2.00	0.25	1	0.50	2 1.00	9	4.5
21 DORSEY, Nolan	2-0	21	10.5	3-7	.42	1-4	.25	0-0	.00	1	1	2	1.0	1	0	0	0.00	0	0.00	0.00	0	0.00	10.50	7	3.5
22 MANUEL, Valdir	2-0	30	15.0	3-13	.23	0-4	.00	1-2	.50	2	4	6	3.0	3	0	0	0.00	1	0.50	0.00	4	2.00	0 0.00	7	3.5
01 MATOS, Bayron	2-2	38	19.0	1-5	.20	0-0	.00	1-2	.50	2	5	7	3.5	5	0	0	0.00	1	0.50	0.00	1	0.50	0 0.00	3	1.5
04 KUAC, Emmanuel	2-0	27	13.5	1-5	.20	1-5	.20	0-0	.00	0	4	4	2.0	3	0	0	0.00	4	2.00	0.00	0	0.00	10.50	3	1.5
13 JOHNSON, Javonte	2-0	29	14.5	0-7	.00	0-5	.00	2-2	1.000	1	1	2	1.0	4	0	1	0.50	0	0.00	99.00	0	0.00	0 0.00	2	1.0
33 ARROYO, Jordan	1-0	2	2.0	0-0	.00	0-0	.00	0-0	.00	1	0	1	1.0	0	0	0	0.00	0	0.00	0.00	0	0.00	0 0.00	0	0.0
30 WEGSCHEIDER, Ku	2-0	10	5.0	0-1	.00	0-1	.00	0-0	.00	0	0	0	0.0	0	0	1	0.50	0	0.00	99.00	0	0.00	0 0.00	0	0.0
20 PATTERSON, Clay	1-0	3	3.0	0-1	.00	0-1	.00	0-0	.00	0	0	0	0.0	0	0	0	0.00	0	0.00	0.00	0	0.00	1 1.00	0	0.0
14 PADGETT, Logan	2-0	8	4.0	0-3	.00	0-2	.00	0-0	.00	0	2	2	1.0	0	0	1	0.50	1	0.50	1.00	1	0.50	10.50	0	0.0
00 MARIN, Isaiah	2-2	32	16.0	0-9	.00	0-3	.00	0-0	.00	1	6	7	3.5	8	1	2	1.00	4	2.00	0.50	0	0.00	1 0.50	0	0.0
Total	2	400		34-117	.29	10-42	.23	13-18	.72	15	36	51	25.5	34	1	13	6.50	32 ′	16.00	0.41	9	4.50	13 6.50	91	45.5
Opponents	2	400		60-120	.50	11-32	.34	28-38	.73	29	65	94	47.0	20	-	36	18.00	32 ′	16.00	1.13	15	7.50	13 6.50	159	79.5

 Score by Periods
 1st 2nd Totals

 New Mexico
 36 55 91

 Opponents
 86 73 159

## No. 2 Seed Utah State vs. New Mexico

RECORD:		0	VER/			ном	E		AWA				NEU		\L	_							
ALL GAMES			2-0			0-0			0-0					2-0									
CONFERENCE			2-0			0-0			0-0	)			2	2-0									
NON-CONFERENCE			0-0			0-0			0-0	)			(	0-0									
				Tota		3-Po	in t	F-Thr			Rebo	un da											
## Player	~~ ~~	no In	0110	fa-faa	fa%			ft-fta	ft%	off			0110	n f	da		0/0	to to/a	a/to	blk blk/a	stl stl/a	nto	0110
23 Neemias Queta	gp-gs <b>2-2</b>	m in 57	avg 28.5	-3-3-	.70	3fg-fga 0-0	3fg% .00	1-5	.20	4	def 15	tot	avg 9.5	pf 4	dq 0	a 2	a/g 1.00	to to/g 6 3.00		8 4.00		pts 29	14.5
	2-2	66		11-21	.52	2-2		3-4	.75	4	10	19	6.5	4	0	7	3.50	4 2.00		0 0.00	3 1.50 1 0.50	29	13.5
,							1.000			4	9	13		1	0	7							
10 Alphonso Anderson	2-0		14.5	6-11	.54	2-2	1.000	7-8	.87	2	4	0	3.0	2	0	2	1.00	1 0.50		1 0.50	1 0.50	21	10.5
34 Justin Bean	2-2		25.5	8-14	.57	1-2	.50	1-1	1.000	9	5	14	7.0	2	0	6	3.00	3 1.50		3 1.50	0 0.00	18	9.0
02 Sean Bairstow	2-0	32		5-10	.50	1-4	.25	5-6	.83	0	5	5	2.5	1	0	1	0.50	0 0.00		1 0.50	1 0.50	16	8.0
03 Steven Ashworth	2-0		22.0	3-13	.23	2-7	.28	6-6	1.000	0	3	3	1.5	1	0	/	3.50	2 1.00		0 0.00	2 1.00	14	7.0
24 Rollie Worster	2-2		21.0	5-9	.55	0-2	.00	0-0	.00	2	8	10	5.0	4	0	3	1.50	6 3.00		0 0.00	1 0.50	10	5.0
32 Trevin Dorius	2-0	20	10.0	5-7	.71	0-0	.00	0-2	.00	4	7	11	5.5	2	0	3	1.50	2 1.00		2 1.00	2 1.00	10	5.0
22 Brock Miller	2-2	42	21.0	2-11	.18	2-10	.20	3-3	1.000	1	1	2	1.0	2	0	4	2.00	1 0.50	4.00	0 0.00	2 1.00	9	4.5
21 Karson Stastny	2-0	2	1.0	1-1	1.000	1-1	1.000	0-0	.00	0	0	0	0.0	0	0	0	0.00	0 0.00	0.00	0 0.00	0 0.00	3	1.5
11 Max Shulga	2-0	7	3.5	0-1	.00	0-1	.00	2-2	1.000	1	1	2	1.0	1	0	1	0.50	2 1.00	0.50	0 0.00	0 0.00	2	1.0
35 Matthew Wickizer	1-0	1	1.0	0-0	.00	0-0	.00	0-1	.00	0	1	1	1.0	0	0	0	0.00	0 0.00	0.00	0 0.00	0 0.00	0	0.0
12 Szymon Zapala	2-0	4	2.0	0-1	.00	0-0	.00	0-0	.00	0	0	0	0.0	0	0	0	0.00	0 0.00	0.00	0.00	0 0.00	0	0.0
30 Zahar Vedischev	1-0	3	3.0	0-1	.00	0-1	.00	0-0	.00	0	1	1	1.0	0	0	0	0.00	1 1.00	0.00	0 0.00	0 0.00	0	0.0
Total	2	400		60-120	.50	11-32	.34	28-38	.73	29	65	94	47.0	20	0	36	18.00	32 16.00	1.13	15 7.50	136.50	159	79.5
Opponents	2	400		34-117	.29	10-42	.23	13-18	.72	15	36	51	25.5	34	-	13	6.50	32 16.00	0.41	9 4.50	13 6.50	91	45.5

 Score by Periods
 1st 2nd Totals

 Utah State
 86 73 159

 Opponents
 36 55 91

## STAT BREAKDOWN: THIS SEASON US COLORADO STATE

### New Mexico vs. No. 3 Seed Colorado State

RECORD: ALL GAMES CONFERENCE NON-CONFERENCE		0	0-1 0-1 0-0	LL_		0-0 0-0 0-0	<b>=</b>		0-1 0-1	1 1			C	<b>ITRA</b> )-0 )-0 )-0	\L	_					
NON-CONI ENLINCE			0-0											)-0							
Di				Tota		3-Poi		F-Thr			Rebo			- 6		/-	4- 4-114-	h II. h II./-	- 41 - 41/-		
## Player  10 MALUACH, Makuach	gp-gs	min	30.0	fg-fga <b>7-16</b>	fg% .43	3fg-fga 1-2	3fg%	ft-fta 5-6	.83	off	def 6	tot 8	8.0	<u>pt</u>	d q	a a/g 2 2.00	to to/g a/to	1 1.00	stl stl/g 11.00	pts 20	20.0
11 FRANCIS III.Jeremia					.33	1-2	.50	3-4	.75	2	0	-		3	•			0 0.00	2 2.00		
,			35.0	3-9						2	2	4	4.0	3	0	4 4.00					10.0
00 MARIN, Isaiah	1-1		23.0	4-8	.50	1-4	.25	0-1	.00	0		2	2.0	2	0	2 2.00	1 1.00 2.00	0 0.00	0 0.00	9	9.0
13 JOHNSON, Javonte	1-1	30	30.0	2-10	.20	0-5	.00	4-6	.66	2	4	6	6.0	1	0	2 2.00	1 1.00 2.00	1 1.00	0 0.00	8	8.0
14 PADGETT, Logan	1-0	11	11.0	3-4	.75	1-2	.50	1-1	1.000	0	1	1	1.0	3	0	1 1.00	0 0.00 99.00	0 0.00	0 0.00	8	8.0
04 KUAC, Emmanuel	1-0	18	18.0	3-6	.50	1-4	.25	0-0	.00	0	1	1	1.0	1	0	1 1.00	1 1.00 1.00	3 3.00	0 0.00	7	7.0
23 MEDINA, Eloy	1-0	8	8.0	2-3	.66	2-3	.66	0-0	.00	0	0	0	0.0	0	0	0.00	0 0.00 0.00	0 0.00	0 0.00	6	6.0
02 SINGLETON, Sagua	1-1	25	25.0	2-6	.33	0-1	.00	1-5	.20	4	1	5	5.0	1	0	5 5.00	3 3.00 1.67	3 3.00	0 0.00	5	5.0
20 PATTERSON, Clay	1-0	6	6.0	0-1	.00	0-1	.00	0-0	.00	0	0	0	0.0	0	0	1 1.00	0 0.0099.00	0 0.00	0 0.00	0	0.0
12 HEADDINGS, Daniel	1-0	14	14.0	0-1	.00	0-1	.00	0-0	.00	0	0	0	0.0	3	0	2 2.00	0 0.00 99.00	1 1.00	0 0.00	0	0.0
Total	1	200		26-64	.40	7-25	.28	14-23	.60	12	18	30	30.0	16	0	20 20.00	8 8.00 2.50	9 9.00	3 3.00	73	73.0
Opponents	1	200		35-66	.53	9-25	.36	8-9	.88	14	31	45	45.0	18	-	27 27.00	13 13.00 2.08	4 4.00	4 4.00	87	87.0

 Score by Periods
 1st 2nd Totals

 New Mexico
 31 42 73

 Opponents
 47 40 87

### No. 3 Seed Colorado State vs. New Mexico

RECORD:		0	VERA	LL		HOM	E		AWA	۱Y			NEU	ITRA	۱L						
ALL GAMES			1-0			1-0			0-0	)			(	)-0							
CONFERENCE			1-0			1-0			0-0	)			(	0-0							
NON-CONFERENCE			0-0			0-0			0-0	)			(	0-0							
				Tota	al	3-Poi	nt	F-Thr	OW	1	Rebo	unds									
## Player	gp-gs	min	avg	fg-fga	fg%	3fg-fga	3fg%	ft-fta	ft%	off	def	tot	avg	pf	dq	a a/g	to to/g a/to	blk blk/g	stl stl/g	pts	avg
31 Adam Thistlewood	1-1	22	22.0	11-13	.84	5-7	.71	0-0	.00	0	5	5	5.0	3	0	2 2.00	0 0.0099.00	1 1.00	00.00	27	27.0
03 Kendle Moore	1-1	31	31.0	6-11	.54	3-6	.50	2-2	1.000	1	1	2	2.0	3	0	1 1.00	2 2.00 0.50	0 0.00	22.00	17	17.0
21 David Roddy	1-1	29	29.0	6-10	.60	0-2	.00	0-0	.00	3	11	14	14.0	0	0	9 9.00	0 0.0099.00	0 0.00	11.00	12	12.0
04 Isaiah Stevens	1-1	32	32.0	3-11	.27	1-6	.16	2-2	1.000	2	2	4	4.0	2	0	10 10.00	3 3.00 3.33	0 0.00	00.00	9	9.0
10 James Moors	1-1	22	22.0	3-8	.37	0-0	.00	0-1	.00	2	5	7	7.0	3	0	1 1.00	2 2.00 0.50	3 3.00	11.00	6	6.0
23 Isaiah Rivera	1-0	15	15.0	2-4	.50	0-1	.00	2-2	1.000	0	1	1	1.0	1	0	0 0.00	1 1.00 0.00	0 0.00	00.00	6	6.0
11 Dischon Thomas	1-0	13	13.0	1-1	1.000	0-0	.00	2-2	1.000	1	1	2	2.0	2	0	1 1.00	3 3.00 0.33	0 0.00	00.00	4	4.0
22 Nick Bassett	1-0	1	1.0	1-2	.50	0-1	.00	0-0	.00	0	0	0	0.0	1	0	0 0.00	0 0.00 0.00	0 0.00	00.00	2	2.0
05 P.J. Byrd	1-0	16	16.0	1-2	.50	0-1	.00	0-0	.00	0	1	1	1.0	3	0	2 2.00	0 0.0099.00	0 0.00	00.00	2	2.0
01 John Tonje	1-0	19	19.0	1-4	.25	0-1	.00	0-0	.00	2	2	4	4.0	0	0	1 1.00	1 1.00 1.00	0 0.00	00.00	2	2.0
Total	1	200		35-66	.53	9-25	.36	8-9	.88	14	31	45	45.0	18	0	27 27.00	13 13.00 2.08	4 4.00	4 4.00	87	87.0
Opponents	1	200		26-64	.40	7-25	.28	14-23	.60	12	18	30	30.0	16	-	20 20.00	8 8.00 2.50	9 9.00	33.00	73	73.0

Score by Periods1st 2nd TotalsColorado State47 40 87Opponents31 42 73

## STAT BREAKDOWN: THIS SEASON US FRESNO STATE

## New Mexico vs. No. 6 Seed Fresno State

RECORD:		0	/ER/	LL		НОМЕ	<b>.</b>		AWA				NEU		L										
ALL GAMES			0-2			0-0			0-2				(	0-0											
CONFERENCE			0-2			0-0			0-2	2			(	0-0											
NON-CONFERENCE			0-0			0-0			0-0	)			(	0-0											
				Total	ı	3-Poi	nt	F-Thro	) W		Rebo	unds													
## Player	gp-gs	min	avg	fg-fga	fg%	3fg-fga		ft-fta	ft%	off	def	tot	avg	pf	dq	а	a/g	to	to/g	a/to	blk	blk/g	stl stl/g	pts	avg
10 MALUACH, Makuach	2-2	77	38.5	14-34	.41	1-10	.10	6-8	.75	0	13	13	6.5	7	0	4	2.00	3	1.50	1.33	1	0.50	3 1.50	35	17.5
11 FRANCIS III, Jeremia	2-1	52	26.0	8-22	.36	3-10	.30	1-2	.50	2	1	3	1.5	1	0	1	0.50	5	2.50	0.20	0	0.00	2 1.00	20	10.0
02 SINGLETON, Saqua	2-2	64	32.0	7-17	.41	0-2	.00	6-11	.54	4	12	16	8.0	7	0	2	1.00	14	7.00	0.14	2	1.00	2 1.00	20	10.0
22 MANUEL, Valdir	2-1	62	31.0	8-24	.33	0-4	.00	0-1	.00	5	4	9	4.5	4	0	2	1.00	2	1.00	1.00	1	0.50	0 0.00	16	8.0
30 WEGSCHEIDER, Ku	2-1	44	22.0	4-10	.40	2-4	.50	0-0	.00	6	7	13	6.5	4	0	1	0.50	2	1.00	0.50	0	0.00	5 2.50	10	5.0
05 BROWN, Rod	2-2	48	24.0	3-8	.37	0-0	.00	1-3	.33	4	6	10	5.0	5	0	1	0.50	3	1.50	0.33	1	0.50	1 0.50	7	3.5
01 MATOS, Bayron	2-1	37	18.5	2-5	.40	0-0	.00	1-3	.33	6	0	6	3.0	7	0	0	0.00	2	1.00	0.00	2	1.00	0 0.00	5	2.5
13 JOHNSON, Javonte	2-0	18	9.0	2-5	.40	0-1	.00	0-0	.00	2	1	3	1.5	0	0	1	0.50	0	0.00	99.00	0	0.00	0 0.00	4	2.0
04 KUAC, Emmanuel	2-0	21	10.5	0-1	.00	0-1	.00	0-0	.00	1	1	2	1.0	3	0	0	0.00	1	0.50	0.00	0	0.00	0 0.00	0	0.0
20 PATTERSON, Clay	1-0	2	2.0	0-0	.00	0-0	.00	0-0	.00	0	0	0	0.0	0	0	0	0.00	0	0.00	0.00	0	0.00	0 0.00	0	0.0
Total	2	425		48-126	.38	6-32	.18	15-28	.53	33	50	83	41.5	38	0	12	6.00	34	17.00	0.35	7	3.50	13 6.50	117	58.5
Opponents	2	425		41-102	.40	17-54	.31	30-46	.65	18	53	71	35.5	34	-	28	14.00	33	16.50	0.85	3	1.50	20 10.0	129	64.5
Score by Periods		1st	2nd	ОТ	Τα	otals																			
New Mexico		47	61	9		117																			
Opponents		47	71	11		129																			

### No. 6 Seed Fresno State vs. New Mexico

RECORD: ALL GAMES		0	VERA 2-0	<u>ALL</u>		<b>HOM</b> I 2-0	Ε		<b>AW</b> /				NEU	JTRA 0-0	\L	_									
CONFERENCE			2-0			2-0			0-0					0-0											
NON-CONFERENCE			0-0			0-0			0-0	)			(	0-0											
				Tota	ı	3-Poi	nt	F-Thr	OW		Rebo	unds													
## Player	gp-gs	min	avq		fq%	3fg-fga		ft-fta	ft%	off	def	tot	avq	pf	dq	а	a/q	to	to/q	a/to	blk	blk/g	stl stl/g	pts	avq
04 BALLARD, Junior	2-2	69	34.5	10-21	.47	8-15	.53	6-7	.85	1	5	6	3.0	4	0	2	1.00	2	1.00	1.00	0	0.00	2 1.00		17.0
13 STROUD, Deon	2-1	47	23.5	9-17	.52	0-4	.00	9-11	.81	3	5	8	4.0	6	0	4	2.00	6	3.00	0.67	0	0.00	4 2.00	27	13.5
25 HOLLAND, Anthony	2-2	70	35.0	5-16	.31	5-15	.33	4-4	1.000	2	7	9	4.5	5	0	3	1.50	2	1.00	1.50	0	0.00	3 1.50	19	9.5
03 HILL, Isaiah	2-2	66	33.0	3-13	.23	3-12	.25	5-8	.62	1	6	7	3.5	3	0	10	5.00	10	5.00	1.00	0	0.00	3 1.50	14	7.0
34 MEAH, Braxton	2-0	22	11.0	5-7	.71	0-0	.00	3-7	.42	2	1	3	1.5	3	0	0	0.00	2	1.00	0.00	0	0.00	0 0.00	13	6.5
10 ROBINSON, Orlando	2-2	63	31.5	4-12	.33	0-2	.00	2-2	1.000	5	16	21	10.5	8	1	3	1.50	5	2.50	0.60	3	1.50	3 1.50	10	5.0
00 HARDING, Kyle	2-0	22	11.0	3-4	.75	0-1	.00	0-3	.00	0	4	4	2.0	1	0	4	2.00	2	1.00	2.00	0	0.00	3 1.50	6	3.0
22 WHITAKER, Destin	2-0	13	6.5	1-3	.33	1-3	.33	0-0	.00	0	0	0	0.0	0	0	0	0.00	0	0.00	0.00	0	0.00	0 0.00	3	1.5
05 CAMPBELL, Jordan	2-0	18	9.0	1-4	.25	0-2	.00	0-0	.00	0	1	1	0.5	1	0	0	0.00	2	1.00	0.00	0	0.00	0 0.00	2	1.0
23 COLIMERIO, Leo	2-1	31	15.5	0-3	.00	0-0	.00	1-4	.25	3	2	5	2.5	2	0	2	1.00	1	0.50	2.00	0	0.00	1 0.50	1	0.5
01 GAGE, Devin	1-0	4	4.0	0-2	.00	0-0	.00	0-0	.00	0	1	1	1.0	1	0	0	0.00	1	1.00	0.00	0	0.00	1 1.00	0	0.0
Total	2	425		41-102	.40	17-54	.31	30-46	.65	18	53	71	35.5	34	1	28	14.00	33	16.50	0.85	3	1.50	20 10.0	129	64.5
Opponents	2	425		48-126	.38	6-32	.18	15-28	.53	33	50	83	41.5	38	-	12	6.00	34	17.00	0.35	7	3.50	13 6.50	117	58.5
Score by Periods		1st	2nd	ОТ	T	<u>otals</u>																			
Fresno State		47	71	11		129																			
Opponents		47	61	9		117																			

### STAT BREAKDOWN: THIS SEASON US UNLU

### New Mexico vs. No. 7 Seed UNLV

RECORD:		0	/ER/	<b>ALL</b>		НОМЕ			AWA	AΥ			NEU	ITR/	٨L							
ALL GAMES			0-2			0-0			0-2	2			(	)-0								
CONFERENCE			0-2			0-0			0-2	2			(	0-0								
NON-CONFERENCE			0-0			0-0			0-0	)			(	0-0								
				Total		3-Poin	t	F-Thr	O W		Rebo	unds										
## Player	gp-gs	min	avg	fg-fga	fg%	3fg-fga	3fg%	ft-fta	ft%	off	def	tot	avg	pf	dq	a a/g	to to/g	a/to	blk blk/g	stl stl/g	pts	avg
10 MALUACH, Makuach	2-2	62	31.0	7-27	.25	3-12	.25	5-6	.83	0	9	9	4.5	6	0	3 1.50	5 2.50 (	0.60	0.00	10.50	22	11.0
22 MANUEL, Valdir	2-1	51	25.5	9-16	.56	2-5	.40	0-0	.00	4	5	9	4.5	4	0	0 0.00	3 1.50 (	0.00	3 1.50	00.00	20	10.0
02 SINGLETON, Saqua	2-2	58	29.0	4-9	.44	0-0	.00	10-15	.66	2	9	11	5.5	6	0	9 4.50	7 3.50 1	1.29	1 0.50	42.00	18	9.0
01 MATOS, Bayron	2-2	44	22.0	4-6	.66	0-0	.00	4-8	.50	4	7	11	5.5	3	0	0 0.00	0 0.00 0	0.00	0 0.00	00.00	12	6.0
11 FRANCIS III, Jeremia	2-0	35	17.5	3-11	.27	0-6	.00	1-2	.50	0	2	2	1.0	2	0	5 2.50	4 2.00 1	1.25	0 0.00	10.50	7	3.5
05 BROWN, Rod	2-1	37	18.5	3-9	.33	0-0	.00	1-2	.50	3	2	5	2.5	2	0	2 1.00	2 1.00 1	1.00	0 0.00	10.50	7	3.5
13 JOHNSON, Javonte	2-1	31	15.5	2-7	.28	2-4	.50	0-0	.00	1	1	2	1.0	4	0	0 0.00	2 1.00 (	0.00	0 0.00	10.50	6	3.0
04 KUAC, Emmanuel	2-0	31	15.5	2-8	.25	2-7	.28	0-0	.00	3	6	9	4.5	4	0	1 0.50	2 1.00 (	0.50	0 0.00	10.50	6	3.0
30 WEGSCHEIDER, Ku	2-0	17	8.5	0-0	.00	0-0	.00	2-2	1.000	2	1	3	1.5	2	0	0 0.00	0 0.00 0	0.00	0 0.00	0 0.00	2	1.0
21 DORSEY, Nolan	1-0	7	7.0	0-0	.00	0-0	.00	0-0	.00	0	0	0	0.0	0	0	0 0.00	0 0.00	0.00	0 0.00	11.00	0	0.0
00 MARIN, Isaiah	2-1	27	13.5	0-7	.00	0-5	.00	0-0	.00	0	1	1	0.5	4	0	3 1.50	5 2.50 (	0.60	0 0.00	3 1.50	0	0.0
Total	2	400		34-100	.34	9-39	.23	23-35	.65	21	46	67	33.5	37	0	23 11.50	34 17.00 (	0.68	4 2.00	136.50	100	50.0
Opponents	2	400		47-106	.44	16-47	.34	20-28	.71	19	53	72	36.0	36	-	26 13.00	27 13.50 (	0.96	5 2.50	168.00	130	65.0

 Score by Periods
 1st 2nd
 Totals

 New Mexico
 54
 46
 100

 Opponents
 64
 66
 130

### No. 7 Seed UNLV vs. New Mexico

RECORD:		0	/ERA	\LL		HOM	Ξ.		AWA	٩Y			NEU	TRA	L										
ALL GAMES			2-0			2-0			0-0	)			C	)-0											
CONFERENCE			2-0			2-0			0-0	)			C	0-0											
NON-CONFERENCE			0-0			0-0			0-0	)			C	0-0											
				Total		3-Poi	nt	F-Thr	OW		Rebo	unds													
## Player	gp-gs	min	avg	fg-fga	fg%	3fg-fga	3fg%	ft-fta	ft%	off	def	tot	avg	pf	dq	а	a/g	to	to/g	a/to	blk b	lk/g	stl stl/g	pts	avg
13 Bryce Hamilton	2-2	68	34.0	14-29	.48	2-7	.28	3-5	.60	4	9	13	6.5	4	0	10	5.00	7	3.50	1.43	0 0	0.00	5 2.50	33	16.5
22 Nick Blake	2-0	46	23.0	10-20	.50	5-11	.45	3-5	.60	1	6	7	3.5	1	0	5	2.50	3	1.50	1.67	1 (	0.50	2 1.00	28	14.0
34 Cheikh Mbacke Dion	2-2	64	32.0	10-12	.83	0-1	.00	6-8	.75	8	8	16	8.0	4	0	1	0.50	5	2.50	0.20	1 (	0.50	3 1.50	26	13.0
05 David Jenkins Jr.	2-2	65	32.5	5-18	.27	4-11	.36	2-2	1.000	0	9	9	4.5	5	0	5	2.50	5	2.50	1.00	0 0	0.00	0 0.00	16	8.0
03 Caleb Grill	2-2	56	28.0	5-13	.38	3-10	.30	0-1	.00	0	3	3	1.5	7	1	2	1.00	1	0.50	2.00	0 0	0.00	5 2.50	13	6.5
01 Moses Wood	2-0	42	21.0	2-6	.33	2-5	.40	4-5	.80	0	6	6	3.0	7	0	3	1.50	4	2.00	0.75	3 1	1.50	10.50	10	5.0
10 Edoardo Del Cadia	2-2	28	14.0	1-6	.16	0-1	.00	2-2	1.000	3	4	7	3.5	5	0	0	0.00	1	0.50	0.00	0 0	0.00	0 0.00	4	2.0
30 Devin Tillis	2-0	20	10.0	0-1	.00	0-1	.00	0-0	.00	1	2	3	1.5	1	0	0	0.00	0	0.00	0.00	0 0	0.00	0 0.00	0	0.0
15 Reece Brown	2-0	10	5.0	0-1	.00	0-0	.00	0-0	.00	0	4	4	2.0	2	0	0	0.00	0	0.00	0.00	0 0	0.00	0 0.00	0	0.0
00 Donavan Yap	1-0	1	1.0	0-0	.00	0-0	.00	0-0	.00	0	0	0	0.0	0	0	0	0.00	0	0.00	0.00	0 0	0.00	0 0.00	0	0.0
Total	2	400		47-106	.44	16-47	.34	20-28	.71	19	53	72	36.0	36	1	26 1	3.00	27 1	3.50	0.96	5 2	2.50	16 8.00	130	65.0
Opponents	2	400		34-100	.34	9-39	.23	23-35	.65	21	46	67	33.5	37	-	23 1	1.50	34 1	7.00	0.68	4 2	2.00	13 6.50	100	50.0

 Score by Periods
 1st 2nd Totals

 UNLV
 64 66 130

 Opponents
 54 46 100

### STAT BREAKDOWN: THIS SEASON US AIR FORCE

### New Mexico vs. No. 10 Seed Air Force

RECORD:	C	VERA	ALL		HOM	<b>E</b>		AWA	٩Y			NEU	ITRA	۱L									
ALL GAMES		1-1			0-0			1-1	1			(	0-0										
CONFERENCE		1-1			0-0			1-1	I			(	0-0										
NON-CONFERENCE		0-0			0-0			0-0	)			(	0-0										
			Tota		3-Poi		F-Thr			Rebo	unds												
## Player gp-g:	s mir	avg	fg-fga	fg%		3fg%	ft-fta	ft%	off	def	tot	avg	pf	dq	а	a/g	to to/g			blk/g	stI stI/g	_	avg
10 MALUACH, Makuach 2-2	63	31.5	16-32	.50	4-10	.40	6-8	.75	5	7	12	6.0	6	0	5	2.50	7 3.50	0.71	0	0.00	0 0.00	42	21.0
01 MATOS, Bayron 2-2	40	20.0	9-11	.81	0-0	.00	2-7	.28	3	7	10	5.0	3	0	1	0.50	4 2.00	0.25	2	1.00	10.50	20	10.0
22 MANUEL, Valdir 2-0	39	19.5	7-9	.77	0-0	.00	2-2	1.000	1	8	9	4.5	2	0	3	1.50	5 2.50	0.60	1	0.50	10.50	16	8.0
04 KUAC, Emmanuel 2-2	42	21.0	6-15	.40	3-10	.30	0-0	.00	1	8	9	4.5	5	0	2	1.00	1 0.50	2.00	0	0.00	3 1.50	15	7.5
11 FRANCIS III, Jeremia 2-0	55	27.5	5-11	.45	0-4	.00	5-5	1.000	0	3	3	1.5	3	0	5	2.50	4 2.00	1.25	0	0.00	10.50	15	7.5
02 SINGLETON, Saqua 2-2	59	29.5	4-11	.36	0-0	.00	4-7	.57	3	7	10	5.0	4	0	15	7.50	6 3.00	2.50	2	1.00	21.00	12	6.0
05 BROWN, Rod 2-0	39	19.5	2-5	.40	0-1	.00	2-5	.40	2	6	8	4.0	5	0	0	0.00	6 3.00	0.00	0	0.00	1 0.50	6	3.0
30 WEGSCHEIDER, Ku 2-0	13	6.5	1-2	.50	0-1	.00	0-0	.00	1	1	2	1.0	0	0	0	0.00	2 1.00	0.00	0	0.00	1 0.50	2	1.0
13 JOHNSON, Javonte 2-0	13	6.5	0-2	.00	0-1	.00	0-0	.00	2	0	2	1.0	1	0	0	0.00	0 0.00	0.00	0	0.00	10.50	0	0.0
00 MARIN, Isaiah 2-2	37	18.5	0-3	.00	0-2	.00	0-0	.00	0	5	5	2.5	3	0	1	0.50	2 1.00	0.50	0	0.00	00.00	0	0.0
Total 2	400	)	50-101	.49	7-29	.24	21-34	.61	22	55	77	38.5	32	0	32	16.00	39 19.50	0.82	5	2.50	115.50	128	64.0
Opponents 2	400		45-106	.42	10-37	.27	27-39	.69	15	37	52	26.0	32	-	28	14.00	24 12.00	1.17	7	3.50	22 11.0	127	63.5

 Score by Periods
 1st 2nd Totals

 New Mexico
 53 75 128

 Opponents
 54 73 127

### No. 10 Seed Air Force vs. New Mexico

RECORD:		0	VER/	<b>ALL</b>		HOM	E		AWA	٩Y			NEU	TRA	۱L							
ALL GAMES			1-1			1-1			0-0	)			C	)-0								
CONFERENCE			1-1			1-1			0-0	)			C	)-0								
NON-CONFERENCE			0-0			0-0			0-0	)			C	)-0								
				Total		3-Poi	nt	F-Thr	WC		Rebo	unds										
## Player	gp-gs	min	avg	fg-fga	fg%	3fg-fga	3fg%	ft-fta	ft%	off	def	tot	avg	pf	dq	a a/g	to to/g	a/to	blk blk/g	stl stl/g	pts	avg
10 AJ Walker	2-2	74	37.0	13-30	.43	3-8	.37	13-19	.68	1	5	6	3.0	2	0	4 2.00	1 0.50	4.00	0.00	4 2.00	42	21.0
05 Chris Joyce	2-2	65	32.5	10-25	.40	1-7	.14	3-4	.75	2	10	12	6.0	3	0	2 1.00	3 1.50	0.67	0 0.00	2 1.00	24	12.0
00 Joseph Octave	2-0	23	11.5	8-10	.80	2-3	.66	2-2	1.000	1	4	5	2.5	3	0	2 1.00	3 1.50	0.67	0.00	1 0.50	20	10.0
15 Abe Kinrade	2-0	34	17.0	4-6	.66	3-3	1.000	4-5	.80	3	3	6	3.0	3	0	1 0.50	2 1.00	0.50	1 0.50	3 1.50	15	7.5
22 Nikc Jackson	2-2	45	22.5	3-8	.37	1-1	1.000	4-6	.66	1	3	4	2.0	5	0	5 2.50	2 1.00	2.50	1 0.50	2 1.00	11	5.5
11 Ameka Akaya	2-1	33	16.5	4-9	.44	0-3	.00	0-0	.00	0	2	2	1.0	3	0	4 2.00	2 1.00	2.00	2 1.00	2 1.00	8	4.0
04 Carter Murphy	2-2	64	32.0	2-8	.25	0-6	.00	0-0	.00	0	8	8	4.0	8	1	7 3.50	6 3.00	1.17	1 0.50	3 1.50	4	2.0
30 Camden Vander Zwa	2-1	45	22.5	1-8	.12	0-5	.00	1-3	.33	0	2	2	1.0	3	0	2 1.00	2 1.00	1.00	0 0.00	4 2.00	3	1.5
44 Keaton Van Soelen	2-0	17	8.5	0-2	.00	0-1	.00	0-0	.00	2	0	2	1.0	2	0	1 0.50	2 1.00	0.50	2 1.00	1 0.50	0	0.0
Total	2	400		45-106	.42	10-37	.27	27-39	.69	15	37	52	26.0	32	1	28 14.00	24 12.00	1.17	7 3.50	22 11.0	127	63.5
Opponents	2	400		50-101	.49	7-29	.24	21-34	.61	22	55	77	38.5	32	-	32 16.00	39 19.50	0.82	5 2.50	115.50	128	64.0

 Score by Periods
 1st 2nd Totals

 Air Force
 54 73 127

 Opponents
 53 75 128

## **UNM US OPPONENTS**

		_									
	<b>Utah S</b> Utah State le			2-14-81 1-29-82	New Mexico		Albuquerque	3-7-98	UNLV	56-51	at Las Vegas*
н	ome 9-11 (Pit 4-3), R		eutral 1-4	2-13-82	New Mexico New Mexico		Albuquerque at Ft. Collins	1-17-00	UNLV	85-73	Albuquerque
2-2-52	Utah State	68-52	at Logan	1-13-83	New Mexico		Albuquerque	3-4-00		80-67	at Las Vegas
2-7-52	Utah State		Albuquerque	2-12-83	Colorado State		at Ft. Collins	1-22-01 2-19-01		80-72	at Las Vegas
2-7-53	Utah State		at Logan	1-21-84	New Mexico		at Ft. Collins	2-19-01		75-56 84-81 (OT)	Albuquerque Albuquerque
2-21-53	New Mexico		Albuquerque	2-18-84	New Mexico		Albuquerque	3-2-02		91-82	at Las Vegas
2-6-54 2-20-54	New Mexico Utah State		Albuquerque at Logan	1-28-85 2-2-85	New Mexico Colorado State		Albuquerque at Ft. Collins	3-7-02		120-117 (2OT)	at Las Vegas\$
2-3-55	Utah State		at Logan	3-6-85	New Mexico		Albuquerque*	1-27-03		75-66	Albuquerque
2-26-55	Utah State		Albuquerque	1-11-86	Colorado State		at Ft. Collins	2-22-03		74-69	at Las Vegas
2-4-56	Utah State		at Logan	1-24-86	New Mexico		Albuquerque	1-31-04 3-1-04		89-80 78-75	at Las Vegas Albuquerque
3-3-56	New Mexico		Albuquerque	1-24-87	New Mexico		Albuquerque	3-11-04		55-53	at Denver, Colo.\$
2-2-57 3-2-57	Utah State Utah State		Albuquerque at Logan	2-21-87 3-5-87	New Mexico New Mexico		at Ft. Collins Albuquerque*	1-29-05		62-58	Albuquerque
2-8-58	Utah State		at Logan	2-1-88	New Mexico		Albuquerque	2-28-05		77-66	at Las Vegas
3-6-58	Utah State		Albuquerque	2-18-88	Colorado State		at Ft. Collins	1-28-06		67-56	at Las Vegas
2-7-59	Utah State	87-72	Albuquerque	1-12-89	Colorado State		at Ft. Collins	3-1-06 3-9-06		47-39 65-64	Albuquerque at Denver, Colo.\$
3-6-59	Utah State		Albuquerque	1-26-89	New Mexico		Albuquerque	1-27-07		76-72	at Las Vegas
2-6-60	Utah State		at Logan	1-6-90	New Mexico		Albuquerque	2-28-07		85-83	Albuquerque
3-3-60 2-4-61	Utah State New Mexico		Albuquerque Albuquerque	2-8-90 1-3-91	Colorado State New Mexico		at Ft. Collins Albuquerque	2-2-08		79-60	at Las Vegas
3-3-61	Utah State		at Logan	2-7-91	Colorado State		at Ft. Collins	3-4-08		59-45	Albuquerque
2-2-62	Utah State		at Logan	2-8-92	New Mexico		Albuquerque	1-3-09		60-58	at Las Vegas
3-3-62	Utah State		Albuquerque	2-27-92	New Mexico		at Ft. Collins	2-7-09 1-9-10		73-69 (OT)	Albuquerque Albuquerque
12-29-79	Utah State		Albuquerque	1-21-93	Colorado State		Albuquerque	2-10-10		74-02	at Las Vegas
1-28-14	New Mexico		at Logan	2-11-93	Colorado State		at Ft. Collins	1-22-11		63-62	at Las Vegas
2-25-14 1-10-15	New Mexico New Mexico		Albuquerque at Logan	1-20-94 2-12-94	Colorado State New Mexico		at Ft. Collins Albuquerque	2-23-11		77-74 (OT)	Albuquerque
2-7-15	Utah State		Albuquerque	1-12-95	New Mexico		Albuquerque	1-21-12		80-63	at Las Vegas
1-9-16	New Mexico		Albuquerque	2-16-95	New Mexico		at Ft. Collins	2-18-12		65-45	Albuquerque
2-9-16	Utah State	80-72	at Logan	1-15-96	New Mexico	67-65	at Ft. Collins	3-9-12		72-67	at Las Vegas\$
1-4-17	Utah State		at Logan	2-19-96	New Mexico		Albuquerque	1-9-13 2-9-13		65-60 64-55	Albuquerque at Las Vegas
1-24-17	New Mexico		Albuquerque	1-12-98	New Mexico		at Ft. Collins	3-16-13		63-56	at Las Vegas\$
1-31-18 2-14-18	Utah State New Mexico		at Logan Albuquerque	2-7-98 1-10-00	New Mexico New Mexico		Albuquerque at Ft. Collins	1-15-14		73-76	Albuquerque
3-9-18	New Mexico		at Las Vegas\$	3-2-00	New Mexico		Albuquerque	2-19-14	New Mexico	68-56	at Las Vegas
1-26-19	Utah State		Albuquerque	1-27-01	New Mexico		Albuquerque	1-21-15		71-69	at Las Vegas
2-20-19	Utah State		at Logan	2-24-01	New Mexico	54-51	at Ft. Collins	2-21-15 1-12-16		76-68 74-86	Albuquerque at Las Vegas
3-14-19	Utah State		at Las Vegas\$	3-8-01	New Mexico		at Las Vegas\$	2-2-16		87-83	Albuquerque
2-29-20	New Mexico		Albuquerque	1-28-02	New Mexico		at Fort Collins	1-10-17		71-66	Albuquerque
3-5-20 2-6-21	Utah State Utah State		at Las Vegas\$ Lubbock, Texas	2-23-02 1-13-03	New Mexico Colorado State		Albuquerque at Fort Collins	2-1-17		80-77	at Las Vegas
2-8-21	Utah State			2-17-03	New Mexico		Albuquerque	1-17-18		85-81	at Las Vegas
				2-7-04	New Mexico		Albuquerque	2-25-18		91-90	Albuquerque
	Colorado			3-6-04	Colorado State		at Fort Collins	1-8-19 1-22-19		80-69	Albuquerque
	New Mexico			2-5-05	New Mexico		at Fort Collins	1-18-20		74-58 99-78	at Las Vegas at Las Vegas
	ne 51-13 (Pit 46-6), R	Road 25-35,	Neutral 2-1	3-5-05	New Mexico	72-61	Albuquerque				
	Calarada Stata		ot Donver	1 7 06	Now Marino			2-10-20	UINLV	/8-/3	Albuqueque
12-20-40 1-5-52	Colorado State	53-39	at Denver	1-7-06 2-8-06	New Mexico	83-75	Albuquerque	2-15-20 1-16-21		78-73 77-54	Albuqueque at Las Vegas
1-5-52	New Mexico	53-39 64-63	Albuquerque	2-8-06	New Mexico	83-75 80-78	Albuquerque at Fort Collins		UNLV		
		53-39 64-63 85-60				83-75 80-78 88-79	Albuquerque	1-16-21	UNLV UNLV	77-54 53-46	at Las Vegas
1-5-52 1-12-52 1-3-53 1-16-53	New Mexico Colorado State Colorado State New Mexico	53-39 64-63 85-60 85-66 72-56	Albuquerque at Ft. Collins at Ft. Collins Albuquerque	2-8-06 1-6-07 2-3-07 2-5-08	New Mexico Colorado State New Mexico New Mexico	83-75 80-78 88-79 70-66 91-51	Albuquerque at Fort Collins Albuquerque at Fort Collins Albuquerque	1-16-21	UNLV UNLV	77-54 53-46 Air Force	at Las Vegas at Las Vegas
1-5-52 1-12-52 1-3-53 1-16-53 1-2-54	New Mexico	53-39 64-63 85-60 85-66 72-56	Albuquerque at Ft. Collins at Ft. Collins Albuquerque at Ft. Collins	2-8-06 1-6-07 2-3-07 2-5-08 3-8-08	New Mexico Colorado State New Mexico New Mexico New Mexico		Albuquerque at Fort Collins Albuquerque at Fort Collins Albuquerque at Fort Collins	1-16-21 1-18-21	UNLV UNLV P New Me		at Las Vegas at Las Vegas
1-5-52 1-12-52 1-3-53 1-16-53 1-2-54 1-16-54	New Mexico	53-39 85-60 85-66 72-56 77-51 67-62	Albuquerque at Ft. Collins at Ft. Collins Albuquerque at Ft. Collins Albuquerque	2-8-06 1-6-07 2-3-07 2-5-08 3-8-08 1-28-09	New Mexico Colorado State New Mexico New Mexico New Mexico New Mexico	83-75 80-78 88-79 70-66 91-51 71-52	Albuquerque at Fort Collins Albuquerque at Fort Collins Albuquerque at Fort Collins Albuquerque	1-16-21 1-18-21	UNLV UNLV		at Las Vegas at Las Vegas
1-5-52 1-12-52 1-3-53 1-16-53 1-2-54 1-16-54 1-14-55	New Mexico	53-39 64-63 85-60 85-66 72-56 77-51 67-62 81-59	Albuquerque at Ft. Collins at Ft. Collins Albuquerque at Ft. Collins Albuquerque at Ft. Collins	2-8-06 1-6-07 2-3-07 2-5-08 3-8-08 1-28-09 2-28-09	New Mexico Colorado State New Mexico New Mexico New Mexico New Mexico New Mexico	83-75 80-78 70-66 91-51 71-52 68-50 81-79 (2OT)	Albuquerque at Fort Collins Albuquerque at Fort Collins Albuquerque at Fort Collins Albuquerque at Fort Collins	1-16-21 1-18-21 	UNLV	77-54 	at Las Vegas at Las Vegas Neutral 3-1 Albuquerque at Denver
1-5-52 1-12-52 1-3-53 1-16-53 1-2-54 1-16-54 1-14-55 2-19-55	New Mexico	53-39 64-63 85-60 72-56 77-51 67-62 81-59 70-65	Albuquerque at Ft. Collins at Ft. Collins Albuquerque at Ft. Collins Albuquerque at Ft. Collins Albuquerque	2-8-06 1-6-07 2-3-07 2-5-08 3-8-08 1-28-09	New Mexico Colorado State New Mexico New Mexico New Mexico New Mexico	83-75 80-78 70-66 91-51 71-52 68-50 81-79 (2OT)	Albuquerque at Fort Collins Albuquerque at Fort Collins Albuquerque at Fort Collins Albuquerque at Fort Collins Albuquerque	1-16-21 1-18-21 	UNLV	77-54 53-46 Air Force xico leads 62-25 2), Road 23-18, 68-50 70-66 85-73	at Las Vegas at Las Vegas Neutral 3-1 Albuquerque at Denver at Air Force
1-5-52 1-12-52 1-3-53 1-16-53 1-2-54 1-16-54 1-14-55	New Mexico Colorado State Colorado State Colorado State Colorado State Colorado State New Mexico Colorado State Colorado State	53-39 64-63 85-60 85-66 72-56 67-62 81-59 70-65 67-52 75-67	Albuquerque at Ft. Collins at Ft. Collins Albuquerque at Ft. Collins Albuquerque at Ft. Collins	2-8-06 1-6-07 2-3-07 2-5-08 3-8-08 1-28-09 2-28-09 1-23-10	New Mexico Colorado State New Mexico	83-75 80-78 91-51 91-51 71-52 68-50 81-79 (2OT) 82-64	Albuquerque at Fort Collins Albuquerque at Fort Collins Albuquerque at Fort Collins Albuquerque at Fort Collins	1-16-21 1-18-21 	UNLV	77-54 .53-46 <b>Air Force</b> xico leads 62-25 2), Road 23-18, .68-50 .70-66 .85-73 	at Las Vegas at Las Vegas Neutral 3-1 Albuquerque at Denver at Air Force Albuquerque
1-5-52 1-12-52 1-3-53 1-16-53 1-2-54 1-16-54 1-14-55 2-19-55 1-6-56 2-24-56 1-5-57	New Mexico Colorado State Colorado State New Mexico Colorado State Colorado State New Mexico Colorado State Colorado State New Mexico Colorado State New Mexico Colorado State New Mexico	53-39 64-63 85-60 85-66 72-56 77-51 67-62 81-59 70-65 67-52 75-67 70-62	Albuquerque at Ft. Collins at Ft. Collins Albuquerque at Ft. Collins Albuquerque at Ft. Collins Albuquerque at Ft. Collins Albuquerque Albuquerque	2-8-06 1-6-07 2-3-07 2-5-08 3-8-08 1-28-09 2-28-09 1-23-10 2-23-10 1-12-11 2-12-11	New Mexico Colorado State New Mexico Colorado State		Albuquerque at Fort Collins	1-16-21 1-18-21 	UNLV UNLV AND NEW ME OTHER 35-4 (Pit 35-Air Force Air Force Air Force Air Force New Mexico New Mexico	77-54 53-46 Air Force xico leads 62-25 2), Road 23-18, 68-50 70-66 85-73 62-56 73-64 (OT)	at Las Vegas at Las Vegas  Neutral 3-1 Albuquerque at Denver at Air Force Albuquerque at Air Force
1-5-52 1-12-52 1-3-53 1-16-53 1-2-54 1-16-54 1-14-55 2-19-55 1-6-56 2-24-56 1-5-57 2-23-57	New Mexico Colorado State New Mexico Colorado State New Mexico Colorado State Colorado State	53-39 64-63 85-60 85-66 72-56 77-51 67-62 81-59 70-65 67-52 75-67 70-62	Albuquerque at Ft. Collins at Ft. Collins Albuquerque at Ft. Collins	2-8-06 1-6-07 2-3-07 2-5-08 3-8-08 1-28-09 2-28-09 1-23-10 2-23-10 1-12-11 2-12-11 3-10-11	New Mexico		Albuquerque at Fort Collins Albuquerque at Fort Collins Albuquerque at Fort Collins Albuquerque at Fort Collins Albuquerque at Fort Collins Albuquerque at Fort Collins at Las Vegas\$	1-16-21 1-18-21 	UNLV UNLV New Me ome 35-4 (Pit 35- Air Force Air Force Air Force Air Force New Mexico New Mexico New Mexico New Mexico	77-54 53-46 Air Force xico leads 62-25 2), Road 23-18, 68-50 70-66 85-73 62-56 73-64 (OT) 88-60	at Las Vegas at Las Vegas  Neutral 3-1  Albuquerque at Denver at Air Force  Albuquerque at Air Force Albuquerque
1-5-52 1-12-52 1-3-53 1-16-53 1-2-54 1-16-54 1-14-55 2-19-55 1-6-56 2-24-56 1-5-57 2-23-57 1-11-58	New Mexico Colorado State New Mexico Colorado State Colorado State Colorado State Colorado State Colorado State	53-39 64-63 85-60 85-66 72-56 77-51 67-62 81-59 70-65 67-52 75-67 70-62 78-54 77-58	Albuquerque at Ft. Collins at Ft. Collins at Ft. Collins Albuquerque at Ft. Collins at Ft. Collins at Ft. Collins	2-8-06 1-6-07 2-3-07 2-5-08 3-8-08 1-28-09 2-28-09 1-23-10 2-23-10 1-12-11 3-10-11 1-25-12	New Mexico Colorado State New Mexico	83-75 80-78 88-79 70-66 91-51 71-52 68-50 81-79 (2OT) 82-64 72-66 68-61 68-62 67-61 85-52	Albuquerque at Fort Collins Albuquerque at Las Vegas\$	1-16-21 1-18-21 	UNLV UNLV Mew Me	77-54 53-46 Air Force xico leads 62-25 2), Road 23-18, 68-50 70-66 85-73 62-56 73-64 (OT)	at Las Vegas at Las Vegas  Neutral 3-1 Albuquerque at Denver at Air Force Albuquerque at Air Force
1-5-52 1-12-52 1-3-53 1-16-53 1-2-54 1-16-55 2-19-55 1-6-56 2-24-56 1-5-57 2-23-57 1-11-58 1-25-58	New Mexico Colorado State New Mexico Colorado State Colorado State Colorado State Colorado State Colorado State New Mexico Colorado State	53-39 64-63 85-60 85-66 72-56 77-51 81-59 70-65 67-52 75-67 70-62 78-54 77-58 48-41	Albuquerque at Ft. Collins Albuquerque	2-8-06 1-6-07 2-3-07 2-5-08 3-8-08 1-28-09 2-28-09 1-23-10 2-23-10 1-12-11 3-10-11 1-25-12 2-21-12	New Mexico Colorado State New Mexico Colorado State New Mexico New Mexico Colorado State New Mexico Colorado State	83-75 80-78 88-79 70-66 91-51 71-52 68-50 81-79 (2OT) 82-64 72-66 68-61 68-62 67-61 67-61	Albuquerque at Fort Collins at Las Vegas Albuquerque at Fort Collins	1-16-21 1-18-21 1-2-7-57 1-29-60 12-1-60 2-7-62 2-11-67 1-3-68 2-7-70 1-11-71 1-22-81	UNLV UNLV  New Me ome 35-4 (Pit 35- Air Force Air Force Air Force Air Force New Mexico	77-54 53-46  Air Force xico leads 62-25 2), Road 23-18, 68-50 70-66 85-73 62-56 73-64 (OT) 88-60 64-61 73-66 38-37	at Las Vegas at Las Vegas Neutral 3-1 Albuquerque at Denver at Air Force Albuquerque at Air Force Albuquerque at Air Force
1-5-52 1-12-52 1-3-53 1-16-53 1-2-54 1-16-54 1-14-55 2-19-55 1-6-56 2-24-56 1-5-57 2-23-57 1-11-58 1-25-58 1-25-58	New Mexico Colorado State New Mexico Colorado State Colorado State Colorado State Colorado State Colorado State	53-39 64-63 85-60 85-66 72-56 67-62 81-59 70-65 67-52 75-67 70-62 78-54 77-58 48-41 67-56	Albuquerque at Ft. Collins at Ft. Collins Albuquerque at Ft. Collins at Ft. Collins at Ft. Collins Albuquerque Albuquerque Albuquerque Albuquerque	2-8-06 1-6-07 2-3-07 2-5-08 3-8-08 1-28-09 1-23-10 2-23-10 1-12-11 2-12-11 3-10-11 1-25-12 2-21-12 1-23-13	New Mexico Colorado State New Mexico Colorado State New Mexico Colorado State New Mexico New Mexico Colorado State New Mexico	83-75 80-78 88-79 70-66 91-51 71-52 68-50 81-79 (2OT) 82-64 72-66 68-61 68-62 67-61 85-52 71-63 66-61	Albuquerque at Fort Collins Albuquerque at Las Vegas\$	1-16-21 1-18-21 	UNLV UNLV ANEW ANEW ANEW AIR FORCE A	77-54 53-46 Air Force xico leads 62-25 2), Road 23-18, 68-50 70-66 85-73 62-56 73-64 (OT) 88-60 64-61 73-66 38-37 79-69	at Las Vegas at Las Vegas at Las Vegas  Neutral 3-1 Albuquerque at Denver at Air Force Albuquerque
1-5-52 1-12-52 1-3-53 1-16-53 1-2-54 1-16-55 2-19-55 1-6-56 2-24-56 1-5-57 2-23-57 1-11-58 1-25-58	New Mexico Colorado State Colorado State Colorado State. Colorado State Colorado State Colorado State Colorado State New Mexico Colorado State Colorado State New Mexico Colorado State	53-39 64-63 85-60 85-66 72-56 67-62 81-59 70-65 70-62 75-67 70-62 75-67 70-62 75-67 70-62 75-67 70-62 75-67 70-56 74-56 74-56	Albuquerque at Ft. Collins Albuquerque	2-8-06 1-6-07 2-3-07 2-5-08 3-8-08 1-28-09 2-28-09 1-23-10 2-23-10 1-12-11 3-10-11 1-25-12 2-21-12	New Mexico Colorado State New Mexico Colorado State New Mexico New Mexico Colorado State New Mexico Colorado State	83-75 80-78 88-79 70-66 91-51 71-52 68-50 81-79 (2OT) 82-64 68-61 68-62 67-61 85-52 71-63 91-82	Albuquerque at Fort Collins	1-16-21 1-18-21 1-18-21 12-7-57 1-29-60 12-1-60 2-7-62 2-11-67 1-3-68 2-7-70 1-11-71 1-22-81 1-8-82	UNLV UNLV  New Me ome 35-4 (Pit 35- Air Force Air Force Air Force New Mexico	77-54 53-46 Air Force xico leads 62-25 2), Road 23-18, 68-50 70-66 85-73 62-56 73-64 (OT) 88-60 64-61 73-66 38-37 79-69	at Las Vegas at Las Vegas at Las Vegas Neutral 3-1 Albuquerque at Air Force Albuquerque at Air Force Albuquerque at Air Force Albuquerque at Air Force Albuquerque Albuquerque
1-5-52 1-12-52 1-3-53 1-16-53 1-2-54 1-16-54 1-14-55 2-19-55 1-6-56 2-24-56 1-5-57 2-23-57 1-11-58 1-25-58 1-24-59 2-13-59 1-9-60 1-23-60	New Mexico Colorado State New Mexico Colorado State Colorado State Colorado State Colorado State New Mexico Colorado State New Mexico Colorado State New Mexico Colorado State New Mexico Colorado State	53-39 64-63 85-60 85-66 72-56 67-62 81-59 70-65 67-52 75-67 70-62 78-54 77-58 48-41 67-56 74-55 88-67 77-63	Albuquerque at Ft. Collins Albuquerque	2-8-06 1-6-07 2-3-07 2-5-08 3-8-08 1-28-09 2-28-09 1-23-10 2-23-10 1-12-11 3-10-11 1-25-12 2-21-12 1-23-13 2-23-13 1-4-14 1-25-14	New Mexico Colorado State New Mexico Colorado State New Mexico	83-75 80-78 88-79 70-66 91-51 71-52 68-50 81-79 (2OT) 82-64 72-66 68-61 68-62 67-61 85-52 71-63 66-61 91-82 80-73 68-66	Albuquerque at Fort Collins at Las Vegas\$ Albuquerque at Fort Collins Albuquerque at Fort Collins Albuquerque at Fort Collins Albuquerque at Fort Collins	1-16-21 1-18-21 	UNLV UNLV  New Me ome 35-4 (Pit 35- Air Force Air Force Air Force Air Force New Mexico	77-54 53-46  Air Force xico leads 62-25 2), Road 23-18, 68-50 70-66 85-73 62-56 73-64 (OT) 88-60 64-61 73-66 38-37 79-69 68-61 64-59	at Las Vegas at Las Vegas at Las Vegas Neutral 3-1 Albuquerque at Air Force Albuquerque at Air Force Albuquerque at Air Force Albuquerque at Air Force Albuquerque at Air Force
1-5-52 1-12-52 1-3-53 1-16-53 1-2-54 1-16-54 1-14-55 2-19-55 1-6-56 2-24-56 1-5-57 2-23-57 1-11-58 1-25-58 1-25-58 1-24-59 2-13-59 1-9-60 1-23-60 1-21-61	New Mexico Colorado State New Mexico Colorado State New Mexico Colorado State	53-39 64-63 85-60 85-66 72-56 67-62 81-59 70-65 67-52 75-67 70-62 78-54 77-58 48-41 67-56 74-55 88-67 77-63	Albuquerque at Ft. Collins at Ft. Collins at Ft. Collins Albuquerque at Ft. Collins Albuquerque at Ft. Collins Albuquerque at Ft. Collins Albuquerque at Ft. Collins at Ft. Collins at Ft. Collins Albuquerque Albuquerque at Ft. Collins at Ft. Albuquerque Albuquerque Albuquerque	2-8-06 1-6-07 2-3-07 2-5-08 3-8-08 1-28-09 2-28-09 1-23-10 1-12-11 2-12-11 3-10-11 1-25-12 2-21-12 1-23-13 1-4-14 1-25-14 1-3-15	New Mexico Colorado State New Mexico	83-75 80-78 88-79 70-66 91-51 71-52 68-50 81-79 (2OT) 82-64 68-61 68-62 67-61 85-52 71-63 66-61 91-82 80-73 68-66 66-53	Albuquerque at Fort Collins Albuquerque	1-16-21 1-18-21 1-18-21 12-7-57 1-29-60 12-1-60 2-7-62 2-11-67 1-3-68 2-7-70 1-11-71 1-22-81 1-8-82 2-27-82 2-27-82	UNLV UNLV  New Me  me 35-4 (Pit 35- Air Force Air Force Air Force Air Force Air Force New Mexico New Force New Mexico	77-54	At Las Vegas at Las Vegas at Las Vegas  Neutral 3-1 Albuquerque at Denver at Air Force Albuquerque Albuquerque at Air Force
1-5-52 1-12-52 1-3-53 1-16-53 1-2-54 1-16-55 2-19-55 1-6-56 2-24-56 1-5-57 2-23-57 1-11-58 1-25-58 1-24-59 1-9-60 1-23-60 1-21-61 2-10-61	New Mexico Colorado State New Mexico Colorado State	53-39 64-63 85-60 85-66 72-56 77-51 67-62 81-59 70-65 70-62 78-54 77-58 48-41 67-56 88-67 74-55 88-67 77-63 90-61	Albuquerque at Ft. Collins Albuquerque Albuquerque Albuquerque Albuquerque Albuquerque Albuquerque at Ft. Collins	2-8-06 1-6-07 2-3-07 2-5-08 3-8-08 1-28-09 1-23-10 2-23-10 1-12-11 3-10-11 1-25-12 2-21-12 1-23-13 1-4-14 1-25-14 1-3-15 2-10-15	New Mexico Colorado State New Mexico Colorado State New Mexico Colorado State New Mexico	83-75 80-78 88-79 70-66 91-51 71-52 68-50 81-79 (2OT) 82-64 68-61 68-62 67-61 85-52 71-63 66-61 91-82 80-73 80-63 70-59	Albuquerque at Fort Collins	1-16-21 1-18-21 	UNLV UNLV  New Me ome 35-4 (Pit 35- Air Force Air Force Air Force New Mexico New Force New Mexico	77-54 53-46  Air Force xico leads 62-25 2), Road 23-18, 68-50 70-66 85-73 62-5673-64 (OT) 88-60 64-61 73-66 38-37 79-69 68-61 64-59 89-76 61-52 57-47	at Las Vegas at Las Vegas at Las Vegas Neutral 3-1 Albuquerque at Air Force Albuquerque at Air Force Albuquerque at Air Force Albuquerque at Air Force Albuquerque at Air Force
1-5-52 1-12-52 1-3-53 1-16-53 1-2-54 1-16-54 1-14-55 2-19-55 1-6-56 2-24-56 1-5-57 2-23-57 1-11-58 1-24-59 2-13-59 1-9-60 1-23-60 1-21-61 2-10-61 1-5-62	New Mexico Colorado State New Mexico Colorado State Colorado State Colorado State Colorado State New Mexico Colorado State New Mexico Colorado State New Mexico Colorado State	53-39 64-63 85-60 85-66 72-56 67-62 81-59 70-65 67-52 76-67 70-62 78-54 77-58 48-41 67-56 74-55 88-67 77-63 60-53 90-61	Albuquerque at Ft. Collins at Ft. Collins at Ft. Collins Albuquerque at Ft. Collins at Ft. Collins Albuquerque at Ft. Collins Albuquerque at Ft. Collins Albuquerque at Ft. Collins Albuquerque at Ft. Collins at Ft. Collins at Ft. Collins	2-8-06 1-6-07 2-3-07 2-5-08 3-8-08 1-28-09 2-28-09 1-23-10 2-23-10 1-12-11 3-10-11 1-25-12 2-21-12 1-23-13 2-23-13 1-4-14 1-25-14 1-3-15 2-10-15 2-23-16	New Mexico Colorado State New Mexico Colorado State New Mexico Colorado State Colorado State	83-75 80-78 88-79 70-66 91-51 71-52 68-50 81-79 (2OT) 82-64 72-66 68-61 68-62 67-61 85-52 71-63 66-61 91-82 80-73 68-66 66-53 70-59	Albuquerque at Fort Collins at Las Vegas\$ Albuquerque at Fort Collins	1-16-21 1-18-21 1-18-21 12-7-57 1-29-60 12-1-60 2-7-62 2-11-67 1-3-68 2-7-70 1-11-71 1-22-81 1-22-81 1-8-82 2-27-82 1-17-83 2-10-83 1-19-84 2-20-84	UNLV UNLV  New Me  me 35-4 (Pit 35- Air Force Air Force Air Force Air Force Air Force New Mexico	77-54 53-46  Air Force xico leads 62-25 2), Road 23-18, 68-50 70-66 85-73 62-56 73-64 (OT) 88-60 64-61 73-66 68-61 64-59 89-76 61-52 57-47	at Las Vegas at Las Vegas at Las Vegas  Neutral 3-1 Albuquerque at Denver at Air Force Albuquerque
1-5-52 1-12-52 1-3-53 1-16-53 1-2-54 1-16-54 1-14-55 2-19-55 1-6-56 2-24-56 1-5-57 2-23-57 1-11-58 1-25-58 1-24-59 1-9-60 1-23-60 1-21-61 2-10-61 1-5-62 1-20-62 1-20-62	New Mexico Colorado State New Mexico Colorado State New Mexico	53-39 64-63 85-60 85-66 72-56 67-62 81-59 70-65 70-65 70-62 75-67 70-62 75-67 70-62 88-67 77-58 48-41 67-56 88-67 74-55 88-67 74-55 88-67 74-55 88-67 74-55 88-67 74-55 85-64	Albuquerque at Ft. Collins Albuquerque	2-8-06 1-6-07 2-3-07 2-5-08 3-8-08 1-28-09 1-23-10 2-23-10 1-12-11 3-10-11 1-25-12 2-21-12 1-23-13 1-4-14 1-25-14 1-3-15 2-10-15	New Mexico Colorado State New Mexico Colorado State New Mexico Colorado State New Mexico Colorado State Colorado State New Mexico Colorado State New Mexico	83-75 80-78 80-78 90-70-66 91-51 71-52 68-50 81-79 (2OT) 82-64 68-61 68-62 67-61 85-52 71-63 66-61 91-82 80-73 68-66 66-53 70-59 86-69 86-69 88-71 88-71	Albuquerque at Fort Collins Albuquerque	1-16-21 1-18-21 1-18-21 12-7-57 1-29-60 12-1-60 2-7-62 2-11-67 1-3-68 2-7-70 1-11-71 1-22-81 1-8-82 2-27-83 1-19-83 1-19-84 2-20-84 1-12-85	UNLV UNLV  New Me ome 35-4 (Pit 35- Air Force Air Force Air Force Air Force New Mexico	77-54	at Las Vegas at Las Vegas at Las Vegas  Neutral 3-1 Albuquerque at Denver at Air Force Albuquerque Albuquerque Albuquerque
1-5-52 1-12-52 1-3-53 1-16-53 1-2-54 1-16-55 2-19-55 2-19-55 1-6-56 2-24-56 1-5-57 2-23-57 1-11-58 1-24-59 2-13-59 1-9-60 1-23-60 1-21-61 2-10-61 1-5-62 1-20-62 12-20-62 12-0-63	New Mexico Colorado State New Mexico Colorado State New Mexico New Mexico	53-39 64-63 85-60 85-66 72-56 67-62 81-59 70-65 67-52 75-67 70-62 78-54 77-58 84-41 67-56 74-55 88-67 77-63 60-53 90-61 67-41 74-58 56-46	Albuquerque at Ft. Collins Albuquerque at Ft. Collins	2-8-06 1-6-07 2-3-07 2-5-08 3-8-08 1-28-09 1-23-10 2-23-10 1-12-11 3-10-11 1-25-12 2-21-12 1-23-13 2-23-13 1-4-14 1-25-14 1-3-15 2-10-15 2-23-16 1-14-17 2-21-17 1-27-18	New Mexico Colorado State New Mexico Colorado State New Mexico Colorado State Colorado State New Mexico	83-75 80-78 88-79 70-66 91-51 71-52 68-50 81-79 (2OT) 82-64 72-66 68-61 88-62 67-61 88-62 91-82 80-73 66-61 91-82 80-73 68-66 68-63 91-82 80-73 68-66 88-66	Albuquerque at Fort Collins at Las Vegas\$ Albuquerque at Fort Collins Albuquerque Albuquerque Albuquerque	1-16-21 1-18-21 1-18-21 1-27-57 1-29-60 12-1-60 2-7-62 2-11-67 1-3-68 2-7-70 1-11-71 1-22-81 2-28-81 1-8-82 2-10-83 1-19-84 2-20-84 1-12-85 2-1-85	UNLV UNLV  New Me ome 35-4 (Pit 35- Air Force Air Force Air Force New Mexico	77-54 53-46  Air Force xico leads 62-25 2), Road 23-18, 68-50 70-66 85-73 62-56 73-64 (OT) 88-60 64-61 73-66 38-37 79-69 68-61 64-59 89-76 61-52 57-47 49-48 91-50 58-52	at Las Vegas at Las Vegas at Las Vegas  Neutral 3-1 Albuquerque at Denver at Air Force Albuquerque at Air Force at Air Force Albuquerque Albuquerque Albuquerque at Air Force
1-5-52 1-12-52 1-3-53 1-16-53 1-16-53 1-16-54 1-14-55 2-19-55 1-6-56 2-24-56 1-5-57 2-23-57 1-11-58 1-25-58 1-25-58 1-24-59 2-13-59 1-9-60 1-23-60 1-21-61 2-10-61 2-10-62 12-20-62 12-20-62 12-6-63 12-30-66	New Mexico Colorado State New Mexico Colorado State New Mexico Colorado State New Mexico New Mexico New Mexico	53-39 64-63 85-60 85-66 72-56 67-62 81-59 70-65 67-52 75-67 70-62 75-67 77-58 48-41 77-58 88-67 77-63 60-53 90-61 67-41 74-58 56-46 55-53 64-49	Albuquerque at Ft. Collins Albuquerque Albuquerque Albuquerque Albuquerque at Ft. Collins Albuquerque at Ft. Collins Albuquerque at Ft. Collins Albuquerque at Ft. Collins Albuquerque at Ft. Collins Albuquerque	2-8-06 1-6-07 2-3-07 2-5-08 3-8-08 1-28-09 2-28-09 1-23-10 1-12-11 2-12-11 3-10-11 1-25-12 2-21-12 1-23-13 2-23-13 1-4-14 1-25-14 1-3-15 2-10-15 2-23-16 1-14-17 2-21-17 1-27-18 2-28-18	New Mexico Colorado State New Mexico Colorado State New Mexico Colorado State New Mexico Colorado State New Mexico	83-75 80-78 88-79 70-66 91-51 71-52 68-50 81-79 (2OT) 72-66 68-61 85-52 71-63 86-61 91-82 80-73 70-59 86-63 70-59 86-69 84-71 68-69 84-71 68-69	Albuquerque at Fort Collins	1-16-21 1-18-21 1-18-21 12-7-57 1-29-60 12-1-60 2-7-62 2-11-67 1-3-68 2-7-70 1-11-71 1-22-81 1-22-81 1-22-81 1-8-82 2-27-82 1-17-83 2-10-83 1-19-84 1-12-85 2-1-85 2-6-86	UNLV UNLV  New Me  me 35-4 (Pit 35- Air Force Air Force Air Force Air Force Air Force Air Mexico New Mexico	77-54 53-46 53-46 Air Force xico leads 62-25 2), Road 23-18, 68-50 70-66 85-73 62-56 73-64 (OT) 88-60 64-61 73-66 68-61 64-59 89-76 61-52 57-47 49-48 91-50 58-52	at Las Vegas at Las Vegas at Las Vegas  Neutral 3-1 Albuquerque at Denver at Air Force Albuquerque Albuquerque at Air Force Albuquerque at Air Force
1-5-52 1-12-52 1-3-53 1-16-53 1-2-54 1-16-54 1-14-55 2-19-55 1-6-56 2-24-56 1-5-57 2-23-57 1-11-58 1-25-58 1-25-58 1-24-59 2-13-59 1-9-60 1-23-60 1-21-61 2-10-61 1-5-62 1-20-62 12-6-63 12-30-66 1-10-70	New Mexico Colorado State New Mexico Colorado State New Mexico New Mexico New Mexico New Mexico New Mexico New Mexico Colorado State	53-39 64-63 85-60 85-66 72-56 81-59 70-65 75-67 70-62 81-59 70-65 70-62 70-62 70-62 70-62 70-62 70-62 70-62 70-62 70-62 70-62 75-67 70-62 70-62 70-62 70-62 71-58 88-67 77-58 88-67 77-58 88-67 77-58 88-67 77-58 88-67 74-55 88-67 56-56 60-53 90-61 67-41 67-41 67-46 55-53 64-49 79-62	Albuquerque at Ft. Collins at Ft. Collins Albuquerque at Ft. Collins Albuquerque at Ft. Collins albuquerque at Ft. Collins Albuquerque at Ft. Collins	2-8-06 1-6-07 2-3-07 2-5-08 3-8-08 1-28-09 2-28-09 1-23-10 2-23-10 1-12-11 2-12-11 3-10-11 1-25-12 2-21-12 1-23-13 1-4-14 1-25-14 1-3-15 2-23-16 1-14-17 2-21-17 1-27-18 2-28-18 1-12-19	New Mexico Colorado State New Mexico Colorado State New Mexico New Mexico Colorado State New Mexico Colorado State New Mexico Colorado State New Mexico Colorado State New Mexico Ne	83-75 80-78 80-78 90-70-66 91-51 71-52 68-50 81-79 (2OT) 82-64 68-61 68-62 67-61 85-52 71-63 80-73 68-66 91-82 80-73 66-63 70-59 86-69 84-71 68-56 80-65 80-65 80-65	Albuquerque at Fort Collins at Fort Collins at Fort Collins at Fort Collins Albuquerque at Fort Collins at	1-16-21 1-18-21 1-18-21 1-27-57 1-29-60 2-7-62 2-11-67 1-3-68 2-7-70 1-11-71 1-22-81 1-8-82 2-27-83 2-10-83 1-19-84 2-20-84 1-12-85 2-1-85 2-1-85 2-1-85 2-1-85 2-2-86	UNLV UNLV  New Me  me 35-4 (Pit 35- Air Force Air Force Air Force Air Force New Mexico Nerrore	77-54	at Las Vegas at Las Vegas at Las Vegas  Neutral 3-1 Albuquerque at Denver at Air Force Albuquerque at Air Force at Air Force Albuquerque Albuquerque Albuquerque at Air Force
1-5-52 1-12-52 1-3-53 1-16-53 1-2-54 1-16-55 2-19-55 2-19-55 1-6-56 2-24-56 1-5-57 2-23-57 1-11-58 1-25-58 1-24-59 2-13-60 1-21-61 2-10-61 1-5-62 1-20-62 12-0-62 12-0-63 12-30-66 1-10-70 2-12-70	New Mexico Colorado State New Mexico Colorado State New Mexico New Mexico Colorado State Colorado State Solorado State New Mexico New Mexico Colorado State Colorado State Colorado State Colorado State Colorado State Colorado State	53-39 64-63 85-60 85-66 72-56 67-62 81-59 70-65 67-52 78-54 77-58 48-41 67-56 74-55 88-67 77-63 60-53 90-61 67-41 74-58 55-53 64-49 79-62	Albuquerque at Ft. Collins Albuquerque Albuquerque Albuquerque at Ft. Collins Albuquerque	2-8-06 1-6-07 2-3-07 2-5-08 3-8-08 1-28-09 1-23-10 2-23-10 1-12-11 2-12-11 3-10-11 1-25-12 2-21-12 1-23-13 2-23-13 1-4-14 1-25-14 1-3-15 2-10-15 2-23-16 1-14-17 1-27-18 2-28-18 1-12-19 3-2-19	New Mexico Colorado State New Mexico Colorado State New Mexico New Mexico New Mexico New Mexico Colorado State New Mexico Colorado State New Mexico Colorado State. New Mexico New Mexico New Mexico Colorado State. New Mexico New Mexico New Mexico New Mexico Colorado State New Mexico	83-75 80-78 88-79 70-66 91-51 71-52 68-50 81-79 (2OT) 82-64 72-66 68-61 88-62 67-61 85-52 71-63 66-61 91-82 80-73 68-66 68-63 80-65 80-65 108-87 77-65	Albuquerque at Fort Collins Albuquerque at Fort Collins	1-16-21 1-18-21 1-18-21 12-7-57 1-29-60 12-1-60 2-7-62 2-11-67 1-3-68 2-7-70 1-11-71 1-22-81 1-22-81 1-22-81 1-8-82 2-27-82 1-17-83 2-10-83 1-19-84 1-12-85 2-1-85 2-6-86	UNLV UNLV  New Me ome 35-4 (Pit 35- Air Force Air Force Air Force Air Force New Mexico	77-54 53-46 53-46 Air Force xico leads 62-25 2), Road 23-18, 68-50 70-66 85-73 62-56 73-64 (OT) 88-60 64-61 73-66 68-61 64-59 89-76 61-52 57-47 49-48 91-50 58-52	at Las Vegas at Las Vegas at Las Vegas  Neutral 3-1 Albuquerque at Denver at Air Force Albuquerque at Air Force at Air Force Albuquerque at Air Force
1-5-52 1-12-52 1-3-53 1-16-53 1-16-53 1-16-54 1-14-55 2-19-55 1-6-56 2-24-56 1-5-57 2-23-57 1-11-58 1-25-58 1-25-58 1-24-59 2-13-59 1-9-60 1-23-60 1-23-60 1-21-61 2-10-61 2-10-62 12-20-62 12-20-62 12-20-66 1-10-70 2-13-71	New Mexico Colorado State New Mexico Colorado State New Mexico Colorado State New Mexico New Mexico New Mexico New Mexico Colorado State	53-39 64-63 85-60 85-66 72-56 67-62 81-59 70-65 67-52 78-54 77-58 48-41 77-63 60-53 90-61 74-55 88-67 74-55 88-67 77-63 60-53 90-61 74-58 55-53 64-49 79-62	Albuquerque at Ft. Collins at Ft. Collins at Ft. Collins Albuquerque at Ft. Collins Albuquerque at Ft. Collins Albuquerque at Ft. Collins at	2-8-06 1-6-07 2-3-07 2-5-08 3-8-08 1-28-09 2-28-09 1-23-10 1-12-11 2-12-11 3-10-11 1-25-12 2-21-12 1-23-13 2-23-13 1-4-14 1-25-14 1-3-15 2-10-15 2-23-16 1-14-17 2-21-17 1-27-18 2-28-18 1-12-19 3-2-19 1-15-20	New Mexico Colorado State New Mexico Colorado State New Mexico New Mexico New Mexico Colorado State New Mexico Colorado State New Mexico Colorado State New Mexico Colorado State New Mexico	83-75 80-78 88-79 70-66 91-51 71-52 68-50 81-79 (2OT) 82-64 72-66 68-61 85-52 71-63 85-52 71-63 80-73 70-59 80-73 70-59 84-71 68-66 66-53 70-59 84-71 68-68 80-65 108-87 91-76 5105-72	Albuquerque at Fort Collins	1-16-21 1-18-21 1-18-21 1-27-57 1-29-60 2-7-62 2-11-67 1-3-68 2-7-70 1-11-71 1-22-81 1-8-82 2-27-83 2-10-83 1-19-84 2-21-85 2-1-85 2-1-85 2-2-86 1-17-87 2-28-87 1-18-88	UNLV UNLV  New Me  me 35-4 (Pit 35- Air Force Air Force Air Force Air Force Air Force New Mexico	77-54	at Las Vegas at Las Vegas at Las Vegas at Las Vegas  Neutral 3-1 Albuquerque at Denver at Air Force Albuquerque at Air Force at Air Force at Air Force at Air Force Albuquerque at Air Force at Air Force Albuquerque Albuquerque Albuquerque
1-5-52 1-12-52 1-3-53 1-16-53 1-2-54 1-16-55 2-19-55 2-19-55 1-6-56 2-24-56 1-5-57 2-23-57 1-11-58 1-25-58 1-24-59 2-13-60 1-21-61 2-10-61 1-5-62 1-20-62 12-0-62 12-0-63 12-30-66 1-10-70 2-12-70	New Mexico Colorado State New Mexico Colorado State New Mexico New Mexico Colorado State Colorado State Servicio State Colorado State New Mexico New Mexico Colorado State Colorado State Colorado State Colorado State Colorado State	53-39 64-63 85-60 85-66 72-56 87-62 81-59 70-65 75-67 70-62 75-67 70-62 78-54 77-58 48-41 77-58 48-41 67-56 67-56 74-55 88-67 74-55 88-67 74-55 88-67 79-62 64-49 79-62 64-67	Albuquerque at Ft. Collins Albuquerque Albuquerque Albuquerque at Ft. Collins Albuquerque	2-8-06 1-6-07 2-3-07 2-5-08 3-8-08 1-28-09 1-23-10 2-23-10 1-12-11 2-12-11 3-10-11 1-25-12 2-21-12 1-23-13 2-23-13 1-4-14 1-25-14 1-3-15 2-10-15 2-23-16 1-14-17 1-27-18 2-28-18 1-12-19 3-2-19	New Mexico Colorado State New Mexico Colorado State New Mexico Colorado State Colorado State. New Mexico New Mexico Colorado State. New Mexico New Mexico New Mexico Colorado State. New Mexico Colorado State. New Mexico Colorado State. New Mexico Colorado State. Colorado State.	83-75 80-78 80-78 91-51 70-66 68-50 81-79 (2OT) 82-64 72-66 68-61 88-62 67-61 88-62 91-51 80-73 66-61 91-82 80-73 68-66 68-53 80-73 68-66 68-53 80-73 70-59 86-99 84-71 108-87 91-76 105-72	Albuquerque at Fort Collins Albuquerque at Fort Collins	1-16-21 1-18-21 1-27-57 1-29-60 12-1-60 2-7-62 2-11-67 1-3-68 2-7-70 1-11-71 1-22-81 2-28-81 1-8-82 2-27-82 1-17-83 1-19-84 2-20-85 2-1-185 2-28-86 1-17-87 2-28-87 1-18-87 2-28-87 1-48-88	UNLV UNLV  New Mee ome 35-4 (Pit 35- Air Force Air Force Air Force Air Force Air Force New Mexico Nerrore	77-54	at Las Vegas at Las Vegas at Las Vegas  Neutral 3-1 Albuquerque at Denver at Air Force Albuquerque Albuquerque at Air Force
1-5-52 1-12-52 1-3-53 1-16-53 1-16-53 1-16-54 1-16-56 2-19-55 1-6-56 2-24-56 1-5-57 2-23-57 1-11-58 1-25-58 1-25-58 1-24-59 2-13-59 1-9-60 1-23-60 1-21-61 2-10-61 2-10-61 2-10-62 12-20-62 12-20-62 12-30-66 1-10-70 2-12-70 1-30-71 2-25-71 1-772 2-12-72	New Mexico Colorado State New Mexico Colorado State New Mexico Colorado State	53-39 64-63 85-60 85-66 72-56 67-62 81-59 70-65 67-52 78-54 77-58 48-41 77-63 60-53 90-61 74-58 55-53 64-49 79-62 64-57 79-61 68-67	Albuquerque at Ft. Collins Albuquerque Albuquerque Albuquerque Albuquerque at Ft. Collins Albuquerque at Ft. Collins at Ft. Collins at Ft. Collins at Ft. Collins Albuquerque	2-8-06 1-6-07 2-3-07 2-5-08 3-8-08 1-28-09 1-23-10 2-23-10 1-12-11 2-12-11 3-10-11 1-25-12 2-21-12 1-23-13 2-23-13 1-4-14 1-3-15 2-10-15 2-23-16 1-14-17 1-27-18 2-28-18 1-12-19 3-2-19 1-15-20 3-3-21	New Mexico Colorado State New Mexico Colorado State New Mexico Colorado State New Mexico New Mexico Colorado State	83-75 80-78 88-79 70-66 91-51 71-52 68-50 81-79 (2OT) 82-64 72-66 68-61 85-52 71-63 80-73 80-73 80-73 80-73 80-73 80-73 170-59 80-73 170-59 80-73 170-59 80-73 81-79 81-76 81-77 81-77	Albuquerque at Fort Collins	1-16-21 1-18-21 1-18-21 12-7-57 1-29-60 12-1-60 2-7-62 2-11-67 1-3-68 2-7-70 1-11-71 1-22-81 1-2-28-81 1-8-82 2-27-82 1-17-83 2-10-83 1-19-84 1-12-85 2-1-85 2-1-85 2-1-85 2-1-85 2-1-85 2-1-88 2-28-87 1-88-88 2-4-88 2-4-88	UNLV UNLV  New Me  me 35-4 (Pit 35- Air Force Air Force Air Force Air Force Air Force Air Force New Mexico Air Force New Mexico	77-54	at Las Vegas at Las Vegas at Las Vegas at Las Vegas  Neutral 3-1 Albuquerque at Denver at Air Force Albuquerque at Air Force at Air Force Albuquerque at Air Force
1-5-52 1-12-52 1-3-53 1-16-53 1-2-54 1-16-54 1-14-55 2-19-55 1-6-56 2-24-56 1-5-57 2-23-57 1-11-58 1-25-58 1-24-59 2-13-59 1-9-60 1-21-61 2-10-61 1-5-62 12-0-62 12-0-62 12-10-70 2-12-70 1-30-71 1-25-71 1-7-72 2-12-72 1-27-73	New Mexico Colorado State New Mexico Colorado State New Mexico Tolorado State New Mexico Tolorado State	53-39 64-63 85-60 85-66 72-56 67-62 81-59 70-65 67-52 75-67 70-62 78-54 77-58 48-41 77-58 88-67 77-63 60-53 90-61 67-41 67-41 68-67 79-62 64-49 79-62 64-57 93-65 93-65 77-75 (OT)	Albuquerque at Ft. Collins Albuquerque Albuquerque Albuquerque at Ft. Collins Albuquerque at Ft. Collins Albuquerque at Ft. Collins Albuquerque at Ft. Collins	2-8-06 1-6-07 2-3-07 2-5-08 3-8-08 1-28-09 1-23-10 2-23-10 1-12-11 2-12-11 3-10-11 1-25-12 2-21-12 1-23-13 2-23-13 1-4-14 1-3-15 2-10-15 2-23-16 1-14-17 1-27-18 2-28-18 1-12-19 3-2-19 1-15-20 3-3-21	New Mexico Colorado State New Mexico Colorado State New Mexico New Mexico New Mexico Colorado State New Mexico Colorado State Colorado State Colorado State Colorado State Colorado State Colorado State	83-75 80-78 80-78 90-78 91-51 70-66 91-51 71-52 68-50 81-79 (2OT) 82-64 68-61 68-62 67-61 85-52 71-63 80-63 71-63 80-65 91-82 80-73 86-69 86-69 86-69 91-82 80-73 70-59 86-69 81-71 68-56 80-65 77-65 80-65	Albuquerque at Fort Collins Albuquerque at Fort Collins	1-16-21 1-18-21 1-18-21 1-2-1-57 1-29-60 12-1-60 2-7-62 2-11-67 1-3-68 2-7-70 1-11-71 1-22-81 1-8-82 2-27-82 2-10-83 1-19-84 1-12-85 2-1-85 2-6-86 2-22-86 1-17-87 2-28-87 1-8-88 2-4-88 2-4-88 2-11-88 2-11-88 2-11-88	UNLV UNLV  New Me  Me Me  Me 35-4 (Pit 35-  Air Force  Air Force  Air Force  Air Force  Air Force  New Mexico	77-54	at Las Vegas at Air Force Albuquerque at Air Force Albuquerque at Air Force Albuquerque at Air Force
1-5-52 1-12-52 1-3-53 1-16-53 1-2-54 1-16-54 1-14-55 2-19-55 1-6-56 2-24-56 1-5-57 2-23-57 1-11-58 1-25-58 1-24-59 1-9-60 1-23-60 1-21-61 2-10-61 1-5-62 1-20-62 12-0-62 12-20-70 1-30-71 12-20-71 12-20-71 12-20-72 12-20-72 12-20-72 12-20-72 12-20-73 12-20-73 12-20-73 12-20-73	New Mexico Colorado State New Mexico Colorado State New Mexico  Colorado State New Mexico	53-39 64-63 85-60 85-66 72-56 67-62 81-59 70-65 67-52 78-54 77-58 48-41 67-56 74-55 88-67 77-63 60-53 90-61 67-41 74-58 56-46 55-53 64-49 79-62 64-57 79-71 68-67 93-65 77-667	Albuquerque at Ft. Collins Albuquerque	2-8-06 1-6-07 2-3-07 2-5-08 3-8-08 1-28-09 1-23-10 2-23-10 1-12-11 2-12-11 3-10-11 1-25-12 2-21-12 1-23-13 1-4-14 1-3-15 2-10-15 2-23-16 1-14-17 1-27-18 2-28-18 1-12-19 3-2-19 1-15-20 3-3-21	New Mexico Colorado State New Mexico Colorado State New Mexico New Mexico New Mexico Colorado State New Mexico Colorado State Colorado State New Mexico Colorado State Colorado State Colorado State New Mexico Colorado State Colorado State Colorado State New Mexico Colorado State Colorado State Colorado State	83-75 80-78 88-79 70-66 91-51 68-50 81-79 (2OT) 82-64 72-66 68-61 88-62 67-61 85-52 71-63 66-61 91-82 80-73 68-66 80-65 80-65 108-87 108-87 77-65 105-72 87-73	Albuquerque at Fort Collins at Fort Collins at Fort Collins at Fort Collins Albuquerque at Fort Collins	1-16-21 1-18-21 1-18-21 12-7-57 1-29-60 12-1-60 2-7-62 2-11-67 1-3-68 2-7-70 1-11-71 1-22-81 1-2-28-81 1-8-82 2-27-82 1-17-83 2-10-83 1-19-84 1-12-85 2-1-85 2-1-85 2-1-85 2-1-85 2-1-85 2-1-88 2-28-87 1-88-88 2-4-88 2-4-88	UNLV UNLV  New Me  De me 35-4 (Pit 35- Air Force Air Force Air Force Air Force Air Force New Mexico	77-54	at Las Vegas at Las Vegas at Las Vegas at Las Vegas  Neutral 3-1 Albuquerque at Denver at Air Force Albuquerque at Air Force at Air Force Albuquerque at Air Force
1-5-52 1-12-52 1-3-53 1-16-53 1-16-53 1-16-54 1-14-55 2-19-55 1-6-56 2-24-56 1-5-57 2-23-57 1-11-58 1-25-58 1-25-58 1-24-59 2-13-59 1-9-60 1-23-60 1-21-61 2-10-61 2-10-61 1-5-62 1-20-62 12-20-62 12-20-63 12-30-66 1-10-70 2-12-70 1-30-71 2-25-71 1-77-72 2-12-72 1-27-73 1-26-74	New Mexico Colorado State New Mexico Colorado State New Mexico Tolorado State New Mexico New Mexico New Mexico New Mexico	53-39 64-63 85-60 85-66 72-56 67-62 81-59 70-65 67-52 75-67 70-62 78-54 77-58 48-41 67-56 74-55 88-67 77-63 60-53 90-61 74-58 55-53 64-49 79-62 64-57 79-71 68-67 79-71 68-67	Albuquerque at Ft. Collins Albuquerque at Ft. Collins Albuquerque at Ft. Collins Albuquerque at Ft. Collins Albuquerque Albuquerque Albuquerque Albuquerque Albuquerque at Ft. Collins Albuquerque	2-8-06 1-6-07 2-3-07 2-5-08 3-8-08 1-28-09 1-23-10 1-12-11 2-12-11 3-10-11 1-25-12 2-21-12 1-23-13 2-23-13 1-4-14 1-25-14 1-3-15 2-10-15 2-23-16 1-14-17 2-21-17 1-27-18 2-28-18 1-12-19 3-2-19 1-15-20 3-3-21	New Mexico Colorado State New Mexico Colorado State Col	83-75 80-78 80-78 81-79 (20T) 91-51 82-64 72-66 68-50 81-79 (20T) 82-64 72-66 68-61 85-52 71-63 86-61 91-82 80-73 70-59 84-71 68-66 80-65 370-59 84-71 68-66 108-87 91-76 88-77 91-76 88-73	Albuquerque at Fort Collins	1-16-21 1-18-21 1-18-21 1-2-160 12-1-60 2-7-62 2-11-67 1-3-68 2-7-70 1-11-71 1-2-8-81 1-8-82 2-27-82 2-10-83 1-19-84 1-12-85 2-10-85 2	UNLV UNLV  New Me  Me Me  Me 35-4 (Pit 35-  Air Force  Air Force  Air Force  Air Force  Air Force  New Mexico  Air Force  New Mexico	77-54	at Las Vegas at Las Vegas at Las Vegas at Las Vegas  Neutral 3-1 Albuquerque at Denver at Air Force Albuquerque at Air Force Albuquerque at Air Force Albuquerque at Air Force Albuquerque at Air Force Albuquerque at Air Force Albuquerque at Air Force at Salt Lake * Albuquerque at Air Force
1-5-52 1-12-52 1-3-53 1-16-53 1-2-54 1-16-54 1-14-55 2-19-55 1-6-56 2-24-56 1-5-57 2-23-57 1-11-58 1-25-58 1-24-59 1-9-60 1-23-60 1-21-61 2-10-61 1-5-62 1-20-62 12-0-62 12-20-70 1-30-71 12-20-71 12-20-71 12-20-72 12-20-72 12-20-72 12-20-72 12-20-73 12-20-73 12-20-73 12-20-73	New Mexico Colorado State New Mexico Colorado State New Mexico  Colorado State New Mexico	53-39 64-63 85-60 85-66 72-56 67-62 81-59 70-65 67-52 75-67 70-62 78-54 77-58 48-41 77-58 88-67 77-63 60-53 90-61 67-41 74-58 56-46 55-53 79-62 64-57 79-71 68-67 93-62 77-75 (OT)	Albuquerque at Ft. Collins Albuquerque	2-8-06 1-6-07 2-3-07 2-5-08 3-8-08 1-28-09 1-23-10 2-23-10 1-12-11 2-12-11 3-10-11 1-25-12 2-21-12 1-23-13 1-4-14 1-3-15 2-10-15 2-23-16 1-14-17 1-27-18 2-28-18 1-12-19 3-2-19 1-15-20 3-3-21	New Mexico Colorado State New Mexico Colorado State New Mexico New Mexico New Mexico Colorado State New Mexico Colorado State Colorado State New Mexico Colorado State Colorado State Colorado State New Mexico Colorado State Colorado State Colorado State New Mexico Colorado State Colorado State Colorado State	83-75 80-78 80-78 90-78 88-79 70-66 91-51 71-52 68-50 81-79 (2OT) 82-64 68-61 68-62 67-61 85-52 71-63 80-73 80-73  NLV ads 39-25 4, Road 9-23, 1 80-73	Albuquerque at Fort Collins at Fort Collins at Fort Collins at Fort Collins Albuquerque at Fort Collins	1-16-21 1-18-21 1-18-21 1-27-57 1-29-60 12-1-60 2-7-62 2-11-67 1-3-68 2-7-70 1-11-71 1-22-81 1-8-82 2-27-83 1-19-84 2-20-84 1-12-85 2-1-85 2-1-85 2-1-85 2-1-85 2-1-85 2-2-8-86 1-17-87 2-28-87 1-8-88 2-18-89 3-9-89 1-27-90 2-28-90 1-31-91	UNLV UNLV  New Me  Me 35-4 (Pit 35- Air Force New Mexico Air Force New Mexico	77-54	at Las Vegas at Air Force Albuquerque at Air Force at Salt Lake *
1-5-52 1-12-52 1-12-52 1-3-53 1-16-53 1-16-54 1-16-54 1-14-55 2-19-55 1-6-56 2-24-56 1-5-57 2-23-57 1-11-58 1-25-58 1-25-58 1-24-59 2-13-59 1-9-60 1-23-60 1-21-61 2-10-61 2-10-61 2-10-62 12-0-62 12-20-62 12-20-62 12-30-66 1-10-70 2-12-71 2-12-72 1-27-73 2-22-73 1-26-74 2-22-74 1-17-5 2-14-75	New Mexico Colorado State New Mexico Colorado State New Mexico Colorado State New Mexico New Mexico New Mexico New Mexico	53-39 64-63 85-60 85-66 72-56 67-62 81-59 70-65 67-52 78-54 77-51 67-62 78-54 77-63 60-53 90-61 67-41 74-58 55-53 64-49 79-62 64-57 79-71 68-67 93-65 77-75 (OT) 93-72 54-49 67-65 85-70	Albuquerque at Ft. Collins Albuquerque Albuquerque Albuquerque at Ft. Collins	2-8-06 1-6-07 2-3-07 2-5-08 3-8-08 1-28-09 1-23-10 2-23-10 1-12-11 2-12-11 3-10-11 1-25-12 2-21-12 1-23-13 1-4-14 1-25-14 1-3-15 2-10-15 2-23-16 1-14-17 2-21-17 1-27-18 2-28-18 1-12-19 3-2-19 1-15-20 3-3-21	New Mexico Colorado State New Mexico Colorado State New Mexico New Mexico Colorado State New Mexico	83-75 80-78 88-79 70-66 91-51 68-50 81-79 (2OT) 82-64 72-66 68-61 85-52 71-63 66-61 91-82 80-73 68-69 84-71 108-87 77-65 105-72 87-73  NLV sads 39-25 4, Road 9-23, 1 80-73	Albuquerque at Fort Collins at Fort Collins Albuquerque at Fort Collins	1-16-21 1-18-21 1-18-21 1-2-7-57 1-29-60 12-1-60 2-7-62 2-11-67 1-3-68 2-7-70 1-11-71 1-22-81 1-8-82 2-27-82 1-17-83 2-10-83 1-19-84 2-20-84 1-12-85 2-1-85 2-1-85 2-1-85 2-1-85 2-1-88 2-22-86 1-17-87 2-28-87 1-88 2-25-89 3-9-89 1-27-90 2-28-90 1-31-91 2-28-91	UNLV UNLV  New Me  Me Me 35-4 (Pit 35- Air Force New Mexico	77-54	at Las Vegas at Las Vegas at Las Vegas at Las Vegas  Neutral 3-1 Albuquerque at Denver at Air Force Albuquerque at Air Force at Salt Lake * Albuquerque at Air Force
1-5-52 1-12-52 1-12-52 1-3-53 1-16-53 1-16-54 1-14-55 2-19-55 1-6-56 2-24-56 1-5-57 2-23-57 1-11-58 1-25-58 1-24-59 1-9-60 1-23-60 1-21-61 2-10-61 1-5-62 12-20-73 11-70 11	New Mexico Colorado State New Mexico Colorado State New Mexico New Mexico New Mexico New Mexico New Mexico New Mexico Colorado State New Mexico New Mexico Colorado State New Mexico New Mexico	53-39 64-63 85-60 85-66 77-56 67-62 81-59 70-65 67-52 70-62 78-54 77-58 48-41 77-58 88-67 77-63 60-53 90-61 74-55 55-53 56-46 55-55 79-62 64-57 79-77 68-67 79-71 68-67 79-71 68-67 79-75 (OT) 76-67 93-72 54-49 67-65 88-70	Albuquerque at Ft. Collins Albuquerque Albuquerque at Ft. Collins Albuquerq	2-8-06 1-6-07 2-3-07 2-5-08 3-8-08 1-28-09 1-23-10 2-23-10 1-12-11 2-12-11 3-10-11 1-25-12 2-21-12 1-23-13 1-4-14 1-25-14 1-3-15 2-10-15 2-23-16 1-14-17 1-27-18 2-28-18 1-12-19 3-2-19 1-15-20 3-3-21 Ho 1-17-76 1-7-77 1-7-78 1-17-78	New Mexico Colorado State New Mexico Colorado State UNLV le UNLV le UNLV UNLV UNLV New Mexico New Mexi	83-75 80-78 80-78 90-78 88-79 70-66 91-51 71-52 68-50 81-79 (2OT) 82-64 72-66 68-61 85-52 71-63 80-73 80-73 80-73 80-73 121-96 102-98 89-76	Albuquerque at Fort Collins Albuquerque Albuquerque Albuquerque at Fort Collins	1-16-21 1-18-21 1-18-21 1-2-160 12-1-60 2-7-62 2-11-67 1-3-68 2-7-70 1-11-71 1-2-8-81 1-8-82 2-27-82 2-10-83 1-19-84 1-12-85 2-10-83 1-19-84 1-12-86 2-28-86 1-17-83 2-10-83 2-10-83 1-19-84 1-12-85 2-18-87 1-8-88 2-28-87 1-8-88 2-28-89 1-3-19-12-28-90 1-31-91 2-28-90 1-31-91 2-28-90 1-31-91 2-28-90 1-31-91 2-28-91 1-11-92	UNLV UNLV  New Me  Me Me Me Me Me Me Me Me Me Me Me Me Me M	77-54  S3-46  Air Force xico leads 62-25 2), Road 23-18, 68-50 70-66 85-73 62-56 73-64 (OT) 88-60 64-61 73-66 68-61 64-59 88-76 61-52 57-47 49-48 91-50 68-64 80-65 80-73 80-67 65-58 79-67 80-73 74-60 61-44 62-54 92-55 66-65	at Las Vegas at Las Vegas at Las Vegas at Las Vegas  Neutral 3-1 Albuquerque at Denver at Air Force Albuquerque at Air Force Albuquerque at Air Force Albuquerque at Air Force Albuquerque at Air Force at Salt Lake * Albuquerque at Air Force
1-5-52 1-12-52 1-12-52 1-3-53 1-16-53 1-16-53 1-16-56 2-19-55 1-6-56 2-24-56 1-5-57 2-23-57 1-11-58 1-25-58 1-25-58 1-24-59 2-13-59 1-9-60 1-23-60 1-23-60 1-21-61 2-10-61 1-5-62 1-20-62 12-20-73 12-20-73 12-20-73 12-20-73 12-20-74 11-75 12-14-75 12-14-76	New Mexico Colorado State New Mexico Colorado State New Mexico	53-39 64-63 85-60 85-66 77-51 67-62 81-59 70-65 67-52 78-54 77-58 74-55 74-55 74-55 64-49 67-56 74-55 55-53 64-49 79-62 64-57 79-61 68-67 93-65 77-75 (OT) 93-72 54-49 67-65 88-70 58-53 80-71	Albuquerque at Ft. Collins Albuquerque Albuquerque Albuquerque Albuquerque Albuquerque Albuquerque at Ft. Collins Albuquerque	2-8-06 1-6-07 2-3-07 2-5-08 3-8-08 1-28-09 1-23-10 2-23-10 1-12-11 2-12-11 3-10-11 1-25-12 2-21-12 1-23-13 2-23-13 1-4-14 1-25-14 1-25-14 1-25-14 1-27-18 2-28-18 1-12-19 3-2-19 1-15-20 3-3-21 Ho 1-17-76 1-7-77 1-7-78 1-17-78 1-17-78	New Mexico	83-75 80-78 88-79 70-66 91-51 68-50 81-79 (2OT) 82-64 72-66 68-61 85-52 71-63 66-61 91-82 80-73 68-69 84-71 105-72 87-73	Albuquerque at Fort Collins at Fort Collins Albuquerque at Las Vegas Albuquerque at Las Vegas Albuquerque at Las Vegas	1-16-21 1-18-21 1-18-21 1-18-21 1-27-57 1-29-60 12-1-60 12-1-60 12-7-62 2-11-67 1-3-68 2-7-70 1-11-71 1-22-81 1-8-82 2-27-82 1-17-83 2-10-83 1-19-84 2-20-84 1-12-85 2-1-85 2-6-86 1-17-87 2-28-87 1-8-88 2-4-88 2-11-89 3-9-89 1-27-90 2-28-90 1-31-91 2-28-91 1-11-92 2-29-92	UNLLV UNLV  New Me  Me Me  Me Me Me  Me 35-4 (Pit 35-  Air Force  Air Force  Air Force  Air Force  New Mexico	77-54	at Las Vegas at Las Vegas at Las Vegas at Las Vegas  Neutral 3-1 Albuquerque at Air Force at Air Force Albuquerque at Air Force at Salt Lake * Albuquerque at Air Force
1-5-52 1-12-52 1-12-52 1-3-53 1-16-53 1-16-54 1-16-54 1-14-55 2-19-55 1-8-56 2-24-56 1-5-57 2-23-57 1-11-58 1-25-58 1-24-59 2-13-59 1-9-60 1-21-61 2-10-61 2-10-61 2-10-61 2-10-62 12-20-62 12-20-62 12-20-62 12-20-63 12-30-66 1-10-70 2-12-77 2-12-77 2-12-77 1-27-73 2-22-74 1-11-75 1-9-76 2-14-75 1-9-76 2-14-76 2-3-77	New Mexico Colorado State New Mexico Colorado State New Mexico	53-39 64-63 85-60 85-66 77-51 67-62 81-59 70-65 67-52 78-54 77-51 67-62 78-54 77-63 67-52 78-54 77-63 60-53 90-61 74-58 56-46 56-441 74-58 64-49 79-62 64-57 79-71 68-67 79-71 68-67 79-71 68-67 79-71 68-67 79-71 68-67 79-71 68-67 79-71 68-67	Albuquerque at Ft. Collins Albuquerque at Ft. Collins Albuquerque at Ft. Collins Albuquerque at Ft. Collins Albuquerque Albuquerque Albuquerque Albuquerque Albuquerque Albuquerque at Ft. Collins Albuquerque Albuquerque	2-8-06 1-6-07 2-3-07 2-5-08 3-8-08 1-28-09 2-28-09 1-23-10 1-12-11 2-12-11 3-10-11 1-25-12 2-21-12 1-23-13 2-23-13 1-4-14 1-25-14 1-3-15 2-10-15 2-23-16 1-14-17 2-21-17 1-27-18 2-28-18 1-12-19 3-2-19 1-15-20 3-3-21 Ho 1-17-76 1-7-77 1-7-78 1-17-78 1-17-78 1-17-78 1-17-79 2-23-79	New Mexico Colorado State New Mexico Colorado State. New Mexico Colorado State. New Mexico	83-75 80-78 80-78 81-79 (2OT) 70-66 91-51 82-64 72-66 68-61 88-62 67-61 88-62 80-73 66-61 91-82 80-73 66-63 70-59 84-71 68-66 80-65 108-87 91-76 108-87 91-76 \$87-73	Albuquerque at Fort Collins	1-16-21 1-18-2	UNLV UNLV  New Me  Me Me  Me Me Me  Me 35-4 (Pit 35-  Air Force  Air Force  Air Force  Air Force  Air Force  Me Mexico  New Mexico	77-54	at Las Vegas at Air Force Albuquerque at Air Force
1-5-52 1-12-52 1-12-52 1-3-53 1-16-53 1-16-53 1-16-54 1-14-55 2-19-55 1-6-56 2-24-56 1-5-57 2-23-57 1-11-58 1-25-58 1-24-59 1-9-60 1-23-60 1-23-60 1-21-61 2-10-61 2-10-62 12-20-62 12-20-62 12-20-62 12-20-62 12-20-62 12-20-62 12-20-62 12-20-62 12-20-62 12-20-62 12-20-62 12-20-62 12-20-62 12-20-62 12-20-62 12-20-62 12-70 1-17-72 1-17-72 1-17-72 1-17-73 2-22-73 1-26-74 1-11-75 2-14-76 2-14-76 2-14-76 2-14-76 2-3-77	New Mexico Colorado State New Mexico Colorado State New Mexico Colorado State	53-39 64-63 85-60 85-66 72-56 67-62 81-59 70-65 67-52 75-67 70-62 78-54 77-58 48-41 77-63 60-53 90-61 74-55 88-67 77-63 60-73 60-73 77-63 60-73 77-63 60-73 77-75	Albuquerque at Ft. Collins	2-8-06 1-6-07 2-3-07 2-5-08 3-8-08 1-28-09 1-23-10 2-23-10 1-12-11 2-12-11 3-10-11 1-25-12 2-21-12 1-23-13 1-4-14 1-25-14 1-3-15 2-10-15 2-23-16 1-14-17 2-21-17 1-27-18 2-28-18 1-12-19 3-2-19 1-15-20 3-3-21 Ho 1-17-76 1-7-77 1-7-78 1-27-79 2-23-79 1-26-80	New Mexico Colorado State New Mexico Colorado State New Mexico Colorado State New Mexico Colorado State New Mexico Colorado State New Mexico Unitro New Mexico Colorado State New Mexico	83-75 80-78 80-78 81-79 91-51 91-51 68-50 81-79 (2OT) 71-62 68-50 81-79 (2OT) 82-64 72-66 68-61 85-52 71-63 86-61 91-82 80-73 70-59 84-71 68-56 80-65 108-87 91-76 77-65 105-72 87-73  NLV  ROW and 9-23, 1 121-96 89-76 102-98 89-76 102-98 89-76 102-98 89-76 102-98 89-76 102-98 89-76 102-98 89-76 102-98 89-76 102-98 89-76 102-98	Albuquerque at Fort Collins Albuquerque at Las Vegas Albuquerque at Las Vegas Albuquerque at Las Vegas	1-16-21 1-18-21 1-18-21 1-27-57 1-29-60 12-1-60 12-1-60 2-7-62 2-11-67 1-3-68 2-7-70 1-11-71 1-22-81 1-8-82 2-27-83 1-19-84 2-27-85 2-1-85 2-1-85 2-2-86 1-17-87 2-28-87 1-8-88 2-11-89 3-9-89 1-27-90 1-31-91 2-28-91 1-11-92 2-29-92 1-9-93 2-27-93	UNLV UNLV  New Me  Me Me  Me 35-4 (Pit 35-  Air Force  Air Force  Air Force  Air Force  New Mexico	77-54	at Las Vegas at Las Vegas at Las Vegas at Las Vegas  Neutral 3-1  Albuquerque at Air Force at Air Force Albuquerque at Air Force
1-5-52 1-12-52 1-12-52 1-3-53 1-16-53 1-16-53 1-16-54 1-14-55 2-19-55 1-6-56 2-24-56 1-5-57 1-11-58 1-25-58 1-25-58 1-25-58 1-26-61 1-10-61 1-10-61 1-15-62 1-20-62 12-20-62 12-20-62 12-20-62 12-20-63 12-30-66 1-10-70 2-12-72 1-27-73 2-22-74 1-11-75 1-9-76 2-14-75 1-9-76 2-14-76 2-3-77 3-5-77 2-4-78 3-2-78	New Mexico Colorado State New Mexico Colorado State New Mexico	53-39 64-63 85-60 85-66 72-56 81-59 70-62 81-59 70-65 67-52 78-54 77-58 74-55 74-55 74-55 66-53 90-61 67-41 74-58 55-53 64-49 79-62 64-57 79-61 68-67 93-65 77-76-67 93-72 54-49 57-65 85-70 58-70 58-70 58-70 58-70 58-70 58-70 58-70	Albuquerque at Ft. Collins Albuquerque at Ft. Collins Albuquerque at Ft. Collins Albuquerque at Ft. Collins Albuquerque Albuquerque Albuquerque Albuquerque Albuquerque Albuquerque at Ft. Collins Albuquerque Albuquerque	2-8-06 1-6-07 2-3-07 2-5-08 3-8-08 1-28-09 2-28-09 1-23-10 1-12-11 2-12-11 3-10-11 1-25-12 2-21-12 1-23-13 2-23-13 1-4-14 1-25-14 1-3-15 2-10-15 2-23-16 1-14-17 2-21-17 1-27-18 2-28-18 1-12-19 3-2-19 1-15-20 3-3-21 Ho 1-17-76 1-7-77 1-7-78 1-17-78 1-17-78 1-17-78 1-17-79 2-23-79	New Mexico Colorado State New Mexico Colorado State. New Mexico Colorado State. New Mexico	83-75 80-78 80-78 81-79 70-66 91-51 68-50 81-79 (2OT) 82-64 72-66 68-61 85-52 71-63 66-61 91-82 80-73 68-66 66-53 80-65	Albuquerque at Fort Collins	1-16-21 1-18-21 1-18-21 1-2-1-60 12-1-60 12-1-62 2-11-67 1-3-68 2-7-70 1-11-71 1-22-81 1-8-82 2-27-82 1-17-83 2-10-83 1-19-84 2-20-84 1-12-85 2-1-85 2-1-85 2-1-85 2-1-85 2-1-88 2-22-86 1-17-83 2-10-83 1-17-87 1-18-88 2-18-88 2-18-89 1-27-90 2-28-90 1-31-91 1-31-	UNLV UNLV  New Me  Me Me 35-4 (Pit 35- Air Force Me Mexico New Mexico	77-54	at Las Vegas at Air Force Albuquerque
1-5-52 1-12-52 1-12-52 1-3-53 1-16-53 1-16-53 1-16-54 1-14-55 2-19-55 1-6-56 2-24-56 1-5-57 2-23-57 1-11-58 1-25-58 1-24-59 1-9-60 1-23-60 1-23-60 1-23-60 1-21-61 2-10-61 2-10-62 12-20-62 12-20-62 12-20-62 12-20-62 12-20-62 12-20-62 12-20-62 12-20-62 12-20-62 12-20-62 12-20-62 12-20-62 12-20-62 12-20-62 12-20-62 12-20-62 12-30-66 1-10-70 1-130-71 1-7-72 1-12-72 1-27-73 2-22-73 1-11-75 2-14-76 2-14-76 2-14-76 2-14-76 2-14-78 3-2-78 1-18-79	New Mexico Colorado State New Mexico Colorado State New Mexico	53-39 64-63 85-60 85-66 77-56 67-62 81-59 70-65 67-52 78-54 77-58 48-41 77-58 48-41 77-63 60-53 90-61 67-41 74-58 56-46 67-56 74-55 77-67 76-67 79-62 78-54 79-71 68-67 79-71 68-67 79-71 68-67 93-65 88-77 93-72 88-77 93-72 88-77 93-72 93-72 93-72 93-73 93-72 93-73 93-72 93-73 93-74 93-75 93-75 93-73 93-73 93-74 93-75 93-73	Albuquerque at Ft. Collins Albuquerque Albuquerque Albuquerque Albuquerque Albuquerque Albuquerque Albuquerque	2-8-06 1-6-07 2-3-07 2-5-08 3-8-08 1-28-09 1-23-10 2-23-10 1-12-11 2-12-11 3-10-11 1-25-12 2-21-12 1-23-13 1-4-14 1-25-14 1-3-15 2-10-15 2-23-16 1-14-17 1-27-18 2-28-18 1-12-19 3-2-19 1-15-20 3-3-21 Ho 1-17-76 1-7-77 1-7-78 1-27-79 2-23-79 1-26-80 2-22-80 12-26-80	New Mexico Colorado State New Mexico Colorado State New Mexico New Mexico Colorado State Colorado State New Mexico New	83-75 80-78 80-78 88-79 70-66 91-51 71-52 68-50 81-79 (2OT) 82-64 72-66 68-61 85-52 71-63 80-73 80-73 80-73 121-96 102-98 89-76 102-98 84-78 84-78 84-78 84-78 84-78 84-78 88-81	Albuquerque at Fort Collins Albuquerque at Las Vegas Albuquerque	1-16-21 1-18-21 1-18-21 1-18-21 1-18-21 1-18-21 1-18-21 1-18-21 1-18-21 1-18-81 1-18-82 1-17-83 1-19-84 1-12-85 1-17-83 1-19-84 1-12-85 1-18-87 1-8-88 1-18-88 1-18-88 1-18-88 1-18-89 1-18-89 1-18-89 1-18-99	UNLV UNLV UNLV  New Me  Me Me  Me Me Me  Me 35-4 (Pit 35-  Air Force  Air Force  Air Force  Air Force  Air Force  Me Mexico  New Mexico	77-54	at Las Vegas at Air Force Albuquerque
1-5-52 1-12-52 1-12-52 1-3-53 1-16-53 1-2-54 1-16-54 1-14-55 2-19-55 1-6-56 2-24-56 1-5-57 2-23-57 1-11-58 1-25-58 1-24-59 1-9-60 1-23-60 1-21-61 2-10-61 1-5-62 1-20-62 12-6-63 12-30-66 1-10-70 2-12-70 1-30-71 1-7-72 2-12-73 2-22-73 1-26-74 1-11-75 2-14-75 1-9-76 2-14-76 2-3-77 3-2-78 1-18-79 2-17-79	New Mexico Colorado State New Mexico Colorado State New Mexico	53-39 64-63 85-60 85-66 72-56 81-59 81-59 70-65 67-52 78-54 77-51 67-62 88-67 77-68 77-69 88-67 77-68 88-67 77-69 93-72 58-53 80-71 84-75 73-64 78-64 78-64 91-82 111-88 94-76 91-82	Albuquerque at Ft. Collins Albuquerque Albuquerque Albuquerque Albuquerque at Ft. Collins	2-8-06 1-6-07 2-3-07 2-5-08 3-8-08 1-28-09 1-23-10 2-23-10 1-12-11 2-12-11 3-10-11 1-25-12 2-21-12 1-23-13 2-23-13 1-4-14 1-25-14 1-3-15 2-10-15 2-23-16 1-14-17 2-21-17 1-27-18 2-28-18 1-17-76 1-7-77 1-7-78 1-17-78 1-17-78 1-17-78 1-17-78 1-17-79 2-23-79 1-26-80 2-22-80 12-26-80 12-26-80 12-26-81	New Mexico Colorado State New Mexico Colorado State New Mexico Colorado State New Mexico New Mexico New Mexico New Mexico Colorado State New Mexico Colorado State New Mexico New Mexico Colorado State New Mexico Colorado State New Mexico Colorado State New Mexico Colorado State New Mexico New Mexico Colorado State UNLV UNLV UNLV UNLV UNLV UNLV UNLV UNLV	83-75 80-78 80-78 81-79 70-66 91-51 68-50 81-79 (2OT) 82-64 72-66 68-61 85-52 71-63 66-61 91-82 80-73 68-66 66-53 80-65	Albuquerque at Fort Collins Albuquerque at Las Vegas Albuquerque	1-16-21 1-18-21 1-18-21 1-21-60 12-1-60 12-1-60 12-1-60 12-1-67 1-3-68 2-7-70 1-11-71 1-22-81 1-8-82 2-27-83 1-19-84 2-21-85 2-1-85 2-1-85 2-6-86 2-22-86 1-17-87 2-28-81 1-8-82 2-21-89 3-9-89 1-27-93 3-9-89 1-27-93 1-31-91 2-28-91 1-31-91 2-28-92 1-9-93 2-27-93 1-8-94 2-24-94 1-4-95	UNLV UNLV  New Me  Me Me  Me Me Me  Me 35-4 (Pit 35-  Air Force  Air Force  Air Force  Air Force  New Mexico	77-54	at Las Vegas at Air Force Albuquerque at Air Force
1-5-52 1-12-52 1-12-52 1-3-53 1-16-53 1-16-53 1-16-54 1-14-55 2-19-55 1-6-56 2-24-56 1-5-57 2-23-57 1-11-58 1-25-58 1-24-59 2-13-59 1-9-60 1-21-61 2-10-61 2-10-61 1-10-70 2-12-0-62 12-20-62 12-20-62 12-20-62 12-20-62 12-20-62 12-20-62 12-30-66 1-10-70 2-12-77 3-5-62 1-1-77 2-12-77 3-5-77 2-12-77 3-5-77 2-4-78 1-18-79 2-17-79 1-12-80	New Mexico Colorado State New Mexico Colorado State New Mexico	53-39 64-63 85-60 85-66 77-51 67-62 81-59 70-65 67-52 78-54 77-58 48-41 67-56 74-55 60-53 90-61 67-41 74-58 56-46 56-53 64-49 79-62 78-54 64-57 79-71 68-67 79-71 68-67 68-67 79-71 68-67 78-64 68-57 79-71 68-67 79-71 68-67	Albuquerque at Ft. Collins Albuquerque at Ft. Collins Albuquerque at Ft. Collins Albuquerque at Ft. Collins Albuquerque Albuquerque Albuquerque Albuquerque Albuquerque at Ft. Collins	2-8-06 1-6-07 2-3-07 2-5-08 3-8-08 1-28-09 2-28-09 1-23-10 1-12-11 2-12-11 3-10-11 1-25-12 2-21-12 1-23-13 2-23-13 1-4-14 1-25-14 1-3-15 2-10-15 2-23-16 1-14-17 2-21-17 1-27-18 2-28-18 1-12-19 3-2-19 1-15-20 3-3-21 Ho 1-17-76 1-7-77 1-7-78 1-17-78 1-17-78 1-17-78 1-17-79 1-26-80 2-27-81 1-9-82 2-26-80	New Mexico Colorado State New Mexico Colorado State. New Mexico UNLV UNLV UNLV UNLV UNLV NEW Mexico UNLV	83-75 80-78 80-78 81-79 70-66 91-51 71-52 68-50 81-79 (2OT) 82-64 72-66 68-61 85-52 71-63 66-61 91-82 80-73 88-66 96-53 70-59 84-71 68-66 108-87 91-76 108-87 91-76 105-72 87-73  NLV sads 39-25 4, Road 9-23, 1 80-73 80-73 80-73 80-73 80-73 81-79 8	Albuquerque at Fort Collins at Fort Collin	1-16-21 1-18-21 1-18-21 1-18-21 1-18-21 1-18-21 1-18-21 1-18-21 1-18-21 1-18-81 1-18-82 1-17-83 1-19-84 1-12-85 1-17-83 1-19-84 1-12-85 1-18-87 1-8-88 1-18-88 1-18-88 1-18-88 1-18-89 1-18-89 1-18-89 1-18-99	UNLV UNLV  New Me  Me Me 35-4 (Pit 35- Air Force New Mexico	77-54	at Las Vegas at Air Force Albuquerque
1-5-52 1-12-52 1-12-52 1-3-53 1-16-53 1-2-54 1-16-54 1-14-55 2-19-55 1-6-56 2-24-56 1-5-57 2-23-57 1-11-58 1-25-58 1-24-59 1-9-60 1-23-60 1-21-61 2-10-61 1-5-62 1-20-62 12-6-63 12-30-66 1-10-70 2-12-70 1-30-71 1-7-72 2-12-73 2-22-73 1-26-74 1-11-75 2-14-75 1-9-76 2-14-76 2-3-77 3-2-78 1-18-79 2-17-79	New Mexico Colorado State New Mexico Colorado State New Mexico	53-39 64-63 85-60 85-66 77-56 67-62 81-59 70-65 67-52 78-54 77-58 48-41 77-58 48-41 77-63 60-53 90-61 74-55 88-67 77-63 60-79 93-65 77-76-67 93-65 85-70 93-72 67-67 93-71 68-67 93-71 68-67 93-71 68-67 93-71 68-67 93-71 68-67 93-71 68-67 93-73 64-57 79-71 68-67 93-62 93-72	Albuquerque at Ft. Collins Albuquerque Albuquerque Albuquerque Albuquerque at Ft. Collins	2-8-06 1-6-07 2-3-07 2-5-08 3-8-08 1-28-09 1-23-10 2-23-10 1-12-11 2-12-11 3-10-11 1-25-12 2-21-12 1-23-13 2-23-13 1-4-14 1-25-14 1-3-15 2-10-15 2-23-16 1-14-17 2-21-17 1-27-18 2-28-18 1-17-76 1-7-77 1-7-78 1-17-78 1-17-78 1-17-78 1-17-78 1-17-79 2-23-79 1-26-80 2-22-80 12-26-80 12-26-80 12-26-81	New Mexico Colorado State New Mexico Colorado State New Mexico Colorado State New Mexico New Mexico New Mexico New Mexico Colorado State New Mexico Colorado State New Mexico New Mexico Colorado State New Mexico Colorado State New Mexico Colorado State New Mexico Colorado State New Mexico New Mexico Colorado State UNLV UNLV UNLV UNLV UNLV UNLV UNLV UNLV	83-75 80-78 80-78 88-79 70-66 91-51 71-52 68-50 81-79 (2OT) 82-64 72-66 68-61 88-62 67-61 85-52 71-63 80-73 70-59 84-78 80-73 80-73 121-96 102-98 89-76 102-98 84-78 84-78 84-78 84-78 84-78 88-81 72-70 100-68	Albuquerque at Fort Collins Albuquerque at Las Vegas Albuquerque	1-16-21 1-18-2	UNLV UNLV  New Me  Me Me  Me Me  Me Me Me  Me 35-4 (Pit 35-  Air Force  Air Force  Air Force  Air Force  Air Force  Mew Mexico  New Mexico	77-54	at Las Vegas at Denver at Air Force Albuquerque at Air Force

## UNM VS OPPONENTS

		Albuquerque
New Mexico	81-67	at Air Force
New Mexico	59-52	Albuquerque
		at Air Force
New Mexico	50-47	Albuquerque
Air Force	47-44	at Air Force
New Mexico	73-59	Albuquerque
Air Force	68-60	at Air Force
Air Force	68-42	Albuquerque
Air Force	51-50	at Air Force
Air Force	64-62	at Air Force
New Mexico	63-52	Albuquerque
New Mexico	62-59	Albuquerque
Air Force	51-46	at Air Force
Air Force	65-57	at Air Force
Air Force	60-51	Albuquerque
New Mexico	59-54	Albuquerque
New Mexico	68-51	at Air Force
		Albuquerque
New Mexico	76-66	at Air Force
		at Air Force
		Albuquerque
New Mexico	75-69	at Las Vegas\$
		at Air Force
		Albuquerque
		at Air Force
		Albuquerque
		at Las Vegas\$
		Albuquerque
		at Air Force
		Albuquerque
		Albuquerque
		at Air Force
		Las Vegas \$
		Albuquerque
		at Air Force
		at Air Force
		Albuguerque
		at Air Force
		at Air Force
		Albuguerque
		at Air Force
		at Air Force
		at Air Force
, i 0100	02-00	at All 1 0106
	New Mexico New Mexico New Mexico Air Force New Mexico Air Force New Mexico Air Force New Mexico	New Mexico         89-72           New Mexico         81-67           New Mexico         59-52           Air Force         53-49           New Mexico         50-47           Air Force         47-44           New Mexico         73-59           Air Force         68-60           Air Force         68-62           Air Force         64-62           Air Force         64-52           New Mexico         62-59           Air Force         65-57           Air Force         60-51           New Mexico         59-54           New Mexico         78-63           New Mexico         78-63           New Mexico         75-69           New Mexico         75-61           New Mexico         75-61           New Mexico         75-61           New Mexico         75-61           New Mexico         79-64           New Mexico         79-64           New Mexico         80-52           New Mexico         80-52           New Mexico         80-52           New Mexico         80-52           New Mexico         80-82           N