

THE UNIVERSITY OF NEW MEXICO

2020-21 MEN'S BASKETBALL WAC Champions: 1964, 1968, 1974, 1978, 1993, 1994, 1996 Six Mountain West Tournament Championships: 2005, 2009, 2010, 2012, 2013, 2014

2020-21 SCHEDULE DATE OPPONENT TV TIME (MT) Dec. 13 at Rice CUSATV W. 72-61 Dec. 15 vs. OLLU YouTube W, 104,65 Dec. 17 vs. LeTourneau YouTube W, 90-58 at Boise State* Dec. 21 FS1 L, 53-77 Dec. 23 at Boise State* **CBSSN** 1.52-89 Dec. 31 Nevada* FS1 L. 54-68 Jan. 2 Nevada* **CBSSN** L, 74-84 **Utah State* CBSSN** L, 45-77 Jan. 6 Jan. 8 **Utah State*** L. 46-82 W, 72-63 Jan. 13 at Dixie State lan. 16 at UNLV* **CBSSN** 1.54-77 Jan. 18 at LINIV* FS1 L. 46-53 Jan. 21 San José State* MWN W. 67-51 Jan. 23 San José State* L, 71-83 Jan. 28 at Fresno State* CBSSN L. 62-64 (OT) lan. 30 at Fresno State* L, 55-65 Feb. 3 San Diego State* FS1 Canceled Feb. 5 San Diego State* **CRSSN** Canceled Feb. 9 at Colorado State* FS1 Postponed Feb. 11 at Colorado State* **CBSSN** Postponed Feb. 17 Wyoming* MWN L, 74-83 (OT) Feb. 19 Wyoming* **CBSSN** L, 67-79 Feb. 22 at Air Force* **CBSSN** W. 73-65 Feb. 24 at Air Force* MWM L, 55-62 March 3 at Colorado State MWN 6 p.m.

2021 MW Championship (Hosted by UNLV)

March10 First Round	TBA	TBA
March 11 Quarterfinals	TBA	TBA
March 12 Semifinals	TBA	TBA
March 13 Championship	TBA	TBA

Bold denotes home game at The Pit (15,411)

italics denotes tournament

denotes Mountain West game

Game times listed are Mountain Time and subject to change

Game 25: New Mexico at Colorado State



New Mexico

Record	6-14, 2-14 MW
Conference	Mountain West
Head Coach	Paul Weir (York, '04)
Record at UNM	58-61 (Fourth Season)
Career Record	86-67 (Fifth Season)

COLORADO STATE Rams

Record	16-4, 13-3 MW
Conference	Mountain West
Head CoachNiko	Medved (Minnesota, '97)
Record at Colorado State	48-36 (Third Season)
Career Record	

Media Information

i icaia	IIIIOIIIIGUOII
Location:	Moby Arena
	Fort Collins, Colo
Capacity:	8,745
Radio:	96.3 KKOB
	Lobo Radio Network
Play-By-Play	Robert Portnoy
	Hunter Greene
Live Stats: .CSURar	ns.com/sidearmstats/mbbal

WEDNESDAY, MARCH. 3

Tipott:	6 p.m. MT
TV:	Mountain West Network
Play-by-Play	TBA
Analyst	TBA
•	

Notes last updated: March 1, 2021

ABOUT THE MATCHUP

- Wednesday's game marks UNM's solo makeup game of the season as the series against the Lobos and the Rams previously-scheduled for Feb. 9-11 was postponed. The teams will make up just one of the two postponed games.
- This week was originally scheduled as New Mexico's bye week prior to heading into the Mountain West
- The Lobos enter the game after splitting a series against Air Force in Colorado. The series wrapped up on Feb. 24 and the split marked UNM's second of the season.
- Colorado State will have just two days to prepare for the Lobos as they wrapped up their Air Force series on Monday with a 74-44 victory over the Falcons. The Rams are on a four-win streak and are 6-1 over their last seven matchups.
- The Rams are one of UNM's oldest basketball rivals, dating back to 1940-41. The teams have played 126 games, marking the seventh-most games against an opponent in UNM history.
- New Mexico leads the series 78-48 and under HC Paul Weir, the Lobos are 4-3 against the Rams.
- The teams competed just once last season but split two of the last three series' prior to last season.
- The one series that wasn't split in Weir's tenure was the 2017-18 series which the Lobos swept.
- UNM is 25-34 all-time in Fort Collins and has gone 4-6 over the last 10 matchups in Moby Arena. Colorado State has claimed the last two meetings on its home court.
- New Mexico is led by senior Makuach Maluach who averages 15.7 points on the season and 15.4 points per game in conference play.
- Maluach also leads the team in rebounds with 6.1 per game overall and 5.4 in league play.
- The Rams are led by three players averaging scoring in double figures including sophomore David Roddy (16.4, 16.6 MW), sophomore Isaiah Stevens (15.1, 15.1 MW) and junior Kendle Moore (10.3, 10.3 MW). Roddy posts a teamhigh 9.4 rebounds per game, 9.7 in conference play.

POSSIBLE STARTERS (BASED ON LAST GAME)

Pos.	No.	Name	PPG	RPG	APG
G	0	Isaiah Marin	2.9	2.1	1.4
G	2	Saguan Singleton	8.3	4.7	3.5
G/F	10	Makuach Maluach	15.7	6.1	1.9
G	4	Emmanuel Kuac	3.3	3.5	0.4
F	1	Bayron Matos	6.0	4.1	0.3











Maluach

Matos

Chelsea Pitvorec | Associate Director of Athletic Communications Email: cpitvorec@unm.edu | Cell: 352-422-2875

BY THE NUMBERS (MW)

Updated as of 3/1/2021

Ории	ica as of 3/1/202.	-
Statistic	All Games - MW	MW Games
Scoring:	64.3 ppg - 10th 5	9.3 ppg - 11th
Scoring Defense:	70.3 ppg - 8th	72.4 ppg - 8th
Scoring Margin:	-6.0 - 9th	-13.2 - 9th
Field Goal %:	.413 - 10th	.393 - 10th
Def. Field Goal %:	.433 - 7th	.465 - 9th
3-Point FG %:	.261 - 11th	.257 - 11th
Def. 3-Point FG %:	.338 - 7th	.345 - 8th
Free Throw %:	.594 - 11th	.584 - 11th
Rebounding Off.:	39.3 rpg - 2nd	35.0 rpg - 5th
Rebounding Def.:	34.5 rpg - 8th	35.5 rpg - 9th
Reb. Margin:	+4.8 rpg - 3rd	-0.5 rpg - 8th
Assists:	12.1 apg - 9th	11.5 apg - 9th
Turnover Margin:	-2.1 - 10th	-2.2 - 11th
Asst/TO Ratio:	0.8 A/TO - 9th	0.7 A/TO - 9th
Steals:	5.8 spg - 8th	5.8 spg - 7th
Blocks:	3.8 bpg - 2nd	3.1 bpg - 3rd

Kenpom.com

Category	Offense	Defense	D-I Ave
Adj. Efficiency	91.4 331	102.4 177	102.4
Adj. Tempo	67.2	2 252	68.7
Avg. Poss. Length	18.2 274	17.2 165	17.2
	Four Factor	s	
Effective FG%:	43.4 341	52.0 255	50.2
Turnover %:	22.2 316	19.1 153	19.0
Off. Reb. %:	32.9 42	29.1 223	27.9
FTA/FGA:	31.7 174	35.4 269	31.6
Miscella	neous Com	ponents	
3P%:	25.2 346	34.6 222	33.8
2P%:	45.6 306	52.1 259	49.9
FT%:	59.9 345	67.6 37	70.9
Block%:	6.6 28	10.7 72	8.8
Steal%:	12.0 336	8.1 244	9.1
Non-Stl TO%:	10.2 208	11.0 75	9.9
Sty	le Compone	ents	
3PA/FGA:	28.5 331	41.2 291	37.5
A/FGM:	49.9 217	56.4 273	51.9
Point Distrib	ution (% of	total points	i)
3-Pointers:	20.3 345	33.4 90	31.0
2-Pointers:	61.73	47.9 272	50.8
Free Throws:	17.9 196	18.7 140	18.3
Strei	ngth of Sch	edule	
Components:	104.3 127	102.7 165	102.4
Overall:	+1.6	3 149	0.00
Non-conference:	-6.3	2 283	0.00
	Personnel		
Bench Minutes:	37.7	% 45	31.3%
Experience:	1.51	rs 253	1.74
Minutes Continuity:	20.4	% 317	46.0%
Average Height:	78.5	1" 33	76.9"
2-Foul Participation:	29.9	% 103	23.0%

LAST TIME OUT

The Lobos claimed game one against Air Force by a score of 73-65 with a balanced team effort. Three Lobos scored in double figures while point guard Saguan Singleton dished 13 assists and UNM outrebounded the Falcons 37-22.

In game two however, it was the Falcons that emerged victorious, topping the Lobos by seven points, 62-55. UNM overcame a 16-point deficit in the matchup, tied the game and took the lead, but the Lobos were unable to finish it out.

STATS STACK UP	ZW/S	30 0
STATISTIC	UNM	CSU
Scoring Offense	64.3	75.0
Scoring Defense	70.3	64.4
Scoring Margin	-6.0	+10.6
Field Goal Pct.	.413	.483
Field Goal Pct. Def.	.433	.410
3-Point FG Pct.	.261	.372
3-Point FG Pct. Def.	.338	.294
Free Throw Pct.	.594	.782
Rebounds per Game	39.3	34.6
Rebound Margin	+4.8	+2.6
Steals per game	5.8	5.7
Blocks per game	3.8	2.4
Assists per game	12.1	14.8
Turnovers per game	15.2	14.4
Turnover Margin	-2.0	-0.1
Assist/Turnover Ratio	0.8	1.0

A CHANGE IN LEADERSHIP

The UNM athletic department announced Friday that the Lobo men's basketball team will have a change in leadership next year. UNM Director of Athletics Eddie Nuñez and Head Coach Dr. Paul Weir have agreed to part ways at the conclusion of the 2020-21 season.

Weir will continue to coach the Lobos through the remainder of the season as a search for his replacement is to begin immediately

THE BIG 6.0

In the Lobos' last matchup against Air Force, senior Makuach Maluach racked up his 60th career game scoring in double figures.

MALUACH DROPS 30

Despite not being able to host a Senior Night inside The Pit in Albuquerque, senior Makuach Maluach made the best of a tough situation. Maluach scored a career-high 30 points last Friday against Wyoming in his final 'home' contest of the season inside Clune Arena (the home venue of the Air Force Falcons).

his fifth career double-double which

he posted in game one against the Cowboys with 17 points and 12 rebounds.

FRESHMAN FOR THREE

In UNM's first contest against Wyoming on Feb. 17, a pair of freshman teamed up for some clutch triples. Freshman Isaiah Marin went 3-for-4 from behind the arc while Colorado Springs native Javonté Johnson hit the tying three at the end of regulation (00:29) to force overtime.

7TH IN THE NATION

The Lobos are currently ranked seventh in the nation, first in the Mountain West, in offensive rebounds per game with 13.55.

LOBOS IN THE NATION

Below is a look at how the Lobos rank in some of the national stats:

7th - offensive rebounds/game (13.55) 31st - rebounds per game (39.30)

UNPLAYED SERIES'

The Lobos have had two series' either canceled or postponed this season. UNM was set to take on San Diego State in Lubbock, Texas on Feb. 3-5 but the series was canceled.

Following the schedule gap, the Lobos headed out to Fort Collins, Colo. Feb. 9-11 where they were set to play Colorado State. With both teams warming up, the programs were notified that the county postponed the game due to COVID-19 issues within the Lobo basketball program.

FORFEIT FOR SEEDING

The pair of canceled matchups against San Diego State has ultimately been ruled as two New Mexico forfeits. The two extra losses will be tacked onto UNM's record for Mountain West Tournament seeding purposes only and the two wins will do the same for SDSU. In the eyes of the NCAA, the games never happened and permanent records will not reflect the forfeit wins and losses for either team.

ASSISTING LOBOS

In eight of the last 10 games, the Lobos have registered 10 or more assists including a season-most 26 on 31 made baskets on Jan. 23 against San José State.

MALUACH IN THE CLUB

Senior Makuach Maluach is officially in the UNM 1,000-point club after hitting his 1,000th and 1,001st career points on a layup and the first basket of the game Maluach's contest followed up just for UNM against LeTourneau Dec. 17. So far this season, Maluach has totaled 1,272 The UNM program career points is 19th in program scoring games history. Here is a breakdown of the next players he could pass on the 1,000-point scoring list:

Next to pass:

18th - Elijah Brown (1,276) - 5 points 17th - Francis Grant (1,282) - 11 points

In UNM's series against Air Force, Maluach passed former Lobo greats Cameron Bairstow (1,239), Marvin "Automatic" Johnson (1,246) who holds the UNM record for most points in a game with 50, and Tony Danridge (1,260).

So far this season, Maluach has passed a total of 16 former Lobo greats in the 1,000-point scoring club including Mark Walters (1,200), Roman Martinez (1,159), Charlie Thomas (1,158), Johnny Brown (1,157), Phillip McDonald (1,146), David Chiotti (1,145), Ike Williams (1,086), Chad Toppert (1,067), Ira Harge (1,016), Hugh Greenwood (1,006), Ron Becker (1,010), Alex Kirk (1,010) and Rob Loeffel (1,011).

1.000-POINT. 500-REBOUND WATCH

While senior Makuach Maluach is the newest member of the exclusive UNM 1,000-point club, he could also potentially enter into an even more exclusive club, that of the 1,000-point scorers and 500-rebounders, though time may be running out.

Only 18 players in UNM program history have achieved the feat. Maluach currently posts 467 career rebounds and is 33 away from 500. He has racked up 122 so far this limited season.

76 STRAIGHT STARTS

Senior Makuach Maluach has started 76 straight games heading into the Wednesday's contest. He has also surpassed 100 career games and has now played in 119 games.

played in a is 137. career

HEADED HOME

After spending nearly two months on the road due to COVID-19 regulations in the State of New Mexico, the Lobos have finally been given the ok to return Albuquerque for practice.

Prior to UNM's break due to the cancelation and postponement of the San Diego State and Colorado State series', the Lobos had spent just 14 days at home since Nov. 20.

MCGEE É DORSEY OPT OUT

Redshirt-senior Keith McGee announced via social media on Jan. 13 that he decided to opt out of the rest of the 2020-21 season stating in part "What our team has experienced this year has had a major impact on my mental and physical well-being."

McGee has been a member of the Lobo squad for the past three seasons. He has amassed 492 career points for the Lobos with a .387 3FG%. After starting the 2020-21 season slow, he looked to be starting to hit his stride in the last three games with double figures in two of those three contests.

Also opting out this season but entering the NCAA transfer portal is freshman Nolan Dorsey, who also announced intentions media. via social

TURQUOISE JERSEYS

The game on Jan. 13 against Dixie State marked the first time UNM has worn its iconic turquoise jerseys this season and the Lobos followed it up in game one against UNLV. The color Turquoise is the official alternate color of the Lobos and represents harmony, friendship and fellowship in Native American culture.

		As of :	3/1/20)21			
No.	School	Record	l Pts.	1st	Prev	. Chg.	H/L
No. 1 2 3 4 5 5 7 7 8 9 10 11 12 13 14 15 16 17 18 20 21 22 23 24 25 25 26 27 27 28 29 20 20 20 20 20 20 20 20 20 20 20 20 20	Gonzaga Michigan Baylor Illinois West Virginia Alabama Houston Iowa Villanova Ohio St. Florida State Creighton Arkansas Kansas Oklahoma Texas Oklahoma St. Texas Tech Virginia Tech Virginia Tech Virginia Tech Virginia St. Loyola-Chicago Purdue Southern Cal. Oregon	24-0 18-1 18-6 17-6 20-3 18-7 14-7 14-7 19-5 18-8 15-5 15-8 15-5 15-6 19-4 21-4 19-6 16-5	799 764 733 670 576 556 554 541 5485 385 323 2248 240 2248 217 183 179 97	1st 31 1 0 0 0 0 0 0 0 0 0 0 0 0 0 0 0 0 0	13 2 4 13 7 10 12 6 5 9 11 20 19 8 8 16 21 17 11 15 14 22 2N 18 2n 18 2n 18 2n 18 2n 18 2n 18 2n 18 2n 18 2n 18 2n 18 2n 18 2n 18 2n 18 2n 18 2n 2n 2n 2n 2n 2n 2n 2n 2n 2n 2n 2n 2n	-1 -1 -1 -8 23 4 -3-5 -2 -1 7 5 -7 -4 -1 -4 -6 4 -5 -6 -6 -7	1/2 2/NR 1/3 4/24 5/18 5/18 3/16 3/16 3/19 4/NR 5/17 13/NR 8/NR 4/NR 8/NR 4/24 20/NR 22/NR 22/NR 15/NR

Others receiving votes: Wisconsin 43; Colorado 43; UCLA 25; Brigham Young 25; Wichita St. 21; Maryland 21; Drake 19; Clemson 18; Florida 14; Connecticut 14; Missouri 12; Belmont 11; Tennes-see 9; Winthrop 6; North Carolina 6; Rutgers 3; Xavier 2; Louisville 2; Toledo 1; St. Bonaventure 1; Michigan St 1.

ASSOCIATED PRESS POL

		s of 2/28/2021		_
<u>No.</u>		Pts.	Rec.	Prev.
1	Gonzaga (59)	24-0	1,571	1
2	Michigan (4)	18-1	1,512 1,450	3
3	Baylor	18-1	1,450	2
4	Illinois	18-6	1,350	5
5	lowa	18-7	1,266	3 2 5 9 10
6	West Virginia	17-6	1,210	10
2 3 4 5 6 7 8 9	Ohio State	18-7	1,163	4 6 12
8	Alabama	19-6	1,130	6
	Houston	20-3	1,109	12
10	Villanova	15-4	942	8
11	Florida State	14-4	897	11
12	Arkansas	19-5	847	20
13	Kansas	18-8	785	17
14	Creighton	17-6	669	13
15	Texas	14-7	650	14
16	Oklahoma	14-7	584	7
17	Oklahoma State	16-6	553	NR
18	Texas Tech	15-8	494	18
19	San Diego State	19-4	406	22
20	Loyola Chicago	21-4	367	21
21	Virginia	15-6	362	15
22	Virginia Tech	15-5	335	16
23	Purdue	16-8	192	NR
24	Colorado	19-7	150	NR
25	Wisconsin	16-9	106	23

Others receiving votes: BYU 101, USC 88, Clemson 47, Florida 24, Tennessee 19, St. Bonaventure 16, Oregon 15, Missouri 13, Wichita State 11, Maryland 9, Toledo 8, Connecticut 5, Belmont 5, Winthrop 4, North Carolina 4, UCLA 2, Louisville 2, UC Santa Barbara 1, Drake 1

mili preseosna poli

mw i nesenson i dee				
Place	School (1st Place Votes)	<u>Points</u>		
1.	San Diego State (14)	211		
2.	Boise State (4)	188		
3.	Utah State (2)	177		
4.	UNLV	160		
5.	Colorado State	141		
6.	Nevada	114		
7.	New Mexico	106		
8.	Fresno State	93		
9.	Wyoming	59		
10.	Air Force	39		
11.	San José State	32		

MOUNTAIN WEST STANDINGS March 1, 2021									
Place	School	MW	MW Pct.	Overall	Overall Pct.	Streak			
	San Diego State	13-3	0.813	19-4	0.826	W10			
	Colorado State	13-3	0.813	16-4	0.800	W4			
	Utah State	13-4	0.765	16-7	0.696	W2			
	Boise State	14-5	0.737	18-6	0.750	L2			
	Nevada	9-7	0.563	14-9	0.609	L2			
	UNLV	8-8	0.500	11-12	0.478	W1			
	Fresno State	8-10	0.444	10-10	0.500	L1			
	Wyoming	6-8	0.429	12-9	0.571	W2			
	San José State	3-13	0.188	5-15	0.250	L4			
	Air Force	3-17	0.150	5-19	0.208	L2			
	New Mexico	2-14	0.125	6-14	0.300	L1			

NEW MEXICO NOTES

LOBOS R	ECORD	WHEN .		OVERAL	L MW
Overall At home				6-14.	2-14
On the ro	 oad			3-4	1-4
At neutra	al sites			3-9	1-9
After a w After a lo	in			2-4	0-4
In overti	188 Me	•••••	•••••	3-10. 0-2	2-10 0-2
vs. ranke	d oppo	nents		0-0	0-0
In Cherry	, iersev	S		2-4	1-4
In Silver	iersevs			0-3	0-3
In White	jerseys	S		3-6	1-6
In Turquo	oise jer iersevs	seys	•••••	1-1 0-0	0-0
In White					
Games d	ecided	hv 1-4 r	nints	0-1	0-1
Games d Games d Games d Games d	ecided	by 5-9 p	oints	2-3	1-3
Games d	ecided	by 10-1	9 points	2-5	1-5
Games d	ecided	by 20+ p	ooints	2-5	0-5
Leading a	at half.			6-2	2-2
Trailing a	t half			0-10. ∩₋2	0-10
Shooting	50% o	r better	Ω0/	2-1	1-1
Shooting Shooting	less th	an 40-49	9.9%	4-5 0-8	1-5
Opponer	nt shoo	ts 50% c	r better	· 0-5	0-5
Opponer	nt shoo	ts b/w 4	0-49.9%	2-6	2-6
Opponer Opponer	it shoo it shoo	ts b/W 3 ts lacs th	0-39.9% 12n 30%	5 3-3 1-∩	0-0
- 1-1					
UNM hig Opponer	her FG	%		6-2	2-2
FG% Tied	it nigne I	er FG%	•••••	0-12. 0-0	0-12 0-0
UNM out	treboui	nds		6-6	2-6
Opponer Rebound	nt outre	ebounds		0-7	0-7
Rebound UNM mo	is tied.		hrous	0-1	0-1
Opponen	t more	made from	ee throv	vs .1-12.	1-12
Made fre	e thro	ws tied		1-0	0-0
UNM 3F0 Opponer	3% high	ner		2-0	1-0
3FG% tie	d	o mgner		4-13. 0-1	0-1
UNM has	more	fouls		1-8	0-8
Opponer Fouls are	nt has r	nore fou	ls	4-5	1-5
UNM mo	re turr	novers	•••••	1-1 3-10	1-10
Opponer	nt more	turnove	ers	2-2	1-2
Turnover	s tied	•••••		1-2	0-2
Scoring lo	ess tha	n 50 poi	nts	0-3	0-3
Scoring 5	0-59 p	oints		0-6	0-6
Scoring 6	0-69 p	oints	•••••	1-2 2 ₋ 2	1-2
Scoring 8	80-89 p	oints		0-0	0-0
Scoring 9	0-99 p	oints		1-0	0-0
Scoring 1 Allowing	.00+ pc	onts nts or le		1-0 0-0	0-0
Allowing					
Allowing	50-59	points		2-1	1-1
Allowing	60-69	points		4-4	1-4
Allowing Allowing	80-89	points points		0-4 0-5	0-4
Allowing	90+ pc	ints		0-0	0-0
On Mond	dav			1-2	1-2
On Tueso	łaý			1-0	0-0
On Wedr	nesday			1-4	0-4
On Thurs	day	•••••	•••••	2-2 0-2	1-2
On Satur	dav			0-4	0-4
On Sunda	ay			1-0	0-0
In Noven					
In Decem	nber			3-3	0-3
In Januar	y			2-8	1-8
In Februa In March				1-3 0-0	0-0
In 8 p.m.	or late	птіропѕ	(local).	0-5	0-5

SENIOR STEP-UP

Senior Makuach Maluach has always been a force for the Lobos, but not always as the leading man. So far this season, Maluach has stepped into the spotlight to lead UNM consistently since the start of 2020-21. Maluach has led the Lobos in scoring in 14 this season. In his 119-game career, Maluach season after an NCAA waiver was approved. has led UNM in scoring in just 24 contests.

In addition, Maluach has posted just five 10+ rebound games in his career, three of which have been this season, while he has also only collected five career double-doubles, three of which have come this season.

REBOUND RECORD

record on Dec. 17 against LeTourneau as the Lobos racked up 79 boards. The previous record of 78 was set on Dec. 15, 1962 against Cal State-Los Angeles

MALUACH'S 100TH GAME

Senior Makuach Maluach registered his 100th career game on Sunday, Dec. 13 at Rice. Maluach is the only four-year Lobo on the squad and has been a member of the UNM team since HC Paul Weir's first season.

PERSONNEL UPDATE

Lobo seven-footer Assane Ndiaye has yet Based to play this season. He has been sitting out due to COVID-19-related reasons. His estimated date of return is not yet known.

ABOUT THE 2020-21 LOBOS

The 2020-21 Lobos return six letterwinners including just one starter in senior Makuach Maluach. Maluach, the only four-year Lobo on the squad, has been a prominent feature for UNM since Head Coach Paul Weir's arrival four seasons ago and finished the 2019-20 season with his 56th consecutive Head Coach Dave Pilipovich (Air Force). start. The remaining five letterwinners combine for just five starts and an average

of 11.0 points throughout last season.

In addition to the six returners, the Lobos welcome 12 newcomers, half of which are transfers. Transfers include sophomore point guard Jeremiah Francis III who comes to UNM out of North Carolina where he played in 16 of their 20 games this season after doing games and scored in double figures three so just 10 times in his entire career prior to times. Francis will be eligible to play this

> Another newcomer expected to make an immediate impact is redshirt-freshman Bayron Matos, who arrived last spring and sat at the end of the bench throughout the remainder of the 2019-20 season in preparation for his first full season in 2020-21.

BY THE NUMBERS

UNM broke a 58-year-old rebounding Here is what is returning and missing for the 2020-21 Lobos.

Stat	Returning.	Lost	% Returning
Points	579	. 1,952.	23%
Rebounds	249	910	21 %
Assists	78	416	16%
Blocks	24	71	25%
Steals	48	219	18%
3-Pointers.	64	166	28%
Free Throw	s 77	440	15%

RACKING UP THOSE EXPERIENCED HEAD **COACHES**

on а noll of **NCAA** 2020-21 Division - 1 SIDs, the Lobos are tied for the most former head coaches (at any level) on staff for an NCAA DI team in with four, two of which were with the Lobos last season: Assistant Coach Dan McHale (Eastern Kentucky) and Assistant Coach Ralph Davis (New Mexico Military Institute). Two other former head coaches have been added to the staff this season in Assistant Coach Scott Padgett (Samford) and Special Assistant to the

1	7 RECORD5 - (in o	3	4	5	Rec.
Francis III Francis III Francis III Francis III Marin Singleton Singleton Singleton Singleton Marin	Singleton Singleton Singleton Singleton Singleton Johnson Wegscheider Wegscheider Wegscheider Singleton	Maluach Maluach Maluach Maluach Maluach Maluach Maluach Maluach Maluach	Kuac Kuac Manuel Brown Brown Manuel Manuel Brown Manuel Kuac	Brown Matos Brown Matos Matos Matos Brown Matos Matos Matos	1-0 1-0 1-1 1-4 0-3 0-1 1-1 0-1 0-1

TRANSFERS ON THE COURT

The Lobos have a pair of NCAA Division I transfers that have been cleared by the NCAA to play this season, despite competing for their former teams in 2019-20. Jeremiah Francis III (UNC) and Logan Padgett (Samford) are both eligible to play this season.

AND AWAY WE GO!

UNM is one of just a few teams in NCAA Division I that Started the season relocating indefinitely due to Covid-19 restrictions. Both New Mexico and New Mexico State, due to local health guidelines in the State of New Mexico, have relocated to allow for the teams to conduct full practice. The Lobos found Levelland, Texas as their home-away-from-home prior to the start of the season where they resided and practiced leading up to the 2020-21 opener.

UNM was only able to hold a handful of practices in Albuquerque as local guidelines continued to change prior to moving to Texas on Nov. 13, which means the Lobos got a much later start than usual in 5-on-5 practice.

A DIVERSE ROSTER

This year, the Lobos are tied for second in the nation for most foreign countries and states represented with 15 (9 states and 6 countries, excluding the US). UT Martin leads the country with 17 while the Lobos tie Penn with 15.

The six countries represented by the 2020-21 Lobo squad include Angola, Australia, Canada, Central African Republic, Dominican Republic and Senegal. UNM's nine states represented include Alabama, Alaska, Arizona, Colorado, New Mexico, New York, North Carolina, Ohio and Tennessee.

SERIES HISTORY US COLORADO STATE

New Mexico leads 78-48 Home 51-13 (Pit 46-6), Road 25-34, Neutral 2-1

		Home	New Mexico 51-13 (Pit 46-6),	leads 78-48 Road 25-34			
12 20 40	Calarada Stata		,	2-8-92	New Mexico	61-47	Albuquerque
12-20-40 1-5-52	Colorado State New Mexico		at Denver	2-0-32	New Mexico		at Ft. Collins
1-12-52	Colorado State		Albuquerque at Ft. Collins	1-21-93	Colorado State 6		Albuquerque
1-3-53	Colorado State		at Ft. Collins	2-11-93	Colorado State		at Ft. Collins
1-16-53	New Mexico		Albuquerque	1-20-94	Colorado State		at Ft. Collins
1-2-54	Colorado State		at Ft. Collins	2-12-94	New Mexico	82-59	Albuquerque
1-16-54	Colorado State		Albuquerque	1-12-95	New Mexico	71-68	Albuquerque
1-14-55	Colorado State	81-59	at Ft. Collins	2-16-95	New Mexico	91-74	at Ft. Collins
2-19-55	New Mexico	70-65	Albuquerque	1-15-96	New Mexico		at Ft. Collins
1-6-56	Colorado State	67-52	at Ft. Collins	2-19-96	New Mexico		Albuquerque
2-24-56	Colorado State	75-67	Albuquerque	1-12-98	New Mexico		at Ft. Collins
1-5-57	New Mexico	70-62	Albuquerque	2-7-98	New Mexico		Albuquerque
2-23-57	Colorado State	78-54	at Ft. Collins	1-10-00	New Mexico		at Ft. Collins
1-11-58	Colorado State		at Ft. Collins	3-2-00	New Mexico		Albuquerque
1-25-58	Colorado State		Albuquerque	1-27-01	New Mexico		Albuquerque
1-24-59	Colorado State		Albuquerque	2-24-01	New Mexico		at Ft. Collins
2-13-59	Colorado State		at Ft. Collins	3-8-01 1-28-02	New Mexico		at Las Vegas\$ at Fort Collins
1-9-60	Colorado State		at Ft. Collins	2-23-02	New Mexico		Albuquerque
1-23-60	Colorado State		Albuquerque	1-13-03	Colorado State		at Fort Collins
1-21-61 2-10-61	Colorado State		Albuquerque	2-17-03	New Mexico		Albuquerque
1-5-62	Colorado State		at Ft. Collins at Ft. Collins	2-77-03	New Mexico		Albuquerque
1-20-62	Colorado State		Albuquerque	3-6-04	Colorado State		at Fort Collins
12-20-62	New Mexico		Albuquerque	2-5-05	New Mexico		at Fort Collins
12-6-63	New Mexico		at Ft. Collins	3-5-05	New Mexico		Albuquerque
12-30-66	New Mexico		Albuquerque	1-7-06	New Mexico		Albuquerque
1-10-70	Colorado State		at Ft. Collins	2-8-06	New Mexico	80-78	at Fort Collins
2-12-70	Colorado State		Albuquerque	1-6-07	Colorado State	88-79	Albuquerque
1-30-71	Colorado State		at Ft. Collins	2-3-07	New Mexico	70-66	at Fort Collins
2-25-71	Colorado State		Albuquerque	2-5-08	New Mexico	91-51	Albuquerque
1-7-72	Colorado State	93-65	at Ft. Collins	3-8-08	New Mexico	71-52	at Fort Collins
2-12-72	New Mexico	77-75 (OT)	Albuquerque	1-28-09	New Mexico	68-50	Albuquerque
1-27-73	Colorado State	76-67	at Ft. Collins	2-28-09	New Mexico 81-		at Fort Collins
2-22-73	New Mexico	93-72	Albuquerque	1-23-10	New Mexico		Albuquerque
1-26-74	New Mexico	54-49	Albuquerque	2-23-10	New Mexico		at Fort Collins
2-22-74	New Mexico		at Ft. Collins	1-12-11	New Mexico		Albuquerque
1-11-75	New Mexico		Albuquerque	2-12-11	Colorado State		at Fort Collins
2-14-75	Colorado State		at Ft. Collins	3-10-11	New Mexico		at Las Vegas\$
1-9-76	New Mexico		at Ft. Collins	1-25-12 2-21-12	New Mexico Colorado State		Albuquerque at Fort Collins
2-14-76	New Mexico		Albuquerque	1-23-13	New Mexico		Albuquerque
2-3-77	New Mexico		Albuquerque	2-23-13	New Mexico		at Fort Collins
3-5-77 2-4-78	Colorado State New Mexico		at Ft. Collins at Ft. Collins	1-4-14	New Mexico		Albuquerque
3-2-78	New Mexico		Albuquerque	1-25-14	New Mexico		at Fort Collins
1-18-79	New Mexico		Albuquerque	1-3-15	New Mexico		Albuquerque
2-17-79	New Mexico		at Ft. Collins	2-10-15	Colorado State		at Fort Collins
1-12-80	Colorado State		at Ft. Collins	2-23-16	Colorado State	86-69	at Fort Collins
2-7-80	New Mexico		Albuquerque	1-14-17	New Mexico	84-71	at Fort Collins
1-9-81	New Mexico		at Ft. Collins	2-21-17	Colorado State	68-56	Albuquerque
2-14-81	New Mexico		Albuquerque	1-27-18	New Mexico	80-65	Albuquerque
1-29-82	New Mexico		Albuquerque	2-28-18	New Mexico	108-87	at Fort Collins
2-13-82	New Mexico	64-62	at Ft. Collins	1-12-19	Colorado State	91-76	at Fort Collins
1-13-83	New Mexico	68-58	Albuquerque	3-2-19	New Mexico	77-65	Albuquerque
2-12-83	Colorado State	85-70	at Ft. Collins	1-15-20	Colorado State	105-72	at Fort Collins
1-21-84	New Mexico	55-47	at Ft. Collins				
2-18-84	New Mexico	61-50	Albuquerque				
1-28-85	New Mexico	44-42	Albuquerque				
2-2-85	Colorado State		at Ft. Collins				
3-6-85	New Mexico		Albuquerque*				
1-11-86	Colorado State		at Ft. Collins				
1-24-86	New Mexico		Albuquerque				
1-24-87	New Mexico		Albuquerque				
2-21-87	New Mexico		at Ft. Collins				
3-5-87	New Mexico	92-77	Albuquerque*				

New Mexico.....60-51

Colorado State.....61-60

Colorado State.....64-62

New Mexico 65-62 (OT)

New Mexico......63-61

Colorado State.....75-71

New Mexico.....54-46

Colorado State.....66-61

Albuquerque

at Ft. Collins

at Ft. Collins

Albuquerque

Albuquerque

at Ft. Collins

Albuquerque

at Ft Collins

2-1-88

2-18-88

1-12-89 1-26-89

1-6-90

2-8-90

1-3-91

2-7-91

THE 2020-21 NEW MEXICO LOBOS

PRONOUNCIATION GUIDE O Isaiah MARINMuhr-IN		MERICAL ROSTER		205	un.	cup @ i	I PO POO			WOOL /TCOM
1 BAYRON MATOSBYE-run MAT-ohs	#	NAME	<u> </u>	<u> </u>	YR	EXP @ L				<u>HOOL/TEAM)</u>
2 SAQUAN SingletonSAY-qwan	0	Isaiah Marin	6-5 6-9	G	Fr.	HS Com				p Academy) hts C. Acad.)
4 Emmanuel KUAC KWATCH	1	Bayron Matos Saguan Singleton		F	R-Fr.		LO DOMIII			
10 MAKUACH MALUACHmuh-KWATCH mal-a-WATCH	2	1 0	6-6	G	Jr.	TR	Daala			tchinson CC)
13 JAVONTÉ JohnsonJuh-VAHN-tay	3	Keith McGee	6-3	PG	R-Sr.	2L				ins College)
14 Logan PADGETTPAD-jet	4	Emmanuel Kuac	6-7	G	So.	,	<i>,</i> ,,	,	,	s HS (Utah))
22 VALDIR Manuelval-DEER MAN-well	5	Rod Brown	6-8	F	R-Jr.			•		/ichita State)
23 ELOY MEDINA EE-loy muh-DEE-nuh	10	Makuach Maluach	6-7	G/F	Sr.	3L	,	• •		on College)
30 Kurt WEGSCHEIDER VEG-shy-der	11	Jeremiah Francis III	6-1	PG	So.	TR	(,	•	th Carolina)
35 ASSANE NDIAYEuh-SAHN en-jie	12	Daniel Headdings	6-2	G	R-Fr.	HS				(Wasilla HS)
DU EL ICIDII ITU	13	Javonté Johnson	6-6	G	Fr.		orado Sp			ne Mtn. HS)
BY ELIGIBILITY	14	Logan Padgett		F	So.	TR			,	. (Samford)
Seniors (2) 3 Keith McGee	20	Clay Patterson	6-1	G	R-Jr.	2L				(Fort Lewis)
10 Makuach Maluach	22	Valdir Manuel	6-10		Jr.	TR				um College)
Juniors (6)	23	Eloy Medina	6-3	G	Fr.	HS			•	st Mesa HS)
2 Saquan Singleton	30	Kurt Wegscheider	6-4	G	So.		•		•	cademy Africa)
5 Rod Brown F	33	Jordan Arroyo	6-7	F	Jr.		uquerqu			itage Acad.)
20 Clay PattersonG	35	Assane Ndiaye	7-1	F	Jr.	TR		Dakar, Ser	negal (Kilgo	ore College)
22 Valdir Manuel F										
33 Jordan Arroyo F		PHABETICAL ROSTER								
35 Assane Ndiaye F	#	<u>name</u>	HT	<i>P05</i>	YR	EXP. @				HOOL/TEAM)
Sophomores (4)	33	Jordan Arroyo	6-7	F	Jr.					itage Acad.)
4 Emmanuel KuacG	5	Rod Brown	6-8	F	R-Jr.	TR Me	mphis, T	enn. (Pearl	River CC/W	/ichita State)
11 Jeremiah Francis IIIPG	11	Jeremiah Francis III	6-1	PG	So.	TR	(Columbus,	Ohio (Nor	th Carolina)
14 Logan Padgett F	12	Daniel Headdings	6-2	G	R-Fr.	HS		Wasil	la, Alaska ((Wasilla HS)
30 Kurt WegscheiderG	13	Javonté Johnson	6-6	G	Fr.	HS Cold	rado Sp	rings, Colo	. (Cheyeni	ne Mtn. HS)
Freshmen (5)	4	Emmanuel Kuac	6-7	G	So.	1L Cal	gary, Alb	erta, Cana	da (Kearns	s HS (Utah))
0 Isaiah MarinG	10	Makuach Maluach	6-7	G/F	Sr.	3L	Sydne	y, Australia	(Newingt	on College)
1 Bayron Matos F	22	Valdir Manuel	6-10) F	Jr.	TR	L	uanda, Ang	gola (Harcı	um College)
12 Daniel Headdings	0	Isaiah Marin	6-5	G	Fr.	HS	Phoe	nix, Ariz (C	ollege Pre	p Academy)
13 Javonté Johnson	1	Bayron Matos	6-9	F	R-Fr.	HS San				hts C. Acad.)
23 Elby Medilla	3	Keith McGee	6-3	PG	R-Sr.	2L				ins College)
HOME STATE/COUNTRY	23	Eloy Medina	6-3	G	Fr.	HS	Alb	uquerque,	N.M. (Wes	st Mesa HS)
Alabama (1)	35	Assane Ndiaye	7-1	F	Jr.	TR				ore College)
14 Logan Padgett F	14	Logan Padgett	6-7	F	So.	TR				. (Samford)
Alaska (1)	20	Clay Patterson	6-1	G	R-Jr.	2L		Rio Rand	cho, N.M.	(Fort Lewis)
12 Daniel HeaddingsG	2	Saquan Singleton	6-6	G	Jr.	TR		Bro	nx, N.Y. (Hu	tchinson CC)
Arizona (1)	30	Kurt Wegscheider	6-4	G	So.	1L Ban	gui, Centra	al African Rep	ublic (NBA Ad	cademy Africa)
0 Isaiah MarinG		· ·						·	•	
Colorado (1)										
13 Javonté JohnsonG										
New Mexico (3)			- 41							
20 Clay PattersonG	=	STARTERS RETURNIN			CD C	D	Dala		FC0/	ETO/
23 Eloy Medina		No. Name LO Makuach Malua		os. /F	GP-G 9		Reb. 4.0	Ast. 1.2	FG% 48.0%	FT% 72.6%
33 Jordan Arroyo F		iviakuacii ivialua	cii d	<i>/</i> I	33-33	9.0	4.0	1.2	40.070	72.076
New York (2) 2 Saguan Singleton		DTHER LETTERWINNE	RS R	ETURNI	NG (5)					
3 Keith McGee		No. Name		os.	GP-G		Reb.	Ast.	FG%	FT%
Ohio (1)	3		G		31-2	5.9	1.6	0.8	47.3	60.0
11 Jeremiah Francis IIIPG	4	Emmanuel Kuac Clay Patterson	G G		19-0 9-0	1.5 0.7	1.3 0.3	0.5 0.3	52.2 00.0	16.7 100.0
Tennessee (1)		30 Kurt Wegscheide			17-2	1.9	1.3	0.3	56.0	57.1
5 Rod Brown F		33 Jordan Arroyo	F		14-1	1.0	1.2	0.1	41.7	66.7
Angola (1)	_	STARTERS LOST (4)			60.6		n. l.		F00/	ET0/
22 Valdir Manuel F	(No. Name Zane Martin	G	os.	GP-G : 33-18		Reb. 2.9	Ast. 3.1	FG% 41.5	FT% 70.5
Australia (1)	3				33-20		4.5	0.7	54.5	69.8
10 Makuach MaluachG/F				/F	28-28		5.3	1.3	41.4	71.4
Canada (1)	Ţ	JaQuan Lyle	G		29-28	14.9	4.2	4.6	43.0	74.6
4 Emmanuel KuacG		NTUCD I CTTCDIIINNC	DC I	DET (A)	ncilla	romene	(11)			
Central African Republic (1)		DTHER LETTERWINNE No. Name		<i>131 (4)</i> 0s.	No. 1	COMERS		Pos.	Ехр.	
30 Kurt Wegscheider	4		G			saiah Mari	n	G G	HS	
Dominican Republic (1) 1 Bayron Matos F		L1 JJ Caldwell	G			Bayron Ma		F	HS	
1 Bayron Matos F Senegal (1)	1	L4 Vante Hendrix	G		2 9	Saquan Sin	gleton	G	TR	
35 Assane Ndiaye F	-	L5 Carlton Bragg	F			Rod Brown		F	TR	
55 / Estatic Nataye						eremiah F Daniel Hea		PG G	TR HS	
						avonté Jol		G	HS	
						ogan Padg		F	TR	
						/aldir Man			TR	
						Eloy Medir		G	HS	
					35 A	Assane Ndi	aye	F	TR	



Paul Weir

21st Head Coach in UNM Program History Career Record: 86-67

NOTEWORTHY:

- Named the 21st head coach in program history on April 11, 2017
- First basketball coach to serve as head coach for both New Mexico DI Institutions
- Led 2017-18 Lobos to third in the MW after the team was picked ninth
- Led NMSU to WAC Tournament Championship and NCAA Appearance
- Married to Alma Weir and has two sons, Theodore and Noah

COACHING EXPERIENCE

Head Coach:

New Mexico (2017-present) (58-61)

New Mexico State (2016-17) (28-6)

Associate Head Coach:

New Mexico State (2007-16)

Director of Basketball Operations:

University of Iowa (2005-07)

Assistant Coach:

Northwestern State (La.) (2004-05)

ALMA MATER

York (2004)

More notes on coach weir

- Weir's 28-6 record as a first-year head coach in 2016-17 at NMSU tied for the 10th-most wins by a Division I head coach in NCAA history
- His 28 wins in 2016-17 were the most in Division I for first-year head coaches
- Among those 28 wins was an NMSU school record 20-game win streak that was at the time the longest in the nation
- Has three master's degrees in health and human performance, sports psychology and business administration. Recently completed his doctorate
- Played at York University and became starting pointguard for the Lions as a freshman
- Weir arrived at NM State in 2007 after two seasons as the director of basketball operations at Iowa, where he served under former Lobo head coach Steve Alford

WHAT THEY ARE SAYING ABOUT PAUL WEIR

"New Mexico got a guy in Paul Weir that has paid his dues, and immediately showed he can get things done as the head coach. This hire makes sense because Weir knows the landscape and the expectations at UNM. He's a guy who can coach, recruit and connect with players. That's rare these days." - Jeff Goodman, ESPN

"Paul Weir handled the transition from assistant coach to head coach about as smoothly as it can be handled -- winning 28 games in his first year after being promoted at New Mexico State. It was similar to what Brad Stevens did immediately after being promoted at Butler. So the Lobos have hired an accomplished coach with a great reputation." - Gary Parrish, CBS Sports

2020-21 SEASON STATISTICS

Overall record: 6-14 Conf: 2-14 Home: 0-0 Away: 3-7 Neutral: 3-7

					Tota		3-Poi	nt	F-Thr	OW	F	Reboi	unds									
##	Player	gp-gs	min	avg	fg-fga	fg%	3fg-fga	3fg%	ft-fta	ft%	off	def	tot	avg	pf	dq	а	to	blk	stl	pts	avg
10	MALUACH, Makua	20-20	6123	30.6	119-263	.45	22-75	.29	53-78	.67	26	96	122	6.1	51	0	38	53	9	18	313	15.7
02	SINGLETON, Saq	20-20	5122	25.6	54-130	.41	2-11	.18	55-100	.55	28	66	94	4.7	48	2	69	46	12	20	165	8.3
22	MANUEL, Valdir	20-6	4032	20.2	73-163	.44	6-28	.21	6-13	.46	29	51	80	4.0	30	0	15	25	28	5	158	7.9
05	BROWN, Rod	20-14	4682	23.4	56-117	.47	0-1	.00	36-57	.63	41	54	95	4.8	43	1	21	36	7	10	148	7.4
01	MATOS, Bayron	20-15	377	18.9	50-95	.52	0-0	.00	20-51	.39	42	39	81	4.1	36	0	6	21	11	4	120	6.0
03	MCGEE, Keith	8-0	120	15.0	18-42	.42	11-29	.37	0-0	.00	5	12	17	2.1	8	0	5	9	1	2	47	5.9
11	FRANCIS III, Jere	19-9	4072	21.4	37-123	.30	9-53	.17	22-30	.73	5	31	36	1.9	18	0	37	35	0	11	105	5.5
04	KUAC, Emmanuel	19-5	311	16.4	22-74	.29	13-48	.27	6-10	.60	16	50	66	3.5	40	0	8	20	5	12	63	3.3
00	MARIN, Isaiah	17-6	242	14.2	17-54	.31	11-29	.37	5-8	.62	6	30	36	2.1	37	2	24	21	0	8	50	2.9
30	WEGSCHEIDER,	19-4	238	12.5	18-37	.48	3-10	.30	8-11	.72	20	29	49	2.6	20	0	7	12	1	13	47	2.5
13	JOHNSON, Javont	20-1	216	10.8	16-53	.30	5-26	.19	9-13	.69	9	14	23	1.2	20	0	5	3	1	7	46	2.3
12	HEADDINGS, Dan	4-0	6	1.5	2-2	1.000	1-1	1.000	1-1	1.000	0	1	1	0.3	1	0	1	0	0	0	6	1.5
14	PADGETT, Logan	6-0	36	6.0	3-10	.30	1-4	.25	0-0	.00	4	5	9	1.5	0	0	2	2	1	2	7	1.2
21	DORSEY, Nolan	8-0	65	8.1	3-10	.30	1-5	.20	0-0	.00	1	4	5	0.6	1	0	2	4	0	2	7	0.9
20	PATTERSON, Cla	7-0	27	3.9	1-7	.14	1-6	.16	1-2	.50	0	3	3	0.4	3	0	2	1	0	1	4	0.6
23	MEDINA, Eloy	3-0	6	2.0	0-3	.00	0-3	.00	0-0	.00	0	1	1	0.3	0	0	0	0	0	0	0	0.0
33	ARROYO, Jordan	2-0	4	2.0	0-0	.00	0-0	.00	0-0	.00	1	0	1	0.5	0	0	0	0	0	0	0	0.0
	Team										38	29	67					15				
	Total	20	4050		489-118	.41	86-329	.26	222-374	.59	271	515	786	39.3	356	5	242	303	76	115	128	64.3
	Opponents	20	4050		495-114	.43	164-485	.33	252-371	.67	195	495	690	34.5	357	-	277	262	58	164	140	70.3

TEAM STATISTICS	NM	OPP
SCORING	1286	1406
Points per game	64.3	70.3
Scoring margin	-6.0	-
FIELD GOALS-ATT	489-1183	495-1143
Field goal pct	.413	.433
3 POINT FG-ATT	86-329	164-485
3-point FG pct	.261	.338
3-pt FG made per gam	4.3	8.2
FREE THROWS-ATT	222-374	252-371
Free throw pct	.594	.679
F-Throws made per ga	11.1	12.6
REBOUNDS	786	690
Rebounds per game	39.3	34.5
Rebounding margin	+4.8	-
ASSISTS	242	277
Assists per game	12.1	13.9
TURNOVERS	303	262
Turnovers per game	15.2	13.1
Turnover margin	-2.0	-
Assist/turnover ratio	0.8	1.1
STEALS	115	164
Steals per game	5.8	8.2
BLOCKS	76	58
Blocks per game	3.8	2.9
ATTENDANCE	0	971
Home games-Avg/Gam	0-0	10-97
Neutral site-Avg/Game	-	10-0

Score by Periods	1st	2nd	ОТ	Totals
New Mexico	571	703	12	1286
Opponents	645	738	23	1406

_	Date	Opponent		Score	Att.
	12/13/20	at Rice	W	72-61	0
	12/15/20	vs Our Lady of the Lake	W	104-65	0
	12/17/20	vs LeTourneau	W	90-58	0
*	12/21/20	at Boise St.	L	53-77	0
*	12/23/20	at Boise St.	L	52-89	0
*	12/31/20	vs Nevada	L	54-68	0
*	01/02/21	vs Nevada	L	74-84	0
*	01/06/21	vs Utah State	L	45-77	0
*	01/08/21	vs Utah State	L	46-82	0
	01/13/21	at Dixie St.	W	72-63	771
*	01/16/21	at UNLV	L	54-77	0
*	01/18/21	at UNLV	L	46-53	0
*	01/21/21	vs San José State	W	67-51	0
*	01/23/21	vs San José State	L	71-83	0
*	01/28/21	at Fresno State	Lot	62-64	0
*	01/30/21	at Fresno State	L	55-65	0
*	02/17/21	vs Wyoming	Lot	74-83	0
*	02/19/21	vs Wyoming	L	67-79	0
*	02/22/21	at Air Force	W	73-65	100
*	02/24/21	at Air Force	L	55-62	100

^{* -} MW game

2020-21 MOUNTAIN WEST STATISTICS

Overall record: 2-14 Conf: 2-14 Home: 0-0 Away: 1-7 Neutral: 1-7

					Tota	l	3-Poii	nt	F-Thro	W	F	Rebou	ınds									
##	Player	gp-gs	min	avg	fg-fga	fg%	3fg-fga	3fg%	ft-fta	ft%	off	def	tot	avg	pf	dq	а	to	blk	stl	pts	avg
10	MALUACH, Makua	16-16	5083	31.8	94-219	.42	18-69	.26	40-58	.69	14	72	86	5.4	44	0	32	48	5	15	246	15.4
02	SINGLETON, Saq	16-16	4112	25.7	40-105	.38	2-10	.20	42-79	.53	18	47	65	4.1	40	2	55	41	7	19	124	7.8
22	MANUEL, Valdir	16-5	3342	20.9	56-127	.44	5-23	.21	5-11	.45	19	37	56	3.5	24	0	11	19	22	4	122	7.6
03	MCGEE, Keith	5-0	77 ′	15.4	14-28	.50	10-21	.47	0-0	.00	2	6	8	1.6	5	0	2	3	0	2	38	7.6
05	BROWN, Rod	16-11	3742	23.4	35-85	.41	0-1	.00	30-49	.61	27	37	64	4.0	38	1	16	32	3	10	100	6.3
11	FRANCIS III, Jere	15-5	3252	21.7	32-91	.35	8-36	.22	17-23	.73	4	21	25	1.7	14	0	29	29	0	6	89	5.9
01	MATOS, Bayron	16-13	299	18.7	32-61	.52	0-0	.00	16-42	.38	29	30	59	3.7	32	0	2	12	6	3	80	5.0
04	KUAC,Emmanuel	16-3	257	16.1	13-56	.23	9-39	.23	5-8	.62	12	38	50	3.1	35	0	5	16	3	10	40	2.5
30	WEGSCHEIDER,	16-4	203	12.7	15-29	.51	3-9	.33	6-8	.75	17	24	41	2.6	18	0	6	9	1	8	39	2.4
00	MARIN, Isaiah	14-6	211	15.1	10-45	.22	7-24	.29	2-4	.50	5	24	29	2.1	30	1	22	18	0	8	29	2.1
13	JOHNSON, Javont	16-1	167 <i>′</i>	10.4	10-40	.25	4-21	.19	6-7	.85	7	9	16	1.0	18	0	2	3	1	4	30	1.9
12	HEADDINGS, Dan	2-0	1	0.5	1-1	1.000	1-1	1.000	0-0	.00	0	0	0	0.0	0	0	0	0	0	0	3	1.5
21	DORSEY, Nolan	5-0	44	8.8	3-7	.42	1-4	.25	0-0	.00	1	1	2	0.4	1	0	1	3	0	2	7	1.4
20	PATTERSON, Cla	4-0	11	2.8	0-3	.00	0-3	.00	1-2	.50	0	1	1	0.3	0	0	0	0	0	1	1	0.3
14	PADGETT, Logan	4-0	23	5.8	0-5	.00	0-3	.00	0-0	.00	2	4	6	1.5	0	0	1	2	1	1	0	0.0
33	ARROYO, Jordan	2-0	4	2.0	0-0	.00	0-0	.00	0-0	.00	1	0	1	0.5	0	0	0	0	0	0	0	0.0
23	MEDINA, Eloy	1-0	1	1.0	0-1	.00	0-1	.00	0-0	.00	0	0	0	0.0	0	0	0	0	0	0	0	0.0
	Team										31	20	51					14				
	Total	16	3250		355-903	.39	68-265	.25	170-291	.58	189	371	560	35.0	299	4	184	249	49	93	948	59.2
	Opponents	16	3250		409-880	.46	122-354	.342	219-320	.68	153	415	568	35.5	284	-	227	214	48	137	115	72.4

TEAM STATISTICS	NM	OPP
SCORING	948	1159
Points per game	59.2	72.4
Scoring margin	-13.2	-
FIELD GOALS-ATT	355-903	409-880
Field goal pct	.393	.465
3 POINT FG-ATT	68-265	122-354
3-point FG pct	.257	.345
3-pt FG made per gam	4.3	7.6
FREE THROWS-ATT	170-291	219-320
Free throw pct	.584	.684
F-Throws made per ga	10.6	13.7
REBOUNDS	560	568
Rebounds per game	35.0	35.5
Rebounding margin	-0.5	-
ASSISTS	184	227
Assists per game	11.5	14.2
TURNOVERS	249	214
Turnovers per game	15.6	13.4
Turnover margin	-2.2	-
Assist/turnover ratio	0.7	1.1
STEALS	93	137
Steals per game	5.8	8.6
BLOCKS	49	48
Blocks per game	3.1	3.0
ATTENDANCE	0	200
Home games-Avg/Gam	0-0	8-25
Neutral site-Avg/Game	-	8-0
ASSISTS Assists per game TURNOVERS Turnovers per game Turnover margin Assist/turnover ratio STEALS Steals per game BLOCKS Blocks per game ATTENDANCE Home games-Avg/Gam	184 11.5 249 15.6 -2.2 0.7 93 5.8 49 3.1	14.2 214 13.4 - 1.1 137 8.6 48 3.0 200 8-25

Score by Periods	1st	2nd	ОТ	Totals
New Mexico	421	515	12	948
Opponents	538	598	23	1159

	Date	Opponent		Score	Att.
*	12/21/20	at Boise St.	L	53-77	0
*	12/23/20	at Boise St.	L	52-89	0
*	12/31/20	vs Nevada	L	54-68	0
*	01/02/21	vs Nevada	L	74-84	0
*	01/06/21	vs Utah State	L	45-77	0
*	01/08/21	vs Utah State	L	46-82	0
*	01/16/21	at UNLV	L	54-77	0
*	01/18/21	at UNLV	L	46-53	0
*	01/21/21	vs San José State	W	67-51	0
*	01/23/21	vs San José State	L	71-83	0
*	01/28/21	at Fresno State	Lot	62-64	0
*	01/30/21	at Fresno State	L	55-65	0
*	02/17/21	vs Wyoming	Lot	74-83	0
*	02/19/21	vs Wyoming	L	67-79	0
*	02/22/21	at Air Force	W	73-65	100
*	02/24/21	at Air Force	L	55-62	100

^{* -} MW game

2020-21 Extended Season Statistics - All Games

RECORD:		0\	/ER/	ALL		HOME	E		AWA	٩Y			NEU	JTRA	۱L										
ALL GAMES			6-14	1		0-0			3-7	7			- (3-7											
CONFERENCE			2-14	1		0-0			1-7	7				1-7											
NON-CONFERENCE			4-0			0-0			2-0)			2	2-0											
				Total		3-Poir	nt	F-Thro	O W		Rebo	unds													
## Player	gp-gs	min	avg	fg-fga	fg%	3fg-fga	3fg%	ft-fta	ft%	off	def	tot	avg	pf	dq	а	a/g	to	to/g	a/to	blk	blk/g	stl stl/g	pts	avg
10 MALUACH, Makuach	20-20	612	30.6	119-263	.45	22-75	.29	53-78	.67	26	96	122	6.1	51	0	38	1.90	53	2.65	0.72	9	0.45	18 0.90	313	15.7
02 SINGLETON, Saqua 2	20-20	512	25.6	54-130	.41	2-11	.18	55-100	.55	28	66	94	4.7	48	2	69	3.45	46	2.30	1.50	12	0.60	20 1.00	165	8.3
22 MANUEL, Valdir	20-6	403	20.2	73-163	.44	6-28	.21	6-13	.46	29	51	80	4.0	30	0	15	0.75	25	1.25	0.60	28	1.40	5 0.25	158	7.9
05 BROWN, Rod 2	20-14	468	23.4	56-117	.47	0-1	.00	36-57	.63	41	54	95	4.8	43	1	21	1.05	36	1.80	0.58	7	0.35	10 0.50	148	7.4
01 MATOS, Bayron	20-15	377	18.9	50-95	.52	0-0	.00	20-51	.39	42	39	81	4.1	36	0	6	0.30	21	1.05	0.29	11	0.55	4 0.20	120	6.0
03 MCGEE, Keith	8-0	120	15.0	18-42	.42	11-29	.37	0-0	.00	5	12	17	2.1	8	0	5	0.63	9	1.13	0.56	1	0.13	2 0.25	47	5.9
11 FRANCIS III, Jeremia	19-9	407	21.4	37-123	.30	9-53	.17	22-30	.73	5	31	36	1.9	18	0	37	1.95	35	1.84	1.06	0	0.00	11 0.58	105	5.5
04 KUAC, Emmanuel	19-5	311	16.4	22-74	.29	13-48	.27	6-10	.60	16	50	66	3.5	40	0	8	0.42	20	1.05	0.40	5	0.26	12 0.63	63	3.3
00 MARIN, Isaiah	17-6	242	14.2	17-54	.31	11-29	.37	5-8	.62	6	30	36	2.1	37	2	24	1.41	21	1.24	1.14	0	0.00	8 0.47	50	2.9
30 WEGSCHEIDER, Ku	19-4	238	12.5	18-37	.48	3-10	.30	8-11	.72	20	29	49	2.6	20	0	7	0.37	12	0.63	0.58	1	0.05	13 0.68	47	2.5
13 JOHNSON, Javonte	20-1	216	10.8	16-53	.30	5-26	.19	9-13	.69	9	14	23	1.2	20	0	5	0.25	3	0.15	1.67	1	0.05	7 0.35	46	2.3
12 HEADDINGS, Daniel	4-0	6	1.5	2-2	1.000	1-1	1.000	1-1	1.000	0	1	1	0.3	1	0	1	0.25	0	0.00	99.00	0	0.00	0 0.00	6	1.5
14 PADGETT, Logan	6-0	36	6.0	3-10	.30	1-4	.25	0-0	.00	4	5	9	1.5	0	0	2	0.33	2	0.33	1.00	1	0.17	20.33	7	1.2
21 DORSEY, Nolan	8-0	65	8.1	3-10	.30	1-5	.20	0-0	.00	1	4	5	0.6	1	0	2	0.25	4	0.50	0.50	0	0.00	2 0.25	7	0.9
20 PATTERSON, Clay	7-0	27	3.9	1-7	.14	1-6	.16	1-2	.50	0	3	3	0.4	3	0	2	0.29	1	0.14	2.00	0	0.00	1 0.14	4	0.6
23 MEDINA, Eloy	3-0	6	2.0	0-3	.00	0-3	.00	0-0	.00	0	1	1	0.3	0	0	0	0.00	0	0.00	0.00	0	0.00	0 0.00	0	0.0
33 ARROYO, Jordan	2-0	4	2.0	0-0	.00	0-0	.00	0-0	.00	1	0	1	0.5	0	0	0	0.00	0	0.00	0.00	0	0.00	0 0.00	0	0.0
Total	20	4050		489-1183	.41	86-329	.26	222-374	.59	271	515	786	39.3	356	5	242	12.10	303	15.15	0.80	76	3.80	115 5.75	128	64.3
Opponents	20	4050		495-1143	.43	164-485	.33	252-371	.67	195	495	690	34.5	357	-	277	13.85	262	13.10	1.06	58	2.90	164 8.20	140	70.3

2020-21 Season Metrics

##	Player	Min	AST%	EFG%	TS%	Usg%	DRB%	ORB%	TRB%
33	ARROYO, Jordan	4	0.0	.000	.000	0.0	0.0	26.4	13.7
05	BROWN, Rod	468	9.3	.479	.521	18.7	13.2	9.3	11.1
21	DORSEY, Nolan	65	5.5	.350	.350	10.6	7.0	1.6	4.2
11	FRANCIS III,Jeremiah	407	17.7	.337	.385	20.6	8.7	1.3	4.9
12	HEADDINGS, Daniel	6	61.6	1.250	1.230	20.0	19.0	0.0	9.1
13	JOHNSON, Javonte	216	4.4	.349	.392	14.0	7.4	4.4	5.8
04	KUAC, Emmanuel	311	4.8	.385	.402	15.5	18.3	5.4	11.6
10	MALUACH, Makuach	612	15.2	.494	.526	28.1	17.9	4.5	10.9
22	MANUEL, Valdir	403	8.8	.466	.468	23.6	14.4	7.6	10.9
00	MARIN, Isaiah	242	18.6	.417	.435	15.9	14.1	2.6	8.2
01	MATOS, Bayron	377	3.4	.526	.511	18.0	11.8	11.8	11.8
03	MCGEE, Keith	120	9.2	.560	.560	20.9	11.4	4.4	7.8
23	MEDINA, Eloy	6	0.0	.000	.000	24.5	19.0	0.0	9.1
14	PADGETT, Logan	36	10.7	.350	.350	16.4	15.8	11.7	13.7
20	PATTERSON, Clay	27	13.1	.214	.254	16.1	12.7	0.0	6.1
02	SINGLETON, Saquan	512	27.0	.423	.474	21.1	14.7	5.8	10.1
30	WEGSCHEIDER, Kurt	238	5.6	.527	.562	11.1	13.9	8.9	11.3

Estimated possessions: 1395.9
Team offensive rating (ORtg): 92.1
Team defensive rating (DRtg): 100.7

AST% - An estimate of the pct of teammate field goals assisted while on the floor

EFG% - Effective FG% (adjusts to include additional points from 3FGs)

TS% - True Shooting% (takes into account field goals, 3-point field goals, and free throws

 $[\]operatorname{\mathsf{Usg}} \%$ - An estimate of the pct of team plays used while on the floor

DRB% - An estimate of the pct of available defensive rebounds grabbed while on the floor

2020-21 SEASON STATISTICS

2020-21 UNM Team Game-by-Game

				Total		3-Point	ers	Free thr	ows		Rebou	unds						
Opponent	Date	Score		fg-fga	pct	3fg-fga	pct	ft-fta	pct	off	def	tot avg	pf	а	t/o	blk	stl	pts avg
at Rice	12/13/	72-61	W	29-66	.43	4-17	.23	10-13	.76	19	30	49 49.0	16	12	15	3	6	72 72.0
vs Our Lady of the Lal	k 12/15/	104-65	W	40-67	.59	10-23	.43	14-23	.60	14	34	48 48.5	12	21	14	9	10	104 88.0
vs LeTourneau	12/17/	90-58	W	38-83	.45	2-12	.16	12-24	.50	32	47	79 58.7	10	16	15	4	5	90 88.7
at Boise St.	12/21/	53-77	L	19-56	.33	5-15	.33	10-19	.52	11	18	29 51.2	18	8	13	1	3	53 79.8
at Boise St.	12/23/	52-89	L	18-54	.33	1-9	.11	15-21	.71	10	16	26 46.2	13	3	18	2	4	52 74.2
vs Nevada	12/31/	54-68	L	18-58	.31	3-14	.21	15-35	.42	18	27	45 46.0	23	13	16	3	6	54 70.8
vs Nevada	01/02/	74-84	L	23-51	.45	9-23	.39	19-29	.65	11	17	28 43.4	23	16	8	0	4	74 71.3
vs Utah State	01/06/	45-77	L	15-56	.26	5-21	.23	10-14	.71	9	20	29 41.6	17	5	18	5	7	45 68.0
vs Utah State	01/08/	46-82	L	19-61	.31	5-21	.23	3-4	.75	6	16	22 39.4	17	8	14	4	6	46 65.6
at Dixie St.	01/13/	72-63	W	27-64	.42	2-12	.16	16-23	.69	17	33	50 40.5	19	9	10	11	1	72 66.2
at UNLV	01/16/	54-77	L	17-51	.33	3-18	.16	17-23	.73	11	20	31 39.6	18	13	14	1	4	54 65.1
at UNLV	01/18/	46-53	L	17-49	.34	6-21	.28	6-12	.50	10	26	36 39.3	19	10	20	3	9	46 63.5
vs San José State	01/21/	67-51	W	27-63	.42	3-17	.17	10-13	.76	12	27	39 39.3	14	12	9	3	10	67 63.8
vs San José State	01/23/	71-83	L	31-62	.50	5-17	.29	4-9	.44	14	25	39 39.3	22	26	15	6	3	71 64.3
at Fresno State	01/28/	62-64	Lot	25-61	.41	1-9	.11	11-19	.57	14	29	43 39.5	20	4	18	5	6	62 64.1
at Fresno State	01/30/	55-65	L	23-65	.35	5-23	.21	4-9	.44	19	21	40 39.6	18	8	16	2	7	55 63.6
vs Wyoming	02/17/	74-83	Lot	27-57	.47	7-19	.36	13-28	.46	11	33	44 39.8	24	15	14	3	4	74 64.2
vs Wyoming	02/19/	67-79	L	26-58	.44	3-9	.33	12-22	.54	11	21	32 39.4	21	11	17	6	9	67 64.3
at Air Force	02/22/	73-65	W	30-51	.58	2-9	.22	11-16	.68	10	27	37 39.3	12	22	18	2	7	73 64.8
at Air Force	02/24/	55-62	L	20-50	.40	5-20	.25	10-18	.55	12	28	40 39.3	20	10	21	3	4	55 64.3
New Mexico		1286		489-1183	.413	86-329	.261	222-374	.594	271	515	786 39.3	356	242	303	76	115	1286 64.3
Opponents		1406		495-1143	.433	164-485	.338	252-371	.679	195	495	690 34.5	357	277	262	58	164	1406 70.3

Games played: 20 Points/game: 64.3 FG Pct: 41.3 3FG Pct: 26.1 FT Pct: 59.4 Rebounds/game: 39.3 Assists/game: 12.1 Turnovers/game: 15.2 Assist/turnover ratio: 0.8 Steals/game: 5.8 Blocks/game: 3.8

2020-21 Opponent Game-by-Game

				Total		3-Point	ers	Free thr	OWS		Rebou	unds						
Opponent	Date	Score		fg-fga	pct	3fg-fga	pct	ft-fta	pct	off	def	tot avg	pf	а	t/o	blk	stl	pts avg
at Rice	12/13/	72-61	W	19-56	.33	13-35	.37	10-16	.62	10	20	30 30.0	15	11	15	0	5	61 61.0
vs Our Lady of the Lal	k 12/15/	104-65	W	23-62	.37	10-28	.35	9-11	.81	6	15	21 25.5	19	13	18	4	7	65 63.0
vs LeTourneau	12/17/	90-58	W	22-79	.27	11-44	.25	3-5	.60	11	21	32 27.7	19	10	8	5	9	58 61.3
at Boise St.	12/21/	53-77	L	30-52	.57	5-15	.33	12-20	.60	8	27	35 29.5	20	19	12	5	10	77 65.2
at Boise St.	12/23/	52-89	L	36-60	.60	11-22	.50	6-9	.66	8	28	36 30.8	20	23	13	4	8	89 70.0
vs Nevada	12/31/	54-68	L	20-52	.38	4-18	.22	24-31	.77	10	32	42 32.7	28	5	15	4	7	68 69.7
vs Nevada	01/02/	74-84	L	25-51	.49	13-25	.52	21-25	.84	8	21	29 32.1	26	17	9	1	5	84 71.7
vs Utah State	01/06/	45-77	L	28-57	.49	4-16	.25	17-21	.81	11	30	41 33.2	12	16	15	10	7	77 72.4
vs Utah State	01/08/	46-82	L	32-63	.50	7-16	.43	11-17	.64	18	35	53 35.4	8	20	17	5	6	82 73.4
at Dixie St.	01/13/	72-63	W	22-66	.33	8-24	.33	11-19	.57	15	24	39 35.8	20	16	7	1	6	63 72.4
at UNLV	01/16/	54-77	L	29-57	.50	10-27	.37	9-12	.75	10	26	36 35.8	18	18	12	2	8	77 72.8
at UNLV	01/18/	46-53	L	18-49	.36	6-20	.30	11-16	.68	9	27	36 35.8	18	8	15	3	8	53 71.2
vs San José State	01/21/	67-51	W	20-50	.40	3-20	.15	8-15	.53	6	27	33 35.6	14	5	15	1	6	51 69.6
vs San José State	01/23/	71-83	L	31-58	.53	10-23	.43	11-23	.47	9	20	29 35.1	15	14	7	0	10	83 70.6
at Fresno State	01/28/	62-64	Lot	21-59	.35	10-30	.33	12-22	.54	13	28	41 35.5	21	14	17	0	11	64 70.1
at Fresno State	01/30/	55-65	L	20-43	.46	7-24	.29	18-24	.75	5	25	30 35.2	13	14	16	3	9	65 69.8
vs Wyoming	02/17/	74-83	Lot	27-67	.40	13-35	.37	16-25	.64	13	27	40 35.5	21	14	10	1	10	83 70.6
vs Wyoming	02/19/	67-79	L	27-56	.48	9-26	.34	16-21	.76	10	25	35 35.4	18	12	17	2	10	79 71.1
at Air Force	02/22/	73-65	W	23-54	.42	6-24	.25	13-19	.68	9	13	22 34.7	16	14	12	2	12	65 70.7
at Air Force	02/24/	55-62	L	22-52	.42	4-13	.30	14-20	.70	6	24	30 34.5	16	14	12	5	10	62 70.3
Opponents		1406		495-1143	.433	164-485	.338	252-371	.679	195	495	690 34.5	357	277	262	58	164	1406 70.3
New Mexico		1286		489-1183	.413	86-329	.261	222-374	.594	271	515	786 39.3	356	242	303	76	115	1286 64.3

Games played: 20 Points/game: 70.3 FG Pct: 43.3 3FG Pct: 33.8 FT Pct: 67.9 Rebounds/game: 34.5 Assists/game: 13.9 Turnovers/game: 13.1 Assist/turnover ratio: 1.1 Steals/game: 8.2 Blocks/game: 2.9

2020-21 SEASON STATISTICS

2020-21 Game-by-Game Highs

Opponent	Date	Score	Points	Rebounds	Assists	Steals	Blocked shots
at Rice	12/13/2		23-MALUACH, M			3-FRANCIS III,Je	1-SINGLETON, S
							MCGEE, Keith
vs Our Lady of the Lak	12/15/2	104-6	17-MALUACH, M	10-SINGLETON,	4-SINGLETON, S FRANCIS III,Jer	3-MALUACH, Ma	MATOS, Bayron 3-MATOS, Bayro
vs LeTourneau	12/17/2	90-58	16-MATOS, Bayro	12-MALUACH, M		3-WEGSCHEIDE	1-MANUEL, Valdi MALUACH, Mak BROWN, Rod MATOS, Bayron
at Boise St.	12/21/2	53-77	13-MALUACH, M	4-KUAC, Emman SINGLETON, S	3-SINGLETON, S	1-MCGEE, Keith WEGSCHEIDE KUAC, Emmanu	1-MANUEL, Valdi
at Boise St.	12/23/2	52-89	8-SINGLETON, S MALUACH, Mak BROWN, Rod		1-BROWN, Rod MARIN, Isaiah WEGSCHEIDE	2-MALUACH, Ma SINGLETON, S	
vs Nevada	12/31/2	54-68	15-MALUACH, M	11-BROWN, Rod	4-BROWN, Rod SINGLETON, S	3-SINGLETON, S	1-SINGLETON, S KUAC, Emmanu BROWN, Rod
vs Nevada	01/02/2	74-84	14-MCGEE, Keith	6-MALUACH, Ma	5-MALUACH, Ma	1-FRANCIS III, Je SINGLETON, S MALUACH, Mak MCGEE, Keith	
vs Utah State	01/06/2	45-77	10-MCGEE, Keith	5-MALUACH, Ma	2-FRANCIS III,Je	2-BROWN, Rod MALUACH, Mak	3-MANUEL, Valdi
vs Utah State			13-MALUACH, M		3-FRANCIS III,Je		
at Dixie St.	01/13/2	72-63	17-SINGLETON,	12-BROWN, Rod	4-SINGLETON, S	1-SINGLETON, S	4-MANUEL, Valdi SINGLETON, S
at UNLV	01/16/2	54-77	13-MALUACH, M	7-MATOS, Bayro	4-FRANCIS III,Je	1-DORSEY, Nola MALUACH, Mak MARIN, Isaiah FRANCIS III,Jer	1-MANUEL, Valdi
at UNLV			11-SINGLETON,				2-MANUEL, Valdi
vs San José State	01/21/2	67-51	25-MALUACH, M	6-WEGSCHEIDE MALUACH, Mak	5-SINGLETON, S	4-MALUACH, Ma	2-MANUEL, Valdi
vs San José State	01/23/2	71-83	25-MANUEL, Vald	7-MANUEL, Valdi BROWN, Rod	11-SINGLETON,	1-SINGLETON, S MARIN, Isaiah MANUEL, Valdir	4-MANUEL, Valdi
at Fresno State	01/28/2	62-64	24-MALUACH, M	10-SINGLETON,	1-BROWN, Rod SINGLETON, S MALUACH, Mak MANUEL, Valdir		2-MATOS, Bayro
at Fresno State	01/30/2	55-65	11-MALUACH, M	8-WEGSCHEIDE MALUACH, Mak		4-WEGSCHEIDE	1-MANUEL, Valdi SINGLETON, S
vs Wyoming	02/17/2	74-83	17-MALUACH, M		4-SINGLETON, S	1-BROWN, Rod MANUEL, Valdir SINGLETON, S MARIN, Isaiah	3-MANUEL, Valdi
vs Wyoming			30-MALUACH, M	7-KUAC, Emman			3-MANUEL, Valdi
at Air Force	02/22/2	73-65	22-MALUACH, M	7-MATOS, Bayro MALUACH, Mak			2-MATOS, Bayro
at Air Force	02/24/2	55-62	20-MALUACH, M	7-MANUEL, Valdi	3-MALUACH, Ma	2-KUAC, Emman	2-SINGLETON, S

FEB. 24, 2021 · NEW MEXICO 62, AIR FORCE 55 · USAFA, Colo.

Comeback Falls Short; Lobos Split with Air Force

USAFA, Colo. — After claiming the win in game one to halt a five-game skid, The University of New Mexico men's basketball team dropped a seven-point final, 62-55, to the Air Force Falcons on Wednesday in the series finale. The Lobos overcame a 16-point deficit, tied the game and took the lead, but were unable to finish it out.

Senior Makuach Maluach registered his third-straight 20+ point game as he led UNM with 20 points going 8-for-14 from the floor and 3-for-7 from beyond the arc. He also led the team in assists with three.

A trio of Lobos scored seven points including redshirtfreshman Bayron Matos, junior Saquan Singleton and sophomore Jeremiah Francis III.

Sophomore Emmanuel Kuac also helped lead the Lobos with six points, six boards, two assists and a pair of steals.

With the loss, the Lobos are now 6-14 on the season, 2-14 in MW play, while Air Force improves to 5-17, 3-15 MW.

Air Force opened with a 15-2 run over the first seven minutes to make it a 13-point game and increased its lead to 16 (27-11) with 8:35 left on the clock. UNM cut the deficit to eight, with 3:16 left in the first half and neither team scored for the remainder of the period.

Maluach had 10 points at the conclusion of the first half and quickly made it 15. He burst out of the locker room

with energy to score five straight points, including one from downtown, forcing Air Force to call a timeout.

Maluach's triple capped a 10-0 run that started at the end of the second half and brought UNM within three at the 17:49 mark, 29-26.

Air Force added one point on a free throw after the timeout before Singleton hit a jumper to bring the game within two. Sophomore Jeremiah Francis III tied it with a driving layup, 30-30 and added another just less than two minutes later to give UNM its first and only lead of the game, 32-30, with 12:04 left.

The total Lobo run was 16-1 over a span of 14:31.

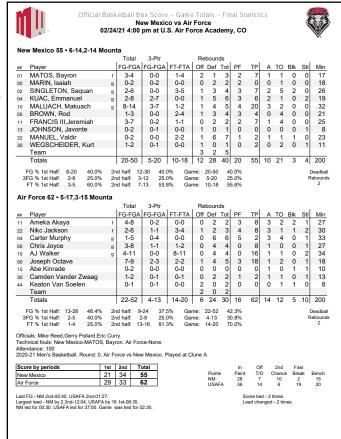
The Lobo lead lasted just 30 seconds however as Air Force's Ameka Akaya drained two straight jumpers to tie the game at 32 apiece and give the Falcons back the lead, 34-32.

Air Force built a six-point lead over the next four minutes to lead 46-40 with 6:54 left to play. A 7-2 Falcon run made it an 11-point contest with 2:26 left that UNM could not come back from.

New Mexico got as close as four points with 40 seconds left, but the Falcons closed the game out on five free throws to two for UNM for the seven-point final.

Air Force had just two players score in double figures to one for New Mexico. Both teams finished relatively even on the stat sheet with both shooting in the 40-percentile range, however New Mexico outrebounded Air Force 40-30.

New Mexico is set to return to action in a make-up game against Colorado State on Wednesday, March 3 in Fort Collins. The game will air live on the Mountain West Network, time is TBA.



OPPONENT NUMERICAL ROSTER/STATS

COLORADO STATE 2020-21 ROSTER

LUL	UNHUU JIHIC ZUZU	'ZI NUJICN			
No.	Name	Pos.	Ht./Wt.	Cl.	Hometown / Previous School
0	Trace Young	Guard	6-3/176	Fr.	Austin, Texas / Dripping Springs HS
1	John Tonje	Guard	6-5/222	So.	Omaha, Neb. / Omaha Central HS
3	Kendle Moore	Guard	5-10/151	Jr.	Danville, Ill. / Danville HS
4	Isaiah Stevens	Guard	6-0/180	So.	Allen, Texas / Allen HS
5	P.J. Byrd	Guard	6-1/175	Jr.	Houston, Texas / VCU
10	James Moors	Forward	6-10/239	R-Fr.	Auckland, New Zealand
11	Dischon Thomas	Forward	6-9/232	So.	Durham, N.C. / Hillcrest Prep (Ariz.)
21	David Roddy	Guard/Fwd	6-5/252	So.	Minneapolis, Minn. / Breck School
22	Nick Bassett	Forward	6-4/193	So.	Colorado Springs, Colo. / Nebraska Wesleyan
23	Isaiah Rivera	Guard	6-5/209	Fr.	Geneseo, III. / Geneseo HS
31	Adam Thistlewood	Forward	6-6/212	Jr.	Golden, Colo. / Golden HS
35	Jacob Jennissen	Center	6-11/232	Fr.	Sauk Centre, Minn. / Sauk Centre Secondary

COLORADO 2020-21 STATISTICS

RECORD:	OVERALL	HOME	AWAY	NEUTRAL
ALL GAMES	16-4	9-1	5-3	2-0
CONFERENCE	13-3	7-1	4-2	2-0
NON-CONFERENCE	3-1	2-0	1-1	0-0

					Total		3-Poir	nt	F-Thro	W		Rebou	ınds									
##	Player	gp-gs	min	avg	fg-fga	fg%	3fg-fga	3fg%	ft-fta	ft%	off	def	tot	avg	pf	dq	а	to	blk	stl	pts	avg
21	David Roddy	20-19	624	31.2	114-214	.533	18-57	.316	81-106	.764	44	144	188	9.4	43	0	50	47	15	16	327	16.4
04	Isaiah Stevens	20-20	696	34.8	102-214	.477	35-77	.455	63-73	.863	9	87	96	4.8	39	1	114	65	0	24	302	15.1
03	Kendle Moore	19-19	559	29.4	69-149	.463	35-97	.361	23-26	.885	4	45	49	2.6	47	0	37	36	0	29	196	10.3
31	Adam Thistlewood	20-20	598	29.9	59-133	.444	37-98	.378	35-40	.875	10	68	78	3.9	37	0	16	14	15	11	190	9.5
01	John Tonje	20-1	413	20.7	48-111	.432	21-61	.344	33-37	.892	12	48	60	3.0	35	0	12	26	2	8	150	7.5
10	James Moors	20-13	369	18.5	50-92	.543	2-17	.118	15-32	.469	19	45	64	3.2	35	1	21	33	9	6	117	5.9
11	Dischon Thomas	20-7	256	12.8	33-68	.485	11-23	.478	17-26	.654	15	43	58	2.9	51	1	8	18	4	5	94	4.7
23	Isaiah Rivera	20-1	219	11.0	22-47	.468	11-24	.458	6-13	.462	4	26	30	1.5	18	0	12	16	1	6	61	3.1
05	P.J. Byrd	20-0	255	12.8	17-38	.447	7-23	.304	17-18	.944	2	13	15	0.8	31	1	25	19	1	9	58	2.9
35	Jacob Jennissen	1-0	1	1.0	1-1	1.000	0-0	.000	0-0	.000	0	1	1	1.0	0	0	0	0	0	0	2	2.0
22	Nick Bassett	3-0	3	1.0	1-1	1.000	1-1	1.000	0-0	.000	0	0	0	0.0	0	0	0	0	0	0	3	1.0
00	Trace Young	6-0	7	1.2	0-1	.000	0-1	.000	0-0	.000	0	0	0	0.0	1	0	0	1	0	0	0	0.0
	Team										18	35	53					12				
	Total	20	4000		516-1069	.483	178-479	.372	290-371	.782	137	555	692	34.6	337	4	295	287	47	114	1500	75.0
	Opponents	20	4000		474-1156	.410	151-514	.294	190-301	.631	183	458	641	32.0	373	9	246	284	54	132	1289	64.4

TEAM STATISTICS	CSU	OPP	_	Date	Opponent		Score	Att.
SCORING	1500	1289		12/12/20	CSU PUEBLO	W	89-77	0
Points per game	75.0	64.4		12/14/20	NORTHERN ARIZONA	W	91-52	0
Scoring margin	+10.6	-		12/19/20	at Saint Mary's (CA)	L	33-53	0
FIELD GOALS-ATT	516-1069	474-1156		12/22/20	at Santa Clara	W	70-57	0
Field goal pct	.483	.410	*	12/28/20	FRESNO STATE	W	75-53	0
3 POINT FG-ATT	178-479	151-514		12/30/20	FRESNO STATE	W	81-59	0
3-point FG pct	.372	.294		1/2/21	at San Diego State	W	70-67	0
3-pt FG made per game	8.9	7.6		1/4/21	at San Diego State	L	65-78	0
FREE THROWS-ATT	290-371	190-301	*	1/7/21	UNLV	W	74-71	0
Free throw pct	.782	.631	*	1/9/21	UNLV	W	83-80	0
F-Throws made per game	14.5	9.5		1/14/21	vs San Jose State	W	90-57	0
REBOUNDS	692	641		1/16/21	vs San Jose State	W	88-61	0
Rebounds per game	34.6	32.0		1/19/21	at Utah State	L	64-83	1553
Rebounding margin	+2.6	-		1/21/21	at Utah State	W	84-76	1592
ASSISTS	295	246		1/27/21	BOISE STATE	W	78-56	0
Assists per game	14.8	12.3		1/29/21	BOISE STATE	L	77-85	0
TURNOVERS	287	284		2/4/21	at Wyoming	W	74-72	1807
Turnovers per game	14.4	14.2		2/6/21	at Wyoming	W	68-59	2000
Turnover margin	-0.1	-		2/27/21	AIR FORCE	W	72-49	0
Assist/turnover ratio	1.0	0.9		03/01/21	AIR FORCE	W	74-44	0
STEALS	114	132						
Steals per game	5.7	6.6	*.	- Conference	game			
BLOCKS	47	54			•			
Blocks per game	2.4	2.7						
ATTENDANCE	0	6952						
Home games-Avg/Game	10-0	8-869						
Neutral site-Avg/Game	-	2-0						

 Score by Periods
 1st
 2nd
 Totals

 Colorado State
 685
 815
 1500

 Opponents
 642
 647
 1289

2020-21 OPPONENT MOUNTAIN WEST STATISTICS



Score by Periods

Colorado State

1st 2nd Totals

562 655

2020-21 Colorado State Basketball

Colorado State Combined Team Statistics (as of Mar 01, 2021)

Conference games only

		RECORE): <u> </u>			ov	'ERA	LL	H	OME			WAY	,		NEU.	TR/	\L_	_				
		ALL GAM	_				13-3			7-1			4-2				-0		_				
		CONFERI			_		13-3			7-1			4-2				-0						
		NON-CO	NFER	RENC	E		0-0			0-0			0-0			0	-0						
						Total		3-Poir	nt	F-Thro	W		Rebou	ınds									
##	Player	gı	p-gs	min	avg	fg-fga	fg%	3fg-fga	3fg%	ft-fta	ft%	off	def	tot	avg	pf	dq	а		blk	stl	pts	avg
21	David Roddy	16	6-15	499	31.2	94-168	.560	15-43	.349	63-85	.741	37	118	155	9.7	37	0	39	39	12	10	266	16.6
04	Isaiah Stevens	16	6-16	562	35.1	79-168	.470	31-67	.463	52-62	.839	7	72	79	4.9	30	1	95	59	0	19	241	15.1
03	Kendle Moore	15	5-15	451	30.1	51-120	.425	29-84	.345	23-26	.885	4	34	38	2.5	38	0	29	27	0	20	154	10.3
31	Adam Thistlewo	od 16	6-16	491	30.7	48-103	.466	29-75	.387	30-34	.882	10	53	63	3.9	31	0	12	13	12	9	155	9.7
01	John Tonje	1	6-1	343	21.4	41-89	.461	18-52	.346	25-27	.926	10	38	48	3.0	32	0	11	20	1	5	125	7.8
10	James Moors	16	6-13	298	18.6	42-74	.568	2-13	.154	12-25	.480	15	34	49	3.1	32	1	18	27	8	6	98	6.1
11	Dischon Thoma	s 1	6-3	182	11.4	26-49	.531	9-18	.500	15-19	.789	10	26	36	2.3	41	1	7	12	2	3	76	4.8
05	P.J. Byrd	1	6-0	208	13.0	16-34	.471	6-20	.300	17-18	.944	1	11	12	0.8	25	1	20	17	1	9	55	3.4
23	Isaiah Rivera		6-1	158	9.9	17-34	.500	10-21	.476	1-5	.200	3	20	23	1.4	13	0	9	14	1	6	45	2.8
35	Jacob Jennisse		1-0	1	1.0	1-1	1.000	0-0	.000	0-0	.000	0	1	1	1.0	0	0	0	0	0	0	2	2.0
00	Trace Young		5-0	6	1.2	0-1	.000	0-1	.000	0-0	.000	0	0	0	0.0	1	0	0	1	0	0	0	0.0
22	Nick Bassett		2-0	1	0.5	0-0	.000	0-0	.000	0-0	.000	0	0	0	0.0	0	0	0	0	0	0	0	0.0
22	Team	4	2-0	'	0.5	0-0	.000	0-0	.000	0-0	.000	16	31	47	0.0	U	U	U	12	U	U	U	0.0
	Total		16	3200		415-841	103	149-394	270	238-301	.791	113	438		34.4	280	4	240	241	27	87 -	1917	76.1
	Opponents			3200		382-913		123-402		163-262	.622	149	347		31.0	296	8	196	227		108		65.6
SC	AM STATISTICS ORING Dints per game			12	SU 217 6.1	OF 108 65	50			Date 12/28/20	FF		O STA					W		Scor 75-5	3		<u>Att.</u>
	coring margin				0.4	00	-			12/30/20 1/2/21			O ST <i>A</i> Diego :					W		81-5 70-6			0 0
	ELD GOALS-ATT			415-8		382-9	13			1/4/21			Diego :					L VV		65-7			0
F	eld goal pct			.4	493	.4	18			1/7/21		NLV	ologo ·	Olulo				W		74-7			Ö
3 F	OINT FG-ATT			149-3		123-40				1/9/21		NLV						W		83-8	0		0
	point FG pct				378	.30			*	1/14/21	VS	San .	Jose S	State				W		90-5			0
	pt FG made per				9.3		.7			1/16/21			Jose S	State				W		88-6			0
_	EE THROWS-A	11		238-		163-26				1/19/21		Utah						L		64-8			553
	ree throw pct -Throws made pe	ar dama			791 4.9	.62 10				1/21/21		Utah		_				W		84-7		1	592
	BOUNDS	i gaine			- .5	49				1/27/21 1/29/21			STATI STATI					W L		78-5 77-8			0
	ebounds per gan	ne			34.4	31				2/4/21		Wyon		_				W		74-7		1	807
	ebounding margi				3.4		-			2/6/21		Wyon	•					W		68-5			000
	SISTS				240	19	96			2/27/21		R FOI	-					W		72-4		_	0
Α	ssists per game				5.0	12			*	03/01/21	Al	R FOI	RCE					W		74-4			0
	RNOVERS				241	22																	
	urnovers per gan	ne			5.1	14	.2		* -	Conference	e gam	е											
	urnover margin	:_			0.9	0	-																
	ssist/turnover rat EALS	10			1.0 87		.9 08																
	teals per game				5.4		.8																
	OCKS				37		10																
	locks per game				2.3		.5																
	TENDANCE				0	698																	
ΑT						0.441	-0																
Н	ome games-Avg/ eutral site-Avg/G				8-0	6-11	-0																

MARCH 1, 2021 · COLORADO STATE 74, AIR FORCE 44 · Fort Collins, Colo.

Rams Dominate Defensively, Pull Away For 74-44 Win Over Air Force

FORT COLLINS, Colo. – In their second meeting in three days, Colorado State again came out with a strong final 20 minutes to put away a pesky Air Force team for a 74-44 win Monday evening in Moby Arena. With their fourth straight win and sixth in the last seven games, the Rams improved to 16-4 and 13-3 in Mountain West action, while the Falcons slipped to 5-19 and finished 3-17 in the league.

It was an almost identical game to the meeting between the two teams on Saturday afternoon. The first half was a battle to score, as both teams were playing strong defense. Then the second half started and CSU asserted its strength, outscoring Air Force 19-5 over the first seven minutes to take a 17-point lead that would continue to extend the rest of the game.

For the game, Colorado State shot 41.8 percent (23-of-55) from the floor, including 55.6 percent (15-of-27) in the second half. Air Force was limited to 33.3 percent (15-of-45) for the game and just 25.0 percent (5-of-20) from the three-point arc. CSU won the battle of the boards, 41-26, including a commanding 22-9 advantage in the second half. The Rams also controlled the paint to the tune of 32-18.

CSU had three players in double figures, led by forward David Roddy with game highs of 22 points on 9-of-13 from the field and 12 rebounds. Guard Isaiah Stevens had 15 poitns, while guard Kendle Moore added 10. Air Force was led by Chris Joyce, the only Falcon in double figures with 10.

STAT OF THE GAME

• The Rams used their defense to set the tone, forcing 18 Air Force turnovers while only giving up 11 (nine less than Saturday) and using it for a 22-8 advantage in points off of turnovers.

NOTES

- The 13-3 mark in Mountain West play is the best 15-game conference record in program history and the 13 wins ties the most conference wins in any conference for CSU.
- Colorado State has controlled this series, owning an 84-33 lead, including 59-22 in conference play. At home, CSU has gone 46-11 overall.
- CSU has won 18 of the last 20 meetings between the two schools, with the only losses both coming in 2017-18.
- CSU leader Niko Medved has a 6-0 record against Air Force as a head coach.
- The Rams are 7-4 (5-1 at home) against Joe Scott's led Falcons, dating back to 2000-04 in his first tenure at USAFA. Including his time at Denver (2007-16), CSU is 13-6 (8-2 at Moby) against Scott's squads.
- Roddy had his 8th double-double of the year, 10th of his career (t-20 on CSU's career charts)
- Thistlewood had a season-high nine rebounds, just one shy of his career high.
- This was the first time since 2014-15 that CSU has held an opponent in back-to-back games under 50 points.
- Freshman Jacob Jennissen saw his first action for the Rams after an ACL injury his senior season. He logged two points and one rebound for CSU in the closing minute.

NEXT UP

- The Rams will wrap up the home portion of the 2020-21 schedule hosting New Mexico on Wednesday, March 3 at 6 p.m.
- The game will be streamed on the Mountain West Network.
- The audio will be on the Colorado State Sports Radio Network (along with online at CSURams.com), with Brian Roth and Adam Nigon on the call. CSU Sports Network broadcasts can be also accessed on mobile devices through the TuneIn app (free on all Apple, Android, Windows, Blackberry and Amazon Kindle devices) once downloaded, search "Colorado St. Rams Sports Network" in the app for the games and coaches' show broadcasts.
- The game will also have live stats on CSURams.com.

Air Force 44 • 5-19,3-17 I	Air Force 44 • 5-19,3-17 MW Total 3-Ptr Rebounds													
D.	1.			l l									۵.,	
## Player				FT-FTA		_		PF	TP			Blk		
11 Ameka Akaya 22 Nikc Jackson	f	1-2 0-1	0-0 0-1	0-0	1	1	3 5	3 5	2	2	4	0	0	23
22 Nikc Jackson 04 Carter Murphy	.	2-7	1-5	2-2	0	2	2	3	7	0	0	0	0	29
os Chris Jovce	g	3-6	0-1	4-4	0	2	2	1	10	0	1	1	2	24
10 AJ Walker	q	3-12	1-6	0-0	0	2	2	1	7	0	2	Ô	0	34
00 Joseph Octave	1	3-7	1-2	0-2	2	4	6	1	7	0	3	0	0	23
15 Abe Kinrade		0-2	0-1	0-0	0	0	0	2	0	1	2	0	0	9
24 Mason Taylor		1-1	0-0	0-0	0	0	0	1	2	0	0	0	0	2
30 Camden Vander Zwaag		1-2	1-2	3-4	0	1	1	2	6	0	0	0	0	13
31 CJ Haut		0-0	0-0	0-0	0	0	0	0	0	0	0	0	0	2
44 Keaton Van Soelen		1-5	1-2	0-1	0	3	3	2	3	1	0	1	1	17
Team Totals	+	15-45	5-20	9-13	2	19	2 26	21	44	7	18	2	5	200
Totals	- 1	13-43	3-20	9-13	,	19	20	21	44	,	10	_	3	200
3FG % 1st Half: 3-10 30.0% 2 FT % 1st Half: 4-4 100.0 2			10 20.0		ne:	J-2U		.0%						Rebound:
			-9 55.6	5% Gan	ne:	9-13	69	.2%						1
			-9 55.6 3-Ptr	5% Gan		9-13 ooun		.2%						
Colorado State 74 ● 16-4,	13	-3 MW Total	3-Ptr	6% Gan	Ret	ooun	ds	.2% PF	TP	А	то	Blk	Stl	
Colorado State 74 • 16-4, ** Player 10 James Moors	13	Total FG-FGA 2-3	3-Ptr FG-FGA 0-0	FT-FTA 2-2	Rel Off	oound Def	ds Tot	PF 3	6	0	1	0	1	Min 11
Colorado State 74 • 16-4, ## Player 10 James Moors 21 David Roddy	13	Total FG-FGA 2-3 8-13	3-Ptr FG-FGA 0-0 0-1	FT-FTA 2-2 6-8	Ret Off 1 4	Def 0 8	Tot 1 12	PF 3 1	6 22	0	1	0	1	Min 11 33
Colorado State 74 • 16-4, Player Dames Moors David Roddy Adam Thistlewood	13 f f	Total FG-FGA 2-3 8-13 1-5	3-Ptr FG-FGA 0-0 0-1 1-4	FT-FTA 2-2 6-8 3-3	Ret Off 1 4 5	Def 0 8	ds Tot 1 12 9	PF 3 1 2	6 22 6	0 1 4	1 1 2	0 1 0	1 0 0	Min 11 33 26
Colorado State 74 • 16-4, ** Player 10 James Moors 21 David Roddy 31 Adam Thistlewood 35 Kendle Moore	13 f f f f	Total FG-FGA 2-3 8-13 1-5 3-12	3-Ptr FG-FGA 0-0 0-1 1-4 0-9	FT-FTA 2-2 6-8 3-3 4-4	Ret Off 1 4 5	0 8 4	1 1 12 9 5	PF 3 1 2 2 2	6 22 6 10	0 1 4 3	1 1 2 1	0 1 0 0	1 0 0 2	Min 11 33 26 33
Colorado State 74 • 16-4, Player 10 James Moors 21 David Roddy 31 Adam Thistlewood 31 Kendle Moore 41 Isaiah Stevens	13 f f	Total FG-FGA 2-3 8-13 1-5 3-12 4-9	3-Ptr FG-FGA 0-0 0-1 1-4 0-9 2-5	FT-FTA 2-2 6-8 3-3 4-4 5-8	Ret Off 1 4 5 1 2	0 8 4 4 2	1 1 12 9 5 4	PF 3 1 2 2 1	6 22 6 10 15	0 1 4 3 3	1 1 2 1 0	0 1 0 0	1 0 0 2 0	Min 11 33 26 33 31
Colorado State 74 • 16-4, Player James Moors Javid Roddy Adam Thistlewood Kendle Moore Isalah Stevens Trace Young	13 f f f f	Total FG-FGA 2-3 8-13 1-5 3-12 4-9 0-0	3-Ptr FG-FGA 0-0 0-1 1-4 0-9 2-5 0-0	FT-FTA 2-2 6-8 3-3 4-4 5-8 0-0	Ret Off 1 4 5 1 2	0 8 4 4 2	1 1 12 9 5 4	PF 3 1 2 2 1 0	6 22 6 10 15 0	0 1 4 3 3 0	1 1 2 1 0 0	0 1 0 0 0	1 0 0 2 0	Min 11 33 26 33 31 1
Colorado State 74 • 16-4, Player James Moors David Roddy Adam Thistlewood Kendle Moore Isaiah Stevens Trace Young John Tonje	13 f f f f	Total FG-FGA 2-3 8-13 1-5 3-12 4-9	3-Ptr FG-FGA 0-0 0-1 1-4 0-9 2-5	FT-FTA 2-2 6-8 3-3 4-4 5-8	Ret Off 1 4 5 1 2	0 8 4 4 2	1 12 9 5 4 0 2	PF 3 1 2 2 1	6 22 6 10 15	0 1 4 3 3	1 1 2 1 0	0 1 0 0	1 0 0 2 0	Min 11 33 26 33 31
Colorado State 74 • 16-4, ## Player 10 James Moors 21 David Roddy 31 Adam Thistlewood 32 Kendle Moore 4 Isaiah Stevens 5 Trace Young 10 John Tonje 5 P.J. Byrd	13 f f f f	Total FG-FGA 2-3 8-13 1-5 3-12 4-9 0-0 0-5	3-Ptr FG-FGA 0-0 0-1 1-4 0-9 2-5 0-0 0-5	FT-FTA 2-2 6-8 3-3 4-4 5-8 0-0 3-3	Ret Off 1 4 5 1 2 0	0 8 4 4 2 0 2	1 1 12 9 5 4	PF 3 1 2 2 1 0 2	6 22 6 10 15 0 3	0 1 4 3 3 0 0	1 1 2 1 0 0 2	0 1 0 0 0 0	1 0 0 2 0 0	Min 11 33 26 33 31 1 21
Colorado State 74 • 16-4, Player James Moors David Roddy Kendle Moore Isaiah Stevens Trace Young John Tonje P.J. Byrd Dischon Thomas	13 f f f f	Total FG-FGA 2-3 8-13 1-5 3-12 4-9 0-0 0-5 0-2	3-Ptr FG-FGA 0-0 0-1 1-4 0-9 2-5 0-0 0-5 0-2	FT-FTA 2-2 6-8 3-3 4-4 5-8 0-0 3-3 0-0	Ret Off 1 4 5 1 2 0 0	0 8 4 4 2 0 2	1 12 9 5 4 0 2	PF 3 1 2 2 1 0 2 1	6 22 6 10 15 0 3	0 1 4 3 3 0 0	1 1 2 1 0 0 2 3	0 1 0 0 0 0 1	1 0 0 2 0 0 0	Min 11 33 26 33 31 1 21
Colorado State 74 • 16-4, Player James Moors Javid Roddy Adam Thistlewood Kendle Moore Isaiah Stevens Trace Young John Tonje P.J. Byrd Dischon Thomas Jasiah Rivera Jasiah Rivera	13 f f f f	Total FG-FGA 2-3 8-13 1-5 3-12 4-9 0-0 0-5 0-2 2-2	3-Ptr FG-FGA 0-0 0-1 1-4 0-9 2-5 0-0 0-5 0-2 0-0	FT-FTA 2-2 6-8 3-3 4-4 5-8 0-0 3-3 0-0 0-0	Ret Off 1 4 5 1 2 0 0 0 0 2 0	0 8 4 4 2 0 2 1 3 1	ds Tot 1 12 9 5 4 0 2 1 5 1	PF 3 1 2 2 1 0 2 1 2	6 22 6 10 15 0 3 0 4	0 1 4 3 3 0 0 0 3	1 1 2 1 0 0 2 3 1	0 1 0 0 0 0 1	1 0 0 2 0 0 0 1	Min 11 33 26 33 31 1 21 15
Colorado State 74 • 16-4, Player David Roddy Adam Thistlewood Kendle Moore Isaiah Stevens Trace Young John Tonje Player John Tonje Jishon Thomas Isaiah Rivera Jacob Jennissen Team	f f g g	Total FG-FGA 2-3 8-13 1-5 3-12 4-9 0-0 0-5 0-2 2-2 2-3 1-1	3-Ptr FG-FGA 0-0 0-1 1-4 0-9 2-5 0-0 0-5 0-2 0-0 2-2 0-0	FT-FTA 2-2 6-8 3-3 4-4 5-8 0-0 3-3 0-0 0-0 0-0	Ret Off 1 4 5 1 2 0 0 0 0 2 0 0 0	Def 0 8 4 4 2 0 2 1 3 1 1	1 12 9 5 4 0 2 1 5 1 1 0	PF 3 1 2 2 1 0 2 1 2 2 0	6 22 6 10 15 0 3 0 4 6 2	0 1 4 3 3 0 0 3 0 0	1 1 2 1 0 0 2 3 1 0 0	0 1 0 0 0 0 1 0 0	1 0 0 2 0 0 0 1 0 0	Min 11 33 26 33 31 1 21 15 14 14
Colorado State 74 • 16-4, Player Dames Moors David Roddy Adam Thistlewood Kendle Moore Isalah Stevens Trace Young Dischon Thorje P.J. Byrd Dischon Thomas Laiah Rivera Jalobe Ponissen	f f g g	Total FG-FGA 2-3 8-13 1-5 3-12 4-9 0-0 0-5 0-2 2-2 2-3	3-Ptr FG-FGA 0-0 0-1 1-4 0-9 2-5 0-0 0-5 0-2 0-0 2-2	FT-FTA 2-2 6-8 3-3 4-4 5-8 0-0 3-3 0-0 0-0	Ret Off 1 4 5 1 2 0 0 0 0 2 0 0 0	Def 0 8 4 4 2 0 2 1 3 1 1	ds Tot 1 12 9 5 4 0 2 1 5 1	PF 3 1 2 2 1 0 2 1 2 2 2	6 22 6 10 15 0 3 0 4 6	0 1 4 3 3 0 0 3 0 0	1 1 2 1 0 0 2 3 1	0 1 0 0 0 0 1 0 0	1 0 0 2 0 0 0 1 0	Min 11 33 26 33 31 1 21 15 14 14
Colorado State 74 • 16-4, Player David Roddy Kendle Moore Kendle Moore Kendle Moore Isaiah Stevens Trace Young Dischon Thomas Isaiah Rivera Jasiah Rivera Jacob Panissen Team Totals FG % 1st Half: 8-28 28.6%	133	-3 MW Total 2-3 8-13 1-5 3-12 4-9 0-0 0-5 0-2 2-2 2-3 1-1 23-55 half: 15	3-Ptr FG-FGA 0-0 0-1 1-4 0-9 2-5 0-0 0-5 0-2 0-0 2-2 0-0 5-28	FT-FTA 2-2 6-8 3-3 4-4 5-8 0-0 3-3 0-0 0-0 0-0 23-28	Rete Off 1 4 5 1 2 0 0 0 2 0 0 0 15 me: 2	000unnDef	1s Tot 12 9 5 4 0 2 1 5 1 1 0 41	PF 3 1 2 2 1 0 2 1 2 2 0 16 .8%	6 22 6 10 15 0 3 0 4 6 2	0 1 4 3 3 0 0 3 0 0	1 1 2 1 0 0 2 3 1 0 0	0 1 0 0 0 0 1 0 0	1 0 0 2 0 0 0 1 0 0 0	Min 11 33 26 33 31 1 21 15 14 14 1 200
Colorado State 74 • 16-4, ## Player 10 James Moors 21 David Roddy 31 Adam Thistlewood 32 Kendle Moore 40 Isaiah Stevens 10 Tace Young 10 John Tonje 50 P.J. Byrd 11 Dischon Thomas 21 Isaiah Rivera 32 Jacob Jennissen Team Totals FG % 1st Half: 8-28 28.6% 276 % 1st Half: 2-18 11.1%	f f f g g g	-3 MW Total FG-FGA 2-3 8-13 1-5 3-12 4-9 0-0 0-5 0-2 2-2 2-3 1-1 23-55 half: 15 half: 3-	3-Ptr FG-FGA 0-0 0-1 1-4 0-9 2-5 0-0 0-5 0-2 0-0 2-2 0-0 5-28	2-2 6-8 3-3 4-4 5-8 0-0 3-3 0-0 0-0 0-0 0-0	Reb Off 1 4 5 1 2 0 0 0 0 2 0 0 0 0 15	000unn 0 0 8 4 4 4 2 0 2 1 3 1 1 0 26 23-55-28	ds Tot 12 9 5 4 0 2 1 5 1 1 0 41	PF 3 1 2 2 1 0 2 1 2 2 0 0 16 .8% .9%	6 22 6 10 15 0 3 0 4 6 2	0 1 4 3 3 0 0 3 0 0	1 1 2 1 0 0 2 3 1 0 0	0 1 0 0 0 0 1 0 0	1 0 0 2 0 0 0 1 0 0 0	Min 11 33 26 33 31 1 21 15 14 14 1
Colorado State 74 • 16-4, Player In James Moors David Roddy Adam Thistlewood Kendle Moore Isaiah Stevens Trace Young John Tonje P.J. Byrd Dischon Thomas Isaiah Rivera Jacob Jennissen Team Totals FG % 1st Half: 8-28 28.6%; FT % 1st Half: 2-18 11.1.2 FT % 1st Half: 8-9 88.9%;	f f f g g g	-3 MW Total 2-3 8-13 1-5 3-12 4-9 0-0 0-5 0-2 2-2 2-3 1-1 23-55 half: 15 half: 15	3-Ptr FG-FGA 0-0 0-1 1-4 0-9 2-5 0-0 0-5 0-2 0-0 2-2 0-0 5-28	2-2 6-8 3-3 4-4 5-8 0-0 3-3 0-0 0-0 0-0 0-0	Reb Off 1 4 5 1 2 0 0 0 0 2 0 0 0 0 15	000unnDef	ds Tot 12 9 5 4 0 2 1 5 1 1 0 41	PF 3 1 2 2 1 0 2 1 2 2 0 0 16 .8% .9%	6 22 6 10 15 0 3 0 4 6 2	0 1 4 3 3 0 0 3 0 0	1 1 2 1 0 0 2 3 1 0 0	0 1 0 0 0 0 1 0 0	1 0 0 2 0 0 0 1 0 0 0	Min 11 33 26 33 31 1 21 15 14 14 1 200 Deadball Rebound:
Colorado State 74 • 16-4, ## Player 10 James Moors 21 David Roddy 31 Adam Thistlewood 32 Kendle Moore 41 Isalah Stevens 62 PJ. Byrd 11 Dischon Thomas 23 Isalah Rivera 34 Jacob Jennissen Team Totals FG % 1st Half: 8-28 28.6%; FT % 1st Half: 8-9 88.9%; 2 Officials: Deldre Carr, Randy McCall, Enthical fouls: Air Force-None. Co	f f f g g	-3 MW Total FG-FGA 2-3 8-13 1-5 3-12 4-9 0-0 0-5 0-2 2-2 2-3 1-1 23-55 half: 15 half: 15 ne Harris	3-Ptr FG-FGA 0-0 0-1 1-4 0-9 2-5 0-0 0-5 0-2 0-0 5-28 -27 55.6 -19 78.9	2-2 6-8 3-3 4-4 5-8 0-0 3-3 0-0 0-0 0-0 0-0	Reb Off 1 4 5 1 2 0 0 0 0 2 0 0 0 0 15	000unn 0 0 8 4 4 4 2 0 2 1 3 1 1 0 26 23-55-28	ds Tot 12 9 5 4 0 2 1 5 1 1 0 41	PF 3 1 2 2 1 0 2 1 2 2 0 0 16 .8% .9%	6 22 6 10 15 0 3 0 4 6 2	0 1 4 3 3 0 0 3 0 0	1 1 2 1 0 0 2 3 1 0 0	0 1 0 0 0 0 1 0 0	1 0 0 2 0 0 0 1 0 0 0	Min 11 33 26 33 31 1 21 15 14 14 1 200 Deadball Rebound:
Colorado State 74 • 16-4, *** Player 10 James Moors 21 David Roddy 31 Adam Thistlewood 32 Kendle Moore 41 Isaiah Stevens 30 Trace Young 31 John Tonje 35 Jacob Jennissen Team Totals FG % Ist Half: 8-28 28.6% 27 FT % Ist Half: 8-9 88.9% 70 Michais: Delder Carr Randy Mattendance: Score by periods 1 16-4,	f f f g g 2nd 2nd 2nd 2nd v,Ver elora	Total FG-FGA 2-3 8-13 1-5 3-12 4-9 0-0 0-5 0-2 2-3 1-1 23-55 half: 15 half: 15 ne Harris do State-	3-Ptr FG-FGA 0-0 0-1 1-4 0-9 2-5 0-0 0-5 0-2 0-0 2-2 0-0 5-28 -27 55.6 -19 78.9 -None.	2-2 6-8 3-3 4-4 5-8 0-0 3-3 0-0 0-0 0-0 0-0	Reb Off 1 4 5 1 2 0 0 0 0 2 0 0 0 0 15	0 8 4 4 2 0 2 1 3 1 1 0 26 23-55 5-28 23-28	ds Tot 1 12 9 5 4 0 2 1 5 1 1 0 41 1 17 82	PF 3 1 2 2 2 1 0 2 2 1 2 2 0 0 16 .8% .9% .1%	6 22 6 10 15 0 3 0 4 6 2	0 1 4 3 3 0 0 0 0 0 0 0	1 1 2 1 0 0 2 3 1 0 0 0	0 1 0 0 0 0 0 1 0 0 1 0	1 0 0 2 0 0 0 0 1 0 0 0 4	Min 11 33 26 33 31 1 21 15 14 1 200
Colorado State 74 • 16-4, ## Player 10 James Moors 21 David Roddy 31 Adam Thistlewood 33 Kendle Moore 40 Isalah Stevens 40 Trace Young 41 John Tonje 50 P.J. Byrd 41 Dischon Thomas 42 Isalah Rivera 43 Jacob Jennissen 44 Team 45 Totals FG % 1st Half: 8-28 28.6% 46 FG William 2-18 11.1% FT % 1st Half: 8-9 88.9% 50 Tficials: Deldre Carr,Randy McCall, Technical fouls: Air Force-None. Co	f f f g g g 2nd 2nd 2nd 2nd 2nd 2nd 3nd 2nd 3nd 2nd 3nd 3nd 3nd 3nd 3nd 3nd 3nd 3nd 3nd 3	Total FG-FGA 2-3 8-13 1-5 3-12 4-9 0-0 0-5 0-2 2-2 2-3 1-1 23-55 half: 15 half: 15 rne Harrisdo State	3-Ptr FG-FGA 0-0 0-1 1-4 0-9 2-5 0-0 0-5 0-2 0-0 2-2 0-0 5-28 -27 55.6 10 30.0 -19 78.9 5-None.	2-2 6-8 3-3 4-4 5-8 0-0 3-3 0-0 0-0 0-0 0-0	Reb Off 1 4 5 1 2 0 0 0 0 2 0 0 0 0 15	000unn 0 0 8 4 4 4 2 0 2 1 3 1 1 0 26 23-55-28	ds Tot 12 9 5 4 0 2 1 5 1 1 0 41 17 82	PF 3 1 2 2 1 0 2 1 1 2 2 2 1 0 8%.9%.1%	6 22 6 10 15 0 3 0 4 6 2	0 1 4 3 3 0 0 0 3 0 0 0 0	1 1 2 1 0 0 2 3 1 0 0	0 1 0 0 0 0 0 1 0 0 1 0	1 0 0 2 0 0 0 0 1 0 0 0 4	Min 11 33 26 33 31 1 21 15 14 14 1 200 Deadball Rebound:

CH	I	${\bf R}$	1	Τí		17		ĺ	II_{I}	Γí	<i>[]:</i>	[]	Γ_{i}	Ç
----	---	-----------	---	----	--	----	--	---	----------	----	------------	-----	--------------	---

	Sasson	Career at UNM
Double-Digit Scoring Games Makuach Maluach Keith McGee Rod Brown Bayron Matos Saquan Singleton Valdir Manuel Jeremiah Francis III Isaiah Marin Kurt Wegscheider	16 2 6 3 7 6 3 2	60 (34-26) 25 (11-14) 6 (4-2) 3 (3-0) 7 (2-5) 6 (2-4) 3 (0-3) 2 (1-1) 1 (0-1)
40-Point Games		
30-Point Games Makuach Maluach	1	1 (0-1)
20-Point Games Makuach Maluach Keith McGee Valdir Manuel	5 0 1	10 (6-4) 2 (1-1) 1 (0-1)
Scoring Leaders Makuach Maluach Keith McGee Bayron Matos Rod Brown Saquan Singleton Valdir Manuel	14 2 1 1 3 1	24 (9-15) 7 (2-5) 1 (1-0) 1 (0-1) 3 (1-2) 1 (0-1)
10+ Rebound Games Makuach Maluach Saquan Singleton Bayron Matos Rod Brown	3 2 1 2	5 (4-1) 2 (1-1) 1 (1-0) 2 (1-1)
Rebounding Leaders Keith McGee Makuach Maluach Jordan Arroyo Kurt Wegscheider Saquan Singleton Emmanuel Kuac Rod Brown Valdir Manuel Bayron Matos	0 9 0 3 3 2 3 3 2	1 (0-1) 16 (9-8) 1 (0-1) 4 (2-2) 3 (1-2) 2 (0-2) 3 (1-2) 3 (0-3) 2 (1-1)

<u>Double-Doubles</u> Makuach Maluach Saquan Singleton Bayron Matos Rod Brown	3 3 1 1	5 (4-1) 3 (1-2) 1 (1-0) 1 (0-1)
Assist Leaders Keith McGee Makuach Maluach Saquan Singleton Jeremiah Francis III Rod Brown Isaiah Marin Kurt Wegscheider Valdir Manuel	0 5 11 5 3 1 1	4 (0-4) 14 (1-13) 11 (5-6) 5 (1-4) 3 (0-3) 1 (0-1) 1 (0-1)

() Team's record in those games

Player	Overall	MW
Keith McGee	1	- 10100
Bayron Matos	10	6
Emmanuel Kuac	4	4
Valdir Manuel	5	4
Saquan Singleton	1	1
Rod Brown	3	3
Makuach Maluach	4	4

Total 2 3 4 5 6 7 8 9 10 11-15 16-20 21+ Win 0 0 0 0 0 0 0 1 1 0 1 1 0 1 0 0 0 0 2 0 1 2 5 Loss 3

UNM INDIVIDUAL GAME HIGHS

25	Points	30		MALUACH, Makuach vs Wyoming (02/19/21)
25 MALUACH, Makuach te Fresno State (01/21/21)				
24				, ,
Pield Goals Made				· · · · · · · · · · · · · · · · · · ·
Field Goals Made				, ,
MALUACH, Makuach vs Wyoming (02/19/21)	Field Goals Made			·
Field Goal Att.	. Tota Goallo III.aas			,
MALUACH, Makuach vs Wyoming (02/19/21) For Pet (min 5 made) 1.000 (7-7) MANUEL, Valdir at Air Force (02/22/21) 1.000 (6-5) Rod Brown vs Our Lady of the Lake (12/15/20) 1.000 (6-5) MANUEL, Valdir vs Our Lady of the Lake (12/15/20) 3-Point FG Made 4 MCGEE, Keith vs Nevada (01/02/21) 3 MALUACH, Makuach at Air Force (02/24/21) 3 MALUACH, Makuach at Air Force (02/24/21) 3 MALUACH, Makuach at Air Force (02/24/21) 3-Point FG Att. 10 MCGEE, Keith vs Nevada (01/02/21) MALUACH, Makuach at Fresno State (01/30/21) MALUACH, Makuach at Fresno State (01/30/21) MALUACH, Makuach at Fresno State (01/30/21) MALUACH, Makuach at Rice (12/15/20) MALUACH, Makuach at UNLV (01/16/21) MALUACH, Makuach at Presno State (01/28/21) MALUACH, Makuach at Fresno State (01/28/21) MALUACH, Makuach at Fresno State (01/28/21) MALUACH, Makuach at Brose St. (12/23/20) MALUACH, Makuach at Rice (12/13/20) MALUACH, Makuach at Rice (12/13/20) MALUACH, Makuach at Rice (12/13/20) MALUACH, Makuach at Rice St. (01/13/21) MALUACH, Makuach at R	Field Goal Att.			• • • •
FG Pct (min 5 made)				· ,
1,000 (6-6) Rod Brown vs Our Lady of the Lake (12/15/20)	FG Pct (min 5 made)		(7-7)	
1.000 (5-5) MANUEL, Valdir vs Our Lady of the Lake (12/15/20)	,		` '	, ,
3-Point FG Made				
3	3-Point FG Made		()	, ,
3				
3-Point FG Att. 10 MCGEE, Keith vs Nevada (01/02/21) 3-Point FG Att. 10 MCGEE, Keith vs Nevada (01/02/21) 3-Pt FG Pct (min 2 made) 1.000 (2-2) FRANCIS III, Jeremiah vs Utah State (01/08/21) 1.000 (2-2) MALUACH, Makuach at Fresno State (01/08/21) 1.000 (2-2) MALUACH, Makuach at Rice (12/13/20) Free Throws Made 8 BROWN, Rod vs Nevada (12/31/20) 7 MALUACH, Makuach vs Wyoming (02/19/21) 7 SINGLETON, Saquan at Dixie St. (01/13/21) 7 FRANCIS III, Jeremiah vs Nevada (01/02/21) Free Throw Att. 14 BROWN, Rod vs Nevada (12/31/20) 10 SINGLETON, Saquan at Dixie St. (01/13/21) 11 SINGLETON, Saquan at Dixie St. (01/13/21) 12 SINGLETON, Saquan at Dixie St. (01/13/21) 13 SINGLETON, Saquan at Dixie St. (01/13/21) 14 BROWN, Rod vs Nevada (11/02/21) FT Pct (min 3 made) 1,000 (6-6) MALUACH, Makuach at Fresno State (01/02/21) FT Pct (min 3 made) 1,000 (4-4) FRANCIS III, Jeremiah at Air Force (02/22/21) 1,000 (4-4) MALUACH, Makuach at UNLV (01/16/21) 1,000 (4-4) MALUACH, Makuach at UNLV (01/16/21) 1,000 (3-3) MALUACH, Makuach vs San José State (01/21/21) 1,000 (3-3) JOHNSON, Javonte at Boise St. (12/23/20) 1,000 (3-3) JOHNSON, Javonte at Boise St. (12/23/20) 1,000 (3-3) MALUACH, Makuach vs San José State (01/27/21) 1,000 (3-3) MALUACH, Makuach vs LeTourneau (12/17/20) 1,000 (3-3) MALUACH, Makuach vs LeTourneau (12/17/20) 1,000 (3-3) SINGLETON, Saquan at Air Force (02/22/21) 1,000 (3-3) SINGLETON, Saquan at Dixie St. (01/13/21) 1,000 (3-3) SINGLETON, Saquan vs Wyoming (02/17/21) 1,000 (3-4) SINGLETON, Sa				
3-Point FG Att. 10 MCGEE, Keith vs Nevada (01/02/21) 3-Pt FG Pct (min 2 made) 1.000 (2-2) FRANCIS III, Jeremiah vs Utah State (01/08/21) 1.000 (2-2) MALUACH, Makuach at Fresno State (01/08/21) 1.000 (2-2) MALUACH, Makuach at Rice (12/13/20) Free Throws Made 8 BROWN, Rod vs Nevada (12/31/20) 7 MALUACH, Makuach vs Wyoming (02/19/21) 7 SINGLETON, Saquan at UNLV (01/16/21) 7 FRANCIS III, Jeremiah vs Nevada (12/31/20) Free Throw Att. 14 BROWN, Rod vs Nevada (12/31/20) 10 SINGLETON, Saquan at UNLV (01/16/21) 11 SINGLETON, Saquan at Dixie St. (01/13/21) 12 SINGLETON, Saquan at Dixie St. (01/13/21) 13 SINGLETON, Saquan at Dixie St. (01/13/21) 14 BROWN, Rod vs Nevada (12/31/20) 15 SINGLETON, Saquan at Dixie St. (01/13/21) 16 SINGLETON, Saquan at Dixie St. (01/13/21) 17 SINGLETON, Saquan at Dixie St. (01/13/21) 18 SINGLETON, Saquan at Dixie St. (01/13/21) 19 SINGLETON, Saquan at Dixie St. (01/13/21) 19 SINGLETON, Saquan at Dixie St. (01/13/21) 19 SINGLETON, Saquan at Dixie St. (11/13/21) 19 SINGLETON, Saquan at Dixie St. (12/23/20) 19 MALUACH, Makuach at INLV (01/16/21) 10 (4-4) MALUACH, Makuach at UNLV (01/16/21) 11 SINGLETON, Javonte at Boise St. (12/23/20) 11 SINGLETON, Javonte at Boise St. (12/23/20) 11 SINGLETON, Saquan at Dixie St. (01/13/21) 12 MALUACH, Makuach vs Wyoming (02/17/21) 13 SINGLETON, Saquan at Air Force (02/22/21) 14 SINGLETON, Saquan at Air Force (02/22/21) 15 SINGLETON, Saquan at Air Force (02/22/21) 16 SINGLETON, Saquan at Air Force (02/22/21) 17 SINGLETON, Saquan at Dixie St. (01/13/21) 18 SINGLETON, Saquan at Dixie St. (01/13/21) 19 SINGLETON, Saquan at Dixie St. (01/13/21) 10 SINGLETON, Saquan at Dixie St. (01/13/21) 11 SINGLETON, Saquan at Dixie St. (01/13/21) 11 SINGLETON, Saquan at Dixie St. (01/13/21) 11 SINGLETON, Saquan at Dixie St. (01/13/21) 12 SINGLETON, Saquan at Dixie St. (01/13/21) 13 SINGLETON, Saquan at Dixie St. (01/13/21) 14 MALUACH, Makuach vs Nevada (01/02/21) 15 SINGLETON, Saquan at Dixie St. (01/13/21) 16 MALUACH, Makuach vs Nevada (01/02/21) 17 SINGLETON, Saquan vs Wyoming (· · · · · · · · · · · · · · · · · · ·
9	3-Point FG Att.			, ,
3-Pt FG Pct (min 2 made) 1.000 (2-2) FRANCIS III, Jeremiah vs Utah State (01/08/21) (2-2) MALUACH, Makuach at Rice (12/13/20) (2-2) MALUACH, Makuach vs Wyoming (02/19/21) (2-2) MALUACH, Makuach vs Wyoming (02/19/21) (2-2) MALUACH, Makuach vs Wyoming (02/19/21) (2-2) (2-2) MALUACH, Makuach vs Wyoming (02/19/21) (2-2) (2-2) MALUACH, Makuach vs Nevada (01/02/21) (2-2) MALUACH, Makuach vs Nevada (12/31/20) (2-2) MALUACH, Makuach at Dixie St. (01/13/21) (2-2) MALUACH, Makuach at Dixie St. (01/13/21) (2-2				
1.000	3-Pt FG Pct (min 2 made)		(2-2)	,
Free Throws Made 8 BROWN, Rod vs Nevada (12/31/20) 7 MALUACH, Makuach vs Wyoming (02/19/21) 7 SINGLETON, Saquan at UNLV (01/16/21) 7 SINGLETON, Saquan at Dixie St. (01/13/21) 7 FRANCIS III, Jeremiah vs Nevada (01/02/21) Free Throw Att. 14 BROWN, Rod vs Nevada (12/31/20) 10 SINGLETON, Saquan at Dixie St. (01/13/21) 10 SINGLETON, Saquan at Dixie St. (01/13/21) 11 SINGLETON, Saquan at Air Force (02/22/21) 12 MALUACH, Makuach at UNLV (01/16/21) 13 MALUACH, Makuach at UNLV (01/16/21) 14 MALUACH, Makuach vs San José State (01/21/21) 15 MALUACH, Makuach vs Wyoming (02/17/21) 16 MALUACH, Makuach vs Wyoming (02/17/21) 17 MALUACH, Makuach vs LeTourneau (12/17/20) 18 MALUACH, Makuach vs LeTourneau (12/17/20) 19 MALUACH, Makuach vs San José State (01/23/21) 10 MIGLETON, Saquan a	· · · · · · · · · · · · · · · · · · ·			· · · · ·
7 MALUACH, Makuach vs Wyoming (02/19/21) 7 SINGLETON, Saquan at UNLV (01/16/21) 7 SINGLETON, Saquan at UNLV (01/16/21) 7 FRANCIS III, Jeremiah vs Nevada (01/02/21) Free Throw Att. 14 BROWN, Rod vs Nevada (12/31/20) 10 SINGLETON, Saquan at Dixie St. (01/13/21) 11 SINGLETON, Saquan vs Nevada (01/02/21) FT Pct (min 3 made) 1.000 (6-6) MALUACH, Makuach at Fresno State (01/28/21) 1.000 (4-4) FRANCIS III, Jeremiah at Air Force (02/22/21) 1.000 (4-4) MALUACH, Makuach at UNLV (01/16/21) 1.000 (4-4) MALUACH, Makuach at UNLV (01/16/21) 1.000 (3-3) MALUACH, Makuach at Boise St. (12/23/20) 1.000 (3-3) MALUACH, Makuach vs San José State (01/21/214) 1.000 (3-3) JOHNSON, Javonte at Boise St. (12/23/20) Rebounds 12 MALUACH, Makuach vs Wyoming (02/17/21) 12 BROWN, Rod at Dixie St. (01/13/21) 12 MALUACH, Makuach vs Uryoming (02/17/21) 12 MALUACH, Makuach vs Lerourneau (12/17/20) 12 MALUACH, Makuach at Rice (12/13/20) Assists 13 SINGLETON, Saquan at Air Force (02/22/21) Steals 4 WEGSCHEIDER, Kurt at Fresno State (01/23/21) Steals 4 WEGSCHEIDER, Kurt at Fresno State (01/23/21) Blocked Shots 4 MANUEL, Valdir vs San José State (01/23/21) 4 SINGLETON, Saquan at Dixie St. (01/13/21) 4 MANUEL, Valdir vs San José State (01/23/21) 5 SINGLETON, Saquan at Dixie St. (01/13/21) 6 MANUELTON, Saquan at Dixie St. (01/13/21) 7 Urnovers 9 SINGLETON, Saquan at Fresno State (01/28/21) 6 MALUACH, Makuach vs Nevada (01/02/21) 7 MANUEL, Valdir at Dixie St. (01/13/21) 8 SINGLETON, Saquan at Dixie St. (01/13/21) 8 SINGLETON, Saquan at Dixie St. (01/13/21) 9 SINGLETON, Saquan at Dixie St. (01/13/21) 9 SINGLETON, Saquan at Dixie St. (01/13/21) 9 SINGLETON, Saquan at Dixie St. (01/13/21) 10 SINGLETON, Saquan vs Wyoming (02/17/21) 11 SINGLETON, Saquan vs Wyoming (02/17/21) 12 SINGLETON, Saquan vs Wyoming (02/17/21) 13 SINGLETON, Saquan vs Wyoming (02/17/21) 14 SINGLETON, Saquan vs Wyoming (02/17/21)	Free Throws Made		()	, ,
7 SINGLETON, Saquan at UNLV (01/16/21) 7 SINGLETON, Saquan at Dixie St. (01/13/21) 7 SINGLETON, Saquan at Dixie St. (01/13/21) 7 FRANCIS III, Jeremiah vs. Nevada (01/02/21) 10 SINGLETON, Saquan at Dixie St. (01/13/21) 10 SINGLETON, Saquan at Dixie St. (01/13/21) 10 SINGLETON, Saquan vs. Nevada (01/02/21) 10 SINGLETON, Saquan vs. Nevada (01/02/21) 1000 (6-6) MALUACH, Makuach at Fresno State (01/28/21) 1000 (4-4) FRANCIS III, Jeremiah at Air Force (02/22/21) 1000 (4-4) MALUACH, Makuach at UNLV (01/16/21) 1000 (3-3) MALUACH, Makuach at Boise St. (12/23/20) 1000 (3-3) MALUACH, Makuach vs. San José State (01/21/21) 1000 (3-3) JOHNSON, Javonte at Boise St. (12/23/20) 1000 100				·
Free Throw Att.				, , ,
Free Throw Att.				·
Free Throw Att. 14 BROWN, Rod vs Nevada (12/31/20) 10 SINGLETON, Saquan at Dixie St. (01/13/21) 10 SINGLETON, Saquan vs Nevada (01/02/21) FT Pct (min 3 made) 1.000 (6-6) MALUACH, Makuach at Fresno State (01/28/21) 1.000 (4-4) FRANCIS III, Jeremiah at Air Force (02/22/21) 1.000 (4-4) MALUACH, Makuach at UNLV (01/16/21) 1.000 (3-4) MALUACH, Makuach vs Boise St. (12/23/20) 1.000 (3-3) MALUACH, Makuach vs Gan José State (01/21/21) 1.000 (3-3) JOHNSON, Javonte at Boise St. (12/23/20) Rebounds 12 MALUACH, Makuach vs Wyoming (02/17/21) 12 BROWN, Rod at Dixie St. (01/13/21) 12 MALUACH, Makuach vs Lorunau (12/17/20) 12 MALUACH, Makuach vs Lorunau (12/17/20) 12 MALUACH, Makuach at Rice (12/13/20) Assists 13 SINGLETON, Saquan at Air Force (02/22/21) Steals 4 WEGSCHEIDER, Kurt at Fresno State (01/23/21) Steals 4 MALUACH, Makuach vs San José State (01/23/21) Blocked Shots 4 MANUEL, Va				. , ,
10	Free Throw Att.			
TP Pct (min 3 made)				` '
FT Pct (min 3 made) 1.000 (6-6) MALUACH, Makuach at Fresno State (01/28/21) 1.000 (4-4) FRANCIS III, Jeremiah at Air Force (02/22/21) 1.000 (4-4) MALUACH, Makuach at UNLV (01/16/21) 1.000 (4-4) MALUACH, Makuach at Boise St. (12/23/20) 1.000 (3-3) MALUACH, Makuach vs San José State (01/21/21) 1.000 (3-3) JOHNSON, Javonte at Boise St. (12/23/20) Rebounds 12 MALUACH, Makuach vs Wyoming (02/17/21) 12 BROWN, Rod at Dixie St. (01/13/21) 12 MALUACH, Makuach vs LeTourneau (12/17/20) 12 MALUACH, Makuach vs LeTourneau (12/17/20) 12 MALUACH, Makuach at Rice (12/13/20) Assists 13 SINGLETON, Saquan at Air Force (02/22/21) 11 SINGLETON, Saquan vs San José State (01/23/21) Steals 4 WEGSCHEIDER, Kurt at Fresno State (01/30/21) 4 MALUACH, Makuach vs San José State (01/21/21) Blocked Shots 4 MANUEL, Valdir vs San José State (01/13/21) Blocked Shots 4 MANUEL, Valdir at Dixie St. (01/13/21) Turnovers 9 SINGLETON, Saquan at Dixie St. (01/13/21) Turnovers 9 SINGLETON, Saquan at Dixie St. (01/13/21) Fouls 5 SINGLETON, Saquan vs Wyoming (02/19/21) 5 SINGLETON, Saquan vs Wyoming (02/19/21) 5 SINGLETON, Saquan vs Wyoming (02/17/21) 5 BROWN, Rod vs San José State (01/23/21)				
1.000	FT Pct (min 3 made)		(6-6)	· ,
1.000	,		. ,	· · · · · · · · · · · · · · · · · · ·
1.000 (4-4) MALUACH, Makuach at Boise St. (12/23/20)				,
1.000 (3-3) MALUACH, Makuach vs San José State (01/21/21)				·
1.000				· ,
Rebounds 12 MALUACH, Makuach vs Wyoming (02/17/21) 12 BROWN, Rod at Dixie St. (01/13/21) 12 MALUACH, Makuach vs LeTourneau (12/17/20) 12 MALUACH, Makuach at Rice (12/13/20) Assists 13 SINGLETON, Saquan at Air Force (02/22/21) Steals 1 SINGLETON, Saquan vs San José State (01/23/21) Steals 4 WEGSCHEIDER, Kurt at Fresno State (01/30/21) 4 MALUACH, Makuach vs San José State (01/21/21) 4 SINGLETON, Saquan at UNLV (01/18/21) Blocked Shots 4 MANUEL, Valdir vs San José State (01/23/21) 4 SINGLETON, Saquan at Dixie St. (01/13/21) 5 SINGLETON, Saquan at Fresno State (01/28/21) 6 MALUACH, Makuach vs Nevada (01/02/21) 6 MALUACH, Makuach at Boise St. (12/23/20) Fouls 5 SINGLETON, Saquan vs Wyoming (02/19/21) 5 SINGLETON, Saquan vs Wyoming (02/17/21) 5 SING				·
12 BROWN, Rod at Dixie St. (01/13/21)	Rebounds		()	, ,
12 MALUACH, Makuach vs LeTourneau (12/17/20) 12 MALUACH, Makuach at Rice (12/13/20) Assists 13 SINGLETON, Saquan at Air Force (02/22/21) 11 SINGLETON, Saquan vs San José State (01/23/21) Steals 4 WEGSCHEIDER, Kurt at Fresno State (01/30/21) 4 MALUACH, Makuach vs San José State (01/21/21) 4 SINGLETON, Saquan at UNLV (01/18/21) Blocked Shots 4 MANUEL, Valdir vs San José State (01/23/21) 4 SINGLETON, Saquan at Dixie St. (01/13/21) 5 SINGLETON, Saquan at Fresno State (01/28/21) 6 MALUACH, Makuach vs Nevada (01/02/21) 6 MALUACH, Makuach at Boise St. (12/23/20) Fouls 5 SINGLETON, Saquan vs Wyoming (02/19/21) 5 SINGLETON, Saquan vs Wyoming (02/17/21) 5 SINGLETON, Saquan vs Wyoming (02/17/21) 5 BROWN, Rod vs San José State (01/23/21)				· · · · · · · · · · · · · · · · · · ·
12				,
Assists 13 SINGLETON, Saquan at Air Force (02/22/21) 11 SINGLETON, Saquan vs San José State (01/23/21) Steals 4 WEGSCHEIDER, Kurt at Fresno State (01/30/21) 4 MALUACH, Makuach vs San José State (01/21/21) 5 SINGLETON, Saquan at UNLV (01/18/21) Blocked Shots 4 MANUEL, Valdir vs San José State (01/23/21) 4 SINGLETON, Saquan at Dixie St. (01/13/21) 4 MANUEL, Valdir at Dixie St. (01/13/21) Turnovers 9 SINGLETON, Saquan at Fresno State (01/28/21) 6 MALUACH, Makuach vs Nevada (01/02/21) 6 MALUACH, Makuach at Boise St. (12/23/20) Fouls 5 SINGLETON, Saquan vs Wyoming (02/19/21) 5 SINGLETON, Saquan vs Wyoming (02/17/21) 5 BROWN, Rod vs San José State (01/23/21)				
Steals 11 SINGLETON, Saquan vs San José State (01/23/21) Steals 4 WEGSCHEIDER, Kurt at Fresno State (01/30/21) 4 MALUACH, Makuach vs San José State (01/21/21) 4 SINGLETON, Saquan at UNLV (01/18/21) Blocked Shots 4 MANUEL, Valdir vs San José State (01/23/21) 4 SINGLETON, Saquan at Dixie St. (01/13/21) 5 SINGLETON, Saquan at Fresno State (01/28/21) 6 MALUACH, Makuach vs Nevada (01/02/21) 6 MALUACH, Makuach at Boise St. (12/23/20) Fouls 5 SINGLETON, Saquan vs Wyoming (02/19/21) 5 SINGLETON, Saquan vs Wyoming (02/17/21) 5 BROWN, Rod vs San José State (01/23/21)	Assists			
Steals 4 WEGSCHEIDER, Kurt at Fresno State (01/30/21) 4 MALUACH, Makuach vs San José State (01/21/21) 4 SINGLETON, Saquan at UNLV (01/18/21) Blocked Shots 4 MANUEL, Valdir vs San José State (01/23/21) 4 SINGLETON, Saquan at Dixie St. (01/13/21) 5 SINGLETON, Saquan at Fresno State (01/28/21) 6 MALUACH, Makuach vs Nevada (01/02/21) 6 MALUACH, Makuach at Boise St. (12/23/20) Fouls 5 SINGLETON, Saquan vs Wyoming (02/19/21) 5 SINGLETON, Saquan vs Wyoming (02/17/21) 5 BROWN, Rod vs San José State (01/23/21)				· · · · · · · · · · · · · · · · · · ·
4 MALUACH, Makuach vs San José State (01/21/21) 4 SINGLETON, Saquan at UNLV (01/18/21) Blocked Shots 4 MANUEL, Valdir vs San José State (01/23/21) 4 SINGLETON, Saquan at Dixie St. (01/13/21) 4 MANUEL, Valdir at Dixie St. (01/13/21) Turnovers 9 SINGLETON, Saquan at Fresno State (01/28/21) 6 MALUACH, Makuach vs Nevada (01/02/21) 6 MALUACH, Makuach at Boise St. (12/23/20) Fouls 5 SINGLETON, Saquan vs Wyoming (02/19/21) 5 SINGLETON, Saquan vs Wyoming (02/17/21) 5 BROWN, Rod vs San José State (01/23/21)	Steals			, , ,
SINGLETON, Saquan at UNLV (01/18/21) Blocked Shots				
Blocked Shots 4 MANUEL, Valdir vs San José State (01/23/21) 4 SINGLETON, Saquan at Dixie St. (01/13/21) 4 MANUEL, Valdir at Dixie St. (01/13/21) Turnovers 9 SINGLETON, Saquan at Fresno State (01/28/21) 6 MALUACH, Makuach vs Nevada (01/02/21) 6 MALUACH, Makuach at Boise St. (12/23/20) Fouls 5 SINGLETON, Saquan vs Wyoming (02/19/21) 5 SINGLETON, Saquan vs Wyoming (02/17/21) 5 BROWN, Rod vs San José State (01/23/21)				,
4 SINGLETON, Saquan at Dixie St. (01/13/21) 4 MANUEL, Valdir at Dixie St. (01/13/21) Turnovers 9 SINGLETON, Saquan at Fresno State (01/28/21) 6 MALUACH, Makuach vs Nevada (01/02/21) 6 MALUACH, Makuach at Boise St. (12/23/20) Fouls 5 SINGLETON, Saquan vs Wyoming (02/19/21) 5 SINGLETON, Saquan vs Wyoming (02/17/21) 5 BROWN, Rod vs San José State (01/23/21)	Blocked Shots			
4 MANUEL, Valdir at Dixie St. (01/13/21) Turnovers 9 SINGLETON, Saquan at Fresno State (01/28/21) 6 MALUACH, Makuach vs Nevada (01/02/21) 6 MALUACH, Makuach at Boise St. (12/23/20) Fouls 5 SINGLETON, Saquan vs Wyoming (02/19/21) 5 SINGLETON, Saquan vs Wyoming (02/17/21) 5 BROWN, Rod vs San José State (01/23/21)				,
Turnovers 9 SINGLETON, Saquan at Fresno State (01/28/21) 6 MALUACH, Makuach vs Nevada (01/02/21) 6 MALUACH, Makuach at Boise St. (12/23/20) Fouls 5 5 SINGLETON, Saquan vs Wyoming (02/19/21) 5 SINGLETON, Saquan vs Wyoming (02/17/21) 5 BROWN, Rod vs San José State (01/23/21)				
6 MALUACH, Makuach vs Nevada (01/02/21) 6 MALUACH, Makuach at Boise St. (12/23/20) Fouls 5 SINGLETON, Saquan vs Wyoming (02/19/21) 5 SINGLETON, Saquan vs Wyoming (02/17/21) 5 BROWN, Rod vs San José State (01/23/21)	Turnovers			, ,
6 MALUACH, Makuach at Boise St. (12/23/20) Fouls 5 SINGLETON, Saquan vs Wyoming (02/19/21) 5 SINGLETON, Saquan vs Wyoming (02/17/21) 5 BROWN, Rod vs San José State (01/23/21)				· · · · · · · · · · · · · · · · · · ·
Fouls 5 SINGLETON, Saquan vs Wyoming (02/19/21) 5 SINGLETON, Saquan vs Wyoming (02/17/21) 5 BROWN, Rod vs San José State (01/23/21)				, ,
5 SINGLETON, Saquan vs Wyoming (02/17/21) 5 BROWN, Rod vs San José State (01/23/21)	Fouls			· · · · · · · · · · · · · · · · · · ·
5 BROWN, Rod vs San José State (01/23/21)				,
,				
				, ,

New Mexico - Team Game Highs

POINTS	104		O - d f db - - - (40/45/00)
POINTS			vs Our Lady of the Lake (12/15/20)
	90		vs LeTourneau (12/17/20)
	74		vs Wyoming (02/17/21)
	74		vs Nevada (01/02/21)
	73		at Air Force (02/22/21)
FIELD GOALS MADE	40		vs Our Lady of the Lake (12/15/20)
	38		vs LeTourneau (12/17/20)
FIELD GOAL ATTEMPTS	83		vs LeTourneau (12/17/20)
	67		vs Our Lady of the Lake (12/15/20)
FIELD GOAL PERCENTAGE	.597	(40-67)	vs Our Lady of the Lake (12/15/20)
	.588	(30-51)	at Air Force (02/22/21)
3 PT FIELD GOALS MADE	10		vs Our Lady of the Lake (12/15/20)
	9		vs Nevada (01/02/21)
3 PT FG ATTEMPTS	23		at Fresno State (01/30/21)
	23		vs Nevada (01/02/21)
	23		vs Our Lady of the Lake (12/15/20)
3 PT FG PERCENTAGE	.435	(10-23)	vs Our Lady of the Lake (12/15/20)
	.391	(9-23)	vs Nevada (01/02/21)
FREE THROWS MADE	19	(/	vs Nevada (01/02/21)
	17		at UNLV (01/16/21)
FREE THROW ATTEMPTS	35		vs Nevada (12/31/20)
	29		vs Nevada (01/02/21)
FREE THROW PERCENTAGE	.769	(10-13)	vs San José State (01/21/21)
	.769	(10-13)	at Rice (12/13/20)
REBOUNDS	79	(,	vs LeTourneau (12/17/20)
1125001150	50		at Dixie St. (01/13/21)
ASSISTS	26		vs San José State (01/23/21)
7.00.010	22		at Air Force (02/22/21)
STEALS	10		vs San José State (01/21/21)
STEALS	10		vs Our Lady of the Lake (12/15/20)
BLOCKED SHOTS	11		at Dixie St. (01/13/21)
BEOGRED SHOTS	9		vs Our Lady of the Lake (12/15/20)
TURNOVERS	21		at Air Force (02/24/21)
TURNOVERS	20		at UNLV (01/18/21)
FOULS	24		
FUULS	23		vs Wyoming (02/17/21)
			vs Nevada (01/02/21)
	23		vs Nevada (12/31/20)

OPPONENT - TEAM GAME HIGHS

POINTS	89		at Boise St. (12/23/20)
	84		vs Nevada (01/02/21)
	83		vs Wyoming (02/17/21)
	83		vs San José State (01/23/21)
	82		vs Utah State (01/08/21)
FIELD GOALS MADE	36		at Boise St. (12/23/20)
	32		vs Utah State (01/08/21)
FIELD GOAL ATTEMPTS	79		vs LeTourneau (12/17/20)
	67		vs Wyoming (02/17/21)
FIELD GOAL PERCENTAGE	.600	(36-60)	at Boise St. (12/23/20)
	.577	(30-52)	at Boise St. (12/21/20)
3 PT FIELD GOALS MADE	13		vs Wyoming (02/17/21)
	13		vs Nevada (01/02/21)
	13		at Rice (12/13/20)
3 PT FG ATTEMPTS	44		vs LeTourneau (12/17/20)
	35		vs Wyoming (02/17/21)
	35		at Rice (12/13/20)
3 PT FG PERCENTAGE	.520	(13-25)	vs Nevada (01/02/21)
	.500	(11-22)	at Boise St. (12/23/20)
FREE THROWS MADE	24		vs Nevada (12/31/20)
	21		vs Nevada (01/02/21)
FREE THROW ATTEMPTS	31		vs Nevada (12/31/20)
	25		vs Wyoming (02/17/21)
	25		vs Nevada (01/02/21)
FREE THROW PERCENTAGE	.840	(21-25)	vs Nevada (01/02/21)
	.818	(9-11)	vs Our Lady of the Lake (12/15/20)
REBOUNDS	53		vs Utah State (01/08/21)
	42		vs Nevada (12/31/20)
ASSISTS	23		at Boise St. (12/23/20)
	20		vs Utah State (01/08/21)
STEALS	12		at Air Force (02/22/21)
	11		at Fresno State (01/28/21)
BLOCKED SHOTS	10		vs Utah State (01/06/21)
	5		at Air Force (02/24/21)
	5		vs Utah State (01/08/21)
	5		at Boise St. (12/21/20)
	5		vs LeTourneau (12/17/20)
TURNOVERS	18		vs Our Lady of the Lake (12/15/20)
	17		vs Wyoming (02/19/21)
	17		at Fresno State (01/28/21)
	17		vs Utah State (01/08/21)
FOULS	28		vs Nevada (12/31/20)
	26		vs Nevada (01/02/21)

New Mexico - Team Game Lows

POINTS	45		vs Utah State (01/06/21)
	46		vs Utah State (01/08/21)
	46		at UNLV (01/18/21)
	52		at Boise St. (12/23/20)
	53		at Boise St. (12/21/20)
FIELD GOALS MADE	15		vs Utah State (01/06/21)
	17		at UNLV (01/16/21)
	17		at UNLV (01/18/21)
FIELD GOAL ATTEMPTS	49		at UNLV (01/18/21)
TILLED GOVE ALL TENIN TO	50		at Air Force (02/24/21)
FIELD GOAL PERCENTAGE	.268	(15-56)	vs Utah State (01/06/21)
TIELD GOALT ENGLISTAGE	.310	(18-58)	vs Nevada (12/31/20)
3 PT FIELD GOALS MADE	.510	(10-50)	at Boise St. (12/23/20)
3 F I FIELD GOALS WADE	1		at Fresno State (01/28/21)
3 PT FG ATTEMPTS	9		at Boise St. (12/23/20)
3 FT FG ATTEMPTS	9		at Fresno State (01/28/21)
	9		vs Wyoming (02/19/21)
	9		
A DT EO DEDOENTAGE	-	(4.0)	at Air Force (02/22/21)
3 PT FG PERCENTAGE	.111	(1-9)	at Boise St. (12/23/20)
EDEE TUDOWO MADE	.111	(1-9)	at Fresno State (01/28/21)
FREE THROWS MADE	3		vs Utah State (01/08/21)
	4		vs San José State (01/23/21)
	4		at Fresno State (01/30/21)
FREE THROW ATTEMPTS	4		vs Utah State (01/08/21)
	9		vs San José State (01/23/21)
	9		at Fresno State (01/30/21)
FREE THROW PERCENTAGE	.429	(15-35)	vs Nevada (12/31/20)
	.444	(4-9)	vs San José State (01/23/21)
	.444	(4-9)	at Fresno State (01/30/21)
REBOUNDS	22		vs Utah State (01/08/21)
	26		at Boise St. (12/23/20)
ASSISTS	3		at Boise St. (12/23/20)
	4		at Fresno State (01/28/21)
STEALS	1		at Dixie St. (01/13/21)
	3		at Boise St. (12/21/20)
	3		vs San José State (01/23/21)
BLOCKED SHOTS	0		vs Nevada (01/02/21)
	1		at Boise St. (12/21/20)
	1		at UNLV (01/16/21)
TURNOVERS	8		vs Nevada (01/02/21)
	9		vs San José State (01/21/21)
FOULS	10		vs LeTourneau (12/17/20)
. 5525	12		vs Our Lady of the Lake (12/15/20)
	12		at Air Force (02/22/21)
	12		ac 5.55 (02/22/21)

OPPONENT - TEAM GAME LOWS

DOINTO			0 1 (0) (04/04/04)
POINTS	51 53		vs San José State (01/21/21)
			at UNLV (01/18/21)
	58		vs LeTourneau (12/17/20)
	61		at Rice (12/13/20)
	62		at Air Force (02/24/21)
FIELD GOALS MADE	18		at UNLV (01/18/21)
	19		at Rice (12/13/20)
FIELD GOAL ATTEMPTS	43		at Fresno State (01/30/21)
	49		at UNLV (01/18/21)
FIELD GOAL PERCENTAGE	.278	(22-79)	vs LeTourneau (12/17/20)
	.333	(22-66)	at Dixie St. (01/13/21)
3 PT FIELD GOALS MADE	3		vs San José State (01/21/21)
	4		vs Nevada (12/31/20)
	4		vs Utah State (01/06/21)
	4		at Air Force (02/24/21)
3 PT FG ATTEMPTS	13		at Air Force (02/24/21)
	15		at Boise St. (12/21/20)
3 PT FG PERCENTAGE	.150	(3-20)	vs San José State (01/21/21)
	.222	(4-18)	vs Nevada (12/31/20)
FREE THROWS MADE	3		vs LeTourneau (12/17/20)
	6		at Boise St. (12/23/20)
FREE THROW ATTEMPTS	5		vs LeTourneau (12/17/20)
	9		at Boise St. (12/23/20)
FREE THROW PERCENTAGE	.478	(11-23)	vs San José State (01/23/21)
	.533	(8-15)	vs San José State (01/21/21)
REBOUNDS	21	(/	vs Our Lady of the Lake (12/15/20)
	22		at Air Force (02/22/21)
ASSISTS	5		vs Nevada (12/31/20)
	5		vs San José State (01/21/21)
STEALS	5		at Rice (12/13/20)
	5		vs Nevada (01/02/21)
BLOCKED SHOTS	0		at Rice (12/13/20)
D2001125 0110 10	0		vs San José State (01/23/21)
	0		at Fresno State (01/28/21)
TURNOVERS	7		at Dixie St. (01/13/21)
TOTALO	7		vs San José State (01/23/21)
FOULS	8		vs Utah State (01/08/21)
TOOLO	12		vs Utah State (01/06/21)
	12		V3 Otali Otale (01/00/21)

new mexico As A Team: Scored 100 Points: 104 - vs Our Lady of the Lake (12-15-20) Scored 90-99 Points: 90 - vs LeTourneau (12-17-20) Scored 80-89 Points: 86 - vs San José State (1-21-20) Scored Less Than 50 Points: 46 - at UNLV (1-18-21) 34 - at #25 San Diego State (1-26-13) Scored Less Than 40 Points: Won By 40 Points: W, 103-47 - vs Southwest (12-30-18) Won By 30 Points: W, 90-58 - vs LeTourneau (12-17-20) Won By 20 Points: W, 97-68 - vs Wyoming (2-8-20) L, 77-54 - at UNLV (1-16-21) Lost By 20-29 Points: Lost By 30 Points: L, 82-46 - vs Utah State (1-8-21) Shot 65% Or Better: 69.2% (27-39) - at Air Force (1-15-05) Shot 60% Or Better: 64.1% (41-64) - vs Houston Baptist (12-22-19) 34.7% (17-49) - at UNLV (1-18-21) Shot Less Than 35%: Shot Less Than 30%: 26.8% (15-56) - vs Utah State (1-6-21) 61.1% (11-18) - vs UTEP (11-24-18) Shot 60% 3FG Or Better: Shot Less Than 30% 3FG: 25.0% (5-20) - at Air Force (2-24-21) Made 10 Three-Pointers: 10 (10-23) - vs Our Lady of the Lake (12-15-20) Shot 100% on Free Throws: 100% (14-14) - vs San José State (3-4-20) 95.5% (21-22) - at Boise State (1-17-17) Shot 95% On Free Throws: Shot 85% On Free Throws: 93.8 (15-16) - vs Grand Canyon (12-17-19) Shot Less Than 50% On FTs: 46.4% (13-28) - vs Wyoming (2-17-21) Had 50 Rebounds: 50 - at Dixie State (1-13-21) **Had 20 Offensive Rebounds:** 32 - vs LeTourneau (12-17-20) Had 40 Assists: 40 - Northern N.M. (11-11-17) 22 - at Air Force (2-22-21) 21 - at Air Force (2-24-21) Had 20 Assists: Had 20 Turnovers: Had Less Than 10 Turnovers: 9 - vs San José State (1-21-21) Had 10 Steals: 10 - vs San José State (1-21-21) 17 - vs McNeese (11-16-19) Had 15 Steals: 11 - at Dixie State (1-13-21) Had 10 Blocks: Had Two or More 20-Point Scorers: vs San José State (3-4-20) Vance Jackson (26) & Makuach Maluach (22) Had 7 Double-Digit Scorers: (7) - at Colorado State (2-28-18) Had 6 Double-Digit Scorers: (6) - vs Wyoming (1-19-19) (5) - at UNLV (1-18-20) Had 5 Double-Digit Scorers: Had No Double-Digit Scorers: at Boise State (12-23-20) Had Two 10+ Rebounders: vs LeTourneau (12-17-20) Makuach Maluach (12) & Bayron Matos (10) vs Colorado State (3-2-19) Had Three 10+ Rebounders: Carlton Bragg (14), Corey Manigault (11), Makuach Maluach (10) Scored 50 Points In 1st Half: 52 - vs Our Lady of the Lake (12-15-20) 50 - vs LeTourneau (12-17-20) 61 - vs Houston Baptist (12-22-19) Scored 50 Points In 2nd Half: Scored 60 Points In 2nd Half: Scored 20 Or Fewer Points In 1st Half: 19 - at Fresno State (1-28-21) Scored 20 Or Fewer Points In 2nd Half: 18 - at UNLV (1-18-21) (0-10) - vs. Washington State (12-25-15) Failed To Make a 3FG: Defeated a Ranked Team: W, 85-58 - vs No. 5/6 Nevada (1-5-19) Lost To a Ranked Team: L, 85-57 - vs No. 4 San Diego State (1-29-20) Won an OT Game: W, 95-86 vs Fresno State (3-3-18) L, 83-74 vs Wyoming (2-17-21) Lost an OT Game: Won a 20T Game: W, 97-94 vs. UAB (11-21-13) Lost a 2OT Game: L, 73-76 at Dayton (1-1-10) Won a 3OT Game: W, 104-99, Fresno State (3-8-96) Lost a 3OT Game: As An Individual: Luc Longley (17 pts, 14 rebs, 10 assts) Had a Triple-Double: vs. Penn State (3-28-90) Had a Double-Double (Pts/Reb): vs Wyoming (2-17-21) Makuach Maluach (17 pts., 12 rebs.) Saquan Singleton (14 pts & 11 asts) Had a Double-Double (Pts/Asst): vs San José State (1-23-21) Scored 20+ Pts with 10+ Rebs: Makuach Maluach (23 pts & 12 rebs) àt Rice (12-13-20) Scored 20+ Pts with 20+ Rebs: Carlton Bragg (22 pts & 20 rebs) at Wyoming (3-9-19) Scored 30 Points: Makuach Maluach (30) vs Wyoming (2-19-21) Scored 30 Points (MW Only): Makuach Maluach (30) vs Wyoming (2-19-21) Scored 20 Points: at Air Force (2-24-21) Makuach Maluach (20) Scored 20 Points (MW Only): at Air Force (2-24-21) Makuach Maluach (20) Carlton Bragg (20) at Wyoming (3-9-19) Had 20 Rebounds: Had 15 Rebounds: Carlton Bragg (17) - vs NM State (12-14-19) Had 10 Assists: Saquan Singleton (13) - at Air Force (2-22-21)

VERSUS NEW MEXICO

VEKSU.	5 NEW MEXICO
As A Team:	
Scored 100 Points:	105 - at Colorado State (1-15-20)
Scored 90 Points:	96 - at Nevada (1-25-20)
Scored 80-89 Points:	83 - vs Wyoming (2-17-21)
Scored Less Than 50 Points:	47 - vs Southwest (12-30-18)
Scored Less Than 40 Points: Shot 50% Or Better:	38 - Wyoming (2-11-12) 53.4% (31-58) - vs San José State (1-23-21)
Shot Less Than 35%:	33.3% (22-66) - at Dixie State (1-13-21)
Shot Less Than 30%:	27.8% (22-79) - vs LeTourneau (12-17-20)
Shot 60% 3FG Or Better:	67.9% (19-28) - at Colorado State (1-15-20)
Shot 50% 3FG Or Better:	52.0% (13-25) - vs Nevada (1-2-21)
Shot Less Than 20% 3FG:	15.0% (3-20) - vs San José State (1-21-21)
Made 15 Three-Pointers	15 (15-33) - vs No. 4 San Diego State (1-29-20)
Made 10 Three-Pointers: Shot 75% On Free Throws:	13 (13-35) - vs Wyoming (2-17-21)
Shot Less Than 50% On FTs:	76.2% (16-21) - vs Wyoming (2-19-21) 47.8% (11-23) - vs San José State (1-23-21)
Had 50 Rebounds:	53 - vs Utah State (1-8-21)
Had 20 Offensive Rebounds:	25 - at New Mexico State (11-17-17)
Had 20 Assists:	20 - vs Utah State (1-8-21)
Had 20 Turnovers:	20 - vs UC Davis (12-29-19)
Had Less Than 10 Turnovers:	7 - vs San José State (1-23-21)
Had 10 Steals: Had 10 Blocks:	10 - at Air Force (2-24-21)
Had 40-Point and 20-Point Sco	10 - vs Utah State (1-6-21) rers: Nevada (1-7-17)
riad 40-roint and 20-roint 300	Jordan Caroline (45) & Marcus Marshall (26)
Had 30-Point and 20-Point Sco	
	AJ Harris (31) & Terrell Brown (20)
Had Two or More 20-Point Sco	
	pesmond Cambridge (24) & Grant Sherfield (20)
Had 6 Double-Digit Scorers:	(6) - vs Wyoming (2-17-21)
Had 5 Double-Digit Scorers: Had No Double-Digit Scorers:	(5) - vs San José State (1-23-21) ULM (12-13-14)
Had Two 10+ Rebounders:	vs Utah State (1-8-21)
naa 100 20 nesoanacio.	Justin Bean (13) & Neemias Queta (13)
Scored 50+ Points In 1st Half:	52 - at Boise State (12-23-20)
Scored 50+ Points In 2nd Half:	50 - vs San José State (1-23-21)
Scored 20 Or Less Points In 1st	,
Scored 20 Or Less In 2nd Half: Scored 15 Or Less Points In 1st	19 - New Mexico State (12-3-14)
Failed To Make a 3FG:	Half: 11 - UAPB (12-17-16) (0-7) - New Mexico State (12-16-15)
As An Individual:	(0-7) - New Mexico State (12-10-13)
Had a Triple-Double:	Marvin Coleman (11 pts, 12 rebs, 11 assts)
•	at UNLV (1-18-20)
Had a Double-Double (Pts/Reb	
Had a Daubla Daubla / Dta / Acc	Hunter Maldonado (14 pts, 16 rebs.)
Had a Double-Double (Pts/Ass	t): Dominic Artis (13 pts & 12 Assists) UTEP (12-7-16)
Had 20+ Points & 10+ Rebound	
	at Boise State (2-23-20)
Scored 30+ Points in Back-to-B	
	Boise State
	31 points (1-18-15) & 30 points (2-24-15)
Scored 40 Points: Scored 40 Points (MW Only):	Jordan Caroline (45) - Nevada (1-7-17) Jordan Caroline (45) - Nevada (1-7-17)
Scored 30 Points (WW Only).	Bryce Hamilton (35) - at UNLV (1-18-20)
Scored 30 Points (MW Only):	Bryce Hamilton (35) - at UNLV (1-18-20)
Scored 20 Points:	at Air Force (2-22-21)
	AJ Walker (25)
Scored 20 Points (MW Only):	at Air Force (2-22-21)
	AJ Walker (25)
Had 20 Rebounds:	Ryan Watkins (22) - Boise State (1-21-14)
Had 15 Rebounds:	Hunter Maldonado (16) - vs Wyoming (2-19-21) Marivn Coleman (11) - at UNLV (1-18-20)
Had 5 Steals:	Omari Moore (8) - vs San José State (3-4-20)
Had 5 Blocks:	Neemias Queta (5) - vs Utah State (1-6-21)

Had 5 Steals:

Had 5 Blocks:

Carlton Bragg (5) - vs McNeese (11-16-19)

Joe Furstinger (5) - vs Boise State (2-6-18)

WELCOME TO THE PIT, A MILE HIGH AND LOUDER THAN...



"What a terrific atmosphere for college basketball. Great building... Great history... 18,000 screaming fans. It's big time college hoops, baby!" - Dick Vitale, ESPN

"I consider the game we played in Albuquerque in 1978 one of the most exiciting of my career. The Pit is the toughest place to play because of their tremendous atmosphere."

-Jim Boeheim, Syracuse head coach

"When you go into a place like The Pit, there will be challenge different from a regular road game. The crowd can dictate the tempo and momentum. The Pit crowd forces you to be patient."

-Lute Olsen, former Arizona head coach

"A mile high but 37 feet underground, the Pit in Albuquerque has been the site of many mind-blowing college basketball games, including North Carolina State's upset of Houston in '83 and just about any New Mexico home game. The noise created by fans, which has been measured at 125 decibels -- the pain threshold for the human ear is 130 -- is a palpable force."

-Sports Illustrated

- Voted one of "The Top Five Loudest, Most Intimidating Places to Play" by NCAA.com
- Ranked in the top 20 sporting venues of the 20th century by Sports Illustrated
- USA Today ranked The Pit in its "Ten Great Places to Get Pumped for NCAA Action"
- According to Fox Sports, it's one of the top ten "old school" college basketball arenas in the country

THE GREATEST GAME EVER PLAYED

The Pit was the site of one of the greatest college basketball games ever played. It hosted the 1983 national championship game that saw the NC State Wolfpack upset Hakeem Olajuwon, Clyde Drexler and the Houston Cougars. Coach Jimmy Valvano and the Wolfpack downed the Cougars on a last-second put back by Lorenzo Charles. The iconic shot of the late Valvano running onto the court looking for a hug is one of the lasting images in college basketball history.

- Built in 1966 (\$1.4 million)
- Capacity of 15,411 (previously 18,018)
- \$60 million renovation was completed in 2010
- New floor installed before the 2017-18 season
- Seating includes 40 suites and a club area
- Less than 30 of 345 NCAA Division I basketball programs play in a college-only arena named after a business or organization founded or headquartered in its home state.
- The Lobos have averaged an astounding 15,410 fans the past 49 years, an amazing 95% of capacity
- The Pit has ranked in the top 25 in attendance nationally nearly every season since the 1966-67 season with 35 seasons in the top ten in the NCAA in attendance
- Led the Mountain West in attendance in 10 of the conference's 15 years of existence
- The floor is named Bob King Court in honor of the former head coach who led the Lobos from 1963 to 1972.

THE 2020-21 LOBO MEN'S BASKETBALL RADIO/TU ROSTER

PLAYERS



Isaiah Marin G | 6-5/185 | Fr. Phoenix, Ariz.



Bayron Matos F | 6-9/215 | R.-Fr. Santo Domingo, D.R.



Saquan Singleton G | 6-6/190 | Jr. Bronx, N.Y.



Keith McGee PG | 6-3/180 | R-Sr. Rochester, N.Y.



Emmanuel Kuac G | 6-7/200 | So. Calgary, Alberta, Canada Memphis, Tenn.



Rod Brown F | 6-7/218 | R-Jr.



Makuach Maluach G/F | 6-7/190 | Sr. Sydney, Australia



Jeremiah Francis III PG | 6-1/205 | So. Columbus, Ohio



Daniel Headdings G | 6-2/185 | R-Fr. Wasilla, Alaska



Javonté Johnson G | 6-6/190 | Fr. Colorado Springs, Colo.



Logan Padgett F | 6-7/210 | So. Homewood, Ala.



Clay Patterson G | 6-1/180 | R-Jr. Rio Rancho, N.M.



Valdir Manuel F | 6-10/225 | Jr. Luanda, Angola



Eloy Medina G | 6-3/180 | Fr. Albuquerque, N.M.



Kurt Wegscheider G | 6-4/185 | So. Bangui, Central African Rep. Albuquerque, N.M.



Jordan Arroyo F | 6-7/210 | Jr.



Assane Ndiaye F | 7-1/240 | Jr. Dakar, Senegal



Paul Weir Head Coach



Dan McHale **Assistant Coach**



Scott Padgett Assistant Coach



Ralph Davis Assistant Coach



Dave Pilipovich Spec. Asst. to the HC



Robert Edwards Video Coordinator



Aki Collins Dir. of Operations Dir. of Player Development Dir. of Strength/Cond.



Sara Works



Nick Michael



Gilchrist Schmidt Athletic Trainer



Isaiah Marin

6'5" | 190 - Freshman - Guard Phoenix, Ariz. (College Prep Acad.)

NOTEWORTHY:

- Averaged 17.0 points, 6.0 assists and 4.0 rebounds per game at College
- Three-time All-Region First Team honoree at Buckeye Union HS in Phoenix
- Averaged 18.0 points, 6.0 assists and 5.0 rebounds per game as a point

				Tota	al I	3-Poin	ters	Free th	rows	1	Rebou	ınds								
Opponent	Date	gs	min	fg-fga	pct	3fg-fga	pct	ft-fta	pct	off	def	tot	avg	pf	а	t/o	blk	stl	pts	avg
vs Our Lady of the La	ak 12/15/		5	1-1	1.00	1-1	1.00	0-0	.00	0	1	1	1.0	1	0	2	0	0	3	3.0
vs LeTourneau	12/17/		11	2-2	1.00	1-1	1.00	0-0	.00	0	2	2	1.5	1	2	0	0	0	5	4.0
at Boise St.	12/21/		4	0-2	.00	0-1	.00	0-2	.00	0	0	0	1.0	1	0	0	0	0	0	2.7
at Boise St.	12/23/		3	0-0	.00	0-0	.00	0-0	.00	0	0	0	8.0	2	1	0	0	0	0	2.0
vs Nevada	12/31/		7	1-1	1.00	0-0	.00	0-0	.00	0	2	2	1.0	2	0	0	0	0	2	2.0
vs Nevada	01/02/		24	1-4	.25	1-2	.50	0-0	.00	3	1	4	1.5	3	4	0	0	0	3	2.2
vs Utah State	01/06/	*	16	0-6	.00	0-1	.00	0-0	.00	1	3	4	1.9	3	1	3	0	0	0	1.9
vs Utah State	01/08/	*	16	0-3	.00	0-2	.00	0-0	.00	0	3	3	2.0	5	1	1	0	1	0	1.6
at Dixie St.	01/13/		15	4-6	.66	2-3	.66	3-4	.75	1	3	4	2.2	5	0	1	0	0	13	2.9
at UNLV	01/16/	*	16	0-3	.00	0-2	.00	0-0	.00	0	1	1	2.1	3	3	2	0	1	0	2.6
at UNLV	01/18/		11	0-4	.00	0-3	.00	0-0	.00	0	0	0	1.9	1	0	3	0	2	0	2.4
vs San José State	01/21/		12	1-4	.25	1-3	.33	2-2	1.00	0	3	3	2.0	2	3	1	0	1	5	2.6
vs San José State	01/23/		9	1-4	.25	1-3	.33	0-0	.00	0	0	0	1.8	1	3	2	0	1	3	2.6
at Fresno State	01/28/		dnp	-	-	-	-	-	-	-	-	-	-	-	-	-	-	-	-	-
at Fresno State	01/30/		dnp	-	-	-	-	-	-	-	-	-	-	-	-	-	-	-	-	-
vs Wyoming	02/17/		30	5-8	.62	3-4	.75	0-0	.00	1	3	4	2.0	3	1	1	0	1	13	3.4
vs Wyoming	02/19/	*	26	1-3	.33	1-1	1.00	0-0	.00	0	3	3	2.1	1	4	3	0	1	3	3.3
at Air Force	02/22/	*	19	0-1	.00	0-0	.00	0-0	.00	0	3	3	2.1	1	1	1	0	0	0	3.1
at Air Force	02/24/	*	18	0-2	.00	0-2	.00	0-0	.00	0	2	2	2.1	2	0	1	0	0	0	2.9
Totals	-	6	242	17-54	.31	11-29	.37	5-8	.62	6	30	36	2.1	37	24	21	0	8	50	2.9

Games played: 17 Minutes/game: 14.2 Points/game: 2.9 FG Pct: 31.5 3FG Pct: 37.9 FT Pct: 62.5

Rebounds/game: 2.1 Assists/game: 1.4 Turnovers/game: 1.2 Assist/turnover ratio: 1.1 Steals/game: 0.5

Points:	13 (2x) Last time vs Wyoming	(2-17-21)
FG:	5 vs Wyoming	(2-17-21)
FGA:	8 vs Wyoming	(2-17-21)
3FG:	3 vs Wyoming	(2-17-21)
3FGA:	4 vs Wyoming	(2-17-21)
FT:	3 at Dixie State	(1-13-21)
FTA:	4 at Dixie State	(1-13-21)
Rebounds:	4 (4x) Last time vs Wyoming	(2-17-21)

SEASON HIGHS

FGA:	8 vs Wyoming (2-17-21)
	3 vs Wyoming (2-17-21)
	4 vs Wyoming (2-17-21)
	3 at Dixie State (1-13-21)
	4 at Dixie State (1-13-21)
	4 (4x) Last time vs Wyoming (2-17-21)
	4 vs Wyoming (2-19-21)

Assists:	4 vs Wyoming (2-19-21)
	N/Á
	2 at UNLV (1-18-21)
	30 vs Wyoming (2-17-21)

Points:	13 (2x) Last time vs Wyoming (2-17-21)
FG:	5 vs Wyoming (2-17-21)
FGA:	8 vs Wyoming (2-17-21)
3FG:	3 vs Wyoming (2-17-21)
3FGA:	4 vs Wyoming (2-17-21)
FT:	3 at Dixie State (1-13-21)
FTA:	4 at Dixie State (1-13-21)
Rebounds:	4 (4x) Last time vs Wyoming (2-17-21)
Assists:	4 vs Wyoming (2-19-21)
Blocks:	N/A
Steals:	2 at UNLV (1-18-21)
Minutes Played:	30 vs Wyoming (2-17-21)

	В	55	: 45		/ 445
. 7 , 1	1 L	ュフ	 		

		Tota	1	3-Poir	nt	F-Throws		Rebounds										Scoring		
Season	gp-gs min/avg	fg-fga	pct	fg-fga	pct	ft-fta	pct	off	def	tot	avg	pf	fo	ast	to	blk	stl	pts	avg	
2020-2	17-6 242/14.2	17-54	.315	11-29	.379	5-8	.625	6	30	36	2.1	37	2	24	21	0	8	50	2.9	
TOTAL	17-6 242/14.2	17-54	.315	11-29	.379	5-8	.625	6	30	36	2.1	37	2	24	21	0	8	50	2.9	



Bayron Matos

6'9" | 215 - Redshirt-Freshman - Forward Santo Domingo, Dominican Rep. (Hamilton Heights Christian Acad. (Tenn))

NOTEWORTHY:

- Ranked No. 3 in the State of Tennessee and No. 16 in the nation after posting the most rebounds in the State of Tennessee.
- Registered the most double-doubles in Tenn. while leading his team to the State Championship in 2018.
- Arrived to UNM in Spring 2020 and redshirted

				Tota	al	3-Point	ers	Free th	rows	F	Rebou	nds								
Opponent	Date	gs	min	fg-fga	pct	3fg-fga	pct	ft-fta	pct	off	def	tot	avg	pf	а	t/o	blk	stl	pts	avg
at Rice	12/13/		22	5-9	.55	0-0	.00	0-0	.00	3	2	5	5.0	1	2	4	1	1	10	10.0
vs Our Lady of the La	k 12/15/	*	21	2-2	1.00	0-0	.00	2-2	1.00	2	1	3	4.0	2	2	2	3	0	6	8.0
vs LeTourneau	12/17/		19	7-14	.50	0-0	.00	2-6	.33	6	4	10	6.0	0	0	2	1	0	16	10.7
at Boise St.	12/21/	*	18	2-5	.40	0-0	.00	0-0	.00	0	2	2	5.0	4	0	0	0	0	4	9.0
at Boise St.	12/23/	*	23	2-6	.33	0-0	.00	1-4	.25	4	0	4	4.8	2	0	0	0	0	5	8.2
vs Nevada	12/31/	*	20	1-4	.25	0-0	.00	3-7	.42	5	3	8	5.3	3	0	3	0	1	5	7.7
vs Nevada	01/02/	*	24	3-4	.75	0-0	.00	1-2	.50	2	1	3	5.0	1	1	0	0	0	7	7.6
vs Utah State	01/06/	*	22	0-1	.00	0-0	.00	1-2	.50	1	3	4	4.9	2	0	1	1	0	1	6.8
vs Utah State	01/08/	*	16	1-4	.25	0-0	.00	0-0	.00	1	2	3	4.7	3	0	0	0	0	2	6.2
at Dixie St.	01/13/	*	16	4-9	.44	0-0	.00	0-1	.00	2	2	4	4.6	1	0	1	0	0	8	6.4
at UNLV	01/16/	*	22	2-4	.50	0-0	.00	4-6	.66	3	4	7	4.8	2	0	0	0	0	8	6.5
at UNLV	01/18/	*	22	2-2	1.00	0-0	.00	0-2	.00	1	3	4	4.8	1	0	0	0	0	4	6.3
vs San José State	01/21/		14	3-8	.37	0-0	.00	0-1	.00	2	1	3	4.6	0	0	0	1	1	6	6.3
vs San José State	01/23/		11	2-2	1.00	0-0	.00	1-2	.50	1	1	2	4.4	1	0	1	0	0	5	6.2
at Fresno State	01/28/	*	26	1-2	.50	0-0	.00	1-3	.33	4	0	4	4.4	4	0	1	2	0	3	6.0
at Fresno State	01/30/		11	1-3	.33	0-0	.00	0-0	.00	2	0	2	4.3	3	0	1	0	0	2	5.8
vs Wyoming	02/17/	*	15	2-3	.66	0-0	.00	2-4	.50	0	3	3	4.2	2	0	1	0	0	6	5.8
vs Wyoming	02/19/	*	15	1-2	.50	0-0	.00	0-2	.00	0	0	0	3.9	1	0	0	0	0	2	5.6
at Air Force	02/22/	*	23	6-7	.85	0-0	.00	1-3	.33	1	6	7	4.1	1	0	3	2	1	13	5.9
at Air Force	02/24/	*	17	3-4	.75	0-0	.00	1-4	.25	2	1	3	4.1	2	1	1	0	0	7	6.0
Totals		15	377	50-95	.52	0-0	.00	20-51	.39	42	39	81	4.1	36	6	21	11	4	120	6.0

Games played: 20 Minutes/game: 18.9 Points/game: 6.0 FG Pct: 52.6 FT Pct: 39.2

Rebounds/game: 4.1 Assists/game: 0.3 Turnovers/game: 1.1 Assist/turnover ratio: 0.3 Steals/game: 0.2 Blocks/game: 0.6

FG: 7 vs LeTourneau (12-17-20) 3FG: 3FG/ FT:... FTA: Rebo

3FG:	N/A
3FGA:	N/A
FT:	3 vs Nevada (12-31-20)
FTA:	7 vs Nevada (12-31-20)
	10 vs LeTourneau (12-17-20)
Assists:	2 (2x) Last time vs Our Lady of the Lake (12-15-20)
Blocks:	3 vs Our Lady of the Lake (12-15-20)
Steals:	
Minutes Played: .	

CAREER HIGHS AT UNM

Points:	16 vs LeTourneau (12-17-20)
FG:	7 vs LeTourneau (12-17-20)
FGA:	14 vs LeTourneau (12-17-20)
3FG:	N/A
3FGA:	N/A
FT:	3 vs Nevada (12-31-20)
FTA:	7 vs Nevada (12-31-20)
Rebounds:	10 vs LeTourneau (12-17-20)
Assists:	2 (2x) Last time vs Our Lady of the Lake (12-15-20)
Blocks:	3 vs Our Lady of the Lake (12-15-20)
Steals:	
Minutes Played:	

		Total	3-Point	F-Throws	Rebounds				Scoring			
Season	gp-gs min/avg	fg-fga pc	fg-fga pct	ft-fta pct	off def tot a	vg	pf f	o ast	to	blk	stl	pts avg
2020-2	20-15 377/18.9	50-95 .526	0-0 .000	20-51 .392	42 39 81 4	.1	36) 6	21	11	4	120 6.0
TOTAL	20-15 377/18.9	50-95 .526	0-0 .000	20-51 .392	42 39 81 4	.1	36) 6	21	11	4	120 6.0



Saquan Singleton 6'6" | 190 - Junior - Guard Bronx, N.Y. (Hutchinson CC)

- Named 2020 All-Region VI Second Team;
 Named 2020 All-Jayhawk West First Team
 Finished sophomore season as Hutchinson's leading rebounder, assist and steals leader

 - Averaged 11.8 points, 7.2 boards, 4.9 assists and 1.5 steals in 2019-20 Posted a triple-double of 14 points, 13 rebounds and 11 assists at Hutchinson CC 1,000-point, All-League scorer in HS with 15 points per game

				Total		3-Point	ers	Free throws		Rebounds		ınds								
Opponent	Date	gs	min	fg-fga	pct	3fg-fga	pct	ft-fta	pct	off	def	tot	avg	pf	а	t/o	blk	stl	pts	avg
at Rice	12/13/	*	24	1-3	.33	0-0	.00	2-2	1.00	1	4	5	5.0	2	4	1	1	0	4	4.0
vs Our Lady of the La	ak 12/15/	*	22	6-9	.66	0-0	.00	1-2	.50	4	6	10	7.5	2	4	2	0	0	13	8.5
vs LeTourneau	12/17/	*	19	2-5	.40	0-1	.00	3-7	.42	3	5	8	7.7	1	2	1	0	0	7	8.0
at Boise St.	12/21/	*	22	2-3	.66	0-0	.00	1-5	.20	3	1	4	6.8	0	3	2	0	0	5	7.3
at Boise St.	12/23/	*	21	1-8	.12	0-0	.00	6-7	.85	0	0	0	5.4	1	0	2	0	2	8	7.4
vs Nevada	12/31/	*	29	3-9	.33	0-1	.00	2-5	.40	2	3	5	5.3	2	4	1	1	3	8	7.5
vs Nevada	01/02/	*	30	2-5	.40	0-1	.00	6-10	.60	0	2	2	4.9	1	1	0	0	1	10	7.9
vs Utah State	01/06/	*	19	3-8	.37	0-0	.00	3-4	.75	1	1	2	4.5	3	0	2	0	1	9	8.0
vs Utah State	01/08/	*	7	0-3	.00	0-1	.00	0-0	.00	0	0	0	4.0	1	0	1	0	1	0	7.1
at Dixie St.	01/13/	*	36	5-8	.62	0-0	.00	7-10	.70	2	4	6	4.2	3	4	1	4	1	17	8.1
at UNLV	01/16/	*	25	0-0	.00	0-0	.00	7-9	.77	0	5	5	4.3	3	3	3	0	0	7	8.0
at UNLV	01/18/	*	33	4-9	.44	0-0	.00	3-6	.50	2	4	6	4.4	3	6	4	1	4	11	8.3
vs San José State	01/21/	*	28	2-9	.22	0-0	.00	1-2	.50	2	2	4	4.4	1	5	1	0	1	5	8.0
vs San José State	01/23/	*	31	7-9	.77	0-0	.00	0-3	.00	0	2	2	4.2	4	11	1	1	1	14	8.4
at Fresno State	01/28/	*	35	6-9	.66	0-0	.00	2-4	.50	1	9	10	4.6	4	1	9	1	1	14	8.8
at Fresno State	01/30/	*	29	1-8	.12	0-2	.00	4-7	.57	3	3	6	4.7	3	1	5	1	1	6	8.6
vs Wyoming	02/17/	*	29	4-9	.44	2-4	.50	3-8	.37	1	7	8	4.9	5	4	1	0	1	13	8.9
vs Wyoming	02/19/	*	14	1-5	.20	0-1	.00	0-2	.00	0	1	1	4.7	5	1	3	0	0	2	8.5
at Air Force	02/22/	*	33	2-5	.40	0-0	.00	1-2	.50	2	4	6	4.7	1	13	1	0	2	5	8.3
at Air Force	02/24/	*	26	2-6	.33	0-0	.00	3-5	.60	1	3	4	4.7	3	2	5	2	0	7	8.3
Totals		20	512	54-130	.41	2-11	.18	55-100	.55	28	66	94	4.7	48	69	46	12	20	165	8.3

Games played: 20 Minutes/game: 25.6 Points/game: 8.3 FG Pct: 41.5 3FG Pct: 18.2 FT Pct: 55.0

Rebounds/game: 4.7 Assists/game: 3.5 Turnovers/game: 2.3 Assist/turnover ratio: 1.5 Steals/game: 1.0 Blocks/game: 0.6

5	4!5U	445	

Points:	
FG:	6 vs Our Lady of the Lake (12-15-20)
FGA:	
3FG:	0
3FGA:	
FT:	
Rebounds:	10 (2x) Last time at Fresno State (1-28-21)
Assists:	13 at Air Force (2-22-21)
Blocks:	4 at Dixie State (1-13-21)
Steals:	3 vs Nevada (12-31-20)
Minutes Played:	

Doints	
FG:	6 vs Our Lady of the Lake (12-15-20)
FGA:	
3FG:	
3FGA:	1 (4x) Last time vs Utah State (1-8-21)
FT:	
FTA:	10 (2x) Last time at Dixie State (1-13-21)
Rebounds:	10 (2x) Last time at Fresno State (1-28-21)
Assists:	13 at Air Force (2-22-21)
Blocks:	4 at Dixie State (1-13-21)
Steals:	3 vs Nevada (12-31-20)
Minutes Played:	36 at Dixie State (1-13-21)

•		Total		3-Poin	t	F-Thro	WS		Rebo	unds								Scor	ing
Season	gp-gs min/avg	fg-fga	pct	fg-fga	pct	ft-fta	pct	off	def	tot	avg	pf	fo	ast	to	blk	stl	pts	avg
2020-2	20-20 512/25.6	54-130	.415	2-11	.182	55-100	.550	28	66	94	4.7	48	2	69	46	12	20	165	8.3
TOTAL	20-20 512/25.6	54-130	.415	2-11	.182	55-100	.550	28	66	94	4.7	48	2	69	46	12	20	165	8.3



Keith McGee

6'3" | 180 - Redshirt-Senior - Guard

Rochester, N.Y. (South Plains College)

NOTEWORTHY:

- Averaged 9.1 ppg in 2018-19 shooting 44 percent from the floor Named 2018 NJCAA Tournament MVP with 20 points, 5 FG, 3-4 3FG, 7-12 FT
- Led South Plains to the 2018 NJCAA Men's National Championship
- Finished 2017-18 shooting 48.6 percent from the field, 44.7 percent from behind the arc while averaging 2.7 assists per game

				Tota	al	3-Poin	ters	Free th	rows	F	Rebou	ınds								
Opponent	Date	gs	min	fg-fga	pct	3fg-fga	pct	ft-fta	pct	off	def	tot	avg	pf	а	t/o	blk	stl	pts	avg
at Rice	12/13/		15	0-3	.00	0-2	.00	0-0	.00	1	2	3	3.0	0	0	1	1	0	0	0.0
vs Our Lady of the I	_ak 12/15/		16	4-7	.57	1-3	.33	0-0	.00	0	3	3	3.0	2	1	1	0	0	9	4.5
vs LeTourneau	12/17/		12	0-4	.00	0-3	.00	0-0	.00	2	1	3	3.0	1	2	4	0	0	0	3.0
at Boise St.	12/21/		12	2-4	.50	2-3	.66	0-0	.00	1	2	3	3.0	0	0	0	0	1	6	3.8
vs Nevada	12/31/		12	1-1	1.00	1-1	1.00	0-0	.00	0	1	1	2.6	1	0	0	0	0	3	3.6
vs Nevada	01/02/		17	5-11	.45	4-10	.40	0-0	.00	0	1	1	2.3	2	0	1	0	1	14	5.3
vs Utah State	01/06/		20	4-7	.57	2-5	.40	0-0	.00	1	1	2	2.3	2	1	1	0	0	10	6.0
vs Utah State	01/08/		16	2-5	.40	1-2	.50	0-0	.00	0	1	1	2.1	0	1	1	0	0	5	5.9
at Fresno State	01/28/		dnp	-	-	-	-	-	-	-	-	-	-	-	-	-	-	-	-	-
at Fresno State	01/30/		dnp	-	-	-	-	-	-	-	-	-	-	-	-	-	-	-	-	-
Totals		0	120	18-42	.42	11-29	.37	0-0	.00	5	12	17	2.1	8	5	9	1	2	47	5.9

Games played: 8 Minutes/game: 15.0 Points/game: 5.9 FG Pct: 42.9 3FG Pct: 37.9

Rebounds/game: 2.1 Assists/game: 0.6 Turnovers/game: 1.1 Assist/turnover ratio: 0.6 Steals/game: 0.3 Blocks/game: 0.1

<i>5E</i>	ASON HIGHS
Points:	14 vs Nevada (1-2-21)
FG:	5 vs Nevada (1-2-21)
	11 vs Nevada (1-2-21)
3FG:	4 vs Nevada (1-2-21)
3FGA:	10 vs Nevada (1-2-21)
FT:	N/Á
	N/A
Rebounds:	3 (4x) Last time at Boise State (12-21-20)
	2 vs LeTourneau (12-17-20)
Blocks:	
	1 (2x) Last time vs Nevada (1-2-21)
Minutes Played:	20 vs Utah State (1-6-21)

CAREER HIGHS AT UNM

Points:	25 at San José State (2-26-19)
FG:	10 at San José State (2-26-19)
FGA:	19 at San José State (2-26-19)
3FG:	6 at Fresno State (2-1-20)
3FGA:	11 at San José State (2-26-19)
FT:	5 at Fresno State (2-2-19)
FTA:	6 at Fresno State (2-2-19)
Rebounds:	6 vs Wyoming (2-8-20)
Assists:	5 (2x) Last time at San José State (2-26-19)
Blocks:	
Steals:	
Minutes Played:	34 vs Nevada (2-18-20)

CAREER STATISTICS

		Total		3-Poin	t	F-Thro	NS		Rebo	unds								Scori	ing
Season	gp-gs min/avg	fg-fga	pct	fg-fga	pct	ft-fta	pct	off	def	tot	avg	pf	fo	ast	to	blk	stl	pts	avg
2018-1	29-12 587/20.2	93-209	.445	42-103	.408	35-44	.795	9	31	40	1.4	53	1	52	51	3	23	263	9.1
2019-2	31-2 495/16.0	71-150	.473	31-85	.365	9-15	.600	17	32	49	1.6	36	1	24	23	3	11	182	5.9
2020-2	8-0 120/15.0	18-42	.429	11-29	.379	0-0	.000	5	12	17	2.1	8	0	5	9	1	2	47	5.9
TOTAL	68-14 1202/17.	182-401	.454	84-217	.387	44-59	.746	31	75	106	1.6	97	2	81	83	7	36	492	7.2



Emmanuel Kuac

6'7" | 200 - Sophomore - Guard Calgary, Alberta, Canada (Kearns HS) 4

NOTEWORTHY:

- Signed his NLI as the 147th-ranked prospect in the nation as a wing
- Ranked a top-five player in Canada
- Captain of his high school squad as a senior
- Competed with Exum Elite and Gold Gauntlet 17U league
- Cherry & Silver Event Dunk Competition winner

2020-21 GAME-BY-GAME STATISTICS

				Tota	al	3-Poin	ters	Free th	rows	F	Rebou	nds								
Opponent	Date	gs	min	fg-fga	pct	3fg-fga	pct	ft-fta	pct	off	def	tot	avg	pf	а	t/o	blk	stl	pts	avg
at Rice	12/13/	*	20	3-6	.50	1-4	.25	1-2	.50	1	6	7	7.0	4	0	2	0	0	8	8.0
vs Our Lady of the La	ak 12/15/	*	18	3-5	.60	3-4	.75	0-0	.00	1	3	4	5.5	0	2	1	2	2	9	8.5
vs LeTourneau	12/17/		16	3-7	.42	0-1	.00	0-0	.00	2	3	5	5.3	1	1	1	0	0	6	7.7
at Boise St.	12/21/		16	1-5	.20	0-2	.00	0-0	.00	1	3	4	5.0	2	0	3	0	1	2	6.3
at Boise St.	12/23/		13	1-1	1.00	1-1	1.00	0-0	.00	0	2	2	4.4	3	0	1	1	0	3	5.6
vs Nevada	12/31/		19	0-4	.00	0-2	.00	0-0	.00	0	2	2	4.0	2	1	0	1	1	0	4.7
vs Nevada	01/02/		8	1-1	1.00	1-1	1.00	0-1	.00	1	0	1	3.6	4	0	1	0	0	3	4.4
vs Utah State	01/06/		12	1-3	.33	1-3	.33	0-0	.00	0	2	2	3.4	2	0	1	0	0	3	4.3
vs Utah State	01/08/		15	0-2	.00	0-2	.00	0-0	.00	0	2	2	3.2	1	0	3	0	1	0	3.8
at UNLV	01/16/		9	0-3	.00	0-2	.00	0-0	.00	2	2	4	3.3	0	1	1	0	0	0	3.4
at UNLV	01/18/		22	2-5	.40	2-5	.40	0-0	.00	1	4	5	3.5	4	0	1	0	1	6	3.6
vs San José State	01/21/		25	0-5	.00	0-4	.00	0-0	.00	1	4	5	3.6	1	0	0	0	0	0	3.3
vs San José State	01/23/		22	1-5	.20	1-3	.33	0-0	.00	1	3	4	3.6	3	0	2	0	0	3	3.3
at Fresno State	01/28/		13	0-1	.00	0-1	.00	0-0	.00	0	1	1	3.4	1	0	0	0	0	0	3.1
at Fresno State	01/30/		8	0-0	.00	0-0	.00	0-0	.00	1	0	1	3.3	2	0	1	0	0	0	2.9
vs Wyoming	02/17/		11	0-1	.00	0-1	.00	3-4	.75	1	0	1	3.1	2	1	0	0	0	3	2.9
vs Wyoming	02/19/	*	22	0-5	.00	0-2	.00	2-3	.66	2	5	7	3.4	3	0	1	1	3	2	2.8
at Air Force	02/22/	*	23	4-7	.57	1-3	.33	0-0	.00	0	3	3	3.3	2	0	0	0	1	9	3.2
at Air Force	02/24/	*	19	2-8	.25	2-7	.28	0-0	.00	1	5	6	3.5	3	2	1	0	2	6	3.3
Totals		5	311	22-74	.29	13-48	.27	6-10	.60	16	50	66	3.5	40	8	20	5	12	63	3.3

Games played: 19 Minutes/game: 16.4 Points/game: 3.3 FG Pct: 29.7 3FG Pct: 27.1 FT Pct: 60.0 Rebounds/game: 3.5 Assists/game: 0.4 Turnovers/game: 1.1 Assist/turnover ratio: 0.4 Steals/game: 0.6 Blocks/game: 0.3

	SCHSUN MIUNS
Points:	9 (2x) Last time at Air Force (2-22-21)
FG:	4 at Air Force (2-22-21)
FGA:	7 (2x) Last time at Air Force (2-22-21)
3FG:	3 vs Our Lady of the Lake (12-15-20)
3FGA:	7 at Air Force (2-24-21)
FT:	3 vs Wyoming (2-17-21)
FTA:	4 vs Wyoming (2-17-21)
	7 (2x) Last time vs Wyoming (2-19-21)
Assists:	2 (2x) Last time at Air Force (2-24-21)

 Blocks:
 2 vs Our Lady of the Lake (12-15-20)

 Steals:
 3 vs Wyoming (2-19-21)

 Minutes Played:
 25 vs SJSU (1-21-21)

CENCAN UICUE

Points: 9 (2x) Last time at Air Force (2-22-21) FG: 4 at Air Force (2-22-21) FGA: 7 (2x) Last time at Air Force (2-22-21) 3FG: 3 vs Our Lady of the Lake (12-15-20) 3FGA: 7 at Air Force (2-24-21) 3FGA: 2 xs Whening (2-17-31)
FGA: 7 (2x) Last time at Air Force (2-22-21) 3FG: 3 vs Our Lady of the Lake (12-15-20) 3FGA: 7 at Air Force (2-24-21)
3FGA: 7 at Air Force (2-24-21)
,
2 vs \\\\ voming \(\) 17 21\\
FT:
FTA:
Rebounds: 7 (2x) Last time vs Wyoming (2-19-21)
Assists:
Blocks:
Steals:
Minutes Played:25 vs SJSU (1-21-21)

	Career	STATISTI	Ţ
•		•	

		Total	3-Point	F-Throws	Rebounds				Scoring					
Season	gp-gs min/avg	fg-fga pct	fg-fga pct	ft-fta pct	off def tot	avg pf	fo ast to	blk stl	pts avg					
2019-2	19-0 118/6.2	12-23 .522	3-9 .333	1-6 .167	8 17 25	1.3 17	0 5 4	4 3	28 1.5					
2020-2	19-5 311/16.4	22-74 .297	13-48 .271	6-10 .600	16 50 66	3.5 40	0 8 20	5 12	63 3.3					
TOTAL	38-5 429/11.3	34-97 .351	16-57 .281	7-16 .438	24 67 91	2.4 57	0 13 24	9 15	91 2.4					



Rod Brown

6'8" | 218 - Redshirt-Junior - Forward Memphis, Tenn. (Pearl River CC/Wichita State)

NOTEWORTHY :

- Helped Pearl River CC to the only NJCAA DI Undefeated season, the No. 1 seed in the national tournament and its second-straight Region XXIII Championship as a sophomore in 2019-20
- Averaged 13.1 points, 6.5 rebounds and 1.3 assists shooting 56.4 percent Voted MVP at the 2017 district and regional tournament in high school
- Two-time UAA All-American on the summer hoops circuit

				Tota	al	3-Point	ers	Free th	rows		Rebou	ınds	1							
Opponent	Date	gs	min	fg-fga	pct	3fg-fga	pct	ft-fta	pct	off	def	tot	avg	pf	а	t/o	blk	stl	pts	avg
at Rice	12/13/	*	25	5-9	.55	0-0	.00	1-1	1.00	4	3	7	7.0	3	3	2	0	0	11	11.0
vs Our Lady of the La	ak 12/15/		18	6-6	1.00	0-0	.00	4-5	.80	1	3	4	5.5	0	0	2	1	0	16	13.5
vs LeTourneau	12/17/	*	18	6-7	.85	0-0	.00	1-2	.50	3	5	8	6.3	1	0	0	1	0	13	13.3
at Boise St.	12/21/	*	19	0-3	.00	0-0	.00	2-2	1.00	1	1	2	5.3	3	1	1	0	0	2	10.5
at Boise St.	12/23/	*	21	4-7	.57	0-0	.00	0-0	.00	0	3	3	4.8	2	1	3	0	0	8	10.0
vs Nevada	12/31/	*	29	3-10	.30	0-0	.00	8-14	.57	5	6	11	5.8	4	4	5	1	1	14	10.7
vs Nevada	01/02/	*	22	2-4	.50	0-0	.00	5-8	.62	2	1	3	5.4	4	2	0	0	0	9	10.4
vs Utah State	01/06/	*	23	1-5	.20	0-0	.00	3-4	.75	1	2	3	5.1	1	1	2	1	2	5	9.8
vs Utah State	01/08/	*	27	2-8	.25	0-0	.00	0-0	.00	1	0	1	4.7	2	0	2	0	0	4	9.1
at Dixie St.	01/13/	*	33	4-10	.40	0-0	.00	0-0	.00	6	6	12	5.4	1	2	0	2	0	8	9.0
at UNLV	01/16/	*	22	3-5	.60	0-0	.00	1-2	.50	2	0	2	5.1	1	0	1	0	0	7	8.8
at UNLV	01/18/		15	0-4	.00	0-0	.00	0-0	.00	1	2	3	4.9	1	2	1	0	1	0	8.1
vs San José State	01/21/	*	32	6-10	.60	0-0	.00	3-4	.75	1	3	4	4.8	2	0	1	0	1	15	8.6
vs San José State	01/23/	*	34	4-8	.50	0-0	.00	2-3	.66	5	2	7	5.0	5	4	2	0	0	10	8.7
at Fresno State	01/28/	*	24	0-3	.00	0-0	.00	1-3	.33	3	2	5	5.0	4	1	3	1	1	1	8.2
at Fresno State	01/30/	*	24	3-5	.60	0-0	.00	0-0	.00	1	4	5	5.0	1	0	0	0	0	6	8.1
vs Wyoming	02/17/		19	3-3	1.00	0-0	.00	2-2	1.00	1	1	2	4.8	1	0	3	0	1	8	8.1
vs Wyoming	02/19/		24	2-5	.40	0-0	.00	1-2	.50	1	4	5	4.8	2	0	2	0	2	5	7.9
at Air Force	02/22/		18	1-2	.50	0-1	.00	0-1	.00	1	3	4	4.8	2	0	2	0	1	2	7.6
at Air Force	02/24/		21	1-3	.33	0-0	.00	2-4	.50	1	3	4	4.8	3	0	4	0	0	4	7.4
Totals		14	468	56-117	.47	0-1	.00	36-57	.63	41	54	95	4.8	43	21	36	7	10	148	7.4

Games played: 20 Minutes/game: 23.4 Points/game: 7.4 FG Pct: 47.9 3FG Pct: 0.0 FT Pct: 63.2

Rebounds/game: 4.8 Assists/game: 1.1 Turnovers/game: 1.8 Assist/turnover ratio: 0.6 Steals/game: 0.5 Blocks/game: 0.4

Points:	
FG:	6 (3x) Last time vs SJSU (1-21-21)
FGA:	
3FGA:	1 at Air Force (2-22-21)
FT:	8 vs Nevada (12-31-20)
FTA:	14 vs Nevada (12-31-20)
Dala accorda.	42 -+ 0: : - 0: - 14 42 24

Points:	16 vs Our Lady of the Lake (12-15-20)
FG:	6 (3x) Last time vs SJSU (1-21-21)
FGA:	10 (3x) Last time vs SJSU (1-21-21)
3FG:	0
3FGA:	1 at Air Force (2-22-21)
FT:	8 vs Nevada (12-31-20)
FTA:	14 vs Nevada (12-31-20)
Rebounds:	
Assists:	4 (2x) Last time vs SJSU (1-23-21)
Blocks:	
Steals:	2 (2x) Last time vs Wyoming (2-19-21)
Minutes Played:	34 vs SJSU (1-23-21)

LHKEEK 5		دعا
----------	--	-----

	Total	3-Point	F-Throws	Rebounds			Scoring
Season gp-gs min/avg	fg-fga pct	fg-fga pct	ft-fta pct	off def tot avo	pf fo	ast to blk	stl pts avg
2020-2 20-14 468/23.4 TOTAL 20-14 468/23.4				41 54 95 4.8 41 54 95 4.8	II.		



Makuach Maluach 6'5" | 190 - Senior - Guard/Forward

Sydney, Australia (Newington College)

NOTEWORTHY:

- Scored a career-high 26 points at Air Force on 2-10-18.
- Ranks 4th all-time in Lobo freshman scoring with 327 points in 2016-17.
- Played prep ball at Newington College in Stanmore, NSW, Australia
- Gráduated in 2017
- Member of Australian Junior National Team in the FIBA U18 Oceania Championships.

2020-21 GAME-BY-GAME STATISTICS

				Total		3-Poin	ters	Free th	rows		Rebou	ınds							
Opponent	Date	gs	min	fg-fga	pct	3fg-fga	pct	ft-fta	pct	off	def	tot	avg	pf	а	t/o	blk	stl	pts avg
at Rice	12/13/	*	29	8-14	.57	2-2	1.00	5-6	.83	6	6	12	12.0	1	1	2	0	0	23 23.0
vs Our Lady of the La	ak 12/15/	*	24	6-10	.60	2-3	.66	3-8	.37	1	5	6	9.0	1	0	0	2	3	17 20.0
vs LeTourneau	12/17/	*	21	6-8	.75	0-0	.00	3-4	.75	4	8	12	10.0	1	3	1	1	0	15 18.3
at Boise St.	12/21/	*	27	5-12	.41	1-2	.50	2-3	.66	0	3	3	8.3	3	1	2	0	0	13 17.0
at Boise St.	12/23/	*	25	2-10	.20	0-3	.00	4-4	1.00	0	4	4	7.4	1	0	6	1	2	8 15.2
vs Nevada	12/31/	*	25	6-14	.42	2-6	.33	1-7	.14	1	2	3	6.7	3	1	2	0	0	15 15.2
vs Nevada	01/02/	*	35	6-12	.50	1-5	.20	0-0	.00	2	4	6	6.6	3	5	6	0	1	13 14.9
vs Utah State	01/06/	*	26	3-7	.42	1-1	1.00	0-0	.00	1	4	5	6.4	0	0	3	0	2	7 13.9
vs Utah State	01/08/	*	25	5-11	.45	1-4	.25	2-2	1.00	0	2	2	5.9	1	0	2	2	2	13 13.8
at Dixie St.	01/13/	*	30	5-12	.41	0-1	.00	2-2	1.00	1	5	6	5.9	4	2	2	1	0	12 13.6
at UNLV	01/16/	*	30	4-15	.26	1-5	.20	4-4	1.00	0	1	1	5.5	3	2	1	0	1	13 13.5
at UNLV	01/18/	*	32	3-12	.25	2-7	.28	1-2	.50	0	8	8	5.7	3	1	4	0	0	9 13.2
vs San José State	01/21/	*	36	10-14	.71	2-5	.40	3-3	1.00	1	5	6	5.7	4	3	4	0	4	25 14.1
vs San José State	01/23/	*	35	2-11	.18	1-7	.14	1-1	1.00	0	6	6	5.7	4	6	3	0	0	6 13.5
at Fresno State	01/28/	*	41	9-17	.52	0-1	.00	6-6	1.00	0	5	5	5.7	4	1	3	1	2	24 14.2
at Fresno State	01/30/	*	36	5-17	.29	1-9	.11	0-2	.00	0	8	8	5.8	3	3	0	0	1	11 14.0
vs Wyoming	02/17/	*	36	7-16	.43	0-3	.00	3-7	.42	3	9	12	6.2	4	3	1	0	0	17 14.2
vs Wyoming	02/19/	*	36	11-19	.57	1-1	1.00	7-9	.77	1	4	5	6.1	2	1	4	1	0	30 15.1
at Air Force	02/22/	*	31	8-18	.44	1-3	.33	5-6	.83	4	3	7	6.2	2	2	5	0	0	22 15.4
at Air Force	02/24/	*	32	8-14	.57	3-7	.42	1-2	.50	1	4	5	6.1	4	3	2	0	0	20 15.7
Totals		20	612	119-263	.45	22-75	.29	53-78	.67	26	96	122	6.1	51	38	53	9	18	313 15.7

Games played: 20 Minutes/game: 30.6 Points/game: 15.7 FG Pct: 45.2 3FG Pct: 29.3 FT Pct: 67.9 Rebounds/game: 6.1 Assists/game: 1.9 Turnovers/game: 2.7 Assist/turnover ratio: 0.7 Steals/game: 0.9 Blocks/game: 0.5

Points:	30 vs Wyoming (2-19-21
	11 vs Wyoming (2-19-21
FGA:	19 vs Wyoming (2-19-21
	3 at Air Force (2-24-21
	9 Last time at Fresno State (1-30-21
FT:	7 vs Wyoming (2-19-21
	,,

SEASON HIGHS

 3FGA:
 9 Last time at Fresno State (1-30-21)

 FT:
 7 vs Wyoming (2-19-21)

 FTA:
 9 vs Wyoming (2-19-21)

 Rebounds:
 12 (3x) Last time vs Wyoming (2-17-21)

 Assists:
 6 vs SJSU (1-23-21)

 Blocks:
 2 (2x) Last time vs Utah State (1-8-21)

CAREER HIGHS AT UNIT

Points:	30 vs Wyoming (2-19-21)
FG:	11 vs Wyoming (2-19-21)
FGA:	19 vs Wyoming (2-19-21)
3FG:	6 at Air Force (2-10-18)
3FGA:	9 at Fresno State (1-30-21)
FT:	12 at Wyoming (2-20-18)
FTA:	15 at Wyoming (2-20-18)
Rebounds:	13 vs San José State (1-21-20)
Assists:	6 vs SJSU (1-23-21)
Blocks:	3 (2x) Last time vs San Diego State (2-5-19)
Steals:	4 vs SJSU (1-21-21)
Minutes Played:	41 at Fresno State (1-28-21)

OREER STATISTICS

		Tota		3-Poir	nt	F-Thro	WS	Rebounds			ĺ							Scoring		
Season	gp-gs min/avg	fg-fga	pct	fg-fga	pct	ft-fta	pct	off	def	tot	avg	pf	fo	ast	to	blk	stl	pts	avg	
2017-1	34-15 669/19.7	117-211	.555	29-63	.460	64-79	.810	37	48	85	2.5	82	3	33	43	8	19	327	9.6	
2018-1	32-28 846/26.4	105-274	.383	44-134	.328	62-89	.697	33	94	127	4.0	71	2	60	60	16	21	316	9.9	
2019-2	33-33 895/27.1	117-244	.480	29-93	.312	53-73	.726	41	92	133	4.0	58	0	38	46	13	27	316	9.6	
2020-2	20-20 612/30.6	119-263	.452	22-75	.293	53-78	.679	26	96	122	6.1	51	0	38	53	9	18	313	15.7	
TOTAL	119-96 3022/25	458-992	.462	124-365	.340	232-319	.727	137	330	467	3.9	262	5	169	202	46	85	1272	10.7	



Jeremiah Francis III

6'1" | 205 - Sophomore - Point Guard Columbus, Ohio (North Carolina)

NOTEWORTHY:

- Saw action in 16 games for the Tar Heels including three starts Scored in double figures twice while at UNC Named OCC Player of the Year in high school Named First Team All-OCC, First Team All-District, First Team All-Ohio

- Named to the Pickerington HS Honor Roll twice

				Total	1	3-Poin	ters	Free th	rows	F	Rebou	nds								
Opponent	Date	gs	min	fg-fga	pct	3fg-fga	pct	ft-fta	pct	off	def	tot	avg	pf	а	t/o	blk	stl	pts	avg
at Rice	12/13/	*	30	2-8	.25	0-4	.00	1-2	.50	0	2	2	2.0	2	2	0	0	3	5	5.0
vs Our Lady of the La	k 12/15/	*	19	2-13	.15	1-7	.14	1-1	1.00	0	2	2	2.0	1	4	1	0	1	6	5.5
vs LeTourneau	12/17/	*	13	1-3	.33	0-0	.00	0-0	.00	0	3	3	2.3	0	2	2	0	1	2	4.3
at Boise St.	12/21/	*	26	0-5	.00	0-3	.00	0-0	.00	0	2	2	2.3	0	2	4	0	0	0	3.3
at Boise St.	12/23/	*	21	3-8	.37	0-1	.00	0-0	.00	0	1	1	2.0	0	0	0	0	0	6	3.8
vs Nevada	12/31/	*	26	0-5	.00	0-3	.00	0-0	.00	1	4	5	2.5	2	2	3	0	0	0	3.2
vs Nevada	01/02/	*	19	1-6	.16	1-3	.33	7-8	.87	0	3	3	2.6	2	2	0	0	1	10	4.1
vs Utah State	01/06/		18	3-5	.60	1-2	.50	1-2	.50	0	1	1	2.4	0	2	2	0	0	8	4.6
vs Utah State	01/08/		19	3-7	.42	2-2	1.00	0-0	.00	0	0	0	2.1	0	3	2	0	0	8	5.0
at Dixie St.	01/13/	*	20	0-8	.00	0-6	.00	3-4	.75	1	3	4	2.3	1	0	3	0	0	3	4.8
at UNLV	01/16/		22	1-7	.14	0-5	.00	1-2	.50	0	1	1	2.2	0	4	2	0	1	3	4.6
at UNLV	01/18/		13	2-4	.50	0-1	.00	0-0	.00	0	1	1	2.1	2	1	2	0	0	4	4.6
vs San José State	01/21/		4	0-0	.00	0-0	.00	0-0	.00	0	0	0	1.9	0	1	1	0	0	0	4.2
at Fresno State	01/28/		24	4-9	.44	1-3	.33	1-2	.50	1	1	2	1.9	1	0	1	0	1	10	4.6
at Fresno State	01/30/	*	28	4-13	.30	2-7	.28	0-0	.00	1	0	1	1.9	0	1	4	0	1	10	5.0
vs Wyoming	02/17/		30	3-6	.50	1-1	1.00	0-0	.00	1	3	4	2.0	2	3	2	0	0	7	5.1
vs Wyoming	02/19/		20	3-5	.60	0-1	.00	2-4	.50	0	1	1	1.9	2	3	2	0	1	8	5.3
at Air Force	02/22/		30	2-4	.50	0-2	.00	4-4	1.00	0	1	1	1.9	1	4	0	0	1	8	5.4
at Air Force	02/24/		25	3-7	.42	0-2	.00	1-1	1.00	0	2	2	1.9	2	1	4	0	0	7	5.5
Totals		9	407	37-123	.30	9-53	.17	22-30	.73	5	31	36	1.9	18	37	35	0	11	105	5.5

Games played: 19 Minutes/game: 21.4 Points/game: 5.5 FG Pct: 30.1 3FG Pct: 17.0 FT Pct: 73.3

Rebounds/game: 1.9 Assists/game: 1.9 Turnovers/game: 1.8 Assist/turnover ratio: 1.1 Steals/game: 0.6

Points:	10 (3x) Last time at Fresno State (1-30-21
FG:	3 (3x) Last time vs Utah State (1-8-21
FGA:	13 (2x) Last time at Fresno State (1-30-21
3FG:	2 (2x) Last time at Fresno State (1-30-21
3FGA:	7 (2x) Last time at Fresno State (1-30-21
FT:	7 vs Nevada (1-2-21
FTA:	8 vs Nevada (1-2-21
Rebounds:	5 vs Nevada (12-31-20
Assists:	4 (3x) Last time at Air Force (2-22-21
Dia dia	N1//

Minutes Played: 30 (3x) Last time at Air Force (2-22-21)

SEASON HIGHS

Points:	
FG:	3 (3x) Last time vs Utah State (1-8-21)
FGA:	13 (2x) Last time at Fresno State (1-30-21)
3FG:	2 (2x) Last time at Fresno State (1-30-21)
3FGA:	7 (2x) Last time at Fresno State (1-30-21)
FT:	7 vs Nevada (1-2-21)
	8 vs Nevada (1-2-21)
	5 vs Nevada (12-31-20)
Assists:	4 (3x) Last time at Air Force (2-22-21)
	N/A
	3 at Rice (12-13-20)
Minutes Played:	

		Total		3-Poin	t	F-Thro	F-Throws Rebounds								Scoring				
Season	gp-gs min/avg	fg-fga	pct	fg-fga	pct	ft-fta	pct	off	def	tot	avg	pf	fo	ast	to	blk	stl	pts	avg
2020-2	19-9 407/21.4	37-123	.301	9-53	.170	22-30	.733	5	31	36	1.9	18	0	37	35	0	11	105	5.5
TOTAL	19-9 407/21.4	37-123	.301	9-53	.170	22-30	.733	5	31	36	1.9	18	0	37	35	0	11	105	5.5



Daniel Headdings

6'2" | 185 - Redshirt-Freshman - Guard Wasilla, Alaska (Wasilla HS)

NOTEWORTHY:

- Averaged 20.4 points, 3.0 assists and 3.0 rebounds per game as a senior in HS
- Helped lead his squad to a pair of regional championships and a state championship
- Has 11 siblings
- Hails from the same hometown as recent graduate and four-year Lobo Dane Kuiper
- Redshirted in 2019-20

ME-BY-GAME STATISTICS

				Tota	al	3-Poin	ters	Free th	Rebounds											
Opponent	Date	gs	min	fg-fga	pct	3fg-fga	pct	ft-fta	pct	off	def	tot	avg	pf	а	t/o	blk	stl	pts	avg
vs Our Lady of the	Lak 12/15/		2	0-0	.00	0-0	.00	0-0	.00	0	0	0	0.0	0	1	0	0	0	0	0.0
vs LeTourneau	12/17/		3	1-1	1.00	0-0	.00	1-1	1.00	0	1	1	0.5	1	0	0	0	0	3	1.5
at Boise St.	12/21/		0	1-1	1.00	1-1	1.00	0-0	.00	0	0	0	0.3	0	0	0	0	0	3	2.0
at Boise St.	12/23/		1	0-0	.00	0-0	.00	0-0	.00	0	0	0	0.3	0	0	0	0	0	0	1.5
at Fresno State	01/28/		dnp	-	-	-	-	-	-	-	-	-	-	-	-	-	-	-	-	-
at Fresno State	01/30/		dnp	-	-	-	-	-	-	-	-	-	-	-	-	-	-	-	-	-
Totals		0	6	2-2	1.00	1-1	1.00	1-1	1.00	0	1	1	0.3	1	1	0	0	0	6	1.5

Games played: 4 Minutes/game: 1.5 Points/game: 1.5 FG Pct: 100.0 3FG Pct: 100.0 FT Pct: 100.0

Rebounds/game: 0.3 Assists/game: 0.3

Assist/turnover ratio: 99.9

Season Hi	GH5	CARE	er Highs at unm
Points:	me at Boise State (12-21-20)	Points:	3 (2x) Last time at Boise State (12-21-20)
FG: 1 (2x) Last ti	me at Boise State (12-21-20)	FG:	
FGA: 1 (2x) Last ti	me at Boise State (12-21-20)	FGA:	
3FG:	1 at Boise State (12-21-20)	3FG:	
3FGA:	1 at Boise State (12-21-20)	3FGA:	1 at Boise State (12-21-20)
FT:	1 vs LeTourneau (12-17-20)	FT:	1 vs LeTourneau (12-17-20)
FTA:		FTA:	1 vs LeTourneau (12-17-20)
Rebounds:	1 vs LeTourneau (12-17-20)	Rebounds:	1 vs LeTourneau (12-17-20)
Assists: 1 vs Out	r Lady of the Lake (12-15-20)	Assists:	1 vs Our Lady of the Lake (12-15-20)
Blocks:	N/A		N/Á
Steals:	N/A		N/A
Minutes Played:	3 vs LeTourneau (12-17-20)	Minutes Played:	3 vs LeTourneau (12-17-20)

							<u>ADDING</u>	211101												
			Total		3-Poin	3-Point		F-Throws		Rebounds									Scor	ing
Season	gp-gs	min/avg	fg-fga	pct	fg-fga	pct	ft-fta	pct	off	def	tot	avg	pf	fo	ast	to	blk	stl	pts	avg
anan a I	1 N	C11 E	2 2	أممه	1 1	أممه	1 1	1 00	^	4	1	اد ۸	4	^	1	^	٥	ام	c	1 [



Javonté Johnson 6'6" | 190 - Freshman - Guard Colorado Springs, Colo. (Cheyenne Mountain HS)

NOTEWORTHY:

- Named First Team All-State at Cheyenne Mountain HS
- Adidas National Qualifier
- Averaged 22.4 points, 9.6 rebounds and 1.8 steals per game as a junior

2020	-21 GAI	NE-BY-L	THIIE 5	11:11 <i>-</i> 51(4	5

				Tota	al															
Opponent	Date	gs	min	fg-fga	pct	3fg-fga	pct	ft-fta	pct	off	def	tot	avg	pf	а	t/o	blk	stl	pts	avg
at Rice	12/13/		9	1-3	.33	0-2	.00	0-0	.00	0	0	0	0.0	1	0	0	0	1	2	2.0
vs Our Lady of the La	ak 12/15/		12	3-3	1.00	1-1	1.00	0-0	.00	0	1	1	0.5	0	2	0	0	1	7	4.5
vs LeTourneau	12/17/		10	1-4	.25	0-1	.00	2-4	.50	2	1	3	1.3	0	1	0	0	1	4	4.3
at Boise St.	12/21/		9	1-4	.25	1-1	1.00	0-0	.00	0	0	0	1.0	3	0	0	0	0	3	4.0
at Boise St.	12/23/		14	2-4	.50	0-1	.00	3-3	1.00	0	1	1	1.0	0	0	1	0	0	7	4.6
vs Nevada	12/31/		7	0-1	.00	0-1	.00	1-2	.50	1	0	1	1.0	0	0	0	0	0	1	4.0
vs Nevada	01/02/		3	0-0	.00	0-0	.00	0-0	.00	0	1	1	1.0	1	0	0	0	0	0	3.4
vs Utah State	01/06/		9	0-3	.00	0-2	.00	2-2	1.00	1	0	1	1.0	2	0	0	0	0	2	3.3
vs Utah State	01/08/		20	0-4	.00	0-3	.00	0-0	.00	0	1	1	1.0	2	1	0	0	0	0	2.9
at Dixie St.	01/13/		18	1-3	.33	0-1	.00	1-2	.50	0	3	3	1.2	1	0	0	0	0	3	2.9
at UNLV	01/16/		17	2-4	.50	2-3	.66	0-0	.00	1	1	2	1.3	2	0	0	0	0	6	3.2
at UNLV	01/18/	*	14	0-3	.00	0-1	.00	0-0	.00	0	0	0	1.2	2	0	2	0	1	0	2.9
vs San José State	01/21/		5	0-2	.00	0-2	.00	0-0	.00	0	0	0	1.1	0	0	0	0	0	0	2.7
vs San José State	01/23/		9	0-0	.00	0-0	.00	0-0	.00	0	2	2	1.1	1	0	0	0	0	0	2.5
at Fresno State	01/28/		8	0-1	.00	0-0	.00	0-0	.00	1	1	2	1.2	0	0	0	0	0	0	2.3
at Fresno State	01/30/		10	2-4	.50	0-1	.00	0-0	.00	1	0	1	1.2	0	1	0	0	0	4	2.4
vs Wyoming	02/17/		17	1-4	.25	1-4	.25	0-0	.00	0	2	2	1.2	3	0	0	0	0	3	2.5
vs Wyoming	02/19/		12	2-4	.50	0-1	.00	0-0	.00	0	0	0	1.2	1	0	0	1	2	4	2.6
at Air Force	02/22/		5	0-0	.00	0-0	.00	0-0	.00	1	0	1	1.2	1	0	0	0	0	0	2.4
at Air Force	02/24/		8	0-2	.00	0-1	.00	0-0	.00	1	0	1	1.2	0	0	0	0	1	0	2.3
Totals		1	216	16-53	.30	5-26	.19	9-13	.69	9	14	23	1.2	20	5	3	1	7	46	2.3

Games played: 20 Minutes/game: 10.8 Points/game: 2.3 FG Pct: 30.2 3FG Pct: 19.2 FT Pct: 69.2 Rebounds/game: 1.2 Assists/game: 0.3 Turnovers/game: 0.2 Assist/turnover ratio: 1.7 Steals/game: 0.4 Blocks/game: 0.1

 FG:
 3 vs Our Lady of the Lake (12-15-20)

 FGA:
 4 (8x) Last time vs Wyoming (2-19-21)

 3FG:
 2 at UNLV (1-16-21)

 3FGA:
 4 vs Wyoming (2-17-21)

 FT:
 3 at Boise State (12-23-20)

 FTA:
 4 vs LeTourneau (12-17-20)

 Rebounds:
 3 (2x) Last time at Dixie State (1-13-21)

 Assists:
 2 vs Our Lady of the Lake (12-15-20)

 Blocks:
 1 vs Wyoming (2-19-21)

 Steals:
 2 vs Wyoming (2-19-21)

 Minutes Played:
 20 vs Utah State (1-8-21)

CAREER HIGHS AT UNM

Points:	7 (2x) Last time at Boise State (12-23-20)
FG:	3 vs Our Lady of the Lake (12-15-20)
FGA:	4 (8x) Last time vs Wyoming (2-19-21)
3FG:	2 at UNLV (1-16-21)
3FGA:	4 vs Wyoming (2-17-21)
FT:	3 at Boise State (12-23-20)
FTA:	4 vs LeTourneau (12-17-20)
Rebounds:	3 (2x) Last time at Dixie State (1-13-21)
Assists:	
Blocks:	1 vs Wyoming (2-19-21)
Steals:	2 vs Wyoming (2-19-21)
Minutes Played:	20 vs Utah State (1-8-21)

LHKEEK SIHIISIILS

		Total		3-Poin	t	F-Thro	WS		Rebo	unds								Scoring		
Season	gp-gs min/avg	fg-fga	pct	fg-fga	pct	ft-fta	pct	off	def	tot	avg	pf	fo	ast	to	blk	stl	pts	avg	
2020-2	20-1 216/10.8	16-53	.302	5-26	.192	9-13	.692	9	14	23	1.2	20	0	5	3	1	7	46	2.3	
TOTAL	20-1 216/10.8	16-53	.302	5-26	.192	9-13	.692	9	14	23	1.2	20	0	5	3	1	7	46	2.3	



Logan Padgett

6'7" | 210 - Sophomore - Forward Homewood, Ala. (Samford)

NOTEWORTHY:

- Competed in 33 games as a freshman at Samford, starting eight Averaged 17.6 minutes posting 3.3 rebounds and 2.4 points per game Helped his HS team to area, regional and state championships in 2016 Averaged 18.0 points, 11.0 rebounds and 2.0 assists per game as a senior Averaged 14.0 points, 2.0 assists and 10.0 rebounds in his HS career 2x All-Area, 2x All-Area Tournament

- Also lettered in football

				Tota		3-Poin	ters	Free th	rows	F	Rebou	ınds								
Opponent	Date	gs	min	fg-fga	pct	3fg-fga	pct	ft-fta	pct	off	def	tot	avg	pf	а	t/o	blk	stl	pts	avg
vs Our Lady of the L	_ak 12/15/		4	0-1	.00	0-0	.00	0-0	.00	1	0	1	1.0	0	1	0	0	1	0	0.0
vs LeTourneau	12/17/		9	3-4	.75	1-1	1.00	0-0	.00	1	1	2	1.5	0	0	0	0	0	7	3.5
at Boise St.	12/21/		5	0-1	.00	0-0	.00	0-0	.00	2	0	2	1.7	0	0	0	0	0	0	2.3
at Boise St.	12/23/		10	0-1	.00	0-1	.00	0-0	.00	0	2	2	1.8	0	0	1	0	0	0	1.8
vs Utah State	01/06/		5	0-3	.00	0-2	.00	0-0	.00	0	1	1	1.6	0	0	0	0	1	0	1.4
vs Utah State	01/08/		3	0-0	.00	0-0	.00	0-0	.00	0	1	1	1.5	0	1	1	1	0	0	1.2
at Fresno State	01/28/		dnp	-	-	-	-	-	-	-	-	-	-	-	-	-	-	-	-	-
at Fresno State	01/30/		dnp	-	-	-	-	-	-	-	-	-	-	-	-	-	-	-	-	-
Totals		0	36	3-10	.30	1-4	.25	0-0	.00	4	5	9	1.5	0	2	2	1	2	7	1.2

Games played: 6 Minutes/game: 6.0 Points/game: 1.2 FG Pct: 30.0 3FG Pct: 25.0

Rebounds/game: 1.5 Assists/game: 0.3 Turnovers/game: 0.3 Assist/turnover ratio: 1.0 Steals/game: 0.3

Blocks/game: 0.2

SON HIGHS
7 vs LeTourneau (12-17-20)
3 vs LeTourneau (12-17-20)
4 vs LeTourneau (12-17-20)
2 vs Utah State (1-6-21)
.1 (2x) Last time at Boise State (12-23-20)
N/A
N/A
.2 (3x) Last time at Boise State (12-23-20)
1 (2x) Last time vs Utah State (1-8-21)
1 (2x) Last time vs Utah State (1-6-21)

Minutes Played: 10 at Boise State (12-23-20)

Points:	7 vs LeTourneau (12-17-20)
FG:	3 vs LeTourneau (12-17-20)
FGA:	4 vs LeTourneau (12-17-20)
3FG:	2 vs Utah State (1-6-21)
3FGA:	1 (2x) Last time at Boise State (12-23-20)
FT:	N/A
FTA:	N/A
Rebounds:	2 (3x) Last time at Boise State (12-23-20)
Assists:	1 (2x) Last time vs Utah State (1-8-21)
Blocks:	1 vs Utah State (1-8-21)
Steals:	1 (2x) Last time vs Utah State (1-6-21)
Minutes Played:	10 at Boise State (12-23-20)

			Total		3-Poir	ıt	F-Thro	ws		Rebo	unds								Scor	ing
Season	gp-gs	min/avg	fg-fga	pct	fg-fga	pct	ft-fta	pct	off	def	tot	avg	pf	fo	ast	to	blk	stl	pts	avg
2020-2	6-0	36/6.0	3-10	.300	1-4	.250	0-0	.000	4	5	9	1.5	0	0	2	2	1	2	7	1.2
TOTAL	6-0	36/6.0	3-10	.300	1-4	.250	0-0	.000	4	5	9	1.5	0	0	2	2	1	2	7	1.2



Clay Patterson

6'1" | 180 - Redshirt-Junior - Guard Rio Rancho, N.M. (Rio Rancho HS/Fort Lewis)

NOTEWORTHY:

- 2016 New Mexico Gatorade Player of the Year while at Rio Rancho Mr. Basketball 2016
- Helped Rio Rancho to New Mexico State Championship in 2016
- New Mexico State Tournament MVP in 2016
- USA Today New Mexico First Team
- Three-time All-District Academic Team honoree

				Tota	al	3-Poin	ters	Free th	rows	F	Rebou	nds								
Opponent	Date	gs	min	fg-fga	pct	3fg-fga	pct	ft-fta	pct	off	def	tot	avg	pf	а	t/o	blk	stl	pts	avg
at Rice	12/13/		2	0-0	.00	0-0	.00	0-0	.00	0	0	0	0.0	0	0	0	0	0	0	0.0
vs Our Lady of the La	ak 12/15/		7	1-1	1.00	1-1	1.00	0-0	.00	0	0	0	0.0	1	1	0	0	0	3	1.5
vs LeTourneau	12/17/		7	0-3	.00	0-2	.00	0-0	.00	0	2	2	0.7	2	1	1	0	0	0	1.0
at Boise St.	12/21/		4	0-1	.00	0-1	.00	1-2	.50	0	1	1	8.0	0	0	0	0	0	1	1.0
at Boise St.	12/23/		2	0-1	.00	0-1	.00	0-0	.00	0	0	0	0.6	0	0	0	0	0	0	8.0
vs Utah State	01/06/		3	0-1	.00	0-1	.00	0-0	.00	0	0	0	0.5	0	0	0	0	1	0	0.7
at Fresno State	01/28/		dnp	-	-	-	-	-	-	-	-	-	-	-	-	-	-	-	-	-
at Fresno State	01/30/		2	0-0	.00	0-0	.00	0-0	.00	0	0	0	0.4	0	0	0	0	0	0	0.6
Totals		0	27	1-7	.14	1-6	.16	1-2	.50	0	3	3	0.4	3	2	1	0	1	4	0.6

Games played: 7 Minutes/game: 3.9 Points/game: 0.6 FG Pct: 14.3 3FG Pct: 16.7 FT Pct: 50.0

Rebounds/game: 0.4 Assists/game: 0.3 Turnovers/game: 0.1 Assist/turnover ratio: 2.0 Steals/game: 0.1

	SEASON HIGHS
Points:	3 vs Our Lady of the Lake (12-15-20)
FG:	1 vs Our Lady of the Lake (12-15-20)
FGA:	3 vs LeTourneau (12-17-20)
3FG:	1 vs Our Lady of the Lake (12-15-20)
3FGA:	2 vs LeTourneau (12-17-20)
FTA:	
Rebounds:	2 vs LeTourneau (12-17-20)
Assists:	1 (2x) Last time vs LeTourneau (12-17-20)
	N/A
Minutes Played:	7 (2x) Last time vs LeTourneau (12-17-20)

Points:	4 vs San José State (1-21-20)
FG:	1 vs Our Lady of the Lake (12-15-20)
FGA:	3 (2x) Last time vs LeTourneau (12-17-20)
3FG:	1 vs Our Lady of the Lake (12-15-20)
3FGA:	2 (2x) Last time vs LeTourneau (12-17-20)
FT:	4 vs San José State (1-21-20)
FTA:	4 vs San José State (1-21-20)
Rebounds:	2 (2x) Last time vs LeTourneau (12-17-20)
Assists:	1 (6x) Last time vs LeTourneau (12-17-20)
Blocks:	N/A
Steals:	1 vs Utah State (1-6-21)
Minutes Played:	7 vs LeTourneau (12-17-20)

|--|

			Total		3-Poin	ıt	F-Thro	NS		Rebo	unds								Scor	ing
Season	gp-gs	min/avg	fg-fga	pct	fg-fga	pct	ft-fta	pct	off	def	tot	avg	pf	fo	ast	to	blk	stl	pts	avg
2018-1	3-0	13/4.3	0-4	.000	0-3	.000	2-2	1.00	1	2	3	1.0	0	0	1	0	0	0	2	0.7
2019-2	9-0	21/2.3	0-2	.000	0-2	.000	6-6	1.00	0	3	3	0.3	1	0	3	1	0	1	6	0.7
2020-2	7-0	27/3.9	1-7	.143	1-6	.167	1-2	.500	0	3	3	0.4	3	0	2	1	0	1	4	0.6
TOTAL	19-0	61/3.2	1-13	.077	1-11	.091	9-10	.900	1	8	9	0.5	4	0	6	2	0	2	12	0.6



Nolan Dorsey

6'5" | 185 - Freshman - Point Guard Knightdale, N.C., (Milbrook HS) 21

NOTEWORTHY:

- Helped his Milbrook HS squad to the conference championship in 2018
- Named All-Conference as a junior
- Averaged over 10 assists per game in the summer of 2019 for Big Shots Elite NC
- Honor Roll recipient at Milbrook HS

2020-21 GAME-BY-GAME STATISTICS

				Tota	1	3-Point	ers	Free th	rows	F	Rebou	nds	- 1							
Opponent	Date	gs	min	fg-fga	pct	3fg-fga	pct	ft-fta	pct	off	def	tot	avg	pf	а	t/o	blk	stl	pts	avg
vs Our Lady of the	Lak 12/15/		3	0-0	.00	0-0	.00	0-0	.00	0	0	0	0.0	0	0	1	0	0	0	0.0
vs LeTourneau	12/17/		10	0-2	.00	0-1	.00	0-0	.00	0	1	1	0.5	0	1	0	0	0	0	0.0
at Boise St.	12/21/		2	0-0	.00	0-0	.00	0-0	.00	0	0	0	0.3	0	1	0	0	0	0	0.0
at Boise St.	12/23/		14	0-0	.00	0-0	.00	0-0	.00	0	0	0	0.3	0	0	3	0	0	0	0.0
vs Utah State	01/06/		6	0-1	.00	0-1	.00	0-0	.00	0	0	0	0.2	0	0	0	0	0	0	0.0
vs Utah State	01/08/		15	3-6	.50	1-3	.33	0-0	.00	1	1	2	0.5	1	0	0	0	1	7	1.2
at Dixie St.	01/13/		8	0-1	.00	0-0	.00	0-0	.00	0	2	2	0.7	0	0	0	0	0	0	1.0
at UNLV	01/16/		7	0-0	.00	0-0	.00	0-0	.00	0	0	0	0.6	0	0	0	0	1	0	0.9
at Fresno State	01/28/		dnp	-	-	-	-	-	-	-	-	-	-	-	-	-	-	-	-	-
at Fresno State	01/30/		dnp	-	-	-	-	-	-	-	-	-	-	-	-	-	-	-	-	-
Totals		0	65	3-10	.30	1-5	.20	0-0	.00	1	4	5	0.6	1	2	4	0	2	7	0.9

Games played: 8 Minutes/game: 8.1 Points/game: 0.9 FG Pct: 30.0 3FG Pct: 20.0 Rebounds/game: 0.6 Assists/game: 0.3 Turnovers/game: 0.5 Assist/turnover ratio: 0.5 Steals/game: 0.3

SEA	SON HIGHS
Points:	7 vs Utah State (1-8-21)
FG:	3 vs Utah State (1-8-21)
FGA:	6 vs Utah State (1-8-21)
3FG:	1 vs Utah State (1-8-21)
	3 vs Utah State (1-8-21)
FT:	N/Á
FTA:	N/A
Rebounds:	2 (2x) Last time at Dixie State (1-13-21)
Assists:	.1 (2x) Last time at Boise State (12-21-20)
	N/A
Steals:	
	15 vs Utah State (1-8-21)

Points:	7 vs Utah State (1-8-21)
FG:	3 vs Utah State (1-8-21)
FGA:	6 vs Utah State (1-8-21)
3FG:	1 vs Utah State (1-8-21)
3FGA:	3 vs Utah State (1-8-21)
FT:	N/A
FTA:	N/A
Rebounds:	2 (2x) Last time at Dixie State (1-13-21)
Assists:	1 (2x) Last time at Boise State (12-21-20)
	N/Á
Steals:	
Minutes Played:	15 vs Utah State (1-8-21)

	$\overline{}$	Т.				$r \pm$	_	
14	1 11	7:	1:1		III	57.		

			Tota	l	3-Poin	t	F-Thro	WS		Rebo	unds								Scor	ing
Season	gp-gs	min/avg	fg-fga	pct	fg-fga	pct	ft-fta	pct	off	def	tot	avg	pf	fo	ast	to	blk	stl	pts	avg
2020-2	8-0	65/8.1	3-10	.300	1-5	.200	0-0	.000	1	4	5	0.6	1	0	2	4	0	2	7	0.9
TOTAL	8-0	65/8.1	3-10	.300	1-5	.200	0-0	.000	1	4	5	0.6	1	0	2	4	0	2	7	0.9



Valdir Manuel 6'10" | 225 - Junior - Forward Luanda, Angola (Harcum College)

NOTEWORTHY:

- Named to the 2018-19 NCJAA All-American Second Team
- Averaged 21.0 points and 11.0 rebounds per contest in 2019-20
- Finished at Harcum 12th all-time in scoring with 769 points, third in rebounds (504), fourth in career blocked shots (107) Helped The Patrick School to the 2017 State Tournament of Champions title
- Competed in the U17 FIBA World Cup
- Helped his U20 Angola National Team to a gold medal in the Afrobasket Championsip

				Tota	ıl	3-Poin	ters	Free th	rows	F	Rebou	nds								
Opponent	Date	gs	min	fg-fga	pct	3fg-fga	pct	ft-fta	pct	off	def	tot	avg	pf	а	t/o	blk	stl	pts	avg
at Rice	12/13/		13	4-11	.36	1-3	.33	0-0	.00	3	3	6	6.0	2	0	2	0	1	9	9.0
vs Our Lady of the La	k 12/15/		17	5-5	1.00	0-0	.00	1-2	.50	1	5	6	6.0	1	2	1	1	0	11	10.0
vs LeTourneau	12/17/	*	15	4-13	.30	0-1	.00	0-0	.00	4	3	7	6.3	0	1	2	1	0	8	9.3
at Boise St.	12/21/		21	2-6	.33	0-1	.00	2-2	1.00	0	2	2	5.3	2	0	1	1	0	6	8.5
at Boise St.	12/23/		10	2-5	.40	0-0	.00	0-1	.00	0	1	1	4.4	0	0	0	0	0	4	7.6
vs Nevada	12/31/		12	2-6	.33	0-0	.00	0-0	.00	1	1	2	4.0	1	0	1	0	0	4	7.0
vs Nevada	01/02/		12	2-4	.50	1-1	1.00	0-0	.00	0	1	1	3.6	2	0	0	0	0	5	6.7
vs Utah State	01/06/		15	0-6	.00	0-3	.00	0-0	.00	0	2	2	3.4	2	0	1	3	0	0	5.9
vs Utah State	01/08/		15	3-7	.42	0-1	.00	1-2	.50	2	2	4	3.4	1	0	0	1	0	7	6.0
at Dixie St.	01/13/		24	4-7	.57	0-1	.00	0-0	.00	2	3	5	3.6	3	1	1	4	0	8	6.2
at UNLV	01/16/		25	5-10	.50	0-1	.00	0-0	.00	1	3	4	3.6	2	0	1	1	0	10	6.5
at UNLV	01/18/	*	26	4-6	.66	2-4	.50	0-0	.00	3	2	5	3.8	2	0	2	2	0	10	6.8
vs San José State	01/21/	*	20	3-8	.37	0-2	.00	0-0	.00	0	4	4	3.8	1	0	0	2	1	6	6.8
vs San José State	01/23/	*	30	12-20	.60	1-2	.50	0-0	.00	4	3	7	4.0	2	1	3	4	1	25	8.1
at Fresno State	01/28/		34	5-15	.33	0-3	.00	0-1	.00	1	3	4	4.0	2	1	0	0	0	10	8.2
at Fresno State	01/30/	*	28	3-9	.33	0-1	.00	0-0	.00	4	1	5	4.1	2	1	2	1	0	6	8.1
vs Wyoming	02/17/	*	28	2-7	.28	0-2	.00	0-3	.00	1	3	4	4.1	2	3	3	3	1	4	7.8
vs Wyoming	02/19/		19	4-9	.44	1-2	.50	0-0	.00	1	1	2	3.9	1	2	0	3	0	9	7.9
at Air Force	02/22/		16	7-7	1.00	0-0	.00	0-0	.00	0	2	2	3.8	1	2	4	0	1	14	8.2
at Air Force	02/24/		23	0-2	.00	0-0	.00	2-2	1.00	1	6	7	4.0	1	1	1	1	0	2	7.9
Totals		6	403	73-163	.44	6-28	.21	6-13	.46	29	51	80	4.0	30	15	25	28	5	158	7.9

Games played: 20 Minutes/game: 20.2 Points/game: 7.9 FG Pct: 44.8 3FG Pct: 21.4 FT Pct: 46.2

Rebounds/game: 4.0 Assists/game: 0.8 Turnovers/game: 1.3 Assist/turnover ratio: 0.6 Steals/game: 0.3 Blocks/game: 1.4

SEASON HIGHS

25 vs SJSU (1-23-21)
12 vs SJSU (1-23-21)
20 vs SJSU (1-23-21)
2 at UNLV (1-18-21)
4 at UNLV (1-18-21)
2 at Boise State (12-21-20)
3 vs Wyoming (2-17-21)
7 (3x) Last time at Air Force (2-24-21)
3 vs Wyoming (2-17-21)
4 (2x) Last time vs SJSU (1-23-21)
1 (5x) Last time at Air Force (2-22-21)
34 at Fresno State (1-28-21)

Points:	25 vs SJSU (1-23-21)
FG:	12 vs SJSU (1-23-21)
FGA:	20 vs SJSU (1-23-21)
3FG:	2 at UNLV (1-18-21)
3FGA:	4 at UNLV (1-18-21)
FT:	
FTA:	3 vs Wyoming (2-17-21)
Rebounds:	
Assists:	3 vs Wyoming (2-17-21)
Blocks:	4 (2x) Last time vs SJSU (1-23-21)
Steals:	
Minutes Played:	34 at Fresno State (1-28-21)

			Total		3-Poin	t	F-Thro	WS		Rebo	unds								Scor	ing
Season	gp-gs i	min/avg	fg-fga	pct	fg-fga	pct	ft-fta	pct	off	def	tot	avg	pf	fo	ast	to	blk	stl	pts	avg
2020-2	20-6 4	03/20.2	73-163	.448	6-28	.214	6-13	.462	29	51	80	4.0	30	0	15	25	28	5	158	7.9
TOTAL	20-6 4	03/20.2	73-163	.448	6-28	.214	6-13	.462	29	51	80	4.0	30	0	15	25	28	5	158	7.9



Eloy Medina

6'3" | 180 - Freshman - Guard Albuquerque, N.M. (West Mesa HS) 23

NOTEWORTHY:

- Averaged 20.7 points, 5.6 rebounds and 1.5 assists at West Mesa HS
- 4x First Team All-District honoree
- Named to the All-Metro Third Team
- Also competed for NM Slam and PB Nation where he helped his squad to a national championship

2020-21 GAME-BY-GAME STATISTICS

				Total		3-Pointers Fre		Free th	rows		Rebou	ınds								
Opponent	Date	gs	min	fg-fga	pct	3fg-fga	pct	ft-fta	pct	off	def	tot	avg	pf	а	t/o	blk	stl	pts	avg
vs Our Lady of the La	ak 12/15/		3	0-2	.00	0-2	.00	0-0	.00	0	1	1	1.0	0	0	0	0	0	0	0.0
vs LeTourneau	12/17/		2	0-0	.00	0-0	.00	0-0	.00	0	0	0	0.5	0	0	0	0	0	0	0.0
at Boise St.	12/23/		1	0-1	.00	0-1	.00	0-0	.00	0	0	0	0.3	0	0	0	0	0	0	0.0
at Fresno State	01/28/		dnp	-	-	-	-	-	-	-	-	-	-	-	-	-	-	-	-	-
at Fresno State	01/30/		dnp	-	-	-	-	-	-	-	-	-	-	-	-	-	-	-	-	-
Totals		0	6	0-3	.00	0-3	.00	0-0	.00	0	1	1	0.3	0	0	0	0	0	0	0.0

Games played: 3 Minutes/game: 2.0

FG Pct: 0.0 3FG Pct: 0.0 Rebounds/game: 0.3

<i>5E</i>	ASON HIGHS
Points:	N/A
FG:	0
	2 vs Our Lady of the Lake (12-15-20)
3FG:	Ó
3FGA:	2 vs Our Lady of the Lake (12-15-20)
FT:	N/A
FTA:	N/A
Rebounds:	1 vs Our Lady of the Lake (12-15-20)
Assists:	N/A
Blocks:	N/A
Steals:	N/A
Minutes Played:	3 vs Our Lady of the Lake (12-15-20)

CAREER HIGHS AT UNM	
:N/A	
0	
2 vs Our Lady of the Lake (12-15-20)	
0	
2 vs Our Lady of the Lake (12-15-20)	
N/A	
N/A	
ınds: 1 vs Our Lady of the Lake (12-15-20)	
s:N/A	
:N/A	
:N/A	

Minutes Played: 3 vs Our Lady of the Lake (12-15-20)

					E	HH	4335				5									
			Total		3-Point		F-Throw	/S		Rebo	unds								Scori	ng
Season	gp-gs	min/avg	fg-fga	pct	fg-fga	pct	ft-fta	pct	off	def	tot	avg	pf	fo	ast	to	blk	stl	pts	avg
2020-21	3-0	6/2.0	0-3	.000	0-3	.000	0-0	.000	0	1	1	0.3	0	0	0	0	0	0	0	0.0
TOTAL	3-0	6/2.0	0-3	.000	0-3	.000	0-0	.000	0	1	1	0.3	0	0	0	0	0	0	0	0.0



Kurt Wegscheider

6'4" | 185 - Sophomore - Guard

Bangui, Central African Republic (NBA Acad. Africa)

NOTEWORTHY:

- Enrolled in the NBA Academy Africa since 2017 Named MVP of the BWB Africa All Star Games Participated in the NBA Global Camp in Treviso, Italy Participated in three stages of the European Youth Basketball League in Hungary; helped his team to win the tournament and remain unbeaten
- Participant in NCAA's Next Generation Sunday event at the 2019 Final Four

				Tota	ıl	3-Point	ers	Free th	rows	F	Rebou	nds								
Opponent	Date	gs	min	fg-fga	pct	3fg-fga	pct	ft-fta	pct	off	def	tot	avg	pf	а	t/o	blk	stl	pts	avg
at Rice	12/13/		11	0-0	.00	0-0	.00	0-0	.00	0	0	0	0.0	0	0	1	0	0	0	0.0
vs Our Lady of the La			9	1-2	.50	0-1	.00	2-3	.66	0	2	2	1.0	1	1	1	0	2	4	2.0
vs LeTourneau	12/17/		15	2-6	.33	0-0	.00	0-0	.00	3	3	6	2.7	1	0	1	0	3	4	2.7
at Boise St.	12/21/		15	3-4	.75	0-0	.00	2-3	.66	2	0	2	2.5	0	0	0	0	1	8	4.0
at Boise St.	12/23/		19	1-2	.50	0-0	.00	1-2	.50	3	2	5	3.0	2	1	1	0	0	3	3.8
vs Nevada	12/31/		14	1-3	.33	0-0	.00	0-0	.00	1	1	2	2.8	3	1	1	0	0	2	3.5
vs Nevada	01/02/		6	0-0	.00	0-0	.00	0-0	.00	0	0	0	2.4	0	1	0	0	0	0	3.0
vs Utah State	01/06/		4	0-0	.00	0-0	.00	0-0	.00	0	0	0	2.1	0	0	0	0	0	0	2.6
vs Utah State	01/08/		6	0-1	.00	0-1	.00	0-0	.00	0	0	0	1.9	0	1	0	0	0	0	2.3
at UNLV	01/16/		5	0-0	.00	0-0	.00	0-0	.00	1	0	1	1.8	2	0	0	0	0	0	2.1
at UNLV	01/18/		12	0-0	.00	0-0	.00	2-2	1.00	1	1	2	1.8	0	0	0	0	0	2	2.1
vs San José State	01/21/	*	24	2-3	.66	0-1	.00	1-1	1.00	2	4	6	2.2	3	0	0	0	1	5	2.3
vs San José State	01/23/	*	19	2-3	.66	1-2	.50	0-0	.00	0	6	6	2.5	1	1	0	1	0	5	2.5
at Fresno State	01/28/	*	20	0-4	.00	0-1	.00	0-0	.00	1	4	5	2.6	0	0	1	0	1	0	2.4
at Fresno State	01/30/		24	4-6	.66	2-3	.66	0-0	.00	5	3	8	3.0	4	1	1	0	4	10	2.9
vs Wyoming	02/17/	*	10	0-0	.00	0-0	.00	0-0	.00	0	0	0	2.8	0	0	2	0	0	0	2.7
vs Wyoming	02/19/		12	1-1	1.00	0-0	.00	0-0	.00	0	2	2	2.8	3	0	1	0	0	2	2.6
at Air Force	02/22/		2	0-0	.00	0-0	.00	0-0	.00	0	1	1	2.7	0	0	0	0	0	0	2.5
at Air Force	02/24/		11	1-2	.50	0-1	.00	0-0	.00	1	0	1	2.6	0	0	2	0	1	2	2.5
Totals		4	238	18-37	.48	3-10	.30	8-11	.72	20	29	49	2.6	20	7	12	1	13	47	2.5

Games played: 19 Minutes/game: 12.5 Points/game: 2.5 FG Pct: 48.6 3FG Pct: 30.0 FT Pct: 72.7

Rebounds/game: 2.6 Assists/game: 0.4 Turnovers/game: 0.6 Assist/turnover ratio: 0.6 Steals/game: 0.7 Blocks/game: 0.1

Points:	
FG:	4 at Fresno State (1-30-21)
FGA:	6 (2x) Last time at Fresno State (1-30-21)
3FG:	2 at Fresno State (1-30-21)
	3 at Fresno State (1-30-21)
FT:	2 (2x) Last time at Boise State (12-21-20)
ETA.	

FGA:..... 3FG: 3FGA:.... **FTA:**.....3 (2x) Last time at Boise State (12-21-20)

SFOSNN HIGHS

Steals: 4 at Fresno State (1-30-21) Minutes Played:24 (2x) Last time at Fresno State (1-30-21)

CAREER HIGHS AT UNM

FGA:.....6 (2x) Last time at Fresno State (1-30-21) **3FGA:**...... 3 at Fresno State (1-30-21) **FTA:**.....3 (2x) Last time at Boise State (12-21-20) Minutes Played:24 (2x) Last time at Fresno State (1-30-21)

		Total	3-Point	F-Throws	Rebounds					Scoring
Season	gp-gs min/avg	fg-fga pct	fg-fga pct	ft-fta pct	off def tot av	g pf	fo ast	to blk	stl	pts avg
2019-2	17-2 139/8.2	14-25 .560	1-7 .143	4-7 .571	8 14 22 1	3 9	1 7	4 0	5	33 1.9
000001	40 4 000440 -									
2020-2	19-4 238/12.5	18-37 .486	3-10 .300	8-11 .727	20 29 49 2	6 20	0 7	12 1	13	47 2.5



Jordan Arroyo

6'7" | 210 - Junior - Forward

Albuquerque, N.M. (Atrisco Heritage Academy)

NOTEWORTHY:

- Helped lead Atrisco Heritage to the 6A State Championship in 2018
 First Team All-State, First Team All-Metro and First Team All-District
 New Mexico State Tournament MVP
 All-Metro Defensive Player of the Year
 Shot 63 percent from the floor with 13 double-doubles on the season
 National Hispanic Scholar, Four-Year Honor Roll recipient and academic letterman

				Total		3-Pointers		Free th	rows	1	Rebou	ınds								
Opponent	Date	gs	min	fg-fga	pct	3fg-fga	pct	ft-fta	pct	off	def	tot	avg	pf	а	t/o	blk	stl	pts	avg
at Boise St.	12/23/		2	0-0	.00	0-0	.00	0-0	.00	0	0	0	0.0	0	0	0	0	0	0	0.0
vs Utah State	01/06/		2	0-0	.00	0-0	.00	0-0	.00	1	0	1	0.5	0	0	0	0	0	0	0.0
at Fresno State	01/28/		dnp	-	-	-	-	-	-	-	-	-	-	-	-	-	-	-	-	-
at Fresno State	01/30/		dnp	-	-	-	-	-	-	-	-	-	-	-	-	-	-	-	-	-
Totals		0	4	0-0	.00	0-0	.00	0-0	.00	1	0	1	0.5	0	0	0	0	0	0	0.0

Games played: 2 Minutes/game: 2.0 Rebounds/game: 0.5

SEASON HIGHS	Career I	HIGHS AT UNM
Points:N/A	Points:	6 vs Southwest (12-30-18)
FG:N/A	FG:	3 vs Southwest (12-30-18)
FGA: N/A		4 vs No. 4 San Diego State (1-29-20)
3FG: N/A		N/Á
3FGA: N/A		1 vs Wyoming (2-8-20)
FT:		2 (3x) Last time vs Wyoming (2-8-20)
FTA:		4 at NMSU (12-4-18)
Rebounds:N/A		7 vs No. 4 San Diego State (1-29-20)
Assists: N/A		1 vs No. 4 San Diego State (1-29-20)
Blocks: N/A		2 at Nevada (1-25-20)
Steals:N/A		1 (3x) Last time at Air Force (2-26-20)
Minutes Played: 2 at Boise State (12-23-20)		22 at Air Force (2-26-20)

	CI.	'lil	4	R^{\prime}	11	T		5 1	II	4	
1	ı		I				1				

			Total		3-Poir	nt	F-Thro	WS		Rebo	unds								Scor	ing
Season	gp-gs	min/avg	fg-fga	pct	fg-fga	pct	ft-fta	pct	off	def	tot	avg	pf	fo	ast	to	blk	stl	pts	avg
2018-1	12-2	71/5.9	7-9	.778	0-0	.000	3-9	.333	7	6	13	1.1	8	0	0	2	3	2	17	1.4
2019-2	14-1	105/7.5	5-12	.417	0-1	.000	4-6	.667	7	10	17	1.2	10	0	1	3	4	1	14	1.0
2020-2	2-0	4/2.0	0-0	.000	0-0	.000	0-0	.000	1	0	1	0.5	0	0	0	0	0	0	0	0.0
TOTAL	28-3	180/6.4	12-21	.571	0-1	.000	7-15	.467	15	16	31	1.1	18	0	1	5	7	3	31	1.1



Assane Ndiaye 7'1" | 240 - Junior - Forward Dakar, Senegal (Kilgore College)

447

NOTEWORTHY:

- Shot 67.4 percent from the floor as a sophomore at Kilgore College
- Scored 66 points on the season over 26 contests at 8.4 minutes per game
- Averaged 2.5 points, 2.4 rebounds, 0.4 assists per game as a sophomore
- Saw action in 23 games as a freshman after missing much of the first season due to injury

2020-21 GAME-BY-GAME STATISTICS

SEASON HIGHS	CAREER HIGHS AT UNM
Points:N/A	Points:
FG:	FG:
FGA: N/A	FGA: N/A
3FG:	3FG:
3FGA:	3FGA:
FT:	FT: N/A
FTA :	FTA :
	Rebounds: N/A
Assists:	Assists: N/A
Blocks:	Blocks:
Steals:	Steals: N/A
Minutes Played:N/A	Minutes Played:

CAREER STATISTICS

Game 1 - New Mexico 72, Rice 61 Dec. 13, 2020 | Tudor Fieldhouse

Maluach Double-Double Paces Lobos Past Undefeated Rice

HOUSTON, TEXAS — Overcoming early nerves and as much as a five-point deficit in the first half, The University of New Mexico men's basketball team topped the previously-undefeated Rice University Owls on Sunday afternoon by a score of 72-61.

The Lobos open the 2020-21 season 1-0 while Rice falls to 4-1.

Senior Makuach Maluach, who is the lone returning starter for the Lobos and started his 57th consecutive contest on Sunday, kicked off his senior year with his third career double-double. He led the Lobos with 23 points and 12 rebounds including six offensive boards. Sunday also marked his 100th career contest.

Rebounding was the story of the game as New Mexico pulled down 49 rebounds compared to 30 for Rice, including 19 offensive. The last time the Lobos had 20 or more offensive rebounds was in the 2018-19 season.

Maluach was one of three Lobos to score in double figures and was joined by junior Rod Brown who posted 11 points and seven rebounds as well as redshirt-freshman Bayron Matos who collected 10 points and five boards.

Both Matos and Brown were two of six players to make their Lobo debuts on Sunday along with junior Saquan Singleton, junior Valdir Manuel, sophomore Jeremiah Francis III and freshman Javonté Johnson.

The Lobos, an almost entirely new squad battling first-game jitters against a 4-0 team, went down by five, 15-10 with 9:54 left in the first half after a 7-0 Owl run that was capped by back-to-back threes for the home team.

UNM tied it up on a layup from Singleton and a three from sophomore Emmanuel Kuac, 15-15, before continuing on a 17-3 run over 7:06 to take a nine-point lead, 27-18.

The Lobos' run was an even scoring effort featuring two points each from Singleton, Kuac, Brown, Francis III and Maluach, capped by back-to-back jumpers from Manuel.

Rice closed the gap to six, 31-25 at the half.

It was Manuel who put the Lobos up by double digits in the second half with a triple with 13:16 left on the clock to put UNM up 45-35.

Rice worked to battle back with a free throw and a layup to make it a seven-point game with 10:17 left, but Maluach quickly shut down any thought of a comeback with a jumper followed by a three at the top of the circle just 24 seconds apart. With the play, UNM went back up by double digits, 50-38, and Rice called a timeout to regroup.

The UNM defense held tough while its offense pushed forward as the Lobos ultimately stretched the lead to 13 on a jumper by Francis III at 3:45. UNM was up by 13 with 21 seconds left before a three from Rice sophomore Quincy Olivari knocked it down to 10.

Maluach and Olivari finished the game with free throws for the 72-61 final.

Additional standout moments for the Lobos include a career-tying eight points from Kuac, nine points and six rebounds from Manuel and an early appearance for junior walk-on Clay Patterson.

Rice was led by Olivari, who notched 21 points, followed by sophomore Travis Evee who posted 15.

The Lobos are scheduled to return to action on Tuesday, Dec. 15 against Our Lady of the Lake at 5 p.m. MT / 6 p.m. CT in a neutral contest at Rice.

Game 2 - New Mexico 104, OLLU 63 Dec. 15, 2020 | Tudor Fieldhouse

Lobos Down OLLU 104-65 Tuesday Night

HOUSTON, Texas — In the battle of Patterson Brother vs Patterson brother on Tuesday night, Lobo junior Clay Patterson registered his first career 3-pointer against his brother's team as the UNM men's basketball team routed NAIA Our Lady of the Lake, 104-65. The Saints entered the game coming off of an upset over NCAA DI Texas State and drained 10 from behind the arc as a team, but they were no match for the Lobos' 59.7 percent shooting from the floor.

With the win, UNM is now 2-0 on the season while the Saints, which competed in exhibition play Tuesday, remain 1-1.

All 16 members of the Lobo squad in attendance entered the game on Tuesday including UNM debuts for sophomore Logan Padgett, redshirt-freshman Daniel Headdings and freshmen Isaiah Marin, Nolan Dorsey and Eloy Medina

The Lobos hit 100 points for the eighth time in head coach Paul Weir's tenure and now average 88.0 points on the season, second in the Mountain West behind Colorado State (90.0).

The Saints got out to their largest and only lead of the game two minutes in with a 9-5 advantage on a three by junior Ruben Monzon. The Lobos followed with a 13-0 run to make it a nine-point game, 18-9, and the Saints came marching back to cut it to five, 28-23, with 8:37 left in the first half. UNM immediately exploded for a 15-0 run to take a 20-point lead, 43-23, and never looked back as the game never closed to less than double digits again.

Four Lobos scored in double figures on the night including senior Makuach Maluach who led the squad with 17 points and finished just one point shy of 1,000 career points. OLLU was led by Ethan White who scored 25 points on 8-for-13 from the floor including three 3-pointers and also a 6-for-7 mark from the line.

Lobo newcomer Saquan Singleton registered his first double-double as a Lobo with 13 points and 10 rebounds while junior Rod Brown registered 16 points and junior Valdir Manuel collected 11, both for their first double-digit game as a Lobo.

The Lobos collected 48 rebounds on the night nearly matching their opening total of 49 on Sunday. UNM outrebounded 48-21 including 14 offensive boards and boasts the highest rebound average in the Mountain West with 48.5.

The Lobos scored 52 points in each half for their 104-point total. The last time UNM scored 50 points in the first half was on Dec. 30, 2018 against University of the Southwest and on Feb. 8, 2020, UNM registered 57 points in the second half against Wyoming.

The last time UNM scored 100 points was on Dec. 22, 2019 against Houston

The Lobos dominated in the paint with 54 points to OLLU's 20 while 53 points came off of the UNM bench. New Mexico led for 36:15.

UNM is set to return to action on Thursday, Dec. 17 against LeTourneau University in neutral competition at Rice. LeTourneau also competed Tuesday and came away with a 100-63 victory over Howard Payne University.

Game 3 - New Mexico 90, LeTourneau 58 Dec. 19, 2020 | Tudor Fieldhouse

Maluach Hits 1,000; Lobos Break Program Rebound Record

HOUSTON, Texas — The University of New Mexico men's basketball team outrebounded the LeTourneau YellowJackets 79-32 on Thursday, setting a new program record for rebounds in a game and improving to 3-0 on the season. UNM claimed a 90-58 final with senior Makuach Maluach and redshirt-freshman Bayron Matos leading the Lobos with double-doubles on the day.

The 79 rebounds breaks the UNM program-record 78 that was set against Cal State-Los Angeles on Dec. 15, 1962.

Maluach scored his 1,000th career point with the first bucket of the game at the 19:40 mark. He went on to register his fourth career double-double with 15 points and a team-high 12 rebounds. The double-double marks his second of the season, as well as his third straight double-figure scoring game.

Matos led the Lobos with 16 points and contributed 10 rebounds for his first career double-double. Junior Rod Brown helped pace UNM with 13 points and eight boards.

The Lobos won the tip and came out of the gate strong, holding LeTourneau scoreless over the first four minutes and jumping out to a 9-0 lead over the first 3:10. Despite several early Lobo turnovers, UNM pressed on and went up by 13, 34-21, with 2:34 left in the first half.

The Lobos closed the first half on a 6-0 run for a 40-21 score at halftime, the largest lead of the first half (19).

At the break, UNM was outrebounding 42-15 and outshooting 42.9-24.3 percent from the floor. Brown racked up 10 of his eventual 13 points to lead UNM through the first half.

The YellowJackets racked up eight team fouls in the first three and a half minutes of the second half, putting the Lobos in the bonus for 16:30. UNM shot 13 free throws in the second half, making eight, including 3-for-4 from Maluach who struggled from the line on Tuesday.

New Mexico went on its longest run of the game, 10-0, over 2:55 midway through the half that included eight points from Maluach to put UNM up by 32, 59-36. Maluach started the run with a pair of free throws followed by a jumper from sophomore Emmanuel Kuac before Maluach finished it with three straight buckets.

UNM increased the lead to 30 at the 5:34 mark on a second-chance layup by sophomore Kurt Wegscheider and pushed it to a 33-point lead, 79-46, on a Padgett jumper. Padgett scored seven points on the day.

As the clock ticked down, redshirt-sophomore Daniel Headdings registered his first points as a Lobo at the 1:38 mark with a layup and an and-one. The Lobos finished outscoring the YellowJackets 9-5 over the final minutes including back-to-back threes from Padgett and freshman Isaiah Marin.

The Lobos will kick off conference play on Monday, Dec. 21 at Boise State at 7:30 p.m. on FS1. UNM will play game two against the Broncos on Dec. 23 on CBS Sports Network.

Game #1

	FT % 1st Half:	0-0	0.0%	2n	d half: 10	-13 76.9	9% Ga	me:	10-13	7	8.9%						1
Ri	ce 61 • 4-1, 0-	0 C-US	Α														
					Total	3-Ptr		Re	boun	ds							
sox.	Player				FG-FGA	FG-FGA	FT-FTA	Off	Def	Tot	PF	TP	Α	TO	Blk	Stl	Min
15	Max Fiedler			f	1-5	0-1	0-0	2	4	6	1	2	2	3	0	0	29
22	Tre Clark			f	0-1	0-1	1-2	0	4	4	3	1	0	2	0	2	26
03	Travis Evee			g	5-13	3-10	2-2	0	1	- 1	2	15	- 1	2	0	2	34
24	Chris Mullin	5		g	0-5	0-3	3-4	2	0	2	5	3	3	3	0	0	23
55	Cavit Ege H	avsa		g	1-6	0-1	1-2	0	1	- 1	1	3	3	- 1	0	- 1	19
00	Payton Moo	re			2-4	1-3	2-4	2	1	3	2	7	2	3	0	0	15
04	Quincy Oliva				7-14	6-10	1-2	1	3	4	0	21	0	0	0	0	31
05	Cameron Sh	neffield			0-0	0-0	0-0	0	0	0	0	0	0	0	0	0	2
11	Riley Abercr	ombie			3-8	3-6	0-0	2	2	4	1	9	0	0	0	0	21
	Team							1	4	5				1			
	Totals				19-56	13-35	10-16	10	20	30	15	61	11	15	0	5	200
	FG % 1st Half: 3FG % 1st Half: FT % 1st Half:	8-24 6-13 3-6	33.3% 46.2% 50.0%	2n	d half: 7	-32 34.4 22 31.8 10 70.6	3% Ga	me:	19-56 13-35 10-16	3	3.9% 7.1% 2.5%						Deadball lebounds 3

Officials: Olandis Poole,Bert Smith,Antinio Petty Technical fouls: New Mexico-None. Rice-None. Attendance: 2020-21 Men's Basketball. Round: 0. New Mexico vs Rice. Played at Tudor Fieldh

Points Paint TiO Chance Break Bench
NM 40 8 14 7 21
RICE 12 10 0 6 37

Game #2

			Total	3-Ptr		Rel	boun	ds							
es	Player		FG-FGA	FG-FGA	FT-FTA	Off	Def	Tot	PF	TP	Α	TO	Blk	Sti	Min
01	Jordan EMBRY		3-7	0-1	0-0	1	2	3	1	6	2	0	- 1	0	32
05	Ruben MONZON		3-10	2-3	0-0	0	3	3	1	8	0	4	0	2	30
10	Darin MINNIFIELD		0-3	0-1	0-0	0	0	0	4	0	0	3	0	0	16
22	David PATTERSON		1-7	1-6	0-0	1	0	- 1	1	3	2	- 1	- 1	2	21
24	Ethan WHITE		8-13	3-7	6-7	- 1	4	5	1	25	3	3	0	0	28
00	Quenton COLEMAN		1-6	0-1	2-2	0	0	0	2	4	2	2	0	1	19
04	Estefan TREVINO		2-5	2-3	0-0	- 1	0	- 1	1	6	2	- 1	0	2	18
12	Xavier WOODINGTON		0-0	0-0	0-0	0	0	0	0	0	0	0	0	0	0+
13	Josh WILLIAMS		1-4	1-4	0-0	- 1	- 1	2	4	3	- 1	2	0	0	9
14	Edvin TEDESJO		1-1	1-1	0-0	0	- 1	1	3	3	0	0	2	0	15
15	Carlson Goode		0-1	0-1	0-0	0	- 1	- 1	0	0	0	0	0	0	3
21	Calvin KINTU		3-5	0-0	1-2	0	- 1	1	1	7	1	2	0	0	9
	Team					- 1	2	3							
	Totals		23-62	10-28	9-11	6	15	21	19	65	13	18	4	7	200
	EG % 1st Half: 10-27 37.0%	20	d balf 12	3-35 37.	1% Gar	me: :	3.62	3	7.1%)eartha
3	FG % 1st Half 7-16 43.8%	20	d half 3	12 25		me:	10-28		5.7%					R	eboun
-	FT % 1st Half: 8-8 100.0%	21	d half: 1	-3 33.	3% Gar	ne:	9-11	8	1.8%						1

			Total	3-Ptr			ooun	ds .							
w	Player		FG-FGA	FG-FGA	FT-FTA	Off	Def	Tot	PF	TP	Α	TO	Blk	Sti	Min
01	MATOS, Bayron	f	2-2	0-0	2-2	2	- 1	3	2	6	2	2	3	0	21
12	SINGLETON, Saguan	g	6-9	0-0	1-2	4	6	10	2	13		2	0	0	22
04	KUAC, Emmanuel	9	3-5	3-4	0-0	- 1	3	4	0	9	2	- 1	2	2	18
10	MALUACH, Makuach	9	6-10	2-3	3-8	- 1	5	6	1	17	0	0	2	3	24
11	FRANCIS III, Jeremiah	я	2-13	1-7	1-1	0	2	2	- 1	6	4	- 1	0	- 1	19
00	MARIN, Isaiah		1-1	1-1	0-0	0	- 1	- 1	1	3	0	2	0	0	5
03	MCGEE, Keith		4-7	1-3	0-0	0	3	3	2	9	- 1	- 1	0	0	16
12	HEADDINGS, Daniel		0-0	0-0	0-0	0	0	0	0	0	1	0	0	0	- 2
13	JOHNSON, Javonte		3-3	1-1	0-0	0	- 1	- 1	0	7	2	0	0	- 1	12
14	PADGETT, Logan		0-1	0-0	0-0	- 1	0	- 1	0	0	1	0	0	- 1	4
15	Rod Brown		6-6	0-0	4-5	- 1	3	4	0	16	0	2	- 1	0	18
20	PATTERSON, Clay		1-1	1-1	0-0	0	0	0	1	3	1	0	0	0	- 7
21	DORSEY, Nolan		0-0	0-0	0-0	0	0	0	0	0	0	- 1	0	0	7
22	MANUEL, Valdir		5-5	0-0	1-2	- 1	5	6	1	11	2	- 1	- 1	0	17
23	MEDINA, Eloy		0-2	0-2	0-0	0	- 1	- 1	0	0	0	0	0	0	3
30	WEGSCHEIDER, Kurt		1-2	0-1	2-3	0	2	2	1	4	1	1	0	2	9
	Team					3	- 1	4							
	Totals		40-67	10-23	14-23	14	34	48	12	104	21	14	9	10	200
	EG % 1st Half 20,36 55.6%	20	d half 20	31 64	5% Gar	ma: /	0.67	- 6	9.7%						Deadh

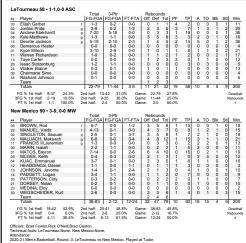
Attendance:
2020-21 Men's Basketball. Round: 0. New Mexico vs Our Lady of the Lake. Player

Score by periods 1st 2nd Total

	30 65	35	Our Lady of the Lake
New Mexico 52 52	52 104	52	New Mexico



Game #3



Last FG - LETU 2nd-00:24, NM 2nd-00:32. Largest lead - LETU None, NM by 35 2nd-00:32. LETU led for 00:00. NM led for 39:40. Game was In Off 2nd Fast I Points Paint T/O Chance Break I LETU 20 14 7 9 NM 68 6 34 11 Score tied - 0 times. Lead changed - 0 times.

Game 4 - New Mexico 53, Boise State 77 Dec. 21, 2020 | ExtraMile Arena

Lobos Drop MW Opener at Boise State

BOISE, Idaho — The University of New Mexico men's basketball team dropped its first Mountain West contest of the season on Monday night by a score of 77-53 against Boise State, the team picked in the league's preseason poll to finish second in the MW. The contest marks the first of a two-game series played across three days.

The Lobos (3-1, 0-1 MW), who have now played four games over a span of nine days, will get a second shot at the Broncos (5-1, 1-0 MW) on Wednesday night at 8 p.m. MT on CBS Sports Network.

Overall, UNM was outshot 57.7-33.9 percent despite an even 33.3 percent (5-15) shooting from behind the arc for both teams. The Lobos, who entered the contest averaging 58.7 rebounds per game, were also outrebounded 35-29 on the night.

The Lobos opened the game on a three from Maluach just 40 seconds in, but the Broncos quickly tied it up, took control and never looked back.

Boise State was up by 10 at the break, 36-26, after UNM had cut a nine-point game back to six. The Broncos ended the half on a dunk off of a fastbreak turnover at the 52-second mark followed by a layup with four seconds left on the clock.

A bright spot for the Lobos in the first half was redshirt-senior Keith McGee, who has been known as a 3-point specialist prior to this season, registered a pair of triples for UNM after having gone just 1-for-8 from behind the arc so far this season.

McGee's fire was extinguished however when he left the game after just 11 minutes on the court due to injury. Maluach and McGee led the Lobos through the first half. Maluach posted seven points on 3-for-7 from the floor and a perfect 1-for-1 from three.

The Lobos tried to close the gap in the second half and even cut the score back to six, 40-34, on a layup from sophomore Kurt Wegscheider, who ultimately registered a career-high eight points on the night.

Six points was as close as UNM would get as Boise State then turned in a 25-5 run over 7:59 to take a commanding 65-39 lead with 6:37 left to play en route to the 24-point final.

Boise State was led by four players to score in double figures including 2020-21 Preseason All-MW Team selection and MW Preseason Player of the Year Alston who racked up 20 with six boards.

While Monday night marked the first game of the season that UNM did not have a player reach a double-double, senior Makuach Maluach did register his fourth straight game scoring in double figures.

Maluach, who has led UNM in scoring in three of its four games so far this season, also now posts 1,027 career points and ranks 30th in UNM program history. He surpassed former Lobo great Ira Harge (1,016) on Monday night.

Game 5 - New Mexico 52, Boise State 89 Dec. 23, 2020 | ExtraMile Arena

Broncos Sweep Lobos in First MW Series

BOISE, Idaho — The University of New Mexico men's basketball team endured a rough one on Wednesday night as it fell by a score of 89-52 in game two of the conference series against Boise State in Boise. Bronco and MW Preseason Player of the Year Derrick Alston, Jr. was one of two players to score 22 points against New Mexico en route to the win.

The Lobos (3-2, 0-2 MW) were outshot 33.3-60.0 from the floor and went just 11.1 percent from behind the arc, going 1-for-7 from deep. Boise State (6-1, 2-0 MW) went 11-for-22 (50 percent) from 3-point range.

Not only did Alston collect 22 points, but the redshirt-senior was unstoppable, going a perfect 9-for-9 from the floor including 3-for-3 from three and 1-for-1 from the stripe. The other scoring leader on the floor was Max Rice, son of Boise State head coach Leon Rice, who registered 22 points and a game-high seven rebounds.

The Lobos were led by three players with eight points apiece including senior Makuach Maluach, junior Saquan Singleton and sophomore Jeremiah Francis III. The game marked the fourth time in five games that Maluach has led UNM in scoring while Francis, who did not score against the Broncos in 26 minutes on Monday, registered a new UNM career high.

The Lobos kicked off the matchup with energy, getting out to a three-point lead, 5-2, on a 5-0 run that included a jumper and a free throw from redshirt-freshman Bayron Matos and a jumper by Francis. The home team tied it up, however, and took off on a 28-5 run that never let up.

The Broncos led 52-28 at the break going 6-for-11 from three compared to 0-for-2 from behind the arc for UNM. Boise State dominated in the paint 26-16 while forcing 11 Lobo turnovers, committing seven.

In the second half, Boise State continued to pile on the points and increase its lead however, a disciplined UNM posted just five fouls in the second half compared to 11 for the Broncos. UNM converted the fouls to seven points going 7-for-11 from the stripe.

The Lobos are scheduled to resume conference play on New Year's Eve, Dec. 31, in a home contest hosted at Lubbock Christian University against Nevada. UNM will play the Wolf Pack on Dec. 31 on FS1 at 7 p.m. MT followed by Jan. 2 on CBS Sports Network at 8 p.m.

Game 6 - New Mexico 54, Nevada 68 Dec. 31, 2020 | Rip Griffin Center

Brown Double-Double Not Enough as Lobos Fall vs Nevada

LUBBOCK, Texas — Free throw shooting ultimately doomed the Lobos on New Year's Eve Thursday as the UNM men's basketball team fell to Nevada 68-54 inside Rip Griffin Center in Lubbock, Texas. Junior Rod Brown registered his first double-double as a Lobo with 14 points and 11 rebounds, but it wasn't enough for a New Mexico win.

UNM (3-3, 0-3 MW) shot just 42.9 percent from the stripe (15-for-35) leaving 20 points on the floor in a 14-point game. Nevada (7-3, 2-1 MW) went 24-for-31 from the line (77.4 percent) but both defenses were on their game on the night. Each team limited the other to less than 40 percent shooting from the floor as Nevada outshot the lohos 38 5-31.0 percent.

In addition to Brown's 14 points, senior Makuach Maluach led UNM in scoring for the fifth time in six games this season with 15 points. Nevada was led by a pair of players scoring 20+ points.

The Lobos started out with energy as Maluach hit a three for the first basket of the game just 30 seconds into the contest. It took 1:45 seconds and four turnovers before the Wolf Pack put its first points on the board with a pair of free throws at the 17:43 mark.

The UNM defense held tough and Nevada did not score its first bucket until sophomore Warren Washington slammed a dunk 6:55 into the contest. By that time, the Lobos had amassed a seven-point lead, 9-2, on a 6-0 run.

Nevada tied it up quickly however on a 7-0 run that leveled the game at 9-9. UNM got back out by five on a 3-pointer by senior Keith McGee to lead 14-9 with 10:24 left in the first half

After a 2:02 scoring drought by both teams, Nevada went on am 8-0 run to get ahead by three, 17-14 that the squad never relinquished.

The Lobos ultimately fell behind by 10 at the half, 32-22, marking the third straight game that UNM went into the break down by double figures.

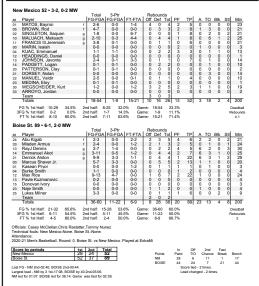
Nevada built on the lead and ran away with the game through the second half.

The Lobos and the Wolf Pack will face off once more this season after a day's break. The teams will compete on Saturday, Jan. 2 at 8 p.m. MT / 9 p.m. CT on CBS Sports Network in Lubbock, Texas.

Game #4

01	Player		Total	3-Ptr											
01			EC ECA	FG-FGA	LET ETA		boun Def	Tot	DE	TP		TO	DIL	Stil	Min
		_	2-5	0-0	0-0	011	2	2	4	4	0	0	0	0	18
	MATOS, Bayron BROWN, Rod	- 1	0-3	0-0	2-2	1	1	2	3	2	1	1	0	0	18
	SINGLETON, Saguan	9	2-3	0-0	1-5	3	1	4	0	5	3	2	0	0	22
	MALUACH, Makuach	9	5-12	1-2	2-3	0	3	3	3	13	1	2	0	0	27
	FRANCIS III.Jeremiah	9	0-5	0-3	0-0	0	2	2	0	0	2	4	0	0	26
	MARIN, Isaiah	м	0-3	0-1	0-2	0	0	0	1	0	0	0	0	0	4
	MCGEE, Keith		2-4	2-3	0-0	1	2	3	0	6	0	0	0	1	12
	KUAC. Emmanuel		1-5	0-2	0-0	1	3	4	2	2	0	3	0	1	16
	HEADDINGS Daniel		1-1	1-1	0-0	0	0	0	0	3	0	0	0	ó	0+
	JOHNSON, Javonte		1-4	1-1	0-0	0	0	0	3	3	0	0	0	0	9
	PADGETT, Logan		0-1	0-0	0-0	2	0	2	0	0	0	0	0	0	5
	PATTERSON, Clay		0-1	0-1	1-2	0	1	1	0	1	0	0	0	0	4
	DORSEY, Nolan		0-0	0-0	0-0	0	o	0	0	o	1	0	o	ő	2
	MANUEL, Valdir		2-6	0-1	2-2	0	2	2	2	6	0	1	1	0	21
30	WEGSCHEIDER, Kurt		3-4	0-0	2-3	2	0	2	0	8	0	0	0	- 1	15
	Team					1	1	2		- 1					
	Totals		19-56	5-15	10-19	11	18	29	18	53	8	13	- 1	3	200
3F	G % 1st Half: 11-26 42.3' G % 1st Half: 3-9 33.3' T % 1st Half: 1-4 25.0' se St. 77 • 5-1, 1-0 MW	% 2	nd half: nd half: 9	1-30 26. 2-6 33. 1-15 60.	3% Ga	me:	5-15 10-19	5	3.9% 3.3% 2.6%						
3F F Bois	G % 1st Half: 3-9 33.3 FT % 1st Half: 1-4 25.0 se St. 77 • 5-1, 1-0 MW	% 2	nd half: 9 nd half: 9	2-6 33: 1-15 60. 3-Ptr	3% Ga 0% Ga	me: me: 1	5-15 10-19 boun	3 5 ds	3.3% 2.6%	1				F	teboun 5
3F F Bois	G % 1st Half: 3-9 33.3' FT % 1st Half: 1-4 25.0' se St. 77 • 5-1, 1-0 MW	% 2 % 2	nd half: 9 Total FG-FGA	2-6 33: 1-15 60: 3-Ptr FG-FGA	3% Ga 0% Ga FT-FTA	me: me: Rel	5-15 10-19 bound Def	3 5 ds Tot	3.3% 2.6% PF	TP	A	то	Blk	Sti	seboun 5 Min
3F F Bois	G % 1st Half: 3-9 33.3' FT % 1st Half: 1-4 25.0' se St. 77 • 5-1, 1-0 MW	% 2 % 2	Total	2-6 33: i-15 60: 3-Ptr FG-FGA 0-1	3% Ga 0% Ga FT-FTA 4-6	Rel Off	5-15 10-19 bound Def	ds Tot	3.3% 2.6% PF 4	12	3	2	0	Sti 2	Min 26
Bois 8 24 33	G % 1st Half: 3-9 33.3' FT % 1st Half: 1-4 25.0' se St. 77 • 5-1, 1-0 MW Player Maden Armus	% 2 % 2	Total FG-FGA 4-7	3-Ptr FG-FGA 0-1 0-0	3% Ga 0% Ga FT-FTA 4-6 1-2	Rel Off	5-15 10-19 bound Def 5 4	ds Tot	9.3% 2.6% PF 4 2	12	3	2	0	Sti 2	Min 26 26
3F F Bois 24 33	G % 1st Half: 3-9 33.3' T % 1st Half: 1-4 25.0' se St. 77 • 5-1, 1-0 MW Player Abu Kigab Mladen Armus RayJ Dennis	% 2 % 2	Total FG-FGA 4-7 1-3 7-11	3-Ptr FG-FGA 0-1 0-0 1-3	3% Ga 0% Ga FT-FTA 4-6 1-2 1-1	Rel Off 0 1	5-15 10-19 bound Def 5 4 2	3 5 ds Tot 5 5	93.3% 2.6% PF 4 2 2	12 3 16	3 1 5	3	0 2 0	Sti 2 0 3	Min 26 36
3F F Bois 24 33 10	G % 1st Haif: 3-9 33.3' T % 1st Haif: 1-4 25.0' se St. 77 • 5-1, 1-0 MW Player Abu Kigab Mladen Armus RayJ Dennis Emmanuel Akot	% 2 % 2	Total FG-FGA 4-7 1-3 7-11 4-8	3-Ptr FG-FGA 0-1 0-0 1-3 0-2	3% Ga 0% Ga FT-FTA 4-6 1-2 1-1 4-6	Rel Off 0 1 1 2	5-15 10-19 bound Def 5 4 2 6	3 5 ds Tot 5 5 3	93.3% 2.6% PF 4 2 2 3	12 3 16 12	3 1 5 4	2 3 1 4	0 2 0 2	Stl 2 0 3 1	Min 26 36 33
3F F Bois 24 33 10 14 21	G % 1st Half: 3-9 33.3° T7 % 1st Half: 1-4 25.0° se St. 77 • 5-1, 1-0 MW Player Abu Kigab Miaden Armus RayJ Dennis Emmanuel Akot Derrick Alston	% 2 % 2	Total FG-FGA 4-7 1-3 7-11 4-8 8-13	3-Ptr FG-FGA 0-1 0-0 1-3 0-2 3-5	3% Ga 0% Ga FT-FTA 4-6 1-2 1-1 4-6 1-3	Rel Off 0 1 1 2 2	5-15 10-19 bound Def 5 4 2 6 4	3 5 ds Tot 5 3 8 6	93.3% 2.6% PF 4 2 2 3 2	12 3 16 12 20	3 1 5 4 3	2 3 1 4 2	0 2 0 2	Sti 2 0 3 1 2	Min 26 26 36 33 32
3F F Bois 24 33 10 14 21	G % fat Half: 3-9 33.3° T % 1st Half: 1-4 25.0° se St. 77 • 5-1, 1-0 MW Player Abu Kigab Mladen Armus RayJ Dennis Emmanuel Akot Derrick Alston Kasean Pryor	% 2 % 2	Total FG-FGA 4-7 1-3 7-11 4-8 8-13 0-1	2-6 33: 1-15 60: 3-Ptr FG-FGA 0-1 0-0 1-3 0-2 3-5 0-1	3% Ga 0% Ga FT-FTA 4-6 1-2 1-1 4-6 1-3 0-0	Rel Off 0 1 1 2 2	5-15 10-19 bound Def 5 4 2 6 4 0	3 5 ds Tot 5 3 8 6 0	93.3% 2.6% PF 4 2 2 3 2 1	12 3 16 12 20 0	3 1 5 4 3 0	2 3 1 4 2 0	0 2 0 2 0	Sti 2 0 3 1 2 0	Min 26 36 33 32 2
3F F Bois 24 33 10 14 21 01	G % fat Half: 3-9 33.3* T % fat Half: 1-4 25.0* se St. 77 • 5-1, 1-0 MW Player Abu Kigab Mladen Armus Rayl Dennis Emmanuel Akot Derrick Alston Kasean Pryor Max Rice	% 2 % 2	Total FG-FGA 4-7 1-3 7-11 4-8 8-13 0-1 3-5	2-6 33: 1-15 60: 3-Ptr FG-FGA 0-1 0-0 1-3 0-2 3-5 0-1 1-3	3% Ga 0% Ga FT-FTA 4-6 1-2 1-1 4-6 1-3 0-0 0-0	Rel Off 0 1 1 2 2 0 0	5-15 10-19 bound Def 5 4 2 6 4 0 1	3 5 Tot 5 5 3 8 6 0	93.3% 2.6% PF 4 2 2 3 2 1 3	12 3 16 12 20 0 7	3 1 5 4 3 0 3	2 3 1 4 2 0	0 2 0 2 0 0	Sti 2 0 3 1 2 0 0	Min 26 26 36 33 32 21
3F F Bois 24 33 10 14 21 01 12 13	G % fat Half: 3-9 33.3° T % fat Half: 1-4 25.0° see St. 77 + 5-1, 1-0 MW Player Abu Kigab Maden Armus RayJ Dennis Emmanuel Akot Derrick Alaton Kasean Pryor Max Rice Pavle Kuzmanovic	% 2 % 2	Total FG-FGA 4-7 1-3 7-11 4-8 8-13 0-1 3-5 1-1	3-Ptr FG-FGA 0-1 0-0 1-3 0-2 3-5 0-1 1-3 0-0	3% Ga 0% Ga FT-FTA 4-6 1-2 1-1 4-6 1-3 0-0 0-0	Rel Off 0 1 1 2 2 0 0	5-15 10-19 Def 5 4 2 6 4 0 1	3 5 5 5 3 8 6 0 1	2.6% PF 4 2 2 3 2 1 3 1	12 3 16 12 20 0 7	3 1 5 4 3 0 3	2 3 1 4 2 0 0	0 2 0 2 0 0 0	Sti 2 0 3 1 2 0 0 0 0	Min 26 26 36 33 32 21 21
3F F Bois 224 333 110 114 221 112 113 115	'G % tat Hatt' 3-9 33.3' 'T % tat Haif' 1-4 25.0' se \$1.77 - 5-1, 1-0 MW Player Abu Kigab Miaden Armus RayJ Dennis Emmanuel Akot Derrick Alston Kasean Pryor Max Rice Pavle Kuzmanovic Donovan Ivory	% 2 % 2	Total FG-FGA 4-7 1-3 7-11 4-8 8-13 0-1 3-5	2-6 33: 1-15 60: 3-Ptr FG-FGA 0-1 0-0 1-3 0-2 3-5 0-1 1-3	3% Ga 0% Ga FT-FTA 4-6 1-2 1-1 4-6 1-3 0-0 0-0	Rel Off 0 1 1 2 2 0 0	5-15 10-19 bound Def 5 4 2 6 4 0 1	3 5 5 5 3 8 6 0 1 0 0	93.3% 2.6% PF 4 2 2 3 2 1 3	12 3 16 12 20 0 7 2	3 1 5 4 3 0 3	2 3 1 4 2 0	0 2 0 2 0 0 0 0	Sti 2 0 3 1 2 0 0 0 0 0	Min 26 26 36 33 32 21 21
3F F F F F F F F F F F F F F F F F F F	G % tst Hatt: 3-9 33.3 33.5 5 5 5 5 5 5 5 5 5 5 5 5 5 5 5	% 2 % 2	Total FG-FGA 4-7 1-3 7-11 4-8 8-13 0-1 3-5 1-1 0-0	3-Ptr FG-FGA 0-1 1-3 0-2 3-5 0-1 1-3 0-0 0-0 0-0 0-0 0-0 0-0 0-0 0-0 0-0 0	3% Ga 0% Ga FT-FTA 4-6 1-2 1-1 4-6 1-3 0-0 0-0 0-0	Rel Off 0 1 1 2 2 0 0 0	5-15 10-19 Def 5 4 2 6 4 0 1 0	3 5 5 5 3 8 6 0 1	93.3% 2.6% PF 4 2 2 3 2 1 3 1	12 3 16 12 20 0 7	3 1 5 4 3 0 3 0	2 3 1 4 2 0 0 0	0 2 0 2 0 0 0	Sti 2 0 3 1 2 0 0 0 0	Min 26 26 36 33 32 21 21 9
3F F F F F F F F F F F F F F F F F F F	'G % tat Hatt' 3-9 33.3' 'T % tat Haif' 1-4 25.0' se \$1.77 - 5-1, 1-0 MW Player Abu Kigab Miaden Armus RayJ Dennis Emmanuel Akot Derrick Alston Kasean Pryor Max Rice Pavle Kuzmanovic Donovan Ivory	% 2 % 2	Total FG-FGA 4-7 1-3 7-11 4-8 8-13 0-1 3-5 1-1 0-0 0-1	3-Ptr FG-FGA 0-1 0-0 1-3 0-2 3-5 0-1 1-3 0-0 0-0 0-0 0-0 0-0 0-0 0-0 0-0 1-3 1-3 0-0 0-0 0-0 0-0 1-3 0-0 0-0 0-0 0-0 0-0 0-0 1-3 0-0 0-0 0-0 0-0 0-0 0-0 0-0 0-0 0-0 0	3% Ga 0% Ga FT-FTA 4-6 1-2 1-1 4-6 1-3 0-0 0-0 0-0 0-0	Rel Off 0 1 1 2 2 0 0 0 0	5-15 10-19 bound Def 5 4 2 6 4 0 1 0 0	3 5 dds Tot 5 5 3 8 6 0 0 1 0 0 1	PF 4 2 2 3 2 1 3 1 0 2	12 3 16 12 20 0 7 2 0	3 1 5 4 3 0 3 0 0	2 3 1 4 2 0 0 0 0	0 2 0 2 0 0 0 0	Stil 2 0 3 3 1 2 0 0 0 0 0 1 1	Min 26 36 33 32 2 21

Game #5



Game #6

Last FG - NEVADA 2nd-02-47, NM 2nd-00:56. Largest lead - NEVADA by 20 2nd-10:11, NM by 7 1st-13:15. NEVADA led for 26:53. NM led for 11:35. Game was tied for 01:32

			Total	3-Ptr			boun								
ea	Player		FG-FGA	FG-FGA	FT-FTA	Off	Def	Tot	PF	TP	Α	TO	Blk	Sti	Min
05	Warren Washington	f	3-4	0-0	4-7	2	4	6	5	10	0	3	1	0	18
14	Tré Coleman	f	0-1	0-1	8-8	0	4	4	4	8	1	2	0	2	26
15	Zane Meeks	f	1-8	0-3	1-2	2	8	10	2	3	0	2	0	1	30
04	Desmond Cambridge	9	8-18	3-9	5-6	1	2	3	3	24	0	2	1	1	35
25	Grant Sherfield	g	7-15	1-3	5-6	1	3	4	1	20	2	2	0	2	38
01	Robby Robinson		0-1	0-0	0-0	1	1	2	2	0	1	2	0	0	7
11	Kane Milling		0-2	0-1	0-0	0	3	3	3	0	0	- 1	0	1	20
23	DeAndre Henry		0-0	0-0	1-2	0	2	2	3	1	1	0	0	0	11
42	K.J. Hymes		1-3	0-1	0-0	0	2	2	5	2	0	- 1	2	0	15
	Team					3	3	6							
	Totals		20-52	4-18	24-31	10	32	42	28	68	5	15	4	7	200
	FG % 1st Half 10-26 38.5%	200	d balf 10	L26 38	96 Gar	me: :	00.52	31	8 5%						Deadhall
3	FG % 1st Half: 0-10 0.0%	2n	d half: 4	-8 50.	0% Gar	ne:	4-18	2	2.2%					F	Rebounds
	FT % 1st Half: 12-15 80.0%	2n	d half: 12	-16 75)% Gar	ne: 2	24-31	7	7.4%						2
Ne	w Mexico 54 • 3-3, 0-3 MV	v				_									
			Total	3-Ptr			ooun			- 1					
ea	Player			FG-FGA			Def			TP	A		Blk	Sti	Min
01	MATOS, Bayron	f	1-4	0-0	3-7	5	3	8	3	5	0	3	0	1	20
05	BROWN, Rod	f	3-10	0-0	8-14	5	6	11	4	14	4	5	1	1	29
02	SINGLETON, Saquan	9	3-9	0-1	2-5	2	3	5	2	8	4	- 1	1	3	29
10	MALUACH, Makuach	9	6-14	2-6	1-7	1	2	3	3	15	- 1	2	0	0	25
11	FRANCIS III, Jeremiah	9	0-5	0-3	0-0	1	4	5	2	0	2	3	0	0	26
00	MARIN, Isaiah		1-1	0-0	0-0	0	2	2	2	2	0	0	0	0	7
03	MCGEE, Keith		1-1	1-1	0-0	0	- 1	- 1	1	3	0	0	0	0	12
04	KUAC, Emmanuel		0-4	0-2	0-0	0	2	2	2	0	1	0	1	1	19
13	JOHNSON, Javonte		0-1	0-1	1-2	1	0	- 1	0	1	0	0	0	0	7
22	MANUEL, Valdir		2-6	0-0	0-0	- 1	1	2	1	4	0	- 1	0	0	12
30	WEGSCHEIDER, Kurt		1-3	0-0	0-0	1	- 1	2	3	2	1	- 1	0	0	14
	Team					_1	2	3							
	Totals		18-58	3-14	15-35	18	27	45	23	54	13	16	3	6	200
	FG % 1st Half 7-28 25.0%	200	d half 11	30 36	MG Gar	me:	18-58	3	1.0%						Deadhall
	FG % 1st Half: 2-5 40.0%			1.9 11			3-14		1.4%						Rebound
_	FT % 1st Half: 6-12 50.0%	2n	d half: 9	-23 39.	1% Gar	ne:	15-35	42	2.9%						10
	ials: Brad Gaston Brent Meaux I		_												
	nical fouls: Nevada-None New														
	ndance:														
2020	0-21 Men's Basketball. Round: 0	Neva	da vs New	Mexico. Pl	ayed at Rip	Griffi									
	re by periods	1	2nd To	otal						_			_		
Nev		1st 32		otal 68			Point		In Paint	Ot T/I		2nd	Fa e Bro		Rench
	ada / Mexico	22		54			NEV		26	11	ï	5			3
							NM		26	9		5	- 1		12

Last FG - NM 2nd-00:02, BOISE 2nd-00:10. Largest lead - NM by 3 1st-19:20, BOISE by 27 2nd-00:10. NM led for 01:21, BOISE led for 37:59, Game, was fied for 00:40.

Game 7 - New Mexico 74, Nevada 84 Jan. 2, 2021 | Rip Griffin Center

Lobos Make it Close, Nevada Runs Away in Final Minutes

LUBBOCK, **Texas** — With a one-point lead with just 4:50 left to play, the University of New Mexico men's basketball team made it a close one against the Nevada Wolf Pack on Saturday night, but a 15-4 final run by Nevada clinched its victory in an 84-74 final.

The Lobos (3-4, 0-4 MW) showed resilience, stringing together the largest scoring run of the game, 14-0, in the second half, followed later by a 10-0 run for yet another comeback, but Nevada (8-3, 3-1 MW) pulled away with 2:20 left for the win.

UNM had four players score in double figures on the night including redshirt-senior Keith McGee (14), senior Makuach Maluach (13), junior Saquan Singleton (10) and sophomore Jeremiah Francis (10).

The Lobos built a seven-point lead early before Nevada chipped away and took a commanding 13-point lead of its own (35-22) with just 3:25 left in the first half. UNM however, fought back and narrowed the 13-point gap to just three on a 12-2 run over 2:41.

The run was the first of many on the night and was sparked by back-to-back threes from McGee and junior Valdir Manuel. Manuel's triple was his third of the season.

Nevada opened the second half on a 7-1 run until the Wolf Pack's momentum was halted by a Maluach three. Maluach scored five straight points to spark UNM's longest run of the game, 14-0 and the Lobos took a five-point lead (51-46) with 13:20 left. The run included the three from Maluach as well as triples from McGee and freshman Isaiah Marin and three points from junior Saquan Singleton.

The overwhelming 14-0 Lobo run caused Nevada head coach (and former Lobo head coach) Steve Alford to call a timeout.

Out of the huddle, the Wolf Pack's Kane Milling hit back-to-back threes over a span of 46 seconds to reclaim a one-point lead.

The teams battled over the next two and a half minutes with neither getting a significant advantage but Nevada slowly built another near-double figure lead, nine points (69-60) on yet another Milling three at the 7:33 mark.

UNM once again battled back and went on a 10-0 run over 2:43 to take a one-point lead with 4:50 left on the clock.

Nevada guickly responded with 11 straight points to make it กองของ จุดเฉพา responded with 11 straight points to make it 80-70 with 2:20 left and the Lobos were not able to overcome the deficit.

Nevada just outshot the Lobos 49.0-45.1 percent from the floor and narrowly outrebounded UNM 29-28. The Wolf Pack was led by Grant Sherfield who posted 28 points on the night.

The Lobos remain in Lubbock and will be back in action on Wednesday, Jan. 6 when they host Utah State at Rip Griffin Center on CBS Sports Network at 7 p.m. MT / 8 p.m. CT.

The Lobos and the Broncos will face off once more on Wednesday at 8 p.m. MT on CBS Sports Network.

Game 8 - New Mexico 45, Utah State 77 Jan. 6, 2021 | Rip Griffin Center

Lobos Overpowered by Utah State Wednesday

LUBBOCK. Texas — The University of New Mexico men's basketball team dropped its fifth straight game on Wednesday night as the Utah State Aggies continued their win streak, putting together an 18-0 run in the final minutes of the game for a commanding 77-45

The Lohos (3-5, 0-5 MW) were led for the sixth time this season. in scoring by senior Makuach Maluach who was the only Lobo to register double figures with 10 points. He also led UNM in rebounds with five.

Utah State (8-3, 5-0 MW) collected its seventh straight victory on the night and remained undefeated in Mountain West play. The Aggies were led by three players in double figures including Neemias Queta who scored 18 points, going 9-for-10 from the field, while posting a team-best six boards.

Both teams started out strong on defense, neither allowing the other to score until the 16:48 mark when Utah State registered its first points for a 2-0 lead. The Aggies were up 4-0 before junior Rod Brown scored the first Lobo points at the 15:45 mark on a pair of free throws to again make it a two-point game.

UNM went on a 9-0 run shortly thereafter when sophomore Jeremiah Francis III sparked back-to-back-to-back Lobo three pointers. He was followed by a pair from behind the arc from senior Keith McGee and the duo combined for nine points in just 1:38 to take an 11-6 lead at the 13:15 mark.

The five-point lead marked the largest of the night for UNM as Utah State immediately responded with a 5-0 run that tied the score at 11-11. The Aggies didn't stop there.

The 5-0 run evolved into a 35-7 run to close out the half with New Mexico trailing by 23 points (41-18).

The Lobos matched the Aggies for three quarters of the second half but could not make headway on the deficit as Utah State led by 24 points with 5:11 left. Utah State finished with an 18-0 run. ended by a pair of free throws by Lobo freshman Javonté Johnson with 26 seconds left.

The Lobos were outshot on the night 49.1-26.8 percent from the floor and a much more narrow 25.0-23.8 percent from behind the arc. Utah State, which has outrebounded all of its opponents so far this season, outrebounded the Lobos 41-29.

Utah State dominated the paint with 46 points to UNM's 12.

Game #8

Utah State 77 • 8-3, 5-0 MW

After a day of rest and some brief time to regroup, the teams are scheduled to rematch on Friday, Jan. 8 in Lubbock, Texas at 7 p.m. MT / 8 p.m. CT. Fans will be able to watch the game on FS1.

Game 9 - New Mexico 46, Utah State 82 Jan. 8, 2021 | Rip Griffin Center

New Lobos Break Out in Loss to Utah State

LUBBOCK, Texas — Despite a disappointing performance in UNM men's basketball's 82-46 loss to Utah State on Friday night, the squad's fifth straight, freshman Nolan Dorsey had a breakout night with seven points in 15 minutes in the second half.

The Lobos (3-6, 0-6 MW) scored just nine points less than the Aggies (9-3, 6-0 MW) in the second half as UNM started four freshmen and a junior after heading into the locker room down by a season-most 27 points.

Utah State jumped out to a 14-point lead in the first 5:38 of the game as UNM went just 1-for-11 to from the floor to open the contest. Utah State hit eight of its first nine shots, including a pair of game-opening, back-to-back threes that set the tone en route to a 20-5 lead at the 11:33 mark.

The Aggies led by 27 at the half (45-18) with redshirt-junior Marco Anthony leading all scorers with 11 points. While the Lobos struggled shooting from the floor (7-29), defensively they did hold Aggie leading-scorer Neemias Queta to just three points in the first half after Queta put up 18 points against the Lobos in game one. He finished with 11 on the night.

The unexpected second-half Lobo starters, which included freshmen Dorsey, Isaiah Marin, Javonté Johnson and Bayron Matos as well as redshirt-junior Rod Brown started the second half with a bang as Dorsey nailed the first shot of the half, a three from the corner, for his first career points.

UNM went 3-for-4 to open the second half but failed to stop the Aggies on the other end as Utah State remained ahead by 23.

The brief flash of Lobo energy was not enough as the Aggies finished the night shooting 50.8 percent (32-63) from the field to UNM's 31.1 percent (19-61). UNM was outrebounded 53-22 overall while Utah State also outperformed the Lobos from behind the arc (43.8-23.8 percent) and in the paint (38-22 points).

Senior Makuach Malauch and Utah State junior Justin Bean led all scorers on the night with 13 points. It marked the sixth time this season that Maluach has led the Lobos in scoring and the seventh time in nine games that he has scored in double figures.

A pair of Aggies posted double-doubles on the night as Bean finished with 13 points and 13 rebounds while Queta finished with 11 points and 13 boards.

Sophomore Jeremiah Francis III was UNM's second-highest scorer as he worked his way out of a shooting slump. Francis went a perfect 2-for-2 from 3-point range and 3-for-7 from the floor for

The Lobos are set to return to action on Jan. 16 when they travel to UNLV. UNM will take on the Runnin' Rebels at 3:30 p.m. MT on CBS Sports Network.

Game #7 Nevada 84 • 8-3, 3-1 MW FG-FGA FG-FG Off Def Tot Min 27 13 24 34 39 13 23 10 17 Mayer Washington Trĩ Coleman Zane Meeks Desmond Cambridge Grant Sherfield Alem Huseinovic Kane Milling DeAndre Henry K.J. Hymes Team 4-6 2-3 3-4 5-17 6-13 0-1 4-5 0-1 1-1 0-0 0-1 1-2 3-9 5-8 0-1 4-4 0-0 0-0 2-4 1-1 3-4 2-2 11-12 0-0 2-2 0-0 0-0 1 0 0 2 1 0 1 0 0 25-51 13-25 21-25 200 FG % 1st Half: 11-26 42.3% 3FG % 1st Half: 4-13 30.8% FT % 1st Half: 13-17 76.5% 2nd half: 14-25 2nd half: 9-12 2nd half: 8-8 New Mexico 74 • 3-4, 0-4 MW MATOS, Bayron BROWN, Rod SINGLETON, Saquan MALUACH, Makuach 3-4 2-4 2-5 6-12 1-6 1-4 5-11 1-1 0-0 2-4 0-0 Min 24 22 30 35 19 24 17 8 3 12 6 0-0 0-0 0-1 1-5 1-3 1-2 4-10 1-1 0-0 1-1 0-0 1-2 5-8 6-10 0-0 7-8 0-0 0-0 0-1 0-0 0-0 MALUACH, Makuach FRANCIS III, Jeremiah MARIN, Isaiah MCGEE, Keith KUAC, Emmanuel JOHNSON, Javonte MANUEL, Valdir WEGSCHEIDER, Kurt 9-23 200 FG % 1st Half: 12-29 41.4% 2nd half: 11-22 50.0% Game: 23-51 45.1% 3FG % 1st Half: 51-24 41.7% 2nd half: 41-11 38.4% Game: 9-23 39.1% FT % 1st Half: 7-9 77.8% 2nd half: 12-20 60.0% Game: 19-29 65.5% ndance: I-21 Men's Basketball. Round: 0. Nevada vs New Mexico. Played at Rip

Last FG - NEVADA 2nd-00:42, NM 2nd-01:10. Largest lead - NEVADA by 13 1st-03:25, NM by 7 1st-16:28. NEVADA led for 28:18. NM led for 09:01. Game was tied for

Off T/O 10 14 2nd Fast Chance Break 12 12 12 15

Bench 16 25

Points Paint NEVADA 22 NM 22

Player Justin Bean 26 30 21 20 35 15 20 2-5 9-10 1-5 1-2 6-11 3-6 0-6 4-7 0-1 0-0 0-0 0-1 2-3 0-0 Justin Bean
Neemias Queta
Brock Miller
Rollie Worster
Marco Anthony
Sean Bairstow
Steven Ashworth
Alphonso Anders
Max Shulga
Szymon Zapala
Karson Stastny
Zahar Vedischev
Trevin Dorlus
Matthew Wickzei
Team 0-2 3-3 0-0 2-2 2-2 4-4 5-6 0-0 0-0 0-0 0-0 0-1 3 10 1 28-57 17-21 200 FG % 1st Half: 14-29 48.3% 3FG % 1st Half: 2-8 25.0% FT % 1st Half: 11-13 84.6% 2nd half: 2nd half: 2nd half: 14-28 2-8 6-8 M Player Min 22 MATOS, Bayron
BROWN, Rod
MARIN, Isaiah
SINGLETON, Saquan
MALUACH, Makuach
MCGEE, Keith
KUAC, Emmanuel
FRANCIS III, Jeremiah
JOHNSON, Javonte
PADGETT, Logan
PATTERSON, Clay
DORSEY, Nolan
MANUEL, Valdir
WEGSCHEIDER, Kurt
ARROYO, Jordan
Team 0-0 0-1 0-0 1-1 2-5 1-3 1-2 0-2 0-2 0-1 0-1 0-3 0-0 23 16 19 26 20 12 18 9 1-5 0-6 3-8 3-7 4-7 1-3 3-5 0-3 0-1 0-1 0-6 0-0 0-0 3-4 0-0 3-4 0-0 0-0 1-2 2-2 0-0 0-0 0-0 0-0 0000 FG% 1st Half: 5-26 19.2% 2nd half: 10-30 33.3% Game: 15-56 28.8% 3FG% 1st Half: 4-9 44.4% 2nd half: 1-12 8.3% Game: 5-21 23.8% FT% 1st Half: 4-8 68.7% 2nd half: 6-8 75.0% Game: 10-14 71.4% Officials: Tommy Nunez, Tony Padilla, David Hall n's Basketball. Round: 0. New Mexico vs Utah St.. Played at Rip Gr

(Game #9														
Uta	nh State 82 • 9-3, 6-0 MW	,													
			Total	3-Ptr			bound								
sax.	Player		FG-FGA	FG-FGA	FT-FTA	Off	Def	Tot	PF	TP	Α	TO	Blk	Stl	Min
34	Justin Bean	f	6-9	1-2	0-0	8	5	13	- 1	13	2	2	0	0	25
23	Neemias Queta	0	5-10	0-0	1-3	3	10	13	1	11	- 1	2	3	2	27
22	Brock Miller	я	1-6	1-5	0-0	1	- 1	2	0	3	3	0	0	0	21
24	Rollie Worster	g	4-7	0-1	0-0	0	4	4	2	8	2	3	0	0	22
44	Marco Anthony	g	5-10	1-1	1-2	3	5	8	- 1	12	4	3	0	- 1	31
02	Sean Bairstow		2-4	0-1	3-4	0	2	2	1	7	0	0	- 1	0	17
03	Steven Ashworth		3-7	2-4	2-2	0	0	0	1	10	5	2	0	- 1	24
10	Alphonso Anderson		2-4	1-1	2-2	0	1	- 1	0	7	- 1	0	0	- 1	16
11	Max Shulga		0-0	0-0	2-2	0	- 1	- 1	0	2	- 1	- 1	0	0	3
12	Szymon Zapala		0-1	0-0	0-0	0	0	0	0	0	0	0	0	0	3
21	Karson Stastny														
32	Trevin Dorius		3-4	0-0	0-2	2	3	5	1	6	-1	2	- 1	- 1	10
_	Team Totals		32-63	7-16	11-17	18	35	53	8	82	20	17	5	6	200
3	FG % 1st Half: 17-30 56.7 FG % 1st Half: 6-10 60.0 FT % 1st Half: 5-6 83.3	% 2r % 2r	nd half: 15 nd half: 1	5-33 45. 1-6 16. -11 54.	5% Ga 7% Ga	me:	32-63 7-16	5	0.8% 3.8% 4.7%	021	20	.,	,		Deadball Rebounds 3
Ne	w Mexico 46 • 3-6, 0-6 M	IW	Total	3-Ptr			hound								
					l					1				1	
pa .	Player			FG-FGA				Tot	PF	TP	Α	TO	Blk	Stl	Min
01	MATOS, Bayron	f	1-4	0-0	0-0	-1	2	3	3	2	0	0	0	0	16
05	BROWN, Rod	f	2-8	0-0	0-0	1	0	- 1	2	4	0	2	0	0	27
00	MARIN, Isaiah	g	0-3	0-2	0-0	0	3	3	5	0	- 1	- 1	0	- 1	16
02	SINGLETON, Saquan	9	0-3	0-1	0-0	0	0	0	1	13	0	1 2	0	1 2	7 25
10	MALUACH, Makuach	9	5-11	1-4	2-2	0		2	1	13			0	0	
03	MCGEE, Keith		2-5 0-2	0-2	0-0	0	1	1 2	1	0	1	1	0	1	16 15
11	KUAC, Emmanuel FRANCIS III.Jeremiah		3-7	2-2	0-0	0	0	0	0	8	3	2	0	0	19
13	JOHNSON, Javonte		0-4	0-3	0-0	0	1	1	2	0	1	0	0	0	20
14	PADGETT, Logan		0-0	0-0	0-0	0	1	1	0	0	1	1	1	0	3
21	DORSEY, Nolan		3-6	1-3	0-0	1	- 1	2	1	7	0	0	0	1	15
22	MANUEL. Valdir		3-7	0-1	1-2	2	2	4	1	7	0	0	- 1	0	15
30	WEGSCHEIDER, Kurt		0-1	0-1	0-0	0	0	0	0	0	- 1	0	0	0	6
	Team					1	- 1	2				1			
	Totals		19-61	5-21	3-4	6	16	22	17	46	8	14	4	6	200
3	FG % 1st Half: 7-29 24.1' FG % 1st Half: 3-11 27.3' FT % 1st Half: 1-2 50.0'	% 2r % 2r	nd half: 2 nd half: 2	2-32 37: -10 20: 2-2 100:	0% Ga		19-61 5-21 3-4	2	1.1% 3.8% 5.0%						Deadball Rebounds 2
Atter 2020	ials: Kevin Brill, John Higgins, R nnical fouls: Utah State-None. N ndance: 0-21 Men's Basketball. Round:	New Me 0. New	xico-None. Mexico vs		layed at Rij	o Grif									
	re by periods	1st		otal					. In	Of		2nd	Fa		
	h State	45		82			Points	•	Paint 38	T/C		hano 16	e Bre		Bench 35
Nev	v Mexico	18	28	46			NM		22	14		9	2		27
Large	FG - USU 2nd-00:25, NM 2nd-01:4 est lead - USU by 36 2nd-00:25, NI led for 39:25, NM led for 00:00, Ga	M None.	tied for 00:	35						core ties			nes.		

Game 10 - New Mexico 72, Dixie State 63 Jan. 14, 2021 | Burns Arena

Lobos Snap Streak With 72-63 Win at Dixie State

ST. GEORGE, Utah — The University of New Mexico men's basketball team snapped a six-loss streak on Wednesday night with a 72-63 victory over Dixie State on the road. The Lobos were led by junior Saquan Singleton who racked up a UNM career-high 17 points to go along with six rebounds, four assists and four blocks.

Singleton led all scorers on the evening and was one of three Lobos to score in double figures. Freshman Isaiah Marin posted a career-high 13 points followed by senior Makuach Maluach who collected 12. Redshirt-junior Rod Brown finished just two points shy of his second double-double of the season with 12 boards, six of which were offensive, and eight points.

UNM (4-6, 0-6 MW) shot 42.2 percent from the floor and went on a 14-0 run with 10:44 left in the second half to help seal the win. The largest Lobo lead, 16 points, came with 9:55 left after Dixie State (4-3, 0-0 WAC) led for 11:55 early.

Despite making just a pair of threes on the night, the Lobos dominated in the paint 46-22 points and outscored the Trailblazers 45-37 in the second half.

In a very defensive-minded first half, the Lobos and the Trailblazers combined for just 20 points, 10-10, over nearly half of the first half (8:49). Over the next two and a half minutes, Dixie State built an eight-point lead, it's largest of the night, with 6:03 left before the Lobos went on an 8-0 run to tie it with four points from Maluach, two from Brown and another two from Singleton on a fastbreak layup to knot the score 24-24 with 3:01 left in the half.

With 59 seconds left on the clock, Maluach again tied the score at 26 points apiece and the Lobos took a one-point lead just 26 seconds before halftime, 27-26, on a free throw from freshman

The game had seen 10 lead changes and three ties over the first half including 10:59 in the lead for Dixie State to just 5:56 for

Five minutes into the second half, the Lohos remained ahead. by just one, 33-32, when junior Valdir Manuel hit a jumper and sparked a 14-0 run that was bookended by Manuel jumpers and included four points from Singleton and back-to-back threes from freshman Marin within 37 seconds.

The Lobos led by a more comfortable 15, 57-32, with 10:44 left

UNM kept the double-digit lead nearly the rest of the contest and as the Trailblazers fouled and attempted to gain on the Lobos, New Mexico hit 13 of their last 14 free throws over the final 4:32 to finish with the nine-point victory.

On the night, the Lobos outshot the Trailblazers 42.2-33.3 percent and outrebounded 50-39. New Mexico also accumulated a season-high 11 blocks on the night including four each from Singleton and Manuel.

The Lobos are scheduled to return to action on Saturday, Jan. 16 when they travel to Las Vegas, Nev. to resume conference play with a pair of contests against UNLV at the Thomas & Mack Center. Saturday's game is scheduled to tip at 3:30 p.m. MT on CBS Sports

The Lobos and the Broncos will face off once more on Wednesday at 8 p.m. MT on CBS Sports Network.

Game 11 - New Mexico 54, UNLV 77 Jan. 16, 2021 | Thomas & Mack Center

Lobos Fall at UNLV Saturday

LAS VEGAS, Nev — As the tough 2020-21 season continues, The University of New Mexico men's basketball team dropped its seventh conference game of the season on Saturday, a 77-54 final to UNIV on the road

The Lobos (4-7, 0-7 MW) were hoping for their first conference win of the season over the Runnin' Rebels (3-6, 1-2 MW) after a victory at Dixie State on Wednesday, but 19- and 20-point scoring efforts from key UNLV players squelched the hope for UNM.

Senior Cheikh Mbacke Diong and junior Bryce Hamilton combined for 39 of UNLV's 77 points on the night despite the Lobos' best efforts. Hamilton entered the game as one of UNLV's leading scorers with 20 points per game in conference play, joined by junior David Jenkins, Jr. who posted 25.5 ppg in MW play heading into the contest. The Lobos limited Jenkins Jr. to just nine points on the night, but were not able to contain Hamilton. In the first half however. the pair combined for just nine points.

The Lobos were led by senior Makuach Maluach and junior Valdir Manuel who scored 13 and 10 points, respectively. Redshirt-freshman Bayron Matos nearly registered his second double-double of the season with eight points and seven boards while junior Saguar Singleton posted seven points, five rebounds and three assists.

UNLV got out to a fast 10-point lead, 12-2, in the first five minutes and extended the lead to as much as 15, 22-7, but the run was halted by a three from Lobo freshman Jayonté Johnson.

Johnson's three sparked a 10-point Lobo run to put UNM back in the game. Junior Rod Brown followed just 31 seconds later with a layup and less than a minute after that. Johnson hit another triple to knock the UNLV lead back to seven, 22-15. Maluach capped the run with a jumper to make it a five-point game, 22-17.

UNLY took off again, however, and amassed an 11-point lead at the half 37-26

The Lobos struck first in the second half with a layup from Matos but the Runnin' Rebels ran away with the game for the 23-point

New Mexico and UNLV are set for a rematch on Monday, Jan. 18 at 7:30 p.m. MT / 6:30 p.m. PT on FS1.

Game 12 - New Mexico 46, UNLV 53 Jan. 18, 2021 | Thomas & Mack Center

Strong Defense Leads Lobos to Near Upset of Runnin' Rebels Monday

LAS VEGAS, Nev — After falling by 23 points in game one, the University of New Mexico men's basketball team nearly pulled off the upset over UNLV on Monday night as the teams were tied with 5:43 left to play.

The Lobos (4-8, 0-8 MW) led for nearly 25 minutes compared to 9:33 for UNLV (4-6, 2-2 MW). New Mexico led by one point at halftime, marking the first time UNM has led at the break against a conference team this season. With the 53-46 win, UNLV sweeps the series for the third straight season.

After allowing four double-digit scorers in game one including 20 points from UNLV senior Cheikh Mbacke Diong, the Lobo defense stepped up Monday night. UNNM limited the Runnin' Rebels to just two double-figure scorers as UNLV was led by junior Bryce Hamilton with 14 points, 12 of which he scored in the second half.

The Lobos held Mbacke Diong to just six points on the night, all in the final 10 minutes of the game, while also limiting freshman Nick Blake to 10 points after he posted 18 Saturday.

New Mexico was also led by a pair of scorers in double figures in juniors Saquan Singleton and Valdir Manuel. Singleton posted his fourth double-digit game of the season with 11 points and has done so in two of his last three games. He also racked up a game-high and UNM career-most six assists to go along with six rebounds, four steals and a block.

Manuel scored 10 points for his second straight game scoring in double digits while adding five rebounds and two blocks.

In the game that saw seven lead changes and three ties, UNM started strong and built a 10-point lead on an 8-0 run with 12:23 on the clock in the first half.

UNM's run put the Lobos up 13-3 and included four points from redshirt-freshman Bayron Matos.

The Lobos held the lead until UNLV tied it with 3:14 left, 19-19, and the Runnin' Rebels took a four-point lead over the next 2:34, 27-23, with 40 seconds left.

UNM scored the next five points starting with a layup from Singleton.

With one second left on the clock, sophomore Emmanuel Kuac hit a buzzer-beating three to take the narrow one-point advantage, 28-27 at the break.

After UNLV opened the second half with a jumper to reclaim a Arter UNLY Opened the section half with a jumper to rectain a one-point lead, Lobo senior Makuach Maluach and Manuel hit back-to-back threes within 54 seconds to get ahead again by five, which UNM would do just once more before the Runnin' Rebels finished the game on an 11-4 run for the win.

After the teams tied it 42-42 with 5:43 left, UNLV built its largest lead of the game of five, 48-43, with just 2:43 left to play and increased it to seven just less than a minute later before finishing with the seven-point final advantage.

Both UNLV and UNM hit six threes on the night. The Runnin' Rebels scored five in the first half before the Lobos held them to just 1-for-10 from behind the arc in the second half.

The Lobos are set to return to action on Thursday, Jan. 21 when they take on San José State in St. George, Utah. The teams will tip off at Dixie State at 1 p.m. on the Mountain West Network.

Game #10

New Mexico 72 • 4-6, 0-6 MW Player MATOS, Bayron BROWN, Rod SINGLETON, Saquan MALUACH, Makuach FRANCIS III, Jeremiah MARIN, Isaiah JOHNSON, Javonte DORSEY, Nolan MANUEL, Valdir Team Total 3-Ptr Rebounds 4-Ptr 10-Ptr 10-Min 16 33 36 30 20 15 18 8 24 8 17 12 3 13 3 0 8 2 4 2 0 0 0 1 0 0 0 0 4 50 19 27-64 2-12 16-23 17 33 1 200 FG % 1st Half: 13-36 36.1% 3FG % 1st Half: 0-4 0.0% FT % 1st Half: 1-4 25.0% 2nd half: 14-28 2nd half: 2-8 2nd half: 15-19 Divio St 63 • 4-3 0-0 WAC Player Frank Staine Jacob Nicolds Jarod Greene Cameron Gooden Isaiah Pope Brock Gilbert Andre Mulibea Lleyton Parker Hunter Schofield 1-7 2-2 0-0 0-4 1-4 0-0 3-4 0-1 1-2 Min 35 35 18 34 27 6 19 2 13 12 5 2 5 0 15 0 4-4 0-0 3-4 2-6 0-1 0-0 0-0 0-0 2-4 0 0 0 2 0 3 22-66 8-24 11-19 6 200 FG % 1st Half: 9-28 32.1% 2nd half: 13-38 34.2% Game: 22-66 33.3% 3FG % 1st Half: 4-10 40.0% 2nd half: 4-14 28.6% Game: 8-24 33.3% FT % 1st Half: 4-8 50.0% 2nd half: 7-11 6.3.6% Game: 11-19 57-26. els: Shawn Lehigh, Crystal Hogan, Mike Reed inical fouls: New Mexico-None. Dixie St.-None.

Game #11

New Mexico 54 • 4-7, 0-7 MW														
		Total	3-Ptr		Re	boun	ds							
as Player		FG-FGA	FG-FGA	FT-FTA	Off	Def	Tot	PF	TP	A	то	Blk	Stl	Min
01 MATOS, Bayron	f	2-4	0-0	4-6	3	4	7	2	8	0	0	0	0	22
05 BROWN, Rod	f	3-5	0-0	1-2	2	0	2	1	7	0	1	0	0	22
oo MARIN, Isaiah	g	0-3	0-2	0-0	0	- 1	- 1	3	0	3	2	0	- 1	16
02 SINGLETON, Saquan	g	0-0	0-0	7-9	0	5	5	3	7	3	3	0	0	25
10 MALUACH, Makuach	g	4-15	1-5	4-4	0	- 1	- 1	3	13	2	1	0	1	30
04 KUAC, Emmanuel		0-3	0-2	0-0	2	2	4	0	0	-1	1	0	0	9
11 FRANCIS III, Jeremiah		1-7	0-5	1-2	0	- 1	- 1	0	3	4	2	0	1	22
13 JOHNSON, Javonte		2-4	2-3	0-0	1	- 1	2	2	6	0	0	0	0	17
21 DORSEY, Nolan		0-0	0-0	0-0	0	0	0	0	0	0	0	0	1	7
22 MANUEL, Valdir		5-10	0-1	0-0	1	3	4	2	10	0	1	1	0	25
30 WEGSCHEIDER, Kurt		0-0	0-0	0-0	1	0	- 1	2	0	0	0	0	0	5
Team					1	2	3				3			
Totals		17-51	3-18	17-23	11	20	31	18	54	13	14	1	4	200
FG % 1st Half: 10-28 35.7%	20	d half: 7	.23 30	1% Gar	me:	17-51	3	3.3%						eadhall
3FG % 1st Half: 3-9 33.3%	2r	d half: 0	1-9 0.1		me:	3-18		6.7%					R	ebounds
FT % 1st Half: 3-4 75.0%	2r	d half: 14	-19 73.	7% Gar	me:	17-23	7	3.9%						3
UNLV 77 • 3-6, 1-2 MW		Total	3-Ptr		D.	houn	do							
as Player				FT-FTA		Def		PF	TP	A	то	DIL	Stil	Min
10 Edoardo Del Cadia	f	0-1	0-1	0-0	011	3	3	4	0	0	1	0	0	12
34 Cheikh Mbacke Diong	f	9-11	0-1	2-3		2		2	20		2		2	32
ns Caleb Grill	g	4-8												
				0.0	4		6			1		1		
	-	2.0	2-6	0-0	0	0	0	5	10	2	1	0	2	26
	g	2-8	2-5	2-2	0	0 5	5	5	10	2	1 2	0	2	26 34
13 Bryce Hamilton	g g	7-14	2-5 2-4	2-2 3-5	0 0 3	0 5 5	0 5 8	5 2	10 8 19	2 3 7	2 2	0	0 4	26 34 34
13 Bryce Hamilton 00 Donavan Yap		7-14 0-0	2-5 2-4 0-0	2-2 3-5 0-0	0 0 3 0	0 5 5 0	0 5 8 0	5 2 1 0	10 8 19 0	2 3 7 0	1 2 2 0	0 0 0	2 0 4 0	26 34 34 1
13 Bryce Hamilton 00 Donavan Yap 01 Moses Wood		7-14 0-0 0-2	2-5 2-4 0-0 0-2	2-2 3-5 0-0 2-2	0 0 3 0	0 5 5 0 3	0 5 8 0 3	5 2 1 0 3	10 8 19 0 2	2 3 7 0 2	1 2 2 0	0 0 0 0 1	2 0 4 0 0	26 34 34 1 26
13 Bryce Hamilton 00 Donavan Yap 01 Moses Wood 15 Reece Brown		7-14 0-0 0-2 0-0	2-5 2-4 0-0 0-2 0-0	2-2 3-5 0-0 2-2 0-0	0 0 3 0 0	0 5 5 0 3	0 5 8 0 3 3	5 2 1 0 3	10 8 19 0 2	2 3 7 0 2 0	1 2 2 0 1	0 0 0 0 1	2 0 4 0 0	26 34 34 1 26 5
13 Bryce Hamilton 00 Donavan Yap 01 Moses Wood 15 Reece Brown 22 Nick Blake		7-14 0-0 0-2 0-0 7-13	2-5 2-4 0-0 0-2 0-0 4-8	2-2 3-5 0-0 2-2 0-0 0-0	0 0 3 0 0 0	0 5 5 0 3 3	0 5 8 0 3 3	5 2 1 0 3	10 8 19 0 2 0 18	2 3 7 0 2	1 2 2 0 1 0 2	0 0 0 0 1	2 0 4 0 0 0	26 34 34 1 26 5
13 Bryce Hamilton 00 Donavan Yap 01 Moses Wood 15 Reece Brown 12 Nick Blake 30 Devin Tillis		7-14 0-0 0-2 0-0	2-5 2-4 0-0 0-2 0-0	2-2 3-5 0-0 2-2 0-0	0 0 3 0 0 0 0	0 5 5 0 3 3 3	0 5 8 0 3 3 3	5 2 1 0 3 0	10 8 19 0 2	2 3 7 0 2 0 3	1 2 2 0 1 0 2 0	0 0 0 0 1	2 0 4 0 0	26 34 34 1 26 5
13 Bryce Hamilton 00 Donavan Yap 01 Moses Wood 15 Reece Brown 22 Nick Blake		7-14 0-0 0-2 0-0 7-13	2-5 2-4 0-0 0-2 0-0 4-8	2-2 3-5 0-0 2-2 0-0 0-0	0 0 3 0 0 0	0 5 5 0 3 3	0 5 8 0 3 3 3 1 4	5 2 1 0 3 0 1	10 8 19 0 2 0 18	2 3 7 0 2 0 3	1 2 2 0 1 0 2	0 0 0 0 1	2 0 4 0 0 0	26 34 34 1 26 5
13 Bryce Hamilton 00 Donavan Yap 01 Moses Wood 15 Reece Brown 22 Nick Blake 00 Devin Tillis Team Totals	g	7-14 0-0 0-2 0-0 7-13 0-0	2-5 2-4 0-0 0-2 0-0 4-8 0-0	2-2 3-5 0-0 2-2 0-0 0-0 0-0	0 0 3 0 0 0 0 1 2	0 5 5 0 3 3 3 0 2	0 5 8 0 3 3 1 4	5 2 1 0 3 0 1 0	10 8 19 0 2 0 18	2 3 7 0 2 0 3	1 2 2 0 1 0 2 0	0 0 0 0 1 0 0 0	2 0 4 0 0 0 0 0	26 34 34 1 26 5 24 6
13 Bryce Hamilton 00 Donavan Yap 01 Moses Wood 15 Reece Brown 2 Nick Blake 00 Devin Tillis Team Totals FG % 1st Half: 15-29 51.7%	9 2r	7-14 0-0 0-2 0-0 7-13 0-0 29-57	2-5 2-4 0-0 0-2 0-0 4-8 0-0 10-27	2-2 3-5 0-0 2-2 0-0 0-0 0-0 9-12	0 0 3 0 0 0 0 1 2	0 5 5 0 3 3 3 0 2 26	0 5 8 0 3 3 3 1 4	5 2 1 0 3 0 1 0	10 8 19 0 2 0 18	2 3 7 0 2 0 3	1 2 2 0 1 0 2 0	0 0 0 0 1 0 0 0	2 0 4 0 0 0 0 0	26 34 34 1 26 5 24 6
13 Bryce Hamilton	9 2r 2r	7-14 0-0 0-2 0-0 7-13 0-0 29-57 d half: 14 d half: 5-	2-5 2-4 0-0 0-2 0-0 4-8 0-0	2-2 3-5 0-0 2-2 0-0 0-0 0-0 9-12	0 0 3 0 0 0 0 1 2 10	0 5 5 0 3 3 3 0 2	0 5 8 0 3 3 3 1 4 36	5 2 1 0 3 0 1 0	10 8 19 0 2 0 18	2 3 7 0 2 0 3	1 2 2 0 1 0 2 0	0 0 0 0 1 0 0 0	2 0 4 0 0 0 0 0	26 34 34 1 26 5 24 6

Chance 15 13

Game #12

			Total	3-Ptr		Re	boun	ds							
sa.	Player		FG-FGA	FG-FGA	FT-FTA	Off	Def	Tot	PF	TP	Α	то	Blk	Sti	Mir
01	MATOS, Bayron	f	2-2	0-0	0-2	1	3	4	1	4	0	0	0	0	22
22	MANUEL, Valdir	f	4-6	2-4	0-0	3	2	5	2	10	0	2	2	0	26
02	SINGLETON, Saquan	9	4-9	0-0	3-6	2	4	6	3	11	6	4	- 1	4	33
10	MALUACH, Makuach	9	3-12	2-7	1-2	0	8	8	3	9	- 1	4	0	0	32
13	JOHNSON, Javonte	g	0-3	0-1	0-0	0	0	0	2	0	0	2	0	1	14
00	MARIN, Isaiah		0-4	0-3	0-0	0	0	0	1	0	0	3	0	2	11
34	KUAC, Emmanuel		2-5	2-5	0-0	-1	4	5	4	6	0	- 1	0	1	22
05	BROWN, Rod		0-4	0-0	0-0	-1	2	3	1	0	2	- 1	0	1	15
11	FRANCIS III, Jeremiah		2-4	0-1	0-0	0	- 1	- 1	2	4	- 1	2	0	0	13
30	WEGSCHEIDER, Kurt		0-0	0-0	2-2	-1	- 1	2	0	2	0	0	0	0	12
	Team					-1	- 1	2				- 1			
Τ	Totals		17-49	6-21	6-12	10	26	36	19	46	10	20	3	9	200
	FG % 1st Half: 12-24 50.0%			-25 20			17-49		1.7%						Deadba
	FG % 1st Half: 2-7 28.6%			-14 28.			6-21		3.6%					F	leboun
	FT % 1st Half: 2-5 40.0%	2r	nd half: 4	L-7 57.	1% Ga	me:	6-12	51	0.0%						1
UN	ILV 53 • 4-6, 2-2 MW														
			Total	3-Ptr		Re	boun	ds							

UII	LV 33 - 4-0, 2-2 mive														
			Total	3-Ptr		Re	boun	ds							
##	Player		FG-FGA	FG-FGA	FT-FTA	Off	Def	Tot	PF	TP	Α	TO	Blk	Sti	Min
10	Edoardo Del Cadia	f	1-5	0-0	2-2	3	1	4	1	4	0	0	0	0	16
34	Cheikh Mbacke Diong	f	1-1	0-0	4-5	4	6	10	2	6	0	3	0	1	32
03	Caleb Grill	g	1-5	1-4	0-1	0	3	3	2	3	0	0	0	3	30
05	David Jenkins Jr.	g	3-10	2-6	0-0	0	4	4	3	8	2	3	0	0	31
13	Bryce Hamilton	g	7-15	0-3	0-0	1	4	5	3	14	3	5	0	1	34
01	Moses Wood		2-4	2-3	2-3	0	3	3	4	8	1	3	2	1	16
15	Reece Brown		0-1	0-0	0-0	0	- 1	- 1	2	0	0	0	0	0	5
22	Nick Blake		3-7	1-3	3-5	1	3	4	0	10	2	1	1	2	22
30	Devin Tillis		0-1	0-1	0-0	0	2	2	1	0	0	0	0	0	14
	Team					0	0	0							
	Totals		18-49	6-20	11-16	9	27	36	18	53	8	15	3	8	200
	FG % 1st Half: 9-27 33.3%			-22 40.	9% Gar	me:	18-49	3	6.7%						Deadball
3	FG % 1st Half: 5-10 50.0%			-10 10.			6-20		0.0%					F	lebounds
	FT % 1st Half: 4-5 80.0%	2r	nd half: 7	-11 63.	3% Ga	me:	11-16	6	8.8%						1

In Off 2nd Fast
Paint T/O Chance Break
16 10 9 3
22 15 6 13

Last FG - NM 2nd-01:21, UNLV 2nd-01:49. Largest lead - NM by 10 1st-12:23, UNLV by 7 2nd-01:49. NM led for 24:46. UNLV led for 09:34. Game was tied for 05:40.

Last FG - NM 2nd-02:08, DIXIE 2nd-00:00.

Largest lead - NM by 16 2nd-09:55, DIXIE by 8 1st-06:03.

NM led for 24:38, DIXIE led for 11:55. Game, was field for 03:05.

Game 13 - New Mexico 67, San José State 51 Jan. 21, 2021 | Burns Arena

Lobos Earn First MW Victory over SJSU; Maluach Scores 25

ST. GEORGE, Utah — The University of New Mexico men's basketball team claimed its first conference victory of the season on Thursday afternoon with a 67-51 final against San José State. Senior Makuach Maluach racked up 25 points on the day to go along with six rebounds, four steals and three assists.

Maluach was one of two Lobos to score in double figures as he finished just one point short of his career high while also posting a new career-most steals. He was followed by junior Rod Brown who registered 15 points to go along with four boards.

New Mexico (5-8, 1-8 MW) outshot and outrebounded SJSU (2-11, 0-9 MW) while holding the Spartans' leading scorer, Richard Washington, to just three points on the day. Washington entered the game averaging 21.3 points per game in conference competition but saw reduced minutes on Thursday.

San José State was led instead by senior Ralph Agee (14) and junior Jalen Dalcourt (10).

The game started out slow with both teams shooting under 40 percent in the first half before the Lobos fired 51.9 percent from the floor in the second half en route to a 19-point lead in the final minutes of the contest.

New Mexico dominated the stat sheet in points in the paint (42-26) and second-chance points (12-5). New Mexico forced 15 turnovers while committing just nine, marking the first time the Lobos have had less than 10 turnovers since March 5, 2020.

UNM started out the contest on an 11-4 run to get ahead by seven points at the 13:40 mark, SJSU cut the lead back to three, a minute and a half later but that was as close as the Spartans would get for the remainder of the game.

Both teams were cold from behind the arc through the first 12:11 until Lobo freshman Isaiah Marin hit the first UNM triple of the game to give New Mexico its largest lead of 10, 19-9, with just under eight minutes left in the first half.

New Mexico's largest lead of the first half was 12 before finishing with a 10-point halftime advantage.

The Lobos built a 16-point lead with 10:39 left in the second half but SJSU scored seven straight to reduce UNM's lead to nine with eight minutes. New Mexico's offense continued to dominate and the Lobos went up by as many as 19 through the final minutes.

UNM and SJSU will play game two of their series on Saturday, Jan. 23 at 12 p.m. in St. George, Utah on the Mountain West Network before the Lobos return to Albuquerque for practice.

Game 14 - New Mexico 71, San José State 83 Jan. 23, 2021 | Burns Arena

Lobos Drop Finale to Split with San José State

ST. GEORGE, Utah — Junior Valdir Manuel led a trio of double-digit scorers on Saturday afternoon with 25 points against San José State, but despite the Lobos being up by two at the half, it wasn't enough as SJSU outscored New Mexico 50-36 in the second half for the 83-71 win.

With the loss, UNM is now 5-9 on the season, 1-9 in Mountain West play, while SJSU improves to 3-11, 1-9 MW.

Manuel had a career day and stuffed the stat sheet, racking up a UNM career-high 25 points, tying his UNM career-most seven rebounds while also posting four blocks. Joining him in scoring in double figures were juniors Saquan Singleton and Rod Brown.

Singleton registered his second double-double of the season with 14 points and 11 assists while Brown was close to a double-double with 10 points and seven boards to go along with four assists.

Senior Makuach Maluach also helped lead UNM with six points, six rebounds and six assists. Maluach is now ranked 26th in Lobo scoring history with 1,148 career points.

San José State was led by five players scoring in double figures including four to register 16 points. One Spartan posted a double-double, sophomore Omari Moore, who collected 14 points and 10 rebounds.

The Lobos started the game strong, getting out to an eight-point advantage on an 11-0 run just 5:24 into the contest. Singleton scored four straight points before Manuel hit a jumper, a three and finished the run with a dunk to put UNM up 13-5.

SJSU responded with seven straight points to make it a one-point game and the teams went back-and-forth throughout the half. With the score tied at 33-33 with 1:27 left, Brown scored with a hook shot in the paint to put UNM on top at the half.

Manuel went 6-for-9 from the floor for 13 points and six rebounds in just the first half. The Lobos outshot the Spartans 53.6-46.2

The teams kept it close in the second half until the Spartans went on an 8-2 run to get ahead by seven points with 8:08 on the clock. The Lobos tried to come back, cutting the lead back down to three, but SJSU went on a 17-4 run over 5:23 to put the Spartans up by 16 with 1:54 left on the clock on the way to the win.

Both teams shot 50 percent or just over from the floor on the day, but SJSU connected on 10 from behind the arc to just five for UNM. New Mexico outrebounded San José State 39-29 but committed 15 turnovers to just seven for the Spartans en route to the loss.

The Lobos are set to return to Albuquerque for the first time in nearly two weeks before embarking on their next journey to Fresno State. The Lobos and the Bulldogs are set to face off on Thursday, Jan. 28, at 9 p.m. MT on CBS Sports Network.

Game 15 - New Mexico 62, Fresno State 64 (OT) Jan. 28, 2021 | Save Mart Center

Lobos Edged in Overtime Thriller at Fresno State

FRESNO, Calif. — Registering his second 20+ point game in the last three, senior Makuach Maluach went on a first-half run to tie the game for UNM, a tie that would ultimately lead to overtime, but the Lobos fell just short in the final period for a 64-62 loss to Fresno State on the road.

The last time the Lobos (5-10, 1-10 MW) went into overtime was against Fres-no State on March 3, 2018 in head coach Paul Weir's first season, on senior night in The Pit. UNM won that game, 95-86, and is now 2-1 all time against the Bulldogs in overtime.

Both teams scored just 19 points in the first half followed by 34 points apiece in the second before Fresno State (6-6, 4-6 MW) just barely edged UNM, 11-9, in the five-minute overtime period.

Despite the loss, UNM outshot the Bulldogs 41.0 – 35.6 percent from the field and outrebounded 43-41. Fresno State however, hit 10 buckets from behind the arc while the Lobos sunk just one shot from deep.

Maluach led all players on the night and was one of four Lobos to score in double figures. He went 9-for-17 from the floor including a perfect 6-for-6 from the free throw line for 24 points while also collecting five rebounds in a career-high 41 minutes.

Also helping to lead the Lobos was junior Saquan Singleton who posted his second straight double-double with 14 points and 10 rebounds. Junior Valdi Manuel and sophomore Jeremiah Francis III scored 10 points apiece. Manuel's total marked his fourth game in double figures in the last five contests while Francis III has now done so twice on the season.

In a low-scoring first half, the Bulldogs got out to a 10-point advantage through the first 7:43, 12-2. The Lobos responded with a 15-5 run over the next nine minutes to tie it up, 17-17.

The run included an 8-0 run sparked by a Singleton layup followed by three straight Maluach jumpers over 53 seconds, the last of which put the Lobos on top, 17-16.

The teams went into the locker room at the half tied at 19 points apiece shooting a dismal 29.0 (UNM) and 18.5 (FS) percent from the floor.

The Lobos got out to their largest lead of the game, four, at the start of the second half with two straight buckets by Singleton and Maluach, taking a 23-19 lead, but the teams battled throughout the half, neither gaining more than a four-point advantage.

The teams knotted the score seven times in the second half.

With Fresno State up by four and 1:06 left on the clock, the Lobos committed an offensive foul to turn the ball over, forcing Coach Weir to call a timeout. Sophomore Kurt Wegscheider got the steal and Maluach drew a foul, going 2-for-2 at the line to reduce the Bulldog lead to two, 53-51.

Francis III regained possession for UNM with 22 seconds left on a steal and then made the layup to tie up the game and force overtime with 19 seconds left, 53-53.

The game was still tied 58-58 with 2:31 left in the extra period before a Maluach jumper and a Singleton layup within 38 seconds put UNM up by four with 1:05 on the clock, 62-58.

Fresno State junior, Junior Ballard, who racked up 18 points going 4-for-9 from 3-point range, hit a dagger with 58 seconds left to cut the Lobo lead to one before sophomore Deon Stroud went coast-to-coast with the steal and dunk to put Fresno State back up by one, 63-62 with 31 seconds left.

The Lobos fouled and called a timeout but Fresno State's Isaiah Hill went 1-for-2 from the stripe for the 64-62 final score with eight seconds left on the clock.

The Lobos attempted a final shot to win it, but were unable to get the shot off before the buzzer. Fresno State finished the game on a 6-0 run.

In a strong defensive effort, the UNM defense limited Fresno State leading scorer Orlando Robinson, who entered the game averaging 17.5 points ove and 18.0 points in MW play, to just four points in 35 minutes on the night.

The Lobos and the Bulldogs are set for a rematch after just one day of rest. The teams will face off on Saturday, Jan. 30, at 5 p.m. MT on the Mountain West Network.

Game #13

San José State 51 • 2-11, 0-9 MW | Total | 3-Ptr | Rebounds | FGFGA | F PF TP A TO Bik Su 0 0 0 1 0 0 0 4 14 1 2 1 1 1 0 0 0 2 0 1 1 0 10 0 2 0 1 1 4 7 0 4 0 2 0 3 1 1 0 0 2 7 1 2 0 2 3 6 1 3 0 0 1 0 0 0 0 0 0 0 4 1 0 0 0 Chase Courtney Trey Smith 20-50 3-20 8-15 6 27 33 14 6 200 2nd half: 12-27 44.4% Game: 20-50 40.0% 2nd half: 2-11 18.2% Game: 3-20 15.0% 2nd half: 4-5 80.0% Game: 8-15 53.3% New Mexico 67 • 5-8, 1-8 MW G-FGA 0-0 0-2 0-0 2-5 0-1 1-3 0-0 0-4 0-0 0-2 A TO Bik S0 0 1 0 1 0 0 2 1 5 1 0 1 3 4 0 4 0 0 0 0 1 3 1 0 1 0 0 0 0 1 1 0 0 0 0 0 0 3-4 1 3 0-0 0 4 1-2 2 2 2 3-3 1 5 1-1 2 4 2-2 0 3 0-1 2 1 0-0 1 4 0-0 0 0 0-0 0 0 4 4 6 6 3 3 5 0 MANUEL, Valdir SINGLETON, Saquan MALUACH, Makuach WEGSCHEIDER, Kurt MARIN, Isaiah MATOS, Bayron KUAC, Emmanuel 27-63 3-17 10-13 12 27 39 14 67 12 9 3 10 200 FG % 1st Half: 13-38 36.1% 2nd half: 14-27 51.9% Game: 27-63 42.9% 3FG % 1st Half: 1-10 10.0% 2nd half: 2-7 28.6% Game: 3-17 17.6% FT % 1st Half: 4-6 66.7% 2nd half: 6-7 85.7% Game: 10-13 76.9% Attendance: 2020-21 Men's Basketball. Round: 0. New Mexico vs San Jose St.. Played at Burn

Game #14 San José State 83 • 3-11, 1-9 MW

oun 0000 out 000 0-11, 1-0		Total	3-Ptr		Dob	ound	lo.							
Pri				FT-FTA				PF	TP		то	р	stil	
as Player	_													Min
35 Ralph Agee	f	7-14 1-5	0-0	2-4	3	4	7	4	16	1	2	0	3	33
01 Caleb Simmons	9													
02 Jalen Dalcourt	9	5-13	2-7	4-6	1	5	6	0	16	3	0	0	0	32
10 Omari Moore	9	7-9	0-0	0-6	3	7	10	2	14	5	3	0	3	40
44 Trey Smith	9	6-12	4-8	0-0	0	0	0	0	16	0	- 1	0	1	40
04 Sebastian Mendoza		5-5	4-4	2-3	0	2	2	5	16	3	0	0	2	24
os Hugo Clarkin		0-0	0-0	0-0	0	0	0	0	0	0	0	0	0	1
40 Chase Courtney		0-0	0-0	0-0	0	0	0	2	0	0	0	0	0	6
Team					0	1	1							
Totals		31-58	10-23	11-23	9	20	29	15	83	14	7	0	10	200
FG % 1st Half: 12-26 46.2% 3FG % 1st Half: 6-13 46.2% FT % 1st Half: 3-8 37.5% New Mexico 71 • 5-9. 1-9 MV	2n 2n	d half: 4	1-32 59.4 -10 40.6 -15 53.3	0% Gar	me: 3 me: 10 me: 1	0-23	43	3.4% 3.5% 7.8%						Peadball ebounds 5
100 mexico 11 0 0, 1 0 mi	•	Total	3-Ptr		Reh	ound	lo							
₩ Player				FT-FTA				PF	TP	Α	то	Blk	stil	Min
05 BROWN, Rod	f	4-8	0-0	2-3	5	2	7	5	10	4	2	0	0	34
22 MANUEL. Valdir	f	12-20	1-2	0-0	4	3	7	2	25	1	3	4	1	30
22 MANUEL, Valuii 02 SINGLETON, Saguan		7-9	0-0	0-0	0	2	2	4	14	11	1	1	1	31
10 MALUACH, Makuach	9	2-11	1-7	1-1	0	6	6	4	6	6	3	0	0	35
	9	2-11	1-7	0-0	0	6	6	1	5	1	0	1	0	19
	9	1-4	1-2	0-0	0	0	0	1	3	3	2	0	1	9
00 MARIN, Isaiah														
on MATOS, Bayron		2-2	0-0	1-2	1	1	2	1	5	0	1	0	0	11
104 KUAC, Emmanuel		1-5	1-3	0-0	1	3	4	3	3	0	2	0	0	22
13 JOHNSON, Javonte		0-0	0-0	0-0	0	2	2	1	0	0	0	0	0	9
Team					3	0	3			_	1_	_	_	
Totals		31-62	5-17	4-9	14	25	39	22	71	26	15	6	3	200
FG % 1st Half: 15-28 53.6% 3FG % 1st Half: 3-10 30.0% FT % 1st Half: 2-4 50.0%	2n	d half: 2	-34 47. 97 28.6 95 40.6	3% Gar	ne: 5	1-62 i-17 4-9	29	0.0% 9.4% 1.4%						leadball ebounds 2
Officials: Brent Meaux,Tony Padilla,L Technical fouls: San José State-Non Attendance: 2020-21 Men's Basketball. Round: 0.	e. New	Mexico-N		t Played a	at Burn									
Score by periods	1st		otal					In	Of		2nd	Fa		
San José State	33		33			Points SUSU		Paint 38	T/0		Chance 13	Bre 21		Bench 16
New Mexico	35	36	71			NM		38	5		10	5		11
Last FG - SJSU 2nd-01:54, NM 2nd-00:14 Largest lead - SJSU by 16 2nd-01:54, NM SJSU led for 18:22. NM led for 18:36. Ga	1 by 8 1		02.						ore tie ad cha		times.	es.		

(Game #15															
Ne	w Mexico 62 • 5-10, 1-10	MW														
	Player		Total		3-Ptr	FT-FTA		oound Def		PF	TP	Α	то	Blk	Stl	Min
01	MATOS, Bayron	f	1-2		0-0	1-3	4	Del	4	4	3	0	1	2	OII	26
-	BROWN, Rod	f	0-3		0-0	1-3	3	2	5	4	1	1	3	1	1	24
10	MALUACH, Makuach	- 1	9-17		0-0	6-6	0	5	5	4	24	1	3	1	2	41
10	SINGLETON, Saguan		6-9		0-1	2-4	1	9	10	4	14	1	9	1	1	35
30	WEGSCHEIDER, Kurt	9	0-9		0-0	0-0	1	4	5	0	0	0	1	ó	-1	20
04	KUAC, Emmanuel	9	0-1		0-1	0-0	0	1	1	1	o	0	0	0	0	13
11	FRANCIS III.Jeremiah		4-9		1-3	1-2	1	1	2	1	10	0	1	0	1	24
13	JOHNSON, Javonte		0-1		0-0	0-0	1	1	2	0	0	0	0	0	0	8
22	MANUEL. Valdir		5-15		0-3	0-0	1	3	4	2	10	1	0	0	0	34
22	Team		3-13	1	0-3	0-1	2	3	5	-	10					34
_	Totals	_	25-6	1	1-9	11-19	14		43	20	62	4	18	5	6	225
														-	-	
	FG % 1st Half: 9-31 29.09 FG % 1st Half: 0-3 0.09		nd half:	13-			3-4 0-0		5.09		Game:	25-6		41.09		Deadball Rehounds
	FG % 1st Half: 0-3 0.09 FT % 1st Half: 1-4 25.09		nd half:	7.			3-5		0.05 0.09		Game:	11-1		57.99		2.1
	1170 130 1131. 1-4 20.07		ia maii.		10 10.	01.	0-0		0.07		Cumc.			07.07		
Fre	sno State 64 • 6-6, 4-6 M	w														
			Total	ıl	3-Ptr		Rel	oound	is							
av	Player		FG-FG	SAl	FG-FGA	FT-FTA	Off	Def '	Tot	PF	TP	Α	то	Blk	Stl	Min
10	ROBINSON, Orlando	f	1-7	╗	0-2	2-2	4	12	16	3	4	1	3	0	2	35
25	HOLLAND, Anthony	f	3-8		3-8	0-0	0	4	4	3	9	2	1	0	1	38
03	HILL, Isaiah	g	2-8		2-8	1-4	- 1	4	5	2	7	5	5	0	1	37
04	BALLARD, Junior	g	5-13	3	4-9	4-5	1	3	4	2	18	0	- 1	0	1	34
23	COLIMERIO, Leo	g	0-3		0-0	1-2	3	1	4	2	1	1	- 1	0	1	23
00	HARDING, Kyle		0-0		0-0	0-2	0	1	1	1	0	1	- 1	0	2	6
01	GAGE, Devin		0-2		0-0	0-0	0	1	1	- 1	0	0	- 1	0	1	4
05	CAMPBELL, Jordan		0-2		0-1	0-0	0	1	1	1	0	0	2	0	0	5
13	STROUD, Deon		6-10	ы	0-1	2-3	1	0	1	3	14	4	0	0	2	21
22	WHITAKER, Destin		1-1		1-1	0-0	0	0	0	0	3	0	0	0	0	10
34	MEAH, Braxton		3-5		0-0	2-4	2	1	3	3	8	0	2	0	0	12
	Team						1	0	1							
	Totals		21-5	9	10-30	12-22	13	28	41	21	64	14	17	0	11	225
	FG % 1st Half: 5-27 18.59		nd half-	13.	26 50 (0% OT:	3-6		ຄດຄ		Game:	21-	en.	35.6%		Deadhall
	FG % 1st Half: 5-15 33.39		nd half:	4.			1-4		5.09		Game:	10-3		33.3%		Rebounds
	FT % 1st Half: 4-6 66.7%	6 2	nd half:	4-	11 36.4	4% OT:	4-5	8	0.09	6	Game:	12-2	22	54.5%	5	5
	ials: Mike Reed. D.G. Nelson. T															
	nnical fouls: New Mexico-TEAM.			STE	OUD Dec	nn.										
	ndance:	rican	o cuato-		.000, 000											
	6-2nd half: Technical foul on Ne					Weir										
14:2	6-2nd half: Technical foul on Fre	esno S	tate's De	eon	Stroud											
Sco	re by periods	1st	2nd	ОТ	Total	_				In	O	*	2nd	Fa	et	
	v Mexico	19	34	9	62	┪		Points		Pain	t T/G		Chance	Bre	ak	Bench
	sno State	19	34	11	64	7		NM ES		32 20	16		7	2		20 25

Last FG - NM OT-01:05, FS OT-00:31. Largest lead - NM by 4 2nd-17:43, FS by 10 1st-12:17. NM led for 09:11. FS led for 27:27. Game was tied for 08:21.

Game 16 - New Mexico 55, Fresno State 65 Jan. 30, 2021 | Save Mart Center

Men's Basketball Swept at Fresno State

FRESNO, Calif. — Following a tough, overtime loss against Fresno State on Thursday, The University of New Mexico men's basketball team dropped the series finale with the Bulldogs on Saturday by a score of 65-55. The Lobos kept it close into the final minutes in the game that had five lead changes.

UNM falls to 5-11 (1-11 MW) while Fresno State improves to 7-6, 5-6 in conference play.

The Lobos were led by three players scoring in double figures including senior Makuach Maluach (11 points) and sophomores Jeremiah Francis III and Kurt Wegscheider who collected 10 points apiece. Saturday marks the second straight double-figure scoring game for Francis and Wegscheider's first of his career.

The Lobos got out to an early six-point lead that included a Francis three, but Fresno State responded with a pair of early threes from sophomore Deon Stroud and junior Junior Ballard with in the first five minutes to erase the Lobo advantage and tie the game.

Fresno State eventually hit seven from behind the arc on the night four of which came from Ballard.

New Mexico's Francis went 2-for-4 in the first half from 3-point range to lead UMM with six points, along with Maluach and junior Rod Brown who also registered six points apiece. Fresno State's Ballard went 3-for-5 from deep through the first 20 minutes to lead all players on the floor with nine points.

Through the first half, Maluach posted six points, four rebounds and three assists.

For the second straight game, the teams were tied at the half, this time with 28 points.

The Lobos scored four straight to open the second half on junior Valdir Manuel's first points of the game before Fresno State went on a 6-0 run over 1:10, forcing UNM head coach Paul Weir to call a timeout to regroup.

Fresno State extended the run to eight on a pair of free throws out of the timeout to take a four-point lead, 36-32.

UNM scored four straight on a jumper by Francis and a layup from Wegscheider to tie it up for the final time 36-36.

The Bulldogs quickly responded with a five-point lead and they never trailed again.

Another Wegscheider three with 2:36 to go made it a one-possession game, 57-54, but the Bulldogs visited the foul line and went 8-for-8 over the last two minutes for the 10-point final.

Fresno State outshot UNM 46.5 – 35.4 percent while the Lobos outrebounded the Bulldogs 40-30 including 19-5 in offensive boards. Fresno State also made 18 free throws to just four for the Lobos.

New Mexico is set to return to action on Wednesday, Feb. 3 against San Diego State in Lubbock, Texas. The game will be televised on FS1 at 9 p.m. MT.

Game 17 - New Mexico 74, Wyoming 83 (OT) Feb. 17, 2021 | Clune Arena

Maluach Double-Double Not Enough, Lobos Drop Series Opener to Wyoming in Overtime

USAFA, Colo. — The University of New Mexico men's basketball team wrapped up its second overtime game of the season on Wednesday night with an 83-74 loss to the Wyoming Cowboys inside Clune Arena in Colorado.

Senior Makuach Maluach led the Lobos (5-12, 1-12 MW) with his third double-double of the season registering 17 points and 12 rebounds. Maluach hit the 1,200 career points mark and is now tied for 22nd in Lobo scoring history.

Maluach was one of three Lobos to score in double figures including junior Saquan Singleton and freshman Isaiah Marin, both of which posted 13 points. The total marked a new career-best for Marin.

Wyoming (11-9, 5-8 MW) went on an early 9-0 run to take a 15-7 lead over UNM but the Lobos quickly closed the gap and overtook the Cowboys with a 10-0 run to the the game and take the lead, 17-15 with 6:54 left in the first half.

The teams tied the game twice more in the half including with one minute left as Singleton hit a pair of free throws to tie it 28-28 and then take a narrow lead, 29-28.

The end of the second half included six straight free throw opportunities as Wyoming committed a foul followed by a pair of technicals from the Wyoming bench. The Lobos made just two of the six however and Wyoming scored five straight points to close the half up by four, 33-29.

On the night, the Lobos missed a total of 15 free throws to finish shooting 46.4 percent from the stripe (16-25).

The teams went back and forth in the second half but with 3:42 left to play, the Cowboys had overcome a seven-point deficit to take a one-point lead on a three from Wyoming's Marcus Williams

Freshman Isaiah Marin, who scored a pair of threes in just over a minute to give UNM the seven-point lead, did it again just one minute after Williams' three to give the Lobos back the lead, 68-66, before another triple from the Cowboys at 1:34 turned the advantage back over to Wyoming, 69-68.

Wyoming increased its lead to three (71-68) on a pair of free throws with 47 seconds left but with 29 seconds left on the clock, Lobo freshman and Colorado Springs native Javonté Johnson made a clutch three to tie the game and send it into overtime.

Johnson hit the three on his homecoming, it marked his fifth 3-pointer of the year.

Wyoming came out of the gate strong in overtime and outscored UNM 12-3 for the nine-point final. The Lobos went cold from the floor going just 1-for-9 from the field including 0-for-4 from 3-point range and 1-for-2 from the stripe.

Six of Wyoming's eight players to see the court finished in double figures on the night. Williams led the Cowboys with 17 points while Kwane Marble III registered their lone double-double with 12 points and 12 boards.

The Lobos and the Cowboys are set for a rematch on Friday at 7 p.m. MT. Fans will be able to watch the game live on CBS Sports Network.

Game 18 - New Mexico 67, Wyoming 79 Feb. 19, 2021 | Clune Arena

Big Comeback Falls Short; Maluach Racks up Career-High 30 Points on 'Senior Night'

USAFA, Colo. — In its last 'home' game of the season, The University of New Mexico men's basketball team executed a 25-point comeback on the back of a career-high performance from senior Makuach Maluach, but the comeback against the Wyoming Cowboys fell short Friday night as UNM lost 79-67.

Wyoming (12-9, 6-8 MW) jumped out to a 27-point lead (33-6) in the first half before the Lobos (5-13, 1-13 MW) roared back in the second to get as close as two points with under four minutes to go. It was the Cowboys that finished strong, going 12-2 over the remaining 3:49 for the win.

"We started off terrible and we were down big," Maluach said. "I just did my best to give us momentum and make plays."

Maluach scored a career-high 30 points on the night, going 11for-19 from the floor, and was the only Lobo to score in double figures. Sophomore Emmanuel Kuac led UNM on the boards, matching his career-high seven rebounds.

Four Cowboys finished in double digits including junior Hunter Maldonado who posted a double-double with 14 points and 16 rebounds.

Wyoming started out strong opening on a 21-0 run that was eventually stopped by a layup from Maluach with 13:38 on the clock. Maluach added two more points for UNM just under three minutes later (23-4).

The Lobos had just six points on the board with 7:20 left in the first half as Wyoming had amassed its largest lead of the night, 27 points (33-6).

It was then that the New Mexico offense began to find its rhythm and the Lobos finished the half on an 18-8 run for the 17-point halftime score.

Maluach scored 16 of UNM's 24 points in the first half with just four other players posting just two points apiece. New Mexico shot 36.7 percent from the field to 50 percent for the Cowboys.

UNM made it interesting in the second half as Maluach set the tone with a triple just 20 seconds into the period to cut the Cowboy lead down to 14.

Wyoming pushed it back to 21 with 14:24 left before UNM went on a 12-2 run over 2:42, sparked by a three from freshman Isaiah Marin, to cut the deficit to 11. The run also included two points from sophomore Jeremiah Francis III and five from junior Valdir Manuel. Manuel's points included the sixth 3-pointer of the season for the big man.

The Lobos didn't let up there. New Mexico remained down by 11 with just under 10 minutes left but outscored Wyoming 17-8 over the next 6:07 to make it a two-point game with 3:49 left on the

Just after the Javonté Johnson jumper that made it 67-65 Cowboys, Wyoming's Kwane Marble II hit a three, sparking a 12-2 run that finished out the game as the Cowboys ran away with the win.

New Mexico is scheduled to remain in Colorado and finish off the regular season with a series against the Air Force Falcons starting Monday, Feb. 22. Game one will air on CBS Sports Network at 7:30 p.m. followed by UNM's regular-season finale on Wednesday at 4 p.m. on the Mountain West Network.

Game #16

| New Mexico 55 - 5-11, 1-11 MW| | Total | 3-Pir | Rebounds | 3-Pir | Rebounds | Total | 3-Pir | Rebou

Fr	esno State 65 • 7-6, 5-6 MW														
			Total	3-Ptr		Re	boun	ds							
AVE	Player		FG-FGA	FG-FGA	FT-FTA	Off	Def	Tot	PF	TP	Α	TO	Blk	Sti	Min
10	ROBINSON, Orlando	f	3-5	0-0	0-0	1	4	5	5	6	2	2	3	1	28
25	HOLLAND, Anthony	f	2-8	2-7	4-4	2	3	5	2	10	1	- 1	0	2	32
03	HILL, Isaiah	g	1-5	1-4	4-4	0	2	2	1	7	5	5	0	2	29
04	BALLARD, Junior	9	5-8	4-6	2-2	0	2	2	2	16	2	1	0	1	35
13	STROUD, Deon	g	3-7	0-3	7-8	2	5	7	3	13	0	6	0	2	26
00	HARDING, Kyle		3-4	0-1	0-1	0	3	3	0	6	3	1	0	1	16
05	CAMPBELL, Jordan		1-2	0-1	0-0	0	0	0	0	2	0	0	0	0	13
22	WHITAKER, Destin		0-2	0-2	0-0	0	0	0	0	0	0	0	0	0	3
23	COLIMERIO, Leo		0-0	0-0	0-2	0	- 1	- 1	0	0	1	0	0	0	8
34	MEAH, Braxton		2-2	0-0	1-3	0	0	0	0	5	0	0	0	0	10
	Team					0	5	5							
Т	Totals		20-43	7-24	18-24	5	25	30	13	65	14	16	3	9	200
	FG % 1st Half: 11-22 50.0% 3FG % 1st Half: 5-13 38.5% FT % 1st Half: 1-5 20.0%	2r	d half: 2	-21 42.5 -11 18.3 7-19 89.5	2% Gar	me:	20-43 7-24 18-24	2	6.5% 9.2% 5.0%						Deadball debounds 3

Officials: Deron White, Doran Gotschall, Eric Anderson Technical fouls: New Mexico-None. Fresno State-None.

Score by periods	1st	2nd	Tota
New Mexico	28	27	55
Fresno State	28	37	65

sst FG - NM 2nd-02:36, FS 2nd-05:38. rgest lead - NM by 6 1st-18:39, FS by 10 2nd-00:02. M led for 14:31. FS led for 21:35. Game was tied for 03:32.



Game #17

Wy	roming 83 • 11-9, 5-8	3 MW													
			Total	3-Ptr		Rel	boun	ds .							
au	Player		FG-FGA	FG-FGA	FT-FTA	Off	Def	Tot	PF	TP	Α	TO	Blk	Stl	Min
33	Graham Ike	f	1-3	0-0	3-4	1	3	4	4	5	1	1	0	0	14
01	Marcus Williams	9	5-15	3-5	4-9	0	4	4	2	17	5	6	0	3	39
03	Kwane Marble II	9	2-6	1-3	7-9	3	9	12	4	12	0	1	0	2	33
24	Hunter Maldonado	9	4-11	1-4	2-2	5	3	8	4	11	4	0	- 1	4	42
53	Xavier DuSell	9	6-14	2-10	0-1	0	- 1	- 1	2	14	1	0	0	0	39
00	Drake Jeffries		4-8	2-6	0-0	0	3	3	0	10	1	0	0	0	20
10	Hunter Thompson		5-8	4-7	0-0	3	2	5	2	14	2	0	0	0	31
25	Jeremiah Oden		0-2	0-0	0-0	1	2	3	3	0	0	0	0	- 1	7
	Team					0	0	0				2			
	Totals		27-67	13-35	16-25	13	27	40	21	83	14	10	- 1	10	225
	FG % 1st Half: 12-36	33.3% 2	nd half 13	L28 46	4% OT:	2.3		66 79	6 1	Same	27.4	37	40.39	6	Deadhal
3	FG % 1st Half: 7-18	38.9% 2	nd half: 5	-15 33.	3% OT:	1-2		50.09	6 1	Same:	13-3	35	37.19	6 8	Rebound
	FT % 1st Half: 2-5	40.0% 2	nd half: 7	-12 58.3	3% OT:	7-8		87.59	6 1	Same:	16-2	25	64.09	6	3,1

	Player	FG-FGA	FG-FGA	FT-FTA	Off	Def	Tot	PF	TP	Α	TO	Blk	StI	Min
П	MATOS, Bayron f	2-3	0-0	2-4	0	3	3	2	6	0	1	0	0	15
2	MANUEL, Valdir f	2-7	0-2	0-3	1	3	4	2	4	3	3	3	1	28
2	SINGLETON, Saquan g	4-9	2-4	3-8	1	7	8	5	13	4	- 1	0	1	29
)	MALUACH, Makuach g	7-16	0-3	3-7	3	9	12	4	17	3	- 1	0	0	36
)	WEGSCHEIDER, Kurt g	0-0	0-0	0-0	0	0	0	0	0	0	2	0	0	10
)	MARIN, Isaiah	5-8	3-4	0-0	1	3	4	3	13	1	- 1	0	1	30
	KUAC, Emmanuel	0-1	0-1	3-4	1	0	1	2	3	1	0	0	0	11
5	BROWN, Rod	3-3	0-0	2-2	1	1	2	1	8	0	3	0	1	19
	FRANCIS III, Jeremiah	3-6	1-1	0-0	1	3	4	2	7	3	2	0	0	30
	.IOHNSON .lavonte	1-4	1-4	0-0	l n	2	2	3	3	0	0	Ω	0	17

Last FG - UW OT-02:03, NM OT-02:37. Largest lead - UW by 9 OT-00:39, NM by 7 2nd-11:48. UW led for 26:05. NM led for 13:36. Game was tied for 05:19

Game #18

				Total	3-Ptr		Re	boun	ds .							
va.	Player			FG-FGA	FG-FGA	FT-FTA	Off	Def	Tot	PF	TP	Α	TO	Blk	Sti	Min
33	Graham Ike		f	4-7	0-0	2-3	- 1	4	5	3	10	0	2	0	0	18
01	Marcus Williams		g	4-9	1-4	6-7	0	0	0	3	15	2	4	0	2	33
03	Kwane Marble II		g	5-7	1-1	4-6	1	2	3	4	15	0	5	0	2	24
24	Hunter Maldonado		g	5-9	0-2	4-5	4	12	16	3	14	6	3	0	1	38
53	Xavier DuSell		g	3-7	2-5	0-0	0	4	4	4	8	2	2	0	1	32
00	Drake Jeffries		î	3-9	3-8	0-0	0	2	2	0	9	1	0	- 1	1	31
10	Hunter Thompson			2-6	2-6	0-0	1	- 1	2	1	6	1	0	- 1	3	22
25	Jeremiah Oden			1-2	0-0	0-0	0	0	0	0	2	0	0	0	0	2
	Team						3	0	3				- 1			
	Totals		Т	27-56	9-26	16-21	10	25	35	18	79	12	17	2	10	200
	FG % 1st Half 15-30	50.0%	20	d half: 12	-26 46	2% Gar	ne:	27-56	4	8 2%						Deadha
3	FG % 1st Half: 6-15	40.0%	21	d half: 3-	11 27.3	3% Gar	ne:	9-26	3	4.6%					F	Rebouni
	FT % 1st Half: 5-8	62.5%	2n	d half: 11	-13 84.6	3% Gar	ne:	16-21	7	6.2%						3

	11 N 15t 11an. 0-0 02.	U/U 21	a man.	-10 04.1	0,0		10-21		0.2.70					
Nei	w Mexico 67 • 5-13, 1-1	3 MW												
			Total	3-Ptr		Re	boun	ds						
w	Player		FG-FGA	FG-FGA	FT-FTA	Off	Def	Tot	PF	TP	Α	TO	Blk	S
11	MATOS, Bayron	f	1-2	0-0	0-2	0	0	0	1	2	0	0	0	_
10	MARIN, Isaiah	9	1-3	1-1	0-0	0	3	3	1	3	4	3	0	
12	SINGLETON, Saquan	9	1-5	0-1	0-2	0	1	- 1	5	2	1	3	0	- (
14	KUAC, Emmanuel	9	0-5	0-2	2-3	2	5	7	3	2	0	1	1	
0	MALUACH, Makuach	9	11-19	1-1	7-9	- 1	4	5	2	30	- 1	4	1	- (
15	BROWN, Rod		2-5	0-0	1-2	1	4	5	2	5	0	2	0	
1	FRANCIS III, Jeremiah		3-5	0-1	2-4	0	- 1	- 1	2	8	3	2	0	

ficials: Mike O'Neill,Kevin Brill,Verne Harris echnical fouls: Wyoming-None. New Mexico-None. tendance:

2020-21 Men's Basketball. Round: 0. New Mexico vs Wyoming. Played at Clune Are

Score by periods	1st	2nd	Total		ln	Off	2nd	Fast	
Wyoming	41	38	79	Points UW	Paint 36	T/O	Chance	Break	Ber 1
New Mexico	24	43	67	NM	36	11	15	14	21

Largest lead - UW by 27 1st-07:20, NM None.
UW led for 39:56. NM led for 00:00. Game was tied for 00:04

Score tied - 0 times. Lead changed - 0 times

Game 19 - New Mexico 73. Air Force 65 Feb. 22, 2021 | Clune Arena

Team Effort Leads Lobos Past Falcons, 73-65

USAFA, Colo. - The University of New Mexico men's basketball team exhibited a well-rounded effort en route to a 73-65 victory on Monday night. Three Lobos scored in double figures while point guard Saquan Singleton dished 13 assists and UNM outrebounded the Falcons 37-22.

With the win, the Lobos (6-13, 2-13 MW) snap a five-loss streak while Air Force (4-17, 2-15 MW) extends its losing streak to 10 games.

New Mexico was led by senior Makuach Maluach who registered 22 points and seven rebounds. Maluach combined for 52 points over the last two games and has now reached 20th on the UNM all-time scorering list with

Also leading the Lobos was junior Valdir Manuel who posted 14 points on a perfect 7-for-7 performance from the floor along with redshirt-freshman Bayron Matos who scored 13 points (6-7). Matos also helped lead the Lobo rebounding effort with seven boards.

New Mexico posted an outstanding seven dunks on the night as a team from Matos (2), Manuel (1) and Maluach (1), all led by sophomore Emmanuel Kuac who led the Lobos with three dunks. Kuac also tied his career-high nine points on the night.

The Lobos jumped in front early going on a 6-0 run that included a pair of jumpers from Maluach and an emphatic dunk by Kuac. UNM extended the lead to 10-2 before Air Force mounted a comeback attempt that included nine points from junior A.J. Walker and a triple from junior Abe Kinrade

UNM slowly built its lead back up for a seven-point advantage at the half, 32-25.

The Falcons, whose offense relies on the three, fired 12 from deep in the first half, going 4-for-12 from behind the arc, while UNM went 0-4 in the first half.

Air Force opened the second half with six straight points to narrow the Lobo lead to just one, 32-31, forcing UNM head coach Paul Weir to call a timeout.

Maluach made a layup out of the timeout to give UNM a three-point lead but the Falcons extended their run to 19-5 to take a seven-point advantage, 44-37 with 13:03 left to play.

The Lobos clawed back, Maluach hit a three to cut the deficit to four, 40-44, before Matos came behind with the slam dunk just 43 seconds later to make it a two-point game, 44-42. Maluach added a pair of free throws to make it a 7-0 run and tie the game again, 44-44.

Neither team was able to gain a significant lead and the game was tied 54-54 with 6:53 to play before UNM went on another 7-0 run sparked by a Singleton

Kuac then hit a three at the 6:06 mark, followed it immediately with a steal at the other end of the court and brought it right back for his third dunk of the night to make it 61-54 Lobos.

New Mexico was ahead by as many as 10 points as the clock wound down (1:39) on the way to the final eight-point victory.

On the night, UNM outshot Air Force 58.8 - 42.6 percent from the floor marking the Lobos' second-highest shot percentage of the season after shooting 59 percent against Our Lady of the Lake.

The Lobos and the Falcons will return to action Wednesday at 4 p.m. on the

Game 20 - New Mexico 55, Air Force 62 Feb. 24, 2021 | Clune Arena

Comeback Falls Short; Lobos Split with Air Force

USAFA, Colo. — After claiming the win in game one to halt a five-game skid, The University of New Mexico men's basketball team dropped a seven-point final, 62-55, to the Air Force Falcons on Mednesday in the series finale. The Lobos overcame a 16-point deficit, tied the game and took the lead, but were unable to finish it out.

Senior Makuach Maluach registered his third-straight 20+ point game as he led UNM with 20 points going 8-for-14 from the floor and 3-for-7 from beyond the arc. He also led the team in assists with three.

A trio of Lobos scored seven points including redshirt-freshman Bayron Matos, junior Saquan Singleton and sophomore Jeremiah Francis III.

Sophomore Emmanuel Kuac also helped lead the Lobos with six points, six boards, two assists and a pair of steals.

With the loss, the Lobos are now 6-14 on the season, 2-14 in MW play, while Air Force improves to 5-17, 3-15 MW.

Air Force opened with a 15-2 run over the first seven minutes to make it a 13-point game and increased its lead to 16 (27-11) with 8:35 left on the clock. UNM cut the deficit to eight, with 3:16 left in the first half and neither team scored for the remainder of the

Maluach had 10 points at the conclusion of the first half and quickly made it 15. He burst out of the locker room with energy to score five straight points, including one from downtown, forcing Air Force to call a timeout.

Maluach's triple capped a 10-0 run that started at the end of the second half and brought UNM within three at the 17:49 mark, 29-26.

Air Force added one point on a free throw after the timeout before Singleton hit a jumper to bring the game within two. Sophomore Jeremiah Francis III tied it with a driving layup, 30-30 and added another just less than two minutes later to give UNM its first and only lead of the game, 32-30, with 12:04 left.

The total Lobo run was 16-1 over a span of 14:31

The Lobo lead lasted just 30 seconds however as Air Force's Ameka Akaya drained two straight jumpers to tie the game at 32 apiece and give the Falcons back the lead, 34-32.

Air Force built a six-point lead over the next four minutes to lead 46-40 with 6:54 left to play. A 7-2 Falcon run made it an 11-point contest with 2:26 left that UNM could not come back from.

New Mexico got as close as four points with 40 seconds left, but the Falcons closed the game out on five free throws to two for UNM for the seven-point final.

Air Force had just two players score in double figures to one for New Mexico. Both teams finished relatively even on the stat sheet with both shooting in the 40-percentile range, however New Mexico outrebounded Air Force 40-30.

New Mexico is set to return to action in a make-up game against Colorado State on Wednesday, March 3 in Fort Collins. The game will air live on the Mountain West Network, time is TBA.

Game #19 New Mexico 73 • 6-13, 2-13 MW

			Total	3-Ptr		Re	boun	ds .							
AVE	Player		FG-FGA	FG-FGA	FT-FTA	Off	Def	Tot	PF	TP	A	TO	Blk	StI	Min
01	MATOS, Bayron	1	6-7	0-0	1-3	- 1	6	7	1	13	0	3	2	1	23
00	MARIN, Isaiah	g	0-1	0-0	0-0	0	3	3	1	0	1	- 1	0	0	19
02	SINGLETON, Saguan	g	2-5	0-0	1-2	2	4	6	1	5	13	- 1	0	2	33
04	KUAC, Emmanuel	9	4-7	1-3	0-0	0	3	3	2	9	0	0	0	1	23
10	MALUACH, Makuach	9	8-18	1-3	5-6	4	3	7	2	22	2	5	0	0	31
05	BROWN, Rod		1-2	0-1	0-1	1	3	4	2	2	0	2	0	1	18
11	FRANCIS III, Jeremiah		2-4	0-2	4-4	0	- 1	1	1	8	4	0	0	1	30
13	JOHNSON, Javonte		0-0	0-0	0-0	1	0	1	1	0	0	0	0	0	5
22	MANUEL, Valdir		7-7	0-0	0-0	0	2	2	1	14	2	4	0	1	16
30	WEGSCHEIDER, Kurt		0-0	0-0	0-0	0	- 1	1	0	0	0	0	0	0	2
	Team					- 1	- 1	2				2			
	Totals		30-51	2-9	11-16	10	27	37	12	73	22	18	2	7	200
	FG % 1st Half: 14-26 53.8% IFG % 1st Half: 0-4 0.0% FT % 1st Half: 4-7 57.1%	2r	nd half: 2	3-25 64.0 3-5 40.0 3-9 77.0	0% Gar	me:	30-51 2-9 11-16	2	8.8% 2.2% 8.8%						Deadball debounds 2

AIF	FORCE 65 • 4-17, 2-15 INIV			
		Total	3-Ptr	
AVF	Player	FG-FGA	FG-FGA	d
22	Nike Jackson (1.2	0.0	Г

AVE	Player		FG-FGA	FG-FGA	FT-FTA	Off	Def	Tot	PF	TP	Α	TO	Blk	Stl	Min
22	Nikc Jackson	f	1-2	0-0	1-2	0	1	1	1	3	2	1	0	0	15
04	Carter Murphy	g	1-3	0-2	0-0	0	2	2	3	2	4	2	- 1	2	31
05	Chris Joyce	g	7-17	0-6	2-2	2	6	8	3	16	1	3	0	1	38
10	AJ Walker	g	9-19	3-8	5-8	1	1	2	2	26	3	0	0	2	40
30	Camden Vander Zwaag	g	0-6	0-4	1-2	0	0	0	2	- 1	1	1	0	3	32
00	Joseph Octave		1-1	0-0	0-0	0	0	0	0	2	1	- 1	0	0	5
11	Ameka Akaya		0-1	0-1	0-0	0	0	0	0	0	1	0	0	1	6
15	Abe Kinrade		4-4	3-3	4-5	3	3	6	3	15	0	2	0	2	24
44	Keaton Van Soelen		0-1	0-0	0-0	0	0	0	2	0	1	1	1	1	9
	Team					3	0	3				- 1			
	Totals		23-54	6-24	13-19	9	13	22	16	65	14	12	2	12	200
	FG % 1st Half: 9-22 40.9%			-32 43.			23-54		2.6%						Deadball
	3FG % 1st Half: 3-12 25.0%			12 25.0			6-24		5.0%					F	ebounds 1.1
	FT % 1st Half: 4-6 66.7%	21	nd half: 9	-13 69.3	2% Gai	me:	13-19	- 6	8.4%						1.1

cials: Nate Harris,Larry Spaulding,Chris Rastatter nnical fouls: New Mexico-None. Air Force-None. ndance: 100

	1st	2nd	Total		
New Mexico	32	41	73	Points	P
Air Force	25	40	65	NM USAF	. :

In Off 2nd Fast Paint T/O Chance Break 44 16 9 10 32 16 10 7 Score tied - 4 times. Lead changed - 2 times

Game #20

ATOS, Bayron ARIN, Isaiah	f	FG-FGA	FG-FGA	FT-FTA										
	f				Off	Def	Tot	PF	TP	Α	TO	Blk	Stl	Min
ARIN, Isaiah		3-4	0-0	1-4	2	1	3	2	7	1	1	0	0	17
	g	0-2	0-2	0-0	0	2	2	2	0	0	1	0	0	18
NGLETON, Saquan	g	2-6	0-0	3-5	1	3	4	3	7	2	5	2	0	26
JAC, Emmanuel	g	2-8	2-7	0-0	1	5	6	3	6	2	1	0	2	19
ALUACH, Makuach	g	8-14	3-7	1-2	1	4	5	4	20	3	2	0	0	32
ROWN, Rod		1-3	0-0	2-4	1	3	4	3	4	0	4	0	0	2
RANCIS III, Jeremiah		3-7	0-2	1-1	0	2	2	2	7	1	4	0	0	25
HNSON, Javonte		0-2	0-1	0-0	1	0	- 1	0		0	0	0	1	8
		0-2	0-0	2-2	1		7	1		1	1	- 1	0	23
EGSCHEIDER, Kurt		1-2	0-1	0-0	1		- 1	0	2	0	2	0	1	11
am							5							
tals		20-50	5-20	10-18	12	28	40	20	55	10	21	3	4	200
	ALUACH, Makuach ROWN, Rod ANCIS III, Jeremiah HNSON, Javonte ANUEL, Valdir EGSCHEIDER, Kurt am	ALUACH, Makuach g OWN, Rod LANCIS III, Jeremiah HNSON, Javonte NUEL, Valdir EGSCHEIDER, Kurt am	ALUACH, Makuach 9 8-14 1-3 1-3 1-3 1-3 1-3 1-3 1-3 1-3 1-3 1-3	ALUACH, Makuach g 8-14 3-7 IOWN, Rod 1-3 0-0 ANCIS III, Jeremiah 3-7 0-2 HNSON, Javonte 0-2 0-0 NUBLE, Valdir 0-2 0-0 GSSCHEIDER, Kurt 1-2 0-1 am 20-50 5-20	ALUACH, Makuach 9 8-14 3-7 1-2 (DWN, Rod 1-3 0-0 2-4 (ANCIS III, Jeremiah 3-7 0-2 1-1 (FINSON, Javonte 0-2 0-1 0-0 (SWIEL, Validir 0-2 0-0 2-2 CGSCHEIDER, Kurt 1-2 0-1 0-0 am 0-1 0-0 0-0	ALUACH, Makuach 9 8-14 3-7 1-2 1 IOWN, Rod 1-3 0-0 2-4 1 IANCIS III,Jeremiah 3-7 0-2 1-1 0 HNISON, Javonte 0-2 0-1 0-0 1 NUEL, Valdir 0-2 0-0 2-2 1 GSSCHEIDER, Kurt 1-2 0-1 0-0 1 am 3 3 3	ALLIACH, Makuach 8-14 3-7 1-2 1 4 LOWN, Rod 1-3 0-0 2-4 1 3 ANCIS III,Jeremiah 3-7 0-2 1-1 0 2 HNSON, Javonte 0-2 0-1 0-0 1-2 0-1 0-0 1 0-2 MNUEL, Valdir 0-2 0-0 0-2 1 6 0-0 1 0-0 1 0-0 1 0 3 2 GSSCHEIDER, Kurt 1-2 0-1 1-2 0-1 0-0 1 3 2	NLIACH Makuach 9	ALLIACH Makuach 9 8-14 3-7 1-2 1 4 5 4 LOWN Rod 30-0 2-4 1 3 4 3	ALUACH Makuach 9 8-14 3-7 1-2 1 4 5 4 20 LOWN Rod 3-7 0-2 2-4 1 3 4 3	ALLIACH, Makusch 8-14 3-7 1-2 1 4 20 3 JOWN, Rod 1-3 0-0 2-4 1 3 4 3 4 0 ANCIS III, Jeremiah 3-7 0-2 1-1 0 2 2 2 7 7 HNSON, Javonte 0-2 0-1 0-0 1 0 <td< td=""><td>ALLIACH Makusch 9 8-14 3-7 1-2 1 4 5 4 20 3 2 4 1 3 4 3 4 0 4 0 4 0 4 0 4 0 4 0 4 0 4 0 4 0 4 0 4 0 4 0 4 0 4 0 2 2 7 1 4 0 2 2 7 1 4 0 2 0 1 0 1 0 1 0</td><td>ALLIACH Makuach 9 8-14 3-7 1-2 1 4 5 4 20 3 2 2 LOWN Rod 3-7 0-2 2-4 1 3 4 3 4 3 4 0 4 ANCIS III, Jeremiah 3-7 0-2 1-1 0 2 2 2 7 1 4 0 HNSON, Javonte 0-2 0-2 0-1 0-0 1 0 1 0 0 0 0 WIJEL, Valdir 0-2 0-0 2-2 1 6 7 1 2 1 1 1 2 2 0 2 2 2 0 2 2 2 7 1 4 0 WIJEL, Valdir 0-2 0-0 0-2 1 6 7 1 2 1 1 1 1 2 2 0 2 2 0 2 2 0 2 2 2 0 2 2 2 1 1 1 1 0 2 2 1 1 1 1 2 2 2 0 2 2 0</td><td>ALLIACH Mekusch 8-14 3-7 1-2 1 4 20 3 2 0 0 OOWN Rod 1-3 0-0 2-4 1 3 4 3 4 0 4 0 0 ANCIS III, Jeremiah 3-7 0-2 1-1 0 2 2 2 7 1 4 0 0 HNSON, Javonte 0-2 0-1 0-0 1 0 1 0 1 0 1 0 0 0 0 0 0 MUSEL, Valdir 0-2 0-0 2-2 1 0 1 0 1 0 1 0 2 0 2 0 1 1 1 0 2 0 2 0 0 0 1 WILE, Valdir 1-2 0-1 0-0 0 1 0 1 0 1 0 2 0 2 0 2 0 2 0 1 0 1 0 1 0 0 0 1 0 1 0 1 0 0 0 0 1 0 0 0 0 0</td></td<>	ALLIACH Makusch 9 8-14 3-7 1-2 1 4 5 4 20 3 2 4 1 3 4 3 4 0 4 0 4 0 4 0 4 0 4 0 4 0 4 0 4 0 4 0 4 0 4 0 4 0 4 0 2 2 7 1 4 0 2 2 7 1 4 0 2 0 1 0 1 0 1 0	ALLIACH Makuach 9 8-14 3-7 1-2 1 4 5 4 20 3 2 2 LOWN Rod 3-7 0-2 2-4 1 3 4 3 4 3 4 0 4 ANCIS III, Jeremiah 3-7 0-2 1-1 0 2 2 2 7 1 4 0 HNSON, Javonte 0-2 0-2 0-1 0-0 1 0 1 0 0 0 0 WIJEL, Valdir 0-2 0-0 2-2 1 6 7 1 2 1 1 1 2 2 0 2 2 2 0 2 2 2 7 1 4 0 WIJEL, Valdir 0-2 0-0 0-2 1 6 7 1 2 1 1 1 1 2 2 0 2 2 0 2 2 0 2 2 2 0 2 2 2 1 1 1 1 0 2 2 1 1 1 1 2 2 2 0 2 2 0	ALLIACH Mekusch 8-14 3-7 1-2 1 4 20 3 2 0 0 OOWN Rod 1-3 0-0 2-4 1 3 4 3 4 0 4 0 0 ANCIS III, Jeremiah 3-7 0-2 1-1 0 2 2 2 7 1 4 0 0 HNSON, Javonte 0-2 0-1 0-0 1 0 1 0 1 0 1 0 0 0 0 0 0 MUSEL, Valdir 0-2 0-0 2-2 1 0 1 0 1 0 1 0 2 0 2 0 1 1 1 0 2 0 2 0 0 0 1 WILE, Valdir 1-2 0-1 0-0 0 1 0 1 0 1 0 2 0 2 0 2 0 2 0 1 0 1 0 1 0 0 0 1 0 1 0 1 0 0 0 0 1 0 0 0 0 0

A	ir Force 62 • 5-17,3-15 Mounta													
		Total	3-Ptr		Re	boun	ds							
a	Player	FG-FGA	FG-FGA	FT-FTA	Off	Def	Tot	PF	TP	Α	TO	Blk	Stl	Min
1	Ameka Akaya	4-8	0-2	0-0	0	2	2	3	8	3	2	2	1	27
2	Nikc Jackson	2-6	1-1	3-4	1	2	3	4	8	3	- 1	- 1	2	30
0	Carter Murphy g	1-5	0-4	0-0	0	6	6	5	2	3	4	0	1	33
0	Chris Joyce	3-8	1-1	1-2	0	4	4	0	8	- 1	0	0	1	27
1		4-11	0-0	8-11	0	4	4	0	16	- 1	1	0	2	34
0	Joseph Octave	7-9	2-3	2-2	1	4	5	3	18	- 1	2	0	1	18
1	Abe Kinrade	0-2	0-0	0-0	0	0	0	0	0	- 1	0	- 1	1	10
3	Camden Vander Zwaag	1-2	0-1	0-1	0	2	2	1	2	- 1	- 1	0	1	13
4	Keaton Van Soelen	0-1	0-1	0-0	2	0	2	0	0	0	1	- 1	0	8
	Team				2	0	2							
	Totals	22-52	4-13	14-20	6	24	30	16	62	14	12	5	10	200
	3FG % 1st Half: 2-5 40.0% 2	nd half:	-24 37. 2-8 25. 3-16 81.	0% Ga	me:	22-52 4-13 14-20	3	2.3% 0.8% 0.0%						Deadball Rebounds 2

ials: Mike Reed,Gerry Pollard,Eric Curry inical fouls: New Mexico-MATOS, Bayron. Air Force-None. idance: 100

Score by periods	1st	2nd	Total								
New Mexico	21	34	55								
Air Force	29	33	62								
Last FG - NM 2nd-00:40, USAFA 2nd 12:04 L		5 1et 09	-25								
	Largest lead - NM by 2 2nd-12:04, USAFA by 16 1st-08:35. NM led for 00:30. USAFA led for 37:00. Game was tied for 02:30.										

| In Off 2nd Fast | Points Paint T/O Chance Break Bench NM 28 7 10 2 15 USAFA 36 14 6 19 20

Game #21