WEEKLY MATCH NOTES | WEEK 6 | 11-2 OVERALL, 2-0 MOUNTAIN WEST

O UNMLOBOVB

IEU MEXICO UOLLEYBALL

NEW MEXICO ATHLETIC COMMUNICATIONS | CONTACT: ALLISON WEISS | ALLISONWEISS@UNM.EDU | (661) 313-5402

2021 SCHEDULE

OVERALL: 11-2 • MW: 2-0 • H: 5-1 • A: 2-1 • N: 4-0

| DATE | | <u>ie/ Result</u> |
|-------|----------------------------|-------------------|
| 8/21 | New Mexico Highlands (Exh. |) W, 3-0 |
| 8/27 | Fordham% | W, 3-0 |
| 8/27 | at Cal State- Fullerton% | W, 3-0 |
| 8/28 | UC Riverside% | W, 3-0 |
| 9/3 | Green Bay& | W, 3-0 |
| 9/3 | at Abilene Christian& | W, 3-0 |
| 9/4 | Texas Southern& | W, 3-0 |
| 9/10 | Southeastern Louisiana@ | W, 3-0 |
| 9/10 | Seattle U@ | W, 3-1 |
| 9/11 | UCSD@ | L, 3-0 |
| 9/16 | at Northern Arizona | L, 3-1 |
| 9/18 | Northern Arizona | W, 3-1 |
| 9/21 | Air Force* | W, 3-0 |
| 9/23 | Fresno State* | W, 3-0 |
| 9/30 | at San Diego State* | 8 p.m. |
| 10/2 | at UNLV* | 2 p.m. |
| 10/7 | Utah State* | 6:30 p.m. |
| 10/9 | Boise State* | 1 p.m. |
| 10/14 | at Colorado State* | 7 p.m. |
| 10/16 | at Wyoming* | TBA |
| 10/21 | San Jose State* | 6:30 p.m. |
| 10/23 | at Nevada* | 2 p.m. |
| 10/28 | Wyoming* | 6:30 p.m. |
| 10/30 | Colorado State* | 12 p.m. |
| 11/4 | at Boise State* | 7 p.m. |
| 11/6 | at Utah State* | 1 p.m. |
| 11/11 | UNLV* | 6:30 p.m. |
| 11/13 | San Diego State* | 1 p.m. |
| 11/16 | at Air Force* | 6 p.m. |
| 11/20 | at Fresno State* | 1 p.m. |
| 11/24 | MW Tournament | TBA |
| 11/25 | MW Tournament | TBA |
| | MW Tournament | TBA |

Bold denotes home games *denotes Mountain West game % denotes Titan Classic (Fullerton, Calif.) & denotes Wildcat Classic (Abilene, Texas) @ denotes UNM Classic (The Pit) All times listed are Mountain Time Game times are subject to change

| - D - | SAN DIEGO STATE AZTI San Diego, Calif. • Peterson Gym • Thursday | | Live Stats:https://golobos.com/ sports/wvball/schedule/ Live Stream: MW Network |
|--------------|---|--|---|
| — | Head Coach: Brent Hilliard (2nd Year, 10-19) | Series Record: SDSU leads 44-21 (UNM 7-25 A | Last Meeting: 2/20/21 (L, 3-1) |
| | UNLV REBELS (10-3, 1-1 N | MW) | Live Stats: https://golobos.com/ sports/wvball/schedule/ |
| UALLY | Las Vegas, Nev. • Cox Pavilion • Saturday, Oc | ct. 2 • 2 p.m. MT | Live Stream: MW Network |
| • • | Head Coach: Dawn Sullivan (4th Year, 65-27) | Series Record: UNLV leads 26-18 (UNM 8-13 A) | Last Meeting: 11/19/19 (L, 3-1) |

NEWS and NOTES

STATEMENT MADE

The Lobos opened up MW play in perfect fashion, going 2-0 on the week without dropping a single set in wins over Air Force and Fresno State. The Lobos led from start to finish in the first two sets against the Falcons before winning in three, and had to go to extra points in the first set against the Bulldogs before winning the second and third sets.

Kaitlynn Biassou led with 26 kills (4.33 per set) and hit a career-best .524 in the win against Air Force (14-3-21). Uxue Guereca was just as solid for the Lobos with 22 kills on the week and hit .429 against the Falcons (13-1-28), while also finishing with a team-best three service aces. Melissa Walden led in assists (49, 8.17 per set) and in digs (17, 2.83 per set). Emma Smith had a team-best 10.0 total blocks (one solo, nine assisted) for an average of 1.67 per set, finishing second in the MW on the week in blocks and blocks per set. Biassou finished second in the MW in kills and kills per set, as well as points (28) and points per set (4.67).

UNM has dropped just eight sets this season while winning 34.

To date, the Lobos have: 143 more kills (568-425), 115 more assists (510-395), 91 more digs (690-599), 30 more blocks (93.0-63.0) and 37 more aces (72-35) than their opponents and are outhitting their opponents .263 to .106.

MAY I ASSIST YOU?

In her first season as a Lobo, sophomore setter Melissa Walden has been an assist machine, recording 30-plus assists (30, 31, 32, 33 and 39 twice) in six matches and 20-plus assists in the other seven (24, 25, 27, 21 and 28 three times) for a total of 386 assists, and is averaging 9.17 assists per set.

The Aurora, III., native has produced the third-most assists in the MW, playing seven less sets than the person in fourth (326). Walden has nearly as many assists than the opponent assist total combined.

In addition, Walden registered eight double-doubles (28

FIVE THINGS TO KNOW

The Lobos added four transfers to the roster in Melissa Walden, Mmachi Nwoke, Kassie McGill and Alia Rasmussen

Elizabeth Woods, Kaitlynn Biassou and Alena Moldan earned their first conference weekly honor

UNM leads the NCAA in opponent hitting percent at .106 after holding seven opponents below .050

The Lobos were picked to finish 10th in preseason poll

Biassou and Moldan were named UNM team captains for the second straight year

2021 NEW MEXICO VOLLEYBALL • 1

at NAU; 39 assists, 20 digs against Seattle U; 33 assists, 13 digs against UCSD; 30 assists, 12 digs against Cal State Fullerton; 39 assists, 12 digs against Fordham; 32 assists,13 digs against Green Bay and 28 assists, 11 digs against Abilene Christian), recorded 24 kills, including five against Cal State Fullerton, 11 service aces, 139 digs and 13 total blocks (1 solo, 12 assisted).

assists, 10 digs against Fresno State;33 assists, 13 digs

To put her dominance in perspective, Walden's 30 assists against the Titans were more than the entire CSF team, which finished with 21 in the match, and her 39 against the Rams were more than the entire Fordham team, which finished with 18. Against Green Bay, Walden's 32 assists were more than Green Bay's team totall of 31 and her 27 against Texas Southern was more than double TSU's total of 11.

Of note, consecutive Walden kills gave UNM set point and the set against Cal State Fullerton in the 25-23 set win, and consecutive Walden and Elizabeth Woods combo blocks provided the final necessary points as the Lobos took the first set, 25-13 against UC Riverside.

SERVING UP SOME STATS

In Saturday's win over NAU, the Lobos recorded a seasonbest 10 service aces, including seven in the first set alone.

Kaitlynn Biassou recorded a career-best five service aces in the match, including three consecutive late in the first set that pushed the Lobo lead from 21-11 to 23-11 and four in the first set alone. Biassou was one of five Lobos to finish with an ace, joined by two consecutive from Kali Wolf in the early stages of the match and one apiece from Melissa Walden, Uxue Guereca and Hayley Torres.

The last time the Lobos recorded 10 service aces in a match was against Kansas State on Sept. 21, 2019 and is the third time in the last two years.

Further, Biassou's five aces are tied for the second most in program history under the 25-point rally scoring era, with the last person to do it being Stephanie Chavez against

CONTINUED ON PAGE 3

NUMERICAL ROSTER

| # | name | POS | HT | YR | HOMETOWN (PREVIOUS SCHOOL) |
|----|------------------|-----|------|-------|--|
| 1 | Avital Jaloba | MB | 6-2 | Sr. | Ariel, Israel (Arizona State) |
| 2 | Kaitlynn Biassou | OH | 5-9 | Jr. | Sparks, Nev. (Reno HS) |
| 3 | Alena Moldan | L | 5-7 | Jr. | Lakeville, Minn. (Lakeville South HS) |
| 4 | Mmachi Nwoke | MB | 6-1 | Gr. | Grand Prairie, Texas (NC State) |
| 5 | Kassie McGill | OH | 6-1 | Gr. | El Dorado Hills, Calif. (Nevada) |
| 6 | Chloe Clark | L | 5-6 | Jr. | Pearland, Texas (Glenda Dawson HS) |
| 8 | Uxue Guereca | OH | 5-7 | R-So. | Guadalajara, Jalisco, Mexico (Cervantes Loma Bonita) |
| 9 | Alia Rasmussen | S | 5-6 | Jr. | Highland, Utah (Yavapai College) |
| 10 | Kali Wolf | OH | 6-2 | So. | Waconia, Minn. (Waconia HS) |
| 11 | Melissa Walden | S | 5-11 | So. | Aurora, III. (Texas A&M) |
| 17 | Emma Smith | MB | 6-2 | So. | Woodlands, Texas (Oak Ridge HS) |
| 19 | Elizabeth Woods | MB | 6-2 | Fr. | Rowlett, Texas (Sachse HS) |
| 21 | Abby Thigpen | OH | 5-10 | Fr. | Arlington, Texas (Martin HS) |
| 22 | Hayley Torres | L | 5-9 | Sr. | Los Lunas, N.M. (Las Lunas HS) |
| 24 | Tori Tua | OH | 6-5 | So. | La Mirada, Calif. (St. Paul HS) |

ALPHABETICAL ROSTER

| CHOOL) | HOMETOWN (PREVIOUS SCHOOL) | YR | HT | POS | name | # |
|--|---|---|---|--|--|---|
| eno HS) | Sparks, Nev. (Reno HS) | Jr. | 5-9 | OH | Kaitlynn Biassou | 2 |
| son HS) | Pearland, Texas (Glenda Dawson HS | Jr. | 5-6 | L | Chloe Clark | 6 |
| Bonita) | Guadalajara, Jalisco, Mexico (Cervantes Loma Bonita | R-So. | 5-7 | OH | Uxue Guereca | 8 |
| 3 State) | Ariel, Israel (Arizona State) | Sr. | 6-2 | MB | Avital Jaloba | 1 |
| evada) | El Dorado Hills, Calif. (Nevada) | Gr. | 6-1 | OH | Kassie McGill | 5 |
| uth HS) | Lakeville, Minn. (Lakeville South HS | Jr. | 5-7 | L | Alena Moldan | 3 |
| State) | Grand Prairie, Texas (NC State) | Gr. | 6-1 | MB | Mmachi Nwoke | 4 |
| ollege) | Highland, Utah (Yavapai College | Jr. | 5-6 | S | Alia Rasmussen | 9 |
| lge HS) | Woodlands, Texas (Oak Ridge HS | So. | 6-2 | MB | Emma Smith | 17 |
| tin HS) | Arlington, Texas (Martin HS) | Fr. | 5-10 | OH | Abby Thigpen | 21 |
| nas HS) | Los Lunas, N.M. (Las Lunas HS | Sr. | 5-9 | L | Hayley Torres | 22 |
| aul HS) | La Mirada, Calif. (St. Paul HS | So. | 6-5 | OH | Tori Tua | 24 |
| 5 A&M) | Aurora, III. (Texas A&M) | So. | 5-11 | S | Melissa Walden | 11 |
| nia HS) | Waconia, Minn. (Waconia HS | So. | 6-2 | OH | Kali Wolf | 10 |
| ise HS) | Rowlett, Texas (Sachse HS) | Fr. | 6-2 | MB | Elizabeth Woods | 19 |
| uth St oll dge rtin nas au au s A nia | Lakeville, Minn. (Lakeville South Grand Prairie, Texas (NC St Highland, Utah (Yavapai Coll Woodlands, Texas (Oak Ridge Arlington, Texas (Martin Los Lunas, N.M. (Las Lunas La Mirada, Calif. (St. Pau Aurora, Ill. (Texas A Waconia, Minn. (Waconia | Jr. Gr. Jr. So. Fr. Sr. So. So. So. | 5-7 6-1 5-6 6-2 5-10 5-9 6-5 5-11 6-2 | L MB S MB OH L OH S OH | Alena Moldan Mmachi Nwoke Alia Rasmussen Emma Smith Abby Thigpen Hayley Torres Tori Tua Melissa Walden Kali Wolf | 3 4 9 17 21 22 24 11 10 |

PRONOUNCIATION GUIDE 1 Avital Jaloba Ah-vi-tall Ja-low-ba 2 Kaitlynn Biassou Be-ah-sue 4 Mmachi Nwoke mah-CHEE WHOA-kay 8 Uxue Guereca Uh-shh-way Guer-reka <u>CLASS</u> Graduate (2) 4 Mmachi Nwoke

| Ula | |
|-----|---------------------|
| 4 | Mmachi NwokeMB |
| 5 | Kassie McGillOH |
| Sen | iors (2) |
| 1 | Avital JalobaMB |
| 21 | Hayley TorresL |
| Jun | iors (4) |
| 2 | Kaitlynn Biassou OH |
| 3 | Alena MoldanL |
| 6 | Chloe ClarkL |
| 9 | Alia RasmussenS |
| Sop | homores (5) |
| 8 | Uxue Guereca OH |
| 10 | Kali Wolf OH |
| 11 | Melissa Walden S |
| 17 | Emma SmithMB |
| 24 | Tori Tua OH |
| Fre | shmen (2) |
| 10 | Kali Wolf OH |
| 19 | Elizabeth WoodsMB |
| | |

HOME STATE/ COUNTRY

| California (2) | McGill, Tua |
|------------------------|-------------------------|
| Illinois (1) | Walden |
| Minnesota (2) | Moldan, Wolf |
| Nevada (1) | Biassou |
| New Mexico (1) | Torres |
| Utah (1) | Rasmussen |
| Texas (5) Clark, Nwoke | , Smith, Thigpen, Woods |
| Israel (1) | Jaloba |
| Mexico (1) | Guereca |
| | |

<u>POSITION</u>

| Setter (2) | Rasmussen, Walden |
|--------------------|-----------------------------|
| Middle Blocker (4) | Jaloba, Nwoke, Smith, Woods |
| Outside Hitter (6) | Biassou, Guereca, McGill, |
| | Thigpen,Tua, Wolf |
| Libero (3) | Clark, Moldan, Torres |

| <u>RE1</u> | URNERS (9) · 20 | 20/21 SEAS | on st | ATS | | | | | | | | | | | | | | | | |
|------------|-------------------------|-------------------|--------------|---------------|----|-----|-------------|-----|-------------|-----------|----|------------|------|----|----|----|-----------|-------------|--------------|-------------|
| No. | Name | SP-MP-MS | к | K/S | Е | TA | РСТ | Α | A/S | SA | SE | D | D/S | RE | BS | BA | ΤВ | B/S | PTS | PTS/S |
| 1 | Avital Jaloba | 21-6-6 | 40 | 1.90 | 23 | 130 | .131 | 1 | 0.05 | 4 | 5 | 15 | 0.71 | 1 | 1 | 18 | 19 | 0.90 | 54.0 | 2.57 |
| 2 | Kaitlynn Biassou | 53-14-14 | <u>183</u> | <u>3.45</u> | 88 | 495 | <u>.192</u> | 8 | 0.15 | <u>17</u> | 32 | 124 | 2.34 | 11 | 5 | 19 | 24 | 0.45 | <u>214.5</u> | <u>4.05</u> |
| 3 | Alena Moldan | 53-14-2 | 5 | 0.09 | 3 | 21 | .095 | 30 | 0.57 | 11 | 19 | <u>163</u> | 3.08 | 20 | 0 | 4 | 4 | 0.08 | 18.0 | 0.34 |
| 6 | Chloe Clark | 27-8-3 | 1 | 0.04 | 1 | 2 | .000 | 23 | 0.85 | 3 | 2 | 42 | 1.56 | 0 | 0 | 0 | 0 | 0.00 | 4.0 | 0.15 |
| 8 | Uxue Guereca | 17-4-4 | 50 | 2.94 | 24 | 150 | .173 | 3 | 0.18 | 3 | 3 | 58 | 3.41 | 9 | 0 | 6 | 6 | 0.35 | 56.0 | 3.29 |
| 10 | Kali Wolf | 53-14-14 | 117 | 2.21 | 54 | 420 | .150 | 7 | 0.13 | 12 | 8 | 107 | 2.02 | 23 | 2 | 11 | 13 | 0.25 | 136.5 | 2.58 |
| 17 | Emma Smith | 28-8-7 | 26 | 0.93 | 12 | 80 | .175 | 2 | 0.07 | 1 | 4 | 10 | 0.36 | 1 | 1 | 22 | 23 | 0.82 | 39.0 | 1.39 |
| 22 | Hayley Torres | 37-11-4 | 15 | 0.41 | 16 | 69 | 014 | 1 | 0.03 | 0 | 2 | 30 | 0.81 | 3 | 1 | 10 | 11 | 0.30 | 21.0 | 0.57 |
| 24 | Tori Tua | 45-12-10 | 65 | 1.44 | 56 | 275 | .033 | 1 | 0.02 | 1 | 9 | 19 | 0.42 | 5 | 5 | 35 | <u>40</u> | <u>0.89</u> | 88.5 | 1.97 |
| | | | | | | | | | | | | | | | | | | | | |
| <u>PLA</u> | <u> YERS LOST (3) -</u> | <u>2020/21 SE</u> | <u> 4501</u> | <u> 51815</u> | 2 | | | | | | | | | | | | | | | |
| No. | Name | SP-MP-MS | к | K/S | E | TA | РСТ | Α | A/S | SA | SE | D | D/S | RE | BS | BA | ΤВ | B/S | PTS | PTS/S |
| 7 | Kara Erfurth | 47-12-12 | 15 | 0.32 | 7 | 53 | .151 : | 411 | <u>8.74</u> | 10 | 18 | 86 | 1.83 | 1 | 2 | 12 | 14 | 0.30 | 33.0 | 0.70 |
| 16 | Milica Djukic | 27-8-8 | 10 | 0.37 | 10 | 53 | .000 | 2 | 0.07 | 0 | 0 | 2 | 0.07 | 0 | 2 | 13 | 15 | 0.56 | 18.5 | 0.69 |
| 23 | Jazlynn Soriano | 24-8-0 | 0 | 0.00 | 0 | 1 | .000 | 7 | 0.29 | 0 | 4 | 38 | 1.58 | 9 | 0 | 0 | 0 | 0.00 | 0.0 | 0.00 |

Jazlynn Soriano 24-8-0 23 Led team

NEWCOMERS (6)

| No. | Name | Pos. |
|-----|-----------------|------|
| 4 | Mmachi Nwoke | MB |
| 5 | Kassie McGill | OH |
| 9 | Alia Rasmussen | S |
| 11 | Melissa Walden | S |
| 19 | Elizabeth Woods | MB |
| 21 | Abby Thigpen | OH |

NEWS and NOTES

GENERAL INFORMATION

| Name of School | University of New Mexico |
|-------------------|--------------------------|
| City/Zip | Albuquerque, N.M. 87106 |
| Founded | |
| Enrollment | |
| Nickname | Lobos |
| School Colors | Cherry & Silver |
| Conference | Mountain West |
| Affiliation | NCAA Division I |
| President | Dr. Garnett Stokes |
| Athletic Director | Eddie Nuñez |

PROGRAM HISTORY

| First Year of Volleyball |
|---|
| All-Time Record (Pct.) |
| Mountain West Record (Pct.) |
| NCAA Tournament Appearances |
| 1981, 1988, 1990, 1991, 1992, 1993, 1994, 2009 & 2010 |
| NCAA Tournament Record5-9 |
| Last NCAA Postseason Opponent USC |
| Last NCAA Postseason ResultL, 0-3, 2010 (1st Rd.) |
| Conference Championships |
| 1988 (High Country) and 1991 (WAC) |

TEAM INFORMATION

| 2020/21 Overall Record | 4-10 (.286) |
|------------------------------|-------------|
| 2020/21 Mountain West Record | |
| 2020/21 Mountain West Finish | 10th |
| Letterwinners Returning/Lost | |
| Starters Returning/Lost | |
| Newcomers. | |

VOLLEYBALL STAFF

| | Ion Newman-Gonchar (NAU, 2005) |
|---------------------------------|------------------------------------|
| | |
| Career Record (Years) | |
| Assistant Coach/ Recruit. Coor. | Jesse Tupac (UCLA, 2010) |
| Year at UNM | |
| | ril Sanchez (Colorado Mesa, 2011) |
| Year at UNM | |
| Director of Operations | TBA |
| Lobo League Director | Dave Buchholz |
| Strength Coach | Joaquin Chavez |
| Academic Advisor | Joylynn Benefiel |
| Head Athletic Trainer | |
| | Meaghan Spagnolo |

COMMUNICATIONS

| Volleyball Contact/Asst. Director of Comm | Allison Weiss |
|---|-----------------------|
| Email | .allisonweiss@unm.edu |
| Cell Phone (Preferred) | |
| Communications Office | |
| Volleyball Press Row | |

DIGITAL MEDIA

| Athletics Website | om |
|-------------------------------|-----|
| Main University Web Siteunm.e | edu |
| Conference Website | |
| Twitter@UNMLobo | VB |
| Instagram @UNMLobo | |
| Facebook@UNMLobo | |

FACILITIES

| Main Home Venue | Johnson Center Gymnasium |
|-----------------|----------------------------|
| Capacity | |
| Location | Redondo Dr. & Stanford Dr. |

CSUN on Sept. 18, 2015.

DIG, SET 1·2 PUNCH

The combination of Alena Moldan and Melissa Walden have been dominant for the Lobos, with both among the top of the MW in digs and digs per set (Moldan at 207, 4.93 per set) and assists (Walden at 386, 9.19 per set).

Moldan set career highs in digs and assists against Seattle with 30 digs and 10 assists for her first double-double, and her 30 digs are the most recorded by any player in the MW to date, regardless of sets played.

DE-FEIISE

As a team, the defense has been solid, as the Lobos have held seven opponents below a .050 hitting percentage, including the last two MW matches (Air Force hit .083 and Fresno State at .067).

The Lobos are currently holding opponents to .106 hitting.

UNM held its first three opponents on the season below .050 as well (UC Riverside finished at .045, Cal State Fullerton at .036, and Fordham at .049). The Lobos won sets by double-digit points six times in the first three matches of the season, with a low of nine points allowed in the second set at Cal State Fullerton. Only two times did an opponent reach 20 points in a set, a 25-20 set win over UC Riverside and a 25-23 set win for UNM against Cal State Fullerton.

That continued into the Wildcat Classic, holding Texas Southern to -.120 hitting percentage, Abilene Christian to .027 and Green Bay to .117. Against ACU, UNM recorded a season-best 14.0 total blocks.

In the home tournament, UNM held both Southeastern Lousiana and Seattle U to .101, and recorded its third double-digit block total of the season against SU with 10.0.

Further, UNM had finished with more digs and more blocks in nine matches.

WOODS GOOD

Freshman Elizabeth Woods' transition to collegiate volleyball has been seamless, with the middle blocker starting 11 matches and playing in 35 sets.

Woods has been a consistent contributor for the Lobos, recording a team-high 39 total blocks that includes a teambest seven solo and 32 assisted, and 45 kills.

The middle blocker led the Lobos with 10.0 blocks on the first weekend, averaging 1.11 blocks per set, with three solo and seven assisted, as well as in the second weekend with an even better 12.0 total blocks, two solo and 10 assisted.

In the first set of her first collegiate match, the Texan tallied three kills on three attacks with zero errors, one solo block and one assisted block, including one kill and a solo block on back-to-back plays that made it 5-1 as the Lobos jumped out to a 9-1 lead.

At the net, Woods was a force, registering two solo and five assisted blocks in the match against UC Riverside. Against Cal State Fullerton, she assisted on a block in the first set that made it 23-23, with the Lobos winning the next two points to win the set 25-23.

Woods is currently ranked sixth in the MW in blocks per set (1.11).

TOP OF THE MOUNTAIN

After the first week of conference play, UNM once again leads the NCAA in opponent hitting % (.106), is 32nd in hitting percentage (.263) and 37th in digs per set (16.43). Alena Moldan ranks 37th in the NCAA in digs per set (4.83).

In the Mountain West, the Lobos are leading in opponent hitting percentage, assists per set (13.1), kills per set (14.59) and digs per set with Moldan leading in digs per set. UNM is second in hitting percentage, third in service aces per set (1.85) and fourth in blocks per set (2.38). Avital Jaloba is second in hitting percentage (.396), Melissa Walden is fourth in assists per set (9.19), Kaitlynn Biasou is fifth in kills per set (3.55) and points per set (4.23), and Elizabeth Woods is sixth in blocks per set (1.11).

In just MW matches, UNM is third in hitting percentage (.287), kills per set (13.33) and blocks per set (2.5) and is leading the conference in opponent hitting percentage at .074. UNM has allowed the fewest opponent service aces (two) and kills (58, 9.67 per set).

IT IS OUR HONOR

With success, comes awards. In the first two weeks of the 2021 season, the New Mexico Lobo volleyball team earned a third Mountain West weekly conference honor as freshman middle blocker Elizabeth Woods has been named MW Freshman of the Week.

The honor comes for the Texas native after Woods led the Lobos with 12 total blocks, two solo and 10 assisted, for 1.33 blocks per set at the Wildcat Classic.

Returning to her home state, Woods posted a weekendbest two solo blocks and five assisted blocks, with three kills (hit. 300) against host Abilene Christian, hit. 429 against Texas Southern with four kills and two assisted blocks, and hit. 364 with four kills and had three assisted blocks against Green Bay. On the weekend, the middle blocker had just one attack error on 28 swings with 11 kills.

Although just a freshman, Woods has shown her ability to step up in big moments, providing a pivotal block or kill.

Junior outside hitter Kaitlynn Biassou and junior libero Alena Moldan were named the Mountain West Offensive and Defensive Player of the Week, respectively, on Aug. 30.

It marks the first weekly conference honor for both Lobo cocaptains, and the second time that the Lobos have won both the offensive and defensive awards in the same week in the last two years (Kali Wolf and Uxue Guereca won to start the season last year).

Biassou's selection comes after the Sparks, Nev., native led the Lobos in kills and points in two of the three matches with match-high 14 and 15 kills and 16 and 18 points, averaging 4.11 kills per set and 4.83 points per set.

Through the first weekend of competition, Biassou was second in the conference in kills per set and points per set, top five in service aces per set and in the top 10 in hitting percentage. No other player in the MW was as efficient in hitting percentage (.351) and kills (37), with Biassou finishing in the top two in kills and eighth in hitting percentage.

Moldan led not only the Lobos, but the conference, in digs and digs per set in the opening weekend with 60 digs and 6.67 digs per set, while playing two less sets than the second-best player in the categories.

The co-captain produced match-high digs in all three matches, reaching 20-plus digs in two of the matches. Moldan finished with 23 digs against Cal State Fullerton, 20 against Fordham and 17 against UC Riverside, and among her highlights, finished with the most digs between all players on both teams in all three sets against Cal State Fullerton. In addition, the Lakeville, Minn., native posted 11 digs in the second set against Fordham, where as a team Fordham had 12 total.

NEWS and NOTES

STAT TRACKER

DOUBLE-DOUBLES

| Melissa Walden | Fordham (39 assists, 12 digs) Cal State Fullerton (30 assists, 12 digs) Green Bay (32 assists, 13 digs) Abilene Christian (28 assists, 11 digs) Seattle U (39 assists, 20 digs) UC San Diego (33 assists, 13 digs) Northern Arizona (31 assists, 10 digs) Fresno State (28 assists, 10 digs) |
|------------------|---|
| Alena Moldan | Seattle U (10 assists, 30 digs) |
| Kaitlynn Biassou | UC San Diego (11 kills, 10 digs) |
| | Northern Arizona (11 kills, 10 digs) |
| Uxue Guereca | Northern Arizona (14 kills, 11 digs) |
| Alia Rasmussen | Northern Arizona (11 assists, 11 digs) |
| | |

20+ KILLS

.500+ ATTACK PCT. (MIN. 12 KILLS)

Kaitlynn Biassou Air Force (.524, 14-3-21)

40+ ASSISTS

| 20+ DIG5 | | 10/28/00 11/16/00 |
|----------------|-------------------------------|----------------------|
| Alena Moldan | Fordham (20 digs) | 9/22/01 |
| | Cal State Fullerton (27 digs) | 10/19/01 |
| | Green Bay (21 digs) | 10/19/02 11/15/02 |
| | Seattle U (30 digs) | 11/15/02 |
| Melissa Walden | Seattle U (20 digs) | 10/10/03 |
| | | 11/8/03 |

10+ BLOCKS

PRESEASON MOUNTAIN WEST POLL

| 2021 Predicted Order of Finish | | | | |
|--------------------------------|--------------------|--------|--|--|
| RANK | SCHOOL | POINTS | | |
| 1. | UNLV (8) | 98 | | |
| 2. | Boise State (2) | 90 | | |
| 3. | Colorado State (1) | 80 | | |
| 4. | Wyoming | 69 | | |
| 5. | Fresno State | 61 | | |
| 6. | San Diego State | 53 | | |
| 7. | Air Force | 46 | | |
| 8. | San José State | 41 | | |
| 9. | Utah State | 29 | | |
| 10. | New Mexico | 26 | | |
| 11. | Nevada | 12 | | |

PRESEASON ALL-MOUNTAIN WEST TEAM

| Name | Yr. | Pos. | Institution |
|-------------------|-----|------|----------------|
| Danielle Boss | Sr. | S | Boise State |
| Jessica Donahue | Sr. | MB | Boise State |
| Lauren Ohlinger | Jr. | OH | Boise State |
| Alexa Roumeliotis | Sr. | L | Colorado State |
| Desiree Sukhov | Sr. | OH | Fresno State |
| Mariena Hayden | Sr. | OH | UNLV |
| Jackie McBride | Sr. | MB | Wyoming |

Preseason Player of the Year: Mariena Hayden, Sr., OH, UNLV

MOUNTAIN WEST PLAYERS OF THE WEEK

Offensive Player of the Week Aug. 30 - KAITLYNN BIASSOU, JR., OH, NEW MEXICO

Defensive Player of the Week Aug. 30 - ALENA MOLDAN, JR., L, NEW MEXICO

Freshman Player of the Week Sept.6 - ELIZABETH WOODS, FR., MB, NEW MEXICO

HONORS and AWARDS

Wildcat Classic: Melissa Walden, MVP Wildcat Classic: Avital Jaloba, All-Tournament Team

UNM Classic: Alena Moldan, All-Tournament Team UNM Classic: Avital Jaloba, All-Tournament Team

| SAN DIEGO ST Series Record: H: 14-15: A: 7-2 1976 | 21-44 | 3-1 | A | UNLV Series Recor H: 10-13: A: 8 9/6/85 | 3-13: N: 0-0 | 3-1 | Н |
|--|-------------|-------------------|-------------|--|--------------|------------|--------|
| 12/11/81 | L | 3-0 | A | 10/17/97 11/15/97 | WW | 3-0 3-1 | H A |
| 11/5/82 11/4/83 | L L | 2-0 2-1 | N N | 10/22/99 | W | 3-1 | Н |
| 9/10/87 10/6/90 | L W | 3-2 3-1 | A H | 11/20/99 9/28/00 | L W | 3-0 3-0 | A A |
| 11/9/90 | L | 3-1 3-1 | A | 10/27/00 | Ĺ | 3-1 | Н |
| 10/19/91 11/15/91 | W | 3-1 3-1 | H A | 9/20/01 10/20/01 | L L | 3-0 3-1 | H A |
| 10/25/92 | W | 3-2 | A | 10/18/02 11/16/02 | L W | 3-0 3-2 | A H |
| 11/20/92 9/24/93 | L | 3-2 3-1 | H A | 10/11/03 | L | 3-0 | Α |
| 10/30/93 | Ŵ | 3-1 3-2 | H | 11/6/03 10/16/04 | W L | 3-1 3-0 | H A |
| 10/2/94 11/4/94 | L | 3-1 | A | 11/11/04 | Ĺ | 3-2 3-2 | H |
| 9/29/95 11/5/95 | L | 3-1 3-0 | H A | 9/30/05 10/29/05 | L | 3-2 3-0 | A |
| 9/20/96 | L | 3-2 | Н | 9/30/06 10/28/06 | L | 3-2 3-0 | H A |
| 10/1/98 10/30/98 | L W | 3-1 3-1 | A H | 10/13/07 | Ĺ | 3-1 | Н |
| 10/23/99 | W W | 3-1 3-2 | H A | 11/9/07 9/27/08 | L W | 3-0 3-0 | A A |
| 11/19/99 9/29/00 | L | 3-0 | A | 10/23/08 10/17/09 | W | 3-0 3-0 | H H |
| 10/28/00 11/16/00 | L | 3-1 3-2 | H N | 11/12/09 | W | 3-2 | A |
| 9/22/01 | L | 3-0 | Ĥ | 10/2/10 10/29/10 | WW | 3-0 3-1 | H A |
| 10/19/01 10/19/02 | L | 3-1 3-1 | A A | 10/6/11 | W | 3-0 | Н |
| 11/15/02 11/21/02 | L | 3-2 3-0 | H N | 11/5/11 9/29/12 | W L | 3-1 3-0 | A A |
| 10/10/03 | Ĺ | 3-0 | A | 10/25/12 10/12/13 | L | 3-1 3-1 | H H |
| 11/8/03 10/15/04 | L | 3-0 3-0 | H A | 10/31/13 | W | 3-1 | A |
| 11/14/04 10/1/05 | W L | 3-0 3-2 | H H | 10/11/14 11/6/14 | L | 3-0 3-2 | A H |
| 10/28/05 | L | 3-0 | A | 10/17/15 11/12/15 | W | 3-1 3-2 | H A |
| 9/29/06 10/27/06 | W L | 3-0 3-0 | H A | 10/11/16 | Ē | 3-1 | H |
| 10/12/07 11/10/07 | W | 3-0 3-0 | H A | 11/22/16 11/12/17 | L W | 3-1 3-0 | A H |
| 9/25/08 | Ŵ | 3-0 | A | 9/26/18 10/23/18 | WW | 3-1 3-0 | H A |
| 10/25/08 10/1/09 | W W | 3-0 3-0 | H H | 10/22/19 | L | 3-1 | A |
| 10/31/09 9/23/10 11/26/10 | W L W | 3-1 3-0 3-0 | A A H | 11/19/19 TEAM STATS | | 3-1 | Н |
| 10/9/11 11/3/11 | L | 3-2 3-1 | H A | | UNM | 5DSU | UNLV |
| 10/18/12 11/17/12 10/10/13 | L L W | 3-2 3-0 3-2 | A H H | K | 568 | 575 | 578 |
| 11/2/13 | Ĺ | 3-0 | A | K/S | 13.5 | 12.2 | 13.1 |
| 10/9/14 11/8/14 | L W | 3-2 3-1 | A H | Atk.% | .263 | .207 | .237 |
| 9/24/15 10/24/15 | L L | 3-0 3-2 | H A | Opp. Atk % | .106 | .230 | .155 |
| 11/19/16 10/12/17 | W L | 3-0 3-1 | H H | Assists | 510 | 539 | 514 |
| 11/11/17 | L | 3-1 | A | A/S | 12.1 | 11.5 | 11.7 |
| 10/11/18 11/10/18 | L | 3-1 3-2 | A H | SA | 72 | 47 | 77 |
| 10/5/19 10/31/19 | L | 3-1 3-1 | A H | Digs | 690 | 643 | 601 |
| 2/19/21 2/20/21 | Ĺ | 3-0 3-1 | A A | D/S | 16.4 | 13.7 | 13.7 |
| | - | 0.1 | | ТВ | 93.0 | 92.0 | 111.0 |
| | | | | Solo | 15 | 17 | 32 |
| | | | | Assisted | 156 | 150 | 158 |
| | | | | B/S | 2.2 | 2.0 | 2.5 |

NEWS and NOTES

2021 LOBOS RECORD WHEN...

| Overall | 11-2 |
|--------------------------------------|------|
| Home | |
| Away | 2-1 |
| Neutral | |
| Against Ranked Opponents | 0-0 |
| After a win | |
| After a loss | 1-1 |
| Hitting .300 or Better | |
| Holding Opponents Under .200 Hitting | 10-1 |
| Leading in Kills | 11-1 |
| Trailing in Kills | 0-1 |
| Leading in Aces | 10-1 |
| Trailing in Aces | 0-1 |
| Equal Aces | |
| Leading in Digs | |
| Trailing in Digs | |
| Foual Dios | 1-1 |
| Leading in Blocks | |
| Trailing in Blocks | |
| Equal Blocks | |
| Leading in Hitting Percentage | 11-0 |
| Trailing in Hitting Percentage | |
| Lobo records a double-double | |
| Multiple double-doubles | |
| | |

BY SETS

| Winning First Set | 11-0 |
|-----------------------------|------|
| Losing First Set | 0-2 |
| Winning Second Set | 11-0 |
| Losing Second Set | 0-2 |
| Tied 1-1 | 0-0 |
| Trailing 0-2 | 0-2 |
| Leading 2-0 | 11-0 |
| Winning Third Set | |
| Losing Third Set | 2-1 |
| Leading 2-1 Trailing 2-1 | 2-0 |
| Trailing 2-1 | 0-1 |
| Winning Fourth Set | 2-0 |
| Losing Fourth Set | |
| Winning Fifth Set | |
| Losing Fifth Set | |
| In Three Sets | |
| In Four Sets | |
| In Five Sets | 0-0 |

BY MONTH

| August | |
|---------|-----|
| | |
| October | Õ-0 |
| | |

| Sets Won by Set | 1 | 2 | 3 | 4 | 5 | Total |
|-----------------|----|----|-------------|---|---------------|-------|
| New Mexico | 11 | 11 | 10 | 2 | 0 | 34 |
| Opponents | 2 | 2 | 3 | 1 | 0 | 8 |
| | | | | | | |
| Points by Set | 1 | 2 | 2 | 4 | 5 | Total |
| FUILS BY SEL | | | 3 | 4 | <u> </u> | Total |
| New Mexico | | | 3 12 | | 5 0 | 1010 |

THE OPPONENTS



SAN DIEGO STATE AZTECS (4-10, 1-1 MW)

2020 -21 Record: 6-9 Head Coach: Brent Hilliard Years/Record at SDSU: 2/ 10-19 Years/Career Record: 4/ 64-30 Starters Returning/Lost: N/A Newcomers: N/A

ABOUT THE AZTECS

San Diego State went 1-1 on the opening week of conference play, sweeping Nevada before losing in three to San José State. In non-conference, the Aztecs and Lobos shared two common opponents in Texas Southern and UC Riverside. Both teams defeated the TSU and UCR in three sets.

This season, SDSU is 0-2 at home, 4-6 in three sets, 0-3 in four sets and 0-1 in five sets. The last six of SDSU's matches have been three sets, with the Aztecs going 3-3.

Victoria O'Sullivan leads the Aztecs in kills (151) while also second in total blocks (24.0, three solo), while Noa Miller has a team-high 213 assists (5.92 per set). Ashley Vanderpan is second on the team in assists with 179 (4.26 per set), but does lead in service aces at eight. Natalie Smith leads the team, and the MW, in digs at 205, the only player in triple digits for SDSU and accounts for 31.9 percent of the team's total digs of 643. Julia Haynie leads in total blocks at 30.0 (two solo, 28 assisted).

SERIES US. SDSU

San Diego and UNM have a long history dating back to 1976, with the Aztecs holding a 44-21 advantage in the series and 25-7 in San Diego. UNM is 9-16 in three sets, 9-15 in four sets and 3-12 in five sets.

| TININ | UNLV REBELS | (10-3, 1-1 MW) | |
|-------|--------------------------------|-----------------------------------|-----------------------------------|
| | 2020-21 Record: 13-1 (12-0 MW) | Years/Record at UNLV: 4th / 65-27 | Starters Returning/Lost: 4 + L/ 2 |
| | Head Coach: Dawn Sullivan | Years/Career Record: Same | Newcomers: 8 |

ABOUT UNLV

UNLV enters the second week of conference play 10-3 overall, 1-1 in the Mountain West after losing in three to San José State and beating Nevada in three sets. The Rebels had a loaded non-conference schedule, playing then-No. 15 BYU (losing in three), then-No. 8 Purdue (losing in three) and then-No. 25 Washington State (winning in four). Prior to conference play starting, UNLV closed with a five-set win over Arizona State and at one point was on a seven-match win streak.

The Rebels are 6-3 in three sets, 3-0 in four sets and 1-0 in five sets, and 1-1 at home.

Mariena Hayden leads the Rebels in kills (131, 3.74 per set) and service aces (24), with Arien Fafard leading in assists at 228 (5.18 per set). Lauryn Burt is closely behind in assists with 219 and 4.98 per set. Shelby Capllonch has accounted for a team-high 133 digs with Paris Oliveira narrowly behind her with 126 while playing eight less sets. Kate Brennan and Jordyn Freeman are tied for the team high in blocks at 48.0 total, with 13 solo and 35 assisted for Brennan and five solo and 43 assisted for Freeman.

Hayden is fourth nationally in aces per set at 0.69 and 20th in overall service aces.

As a team, UNLV was picked as the preseason favorite with eight first-place votes.

SERIES VS. UNLV

New Mexico is 18-26 against UNLV, 8-13 in Las Vegas. However, UNM is 3-2 in the last five matches. The Lobos are 8-11 in three sets, 8-10 in four sets and 2-5 in five sets.

MOUNTAIN WEST STANDINGS

| | | | CONFERE | NCE | | | | OVE | RALL | | | | MAT | CH RESU | JLTS | |
|------------------|---|---|---------|-------------|-------------|----|----|------|-------------|------|-------|-----------|-----------|-----------|------------|-------------|
| School (AVCA Rk) | W | Ŀ | Pct. | <u>Home</u> | <u>Away</u> | W | L | Pct. | <u>Home</u> | Away | Neut. | <u>3s</u> | <u>4s</u> | <u>5s</u> | <u>L10</u> | <u>Strk</u> |
| New Mexico | 2 | 0 | 1.000 | 2-0 | 0-0 | 11 | 2 | .846 | 5-1 | 2-1 | 4-0 | 9-1 | 2-1 | 0-0 | 8-2 | W3 |
| San José State | 2 | 0 | 1.000 | 2-0 | 0-0 | 8 | 4 | .667 | 5-0 | 2-3 | 1-1 | 6-3 | 3-1 | 0-0 | 6-4 | W4 |
| Colorado State | 2 | 0 | 1.000 | 2-0 | 0-0 | 6 | 5 | .545 | 5-2 | 1-3 | 0-0 | 3-1 | 2-2 | 1-2 | 6-4 | W2 |
| Boise State (RV) | 1 | 1 | .500 | 0-0 | 1-1 | 12 | 2 | .857 | 5-1 | 4-1 | 3-0 | 6-1 | 5-1 | 1-0 | 8-2 | W1 |
| UNLV (RV) | 1 | 1 | .500 | 0-0 | 1-1 | 10 | 3 | .769 | 2-1 | 4-3 | 3-0 | 5-3 | 3-0 | 1-0 | 7-3 | W1 |
| Utah State | 1 | 1 | .500 | 0-0 | 1-1 | 9 | 5 | .643 | 3-1 | 5-2 | 1-2 | 4-1 | 4-0 | 2-3 | 4-6 | L1 |
| Air Force | 1 | 1 | .500 | 1-0 | 0-1 | 4 | 8 | .333 | 4-0 | 0-4 | 0-4 | 2-4 | 1-3 | 1-1 | 4-6 | W1 |
| San Diego State | 1 | 1 | .500 | 0-0 | 1-1 | 4 | 10 | .286 | 0-2 | 3-4 | 1-4 | 4-7 | 1-2 | 0-1 | 4-6 | L1 |
| Wyoming | 0 | 2 | .000 | 0-2 | 0-0 | 8 | 6 | .571 | 4-5 | 2-0 | 2-1 | 4-3 | 4-1 | 1-1 | 5-5 | L2 |
| Fresno State | 0 | 2 | .000 | 0-0 | 0-2 | 4 | 6 | .400 | 2-1 | 1-4 | 1-1 | 1-4 | 2-1 | 1-1 | 3-7 | L2 |
| Nevada | 0 | 2 | .000 | 1-1 | 0-0 | 3 | 10 | .231 | 2-2 | 0-4 | 0-4 | 1-8 | 2-2 | 0-0 | 2-8 | L2 |

NEW MEXICO LEADERBOARD

| # ATTACK (by K) | s | к | K/S | Е | ТА | Pct |
|----------------------|----|-----|--------|-------|------|------|
| 2 Biassou, Kaitlynn | 42 | 149 | 3.55 | 50 | 354 | .280 |
| 8 Guereca, Uxue | 40 | 124 | 3.10 | 30 | 327 | .287 |
| 10 Wolf, Kali | 42 | 101 | 2.40 | 39 | 283 | .219 |
| 1 Jaloba, Avital | 42 | 82 | 1.95 | 15 | 169 | .396 |
| 19 Woods, Elizabeth | 35 | 45 | 1.29 | 16 | 130 | .223 |
| 5 McGill, Kassie | 24 | 35 | 1.46 | 24 | 100 | .110 |
| 11 Walden, Melissa | 42 | 25 | 0.60 | 6 | 71 | .268 |
| 17 Smith, Emma | 15 | 6 | 0.40 | 3 | 22 | .136 |
| 3 Moldan, Alena | 42 | 1 | 0.02 | 0 | 4 | .250 |
| 24 Tua, Tori | 1 | 0 | 0.00 | 0 | 2 | .000 |
| 9 Rasmussen, Alia | 19 | 0 | 0.00 | 1 | 2 | 500 |
| # SET (by A) | s | А | A/S | ТА | Pct | |
| 11 Walden, Melissa | 42 | 386 | 9.19 | 1015 | .380 | |
| 3 Moldan, Alena | 42 | 50 | 1.19 | 169 | .296 | |
| 9 Rasmussen, Alia | 19 | 42 | 2.21 | 112 | .375 | |
| 8 Guereca, Uxue | 40 | 12 | 0.30 | 51 | .235 | |
| 2 Biassou, Kaitlynn | 42 | 8 | 0.19 | 28 | .286 | |
| 10 Wolf, Kali | 42 | 6 | 0.14 | 26 | .231 | |
| 1 Jaloba, Avital | 42 | 3 | 0.07 | 9 | .333 | |
| 22 Torres, Hayley | 36 | 1 | 0.03 | 6 | .167 | |
| 19 Woods, Elizabeth | 35 | 1 | 0.03 | 14 | .071 | |
| 5 McGill, Kassie | 24 | 1 | 0.04 | 12 | .083 | |
| 6 Clark, Chloe | 8 | 0 | 0.00 | 2 | .000 | |
| 17 Smith, Emma | 15 | 0 | 0.00 | 4 | .000 | |
| # BLOCK (by Total) | s | BS | BA | Total | Blk, | /s |
| 19 Woods, Elizabeth | 35 | 7 | 32 | 39.0 | | |
| 1 Jaloba, Avital | 42 | 3 | 32 | 35.0 | 0.8 | 33 |
| 2 Biassou, Kaitlynn | 42 | 0 | 29 | 29.0 | | |
| 8 Guereca, Uxue | 40 | 2 | 17 | 19.0 | | |
| 17 Smith, Emma | 15 | 1 | 13 | 14.0 | | |
| 11 Walden, Melissa | 42 | 1 | 12 | 13.0 | | |
| 5 McGill, Kassie | 24 | 0 | 12 | 12.0 | | |
| 10 Wolf, Kali | 42 | 1 | 9 | 10.0 | 0.2 | 24 |
| # POINTS (by Points) | s | | nts Po | | | |
| 2 Biassou, Kaitlynn | 42 | | 77 | 4.23 | | |
| 8 Guereca, Uxue | 40 | | 47 | 3.69 | | |
| 10 Wolf, Kali | 42 | | 18 | 2.82 | | |
| 1 Jaloba, Avital | 42 | | 03 | 2.45 | | |
| 19 Woods, Elizabeth | 35 | | 68 | 1.94 | | |
| 11 Walden, Melissa | 42 | | 43 | 1.02 | | |
| 5 McGill, Kassie | 24 | | 41 | 1.71 | | |
| 17 Smith, Emma | 15 | | 13 | 0.90 | | |
| 3 Moldan, Alena | 42 | | 11 | 0.26 | | |
| 9 Rasmussen, Alia | 19 | | 0 | 0.00 | | |
| 24 Tua, Tori | 1 | | 0 | 0.00 | | |

| # KILL (by K) | s | к | K/S | |
|---|--|---|---|---|
| 2 Biassou, Kaitlynn | 42 | 149 | 3.55 | |
| 8 Guereca, Uxue | 40 | 124 | 3.10 | |
| 10 Wolf, Kali 1 Jaloba, Avital | 42 42 | 101 82 | 2.40 1.95 | |
| 1 Jaloba, Avital 19 Woods, Elizabeth | 35 | 82 45 | 1.29 | |
| 5 McGill, Kassie | 24 | 35 | 1.46 | |
| 11 Walden, Melissa | 42 | 25 | 0.60 | |
| 17 Smith, Émma | 15 | 6 | 0.40 | |
| 3 Moldan, Alena | 42 | 1 | 0.02 | |
| 24 Tua, Tori | 1 | 0 | 0.00 | |
| 9 Rasmussen, Alia | 19 | 0 | 0.00 | |
| # SERVE (by SA) | S | SA SE | SA/S | TA Pct |
| 2 Biassou, Kaitlynn | 42 | 14 16 | 0.33 | 147 .891 |
| 8 Guereca, Uxue 10 Wolf, Kali | 40 42 | 13 15 12 20 | 0.32 0.29 | 175 .914 150 .867 |
| 11 Walden, Melissa | 42 | 12 20 | 0.29 | 170 .947 |
| 3 Moldan, Alena | 42 | 10 10 | | 186 .946 |
| 22 Torres, Hayley | 36 | 9 6 | | 122 .951 |
| 1 Jaloba, Avital | 42 | 2 0 | 0.05 | 6 1.00 |
| 6 Clark, Chloe | 8 | 1 1 | 0.12 | 21 .952 |
| 9 Rasmussen, Alia | 19 | 0 0 | 0.00 | 12 1.00 |
| 5 McGill, Kassie | 24 | 0 1 | 0.00 | 4 .750 |
| | | | | |
| # DEFENSE (by Dig) | S | Dig | Dig/S | |
| 3 Moldan, Alena | 42 | 207 | 4.93 | 1 |
| 3 Moldan, Alena 11 Walden, Melissa | 42 42 | 207 141 | 4.93 3.36 | 1 |
| Moldan, Alena Walden, Melissa Guereca, Uxue | 42 42 40 | 207 141 107 | 4.93 3.36 2.67 | 1 9 0 |
| Moldan, Alena Walden, Melissa Guereca, Uxue Wolf, Kali | 42 42 | 207 141 | 4.93 3.36 | 1 9 0 0 |
| Moldan, Alena Walden, Melissa Guereca, Uxue Wolf, Kali | 42 42 40 42 | 207 141 107 93 | 4.93 3.36 2.67 2.21 | 1 9 0 0 |
| Moldan, Alena Walden, Melissa Guereca, Uxue Wolf, Kali Biassou, Kaitlynn Rasmussen, Alia Torres, Hayley | 42 42 40 42 42 19 36 | 207 141 107 93 83 20 15 | 4.93 3.36 2.67 2.21 1.98 1.05 0.42 | 1 9 0 0 1 6 0 |
| Moldan, Alena Walden, Melissa Guereca, Uxue Wolf, Kali Biassou, Kaitlynn Rasmussen, Alia Torres, Hayley Jaloba, Avital | 42 42 40 42 42 19 36 42 | 207 141 107 93 83 20 15 10 | 4.93 3.36 2.67 2.21 1.98 1.05 0.42 0.24 | 1 9 0 1 6 0 |
| Moldan, Alena Walden, Melissa Guereca, Uxue Wolf, Kali Biassou, Kaitlynn Rasmussen, Alia Torres, Hayley Jaloba, Avital McGill, Kassie | 42 40 42 42 19 36 42 24 | 207 141 107 93 83 20 15 10 10 | 4.93 3.36 2.67 2.21 1.98 1.05 0.42 0.24 0.42 | 1 9 0 1 6 0 0 1 |
| Moldan, Alena Walden, Melissa Guereca, Uxue Wolf, Kali Biassou, Kaitlynn Rasmussen, Alia Torres, Hayley Jaloba, Avital McGill, Kassie Clark, Chloe | 42 42 40 42 42 19 36 42 24 8 | 207 141 107 93 83 20 15 10 10 9 | 4.93 3.36 2.67 2.21 1.98 1.05 0.42 0.24 0.42 1.12 | 1 9 0 1 6 0 0 1 0 1 |
| Moldan, Alena Walden, Melissa Guereca, Uxue Wolf, Kali Biassou, Kaitlynn Rasmussen, Alia Torres, Hayley Jaloba, Avital McGill, Kassie | 42 40 42 42 19 36 42 24 | 207 141 107 93 83 20 15 10 10 | 4.93 3.36 2.67 2.21 1.98 1.05 0.42 0.24 0.42 | 1 9 0 1 6 6 0 0 1 0 1 2 0 1 |
| Moldan, Alena Walden, Melissa Guereca, Uxue Wolf, Kali Biassou, Kaitlynn Rasmussen, Alia Torres, Hayley Jaloba, Avital McGill, Kassie Clark, Chloe Smith, Emma Woods, Elizabeth | 42 42 40 42 42 19 36 42 24 8 15 35 | 207 141 107 93 83 20 15 10 10 9 3 3 | 4.93 3.36 2.67 2.21 1.98 1.05 0.42 0.24 0.42 1.12 0.20 0.09 | 1 9 0 0 1 6 6 0 0 1 0 1 1 1 |
| Moldan, Alena Walden, Melissa Guereca, Uxue Wolf, Kali Biassou, Kaitlynn Rasmussen, Alia Torres, Hayley Jaloba, Avital McGill, Kassie Clark, Chloe Smith, Emma Woods, Elizabeth # RECEPT (by TA) | 42 42 40 42 42 19 36 42 24 8 15 35 S | 207 141 107 93 83 20 15 10 10 10 3 3 8E RE | 4.93 3.36 2.67 2.21 1.98 1.05 0.42 0.24 0.42 1.12 0.20 0.00 9 | 1 9 0 1 6 6 0 1 1 0 1 1 1 1 1 A Pct |
| Moldan, Alena Walden, Melissa Guereca, Uxue Wolf, Kali Biassou, Kaitlynn Rasmussen, Alia Torres, Hayley Jaloba, Avital McGill, Kassie Clark, Chloe Smith, Emma Woods, Elizabeth # RECEPT (by TA) Wolf, Kali | 42 42 40 42 42 19 36 42 24 8 15 35 | 207 141 107 93 20 15 10 10 9 3 3 3 RE RE | 4.93 3.36 2.67 2.21 1.98 1.05 0.42 0.24 0.42 1.12 0.20 0.09 | 1 9 0 0 1 6 0 1 |
| Moldan, Alena Walden, Melissa Guereca, Uxue Wolf, Kali Biassou, Kaitlynn Rasmussen, Alia Torres, Hayley Jaloba, Avital McGill, Kassie Clark, Chloe McGsk, Elizabeth # RECEPT (by TA) 10 Wolf, Kali | 42 42 40 42 42 19 36 42 24 8 15 35 35 s | 207 141 107 93 83 20 15 10 10 9 3 3 8 RE RE 8 0 9 0 | 4.93 3.36 2.67 2.21 1.98 1.05 0.42 0.24 0.42 1.12 0.20 0.09 E/S T 19 21 | 1 9 0 1 6 0 1 0 1 0 1 0 1 0 1 1 7 .963 3 .951 |
| Moldan, Alena Walden, Melissa Guereca, Uxue Wolf, Kali Biassou, Kaitlynn Rasmussen, Alia Torres, Hayley Jaloba, Avital McGill, Kassie Clark, Chloe Smith, Emma Woods, Elizabeth # RECEPT (by TA) Wolf, Kali Moldan, Alena Guereca, Uxue Biassou, Kaitlynn | 42 42 40 42 19 36 42 24 8 15 35 35 s 42 42 42 | 207 141 107 93 83 20 15 10 9 3 3 RE RE 8 0 9 0 8 0 8 0 8 0 5 0 | 4.93 3.36 2.67 2.21 1.98 1.05 0.42 0.24 0.42 1.12 0.20 0.09 E/S T 19 21 21 18 20 17 12 10 | 1 9 0 1 6 0 1 6 0 1 6 1 6 1 7 .963 3 .951 3 |
| Moldan, Alena Walden, Melissa Guereca, Uxue Wolf, Kali Biassou, Kaitlynn Rasmussen, Alia Torres, Hayley Jaloba, Avital McGill, Kassie Clark, Chloe McGilt, Emma Woods, Elizabeth # RECEPT (by TA) 10 Wolf, Kali Moldan, Alena Guereca, Uxue Biassou, Kaitlynn TM TEAM | 42 42 40 42 19 36 42 24 8 15 35 s 42 42 42 42 42 42 | 207 141 107 93 83 20 15 10 10 9 3 3 RE RE 8 0 9 0 8 0 9 0 8 0 5 0 | 4.93 3.36 2.67 2.21 1.98 1.05 0.42 0.20 0.09 2/S T 19 21 21 18 20 17 12 10 12 | 1 9 0 1 6 0 1 6 0 1 7 963 3 951 3 951 3 952 |
| ³ Moldan, Alena ¹¹ Walden, Melissa ⁸ Guereca, Uxue ¹⁰ Wolf, Kali ² Biassou, Kaitlynn ⁹ Rasmussen, Alia ²² Torres, Hayley ¹ Jaloba, Avital ⁵ McGill, Kassie ⁶ Clark, Chloe ¹⁷ Smith, Emma ¹⁹ Woods, Elizabeth # RECEPT (by TA) ¹⁰ Wolf, Kali ³ Moldan, Alena ⁸ Guereca, Uxue ² Biassou, Kaitlynn ¹¹⁰ TEAM ¹⁹ Woods, Elizabeth | 42 42 42 19 36 42 24 8 15 35 s 42 42 42 40 42 5 5 | 207 141 107 93 83 20 10 10 9 3 3 8 0 9 0 8 0 9 0 8 0 0 5 0 0 5 0 0 0 0 0 0 | 4.93 3.36 2.67 2.21 1.98 1.05 0.24 0.24 0.24 0.20 0.09 :/s T 19 21 18 20 17 12 10 12 10 0.00 | 1 9 0 1 6 0 1 0 1 0 1 0 1 0 1 0 1 0 1 0 1 0 |
| Moldan, Alena Walden, Melissa Guereca, Uxue Wolf, Kali Biassou, Kaitlynn Rasmussen, Alia Torres, Hayley Jaloba, Avital McGill, Kassie Clark, Chloe Smith, Emma Woods, Elizabeth # RECEPT (by TA) Woldan, Alena Guereca, Uxue Biassou, Kaitlynn TEAM Woods, Elizabeth Glark, Chloe | 42 42 42 19 366 42 24 8 15 35 s 42 42 40 42 40 42 5 8 | 207 141 107 93 83 20 10 10 10 9 3 3 RE RE 8 0 9 0 0 8 0 5 0 5 0 0 0 0 0 0 0 0 0 | 4.93 3.36 2.67 2.21 1.98 1.05 0.24 0.20 0.20 0.09 //S T 19 21 121 18 20 17 12 10 12 120 12 | 1 9 0 1 6 0 1 6 0 1 6 0 1 7 963 3 951 3 954 5 952 2 1000 2 1000 |
| ³ Moldan, Alena ¹¹ Walden, Melissa ⁸ Guereca, Uxue ¹⁰ Wolf, Kali ² Biassou, Kaitlynn ⁹ Rasmussen, Alia ²² Torres, Hayley ¹ Jaloba, Avital ⁵ McGill, Kassie ⁶ Clark, Chloe ¹⁷ Smith, Emma ¹⁹ Woods, Elizabeth # RECEPT (by TA) ¹⁰ Wolf, Kali ³ Moldan, Alena ⁸ Guereca, Uxue ² Biassou, Kaitlynn ¹¹⁰ TEAM ¹⁹ Woods, Elizabeth | 42 42 42 19 36 42 24 8 15 35 s 42 42 42 40 42 5 5 | 207 141 107 93 83 20 15 10 10 3 3 3 RE RE 8 0 9 0 8 0 5 0 0 5 0 0 0 0 0 0 0 0 0 0 0 0 0 | 4.93 3.36 2.67 2.21 1.98 1.05 0.24 0.24 0.24 0.20 0.09 :/s T 19 21 18 20 17 12 10 12 10 0.00 | 1 9 0 1 6 0 1 0 1 0 1 0 1 0 1 0 1 0 1 0 1 0 |

2021 ROSTER



AUITAL JALOBA 6-2 • MB • SR Ariel, Israel Hof Hasharon/ Arizona State



KAITLYIIII BIASSOU 5-9 • OH • JR Sparks, Nev. Reno HS



ALEIIA IMOLDAII 5-7 • L • JR Lakeville, Minn. Lakeville South HS



MIMACHI NUOKE 6-1 • MB • GR Grand Prairie, Texas NC State



KASSIE IMEGILL 6-1 • OH • GR El Dorado Hills, Calif. Nevada



CHLOE CLARK 5-6 • L • JR Pearland, Texas Glenda Dawson HS



UKUE GUERECA 5-7 • OH • RS-SO Guadalajara, Jalisco, Mexico Cervantes Loma Bonita



ALIA RASMUSSEN 5-6 • S • JR Highland, Utah Yavapai College



KALI WOLF 6-2 • OH • SO Waconia, Minn. Waconia HS



MELISSA WALDEN 5-11 • S • SO Aurora, III. Texas A&M



6-1 • MB • SO Woodlands, Texas Oak Ridge HS



ELIZABETH WOODS 6-2 • MB • FR Rowlett, Texas Sachse HS



ABBY THIGPEN 5-10 • OH • FR Arlington, Texas Martin HS



HAYLEY TORRES 5-9 • L • SR Los Lunas, N.M. Los Lunas HS/ MiraCosta



TORI TUA 6-5 • OH • SO La Mirada, Calif. St. Paul HS



Jon NEWMAN-GONCHAR Head Coach 3rd Season Northern Arizona, 2005



JESSE TUPAC Assistant Coach/ Recruiting Coordinator 3rd Season Northern Arizona, 2010



APRIL SANCHEZ Assistant Coach 3rd Season Colorado Mesa, 2011



MEAGHAN SPAGNOLO Athletic Trainer 2nd Season Southern Connecticut State, 2019



AVITAL JALOBA

IMB • 6-2 • SR. ARIEL, ISRAEL • HOF HASHARON/ ARIZONA STATE

JUNIOR | 2020-21: Started in six matches and played in 21 sets ... finished with 54.0 points, 40 kills, 15 digs, 19.0 total blocks (one solo) and four aces ... recorded a career-high 11 kills at Nevada on Feb. 5 ... twice tallied four digs (at San Diego State on Feb. 20 and at Nevada on Feb. 6) for career high s... tied her career high with five blocks at Nevada on Feb. 6 ... tied her career high is service aces with two at San Diego State on Feb. 20 ... four on the team in total blocks and fifth on the team in kills.

SOPHOMORE (at ARIZONA STATE) | 2019: Recorded 54 blocks and 48 kills (seven solo) after playing in 72 sets in 25 matches ... had five blocks in four matches ... registered a career-high seven kills and hit .545 against Cal along with four block assists ... hit .714 (5-for-7) against Arizona.

FRESHMAN (at ARIZONA STATE) | 2018: Appeared in 13 matches and 28 sets, registering 12 kills, five service aces and 16 blocks ... posted seven blocks, four kills and an ace against Binghamton ... hit .444 (4-for-9) versus Murray State.

CLUB TEAM/ INTERNATIONAL: Played for Hapoel Kfar-Saba ... competed for the Israeli Women's National Team since 2013 ... tallied 5.30 kills per set and 1.6 blocks per set in 31 matches at the 2017 CEV Volleyball European Championships ... played in the 2016-17 ISR National Championships and 2016-17 CEV Volleyball Cup ... appeared in eight international competitions for the national team.

HIGH SCHOOL: Graduated from Hof Hasharon.

PERSONAL: Born Sept. 22 in Israel ... parents are Tatiana and Oleg ... has two siblings, Linor and Jenny ... majoring in biology ... trained with the Israeli Air Force.

CAREER STATS and SINGLE-MATCH HIGHS (at unm)

| SEASON | TEAM | SM-MP | K | K/S | Ε | TA | РСТ | Α | A/S | SA | SA/S | SE | DIG | D/S | RE | BS | BA | ТВ | B/S | BE | BHE | PTS | PTS/S |
|----------|-------|----------|-----|-----|----|-----|------|----|-----|----|------|----|-----|-----|----|----|-----|-----|-----|----|-----|-------|-------|
| 2018-19 | ASU | 28-13 | 12 | 0.4 | 12 | 42 | .000 | 0 | 0.0 | 5 | 0.2 | 4 | 13 | 0.5 | 1 | 2 | 14 | 16 | 0.6 | 4 | 0 | 26.0 | 0.9 |
| 2019-20 | ASU | 72-25 | 49 | 0.7 | 22 | 141 | .191 | 6 | 0.1 | 0 | 0.0 | 0 | 21 | 0.3 | 1 | 6 | 47 | 53 | 0.7 | 3 | 0 | 78.5 | 1.1 |
| 2020-21 | UNM | 21-6 | 40 | 1.9 | 23 | 130 | .131 | 1 | 0.0 | 4 | 0.2 | 5 | 15 | 0.7 | 1 | 1 | 18 | 19 | 0.9 | 1 | 0 | 54.0 | 2.6 |
| 2021-22 | UNM | 42-13 | 82 | 2.0 | 17 | 171 | .380 | 3 | 0.1 | 2 | 0.0 | 0 | 9 | 0.2 | 0 | 3 | 32 | 35 | 0.8 | 2 | 0 | 103.0 | 2.5 |
| TOTAL FO | R UNM | 63 - 19 | 122 | 1.9 | 40 | 301 | .272 | 4 | 0.1 | 6 | 0.1 | 5 | 24 | 0.4 | 1 | 4 | 50 | 54 | 0.9 | 3 | 0 | 157.0 | 2.5 |
| тоти | 4L | 163 - 57 | 183 | 1.1 | 74 | 484 | .225 | 10 | 0.1 | 11 | 0.1 | 9 | 58 | 0.4 | 3 | 12 | 111 | 123 | 0.8 | 10 | 0 | 261.5 | 1.6 |

Single Game Highs

| Statistic | Value | |
|---------------|-------|---|
| Kills | 13 | vs Seattle U 09/10/21 |
| Attacks | 25 | at Wyoming 02/12/21 |
| Assists | 1 | 10 times |
| Serve Aces | 2 | vs UT Arlington 08/24/18, at San Diego St. 02/20/21, at Northern Ariz. 09/16/21 |
| Digs | 4 | at San Diego St. 02/20/21, at Nevada 02/06/21, vs Northern Ariz. 09/18/21 |
| Blocks | 6 | at Abilene Christian 09/03/21 |
| Block solos | 2 | at Oregon St. 11/15/19, vs Towson 09/01/18 |
| Block assists | 7 | vs Murray St. 09/07/18 |

2021 MATCH·BY·MATCH

| | | | | A | ttack | | | S | et | | S | erv | 'e | | Rec | ept | | | Blo | ocki | ng | | Те | am | |
|------------|----------------------|----|----|----|-------|------|---|----|-------|----|----|-----|-------|----|-----|-------|-----|----|-----|------|-------|-----|--------|------|-------|
| Date | Opponent | SP | K | E | TA | РСТ | A | TA | РСТ | SA | SE | ТΑ | РСТ | RE | TA | РСТ | DIG | BS | BA | BE | TOTAL | BHE | POINTS | HIT% | SCORE |
| 08/27/2021 | vs Fordham | *3 | 5 | 1 | 10 | .400 | 0 | 0 | .000 | 0 | 0 | 0 | .000 | 0 | 0 | .000 | 0 | 0 | 4 | 0 | 4.0 | 0 | 7.0 | .312 | 3-0 |
| 08/27/2021 | at Cal St. Fullerton | *3 | 4 | 2 | 10 | .200 | 1 | 2 | .500 | 0 | 0 | 0 | .000 | 0 | 0 | .000 | 0 | 0 | 3 | 0 | 3.0 | 0 | 5.5 | .297 | 3-0 |
| 08/28/2021 | vs UC Riverside | *3 | 5 | 2 | 10 | .300 | 1 | 1 | 1.000 | 0 | 0 | 0 | .000 | 0 | 0 | .000 | 0 | 0 | 1 | 0 | 1.0 | 0 | 5.5 | .275 | 3-0 |
| 09/03/2021 | vs Green Bay | *3 | 5 | 1 | 10 | .400 | 0 | 0 | .000 | 0 | 0 | 0 | .000 | 0 | 1 | 1.000 | 0 | 0 | 1 | 0 | 1.0 | 0 | 5.5 | .355 | 3-0 |
| 09/03/2021 | at Abilene Christian | *3 | 4 | 1 | 7 | .429 | 0 | 0 | .000 | 0 | 0 | 0 | .000 | 0 | 0 | .000 | 0 | 1 | 5 | 0 | 6.0 | 0 | 7.5 | .281 | 3-0 |
| 09/04/2021 | vs Texas Southern | *3 | 6 | 1 | 10 | .500 | 0 | 1 | .000 | 0 | 0 | 0 | .000 | 0 | 0 | .000 | 0 | 1 | 2 | 0 | 3.0 | 0 | 8.0 | .284 | 3-0 |
| 09/10/2021 | Southeastern La. | *3 | 5 | 0 | 13 | .385 | 0 | 0 | .000 | 0 | 0 | 0 | .000 | 0 | 0 | .000 | 0 | 0 | 3 | 0 | 3.0 | 0 | 6.5 | .364 | 3-0 |
| 09/10/2021 | Seattle U | *4 | 13 | 2 | 23 | .478 | 0 | 1 | .000 | 0 | 0 | 0 | .000 | 0 | 0 | .000 | 3 | 0 | 5 | 1 | 5.0 | 0 | 15.5 | .188 | 3-1 |
| 09/11/2021 | UC San Diego | *3 | 11 | 2 | 20 | .450 | 0 | 0 | .000 | 0 | 0 | 0 | .000 | 0 | 0 | .000 | 0 | 0 | 1 | 0 | 1.0 | 0 | 11.5 | .157 | 0-3 |
| 09/16/2021 | at Northern Ariz. | *4 | 5 | 1 | 16 | .250 | 0 | 1 | .000 | 2 | 0 | 6 | 1.000 | 0 | 0 | .000 | 0 | 0 | 3 | 0 | 3.0 | 0 | 8.5 | .184 | 1-3 |
| 09/18/2021 | Northern Ariz. | *4 | 9 | 2 | 20 | .350 | 0 | 1 | .000 | 0 | 0 | 0 | .000 | 0 | 0 | .000 | 4 | 0 | 2 | 0 | 2.0 | 0 | 10.0 | .277 | 3-1 |
| 09/21/2021 | Air Force | *3 | 3 | 1 | 7 | .286 | 0 | 1 | .000 | 0 | 0 | 0 | .000 | 0 | 0 | .000 | 1 | 1 | 1 | 0 | 2.0 | 0 | 4.5 | .326 | 3-0 |
| 09/23/2021 | Fresno St. | *3 | 7 | 1 | 15 | .400 | 1 | 1 | 1.000 | 0 | 0 | 0 | .000 | 0 | 0 | .000 | 1 | 0 | 1 | 1 | 1.0 | 0 | 7.5 | .257 | 3-0 |
| Totals | | 42 | 82 | 17 | 171 | .380 | 3 | 9 | .333 | 2 | 0 | 6 | 1.000 | 0 | 1 | 1.000 | 9 | 3 | 32 | 2 | 35.0 | 0 | 103.0 | | |

| Player Averages | | | | | | |
|-----------------|---------------|-----------------|----------------------|--------------|----------------|----------------|
| Sets Played | Kills per set | Assists per set | Service aces per set | Digs per set | Blocks per set | Points per set |
| 42 | 1.95 | 0.07 | 0.05 | 0.21 | 0.83 | 2.45 |

2021 NEW MEXICO VOLLEYBALL • 8



KAITLYNN BIASSOU

Named a co-captain for 2020-21 and 2021-22 season. NAMED MOUNTAIN WEST OFFENSIVE PLAYER OF THE WEEK AUG. 30

SOPHOMORE | 2020-21: Started all 14 matches and played in all 53 sets ... led the Lobos with 183 kills (3.45 k/s), a .192 hitting percentage, 17 service aces and 214 points (4.05 pts/s) ... second on the team in digs at 124 (2.34 d/s) and in blocks (24 total, five solo) ... finished with five double-doubles ... posted a career-high 25 kills in the last match of the season against Utah State ... finished with 10-plus kills in 10 matches and 20-plus in two matches ... recorded a career-high two assists at Air Force on Feb. 27 and four service aces and two solo blocks at San Jose State on March 25 ... also tallied a career-high 17 digs at Nevada to start the season on Feb. 5 ... finished fifth in the Mountain West in kills per set and points per set and 10th in service aces per set (0.32) ... her 25 kills against the Aggies were the third highest recorded by an individual in the MW this season and her 22 were tied for the fifth most ... named to the All-Mountain West team.

OH • 5.9 • JR.

SPARKS, NEV. • RENO HS

FRESHMAN | 2019: Appeared in all 30 matches, starting in all but one, and 110 sets ... tied for the team high in hitting percentage with .211 ... third on the team in kills with 293, averaging 2.66 kills per set ... third on the team in points with 335.0 (3.05 pts/s) ... third on the team in total blocks with 79.0 (five solo, 74 assisted) ... had a season-high 23 kills against Oregon State, the first Lobo to record more than 20 kills in a match since September 2018, and most kills recorded by a Lobo in a match in 2019 ... led the Lobos in kills in seven matches and tied for the team high in four ... recorded double-digit kills in 14 matches including six of the last eight matches ... recorded the third- and fourth-best hitting percentage in a match with a

.478 (14-3-23) rate versus Nevada (Nov. 16) and a .438 (18-4-32) rate versus Utah State (Oct. 12) ... accounted for four of the top-10 individual attack percentages on the season ... named to the All-Tournament Team at the North Texas Challenge ... named a MW Scholar-Athlete.

HIGH SCHOOL: Lettered four years in volleyball and basketball ... first team all-state in both volleyball and basketball ... high school team won 2016 and 2018 regional championship ... placed second in the state in 2016.

PERSONAL: Born Nov. 22 in Birmingham, Ala. ... parents are Juliann Sandy, Yudonn Biassou and Jamie Biassou ... has four siblings, Ashlunn, Logann, Medallina and Marcellino ... majoring in business.

CAREER STATS and SINGLE-MATCH HIGHS

| SEASON TEAM | SM-MP | K | K/S | Ε | TA | РСТ | Α | A/S | SA SA | S SE | DIG | D/S | RE | BS | BA | ТВ | B/S | BE | BHE | PTS | PTS/S |
|-------------|----------|-----|-----|-----|------|------|----|-----|-------|------|-----|-----|----|----|-----|-----|-----|----|-----|-------|-------|
| 2019-20 UNM | 110-29 | 293 | 2.7 | 133 | 759 | .211 | 6 | 0.1 | 0 0. | 0 0 | 60 | 0.5 | 1 | 5 | 74 | 79 | 0.7 | 8 | 2 | 335.0 | 3.0 |
| 2020-21 UNM | 53-14 | 183 | 3.5 | 88 | 495 | .192 | 7 | 0.1 | 17 0. | 3 32 | 124 | 2.3 | 11 | 5 | 19 | 24 | 0.5 | 3 | 0 | 214.5 | 4.0 |
| 2021-22 UNM | 42-13 | 149 | 3.5 | 50 | 351 | .282 | 9 | 0.2 | 14 0. | 3 16 | 85 | 2.0 | 5 | 0 | 29 | 29 | 0.7 | 3 | 1 | 177.5 | 4.2 |
| TOTAL | 205 - 56 | 625 | 3.0 | 271 | 1605 | .221 | 22 | 0.1 | 31 0. | 2 48 | 269 | 1.3 | 17 | 10 | 122 | 132 | 0.6 | 14 | 3 | 727.0 | 3.5 |

Single Game Highs

| Statistic | Value | |
|---------------|-------|--|
| Kills | 25 | vs Utah St. 04/03/21 |
| Attacks | 53 | at Northern Colo. 08/31/19 |
| Assists | 3 | vs UC Riverside 08/28/21 |
| Serve Aces | 5 | vs Northern Ariz. 09/18/21 |
| Digs | 17 | at Nevada 02/05/21 |
| Blocks | 6 | vs Seattle U 09/10/21, at Boise St. 11/09/19 |
| Block solos | 2 | at San Jose St. 03/25/21 |
| Block assists | 7 | vs Fresno St. 11/02/19 |
| PCT | .524 | vs Air Force 09/21/21 |

| | | | | At | tack | | | S | et | | S | erve | | | Rece | ept | | | Blo | cki | ng | | Те | am | |
|------------|----------------------|----|-----|----|------|------|---|----|-------|----|----|------|-------|----|------|-------|-----|----|-----|------|-------|-----|--------|------|-------|
| Date | Opponent | SP | K | E | TA | РСТ | A | ТΑ | РСТ | SA | SE | TA | РСТ | RE | TA | РСТ | DIG | BS | BA | BE 1 | TOTAL | BHE | POINTS | HIT% | SCORE |
| 08/27/2021 | vs Fordham | *3 | 14 | 3 | 27 | .407 | 0 | 1 | .000 | 2 | 1 | 16 | .938 | 0 | 21 | 1.000 | 6 | 0 | 0 | 0 | 0.0 | 0 | 16.0 | .312 | 3-0 |
| 08/27/2021 | at Cal St. Fullerton | *3 | 15 | 4 | 29 | .379 | 2 | 5 | .400 | 2 | 2 | 10 | .800 | 1 | 13 | .923 | 9 | 0 | 2 | 0 | 2.0 | 0 | 18.0 | .297 | 3-0 |
| 08/28/2021 | vs UC Riverside | *3 | 8 | 3 | 21 | .238 | 3 | 3 | 1.000 | 1 | 2 | 10 | .800 | 0 | 0 | .000 | 8 | 0 | 1 | 0 | 1.0 | 0 | 9.5 | .275 | 3-0 |
| 09/03/2021 | vs Green Bay | *3 | 9 | 2 | 17 | .412 | 0 | 2 | .000 | 2 | 1 | 13 | .923 | 0 | 4 | 1.000 | 9 | 0 | 3 | 0 | 3.0 | 0 | 12.5 | .355 | 3-0 |
| 09/03/2021 | at Abilene Christian | *3 | 7 | 1 | 23 | .261 | 0 | 2 | .000 | 1 | 3 | 11 | .727 | 0 | 4 | 1.000 | 4 | 0 | 2 | 0 | 2.0 | 0 | 9.0 | .281 | 3-0 |
| 09/04/2021 | vs Texas Southern | *3 | 8 | 6 | 22 | .091 | 1 | 1 | 1.000 | 0 | 0 | 9 | 1.000 | 0 | 8 | 1.000 | 5 | 0 | 1 | 1 | 1.0 | 0 | 8.5 | .284 | 3-0 |
| 09/10/2021 | Southeastern La. | *3 | 9 | 1 | 17 | .471 | 1 | 5 | .200 | 0 | 1 | 8 | .875 | 0 | 3 | 1.000 | 4 | 0 | 3 | 0 | 3.0 | 0 | 10.5 | .364 | 3-0 |
| 09/10/2021 | Seattle U | *4 | 17 | 4 | 40 | .325 | 0 | 5 | .000 | 1 | 1 | 14 | .929 | 1 | 13 | .923 | 6 | 0 | 6 | 1 | 6.0 | 0 | 21.0 | .188 | 3-1 |
| 09/11/2021 | UC San Diego | *3 | 11 | 5 | 38 | .158 | 0 | 1 | .000 | 0 | 0 | 12 | 1.000 | 2 | 8 | .750 | 10 | 0 | 1 | 0 | 1.0 | 1 | 11.5 | .157 | 0-3 |
| 09/16/2021 | at Northern Ariz. | *4 | 11 | 5 | 34 | .176 | 0 | 2 | .000 | 0 | 0 | 3 | 1.000 | 0 | 12 | 1.000 | 10 | 0 | 4 | 0 | 4.0 | 0 | 13.0 | .184 | 1-3 |
| 09/18/2021 | Northern Ariz. | *4 | 14 | 7 | 30 | .233 | 1 | 2 | .500 | 5 | 2 | 19 | .895 | 0 | 3 | 1.000 | 3 | 0 | 2 | 1 | 2.0 | 0 | 20.0 | .277 | 3-1 |
| 09/21/2021 | Air Force | *3 | 14 | 3 | 21 | .524 | 1 | 1 | 1.000 | 0 | 1 | 10 | .900 | 0 | 9 | 1.000 | 2 | 0 | 1 | 0 | 1.0 | 0 | 14.5 | .326 | 3-0 |
| 09/23/2021 | Fresno St. | *3 | 12 | 6 | 32 | .188 | 0 | 1 | .000 | 0 | 2 | 12 | .833 | 1 | 6 | .833 | 9 | 0 | 3 | 0 | 3.0 | 0 | 13.5 | .257 | 3-0 |
| Totals | | 42 | 149 | 50 | 351 | .282 | 9 | 31 | .290 | 14 | 16 | 147 | .891 | 5 | 104 | .952 | 85 | 0 | 29 | 3 | 29.0 | 1 | 177.5 | | |

| Player Averages | | | | | | |
|-----------------|---------------|-----------------|----------------------|--------------|----------------|----------------|
| Sets Played | Kills per set | Assists per set | Service aces per set | Digs per set | Blocks per set | Points per set |
| 42 | 3.55 | 0.21 | 0.33 | 2.02 | 0.69 | 4.23 |



ALENA MOLDAN

L • 5.7 • JR. LAKEVILLE, MINN. • LAKEVILLE SOUTH HS

Named a co-captain for 2020-21 and 2021-22 season. NAMED MOUNTAIN WEST DEFENSIVE PLAYER OF THE WEEK AUG. 30

SOPHOMORE | 2020-21: Named a team co-captain ... started all 14 matches and played in all 53 sets ... finished with five kills, 30 assists, 11 service aces, 163 digs, 18.0 points and four total blocks ... averaged 3.08 digs per set ... recorded 10-plus digs in 10 matches ... credited with a career-high three kills and three blocks (all assisted) in the final match of the season against Utah State ... twice accounted for eight assists (both Boise State matches) to tie her career high ... matched her career high in service aces with two at Nevada on Feb. 6 ... led the Lobos in digs, second on the team in assists, third in service aces.

FRESHMAN | 2019: Appeared in all 30 matches, starting in all 30, and played in all 115 sets ... led the team with 422 digs, an average of 3.67 d/s ... third on the team in assists (98) ... fourth on the team in service aces (22) ... recorded double figures in 22 matches ... led the team in digs in 20 matches while tied for the team high in one ... posted 20-plus digs five times ... named a MW Scholar-Athlete.

HIGH SCHOOL: Named team captain in 2018 ... earned first team all-state, Minnesota State All-Tournament Team, second team all-metro team and Under Armour All-American Watch

List in 2018 ... two-time all-conference honorable mention in 2016 and 2017 ... named to AVCA Phenom List in 2017 ... in 2018, recorded 443 digs (4.6 d/s), 467 serve receptions, 43 service aces and 81 assists in 97 sets played ... team won the South Suburban Conference in 2017 and 2018, the section championship in 2016 and 2018 and placed third in the Minnesota State Tournament in 2016 and 2018 ... academically, earned academic excellence in math, history, world language, science and English three years in-a-row (2016, 2017, 2018) ... top 15 percent of class ... National Honor Society member ... named to Dean's List.

PERSONAL: Born April 10 in Madison, Wis. ... parents are Marty and Gwen Moldan ... has one sister named Allison ... majoring in biology.

CAREER STATS and SINGLE-MATCH HIGHS

| SEASON TEAM | SM-MP | K K/S | E TA | РСТ | Α | A/S | SA | SA/S | SE | DIG | D/S | RE | BS | BA | TB | B/S | BE | BHE | PTS | PTS/S |
|-------------|----------|-------|------|------|-----|-----|----|------|----|-----|-----|----|----|----|----|-----|----|-----|------|-------|
| 2019-20 UNM | 115-30 | 1 0.0 | 0 12 | .083 | 98 | 0.9 | 22 | 0.2 | 28 | 423 | 3.7 | 26 | 0 | 0 | 0 | 0.0 | 0 | 5 | 23.0 | 0.2 |
| 2020-21 UNM | 53-14 | 5 0.1 | 3 21 | .095 | 30 | 0.6 | 11 | 0.2 | 19 | 163 | 3.1 | 20 | 0 | 4 | 4 | 0.1 | 2 | 1 | 18.0 | 0.3 |
| 2021-22 UNM | 42-13 | 1 0.0 | 05 | .200 | 50 | 1.2 | 10 | 0.2 | 10 | 203 | 4.8 | 9 | 0 | 0 | 0 | 0.0 | 0 | 1 | 11.0 | 0.3 |
| TOTAL | 210 - 57 | 7 0.0 | 3 38 | .105 | 178 | 0.8 | 43 | 0.2 | 57 | 789 | 3.8 | 55 | 0 | 4 | 4 | 0.0 | 2 | 7 | 52.0 | 0.2 |

Single Game Highs

| Statistic | Value | |
|---------------|-------|--------------------------|
| Kills | 3 | vs Utah St. 04/03/21 |
| Attacks | 8 | vs Colorado St. 04/01/21 |
| Assists | 10 | vs Seattle U 09/10/21 |
| Serve Aces | 2 | 9 times |
| Digs | 30 | vs Seattle U 09/10/21 |
| Blocks | 3 | vs Utah St. 04/03/21 |
| Block assists | 3 | vs Utah St. 04/03/21 |
| РСТ | 1.000 | vs Fresno St. 09/23/21 |

| | | | | Δ | tta | ck | | Set | | | S | erve | | | Rece | ept | | | Blo | ocki | ina | | Те | am | |
|------------|----------------------|----|---|---|-----|-------|----|-----|------|----|----|------|-------|---|------|-------|-----|----|-----|------|----------|-----|--------|------|-------|
| Date | Opponent | SP | ĸ | | ТΑ | PCT | A | TA | РСТ | SA | SE | TA | РСТ | | TA | | DIG | BS | | : : | <u> </u> | BHE | POINTS | - | SCORE |
| 08/27/2021 | vs Fordham | 3 | 0 | 0 | 0 | .000 | 3 | 15 | .200 | 1 | 1 | 15 | .933 | 0 | 12 | 1.000 | 20 | 0 | 0 | 0 | 0.0 | 0 | 1.0 | .312 | 3-0 |
| 08/27/2021 | at Cal St. Fullerton | 3 | 0 | 0 | 1 | .000 | 2 | 14 | .143 | 2 | 1 | 10 | .900 | 0 | 9 | 1.000 | 23 | 0 | 0 | 0 | 0.0 | 0 | 2.0 | .297 | 3-0 |
| 08/28/2021 | vs UC Riverside | 3 | 0 | 0 | 2 | .000 | 2 | 8 | .250 | 0 | 1 | 16 | .938 | 1 | 11 | .909 | 17 | 0 | 0 | 0 | 0.0 | 0 | 0.0 | .275 | 3-0 |
| 09/03/2021 | vs Green Bay | 3 | 0 | 0 | 1 | .000 | 5 | 12 | .417 | 1 | 0 | 13 | 1.000 | 1 | 15 | .933 | 21 | 0 | 0 | 0 | 0.0 | 0 | 1.0 | .355 | 3-0 |
| 09/03/2021 | at Abilene Christian | 3 | 0 | 0 | 0 | .000 | 3 | 13 | .231 | 1 | 0 | 12 | 1.000 | 0 | 6 | 1.000 | 9 | 0 | 0 | 0 | 0.0 | 0 | 1.0 | .281 | 3-0 |
| 09/04/2021 | vs Texas Southern | 3 | 0 | 0 | 0 | .000 | 3 | 11 | .273 | 1 | 1 | 21 | .952 | 0 | 7 | 1.000 | 10 | 0 | 0 | 0 | 0.0 | 0 | 1.0 | .284 | 3-0 |
| 09/10/2021 | Southeastern La. | 3 | 0 | 0 | 0 | .000 | 3 | 4 | .750 | 0 | 0 | 13 | 1.000 | 1 | 17 | .941 | 14 | 0 | 0 | 0 | 0.0 | 0 | 0.0 | .364 | 3-0 |
| 09/10/2021 | Seattle U | 4 | 0 | 0 | 0 | .000 | 10 | 25 | .400 | 2 | 1 | 21 | .952 | 1 | 24 | .958 | 30 | 0 | 0 | 0 | 0.0 | 0 | 2.0 | .188 | 3-1 |
| 09/11/2021 | UC San Diego | 3 | 0 | 0 | 0 | .000 | 5 | 18 | .278 | 0 | 2 | 16 | .875 | 3 | 22 | .864 | 22 | 0 | 0 | 0 | 0.0 | 0 | 0.0 | .157 | 0-3 |
| 09/16/2021 | at Northern Ariz. | 4 | 0 | 0 | 0 | .000 | 7 | 21 | .333 | 0 | 0 | 10 | 1.000 | 1 | 18 | .944 | 9 | 0 | 0 | 0 | 0.0 | 0 | 0.0 | .184 | 1-3 |
| 09/18/2021 | Northern Ariz. | 4 | 0 | 0 | 0 | .000 | 2 | 10 | .200 | 0 | 1 | 11 | .909 | 1 | 20 | .950 | 16 | 0 | 0 | 0 | 0.0 | 0 | 0.0 | .277 | 3-1 |
| 09/21/2021 | Air Force | 3 | 0 | 0 | 0 | .000 | 2 | 9 | .222 | 2 | 1 | 17 | .941 | 0 | 9 | 1.000 | 4 | 0 | 0 | 0 | 0.0 | 1 | 2.0 | .326 | 3-0 |
| 09/23/2021 | Fresno St. | 3 | 1 | 0 | 1 | 1.000 | 3 | 10 | .300 | 0 | 1 | 11 | .909 | 0 | 14 | 1.000 | 8 | 0 | 0 | 0 | 0.0 | 0 | 1.0 | .257 | 3-0 |
| Totals | tals 4 | | | 0 | 5 | .200 | 50 | 170 | .294 | 10 | 10 | 186 | .946 | 9 | 184 | .951 | 203 | 0 | 0 | 0 | 0.0 | 1 | 11.0 | | |

| Player Averages | | | | | | |
|-----------------|---------------|-----------------|----------------------|--------------|----------------|----------------|
| Sets Played | Kills per set | Assists per set | Service aces per set | Digs per set | Blocks per set | Points per set |
| 42 | 0.02 | 1.19 | 0.24 | 4.83 | 0.00 | 0.26 |



mmachi nwoke

MB • 6-1 • GR. GRAND PRAIRIE, TEXAS • NC STATE



REDSHIRT SENIOR (at NC State) | 2020-21: Played in 20 sets in nine matches, with two starts against Virginia Tech and North Carolina ... against the Tar Heels, recorded a season-high four kills ... recorded first career service ace against the Hokies on 10/30 ... twice recorded three total blocks (against North Carolina and against Miami (FL)) ... finished the season with 11.0 total blocks, 12 kills, four service aces and six digs.

JUNIOR (at Kansas) | 2018: Played in 72 sets in 21 matches with 18 starts ... recorded 88 kills and 78 total blocks on the season ... had 11 kills and a .526 hitting percentage against College of Charleston ... recorded five or more blocks in eight matches with a season-high nine total blocks against Texas Tech ... had five matches with double-digit points, including a season-high 16.5 points against College of Charleston.

SOPHOMORE (at Kansas) | 2017: Played in 32 sets in 13 matches with six starts ... finished with 43 kills, 23.0 blocks and a .320 hitting percentage ... averaged 1.34 kills per set and 0.72 blocks per set ...

FRESHMAN (at Arizona State) | 2016: Appeared in 65 sets ... recorded 54 kills and 45 blocks, hitting .152 ... posted a season-high six blocks against Butler and recorded a season-high nine kills against Long Beach State, hitting .750.

PERSONAL: Born May 22 in Dallas, Texas ... parents are Kenn and Nneka Nwoke ... has three siblings: Uchenna, Ijeoma and Chimez ... sister plays basketball at Duke University ... majoring in communication media.

CAREER STATS

| SEASON | TEAM | SM-MP | К | K/S | Е | TA | РСТ | Α | A/S | SA | SA/S | SE | DIG | D/S | RE | BS | BA | ТВ | B/S | BE | BHE | PTS | PTS/S |
|----------|--------|----------|-----|-----|----|-----|------|---|-----|----|------|----|-----|-----|----|----|-----|-----|-----|----|-----|-------|-------|
| 2016-17 | ASU | 65-21 | 54 | 0.8 | 29 | 164 | .152 | 1 | 0.0 | 0 | 0.0 | 0 | 1 | 0.0 | 0 | 6 | 39 | 45 | 0.7 | 8 | 0 | 79.5 | 1.2 |
| 2017-18 | КU | 32-13 | 43 | 1.3 | 11 | 100 | .320 | 1 | 0.0 | 0 | 0.0 | 1 | 5 | 0.2 | 0 | 1 | 22 | 23 | 0.7 | 1 | 0 | 55.0 | 1.7 |
| 2018-19 | KU | 72-21 | 88 | 1.2 | 39 | 233 | .210 | 2 | 0.0 | 0 | 0.0 | 0 | 10 | 0.1 | 0 | 8 | 70 | 78 | 1.1 | 5 | 0 | 131.0 | 1.8 |
| 2020-21 | NCSU | 20-9 | 12 | 0.6 | 9 | 43 | .070 | 0 | 0.0 | 4 | 0.2 | 6 | 6 | 0.3 | 0 | 1 | 10 | 11 | 0.6 | 0 | 1 | 22.0 | 1.1 |
| TOTAL FO | R NCSU | 20 - 9 | 12 | 0.6 | 9 | 43 | .070 | 0 | 0.0 | 4 | 0.2 | 6 | 6 | 0.3 | 0 | 1 | 10 | 11 | 0.6 | 0 | 1 | 22.0 | 1.1 |
| тоти | AL . | 189 - 64 | 197 | 1.0 | 88 | 540 | .202 | 4 | 0.0 | 4 | 0.0 | 7 | 22 | 0.1 | 0 | 16 | 141 | 157 | 0.8 | 14 | 1 | 287.5 | 1.5 |

2020-21 MATCH-BY-MATCH

| | | | | A | ttac | k | | Se | et | | S | erv | е | F | Rec | ept | | | Blo | ockii | ng | | Те | am | |
|------------|-----------------|----|----|---|------|------|---|----|------|----|----|-----|-------|----|-----|------|-----|----|-----|-------|-------|-----|--------|------|-------|
| Date | Opponent | SP | K | Ε | TA | РСТ | A | ТΑ | РСТ | SA | SE | TA | РСТ | RE | ТΑ | РСТ | DIG | BS | BA | BE | TOTAL | BHE | POINTS | HIT% | SCORE |
| 09/26/2020 | at Duke | 2 | 2 | 2 | 4 | .000 | 0 | 2 | .000 | 0 | 0 | 0 | .000 | 0 | 0 | .000 | 2 | 0 | 0 | 0 | 0.0 | 0 | 2.0 | .099 | 1-3 |
| 10/16/2020 | North Carolina | *3 | 4 | 2 | 13 | .154 | 0 | 3 | .000 | 0 | 1 | 2 | .500 | 0 | 0 | .000 | 0 | 1 | 2 | 0 | 3.0 | 0 | 6.0 | .098 | 0-3 |
| 10/30/2020 | Virginia Tech | *3 | 2 | 0 | 5 | .400 | 0 | 0 | .000 | 1 | 2 | 6 | .667 | 0 | 0 | .000 | 1 | 0 | 2 | 0 | 2.0 | 0 | 4.0 | .289 | 3-0 |
| 03/05/2021 | at Notre Dame | 3 | 0 | 2 | 5 | 400 | 0 | 0 | .000 | 0 | 0 | 10 | 1.000 | 0 | 0 | .000 | 2 | 0 | 2 | 0 | 2.0 | 0 | 1.0 | .038 | 0-3 |
| 03/06/2021 | vs Miami (FL) | 2 | 0 | 0 | 1 | .000 | 0 | 0 | .000 | 1 | 1 | 6 | .833 | 0 | 0 | .000 | 0 | 0 | 3 | 0 | 3.0 | 1 | 2.5 | .278 | 1-3 |
| 03/13/2021 | vs Pittsburgh | 2 | 0 | 2 | 4 | 500 | 0 | 0 | .000 | 2 | 1 | 5 | .800 | 0 | 0 | .000 | 0 | 0 | 0 | 0 | 0.0 | 0 | 2.0 | .000 | 0-3 |
| 03/21/2021 | Boston College | 1 | 0 | 0 | 1 | .000 | 0 | 0 | .000 | 0 | 0 | 2 | 1.000 | 0 | 0 | .000 | 0 | 0 | 0 | 0 | 0.0 | 0 | 0.0 | .319 | 3-0 |
| 03/27/2021 | vs Georgia Tech | 2 | 2 | 0 | 5 | .400 | 0 | 3 | .000 | 0 | 1 | 4 | .750 | 0 | 0 | .000 | 1 | 0 | 1 | 0 | 1.0 | 0 | 2.5 | .194 | 0-3 |
| 03/28/2021 | at Louisville | 2 | 2 | 1 | 5 | .200 | 0 | 0 | .000 | 0 | 0 | 3 | 1.000 | 0 | 0 | .000 | 0 | 0 | 0 | 0 | 0.0 | 0 | 2.0 | .124 | 0-3 |
| Totals | | 20 | 12 | 9 | 43 | .070 | 0 | 8 | .000 | 4 | 6 | 38 | .842 | 0 | 0 | .000 | 6 | 1 | 10 | 0 | 11.0 | 1 | 22.0 | | |

Player AveragesSets PlayedKills per setAssists per setService aces per setDigs per setBlocks per setPoints per set200.600.000.200.300.551.10

KASSIE McGILL

OH • 6·1 • GR. EL DORADO HILLS, CALIF. • NEVADA



SENIOR (at Nevada) | 2021: Played in 53 sets in 15 matches with 13 starts ... finished with 113 kills, three assists, three service aces, 54.0 blocks, 25 digs and 144.5 points ... second on the team in blocks, with an average of 1.02 per set, second in kills with an average of 2.13 per set and third in points with 2.73 per set ... named to the All-Mountain West Team as honorable mention ... Academic All-Mountain West.

JUNIOR (at Nevada) | 2019: Played in 111 sets in 30 matches, with 12 starts ... finished with 210 kills, five assists, 43 digs, 98.0 blocks and 261 points ... posted a season-high 14 kills and 15.5 points against the Lobos ... season-high eight total blocks came at San Jose State ... second on the team in blocks, averaging .88 per set ... fourth on the team in points and kills, averaging 2.35 points per set and 1.89 kills per set ... Academic All-Mountain West.

SOPHOMORE (at Nevada) | 2018: Played in 57 sets in 17 matches with 11 starts ... finished with 44 kills, four assists, 16 digs and 33.0 total blocks ... recorded five kills in three matches (Northern Kentucky, Colorado State and Wyoming) ... hit .500 at Wyoming (5-1-8) in three sets ... season-high six total blocks vs. Virginia, her third match ... Academic All-Mountain West.

FRESHMAN (at UC Riverside) | 2017: Played in 17 sets in 12 matches ... finished with 12 kills, 13 digs, 8.0 total blocks and 16.0 points ... season-high five kills, five digs, 4.0 total blocks and 7.0 points came against UC Davis.

PERSONAL: Born August 1 in El Dorado Hills, Calif. ... parents are Kevin and Katie McGill ... has two siblings: Ashley and Kylee ... is an Irish twin ... father played football at Arizona State, uncle played football at University of Washington, grandpa played football at Michigan State and aunt Kim GeBott Hunter played volleyball at Nevada ... majoring in marketing.

CAREER STATS

| SEASON | TEAM | SM-MP | K | K/S | E | TA | РСТ | Α | A/S | SA | SA/S | SE | DIG | D/S | RE | BS | BA | ТВ | B/S | BE | BHE | PTS | PTS/S |
|---------|--------|----------|-----|-----|-----|------|------|----|-----|----|------|----|-----|-----|----|----|-----|-----|-----|----|-----|-------|-------|
| 2017-18 | UCR | 17-12 | 12 | 0.7 | 6 | 38 | .158 | 0 | 0.0 | 0 | 0.0 | 0 | 13 | 0.8 | 0 | 0 | 8 | 8 | 0.5 | 0 | 0 | 16.0 | 0.9 |
| 2018-19 | Nevada | 57-17 | 44 | 0.8 | 19 | 122 | .205 | 4 | 0.1 | 0 | 0.0 | 0 | 16 | 0.3 | 0 | 2 | 31 | 33 | 0.6 | 2 | 0 | 61.5 | 1.1 |
| 2019-20 | Nevada | 111-30 | 210 | 1.9 | 95 | 598 | .192 | 5 | 0.0 | 0 | 0.0 | 0 | 43 | 0.4 | 0 | 4 | 94 | 98 | 0.9 | 10 | 4 | 261.0 | 2.4 |
| 2020-21 | Nevada | 53-15 | 113 | 2.1 | 58 | 329 | .167 | 3 | 0.1 | 3 | 0.1 | 2 | 25 | 0.5 | 0 | 3 | 51 | 54 | 1.0 | 0 | 0 | 144.5 | 2.7 |
| 2021-22 | UNM | 24-9 | 35 | 1.5 | 23 | 97 | .124 | 1 | 0.0 | 0 | 0.0 | 1 | 10 | 0.4 | 0 | 0 | 12 | 12 | 0.5 | 1 | 1 | 41.0 | 1.7 |
| TOTAL F | OR UNM | 24 - 9 | 35 | 1.5 | 23 | 97 | .124 | 1 | 0.0 | 0 | 0.0 | 1 | 10 | 0.4 | 0 | 0 | 12 | 12 | 0.5 | 1 | 1 | 41.0 | 1.7 |
| тот | TAL . | 262 - 83 | 414 | 1.6 | 201 | 1184 | .180 | 13 | 0.0 | 3 | 0.0 | 3 | 107 | 0.4 | 0 | 9 | 196 | 205 | 0.8 | 13 | 5 | 524.0 | 2.0 |

2021 MATCH-BY-MATCH

| | | | | At | tacl | ¢ | | Se | t | | S | erv | e | F | Rece | ept | | | Blo | ocki | ng | | Те | am | |
|------------|----------------------|----|----|----|------|------|---|----|------|----|----|-----|------|----|------|------|-----|----|-----|------|-------|-----|--------|------|-------|
| Date | Opponent | SP | K | Ε | ΤА | РСТ | Α | TA | РСТ | SA | SE | ТΑ | РСТ | RE | TA | РСТ | DIG | BS | BA | BE | TOTAL | BHE | POINTS | HIT% | SCORE |
| 08/27/2021 | vs Fordham | *3 | 11 | 7 | 27 | .148 | 0 | 4 | .000 | 0 | 0 | 0 | .000 | 0 | 0 | .000 | 5 | 0 | 4 | 0 | 4.0 | 0 | 13.0 | .312 | 3-0 |
| 08/27/2021 | at Cal St. Fullerton | *1 | 1 | 2 | 6 | 167 | 0 | 4 | .000 | 0 | 0 | 0 | .000 | 0 | 0 | .000 | 2 | 0 | 0 | 0 | 0.0 | 0 | 1.0 | .297 | 3-0 |
| 09/04/2021 | vs Texas Southern | 3 | 7 | 2 | 17 | .294 | 0 | 0 | .000 | 0 | 0 | 0 | .000 | 0 | 0 | .000 | 1 | 0 | 1 | 0 | 1.0 | 0 | 7.5 | .284 | 3-0 |
| 09/10/2021 | Southeastern La. | 2 | 2 | 1 | 4 | .250 | 0 | 0 | .000 | 0 | 1 | 4 | .750 | 0 | 0 | .000 | 1 | 0 | 1 | 0 | 1.0 | 0 | 2.5 | .364 | 3-0 |
| 09/10/2021 | Seattle U | 2 | 0 | 3 | 5 | 600 | 0 | 1 | .000 | 0 | 0 | 0 | .000 | 0 | 0 | .000 | 0 | 0 | 0 | 0 | 0.0 | 0 | 0.0 | .188 | 3-1 |
| 09/11/2021 | UC San Diego | 2 | 2 | 0 | 7 | .286 | 0 | 1 | .000 | 0 | 0 | 0 | .000 | 0 | 0 | .000 | 0 | 0 | 1 | 1 | 1.0 | 0 | 2.5 | .157 | 0-3 |
| 09/16/2021 | at Northern Ariz. | 4 | 4 | 6 | 18 | 111 | 1 | 5 | .200 | 0 | 0 | 0 | .000 | 0 | 0 | .000 | 1 | 0 | 1 | 0 | 1.0 | 1 | 4.5 | .184 | 1-3 |
| 09/18/2021 | Northern Ariz. | 4 | 5 | 0 | 6 | .833 | 0 | 0 | .000 | 0 | 0 | 0 | .000 | 0 | 0 | .000 | 0 | 0 | 2 | 0 | 2.0 | 0 | 6.0 | .277 | 3-1 |
| 09/21/2021 | Air Force | 3 | 3 | 2 | 7 | .143 | 0 | 1 | .000 | 0 | 0 | 0 | .000 | 0 | 0 | .000 | 0 | 0 | 2 | 0 | 2.0 | 0 | 4.0 | .326 | 3-0 |
| Totals | als | | 35 | 23 | 97 | .124 | 1 | 16 | .063 | 0 | 1 | 4 | .750 | 0 | 0 | .000 | 10 | 0 | 12 | 1 | 12.0 | 1 | 41.0 | | |

Player Averages

| Sets Played | Kills per set | Assists per set | Service aces per set | Digs per set | Blocks per set | Points per set |
|-------------|---------------|-----------------|----------------------|--------------|----------------|----------------|
| 24 | 1.46 | 0.04 | 0.00 | 0.42 | 0.50 | 1.71 |



L • 5.6 • JR. PEARLAND, TEXAS • GLENDA DAWSON HS



SOPHOMORE | 2020-21: Appeared in 27 sets throughout eight matches, starting in three matches ... finished with one kill, 23 assists, 42 digs and four points ... twice finished with 10-plus digs, including a career-high 11 digs at Air Force on Feb. 27 ... recorded a career-high 12 assists at Boise State on March 6 and two service aces at San Diego State on Feb 20 ... first kill came at Boise State on March 5 ... third on the team in assists.

FRESHMAN | 2019: Appeared in 17 matches and 50 sets ... recorded two service aces, one assist and 13 digs ... had a season-best three digs at Northern Colorado (Aug. 31) ... assist came at Northern Colorado ... two service aces came against Rutgers (Aug. 30) and at Boise State (Nov. 9) ... tallied a dig in nine matches ... named a MW Scholar-Athlete.

HIGH SCHOOL: Academic all-district and Dawson ambassador ... earned Dawson Eagle Award ... AP scholar with distinction, all-A/B honor roll ... high school team went undefeated in 2017 to win district championship and made the semi-regional tournament in 2017 ... made the regional tournament in 2018.

PERSONAL: Born Feb. 20 in Houston, Texas ... parents are Kevin and Susan Clark ... Has one sibling, Cameron ... cousin graduated from UNM... was a competitive gymnast for seven years... placed fourth in the state of Texas for Future Problem Solvers ... majoring in biology.

CHLOE CLARK

CAREER STATS and SINGLE-MATCH HIGHS

| CLARK, C | Chloe | | | | | | | | | | | | | | | | | | | | | | |
|----------|-------|---------|---|-----|---|----|------|----|-----|----|------|----|-----|-----|----|----|----|----|-----|----|-----|-----|-------|
| SEASON | TEAM | SM-MP | K | K/S | Ε | TA | РСТ | Α | A/S | SA | SA/S | SE | DIG | D/S | RE | BS | BA | ТΒ | B/S | BE | BHE | PTS | PTS/S |
| 2019-20 | UNM | 50-17 | 0 | 0.0 | 0 | 1 | .000 | 1 | 0.0 | 2 | 0.0 | 6 | 13 | 0.3 | 0 | 0 | 0 | 0 | 0.0 | 0 | 0 | 2.0 | 0.0 |
| 2020-21 | UNM | 27-8 | 1 | 0.0 | 1 | 2 | .000 | 23 | 0.9 | 3 | 0.1 | 2 | 42 | 1.6 | 0 | 0 | 0 | 0 | 0.0 | 0 | 2 | 4.0 | 0.1 |
| 2021-22 | UNM | 8-6 | 0 | 0.0 | 0 | 0 | .000 | 0 | 0.0 | 1 | 0.1 | 1 | 9 | 1.1 | 0 | 0 | 0 | 0 | 0.0 | 0 | 0 | 1.0 | 0.1 |
| тоти | AL 🛛 | 85 - 31 | 1 | 0.0 | 1 | 3 | .000 | 24 | 0.3 | 6 | 0.1 | 9 | 64 | 0.8 | 0 | 0 | 0 | 0 | 0.0 | 0 | 2 | 7.0 | 0.1 |

Single Game Highs

| Statistic | Value | |
|------------|-------|--|
| Kills | 1 | at Boise St. 03/05/21 |
| Attacks | 1 | at Utah St. 11/07/19, at Wyoming 02/12/21, at Boise St. 03/05/21 |
| Assists | 12 | at Boise St. 03/06/21 |
| Serve Aces | 2 | at San Diego St. 02/20/21 |
| Digs | 11 | at Air Force 02/27/21 |

2021 MATCH·BY·MATCH

| | | | | At | tac | k | | Se | et | | S | erv | е | | Rec | ept | | | Blo | ocki | ng | | Те | am | |
|------------|-------------------|----|---|----|-----|------|---|----|------|----|----|-----|-------|----|-----|-------|-----|----|-----|------|-------|-----|--------|------|-------|
| Date | Opponent | SP | K | E | ГΑ | РСТ | A | TA | РСТ | SA | SE | TA | РСТ | RE | TA | РСТ | DIG | BS | BA | BE ' | TOTAL | BHE | POINTS | HIT% | SCORE |
| 08/28/2021 | vs UC Riverside | 1 | 0 | 0 | 0 | .000 | 0 | 0 | .000 | 0 | 1 | 4 | .750 | 0 | 0 | .000 | 0 | 0 | 0 | 0 | 0.0 | 0 | 0.0 | .275 | 3-0 |
| 09/04/2021 | vs Texas Southern | 2 | 0 | 0 | 0 | .000 | 0 | 1 | .000 | 1 | 0 | 6 | 1.000 | 0 | 2 | 1.000 | 6 | 0 | 0 | 0 | 0.0 | 0 | 1.0 | .284 | 3-0 |
| 09/10/2021 | Southeastern La. | 1 | 0 | 0 | 0 | .000 | 0 | 0 | .000 | 0 | 0 | 0 | .000 | 0 | 0 | .000 | 0 | 0 | 0 | 0 | 0.0 | 0 | 0.0 | .364 | 3-0 |
| 09/10/2021 | Seattle U | 1 | 0 | 0 | 0 | .000 | 0 | 0 | .000 | 0 | 0 | 6 | 1.000 | 0 | 0 | .000 | 3 | 0 | 0 | 0 | 0.0 | 0 | 0.0 | .188 | 3-1 |
| 09/11/2021 | UC San Diego | 1 | 0 | 0 | 0 | .000 | 0 | 0 | .000 | 0 | 0 | 2 | 1.000 | 0 | 0 | .000 | 0 | 0 | 0 | 0 | 0.0 | 0 | 0.0 | .157 | 0-3 |
| 09/16/2021 | at Northern Ariz. | 2 | 0 | 0 | 0 | .000 | 0 | 1 | .000 | 0 | 0 | 3 | 1.000 | 0 | 0 | .000 | 0 | 0 | 0 | 0 | 0.0 | 0 | 0.0 | .184 | 1-3 |
| Totals | | 8 | 0 | 0 | 0 | .000 | 0 | 2 | .000 | 1 | 1 | 21 | .952 | 0 | 2 | 1.000 | 9 | 0 | 0 | 0 | 0.0 | 0 | 1.0 | | |

Player Averages

| Sets Played | Kills per set | Assists per set | Service aces per set | Digs per set | Blocks per set | Points per set |
|-------------|---------------|-----------------|----------------------|--------------|----------------|----------------|
| 8 | 0.00 | 0.00 | 0.13 | 1.13 | 0.00 | 0.13 |



REDSHIRT FRESHMAN | 2020-21: Started in four matches, played in 17 sets ... recorded a double-double in every match she played in ... season-high 14 kills at Fresno State and season-high 18 digs at Nevada on Feb. 6 ... tallied 56.0 points with three service aces, six total blocks (all assisted) and 50 kills ... also had three assists and 58 digs ... averaged 2.94 kills per set, 3.41 digs per set and 3.29 points per set ... fourth on the team in kills and points ... named the Mountain West Defensive Player of the Week following the season opening series at Nevada ... was the first UNM freshman to win defensive player of the week since the conference awarded both a defensive and offensive player in 2015.

GUADALAJARA, JALISCO, MEXICO • CERVANTES LOMA BONITA

OH • 6.0 • RS.SO.

FRESHMAN | 2019: Did not play.

UXUE GUERECA

HIGH SCHOOL/ INTERNATIONAL: Competed for the Mexican National Team since 15 years old ... set the points scoring record for the U18 World Championships in 2017 and was the best scorer at the U23 Women's Pan-American Cup in 2018 ... best opposite and best scorer at the NORCECA U20 Women's Continental Championship in 2018 ... competed in the 2018 World Championships in Japan ... finished second at the national championships in 2015 and 2018 while winning in 2016 and 2017.

PERSONAL: Born Feb. 12 in Guadalajara, Jalisco, Mexico ... daughter of Maria.

CAREER STATS and SINGLE-MATCH HIGHS

| SEASON | TEAM | SM-MP | К | K/S | Ε | TA | PCT | Α | A/S | SA | SA/S | SE | DIG | D/S | RE | BS | BA | ТΒ | B/S | BE | BHE | PTS | PTS/S |
|---------|------|---------|-----|-----|----|-----|------|----|-----|----|------|----|-----|-----|----|----|----|----|-----|----|-----|-------|-------|
| 2020-21 | UNM | 17-4 | 50 | 2.9 | 24 | 150 | .173 | 3 | 0.2 | 3 | 0.2 | 3 | 58 | 3.4 | 9 | 0 | 6 | 6 | 0.4 | 0 | 0 | 56.0 | 3.3 |
| 2021-22 | UNM | 40-13 | 124 | 3.1 | 30 | 325 | .289 | 12 | 0.3 | 13 | 0.3 | 15 | 102 | 2.6 | 8 | 2 | 17 | 19 | 0.5 | 8 | 0 | 147.5 | 3.7 |
| TOTA | \L | 57 - 17 | 174 | 3.1 | 54 | 475 | .253 | 15 | 0.3 | 16 | 0.3 | 18 | 160 | 2.8 | 17 | 2 | 23 | 25 | 0.4 | 8 | 0 | 203.5 | 3.6 |

Single Game Highs

| Statistic | Value | |
|---------------|-------|--|
| Kills | 14 | at Northern Ariz. 09/16/21, at Fresno St. 03/27/21 |
| Attacks | 48 | at San Jose St. 03/25/21 |
| Assists | 5 | at Cal St. Fullerton 08/27/21 |
| Serve Aces | 4 | at Cal St. Fullerton 08/27/21 |
| Digs | 18 | at Nevada 02/06/21 |
| Blocks | 3 | vs Air Force 09/21/21, at Abilene Christian 09/03/21 |
| Block solos | 1 | vs Southeastern La. 09/10/21, vs Fresno St. 09/23/21 |
| Block assists | 3 | at Abilene Christian 09/03/21, vs Air Force 09/21/21 |
| РСТ | .444 | vs Green Bay 09/03/21 |

2021 MATCH·BY·MATCH

| | | | 1 | | | | | - | | | - | | | | - | - | | | | | | | _ | | |
|------------|----------------------|----|-----|----|------|------|----|-----|------|----|----|------|-------|----|------|-------|-----|----|-----|-----|-------|-----|--------|------|-------|
| | | | | At | tack | | | Set | t | | S | erve | | | Rece | ept | | | Blo | cki | ng | | Те | am | |
| Date | Opponent | SP | K | Е | TA | РСТ | Α | TA | РСТ | SA | SE | TA | РСТ | RE | TA | РСТ | DIG | BS | BA | BE | TOTAL | BHE | POINTS | HIT% | SCORE |
| 08/27/2021 | vs Fordham | *3 | 12 | 2 | 28 | .357 | 0 | 4 | .000 | 1 | 0 | 9 | 1.000 | 0 | 6 | 1.000 | 9 | 0 | 1 | 0 | 1.0 | 0 | 13.5 | .312 | 3-0 |
| 08/27/2021 | at Cal St. Fullerton | *3 | 9 | 2 | 28 | .250 | 5 | 13 | .385 | 4 | 2 | 24 | .917 | 1 | 15 | .933 | 5 | 0 | 2 | 0 | 2.0 | 0 | 14.0 | .297 | 3-0 |
| 08/28/2021 | vs UC Riverside | *3 | 7 | 1 | 18 | .333 | 1 | 8 | .125 | 1 | 1 | 13 | .923 | 0 | 10 | 1.000 | 6 | 0 | 2 | 0 | 2.0 | 0 | 9.0 | .275 | 3-0 |
| 09/03/2021 | vs Green Bay | *3 | 13 | 1 | 27 | .444 | 0 | 6 | .000 | 0 | 1 | 11 | .909 | 2 | 13 | .846 | 7 | 0 | 1 | 2 | 1.0 | 0 | 13.5 | .355 | 3-0 |
| 09/03/2021 | at Abilene Christian | *3 | 10 | 2 | 21 | .381 | 0 | 1 | .000 | 1 | 1 | 19 | .947 | 0 | 13 | 1.000 | 7 | 0 | 3 | 0 | 3.0 | 0 | 12.5 | .281 | 3-0 |
| 09/04/2021 | vs Texas Southern | *1 | 1 | 2 | 6 | 167 | 0 | 0 | .000 | 0 | 1 | 3 | .667 | 0 | 5 | 1.000 | 5 | 0 | 0 | 0 | 0.0 | 0 | 1.0 | .284 | 3-0 |
| 09/10/2021 | Southeastern La. | *3 | 7 | 2 | 19 | .263 | 3 | 4 | .750 | 0 | 0 | 12 | 1.000 | 0 | 11 | 1.000 | 12 | 1 | 0 | 1 | 1.0 | 0 | 8.0 | .364 | 3-0 |
| 09/10/2021 | Seattle U | *4 | 10 | 5 | 34 | .147 | 1 | 4 | .250 | 1 | 1 | 19 | .947 | 2 | 21 | .905 | 8 | 0 | 2 | 1 | 2.0 | 0 | 12.0 | .188 | 3-1 |
| 09/11/2021 | UC San Diego | *3 | 8 | 3 | 28 | .179 | 0 | 3 | .000 | 0 | 1 | 9 | .889 | 1 | 14 | .929 | 11 | 0 | 1 | 1 | 1.0 | 0 | 8.5 | .157 | 0-3 |
| 09/16/2021 | at Northern Ariz. | *4 | 14 | 3 | 36 | .306 | 1 | 6 | .167 | 1 | 2 | 15 | .867 | 2 | 31 | .935 | 11 | 0 | 1 | 0 | 1.0 | 0 | 15.5 | .184 | 1-3 |
| 09/18/2021 | Northern Ariz. | *4 | 11 | 3 | 30 | .267 | 0 | 1 | .000 | 1 | 2 | 15 | .867 | 0 | 16 | 1.000 | 8 | 0 | 1 | 1 | 1.0 | 0 | 12.5 | .277 | 3-1 |
| 09/21/2021 | Air Force | *3 | 13 | 1 | 28 | .429 | 0 | 1 | .000 | 0 | 3 | 10 | .700 | 0 | 6 | 1.000 | 3 | 0 | 3 | 0 | 3.0 | 0 | 14.5 | .326 | 3-0 |
| 09/23/2021 | Fresno St. | *3 | 9 | 3 | 22 | .273 | 1 | 5 | .200 | 3 | 0 | 16 | 1.000 | 0 | 12 | 1.000 | 10 | 1 | 0 | 2 | 1.0 | 0 | 13.0 | .257 | 3-0 |
| Totals | | 40 | 124 | 30 | 325 | .289 | 12 | 56 | .214 | 13 | 15 | 175 | .914 | 8 | 173 | .954 | 102 | 2 | 17 | 8 | 19.0 | 0 | 147.5 | | |

| Player Averages | | | | | | |
|-----------------|---------------|-----------------|----------------------|--------------|----------------|----------------|
| Sets Played | Kills per set | Assists per set | Service aces per set | Digs per set | Blocks per set | Points per set |
| 40 | 3.10 | 0.30 | 0.33 | 2.55 | 0.48 | 3.69 |



ALIA RASMUSSEN

5 • 5-6 • JR. HIGHLAND, UTAH • YAVAPAI COLLEGE



SOPHOMORE (AT YAVAPAI COLLEGE) | 2020-21: Started in all 17 matches and 54 sets ... tallied 507 assists (9.39 per set), 187 digs (3.46 per set), 32 total blocks, 18 service aces and 54.5 points ... recorded double-digit assists in all but one match, reaching 30-plus assists in eight matches, 40-plus assists in four matches and posted a career-high 51 assists in her final match against Northeastern ... 2020-2021 NJCAA Region 1 Tournament MVP.

FRESHMAN (AT YAVAPAI COLLEGE) | 2019: Appeared in 24 matches and 61 sets ... tallied 111 digs, 90 assists, 13 service aces, and 19.5 points in 61 sets ... recorded 10-plus assists in three matches, with a season-high 22 against Ottawa University Arizona.

HIGH SCHOOL: Graduated from Pleasant Grove High School in 2019 ... state runner up all four years of high school ... played all four years on varsity ... was setter/ defensive specialist ... state champion in beach volleyball.

PERSONAL: Born Nov. 30 in American Fork, Utah ... parents are Neil and Becky Rasmussen ... has six siblings: Giana, Isaac, John, Michael, Juliette and James ... majoring in psychology.

CAREER STATS and SINGLE-MATCH HIGHS

| SEASON TEAM | SM-MP | K | K/S | Ε | TΑ | РСТ | Α | A/S | SA | SA/S | SE | DIG | D/S | RE | BS | BA | ТΒ | B/S | BE | BHE | PTS | PTS/S |
|-------------|--------|---|-----|---|----|-----|----|-----|----|------|----|-----|-----|----|----|----|----|-----|----|-----|-----|-------|
| 2021-22 UNM | 19-8 | 0 | 0.0 | 1 | 2 | 500 | 42 | 2.2 | 0 | 0.0 | 0 | 20 | 1.1 | 0 | 0 | 0 | 0 | 0.0 | 0 | 6 | 0.0 | 0.0 |
| TOTAL | 19 - 8 | 0 | 0.0 | 1 | 2 | 500 | 42 | 2.2 | 0 | 0.0 | 0 | 20 | 1.1 | 0 | 0 | 0 | 0 | 0.0 | 0 | 6 | 0.0 | 0.0 |

Single Game Highs

| Statistic | Value | |
|-----------|-------|--|
| Attacks | 1 | vs Fordham 08/27/21, vs Northern Ariz. 09/18/21 |
| Assists | 11 | vs Northern Ariz. 09/18/21, at Northern Ariz. 09/16/21 |
| Digs | 11 | at Northern Ariz. 09/16/21 |
| PCT | .000 | vs Fordham 08/27/21 |

| | | | | ŀ | \tta | ick | | Set | | | S | erv | е | F | Rece | ept | | | Blo | ocki | ng | | Те | am | |
|------------|-------------------|----|---|---|------|--------|----|-----|------|----|----|-----|-------|----|------|------|-----|----|-----|------|-------|-----|--------|------|-------|
| Date | Opponent | SP | K | Ε | ТΑ | РСТ | A | TA | РСТ | SA | SE | TA | PCT | RE | TA | PCT | DIG | BS | BA | BE ' | TOTAL | BHE | POINTS | HIT% | SCORE |
| 08/27/2021 | vs Fordham | 1 | 0 | 0 | 1 | .000 | 2 | 3 | .667 | 0 | 0 | 0 | .000 | 0 | 0 | .000 | 0 | 0 | 0 | 0 | 0.0 | 0 | 0.0 | .312 | 3-0 |
| 09/04/2021 | vs Texas Southern | 3 | 0 | 0 | 0 | .000 | 5 | 9 | .556 | 0 | 0 | 2 | 1.000 | 0 | 0 | .000 | 1 | 0 | 0 | 0 | 0.0 | 1 | 0.0 | .284 | 3-0 |
| 09/10/2021 | Southeastern La. | 3 | 0 | 0 | 0 | .000 | 5 | 14 | .357 | 0 | 0 | 2 | 1.000 | 0 | 0 | .000 | 2 | 0 | 0 | 0 | 0.0 | 0 | 0.0 | .364 | 3-0 |
| 09/10/2021 | Seattle U | 1 | 0 | 0 | 0 | .000 | 0 | 3 | .000 | 0 | 0 | 0 | .000 | 0 | 0 | .000 | 0 | 0 | 0 | 0 | 0.0 | 0 | 0.0 | .188 | 3-1 |
| 09/11/2021 | UC San Diego | 1 | 0 | 0 | 0 | .000 | 0 | 3 | .000 | 0 | 0 | 0 | .000 | 0 | 0 | .000 | 0 | 0 | 0 | 0 | 0.0 | 0 | 0.0 | .157 | 0-3 |
| 09/16/2021 | at Northern Ariz. | 3 | 0 | 0 | 0 | .000 | 11 | 40 | .275 | 0 | 0 | 8 | 1.000 | 0 | 0 | .000 | 11 | 0 | 0 | 0 | 0.0 | 2 | 0.0 | .184 | 1-3 |
| 09/18/2021 | Northern Ariz. | 4 | 0 | 1 | 1 | -1.000 | 11 | 20 | .550 | 0 | 0 | 0 | .000 | 0 | 0 | .000 | 3 | 0 | 0 | 0 | 0.0 | 2 | 0.0 | .277 | 3-1 |
| 09/21/2021 | Air Force | 3 | 0 | 0 | 0 | .000 | 8 | 20 | .400 | 0 | 0 | 0 | .000 | 0 | 0 | .000 | 3 | 0 | 0 | 0 | 0.0 | 1 | 0.0 | .326 | 3-0 |
| Totals | | 19 | 0 | 1 | 2 | 500 | 42 | 112 | .375 | 0 | 0 | 12 | 1.000 | 0 | 0 | .000 | 20 | 0 | 0 | 0 | 0.0 | 6 | 0.0 | | |

| Player Averages | | | | | | |
|-----------------|---------------|-----------------|----------------------|--------------|----------------|----------------|
| Sets Played | Kills per set | Assists per set | Service aces per set | Digs per set | Blocks per set | Points per set |
| 19 | 0.00 | 2.21 | 0.00 | 1.05 | 0.00 | 0.00 |





oh • 6·2 • 50. Waconia, minn. • Waconia HS

FRESHMAN | 2020-21: Started all 14 matches and played in all 53 sets ... finished with 117 kills, seven assists, 107 digs, 12 service aces, 13 total blocks and 136.5 points ... averaged 2.2 kills per set, 2.0 digs per set and 2.6 points per set ... recorded a season-high 20 kills at Nevada on Feb. 6 ... twice recorded three service aces (at San Diego State on Feb. 20 and at Nevada on Feb. 5) ... season-high 15 digs to open season at Nevada on Feb. 5 ... posted three double-doubles ... second on the team in kills, service aces and points ... third in digs ... named Mountain West Offensive Player of the Week following the Nevada series ... was the first freshman to win the offensive weekly honor since UNM's Sarah Lobo won it in 2017.

HIGH SCHOOL: Graduated from Waconia High School ... won the Wright County Conference Championship in 2016 and 2017 ... Minnesota PrepVolleyball No. 1 ranked player in 2018 ... Minnesota PrepVolleyball No. 5 ranked player in 2019 ... Star Tribune All-Metro Third Team in 2018 ... Volleyball All-Conference Honorable Mention in 2015 and 2016 ... Volleyball All-Conference in 2017, 2018 and 2019 ... Volleyball All-State First Team in 2019 ... STMA All-Tournament Team in 2017 and 2019 ... Eastview All-Tournament Team in 2018 ... Star Tribune All-Metro Second Team in 2019 ... Star Tribune Player of the Week in 2019 ... won the Waconia "Wildcat" Award in 2019 ... AVCA High School All-Region Region 7 in 2019 ... MNVBCA Academic All-State in 2015, 2016, 2017, 2018 and 2019 ... five-

time letterwinner in volleyball ... member of the National Honor Society in 2018 and 2019 ... finished with 1440 kills, 1346 digs and became the all-time career leader in kills and digs at Waconia.

CLUB: Played for the 951 Elite, Waconia JO and Mizno Northern Lights ... member of the AAU 14 Club National Championship team in 2016 ... AAU Volleyball Academic All-American in 2015, 2016, 2017, 2018 and 2019.

PERSONAL: Born Jan. 16 in Wisconsin ... parents are Jim and Ann Wolf ... has two siblings, Jessica and Taylor ... intends to major in biological engineering ... uncle, Joe Wolf, played 11 years in the NBA.

CAREER STATS and SINGLE-MATCH HIGHS

| SEASON TEAM | SM-MP | K | K/S | Ε | ТА | РСТ | Α | A/S | SA | SA/S | SE | DIG | D/S | RE | BS | BA | ТΒ | B/S | BE | BHE | PTS | PTS/S |
|-------------|---------|-----|-----|----|-----|------|----|-----|----|------|----|-----|-----|----|----|----|----|-----|----|-----|-------|-------|
| 2020-21 UNM | 53-14 | 117 | 2.2 | 54 | 420 | .150 | 7 | 0.1 | 12 | 0.2 | 8 | 107 | 2.0 | 23 | 2 | 11 | 13 | 0.2 | 2 | 1 | 136.5 | 2.6 |
| 2021-22 UNM | 42-13 | 101 | 2.4 | 39 | 282 | .220 | 6 | 0.1 | 12 | 0.3 | 20 | 92 | 2.2 | 8 | 1 | 9 | 10 | 0.2 | 4 | 0 | 118.5 | 2.8 |
| TOTAL | 95 - 27 | 218 | 2.3 | 93 | 702 | .178 | 13 | 0.1 | 24 | 0.3 | 28 | 199 | 2.1 | 31 | 3 | 20 | 23 | 0.2 | 6 | 1 | 255.0 | 2.7 |

Single Game Highs

| Statistic | Value | |
|---------------|-------|---|
| Kills | 20 | at Nevada 02/06/21 |
| Attacks | 55 | at Nevada 02/05/21, at Air Force 02/27/21 |
| Assists | 2 | vs Green Bay 09/03/21, vs Southeastern La. 09/10/21 |
| Serve Aces | 3 | at Nevada 02/05/21, vs UC Riverside 08/28/21, at San Diego St. 02/20/21, at Northern Ariz. 09/16/21 |
| Digs | 15 | at Nevada 02/05/21 |
| Blocks | 3 | vs Texas Southern 09/04/21 |
| Block solos | 1 | at Nevada 02/05/21, vs Fresno St. 09/23/21, at Fresno St. 03/27/21 |
| Block assists | 3 | vs Texas Southern 09/04/21 |
| РСТ | .538 | at Cal St. Fullerton 08/27/21 |

| | | | | At | tack | | | Se | t | | S | erve | | | Rece | ept | | | Blo | ocki | ng | | Те | am | |
|--------------|----------------------|----|-----|----|------|------|---|----|------|----|----|------|-------|----|------|-------|-----|----|-----|------|-------|-----|--------|------|-------|
| Date | Opponent | SP | K | E | TA | РСТ | Α | TA | РСТ | SA | SE | TA | РСТ | RE | TA | РСТ | DIG | BS | BA | BE | TOTAL | BHE | POINTS | HIT% | SCORE |
| 08/27/2021 | vs Fordham | 3 | 0 | 0 | 0 | .000 | 0 | 1 | .000 | 0 | 1 | 6 | .833 | 0 | 1 | 1.000 | 4 | 0 | 0 | 0 | 0.0 | 0 | 0.0 | .312 | 3-0 |
| 08/27/2021 | at Cal St. Fullerton | 3 | 7 | 0 | 13 | .538 | 0 | 2 | .000 | 0 | 1 | 6 | .833 | 1 | 3 | .667 | 5 | 0 | 0 | 0 | 0.0 | 0 | 7.0 | .297 | 3-0 |
| 08/28/2021 | vs UC Riverside | *3 | 10 | 1 | 30 | .300 | 0 | 1 | .000 | 3 | 1 | 13 | .923 | 0 | 25 | 1.000 | 5 | 0 | 2 | 0 | 2.0 | 0 | 14.0 | .275 | 3-0 |
| 09/03/2021 | vs Green Bay | *3 | 8 | 5 | 22 | .136 | 2 | 3 | .667 | 0 | 1 | 10 | .900 | 0 | 9 | 1.000 | 8 | 0 | 0 | 0 | 0.0 | 0 | 8.0 | .355 | 3-0 |
| 09/03/2021 | at Abilene Christian | *3 | 10 | 3 | 24 | .292 | 0 | 2 | .000 | 0 | 0 | 9 | 1.000 | 0 | 19 | 1.000 | 6 | 0 | 2 | 1 | 2.0 | 0 | 11.0 | .281 | 3-0 |
| 09/04/2021 | vs Texas Southern | *3 | 15 | 3 | 27 | .444 | 0 | 3 | .000 | 2 | 1 | 8 | .875 | 1 | 11 | .909 | 7 | 0 | 3 | 0 | 3.0 | 0 | 18.5 | .284 | 3-0 |
| 09/10/2021 | Southeastern La. | *3 | 8 | 1 | 24 | .292 | 2 | 3 | .667 | 2 | 2 | 11 | .818 | 1 | 15 | .933 | 7 | 0 | 0 | 0 | 0.0 | 0 | 10.0 | .364 | 3-0 |
| 09/10/2021 | Seattle U | *4 | 9 | 8 | 32 | .031 | 1 | 4 | .250 | 0 | 3 | 14 | .786 | 0 | 18 | 1.000 | 10 | 0 | 0 | 0 | 0.0 | 0 | 9.0 | .188 | 3-1 |
| 09/11/2021 | UC San Diego | *3 | 9 | 6 | 30 | .100 | 0 | 1 | .000 | 0 | 0 | 10 | 1.000 | 2 | 22 | .909 | 11 | 0 | 1 | 0 | 1.0 | 0 | 9.5 | .157 | 0-3 |
| 09/16/2021 | at Northern Ariz. | *4 | 9 | 5 | 26 | .154 | 0 | 2 | .000 | 3 | 3 | 18 | .833 | 0 | 26 | 1.000 | 8 | 0 | 0 | 0 | 0.0 | 0 | 12.0 | .184 | 1-3 |
| 09/18/2021 | Northern Ariz. | *4 | 6 | 1 | 14 | .357 | 0 | 3 | .000 | 2 | 1 | 20 | .950 | 2 | 26 | .923 | 6 | 0 | 0 | 2 | 0.0 | 0 | 8.0 | .277 | 3-1 |
| 09/21/2021 | Air Force | *3 | 4 | 4 | 16 | .000 | 1 | 2 | .500 | 0 | 3 | 10 | .700 | 0 | 25 | 1.000 | 6 | 0 | 0 | 0 | 0.0 | 0 | 4.0 | .326 | 3-0 |
| 09/23/2021 | Fresno St. | *3 | 6 | 2 | 24 | .167 | 0 | 1 | .000 | 0 | 3 | 15 | .800 | 1 | 17 | .941 | 9 | 1 | 1 | 1 | 2.0 | 0 | 7.5 | .257 | 3-0 |
| Totals | | 42 | 101 | 39 | 282 | .220 | 6 | 28 | .214 | 12 | 20 | 150 | .867 | 8 | 217 | .963 | 92 | 1 | 9 | 4 | 10.0 | 0 | 118.5 | | |
| Plaver Avera | | | | | | | | | | | | | | | | | | | | | | | | | |

| Sets Played | Kills per set | Assists per set | Service aces per set | Digs per set | Blocks per set | Points per set |
|-------------|---------------|-----------------|--------------------------|--------------|----------------|----------------|
| 42 | 2.40 | 0.14 | 0.29 | 2.19 | 0.24 | 2.82 |
| | | 2021 | TEIII MEXICA IIAI I EVRI | 011 • 16 | | |



MELISSA WALDEN S • 5-11 • 50. AURORA, ILL. • TEXAS AÉM

FRESHMAN (at Texas A&M) | 2020-21: Appeared in two matches and four sets ... tallied three assists at South Carolina (2/10) ... recorded two digs vs. Florida (3/25) ... Spring AD Academic Honor Roll ... Fall AD Academic Honor Roll ... Fall SEC Academic Honor Roll.

HIGH SCHOOL: Four-year varsity setter/right side hitter for WVHS ... was named the Team MVP... led her team to a conference championship to finish off her senior year ... helped her team to win regionals her sophomore year for the first time in school history since 1999 and continuing it for the following three years ... all-conference special mention as a junior and sophomore ... 2019 Beacon News Player of the Year, three-time AAU All-American ... graduated high school with honors.

PERSONAL: Born Dec. 5 in Denver, Colo. ... parents are Ayten and David Walden ... has three siblings: Michael, Kristin and Jon ... majoring in English.

CAREER STATS and SINGLE-MATCH HIGHS

| SEASON | TEAM | SM-MP | Κ | K/S | Ε | TA | РСТ | Α | A/S | SA | SA/S | SE | DIG | D/S | RE | BS | BA | ΤВ | B/S | BE | BHE | PTS | PTS/S |
|----------|-------|---------|----|-----|---|----|------|-----|-----|----|------|----|-----|-----|----|----|----|----|-----|----|-----|------|-------|
| 2020-21 | TA&M | 4-2 | 0 | 0.0 | 0 | 0 | .000 | 3 | 0.8 | 0 | 0.0 | 1 | 2 | 0.5 | 0 | 0 | 0 | 0 | 0.0 | 0 | 1 | 0.0 | 0.0 |
| 2021-22 | UNM | 42-13 | 24 | 0.6 | 5 | 77 | .247 | 385 | 9.2 | 11 | 0.3 | 9 | 139 | 3.3 | 0 | 1 | 12 | 13 | 0.3 | 2 | 9 | 42.0 | 1.0 |
| TOTAL FO | R UNM | 42 - 13 | 24 | 0.6 | 5 | 77 | .247 | 385 | 9.2 | 11 | 0.3 | 9 | 139 | 3.3 | 0 | 1 | 12 | 13 | 0.3 | 2 | 9 | 42.0 | 1.0 |
| тот | AL | 46 - 15 | 24 | 0.5 | 5 | 77 | .247 | 388 | 8.4 | 11 | 0.2 | 10 | 141 | 3.1 | 0 | 1 | 12 | 13 | 0.3 | 2 | 10 | 42.0 | 0.9 |

Single Game Highs

| Statistic | Value | |
|---------------|-------|--|
| Kills | 5 | at Cal St. Fullerton 08/27/21 |
| Attacks | 15 | at Cal St. Fullerton 08/27/21 |
| Assists | 39 | vs Fordham 08/27/21, vs Seattle U 09/10/21 |
| Serve Aces | 2 | vs UC Riverside 08/28/21, at Northern Ariz. 09/16/21 |
| Digs | 20 | vs Seattle U 09/10/21 |
| Blocks | 5 | at Abilene Christian 09/03/21 |
| Block solos | 1 | vs UC San Diego 09/11/21 |
| Block assists | 5 | at Abilene Christian 09/03/21 |
| PCT | .600 | vs Green Bay 09/03/21 |

2021 MATCH·BY·MATCH

| | | | | At | tacl | ĸ | | Set | | | S | erve | | | Rec | ept | | | Blo | ockii | ng | | Те | am | |
|-------------|----------------------|----|----|----|------|-------|--------|------|------|------|------|------|---------|----|-----|---------|--------|----|-----|-------|--------|-------|--------|-------|---------|
| Date | Opponent | SP | K | Ε | TA | РСТ | Α | TA | РСТ | SA | SE | TA | РСТ | RE | ТΑ | РСТ | DIG | BS | BA | BE ' | TOTAL | BHE | POINTS | HIT% | SCORE |
| 08/27/2021 | vs Fordham | *3 | 1 | 0 | 8 | .125 | 39 | 80 | .488 | 1 | 0 | 18 | 1.000 | 0 | 0 | .000 | 12 | 0 | 0 | 0 | 0.0 | 2 | 2.0 | .312 | 3-0 |
| 08/27/2021 | at Cal St. Fullerton | *3 | 5 | 0 | 15 | .333 | 30 | 75 | .400 | 0 | 0 | 13 | 1.000 | 0 | 1 | 1.000 | 12 | 0 | 0 | 0 | 0.0 | 0 | 5.0 | .297 | 3-0 |
| 08/28/2021 | vs UC Riverside | *3 | 3 | 0 | 7 | .429 | 25 | 82 | .305 | 2 | 1 | 14 | .929 | 0 | 0 | .000 | 9 | 0 | 3 | 0 | 3.0 | 2 | 6.5 | .275 | 3-0 |
| 09/03/2021 | vs Green Bay | *3 | 3 | 0 | 5 | .600 | 32 | 73 | .438 | 0 | 0 | 17 | 1.000 | 0 | 0 | .000 | 13 | 0 | 0 | 0 | 0.0 | 1 | 3.0 | .355 | 3-0 |
| 09/03/2021 | at Abilene Christian | *3 | 0 | 2 | 4 | 500 | 28 | 69 | .406 | 1 | 0 | 11 | 1.000 | 0 | 0 | .000 | 11 | 0 | 5 | 1 | 5.0 | 1 | 3.5 | .281 | 3-0 |
| 09/04/2021 | vs Texas Southern | *3 | 1 | 0 | 4 | .250 | 27 | 63 | .429 | 0 | 0 | 6 | 1.000 | 0 | 0 | .000 | 7 | 0 | 0 | 0 | 0.0 | 0 | 1.0 | .284 | 3-0 |
| 09/10/2021 | Southeastern La. | *3 | 2 | 0 | 4 | .500 | 28 | 69 | .406 | 1 | 1 | 8 | .875 | 0 | 0 | .000 | 6 | 0 | 0 | 0 | 0.0 | 1 | 3.0 | .364 | 3-0 |
| 09/10/2021 | Seattle U | *4 | 3 | 0 | 9 | .333 | 39 | 116 | .336 | 0 | 1 | 16 | .938 | 0 | 0 | .000 | 20 | 0 | 1 | 1 | 1.0 | 0 | 3.5 | .188 | 3-1 |
| 09/11/2021 | UC San Diego | *3 | 1 | 0 | 5 | .200 | 33 | 108 | .306 | 1 | 2 | 12 | .833 | 0 | 0 | .000 | 13 | 1 | 0 | 0 | 1.0 | 0 | 3.0 | .157 | 0-3 |
| 09/16/2021 | at Northern Ariz. | *4 | 0 | 0 | 1 | .000 | 24 | 78 | .308 | 2 | 1 | 14 | .929 | 0 | 1 | 1.000 | 9 | 0 | 1 | 0 | 1.0 | 0 | 2.5 | .184 | 1-3 |
| 09/18/2021 | Northern Ariz. | *4 | 1 | 2 | 5 | 200 | 31 | 72 | .431 | 1 | 2 | 18 | .889 | 0 | 0 | .000 | 10 | 0 | 1 | 0 | 1.0 | 1 | 2.5 | .277 | 3-1 |
| 09/21/2021 | Air Force | *3 | 0 | 0 | 2 | .000 | 21 | 45 | .467 | 1 | 0 | 8 | 1.000 | 0 | 0 | .000 | 7 | 0 | 0 | 0 | 0.0 | 1 | 1.0 | .326 | 3-0 |
| 09/23/2021 | Fresno St. | *3 | 4 | 1 | 8 | .375 | 28 | 79 | .354 | 1 | 1 | 15 | .933 | 0 | 0 | .000 | 10 | 0 | 1 | 0 | 1.0 | 0 | 5.5 | .257 | 3-0 |
| Totals | | 42 | 24 | 5 | 77 | .247 | 385 | 1009 | .382 | 11 | 9 | 170 | .947 | 0 | 2 | 1.000 | 139 | 1 | 12 | 2 | 13.0 | 9 | 42.0 | | |
| Player Aver | ages | | | | | | | | | | | | | | | | | | | | | | | | |
| Sets P | | | | | As | sists | per se | et | S | ervi | ce a | aces | per set | t | | Digs pe | er set | - | | Blo | cks pe | r set | Р | oints | per set |
| | 42 0 | | | | | | 9.1 | 7 | | | | | 0.26 | | | | 3.31 | | | | | 0.31 | | | 1.00 |

2021 NEW MEXICO VOLLEYBALL • 17



emma smith

MB • 6-1 • 50. Woodlands, texas • oak ridge hs



FRESHMAN | 2020-21: Played in eight matches, with seven starts, and in 28 sets ... finished with 26 kills, two assists, one service ace, 10 digs and 23.0 blocks ... accounted for 39.0 points, an average of 1.39 per set ... recorded a season-high seven kills and four digs at Air Force on Feb. 27 ... season-high two assists and six total blocks (one solo, five assisted) at San Diego State on Feb. 20 ... third on the team in total blocks.

HIGH SCHOOL: Graduated from Oak Ridge High School ... played in 103 sets her senior season with 124 kills, a hitting percentage of .247 and 74 blocks (26 solo) ... was a 15-6A area finalist in 2019 and 15-6A regional quarterfinalist in 2018 ... 2019 Middle Blocker of the Year for District 15-6A ... 2019 District 15-6A First Team ... 2019 GHVCA Postseason Team ... 2019-20 A/B Honor Roll.

CLUB: Played for TAV Houston for five years ... 2019 TAVC All-Texas Team 6A ... 2019 TAVC Academic Team.

PERSONAL: Born June 27 in Conroe, Texas ... parents are DeeAnna and Gary Smith ... has one sibling, Brooke ... intends to major in elementary educa-

tion.

CAREER STATS and SINGLE-MATCH HIGHS

| SEASON TEAM | SM-MP | K | K/S | Ε | ТА | PCT | Α | A/S | SA | SA/S | SE | DIG | D/S | RE | BS | BA | ТВ | B/S | BE | BHE | PTS | PTS/S |
|-------------|---------|----|-----|----|-----|------|---|-----|----|------|----|-----|-----|----|----|----|----|-----|----|-----|------|-------|
| 2020-21 UNM | 28-8 | 26 | 0.9 | 12 | 80 | .175 | 2 | 0.1 | 1 | 0.0 | 4 | 10 | 0.4 | 1 | 1 | 22 | 23 | 0.8 | 1 | 0 | 39.0 | 1.4 |
| 2021-22 UNM | 15-7 | 6 | 0.4 | 3 | 22 | .136 | 0 | 0.0 | 0 | 0.0 | 0 | 3 | 0.2 | 0 | 1 | 13 | 14 | 0.9 | 0 | 1 | 13.5 | 0.9 |
| TOTAL | 43 - 15 | 32 | 0.7 | 15 | 102 | .167 | 2 | 0.0 | 1 | 0.0 | 4 | 13 | 0.3 | 1 | 2 | 35 | 37 | 0.9 | 1 | 1 | 52.5 | 1.2 |

Single Game Highs

| Statistic | Value | |
|---------------|-------|---|
| Kills | 7 | at Air Force 02/27/21 |
| Attacks | 18 | at San Diego St. 02/20/21 |
| Assists | 2 | at San Diego St. 02/20/21 |
| Serve Aces | 1 | at Boise St. 03/06/21 |
| Digs | 4 | at Air Force 02/27/21 |
| Blocks | 5 | vs Air Force 09/21/21, vs Fresno St. 09/23/21, at Air Force 02/27/21 |
| Block solos | 1 | at San Diego St. 02/20/21, vs Fresno St. 09/23/21 |
| Block assists | 5 | at San Diego St. 02/20/21, at Air Force 02/27/21, vs Air Force 09/21/21 |

2021 MATCH·BY·MATCH

| | | | | Α | ttac | :k | | Se | et | | S | erv | е | R | lec | ept | | | Blo | ocki | ng | | Те | am | |
|------------|----------------------|----|---|---|------|------|---|----|------|----|----|-----|------|----|-----|------|-----|----|-----|------|-------|-----|--------|------|-------|
| Date | Opponent | SP | K | Ε | TA | РСТ | Α | TA | РСТ | SA | SE | TA | РСТ | RE | TΑ | РСТ | DIG | BS | BA | BE | TOTAL | BHE | POINTS | HIT% | SCORE |
| 08/27/2021 | at Cal St. Fullerton | 1 | 0 | 0 | 1 | .000 | 0 | 0 | .000 | 0 | 0 | 0 | .000 | 0 | 0 | .000 | 0 | 0 | 0 | 0 | 0.0 | 0 | 0.0 | .297 | 3-0 |
| 08/28/2021 | vs UC Riverside | 2 | 0 | 0 | 2 | .000 | 0 | 0 | .000 | 0 | 0 | 0 | .000 | 0 | 0 | .000 | 0 | 0 | 2 | 0 | 2.0 | 0 | 1.0 | .275 | 3-0 |
| 09/04/2021 | vs Texas Southern | 3 | 1 | 1 | 2 | .000 | 0 | 0 | .000 | 0 | 0 | 0 | .000 | 0 | 0 | .000 | 0 | 0 | 1 | 0 | 1.0 | 0 | 1.5 | .284 | 3-0 |
| 09/10/2021 | Southeastern La. | 1 | 1 | 1 | 2 | .000 | 0 | 1 | .000 | 0 | 0 | 0 | .000 | 0 | 0 | .000 | 0 | 0 | 0 | 0 | 0.0 | 0 | 1.0 | .364 | 3-0 |
| 09/11/2021 | UC San Diego | 2 | 0 | 1 | 3 | 333 | 0 | 0 | .000 | 0 | 0 | 0 | .000 | 0 | 0 | .000 | 1 | 0 | 1 | 0 | 1.0 | 0 | 0.5 | .157 | 0-3 |
| 09/21/2021 | Air Force | *3 | 2 | 0 | 5 | .400 | 0 | 1 | .000 | 0 | 0 | 0 | .000 | 0 | 0 | .000 | 2 | 0 | 5 | 0 | 5.0 | 0 | 4.5 | .326 | 3-0 |
| 09/23/2021 | Fresno St. | *3 | 2 | 0 | 7 | .286 | 0 | 2 | .000 | 0 | 0 | 0 | .000 | 0 | 0 | .000 | 0 | 1 | 4 | 0 | 5.0 | 1 | 5.0 | .257 | 3-0 |
| Totals | | 15 | 6 | 3 | 22 | .136 | 0 | 4 | .000 | 0 | 0 | 0 | .000 | 0 | 0 | .000 | 3 | 1 | 13 | 0 | 14.0 | 1 | 13.5 | | |

| Player Averages | ł | | | | | |
|-----------------|---------------|-----------------|----------------------|--------------|----------------|----------------|
| Sets Played | Kills per set | Assists per set | Service aces per set | Digs per set | Blocks per set | Points per set |
| 15 | 0.40 | 0.00 | 0.00 | 0.20 | 0.93 | 0.90 |



ELIZABETH WOODS MB · 6.2 · FR. ROWLETT, TEXAS · SACHSE HS



Named MW Freshman of the Week on Sept. 6 HIGH SCHOOL: Graduated from Sachse High School ... lettered in volleyball and basketball ... earned academic and team hon-ors in both volleyball and basketball ... team recorded the most wins in a season after going 43-8 in 2019-20 ... team reached the regional quarterfinals in 2019-20 ... named Freshman of the Year in 2017-18 ... first team all-district in volleyball and basketball in 2019 and academic all-district the last three years ... was recognized for her academic excellence by the Garland I.S.D. and was a member of the National Honor Society ... NAACP award winner in 2017 ... was in the top-100 in Texas for basketball.

CLUB: Played for Madfrog and Dallas Skyline ... placed third in the open GJNC in 2018-19 season.

PERSONAL: Born Jan. 4 in Plano, Texas ... mother is Janett Woods ... intends to major in accounting.

CAREER STATS and SINGLE-MATCH HIGHS

| SEASON TEAM | SM-MP | Κ | K/S | Е | ΤА | РСТ | Α | A/S | SA SA/ | S S | E | DIG I | D/S | RE | BS | BA | ΤВ | B/S | BE | BHE | PTS | PTS/S |
|-------------|---------|----|-----|----|-----|------|---|-----|--------|-----|-----|-------|-----|----|----|----|----|-----|----|-----|------|-------|
| 2021-22 UNM | 35-11 | 46 | 1.3 | 15 | 130 | .238 | 1 | 0.0 | 0 0. | 0 0 |] כ | 3 | 0.1 | 0 | 7 | 32 | 39 | 1.1 | 2 | 1 | 69.0 | 2.0 |
| TOTAL | 35 - 11 | 46 | 1.3 | 15 | 130 | .238 | 1 | 0.0 | 0 0. | 0 0 | ו | 3 (| 0.1 | 0 | 7 | 32 | 39 | 1.1 | 2 | 1 | 69.0 | 2.0 |

Single Game Highs

| Statistic | Value | |
|---------------|-------|---|
| Kills | 9 | vs Southeastern La. 09/10/21 |
| Attacks | 21 | at Northern Ariz. 09/16/21 |
| Assists | 1 | vs UC San Diego 09/11/21 |
| Digs | 1 | vs Seattle U 09/10/21, vs Fordham 08/27/21, at Abilene Christian 09/03/21 |
| Blocks | 7 | vs UC Riverside 08/28/21, at Abilene Christian 09/03/21 |
| Block solos | 2 | vs UC Riverside 08/28/21, at Abilene Christian 09/03/21 |
| Block assists | 5 | vs UC Riverside 08/28/21, at Abilene Christian 09/03/21 |
| PCT | .500 | vs Fordham 08/27/21, vs Southeastern La. 09/10/21 |

| ton *3 | 5 2 4 | 1 0 | 8 | PCT .500 .250 | 0 | | - | SA 0 | - | | - | RE | TA | PCT | DIG | BS | BA | BE 1 | TOTAL | BHE | POINTS | HIT% | SCORE |
|--------------|----------------------------------|--|--|--|--|--|--|---|---|---|---|---|---|---|---|---|---|--|---|--|--|--|--|
| ton *3 *3 | 2 | 0 | - | | - | 4 | .000 | 0 | 0 | - | | | | | | | | | | | | | |
| *3 | 4 | | 8 | 250 | | | | | 0 | 0 | .000 | 0 | 1 | 1.000 | 1 | 1 | 1 | 0 | 2.0 | 0 | 6.5 | .312 | 3-0 |
| | | 2 | | .250 | 0 | 2 | .000 | 0 | 0 | 0 | .000 | 0 | 0 | .000 | 0 | 0 | 1 | 0 | 1.0 | 0 | 2.5 | .297 | 3-0 |
| *3 | | : 4 | 10 | .200 | 0 | 4 | .000 | 0 | 0 | 0 | .000 | 0 | 0 | .000 | 0 | 2 | 5 | 1 | 7.0 | 1 | 8.5 | .275 | 3-0 |
| | 4 | 0 | 11 | .364 | 0 | 0 | .000 | 0 | 0 | 0 | .000 | 0 | 0 | .000 | 0 | 0 | 3 | 0 | 3.0 | 0 | 5.5 | .355 | 3-0 |
| tian *3 | 3 | 0 | 10 | .300 | 0 | 0 | .000 | 0 | 0 | 0 | .000 | 0 | 0 | .000 | 1 | 2 | 5 | 0 | 7.0 | 0 | 7.5 | .281 | 3-0 |
| ern *3 | 4 | 1 | 7 | .429 | 0 | 0 | .000 | 0 | 0 | 0 | .000 | 0 | 0 | .000 | 0 | 0 | 2 | 0 | 2.0 | 0 | 5.0 | .284 | 3-0 |
| a. *3 | 9 | 1 | 16 | .500 | 0 | 1 | .000 | 0 | 0 | 0 | .000 | 0 | 0 | .000 | 0 | 0 | 1 | 0 | 1.0 | 0 | 9.5 | .364 | 3-0 |
| *4 | 3 | 3 | 17 | .000 | 0 | 1 | .000 | 0 | 0 | 0 | .000 | 0 | 1 | 1.000 | 1 | 1 | 4 | 0 | 5.0 | 0 | 6.0 | .188 | 3-1 |
| *2 | 0 | 3 | 9 | 333 | 1 | 2 | .500 | 0 | 0 | 0 | .000 | 0 | 0 | .000 | 0 | 0 | 2 | 0 | 2.0 | 0 | 1.0 | .157 | 0-3 |
| z. *4 | 7 | 2 | 21 | .238 | 0 | 1 | .000 | 0 | 0 | 0 | .000 | 0 | 0 | .000 | 0 | 0 | 4 | 0 | 4.0 | 0 | 9.0 | .184 | 1-3 |
| *4 | 5 | 2 | 13 | .231 | 0 | 0 | .000 | 0 | 0 | 0 | .000 | 0 | 0 | .000 | 0 | 1 | 4 | 1 | 5.0 | 0 | 8.0 | .277 | 3-1 |
| 35 | 46 | 15 | 130 | .238 | 1 | 15 | .067 | 0 | 0 | 0 | .000 | 0 | 2 | 1.000 | 3 | 7 | 32 | 2 | 39.0 | 1 | 69.0 | | |
| | a. *3 *4 *2 z. *4 *4 | a. *3 9 *4 3 *2 0 z. *4 7 *4 5 | a. *3 9 1 *4 3 3 *2 0 3 z. *4 7 2 *4 5 2 | a. *3 9 1 16 *4 3 3 17 *2 0 3 9 z. *4 7 2 21 *4 5 2 13 | *3 9 1 16 .500 *4 3 3 17 .000 *2 0 3 9 333 z. *4 7 2 21 .238 *4 5 2 13 .231 | *3 9 1 16 .500 0 *4 3 3 17 .000 0 *2 0 3 9 333 1 z. *4 7 2 21 .238 0 *4 5 2 13 .231 0 | *3 9 1 16 .500 0 1 *4 3 3 17 .000 0 1 *2 0 3 9 333 1 2 z. *4 7 2 21 .238 0 1 *4 5 2 13 .231 0 0 | *3 9 1 16 .500 0 1 .000 *4 3 3 17 .000 0 1 .000 *2 0 3 9 333 1 2 .500 z. *4 7 2 21 .238 0 1 .000 *4 5 2 13 .231 0 0 .000 | *3 9 1 16 .500 0 1 .000 0 *4 3 3 17 .000 0 1 .000 0 *2 0 3 9 333 1 2 .500 0 z. *4 7 2 21 .238 0 1 .000 0 x4 5 2 13 .231 0 0 .000 0 | *3 9 1 16 .500 0 1 .000 0 0 *4 3 3 17 .000 0 1 .000 0 0 *2 0 3 9 333 1 2 .500 0 0 z. *4 7 2 21 .238 0 1 .000 0 0 *4 5 2 13 .231 0 0 .000 0 0 | *3 9 1 16 .500 0 1 .000 0 0 0 *4 3 3 17 .000 0 1 .000 0 | *3 9 1 16 .500 0 1 .000 0 | *3 9 1 16 .500 0 1 .000 0 | *3 9 1 16 .500 0 1 .000 0 | *3 9 1 16 .500 0 1 .000 1 1.000 *2 0 3 9 333 1 2 .500 0 <td>*3 9 1 16 .500 0 1 .000 0</td> <td>*3 9 1 16 .500 0 1 .000 0 0 .000 0 0 .000 0 0 0 0 .000 0 0 0 0 .000 0 0 0 0 .000 0<!--</td--><td>*3 9 1 16 .500 0 1 .000 0 0 .000 <t< td=""><td>*3 9 1 16 .500 0 1 .000 0 0 0 0 0 0 0 0 0 0 0 0 0 1 00 *4 3 3 17 .000 0 1 .000 0 0 0 0 1 1.000 1 4 0 *2 0 3 9 333 1 2 .500 0</td><td>*3 9 1 16 .500 0 1 .000 0 0 .000 0 0 .000 0 0 .000 0 0 .000 0 1 .000 0 0 .000 0 1 .000 0 0 .000 0 1 1.000 0 0 0 0 .000 0 1 1.000 1 1.000 1 1.000 0</td><td>*3 9 1 16 .500 0 1 .000 0 0 .000 0 0 .000 0 0 .000 0 1 .000 0 0 .000 0 0 .000 0 0 .000 0 0 .000 0 1 1.000 0 .000 0 1 1.000 1 1.000 1 1.000 .000 0 .000 0 1 1.000 1 1.000 .000 0 .000 0 1 1.000 1 1.000 .000</td><td>*3 9 1 16 .500 0 1 .000 0 0 0 0 0 0 1 0 1.0 0 9.5 *4 3 3 17 .000 0 1 .000 0 0 0 1 1.000 1 .000 0 0 1 1.000 1 1.000 0 1 1.000 1 1.000 0 1 1.000 1 1.000 0 1 1.000 1 1.000 0 0 0 0 1 1.000 1 1.000 0</td><td>*3 9 1 16 .500 0 1 .000 0 0 0 0 0 0 0 1 0 1.0 0 9.5 .364 *4 3 3 17 .000 0 1 .000 0 0 0 1 1 4 0 5.0 0 .188 *2 0 3 9 333 1 2 .500 0 0 .000 0 1 1.000 1 1.00 1.57 .157 z. *4 7 2 21 .238 0 1 .000 0 0 .000 0 0 .000 0 0 .000 0 .000 .00 .000 0 .000 0 .000 0 .000 .00 .000 .00 .000 .00 .000 .000 .000 .000 .000 .000 .000 .000 .000 .000 .000 .000 .000 .000 .000 .000 .000</td></t<></td></td> | *3 9 1 16 .500 0 1 .000 0 | *3 9 1 16 .500 0 1 .000 0 0 .000 0 0 .000 0 0 0 0 .000 0 0 0 0 .000 0 0 0 0 .000 0 </td <td>*3 9 1 16 .500 0 1 .000 0 0 .000 <t< td=""><td>*3 9 1 16 .500 0 1 .000 0 0 0 0 0 0 0 0 0 0 0 0 0 1 00 *4 3 3 17 .000 0 1 .000 0 0 0 0 1 1.000 1 4 0 *2 0 3 9 333 1 2 .500 0</td><td>*3 9 1 16 .500 0 1 .000 0 0 .000 0 0 .000 0 0 .000 0 0 .000 0 1 .000 0 0 .000 0 1 .000 0 0 .000 0 1 1.000 0 0 0 0 .000 0 1 1.000 1 1.000 1 1.000 0</td><td>*3 9 1 16 .500 0 1 .000 0 0 .000 0 0 .000 0 0 .000 0 1 .000 0 0 .000 0 0 .000 0 0 .000 0 0 .000 0 1 1.000 0 .000 0 1 1.000 1 1.000 1 1.000 .000 0 .000 0 1 1.000 1 1.000 .000 0 .000 0 1 1.000 1 1.000 .000</td><td>*3 9 1 16 .500 0 1 .000 0 0 0 0 0 0 1 0 1.0 0 9.5 *4 3 3 17 .000 0 1 .000 0 0 0 1 1.000 1 .000 0 0 1 1.000 1 1.000 0 1 1.000 1 1.000 0 1 1.000 1 1.000 0 1 1.000 1 1.000 0 0 0 0 1 1.000 1 1.000 0</td><td>*3 9 1 16 .500 0 1 .000 0 0 0 0 0 0 0 1 0 1.0 0 9.5 .364 *4 3 3 17 .000 0 1 .000 0 0 0 1 1 4 0 5.0 0 .188 *2 0 3 9 333 1 2 .500 0 0 .000 0 1 1.000 1 1.00 1.57 .157 z. *4 7 2 21 .238 0 1 .000 0 0 .000 0 0 .000 0 0 .000 0 .000 .00 .000 0 .000 0 .000 0 .000 .00 .000 .00 .000 .00 .000 .000 .000 .000 .000 .000 .000 .000 .000 .000 .000 .000 .000 .000 .000 .000 .000</td></t<></td> | *3 9 1 16 .500 0 1 .000 0 0 .000 0 <t< td=""><td>*3 9 1 16 .500 0 1 .000 0 0 0 0 0 0 0 0 0 0 0 0 0 1 00 *4 3 3 17 .000 0 1 .000 0 0 0 0 1 1.000 1 4 0 *2 0 3 9 333 1 2 .500 0</td><td>*3 9 1 16 .500 0 1 .000 0 0 .000 0 0 .000 0 0 .000 0 0 .000 0 1 .000 0 0 .000 0 1 .000 0 0 .000 0 1 1.000 0 0 0 0 .000 0 1 1.000 1 1.000 1 1.000 0</td><td>*3 9 1 16 .500 0 1 .000 0 0 .000 0 0 .000 0 0 .000 0 1 .000 0 0 .000 0 0 .000 0 0 .000 0 0 .000 0 1 1.000 0 .000 0 1 1.000 1 1.000 1 1.000 .000 0 .000 0 1 1.000 1 1.000 .000 0 .000 0 1 1.000 1 1.000 .000</td><td>*3 9 1 16 .500 0 1 .000 0 0 0 0 0 0 1 0 1.0 0 9.5 *4 3 3 17 .000 0 1 .000 0 0 0 1 1.000 1 .000 0 0 1 1.000 1 1.000 0 1 1.000 1 1.000 0 1 1.000 1 1.000 0 1 1.000 1 1.000 0 0 0 0 1 1.000 1 1.000 0</td><td>*3 9 1 16 .500 0 1 .000 0 0 0 0 0 0 0 1 0 1.0 0 9.5 .364 *4 3 3 17 .000 0 1 .000 0 0 0 1 1 4 0 5.0 0 .188 *2 0 3 9 333 1 2 .500 0 0 .000 0 1 1.000 1 1.00 1.57 .157 z. *4 7 2 21 .238 0 1 .000 0 0 .000 0 0 .000 0 0 .000 0 .000 .00 .000 0 .000 0 .000 0 .000 .00 .000 .00 .000 .00 .000 .000 .000 .000 .000 .000 .000 .000 .000 .000 .000 .000 .000 .000 .000 .000 .000</td></t<> | *3 9 1 16 .500 0 1 .000 0 0 0 0 0 0 0 0 0 0 0 0 0 1 00 *4 3 3 17 .000 0 1 .000 0 0 0 0 1 1.000 1 4 0 *2 0 3 9 333 1 2 .500 0 | *3 9 1 16 .500 0 1 .000 0 0 .000 0 0 .000 0 0 .000 0 0 .000 0 1 .000 0 0 .000 0 1 .000 0 0 .000 0 1 1.000 0 0 0 0 .000 0 1 1.000 1 1.000 1 1.000 0 | *3 9 1 16 .500 0 1 .000 0 0 .000 0 0 .000 0 0 .000 0 1 .000 0 0 .000 0 0 .000 0 0 .000 0 0 .000 0 1 1.000 0 .000 0 1 1.000 1 1.000 1 1.000 .000 0 .000 0 1 1.000 1 1.000 .000 0 .000 0 1 1.000 1 1.000 .000 | *3 9 1 16 .500 0 1 .000 0 0 0 0 0 0 1 0 1.0 0 9.5 *4 3 3 17 .000 0 1 .000 0 0 0 1 1.000 1 .000 0 0 1 1.000 1 1.000 0 1 1.000 1 1.000 0 1 1.000 1 1.000 0 1 1.000 1 1.000 0 0 0 0 1 1.000 1 1.000 0 | *3 9 1 16 .500 0 1 .000 0 0 0 0 0 0 0 1 0 1.0 0 9.5 .364 *4 3 3 17 .000 0 1 .000 0 0 0 1 1 4 0 5.0 0 .188 *2 0 3 9 333 1 2 .500 0 0 .000 0 1 1.000 1 1.00 1.57 .157 z. *4 7 2 21 .238 0 1 .000 0 0 .000 0 0 .000 0 0 .000 0 .000 .00 .000 0 .000 0 .000 0 .000 .00 .000 .00 .000 .00 .000 .000 .000 .000 .000 .000 .000 .000 .000 .000 .000 .000 .000 .000 .000 .000 .000 |

| Player Averages | | | | | | |
|-----------------|---------------|-----------------|----------------------|--------------|----------------|----------------|
| Sets Played | Kills per set | Assists per set | Service aces per set | Digs per set | Blocks per set | Points per set |
| 35 | 1.31 | 0.03 | 0.00 | 0.09 | 1.11 | 1.97 |



ABBY THIGPEN OH • 5-10 • FR. ARLINGTON, TEXAS • MARTIN HS



HIGH SCHOOL: Graduated from Martin High School ... played varsity from 2017-20 ... team reached semi-regionals in 2017 and were the district champions from 2017-2020 ... named Newcomer of the Year in 2017 ... first team all-district ... academic all-district 2017-20 ... earned the Rotary Award.

CLUB: Played for Texas Image Volleyball and NRG Volleyball ... national qualifier 2016-2020 ... FarWest Qualifier Open Champion in 2016.

PERSONAL: Born Feb. 8 in Arlington, Texas ... parents are Teresa and Bobby Thigpen ... has one sibling, Trenten ... intends to major in psychology.

CAREER STATS AND SINGLE-MATCH HIGHS



OH • 5:9 • SR. Los Lunas, n.m. • Los Lunas H5/ miracosta



JUNIOR | 2020-21: Played in 37 sets, in 11 matches, starting four matches ... finished with 15 kills, one assist, 30 digs and 21.0 points ... twice recorded four kills in a match ... had a season-best 13 digs and six total blocks (one solo) in the last match against Utah State ... solo block came on match point to seal the five-set victory over Utah State.

SOPHOMORE (at MIRACOSTA COLLEGE) | 2019: Played in 27 matches and 95 sets ... recorded 347 kills (3.65 k/s), 283 digs (2.98 d/s), 37 total blocks (nine solo) and 32 service aces ... accounted for 402.0 points (4.2 pts/set) ... posted 20 matches with double-digit kills, including three matches of 20-plus ... finished with a career-high 23 kills against San Diego Mesa ... recorded 15 double-doubles on the season ... CCCAA All-Southern Region First Team ... CCCAA All-Conference First Team ... on Dean's List.

FRESHMAN (at MIRACOSTA COLLEGE) | 2018: Played 86sets in 26 matches ... recorded 225 kills (2.62 k/s) ... hit .262 ... tallied 212 digs (2.47 d/s), 27 total blocks (five solo), 25 assists, 22 service aces ... finished with 263.0 points (3.1 pts/set) ... CCCAA All-Conference First Team ... San Diego Sports Association Player of the Month for November ... tallied 10 double-digit kills, including two matches with 20-plus ... tallied a season-high 22 kills versus Moorpark ... CCCAA All-Conference First Team ... on Dean's List.

HIGH SCHOOL: Graduated from Las Lunas High School in 2018 ... won the volleyball state 5A championship in 2015 and 2017 ... won the basketball 5A state championship in 2015 and 2018 ... first team state in volleyball and basketball ... first team metro in volleyball and basketball and first team district in volleyball and basketball ... member of the class council for four years and served as vice president ... member of the National Honor Society for two years.

CLUB: Played for the Albuquerque Rebels Volleyball Club.

PERSONAL: Born March 4 in Ada, Okla. ... parents are Nick and Stacey ... has one sibling, Niko.

HAYLEY TORRES

CAREER STATS and SINGLE-MATCH HIGHS

| SEASON TEAM | SM-MP | Κ | K/S | Е | TA | РСТ | Α | A/S | SA | SA/S | SE | DIG | D/S | RE | BS | BA | ΤВ | B/S | BE | BHE | PTS | PTS/S |
|-------------|---------|----|-----|----|----|------|---|-----|----|------|----|-----|-----|----|----|----|----|-----|----|-----|------|-------|
| 2020-21 UNM | 37-11 | 15 | 0.4 | 16 | 69 | 014 | 1 | 0.0 | 0 | 0.0 | 2 | 30 | 0.8 | 3 | 1 | 10 | 11 | 0.3 | 1 | 0 | 21.0 | 0.6 |
| 2021-22 UNM | 36-13 | 0 | 0.0 | 0 | 0 | .000 | 1 | 0.0 | 9 | 0.3 | 6 | 15 | 0.4 | 0 | 0 | 0 | 0 | 0.0 | 0 | 0 | 9.0 | 0.3 |
| TOTAL | 73 - 24 | 15 | 0.2 | 16 | 69 | 014 | 2 | 0.0 | 9 | 0.1 | 8 | 45 | 0.6 | 3 | 1 | 10 | 11 | 0.2 | 1 | 0 | 30.0 | 0.4 |

Single Game Highs

| Statistic | Value | |
|---------------|-------|--|
| Kills | 4 | vs Utah St. 04/03/21, at Boise St. 03/05/21 |
| Attacks | 15 | vs Utah St. 04/03/21, at Boise St. 03/05/21 |
| Assists | 1 | vs Utah St. 04/03/21, vs Texas Southern 09/04/21 |
| Serve Aces | 2 | vs Southeastern La. 09/10/21 |
| Digs | 13 | vs Utah St. 04/03/21 |
| Blocks | 6 | vs Utah St. 04/03/21 |
| Block solos | 1 | vs Utah St. 04/03/21 |
| Block assists | 5 | vs Utah St. 04/03/21 |

2021 MATCH-BY-MATCH

| | | | | A | tta | ck | | S | et | | 9 | Serve | • | F | lece | ept | | | Blo | ocki | ing | | Те | am | |
|------------|----------------------|----|---|---|-----|------|---|----|-------|----|----|-------|-------|----|------|------|-----|----|-----|------|-------|-----|--------|------|-------|
| Date | Opponent | SP | Κ | Ε | TA | РСТ | A | TA | РСТ | SA | SE | TA | РСТ | RE | ТΑ | РСТ | DIG | BS | BA | BE | TOTAL | BHE | POINTS | HIT% | SCORE |
| 08/27/2021 | vs Fordham | 3 | 0 | 0 | 0 | .000 | 0 | 0 | .000 | 1 | 0 | 9 | 1.000 | 0 | 0 | .000 | 2 | 0 | 0 | 0 | 0.0 | 0 | 1.0 | .312 | 3-0 |
| 08/27/2021 | at Cal St. Fullerton | 3 | 0 | 0 | 0 | .000 | 0 | 0 | .000 | 1 | 0 | 9 | 1.000 | 0 | 0 | .000 | 0 | 0 | 0 | 0 | 0.0 | 0 | 1.0 | .297 | 3-0 |
| 08/28/2021 | vs UC Riverside | 2 | 0 | 0 | 0 | .000 | 0 | 0 | .000 | 0 | 0 | 3 | 1.000 | 0 | 0 | .000 | 2 | 0 | 0 | 0 | 0.0 | 0 | 0.0 | .275 | 3-0 |
| 09/03/2021 | vs Green Bay | 3 | 0 | 0 | 0 | .000 | 0 | 0 | .000 | 1 | 0 | 10 | 1.000 | 0 | 0 | .000 | 0 | 0 | 0 | 0 | 0.0 | 0 | 1.0 | .355 | 3-0 |
| 09/03/2021 | at Abilene Christian | 3 | 0 | 0 | 0 | .000 | 0 | 0 | .000 | 1 | 0 | 11 | 1.000 | 0 | 0 | .000 | 2 | 0 | 0 | 0 | 0.0 | 0 | 1.0 | .281 | 3-0 |
| 09/04/2021 | vs Texas Southern | 3 | 0 | 0 | 0 | .000 | 1 | 1 | 1.000 | 1 | 1 | 18 | .944 | 0 | 0 | .000 | 2 | 0 | 0 | 0 | 0.0 | 0 | 1.0 | .284 | 3-0 |
| 09/10/2021 | Southeastern La. | 3 | 0 | 0 | 0 | .000 | 0 | 1 | .000 | 2 | 1 | 15 | .933 | 0 | 0 | .000 | 1 | 0 | 0 | 0 | 0.0 | 0 | 2.0 | .364 | 3-0 |
| 09/10/2021 | Seattle U | 3 | 0 | 0 | 0 | .000 | 0 | 0 | .000 | 0 | 0 | 6 | 1.000 | 0 | 0 | .000 | 0 | 0 | 0 | 0 | 0.0 | 0 | 0.0 | .188 | 3-1 |
| 09/11/2021 | UC San Diego | 2 | 0 | 0 | 0 | .000 | 0 | 0 | .000 | 0 | 1 | 6 | .833 | 0 | 0 | .000 | 2 | 0 | 0 | 0 | 0.0 | 0 | 0.0 | .157 | 0-3 |
| 09/16/2021 | at Northern Ariz. | 1 | 0 | 0 | 0 | .000 | 0 | 0 | .000 | 0 | 0 | 2 | 1.000 | 0 | 0 | .000 | 0 | 0 | 0 | 0 | 0.0 | 0 | 0.0 | .184 | 1-3 |
| 09/18/2021 | Northern Ariz. | 4 | 0 | 0 | 0 | .000 | 0 | 2 | .000 | 1 | 0 | 9 | 1.000 | 0 | 0 | .000 | 3 | 0 | 0 | 0 | 0.0 | 0 | 1.0 | .277 | 3-1 |
| 09/21/2021 | Air Force | 3 | 0 | 0 | 0 | .000 | 0 | 2 | .000 | 1 | 3 | 18 | .833 | 0 | 0 | .000 | 1 | 0 | 0 | 0 | 0.0 | 0 | 1.0 | .326 | 3-0 |
| 09/23/2021 | Fresno St. | 3 | 0 | 0 | 0 | .000 | 0 | 0 | .000 | 0 | 0 | 6 | 1.000 | 0 | 0 | .000 | 0 | 0 | 0 | 0 | 0.0 | 0 | 0.0 | .257 | 3-0 |
| Totals | | 36 | 0 | 0 | 0 | .000 | 1 | 6 | .167 | 9 | 6 | 122 | .951 | 0 | 0 | .000 | 15 | 0 | 0 | 0 | 0.0 | 0 | 9.0 | | |

Player Averages

| Sets Played | Kills per set | Assists per set | Service aces per set | Digs per set | Blocks per set | Points per set |
|-------------|---------------|-----------------|----------------------|--------------|----------------|----------------|
| 36 | 0.00 | 0.03 | 0.25 | 0.42 | 0.00 | 0.25 |

2021 NEW MEXICO VOLLEYBALL • 21





OH • 6-5 • 50. La mirada, calif. • st. paul HS



FRESHMAN | 2020-21: Played in 45 sets with 10 starts in 12 matches ... finished with 65 kills, one assist, one service aces, 19 digs and 40 total blocks for 88.5 points ... season-high 11 kills in the last match of the season against Utah State ... tallied 10-plus kills in two matches ... season-high five digs at San Jose State ... season-high 14.0 points at Wyoming on Feb. 13 in her first collegiate start ... finished with season-high six total blocks (all assisted) at Fresno State on March 27 ... led the team in blocks and third on the team in points and kills.

HIGH SCHOOL: Graduated from St. Paul High School... won a CIF Championship in 2017 ... named a scholar-athlete, two-time member of the honor roll, Presidential Academic Award ... finished with 245 kills as a sophomore, 111 kills as a junior ... registered 70 total blocks as a sophomore.

PERSONAL: Born Dec. 19 in Los Angeles, Calif. ... parents are loane and Laura ...has one sibling, Adam.

CAREER STATS and SINGLE-MATCH HIGHS

| SEASON TEAM | SM-MP | Κ | K/S | Ε | ТА | РСТ | A | A/S | SA | SA/S | SE | DIG | D/S | RE | BS | BA | ТВ | B/S | BE | BHE | PTS | PTS/S |
|-------------|---------|----|-----|----|-----|------|---|-----|----|------|----|-----|-----|----|----|----|----|-----|----|-----|------|-------|
| 2020-21 UNM | 45-12 | 65 | 1.4 | 56 | 275 | .033 | 1 | 0.0 | 1 | 0.0 | 9 | 19 | 0.4 | 5 | 5 | 35 | 40 | 0.9 | 0 | 0 | 88.5 | 2.0 |
| 2021-22 UNM | 1-1 | 0 | 0.0 | 0 | 2 | .000 | 0 | 0.0 | 0 | 0.0 | 0 | 0 | 0.0 | 0 | 0 | 0 | 0 | 0.0 | 0 | 0 | 0.0 | 0.0 |
| TOTAL | 46 - 13 | 65 | 1.4 | 56 | 277 | .032 | 1 | 0.0 | 1 | 0.0 | 9 | 19 | 0.4 | 5 | 5 | 35 | 40 | 0.9 | 0 | 0 | 88.5 | 1.9 |

Single Game Highs

| Statistic | Value | |
|---------------|-------|---|
| Kills | 11 | vs Utah St. 04/03/21 |
| Attacks | 36 | vs Utah St. 04/03/21 |
| Assists | 1 | vs Colorado St. 04/01/21 |
| Serve Aces | 1 | at Wyoming 02/13/21 |
| Digs | 5 | at San Jose St. 03/25/21 |
| Blocks | 5 | vs Utah St. 04/03/21, at Air Force 02/26/21 |
| Block solos | 1 | 5 times |
| Block assists | 6 | at Fresno St. 03/27/21 |

| | | | | A | tta | ck | | Se | t | | Se | erve | | R | ece | ept | | | Bl | ocki | ing | | Te | eam | |
|------------|-----------------|----|---|---|-----|------|---|----|------|----|----|------|------|------|-----|------|-----|----|----|------|-------|-----|--------|------|-------|
| Date | Opponent | SP | K | Ε | TA | РСТ | A | TA | РСТ | SA | SE | TA | PCT | RE ' | TA | РСТ | DIG | BS | BA | BE | TOTAL | BHE | POINTS | HIT% | SCORE |
| 08/28/2021 | vs UC Riverside | 1 | 0 | 0 | 2 | .000 | 0 | 0 | .000 | 0 | 0 | 0 | .000 | 0 | 0 | .000 | 0 | 0 | 0 | 0 | 0.0 | 0 | 0.0 | .275 | 3-0 |
| Totals | | 1 | 0 | 0 | 2 | .000 | 0 | 0 | .000 | 0 | 0 | 0. | .000 | 0 | 0 | .000 | 0 | 0 | 0 | 0 | 0.0 | 0 | 0.0 | | |

| I | Player Average | S | | | | | |
|---|----------------|---------------|-----------------|----------------------|--------------|----------------|----------------|
| | Sets Played | Kills per set | Assists per set | Service aces per set | Digs per set | Blocks per set | Points per set |
| | 1 | 0.00 | 0.00 | 0.00 | 0.00 | 0.00 | 0.00 |

2021 OVERALL STATS

| RECORD: | OVERALL | НОМЕ | AWAY | NEUTRAL |
|----------------|---------|------|------|---------|
| ALL GAMES | 11-2 | 5-1 | 2-1 | 4-0 |
| CONFERENCE | 2-0 | 2-0 | 0-0 | 0-0 |
| NON-CONFERENCE | 9-2 | 3-1 | 2-1 | 4-0 |

| | | | | | Attack | | | S | et | | Serve | | | D | ig | | В | locking | | | | |
|----|-------------------|----|-----|-------|--------|------|------|-----|-------|----|-------|------|----|-----|-------|----|-----|---------|-------|----|-----|--------|
| ## | Player | sp | k | k/s | е | ta | pct | а | a/s | sa | se | sa/s | re | dig | dig/s | bs | ba | total | blk/s | be | bhe | points |
| 2 | Biassou, Kaitlynn | 42 | 149 | 3.55 | 50 | 354 | .280 | 8 | 0.19 | 14 | 16 | 0.33 | 5 | 83 | 1.98 | 0 | 29 | 29 | 0.69 | 3 | 1 | 177.5 |
| 8 | Guereca, Uxue | 40 | 124 | 3.10 | 30 | 327 | .287 | 12 | 0.30 | 13 | 15 | 0.32 | 8 | 107 | 2.67 | 2 | 17 | 19 | 0.47 | 8 | 0 | 147.5 |
| 10 | Wolf, Kali | 42 | 101 | 2.40 | 39 | 283 | .219 | 6 | 0.14 | 12 | 20 | 0.29 | 8 | 93 | 2.21 | 1 | 9 | 10 | 0.24 | 4 | 0 | 118.5 |
| 1 | Jaloba, Avital | 42 | 82 | 1.95 | 15 | 169 | .396 | 3 | 0.07 | 2 | 0 | 0.05 | 0 | 10 | 0.24 | 3 | 32 | 35 | 0.83 | 2 | 0 | 103.0 |
| 19 | Woods, Elizabeth | 35 | 45 | 1.29 | 16 | 130 | .223 | 1 | 0.03 | 0 | 0 | 0.00 | 0 | 3 | 0.09 | 7 | 32 | 39 | 1.11 | 2 | 1 | 68.0 |
| 11 | Walden, Melissa | 42 | 25 | 0.60 | 6 | 71 | .268 | 386 | 9.19 | 11 | 9 | 0.26 | 0 | 141 | 3.36 | 1 | 12 | 13 | 0.31 | 2 | 9 | 43.0 |
| 5 | McGill, Kassie | 24 | 35 | 1.46 | 24 | 100 | .110 | 1 | 0.04 | 0 | 1 | 0.00 | 0 | 10 | 0.42 | 0 | 12 | 12 | 0.50 | 1 | 1 | 41.0 |
| 17 | Smith, Emma | 15 | 6 | 0.40 | 3 | 22 | .136 | 0 | 0.00 | 0 | 0 | 0.00 | 0 | 3 | 0.20 | 1 | 13 | 14 | 0.93 | 0 | 1 | 13.5 |
| 3 | Moldan, Alena | 42 | 1 | 0.02 | 0 | 4 | .250 | 50 | 1.19 | 10 | 10 | 0.24 | 9 | 207 | 4.93 | 0 | 0 | 0 | 0.00 | 0 | 1 | 11.0 |
| 22 | Torres, Hayley | 36 | 0 | 0.00 | 0 | 0 | .000 | 1 | 0.03 | 9 | 6 | 0.25 | 0 | 15 | 0.42 | 0 | 0 | 0 | 0.00 | 0 | 0 | 9.0 |
| 6 | Clark, Chloe | 8 | 0 | 0.00 | 0 | 0 | .000 | 0 | 0.00 | 1 | 1 | 0.12 | 0 | 9 | 1.12 | 0 | 0 | 0 | 0.00 | 0 | 0 | 1.0 |
| 9 | Rasmussen, Alia | 19 | 0 | 0.00 | 1 | 2 | 500 | 42 | 2.21 | 0 | 0 | 0.00 | 0 | 20 | 1.05 | 0 | 0 | 0 | 0.00 | 0 | 6 | 0.0 |
| 24 | Tua, Tori | 1 | 0 | 0.00 | 0 | 2 | .000 | 0 | 0.00 | 0 | 0 | 0.00 | 0 | 0 | 0.00 | 0 | 0 | 0 | 0.00 | 0 | 0 | 0.0 |
| | TEAM | - | - | - | - | - | - | - | - | - | - | - | 5 | - | - | - | - | - | - | - | - | - |
| | NEW MEXICO | 42 | 568 | 13.52 | 184 | 1464 | .262 | 510 | 12.14 | 72 | 78 | 1.71 | 35 | 701 | 16.69 | 15 | 156 | 93.0 | 2.21 | 22 | 20 | 733.0 |
| | Opponents | 42 | 425 | 10.12 | 267 | 1501 | .105 | 395 | 9.40 | 35 | 73 | 0.83 | 72 | 608 | 14.48 | 13 | 100 | 63.0 | 1.50 | 13 | 25 | 523.0 |

| Team Statistics | UNM | OPP | Date | Opponent | | Score | Score by set | Att. |
|-----------------|------|------|---------------|----------------------|---|-------|-------------------------|------|
| ATTACK | | | 08/27/21 | vs Fordham | W | 3-0 | 25-13,25-15,25-15 | 109 |
| Kills | 568 | 425 | 08/27/21 | at Cal St. Fullerton | W | 3-0 | 25-23,25-9,25-11 | 778 |
| Errors | 184 | 267 | 08/28/21 | vs UC Riverside | W | 3-0 | 25-13,25-20,25-16 | 62 |
| Total Attacks | 1464 | 1501 | 09/03/21 | vs Green Bay | W | 3-0 | 25-16,25-15,25-18 | 75 |
| Attack Pct | .262 | .105 | 09/03/21 | at Abilene Christian | W | 3-0 | 25-13,25-13,25-21 | 354 |
| Kills/Set | 13.5 | 10.1 | 09/04/21 | vs Texas Southern | W | 3-0 | 25-13,25-11,25-11 | 75 |
| SET | | | 09/10/21 | SOUTHEASTERN LA. | W | 3-0 | 25-13,25-17,25-18 | 127 |
| Assists | 510 | 395 | 09/10/21 | SEATTLE U | W | 3-1 | 25-14,25-21,22-25,25-23 | 552 |
| Attempts | 1448 | 1522 | 09/11/21 | UC SAN DIEGO | L | 0-3 | 21-25,23-25,22-25 | 324 |
| Assist Pct | .352 | .260 | 09/16/21 | at Northern Ariz. | L | 1-3 | 13-25,22-25,25-19,18-25 | 422 |
| Assists/Set | 12.1 | 9.4 | 09/18/21 | NORTHERN ARIZ. | W | 3-1 | 25-12,25-21,18-25,25-17 | 734 |
| SERVE | | | *09/21/21 | AIR FORCE | W | 3-0 | 25-20,25-16,25-17 | 523 |
| Aces | 72 | 35 | *09/23/21 | FRESNO ST. | W | 3-0 | 26-24,25-14,25-16 | 472 |
| Errors | 78 | 73 | | | | | | |
| Attempts | 993 | 765 | Record in 3-s | et matches: 9-1 | | | | |
| Serve Pct | .921 | .905 | Record in 4-s | et matches: 2-1 | | | | |

Record in 5-set matches: 0-0

Aces/Set

Attempts Reception Pct

DEFENSE Digs

Digs/Set BLOCKING

Block Solo

Block Assist

Total Blocks

Blocks/Set

Block Errors

ATTENDANCE

Total

Ball handling errors

Dates/Avg Per Date

Neutral site #/Avg

Current win streak

Home win streak

Errors Errors/Set

SERVE RECEPTIONS

1.7

35

0.8

690

.949

701

16.7

15

156

93.0

2.2

22

20

2732

6/455

4/80

3

3

0.8

72

1.7

915

.921

608

14.5 13

100

63.0

1.5

13

25

1554

3/518

2021 NEW MEXICO VOLLEYBALL • 23

2021 CONFERENCE STATS

| RECORD: | OVERALL | НОМЕ | AWAY | NEUTRAL |
|----------------|---------|------|------|---------|
| ALL GAMES | 2-0 | 2-0 | 0-0 | 0-0 |
| CONFERENCE | 2-0 | 2-0 | 0-0 | 0-0 |
| NON-CONFERENCE | 0-0 | 0-0 | 0-0 | 0-0 |

| | | | | А | ttack | | | S | et | | Serve | | | D | ig . | | В | locking | | | i | |
|----|-------------------|----|----|-------|-------|-----|-------|----|-------|----|-------|------|----|-----|-------|----|----|---------|-------|----|-----|--------|
| ## | Player | sp | k | k/s | е | ta | pct | а | a/s | sa | se | sa/s | re | dig | dig/s | bs | ba | total | blk/s | be | bhe | points |
| 2 | Biassou, Kaitlynn | 6 | 26 | 4.33 | 9 | 53 | .321 | 1 | 0.17 | 0 | 3 | 0.00 | 1 | 11 | 1.83 | 0 | 4 | 4 | 0.67 | 0 | 0 | 28.0 |
| 8 | Guereca, Uxue | 6 | 22 | 3.67 | 4 | 50 | .360 | 1 | 0.17 | 3 | 3 | 0.50 | 0 | 13 | 2.17 | 1 | 3 | 4 | 0.67 | 2 | 0 | 27.5 |
| 1 | Jaloba, Avital | 6 | 10 | 1.67 | 2 | 22 | .364 | 1 | 0.17 | 0 | 0 | 0.00 | 0 | 2 | 0.33 | 1 | 2 | 3 | 0.50 | 1 | 0 | 12.0 |
| 10 | Wolf, Kali | 6 | 10 | 1.67 | 6 | 40 | .100 | 1 | 0.17 | 0 | 6 | 0.00 | 1 | 15 | 2.50 | 1 | 1 | 2 | 0.33 | 1 | 0 | 11.5 |
| 17 | Smith, Emma | 6 | 4 | 0.67 | 0 | 12 | .333 | 0 | 0.00 | 0 | 0 | 0.00 | 0 | 2 | 0.33 | 1 | 9 | 10 | 1.67 | 0 | 1 | 9.5 |
| 11 | Walden, Melissa | 6 | 4 | 0.67 | 1 | 10 | .300 | 49 | 8.17 | 2 | 1 | 0.33 | 0 | 17 | 2.83 | 0 | 1 | 1 | 0.17 | 0 | 1 | 6.5 |
| 5 | McGill, Kassie | 3 | 3 | 1.00 | 2 | 7 | .143 | 0 | 0.00 | 0 | 0 | 0.00 | 0 | 0 | 0.00 | 0 | 2 | 2 | 0.67 | 0 | 0 | 4.0 |
| 3 | Moldan, Alena | 6 | 1 | 0.17 | 0 | 1 | 1.000 | 5 | 0.83 | 2 | 2 | 0.33 | 0 | 12 | 2.00 | 0 | 0 | 0 | 0.00 | 0 | 1 | 3.0 |
| 22 | Torres, Hayley | 6 | 0 | 0.00 | 0 | 0 | .000 | 0 | 0.00 | 1 | 3 | 0.17 | 0 | 1 | 0.17 | 0 | 0 | 0 | 0.00 | 0 | 0 | 1.0 |
| 9 | Rasmussen, Alia | 3 | 0 | 0.00 | 0 | 0 | .000 | 8 | 2.67 | 0 | 0 | 0.00 | 0 | 3 | 1.00 | 0 | 0 | 0 | 0.00 | 0 | 1 | 0.0 |
| | TEAM | - | - | - | - | - | - | - | - | - | - | - | 0 | - | - | - | - | - | - | - | - | - |
| | NEW MEXICO | 6 | 80 | 13.33 | 24 | 195 | .287 | 66 | 11.00 | 8 | 18 | 1.33 | 2 | 76 | 12.67 | 4 | 22 | 15.0 | 2.50 | 4 | 4 | 103.0 |
| | Opponents | 6 | 58 | 9.67 | 44 | 189 | .074 | 57 | 9.50 | 2 | 12 | 0.33 | 8 | 70 | 11.67 | 4 | 18 | 13.0 | 2.17 | 4 | 7 | 73.0 |

Opponent

AIR FORCE

Score Score by set

w 3-0 26-24,25-14,25-16

W

3-0 25-20,25-16,25-17

Att.

523

472

| Team Statistics | UNM | OPP | |
|----------------------|-------|------|--|
| ATTACK | | | |
| Kills | 80 | 58 | |
| Errors | 24 | 44 | |
| Total Attacks | 195 | 189 | |
| Attack Pct | .287 | .074 | |
| Kills/Set | 13.3 | 9.7 | |
| SET | | | |
| Assists | 66 | 57 | |
| Attempts | 182 | 188 | |
| Assist Pct | .363 | .303 | |
| Assists/Set | 11.0 | 9.5 | |
| SERVE | | | |
| Aces | 8 | 2 | |
| Errors | 18 | 12 | |
| Attempts | 148 | 110 | |
| Serve Pct | .878 | .891 | |
| Aces/Set | 1.3 | 0.3 | |
| SERVE RECEPTIONS | | | |
| Errors | 2 | 8 | |
| Errors/Set | 0.3 | 1.3 | |
| Attempts | 98 | 130 | |
| Reception Pct | .980 | .938 | |
| DEFENSE | | | |
| Digs | 76 | 70 | |
| Digs/Set | 12.7 | 11.7 | |
| BLOCKING | | | |
| Block Solo | 4 | 4 | |
| Block Assist | 22 | 18 | |
| Total Blocks | 15.0 | 13.0 | |
| Blocks/Set | 2.5 | 2.2 | |
| Block Errors | 4 | 4 | |
| Ball handling errors | 4 | 7 | |
| ATTENDANCE | | | |
| Total | 995 | 0 | |
| Dates/Avg Per Date | 2/498 | 0/0 | |
| Neutral site #/Avg | 0/0 | | |
| Current win streak | 2 | - | |
| Home win streak | 2 | - | |
| | | | |

*09/23/21 FRESNO ST. Record in 3-set matches: 2-0 Record in 4-set matches: 0-0 Record in 5-set matches: 0-0

Date

*09/21/21

2021 MATCH-BY-MATCH RESULTS

| | | | | atta | ack | | | set | | | sei | Ve | | | recept | | | | block | king | | | | |
|-----------|----------------------|----|-----|------|------|------|-----|------|------|----|-----|-----|------|----|--------|-------|-----|----|-------|------|-------|-----|--------|-------|
| Date | Opponent | sp | k | е | ta | pct | а | ta | pct | sa | se | ta | pct | re | ta | pct | dig | bs | ba | be | total | bhe | points | score |
| 08/27/21 | vs Fordham | 3 | 48 | 14 | 109 | .312 | 44 | 112 | .393 | 6 | 3 | 73 | .959 | 2 | 43 | .953 | 59 | 1 | 10 | 0 | 6.0 | 2 | 60.0 | 3-0 |
| 08/27/21 | at Cal St. Fullerton | 3 | 43 | 11 | 111 | .288 | 40 | 107 | .374 | 9 | 6 | 72 | .917 | 4 | 42 | .905 | 67 | 0 | 8 | 0 | 4.0 | 0 | 56.0 | 3-0 |
| 08/28/21 | vs UC Riverside | 3 | 37 | 9 | 102 | .275 | 32 | 107 | .299 | 7 | 7 | 73 | .904 | 1 | 46 | .978 | 47 | 2 | 16 | 1 | 10.0 | 3 | 54.0 | 3-0 |
| 09/03/21 | vs Green Bay | 3 | 42 | 9 | 93 | .355 | 39 | 96 | .406 | 4 | 3 | 74 | .959 | 3 | 42 | .929 | 58 | 0 | 8 | 2 | 4.0 | 1 | 50.0 | 3-0 |
| 09/03/21 | at Abilene Christian | 3 | 34 | 9 | 89 | .281 | 31 | 87 | .356 | 5 | 4 | 73 | .945 | 1 | 43 | .977 | 40 | 3 | 22 | 2 | 14.0 | 1 | 53.0 | 3-0 |
| 09/04/21 | vs Texas Southern | 3 | 43 | 16 | 95 | .284 | 37 | 90 | .411 | 5 | 4 | 73 | .945 | 2 | 34 | .941 | 44 | 1 | 10 | 1 | 6.0 | 1 | 54.0 | 3-0 |
| 09/10/21 | SOUTHEASTERN LA. | 3 | 43 | 7 | 99 | .364 | 42 | 102 | .412 | 5 | 6 | 73 | .918 | 2 | 46 | .957 | 47 | 1 | 8 | 1 | 5.0 | 1 | 53.0 | 3-0 |
| 09/10/21 | SEATTLE U | 4 | 55 | 25 | 160 | .188 | 51 | 160 | .319 | 4 | 7 | 96 | .927 | 4 | 77 | .948 | 81 | 1 | 18 | 4 | 10.0 | 0 | 69.0 | 3-1 |
| 09/11/21 | UC SAN DIEGO | 3 | 42 | 20 | 140 | .157 | 39 | 137 | .285 | 1 | 6 | 67 | .910 | 8 | 66 | .879 | 70 | 1 | 8 | 2 | 5.0 | 1 | 48.0 | 0-3 |
| 09/16/21 | at Northern Ariz. | 4 | 50 | 22 | 152 | .184 | 44 | 157 | .280 | 8 | 6 | 79 | .924 | 3 | 88 | .966 | 59 | 0 | 14 | 0 | 7.0 | 3 | 65.0 | 1-3 |
| 09/18/21 | NORTHERN ARIZ. | 4 | 51 | 18 | 119 | .277 | 45 | 111 | .405 | 10 | 8 | 92 | .913 | 3 | 65 | .954 | 53 | 1 | 12 | 5 | 7.0 | 3 | 68.0 | 3-1 |
| 09/21/21 | AIR FORCE | 3 | 39 | 11 | 86 | .326 | 33 | 83 | .398 | 4 | 11 | 73 | .849 | 0 | 49 | 1.000 | 29 | 1 | 12 | 0 | 7.0 | 3 | 50.0 | 3-0 |
| 09/23/21 | FRESNO ST. | 3 | 41 | 13 | 109 | .257 | 33 | 99 | .333 | 4 | 7 | 75 | .907 | 2 | 49 | .959 | 47 | 3 | 10 | 4 | 8.0 | 1 | 53.0 | 3-0 |
| | | 42 | 568 | 184 | 1464 | .262 | 510 | 1448 | .352 | 72 | 78 | 993 | .921 | 35 | 690 | .949 | 701 | 15 | 156 | 22 | 93.0 | 20 | 733.0 | |
| Opponents | | 42 | 425 | 267 | 1501 | .105 | 395 | 1522 | .260 | 35 | 73 | 765 | .905 | 72 | 915 | .921 | 608 | 13 | 100 | 13 | 63.0 | 25 | 523.0 | |

Sets played: 42 Kills per set: 13.52 Assists per set: 12.14 Service aces per set: 1.71 Digs per set: 16.69 Blocks per set: 2.21

Points per set: 17.45 Ball handling errors per set: 0.48 Reception errors per set: 0.83

2021 TEAM-BY-TEAM COMPARISON

| Date | Opponent | Score | Kills | Errors | TA | Hit% | Assists | SA | SE | RE | Digs | Blocks | BS | BA | BE | BHE |
|----------|----------------------|-------|---------|---------|-----------|-------------|---------|------|------|--------|---------|-------------|-----|---------|-----|-----|
| 08/27/21 | vs Fordham | 3-0 | 48 / 19 | 14 / 14 | 109 / 103 | .312 / .049 | 44 / 18 | 6/2 | 3/2 | 2/6 | 59 / 32 | 6.0/3.0 | 1/1 | 10/4 | 0/0 | 2/4 |
| 08/27/21 | at Cal St. Fullerton | 3-0 | 43 / 22 | 11 / 19 | 111/117 | .288 / .026 | 40/21 | 9/4 | 6/2 | 4/9 | 67 / 51 | 4.0 / 1.0 | 0/0 | 8/2 | 0/0 | 0/0 |
| 08/28/21 | vs UC Riverside | 3-0 | 37 / 29 | 9/24 | 102 / 110 | .275 / .045 | 32/26 | 7/1 | 7/5 | 1/7 | 47 / 46 | 10.0 / 5.0 | 2/0 | 16/10 | 1/1 | 3/2 |
| 09/03/21 | vs Green Bay | 3-0 | 42 / 33 | 9/19 | 93 / 120 | .355 / .117 | 39/31 | 4/3 | 3/8 | 3/4 | 58 / 40 | 4.0/2.0 | 0/0 | 8/4 | 2/0 | 1/2 |
| 09/03/21 | at Abilene Christian | 3-0 | 34 / 32 | 9/29 | 89 / 110 | .281 / .027 | 31/30 | 5/1 | 4/6 | 1/5 | 40 / 40 | 14.0 / 1.0 | 3/0 | 22/2 | 2/2 | 1/1 |
| 09/04/21 | vs Texas Southern | 3-0 | 43 / 12 | 16 / 22 | 95 / 83 | .284 /120 | 37/11 | 5/2 | 4/3 | 2/5 | 44 / 30 | 6.0/3.0 | 1/1 | 10/4 | 1/0 | 1/2 |
| 09/10/21 | SOUTHEASTERN LA. | 3-0 | 43 / 32 | 7 / 21 | 99 / 109 | .364 / .101 | 42/30 | 5/2 | 6/4 | 2/5 | 47 / 45 | 5.0 / 1.0 | 1/0 | 8/2 | 1/2 | 1/2 |
| 09/10/21 | SEATTLE U | 3-1 | 55 / 47 | 25 / 30 | 160 / 169 | .188 / .101 | 51/42 | 4/4 | 7/7 | 4/4 | 81/73 | 10.0 / 10.0 | 1/3 | 18/14 | 4/0 | 0/0 |
| 09/11/21 | UC SAN DIEGO | 0-3 | 42 / 40 | 20 / 15 | 140 / 128 | .157 / .195 | 39/39 | 1/8 | 6/8 | 8/1 | 70/70 | 5.0/7.0 | 1/2 | 8/10 | 2/0 | 1/0 |
| 09/16/21 | at Northern Ariz. | 1-3 | 50 / 58 | 22 / 14 | 152 / 142 | .184 / .310 | 44 / 55 | 8/3 | 6/5 | 3/8 | 59/67 | 7.0/9.0 | 0/0 | 14 / 18 | 0/0 | 3/0 |
| 09/18/21 | NORTHERN ARIZ. | 3-1 | 51/43 | 18 / 16 | 119/121 | .277 / .223 | 45/35 | 10/3 | 8/11 | 3 / 10 | 53/44 | 7.0/8.0 | 1/2 | 12/12 | 5/4 | 3/5 |
| 09/21/21 | AIR FORCE | 3-0 | 39 / 28 | 11/21 | 86 / 84 | .326 / .083 | 33/28 | 4/0 | 11/6 | 0/4 | 29/30 | 7.0/6.0 | 1/2 | 12/8 | 0/1 | 3/5 |
| 09/23/21 | FRESNO ST. | 3-0 | 41/30 | 13 / 23 | 109 / 105 | .257 / .067 | 33/29 | 4/2 | 7/6 | 2/4 | 47 / 40 | 8.0 / 7.0 | 3/2 | 10/10 | 4/3 | 1/2 |

Note: Match totals are displayed in the format TEAM/OPPONENT for each category

2021 INDIVIDUAL MATCH HIGHS

ATTACK PERCENT (K-E-TA) minimum 12 kills .524 (14- 3-21) Biassou, Kaitlynn vs Air Force (09/21/21) .478 (13- 2-23) .444 (15- 3-27) Jaloba, Avital vs Seattle U (09/10/21) Wolf, Kali vs Texas Southern (09/04/21 in Abilene, TX) Guereca, Uxue vs Green Bay (09/03/21 in Abilene, TX) .444 (13- 1-27) .429 (13-1-28) Guereca, Uxue vs Air Force (09/21/21) Biassou, Kaitlynn vs Fordham (08/27/21 in Fullerton, CA) .407 (14- 3-27) .357 (12-2-28) Guereca, Uxue vs Fordham (08/27/21 in Fullerton, CA) .344 (15- 4-32) Biassou, Kaitlynn at Cal St. Fullerton (08/27/21) .325 (17- 4-40) Biassou, Kaitlynn vs Seattle U (09/10/21) .306 (14- 3-36) Guereca, Uxue at Northern Ariz. (09/16/21) KILLS (K-E-TA) 17 (17- 4-40) 4s Biassou, Kaitlynn vs Seattle U (09/10/21) 15 (15- 4-32) 3s Biassou, Kaitlynn at Cal St. Fullerton (08/27/21) 15 (15- 3-27) 3s Wolf, Kali vs Texas Southern (09/04/21 in Abilene, TX) 14 (14- 3-27) 3s Biassou, Kaitlynn vs Fordham (08/27/21 in Fullerton, CA) 14 (14- 3-36) 4s Guereca, Uxue at Northern Ariz. (09/16/21) 14 (14- 3-21) 3s Biassou, Kaitlynn vs Air Force (09/21/21) 14 (14- 7-30) 4s 13 (13- 2-23) 4s Biassou, Kaitlynn vs Northern Ariz. (09/18/21) Jaloba, Avital vs Seattle U (09/10/21) 13 (13-1-28) 3s Guereca, Uxue vs Air Force (09/21/21) 13 (13-1-27) 3s Guereca, Uxue vs Green Bay (09/03/21 in Abilene, TX) Wolf, Kali vs Texas Southern (09/04/21 in Abilene, TX) 15 (15-3-27) 15 (15- 4-32) Biassou, Kaitlynn at Cal St. Fullerton (08/27/21) 14 (14- 3-21) 14 (14- 3-27) Biassou, Kaitlynn vs Air Force (09/21/21) Biassou, Kaitlynn vs Fordham (08/27/21 in Fullerton, CA) 13 (13- 1-28) Guereca, Uxue vs Air Force (09/21/21) **KILLS 4-SETS (K-E-TA)** 17 (17- 4-40) Biassou, Kaitlynn vs Seattle U (09/10/21) 14 (14- 3-36) Guereca, Uxue at Northern Ariz. (09/16/21) 14 (14-7-30) Biassou, Kaitlynn vs Northern Ariz. (09/18/21) 13 (13-2-23) Jaloba, Avital vs Seattle U (09/10/21) 11 (11- 3-30) Guereca, Uxue vs Northern Ariz. (09/18/21) KILLS 5-SETS (K-E-TA) TOTAL ATTEMPTS (K-E-TA) 40 (17- 4-40) 4s Biassou, Kaitlynn vs Seattle U (09/10/21) 38 (11- 5-38) 3s Biassou, Kaitlynn vs UC San Diego (09/11/21) 36 (14- 3-36) 4s Guereca, Uxue at Northern Ariz. (09/16/21) 34 (11- 5-34) 4s Biassou, Kaitlynn at Northern Ariz. (09/16/21) 34 (10- 5-34) 4s Guereca, Uxue vs Seattle U (09/10/21) 32 (9-8-32) 4s Wolf, Kali vs Seattle U (09/10/21) 32 (12- 6-32) 3s Biassou, Kaitlynn vs Fresno St. (09/23/21) 32 (15- 4-32) 3s Biassou, Kaitlynn at Cal St. Fullerton (08/27/21) Guereca, Uxue vs Northern Ariz. (09/18/21) 30 (11- 3-30) 4s 30 (10- 1-30) 3s Wolf, Kali vs UC Riverside (08/28/21 in Fullerton, CA) TOTAL ATTEMPTS 3-SETS (K-E-TA) Biassou, Kaitlynn vs UC San Diego (09/11/21) 38 (11-5-38) 32 (12- 6-32) Biassou, Kaitlynn vs Fresno St. (09/23/21) 32 (15- 4-32) Biassou, Kaitlynn at Cal St. Fullerton (08/27/21) Wolf, Kali vs UC San Diego (09/11/21) 30 (9-6-30) 30 (9- 2-30) Guereca, Uxue at Cal St. Fullerton (08/27/21) TOTAL ATTEMPTS 4-SETS (K-E-TA) 40 (17- 4-40) Biassou, Kaitlynn vs Seattle U (09/10/21) 36 (14-3-36) Guereca, Uxue at Northern Ariz. (09/16/21) 34 (11- 5-34) Biassou, Kaitlynn at Northern Ariz. (09/16/21) 34 (10- 5-34) Guereca, Uxue vs Seattle U (09/10/21) 32 (9-8-32) Wolf, Kali vs Seattle U (09/10/21)

TOTAL ATTEMPTS 5-SETS (K-E-TA)

2021 INDIVIDUAL MATCH HIGHS

POINTS

| | FOINTS |
|----------------------|--|
| 21.0 (17- 1- 3.0) 4s | Biassou, Kaitlynn vs Seattle U (09/10/21) |
| 20.0 (14- 5- 1.0) 4s | Biassou, Kaitlynn vs Northern Ariz. (09/18/21) |
| 18.5 (15- 2- 1.5) 3s | Wolf, Kali vs Texas Southern (09/04/21 in Abilene, TX) |
| 18.0 (15- 2- 1.0) 3s | Biassou, Kaitlynn at Cal St. Fullerton (08/27/21) |
| 16.0 (14- 2- 0.0) 3s | Biassou, Kaitlynn vs Fordham (08/27/21 in Fullerton, CA) |
| | POINTS 3-SETS |
| 18.5 (15- 2- 1.5) | Wolf, Kali vs Texas Southern (09/04/21 in Abilene, TX) |
| 18.0 (15- 2- 1.0) | Biassou, Kaitlynn at Cal St. Fullerton (08/27/21) |
| 16.0 (14- 2- 0.0) | Biassou, Kaitlynn vs Fordham (08/27/21 in Fullerton, CA) |
| 14.5 (13- 0- 1.5) | Guereca, Uxue vs Air Force (09/21/21) |
| 14.5 (14- 0- 0.5) | Biassou, Kaitlynn vs Air Force (09/21/21) |
| | POINTS 4-SETS |
| 21.0 (17- 1- 3.0) | Biassou, Kaitlynn vs Seattle U (09/10/21) |
| 20.0 (14- 5- 1.0) | Biassou, Kaitlynn vs Northern Ariz. (09/18/21) |
| 15.5 (14- 1- 0.5) | Guereca, Uxue at Northern Ariz. (09/16/21) |
| 15.5 (13- 0- 2.5) | Jaloba, Avital vs Seattle U (09/10/21) |
| 13.0 (11- 0- 2.0) | Biassou, Kaitlynn at Northern Ariz. (09/16/21) |
| | |

POINTS 5-SETS

2021 INDIVIDUAL MATCH HIGHS

- Walden, Melissa vs Seattle U (09/10/21) 39 (4s) 39 (3s) Walden, Melissa vs Fordham (08/27/21 in Fullerton, CA)
- Walden, Melissa vs UC San Diego (09/11/21) 33 (3s)
- 32 (3s) Walden, Melissa vs Green Bay (09/03/21 in Abilene, TX)
- 31 (4s) Walden, Melissa vs Northern Ariz. (09/18/21)

ASSISTS 3-SETS

- Walden, Melissa vs Fordham (08/27/21 in Fullerton, CA) 39
- 33 Walden, Melissa vs UC San Diego (09/11/21)
- 32 Walden, Melissa vs Green Bay (09/03/21 in Abilene, TX)
- 31 Walden, Melissa at Cal St. Fullerton (08/27/21)
 - Walden, Melissa vs Fresno St. (09/23/21) 28

ASSISTS 4-SETS

- 39 Walden, Melissa vs Seattle U (09/10/21)
- 31 Walden, Melissa vs Northern Ariz. (09/18/21) 24 Walden, Melissa at Northern Ariz. (09/16/21)
- 11 Rasmussen, Alia at Northern Ariz. (09/16/21)
- 11 Rasmussen, Alia vs Northern Ariz. (09/18/21)

ASSISTS 5-SETS

DIGS

- Moldan, Alena vs Seattle U ($09\overline{10/21}$) 30 (4s)
- 27 (3s) Moldan, Alena at Cal St. Fullerton (08/27/21)
- 22 (3s)
- Moldan, Alena vs UC San Diego (09/11/21) Moldan, Alena vs Green Bay (09/03/21 in Abilene, TX) 21 (3s)
- 20 (3s) Moldan, Alena vs Fordham (08/27/21 in Fullerton, CA)

DIGS 3-SETS

- Moldan, Alena at Cal St. Fullerton (08/27/21) 27
- Moldan, Alena vs UC San Diego (09/11/21) 22 21 Moldan, Alena vs Green Bay (09/03/21 in Abilene, TX)
- Moldan, Alena vs Fordham (08/27/21 in Fullerton, CA) 20
- 17 Moldan, Alena vs UC Riverside (08/28/21 in Fullerton, CA)

DIGS 4-SETS

- 30 Moldan, Alena vs Seattle U (09/10/21)
- 20 Walden, Melissa vs Seattle U (09/10/21)
- 16 Moldan, Alena vs Northern Ariz. (09/18/21)
- 11 Rasmussen, Alia at Northern Ariz. (09/16/21)
- 11 Guereca, Uxue at Northern Ariz. (09/16/21)

DIGS 5-SETS

ACES

- 5 Biassou, Kaitlynn vs Northern Ariz. (09/18/21)
- 4 Guereca, Uxue at Cal St. Fullerton (08/27/21)
- Wolf, Kali vs UC Riverside (08/28/21 in Fullerton, CA) 3
- 3 Wolf, Kali at Northern Ariz. (09/16/21)
- 3 Guereca, Uxue vs Fresno St. (09/23/21)

BLOCKS (BS-BA)

Woods, Elizabeth at Abilene Christian (09/03/21) 7 (2-5) 7 (2-5) Woods, Elizabeth vs UC Riverside (08/28/21 in Fullerton, CA) 6 (1-5) Jaloba, Avital at Abilene Christian (09/03/21) 6 (0- 6) Biassou, Kaitlynn vs Seattle U (09/10/21) 5 (1-4) Woods, Elizabeth vs Northern Ariz. (09/18/21) 5 (1-4) 5 (1-4) Smith, Emma vs Fresno St. (09/23/21) Woods, Elizabeth vs Seattle U (09/10/21) 5 (0-5) Jaloba, Avital vs Seattle U (09/10/21) 5 (0-5) Walden, Melissa at Abilene Christian (09/03/21) 5 (0-5) Smith, Emma vs Air Force (09/21/21)

2021 TEAM MATCH HIGHS

ATTACK PERCENT (K-E-TA)

| 2(4(42, 7, 00)) | ATTACK PERCENT (R-E-TA) |
|--------------------------------------|---|
| .364 (43- 7- 99) | vs Southeastern La. (09/10/21) |
| .355 (42- 9- 93) .326 (39-11- 86) | vs Green Bay (09/03/21 in Abilene, TX) vs Air Force (09/21/21) |
| | |
| .312 (48-14-109) | vs Fordham (08/27/21 in Fullerton, CA) at Cal St. Fullerton (08/27/21) |
| .288 (43-11-111) .284 (43-16- 95) | |
| | vs Texas Southern (09/04/21 in Abilene, TX) |
| .281 (34- 9- 89) | at Abilene Christian (09/03/21) |
| .277 (51-18-119) .275 (37- 9-102) | vs Northern Ariz. (09/18/21) vs UC Riverside (08/28/21 in Fullerton, CA) |
| .257 (41-13-109) | vs Fresno St. (09/23/21) |
| .237 (41-13-109) | vs (1esho 5t. (09/25/21) |
| | <u>KILLS (K-E-TA)</u> |
| 55 (55-25-160) 4s | vs Seattle U (09/10/21) |
| 51 (51-18-119) 4s | vs Northern Ariz. (09/18/21) |
| 50 (50-22-152) 4s | at Northern Ariz. (09/16/21) |
| 48 (48-14-109) 3s | vs Fordham (08/27/21 in Fullerton, CA) |
| 43 (43-16- 95) 3s | vs Texas Southern (09/04/21 in Abilene, TX) |
| 43 (43-11-111) 3s | at Cal St. Fullerton (08/27/21) |
| 43 (43- 7- 99) 3s | vs Southeastern La. (09/10/21) |
| 42 (42- 9- 93) 3s | vs Green Bay (09/03/21 in Abilene, TX) |
| 42 (42-20-140) 3s | vs UC San Diego (09/11/21) |
| 41 (41-13-109) 3s | vs Fresno St. (09/23/21) |
| | KILLS 3-SETS (K-E-TA) |
| 48 (48-14-109) | vs Fordham (08/27/21 in Fullerton, CA) |
| | |
| 43 (43-11-111) | at Cal St. Fullerton (08/27/21) |
| 43 (43-16- 95) 43 (43- 7- 99) | vs Texas Southern (09/04/21 in Abilene, TX) |
| 42 (42-20-140) | vs Southeastern La. (09/10/21) |
| 42 (42-20-140) | vs UC San Diego (09/11/21) |
| | <u>KILLS 4-SETS (K-E-TA)</u> |
| 55 (55-25-160) | vs Seattle U (09/10/21) |
| 51 (51-18-119) | vs Northern Ariz. (09/18/21) |
| 50 (50-22-152) | at Northern Ariz. (09/16/21) |
| | KTILS 5-SETS (K-E-TA) |
| | <u>KILLS 5-SETS (K-E-TA)</u> |
| | <u>TOTAL ATTEMPTS (K-E-TA)</u> |
| 160 (55-25-160) 4s | vs Seattle U (09/10/21) |
| 152 (50-22-152) 4s | at Northern Ariz. (09/16/21) |
| 140 (42-20-140) 3s | vs UC San Diego (09/11/21) |
| 119 (51-18-119) 4s | vs Northern Ariz. (09/18/21) |
| 111 (43-11-111) 3s | at Cal St. Fullerton (08/27/21) |
| 109 (48-14-109) 3s | vs Fordham (08/27/21 in Fullerton, CA) |
| 109 (41-13-109) 3s | vs Fresno St. (09/23/21) |
| 102 (37- 9-102) 3s | vs UC Riverside (08/28/21 in Fullerton, CA) |
| 99 (43- 7- 99) 3s | vs Southeastern La. (09/10/21) |
| 95 (43-16- 95) 3s | vs Texas Southern (09/04/21 in Abilene, TX) |
| | TOTAL ATTEMPTS 3-SETS (K-E-TA) |
| 140 (42-20-140) | vs UC San Diego (09/11/21) |
| 111 (43-11-111) | at Cal St. Fullerton (08/27/21) |
| 109 (48-14-109) | vs Fordham (08/27/21 in Fullerton, CA) |
| 109 (41-13-109) | vs Fresno St. (09/23/21) |
| 102 (37- 9-102) | vs UC Riverside (08/28/21 in Fullerton, CA) |
| 102 (3, 9 102) | |
| | TOTAL ATTEMPTS 4-SETS (K-E-TA) |

160 (55-25-160) 152 (50-22-152) 119 (51-18-119) vs Seattle U (09/10/21) at Northern Ariz. (09/16/21) vs Northern Ariz. (09/18/21)

TOTAL ATTEMPTS 5-SETS (K-E-TA)

2021 TEAM MATCH HIGHS

ASSISTS

- vs Seattle U (09/10/21) 51 (4s)
 - vs Northern Ariz. (09/18/21)
- 45 (4s) 44 (4s) at Northern Ariz. (09/16/21)
- 44 (3s) vs Fordham (08/27/21 in Fullerton, CA)
- 42 (3s) vs Southeastern La. (09/10/21)

ASSISTS 3-SETS

- vs Fordham (08/27/21 in Fullerton, CA) 44
- 42 vs Southeastern La. (09/10/21)
- at Cal St. Fullerton (08/27/21) 40
- 39 vs UC San Diego (09/11/21)
- vs Green Bay (09/03/21 in Abilene, TX) 39

ASSISTS 4-SETS

- 51 vs Seattle U (09/10/21)
- 45 vs Northern Ariz. (09/18/21) 44
 - at Northern Ariz. (09/16/21)

ASSISTS 5-SETS

DIGS

- 81 (4s) vs Seattle U (09/10/21)
- 70 (3s) 67 (3s) vs UC San Diego (09/11/21)
 - at Cal St. Fullerton (08/27/21)
- 59 (3s) vs Fordham (08/27/21 in Fullerton, CA)
- 59 (4s) at Northern Ariz. (09/16/21)

DIGS 3-SETS

- vs UC San Diego (09/11/21) 70
 - 67 at Cal St. Fullerton (08/27/21)
 - vs Fordham (08/27/21 in Fullerton, CA) 59
 - 58 vs Green Bay (09/03/21 in Abilene, TX)
 - 47 vs Fresno St. (09/23/21)

DIGS 4-SETS

- vs Seattle U (09/10/21) 81
- at Northern Ariz. (09/16/21) 59
- 53 vs Northern Ariz. (09/18/21)

DIGS 5-SETS

ACES

- 10 vs Northern Ariz. (09/18/21)
 - 9 at Cal St. Fullerton (08/27/21)
 - 8 at Northern Ariz. (09/16/21)
 - 7 vs UC Riverside (08/28/21 in Fullerton, CA)
 - 6 vs Fordham (08/27/21 in Fullerton, CA)

BLOCKS

- 14.0 at Abilene Christian (09/03/21)
- vs UC Riverside (08/28/21 in Fullerton, CA) vs Seattle U (09/10/21) 10.0
- 10.0
- 8.0 vs Fresno St. (09/23/21)
- vs Northern Ariz. (09/18/21) 7.0
- at Northern Ariz. (09/16/21) vs Air Force (09/21/21) 7.0
- 7.0
- vs Texas Southern (09/04/21 in Abilene, TX) 6.0
- 6.0 vs Fordham (08/27/21 in Fullerton, CA)
- 5.0 vs UC San Diego (09/11/21)

MATCH 1: NEW MEXICO 3, FORDHAM 0 Aug. 27, 2021 • Fullerton, Calif.

MATCH 2: NEW MEXICO 3, CAL STATE FULLERTON 0 Aug. 27, 2021 • Fullerton, Calif.

Volleyball Box Score

2021-22 Women's Volleyball

New Mexico vs Cal St. Fullerton (08/27/2021 at Titan Gvm)

NCAA

NCAA

Volleyball Box Score 2021-22 Women's Volleyball

New Mexico vs Fordham (08/27/2021 at Titan Gym)

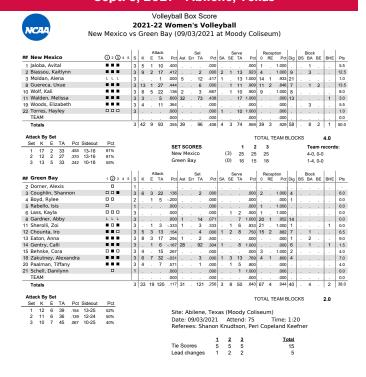
| ## New Mexico | 1 (2) 3 4 5 | s | к | F | ttack TA | Pct | Ast | | Set | Pct | | Se SE | erve | Pct | | ecep RE | | Dia | | Block BA | | BHE | Pt |
|------------------------|-------------|-----|----|----|-------------|------|------|------|------|-------|-----|----------|---------------|-------|-----|------------|--------|-------------|------|--------------|------|------|-----|
| | | - | | - | | | ASL | Err | IA | | SM | SE | IA | | U | RE | | Dig | 85 | | DE | DHE | + |
| 1 Jaloba, Avital | | 3 | 5 | 1 | 10 | .400 | | | | .000 | | | | .000 | | | .000 | | | 4 | | | 7. |
| 2 Biassou, Kaitlynn | | 3 | 14 | 3 | 27 | .407 | | | 1 | .000 | 2 | 1 | 16 | .938 | 21 | | 1.000 | 6 | | | | | 16 |
| 3 Moldan, Alena | LLL | 3 | | | | .000 | 3 | | 15 | .200 | 1 | 1 | 15 | .933 | 12 | | 1.000 | 20 | - | | | | 1 |
| 5 McGill, Kassie | | 3 | 11 | 7 | 27 | .148 | | 1 | 4 | .000 | | | | .000 | | | .000 | 5 | | 4 | | | 13 |
| 8 Guereca, Uxue | | 3 | 12 | 2 | 28 | .357 | | | 4 | .000 | 1 | | 9 | 1.000 | 6 | | 1.000 | 9 | | 1 | | | 13 |
| 9 Rasmussen, Alia | | 1 | | | 1 | .000 | 2 | | 3 | .667 | | | | .000 | | | .000 | | | | | | 0 |
| 10 Wolf, Kali | | 3 | | | | .000 | | | 1 | .000 | | 1 | 6 | .833 | 1 | | 1.000 | 4 | | | | | 0 |
| 11 Walden, Melissa | | 3 | 1 | | 8 | .125 | 39 | 2 | 80 | .487 | 1 | | 18 | 1.000 | | | .000 | 12 | | | | 2 | 2 |
| 19 Woods, Elizabeth | | 3 | 5 | 1 | 8 | .500 | | | 4 | .000 | | | | .000 | 1 | | 1.000 | 1 | 1 | 1 | | | 6 |
| 22 Torres, Hayley | | 3 | | | | .000 | | | | .000 | 1 | | 9 | 1.000 | | | .000 | 2 | | | | | 1. |
| TEAM | | | | | | .000 | | | | .000 | | | | .000 | | 2 | .000 | | | | | | 0 |
| Totals | | 3 | 48 | 14 | 109 | .312 | 44 | 3 | 112 | .393 | 6 | 3 | 73 | .959 | 41 | 2 | .953 | 59 | 1 | 10 | | 2 | 60 |
| Attack By Set | | | | | | | | | | | | | | т | OTA | NL TI | EAM E | LO | скѕ | | | 6.0 | |
| Set K E TA Pct Sideout | Pct | | | | | | тso | 00 | | | | | 1 | 2 | | 3 | | | | T = = | | cord | |
| 1 19 5 34 .412 9-14 | 64% | | | | | | w M | | | | | (3) | | - | | - | | | | | | cora | IS: |
| 2 16 5 41 .268 7-15 | 46% | | | | | | | | 20 | | | | 25 | 25 | | !5 | | | | | 0-0 | | |
| 3 13 4 34 .265 12-16 | 75% | | | | | Fo | rdha | Im | | | | (0) | 13 | 15 | 1 | 5 | | | | 0-1, | 0-0 | | |
| | | L I | | | ttack | | | | Set | | | | erve | | | есер | | | | Block | | | 1 |
| ## Fordham | 1 2 3 4 5 | s | К | | TA | Pct | Ast | Err | | Pct | SA | SE | TA | Pct | | RE | | Dig | BS | BA | BE | BHE | P |
| 1 Moody, Whitley | | 3 | 7 | 4 | 30 | .100 | 1 | 1 | 7 | .143 | 1 | | 7 | 1.000 | 33 | | 1.000 | 6 | | | | | 8. |
| 2 Brzozowski, Megan | | 3 | 1 | 1 | 6 | .000 | 11 | | 45 | .244 | | | 7 | 1.000 | | | .000 | 4 | 1 | | | 2 | 2. |
| 5 Urena, Bella | | 3 | 6 | 3 | 27 | .111 | | | 3 | .000 | | | 3 | 1.000 | 11 | | 1.000 | 1 | | | | | 6 |
| 6 Lipski, Mallory | LLL | 3 | | | 2 | .000 | | | 16 | .000 | | 1 | 6 | .833 | 13 | | 1.000 | 10 | | | | | 0 |
| 7 De La Rosa, Aria | | 3 | 2 | 1 | 7 | .143 | | | | .000 | | | 3 | 1.000 | | | .000 | | | | | | 2 |
| 8 Landeros, Joey | | 2 | | 2 | 11 | 182 | | | 1 | .000 | | | | .000 | 1 | | 1.000 | | | 2 | | | 1. |
| 9 O'Neil, Claire | | 3 | 1 | 1 | 10 | .000 | | | 4 | .000 | | | | .000 | | | .000 | 1 | | | | | 1. |
| 10 Pejouan, Chloe | | 3 | 1 | 2 | 6 | 167 | 1 | | 3 | .333 | | | | .000 | | | .000 | | | 2 | | | 2. |
| 11 Tanaka, Makaela | | 2 | 1 | | 3 | .333 | 4 | | 32 | .125 | 1 | 1 | 5 | .800 | | | .000 | 5 | | | | 2 | 2 |
| 16 Naumann, Ryan | | 1 | | | | .000 | 1 | | 1 | 1.000 | | | 2 | 1.000 | 5 | | 1.000 | 2 | | | | | 0. |
| 17 Kinney, Megan | 000 | 3 | | | 1 | .000 | | | 1 | .000 | | | 12 | 1.000 | 1 | | 1.000 | 3 | | | | | 0. |
| TEAM | | | | | | .000 | | | | .000 | | | | .000 | | 6 | .000 | | | | | | 0. |
| Totals | | 3 | 19 | 14 | 103 | .049 | 18 | 1 | 113 | .159 | 2 | 2 | 45 | .956 | 64 | 6 | .914 | 32 | 1 | 4 | | 4 | 24 |
| Attack By Set | | | | | | | | | | | | | | | | | | | | | | | |
| Set K E TA Pct Sideout | Pct | | | | | | | | | | | | | Т | OTA | AL TI | EAM E | LO | CKS | | : | 3.0 | |
| 1 5 6 31032 8-24 | 33% | | | | | Sit | e F | - | erto | n (Ti | tan | Gv | m) | | | | | | | | | | |
| 2 6 3 37 .081 7-25 | 28% | | | | | | | | | 2021 | | | | : 109 | | | Time | . 1 | 10 | | | | |
| 3 8 5 35 .086 11-24 | 45% | | | | | | | | | | | | | | | | s. Pat | | | adle | N N | Nvle | |
| | | | | | | | ruy | | | acric | | .c | , 1 | Janne | | | , . u | | . 51 | aare | .,,, | | 2 |
| | | | | | | | | | | | | • | | | | | - | | | | | | |
| | | | | | | | | | | | ι. | 2 | 3 | | | | - 19 | <u>stal</u> | | | | | |
| | | | | | | Tie | So | ores | 5 | | | ő | <u>3</u> 0 | | | | 10 | 0 | | | | | |

| | | 1 | i i | | tack | | | | Set | | | | erve | | | | | | i. | Block | | i 1 | 1 |
|--|-------------------|---|-----------------------|--------------------------------------|---|--|--------------|-----|---|--|-------------------------|-----|---|---|--|------------|--|---|--------|-------------|----------------|-------|--|
| ## New Mexico | 1 2 3 4 | s s | к | E | TA | Pct | Ast | | | Pct | SA | SE | | Pct | | ecep RE | | Dig | | BA | | BHE | F |
| 1 Jaloba, Avital | | 3 | 4 | 2 | 10 | .200 | 1 | | 2 | .500 | | | | .000 | | | .000 | | | 3 | | | 5 |
| 2 Biassou, Kaitlynn | | 3 | 15 | 4 | 29 | .379 | 2 | | 5 | .400 | 2 | 2 | 10 | .800 | 12 | 1 | .923 | 9 | | 2 | | | 1 |
| 3 Moldan, Alena | LLL | 3 | | | 1 | .000 | 2 | | 14 | .143 | 2 | 1 | 10 | .900 | 9 | | 1.000 | 23 | | | | | 2 |
| 5 McGill, Kassie | | 1 | 1 | 2 | 6 | 167 | | | 4 | .000 | | | | .000 | | | .000 | 2 | | | | | 1 |
| 8 Guereca, Uxue | | 3 | 9 | 2 | 28 | .250 | 5 | | 13 | .385 | 4 | 2 | 24 | .917 | 14 | 1 | .933 | 5 | | 2 | | | 1. |
| 10 Wolf, Kali | | 3 | 7 | | 13 | .538 | | | 2 | .000 | | 1 | 6 | .833 | 2 | 1 | .667 | 5 | | | | | 7 |
| 11 Walden, Melissa | | 3 | 5 | | 15 | .333 | 30 | | 75 | .400 | | | 13 | 1.000 | 1 | | 1.000 | 12 | | | | | 5 |
| 17 Smith, Emma | | 1 | | | 1 | .000 | | | | .000 | | | | .000 | | | .000 | | | | | | 0 |
| 19 Woods, Elizabeth | | 3 | 2 | | 8 | .250 | | 1 | 2 | .000 | | | | .000 | | | .000 | | | 1 | | | 2 |
| 22 Torres, Hayley | 000 | 3 | | | | .000 | | | | .000 | 1 | | 9 | 1.000 | | | .000 | | | | | | 1 |
| TEAM | | Т | | | | .000 | | | | .000 | | | | .000 | | 1 | .000 | | | | | | 6 |
| Totals | | 3 | 43 | 10 | 111 | .297 | 40 | 1 | 117 | .342 | 9 | 6 | 72 | .917 | 38 | 4 | .905 | 56 | | 8 | | | 5 |
| Attack By Set | | | | | | | | | | | | | | т | ΟΤΑ | LТ | EAM E | LO | скѕ | | | 4.0 | |
| Set K E TA Pct Sideout | Pct | | | | | ee. | r sc | -00 | Ee | | | | 1 | 2 | | 3 | | | | To | | ecord | |
| 1 15 7 47 .170 15-23 | 65% | | | | | | N M | | | | | 3) | 25 | 25 | 2 | - | | | | | . 0-0 | | 5. |
| 2 16 1 41 .366 8-10 | 80% 72% | | | | | | | | .u Ierto | | | (0) | 25 | 25 | 2 | - | | | | | , u-u . 0-0 | | |
| | | | | | | 1 | | | | | | | | | - | | | | | | | 1 | |
| | 1 ② 3 4 1 | s s | к | At E | tack TA | Pct | Ast | | Set TA | Pct | SA | | erve TA | Pct | | ecep RE | | Dig | | Block BA | | BHE | F |
| 2 Shuhandler, Nicole | | 3 | 5 | E 5 | та 20 | .000 | | | TA 4 | .000 | SA | | та 1 | 1.000 | | | Pct 1.000 | | | BA | | BHE | 5 |
| 2 Shuhandler, Nicole 5 Crawford, Julia | | 3 | - | E | TA 20 35 | .000 | 1 | | та 4 6 | .000 .167 | | | TA 1 4 | 1.000 1.000 | 0 | | Pct 1.000 1.000 | 7 | | | | | 5 |
| 2 Shuhandler, Nicole 5 Crawford, Julia 13 Carmo, Haley | | 3 3 2 | 5 8 | E 5 6 | TA 20 35 3 | .000 .057 .000 | 1 1 | | TA 4 6 1 | .000 .167 1.000 | | | TA 1 4 2 | 1.000 1.000 1.000 | 0 | | Pct 1.000 1.000 .000 | 7 1 | BS | BA | | | 8 0 |
| 2 Shuhandler, Nicole 5 Crawford, Julia 13 Carmo, Haley 16 Schuster, Elizabeth | | 3 3 2 3 | 5 | E 5 | TA 20 35 3 8 | .000 .057 .000 125 | 1 1 15 | | TA 4 6 1 83 | .000 .167 1.000 .181 | | | TA 1 4 2 7 | 1.000 1.000 1.000 1.000 | 0 1 7 | RE | Pct 1.000 1.000 .000 | 7 1 8 | BS | BA | | | 5 |
| 2 Shuhandler, Nicole 2 Crawford, Julia 13 Carmo, Haley 16 Schuster, Elizabeth 18 Dimas, Neena | | 3 3 2 3 3 | 5 8 | E 5 6 | TA 20 35 3 8 2 | .000 .057 .000 125 .000 | 1 1 | Err | TA 4 6 1 83 16 | .000 .167 1.000 .181 .188 | 1 | | TA 1 4 2 7 8 | 1.000 1.000 1.000 1.000 1.000 | 0 | RE | Pct 1.000 1.000 .000 .000 .818 | 7 1 | BS | BA | | | 5 6 2 2 |
| 2 Shuhandler, Nicole 5 Crawford, Julia 13 Carmo, Haley 16 Schuster, Elizabeth 18 Dimas, Neena 20 Riddlesprigger, Maya | | 3 3 2 3 3 3 2 | 5 8 1 | E 5 6 2 | TA 20 35 3 8 2 3 | .000 .057 .000 125 .000 .000 | 1 1 15 | Err | TA 4 6 1 83 16 1 | .000 .167 1.000 .181 .188 .000 | | | TA 1 4 2 7 | 1.000 1.000 1.000 1.000 1.000 1.000 | 0 1 7 | RE | Pct 1.000 1.000 .000 .000 .818 .000 | 7 1 8 8 | BS | BA | | | 5 6 2 2 |
| 2 Shuhandler, Nicole 5 Crawford, Julia 13 Carmo, Haley 16 Schuster, Elizabeth 18 Dimas, Neena 20 Riddlesprigger, Maya 21 Barcelos, Gabrielle | | 3 3 2 3 3 2 3 2 3 | 5 8 | E 5 6 | TA 20 35 3 8 2 | .000 .057 .000 125 .000 .000 .000 | 1 1 15 | Err | TA 4 6 1 83 16 1 2 | .000 .167 1.000 .181 .188 .000 | 1 | | TA 1 4 2 7 8 8 | 1.000 1.000 1.000 1.000 1.000 1.000 | 0 1 7 9 | RE | Pct 1.000 1.000 .000 .818 .000 .000 | 7 1 8 8 2 | BS | BA | | • | 5 8 0 2 0 1 3 |
| 2 Shuhandler, Nicole 5 Crawford, Julia 13 Carmo, Haley 18 Schuster, Elizabeth 18 Dimas, Neena 20 Riddlesprigger, Maya 21 Barcelos, Gabrielle 23 Velarde, Dominique | | 3 3 2 3 3 2 3 3 3 3 3 | 5 8 1 3 | E 5 6 2 3 | TA 20 35 3 8 2 3 14 1 | .000 .057 .000 .125 .000 .000 .000 .000 | 1 1 15 | Err | TA 4 6 1 83 16 1 2 3 | .000 .167 1.000 .181 .188 .000 .000 .333 | · · · 1 · 1 · 1 | SE | TA 1 4 2 7 8 8 8 | 1.000 1.000 1.000 1.000 1.000 .000 .833 | 0 1 7 9 9 9 | RE | Pct 1.000 1.000 .000 .818 .000 .000 .818 | 7 1 8 8 2 11 | BS | BA | | - | 5 8 0 2 0 1 3 1 |
| 2 Shuhandler, Nicole 5 Crawford, Julia 13 Carmo, Haley 18 Schuster, Elizabeth 18 Dimas, Neena 20 Riddlesprigger, Maya 21 Barcelos, Gabrielle 23 Velarde, Dominique | | 3 3 2 3 3 2 3 2 3 | 5 8 1 | E 5 6 2 | TA 20 35 3 8 2 3 14 | .000 .057 .000 125 .000 .000 .000 | 1 1 15 | Err | TA 4 6 1 83 16 1 2 | .000 .167 1.000 .181 .188 .000 | 1 1 | SE | TA 1 4 2 7 8 8 | 1.000 1.000 1.000 1.000 1.000 .000 .833 | 0 1 7 9 | RE | Pct 1.000 1.000 .000 .818 .000 .000 | 7 1 8 8 2 | BS | BA | | - | 5 8 0 2 0 1 3 1 |
| 2 Shuhandler, Nicole 5 Crawford, Julia 13 Carmo, Haley 18 Schuster, Elizabeth 18 Dimas, Neena 20 Riddlesprigger, Maya 21 Barcelos, Gabrielle 23 Velarde, Dominique | | 3 2 3 3 2 3 3 2 3 3 3 3 3 | 5 8 1 3 5 | E 5 6 2 3 2 2 2 | TA 20 35 3 8 2 3 14 1 25 | .000 .057 .000 .125 .000 .000 .000 .000 .120 .000 | 1 15 3 | Err | TA 4 6 1 83 16 1 2 3 6 | .000 .167 1.000 .181 .188 .000 .000 .333 .000 .000 | · · · 1 · 1 · 1 · 1 · 1 | SE | TA 1 4 2 7 8 8 8 6 8 6 | 1.000 1.000 1.000 1.000 1.000 .000 .833 .875 .000 | 0 1 7 9 9 31 | RE | Pct 1.000 1.000 .000 .818 .000 .000 .818 .912 .000 | 7 1 8 8 2 11 5 | BS | BA 1 | | - | P 5 8 0 2 0 1 3 1 6 0 |
| 2 Shuhandler, Nicole 5 Crawford, Julia 13 Carno, Haley 16 Schuster, Elizabeth 18 Dimas, Neena 20 Riddlesprigger, Maya 21 Barcelos, Gabrielle 23 Velarde, Dominique 24 Traylor, Lyla | | 3 2 3 3 2 3 3 2 3 3 3 3 3 | 5 8 1 3 | E 5 6 2 3 2 2 2 | TA 20 35 3 8 2 3 14 1 25 | .000 .057 .000 125 .000 .000 .000 .000 .120 | 1 15 3 | Err | TA 4 6 1 83 16 1 2 3 6 | .000 .167 1.000 .181 .188 .000 .000 .333 .000 | · · · 1 · 1 · 1 · 1 · 1 | SE | TA 1 4 2 7 8 8 8 | 1.000 1.000 1.000 1.000 1.000 .000 .833 .875 | 0 1 7 9 9 31 | RE 2 | Pct 1.000 1.000 .000 .818 .000 .000 .818 .912 | 7 1 8 8 2 11 5 | BS | BA | BE | - | 5 8 0 2 0 1 1 3 1 6 6 0 |
| 2 Shuhandler, Nicole 5 Gravford, Julia 13 Carmo, Hala 16 Schutzer, Elizabeth 18 Dimas, Neen Jaho 20 Riddlesprigger, Maya 21 Barcelos, Gabrielle 23 Velarde, Dominique 24 Traylor, Lyla TEAM Totals Attack By Set | | 3 2 3 3 2 3 3 2 3 3 3 3 3 | 5 8 1 3 5 | E 5 6 2 3 2 2 2 | TA 20 35 3 8 2 3 14 1 25 | .000 .057 .000 .125 .000 .000 .000 .000 .120 .000 | 1 15 3 | Err | TA 4 6 1 83 16 1 2 3 6 | .000 .167 1.000 .181 .188 .000 .000 .333 .000 .000 | · · · 1 · 1 · 1 · 1 · 1 | SE | TA 1 4 2 7 8 8 8 6 8 6 8 | 1.000 1.000 1.000 1.000 1.000 .000 .833 .875 .000 .955 | 0 1 7 9 9 9 31 57 | RE | Pct 1.000 1.000 .000 .818 .000 .000 .818 .912 .000 | 7 1 8 8 2 11 5 42 | BS | BA | BE | - | 5 8 0 2 0 1 1 3 1 6 6 0 |
| 2 Shuhandler, Nicole 5 Crawford, Julia 13 Carmo, Haley 16 Schuster, Elizabeth 18 Dimas, Neena 20 Riddlesprigger, Maya 21 Barcelos, Cabrielle 22 Velarde, Dominique 24 Traylor, Lyla TEAM Totals Attack By Set Set K E TA Pct Sideout | Pct | 3 2 3 3 2 3 3 2 3 3 3 3 3 | 5 8 1 3 5 | E 5 6 2 3 2 2 2 | TA 20 35 3 8 2 3 14 1 25 | .000 .057 .000 .125 .000 .000 .000 .000 .120 .000 | 1 15 3 | Err | TA 4 6 1 83 16 1 2 3 6 | .000 .167 1.000 .181 .188 .000 .000 .333 .000 .000 | · · · 1 · 1 · 1 · 1 · 1 | SE | TA 1 4 2 7 8 8 8 6 8 6 8 | 1.000 1.000 1.000 1.000 1.000 .000 .833 .875 .000 .955 | 0 1 7 9 9 9 31 57 | RE | Pct 1.000 1.000 .000 .818 .000 .818 .912 .000 .864 | 7 1 8 8 2 11 5 42 | BS | BA | BE | | 5 8 0 2 0 1 1 3 1 6 6 0 |
| 2 Shuhandler, Nicole 5 Gravford, Julia 13 Carmo, Haley 16 Schuzter, Elizabeth 18 Dinas, Neen Barbielle 20 Riddlesprigger, Maya 21 Rarcelos, Gabrielle 22 Velarde, Dominique 24 Traylor, Lyla TEAM Totals Attack By Set Set K E TA Pct Sideout 1 10 5 41 122 1525 | Pct 60% | 3 2 3 3 2 3 3 2 3 3 3 3 3 | 5 8 1 3 5 | E 5 6 2 3 2 2 2 | TA 20 35 3 8 2 3 14 1 25 | .000 .057 .000 125 .000 .000 .000 .120 .000 .036 | 1 15 3 | Err | TA 4 6 1 83 16 1 2 3 6 | .000 .167 1.000 .181 .188 .000 .000 .333 .000 .000 .000 | | SE | TA 1 4 2 7 8 8 8 6 8 6 8 44 | 1.000 1.000 1.000 1.000 1.000 .000 .833 .875 .000 .955 | 0 1 7 9 9 9 31 57 | RE | Pct 1.000 1.000 .000 .818 .000 .818 .912 .000 .864 | 7 1 8 8 2 11 5 42 | BS | BA | BE | | 5 8 0 2 0 1 3 1 6 0 |
| 2 Shuhandler, Nicole 5 Crawford, Julia 13 Carmo, Haley 16 Schuster, Elizabeth 18 Dimas, Neena 20 Riddlesprigger, Maya 21 Barcelos, Gabrielle 22 Velarde, Dominique 24 Traylor, Lyla TEAM Totals Attack By Set Set K E TA Pct Sideout 1 10 5 41 .122 15:25 2 8 4 45 .099 7:24 2 8 4 45 .099 7:24 | Pct 60% 29% | 3 2 3 3 2 3 3 2 3 3 3 3 3 | 5 8 1 3 5 | E 5 6 2 3 2 2 2 | TA 20 35 3 8 2 3 14 1 25 | .000 .057 .000 .125 .000 .000 .000 .000 .000 .000 .036 | 1 15 3 | Err | TA 4 6 1 83 16 1 2 3 6 122 ertor | .000 .167 1.000 .181 .188 .000 .000 .333 .000 .000 .172 | 1 1 1 | SE | TA 1 4 2 7 8 8 8 6 8 6 8 44 | 1.000 1.000 1.000 1.000 1.000 .000 .833 .875 .000 .955 | 0 1 7 9 9 31 57 OTA | RE | Pct 1.000 1.000 .000 .818 .000 .818 .912 .000 .864 EAM E | 7 1 8 2 11 5 42 | BS | BA | BE | | 5 8 0 2 0 1 1 3 1 6 6 0 |
| 5 Crawford, Julia 13 Carmo, Heley 16 Schuster, Elizabeth 18 Dimas, Neena 20 Riddlesprigger, Maya 21 Barcelos, Cabrielle 23 Velarde, Dominique 24 Traylor, Lyda Tetal Totals Attack By Set <u>Set</u> K E TA Pct Sideout 1 10 5 41 122 1525 | Pct 60% | 3 2 3 3 2 3 3 2 3 3 3 3 3 | 5 8 1 3 5 | E 5 6 2 3 2 2 2 | TA 20 35 3 8 2 3 14 1 25 | .000 .057 .000 .125 .000 .000 .000 .120 .000 .036 Sit | 1 15 3 | Err | TA 4 6 1 83 16 1 2 3 6 122 ertor 27/2 | .000 .167 1.000 .181 .188 .000 .000 .333 .000 .000 .000 | 1 1 1 | SE | TA 1 4 2 7 8 8 8 6 8 6 8 44 | 1.000 1.000 1.000 1.000 1.000 .000 .833 .875 .000 .955 | 0 1 7 9 9 31 57 OTA | RE | Pct 1.000 1.000 .000 .818 .000 .818 .912 .000 .864 | 7 1 8 2 11 5 42 | BS | BA | BE | | 5 8 0 2 0 1 1 3 1 6 6 0 |
| 2 Shuhandler, Nicole 5 Crawford, Julia 13 Carmo, Haley 16 Schuster, Elizabeth 18 Dimas, Neena 20 Riddlesprigger, Maya 21 Barcelos, Cabrielle 22 Velarde, Dominique 24 Traylor, Lyla TEAM Totals Attack By Set 5 EK K E TA Pct Sideout 1 10 5 41 .122 15:25 2 8 4 45 .099 7:24 5 45 .099 7:24 | Pct 60% 29% | 3 2 3 3 2 3 3 2 3 3 3 3 3 | 5 8 1 3 5 | E 5 6 2 3 2 2 2 | TA 20 35 3 8 2 3 14 1 25 | .000 .057 .000 .125 .000 .000 .000 .120 .000 .036 Sit | 1 15 3 | Err | TA 4 6 1 83 16 1 2 3 6 122 ertor 27/2 | .000 .167 1.000 .181 .188 .000 .000 .333 .000 .000 .172 n (Ti 2021 | 1 1 1 4 | SE | TA 1 4 2 7 8 8 6 8 6 8 44 | 1.000 1.000 1.000 1.000 1.000 .000 .833 .875 .000 .955 | 0 1 7 9 9 31 57 OTA | RE | Pct 1.000 1.000 .000 .000 .818 .912 .000 .864 EAM E | 7 1 8 8 2 11 5 42 6LO | BS | BA | BE | | 5 8 0 2 0 1 1 3 1 6 6 0 |
| 2 Shuhandler, Nicole 5 Crawford, Julia 13 Carmo, Haley 16 Schuster, Elizabeth 18 Dimas, Neena 20 Riddlesprigger, Maya 21 Barcelos, Gabrielle 22 Velarde, Dominique 24 Traylor, Lyla TEAM Totals Attack By Set Set K E TA Pct Sideout 1 10 5 41 .122 15:25 2 8 4 45 .099 7:24 2 8 4 45 .099 7:24 | Pct 60% 29% | 3 2 3 3 2 3 3 2 3 3 3 3 3 | 5 8 1 3 5 | E 5 6 2 3 2 2 2 | TA 20 35 3 8 2 3 14 1 25 | .000 .057 .000 .000 .000 .000 .000 .000 | 1 15 3 | Err | TA 4 6 1 83 16 1 2 3 6 122 ertoi 27/2 | .000 .167 1.000 .181 .188 .000 .000 .333 .000 .000 .172 | 1 1 4 | SE | TA 1 4 2 7 8 8 8 6 8 6 8 44 | 1.000 1.000 1.000 1.000 1.000 .000 .833 .875 .000 .955 | 0 1 7 9 9 31 57 OTA | RE | Pct 1.000 1.000 .000 .000 .818 .912 .000 .864 EAM E | 7 1 8 2 11 5 42 | BS | BA | BE | | 5 8 0 2 0 1 3 1 6 |

MATCH 3: NEW MEXICO 3, UC RIVERSIDE 0 Aug. 28, 2021 • Fullerton, Calif.

| NCAA U | C Riversio | | | 1-2 | 22 | Wo | me | n' | s V | ore olle 8/20 | | | | tan | Gy | m) | | | | | | | |
|---|--------------------------|-----|-----|------|----------|-----------------------|--------------------------------|--------------------------|-----------------------|---------------------------------------|-----|------------|-------------|-------|------|-------|---------------|------------|-----|-------------|------|-------------|-----------|
| ## UC Riverside | (1) 2 (3) 4 5 | | I | | ttack | | | | Set | | | | erve | | | ecep | | | | Block | | | |
| | | - | - | E | TA | | Ast | Err | | _ | SA | SE | TA | Pct | 0 | RE | Pct | | BS | BA | BF | BHE | Pts |
| 1 Christensen, Mia | | 3 | | | | .000 | 2 | | 8 | .250 | - | 1 | 6 | .833 | 15 | | 1.000 | 9 | | | | | 0.0 |
| 2 Dade, Dejah 3 Lounds, Madison | | 2 | | 1 | 6 | .000 | 13 | | 58 | .224 | 1 | 1 | 7 | .857 | | | .000 | 7 | | 1 | | 1 | 2.5 |
| 4 Chavez, Sophia | | 3 | | 2 | 6 | 333 | | | | .000 | | | | .000 | - | | .000 | 1 | | 3 | | | 1.5 |
| 5 Militar, Kenzy | | | | | 1 | .000 | 1 | | 4 | .000 | | | - | 1.000 | 1 | | 1.000 | - | | | | | 0.0 |
| 8 Osuii. Amarachi | | 3 | | | 37 | 108 | 1 | | 4 | .1250 | | 1 | 4 | .909 | 5 | 3 | .850 | 5 | | 2 | 1 | | 8.0 |
| 11 Green, Anya | | 3 | | 1 | | | 1 | | | .000 | | | | | 17 | - | | | | | 1 | | 5.0 |
| 11 Green, Anya 14 Scarlett. Isabella | | 3 | | 4 | 13 | .231 | 1 | | 2 | .143 | | 1 | 5 | .800 | 1 | 1 | .000 | 2 | | 2 | | 1 | 7.0 |
| 14 Scariett, Isabella 18 Gonzalez, Marina | | 3 | | 4 | 19 26 | .158 | 1 | | 7 | .143 | | 1 | | .875 | 1 20 | 3 | 1.000 | 9 | 1.1 | 2 | | 1 | 10 |
| 18 Gonzalez, Marina 19 Seput. Zoev | | 3 | | 4 | 26 | .192 | | | 23 | .000 | | | | 1.000 | 20 | 3 | .870 | 2 | | 2 | | | 10. |
| 24 Casner, Emily | | 1 | | 1 | 2 | .000 | 6 | | 23 | .040 | | | 1 | 1.000 | | | .000 | 3 | | | | | 1.4 |
| TEAM | - | 1ª | 1.1 | | | .000 | | | | .000 | | | | .000 | | | .000 | | | | | | 0.0 |
| Totals | | 3 | 29 | - 04 | . 110 | .000 | | | . 111 | 234 | 1 | - 5 | . 51 | .902 | | 7 | .894 | | | . 10 | 1 | 2 | 35 |
| Attack By Set Set K E TA Pct Sideout | Pct | | | | | | | | | | | | | т | отя | AL TI | EAM E | LO | скѕ | | | 5.0 | |
| | 37% | | | | | SE | TSC | OR | RES | | | | 1 | 2 | | 3 | | | | Tea | ım n | ecord | s: |
| 1 11 8 30 .100 9-24 2 9 7 37 .054 13-25 | 37% 52% | | | | | UC | Riv | ers | ide | | | (0) | 13 | 20 | 1 | 6 | | | | 1-1 | 0-0 | | |
| 3 9 9 43 .000 8-24 | 33% | | | | | Ne | w M | exi | со | | | (3) | 25 | 25 | 2 | 25 | | | | 3-0 | 0-0 | | |
| New Mexico Jaloba, Avital | 1 ② 3 4 5 | 5 S | - | E 2 | TA TA | Pct .300 | Ast | | Set TA | Pct | SA | SE | erve TA | Pct | | RE | | Dig | | Block BA | | BHE | Pt 5.1 |
| 2 Biassou, Kaitlynn | | 3 | | 3 | 21 | .238 | 3 | | 3 | 1.000 | 1 | 2 | 10 | .800 | | | .000 | 8 | L. | 1 | | | 9.5 |
| 3 Moldan, Alena | LLL | 3 | L . | | 2 | .000 | 2 | | 8 | .250 | | 1 | 16 | .938 | 10 | 1 | .909 | 17 | | | | | 0.0 |
| 6 Clark, Chloe | | 1 | | | | .000 | | | | .000 | | 1 | 4 | .750 | | | .000 | | | | | | 0.0 |
| 8 Guereca, Uxue | | 3 | | 1 | 18 | .333 | 1 | | 8 | .125 | 1 | 1 | 13 | .923 | 10 | | 1.000 | 6 | | 2 | | | 9.0 |
| 10 Wolf, Kali | | 3 | 10 | 1 | 30 | .300 | | | 1 | .000 | 3 | 1 | 13 | .923 | 25 | | 1.000 | 5 | | 2 | | | 14. |
| 11 Walden, Melissa | | 3 | 3 | | 7 | .429 | 25 | | 82 | .305 | 2 | 1 | 14 | .929 | | | .000 | 9 | | 3 | | 2 | 6.5 |
| 17 Smith, Emma | 00 | 2 | 1 | | 2 | .000 | | | | .000 | | | | .000 | | | .000 | | | 2 | | | 1.0 |
| 19 Woods, Elizabeth | | 3 | | 2 | 10 | .200 | | | 4 | .000 | | | | .000 | | | .000 | | 2 | 5 | 1 | 1 | 8.5 |
| 22 Torres, Hayley | | 2 | | | | .000 | | | | .000 | | | 3 | 1.000 | | | .000 | 2 | | | | | 0.0 |
| 24 Tua. Tori | | 1 | Ι. | | 2 | .000 | | | | .000 | | | | .000 | | | .000 | | | | | | 0.0 |
| TEAM | | ġ. | | | | .000 | | | | .000 | | | | .000 | | | .000 | | | | | | 0.0 |
| | | | | | 400 | .275 | 00 | | 107 | .299 | 7 | 7 | 73 | .904 | 45 | 1 | .978 | 47 | 2 | 16 | 1 | 3 | 54. |
| Totals | | 3 | 37 | 9 | 102 | .2/5 | 32 | | | | | | | | | | | | | | | | |
| | Pct 71% 65% 52% | 3 | 37 | 9 | 102 | Sit Da Re Ha | :e: F ate: efere arve | Full 08 ees y P | /28/ :: Br Rodr | n (Tii 2021 ian B iguez 1 | rok | Att ent | end boug | : 62 | | т | | 1:2 pe, | 2 | tobe | | 0.0 olde | r, |
| Totals Attack By Set Set K E TA Pct Sideout 1 11 1 28 .357 10-14 2 14 6 41 .195 13-20 | 71% 65% | 3 | 37 | 9 | 102 | Sit Da Re Ha | :e: F ate: | Full 08 ees y P | /28/ :: Br Rodr | 2021 ian B iguez | rok | Att | end | : 62 | | т | ime: / Lev | 1:2 De, | 2 | tobe | | | r, |

MATCH 4: NEW MEXICO 3, GREEN BAY O Sept. 3, 2021 • Abilene, Texas



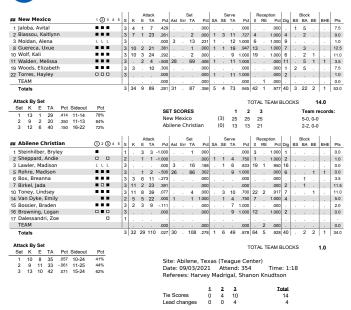
MATCH 5: NEW MEXICO 3, ABILENE CHRISTIAN 0 Sept. 3, 2021 • Abilene, Texas

NCAA

10005

Volleyball Box Score 2021-22 Women's Volleyball

New Mexico vs Abilene Christian (09/03/2021 at Teague Center)



MATCH 6: NEW MEXICO 3, TEXAS SOUTHERN O Sept. 4, 2021 • Abilene, Texas



Volleyball Box Score 2021-22 Women's Volleyball Texas Southern vs New Mexico (09/04/2021 at Moody Coliseum)

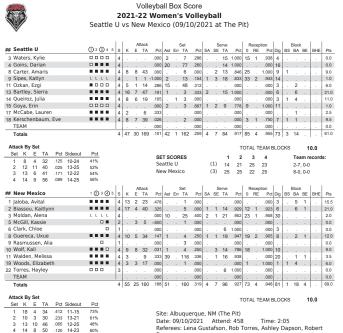
| ## Texas Southern | | Ι. | | | ttack | | | | Set | | | | erve | | | ecept | | | | Block | | | |
|---|------------|----|----|----|-------|----------|------|-----------|--------------|---------------|----|-----|-------------|-------|-----|-----------|-------|-----|---|-------|-------|-----|----|
| | 1 2 3 4 5 | + | К | Е | TA | Pct | Ast | Err | | Pct | SA | SE | TA | Pct | 0 | RE | Pct | Dig | - | BA | BE | BHE | Ρ |
| 1 Cook, Chenise | | 2 | 1 | 2 | 4 | 250 | | | 1 | .000 | | | | .000 | | | .000 | | 1 | | | | 2 |
| 2 Hall, Jada | | 3 | 1 | 1 | 6 | .000 | | | 1 | .000 | | | 2 | 1.000 | | | .000 | | | 2 | | | 2 |
| 3 Roland, Caitlyn | | 1 | | | 1 | .000 | | | | .000 | | | | .000 | | | .000 | | | | | | 0 |
| 5 Chapman, Janiya | | 3 | 3 | 7 | 18 | 222 | | | 3 | .000 | | | | .000 | | | .000 | 2 | | 1 | | | 3 |
| 7 Ford, Nia | | 1 | | | | .000 | | | 1 | .000 | | | 1 | 1.000 | 3 | | 1.000 | | | | | 1 | 0 |
| 8 Johnson, Amber | | 1 | | | | .000 | | | | .000 | | | 1 | 1.000 | 8 | | 1.000 | 2 | | | | | 0 |
| 9 Porch, Kyira | LLL | 3 | | | 1 | .000 | | | 5 | .000 | 1 | 2 | 8 | .750 | 19 | 3 | .864 | 6 | | | | | 1 |
| 10 Cordero-Moreno, Thalia | | 3 | 3 | 7 | 32 | 125 | | | 2 | .000 | | | 7 | 1.000 | 14 | | 1.000 | 5 | | | | 1 | 3 |
| 11 Ramsey, Aeris | | 3 | 1 | 2 | 4 | 250 | 7 | | 54 | .130 | 1 | | 10 | 1.000 | | | .000 | 7 | | | | | 2 |
| 12 Lilley, Danielle | | 3 | 2 | 2 | 9 | .000 | | | 1 | .000 | | 1 | 3 | .667 | 15 | 1 | .938 | 3 | | | | | 2 |
| 13 Balanay-Flores, Dallas | | 3 | | | | .000 | 4 | | 18 | .222 | | | 4 | 1.000 | | | .000 | 1 | | | | | 0 |
| 18 Scroggins, Kaitlyn | | 2 | | | | .000 | | | | .000 | | | | .000 | 5 | 1 | .833 | 4 | | | | | 0 |
| 20 Rideaux, Indyah | | 1 | 1 | 1 | 4 | .000 | | | | .000 | | | | .000 | | | .000 | | | | | | 1. |
| 21 Murray, Erianna | | 3 | | | 4 | .000 | | | | .000 | | | 1 | 1.000 | | | .000 | | | 1 | | | 0 |
| TEAM | | | | | | .000 | | | | .000 | | | | .000 | | | .000 | | | | | | 0 |
| Totals | | 3 | 12 | 22 | 83 | 120 | 11 | ÷ | 86 | .128 | 2 | 3 | 37 | .919 | 64 | 5 | .928 | 30 | 1 | 4 | | 2 | 17 |
| Attack By Set | | | | | | | | | | | | | | т | OTA | и те | EAM E | 10 | cks | | | 3.0 | |
| Set K E TA Pct Sideout | Pct | | | | | SE | T SO | COR | FS | | | | 1 | 2 | | 3 | | 201 | ,,,,,,,,,,,,,,,,,,,,,,,,,,,,,,,,,,,,,,, | | | e.e | e. |
| 1 5 6 26038 9-24 | 37% | | | | | | | | the | m | | (0) | 13 | 11 | 1 | - | | | | | . 0-0 | | ۰. |
| 2 2 8 24250 9-25 | 36% | | | | | | w M | | | | | (3) | 25 | 25 | | 5 | | | | | | | |
| 3 5 8 33091 7-24 | 29% | | | | | INC | W P | lexi | 10 | | | (5) | 25 | 25 | 4 | 5 | | | | 5-0 | , 0-0 | | |
| ## New Mexico | | | | | ttack | | | | Set | | | | erve | | | ecept | | | | Block | | | |
| | 1 2 3 4 5 | S | к | Е | TA | Pct | Ast | Err | _ | Pct | SA | SE | TA | Pct | 0 | RE | Pct | Dig | - | BA | BE | BHE | P |
| 1 Jaloba, Avital | | 3 | 6 | 1 | 10 | .500 | | | 1 | .000 | | | | .000 | | | .000 | | 1 | 2 | | | 8 |
| 2 Biassou, Kaitlynn | | 3 | 8 | 6 | 22 | .091 | 1 | | 1 | 1.000 | | | 9 | 1.000 | 8 | | 1.000 | 5 | | 1 | 1 | | 8 |
| 3 Moldan, Alena | LLL | 3 | | | | .000 | 3 | | 11 | .273 | 1 | 1 | 21 | .952 | 7 | | 1.000 | 10 | | | | | 1 |
| 5 McGill, Kassie | | 3 | 7 | 2 | 17 | .294 | | | | .000 | | | | .000 | | | .000 | 1 | | 1 | | | 7 |
| 6 Clark, Chloe | | 2 | | | | .000 | | | 1 | .000 | 1 | | 6 | 1.000 | 2 | | 1.000 | 6 | | | | | 1 |
| 8 Guereca, Uxue | | 1 | 1 | 2 | 6 | 167 | | | | .000 | | 1 | 3 | .667 | 5 | | 1.000 | 5 | | | | | 1 |
| 9 Rasmussen, Alia | 000 | 3 | | | | .000 | 5 | | 9 | .556 | | | 2 | 1.000 | | | .000 | 1 | | | | 1 | 0 |
| 10 Wolf, Kali | | 3 | 15 | 3 | 27 | .444 | | | 3 | .000 | 2 | 1 | 8 | .875 | 10 | 1 | .909 | 7 | | 3 | | | 18 |
| 11 Walden, Melissa | | 3 | 1 | | 4 | .250 | 27 | | 63 | .429 | | | 6 | 1.000 | | | .000 | 7 | | | | | 1 |
| 17 Smith, Emma | | 3 | 1 | 1 | 2 | .000 | | | | .000 | | | | .000 | | | .000 | | | 1 | | | 1 |
| 19 Woods, Elizabeth | | 3 | 4 | 1 | 7 | .429 | | | | .000 | | | | .000 | | | .000 | | | 2 | | | 5 |
| 22 Torres, Hayley | | 3 | | | | .000 | 1 | | 1 | 1.000 | 1 | 1 | 18 | .944 | | | .000 | 2 | | | | | 1 |
| TEAM | | | | | | .000 | | | | .000 | | | | .000 | | 1 | .000 | | | | | | 0 |
| Totals | | 3 | 43 | 16 | 95 | .284 | 37 | | 90 | .411 | 5 | 4 | 73 | .945 | 32 | 2 | .941 | 44 | 1 | 10 | 1 | 1 | 54 |
| | | | | | | | | | | | | | | | | | | | | | | | |
| Attack By Sot | | | | | | | | | | | | | | Т | OTA | L TE | EAM E | LO | CKS | | | 6.0 | |
| Attack By Set Set K E TA Pct Sideout | Pct | | | | | | | | | | | | | | | | | | | | | | |
| | Pct 71% | | | | | ca | | | | те | | (| a .d. | Call | | · · · · · | | | | | | | |
| Set K E TA Pct Sideout | | | | | | | | | | , Tex | | | | | seu | | | | | | | | |
| Set K E TA Pct Sideout 1 14 7 31 .226 10-14 | 71% | | | | | Da | ite: | 09 | /04/ | 2021 | | Att | end | : 75 | | Ť | ime: | | | | | | |
| Set K E TA Pct Sideout 1 14 7 31 .226 10-14 2 14 6 31 .258 9-11 | 71% 81% | | | | | Da | ite: | 09 | /04/ | | | Att | end | : 75 | | Ť | | | | | | | |
| Set K E TA Pct Sideout 1 14 7 31 .226 10-14 2 14 6 31 .258 9-11 | 71% 81% | | | | | Da | ite: | 09 | /04/ | 2021 arvey | Ma | Att | end gal, | : 75 | | Ť | nd K | | | | | | |
| Set K E TA Pct Sideout 1 14 7 31 .226 10-14 2 14 6 31 .258 9-11 | 71% 81% | | | | | Da Re | ite: | 09 ees | /04/ : Ha | 2021 | Ma | Att | end | : 75 | | Ť | nd K | eef | | | | | |

MATCH 7: NEW MEXICO 3, SOUTHEASTERN LOUISIANA O Sept. 10, 2021 • Albuquerque, N.M.

Volleyball Box Score

| 1 Adams, Crispin 0 1 4 3 1 6 1 0 1 0 | 6.0 | | | | | | Ŵо | | | | | | | | | | | | | | | | | | |
|--|---|-----------|-----|-----|-----|-----|------|------|------|-------|-------|------|-----|------|-------|-----|-------|-------|-------|-----|-----|-------|-------|------|--|
| Southeastern La. Q: Q: Q: B S K E Ta Adms, Cright S K E Ta Adms, Cright C Ta Adms, Cright C Ta Adms, Cright S Ta Adms, Cright | So | utheaster | rn | La. | . V | s N | ew l | Mex | xic | 0 (0 |)9/1 | 0/2 | 202 | 21 8 | at Th | ne | Pit) |) | | | | | | | |
| Adams, Crispin O | | | 1 | | | | | | | | | | | | | | | | | | | | | | |
| 2 Brever, Hannah D 3 2 2 13 2 000 1 000 4 1000 4 1000 4 1000 4 1000 4 1000 4 1000 4 1000 4 1000 4 1000 4 1000 4 1000 4 1000 4 1000 1 1 1000 1 1 1000 1 1 1000 1 1 1000 1 1 1000 1 1 1000 1 1 1000 1 1 1000 1 1 1000 1 1 1000 1 1 1000 1 1 1000 1 1000 1 1000 1 1000 1 1000 1 1000 1 1000 1 1000 1 1000 1 1000 1 1000 1 1000 1 1000 1 1000 1 1000 1 1000 1 1000 1 1000 1000 1000 1000 1000 1000 < | | | | К | _ | ΤA | | Ast | Err | TA | Pct | SA | SE | ΤA | Pct | 0 | RE | | Dig | BS | BA | BE | BHE | Pts | |
| 3 Hebert, Arlana □ □ 2 1 | | | | | | 11 | | | | 2 | | 1 | | 10 | | | | | | | | | | | |
| a Wilkerson, Karlee Image: School in the schol in the | | | | 2 | 2 | 13 | | | | | .000 | | | | | 4 | | | 1 | | | 2 | | 2.0 | |
| 5 Huggins, Kbi • • • • • • 2 2 2 1 4 200 | | | | | | | | 5 | | | | | 2 | 6 | | | | | 4 | | | | 1 | | |
| T Tulk, Ansley L L L 3 | | | | | | | | | | | | | | | | | | | | | | | | | |
| 10 Duplechein, Gracie •••• 3 1 1 10 Duplechein, Gracie •••• 3 1 | | | | 2 | 1 | 4 | | | | | | | | | | | | | | • | 1 | | | | |
| 11 Hidago Jole 1 0 1 3 1 3 1 3 1 3 1 3 1 4 1 1 1 0 1 6 1 0 5 2 1 4 1 1 1 1 1 0 1 0 1 0 0 1 0 1 0 1 0 1 0 0 1 0 1 0 | | | | | | | | | | | | | | | | 14 | 1 | | | | | | 1 | | |
| 12 Collins, Calli •••••• 3 | | | | | | | | 18 | | | | | 1 | | | | | | | | | | | | |
| 13 Virture, Addie □ 1 2 3 3 1 000 000 6 1 87 1 <td></td> <td></td> <td></td> <td>1</td> <td>3</td> <td>13</td> <td></td> <td></td> <td></td> <td></td> <td></td> <td>1</td> <td></td> <td></td> <td></td> <td></td> <td>2</td> <td></td> <td></td> <td></td> <td></td> <td></td> <td></td> <td></td> | | | | 1 | 3 | 13 | | | | | | 1 | | | | | 2 | | | | | | | | |
| 14 Snago, Nylissa 0 1 1 2 soo . | | | | | | | .000 | 1 | | 1 | | | | 6 | 1.000 | 21 | | | | | | | | | |
| 2a Hidalgo Cicly Image: Second Se | | | | | 3 | | | | | | | | | | | 6 | 1 | | 3 | | | | | | |
| TEAM | | | | 1 | | 2 | | | | | .000 | | | | .000 | | | | | | | | | | |
| Totals 3 <td></td> <td></td> <td>3</td> <td>11</td> <td>6</td> <td>40</td> <td>.125</td> <td>1</td> <td></td> <td>6</td> <td>.167</td> <td></td> <td>1</td> <td>7</td> <td>.857</td> <td>12</td> <td>1</td> <td>.923</td> <td>5</td> <td></td> <td></td> <td></td> <td></td> <td>11.0</td> | | | 3 | 11 | 6 | 40 | .125 | 1 | | 6 | .167 | | 1 | 7 | .857 | 12 | 1 | .923 | 5 | | | | | 11.0 | |
| TOTAL TEAM BLOCKS 1.0 Set K E TA Pct Sideout Pct 2 9 10 35 .029 13.25 52% 52% Southeastern La. (0) 13 1 17 18 0.5,60 7 9 10 35 .029 13.25 52% Southeastern La. (0) 13 1 17 18 0.5,60 0.5 25 25 70,00 7 10 10 7 37 43 12.24 50% 10 3 4 5 s K E TA Pcl Att Err TA Pcl SA SE TA Pcl SA S | TEAM | | | | | | .000 | | | | .000 | | | | .000 | | | .000 | | | | | | 0.0 | |
| Set K E TA Pet Direction Torne | Totals | | 3 | 32 | 21 | 109 | .101 | 30 | | 118 | .254 | 2 | 4 | 50 | .920 | 62 | 5 | .925 | 45 | • | 2 | 2 | 2 | 35. | |
| Set K E TA Pet Set | Attack By Set | | | | | | | | | | | | | | т | оти | AL TR | AM F | 81.01 | ска | | | 10 | | |
| 1 10 7 37 081 1124 45% 2 9 10 37 081 1124 45% 3 14 437 203 1224 5% 5% New Mexico 13 17 18 05 0.0 ## Mex Mexico 103 45 5 K E TA Pel Ast Err TA Pel Ast Err Ast Err Ast Err No 00 . . 000 4 . <t< td=""><td>Set K E TA Pct Sideout</td><td>Pct</td><td></td><td></td><td></td><td></td><td></td><td>T 0/</td><td>-05</td><td>EC</td><td></td><td></td><td></td><td></td><td></td><td></td><td></td><td></td><td></td><td></td><td>т.,</td><td></td><td></td><td></td></t<> | Set K E TA Pct Sideout | Pct | | | | | | T 0/ | -05 | EC | | | | | | | | | | | т., | | | | |
| 2 9 10 35 402 52% 70,00 ## New Mexico (3) 25 25 70,00 ## New Mexico (3) 17 71 5 70,00 3 010 1 1 700 1 < | 1 10 7 37 .081 11-24 | 45% | | | | | | | | | | | (0) | | - | | - | | | | | | ecoru | 15. | |
| S is a 3 , ks iz 2 a 3.4 Norma Nor | 2 9 10 35029 13-25 | 52% | | | | | | | | | La. | | | | | | | | | | | | | | |
| ## New Mexico 1 (2) 4 + 6 s / s / s / s / r / r / r / r / r / r / | 3 13 4 37 .243 12-24 | 50% | | | | | Ne | W M | lexi | со | | 1 | (3) | 25 | 25 | 2 | 25 | | | | 7-0 | , 0-0 | | | |
| 1 jaloba, Avital 1 3 5 13 33 1 000 1 000 1 1 000 000 1 1 000 000 1 1 000 000 1 1 000 000 1 0 0 0 1 1 1 1 1 1 1 1 1 1 < | ## New Mexico | 10145 | | | | | | | | | | | | | | | | | | | | | | | |
| 2 Plassou, Kaltynn 0 0 1 7 1 5 2001 1 1 8 1 | | - | - | - | E | | | Ast | EII | IA | | SM | SE | IA | | 0 | RE | | Dig | 00 | | DE | DHE | - | |
| 3 Moldan, Alena L L L 3 | | | | | ÷ | | | 1 | | | | | - | | | | | | - | | | | | | |
| 5 MG(II), Kasie □ □ 2 2 1 4 20 1 4 750 | | | | 9 | | 17 | | | | | | | | | | | 1 | | | | 3 | | | | |
| 6 Clark, Chiole □ 1 | | | | | - | - | | 3 | | 4 | | | - | | | 10 | 1 | | | | - | | | | |
| 8 Guerce, Juxue 1 7 2 19 23 3 4 750 1 1000 | | | | 2 | | -4 | .250 | | | | .000 | | | -4 | .750 | | | .000 | | | | | | 2.3 | |
| 9 Rasmussen, Alia □ □ □ 3 3 | | - | | | | | 000 | | | | 750 | | | | 4 000 | - | | 4 000 | | 1 | | - | _ | | |
| 10 Wolf, Kali IIII IIIIIIIIIIIIIIIIIIIIIIIIIIIIIIIIIIII | | | | 1 | 2 | 19 | | | | | | | | | | 11 | | | | 1 | | 1 | | | |
| 11 Walden, Melicsa ■■■ 3 2 4 400 28 69 400 1 8 875 0000 6 . 1 </td <td></td> <td></td> <td></td> <td></td> <td>÷</td> <td></td> <td></td> <td></td> <td></td> <td></td> <td></td> <td></td> <td>•</td> <td></td> <td></td> <td></td> <td>-</td> <td></td> <td></td> <td></td> <td></td> <td></td> <td></td> <td></td> | | | | | ÷ | | | | | | | | • | | | | - | | | | | | | | |
| 17 Smith, Emma □ 1 1 1 2 000 1 000 000 000 000 000 1 000 1 000 1 000 1 000 1 000 1 000 1 000 1 000 1 000 1 000 1 000 1 000 1 000 1 1 1 5 5 000 1 1 1 1 5 000 1 1 1 1 5 000 1 1 1 1 5 000 1 <td></td> <td></td> <td></td> <td></td> <td>1</td> <td></td> <td>14</td> <td>1</td> <td></td> <td></td> <td></td> <td></td> <td></td> <td></td> <td></td> | | | | | 1 | | | | | | | | | | | 14 | 1 | | | | | | | | |
| 19 Woods, Elizabeth ●●●● 3 9 1 600 . . | | | | | - | | | 28 | | | | 1 | 1 | 8 | | | | | 6 | | | | | | |
| Attack By Set TOTAL TEAM PCI TOTAL TEAM TOTAL TEAM BLOCKS 5.0 1 15 0.2 3.4.2 7.99 3.84 7.99 3.84 7.99 3.84 7.99 3.84 7.99 3.84 7.99 3.84 7.99 3.84 7.99 3.84 7.99 3.84 7.99 3.84 7.92 7.91 1.9 7.92 3.94 7.92 5.0 7.9 7.94 | | | | | | | | | | | | | | | | | | | | | | | | | |
| TEAM I . | | | | 9 | 1 | 16 | | | | | | | | | | | | | | | 1 | | | | |
| Totals 3 3 43 7 99 384 2 5 6 7 9 384 2 6 7 9 384 2 1 8 TOTAL TEAM BLOCKS 5.0 TOTAL TEAM BLOCKS 5.0 TOTAL TEAM BLOCKS 5.0 TOTAL TEAM BLOCKS 5.0 2 2 3 16 3 1 C C 5.0 TOTAL TEAM BLOCKS 5.0 2 2 C C C C 1 2 C C C C C C C C <th colspan<="" td=""><td></td><td>000</td><td>3</td><td></td><td></td><td></td><td></td><td></td><td></td><td>1</td><td></td><td>2</td><td>1</td><td>15</td><td></td><td></td><td></td><td></td><td>1</td><td></td><td></td><td></td><td></td><td></td></th> | <td></td> <td>000</td> <td>3</td> <td></td> <td></td> <td></td> <td></td> <td></td> <td></td> <td>1</td> <td></td> <td>2</td> <td>1</td> <td>15</td> <td></td> <td></td> <td></td> <td></td> <td>1</td> <td></td> <td></td> <td></td> <td></td> <td></td> | | 000 | 3 | | | | | | | 1 | | 2 | 1 | 15 | | | | | 1 | | | | | |
| TOTAL TEAM BLOCKS 5.0 Set K E TA Pct Sideout Pct TOTAL TEAM BLOCKS 5.0 1 15 0.28 539 12.14 85% Site: Albuquerque (The Pit) 5.0 2 12 3.34 265 13.17 76% Date: 09/10/2021 Attend: 127 Time: 0:02 3 16 4 37 324 13-19 68% Site: Olyn0/2021 Attend: 127 Time: 0:02 Referees: John Kinyon, Rob Torres, David Langley, Emma Luna 1 2 3 10 | | | - | | - | | | | | | | - | - | | | | - | | | · | - | - | · · | | |
| Set E TA Pet Sideout Pet 1 15 0.28 598 12.4 8% Site: Albuquerque (The Pit) Date: 09/10/2021 Attend: 12.7 Time: 0:02 3 16 4 37 324 13-19 68% Site: Albuquerque (The Pit) Date: 09/10/2021 Attend: 12.7 Time: 0:02 Referees: John Kinyon, Rob Torres, David Langley, Emma Luna 1 2 2 3 10 3 10 | Totals | | 3 | 43 | 1 | 99 | .364 | 42 | | 102 | .412 | 5 | 6 | 73 | .918 | 44 | 2 | .957 | 47 | 1 | 8 | 1 | 1 | 53. | |
| Set E TA Ped Sideout Ped 1 15 0.28 538 12.44 85% Sitte: Albuquerque (The Pit) Sitte: Albuquerque (The Pit) Date: 09/10/2021 Attend: 127 Time: 0:02 Referees: John Kinyon, Rob Torres, David Langley, Emma Luna 1 2 2 3 4.37 Jate: 05/10/2021 Attend: 127 Time: 0:02 3 16 4.37 3.24 13-19 88% Time: 0:02 1 2 2 3 4.37 10 Time: 0:02 | Attack By Set | | | | | | | | | | | | | | т | от | AI TE | AM F | 81.01 | ска | | | 50 | | |
| 2 12 3 42 26 13-17 7% 3nte: Allougher gue (inte rill) Date: 09/10/2021 Attend: 127 Time: 0:02 3 16 4 37 324 13-19 68% Referees: John Kinyon, Rob Torres, David Langley, Emma Luna 1 2 2 Total Tie Scores 1 6 3 10 | Set K E TA Pct Sideout | Pct | | | | | | | | | | | | | | | | | 0. | | | | 0.0 | | |
| 2 12 3 34 265 13-17 76% 3 16 4 37 324 13-19 66% Referees: John Kinyon, Rob Torres, David Langley, Emma Luna 1 2 2 Total Tie Scores 1 6 3 10 | 1 15 0 28 .536 12-14 | 85% | | | | | Si | to / | ۸lbi | 10116 | arqui | . (т | 'nο | Di+) | | | | | | | | | | | |
| 3 16 4 37 324 13-19 66% Referees: John Kinyon, Rob Torres, David Langley, Emma Luna 1 2 3 Iotal Tie Scores 1 6 3 10 | 2 12 3 34 .265 13-17 | 76% | | | | | | | | | | | | | . 12- | , | | Time | | .02 | | | | | |
| Tie Scores 1 6 3 10 | 3 16 4 37 .324 13-19 | 68% | | | | | | | | | | | | | | | | | | | Em | ıma | Lun | а | |
| Tie Scores 1 6 3 10 | | | | | | | | | | | | | 2 | | | | | τ. | tal | | | | | | |
| 1 0 5 10 | | | | | | | τ. | | | | | | | | | | | - 13 | | | | | | | |
| | | | | | | | | | | | | | | | | | | | | | | | | | |

MATCH 8: NEW MEXICO 3, SEATTLE U 1 Sept. 10, 2021 • Albuquerque, N.M.



| Date: 09/10/20 | 021 | Att | end: | 458 | Time: 2:05 |
|----------------|-----|-------|--------|--------|----------------------------|
| Referees: Lena | Gus | tafso | on, Ro | ob Tor | res, Ashley Dapson, Robert |
| Dapson | | | | | |
| | 1 | 2 | 3 | 4 | Total |
| Tie Scores | 2 | 2 | 9 | 8 | 21 |
| Lead changes | 2 | 0 | 6 | 6 | 14 |

MATCH 9: UC SAN DIEGO 3, NEW MEXICO O Sept. 10, 2021 • Albuquerque, N.M.

Volleyball Box Score

2021-22 Women's Volleyball

UC San Diego vs New Mexico (09/11/2021 at The Pit)

① 2 ③ 4 5 S K E TA Pct Ast Err TA Pct SA SE Reception Block Block BHE Pts ## UC San Diego ## UC San Diego ① ② ② ◊ ◊ ◊ ◊ ◊ ◊ × K E T Ped Alt Err T Ped A Attack By Set TOTAL TEAM BLOCKS 7.0 Set K E TA Pct Sideout 1 14 5 35 .257 15-21 2 13 5 54 .148 16-24 3 13 5 39 .205 14-22 Pct 71% 66% 63% SET SCORES UC San Diego New Mexico 1 2 3 (3) 25 25 25 (0) 21 23 22 Team records 2-7, 0-0 8-1, 0-0 Image: Second state Set Serve Reception Block Block BHE Pts ## New Mexico ## NextCo 1 (0) 4 4 5 (s) K E TA Pel Ast Er TA . Totals Attack By Set Set K E TA Pct Sideout Pct 1 14 6 40 .200 15-25 60% 2 14 9 55 <td.091</td> 15-24 62% 3 14 5 45 .200 14-25 56% TOTAL TEAM BLOCKS 5.0 Site: Albuquerque (The Pit) Date: 09/11/2021 Attend: 324 Time: 1:37 Referees: Lena Gustafson, John Kinyon, Emma Luna, Cedric Allrunner Aurunner123Tie Scores736Lead changes303 <u>Total</u> 16 6

MATCH 10: NORTHERN ARIZONA 3, NEW MEXICO 1 Sept. 16, 2021 • Flagstaff, Ariz.

NC44

Volleyball Box Score 2021-22 Women's Volleyball New Mexico vs Northern Ariz. (09/16/2021 at Rolle Activity Center)

| ## New Mexico | 1 (2) 3 (4) 5 | s | к | F | tack TA | Pct | Ast | | Set TA | Pct | SA | SE | TA | Pct | | ecep RE | | Dia | | Block BA | | BHE | PI |
|--|-------------------|-----|------|------|------------|-------------------------|------|------------|----------------------|----------------------|------|---------------------|--------------|------------------------------|-------------|------------|---------------|-----|-----|-------------|-----|------------|------|
| 1 Jaloba, Avital | | 4 | 5 | - | 16 | .250 | /1.0 | | 1 | .000 | 2 | 01 | | 1.000 | | | .000 | Dig | 100 | 3 | 01 | Dine | 8 |
| 2 Biassou, Kaitlynn | | 4 | 11 | 5 | 34 | .176 | | | 2 | 000 | 2 | | | 1.000 | 12 | | 1.000 | 10 | | 4 | | | 13 |
| 3 Moldan, Alena | | 4 | | 3 | 0.4 | 000 | .7 | | 21 | .333 | | | | 1.000 | 17 | 4 | 944 | 9 | | | | | 0 |
| 5 McGill, Kassie | 0000 | 4 | 4 | 6 | 18 | - 111 | 1 | | 5 | .200 | | | 10 | .000 | | | .000 | 1 | | 1 | | 1 | 4. |
| 6 Clark, Chloe | 00 | 2 | | 0 | 10 | 000 | | | 1 | 000 | | - | 3 | 1 000 | | | 000 | | | | | | 0 |
| 8 Guereca, Uxue | | 4 | 14 | 3 | 36 | 306 | 1 | | 6 | .167 | 1 | 2 | 15 | 867 | 29 | 2 | 935 | 11 | | 1 | | | 15 |
| 9 Rasmussen, Alia | 000 | 3 | 1.4 | 3 | 30 | .000 | 11 | 2 | 40 | .275 | | 4 | | 1.000 | 20 | 2 | .000 | 11 | | | 1 | 2 | 0 |
| 10 Wolf, Kali | | 4 | 9 | 5 | 26 | .154 | | 2 | 2 | .000 | 3 | 3 | 18 | .833 | 26 | | 1.000 | 8 | | | | - | 12 |
| 11 Walden, Melissa | | 4 | 9 | 3 | 1 | 000 | . 24 | | 78 | .308 | 2 | 1 | 14 | 929 | 1 | | 1.000 | 9 | | 1 | | | 2 |
| 19 Woods, Elizabeth | | 4 | 7 | 2 | 21 | 238 | 24 | | 1 | .000 | 2 | | 1.4 | .000 | | | .000 | 9 | | 4 | | | 9. |
| 22 Torres, Havley | | 1 | / | 2 | 21 | .230 | | | | .000 | | | 2 | 1.000 | | | .000 | | | -4 | | | 0. |
| TFAM | 5 | 11 | | | | .000 | | | | .000 | | | 2 | .000 | | | .000 | | | | | | 0. |
| Totals | | 4 | | . 22 | . 152 | | . 44 | 2 | . 157 | .000 | . 8 | 6 | . 79 | | . 85 | 3 | .966 | 59 | | . 14 | | 3 | 65 |
| | | - | 00 | | 102 | . 104 | | - | | .200 | Ŭ | Ŭ | | .024 | 00 | Ŭ | | 00 | | | . 1 | 0 | |
| Attack By Set Set K E TA Pct Sideout | Pct | | | | | | | | | | | | | | | | EAM E | LO | CKS | | | 7.0 | |
| 1 6 7 28 -036 11-25 | 44% | | | | | | T SC | | | | | | 1 | 2 | | 3 | 4 | | | | | cord | s: |
| 2 18 5 45 -289 13-24 | 54% | | | | | | wΜ | | | | | (1) | 13 | 22 | 2 | 5 | 18 | | | 8-2 | 0-0 | | |
| 3 16 6 38 .263 12-20 | 60% | | | | | No | rthe | rn A | Ariz. | | | (3) | 25 | 25 | 1 | 9 | 25 | | | 2-6 | 0-0 | | |
| 4 10 4 41 .146 11-24 | 45% | | | | | | | | | | | | | | | | | | | | | | |
| | | 1.1 | | | tack | | | | Set . | | | 0. | erve | | | ecer | tion | | I. | Block | | | |
| ## Northern Ariz. | 1 2 3 4 5 | s | к | | TA | Pct | Ast | | | Pct | SA | SE | | Pct | | RE | Pct | Dig | | BA | | BHE | Р |
| 2 Hatch, Kate | | 4 | 1 | | 2 | .500 | 20 | | 55 | .364 | | 1 | 10 | .900 | | | .000 | 9 | | | | | 1. |
| 3 Elder, Jordan | | 4 | 7 | 1 | 11 | .545 | | 1 | 2 | .000 | | | | .000 | | | .000 | | | 5 | | | 9. |
| 4 Jacobsen, Taylor | | 4 | 16 | 3 | 37 | .351 | 1 | | 4 | .250 | 1 | | 16 | 1.000 | 18 | 1 | .947 | 8 | | 2 | | | 18 |
| 6 Davis, Ryann | | 4 | 11 | 1 | 25 | .400 | | | 1 | .000 | | | | .000 | | | .000 | 5 | | 5 | | | 13 |
| 7 O'Ketter, Millie | LLLL | 4 | | | | .000 | 1 | | 12 | .083 | 2 | 1 | 19 | .947 | 5 | 1 | .833 | 12 | | | | | 2. |
| 8 Bandfield, Aubrea | | 4 | 1 | | 1 | 1.000 | 29 | | 65 | .446 | | 1 | 17 | .941 | | | .000 | 11 | | | | | 1. |
| 11 Bloom, Savannah | | 4 | 6 | | 11 | .545 | 1 | | 5 | .200 | | 1 | 21 | .952 | | | .000 | 6 | | 4 | | | 8. |
| 13 Hollis, Lyla | | 4 | 12 | 6 | 42 | .143 | 2 | | 4 | .500 | | 1 | 10 | .900 | 42 | 6 | .875 | 14 | | 1 | | | 12 |
| 14 Gappmayer, Morgan | | 2 | 1 | | 3 | .333 | | | | .000 | | | | .000 | | | .000 | 2 | | 1 | | | 1. |
| | | 3 | 3 | 3 | 10 | .000 | 1 | | 1 | 1.000 | | | | .000 | | | .000 | | | | | | 3. |
| 19 Wadsworth, Sophia | | | | | | .000 | | | | .000 | | | | .000 | | | .000 | | | | | | 0. |
| 19 Wadsworth, Sophia TEAM | | | | | | .000 | | | | | | | | | | | | | | | | | 70 |
| 19 Wadsworth, Sophia TEAM Totals | | 4 | 58 | 14 | 142 | | 55 | 1 | 149 | .369 | 3 | 5 | 93 | .946 | 65 | 8 | .890 | 67 | | 18 | | . | 10 |
| TEAM Totals | | 4 | 58 | . 14 | 142 | | 55 | 1 | 149 | .369 | 3 | 5 | 93 | | | | | | | 18 | • | . | 1 /0 |
| TEAM Totals Attack By Set | Pct | 4 | 58 | 14 | 142 | | 55 | 1 | 149 | .369 | 3 | 5 | 93 | | | | .890 EAM E | | скs | 18 | . | . 9.0 | /0 |
| TEAM Totals Attack By Set Set K E TA Pct Sideout | Pct | 4 | 58 | 14 | 142 | .310 | | | | | | | | т | ота | L TI | | | скs | 18 | . | . 9.0 | 1 /0 |
| TEAM Totals Attack By Set Set K E TA Pct Sideout 1 17 2 29 .517 11-13 | 84% | 4 | 58 | 14 | 142 | .310 Sit | e: F | lag | staf | f (Ro | olle | Act | ivity | τ / Cer | OTA nter | ы ті) | EAM B | LO | | 18 | . | 9.0 | 1 |
| TEAM Totals Attack By Set Set K E TA Pct Sideout 1 17 2 29 .517 11-13 2 15 2 36 .381 14-23 | 84% 60% | 4 | . 58 | 14 | 142 | .310 Sit Da | e: F | lag 09/ | staf | f (Rc 2021 | olle | Act Att | ivity end | T / Cer : 422 | OTA hter | ы⊥ті)) | | LO | | 18 | . | . Ə.O | 1.10 |
| TEAM Totals Attack By Set Set K E TA Pct Sideout 1 17 2 29 .517 11-13 | 84% | 4 | 58 | 14 | 142 | .310 Sit Da | e: F | lag 09/ | staf | f (Rc 2021 | olle | Act Att | ivity end | τ / Cer | OTA hter | ы⊥ті)) | EAM B | LO | | 18 | . | 9.0 | 1.10 |
| TEAM Totals Attack By Set Set K E TA 1 17 2 29 .517 11-13 2 15 2 36 .381 14-23 3 9 6 33 .99 11-124 | 84% 60% 45% | 4 | . 58 | 14 | 142 | .310 Sit Da | e: F | lag 09/ | staf | f (Ro 2021 For | olle | Act Att er, I | ivity end | T / Cer : 422 y Nei | OTA hter | ы⊥ті)) | EAM E Time | : 2 | | 18 | | 9.0 | 10 |
| TEAM Totals Set K E TA Pct Sideout 1 17 2 29 .517 11-13 2 15 2 36 .381 14-23 3 9 6 33 .99 11-124 | 84% 60% 45% | 4 | . 58 | 14 | 142 | .310 Sit Da Re | e: F | lag 09/ | staf 16/2 Bill | f (Rc 2021 | est | Act Att | ivity end | T / Cer : 422 | OTA hter | ы⊥ті)) | EAM E Time | LO | | 18 | . | 9.0 | 1 |

MATCH 11: NEW MEXICO 3, NORTHERN ARIZONA 1 Sept. 18, 2021 • Albuquerque, N.M.

| | | 2 | 02 | | | | | ox So n's V | | vb | all | | | | | | | | | | | |
|--|--------------------------|------------------|--------|-------------|---------------|--|-------|---|---|--------------------|------------------------|-------------------------------|--|------------|--------------------------|--|--------------------|------------------|-------------|-------------|--------|--------------------------|
| Nort! | hern Ariz. | | | | | | | | | | | | ison | Ce | nte | -) | | | | | | |
| ## Northern Ariz. | (1 2 (3 4 5 | s | к | | tack TA | Pct | Ast I | Set Err TA | Pct | SA | Se SE | rve TA | Pct | Re 0 | ception RE | Pct | Dia | | Block BA | BE | вне | Pts |
| 2 Hatch, Kate | | 4 | 2 | 1 | 5 | 200 | 18 | 51 | 353 | | 1 | 10 | 900 | | | 100 | 4 | | | | 3 | 2.0 |
| 3 Elder, Jordan | | 4 | 7 | 2 | 12 | .417 | | . 2 | .000 | | | | .000 | | | 000 | | i. | 2 | | | 8.0 |
| 4 Jacobsen, Taylor | | 4 | 14 | 5 | 44 | .205 | | . 2 | .000 | 2 | 1 | 17 | .941 | 20 | 2 | 909 | 8 | | 2 | 1 | | 17.0 |
| 6 Davis, Ryann | | 4 | 2 | 3 | 10 | 100 | | . 1 | .000 | | | | .000 | | | 000 | 1 | | 3 | | | 3.5 |
| 7 O'Ketter, Millie | LLLL | 4 | | | | .000 | 1 | . 12 | .083 | 1 | 2 | 17 | .882 | 12 | 2 . | 357 | 17 | | | | | 1.0 |
| 8 Bandfield, Aubrea | | 4 | | | 1 | .000 | 16 | . 44 | .364 | | 1 | 11 | .909 | | | 000 | 3 | | | | 2 | 0.0 |
| 11 Bloom, Savannah | | 4 | 7 | | 12 | .583 | | . 3 | .000 | | 2 | 9 | .778 | | | 000 | 4 | 2 | 4 | | | 11.0 |
| 13 Hollis, Lyla | | 1 | | 2 | 6 | 333 | | | .000 | | 2 | 3 | .333 | 8 | 4 . | 67 | | | | | | 0.0 |
| 14 Gappmayer, Morgan | | 4 | 8 | 2 | 22 | .273 | | . 1 | .000 | | 2 | 9 | | 34 | | 944 | 4 | | 1 | 1 | | 8.5 |
| 19 Wadsworth, Sophia | | 3 | 3 | 1 | 9 | .222 | | . 3 | .000 | | | | .000 | | | 000 | 3 | | | 2 | | 3.0 |
| TEAM | | | | | | .000 | | | .000 | | | | .000 | | | 000 | | | | | | 0.0 |
| Totals | | 4 | 43 | 16 | 121 | .223 | 35 | . 119 | .294 | 3 | 11 | 76 | .855 | 74 | 10 . | 381 | 44 | 2 | 12 | 4 | 5 | 54.0 |
| Attack By Set | | | | | | | | | | | | | T | | . TEA | и ві | LOC | cks | | | 8.0 | |
| Set K E TA Pct Sideout | Pct | | | | | ee. | Teci | ORES | | | | 1 | 2 | 1 | | | | | Tor | | ecord | |
| 1 5 3 19 .105 9-24 | 37% | | | | | | | n Ariz. | | | 1) | 12 | 21 | 25 | | | | | | . 0-0 | | |
| 2 11 3 34 .235 13-25 | 52% | | | | | | w Me | | | | 3) | 25 | | | | | | | | | | |
| 3 16 3 30 .433 13-18 | 72% | | | | | ive | w me | 2XICO | | (| 2) | 25 | 25 | 18 | 23 | | | | 9-2 | , 0-0 | | |
| 4 11 7 38 .105 11-25 | 44% | | | | | | | | | | | | | | | | | | | | | |
| ## New Mexico | 1 (2) 3 (4) 5 | s | к | At E | tack TA | | | Set Err TA | | | Se SE | rve | | | ception RE | Pct | | | Block | | вне | Pts |
| | 10303 | + | - | | | _ | Ast I | | _ | SA | SE | IA | Pct | 0 | | - | | BS | | BF | BHE | |
| 1 Jaloba, Avital | | 4 | 9 | 2 | 20 | .350 | 1 | . 1 | .000 | | 1 | | .000 | 1 | | 000 | 4 | | 2 | 1 | | 10.0 |
| 2 Biassou, Kaitlynn 3 Moldan, Alena | | 4 | 14 | 7 | 30 | .233 | 1 | . 2 | .500 | 5 | 2 | 19 11 | .895 | 3 | | 000 | 3 | | 2 | 1 | | 20.0 |
| 5 McGill, Kassie | 0000 | 4 | | | - | .000 | 2 | . 10 | .200 | | 1 | 11 | | 19 | | | 16 | | - | | | 0.0 |
| 8 Guereca. Uxue | | 4 | 5 | | 6 30 | .833 | | | .000 | 1 | | 15 | .000 | | | 000 | | | 2 | 1 | | 6.0 12.5 |
| 9 Basmussen, Alia | 0000 | 4 | 11 | 3 | | | . 11 | . 1 | | 1 | 2 | 15 | .000 | 16 | | 100 | 8 | | 1 | 1 | | 0.0 |
| 9 Rasmussen, Alla | | | | | | | | | | | | | | | | | | | | | | 0.0 |
| 10 Wolf Kali | | | | | | 1.000 | | | .550 | | ÷ | | | | | | | | | | 2 | 0.0 |
| | | 4 | 6 | 1 | 14 | .357 | | . 3 | .000 | 2 | | 20 | .950 | 24 | 2 | 923 | 6 | | | 2 | | 8.0 |
| 11 Walden, Melissa | | 4 | 1 | 1 | 14 5 | .357 200 | . 31 | | .000 .431 | 2 1 | | 20 18 | .950 .889 | | 2 | 923 000 | | | 1 | | . 1 | 2.5 |
| 11 Walden, Melissa 19 Woods, Elizabeth | | 444 | | 1 | 14 | .357 200 .231 | | . 3 . 72 | .000 .431 .000 | 1 | | 18 | .950 .889 .000 | 24 | 2 | 923 000 000 | 6 10 | 1 | 1 4 | 2 1 | - 1 | 2.5 8.0 |
| 11 Walden, Melissa 19 Woods, Elizabeth 22 Torres, Hayley | | 4 | 1 | 1 | 14 5 | .357 -200 .231 .000 | | . 3 | .000 .431 .000 .000 | | | 18 | .950 .889 .000 1.000 | | 2 | 923 000 000 000 | 6 | 1 | | | . 1 | 2.5 8.0 1.0 |
| 10 Wolf, Kali 11 Walden, Melissa 19 Woods, Elizabeth 22 Torres, Hayley TEAM Totals | | 4 4 4 4 | 1 | 1 2 2 | 14 5 13 | .357 200 .231 | 31 | . 3 . 72 | .000 .431 .000 | 1 1 | 2 | 18 | .950 .889 .000 | - | 2 | 923 000 000 | 6 10 3 | · · · · | | | - 1 | 2.5 8.0 |
| 11 Walden, Melissa 19 Woods, Elizabeth 22 Torres, Hayley TEAM | | 4 4 4 4 | 1 5 | 1 2 2 | 14 5 13 | .357 -200 .231 .000 .000 | 31 | . 3 . 72 . 2 | .000 .431 .000 .000 .000 | 1 1 | 2 | 18 9 | .950 .889 .000 1.000 .000 | - | 2 | 923 000 000 000 | 6 10 3 | | 4 | 1 | - 1 | 2.5 8.0 1.0 0.0 |
| 11 Walden, Melissa 19 Woods, Elizabeth 22 Torres, Hayley TEAM Totals Attack By Set | | 4 4 4 4 | 1 5 | 1 2 2 | 14 5 13 | .357 -200 .231 .000 .000 | 31 | . 3 . 72 . 2 | .000 .431 .000 .000 .000 | 1 1 | 2 | 18 9 | .950 .889 .000 1.000 .000 .913 | 62 | 2 | 923 000 000 000 954 | 6 10 3 53 | 1 | 4 | - 1 5 | - 1 | 2.5 8.0 1.0 0.0 |
| 11 Walden, Melissa 19 Woods, Elizabeth 22 Torres, Hayley TEAM Totals | Pot | 4 4 4 4 | 1 5 | 1 2 2 | 14 5 13 | .357 -200 .231 .000 .000 | 31 | . 3 . 72 . 2 | .000 .431 .000 .000 .000 | 1 1 | 2 | 18 9 | .950 .889 .000 1.000 .000 .913 | 62 | 2 / . / . / . / | 923 000 000 000 954 | 6 10 3 53 | 1 | 4 | - 1 5 | . 1 | 2.5 8.0 1.0 0.0 |
| 11 Walden, Melissa 19 Woods, Elizabeth 22 Torres, Hayley TEAM Totals Attrack By Set Set K E TA Pct Sideout 1 10 3 20 350 10-13 | Pct 76% | 4 4 4 4 | 1 5 | 1 2 2 | 14 5 13 | .357 -200 .231 .000 .000 .277 | 31 | . 3 . 72 . 2 . 2 | .000 .431 .000 .000 .000 .405 | 1 1 10 | 2 | 18 9 92 | .950 .889 .000 1.000 .000 .913 | 62 DTAI | 2 / . / . / . / | 923 000 000 000 954 | 6 10 3 53 | 1 | 4 | - 1 5 | . 1 | 2.5 8.0 1.0 0.0 |
| 11 Walden, Melissa 19 Woods, Elizabeth 22 Torres, Hayley TEAM Totals Set K E TA Pct Sideout 1 10 3 20 350 10-13-21 2 15 8 33 212 13-21 | Pot 76% 61% | 4 4 4 4 | 1 5 | 1 2 2 | 14 5 13 | .357 -200 .231 .000 .000 .277 | 31 | . 3 . 72 . 2 . 111 | .000 .431 .000 .000 .000 .405 | 1 10 10 | 2 | 18 9 92 | .950 .889 .000 1.000 .000 .913 | 62 DTAI | 2 / | 923 000 000 000 954 | 6 10 | 1 CKS | 4 | - 1 5 | . 1 | 2.5 8.0 1.0 0.0 |
| 11 Walden, Melissa 10 Woods, Eirzbeth 22 Torres, Hayley TEAM Totals Set K E TA Pct Sideout 1 10 3 20 350 10-13 2 15 8 33 212 13-21 3 12 5 31 226 13-25 | Pct 76% 61% 52% | 4 4 4 4 | 1 5 | 1 2 2 | 14 5 13 | .357 -200 .231 .000 .000 .277 Sit | 31 | . 3 . 72 . 2 . 111 Ibuque | .000 .431 .000 .000 .405 .405 | 1 10 20 | 2 | 18 9 92 | .950 .889 .000 1.000 .913 T Cent 734 | 62 DTAI | 2 / | 923 000 000 000 954 M B | 6 10 | 1 CKS | 4 | - 1 5 | . 1 | 2.5 8.0 1.0 0.0 |
| 11 Walden, Melissa 19 Woods, Elizabeth 22 Torres, Hayley TEAM Totals Set K E TA Pct Sideout 1 10 3 20 350 10-13-21 2 15 8 33 212 13-21 | Pot 76% 61% | 4 4 4 4 | 1 5 | 1 2 2 | 14 5 13 | .357 -200 .231 .000 .000 .277 Sit | 31 | . 3 . 72 . 2 . 111 | .000 .431 .000 .000 .405 .405 | 1 10 20 | 2 | 18 9 92 | .950 .889 .000 1.000 .913 T Cent 734 | 62 DTAI | 2 / | 923 000 000 000 954 M B | 6 10 | 1 CKS | 4 | - 1 5 | . 1 | 2.5 8.0 1.0 0.0 |
| 11 Walden, Melissa 10 Woods, Eirzbeth 22 Torres, Hayley TEAM Totals Set K E TA Pct Sideout 1 10 3 20 350 10-13 2 15 8 33 212 13-21 3 12 5 31 226 13-25 | Pct 76% 61% 52% | 4 4 4 4 | 1 5 | 1 2 2 | 14 5 13 | .357 -200 .231 .000 .000 .277 Sit | 31 | . 3 . 72 . 2 . 111 Ibuque | .000 .431 .000 .000 .405 .405 | 1 1 10 | 2 | 18 9 92 | .950 .889 .000 1.000 .913 T Cent 734 | 62 DTAI | 2 / | 923 000 000 000 954 M B | 6 10 | 1 CKS | 4 | - 1 5 | . 1 | 2.5 8.0 1.0 0.0 |
| 11 Walden, Melissa 10 Woods, Eirzbeth 22 Torres, Hayley TEAM Totals Set K E TA Pct Sideout 1 10 3 20 350 10-13 2 15 8 33 212 13-21 3 12 5 31 226 13-25 | Pct 76% 61% 52% | 4 4 4 4 | 1 5 | 1 2 2 | 14 5 13 | .357 -200 .231 .000 .000 .277 Sitt Da Re | 31 | . 3 . 72 . 2 . 111 Ibuque 09/18/ es: Ro | .000 .431 .000 .000 .000 .405 erque 2021 b To | 1 1 10 10 | 2 8 ohns Atte | 9 92 son end: ank | .950 .889 .000 1.000 .913 T Cent 734 Aya | 62 DTAI | 2 / | 923 000 000 000 954 M B | 6 10 | 1 CKS | 4 | - 1 5 | . 1 | 2.5 8.0 1.0 0.0 |

MATCH 12: NEW MEXICO 3, AIR FORCE O Sept. 21, 2021 • Albuquerque, N.M.



Volleyball Box Score 2021-22 Women's Volleyhall Air Force vs New Mexico (09/21/2021 at Johnson Center)

| ## Air Force | (1) 2 (3) 4 5 | | | | ttack | | | | Set | | | | erve | | | есер | | | | Block | | | |
|--|---------------|----|-----|----|-------------|-----------------|----------------------|------------|---------------------|------------------------|------------|---------------------|-------------------|--------------------|-----|------------|---------------|-------------|----------|-------------|-------|-------|-----|
| | | | к | E | TA | | Ast | Err | TA | | SA | SE | _ | Pct | | RE | Pct | <u>×</u> | BS | BA | _ | BHE | Pt |
| 4 Messenger, Brookelyn | - | 1 | | 1 | 5 | 200 | | | | .000 | | 1 | 3 | .667 | 6 | 1 | .857 | 2 | | 1 | 1 | | 0. |
| 8 Scires, Aaryn | | 1 | 3 | 2 | 7 | .143 | | | - | .000 | | | | .000 | | | .000 | | | | | | 3. |
| 9 Markwardt, Sarah | | 2 | 3 | | 3 | 1.000 | | | | .000 | | 1 | 4 | .750 | 11 | 1 | .917 | 3 | | 1 | | | 3. |
| 11 Reinkensmeyer, Caroline | | 3 | | | | .000 | 11 | | 36 | .306 | | 1 | 13 | .923 | | | .000 | 3 | | | | 1 | 0. |
| 13 Collins, Abigail | 00 | 2 | | | | .000 | 8 | | 17 | .471 | | | | 1.000 | | | .000 | 2 | | | | 1 | 0. |
| 14 Landis, Lily | | 2 | | | | .000 | 5 | | 14 | .357 | | | 4 | 1.000 | | | .000 | 1 | | | | 3 | 0. |
| 16 Tschuor, Ella | | 2 | 1 | 4 | 8 | 375 | | | | .000 | | 1 | 1 | .000 | 10 | | 1.000 | | | 1 | | | 1. |
| 18 Keith, Bailey | | 3 | 6 | 6 | 16 | .000 | 1 | | 3 | .333 | | | | .000 | 4 | 1 | .800 | 2 | | 1 | | | 6. |
| 19 Harvey, Joi | | 3 | 6 | 2 | 16 | .250 | | | | .000 | | | | .000 | 2 | | 1.000 | | 2 | 3 | | | 9. |
| 20 Griffith, Allie | LLL | 3 | | | | .000 | 2 | | 12 | .167 | | | 7 | 1.000 | 14 | | 1.000 | 11 | | | | | 0. |
| 23 Felker, Madison | | 3 | | | | .000 | | | | .000 | | | 10 | 1.000 | 10 | | 1.000 | 1 | | | | | 0. |
| 24 Neal, Savannah | | 3 | 2 | 5 | 13 | 231 | 1 | | 1 | 1.000 | | | | .000 | | | .000 | 3 | | | | | 2. |
| 25 Russ, Mac | | 3 | 7 | 1 | 16 | .375 | | | | .000 | | 2 | 7 | .714 | 1 | 1 | .500 | 2 | | 1 | | | 7. |
| TEAM | | | | | | .000 | | | | .000 | | | | .000 | | | .000 | | | | | | 0. |
| Totals | | 3 | 28 | 21 | 84 | .083 | 28 | | 83 | .337 | | 6 | 55 | .891 | 58 | 4 | .935 | 30 | 2 | 8 | 1 | 5 | 34 |
| Attack By Set | | | | | | | | | | | | | | т | ота | лт | EAM E | 100 | rks | | | 6.0 | |
| Set K E TA Pct Sideout | Pct | | | | | ~ | T SC | | | | | | | | | 3 | | -01 | 5.100 | - | | | |
| 1 8 5 23 .130 14-24 | 58% | | | | | | | | ES | | | (0) | 1 | 2 | | - | | | | | | ecord | s: |
| 2 9 8 30 .033 13-25 | 52% | | | | | | For | | | | | (0) | 20 | 16 | 1 | | | | | | , 0-1 | | |
| 3 11 8 31 .097 11-24 | 45% | | | | | Ne | wΜ | exi | 0 | | | (3) | 25 | 25 | 2 | 5 | | | | 10- | 2, 1. | -0 | |
| | | | | | | | | | | | | | | | | | | | | | | | |
| ## New Mexico | 1 (2) 3 4 5 | s | ĸ | E | ttack TA | Det | Ast | | Set | Pct | e A | SE | erve | Pct | | ecep RE | tion Pct | Dia | | Block BA | | BHE | Pt |
| 1 laloba, Avital | | +- | 3 | | 7 | .286 | Asi | EII | | .000 | an | 3E | IA | .000 | 0 | NE. | .000 | | - | | DE | | 4.3 |
| 2 Biassou, Kaitlynn | | 3 | 14 | 1 | 21 | .200 | . 1 | | 1 | 1.000 | | 1 | 10 | .900 | 9 | | 1.000 | 1 | 1 | 1 | | | 4.3 |
| 3 Moldan, Alena | | 3 | 14 | 3 | 21 | .000 | 1 | | 9 | .222 | 2 | 1 | 10 | 941 | 9 | | 1.000 | 4 | | 1 | | 1 | |
| 5 McGill, Kassie | 000 | | 1.1 | 1 | - | | 2 | | 9 | | 2 | 1 | 17 | | 9 | | | 4 | | - | | - | 2. |
| | | 3 | 3 | 2 | 7 | .143 | | | | .000 | | - | | .000 | - | | .000 | 4 | | 2 | | | 4. |
| 8 Guereca, Uxue | | | 13 | 1 | 28 | .429 | 1 | | 1 | .000 | | 3 | 10 | .700 | 6 | | 1.000 | 3 | | 3 | | 1 : 1 | 14 |
| 9 Rasmussen, Alia | | 3 | 1. | | | .000 | 8 | | 20 | .400 | | - | | .000 | | | .000 | 3 | | | | 1 | 0. |
| 10 Wolf, Kali | | 3 | 4 | 4 | 16 | .000 | 1 | | 2 | .500 | | 3 | 10 | .700 | 25 | | 1.000 | 6 | | | | · · | 4. |
| 11 Walden, Melissa | | 3 | | | 2 | .000 | 21 | | 45 | .467 | 1 | | 8 | 1.000 | | | .000 | 7 | | | | 1 | 1.1 |
| 17 Smith, Emma | | 3 | 2 | | 5 | .400 | | | 1 | .000 | | | | .000 | | | .000 | 2 | • | 5 | | | 4. |
| 22 Torres, Hayley | | 3 | | | | .000 | | | 2 | .000 | 1 | 3 | 18 | .833 | | | .000 | 1 | | | | | 1.1 |
| | | | | | | .000 | | | | .000 | | | | .000 | | | .000 | | | | | | 0. |
| TEAM | | | | | | | | | 83 | .398 | 4 | 11 | 73 | .849 | 49 | | 1.000 | 29 | 1 | 12 | | 3 | 50 |
| Totals | | 3 | 39 | 11 | 86 | .326 | 33 | - | 00 | | | | | | | | | | | | | | |
| Totals Attack By Set | | 3 | 39 | 11 | 86 | .326 | 33 | | 00 | | | | | | ΟΤΑ | LTI | EAM E | LO | ' скs | | | 7.0 | |
| Totals | Pct | 3 | 39 | 11 | 86 | .326 | 33 | | | | | | | | ОТА | L TI | EAM E | LO | cks | | | 7.0 | |
| Totals Attack By Set Set K E TA Pct Sideout 1 15 4 32 .344 15-21 | Pct 71% | 3 | 39 | 11 | 86 | | | lb | | | • ()+ | | | т | | JL TI | EAM E | LO | cks | | | 7.0 | |
| Totals Attack By Set: Set K E TA Pct Sideout 1 15 4 32 .344 15-21 2 10 5 23 .217 13-16 | | 3 | 39 | 11 | 86 | Sit | e: A | | upu | erque | | ohn | son | T Cent | er) | | | | | | | 7.0 | |
| Totals Attack By Set Set K E TA Pct Sideout 1 15 4 32 .344 15-21 | 71% | 3 | 39 | 11 | 86 | Sit | e: A | 09, | Jqu (21/ | erque 2021 | | ohn Att | son | T Cent : 523 | er) | | Time | : 1: | 23 | | | | |
| Totals Attack By Set Set K E TA Pct Sideout 1 15 4 32 .344 15-21 2 10 5 23 .217 13-16 | 71% 81% | 3 | 39 | 11 | 86 | Sit | e: A | 09, | Jqu (21/ | erque 2021 ank A | ya | ohn Att Ia, F | son end Rob | T Cent : 523 | er) | | Time is Lu | : 1: cer | 23 | | | | |
| Totals Attack By Set Set K E TA Pct Sideout 1 15 4 32 .344 15-21 2 10 5 23 .217 13-16 | 71% 81% | 3 | 39 | 11 | 86 | Sil Da Re | e: A ite: fere | 09, ees | 1qu (21/ : Fr | erque 2021 ank A | iya L | ohn Att Ia, I | son end Rob | T Cent : 523 | er) | | Time is Lu | : 1: | 23 | | | | |
| Totals Attack By Set: Set K E TA Pct Sideout 1 15 4 32 .344 15-21 2 10 5 23 .217 13-16 | 71% 81% | 3 | 39 | 11 | 86 | Sil Da Re | e: A | 09, ees | 1qu (21/ : Fr | erque 2021 ank A | iya L | ohn Att Ia, F | son end Rob | T Cent : 523 | er) | | Time is Lu | : 1: cer | 23 | | | | |

2021 NEW MEXICO VOLLEYBALL • 33

MATCH 13: NEW MEXICO 3, FRESNO STATE O Sept. 23, 2021 • Albuquerque, N.M.

Ş

Volleyball Box Score 2021-22 Women's Volleyball Fresno St. vs New Mexico (09/23/2021 at Johnson Center)

| | | | | | ttack | | | | Set | - 1 | | | erve | | | ecepti | | | | Block | | | |
|---|-------------------|-----|----|------|----------|---|----------------------|--------------------|--------------------|---|--------------|----------------------|-------------------------|------------------------------------|-------------|--------|--------------------------------------|------|--------|---------|-------|-------|---------------------------|
| ## Fresno St. | 1 2 3 4 5 | s | к | Е | TA | _ | Ast | Err | TA | Pct | SA | SE | TA | Pct | 0 | RE | Pct | Dig | BS | BA | BE | BHE | Pts |
| 2 Cowie, Brooke | | 1 | | | | .000 | 1 | | 10 | .100 | | | | .000 | | | .000 | 1 | | | | | 0.0 |
| 3 Rendahl, Rebecca | | 2 | 1 | 1 | 2 | .000 | | | 1 | .000 | | | | .000 | | | .000 | | | 2 | | | 2.0 |
| 4 Sabbatini, Lauren | | 3 | 1 | | 2 | .500 | | | | .000 | | 1 | 4 | .750 | 4 | | 1.000 | 2 | | 1 | | | 1.5 |
| 6 Sukhov, Desiree | | 3 | 10 | 7 | 39 | .077 | 1 | | 8 | .125 | | 2 | 11 | .818 | 8 | | 1.000 | 2 | | 1 | | | 10.5 |
| 7 Kelley, Amaria | | 3 | 8 | 4 | 22 | .182 | | | | .000 | | | | .000 | | | .000 | | | 1 | 1 | | 8.5 |
| 8 Rud, Ella | | 3 | 3 | 5 | 14 | 143 | 1 | | 1 | 1.000 | | 1 | 6 | .833 | 23 | 2 | .920 | 8 | | | 1 | | 3.0 |
| 9 Weiss, Mikayla | | 3 | 3 | 1 | 7 | .286 | 23 | | 71 | .324 | | 1 | 11 | .909 | | | .000 | 7 | 1 | 1 | | 2 | 4.5 |
| 10 Doyle, Grace | | 3 | 3 | 1 | 8 | .250 | | | | .000 | 1 | 1 | 8 | .875 | | | .000 | | 1 | 3 | 1 | | 6.5 |
| 12 Purry, Kasey | | 1 | | | | | | | | | | | | | | | | | | | | | |
| 16 Smith, Savanah | | 3 | 1 | 4 | 11 | 273 | | | 1 | .000 | | | | .000 | 1 | | 1.000 | 2 | | 1 | | | 1.5 |
| 17 Gazzaniga, Sydney | | 1 | | | | .000 | 2 | | 2 | 1.000 | | | 5 | 1.000 | 6 | | 1.000 | 4 | | | | | 0.0 |
| 24 Handy, Julia | LLL | 3 | | | | .000 | 1 | | 11 | .091 | 1 | | 10 | 1.000 | 22 | 2 | .917 | 14 | | | | | 1.0 |
| TEAM | | | | | | .000 | | | | .000 | | | | .000 | | | .000 | | | | | | 0.0 |
| Totals | | 3 | 30 | 23 | 105 | .067 | 29 | | 105 | .276 | 2 | 6 | 55 | .891 | 64 | 4 | .941 | 40 | 2 | 10 | 3 | 2 | 39. |
| Attack By Set | | | | | | | | | | | | | | - | | | AM B | | | | | 7.0 | |
| Set K E TA Pct Sideout | Pct | | | | | | | | | | | | | | | | АМ В | LOC | | _ | | | |
| 1 12 8 35 114 13-26 | 50% | | | | | | T SC | | ES | | | | 1 | 2 | | 3 | | | | | | ecord | s: |
| 2 6 6 28 .000 11-24 | 45% | | | | | | esno | | | | | (0) | 24 | 14 | 1 | 6 | | | | 4-5 | , 0-1 | | |
| 3 12 9 42 .071 10-25 | 40% | | | | | Ne | wΜ | exio | 0 | | 1 | (3) | 26 | 25 | 2 | 5 | | | | 11- | 2, 2- | 0 | |
| | | i i | | A | ttack | | | | Set | | | Sr | erve | 1 | R | ecepti | ion I | 1 | | Block | | | |
| ## New Mexico | 1 2 3 4 5 | s | к | E | TA | Pct | Ast | Err | TA | Pct | SA | SE | TA | Pct | | RE | | Dig | BS | BA | BE | BHE | Pts |
| 1 Jaloba, Avital | | 3 | 7 | 1 | 15 | .400 | 1 | | 1 | 1.000 | | | | .000 | | | .000 | 1 | | 1 | 1 | | 7.5 |
| 2 Biassou, Kaitlynn | | 3 | 12 | 6 | 32 | .188 | | | 1 | .000 | | 2 | 12 | .833 | 5 | 1 | .833 | 9 | | 3 | | | 13.5 |
| 3 Moldan, Alena | LLL | 3 | 1 | | 1 | 1.000 | 3 | | 10 | .300 | | 1 | 11 | .909 | 14 | | 1.000 | 8 | | | | | 1.0 |
| 8 Guereca, Uxue | | 3 | 9 | 3 | 22 | .273 | 1 | | 5 | .200 | 3 | | 16 | 1.000 | 12 | | 1.000 | 10 | 1 | | 2 | | 13. |
| 10 Wolf, Kali | | 3 | 6 | 2 | 24 | .167 | | | 1 | .000 | | 3 | 15 | .800 | 16 | 1 | .941 | 9 | 1 | 1 | 1 | | 7.5 |
| 11 Walden, Melissa | | 3 | 4 | 1 | 8 | .375 | 28 | 1 | 79 | .354 | 1 | 1 | 15 | .933 | | | .000 | 10 | | 1 | | | 5.5 |
| | | | | | | | | | | | | | | | | | | | | | | | |
| 17 Smith, Emma | | 3 | 2 | | 7 | .286 | | | 2 | .000 | | | | .000 | | | .000 | | 1 | 4 | | 1 | 5.0 |
| | | | 2 | | 7 | .286 | | | 2 | .000 | | | 6 | .000 | | | .000 | • | 1 | 4 | ÷ | 1 | |
| | | 3 | - | - | 7 | | | | 2 | | - | - | 6 | | - | | | • | 1 | 4 | | | 0.0 |
| 22 Torres, Hayley | | 3 | | 13 | 7 109 | .000 | 33 | 1 | 2 99 | .000 | 4 | 7 | 6 75 | 1.000 | 47 | 2 | .000 | 47 | 1 3 | 4 10 | 4 | | 5.0 0.0 0.0 53.0 |
| 22 Torres, Hayley TEAM Totals | | 3 | | 13 | Ì | .000 .000 | 33 | 1 | ÷ | .000 .000 | | 7 | | 1.000 .000 .907 | | | .000 .000 .959 | | 3 | | | . 1 | 0.0 |
| 22 Torres, Hayley TEAM | | 3 | | | Ì | .000 .000 | 33 | 1 | ÷ | .000 .000 | 4 | 7 | | 1.000 .000 .907 | | | .000 .000 | | 3 | | | | 0.0 |
| TEAM Totals Attack By Set | | 3 | | | Ì | .000 .000 .257 | | | 99 | .000 .000 .333 | | | 75 | 1.000 .000 .907 | ΟΤΑ | | .000 .000 .959 | | 3 | | | . 1 | 0.0 |
| 22 Torres, Hayley TEAM Totals Attack By Set Set K E TA Pct Sideout 1 13 5 41 .195 13-24 | Pct | 3 | | | Ì | .000 .000 .257 | e: A | Albu | 99 | .000 .000 .333 | e (Jo | ohn | 75 son | 1.000 .000 .907 T | OTA :er) | L TE | .000 .000 .959 AM B | LOC | 3 3 | | | . 1 | 0.0 |
| 22 Torres, Hayley TEAM Totals Attack By Set Set K E TA Pct Sideout 1 13 5 41 .195 13-24 | Pct 54% | 3 | | . 13 | Ì | .000 .000 .257 Sit | e: A | Albu 09/ | 99 Jque | .000 .000 .333 erque 2021 | e (Jo | ohn: Atte | 75 son | 1.000 .000 .907 T Cent | OTA er) | L TE | .000 .000 .959 AM B | LOC | 3 3 | | | . 1 | 0.0 |
| Totals Attack By Set Set K F PC Sideout 1 13 5 41 .195 13-24 2 13 5 25 .320 12-15 | Pct 54% 80% | 3 | | | Ì | .000 .000 .257 Sit | e: A | Albu 09/ | 99 Jque | .000 .000 .333 | e (Jo | ohn: Atte | 75 son | 1.000 .000 .907 T Cent | OTA er) | L TE | .000 .000 .959 AM B | LOC | 3 3 | | | . 1 | 0.0 |
| Set F Totals | Pct 54% 80% | 3 | | | Ì | .000 .000 .257 Sit Da Re | e: A ite: fere | Albu 09/ ees | 99 /23/ : Se | .000 .000 .333 erque 2021 | e (Jo Gor | ohn: Atte | 75 son | 1.000 .000 .907 T Cent | OTA er) | L TE | .000 .000 .959 AM B | LOC | 3 3 | | | . 1 | 0.0 |
| Set F Totals | Pct 54% 80% | 3 | | | Ì | .000 .000 .257 Sit Da Re | e: A | Albu 09/ ees | 99 /23/ : Se | .000 .000 .333 erque 2021 rgio | e (Jo Gor | ohn: Atto nzal | 75 son end es, | 1.000 .000 .907 T Cent | OTA er) | L TE | .000 .000 .959 AM B Fime | : 1: | 3 3 | | | . 1 | 0.0 |