

COLORADO STATE

FOOTBALL.

15 CONFERENCE CHAMPIONSHIPS | 17 BOWL GAME APPEARANCES | 45 WEEKS IN THE POLLS SINCE 1994 | 36 ALL-AMERICANS 257 FIRST-TEAM ALL-CONFERENCE SELECTIONS | 3 COLLEGE FOOTBALL HALL OF FAME SELECTIONS | 1 JIM THORPE AWARD WINNER

Primary Contact: Kyle Neaves, Associate Athletic Director for Communications • Kyle.Neaves@colostate.edu • (228) 424-6921 • @KyleNeavesCSU

Secondary Contact: Mike Brohard, Assistant Director for Athletics Communications and Content Development • Mike.Brohard@colostate.edu • (970) 290-0650 • @MBrohard

GAME 6

at New Mexico

5:00 p.m. MT | Oct. 16, 2021 | University Stadium (39,224)



Play-by-Play: Ari Wolfe Analyst: Sed Bonner

RADIO:



Play-by-Play: Brian Roth Analyst: Mark Driscoll Reporter: Marty Cesario

Colorado State Sports Network: KARS 102.9 FM Internet Radio: SiriusXM Ch. 971 and Varsity Network App

COLORADO	STATE RAMS	(2-3	1-0 MW)

DATE	OPPONENT	TIME (MT)	TV/RESULT
SEP1	TEMBER		
3	South Dakota St.	7:00 p.m.	L, 23-42
11	Vanderbilt	8:00 p.m.	L, 21-24
18	at Toledo	2:00 p.m.	W, 22-6
25	at #5 lowa	1:30 p.m.	L, 14-24
0CT (OBER		
9	San Jose State*	1:30 p.m.	W, 32-14
16	at New Mexico*	5:00 p.m.	Stadium
22	at Utah State*	7:30 p.m.	CBS SN
30	Boise State*	5:00 p.m.	CBS SN
NOV	EMBER		
6	at Wyoming*	1:30 p.m.	CBS SN
13	Air Force*	5:00 p.m.	CBS SN
20	at Hawai'i*	10:00 p.m.	Spectrum
27	Nevada*	7:00 p.m.	CBS SN

NEW MEXICO LOROS (2-4 n-2 MW)

NEW MEXICO LOBOS (2-4, 0-2 MW)						
DATE	OPPONENT	TIME (MT)	TV/RESULT			
SEPTEMBER						
2	Houston Baptist	6:00 p.m.	W, 27-17			
11	New Mexico State	5:00 p.m.	W, 34-25			
18	at Texas A&M	10:00 a.m.	L, 0-34			
25	at UTEP	7:00 p.m.	L, 13-20			
OCT	OBER					
2	Air Force*	4:30 p.m.	L, 38-10			
9	at San Diego State*	7:00 p.m.	L, 7-31			
16	Colorado State*	5:00 p.m.	Stadium			
23	at Wyoming*	1:30 p.m.	Stadium			
NOVEMBER						
6	UNLV*	5:00 p.m.	Stadium			
13	at Fresno State*	5:00 p.m.	Stadium			
20	at Boise State*	TBA	Fox Sports			
26	Utah State*	11:00 a.m.	FS1			



at



COLORADO STATE AT NEW MEXICO	42-25
Steve Addazio vs. New Mexico	0-0
Danny Gonzales vs. Colorado State	0-0
in Albuquerque	20-14
Last Result vs. UNM W, 35-21 (Oct	t. 11, 2019)
Last Result in Albuquerque	Same

NOTING THE RAMS

- Colorado State enters year two and the first true full season under head coach
 Steve Addazio who was named the program's 23rd head coach on Dec. 12,
 2019. Addazio is in his 11th year as an FBS head coach in 2021 with the Rams
 after seven seasons at Boston College (2013-19) and two seasons at Temple
 (2011-12). He is only the second Colorado State head coach (Earle Bruce) to
 have won a bowl game as a head coach with another school.
- Addazio has been a head coach in five bowl games and led his teams to six bowl games. He has coached in more bowl games as a head coach than all other CSU head coaches except Earle Bruce (10 prior to CSU).
- Colorado State returned all but one starter from the 2020 squad and has a roster which includes 33 senior, fifth-year or beyond players.
- Tight end Trey McBride, fresh off a 2020 All-American season, elected to return to Colorado State in 2021 and is bringing NFL scouts to campus on a weekly basis. McBride appeared on Todd McShay's Big Board as the top tight end and No. 27 overall prospect for the 2022 NFL Draft.
- Senior Ryan Stonehouse, a two-time All-American (2018, 2020), is currently the NCAA's all-time career leader in punt average with a 47.2 mark. The three-time All-Mountain West performer is aiming to finish his career above 46.31.
- SACK MASTERS: Colorado State enjoyed an offseason of highlights at the
 professional level as former Ram Shaq Barrett the NFL's leading sacker in 2019
 won a Super Bowl with Tampa Bay, and Al Baker (1974-77) was unofficially
 named the NFL's single-season sack record holder based on a review of film by
 Pro Football Reference for his 23 sacks in his rookie season.
- Speaking of sacks, Colorado State returns every contributor from a defensive front that led the nation in tackles for loss per game last season, including All-Mountain West First Team performer **Scott Patchan** who ranked No. 6 nationally in the category a season ago. The Rams were the most improved defensive line in the nation in 2020.

NOTING THE GAME

- The Rams head on the road this week for their conference road opener at rival New Mexico. It will be the 68th meeting between the schools, placing New Mexico as one of CSU's most frequent opponents (Wyoming - 111; Colorado -91; Utah - 80; Utah State - 76; BYU - 68)
- The two teams did not play in 2020 as a result of COVID-19 restrictions in the state of New Mexico at the time.
- Colorado State is currently riding a 10-game winning streak dating back to 2010 vs. New Mexico.
- Colorado State receiver Jordan Kress, a Loveland, Colo., native, transferred to the Rams this season after four years at New Mexico.
- The Rams are aiming to begin conference play 2-0 and remain atop the Mountain Division - for the first time since 2017 when they started the year 4-0.

WHERE TO FIND IT

GENERAL

Media Information 2
Weekly Schedule2
Steve Addazio8-9
Addazio Record Book10
MW Standings15
CSU Rosters 19-20
What Returns20

ON THE GAME

Game Center3	
Depth Chart4	
Assistant Coaches4	
Record Breakdown14	

NOTEBOOK

Offensive Notes5
Defensive Notes6
Special Teams Notes 7
Schedule Notes7
Trey McBride11
Ryan Stonehouse12
Notebook13-17
Start Chart15
Games Played Chart16
Game Notables23
The Last Time 25-26

STATISTICS

(Opening Drives	21
P	Position/Game Starts.	22
Е	By-Game Starters	22
Е	Explosive Plays	23
Т	Turnovers/Big Plays	24
	Orive Summaries	27
(Game Recaps28	-32



Scan to view or download the 2021 media guide.

NUMBERS TO WATCH

458

At 458 receiving yards, TE Trey McBride is currently out-packing any previous Mackey Award winner through their first five games.

1

With one more touchdown catch, Trey McBride will move into second place on the school's all-time touchdown list among tight ends. 11

Placekicker Cayden Camper has hit 11 consecutive field goals after going 5-for-5 at Toledo and a school record 6-for-6 vs. San Jose State.



Media INFORMATION

CREDENTIALS: To request credentials, submit a request at CSURams.com/FootballCredentials. All requests should be made as early as possible and should be limited to working press only. Requests made on game day will not be approved. Credentials are issued to the individual

As of August 11, 2021, proof of full vaccination status is required prior to being issued a credential. Individuals who are unvaccinated, cannot provide vaccination proof, or are not fully vaccinated may not receive a credential.

MEDIA/SCOUTS WILL CALL AND PARKING: Due to ease of pick up outside Canvas Stadium, credentials will **NOT** be mailed this season. Credential pick up is available at the northwest corner of Canvas Stadium at a ticket office window and begins three hours prior to kick off.

Parking passes will also be delivered digitally to media and scouts to the phone number listed on the credential application. Parking passes will be sending during game week.

MEDIA/STAFF ELEVATOR: An elevator is available for use throughout the game to allow media to travel between the field level, first floor, and sixth floor press box. However, this elevator is also used by food and beverage staff. The elevator may also be held for coaches of either team in the final minutes of each half, and media members are encouraged to use the stairwell if they are physically able to do so.

POST-GAME PRESS CONFERENCE: After a cooling off period and conversation with the team, head coach Steve Addazio and select players will be available to the media. Post-game video is available by request

PHOTOGRAPHERS: Credentials for photographers will be issued on the basis of circulation, with priority granted to agencies covering the participating schools on a regular basis. Credentials will not be issued to freelance photographers unless they are employed by a reputable publication or the Communications office of the participating schools. Credentials are issued to photographers for the purpose of media coverage only, and images of the game may not be used for commercial purposes without the expressed, written permission of Colorado State Athletics.

SIDELINE AREAS: Excluding select portions of the game, media sideline access is reserved for photographers/videographers. Credentialed photographers/videographers who arrive without proper equipment will not be granted sideline access. When on the sideline, media must remain outside the bench area. This includes during pre-game activities.

LOCKER ROOM ACCESS: Colorado State's locker room is closed at all times.

RECRUITS: Per NCAA rule, media are not permitted to have contact with a prospect or family members of a prospect during their visit (official or unofficial) to campus, including prospects in attendance at practice or games. Contact includes in-person conversations, phone calls, text messages, e-mails, etc. Media are also asked to make every effort to keep distance from prospects on campus, including at practice, during pre-game activities on the sidelines and in the stands.

WEEKLY PRESS CONFERENCE: Each Monday during the season, with the exception of the bye week, head coach Steve Addazio holds his weekly press conference beginning at Noon. Video will be available of the full availability courtesy of Colorado State Athletics.

PRACTICES: During the regular season, practices are open for the final 30 minutes of Tuesday and Wednesday practices. Media members should submit interview requests for student-athletes a day prior to the interview. When attending practice, please contact Kyle Neaves or Mike Brohard prior to entering the facility.

COLORADO STATE ATHLETIC COMMUNICATIONS

Kyle Neaves Associate A.D./Communications
Kyle.Neaves@colostate.edu Cell: (228) 424-6921

Primary Football Contact

Mike Brohard Assistant Communications Dir.
Mike.Brohard@colostate.edu Cell: (970) 290-0650

Secondary Football Contact

John Martin Assistant Communications Dir.

John.A.Martin@colostate.edu

Jeff Schmidt Assistant Communications Dir.

Jeff.Schmidt@colostate.edu

Austin Hannon Assistant Communications Dir.

Austin.Hannon@colostate.edu

Brandon Randall Digital Media Coordinator

Brandon.Randall@colostate.edu

John Hirn Historian

football@coloradoaggies.com

Mailing Address:

Colorado State Athletic Communications Campus Delivery 0120

Fort Collins, CO 80523

WEEKLY PRESS CONFERENCE

Head Coach Steve Addazio will host a press conference at Noon on the Monday of a game week each Monday throughout the season. To request access to the Zoom call, contact Kyle Neaves.

Weekly Press Conference Dates:

 August 30
 October 18

 September 6
 October 25

 September 13
 November 1

 September 20
 November 8

 October 4
 November 15

 October 11
 November 22

COLLEGEPRESSBOX.COM

collegepressbox is the official media website for Division I football. Access and download game notes, quotes, statistics, media guides, headshots, logos and more for all FBS schools, conferences, postseason games, awards and the College Football Playoff. For access, please register for an account at collegepressbox.com/register.

WEEKLY SCHEDULE

10
SUNDAY
No availabilit

I I MONDAY

Weekly Press Conference Steve Addazio weekly press

Steve Addazio Coach's Show 7 p.m. - C.B. & Potts

conference - Noon

TUESDAY

Post-Practice
Addazio and
Offensive Players

~10:30 a.m.

13 WEDNESDAY

Post-Practice
Addazio and
Defensive Players

~10:30 a.m.

14 THURSDAY

No availability

15

FRIDAY

No availability

16 SATURDAY

Game #6 at New Mexico 5:00 p.m. MT Stadium

Post Game

Steve Addazio and select players available.

Game CENTER

LAST **MEETING**

Oct. 11, 2019 • Albuquerque, N.M.



Colorado State	35
New Mexico	21

Quarter Breakdown

	1	2	3	4	Total
Colorado State	7	14	7	7	35
New Mexico	6	8	0	7	21

Scoring Summary

First Quarter

Tr. McBride 42 pass from O'Brien (Camper kick)' 12:24 CSU

UNM Moran 1 run (kick failed) 5:26

Second Quarter

Moran 4 run (Williams pass) 7:59 UNM

4:13 CSU Jackson 87 pass from O'Brien (Camper kick)

:05 CSU Kinsey 1 run (Camper kick)'

Third Quarter

CSU 10:14

Kinsey 1 run (Camper kick) **Fourth Quarter**

12:05 UNM Carroll 4 run (Shelley kick) 5:58 CSU Jackson 26 pass from O'Brien (Camper kick)

CSU	SJSU
23	22
38-131	49-256
420	89
25-34-0	8-17-1
72-551	66-345
0-0	0-0
1-0	0-0
3-62	0-0
1-17	0-0
5-45.6	7-43.3
0-0	0-0
10-117	11-102
31:44	28:16
8 of 15	3 of 12
1 of 1	1 of 1
2-5	3-4
	23 38-131 420 25-34-0 72-551 0-0 1-0 3-62 1-17 5-45.6 0-0 10-117 31:44 8 of 15 1 of 1

Colorado State						New Mexico							
Rushing	No	Yds	TD	Lg Avg		Rushing	No	Yds	TD	Lg	Avg		
Kinsey Jr., Marvin	25	85	2	14 3.4		Carroll, Bryson	26	193	1	56	7.4		
Wright, Dante	2	63	0	64 31.5		Jones, Sheriron	17	54	0	10	3.2		
McElroy, Marcus	3	2	0	7 0.7		Vigilant, Daevo	2	8	0	8	4.0		
TEAM	3	-6	0	0 -2.0		Moran, Kentrail	3	7	2	4	2.3		
O'Brien, Patrick	5	-13	0	6 -22.6	5	Logan-Green, E	1	-6	0	0	6.0		
Passing				Yds TD	_	_	(mp .		Int	Yds	TD	Lg
O'Brien, Patrick	25	34	0	420 3	87	Jones, Sheriron		8	17	1	89	0	20
				_									
Receiving	No	Yds		_		Receiving	No		TD	_			
Jackson, Warren	9	214		87		Williams, Marcus	5	58	0	16			
Wright, Dante	5	105	0	47		Molina, Aaron	1	20	0	20			
McBride, Trey	5	57	1	42		Logan-Greene, E	1	8	0	8			
McCullouch, Ty	2	25	0	21		Jones, Javohn	1	3	0	3			
Craig-Myers, Nate	1	11	0	11									
Butler, Cam	1	6	0	6									
Kinsey Jr., Marvin	1	1	0	1									
Prentice, Adam	1	1	0	1									
Tackles	UA-A		Tota	l Sack	s	Tackles	UA-A	1	Tota	ıl	Sacks		
Stewart, Logan	5-6		11	0.0		Beaton, Letayve	6-3		9		0.0		
Bates, Jalen	5-4		9	0.0		Vainikolo, Alex	3-4		7		0.0		
Jackson, Dequan	3-6		9	0.0		Hearn, Jacobi	5-1		6		1.0		

QUICK FACTS

	CSU	UNM
Location	Fort Collins, Colo.	Albuquerque, N.M.
Founded	1870	1889
Enrollment	33,769	22,792
Nickname	Rams	Lobos
Colors	Green and Gold	Cherry and Silver
Home Stadium	Canvas Stadium	University Stadium
Stadium Capacity	36,500	39,224
Conference Affiliation	Mountain West	Mountain West
2021 Record	2-3	2-4
2021 Conference Record	1-0	0-2
2020 Conference Finish	4th, Mountain	5th, Mountain

TEAM **COMPARISON**

2021 STATS								
	CSU	UNM						
Scoring Offense	22.4	16.8						
Scoring Defense	22.0	26.8						
Rushing Yards	170.4	114.4						
Rushing Defense	105.2	143.2						
Passing Yards	214.6	188.2						
Passing Defense	222.0	206.0						
Total Offense	385.0	302.6						
Total Defense	327.2	349.2						
Interceptions Lost/Gained	2/2	3/6						
Fumbles Lost/Gained	2/3	4/1						
Penalties/Yards	6.8/63.8	7.2/58.8						
Time of Possession	30:14	29:19						
Third Down Off./Def.	39.0%/32.0%	28.0%/37.0%						
Fourth Down Off./Def.	46.0%/57%	33.0%/100%						
Sacks For/Allowed	15/8	12/12						
Touchdowns For/Allowed	11/14	9/15						
Field Goal Attempts	12-15	7-10						

45.0%/63.0%

NCAA RANKING COMPARISON

2021 RANKINGS

Red Zone Touchdowns Off./Def.

	CSU	UNM
Scoring Offense	107	127
Scoring Defense	40	74
Rushing Offense	55	126
Rushing Defense	24	75
Passing Offense	86	112
Passing Defense	56	30
Total Offense	75	124
Total Defense	35	47
First Downs Offense	111	115
First Downs Defense	9	55
Penalty Yards	71	97
Turnover Margin	58	82
Sacks For	20	72
Sacks Against	33	94
Third Down Offense	72	129
Third Down Defense	26	48
Red Zone Offense	33	126
Red Zone Defense	24	81

SERIES **BREAKDOWN**

38.0%/53.0%

SERIES CSU leads 42-25 **Series Results**

SCORE	W/L	DATE	HOS
35-21	W	10-11-19	UNN
20-18	W	10-13-18	CSL
27-24	W	10-20-17	UNN
49-31	W	11-19-16	CSL
28-21	W	11-21-15	UNN
58-20	W	11-22-14	CSU
66-42	W	11-16-13	UNN
24-20	W	11-24-12	CSL
14-10	W	09-03-11	UNN
38-14	W	10-30-10	CSL



Depth CHART

OFFENSE

	_				_
QB	7	Todd Centeio	6-1		<u>r-Sr.</u>
	17	Evan Olaes	6-0	200	Fr.
	_				_
RB	5		6-0	240	Sr.
/		Jaylen Thomas	5-11		-So.
/	1	A'Jon Vivens	5-11	200	r-Jr.
TE	85	Trey McBride	6-4	260	Sr.
		Gary Williams	6-2	240	r-Jr.
	04	Gary Williams	0 2	240	1 51.
TE	16	Cam Butler	6-2	250	Gr.
/	88	Brian Polendey	6-5	260	r-Sr.
		•			
WR	22	Dante Wright	5-9	180	Jr.
	2	Justice McCoy	6-2	200	r-Sr.
WR	3	E.J. Scott	6-2	195	r-Sr.
	6	Ty McCullouch	6-1	180	Jr.
LT	69	Barry Wesley	6-7	310	r-Sr.
/	77	Keith Williams	6-7	285	Gr.
LG	76	Vincent Picozzi	6-4	310	Gr.
/	69	Barry Wesley	6-7	310	r-Sr.
C	55	Cam Reddy	6-2	310	r-Jr.
	65	Tautai Li'o Marks	6-2	300	r-Fr.
RG	52	Adam Korutz	6-2	305	Gr.
	76	Vincent Picozzi	6-4	310	Gr.
RT	56	Ches Jackson	6-4	295	r-Jr.
/	53	Elijah Johnson	6-6	305	r-Sr.
		-			

DEFENSE

DE	1	Scott Patchan	6-6	270	Gr.
DL		Cian Quiroga	6-6	270 280	r-So.
	50	Ciari Quiroga	0 2	200	1 50.
DT	94	Devin Phillips	6-2	305	Sr.
		James Mitchell	6-3	300	So.
DT	33	Manny Jones	6-4	290	Gr.
	54	Mike Ciaffoni	6-3	290	r-So.
DE		Mohamed Kamara	6-3	235	Jr.
/	0	Toby McBride	6-3	270	Gr.
	4.0	C/D Ct		226	٠.
LB		Cam'Ron Carter Bam Amina	6-2	230 220	Sr.
	13	Bam Amina	6-0	220	50.
LB	5	Dequan Jackson	6-2	230	C۲
LD	<u>4</u> 7	Anthony Koclanakis	6-2	230	Sr. Gr.
	-17	Anthony Rocialians	0 1	230	Gi.
LB	55	Tavian Brown	6-1	230	r-So.
LB		Tavian Brown Chase Wilson	6-1 6-2	230	r-So.
<u>LB</u>			6-1 6-2		
LB CB	30 4	Chase Wilson Rashad Ajayi	5-11		So.
	30	Chase Wilson Rashad Ajayi	-	230	
СВ	30 4 25	Chase Wilson Rashad Ajayi Robert Floyd	5-11 5-9	230 190 170	So. Sr. Fr.
	30 4 25 11	Chase Wilson Rashad Ajayi Robert Floyd Henry Blackburn	5-11 5-9 6-0	230 190 170 205	So. Sr. Fr.
СВ	30 4 25 11	Chase Wilson Rashad Ajayi Robert Floyd	5-11 5-9	230 190 170	So. Sr. Fr.
CB S	30 4 25 11 17	Chase Wilson Rashad Ajayi Robert Floyd Henry Blackburn Jack Howell	5-11 5-9 6-0 5-11	230 190 170 205 195	So. Sr. Fr. So. Fr.
СВ	30 4 25 11	Chase Wilson Rashad Ajayi Robert Floyd Henry Blackburn Jack Howell Tywan Francis	5-11 5-9 6-0 5-11	230 190 170 205 195	So. Sr. Fr. So. Fr. Sr.
CB S	30 4 25 11 17	Chase Wilson Rashad Ajayi Robert Floyd Henry Blackburn Jack Howell	5-11 5-9 6-0	230 190 170 205	So. Sr. Fr. So. Fr.
S S	30 4 25 11 17 8 9	Rashad Ajayi Robert Floyd Henry Blackburn Jack Howell Tywan Francis Logan Stewart	5-11 5-9 6-0 5-11 6-0 6-1	230 190 170 205 195 195 210	So. Fr. So. Fr. Gr.
CB S	30 4 25 11 17 8 9	Rashad Ajayi Robert Floyd Henry Blackburn Jack Howell Tywan Francis Logan Stewart Marshaun Cameron	5-11 5-9 6-0 5-11 6-0 6-1	230 190 170 205 195	So. Sr. Fr. So. Fr. Sr.
S S	30 4 25 11 17 8 9	Rashad Ajayi Robert Floyd Henry Blackburn Jack Howell Tywan Francis Logan Stewart	5-11 5-9 6-0 5-11	230 190 170 205 195 195 210	So.
S S	30 4 25 11 17 8 9 26 20	Rashad Ajayi Robert Floyd Henry Blackburn Jack Howell Tywan Francis Logan Stewart Marshaun Cameron	5-11 5-9 6-0 5-11 6-0 6-1 5-10	230 190 170 205 195 195 210	So. Sr. Fr. So. Fr. Gr. Gr. Fr.
S S CB	30 4 25 11 17 8 9 26 20 18	Rashad Ajayi Robert Floyd Henry Blackburn Jack Howell Tywan Francis Logan Stewart Marshaun Cameron Langston Williams	5-11 5-9 6-0 5-11 6-0 6-1	230 190 170 205 195 210 190 160	So.

SPECIAL TEAMS

95	Cayden Camper	6-4	215	Jr.
93	Jonathan Terry	6-0	200	r-Jr.
41	Ryan Stonehouse	5-11	185	Sr.
35	Joe DeLine	6-0	220	Gr.
35	Joe DeLine	6-0	220	Gr.
93	Jonathan Terry	6-0	200	r-Jr.
86	Ross Reiter	6-0	235	Sr.
46	Cody Pettit	6-1	220	Fr.
18 22	Thomas Pannunzio Dante Wright	5-9 5-9	170 180	Sr. Jr.
18	Thomas Pannunzio	5-9	170	Sr.
86	Gerrick Robinson	5-8	180	Fr.
	93 41 35 35 93 86 46 18 22	93 Jonathan Terry 41 Ryan Stonehouse 35 Joe DeLine 35 Joe DeLine 93 Jonathan Terry 86 Ross Reiter 46 Cody Pettit 18 Thomas Pannunzio 22 Dante Wright 18 Thomas Pannunzio	93 Jonathan Terry 6-0 41 Ryan Stonehouse 5-11 35 Joe DeLine 6-0 35 Joe DeLine 6-0 93 Jonathan Terry 6-0 86 Ross Reiter 6-0 46 Cody Pettit 6-1 18 Thomas Pannunzio 5-9 22 Dante Wright 5-9 18 Thomas Pannunzio 5-9	93 Jonathan Terry 6-0 200 41 Ryan Stonehouse 5-11 185 35 Joe DeLine 6-0 220 35 Joe DeLine 6-0 220 93 Jonathan Terry 6-0 200 86 Ross Reiter 6-0 235 46 Cody Pettit 6-1 220 18 Thomas Pannunzio 5-9 170 22 Dante Wright 5-9 180 18 Thomas Pannunzio 5-9 170

PRONUNCIATION GUIDE								
,	Audio of these pronunciations from the student-athletes is available on the official roster on CSURams.com.							
1	Scott PATCHAN		Patch-In					
4	Rashad AJAYI		uh-Jye-e					
5	DEQUAN Jackson		duh-KWON					
6	Ty MCCULLOUCH		Mc-Cull-Uh					
7	Todd CENTEIO		SIN-Tay-Oh					
10	TYWAN Francis		TY-WON					
12	GILES Pooler		Jye-lls					
13	Bam AMINA		Uh-Mean-Uh					
17	Evan OLAES		Uh-Lie-Us					
18	Thomas PANNUN	ZIO	Puh-Nun-Zee-Oh					
20	A'JON Vivens		AY-jon					
24	KYJUAN Herndon		Kee-Waan					
32	Marcus MCELROY	, Jr.	mick-ELL-roy					
39	SANJAY Strickland	ł	SAAN-Jay					
47	David AGGREY		AH-grey					
50	CIAN QUIROGA	SIGH-	ann CURE-row-guh					
52	Adam KORUTZ		Co-Roots					
54	Mike CIAFFONI		Shuh-phone-ee					
55	TAVIAN Brown		Tay-ve-an					
56	CHES Jackson		Chess					
63	Alex AZUSENIS		Ah-ZEUS-enis					
65	TAUTAI LI'O-Mark	S	Ta-ow-tie Le-Oh					
68	Cam BARITEAU		Bear-Ihh-Toe					

Jock-Tay-Viss

Mc-Air-In

right-ER

Pole-In-Day

Moo-Ken-Dee

Uh-Dazz-Ee-Oh

WAH-Kuh-LONE-Gee

Jerrick

Cress-po HA-Kez

70 JOCTAVIS Phillips

83 Chris MCEAHERN

86 GERICK Robinson

88 Brian POLENDEY

HC Steve ADDAZIO

86 Ross REITER

71 Brian CRESPO-JAQUEZ

92 MUKENDI WA-KALONJI

Bold indicates expected starter. / listed alphabetically.





JON BUDMAYR PRESS BOX



CHUCK HEATER SIDELINE



LOUIE ADDAZIO **SIDELINE**



SEAN CRONIN PRESS BOX



ALEX BAILEY SIDELINE



KAP DEDE **SIDELINE**



CODY BOOTH PRESS BOX



ANTHONY PERKINS PRESS BOX



WHITE SIDELINE



ANTOINE SMITH SIDELINE



OFFENSIVE **NOTES**





#12	Todd	Cer	nteio			
6-1,	225, ı	-Sr,	Palm	Beach	Gard	ens

#5 David Bailey

6-0, 240, Sr., Ridgely, Md.

Completed 12 consecutive passes vs. SJSU; tied for second best run in CSU history , Fla.

His 82.6 completion percentage vs. SJSU tied for fourth-best single-game performance in CSU history Career best in attempts (42), completions (29) and yards (304) in 2021 opener

Named a team captain for the season

#17 Evan Olaes 6-0, 200, Fr., North Las Vegas, Nev.

Earned backup job with strong preseason camp Saw relief action in season opene Hit on 3-of-6 passes for 22 yards and 1 interception

Has started every game this season

Posted CSU-best 30 carries and CSU-best 132 yards vs. Toledo Scored a rushing and receiving touchowns in first games of season Rushed for career-best 181 yards vs. NC State in 2019 while at BC

Started first game of his career vs. SJSU #5 A'Jon Vivens Had career-bests of 30 carries and 114 yards vs. SJSU 5-1, 200, r-Jr., Denver, Colo..

Has seven receptions on the season



#85 Trey McBride 6-4, 260, Jr., Fort Morgan, Colo.

Ranks fourth nationally with 8.4 receptions per game Has 100-yard efforts in three games in 2021; now has five in his career Became fifth TE in program history to surpass 1,000 career receiving yards (1,433) Named a team captain for the season

Snared first career TD reception vs. No.. 5 lowa #84 Gary Williams Has appeared in every game in 2021 campaign Played in three games as a redshirt freshman in 2019 6-2, 240, r-Jr., Charlotte, N.C.

Started as he returned after a nine-game absence from lineup #16 Cam Butler Has posted 49 receptions for 555 yards and 4 TDs in his career

6-2, 250, Gr., Columbia, S.C Had a career-best five catches vs. Hawaii in 2018 Notched career-best 107 receiving yards vs. Arkansas in 2018 Transferred from Miami, where he spent three years

#88 Brian Polendey Started all four games in 2020 6-5, 260, r-Sr., Denton, Texas Proven blocker for Rams in 12 personnel



#22 Dante Wright

5-9, 180, Jr., Navarre, Fla

Has started all 17 games played in his caree Had six catches for 113 yards vs. South Dakota State Was the fifth 100-yard receiving game of his career Is averaging 76.4 receiving yards and 14.7 yards per catch in his two seasons

Saw action at both quarterback and wide receiver in season opener #2 Justice McCoy Completed a pass to starting QB Todd Centeio for 12 yards

6-2, 200, r-Sr., New Orleans, La. Had career-long catch of 22 yards vs. SJSU



#3 E.J. Scott

6-2, 195, r-Sr., Atlanta, Ga.

#6 Tv McCullouch

Tied career-best with four catches vs. SJSU Had a season-best three catches against both Fresno State and San Diego State (2020) Established a career-best with 4 catches vs. Nevada in 2018

Set career-best with 63 receiving yards vs. Western Illinois in 2019 Had three catches in 2021 opener, a career best

60-yard TD vs. SJSU was his first career score and longest reception of his career 6-1, 180, Jr., Moreno Valley, Calif. First career catch came vs. Western Illinois (29 yards) in 2019



#69 Barry Wesley

6-7, 310, r-Sr., Morrison, Colo.

#77 Keith Williams

Former walk-on has started every game of his collegiate career Started at guard vs. SJSU after starting first four games at tackle Made three preseason All–MW teams for 2021 Has seen game action at all five positions in his career

Started for first time this season vs. SJSU Has played in 16 games with CSU, starting seven Joined program in 2018 from Independence Community College 6-7, 285, Gr., Baltimore, Md.



#76 Vincent Picozzi

6-3, 300, Gr., Collegeville, Pa.

#69 Barry Wesley

Tranferred from Temple, where he appeared in 38 games Made 34 career starts, beginning his career as a walk-on Has started at four of the five offensive line spots (right tackle)

6-7, 310, r-Sr., Morrison, Colo.

Former walk-on has started every game of college career Honorable mention All-MW in 2020 Made three preseason All-MW teams for 2021



#55 Cam Reddy

6-2, 310, r-So., Franklin, Mass.

Has now started every game in his CSU career Started all four games of 2020 at center Named to 2020 Rimington Trophy Watch List

#65 Tautai Li'o Marks 6-2, 300, r-Fr., Santa Ana, Calif.

Honorable mention All-MW pick in 2020 Saw action at guard in the 2020 season opener Redshirted as a true freshman last season Ranked as 30th-best center coming out of high school



#52 Adam Korutz

6-2, 305, Gr., Johnson City, N.Y.

#76 Vincent Picozzi

Has now started every game in his CSU career Started all four games at right guard in 2020 Spent four years at Boston College before joining Rams Played in nine games overall for Eagles

6-3, 300, Gr., Collegeville, Pa.

Tranferred from Temple, where he appeared in 38 games Made 34 career starts, beginning his career as a walk-on Has started at four of the five offensive line spots (right tackle)



#56 Ches Jackson

6-4, 295, r-Jr., Tifton, Ga.

#60 Elijah Johnson 6-6, 305, r-Sr., Severn, Md. Made on career start in 2019 as a redshirt freshman vs. Boise State Has appeared in 12 games overall in his career

Versatile, he can play guard or tackle Played in two games in 2020 in a reserve role Has started every game of his CSU career

Started all four games in 2020, his first starts in three years A fourth-team preseason All-MW pick by Phil Steele

Year	GP/GS	Cmp.	Att.	Pct.	Yds.	TD/INT
2021	5/5	95	160	59.4	1,039	5/1
Career	32/6	157	257	61.0	1,505	12/3
Car. Hi	ghs:	29		100.0		2/1

Year	GP/GS	Cmp	Att	Pct.	Yds	TD/INT
2021	1/0	3	6	50.0	22	0/1
Car. H	ighs:	3	6	50.0	22	0/1

Year	GP/GS	Rush	Yds.	Avg.	TD	Long
2021	4/4	65	261	4.0	2	20
Career	r 32/12	397	1,861	4.9	18	74
Car. H				11.3		74

Year	GP/GS	Rush	Yds.	Avg.	TD	Long
2021	5/1	63	232	3.7	0	36
Car. H	ighs:	30	114	7.4	1	36

Year	GP/GS	Rec	Yds.	Avg.	TD	Long
2021	5/5	42	458	10.9	1	29
Caree	r 33/20	116	1,433	12.3	10	69
Car. H	ighs:	13	130	39.5	2	69
Year	GP/GS	Rec.	Yds.	Avg.	TD	Long
2021	5/0	AC	21	2.5	1	7

14 7.0 1

14 14.0 0

Car. Highs:

Car. Highs:

Year	GP/GS	Rec	Yds.	Avg.	TD	Long
2021	5/5	1	2	2.0	0	2
Career	r 36/24	50	557	11.1	4	54
Car. Hi	ighs:	5	107	26.8		54
Year	GP/GS	Rec.	Yds.	Avg.	TD	Long
2021	E /0	0	0	0.0	^	0

Year	GP/GS	Rec	Yds.	Avg.	TD	Long
2021	2/2	10	146	14.6	0	36
Caree	r 17/17	87	1,266	14.6	4	75
Car. H	ighs:	10	146	24.3		75
Year	GP/GS	Rec.	Yds.	Avg.	TD	Long
2021	5/0	2	30	15.0	0	22
C II	ighs:	1	22	22.0	^	22
Car. n	igns:	- 1	22	22.0	U	22

Year	GP/GS	Rec	Yds.	Avg.	TD	Long
2021	5/3	12	155	12.9	0	34
Caree	r 28/14	42	524	12.4	1	40
Car. H	ighs:	4	63	40.0		40
Year	GP/GS	Rec.	Yds.	Ava.	TD	Long

Year	GP/GS	Rec.	Yds.	Avg.	TD	Long
2021	5/3	7	125	17.9	1	60
Car. H	lighs:	3	71	35.5	1	69



Year	GP/GS
2021	5/1
Career:	20/8









Career:

Year	GP/GS
2021	5/5
Career	18/9

5/0

42/38

2021	. ار
Career	18/9
Year	GP/GS
2021	4/4

Career:



Year	GP/GS
2021	5/5
Career	24/19



Defensive NOTES





#1 Scott Patchan 6-6, 270, Gr., Tampa, Fla.

#50 Cian Quiroga

#54 Mike Ciaffoni

Named a team captain for the season Posted career bests of eight tackles and seven assists vs. Vandy Posted career-best five solo tackles vs. No. 5 lowa

His two fumble recoveries are tied for second nationally

Had one assisted tackle in the 2021 opener Recovered first career fumble vs. SJSU to set up a field goal First appearance came in 2019 vs. Western Illinois

Career 27/15 44 82 14.0 Year GP/GS UT AT TT Sack TFL 2021 0.0-





#33 Manny Jones 6-4, 290, Gr., Cartersville, Ga.

6-3, 290, r-So., Sudbury, Mass.

6-2, 280, r-So., Denver, Colo.

Ninth all-time on career TFL list (29.0) Started all four games in 2020 Named honorable mention All-MW for past two seasons Has started 17 consecutive games

Has seen action as a reserve in every game; now at OL Transfer from Boston College Appeared in two games in 2019 and redshirted

7 12 3.0 Career 42/28 72 148 12.0 30.0 4.0 5 12 AT TT Year GP/GS UT TFL 4/0 0.5

0.5





#94 Devin Phillips 6-2, 305, Sr., Monroe, La.

#91 James Mitchell

Has started every college games he's played Established game career-best six tackles vs. New Mexico in 2019 Recorded his first sack (.5) of 2021 vs. Vandy Had a three-game streak with a sack (Vandy-Toldeo-lowa)

Played in all four games in 2020

Started 2021 season opener

Has 41 career appearances with 20 starts

Recorded 3.5 sacks vs. Western Illinois in 2019

Career 29/29 52 74 Year GP/GS UT AT TT Sack TFL 4 4 3 7 3/0 0 0.0 Car. Highs:

ear GP/GS UT AT TT Sack





#97 Toby McBride 6-3, 270, r-Sr., Fort Morgan, Colo.

6-3, 300, So, Duncanville, Texas

Named a team captain for the season Started vs. Vandy after missing xeason opener Became first player to wear '0' on his jersey in program history Matched career best with six tackles vs. Vandy

9 17 1.5 4.5 44 88 21.0 Year GP/GS UT AT TT TFL 10 Car. Highs: 3.5

ear GP/GS UT AT TT Sack



#42 Mohamed Kamara 6-2, 235, Jr., Newark, N.J.

#12 Cam'Ron Carter

6-2, 230, Sr., Tucker, Ga.

#13 Bam Amina

Had career-bests in TFLs (3.5) and sacks (2.5) vs. Toledo Finished third on the team with seven tackles in 2021 opener

Had a strip sack vs. Vandy, leading to a CSU touchdown

Posted a career starts and 28 appearances
Posted a career-best 11 tackles vs. Wyoming in 2020
Intercepted his first pass vs. Air Force (2019) Had two assisted tackles in 2021 season opener

101 2.0 UT AT TT TFL 2021 5/0 3 9 12 0.0 0.0

20 28

153 4.5

17.0

2.0

1/1



6-0, 220, So., Waianae, Hawaii #5 Deguan Jackson 6-2, 230, Sr., Jacksonville, Fla.

#47 Anthony Koclanakis

Named a team captain for the season Led Rams with 13 tackles vs. Toledo, matching career best

Had a career-best six tackles at San Diego State

First game action came in opener at Fresno State, recording three stops

Had career-best 12 assisted tackles vs. SJSU Matched career best with 3.0 tackles for loss vs. No. 5 lowa Recorded an assisted tackles in a reserve role in 2021 season opener Joined team as a transfer from Murray State

ear GP/GS UT AT TT Sack 30 47 83 102 185 4.5 18.5 12 13 3.0 Year GP/GS UT AT TT Sack TFL 2021 4/0 0 0.0



#55 Tavian Brown 6-1, 230, r-So., Demopolis, Ala

6-1, 230, GR., Yorba Linda, Calif.

Made his first career start in 2021 season opener Played in all four games in 2020 Had three tackles last season, and his first half tackle for loss First game action came vs. Western Illinois (2019) Anneared in two games as a true freshman in 2020 First game came at home vs. Wyoming

Earned regular time on special teams

Collected 190 tackles in two seasons at Murray State

1.0 Year GP/GS UT AT TT Sack TFL 2021 0 0 0 0.0 2/0 Car. Highs: 0 0 0.0 0.0



#14 Rashad Ajayi 5-11, 190, Sr., Atlanta, Ga.

6-2, 230, So., Arvada, Colo.

#30 Chase Wilson

#25 Robert Floyd

#17 Jack Howell

#37 Logan Stewart

6-1, 210, Gr., Loveland, Colo.

Started season opener for fourth consecutive years Limited to 9 games and 7 starts due to injury in 2019 Had career-best five solo stops vs. Toledo

Returned his only interception 55 yards for a TD vs. San Jose State (2018) True freshman has seen action at corner in every game Returned his fisrt career interception 62 yards vs. No. 5 lowa

3 14 0.5 0/2 17 63 Year GP/GS TFL INT/PD UT AT TT 5/0

2 6

Car. Highs:



#11 Henry Blackburn 6-0, 205, So., Boulder, Colo.

5-11, 195, Fr., Chandler, Ariz.

5-9, 170, Fr., Pompano Beach, Fla.

Has made four consecutive starts

Career-best six tackles vs. Toledo

Matched career-best 10 tackles in opener with South Dakota State First had 10 stops in 2020 finale at San Diego State Broke up the first pass of his career at Boise State Made first career appearance and had a tackle vs. Vandy Made first career start vs. Toledo and had nine tackles

Made third start vs. SJSU and recorded his first career interception

8/5 25 6 10 UT AT TT TFL INT/PD Year GP/GS 2021 4/3 13 8 21 0.0 1/2 1/1

UT AT TT TFL INT/PD



#8 Tywan Francis 6-0, 195, Sr., New Orleans, La. Has now started season opener two straight years Second on team with 20 tackles

Had a career-best 11 stops vs. New Mexico (2019)

Set career bests with 11 tackles and six assists in 2021 season opener Forced a fumble vs. Vandy Had started 16 consecutive games for the Rams Has a tackle for loss in both games this season

12 30 0/0 Year GP/GS UT AT TT TFL INT/PBU 3 7 2.0 6 11 1.0 Car. Highs:



26 Marshaun Cameron 5-9, 190, Gr., Los Angeles, Calif. Has now made 12 consecutive starts

Turned his first career interception into a 30-yard pick six vs. Wyoming (2020) Set a career standard with 10 stops vs. Wyoming (2020) Set career best with five assists vs. Vandy

Has impressed from the start in preseason camp #20 Langston Williams Was a two-way player in high school, playing wideout on offense 5-10, 160, Fr., Aurora, Colo. Had 44 tackles, one interception and 10 break-ups as a prep

Year	GP/GS	UT	AT	Ш	TFL	INT/PD
2021	5/5	9	11	20	0.5	0/4
Caree	r 22/17	48	38	86	4.5	1/11
Car. H	iahe.	6	5	10	1.0	1/2
cai. II	ilgiis.			10	1.0	1/2
Year	GP/GS	UT	AT	TT	TFL	INT/PBU
			AT			INT/PBU -/-



Special Teams **NOTES**

OFFICIAL DEPTH CHART ON PAGE 4






#95 Cayden Camper 6-4, 215, Jr., Pueblo, Colo..

#93 Jonathan Terry

Set CSU record and tied MW record with 6-of-6 performance vs. SJSU Has made 11 consecutive field goal attempts Career long 53-yard FG came against SJSU in 2021 Accounted for career-best 20 points vs. SJSU

Handled kickoffs for CSU in 2021 season opener Averaged 60.2 yards per kick with four touchbacks Has not attempted a placement kick in a game







#41 Ryan Stonehouse 5-11, 185, Gr., La Verne, Calif.

6-0, 200, Jr., Castle Rock, Colo.

CSU and NCAA leader in punting average at 47.2

Three-time First-Team All-Mountain West Punter Set career best with 81-yard punt vs. Vandy, fourth longest in program history Ranks third nationally with his 51.7 average

Year	GP/GS	Punt	Yds.	Avg.	I-20	LG
2021	5/0	27	1,348	49.9	10	81
Career	46/0	213	10.051	47.1	73	81
Car. Highs			439	59.0	4	81





#86 Ross Reiter 6-0, 235, Sr., Phoenix, Ariz. Has been Rams' longsnapper in every game the past four years Has appeared in all 29 collegiate games in his career Phil Steele Preseason All-Mountain West, second team

2021 Rubio Long Snapping Preseason All-American







#23 Dante Wright 5-9, 180, Jr., Navarre, Fla.

#18 Thomas Pannunzio

5-9, 170, Sr., Pueblo, Colo.

Returned five punts in 2020

AVeraged 6.8 yards per return with a long of 13 in 2020 Averaged 7.1 yards per return in 2019

Has a long return of 29 yards (2019)

Had two punt returns in season opener at Fresno State

Averaged 16.0 per return

Had a long return of 23 yards vs. Fresno State

PK/Yas.	Lg.	KK/Yas.	Lg.	<u> עו</u>
3/16	20	-/-	-	0
27/185	27	-/-		0
4/61	27	-/-		0
PR/Yds.	Lg.	KR/Yds.	Lg.	TD
5/79	70	4/92	29	1
	3/16 27/185 4/61 PR/Yds.	3/16 20 27/185 27 4/61 27 PR/Yds. Lg.	3/16 20 -/- 27/185 27 -/- 4/61 27 -/- PR/Yds. Lg. KR/Yds.	27/185 27 -/ 4/61 27 -/ PR/Yds. Lg. KR/Yds. Lg.





#18 Thomas Pannunzio 5-9, 170, Sr., Pueblo, Colo.

#86 Gerrick Robinson 5-8, 180, Fr., Las Vegas, Nev. Earned honorable mention All-MW as a kick returner in 2020 Went from walk-on to scholarship player in 2020 Averaged 22.8 yards per kick return in 2020

Had at least one kick return of 30 yards or longer in each game A receiver on offense, he had 1,350 all-purpose yards as a prep

A two-sport athlete in high school, including track

His father, Gerald, played at UNLV

Car. Highs:	2/70	70	6/132	48	1
Year	PR/Yds.	Lg.	KR/Yds.	Lg.	TD
2021	5/79	70	4/92	29	1

Year	PR/Yds.	Lg.	KR/Yds.	Lg.	TD
2021	4/11	7	0/0	0	0
Car. Highs:	3/6	7	0/0	0	0

2021 SCHEDULE NOTES AND RESULTS

DATE		OPPONENT (RECORD)	LOCATION	BROADCAST	TIME (MT)	RESULT/SERIES	NOTES
Sept. 3	Therefore the same of the same	SOUTH DAKOTA STATE (4-1) Jackrabbits	Fort Collins, Colo. Canvas Stadium	FS1	7 p.m.	L, 23-42	Rams fall in front of fifth-largest crowd in Canvas Stadium history
Sept. 11	女	VANDERBILT (2-4) Commodores	Fort Collins, Colo. Canvas Stadium	CBS Sports Network	8 p.m.	L, 21-24	Rams drop game on FG in final minute of contest
Sept. 18	TOLEW!	at TOLEDO (3-3) Rockets	Toledo, Ohio Canvas Stadium	ESPNU	2 p.m.	W, 22-6	Special teams shine as Rams win first game of season
Sept. 25	(25)	at IOWA (6-0) Hawkeyes	lowa City, lowa Kinnick Stadium	FS1	1:30 p.m	L, 14-24	Rams can't hold 14-7 halftime lead against No. 5 team
Oct. 9		SAN JOSE STATE (3-3) Spartans	Fort Collins, Colo. Canvas Stadium	FS1	1:30 p.m	W, 32-14	Camper sets school record with 6-for-6 FG performance
Oct. 16		at NEW MEXICO (2-4) Lobos	Albuquerque, N.M. Dreamstyle Stadium	Stadium	5 p.m.	CSU 42-25	Rams have won 10 consecutive contests with the Lobos
Oct. 22	STATE	at UTAH STATE (3-2) Aggies	Logan, Utah Maverik Stadium	CBS Sports Network	7:30 p.m.	CSU 39-35-2	Aggies in first season under coach Blake Anderson
Oct. 30		BOISE STATE (3-3) Broncos	Fort Collins, Colo. Canvas Stadium	CBS Sports Network	5 p.m.	BSU 10-0	Rams seek first win against Mountain Division opponent
Nov. 6	4	at WYOMING (4-1) Cowboys	Laramie, Wyo. War Memorial Stadium	CBS Sports Network	1:30 p.m.	CSU 58-48-5	Rams look to make return trip still in possession of Bronze Boot
Nov. 13	A_{F}	AIR FORCE (5-1) Falcons	Fort Collins, Colo. Canvas Stadium	CBS Sports Network	5 p.m.	AFA 36-21-1	Rams out to snap four-game skid to Front Range rival
Nov. 20		at HAWAII (3-3) Rainbow Warriors	Manoa, Hawaii tc Ching Athletics Complex	Spectrum	10 p.m.	CSU 15-10	CSU has won three straight road games vs. Hawaii
Nov. 27	NEVADA	NEVADA (4-1) Wolf Pack	Fort Collins, Colo. Canvas Stadium	CBS Sports Network	7 p.m.	CSU 12-4	Colorado State is 8-0 against Wolf Pack in Fort Collins



Head Coach STEVE ADDAZIO

3-6 OVERALL // SECOND YEAR

60-61 Overall/11th Year

Steve Addazio, a two-time BCS National Champion with nine years of head coaching experience at two universities prior to coming to Fort Collins, was named the 23rd head football coach at Colorado State on Dec. 12, 2019, the 127th anniversary of the founding of the football program.

Addazio has tallied 58 wins over his 10-year coaching career which included stints at Temple (2011-12) and Boston College (2013-19) where he became the first coach in BC history to lead the program to six bowls in the first seven seasons as a head coach, and the first bowlwinning head coach at Temple in over 30 years in his first season as head coach.

In his first season with the Rams, Addazio was welcomed with a once-in-a-century worldwide pandemic that brought spring practices to a close halfway through, saw the season get cancelled only to return weeks later, and a four-week preseason camp that resulted in just four games. All totaled, three games were lost due to COVID-19 complications at opposing schools, and the Rams played just one game at home in Addazio's initial season.

But what a game it was. The Rams defeated Wyoming to bring the Bronze Boot back to Fort Collins for the first time since 2015.

His 2019 Eagles led the Atlantic Coast Conference in rushing offense and ranked No. 6 nationally at 267.8 yards per game while also protecting the quarterback at an ACC-best clip of 0.92 sacks allowed per game – third-best nationally.

Known as hard-nosed teams with powerful rushing attacks, the Eagles had a 1,000-yard rusher in five of seven years under Addazio, highlighted by Heisman Trophy finalist and Doak Walker Award Winner Andre Williams' 2,177 yards in 2013. The Eagles spent four weeks in the 2018 AP Top 25 (hitting a peak of No. 17) and appeared in the College Football Playoff rankings for the first time in 2018, the first time the program had been ranked since 2007.

Addazio's first opportunity as a head coach came at Temple where he spent two seasons, leading the Owls to a 9-4 mark in his inaugural season of 2011. That season, the Owls won their first bowl game in 32 years, capturing the New Mexico Bowl with a 37-15 victory over Wyoming.


An offensive line coach by trade, Addazio is considered one of the top teachers nationally at the position and one of the nation's top recruiters. In 2010, Addazio was honored by ESPN.com as the nation's No. 1 recruiter as he helped put together a pair of recruiting classes in 2009 and 2010 that ranked in the top 5 nationally including the nation's best class in 2010. He spent three years as an offensive coordinator, two at Florida under coach Urban Meyer when the Gators won two BCS national championships. He served as Indiana's offensive coordinator

He began his coaching career at Western Connecticut State as the offensive line coach and recruiting coordinator from 1985-87. He then stepped back to coach Cheshire High School from 1988-1994, with that team winning three state championships, 49 consecutive games and sending 20 players to college programs.

He returned to college coaching in 1995, the first of four seasons at Syracuse working with tight ends and the offensive line. In 1999, he spent the first of two seasons at Notre Dame, coaching tackles, tight ends and special teams.

That was followed by three years at Indiana (2002-04), the first two as the offensive line coach. He was with Florida from 2005-10 as the Gators won a pair of national championships, first coaching tackles and tight ends before being promoted to assistant head coach in 2007, still working with the offensive line. In 2009-10, he added the duties as the Gators' offensive coordinator. In 2010, Florida ranked 10th nationally in scoring offense, sixth in total offense.

Addazio and his wife, Kathleen, have three children: Nicole, Jessica and Louie.



The Addazio FILE

Birthdate: June 1, 1959
Hometown: Farmington, Conn.
Education: Central Connecticut State
(B.A., 1981; M.A., 1985)

Wife: Kathleen

Children: Nicole, Jessica, Louie

Coaching CAREER

1985-87 Western Conn. St. Offensive Line

Recruiting Coordinator

1988-94Cheshire HSHead Coach1995-96SyracuseTight Ends/Asst. OL

1997-98SyracuseOffensive Line1999-01Notre DameOffensive Line (T/TE)

Special Teams

Head Coach

2002-03IndianaOffensive Line2004IndianaOffensive Coord./OL2005-06FloridaOffensive Line (T/TE)2007FloridaOffensive Line

2008 Florida Asst. HC/Offensive Line

 2009-10
 Florida
 Asst. HC/OC/OL

 2011-12
 Temple
 Head Coach

 2013-19
 Boston College
 Head Coach

Year-by-Year **RECORDS**

2020-21 Colorado State

Overall		60-61 (31-45)
2021	Colorado State	2-3 (1-0)
2020	Colorado State	1-3 (1-3)
2019	Boston College	6-6 (4-4)
2018	Boston College	7-5 (4-4)
2017	Boston College	7-6 (4-4)
2016	Boston College	7-6 (2-6)
2015	Boston College	3-9 (0-8)
2014	Boston College	7-6 (4-4)
2013	Boston College	7-6 (4-4)
2012	Temple	4-7 (2-5)
2011	Temple	9-4 (5-3)

WHAT THEY ARE SAYING ABOUT STEVE ADDAZIO



Chris Lindstrom Atlanta Falcons

"Coach Addazio is an outstanding coach and an incredible person. He helped shape my brother and I into the men we are today. I would not be where I am today without Coach Addazio. He brings out the best in everyone he interacts with. He loves his players and we love him."



Mike Pouncey Los Angeles Chargers

"Colorado State got a great man and great football coach in Steve Addazio. I wouldn't be the man I am today without him. Not only did he help me become the football player I am today, he was also was a father figure to me and my brother, Maurkice, while away from our family. He turned two young kids from Lakeland, Fla. into men."



Urban Meyer Former Head Coach

"Steve Addazio has all of the qualities you want in a head football coach. Coach Addazio and I have a long-standing relationship through coaching, including winning two national championships together at Florida, and I have seen first-hand how passionate he is about the game of football, the players he coaches, and the programs he leads. He is one of the nation's top recruiters and will represent Colorado State well. I am excited to see the Rams develop under his leadership."

ALL-TIME RECORD **VS. OPPONENTS**

Opponent	Recor
Akron	1-
Arizona	0-
Army	3-
Ball State	1-
Boise State	0-
Bowling Green	0-
Buffalo	2-
Central Michigan	1-
Cincinnati	0-
Clemson	0-
Colorado State	0-
Connecticut	1-
Duke	0-
Florida State	1-
Fresno State	0-
Georgia Tech	0-
Holy Cross	1-
Howard	1-
lowa	0-2
Kansas	0-
Kent State	1-
Louisville	2-
Maine	2-
Maryland	3-
Massachusetts	1-
Miami (Fla.)	1-
Miami (Ohio)	1-
North Carolina State	4-
New Mexico State	1-
North Carolina	0-
Northern Illinois	2-
Notre Dame	0-
Ohio	0-
Penn State	0-
<u>Pittsburgh</u>	1-
Purdue	0-
Richmond	1-
Rutgers	1-
San Diego State	0-
San Jose State	1-
South Dakota State	0-
South Florida	1-
Syracuse	3-
Temple	1-
Toledo	1-1
UConn	2-
UMass	2-
USC	1-
Vanderbilt	0-
Villanova	3-
Virginia Tech	4-
Virginia	1-
Wagner	1-
Wake Forest	4-
Wyoming	2-

Addazio YEAR-BY-YEAR

New N	/lexi	co Bowl Champions		
S 3		Villanova	W, 42-7	32,368
S 10	at	Akron*	W, 41-3	15,156
S 17		Penn State	L, 10-14	57,323
S 24	at	Maryland	W, 38-7	39,102
01		Toledo*	L, 13-36	21,705
08	at	Ball State*	W, 42-0	11,874
O 15		Buffalo*	W, 34-0	25,820
O 22	at	Bowling Green*	L, 10-13	12,056
N 2	at	Ohio*	L, 31-35	17,490
N 9		Miami (Ohio)*	W, 24-21	17,050
N 19		Army	W, 42-14	25,516
N 25		Kent State*	W, 34-16	16,368
D 17	VS.	Wyoming^	W, 37-15	25,762
^ — New Mexico Bowl; Albuquerque, N.M.				

2011 Temple Owls (9-4, 5-3 MAC)

A 31		Villanova	W, 41-10	32,709
S 8		Maryland	L, 27-36	23,322
S 22	at	Penn State	L, 13-24	93,680
06		South Florida*	W, 37-28	25,796
O 13	at	Connecticut*	W, 17-14 (OT)	37,279
O 20		Rutgers (-/17)*	L, 10-35	35,145
O 27	at	Pittsburgh*	L, 17-47	42,425
N 3	at	Louisville (-/10)*	L, 17-45	44,609
N 10		Cincinnati*	L, 10-34	20,192
N 17	at	Army	W, 63-32	27,019
N 23		Syracuse*	L, 20-38	22,317

2013 Boston College Eagles (7-6, 4-4 ACC)						
A 31		Villanova	W 24-14	30,922		
S 6		Wake Forest*	W 24-10	32,465		
S 14	at	USC	L 7-35	62,006		
S 28		Florida State (-/8)*	L 34-48	40,129		
O 5		Army	W 48-27	33,128		
0 12	at	Clemson (-/3)*	L 14-24	77,506		
0 26	at	North Carolina*	L 10-34	43,000		
N 2		Virginia Tech*	W 34-27	30,129		
N 9	at	New Mexico State	W 48-34	14,997		
N 16		NC State*	W 38-21	31,262		
N 23	at	Maryland*	W 29-26	32,147		
N 30	at	Syracuse*	L 31-34	37,406		
D 31	VS.	Arizona^	L 19-42	36,917		
^ — A	^ — AdvoCare V100 Bowl; Shreveport, La.					

A 30	at	Massachusetts	W, 30-7	30,479
S 5		Pittsburgh*	L, 20-30	30,083
S 13		USC (-/9)	W, 37-31	41,632
S 20		Maine	W, 40-10	28,676
S 27		Colorado State	L, 21-24	33,632
0 11	at	NC State*	W, 30-14	49,125
O 18		Clemson (-/24)*	L, 13-17	42,038
O 25	at	Wake Forest*	W, 23-17	26,439
N 1	at	Virginia Tech*	W, 33-31	55,729
8 V		Louisville*	L, 19-38	33,565
N 22	at	Florida State (-/1)*	L, 17-20	82,300
N 29		Syracuse*	W, 28-7	30,267
D27	VS.	Penn State^	L, 30-31 (OT)	49,012

2015 Boston College Eagles (3-9, 0-8 ACC)					
S 5		Maine	W, 24-3	29,626	
S 12		Howard	W, 76-0	26,132	
S 18		Florida State (-/9)*	L, 0-14	39,111	
S 26		Northern Illinois	W, 17-14	30,193	
03	at	Duke*	L, 7-9	20,009	
O 10		Wake Forest*	L, 0-3	30,094	
O 17	at	Clemson (-/5)*	L, 17-34	81,416	
O 24	at	Louisville*	L, 14-17	41,486	
031		Virginia Tech*	L, 10-26	28,108	
N 7		NC State*	L, 8-24	28,533	
N 21	VS.	Notre Dame (-/4)	L, 16-19	38,686	
N 28	at	Syracuse*	L, 17-20	30,317	

IN ZO	dι	Syracuse"	L, 17-20	30,317		
2016 Boston College Eagles (7-6, 2-6 ACC) Quick Lane Bowl Champions						
S 3	VS.	Georgia Tech*	L, 14–17	40,562		
S 10	at	UMass	W, 26-7	25,112		
S 17	at	Virginia Tech*	L, 0-49	60,054		
S 24		Wagner	W, 42-10	22,728		
01		Buffalo	W, 35-3	24,203		
07		Clemson (-/3)*	L, 10-56	44,500		
O 22		Syracuse*	L, 20-28	34,647		
O 29	at	NC State*	W, 21-14	56,443		
N 5		Louisville (-/5)*	L, 7-52	30,644		
N 11	at	Florida State (-/20)*	L, 7-45	73,917		
N 19		UConn	W, 30-0	36,220		
N 26	at	Wake Forest*	W, 17-14	24,866		
D 26	VS.	Maryland^	W, 36-30	19,117		
^ — Q	uick	Lane Bowl; Detroit, M	ich.			

2017	2017 Boston College Eagles (7-6, 4-4 ACC)					
S 1	at	Northern Illinois	W, 23-20	16,421		
S 9		Wake Forest*	L, 10-34	38,082		
S 16		Notre Dame	L, 20-49	44,500		
S 23	at	Clemson (-/2)*	L, 7-34	80,525		
S 30		Central Michigan	W, 28-8	27,036		
07		Virginia Tech (-/16)*	L, 10-23	32,057		
O 14	at	Louisville*	W, 45-42	44,679		
O 21	at	Virginia*	W, 41-10	39,216		
O 27		Florida State*	W, 35-3	40,629		
N 11		NC State*	L, 14-17	33,242		
N 18	VS.	UConn	W, 39-16	20,133		
N 25	at	Syracuse*	W, 42-14	30,202		
D 27	VS.	lowa^	L, 20-27	37,667		
^ — N	— New Era Pinstripe Bowl; New York					

2018	Bost	on College Eagles (7-5,	4-4 ACC)		
S 1		UMass	W, 5-21	30,112	
S 8		Holy Cross	W, 62-14	40,311	
S 13	at	Wake Forest*	W, 41-34	25,309	
S 22	at	Purdue (23/-)	L, 13-30	47,119	
S 29		Temple	W, 45-35	40,111	
06	at	NC State (-/23)*	L, 23-28	57,241	
0 13		Louisville*	W, 38-20	31,478	
0 26		Miami (FL)*	W, 27-14	41,892	
N 3	at	Virginia Tech (24/-)*	W, 31-21	65,632	
N 10		Clemson (17/2)*	L, 7-27	44,500	
N 17	at		L, 21-22	57,274	
N 24		Syracuse (-/19)*	L, 21-42	34,959	
D 26		Boise State (-/23)∧	DNF	-	
^ — F	— First Responder's Bowl; Dallas				
		•			

2019 Boston College Eagles (6-6, 4-4 ACC)					
A 31		Virginia Tech*	W, 35-28	35,213	
S 7		Richmond	W, 45-13	30,111	
S 13		Kansas	L, 24-48	32,848	
S 21	at	Rutgers	W, 30-16	32,217	
S 28		Wake Forest*	L, 24-27	39,352	
O 5	at	Louisville*	L, 39-41	46,007	
0 19		NC State*	W, 45-24	30,275	
0 26	at	Clemson (-/4)*	L, 7-59	81,081	
N 2	at	Syracuse*	W, 58-27	42,857	
N 9		Florida State*	L, 31-38	37,312	
N 23	at	Notre Dame (-/16)	L, 7-40	71,827	
N 30	at	Pittsburgh*	W, 26-19	40,889	

2020 Colorado State Rams (1-3 IVIVV)				
	0 24	New Mexico*	Canceled	-
	O 29	at Fresno State*	L, 17-38	0
	N 5	Wyoming*	W, 34-24	0
	N 12	at Boise State*	L, 21-52	1,100
	N 21	UNLV*	Canceled	-
	N 26	at Air Force*	Canceled	-
	D 5	at San Diego State*	L, 17-29	0
	D 12	Utah State*	Forfeit	-

2021 Colorado State Railis (2-3, 1-0 WW)				
S 3	South Dakota St.	L, 23-42	32,327	
S 11	Vanderbilt	L, 21-24	27,233	
S 18	at Toledo	W, 22-6	21,365	
S 25	at Iowa (-/5)	L, 14-24	65,456	
09	San Jose State*	W, 32-14	34,780	
016	at New Mexico*	5 p.m.	Stadium	
O 22	at Utah State*	7:30 p.m.	CBS SN	
O 30	Boise State*	5 p.m.	CBS SN	
N 6	at Wyoming*	1:30 p.m.	CBS SN	
N 13	Air Force*	5 p.m.	CBS SN	
N 20	at Hawai'i*	10 p.m.	Spectrum	
N 27	Nevada*	7 p.m.	CBS SN	



Addazio **RECORD BOOK**

PASSING

Pas	sing Yards	Орр.	Date.	Yards
1.	Todd Centeio (CSU)	South Dakota State	9/3/21	304
	Anthony Brown (BC)	at Wake Forest	9/13/18	304
3.	Anthony Brown (BC)	at Florida State	11/17/18	297
4.	Chase Rettig (BC)	Villanova	8/31/13	285
5.	Anthony Brown (BC)	Massachusetts	9/1/18	279

Τοι	uchdown Passes	Opp.	Date.	TDs
1.	Anthony Brown (BC)	at Wake Forest	9/13/18	5
2.	Anthony Brown (BC)	Massachusetts	9/1/18	4
	Chase Rettig (BC)	Villanova	8/31/13	4
4	Nine others with	_	_	3

Pas	ss Attempts	Opp.	Date.	Atts.
1.	Todd Centeio (CSU)	South Dakota State	9/3/21	42
	Anthony Brown (BC)	at Northern Ilinois	9/1/17	42
3.	Anthony Brown (BC)	Notre Dame	9/16/17	40
4.	Anthony Brown (BC)	Syracuse	11/24/18	37
	John Fadule (BC)	NC State	11/7/15	37

Pas	s Completions	Opp.	Date.	Cmps.
1.	Todd Centeio (CSU)	South Dakota State	9/3/21	29
2.	Anthony Brown (BC)	at Northern Ilinois	9/1/17	26
3.	Anthony Brown (BC)	Notre Dame	9/16/17	24
4.	John Fadule (BC)	NC State	11/7/15	23
	Chase Rettig (BC)	Villanova	8/31/13	23

RUSHING

Rus	shing Yards	Opp.	Date.	Yards
1.	Montel Harris (Temple)	at Army	11/17/12	351
2.	Andre Williams (BC)	NC State	11/16/13	339
3.	Andre Williams (BC)	at NM State	11/9/13	295
4.	AJ Dillon (BC)	at Louisville	10/14/17	272
5.	Andre Williams (BC)	at Maryland	11/23/13	263
	Andre Williams (BC)	Army	10/5/13	263

Rus	shing Touchdowns	Opp.	Date.	TDs
1.	Montel Harris (Temple)	at Army	11/17/12	7
2.	Andre Williams (BC)	Army	10/5/13	5
	Bernard Pierce	at Maryland	9/24/11	5
4.	AJ Dillon (BC)	at Louisville	10/14/17	4
5.	11 others with	-	-	3

Rush Attempts		Opp.	Date.	Atts.
1.	Andre Williams (BC)	NC State	11/16/13	42
2.	AJ Dillon (BC)	Florida State	11/9/19	40
3.	AJ Dillon (BC)	at Louisville	10/14/17	39
4.	AJ Dillon (BC)	at Florida State	11/17/18	37
5.	Montel Harris (Temple)	at Army	11/17/12	36
	AJ Dillon (BC)	NC State	11/11/17	36

RECEIVING

Receiving Yards		Орр.	Date.	Yards
1.	Dante Wright (CSU)	Wyoming	11/5/20	146
	Alex Amidon (BC)	Villanova	8/31/13	146
3.	Jeff Smith (BC)	at Wake Forest	9/13/18	145
4.	Tommy Sweeney (BC)	vs. Iowa	12/27/17	137
5.	Alex Amidon (BC)	vs. Arizona	12/31/13	129

Re	ceiving Touchdowns	Opp.	Date.	TDs
1.	Seven withmost recent below	-	-	2
	Trey McBride (CSU)	Wyoming	11/5/20	2

Receptions		Орр.	Date.	Recs.
1.	Trey McBride (CSU)	South Dakota State	9/3/21	13
	Alex Amidon (BC)	Villanova	8/31/13	13
3.	Dante Wright (CSU)	Wyoming	11/5/20	11
4.	Alex Amidon (BC)	vs. Arizona	12/31/13	10
5.	Trey McBride (CSU)	at Toledo	9/18/21	9

ta	l Yards	Yar
	Boston College at Syracuse, 11/2/19	6
	Boston College vs. Holy Cross, 9/8/18	6
	Boston College vs. UMass, 9/1/18	5
	Boston College at Syracuse, 11/25/17	5
	Temple at Army, 11/17/12	5
ta	ıl Plays	Pla
	Boston College vs. Temple, 9/29/18	1
	Boston College vs. Florida State, 11/9/19	
_	Boston College at Northern Illinois, 9/1/17	
	Colorado State vs. South Dakota St., 9/3/21	
	Boston College vs. Kansas, 9/13/19	
ta	l Points	Poir
	Boston College vs. Howard, 9/12/15	
	Temple at Army, 11/17/12	
_	Boston College vs. Holy Cross, 9/8/18	
	Boston College at Syracuse, 11/2/19	
	Boston College vs. UMass, 9/1/18	
gŀ	nest Yards Per Play	Y
	Boston College vs. Army, 10/5/13	
	Temple at Army, 11/17/12	
	Boston College at NM State, 11/9/13	
_	Boston College at Syracuse, 11/2/19	
_	Boston College vs. Howard, 9/12/15 Temple vs. Army, 11/19/11	
Ε	AM - DEFENSE	
w	est Yards Allowed	Yar
	Boston College vs. Howard, 9/12/15	
	Boston College vs. Buffalo, 10/1/16	
	Boston College vs. Maine, 9/5/15	
	Boston College vs. Wagner, 9/24/16	1
	Boston College vs. UConn, 11/19/16	1
	est Points Allowed	Poi
	Boston College vs. Howard, 9/12/15	
	Boston College vs. UConn, 11/19/16	
	Temple vs. Buffalo, 10/15/11	
	Temple at Ball State, 9/10/11	
	Boston College vs. Maine, 9/5/15	
_		
	Boston College vs. Florida State, 10/27/17	
	Boston College vs. Wake Forest, 10/10/15	

Trey **MCBRIDE**



TREY McBRIDE

TIGHT END | 6-4 | 260 | SENIOR | FORT MORGAN, COLORADO

2020 PFF Honorable Mention All-American

Mackey Award Watch List (2021, 2020, 2019)
Lombardi Award Watch List (2021)
Senior Bowl Watch List
NFLPA Bowl Big Board
No. 1 Tight End/No. 27 Overall on Todd McShay's Big Board

PFF National Team of the Week, Week 1

2021 PFF Preseason All-Mountain West, 1st Team 2021 Phil Steele Preseason All-Mountain West, 2nd Team 2021 Athlon Preseason All-Mountain West, 2nd Team

2020 PFF All-Mountain West, 1st Team 2020 All-Mountain West, 2nd Team 2020 Phil Steele All-Mountain West, 3rd Team

2019 All-Mountain West, 1st Team

- Two-time team captain (2020, 2021) as voted on by his teammates
- Led the team in receptions, receiving yards, and caught the only four touchdown passes in 2020
- First tight end to lead the Rams in receiving yardage since Keli McGregor in 1984
- First tight end to ever lead the team in scoring
- Led all tight ends nationally with 82.5 receiving yards per game in 2020 and was No. 39 nationally - No. 2 Greg Dulcich (UCLA) - 73.9
- Brother, Toby, is a defensive lineman for Colorado State
- Parents are Jennifer and Kate McBride
- · Has a twin brother, Dylan
- Played baseball and basketball in high school at Fort Morgan
- Owns Fort Morgan's school records for most career points in basketball and most home runs and RBI in baseball

CAREER GAME-BY-GAME 1 Rec. Yds TD LG | 2019

2021	Rec.	Yds	TD	LG
South Dakota St.	13	116	0	17
Vanderbilt	8	114	1	29
at Toledo	9	109	0	29
at Iowa	6	59	0	16
San Jose State	6	60	0	20
at New Mexico	-	-	-	-
at Utah State	-	-	-	-
Boise State	-	-	-	-
at Wyoming	-	-	-	-
Air Force	-	-	-	-
at Hawaii	-	-	-	-
Nevada	-	-	-	-
2020	Rec.	Yds	TD	LG
at Fresno State	8	130	1	27
Wyoming	5	90	2	38

2020	nec.	ius	טו	LG
at Fresno State	8	130	1	27
Wyoming	5	90	2	38
at Boise State	4	48	1	21
at San Diego State	5	62	0	31

2019	Rec.	Yds	TD	LG
vs. Colorado	4	52	0	22
Western Illinois	3	23	0	14
at Arkansas	3	22	0	10
Toledo	3	42	0	29
at Utah State	1	6	0	6
San Diego State	1	5	0	5
at New Mexico	5	57	1	42
at Fresno State	2	79	1	69
UNLV	2	29	0	18
Air Force	6	66	1	24
at Wyoming	6	78	0	18
Boise State	9	101	1	28

2018	Rec.	Yds	TD	LG
Hawaii	0	0	0	0
Vs. Colorado	0	0	0	0
Arkansas	0	0	0	0
at Florida	3	60	1	48
Illinois State	0	0	0	0
at San Jose State	0	0	0	0
New Mexico	0	0	0	0
at Boise State	1	11	0	11
Wyoming	0	0	0	0
at Nevada	2	13	0	7
Utah State	0	0	0	0
at Air Force	1	5	0	0

CAREER **YEAR-BY-YEAR**

YEAR	GP/GS	REC	YDS	TD	LG	YPG
2018	12/0	7	89	1	48	7.4
2019	12/11	45	560	4	69	46.7
2020	4/4	22	330	4	38	82.5
2021	5/5	42	458	1	29	91.6
TOTAL	33/20	116	1,437	10	69	43.5



Ryan **STONEHOUSE**



RYAN STONEHOUSE

PUNTER | 5-11 | 180 | SENIOR | LA VERNE, CALIF.

2020 Phil Steele Honorable Mention All-American 2018 Sporting News 2nd Team All-American

Ray Guy Award Watch List ('21, '20, '19, '18, '17)

Ray Guy Award Top 8, Week 1

2021 Preseason All-Mountain West, 1st Team 2021 PFF Preseason All-Mountain West, 1st Team 2021 Phil Steele Preseason All-Mountain West, 1st Team 2021 Athlon Preseason All-Mountain West, 1st Team

2020 All-Mountain West, 1st Team 2020 Phil Steele All-Mountain West, 1st Team 2020 PFF All-Mountain West, 1st Team

2019 All-Mountain West, 1st Team

2018 All-Mountain West, 1st Team

2017 All-Mountain West, Honorable Mention

- NCAA active career leader in punting average
- Two-time All-American
- Averages 47.8 yards per punt at sea level, 47.0 at elevation
- Only punter in Mountain West history to be named first-team All-Mountain West in three consecutive seasons (2018, 2019, 2020)
- Has produced a 50+ yard punt on 41 percent of all punt attempts over his career
- Colorado State record holder in career and season punting average
- Both his father (Paul) and uncles John Stonehouse and Jeff Banks - played collegiality at Stanford, USC, and Washington State, respectively
- Cousin, Jack, punts at Mizzou
- Paul and John previously ran punting camps

YEAR-BY-YEAR SUMMARY ON PAGE 14

		CA	REER	GA
2021	No.	Yds	Avg.	LG
South Dakota St.	4	220	55.0	65
Vanderbilt	6	298	49.7	81
at Toledo	6	313	52.2	66
at Iowa	7	358	51.1	59
San Jose State	4	159	39.8	48
at New Mexico	-	-	-	-
at Utah State	-	-	-	
Boise State	-	-	-	
at Wyoming	-	-	-	
Air Force	-	-	-	
at Hawaii	-	-	-	
Nevada	-	-	-	-
2020	No.	Yds	Avg.	LG
at Fresno State	5	213	42.6	58
Wyoming	5	230	46.0	51
Wyoming at Boise State	5 8		46.0 43.2	51 56
		230		
at Boise State	8	230 346	43.2	56
at Boise State at San Diego State	8	230 346 389	43.2 48.6	56 58
at Boise State at San Diego State	8 8 No.	230 346 389 Yds	43.2 48.6 Avg. 59.0	56 58 LG
at Boise State at San Diego State 2019 vs Colorado	8 8 No. 1 3 6	230 346 389 Yds 59	43.2 48.6 Avg. 59.0	56 58 LG 59 55 56
at Boise State at San Diego State 2019 vs Colorado Western Illinois at Arkansas Toledo	8 8 No. 1 3 6 4	230 346 389 Yds 59 139 285 193	43.2 48.6 Avg. 59.0 46.3	56 58 LG 59 55
at Boise State at San Diego State 2019 vs Colorado Western Illinois at Arkansas	8 8 No. 1 3 6 4 8	230 346 389 Yds 59 139 285	43.2 48.6 Avg. 59.0 46.3 47.5	56 58 LG 59 55 56
at Boise State at San Diego State 2019 vs Colorado Western Illinois at Arkansas Toledo	8 8 8 No. 1 3 6 4 8 5	230 346 389 Yds 59 139 285 193 351 258	43.2 48.6 Avg. 59.0 46.3 47.5 48.2	56 58 LG 59 55 56 54 57 64
at Boise State at San Diego State 2019 vs Colorado Western Illinois at Arkansas Toledo at Utah State	8 8 No. 1 3 6 4 8 5 5	230 346 389 Yds 59 139 285 193 351	43.2 48.6 Avg. 59.0 46.3 47.5 48.2 43.9	56 58 LG 59 55 56 54 57
at Boise State at San Diego State 2019 vs Colorado Western Illinois at Arkansas Toledo at Utah State San Diego State at New Mexico at Fresno State	8 8 No. 1 3 6 4 8 5 5	230 346 389 Yds 59 139 285 193 351 258 228 211	43.2 48.6 Avg. 59.0 46.3 47.5 48.2 43.9 51.6 45.6 42.2	56 58 59 55 56 54 57 64 56 49
at Boise State at San Diego State 2019 vs Colorado Western Illinois at Arkansas Toledo at Utah State San Diego State at New Mexico at Fresno State UNLV	8 8 No. 1 3 6 4 8 5 5 5 5	230 346 389 Yds 59 139 285 193 351 258 228 211 93	43.2 48.6 59.0 46.3 47.5 48.2 43.9 51.6 45.6 42.2 46.5	56 58 59 55 56 54 57 64 56 49
at Boise State at San Diego State 2019 vs Colorado Western Illinois at Arkansas Toledo at Utah State San Diego State at New Mexico at Fresno State UNLV Air Force	8 8 No. 1 3 6 4 8 5 5 5 5 2 4	230 346 389 Yds 59 139 285 193 351 258 228 211 93 184	43.2 48.6 59.0 46.3 47.5 48.2 43.9 51.6 45.6 42.2 46.5 46.0	56 58 59 55 56 54 57 64 56 49 53 62
at Boise State at San Diego State 2019 vs Colorado Western Illinois at Arkansas Toledo at Utah State San Diego State at New Mexico at Fresno State UNLV Air Force at Wyoming	8 8 8 No. 1 3 6 4 8 5 5 5 5 2 4 4	230 346 389 Yds 59 139 285 193 351 258 228 211 93 184 192	43.2 48.6 59.0 46.3 47.5 48.2 43.9 51.6 45.6 42.2 46.5 46.0 48.0	56 58 59 55 56 54 57 64 56 49 53 62 52
at Boise State at San Diego State 2019 vs Colorado Western Illinois at Arkansas Toledo at Utah State San Diego State at New Mexico at Fresno State UNLV Air Force	8 8 No. 1 3 6 4 8 5 5 5 5 2 4	230 346 389 Yds 59 139 285 193 351 258 228 211 93 184	43.2 48.6 59.0 46.3 47.5 48.2 43.9 51.6 45.6 42.2 46.5 46.0	56 58 59 55 56 54 57 64 56 49 53 62

No.	Yds	Avg.	LG
4	176	44.0	50
9	439	48.8	61
5	284	56.8	70
3	157	52.3	57
6	315	52.5	68
8	362	45.2	55
6	329	54.8	62
4	208	52.0	58
6	253	42.2	56
7			57
3	107	35.7	44
4	173	43.2	51
No.	Yds	Avg.	LG
2	102	51.0	56
5	214	42.8	59
2	108	54.0	57
3	151	50.3	65
2	94	47.0	55
3	158	52.7	62
4	202	50.5	62
5	236	47.2	53
2	96	48.0	53
4	186	46.5	56
4	165	41.2	44
2	65	32.5	34
8	334	41.8	50
	4 9 5 3 6 8 6 4 6 7 3 4 No. 2 2 3 2 3 4 5 5 2 4 4 5 2 4 4 4 5 2 2 4 4 4 4 4 4	4 176 9 439 5 284 3 157 6 315 8 362 6 329 4 208 6 253 7 337 3 107 4 173 No. Yds 2 102 5 214 2 108 3 151 2 94 3 158 4 202 5 236 4 186 4 165 2 65	4 176 44.0 9 439 48.8 5 284 56.8 3 157 52.5 8 362 45.2 6 329 54.8 4 208 52.0 6 253 42.2 7 337 48.1 3 107 35.7 4 173 43.2 No. Yds Avg. 2 102 51.0 5 214 42.8 2 108 54.0 3 151 50.3 2 94 47.0 3 158 52.7 4 202 50.5 5 236 47.2 2 96 48.0 4 186 46.5 4 165 41.2 2 65 32.5

ME-BY-GAME



This Week IN HISTORY



Most fans of Colorado State football today are only familiar with the Rocky Mountain Showdown being played in Denver as a neutral-site game. In 1940, the Aggies played three games at the University of Denver's stadium, two of which were neutral-site games, the first against the Colorado School of Mines and the second against the University of New Mexico. Their third game was their annual contest against DU.

While looking in the record books, it may not make sense why the Aggies gave up a home game against the Lobos to play in Denver on October 26. The reason coach Harry Hughes' team played at DU's much larger and nicer stadium rested on the need to be in Denver for a special banquet that night. The 1940 football season marked the 30th season in which the legendary Hughes had been the head football coach of the Colorado Aggies football team. Denver Alumni hosted a banquet at the Shirley-Savoy hotel the evening after the game to honor their legendary coach.

Before the banquet could be held, the Aggies still needed to play their game against the Lobos, who had beaten them in 1938 and 1939, both of those games on Thanksgiving Day in Albuquerque. The rivalry with New Mexico was still in its infancy in 1940, with an overall record of 2-2 dating back to the first game the two schools played in 1935.

The Aggies donned their all-orange uniforms for the matchup against the red-and-silver Lobos while a large crowd found their way into DU Stadium to honor Hughes. Known at the time as the "Dean of American Football Coaches," Hughes' men were showing signs of life again after horrible records in 1936, 1937, 1938 and 1939 when the Aggies sported a combined record of 8-23-1, the worst stretch in Hughes' career.

Some of the Aggies players in 1940, eventually became legendary CSU football icons like Walter "Bus" Bergman, Lewis "Dude" Dent, Leon "Red" Eastlack, Chet Maeda, and the great John Mosley. The hero of the day against the Lobos wound up being sophomore back Sherwood "Woody" Fries, who scored the lone touchdown for the Aggies, kicked the extra point and blocked New Mexico's extra point to guide the Aggies to a 7-6 victory. Fries also provided excellent punting to drive the Lobos deep into their own territory all day long.

After the game, the team, along with numerous alumni dating back to Hughes' first team of 1911, gathered to honor their legendary mentor at the banquet that brought them to Denver. Members of the media, Dr. Floyd Cross and Dr. Charles Lory all spoke at the banquet about the character, respect and record that Hughes had brought to Aggies football and the school in general. His 1911 team presented him with a portable radio and reminisced how Hughes guided them from a winless record to champions in five years.

Although the 1940 Aggies went on to a disappointing 3-4-2 record, the 1941 team gave Hughes his last winning season with a 4-2-1 mark. Following the bombing of Pearl Harbor, the school went into full war mode and Hughes decided in April of 1942, he would step down from coaching football to help train men for the war effort on the Colorado State campus. His amazing career over a 31-year span, plus four games coached in 1946, netted him a record of 126 wins, 41 losses and 18 ties; the most wins by a football coach in school history.



SEASON CAPTAINS NAMED

Under head coach Steve Addazio, Colorado State names captains for the season as voted on by the team at the end of fall camp.

For 2021, five Rams were voted captains by their teammates: **Trey McBride** (Two-Time Captain), **Dequan Jackson** (Two-Time Captain), **Scott Patchan**, **Toby McBride**, and **Todd Centeio.**

The McBride brothers are the only known pair of brothers serving as captains for their teams in the FBS this season.

STONEHOUSE IS RECORD CHASING

All-American punter Ryan Stonehouse currently ranks as the FBS career leader in punt average. Not just the active career leader. The **all-time** leader.

Todd Sauerbrun's (West Virginia, 1991-94) mark of 46.31 on 167 punts for punters with 150-249 punts stands at the current mark, and Stonehouse will be keeping an eye on that average all season after electing to return in 2021.

STONEHOUSE YEAR-BY-YEAR PUNTING

YEAR	ATT	YDS	LG	AVG	TB	FC	i20	50+	
2017	46	2,111	65	45.9	7	12	24	18	
2018	65	3,140	70	48.3	8	9	18	31	
2019	49	2,275	64	46.4	5	9	13	16	
2020	26	1,178	58	45.3	1	5	8	9	
2021	27	1,348	81	49.9	4	1	10	13	
CAREER	213	10.051	81	47.2	25	36	73	87	

NO. 9 MEANS SOMETHING EXTRA FOR STEWART

The story of safety Logan Stewart is well-known around Colorado State. A nearby native from Loveland, Colo., Stewart grew up selling popcorn and sodas in the stands at old Hughes Stadium, dreaming of one day becoming a Ram himself.

After grades forced him to Pima Community College, and then the need for better exposure sent him to lowa Central, Stewart walked on at Colorado State and slept on teammates' couches just to get by. Then, prior to the 2019 season, Stewart was put on scholarship and subsequently started every game that season.

Stewart switched to No. 9 from No. 37 a year ago to pay homage to his family. Stewart is one of Kari and Jeff Stewart's nine children - six of whom are adopted, including Stewart.

MCBRIDE SETTING THE TIGHT END STANDARD

After a 2019 campaign that saw him fully establish himself as one of the nation's best tight ends, All-American Trey McBride showed no sign of slowing down in 2020. After surprising many and electing to return in 2021, McBride is poised to continue his climb up the Colorado State record book and cement himself as one of the program's all-time greats at the position.

COLORADO STATE TIGHT END CAREER RECORDS

raras				
Kory Sperry	1,763			
Keli McGregor	1,604			
Trey McBride	1,437			
Crockett Gillmore	1,308			
Joel Dreessen	1,295			

Catches	
Keli McGregor	153
Kory Sperry	141
Joel Dreessen	123
Trey McBride	116
Crockett Gillmore	111

Touchdowns	
Kory Sperry	20
Kivon Cartwright	11
Trey McBride	10
Joel Dreessen	10
Crockett Gillmore	8
Keli McGregor	8

Average Per Ca	tch
Justin Shull	17.1
Kory Sperry	12.5
Trey McBride	12.4
Crockett Gillmore	11.8
Joel Dreessen	10.5

JONES ANOTHER RECORD CHASER

Defensive lineman **Manny Jones** has enjoyed a productive career in the backfield - of opposing teams - during his career at Colorado State. Jones cracked the **Top 10** of the school's career tackles for loss record in 2020 and is well-positioned to climb those ranks in 2021. In 2020, the former linebacker averaged 1.38 tackles for loss per game and another productive season could well move him into the top five at that pace.

COLORADO STATE CAREER TACKLES FOR LOSS RECORDS

<u>1. </u>	Mike Bell, 1975-78	62.0
2.	Clark Haggans, 1996-99	54.0
3.	Mychal Sisson, 2008-11	42.0
	Brady Smith, 1993-95	42.0
5.	Cory James, 2012-15	41.5

Sean Moran, 1992-95	37.0
Shaquil Barrett, 2011-13	32.0
Adrian Ross, 1994-97	32.0
Manny Jones, 2017-Pres.	30.0
Joey Porter, 1995-98	28.0
	Shaquil Barrett, 2011-13 Adrian Ross, 1994-97 Manny Jones, 2017-Pres.

RECORD BREAKDOWN

		Unde Addazi
Record		
Mountain West		
Non-Conference		
Home		
Neutral		
Artificial Turf		
Natural Grass	0-0	0
Day Games		
Night Games		
In August		
In SeptemberIn October		
In November		
In December		
When Scoring First		
When Opponent Scores First		
When Leading after 1st Quarter		
When Trailing after 1st Quarter		
When Tied after 1st Quarter	0-1	0
When Leading at Half		
When Trailing at Half When Tied at Half		
When Leading after 3rd Quarter		
When Trailing after 3rd Quarter		
When Tied after 3rd Quarter		
In Overtime Games		
vs. Top 25		
Scoring < 20 points		
Scoring 20+ points		
Scoring 30+ pointsScoring 40+ points		
Opponent scoring < 20 points		
Opponent scoring 20+ points		
Opponent scoring 30+ points		
Opponent scoring 40+ points		
Rushing for < 100 yards		
Rushing for 100+ yards		
Rushing for 200+ yards		
Rushing for 300+ yards Passing for < 100 yards		
Passing for 100+ yards		
Passing for 200+ yards		
Passing for 300+ yards	0-1	0
Passing for 400+ yards		
Opponent rushes for < 100 yards		
Opponent rushes for 100+ yards Opponent passes for 200+ yards		
Innonent nacces for 700± vards		
Opponent passes for 300+ yards		۸
Opponent passes for 300+ yards Total Offense < 300 Yards	0-1.	
Opponent passes for 300+ yards Total Offense < 300 Yards Total Offense 300+ Yards	0-1	3
Opponent passes for 300+ yards Total Offense < 300 Yards Total Offense 300+ Yards Opponent has < 300 yards total off	0-1 2-2 2-1	3 2
Opponent passes for 300+ yards Total Offense < 300 Yards Total Offense 300+ Yards Opponent has < 300 yards total off. Opponent has 300+ yards total off.	0-1 2-2 2-1 0-2	3 2
Opponent passes for 300+ yards Fotal Offense < 300 Yards Fotal Offense 300+ Yards Fotal Offense 300+ Yards Fopponent has < 300 yards total off. Fopponent has 300+ yards total off. Fopponent has 300+ yards total off. Fopponent has 300+ yards total off. Fopponent has 300-yard rusher. Fopponent passes for 300-yard rusher. Fopponent passes for 300-yard rusher.	0-1 2-2 2-1 0-2 2-0	3 1 2 1
Opponent passes for 300+ yards Fotal Offense < 300 Yards Fotal Offense 300+ Yards Opponent has 300+ yards total off. Dipponent has 300+ yards total off. Having a 100-yard rusher Opp. has a 100-yard rusher Other was a 100-yard rusher	0-1 2-2 0-2 2-0 0-1	3 1 2 1
Opponent passes for 300+ yards Fotal Offense < 300 Yards Fotal Offense 300+ Yards Opponent has < 300 yards total off. Opponent has 300+ yards total off. Having a 100-yard rusher. Opp. has a 100-yard rusher Ford Down % < 25 Ford Down % 25-49	0-1 2-2 0-2 2-0 0-1 1-0	3 1 1 1
Opponent passes for 300+ yards Total Offense < 300 Yards Total Offense 300+ Yards Opponent has < 300 yards total off. Opponent has 300+ yards total off. Having a 100-yard rusher. Opp. has a 100-yard rusher Ord Down % < 25 Ord Down % 25-49 Ord Down % 50+	0-1 2-2 2-1 2-0 0-1 1-0 1-2	3111
Opponent passes for 300+ yards Total Offense < 300 Yards Total Offense 300+ Yards Opponent has < 300 yards total off Opponent has 300+ yards total off Having a 100-yard rusher Opp. has a 100-yard rusher rusher was a 100-yard rusher Sird Down % < 25 Sird Down % 50+ Opponent 3rd Down % < 25	0-1 2-2 2-1 2-0 0-1 1-0 1-0	3 21211
Opponent passes for 300+ yards Total Offense < 300 Yards Total Offense 300+ Yards Opponent has < 300 yards total off Opponent has 300+ yards total off Having a 100-yard rusher Opp. has a 100-yard rusher Srd Down % < 25 3rd Down % 25-49 3rd Down % 50+ Opponent 3rd Down % < 25 Opponent 3rd Down % 25-49 Opponent 3rd Down % 25-49	0-1 2-2 2-1 2-0 0-1 1-0 1-2 0-1 1-3	321111
Opponent passes for 300+ yards Total Offense < 300 Yards Total Offense 300+ Yards Opponent has < 300 yards total off. Opponent has 300+ yards total off. Having a 100- yard rusher Opp. has a 100- yard rusher Brd Down % <25 Brd Down % 25-49 Opponent 3rd Down % 25-49 Opponent 3rd Down % 50+	0-1 2-2 2-1 0-2 0-1 1-0 1-0 1-0 1-0 1-3	3 21 21 11 2
Opponent passes for 300+ yards Fotal Offense < 300 Yards Fotal Offense 300+ Yards Opponent has 300+ yards total off. Dipponent 3rd Down % <25 Dipponent 3rd Down % <25 Dipponent 3rd Down % <25 Dipponent 3rd Down % 55+9 Dipponent 3rd Down % 50+ Commit No Turnovers	0-1	3 21 21 120 01 20 0
Opponent passes for 300+ yards Total Offense < 300 Yards Total Offense 300+ Yards Opponent has < 300 yards total off Opponent has 300+ yards total off Having a 100-yard rusher Opp. has a 100-yard rusher Sird Down % <25 Sird Down % 25-49 Sird Down % 50+ Opponent 3rd Down % 25-49 Opponent 3rd Down % 50+ Commit No Turnovers Win Turnover Battle Equal Turnovers as Opponent	0-1	321112
Opponent passes for 300+ yards Total Offense < 300 Yards Total Offense 300+ Yards Opponent has < 300 yards total off. Opponent has 300+ yards total off. Having a 100-yard rusher. Opp. has	0-1	32111
Opponent passes for 300+ yards Total Offense < 300 Yards Total Offense 300+ Yards Opponent has 300+ yards total off Opponent has 300+ yards total off Having a 100-yard rusher Opp. has a 100-yard rusher Opp. has a 100-yard rusher Sird Down % <25 Sird Down % 25-49 Sird Down % 50+ Opponent 3rd Down % 225 Opponent 3rd Down % 50+ Commit No Turnovers Win Turnovers Battle Equal Turnovers as Opponent Lose Turnover Battle Lead Time of Possession	0-1	33 22 22 22 22 22 22 22 22 22 22 22 22 2
Opponent passes for 300+ yards Total Offense < 300 Yards Total Offense 300+ Yards Opponent has 300+ yards total off Opponent has 300+ yards total off Having a 100-yard rusher. Opp. has a 100-yard rusher. Opp. has a 100-yard rusher. Sard Down % <25 Sard Down % 25-49 Sard Down % 50+ Opponent 3rd Down % <25 Opponent 3rd Down % 50+ Commit No Turnovers Win Turnover Battle. Equal Turnovers as Opponent. Lose Turnover Battle. Lead Time of Possession. Trail Time of Possession.	0-1	33 22 22 22 22 22 22 23 24 25 25 25 25 25 25 25 25 25 25 25 25 25
Opponent passes for 300+ yards Total Offense < 300 Yards Total Offense 300+ Yards Opponent has < 300 yards total off. Opponent has 300+ yards total off. Having a 100-yard rusher. Opp. has a 100-yard rusher. Srd Down % <25 Srd Down % 25-49 Opponent 3rd Down % <25 Opponent 3rd Down % <25. Opponent 3rd Down % 50+ Opponent 3rd Down % 50+ Commit No Turnovers Win Turnover Battle. Lead Time of Possession Commit <6 Penalties Commit <6 Penalties	0-1	3211
Opponent passes for 300+ yards Total Offense < 300 Yards Total Offense 300+ Yards Opponent has < 300 yards total off. Opponent has 300+ yards total off. Having a 100-yard rusher. Opp. has a 100-yard rusher 3rd Down % <25 3rd Down % <25 3rd Down % 50+ Opponent 3rd Down % <25 Opponent 3rd Down % <25 Opponent 3rd Down % 50+ Commit No Turnovers Win Turnover Battle. Lead Time of Possession Trail Time of Possession Commit 6+ Penalties Commit 6+ Penalties	0-1	32112001
Opponent passes for 300+ yards Total Offense < 300 Yards Total Offense < 300 Yards Opponent has < 300 yards total off. Opponent has 300+ yards total off. Having a 100-yard rusher. Opp. has a 100-yard rusher. Opponent 3rd Down % < 25 Opponent 3rd Down % < 25 Opponent 3rd Down % 50+ Opponent 3rd Down % 50+ Commit No Turnovers Win Turnover Battle. Lead Time of Possession Commit < 6 Penalties	0-1	3211



COLORADO STATE START CHART

OFFENSE			
Player	2021	Streak	Career
David Bailey, RB	4	-	4/12
Cam Butler, TE	5	5	25
Todd Centeio, QB	5	5	5/7
Ches Jackson	-	-	1
Elijah Johnson, OL	5	9	9/19
Adam Korutz, OL	5	9	9
Jordan Kress, WR	2	-	2/16
Trey McBride, TE	5	20	25
Ty McCullouch, WR	3	3	3
Joctavis Phillips, OL	-	-	1
Nick Picozzi, TE	-	-	0/1
Vincent Picozzi, OL	4	-	4/38
Brian Polendey, TE	-	-	4/5
Cam Reddy, OL	5	9	9
E.J. Scott, WR	3	3	14
Barry Wesley, OL	5	33	33
Keith Williams, OL	1	1	8
Dante Wright, WR	2	-	17
A'Jon Vivens, RB	1	1	1

DEFENSE			
Player	2021	Streak	Career
Rashad Ajayi, DB	5	9	28
Henry Blackburn, DB	3	-	5
Tavian Brown, LB	4	2	4
Marshaun Cameron, DB	5	16	16
Cam'Ron Carter, LB	5	9	16
Linwood Crump, DB	-	-	0/5
Tywan Francis, DB	4	2	6
Brandon Hickerson-Rooks, LB	-	-	2
Jack Howell, DB	3	3	3
Dequan Jackson, LB	5	20	20
Manny Jones, DL	5	14	29
Mohamed Kamara, LB	1	-	8
Toby McBride, DL	4	4	8
Thomas Pannunzio, DB	1	-	1
Scott Patchan, DL	5	9	9/15
Devin Phillips, DL	5	5	29
Logan Stewart, DB	-	-	16

Career numbers for FBS transfers with starts shown as CSU games started/Career games started

2021 MOUNTAIN WEST **STANDINGS**

MOUNTAIN	Overall	MW
Colorado State	2-3	1-0
Air Force	5-1	2-1
Utah State	3-2	1-1
Boise State	3-3	1-1
Wyoming	4-1	0-1
New Mexico	2-4	0-2
WEST		
San Diego State	5-0	1-0
Nevada	4-1	1-0
Fresno State	4-2	1-1
Hawai'i	4-3	1-1
San Jose State	3-3	1-1
UNLV	0-5	0-1

RAMS ACTIVE IN THE TRANSFER PORTAL UNDER ADDAZIO

Since coming to Colorado State, head coach Steve Addazio and staff have been active in the transfer market. In 2020, Colorado State brought in six FBS transfers including former Miami defensive end Scott Patchan who was a breakout star for the Rams in 2020. Patchan's connection to the staff runs through his brother, Matt, who played for Addazio at Boston College. In 2021, the Rams added another

2020 FBS TRANSFERS

PLAYER	PREVIOUS SCHOOL
#7 Todd Centeio, QB	Temple (2017-19)
#53 Elijah Johnson, OL	Boston College (2016-19)
#52 Adam Korutz, OL	Boston College (2016-19)
#1 Scott Patchan, DL	Miami (2015-19)
#88 Brian Polendey, TE	Miami (2017-19)
#55 Cam Reddy, OL	Boston College (2018-19)

2021 FBS TRANSFERS

PLAYER	PREVIOUS SCHOOL
#5 David Bailey, RB	Boston College (2018-20)
#54 Mike Ciaffoni, DL	Boston College (2019-20)
#7 Linwood Crump, DB	Temple (2016-20)
#44 Nick Picozzi, TE	Temple (2018-20)
#76 Vincent Picozzi, OL	Temple (2016-20)
#4 Matt Valecce, OB	Boston College (2018-20)

LIVING BEHIND THE LINE

Colorado State's defensive line showed massive improvement under the direction of **Steve Addazio** and line coach **Antoine Smith** in 2020. In the season prior to their arrival, the Rams averaged just 5.7 tackles for loss per game - No. 83 nationally. In 2020, **the Rams led the nation in tackles for loss per game at 10.5** and had the widest margin of improvement year over year of any team in the country.

Heading into 2021, Smith returns every contributor from that front and added depth along the way.

FBS TACKLES FOR LOSS PER GAME IMPROVEMENT, 2019 TO 2020

1.	Colorado State	+4.83
2.	Colorado	+3.92
3.	Massachusetts	+3.75
4.	Tulsa	+3.35
5.	Georgia State	+3.20

6.	UTEP	+3.04
7.	Tulane	+2.93
8.	Arizona State	+2.81
9.	Western Michigan	+2.78
10.	Fresno State	+2.67

THE NATION'S MOST TENURED ASSISTANT

Now entering his 45th season as a full-time assistant coach at the collegiate level, defensive coordinator **Chuck Heater** is the nation's most senior assistant both in terms of years and games coached (524) entering 2021. Northwestern's Mike Hankwitz previously held the top spot prior to his retirement in 2020.

Heater has coached at 13 universities - including two stops at Colorado State - and 30 bowl games since beginning his career as an assistant coach at Northern Arizona in 1976. Maryland's **Ron Zook** (536) and New Mexico's **Rocky Long** (528) have technically coached in more football games overall when you include time in professional football. Heater has never coached in the professional ranks.

MOST TENURED COLLEGE COACHES ENTERING 2021

NAME	SCHOOL	POSITION	SEASONS	COLLEGE GAMES COACHED
Chuck Heater	Colorado State	Defensive Coordinator	45	524
Robbie Caldwell	Clemson	Offensive Line	44	519
Jim Reid	UMass	Defensive Tackles	45	493
Rocky Long	New Mexico	Defensive Coordinator	44	489
Duane Akina	Stanford	Defensive Backs	41	496
Kevin Higgins	Wake Forest	Wide Receivers	41	408
Ron Zook	Maryland	Special Teams Coordinator	41	339

ONE OF THE NATION'S YOUNGEST COORDINATORS

Fittingly, on the other side of the ball, Colorado State's offensive coordinator **Jon Budmayr** is one of the nation's youngest coordinators. At 30 years old, Budmayr is the fourth-youngest coordinator in the country and is in his first season coordinating the offense at Colorado State.

NAME	SCHOOL	POSITION	AGE
Austin Armstrong	Southern Miss	Defensive Coordinator	28
Tommy Rees	Notre Dame	Offensive Coordinator	29
Zach Kittley	Western Kentucky	Offensive Coordinator	30
Jon Budmayr	Colorado State	Offensive Coordinator	30
Tyler Stockton	Ball State	Defensive Coordinator	31
Garrett Riley	SMU	Offensive Coordinator	31
Spencer Danielson	Boise State	Defensive Coordinator	32



WATCH LIST RAMS

Colorado State was well represented on the preseason watch lists as **14 Rams** earned preseason accolades or appeared on watch lists for national awards.

NAME	PRESEASON HONORS
David Bailey, RB	Phil Steele All-Mountain West, 4th Team
Marshaun Cameron, RB	PFF All-Mountain West, 1st Team
Dequan Jackson, LB	Phil Steele All-Mountain West, 2nd Team
	PFF All-Mountain West, Honorable Mention
Elijah Johnson, OL	Phil Steele All-Mountain West, 4th Team
Manny Jones, DL	NFLPA Bowl Watch List
	Phil Steele All-Mountain West, 2nd Team
	PFF All-Mountain West, 3rd Team
	Athlon All-Mountain West, 3rd Team
Toby McBride, DL	Phil Steele All-Mountain West, 4th Team
	Athlon All-Mountain West, 4th Team
Trey McBride, TE	Mackey Award Watch List
	Lombardi Award Watch List
	Senior Bowl Watch List
	NFLPA Bowl Watch List
	PFF All-Mountain West, 1st Team
	Phil Steele All-Mountain West, 2nd Team
	Athlon All-Mountain West, 2nd Team
Scott Patchan, DL	Bednarik Award Watch List
	Nagurski Trophy Watch List
	All-Mountain West, 1st Team
	PFF All-Mountain West, 1st Team
	Athlon All-Mountain West, 1st Team
	Phil Steele All-Mountain West, 2nd Team
Vincent Picozzi, OL	PFF All-Mountain West, 2nd Team
Ross Reiter, LS	Rubio Long Snapping Preseason All-American
	Mannelly Award Watch List
	Phil Steele All-Mountain West, 2nd Team
Ryan Stonehouse, P	Ray Guy Award Watch List
	NFLPA Bowl Watch List
	All-Mountain West, 1st Team
	PFF All-Mountain West, 1st Team
	Phil Steele All-Mountain West, 1st Team
	Athlon All-Mountain West, 1st Team
A'Jon Vivens, RB	Wuerrfel Trophy Watch List
Barry Wesley, OL	NFLPA Bowl Watch List
	PFF All-Mountain West, 3rd Team
	Phil Steele All-Mountain West, 4th Team
	Athlon All-Mountain West, 4th Team
Dante Wright, WR	PFF All-Mountain West, 1st Team
	Athlon All-Mountain West, 2nd Team
	Phil Steele All-Mountain West, 2nd Team

#NEXTLEVELRAMS

Colorado State currently has **eight former players** on professional football rosters in the National Football League.

NAME, POS. (Years Lettered)	TEAM
Shaquill Barrett, DL (2011-13)	Tampa Bay Buccaneers
Michael Gallup, WR (2016-17)	Dallas Cowboys
Rashard Higgins, WR (2013-15)	Cleveland Browns
Olabisi Johnson, WR (2015-18)	Minnesota Vikings
Adam Prentice, FB (2017-19)	New Orleans Saints
Ty Sambrailo, OL (2011-14)	Tennessee Titans
Trent Sieg, LS (2014-17)	Las Vegas Raiders
Preston Williams, WR (2018)	Miami Dolphins

GAMES PLAYED **CHART**SE 2021 Strea

OFFENSE			
Player	2021	Streak	Career
David Bailey, RB	4	-	32
Blake Beecher, RB	-	-	2
Cam Butler, TE	5	5	37
Todd Centeio, QB	5	7	8/32
Ches Jackson, OL	5	7	17
Elijah Johnson, OL	5	9	9/21
Adam Korutz, OL	5	9	9/18
Jordan Kress, WR	5	5	5/20
Trey McBride, TE	5	33	33
Justice McCoy, WR	5	7	10
Ty McCullouch, WR	5	5	14
Tai Marks, OL	5	5	5
Evan Olaes, QB	1	-	1
Joctavis Phillips, OL	1	-	29
Nick Picozzi, TE	-	-	0/14
Vincent Picozzi, OL	4	-	4/42
Cade Plath, FB	5	9	9
Brian Polendey, TE	5	9	9/23
Cam Reddy, OL	5	9	9/10
Gerick Robinson, WR	3	-	3
E.J. Scott, WR	5	14	30
Jaylen Thomas, RB	5	5	15
Matt Valecce, QB	-	-	0/6
A'Jon Vivens, RB	5	10	13
Barry Wesley, OL	5	33	33
Gary Williams, TE	5	8	11
Keith Williams, OL	4	4	21
Dante Wright, WR	2	-	17

DEFENSE Player 2021 Streak Rashad Ajayi, DB 5 9 Bam Amina, LB 5 6 Henry Blackburn, DB 4 1 Tavian Brown, LB 5 9 Marshaun Cameron, DB 5 21 Cam'Ron Carter, LB 5 27 Mike Ciaffoni, OL/DL 5 5 Devon Edwards, LB 5 5 Tywan Francis, DB 4 2 Peabert Flord, DP 5 5

Career

21/42

Tywan Francis, DB Robert Floyd, DB 30 Brandon Guzman, DB Mikell Harvey, DB Brandon Hickerson-Rooks, DL Jack Howell, DB Christian Hunter, DB 13 Dequan Jackson, LB Manny Jones, DL 42 Titus Jones, DB Mohamed Kamara, LB Anthony Koclanakis, LB 18 5/28 Toby McBride, DL 30 James Mitchell, DL Aaron Moore, LB Thomas Pannunzio, DB Scott Patchan, DL 9/27 Devin Phillips, DL 30 Cian Quiroga, DL Logan Stewart, DB

Chase Wilson, LB SPECIAL TEAMS

Player	2021	Streak	Career
Cayden Camper, K	5	5	14
Joe DeLine, P	5	8	21
Ross Reiter, LS	5	33	33
Ryan Stonehouse, P	5	46	46
Jonathan Terry, K	5	5	9

Career numbers for Division 1 transfers shown as CSU games played/Career games played

2021 MW PLAYERS OF THE WEEK

Aug. 30

Offense: Nick Starkel, San Jose State
Defense: Aaron Mosby, Fresno State
Special Teams: Will Hart, San Jose State
Freshman: Cale Sanders, Jr., Fresno State

Sept. 6

Offense: Carson Strong, Nevada

Defense: Chad Muma, Wyoming

Special Teams: Connor Coles, Utah State **Freshman:** Ralph Fawaz, Wyoming

Sept. 13

Offense: Terry Wilson, New Mexico

Defense: Justin Rice, Utah State

Special Teams: Kaegun Williams, San Diego State

Freshman: Seyi Oladipo, Boise State

Sept. 20

Offense: Jake Haener, Fresno State

Defense: Justin Rice, Utah State

Special Teams: Cayden Camper, CSU Freshman: Jack Howell, CSU

Freshman: Jack Howe

Sept. 27

Offense: Jalen Cropper, Fresno State

Defense: Cameron Lockridge, Hawai'i

Special Teams: Matt Araiza, San Diego State

Freshman: Noah Avinger, San Diego State

Oct. 4

Offense: Toa Taua, Nevada

Defense: Khoury Bethley, Hawaii

Special Teams: Brandon Talton, Nevada

Freshman: Brayden Schager, Hawaii

Oct. 11

Offense: Carson Strong, Nevada

Defense: Vince Sanford, Air Force

Special Teams: Cayden Camper, CSU
Freshman: Kaonohi Kaniho. Boise State

Oct. 18

Offense:

Defense: Special Teams:

Freshman:

Oct. 25

Offense:

Defense:

Special Teams:

Freshman:

Nov. 1 Offense:

Defense:

Consider

Special Teams: Freshman:

Nov. 8

Offense:

Defense: Special Teams:

Freshman:

Nov. 15

Offense:

Defense:

Special Teams:

Freshman:

Nov. 22 Offense:

Oπense: Defense:

Special Teams:

Freshman:

Nov. 29

Offense: Defense:

Special Teams:

Freshman:

CELEBRATING AG DAY

When Colorado State hosted Vanderbilt on Sept. 11, the school also celebrated Ag Day. Since 1981, Colorado State University has hosted the annual celebration to honor the school's agricultural roots. In 2010, the athletic department began incorporating that celebration into uniform colors when the Rams become the Aggies again for one day.

Colorado State wore a white helmet with a Ram logo last seen in 1968 along with orange jerseys and white pants. The orange jerseys represent the pumpkin color the Aggies wore as the school colors were pumpkin and alfalfa.

For more information on the Ag Day celebration from the University, visit agsci.colostate.edu/AgDay.



RAMS NEARLY 100% VACCINATED

Colorado State is nearly **100% vaccinated** against COVID-19, a point of pride for head coach Steve Addazio and the locker room as a whole. The Rams lost the opportunity to play four of their eight scheduled games in 2020, three due to COVID-19 complications and team leaders have all mentioned those moments as the driving force for unity within the locker room to all get vaccinated.

R.A.M LIFE EXPANDING UNDER ADDAZIO

Under Steve Addazio, Colorado State's player development program was re-imagined - using Ohio State as a model - with the creation of **R.A.M. Life**. R.A.M stands for Real and Meaningful and provides Colorado State student-athletes with a playbook for life after football.

Each player, scholarship and walk-on, receives a tailored suit that is used for team travel as well as for job interviews. Program director **Ricky Santo** assists with resume workshops, organizing weekly speakers, and coordinates job fairs to help Colorado State student-athletes secure internships while they earn their degrees.

WELCOME TO THE HALL, JOEL

Prior to the Vanderbilt game on Sept. 10, Colorado State officially inducted its 30th Hall of Fame which included former football Ram **Joel Dreessen** (2001-04). Dreessen was a 2004 honorable mention All-American by Sports Illustrated and Pro Football Weekly and won a conference championship in 2002.

After his CSU days, Dreessen was a sixth-round pick by the New York Jets and spent eight seasons in the NFL with the Jets, Texans, and Broncos before concluding his career in 2013.

Dreessen is the 74th former Ram football player to be inducted into the CSU Hall of Fame.





CANVAS STADIUM

Canvas Stadium is the new name for Colorado State University's 36,500-capacity multipurpose stadium that opened on the school's Fort Collins campus in 2017. Canvas Credit Union received naming rights to the facility through a \$37.7 million partnership agreement announced in April 2018. The agreement, which stands as one of the largest collegiate athletic venue naming agreements in history, was part of an ambitious re-branding initiative being undertaken by the previously branded Public Service Credit Union, under the direction of company President and CEO Todd Marksberry.

The \$220 million, 727,000-square-foot stadium proved immensely popular and attractive to fans in its inaugural season of 2017, and drew rave reviews from local and national media, as well national television networks that broadcast Colorado State's games to large audiences. The Rams set an all-time attendance record with a total of 192,369 fans and a per-game average of 32,062, representing a 16-percent attendance increase from 2016—eighth-highest in all of college football. Season ticket sales also reached an all-time high of 15,477, a 40-percent increase from the 2016 total of 11,054.

The return of CSU football games to campus from Hughes Stadium in 2017 brought the pageantry and celebration of Rams game days back to the heart of the university for the first time in 50 years, providing countless new engagement opportunities for the entire university. The stadium's design embraces Colorado's natural beauty, topography and visual connections to the Rocky Mountains from campus and ensures functionality for both game-day and non-game day usage.

The agreement with Canvas Credit Union combined with \$20 million given in 2016 to name Sonny Lubick Field brings the total naming rights revenues at Colorado State to \$57 million for the stadium. This compares favorably with the recently announced \$69 million United Airlines Memorial Coliseum at University of Southern California and the \$41 million Alaska Airlines Field at Husky Stadium at the University of Washington. The Colorado State agreement with Canvas Credit Union is for 15 years and includes annual escalator clauses for inflation, as well as a signing bonus, in recognition of the visibility and success of the stadium.

MOUNTAIN WEST SCHOOLS BY ELEVATION			
UNIV	/ERSITY	STADIUM	ELEVATION
1.	Wyoming	War Memorial Stadium	7,220 ft.
2.	Air Force	Falcon Stadium	7,163 ft.
3.	New Mexico	Dreamstyle Stadium	5,312 ft.
4.	Colorado State	Canvas Stadium	5,004 ft.
5.	Utah State	Maverik Stadium	4,778 ft.
6.	Nevada	Mackay Stadium	4,505 ft.
7.	Boise State	Albertson Stadium	2,842 ft.
8.	UNLV	Sam Boyd Stadium	2,030 ft.
9.	Fresno State	Bulldog Stadium	352 ft.
10.	San Jose State	CEFCU Stadium	82 ft.
11.	San Diego State	SDCCU Stadium	46 ft.
12.	Hawai'i	T.C. Ching Complex	18 ft.

TOP 10 CROWDS IN CANVAS		
DATE	OPP.	ATT.
8/26/17	Oregon State	37,584
10/14/17	Nevada	36,765
10/13/18	New Mexico	36,514
10/9/21	San Jose State	34,780
10/28/17	Air Force	33,074
9/3/21	South Dakota St.	32,327
11/11/17	Boise State	32,166
10/26/18	Wyoming	32,125
9/8/18	Arkansas	31,894
8/25/18	Hawai'i	31,007

2021 RULE CHANGES

Each offseason, college football's rules and regulations are reviewed. The below are three changes that will be in place for the 2021 season.

Team Area and Coaching Box

After evaluating the adjustment in 2020 for COVID-19 and to allow for social distancing, the Rules Committee has made a permanent extension of the Team Area and Coaching Box. On each side of the field, a team area in back of the limit line and between the 20-yard lines shall be marked for the exclusive use of substitutes, athletics trainers and other persons affiliated with the team. The front of the coaching box shall be marked with a solid line six feet outside the sideline between the 20-yard lines.

Extra Periods

In Football Bowl Subdivision competition during the 2020 season, overtime accounted for an average of 16.8 additional plays per overtime period in those games. There shall be an equal number of possession series unless Team B scores other than on the try. Beginning with the second extra period, teams scoring a touchdown must attempt a two-point try. Although not illegal, a one-point try attempt by Team A will not result in a score. Beginning with the third extra period, a team's possession series will be one play for a two-point try from the three-yard line, unless relocated by penalty.

Feigning Injuries Emphasis

Feigning an injury for any reason is unethical. An injured player must be given full protection under the rules, but feigning an injury is dishonest, unsportsmanlike, and contrary to the spirit of the rules. For questionable game action, an institution or conference has the option to consult the National Coordinator of Football Officials who would then facilitate a video review. After the review, the National Coordinator will communicate any findings with the Director of Athletics at the institution for further action.

GRADUATED RAMS

Colorado State's 2021 roster includes 18 student-athletes who have already earned their degrees.

1.	Cam Butler	11. Justice McCoy	
2.	Marshaun Cameron	12. Scott Patchan	
3.	Todd Centeio	13. Vince Picozzi	
4.	Linwood Crump	14. Brian Polendey	
5.	Joe Deline	15. Logan Stewart	
6.	Elijah Johnson	16. Matt Valecce	
7.	Emmanuel Jones	17. Barry Wesley	
8.	Anthony Koclanakis	18. Keith Williams	
9.	Adam Korutz		
10. Jordan Kress			



2021 **RAMS**

	NUMERICAL ROSTER
0	Toby McBrideDL
1	Scott PatchanDL
1	A'Jon VivensRB
2	Justice McCoyWR
3	E.J. ScottWR
4	Rashad AjayiDB
4	Matt ValecceQB
5	David BaileyRB
5	Dequan JacksonLB
6	Ty McCullouchWR
7	Todd CenteioQB
7	Linwood CrumpDB
8	Tywan FrancisDB
9	Logan StewartDB Jordan KressWR
11	Henry BlackburnDB
12	Cam'Ron CarterLB
12	Giles Pooler
13	Bam AminaLB
14	Brandon GuzmanDB
15	Brandon Hickerson-RooksLB
15	Jonah O'BrienQB
16	Cam ButlerTE
17	Jack HowellDB
17	Evan OlaesQB
18	Thomas PannunzioWR
19	Branden ColemanDB
20	Langston WilliamsDB
22	Dante WrightWR
23	Mikell HarveyDB
24 25	Kyjuan HerndonWR Robert FloydDB
26	Marshaun CameronDB
26	Logan LudwigWR
27	Jaylen ThomasRB
28	Christian HunterDB
29	Alex BerrouetRB
30	Chase WilsonLB
33	Manny JonesDL
34	Titus JonesDB
35	Joe DeLineK
35	Aaron MooreLB
36	Payton Polson LB
36	Kory TachaRB
37	Blake BeecherRB Griffin Vander WaerdtDB
38 38	Mason VeveRB
39	Keenan BrownWR
39	Sanjay StricklandLB
40	Dawson MenegattiWR
41	Tanner ArkinTE
41	Ryan StonehouseP
42	Mohamed KamaraLB
43	Troy GoldenLB
44	Nick PicozziTE
45	Malakai GrantLB
46	Devon Edwards LB
46	Cody PettittLS

No.	NAME	POS.	HT	WT	CL	HOMETOWN/LAST SCHOOL
80	Damir Abdullah	WR	6-4	195	FrHS	West Covina, Calif. (Charter Oak)
47	David Aggrey	RB	5-10	205	r-JrSQ	Bronx, N.Y. (Rangeview)
4	Rashad Ajayi	DB	5-11	190	Sr3L	Atlanta, Ga. (Langston Hughes)
13	Bam Amina Tanner Arkin	LB	6-0	220	So1L	Waianae, Hawaii (Mililani)
41		TE	6-4	245	FrHS	Fort Collins, Colo. (Fossil Ridge)
63 5	Alex Azusenis David Bailey	OL RB	6-6 6-0	300 240	r-SoSQ SrTR	Powell, Ohio (Olentangy Liberty) Ridgely, Md. (North Caroline/Boston College)
68	Cam Bariteau	DL	6-1	290	SoRS	Wareham, Mass. (Peddie)
37	Blake Beecher	RB	5-10	200	r-SoSQ	Norco, Calif. (Norco)
29	Alex Berrouet	RB	5-11	200	FrHS	Acton, Mass. (Acton-Boxborough)
11	Henry Blackburn	DB	6-0	205	So1L	Boulder, Colo. (Fairview)
39	Keenan Brown	WR	6-2	185	r-SoJC	Littleton, Colo. (Dakota Ridge/Fond du Lac)
55	Tavian Brown	LB	6-1	230	r-So1L	Demopolis, Ala. (Demopolis)
16	Cam Butler	TE	6-2	250	Gr3L	Columbia, S.C. (Ridge View)
26	Marshaun Cameron	DB	5-9	190	Gr2L	Los Angeles, Calif. (Cathedral/N. Colorado)
95	Cayden Camper	K	6-4	215	Jr1L	Pueblo, Colo. (Pueblo County)
12	Cam'Ron Carter	LB	6-2	230	Sr3L	Tucker, Ga. (Tucker)
7	Todd Centeio	QB	6-1	225	r-Sr1L	Palm Beach Gardens, Fla. (Dwyer/Temple)
54	Mike Ciaffoni	DL	6-3	290	r-SoTR	Sudbury, Mass. (Lincoln-Sudbury/Boston College)
19	Branden Coleman	DB	5-11	175	FrHS	Miami, Fla. (Columbus)
71	Brian Crespo-Jaquez	OL	6-6	310	r-FrRS	Fort Collins, Colo. (Poudre)
7	Linwood Crump	DB	6-0	180	GrTR	South Amboy, N.J. (Piscataway/Temple)
35	Joe DeLine	K	6-0	220	Gr2L	Steamboat Springs, Colo. (Steamboat Springs)
46	Devon Edwards	LB	6-1	230	r-FrRS	Mead, Colo. (Mead)
79 60	Tex Elliott	OL	6-4	300	r-FrRS	Indianapolis, Ind. (Cathedral) Cheshire, Conn. (Cheshire)
60 25	Cole Feinauer Robert Floyd	OL DB	6-6 5-9	295 170	FrHS FrHS	Pompano Beach, Fla. (Deerfield Beach)
8	Tywan Francis	DB	6-0	195	Sr3L	New Orleans, La. (Landry-Walker)
73	Gage Gaynor	OL	6-4	290	SoSQ	Parkland, Fla. (Stoneman Douglas)
43	Troy Golden	LB	6-2	240	r-Jr1L	Orlando, Fla. (Olympia)
45	Malakai Grant	LB	6-0	210	FrHS	Palm Coast, Fla. (Flagler)
14	Brandon Guzman	DB	6-0	180	r-FrRS	Pasadena, Calif. (Covina)
23	Mikell Harvey	DB	5-8	170	r-JrSQ	Slidell, La. (Northshore)
89	Kyle Helbig	TE	6-4	255	r-SoSQ	Broomfield, Colo. (Holy Family)
24	Kyjuan Herndon	WR	5-9	185	r-FrRS	Jacksonville, Fla. (Trinity Christian)
15	Brandon Hickerson-Rook	sLB	6-0	225	r-Sr1L	Harrisburg, Pa. (Lackawanna CC)
17	Jack Howell	DB	5-11	195	FrHS	Chandler, Ariz. (Hamilton)
28	Christian Hunter	DB	5-11	195	Jr1L	Fontana, Calif. (Kaiser)
56	Ches Jackson	OL	6-4	295	r-Jr1L	Tifton, Ga. (Tift County)
5	Dequan Jackson	LB	6-2	230	Sr3L	Jacksonville, Fla. (Robert E. Lee)
57	Elijah Jackson	LB	6-0	235	FrHS	Hyrum, Utah (Mountain Crest)
53	Elijah Johnson	OL	6-6	305	r-Sr1L	Severn, Md. (Dematha/Boston College)
33	Manny Jones	DL	6-4	290	Gr4L	Cartersville, Ga. (Woodland)
34 42	Titus Jones Mohamed Kamara	DB LB	6-0 6-3	195 245	r-FrTR Jr2L	Kingston, Ga. (Woodland/Alabama A&M) Newark, N.J. (Central)
90	Grady Kelly	DL	6-4	270	FrHS	Navarre, Fla. (Navarre)
47	Anthony Koclanakis	LB	6-1	230	GrTR	Yorba Linda, Calif. (Murray State/Santa Ana)
52	Adam Korutz	OL	6-2	305	Gr1L	Johnson City, N.Y. (Johnson City/Boston College)
10	Jordan Kress	WR	6-0	200	GrTR	Loveland, Colo. (New Mexico/Mountain View)
49	Drew Kulick	LB	6-2	200	FrHS	Aurora, Colo. (Regis Jesuit)
26	Logan Ludwig	WR	6-0	180	r-JrSQ	Roxborough, Colo. (ThunderRidge)
65	Tautai Li'o Marks	OL	6-2	300	r-FrRS	Long Beach, Calif. (Mater Dei)
87	Drake Martinez	TE	6-2	220	FrHS	Cypress, Texas (St. Thomas)
97	Toby McBride	DL	6-3	270	Gr3L	Fort Morgan, Colo. (Fort Morgan)
85	Trey McBride	TE	6-4	260	Sr3L	Fort Morgan, Colo. (Fort Morgan)
2	Justice McCoy	WR	6-2	200	r-SrSQ	New Orleans, La. (Saint Augustine)
6	Ty McCullouch	WR	6-1	180	Jr1L	Moreno Valley, Calif. (Rancho Verde)
83	Chris McEahern	WR	5-11	180	r-SoSQ	Arvada, Colo. (Arvada West)
40	Dawson Menegatti	WR	6-2	185	r-FrHS	Pueblo West, Colo. (Pueblo West)
51	Justin Michael	OL	6-4	275	FrHS	Fort Collins, Colo. (Poudre)
58	George Miki-Han	OL	6-0	310	FrHS	Irvine, Calif. (Mater Dei)
91	James Mitchell	DL	6-3	300	SoSQ	Duncanville, Texas (Duncanville)
35	Aaron Moore	LB	6-1	215	So1L	Oakland, Tenn. (Oakland)

NUMERICAL PACTER



2021 RAMS

No.	NAME	POS.	HT	WT	CL	HOMETOWN/LAST SCHOOL
97	Clay Nanke	DL	6-7	215	FrHS	Denver, Colo. (Regis Jesuit)
72	Dirk Nelson	OL	6-3	300	SoSQ	Visalia, Calif. (Central Valley Christian)
61	Sammy Norris	OL	6-0	285	FrHS	Las Vegas, Nev. (Centennial)
15	Jonah O'Brien	QB	6-4	210	r-SoSQ	Bartlett, III. (Bartlett/Eastern Illinois)
17	Evan Olaes	QB	6-0	200	FrHS	North Las Vegas, Nev. (Legacy)
81	Dane Olson	WR	5-11	185	r-SoSQ	San Diego, Calif. (San Marcos)
18	Thomas Pannunzio	WR	5-9	170	Sr3L	Pueblo, Colo. (Pueblo South)
1	Scott Patchan	DL	6-6	270	Gr1L	Tampa, Fla. (IMG Academy/Miami)
46	Cody Pettitt	LS	6-1	220	FrHS	Fort Collins, Colo. (Fossil Ridge)
94	Devin Phillips	DL	6-2	305	Sr3L	Monroe, La. (Neville)
70	Joctavis Phillips	OL	6-4	315	r-Sr1L	West Monroe, La. (Neville)
44	Nick Picozzi	TE	6-4	250	r-JrTR	Collegeville, Pa. (Lansdale Catholic/Temple)
76	Vincent Picozzi	OL	6-4	310	GrTR	Collegeville, Pa. (Lansdale Catholic/Temple)
49	Cade Plath	FB	6-0	225	r-So1L	Chanhassen, Minn. (Chanhassen)
88	Brian Polendey	TE	6-5	260	r-Sr1L	Denton, Texas (Guyer/Miami)
36	Payton Polson	LB	6-0	215	r-SoSQ	Highlands Ranch, Colo. (Valor Christian)
12	Giles Pooler	QB	6-4	210	FrHS	Louisville, Ky. (St. Xavier)
95	Tyler Quinn	DL	6-3	280	FrHS	DeSoto, Texas (Duncanville)
50	Cian Quiroga	DL	6-2	280	r-SoSQ	Denver, Colo. (Valor Christian)
87	Jackson Ray	Р	5-11	170	FrHS	Chandler, Ariz. (Highland)
55	Cam Reddy	OL	6-2	310	r-Jr1L	Franklin, Mass. (Lawrence/Boston College)
86	Ross Reiter	LS	6-0	225	Sr3L	Phoenix, Ariz. (Brophy Prep)
86	Gerick Robinson	WR	5-8	180	FrHS	Las Vegas, Nev. (Centennial)
3	E.J. Scott	WR	6-2	195	r-Sr2L	Atlanta, Ga. (McEachern)
50	Owen Snively	OL	6-5	305	r-FrRS	Fremont, N.H. (Tilton)
9	Logan Stewart	DB	6-1	210	Gr2L	Loveland, Colo. (Mountain View/lowa Central)
59	Grant Stewartson	OL	6-2	300	r-FrRS	Castle Pines, Colo. (Highlands Ranch)
41	Ryan Stonehouse	Р	5-11	185	Gr4L	La Verne, Calif. (Mater Dei)
39	Sanjay Strickland	LB	6-2	240	SoSQ	Arvada, Colo. (Pomona)
36	Kory Tacha	RB	6-0	210	FrHS	Limon, Colo. (Limon)
93	Jonathan Terry	K	6-0	200	r-Jr1L	Castle Rock, Colo. (Castle View)
27	Jaylen Thomas	RB	5-11	220	Jr1L	Colorado Springs, Colo. (Vista Ridge)
4	Matt Valecce	QB	6-5	225	r-JrTR	Mamaroneck, N.Y. (Fordham Prep/Boston College)
38	Griffin Vander Waerdt	DB	6-0	190	r-FrRS	Parker, Colo. (Chaparral)
38	Mason Veve	RB	5-9	190	FrHS	Erie, Colo. (Erie)
1	A'Jon Vivens	RB	5-11	200	r-Jr1L	Denver, Colo. (Mullen)
92	Mukendi Wa-Kalonji	DL	6-5	230	FrHS	Aurora, Colo. (Grandview)
82	Dylan Walker	TE	6-5	250	r-FrRS	Douglassville, Pa. (Pope John Paul II)
69	Barry Wesley	OL	6-7	310	r-Sr3L	Morrison, Colo. (Bear Creek)
84	Gary Williams	TE	6-2	240	r-JrSQ	Charlotte, N.C. (Vance)
77	Keith Williams	OL	6-7	285	Gr2L	Baltimore, Md. (Overlea/Independence CC)
20	Langston Williams	DB	5-10	160	FrHS	Aurora, Colo. (Eaglecrest)
30	Chase Wilson	LB	6-2	230	So1L	Arvada, Colo. (Ralston Valley)
22	Dante Wright	WR	5-9	180	Jr2L	Navarre, Fla. (Navarre)
WH	IAT RETURNS	Offensive	e Starts	Return	ing Def	ensive Starts Returning Offensive Starts Lost

WHAT RETURNS
Rushing Yards 97.9%
Passing Yards 25.9%
Receiving Yards 91.5%
Punt Return Yards 100.0%
Kick Return Yards100.0%
Interceptions100.0%
Scoring 86.5%
Total Offense 53.5%
All-Purpose Yards 95.7%
Field Goals100.0%
Punting Yards 100.0%
Tackles 93.5%
Tackles for Loss100.0%
Sacks100.0%
Fumbles Recovered .100.0%
Fumbles Forced100.0%

Vincent Picozzi, OL....(34) Barry Wesley, OL..... ... 28 Cameron Butler, TE.. ... 20 Trey McBride, TE.... . 20 Dante Wright, WR... .. 15 Elijah Johnson, OL... Jordan Kress, WR.... .(14) E.J. Scott, WR... .. 11 David Bailey, RB.. .(8) Keith Williams, OL.. Brian Polendey, TE... ..(5) Adam Korutz, OL... Cam Reddy, OL Todd Centeio, QB. .(2) Kyle Helbig, TE ... Ches Jackson, OL Joctavis Phillips, OL Nick Picozzi, TE..

Defensive Starts Lost Keevan Bailey, DB..... Quinn Brinnon, DB...... Ellison Hubbard, DL...... Dajon Owens, DB..... Livingston Paogofie, DL......

	NUMERICAL RUSTER
47	David AggreyRB
47	Anthony KoclanakisLB
49	Drew KulickLB
49	Cade PlathFB
50	Cian QuirogaDL
50	Owen SnivelyOL
51	Justin MichaelOL
52	Adam KorutzOL
53	Elijah JohnsonOL
54	Mike CiaffoniDL
55	Tavian BrownLB
55	Cam ReddyOL
56	Ches JacksonOL
57	Elijah JacksonLB
58	George Miki-HanOL
59	Grant StewartsonOL
60	Cole FeinauerOL
61	Sammy NorrisOL
63	Alex AzusenisOL
65	Tautai Li'o MarksOL
68	Cam BariteauDL
69	Barry WesleyOL
70	Joctavis PhillipsOL
71	Brian Crespo-JaquezOL
72	Dirk NelsonOL
73	Gage GaynorOL
76	Vincent PicozziOL
77	Keith WilliamsOL
79	Tex ElliottOL
80	Damir AbdullahWR
81	Dane OlsonWR
82	Dylan WalkerTE
83	Chris McEahernWR
84	Gary WilliamsTE
85	Trey McBrideTE
86	Ross ReiterLS
86	Gerick RobinsonWR
87	Drake MartinezTE
87	Jackson RayP
88	Brian PolendeyTE
89	Kyle HelbigTE
90	Grady KellyDL
91	James MitchellDL
92	Mukendi Wa-KalonjiDL
93	Jonathan TerryK
94	Devin PhillipsDL
95	Cayden CamperK
95	Tyler QuinnDL

97 Clay Nanke.....DL

Experience BREAKDOWN

OFFENSE RETURNING LETTERMEN (19)

Quarterbacks (1) **Todd Centeio**

Wide Receivers (4) Ty McCullouch

Running Backs (e) **Christian Hunter** Dante Wright

Jaylen Thomas

A'Jon Vivens

Tight Ends (4) Elijah Johnson **Cameron Butler** Trey McBride **Brian Polendey** Cade Plath (FB)

E.J. Scott Thomas Pannunzio

Offensive Line (7) Ches Jackson

Adam Korutz Joctavis Phillips Cam Reddy **Barry Wesley** Keith Williams

DEFENSE RETURNING LETTERMEN (18)

Defensive Line (4)

Manny Jones Toby McBride Scott Patchan **Devin Phillips** Linebackers (9) Bam Amina

Tavian Brown Cam'Ron Carter Troy Golden Brandon Hickerson-

Rooks Dequan Jackson Mohamed Kamara Aaron Moore Chase Wilson

Secondary (5)

Rashad Ajayi Henry Blackburn Marshaun Cameron **Tywan Francis** Logan Stewart

SPECIALISTS (5)

Cayden Camper, K Joe DeLine, K/P Ross Reiter, LS Ryan Stonehouse, P Jonathan Terry, K

CAREER CONSECUTIVE AND TOTAL STARTS BY YEAR ENTERING 2021

OFFENSE	Yr.	Total	Consec.		-Starts	by Year-	
		Starts	Starts	2020	2019	2018	2017
Vincent Picozzi, OL	Gr.	(34)	-	6	9	13	6
Barry Wesley, OL	Sr.	28	28	4	12	12	-
Cameron Butler, TE	Gr.	20	-	0	3	10	7
Trey McBride, TE	Sr.	20	15	4	11	5	-
Dante Wright, WR	Jr.	15	3	3	12	-	-
Elijah Johnson, OL*	Sr.	(14)	4	4	0	0	0
Jordan Kress, WR	Gr.	(14)	0	2	12	-	-
E.J. Scott, WR	Sr.	11	5	4	6	1	
Marcus McElroy, RB	Sr.	11	9	4	7	0	0
David Bailey, RB	Sr.	(8)	-	7	1	0	-
Keith Williams, OL	Gr.	7	-	3	4	-	
Brian Polendey, TE	Sr.	(5)	4	4	1	0	0
Adam Korutz, OL	Gr.	4	4	4	0	0	0
Cam Reddy, OL	Jr.	4	4	4	0	0	
Todd Centeio, QB	Sr.	(2)	-	1	0	(1)	0
Kyle Helbig, TE	So.	1	-	0	1	-	-
Ches Jackson, OL	Jr.	1	1	0	1	0	0
Joctavis Phillips, OL	Sr.	1	-	0	1	0	0
Nick Picozzi, TE	Jr.	(1)	-	1	0	-	-

DEFENSE	Yr.	Total	Consec.	 - -	Starts	by Year-	
		Starts	Starts	2020	2019	2018	2017
Manny Jones, DL	Gr.	24	9	4	11	8	1
Devin Phillips, DL	Sr.	24	-	2	12	10	0
Rashad Ajayi, DB	Sr.	23	4	4	7	12	0
Ellison Hubbard, DL	Gr.	21	1	1	8	12	0
Logan Stewart, DB	Gr.	16	16	4	12	0	0
Dequan Jackson, LB	Sr.	15	15	4	11	0	0
Marshaun Cameron, DB	Gr.	11	10	4	7	0	0
Cam'ron Carter, LB	Sr.	11	4	4	6	1	0
Scott Patchan, DL	Gr.	(10)	4	4	(6)	0	0
Mohamed Kamara, LB	Jr.	7	3	3	4	-	-
Linwood Crump, DB	Gr.	(5)	-	5	0	0	0
Toby McBride, DL*	Gr.	4	1	3	0	0	0
Henry Blackburn, DB	So.	2	2	2	-	-	-
Tywan Francis, DB	Sr.	2	-	1	0	1	0
Brandon Hickerson-Rooks, L	B Sr.	2	-	2	-	-	-

Numbers in parentheses include starts at previous FBS school. Asterisk indicates starts during the 2016 season.

GAME-OPENING DRIVES

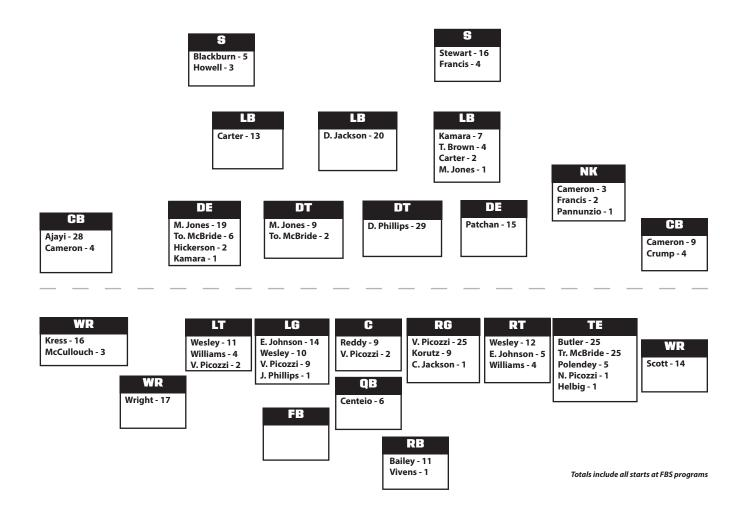
		C2	U		OPP				
	Plays	Yds.	TOP	Result	Plays	Yds.	TOP	Result	
South Dakota St.	3	0	0:58	Punt	3	3	0:40	Punt	
Vanderbilt	5	75	2:03	TD	3	6	1:32	Punt	
at Toledo	3	6	1:01	Punt	3	-3	2:06	Punt	
at Iowa	3	9	1:22	Punt	6	17	3:47	Punt	
San Jose State	8	75	2:58	TD	10	48	5:55	INT	
at New Mexico	-	-	-	-	-	-	-	-	
at Utah State	-	-	-	-	-	-	-	-	
Boise State	-	-	-	-	-	-	-	-	
at Wyoming	-	-	-	-	-	-	-	-	
Air Force	-	-	-	-	-	-	-	-	
at Hawai'i	-	-	-	-	-	-	-	-	
Nevada	-	-	-	-	-	-	-	-	

SECOND HALF-OPENING DRIVES

			U		UPP				
	Plays	Yds.	TOP	Result	Plays	Yds.	TOP	Result	
South Dakota St.	4	9	1:32	Downs	3	4	1:51	Punt	
Vanderbilt	4	11	1:10	INT	3	0	0:38	Punt	
at Toledo	3	2	1:16	Punt	5	49	1:45	Downs	
at Iowa	3	6	1:09	Punt	4	29	2:39	Punt	
San Jose State	5	75	1:58	TD	6	15	3:07	Punt	
at New Mexico	-	-	-	-	-	-	-	-	
at Utah State	-	-	-	-	-	-	-	-	
Boise State	-	-	-	-	-	-	-	-	
at Wyoming	-	-	-	-	-	-	-	-	
Air Force	-	-	-	-	-	-	-	-	
at Hawai'i	-	-	-	-	-	-	-	-	
Nevada	-	-	-	-	-	-	-	-	



Position STARTS



OFFENSIVE GAME-BY-GAME STARTERS

OPPONENT	QB	RB	WR	WR	TE	LT	LG	С	RG	RT	11
South Dakota St	Centeio	Bailey	Wright	Kress	Tr. McBride	Wesley	V. Picozzi	Reddy	Korutz	Johnson	Butler (TE)
Vanderbilt	Centeio	Bailey	Wright	Kress	Tr. McBride	Wesley	V. Picozzi	Reddy	Korutz	Johnson	Butler (TE)
at Toledo	Centeio	Bailey	McCullouch	Scott	Tr. McBride	Wesley	V. Picozzi	Reddy	Korutz	Johnson	Butler (TE)
at Iowa	Centeio	Bailey	McCullouch	Scott	Tr. McBride	Wesley	V. Picozzi	Reddy	Korutz	Johnson	Butler (TE)
San Jose State	Centeio	Bailey	McCullouch	Scott	Tr. McBride	Williams	Wesley	Reddy	Korutz	Johnson	Butler (TE)
at at New Mexico											
at Utah State											
Boise State											
at Wyoming											
Air Force			·			•		·			· ·

at Hawaii Nevada

DEFENSIVE GAME-BY-GAME STARTERS

OPPONENT	DE	DT	DT	DE	LB	LB	CB	S	S	СВ	11
South Dakota St	Kamara	D. Phillips	M. Jones	Patchan	D. Jackson	Carter	Cameron	Francis	Blackburn	Ajayi	T. Brown (LB)
Vanderbilt	To. McBride	D. Phillips	M. Jones	Patchan	D. Jackson	Carter	Cameron	Francis	Blackburn	Ajayi	T. Brown (LB)
at Toledo	To. McBride	D. Phillips	M. Jones	Patchan	D. Jackson	Carter	Cameron	Howell	Blackburn	Ajayi	Pannunzio (NK)
at Iowa	To. McBride	D. Phillips	M. Jones	Patchan	D. Jackson	Carter	Cameron	Francis	Howell	Ajayi	T. Brown (LB)
San Jose State	To. McBride	D. Phillips	M. Jones	Patchan	D. Jackson	Carter	Cameron	Francis	Howell	Ajayi	T. Brown (LB)
at at New Mexico											
at Utah State											
Boise State											
at Wyoming											
Air Force										·	
at Hawaii	·	·	·	·	·		·	·	·		·

Nevada



Explosive **PLAYS**

Yds	Туре	Player	Орр.	Qtr.
70	PR	Pannunzio	Toledo	3*
62	INT	Floyd	Iowa	2
60	Pass	Centeio/McCullouch	SJSU	3*
36	Run	Vivens	Vandy	1
36	Pass	Centeio/Wright	SDSU	2
34	Pass	Centeio/Scott	Iowa	4
32	Run	Centeio	Vandy	2
30	Pass	Centeio/Wright	SDSU	4
29	Pass	Centeio/McBride	Toledo	3
29	Pass	Centeio/McBride	Vandy	4
27	Pass	Centeio/McBride	Vandy	1
22	Pass	Centeio/McCoy	SJSU	2
21	Pass	Centeio/Scott	SJSU	1
21	Pass	Centeio/McBride	Toledo	3
21	Pass	Centeio/Bailey	Vandy	2
21	Pass	Centeio/McBride	Vandy	1
20	Pass	Centeio/McBride	SJSU	1
20	Run	Bailey	Vandy	2*
20	Pass	Centeio/Wright	Vandy	2
20	Pass	Centeio/McCullouch	SDSU	4
19	Run	McElroy	SDSU	4
17	Run	Thomas	SJSU	4
16	Run	McElroy	SDSU	4
15	Run	Centeio	lowa	2
15	Run	Bailey	Toledo	2
14	Run	Centeio	SJSU	2
13	Run	Vivens	SJSU	2 3 1
13	Run	Centeio	SJSU	
13	Run	Bailey	Vandy	1
12	Run	Centeio	Toledo	1
12	Run	Bailey	Toledo	4

^{*} Indicates a touchdown-scoring play

BY TYPE (TOUCHDOWNS)		
Passing	15	(1)
Rushing		
Defensive Return		
Kickoff Return (30+)		
Punt Return (15+)		
TOTALS	31	(1)
	٠.	(• ,
BY GAME		
vs. South Dakota State		
vs. Vanderbilt		٠,
at Toledo		
at lowa	3	(0)
vs. San Jose State	8	(1)
at New Mexico		
at Utah State		
vs. Boise State		
at Wyoming		
vs. Air Force		
at Hawai'i		
vs. Nevada		
DV QUARTER		
BY QUARTER	0	(0)
1st		
2nd		٠,
3rd		
4th	8	(0)
PASSING		
Todd Centeio	. 14	(1)
RECEIVING		
Trey McBride	6	(0)
Dante Wright		
Ty McCullouch		
E.J. Scott McCoy	∠ 1	(O)
David Bailey	1	(U)
RUSHING		
David Bailey	4	(1)
Todd Centeio	4	(0)
Marcus McElroy	2	(0)
A'Jon Vivens	2	(0)
Jaylen Thomas	1	(0)
DEFENSIVE RETURN		
Robert Floyd	1	(O)
Nobel Clibyu	1	(U)
KICK RETURN (30+)		
PUNT RETURN (15+)		
Thomas Pannunzio	1	(1)

GAME-BY-GAME NOTABLES

Opponent	Captains	Coin	Kick or	First	Kick	Game	Helmet	Jersey	Pants	Game
		Toss	Receive	Poss.	Time	Length	Style	Color	Color	Result
South Dakota St	Season Captains	Lost	Receive	Punt	7:40	3:26	Green	Green	Green	L, 23-42
Vanderbilt	Season Captains	Lost	Receive	TD	8:07	3:47	White	Orange	White	L-21-24
at Toledo	Season Captains	Lost	Kickoff	Punt	4:02	3:38	Green	White	Green	W, 22-6
at Iowa	Season Captains	Won	Receive	Punt	3:41	3:13	White	White	White	L, 14-24
San Jose State	Season Captains	Lost	Receive	TD	1:40	3:17	White	Green	White	W, 32-14
at at New Mexico										
at Utah State										
Boise State										
at Wyoming										

Air Force

at Hawaii

Nevada



Big Play **BREAKDOWN**

TI	IR	N	O	۷E	RS

	Forced	by CSU			Pts. Off	Forced b	y Opponen	t		
Opponent	Fum	INT	Tot	Pts Off	Margin	Fum	INT	Tot	Pts Off	
South Dakota State	0	0	0	0	-7	1	1	2	7	
Vanderbilt	1	0	1	7	0	0	1	1	7	
at Toledo	1	0	1	3	0	1	0	1	3	
at Iowa	0	1	1	7	0	1	0	1	7	
San Jose State	1	1	2	6	6	0	0	0	0	
at New Mexico	-	-	-	-	-	-	-	-	-	
at Utah State	-	-	-	-	-	-	-	-	-	
Boise State	-	-	-	-	-	-	-	-	-	
at Wyoming	-	-	-	-	-	-	-	-	-	
Air Force	-	-	-	-	-	-	-	-	-	
at Hawaii	-	-	-	-	-	-	-	-	-	
Nevada	-	-	-	-	-	-	-	-	-	
TOTAL	3	2	5	23	-1	3	2	5	24	

COLORADO STATE BIG PLAYS

		Rus	hing			Pas	sing		Specia	l Teams	Defensi	ve Plays
Opponent	15-19	20-29	30-39	40+	20-29	30-39	40-49	50 +	Block	Ret. TD	INT	TD
South Dakota State	2	0	0	0	1	2	0	0	0	0	0	0
Vanderbilt	0	1	2	0	5	0	0	0	0	0	0	0
at Toledo	1	0	0	0	2	0	0	0	0	1	0	0
at Iowa	1	0	0	0	0	1	0	0	0	0	1	0
San Jose State	1	0	0	0	3	0	0	1	0	0	1	0
at New Mexico	-	-	-	-	-	-	-	-	-	-	-	-
at Utah State	-	-	-	-	-	-	-	-	-	-	-	-
Boise State	-	-	-	-	-	-	-	-	-	-	-	-
at Wyoming	-	-	-	-	-	-	-	-	-	-	-	-
Air Force	-	-	-	-	-	-	-	-	-	-	-	-
at Hawaii	-	-	-	-	-	-	-	-	-	-	-	-
Nevada	-	-	-	-	-	-	-	-	-	-	-	-
TOTAL	4	1	2	0	11	3	0	1	0	1	2	0

OPPONENT BIG PLAYS

		Rus	hing			Pas	sing		Specia	l Teams	Defensi	ve Plays
Opponent	15-19	20-29	30-39	40+	20-29	30-39	40-49	50+	Block	Ret. TD	INT	TD
South Dakota State	1	0	2	1	3	0	1	0	0	0	1	0
Vanderbilt	1	0	0	0	3	0	0	0	1	0	1	0
at Toledo	1	0	0	0	2	1	1	0	0	0	0	0
at Iowa	0	1	0	0	2	1	2	0	0	0	0	0
San Jose State	1	0	0	0	1	2	0	0	0	0	0	0
at New Mexico	-	-	-	-	-	-	-	-	-	-	-	-
at Utah State	-	-	-	-	-	-	-	-	-	-	-	-
Boise State	-	-	-	-	-	-	-	-	-	-	-	-
at Wyoming	-	-	-	-	-	-	-	-	-	-	-	-
Air Force	-	-	-	-	-	-	-	-	-	-	-	-
at Hawaii	-	-	-	-	-	-	-	-	-	-	-	-
Nevada	-	-	-	-	-	-	-	-	-	-	-	-
TOTAL	4	1	2	1	11	4	4	0	1	0	2	0

SCORING DRIVES

Opponent	No.	Plays	Yards	Time	TD Drives Plays Yards Time
South Dakota State	4	11.5	70.7	3:47	3 12 75.0 3:43
Vanderbilt	3	5.7	63.0	1:43	3 5.7 63.0 1:43
at Toledo	5	9.0	37.2	3:22	0 0 0 0:00
at Iowa	2	6.5	29.0	2:35	2 6.5 29.0 2:35
San Jose State	8	8.1	48.5	3:11	2 6.5 75.0 2:28
at New Mexico	-	-	-	-	
at Utah State	-	-	-	-	
Boise State	-	-	-	-	
at Wyoming	-	-	-	-	
Air Force	-	-	-	-	
at Hawaii	-	-	-	-	
Nevada	-	-	-	-	
AVERAGE	4.2	8.2	49.6	2:55	10 6.1 48.4 2:37



The Last Time A RAM...

PAS	SING				RUS	HING				TEAM				
Pass	Yards				Rush	ing Yards				Total O	ffense			
Stat	Individual	Tota	l Opponent	Date	Stat	Individual	Total	Opponent	Date	Stat	Total		Opponent	Date
	K.J. Carta-Samue			8/25/18	300+	Kapri Bibbs	312	Nevada	11/9/13	650+	694		Toledo	9/21/19
450+	K.J. Carta-Samue	els 537	Hawai'i	8/25/18	250+	Kapri Bibbs	312	Nevada	11/9/13	600+	694		Toledo	9/21/19
400+	Patrick O'Brien	420	at UNM	10/11/19	200+	,,		Toledo	9/21/19	550+	551		at UNM	10/11/19
350+	Patrick O'Brien	405	Toledo	9/21/19	150+	Marvin Kinsey,	Jr.246	Toledo	9/21/19	500+	551		at UNM	10/11/19
300+	Todd Centeio	304	SD State	9/3/21										
Touc	hdown Passes				Rush	Attempts				Points	Scored			
	Individual	Tota	l Opponent	Date	Stat	Individual	Total	Opponent	Date	Stat	Total		Opponent	Date
6	Mark Driscoll	6	Nevada	10/19/74	40+	Kyle Bell	40	vs. CU	9/1/07	70+	76		at UTEP	10/27/73
5	K.J. Carta-Samue		Hawai'i	8/25/18	35+	Kapri Bibbs	38	at New Mexico		60+	63		at SDSU	11/26/16
4	Collin Hill	4	W. Illinois	9/7/19	30+	A'Jon Vivens	30	SJSU	11/9/21	50+	52		Boise State	11/11/17
		•	***************************************	27.77.2		7.50 1.1105			, , ,	40+	41		at Fresno	10/26/19
Pass	Attempts					Touchdowns				Offensi	ive Dlave			
Stat	Individual	Tota	l Opponent	Date	Stat	Individual	Total	Opponent	Date		ive Plays	Vande	Onnonent	Data
50+	Patrick O'Brien	52	Toledo	9/21/19	6	Kapri Bibbs	6	at New Mexico	11/16/13	Stat 100+	Total 109	Yards	• • •	Date
40+	Todd Centeio	42		9/3/21	5	Dee Hart	5	New Mexico	11/22/14	90+	90	626 694	Boise State Toledo	11/2/13 9/21/19
30+	Todd Centeio	38	Vandy	9/11/21	4	Dee Hart	5	New Mexico	11/22/14	90+ 80+	89	462	SD State	9/21/19
_					3	Dee Hart	5	New Mexico	11/22/14	0U+	09	402	3D State	9/3/21
	Completions	Tota	l Onnanant	Data	Lana	Duch				Yards P	Per Play			
Stat		36	I Opponent Boise St.	Date 9/6/14	Stat	Rush Individual	Total	Onnonent	Date	Stat	Total		Opponent	Date
35+	Garrett Grayson Patrick O'Brien	32		9/0/14	31at 80+		Total 85	Opponent Nevada		10.0+	10.3		at Hawai'i	9/30/17
30+ 25+	Todd Centeio	32 29		9/21/19	50+	Kapri Bibbs		Toledo	11/9/13 9/21/19	9.0+	10.3		at Hawai'i	9/30/17
25+	rodd Centeio	29	3D State	9/3/21	30 +	Marvin Kinsey	JI./4	Toledo	9/21/19	8.0+	8.5		W. Illinois	9/7/19
Com	pletion Pct. (Min.	. 15 At	tempts)		Two F	Players Rush for	100+	Yards		Dagge	Intorconto	ام		
Stat	Individual	Tota	l Opponent	Date	Izzy N	Natthews (104) ar	nd Daly	n Dawkins (10	3) at San	Stat	Intercepte Total	:u	Onnonent	Date
85%-	- Garrett Grayson	18-2	1 Wyoming	10/25/14	Diego	State, 11/26/16				6	6		Opponent West Virginia	11/18/78
80%-	⊦ Todd Centeio	19-2	3 SJSU	11/9/21						5	5		at New Mexico	11/17/01
75%-	⊦ Collin Hill	25-3	2 W Illinois	9/7/19	Three	e Players Rush fo	or 100-	+ Yards		4	5		at New Mexico	11/17/01
					Karviı	n Kinsey, Jr. (127)	, Izzy N	latthews (107)	and	3	3		Oregon State	8/26/17
					Dalyn	Dawkins (102), N	New M	exico, 11/19/16	5	J			oregon state	0,20,1,
REC	EIVING				DEF	ENSE				Sacks				
	iving Yards				Tackl					Stat 7	Total 7		Opponent W. Illinois	Date 9/7/19
	Individual	Total	Opponent	Date	Stat	Individual	To	tal Opponen	t Date	,	,		vv. IIIII1015	9///19
250+	Michael Gallup	263	vs. Nevada	10/14/17	25+	Eric Tippeconnic	2	7 at Arkansa	s 9/29/90	Forced	Fumbles			
200+	Warren Jackson	213	at UNM	10/11/19	20+	Adam Lancisero	2	0 at Utah	11/6/04	Stat	Total		Opponent	Date
150+	Warren Jackson	178	at Fresno	10/26/19	15+	Jamal Hicks	1.	5 Boise State	e 11/29/19	7	7		Wyoming	11/16/00
Touc	hdown Reception	ns								CDEC		c		
	Individual		Opponent	Date	Sacks	5					IAL TEA Returned			
4	Rashard Higgins		Tulsa	10/4/14	Stat	Individual		tal Opponen	t Date				••) vs. UNLV, 11/2/	10
3	Preston Williams	_	at AFA	11/22/18	4+	Guy Miller	4.	5 UNLV	10/16/10	Anthon	iy Hawkiiis	(99 yus) VS. UINLV, 11/2/	19
					3+	Jan-Philip Bomb	ek 3.	0 SJSU	10/6/18	Punt Re	eturned fo	r TD		
	ptions				Fire I	Diamana Dagand (Ca ala						ls) vs. Toledo, 9/	18/21
	Individual		Opponent	Date		Players Record <i>A</i> mara (2.5), D. Phi		C Patchan (1) C Cartor					
	Jeff Champine	14	New Mexico			McBride (.5) vs.To), C. Carter	Blocke	d A Punt			
	Trey McBride	13	SD State	9/3/21	(1), 1.	WCD110e (.5) VS.10	Diedo, s	9/10/21		Troy Go	olden, at Ut	ah State	e, 9/28/19	
10+	Dante Wright	10	Wyoming	11/5/20	Inter	ception Returne	d for T	D		,				
Long	Reception					naun Cameron, 3			, 11/5/20		d A Field G			
-	Individual	Total	Opponent	Date		•	•	, 3,		DeAndı	re Elliott, at	New M	lexico, 11/21/15	
	Ron Harris	94	UNC	9/24/77	Fumb	ole Returned for	TD							
90± 80±	Warren Jackson	9 4 87	at UNM	10/11/19	Moha	med Kamara, 63	yards,	vs. Air Force, 1	1/16/19					
	Dante Wright	75	Arkansas	9/14/19										
, UT	Dunce Wright	, ,	, u Karisas	ン/ 1寸/ 1ブ	Force	ed Safety								

Two Players with 100+ Receiving Yards

Trey McBride (116), Dante Wright (103) vs. South Dakota State (9/3/21)

Forced Safety... [Team], UTSA, 9/26/15

25



The Last Time AN OPPONENT...

INDIVIDUAL		OPPONENT
30 Rushing Attempts	36	Gerold Bright, Utah State, Sept. 28, 2019
200 Yards Rushing	228	Bryant Koback, Toledo, Sept. 21, 2019
150 Yards Rushing	154	Xavier Valladay, Wyoming, Nov. 22, 2019
4 Touchdowns Rushing	4	Tim McVey, Air Force; Nov. 12, 2016
3 Touchdowns Rushing	3	Bryant Koback, Toledo, Sept. 21, 2019
400 Yards Passing	404	Ty Gangi, Nevada; Nov. 10, 2018
350 Yards Passing	404	Ty Gangi, Nevada; Nov. 10, 2018
50 Pass Attempts	51	Joe Gray, San Jose State; Nov. 1, 2014
40 Pass Attempts	42	Ken Seals, Vanderbilt; Sept. 11, 2021
35 Pass Attempts	36	Jaylon Henderson, Boise State; Nov. 29, 2019
30 Pass Completions	32	Jake Haener, Fresno State; Oct. 29, 20
25 Pass Completions 20 Pass Completions	27 22	Ken Seals, Vanderbilt; Sept. 11, 2021
4 Touchdown Passes	4	Carter Bradley, Toledo; Sept. 18, 2021 Ty Gangi, Nevada; Nov. 10, 2018
400 Yards Total Offense	411	Ty Gangi, Nevada, Nov. 10, 2018
300 Yards Total Offense	305	Nick Starkel, Arkansas; Sept. 14, 2019
10 Receptions	11	Laviska Shenault, Colorado; Aug. 31, 2018
200 Receiving Yards	208	Laviska Shenault, Colorado; Aug. 31, 2018
3 Touchdown Receptions	3	Kendal Keys, UNLV; Nov. 14, 2015
3 Field Goals Made	3	Ryan Meskell, Hawai'i; Aug. 25, 2018
2 Pass Interceptions	3	Lug Barcoo, SDSU; Oct. 5, 2019
50-Yard Field Goal	54	Connor Limpert, Arkansas; Sept. 14, 2019
60-Yard Punt	72	Bailey Flint, Toledo, Sept. 21, 2019
Kickoff Return For Touchdown	93	Jordan Byrd, San Diego State, Dec. 5, 2020
Punt Return For Touchdown	90	BJ Busbee, San Diego State, Dec. 5, 2020
Fumble Return For Touchdown	8	David Woodward, Utah State, Sept. 28, 2019
Interception Return For Touchdown	99	Zane Lewis, Air Force; Nov. 16, 2019
Punt Block For Touchdown	20	DJ Schramm, Boise State; Nov. 12, 2020
TFAM		ODDONIENT
TEAM 30 First Downs	20	OPPONENT
400 Yards Rushing	30 436	Air Force; Nov. 22, 2018 Toledo; Sept. 21, 2019
300 Yards Rushing	436	Toledo; Sept. 21, 2019
60 Rushing Attempts	67	Air Force; Nov. 22, 2018
50 Rushing Attempts	50	Wyoming, Nov. 2, 2019
4 Rushing Touchdowns	4	South Dakota State; Sept. 3, 2021
400 Yards Passing	404	Nevada, Nov. 10, 2018
50 Pass Attempts	51	San Jose State; Nov. 1, 2014
40 Pass Attempts	43	Toledo; .Sept. 18, 2021
30 Pass Completions	31	Hawal'l; Sept. 30, 2017
4 Touchdown Passes	4	Nevada, Nov. 10, 2018
600 Yards Total Offense	636	Nevada, Nov. 10, 2018
80 Total Plays	80	Wyoming, Nov. 5, 2020
4 Turnovers Forced	4	Colorado; Aug. 30, 2019
0 Turnovers Given Up	0	South Dakota State; Sept. 3, 2021
2 Players In Game/100 Yards Rushing	2	Toledo; Sept. 21, 2019
3 Players In Game/100 Yards Rushing	3	Air Force; Sept. 30, 1989
2 Players In Game/100 Yards Receiving	2	Colorado; Aug. 31, 2018
100-yd. Rusher and 100-yd. Receiver		Wyoming; Nov. 5, 2020
100-yd. Rusher and 200-yd. Receiver		Colorado; Aug. 31, 2018
10 or Fewer First Downs	9	Northern Colorado; Sept. 10, 2011
4 Passes Had Intercepted	5	New Mexico; Nov. 17, 2001
100 Yards Or Fewer Rushing	54	lowa; Sept. 25, 2021
50 Yards Or Fewer Rushing	14	Toledo; Sept. 18, 2021
300 Yards Or Fewer Total Offense	284	Toledo; Sept. 18, 2021
Scored a Safety	1	San Jose State; Oct. 6, 2018
Blocked Punt	1	Vanderbilt; Sept. 11, 2021
Blocked Field Goal	1	Boise State, Nov. 12, 2020
2-Point Conversion	1	Hawai'i; Oct. 26, 2013
35:00 Time Of Possession	36:24	Boise State; Nov. 29, 2018
50 Points Scored	55	Arkansas, Sept. 14., 2019
Shutout	13-0	Utah State; Nov. 23, 2013
0 Points Scored 1st Quarter	0	San Jose State; Oct. 9, 2021
O Points Scored, 1st Half	0	UNLV, Nov. 2, 2019
O Points Scored 4th Quarters	0	Fresno State; Nov. 5, 2016
O Points Scored, 4th Quarter	0	Nevada, Nov. 10, 2018
0 Points Scored, 2nd Half	0	Colorado; Sept. 1, 2017



Drive SUMMARIES

Sept. 3 vs. South Dakota State	Qtr.	Time	Plays	Yds. Elapsed
Bailey 5 rush (Camper kick)	2	11:51	17	75 5:31
Camper 35 kick	2	1:27	10	58 4:02
Centeio to Bailey, 11 pass (2-pt failed)	4	12:53	10	75 3:36
Thomas 4 rush (Camper kick)	4	6:33	9	75 2:02
Sept. 11 vs. Vanderbilt	Qtr.	Time	Plays	Yds. Elapsed
Centeio to Bailey, 3 pass (Camper kick)	1	12:57	7	75 2:03
Bailey 20 rush (Camper kick)	2	14:08	3	27 0:45
Centeio to McBride, 3 pass (Camper kick)	4	3:07	9	67 2:22
Sept. 18 at Toledo	Qtr.	Time	Plays	Yds. Elapsed
Camper 31 kick	1	5:15	15	70 5:21
Camper 42 kick	3	8:30	9	39 3:25
Pannunzio 70 punt return (Camper kick)	3	3:03	-	<u>-</u>
Camper 29 kick	4	7:45	9	26 3:13
Camper 47 kick	4	5:25	4	5 1:30
Camper 23 kick	4	1:00	8	46 3:23
Sept. 25 vs. lowa	Qtr.	Time	Plays	Yds. Elapsed
Centeio 10 rush (Camper kick)	2	3:55	9	35 4:02
Centeio to Williams, 3 pass (Camper kick)	2	0:24	4	23 1:08
Oct. 9 vs. San Jose State	Qtr.	Time	Plays	Yds. Elapsed
Thomas 1 rush (Camper kick)	1	12:02	8	75 2:58
Camper 28 kick	1	0:20	14	69 5:41
Camper 22 kick	2	6:28	7	18 3:16
Camper 21 kick	2	0:00	9	72 2:22
Centeio to McCullouch, 60 pass (Camper)	3	9:55	5	75 1:58
Camper 53 kick	3	5:13	8	15 2:42
Camper 38 kick	4	8:01	11	60 4:45
Camper 24 kick	4	6:16	4	4 1:40
Oct. 16 at New Mexico	Qtr.	Time	Plays	Yds. Elapsed
Oct. 22 at Utah State	Qtr.	Time	Plays	Yds. Elapsed
Oct. 30 vs. Boise State	Qtr.	Time	Plays	Yds. Elapsed
Nov. 6 at Wyoming	O4=	Time	Dlave	Vdc Flancod
Nov. 6 at Wyoming	Qtr.	Time	Plays	Yds. Elapsed
Nov. 13 vs. Air Force	Otr.	Time	Plavs	Yds. Elapsed
			,.	
Nov. 20 at Hawai'i	Qtr.	Time	Plays	Yds. Elapsed
Nov. 27 vs. Nevada	Qtr.	Time	Plays	Yds. Elapsed

DRIVE SUPERLATIVES

Longest TD Drive (Yards) - 75 yards (five times)

Shortest TD Drive (Yards) - 23 yards, Centeio to Williams at Iowa

Longest TD Drive (Time) - 5:31, Bailey 5 rush vs. South Dakota State **Shortest TD Drive (Time)** - 0:45, Bailey 20 rush vs. Vanderbilt

Most Plays on TD Drive - 17 plays, Bailey 5 rush vs. South Dakota State **Fewest Plays on TD Drive** - 3 plays, Bailey 20 rush vs. Vanderbilt



GAME 1



SCORE	1	2	3	4	OT	FINAL
South Dakota St.	7	14 1	4	7	-	42
Colorado St.	0	10 (0	13	-	23

Date Sept. 3, 2021 Kick Time 7:40 p.m. MT Stadium Canvas Stadium Location Fort Collins, Colo. Attendance 32,327

FORT COLLINS, Colo. (AP) — Chris Oladokun passed for 224 yards with tw0 touchdowns and ran for another, Pierre Strong, Jr. rushed for two more scores as South Dakota State thundered past Colorado State 42-23 on Friday night.

Oladokun, who came to SDSU as a graduate transfer (Samford, USF) over the summer was 18-for-28 passing without an interception. Strong piled up 106 yards by halftime, finishing with 138. Sophomore Isaiah Davis rushed for 84 yards and a TD, most in the second half. Jadon Janke caught six passes for 92 yards and a pair of touchdowns.

The Rams failed to convert a risky fourth-and-1 in their own territory on their first possession of the third quarter when David Bailey was stopped for no gain at the 38. The Jackrabbits scored in two plays when Oladokun passed for 21 and 17 yards, the latter to Janke, pushing the lead to 28-10.

After pinning South Dakota State at the 3 with a deep punt, Colorado State regained possession at midfield, but Todd Centeio was sacked and fumbled. Davis capped SDSU's eight play drive with three straight carries including a fourth-down conversion from the 3 and a touchdown from the 2.

GAME Breakd	OWN	
GAIME DILEARD	OWIN	
	SDST	CSU
FIRST DOWNS	22	28
Rushing	10	7
Passing	11	21
Penalty	1	0
NET YARDS RUSHING	242	124
Rushing Attempts	34	40
Average Per Rush	7.1	3.1
Rushing Touchdowns	4	2
Yards Gained Rushing	254	141
Yards Lost Rushing	12	17
NET YARDS PASSING	224	338
Completions-Attempts-Int	18-28-0	33-49-1
Average Per Attempt	8.0	6.9
Average Per Completion	12.4	10.2
Passing Touchdowns	2	1
TOTAL OFFENSE YARDS	466	462
Total offense plays	62	89
Average Gain Per Play	7.5	5.2
Fumbles: Number-Lost	1-0	1-1
Penalties: Number-Yards	6-42	5-50
PUNTS-YARDS	4-168	4-220
Average Yards Per Punt	42.0	55.0
Net Yards Per Punt	40.0	53.5
Inside 20	1	2
50+ Yards	0	3
Touchbacks	0	0
Fair catch	2	0
KICKOFFS-YARDS	7-455	4-245
Average Yards Per Kickoff	65.0	61.2
Net Yards Per Kickoff	40.0	36.8
Touchbacks	7	4
Fair Catch Yards	0	0
Punt returns: Number-Yards-TD	0-6-0	0-8-0
Average Per Return	0.0	0.0
Kickoff returns: Number-Yds-TD	12-0	0-0-0
Average Per Return	-2.0	0.0
Interceptions: Number-Yds-TD	1-0-0	0-0-0
Fumble Returns: Number-Yds-TD	0-0-0	0-0-0
Miscellaneous Yards	0	0
Possession Time	30:27	29:33
1st Quarter	7:26	7:34
2nd Quarter	7:04	7:56
3rd Quarter	9:18	5:42
4th Quarter	6:39	8:21
Third-Down Conversions	5 of 11	10 of 19
Fourth-Down Conversions	1 of 1	2 of 4
Red-Zone Scores-Chances	5-5	4-5
Touchdowns	5-5	3-5
Field goals	0-5	1-5
Sacks By: Number-Yards	3-0	0-0
PAT Kicks	6-6	2-2
Field Goals	0-1	1-2
Points off turnovers	7	0

GAME **NOTES**

- Coin Toss/Result: SDSU wins, defers; CSU receives
- Welcome Back: Fans returned to Canvas Stadium for the first time since 2019, and led by a large student section, the announced crowd of 32,327 was the fifth largest in facility history.
- First Start: Offensively, Jordan Kress (WR), David Bailey (RB) and Vincent Picozzi (OL), made their first starts for the Rams. All three are transfers from other programs. Defensively, redshirt sophomore Tavian Brown was at linebacker in his eighth career game.
- First CSU action: Mike Ciaffoni (DL), Devin Edwards (LB), Tautai Li'o Marks (OL) played in their first games at Colorado State.
- Fresh Faces: Robert Floyd, a walk-on, Gerick Robinson (WR) and Evan Olaes (QB) were the only true freshman to play in the game for Colorado State.

	SCORING SUMMARY								
Team	Qtr Time	Scoring Play	PI.	TOP	Score				
SDST	1st 02:22	Strong,Pierre 48 yd run (Frahm kick)	3-71	0:45	7-0				
CSU	2nd 11:51	Bailey,David 1 yd run (Camper kick)	17-75	5:31	7-7				
SDST	2nd 05:29	Janke, Jadon 10 yd pass from (Frahm kick)	12-75	6:22	14-7				
CSU	2nd 01:27	Camper,Cayden 35 yd field goal	10-58	4:02	14-10				
SDST	2nd 00:49	Strong,Pierre 12 yd run (Frahm kick)	6-75	0:38	21-10				
SDST	3rd 10:56	Janke, Jadon 17 yd pass from (Frahm kick)	2-38	0:41	28-10				
SDST	3rd 01:29	Davis,Isaiah 2 yd run (Frahm kick)	7-46	4:08	35-10				
CSU	4th 12:53	Bailey, David 11 yd pass from Centeio (2PT failed)	10-75	3:36	35-16				
SDST	4th 08:35	Oladokun,Chris 11 yd run (Frahm kick)	7-75	4:18	42-16				
CSU	4th 06:33	Thomas, Jaylen 4 yd run (Camper kick)	9-75	2:02	42-23				

STATISTICS LEADERS

Colorado State

PASSING	C-A-I	Y	ds	TD	LC	3	SACK
Centeio,Todd	29-42-0	30	04	1	36	5	2
Olaes,Evan	3-6-1	2	2	0	8		1
McCoy,Justice	1-1-0	1	2	0	12	2	0
TOTALS	33-49-1	33	38	1	36	5	3
RUSHING	No.	Gain	Loss	Net	TD	LG	Avg.

KUSHING	NO.	Gain	LOSS	Net	טו	LG	Avg.
Bailey, David	19	49	3	46	1	9	2.4
McElroy, Jr., Marcus	2	35	0	35	0	19	17.5
Olaes, Evan	6	19	3	16	0	8	2.7
Vivens, A'Jon	3	11	0	11	0	9	3.7
Centeio, Todd	8	21	11	10	0	8	1.2
Thomas, Jaylen	2	6	0	6	1	4	3.0
TOTALS	40	141	17	124	2	19	3.1

RECEIVING	No.	Yds	TD	LG
McBride,Trey	13	116	0	17
Wright,Dante	6	103	0	36
McCullouch,Ty	3	36	0	20
Bailey,David	3	23	1	11
Williams, Gary	2	14	0	7
Scott,E.J.	2	12	0	9
Kress, Jordan	1	12	0	12
Centeio,Todd	1	12	0	12
McCoy, Justice	1	8	0	8
Vivens, A'Jon	1	2	0	2
TOTALS	33	338	1	36

South Dakota State

						_	
PASSING	C-A-I	Yo	ls	TD	LC	j	SACK
Oladokun,Chris	18-28-0	22	.4	2	46	5	0
RUSHING	No.	Gain	Loss	Net	TD	LG	Avg.
Strong,Pierre	13	143	5	138	2	48	10.6
Davis,Isaiah	15	88	4	84	1	32	5.6
Oladokun,Chris	2	19	0	19	1	11	9.5
Johnson,Amar	3	4	0	4	0	3	1.3
TEAM	1	0	3	-3	0	0	-3.0
TOTALS	34	254	12	242	4	48	7.1
RECEIVING	No.	Yds	TD) <u>L</u>	.G		
Janke, Jadon	6	92	2		16		
Kraft,Tucker	5	53	0	2	21		
Janke,Jaxon	3	58	0	2	22		
Strong,Pierre	3	8	0	4	ļ		
Bauer, Canyon	1	13	0	1	3		
TOTALS	18	224	2	4	16		



GAME 2



SCORE	1	2	3	4	OT	FINAL
Vanderbilt	0	7	14	3	-	24
Colorado State	7	7	0	7	-	21

GAME DETAILSDateSept. 11, 2021Kick Time8:00 p.m. MTStadiumCanvas StadiumLocationFort Collins, Colo.Attendance27,233

FORT COLLINS, Colo. — Colorado State jumped out to a 14-0 lead mid-way through the 2nd quarter and was firing on all cylinders, but the Rams were ultimately unable to land a knockout blow and allowed Vanderbilt to come back for a 24-21 victory.

After tying the game on a 3-yard touchdown pass to Trey McBride on 4th and Goal, Colorado State allowed the Commodores to drive it 55 yards, aided by a 15-yard targeting call and 15-yard pass interferance call, for the game-winning field goal.

After racking up 305 yards in the first half, the Rams only managed to tally 160 in the second half and just 44 in the third quarter.

GAME BREAKD	OWN	
UAME DREAKD	OWN	
	VU	CSU
FIRST DOWNS	21	20
Rushing	4	8
Passing	11	12
Penalty	6	0
NET YARDS RUSHING	104	207
Rushing Attempts	37	33
Average Per Rush	2.8	6.3
Rushing Touchdowns	1	1
Yards Gained Rushing	121	212
Yards Lost Rushing	17	5
NET YARDS PASSING	238	238
Completions-Attempts-Int	27-42-0	20-38-1
Average Per Attempt	5.7	6.3
Average Per Completion	8.8	11.9
Passing Touchdowns	2	2
TOTAL OFFENSE YARDS	342	445
Total offense plays	79	71
Average Gain Per Play	4.3	6.3
Fumbles: Number-Lost	2-1	1-0
Penalties: Number-Yards	9-62	11-115
PUNTS-YARDS	9-411	7-328
Average Yards Per Punt	45.7	46.9
Net Yards Per Punt	44.2	43.1
Inside 20	4	3
50+ Yards	0	3 1
Touchbacks Fair catch	3	1
KICKOFFS-YARDS	5-325	4-254
Average Yards Per Kickoff	65.0	63.5
Net Yards Per Kickoff	40.0	44.8
Touchbacks	5	3
Fair Catch Yards	0	0
Punt returns: Number-Yards-TD	2-6-0	2-13-0
Average Per Return	3.0	6.5
Kickoff returns: Number-Yds-TD	1-0-0	0-0-0
Average Per Return	0.0	0.0
Interceptions: Number-Yds-TD	1-0-0	0-0-0
Fumble Returns: Number-Yds-TD	0-0-0	0-0-0
Miscellaneous Yards	0	0
Possession Time	35:27	24:33
1st Quarter	6:25	8:35
2nd Quarter	8:31	6:29
3rd Quarter	10:09	4:51
4th Quarter	10:22	4:38
Third-Down Conversions	6 of 18	4 of 15
Fourth-Down Conversions	1 of 1	1 of 1
Red-Zone Scores-Chances	4-4	3-4
Touchdowns	3-4	3-4
Field goals	1-4	0-4
Sacks By: Number-Yards	0-0	3-22
PAT Kicks	3-3	3- 3
Field Goals	1-1	0-2
Points off turnovers	7	7

GAME NOTES

- Coin Toss/Result: Vanderbilt won the toss and deferred to the second half. CSU received.
- For Starers: Colorado State has now received the opening kickoff 12 straight games. Their touchdown ended a streak of five straight games having to punt on the first drive.
- Back-to-Back: Running back David Bailey became the first Ram since Dante Wright in 2019 to have at least one receiving and one rushing touchdown in each of the first two games.
- Tough Loss: Last time CSU led at half and lost was in 2019 against Air Force (14-10). Last time CSU gave up a double-digit lead and a loss was 11/11/17 to Boise State. Colorado State led 28-3 in that game.
- Ryan Stonehouse: Robert Floyd, a walk-on, Gerick Robinson (WR) and Evan Olaes (QB) were the only true freshman to play in the game for Colorado State.

	SCORING SUMMARY								
Team	Qtr	Time	Scoring Play	PI.	TOP	Score			
CSU	1st	12:57	BAILEY, D. 3 yd pass from CENTEIO, T. (Camper kick)	5-75	2:03	0-7			
CSU	2nd	14:08	BAILEY, D. 20 yd run (Camper kick)	3-27	0:45	0-14			
VU	2nd	00:47	Pierce, Chris 20 yd pass from Seals, Ken (Bulovas kick)	7-58	1:10	7-14			
VU	3rd	09:36	Johnson,Cam 9 yd pass from Seals,Ken (Bulovas kick)	9-53	3:36	14-14			
VU	3rd	05:32	Seals,Ken 1 yd run (Bulovas kick)	9-75	3:13	21-14			
CSU	4th	03:07	McBRIDE, Tr. 3 yd pass from CENTEIO, T. (Camper kick)	9-67	2:22	21-21			
VU	4th	00:19	Bulovas, Joseph 38 yd field goal	8-55	2:48	24-21			

-51	IAI	151	ICS	LEA	DERS

Colorado State										
PASSING	C-A-I	Y	ds	TD	LC	3	SACK			
Centeio,Todd	20-38-1	2	38	2	29	9	C			
RUSHING	No.	Gain	Loss	Net	TD	LG	Avg			
BAILEY, David	15	85	5	80	1	20	5.3			
CENTERO T II			_		_					

NOSIIIIVG	140.	Gaiii	LU33	1466	טו	LG	Avy.
BAILEY, David	15	85	5	80	1	20	5.3
CENTEIO, Todd	11	75	0	75	0	32	6.8
VIVENS, A'Jon	7	52	0	52	0	36	7.4
TOTALS	33	212	5	207	1	36	6.3

RECEIVING	No.	Yds	TD	LG	
McBRIDE, Trey	8	114	1	29	
WRIGHT, Dante	4	43	0	20	
SCOTT, E.J.	3	38	0	17	
BAILEY, David	3	36	1	21	
VIVENS, A'Jon	1	5	0	5	
BUTLER, Cameron	1	2	0	2	
TOTALS	20	238	2	29	

Vanderbilt

PASSING	C-A-I	N-I Yds T		TD	LG		SACK	
Seals, Ken	27-42-0	2.	238		25	5	3	
RUSHING	No.	Gain	Loss	Net	TD	LG	Avg.	
Davis, Re'Mahn	17	77	0	77	0	15	4.5	
Griffin, Rocko	9	25	1	24	0	9	2.7	
Boddie, Devin	2	3	0	3	0	2	1.5	
Seals, Ken	9	16	16	0	1	7	0.0	
TOTALS	37	121	17	104	1	15	2.8	
DECENTAL C					_			

RECEIVING	No.	Yds	TD	LG	
Johnson, Cam	9	66	1	18	
Boddie, Devin	6	38	0	10	
Pierce, Chris	4	76	1	25	
Sheppard, Will	4	42	0	15	
Davis, Re'Mahn	4	16	0	9	
TOTALS	27	238	2	25	



GAME 3



SCORE	1	2	3	4	ОТ	FINAL
Colorado State	3	0	10	9		22
Toledo	0	3	3	0		6

GAME I	DETAILS
Date	Sept. 18, 2021
Kick Time	4:02 p.m. ET
Stadium	Glass Bowl
Location	Toledo, Ohio
Attendance	21,365

TOLEDO, Ohio — For the first time since 2002, a Colorado State kicker went 5-for-5 on field goals, and that was enough to carry Colorado State over Toledo, 22-6, in a game where all of the scoring came via special teams.

The Rams defense proved tough all afternoon against a Toledo team which, a week prior, took Notre Dame down to the wire. Colorado State held Toledo to just 14 yards on 28 carries and surrendered just two field goals.

Offensively, the Rams were effective on the ground behind David Bailey while tight end Trey McBride accounted for 99.1% of the team's receiving yards. McBride went over 100 catches for his career on the day.

GAME Breakd	OWN	
GAINIL BREAKD	OWN	
	CSU	TOL
FIRST DOWNS	18	11
Rushing	10	3
Passing	6	
Penalty	2	
NET YARDS RUSHING	210	14
Rushing Attempts	49	28
Average Per Rush	4.3	0.5
Rushing Touchdowns	0	0
Yards Gained Rushing	216	65
Yards Lost Rushing	6	51
NET YARDS PASSING	110	270
Completions-Attempts-Int	11-28-0	25-43-0
Average Per Attempt	3.9	6.3
Average Per Completion	10.0	10.8
Passing Touchdowns	0	0
TOTAL OFFENSE YARDS	320	284
Total offense plays	77	71
Average Gain Per Play	4.2	4.0
Fumbles: Number-Lost	2-1	2-1
Penalties: Number-Yards	7-59	11-89
PUNTS-YARDS	6-313	8-373
Average Yards Per Punt	52.2	46.6
Net Yards Per Punt	41.2	37.1
Inside 20	2	4
50+ Yards	3	3
Touchbacks	2	0
Fair catch	0	1
KICKOFFS-YARDS	7-421	3-194
Average Yards Per Kickoff	60.1	64.7
Net Yards Per Kickoff	43.3	41.0 1
Touchbacks	3 11	0
Fair Catch Yards Punt returns: Number-Yards-TD	4-76-1	2-26-0
Average Per Return	19.0	13.0
Kickoff returns: Number-Yds-TD	2-46-0	3-43-0
Average Per Return	23.0	14.3
Interceptions: Number-Yds-TD	0-0-0	0-0-0
Fumble Returns: Number-Yds-TD	0-0-0	0-0-0
Miscellaneous Yards	0	0
Possession Time	31:00	29:00
1st Quarter	8:24	6:36
2nd Quarter	4:58	10:02
3rd Quarter	6:19	8:41
4th Ouarter	11:19	3:41
Third-Down Conversions	4 of 17	4 of 18
Fourth-Down Conversions	1 of 2	1 of 4
Red-Zone Scores-Chances	3-3	1-2
Touchdowns	0-3	0-2
Field goals	3-3	1-2
Sacks By: Number-Yards	6-42	0-0
PAT Kicks	1-1	0-0
Field Goals	5-5	2-2
Points off turnovers	3	3

GAME **NOTES**

- Captains: Trey and Toby McBride, Todd Centeio, Dequan Jackson and Scott Patchan.
- Coin Toss/Result: Lost/kickoff.
- Dirty Dozen: Toledo won the toss and elected to receive, ending a streak of 12 games where Colorado State received the opening kickoff.
- True Start: True freshman Jack Howell made his first career start, opening up at safety for the injured Tywan Francis and with backup Logan Stewart suspended for the first half due to a targeting call the week prior. He finished the game with nine tackles.
- Long Time Coming: Thomas
 Pannunzio returned a punt 70 yards
 for a touchdown, the first scoring
 punt return for the program since
 2016. Robert Ruiz was the last to do
 it, 91 yards, on the road at San Diego
 State.
- No Go: CSU's defense held Toledo to 14 yards rushing, the best effort since limiting UTSA to -1 rushing back in 2016.

Winstead, Isaiah

Newton, Jerjuan

Stuart, Jacquez

Landers, Matt

Turner, Jamal TOTALS 2

1

1

1

25

39

8

270

0

0

0

39

8

42

SCORING SUMMARY							
Team	Qtr	Time	Scoring Play	PI.	TOP	Score	
CSU	1st	05:15	Camper, Cayden 31 yd field goal	15-71	5:21	3-0	
TOL	2nd	06:00	Cluckey, Thomas 43 yd field goal	4-0	1:45	3-3	
CSU	3rd	08:30	Camper, Cayden42 yd field goal	9-39	3:25	6-3	
TOL	3rd	06:12	Cluckey, Thomas 38 yd field goal	7-50	2:18	6-6	
CSU	3rd	03:03	Pannunzio, Thomas 70 yd punt return (Camper kick)			13-6	
CSU	4th	07:45	Camper, Cayden 29 yd field goal	9-26	3:13	16-6	
CSU	4th	05:25	Camper, Cayden 47 yd field goal	4-5	1:30	19-6	
CSU	4th	01:00	Camper, Cayden 23 yd field goal	8-46	3:23	22-6	

STATISTICS LEADERS

Colorado State)						
PASSING	C-A-I	Yds		TD	LO	3	SACK
CENTEIO, Todd	11-27-0	11	0	0	29	9	0
McCOY, Justice	0-1-0	0		0	0		0
TOTALS	11-28-0	11	0	0	29	9	0
RUSHING	No.	Gain	Loss	Net	TD	LG	Avg.
BAILEY, David	30	135	2	133	0	15	4.4
CENTEIO, Todd	12	63	1	62	0	12	5.2
VIVENS, A'Jon	5	11	1	10	0	4	2.0
SCOTT, E.J.	1	7	0	7	0	7	7.0
TEAM	1	0	2	-2	0	0	-2.0
TOTALS	49	216	6	210	0	15	4.3
RECEIVING	No.	Yds	TD	ı	.G		
McBRIDE, Trey	9	109	0	2	29		
BAILEY, David	1	4	0	4	1		
SCOTT, E.J.	1	-3	0	()		
TOTALS	11	110	0	2	29		
Toledo							
PASSING	C-A-I	Yo	ls	TD	LO	3	SACK
Bradley, Carter	22-36-0	25		0 4			4
Finn, Dequan	3-7-0	10	5	0 8			2
TOTALS	25-43-0	27		0			6
RUSHING	No.	Gain	Loss	Net	TD	LG	Avg.
Koback, Bryant	13	31	6	25	0	8	1.9
Kelly, Micah	1	2	0	2	0	2	2.0
Finn, Dequan	6	17	16	1	0	15	0.2
Stuart, Jacquez	1	0	2	-2	0	0	-2.0
Bradley, Carter	7	15	27	-12	0	7	-1.7
TOTALS	28	65	51	14	0	15	0.5
RECEIVING	No.	Yds	TD		.G		
Mitchell, Bryce	5	87	0		12		
McKinley-Lewis	3	44	0		20		
Maddox, Devin	3	28	0		3		
Koback, Bryant	3	15	0	8			
Blankumsee, DeMe	3	14	0	ç	-		
Rosi, Drew	2	17	0	-	3		
140	_	.,	-				



GAME 4



GAME	DETAILS
Date	Sept. 25, 2021
Kick Time	2:30 p.m. CT
Stadium	Kinnick Stadium
Location	Iowa City, Iowa
Attendance	65,453

IOWA CITY, Iowa — It was a game of matching styles as both 5/6 Iowa and Colorado State looked to establish their physical running styles from the beginning.

4 OT FINAL

24

Colorado State starting running back David Bailey was injured on the games' first play, and the Hawkeye defense was stifling all day.

lowa took advantage of long pass plays on their scoring drive to take a 7-0 lead, but the Rams were able to tie the game just before half on a Todd Centeio designed run.

On the ensuing drive, lowa quarterback Spencer Petras drove the home squad down the field but walk-on freshman receiver Robert Floyd ripped the ball away for Petras' first interception of the season. After the 62-yard return gave the Rams a short field, Centeio found Gary Williams on a roll-out to send CSU into the break up 14-7.

The lead wouldn't last though as the Hawkeyes showed why they are one of the nation's top teams, blanking the Rams in the second half and escaping with a 24-14 win.

_	•	_
GAME Breakd	OWN	
GAML DREAKD	OWN	
	CSU	UI
FIRST DOWNS	12	12
Rushing	4	4
Passing	8	7
Penalty	0	1
NET YARDS RUSHING	95	54
Rushing Attempts	48	32
Average Per Rush	2.0	1.7
Rushing Touchdowns	1	1
Yards Gained Rushing	133	101
Yards Lost Rushing	38	47
NET YARDS PASSING	155	224
Completions-Attempts-Int	16-30-0	15-23-1
Average Per Attempt	5.2	9.7
Average Per Completion	9.7	14.9
Passing Touchdowns	1	2
TOTAL OFFENSE YARDS	250	278
Total offense plays	78	55
Average Gain Per Play		
Fumbles: Number-Lost	3.2 2-1	5.1 1-0
Penalties: Number-Yards	7-54	2-20
PUNTS-YARDS	7-358	8-348
Average Yards Per Punt	51.1	43.5
Net Yards Per Punt	38.9	40.2
Inside 20	3	4
50+ Yards	4	2
Touchbacks	1	1
<u>Fair catch</u>	0	1
KICKOFFS-YARDS	3-188	5-305
Average Yards Per Kickoff	62.7	61.0
Net Yards Per Kickoff	39.3	41.8
Touchbacks	1	2
Fair Catch Yards	0	0
Punt returns: Number-Yards-TD	3-6-0	4-66-0
Average Per Return	2.0	16.5
Kickoff returns: Number-Yds-TD	2-46-0	2-45-0
Average Per Return	23.0	22.5
Interceptions: Number-Yds-TD	1-62-0	0-0-0
Fumble Returns: Number-Yds-TD	0-0-0	0-0-0
Miscellaneous Yards	0	0
Possession Time	31:18	28:42
1st Quarter	9:03	5:57
2nd Quarter	8:44	6:16
3rd Quarter	7:33	7:27
4th Quarter	5:58	9:02
Third-Down Conversions	11 of 23	4 of 13
Fourth-Down Conversions	1 of 5	0 of 0
Red-Zone Scores-Chances	2-2	2-4
Touchdowns	2-2	1-4
Field goals	0-2	1-4
Sacks By: Number-Yards	3-21	3-15
PAT Kicks	2-2	3-3
Field Goals	0-0	1-1
Points off turnovers	7	7

GAME **NOTES**

- Coin Toss/Result: Won toss/Receive
- Two-Way Player: Thomas Pannunzio had a pair of second-quarter rushes on jet sweeps, having already appeared as the team's nickelback. The last CSU player to appear in an offensive and defensive role in the same game was Anthony Hawkins back on Oct. 6, 2018. Hawkins started at wideout and played in the secondary, too.
- **Top 10:** Colorado State entered the game 2-13 all-time against teams ranked in the AP Top 10.

SCORING SUMMARY									
Team	Qtr '	Time	Scoring Play	PI.	TOP	Score			
UI	2nd	13:45	Johnson, Keagan 43 yd pass from Petras (Shudack kick)	5-87	1:53	0-7			
CSU	2nd (03:55	CENTEIO, T. 10 yd run (Camper kick)	9-35	4:02	7-7			
CSU	2nd (00:24	WILLIAMS, G. 3 yd pass from CENTEIO, T. (Camper kick)	4-23	1:08	14-7			
UI	3rd (08:17	Tracy Jr.,Tyron 6 yd run (Shudack kick)	1-6	0:07	14-14			
UI	3rd (06:01	LaPorta,Sam 27 yd pass from Petras (Shudack kick)	3-41	0:52	14-21			
UI	4th	12:32	Shudak,Caleb 45 yd field goal	7-21	2:16	14-24			

STATISTICS LEADERS

C	ol	OI	a	do	S	ta	te

GOTOTUMO DIUTE							
PASSING	C-A-I	Yo	ls	TD	LC	3	SACK
Centeio,Todd	16-30-0	15	55	1	34	1	3
RUSHING	No.	Gain	Loss	Net	TD	LG	Avg.
VIVENS, A'Jon	17	45	0	45	0	5	2.6
CENTEIO, Todd	17	50	31	19	1	15	1.1
THOMAS, Jaylen	6	17	1	16	0	6	2.7
McELROY, Marcus Jr.	4	12	0	12	0	7	3.0
SCOTT, E.J.	1	7	0	7	0	7	7.0
BAILEY, David	1	2	0	2	0	2	2.0
PANNUNZIO, Thoma	s 2	0	6	-6	0	0	-3.0
TOTALS	48	133	38	95	1	15	2.0
RECEIVING	No.	Yds	TD	ı	.G		
McBRIDE, Trey	6	59	0	1	16		
VIVENS, A'Jon	3	19	0	1	10		
SCOTT, E.J.	2	51	0	3	34		
McCULLOUCH, Ty	2	18	0	1	19		
14/11 1 1 4 4 4 6 6	_	_					

TOTALS	16	155	1	34	
THOMAS, Jaylen	1	6	0	6	
WILLIAMS, Gary	2	2	1	3	
McCULLOUCH, Ty	2	18	0	19	
SCOTT, E.J.	2	51	0	34	
VIVENS, A'Jon	3	19	0	10	

C-A-I

<u>lowa</u>

PASSING

Petras, Spencer	15-23-1	224		2	49		3
RUSHING	No.	Gain	Loss	Net	TD	LG	Avg.
Goodson,Tyler	18	66	9	57	0	27	3.2
Bruce IV, Arland	1	13	0	13	0	13	13.0
Tracy Jr., Tyron	2	10	0	10	1	6	5.0
Pottebaum, Monte	1	4	0	4	0	4	4.0
Williams, Gavin	2	4	2	2	0	4	1.0
Kelly-Martin,Iv	2	0	0	0	0	0	0.0
TEAM	1	0	2	-2	0	0	-2.0
Jones,Charlie	1	0	13	-13	0	0	-13.0
Petras, Spencer	4	4	21	-17	0	4	-4.2
TOTALS	32	101	47	54	1	27	1.7

Yds

TD

LG

SACK

RECEIVING	No.	Yds	TD	LG	
LaPorta,Sam	4	45	1	27	
Goodson,Tyler	4	34	0	22	
Johnson,Keagan	2	92	1	49	
Ragaini,Nico	2	38	0	34	
Jones, Charlie	1	9	0	9	
Pottebaum, Monte	1	4	0	4	
Tracy Jr., Tyron	1	2	0	2	
TOTALS	15	224	2	49	



GAME 5



GAINL DETAILS									
Date	Oct. 9, 2021								
Kick Time	1:30 p.m.								
Stadium	Canvas Stadium								
Location	Fort Collins, Colo.								
Attendance	34,780								

GAME **DETAILS**

FORT COLLINS, Colo. — Despite returning largely their entire roster from the 2020 Mountain West Championship team, it was Colorado State who looked more like a defending champion with a 32-14 drubbing of San Jose State on Saturday.

32

1 2 3 4 OT FINAL

0 7 0 7 --

14 6 10 6 --

The Rams were methodical on the opening drives, going eight plays for 75 yards and capped with a oneyard touchdown score from Jaylen Thomas. And the host team, in front of the 4th-largest crowd in Canvas Stadium history, never let us.

Cayden Camper set a school record with six made field goals, including a 53-yarder in swirling winds, and Todd Centeio connected with Ty McCullouch for a 60-yard strike on third down to send the fans into a frenzy.

The Rams began conference play 1-0 for the first time since 2014.

GAME Breakd	OWN	
GAML DREAKD	OWN	
	SJSU	CSU
FIRST DOWNS	13	21
Rushing	6	8
Passing	7	11
Penalty	0	2
NET YARDS RUSHING	114	217
Rushing Attempts	31	53
Average Per Rush	3.7	4.1
Rushing Touchdowns	0	1
Yards Gained Rushing	135	232
Yards Lost Rushing	21	15
NET YARDS PASSING	154	232
Completions-Attempts-Int	11-22-1	19-23-0
Average Per Attempt	7.0	10.1
Average Per Completion	14.0	12.2
Passing Touchdowns	2	1
TOTAL OFFENSE YARDS	268	449
Total offense plays	53	76
Average Gain Per Play	5.0	5.9
Fumbles: Number-Lost	2-2	0-0
Penalties: Number-Yards	8-70	4-40
PUNTS-YARDS	7-320	4-159
Average Yards Per Punt	45.7	39.8
Net Yards Per Punt	42.4	31.8
Inside 20	3	0
50+ Yards	3	0
Touchbacks	1	0
Fair catch	1	1
KICKOFFS-YARDS	3-195	8-505
Average Yards Per Kickoff	65.0	63.1
Net Yards Per Kickoff	40.0	47.8
Touchbacks	3	3
Fair Catch Yards	0	0
Punt returns: Number-Yards-TD	2-32-0	1-3-0
Average Per Return	16.0	3.0
Kickoff returns: Number-Yds-TD	3-48-0	0-0-0
Average Per Return	16.0	0.0
Interceptions: Number-Yds-TD	0-0-0	1-0-0
Fumble Returns: Number-Yds-TD	0-0-0	0-0-0
Miscellaneous Yards	0	0
Possession Time	21:59	34:45
1st Quarter	6:21	8:39
2nd Quarter	4:50	10:10
3rd Quarter	6:00	5:44
4th Quarter	4:48	10:12
Third-Down Conversions	4 of 12	6 of 16
Fourth-Down Conversions	1 of 1	1 of 1
Red-Zone Scores-Chances	1-1	6-6
Touchdowns	1-1	1-6
Field goals	0-1	5-6
Sacks By: Number-Yards	1-5	3-15
PAT Kicks	2-2	2-2
Field Goals	0-0	6-6
Points off turnovers	0	6
	-	-

GAME **NOTES**

- Flag Bearer: Senior Toby McBride had the honor of running out with the 1925 CSU Homecoming flag, which, as the story goes, was stolen back in 1925 by a disgruntled CU fan. It was returned to CSU historian John Hirn back in 2014.
- Homecoming Heroes: The total attendance was 34,780 which put this game at the fourth largest crowd in Canvas Stadium. The eighth largest crowd in school history overall.
- 10,000 and Counting: Ryan Stonehouse became the first CSU punter to eclipse 10,000 punt yards for his career and broke the career yardage record in the process.
- 6-for-6: Kicker Cayden Camper set a school record and tied a Mountain West conference record with six made field goals in the contest. Camper previously tied the record two games ago at Toledo with a 5-for-5 performance.
- · Like Father, Like Son: Freshman safety Jack Howell recorded the first interception of his career in the game's opening drive. Howell's father John starred for the Rams before a Super Bowl career in the NFL.

	SCORING SUMMARY											
Team	Qtr	Time	Scoring Play	PI.	TOP	Score						
CSU	1st	12:02	THOMAS, J. 1 yd run (CAMPER, C. kick)	8-75	2:58	0-7						
CSU	1st	00:20	CAMPER, C. 28 yd field goal	14-69	5:41	0-10						
CSU	2nd	06:28	CAMPER, C. 22 yd field goal	7-18	3:16	0-13						
SJSU	2nd	02:22	Deese, Jr., Derr 18 yd pass from Nash, Nick (Mercurio kick)	2-50	0:48	7-13						
CSU	2nd	00:00	CAMPER, C. 21 yd field goal	9-72	2:22	7-16						
CSU	3rd	09:55	McCULLOUCH, T. 60 yd pass from CENTEIO (CAMPER kick)	5-75	1:58	7-23						
CSU	3rd	05:13	CAMPER, C. 53 yd field goal	8-15	2:42	7-26						
CSU	4th	08:01	CAMPER, C. 38 yd field goal	11-60	4:54	7-29						
CSU	4th	06:16	CAMPER, C. 24 yd field goal	4-4	1:40	7-32						
SJSU	4th	01:19	Hamilton, I. 34 yd pass from Nash, Nick (Mercurio kick)	5-68	2:14	14-32						

STATISTICS **LEADERS**

Yds

TD

LG

SACK

Colorado	State	

C-A-I

PASSING

CENTEIO, Todd	19-23-0	2.	232		60)	1
RUSHING	No.	Gain	Loss	Net	TD	LG	Avg.
VIVENS, A'Jon	31	121	7	114	0	13	3.7
THOMAS, Jaylen	13	63	1	62	1	17	4.8
CENTEIO, Todd	6	42	5	37	0	14	6.2
SCOTT, E.J.	1	6	0	6	0	6	6.0
TEAM	2	0	2	-2	0	0	-1.0
TOTALS	53	232	15	217	1	17	4.1

RECEIVING	No.	Yds	TD	LG	
McBRIDE, Trey	6	60	0	20	
SCOTT, E.J.	4	57	0	21	
McCULLOUCH, Ty	2	71	1	60	
VIVENS, A'Jon	2	10	0	6	
WILLIAMS, Gary	2	5	0	3	
McCOY, Justice	1	22	0	22	
BUTLER, Cameron	1	4	0	4	
KRESS, Jordan	1	3	0	3	
TOTALS	10	232	1	60	

San Jose State

PASSING	C-A-I	Yds		TD	LG		SACK
Nash,Nick	11-22-1	154		154 2		1	3
RUSHING	No.	Gain	Loss	Net	TD	LG	Avg.
Nevens, Tyler	10	49	0	49	0	8	4.9
Nash,Nick	11	56	18	38	0	15	3.5
Sims,Kenyon	2	11	0	11	0	6	5.5
Garrett,Shamar	3	9	1	8	0	5	2.7
Robinson,Kairee	5	10	2	8	0	4	1.6
TOTALS	31	135	21	114	0	15	3.7

RECEIVING	No.	Yds	TD	LG	
Hamilton,Isaiah	4	84	1	34	
Deese, Jr., Derr	4	52	1	20	
Ross, Charles	1	7	0	7	
Robinson, Kairee	1	6	0	6	
Garrett,Shamar	1	5	0	5	
TOTALS	11	154	2	34	



2021-22 Colorado St. Football Game Results All games

Page 1/1 as of Oct 11, 2021

Team Results

	Date	Opponent		Score	Overall	Conf	Time	Attend
	09/03/2021	South Dakota St.	L	23-42	0-1	0-0	3:26	32328
	09/11/2021	Vanderbilt	L	21-24	0-2	0-0	3:47	27233
	09/18/2021	at Toledo	W	22-6	1-2	0-0	3:39	21365
	09/25/2021	at Iowa	L	14-24	1-3	0-0	3:13	65456
*	10/09/2021	San Jose St.	W	32-14	2-3	1-0	3:17	34780

NCAA Live Stats reporting software continues to show inconsistent compiling of game stats.

Therefore, there may be some inconsistencies in these reports. For clarifications, please contact Kyle Neaves at Kyle.Neaves@colostate.edu. Individual player statistics are generally correct.



2021-22 Colorado St. Football Overall Team Statistics All games

Team Statistics

	CSU	OPP
Scoring	112	110
Points per game	22.4	22.0
Points Off Turnovers	23	21
First Downs	99	79
Rushing	37	27
Passing	58	43
Penalty	4	9
Rushing Yardage	852	526
Yards gained rushing	933	675
Yards lost rushing	81	149
Rushing attempts	223	162
Average per rush	3.8	3.2
Average per game	170.4	105.2
TDs Rushing	5	6
Passing Yardage	1073	1110
Comp-Att-Int	99-168-2	96-158-2
Average per pass	6.4	7.0
Average per catch	10.8	11.6
Average per game	214.6	222.0
TDs Passing	5	8
Total offense	1925	1636
Total plays	391	320
Average per play	4.9	5.1
Average per game	385.0	327.2
Kick returns: #-Yards	4-92	10-134
Punt returns: #-Yards	12-107	12-136
Int returns: #-Yards	2-62	2-0
Kick return average	23.0	13.4
Punt return average	8.9	11.3
Int return average	31.0	0.0
Fumbles-Lost	4-2	8-3
Penalties-Yards	34-319	37-283
Average per game	63.8	56.6
Punts-Yards	28-1378	36-1624
Average per punt	49.2	45.1
Net punt average	41.5	41.0
Kickoffs-Yards	27-1588	24-1474
Average per kick	58.8	61.4
Net kick average	39.6	37.9
Time of possession / game	30:14	29:07
3rd-down conversion	35/90	23/72
3rd-down pct	39%	32%
4rd-down conversion	6/13	4/7





2021-22 Colorado St. Football Overall Team Statistics All games

Page 2/2 as of Oct 11, 2021

	CSU	OPP
4rd-down pct	46%	57%
Sacks by-Yards	15-98	8-31
Misc Yards	0	0
Touchdowns scored	11	14
Field goals - attempts	12-15	4-5
On-Side kicks	0-0	0-0
Red-zone scores	(18-20) 90%	(13-16) 81%
Red-zone touchdowns	(9-20) 45%	(10-16) 63%
PAT-attempts	(10-11) 91%	(14-14) 100%
Attendance	94341	86821
Games / Avg per game	3/31447	2/43411
Neutral site games	-	0/0

Score by Periods

Team	1st	2nd	3rd	4th	ОТ	тот
Colorado St.	20	37	20	35	0	112
Opponents	7	38	45	20	0	110





2021-22 Colorado St. Football Individual Statistics All games

Rushing

	 										
Player	gp	att	gain	loss	net	avg	td	lg	avg/g		
David Bailey	4	65	270	10	260	4.0	2	20	65.0		
A'Jon Vivens	5	63	240	8	232	3.7	0	36	46.4		
Todd Centeio	5	54	251	48	203	3.8	1	32	40.6		
Jaylen Thomas	5	21	86	2	84	4.0	2	17	16.8		
Marcus McElroy, Jr.	4	6	47	0	47	7.8	0	19	11.8		
E.J. Scott	5	3	20	0	20	6.7	0	7	4.0		
Evan Olaes	1	6	19	3	16	2.7	0	8	16.0		
Thomas Pannunzio	5	2	0	6	-6	-3.0	0	0	-1.2		
Team	5	3	0	4	-4	-1.3	0	0	-0.8		
Total	5	223	933	81	852	3.8	5	36	170.4		
Opponents	5	162	675	149	526	3.2	6	48	105.2		

Punt Returns

Player	no.	yds	avg	td	lg
Thomas Pannunzio	4	79	19.8	0	70
Gerick Robinson	4	12	3.0	0	7
Dante Wright	3	16	5.3	0	20
Total	12	107	8.9	0	70
Opponents	12	136	11.3	0	38

Interceptions

inter ceptions											
Player	no.	yds	avg	td	lg						
Robert Floyd	1	62	62.0	0	62						
Jack Howell	1	0	0.0	0	0						
Total	2	62	31.0	0	62						
Opponents	2	0	0.0	0	0						

Passing

Player	gp	effic	comp-att-int	pct	yds	td	lg	avg/g
Todd Centeio	5	123.0	95-160-1	59.4	1039	5	60	207.8
Evan Olaes	1	47.5	3-6-1	50.0	22	0	8	22.0
Justice McCoy	5	100.4	1-2-0	50.0	12	0	12	2.4
Total	5	120.0	99-168-2	58.9	1073	5	60	214.6
Opponents	5	133.9	96-158-2	60.8	1110	8	49	222.0

Kick Returns

Player	no.	yds	avg	td	lg
Thomas Pannunzio	4	92	23.0	0	29
Total	4	92	23.0	0	29
Opponents	10	134	13.4	0	24

Receiving

Player	gp	no.	yds	avg	td	lg	avg/g
Trey McBride	5	42	458	10.9	1	29	91.6
E.J. Scott	5	12	155	12.9	0	34	31.0
Dante Wright	2	10	146	14.6	0	36	73.0
David Bailey	4	7	63	9.0	2	21	15.8
A'Jon Vivens	5	7	36	5.1	0	10	7.2
Ty McCullouch	5	7	125	17.9	1	60	25.0
Gary Williams	5	6	21	3.5	1	7	4.2
Cam Butler	5	2	6	3.0	0	4	1.2
Justice McCoy	5	2	30	15.0	0	22	6.0
Jordan Kress	5	2	15	7.5	0	12	3.0
Jaylen Thomas	5	1	6	6.0	0	6	1.2
Todd Centeio	5	1	12	12.0	0	12	2.4
Total	5	99	1073	10.8	5	60	214.6
Opponents	5	95	1103	11.6	8	49	220.6

Fumble Returns

Player	no.	yds	avg	td	lg
Total	0	0	0.0	0	0
Opponents	0	0	0.0	0	0





2021-22 Colorado St. Football Individual Statistics All games

Page 2/2 as of Oct 11, 2021

Scoring

_				PAT	•				
Player	td	fg	kick	rush	rcv	pass	dxp	saf	pts
Cayden Camper	-	12-15	10-10	-	-	-	-	-	46
David Bailey	4	-	-	-	-	-	-	-	24
Jaylen Thomas	2	-	-	-	-	-	-	-	12
Thomas Pannunzio	1	-	-	-	-	-	-	-	6
Gary Williams	1	-	-	-	-	-	-	-	6
Trey McBride	1	-	-	-	-	-	-	-	6
Ty McCullouch	1	-	-	-	-	-	-	-	6
Todd Centeio	1	-	-	-	-	-	-	-	6
Total	11	12-15	10-10	0	0	0	0	0	112
Opponents	14	4-5	14-14	0	0	0	0	0	110

Player	fg	pct.	01-19	20-29	30-39	40-49	50-99	lg	blk
Cayden Camper	12-15	80.0	0-0	6-6	3-4	2-4	1-1	53	0
Opponents	4-5	80.0	0-0	0-0	2-3	2-2	0-0	45	0

FG Sequence

Field Goals

Team Name	Colorado St.	Opponents
South Dakota St.	(35),40	39
Vanderbilt	39,46	(38)
Toledo	(31)	
San Jose St.	(28)	
Iowa		(45)

Numbers in (parentheses) indicate field goal was made

All Purpose

All Purpose				: :			:	
Player	g	rush	rcv	pr	kr	ir	total	avg/g
Trey McBride	5	0	458	0	0	0	458	91.6
David Bailey	4	260	63	0	0	0	323	80.8
A'Jon Vivens	5	232	36	0	0	0	268	53.6
Todd Centeio	5	203	12	0	0	0	215	43.0
E.J. Scott	5	20	155	0	0	0	175	35.0
Thomas Pannunzio	5	-6	0	79	92	0	165	33.0
Dante Wright	2	0	146	16	0	0	162	81.0
Ty McCullouch	5	0	125	0	0	0	125	25.0
Jaylen Thomas	5	84	6	0	0	0	90	18.0
Robert Floyd	4	0	0	0	0	62	62	15.5
Marcus McElroy, Jr.	4	47	0	0	0	0	47	11.8
Justice McCoy	5	0	30	0	0	0	30	6.0
Gary Williams	5	0	21	0	0	0	21	4.2
Evan Olaes	1	16	0	0	0	0	16	16.0
Jordan Kress	5	0	15	0	0	0	15	3.0
Gerick Robinson	2	0	0	12	0	0	12	6.0
Cam Butler	5	0	6	0	0	0	6	1.2
Team	5	-4	0	0	0	0	-4	-0.8
Total	5	852	1073	107	92	62	2186	437.2
Opponents	5	526	1103	136	134	0	1899	379.8

Total Offense

Player	g	plays	rush	pass	total	avg/g
Todd Centeio	5	214	203	1039	1242	248.4
David Bailey	4	65	260	0	260	65.0
A'Jon Vivens	5	63	232	0	232	46.4
Jaylen Thomas	5	21	84	0	84	16.8
Marcus McElroy, Jr.	4	6	47	0	47	11.8
Evan Olaes	1	12	16	22	38	38.0
E.J. Scott	5	3	20	0	20	4.0
Justice McCoy	5	2	0	12	12	2.4
Thomas Pannunzio	5	2	-6	0	-6	-1.2
Team	5	0	-4	0	-4	-0.8
Total	5	391	852	1073	1925	385.0
Opponents	5	320	526	1110	1636	327.2

Punting

Player	no.	yds	avg	lg	tb	fc	i20	50+	blk
Ryan Stonehouse	27	1348	49.9	81	4	2	10	13	0
Team	1	30	30.0	0	0	0	0	0	1
Total	28	1378	49.2	81	4	2	10	13	1
Opponents	36	1624	45.1	69	2	8	15	12	0

Kickoffs

Player	no.	yds	avg	tb	ob	retn	net	ydln
Jonathan Terry	26	1573	60.5	14	0			
Joe DeLine	1	15	15.0	0	0			
Total	27	1588	58.8	14	0	9	39.6	25
Opponents	24	1474	61.4	18	1	4	37.9	27



2021-22 Colorado St. Football Overall Defense Statistics All games

Team Defense

				Ta	ckles		Sacks	Pass	defen	se	Fumbl	es	blk	(d
##	Player	gp	ua	а	tot	tfl/yds	no-yds	int-yds	brup	qbh	fr-yds	ff	kick	saf
5	Dequan Jackson	5	17	30	47	6-20	1-8			1				
8	Tywan Francis	4	18	12	30							1		
1	Scott Patchan	5	11	18	29	4.5-26	2.5-21		1	4	2-0	2		
12	Cam'Ron Carter	5	8	20	28	2.5-8	2-7							
11	Henry Blackburn	4	7	15	22				2					
17	Jack Howell	4	13	8	21			1-0	1					
26	Marshaun Cameron	5	9	11	20	0.5-0			4					
18	Thomas Pannunzio	5	8	10	18				1					
0	Toby McBride	4	8	9	17	4.5-12	1.5-6			2				
4	Rashad Ajayi	5	11	3	14	0.5-1			2					
94	Devin Phillips	5	5	8	13	3.5-25	2.5-24							
33	Manny Jones	5	5	7	12	3-8	1-2		1	1				
13	Bam Amina	5	3	9	12									
42	Mohamed Kamara	4	8	2	10	4.5-30	4.5-30		1	2		1		
25	Robert Floyd	3	7	2	9			1-62						
55	Tavian Brown	4	5	3	8	1-1				3				
9	Logan Stewart	4	4	3	7	1-1								
91	James Mitchell	2		4	4									
39	Sanjay Strickland	2	1	2	3									
98	Ellison Hubbard	2		3	3									
50	Cian Quiroga	2		2	2						1-0			
10	Jordan Kress	2	2		2									
34	Titus Jones	2	1	1	2									
86	Ross Reiter	1	1		1									
27	Jaylen Thomas	1	1		1									
54	Mike Ciaffoni	1		1	1	0.5-1								
41	Ryan Stonehouse	1	1		1									
5	David Bailey	1								1				
15	Brandon Hickerson-Rooks	1								1				
	Totals	5	155	184	339	32-133	15-98	2-62	13	15	3-0	4	0	0
	Opponents	5	176	270	446	28-67	8-31	2-0	28	19	3-0	1	1	0





2021-22 Colorado St. Football Team Game-by-Game All games

Page 1/1 as of Oct 11, 2021

		F	Rushi	ng		I	Receiv	ing	j	Pas	sing			Kic	k Re	tur	ns	Pu	nt Re	tuı	ns	tot
Date	Opponent	no.	yds	td	lg	no.	yds	td	lg	cmp-att-int	yds	td	lg	no.	yds	td	lg	no.	yds	td	lg	off
09/03/2021	South Dakota St.	40	124	2	19	33	338	1	36	33-49-1	338	1	36	0	0	0	0	2	8	0	9	462
09/11/2021	Vanderbilt	33	207	1	36	20	238	2	29	20-38-1	238	2	29	0	0	0	0	2	13	0	20	445
09/18/2021	at Toledo	49	209	0	15	11	110	0	29	11-28-0	110	0	29	2	46	0	28	4	77	1	70	319
09/25/2021	at Iowa	48	95	1	15	16	155	1	34	16-30-0	155	1	34	2	46	0	29	3	6	0	4	250
10/09/2021	San Jose St.	53	217	1	17	19	232	1	60	19-23-0	232	1	60	0	0	0	0	1	3	0	3	449
Colorado S	t.	223	852	5	36	99	1073	5	60	99-168-2	1073	5	60	4	92	0	29	12	107	1	70	1925
Opponents		162	526	6	48	95	1103	8	49	96-158-2	1110	8	49	10	134	0	24	12	136	0	38	1636

Colorado St. Averages

Games	Avg/ rush	Avg/ catch	Pass effic	KR avg	PR avg	All purpose avg/game	Total offense avg/game
5	3.8	10.8	120.0	23.0	8.9	437.2	385.0

			Т	ackle	s	Sacks	Fu	mble	Pass I	Defe	nse	blkd	PAT at	ttemp	ts		off	
Date	Opponent	ua	a	total	tfl-yds	no-yds	ff f	r-yds	int-yds	qbh	brup	kick	kick	rush	rcv	saf	t/o	pts
09/03/2021	South Dakota St.	31	28	59	3.0-9	0-0	0	0-0	0-0	6	1	0	2-2	0	0	0	0	23
09/11/2021	Vanderbilt	28	66	94	6.0-25	3-22	2	1-0	0-0	4	1	0	3-3	0	0	0	7	21
09/18/2021	at Toledo	37	30	67	9.0-48	6-40	1	1-0	0-0	2	7	0	1-1	0	0	0	3	22
09/25/2021	at Iowa	40	14	54	8.0-32	3-21	0	0-0	1-62	2	1	0	2-2	0	0	0	7	14
10/09/2021	San Jose St.	19	46	65	6.0-19	3-15	1	1-0	1-0	1	3	0	2-2	0	0	0	6	32
Colorado S	t.	155	184	339	32.0-133	15-98	4	3-0	2-62	15	13	0	10-10	0	0	0	23	112
Opponents	1	176	270	446	28.0-67	8-31	1	3-0	2-0	19	28	1	14-14	0	0	0	21	110

					Punti	ing					Field	d Goa	ıls		Kic	koffs		
Date	Opponent	no.	yds	avg	long	blkd	tb	fc	50+	i20	md-att	long	blkd	no.	yds	avg	tb	ob
09/03/2021	South Dakota St.	4	220	55.0	65	0	0	0	3	2	1-2	35	0	6	260	43.3	4	0
09/11/2021	Vanderbilt	7	328	46.9	81	1	1	1	3	3	0-2	0	0	4	254	63.5	3	0
09/18/2021	at Toledo	6	313	52.2	66	0	2	0	3	2	5-5	47	0	6	381	63.5	3	0
09/25/2021	at Iowa	7	358	51.1	59	0	1	0	4	3	0-0	0	0	3	188	62.7	1	0
10/09/2021	San Jose St.	4	159	39.8	48	0	0	1	0	0	6-6	53	0	8	505	63.1	3	0
Colorado St	t,	28	1378	49.2	81	1	4	2	13	10	12-15	53	0	27	1588	58.8	14	0
Opponents		36	1624	45.1	69	0	2	8	12	15	4-5	45	0	24	1474	61.4	18	1





2021-22 Colorado St. Football Opponents Game-by-Game All games

Page 1/1 **as of Oct 11, 2021**

		F	Rushi	ng		ı	Receiv	ing	j	Pas	sing			Kic	k Re	tur	ns	Pu	nt Re	tu	rns	tot
Date	Opponent	no.	yds	td	lg	no.	yds	td	lg	cmp-att-int	yds	td	lg	no.	yds	td	lg	no.	yds	td	lg	off
09/03/2021	South Dakota St.	34	242	4	48	18	224	2	46	18-28-0	224	2	46	1	-2	0	0	2	6	0	5	466
09/11/2021	Vanderbilt	37	104	1	15	27	238	2	25	27-42-0	238	2	25	1	0	0	0	2	6	0	4	342
09/18/2021	at Toledo	28	13	0	15	24	263	0	42	25-43-0	270	0	42	3	43	0	15	2	26	0	18	283
09/25/2021	at Iowa	32	54	1	27	15	224	2	49	15-23-1	224	2	49	2	45	0	24	4	66	0	38	278
10/09/2021	San Jose St.	31	113	0	15	11	154	2	34	11-22-1	154	2	34	3	48	0	19	2	32	0	30	267
Opponents		162	526	6	48	95	1103	8	49	96-158-2	1110	8	49	10	134	0	24	12	136	0	38	1636
Colorado S	t.	223	852	5	36	99	1073	5	60	99-168-2	1073	5	60	4	92	0	29	12	107	1	70	1925

Opponents Averages

Gai	mes	Avg/ rush	Avg/ catch	Pass effic	KR avg	PR avg	All purpose avg/game	Total offense avg/game
	5	3.2	11.6	133.9	13.4	11.3	379.8	327.2

			Т	ackle	s	Sacks	Fui	nble	Pass D	Defe	nse	blkd	PAT a	ttemp	ts		off	
Date	Opponent	ua	a	total	tfl-yds	no-yds	ff f	r-yds	int-yds	qbh	brup	kick	kick	rush ı	rcv	saf	t/o	pts
09/03/2021	South Dakota St.	46	46	92	6.0-14	3-10	0	1-0	1-0	4	6	0	6-6	0	0	0	7	42
09/11/2021	Vanderbilt	24	50	74	3.0-5	0-0	0	0-0	1-0	4	8	1	3-3	0	0	0	7	24
09/18/2021	at Toledo	36	48	84	5.0-7	1-1	0	1-0	0-0	6	6	0	0-0	0	0	0	0	6
09/25/2021	at Iowa	44	46	90	9.0-28	3-15	1	1-0	0-0	4	7	0	3-3	0	0	0	7	24
10/09/2021	San Jose St.	26	80	106	5.0-13	1-5	0	0-0	0-0	1	1	0	2-2	0	0	0	0	14
Opponents		176	270	446	28.0-67	8-31	1	3-0	2-0	19	28	1	14-14	0	0	0	21	110
Colorado S	t.	155	184	339	32.0-133	15-98	4	3-0	2-62	15	13	0	10-10	0	0	0	23	112

					Punt	ing					Field	d Goa	als		Kic	koffs		
Date	Opponent	no.	yds	avg	long	blkd	tb	fc	50+	i20	md-att	long	blkd	no.	yds	avg	tb	ob
09/03/2021	South Dakota St.	4	168	42.0	49	0	0	2	0	1	0-1	0	0	7	455	65.0	7	0
09/11/2021	Vanderbilt	9	415	46.1	66	0	0	3	4	3	1-1	38	0	5	325	65.0	5	0
09/18/2021	at Toledo	8	373	46.6	55	0	0	1	3	4	2-2	43	0	3	194	64.7	1	0
09/25/2021	at Iowa	8	348	43.5	61	0	1	1	2	4	1-1	45	0	6	305	50.8	2	1
10/09/2021	San Jose St.	7	320	45.7	69	0	1	1	3	3	0-0	0	0	3	195	65.0	3	0
Opponents		36	1624	45.1	69	0	2	8	12	15	4-5	45	0	24	1474	61.4	18	1
Colorado S	t.	28	1378	49.2	81	1	4	2	13	10	12-15	53	0	27	1588	58.8	14	0





2021-22 Colorado St. Football Team Game-by-Game Comparison All games

Page 1/1 as of Oct 11, 2021

			First Do	owns		Rushing	Passing		Total Offense	Return	Turn-
Opponent	Score	Total	Rush	Pass	Pen	Number-Yards	Comp-AttInt	Yards	Plays-Yards	Yards	Overs
South Dakota St.	23-42	28 / 22	7 / 10	21 / 11	0/1	40-124 / 34-242	33-49-1 / 18-28-0	338 / 224	89-462 / 62-466	8 / 4	2/0
Vanderbilt	21-24	20 / 21	8 / 4	12 / 11	0/6	33-207 / 37-104	20-38-1 / 27-42-0	238 / 238	71-445 / 79-342	13 / 6	1/1
Toledo	22-6	18 / 11	10/3	6/7	2/1	49-209 / 28-13	11-28-0 / 25-43-0	110 / 270	77-319 / 71-283	123 / 69	0/1
Iowa	14-24	12 / 12	4/4	8 / 7	0/1	48-95 / 32-54	16-30-0 / 15-23-1	155 / 224	78-250 / 55-278	114 / 111	1/1
San Jose St.	32-14	21 / 13	8/6	11 / 7	2/0	53-217 / 31-113	19-23-0 / 11-22-1	232 / 154	76-449 / 53-267	3 / 80	0/2
Totals	112-110	99 / 79	37 / 27	58 / 43	4/9	223-852 / 162-526	99-168-2 / 96-158-2	1073 / 1110	391-1925 / 320-1636	261 / 270	4/5

	3rd Down	4th Down	Time of	TOP	Avg	Avg	Avg	Punting	Penalties	
Opponents	Conversion	Conversion	Possession	Margin	Yds/Rush	Yds/Pass	Yds/Play	Number-Avg	Number-Yards	Sacks
South Dakota St.	10-19 / 5-11	2-4 / 1-1	29:33 / 30:27	-00:54	3.1 / 7.1	6.9 / 8.0	5.2 / 7.5	4-55.0 / 4-42.0	5-50.0 / 6-42.0	0/3
Vanderbilt	4-15 / 6-18	1-1 / 1-1	24:33 / 35:27	-10:54	6.3 / 2.8	6.3 / 5.7	6.3 / 4.3	7-46.9 / 9-46.1	11-115.0 / 9-62.0	3/0
Toledo	4-17 / 4-18	1-2 / 1-4	31:00 / 29:00	02:00	4.3 / 0.5	3.9 / 6.3	4.1 / 4.0	6-52.2 / 8-46.6	7-60.0 / 11-89.0	6/1
Iowa	11-23 / 4-13	1-5 / 0-0	31:18 / 28:40	02:38	2.0 / 1.7	5.2 / 9.7	3.2 / 5.1	7-51.1 / 8-43.5	7-54.0 / 2-20.0	3/3
San Jose St.	6-16 / 4-12	1-1 / 1-1	34:45 / 21:59	12:46	4.1 / 3.6	10.1 / 7.0	5.9 / 5.0	4-39.8 / 7-45.7	4-40.0 / 9-70.0	3/1
Totals	35-90 / 23-72	6-13 / 4-7	151:09 / 145:33	05:36	3.8 / 3.2	6.4 / 7.0	4.9 / 5.1	28-49.2 / 36-45.1	34-319.0 / 37-283.0	15 / 8

Note: Game totals are displayed in the format TEAM/OPPONENT for each category





2021-22 Colorado St. Football By Quarter Statistics All games

Page 1/1 as of Oct 11, 2021

3rd-Down Conversions

Date	Opponent		Score	Ove	rall	1st (Qtr	2nd	Qtr	3rd	Qtr	4th	Qtr	Over	time
09/03/2021	South Dakota St.	L	23-42	10-19	52.6	3-6	50.0	2-4	50.0	2-4	50.0	3-5	60.0	0-0	0.0
09/11/2021	Vanderbilt	L	21-24	4-15	26.7	1-3	33.3	1-4	25.0	1-4	25.0	1-4	25.0	0-0	0.0
09/18/2021	at Toledo	W	22-6	4-17	23.5	1-5	20.0	1-3	33.3	0-3	0.0	2-6	33.3	0-0	0.0
09/25/2021	at Iowa	L	14-24	11-23	47.8	4-7	57.1	5-6	83.3	1-5	20.0	1-5	20.0	0-0	0.0
10/09/2021	San Jose St.	W	32-14	6-16	37.5	2-3	66.7	1-5	20.0	2-4	50.0	1-4	25.0	0-0	0.0
	Colorado St.			35-90	38.9	11-24	45.8	10-22	45.5	6-20	30.0	8-24	33.3	0-0	0.0
	Opponents			23-72	31.9	5-14	35.7	8-19	42.1	5-22	22.7	5-17	29.4	0-0	0.0

4th-Down Conversions

Date	Opponent		Score	Ove	erall	1 st	t Qtr	2n	d Qtr	3rd	Qtr	4tł	n Qtr	Over	time
09/03/2021	South Dakota St.	L	23-42	2-4	50.0	0-0	0.0	1-1	100.0	0-1	0.0	1-2	50.0	0-0	0.0
09/11/2021	Vanderbilt	L	21-24	1-1	100.0	0-0	0.0	0-0	0.0	0-0	0.0	1-1	100.0	0-0	0.0
09/18/2021	at Toledo	W	22-6	1-2	50.0	1-1	100.0	0-0	0.0	0-0	0.0	0-1	0.0	0-0	0.0
09/25/2021	at Iowa	L	14-24	1-5	20.0	0-1	0.0	0-0	0.0	0-1	0.0	1-3	33.3	0-0	0.0
10/09/2021	San Jose St.	W	32-14	1-1	100.0	0-0	0.0	1-1	100.0	0-0	0.0	0-0	0.0	0-0	0.0
	Colorado St.			6-13	46.2	1-2	50.0	2-2	100.0	0-2	0.0	3-7	42.9	0-0	0.0
	Opponents			4-7	57.1	0-0	0.0	1-2	50.0	2-3	66.7	1-2	50.0	0-0	0.0

Time of Possession

Date	Opponent		Score	Overall	1st Qtr	2nd Qtr	3rd Qtr	4th Qtr	Overtime
09/03/2021	South Dakota St.	L	23-42	29:33	05:12	10:18	04:13	09:50	00:00
09/11/2021	Vanderbilt	L	21-24	24:33	08:35	06:29	04:51	04:38	00:00
09/18/2021	at Toledo	W	22-6	31:00	08:24	04:58	06:19	11:19	00:00
09/25/2021	at Iowa	L	14-24	31:18	09:03	08:44	04:57	08:34	00:00
10/09/2021	San Jose St.	W	32-14	34:45	08:39	10:10	05:44	10:12	00:00
	Colorado St.		Total	151:09	39:53	40:39	26:04	44:33	00:00
			Avg.	30:14	07:59	08:08	05:13	08:55	00:00
	Opponents		Total	145:33	28:44	40:43	37:15	38:51	00:00
			Avg.	29:07	05:45	08:09	07:27	07:46	00:00





2021-22 Colorado St. Football Red-Zone Results All games

Page 1/1 as of Oct 11, 2021

Colorado St. Inside Opponent Red-Zone

				Times	Times	Total		Rush	Pass	FGs	F	ailed t	:0 S	core in	side l	RZ
Date	Opponent		Score	In RZ	Scored	Pts	TDs	TDs	TDs	Made	FGA	Down	Int	Fumb	Half (Game
09/03/2021	South Dakota St.	L	23-42	5	4	23	3	2	1	1	1	0	1	0	0	0
09/11/2021	Vanderbilt	L	21-24	4	3	21	3	1	2	0	1	0	0	0	0	0
09/18/2021	at Toledo	W	22-6	3	3	9	0	0	0	3	3	0	0	0	0	0
09/25/2021	at Iowa	L	14-24	2	2	14	2	1	1	0	0	0	0	0	0	0
10/09/2021	San Jose St.	W	32-14	6	6	22	1	1	0	5	5	0	0	0	0	0
	Totals 18 of 20	(90	.0%)	20	18	89	9	5	4	9	10	0	1	0	0	0

Opponents Inside Colorado St. Red-Zone

- pp	moiac coloraat															
				Times	Times	Total		Rush	Pass	FGs	F	ailed t	O S	core in	side	RZ
Date	Opponent		Score	In RZ	Scored	Pts	TDs	TDs	TDs	Made	FGA	Down	Int	Fumb	Half	Game
09/03/2021	South Dakota St.	L	23-42	5	5	35	5	3	2	0	0	0	0	0	0	0
09/11/2021	Vanderbilt	L	21-24	4	4	24	3	1	2	1	1	0	0	0	0	0
09/18/2021	Toledo	W	22-6	2	1	3	0	0	0	1	1	1	0	0	0	0
09/25/2021	Iowa	L	14-24	4	2	10	1	1	0	1	1	0	1	0	0	0
10/09/2021	San Jose St.	W	32-14	1	1	7	1	0	1	0	0	0	0	0	0	0
	Totals 13 of 16	(81	.3%)	16	13	79	10	5	5	3	3	1	1	0	0	0



2021-22 Colorado St. Football Games Played All games

##	Player	GP-GS	SDSU	Vandy	UT	lowa	SJSU
0	Toby McBride	5/5	START	START	START	START	START
1	A'Jon Vivens	5/1	XXX	XXX	XXX	XXX	START
1	Scott Patchan	5/5	START	START	START	START	START
2	Justice McCoy	5/0	XXX	XXX	XXX	XXX	XXX
3	E.J. Scott	5/3	XXX	XXX	START	START	START
4	Matt Valecce	0/0					
4	Rashad Ajayi	5/5	START	START	START	START	START
5	David Bailey	4/4	START	START	START	START	
5	Dequan Jackson	5/5	START	START	START	START	START
6	Ty McCullouch	5/3	XXX	XXX	START	START	START
7	Linwood Crump	0/0					
7	Todd Centeio	5/5	START	START	START	START	START
8	Tywan Francis	4/4	START	START		START	START
9	Logan Stewart	5/0	XXX	XXX	XXX	XXX	XXX
10	Jordan Kress	5/2	START	START	XXX	XXX	XXX
11	Henry Blackburn	4/3	START	START	START		XXX
12	Cam'Ron Carter	5/5	START	START	START	START	START
12	Giles Pooler	0/0					
13	Bam Amina	5/0	XXX	XXX	XXX	XXX	XXX
14	Brandon Guzman	2/0				XXX	XXX
15	Jonah O'Brien	0/0					
15	Brandon Hickerson-Rooks	1/0		XXX			
16	Cam Butler	5/5	START	START	START	START	START
17	Jack Howell	4/3		XXX	START	START	START
17	Evan Olaes	1/0	XXX				
18	Thomas Pannunzio	5/1	XXX	XXX	START	XXX	XXX
19	Branden Coleman	0/0					
20	Langston Williams	0/0					
22	Dante Wright	2/2	START	START			
23	Mikell Harvey	1/0			XXX		
24	Kyjuan Herndon	0/0					
25	Robert Floyd	4/0		XXX	XXX	XXX	XXX
26	Logan Ludwig	0/0					
26	Marshaun Cameron	5/5	START	START	START	START	START
27	Jaylen Thomas	5/0	XXX	XXX	XXX	XXX	XXX
28	Christian Hunter	0/0					
29	Alex Berrouet	0/0					
30	Chase Wilson	2/0		XXX	XXX		
32	Marcus McElroy, Jr.	4/0	XXX	XXX	XXX	XXX	
33	Manny Jones	5/5	START	START	START	START	START
34	Titus Jones	4/0		XXX	XXX	XXX	XXX
35	Joe DeLine	5/0	XXX	XXX	XXX	XXX	XXX
35	Aaron Moore	0/0					
36	Payton Polson	0/0					
36	Kory Tacha	0/0					
37	Blake Beecher	0/0					
38	Griffin Vanderwaerdt	0/0					
38	Mason Veve	0/0					
39	Sanjay Strickland	4/0		XXX	XXX	XXX	XXX
39	Keenan Brown	1/0			XXX		
40	Dawson Menegatti	0/0					
41	Ryan Stonehouse	5/0	XXX	XXX	XXX	XXX	XXX
41	Tanner Arkin	0/0					
42	Mohamed Kamara	5/0	XXX	XXX	XXX	XXX	XXX
43	Troy Golden	0/0					
44	Nick Picozzi	0/0					
45	Malakai Grant	0/0					
46	Devon Edwards	4/0		XXX	XXX	XXX	XXX
46	Cody Pettitt	0/0					
47	Anthony Koclanakis	4/0		XXX	XXX	XXX	XXX



2021-22 Colorado St. Football Games Played All games

##	Player	GP-GS	SDSU	Vandy	UT	lowa	SJSU
47	David Aggrey	0/0					
49	Cade Plath	4/0		XXX	XXX	XXX	XXX
49	Drew Kulick	0/0					
50	Cian Quiroga	4/0	XXX	XXX		XXX	XXX
50	Owen Snively	0/0					
51	Justin Michael	0/0					
52	Adam Korutz	5/5	START	START	START	START	START
53	Elijah Johnson	5/5	START	START	START	START	START
54	Mike Ciaffoni	4/0		XXX	XXX	XXX	XXX
55	Cam Reddy	5/5	START	START	START	START	START
55	Tavian Brown	5/4	START	START	XXX	START	START
56	Ches Jackson	3/1		START	XXX		XXX
57	Elijah Jackson	0/0					
58	George Miki-Han	0/0					
59	Grant Stewartson	0/0					
60	Cole Feinauer	0/0					
61	Sammy Norris	0/0					
63	Alex Azusenis	0/0					
65	Tautai Li'o Marks	4/0		XXX	XXX	XXX	XXX
68	Cam Bariteau	1/0			XXX		
69	Barry Wesley	5/5	START	START	START	START	START
70	Joctavis Phillips	1/0			XXX		
71	Brian Crespo-Jaquez	0/0					
72	Dirk Nelson	0/0					
73	Gage Gaynor	0/0					
76	Vincent Picozzi	4/3	START	XXX	START	START	
77	Keith Williams	4/1		XXX	XXX	XXX	START
79	Tex Elliott	0/0					
80	Damir Abdullah	0/0					
81	Dane Olson	0/0					
82	Dylan Walker	0/0					
83	Chris McEahern	0/0					
84	Gary Williams	5/0	XXX	XXX	XXX	XXX	XXX
85	Trey McBride	5/5	START	START	START	START	START
86	Ross Reiter	4/0		XXX	XXX	XXX	XXX
86	Gerick Robinson	2/0		XXX	XXX		
87	Drake Martinez	0/0					
87	Jackson Ray	0/0					
88	Brian Polendey	5/0	XXX	XXX	XXX	XXX	XXX
89	Kyle Helbig	0/0					
90	Grady Kelly	0/0					
91	James Mitchell	3/0			XXX	XXX	XXX
92	Mukendi Wa-Kalonji	0/0					
93	Jonathan Terry	5/0	XXX	XXX	XXX	XXX	XXX
94	Devin Phillips	5/5	START	START	START	START	START
95	Cayden Camper	5/0	XXX	XXX	XXX	XXX	XXX
95	Tyler Quinn	0/0					
97	Clay Nanke	0/0					
98	Ellison Hubbard	3/0	XXX	XXX	XXX		





2021-22 Colorado St. Football Team Game Highs All games

Page 1/1 as of Oct 11, 2021

Colorado St. - Game Highs

colorado str. came migns		
RUSHES	53	San Jose St. (10/09/2021)
YARDS RUSHING	217	San Jose St. (10/09/2021)
YARDS PER RUSH	6.3	Vanderbilt (09/11/2021)
TD RUSHES	2	South Dakota St. (09/03/2021)
PASS ATTEMPTS	49	South Dakota St. (09/03/2021)
PASS COMPLETIONS	33	South Dakota St. (09/03/2021)
YARDS PASSING	338	South Dakota St. (09/03/2021)
YARDS PER PASS	10.1	San Jose St. (10/09/2021)
TD PASSES	2	Vanderbilt (09/11/2021)
TOTAL PLAYS	89	South Dakota St. (09/03/2021)
TOTAL OFFENSE	462	South Dakota St. (09/03/2021)
YARDS PER PLAY	6.3	Vanderbilt (09/11/2021)
POINTS	32	San Jose St. (10/09/2021)
SACKS BY	6	at Toledo (09/18/2021)
FIRST DOWNS	28	South Dakota St. (09/03/2021)
PENALTIES	11	Vanderbilt (09/11/2021)
PENALTY YARDS	115	Vanderbilt (09/11/2021)
TURNOVERS	2	South Dakota St. (09/03/2021)
PUNTS	7	at Iowa (09/25/2021)
	7	Vanderbilt (09/11/2021)
PUNTING AVG	55.0	South Dakota St. (09/03/2021)
LONG PUNT	81	Vanderbilt (09/11/2021)
PUNTS INSIDE 20	3	at Iowa (09/25/2021)
	3	Vanderbilt (09/11/2021)
LONG PUNT RETURN	70	at Toledo (09/18/2021)





2021-22 Colorado St. Football Opponent Match Highs All games

Page 1/1 as of Oct 11, 2021

Opponent - Game Highs

Opponent - Game riigiis		
RUSHES	37	Vanderbilt (09/11/2021)
YARDS RUSHING	242	South Dakota St. (09/03/2021)
YARDS PER RUSH	7.1	South Dakota St. (09/03/2021)
TD RUSHES	4	South Dakota St. (09/03/2021)
PASS ATTEMPTS	43	at Toledo (09/18/2021)
PASS COMPLETIONS	27	Vanderbilt (09/11/2021)
YARDS PASSING	270	at Toledo (09/18/2021)
YARDS PER PASS	9.7	at Iowa (09/25/2021)
TD PASSES	2	San Jose St. (10/09/2021)
	2	at Iowa (09/25/2021)
	2	Vanderbilt (09/11/2021)
	2	South Dakota St. (09/03/2021)
TOTAL PLAYS	79	Vanderbilt (09/11/2021)
TOTAL OFFENSE	466	South Dakota St. (09/03/2021)
YARDS PER PLAY	7.5	South Dakota St. (09/03/2021)
POINTS	42	South Dakota St. (09/03/2021)
SACKS BY	3	at Iowa (09/25/2021)
	3	South Dakota St. (09/03/2021)
FIRST DOWNS	22	South Dakota St. (09/03/2021)
PENALTIES	11	at Toledo (09/18/2021)
PENALTY YARDS	89	at Toledo (09/18/2021)
TURNOVERS	2	San Jose St. (10/09/2021)
PUNTS	9	Vanderbilt (09/11/2021)
PUNTING AVG	46.6	at Toledo (09/18/2021)
LONG PUNT	69	San Jose St. (10/09/2021)
PUNTS INSIDE 20	4	at Toledo (09/18/2021)
	4	at Iowa (09/25/2021)
LONG PUNT RETURN	38	at Iowa (09/25/2021)

