

WYOMING

TV/Radio Coverage

Television Information



Televised By

Stadium

Play-by-Play Announcer Chris Vosters
Color Analyst Sed Bonner
Sideline Analyst NA

Radio Broadcast Information

The Cowboy Sports Network (CSN):

- Every Cowboy Football game is broadcast live on the 26 Affiliates of the Cowboy Sports Network
- •Flagship Station, KFBC 1240 AM, Cheyenne, Wyo.

Announcers:

- •Dave Walsh, Play-by-Play (38th year)
- •Kevin McKinney, Color Analyst (24th year)
- •Reece Monaco, Sideline Reporter (11th year)

Pregame Show:

•Begins 90 minutes prior to kickoff.

Postgame Show:

•Begins immediately after the game

University of Wyoming Fast Facts

General Information

Location: Laramie, Wyo. Founded: 1886 **Enrollment:** 11,829 President: **Edward Seidel Athletics Director:** Tom Burman Brown & Gold Colors: Cowboys, Pokes Nickname: Conference: Mountain West Stadium: Jonah Field at

War Memorial Stadium

Capacity: 29,181

Surface: FieldTurf Revolution

2021 Team Information

Offensive Scheme: Pro-Style, West Coast Tampa 2 (4-3)

Starters Returning: 21 Total

(10 Offense, 10 Defense, 1 Special Teams)

Starters Lost: 3 Total

(1 Offense, 1 Defense, 1 Special Teams

Lettermen Returning: 60 Total

(29 Offense, 27 Defense, 4 Special Teams)

Lettermen Lost: 15 Total

(6 Offense, 8 Defense, 1 Special Teams)

Other Returners: 29 Total

(15 Offense, 12 Defense, 2 Special Teams)

2021 Signings: 18 Total

(6 Offense, 12 Defense, 0 Special Teams)

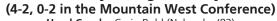
Oct. 18, 2021

Wyoming Football Contacts

Tim Harkins, Associate A.D. for Media Relations Nick Seeman. Assistant A.D. for Media Relations

Week 7: Sat., Oct. 23, 2021, 1:30 p.m., M.T. Jonah Field at War Memorial Stadium (29,181) Laramie, Wyo.

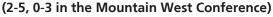
The Wyoming Cowboys



Head Coach: Craig Bohl (Nebraska '82) Overall Record: 146-78 (.652), 19th season Record at Wyoming: 42-46 (.477), 8th season Conference Record: 74-55 (.574), 19th season

VS.

The New Mexico Lobos



Head Coach: Danny Gonzalez (New Mexico '98)
Overall Record: 4-10 (.286), 2nd season
Record at Current School: Same
Conference Record: 2-8 (.200), 2nd season

2021 Wyoming Football Schedule

		Score/	
<u>Date</u>	Opponent	Time (M.T.)	<u>TV</u>
Sat., Sept. 4	MONTANA STATE	W 19-16 / 2:00 p.m.	MW Network
Sat., Sept. 11	at Northern Illinois	W 50-43 / 11:30 a.m.	ESPN+
Sat., Sept. 18	BALL STATE	W 45-12 / 2:00 p.m.	Stadium
Sat., Sept. 25	at UConn	W 24-22 / 1:30 p.m.	CBSSN
Sat., Oct. 2	BYE Week		
Sat., Oct. 9	at Air Force*	L 14-24 / 5:00 p.m.	CBSSN
Sat., Oct. 16	FRESNO STATE*	L 0-17 / 1:30 p.m.	FS2
Sat., Oct. 23	NEW MEXICO* (Homecoming)	1:30 p.m.	Stadium
Sat., Oct. 30	at San Jose State*	2:00 p.m.	FS2
Sat., Nov. 6	COLORADO STATE*	1:30 p.m.	CBSSN
Fri., Nov. 12	at Boise State*	7:00 p.m.	FS1
Sat., Nov. 20	at Utah State*	6:00 p.m.	CBSSN
Sat., Nov. 27	HAWAI'I*	1:00 p.m.	Spectrum Hawai'i
Sat., Dec. 4	Mountain West Championship Game+	1:00 p.m.	FOX

Remaining Game times and television coverage will be announced at future dates by the Mountain West Conference

BOLD AND CAPS Indicate Home games

- *Indicates Mountain West Conference games
- +The Mountain West Football Championship Game will be played at the home stadium of one of the divisional champions based on the current MW policy in place to determine the host team.

Wyoming vs. New Mexico Preview

- •Cowboy linebacker **Chad Muma** is one of the best linebackers in the nation. Muma currently ranks No. 1 in the nation in solo tackles, No. 1 in interception returns for touchdowns and No. 12 in total tackles. He leads the Mountain West in all three categories. See more on Page 2.
- •The Cowboys and Lobos have been members of the same conference since 1951 and will be playing each other for the 74th time this season. Wyoming leads the overall series 39-34.
- •This Saturday's game will mark the 96th Homecoming Game in Wyoming Football history. The Homecoming tradition was interrupted last year due to the coronavirus pandemic.







Where to Watch on Saturday: This week's game will be telecast on Stadium.

Television Announcers Play-by-Play Announcer **Color Analyst** Sideline Analyst

Chris Vosters Sed Bonner ΝΔ

Wyoming Home Success Since 2016 has Resulted in 23-8 Home Record:

The Wyoming Cowboys have been very successful at home over the last six seasons. Since 2016, Wyoming has won 23 of its last 31 home games for a winning percentage of 74.2 percent

The Pokes have also won 11 of their last 13 home games, dating back to the last two home games of the 2018 season thru the 2021 season.

Wyoming's 23 home wins during this stretch began with the first game of the 2016 season when they won a triple overtime thriller over Northern Illinois by a score of 40-34.

The Cowboys went on to post a perfect 6-0 regular season in 2016 before hosting the Mountain West Conference Championship Game, which they lost 24-27 to San Diego State to finish 6-1 at home.

UW also posted a perfect 6-0 regular season home record in 2019.

Regular-Season		Home Record
	Home	Including 2016
<u>Season</u>	Record	MW Championship
2016	6-0	6-1
2017	5-2	
2018	3-3	
2019	6-0	
2020	1-1	
2021	2-1	
Totals	23-7 (767)	23-8 (742)

Bouncing Back After a Home Loss:

Coming off last week's home loss to Fresno State, the Wyoming Cowboys are looking to continue a tradition of bouncing back at home following a home loss.

Since 2016, Wyoming has suffered only eight home losses.

Following six of those home losses the Cowboys have won their next home game.

Only twice have the Cowboys lost consecutive home games.

•In 2017, UW lost its last home game of the season to Fresno State and lost its 2018 home opener vs. Washington State.

•In 2018, UW lost consecutive home games to Boise State and Utah State.

UW and UNM Have Been Members of the Same Conference Since 1951:

Wyoming and New Mexico are meeting for the 23rd consecutive season since both became founding members of the Mountain West Conference in 1999. Prior to that, they were founding members of the Western Athletic Conference in 1962. The two schools have been in the same conference since 1951. when they were both members of the Skyline Conference.

Chad Muma, Linebacker

One of the Best in the **Nation -- Cowboy Linebacker Chad Muma's Performance** Continues to Shine in 2021, No. 1 in the Nation in Solo Tackles and Interception TDs:

A year ago in 2020, Wyoming middle linebacker Chad Muma ranked No. 1 in the Mountain West and No. 3 in the nation in total tackles per game at 11.8, and he ranked No. 5 in the MW and No. 16 in the FBS in solo tackles (5.5/game). In 2021, Muma is averaging 9.7

total tackles per game to rank No. 1 in the

Mountain West and No. 12 among all FBS players. He is also averaging 7.2 solo tackles per game to rank No. 1 among all FBS players.

Muma is tied for No. 1 in the nation in most interception returns for touchdowns in 2021 with two "Pick Sixes". He is tied with Iowa defensive back Riley Moss.

Here are a summary of Muma's accomplishments to date and his national rankings:

- •2021 Butkus Award Watch List
- •2021 Chuck Bednarik Award Watch List
- •2021 Preseason First Team All-Mountain West Conference
- •2020 First Team All-Mountain West Conference

		IVIVV	NCAA
Chad Muma's 2021 NCAA Rankings	Statistic	Rank	Rank
Interceptions for Touchdowns	2 total	No. 1	Tied No. 1
Solo Tackles	7.1 solo tackles per game	No. 1	No. 1
Total Tackles	9.7 total tackles per game	No. 1	No. 12
Interceptions per Game	0.3 per game	No. 7	No. 31
Fumbles Recovered	1 total	Tie No. 9	Tie No. 44

Wyoming Hosts 96th Homecoming Game This Week, Renews Tradition

That Was Interrupted in 2020: This week's game versus New Mexico will mark the 96th Homecoming game in University of Wyoming history, and the 71st Homecoming game to be played in War Memorial Stadium.

Wyoming renews its Homecoming tradition this season. In 2020, there was no Homecoming Game due to COVID-19.

The last time Wyoming hosted a Homecoming Game was in 2019, and that game also featured the New Mexico Lobos as Wyoming's opponent.

In Wyoming's most recent Homecoming contest on Oct. 19, 2019, Wyoming defeated New Mexico, 23-10.

UW's Overall Record in Homecoming Games 47-45-3 (.511) **UW's Homecoming Record in War Memorial** 42-26-2 (.614)

Wyoming vs. the Mountain West at Home During the Bohl Era: Since the 2014 season when Craig Bohl became head coach at Wyoming, the Cowboys have been very successful in conference home games.

- •During the Bohl era, Wyoming has posted a 17-10 (.630) record in Mountain West regularseason home games.
- •Twice during the Bohl era, Wyoming has posted a perfect 4-0 record in MW home games during the regular season. Those two seasons were 2016 and 2019.
- •Since the 2016 season, the Cowboys have been even better in Mountain West regular-season home contests, posting a record of 14-5 (.737).
- •Wyoming has hosted one Mountain West postseason game in the Bohl era. That was the 2016 MW Championship Game vs. San Diego State. The Aztecs pulled out a three-point win in that game (27-24), after Wyoming had defeated SDSU by one point (34-33) two weeks earlier in Laramie.

Wyoming-New Mexico Series: The Wyoming Cowboys and New Mexico Lobos will play each other for the 74th time this Saturday. Last year's meeting was a first as the two teams played in Las Vegas. Nev., due to COVID-19 conditions in the state of New Mexico forcing UNM Football to play its home games in the state of Nevada.

The series between the two schools breaks down as follows			
 Wyoming leads the overall series 	39-34		
 Wyoming trails the Mountain West series 	9-13		
•UW's Record vs. New Mexico in Laramie	20-15		
•UW's Record vs. New Mexico in Albuquerque	19-18		
•UW's Record vs. New Mexico at Neutral Sites	0-1		





University of Wyoming Athletics Online

GoWyo.com

Follow Us on Twitter and Instagram wyo_football and wyoathletics





Follow Us on Facebook facebook.com/wyofootball and facebook.com/wyoathletics



University of Wyoming Ticket Information

Tickets to University of Wyoming Football games may be purchased through the UW Athletics Ticket Office.

Only 7,000 fans will be allowed for the 2020 season opener at War Memorial Stadium.

- •Go to GoWyo.com/tickets
- •Email tickets@uwyo.edu
- •Call (307) 766-7220.

University of Wyoming Media Relations Staff

Contacts for Football

Tim Harkins

Associate Athletics Director

Office: (307) 766-2256 Cell: (307) 760-7847 E-Mail: tharkins@uwyo.edu

Nick Seeman

Assistant Athletics Director

Office: (307) 766-2256 Cell: (612) 741-0550 E-Mail: nseeman@uwyo.edu

Media Relations Staff

Media Relations Office Manager:

Diane Dodson

Director of Social Media

John Durgee

Assistant Director of Media Relations:

Kevin DeVries

Assistant Director of Media Relations: $TR\Delta$

Media Relations/Social Media Grad Intern:

Cobe Wastler

Media Relations Phone: (307) 766-2256

Media Relations FAX: (307) 766-2346

Press Box Phone: (307) 766-2222

Mailing Address:

Athletics Media Relations Office University of Wyoming Department 3414, 1000 E. University Ave. Laramie, WY 82071

Overnight Shipping Address:

Athletics Media Relations Office University of Wyoming 16th and Gibbon Streets Laramie, WY 82071

Wyoming Head Coach Craig Bohl

Wyoming Named the Most Stable FBS Program in College Football Entering the 2021

Season: In a story by ESPN's Bill Connelly on July 28, the University of Wyoming football program was ranked No. 1 in the country in stability among all 130 Football Bowl Subdivision (FBS) schools. Clemson was ranked No. 2 in the ratings.

Each FBS program was ranked in three categories of stability according to Connelly's system:

•Coaching stability (up to 20 points).
Points were awarded according to three

NCAA

factors: how long your current coach has been on the job, how many head coaches you've had over the past five years (so, 2017-21, not including late-year interims) and how many coordinators you've had to replace this offseason.

- •Roster stability (up to 20 points). This was based on two factors: your returning production averages (updated since February's piece on the topic) and the number of players you've lost to the transfer portal since the start of last season*. The former points directly at the value of who you've got returning, while the latter hints at a program's overall culture and stability.
- •Performance stability (up to 10 points). This category is a bit blurrier. It asks three general questions:
 - (1) How well have you done recently? We'll derive this from your five-year average SP+ rating.
 - (2) How consistent have you been? We'll use the standard deviation of your last five years of SP+ for this.
 - (3) How many games did you play last year? This one is 2021-specific, obviously.

Wyoming's combined ratings gave the **Cowboys an overall rating of 40.6** (15.5 coach stability, 19.2 roster stability, 6.0 performance stability). Connelly pointed out that, "The Cowboys have one of the most reliable defenses in the Group of Five, Craig Bohl is entering his eighth year in Wyoming (and with a pretty steady staff), and virtually everyone from last season's team is back. Bohl has proven to be one of the sport's most celebrated culture-builders, and it makes sense that a Bohl team would lead this list."

Clemson came in No. 2 with an overall rating of 40.3 (20.0 coach stability, 10.6 roster stability, 9.7 performance stability).

2021 Pokes Have Developed Into One of the Top Defenses in the Nation: As you look at Wyoming's defensive rankings this season, defending opposing offenses' has become a strength for the Cowboys.

		IVIVV	NCAA
Team Statistic		Rank	Rank
Defensive Touchdowns	3 total	No. 1	Tie No. 3
Passing Defense	158.7 yards allowed/game	No. 1	No. 7
Pass Efficiency Defense	108.56 rating	No. 2	No. 13
Fewest First Downs Allowed	112 total	No. 4	No. 29
Total Defense	319.8 yards allowed/game	No. 5	No. 29
Passes Intercepted	6 total	No. 4	No. 44
Sacks By	2.50 sacks per game	No. 6	No. 45

Performing in Key Situations -- Cowboy Offense Among Best in the Nation in Third-Down Conversions and Red-Zone Offense: Two key offensive statistics are how an offense is able to convert in third-down situations and how effective an offense is at scoring points once in the red zone. The Wyoming Cowboys are among the best in the nation in 2021 in both of those key stats.

	MW	NCAA
Wyoming Statistics	Rank	Rank
Third-Down Conversion Percentage, 46.3 percent (38 of 82)	No. 2	No. 24
Red-Zone Offense, 90.0 percent (Scored 18 of 20 times in red zone)	No. 4	No. 28*
*(Wyoming has scored 14 TDs in 20 red-zone opportunities and made	e 4 field a	oals.)

Pokes One of Least Penalized Teams in the Country: Once again this year, the Wyoming Cowboys are one of the least penalized teams in the country. That has been a consistent part of the Wyoming Football program under head coach **Craig Bohl**. Entering this week's game, this is where the Pokes rank in fewest penalties and fewest penalty yards out of 130 FBS programs.

Statistic		MW Rank	NCAA Rank
•Fewest penalties per game	5.17 penalties per game	No. 3	No. 29
 Fewest penalty yards per game 	47.00 penalty yards per game	No. 3	No. 39

GoWyo.com #RideForTheBrand Page 3





2021 Coaching Staft

Head Coach

Craig Bohl (Nebraska '82)

Offensive Coaching Staff

Offensive Coordinator/QBs

Tim Polasek (Concordia '02)

Offensive Line

Derek Frazier (Northern Colorado '97)

Offensive Passing Game Coordinator/WRs Mike Grant (Nebraska '93)

Running Backs/Director of Player Personnel Gordie Haug (Bemidji State '09)

Co-Special Teams Coordinator/Tight Ends/Fullbacks Shannon Moore (Black Hills State '00)

Defensive Coaching Staff

Defensive Coordinator/Safeties Jay Sawvel (Mount Union '93)

Linebackers

Aaron Bohl (MSU Moorhead '16)

Co-Special Teams Coordinator/Cornerbacks Benny Boyd (Aurora '00)

Defensive Ends

Marty English (Northern Colorado '86) Defensive Run-Game Coordinator/DTs/NTs

Pete Kaligis (Washington '94)

Administrative Staff Associate A.D. for Football Operations

Brent Vernon (Missouri '08)

Director of Recruiting

Ian McGrew (Tennessee-Martin '15) **Director of On-Campus Recruiting**

Patty Ohanian (Christopher Newport, Va. '21)

Four Team Captains Return Plus One

Added for 2021: All four of Wyoming's 2020 team captains return in 2021 and serve in that role again this season. There was also a significant addition to this year's captains in running back Xazavian Valladay.

The 2021 Wyoming Team Captains

#12 Sean Chambers, Quarterback

#88 Garrett Crall, Defensive End

#73 Keegan Cryder, Center

#48 Chad Muma, Linebacker

6 Xazavian Valladay, Running Back

Eight All-Conference Players Return for the Cowboys in 2021: Eight

Wyoming Cowboys return in 2021 after earning All-Mountain West Conference honors in 2020.

The All-Mountain West team as selected by MW head coaches and media included junior running back Xazavian Valladay, who earned First Team All-Mountain West honors for the second consecutive season. He was joined on the Mountain West First Team in 2020 by junior center Keegan Cryder and junior linebacker Chad Muma.

Freshman place-kicker John Hoyland was selected to the All-MW Second team. He was the only Mountain West freshman named to the 2020 First or Second Team.

Senior right guard Logan Harris earned Honorable Mention All-Mountain West honors for the second consecutive season. He was joined on the Honorable Mention list by senior safety Esaias Gandy and freshman wide receiver Isaiah Neyor.

The 2020 All-Mountain West team as selected by Phil Steele publications included: Valladay, Cryder and Muma on the First Team; Hoyland on the Second Team; Harris was named to the Third Team; and cornerbaack C.J. Coldon was selected to the Fourth Team.



Xazavian Valladay, Running Back

Valladay Becomes Only the 12th Cowboy to Rush for 2,000 Career Yards, Moves Into Fourth in Wyoming History in Career Rushing Yards: Wyoming running back **Xazavian Valladay** rushed for 147 yards against Colorado State

on Nov. 5, 2020, to become only the 12th Wyoming Cowboy in school history to rush for over 2,000 career yards. Valladay enters this week with 2,682 career rushing yards to rank No. 4 in Wyoming history

Valladay rushed for 396 yards as a redshirt freshman, recorded 1,265 rushing yards as a sophomore and 550

rushing yards in only five games in 2020. This season, he has rushed for a total of 471 yards.

Wyoming's Career Rushing Leaders and 2,000-Yard Rushers						
Rk.	<u>Player</u>	<u>Years</u>	<u>Yards</u>	Att.	Avg./Att.	TDs
1.	Brian Hill	2014-16	4,287 (+1,605)	775	5.5	35
2.	Devin Moore	2005-08	2,963 (+281)	553	5.4	15
3.	Ryan Christopherson	1991-94	2,906 (+224)	585	5.0	19
4.	Xazavian Valladay	2018-Present	2,682	510	5.3	17
5.	Wynel Seldon	2005-08	2,672	636	4.2	22
6.	Marques Brigham	1995-98	2,605	595	4.4	25
7.	Shaun Wick	2012-16	2,533	516	4.9	21
8.	Gerald Abraham	1984-87	2,278	456	5.0	17
9.	Derek Armah	2000-03	2,190	572	3.8	15
10.	Kevin Lowe	1981-84	2,188	327	6.7	26
11.	Walt Goffigan	1980-83	2,167	448	4.8	26
12.	Alvester Alexander	2009-11	2,127	477	4.5	27

Xazavian Valladay Rankings

		MW	NCAA
Rushing	Statistic	Rank	Rank
2019 Rushing Yards	105.4 rushing yards per game	No. 1	No. 18
2020 Rushing Yards	110.0 rushing yards per game	No. 1	No. 17
2021 Rushing Yards	78.5 rushing yards per game	No. 7	No. 50
411.5	5. 4.4	MW	NCAA
All-Purpose	Statistic	Rank	Rank
2019 All-Purpose Yards	124.08 all-purpose yards per game	No. 1	No. 26
2020 All-Purpose Yards	131.00 all-purpose yards per game	No. 3	No. 27
2021 All-Purpose Yards	105.67 all-purpose yards per game	No. 7	No. 66

Offensive Line Leads the Way for Wyoming's Outstanding Rushing Attack, Returns Eight Players with Starting Experience: Leading the way for Wyoming's successful rushing attack in 2020 was a dominant group of offensive linemen. Entering the 2021 season, Wyoming had eight O-Linemen returning with starting experience.

Returning Offensive Linemen	Career Games Played	Career Starts
Logan Harris, OG	47	36
Keegan Cryder, C/OG	37	37
Rudy Stofer, OT	32	21
Alonzo Velazquez, OT	30	29
Eric Abojei, OG	30	23
Frank Crum, OT	24	17
Zach Watts, OG	15	7
Latrell Bible, OT	13	5
Career Totals (As of Oct. 18, 2021)	228	175





Xazavian Valladay Records 12th 100-Yard Rushing Game of His

Career: For the past two seasons, the most productive and consistent offensive weapon the Wyoming Cowboys have had has been running back **Xazavian Valladay**. Valladay once again displayed his consistency at UConn as he recorded the 12th 100-yard rushing game of his career. Valladay rushed for 101 yards at UConn.

When Valladay Rushes for 100 Yards, That Usually Means the

Cowboys Win: When Xazavian Valladay recorded his 12th career 100-yard rushing game, it got us to wondering how those games equate to Wyoming wins and losses.

When Valladay has rushed for 100 or more yards, **Wyoming has a 9-3 record**. Included in those nine wins are victories over: New Mexico (2018 and '19), Missouri ('19), Nevada ('19), Colorado State ('19), Georgia State ('19), Hawai'i ('20), Northern Illinois ('21) and UConn ('21).

The only three losses came in road losses: at Boise State, 17-20 in overtime ('19); at Utah State by five points, 21-26 ('19); and at Colorado State 24-34 ('20).

Running Back Depth: Wyoming has featured one of the top rushing attacks in the Mountain West Conference and the nation the past few years. This year, Wyoming is spreading out those carries among four running backs and quarterback **Sean Chambers**.

2021 Wyoming Rushing Attack Breakdown

<u>Cowboys</u>	<u>Attempts</u>	<u>Yards</u>	<u>TDs</u>
Xazavian Valladay	93	471	4
Titus Swen	51	252	2
Sean Chambers	58	173	3
Dawaiaan McNeely	8	46	1
Trey Smith	7	14	0

Putting Up Points, Pokes Score Over 40 Points in Consecutive Games, Rare Occurrence in Cowboy History:

Over the past two weeks, Wyoming has been putting up big point totals. Wyoming scored 50 in a 50-43 win at Northern Illinois and 45 in a 45-12 win against Ball State.

The last time Wyoming scored 40 or more points in consecutive games was back in 2016 when UW scored 52 in a 52-28 win over Utah State and 66 in a 66-69 loss at UNLV in triple overtime

Prior to 2016, the last time the Cowboys scored 40 or more points in consecutive games was in 2004. Wyoming scored 53 in a 53-45 win at UNLV in triple overtime and 43 in a 43-26 win at home vs. Air Force.

Before this season's two consecutive 40-plus point games, the last time a Wyoming team scored 40 or more in two regular length games (not involving overtime) was back to the 1996 season. Joe Tiller's 1996 squad scored 40 or more in four consecutive games at San Jose State (45-22 win), vs. Western Michigan (42-28 win), vs. Fresno State (42-21 win) and vs. SMU (59-17 win).

2021 Wyoming Offensive Balance -- 48 Percent Rushing and 52 Percent

Passing: Through the first six games of this season, Wyoming's offense has begun to develop the balance it has been striving for.

In game one vs. Montana State, the Pokes rushed for 151 yards and had 196 yards passing yards for a total of 347 yards of total offense. That equated to 43.5 percent from the running game and 56.5 percent from the passing game.

Wyoming generated 191 rushing yards and 204 passing yards in the win at Northern Illinois for 395 yards of total offense. The rushing attack was responsible for 48.4 percent of the offensive output and the passing game generated 51.6 percent.

Against Ball State, the Pokes accounted for 378 yards of total offense -- 177 rushing yards and 201 passing. The running game provided 46.8 percent of the offense and the passing game generated 53.2 percent.

Below is a game-by-game breakdown of Wyoming's offensive production in 2021.

	Rushing	Passing	Total
Game-by-Game Offense	Offense	Offense	<u>Offense</u>
vs. Montana State	151 yards (43.5%)	196 yards (56.5%)	347 yards
at Northern Illinois	191 yards (48.4%)	204 yards (51.6%)	395 yards
vs. Ball State	177 yards (46.8%)	201 yards (53.2%)	378 yards
at UConn	203 yards (57.7%)	149 yards (42.3%)	352 yards
at Air Force	114 yards (44.4%)	143 yards (55.6%)	257 yards
vs. Fresno State	128 yards (47.2%)	143 yards (52.8%)	271 yards
Season Totals	964 yards (48.2%)	1,036 yards (51.8%)2,000 yards

Chambers Displays His Talents and Leadership Skills Early This Season:

Cowboy quarterback **Sean Chambers'** impact on the start of the 2021 season was key to Wyoming getting off to a 4-0 start.

Chambers led the Cowboys on a game-winning drive in each of UW's first two victories.

He connected with tight end **Treyton Welch** on a 21-yard TD pass to give the Pokes a 19-16 win over Montana State on Sept. 4.

Then at Northern Illinois on Sept. 11, Chambers ran a naked bootleg and scampered into the end zone from nine yards out to seal a 50-43 road win over the Huskies.

In week three vs. Ball State, Chambers passed for 201 yards and one TD and added 21 rushing yards and a rushing touchdown. He ended the day with 222 yards of total offense.

On the season, Chambers has thrown for 1,004 yards, six touchdowns and six interceptions. He has also added 173 rushing yards and three rushing TDs and leads Wyoming with 1,177 yards of total offense.

But beyond the statistics, it is the confidence he provides his teammates that makes Chambers special. Both of his game-winning drives were 75-yard drives.

Wyoming's Offensive Rankings: Wyoming's offense currently ranks in several national and Mountain West Conference statistical categories. A summary follows below.

2021 Wyoming Team Rankings in the NCAA Statistics (Out of 130 FBS Teams)

Team Category	Statistic	MW Rank	NCAA Rank
Fewest Tackles for Loss Allowed	3.50 per game	No. 2	No. 15
Third Down Conversion Percentage	46.3 percent	No. 2	No. 24
Red Zone Offense	90.0 percent	No. 4	No. 28
Passing Yards per Completion	13.45 yards per completion	No. 4	No. 32
Fewest Sacks Allowed	1.67 per game	No. 3	No. 39
Time of Possession	29:40	No. 5	No. 66

2021 Wyoming Players in the NCAA Rankings (Listed Alphabetically by Player) (Players must have played in 75 percent of their teams' games during the season to qualify for NCAA rankings.)

In dividing London was	Ch. Mark	MAKE David	NGA A David (Tau 400)
Individual Category Sean Chambers, Passing Yards per Completion	Statistic	MWC Rank No. 3	NCAA Rank (Top 100) No. 35
Sean Chambers, Total Offense	196.2 yards per game	No. 7	No. 78
Sean Chambers, Passing Yards per Attempt	6.74 yards per attempt	No. 7	No. 82
Sean Chambers, Passing TDs	6 total	No. 7	No. 87
Sean Chambers, Passing Yards per Game	167.3 yards per game	No. 8	No. 87
Sean Chambers, Points Responsible for	9.3 points per game	No. 10	No. 94
Sean Chambers, Rushing TDs	3 total	No. 14	NA
Ayden Eberhardt, Punt Returns	4.8 yards per return	No. 4	No. 48
Ayden Eberhardt, Yards per Pass Reception	14.17 yards per reception	No. 16	NA
Isaiah Neyor, Receiving TDs	4 total	No. 3	No. 50
Isaiah Neyor, Yards per Pass Reception	16.67 yards per reception	No. 5	No. 69
Isaiah Neyor, Total TDs (Rush and Rec.)	5 total	No. 10	NA
Isaiah Neyor, Scoring	5.3 points per game	No. 15	NA
Titus Swen, Rushing Yards per Game	42.0 yards per game	No. 14	NA
Xazavian Valladay, Rushing Yards per Game	78.5 yards per game	No. 7	No. 50
Xazavian Valladay, Rushing Yards per Carry	5.06 yards per carry	No. 5	No. 64
Xazavian Valladay, All-Purpose Yards	105.67 yards per game	No. 7	No. 66
Xazavian Valladay, Rushing TDs	4 total	No. 6	No. 90
Treyton Welch, Receiving TDs	2 total	No. 12	NA



Cowboy Defense Scoring Points of Their Own, Tied for Third in the **Nation for Most Defensive TDs**

Scored in 2021: Wyoming's defense has not only been effective in stopping opponent offenses this season, but the Cowboys have generated points of their own this season.

Wyoming has scored three defensive touchdowns this year -- one at Northern Illinois and two against Ball State.

The Pokes are tied for No. 3 in the nation in defensive touchdowns scored with three TDs -- tied with Auburn, Iowa and South Carolina. Only Ohio State, with five defensive TDs, and UTSA, with four, have more.

Chad Muma intercepted a pass against Northern Illinois and returned it 23 vards for a touchdown for Wyoming's first defensive TD of the season.

In Wyoming's win vs. Ball State, nickel back Keyon Blankenbaker intercepted a pass in the first quarter and returned it 50 yards for a touchdown. In the fourth quarter, linebacker Muma recorded his second "Pick Six" of the season on a 45-yard interception return for a TD. The two "Pick Sixes" in one game was the first time Wyoming had done that since 2016 against Eastern Michigan (Marcus Epps and Logan Wilson).

Sack Explosion -- Wyoming Records Six Sacks vs. Ball State: After recording 2.0 sacks in each of the first two games of the season, Wyoming's defense exploded with 6.0 sacks against Ball State on Sept. 18. UW added 3.0 sacks at UConn and 1.0 against Air Force and Fresno State.

Leading the way for the Pokes was defensive tackle Ravontae Holt, who was credited with 2.5 of UW's six sacks versus the Cardinals. Holt also had five tackles on the day to go with his 2.5 sacks. Four other Cowboys contributed to the sack explosion. Defensive ends Solomon Byrd and Victor Jones recorded 1.0 sack each. Linebacker Easton Gibbs contributed 1.0 sack, and nose tackle Cole Godbout was credited with 0.5 sacks. combining with Holt on one of the Pokes 6.0 sacks for the day. The Cowboys added 3.0 sacks at UConn. As a team, Wyoming ranks No. 6 in the Mountain West and No. 45 in the nation in sacks this season, averaging 2.50 per game.

Cardiac Cowboys: In three of the Wyoming Cowboys' first six games this season, Wyoming has mounted fourth-quarter comebacks to win, and in two of those games the Pokes scored a touchdown in the final two minutes of the game to secure wins.

Wyoming trailed UConn 13-3 at halftime, but UW scored three second-half TDs to capture a road win, 24-22.

Against Northern Illinois, Cowboy quarterback Sean Chambers scored on a naked bootleg from nine yards out with 1:35 left in the game to give UW a 50-43 win over the NIU.

In week one versus Montana State, Chambers found tight end Treyton Welch down the middle of the field for a 21-yard TD completion with only 47 seconds remaining in the game for the victory.

Sean Chambers, Quarterback

Sean Chambers a Nominee for 2021 Mayo Clinic Comeback Player of the Year: University of

Wyoming quarterback Sean Chambers has been named one of three new nominees for the 2021 Mayo Clinic Comeback Player of the Year Award.

The College Sports Information Directors of America (CoSIDA), in association with The Associated Press (AP) and the Fiesta Bowl Organization have selected three college football studentathletes—Chambers, a junior quarterback for the University of Wyoming; McKenzie

Milton, a senior quarterback at Florida State University; and J.J. Weaver a sophomore linebacker at the University of Kentucky—as nominees for the 2021 Mayo Clinic Comeback Player of the Year

Ten times during the 2021 college football season, three inspiring student-athletes from all levels of college football who have overcome injury, illness, or other challenges, are recognized as Mayo Clinic Comeback Player of the Year Nominees by a panel of writers, editors, and sports information directors from CoSIDA, AP and Touchdown Illustrated. In December, three of the 30 nominees will be chosen as winners of the Mayo Clinic Comeback Player of the Year Award and will be recognized at a special ceremony during the PlayStation® Fiesta Bowl on Jan. 1, 2022, at State Farm Stadium in Glendale, Ariz.

Ayden Eberhardt a Semifinalist for 2021 NFF William V. Campbell Award: Wyoming senior wide receiver Ayden Eberhardt from Loveland, Colo., has been named one of the semifinalists for the 2021 National Football Foundation (NFF) William V. Campbell Trophy, which honors the nation's best college football scholar-athlete each season.

Eberhardt is one of 176 semifinalists selected for this year's award from all levels of college football. He earned a 3.31 cumulative grade-point average as an undergraduate at UW. He earned his bachelor's degree in finance in May 2020, and is currently working on a second degree from UW in communication.

He began his college career at Wyoming as a walk-on and earned a scholarship. In the 2020 season, he rose to become Wyoming's top receiver in terms of both catches (16) and receiving yards (252) in the six games the Cowboys played.

Wyoming's Defensive Rankings: Wyoming's defense currently ranks in several national and Mountain West Conference statistical categories. A summary follows below.

2021 Wyoming Team Rankings in the NCAA Statistics (Out of 130 FBS Teams)

Team Category	Statistic	MW Rank	NCAA Rank
Defensive Touchdowns	3 total	No. 1	Tie No. 3
Passing Defense	158.7 yards allowed per game	No. 1	No. 7
Pass Efficiency Defense	108.56 rating	No. 2	No. 13
Fewest First Downs Allowed	112 total	No. 4	No. 29
Total Defense	319.8 yards allowed per game	No. 5	No. 29
Passes Intercepted	6 total	No. 4	No. 44
Sacks By	2.50 sacks per game	No. 6	No. 45
Fumbles Recovered	4 total	No. 6	No. 47
Scoring Defense	22.3 points allowed per game	No. 6	No. 48
Turnovers Gained	10 total	No. 6	No. 48

2021 Wyoming Players in the NCAA Rankings (Listed Alphabetically by Player) (Players must have played in 75 percent of their teams' games during the season to qualify for NCAA rankings.)					
Individual Category	Statistic	MWC Rank	NCAA Rank (Top 100)		
Jordan Bertagnole, Fumbles Recovered	1 total	Tie No. 9	Tie No. 44		
Keyon Blankenbaker, Interceptions per Game	0.2 per game	Tie No. 22	NA		
Solomon Byrd, Sacks	0.58 per game	Tie No. 14	NA		
C.J. Coldon, Passes Defended	1.3 per game	No. 5	No. 12		
C.J. Coldon, Total Tackles	6.0 per game	No. 25	NA		
Esaias Gandy, Total Tackles	6.7 per game	Tie No. 16	NA		
Esaias Gandy, Interceptions per Game	0.2 per game	Tie No. 22	NA		
Easton Gibbs, Total Tackles	5.7 per game	Tie No. 29	NA		
Victor Jones, Sacks	0.58 per game	Tie No. 14	NA		
Chad Muma, Solo Tackles	7.2 per game	No. 1	No. 1		
Chad Muma, Total Tackles	9.7 per game	No. 1	No. 12		
Chad Muma, Total Interceptions	2 total	Tie No. 5	Tie No. 28		
Chad Muma, Interceptions per Game Chad Muma, Fumbles Recovered	0.3 per game 1 total	No. 7 Tie No. 9	No. 31 Tie No. 44		
Chad Muria, Furribles Recovered	i totai	He No. 9	He NO. 44		
Jaylen Pate, Fumbles Recovered	1 total	Tie No. 9	Tie No. 44		
Rome Weber, Interceptions per Game	0.2 per game	No. 16	NA		

A. S.

Wyoming Notes



The 2021 Season Marks the 125th Season of Cowboy Football: The 2021 college football season will be the 125th season of Cowboy Football. This coming season is one of the most anticipated in the history of Wyoming Football, as the team and fans alike are anxious to return to a normal season of college football.

The first season of Wyoming Football was 1893, but there were four seasons through Cowboy Football history where a season wasn't played leading to the 2021 season being the 125th. UW did not play any games in the 1918 season due to a flu epidemic. The Cowboys also did not play for three seasons (1943, 1944 and 1945) due to World War II.

Cowboys Second in the Nation in Terms of Returning Production, According to Bill Connelly of ESPN:

There will be a number of college football teams with a lot of returning players in 2021 due in large part to the NCAA granting student-athletes an extra year of eligibility following the COVID season of 2020. According to Bill Connelly of ESPN, the Wyoming Cowboys are among the team's with the most returning production, ranking No. 2 with 95 percent returning. The rankins was as of Connelly's updated list on May 28. Only Toledo at 97 percent had more returning production for the 2021 season, according to Connelly.

"Super Seniors": The terms "Super Seniors" has been placed on those student-athletes who would have played their final season in 2020, but due to the NCAA granting all student-athletes an extra year of eligibility those 2020 seniors were given the option to return in 2021.

Wyoming has seven players who fall in that category led by running back **Trey Smith**, who is actually playing his seventh season of college football and third at Wyoming after transferring from the University of Louisville. The other Cowboy "Super Seniors" who return in 2021 are: **Garrett Crall** (DE), **Ayden Eberhardt** (WR), **Esaias Gandy** (FS), **Logan Harris** (OG), **Braden Smith** (SS) and **Alonzo Velazquez** (OT).

Two Cowboys Earn Mountain West Player of the Week Honors vs. Montana State -- Chad Muma Wins Defensive Honor and Ralph Fawaz Named Freshman of the Week: The Mountain West Conference announced its Players of the Week on Monday, Sept. 6 and

Wyoming had two players selected for their performances in a 19-16 season-opening victory over Montana State. Linebacker **Chad Muma** was named the Mountain West Defensive Player of the Week and punter **Ralph Fawaz** was selected the Mountain West's Freshman of the Week.

John Hoyland Continues His Amazing Consistency: Wyoming place-kicker **John Hoyland** has gone from walk-on, to starter, to Freshman All-American, to one of the most consistent players on the Wyoming Football roster in a little more than a year.

All Hoyland did as a freshman in 2020 was lead the nation in field goals made per game (2.17), rank No. 6 in the nation in field-goal percentage (92.9 percent) and rank No. 19 in scoring. In 2021, Hoyland has continued his amazing consistency, although he hasn't had as many field goal opportunities due to the fact the Cowboys are scoring more touchdowns. Here is where Hoyland's numbers currently stand.

John Hoyland's Season-by-Season Statistics

Season	Field Goals	Pct.	1-19	20-29	30-39	40-49	50 +	Long	PATs
2020	13-14	92.9	0-0	5-5	6-7	2-2	0-0	42	16-16
2021	4- 6	66.7	0-0	3-3	1-1	0-1	0-1	37	18-18
Totals	17-20	85.0	0-0	8-8	7-8	2-3	0-1	42	34-34
								MW	NCAA
2020 NC	AA Rankings		202	20 Statistic	:			Rank	Rank
Field Goals Made per Game Field-Goal Percentage Points Scored per Game			2.1	7 per gam	e			No. 1	No. 1
			92.	92.9 percent				No. 1	No. 6
			9.2 points per game					No. 1	No. 19
								MW	NCAA
2021 NC	AA Rankings	202	21 Statistic	:			Rank	Rank	
Field-Goal Percentage Field Goals Made per Game Points Scored per Game			66.	66.7 percent				No. 8	No. 78
			0.6	7 per gam	e			No. 10	No. 101
			5.0	points per	game			NA	NA

It's Good to be Number 1: There was one Cowboy in the 2020 season who sat atop not only the conference rankings but also atop the national rankings. That individual was freshman place-kicker John Hoyland, who led the nation in field-goals made per game averaging 2.17 field goals per game. Hoyland also ranked No. 6 in the nation in field-goal percentage (92.9 percent), having made 13 of 14 field goals on the season. The true freshman from Broomfield, Colo., averaged 9.2 points per game to rank No. 19 in the nation in scoring. He ranked No. 1 in the Mountain West in all three of those categories.

John Hoyland Continues Tradition of Cowboy Kickers From Colorado: Current Wyoming starting place-kicker **John Hoyland** walked on to the Wyoming Football team in 2020 from Broomfield, Colo., where he played at Legacy High School. Hoyland joined a long line of former Cowboy kickers from the state of Colorado.

Former Wyoming place-kicker and Colorado native, **Cooper Rothe**, became the leading scorer in University of Wyoming history over his career from 2016-19. But Rothe wasn't the only successful UW kicker from Colorado, in fact four of the all-time leading scorers in Wyoming Football history were place-kickers who grew up in Colorado.

Cowboy Kickers From Colorado

Ranking Among UW Career Scorin	<u>Hometown</u>	
1. Cooper Rothe, pk 2016-19	342 Points	Longmont, Colo.
3. Cory Wedel, pk 1994-97	301	Burlington, Colo.
7. Deric Yaussi, pk 2002-05	219	Fort Collins, Colo.
9. Stuart Williams, pk 2011-14	188	Nederland, Colo.
John Hoyland, pk 2020-	85	Broomfield, Colo.

Freshman Punter Ralph Fawaz Impressing This Season: The Cowboys have had a new weapon appear on special teams this year in freshman punter Ralph Fawaz.

In his first college game, Wyoming freshman punter Fawaz from Cache, Okla., put on quite a show for the Cowboys. He helped shift field position throughout Wyoming's game vs. Montana State, averaging 45.7 yards per punt on six punts. He also placed five of his six punts inside the Montana State 20-yard line.

Fawaz's six punts went for: 43 yards to the MSU 28-yard line forcing a fair catch; 54 yards to the Bobcat 14-yard line with a -3 yard return; 33 yards to the MSU 1-yard line; 53 yards to the Bobcat 11; 44 yards to the MSU 11 forcing another fair catch; and 47 yards to the MSU 13.

All total, Fawaz had five punts of 43 yards or more, including two of over 50 yards (43, 54, 53,

44, 47). His sixth punt was a pooch kick that was downed by Wyoming at the MSU 1-yard line. For his performance in the win over Montana State, Fawaz was named the Mountain West Conference Freshman of the Week.

Against Ball State, Fawaz averaged 48.0 yards per punt on five punts, including a long of 53 yards. He placed two of those punts inside the Cardinals 20-yard line.

Ralph Fawaz's Statistics

				•		Fair		
Season	Punts	Yards	Avg.	Long	Touchbacks	Catches	Inside 20	50+
2021	29	1,226	42.3	76	1	10	15	7
						M۱	W NC	AA
2021 NCAA Rankings			2021 St	tatistic		Ra	nk Rar	ık
Punting		_	42.3 va	rds per pui	nt	No	7 No	58





Six Wyoming Cowboys on Nine 2021

National Award Lists: Six different Wyoming Cowboys have been named to nine different national award lists for individual honors in 2021. Below is a breakdown of the Cowboys listed alphabetically by player.

Johnny Unitas Golden Arm Award Watch List

(Top Upperclassmen Quarterback) Sean Chambers

Quarterback Kerman, Calif.

Mayo Clinic Comeback Player of the Year

Sean Chambers

Ouarterback Kerman, Calif.

Outland Trophy Watch List (Nation's Outstanding Interior Lineman) Keegan Cryder

Center Littleton, Colo.

National Football Foundation William V. Campbell Award **Semifinalist**

(Nation's Best Football Scholar-Athlete) Ayden Eberhardt

Wide Receiver Loveland, Colo.

Lou Groza Award Watch List (Nation's Best Collegiate Place-Kicker) John Hoyland

Place-kicker Broomfield, Colo.

Chuck Bednarik Award Watch List (Nation's Outstanding Defensive Player) Chad Muma

Linebacker Lone Tree, Colo.

Butkus Award Watch List (Nation's Best Linebacker)

Chad Muma

Linehacker Lone Tree, Colo.

Maxwell Award Watch List (Outstanding Player in College Football) Xazavian Valladay

Running Back Matteson, III.

Doak Walker Award Watch List (Nation's Top Collegiate Running Back) Xazavian Valladay

Running Back Matteson, III.



Chad Muma, Linebacker

Captain Chad Muma Led the Mountain West and Ranked No. 3 in the Nation in Tackles in

2020: Cowboy middle linebacker Chad Muma has been a key contributor on the Wyoming defense for the last three seasons, but in his junior season of 2020 he made his mark as one of the nation's top defenders.

Muma ranked No. 3 in the nation in tackles, averaging 11.8 tackles per game, and ranked No. 1 in the Mountain West in tackles in 2020.

His freshman and sophomore seasons, Muma played alongside middle linebacker **Logan Wilson** and weak-side linebacker

Cassh Maluia. Both Wilson and Maluia went on to be selected in the 2020 NFL Draft -- Wilson by the Cincinnati Bengals and Maluia by the New England Patriots.

Muma's intelligence and athleticism enabled him to spell both Wilson in the middle and Maluia on the weak side. While Muma entered the 2020 season having started only two games, it was unfair to describe him as a back-up. He ranked sixth on the Cowboy team in tackles in 2019 with 51 total tackles.

Muma shifted to middle linebacker full-time in 2020, and he enjoyed an outstanding season. He had a career high 14 total tackles and a career best 10 solo tackles against Nevada in the season opener. He added seven tackles in Week 2 vs. Hawai'i, and set a new career tackle best with 18 tackles at Colorado State in Week 3. He had his third double-figure tackle game of the season at UNLV in Week 4, with 10 total tackles, and added 10 in one half of play at New Mexico. Muma concluded the 2020 season with 13 tackles vs. Boise State.

Muma was also involved in creating two turnovers for the Cowboy defense during the 2020 season. He forced a fumble versus Nevada and recovered a fumble vs. Hawai'i.

		IVIVV	NCAA
Chad Muma's 2020 NCAA Rankings	Statistic	Rank	Rank
Total Tackles	11.8 total tackles per game	No. 1	No. 3
Solo Tackles	5.5 solo tackles per game	No. 5	No. 16
Tackles for Loss	1.3 TFLs per game	No. 8	No. 38

Cowboys Again Among Mountain West Tackle Leaders in 2021: A year ago in 2020, Wyoming had four players rank among the top tacklers in the Mountain West. In 2021, the Pokes again have a quartet of defensive players ranked among the league leaders.

- •Chad Muma currently ranks No. 1 in the MW, averaging 9.7 tackles per game.
- •Safety **Esaias Gandy** is making 6.7 tackles per game to rank No. 16 in the conference.
- •Cornerback C.J. Coldon has averaged 6.0 tackles per game in 2021 to rank No. 25 in the MW.
- Easton Gibbs, Muma's running mate at linebacker, is No. 29 in the league at 5.7 per game.

Wyoming Defense Intercepts Three Passes vs. Northern Illinois: The Wyoming defense came up with a number of big plays in its win over Northern Illinois on Sept. 11, 2021. Those big plays included three interceptions, one of which was returned for a touchdown.

- The first Wyoming interception was made by safety Miles Williams in the first quarter. It was Williams first career interception.
- •In the second quarter, safety Rome Weber caught a deflected pass for his first interception of the 2021 season and second of his career.
- •Midway through the third guarter, Cowboy middle linebacker Chad Muma intercepted NIU and returned it for a 23-yard "Pick Six". It was also Muma's first career interception.
- •The last time Wyoming had intercepted three passes in a single game was Sept. 28, 2019, versus UNLV.

Wyoming Unable to Continue Undefeated Season with 24-14 Loss at Air

Force: The Wyoming Cowboys entered their Oct. 9 game at Air Force as one of only 17 unbeaten FBS teams in the nation. Wyoming was 4-0 on the season entering the Air Force game. After fighting back to tie the game at 14-14 at halftime, the Pokes were outscored 10-0 in the second half by the Falcons to fall from the ranks of the unbeatens.

Wyoming was one of four undefeated teams to fall last week. Alabama, Penn State and BYU also lost their first game of the 2021 season on Oct. 9.







Cowboys Valladay, Cryder and Muma Selected to 2021 Preseason All-Mountain West Team, All Three Earned All-Mountain West

Honors a Year Ago: The Mountain West Conference announced its 2021 Preseason All-Conference football team in conjunction with 2021 Mountain West Media Days in Las Vegas, Nev. Three University of Wyoming juniors were named to the team. Running back Xazavian Valladay, center Keegan Cryder and linebacker Chad Muma were all named to the Preseason All-Mountain West team in voting by conference media members.

Wyoming was one of only five MW schools with three or more individuals on the Preseason All-Conference team. Wyoming and San Diego State each had three individuals named to the team. Nevada, Boise State and San Jose State each had four players on the team.

2021 MOUNTAIN WEST FOOTBALL PRESEASON ALL-CONFERENCE TEAM

KESEASON ALL-CONFE	KENCE TEAM						
<u>Offense</u>							
Carson Strong	Nevada						
Romeo Doubs	Nevada						
Khalil Shakir	Boise State						
Xazavian Valladay	Wyoming						
Ronnie Rivers	Fresno State						
Keegan Cryder	Wyoming						
John Ojukwu	Boise State						
Jack Snyder	San José State						
Zachary Thomas	San Diego State						
Jake Stetz	Boise State						
Cole Turner	Nevada						
<u>se</u>							
Cade Hall	San José State						
Cameron Thomas	San Diego State						
Scott Patchan	Colorado State						
Viliami Fehoko	San José State						
Chad Muma	Wyoming						
Caden McDonald	San Diego State						
Darius Muasau	Hawai'i						
Kekaula Kaniho	Boise State						
Jerrick Reed II	New Mexico						
	Se Carson Strong Romeo Doubs Khalil Shakir Xazavian Valladay Ronnie Rivers Keegan Cryder John Ojukwu Jack Snyder Zachary Thomas Jake Stetz Cole Turner Se Cade Hall Cameron Thomas Scott Patchan Viliami Fehoko Chad Muma Caden McDonald Darius Muasau Kekaula Kaniho						

Hawai'i

Nevada

Hawai'i

Utah State

San José State

Colorado State

Offensive Player of the Year:

Ryan Stonehouse

Brandon Talton

Calvin Turner

Savon Scarver

Cortez Davis

Tre Jenkins

DB

DB

PK

PR

Specialists

Carson Strong, QB, Nevada

Defensive Player of the Year:

Cade Hall, DL, San José State

Special Teams Player of the Year:

Savon Scarver, KR, Utah State

Dynamic Duo Scoring TDs on the Ground and Through the Air: Wyoming's offensive duo of running back **Xazavian Valladay** and wide receiver **Isaiah Neyor** have scored nine touchdowns between them this season, which is almost half of Wyoming's 20 total TDs.

Valladay has scored all four of this TDs on the ground, while Neyor has scored four receiving touchdowns and one rushing. Neyor ranks 10th in the Mountain West this season in touchdowns scored, and Valladay ranks ninth.

Isaiah Neyor Explodes for Three Touchdowns vs. Northern Illinois: He had not caught a TD pass in his first eight career games as a Wyoming Cowboy, but wide receiver **Isaiah Neyor** changed all that in Wyoming's win over Northern Illinois on Sept. 11. Neyor caught touchdown passes of 33 and 19 yards against the Huskies while catching four total passes for 87 yards on the day. And for good measure, he added his first career rushing TD from five yards out.

Wyoming Offense Adds Two New Coaches in 2021: Wyoming added two new offensive coaches this past offseason.

Tim Polasek took over as Wyoming's new offensive coordinator in 2021. Polasek comes to Wyoming from the University of Iowa where he was the offensive line coach the past four seasons. Prior to Iowa, Polasek was the offensive coordinator at North Dakota State from 2014-16 and was an assistant coach at NDSU from 2006 to 2012. The Bison won four FCS National Championships (2011, '12, '14 and '15) while Polasek was on staff.

Derek Frazier is Wyoming's new offensive line coach. Frazier most recently was the assistant offensive line coach with the NFL's New York Jets for the 2019 and '20 seasons. He has coached previously at FBS member schools Fresno State, Colorado State and Central Michigan. Frazier has strong ties to Wyoming Football as his father Tom Frazier was co-captain of Wyoming's 1966 team that posted a 10-1 record and defeated Florida State in the Sun Bowl. Frazier played on a national championship team himself at Northern Colorado in 1996 for former Cowboy head coach Joe Glenn. Frazier was the starting center on UNC's 1996 NCAA Division II national title team.

Deep Running Back Group Bodes Well for Wyoming's Rushing Attack This

Season: Not only does **Xazavian Valladay** return at running back after leading the Mountain West in rushing in both 2019 and '20, but Wyoming returns a deep running back group, including graduate student **Trey Smith**, who ranked No. 6 in the MW in rushing in 2020 and sophomore **Titus Swen**. Here are some details on the returning Cowboys.

Titus Swell. There are some details on the returning Cowboys.				
Returning Running Backs	Highlights at Wyoming			
Xazavian Valladay, RB	Led MW in rushing in 2019 & '20, 1st Team All-MW in 2019 & '20			
Sean Chambers, QB	567 Rushing Yards, 90 carries, 10 TDs in last full season of 2019			
Trey Smith, RB	Ranked No. 6 in MW in rushing in 2020			
Titus Swen, RB	252rushing yards in 2021, with 2 rushing TDs, 4.9 yards/carry			
Dawaiian McNeely, RB	46 rushing yards in 2021, 1 rushing TD, 5.8 yards/carry			
Levi Williams, QB	Led Wyoming in rushing touchdowns in 2020 with six			

Two Cowboy Receivers Posted 100-Yard Receiving Games in 2020: Redshirt freshman wide receiver Isaiah Neyor showed his talent in Wyoming's season opener at Nevada, catching three passes for 102 yards. His three catches went for 45 yards, 34 and 23, averaging 34.0 yards per reception. That was Neyor's first 100-yard receiving game.

It was also the first time a Cowboy had recorded a 100-yard receiving game since tight end **Tyree Mayfield** caught four passes for 112 yards in a 35-28 home win over Air Force on Nov. 17, 2018.

In Week 3 of the season, senior wide receiver **Ayden Eberhardt** recorded the first 100-yard receiving game of his career with seven catches for 132 yards. He had five receptions of 10 yards or more, including catches of 12, 15, 17, 21 and 56.

Isaiah Neyor Averaged 31.0 Yards per Reception in 2020: Redshirt freshman receiver **Isaiah Neyor** averaged an amazing 31.0 yards per reception in 2020. He caught eight passes on the year for 248 yards. He wasn't ranked nationally because he fell under the NCAA minimum of 2.0 catches per game (he needed 12 receptions through Wyoming's six games to meet that minimum).

But if he met the minimum, he would led the nation in receiving yards per catch (31.0 yards per reception).

Against New Mexico on Dec. 5, Neyor's explosive offensive abilities were on full display as he caught a 54-yard pass and recorded a 58-yard rush to account for 112 yards of all-purpose yardage in just two plays.

His eight catches on the season went for: 45, 34, 23, 33, 37, 7, 15 and 54 yards.





Cowboys Have Four Current Players Who Have Rushed for 100 Yards in at Least One Game During Their

Wyoming Careers: The Wyoming Cowboys recorded 11, 100-yard rushing games in 13 games in 2019, had four in 2020 and one thus far in 2021 have had two. Running back Xazavian Valladay has had 12, 100-yard career rushing games, quarterback Sean Chambers has had six, running back Trey Smith has had three and running back Titus Swen has had one.

Wyoming's Top Rushers Career 100-Yard Games as Cowboys

Xazavian Valladay's (12, 100-Yard Games)

- •192 yards at New Mexico, Nov. 24, 2018
- •118 yards vs. Missouri, Aug. 31, 2019
- •127 yards vs. New Mexico, Oct. 19, 2019
- •206 yards vs. Nevada, Oct. 26, 2019
- •124 yards at Boise State, Nov. 9, 2019
- •114 yards at Utah State, Nov. 16, 2019
- •154 yards vs. Colorado State, Nov. 22, 2019
- •204 yards vs. Georgia State, Dec. 31, 2019
- •163 yards vs. Hawai'i, Oct. 30, 2020
- •147 yards at Colorado State, Nov. 5, 2020
- •101 yards at UConn, Sept. 25, 2021
- •101 yards at Northern Illinois, Sept. 11, 2021

Sean Chambers' (6, 100-Yard Games)

- •100 yards vs. Utah State, Oct. 20, 2018
- •101 yards at Colorado State, Oct. 26, 2018
- •129 yards vs. San Jose State, Nov. 3, 2018
- •120 yards vs. Missouri, Aug. 31, 2019
- •102 yards vs. UNLV, Sept. 28, 2019
- •117 yards vs. New Mexico, Oct. 19, 2019

Trey Smith's (3, 100-Yard Games)

- •152 yards vs. Idaho, Sept. 14, 2019
- •164 yards at UNLV, Nov. 27, 2020
- •154 yards at New Mexico, Dec. 5, 2020

Titus Swen's (1, 100-Yard Game)

•136 yards vs. UNLV, Sept. 28, 2019

Valladay Makes History, Tying School Record for Single-Game

Carries: Running back Xazavian Valladay rushed for 124 yards at Boise State in 2019 for his third-straight 100-yard game and was the first 100-yard rusher against the Broncos that season

He did so on 37 carries for the night which tied a school record. Running back **Ryan Christopherson** was the last Cowboy with 37 carries against NE Louisiana in 1994 and quarterback **Steve Cockreham** had 37 for the Pokes against Arizona State in 1974.

Valladay's 1,000-Yard Rushing Season in 2019 the Seventh Best in School History and the Fourth by a Wyoming Running Back in the First Six Years of

the Craig Bohl Era: Wyoming running back **Xazavian Valladay** rushed for 154 yards against Colorado State on Friday, Nov. 22, 2019, to surpass the 1,000-yard mark on the season.

Valladay rushed for 100 or more yards in seven of the 12 games he played in during the 2019 season, including rushing for 100 or more yards in five of his last six games, including rushing for 204 yards vs. Georgia State in the 2019 NOVA Home Loans Arizona Bowl victory.

Valladay's 1,000-yard rushing season was the fourth under head coach **Craig Bohl** in the first six seasons of his coaching tenure. Valladay joined **Brian Hill**, who rushed for 1,000 yards in 2016 (1,860 yards) and 2015 (1,631) and **Nico Evans**, who rushed for 1,325 yards in 2018, as the three running backs who have posted four 1,000-yard rushing seasons during the Bohl era at Wyoming.

Wyoming Football Single-Season Rushing Leaders

				Avg.	
Rank, Player	Years	Yards	Att.	Att.	TDs
1. Brian Hill	2016	1,860	349	5.3	22
2. Brian Hill	2015	1,631	281	5.8	6
3. Ryan Christopherson	1994	1,455	300	4.9	10
4. Nico Evans	2018	1,325	203	6.5	8
5. Gerald Abraham	1987	1,305	238	5.5	13
6. Devin Moore	2008	1,301	249	5.2	7
7. Xazavian Valladay	2019	1,265	247	5.1	6
8. Myron Hardeman	1977	1,165	186	6.3	9
9. Dabby Dawson	1988	1,119	151	7.4	9
10. Marques Brigham	1998	1,114	259	4.3	9

Mr. All Purpose, "X" Among Mountain West Leaders in All-Purpose Yardage for the Second Straight Season: Not only was Cowboy running back Xazavian Valladay (X) the No. 1 rusher in the Mountain West Conference in 2019, but he also led the Mountain West in all-purpose yards and ranked No. 26 in the nation, averaging 124.08 yards per game.

In the 2020 season, "X" again ranked No. 1 in the MW in rushing and he ranked No. 3 in the MW and No. 27 nationally in all-purpose yardage, averaging 131.00 yards per game.

He recorded 280 all-purpose yards in a 31-3 win over Nevada in 2019. It was the highest all-purpose yardage total in the Mountain West during the 2019 regular season and it was the most by a Cowboy since Brian Hill recorded 302 all-purpose yards against Nevada in 2016. Valladay rushed for a career-high 206 yards and grabbed two catches for 74 yards. Valladay recorded a 53-yard touchdown grab on the first offensive play of the game for the Pokes.

In Wyoming's 2019 NOVA Home Loans Arizona Bowl victory, he ran for 204 yards and one touchdown. Valladay also led all Cowboy receivers with three receptions for 91 yards, including a long reception of 63 yards that set up his rushing TD. It was the longest touchdown reception by a Wyoming running back in the Mountain West era of Cowboy Football. He ended the day with 295 all-purpose yards for the game, eclipsing his 280-yard performance vs. Nevada earlier in the season.

		MW	NCAA
Xazavian Valladay's NCAA Rankings	Statistic	Rank	Rank
2019 All-Purpose Yards	124.08 all-purpose yards per game	No. 1	No. 26
2020 All-Purpose Yards	131.00 all-purpose yards per game	No. 3	No. 27
2021 All-Purpose Yards	105.67 all-purpose yards per game	No. 7	No. 66

Wyoming Rushing Attack Was Among Best in the Nation in 2019 and '20:

The Wyoming offense has developed a much more balanced attack between the rushing and passing games in 2021, but a strength of **Craig Bohl's** coached teams have always been a dynamic rushing attack.

In 2019 and '20 the Wyoming rushing attack was one of the best in the country, led by an outstanding offensive line and running back **Xazavian Valladay**.

NCAA

		IVIVV	NCAA
2019 Wyoming Offense	Statistic	Rank	Rank
Team Rushing Offense	214.8 rushing yards per game	No. 2	No. 23
Xazavian Valladay	105.4 rushing yards per game	No. 1	No. 18
		MW	NCAA
2020 Wyoming Offense	Statistic	Rank	Rank
Team Rushing Offense	219.5 rushing yards per game	No. 2	No. 14
Xazavian Valladay	110.0 rushing yards per game	No. 1	No. 17

Wyoming All-Conference Running Backs in the Craig Bohl Era

2015	Brian Hill, Second Team
2016	Brian Hill, First Team
2018	Nico Evans, First Team
2019	Xazavian Valladay, First Team
2020	Xazavian Valladay, First Team



Mountain West Conference and National Award Watch Lists





The Mountain West Conference Celebrating Its 23rd Season in 2021

2021 Mountain West **Football Standings**

_	Conference	Overall								
Mountain Division										
Colorado State	2-0 (1.000)	3-3 (.500)								
Air Force	3-1 (.750)	6-1 (.857)								
Utah State	2-1 (.667)	4-2 (.667)								
Boise State	1-2 (.333)	3-4 (.429)								
Wyoming	0-2 (.000)	4-2 (.667)								
New Mexico	0-3 (.000)	2-5 (.286)								
West Division	-									
San Diego St.	2-0 (1.000)	6-0 (1.000)								
Nevada	2-0 (1.000)	5-1 (.833)								
Fresno State	2-1 (.667)	5-2 (.714)								
Hawai'i	1-2 (.333)	3-4 (.429)								
San Jose State	1-2 (.333)	3-4 (.429)								
UNLV	0-2 (.000)	0-6 (.000)								

This Week's Schedule

(All Times listed are Mountain Time)

Thursday, Oct. 21

San Jose State at UNLV, CBSSN, 8:30 p.m.

Friday, Oct. 22

Colorado State at Utah State, CBSSN, 7:30 p.m.

Saturday, Oct. 23

New Mexico at Wyoming, Stadium, 1:30 p.m. Nevada at Fresno State, FS2, 5 p.m. San Diego State at Air Force, CBSSN, 5 p.m. New Mexico State at Hawai'i, Spectrum, 10 p.m.

Last Week's Results

Friday, Oct. 15

San Diego St. 19, at San Jose St. 13 (2ot), CBSSN

Saturday, Oct. 16

Fresno State 17, at Wyoming 0, FS2 Utah State 28. at UNLV 24. CBSSN Colorado State 36, at New Mexico 7, Stadium Air Force 24, at Boise State 17, FS1 Hawai'i 17, at Nevada 34, CBSSN

Wyoming's 2021 MW Players of the Week

Defensive Players of the Week

Chad Muma, LB, Lone Tree, Colo.

For his performance vs. Montana St. on Sept. 4

Freshman of the Week

Ralph Fawaz, Punter, Cache, Okla.

For his performance vs. Montana St. on Sept. 4

Wyoming Selected as One of the Favorites in the 2021 Mountain West

Preseason Poll: The Mountain West Conference released its preseason Predicted Order of Finish at MW Media Day in July as selected by conference media members.

The Wyoming Cowboys were selected to finish second in the Mountain Division, receiving a total of 115 points and two first-place votes. Boise State was picked to finish first in the Mountain Division with 148 total points. In the West Division, Nevada is the preseason favorite with 141 total points. Defending Mountain West Champion San Jose State was selected to finish second in the West Division with 121 points.

2021 PREDICTED ORDER OF FINISH

Mounta	ain Division		West Division					
Rank	Team (first-place	votes) Points	Rank	Team (first-place)	st-place votes) Points			
1.	Boise State (23)	148	1.	Nevada (19)	141			
2.	Wyoming (2)	115	2.	San José State (5)	121			
3.	Air Force	104	3.	San Diego State	96			
4.	Colorado State	72	4.	Fresno State (1)	85			
5.	Utah State	47	5.	Hawai'i	56			
6.	New Mexico	39	6.	UNLV	26			

Sean Chambers Named to Johnny Unitas Golden Arm Watch List for 2021:

University of Wyoming quarterback Sean Chambers has been named to the Johnny Unitas Golden Arm Award Watch list. The Golden Arm Award, presented annually to the top upperclassmen quarterback by the Johnny Unitas Golden Arm Educational Foundation encapsulates all that is positive in college sports. The award acknowledges performance on the field for sure, but it goes beyond completion percentage and touchdown strikes. The award values character, citizenship, integrity and those who honor the game. The 2021 award winner will be presented the Golden Arm Award trophy by The Johnny Unitas Educational Foundation President, John Unitas, Jr., at the Golden Arm Award banquet and celebration at the Four Seasons Hotel in Baltimore, Md., on Friday, December 10, 2021.

Keegan Cryder Makes the Outland Trophy Preseason Watch List for the

Second Straight Year: For the second consecutive season, the Football Writers Association of America (FWAA) has named University of Wyoming center Keegan Cryder to the Outland Trophy Watch List. The Outland Trophy is presented annually to the nation's most outstanding interior

Only interior linemen on offense (centers, guards and tackles) and defense (tackles and nose tackles) are eligible for the Outland Trophy.

The 2020 season saw Cryder and his Wyoming offensive line mates help the Cowboys generate 219.5 rushing yards per game to rank No. 2 in the Mountain West and No. 14 nationally.

In 2019, Cryder was a key to the Wyoming offense ranking No. 2 in the MW and No. 23 in the NCAA in rushing offense, averaging 214.8 rushing yards per game. He also helped Wyoming rank No. 4 in the Mountain West and No. 32 in the nation in fewest sacks allowed (1.62 per game).

The Outland Trophy, celebrating 75 years since its founding, is the third-oldest major college football award. Created in 1946 when Dr. John Outland presented the FWAA with a financial contribution to initiate the award, the Outland Trophy has been given to the best interior lineman in college football ever since. Dr. Outland was an All-American at the University of Pennsylvania in the late 1890s.

John Hoyland Earns a Spot on the 2021 Lou Groza Award Watch List:

Wyoming place-kicker John Hoyland is coming off a great season in 2020, and due to that performance The Palm Beach County Sports Commission recognized Hoyland as one of the best kickers in the nation by naming him to the 2021 Lou Groza Collegiate Place-Kicker Award Preseason Watch List.

The native of Broomfield, Colo., is one of only 30 place-kickers named to this year's Groza Award Watch List. He led the nation in field goals made per game in 2020 (2.17 per game), and he was one of the country's most accurate kickers, making 13 of 14 field goals (92.9 percent) to rank

Last season, he was one of only 32 freshmen nationally named to the 2020 Football Writers Association of America (FWAA) Freshman All-America team. He was the only place-kicker named

He missed only one kick all last season and ranked No. 1 in the Mountain West and No. 6 in the nation in field-goal percentage (92.9 percent). In addition to making 13 of 14 field goals on the season, he was a perfect 16 of 16 in PATs. The true freshman also ranked No. 1 in the Mountain West and No. 19 in the nation in scoring, averaging 9.2 points per game.

The Award is named for National Football League Hall of Fame kicker Lou "The Toe" Groza. who played 21 seasons with the Cleveland Browns. Groza won four NFL championships with Cleveland and was named NFL Player of the Year in 1954.



A.

NFL Cowboys and National Award Watch Lists





Former Cowboys in the NFL: A total of 15 former Wyoming Cowboys were on NFL rosters as of Friday, Aug. 27, 2021. There were 13 former Cowboys with NFL teams as of Oct. 1, 2021. Those Cowboys and their current teams are below.

Cowboys Currently With NFL Teams

Josh Allen, QB, Buffalo Bills
Marcus Epps, S, Philadelphia Eagles
Austin Fort, TE, Tennessee Titans
Tanner Gentry, WR, Buffalo Bills
Tashaun Gipson, S, Chicago Bears
Carl Granderson, DE, New Orleans Saints
Tyler Hall, CB, Los Angeles Rams
Jacob Hollister, TE, Jacksonville Jaguars
Mike Purcell, NT, Denver Broncos
Chase Roullier, C, Washington Football Team
Logan Wilson, LB, Cincinnati Bengals
Andrew Wingard, S, Jacksonville Jaguars
Eddie Yarbrough, DE, San Francisco 49ers

Logan Wilson and Cassh Maluia Drafted in 2020 NFL Draft: University of

Wyoming senior linebackers **Logan Wilson** and **Cassh Maluia** were both selected in the 2020 NFL Draft.

Wilson was selected as the first pick in the third round of the 2020 NFL Draft by the Cincinnati Bengals. Wilson became the 10th highest overall NFL Draft pick by a Wyoming Cowboy in school history. He also became the highest NFL Draft pick of a Wyoming Cowboy who also was a native of the state of Wyoming. The previous highest selection in the NFL Draft of a Wyoming native, who also played for the Cowboys, was running back Jerry Hill back in 1961, when he was the seventh selection in the third round by the Baltimore Colts. Hill was a native of Lingle, Wyo.

Wilson's senior season he became recognized as one of the nation's top linebackers. He was selected as one of six national finalists for the 2019 Butkus Award. He earned First Team All-America honors from Pro Football Focus, Second Team All-American from USA Today and Third Team All-American from Associated Press.

Maluia was the 25th pick in the sixth round of the 2020 NFL Draft by the New England Patriots. He joined his linebacker running mate Wilson as a 2020 NFL Draft pick. It is the first time since 2017 that Wyoming had two players selected in the same NFL Draft. In 2017, Wyoming running back **Brian Hill** was selected by the Atlanta Falcons and offensive lineman **Chase Roullier** was selected by the Washington Redskins. The last time Wyoming had two players taken in the same NFL Draft at the same position was the 1989 NFL Draft when Wyoming defensive linemen **Dave Edeen** and **Pat Rabold** were selected by the Phoenix Cardinals and Buffalo Bills, respectively.

Maluia was a 2019 Honorable Mention All-Mountain West Conference selection.

Chad Muma Selected to 2021 Chuck Bednarik Award Preseason Watch

List: The Maxwell Football Club announced on Monday its 2021 Watch List for the **27th Chuck Bednarik Award powered by Mammoth Tech**. The Bednarik Award is presented annually to the outstanding defensive player in college football. Among the players named to this year's watch list is University of Wyoming linebacker **Chad Muma**. This is the first time in his career that Muma has been named to the Bednarik Award Watch List.

Mammoth Tech and The Athletes' Corner are both Executive Partners of the Maxwell Football Club. The Maxwell Football Club has also once again partnered with Pro Football Focus (PFF), XOS ThunderCloud and Phil Steele Publications as selection committee partners.

The Chuck Bednarik Award has been presented to the College Defensive Player of the Year since 1995 and is named in honor of Chuck Bednarik, a former standout at the University of Pennsylvania and with the Philadelphia Eagles. Bednarik is a member of both the College Football Hall of Fame's Class of '69 and the NFL Hall of Fame's Class of '67.

Muma made his mark as one of the nation's top defenders in 2020. He ranked No. 1 in the Mountain West and No. 3 in the nation in tackles, averaging 11.8 tackles per game. He also ranked No. 16 in the nation in solo tackles, averaging 5.5 per game. The junior was selected First Team All-Mountain West by MW head coaches and media in 2020.

The winner of the 2021 Chuck Bednarik Award will be announced as part of the ESPN Home Depot College Football Awards Show held on Dec. 9, 2021.

Chad Muma Named to Butkus Award Watch List: Wyoming linebacker **Chad Muma** has been named to the prestigious 2021 Butkus Award Watch List. The Butkus Award honors the nation's best linebackers in the nation. It kicked off its 37th annual selection process by announcing its collegiate and high school preseason watch lists.

Each watch list contains 51 linebackers, mirroring the legendary "51" pro jersey associated with the Award's namesake Dick Butkus, who was recognized by NFL Films as the best defensive player in football history. The Collegiate Butkus Award watch list includes candidates from 51 different universities.

Muma made his mark as one of the nation's top linebackers in 2020. He ranked No. 1 in the Mountain West and No. 3 in the nation in tackles, averaging 11.8 tackles per game. Semi-finalists are expected to be named Nov. 1, finalists Nov. 22, and winners on or before Dec. 7.

Formed in 1985, the Butkus Award honors linebackers at three levels while supporting causes important to the Butkus family. Causes include Butkus Takes Heart™ initiative encouraging early cardiovascular screening among adults, and the I Play Clean® initiative encouraging athletes to train naturally without performance-enhancing drugs.

Maxwell Award Again Recognizes Xazavian Valladay as a Player of the

Year Candidate: The Maxwell Football Club announced its 2021 Watch List for the **85th Maxwell Award powered by Mammoth Tech**. The Maxwell Award is presented annually to the outstanding player in college football.

Among the players named to this year's watch list is University of Wyoming running back **Xazavian Valladay**. It marks the second consecutive season that Valladay has been named to the Maxwell Award Watch List.

Mammoth Tech and The Athletes' Corner are both Executive Partners of the Maxwell Football Club. The Maxwell Football Club has also once again partnered with Pro Football Focus (PFF), XOS ThunderCloud and Phil Steele Publications as selection committee partners.

Since 1937, the Maxwell Award has been presented to the College Player of the Year. It is named in honor of Robert "Tiny" Maxwell, a former standout at Swarthmore College who went on to become a well-known sportswriter and football official.

Valladay has been a First Team All-Mountain West Conference selection each of the past two seasons. He led the Mountain West in rushing yards per game in both 2019 (105.4 per game) and 2020 (110.0 per game) and ranked 18th nationally in 2019 and 17th in 2020.

Doak Walker Award Once Again Includes Xazavian Valladay Among

Nation's Top Running Backs: University of Wyoming running back **Xazavian Valladay** was named to the Doak Walker Award Preseason Watch List by the PwC SMU Athletic Forum for the second consecutive season in 2021. The Forum annually presents the award to the nation's top college running back.

The PwC SMU Athletic Forum Board of Directors will name ten semifinalists for the Doak Walker Award in November. Three finalists, as voted on by the Doak Walker Award National Selection Committee, will be announced later in November. The selection committee will cast a second vote in December to determine the recipient. The National Selection Committee consists of past recipients, former NFL All-Pro and college All-America running backs, media members and selected special representatives.

The recipient of the 2021 Doak Walker Award will be announced live on The Home Depot College Football Awards Show.

The award is named for SMU's three-time All-America running back Doak Walker. It is the only major collegiate award that requires all candidates to be in good academic standing and on schedule to graduate within one year of other students of the same classification.



National Polls



2021 Final National Polls: Below are the current 2021 Associated Press Media Poll, USA Today/Amway Coaches' Poll and FWAA/NFF Super 16 Poll.

Associated Press Poll

2021 Rankings (Week 8)

2021 Hankings (Week b)	
1. Georgia	7-0
2. Cincinnati	6-0
3. Oklahoma	7-0
4. Alabama	6-1
5. Ohio State	5-1
6. Michigan	6-0
7. Penn State	5-1
8. Oklahoma State	6-0
9. Michigan State	7-0
10. Oregon	5-1
11. lowa	6-1
12. Ole Miss	5-1
13. Notre Dame	5-1
14. Coastal Carolina	6-0
15. Kentucky	6-1
16. Wake Forest	6-0
17. Texas A&M	5-2
18. N.C. State	5-1
19. Auburn	5-2
20. Baylor	6-1
21. SMU	6-0
22. San Diego State	6-0
23. Pittsburgh	5-1
24. UTSA	7-0
25. Purdue	4-2

Others receiving votes: Clemson 64, Utah 43, Arkansas 29, BYU 21, Air Force 19, Iowa State 14, Louisiana 13, Florida 7, Arizona State 7, Texas 5, UCLA 4, Houston 2, LSU 2, Virginia 1

2021 Wyoming opponents and MW teams in bold

USA TODAY Sports AFCA Coaches Poll 2021 Rankings (Week 8)

1. Georgia	7-0
2. Oklahoma	7-0
3. Cincinnati	6-0
4. Alabama	6-1
5. Ohio State	5-1
6. Michigan	6-0
7. Michigan State	7-0
8. Penn State	5-1
9. Oklahoma State	6-0
10. Oregon	5-1
11. lowa	6-1
12. Ole Miss	5-1
13. Notre Dame	5-1
14. Kentucky	6-1
15. Wake Forest	6-0
16. Coastal Carolina	6-0
17. Texas A&M	5-2
18. N.C. State	5-1
19. SMU	6-0
20. Baylor	6-1
21. San Diego State	6-0
22. Auburn	5-2
23. Pittsburgh	5-1
24. Clemson	4-2
25. UTSA	7-0

Others receiving votes: Iowa State 38, Utah 35, Arkansas 31, BYU 23, Florida 23, Air Force 20, Louisiana 18, Arizona State 18, Purdue 16, Houston 11, Virginia 6, Texas 4, LSU 2, Fresno State 1

2021 Wyoming opponents and MW teams in bold

FWAA/NFF Super 16 Poll

2021 Rankings (Week 7)

1. Georgia	7-0
2. Cincinnati	6-0
3. Oklahoma	7-0
4. Alabama	6-1
5. Ohio State	5-1
6. Michigan	6-0
7. Michigan State	7-0
8. Oklahoma State	6-0
9. Penn State	5-1
10. Oregon	5-1
11. lowa	6-1
12. Ole Miss	5-1
13. Notre Dame	5-1
14. Kentucky	6-1
15. Coastal Carolina	6-0
16. Wake Forest	6-0

Others receiving votes: Texas A&M (48), Pittsburgh (25), NC State (19), Baylor (18), Auburn (17), SMU (10), Arizona State (4), San Diego State (4), Florida (2), Purdue (1), Arkansas (1), Clemson (1)

2021 Wyoming opponents and MW teams in bold

Wyoming Opponents/MW Schools Ranked or Receiving Votes in the 2021 College Football Polls: Below are Wyoming's 2021 opponents/MW schools ranked or receiving votes in the current national college football polls. Below is a breakdown.

2021 Ranked Opponents										
Wyomin	g	USA/Today								
Орр.	Associated Press	Coaches								
SDSU	No. 22	No. 21								
Air Force	RV / Tie No. 30	RV / No. 31								
Fresno St	. NA	RV / Tie No. 39								

Pokes in the Polls, Through the Years: Below is a breakdown of the Wyoming Cowboys in the four major college polls through the years. The abbreviations below are: Associated Press (AP), United Press International (UPI), Coaches' Poll (Coaches) and Football Writers Association of America (FWAA). The first column lists a summary of the years Wyoming ended the season in a national poll. The second column lists the highest ranking UW received in any given year.

Wyoming's Season-Ending Wyoming's High Rankings

Ra	nkings in 1	the Nation	al Polls		in the National Polls					
Year	AP	UPI	Coaches F	WAA	Year	AP	UPI	Coaches	FWAA	
1950	12th	14th			1950	12th	14th			
1956		16th			1956		16th			
1959	16th				1959	16th				
1961		17th			1961		17th			
1966		15th			1966		15th			
1967	6th	5th			1967	5th	5th			
					1976		20th			
					1987			21st		
1988	20th	21st			1988	10th	10th			
					1990			15th		
					1993			19th		
1996	22nd		22nd		1996	16th		15th		
					1998	25th		25th		
					1999	27th		35th		
2004			38th		2004	34th		38th		
					2005	35th		34th	41st	
					2007	44th		37th	39th	
					2016	33rd		31st		
					2017			45th		
					2019			35th		

A. C.

Head Coach Craig Bohl





The 2021 season will mark Craig Bohl's eighth season leading the University of Wyoming Football program and his 19th season as a head coach at the collegiate level. The success that Cowboy Football has enjoyed and the excitement generated around the program under Bohl's direction is just what UW Athletics Director Tom Burman had hoped for when he hired Bohl.

When Bohl was hired as head football coach at Wyoming, he was open in saying that he wanted to bring Cowboy Football back to a place of national prominence.

In terms of success, the Cowboys have become regular contenders in the race for the Mountain West Conference title. UW won eight games in 2016, '17 and '19, hosted the 2016 Mountain West Championship Game, earned three bowl bids in four years and won the 2017 Famous Idaho Potato Bowl and 2019 NOVA Home Loans Arizona Bowl. In addition in the 2018 season, the Cowboys earned bowl eligibility. The last time that UW had achieved bowl eligibility in four consecutive seasons were the 1996-99 seasons. Wyoming also had two players, linebackers Logan Wilson and Cassh Maluia, selected in the 2020 NFL Draft, marking the fourth consecutive year that Wyoming had at least one player selected in the NFL Draft and the fifth year out of the past six NFL Drafts that the Pokes have had a player drafted.

The excitement surrounding Wyoming Football included the extensive coverage of former Cowboy quarterback Josh Allen, who was selected as the No. 7 overall pick in the 2018 NFL Draft by the Buffalo Bills. That marked the highest selection by a Wyoming Cowboy in the history of the program and was the second highest selection by a Mountain West player since Utah's Alex Smith was selected No. 1 in 2005. Leading up to Allen being

drafted, Wyoming's Pro Day was covered live by both ESPN and the NFL Network. At the conclusion of the 2017 football season and the 2018 NFL Draft, media coverage of Wyoming Football for the past year was estimated by Joyce Julius & Associates at over \$159 million.

Cowboy linebacker Logan Wilson was one of six national finalists for the 2019 Butkus Award, honoring the nation's top collegiate linebacker. Wilson earned multiple All-America honors, including being named a First Team All-American by Pro Football Focus. In 2018, Wyoming had two finalists for national awards for the first time in program history. Place-kicker Cooper Rothe was one of three national finalists for the Lou Groza Collegiate Place-Kicker Award, that honors the nation's top collegiate place-kicker each year. Free safety Marcus Epps was one of only three national finalists for the Burlsworth Trophy, which is awarded to the most outstanding football player in America who began his career as a walk-on. Epps went on to be drafted by the Minnesota Vikings in the sixth round of the 2019 NFL Draft. During Bohl's tenure as Wyoming's head coach, he has had a freshman earn Freshman All-America honors from the Football Writers Association of America (FWAA) five times. The most recent Cowboy freshman to receive the honor was place-kicker John Hoyland in 2020. The other four Pokes coached by Bohl to be named Freshman All-Americans by the FWAA were: safety Andrew Wingard (2015), linebacker Logan Wilson (2016), center Keegan Cryder (2018) and defensive end Solomon Byrd (2019).

In the COVID-shortened season of 2020, Wyoming's defense ranked among the Top 30 teams in the nation in 10 defensive categories, including ranking: No. 16 in total defense, No. 21 in rushing defense, No. 24 in scoring defense and No. 29 in pass defense. Wyoming's 2020 offense ranked No. 7 in the NCAA in passing yards per completion, No. 14 in rushing offense and No. 24 in fewest turnovers committed.

The Cowboy defense ranked No. 11 in the nation in scoring defense and No. 11 in rushing defense in 2019. Wyoming's defense also was No. 6 in the country in red-zone defense and scored three defensive touchdowns to rank No. 12 in the FBS. The UW offense ranked No. 10 in the nation in passing yards per completion and was No. 23 in the country in rushing offense. That combination of offensive and defensive balance led to an 8-5 record and a victory in the NOVA Home Loans Arizona Bowl.

Wyoming was also one of the best defensive teams in the nation in 2018. The Cowboys ranked No. 19 in the nation in total defense, No. 25 in rushing defense and No. 28 in scoring defense.

The 2017 season saw the Cowboys post an 8-5 record and finish second in the MW Mountain Division. The Pokes were led by their defense in 2017, ranking No. 1 in the nation in forcing turnovers (38) and leading the Mountain West and ranking No. 9 in the nation in scoring defense. Wyoming's defense also ranked No. 1 in fumbles recovered (18), No. 2 in interceptions (20), No. 8 in defensive touchdowns scored, 13th in the NCAA in pass defense, and 23rd in total defense. UW captured the Famous Idaho Potato Bowl in a convincing 37-14 win over Central Michigan.

In 2016, Bohl's team defeated two Top 25 ranked opponents, was named the National Team of the Week by the Football Writers Association of America (FWAA) for one of those wins and received votes itself in the national polls. Wyoming also captured the Mountain Division title of the Mountain West Conference, earned the right to host the 2016 MW Football Championship Game as the highest ranked team in the conference and was invited to the San Diego County Credit Union Poinsettia Bowl. His Cowboys ended the year with an 8-6 record and featured one of the NCAA's top scoring offenses, averaging 35.9 points per game to rank No. 25 in the nation. Bohl was recognized for his turnaround of Cowboy Football by being named the 2016 Mountain West Conference Coach of the Year in voting by conference head coaches and media.

Two Cowboys earned All-America honors in 2016 in running back Brian Hill and center Chase Roullier. Linebacker Logan Wilson earned Freshman All-America honors in 2016, joining Andrew Wingard, who earned Freshman All-America honors a year earlier.

Bohl currently serves on the American Football Coaches Association (AFCA) Board of Trustees, having been elected by a vote of the membership at the 2012 AFCA national convention. He was also appointed to the 13-member NCAA Division I Football Competition Committee in January of 2017. He became a member of the NCAA Football Oversight Committee in August 2020.

Bohl, who was part of building National Championship teams at North Dakota State and Nebraska, was introduced by University of Wyoming Athletics Director Tom Burman as the new head football coach of the Wyoming Cowboys on Sunday, Dec. 8, 2013. Bohl became the 32nd head football coach in University of Wyoming history.

He came to Wyoming after building a national power at North Dakota State as a head coach for 11 seasons from 2003-13. His teams won three consecutive National Championships at the NCAA Football Championship Subdivision (FCS) level in 2011, '12 and '13. NDSU became only the second FCS school in NCAA history to win three consecutive national football titles, tied the FCS record for consecutive wins (24 from 2011-13) and became the first undefeated FCS National Champion since 1996.

Not only did Bohl win three national titles at the FCS level, but he was the linebackers coach at his alma mater, Nebraska, when the Huskers won the 1995 and 1997 National Championships.

In 2012 and '13, Bohl received both The Sports Network Eddie Robinson FCS National Coach of the Year Award and the American Football Coaches Association (AFCA) FCS National Coach of the Year Award. He became the first coach in the first 27 years of the Eddie Robinson Award to win it in consecutive seasons. In 2013, he also received the Liberty Mutual FCS Coach of the Year Award, which is presented in partnership with the National Football Foundation and College Football Hall of Fame. His other National Coach of the Year honor came in 2006, when he was recognized by the Football Gazette as the FCS National Coach of the Year and the Northwest Region Coach of the Year.

Bohl grew up in Lincoln, Neb., and went on to attend the University of Nebraska where he was a reserve defensive back from 1977 to 1979 under head coach Tom Osborne. Bohl was part of Nebraska's 1979 Orange Bowl and 1980 Cotton Bowl teams.

The 2021 season will be Bohl's 41st year coaching at the college level. Born July 27, 1958, Bohl will be 63 years old when the 2021 season kicks off. He earned his bachelor's degree in business administration from Nebraska in 1982. Bohl's family includes wife Leia, and children Mallory and Morgan, Aaron and Elijah.



Head Coach Craig Bohl



Craig Bohl's Career Coaching Honors

2016 Mountain West Conference Coach of the Year

2013 The Sports Network Eddie Robinson FCS National Coach of the Year

America Football Coaches Association (AFCA) FCS National Coach of the Year

Liberty Mutual, National Football Foundation and College Football Hall of Fame FCS National Coach of the Year

AFCA Region 4 Division I FCS Coach of the Year

Missouri Valley Football Conference Bruce Craddock Coach of the Year

2012 The Sports Network Eddie Robinson FCS National Coach of the Year

The American Football Coaches Association (AFCA) FCS National Coach of the Year

Elected to the AFCA Board of Trustees

Missouri Valley Football Conference Bruce Craddock Coach of the Year

2011 Finalist for The Sports Network Eddie Robinson FCS National Coach of the Year

AFCA Region 4 Division I FCS Coach of the Year

Missouri Valley Football Conference Bruce Craddock Coach of the Year

2007 Finalist for The Sports Network Eddie Robinson FCS National Coach of the Year

2006 Football Gazette FCS National Coach of the Year Football Gazette FCS Northwest Region Coach of the Year

Finalist for The Sports Network Eddie Robinson FCS National Coach of the Year

Great West Football Conference Coach of the Year

Craig Bohl's College Head-Coaching Reco

		Ove	rall Record		Confe	rence Reco	ord	Conference	Postseason
Season	School	W	L	%	W	L	%	Finish	Appearance
2021	Wyoming	4	2	.667	0	2	.000		
2020	Wyoming	2	4	.333	2	4	.333	9th in Mountain Wes	t
2019	Wyoming	8	5	.615	4	4	.500	4th in Mountain Div.	Arizona Bowl Champions
2018	Wyoming	6	6	.500	4	4	.500	3rd in Mountain Div.	
2017	Wyoming	8	5	.615	5	3	.625	2nd in Mountain Div.	Idaho Potato Bowl Champions
2016	Wyoming	8	6	.571	6	2	.750	1st in Mountain Div.	Poinsettia Bowl
2015	Wyoming	2	10	.167	2	6	.250	6th in Mountain Div.	
2014	Wyoming	4	8	.333	2	6	.250	T5th in Mountain Div	
2013	North Dakota State	15	0	1.000	8	0	1.000	1st in MVFC	FCS National Champions
2012	North Dakota State	14	1	.933	7	1	.875	1st in MVFC	FCS National Champions
2011	North Dakota State	14	1	.933	7	1	.875	Tie 1st in MVFC	FCS National Champions
2010	North Dakota State	9	5	.643	4	4	.500	Tie 3rd in MVFC	FCS Quarterfinals
2009	North Dakota State	3	8	.273	2	6	.250	6th in MVFC	
2008	North Dakota State	6	5	.545	4	4	.500	Tie 4th in MVFC	
2007	North Dakota State	10	1	.909	3	1	.750	2nd in GWFC	Reclassifying to FCS
2006	North Dakota State	10	1	.909	4	0	1.000	1st in GWFC	Reclassifying to FCS
2005	North Dakota State	7	4	.636	3	2	.600	3rd in GWFC	Reclassifying to FCS
2004	North Dakota State	8	3	.727	2	3	.400	3rd in GWFC	Reclassifying to FCS
2003	North Dakota State	8	3	.727	5	2	.714	2nd in NCC	
Record a	is Head Coach (19 years)	146	78	.652	74	55	.574	4 Titles	3 National Titles

Craig Bohl's College Assistant-Coaching Record

		Ove	rall Rec	ord		Confe	rence Reco	ord	Conference	Postseason
Season	School	W	L	T	%	W	L	%	Finish	<u>Appearance</u>
2002	Nebraska (Def. Coord./LB)	7	7	0	.500	3	5	.375	4th Big 12 North	Independence Bowl
2001	Nebraska (Def. Coord./LB)	11	2	0	.846	7	1	.875	Tie 1st Big 12 N.	Rose Bowl
2000	Nebraska (Def. Coord./LB)	10	2	0	.833	6	2	.750	2nd Big 12 North	Alamo Bowl Champions
1999	Nebraska (Linebackers)	12	1	0	.923	7	1	.875	Big 12 Champs	Fiesta Bowl Champions
1998	Nebraska (Linebackers)	9	4	0	.692	5	3	.625	2nd Big 12 North	Holiday Bowl
1997	Nebraska (Linebackers)	13	0	0	1.000	8	0	1.000	Big 12 Champs	National Champs / Orange
1996	Nebraska (Linebackers)	11	2	0	.846	8	0	1.000	Big 12 Runner-up	Orange Bowl Champions
1995	Nebraska (Linebackers)	12	0	0	1.000	7	0	1.000	Big Eight Champs	National Champs / Fiesta
1994	Duke (Def. Coord./LB)	8	4	0	.667	5	3	.625	Tie 3rd ACC	Hall of Fame Bowl
1993	Rice (Defensive Coord.)	6	5	0	.545	3	4	.429	Tie 4th SWC	
1992	Rice (Defensive Coord.)	6	5	0	.545	4	3	.571	Tie 2nd SWC	
1991	Rice (Defensive Coord.)	4	7	0	.364	2	6	.250	8th SWC	
1990	Rice (Defensive Coord.)	5	6	0	.455	3	5	.375	Tie 4th SWC	
1989	Rice (Defensive Coord.)	2	8	1	.227	2	6	.250	Tie 6th SWC	
1988	Wisconsin (Linebackers)	1	10	0	.091	1	7	.125	Tie 9th Big 10	
1987	Wisconsin (Linebackers)	3	8	0	.273	1	7	.125	10th Big 10	
1986	Tulsa (Linebackers)	7	4	0	.636	0	0		Independent	
1985	Tulsa (Linebackers)	6	5	0	.545	5	0	1.000	1st MVC	
1984	North Dakota State (DB)	11	2	0	.846	8	1	.889	1st NCC	National Runner-up
1983	Nebraska (Grad Assistant)	12	1	0	.923	7	0	1.000	1st Big 8	Orange Bowl
1982	Nebraska (Grad Assistant)	12	1	0	.923	7	0	1.000	1st Big 8	Orange Bowl Champions
1981	Nebraska (Grad Assistant)	9	3	0	.750	7	0	1.000	1st Big 8	Orange Bowl
Record a	s Assistant Coach (22 years)	177	87	1	.670	106	54	.663		2 National Titles

Overall Record as a Head Coach Overall Record as a College Assistant Coach

GoWyo.com

146-78 (.652) in 19 seasons 177-87-1 (.670) in 22 seasons







Offensive and Defensive Coordinators



Tim Polasek Offensive Coordinator/ Quarterbacks

Years at Wyoming: 1st Alma Mater: Concordia (Wis.) '02



Jay Sawvel Defensive Coordinator/ Safeties

Years at Wyoming: 2nd Alma Mater: Mount Union '93

Assistant Coaches



Aaron Bohl Linebackers

Years at Wyoming: 5th Alma Mater: MSU Moorhead (Minn.) '16 Alma Mater: Aurora (III.) '00



Benny Boyd Co-Special Teams Coordinator/ Cornerbacks

Years at Wyoming: 2nd



Marty English Defensive Ends

Years at Wyoming: 11th Alma Mater: N. Colorado '86



Derek Frazier Offensive Line

Years at Wyoming: 1st Alma Mater: N. Colorado '97



Mike Grant Offensive Pass-Game Coordinator/ Wide Receivers

Years at Wyoming: 6th Alma Mater: Nebraska '93



Gordie Haug Director of Player Personnel/ Running Backs

Years at Wyoming: 8th Alma Mater: Bemidji State (Minn.) '09



Pete Kaligis Defensive Run-Game Coordinator/ Co-Special Teams Coordinator Defensive Tackles/Nose Tackles

Years at Wyoming: 13th Alma Mater: Washington '94



Shannon Moore Tight Ends/Fullbacks

Years at Wyoming: 3rd Alma Mater: Black Hills St.'00





2021 Wyoming Depth Chart



Depth Chart (As of Monday, Oct. 18, 2021)

(Based on an NCAA policy, the classes listed for each student-athlete on this depth chart have been moved forward one year For example: A Jr. last year is now listed as a Sr, even though that individual has been granted an additional year of eligibility by the NCAA)

Defense

Cornerbacks

21 C.J. Coldon (6-1, 180, Jr., Belleville, Ill.)

12 Cameron Stone (5-10, 182, So., Rosharon, Texas)

Strong Safeties

26 Braden Smith (5-10, 191, Sr., Lakewood, Colo.) 8 Rome Weber (5-11, 196, Jr., San Bernardino, Calif.)

Free Safeties

Esaias Gandy (6-1, 198, Sr., Aurora, Colo.)
 Miles Williams (6-1, 195, Sr., Oxnard, Calif.)

Cornerbacks

Azizi Hearn (6-1, 202, Sr., Oceanside, Calif.)Cameron Stone (5-10, 182, So., Rosharon, Texas)

Nickel Backs / Strong-Side (SAM) Linebackers

18 Keyon Blankenbaker (5-10, 185, Sr., Oak Park, Ill.) 6 Keonte Glinton (6-0, 179, So., Bakersfield, Calif.)

Middle (MIKE) Linebacker

48 Chad Muma (6-3, 242, Sr., Lone Tree, Colo.) 43 Shae Suiaunoa (6-3, 227, So., Houston, Texas)

Weak-Side (WILL) Linebackers

28 Easton Gibbs (6-2, 227, So., Temecula, Calif.) 53 Connor Shay (6-2, 210, RFr., Danville, Calif.)

Defensive Ends

88 Garrett Crall (6-5, 239, Sr., Hicksville, Ohio) 44 Victor Jones (6-4, 245, Sr., Sacramento, Calif.)

Nose Tackles

94 Cole Godbout (6-4, 274, Jr., Hudson, Wis.) 95 Caleb Robinson (6-2, 295, RFr., Omaha, Neb.)

Defensive Tackles

98 Ravontae Holt (6-4, 278, Sr., Sacramento, Calif.) 96 Jordan Bertagnole (6-4, 275, So., Casper, Wyo.)

Defensive Ends

51 Solomon Byrd (6-4, 249, Jr., Palmdale, Calif.) 91 Jaylen Pate (6-3, 247, So., Chicago, Ill.)

Specialists

Place-kickers (Field Goals/PATs)

John Hoyland (5-10, 194, So., Broomfield, Colo.)

Place-kickers (Kickoffs)

John Hoyland (5-10, 194, So., Broomfield, Colo.)

Punters

27 Ralph Fawaz (6-1, 195, RFr., Cache, Okla.)

Long Snappers

49 Teagan Liufau (6-3, 250, Jr., Fort Collins, Colo.)

Holders

20 Ryan Marquez (6-1, 194, Jr., Arvada, Colo.)

Offense

Quarterbacks

Sean Chambers (6-3, 225, Jr., Kerman, Calif.) OR
 Levi Williams (6-5, 224, So., Canyon Lake, Texas)

Running Backs

6 Xazavian Valladay (6-0, 198, Sr., Matteson, Ill.) 7 Trey Smith (6-0, 213, Gr., Madison, Miss.) <u>OR</u> 8 Titus Swen (5-11, 202, Jr., Fort Worth, Texas)

Fullbacks

80 Parker Christensen (6-2, 229, So., Sheridan, Wyo.) 36 Caleb Driskill (6-2, 235, RFr., Gillette, Wyo.)

Wide Receivers (X)

5 Isaiah Neyor (6-3, 210, So., Fort Worth, Texas) 18 Joshua Cobbs (6-4, 196, So., San Antonio, Texas)

Wide Receivers (Z)

19 Ayden Eberhardt (6-2, 195, Sr., Loveland, Colo.) 9 Alex Brown (6-4, 190, So., Spring, Texas)

Tight Ends (Y)

81 Treyton Welch (6-3, 233, Jr., Buffalo, Minn.) 88 Colin O'Brien (6-6, 238, RSo., Mission Viejo, Calif.)

Left Tackles

78 Alonzo Velazquez (6-6, 313, Sr., Janesville, Wis.) 62 Rudy Stofer (6-6, 308, Sr., Kearney, Neb.)

Left Guards

69 Eric Abojei (6-5, 328, Sr., New Hope, Minn.) 65 Zach Watts (6-5, 302, Jr., Windsor, Colo.)

Centers

Keegan Cryder (6-4, 309, Sr., Littleton, Colo.)Latrell Bible (6-4, 300, So., Minneapolis, Minn.)

Right Guards

Logan Harris (6-3, 310, Sr., Torrington, Wyo.)Nofoafia Tulafono (6-2, 338, RFr., Victorville, Calif.)

Right Tackles

Frank Crum (6-7, 314, Jr., Laramie, Wyo.)
 Mana Taimani (6-5, 282, RFr., Antioch, Calif.)

Return Specialists

Punt Returners

Ayden Eberhardt (6-2, 195, Sr., Loveland, Colo.)Wyatt Wieland (6-1, 197, Jr., Colorado Springs, Colo.)

Kickoff Returners

No. 1 Tandem

8 Titus Swen (5-11, 202, Jr., Fort Worth, Texas) 18 Joshua Cobbs (6-4, 196, So., San Antonio, Texas)





2021 Player Participation and Starting History

				Caree	r						202	21 Seas	on					
No.			2018 (G/GS)	2019 (G/GS)	2020 (G/GS)	MSU	NIU	BALL	UCONN	AFA			SJSU C S	BOISE		ш	Career (G/GS)	Cons
69		7 03) RS	12/5	6/6	6/6	GS	GS	GS	GS	GS	GS	OIVIVI	3130 C 3	O SIAIL	030	ОП	30/23	12
23	Alphonso Andrews	Jr., rb		1/0	0/0												1/0	
74	Blayne Baker, ot		RS	3/0	6/0												9/0	
3	Gavin Beerup, qb	-14	LIC	HS	3/0	_	6	6	6		_						3/0	
96	Jordan Bertagnole, Latrell Bible, ot		HS HS	RS 1/0	6/4 6/5	G	G	G	G	G	G						12/4 13/5	
58 18	Keyon Blankenbake			13/11	3/2	GS	GS	GS	GS	GS							34/23	6
52	Jack Boyer, de		RS	2/0	2/0	G5	G5	G5	43	G5	0,5						4/0	Ü
22	Joseph Braasch, rb			HS	RS												0/0	
9	Alex Brown, wr		HS	2/0	4/0	GS	G	G	G	G	G						12/1	
51	Solomon Byrd, de		3/0	12/1	0/0	G	G	GS	GS	GS GS	GS						21/5	4
12 80	Sean Chambers, qb Parker Christensen,		4/3 HS	8/8 RS	1/1 5/2	GS GS	GS GS	GS GS	GS GS	GS							19/18 11/8	6 6
18	Joshua Cobbs, wr	ID/ CC	113	HS	5/0	G	G	G	G	03	03						9/0	O
21	,	RS	3/3	3/3	6/6	GS	GS	GS	GS	GS	GS						18/18	12
55	Claude Cole, dt		RS	10/0	0/0												10/0	
29	Caleb Cooley, wr		HS	JC	JC	G	G	G	G	G	G						6/0	
30	Buck Coors, n/lb	12/0	12/11	HS 13/13	RS 3/3	G GS	GS	G GS	G	G GS	CC						4/0	0
88 75	Garrett Crall, de Frank Crum, ot		12/11 RS	12/5	5/5 6/6	GS	GS	GS	GS GS	GS							47/33 24/17	9 12
73	Keegan Cryder, c/oc		12/12	13/13	6/6	GS	GS	GS	GS		GS						37/37	37
36	Caleb Driskill, fb	,		HS	RS	G	GS	G	GS	G	GS						6/3	1
19	Ayden Eberhardt, w	/r 7/0	12/2	13/2	6/6	G	G	G	G	GS	G						44/11	
31	Wyett Ekeler, ss			HS	2/0	G	G	G	G		G						7/0	_
27	Ralph Fawaz, pk/p	12/0	12/0	HS	RS	GS	GS	GS	GS	GS							6/6	6
5 16	Esaias Gandy, fs Gunner Gentry, wr	13/0	12/0	12/1 13/2	6/6 3/3	GS	GS	GS	GS	GS	GS						49/13 27/5	12
28	Easton Gibbs, lb		HS	1/0	6/1	GS	GS	GS	GS	GS	GS						13/7	7
13	Hank Gibbs, qb			HS	3/0	05	05	05	05								3/0	•
42	Luke Glassock, pk/p		HS	RS	0/0												0/0	
6	Keonte Glinton, cb		HS	2/0	6/4	G	G	G	G	G	G						14/4	
94	Cole Godbout, nt		RS	13/5	5/5	GS	GS	GS	GS		GS						24/16	8
14 25	Tyrese Grant, wr Blake Harrington, n	/lh	RS	HS 2/0	RS 2/0	G G	G G	G	G G	G G	G G						5/0 10/0	
93	DeVonne Harris, de		HS	RS	5/0	G	G	G	G	d	G						10/0	
79	Logan Harris, og 1			11/11	5/5	GS	GS	GS	GS	GS	GS						47/36	9
71	Carlos Harrison, ot		HS	RS	0/0												0/0	
54	Sabastian Harsh, de			HS	RS	G	G	G	G	G	G						6/0	
20	,		ARIZ	13/10	6/6	GS	GS	GS	GS	GS	GS						25/22	22
87 21	Chance Hofer, wr Jeremy Hollingswor		RS	1/0 RS	0/0 2/0	G	G	G	G	G							1/0 7/0	
98	Ravontae Holt, dt		пэ 12/4	RS	2/2	GS	GS	GS	GS	G	GS						29/14	1
46	John Hoyland, pk/p	5,5	121-1	HS	6/6	GS	GS	GS	GS	GS							12/12	12
4	Devin Jennings, wr		HS	RS	6/0												6/0	
44	Victor Jones, de/dt		11/1	10/2	3/3	G	G	G	G	G	G						30/6	
49	Teagan Liufau, de		RS	10/1	0/0	G	G	G	G	G	G						16/1	
50 60	Jack Lookabaugh, o Marco Machado, c		HS RS	RS 1/0	0/0 0/0	G	G	G	G	G	G						0/0 7/0	
82	Jackson Marcotte, to		1/0	10/1	5/0	G	d	G	d	G	G						17/1	
20	Ryan Marquez, wr/h			0/0	3/0	G	G	G	G	G	G						9/0	
30	Dawaiian McNeely,		HS	RS	5/0			G	G	GS	G						9/1	
90	Gavin Meyer, nt			HS	3/1	G	G										5/1	
86	Nick Miles, te		12/0	HS	RS	CC	CC	G	G		G						4/0	13
48 2	Chad Muma, lb Cameron Murray, ss		12/0 RS	13/2 13/0	6/6 5/0	GS	GS G	GS G	GS	GS G	GS G						37/14 22/0	12
5	Isaiah Neyor, wr		HS HS	1/0	6/1	GS	GS	GS	GS	GS							13/6	2
88	Colin O'Brien, te		HS	JC	2/0	G	G	GS		G	35						6/1	-
91	Jaylen Pate, de		HS	RS	6/6	GS	GS	G	G		G						12/9	
83	Will Pelissier, wr			HS	RS		G	G	G		G						4/0	
95	Caleb Robinson, nt			HS	2/0			G		GS	G						5/1	
68 53	Mason Schultz, og		HS	RS LIC	0/0 pc		G	G	G	G	G						0/0 5/0	_
53 26	Connor Shay, lb Braden Smith, ss 12	2/0	12/0	HS 13/1	RS 6/6	GS	GS	GS	GS	GS							48/12	
7	Trey Smith, rb LOU		LOUIS	4/2	6/2	G	G	G	33	93	J						13/4	
62	Rudy Stofer, ot R		12/7	13/13	1/1	G	G	G	G	G	G						32/21	





2021 Player Participation and Starting History

		Caree	r				2	021 Sea	son						
	2017	2018	2019	2020			BALL					BOISE		Career	Cons
No.	Players (G/GS)	(G/GS)	(G/GS)	(G/GS)	MSU	NIU	STATE	UCONN	AFA	FSU	UNM	SJSU C SU STATE	USU UH	(G/GS)	GS
12	Cameron Stone, cb		HS	5/0	G	G	G	G	G	G				11/0	
43	Shae Suiaunoa, Ib	HS	2/0	6/0	G	G	G	G	G	G				14/0	
45	Read Sunn, lb/ls		HS	6/0										6/0	
2	Titus Swen, rb	HS	6/1	0/0	G	G	G	GS	G	G				12/2	
53	Mana Taimani, ot		HS	RS	G	G	G	G	G	G				6/0	
77	Nofoafia Tulafono, og		HS	RS		G	G	G	G	G				5/0	
6	Xazavian Valladay, rb	12/1	12/9	5/4	GS	GS	GS	GS	G	GS				35/19	1
78	Alonzo Velazquez, ot 10)/10 5/5	9/8	0/0	GS	GS	GS	GS	GS	GS				30/29	6
65	Zach Watts, og	3/3	4/3	2/1	G	G	G	G	G	G				15/7	
8	Rome Weber, fs	3/0	13/12	0/0		G	G	G	G	GS				21/13	1
81	Treyton Welch, te	HS	8/1	6/5	GS	GS	GS		GS	GS				19/11	2
42	Isaac White, fs		HS	RS	G	G	G	G	G	G				6/0	
11	Wyatt Wieland, wr	RS	13/1	0/0	G	G	G	GS	G	G				19/2	
15	Levi Williams, qb	HS	3/1	6/5			G			G				11/6	
70	Malik Williams, ot		HS	RS	G									1/0	
14	Miles Williams, ss	6/0	13/0	6/0	G	G	G	G	G	G				31/0	
34	Tommy Wroblewski, Ib			HS	G	G	G	G	G	G				6/0	

RS - Redshirted

G - Indicates number of games played that season.

GS- Indicates number of games started that season.

Cons. GS - Indicates <u>current</u> streaks of consecutive games started

2021 Game-by-Game Starters

Offensive Ga	me-by-Ga	ame Stai	rters								
Game	QB	RB	WR (FB, TE)	WR	WR (FB, TE)	TE (WR, RB)	LT	LG	C	RG	RT
MONTANA STATE	Chambers	Valladay	A. Brown (WR)	Neyor	Christensen (FB)	Welch	Velazquez	Abojei	Cryder	Harris	Crum
at N. Illinois	Chambers	Valladay	Driskill (FB)	Neyor	Christensen (TE)	Welch	Velazquez	Abojei	Cryder	Harris	Crum
BALL STATE	Chambers	Valladay	O'Brien (TE)	Neyor	Christensen (TE)	Welch	Velazquez	Abojei	Cryder	Harris	Crum
at UConn	Chambers	Valladay	Driskill (FB)	Wieland	d Christensen (TE)	Swen	Velazquez	Abojei	Cryder	Harris	Crum
at Air Force	Chambers	McNeely	Eberhardt (WR)	Neyor	Christensen (TE)	Welch	Velazquez	Abojei	Cryder	Harris	Crum
FRESNO STATE	Chambers	Valladay	Driskill (FR)	Nevor	Christensen (TF)	Welch	Velazquez	Ahoiei	Cryder	Harris	Crum

NEW MEXICO at San Jose State COLORADO STATE

at Boise State at Utah State

HAWAI'I

Defensive Game-by-Game Starters

Game	CB	FS	SS	CB	NICKEL (SAM)	LB (MIKE)	LB (WILL)	DE	DT	NT	DE
MONTANA STATE	Coldon	Gandy	B. Smith	Hearn	Blankenbaker	Muma	E. Gibbs	Crall	Holt	Godbout	Pate
at N. Illinois	Coldon	Gandy	B. Smith	Hearn	Blankenbaker	Muma	E. Gibbs	Crall	Holt	Godbout	Pate
BALL STATE	Coldon	Gandy	B. Smith	Hearn	Blankenbaker	Muma	E. Gibbs	Crall	Holt	Godbout	Byrd
at UConn	Coldon	Gandy	B. Smith	Hearn	Blankenbaker	Muma	E. Gibbs	Crall	Holt	Godbout	Byrd
at Air Force	Coldon	Gandy	B. Smith	Hearn	Blankenbaker	Muma	E. Gibbs	Crall	Robinson	Godbout	Byrd
FRESNO STATE	Coldon	Gandy	Weber	Hearn	Blankenbaker	Muma	E. Gibbs	Crall	Holt	Godbout	Byrd
NEW MEXICO											

at San Jose State COLORADO STATE at Boise State at Utah State

HAWAI'I

2021 Season Captains

Team Captains

#12 Sean Chambers, QB, Kerman, Calif. #88 Garrett Crall, DE, Hicksville, Ohio #73 Keegan Cryder, C, Littleton, Colo. #48 Chad Muma, LB, Lone Tree, Colo. #6 Xazavian Valladay, RB, Matteson, Ill.





2021 Wyoming Alphabetical Roster
(Based on an NCAA policy, the classes listed for each student-athlete on this roster have been moved forward one year
For example: A Jr. last year is now listed as a Sr, even though that individual has been granted an additional year of eligibility by the NCAA)

For	example: A Jr. last year is ı	now listed as a	a Sr, even	though t	hat indivi	dual has l	been granted an additional year of eligibility by the NCAA)
No.	Name	Pos.	Ht.	Wt.	Class	Ex.	Hometown (Last School)
69	Eric Abojei	OG	6-5	328	Sr.	3L	New Hope, Minn. (Robbinsdale Cooper)
23	Alphonzo Andrews Jr.	RB	5-10	185	So.	RS	St. Louis, Mo. (Trinity Catholic)
74	Blayne Baker	OT	6-5	305	Jr.	2L	Sheridan, Wyo. (Sheridan)
72	Caden Barnett	OL	6-5	305	Fr.	HS	Justin, Texas (Northwest)
3	Gavin Beerup	QB	6-5	201	RFr.	SQ	Camarillo, Calif. (St. Bonaventure)
96	Jordan Bertagnole	DT	6-4	275	So.	1L	Casper, Wyo. (Natrona County)
58	Latrell Bible	OT	6-4	300	So.	1L	Minneapolis, Minn. (Washburn)
18	Keyon Blankenbaker	N/LB	5-10	185	Sr.	3L	Oak Park, III. (Oak Park-River Forest)
57	Brady Bohlinger	LB	6-2	226	RFr.	SQ	Windsor, Colo. (Windsor)
87	Akili Bonner	DT	6-4	261	So.	RS	Carmichael, Calif. (Jesuit)
52	Jack Boyer	DE	6-4	225	Jr.	1L	Arvada, Colo. (Arvada West)
22	Joseph Braasch	RB	6-1	210	RFr.	SQ	Columbus, Neb. (Columbus)
9	Alex Brown	WR	6-4	190	So.	1L	Spring, Texas (Klein Collins)
23D	Wrook Brown	S	5-11	175	Fr.	HS	Salado, Texas (Salado)
51	Solomon Byrd	DE	6-4	249	Jr.	1L	Palmdale, Calif. (William J.P. Knight)
2	Sean Chambers	QB	6-3	225	Jr.	2L	Kerman, Calif. (Kerman)
24D	Michael Chavez	S	6-0	190	Fr.	HS	Folsom, Calif. (Folsom)
80	Parker Christensen	FB/TE	6-2	229	So.	1L	Sheridan, Wyo. (Sheridan)
12D	Jayden Clemons	QB	6-1	208	Jr.	TR	Lehi, Utah (Utah)
18D	Joshua Cobbs	WR	6-4	196	So.	1L	San Antonio, Texas (Wagner)
21	C.J. Coldon	CB	6-1	180	Jr.	3L	Belleville, Ill. (Althoff Catholic)
55	Claude Cole	DT	6-4	266	Jr.	1L	Palo Alto, Calif. (Bellarmine Prep)
29D	Caleb Cooley	WR	5-7	170	So.	JC	Chico, Calif. (Butte C.C., Calif.)
30D	Buck Coors	N/LB	5-11	178	RFr.	SQ	Loveland, Colo. (Resurrection Christian)
88	Garrett Crall	DE	6-5	239	Sr.	4L	Hicksville, Ohio (Hicksville)
75	Frank Crum	OT	6-7	314	Jr.	2L	Laramie, Wyo. (Laramie)
73	Keegan Cryder	C/OG	6-4	309	Sr.	3L	Littleton, Colo. (Dakota Ridge)
17D	Tre Dean	CB	5-9	160	Fr.	HS	Sacramento, Calif. (De La Salle)
97	Ethan Drewes	DT	6-3	240	So.	TR	Longmont, Colo. (University of Northern Colorado)
36	Caleb Driskill	FB	6-2	235	RFr.	SQ	Gillette, Wyo. (Thunder Basin)
19	Ayden Eberhardt	WR	6-2	195	Sr.	4L	Loveland, Colo. (Loveland)
31	Wyett Ekeler	SS	5-11	190	RFr.	SQ	Windsor, Colo. (Windsor)
99	Will Evans	DT	6-3	245	Fr.	HS	Houston, Texas (C.E. King)
27	Ralph Fawaz	PK/P	6-1	195	RFr.	SQ	Cache, Okla. (Cache)
63	Ben Florentine	DT	6-1	210	Fr.	HS	Anaheim, Calif. (Servite)
5	Esaias Gandy	FS	6-1	198	Sr.	4L	Aurora, Colo. (Denver South)
16	Gunner Gentry	WR	6-3	208	RJr.	3L	Aurora, Colo. (Grandview)
28	Easton Gibbs	LB	6-2	227	So.	1L	Temecula, Calif. (Temecula Valley)
13	Hank Gibbs	QB/Holder	6-5	226	RFr.	1L	Fayetteville, Ark. (Fayetteville)
42	Luke Glassock	PK/P	5-10	189	So.	RS	Buffalo, Wyo. (Buffalo)
6D	Keonte Glinton	N/LB	6-0	179	So.	1L	Bakersfield, Calif. (Bakersfield Christian)
94	Cole Godbout	NT	6-4	274	Jr.	2L	Hudson, Wis. (Hudson)
14D	Tyrese Grant	WR	6-0	180	RFr.	SQ	Daingerfield, Texas (Daingerfield)
84	John Michael Gyllenborg	TE	6-5	225	Fr.	HS	Leawood, Kan. (Rockhurst)
25	Blake Harrington	N/LB	5-11	183	Jr.	1L	Prosper, Texas (Prosper)
93	DeVonne Harris	DE	6-4	223	So.	1L	Big Lake, Minn. (Big Lake)
79	Logan Harris	OG	6-3	310	Sr.	4L	Torrington, Wyo. (Torrington)
71	Carlos Harrison	OT	6-4	281	So.	1L	Carlsbad, Calif. (Carlsbad)
54	Sabastian Harsh	DE	6-3	236	RFr.	SQ	Scottsbluff, Neb. (Scottsbluff)
20	Azizi Hearn	CB	6-1	202	Sr.	2L	Oceanside, Calif. (University of Arizona)
64	Kohl Herbolsheimer	OG	6-3	298	RFr.	SQ	Omaha, Neb. (Millard South)
87D	Chance Hofer	WR	6-0	208	Jr.	SQ	Green River, Wyo. (Green River)
21D	Jeremy Hollingsworth	RB	5-9	205	So	1L	Longmont, Colo. (Skyline)
98	Ravontae Holt	DT DK/D	6-4	278	Sr.	3L	Sacramento, Calif. (Sheldon)
46	John Hoyland	PK/P	5-10	194	So.	1L	Broomfield, Colo. (Legacy)
13D	Zaire Jackson	CB	5-11	181	Fr.	HS	Parker, Colo. (Valor Christian)
24	D.Q. James	RB	5-7	180	Fr.	HS	Lancaster, Texas (Lancaster)
4	Devin Jennings	WR	6-2	189	So.	1L	Houston, Texas (Channelview)
3D	Andrew Johnson	S DT/DE	6-1	185	Fr.	HS	Cheyenne, Wyo. (Central)
44	Victor Jones	DT/DE	6-4	245	Sr.	2L	Sacramento, Calif. (Inderkum)
49	Teagan Liufau	DE	6-3	250	Jr.	1L	Fort Collins, Colo. (Rocky Mountain)
50 60	Jack Lookabaugh	OT	6-5	289	So.	RS 11	Coppell, Texas (Coppell)
60	Marco Machado	С	6-4	312	Jr.	1L	Waco, Neb. (Nebraska Lutheran)





1							
			21 Wyo				ter (Continued)
No.	Name	Pos.	Ht.	Wt.	Class	Ex.	Hometown (Last School)
35	Kimball Madsen	FB	6-1	210	Fr.	HS	Mountain View, Wyo. (Mountain View)
82	Jackson Marcotte	TE	6-7	250	Jr.	2L	Mt. Carmel, III. (Mt. Carmel)
20D	Ryan Marquez	WR/Holder	6-1	194	Jr.	1L	Arvada, Colo. (Pomona)
22D	Jovan Marsh	N/LB	5-11	170	Fr.	HS	Robbins, III. (Marist)
50D	Tommy McEvoy	LB	6-2	195	Fr.	HS	Clarkson, Neb. (Clarkson-Leigh)
30	Dawaiian McNeely	RB	6-2	190	So.	1L	Ceres, Calif. (Central Catholic)
90	Gavin Meyer	NT	6-4	257	RFr.	1L	Franklin, Wis. (Franklin)
86	Nick Miles	TE	6-5	253	RFr.	SQ	Parker, Colo. (Chaparral)
48	Chad Muma	LB	6-3	242	Sr.	3L	Lone Tree, Colo. (Legend)
2D	Cameron Murray	SS	6-1	180	Jr.	2L	Aurora, Colo. (Overland)
5D	Isaiah Neyor	WR	6-3	210	So.	1L	Fort Worth, Texas (Lamar)
88D	Colin O'Brien	TE	6-6	238	RSo.	SQ	Mission Viejo, Calif. (Saddleback C.C., Calif.)
59	Oluwaseyi Omotosho	DE	6-2	239	RFr.	SQ	Houston, Texas (George Bush)
91	Jaylen Pate	DE	6-3	247	So.	1L	Chicago, Ill. (Lane Tech College Prep)
83	Will Pelissier	WR	6-3	200	RFr.	SQ	Big Horn, Wyo. (Big Horn)
29	Mathew Posas	CB	5-8	165	So.	RS	Madera, Calif. (Madera South)
76	Emmanuel Pregnon	OT	6-6	297	RFr.	SQ	Denver, Colo. (Thomas Jefferson)
	_						
92	Duncan Radakovich	DT	6-5	252	RFr.	SQ	Cody, Wyo. (Cody)
95	Caleb Robinson	NT	6-2	295	RFr.	1L	Omaha, Neb. (Burke)
17	Jaylen Sargent	WR	6-2	170	Fr.	HS	Logan, Utah (Logan)
68	Mason Schultz	OG	6-4	287	So.	RS	Aurora, Colo. (Grandview)
32	Sam Scott	LB	6-2	215	Fr.	HS	Omaha, Neb. (Skutt Catholic)
53	Connor Shay	LB	6-2	210	RFr.	SQ	Danville, Calif. (Monte Vista)
86D	Braden Siders	DE	6-3	225	RFr.	SQ	Thornton, Colo. (Ralston Valley)
26	Braden Smith	SS	5-10	191	Sr.	4L	Lakewood, Colo. (Lakewood)
25D	Dalys Smith	WR	5-10	180	Fr.	HS	Mansfield, Texas (Lake Ridge)
7	Trey Smith	RB	6-0	213	Gr.	2L	Madison, Miss. (University of Louisville)
39	Clayton Stewart	Р	6-1	200	Jr.	TR	Flower Mound, Texas (Texas State University)
62	Rudy Stofer	OT	6-6	308	Sr.	3L	Kearney, Neb. (Kearney)
12	Cameron Stone	CB	5-10	182	So.	1L	Rosharon, Texas (Angleton)
32D	Dalton Strouss	FB	5-8	213	Fr.	HS	San Luis Obispo, Calif. (Mission Prep)
43	Shae Suiaunoa	LB	6-3	227	So.	1L	Houston, Texas (Clear Lake)
45	Read Sunn	LB/LS	6-2	232	So.	1L	Arden, N.C. (Christ School)
85	Ryland Swarthout	TE	6-3	225	Fr.	HS	San Clemente, Calif. (San Clemente)
8	Titus Swen	RB	5-11	202	Jr.	1L	Fort Worth, Texas (Eaton)
53D	Mana Taimani	OT	6-5	282	RFr.	SQ	Antioch, Calif. (Clayton Valley Charter)
41	Nic Talich	S	6-0	190	Fr.	HŜ	Cody, Wyo. (Cody)
19D	Kolbey Taylor	CB	6-2	175	Fr.	HS	Houston, Texas (Pasadena Memorial)
77	Nofoafia Tulafono	OG	6-2	338	RFr.	1L	Victorville, Calif. (Oak Hills)
89	JJ Uphold	DT	6-5	240	Fr.	HS	Bakersfield, Calif. (Garces Memorial)
6	Xazavian Valladay	RB	6-0	198	Sr.	3L	Matteson, III. (Brother Rice)
47	Brent VanderVeen	LB	6-2	220	RFr.	SQ	Sedro-Woolley, Wash. (Sedro-Woolley)
28D	Jordon Vaughn	RB	6-2	220	Fr.	HS	Manvel, Texas (Manvel)
78	Alonzo Velazquez	OT	6-6	313	Sr.	3L	
	Jack Walsh	OL	6-3			HS	Janesville, Wis. (Parker)
66		S	5-11	290	Fr.		Palatine, Ill. (Fremd)
37	Brenndan Warady	og	5-11 6-5	190	Fr.	HS	Rancho Santa Margarita, Calif. (Mission Viejo)
65	Zach Watts			302	Jr.	2L	Windsor, Colo. (Windsor)
8D	Rome Weber	SS	5-11	196	Jr.	1L	San Bernardino, Calif. (Cajon)
81	Treyton Welch	TE	6-3	233	Jr.	2L	Buffalo, Minn. (Buffalo)
40	Tyce Westland	DE	6-5	220	Fr.	HS	Pleasanton, Neb. (Pleasanton)
42D	Isaac White	FS	6-1	195	RFr.	SQ	Pottstown, Pa. (Malvern Prep)
11	Wyatt Wieland	WR	6-1	197	Jr.	1L	Colorado Springs, Colo. (Pine Creek)
15	Levi Williams	QB	6-5	224	So.	1L	Canyon Lake, Texas (Smithson Valley)
70	Malik Williams	OT	6-4	274	RFr.	SQ	Hayward, Calif. (Hayward)
14	Miles Williams	FS	6-1	195	Sr.	3L	Oxnard, Calif. (Pacifica)
34	Tommy Wroblewski	LB	6-2	185	Fr.	HS	Saint Paul, Neb. (Saint Paul)
58D	Micah Young	DE	6-2	210	Fr.	HS	San Antonio, Texas (Southside)

Experience Codes

1L One-Year Letterman

- 2L Two-Year Letterman
- 3L Three-Year Letterman
- HS High School Player the Previous Season
- JC Junior College Player the Previous Season
- RS Redshirted Previous Season
- SQ Squad Member Previous Season But Didn't Earn Letter

TR Transfer From Another Four-Year School





2021 Wyoming Numerical Roster
(Based on an NCAA policy, the classes listed for each student-athlete on this roster have been moved forward one year
For example: A Jr. last year is now listed as a Sr, even though that individual has been granted an additional year of eligibility by the NCAA)

	-						been granted an additional year of eligibility by the NCA
No.	Name	Pos.	Ht.	Wt.	Class	Ex.	Hometown (Last School)
2	Sean Chambers	QB	6-3	225	Jr.	2L	Kerman, Calif. (Kerman)
2D	Cameron Murray	SS	6-1	180	Jr.	2L	Aurora, Colo. (Overland)
3	Gavin Beerup	QB	6-5	201	RFr.	HS	Camarillo, Calif. (St. Bonaventure)
3D	Andrew Johnson	S	6-1 6-2	185	Fr.	HS	Cheyenne, Wyo. (Central)
4	Devin Jennings	WR		189	So.	1L	Houston, Texas (Channelview)
5 ED	Esaias Gandy	FS	6-1	198	Sr.	4L	Aurora, Colo. (Denver South)
5D 6	Isaiah Neyor Xazavian Valladay	WR RB	6-3 6-0	210 198	So. Sr.	1L 3L	Fort Worth, Texas (Lamar) Matteson, Ill. (Brother Rice)
6D	Keonte Glinton	N/LB	6-0	179	So.	1L	Bakersfield, Calif. (Bakersfield Christian)
7	Trey Smith	RB	6-0	213	Gr.	2L	Madison, Miss. (University of Louisville)
8	Titus Swen	RB	5-11	202	Jr.	1L	Fort Worth, Texas (Eaton)
8D	Rome Weber	SS	5-11	196	Jr.	1L	San Bernardino, Calif. (Cajon)
9	Alex Brown	WR	6-4	190	So.	1L	Spring, Texas (Klein Collins)
11	Wyatt Wieland	WR	6-1	197	Jr.	1L	Colorado Springs, Colo. (Pine Creek)
12	Cameron Stone	CB	5-10	182	So.	1L	Rosharon, Texas (Angleton)
12D	Jayden Clemons	QB	6-1	208	Jr.	TR	Lehi, Utah (Utah)
13	Hank Gibbs	QB/Holder	6-5	226	RFr.	1L	Fayetteville, Ark. (Fayetteville)
13D	Zaire Jackson	CB	5-11	181	Fr.	HS	Parker, Colo. (Valor Christian)
14	Miles Williams	FS	6-1	195	Sr.	3L	Oxnard, Calif. (Pacifica)
14D	Tyrese Grant	WR	6-0	180	RFr.	SQ	Daingerfield, Texas (Daingerfield)
15	Levi Williams	QB	6-5	224	So.	1L	Canyon Lake, Texas (Smithson Valley)
16	Gunner Gentry	WR	6-3	208	RJr.	3L	Aurora, Colo. (Grandview)
17	Jaylen Sargent	WR	6-2	170	Fr.	HS	Logan, Utah (Logan)
17D	Tre Dean	CB	5-9	160	Fr.	HS	Sacramento, Calif. (De La Salle)
18	Keyon Blankenbaker	N/LB	5-10	185	Sr.	3L	Oak Park, Ill. (Oak Park-River Forest)
18D	Joshua Cobbs	WR	6-4	196	So.	1L	San Antonio, Texas (Wagner)
19 19D	Ayden Eberhardt	WR	6-2 6-2	195 175	Sr. Fr.	4L	Loveland, Colo. (Loveland) Houston, Texas (Pasadena Memorial)
20	Kolbey Taylor Azizi Hearn	CB CB	6-2 6-1	202	Sr.	HS 2L	Oceanside, Calif. (University of Arizona)
20D	Ryan Marquez	WR/Holder	6-1	194	Jr.	1L	Arvada, Colo. (Pomona)
21	C.J. Coldon	CB	6-1	180	Jr.	3L	Belleville, Ill. (Althoff Catholic)
21D	Jeremy Hollingsworth	RB	5-9	205	So.	1L	Longmont, Colo. (Skyline)
22	Joseph Braasch	RB	6-1	210	RFr.	SQ	Columbus, Neb. (Columbus)
22D	Jovan Marsh	N/LB	5-11	170	Fr.	HŜ	Robbins, Ill. (Marist)
23	Alphonzo Andrews Jr.	RB	5-10	185	So.	RS	St. Louis, Mo. (Trinity Catholic)
23D	Wrook Brown	S	5-11	175	Fr.	HS	Salado, Texas (Salado)
24	D.Q. James	RB	5-7	180	Fr.	HS	Lancaster, Texas (Lancaster)
24D	Michael Chavez	S	6-0	190	Fr.	HS	Folsom, Calif. (Folsom)
25	Blake Harrington	N/LB	5-11	183	Jr.	1L	Prosper, Texas (Prosper)
25D	Dalys Smith	WR	5-10	180	Fr.	HS	Mansfield, Texas (Lake Ridge)
26	Braden Smith	SS	5-10	191	Sr.	4L	Lakewood, Colo. (Lakewood)
27	Ralph Fawaz	PK/P	6-1	195	RFr.	SQ	Cache, Okla. (Cache)
28	Easton Gibbs	LB	6-2	227	So.	1L	Temecula, Calif. (Temecula Valley)
28D	Jordon Vaughn	RB CB	6-2 5-8	220	Fr.	HS	Manvel, Texas (Manvel)
29 29D	Mathew Posas	CB WR	5-8 5-7	165 170	So. So.	RS JC	Madera, Calif. (Madera South) Chico, Calif. (Butte C.C., Calif.)
30	Caleb Cooley Dawaiian McNeely	RB	6-2	190	So.	1L	Ceres, Calif. (Central Catholic)
30D	Buck Coors	N/LB	5-11	178	RFr.	SQ	Loveland, Colo. (Resurrection Christian)
31	Wyett Ekeler	SS	5-11	190	RFr.	SQ	Windsor, Colo. (Windsor)
32	Sam Scott	LB	6-2	215	Fr.	HS	Omaha, Neb. (Skutt Catholic)
32D	Dalton Strouss	FB	5-8	213	Fr.	HS	San Luis Obispo, Calif. (Mission Prep)
34	Tommy Wroblewski	LB	6-2	185	Fr.	HS	Saint Paul, Neb. (Saint Paul)
35	Kimball Madsen	FB	6-1	210	Fr.	HS	Mountain View, Wyo. (Mountain View)
36	Caleb Driskill	FB	6-2	235	RFr.	SQ	Gillette, Wyo. (Thunder Basin)
37	Brenndan Warady	S	5-11	190	Fr.	HS	Rancho Santa Margarita, Calif. (Mission Viejo)
39	Clayton Stewart	Р	6-1	200	Jr.	TR	Flower Mound, Texas (Texas State University)
40	Tyce Westland	DE	6-5	220	Fr.	HS	Pleasanton, Neb. (Pleasanton)
41	Nic Talich	S	6-0	190	Fr.	HS	Cody, Wyo. (Cody)
42	Luke Glassock	PK/P	5-10	189	So.	RS	Buffalo, Wyo. (Buffalo)
42D	Isaac White	FS	6-1	195	RFr.	SQ	Pottstown, Pa. (Malvern Prep)
43	Shae Suiaunoa	LB	6-3	227	So.	1L	Houston, Texas (Clear Lake)
44	Victor Jones	DT/DE	6-4	245	Sr.	2L	Sacramento, Calif. (Inderkum)
45 46	Read Sunn	LB/LS	6-2	232	So.	1L	Arden, N.C. (Christ School)
46 47	John Hoyland	PK/P	5-10	194	So.	1L SO	Broomfield, Colo. (Legacy)
47 48	Brent VanderVeen Chad Muma	LB LB	6-2 6-3	220 242	RFr. Sr.	SQ 3L	Sedro-Woolley, Wash. (Sedro-Woolley) Lone Tree, Colo. (Legend)
46 49	Teagan Liufau	DE DE	6-3	242 250	٦٢. Jr.	3L 1L	Fort Collins, Colo. (Rocky Mountain)
40	reagair Liaida	DL	0 0	250	٦١.		1 312 Comms, Colo. (Nocky Wountaill)





2021 Wyoming Numerical Roster	(Continued)
-------------------------------	-------------

			2021 Wyd	oming	Numerica	al Roste	er (Continued)
No.	Name	Pos.	Ht.	Wt.	Class	Ex.	Hometown (Last School)
50	Jack Lookabaugh	OT	6-5	289	So.	RS	Coppell, Texas (Coppell)
50D	Tommy McEvoy	LB	6-2	195	Fr.	HS	Clarkson, Neb. (Clarkson-Leigh)
51	Solomon Byrd	DE	6-4	249	Jr.	1L	Palmdale, Calif. (William J.P. Knight)
52	Jack Boyer	DE	6-4	225	Jr.	1L	Arvada, Colo. (Arvada West)
53	Connor Shay	LB	6-2	210	RFr.	SQ	Danville, Calif. (Monte Vista)
53D	Mana Taimani	OT	6-5	282	RFr.	SQ	Antioch, Calif. (Clayton Valley Charter)
54		DE	6-3	236	RFr.		
	Sabastian Harsh					SQ	Scottsbluff, Neb. (Scottsbluff)
55	Claude Cole	DT	6-4	266	Jr.	1L	Palo Alto, Calif. (Bellarmine Prep)
57	Brady Bohlinger	LB	6-2	226	RFr.	SQ	Windsor, Colo. (Windsor)
58	Latrell Bible	OT	6-4	300	So.	1L	Minneapolis, Minn. (Washburn)
58D	Micah Young	DE	6-2	210	Fr.	HS	San Antonio, Texas (Southside)
59	Oluwaseyi Omotosho	DE	6-2	239	RFr.	SQ	Houston, Texas (George Bush)
60	Marco Machado	C	6-4	312	Jr.	1L	Waco, Neb. (Nebraska Lutheran)
62	Rudy Stofer	OT	6-6	308	Sr.	3L	Kearney, Neb. (Kearney)
63	Ben Florentine	DT	6-1	210	Fr.	HS	Anaheim, Calif. (Servite)
64	Kohl Herbolsheimer	OG	6-3	298	RFr.	SQ	Omaha, Neb. (Millard South)
65	Zach Watts	OG	6-5	302	Jr.	2L	Windsor, Colo. (Windsor)
66	Jack Walsh	OL	6-3	290	Fr.	HS	Palatine, Ill. (Fremd)
68	Mason Schultz	OG	6-4	287	So.	RS	Aurora, Colo. (Grandview)
69	Eric Abojei	OG	6-5	328	Sr.	3L	New Hope, Minn. (Robbinsdale Cooper)
70	Malik Williams	OT	6-4	274	RFr.	SQ	Hayward, Calif. (Hayward)
71	Carlos Harrison	OT	6-4	281	So.	1L	Carlsbad, Calif. (Tayward) Carlsbad, Calif. (Carlsbad)
72		OL	6-5	305	Fr	HS	
	Caden Barnett						Justin, Texas (Northwest)
73	Keegan Cryder	C/OG	6-4	309	Sr.	3L	Littleton, Colo. (Dakota Ridge)
74	Blayne Baker	OT	6-5	305	Jr.	2L	Sheridan, Wyo. (Sheridan)
75	Frank Crum	OT	6-7	314	Jr.	2L	Laramie, Wyo. (Laramie)
76	Emmanuel Pregnon	OT	6-6	297	RFr.	SQ	Denver, Colo. (Thomas Jefferson)
77	Nofoafia Tulafono	OG	6-2	338	RFr.	1L	Victorville, Calif. (Oak Hills)
78	Alonzo Velazquez	OT	6-6	313	Sr.	3L	Janesville, Wis. (Parker)
79	Logan Harris	OG	6-3	310	Sr.	4L	Torrington, Wyo. (Torrington)
80	Parker Christensen	FB/TE	6-2	229	So.	1L	Sheridan, Wyo. (Sheridan)
81	Treyton Welch	TE	6-3	233	Jr.	2L	Buffalo, Minn. (Buffalo)
82	Jackson Marcotte	TE	6-7	250	Jr.	2L	Mt. Carmel, III. (Mt. Carmel)
83	Will Pelissier	WR	6-3	200	RFr.	SQ	Big Horn, Wyo. (Big Horn)
84	John Michael Gyllenborg	TE	6-5	225	Fr.	HŜ	Leawood, Kan. (Rockhurst)
85	Ryland Swarthout	TE	6-3	225	Fr.	HS	San Clemente, Calif. (San Clemente)
86	Nick Miles	TE	6-5	253	RFr.	SQ	Parker, Colo. (Chaparral)
86D	Braden Siders	DE	6-3	225	RFr.	SQ	Thornton, Colo. (Ralston Valley)
87	Akili Bonner	DT	6-4	261	So.	RS	Carmichael, Calif. (Jesuit)
87D		WR	6-0	208			
	Chance Hofer				Jr.	SQ	Green River, Wyo. (Green River)
88	Garrett Crall	DE	6-5	239	Sr.	4L	Hicksville, Ohio (Hicksville)
88D	Colin O'Brien	TE	6-6	238	RSo.	SQ	Mission Viejo, Calif. (Saddleback C.C., Calif.)
89	JJ Uphold	DT	6-5	240	Fr.	HS	Bakersfield, Calif. (Garces Memorial)
90	Gavin Meyer	NT	6-4	257	RFr.	1L	Franklin, Wis. (Franklin)
91	Jaylen Pate	DE	6-3	247	So.	1L	Chicago, Ill. (Lane Tech College Prep)
92	Duncan Radakovich	DT	6-5	252	RFr.	SQ	Cody, Wyo. (Cody)
93	DeVonne Harris	DE	6-4	223	So.	1L	Big Lake, Minn. (Big Lake)
94	Cole Godbout	NT	6-4	274	Jr.	2L	Hudson, Wis. (Hudson)
95	Caleb Robinson	NT	6-2	295	RFr.	1L	Omaha, Neb. (Burke)
96	Jordan Bertagnole	DT	6-4	275	So.	1L	Casper, Wyo. (Natrona County)
97	Ethan Drewes	DT	6-3	240	RFr.	TR	Longmont, Colo. (University of Northern Colorado)
98	Ravontae Holt	DT	6-4	278	Sr.	3L	Sacramento, Calif. (Sheldon)
99	Will Evans	DT	6-3	245	Fr.	HS	Houston, Texas (C.E. King)
55	vviii Evalis	<i>D</i> 1	0 0	2-73		112	Houston, Texas (C.E. King)

Pronunciation Guide

Player	<u>Pronunciation</u>
Eric Abojei	uh-BO-jay
Jordan Bertagnole	burt-uh-NO-lee
Keyon Blankenbaker	KEE-on
Keegan Cryder	KEE-gun, CRY-dur
Ralph Fawaz	fuh-WAZ (WAZ rhymes with Pause)
Esaias Gandy	ee-ZAY-us
Keonte Glinton	kee-ON-tay
Cole Godbout	GOOD- bo (Bo rhymes with No)
Ravontae Holt	ruh-VON-tay
Teagan Liufau	LEE-o-fow (Fow rhymes with Wow)
Jackson Marcotte	MAR-cott

Player	Pronunciation Pronunciation
Ryan Marquez	MAR-cus
Dawaiian McNeely	duh-WHY-un (Rhymes with Hawaiian)
Chad Muma	MOO-muh
Isaiah Neyor	NAY-or
Oluwaseyi Omotosho	o-luh-WASH-aye, o-muh-TOE-sho(All long "Os")
Rudy Stofer	STO-fur (Long "O")
Shae Suiaunoa	SUE-ee-ow-noah (Ow Rhymes with Wow)
Mana Taimani	MAAH-nuh, tie-MAAH-nee
Nofoafia Tulafono	nuh-fo-FEE-hu, two-luh-PHONO
Xazavian Valladay	x-ZAVE-ee-un
Wyatt Wieland	WEE-lund





Wyoming Football History and Facilities



2021 Will Mark the 125th Season of Wyoming Football: The 2021 season will mark the 125th season of Wyoming Football. The Cowboys first season was 1893.

Since that first season, there have been only four seasons in which Wyoming has not played football. In 1918, Wyoming did not play any games due to an influenza epidemic. The other three seasons Wyoming did not field a team were 1943, '44 and '45 during World War II.

Wyoming Football's All-Time

Record: The Wyoming Cowboy Football program has played a total of 1,160 games in its history. Wyoming is 36 games under .500 all-time (548 wins to 584 losses), and has played 48 more road games than home games in its history (546 home games to 594 road games). The Cowboys played their 1,000th game on Sept. 6, 2008, against Air Force.

Wyoming All-Time Football Record
548-584-28 (.485) -- 1,160 Total Games
Wyoming All-Time Home Football Record
326-202-18 (.614) -- 546 Home Games
Wyoming All-Time Road Football Record
213-371-10 (.367) -- 594 Road Games
Wyoming Neutral-Site Football Record
9-11-0 (.450) -- 20 Neutral-Site Games

War Memorial Stadium Will Host Its 72nd Season in 2021: The 2021 college football season will be the 72nd season of War Memorial Stadium

Wyoming has won **65.9 percent** of its games in War Memorial Stadium.

"The War" first opened on Sept. 16, 1950, with UW recording a 61-13 win over Montana State. War Memorial's original capacity was 20,000 in 1950. It was expanded to 25,500 in 1970, and the seating was increased to a capacity of 33,500 in 1977.

Following reconstruction of the upper deck on the West side of War Memorial Stadium in the summer of 2004, the new capacity of War Memorial Stadium was 30,514. With the construction of the Wildcatter Stadium Club & Suites in 2009-10, the current capacity is 29,181.

War Memorial Stadium by Decade

	onian otaanann og occaac
Decade	Record in "The War"
1950s	30- 9-4 (.744)
1960s	37- 4-1 (.893)
1970s	26- 25-1 (.510)
1980s	44- 16-0 (.733)
1990s	45- 15-1 (.746)
2000s	28- 30-0 (.483)
2010s	36- 26-0 (.581)
2020s	3- 2-0 (.600)
Total	249-127-7 (.659)
	383 Total Games



Mick and Susie McMurry High Altitude Performance Center Benefitting All UW Student-

Athletes: The University of Wyoming held a Grand Opening for the Mick and Susie McMurry High Altitude Performance Center (HAPC) on Aug. 18, 2018. The HAPC is one of the preeminent athletic facilities in the country. It will add 71,000 square feet of new space and will expand the current Curtis and Marian Rochelle

Athletics Center to over 118,000 square feet.

"A successful athletics program generates excitement," Wyoming Gov. Matt Mead said in when fundraising was announced. "This leads to better student recruitment, better alumni support and stronger schools. I recommended \$20 million in matching funds for the expansion and renovation of the Rochelle Athletics Center for these reasons. I thank Marian H. Rochelle for this generous gift and her continued support of the University of Wyoming."

The project is funded by \$24 million in private donations that were raised by UW Athletics and the UW Foundation and \$20 million in state matching approved by Gov. Mead and the Legislature. Overwhelming interest by donors—55 total—saw the fundraising efforts completed ahead of schedule. Marian Rochelle and her family donated \$3 million as a leadership gift to kick off the project, and the combined gifts of Marian Rochelle and her daughter April Brimmer Kunz have since grown to \$4.1 million.

"Mick and Susie McMurry's generosity and their commitment to making the University of Wyoming a premier university in both athletics and academics will be symbolized by the High Altitude Performance Center that will bear their name," says Tom Burman, UW athletics director. "We also want to thank Marian Rochelle and April Brimmer Kunz for their generous lead gift for this project. And we of course want to thank Governor Mead and the members of the Wyoming State Legislature for making funds available to match the private funds that we raised for this facility.

"The High Altitude Performance Center will be one of the best facilities of its kind in all of college athletics. It will provide the student-athletes in all of our sports the athletic training resources to compete with the best in the nation, and it will provide our academic counseling unit exceptional resources to help our student-athletes achieve their educational and career goals."

"The Mick and Susie McMurry High Altitude Performance Center will redefine Cowboy football," says UW Head Football Coach Craig Bohl. "This facility will play a critical role in our vision of recruiting to what we call the Wyoming Profile. That recruiting effort involves attracting a young man who is committed to earning a meaningful degree from an outstanding academic institution and has a laser-like focus to win Mountain West Conference championships. The High Altitude Performance Center will put us at the top of the league in terms of training and academic facilities, which is where we also aspire to be on the field of competition."

The new facility will focus on the unique advantages of training at an altitude of 7,220 feet. From strength and conditioning training, to nutrition, to recovery and rehabilitation services following injuries, the HAPC will serve the needs of all of Wyoming's 400-plus student-athletes.

The facility's design will stay true to the architectural tradition of iconic sandstone buildings featured throughout the UW campus.

Located just beyond the north end zone, the High Altitude Performance Center will enhance the aesthetics of War Memorial Stadium. Due to its location, the HAPC will be highly visible for national television audiences. It will show the commitment that the state of Wyoming has in ensuring Wyoming Athletics continues to successfully compete at the NCAA Division I level -- the highest level of competition in college sports.

The ground level of the HAPC will house both an Olympic sport weight-training area and a separate strength and conditioning center for the Cowboy football team that will overlook Jonah Field. Also on the first floor will be a sports medicine area that will nearly double the size of its previous space, allowing for more effective and efficient treatment of UW student-athletes. The football locker room, like the football strength and conditioning area, will overlook the field and will include a player lounge.

The second floor will include an expansive academic center to house academic counselors, tutoring areas and a computer lab, as well as enhanced and renovated football offices, meeting rooms, a new recruiting lounge and the nutrition center/training table. The theater-style team meeting room will span both the first and second floors.

Construction on the project will begin after the conclusion of the 2016 Cowboy football season. It is estimated that the project will take 18-20 months to complete.

The original Curtis and Marian Rochelle Athletics Center was opened in 2001 at a total cost of \$9.4 million. Fundraising for the RAC included a historic \$4.2 million gift from the Rochelles, which was the largest donation in school history at the time. A total of 167 donors contributed to the original RAC.



70

Malik Williams

6-4

274

RFr.

2021 Wyoming Personnel Picture



2021 Position-by-Position Analysis

2021 Position-by-Position Analysis

Offense	(48)
Daalefiald /	4 E \

	•	Backfield (15)					
Ouart	erbacks	Ht.	Wt.	Cl.			
3	Gavin Beerup	6-5	201	RFr.			
2	Sean Chambers	6-3	225	Jr.			
12D	Jayden Clemons	6-1	208	Jr.			
13	Hank Gibbs	6-5	226	RFr.			
15	Levi Williams	6-5	224	So.			
	ng Backs	Ht.	Wt.	CI.			
23	Alphonzo Andrews Jr.	5-10	185	So.			
22	Joseph Braasch	6-1	210	RFr.			
21D	Jeremy Hollingsworth	5-9	205	So.			
30	Dawaiian McNeely	6-2	190	So.			
7	Trey Smith	6-0	213	Gr.			
8	Titus Swen	5-11	202	Jr.			
6	Xazavian Valladay	6-0	198	Sr.			
Fullba	•	Ht.	Wt.	Cl.			
80	Parker Christensen	6-2	229	So.			
36	Caleb Driskill	6-2	235	RFr.			
32	Dalton Strouss	5-8	213	Fr.			
		Receivers	(15)				
Wide	Receivers	Ht.	Wt.	Cl.			
9	Alex Brown	6-4	190	So.			
18D	Joshua Cobbs	6-4	196	So.			
19	Ayden Eberhardt	6-2	195	Sr.			
16	Gunner Gentry	6-3	208	RJr.			
14D	Tyrese Grant	6-0	180	RFr.			
87D	Chance Hofer	6-0	208	Jr.			
4	Devin Jennings	6-2	189	So.			
20D	Ryan Marquez	6-1	194	Jr.			
5D	Isaiah Neyor	6-3	210	So.			
83	Will Pelissier	6-3	200	RFr.			
11	Wyatt Wieland	6-1	197	Jr.			
<u>Tight</u>	Ends	Ht.	Wt.	Cl.			
82	Jackson Marcotte	6-7	250	Jr.			
86	Nick Miles	6-5	253	RFr.			
88D	Colin O'Brien	6-6	238	RSo.			
81	Treyton Welch	6-3	233	Jr.			
		nsive Line					
Cente		Ht.	Wt.	<u>Cl.</u>			
73	Keegan Cryder	6-4	309	Sr.			
60	Marco Machado	6-4	312	Jr.			
Guard		Ht.	Wt.	Cl.			
69 70	Eric Abojei	6-5 6-3	328	Sr. Sr.			
79 64	Logan Harris Kohl Herbolsheimer	6-3	310 298	sr. RFr.			
		6-4					
68 77	Mason Schultz		287	So.			
77 65	Nofoafia Tulafono	6-2	338	RFr.			
65 T aalda	Zach Watts	6-5	302	Jr.			
Tackle 74		Ht.	Wt.	Cl.			
74 58	Blayne Baker Latrell Bible	6-5	305	Jr. So.			
75	Frank Crum	6-4 6-7	300 314	30. Jr.			
75 71	Carlos Harrison	6-7 6-4	281	So.			
50	Jack Lookabaugh	6-4 6-5	289	So.			
76	Emmanuel Pregnon	6-6	269 297	SO. RFr.			
62	_	6-6	308	Sr.			
53D	Rudy Stofer Mana Taimani	6-5	282	RFr.			
78	Alonzo Velazquez	6-6	313	Sr.			
70 70	Malik Williams	0-0 C 4	313	ΣΓ.			

Defense (41)

	_	Secondary (16)					
Corne	rbacks	Ht.	` Wt.	Cl.			
21	C.J. Coldon	6-1	180	Jr.			
20	Azizi Hearn	6-1	202	Sr.			
13D	Zaire Jackson	5-11	181	Fr.			
29D	Mathew Posas	5-8	165	So.			
12	Cameron Stone	5-10	182	So.			
Strong	Safeties	Ht.	Wt.	Cl.			
31	Wyett Ekeler	5-11	190	RFr.			
2D	Cameron Murray	6-1	180	Jr.			
26	Braden Smith	5-10	191	Sr.			
8D	Rome Weber	5-11	196	Jr.			
Free S	afeties	Ht.	Wt.	Cl.			
5	Esaias Gandy	6-1	198	Sr.			
42D	Isaac White	6-1	195	RFr.			
14	Miles Williams	6-1	195	Sr.			
Nickel	s/SAM Linebackers	Ht.	Wt.	Cl.			
18	Keyon Blankenbaker	5-10	185	Sr.			
30D	Buck Coors	5-11	178	RFr.			
6D	Keonte Glinton	6-0	179	So.			
25	Blake Harrington	5-11	183	Jr.			
		Linebackers	s (7)				
Lineba	ackers	Ht.	Wt.	Cl.			
57	Brady Bohlinger	6-2	226	RFr.			
28	Easton Gibbs	6-2	227	So.			
48	Chad Muma	6-3	242	Sr.			
53	Connor Shay	6-2	210	RFr.			
43	Shae Suiaunoa	6-3	227	So.			
45	Read Sunn	6-2	232	So.			
47	Brent VanderVeen	6-2	220	RFr.			
		ensive Liner					
	<u> </u>	Ht.	Wt.	Cl.			
94	Cole Godbout	6-4	274	Jr.			
90	Gavin Meyer	6-4	257	RFr.			
95	Caleb Robinson	6-2	295	RFr.			
_	sive Tackles	Ht.	Wt.	Cl.			
96	Jordan Bertagnole	6-4	275	So.			
55	Claude Cole	6-4	266	Jr.			
87	Akili Bonner	6-4	261	So.			
98	Ravontae Holt	6-4	278	Sr.			
44	Victor Jones	6-4	245	Sr.			
92	Duncan Radakovich	6-5	252	RFr.			
_	sive Ends	Ht.	Wt.	Cl.			
52	Jack Boyer	6-4	225	Jr.			
51	Solomon Byrd	6-4	249	Jr.			
88	Garrett Crall	6-5	239	Sr.			
93	DeVonne Harris	6-4	223	So.			
54	Sabastian Harsh	6-3	236	RFr.			
49	Teagan Liufau	6-3	250	Jr.			
59	Oluwaseyi Omotosho		239	RFr.			
91 96D	Jaylen Pate	6-3	247	So.			
86D	Braden Siders	6-3	225	RFr.			

Specialists (3)

- 1-			-
Sp	ecia	l Teams	(3)

Place	e-kickers/Punters	Ht.	Wt.	Cl.	
27	Ralph Fawaz	6-1	195	RFr.	
42	Luke Glassock	5-10	189	So.	
46	John Hovland	5-10	194	So.	





Starters Returning (21)

(10 offense, 10 defense, 1 special teams)

Offensive Starters Returning (10)

No.	Name	Pos.	Ht.	Wt.	Cl.	Ex.	Hometown (Last School)
69	Eric Abojei	OG	6-5	328	Sr.	3L	New Hope, Minn. (Robbinsdale Cooper)
58	Latrell Bible	OT	6-4	300	So.	1L	Minneapolis, Minn. (Washburn)
75	Frank Crum	OT	6-7	314	Jr.	2L	Laramie, Wyo. (Laramie)
73	Keegan Cryder	C/OG	6-4	309	Sr.	3L	Littleton, Colo. (Dakota Ridge)
19	Ayden Eberhardt	WR	6-2	195	Sr.	4L	Loveland, Colo. (Loveland)
16	Gunner Gentry	WR	6-3	208	RJr.	3L	Aurora, Colo. (Grandview)
79	Logan Harris	OG	6-3	310	Sr.	4L	Torrington, Wyo. (Torrington)
6	Xazavian Valladay	RB	6-0	198	Sr.	3L	Matteson, III. (Brother Rice)
81	Treyton Welch	TE	6-3	233	Jr.	2L	Buffalo, Minn. (Buffalo)
15	Levi Williams	QB	6-5	224	So.	1L	Canyon Lake, Texas (Smithson Valley)

Defensive Starters Returning (10)

No.	Name	Pos.	Ht.	Wt.	Cl.	Ex.	Hometown (Last School)
96	Jordan Bertagnole	DT	6-4	275	So.	1L	Casper, Wyo. (Natrona County)
21	C.J. Coldon	CB	6-1	180	Jr.	3L	Belleville, Ill. (Althoff Catholic)
88	Garrett Crall	DE	6-5	239	Sr.	4L	Hicksville, Ohio (Hicksville)
5	Esaias Gandy	FS	6-1	198	Sr.	4L	Aurora, Colo. (Denver South)
6	Keonte Glinton	N/LB	6-0	179	So.	1L	Bakersfield, Calif. (Bakersfield Christian)
94	Cole Godbout	NT	6-4	274	Jr.	2L	Hudson, Wis. (Hudson)
20	Azizi Hearn	CB	6-1	202	Sr.	2L	Oceanside, Calif. (University of Arizona)
48	Chad Muma	LB	6-3	242	Sr.	3L	Lone Tree, Colo. (Legend)
91	Jaylen Pate	DE	6-3	247	So.	1L	Chicago, Ill. (Lane Tech College Prep)
26	Braden Smith	SS	5-10	191	Sr.	4L	Lakewood, Colo. (Lakewood)

Special Teams Starters Returning (1)

No.	Name	Pos.	Ht.	Wt.	Cl.	Ex.	Hometown (Last School)
46	John Hoyland	PK	5-10	194	So.	1L	Broomfield, Colo. (Legacy)

Starters Lost (3)

(1 Offense, 1 Defense, 1 Special Teams)

Offensive Starters Lost (1)

No.	Name	Pos.	Ht.	Wt.	Cl.	Ex.	Hometown (Last School)
8	Dontae Crow	WR	5-9	178	Sr.	4L	Sheridan, Wyo. (Sheridan)

Defensive Starters Lost (1)

No.	Name	Pos.	Ht.	Wt.	Cl.	Ex.	Hometown (Last School)
33	Chuck Hicks	LB	6-3	230	Jr.	2L	San Diego, Calif. (Lincoln)

Special Teams Starters Lost (1)

No.	Name	Pos.	Ht.	Wt.	Cl.	Ex.	Hometown (Last School)
17	Nick Null	P/PK	5-11	175	Gr.	1L	Bradenton, Fla. (Cornell University)

All positions listed are the positions started in 2020.





Lettermen Returning (60) (29 Offense, 27 Defense, 4 Special Teams)

No.	Name	Pos.	Ht.	Wt.	Cl.	Ex.	Hometown (Last School)
69	Eric Abojei	OG	6-5	328	Sr.	3L	New Hope, Minn. (Robbinsdale Cooper)
74	Blayne Baker	OT	6-5	305	Jr.	2L	Sheridan, Wyo. (Sheridan)
58	Latrell Bible	OT	6-4	300	So.	1L	Minneapolis, Minn. (Washburn)
9	Alex Brown	WR	6-4	190	So.	1L	Spring, Texas (Klein Collins)
2	Sean Chambers	QB	6-3	225	Jr.	2L	Kerman, Calif. (Kerman)
80	Parker Christensen	FB/TE	6-2	229	So.	1L	Sheridan, Wyo. (Sheridan)
18D	Joshua Cobbs	WR	6-4	196	So.	1L	San Antonio, Texas (Wagner)
75	Frank Crum	OT	6-7	314	Jr.	2L	Laramie, Wyo. (Laramie)
73	Keegan Cryder	C/OG	6-4	309	Sr.	3L	Littleton, Colo. (Dakota Ridge)
19	Ayden Eberhardt	WR	6-2	195	Sr.	4L	Loveland, Colo. (Loveland)
16	Gunner Gentry	WR	6-3	208	RJr.	3L	Aurora, Colo. (Grandview)
79	Logan Harris	OG	6-3	310	Sr.	4L	Torrington, Wyo. (Torrington)
71	Carlos Harrison	OT	6-4	281	So.	1L	Carlsbad, Calif. (Carlsbad)
21D	Jeremy Hollingsworth	RB	5-9	205	So.	1L	Longmont, Colo. (Skyline)
4	Devin Jennings	WR	6-2	189	So.	1L	Houston, Texas (Channelview)
60	Marco Machado	C	6-4	312	Jr.	1L	Waco, Neb. (Nebraska Lutheran)
82	Jackson Marcotte	TE	6-7	250	Jr.	2L	Mt. Carmel, Ill. (Mt. Carmel)
30	Dawaiian McNeely	RB	6-2	190	So.	1L	Ceres, Calif. (Central Catholic)
5D	Isaiah Neyor	WR	6-3	210	So.	1L	Fort Worth, Texas (Lamar)
7	Trey Smith	RB	6-0	213	Gr.	2L	Madison, Miss. (University of Louisville)
62	Rudy Stofer	OT	6-6	308	Sr.	3L	Kearney, Neb. (Kearney)
8	Titus Swen	RB	5-11	202	Jr.	1L	Fort Worth, Texas (Eaton)
77	Nofoafia Tulafono	OG	6-2	338	RFr.	1L	Victorville, Calif. (Oak Hills)
6	Xazavian Valladay	RB	6-0	198	Sr.	3L	Matteson, Ill. (Brother Rice)
78	Alonzo Velazquez	OT	6-6	313	Sr.	3L	Janesville, Wis. (Parker)
65	Zach Watts	OG	6-5	302	Jr.	2L	Windsor, Colo. (Windsor)
81	Treyton Welch	TE	6-3	233	Jr.	2L	Buffalo, Minn. (Buffalo)
11	Wyatt Wieland	WR	6-1	197	Jr.	1L	Colorado Springs, Colo. (Pine Creek)
15	Levi Williams	QB	6-5	224	So.	1L	Canyon Lake, Texas (Smithson Valley)
	ensive Lettermen Ret	_			-1	_	
No.	Name	Pos.	Ht.	Wt.	Cl.	Ex.	Hometown (Last School)
96	Jordan Bertagnole	DT	6-4	275	So.	1L	Casper, Wyo. (Natrona County)
		// -	- 40	40-			
18	Keyon Blankenbaker	N/LB	5-10	185	Sr.	3L	Oak Park, III. (Oak Park-River Forest)
52	Jack Boyer	DE	6-4	225	Jr.	1L	Arvada, Colo. (Arvada West)
52 51	Jack Boyer Solomon Byrd	DE DE	6-4 6-4	225 249	Jr. Jr.	1L 1L	Arvada, Colo. (Arvada West) Palmdale, Calif. (William J.P. Knight)
52 51 21	Jack Boyer Solomon Byrd C.J. Coldon	DE DE CB	6-4 6-4 6-1	225 249 180	Jr. Jr. Jr.	1L 1L 3L	Arvada, Colo. (Arvada West) Palmdale, Calif. (William J.P. Knight) Belleville, III. (Althoff Catholic)
52 51 21 55	Jack Boyer Solomon Byrd C.J. Coldon Claude Cole	DE DE CB DT	6-4 6-4 6-1 6-4	225 249 180 266	Jr. Jr. Jr. Jr.	1L 1L 3L 1L	Arvada, Colo. (Arvada West) Palmdale, Calif. (William J.P. Knight) Belleville, Ill. (Althoff Catholic) Palo Alto, Calif. (Bellarmine Prep)
52 51 21 55 88	Jack Boyer Solomon Byrd C.J. Coldon Claude Cole Garrett Crall	DE DE CB DT DE	6-4 6-4 6-1 6-4 6-5	225 249 180 266 239	Jr. Jr. Jr. Jr. Sr.	1L 1L 3L 1L 4L	Arvada, Colo. (Arvada West) Palmdale, Calif. (William J.P. Knight) Belleville, Ill. (Althoff Catholic) Palo Alto, Calif. (Bellarmine Prep) Hicksville, Ohio (Hicksville)
52 51 21 55 88 5	Jack Boyer Solomon Byrd C.J. Coldon Claude Cole Garrett Crall Esaias Gandy	DE DE CB DT DE FS	6-4 6-4 6-1 6-4 6-5 6-1	225 249 180 266 239 198	Jr. Jr. Jr. Jr. Sr. Sr.	1L 1L 3L 1L 4L 4L	Arvada, Colo. (Arvada West) Palmdale, Calif. (William J.P. Knight) Belleville, Ill. (Althoff Catholic) Palo Alto, Calif. (Bellarmine Prep) Hicksville, Ohio (Hicksville) Aurora, Colo. (Denver South)
52 51 21 55 88 5 28	Jack Boyer Solomon Byrd C.J. Coldon Claude Cole Garrett Crall Esaias Gandy Easton Gibbs	DE DE CB DT DE FS LB	6-4 6-4 6-1 6-4 6-5 6-1	225 249 180 266 239 198 227	Jr. Jr. Jr. Jr. Sr. Sr. So.	1L 1L 3L 1L 4L 4L 1L	Arvada, Colo. (Arvada West) Palmdale, Calif. (William J.P. Knight) Belleville, Ill. (Althoff Catholic) Palo Alto, Calif. (Bellarmine Prep) Hicksville, Ohio (Hicksville) Aurora, Colo. (Denver South) Temecula, Calif. (Temecula Valley)
52 51 21 55 88 5 28 6D	Jack Boyer Solomon Byrd C.J. Coldon Claude Cole Garrett Crall Esaias Gandy Easton Gibbs Keonte Glinton	DE DE CB DT DE FS LB N/LB	6-4 6-4 6-1 6-4 6-5 6-1 6-2 6-0	225 249 180 266 239 198 227 179	Jr. Jr. Jr. Sr. Sr. So. So.	1L 1L 3L 1L 4L 4L 1L	Arvada, Colo. (Arvada West) Palmdale, Calif. (William J.P. Knight) Belleville, Ill. (Althoff Catholic) Palo Alto, Calif. (Bellarmine Prep) Hicksville, Ohio (Hicksville) Aurora, Colo. (Denver South) Temecula, Calif. (Temecula Valley) Bakersfield, Calif. (Bakersfield Christian)
52 51 21 55 88 5 28 6D 94	Jack Boyer Solomon Byrd C.J. Coldon Claude Cole Garrett Crall Esaias Gandy Easton Gibbs Keonte Glinton Cole Godbout	DE DE CB DT DE FS LB N/LB	6-4 6-4 6-1 6-4 6-5 6-1 6-2 6-0 6-4	225 249 180 266 239 198 227 179 274	Jr. Jr. Jr. Sr. Sr. So. So.	1L 1L 3L 1L 4L 4L 1L 1L	Arvada, Colo. (Arvada West) Palmdale, Calif. (William J.P. Knight) Belleville, Ill. (Althoff Catholic) Palo Alto, Calif. (Bellarmine Prep) Hicksville, Ohio (Hicksville) Aurora, Colo. (Denver South) Temecula, Calif. (Temecula Valley) Bakersfield, Calif. (Bakersfield Christian) Hudson, Wis. (Hudson)
52 51 21 55 88 5 28 6D 94 25	Jack Boyer Solomon Byrd C.J. Coldon Claude Cole Garrett Crall Esaias Gandy Easton Gibbs Keonte Glinton Cole Godbout Blake Harrington	DE DE CB DT DE FS LB N/LB NT	6-4 6-4 6-1 6-4 6-5 6-1 6-2 6-0 6-4 5-11	225 249 180 266 239 198 227 179 274 183	Jr. Jr. Jr. Sr. Sr. So. So. Jr.	1L 1L 3L 1L 4L 4L 1L 1L 1L	Arvada, Colo. (Arvada West) Palmdale, Calif. (William J.P. Knight) Belleville, Ill. (Althoff Catholic) Palo Alto, Calif. (Bellarmine Prep) Hicksville, Ohio (Hicksville) Aurora, Colo. (Denver South) Temecula, Calif. (Temecula Valley) Bakersfield, Calif. (Bakersfield Christian) Hudson, Wis. (Hudson) Prosper, Texas (Prosper)
52 51 21 55 88 5 28 6D 94 25 93	Jack Boyer Solomon Byrd C.J. Coldon Claude Cole Garrett Crall Esaias Gandy Easton Gibbs Keonte Glinton Cole Godbout Blake Harrington DeVonne Harris	DE DE CB DT DE FS LB N/LB NT N/LB DE	6-4 6-4 6-1 6-4 6-5 6-1 6-2 6-0 6-4 5-11 6-4	225 249 180 266 239 198 227 179 274 183 223	Jr. Jr. Jr. Jr. Sr. Sr. So. Jr. Jr. So.	1L 1L 3L 1L 4L 4L 1L 1L 1L 1L	Arvada, Colo. (Arvada West) Palmdale, Calif. (William J.P. Knight) Belleville, Ill. (Althoff Catholic) Palo Alto, Calif. (Bellarmine Prep) Hicksville, Ohio (Hicksville) Aurora, Colo. (Denver South) Temecula, Calif. (Temecula Valley) Bakersfield, Calif. (Bakersfield Christian) Hudson, Wis. (Hudson) Prosper, Texas (Prosper) Big Lake, Minn. (Big Lake)
52 51 21 55 88 5 28 6D 94 25 93 20	Jack Boyer Solomon Byrd C.J. Coldon Claude Cole Garrett Crall Esaias Gandy Easton Gibbs Keonte Glinton Cole Godbout Blake Harrington DeVonne Harris Azizi Hearn	DE DE CB DT DE FS LB N/LB NT N/LB DE CB	6-4 6-4 6-1 6-4 6-5 6-1 6-2 6-0 6-4 5-11 6-4 6-1	225 249 180 266 239 198 227 179 274 183 223 202	Jr. Jr. Jr. Sr. Sr. So. Jr. Jr. So. Jr. So.	1L 1L 3L 1L 4L 4L 1L 1L 1L 2L 1L 1L	Arvada, Colo. (Arvada West) Palmdale, Calif. (William J.P. Knight) Belleville, Ill. (Althoff Catholic) Palo Alto, Calif. (Bellarmine Prep) Hicksville, Ohio (Hicksville) Aurora, Colo. (Denver South) Temecula, Calif. (Temecula Valley) Bakersfield, Calif. (Bakersfield Christian) Hudson, Wis. (Hudson) Prosper, Texas (Prosper) Big Lake, Minn. (Big Lake) Oceanside, Calif. (University of Arizona)
52 51 21 55 88 5 28 6D 94 25 93 20 98	Jack Boyer Solomon Byrd C.J. Coldon Claude Cole Garrett Crall Esaias Gandy Easton Gibbs Keonte Glinton Cole Godbout Blake Harrington DeVonne Harris Azizi Hearn Ravontae Holt	DE DE CB DT DE FS LB N/LB NT N/LB DE CB	6-4 6-4 6-1 6-4 6-5 6-1 6-2 6-0 6-4 5-11 6-4 6-1	225 249 180 266 239 198 227 179 274 183 223 202 278	Jr. Jr. Jr. Sr. Sr. So. Jr. Jr. So. Jr. So. Sr.	1L 1L 3L 1L 4L 4L 1L 1L 1L 2L 1L 2L 3L	Arvada, Colo. (Arvada West) Palmdale, Calif. (William J.P. Knight) Belleville, Ill. (Althoff Catholic) Palo Alto, Calif. (Bellarmine Prep) Hicksville, Ohio (Hicksville) Aurora, Colo. (Denver South) Temecula, Calif. (Temecula Valley) Bakersfield, Calif. (Bakersfield Christian) Hudson, Wis. (Hudson) Prosper, Texas (Prosper) Big Lake, Minn. (Big Lake) Oceanside, Calif. (University of Arizona) Sacramento, Calif. (Sheldon)
52 51 21 55 88 5 28 6D 94 25 93 20 98	Jack Boyer Solomon Byrd C.J. Coldon Claude Cole Garrett Crall Esaias Gandy Easton Gibbs Keonte Glinton Cole Godbout Blake Harrington DeVonne Harris Azizi Hearn Ravontae Holt Victor Jones	DE DE CB DT DE FS LB N/LB NT N/LB DE CB DT DT/DE	6-4 6-4 6-1 6-4 6-5 6-1 6-2 6-0 6-4 5-11 6-4 6-1 6-4	225 249 180 266 239 198 227 179 274 183 223 202 278 245	Jr. Jr. Jr. Sr. Sr. So. Jr. Jr. So. Jr. So. Sr. Sr. Sr.	1L 1L 3L 1L 4L 4L 1L 1L 2L 1L 2L 3L 2L	Arvada, Colo. (Arvada West) Palmdale, Calif. (William J.P. Knight) Belleville, Ill. (Althoff Catholic) Palo Alto, Calif. (Bellarmine Prep) Hicksville, Ohio (Hicksville) Aurora, Colo. (Denver South) Temecula, Calif. (Temecula Valley) Bakersfield, Calif. (Bakersfield Christian) Hudson, Wis. (Hudson) Prosper, Texas (Prosper) Big Lake, Minn. (Big Lake) Oceanside, Calif. (University of Arizona) Sacramento, Calif. (Sheldon) Sacramento, Calif. (Inderkum)
52 51 21 55 88 5 28 6D 94 25 93 20 98 44 49	Jack Boyer Solomon Byrd C.J. Coldon Claude Cole Garrett Crall Esaias Gandy Easton Gibbs Keonte Glinton Cole Godbout Blake Harrington DeVonne Harris Azizi Hearn Ravontae Holt Victor Jones Teagan Liufau	DE DE CB DT DE FS LB N/LB NT N/LB DE CB DT DT/DE DE	6-4 6-4 6-1 6-4 6-5 6-1 6-2 6-0 6-4 5-11 6-4 6-1 6-4 6-4	225 249 180 266 239 198 227 179 274 183 223 202 278 245 250	Jr. Jr. Jr. Jr. Sr. So. Jr. Jr. So. Jr. So. Sr. Sr. Sr. Jr. Sr.	1L 1L 3L 1L 4L 4L 1L 1L 2L 1L 2L 3L 2L 1L	Arvada, Colo. (Arvada West) Palmdale, Calif. (William J.P. Knight) Belleville, Ill. (Althoff Catholic) Palo Alto, Calif. (Bellarmine Prep) Hicksville, Ohio (Hicksville) Aurora, Colo. (Denver South) Temecula, Calif. (Temecula Valley) Bakersfield, Calif. (Bakersfield Christian) Hudson, Wis. (Hudson) Prosper, Texas (Prosper) Big Lake, Minn. (Big Lake) Oceanside, Calif. (University of Arizona) Sacramento, Calif. (Sheldon) Sacramento, Calif. (Inderkum) Fort Collins, Colo. (Rocky Mountain)
52 51 21 55 88 5 28 6D 94 25 93 20 98 44 49	Jack Boyer Solomon Byrd C.J. Coldon Claude Cole Garrett Crall Esaias Gandy Easton Gibbs Keonte Glinton Cole Godbout Blake Harrington DeVonne Harris Azizi Hearn Ravontae Holt Victor Jones Teagan Liufau Gavin Meyer	DE DE CB DT DE FS LB N/LB NT N/LB DE CB DT DT/DE DE NT	6-4 6-4 6-1 6-4 6-5 6-1 6-2 6-0 6-4 5-11 6-4 6-1 6-4 6-3 6-4	225 249 180 266 239 198 227 179 274 183 223 202 278 245 250 257	Jr. Jr. Jr. Jr. Sr. So. Jr. Jr. So. Jr. Sr. Sr. Sr. Sr. Sr. Sr. Sr. RFr.	1L 1L 3L 1L 4L 4L 1L 1L 2L 1L 2L 3L 2L 1L	Arvada, Colo. (Arvada West) Palmdale, Calif. (William J.P. Knight) Belleville, Ill. (Althoff Catholic) Palo Alto, Calif. (Bellarmine Prep) Hicksville, Ohio (Hicksville) Aurora, Colo. (Denver South) Temecula, Calif. (Temecula Valley) Bakersfield, Calif. (Bakersfield Christian) Hudson, Wis. (Hudson) Prosper, Texas (Prosper) Big Lake, Minn. (Big Lake) Oceanside, Calif. (University of Arizona) Sacramento, Calif. (Sheldon) Sacramento, Calif. (Inderkum) Fort Collins, Colo. (Rocky Mountain) Franklin, Wis. (Franklin)
52 51 21 55 88 5 28 6D 94 25 93 20 98 44 49 90 48	Jack Boyer Solomon Byrd C.J. Coldon Claude Cole Garrett Crall Esaias Gandy Easton Gibbs Keonte Glinton Cole Godbout Blake Harrington DeVonne Harris Azizi Hearn Ravontae Holt Victor Jones Teagan Liufau Gavin Meyer Chad Muma	DE DE CB DT DE FS LB N/LB NT N/LB DE CB DT DT/DE DE NT LB	6-4 6-4 6-1 6-4 6-5 6-1 6-2 6-0 6-4 5-11 6-4 6-1 6-4 6-3 6-4 6-3	225 249 180 266 239 198 227 179 274 183 223 202 278 245 250 257 242	Jr. Jr. Jr. Jr. Sr. So. Jr. Jr. So. Jr. Jr. So. Sr. Sr. Sr. Sr. Sr. Sr. Sr. Sr.	1L 1L 3L 1L 4L 1L 1L 2L 1L 2L 3L 2L 1L 1L 3L	Arvada, Colo. (Arvada West) Palmdale, Calif. (William J.P. Knight) Belleville, Ill. (Althoff Catholic) Palo Alto, Calif. (Bellarmine Prep) Hicksville, Ohio (Hicksville) Aurora, Colo. (Denver South) Temecula, Calif. (Temecula Valley) Bakersfield, Calif. (Bakersfield Christian) Hudson, Wis. (Hudson) Prosper, Texas (Prosper) Big Lake, Minn. (Big Lake) Oceanside, Calif. (University of Arizona) Sacramento, Calif. (Inderkum) Fort Collins, Colo. (Rocky Mountain) Franklin, Wis. (Franklin) Lone Tree, Colo. (Legend)
52 51 21 55 88 5 28 6D 94 25 93 20 98 44 49 90 48 2D	Jack Boyer Solomon Byrd C.J. Coldon Claude Cole Garrett Crall Esaias Gandy Easton Gibbs Keonte Glinton Cole Godbout Blake Harrington DeVonne Harris Azizi Hearn Ravontae Holt Victor Jones Teagan Liufau Gavin Meyer Chad Muma Cameron Murray	DE DE CB DT DE FS LB N/LB NT N/LB DE CB DT DT/DE DE NT LB SS	6-4 6-4 6-1 6-4 6-5 6-1 6-2 6-0 6-4 5-11 6-4 6-1 6-4 6-3 6-4 6-3 6-1	225 249 180 266 239 198 227 179 274 183 223 202 278 245 250 257 242 180	Jr. Jr. Jr. Jr. Sr. So. Jr. Jr. So. Jr. So. Sr. Sr. Sr. Sr. Jr. Jr. Jr.	1L 1L 3L 1L 4L 1L 1L 2L 1L 1L 2L 3L 2L 1L 1L 3L 2L	Arvada, Colo. (Arvada West) Palmdale, Calif. (William J.P. Knight) Belleville, Ill. (Althoff Catholic) Palo Alto, Calif. (Bellarmine Prep) Hicksville, Ohio (Hicksville) Aurora, Colo. (Denver South) Temecula, Calif. (Temecula Valley) Bakersfield, Calif. (Bakersfield Christian) Hudson, Wis. (Hudson) Prosper, Texas (Prosper) Big Lake, Minn. (Big Lake) Oceanside, Calif. (University of Arizona) Sacramento, Calif. (Sheldon) Sacramento, Calif. (Inderkum) Fort Collins, Colo. (Rocky Mountain) Franklin, Wis. (Franklin) Lone Tree, Colo. (Legend) Aurora, Colo. (Overland)
52 51 21 55 88 5 28 6D 94 25 93 20 98 44 49 90 48 2D 91	Jack Boyer Solomon Byrd C.J. Coldon Claude Cole Garrett Crall Esaias Gandy Easton Gibbs Keonte Glinton Cole Godbout Blake Harrington DeVonne Harris Azizi Hearn Ravontae Holt Victor Jones Teagan Liufau Gavin Meyer Chad Muma Cameron Murray Jaylen Pate	DE DE CB DT DE FS LB N/LB NT N/LB DE CB DT DT/DE DE NT LB SS DE	6-4 6-4 6-1 6-4 6-5 6-1 6-2 6-0 6-4 5-11 6-4 6-1 6-3 6-4 6-3 6-1 6-3	225 249 180 266 239 198 227 179 274 183 223 202 278 245 250 257 242 180 247	Jr. Jr. Jr. Jr. Sr. So. Jr. Jr. So. Jr. Sr. Sr. Sr. Sr. Sr. Jr. Sr. Jr. Sr. Sr. Sr. Sr. Sr.	1L 1L 3L 1L 4L 1L 1L 2L 1L 2L 3L 2L 1L 1L 3L 2L	Arvada, Colo. (Arvada West) Palmdale, Calif. (William J.P. Knight) Belleville, Ill. (Althoff Catholic) Palo Alto, Calif. (Bellarmine Prep) Hicksville, Ohio (Hicksville) Aurora, Colo. (Denver South) Temecula, Calif. (Temecula Valley) Bakersfield, Calif. (Bakersfield Christian) Hudson, Wis. (Hudson) Prosper, Texas (Prosper) Big Lake, Minn. (Big Lake) Oceanside, Calif. (University of Arizona) Sacramento, Calif. (Sheldon) Sacramento, Calif. (Inderkum) Fort Collins, Colo. (Rocky Mountain) Franklin, Wis. (Franklin) Lone Tree, Colo. (Legend) Aurora, Colo. (Overland) Chicago, Ill. (Lane Tech College Prep)
52 51 21 55 88 5 28 6D 94 25 93 20 98 44 49 90 48 2D 91 95	Jack Boyer Solomon Byrd C.J. Coldon Claude Cole Garrett Crall Esaias Gandy Easton Gibbs Keonte Glinton Cole Godbout Blake Harrington DeVonne Harris Azizi Hearn Ravontae Holt Victor Jones Teagan Liufau Gavin Meyer Chad Muma Cameron Murray Jaylen Pate Caleb Robinson	DE DE CB DT DE FS LB N/LB NT N/LB DE CB DT DT//DE DE NT LB SS DE NT	6-4 6-4 6-1 6-4 6-5 6-1 6-2 6-0 6-4 5-11 6-4 6-1 6-3 6-3 6-1 6-3 6-2	225 249 180 266 239 198 227 179 274 183 223 202 278 245 250 257 242 180 247 295	Jr. Jr. Jr. Jr. Sr. So. So. Jr. Jr. So. Sr. Sr. Sr. Jr. RFr. Sr. Jr. So. RFr.	1L 1L 3L 1L 4L 1L 1L 1L 2L 1L 2L 1L 1L 2L 1L 1L	Arvada, Colo. (Arvada West) Palmdale, Calif. (William J.P. Knight) Belleville, Ill. (Althoff Catholic) Palo Alto, Calif. (Bellarmine Prep) Hicksville, Ohio (Hicksville) Aurora, Colo. (Denver South) Temecula, Calif. (Temecula Valley) Bakersfield, Calif. (Bakersfield Christian) Hudson, Wis. (Hudson) Prosper, Texas (Prosper) Big Lake, Minn. (Big Lake) Oceanside, Calif. (University of Arizona) Sacramento, Calif. (Sheldon) Sacramento, Calif. (Inderkum) Fort Collins, Colo. (Rocky Mountain) Franklin, Wis. (Franklin) Lone Tree, Colo. (Legend) Aurora, Colo. (Overland) Chicago, Ill. (Lane Tech College Prep) Omaha, Neb. (Burke)
52 51 21 55 88 5 28 6D 94 25 93 20 98 44 49 90 48 2D 91 95 26	Jack Boyer Solomon Byrd C.J. Coldon Claude Cole Garrett Crall Esaias Gandy Easton Gibbs Keonte Glinton Cole Godbout Blake Harrington DeVonne Harris Azizi Hearn Ravontae Holt Victor Jones Teagan Liufau Gavin Meyer Chad Muma Cameron Murray Jaylen Pate Caleb Robinson Braden Smith	DE DE CB DT DE FS LB N/LB NT N/LB DE CB DT DT//DE DE NT LB SS DE NT SS	6-4 6-4 6-1 6-4 6-5 6-1 6-2 6-0 6-4 5-11 6-4 6-1 6-3 6-3 6-1 6-3 6-2 5-10	225 249 180 266 239 198 227 179 274 183 223 202 278 245 250 257 242 180 247 295 191	Jr. Jr. Jr. Jr. Sr. So. Jr. Jr. So. Sr. Sr. Sr. Jr. RFr. Sr. Jr. So. RFr. Sr.	1L 1L 3L 1L 4L 1L 1L 1L 2L 1L 2L 1L 1L 3L 2L 1L 1L 4L	Arvada, Colo. (Arvada West) Palmdale, Calif. (William J.P. Knight) Belleville, Ill. (Althoff Catholic) Palo Alto, Calif. (Bellarmine Prep) Hicksville, Ohio (Hicksville) Aurora, Colo. (Denver South) Temecula, Calif. (Temecula Valley) Bakersfield, Calif. (Bakersfield Christian) Hudson, Wis. (Hudson) Prosper, Texas (Prosper) Big Lake, Minn. (Big Lake) Oceanside, Calif. (University of Arizona) Sacramento, Calif. (Sheldon) Sacramento, Calif. (Inderkum) Fort Collins, Colo. (Rocky Mountain) Franklin, Wis. (Franklin) Lone Tree, Colo. (Legend) Aurora, Colo. (Overland) Chicago, Ill. (Lane Tech College Prep) Omaha, Neb. (Burke) Lakewood, Colo. (Lakewood)
52 51 21 55 88 5 28 6D 94 25 93 20 98 44 49 90 48 2D 91 95 26 12	Jack Boyer Solomon Byrd C.J. Coldon Claude Cole Garrett Crall Esaias Gandy Easton Gibbs Keonte Glinton Cole Godbout Blake Harrington DeVonne Harris Azizi Hearn Ravontae Holt Victor Jones Teagan Liufau Gavin Meyer Chad Muma Cameron Murray Jaylen Pate Caleb Robinson Braden Smith Cameron Stone	DE DE CB DT DE FS LB N/LB NT N/LB DE CB DT/DE DE NT LB SS DE NT SS CB	6-4 6-4 6-1 6-4 6-5 6-1 6-2 6-0 6-4 5-11 6-4 6-3 6-4 6-3 6-1 6-3 6-2 5-10 5-10	225 249 180 266 239 198 227 179 274 183 223 202 278 245 250 257 242 180 247 295 191 182	Jr. Jr. Jr. Jr. Sr. So. Jr. Jr. So. Sr. Sr. Sr. Jr. RFr. Sr. Jr. So. RFr. So.	1L 1L 3L 1L 4L 1L 1L 1L 2L 1L 2L 1L 1L 3L 2L 1L 1L 4L 4L	Arvada, Colo. (Arvada West) Palmdale, Calif. (William J.P. Knight) Belleville, Ill. (Althoff Catholic) Palo Alto, Calif. (Bellarmine Prep) Hicksville, Ohio (Hicksville) Aurora, Colo. (Denver South) Temecula, Calif. (Temecula Valley) Bakersfield, Calif. (Bakersfield Christian) Hudson, Wis. (Hudson) Prosper, Texas (Prosper) Big Lake, Minn. (Big Lake) Oceanside, Calif. (University of Arizona) Sacramento, Calif. (Sheldon) Sacramento, Calif. (Inderkum) Fort Collins, Colo. (Rocky Mountain) Franklin, Wis. (Franklin) Lone Tree, Colo. (Legend) Aurora, Colo. (Overland) Chicago, Ill. (Lane Tech College Prep) Omaha, Neb. (Burke) Lakewood, Colo. (Lakewood) Rosharon, Texas (Angleton)
52 51 21 55 88 5 28 6D 94 25 93 20 98 44 49 90 48 2D 91 95 26 12 43	Jack Boyer Solomon Byrd C.J. Coldon Claude Cole Garrett Crall Esaias Gandy Easton Gibbs Keonte Glinton Cole Godbout Blake Harrington DeVonne Harris Azizi Hearn Ravontae Holt Victor Jones Teagan Liufau Gavin Meyer Chad Muma Cameron Murray Jaylen Pate Caleb Robinson Braden Smith Cameron Stone Shae Suiaunoa	DE DE CB DT DE FS LB N/LB NT N/LB DE CB DT DT//DE DE NT LB SS DE NT SS CB LB	6-4 6-4 6-1 6-4 6-5 6-1 6-2 6-0 6-4 5-11 6-4 6-3 6-4 6-3 6-1 6-3 6-2 5-10 6-3	225 249 180 266 239 198 227 179 274 183 223 202 278 245 250 257 242 180 247 295 191 182 227	Jr. Jr. Jr. Jr. Sr. So. Jr. Jr. So. Sr. Sr. Sr. Sr. Jr. RFr. Sr. Jr. So. RFr. So.	1L 1L 3L 1L 4L 1L 1L 2L 1L 2L 1L 2L 1L 1L 4L 1L 4L 1L 1L 1L 1L 1L	Arvada, Colo. (Arvada West) Palmdale, Calif. (William J.P. Knight) Belleville, Ill. (Althoff Catholic) Palo Alto, Calif. (Bellarmine Prep) Hicksville, Ohio (Hicksville) Aurora, Colo. (Denver South) Temecula, Calif. (Temecula Valley) Bakersfield, Calif. (Bakersfield Christian) Hudson, Wis. (Hudson) Prosper, Texas (Prosper) Big Lake, Minn. (Big Lake) Oceanside, Calif. (University of Arizona) Sacramento, Calif. (Sheldon) Sacramento, Calif. (Inderkum) Fort Collins, Colo. (Rocky Mountain) Franklin, Wis. (Franklin) Lone Tree, Colo. (Legend) Aurora, Colo. (Overland) Chicago, Ill. (Lane Tech College Prep) Omaha, Neb. (Burke) Lakewood, Colo. (Lakewood) Rosharon, Texas (Angleton) Houston, Texas (Clear Lake)
52 51 21 55 88 5 28 6D 94 25 93 20 98 44 49 90 48 2D 91 95 26 12 43 8	Jack Boyer Solomon Byrd C.J. Coldon Claude Cole Garrett Crall Esaias Gandy Easton Gibbs Keonte Glinton Cole Godbout Blake Harrington DeVonne Harris Azizi Hearn Ravontae Holt Victor Jones Teagan Liufau Gavin Meyer Chad Muma Cameron Murray Jaylen Pate Caleb Robinson Braden Smith Cameron Stone Shae Suiaunoa Rome Weber	DE DE CB DT DE FS LB N/LB NT N/LB DE CB DT DT//DE DE NT LB SS DE NT SS CB LB SS	6-4 6-4 6-1 6-4 6-5 6-1 6-2 6-0 6-4 5-11 6-4 6-3 6-4 6-3 6-1 6-3 6-2 5-10 6-3 5-11	225 249 180 266 239 198 227 179 274 183 223 202 278 245 250 257 242 180 247 295 191 182 227 196	Jr. Jr. Jr. Jr. Sr. So. Jr. Jr. So. Sr. Sr. Sr. Jr. RFr. Sr. Jr. So. RFr. So. Jr. So.	1L 1L 3L 1L 4L 1L 1L 2L 1L 2L 1L 1L 2L 1L	Arvada, Colo. (Arvada West) Palmdale, Calif. (William J.P. Knight) Belleville, Ill. (Althoff Catholic) Palo Alto, Calif. (Bellarmine Prep) Hicksville, Ohio (Hicksville) Aurora, Colo. (Denver South) Temecula, Calif. (Temecula Valley) Bakersfield, Calif. (Bakersfield Christian) Hudson, Wis. (Hudson) Prosper, Texas (Prosper) Big Lake, Minn. (Big Lake) Oceanside, Calif. (University of Arizona) Sacramento, Calif. (Sheldon) Sacramento, Calif. (Inderkum) Fort Collins, Colo. (Rocky Mountain) Franklin, Wis. (Franklin) Lone Tree, Colo. (Legend) Aurora, Colo. (Overland) Chicago, Ill. (Lane Tech College Prep) Omaha, Neb. (Burke) Lakewood, Colo. (Lakewood) Rosharon, Texas (Angleton) Houston, Texas (Clear Lake) San Bernardino, Calif. (Cajon)
52 51 21 55 88 5 28 6D 94 25 93 20 98 44 49 90 48 2D 91 95 26 11 43 8	Jack Boyer Solomon Byrd C.J. Coldon Claude Cole Garrett Crall Esaias Gandy Easton Gibbs Keonte Glinton Cole Godbout Blake Harrington DeVonne Harris Azizi Hearn Ravontae Holt Victor Jones Teagan Liufau Gavin Meyer Chad Muma Cameron Murray Jaylen Pate Caleb Robinson Braden Smith Cameron Stone Shae Suiaunoa	DE DE CB DT DE FS LB N/LB NT N/LB DE CB DT/DE DE NT LB SS DE NT SS CB LB SS FS	6-4 6-4 6-1 6-4 6-5 6-1 6-2 6-0 6-4 5-11 6-4 6-3 6-4 6-3 6-1 6-3 6-2 5-10 6-3 5-11 6-3	225 249 180 266 239 198 227 179 274 183 223 202 278 245 250 257 242 180 247 295 191 182 227	Jr. Jr. Jr. Jr. Sr. So. Jr. Jr. So. Sr. Sr. Sr. Sr. Jr. RFr. Sr. Jr. So. RFr. So.	1L 1L 3L 1L 4L 1L 1L 2L 1L 2L 1L 2L 1L 1L 4L 1L 4L 1L 1L 1L 1L 1L	Arvada, Colo. (Arvada West) Palmdale, Calif. (William J.P. Knight) Belleville, Ill. (Althoff Catholic) Palo Alto, Calif. (Bellarmine Prep) Hicksville, Ohio (Hicksville) Aurora, Colo. (Denver South) Temecula, Calif. (Temecula Valley) Bakersfield, Calif. (Bakersfield Christian) Hudson, Wis. (Hudson) Prosper, Texas (Prosper) Big Lake, Minn. (Big Lake) Oceanside, Calif. (University of Arizona) Sacramento, Calif. (Inderkum) Fort Collins, Colo. (Rocky Mountain) Franklin, Wis. (Franklin) Lone Tree, Colo. (Legend) Aurora, Colo. (Overland) Chicago, Ill. (Lane Tech College Prep) Omaha, Neb. (Burke) Lakewood, Colo. (Lakewood) Rosharon, Texas (Angleton) Houston, Texas (Clear Lake)

Special Teams Lettermen Returning (4)

No.	Name	Pos.	Ht.	Wt.	Cl.	Ex.	Hometown (Last School)
13	Hank Gibbs	QB/Holder	6-5	226	RFr.	1L	Fayetteville, Ark. (Fayetteville)
46	John Hoyland	PK	5-10	194	So.	1L	Broomfield, Colo. (Legacy)
20D	Ryan Marquez	WR/Holder	6-1	194	Jr.	1L	Arvada, Colo. (Pomona)
45	Read Sunn	LB/LS	6-2	232	So.	1L	Arden, N.C. (Christ School)

All positions listed are 2021 projected positions.





Lettermen Lost (15)

(6 offense, 8 defense, 1 special teams)

Offensive Lettermen Lost (6)

No.	Name	Pos.	Ht.	Wt.	Cl.	Ex.	Hometown (Last School)
24	Brett Brenton	RB	5-10	199	So.	2L	Casper, Wyo. (Natrona County)
34	Jeff Burroughs	FB/RB	6-1	233	Sr.	3L	Yoder, Wyo. (Southeast)
8	Dontae Crow	WR/P	5-9	178	Sr.	4L	Sheridan, Wyo. (Sheridan)
35	Skyler Miller	FB	5-11	234	Sr.	2L	Torrington, Wyo. (Torrington)
32	Jahmari Moore	FB/TE	6-2	236	Sr.	4L	Oak Park, III. (Oak Park-River Forest)
84	Nate Weinman	TE	6-7	267	Jr.	3L	Creston, Ohio (Norwayne)

Defensive Lettermen Lost (8)

No.	Name	Pos.	Ht.	Wt.	Cl.	Ex.	Hometown (Last School)
76	Justis Borton	NT	6-2	282	Sr.	1L	Wheatland, Wyo. (Wheatland)
61	Jason Davis	DT	6-3	336	Jr.	1L	Hershey, Neb. (Hershey)
33	Chuck Hicks	LB	6-3	230	Jr.	2L	San Diego, Calif. (Lincoln)
36	Brennan Kutterer	LB	6-1	211	Jr.	3L	Dayton, Wyo. (Tongue River)
29	Leevi Lafaele	DE	6-2	224	So.	1L	Sacramento, Calif. (Inderkum)
97	Mario Mora	NT	6-3	275	So.	1L	Covina, Calif. (Charter Oak)
38	Ray Rabou	LB	6-2	212	So.	2L	Buffalo, Wyo. (Buffalo)
41	Davon Wells-Ross	DE	6-5	214	Jr.	1L	Omaha, Neb. (Omaha North)

Special Teams Lettermen Lost (1)

No.	Name	Pos.	Ht.	wt.	CI.	EX.	Hometown (Last School)
17	Nick Null	P/PK	5-11	175	Gr.	1L	Bradenton, Fla. (Cornell University)

All positions listed are the positions last played in a game in 2020.





Other Returning Players (29)

(15 offense, 12 defense, 2 special teams)

Redshirts and Squadmen Returning on Offense (15)

No.	Name	Pos.	Ht.	Wt.	Cl.	Ex.	Hometown (Last School)
23	Alphonzo Andrews Jr.	RB	5-10	185	So.	RS	St. Louis, Mo. (Trinity Catholic)
3	Gavin Beerup	QB	6-5	201	RFr.	SQ	Camarillo, Calif. (St. Bonaventure)
22	Joseph Braasch	RB	6-1	210	RFr.	SQ	Columbus, Neb. (Columbus)
36	Caleb Driskill	FB	6-2	235	RFr.	SQ	Gillette, Wyo. (Thunder Basin)
14D	Tyrese Grant	WR	6-0	180	RFr.	SQ	Daingerfield, Texas (Daingerfield)
64	Kohl Herbolsheimer	OG	6-3	298	RFr.	SQ	Omaha, Neb. (Millard South)
87D	Chance Hofer	WR	6-0	208	Jr.	SQ	Green River, Wyo. (Green River)
50	Jack Lookabaugh	OT	6-5	289	So.	RS	Coppell, Texas (Coppell)
86	Nick Miles	TE	6-5	253	RFr.	SQ	Parker, Colo. (Chaparral)
88D	Colin O'Brien	TE	6-6	238	RSo.	SQ	Mission Viejo, Calif. (Saddleback C.C., Calif.)
83	Will Pelissier	WR	6-3	200	RFr.	SQ	Big Horn, Wyo. (Big Horn)
76	Emmanuel Pregnon	OT	6-6	297	RFr.	SQ	Denver, Colo. (Thomas Jefferson)
68	Mason Schultz	OG	6-4	287	So.	RS	Aurora, Colo. (Grandview)
53D	Mana Taimani	OT	6-5	282	RFr.	SQ	Antioch, Calif. (Clayton Valley Charter)
70	Malik Williams	OT	6-4	274	RFr.	SQ	Hayward, Calif. (Hayward)

Redshirts and Squadmen Returning on Defense (12)

No.	Name	Pos.	Ht.	Wt.	Cl.	Ex.	Hometown (Last School)
57	Brady Bohlinger	LB	6-2	226	RFr.	SQ	Windsor, Colo. (Windsor)
87	Akili Bonner	DT	6-4	261	So.	RS	Carmichael, Calif. (Jesuit)
30D	Buck Coors	N/LB	5-11	178	RFr.	SQ	Loveland, Colo. (Resurrection Christian)
31	Wyett Ekeler	SS	5-11	190	RFr.	SQ	Windsor, Colo. (Windsor)
54	Sabastian Harsh	DE	6-3	236	RFr.	SQ	Scottsbluff, Neb. (Scottsbluff)
59	Oluwaseyi Omotosho	DE	6-2	239	RFr.	SQ	Houston, Texas (George Bush)
29	Mathew Posas	CB	5-8	165	So.	RS	Madera, Calif. (Madera South)
92	Duncan Radakovich	DT	6-5	252	RFr.	SQ	Cody, Wyo. (Cody)
53	Connor Shay	LB	6-2	210	RFr.	SQ	Danville, Calif. (Monte Vista)
86D	Braden Siders	DE	6-3	225	RFr.	SQ	Thornton, Colo. (Ralston Valley)
47	Brent VanderVeen	LB	6-2	220	RFr.	SQ	Sedro-Woolley, Wash. (Sedro-Woolley)
42D	Isaac White	FS	6-1	195	RFr.	SQ	Pottstown, Pa. (Malvern Prep)

Redshirts and Squadmen Returning on Special Teams (2)

No.	Name	Pos.	Ht.	Wt.	Cl.	Ex.	Hometown (Last School)
27	Ralph Fawaz	P/PK	6-1	195	RFr.	SQ	Cache, Okla. (Cache)
42	Luke Glassock	PK/P	5-10	189	So.	RS	Buffalo, Wyo. (Buffalo)

New Players on 2021 Spring Roster (2)

(2 offense, 0 defense, 0 special teams)

New Walk-ons and Transfers (2)

No.	Name	Pos.	Ht.	Wt.	Cl.	Ex.	Hometown (Last School)
12D	Jayden Clemons	QB	6-1	208	Jr.	TR	Lehi, Utah (Utah)
32D	Dalton Strouss	FB	5-8	213	Fr.	HS	San Luis Obispo, Calif. (Mission Prep)

All positions listed are 2021 projected positions.





2021 Signing Class (18) (18 High School Signees, 0 Junior College Signees, 0 Graduate Transfers)

High School Signees (18)

No.	Name	Pos.	Ht.	Wt.	Cl.	Ex.	Hometown (Last School)
72	Caden Barnett	OL	6-5	305	Fr.	HS	Justin, Texas (Northwest)
23D	Wrook Brown	S	5-11	175	Fr.	HS	Salado, Texas (Salado)
99	Will Evans	DT	6-3	245	Fr.	HS	Houston, Texas (C.E. King)
84	John Michael Gyllenbo	rg TE	6-5	225	Fr.	HS	Leawood, Kan. (Rockhurst)
24	D.Q. James	RB	5-7	180	Fr.	HS	Lancaster, Texas (Lancaster)
13D*	Zaire Jackson	CB	5-11	181	Fr.	HS	Parker, Colo. (Valor Christian)
3D	Andrew Johnson	S	6-1	185	Fr.	HS	Cheyenne, Wyo. (Central)
22D	Jovan Marsh	N/LB	5-11	170	Fr.	HS	Robbins, III. (Marist)
50D	Tommy McEvoy	LB	6-2	195	Fr.	HS	Clarkson, Neb. (Clarkson-Leigh)
17	Jaylen Sargent	WR	6-2	170	Fr.	HS	Logan, Utah (Logan)
32	Sam Scott	LB	6-2	215	Fr.	HS	Omaha, Neb. (Skutt Catholic)
19D	Kolbey Taylor	CB	6-2	175	Fr.	HS	Houston, Texas (Pasadena Memorial)
89	JJ Uphold	DT	6-5	240	Fr.	HS	Bakersfield, Calif. (Garces Memorial)
28D	Jordon Vaughn	RB	6-2	220	Fr.	HS	Manvel, Texas (Manvel)
66	Jack Walsh	OL	6-3	290	Fr.	HS	Palatine, Ill. (Fremd)
40	Tyce Westland	DE	6-5	220	Fr.	HS	Pleasanton, Neb. (Pleasanton)
34	Tommy Wroblewski	LB	6-2	185	Fr.	HS	Saint Paul, Neb. (Saint Paul)
58D	Micah Young	DE	6-2	210	Fr.	HS	San Antonio, Texas (Southside)

The one member of the 2021 signing class who enrolled early and participated in 2021 Spring Practice was Zaire Jackson.



2021 Wyoming Cowboys by Class and State



Graduate Transfer (1		Shae Suiaunoa	LB	Arkansas (1)	Mississippi (1)
Trey Smith	RB	Read Sunn	LB/LS	Hank Gibbs QB/Holde	Trey Smith RB
		Levi Williams	QB	<u>California (28)</u>	Missouri (1)
Seniors (16)				Gavin Beerup QB	Alphonzo Andrews Jr. RB
Eric Abojei	OG	Redshirt Freshmen (2	25)	Akili Bonner DT	Nebraska (10)
Keyon Blankenbaker	N/LB	Gavin Beerup	QB	Solomon Byrd DE	Joseph Braasch RB
Garrett Crall	DE	Brady Bohlinger	LB	Sean Chambers QB	Sebastian Harsh DE
Keegan Cryder	C/OG	Joseph Braasch	RB	Michael Chavez S	Kohl Herbolsheimer OG
Ayden Eberhardt	WR	Buck Coors	N/LB	Claude Cole DT	Marco Machado C
Esaias Gandy	FS	Caleb Driskill	FB	Caleb Cooley WR	Tommy McEvoy LB
Logan Harris	OG	Wyett Ekeler	SS	Tre Dean CB	Caleb Robinson NT
Azizi Hearn	CB	Ralph Fawaz	P/PK	Ben Florentine DT	Sam Scott LB
Ravontae Holt	DT	Hank Gibbs	QB/Holder	Easton Gibbs LB	Rudy Stofer OT
Victor Jones	DT/DE	Tyrese Grant	WR	Keonte Glinton N/LB	,
Chad Muma	LB	Sebastian Harsh	DE		Tommy Wroblewski LB
Braden Smith	SS	Kohl Herbolsheimer	OG	Azizi Hearn CB	North Carolina (1)
Rudy Stofer	OT	Gavin Meyer	NT	Ravontae Holt DT	Read Sunn LB/LS
Xazavian Valladay	RB	Nick Miles	TE	Victor Jones DT/DE	Ohio (1)
Alonzo Velazquez	OT	Oluwaseyi Omotosho		Dawaiian McNeely RB	Garrett Crall DE
Miles Williams	FS	Will Pelissier	WR	Colin O'Brien TE	Oklahoma (1)
		Emmanuel Pregnon	OT	Matthew Posas CB	Ralph Fawaz P/PK
Juniors (23)		Duncan Radakovich	DT	Connor Shay LB	Pennsylvania (1)
Blayne Baker	OT	Caleb Robinson	NT	Dalton Strouss FB	Isaac White FS
Jack Boyer	DE	Connor Shay	LB	Ryland Swarthout TE	Texas (21)
Solomon Byrd	DE	Braden Siders	DE	Mana Taimani OT	Caden Barnett OL
Sean Chambers	QB	Mana Taimani	OT	Nofoafia Tulafono OG	Alex Brown WR
Jayden Clemons	QB	Nofoafia Tulafono	OG	JJ Uphold DT	Wrook Brown S
C.J. Coldon	CB	Brent VanderVeen	LB	Brenndan Warady S	Joshua Cobbs WR
Claude Cole	DT	Isaac White	FS	Rome Weber SS	Will Evans DT
	OT		OT	Malik Williams OT	
Frank Crum		Malik Williams	01		
Gunner Gentry	WR	- 1 (27)			Blake Harrington N/LB
Cole Godbout	NT	Freshmen (27)		Colorado (23)	D.Q. James RB
Blake Harrington	N/LB	Caden Barnett	OL	Brady Bohlinger LB	Devin Jennings WR
Chance Hofer	WR	Wrook Brown	S	Jack Boyer DE	Jack Lookabaugh OT
Teagan Liufau	DE	Michael Chavez	S	Buck Coors N/LB	Isaiah Neyor WR
Marco Machado	C	Tre Dean	CB	Keegan Cryder C/OG	Oluwaseyi Omotosho DE
Jackson Marcotte	TE	Will Evans	DT	Ethan Drewes DT	Dalys Smith WR
Ryan Marquez	WR/Holder	Ben Florentine	DT	Ayden Eberhardt WR	Clayton Stewart P
Cameron Murray	SS	John Michael Gyllenb	org TE	Wyett Ekeler SS	Cameron Stone CB
Clayton Stewart	Р	Zaire Jackson	CB	Esaias Gandy FS	Shae Suiaunoa LB
Titus Swen	RB	D.O. James	RB	Gunner Gentry WR	Titus Swen RB
Zach Watts	OG	Andrew Johnson	S	Jeremy Hollingsworth RB	Kolbey Taylor CB
Rome Weber	SS	Kimball Madsen	FB	John Hoyland PK/P	Jordon Vaughn RB
Treyton Welch	TE	Jovan Marsh	N/LB	Zaire Jackson CB	Levi Williams QB
,	WR			Teagan Liufau DE	
Wyatt Wieland	VVK	Tommy McEvoy	LB		
s I (20)		Jaylen Sargent	WR	Ryan Marquez WR/Holde	
Sophomores (28)		Sam Scott	LB	Nick Miles TE	Jayden Clemons QB
Alphonzo Andrews Jr		Dalys Smith	WR	Chad Muma LB	Jaylen Sargent WR
Jordan Bertagnole	DT	Dalton Strouss	FB	Cameron Murray SS	Washington (1)
Latrell Bible	OT	Ryland Swarthout	TE	Emmanuel Pregnon OT	Brent VanderVeen LB
Akili Bonner	DT	Nic Talich	S	Mason Schultz OG	Wisconsin (3)
Alex Brown	WR	Kolbey Taylor	CB	Braden Siders DE	Cole Godbout NT
Parker Christensen	FB/TE	JJ Uphold	DT	Braden Smith SS	Gavin Meyer NT
Joshua Cobbs	WR	Jordon Vaughn	RB	Zach Watts OG	Alonzo Velazguez OT
Caleb Cooley	WR	Jack Walsh	OL	Wyatt Wieland WR	Wyoming (13)
Ethan Drewes	DT	Brenndan Warady	S	Illinois (7)	Blayne Baker OG
Easton Gibbs	LB	Tyce Westland	DE	Keyon Blankenbaker N/LB	Jordan Bertagnole DT
Luke Glassock	PK/P	Tommy Wroblewski	LB	C.J. Coldon CB	Parker Christensen FB/TE
Keonte Glinton	N/LB	Micah Young	DE	Jackson Marcotte TE	Frank Crum OT
DeVonne Harris	DE	Iviican roung	DL	Jovan Marsh N/LB	Caleb Driskill FB
Carlos Harrison	OT			Jaylen Pate DE	Luke Glassock PK/P
Jeremy Hollingsworth				Xazavian Valladay RB	Logan Harris OG
John Hoyland	PK/P			Jack Walsh OL	Chance Hofer WR
Devin Jennings	WR			<u>Kansas (1)</u>	Andrew Johnson S
Jack Lookabaugh	OT			John Michael Gyllenborg TE	Kimball Madsen FB
Dawaiian McNeely	RB			Minnesota (4)	Will Pelissier WR
Isaiah Neyor	WR			Eric Abojei OG	Duncan Radakovich DT
Colin O'Brien	TE			Latrell Bible OT	Nic Talich S
Jaylen Pate	DE			DeVonne Harris DE	
Matthew Posas	CB			Treyton Welch TE	
Mason Schultz	OG				
Cameron Stone	CB				





New Mexico

Fast Facts

Location: Albuquerque, N.M.

Enrollment: 22,225 Founded: 1889 Athletic Director: Eddie Nunez Cherry and Silver Colors:

Nickname: Lobos

Conference: Mountain West University Stadium Stadium:

Capacity: 39,224 Surface: FieldTurf

Series Record vs. New Mexico

The 2021 Meeting Will be the:	74th
Overall Series Record:	UW leads 39-34
Series Began:	Nov. 29, 1930
UW Record in Laramie:	20-15
UW Record in Albuquerque:	19-19
UW Record at Neutral Sites:	0-0
UW Head Coach Craig Bohl vs.:	3-4
Longest Wyoming Win Streak:	7 (1986-92)
Longest UNM Win Streak:	7 (1969-75)
Largest UW Margin of Victory:	48 (1988)
Largest UNM Margin of Victory:	35 (1971, '00)
Most Points Scored by UW:	59 (1984, '87)
Most Points Scored by UNM:	56 ('16)

	Score	Site	Date	Score	Site
	N 19-6	A	9/4/82	L 20-41	H
	N 14-2	A	11/5/83	L 10-17 W 59-21	A H
	_ 7-34 N 7-3	A H	10/20/84 11/16/85	VV 59-21 L 16-41	А
	/V /-3 _ 0-28	А	11/16/85	L 16-41 W 35-25	Н
	N 41-14	A	11/7/87	W 59-16	А
	N 41-14 N 44-0	H	10/15/88	W 55-7	H
	N 44-0 N 41-7	A	10/13/88	W 24-23	A
	0-7	Ĥ	10/13/90	W 25-22	Ĥ
	7-9	A	10/19/91	W 39-19	A
10/16/54 \	N 9-7	H	10/10/92	W 35-21	H
11/12/55 \	N 20-0	Α	11/13/93	L 7-10	Α
	N 20-13	Н	11/12/94	W 38-28	Н
	N 20-13	Α	11/20/99	W 42-28	Н
	_ 12-13	Н	9/30/00	L 10-45	Α
	N 25-20	A	10/6/01	L 29-30	H
	N 13-3	Η	11/30/02	L 20-49	Α
	N 33-7	A H	11/22/03 11/20/04	L 3-26	H
	_ 21-25 _ 6-17	А	10/15/05	L 9-16 L 24-27	A H
	_ 6-17 _ 6-17	H	10/13/03	W 14-10	A
	N 27-9	A	10/1/00	1 3-20	Ĥ
	N 37-7	Ĥ	10/4/08	L 0-24	Ä
	N 42-6	A	10/10/09	W 37-13	H
10/26/68 V	N 35-6	Н	11/6/10	L 31-34	Α
11/15/69 L		Α	11/19/11	W 31-10	Н
	_ 7-17	Н	11/10/12	W 28-23	Α
	_ 14-49	Α	10/12/13	W 38-31	Н
10/7/72 L		H	11/29/14	L 30-36	A
11/17/73 L		A	9/26/15	L 28-38	H
	21-32	H	11/26/16	L 35-56	Α
	. 32-38 N 24-23	A H	10/28/17 11/24/18	W 42-3 W 31-3	H A
	N 24-23 N 23-21	А	10/19/19	W 23-10	Н
10/7/78 L		H	12/05/20	L 16-17	A
11/24/79 L		A	12/03/20	L 10-17	~
	21-24	Ĥ	*Wvomin	g was late	∍r
	N 13-12	Ä	awarded		
	_		forfeit in		

1979 game.

About New Mexico: The Lobos head to Laramie with a 2-5 overall record and a 0-3 mark in conference play. New Mexico has lost five-straight after opening the season with a pair of wins. UNM fell at home last Saturday to Colorado State by a score of 36-7.

New Mexico averages 14 points per game and allows 27.9 points per game. The Lobos are recording 253 yards of offense per game. UNM rushes for 98.7 yards per game and passes for 155 yards. Defensively, New Mexico allows 362 yards of total offense, as teams rush for 155 yards per game and pass for 207 yards.

The New Mexico offense is paced by quarterback Terry Wilson Jr. He missed the last contest for the Lobos. He averages 176.3 yards passing per game. Running back Aaron Dumas averages 50.3 yards rushing per game with five yards per carry. Fellow running back Bobbi Cole adds 38 yards per game. Wide receiver Luke Wysong averages 31.7 yards receiving a game and also returned a punt for a score against Colorado State.

The Lobo defense is paced by defensive back Jerrick Reed II with 60 tackles on the season. He also has one interception and four pass breakups. Defensive back Tavian Combs has 56 tackles and leads the team with two interceptions. Defensive lineman Joey Noble leads the team with 11.5 tackles for loss and five sacks.

Kicker Andrew Shelley is 7-of-9 on the season in field goals. Punter Aaron Rodriguez averages 42.7 yards per punt.

Head Coach Danny Gonzales: Danny Gonzales, a native of Albuquerque who played football at Valley High School before playing for UNM and then serving as an assistant coach is in his second season with the Lobos.

Gonzales, who has taken part in bowl games in 14 of the past 16 seasons, enters his second season as the head coach of The University of New Mexico. Gonzales was hired on December 17,

The new Lobo head coach is certainly familiar with UNM, as a player, staff member and as a Lobo assistant coach, as well as through his time coaching against UNM. He joined his mentor and former coach Rocky Long as Lobo football players returning to coach their alma mater. In a 2006 article in the Albuquerque Journal, Long predicted that Gonzales would one day be the head coach of the Lobos.

Gonzales came to UNM after spending the past two seasons at Arizona State as defensive coordinator, and the previous seven before that as safeties coach and defensive coordinator at San Diego State. In 2018, he was a nominee for the Broyles Award, given to the most outstanding assistant coach in college football.

Gonzales has a pair of degrees from The University of New Mexico, earning his bachelor's degree in business administration and general management in 1998 and a master's degree in physical education and recreation in 2002.

Pokes' Overtime History: Wyoming has played 17 overtime games in its history. The most recent overtime game the Cowboys played was Oct. 24, 2020. The Cowboys lost at Nevada in that game by a score of 34-37 in a single overtime. Wyoming has played four overtime games at home in War Memorial Stadium. Two of Wyoming's 17 overtime games have been played on neutral sites. The other 11 overtime games have been played on the road.

been played on the road.		
Date Opponent, Result	V	Vyoming Record
<u>Site</u>		
9/7/96 at Iowa State, W 41-38 (1ot)	1-0	Away
12/7/96 vs. BYU, L 25-28 (1ot) #	1-1	Neutral
10/17/98 at UNLV, W 28-25 (1ot)	2-1	Away
11/2/02 at UNLV, L 48-49 (1ot)	2-2	Away
11/6/04 at UNLV, W 53-45 (3ot)	3-2	Away
9/9/06 at Virginia, L 12-13 (1ot)	3-3	Away
9/30/06 at Syracuse, L 34-40 (2ot)	3-4	Away
12/19/09 vs. Fresno State, W 35-28 (2ot) *	4-4	Neutral
9/22/12 at Idaho, W 40-37 (1ot)	5-4	Away
10/6/12 at Nevada, L 28-35 (1ot)	5-5	Away
11/23/13 vs. Hawai'i, W 59-56 (1ot)	6-5	Home
10/18/14 vs. San Jose State, L 20-27 (1ot)	6-6	Home
9/3/16 vs. Northern Illinois, W 40-34 (3ot)	7-6	Home
11/12/16 at UNLV, L 66-69 (3ot)	7-7	Away
9/23/17 vs. Hawai'i, W 28-21 (1ot)	8-7	Home
11/9/19 at Boise State, L 17-20 (1ot)	8-8	Away
10/24/20 at Nevada, L 34-37 (1ot)	8-9	Away

#The overtime game versus BYU was played in the 1996 Western Athletic Conference Championship Game in Las Vegas, Nev.

^{*}The overtime game vs. Fresno State was in the 2009 New Mexico Bowl in Albuquerque





Wyoming Cowboys

Head Coach: Craig Bohl (Nebraska '79) 146-78 (.651), 19th season 42-46 (.477), 8th season 74-55 (.574), 19th season **Overall Record:** Record at Wyoming: Conference Record: Coach vs. Opponent: 3-4

Team Captains: #12 Sean Chambers, QB; #88 Garrett Crall, DE; #73 KeeganCryder, C; #48 Chad Muma, LB; #6 Xazavian Valladay, RB

2021 Team	Statistics	
2021 Offensive Team Statistics	WYO	Opp.
Points Scored Per Game	25.3	22.3
Yards Rushing Per Game	160.7	161.2
Yards Passing Per Game	172.7	158.7
Yards Total Offense Per Game	333.3	319.8
First Downs Per Game	18.8	18.7
Third Down Conversions/Attempts	38/82	39/91
Third Down Conversion Percentage	46%	43%
Average Time of Possession	29:40	30:20
2021 Defensive Team Statistics	WYO	Орр.
Total Sacks By	15	10
Sack yardage	88	64
Interceptions	6	7
Interception Yardage	135	104
2021 Special Team Statistics	WYO	Орр.
Net Punting Average	39.7	39.4
Punt Return Average	4.8	10.5
Kickoff Return Average	19.3	27.6
Field Goals Made/Attempted	4-6	7-10
Field Goal Percentage	.667	.700
2021 Miscellaneous Statistics	WYO	Opp.
Avg. No. of Penalties Per Game	5.2	4.7
Yards Penalties Per Game	47.0	35.7
Fumbles-Lost	10-4	7-3

2021 Individual Statistical Leaders

2021 Individual Statistical Leaders						
		Total		Avg./	Avg./	
2021	Rushing Leaders	Att.	Net Gain	Rush	Game	TD
		93	471	5.1	78.5	4
#8	Titus Swen, rb	51	252	4.9	42.0	2
2021	Passing Leaders	Comp. -Att	Comp %	Total Yards	Avg./ Game	Int./ TD
	Sean Chambers, gb	76-149	51.0	1004	167.3	6/6
	Levi Williams	1-7	14.3	32	16.0	1/0
#13	Levi vviillailis	1-7	14.5	32	10.0	1/0
2024	l Danisia a la salam	D	Total	Avg./	Avg./	TD
	Receiving Leaders	Rec.	Yards	Rec.	Game	TD
	aiah Neyor, wr	18	300	16.7	50.0	4
#19	Ayden Éberhardt, wr	18	255	14.2	42.5	0
2021	Leading Tacklers	Solo Tackles	Assisted Tackles	Total Tackle	.<	Avg
	Chad Muma, lb	43	15	58	-	9.7
	Fsaias Gandy s	23	17	40		6.7

2021 Wyoming Schedule/Results (4-2, 0-2 in the Mountain West Conference)

		Time (M.T.)	
Date	Opponent	Results	TV
Sept. 4	Montana State	W, 19-16	MWN
Sept. 11	at Northern Illinois	W, 50-43	ESPN+
Sept. 18	Ball State	W, 45-12	Stadium
Sept. 25	at UCONN	W, 24-22	CBSSN
Oct. 9	at Air Force*	L, 14-24	CBSSN
Oct. 16	Fresno State*	L, 0-17	FS2
Oct. 23	New Mexico*	1:30 p.m.	Stadium
Oct. 30	at San Jose State*	2 p.m.	FS2
Nov. 6	Colorado State *	1:30 p.m.	CBSSN
Nov. 12	at Boise State*	7 p.m.	FS1
Nov. 20	at Utah State*	5 p.m.	CBSSN
Nov. 27	Hawaii*	1 p.m.	TBA

^{*}Indicates Mountain West Conference games

GoWyo.com

New Mexico Lobos

Danny Gonzales (New Mexico, '98) 4-10 (.286), 2nd season 4-10 (..286), 2nd Season **Head Coach:** Overall Record: Record at Current School: Conference Record: 2-9 (.182), 2nd season 1-0 Coach vs. Opponent:

Team Captains: #2 Terry Wilson, QB; #64 Kyle Stapley, C; #9 Jerrick Reed, S; #98 Joey Noble, DE

2021 Team	Statistics	
2021 Offensive Team Statistics	UNM	Opp.
Points Scored Per Game	14.0	27.9
Yards Rushing Per Game	98.7	154.7
Yards Passing Per Game	154.9	207.4
Yards Total Öffense Per Game	253.6	362.1
First Downs Per Game	15.4	18.7
Third Down Conversions/Attempts	25/100	39/107
Third Down Conversion Percentage	25%	36%
Average Time of Possession	28:46	31:30
2021 Defensive Team Statistics	UNM	Орр.
Total Sacks By	16	22
Sack yardage	108	176
Interceptions	6	6
Interception Yardage	4	55
2021 Special Team Statistics	UNM	Opp.
Net Punting Average	38.6	40.9
Punt Return Average	19.6	10.5
Kickoff Return Average	25.8	18.4
Field Goals Made/Attempted	7-10	15-20
Field Goal Percentage	.700	.750
2021 Miscellaneous Statistics	UNM	Opp.
Avg. No. of Penalties Per Game	7.7	5.9
Yards Penalties Per Game	62.0	52.3
Fumbles-Lost	10-6	5-2

2021 Individual Statistical Leaders

2021 Individual Statistical Leaders						
	Total		Avg./	Avg./		
2021 Rushing Leaders	Att.	Net Gain	Rush	Game	TD	
#22 Aaron Dumas	71	352	5.0	50.3	0	
#34 Bobbi Cole	73	266	3.6	38.0	1	
	Comp.		Total	Avg./	Int./	
2021 Passing Leaders	-Att.	Pct.	Yards	Game	TD	
#2 Terry Wilson Jr.	101-174	58.0	1,058	176.3	4/7	
#11 C.J. Montes	3-20	15.0	11	5.5	2/0	
		Total	Avg./	Avg./		
2021 Receiving Leaders	Rec.	Yards	Rec.	Game	TD	
#15 Luke Wysong	21	222	10.6	31.7	0	
#17 Mannie Logan-Greene	14	155	11.1	38.8	1	
5						
	Solo	Assisted	Total			
2021 Leading Tacklers	Tackles	Tackles	Tackle	S	Avg	
#9 Jerrick Reed II	36	24	60	,	8.6	

2021 New Mexico Lobos Schedule/Results (2-5 overall, 0-3 in the Mountain West Conference) Time (M.T.)

29

56

8.0

Page 34

		i ime (ivi. i .)
Date	Opponent	Results
Sept. 2	Houston Baptist	W, 27-17
Sept. 11	New Mexico State	W, 34-25
Sept. 18	at #5 Texas A&M	L, 0-34
Sept. 25	at UTEP	L, 13-20
Oct. 2	Air Force*	L, 10-38
Oct. 9	at San Diego State*	L, 7-31
Oct. 16	Colorado Štate*	L, 7-36
Oct. 23	at Wyoming*	1:30 p.m.
Nov. 6	UNLV*	5 p.m.
Nov. 13	at Fresno State*	5 p.m.
Nov. 20	at Boise State*	TBA
Nov. 26	Utah State*	11 a.m.

27

#7 Tavian Combs

^{*}Indicates Mountain West Conference games





Cowboys in the 2021 Mountain West and NCAA Statistical Rankings: Below are where the Wyoming Cowboys rank into the New Mexico contest

Statistic	National (Rank	Conference Rank	Value	National Leader	Value Conference Leader	Value
3rd Down Conversion Pct (130 ranked)	24	2	0.463	Coastal Carolina	0.618 Air Force	0.467
3rd Down Conversion Pct Defense (130 ranked)	100	8	0.429	NC State	0.250 San Diego St.	0.265
4th Down Conversion Pct (129 ranked)	97	8	0.429	Coastal Carolina Cincinnati	1.000 Air Force 1.000	0.810
4th Down Conversion Pct Defense (130 ranked)	36	6	0.400	Wake Forest	0.125 Nevada	0.300
Blocked Kicks (31 ranked)	31	3	1	4 teams tied	4 San Diego St. San Jose St.	3
Blocked Kicks Allowed (129 ranked)	1	1	0	61 teams tied	0 7 teams tied	0
Blocked Punts (15 ranked)				Old Dominion	4 San Diego St.	3
Blocked Punts Allowed (129 ranked)	1	1	0	91 teams tied	0 10 teams tied	0
Completion Percentage (130 ranked)	127	11	0.494	Coastal Carolina	0.771 Nevada	0.679
Defensive TDs (26 ranked)	3	1	3	Ohio St.	5 Wyoming	3
Fewest Penalties (130 ranked)	21	2	31	Army West Point	21 Air Force	29
Fewest Penalties Per Game (130 ranked)	29	3	5.17	Army West Point	3.50 Air Force	4.14
Fewest Penalty Yards (130 ranked)	30	2	282	Virginia Tech	201 Air Force	231
Fewest Penalty Yards Per Game (130 ranked)	39	3	47.00	Air Force Eastern Mich.	33.00 Air Force 33.00	33.00
First Downs Defense (130 ranked)	30	4	112	Wisconsin	68 Colorado St.	90
First Downs Offense (130 ranked)	110	9	113	Virginia	189 Fresno St.	174
Fumbles Lost (130 ranked)	73	6	4	5 teams tied	0 Nevada	0
Fumbles Recovered (118 ranked)	47	6	4	Louisiana Tech	11 Boise St. Fresno St. Hawaii	8 8 8
Kickoff Return Defense (130 ranked)	119	10	27.57	Penn St.	0.00 Colorado St.	18.12
Kickoff Returns (130 ranked)	87	9	19.29	Boston College	61.00 San Diego St.	27.45
Net Punting (130 ranked)	69	6	39.41	Rutgers	46.53 San Diego St.	46.17
Passes Had Intercepted (130 ranked)	93	8	7	8 teams tied	1 Air Force	1
Passes Intercepted (126 ranked)	44	4	6	lowa	16 Boise St. San Diego St. Hawaii	8 8 8
Passing Offense (130 ranked)	110	8	172.7	Western Ky.	448.2 Nevada	363.3
Passing Yards Allowed (130 ranked)	8	1	158.7	Georgia Georgia	144.9 Wyoming	158.7
Passing Yards per Completion (130 ranked)	33	4	13.45	Air Force	24.04 Air Force	24.04
Punt Return Defense (130 ranked)	95	6	10.50	Cincinnati	-1.00 San Jose St.	3.00
Punt Returns (130 ranked)	104	10	4.75	Michigan St.	20.90 New Mexico	19.56
Red Zone Defense (128 ranked)	128	12	1.000	Cincinnati	0.562 Boise St.	0.704
Red Zone Offense (130 ranked)	29	4	0.900	LSU TCU Washington	1.000 UNLV 1.000 1.000	0.944
Rushing Defense (130 ranked)	84	10	161.2	San Diego St.	61.2 San Diego St.	61.2
Rushing Offense (130 ranked)	72	6	160.7	Air Force	336.4 Air Force	336.4
Sacks Allowed (130 ranked)	39	3	1.67	SMU	0.17 Air Force	1.00
Scoring Defense (130 ranked)	48	6	22.3	Georgia	6.6 San Diego St.	16.0
Scoring Offense (129 ranked)	91	8	25.3	Coastal Carolina	48.8 Nevada	36.3
Tackles for Loss Allowed (130 ranked)	15	2	3.50	Michigan	2.17 Air Force	3.43
Team Passing Efficiency (130 ranked)	116	11	108.86	Coastal Carolina	222.78 Fresno St.	159.88
Team Passing Efficiency Defense (130 ranked)	13	2	108.56	Cincinnati	85.99 San Diego St.	104.20
Team Sacks (130 ranked)	45	6	2.50	Nevada	4.50 Nevada	4.50
Team Tackles for Loss (130 ranked)	113	11	4.0	Troy	9.0 San Diego St.	7.8
Time of Possession (130 ranked)	65	5	29:40	Army West Point	38:11 Air Force	37:38
Total Defense (130 ranked)	30	5	319.8	Georgia	208.4 San Diego St.	282.8
Total Offense (130 ranked)	112	10	333.3	Ohio St.	563.2 Fresno St.	484.4

Rage 35 GoWyo.com #RideForTheBrand





Cowboys in the 2021 Mountain West and NCAA Statistical Rankings:Below are where the Wyoming Cowboys ranked during the 2021 season


Statistic	Player	National	Conference	Value	National Leader	Value	Conference	Value
	. idyo.	Rank	Hair				Leader	value
All Purpose (199 ranked)	Xazavian Valladay	66	7	105.67	Jerreth Sterns, Western Ky.	168.83	Deven Thompkins, Utah St.	150.00
Blocked Kicks (1 ranked)					7 players tied	2	Tyrell Shavers, San Diego St.	2
Combined Kick Returns (200 ranked)	Titus Swen	115	12	112	Alan Lamar, Arkansas St.	582	Shamar Garrett, San Jose St.	358
Completion Percentage (108 ranked)	Sean Chambers	107	8	0.510	Grayson McCall, Coastal Carolina	0.798	Carson Strong, Nevada	0.679
Completions Per Game (100 ranked)	Sean Chambers	92	8	12.67	Will Rogers, Mississippi St.	41.67	Carson Strong, Nevada	27.83
Field Goal Percentage (104 ranked)	John Hoyland	78	8	0.667	13 players tied	1.000	Daniel Gutierrez, UNLV	1.000
Field Goals Per Game (125 ranked)	John Hoyland	101	10	0.67	Cayden Camper, Colorado St.	2.83	Cayden Camper, Colorado St.	2.83
Forced Fumbles (82 ranked)					Issiah Nixon, Texas St.	0.67	Arron Mosby, Fresno St.	0.57
Fumbles Recovered (44 ranked)	Jordan Bertagnole	44	9	1	Lorenzo Dantzler, UTSA	3	8 players tied	2
	Sean Chambers	44	9		Kerby Joseph, Illinois	3	3	
	Chad Muma	44	9					
International Para Course (104 months all)	Jaylen Pate	44	9	_	A selection display	0.7	/ Daires Hauler Navada	0.5
Interceptions Per Game (124 ranked)	Chad Muma Rome Weber	35 124	7 16		4 players tied	0.7	Daiyan Henley, Nevada Justin Rice, Utah St.	0.5 0.5
Kickoff Return TDs (3 ranked)	Tionic Webei	12-1	10	0.2	Jameson Williams, Alabama	2	Jordan Byrd, San Diego St.	1
(Stanked)					Malik Knowles, Kansas St.		Savon Scarver, Utah St.	1
Kickoff Returns (58 ranked)					Justin Hall, Ball St.	_	Savon Scarver, Utah St.	28.0
Passes Defended (21 ranked)	C.J. Coldon	13	5	1.3	Ja'Quan McMillian, East Carolina	_	Trenton Thompson, San Diego St.	_
Passing Efficiency (108 ranked)	Sean Chambers	99	8		Grayson McCall, Coastal Carolina	_	Jake Haener, Fresno St.	162.3
Passing TDs (125 ranked)	Sean Chambers	87	7	_	Tanner Mordecai, SMU	_	Jake Haener, Fresno St.	20
1 dooming 120 (120 farmout)	Court Griamboro	"	•		Bailey Zappe, Western Ky.	26		
Passing Yards (129 ranked)	Sean Chambers	85	8	1.004	Brennan Armstrong, Virginia	2.824	Jake Haener, Fresno St.	2,326
Passing Yards Per Game (130 ranked)	Sean Chambers	87	8	<u> </u>	Bailey Zappe, Western Ky.	<u> </u>	Jake Haener, Fresno St.	332.3
Passing Yards per Completion (108 ranked)	Sean Chambers	35	3		Max Bortenschlager, FIU		Chevan Cordeiro, Hawaii	13.96
Points Responsible For (186 ranked)	Sean Chambers	108	10		Bailey Zappe, Western Ky.		Jake Haener, Fresno St.	140
Points Responsible For Per Game (200 ranked		94	10		Bailey Zappe, Western Ky.		Jake Haener, Fresno St.	20.0
Punt Return TDs (3 ranked)) Court Criamboro	0.		0.0	Jayden Reed, Michigan St.	_	5 players tied	1
r and riotain 120 (o rainted)					Marcus Jones, Houston	2		
Punt Returns (56 ranked)	Ayden Eberhardt	48	4	4.8	Jayden Reed, Michigan St.	23.3	Jordan Nathan, Utah St.	10.6
Punting (95 ranked)	Ralph Fawaz	58	7	_	Matt Araiza, San Diego St.	53.9	Matt Araiza, San Diego St.	53.9
Receiving TDs (158 ranked)	Isaiah Neyor	50	3	_	Jalen Cropper, Fresno St.	_	Jalen Cropper, Fresno St.	10
3 1 (11 11)	Treyton Welch	158	12		, , , , , , , , , , , , , , , , , , , ,		, , , , , , , , , , , , , , , , , , , ,	
Receiving Yards (199 ranked)	Isaiah Neyor	181	18	300	Jerreth Sterns, Western Ky.	962	Deven Thompkins, Utah St.	819
Receiving Yards Per Game (200 ranked)	Isaiah Neyor	165	15	50.0	Jerreth Sterns, Western Ky.	160.3	Deven Thompkins, Utah St.	136.5
Receptions Per Game (200 ranked)					Jerreth Sterns, Western Ky.	11.5	Deven Thompkins, Utah St.	8.3
Rush Yards Per Carry (145 ranked)	Xazavian Valladay	64	5	5.06	TreVeyon Henderson, Ohio St.	8.77	Dae Dae Hunter, Hawaii	7.15
Rushing TDs (137 ranked)	Xazavian Valladay	90	7	_	Rasheen Ali, Marshall		Haaziq Daniels, Air Force	9
,	Sean Chambers	137	14					
Rushing Yards (200 ranked)	Xazavian Valladay	65	9	471	Kenneth Walker III, Michigan St.	997	Brad Roberts, Air Force	818
	Titus Swen	187	15	252				
Rushing Yards Per Game (200 ranked)	Xazavian Valladay	50	7		Kenneth Walker III, Michigan St.	142.4	Brad Roberts, Air Force	116.9
	Titus Swen	162	14	_				
Sacks (108 ranked)	Solomon Byrd	73	14		Tristan Nichols, Nevada	1.60	Tristan Nichols, Nevada	1.60
	Victor Jones	73	14	0.58				
Scoring (182 ranked)	Isaiah Neyor	173	15	_	Rasheen Ali, Marshall		Cayden Camper, Colorado St.	10.7
Solo Tackles (33 ranked)	Chad Muma	1	1	7.2	Nate Landman, Colorado		Chad Muma, Wyoming	7.2
T1:1 F: 1 (10 ::-::1:-:1)					Chad Muma, Wyoming	7.2		1.0
Tackles For Loss (19 ranked)	01 114			_	Will Anderson Jr., Alabama	_	Joey Noble, New Mexico	1.6
Total Interceptions (28 ranked)	Chad Muma	28	5		6 players tied		4 players tied	3
Total Offense (200 ranked)	Sean Chambers Xazavian Valladay	78 168	7 18		Bailey Zappe, Western Ky.	444.2	2 Jake Haener, Fresno St.	340.3
Total Dainta Coared (144 replied)	Adzavian Valiauay	100	10	76.5		00	Jonah Dalmas, Boise St.	60
Total Points Scored (144 ranked)	Chad Muma	10	-	0.7	Rasheen Ali, Marshall		Chad Muma, Wyoming	9.7
Total Tackles (500 ranked)	Chad Muma Esaias Gandy	12 152	1 16		Damone Clark, LSU	11.3	Onad Munia, vvyoming	9.7
	C.J. Coldon	232	25					
	Easton Gibbs	291	29					
	Solomon Byrd	449	44	4.8				
Total Touchdowns (104 ranked)	Isaiah Neyor	104	10	5	Rasheen Ali, Marshall	15	Jalen Cropper, Fresno St.	11
Yards per Pass Attempt (108 ranked)	Sean Chambers	83	7	6.74	Grayson McCall, Coastal Carolina	13.56	Jake Haener, Fresno St.	8.81
Yards per Reception (200 ranked)	Isaiah Neyor	69	5		Tyrese Chambers, FIU	33.60	Nick Mardner, Hawaii	20.08
	Ayden Eberhardt	150	16	14.17	1			

Rage 36 GoWyo.com #RideForTheBrand



021 GAME RECAP AGAINST MONTANA STATE







Box Score (Final) Wyoming Football Montana St. vs Wyoming (Sep 04, 2021 at Laramie, Wyoming)



Score by Quarters	1	2	3	4	Total
Montana St.	7	0	0	9	16
Musemins	_	2	_	16	10

Otr	Time	Scoring	nlav

11:43 MSU - McCutcheon, Lanc 15 yd pass from (Glessner, Blake kick), 1-15 0:04

03:15 WYO - Hoyland, John 37 yd field goal, 8-40 3:55 13:36 WYO - Valladay, Xazavi 2 yd run (Marquez, Ryan kick failed), 8-52 3:31

10:23 MSU - Glessner, Blake 53 yd field goal, 7-40 3:13
04:03 WYO - Hoyland, John 25 yd field goal, 13-67 6:20
02:17 MSU - Pickering, Treyt 1 yd pass from (McKay, Matthew kick failed), 5-75 1:46
00:47 WYO - Welch, Treyton 21 yd pass from (Hoyland, John kick), 8-75 1:30

	MSU	WYO
FIRST DOWNS	17	17
RUSHES-YARDS (NET)	30-121	43-151
PASSING YDS (NET)	200	196
Passes Att-Comp-Int	29-19-0	26-15-1
TOTAL OFFENSE PLAYS-YARDS	59-321	69-347
Fumble Returns-Yards	0-0	0-0
Punt Returns-Yards	0-0	0-13
Kickoff Returns-Yards	0-0	1-18
Interception Returns-Yards	1-21	0-0
Punts (Number-Avg)	5-43.8	6-45.7
Fumbles-Lost	1-1	0-0
Penalties-Yards	5-32	4-50
Possession Time	26:16	33:44
Third-Down Conversions	4 of 12	6 of 17
Fourth-Down Conversions	0 of 1	1 of 2
Red-Zone Scores-Chances	2-2	3-3
Sacks By: Number-Yards	2-0	2-0

RUSHING: Montana St.-Ifanse, Isaiah 16-103; McKay, Matthew 9-11; Gardner, Cameron 2-6; Patterson, Willi 1-4; Brown,Charles 1-minus 1; TEAM 1-minus 2. Wyoming-Valladay,Xazavi 19-77; Chambers,Sean 14-51; Swen,Titus 5-14; Smith,Trey 3-7; Neyor,Isaiah 2-2.

PASSING: Montana St.-McKay, Matthew 19-28-0-200; TEAM 0-1-0-0. Wyoming-Chambers, Sean 15-26-1-196.

RECEIVING: Montana St.-McCutcheon Lanc 5-71: Ifanse Isaiah 4-33: Pickering Trevt 3-31: Patterson, Willi 2-27; Snell, Derryk 2-8; Brown, Charles 1-13; Steel, Coy 1-12; Fitzgerald, R.J. 1-5. Wyoming-Eberhardt, Ayden 4-71; Neyor, Isaiah 3-32; Welch, Treyton 2-25; Christensen, Par 2-23; Cobbs, Joshua 1-24; Swen, Titus 1-9; Brown, Alex 1-7; Valladay, Xazavi 1-5.

INTERCEPTIONS: Montana St.-Manning, Jeffrey 1-21. Wyoming-None

FUMBLES: Montana St.-Patterson, Willi 1-1. Wyoming-None.

Montana St. (0-1) vs. Wyoming (1-0)

Date: Sep 04, 2021 • Site: Laramie, Wyoming • Stadium: Jonah Field at War M

Attendance: 27007

Kickoff time: 2:02pm • End of Game: 5:06pm • Total elapsed time: 03:03 Officials: Referee: McNeill,Call; Umpire: Williams,David; Linesman: Keller,Ben; Back judge: Moore, Al; Field judge: Wirfel, Brian; Side judge: Fuzzell, Dustin;

Temperature: 0 • Wind: • Weather: Sunny

RECAP: The Wyoming Cowboys and Montana State Bobcats waged a war of wills against each other on Saturday in Wyoming's War Memorial Stadium. In the end, it was an eight-play, 75-yard drive by the Cowboys that gave Wyoming a 19-16 lead with only 47 seconds remaining in the game to give UW the victory. Montana State fought to the very end, running out of time on its final possession of the game at the Wyoming 40-yard line.

The two teams entered the fourth quarter with Montana State holding a 7-3 lead, but in the first five possessions of the fourth quarter the two teams scored on each of those five drives -- the Cowboys scoring two touchdowns and a field goal, while the Bobcats converted a 53-yard field goal and a 75-yard TD drive.

Wyoming scored 16 of its 19 points in the fourth quarter, with scoring drives of 52, 67 and 75 yards.

Outstanding middle linebackers Chad Muma for Wyoming and Troy Andersen for Montana State didn't disappoint. Each ended the game with 11 tackles for the teams. Muma added one fumble recovery, one blocked field goal, a huge sack and 2.0 tackles for loss. Anderson had a pass breakup to go with his 11 tackles.

On special teams, Wyoming's Hoyland continued his outstanding play from a year ago, converting both of his field-goal attempts on the day from 37 and 25 yards out to improve his career field-goal statistics to 15 of 16 field goals made (93.8 percent). Cowboy redshirt freshman punter Ralph Fawaz had an amazing career debut, punting six times for a 45.7 yard average while placing five of his six punts inside the MSU 20-yard line and hitting a long punt of 54 yards on two different occasions.

Since taking over as head coach of the Cowboys in 2014, Bohl returned the Cowboys to their traditional brown jerseys and gold pants for home games and white jerseys and gold pants for road games. On Saturday against Montana State, the Cowboys wore new gold jerseys and white pants.

Senior wide receiver Eberhardt said he felt the Cowboys were confident going into the game and were confident when they began the game-winning scoring drive. He also gave a lot of credit to the 27,007 fans who showed up for the season opener on Saturday.



021 GAME RECAP AGAINST NIU





Box Score (Final) Wyoming Football Wyoming vs Northern III. (Sep 11, 2021 at DeKalb, Illinois)

Score by Quarters	1	2	3	4	Total
Wyoming	14	14	14	8	50
Northern Ill.	3	7	12	21	43

Qtr	Time	Scoring play
1st	11:16	WYO - Swen, Titus 22 yd run (Hoyland, John kick), 8-75 3:44
	08:27	WYO - Neyor, Isaiah 33 yd pass from (Hoyland, John kick), 3-50 1:21
	00:11	HUSKIES - Richardson, John 46 yd field goal, 9-42 2:46
2nd	12:21	WYO - Valladay,Xazavi 7 yd run (Hoyland,John kick), 1-22 0:12
	08:18	HUSKIES - Ratkovich, Clint 1 yd run (Richardson, John kick), 8-75 4:03
	03:12	WYO - Neyor,Isaiah 19 yd pass from (Hoyland,John kick), 10-65 5:06
3rd	10:31	HUSKIES - Ratkovich,Clint 1 yd run (Lombardi,Rocky kick failed), 11-75 4:29
	06:50	WYO - Neyor,Isaiah 5 yd run (Hoyland,John kick), 8-65 3:41
	06:03	WYO - 0 yd INT: INT: (Hoyland, John kick), 21 0:47
	04:34	HUSKIES - Rudolph, Trayvon 40 yd pass from (Lombardi, Rocky kick failed), 4-70 1:23
4th	12:48	HUSKIES - Waylee,Harrison 75 yd run (Richardson,John kick), 4-86 1:30
	12:35	HUSKIES - Waylee, Harrison 14 yd run (Richardson, John kick), 1-14 0:07
		HUSKIES - Ratkovich, Clint 3 yd run (Richardson, John kick), 10-45 5:02
	01:35	WYO - Chambers, Sean 9 yd run (Chambers, Sean kick), 10-75 3:21

wyo	HUSKIES
24	22
45-191	38-244
204	233
23-13-0	36-19-3
68-395	74-477
0-0	0-0
0-17	0-0
0-0	4-88
3-10	0-0
3-34.7	2-48.0
2-1	0-0
4-30	5-50
30:28	29:32
9 of 13	9 of 15
0 of 1	1 of 2
4-5	4-4
2-0	1-0
	24 45-191 204 23-13-0 68-395 0-0 0-17 0-0 3-10 3-34.7 2-1 4-30 30:28 9 of 13 0 of 1 4-5

RUSHING: Wyoming-Valladay, Xazavi 21-101; Swen, Titus 9-54; Chambers, Sean 8-16; Neyor, Isaiah 2-13; Smith, Trey 4-7; Cobbs, Joshua 1-0. Northern Ill.-Waylee, Harrison 26-179; Ratkovich, Clint 6-63; Ducker, Jav 1-2: Lombardi, Rocky 5-0.

PASSING: Wyoming-Chambers, Sean 13-23-0-204. Northern Ill.-Lombardi, Rocky 19-36-3-233.

RECEIVING: Wyoming-Neyor, Isaiah 4-87; Eberhardt, Ayden 4-49; Valladay, Xazavi 2-50; Cobbs, Joshua 1-9; Brown,Alex 1-7; Welch,Treyton 1-2. Northern III.-Tucker,Cole 6-72; Richie,Tyrice 5-40; Rudolph,Trayvon 2-65; Travis,Messiah 1-21; Tewes,Tristen 1-13; Soraghan,Liam 1-7; Waylee,Harrison 1-6; McCray, Fabian 1-5; Toure, Mohamed 1-4.

INTERCEPTIONS: Wyoming-Williams, Miles 1-10; Weber, Rome 1-0; Muma, Chad 1-0. Northern Ill.-None.

FUMBLES: Wyoming-Chambers, Sean 2-1. Northern III.-None.

Wyoming (2-0) vs. Northern III. (1-1)

Date: Sep 11, 2021 • Site: DeKalb, Illinois • Stadium: Brigham Field at Hus

Attendance: 11334

Kickoff time: 12:35pm • End of Game: 4:02pm • Total elapsed time: 03:27

Officials: Referee: Valentine, Jerem; Umpire: Vaverchak, Keith; Linesman: Griebel, Matthew; Line judge: Schildmeyer, Gar; Back judge: Stinson, Bob; Field judge: Dolphin, Pat;

Side judge: Bynum, Chris;

Temperature: 81 • Wind: S 8mph • Weather: Sunny

RECAP: The Wyoming Cowboys got off to a fast start and held off the Northern Illinois Huskies in the final minutes to earn a 50-43 win on the road in Huskie Stadium in DeKalb, Illinois on Saturday. Wyoming moved to 2-0 on the young season, as the 50 points was the most in a road contest since scoring 66 in three overtimes against UNLV during the 2016 season.

The Pokes held a 42-16 lead in the third quarter, but the Huskies anwsered with 27-straight points to take a 43-42 advantage with just under five minutes remaining in the contest.

Wyoming responded with a 10-play, 75 yard drive that ended in a nine yard touchdown rush from Sean Chambers that proved to be the game winner. Chambers found sophomore wide receiver Isaiah Neyor on a 30-yard pass to the NIU four-yard line to set up the score.

Chambers had a career day completing a careerhigh 13 passes for a career-high 204 yards, as he also tied a career-best with two touchdown throws. Neyor also hauled in four catches with a career-high two touchdown receptions, as he also rushed for one score on the day. It was the first multi-touchdown game through the air for a receiver since Austin Fort against New Mexico on Oct. 28, 2017. Senior runnin back Xazavian Valladay added 101 yards rushing and had two catches for 50 yards.

The Cowboy defense was paced by linebackers senior Chad Muma and sophomore Easton Gibbs, as both added 10 tackles. Muma also recorded a pick six for the first interception returned for a touchdown by the Cowboys since Logan Wilson against Utah State in 2019. Senior Miles Williams and Junior Rome Weber each added interceptions on the day for the Cowboys, as it marked the first time since the 2019 season against UNLV that the Pokes recorded three interceptions in a game.

The Cowboys recorded 395 yards of total offense for the game. Wyoming threw for 204 yards in the game and rushed for 191. The Pokes extended drive for the game going 9-of-13 on third down.

The Huskies recorded 477 yards of total offense in the game. NIU rushed for 244 yards on the afternoon and threw for 233 yards. Running back Harrison Waylee recorded 179 rushing in the game and became the first back to rush for over 150 yards on the Cowboy defense since Royce Freeman of Oregon during the 2017 season.



021 GAME RECAP AGAINST BAILL STATE





Box Score (Final) Wyoming Football Ball St. vs Wyoming (Sep 18, 2021 at Laramie, Wyoming)

Score by Quarters	1	2	3	4	Total
Ball St.	0	0	6	6	12
Wyoming	10	21	0	14	45

Qtr	Time	Scoring play
1st	07:42	WYO - Hoyland, John 24 yd field goal, 7-53 2:45
	05:46	WYO - Blankenbaker, Ke 50 yd INT: INT: (Hoyland, John kick), 5-23 1:56
2nd	14:55	WYO - Welch, Treyton 1 yd pass from (Hoyland, John kick), 8-80 3:14
	03:51	WYO - McNeely, Dawaiia 16 yd run (Hoyland, John kick), 6-68 2:48
	00:17	WYO - Chambers, Sean 1 yd run (Hoyland, John kick), 5-31 0:25
3rd	01:59	CARDINAL - Jones, Will 1 yd run, 15-87 5:34
4th	11:04	WYO - Valladay, Xazavi 1 yd run (Hoyland, John kick), 11-75 5:55
		CARDINAL - Steele, Carson 19 yd run (Paddock, John kick failed), 8-75 2:43
	06:35	WYO - Muma, Chad 45 yd INT: INT: (Hoyland, John kick), 1-0 0:09

	CARDINAL	WYO
FIRST DOWNS	19	19
RUSHES-YARDS (NET)	41-118	39-177
PASSING YDS (NET)	142	201
Passes Att-Comp-Int	34-21-2	23-14-0
TOTAL OFFENSE PLAYS-YARDS	75-260	62-378
Fumble Returns-Yards	0-0	0-0
Punt Returns-Yards	0-26	0-0
Kickoff Returns-Yards	1-72	0-0
Interception Returns-Yards	0-0	2-95
Punts (Number-Avg)	6-42.0	5-48.0
Fumbles-Lost	1-1	1-0
Penalties-Yards	3-25	4-40
Possession Time	30:11	29:49
Third-Down Conversions	9 of 17	4 of 11
Fourth-Down Conversions	0 of 1	1 of 1
Red-Zone Scores-Chances	2-2	5-5
Sacks By: Number-Yards	1-0	6-0

RUSHING: Ball St.-Steele, Carson 13-76; Jones, Will 10-47; Hall, Justin 2-9; Marcus, Donny 3-4; Plitt,Drew 11-minus 9; Paddock,John 2-minus 9. Wyoming-Valladay,Xazavi 14-61; McNeely,Dawaiia 6-48; Swen,Titus 10-43; Chambers,Sean 7-21; Hollingsworth,J 1-2; Eberhardt,Ayden 1-2.

PASSING: Ball St.-Paddock, John 13-20-1-82; Plitt, Drew 8-14-1-60. Wyoming-Chambers, Sean 14-23-0-201.

RECEIVING: Ball St.-Jackson, Jayshon 10-92; Hall, Justin 3-20; Williams, Jordan 2-5; Brenson, Chevali 1-9; Rudy,Cody 1-6; Tate,Dean 1-4; McGaughy,Jalen 1-4; Tyler,Yo'Heinz 1-2; Dunnuck,Isaiah 1-0. Wyoming-Neyor,Isaiah 4-84; Valladay,Xazavi 2-43; O'Brien,Colin 2-27; Welch,Treyton 2-7; Smith,Trey 1-15; Cobbs, Joshua 1-9; Christensen, Par 1-9; Eberhardt, Ayden 1-7

INTERCEPTIONS: Ball St.-None. Wyoming-Blankenbaker,Ke 1-50; Muma,Chad 1-45.

FUMBLES: Ball St.-Plitt, Drew 1-1. Wyoming-Chambers, Sean 1-0.

Ball St. (1-2) vs. Wyoming (3-0) Date: Sep 18, 2021 • Site: Laramie, Wyoming • Stadium: Jonah Field at War M Attendance: 23467

Kickoff time: 2:06pm • End of Game: 5:05pm • Total elapsed time: 02:58 Officials: Referee: Davis, Tim; Umpire: Orsot, Rico; Linesman: Carmuche, Eric Line judge: Weatherford, Jak; Back judge: Lewis, Robert; Field judge: McNally, Eric;

Side judge: Claiborne.Keith:

Temperature: 0 • Wind: • Weather: Sunny

RECAP: The Wyoming Cowboys improved their record to 3-0 on Saturday, with a convincing 45-12 home win over Ball State. Wyoming's offense accumulated 378 yards of total offense, scored four touchdowns and a field goal. The Cowboy defense was outstanding, forcing three turnovers and returning two interceptions for TDs -- those two "Pick Six" were scored by nickel back Keyon Blankenbaker and linebacker Chad Muma.

Offensively, quarterback Sean Chambers completed 61 percent of his passes on the day (14 of 23) for 201 yards and one touchdown pass to tight end Treyton Welch. Wyoming utilized eight different receivers and four different running backs in the game, concluding the day with 177 rushing yards. Running backs Xazavian Valladay and Dawaiian McNeely each scored a rushing touchdown -- the first of McNeely's career. Chambers added a TD run of his own. Valladay had 61 rushing yards and 43 receiving for 104 all-purpose yards on the day. Wide receiver Isaiah Neyor caught four passes for 84 yards to lead the Pokes. The Cowboys committed no turnovers, compared to three by Ball State.

The Cowboy defense made a real statement with one of the best performances in recent history. UW's defenders not only scored two touchdowns of their own but they forced another huge turnover right before halftime. With the ball at the Wyoming 47-yard line, defensive lineman Victor Jones sacked Ball State quarterback Drew Plitt and knocked the ball loose. The ball bounded toward the Ball State end of the field and Cowboy defensive end Jaylen Pate recovered the ball all the way down at the Cardinals 31-yard line with only 42 seconds remaining in the half. That led to a Chambers one-yard rushing touchdown five plays later to give UW a 31-0 halftime lead.

The two "Pick Sixes" by the Cowboys was the first time a Wyoming defense had accomplished that since Sept. 23, 2016, when safety Marcus Epps and linebacker Logan Wilson each had interception returns for TDs against Eastern Michigan.

GoWyo.com #RideForTheBrand Page 39



2021 GAME RECAP AGAINST UCONN





Box Score (Final) Wyoming Football Wyoming vs UConn (Sep 25, 2021 at East Hartford, Conne)

Score by Quarters	1	2	3	4	Total
Wyoming	0	3	7	14	24
UConn	10	3	0	9	22

Qtr	Time	Scoring play
1st	11:39	HUSKIES, - McFadden, Joe 28 yd field goal, 7-45 3:15
2nd	12:54	HUSKIES, - McFadden, Joe 29 yd field goal, 5-29 2:47
	04:44	WYO - Hoyland, John 24 yd field goal, 16-72 8:06
1st	01:25	HUSKIES, - Rose, Jay 42 yd pass from (McFadden, Joe kick), 6-74 1:06
3rd	10:15	WYO - Neyor, Isaiah 18 yd pass from (Hoyland, John kick), 9-69 4:40
4th	11:16	HUSKIES, - McFadden, Joe 35 yd field goal, 16-74 6:15
	06:31	WYO - Valladay, Xazavi 1 yd run (Hoyland, John kick), 10-77 4:39
	03:34	WYO - Swen, Titus 2 yd run (Hoyland, John kick), 5-29 2:43
	00:04	HUSKIES, - Carter, Nate 2 yd run (Phommachanh, Tyl kick failed), 14-64 3:24

	WYO	HUSKIES
FIRST DOWNS	22	19
RUSHES-YARDS (NET)	45-203	28-110
PASSING YDS (NET)	149	171
Passes Att-Comp-Int	26-15-2	39-19-1
TOTAL OFFENSE PLAYS-YARDS	71-352	67-281
Fumble Returns-Yards	0-0	0-0
Punt Returns-Yards	0-2	0-31
Kickoff Returns-Yards	4-77	4-106
Interception Returns-Yards	1-7	2-10
Punts (Number-Avg)	4-41.2	5-33.0
Fumbles-Lost	2-0	0-0
Penalties-Yards	10-99	8-50
Possession Time	35:29	24:31
Third-Down Conversions	9 of 15	3 of 13
Fourth-Down Conversions	0 of 0	0 of 0
Red-Zone Scores-Chances	4-4	4-4
Sacks By: Number-Yards	3-0	0-0

RUSHING: Wyoming-Valladay, Xazavi 22-101; Swen, Titus 15-84; Chambers, Sean 6-20; McNeely, Dawaiia 1-minus 1; TEAM 1-minus 1. UConn-Carter, Nate 10-65; Phommachanh, Tyl 12-14; Brewton, Brian 3-11; Maurisseau,Hero 1-11; Mensah,Kevin 2-9.

PASSING: Wyoming-Chambers. Sean 15-26-2-149. UConn-Phommachanh. Tvl 19-39-1-171.

RECEIVING: Wyoming-Eberhardt, Ayden 3-40; Valladay, Xazavi 3-33; Christensen, Par 3-30; Cobbs, Joshua 3-15; Neyor, Isaiah 2-24; Swen, Titus 1-7. UConn-Turner, Aaron 6-49; Marion, Keelan 3-25; Clercius, Kevens 3-23; Gill, Jakai 3-17; Rose, Jay 1-42; Carter, Nate 1-14; Niemenski, Brand 1-1;

INTERCEPTIONS: Wyoming-Gandy, Esaias 1-7. UConn-Bell, Myles 1-10; Lucien, Jeremy 1-0.

FUMBLES: Wyoming-TEAM 1-0; Chambers, Sean 1-0. UConn-None.

Wyoming (4-0) vs. UConn (0-5) Date: Sep 25, 2021 • Site: East Hartford, Conne • Stadium: Pratt & Whitney Stad

Attendance: 12538

Kickoff time: 3:32pm • End of Game: 6:57pm • Total elapsed time: 03:24 Officials: Referee: Hedgepeth,Timot; Umpire: Worrell,Danny; Line judge: Lawrence,Deon; Back judge: Hendon,Barry; Field judge: Wilborn,Richard; Side judge: Claogherty,Cono; Temperature: 73 • Wind: • Weather: Sunny

RECAP: The Wyoming Cowboys once again showed their resilience and comeback ability on Saturday, as they improved to 4-0 on the season and concluded their non-conference schedule undefeated, heading into a bye week.

Unlike last week, when Wyoming built a 31-0 halftime lead at home over Ball State on way to a 45-12 victory, the Cowboys started slow on Saturday at UConn. But as they've done twice before this season, against Montana State and Northern Illinois, the Pokes fought back from a 13-3 deficit at halftime to out-score the Huskies 21 to nine in the second half and record a 24-22 road win.

Wyoming's comeback was keyed by a critical defensive stand by the Pokes early in the fourth quarter. Trailing 13-10, the Cowboys saw the Huskies put together a long drive of 74 yards, moving all the way down to the Wyoming five-yard line. It was critical that UW hold UConn to a field goal and keep the game a one-possession game. The Wyoming defense would rise to the occasion. On a third and five from the Wyoming five, Cowboy defensive end Solomon Byrd combined with safety Rome Weber to sack Huskie quarterback Tyler Phommachanh for 12 yards, pushing the ball back to the 17-yard line. UConn place-kicker Joe McFadden entered the game and made a 35-yard field goal -- his third on the day -- to extend the Huskies' lead to 16-10. But allowing only a field goal meant the Cowboys were still within one touchdown of taking the lead.

Wyoming concluded the game with 352 yards of total offense (203 rushing and 149 passing) compared to 281 for UConn (110 rushing and 171 passing). Cowboy running backs Valladay and Swen combined for 185 for the 203 rushing yards for Wyoming. Valladay recorded his 12th career 100-yard rushing game and second of the season, running for 101 yards on 22 carries and one TD Saturday. Swen racked up 84 rushing yards o 15 carries and also scored one touchdown. Swen led the Pokes in all-purpose yardage with 168, including 84 rushing yards, seven receiving and 77 on kickoff returns. Valladay accounted for 134 all-purpose yards -- 101 rushing and 33 receiving.

The Cowboy passing game saw Chambers complete 58 percent of his passes (15 of 26 passes) on the day for 149 yards, one TD and two interceptions. Eberhardt caught three of those passes for 40 yards. Valladay, fullback/tight end Parker Christensen and wide receiver Joshua Cobbs also each had three receptions. Wide receiver Isaiah Neyor had two catches for 24 yards and the one receiving touchdown for the Cowboys.

Nickel back Keyon Blankenbaker led Wyoming in tackles, with seven, including six solo tackles. Defensive end Byrd had six tackles, 1.5 sacks and two quarterback hurries. Cornerback C.J. Coldon recorded five tackles, 1.0 tackle for a loss and one pass breakup, and defensive end Garrett Crall also had five tackles and four QB hurries. Safety Weber was credited with four tackles, 0.5 sacks and the huge pass breakup on UConn's two-point conversion to preserve Wyoming's two-point victory (24-22).



021 GAME RECAP AGAINST AIR FORCE





Box Score (Final) Wyoming Football
Wyoming vs Air Force (Oct 09, 2021 at U.S. Air Force Acade)

Score by Quarters	1	2	3	4	Total
Wyoming	0	14	0	0	14
Air Force	7	7	7	3	24

Qtr	Time	Scoring play
1st	06:42	FALCONS - Roberts, Brad 1 yd run (RODRIGUEZ, Antho kick), 15-75 8:18
2nd	10:43	FALCONS - Kinamon, Dane 2 yd run (RODRIGUEZ, Antho kick), 11-38 6:08
	02:39	WYO - Chambers, Sean 1 yd run (Hoyland, John kick), 6-97 1:59
	00:15	WYO - Neyor, Isaiah 10 yd pass from (Hoyland, John kick), 5-73 0:52
3rd	05:46	ENICONS - Davis Misch 13 vd pass from (PODRIGHEZ Antho kick) 9-95 4.

07:18 FALCONS - RODRIGUEZ, Antho 26 yd field goal, 15-67 7:11

	WYO	FALCONS
FIRST DOWNS	15	20
RUSHES-YARDS (NET)	27-114	64-211
PASSING YDS (NET)	143	110
Passes Att-Comp-Int	28-11-0	10-7-0
TOTAL OFFENSE PLAYS-YARDS	55-257	74-321
Fumble Returns-Yards	0-0	0-0
Punt Returns-Yards	0-6	0-0
Kickoff Returns-Yards	1-17	1-0
Interception Returns-Yards	0-0	0-0
Punts (Number-Avg)	6-39.2	4-39.0
Fumbles-Lost	4-2	5-1
Penalties-Yards	6-40	1-5

RUSHING: Wyoming-Valladay, Xazavi 8-96; Swen, Titus 5-21; Chambers, Sean 12-3; McNeely, Dawaiia 1-minus 1; TEAM 1-minus 5. Air Force-Roberts,Brad 33-140; Daniels,Haaziq 9-23; Davis,Micah 6-21; Michel,Emmanuel 5-21; Gidrey,Jordan 1-7; Lewis,Brandon 2-4; Fattah,Omar 2-3; Kinamon,Dane 2-minus 3; TEAM 4-minus 5.

38:48

4-4 4-0

7 of 16

PASSING: Wyoming-Chambers, Sean 11-28-0-143, Air Force-Daniels, Haazig 7-10-0-110; Kinamon, Dane

21:12

1 of 2

2-2

1-0

3 of 12

RECEIVING: Wyoming-Eberhardt, Ayden 4-43; Neyor, Isaiah 3-55; Welch, Treyton 2-23; Brown, Alex 1-19; Swen, Titus 1-3. Air Force-Lewis, Brandon 5-77; Davis, Micah 2-33.

INTERCEPTIONS: Wyoming-None. Air Force-None.

FUMBLES: Wyoming-TEAM 2-0; Chambers, Sean 2-2. Air Force-Daniels, Haazig 2-1; Michel, Emmanuel 1-0; Roberts, Brad 1-0; TEAM 1-0.

Wyoming (4-1,0-1) vs. Air Force (5-1,2-1)

Date: Oct 09, 2021 • Site: U.S. Air Force Acade • Stadium: Falcon Stadium Attendance: 24832

Possession Time

Third-Down Conversions

Fourth-Down Conversions

Red-Zone Scores-Chances

Sacks By: Number-Yards

Kickoff time: 5:07pm • End of Game: 8:29pm • Total elapsed time: 03:21 Officials: Referee: Salaam, Tuta; Umpire: Bishop, Bill; Linesman: Burks, Matt; Line judge: Deterding, Kelly; Back judge: Alston, Chris; Field judge: Almeroth, Rich;

Side judge: Pham,Lo'van; Temperature: 0 • Wind: • Weather: Sunny

RECAP: It was a typical, hard-fought meeting between the Wyoming Cowboys and Air Force Falcons on Saturday night at Falcon Stadium on the Air Force Academy campus. In the end, Air Force prevailed 24-14 to hand Wyoming its first loss of the season. Wyoming moved to 4-1 and 0-1 in conference play. Air Force improved to 5-1 and 2-1 in the Mountain West.

The first half began with Air Force taking a 14-0 lead, but the Cowboys fought back to score two touchdowns in the final 4:38 of the half to tie that game at 14-14 and grab the momentum heading into halftime.

In the second half, Wyoming began with a promising drive that stalled at the Air Force 36. The Falcons took their opening drive of the third quarter and turned it into their third TD of the game to regain the lead at 21-14. Air Force would engineer its fourth scoring drive of the game on its first possession of the fourth quarter, driving 67 yards in 15 plays and capping it off with a 26-yard field goal to conclude the scoring 24-14.

"We played inconsistently tonight and we got beat by a good football team," said Wyoming head coach Craig Bohl. "We were going to need to get some turnovers and stay on the field offensively tonight, which we weren't able to do.

"To Air Force's credit, they threw the ball well in the second half and we weren't able to stop that.

"I'll be guarded in my comments until we can evaluate things on tape, but our players are disappointed and our coaches are disappointed. In the end, we will learn from tonight and get back at it tomorrow..

"We knew this was going to be a hard-fought game. Our players fought hard, but we weren't able to make enough plays at critical times, and Air Force did a good job of coming up with plays when they needed them."



2021 GAME RECAP AGAINST FRESNO STATE





Box Score (Final) Wyoming Football Fresno St. vs Wyoming (Oct 16, 2021 at Laramie,)

Score by Quarters	1	2	3	4	Total
Fresno St.	7	0	7	3	17
Wyoming	0	0	0	0	0

Qtr	Time	Scoring play
1st	06:57	BULLDOGS - Rodriguez, Juan 2 yd pass from (Silva, Cesar kick), 10-41 5:47
3rd	01:52	BULLDOGS - Cropper, Jalen 3 yd pass from (Silva, Cesar kick), 3-6 0:36
4th	10:25	BULLDOGS - Silva, Cesar 41 yd field goal, 4-3 0:55

	BULLDOGS	WYC
ETROT BOWNS		
FIRST DOWNS	15	16
RUSHES-YARDS (NET)	43-163	33-128
PASSING YDS (NET)	96	143
Passes Att-Comp-Int	28-15-0	30-9-4
TOTAL OFFENSE PLAYS-YARDS	71-259	63-271
Fumble Returns-Yards	0-0	0-0
Punt Returns-Yards	0-6	0-0
Kickoff Returns-Yards	0-0	1-23
Interception Returns-Yards	4-73	0-0
Punts (Number-Avg)	6-42.3	5-41.6
Fumbles-Lost	0-0	1-1
Penalties-Yards	6-52	3-23
Possession Time	32:40	27:20
Third-Down Conversions	7 of 18	7 of 14
Fourth-Down Conversions	0 of 2	0 of 1
Red-Zone Scores-Chances	2-2	0-1
Sacks By: Number-Yards	3-0	1-0

RUSHING: Fresno St.-Mims, Jordan 13-78; Rivers, Ronnie 22-73; Haener, Jake 3-12; Cropper, Jalen 3-4; TEAM 2-minus 4. Wyoming-Chambers, Sean 12-51; Swen, Titus 7-36; Valladay, Xazavi 9-35; Eberhardt, Ayden 2-7; Williams, Levi 1-7; TEAM 1-minus 2; Neyor, Isaiah 1-minus 6.

PASSING: Fresno St.-Haener, Jake 15-28-0-96. Wyoming-Chambers, Sean 8-23-3-111; Williams, Levi 1-7-1-32.

RECEIVING: Fresno St.-Rivers,Ronnie 4-19; Cropper,Jalen 4-18; Pope,Zane 2-33; Mims,Jordan 2-18; Jones,Ty 1-5; Rodriguez,Juan 1-2; Kelly,Josh 1-1. Wyoming-Valladay,Xazavi 3-32; Eberhardt,Ayden 2-45; Neyor, Isaiah 2-18; Welch, Treyton 1-32; Christensen, Par 1-16.

INTERCEPTIONS: Fresno St.-Williams, Evan 2-28; Langley, Malachi 1-33; Early, LJ 1-12. Wyoming-None.

FUMBLES: Fresno St.-None. Wyoming-Chambers, Sean 1-1.

Fresno St. (5-2,2-1) vs. Wyoming (4-2,0-2) Date: Oct 16, 2021 • Site: Laramie, • Stadium: Jonah Field at War M

Attendance: 20002

Kickoff time: 1:35pm • End of Game: 4:46pm • Total elapsed time: 03:10 Officials: Referee: Davis, Tim; Umpire: Orsot, Rico; Linesman: Carmouche, Eric; Line judge: Weatherford, Jak; Back judge: Lewis, Robert; Field judge: McNally, Eric;

Side judge: Claiborne, Keith;

Temperature: 0 • Wind: • Weather: Sunny

RECAP: The Wyoming Cowboys fell for the first time at home this season as the Fresno State Bulldogs captured a 17-0 win on Saturday in Laramie. The Cowboys are now 4-2 on the season and 0-2 in the Mountain West Conference. Fresno State improved to 5-2 overall and 2-1 in the conference.

Wyoming's defense held Fresno State to 259 yards of total offense. That was half of what the Bulldogs were averaging on the season. Fresno State came into the game averaging 519.8 yards per game. UW's defense also held FS 22 points under its season scoring average of 39.0 points per game.

But the Pokes turned the ball over five times on four interceptions and one lost fumble. Three of those turnovers led directly to Fresno State's 17 points. Two of the three turnovers in the second half gave the Bulldogs the ball at the Wyoming six-yard line, leading to a touchdown, and the 27yard line, setting up a 41-yard field goal. The 17-0 shutout marked the first time Wyoming had been shutout since 2010 when they lost at TCU by a score

"I thought our guys played hard, but we've got to play smarter and we've got to do a better job of taking care of the football.

"Obviously, we have to generate some points. It's important that I don't make any broad-based comments right now until we watch the tape, but if you look at productivity you've got six (consecutive) quarters without scoring any points, and that's going to make it hard to beat anybody.

Wyoming ended the game with 271 yards of total offense (128 rushing and 149 rushing) to out-gain Fresno State. The Bulldogs accounted for 259 yards of total offense (163 rushing and only 96 passing).

Chambers completed 8 of 23 passes for 111 yards, threw three interceptions and lost one fumble. Williams complete 1 of 7 passes fo 32 yards and threw one interception. Fresno State's Haener completed 15 of 28 passes for only 96 yards, but did throw two TD passes.

Chambers led Wyoming in rushing with 51 yards on 12 carries. Swen added 36 yards on seven carries, and Valladay had 35 rushing yards on nine attempts. Bulldog tailbacks Jordan Mims and Ronnie Rivers rushed for 78 and 73 yards, respectively, for a combined 151 yards.

Valladay moved into fourth place on Wyoming's career rushing list in Saturday's game. He now has 2,682 career rushing yards and moved past former Cowboy running back Wynel Seldon, who accounted for 2.672 rushing yards during his career from 2005-08.

Defensively, the Cowboys were led by linebacker Chad Muma and free safety Esaias Gandy, who were credited with 11 tackles each. Wyoming defensive end Solomon Byrd added six tackles and recorded UW's lone sack on the day. Fresno State free safety Evan Williams recorded seven tackles to go with his two interceptions.



Game-by-Game Rushing

2021 GBG Rushing (Att-Yds-TD)

	Total	MSU	NIU	BaST	UCONN	AFA	FSU	UNM	SJSU	CSU	BSU	USU	HAWAII
Valladay,Xazavi	93-471/4	19-77/1	21-101/1	14-61/1	22-101/1	8-96/0	9-35/0						
Swen, Titus	51-252/2	5-14/0	9-54/1	10-43/0	15-84/1	5-21/0	7-36/0						
Chambers, Sean	58-173/3	14-51/0	7-27/1	7-21/1	6-20/0	12-3/1	12-51/0						
McNeely, Dawaiia	8-46/1	DNP	DNP	6-48/1	11/0	11/0	-						
Smith,Trey	7-14/0	3-7/0	4-7/0	-	DNP	DNP	DNP						
Ebrhardt, Ayden	3-9/0	-	-	1-2/0	-	-	2-7/0						
Neyor, Isaiah	5-9/1	2-2/0	2-13/1	-	-	-	16/0						
Williams,Levi	1-7/0	DNP	DNP	-	DNP	DNP	1-7/0						
Hollingsworth,J	1-2/0	DNP	-	1-2/0	DNP	-							
Cobbs, Joshua	1-0/0	-	1-0/0	-	-	DNP	DNP						
TEAM	38/0	-	-	-	11/0	15/0	12/0						
Grant, Tyrese	111/0	DNP	111/0	DNP	DNP	-	DNP						
2020 GBG Rush	ina												

(Att-Yds-TD)

	Total	Nevada	Hawaii	CSU	UNLV	UNM	BSU
VALLADAY, X. RB	99-550/4	22-87/0	32-163/2	28-147/1	6-94/1	DNP	11-59/0
SMITH, Trey RB	88-488/5	2-3/0	20-89/2	7-36/1	24-164/1	24-154/1	11-42/0
WILLIAMS, Levi QB	56-100/6	10-40/2	7-29/0	1231/1	8-43/3	9-29/0	1010/0
NEYOR, Isaiah WR	1-58/0	-	-	-	-	1-58/0	-
MCNEELY, D. RB	14-55/0	DNP	-	-	13-54/0	1-1/0	-
BRENTON, Brett RB	3-41/1	-	DNP	-	3-41/1	-	-
BERRUP, Gavin QB	5-27/0	DNP	DNP	DNP	DNP	1-38/0	411/0
JENNINGS, Devin WR	2-5/0	-	-	-	1-4/0	-	1-1/0
CHRISTENSEN, P. TE	1-5/0	-	-	-	-	1-5/0	-
EBERHARDT, A. WR	1-1/0	-	-	-	-	-	1-1/0
CHAMBERS, Sean QB	12/0	12/0	DNP	DNP	DNP	DNP	DNP
TEAM	411/0	DNP	DNP	18/0	21/0	12/0	-

2019 GBG Rushing (Att-Yds-TD)

Total	MIZZOU	TXST	ldaho	Tulsa	UNLV	SDSU	UNM	Nevada	BSU	USU	CSU	AFA	GSU
247-1265/6	15-118/1	10-31/0	DNP	5-18/0	13-58/2	16-73/0	33-127/1	26-206/0	37-124/1	25-114/0	27-154/0	14-38/0	26-204/1
90-567/10	12-120/1	8-50/1	11-26/0	11-83/2	12-102/2	13-49/2	18-117/1	5-20/1	DNP	DNP	DNP	DNP	DNP
67-349/1	8-45/0	12-57/0	14-52/0	9-24/0	14-136/1	10-35/0	DNP	DNP	DNP	DNP	DNP		
44-227/3	6-16/1	16-54/0	17-152/2	5-5/0	DNP	DNP	DNP	DNP	DNP	DNP	DNP	DNP	DNP
40-181/2	DNP	DNP	DNP	DNP	DNP	DNP	DNP	DNP	DNP	DNP	13-49/1	15-79/0	12-53/1
29-172/0	DNP	DNP	DNP	3-9/0	7-82/0	-	2-5/0	6-16/0	-	4-22/0	1-8/0	- 6-30/0	
8-15/0	-	-	-	-	-	-	1-1/0	1-0/0	-	1-1/0	-	3-8/0	2-5/0
1-1/0	DNP	DNP	DNP	DNP	DNP	DNP	DNP	1-1/0	DNP	DNP	DNP	DNP	DNP
1019/0	12/0	-	36/0	-	24/0	DNP	DNP	11/0	-	12/0	12/0	-	12/0
	90-567/10 67-349/1 44-227/3 40-181/2 29-172/0 8-15/0 1-1/0	247-1265/6 15-118/1 90-567/10 12-120/1 67-349/1 8-45/0 44-227/3 6-16/1 40-181/2 DNP 29-172/0 DNP 8-15/0 - 1-1/0 DNP	247-1265/6 15-118/1 10-31/0 90-567/10 12-120/1 8-50/1 67-349/1 8-45/0 12-57/0 44-227/3 6-16/1 16-54/0 40-181/2 DNP DNP 29-172/0 DNP DNP 8-15/0 1-1/0 DNP DNP	247-1265/6 15-118/1 10-31/0 DNP 90-567/10 12-120/1 8-50/1 11-26/0 67-349/1 8-45/0 12-57/0 14-52/0 44-227/3 6-16/1 16-54/0 17-152/2 40-181/2 DNP DNP DNP 29-172/0 DNP DNP DNP 8-15/0 - - - 1-1/0 DNP DNP DNP	247-1265/6 15-118/1 10-31/0 DNP 5-18/0 90-567/10 12-120/1 8-50/1 11-26/0 11-83/2 67-349/1 8-45/0 12-57/0 14-52/0 9-24/0 44-227/3 6-16/1 16-54/0 17-152/2 5-5/0 40-181/2 DNP DNP DNP DNP 29-172/0 DNP DNP DNP 3-9/0 8-15/0 - - - - 1-1/0 DNP DNP DNP DNP	247-1265/6 15-118/1 10-31/0 DNP 5-18/0 13-58/2 90-567/10 12-120/1 8-50/1 11-26/0 11-83/2 12-102/2 67-349/1 8-45/0 12-57/0 14-52/0 9-24/0 14-136/1 44-227/3 6-16/1 16-54/0 17-152/2 5-5/0 DNP 40-181/2 DNP DNP DNP DNP DNP 29-172/0 DNP DNP DNP 3-9/0 7-82/0 8-15/0 - - - - - 1-1/0 DNP DNP DNP DNP DNP	247-1265/6 15-118/1 10-31/0 DNP 5-18/0 13-58/2 16-73/0 90-567/10 12-120/1 8-50/1 11-26/0 11-83/2 12-102/2 13-49/2 67-349/1 8-45/0 12-57/0 14-52/0 9-24/0 14-136/1 10-35/0 44-227/3 6-16/1 16-54/0 17-152/2 5-5/0 DNP DNP DNP 40-181/2 DNP DNP DNP DNP DNP DNP DNP 29-172/0 DNP DNP DNP DNP DNP DNP DNP 1-1/0 DNP DNP DNP DNP DNP DNP DNP	247-1265/6 15-118/1 10-31/0 DNP 5-18/0 13-58/2 16-73/0 33-127/1 90-567/10 12-120/1 8-50/1 11-26/0 11-83/2 12-102/2 13-49/2 18-117/1 67-349/1 8-45/0 12-57/0 14-52/0 9-24/0 14-136/1 10-35/0 DNP 44-227/3 6-16/1 16-54/0 17-152/2 5-5/0 DNP DNP DNP DNP 40-181/2 DNP DNP	247-1265/6 15-118/1 10-31/0 DNP 5-18/0 13-58/2 16-73/0 33-127/1 26-206/0 90-567/10 12-120/1 8-50/1 11-26/0 11-83/2 12-102/2 13-49/2 18-117/1 5-20/1 67-349/1 8-45/0 12-57/0 14-52/0 9-24/0 14-136/1 10-35/0 DNP DNP	247-1265/6 15-118/1 10-31/0 DNP 5-18/0 13-58/2 16-73/0 33-127/1 26-206/0 37-124/1 90-567/10 12-120/1 8-50/1 11-26/0 11-83/2 12-102/2 13-49/2 18-117/1 5-20/1 DNP 67-349/1 8-45/0 12-57/0 14-52/0 9-24/0 14-136/1 10-35/0 DNP DNP <td>247-1265/6 15-118/1 10-31/0 DNP 5-18/0 13-58/2 16-73/0 33-127/1 26-206/0 37-124/1 25-114/0 90-567/10 12-120/1 8-50/1 11-26/0 11-83/2 12-102/2 13-49/2 18-117/1 5-20/1 DNP DNP<td>247-1265/6 15-118/1 10-31/0 DNP 5-18/0 13-58/2 16-73/0 33-127/1 26-206/0 37-124/1 25-114/0 27-154/0 90-567/10 12-120/1 8-50/1 11-26/0 11-83/2 12-102/2 13-49/2 18-117/1 5-20/1 DNP DN</td><td>247-1265/6 15-118/1 10-31/0 DNP 5-18/0 13-58/2 16-73/0 33-127/1 26-206/0 37-124/1 25-114/0 27-154/0 14-38/0 90-567/10 12-120/1 8-50/1 11-26/0 11-83/2 12-102/2 13-49/2 18-117/1 5-20/1 DNP <t< td=""></t<></td></td>	247-1265/6 15-118/1 10-31/0 DNP 5-18/0 13-58/2 16-73/0 33-127/1 26-206/0 37-124/1 25-114/0 90-567/10 12-120/1 8-50/1 11-26/0 11-83/2 12-102/2 13-49/2 18-117/1 5-20/1 DNP DNP <td>247-1265/6 15-118/1 10-31/0 DNP 5-18/0 13-58/2 16-73/0 33-127/1 26-206/0 37-124/1 25-114/0 27-154/0 90-567/10 12-120/1 8-50/1 11-26/0 11-83/2 12-102/2 13-49/2 18-117/1 5-20/1 DNP DN</td> <td>247-1265/6 15-118/1 10-31/0 DNP 5-18/0 13-58/2 16-73/0 33-127/1 26-206/0 37-124/1 25-114/0 27-154/0 14-38/0 90-567/10 12-120/1 8-50/1 11-26/0 11-83/2 12-102/2 13-49/2 18-117/1 5-20/1 DNP <t< td=""></t<></td>	247-1265/6 15-118/1 10-31/0 DNP 5-18/0 13-58/2 16-73/0 33-127/1 26-206/0 37-124/1 25-114/0 27-154/0 90-567/10 12-120/1 8-50/1 11-26/0 11-83/2 12-102/2 13-49/2 18-117/1 5-20/1 DNP DN	247-1265/6 15-118/1 10-31/0 DNP 5-18/0 13-58/2 16-73/0 33-127/1 26-206/0 37-124/1 25-114/0 27-154/0 14-38/0 90-567/10 12-120/1 8-50/1 11-26/0 11-83/2 12-102/2 13-49/2 18-117/1 5-20/1 DNP DNP <t< td=""></t<>

2018 GBG Rushing (Att-Yds-TD)

	Total	NIVISU	WSU	Mizzou	Wott	RZO	Hawai'i	FSU	USU	CSU	SJSU	AFA	UNIVI
VALLADAY, X.	71-396/3	17-61/0	4-15/0	5-35/0	15-57/0	-	1-3/0	-	1-2/0	-	2-8/0	4-23/1	22-192/2
CHAMBERS, Sean	59-329/2	DNP	DNP	DNP	DNP	DNP	DNP	DNP	19-100/0	22-101/1	17-129/1	11/0	DNP
EBERHARDT, A.	1-1/0	-	-	-	-	-	-	-	-	-	-	-	1-1/0

#RideForTheBrand GoWyo.com





Game-by-Game Receiving

2021 Receiving GBG (Att-Yds-TD)

	Total	MSU	NIU	BaSt	UCONN	AFA	FSU	UNM	SJSU	CSU	BSU	USU	HAWAII
Neyor, Isaiah	18-300/4	3-32/0	4-87/2	4-84/0	2-24/1	3-55/1	2-18/0						
Eberhardt, Ayden	18-255/0	4-71/0	4-49/0	1-7/0	3-40/0	4-43/0	2-45/0						
Valladay,Xazavi	11-163/0	1-5/0	2-50/0	2-43/0	3-33/0	-	3-32/0						
Welch, Treyton	8-89/2	2-25/1	1-2/0	2-7/1	DNP	2-23/0	1-32/0						
Christensen, Par	7-78/0	2-23/0	DNP	1-9/0	3-30/0	-	1-16/0						
Cobbs, Joshua	6-57/0	1-24/0	1-9/0	1-9/0	3-15/0	DNP	DNP						
Brown,Alex	3-33/0	1-7/0	1-7/0	-	-	1-19/0	-						
O'Brien,Colin	2-27/0	DNP	-	2-27/0	DNP	-	DNP						
Swen, Titus	3-19/0	1-9/0	-	-	1-7/0	1-3/0	-						
Smith,Trey	1-15/0	-	-	1-15/0	DNP	DNP	DNP						
2020 B													
2020 Receiving GBG													

(Att-Yds-TD)

	+	AL I	44	CCLL	1181117	115154	DCII
	Total	Nevada	Hawaii	CSU	UNLV	UNM	BSU
EBERHARDT, A. WR	16-252/0	1-15/0	3-26/0	7-132/0	3-42/0	1-18/0	1-19/0
NEYOR, Isaiah WR	8-248/0	3-102/0	-	3-77/0	1-15/0	1-54/0	-
VALLADAY, X. RB	13-105/0	7-44/0	2-32/0	2-0/0	1-0/0	DNP	1-29/0
WELCH, Treyton TE	5-95/0	1-24/0	-	2-55/0	-	2-16/0	-
CROW, Dontae WR	7-78/0	1-2/0	1-25/0	2-23/0	1-13/0	1-3/0	1-12/0
WEINMAN, Nate TE	4-49/0	1-12/0	2-22/0	1-15/0	-	-	-
CHRISTENSEN, P. TE	2-28/0	-	1-7/0	-	1-21/0	-	-
GENTRY, Gunner WR	2-28/1	2-28/1	-	DNP	DNP	DNP	-
SMITH, Trey RB	3-18/0	1-6/0	-	-	1-8/0	-	1-4/0
MARCOTTÉ, J. TE	1-12/0	-	-	1-12/0	-	-	DNP
JENNINGS, Devin WR	1-7/0	-	-	1-7/0	-	-	-

2019 Receiving GBG (Att-Yds-TD)

	Total	Mizzou	TXST	ldaho	Tulsa	UNLV	SDSU	UNM	Nevada	BSU	USU	CSU	AFA	GSU
VALLADAY, X.	11-211/2	-	-	DNP	-	-	-	1-25/0	2-74/1	2-21/0	3-0/0	-	-	3-91/1
EBERHARDT, A.	8-168/2	1-11/0	1-7/0	-	1-53/1	-	-	-	-	1-12/0	1-14/0	1-14/0	1-6/0	1-51/1
GENTRY, Gunner	6-130/0	-	1-44/0	-	1-13/0	-	1-45/0	-	-	1-14/0	2-14/0	-	-	-
MARCOTTE, J.	9-127/2	1-13/0	1-22/0	1-23/0	-	1-20/1	-	1-6/0	1-25/1	1-6/0	2-12/0	DNP	DNP	DNP
CROW, Dontae	5-70/0	1-11/0	-	11/0	1-34/0	-	DNP	1-11/0	-	-	-	-	-	1-15/0

2018 Receiving GBG (Att-Yds-TD)

	Total	NMSU	WSU	Mizzou	Wott	BSU	Hawai'i	FSU	USU	CSU	SJSU	AFA	UNM
EBERHARDT, A.	5-46/0	-	-	-	1-2/0	-	-	1-5/0	1-9/0	-	-	2-30/0	-
VALLADAY, X.	4-35/0	-	-	-	3-23/0	-	-	-	-	-	-	1-12/0	-

2017 Receiving GBG (Att-Yds-TD)

(, ttt 1 a3 1 b)														
	Total	lowa	GWU	Oregon	Hawai'i	TXST	USU	BSU	UNM	CSU	AFA	FSU	SJSU	CMU
FRERHARDT A	5-46/0	-	-	-	1-2/0	-	-	1-5/0	1-9/0	-	-	2-30/0		

#RideForTheBrand **N** Page 44 GoWyo.com





Game-by-Game Passing

2021										
#12 Sean Chambers	Att	Comp	Int	Pct	Yards	TD	Long	Sack	Yds	Effic
Montana St.	26	15	1	57.7	196	1	31	2	0	126.0
Northern III.	23	13	Ö	56.5	204	2	40	1	Ö	159.7
Ball St.	23	14	Ō	60.9	201	1	37	1	Ō	148.6
UConn	26	15	2	57.7	149	1	26	0	0	103.1
Air Force	28	11	Ō	39.3	143	1	37	4	Ö	94.0
Fresno St.	23	8	3	34.8	111	Ó	32	3	Ō	49.2
TOTALS	149	76	6	51.0	1004	6	40	11	0	112.8
2020										
#12 Sean Chambers	Att	Comp	ln+	Pct	Yards	TD	Long	Sack	Yds	Effic
Nevada	1	Comp 1	Int 0	100.0	6	0	Long 6	0	0	150.4
TOTALS	1	1	0	100.0	6	0	6	0	0	150.4
	•	•	•		•	•	•	•	•	
2019		_								
#12 Sean Chambers	Att	Comp	<u>Int</u>	Pct	Yards	TD	Long	Sack	Yds	Effic
Missouri	16	6	0	37.5	92	0	26	0	0	85.8
Texas State	18	8	1	44.4	103	0	44	1	1	81.4
Idaho	12	4	0	33.3	50	0	23	1	8	68.3
Tulsa	25	9	0	36.0	193	1	53	1	5	114.0
UNLV	12	5	0	41.7	124	2	56	0	0	183.5
San Diego State	14	5	1	35.7	109	1	45	1	3	110.4
New Mexico	15	9	0	60.0	86	1	25	3	24	130.2
Nevada	9	6	1	66.7	158	2	53	0	0	265.2
TOTALS	121	52	3	43.0	915	7	56	7	41	120.6
2018										
#12 Sean Chambers	Att	Comp	Int	Pct	Yards	TD	Long	Sack	Yds	Effic
Utah State	5	3	0	60.0	62	0	47) 0	0	164.2
Colorado State	10	7	0	70.0	116	2	43	0	0	233.4
									-	
San Jose State	8	4	0	50.0	51	1	20	0	0	144.8
San Jose State Air Force	8 2	4 1	0 0	50.0 50.0	51 37	1 0	20 37	0 0	0	144.8 205.4
San Jose State	8	4	0	50.0	51	1	20	0	0	144.8
San Jose State Air Force	8 2	4 1	0 0	50.0 50.0	51 37	1 0	20 37	0 0	0	144.8 205.4
San Jose State Air Force TOTALS	8 2 25	4 1 15	0 0 0	50.0 50.0 60.0	51 37 266	1 0	20 37 47	0 0 0	0	144.8 205.4 189.0
San Jose State Air Force TOTALS 2020	8 2	4 1	0 0	50.0 50.0	51 37	1 0 3	20 37	0 0 0 Sack	0 0 0	144.8 205.4 189.0 Effic
San Jose State Air Force TOTALS 2020 #15 Levi Williams	8 2 25	4 1 15 Comp	0 0 0 Int	50.0 50.0 60.0 Pct	51 37 266 Yards	1 0 3 TD	20 37 47 Long	0 0 0	0 0 0 Yds	144.8 205.4 189.0
San Jose State Air Force TOTALS 2020 #15 Levi Williams Nevada	8 2 25 Att 31	4 1 15 Comp	0 0 0 Int	50.0 50.0 60.0 Pct 51.6	51 37 266 Yards 227	1 0 3	20 37 47 Long 45	0 0 0 Sack 2	0 0 0 0 Yds	144.8 205.4 189.0 Effic 117.3
San Jose State Air Force TOTALS 2020 #15 Levi Williams Nevada Hawai'i	8 2 25 Att 31 18	4 1 15 Comp 16 9	0 0 0 Int 1 0	50.0 50.0 60.0 Pct 51.6 50.0	51 37 266 Yards 227 112	1 0 3 TD 1 0	20 37 47 Long 45 26	0 0 0 Sack 2 1	0 0 0 0 Yds 14 10	144.8 205.4 189.0 Effic 117.3 102.3
San Jose State Air Force TOTALS 2020 #15 Levi Williams Nevada Hawai'i Colorado State	8 2 25 Att 31 18 31	4 1 15 Comp 16 9 19 8 4	0 0 0 Int 1 0	50.0 50.0 60.0 Pct 51.6 50.0 61.3	51 37 266 Yards 227 112 321	1 0 3 TD 1 0 0	20 37 47 Long 45 26 56	0 0 0 Sack 2 1 6	0 0 0 V ds 14 10 41	144.8 205.4 189.0 Effic 117.3 102.3 141.8
San Jose State Air Force TOTALS 2020 #15 Levi Williams Nevada Hawai'i Colorado State UNLV	8 2 25 Att 31 18 31 14	4 1 15 Comp 16 9 19 8	0 0 0 Int 1 0 1	50.0 50.0 60.0 Pct 51.6 50.0 61.3 57.1	51 37 266 Yards 227 112 321 99	1 0 3 TD 1 0 0	20 37 47 Long 45 26 56 27	0 0 0 Sack 2 1 6	0 0 0 V ds 14 10 41	144.8 205.4 189.0 Effic 117.3 102.3 141.8 116.5
San Jose State Air Force TOTALS 2020 #15 Levi Williams Nevada Hawai'i Colorado State UNLV New Mexico	8 2 25 Att 31 18 31 14 12	4 1 15 Comp 16 9 19 8 4	0 0 0 Int 1 0 1 0	50.0 50.0 60.0 Pct 51.6 50.0 61.3 57.1 33.3	51 37 266 Yards 227 112 321 99 73	1 0 3 TD 1 0 0 0	20 37 47 Long 45 26 56 27 54	0 0 0 Sack 2 1 6 1	0 0 0 V ds 14 10 41 1 6	144.8 205.4 189.0 Effic 117.3 102.3 141.8 116.5 67.8
San Jose State Air Force TOTALS 2020 #15 Levi Williams Nevada Hawai'i Colorado State UNLV New Mexico Boise State TOTALS	8 2 25 Att 31 18 31 14 12 13	4 1 15 Comp 16 9 19 8 4 3	0 0 0 Int 1 0 1 0 1	50.0 50.0 60.0 Pct 51.6 50.0 61.3 57.1 33.3 23.1	51 37 266 Yards 227 112 321 99 73 45	1 0 3 TD 1 0 0 0 0	20 37 47 Long 45 26 56 27 54 29	0 0 0 Sack 2 1 6 1 1 3	0 0 0 Yds 14 10 41 1 6 18	144.8 205.4 189.0 Effic 117.3 102.3 141.8 116.5 67.8 52.2
San Jose State Air Force TOTALS 2020 #15 Levi Williams Nevada Hawai'i Colorado State UNLV New Mexico Boise State TOTALS 2019	8 2 25 Att 31 18 31 14 12 13 119	4 1 15 Comp 16 9 19 8 4 3 59	0 0 0 Int 1 0 1 0 1 0 3	50.0 50.0 60.0 Pct 51.6 50.0 61.3 57.1 33.3 23.1 49.6	51 37 266 Yards 227 112 321 99 73 45	1 0 3 TD 1 0 0 0 0 0	20 37 47 Long 45 26 56 27 54 29 56	0 0 0 Sack 2 1 6 1 1 3 14	Yds 14 10 41 1 6 18 90	144.8 205.4 189.0 Effic 117.3 102.3 141.8 116.5 67.8 52.2 109.2
San Jose State Air Force TOTALS 2020 #15 Levi Williams Nevada Hawai'i Colorado State UNLV New Mexico Boise State TOTALS 2019 #15 Levi Williams	8 2 25 Att 31 18 31 14 12 13 119	4 1 15 Comp 16 9 19 8 4 3 59	0 0 0 Int 1 0 1 0 1 0 3	50.0 50.0 60.0 Pct 51.6 50.0 61.3 57.1 33.3 23.1 49.6	51 37 266 Yards 227 112 321 99 73 45 877	1 0 3 TD 1 0 0 0 0 0 1	20 37 47 Long 45 26 56 527 54 29 56	0 0 0 Sack 2 1 6 1 1 3 14	7ds 14 10 41 1 6 18 90	144.8 205.4 189.0 Effic 117.3 102.3 141.8 116.5 67.8 52.2 109.2
San Jose State Air Force TOTALS 2020 #15 Levi Williams Nevada Hawai'i Colorado State UNLV New Mexico Boise State TOTALS 2019 #15 Levi Williams Colorado State	8 2 25 Att 31 18 31 14 12 13 119	4 1 15 Comp 16 9 19 8 4 3 59	0 0 0 Int 1 0 1 0 1 0 3	50.0 50.0 60.0 Pct 51.6 50.0 61.3 57.1 33.3 23.1 49.6	51 37 266 Yards 227 112 321 99 73 45 877 Yards 25	1 0 3 TD 1 0 0 0 0 0 0 1 TD 0 0 0 0 0 0 0 0 0 0 0 0 0 0 0 0 0 0	20 37 47 Long 45 26 56 27 54 29 56 Long	0 0 0 Sack 2 1 6 1 1 3 14	7ds 14 10 41 16 18 90	144.8 205.4 189.0 Effic 117.3 102.3 141.8 116.5 67.8 52.2 109.2 Effic 205.0
San Jose State Air Force TOTALS 2020 #15 Levi Williams Nevada Hawai'i Colorado State UNLV New Mexico Boise State TOTALS 2019 #15 Levi Williams Colorado State Air Force	8 2 25 Att 31 18 31 14 12 13 119 Att 2 11	4 1 15 Comp 16 9 19 8 4 3 59	0 0 0 lnt 1 0 1 0 3 lnt 0 1	50.0 50.0 60.0 Pct 51.6 50.0 61.3 57.1 33.3 23.1 49.6	51 37 266 Yards 227 112 321 99 73 45 877 Yards 25 84	TD 1 0 0 0 0 0 1 TD 0 0 0 0 0 0 0 0 0 0 0 0 0 0 0 0 0 0	20 37 47 Long 45 26 56 27 54 29 56 Long 18 30	0 0 0 Sack 2 1 6 1 1 3 14 Sack 0 2	Yds 14 10 41 1 6 18 90 Yds	144.8 205.4 189.0 Effic 117.3 102.3 141.8 116.5 67.8 52.2 109.2 Effic 205.0 100.5
San Jose State Air Force TOTALS 2020 #15 Levi Williams Nevada Hawai'i Colorado State UNLV New Mexico Boise State TOTALS 2019 #15 Levi Williams Colorado State Air Force Georgia State	8 2 25 Att 31 18 31 14 12 13 119 Att 2 11 26	4 1 15 Comp 16 9 19 8 4 3 59 Comp 2 6 11	0 0 0 Int 1 0 1 0 1 0 3 Int 0 1 0 1 1 0 1	50.0 50.0 60.0 Pct 51.6 50.0 61.3 57.1 33.3 23.1 49.6 Pct 100.0 54.5 42.3	51 37 266 Yards 227 112 321 99 73 45 877 Yards 25 84 234	TD 1 0 0 0 0 0 0 1 TD 0 0 0 3	20 37 47 Long 45 26 56 27 54 29 56 Long 18 30 63	0 0 0 Sack 2 1 6 1 1 3 14 Sack 0 2 1	Yds 14 10 41 1 6 18 90 Yds 0 13 11	144.8 205.4 189.0 Effic 117.3 102.3 141.8 116.5 67.8 52.2 109.2 Effic 205.0 100.5
San Jose State Air Force TOTALS 2020 #15 Levi Williams Nevada Hawai'i Colorado State UNLV New Mexico Boise State TOTALS 2019 #15 Levi Williams Colorado State Air Force Georgia State TOTALS	8 2 25 Att 31 18 31 14 12 13 119 Att 2 11	4 1 15 Comp 16 9 19 8 4 3 59	0 0 0 lnt 1 0 1 0 3 lnt 0 1	50.0 50.0 60.0 Pct 51.6 50.0 61.3 57.1 33.3 23.1 49.6	51 37 266 Yards 227 112 321 99 73 45 877 Yards 25 84	TD 1 0 0 0 0 0 1 TD 0 0 0 0 0 0 0 0 0 0 0 0 0 0 0 0 0 0	20 37 47 Long 45 26 56 27 54 29 56 Long 18 30	0 0 0 Sack 2 1 6 1 1 3 14 Sack 0 2	Yds 14 10 41 1 6 18 90 Yds	144.8 205.4 189.0 Effic 117.3 102.3 141.8 116.5 67.8 52.2 109.2 Effic 205.0
San Jose State Air Force TOTALS 2020 #15 Levi Williams Nevada Hawai'i Colorado State UNLV New Mexico Boise State TOTALS 2019 #15 Levi Williams Colorado State Air Force Georgia State TOTALS 2021	8 2 25 Att 31 18 31 14 12 13 119 Att 26 39	4 1 15 Comp 16 9 19 8 4 3 59 Comp 2 6 11	0 0 0 lnt 1 0 1 0 3 lnt 0 1 0 1 2 2	50.0 50.0 60.0 Pct 51.6 50.0 61.3 57.1 33.3 23.1 49.6 Pct 100.0 54.5 42.3 48.7	51 37 266 Yards 227 112 321 99 73 45 877 Yards 25 84 234 343	TD 1 0 0 0 0 0 1 TD 0 0 0 3 3 3	20 37 47 Long 45 26 56 27 54 29 56 Long 18 30 63 63	0 0 0 Sack 2 1 6 1 1 3 14 Sack 0 2 1	Yds 14 10 41 1 6 18 90 Yds 0 13 11 24	144.8 205.4 189.0 Effic 117.3 102.3 141.8 116.5 67.8 52.2 109.2 Effic 205.0 100.5 148.3 137.7
San Jose State Air Force TOTALS 2020 #15 Levi Williams Nevada Hawai'i Colorado State UNLV New Mexico Boise State TOTALS 2019 #15 Levi Williams Colorado State Air Force Georgia State TOTALS 2021 #15 Levi Williams	8 2 25 Att 31 18 31 14 12 13 119 Att 2 11 26 39 Att	4 1 15 Comp 16 9 19 8 4 3 59 Comp 2 6 11 19	0 0 0 Int 1 0 1 0 3 Int 0 1 2	50.0 50.0 60.0 Pct 51.6 50.0 61.3 57.1 33.3 23.1 49.6 Pct 100.0 54.5 42.3 48.7	51 37 266 Yards 227 112 321 99 73 45 877 Yards 25 84 234 343	TD 1 0 0 0 0 0 0 1 TD TD 0 0 3 3 3	20 37 47 Long 45 26 56 27 54 29 56 Long 18 30 63	0 0 0 Sack 2 1 6 1 1 3 14 Sack 0 2 1 3	Yds 14 10 41 1 6 18 90 Yds 0 13 11 24	144.8 205.4 189.0 Effic 117.3 102.3 141.8 116.5 67.8 52.2 109.2 Effic 205.0 100.5 148.3 137.7
San Jose State Air Force TOTALS 2020 #15 Levi Williams Nevada Hawai'i Colorado State UNLV New Mexico Boise State TOTALS 2019 #15 Levi Williams Colorado State Air Force Georgia State TOTALS 2021 #15 Levi Williams Fresno St.	8 2 25 Att 31 18 31 14 12 13 119 Att 2 11 26 39 Att 7	4 1 15 Comp 16 9 19 8 4 3 59 Comp 2 6 11 19	0 0 0 Int 1 0 1 0 1 0 3 Int 0 1 2	50.0 50.0 60.0 Pct 51.6 50.0 61.3 57.1 33.3 23.1 49.6 Pct 100.0 54.5 42.3 48.7	51 37 266 Yards 227 112 321 99 73 45 877 Yards 25 84 234 343	TD 1 0 0 0 0 0 0 0 0 0 3 3 3 TD 0 0	20 37 47 Long 45 26 56 27 54 29 56 Long 18 30 63 63	0 0 0 Sack 2 1 6 1 1 3 14 Sack 0 2 1 3	Yds 14 10 41 1 6 18 90 Yds 0 13 11 24	Effic 117.3 102.3 141.8 116.5 67.8 52.2 109.2 Effic 205.0 100.5 148.3 137.7
San Jose State Air Force TOTALS 2020 #15 Levi Williams Nevada Hawai'i Colorado State UNLV New Mexico Boise State TOTALS 2019 #15 Levi Williams Colorado State Air Force Georgia State TOTALS 2021 #15 Levi Williams	8 2 25 Att 31 18 31 14 12 13 119 Att 2 11 26 39 Att	4 1 15 Comp 16 9 19 8 4 3 59 Comp 2 6 11 19	0 0 0 Int 1 0 1 0 3 Int 0 1 2	50.0 50.0 60.0 Pct 51.6 50.0 61.3 57.1 33.3 23.1 49.6 Pct 100.0 54.5 42.3 48.7	51 37 266 Yards 227 112 321 99 73 45 877 Yards 25 84 234 343	TD 1 0 0 0 0 0 0 1 TD TD 0 0 3 3 3	20 37 47 Long 45 26 56 27 54 29 56 Long 18 30 63	0 0 0 Sack 2 1 6 1 1 3 14 Sack 0 2 1 3	Yds 14 10 41 1 6 18 90 Yds 0 13 11 24	144.8 205.4 189.0 Effic 117.3 102.3 141.8 116.5 67.8 52.2 109.2 Effic 205.0 100.5 148.3 137.7
San Jose State Air Force TOTALS 2020 #15 Levi Williams Nevada Hawai'i Colorado State UNLV New Mexico Boise State TOTALS 2019 #15 Levi Williams Colorado State Air Force Georgia State TOTALS 2021 #15 Levi Williams Fresno St.	8 2 25 Att 31 18 31 14 12 13 119 Att 2 11 26 39 Att 7	4 1 15 Comp 16 9 19 8 4 3 59 Comp 2 6 11 19	0 0 0 Int 1 0 1 0 1 0 3 Int 0 1 2	50.0 50.0 60.0 Pct 51.6 50.0 61.3 57.1 33.3 23.1 49.6 Pct 100.0 54.5 42.3 48.7	51 37 266 Yards 227 112 321 99 73 45 877 Yards 25 84 234 343	TD 1 0 0 0 0 0 0 0 0 0 3 3 3 TD 0 0 0 0 0 0 0 0 0 0 0 0 0 0 0 0 0 0	20 37 47 Long 45 26 56 27 54 29 56 Long 18 30 63 63	0 0 0 Sack 2 1 6 1 1 3 14 Sack 0 2 1 3	Yds 14 10 41 1 6 18 90 Yds 0 13 11 24	Effic 117.3 102.3 141.8 116.5 67.8 52.2 109.2 Effic 205.0 100.5 148.3 137.7
San Jose State Air Force TOTALS 2020 #15 Levi Williams Nevada Hawai'i Colorado State UNLV New Mexico Boise State TOTALS 2019 #15 Levi Williams Colorado State Air Force Georgia State TOTALS 2021 #15 Levi Williams Fresno St. TOTALS	8 2 25 Att 31 18 31 14 12 13 119 Att 2 11 26 39 Att 7	4 1 15 Comp 16 9 19 8 4 3 59 Comp 2 6 11 19	0 0 0 Int 1 0 1 0 1 0 3 Int 0 1 2	50.0 50.0 60.0 Pct 51.6 50.0 61.3 57.1 33.3 23.1 49.6 Pct 100.0 54.5 42.3 48.7	51 37 266 Yards 227 112 321 99 73 45 877 Yards 25 84 234 343	TD 1 0 0 0 0 0 0 0 0 0 3 3 3 TD 0 0 0 0 0 0 0 0 0 0 0 0 0 0 0 0 0 0	20 37 47 Long 45 26 56 27 54 29 56 Long 18 30 63 63	0 0 0 Sack 2 1 6 1 1 3 14 Sack 0 2 1 3	Yds 14 10 41 1 6 18 90 Yds 0 13 11 24 Yds 0	Effic 117.3 102.3 141.8 116.5 67.8 52.2 109.2 Effic 205.0 100.5 148.3 137.7
San Jose State Air Force TOTALS 2020 #15 Levi Williams Nevada Hawai'i Colorado State UNLV New Mexico Boise State TOTALS 2019 #15 Levi Williams Colorado State Air Force Georgia State TOTALS 2021 #15 Levi Williams Fresno St. TOTALS 2020 #3 Gavin Beerup	8 2 25 Att 31 18 31 14 12 13 119 Att 26 39 Att 7	4 1 15 Comp 16 9 19 8 4 3 59 Comp 2 6 11 19	0 0 0 1 1 0 1 0 3 Int 0 1 1 2 Int 1 1	50.0 50.0 60.0 Pct 51.6 50.0 61.3 57.1 33.3 23.1 49.6 Pct 100.0 54.5 42.3 48.7 Pct 14.3 14.3	51 37 266 Yards 227 112 321 99 73 45 877 Yards 25 84 234 343 Yards 32 32	TD 1 0 0 0 0 0 3 3 3 TD 0 0	20 37 47 Long 45 26 56 27 54 29 56 Long 18 30 63 63	Sack 2 1 6 1 1 3 14 Sack 0 2 1 3	Yds 14 10 41 1 6 18 90 Yds 0 13 11 24	144.8 205.4 189.0 Effic 117.3 102.3 141.8 116.5 67.8 52.2 109.2 Effic 205.0 100.5 148.3 137.7
San Jose State Air Force TOTALS 2020 #15 Levi Williams Nevada Hawai'i Colorado State UNLV New Mexico Boise State TOTALS 2019 #15 Levi Williams Colorado State Air Force Georgia State TOTALS 2021 #15 Levi Williams Fresno St. TOTALS 2020 #3 Gavin Beerup New Mexico	8 2 25 Att 31 18 31 14 12 13 119 Att 2 11 26 39 Att 7 7	4 1 15 Comp 16 9 19 8 4 3 59 Comp 2 6 11 19	0 0 0 Int 1 0 1 0 1 0 3 Int 0 1 2 Int 1 1	50.0 50.0 60.0 Pct 51.6 50.0 61.3 57.1 33.3 23.1 49.6 Pct 100.0 54.5 42.3 48.7 Pct 14.3 14.3	51 37 266 Yards 227 112 321 99 73 45 877 Yards 25 84 234 343 Yards 32 32	TD 0 0 0 0 0 0 0 0 0 0 0 0 0 0 0 0 0 0 0	20 37 47 Long 45 26 56 27 54 29 56 Long 18 30 63 63 43 29 29 50 29 29 29 29 30 40 40 40 40 40 40 40 40 40 40 40 40 40	Sack 2 1 6 1 1 3 14 Sack 0 2 1 3 Sack 0 0 Sack 0 Sack 0 Sack 0	Yds 14 10 41 11 6 18 90 Yds 0 13 11 24 Yds 0 Vds	144.8 205.4 189.0 Effic 117.3 102.3 141.8 116.5 67.8 52.2 109.2 Effic 205.0 100.5 148.3 137.7 Effic 24.1 24.1
San Jose State Air Force TOTALS 2020 #15 Levi Williams Nevada Hawai'i Colorado State UNLV New Mexico Boise State TOTALS 2019 #15 Levi Williams Colorado State Air Force Georgia State TOTALS 2021 #15 Levi Williams Fresno St. TOTALS 2020 #3 Gavin Beerup	8 2 25 Att 31 18 31 14 12 13 119 Att 2 11 26 39 Att 7 7	4 1 15 Comp 16 9 19 8 4 3 59 Comp 2 6 11 19 19	0 0 0 Int 1 0 1 0 1 0 3 Int 0 1 2 Int 1 1	50.0 50.0 60.0 Pct 51.6 50.0 61.3 57.1 33.3 23.1 49.6 Pct 100.0 54.5 42.3 48.7 Pct 14.3 14.3	51 37 266 Yards 227 112 321 99 73 45 877 Yards 25 84 234 343 Yards 32 32	TD 0 0 0 0 0 0 0 0 0 0 0 0 0 0 0 0 0 0 0	20 37 47 Long 45 26 56 27 54 29 56 Long 18 30 63 63 63 23 Long 32 32	Sack 2 1 6 1 1 3 14 Sack 0 2 1 3 Sack 0 Sack	Yds 14 10 41 1 6 18 90 Yds 0 13 11 24 Yds 0 0 Yds	144.8 205.4 189.0 Effic 117.3 102.3 141.8 116.5 67.8 52.2 109.2 Effic 205.0 100.5 148.3 137.7 Effic 24.1 24.1





2021 Game-by-Game Tackles (Solo-Assist)

	S-UA	TOTAL	MSU	NIU	BaSt	UCONN	I AFA	FSU	UNM	SJSU	CSU	BSU	USU	UH
Muma, Chad	43-15	58	9-2	7-3	10-2	3-0	6-5	8-3						
Gandy, Esaias	23-18	41	5-1	4-3	6-0	1-2	1-7	6-5						
Coldon,C.J.	24-11	35	4-3	6-3	2-3	4-1	5-1	3-0						
Gibbs, Easton	19-15	34	3-1	5-5	4-4	0-2	3-2	4-1						
Byrd, Solomon	14-15	29	0-1	0-4	3-3	5-1	1-5	5-1						
Smith,Braden	16-6	22	7-1	2-1	1-1	0-1	2-2	4-0						
Crall, Garrett	13-9	22	1-4	0-1	2-1	5-0	4-3	1-0						
Godbout,Cole	9-10	19	0-2	2-0	2-2	1-1	3-4	1-1						
Blankenbaker,Ke	13-3	16	2-0	2-1	-	6-1	2-1	1-0						
Bertagnole, Jord	9-6	15	1-2	-	-	DNP	4-4	4-0						
Weber,Rome	12-3	15	DNP	1-0	2-0	3-1	5-1	1-1						
Pate, Jaylen	9-1	10	1-0	2-0	3-1	2-0	1-0	-						
Holt, Ravontae	6-4	10	0-2	2-0	3-2	_	1-0	DNP						
Jones, Victor	6-2	8	0-1	1-0	1-0	1-1	1-0	2-0						
Hearn, Azizi	7-1	8	_	3-0	1-0	2-1	DNP	1-0						
Robinson, Caleb	4-2	6	DNP	DNP	-	DNP	2-1	2-1						
Stone, Cameron	6-0	6	2-0	2-0	2-0	DNP	-	-						
Williams, Miles	5-0	5	DNP	1-0	3-0	DNP	-	1-0						
Glinton, Keonte	4-0	4	DNP	_	2-0	1-0	-	1-0						
Harris, De Vonne	1-1	2	DNP	DNP	-	DNP	DNP	1-1						
Cooley,Caleb	2-0	2	DNP	_	-	2-0	-	-						
Suiaunoa, Shae	0-2	2	DNP	0-2	-	DNP	-	-						
Harrington, Blak	2-0	2 2	DNP	-	2-0	DNP	DNP	-						
Chambers, Sean	2-0	2	_	_	-	_	-	2-0						
Liufau, Teagan	1-1	2	1-0	_	0-1	_	-	-						
Valladay,Xazavi	2-0	2	-	-	-	1-0	-	1-0						
Murray, Cameron	0-1	1	DNP	0-1	_	DNP	_	-						
Fawaz, Ŕalph	1-0	1	_	_	-	1-0	-	-						
Shay, Ćonnor	0-1	1	DNP	_	-	0-1	-	-						
Harsh, Sabastian	0-1	1	DNP	_	_	0-1	_	-						
Ekeler,Wyett	1-0	1	-	-	1-0	-	DNP	-						

2020 Game-by-Game Tackles (Solo-Assist)

(Solo-Assist)							
(Total	Nevada	Hawaii	CSU	UNLV	UNM	BSU
MUMA, Chad LB	33-39/72	10-4	4-3	3-15	6-4	3-7	7-6
GANDY, Esaias DB	23-22/45	4-2	2-1	3-7	5-2	6-8	3-2
GIBBS, Easton LB	21-21/42	4-1	1-2	3-5	0-3	5-5	8-5
BERTAGNOLE, J DL	10-21/31	3-0	3-4	0-8	0-3	1-5	3-1
GODBOUT, Cole DL	13-17/30	4-1	5-2	0-6	DNP	0-4	4-4
HICKS, Charles LB	8-19/27	2-5	3-1	1-7	1-4	1-2	DNP
COLDON, C.J. DB	17-9/26	7-1	1-0	2-3	3-0	1-3	3-2
SMITH, Braden DB	16-7/23	2-2	2-0	2-2	3-0	4-1	3-2
CRALL, Garrett DL	11-10/21	DNP	DNP	DNP	4-1	4-8	3-1
GLINTON, K. DB	10-6/16	-	1-1	1-2	1-1	3-1	4-1
JONES, Victor DL	4-9/13	3-1	1-2	0-6	DNP	DNP	DNP
HEARN, Azizi DB	9-4/13	3-0	0-1	5-2	0-1	1-0	-
HARRIS, D. DL	5-4/9	-	1-0	DNP	0-1	1-1	3-2
SUIAUNOA, Shae LB	2-6/8	1-1	-	-	-	1-4	0-1
SMITH, Cameron DL	4-4/8	1-2	1-0	1-2	1-0	DNP	DNP
BLANKENBAKER,K. LB	6-2/8	2-1	3-0	1-0	DNP	DNP	0-1
PATE, Jaylen DL	2-5/7	0-1	-	-	1-3	0-1	1-0
WILLIAMS, Miles DB	5-2/7	3-0	-	0-1	2-1	-	-
MURRAY, C. DB	4-2/6	1-0	2-1	-	DNP	1-1	-
HOLT, Ravontae DL	1-3/4	1-2	0-1	DNP	DNP	DNP	DNP
ROBINSON, Caleb DL	1-2/3	DNP	DNP	DNP	1-1	0-1	DNP
MCNEELY, D.	2-1/3	DNP	-	1-0	1-1	-	-
CHRISTENSEN, P.	1-2/3	-	1-1	-	-	0-1	-
MEYER, Gavin DL	1-1/2	DNP	DNP	DNP	1-1	-	-
HARRINGTON, B. DB	1-0/1	DNP	1-0	-	-	DNP	DNP
EKELER, Wyatt LB	1-0/1	DNP	-	1-0	DNP	DNP	DNP
WHITE, Issac DB	0-1/1	DNP	DNP	DNP	0-1	DNP	DNP

GoWyo.com #RideForTheBrand Page 46





2019 Game-by-Game Tackles (Solo-Assist)

,	Total	Mizzou	TXST	Idaho	Tulsa	UNLV	SDSU	UNM	Nevada	BSU	USU	CSU	AFA	GSU	
BLANKENBAKER,K.	38-19	57	4-3	2-4	1-0	4-0	2-1	1-0	8-1	4-1	3-1	4-5	3-1	1-1	1-1
CRALL, Garrett	22-33	55	1-1	1-3	4-4	1-4	3-0	1-2	3-2	1-1	0-3	0-3	0-4	5-5	2-1
MUMA, Chad	28-23	51	5-5	1-1	4-0	4-3	4-1	2-1	2-3	3-0	1-0	0-2	0-1	2-6	-
BYRD, Solomon	22-23	45	DNP	0-1	3-2	2-4	3-3	2-2	0-2	4-3	1-2	1-1	2-1	1-0	3-2
WEBER, Rome	30-8	38	5-2	1-0	-	3-0	2-0	2-0	2-0	4-0	1-2	8-0	0-3	0-1	2-0
HEARN, Azizi	26-11	37	0-1	1-0	-	5-0	4-1	2-1	2-1	4-1	2-3	1-0	3-0	0-3	2-0
GODBOUT, Cole	20-14	34	0-2	1-1	-	0-1	3-0	2-2	3-2	3-0	2-1	2-0	1-4	2-1	1-0
GANDY, Esaias	13-11	24	4-0	-	3-3	DNP	-	1-0	2-1	-	2-1	0-2	0-1	0-2	1-1
JONES, Victor	9-11	20	-	0-2	0-2	4-4	2-0	-	-	0-1	DNP	DNP	DNP	2-2	1-0
COLDON, C.J.	11-3	14	4-1	6-2	1-0	DNP	DNP	DNP	DNP	DNP	DNP	DNP	DNP	DNP	DNP
SMITH, Braden	6-5	11	-	2-3	2-2	-	-	1-0	-	-	1-0	-	-	-	-
LIUFAU, Tegan	7-2	9	-	-	3-1	1-0	-	-	2-1	-	-	-	DNP	DNP	1-0
EBERHARDT, A.	6-2	8	-	2-0	-	-	1-0	2-0	-	-	0-1	0-1	1-0	-	-
COLE, Claude	5-1	6	-	DNP	DNP	1-1	-	DNP	1-0	-	-	1-0	-	1-0	1-0
WILLIAMS, Miles	2-2	4	-	-	-	-	0-1	1-0	0-1	-	-	1-0	-	-	-
MURRAY, Cameror		3	-	-	-	-	1-0	-	0-1	-	-	0-1	-	-	-
HARRINGTON, B.	0-1	1	DNP	DNP	DNP	DNP	0-1	DNP	DNP	-	DNP	DNP	DNP	DNP	DNP
SUAUNOA, Shae	0-1	1	DNP	DNP	DNP	DNP	DNP	-	DNP	DNP	DNP	-	DNP	DNP	0-1

2018 Game-by-Game Tackles (Solo-Assist)

(,	Total	NMSU	WSU	Mizzou	Woff	BSU	Hawai'i	FSU	USU	CSU	SJSU	AFA	UNM
CRALL, Garrett	19-19/38	1-0	2-1	2-0	4-2	2-3	-	1-1	2-1	0-1	0-3	4-5	1-2
HOLT, Ravontae	10-21/31	-	2-4	-	0-3	0-1	2-0	0-2	1-0	0-3	0-3	2-3	3-2
BLANKENBAKER,K.	22-7/29	2-0	1-1	2-0	5-0	4-2	6-1	1-0	0-1	0-2	1-0	-	-
JONES, Victor	6-9/15	-	0-1	2-2	1-3	-	1-0	1-2	DNP	-	-	1-1	-
COLDON, C.J.	6-3/9	1-0	2-2	3-1	DNP	DNP	DNP	DNP	DNP	DNP	DNP	DNP	DNP
BYRD, Solomon	2-3/5	DNP	DNP	0-2	DNP	DNP	DNP	DNP	DNP	DNP	1-0	DNP	1-1
SMITH, Braden	3-1/4	1-0	1-0	-	-	-	0-1	-	-	-	1-0	-	-
GANDY, Esaias	3-1/4	-	-	-	-	-	1-0	-	-	1-1	-	-	1-0
MUMA, Chad	1-1/2	-	-	-	-	-	-	-	-	-	1-0	-	0-1
WILLIAMS, Miles	1-1/2	DNP	DNP	DNP	DNP	DNP	-	-	DNP	1-1	-	DNP	-

2017 Game-by-Game Tackles (Solo-Assist)

(Total	lowa	GWU	Oregon	Hawai'i	TXST	USU	BSU	UNM	CSU	AFA	FSU	SJSU	CMU
	TOtal	IUvva	GVVU	Oregon	Havvall	1/21	030	030	UINIVI	C30	AIA	130	3130	CIVIU
CRALL, Garrett	19-14/33	0-1	1-4	-	1-1	0-4	1-1	1-0	4-0	3-0	1-2	2-0	2-1	3-0
HOLT, Ravontae	2-7/9	-	1-2	0-1	-	-	0-2	1-0	0-2	-	DNP	DNP	DNP	DNP
GANDY, Esaias	4-4/8	-	1-1	-	-	2-1	-	-	1-0	DNP	-	-	-	0-2
SMITH Braden	4-2/6	_	DNP	_	_	DNP	1-0	_	2-2	_	_	_	_	1-0



Game-by-Game Tackles for Loss

2021 Game-By-Game Tackles for Loss (Solo-Assist)

Total	MSU	NIU	BaSt	UCONN	AFA	FSU	UNM	SJSU	CSU	UBSU	USU	Hawaii
4.0/11	2.0/8	1.0/2	1.0/1									
1.0/5	1.0/5											
0.5/0	0.5/1											
3.5/27	0.5/1	1.0/5	1.0/8	1.0/13								
2.5/15		0.5/3	1.0/9		1.0/1	1.0/2						
2.0/5		1.5/4				0.5/1						
1.5/2		1.0/1	0.5/1									
2.0/14		1.0/7		0.5/6		0.5/1						
3.5/19			1.0/2	1.5/13		1.0/4						
2.5/13			2.5/13									
3.0/12				1.0/5	1.0/5	1.0/2						
	4.0/11 1.0/5 0.5/0 3.5/27 2.5/15 2.0/5 1.5/2 2.0/14 3.5/19 2.5/13	4.0/11 2.0/8 1.0/5 1.0/5 0.5/0 0.5/1 3.5/27 0.5/1 2.5/15 2.0/5 1.5/2 2.0/14 3.5/19 2.5/13	4.0/11 2.0/8 1.0/2 1.0/5 1.0/5 0.5/0 0.5/1 3.5/27 0.5/1 1.0/5 2.5/15 0.5/3 2.0/5 1.5/4 1.5/2 1.0/1 2.0/14 1.0/7 3.5/19 2.5/13	4.0/11 2.0/8 1.0/2 1.0/1 1.0/5 1.0/5 0.5/0 0.5/1 3.5/27 0.5/1 1.0/5 1.0/8 2.5/15 0.5/3 1.0/9 2.0/5 1.5/4 1.5/2 1.0/1 0.5/1 2.0/14 1.0/7 3.5/19 1.0/2 2.5/13 2.5/13	4.0/11 2.0/8 1.0/2 1.0/1 1.0/5 1.0/5 0.5/0 0.5/1 3.5/27 0.5/1 1.0/5 1.0/8 1.0/13 2.5/15 0.5/3 1.0/9 2.0/5 1.5/4 1.5/2 1.0/1 0.5/1 2.0/14 1.0/7 0.5/6 3.5/19 1.0/2 1.5/13 2.5/13 2.5/13	4.0/11 2.0/8 1.0/2 1.0/1 1.0/5 1.0/5 0.5/0 0.5/1 3.5/27 0.5/1 1.0/5 1.0/8 1.0/13 2.5/15 0.5/3 1.0/9 1.0/1 2.0/5 1.5/4 1.5/2 1.0/1 0.5/1 2.0/14 1.0/7 0.5/6 3.5/19 1.0/2 1.5/13 2.5/13 2.5/13	4.0/11 2.0/8 1.0/2 1.0/1 1.0/5 1.0/5 0.5/0 0.5/1 3.5/27 0.5/1 1.0/5 1.0/8 1.0/13 2.5/15 0.5/3 1.0/9 1.0/1 1.0/2 2.0/5 1.5/4 0.5/1 1.5/2 1.0/1 0.5/1 2.0/14 1.0/7 0.5/6 0.5/1 3.5/19 1.0/2 1.5/13 1.0/4 2.5/13 2.5/13	4.0/11 2.0/8 1.0/2 1.0/1 1.0/5 1.0/5 0.5/0 0.5/1 3.5/27 0.5/1 1.0/5 1.0/8 1.0/13 2.5/15 0.5/3 1.0/9 1.0/1 1.0/2 2.0/5 1.5/4 0.5/1 1.5/2 1.0/1 0.5/1 2.0/14 1.0/7 0.5/6 0.5/1 3.5/19 1.0/2 1.5/13 1.0/4 2.5/13 2.5/13	4.0/11 2.0/8 1.0/2 1.0/1 1.0/5 1.0/5 0.5/0 0.5/1 3.5/27 0.5/1 1.0/5 1.0/8 1.0/13 2.5/15 0.5/3 1.0/9 1.0/1 1.0/2 2.0/5 1.5/4 0.5/1 1.5/2 1.0/1 0.5/1 2.0/14 1.0/7 0.5/6 0.5/1 3.5/19 1.0/2 1.5/13 1.0/4 2.5/13 2.5/13	4.0/11 2.0/8 1.0/2 1.0/1 1.0/5 1.0/5 0.5/0 0.5/1 3.5/27 0.5/1 1.0/5 1.0/8 1.0/13 2.5/15 0.5/3 1.0/9 1.0/1 1.0/2 2.0/5 1.5/4 0.5/1 1.5/2 1.0/1 0.5/1 2.0/14 1.0/7 0.5/6 0.5/1 3.5/19 1.0/2 1.5/13 1.0/4 2.5/13 2.5/13	4.0/11 2.0/8 1.0/2 1.0/1 1.0/5 1.0/5 0.5/0 0.5/1 3.5/27 0.5/1 1.0/5 1.0/8 1.0/13 2.5/15 0.5/3 1.0/9 1.0/1 1.0/2 2.0/5 1.5/4 0.5/1 1.5/2 1.0/1 0.5/1 2.0/14 1.0/7 0.5/6 0.5/1 3.5/19 1.0/2 1.5/13 1.0/4 2.5/13 2.5/13	4.0/11 2.0/8 1.0/2 1.0/1 1.0/5 1.0/5 0.5/0 0.5/1 3.5/27 0.5/1 1.0/5 1.0/8 1.0/13 2.5/15 0.5/3 1.0/9 1.0/1 1.0/2 2.0/5 1.5/4 0.5/1 1.5/2 1.0/1 0.5/1 2.0/14 1.0/7 0.5/6 0.5/1 3.5/19 1.0/2 1.5/13 1.0/4 2.5/13 2.5/13

2020 Game-By-Game Tackles for Loss (Solo-Assist)

	Total	Nevada	Hawaii	CSU	UNLV	UNM	BSU	
MUMA, Chad LB	6-4/8.0	1.0-4	-	1.5-2	3.5-26	2.0-4	-	
BERTAGNOLE, J DL	5-3/6.5	1.0-5	2.5-15	0.5-2	0.5-0	-	2.0-2	
GANDY, Esaias DB	3-3/4.5	-	-	2.5-16	1.0-7	1.0-2	-	
GODBOUT, Cole DL	4-0/4.0	2.0-3	1.0-9	-	DNP	-	1.0-3	
HICKS, Charles LB	2-3/3.5	-	2.0-9	0.5-1	0.5-1	0.5-1	DNP	
CRALL, Garrett DL	3-0/3.0	DNP	DNP	DNP	2.0-11	-	1.0-11	
SMITH, Cameron DL	2-2/3.0	1.5-8	-	1.5-1	-	DNP	DNP	
JONES, Victor DL	2-2/3.0	2.0-16	0.5-3	0.5-1	DNP	DNP	DNP	
GIBBS, Easton LB	2-1/2.5	-	-	-	0.5-1	1.0-3	1.0-2	
SMITH, Braden DB	2-0/2.0	-	1.0-8	1.0-4	-	-	-	
GLINTON, K. DB	1-1/1.5	-	-	0.5-1	-	-	1.0-2	
HARRIS, D. DL	1-0/1.0	-	-	DNP	-	-	1.0-1	
COLDON, C.J. DB	0-2/1.0	-	-	0.5-1	-	0.5-1	-	
PATE, Jaylen DL	1-0/1.0	-	-	-	1.0-2	-	-	
HOLT, Ravontae DL	0-1/0.5	0.5-3	-	DNP	DNP	DNP	DNP	
WHITE, Issac DB	0-1/0.5	DNP	DNP	DNP	0.5-1	DNP	DNP	
ROBINSON Caleb DI	0-1/0.5	DNP	DNP	DNP	0.5-1	-	DNP	

2019 Game-By-Game Tackles for Loss (Solo-Assist)

(,	Total	Mizzou	TXST	Idaho	Tulsa	UNLV	SDSU	UNM	Nevada	BSU	USU	CSU	AFA	GSU
BYRD, Solomon	7-5/9.5	DNP	-	1.5-13	2.5-17	1.5-5	-	-	2.5-14	0.5-1	-	-	-	1.0-2
CRALL, Garrett	3-6/6.0	-	1.5-15	2.0-11	0.5-2	-	-	1.0-9	-	0.5-1	-	0.5-1	-	-
GODBOUT, Cole	5-2/6.0	-	1.0-10	-	-	1.0-1	-	1.0-1	-	1.0-2	-	2.0-2	-	-
MORA, Mario	2-3/3.5	-	1.5-17	-	-	-	1.0-2	DNP	0.5-1	0.5-2	-	-	DNP	-
JONES, Victor	0-6/3.0	-	0.5-1	0.5-3	1.5-6	-	-	-	0.5-1	DNP	DNP	DNP	-	-
MUMA, Chad	2-2/3.0	-	1.0-1	-	1.5-9	-	-	0.5-0	-	-	-	-	-	-
WELLS-ROSS, D.	2-1/2.5	-	-	-	-	2.0-18	-	DNP	0.5-1	-	-	-	-	-
LIUFAU, Tegan	2-1/2.5	-	-	1.0-1	1.0-9	-	-	0.5-1	-	-	-	DNP	DNP	-
GANDY, Esaias	1-2/2.0	-	-	0.5-1	DNP	-	1.0-1	0.5-1	-	-	-	-	-	-
WEBER, Rome	2-0/2.0	-	-	-	-	-	-	-	-	-	2.0-13	-	-	-
HEARN, Azizi	1-0/1.0	-	-	-	1.0-2	-	-	-	-	-	-	-	-	-
COLDON, C.J.	1-0/1.0	1.0-2	-	-	DNP	DNP	DNP	DNP	DNP	DNP	DNP	DNP	DNP	DNP

2018 Game-By-Game Tackles for Loss (Solo-Assist)

	Total	NMSU	WSU	Mizzou	Woff	BSU	Hawai'i	FSU	USU	CSU	SJSU	AFA	UNM
CRALL, Garrett	4-5/6.5	1.0-7	1.5-1	-	1.0-10	0.5-0	-	0.5-1	1.0-6	-	0.5-2	-	0.5-1
HOLT, Ravontae	1-1/1.5	-	-	-	-	-	-	-	1.0-3	0.5-1	-	-	-
BLANKENBAKER.K.	0-1/0.5	-	-	-	-	-	-	-	-	0.5-1	-	-	-

2017 Game-By-Game Tackles for Loss (Solo-Assist)

(55.57.55.54)	Total	lowa	GWU	Oregon	Hawai'i	TXST	USU	BSU	UNM	CSU	AFA	FSU	SJSU	CMU
CRALL, Garrett DE	5-1/5.5	-	-	-	-	0.5-1	1.0-8	-	-	1.0-3	-	-	2.0-10	1.0-1
HOLT, Ravontae DL	1-0/1.0	-	1.0-1	-	-	-	-	-	-	-	DNP	DNP	DNP	DNP

GoWyo.com #RideForTheBrand Page 48



Game-by-Game Sacks 2021 Game-by-Game Sacks

(So	lo-As	sist)
-----	-------	-------

	Total	MSU	NIU	BaSt	UCONN	AFA	FSU	UNM	SJSU	CSU	BSU	USU	HAWAII
Muma, Chad	1.0/7	1/0/7											
Crall, Garrett	0.5/1	0.5/1											
Jones, Victor	3.5/27	0.5/1	1.0/5	1.0/8	1.0/13								
Godbout, Cole	1.5/2		1.0/1	0.5/1									
Gibbs, Easton	1.0/9			1.0/9									
Holt, Ravontae	2.5/15			2.5/13	1.5/13								
Byrd, Solomon	3.5/19			1.0/2	1.5/13		1.0/4						
Weber, Rome	0.5/6				0.5/6								
Coldon, CJ	1.0/5					1.0/5							

2020 Game-by-Game Sacks (Solo-Assist)

	Total	Nevada	Hawaii	CSU	UNLV	UNM	BSU	
MUMA, Chad LB	3-0/3.0	-	-	-	3.0-25	-	-	_
BERTAGNOLE, J DL	2-1/2.5	1.0-5	1.5-11	-	-	-	-	
CRALL, Garrett DL	2-0/2.0	DNP	DNP	DNP	1.0-2	-	1.0-11	
SMITH, Cameron DL	2-0/2.0	1.0-6	-	1.0-1	-	DNP	DNP	
HICKS, Charles LB	2-0/2.0	-	2.0-9	-	-	-	DNP	
JONES, Victor DL	1-1/1.5	1.0-12	0.5-3	-	DNP	DNP	DNP	
GANDY, Esaias DB	1-0/1.0	-	-	1.0-9	-	-	-	
PATE, Jaylen DL	1-0/1.0	-	-	-	1.0-2	-	-	
GODBOÚT, Cole DL	1-0/1.0	-	1.0-9	-	DNP	-	-	
SMITH Braden DB	1-0/1 0	_	_	1 0-4	_	_	_	

2019 Game-by-Game Sacks

(Solo-Assist)														
	Total	Mizzou	TXST	Idaho	Tulsa	UNLV	SDSU	UNM	Nevada	BSU	USU	CSU	AFA	GSU
BYRD, Solomon	5-3/6.5	DNP	-	1.0-12	2.5-17	-	-	-	2.5-14	0.5-1	-	-	-	-
CRALĹ, Garrett	3-3/4.5	-	1.5-15	1.5-11	-	-	-	1.0-9	-	0.5-1	-	-	-	-
GODBOUT, Cole	2-0/2.0	-	1.0-10	-	-	-	-	1.0-1	-	-	-	-	-	-
MORA, Mario	1-2/2.0	-	1.5-17	-	-	-	-	DNP	0.5-1	-	-	-	DNP	-
WELLS-ROSS, D.	2-0/2.0	-	-	-	-	2.0-18	-	DNP	-	-	-	-	-	-
JONES, Victor	0-3/1.5	-	0.5-1	0.5-3	0.5-4	-	-	-	-	DNP	DNP	DNP	-	-
LIUFAU, Tegan	1-0/1.0	-	-	-	1.0-9	-	-	-	-	-	-	DNP	DNP	-
MUMA, Chad	1-0/1.0	-	-	-	1.0-8	-	-	-	-	-	-	-	-	-
WEBER, Rome	1-0/1.0	-	-	-	-	-	-	-	-	-	1.0-11	-	-	-
2018 Game-by-Gam	e Sacks													
(Solo-Assist)														
	Total	NMSU	WSU	Mizzou	Woff	BSU	Hawai'i	FSU	USU	CSU	SJSU	AFA	UNM	
CRALL, Garrett	4-1/4.5	1.0-7	-	-	1.0-10	1.0-0	-	-	1.0-6	-	0.5-2	-	-	
2017 Game-by-Gam	e Sacks													
(Solo-Assist)														
	Total	lowa	GWU	Oregon	Hawai'i	TXST	USU	BSU	UNM	CSU	AFA	FSU	SJSU	CMU
CRALL, Garrett DE	2-1/2.5	-	-		-	0.5-1	1.0-8	-	-	-	-	-	1.0-5	-
HOLT, Ravontae DL	1-0/1.0	-	1.0-1	-	-	-	-	-	-	-	DNP	DNP	DNP	DNP

C 14/	"D' LE TLD L	A P	D 44
GoWyo com	#RideForTheBrand		Page 40





CAREER-HIGHS

Rushing (Att-Yds-TD)

Name	Attempts	Yards	TD's	Long
VALLADAY, Xazavian	37 Boise State, 2019	206 Nevada, 2019	2* Hawai'i, 2020	74 Air Force, 2021
CHAMBERS, Sean	22 Colorado State, 2018	129 San Jose State, 2018	2* San Diego State, 2019	75 Missouri, 2019
SWEN, Titus	15 UCONN, 2021	136 UNLV, 2019	1* UCONN, 2021	59 UNLV, 2019
SMITH, Trey	24* New Mexico, 2020	164 UNLV, 2020	2* Hawai'i, 2020	80 Idaho, 2019
ANDREWS, Alphonzo	1 Nevada, 2019	1 Nevada, 2019		1 Nevada, 2019
WILLIAMS, Levi	15 Air Force, 2019	79 Air Force, 2019	3 UNLV, 2020	38 Air Force, 2019
MCNEELY, D.	13 UNLV, 2020	54 UNLV, 2020	1 Ball State, 2020	16 Ball State, 2020
NEYOR, I	2* Northern Illinois, 2021	13 Northern Illinois, 2021	1 Northern Illinois, 2021	8 Northern Illinois, 2021
BEERUP, Gavin	1 New Mexico, 2020	38 New Mexico, 2020		38 New Mexico, 2020
CHRISTENSEN, Parker	1 New Mexico, 2020	5 New Mexico, 2020		5 New Mexico, 2020

Receiving (Att-Yds-TD)

Name	Cat	ches	Ya	rds	TDs	5	Lon	
VALLADAY, X.	7	at Nevada, 2020	91	Georgia State, 2019	1	Georgia State, 2019	63	Georgia State, 2019
EBERHARDT, A.	7	at Colorado State, 2020	132	2 at Colorado State, 2020	1*	Georgia State, 2019	56	at Colorado State, 2020
MARCOTTE, Jackson	2	Utah State, 2019	25	Nevada, 2019	1*	Nevada, 2019	25	Nevada, 2019
GENTRY, Gunner	2*	at Nevada, 2020	45	San Diego State, 2019	1	at Nevada, 2020	45	San Diego State, 2019
SWEN, Titus	1*	San Diego State, 2019	24	San Diego State, 2019			24	San Diego State, 2019
NEYOR, Isiah	4*	Ball State, 2020	102	2 at Nevada, 2020	2	Northern Illinois, 2021	54	New Mexico, 2020
WELCH, Treyton	2*	Air Force, 2021	55	at Colorado State, 2020	1*	Ball State, 2020	32	Fresno State, 2021
CHRISTENSEN, Parker	3	UCONN, 2021	30	UCONN, 2021			21	UNLV, 2020
COBBS, Josh	3	UCONN, 2021	24	Montana State, 2021			24	Montana State, 2021
BROWN, Alex	1*	Air Force, 2021	19	Air Force, 2021			19	Air Force, 2021
O'Brien, Colin	2	Ball State, 2020	27	Ball State, 2020			17	Ball State, 2020

Passing (Att-Yds-TD)

Name	Completions	Attempts	Yards	TDs	Long
CHAMBERS, Sean	15 ÚCONN, 2021	28 Air Force, 2021	204 Northern Illinois, 2021	2* Northern Illinois, 2021	56 UNLV, 2019
WILLIAMS, Levi	19 at Colorado St., 2020	31* at Colorado St., 2020	321 at Colorado St., 2020	3 Georgia State, 2019	63 Georgia State, 2019

Returns

(Att-Yds)

Punt Returns

Name	Returns	Yaras	IDS	Long
Ayden Eberhardt	2 Northern Illinois, 2021	17 Northern Illinois, 202	21	12 Northern Illinois, 2021
Kick Returns				
Name	Returns	Yards	TDs	Long
Blankenbaker, Keyon	1 UNLV, 2019	1 UNLV, 2019		1 UNLV, 2019

Career Kicking Field Goals (Made-ATT)

,	Extra Points	Field Goals	Long
John Hoyland	35-35	17-20	//2

% Page 50 GoWyo.com #RideForTheBrand



COMBOY STATS



Tackles (Solo-Assist)

(50.07.55.54)						
Name	Solo)	Assi	isted	Tota	l Tackles
CRALL	5*	UCONN, 2021	8*	New Mexico, 2020	12	New Mexico, 2020
HOLT	3	New Mexico, 2018	4	Washington St., 2018	6	Washington St., 2018
SMITH	7	Montana State, 2021	3	Texas State, 2019	8	Montana State, 2021
BLANKENBAKER	8	New Mexico, 2019	5	Utah State, 2019	9*	Utah State, 2019
COLDON	7	at Nevada, 2020	3*	New Mexico, 2020	9	Northern Illinois, 2021
JONES	4	Tulsa, 2019	6	at Colorado St., 2020	8	Tulsa, 2019
GANDY	6*	Fresno State, 2021	8	New Mexico, 2020	14	New Mexico, 2020
BYRD	5	UCONN, 2021	5	Air Force, 2021	7	Nevada, 2019
MUMA	10*	Ball State, 2020	14	at Colorado St., 2020	17	at Colorado St., 2020
WEBER	8	Utah State, 2019	3	Colorado State, 2019	8	Utah State, 2019
GODBOUT	5	Hawai'i, 2020	4*	Air Force, 2021	8	Boise State, 2020
HEARN	5*	at Colorado St., 2020	3*	Air Force, 2019	7	at Colorado St., 2020
LIUFAU	3	Idaho, 2019	1	Idaho, 2019	4	Idaho, 2019
COLE	1*	Georgia State, 2019	1	Tulsa, 2019	2	Tulsa, 2019
MURRAY	2	Hawai'i, 2020	1*	Utah State, 2019		Hawai'i, 2020
WILLIAMS, Miles	3*	Ball State, 2020	1*	New Mexico, 2019	3*	Ball State, 2020
SUIAUNOA	1*	New Mexico, 2020	4	New Mexico, 2020	5	New Mexico, 2020
GIBBS	8	Boise State, 2020	5*	Northern Illinois, 2021	13	Boise State, 2020
SMITH, Cameron	1*	at Colorado St., 2020	2*	at Colorado St., 2020	3*	at Colorado St., 2020
BERTAGNOLE	4*	Fresno State, 2021	8	at Colorado St., 2020	8*	Air Force, 2021
PATE	3	Ball State, 2020	3	UNLV, 2020	4*	Ball State, 2020
GLINTON	4	Boise State, 2020	1*	Boise State, 2020	5	Boise State, 2020
HARRIS	3	Boise State, 2020	2	Boise State, 2020	5	Boise State, 2020
HARRINGTON	2	Ball State, 2020	4 1	F 61 1 2024	2	Ball State, 2020
ROBINSON	2*	Fresno State, 2021	1*	Fresno State, 2021	3*	Fresno State, 2021
MEYER	1	UNLV, 2020	1	UNLV, 2020	2	UNLV, 2020
STONE	2	Northern Illinois, 2021			2	Northern Illinois, 2021

Tackles for Loss (Solo-Assist)

(3010-M33131)			
Name	Tackles for Loss	Yard	ds
HOLT	2.5 Ball State, 2020	13	Ball State, 2020
CRALL	2.0* UNLV, 2020	15	Texas State, 2019
GANDY	2.5 at Colorado St., 2020	16	at Colorado St., 2020
COLDON	1.0* Fresno State, 2021	5*	Air Force, 2021
GODBOUT	2.0 Colorado State, 2019	10	Texas State, 2019
MUMA	3.5 UNLV, 2020	26	UNLV, 2020
JONES	2.0 at Nevada, 2020	16	at Nevada, 2020
BYRD	2.5* Nevada, 2019	17	Tulsa, 2019
LIUFAU	1.0* Tulsa, 2019	9	Tulsa, 2019
HEARN	1.0 Tulsa, 2019	2	Tulsa, 2019
WEBER	2.0 Utah State, 2019	13	Utah State, 2019
BERTAGNOLE	2.5 Hawai'i, 2020	15	Hawai'i, 2020
SMITH, Braden	1.0* at Colorado St., 2020	8	Hawai'i, 2020
PATE	1.0 UNLV, 2020	2	UNLV, 2020
GIBBS	1.0* Fresno State, 2021	3	New Mexico, 2020
Harris	1.0* Ball State, 2020	9	Ball State, 2020

Sacks (Solo-Assist)

(3010-733131)		
Name	Sacks	Yards
HOLT	2.5 Ball State, 2020	13 Ball State, 2020
CRALL	1.5* Idaho, 2019	15 Texas State, 2019
GODBOUT	1.0* Northern Illinois, 2021	10 Texas State, 2019
JONES	1.0 UCONN, 2021	13 UCONN, 2021
BYRD	2.5* Nevada, 2019	17 Tulsa, 2019
MUMA	3.0 UNLV, 2020	25 UNLV, 2020
LIUFAU	1.0 Tulsa, 2019	9 Tulsa, 2019
WEBER	1.0 Utah State, 2019	11 Utah State, 2019
BERTAGNOLE	1.5 Hawai'i, 2020	11 Hawai'i, 2020
GANDY	1.0 at Colorado St., 2020	9 at Colorado St., 2020
SMITH, BRADEN	1.0 at Colorado St., 2020	4 at Colorado St., 2020
PATE	1.0 UNLV, 2020	2 UNLV, 2020
Gibbs, Easton	1.0 Ball State, 2020	9.0 Ball State, 2020
COLDON, CJ	1.0 Air Force, 2021	1.0 Air Force, 2021

GoWyo.com #RideForTheBrand

Scoring Wyoming scored... **60 points or more:** 66 vs. UNLV (11/12/16) **50-59 points:** 50 vs. Northern Illinois (9/11/21) **40-49 points:** 45 vs. Ball State (9/18/21) **30-39 points:** 31 vs. Hawai'i (10/30/20) 20-29 points: 24 vs. UCONN (9/25/21) 10-19 points: 14 vs. Air Force (10/9/21) Less than 10 points: 9 vs. Boise State (12/12/20) Shutout: 0 vs. Fresno State (10/16/21) Opponent scored... **60 points or more:** 69 by UNLV (11/12/16) 50-59 points: 52 by Nebraska (9/10/16) 40-49 points: 43 by Northern Illinois (9/11/21) **30-39 points:** 34 by Colorado State (11/5/20) **20-29 points:** 24 by Air Force (10/9/21) **10-19 points:** 17 by Fresno State (10/16/21) **Less than 10 points:** 7 by Hawai'i (10/30/20) Shutout: 0 by Gardner-Webb (9/9/17) Rushing Wyoming Gained...

500 yards: 504 vs. Northern Colorado (11/5/49) **400 yards:** 424 vs. San Jose State (11/3/18) **300 yards:** 399 vs. UNLV (11/27/20) 200 yards: 203 vs. UCONN (9/25/21) **100 yards:** 128 vs. Fresno State (10/16/21) Less than 100 yards: 82 vs. Boise State (12/12/20) Less than 0 yards: -21 vs. Boise State (9/18/10)

Opponent Gained...

500 yards: 548 by Wisconsin (10/6/73) **400 yards:** 401 by UNLV (11/12/16) **300 yards:** 362 by Air Force (11/17/18) 200 yards: 211 by Air Force (10/9/21) 100 yards: 163 by Fresno State (10/16/21) Less than 100 yards: 87 by Colorado State (11/5/20) Less than 0 yards: -9 by NMSU (8/25/18)

Wyoming Gained...

500 yards: Never (School record of 499 vs. Houston, 1987) **400 yards:** 498 vs. Hawai'i (11/23/12)

Passing

300 yards: 321 vs. Colorado State (11/5/20) 200 yards: 201 vs. Ball State (9/18/21) 100 yards: 143vs. Fresno State (10/16/21) Less than 100 yards: 64 vs. Boise State (12/12/20)

Opponent Gained...

500 yards: 587 by Idaho (8/31/96) 400 yards: 420 by Nevada **300 yards:** 317 by Utah State (11/16/19) **200 yards:** 233 vs. Northern Illinois (9/11/21) **100 yards:** 110 by Air Force (10/9/21) **Less than 100 yards:** 96 by Fresno State (10/16/21)

Total Offense

Wyoming Gained...

700 yards total offense: 793 vs. Hawai'i (11/23/13) 600 yards total offense: 694 vs. Fresno State (11/1/14) **500 yards total offense:** 524 vs. Georgia State (12/31/19) **400 yards total offense:** 498 vs. UNLV (11/27/20) 300 yards total offense: 352 vs. UCONN (9/25/21) **200 yards total offense:** 271 vs. Fresno State (10/16/21) 100 yards total offense: 146 vs. Boise State (12/12/20) Opponent Gained... 600 yards total offense: 601 by Missouri (9/8/18)

500 yards total offense: 537 by Missouri (8/31/19) 400 yards total offense: 477 vs. Northern Illinois (9/11/21) **300 yards total offense:** 321 by Air Force (10/9/21) 200 yards total offense: 259 by Fresno State (10/16/21) 100 yards total offense: 194 by Utah State (10/20/18) Less Than 100 Yards: 87 by New Mexico (11/24/18)

First Downs

Wyoming Gained... 30 first downs: 34 vs. Hawai'i (11/23/13) 25 first downs: 24 vs. Northern Illinois (9/11/21) 20 first downs: 22 vs. UCONN (9/25/21) **15 first downs:** 16 vs. Fresno State (10/16/21) **10 first downs:** 12 at New Mexico (12/5/20) Less than 10 first downs: 9 vs. Boise State (12/12/20)

Opponent Gained...

35 first downs: 35 by Ole Miss (9/25/04) **30 first downs:** 33 by Missouri (9/8/18) 25 first downs: 24 vs. Northern Illinois (9/11/21) **20 first downs:** 20 by Air Force (10/9/21) **15 first downs:** 15 by Fresno State (10/16/21) **10 first downs:** 11 by Utah State (10/20/18) Less than 10 first downs: 6 by New Mexico (11/24/18)

Passing Attempts

Wyoming attempted...

65 passes: 67 vs. Air Force (9/19/92) **55 passes:** 55 vs. San Diego State (11/19/05) 50 passes: 52 by Nevada **45 passes:** 48 vs. Hawai'i (11/23/13)

40 passes: 42 vs. Wofford (9/15/18) 35 passes: 36 vs. Utah State (11/16/19) 30 passes: 30 vs. Fresno State (10/16/21) 25 passes: 28 vs. Air Force (10/9/21) 20 passes: 21 vs. Boise State (12/12/20) 10 passes: 17 at New Mexico (12/5/20)

Opponent attempted...

55 passes: 57 by Washington State (9/1/18)

50 passes: 50 by Tulsa (9/21/19) **45 passes:** 45 by Nevada (10/26/19) 40 passes: 44 by UNLV (9/28/19) 35 passes: 39 by UCONN (9/25/21)) 30 passes: 31 by Boise State (11/9/19) 25 passes: 28 by Fresno State (10/16/21) 20 passes: 21 by Ball State (9/18/21) **15 passes:** 18 by New Mexico (12/5/20) **10 passes:** 10 by Air Force (10/9/21) **5 passes:** 7 by Air Force (11/30/19) Less than 5 passes: 4 by Air Force (9/6/08)

Pass Completions

Wyoming completed...

35 passes: 35 vs. Air Force (9/21/13) 30 passes: 30 vs. New Mexico (9/26/15) 25 passes: 25 vs. Washington State (9/19/15) 20 passes: 20 vs. Utah State (11/16/19) **10 passes:** 11 vs. Air Force (10/9/21)

Less than 10 passes: 9 vs. Fresno State (10/16/21)

Opponent completed...

35 passes:39 by Nevada **30 passes:** 33 by Texas State (9/7/19) 25 passes: 27 by Nevada (10/26/19) 20 passes: 21 by Ball State (9/18/21)

15 passes: 19 by UCONN (9/25/21) 10 passes: 11 by New Mexico (12/5/20) Less than 10 passes: 67 by Air Force (10/9/21)

Total Plays

Wyoming ran...

95 offensive plays: 98 vs. Hawai'i (11/23/13) 90 offensive plays: 94 vs. New Mexico (11/29/14) 80 offensive plays: 80 vs. Colorado State (11/5/20) 70 offensive plays: 71 vs. UNLV (11/27/20) 60 offensive plays: 63 vs. Fresno State (10/16/21) **50 offensive plays:** 55 vs. Air Force (10/9/21) **40 offensive plays:** 48 vs. Hawai'i (9/23/17)

Opponent ran...

100 offensive plays: 100 by Ole Miss (9/25/04) **95 offensive plays:** 95 by Oregon (9/16/17) 90 offensive plays: 93 by Tulsa (9/21/19) 80 offensive plays: 89 by Boise State (9/29/18) 70 offensive plays: 74 by Air Force (10/9/21) **60 offensive plays:** 67 by UCONN (9/25/21) 50 offensive plays: 59 by Montana State (9/4/21)





Miscellaneous Team Last Times

Had 400 Total Yards in a Half

Wyoming: 491 vs. Hawai'i, first half (11/23/13)
Opponent: 409 by Boise State, first half (11/18/10)

Had 300 Total Yards in a Half

Wyoming: 319 vs. Georgia State, second half (12/31/19)

Opponent: 307 by Missouri, first half (9/8/18)

Seven Turnovers Forced in a Game

Wyoming: 8, Wyoming forced eight Central Michigan Turnovers (12/22/17) (Four Interceptions and Four fumble recoveries)

Opponent: 7, Ohio forced seven Wyoming turnovers (9/22/07) (Five interceptions and two fumble recoveries)

Six Turnovers Forced in a Game

Wyoming: 6 vs. Bowling Green (9/17/11) (Two interceptions and four fumble recoveries)

Opponents: 6, Nebraska forced six Wyoming turnovers (9/10/16) (five interceptions and one fumble recoveries)

Five Turnovers Forced in a Game

Wyoming: 5 vs. Utah State (10/14/17) (Three interception and Two fumble recoveries) **Opponents:** 5 by Fresno State (10/16/21) (Four interceptions and one fumble recoveries)

Four Turnovers Forced in a Game

Wyoming: 4 at lowa (9/2/17) (one interception and three fumbles)

Opponents: 4, Utah State forced four Wyoming turnovers (11/16/19) (three interceptions and one fumble recovery)

Six Interceptions Forced in a Game

Wyoming: NA

Opponent: 6, San Diego State intercepted six passes vs. Wyoming (11/17/01)

Five Interceptions Forced in a Game

Wyoming: 5 vs. New Mexico (10/28/17)

Opponent: 5, Nebraska intercepted five passes vs. Wyoming (9/10/16)

Four Interceptions Forced in a Game

Wyoming: 4 vs. Central Michigan (12/22/17) **Opponents:** 4 by Fresno State (10/16/21))

Three Interceptions Forced in a Game

Wyoming: 3 vs. Northern Illinois (9/11/2021) Opponents: 3 by Utah State (11/16/19)

Four Fumble Recoveries in a Game

Wyoming: 4 vs. Central Michigan (12/22/17)

Opponent: 4 by Air Force (9/6/08)

Three Fumble Recoveries in a Game

Wyoming: 3 vs. lowa (9/2/17)

Opponent: 3 by Colorado State (11/7/15)

Scored 40 Points in a Half

Wyoming: 42 vs. New Mexico, first half (10/28/17)

Opponent: 42 by Oregon, first half (9/16/17)

Scored 30 Points in a Half

Wyoming: 31 vs. Ball State, first half (9/18/21)

Opponent: 33 by Northern Illinois, second half (9/11/21)

Scored 20 Points in a Half

Wyoming: 21 second half at UCONN (9/25/21) **Opponent:** 24 by Colorado State, first half (11/5/20)

Scored 20 Points in a Quarter

Wyoming: 21 vs. Ball State, second quarter, (9/18/21) **Opponent:** 21 by Utah State, second quarter (11/16/19)

Shutouts

Wyoming shutout an opponent: 27-0 vs. Gardner-Webb (9/9/17)

An opponent shutout Wyoming: 0-17 by Fresno State (10/16/21)

Had a Shutout in a Half

Wyoming: Wyoming shut out Ball State in First Half (9/18/21)

Opponent: Fresno State shut out Wyoming in the Second half (10/16/21)

Tie Games

The last time Wyoming played in a tie game:

28-28 vs. UTEP (9/28/91)



INDIVIDUAL LAST TIMES

200 Yards Rushing

Wyoming: 204 by Xazavian Valladay, Georgia State (12/31/19)

Opponent: 201 Kapri Bibbs, Colorado State (10/19/13)

150 Yards Rushing

Wyoming: 154 by Trey Smith, vs. New Mexico (12/5/20)

Opponent: 179 by Harrison Waylee, Northern Illinois (9/11/21)

100 Yards Rushing

Wyoming: 101 by Xazavian Valladay, UCONN (9/25/21)

Opponent: 140 by Brad Roberts, Air Force, (10/9/21)
Three Players Same Team with 100-yards Rushing

Wyoming: 151 Alvester Alexander, 122 Robert Herron and 119 Austyn Carta-Samuels vs. New Mexico (11/6/10) **Opponent:** NA

Two Players Same Team with 100-yards Rushing
Wyoming: 127 by Xazavian Valladay and 117 by Sean Chambers vs. New Mexico (10/19/19)
Opponent: 128, Kadin Remsberg, Air Force (11/17/18), 116, Cole Fagan, Air Force (11/17/18)

500 Yards Passing

Wyoming: N/A

Opponent: 542 Ryan Fien, Idaho (8/31/96)

400 Yards Passing

Wyoming: 498 Brett Smith vs. Hawai'i (11/23/13) Opponent: 420 Carson Strong, Nevada (10/24/20)

300 Yards Passing

Wyoming: 321 Levi Williams, at Colorado State (11/5/20)

Opponent: 394 Gresch Jensen of Texas State (9/7/19)

200 Yards Receiving

Wyoming: 219 Chris McNeill vs. Idaho in overtime (9/22/12)

Opponent: 226 Jimmy Young, TCU (10/25/08)

Wyoming: 132 Ayden Erberhardt, Colorado State (11/5/20)

Opponent: 105 Khalil Shakir, Boise State (12/12/20)

Three Players Same Team with 100-yards Receiving

Wyoming: N/A

Opponent: 171 Tyler Winston, 129 Chandler Jones and 119 Billy Freeman, San Jose State (10/26/13)

Two Players Same Team with 100-yards Receiving

Wyoming: 135 Austin Conway vs. Gardner-Web (9/9/17) 130 C.J. Johnson vs. Gardner-Webb (9/9/17)

Opponent: 109 Alonzo Moore and 105 Jordan Westerkamp of Nebraska (9/10/16)

Three or More Touchdown Passes Thrown

Wyoming: 3 by Levi Williams vs. Georgia State (12/31/19) Opponent: 4 by Carson Stron, Nevada (10/24/20)

Three or More Receiving Touchdowns

Wyoming: 3 by Tanner Gentry at UNLV (11/12/16)
Opponent: 4 by Chris Gant, Hawai'i (11/23/13)

Four or More Rushing Touchdowns:

Wyoming: 5 by Alvester Alexander vs. Colorado State (11/20/10)
Opponent: 4 by Adam Muema, San Diego State (11/24/12)
Three Rushing Touchdowns:

Wyoming: 3 by Levi Williams, 11/27/20
Opponent: 3 by Royce Freeman, Oregon, 9/16/17
Three Interceptions by One Player in the Same Game
Wyoming: 3 by Shamiel Gary vs. Weber State (9/5/09)

Opponent: NA

Two Interceptions by One Player in the Same Game

Wyoming: 2 by Andrew Wingard vs. New Mexico (10/28/17) Opponent: 2 by Eric Munoz of Utah State (11/16/19)

Three Fumble Recoveries by One Player in the Same Game

Wyoming: NA

Opponent: 3 by Justin Luettgerodt, Brigham Young (11/12/05)

Miscellaneous Individual Last Times

Punt Return for a Touchdown

Wyoming: Austin Conway vs. UNLV, 60 yards (11/12/16)

Kickoff Return for a Touchdown Wyoming: Tyler Hall vs. Texas State, 95 yards (9/30/17)

Interception Return for a Touchdown

Wyoming: Chad Muma vs Northern Illinois (9/11/21)

Two Interception Returns for Touchdowns by the Same Team Wyoming: Keyon Blankenbaker vs. Ball State, 50 yards (9/18/21)

Chad Muma vs. Ball State, 45 yards (9/18/21)

Fumble Return for a Touchdown

Wyoming: C.J. Coldon vs. Missouri, 30 yards (8/31/19)

Recovered Fumble in End Zone for a Touchdown

Wyoming: Logan Wilson vs. UNLV (11/12/16)

Fake Punt for a Touchdown

Wyoming: Brett Ralph vs. Nevada, 35 yards (9/23/00)
Blocked Punt Return for a Touchdown

Wyoming: Ghaali Muhammad vs. Texas, 6 yards (9/12/09)

(Punt blocked by Luke Ruff)

Blocked Field Goal for a Touchdown

Wyoming: N/A

Opponent: Donte Deayon, Boise State, 75 yards (11/22/14)

Opponent: Savon Scarver, Utah State, 99 yards (10/20/18)

Opponent: Marshaun Cameron of Colorado State, 30 yards (11/5/20)

Opponent: Stephen Persley, New Mexico, 6 yards (10/6/01) David Crockett, New Mexico, 17 yards (10/6/01)

Opponent: K Culberson, UC Davis, 21 yards (9/17/16)

Opponent: Shea McClellin, Boise State, (9/18/10)

Opponent: N/A

Opponent: Jon rocquemore, Utah state, 14 yards (10/30/15)

Opponent: Sidney Hodge, UNLV, 53 yards (11/17/12)

GoWyo.com #RideForTheBrand Page 54





Page 1/3 as of Oct 17, 2021

2021-22 Wyoming Football Combined Team Statistics All games

Team Results

	Date	Opponent		Score	Att.
	09/04/2021	Montana St.	W	19-16	27007
	09/11/2021	at Northern III.	W	50-43	11334
	09/18/2021	Ball St.	w	45-12	23467
	09/25/2021	at UConn	W	24-22	12538
*	10/09/2021	at Air Force	L	14-24	24832
*	10/16/2021	Fresno St.	L	0-17	20002

Rushing

Cushing											
Player	gp	att	gain	loss	net	avg	td	lg	avg/g		
Xazavian Valladay	6	93	480	9	471	5.1	4	74	78.5		
Titus Swen	6	51	262	10	252	4.9	2	22	42.0		
Sean Chambers	6	58	251	78	173	3.0	3	20	28.8		
Dawaiian McNeely	4	8	48	2	46	5.8	1	16	11.5		
Trey Smith	3	7	14	0	14	2.0	0	4	4.7		
Ayden Eberhardt	6	3	9	0	9	3.0	0	6	1.5		
Isaiah Neyor	6	5	19	10	9	1.8	1	8	1.5		
Levi Williams	2	1	7	0	7	7.0	0	7	3.5		
Jeremy Hollingsworth	3	1	2	0	2	2.0	0	2	0.7		
Tyrese Grant	2	1	0	11	-11	-11.0	0	0	-5.5		
Team	6	3	0	8	-8	-2.7	0	0	-1.3		
Total	6	232	1092	128	964	4.2	11	74	160.7		
Opponents	6	243	1111	144	967	4.0	10	75	161.2		

Passing

Player	gp	effic	comp-att-int	pct	yds	td	lg	avg/g
Sean Chambers	6	112.8	76-149-6	51.0	1004	6	40	167.3
Levi Williams	2	24.1	1-7-1	14.3	32	0	32	16.0
Total	6	108.9	77-156-7	49.4	1036	6	40	172.7
Opponents	6	108.6	100-176-6	56.8	952	7	42	158.7

Receiving

Player	gp	no.	yds	avg	td	lg	avg/g
Ayden Eberhardt	6	18	255	14.2	0	32	42.5
Isaiah Neyor	6	18	300	16.7	4	37	50.0
Xazavian Valladay	6	11	163	14.8	0	40	27.2
Treyton Welch	5	8	89	11.1	2	32	17.8
Parker Christensen	6	7	78	11.1	0	16	13.0
Joshua Cobbs	4	6	57	9.5	0	24	14.3
Alex Brown	6	3	33	11.0	0	19	5.5
Titus Swen	6	3	19	6.3	0	9	3.2
Colin O'Brien	3	2	27	13.5	0	17	9.0
Trey Smith	3	1	15	15.0	0	15	5.0
Total	6	77	1036	13.5	6	40	172.7
Opponents	6	100	952	9.5	7	42	158.7

Game Records

Record	Overall	Home	Away	Neutral
ALL GAMES	4-2	2-1	2-1	0-0
CONFERENCE	0-2	0-1	0-1	0-0
NON-CONFERENCE	4-0	2-0	2-0	0-0

Team Statistics

Team Statistics	uw	OPP
First Downs	113	112
Rushing	57	53
Passing	50	45
Penalty	6	14
Rushing Yardage	964	967
Rushing attempts	232	243
Average per rush	4.2	4.0
Average per game	160.7	161.2
TDs Rushing	11	10
Passing Yardage	1036	952
Comp-Att-Int	77-156-7	100-176-6
Average per pass	6.6	5.4
Average per catch	13.5	9.5
Average per game	172.7	158.7
TDs Passing	6	7
Total offense	2000	1919
Average per play	5.2	4.6
Average per game	333.3	319.8
Kick returns: #-Yards	7-135	7-193
Punt returns: #-Yards	8-38	6-63
Int returns: #-Yards	6-135	7-104
Fumbles-Lost	10-4	7-3
Penalties-Yards	31-282	28-214
Punts-Avg	29-42.3	28-40.8
Time of possession / game	29:40	30:20
3rd-down conversion	38/82	39/91
4rd-down conversion	3/7	4/10

Interceptions

Player	no.	yds	avg	td	lg
Chad Muma	2	68	34.0	2	45
Keyon Blankenbaker	1	50	50.0	1	50
Esaias Gandy	1	7	7.0	0	7
Rome Weber	1	0	0.0	0	0
Miles Williams	1	10	10.0	0	10
Total	6	135	22.5	3	50
Opponents	7	104	14.9	0	33









2021-22 Wyoming Football Combined Team Statistics All games

Page 2/3 as of Oct 17, 2021

Field Goals

Player	fg	pct.	01-19	20-29	30-39	40-49	50-99	lg	blk
John Hoyland	4-6	66.7	0-0	3-3	1-1	0-1	0-1	37	0
Opponents	7-10	70.0	0-0	3-3	1-1	2-5	1-1	53	1

Punting									
Player	no.	yds	avg	lg	tb	fc	i20	50+	blk
Ralph Fawaz	29	1226	42.3	76	1	10	15	7	0
Total	29	1226	42.3	76	1	10	15	7	0
Opponents	28	1142	40.8	71	0	10	9	4	0

Scoring

				PAT	•					Punt Returns
Player	td	fg	kick	rush	rcv	pass	dxp	saf	pts	Player
Isaiah Neyor	5	-	-	-	1	-	-	-	32	Ayden Eberhar
John Hoyland	-	4-6	18-18	-	-	-	-	-	30	Total
Xazavian Valladay	4	-	-	-	-	-	-	-	24	Opponents
Sean Chambers	3	-	-	-	-	1	-	-	18	
Chad Muma	2	-	-	-	-	-	-	-	12	Kick Returns
Titus Swen	2	-	-	-	-	-	-	-	12	Player
Treyton Welch	2	-	-	-	-	-	-	-	12	Titus Swen
Keyon Blankenbaker	1	-	-	-	-	-	-	-	6	Wyatt Wieland
Dawaiian McNeely	1	-	-	-	-	-	-	-	6	Total
Total	20	4-6	18-18	0	1	1	0	0	152	Opponents
Opponents	17	7-10	11-12	0	0	0	0	0	134	All Purpose

Punt Returns											
Player	no.	yds	avg	td	lg						
Ayden Eberhardt	8	38	4.8	0	12						
Total	8	38	4.8	0	12						
Opponents	6	63	10.5	0	31						

Score by Periods											
Team	1st	2nd	3rd	4th	ОТ	тот					
Wyoming	24	55	21	52	0	152					
Opponents	34	17	32	51	0	134					

Player	no.	yds	avg	td	lg
Titus Swen	6	112	18.7	0	26
Wyatt Wieland	1	23	23.0	0	23
Total	7	135	19.3	0	26
Opponents	7	193	27.6	0	72

AII P

All Purpose								
Player	g	rush	rcv	pr	kr	ir	total	avg/g
Xazavian Valladay	6	471	163	0	0	0	634	105.7
Titus Swen	6	252	19	0	112	0	383	63.8
Isaiah Neyor	6	9	300	0	0	0	309	51.5
Ayden Eberhardt	6	9	255	38	0	0	302	50.3
Sean Chambers	6	173	0	0	0	0	173	28.8
Treyton Welch	5	0	89	0	0	0	89	17.8
Parker Christensen	6	0	78	0	0	0	78	13.0
Chad Muma	6	0	0	0	0	68	68	11.3
Joshua Cobbs	4	0	57	0	0	0	57	14.3
Keyon Blankenbaker	6	0	0	0	0	50	50	8.3
Dawaiian McNeely	4	46	0	0	0	0	46	11.5
Alex Brown	6	0	33	0	0	0	33	5.5
Trey Smith	3	14	15	0	0	0	29	9.7
Colin O'Brien	3	0	27	0	0	0	27	9.0
Wyatt Wieland	5	0	0	0	23	0	23	4.6
Miles Williams	4	0	0	0	0	10	10	2.5
Esaias Gandy	6	0	0	0	0	7	7	1.2
Levi Williams	2	7	0	0	0	0	7	3.5
Jeremy Hollingsworth	3	2	0	0	0	0	2	0.7
Tyrese Grant	2	-11	0	0	0	0	-11	-5.5
Total	6	964	1036	38	135	135	2308	384.7
Opponents	6	967	952	63	193	104	2279	379.8

Total Offense

i otai Oπense						
Player	g	plays	rush	pass	total	avg/g
Sean Chambers	6	207	173	1004	1177	196.2
Xazavian Valladay	6	93	471	0	471	78.5
Titus Swen	6	51	252	0	252	42.0
Dawaiian McNeely	4	8	46	0	46	11.5
Levi Williams	2	8	7	32	39	19.5
Trey Smith	3	7	14	0	14	4.7
Ayden Eberhardt	6	3	9	0	9	1.5
Isaiah Neyor	6	5	9	0	9	1.5
Jeremy Hollingsworth	3	1	2	0	2	0.7
Tyrese Grant	2	1	-11	0	-11	-5.5
Total	6	388	964	1036	2000	333.3
Opponents	6	419	967	952	1919	319.8

Team Defense

				Tackles		Sacks	Pass defense			Fumbles		blkd	
##	Player	gp	ua	а	tot	tfl/yds	no-yds	int-yds	brup	qbh	fr-yds	ff	kick sat
48	Chad Muma	6	43	15	58	4-11	1-7	2-68	1	1	1-0		



% Page 56 GoWyo.com #RideForTheBrand







2021-22 Wyoming Football Combined Team Statistics All games

Page 3/3 as of Oct 17, 2021

				Ta	ckles		Sacks	Pass	defen	se	Fumbl	es	blk	cd
##	Player	gp	ua	а	tot	tfl/yds	no-yds	int-yds	brup	qbh	fr-yds	ff	kick	saf
5	Esaias Gandy	6	23	17	40	1.5-4		1-7						
21	C.J. Coldon	6	24	12	36	2-10	1-5		8					
28	Easton Gibbs	6	19	15	34	2.5-13	1-9		1	1				
51	Solomon Byrd	6	14	15	29	3.5-19	3.5-19			2				
88	Garrett Crall	6	13	9	22	0.5-0	0.5-0		1	4				
26	Braden Smith	6	16	6	22							1		
94	Cole Godbout	6	9	10	19	1.5-2	1.5-2			3				
18	Keyon Blankenbaker	6	13	3	16			1-50						
96	Jordan Bertagnole	5	9	6	15	1-5					1-0			
8	Rome Weber	5	12	3	15	1.5-13	0.5-6	1-0	1			1		
91	Jaylen Pate	6	9	1	10				1	1	1-0			
98	Ravontae Holt	6	6	4	10	2.5-13	2.5-13			3				
44	Victor Jones	6	6	2	8	3.5-27	3.5-27					1		
20	Azizi Hearn	6	7	1	8				2					
95	Caleb Robinson	3	4	2	6									
12	Cameron Stone	5	6		6									
14	Miles Williams	4	5		5			1-10						
6	Keonte Glinton	5	4		4				1					
2	Sean Chambers	6	2		2						1-0			
93	DeVonne Harris	2	1	1	2									
25	Blake Harrington	3	2		2									
49	Teagan Liufau	6	1	1	2									
6	Xazavian Valladay	6	2		2									
43	Shae Suiaunoa	4		2	2									
29	Caleb Cooley	5	2		2									
54	Sabastian Harsh	5		1	1									
53	Connor Shay	5		1	1									
7	Trey Smith	3	1		1									
27	Ralph Fawaz	6	1		1									
31	Wyett Ekeler	5	1		1									
36	Caleb Driskill	5	1		1									
2	Cameron Murray	4		1	1									
73	Keegan Cryder	6	1		1									
15	Levi Williams	2	1		1									
	Totals	6	258	128	386	24-117	15-88	6-135	16	15	4-0	3	0	0
	Opponents	6	217	152	369	21-87	10-64	7-104	23	5	4-3	4	0	0









2021-22 Wyoming Football Overall Team Statistics All games

Page 1/2 as of Oct 17, 2021

Team Statistics

	UW	ОРГ
Scoring	152	134
Points per game	25.3	22.3
Points Off Turnovers	42	44
First Downs	113	112
Rushing	57	53
Passing	50	45
Penalty	6	14
Rushing Yardage	964	967
Yards gained rushing	1092	1111
Yards lost rushing	128	144
Rushing attempts	232	243
Average per rush	4.2	4.0
Average per game	160.7	161.2
TDs Rushing	11	10
Passing Yardage	1036	952
Comp-Att-Int	77-156-7	100-176-6
Average per pass	6.6	5.4
Average per catch	13.5	9.5
Average per game	172.7	158.7
TDs Passing	6	7
Total offense	2000	1919
Total plays	388	419
Average per play	5.2	4.6
Average per game	333.3	319.8
Kick returns: #-Yards	7-135	7-193
Punt returns: #-Yards	8-38	6-63
Int returns: #-Yards	6-135	7-104
Kick return average	19.3	27.6
Punt return average	4.8	10.5
Int return average	22.5	14.9
Fumbles-Lost	10-4	7-3
Penalties-Yards	31-282	28-214
Average per game	47.0	35.7
Punts-Yards	29-1226	28-1142
Average per punt	42.3	40.8
Net punt average	39.7	39.4
Kickoffs-Yards	31-1854	31-1778
Average per kick	59.8	57.4
Net kick average	35.5	35.6
Time of possession / game	29:40	30:20
3rd-down conversion	38/82	39/91
3rd-down pct	46%	43%
4rd-down conversion	3/7	4/10









2021-22 Wyoming Football Overall Team Statistics All games

Page 2/2 as of Oct 17, 2021

	UW	OPP
4rd-down pct	43%	40%
Sacks by-Yards	15-88	10-64
Misc Yards	0	0
Touchdowns scored	20	17
Field goals - attempts	4-6	7-10
On-Side kicks	0-0	0-0
Red-zone scores	(18-20) 90%	(18-18) 100%
Red-zone touchdowns	(14-20) 70%	(14-18) 78%
PAT-attempts	(19-20) 95%	(11-17) 65%
Attendance	70476	48704
Games / Avg per game	3/23492	3/16235
Neutral site games	-	0/0

Score by Periods

Team	1st	2nd	3rd	4th	ОТ	ТОТ
Wyoming	24	55	21	52	0	152
Opponents	34	17	32	51	0	134









2021-22 Wyoming Football Individual Statistics All games

Rushing

Player	gp	att	gain	loss	net	avg	td	lg	avg/g
Xazavian Valladay	6	93	480	9	471	5.1	4	74	78.5
Titus Swen	6	51	262	10	252	4.9	2	22	42.0
Sean Chambers	6	58	251	78	173	3.0	3	20	28.8
Dawaiian McNeely	4	8	48	2	46	5.8	1	16	11.5
Trey Smith	3	7	14	0	14	2.0	0	4	4.7
Ayden Eberhardt	6	3	9	0	9	3.0	0	6	1.5
Isaiah Neyor	6	5	19	10	9	1.8	1	8	1.5
Levi Williams	2	1	7	0	7	7.0	0	7	3.5
Jeremy Hollingsworth	3	1	2	0	2	2.0	0	2	0.7
Tyrese Grant	2	1	0	11	-11	-11.0	0	0	-5.5
Team	6	3	0	8	-8	-2.7	0	0	-1.3
Total	6	232	1092	128	964	4.2	11	74	160.7
Opponents	6	243	1111	144	967	4.0	10	75	161.2

Punt Returns

Player	no.	yds	avg	td	lg
Ayden Eberhardt	8	38	4.8	0	12
Total	8	38	4.8	0	12
Opponents	6	63	10.5	0	31

Interceptions

Player	no.	yds	avg	td	lg
Chad Muma	2	68	34.0	2	45
Keyon Blankenbaker	1	50	50.0	1	50
Esaias Gandy	1	7	7.0	0	7
Rome Weber	1	0	0.0	0	0
Miles Williams	1	10	10.0	0	10
Total	6	135	22.5	3	50
Opponents	7	104	14.9	0	33

Passing

Player	gp	effic	comp-att-int	pct	yds	td	lg	avg/g
Sean Chambers	6	112.8	76-149-6	51.0	1004	6	40	167.3
Levi Williams	2	24.1	1-7-1	14.3	32	0	32	16.0
Total	6	108.9	77-156-7	49.4	1036	6	40	172.7
Opponents	6	108.6	100-176-6	56.8	952	7	42	158.7

Kick Returns

Player	no.	yds	avg	td	lg
Titus Swen	6	112	18.7	0	26
Wyatt Wieland	1	23	23.0	0	23
Total	7	135	19.3	0	26
Opponents	7	193	27.6	0	72

Receiving

Receiving							
Player	gp	no.	yds	avg	td	lg	avg/g
Ayden Eberhardt	6	18	255	14.2	0	32	42.5
Isaiah Neyor	6	18	300	16.7	4	37	50.0
Xazavian Valladay	6	11	163	14.8	0	40	27.2
Treyton Welch	5	8	89	11.1	2	32	17.8
Parker Christensen	6	7	78	11.1	0	16	13.0
Joshua Cobbs	4	6	57	9.5	0	24	14.3
Alex Brown	6	3	33	11.0	0	19	5.5
Titus Swen	6	3	19	6.3	0	9	3.2
Colin O'Brien	3	2	27	13.5	0	17	9.0
Trey Smith	3	1	15	15.0	0	15	5.0
Total	6	77	1036	13.5	6	40	172.7
Opponents	6	100	952	9.5	7	42	158.7

Fumble Returns

Player	no.	yds	avg	td	lg
Total	0	0	0.0	0	0
Opponents	0	3	0.0	0	3









Page 2/3 as of Oct 17, 2021

Scoring

				PAT	•				
Player	td	fg	kick	rush	rcv	pass	dxp	saf	pts
Isaiah Neyor	5	-	-	-	1	-	-	-	32
John Hoyland	-	4-6	18-18	-	-	-	-	-	30
Xazavian Valladay	4	-	-	-	-	-	-	-	24
Sean Chambers	3	-	-	-	-	1	-	-	18
Chad Muma	2	-	-	-	-	-	-	-	12
Titus Swen	2	-	-	-	-	-	-	-	12
Treyton Welch	2	-	-	-	-	-	-	-	12
Keyon Blankenbaker	1	-	-	-	-	-	-	-	6
Dawaiian McNeely	1	-	-	-	-	-	-	-	6
Total	20	4-6	18-18	0	1	1	0	0	152
Opponents	17	7-10	11-12	0	0	0	0	0	134

Field Goals

Player	fg	pct.	01-19	20-29	30-39	40-49	50-99	lg	blk
John Hoyland	4-6	66.7	0-0	3-3	1-1	0-1	0-1	37	0
Opponents	7-10	70.0	0-0	3-3	1-1	2-5	1-1	53	1

FG Sequence

Team Name	Wyoming	Opponents
Montana St.	(37),(25)	47,(53)
Ball St.	(24)	40
UConn	43,(24)	(28),(29),(35)
Northern III.		(46)

Numbers in (parentheses) indicate field goal was made

Total Offense

Player	g	plays	rush	pass	total	avg/g
Sean Chambers	6	207	173	1004	1177	196.2
Xazavian Valladay	6	93	471	0	471	78.5
Titus Swen	6	51	252	0	252	42.0
Dawaiian McNeely	4	8	46	0	46	11.5
Levi Williams	2	8	7	32	39	19.5
Trey Smith	3	7	14	0	14	4.7
Ayden Eberhardt	6	3	9	0	9	1.5
Isaiah Neyor	6	5	9	0	9	1.5
Jeremy Hollingsworth	3	1	2	0	2	0.7
Tyrese Grant	2	1	-11	0	-11	-5.5
Team	6	0	-8	0	-8	-1.3
Total	6	388	964	1036	2000	333.3
Opponents	6	419	967	952	1919	319.8

Punting

Player	no.	yds	avg	lg	tb	fc	i20	50+	blk
Ralph Fawaz	29	1226	42.3	76	1	10	15	7	0
Total	29	1226	42.3	76	1	10	15	7	0
Opponents	28	1142	40.8	71	0	10	9	4	0

Kickoffs

KICKUIIS								
Player	no.	yds	avg	tb	ob	retn	net	ydln
John Hoyland	31	1854	59.8	18	0			
Total	31	1854	59.8	18	0	10	35.5	29
Opponents	31	1778	57.4	17	3	7	35.6	29









2021-22 Wyoming Football Individual Statistics All games

Page 3/3 as of Oct 17, 2021

All Purpose

Player	g	rush	rcv	pr	kr	ir	total	avg/g
Xazavian Valladay	6	471	163	0	0	0	634	105.7
Titus Swen	6	252	19	0	112	0	383	63.8
Isaiah Neyor	6	9	300	0	0	0	309	51.5
Ayden Eberhardt	6	9	255	38	0	0	302	50.3
Sean Chambers	6	173	0	0	0	0	173	28.8
Treyton Welch	5	0	89	0	0	0	89	17.8
Parker Christensen	6	0	78	0	0	0	78	13.0
Chad Muma	6	0	0	0	0	68	68	11.3
Joshua Cobbs	4	0	57	0	0	0	57	14.3
Keyon Blankenbaker	6	0	0	0	0	50	50	8.3
Dawaiian McNeely	4	46	0	0	0	0	46	11.5
Alex Brown	6	0	33	0	0	0	33	5.5
Trey Smith	3	14	15	0	0	0	29	9.7
Colin O'Brien	3	0	27	0	0	0	27	9.0
Wyatt Wieland	5	0	0	0	23	0	23	4.6
Miles Williams	4	0	0	0	0	10	10	2.5
Esaias Gandy	6	0	0	0	0	7	7	1.2
Levi Williams	2	7	0	0	0	0	7	3.5
Jeremy Hollingsworth	3	2	0	0	0	0	2	0.7
Tyrese Grant	2	-11	0	0	0	0	-11	-5.5
Team	6	-8	0	0	0	0	-8	-1.3
Total	6	964	1036	38	135	135	2308	384.7
Opponents	6	967	952	63	193	104	2279	379.8









2021-22 Wyoming Football Overall Defense Statistics **All games**

Page 1/1 as of Oct 17, 2021

Team Defense

				Ta	ckles		Sacks	se	Fumble	blkd			
##	Player	gp	ua	а	tot	tfl/yds	no-yds	int-yds	brup	qbh	fr-yds	ff	kick sa
48	Chad Muma	6	43	15	58	4-11	1-7	2-68	1	1	1-0		1 .
5	Esaias Gandy	6	23	17	40	1.5-4		1-7					. ,
21	C.J. Coldon	6	24	12	36	2-10	1-5		8				
28	Easton Gibbs	6	19	15	34	2.5-13	1-9		1	1			. ,
51	Solomon Byrd	6	14	15	29	3.5-19	3.5-19			2			
88	Garrett Crall	6	13	9	22	0.5-0	0.5-0		1	4			
26	Braden Smith	6	16	6	22							1	
94	Cole Godbout	6	9	10	19	1.5-2	1.5-2			3			
18	Keyon Blankenbaker	6	13	3	16			1-50					
96	Jordan Bertagnole	3	9	6	15	1-5					1-0		
8	Rome Weber	5	12	3	15	1.5-13	0.5-6	1-0	1			1	
91	Jaylen Pate	6	9	1	10				1	1	1-0		
98	Ravontae Holt	5	6	4	10	2.5-13	2.5-13			3			
20	Azizi Hearn	4	7	1	8				2				
44	Victor Jones	6	6	2	8	3.5-27	3.5-27					1	
95	Caleb Robinson	2	4	2	6								
12	Cameron Stone	3	6		6								. ,
14	Miles Williams	3	5		5			1-10					
6	Keonte Glinton	3	4		4				1				
43	Shae Suiaunoa	1		2	2								
2	Sean Chambers	2	2		2						1-0		
29	Caleb Cooley	1	2		2								
49	Teagan Liufau	2	1	1	2								
6	Xazavian Valladay	2	2		2								
93	DeVonne Harris	1	1	1	2								
25	Blake Harrington	1	2		2								
2	Cameron Murray	1		1	1								
31	Wyett Ekeler	1	1		1								
54	Sabastian Harsh	1		1	1								
7	Trey Smith	1	1		1								
53	Connor Shay	1		1	1								
15	Levi Williams	1	1		1								
73	Keegan Cryder	1	1		1								
36	Caleb Driskill	1	1		1								
27	Ralph Fawaz	1	1		1								
	Totals	6	258	128	386	24-117	15-88	6-135	16	15	4-0	3	1 0
	Opponents	6	217	152	369	21-87	10-64	7-104	23	5	4-3	4	0 0









2021-22 Wyoming Football Team Game-by-Game All games

Page 1/1 as of Oct 17, 2021

			Rushi	ing		Receiving				Passing				Kick Returns				Pur	tot			
Date	Opponent	no.	yds	td	lg	no.	yds	td	lg	cmp-att-int	yds	td	lg	no.	yds	td	lg	no.	yds	td	lg	off
09/04/2021	Montana St.	43	151	1	18	15	196	1	31	15-26-1	196	1	31	1	18	0	18	3	13	0	8	347
09/11/2021	at Northern III.	45	191	4	22	13	204	2	40	13-23-0	204	2	40	0	0	0	0	2	17	0	12	395
09/18/2021	Ball St.	39	177	3	33	14	201	1	37	14-23-0	201	1	37	0	0	0	0	1	0	0	0	378
09/25/2021	at UConn	45	203	2	27	15	149	1	26	15-26-2	149	1	26	4	77	0	26	1	2	0	2	352
10/09/2021	at Air Force	27	114	1	74	11	143	1	37	11-28-0	143	1	37	1	17	0	17	1	6	0	6	257
10/16/2021	Fresno St.	33	128	0	20	9	143	0	32	9-30-4	143	0	32	1	23	0	23	0	0	0	0	271
Wyoming		232	964	11	74	77	1036	6	40	77-156-7	1036	6	40	7	135	0	26	8	38	0	12	2000
Opponents		243	967	10	75	100	952	7	42	100-176-6	952	7	42	7	193	0	72	6	63	0	31	1919

Wyoming Averages

Games	Avg/ rush	Avg/ catch	Pass effic	KR avg	PR avg	All purpose avg/game	Total offense avg/game
6	4.2	13.5	108.9	19.3	4.8	384.7	333.3

			Т	ackle	:S	Sacks	F	umble	Pass I	Defe	nse	blkd	PAT a	ttemp	ots		off	
Date	Opponent	ua	а	total	tfl-yds	no-yds	ff	fr-yds	int-yds	qbh	brup	kick	kick	rush	rcv	saf	t/o	pts
09/04/2021	Montana St.	37	20	57	4.0-14	2-8	1	1-0	0-0	0	3	1	1-1	0	0	0	0	19
09/11/2021	at Northern III.	41	24	65	6.0-22	2-6	0	1-0	3-33	0	4	0	6-6	0	1	0	14	50
09/18/2021	Ball St.	50	20	70	7.0-34	6-33	1	1-0	2-95	0	2	0	6-6	0	0	0	21	45
09/25/2021	at UConn	39	14	53	4.0-37	3-32	0	0-0	1-7	15	3	0	3-3	0	0	0	7	24
10/09/2021	at Air Force	41	36	77	2.0-6	1-5	1	1-0	0-0	0	2	0	2-2	0	0	0	0	14
10/16/2021	Fresno St.	50	14	64	1.0-4	1-4	0	0-0	0-0	0	2	0	0-0	0	0	0	0	0
Wyoming		258	128	386	24.0-117	15-88	3	4-0	6-135	15	16	1	18-18	0	1	0	42	152
Opponents		217	152	369	21.0-87	10-64	4	4-3	7-104	5	23	0	11-12	0	0	0	44	134

					Punt	ing					Field	l Goa	ls		Kic	koffs		
Date	Opponent	no.	yds	avg	long	blkd	tb	fc	50+	i20	md-att	long	blkd	no.	yds	avg	tb	ob
09/04/2021	Montana St.	6	274	45.7	54	0	0	2	2	5	2-2	37	0	5	325	65.0	5	0
09/11/2021	at Northern III.	3	104	34.7	47	0	0	2	0	1	0-0	0	0	9	479	53.2	4	0
09/18/2021	Ball St.	5	240	48.0	53	0	1	1	3	2	1-1	24	0	8	518	64.8	7	0
09/25/2021	at UConn	4	165	41.3	50	0	0	1	1	1	1-2	24	0	5	298	59.6	0	0
10/09/2021	at Air Force	6	235	39.2	76	0	0	2	1	2	0-0	0	0	3	169	56.3	1	0
10/16/2021	Fresno St.	5	208	41.6	47	0	0	2	0	4	0-1	0	0	1	65	65.0	1	0
Wyoming		29	1226	42.3	76	0	1	10	7	15	4-6	37	0	31	1854	59.8	18	0
Opponents	1	28	1142	40.8	71	0	0	10	4	9	7-10	53	1	31	1778	57.4	17	3











2021-22 Wyoming Football Team Game-by-Game Comparison All games

Page 1/1 as of Oct 17, 2021

			First Do	wns		Rushing	Passing		Total Offense	Return	Turn-
Opponent	Score	Total	Rush	Pass	Pen	Number-Yards	Comp-AttInt	Yards	Plays-Yards	Yards	Overs
Montana St.	19-16	17 / 17	6/4	10 / 10	1/3	43-151 / 30-121	15-26-1 / 19-29-0	196 / 200	69-347 / 59-321	31 / 21	1/1
Northern III.	50-43	24 / 22	14/9	9 / 13	1/0	45-191 / 38-244	13-23-0 / 19-36-3	204 / 233	68-395 / 74-477	50 / 15	1/3
Ball St.	45-12	19 / 19	10 / 13	8 / 4	1/2	39-177 / 41-118	14-23-0 / 21-34-2	201 / 142	62-378 / 75-260	95 / 98	0/3
UConn	24-22	22 / 19	15 / 8	6/5	1/6	45-203 / 28-110	15-26-2 / 19-39-1	149 / 171	71-352 / 67-281	86 / 147	2/1
Air Force	14-24	15 / 20	6/13	9/6	0/1	27-114 / 64-211	11-28-0 / 7-10-0	143 / 110	55-257 / 74-321	23/3	2/1
Fresno St.	0-17	16 / 15	6/6	8 / 7	2/2	33-128 / 42-163	9-30-4 / 15-28-0	143 / 96	63-271 / 70-259	23 / 79	5/0
Totals	152-134	113 / 112	57 / 53	50 / 45	6 / 14	232-964 / 243-967	77-156-7 / 100-176-6	1036 / 952	388-2000 / 419-1919	308 / 363	11 / 9

	3rd Down	4th Down	Time of	ТОР	Avg	Avg	Avg	Punting	Penalties	
Opponents	Conversion	Conversion	Possession	Margin	Yds/Rush	Yds/Pass	Yds/Play	Number-Avg	Number-Yards	Sacks
Montana St.	6-17 / 4-12	1-2 / 0-1	33:44 / 26:16	07:28	3.5 / 4.0	7.5 / 6.9	5.0 / 5.4	6-45.7 / 5-43.8	4-50.0 / 5-32.0	2/2
Northern III.	9-13 / 9-15	0-1 / 1-2	30:28 / 29:32	00:56	4.2 / 6.4	8.9 / 6.5	5.8 / 6.4	3-34.7 / 2-48.0	4-30.0 / 5-50.0	2/1
Ball St.	4-11 / 9-17	1-1 / 0-1	29:49 / 30:11	-00:22	4.5 / 2.9	8.7 / 4.2	6.1 / 3.5	5-48.0 / 6-42.0	4-40.0 / 3-25.0	6/1
UConn	9-15 / 3-13	0-0 / 0-0	35:29 / 24:31	10:58	4.5 / 3.9	5.7 / 4.4	5.0 / 4.2	4-41.3 / 5-33.0	10-99.0 / 8-50.0	3/0
Air Force	3-12 / 7-16	1-2 / 3-4	21:12 / 38:48	-17:36	4.2 / 3.3	5.1 / 11.0	4.7 / 4.3	6-39.2 / 4-39.0	6-40.0 / 1-5.0	1/3
Fresno St.	7-14 / 7-18	0-1 / 0-2	27:20 / 32:40	-05:20	3.9 / 3.9	4.8 / 3.4	4.3 / 3.7	5-41.6 / 6-42.3	3-23.0 / 6-52.0	1/3
Totals	38-82 / 39-91	3-7 / 4-10	178:02 / 181:58	-03:56	4.2 / 4.0	6.6 / 5.4	5.2 / 4.6	29-42.3 / 28-40.8	31-282.0 / 28-214.0	15 / 10

Note: Game totals are displayed in the format TEAM/OPPONENT for each category









2021-22 Wyoming Football Red-Zone Results All games

Page 1/1 as of Oct 17, 2021

Wyoming Inside Opponent Red-Zone

				Times	Times	Total		Rush	Pass	FGs	F	ailed t	:O S	core in	side	RZ
Date	Opponent		Score	In RZ	Scored	Pts	TDs	TDs	TDs	Made	FGA	Down	Int	Fumb	Half	Game
09/04/2021	Montana St.	W	19-16	3	3	12	1	1	0	2	2	0	0	0	0	0
09/11/2021	at Northern III.	W	50-43	5	4	29	4	3	1	0	0	1	0	0	0	0
09/18/2021	Ball St.	W	45-12	5	5	31	4	3	1	1	1	0	0	0	0	0
09/25/2021	at UConn	W	24-22	4	4	24	3	2	1	1	1	0	0	0	0	0
10/09/2021	at Air Force	L	14-24	2	2	14	2	1	1	0	0	0	0	0	0	0
10/16/2021	Fresno St.	L	0-17	1	0	0	0	0	0	0	0	0	1	0	0	0
	Totals 18 of 20 (90.0%)			20	18	110	14	10	4	4	4	1	1	0	0	0

Opponents Inside Wyoming Red-Zone

				Times	Times	Total		Rush	Pass	FGs	F	ailed t	O 50	core in	iside	RZ
Date	Opponent		Score	In RZ	Scored	Pts	TDs	TDs	TDs	Made	FGA	Down	Int	Fumb	Half	Game
09/04/2021	Montana St.	W	19-16	2	2	13	2	0	2	0	0	0	0	0	0	0
09/11/2021	Northern III.	W	50-43	4	4	27	4	4	0	0	0	0	0	0	0	0
09/18/2021	Ball St.	W	45-12	2	2	12	2	2	0	0	0	0	0	0	0	0
09/25/2021	UConn	W	24-22	4	4	15	1	1	0	3	3	0	0	0	0	0
10/09/2021	Air Force	L	14-24	4	4	24	3	2	1	1	1	0	0	0	0	0
10/16/2021	Fresno St.	L	0-17	2	2	14	2	0	2	0	0	0	0	0	0	0
	Totals 18 of 18 (100.0%)			18	18	105	14	9	5	4	4	0	0	0	0	0









2021-22 Wyoming Football By Quarter Statistics All games

Page 1/1 as of Oct 17, 2021

3rd-Down Conversions

Date	Opponent		Score	Ove	rall	1st (Qtr	2nd	Qtr	3rd	Qtr	4th	Qtr	Overtime
09/04/2021	Montana St.	W	19-16	6-17	35.3	0-3	0.0	1-5	20.0	2-4	50.0	3-5	60.0	0.0
09/11/2021	at Northern III.	W	50-43	9-13	69.2	2-3	66.7	2-3	66.7	3-3	100.0	2-4	50.0	0.0
09/18/2021	Ball St.	W	45-12	4-11	36.4	0-2	0.0	2-3	66.7	1-3	33.3	1-3	33.3	0.0
09/25/2021	at UConn	W	24-22	9-15	60.0	1-3	33.3	3-6	50.0	3-4	75.0	2-2	100.0	0-0 0.0
10/09/2021	at Air Force	L	14-24	3-12	25.0	0-2	0.0	0-3	0.0	3-4	75.0	0-3	0.0	0-0 0.0
10/16/2021	Fresno St.	L	0-17	7-14	50.0	1-2	50.0	3-5	60.0	2-4	50.0	1-3	33.3	0.0
	Wyoming			38-82	46.3	4-15	26.7	11-25	44.0	14-22	63.6	9-20	45.0	0-0 0.0
	Opponents			39-91	42.9	10-23	43.5	8-26	30.8	6-14	42.9	15-28	53.6	0-0 0.0

4th-Down Conversions

Date	Opponent		Score	Ove	erall	1s	t Qtr	2n	d Qtr	3r	d Qtr	4ti	n Qtr	Over	time
09/04/2021	Montana St.	W	19-16	1-2	50.0	0-0	0.0	0-1	0.0	0-0	0.0	1-1	100.0	0-0	0.0
09/11/2021	at Northern III.	W	50-43	0-1	0.0	0-0	0.0	0-0	0.0	0-0	0.0	0-1	0.0	0-0	0.0
09/18/2021	Ball St.	W	45-12	1-1	100.0	0-0	0.0	0-0	0.0	0-0	0.0	1-1	100.0	0-0	0.0
09/25/2021	at UConn	W	24-22	0-0	0.0	0-0	0.0	0-0	0.0	0-0	0.0	0-0	0.0	0-0	0.0
10/09/2021	at Air Force	L	14-24	1-2	50.0	0-0	0.0	1-1	100.0	0-0	0.0	0-1	0.0	0-0	0.0
10/16/2021	Fresno St.	L	0-17	0-1	0.0	0-0	0.0	0-0	0.0	0-0	0.0	0-1	0.0	0-0	0.0
	Wyoming			3-7	42.9	0-0	0.0	1-2	50.0	0-0	0.0	2-5	40.0	0-0	0.0
	Opponents			4-10	40.0	2-2	100.0	1-3	33.3	1-1	100.0	0-4	0.0	0-0	0.0

Time of Possession

Date	Opponent		Score	Overall	1st Qtr	2nd Qtr	3rd Qtr	4th Qtr	Overtime
09/04/2021	Montana St.	W	19-16	33:44	04:50	09:42	07:51	11:21	00:00
09/11/2021	at Northern III.	W	50-43	30:28	07:20	07:14	03:42	12:12	00:00
09/18/2021	Ball St.	W	45-12	29:49	05:05	08:10	06:08	10:26	00:00
09/25/2021	at UConn	W	24-22	35:29	08:32	10:07	09:18	07:32	00:00
10/09/2021	at Air Force	L	14-24	21:12	02:28	04:50	05:05	08:49	00:00
10/16/2021	Fresno St.	L	0-17	27:20	07:03	07:54	07:00	05:23	00:00
	Wyoming		Total	178:02	35:18	47:57	39:04	55:43	00:00
			Avg.	29:40	05:53	08:00	06:31	09:17	00:00
	Opponents		Total	181:58	45:48	50:57	32:08	53:05	00:00
			Avg.	30:20	07:38	08:30	05:21	08:51	00:00









2021-22 Wyoming Football Team Game Highs All games

Page 1/1 as of Oct 17, 2021

Wyoming - Game Highs

wyoning - dame riigiis		
RUSHES	45	at UConn (09/25/2021)
	45	at Northern III. (09/11/2021)
YARDS RUSHING	203	at UConn (09/25/2021)
YARDS PER RUSH	4.5	Ball St. (09/18/2021)
TD RUSHES	4	at Northern III. (09/11/2021)
PASS ATTEMPTS	30	Fresno St. (10/16/2021)
PASS COMPLETIONS	15	at UConn (09/25/2021)
	15	Montana St. (09/04/2021)
YARDS PASSING	204	0.2 1.0 1.1 1.1 (0.0) = 1, = 0.2 1,
YARDS PER PASS	8.9	at Northern III. (09/11/2021)
TD PASSES	2	at Northern III. (09/11/2021)
TOTAL PLAYS	71	at UConn (09/25/2021)
TOTAL OFFENSE	395	at Northern III. (09/11/2021)
YARDS PER PLAY	6.1	Ball St. (09/18/2021)
POINTS	50	at Northern III. (09/11/2021)
SACKS BY	6	Ball St. (09/18/2021)
FIRST DOWNS	24	at Northern III. (09/11/2021)
PENALTIES	10	at UConn (09/25/2021)
PENALTY YARDS	99	at UConn (09/25/2021)
TURNOVERS	5	Fresno St. (10/16/2021)
PUNTS	6	at Air Force (10/09/2021)
	6	Montana St. (09/04/2021)
PUNTING AVG	48.0	Ball St. (09/18/2021)
LONG PUNT	76	at Air Force (10/09/2021)
PUNTS INSIDE 20	5	Montana St. (09/04/2021)
LONG PUNT RETURN	12	at Northern III. (09/11/2021)



Rage 68







2021-22 Wyoming Football Individual Game Highs All games

Page 1/1 as of Oct 17, 2021

Wyoming - Individual Game Highs

wyoming - individual Game Highs		
RUSHES		Xazavian Valladay at UConn (09/25/2021)
YARDS RUSHING		Xazavian Valladay at UConn (09/25/2021)
	101	Xazavian Valladay at Northern III. (09/11/2021)
TD RUSHES	1	
	1	Titus Swen at UConn (09/25/2021)
	1	Xazavian Valladay at UConn (09/25/2021)
	1	Xazavian Valladay vs Ball St. (09/18/2021)
	1	Dawaiian McNeely vs Ball St. (09/18/2021)
	1	Sean Chambers vs Ball St. (09/18/2021)
	1	Titus Swen at Northern III. (09/11/2021)
	1	Isaiah Neyor at Northern III. (09/11/2021)
	1	Xazavian Valladay at Northern III. (09/11/2021)
	1	Sean Chambers at Northern III. (09/11/2021)
	1	Xazavian Valladay vs Montana St. (09/04/2021)
LONG RUSH		Xazavian Valladay at Air Force (10/09/2021)
PASS ATTEMPTS	28	Sean Chambers at Air Force (10/09/2021)
PASS COMPLETIONS	15	Sean Chambers at UConn (09/25/2021)
	15	Sean Chambers vs Montana St. (09/04/2021)
YARDS PASSING	204	Sean Chambers at Northern III. (09/11/2021)
TD PASSES	2	Sean Chambers at Northern III. (09/11/2021)
LONG PASS	40	Sean Chambers at Northern III. (09/11/2021)
RECEPTIONS	4	Ayden Eberhardt at Air Force (10/09/2021)
	4	Isaiah Neyor vs Ball St. (09/18/2021)
	4	Isaiah Neyor at Northern III. (09/11/2021)
	4	Ayden Eberhardt at Northern III. (09/11/2021)
	4	Ayden Eberhardt vs Montana St. (09/04/2021)
YARDS RECEIVING	87	Isaiah Neyor at Northern III. (09/11/2021)
TD RECEPTIONS	2	Isaiah Neyor at Northern III. (09/11/2021)
LONG RECEPTION	40	Xazavian Valladay at Northern III. (09/11/2021)
PUNTS	6	Ralph Fawaz at Air Force (10/09/2021)
	6	Ralph Fawaz vs Montana St. (09/04/2021)
PUNTING AVG	48.0	Ralph Fawaz vs Ball St. (09/18/2021)
LONG PUNT	76	Ralph Fawaz at Air Force (10/09/2021)
PUNTS INSIDE 20	5	Ralph Fawaz vs Montana St. (09/04/2021)
LONG PUNT RETURN	12	Ayden Eberhardt at Northern III. (09/11/2021)
LONG KICKOFF RETURN	26	Titus Swen at UConn (09/25/2021)
TACKLES	12	
SACKS	2.5	Ravontae Holt vs Ball St. (09/18/2021)
TACKLES FOR LOSS		Ravontae Holt vs Ball St. (09/18/2021)

