neu mexico lobos 2021-22 MEN'S BASKETBA

2021-22 SCHEDULE/RESULTS

NOV	EMBER		
5	NM HIGHLANDS (ex)		01-72
10	FAU		99-92
13	at Colorado	,	76-87
15	GRAMBLING STATE		86-61
20	MONTANA STATE		81-78
22	WESTERN NEW MEXICO		88-63
25	vs. UAB ^		73-86
26	vs. Towson [^]		58-73
30	at New Mexico State	W, 1	01-94
DECI	EMBER		
6	NEW MEXICO STATE	L, 76-7	78 (ot)
9	DENVER		87 - 67
12	UTEP		69-77
19	SMU		72-90
21	NORFOLK STATE	W,	68-54
28	#20 COLORADO STATE *		PPD
JAN	JARY		
1	at Nevada *	FS1	7:00
8	UTAH STATE *	CBSSN	6:00
11	at UNLV *	CBSSN	9:00
15	SAN DIEGO STATE *	CBSSN	7:00
19	at Colorado State *	CBSSN	8:00
22	at Wyoming *	CBSSN	5:30
25	FRESNO STATE *	Stadium	7:00
28	SAN JOSE STATE *	MW Network	7:00
31	at San Diego State *	FS1	8:00
FEBF	RUARY		
5	at Air Force *	CBSSN	6:00
8	BOISE STATE *	F\$1	8:30
15		Stadium	7:00
19	at San Jose State *	Stadium	2:00
22	at Utah State *	FS1	8:00
26	AIR FORCE *	Stadium	2:00

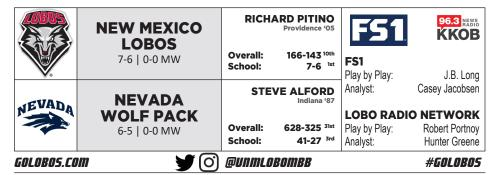
MARCH

1	at Fresno State *	FS1	9:00
5	UNLV *	F\$1	9:00
9-12	at Mountain West Tournament %		

All times Mountain and subject to change ^ Continental Tires Las Vegas Invitational (Las Vegas, NV) % Las Vegas, NV

COMMUNICATIONS					
Steve Kirkland - Me (434) 825-5241 kirkland@unm.edu @skirkland14	en's Basketball Contact cell email				

GAME #14 | JAN. 1, 2022 | LAWLOR EVENTS CENTER | RENO. NV



LOBOS OPEN CONFERENCE PLAY WITH NEW YEAR'S TRIP TO RENO

- New Mexico begins Mountain West play with a visit to Nevada on New Year's Day
- The Lobos return to action for the first time in 10 days after the holiday break and their Dec. 28
- game against Colorado State was postponed due to COVID-related concerns with CSU
- UNM is 6-3 all-time on New Year's Day (1-1 in Mountain West NYD games, winning at San
- Diego State in 2017 and losing at San Jose State in 2020)

	LOBOS US. U	<i>Volf Pack</i>
SERIES HISTORY	Overall:	7-10
 Nevada leads 10-7 overall and 5-3 in Reno 	Away:	3-5 (3-5 Lawlor)
 The Wolf Pack have won the last five meetings 	Streak:	L5
The Lobos' last win in the series was an 85-58 victory over then-	Last Game:	L, 74-84 ^N (1/2/21)
No. 6 Nevada in The Pit	Last Away:	L, 74-96 (1/25/20)

UNM has lost the last four in Reno, with its last win at Nevada coming in 2016 (71-66)

MOUNTAIN WEST OPENERS

- New Mexico is 14-8 in Mountain West openers (9-0 at home, 5-8 on the road)
- The Lobos' loss in last year's opener at Boise State snapped a nine-year streak of winning the Mountain West opener

WIN TOTAL ECLIPSED

- . The Lobos have already eclipsed last year's win total of six
- · Richard Pitino has eclipsed the previous year's win total in his first season at each school of his
- career (FIU, Minnesota, New Mexico)
- At FIU, he led a 10-win improvement in his first season as a head coach
- At Minnesota, he led a four-win improvement in his first season at the school

POSSIBI E STARTERS

PUSSIBLE STARTERS							
No.	Pos.	Name	Yr.	Ht. / Wt.	PPG	RPG	Of Note
5	G	Jamal Mashburn, Jr.	So.	6-2 / 185	18.4	2.8	Career-high 26 points three times this year
10	G	Jaelen House	Jr.	6-0 / 165	16.6	2.8	Two 30-point games this season
13	G	Javontè Johnson	So.	6-6 / 200	8.8	5.6	1st career double-double (16/10) vs. Grambling
24	G	Taryn Todd	R-So.	6-5 / 180	6.4	3.0	16 points and four blocks vs. Grambling
3	С	Sebastian Forsling	Fr.	7-0 / 250	2.3	1.1	Career-high seven points vs. Denver
KE	EY F	RESERVES					
No.	Pos.	Name	Yr.	Ht. / Wt.	PPG	RPG	Of Note
0	G	K.J. Jenkins	R-Jr.	6-2/175	9.6	1.8	All 21 points vs. Denver came in 2nd half
21	F	Jay Allen-Tovar	Jr.	6-9/220	6.7	4.8	1st career double-double (15p/11r) at NMSU
1	G	Saquan Singleton	Sr.	6-6 / 190	5.1	4.1	11pts/9rebs/5assts vs. UTEP
20	G	Clay Patterson	R-Sr.	6-1 / 190	5.0	0.0	Career-high five points vs. Western NM
4	G	Emmanuel Kuac	Jr.	6-7 / 200	4.3	4.0	Career-highs 11p/9r/3b/2a vs. Norfolk State
30	G	Jeremiah Francis III	Jr.	6-1 / 200	2.2	1.0	Career-high 19p vs. Fresno St in '21 MWT
34	F	Birima Seck	Fr.	6-11 / 200	0.3	3.1	Shot 70% FG in final high school season
33	F	Jordan Arroyo	Sr.	6-7 / 225	0.0	1.0	Three career starts



HEAD COACH RICHARD PITINO



1st Season at New Mexico

COACHING RECORD

Year	School	Overall	Conf.
2013	FIU	18-14	11-9
2014	Minnesota	25-13	8-10
2015	Minnesota	18-15	6-12
2016	Minnesota	8-23	2-16
2017	Minnesota	24-10	11-7
2018	Minnesota	15-17	4-14
2019	Minnesota	22-14	9-11
2020	Minnesota	15-16	8-12
2021	Minnesota	14-15	6-14
2022	New Mexico	7-6	0-0
TOTALS		166-143	65-105

NOTABLE

Led Minnesota to the 2014 NIT Championship
 Led Minnesota to two NCAA Tournament

appearances

• 2017 Big Ten Coach of the Year

• 2017 NABC District 7 Coach of the Year

• 18 wins over ranked teams in eight seasons at Minnesota

 Led FIU to 10-win improvement and first winning seasons in 12 years in 2012-13 in first season as a head coach

• Five NCAA appearances in seven years as an assistant coach

• While on his father's staff at Louisville, the Cardinals reached the 2012 Final Four, the Elite Eight in 2008 and 2009 and won two Big East Championships

• While on Billy Donovan's staff at Florida, the Gators reached the Elite Eight in 2011 and won one SEC Regular Season Title

• He and father, Rick (Iona), are the only father-son duo to be current Division I head coaches

PITINO vs. 2021-22 Opponents

 FAU
 2-1
 (1-1 FIU, 1-0 Minnesota)

 SMU
 1-0
 (1-0 Minnesota)

LAST TIME OUT

- The Lobos concluded non-conference play with a 68-54 win over Norfolk State
- It marked UNM's first win this season when scoring less than 80 points
- Jaelen House had 16 points and six assists
- · Emmanuel Kuac set career highs of 11 points, nine rebounds, three blocks and two assists

GETTING TO THE LINE

The Lobos enter the weekend fourth nationally in free throws made with 228 (Lipscomb-240, Portland-240 and South Dakota State-238 all have played at least two more games than UNM)
UNM is seventh nationally in free throw attempts with 303 (all six teams head of the Lobos have played more games this season)

- The Lobos are eighth nationally with 22.9 percent of their scoring coming from the line
- UNM is making 17.5 FTs per game this season after making 11.6 FTs per game last year
- Each of New Mexico's top seven scorers are shooting at least 72% from the line this season

LIFE IN THE FAST LANE

New Mexico ranks 11th in the nation in adjusted tempo per KenPom at 73.6 possesions per game

- UNM has had at least 70 possessions in 11 of 13 games this season
- The Lobos' have had seven 75 possession games this season

MAKE IT 80s NIGHT

• 80 has been the magic number for the Lobos this season

• UNM is 6-1 this season when scoring at least 80 points and 0-6 this season when scoring less than 80 points

• New Mexico is averaging 79.5 points per game this season (2nd in the Mountain West)

BLOCK PARTY

- New Mexico leads the Mountain West with 5.8 blocks per game
- Individually, Jay Allen-Tovar is third in the conference at 1.62 per game
- The school record for blocks/game for a season is 4.1, set in 2015-16

MISSING LOBOS

• UNM has had 17 man-games lost due to injury/illness this season (Kuac-9, Singleton-5, Jen-kins-2, House-1)

• The SMU game on Dec. 19 was the first time season where every player has been healthy and available for the Lobos

LOBOS FROM DEEP

• In the season-opening win over FAU, UNM shot 12-of-23 from 3-point range, the first game over 50 percent from deep since against Grand Canyon on Dec. 17, 2019, a span of 47 games

• The Lobos made 10 3-pointers vs. Grambing State and have already matched last season's total of games with at least 10 3-pointers (two)

• Four Lobos have made at least 20 3-pointers this season (only one Lobo reached that mark last season)

HISTORIC OPENING NIGHT LINEUP

• In the season-opener against FAU, the Lobos started five newcomers in Jamal Mashburn, Jr., Jaelen House, Jay Allen-Tovar, Taryn Todd and Birima Seck

• It was the first time in school history that UNM's starting lineup in the season opener was comprised of five players who were not on the roster the year before

MEDIA SCHEDULE

JAN. 1	JAN. 2	JAN. 3	JAN. 4	JAN. 5	JAN. 6	JAN. 7
Saturday	Sunday	Monday	Tuesday	Wednesday	Thursday	Friday
GAMEDAY at Nevada 7:00 pm MT					LOBO TALK 770 KKOB 7:00 pm	



<u>2021-22 Lobo Basketball</u>

RANKINGS

ASSOCIATED PRESS (12/27)

1	Baylor (61)	11-0	1525
2	Duke	11-1	1448
2 3	Purdue	11-1	1371
4	Gonzaga	10-2	1335
5	UCLA	8-1	1296
6	Kansas	9-1	1233
7	USC	12-0	994
8	Iowa State	12-0	985
8 9	Arizona	11-1	973
10	Michigan State	10-2	901
11	Auburn	11-1	826
12	Houston	11-2	801
13	Ohio State	8-2	787
14	Tennessee	9-2	729
15	Seton Hall	9-1	716
16	LSU	12-0	609
17	Texas	9-2	567
18	Kentucky	9-2	459
19	Alabama	9-3	426
20	Colorado State	10-0	366
21	Providence	11-1	315
22	Villanova	8-4	312
23	Xavier	11-2	237
24	Wisconsin	9-2	207
25	Texas Tech	9-2	121
Othe	are receiving votes. Illinoi	e 72 Oklah	oma

Others receiving votes: Illinois 72, Oklahoma 62, West Virginia 52, Loyola Chicago 39, UConn 34, Michigan 7, **Colorado 5**, San Francisco 4, Wake Forest 4, Iowa 2, Davidson 2, Memphis 1, Creighton 1, Minnesota 1

COACHES (12/27)

1	Baylor (32)	11-0	800
2 3 4 5 6 7	Duke	11-1	760
3	Purdue	11-1	712
4	Gonzaga	10-2	690
5	UCLA	8-1	666
6	Kansas	9-1	647
7	Arizona	11-1	561
8	Iowa State	12-0	514
9	USC	12-0	506
10	Michigan State	10-2	476
11	Auburn	11-1	453
12	Ohio State	8-2	410
13	Seton Hall	9-1	378
14	Houston	11-2	338
15	Tennessee	9-2	334
16	LSU	12-0	295
17	Kentucky	9-2	279
18	Texas	9-2	254
19	Alabama	9-3	220
20	Colorado State	10-0	199
21	Providence	11-1	181
22	Villanova	8-4	175
23	Wisconsin	9-2	135
24	Xavier	11-2	127
25	Texas Tech	9-2	78

Others receiving votes: West Virginia 36, Arkansas 36, Illinois 26, UConn 25, Oklahoma 20, Loyola Chicago 19, Wake Forest 16, Minnesota 11, Michigan 9, San Francisco 8, Saint Mary's 3, Florida 2, Indiana 1

2021-22 Opponents in Bold

MASHBURN'S 25 GAMES

Jamal Mashburn, Jr. has four 25-point games this season, becoming the fifth Lobo in the last 40 years to post at least four 25-point games in a season in non-conference play
He trails only Ruben Douglas (seven), who accomplished the feat in 2002-03 when he led the nation in scoring, and Lamont Long in 1998-99

25-PT GAMES - NON-CONF (LAST 40 YR) 7 Ruben Douglas (2002-03)

- 5 Lamont Long (1998-99)
- 4 Jamal Mashburn, Jr. (2021-22)
- 4 Hunter Greene (1987-88)
- 4 Kelvin Scarborough (1986-87)

MASHBURN SHINES AS A STARTER

• Jamal Mashburn, Jr. leads the team in scoring at 18.4 points per game and has scored in double-figures in 12 of 13 games this season

• Since entering the Gophers' starting lineup late last season, Mashburn has averaged 16.5 points per game as a starter at both schools and has scored in double figures in 19 of those 21 games

• He was the first Lobo to score double figures in each of the first 10 games of the season since Kendall Williams in 2013-14

· Mashburn has six 20-point games this season

THAT'S HOW YOU MAKE AN ENTRANCE

Jaelen House made a statement in his first game as a Lobo, scoring 30 points in the season opener vs. FAU on Nov. 10
House's 30 points are tied for second most by a player in his first game for the Lobos

He becomes the seventh Lobo in history to score 30 points in

a season opener, the first to accomplish the feat since Lamont Long had 31 points in the 1997-98 season-opening win over USC • House shot 10-19 from the floor, including 3-5 from deep, and

 House shot 10-19 from the floor, including 3-5 from deep, and was 7-10 from the line

• He drew 12 fouls in the game, the most by a Lobo in the three seasons that the NCAA has officially tracked the stat

A HOUSE ON FIRE

• Jaelen House has already posted a pair of 30-point games this season

• He is the first Lobo to have multiple 30-point games in the non-conference portion of the schedule since Elijah Brown in 2015-16

KJ THE SUPER SUB

- KJ Jenkins is averaging 9.6 points per game this season
- He is the only player in the Mountain West this season to score at least 100 points without making a start
- · Jenkins has six double-figure scoring games this season, including two 20-point games'
- He leads the team wirh 22 made 3-pointers

JAVONTE EN FUEGO

- Sophomore wing Javonte Johnson leads the Lobos in 3-point percentage (.488) this season
- He has scored 112 total points over the first 13 games of the season, eclipsing his point total from his entire freshman season (64)
- He has scored in double figures in six of the 13 games, including a career-high 16 points against Grambling State and UTEP

QUICK FACTS

THE UNIVERSITY OF NEW MEXICO

Location	Albuquerque, N.M.
Founded	1889 by Territorial Legislature
Enrollment	22,225
Nickname	Lobos
Colors	Cherry (PMS 200) & Silver (PMS 428)
Conference	Mountain West
National Affiliati	on NCAA Division I

Dr. Garnett S. Stokes President Director of Athletics Eddie Nuñez Deputy A.D. for External Dave Williams Deputy A.D. for Internal/SWA Janice Ruggiero Faculty Representative Karen Gaudreault, Ph.D Facility The Pit 15,411 Capacity Built in 1966 (Renovated in 2009-10) Age

- Import PTS IN UNIT DEBUT35Vladimir McCrary vs. UTA, 11/23/90
- 30 Jaelen House vs. FAU, 11/10/21
- 30 Canonchet Neves vs. NM Highlands 12/1/92
- 30 Steve Logan vs. Idaho St, 11/22/91

MOST PTS IN SEASON OPENER

35 Vladimir McCrary vs. UTA, 11/23/90

- 31 Lamont Long vs. USC, 11/11/97
- 31 Ron Becker vs. CSUN, 12/1/69
- Jaelen House vs. FAU, 11/10/21
 Canonchet Neves vs. NM Highlands 12/1/92
- 30 Steve Logan vs. Idaho St, 11/22/91
- 30 Mel Daniels vs. Midwestern St, 12/1/65



DOUBLE TIME

DOUBLE-DOUBLES

	2021-22	CAREER	STREAK
Jay Allen-Tovar	1	1	-
Javonte Johnson	1	1	-
Saquan Singleton	-	3	-

DOUBLE FIGURE POINTS

	2021-22	CAREER	STREAK
Jamal Mashburn, Jr.	12	24%	2
Jaelen House	8	15	2
Javonte Johnson	6	7	-
KJ Jenkins	6	6	-
Taryn Todd	3	5%	-
Jay Allen-Tovar	3	3	-
Saquan Singleton	1	8	-
Emmanuel Kuac	1	1	1
Jeremiah Francis III	-	8%	-

DOUBLE FIGURE REBOUNDS

	2021-22	CAREER	STREAK
Jay Allen-Tovar	3	3	1
Javonte Johnson	1	1	-
Birima Seck	1	1	-
Saquan Singleton	-	2	-

BIG TIME PERFORMANCES

20-POINT GAMES

Jamal Mashburn, Jr. Jaelen House KJ Jenkins	2021-22 5 4 2	CAREER 5 6 [%] 2	STREAK - - -
30-POINT GAMES	0004 00		OTDEAK
Jaelen House	2021-22 2	CAREER 2	-
10-ASSIST GAMES	0004 00		
Saquan Singleton	-	CAREER 2	-

% Career totals include games at previous schools (NCAA Division I)

COUNT IT ... AND THE FOUL!

AND ONES ...

	2021-22	CAREER [^]
Jaelen House	8	8
Jamal Mashburn, Jr.	5	5
Saguan Singleton	2	7
Javontè Johnson	2 (1)	4 (1)
Taryn Todd	2`´	2
Jay Allen-Tovar	2	2
KJ Jenkins	1(1)	1(1)
Sebastian Forsling	1`´	1`´
Jeremiah Francis III	-	2

 * made FG while fouled, followed by a made FT (#) four-point plays
 ^ UNM career only

SINGLETON RETURNS

• Senior guard Saquan Singleton, the Lobos' top returning scorer/rebounder/assist leader, returned to lineup on Nov. 25 against UAB after missing eight weeks when a heart abnormality was discovered in October upon returning from an illness

• Singleton was one of two Lobos to start every game last season, averaging 8.0 points and 4.5 rebounds per game, while leading the team with 75 assists

· Singleton had season highs of 11 points, nine rebounds and five assists vs. UTEP

THREE CAPTAINS FOR 2021-22

• Three Lobos were voted tri-captains for the 2021-22 season: Saquan Singleton, Jamal Mashburn, Jr., and KJ Jenkins

• Singleton is the Lobos' top-returning scorer and rebounder, while Mashburn and Jenkins are in their first season at UNM after transferring from Minnesota and Kilgore College, respectively

PITINO IN YEAR ONE

· Richard Pitino is looking to continue a trend of successful first seasons at a school

• In his first season at FIU in 2012-13, the Panthers had a 10-win improvement from the previous year and their first winning season in 12 years

• In his first season at Minnesota in 2013-14, the Golden Gophers won the NIT and posted their first 25-win season in 17 years

• Pitino has already led the Lobos to more wins this season than the program had last year

YOU CAN GO HOME AGAIN

• The season opener against FAU was UNM's first regular season game in The Pit since Feb. 29, 2020, a span of 621 days

• It was the longest gap between home games for New Mexico since a 727 day gap from February 5, 1920 to Feb. 1, 1922 when the Lobos didn't field a team during the 1921 season

• The Lobos did not play a single game in the state of New Mexico during the 2020-21 season

due to the COVID-19 pandemic, playing 11 road games and 11 neutral site games

• New Mexico will play 18 regular season games this season at The Pit

LOBOS SIGN THREE FOR 2022

• New Mexico signed three players to its 2022 recruiting class

• Guards Braden Appelhans (Blue Springs, Mo.) and Donovan Dent (Corona, Calif.) and forward Quinton Webb (San Bernardino, Calif.) will join the Lobos this summer

• All three players are three-star recruits by 247Sports and Rivals and ranked among the top 300 players in this year's class

UP NEXT

- New Mexico will host Utah State on Jan. 8 in its Mountain West home opener
- The game will tipoff at 6 p.m. MT and air on CBS Sports Network



2021-22 ROSTER

0.	PLAYER	POS.	YR.	HT.	HOMETOWN	PPG	RPG	OTHER	MINUTES
	KJ JENKINS	G	R-Jr.	6-2	Atlanta. Ga.	9.6	1.8	0.9 apg	19.2
Sea	son-high 21 points, all in the second half, vs. Denver (Dec.	9)							
	SAQUAN SINGLETON (SAY-qwan)	G	Sr.	6-6	Bronx, N.Y.	5.1	4.1	1.8 apg	19.2
Reti	urned to action vs. UAB (Nov. 25) after missing start of the s								
	SAFI FINO-A-LASELF (saw-FEE fee-NO-ah-la-SELF)	G	Jr.	5-11	Las Cruces, N.M.	•	-	-	-
Join	ed the team after walk-on tryouts in September								
	SEBASTIAN FORSLING	С	Fr.	7-0	Floda, Sweden	2.3	1.1	-	9.5
Sea	son-high seven points vs. Denver (Dec. 9)								
	EMMANUEL KUAC (kwatch)	F	Jr.	6-7	Calgary, Alb.	4.3	4.0	1.5 bpg	17.0
Car	eer-highs of 11 points, nine rebounds, three blocks and two	assists v							
	JAMAL MASHBURN, JR.	G	So.	6-2	Miami, Fla.	18.4	2.8	2.1 apg	33.0
	r 25-point games this season								
	JAELEN HOUSE	G	Jr.	6-0	Phoenix, Ariz.	16.6	2.8	4.4 apg	31.5
	st Lobo since 2015-16 to have two 30-point games in non-c	onferenc							
	JAVONTE JOHNSON (juh-VAHN-tay)	G	So.	6-6	Colorado Springs, Colo.	8.8	5.6	49% 3FG	28.0
	<u>t career double-double (16 pts, 10 reb) vs. Grambling State</u>	(Nov. 15							
	CLAY PATTERSON	G	R-Sr.	6-1	Rio Rancho, N.M.	5.0	0.0	-	6.0
	eer-high five points vs. Western New Mexico (Nov. 22)								
	JAY ALLEN-TOVAR (toe-VAR)	F	Jr.	6-9	San Jose, Calif.	6.7	4.8	1.6 bpg	19.9
	1 18 points and eight rebounds vs. FAU in UNM debut (Nov.	10)							
ŀ	TARYN TODD	G	R-So.	6-5	Vaughan, Ont.	6.4	3.0	1.2 spg	21.5
	eer-high 16 points and four blocks vs. Grambling State (No	v. 15)							
	JEREMIAH FRANCIS III	G	Jr.	6-1	Columbus, Ohio	2.2	1.0	2.2 apg	11.4
Car	<u>eer-high 19 points vs. Fresno State in '21 Mountain West To</u>	burname	nt						
	JORDAN ARROYO	F	Sr.	6-7	Albuquerque, N.M.	0.0	1.0	-	5.7
	ee career starts over his first three seasons								
	BIRIMA SECK (birr-EE-ma)	F	Fr.	6-11	Dakar, Senegal	0.3	3.41	0.6 bpg	11.0
Sho	t 70% FG in final high school season								

Head CoachRAssistant CoachAnAssistant CoachIsAssistant CoachEnSpecial Assistant to the Head CoachDStrength & Conditioning CoachMVideo CoordinatorRAdministrative AssistantPSports MedicineAnCommunicationsS

Richard Pitino Andy Hill Isaac Chew Eric Brown Dan McHale Matthew Flores Robert Edwards Peyton Stephens Aaron Estes Steve Kirkland

1st Season / Providence, 2005 1st Season / Eastern Washington, 2000 1st Season / Avila, 1999 1st Season / CSUN, 1998 3rd Season / Kentucky, 2001 1st Season / Arizona State, 2012 2nd Season / Nebraska, 2016 1st Season / Texas A&M, 2019 2nd Season / Alabama, 2020 1st Season / Penn State, 2001



THE LAST TIME

- A NEW MEXICO PLAYER... Scored 30 points: Jaelen House (31) at New Mexico State (11/30/21)
- Scored 35 points: Ruben Douglas (39) vs. Utah (3/1/03)
 Scored 40 points: Ruben Douglas (43) at San Diego State (2/24/03)
- Two players with 20 points: Jamal Mashburn, Jr. (26) & Jaelen House (21) vs. New Mexico State (12/6/21)
- Two players with 25 points: Vance Jackson (25) & JaQuan Lyle (25) at San Jose State (1/1/20)
- Three players with 20 points: Corey Manigault (28), Zane Martin (23) & Vance Jackson (20) vs.Wyoming (2/8/20) • 20-point game off the bench: KJ Jenkins (21) vs. Denver (12/9/21)

- 20-points in one half: KJ Jenkins (21²) vs. Denver (12/9/21)
 A player with back-to-back 30-point games: Ruben Douglas (2/24/03-3/1/03)
- One player scored in double figures: at Air Force (2/24/21)
- No players scored in double figures: at Boise State (12/23/20)
 Five players scored in double figures: vs. Western New Mexico (11/22/21)
- All five starters scored in double figures: at UNLV (1/18/20)
- Six players scored in double figures: Wyoming (1/19/19)

- Had 15 rebounds: Carlton Bragg (17) vs. New Mexico State (12/14/19)
 Had 20 rebounds: Carlton Bragg (20) at Wyoming (3/9/19)
 Two players with 10 rebounds: Gethro Muscadin (11) & Jay Allen-Tovar (10) vs. Denver (12/6/21)
- Double-Double: Gethro Muscadin vs. Denver (12/9/21)
- Two players had a double-double: Makuach Maluach & Bayron Matos vs. LeTourneau (12/17/20)
- Three players had a double-double: Corey Manigault, Zane Martin & Vance Jackson (20) vs. Wyoming (2/8/20)
- Double-Double with points and assists: Saquan Singleton vs. San Jose State (1/23/21)

- Double-Double with points and assists: sadual Singleton vs. San Jose State (1/23/21)
 Four Double-Doubles in a row: Joe Furstinger (12/19/17-12/30/17)
 Triple-Double: Luc Longley vs. Penn State (3/28/90) *NIT*20 points and 20 rebounds: Carlton Bragg (22/20) at Wyoming (3/9/19)
 10 assists: Saquan Singleton (13) at Air Force (2/22/21)
 5 Blocked Shots: Joe Furstinger (5) vs. Boise State (2/18/17)
 5 Steals: Jaelen House (8) vs. Grambling State (11/15/21)
 Led UNM in Points, Rebounds and Assists: Makuach Malauch at Fresno State (1/30/21)
 Hit a Jaet second shot to win a game (10 or later): Anthony Mathie at CSUN
- Hit a last second shot to win a game (1.0 or later): Anthony Mathis at CSUN (11/6/18), 3-pointer with 0.3 left to win 87-84
- Played the entire game: JaQuan Lyle vs. Utah State (2/29/20)
 Played 40 or more minutes: Jamal Mashburn, Jr. (42) vs. New Mexico State (12/6/21)

- NEW MEXICO TEAM... Won in Overtime: 95-86 vs. Fresno State (3/3/18)
- Lost in Overtime: 76-78 vs. New Mexico State (12/6/21
- Lost In Overtime: 70-78 vs. New Mexico State (12/0/21)
 Played Two Overtimes: W, 97-73 (20t) vs. UAB (11/21/13)
 Played Three Overtimes: W, 104-99 (3ot) vs. Fresno State (3/8/96) WACT
 Shot 70 percent for a Half: 73.3 (22-30)², vs. Houston Baptist (12/22/19)
 Shot 60 percent in a Game: 64.1 (41-64) vs. Houston Baptist (12/22/19)
 Shot less than 30 percent in a Game: 26.8 (15-56) vs. Utah State (15/21)

- Shot less than 30 percent in a Game: 20.8 (15-50) vs. Utan State (170/21)
 Shot 90 percent from the free throw line: 100.0 (14-14) vs. San Jose State (3/4/20) MWT
 Shot 50 percent from 3-point line: 52.2 (12-23) vs. FAU (11/10/21)
 Shot less than 30 percent in a half: 28.9 (11-38)², at Fresno State (1/30/21)
 Shot less than 20 percent in a half: 9.2 (5-26)¹, vs. Utah State (1/6/21)
 Shot 55 percent or better and lost: 59.6 (31-52) vs. New Mexico State (11/17/18)

- Attempted 50 FTs: 52 at UTEP (1/2/08)
- Made 30 FTs: 35 at New Mexico State (11/30/21)
- Made 10 3-pt FGs: 10, vs. Grambling State (11/15/21)
- Failed to make a 3-pt FG: vs. Washington State (12/25/15)
 Had 50 rebounds: 79, vs. LeTourneau (12/17/20)
- Had 25 assists: 26, vs. San Jose State (1/23/21) Had 15 steals: 17, vs. McNeese (11/16/19)

- Had 15 steals: 17, vs. McNeese (11/16/19)
 Had 10 blocks: 10, vs. Western New Mexico (11/22/21)
 Scored 50 pts in a half: 52², at New Mexico State (11/30/21)
 Scored 60 pts in a half: 61², vs. Houston Baptist (12/22/19)
 Scored 100 pts (MW): 108, at Colorado State (2/28/18)
 Scored 100 pts (non-conf): 101, at New Mexico State (11/30/21)
 Scored under 20 pts in 1st half: 19, at Fresno State (11/28/21)
 Scored under 20 pts in 2nd half: 18, at UNLV (1/18/21)

- Scored under 50 pts in a game: 46, at UNLV (1/18/21) Never trailed: vs. Norfolk State (12/21/21)

AN OPPOSING PLAYER ...

- Scored 30 points: Kendric Davis (33), SMU (12/19/21)
- Scored 35 points: Bryce Hamilton (35), UNLV (1/18/20)
- Scored 40 points: Jordan Caroline (45), Nevada (1/7/17)
- Two players with 20 points: Souley Boum (26) & Keonté Kennedy (22), UTEP (12/12/21)
- Two players with 25 points: Jordan Caroline (45) & Marcus Marshall (26), Nevada (1/7/17)
- Three players with 20 points: Louis Adams (31), Justin James (23) & Hayden Dalton (21), Wyoming (2/20/18) • 20-point game off the bench: Max Rice (22), Boise State (12/23/20)

- One player scored in double figures: Our Lady of the Lake (12/15/20)
 No players scored in double figures: ULM (12/13/14)
 Five players scored in double figures: Montana State (11/20/21)
 All five starters scored in double figures: Fresno State (3/10/21) MWT
 Six players scored in double figures: Wyoming (2/17/21)
- Had 15 rebounds: Hunter Maldonado (16), Wyoming (2/19/21) Had 20 rebounds: Ryan Watkins (22), Boise State (1/21/14)
- Two players with 10 rebounds: Orlando Robinson (12) & Anthony Holland (10), Fresno State (3/10/21) MWT
- Double-Double: Teddy Állen, New Mexico State (12/6/21)
- Two players had a double-double: Orlando Robinson & Anthony Holland, Fresno State (3/10/21) MWT
- Double-Double with points and assists: Marvin Coleman, at UNLV (1/18/20)
 Triple-Double: Marvin Coleman, at UNLV (1/18/20)
 10 assists: Isaiah Stevens (10), at Colorado State (3/3/21)

- 5 Blocked Shots: Neemias Queta (5), Utah State (1/6/21) 5 Steals: Omari Moore (8), San Jose State (3/4/20)
- Hit a last second shot to win a game (1.0 or later): Nate Pryor, New Mexico State
- (12/6/21), layup as time expired in overtime to win 78-76

OPPONENT TEAM...

- Shot 70 percent for a Half: 72.4 (21-29)¹ at Colorado State (3/3/21)
 Shot 60 percent in a Game: 60.0 (36-60) at Boise State (12/23/20)
 Shot less than 30 percent in a Game: 27.8 (22-79), LeTourneau (12/17/20)
- Shot 90 percent from the free throw line: 90.9 (10-11), at Colorado State (1/15/20)

Had 25 assists: 27, at Colorado State (3/3/21)
Had 15 steals: 15, UAB (11/25/21)
Had 10 blocks: 10, Utah State (1/6/21)
Scored 50 pts in a half: 52², at New Mexico State (11/30/21)
Scored 60 pts in a half: 61², at Wyoming (2/20/18)
Scored 100 pts (MW): 105, at Colorado State (1/15/20)
Scored 100 pts (non-conf): 100, at New Mexico State (12/4/18)
Scored under 20 pts in 1st half: 19, at Fresno State (12/8/21)

• Scored under 20 pts in 2nd half: 19, New Mexico State (12/3/14) • Scored under 50 pts in a game: 47, San Jose State (1/6/18) • Never trailed: SMU (12/19/21)

- Shot 50 percent from 3-point line: 52.0 (13-25), Nevada (1/2/21)
 Shot less than 30 percent in a half: 22.6 (7-31)¹, Norfolk State (1/221/21)
 Shot less than 20 percent in a half: 18.5 (5-27)¹, at Fresno State (1/28/21)
 Shot 55 percent or better and lost: 57.8 (37-64) at Wyoming (2/20/18)
- Attempted 50 FTs: 50, New Mexico State (12/11/82)
 Made 30 FTs: 35, Utah State (3/14/19)
 Made 10 3-pt FGs: 13, Wyoning (2/17/21)
 Failed to make a 3-pt FG: New Mexico State (12/16/15)
 Had 50 rebounds: 52, at New Mexico State (12/4/18)
 Usd 55 societa: 27, at Calcardo State (22/21)

Had 25 assists: 27, at Colorado State (3/3/21)



NEW MU NM HIGI			5	101 72	No The	ME #0 v. 5, 21 e Pit (7 uquer)21 7,18	2)	ion		
NMHU 4 Sanchious* 13 Adams* 0 Brown* 1 Carpenter* 55 Bares-Thomplints 55 Archuleta 10 Ileleiji 11 Christmas 21 Domina-Lovato 23 Johnson 33 Rodgers 35 Harrison TEAM	3-5 0-1 1-6 3-3 2-4 2-3 0-1	3FG 0-2 0-0 1-7 1-4 5-9 2-3 0-1 0-2 0-0 0-0 0-0 0-1 0-0	FT 1-3 0-0 2-3 0-0 3-4 0-0 0-0 0-0 0-0 0-0 0-0 0-0	O-D-T 1-4-5 2-1-3 1-0-1 1-2-3 0-4-4 0-2-2 0-0-0 0-3-3 1-0-1 2-4-6 1-2-3 0-0-0 0-2-2	PF 2 4 3 2 2 0 0 3 0 2	TP 1 8 13 22 8 0 3 6 4 4 0	A 1 1 0 2 4 1 0 2 3 2 1 0	TO 1 2 2 1 4 0 0 0 3 1 1 1	BS 0 0 0 0 0 0 0 0 0 0 0 0 0 0 0	S 101111010000	MP 24 16 29 24 26 10 7 14 13 18 10 10
Totals UNM 21 Allen-Tovar ⁴ 34 Seck ⁴ 5 Mashburn [*] 10 House [*] 24 Todd [*] 0 Jenkins 3 Forsling 4 Kuac 13 Johnson 20 Patterson 30 Francis 33 Arroyo TEAM	28-73 FG 7-9 3-6 4-7 5-10 2-4 6-14 1-2 4-9 6-9 0-2 1-4 0-1	9-29 3FG 1-3 0-1 1-3 2-4 0-0 2-7 0-1 0-5 2-4 0-2 0-0 0-0 0-0 0-0	7-12 FT 2-2 0-0 2-3 0-0 2-2 4-4 0-0 0-0 4-4 0-0 1-3 0-0	9-24-33 O-D-T 0-2-2 3-5-8 0-2-2 0-2-2 2-2-4 0-5-5 1-1-2 2-4-6 2-9-11 0-0-0 0-2-2 1-2-3 2-3-5	21 PF 1 2 0 1 2 4 2 2 0 1 0	72 TP 17 6 11 2 6 18 2 8 18 0 3 0	17 A 0 1 0 8 1 3 0 0 2 0 5 1	15 TO 0 0 2 0 2 0 2 0 3 1 0 4 0	2 BS 3 0 0 2 0 0 0 0 0 0 0 0 0 0 0 0 0	6 S 0111003000	200 MP 21 24 18 16 17 20 14 15 22 3 22 7
Totals NM Highlands New Mexico	39-77	8-30 1st 33 58	15-18 2nd 39 43	2-3-3 13-39-52 Total 72 101	15	101 FG% 38.4 50.6	21 3FC 31.0 26.1	0	5 FT% 58.3 83.3	7	200

Points in the Paint-NMHU 26, UNM 48; Points off Turnovers-NMHU 10, UNM 14 2nd Chance Points-NMHU 8, UNM 17; Fast Break Points-NMHU 22, UNM 40 Bench Points-NMHU 25, UNM 49. Score Tiet-0 times. Lead changed-0 times. Largest lead-MMHU none, UNM by 36 2nd-340. NMHU led for 0:00, UNM led for 39:22, Game tied 0:38.

Officials: Larry Spaulding, Brad Ferrie, Ryan McDaniel Technicals: NMHU-Adams; UNM-Allen-Tovar

new ma Gramba				86 61	No Th	ME #3 v. 15,∷ e Pit (8 ouquer	202 ⁻ 3,01	0)			
GSU (0-3) 32 Lamin* 1 Christon* Kingsby* 10 Cowart* I 14 Taylor* Munford* 2 Munford* Singsby* 23 Murget Murget 24 Muset Muset 25 Moss Murget 23 Murget Murget 74 TAylor* Murget	FG 1-2 5-14 7-14 1-5 3-7 0-1 1-10 4-9 0-0	3FG 0-0 2-6 1-1 0-0 1-2 0-0 0-2 1-1 0-0	FT 1-2 2-2 5-6 0-1 1-2 0-0 1-2 2-2 0-0	O-D-T 2-7-9 2-3-5 0-2-2 0-2-2 3-4-7 0-00 1-5-6 2-3-5 0-1-1 4-2-6	PF 2 3 4 1 3 1 3 0	TP 3 14 20 2 8 0 3 11 0	A 2 1 3 2 0 0 4 1 0	TO 0 3 4 4 3 1 6 1 0 1	BS 2 1 0 2 0 0 0 0 0	S 100210120	MP 29 35 24 21 5 23 30 5
Totals UNM (2-1) 34 Seck* 3 Forsling* 5 Mashbum* 10 House* 24 Todd* 0 Jenkins 13 Johnson 21 Allen-Tovar 30 Francis 35 Muscadin TEAM	22-62 FG 0-1 0-0 7-14 7-16 6-12 2-5 5-6 0-2 0-1 4-11	5-12 3FG 0-0 2-5 1-8 2-4 2-4 3-4 0-2 0-1 0-0	12-17 FT 0-0 2-2 3-5 2-2 0-0 3-4 0-0 0-0 4-4	14-29-43 O-D-T 0-2-2 0-0-0 1-4-5 0-2-2 1-2-3 0-1-1 1-9-10 0-2-2 0-0-0 3-5-8 4-0-4	20 PF 1 0 4 3 1 4 0 2 0 1	61 TP 0 18 18 16 6 16 0 0 12	13 A 2 0 2 7 1 0 1 1 0 0	23 TO 0 3 5 1 0 2 0 1 0	5 BS 1 0 1 1 4 0 0 1 0 1	7 S 0 0 0 8 1 0 0 2 0 0	200 MP 11 34 38 33 10 29 13 5 24
Totals Grambling State New Mexico	31-68	10-28 1st 33 37	14-17 2nd 28 49	10-27-37 Total 61 86	16	86 FG% 35.5 45.6	14 3F(41. 35.	7	9 FT% 70.6 82.4	11	200

Points in the Paint-GSU 28, UNM 34; Points off Turnovers-GSU 15, UNM 29 2nd Chance Points-GSU 9, UNM 11; Fast Break Points-GSU 10, UNM 18 Bench Points-GSU 14, UNM 34. Score Tied-4 times. Lead changed-1 time. Largest lead-GSU by 6 1st-14:37, UNM by 25 2nd-0:45. GSU led for 6:49, UNM led for 30:56, Game tied 2:15. Officials: Randy McCall, Tommy Nunez, Ruben Ramos Technicals: CSU Lardor.

Technicals: GSU-Taylor

FAU	MEXI			99 92		e Pit (8 ouquer					
FAU (0-1) 50 Goldin 2 Winch 11 Forres 15 Martin 20 Baruti' 1 Niang 3 Rosad 10 Davis 21 Ralat 23 Weathe 35 Kapiti TEAM	ester* 3-6 t* 8-14 5-9 5-9 6-8	3FG 0-0 4-10 1-5 2-5 0-0 0-0 0-1 1-2 0-3 0-0	FT 4-5 2-2 6-7 0-1 3-3 2-2 2-2 0-0 0-0 1-1 0-0	O-D-T 2-2-4 1-1-2 0-6-6 1-5-6 3-6-9 2-1-3 3-0-3 1-2-3 1-0-1 0-1-1 0-0-0 3-1-4	PF 3 5 3 2 4 2 1 1 3 0 0	TP 10 8 26 5 15 15 14 6 0 3 5 0	A 1640100400400	TO 1 4 4 3 0 0 3 1 0 1 0	BS 0 0 0 0 0 0 0 0 0 0	S 0 2 0 1 0 1 0 0 0 0 0 0	MI 2 2 2 2 2 2 2 2 2 2 2 2 2 2 2 2 2 2 2
Totals UNM (1-0) 21 Allen-1 34 Seck* 5 Mashb 10 House 24 Todd* 0 Jenkin 3 Forslin 13 Johnso 35 Musca TEAM	FG Tovar* 7-14 0-0 urn* 6-16 * 10-19 0-1 s 4-6 g 0-0 on 2-2	8-26 3FG 3-8 0-0 2-5 3-5 0-0 2-3 0-0 1-1 1-1	20-23 FT 1-1 0-0 0-0 7-10 2-2 0-0 0-0 2-4 5-6		24 PF 1 3 1 3 1 2 3 5	92 TP 18 0 14 30 2 10 0 7 18	16 0 2 3 6 2 0 1 0 1	17 20 0 3 0 1 1 2	0 BS 3 0 0 0 0 0 0 0 2	4 S 0 1 1 2 0 1 0 0 2	201 33 31 33 31 33 31 21 21
Totals FAU New Mexic	35-66 o	12-23 1st 41 43	17-23 2nd 51 56		20	99 FG% 49.2 53.0	15 3F 30. 52.	8	5 FT% 87.0 73.9	ī	20

Points in the Paint-FAU 38, UNM 36; Points off Turnovers-FAU 12, UNM 24 2nd Chance Points-FAU 19, UNM 15; Fast Break Points-FAU 10, UNM 19 Bench Points-FAU 28, UNM 35; Score Tied-10 times. Lead changed-13 times. Largest lead-FAU by 5 2nd-13:39, UNM by 16 2nd-2:41. FAU led for 8:09, UNM led for 25:56, Came tied 5:55. Officials: David HaII, Vene Harris, Eric Curry Technicals: UNM-Team (flop warning)

	COLORADO NEW MEXICO				87 76	No CU	.ME ≇2 v. 13, : Even ulder,	202 [.] ts C		r (7,1	15)	
2 3 3 3 3 3 3 3 3 3 3 3 3 3 3 3 3 3 3 3	UNM (1-1) 21 Allen-Tovar* 35 Muscadin* 5 Mashburn* 10 House* 24 Todd* 0 Jenkins 3 Forsling 13 Johnson 33 Arroyo 34 Seck	FG 1-5 1-4 8-16 7-15 4-6 0-6 2-2 3-5 0-2 0-2	3FG 0-3 0-0 1-6 3-7 0-0 0-4 0-0 2-3 0-0 0-0	FT 1-2 3-4 5-5 4-5 0-0 0-0 2-2 0-0 0-0 0-0	O-D-T 1-1-2 2-3-5 1-4-5 0-1-1 0-0-0 0-0-0 0-0-0 0-3-3 2-0-2 1-5-6	PF 2 3 1 5 5 1 2 3 0 5	TP 3 5 20 22 12 0 4 10 0 0	A 1 1 4 0 0 0 0 0	TO 1 4 1 0 1 0 1 0 1	BS 1 1 0 0 0 0 0 0 0 0 0	S 0102710100	MP 20 23 35 31 20 16 7 23 6 20
1 3 3 5 4 7 7 7 7	TEAM Totals CU (2-0) 12 Walker* 23 da Silva* 3 Barthelemy* 24 Parquet* 0 O'Brien 2 Simpson 32 Clifford 34 Lovering TEAM	26-62 FG 4-10 2-5 5-10 3-5 0-1 2-5 2-6 3-5	6-23 3FG 0-4 2-2 0-1 3-4 1-2 0-0 1-2 0-2 0-0	18-22 FT 9-12 0-0 7-8 3-4 0-2 1-3 4-4 0-0	1-2-3 8-19-27 O-D-T 2-8-10 1-5-6 2-2-4 0-1-1 2-1-3 1-0-1 2-6-8 2-5-7 0-1-1 3-3-6	27 PF 3 2 3 2 4 1 2 2 2	76 TP 17 16 4 20 10 0 6 8 6	7 A 0 1 2 3 3 0 3 1 1	13 TO 2 2 1 7 0 0 2 1 3	2 BS 1 0 0 1 0 2 0	12 S 1 0 1 2 2 1 0 0 0	200 MP 29 30 22 28 32 5 18 25 10
)	Totals New Mexico Colorado	28-57	7-17 1st 36 42	24-33 2nd 40 45	15-32-47 Total 76 87	21	87 FG% 41.9 49.1	14 3F(26. 41.	1	4 FT% 81.8 72.7		200

Points in the Paint-UNM 32, CU 36; Points off Turnovers-UNM 18, CU 12 2nd Chance Points-UNM 8, CU 13; Fast Break Points-UNM 14, CU 22 Bench Points-UNM 14, CU 02. Score Tied-5 times. Lead changed-5 times. Largest lead-UNM by 4 1st-17:39, CU by 13 2nd-0:29. UNM led for 6-18, CU led for 28:45, Game tied 4:57. Officialis: Mike Reed, Deidre Carr, Kelly Pfeifer Technicals: UNM-Todd; CU-Walker

new m monta				81 78	No Th	ME #4 v. 20, e Pit (S ouquer	202 9,08	4)			
MSU (1-3) 0 Mohamed* 13 Belo* 1 Bishop* 5 Adamu* 11 Patterson* 2 Gazelas 3 Osobor 21 Battle 24 Tynes 25 Lecholat TEAM	FG 4-8 5-10 3-6 3-9 5-12 0-0 3-5 4-7 1-1 0-1	3FG 0-2 0-1 2-3 0-1 2-7 0-0 0-0 2-3 0-0 0-1	FT 3-3 5-5 2-2 2-2 4-4 0-0 0-1 0-0 0-2 0-0	O-D-T 2-4-6 2-5-7 1-4-5 0-0-0 0-1-1 0-0-0 3-2-5 0-4-4 0-1-1 0-2-2 0-1-1	PF 3 4 3 2 3 0 0 2 4 2	TP 11 15 10 8 16 0 6 10 2 0	A 2152102320	TO 2 1 5 2 0 0 3 1 1 0	BS 1 1 0 0 0 0 0 2 0	S 2 0 0 2 0 0 2 0 0 3 1 0	MP 25 23 24 21 35 2 17 19 19 15
TeAW Totals UNM (3-1) 5 Muscadin* 5 Mashburn* 10 House* 13 Johnson* 24 Todd* 0 Jenkins 21 Allen-Tovar 30 Francis 34 Seck TEAM	28-59 FG 7-13 8-13 3-7 3-9 1-4 4-8 0-1 0-0 0-0	6-18 3FG 0-0 1-2 0-2 2-6 0-1 4-5 0-1 0-0 0-0	16-19 FT 4-4 4-7 2-2 0-1 5-6 5-7 2-2 0-0 0-0	0-1-1 8-24-32 O-D-T 3-7-10 0-1-1 0-2-2 2-5-7 1-4-5 2-1-3 1-0-1 0-0-0 0-1-1 1-2-3	23 PF 4 1 4 0 3 3 1 0 2	78 TP 18 21 8 7 17 2 0 0	18 A 1 4 1 0 2 3 0 0 0	15 4 1 4 0 3 0 0 0	4 3 0 0 1 0 1 0	8 3 2 1 0 1 1 0 0 0	200 MP 31 37 18 34 35 27 9 3 6
Totals Montana State New Mexico	26-55	7-17 1st 33 36	22-29 2nd 45 45	1-2-3 10-23-33 Total 78 81	18	81 FG% 47.5 47.3	11 3F(33. 41.	3	5 FT% 84.2 75.9		200

Points in the Paint-MSU 42, UNM 20; Points off Turnovers-MSU 15, UNM 14 2nd Chance Points-MSU 6, UNM 8, Fast Break Points-MSU 14, UNM 10 Bench Points-MSU 18, UNM 19. Score Tied-6 times. Lead changed-6 times. Largest lead-MSU by 4 2nd-7:14, UNM by 8 2nd-13:31. MSU led for 4:23, UNM led for 30:56, Game tied 3:41. Officials: Eric Curry, D.G. Nelson, Rob Kueneman Echnicals: one Technicals: none

NEW ME WESTER				88 63	No The	ME #5 v. 22, 2 e Pit (8 uquer	2021 3,04	7)			
23 Pedersen* 1 Cash* 4 Avalos* 15 Johnson* 21 Doss* 11 Leonard 13 Arnette 14 Banks 24 Menzano 30 Hohenstein 33 Turner	FG 0-3 1-2 6-8 1-4 8-16 4-11 1-4 2-7 0-0 0-4 1-5 0-0	3FG 0-0 1-1 1-1 0-0 1-4 4-9 0-0 0-2 0-0 0-0 0-0 0-0 0-0	FT 0-0 1-2 4-5 0-0 1-1 0-0 0-2 2-2 0-0 0-0 0-0 0-0 0-0	O-D-T 2-3-5 0-4-4 2-0-2 0-2-2 0-3-3 1-1-2 0-4-4 2-1-3 0-0-0 1-0-1 0-1-1 0-0-0 1-2-3	PF 2 2 4 1 2 0 1 3 0 2 0 0	TP 0 4 17 2 18 12 2 6 0 0 2 0	A 10530010021	TO 2 0 2 2 1 0 2 3 0 1 2 0	BS 2 0 0 1 0 1 1 0 1 0 0	S 0 1 1 1 1 0 2 2 0 0 1 0	MP 12 24 19 23 22 21 21 19 2 18 16 3
Totals UNM (4-1) 35 Muscadin* 5 Mashbum* 13 Johnson* 24 Todd* 30 Francis* 0 Jenkins 3 Forsling 20 Patterson 21 Allen-Tovar 33 Arroyo	24-64 FG 5-7 7-11 3-7 7-10 1-1 2-3 5-8 0-1 0-1	7-17 3FG 0-0 0-1 2-4 0-0 0-1 4-7 0-0 1-1 2-3 0-1 0-1	8-12 FT 0-0 5-7 2-2 0-0 0-1 2-2 0-0 0-0 2-4 0-0 0-0 0-0	9-21-30 O-D-T 1-4-5 0-4-4 0-6-6 0-2-2 0-1-1 0-1-1 0-1-1 0-0-0 1-3-4 0-10-10 3-2-5	17 PF 0 1 1 4 1 2 1 1 0 3	63 TP 10 19 10 2 6 20 2 5 14 0 0	13 A 0 1 1 7 5 0 0 0 1 1	15 2 3 0 4 0 2 0 1 1 1	6 BS 2 1 0 0 0 0 0 0 3 0 4	9 S 0 0 2 1 0 3 1 0 1 0 1	200 MP 14 26 21 18 29 25 10 6 20 5 25
		9-19 1st 27 45	11-16 2nd 36 43	5-2-5 5-34-39 Total 63 88	15	88 FG% 37.5 59.6	16 3FC 41.2 47.4	2	10 FT% 66.7 68.8	9	200

Points in the Paint-WNMU 34, UNM 34; Points off Turnovers-WNMU 13, UNM 14 2nd Chance Points-WNMU 8, UNM 6; Fast Break Points-WNMU 8, UNM 19 Bench Points-WMMU 22, UNM 41, Score Tied-0 times. Lead changed-1 time. Largest lead-WNMU by 5 1st-18:23, UNM by33 2nd-5:39. WNMU leid for 245, UNM leid for 36:12, Game tied 1:03. Officials: Deron White, Bill Vinovich, Tommy Johnson Technicing and Technicals: none



uab new mi	EXIC	.0		86 73	No Orl	.ME #6 v. 25, : eans / s Vega	202 [,] Aren	a (45	52)		
UAB (5-1) 5 Buffen* 55 Jemison* 3 Lovan* 10 Walker* 13 Jackson* 0 Locure 2 Ertel 4 Brown 11 Johnson 23 LeBlanc 25 Gordon TEAM	FG 3-4 3-5 5-7 9-19 2-7 0-1 3-10 2-4 2-4 1-2 2-2	3FG 0-0 0-0 4-9 0-1 1-6 2-4 2-4 0-0 0-0	FT 2-2 5-6 2-3 4-4 0-0 0-0 0-0 0-0 0-0 0-0 0-0 0-0 0-0	O-D-T 2-4-6 6-6-12 2-2-4 0-3-3 0-2-2 0-0-0 0-0-0 2-0-2 0-3-3 2-2-4 2-2-4 2-2-4 0-1-1	PF 4 3 1 2 0 1 0 2 5 2	TP 8 11 226 4 0 7 6 2 4	A 2 0 0 6 3 0 3 0 0 0 0	TO 2 2 1 8 0 2 0 0 1 2 1	BS 2 2 1 0 0 0 0 0 0 1 0	S 1 2 2 2 3 2 1 0 2 0 0	MP 20 21 23 35 23 3 21 18 16 11 8
Totals UNM (4-2) 35 Muscadin* 5 Mashbum* 10 House* 13 Johnson* 24 Todd* 0 Jenkins 1 Singleton 21 Allen-Tovar 34 Seck TEAM	32-65 FG 1-6 9-15 4-15 5-6 2-4 0-2 2-3 1-1 1-1	9-25 3FG 0-0 2-7 2-6 3-3 0-0 0-2 1-1 0-0 0-0	13-15 FT 2-4 6-6 2-3 0-0 2-2 0-0 3-9 0-0 0-0	16-25-41 0-D-T 0-4-4 0-2-2 1-4-5 0-2-2 2-2-4 0-0-0 2-1-3 0-1-1 0-1-1 4-1-5	23 PF 3 1 3 4 1 0 0 0	86 TP 4 26 12 13 6 0 8 2 2	14 2 3 5 1 2 0 1 0 0	19 2 5 7 2 0 1 1 0	6 BS 1 0 0 1 0 0 0 0	15 2 1 0 1 0 2 0 0	200 MP 26 36 36 33 26 4 18 14 7
Totals UAB New Mexico Points in the Pair	25-53	8-19 1st 42 37	15-24 2nd 44 36	9-18-27 Total 86 73	16	73 FG% 49.2 47.2	14 3FC 36.0 42.1) 1	2 FT% 86.7 62.5		200

Points in the Paint-UAB 34, UNM 28; Points off Turnovers-UAB 25, UNM 2nd Chance Points-UAB 13, UNM 8; Fast Break Points-UAB 21, UNM 11 210 Charles Politis-UAB 25, UNW 61, Pask Bleak Arouns-UAB 21, UNW 11 Bench Points-UAB 25, UNW 11, Score Tied-11 times. Lead changed-12 times. Largest lead-UAB by 14 2nd-0:35, UNM by 2 2nd-8:35. UAB led for 31:40, UMM led for 3:10, Game tied 5:10. Officials: Shawn Lehigh, Thomas Sawyer, John Paul Guerrero Technicals: none

TOW (4.9)	50	250		0.D.T	DE	TD		то.	-	_	
TOW (4-3) 32 Thompson*	FG 2-3	3FG 0-0	FT 3-4	0-D-T 2-7-9	PF 1	TP 7	A 0	TO 1	BS 1	S 0	M 2
55 Holden*	4-9	1-2	7-9	3-7-10		16			1		3
1 Nolan*	6-18	2-9	1-5	2-2-4	3 2 2 2	15	2 5 3 2	2 3 0	ò	2 3	3
10 Hicks*	0-2	0-1	0-0	0-8-8	2	0	3	ŏ	ŏ	ĭ	3
25 Timberlake*		6-10	3-3	0-5-5	2	25	2	3	ŏ	ò	4(
13 Paar	3-3	0-0	2-2	2-1-3	Ō	8	Ō	1	ō	Ō	1
23 Jones	1-2	0-0	0-0	2-0-2	1	2	Ó	0	Ó	Ó	
35 Biekeu	0-0	0-0	0-0	0-1-1	2	0	Ó	1	0	Ó	
TEAM				1-2-3				2			
Totals	24-51	9-22	16-23		13	73	12	13	2	6	20
UNM (4-3)	FG	3FG	FT	O-D-T	PF	TP	Α	TO	BS	S	Μ
35 Muscadin*	1-4	0-0	0-0	0-0-0	5	2	0	2	0	0	1
5 Mashburn*	9-18	4-8	4-4	0-3-3	0	26	1	1	0	1	3
10 House*	2-8	2-6	2-2	1-3-4	3 1	8	4	0	0	1	3
13 Johnson*	1-9	0-5	2-4	3-5-8	1	4	1	2	0	0	2
24 Todd*	5-12	2-5	2-3	3-1-4	3 5	14	1	1 2	2	1	3
1 Singleton 4 Kuac	0-3 0-0	0-1 0-0	0-0 0-0	1-0-1 1-0-1	5 0	0	1 0	2	0	0	1
21 Allen-Tovar	2-6	0-0	0-0	1-0-1		4	0	2	1	1	3
34 Seck	0-2	0-0	0-0	1-2-3	2	0	1	0	0	ò	
TEAM	U-2	0-0	0-0	1-1-2	2	U	1	0	0	U	
Totals	20-62	8-25	10-13	12-19-31	21	58	9	10	3	4	20
101010	20-02	1st	2nd	Total	- 1	FG%			FT%		20

Points in the Paint-TOW 26, UNM 22: Points off Turnovers-TOW 13, UNM 13 2nd Chance Points-TOW 10, UNM 10; Fast Break Points-TOW 7, UNM 2 Bench Points-TOW 10, UNM 4. Score Tied-0 times. Lead changed-0 times. Largest lead-TOW by 20 1st-849, UNM none. TOW led for 39:56, UNM led for 0:00, Game tied 0:04. Officials: Ruben Ramos, Thomas Sawyer, Tony Thomas Technicals: none

new ma new ma				101 94	No Pa	IME #8 v. 30, ∷ n Ame s Cruc	202 [,] ricai	ו Ce	nter (6,20	08)
UNM (5-3) 35 Muscadin* 5 Mashbum* 10 House* 13 Johnson* 24 Todd* 1 Singleton 4 Kuac 21 Allen-Tovar	FG 4-6 6-13 9-19 2-6 0-3 1-2 2-2 5-11	3FG 0-0 2-4 3-6 2-3 0-1 0-1 0-0 1-5	FT 0-1 5-6 10-11 6-6 8-10 0-0 2-4 4-4	O-D-T 2-3-5 0-1-1 0-4-4 2-3-5 2-2-4 1-1-2 0-3-3 2-9-11	PF 4 2 3 3 1 3 3 3	TP 8 19 31 12 8 2 6 15	A 0 3 5 2 3 1 0 1	TO 3 1 1 0 0 0 2 2	BS 1 0 0 0 1 2 0	S 0 0 0 1 2 0 0 1	MF 16 28 30 37 12 23 31
TEAM Totals NMSU (5-2) 2 Tillman* 13 McNair* 35 McCants* 0 Allen* 10 Rice* 1 Avery 3 Pryor 4 McKinney 15 Peake 23 Williams 42 Alok	29-62 FG 1-3 6-10 2-2 8-16 5-8 3-4 0-0 1-3 1-2 2-3 0-1	8-20 3FG 0-0 0-1 0-0 3-9 2-11 1-2 0-0 0-2 1-2 2-3 0-1	35-42 FT 1-4 2-4 0-0 12-12 9-11 1-2 0-0 0-0 0-0 2-2 0-0	1-3-4 1-1-2 0-1-1 0-0-0 0-0-0 0-1-1 0-2-2	22 PF 5 2 5 4 4 3 0 2 3 1 0	101 TP 3 14 4 31 21 8 0 2 3 8 0	15 A 0 0 1 8 0 0 0 1 0 0	9 TO 20052000000000000000000000000000000000	4 BS 0 3 0 1 0 0 0 0 0 0 0 0	4 S 0 0 0 0 0 0 0 0 0 0 0 0 0 0 0 0 0 0 0	200 MF 27 35 13 38 38 38 15 22 2 2 2 2 2 2 2 2 2 2 2 2 2 2 2 2 2
TEAM Totals New Mexico New Mexico State	29-62 e	9-31 1st 49 42	27-35 2nd 52 52	3-3-6 8-27-35 Total 101 94	29	94 FG% 46.8 46.8	10 3FC 40.0 29.0)	4 FT% 83.3 77.1		200

Points in the Paint-UNM 28, NMSU 36; Points off Turnovers-UNM 13, NMSU 15 2nd Chance Points-UNM 13, NMSU 8; Fast Break Points-UNM 25, NMSU 4 Bench Points-UNM 23, MMSU 21. Score Tierd-6 times. Lead changed-9 times. Largest lead-UNM by 11 2nd-1:36, NMSU by 4 1st-13:29. UNM led for 30:15, NMSU led for 7:43, Game tied 2:02. Officials: Wind-al Greenstein, Chris Rastatter, Mike Scyphers Technicals: UNM-Muscadin, Team (flop warning); NMSU-McCants, Peake

	new ma new ma			T	78 01 76 01	De The	ME #9 c. 6, 2 e Pit (* uquer	13,0	19) , NM			
NM 13 35 0 4 10 1 3 15 23 42	SU (7-2) McNair* McCants* Allen* McKinney* Rice* Avery Pryor Peake Williams Alok TEAM	FG 2-7 6-9 10-21 1-3 2-7 0-1 4-7 3-4 0-2 9-13	3FG 0-0 0-1 0-5 0-0 1-4 0-0 0-0 1-2 0-2 0-1	FT 0-0 0-1 0-0 1-2 0-0 0-0 0-0 0-0 0-0 1-2	O-D-T 0-4-4 1-3-4 1-10-11 0-2-2 1-6-7 0-1-1 0-7-7 2-2-4 0-0-0 2-2-4 0-1-1	PF 0 4 1 1 1 0 4 2 3	TP 4 12 20 2 6 0 8 7 0 19	A 0 4 4 0 6 0 4 1 2 0	TO 0 2 3 2 2 0 2 0 2 0 0 0 0 3	BS 2 1 0 0 0 0 1 0 1	S 101010101010	MP 20 25 43 6 41 4 34 20 13 18
Tota 35 5 10 13 24 0 1 21		37-74 FG 2-6 10-17 7-17 1-5 0-2 3-8 2-6 3-10	2-15 3FG 0-0 3-3 2-6 0-1 0-1 1-5 0-0 0-6	2-5 FT 1-2 3-3 5-5 1-3 0-2 0-0 4-7 0-1	7-38-45 O-D-T 1-5-6 1-2-3 0-2-2 4-4-8 0-3-3 0-2-2 3-4-7 0-4-4 1-5-6	20 PF 4 2 1 1 3 2 1	78 TP 5 26 21 3 0 7 8 6	21 2 3 2 2 0 1 0	14 TO 2 0 4 1 0 1 2 0	5 BS 2 0 1 0 0 2 2	5 S 10110020	225 MP 25 42 38 39 13 22 22 23
		28-71 e	6-22 1st 27 31	14-23 2nd 41 37	10-31-41 OT Total 10 78 8 76	15	76 FG% 50.0 39.4	10 3FC 13.3 27.3	3	7 FT% 40.0 60.9	5	225

Points in the Paint-NMSU 66, UNM 32; Points off Turnovers-NMSU 8, UNM 12 Points in the Paint-INNSU 66, UNM 32; Points off Turnovers-NMSU 8, UNM 12 2nd Chance Points-NMSU 6, UNM 8; Fast Break Points-NMSU 11, UNM 14 Bench Points-NMSU 34, UNM 21, Score Tied-5 times. Lead changed-15 times. Largest lead-NMSU by 5 2nd-7:40, UNM by 10 1st-801. NMSU led for 11:13, UNM led for 28:13, Game tied 5:34. Officials: David Hall, Keith Kimble, Michael Irving Technicals: NMSU-Team (flop warning)

new me Denver		.0		87 67	De The	ME #1 c. 9, 2 e Pit (8 uquer	021 3,04				
DU (3-8) 24 Henn* 25 Tainamo* 1 Smith* 2 Hunt* 11 Johnson* 0 Moore 3 Hess 4 Gattin 5 Porter 15 Lopez Sanicerle 22 Green TEAM	FG 4-13 1-5 1-3 4-10 5-12 2-5 0-0 0-4 6-8 1-2 1-1 0-1	3FG 1-5 0-0 0-1 2-4 0-0 0-0 0-2 4-5 0-0 0-0 0-1	FT 0-0 2-7 2-3 0-0 0-1 0-0 2-2 3-3 1-1 0-0 0-0	O-D-T 0-6-6 0-3-3 0-1-1 0-5-5 0-0-0 4-1-5 0-0-0 0-3-3 0-1-1 2-1-3 0-0-0 0-1-1 2-2-4	PF 3224 120022000	TP 9 2 4 10 12 4 0 2 19 3 2 0	A 102721000200	TO 0 0 3 2 0 0 1 1 0 0 1	BS 0 2 0 0 0 0 0 0 0 0 0 0 0	S 000200001010	MP 21 17 21 33 30 16 1 20 21 15 2 4
Totals UNM (6-4) 35 Muscadin* 5 Mashburn* 10 House* 13 Johnson* 24 Todd* 0 Jenkins 1 Singleton 3 Forsling 21 Allen-Tovar 30 Francis 34 Seck TEAM	25-64 FG 3-6 2-11 3-10 1-3 3-5 7-14 2-5 3-5 2-2 1-1 0-0	7-19 3FG 1-2 0-4 0-3 1-3 0-0 5-11 0-0 0-0 0-0 0-0 0-0 0-0	10-17 FT 5-6 6-8 3-3 2-2 0-0 2-2 2-4 1-1 5-5 0-0 0-0	2-2-4 8-24-32 O-D-T 5-6-11 1-2-3 0-2-2 0-5-5 2-2-4 0-1-1 0-3-3 1-1-2 2-8-10 0-2-2 0-1-1 0-2-2 0-1-1 2-2-4	18 2 1 1 3 3 1 2 0 0	67 TP 12 10 9 5 6 21 6 7 9 2 0	15 A 2 2 2 1 1 2 2 1 0 2 0	8 0 2 0 0 0 0 0 0 2 2 0 0	2 BS 1 0 1 1 0 1 1 3 0 0	4 S 0 0 3 0 0 0 0 0 0 0 0 0 0 0 0 0 0 0 0	200 MP 22 21 21 22 25 23 18 17 7 3
Totals Denver New Mexico	27-62	7-23 1st 27 41	26-31 2nd 40 46	2-2-4 13-35-48 Total 67 87	14	87 FG% 39.1 43.5	15 3F(36.0 30.0	В	8 FT% 58.8 83.9	3	200

Points in the Paint-DU 30, UNM 30; Points off Turnovers-DU 9, UNM 11 2nd Chance Points-DU 6, UNM 23; Fast Break Points-DU 8, UNM 11 Bench Points-DU 30, UNM 45. Score Tied-0 times. Lead changed-0 times. Largest lead-DU none, UNM by 27 2nd-10:33. DU led for 0:00, UNM led for 38:59, Game tied 1:01. Officials: Eric Curry, Kelly Pfeifer, Rick O'Neill Technicals: con Technicals: none

UTEP NEW MA	EXICO		77 69	De Th	AME #1 ec. 12, le Pit (S buquer	202 9,04	4)			
UTEP (5-4) 15 Hollins* 20 Kalu* 2 Agnew* 3 Kennedy* 1 Verhoeven 5 White 11 Maring 12 Sibley 23 Saterfield TEAM	FG 3FC 1-5 0-0 2-3 0-0 6-15 1-3 1-8 0-3 8-13 2-4 2-5 0-0 0-1 0-0 2-2 0-0 0-0 0-0 3-6 2-3	FT 1-2 0-0 13-15 1-2 4-7 2-2 0-0 1-1 0-0 0-0	O-D-T 1-5-6 3-1-4 0-2-2 0-5-5 2-6-8 2-2-4 0-0-0 0-0-0 0-0-0 0-0-0 0-4-4 0-1-1	PF 5 3 4 2 3 4 1 0 1 0	TP 3 4 26 3 22 6 0 5 0 8	A 0 0 2 4 2 0 0 0 0 0 0	TO 0 2 1 4 1 0 0 1 0 0	BS 1 0 2 1 1 0 0 1 0	S 0 0 0 0 0 0 0 0 0 0 0 0 0 2	MP 18 10 37 36 40 24 7 4 3 20
Totals UNM (6-5) 35 Muscadin* 5 Mashbum* 10 House* 13 Johnson* 24 Todd* 0 Jenkins 1 Singleton 3 Forsling 21 Allen-Tovar TEAM	25-58 5-13 FG 3FG 4-6 0-1 1-12 0-5 2-7 1-2 6-11 1-2 1-3 0-1 2-5 2-4 5-7 0-0 0-0 0-0 2-7 0-3			23 PF 3 4 1 5 1 2 0 3	77 TP 14 2 8 16 2 11 11 0 5	8 A 2 1 4 0 1 0 5 0 1	9 3 4 0 1 1 0 1 1	6 BS 3 1 0 0 0 0 0 0 2	5 S 0 0 3 0 1 1 0 0 0 0	200 MP 26 30 22 31 16 23 28 2 21
Totals UTEP New Mexico	23-58 4-18 1st 33 30	3 19-26 2nd 44 39		22	69 FG% 43.1 39.7	14 3F(38. 22.	5	6 FT% 75.9 73.1		200

Points in the Paint-UTEP 36, UNM 36; Points off Turnovers-UTEP 24, UNM 12 2nd Chance Points-UTEP 11, UNM 16; Fast Break Points-UTEP 13, UNM 21 Bench Points-UTEP 19, UNM 27, Score Tied-3 times. Lead changed-1 time. Largest lead-UTEP by 18 2nd-13:46, UNM by 2 1st-18:51. UTEP leaf for 36:28, UNM led for 0:16, Game tied 3:16. Officials: John Higgins, Mike Reed, Gerry Pollard Technicals: UTEP-Boum; UNM-Team (flop warning), House, Allen-Tovar, Todd



SMU NEW MI	EXIC	.0		90 72	De Th	ME #1 c. 19, e Pit (l ouquer	202 ⁷ 3,394	4)				
SMU (9-3) 22 Jasey* 2 Smith* 3 Davis* 5 Bandoumel* 10 Nutall* 1 Phelps 13 Todorovic 23 Weathers 25 Clark 33 Aguanne 50 Weathers	FG 2-3 3-6 11-21 3-5 4-9 0-1 0-0 3-9 2-4 0-0 4-6	3FG 0-0 3-6 2-9 0-1 3-7 0-1 0-0 0-1 0-0 0-0 1-1	FT 0-0 9-9 0-0 0-0 0-0 0-0 3-4 1-3 0-0 4-6	O-D-T 1-3-4 0-2-2 1-4-5 1-1-2 1-4-5 1-1-2 0-0-0 2-8-10 2-8-10 2-4-6 1-0-1 3-4-7	PF 2 2 1 4 2 0 0 3 2 0 2	TP 4 9 33 6 11 0 0 9 5 0 13	A 0 2 3 1 1 2 0 1 3 0 0	TO 1 0 3 1 1 0 2 1 0 2	BS 1 0 0 0 0 0 2 1 0 0	S 0 0 1 0 0 0 0 1 0 0 1 0 0	MP 17 29 35 12 25 9 3 26 17 6 21	
TEAM Totals UNM (6-6) 5 Forsling* 5 Mashbum* 10 House* 13 Johnson* 24 Todd* 0 Jenkins 1 Singleton 4 Kuac 21 Allen-Tovar 35 Muscadin TEAM	32-64 FG 2-4 9-21 4-16 1-5 1-2 4-10 2-2 0-2 1-2 2-5	9-26 3FG 0-1 1-5 1-9 1-2 0-0 2-7 0-0 0-1 0-0 0-1	17-22 FT 0-1 6-8 7-8 1-1 0-0 0-0 0-0 0-0 0-0 1-2 0-0	2-2-4 15-33-48 O-D-T 2-1-3 1-1-2 0-3-3 2-2-4 2-3-5 1-1-2 1-1-2 1-1-2 1-2-3 0-1-1 0-2-2 3-2-5	18 PF 1 2 3 1 0 1 4 4 0 1	90 TP 4 25 16 4 2 10 4 0 3 4	13 A 0 3 7 0 1 0 0 1 0 0	1 12 0 4 2 0 0 1 0 0 0	4 0 0 1 0 0 0 1 1 2	3 S 1 0 1 0 0 1 1 0 0 0 1 1 0 0	200 MP 14 36 38 30 14 22 11 18 10 8	
Totals SMU New Mexico	26-69	5-26 1st 46 30	15-20 2nd 44 42		17	72 FG% 50.0 37.7		6	5 FT% 77.3 75.0	4	200	

Points in the Paint-SMU 42, UNM 28; Points off Turnovers-SMU 9, UNM 18 2nd Chance Points-SMU 18, UNM 11; Fast Break Points-SMU 18, UNM 11 Bench Points-SMU 27, UNM 21. Score Tied-0 times. Lead changed-0 times. Largest lead-SMU by 18 2nd-0:38, UNM none. SMU led for 38:2, UNM led for 0:00, Game tied 1:08. Officials: Terry Oglesby, Pat Adams, K.B. Burdett Technicals: SMU-Weathers, Nutall; UNM-Singleton

3FG 3 2-7 0-0 0-0 4 1-5 1-4	FT 1-1 1-2 2-2 3-3	0-D-T 0-6-6 2-6-8 3-2-5	PF 1 4	TP 13 7	A 2 0	TO 1 0	BS 0	S 1	1
0-0 0-0 4 1-5	1-2 2-2	2-6-8	4	7					
0-0 1 1-5	2-2								
1 1-5			1	8	1	3	1 0	0 0	
		1-5-6		16	4	2	õ	2	
	1-1	1-5-6	2	6	3	ō	ĭ	ō	
0-0	1-2	2-1-3	3 2 2	ĭ	ŏ	ŏ	ò	ŏ	
0-2	0-0	0-1-1	Ō	0	Ō	2	Ō	Ō	
1-3	0-0		1		0		0	0	
							0	0	
0-0	0-0		1	0	0	1	1	0	
20 E 00	0.11		10	E /	11	10	2	4	2
									í
									1
			ō						
2-5	6-8	0-3-3	3	16	ő	ĩ	ŏ	ż	
2-4	0-1	1-3-4	1	6	0	0	0	0	
0-2	0-0				0	0	1	0	
					3				
0-2 1-2	2-2 0-0	4-6-10	1	3	2	0	3 1	0	
	0-0								
•		2-1-3	1	5	2	U		-	
	1-3 0-1 0-0 63 5-23 3FG 0-0 9 3-11 2-5 2-4 0-2 0 0-8 0-0 0-0 0-2	$\begin{array}{cccccccccccccccccccccccccccccccccccc$	$ \begin{array}{cccccccccccccccccccccccccccccccccccc$			$ \begin{array}{cccccccccccccccccccccccccccccccccccc$	$ \begin{array}{cccccccccccccccccccccccccccccccccccc$	$ \begin{array}{cccccccccccccccccccccccccccccccccccc$	$ \begin{array}{cccccccccccccccccccccccccccccccccccc$

Points in the Paint-NSU 28, UNM 28: Points off Turnovers-NSU 5, UNM 7 2nd Chance Points-NSU 10, UNM 14; Fast Break Points-NSU 11, UNM 9 Bench Points-NSU 4, UNM 26. Score Tied-1 time. Lead changed-0 times. Largest lead-NSU none. UNM by 19 1st-1:07. NSU led for 0:00, UNM led for 39:20, Game tied 0:40. Officials: Michael Irving, Tommy Johnson, Justin Shamion Technicals: one Technicals: none



SUPERLATIVES...

LARGEST LEAD AT ANY TIME: LARGEST DEFICIT AT ANY TIME:

LARGEST DEFICIT OVERCOME TO WIN: LARGEST LEAD SURRENDERED IN A LOSS:

LARGEST HALFTIME LEAD: LARGEST HALFTIME DEFICIT:

LARGEST HALFTIME DEFICIT OVERCOME TO WIN: LARGEST HALFTIME LEAD SURRENDERED IN A LOSS:

MOST CONSECUTIVE POINTS SCORED: MOST CONSECUTIVE POINTS ALLOWED:

SPECIALTY STATS...

POINTS OFF TURNOVERS	NEW MEXICO	OPPONENT
Average	15.7	13.5
High	29 vs. Grambling State (Nov. 15)	25 vs. UAB (Nov. 25)
Low	7 vs. Norfolk St (Dec. 21)	5 vs. Norfolk State (Dec. 21)
<u>2ND CHANCE POINTS</u>	NEW MEXICO	<u>OPPONENT</u>
Average	11.6	10.5
High	23 vs. Denver (Dec. 9)	19 vs. FAU (Nov. 10)
Low	6, vs. Western NM (Nov. 22)	6, three times
<u>POINTS IN THE PAINT</u>	NEW MEXICO	OPPONENT
Average	29.8	36.6
High	36 twice	66 vs. New Mexico State (Dec. 6)
Low	20 vs. Montana State (Nov. 20)	26 vs. Towson (Nov. 26)
FAST BREAK POINTS	NEW MEXICO	<u>OPPONENT</u>
Average	14.2	12.1
High	25 at NM State (Nov. 30)	22 at Colorado (Nov. 13)
Low	2 vs. Towson (Nov26)	4 at NM State (Nov. 30)
<u>BENCH POINTS</u>	NEW MEXICO	OPPONENT
Average	24.9	20.9
High	45 vs. Denver (Dec. 9)	34 vs. New Mexico State (Dec. 6)
Low	4 vs. Towson (Nov. 26)	4 vs. Norfolk St (Dec. 21)

LOBO LEADERS...

POINTS Jamal Mashburn, Jr. Jaelen House KJ Jenkins Javonte Johnson Saquan Singleton Jeremiah Francis III	2021-22 6 5 2 1 -	CAREER 6 5 2 1 3 1 3
ASSISTS Jaelen House Jamal Mashburn, Jr. Saquan Singleton Jeremiah Francis III KJ Jenkins Gethro Muscadin	2021-22 9 3 2 2 1 1 1	CAREER 9 3 14 7 1 1
BLOCKS Gethro Muscadin Jay Allen-Tovar Taryn Todd Emmanuel Kuac Saquan Singleton Birima Seck	2021-22 6 5 3 2 1 1 1	CAREER 6 5 3 4 7 1

REBOUNDS	2021-22	CAREER
Javonte Johnson	4	5
Jay Allen-Tovar	3	3
Birima Seck	2	2
Gethro Muscadin	2	2
Saquan Singleton	1	4
Jaelen House	1	1
Taryn Todd	1	1
Emmanuel Kuac	1	2
STEALS	2021-22	CAREER
Jaelen House	7	7
Saquan Singleton	3	11
Taryn Todd	1	3
Emmanuel Kuac	1	4
Jay Allen-Tovar	1	1
Sebastian Forsling	1	1
KJ Jenkins	1	1
Jamal Mashburn, Jr.	1	1
Jeremiah Francis III	-	5

33 (77-44) vs. Western New Mexico (Nov. 22) Ro 20 (8-28) vs. Towson (Nov. 26) Ne

6, vs. Grambling State (Nov. 15) 10, vs. New Mexico State (Dec. 6)

18 (45-27), vs. Western New Mexico (Nov. 22) 16 (30-46), vs. SMU (Dec. 19)

4 (31-27), vs. New Mexico State (Dec. 6)

20, Western New Mexico (Nov. 22) 12, Towson (Nov. 26)

NEW MEXICO'S RECORD...

0.0





KJ JENKINS

Guard | 6-2 | Atlanta, Ga. Creekview HS | North Georgia | Kilgore College

9.6 PPG | 1.8 RPG | 19.2 MPG

SEASON HIGHLIGHTS

- Tri-Captain
- · Scored 11 points vs. UTEP (Dec. 12)
- · Scored all of his season-high 21 points in the second half vs. Denver (Dec. 9)
- Missed the Towson and at New Mexico State games due to injury
- · Had 20 points and five assists vs. Western New Mexico (Nov. 22)
- Scored 17 points (4-5 3FG) vs. Montana State (Nov. 20)
- Had 10 points in the season opener vs. FAU (Nov. 10)
- Scored 18 points in the exhibition vs. New Mexico Highlands (Nov. 5)

GOME-RY-GOME STOTS

Opponent	MP	FG-A	3G-A	FT-A	0-D-T	PF	Α	TO	BS	ST	TP	
FÁU	25	4-6	2-3	0-0	1-2-3	1	0	1	0	1	10	
at Colorado	16	0-6	0-4	0-0	0-0-0	1	0	1	0	1	0	
Grambling State	10	2-5	2-4	0-0	0-1-1	4	0	0	0	0	6	
Montana State	27	4-8	4-5	5-7	2-1-3	3	3	0	0	1	17	
Western NM	25	7-10	4-7	2-2	0-1-1	2	5	2	0	3	20	
vs. UAB	4	0-2	0-2	0-0	0-0-0	1	0	0	0	0	0	
vs. Towson					-DNP-							
at NM State					-DNP-							
NM State	22	3-8	1-5	0-0	0-2-2	3	0	1	0	0	7	
Denver	25	7-14	5-11	2-2	0-1-1	3	2	0	0	0	21	
UTEP	23	2-5	2-4	5-5	0-5-5	1	0	1	0	1	11	
SMU	22	4-10	2-7	0-0	1-1-2	1	0	0	0	0	10	
Norfolk State	12	1-10	0-8	2-2	0-2-2	1	0	0	0	1	4	

* game started

SINGLE GAME HIGHS (NCAR)

POINTS

CAREER: SEASON:	23 21	twice vs. Denver (12/9/21)
REBOUND CAREER: SEASON:	S 11 5	at Columbus State (2/12/20) ^{NG} vs. UTEP (12/12/21)
FIELD GOA Career: Season:	ALS 8 7	twice twice

EIELD GOAL ATTEMPTS

CAREER:	19	at Clayton State (2/29/20) NG
SEASON:	14	vs. Denver (12/9/21)

3-POINTERS

CAREER:	5	twice
SEASON:	5	vs. Denver (12/9/21)

3-POINT ATTEMPTS

CAREER:	11	vs. Denver (12/9/21)
SEASON:	11	vs. Denver (12/9/21)

FREE THROWS

CAREER: SEASON:	8 5	at Georgia College (2/22/20) ^{NG} twice

FREE THROW ATTEMPTS

CAREER:	8	twice
SEASON:	7	vs. Montana State (11/20/21)

ASSISTS

CAREER:	7	at Clayton State (2/29/20) NG
SEASON:	5	vs. Western New Mexico (11/22/21)

1

3

3

BLOCKS

CAREER: SEASON:

STEALS CAREER:

MINUTES

SEASON:

at Georgia College (2/22/20) NG

vs. Georgia Southwestern (2/5/20) NG

vs. Western New Mexico (11/22/21)

33 CAREER: SEASON: 27

twice

vs. Montana State (11/20/21)

CAREER STATISTICS Year 2019-20% <u>G-GS</u> 20-0 Min-Avg. Pct. .855 Pts-Avg 287-14.4 FG-FGA Pct 3FG-3FGA Pct FT-FTA Off-Def Reb-Avg PF-DQ St Ast TO Blk 8-73 8-72 483-24.2 91-225 .404 .365 59-69 41-1 19 46-126 81-4.1 43 21 Conf 2020-21^ 19-0 87-213 43-119 361 59-69 855 80-4.2 40-0 41 18 19 276-14.5 462-24.3 .408 686-29.8 .470 .870 93-4.0 23-23 85-181 47-54 8-85 29-0 62 37 364-15.8 116-269 .431 21 <u>34-38</u> 16-18 <u>74-3.7</u> 20-1.8 <u>20-20</u> <u>70-153</u> 22-60 421 .458 .367 <u>24-0</u> 21-0 300-15.0 <u>Conf</u> 2021-22 <u>593-29.6</u> 211-19.2 98-233 <u>.895</u> .889 <u>6-68</u> 4-16 56 30 11-0 34-84 .405 10 8 106-9.6 6 Conf NCAA Total 31-0 694-22.4 125-309 68-186 75-87 12-89 101-3.3 393-12.7 .405 .366 .862 62-1 53 27 1 27

% at North Georgia; ^ at Kilgore



2021-22 Lobo Basketball 🚳



SAQUAN SINGLETON

Guard | 6-6 | Bronx, N.Y. Monsignor Scanlan HS | Hutchinson CC

5.1 PPG | 4.1 RPG | 19.2 MPG

SEASON HIGHLIGHTS

- Tri-Captain
- · Had 11 points, nine rebounds and five assists vs. UTEP (Dec. 12)
- Had eight points and seven rebounds vs. New Mexico State (Dec. 6)
- Had eight points vs. UAB in season debut (Nov. 25)

· Missed the start of the season after having a heart abnormality discovered when returning from illness in October

COME BU COME STATE

Opponent	MP	FG-A	3G-A	FT-A	O-D-T	PF	Α	то	BS	ST	TP	
FÁU					-DNP-							
at Colorado					-DNP-							
Grambling St					-DNP-							
Montana State					-DNP-							
Western NM					-DNP-							
vs. UAB	18	2-3	1-1	3-9	2-1-3	0	1	1	0	2	8	
vs. Towson	17	0-3	0-1	0-0	1-0-1	5	1	2	0	0	0	
at NM State	12	1-2	0-1	0-0	1-1-2	1	1	0	1	0	2	
NM State	22	2-6	0-0	4-7	3-4-7	2	1	2	2	2	8	
Denver	23	2-5	0-0	2-4	0-3-3	1	2	0	1	0	6	
UTEP	28	5-7	0-0	1-4	3-6-9	2	5	1	0	0	11	
SMU	11	2-2	0-0	0-0	1-1-2	4	0	1	0	1	4	
Norfolk State	21	1-1	0-0	0-0	1-5-6	1	3	2	0	1	2	
* game started												
game stantou												

SINGLE GAME HIGHS (NCAA)

CAREER:	17	at Dixie State (1/13/21)
SEASON:	11	vs. UTEP (12/12/21)

REBOUNDS

CAREER:	10	twice
SEASON:	9	vs. UTEP (12/12/21)

FIELD GOALS

vs.San Jose State (1/23/21) CAREER: 7 SEASON: 5 vs. UTEP (12/12/21)

FIELD GOAL ATTEMPTS

CAREER:	9	seven times
SEASON:	7	vs. UTEP (12/12/21)

3-POINTERS

CAREER:	2
SEASON:	1

vs. UAB (11/25/21)

vs. Wyoming (2/17/21)

3-POINT ATTEMPTS

CAREER: 4 vs. Wyoming (2/17/21) SEASON: three times

FREE THROWS

CAREER:	7	twice
SEASON:	4	vs. New Mexico State (12/6/21)

FREE THROW ATTEMPTS

CAREER: 10 twice SEASON: 9 vs. UAB (11/25/21)

ASSISTS

CAREER: 13 at Air Force (2/22/21) SEASON: vs. UTEP (12/12/21) 5

BLOCKS

CAREER
SFASON

2 vs. New Mexico State (12/6/21)

at Colorado State (3/3/21)

STEALS		
CAREER:	4	at UNLV (1/18/21)
SEASON:	2	twice

3

2 twice

MINUTES CAREER:

36 at Dixie State (1/13/21)

SEASON: vs. UTEP (12/12/21) 28

CAREL	ER ST	ATISTICS															
Year	G-GS	Min-Avg.	FG-FGA	Pct.	3FG-3FGA	Pct.	FT-FTA	Pct.	Off-Def.	Reb-Avg.	PF-DQ	Ast	TO	Blk	Stl	Pts-Avg	
2018-19^	34-30	801-23.6	119-228	.522	1-9	.111	62-134	.463	40-156	196-5.8	101-5	96	74	20	48	301-8.9	
2019-20^	32-32	990-30.9	153-282	.543	0-1	.000	70-130	.538	65-168	233-7.3	77-3	154	100	27	47	376-11.8	
JUCO Tota	al 66-62	1791-27.1	272-510	.533	1-10	.100	132-264	.500	105-324	429-6.5	178-8	250	174	47	95	677-10.3	
2020-21	22-22	566-25.7	59-142	.415	2-12	.167	57-111	.514	32-67	99-4.5	51-2	75	51	15	20	177-8.0	
Conf	17-17	436-25.6	42-111	.378	2-11	.182	43-84	.512	22-48	70-4.1	41-2	60	44	10	19	129-7.6	
2021-22	8-0	153-19.2	15-29	.517	1-3	.333	10-24	.417	12-21	33-4.1	16-1	14	9	4	6	41-5.1	
Conf																	
NCAA Tota	al 30-22	722-24.1	74-171	.433	3-15	.200	67-135	.496	44-88	132-4.4	67-3	89	60	19	26	218-7.3	

^ at Hutchinson CC



2021-22 Lobo Basketball 🚳



SEBASTIAN FORSLING

Center | 7-0 | Floda, Sweden **RIG Mark**

2.3 PPG | 1.1 RPG | 9.5 MPG

SEASON HIGHLIGHTS

- Had four points and three rebounds vs. SMU (Dec. 19)
- · Scored a season-high seven points vs. Denver (Dec. 9)
- Had two points vs. Western New Mexico (Nov. 22)
- Made first career start vs. Grambling State (Nov. 15)
- · Scored his first collegiate points (four) at Colorado (Nov. 13)
- Played four minutes vs. FAU in collegiate debut (Nov. 10)
- · Had two points and two rebounds in the exhibition vs. New Mexico Highlands (Nov. 5)

GOME-RY-GOME STOTS

Opponent	MP	FG-A	3G-A	FT-A	O-D-T	PF	Α	то	BS	ST	TP	
FÁU	4	0-0	0-0	0-0	1-0-1	2	1	1	0	0	0	
at Colorado	7	2-2	0-0	0-0	0-0-0	2	0	0	0	0	4	
Grambling State*	3	0-0	0-0	0-0	0-0-0	0	0	0	0	0	0	
Montana State					-DNP-							
Western NM	10	1-1	0-0	0-0	0-1-1	1	0	0	0	1	2	
vs. UAB					-DNP-							
vs. Towson					-DNP-							
at NM State					-DNP-							
NM State					-DNP-							
Denver	18	3-5	0-0	1-1	1-1-2	2	1	2	1	0	7	
UTEP	2	0-0	0-0	0-0	0-0-0	0	0	0	0	0	0	
SMU*	14	2-4	0-1	0-1	2-1-3	1	0	0	0	1	4	
Norfolk State*	17	0-1	0-0	1-2	2-0-2	2	0	0	1	0	1	

* game started

SINGLE GAME HIGHS

POINTS CAREER: SEASON:	7 7	vs. Denver (12/9/21) vs. Denver (12/9/21)
REBOUNI CAREER: SEASON:	DS 3 3	vs. SMU (12/19/21) vs. SMU (12/19/21)
FIELD GC CAREER: SEASON:	ALS 3 3	vs. Denver (12/9/21) vs. Denver (12/9/21)
FIELD GC CAREER:	AL A 5	ATTEMPTS vs. Denver (12/9/21)

SEASON: 5 vs. Denver (12/9/21)

3-POINTERS CAREER:

SEASON:

3-POINT ATTEMPTS

vs. SMU (12/19/21) CAREER: 1 SEASON: vs. SMU (12/19/21) 1

FREE THROWS

CAREER: 1 twice SEASON: 1 twice

FREE THROW ATTEMPTS

CAREER: 2 vs. Norfolk State (12/21/21) 2 vs. Norfolk State (12/21/21) SEASON:

ASSISTS

CAREER: 1 twice SEASON: 1 twice

BLOCKS

twice CAREER: 1 SEASON: twicw 1

STEALS CAREER: twice 1 SEASON:

1 twice

MINUTES CAREER:

18 vs. Denver (12/9/21) SEASON: vs. Denver (12/9/21) 18

CARE	ER ST	ATISTICS	5													
Year	G-GS	Min-Avg.	FG-FGA	Pct.	3FG-3FGA	Pct.	FT-FTA	Pct.	Off-Def.	Reb-Avg.	PF-DQ	Ast	TO	Blk	Stl	Pts-Avg
2021-22	8-3	76-9.5	8-13	.615	0-1	.000	2-4	.500	6-3	9-1.1	10-0	2	3	2	2	18-2.3
Conf																





EMMANUEL KUAC

Guard | 6-7 | Calgary, Alb. Kearns HS

4.3 PPG | 4.0 RPG | 17.0 MPG

SEASON HIGHLIGHTS

- · Missed nine games this season due to injury
- Set career highs with 11 points, nine rebounds, three blocks and two assists vs. Norfolk State (Dec. 21)
- Had six points, three rebounds and two blocks at New Mexico State (Nov. 30)
- Made season debut vs. Towson (Nov. 26)
- Had eight points and six rebounds in the exhibition vs. New Mexico Highlands (Nov. 5)

GAME-BY-GAME STATS

UHIIIC·DT·U	;,,,,,,	JIH]]									
Opponent	MP	FG-A	3G-A	FT-A	0-D-T	PF	Α	TO	BS	ST	TP	
FÁU					-DNP-							
at Colorado					-DNP-							
Grambling State					-DNP-							
Montana State					-DNP-							
Western NM					-DNP-							
vs. UAB					-DNP-							
vs. Towson	4	0-0	0-0	0-0	1-0-1	0	0	0	0	0	0	
at NM State	23	2-2	0-0	2-4	0-3-3	3	0	2	2	0	6	
NM State					-DNP-							
Denver					-DNP-							
UTEP					-DNP-							
SMU	18	0-2	0-1	0-0	1-2-3	4	1	0	1	1	0	
Norfolk State	23	5-7	0-1	1-2	3-6-9	2	2	0	3	0	11	


* game started

SINGLE GAME HIGHS

JIIIULL	un	nc niuns
DOINTS		
POINTS	11	va Norfall State (12/21/21)
CAREER:	11	vs. Norfolk State (12/21/21)
SEASON:	11	vs. Norfolk State (12/21/21)
REBOUND	S	
CAREER:	9	vs. Norfolk State (12/21/21)
SEASON:	9	vs. Norfolk State (12/21/21)
SLASON.	3	V3. NOTION State (12/21/21)
FIELD GO	<u>ALS</u>	
CAREER:	5	vs. Norfolk State (12/21/21)
SEASON:	5	vs. Norfolk State (12/21/21)
FIELD GO		TTEMDTS
CAREER:		at Air Force (2/24/21)
	8	al All FUIGE $(2/24/21)$
SEASON:	7	vs. Norfolk State (12/21/21)
3-POINTE	RS	
CAREER:	3	vs. Our Lady of the Lake (12/15/20)
SEASON:		,
<u>3-POINT A</u>	TTE	
CAREER:	7	at Air Force (2/24/21)
SEASON:	1	twice
FREE THR	owo	\$
CAREER:	3	vs. Wyoming (2/17/21)
SEASON:	2	at New Mexico State (11/30/21)
SLASON.	2	
FREE THR	ow	ATTEMPTS
CAREER:	4	three times
SEASON:	4	at New Mexico State (11/30/21)
ASSISTS	~	6 1
CAREER:	2	five times
SEASON:	2	vs. Norfolk State (12/21/21)
BLOCKS		
CAREER:	3	twice
SEASON:	3	vs. Norfolk State (12/21/21)
SLASON.	5	vs. Notion State (12/21/21)
STEALS		
CAREER:	3	vs. Wyoming (2/19/21)
SEASON:	1	vs. SMU (12/19/21)
MINUTES		
CADEED	25	va San Jaco Stata (1/21/21)
CAREER:	25	vs. San Jose State (1/21/21)
SEASON:	23	twice

CARE	ER ST	ATISTICS	,													
Year	G-GS	Min-Avg.	FG-FGA	Pct.	3FG-3FGA	Pct.	FT-FTA	Pct.	Off-Def.	Reb-Avg.	PF-DQ	Ast	TO	Blk	Stl	Pts-Avg
2019-20	19-0	118-6.Ž	12-23	.522	3-9	.333	1-6	.167	8-17	25-1.3	17-0	5	4	4	3	28-1.5
Conf	10-2	111-11.1	7-33	.212	1-11	.091	4-6	.667	1-12	13-1.3	10-0	10	12	0	4	19-1.9
2020-21	21-5	350-16.7	26-84	.310	14-54	.259	6-11	.545	16-52	68-3.2	46-1	11	24	8	12	72-3.4
Conf	17-3	275-16.2	16-62	.258	10-43	.233	5-8	.625	12-39	51-3.0	36-0	6	17	6	10	47-2.8
2021-22	4-0	68-17.0	7-11	.636	0-2	.000	3-6	.500	5-11	16-4.0	9-0	3	2	6	1	17-4.3
Conf																
CAREER	44-5	532-12.1	45-118	.381	17-65	.262	10-23	.435	29-80	109-2.5	72-1	19	30	18	16	117-2.7





JAMAL MASHBURN, Jr.

Guard | 6-2 | Miami, Fla. Brewster Academy | Minnesota

18.4 PPG | 2.8 RPG | 33.0 MPG

SEASON HIGHLIGHTS

- Tri-Captain
- Had 25 points vs. SMU (Dec. 19)
- Matched a career high with 26 points vs. New Mexico State (Dec. 6)
- Scored 15 of his 19 points in the second half at New Mexico State (Nov. 30)
- · Matched his career high with 26 points vs. Towson (Nov. 26)
- Scored a career-high 26 points vs. UAB (Nov. 25)
- · Scored 21 points vs. Montana State (Nov. 20)
- Scored 20 points at Colorado (Nov. 13)

GAME-BY-GAME STATS

Opponent	MP	FG-A	3G-A	FT-A	O-D-T	PF	Α	TO	BS	ST	TP	
FAU*	34	6-16	2-5	0-0	0-2-2	1	3	0	0	1	14	
at Colorado*	35	8-16	1-6	3-4	1-4-5	1	1	4	0	0	20	
Grambling State*	34	7-14	2-5	2-2	1-4-5	4	2	3	1	0	18	
Montana State*	37	8-13	1-2	4-7	0-1-1	1	4	1	0	2	21	
Western NM*	26	7-11	0-1	5-7	0-4-4	1	1	3	1	0	19	
vs. UAB*	36	9-15	2-7	6-6	0-2-2	1	3	5	0	1	26	
vs. Towson*	39	9-18	4-8	4-4	0-3-3	0	1	1	0	1	26	
at NM State*	28	6-13	2-4	5-6	0-1-1	2	3	1	0	0	19	
NM State*	42	10-17	3-3	3-3	1-2-3	2	3	0	0	0	26	
Denver*	21	2-11	0-4	6-8	1-2-3	1	2	2	0	0	10	
UTEP*	30	1-12	0-5	0-1	0-1-1	3	1	4	1	0	2	
SMU*	36	9-21	1-5	6-8	1-1-2	2	3	4	0	0	25	
Norfolk State*	30	5-19	3-11	0-0	0-5-5	0	0	2	0	1	13	

* game started

SINGLE GAME HIGHS

POINTS		
CAREER:	26	three times
SEASON:	26	three times

REBOUNDS

CAREER:	6	twice
SEASON:	5	four times

FIELD GOALS

CAREER:	10	vs. New Mexico State (12/6/21)
SEASON:	10	vs. New Mexico State (12/6/21)

FIELD GOAL ATTEMPTS

CAREER:	22	vs. Ohio State (3/11/21) ™
SEASON:	21	vs. SMU (12/19/21)

3-POINTERS

CAREER:	4	vs. Towson (11/26/21)
SEASON:	4	vs. Towson (11/26/21)

3-POINT ATTEMPTS

CAREER:	11	vs. Norfolk State (12/21/21)
SEASON:	11	vs. Norfolk State (12/21/21)

FREE THROWS

CAREER:	6	four times
SEASON:	6	three times

FREE THROW ATTEMPTS

CAREER:	8	twice
SEASON:	8	twice

ASSISTS	
CAREER:	4

twice SEASON: 4 vs. Montana State (11/20/21)

BLOCKS

CAREER: 1 six times SEASON: three times 1

STEALS

CAREER: 2 twice SEASON: 2

vs. Montana State (11/20/21)

MINUTES

42 CAREER: vs. New Mexico State (12/6/21) SEASON: vs. New Mexico State (12/6/21) 42


CORFER STOTISTICS

Year	G-GS	Min-Avg.	FG-FGA	Pct.	3FG-3FGA	Pct.	FT-FTA	Pct.	Off-Def.	Reb-Avg.	PF-DQ	Ast	TO	Blk	Stl	Pts-Avg
2020-21 ^	29-8	641-22.1	85-243	.350	24-87	.276	43-54	.796	7-38	45-1.6	42-0	45	30	3	12	237-8.Ž
Conf	20-6	489-24.5	62-182	.341	9-67	.284	33-40	825	4-35	39-2.0	33-0	29	24	2	8	176-8.8
2021-22	13-13	429-33.0	87-196	.444	21-66	.318	44-56	.786	5-32	37-2.8	19-0	27	30	3	6	239-18.4
Conf																
CAREER	42-21	1068-25.4	172-439	.392	45-153	.294	87-110	.791	12-70	82-2.0	61-0	72	60	6	18	476-11.3

^ at Minnesota



2021-22 Lobo Basketball 🐼



JAELEN HOUSE

Guard | 6-0 | Phoenix, Ariz. Shadow Mountain HS | Arizona State

16.6 PPG | 4.4 APG | 31.5 MPG

SEASON HIGHLIGHTS

- · Had 21 points vs. New Mexico State (Dec. 6)
- · Scored a career-high 31 points at New Mexico State (Nov. 30)
- Missed the Western New Mexico game due to injury (Nov. 22)
- Had 18 points and career highs of seven assists and eight steals vs. Grambling State (Nov. 15)
- · Had a team-high 22 points at Colorado (Nov. 13)
- Had 30 points in the season-opener vs. FAU (Nov. 10), the 2nd-most points by a Lobo in their UNM debut
- Had 12 points and eight assists in the exhibition vs. New Mexico Highlands (Nov. 5)

GOME-RY-GOME STOTS

Opponent	MP	FG-A	3G-A	FT-A	0-D-T	PF	Α	TO	BS	ST	TP	
FÁU*	37	10-19	3-5	7-10	0-3-3	3	6	3	0	2	30	
at Colorado*	31	7-15	3-7	5-5	0-1-1	5	4	1	0	2	22	
Grambling State*	38	7-16	1-8	3-5	0-2-2	3	7	5	1	8	18	
Montana State*	18	3-7	0-2	2-2	0-2-2	4	1	4	0	1	8	
Western NM					-DNP-							
vs. UAB*	36	4-15	2-6	2-3	1-4-5	3	5	7	0	0	12	
vs. Towson*	36	2-8	2-6	2-2	1-3-4	3	4	0	0	1	8	
at NM State*	36	9-19	3-6	10-11	0-4-4	3	5	1	0	0	31	
NM State*	38	7-17	2-6	5-5	0-2-2	1	2	4	1	1	21	
Denver*	21	3-10	0-3	3-3	0-2-2	1	2	0	0	3	9	
UTEP*	22	2-7	1-2	3-3	0-2-2	4	4	4	0	3	8	
SMU*	38	4-16	1-9	7-8	0-3-3	3	7	2	1	1	16	
Norfolk State*	27	4-8	2-5	6-8	0-3-3	3	6	1	0	4	16	

* game started

SINGLE GAME HIGHS

POINTS

CAREER: SEASON:	31 31	at New Mexico State (11/30/21) at New Mexico State (11/30/21)
REBOUN	DS	
CAREER:	7	at Utah (3/6/21) ASU
SEASON:	5	vs. UAB (11/25/21)

10

FIELD GOALS

CAREER:	10	vs. FAU (11/10/21)
SEASON:	10	vs. FAU (11/10/21)

FIELD GOAL ATTEMPTS

CAREER:	19	twice
SEASON:	19	twice

3-POINTERS

CAREER:	5
SEASON:	3

(5

vs. Texas Southern (12/28/19) ASU three times

3-POINT ATTEMPTS

CAREER:	9	vs. SMU (12/19/21)
SEASON:	9	vs. SMU (12/19/21)

FREE THROWS

CAREER:	10	at New Mexico State (11/30/21)
SEASON:	10	at New Mexico State (11/30/21)

FREE THROW ATTEMPTS

CAREER:	11	at New Mexico State (11/30/21)
SEASON:	11	at New Mexico State (11/30/21)

ASSISTS CAREER:

7 twice SEASON: 7 twice

BLOCKS

CAREER: five times 1 SEASON: three times 1

STEALS

8 vs. Grambling State (11/15/21) 8

vs. Grambling State (11/15/21)

MINUTES

CAREER:

SEASON:

38 CAREER: three times SEASON: 38 three times

CARE	ER STI	ATISTICS			
Year	G-GS	Min-Ava	FG-FGA	Pct	

Year	G-GS	Min-Avg.	FG-FGA	Pct.	3FG-3FGA	Pct.	FT-FTA	Pct.	Ott-Det.	Reb-Avg.	PF-DQ	Ast	TO	Blk	Stl	Pts-Avg	
2019-20 ^	30-0	481-16.0	34-123	.276	16-60	.267	33-43	.767	11-46	57-1.9 [°]	52-0	35	25	2	38	117-3.9	
Conf	18-0	238-13.2	7-50	.140	4-25	.160	13-20	.650	4-17	21-1.2	28-0	11	9	1	16	31-1.7	
2020-21 ^	21-0	393-18.7	40-103	.388	23-59	.390	9-13	.692	4-38	42-2.0	33-0	31	26	0	34	112-5.3	
Conf	14-0	275-19.6	30-72	.417	17-42	.405	5-9	.556	2-25	27-1.9	23-0	18	17	0	20	82-5.9	
2021-22	12-12	378-31.5	62-157	.395	20-65	.308	55-65	.846	2-31	33-2.8	36-1	53	32	3	26	199-16.6	
Conf																	
CAREER	63-12	1248-19.8	136-383	.355	59-184	.321	97-121	.802	17-115	132-2.1	121-1	119	83	5	98	428-6.8	

^ at Arizona State





JAVONTÈ JOHNSON

Guard | 6-6 | Colorado Springs, Colo. Cheyenne Mountain HS

8.8 PPG | 5.6 RPG | 28.0 MPG

SEASON HIGHLIGHTS

- Tied a career high of 16 points and had nine rebounds vs. UTEP (Dec. 12)
- Had 12 points (2-3 3FG, 6-6 FT) in a career-high 37 minutes at New Mexico State (Nov. 30)
- Had 13 points (5-6 FG, 3-3 3FG) vs. UAB (Nov.25)
- Scored 10 points vs. Western New Mexico (Nov. 22)
- Had eight points and seven rebounds in first start of the season vs Montana State (Nov. 20)
- Set career highs of 16 points and 10 rebounds for first career double-double vs. Grambling St. (Nov. 15)
- Had 10 points at Colorado (Nov. 13)
- Double-double (18 points, 11 rebounds) in the exhibition vs. New Mexico Highlands (Nov. 5)

GAME-BY-GAME STATS

Opponent	MP	FG-A	3G-A	FT-A	O-D-T	PF	Α	TO	BS	ST	TP	
FÁU	17	2-2	1-1	2-4	0-2-2	3	0	1	0	0	7	
at Colorado	23	3-5	2-3	2-2	0-3-3	3	0	1	0	1	10	
Grambling State	29	5-6	3-4	3-4	1-9-10	0	1	2	0	0	16	
Montana State*	34	3-9	2-6	0-1	2-5-7	0	0	0	0	0	8	
Western NM*	21	3-7	2-4	2-2	0-6-6	1	1	0	0	2	10	
vs. UAB*	33	5-6	3-3	0-0	0-2-2	4	1	2	0	0	13	
vs. Towson*	26	1-9	0-5	2-4	3-5-8	1	1	2	0	0	4	
at NM State*	37	2-6	2-3	6-6	2-3-5	3	2	0	0	1	12	
NM State*	39	1-5	0-1	1-3	4-4-8	1	2	1	0	1	3	
Denver*	21	1-3	1-3	2-2	0-5-5	1	1	0	1	0	5	
UTEP*	31	6-11	1-2	3-3	3-6-9	1	0	0	0	0	16	
SMU*	30	1-5	1-2	1-1	2-2-4	1	0	0	0	0	4	
Norfolk State*	24	2-5	2-4	0-1	1-3-4	1	0	0	0	0	6	

* game started

SINGLE GAME HIGHS

POINTS		
CAREER:	16	twice
SEASON:	16	twice

REBOUNDS

CAREER:	10	vs. Grambling State (11/15/21)
SEASON:	10	vs. Grambling State (11/15/21)

13

FIELD GOALS

CAREER:	6	vs. UTEP (12/12/21)
SEASON:	6	vs. UTEP (12/12/21)

FIELD GOAL ATTEMPTS

CAREER:	11	vs. UTEP (12/12/21)
SEASON:	11	vs. UTEP (12/12/21)

3-POINTERS

C

CAREER:	3	twice
SEASON:	3	twice

3-POINT ATTEMPTS

CAREER:	6	vs. Montana State (11/20/21)
SEASON:	6	vs. Montana State (11/20/21)

FREE THROWS

CAREER:	6	at New Mexico State (11/30/21)
SEASON:	6	at New Mexico State (11/30/21)

FREE THROW ATTEMPTS

CAREER:	6	twice
SEASON:	6	at New Mexico State (11/30/21)

ASSISTS

2 CAREER: four times SEASON: 2 twice

1

BLOCKS

CAREER: SEASON:

vs. Denver (12/9/21) 1

STEALS CAREER: 2

SEASON:

2 vs. Western New Mexico (11/22/21)

MINUTES

39 CAREER: vs. New Mexico State (12/6/21) SEASON: vs. New Mexico State (12/6/21) 39

three times

twice

CAREE	ER ST	ATISTICS	7														
Year	G-GS	Min-Avg.	FG-FGA	Pct.	3FG-3FGA	Pct.	FT-FTA	Pct.	Off-Def.	Reb-Avg.	PF-DQ	Ast	TO	Blk	Stl	Pts-Avg	
2020-21	22-3	276-12.5	21-73	.288	6-34	.176	16-22	.727	14-21	35-1.6	21-0	7	4	2	7	64-2.9	
Conf	17-2	197-11.6	12-50	.240	4-26	.154	10-13	.769	9-13	22-1.3	19-0	4	4	2	4	38-2.2	
2021-22	13-10	364-28.0	35-79	.443	20-41	.488	24-33	.727	18-55	73-5.6	20-0	9	9	1	5	114-8.8	
Conf																	
CAREER	35-13	639-18.3	56-152	.368	26-75	.347	40-55	.727	32-76	108-3.1	41-0	16	13	3	12	178-5.1	





JAY ALLEN-TOVAR

Forward | 6-9 | San Jose, Calif. Valley Christian HS | Salt Lake CC

6.7 PPG | 4.8 RPG | 19.9 MPG

SEASON HIGHLIGHTS

- · Had nine points, 10 rebounds and three blocks vs. Denver (Dec. 9)
- Had 15 points and 11 rebounds for first career double-double at New Mexico State (Nov. 30)
- · Scored 14 points vs. Western New Mexico (Nov. 22)

- Had 18 points, eight rebounds and three blocks in the season-opener vs. FAU (Nov. 10)
- Had 17 points (7-9 FG) and three blocks in the exhibition vs. New Mexico Highlands (Nov. 5)

GAME-BY-G	!///E	: STA	T5									
Opponent	MP	FG-A	3G-A	FT-A	0-D-T	PF	Α	TO	BS	ST	TP	
FAU*	33	7-14	3-8	1-1	3-5-8	1	0	2	3	0	18	
at Colorado*	20	1-5	0-3	1-2	1-1-2	2	1	1	1	0	3	
Grambling State	13	0-2	0-2	0-0	0-2-2	2	1	0	1	2	0	
Montana State	9	0-1	0-1	2-2	1-0-1	1	0	0	1	0	2	
Western NM	20	5-8	2-3	2-4	1-3-4	1	0	1	3	1	14	
vs. UAB	14	1-1	0-0	0-0	0-1-1	0	0	1	0	0	2	
vs. Towson	30	2-6	0-0	0-0	1-2-3	2	0	2	1	1	4	
at NM State	31	5-11	1-5	4-4	2-9-11	3	1	2	0	1	15	
NM State	23	3-10	0-6	0-1	0-4-4	1	0	0	2	0	6	
Denver	17	2-2	0-0	5-5	2-8-10	0	0	2	3	0	9	
UTEP	21	2-7	0-3	1-2	2-3-5	3	1	1	2	0	5	
SMU	10	1-2	0-0	1-2	0-1-1	0	0	0	1	0	3	
Norfolk State	16	2-8	0-2	2-2	4-6-10	0	1	1	3	0	6	

* game started

SINGLE GAME HIGHS (IICAR)

21

POIN	TS

CAREER:	18	vs. FAU (11/10/21)
SEASON:	18	vs. FAU (11/10/21)

REBOUNDS

CAREER:	11	at New Mexico State (11/30/21)
SEASON:	11	at New Mexico State (11/30/21)

FIELD GOALS

CAREER:	7	vs. FAU (11/10/21)
SEASON:	7	vs. FAU (11/10/21)

FIELD GOAL ATTEMPTS

CAREER:	14	vs. FAU (11/10/21)
SEASON:	14	vs. FAU (11/10/21)

3-POINTERS

S

CAREER:	3	vs. FAU (11/10/21)
SEASON:	3	vs. FAU (11/10/21)

3-POINT ATTEMPTS

CAREER:	8	vs. FAU (11/10/21)
SEASON:	8	vs. FAU (11/10/21)

FREE THROWS

CAREER:	5	vs. Denver (12/9/21)
SEASON:	5	vs. Denver (12/9/21)

FREE THROW ATTEMPTS

CAREER:	5	vs. Denver (12/9/21	1)
SEASON:	5	vs. Denver (12/9/21	

five times

ASSISTS CAREER: 1

UANEEN.		inve times
SEASON:	1	five times

BLOCKS

CAREER: 3 four times SEASON: 3 four times

STEALS CAREER: 2

2	vs. Grambling State (11/15/21)
0	One welling Otate (AAIAEIOA)

2 vs. Grambling State (11/15/21)

MINUTES CAREER:

SEASON:

SEASON:

33 vs. FAU (11/10/21) 33 vs. FAU (11/10/21)

CAREER STATISTICS <u>G-GS</u> 31-1 Min-Avg. Pts-Avg 165-5.3 Reb-Avg. Year FG-FGA Pct 3FG-3FGA Pct Pct .727 Off-Def PF-DQ Stl FT-FTA Ast TO Blk 23 23 2019-20^ 61-113 .540 .297 32-44 83-2.7 28-0 378-12. 11-37 18-65 19 20 6 2020-21^ 24-17 530-22.1 99-163 .607 12-47 .255 45-65 .692 44-112 156-6.5 31-0 25 30 16 255-10.6 <u>JUCO Total 55-18</u> 2021-22 13-2 <u>50</u> 21 <u>23-8</u>4 <u>239-4.3</u> 62-4.8 77-109 62-177 44 <u>56</u> 13 420-7.6 908-16.5 160-276 580 274 706 59-0 22 258-19.9 31-77 .403 6-33 .182 19-25 .760 17-45 16-0 87-6.7 5 5 Conf

^ at Salt Lake CC





TARYN TODD

Guard | 6-5 | Vaughan, Ont. Findlay Prep | TCU

6.4 PPG | 3.0 RPG | 21.5 MPG

SEASON HIGHLIGHTS

- Scored eight points (8-10 FT) at New Mexico State (Nov. 30)
- Had 14 points vs. Towson (Nov. 26)
- Set career highs of 16 points and four blocks vs. Grambling State (Nov. 15)
- Set career highs of 12 points and seven steals at Colorado (Nov. 13)
- · Scored two points in the season opener vs. FAU (Nov. 10)
- Scored six points in the exhibition vs. New Mexico Highlands (Nov. 5)

GAME-BY-GAME STATS

Opponent	MP	FG-A	3G-A	FT-A	O-D-T	PF	Α	то	BS	ST	TP	
FÁU*	18	0-1	0-0	2-2	0-1-1	1	2	0	0	0	2	
at Colorado*	20	4-6	0-0	4-5	0-0-0	5	0	0	0	7	12	
Grambling State*	33	6-12	2-4	2-2	1-2-3	1	1	1	4	1	16	
Montana State*	35	1-4	0-1	5-6	1-4-5	3	2	3	1	1	7	
Western NM*	18	1-1	0-0	0-0	0-2-2	4	1	4	0	1	2	
vs. UAB*	26	2-4	0-0	2-2	2-2-4	4	2	2	1	1	6	
vs. Towson*	31	5-12	2-5	2-3	3-1-4	3	1	1	2	1	14	
at NM State*	17	0-3	0-1	8-10	2-2-4	3	3	0	0	2	8	
NM State*	13	0-2	0-1	0-2	0-3-3	1	0	0	0	0	0	
Denver*	22	3-5	0-0	0-0	2-2-4	3	1	0	1	0	6	
UTEP*	16	1-3	0-1	0-0	0-1-1	5	1	1	0	1	2	
SMU*	14	1-2	0-0	0-0	2-3-5	0	1	0	0	0	2	
Norfolk State*	17	3-6	0-2	0-0	1-2-3	1	0	0	1	0	6	

* game started

SINGLE GAME HIGHS

74

	SINGLE	GA	ME HIGHS
	POINTS CAREER: SEASON:	16 16	vs. Grambling State (11/15/21) vs. Grambling State (11/15/21)
	REBOUNE CAREER: SEASON:	5 5 5	three times twice
	FIELD GO CAREER: SEASON:	ALS 6 6	vs. Grambling State (11/15/21) vs. Grambling State (11/15/21)
_	FIELD GO CAREER: SEASON:	AL A 12 12	three times twice
	3-POINTE CAREER: SEASON:	RS 2 2	seven times twice
	3-POINT A CAREER: SEASON:	5 5	three times vs. Towson (11/26/21)
	FREE THR CAREER: SEASON:	8 8 8	S at New Mexico State (11/30/21) at New Mexico State (11/30/21)
	FREE THR	ow	ATTEMPTS
	CAREER: SEASON:	10 10	at New Mexico State (11/30/21) at New Mexico State (11/30/21)
	ASSISTS CAREER: SEASON:	4 3	twice at New Mexico State (11/30/21)
	BLOCKS CAREER: SEASON:	4 4	vs. Grambling State (11/15/21) vs. Grambling State (11/15/21)
	STEALS CAREER: SEASON:	7 7	at Colorado (11/13/21) at Colorado (11/13/21)
	MINUTES CAREER: SEASON:	35 35	vs. Montana State (11/20/21) vs. Montana State (11/20/21)

CAREE	CAREER STATISTICS																
Year	G-GS	Min-Avg.	FG-FGA	Pct.	3FG-3FGA	Pct.	FT-FTA	Pct.	Off-Def.	Reb-Avg.	PF-DQ	Ast	TO	Blk	Stl	Pts-Avg	
2020-21 ^	26-5	457-17.6	43-104	.413	18-47	.383	13-23	.565	7-32	39-1.5	42-1	34	34	5	14	117-4.5	
Conf	16-2	300-18.8	24-59	.407	10-24	.417	8-12	.667	4-28	32-2.0	28-1	23	25	3	7	66-4.1	
2021-22	13-13	280-21.5	27-61	.443	4-15	.267	25-32	.781	14-25	39-3.0	34-2	15	12	10	15	83-6.4	
Conf																	
CAREER	39-18	740-19.0	70-165	.424	22-62	.355	38-55	.691	21-57	78-2.0	76-3	49	46	15	29	200-5.1	





JEREMIAH FRANCIS III

Guard | 6-1 | Columbus, Ohio Pickerington Central HS | North Carolina

2.2 PPG | 2.2 APG | 11.4 MPG

SEASON HIGHLIGHTS

- · Had three points and two assists vs. Norfolk State (Dec. 21)
- Had two points and two assists vs. Denver (Dec. 9)
- · Had six points and a career-high seven assists vs. Western New Mexico (Nov. 22)
- Made season debut vs. Grambling State (Nov. 15)
- Had three points and five assists in the exhibition vs. New Mexico Highlands (Nov. 5)

GAME·BY·GAME STATS

unnic-vi-u												
Opponent	MP	FG-A	3G-A	FT-A	0-D-T	PF	Α	TO	BS	ST	TP	
FÁU					-DNP-							
at Colorado					-DNP-							
Grambling State	5	0-1	0-1	0-0	0-0-0	0	0	1	0	0	0	
Montana State	3	0-0	0-0	0-0	0-0-0	0	0	0	0	0	0	
Western NM*	29	3-7	0-1	0-1	0-1-1	1	7	0	0	0	6	
vs. UAB					-DNP-							
vs. Towson					-DNP-							
at NM State					-DNP-							
NM State					-DNP-							
Denver	7	1-1	0-0	0-0	0-2-2	0	2	0	0	0	2	
UTEP					-DNP-							
SMU					-DNP-							
Norfolk State	13	1-4	1-2	0-0	1-1-2	1	2	0	1	0	3	

* game started

SINGLE GAME HIGHS

30

SINGLE	GA	ME HIGHS
POINTS CAREER: SEASON:	19 6	vs. Fresno State (3/10/21) vs. Western New Mexico (11/22/21)
REBOUNI CAREER: SEASON:	5 2	vs. Nevada (12/31/20) twice
FIELD GO Career: Season:	6 3	vs. Fresno State (3/10/21) vs. Western New Mexico (11/22/21)
FIELD GO CAREER: SEASON:	13 7	TTEMPTS twice vs. Western New Mexico (11/22/21)
3-POINTE CAREER: SEASON:	ERS 4 1	vs. Fresno State (3/10/21) vs. Norfolk State (12/21/21)
3-POINT A CAREER: SEASON:	ATTE 7 2	EMPTS twice vs. Norfolk State (12/21/21)
Free The Career: Season:	9 9 	S vs. UCLA (12/21/19) ^{UNC}
FREE THE CAREER: SEASON:	20W 10 1	ATTEMPTS vs. UCLA (12/21/19) ^{UNC} vs. Western New Mexico (11/22/21)
ASSISTS CAREER: SEASON:	7 7	vs. Western New Mexico (11/22/21) vs. Western New Mexico (11/22/21)
BLOCKS CAREER: SEASON:	1 1	vs. Norfolk State (12/21/21) vs. Norfolk State (12/21/21)
STEALS CAREER: SEASON:	3 	at Rice (12/13/20)
MINUTES		4
MINUTES CAREER: SEASON:	35 29	twice vs. Western New Mexico (11/22/21)

CAREER STATISTICS Year 2019-20 % <u>G-GS</u> 16-3 Min-Avg. 217-13.6 Pct. .692 Pts-Avg 52-3.3 19-1.9 FG-FGA Pct 3FG-3FGA Pct FT-FTA Off-Def Reb-Avg PF-DQ Stl As TO Blk .200 20-1.3 <u>13-1.3</u> 43-2.0 15-66 .227 4-20 18-26 1-19 18-0 26 19 0 .091 .237 <u>Conf</u> 2020-21 10-2 111-11.1 7-33 .212 1-11 4-6 1-12 10-0 10 12 .667 0 .737 .741 23-0 17-0 21-11 46-140 .329 14-59 28-38 39 477-22.7 8-35 46 15 134-6.4 0 .<u>350</u> .385 <u>9-38</u> 1-4 .<u>237</u> .250 360-22.5 6-23 <u>35-100</u> 5-13 33 30 <u>Conf</u> 2021-22 16-6 <u>20-27</u> 0-1 29-1.8 8 <u>99-6.2</u> 11-2.2 5-1 57-11.4 .000 5-1.0 Conf CAREER 42-15 749-17.8 66-219 .301 19-83 .229 46-65 .708 10-58 68-1.6 43-0 22 197-4.7 83 59 1

% at North Carolina





BIRIMA SECK

Forward | 6-11 | Dakar, Senegal Dream City Christian

0.3 PPG | 3.1 RPG | 11.0 MPG

SEASON HIGHLIGHTS

- · Scored first career points (two) vs. UAB (Nov. 25)
- · Set career highs of 10 rebounds and four blocks vs. Western New Mexico (Nov. 22)
- Had a team-high six rebounds at Colorado (Nov.13)
- · Had two rebounds and two assists in season-opener vs. FAU (Nov. 10)
- Had six points and eight rebounds in the exhibition vs. New Mexico Highlands (Nov. 5)

GAME-BY-GAME STATS Opponent MP FG-A 3G-A FT-A 0-D-T PF 0-0 FAU* 10 0-0 0-0 1-1-2 at Colorado 20 0-1 0-0 0-0 1-5-6 Б Gram

at Colorado Grambling State*	20 11	0-1 0-1	0-0 0-0	0-0 0-0	1-5-6 0-2-2	5 1	0 2	1 0	0 1	0	0	
Montana State	6	0-0	0-0	0-0	0-1-1	2	0	0	0	0	0	
Western NM	25	0-1	0-1	0-0	0-10-10	3	1	1	4	1	0	
vs. UAB	7	1-1	0-0	0-0	0-1-1	0	0	0	0	0	2	
vs. Towson at NM State NM State	7	0-2	0-0	0-0	1-1-2 -DNP- -DNP-	2	1	0	0	0	0	
Denver UTEP SMU Norfolk State	3	0-0	0-0	0-0	0-1-1 -DNP- -DNP- -DNP-	0	0	0	0	0	0	
* game started												

SINGLE GAME HIGHS

POINTS		
CAREER:	2	vs. UAB (11/25/21)
SEASON:	2	vs. UAB (11/25/21)

REBOUNDS

ILED O UI		
CAREER:	10	vs. Western New Mexico (11/22/21)
SEASON:	10	vs. Western New Mexico (11/22/21)

FIELD GOALS

CAREER:	1	vs. UAB (11/25/21
SEASON:	1	vs. UAB (11/25/21)

FIELD GOAL ATTEMPTS

CAREER:	2	vs. Towson (11/26/21)
SEASON:	2	vs. Towson (11/26/21)

3-POINTERS

CAREER:	
SEASON:	

3-POINT ATTEMPTS

CAREER:	1	vs. Western New Mexico (11/22/21)
SEASON:	1	vs. Western New Mexico (11/22/21)

FREE THROWS

- CAREER:
- SEASON: ---

FREE THROW ATTEMPTS

CAREER: SEASON:

ASSISTS

2 CAREER: twice SEASON: 2 twice

BLOCKS

CAREER: SEASON:

4 vs. Western New Mexico (11/22/21)

vs. Western New Mexico (11/22/21)

STEALS CAREER: twice 1

SEASON: 1 twice

4

MINUTES

25 CAREER: vs. Western New Mexico (11/22/21) SEASON: vs. Western New Mexico (11/22/21) 25

CORFER STOTISTICS

Year	G-GS	Min-Avg.	FG-FGA	Pct.	3FG-3FGA	Pct.	FT-FTA	Pct.	Off-Def.	Reb-Avg.	PF-DQ	Ast	TO	Blk	Stl	Pts-Avg	
2021-22	8-2	88-11.Ŭ	1-6	.167	0-1	.000	0-0	.000	3-22	25-3.1	16-1	6	2	5	2	2-0.3	
Conf																	

BS

ST

A TO

Λ 1 Λ Λ

3 2 0 0 1 TΡ

0

Λ



Game Records

Record	Overall	Home	Away	Neutral
ALL GAMES	7-6	6-3	1-1	0-2
CONFERENCE	0-0	0-0	0-0	0-0
NON-CONFERENCE	7-6	6-3	1-1	0-2

Team Box Score Extended

	I CALLI DUA JUOI C EALCIINCU		Ş																								
4					Total	_	3-Point	ŗ	F-Throw	MO		Rebounds	uds														
Ż		GP-GS	MIM	AVG	FG-FGA	FG%	GP-GS MIN AVG FG-FGA FG% 3FG-3FGA	3FG%	FT-FTA	FT%	OFF	DEF T	TOT A		PF DQ	∀ 0	A/G	2 5	-	ro/g A	A/TO B	LK BL	BLK BLK/G STI	TL ST	L/G P	PTS A	۵ ۲
ъ	5 MASHBURN, JR., Jamal 13-13 428:30 33.0	13-13	428:3	0.33.0	87-196	.444	21-66	.318	44-56	.786	ъ	32	37	2.8	19	0 2.	7 2.	2.08 3	30 2	.31	06.0	m	0.23	0	0.46 2	239 1	18.4
10	10 HOUSE, Jaelen	12-12	378:1.	378:15 31.5	62-157	.395	20-65	.308	55-65	.846	2	31	33	2.8	36	1 5	.4	42 3	32 2	2.67]	1.66	m	0.25	26 2	.17 1	199 1	16.6
0	0 JENKINS, KJ	11-0		211:09 19.2	34-84	.405	22-60	.367	16-18	.889	4	16	20	1.8	21 (1	0.	0.91	6 0	0.55 1	1.67	0	00.0	8	.73 1	106	9.6
35	35 MUSCADIN, Gethro	12-9	245:3	245:34 20.5	40-82	.488	2-5	.400	30-39	.769	21	43	64	5.3	35	2 1.	1 0.92		24 2	2.00 0	0.46	19	1.58	0	.75 1	12	9.3
13	13 JOHNSON, Javonté	13-10 364:08 28.0	364:0	3 28.0	35-79	.443	20-41	.488	24-33	.727	18	55	73	5.6	20	5	0.0	0.69	0 6	0.69	1.00	-	0.08	5	0.38 1	114	8.8
21	21 ALLEN-TOVAR, Jay	13-2	258:1	258:10 19.9	31-77	.403	6-33	.182	19-25	.760	17	45	62	4.8	16 (0.	0.38 1	13 1	1.00 0	0.38	21]	1.62	5	0.38	87	6.7
24	24 TODD, Taryn	13-13	279:4	279:48 21.5	27-61	.443	4-15	.267	25-32	.781	14	25	39	3.0	34	2 15		1.15 1	12 0	0.92 1	1.25	10	0.77	15 1	1.15	83	6.4
Ч	SINGLETON, Saquan	8-0	153:1	153:18 19.2	15-29	.517	1-3	.333	10-24	.417	12	21	33	4.1	16	1 14	4 1.75		9 1	1.13 1	1.56	4	0.50	6 0	0.75	41	5.1
20	20 PATTERSON, Clay	1-0	05:39	9 5.7	2-3	.667	1-1	1.000	0-0	000.	0	0	0	0.0	Ч	с С	0.00	00	1 1	1.00 0	0.00	0	00.0	0	0.00	ъ	5.0
4	KUAC, Emmanuel	4-0	68:1	68:19 17.1	7-11	.636	0-2	000.	3-6	.500	ъ	11	16	4.0	6	0	3 0.75	75	2 0	0.50 1	1.50	9	1.50	1	0.25	17	4.3
Μ	3 FORSLING, Sebastian	8-3	76:01	1 9.5	8-13	.615	0-1	000.	2-4	.500	9	m	6	1.1	10	. '	20.	0.25	0 8	0.38 0	0.67	2	0.25	2	0.25	18	2.3
30	30 FRANCIS, Jeremiah	5-1	56:53	3 11.4	5-13	.385	1-4	.250	0-1	000.	н	4	S	1.0	7	1.	1 2.	2.20	1 0	0.20 11	.1.00	-	0.20	0	0.00	11	2.2
34	34 SECK, Birima	8-2	87:57	7 11.0	1-6	.167	0-1	000.	0-0	000.	m	22	25	3.1	16	-	.0.9	0.75	2 0	0.25 3	3.00	ъ С	0.63	2 0	.25	2	0.3
33	33 ARROYO, Jordan	2-0	11:19	9 5.7	0-3	.000	0-1	000.	0-0	000.	2	0	2	1.0	0	0	0.00	00	1 0	0.50 0	0.00	0	0.00	0	0.00	0	0.0
Total	lal	13	2625	10	354-814 .435	.435	98-298	.329	228-303	.752	135	334 4	469 3	36.1 2	235	7 166	5 12.77	77 146	6 11.	23 1	1.14	75 5	5.77 8	85 6	6.54 10	1034 7	79.5
Opp	Opponents	13	2625	5	358-808 .443	.443	88-264	.333	196-261	.751	148	369 5	517 3	39.8 2	267	5 178	3 13.69	69 184		14.15 0	0.97	51 3	3.92	79 6	6.08 10	1000 7	76.9

Score by Periods

Team	1st	2nd	от	τοτ
New Mexico	481	545	8	1034
Opponents	456	534	10	1000





2021-22 New Mexico Men's Basketball Team Game-by-Game All games

				Tota	I	3-Pointe	ers	Free thr	ows		Rebo	ounds	i i							
Opponent	Date	Score		FG-FGA	РСТ	3FG-3FGA	РСТ	FT-FTA	РСТ	OFF	DEF	тот	AVG	PF	Α	то	BLK	STL	PTS	AVG
Fla. Atlantic	11/10/2021	99-92	W	35-66	.530	12-23	.522	17-23	.739	7	18	25	25.0	20	15	10	5	7	99	99.0
at Colorado	11/13/2021	76-87	L	26-62	.419	6-23	.261	18-22	.818	8	19	27	26.0	27	7	13	2	12	76	87.5
Grambling	11/15/2021	86-61	W	31-68	.456	10-28	.357	14-17	.824	10	27	37	29.7	16	14	12	9	11	86	87.0
Montana St.	11/20/2021	81-78	W	26-55	.473	7-17	.412	22-29	.759	10	23	33	30.5	18	11	12	5	8	81	85.5
Western N.M.	11/22/2021	88-63	W	34-57	.596	9-19	.474	11-16	.688	5	34	39	32.2	15	16	15	10	9	88	86.0
vs UAB	11/25/2021	73-86	L	25-53	.472	8-19	.421	15-24	.625	9	18	27	31.3	16	14	20	2	6	73	83.8
vs Towson	11/26/2021	58-73	L	20-62	.323	8-25	.320	10-13	.769	12	19	31	31.3	21	9	10	3	4	58	80.1
at New Mexico St.	11/30/2021	101-94	W	29-62	.468	8-20	.400	35-42	.833	10	29	39	32.3	22	15	9	4	4	101	82.8
New Mexico St.	12/06/2021	76-78	Lot	28-71	.394	6-22	.273	14-23	.609	10	31	41	33.2	15	10	10	7	5	76	82.0
Denver	12/09/2021	87-67	W	27-62	.435	7-23	.304	26-31	.839	13	35	48	34.7	14	15	6	8	3	87	82.5
UTEP	12/12/2021	69-77	L	23-58	.397	4-18	.222	19-26	.731	13	28	41	35.3	22	14	16	6	5	69	81.3
SMU	12/19/2021	72-90	L	26-69	.377	5-26	.192	15-20	.750	13	19	32	35.0	17	12	7	5	4	72	80.5
Norfolk St.	12/21/2021	68-54	W	24-69	.348	8-35	.229	12-17	.706	15	34	49	36.1	12	14	6	9	7	68	79.5
Total		1034		354-814	.435	98-298	.329	228-303	.752	135	334	469	36.1	235	166	146	75	85	1034	79.5
Opponents		1000		358-808	.443	88-264	.333	196-261	.751	148	369	517	39.8	267	178	184	51	79	1000	76.9

New Mexico Averages

Games Played	Points/ game	FG Pct	3FG Pct	FT Pct	Rebounds/ game	Assists/ game	Turnovers/ game	Assist/Turnover ratio	Steals/ game	Blocks/ game
13	79.5	43.5	32.9	75.2	36.1	12.8	11.2	1.1	6.5	5.8





2021-22 New Mexico Men's Basketball Opponents Game-by-Game All games

				Tota	I	3-Pointe	ers	Free thr	ows		Rebo	ounds								
Opponent	Date	Score		FG-FGA	РСТ	3FG-3FGA	РСТ	FT-FTA	РСТ	OFF	DEF	тот	AVG	PF	Α	то	BLK	STL	PTS	AVG
Fla. Atlantic	11/10/2021	99-92	W	32-65	.492	8-26	.308	20-23	.870	17	25	42	42.0	24	16	17	0	4	92	92.0
at Colorado	11/13/2021	76-87	L	28-57	.491	7-17	.412	24-33	.727	15	32	47	44.5	21	14	18	4	7	87	89.5
Grambling	11/15/2021	86-61	W	22-62	.355	5-12	.417	12-17	.706	14	29	43	44.0	20	13	23	5	7	61	80.0
Montana St.	11/20/2021	81-78	W	28-59	.475	6-18	.333	16-19	.842	8	24	32	41.0	23	18	15	4	8	78	79.5
Western N.M.	11/22/2021	88-63	W	24-64	.375	7-17	.412	8-12	.667	9	21	30	38.8	17	13	15	6	9	63	76.2
vs UAB	11/25/2021	73-86	L	32-65	.492	9-25	.360	13-15	.867	16	25	41	39.2	23	14	19	6	15	86	77.8
vs Towson	11/26/2021	58-73	L	24-51	.471	9-22	.409	16-23	.696	12	33	45	40.0	13	12	13	2	6	73	77.1
at New Mexico St.	11/30/2021	101-94	W	29-62	.468	9-31	.290	27-35	.771	8	27	35	39.4	29	10	9	4	2	94	79.3
New Mexico St.	12/06/2021	76-78	Lot	37-74	.500	2-15	.133	2-5	.400	7	38	45	40.0	20	21	14	5	5	78	79.1
Denver	12/09/2021	87-67	W	25-64	.391	7-19	.368	10-17	.588	8	24	32	39.2	18	15	8	2	4	67	77.9
UTEP	12/12/2021	69-77	L	25-58	.431	5-13	.385	22-29	.759	8	26	34	38.7	23	8	9	6	5	77	77.8
SMU	12/19/2021	72-90	L	32-64	.500	9-26	.346	17-22	.773	15	33	48	39.5	18	13	12	4	3	90	78.8
Norfolk St.	12/21/2021	68-54	W	20-63	.317	5-23	.217	9-11	.818	11	32	43	39.8	18	11	12	3	4	54	76.9
Total		1000		358-808	.443	88-264	.333	196-261	.751	148	369	517	39.8	267	178	184	51	79	1000	76.9
New Mexico		1034		354-814	.435	98-298	.329	228-303	.752	135	334	469	36.1	235	166	146	75	85	1034	79.5

Opponents Averages

Games Played	Points/ game	FG Pct	3FG Pct	FT Pct	Rebounds/ game	Assists/ game	Turnovers/ game	Assist/Turnover ratio	Steals/ game	Blocks/ game
13	76.9	44.3	33.3	75.1	39.8	13.7	14.2	1.0	6.1	3.9





2021-22 New Mexico Men's Basketball Points-rebounds-assists All games

	0+c			•	-	m	4	Ŋ	10	13	20	21	24	30
	חמנפ	SCOLE	1)	JENKINS,KJ	ENKINS,KJ SINGLETON,		UAC, EMMAN	MASHBURN,	HOUSE, JAEL	JOHNSON, JA	PATTERSON	-ORSLING, S KUAC, EMMAN MASHBURN, HOUSE, JAEL JOHNSON, JA PATTERSON, ALLEN-TOVA TODD, TARYN FRANCIS, JE	TODD, TARYN	FRANCIS, JE
Fla. Atlantic	11/10/2021	99-92	8	10-3-0	DNP	0-1-1	DNP	14-2-3	30-3-6	7-2-0	DNP	18-8-0	2-1-2	DNP
at Colorado	11/13/2021	76-87	- L	0-0-0	DNP	4-0-0	DNP	20-5-1	22-1-4	10-3-0	DNP	3-2-1	12-0-0	DNP
Grambling	11/15/2021	86-61	≥ _	6-1-0	DNP	0-0-0	DNP	18-5-2	18-2-7	16-10-1	DNP	0-2-1	16-3-1	0-0-0
Montana St.	11/20/2021	81-78	≥	17-3-3	DNP	DNP	DNP	21-1-4	8-2-1	8-7-0	DNP	2-1-0	7-5-2	0-0-0
Western N.M.	11/22/2021	88-63	≥ ∞	20-1-5	DNP	2-1-0	DNP	19-4-1	DNP	10-6-1	5-0-0	14-4-0	2-2-1	6-1-7
vs UAB	11/25/2021	73-86	L (2)	0-0-0	8-3-1	DNP	DNP	26-2-3	12-5-5	13-2-1	DNP	2-1-0	6-4-2	DNP
vs Towson	11/26/2021	58-73	– ~	DNP	0-1-1	DNP	0-1-0	26-3-1	8-4-4	4-8-1	DNP	4-3-0	14-4-1	DNP
at New Mexico St.	11/30/2021	101-94	4 V	DNP	2-2-1	DNP	6-3-0	19-1-3	31-4-5	12-5-2	DNP	15-11-1	8-4-3	DNP
New Mexico St.	12/06/2021	76-78	3 Lot	t 7-2-0	8-7-1	DNP	DNP	26-3-3	21-2-2	3-8-2	DNP	6-4-0	0-3-0	DNP
Denver	12/09/2021	87-67	>	21-1-2	6-3-2	7-2-1	DNP	10-3-2	9-2-2	5-5-1	DNP	9-10-0	6-4-1	2-2-2
UTEP	12/12/2021	69-77	7 L	11-5-0	11-9-5	0-0-0	DNP	2-1-1	8-2-4	16-9-0	DNP	5-5-1	2-1-1	DNP
	12/19/2021	72-90	L	10-2-0	4-2-0	4-3-0	0-3-1	25-2-3	16-3-7	4-4-0	DNP	3-1-0	2-5-1	DNP
Norfolk St.	12/21/2021	68-54	4 T	4-2-0	2-6-3	1-2-0	11-9-2	13-5-0	16-3-6	6-4-0	DNP	6-10-1	6-3-0	3-2-2
				33	34	35								
Opponent	Date	Score	d)	ARROYO, JO	ARROYO, JOR SECK, BIRIM	MUS	(8							
Fla. Atlantic	11/10/2021	99-92	8	DNP	0-2-2	18-2-1								
at Colorado	11/13/2021	76-87	7 L	0-2-0	0-9-0	5-5-1								
Grambling	11/15/2021	86-61	≥ _	DNP	0-2-2	12-8-0								
Montana St.	11/20/2021	81-78	≥ ∞	DNP	0-1-0	18-10-1								
Western N.M.	11/22/2021	88-63	≥	0-0-0	0-10-1	10-5-0								
vs UAB	11/25/2021	73-86	-	DNP	2-1-0	4-4-2								
vs Towson	11/26/2021	58-73	– ~	DNP	0-2-1	2-0-0								
at New Mexico St.	11/30/2021	101-94	4 V	DNP	DNP	8-5-0								
New Mexico St.	12/06/2021	76-78	3 Lot	t DNP	DNP	5-6-2								
Denver	12/09/2021	87-67	>	DNP	0-1-0	12-11-2								
	12/12/2021	69-77	7 L	DNP	DNP	14-6-2								
	12/19/2021	72-90	L	DNP	DNP	4-2-0								
Norfolk St.	12/21/2021	68-54	≥	DNP	DNP	DNP								





2021-22 New Mexico Men's Basketball Combined Team Statistics All games

Game Records				Score by Periods					
Record	Overall	Home	Away	Neutral	Team	1st	2nd	ОТ	тот
ALL GAMES	7-6	6-3	1-1	0-2	New Mexico	481	545	8	1034
CONFERENCE	0-0	0-0	0-0	0-0		-			
NON-CONFERENCE	7-6	6-3	1-1	0-2	Opponents	456	534	10	1000

Team Box Score

No	Player				Tota	ıl	3-Poi	nt	F-Thre	w		Rebo	ounds	6								
NO.	Player	GP-GS	MIN	AVG	FG-FGA	FG%	3FG-3FGA	3FG%	FT-FTA	FT%	OFF	DEF	тот	AVG	PF	DQ	Α	то	BLK	STL	PTS	AVG
5	MASHBURN, JR., Jamal	13-13	428:30	33.0	87-196	.444	21-66	.318	44-56	.786	5	32	37	2.8	19	0	27	30	3	6	239	18.4
10	HOUSE, Jaelen	12-12	378:15	31.5	62-157	.395	20-65	.308	55-65	.846	2	31	33	2.8	36	1	53	32	3	26	199	16.6
0	JENKINS, KJ	11-0	211:09	19.2	34-84	.405	22-60	.367	16-18	.889	4	16	20	1.8	21	0	10	6	0	8	106	9.6
35	MUSCADIN, Gethro	12-9	245:34	20.5	40-82	.488	2-5	.400	30-39	.769	21	43	64	5.3	35	2	11	24	19	9	112	9.3
13	JOHNSON, Javonté	13-10	364:08	28.0	35-79	.443	20-41	.488	24-33	.727	18	55	73	5.6	20	0	9	9	1	5	114	8.8
21	ALLEN-TOVAR, Jay	13-2	258:10	19.9	31-77	.403	6-33	.182	19-25	.760	17	45	62	4.8	16	0	5	13	21	5	87	6.7
24	TODD, Taryn	13-13	279:48	21.5	27-61	.443	4-15	.267	25-32	.781	14	25	39	3.0	34	2	15	12	10	15	83	6.4
1	SINGLETON, Saquan	8-0	153:18	19.2	15-29	.517	1-3	.333	10-24	.417	12	21	33	4.1	16	1	14	9	4	6	41	5.1
20	PATTERSON, Clay	1-0	05:39	5.7	2-3	.667	1-1	1.000	0-0	.000	0	0	0	0.0	1	0	0	1	0	0	5	5.0
4	KUAC, Emmanuel	4-0	68:19	17.1	7-11	.636	0-2	.000	3-6	.500	5	11	16	4.0	9	0	3	2	6	1	17	4.3
3	FORSLING, Sebastian	8-3	76:01	9.5	8-13	.615	0-1	.000	2-4	.500	6	3	9	1.1	10	0	2	3	2	2	18	2.3
30	FRANCIS, Jeremiah	5-1	56:53	11.4	5-13	.385	1-4	.250	0-1	.000	1	4	5	1.0	2	0	11	1	1	0	11	2.2
34	SECK, Birima	8-2	87:57	11.0	1-6	.167	0-1	.000	0-0	.000	3	22	25	3.1	16	1	6	2	5	2	2	0.3
33	ARROYO, Jordan	2-0	11:19	5.7	0-3	.000	0-1	.000	0-0	.000	2	0	2	1.0	0	0	0	1	0	0	0	0.0
Теа	m										25	26	51					1				
Tot	al	13	2625		354-814	.435	98-298	.329	228-303	.752	135	334	469	36.1	235	7	166	146	75	85	1034	79.5
Op	ponents	13	2625		358-808	.443	88-264	.333	196-261	.751	148	369	517	39.8	267	5	178	184	51	79	1000	76.9

Team Statistics

	UNM	OPP
Scoring	1034	1000
Points per game	79.5	76.9
Scoring margin	+2.6	-
Field goals-att	354-814	358-808
Field goal pct	.435	.443
3 point fg-att	98-298	88-264
3-point FG pct	.329	.333
3-pt FG made per game	7.5	6.8
Free throws-att	228-303	196-261
Free throw pct	.752	.751
F-Throws made per game	17.5	15.1
Rebounds	469	517
Rebounds per game	36.1	39.8
Rebounding margin	-3.7	-
Assists	166	178
Assists per game	12.8	13.7
Turnovers	146	184
Turnovers per game	11.2	14.2
Turnover margin	+2.9	-
Assist/turnover ratio	1.1	1.0
Steals	85	79
Steals per game	6.5	6.1
Blocks	75	51
Blocks per game	5.8	3.9
Winning streak	1	
Home win streak	1	-
Attendance	80302	13323
Home games-Avg/Game	9-8922	2-6662
Neutral site-Avg/Game	-	2-0

Team Results				
Date	Opponent		Score	Att.
11/10/2021	Fla. Atlantic	W	99-92	8553
11/13/2021	at Colorado	L	76-87	7115
11/15/2021	Grambling	w	86-61	8010
11/20/2021	Montana St.	W	81-78	9084
11/22/2021	Western N.M.	w	88-63	8047
11/25/2021	vs UAB	L	73-86	0
11/26/2021	vs Towson	L	58-73	0
11/30/2021	at New Mexico St.	w	101-94	6208
12/06/2021	New Mexico St.	Lot	76-78	13019
12/09/2021	Denver	w	87-67	8046
12/12/2021	UTEP	L	69-77	9044
12/19/2021	SMU	L	72-90	8394
12/21/2021	Norfolk St.	w	68-54	8105

