neu mexico lobos **2021-22 MEN'S BASKETBA**

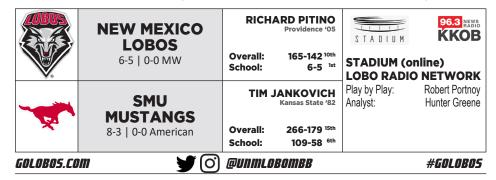
2021-22 SCHEDULE/RESULTS

NOV	EMBER		
5	NM HIGHLANDS (ex)		01-72
10	FAU	W,	99-92
13	at Colorado		76-87
15	GRAMBLING STATE	W,	86-61
20	MONTANA STATE		81-78
22	WESTERN NEW MEXICO		88-63
25	vs. UAB ^		73-86
26	vs. Towson ^		58-73
30	at New Mexico State		01-94
		, .	0101
DECI	EMBER		
6	NEW MEXICO STATE	L, 76-7	78 (ot)
9	DENVER		87-67
12	UTEP		69-77
12	SMU	∟, Stadium	1:00
21	NORFOLK STATE	MW Network	7:00
28	COLORADO STATE *	FS1	9:00
20	COLORADO STATE		9.00
	JARY		
<u>JANU</u> 1	at Nevada *	FS1	7:00
		CBSSN	
8		CBSSN	6:00
11	at UNLV *	CBSSN	9:00
15	SAN DIEGO STATE *		7:00
19	at Colorado State *	CBSSN	8:00
22	at Wyoming *	CBSSN	5:30
25	FRESNO STATE *	Stadium	7:00
28	SAN JOSE STATE *	MW Network	7:00
31	at San Diego State *	FS1	8:00
	RUARY		
5	at Air Force *	CBSSN	6:00
8	BOISE STATE *	FS1	8:30
15	WYOMING *	Stadium	7:00
19	at San Jose State *	Stadium	2:00
22	at Utah State *	FS1	8:00
26	AIR FORCE *	Stadium	2:00
MAR	<u>CH</u>		
1	at Fresno State *	FS1	9:00
5	UNLV *	FS1	9:00
9-12	at Mountain West Tourname	ent %	
All time	an Mountain and subject to abo	200	

All times Mountain and subject to change ^ Continental Tires Las Vegas Invitational (Las Vegas, NV) % Las Vegas, NV

COMMUNICATIONS Steve Kirkland - Men's Basketball Contact (434) 825-5241 cell kirkland@unm.edu email @skirkland14 y

GAME #12 | DEC. 19, 2021 | THE PIT | ALBUQUERQUE, NM



LOBOS HOST SMU IN SEARCH OF SEVENTH WIN

- New Mexico continues its six-game December homestand by hosting SMU
- The Lobos look to win their seventh game of the season, which would surpass last year's win total of six
- · A win would secure a winning non-conference record for the Lobos this season

 The game is the last of a five-game stretch of non-conference games against schools that were at one time a conference foe of the Lobos

SERIES HISTORY

- New Mexico leads the series 3-0
- The Lobos won the only previous game at The Pit, 78-58 in 1997
- All three previous meetings came during the brief time both teams were in the WAC (1997-99)
- The teams haven't played since the 1999 WAC Tournament, ie to the 16-tes whe

nen due	to the	16-team	format	of the c	onference,	the l	Lobos an	d
untonan	mot in	the next		offer no	ot ploving i	n tha	rogular o	~~~

- Mustangs met in the postseason after not playing in the regular season
- In 2014, Richard Pitino capped his first season at Minnesota by defeating SMU in the NIT Final

GETTING TO THE LINE

 The Lobos enter the weekend second nationally in free throws made with 201 (Portland has 214, but has played one more game than UNM)

- UNM is third nationally in free throw attempts with 266 (Iona-270, Lipscomb-267)
- . The Lobos are fifth nationally with 23.6 percent of their scoring coming from the line
- UNM is making 18.3 FTs per game this season after making 11.6 FTs per game last year

DOSSIRI E STADTEDS

	/33	IDLL SIAKI					
No.	Pos	Name	Yr.	Ht. / Wt.	PPG	RPG	Of Note
5	G	Jamal Mashburn, Jr.	So.	6-2 / 185	18.3	2.7	Career-high 26 points three times this year
10	G	Jaelen House	Jr.	6-0 / 165	16.7	2.7	Two 30-point games this season
35	F	Gethro Muscadin	So.	6-10 / 230	9.8	5.6	Leads UNM with two double-doubles this year
13	G	Javontè Johnson	So.	6-6 / 200	9.5	5.9	1st career double-double (16/10) vs. Gramblin
24	G	Taryn Todd	R-So.	6-5 / 180	6.8	2.8	16 points and four blocks vs. Grambling
KE	EY F	RESERVES					
No.	Pos	Name	Yr.	Ht. / Wt.	PPG	RPG	Of Note
0	G	K.J. Jenkins	R-Jr.	6-2 / 175	10.2	1.8	All 21 points vs. Denver came in 2nd half
21	F	Jay Allen-Tovar	Jr.	6-9 / 220	7.1	4.6	1st career double-double (15p/11r) at NMSU
1	G	Saquan Singleton	Sr.	6-6 / 190	5.8	4.2	11pts/9rebs/5assts vs. UTEP
20	G	Clay Patterson	R-Sr.	6-1 / 190	5.0	0.0	Career-high five points vs. Western NM
4	G	Emmanuel Kuac	Jr.	6-7 / 200	3.0	2.0	Made five starts for the Lobos in 2020-21
3	С	Sebastian Forsling	Fr.	7-0 / 250	2.2	0.7	Career-high seven points vs. Denver
30	G	Jeremiah Francis III	Jr.	6-1 / 200	2.0	0.8	Career-high 19p vs. Fresno St in '21 MWT
34	F	Birima Seck	Fr.	6-11 / 200	0.3	3.1	Shot 70% FG in final high school season
33	F	Jordan Arroyo	Sr.	6-7 / 225	0.0	1.0	Three career starts

<u>mustangs</u>
3-0
1-0 (1-0 Pit)
W3
W, 57-56 (3/5/99 ^{wact})
W, 78-58 (1/11/97)



HEAD COACH RICHARD PITINO



1st Season at New Mexico

COACHING RECORD

Year	School	Overall	Conf.
2013	FIU	18-14	11-9
2014	Minnesota	25-13	8-10
2015	Minnesota	18-15	6-12
2016	Minnesota	8-23	2-16
2017	Minnesota	24-10	11-7
2018	Minnesota	15-17	4-14
2019	Minnesota	22-14	9-11
2020	Minnesota	15-16	8-12
2021	Minnesota	14-15	6-14
2022	New Mexico	6-5	0-0
TOTALS		165-142	65-105

NOTABLE

Led Minnesota to the 2014 NIT Championship

• Led Minnesota to two NCAA Tournament appearances

• 2017 Big Ten Coach of the Year

• 2017 NABC District 7 Coach of the Year

• 18 wins over ranked teams in eight seasons at Minnesota

 Led FIU to 10-win improvement and first winning seasons in 12 years in 2012-13 in first season as a head coach

• Five NCAA appearances in seven years as an assistant coach

• While on his father's staff at Louisville, the Cardinals reached the 2012 Final Four, the Elite Eight in 2008 and 2009 and won two Big East Championships

• While on Billy Donovan's staff at Florida, the Gators reached the Elite Eight in 2011 and won one SEC Regular Season Title

• He and father, Rick (Iona), are the only father-son duo to be current Division I head coaches

PITINO vs. 2021-22 Opponents

FAU	2-1	(1-1 FIU, 1-0 Minnesota)
SMU	1-0	(1-0 Minnesota)

LAST TIME OUT

- The Lobos suffered a 77-69 loss to UTEP last Sunday at The Pit
- The Miners used a 16-1 run to open the second half to take control of the game

• Javonte Johnson scored 16 points, all in the second half, to lead UNM, marking the second straight game that the Lobos' leading scorer had all his points in the second half (that happened just twice the previous four years combined)

WIN TOTAL MATCHED

• The Lobos have already matched last year's win total of six

• New Mexico set a program record for the earliest calendar date to match the previous year's win total with its sixth win on Dec. 9 (previous record was Dec. 10, set in 1943-44 when UNM matched its previous season's win total with its third victory of the season)

• With a win today, Richard Pitino will have eclipsed the previous year's win total in his first season at each school of his career (FIU, Minnesota, New Mexico)

LIFE IN THE FAST LANE

New Mexico ranks fourth in the nation in adjusted tempo per KenPom at 74.5 possesions per game

• UNM has had at least 70 possessions in 10 of 11 games this season

• Of New Mexico's nine Division I opponents, six have had their highest possesion total of the season against a Division I opponent in regulation against the Lobos

NEWCOMERS IN THE SPOTLIGHT

• The newcomers have led the Lobos over the first 11 games, scoring 82.3 percent (736 of 894) of the team's points this season

- Newcomers have played 76.6 percent of the minutes this season
- Five newcomers started the opener vs. FAU, marking the first time in UNM history that the

opening night starting lineup consisted of five players who were not on the roster the year before

MAKE IT 80s NIGHT

• 80 has been the magic number for the Lobos this season

• UNM is 6-0 this season when scoring at least 80 points and 0-5 this season when scoring less than 80 points

• New Mexico is averaging 81.3 points per game this season (2nd in the Mountain West)

BLOCK PARTY

• New Mexico leads the Mountain West with 5.6 blocks per game

• Two Lobos (Gethro Muscadin and Jay Allen-Tovar) are in the top five individually in the conference in blocks, both at 1.6 per game

TALENTED TRANSFERS

• New Mexico added four transfers from power conference schools (ACC, Big East, Big Ten, Big 12, Pac-12, SEC) during the offseason, tied for most in the nation

• The Lobos added transfers from Arizona State (Jaelen House), Kansas (Gethro Muscadin), Minnesota (Jamal Mashburn, Jr.), and TCU (Taryn Todd)

POWER CONF.	TRANSFERS
New Mexico	4
Grand Canyon	4
Iowa State	4
Siena	4
TCU	4
Texas A&M	4

• Grand Canyon, Iowa State, Siena, TCU and Texas A&M also added four transfers from power conferences this offseason

MEDIA SCHEDULE

DEC. 19	DEC. 20	DEC. 21	DEC. 22	DEC. 23	DEC. 24	DEC. 25
Sunday	Monday	Tuesday	Wednesday	Thursday	Friday	Saturday
GAMEDAY vs. SMU 1:00 pm		GAMEDAY vs. Norfolk St 7:00 pm				MERRY CHRISTMAS



RANKINGS

A99	UCIAIED PRE33 (12/13)	
1	Baylor (61)	9-0	1525
2	Duke	7-1	1429
3	Purdue	9-1	1319
4	UCLA	9-1	1312
2 3 4 5 6	Gonzaga	8-2	1291
6	Alabama	8-1	1202
7	Kansas	8-1	1181
8 9	Arizona	9-0	1172
	Villanova	7-3	924
10	USC	10-0	810
11	Iowa State	10-0	798
12	Michigan State	9-2	707
13	Auburn	8-1	693
14	Houston	8-2	683
15	Ohio State	8-2	656
16	Seton Hall	9-1	635
17	Texas	6-2	583
18	Tennessee	7-2	390
19	LSU	9-0	376
20	UConn	9-2	360
21	Kentucky	7-2	345
22	Xavier	9-1	301
23	Colorado State	10-0	251
24	Arkansas	9-1	241
25 Otho	Texas Tech	7-1	164 North

Others receiving votes: Wisconsin 156, North Carolina 85, Providence 57, Oklahoma 46, San Francisco 36, Illinois 31, West Virginia 24, Loyola Chicago 20, Michigan 8, St. Bonaventure 6, BYU 4, Minnesota 3, Creighton 1

COACHES (12/13)

1	Baylor (30)	9-0	797
2	Duke (1)	7-1	747
2 3 4	UCLAÙ	9-1	679
4	Purdue	9-1	663
	Gonzaga	8-2	663
6	Arizona	9-0	658
7	Kansas	8-1	613
8	Alabama (1)	8-1	612
9	USC	10-0	443
10	Villanova	7-3	415
11	Iowa State	10-0	398
12	Michigan State	9-2	376
13	Houston	8-2	369
14	Auburn	8-1	345
15	Ohio State	8-2	338
16	Seton Hall	9-1	337
17	Texas	6-2	255
18	Tennessee	7-2	250
19	Arkansas	9-1	203
20	LSU	9-0	184
21	Kentucky	7-2	182
22	UConn	9-2	181
23	Colorado State	10-0	153
24	Texas Tech	7-1	123
25	Xavier	9-1	117

Others receiving votes: Wisconsin 110, Providence 41, San Francisco 36, North Carolina 31, Florida 17, Oklahoma 13, St. Bonaventure 11, Loyola Chicago 10, BYU 9, Minnesota 7, Illinois 6, West Virginia 5, Saint Mary's 2, Weber State 1

2021-22 Opponents in Bold

THAT'S HOW YOU MAKE AN ENTRANCE

Jaelen House made a statement in his first game as a Lobo, scoring 30 points in the season opener vs. FAU on Nov. 10
House's 30 points are tied for second most by a player in his

first game for the Lobos

• He becomes the seventh Lobo in history to score 30 points in a season opener, the first to accomplish the feat since Lamont Long had 31 points in the 1997-98 season-opening win over USC

 House shot 10-19 from the floor, including 3-5 from deep, and was 7-10 from the line

• He drew 12 fouls in the game, the most by a Lobo in the three seasons that the NCAA has officially tracked the stat

A HOUSE ON FIRE

• Jaelen House has already posted a pair of 30-point games this season

• He is the first Lobo to have multiple 30-point games in the non-conference portion of the schedule since Elijah Brown in 2015-16

MASHBURN SHINES AS A STARTER

• Jamal Mashburn, Jr. leads the team in scoring at 18.3 points per game and has scored in double-figures in 10 of 11 games this season

• Since entering the Gophers' starting lineup late last season, Mashburn has averaged 16.2 points per game as a starter at both schools and has scored in double figures in 17 of those 19 games

• He was the first Lobo to score double figures in each of the first 10 games of the season since Kendall Williams in 2013-14

· Mashburn has five 20-point games this season

GETHRO IN THE MIDDLE

Gethro Muscadin has made his mark this season for the Lobos after playing limited minutes last
season as a freshman at Kansas

- Muscadin averaging 9.8 points per game and 5.6 rebounds per game
- He leads the team with two double-doubles this season
- The Lobos are 5-1 when Muscadin scores in double figures

• In his freshman season in 2020-21 at Kansas, Muscadin appeared in 12 games, scoring just two points in 33 total minutes

JAVONTE EN FUEGO

Sophomore wing Javonte Johnson leads the Lobos in 3-point percentage (.486) this season
He has scored 104 total points over the first 10 games of the season, eclipsing his point total

from his entire freshman season (64)

• He has scored in double figures in six of the 11 games, including a career-high 16 points against Grambling State and UTEP

SINGLETON RETURNS

• Senior guard Saquan Singleton, the Lobos' top returning scorer/rebounder/assist leader, returned to lineup on Nov. 25 against UAB after missing eight weeks when a heart abnormality was discovered in October upon returning from an illness

• Singleton was one of two Lobos to start every game last season, averaging 8.0 points and 4.5 rebounds per game, while leading the team with 75 assists

• Singleton had season highs of 11 points, nine rebounds and five assists vs. UTEP

QUICK FACTS

THE UNIVERSITY OF NEW MEXICO

Location	Albuquerque, N.M.
Founded	1889 by Territorial Legislature
Enrollment	22,225
Nickname	Lobos
Colors	Cherry (PMS 200) & Silver (PMS 428)
Conference	Mountain West
National Affiliation	on NCAA Division I

President		Dr. Garnett S. Stokes
Director of Athle	tics	Eddie Nuñez
Deputy A.D. for	External	Dave Williams
Deputy A.D. for	Internal/SWA	Janice Ruggiero
Faculty Represe	ntative	Karen Gaudreault, Ph.D
Facility		The Pit
Capacity		15,411
Age	Built in 1966	6 (Renovated in 2009-10)

<u>most pts in unm debut</u>

- 35 Vladimir McCrary vs. UTA, 11/23/90
- 30
 Jaelen House vs. FAU, 11/10/21

 30
 Canonchet Neves vs. NM Highlands 12/1/92
- 30 Steve Logan vs. Idaho St, 11/22/91

MOST PTS IN SEASON OPENER

- 35 Vladimir McCrary vs. UTA, 11/23/90
- 31 Lamont Long vs. USC, 11/11/97
- 31 Ron Becker vs. CSUN, 12/1/69
- 30 Jaelen House vs. FAU, 11/10/21
 30 Canonchet Neves vs. NM Highlands 12/1/92
- 30 Steve Logan vs. Idaho St, 11/22/91
- 30 Mel Daniels vs. Midwestern St, 12/1/65



DOUBLE TIME

DOUBLE-DOUBLES

2021-22	CAREER	STREAK
2	2	-
1	1	-
1	1	-
-	3	-
	2021-22 2 1 1 -	2021-22 CAREER 2 2 1 1 1 1 - 3

DOUBLE FIGURE POINTS

	2021-22	CAREER	STREAK
Jamal Mashburn, Jr.	10	22%	-
Jaelen House	6	13	-
Javonte Johnson	6	7	1
Gethro Muscadin	6	6	2
KJ Jenkins	5	5	2
Taryn Todd	3	5%	-
Jay Allen-Tovar	3	3	-
Saquan Singleton	1	8	1
Jeremiah Francis III	-	8%	-

DOUBLE FIGURE REBOUNDS

	2021-22	CAREER	STREAK
Jay Allen-Tovar	2	2	-
Gethro Muscadin	2	2	-
Javonte Johnson	1	1	-
Birima Seck	1	1	-
Saquan Singleton	-	2	-

BIG TIME PERFORMANCES

20-POINT GAMES

Jamal Mashburn, Jr. Jaelen House KJ Jenkins	2021-22 5 4 2	CAREER 5 6 [%] 2	STREAK
30-POINT GAMES	0004 00		OTDEAK
Jaelen House	2021-22	CAREER 2	-
10-ASSIST GAMES	0004 00		
Saquan Singleton	-	CAREER 2	-

% Career totals include games at previous schools (NCAA Division I)

COUNT IT ... AND THE FOUL!

AND ONES

	2021-22	CAREER [^]
Jaelen House	6	6
Jamal Mashburn, Jr.	5	5
Saguan Singleton	2	7
Taryn Todd	2	2
Jay Allen-Tovar	2	2
Javontè Johnson	1	3
KJ Jenkins	1(1)	1(1)
Sebastian Forsling	1`´	1`´
Jeremiah Francis III	-	2

 * made FG while fouled, followed by a made FT (#) four-point plays
 ^ UNM career only

MISSING LOBOS

• UNM has had 17 man-games lost due to injury/illness this season (Kuac-9, Singleton-5, Jen-kins-2, House-1)

• The Lobos have not had a game this season where every player has been healthy

DECEMBER TO REMEMBER

- New Mexico plays its entire six-game December schedule at The Pit
- The six-game homestand is the team's longest since a six-game homestand in 2007-08

• This season marks the first time since 1957-58 that the Lobos will play the entire month of December at home

THREE CAPTAINS FOR 2021-22

• Three Lobos were voted tri-captains for the 2021-22 season: Saquan Singleton, Jamal Mashburn, Jr., and KJ Jenkins

• Singleton is the Lobos' top-returning scorer and rebounder, while Mashburn and Jenkins are in their first season at UNM after transferring from Minnesota and Kilgore College, respectively

LOBOS FROM DEEP

In the season-opening win over FAU, UNM shot 12-of-23 from 3-point range, the first game over 50 percent from deep since against Grand Canyon on Dec. 17, 2019, a span of 47 games
The Lobos made 10 3-pointers vs. Grambing State and have already matched last season's total of games with at least 10 3-pointers (two)

HISTORIC OPENING NIGHT LINEUP

• In the season-opener against FAU, the Lobos started five newcomers in Jamal Mashburn, Jr., Jaelen House, Jay Allen-Tovar, Taryn Todd and Birima Seck

• It was the first time in school history that UNM's starting lineup in the season opener was comprised of five players who were not on the roster the year before

PITINO IN YEAR ONE

• Richard Pitino is looking to continue a trend of successful first seasons at a school

• In his first season at FIU in 2012-13, the Panthers had a 10-win improvement from the previous year and their first winning season in 12 years

• In his first season at Minnesota in 2013-14, the Golden Gophers won the NIT and posted their first 25-win season in 17 years

YOU CAN GO HOME AGAIN

• The season opener against FAU was UNM's first regular season game in The Pit since Feb. 29, 2020, a span of 621 days

• It was the longest gap between home games for New Mexico since a 727 day gap from February 5, 1920 to Feb. 1, 1922 when the Lobos didn't field a team during the 1921 season

• The Lobos did not play a single game in the state of New Mexico during the 2020-21 season due to the COVID-19 pandemic, playing 11 road games and 11 neutral site games

• New Mexico will play 18 regular season games this season at The Pit

LOBOS SIGN THREE FOR 2022

• New Mexico signed three players to its 2022 recruiting class

• Guards Braden Appelhans (Blue Springs, Mo.) and Donovan Dent (Corona, Calif.) and forward Quinton Webb (San Bernardino, Calif.) will join the Lobos this summer

• All three players are three-star recruits by 247Sports and Rivals and ranked among the top 300 players in this year's class

UP NEXT

New Mexico concludes the non-conference schedule against reigining MEAC Champion Norfolk State

- It is the second of two first-time opponents on the Lobos' schedule (FAU)
- Game time is 7 p.m. at The Pit



2021-22 ROSTER

NO.	PLAYER	POS.	YR.	HT.	HOMETOWN	PPG	RPG	OTHER	MINUTES
0	KJ JENKINS	G	R-Jr.	6-2	Atlanta. Ga.	10.2	1.8	1.1 apg	19.7
• Se	ason-high 21 points, all in the second half, vs. Denver (Dec.	9)							
1	SAQUAN SINGLETON (SAY-qwan)	G	Sr.	6-6	Bronx, N.Y.	5.8	4.2	1.8 apg	20.3
• Re	turned to action vs. UAB (Nov. 25) after missing start of the	season w	<i>ith heart</i>	abnorm					
2	SAFI FINO-A-LASELF (saw-FEE fee-NO-ah-la-SELF)	G	Jr.	5-11	Las Cruces, N.M.	•	-	-	-
• Joi	ned the team after walk-on tryouts in September								
3	SEBASTIAN FORSLING	С	Fr.	7-0	Floda, Sweden	2.2	0.7	-	7.4
• Se	ason-high seven points vs. Denver (Dec. 9)								
4	EMMANUEL KUAC (kwatch)	F	Jr.	6-7	Calgary, Alb.	3.0	2.0	1.0 bpg	13.5
• Ma	de season debut vs. Towson (Nov. 26) after missing first six	games d	lue to inji						
5	JAMAL MASHBURN, JR.	G	So.	6-2	Miami, Fla.	18.3	2.7	2.2 apg	33.0
• Ca	reer-high 26 points vs. UAB and Towson (Nov. 25 and 26)								
0	JAELEN HOUSE	G	Jr.	6-0	Phoenix, Ariz.	16.7	2.7	4.0 apg	31.3
• Fii	<u>st Lobo since 2015-16 to have two 30-point games in non-c</u>	conferenc	e play						
3	JAVONTE JOHNSON (juh-VAHN-tay)	G	So.	6-6	Colorado Springs, Colo.	9.5	5.9	49% 3FG	28.2
• Fir	st career double-double (16 pts, 10 reb) vs. Grambling State	e (Nov. 15							
20	CLAY PATTERSON	G	R-Sr.	6-1	Rio Rancho, N.M.	5.0	0.0	-	6.0
• Ca	reer-high five points vs. Western New Mexico (Nov. 22)								
21	JAY ALLEN-TOVAR (toe-VAR)	F	Jr.	6-9	San Jose, Calif.	7.1	4.6	1.5 bpg	21.1
• Ha	d 18 points and eight rebounds vs. FAU in UNM debut (Nov	: 10)							
24	TARYN TODD	G	R-So.	6-5	Vaughan, Ont.	6.8	2.8	1.4 spg	22.6
• Ca	reer-high 16 points and four blocks vs. Grambling State (No	v. 15)							
80	JEREMIAH FRANCIS III	G	Jr.	6-1	Columbus, Ohio	2.0	0.8	2.3 apg	11.0
• Ca	reer-high 19 points vs. Fresno State in '21 Mountain West T	ourname	nt						
33	JORDAN ARROYO	F	Sr.	6-7	Albuquerque, N.M.	0.0	1.0	-	5.7
• Th	ree career starts over his first three seasons								
84	BIRIMA SECK (birr-EE-ma)	F	Fr.	6-11	Dakar, Senegal	0.3	3.41	0.6 bpg	11.0
• Sh	ot 70% FG in final high school season								
35	GETHRO MUSCADIN (JETH-row MOOSE-ca-den)	F	So.	6-10	Gonaives, Haiti	9.8	5.6	1.5 bpg	22.6
• Le	ads team with two double-doubles this season								
lead	Coach Richard Piti	no	1	st Seas	on / Providence, 2005				

Assistant Coach Andy Hill 1st Season / Eastern Washington, 2000 1st Season / Avila, 1999 Assistant Coach Isaac Chew 1st Season / CSUN, 1998 Assistant Coach Eric Brown 3rd Season / Kentucky, 2001 Special Assistant to the Head Coach Dan McHale 1st Season / Arizona State, 2012 Strength & Conditioning Coach Matthew Flores 2nd Season / Nebraska, 2016 Video Coordinator Robert Edwards Peyton Stephens 1st Season / Texas A&M, 2019 Administrative Assistant Sports Medicine Aaron Estes 2nd Season / Alabama, 2020 Communications Steve Kirkland 1st Season / Penn State, 2001



THE LAST TIME

- A NEW MEXICO PLAYER... Scored 30 points: Jaelen House (31) at New Mexico State (11/30/21)
- Scored 35 points: Ruben Douglas (39) vs. Utah (3/1/03)
 Scored 40 points: Ruben Douglas (43) at San Diego State (2/24/03)
- Two players with 20 points: Jamal Mashburn, Jr. (26) & Jaelen House (21) vs. New Mexico State (12/6/21)
- Two players with 25 points: Vance Jackson (25) & JaQuan Lyle (25) at San Jose State (1/1/20)
- Three players with 20 points: Corey Manigault (28), Zane Martin (23) & Vance Jackson (20) vs.Wyoming (2/8/20) • 20-point game off the bench: KJ Jenkins (21) vs. Denver (12/9/21)

- 20-points in one half: KJ Jenkins (21²) vs. Denver (12/9/21)
 A player with back-to-back 30-point games: Ruben Douglas (2/24/03-3/1/03)
- One player scored in double figures: at Air Force (2/24/21)
- No players scored in double figures: at Boise State (12/23/20)
 Five players scored in double figures: vs. Western New Mexico (11/22/21)
- All five starters scored in double figures: at UNLV (1/18/20)
- Six players scored in double figures: Wyoming (1/19/19)
- Had 15 rebounds: Carlton Bragg (17) vs. New Mexico State (12/14/19)
 Had 20 rebounds: Carlton Bragg (20) at Wyoming (3/9/19)
 Two players with 10 rebounds: Gethro Muscadin (11) & Jay Allen-Tovar (10) vs.
- Denver (12/6/21)
- Double-Double: Gethro Muscadin vs. Denver (12/9/21)
- Two players had a double-double: Makuach Maluach & Bayron Matos vs. LeTourneau (12/17/20)
- Three players had a double-double: Corey Manigault, Zane Martin & Vance Jackson (20) vs. Wyoming (2/8/20)
- Double-Double with points and assists: Saquan Singleton vs. San Jose State (1/23/21)

- Double-Double with points and assists: sadual Singleton vs. San Jose State (1/23/21)
 Four Double-Doubles in a row: Joe Furstinger (12/19/17-12/30/17)
 Triple-Double: Luc Longley vs. Penn State (3/28/90) *NIT*20 points and 20 rebounds: Carlton Bragg (22/20) at Wyoming (3/9/19)
 10 assists: Saquan Singleton (13) at Air Force (2/22/21)
 5 Blocked Shots: Joe Furstinger (5) vs. Boise State (2/18/17)
 5 Steals: Jaelen House (8) vs. Grambling State (11/15/21)
 Led UNM in Points, Rebounds and Assists: Makuach Malauch at Fresno State (1/30/21)
 Hit a Jaet second shot to win a game (10 or later): Anthony Mathie at CSUN
- Hit a last second shot to win a game (1.0 or later): Anthony Mathis at CSUN (11/6/18), 3-pointer with 0.3 left to win 87-84
- Played the entire game: JaQuan Lyle vs. Utah State (2/29/20)
 Played 40 or more minutes: Jamal Mashburn, Jr. (42) vs. New Mexico State (12/6/21)

- NEW MEXICO TEAM... Won in Overtime: 95-86 vs. Fresno State (3/3/18)
- Lost in Overtime: 76-78 vs. New Mexico State (12/6/21
- Lost In Overtime: 70-78 vs. New Mexico State (12/0/21)
 Played Two Overtimes: W, 97-73 (20t) vs. UAB (11/21/13)
 Played Three Overtimes: W, 104-99 (3ot) vs. Fresno State (3/8/96) WACT
 Shot 70 percent for a Half: 73.3 (22-30)², vs. Houston Baptist (12/22/19)
 Shot 60 percent in a Game: 64.1 (41-64) vs. Houston Baptist (12/22/19)
 Shot less than 30 percent in a Game: 26.8 (15-56) vs. Utah State (15/21)

- Shot less than 30 percent in a Game: 20.8 (15-50) vs. Utan State (170/21)
 Shot 90 percent from the free throw line: 100.0 (14-14) vs. San Jose State (3/4/20) MWT
 Shot 50 percent from 3-point line: 52.2 (12-23) vs. FAU (11/10/21)
 Shot less than 30 percent in a half: 28.9 (11-38)², at Fresno State (1/30/21)
 Shot less than 20 percent in a half: 9.2 (5-26)¹, vs. Utah State (1/6/21)
 Shot 55 percent or better and lost: 59.6 (31-52) vs. New Mexico State (11/17/18)

- Attempted 50 FTs: 52 at UTEP (1/2/08)
- Made 30 FTs: 35 at New Mexico State (11/30/21)
- Made 10 3-pt FGs: 10, vs. Grambling State (11/15/21)
- Failed to make a 3-pt FG: vs. Washington State (12/25/15)
 Had 50 rebounds: 79, vs. LeTourneau (12/17/20)
- Had 25 assists: 26, vs. San Jose State (1/23/21) Had 15 steals: 17, vs. McNeese (11/16/19)

- Had 15 steals: 17, vs. McNeese (11/16/19)
 Had 10 blocks: 10, vs. Western New Mexico (11/22/21)
 Scored 50 pts in a half: 52², at New Mexico State (11/30/21)
 Scored 60 pts in a half: 61², vs. Houston Baptist (12/22/19)
 Scored 100 pts (MW): 108, at Colorado State (2/28/18)
 Scored 100 pts (non-conf): 101, at New Mexico State (11/30/21)
 Scored under 20 pts in 1st half: 19, at Fresno State (11/28/21)
 Scored under 20 pts in 2nd half: 18, at UNLV (1/18/21)
- Scored under 50 pts in a game: 46, at UNLV (1/18/21)
- Never trailed: vs. Denver (12/9/21)

AN OPPOSING PLAYER ...

- Scored 30 points: Teddy Allen (31), at New Mexico State (11/30/21)
- Scored 35 points: Bryce Hamilton (35), UNLV (1/18/20)
- Scored 40 points: Jordan Caroline (45), Nevada (1/7/17)
- Two players with 20 points: Souley Boum (26) & Keonte Kennedy (22), UTEP (12/12/21)
- Two players with 25 points: Jordan Caroline (45) & Marcus Marshall (26), Nevada (1/7/17)
- Three players with 20 points: Louis Adams (31), Justin James (23) & Hayden Dalton (21), Wyoming (2/20/18) • 20-point game off the bench: Max Rice (22), Boise State (12/23/20)

- One player scored in double figures: Our Lady of the Lake (12/15/20)
 No players scored in double figures: ULM (12/13/14)
 Five players scored in double figures: Montana State (11/20/21)
 All five starters scored in double figures: Fresno State (3/10/21) MWT
 Six players scored in double figures: Wyoming (2/17/21)
- Had 15 rebounds: Hunter Maldonado (16), Wyoming (2/19/21) Had 20 rebounds: Ryan Watkins (22), Boise State (1/21/14)
- Two players with 10 rebounds: Orlando Robinson (12) & Anthony Holland (10), Fresno State (3/10/21) MWT
- Double-Double: Teddy Állen, New Mexico State (12/6/21)
- Two players had a double-double: Orlando Robinson & Anthony Holland, Fresno State (3/10/21) MWT
- Double-Double with points and assists: Marvin Coleman, at UNLV (1/18/20)
 Triple-Double: Marvin Coleman, at UNLV (1/18/20)
 10 assists: Isaiah Stevens (10), at Colorado State (3/3/21)

- 5 Blocked Shots: Neemias Queta (5), Utah State (1/6/21) 5 Steals: Omari Moore (8), San Jose State (3/4/20)
- Hit a last second shot to win a game (1.0 or later): Nate Pryor, New Mexico State
- (12/6/21), layup as time expired in overtime to win 78-76

OPPONENT TEAM...

- Shot 70 percent for a Half: 72.4 (21-29)¹ at Colorado State (3/3/21)
 Shot 60 percent in a Game: 60.0 (36-60) at Boise State (12/23/20)
 Shot less than 30 percent in a Game: 27.8 (22-79), LeTourneau (12/17/20)
 Shot 90 percent from the free throw line: 90.9 (10-11), at Colorado State (1/15/20)

Had 25 assists: 27, at Colorado State (3/3/21)
Had 15 steals: 15, UAB (11/25/21)
Had 10 blocks: 10, Utah State (1/6/21)
Scored 50 pts in a half: 52², at New Mexico State (11/30/21)
Scored 60 pts in a half: 61², at Wyoming (2/20/18)
Scored 100 pts (MW): 105, at Colorado State (1/15/20)
Scored 100 pts (non-conf): 100, at New Mexico State (12/4/18)
Scored under 20 pts in 1st half: 19, at Fresno State (12/8/21)

• Scored under 20 pts in 2nd half: 19, New Mexico State (12/3/14) • Scored under 50 pts in a game: 47, San Jose State (1/6/18)

- Shot 50 percent from 3-point line: 52.0 (13-25), Nevado (1/2/21)
 Shot less than 30 percent in a half: 29.0 (9-31)², Grambling State (11/15/21)
 Shot less than 20 percent in a half: 18.5 (5-27)¹, at Fresno State (1/28/21)
 Shot 55 percent or better and lost: 57.8 (37-64) at Wyoming (2/20/18)
- Attempted 50 FTs: 50, New Mexico State (12/11/82)
 Made 30 FTs: 35, Utah State (3/14/19)
 Made 10 3-pt FGs: 13, Wyoning (2/17/21)
 Failed to make a 3-pt FG: New Mexico State (12/16/15)
 Had 50 rebounds: 52, at New Mexico State (12/4/18)
 Usd 55 societa: 27, at Calcardo State (22/21)

Had 25 assists: 27, at Colorado State (3/3/21)

• Never trailed: Towson (11/26/21)



NEW MU NM HIGI			5	101 72	No The	ME #0 v. 5, 2l e Pit (7 uquer)21 7,18	2)	ion		
NMHU 4 Sanchious* 13 Adams* 0 Brown* 1 Carpenter* 55 Bares-Thomplints 55 Archuleta 10 Ileleiji 11 Christmas 21 Domina-Lovato 23 Johnson 33 Rodgers 35 Harrison TEAM	3-5 0-1 1-6 3-3 2-4 2-3 0-1	3FG 0-2 0-0 1-7 1-4 5-9 2-3 0-1 0-2 0-0 0-0 0-0 0-1 0-0	FT 1-3 0-0 2-3 0-0 3-4 0-0 0-0 0-0 0-0 0-0 0-0 0-0	O-D-T 1-4-5 2-1-3 1-0-1 1-2-3 0-4-4 0-2-2 0-0-0 0-3-3 1-0-1 2-4-6 1-2-3 0-0-0 0-2-2	PF 2 4 3 2 2 0 0 3 0 2	TP 1 8 13 22 8 0 3 6 4 4 0	A 1 1 0 2 4 1 0 2 3 2 1 0	TO 1 2 2 1 4 0 0 0 3 1 1 1	BS 0 0 0 0 0 0 0 0 0 0 0 0 0 0 0	S 101111010000	MP 24 16 29 24 26 10 7 14 13 18 10 10
Totals UNM 21 Allen-Tovar ⁴ 34 Seck ⁴ 5 Mashburn [*] 10 House [*] 24 Todd [*] 0 Jenkins 3 Forsling 4 Kuac 13 Johnson 20 Patterson 30 Francis 33 Arroyo TEAM	28-73 FG 7-9 3-6 4-7 5-10 2-4 6-14 1-2 4-9 6-9 0-2 1-4 0-1	9-29 3FG 1-3 0-1 1-3 2-4 0-0 2-7 0-1 0-5 2-4 0-2 0-0 0-0 0-0 0-0	7-12 FT 2-2 0-0 2-3 0-0 2-2 4-4 0-0 0-0 4-4 0-0 1-3 0-0	9-24-33 O-D-T 0-2-2 3-5-8 0-2-2 0-2-2 2-2-4 0-5-5 1-1-2 2-4-6 2-9-11 0-0-0 0-2-2 1-2-3 2-3-5	21 PF 1 2 0 1 2 4 2 2 0 1 0	72 TP 17 6 11 2 6 18 2 8 18 0 3 0	17 A 0 1 0 8 1 3 0 0 2 0 5 1	15 TO 0 0 2 0 2 0 2 0 3 1 0 4 0	2 BS 3 0 0 2 0 0 0 0 0 0 0 0 0 0 0 0 0	6 S 0111003000	200 MP 21 24 18 16 17 20 14 15 22 3 22 7
Totals NM Highlands New Mexico	39-77	8-30 1st 33 58	15-18 2nd 39 43	2-3-3 13-39-52 Total 72 101	15	101 FG% 38.4 50.6	21 3FC 31.0 26.1	0	5 FT% 58.3 83.3	7	200

Points in the Paint-NMHU 26, UNM 48; Points off Turnovers-NMHU 10, UNM 14 2nd Chance Points-NMHU 8, UNM 17; Fast Break Points-NMHU 22, UNM 40 Bench Points-NMHU 25, UNM 49. Score Tiet-0 times. Lead changed-0 times. Largest lead-MMHU none, UNM by 36 2nd-340. NMHU led for 0:00, UNM led for 39:22, Game tied 0:38.

Officials: Larry Spaulding, Brad Ferrie, Ryan McDaniel Technicals: NMHU-Adams; UNM-Allen-Tovar

new ma Gramba				86 61	No Th	ME #3 v. 15,∷ e Pit (8 ouquer	202 ⁻ 3,01	0)			
GSU (0-3) 32 Lamin* 1 Christon* Kingsby* 10 Cowart* 14 14 Taylor* Munford* 2 Munford* 5 33 Murrell TEAM	FG 1-2 5-14 7-14 1-5 3-7 0-1 1-10 4-9 0-0	3FG 0-0 2-6 1-1 0-0 1-2 0-0 0-2 1-1 0-0	FT 1-2 2-2 5-6 0-1 1-2 0-0 1-2 2-2 0-0	O-D-T 2-7-9 2-3-5 0-2-2 0-2-2 3-4-7 0-00 1-5-6 2-3-5 0-1-1 4-2-6	PF 2 3 4 1 3 1 3 0	TP 3 14 20 2 8 0 3 11 0	A 2 1 3 2 0 0 4 1 0	TO 0 3 4 4 3 1 6 1 0 1	BS 2 1 0 2 0 0 0 0 0	S 100210120	MP 29 35 24 21 5 23 30 5
Totals UNM (2-1) 34 Seck* 3 Forsling* 5 Mashbum* 10 House* 24 Todd* 0 Jenkins 13 Johnson 21 Allen-Tovar 30 Francis 35 Muscadin TEAM	22-62 FG 0-1 0-0 7-14 7-16 6-12 2-5 5-6 0-2 0-1 4-11	5-12 3FG 0-0 2-5 1-8 2-4 2-4 3-4 0-2 0-1 0-0	12-17 FT 0-0 2-2 3-5 2-2 0-0 3-4 0-0 0-0 4-4	14-29-43 O-D-T 0-2-2 0-0-0 1-4-5 0-2-2 1-2-3 0-1-1 1-9-10 0-2-2 0-0-0 3-5-8 4-0-4	20 PF 1 0 4 3 1 4 0 2 0 1	61 TP 0 18 18 16 6 16 0 0 12	13 A 2 0 2 7 1 0 1 1 0 0	23 TO 0 3 5 1 0 2 0 1 0	5 BS 1 0 1 1 4 0 0 1 0 1	7 S 0 0 0 8 1 0 0 2 0 0	200 MP 11 34 38 33 10 29 13 5 24
Totals Grambling State New Mexico	31-68	10-28 1st 33 37	14-17 2nd 28 49	10-27-37 Total 61 86	16	86 FG% 35.5 45.6	14 3F(41. 35.	7	9 FT% 70.6 82.4	11	200

Points in the Paint-GSU 28, UNM 34; Points off Turnovers-GSU 15, UNM 29 2nd Chance Points-GSU 9, UNM 11; Fast Break Points-GSU 10, UNM 18 Bench Points-GSU 14, UNM 34. Score Tied-4 times. Lead changed-1 time. Largest lead-GSU by 6 1st-14:37, UNM by 25 2nd-0:45. GSU led for 6:49, UNM led for 30:56, Game tied 2:15. Officials: Randy McCall, Tommy Nunez, Ruben Ramos Technicals: CSU Lardor.

Technicals: GSU-Taylor

	ew me au	:XIC	.0		99 92	No Th	ME #1 v. 10, : e Pit (8 ouquer	3,55	3)			
50 2 11 15 20 1 3 10 21 23 35	(0-1) Goldin* Winchester* Forrest* Martin* Baruti* Niang Rosado Davis Ralat Weatherspoon Kapiti TEAM	FG 3-6 3-6 8-14 2-9 5-9 6-8 2-4 0-1 1-2 2-6 0-0	3FG 0-0 4-10 1-5 2-5 0-0 0-0 0-1 1-2 0-3 0-0	FT 4-5 2-2 6-7 0-1 3-3 2-2 2-2 0-0 0-0 1-1 0-0	O-D-T 2-2-4 1-1-2 0-6-6 1-5-6 3-6-9 2-1-3 3-0-3 1-2-3 1-0-1 0-1-1 0-0-0 3-1-4	PF 3 5 3 2 4 2 1 3 0 0	TP 10 8 26 5 15 14 6 0 3 5 0	A 1640100400	TO 1 4 4 3 0 0 3 1 0 1 0	BS 0 0 0 0 0 0 0 0 0 0	S 0 2 0 1 0 1 0 0 0 0 0	MF 29 28 23 26 19 8 11 17 17
Tota 21 34 5 10 24 0 3 13 35		32-65 FG 7-14 0-0 6-16 10-19 0-1 4-6 0-0 2-2 6-8	8-26 3FG 3-8 0-0 2-5 3-5 0-0 2-3 0-0 1-1 1-1	20-23 FT 1-1 0-0 0-0 7-10 2-2 0-0 0-0 2-4 5-6		24 PF 1 3 1 3 1 2 3 5	92 TP 18 0 14 30 2 10 0 7 18	16 0 2 3 6 2 0 1 0 1	17 2 0 3 0 1 1 2	0 BS 3 0 0 0 0 0 0 0 2	4 S 0 1 1 2 0 1 0 0 2	200 MF 33 10 34 37 18 25 25 21 17 22
Tota FAU	ls	35-66	12-23 1st 41 43	17-23 2nd 51 56	7-18-25 Total 92 99	20	99 FG% 49.2 53.0	15 3F(30. 52.	B	5 FT% 87.0 73.9		200

Points in the Paint-FAU 38, UNM 36; Points off Turnovers-FAU 12, UNM 24 2nd Chance Points-FAU 19, UNM 15; Fast Break Points-FAU 10, UNM 19 Bench Points-FAU 28, UNM 35; Score Tied-10 times. Lead changed-13 times. Largest lead-FAU by 5 2nd-13:39, UNM by 16 2nd-2:41. FAU led for 8:09, UNM led for 25:56, Came tied 5:55. Officials: David HaII, Vene Harris, Eric Curry Technicals: UNM-Team (flop warning)

new mi monta				81 78	No Th	ME #4 v. 20, e Pit (9 ouquer	9,08	4)			
MSU (1-3) 0 Mohamed* 13 Belo* 1 Bishop* 5 Adamu* 11 Patterson* 2 Gazelas 3 Osobor 21 Battle 24 Tynes 25 Lecholat	FG 4-8 5-10 3-6 3-9 5-12 0-0 3-5 4-7 1-1 0-1	3FG 0-2 0-1 2-3 0-1 2-7 0-0 0-0 2-3 0-0 0-1	FT 3-3 5-5 2-2 2-2 4-4 0-0 0-1 0-0 0-2 0-0	O-D-T 2-4-6 2-5-7 1-4-5 0-0-0 0-1-1 0-0-0 3-2-5 0-4-4 0-1-1 0-2-2	PF 3 4 3 2 3 0 0 2 4 2	TP 11 15 10 8 16 0 6 10 2 0	A 2152102320	TO 2 1 5 2 0 0 3 1 1 0	BS 1 1 0 0 0 0 0 2 0	S 2 0 0 2 0 0 2 0 0 3 1 0	MP 25 23 24 21 35 2 17 19 19
TEAM Totals UNM (3-1) 35 Muscadin* 5 Mashburn* 10 House* 13 Johnson* 24 Todd* 0 Jenkins 21 Allen-Tovar 30 Francis 34 Seck TEAM	28-59 FG 7-13 8-13 3-7 3-9 1-4 4-8 0-1 0-0 0-0	6-18 3FG 0-0 1-2 0-2 2-6 0-1 4-5 0-1 0-0 0-0	16-19 FT 4-4 2-2 0-1 5-6 5-7 2-2 0-0 0-0	0-1-1 8-24-32 O-D-T 3-7-10 0-1-1 0-2-2 2-5-7 1-4-5 2-1-3 1-0-1 0-0-0 0-1-1 1-2-3	23 PF 4 1 4 0 3 3 1 0 2	78 TP 18 21 8 7 17 2 0 0	18 A 1 4 1 0 2 3 0 0 0	15 TO 4 1 4 0 3 0 0 0 0	4 3 0 0 1 0 1 0	8 3 2 1 0 1 1 0 0 0	200 MP 31 37 18 34 35 27 9 3 6
Totals Montana State New Mexico	26-55	7-17 1st 33 36	22-29 2nd 45 45	10-23-33 10-23-33 Total 78 81	18	81 FG% 47.5 47.3	11 3F(33. 41.	3	5 FT% 84.2 75.9		200

Points in the Paint-MSU 42, UNM 20; Points off Turnovers-MSU 15, UNM 14 2nd Chance Points-MSU 6, UNM 8, Fast Break Points-MSU 14, UNM 10 Bench Points-MSU 18, UNM 19. Score Tied-6 times. Lead changed-6 times. Largest lead-MSU by 4 2nd-7:14, UNM by 8 2nd-13:31. MSU led for 4:23, UNM led for 30:56, Game tied 3:41. Officials: Eric Curry, D.G. Nelson, Rob Kueneman Derbeirals: cone. Technicals: none

COLOR New n		0	87 76	Nov CU	ME #2 v. 13, : Even ulder,	2021 ts Ce		⁻ (7,1	15)	
UNM (1-1) 21 Allen-Tov: 35 Muscadin 5 Mashburr 10 House* 24 Todd* 0 Jenkins 3 Forsling 13 Johnson 33 Arroyo 34 Seck TEAM	ar* 1-5 0 * 1-4 0 * 8-16 1 7-15 3 4-6 0 0-6 0 2-2 0 3-5 2 0-2 0	BFG FT)-3 1-2)-0 3-4 1-6 3-4 3-7 5-5)-0 4-5)-4 0-0)-2 2-2)-0 0-0 0-0 0-0 0-0 0-0 0-0 0-0	O-D-T 1-1-2 2-3-5 1-4-5 0-1-1 0-0-0 0-0-0 0-0-0 0-3-3 2-0-2 1-5-6 1-2-3	PF 2 3 1 5 5 1 2 3 0 5	TP 3 5 20 22 12 0 4 10 0 0	A 1 1 4 0 0 0 0 0	TO 1 4 1 0 1 0 1 0 1	BS 1 1 0 0 0 0 0 0 0 0	S 0 1 0 2 7 1 0 1 0 0	MP 20 23 35 31 20 16 7 23 6 20
Totals CU (2-0) 12 Walker* 23 da Silva* 3 Barthelen 24 Parquet* 0 O'Brien 2 Simpson 32 Clifford 34 Lovering TEAM	4-10 0 7-10 2 2-5 0 19* 5-10 3 3-5 1 0-1 0 2-5 1 2-6 0	3-23 18-2 3FG FT 9-4 9-12 2-2 0-0 0-1 0-0 3-4 7-8 1-2 3-4 1-2 3-4 1-2 1-3 1-2 1-3 1-2 1-3 1-2 1-3 1-2 1-3 1-2 1-3 1-2 1-3 1-2 1-3 1-2 1-3 1-2 1-3 1-2 1-3 1-2 1-3	2 8-19-27 O-D-T	27 PF 3 2 3 2 4 1 2 2 2	76 TP 17 16 4 20 10 0 6 8 6	7 0 1 2 3 3 0 3 1 1	13 2 2 1 7 0 2 1 3	2 BS 1 0 0 0 1 0 2 0	12 1 0 1 2 2 1 0 0 0	200 MF 29 30 22 28 32 5 18 25 10
Totals New Mexico Colorado	1	7-17 24-3 I st 2nd 36 40 42 45		21	87 FG% 41.9 49.1	14 3FG 26.1 41.2	1	4 FT% 81.8 72.7	7	200

Points in the Paint-UNM 32, CU 36; Points off Turnovers-UNM 18, CU 12 2nd Chance Points-UNM 8, CU 13; Fast Break Points-UNM 14, CU 22 Bench Points-UNM 14, CU 02. Score Tied-5 times. Lead changed-5 times. Largest lead-UNM by 4 1st-17:39, CU by 13 2nd-0:29. UNM led for 6:18, CU led for 28:45, Game tied 4:57. Officialis: Mike Reed, Deidre Carr, Kelly Pfeifer Technicals: UNM-Todd; CU-Walker

new ma Westel				88 63	No Th	AME #5 ov. 22, 1 he Pit (8 buquer	202 3,04	7)			
WNMU 23 Pedersen* 1 Cash* 4 Avalos* 15 Johnson* 21 Doss* 11 Leonard 13 Arnette 14 Banks 24 Menzano 30 Hohenstein 33 Turmer 34 Andrade TEAM	FG 0-3 1-2 6-8 1-4 8-16 4-11 1-4 2-7 0-0 0-4 1-5 0-0	3FG 0-0 1-1 1-1 0-0 1-4 4-9 0-0 0-2 0-0 0-0 0-0 0-0 0-0	FT 0-0 1-2 4-5 0-0 1-1 0-0 0-2 2-2 0-0 0-0 0-0 0-0 0-0	O-D-T 2-3-5 0-4-4 2-0-2 0-2-2 0-3-3 1-1-2 0-4-4 2-1-3 0-0-0 1-0-1 0-1-1 0-0-0 1-2-3	PF 2 2 4 1 2 0 1 3 0 2 0 0	TP 0 4 17 2 18 12 2 6 0 0 2 0	A 10530010021	TO 2 0 2 2 1 0 2 3 0 1 2 0	BS 2 0 0 1 0 1 1 0 1 0 0	S 0 1 1 1 1 0 2 2 0 0 1 0	
Totals UNM (4-1) 35 Muscadin* 5 Mashbum* 13 Johnson* 24 Todd* 30 Francis* 0 Jenkins 3 Forsling 20 Patterson 21 Allen-Tovar 33 Arroyo 34 Seck TEAM	24-64 FG 5-7 7-11 3-7 1-1 3-7 7-10 1-1 2-3 5-8 0-1 0-1	7-17 3FG 0-0 0-1 2-4 0-0 0-1 4-7 0-0 1-1 2-3 0-1 0-1	8-12 FT 0-0 5-7 2-2 0-0 0-1 2-2 0-0 0-0 2-4 0-0 0-0 0-0	9-21-30 9-21-30 0-D-T 1-4-5 0-4-4 0-6-6 0-2-2 0-1-1 0-1-1 0-1-1 0-1-1 0-0-0 1-3-4 0-0-0 0-10-10 3-2-5	17 PF 0 1 4 1 2 1 1 0 3	63 TP 10 19 10 2 6 20 2 5 14 0 0	13 A 0 1 1 7 5 0 0 0 0 1	15 2 3 0 4 0 2 0 1 1 1	6 BS 2 1 0 0 0 0 0 0 3 0 4	9 0 2 1 0 3 1 0 1 0 1	2
Totals Western New Me New Mexico	34-57 exico	9-19 1st 27 45	11-16 2nd 36 43	3-2-5 5-34-39 Total 63 88	15	88 FG% 37.5 59.6		G% 2	10 FT% 66.7 68.8		

Points in the Paint-WNMU 34, UNM 34; Points off Turnovers-WNMU 13, UNM 14 2nd Chance Points-WNMU 8, UNM 6; Fast Break Points-WNMU 8, UNM 19 Bench Points-WMMU 22, UNM 41, Score Tied-0 times. Lead changed-1 time. Largest lead-WNMU by 5 1st-18:23, UNM by33 2nd-5:39. WNMU leid for 245, UNM leid for 36:12, Game tied 1:03. Officials: Deron White, Bill Vinovich, Tommy Johnson Technicing and Technicals: none



uab new mi	EXIC	.0		86 73	No Orl	.ME #6 v. 25, : eans / s Vega	202 [,] Aren	a (45	52)		
UAB (5-1) 5 Buffen* 55 Jemison* 3 Lovan* 10 Walker* 13 Jackson* 0 Locure 2 Ertel 4 Brown 11 Johnson 23 LeBlanc 25 Gordon TEAM	FG 3-4 3-5 5-7 9-19 2-7 0-1 3-10 2-4 2-4 1-2 2-2	3FG 0-0 0-0 4-9 0-1 1-6 2-4 2-4 0-0 0-0	FT 2-2 5-6 2-3 4-4 0-0 0-0 0-0 0-0 0-0 0-0 0-0 0-0 0-0	O-D-T 2-4-6 6-6-12 2-2-4 0-3-3 0-2-2 0-0-0 0-0-0 2-0-2 0-3-3 2-2-4 2-2-4 2-2-4 0-1-1	PF 4 3 1 2 0 1 0 2 5 2	TP 8 11 226 4 0 7 6 2 4	A 2 0 0 6 3 0 3 0 0 0 0	TO 2 2 1 8 0 2 0 0 1 2 1	BS 2 2 1 0 0 0 0 0 0 1 0	S 1 2 2 2 3 2 1 0 2 0 0	MP 20 21 23 35 23 3 21 18 16 11 8
Totals UNM (4-2) 35 Muscadin* 5 Mashbum* 10 House* 13 Johnson* 24 Todd* 0 Jenkins 1 Singleton 21 Allen-Tovar 34 Seck TEAM	32-65 FG 1-6 9-15 4-15 5-6 2-4 0-2 2-3 1-1 1-1	9-25 3FG 0-0 2-7 2-6 3-3 0-0 0-2 1-1 0-0 0-0	13-15 FT 2-4 6-6 2-3 0-0 2-2 0-0 3-9 0-0 0-0	16-25-41 0- D-T 0-4-4 0-2-2 1-4-5 0-2-2 2-2-4 0-0-0 2-1-3 0-1-1 0-1-1 4-1-5	23 PF 3 1 3 4 1 0 0 0	86 TP 4 26 12 13 6 0 8 2 2	14 2 3 5 1 2 0 1 0 0	19 2 5 7 2 0 1 1 0	6 BS 1 0 0 1 0 0 0 0	15 2 1 0 1 0 2 0 0	200 MP 26 36 36 33 26 4 18 14 7
Totals UAB New Mexico Points in the Pair	25-53	8-19 1st 42 37	15-24 2nd 44 36	9-18-27 Total 86 73	16	73 FG% 49.2 47.2	14 3FC 36.0 42.1) 1	2 FT% 86.7 62.5		200

Points in the Paint-UAB 34, UNM 28; Points off Turnovers-UAB 25, UNM 2nd Chance Points-UAB 13, UNM 8; Fast Break Points-UAB 21, UNM 11 210 Charles Politis-UAB 25, UNW 61, Pask Bleak Arouns-UAB 21, UNW 11 Bench Points-UAB 25, UNW 11, Score Tied-11 times. Lead changed-12 times. Largest lead-UAB by 14 2nd-0:35, UNM by 2 2nd-8:35. UAB led for 31:40, UMM led for 3:10, Game tied 5:10. Officials: Shawn Lehigh, Thomas Sawyer, John Paul Guerrero Technicals: none

TOW (4.9)	50	250		0.D.T	DE	TD		то.	-	~	
TOW (4-3) 32 Thompson*	FG 2-3	3FG 0-0	FT 3-4	0-D-T 2-7-9	PF 1	TP 7	A 0	TO 1	BS 1	S 0	M 2
55 Holden*	4-9	1-2	7-9	3-7-10		16			1		3
1 Nolan*	6-18	2-9	1-5	2-2-4	3 2 2 2	15	2 5 3 2	2 3 0	ò	2 3	3
10 Hicks*	0-2	0-1	0-0	0-8-8	2	0	3	ŏ	ŏ	ĭ	3
25 Timberlake*		6-10	3-3	0-5-5	2	25	2	3	ŏ	ò	4(
13 Paar	3-3	0-0	2-2	2-1-3	Ō	8	Ō	1	ō	Ō	1
23 Jones	1-2	0-0	0-0	2-0-2	1	2	Ó	0	Ó	Ó	
35 Biekeu	0-0	0-0	0-0	0-1-1	2	0	Ó	1	0	Ó	
TEAM				1-2-3				2			
Totals	24-51	9-22	16-23		13	73	12	13	2	6	20
UNM (4-3)	FG	3FG	FT	O-D-T	PF	TP	Α	TO	BS	S	Μ
35 Muscadin*	1-4	0-0	0-0	0-0-0	5	2	0	2	0	0	1
5 Mashburn*	9-18	4-8	4-4	0-3-3	0	26	1	1	0	1	3
10 House*	2-8	2-6	2-2	1-3-4	3 1	8	4	0	0	1	3
13 Johnson*	1-9	0-5	2-4	3-5-8	1	4	1	2	0	0	2
24 Todd*	5-12	2-5	2-3	3-1-4	3 5	14	1	1 2	2	1	3
1 Singleton 4 Kuac	0-3 0-0	0-1 0-0	0-0 0-0	1-0-1 1-0-1	5 0	0	1 0	2	0	0	1
21 Allen-Tovar	2-6	0-0	0-0	1-0-1		4	0	2	1	1	3
34 Seck	0-2	0-0	0-0	1-2-3	2	0	1	0	0	ò	
TEAM	U-2	0-0	0-0	1-1-2	2	U	1	0	0	U	
Totals	20-62	8-25	10-13	12-19-31	21	58	9	10	3	4	20
101010	20-02	1st	2nd	Total	- 1	FG%			FT%		20

Points in the Paint-TOW 26, UNM 22: Points off Turnovers-TOW 13, UNM 13 2nd Chance Points-TOW 10, UNM 10; Fast Break Points-TOW 7, UNM 2 Bench Points-TOW 10, UNM 4. Score Tied-0 times. Lead changed-0 times. Largest lead-TOW by 20 1st-849, UNM none. TOW led for 39:56, UNM led for 0:00, Game tied 0:04. Officials: Ruben Ramos, Thomas Sawyer, Tony Thomas Technicals: none

new ma new ma				101 94	No Pa	IME #8 v. 30, ∷ n Ame s Cruc	202 [,] ricai	ו Ce	nter (6,20	08)
UNM (5-3) 35 Muscadin* 5 Mashbum* 10 House* 13 Johnson* 24 Todd* 1 Singleton 4 Kuac 21 Allen-Tovar	FG 4-6 6-13 9-19 2-6 0-3 1-2 2-2 5-11	3FG 0-0 2-4 3-6 2-3 0-1 0-1 0-0 1-5	FT 0-1 5-6 10-11 6-6 8-10 0-0 2-4 4-4	O-D-T 2-3-5 0-1-1 0-4-4 2-3-5 2-2-4 1-1-2 0-3-3 2-9-11	PF 4 2 3 3 1 3 3 3	TP 8 19 31 12 8 2 6 15	A 0 3 5 2 3 1 0 1	TO 3 1 1 0 0 0 2 2	BS 1 0 0 0 1 2 0	S 0 0 0 1 2 0 0 1	MF 16 28 30 37 12 23 31
TEAM Totals NMSU (5-2) 2 Tillman* 13 McNair* 35 McCants* 0 Allen* 10 Rice* 1 Avery 3 Pryor 4 McKinney 15 Peake 23 Williams 42 Alok	29-62 FG 1-3 6-10 2-2 8-16 5-8 3-4 0-0 1-3 1-2 2-3 0-1	8-20 3FG 0-0 0-1 0-0 3-9 2-11 1-2 0-0 0-2 1-2 2-3 0-1	35-42 FT 1-4 2-4 0-0 12-12 9-11 1-2 0-0 0-0 0-0 2-2 0-0	1-3-4 1-1-2 0-1-1 0-0-0 0-0-0 0-1-1 0-2-2	22 PF 5 2 5 4 4 3 0 2 3 1 0	101 TP 3 14 4 31 21 8 0 2 3 8 0	15 A 0 0 1 8 0 0 0 1 0 0	9 TO 20052000000000000000000000000000000000	4 BS 0 3 0 1 0 0 0 0 0 0 0 0	4 S 0 0 0 0 0 0 0 0 0 0 0 0 0 0 0 0 0 0 0	200 MF 27 35 13 38 38 38 15 22 2 2 2 2 2 2 2 2 2 2 2 2 2 2 2 2 2
TEAM Totals New Mexico New Mexico State	29-62 e	9-31 1st 49 42	27-35 2nd 52 52	3-3-6 8-27-35 Total 101 94	29	94 FG% 46.8 46.8	10 3FC 40.0 29.0)	4 FT% 83.3 77.1		200

Points in the Paint-UNM 28, NMSU 36; Points off Turnovers-UNM 13, NMSU 15 2nd Chance Points-UNM 13, NMSU 8; Fast Break Points-UNM 25, NMSU 4 Bench Points-UNM 23, MMSU 21. Score Tierd-6 times. Lead changed-9 times. Largest lead-UNM by 11 2nd-1:36, NMSU by 4 1st-13:29. UNM led for 30:15, NMSU led for 7:43, Game tied 2:02. Officials: Wind-al Greenstein, Chris Rastatter, Mike Scyphers Technicals: UNM-Muscadin, Team (flop warning); NMSU-McCants, Peake

	NEW MEXICO ST 78 07 Dec. 6, 2021 The Pit (13,019) Albuquerque, NM											
NM 13 35 0 4 10 1 3 15 23 42	SU (7-2) McNair* McCants* Allen* McKinney* Rice* Avery Pryor Peake Williams Alok TEAM	FG 2-7 6-9 10-21 1-3 2-7 0-1 4-7 3-4 0-2 9-13	3FG 0-0 0-1 0-5 0-0 1-4 0-0 0-0 1-2 0-2 0-1	FT 0-0 0-1 0-0 1-2 0-0 0-0 0-0 0-0 0-0 1-2	O-D-T 0-4-4 1-3-4 1-10-11 0-2-2 1-6-7 0-1-1 0-7-7 2-2-4 0-0-0 2-2-4 0-1-1	PF 0 4 1 1 1 0 4 2 3	TP 4 12 20 2 6 0 8 7 0 19	A 0 4 4 0 6 0 4 1 2 0	TO 0 2 3 2 2 0 2 0 2 0 0 0 0 3	BS 2 1 0 0 0 0 1 0 1	S 101010101010	MP 20 25 43 6 41 4 34 20 13 18
Tota 35 5 10 13 24 0 1 21		37-74 FG 2-6 10-17 7-17 1-5 0-2 3-8 2-6 3-10	2-15 3FG 0-0 3-3 2-6 0-1 0-1 1-5 0-0 0-6	2-5 FT 1-2 3-3 5-5 1-3 0-2 0-0 4-7 0-1	7-38-45 O-D-T 1-5-6 1-2-3 0-2-2 4-4-8 0-3-3 0-2-2 3-4-7 0-4-4 1-5-6	20 PF 4 2 1 1 3 2 1	78 TP 5 26 21 3 0 7 8 6	21 2 3 2 2 0 1 0	14 TO 2 0 4 1 0 1 2 0	5 BS 2 0 1 0 0 0 2 2	5 S 10110020	225 MP 25 42 38 39 13 22 22 23
		28-71 e	6-22 1st 27 31	14-23 2nd 41 37	10-31-41 OT Total 10 78 8 76	15	76 FG% 50.0 39.4	10 3FC 13.3 27.3	3	7 FT% 40.0 60.9	5	225

Points in the Paint-NMSU 66, UNM 32; Points off Turnovers-NMSU 8, UNM 12 Points in the Paint-INNSU 66, UNM 32; Points off Turnovers-NMSU 8, UNM 12 2nd Chance Points-NMSU 6, UNM 8; Fast Break Points-NMSU 11, UNM 14 Bench Points-NMSU 34, UNM 21, Score Tied-5 times. Lead changed-15 times. Largest lead-NMSU by 5 2nd-7:40, UNM by 10 1st-801. NMSU led for 11:13, UNM led for 28:13, Game tied 5:34. Officials: David Hall, Keith Kimble, Michael Irving Technicals: NMSU-Team (flop warning)

new me Denver		.0		87 67	De The	ME #1 c. 9, 2 e Pit (8 uquer	021 3,04				
DU (3-8) 24 Henn* 25 Tainamo* 1 Smith* 2 Hunt* 11 Johnson* 0 Moore 3 Hess 4 Gattin 5 Porter 15 Lopez Sanicerle 22 Green TEAM	FG 4-13 1-5 1-3 4-10 5-12 2-5 0-0 0-4 6-8 1-2 1-1 0-1	3FG 1-5 0-0 0-1 2-4 0-0 0-0 0-2 4-5 0-0 0-0 0-1	FT 0-0 2-7 2-3 0-0 0-1 0-0 2-2 3-3 1-1 0-0 0-0	O-D-T 0-6-6 0-3-3 0-1-1 0-5-5 0-0-0 4-1-5 0-0-0 0-3-3 0-1-1 2-1-3 0-0-0 0-1-1 2-2-4	PF 3224 120022000	TP 9 2 4 10 12 4 0 2 19 3 2 0	A 102721000200	TO 0 0 3 2 0 0 1 1 0 0 1	BS 0 2 0 0 0 0 0 0 0 0 0 0 0	S 000200001010	MP 21 17 21 33 30 16 1 20 21 15 2 4
Totals UNM (6-4) 35 Muscadin* 5 Mashburn* 10 House* 13 Johnson* 24 Todd* 0 Jenkins 1 Singleton 3 Forsling 21 Allen-Tovar 30 Francis 34 Seck TEAM	25-64 FG 3-6 2-11 3-10 1-3 3-5 7-14 2-5 3-5 2-2 1-1 0-0	7-19 3FG 1-2 0-4 0-3 1-3 0-0 5-11 0-0 0-0 0-0 0-0 0-0 0-0	10-17 FT 5-6 6-8 3-3 2-2 0-0 2-2 2-4 1-1 5-5 0-0 0-0	2-2-4 8-24-32 O-D-T 5-6-11 1-2-3 0-2-2 0-5-5 2-2-4 0-1-1 0-3-3 1-1-2 2-8-10 0-2-2 0-1-1 0-2-2 0-1-1 2-2-4	18 2 1 1 3 3 1 2 0 0	67 TP 12 10 9 5 6 21 6 7 9 2 0	15 A 2 2 2 1 1 2 2 1 0 2 0	8 0 2 0 0 0 0 0 0 2 2 0 0	2 BS 1 0 1 1 0 1 1 3 0 0	4 S 0 0 3 0 0 0 0 0 0 0 0 0 0 0 0 0 0 0 0	200 MP 22 21 21 22 25 23 18 17 7 3
Totals Denver New Mexico	27-62	7-23 1st 27 41	26-31 2nd 40 46	2-2-4 13-35-48 Total 67 87	14	87 FG% 39.1 43.5	15 3F(36.0 30.0	В	8 FT% 58.8 83.9	3	200

Points in the Paint-DU 30, UNM 30; Points off Turnovers-DU 9, UNM 11 2nd Chance Points-DU 6, UNM 23; Fast Break Points-DU 8, UNM 11 Bench Points-DU 30, UNM 45. Score Tied-0 times. Lead changed-0 times. Largest lead-DU none, UNM by 27 2nd-10:33. DU led for 0:00, UNM led for 38:59, Game tied 1:01. Officials: Eric Curry, Kelly Pfeifer, Rick O'Neill Technicals: con Technicals: none

UTEP NEW MA	EXICO		77 69	De Th	AME #1 ec. 12, le Pit (S buquer	202 9,04	4)			
UTEP (5-4) 15 Hollins* 20 Kalu* 2 Agnew* 3 Kennedy* 1 Verhoeven 5 White 11 Maring 12 Sibley 23 Saterfield TEAM	FG 3FC 1-5 0-0 2-3 0-0 6-15 1-3 1-8 0-3 8-13 2-4 2-5 0-0 0-1 0-0 2-2 0-0 0-0 0-0 3-6 2-3	FT 1-2 0-0 13-15 1-2 4-7 2-2 0-0 1-1 0-0 0-0	O-D-T 1-5-6 3-1-4 0-2-2 0-5-5 2-6-8 2-2-4 0-0-0 0-0-0 0-0-0 0-0-0 0-4-4 0-1-1	PF 5 3 4 2 3 4 1 0 1 0	TP 3 4 26 3 22 6 0 5 0 8	A 0 0 2 4 2 0 0 0 0 0 0	TO 0 2 1 4 1 0 0 1 0 0	BS 1 0 2 1 1 0 0 1 0	S 0 0 0 0 0 0 0 0 0 0 0 0 2	MP 18 10 37 36 40 24 7 4 3 20
Totals UNM (6-5) 35 Muscadin* 5 Mashbum* 10 House* 13 Johnson* 24 Todd* 0 Jenkins 1 Singleton 3 Forsling 21 Allen-Tovar TEAM	25-58 5-13 FG 3FG 4-6 0-1 1-12 0-5 2-7 1-2 6-11 1-2 1-3 0-1 2-5 2-4 5-7 0-0 0-0 0-0 2-7 0-3			23 PF 3 4 1 5 1 2 0 3	77 TP 14 2 8 16 2 11 11 0 5	8 A 2 1 4 0 1 0 5 0 1	9 3 4 0 1 1 0 1 1	6 BS 3 1 0 0 0 0 0 0 2	5 S 0 0 3 0 1 1 0 0 0 0	200 MP 26 30 22 31 16 23 28 2 21
Totals UTEP New Mexico	23-58 4-18 1st 33 30	3 19-26 2nd 44 39		22	69 FG% 43.1 39.7	14 3F(38. 22.	5	6 FT% 75.9 73.1		200

Points in the Paint-UTEP 36, UNM 36; Points off Turnovers-UTEP 24, UNM 12 2nd Chance Points-UTEP 11, UNM 16; Fast Break Points-UTEP 13, UNM 21 Bench Points-UTEP 19, UNM 27, Score Tied-3 times. Lead changed-1 time. Largest lead-UTEP by 18 2nd-13:46, UNM by 2 1st-18:51. UTEP leaf for 36:28, UNM led for 0:16, Game tied 3:16. Officials: John Higgins, Mike Reed, Gerry Pollard Technicals: UTEP-Boum; UNM-Team (flop warning), House, Allen-Tovar, Todd



33 (77-44) vs. Western New Mexico (Nov. 22)

18 (45-27), vs. Western New Mexico (Nov. 22)

4 (31-27), vs. New Mexico State (Dec. 6)

20, Western New Mexico (Nov. 22)

12, Towson (Nov. 26)

20 (8-28) vs. Towson (Nov. 26)

6, vs. Grambling State (Nov. 15)

10, vs. New Mexico State (Dec. 6)

13 (29-42), vs. Towson (Nov. 26)

SUPERLATIVES...

LARGEST LEAD AT ANY TIME: LARGEST DEFICIT AT ANY TIME:

LARGEST DEFICIT OVERCOME TO WIN: LARGEST LEAD SURRENDERED IN A LOSS:

LARGEST HALFTIME LEAD: LARGEST HALFTIME DEFICIT:

LARGEST HALFTIME DEFICIT OVERCOME TO WIN: LARGEST HALFTIME LEAD SURRENDERED IN A LOSS:

MOST CONSECUTIVE POINTS SCORED: MOST CONSECUTIVE POINTS ALLOWED:

SPECIALTY STATS...

POINTS OFF TURNOVERS	NEW MEXICO	OPPONENT
Average	16.3	14.6
High	29 vs. Grambling State (Nov. 15)	25 vs. UAB (Nov. 25)
Low	11 vs. Denver (Dec. 9)	8 vs. New Mexico State (Dec.6)
<u>2ND CHANCE POINTS</u>	NEW MEXICO	OPPONENT
Average	11.5	9.9
High	23 vs. Denver (Dec. 9)	19 vs. FAU (Nov. 10)
Low	6, vs. Western NM (Nov. 22)	6, three times
<u>POINTS IN THE PAINT</u>	NEW MEXICO	OPPONENT
Average	30.2	36.9
High	36 twice	66 vs. New Mexico State (Dec. 6)
Low	20 vs. Montana State (Nov. 20)	26 vs. Towson (Nov. 26)
FAST BREAK POINTS	NEW MEXICO	<u>OPPONENT</u>
Average	14.9	11.6
High	25 at NM State (Nov. 30)	22 at Colorado (Nov. 13)
Low	2 vs. Towson (Nov26)	4 at NM State (Nov. 30)
<u>BENCH POINTS</u>	NEW MEXICO	OPPONENT
Average	25.2	21.9
High	45 vs. Denver (Dec. 9)	34 vs. New Mexico State (Dec. 6)
Low	4 vs. Towson (Nov. 26)	10 vs. Towson (Nov. 26)

LOBO LEADERS...

POINTS Jamal Mashburn, Jr. Jaelen House KJ Jenkins Javonte Johnson Saquan Singleton Jeremiah Francis III	2021-22 5 4 2 1 -	CAREER 5 4 2 1 3 1
ASSISTS	2021-22	CAREER
Jaelen House	7	7
Jamal Mashburn, Jr.	3	3
Saquan Singleton	2	14
Jeremiah Francis III	2	7
KJ Jenkins	1	1
Gethro Muscadin	1	1

BLOCKS	2021-22	CAREER
Gethro Muscadin	5	5
Jay Allen-Tovar	4	4
Taryn Todd	3	3
Saquan Singleton	1	7
Emmanuel Kuac	1	3
Birima Seck	1	1

REBOUNDS	2021-22	CAREER
Javonte Johnson	4	5
Birima Seck	2	2
Jay Allen-Tovar	2	2
Gethro Muscadin	2	2
Saguan Singleton	1	4
Jaelen House	1	1
Emmanuel Kuac	-	2
STEALS	2021-22	CAREER
Jaelen House	5	5

Jaelen House	5	5
Taryn Todd	3	3
Saquan Singleton	2	10
Jay Allen-Tovar	1	1
KJ Jenkins	1	1
Jamal Mashburn, Jr.	1	1
Jeremiah Francis III	-	5
Emmanuel Kuac	-	3

NEW MEXICO'S RECORD...

- 0

nome	
Road	
Neutral	0-2
Ranked Opponent (either AP or Coaches)	0-0
Unranked Opponent	6-5
Leads at halftime	6-1
Trails at halftime	0-4
Tied at halftime	
Goes into overtime	0-1
Leads by 10 or more points	5-1
Trails by 10 or more points	0-4
Shoots 50% or better	2_0
Shoots less than 50%	1-5
Shoots less than 45%	1_1
Shoots less than 40%	
Opponent shoots 50% or better	0-5
Opponent shoots less than 50%	6 /
Opponent shoots less than 45%	0-4
Opponent shoots less than 45%	3-1
Opponent shoots less than 40%	3-0
Has higher FG% than opponent	4-0
Has lower FG% than opponent	1-5
Has same FG% as opponent	1-0
Outrebounds its opponent	4-1
Outrebounded by opponent	2-4
Has same rebounds as opponent	0-0
Has more offensive rebounds than opponent	3-2
Has fewer offensive rebounds than opponent	3-2
Has same offensive rebounds as opponent	0-1
Has fewer turnovers than opponent	4-3
Has more turnovers than opponent	0-2
Has same turnovers as opponent	2-0
Has fewer than 10 turnovers	2-0
Opponent has fewer than 10 turnovers	2-1
Shoots more FTs than opponent	4-2
Shoots fewer FTs than opponent	
Shoots the same FTs as opponent	2-0
Has game decided by 10 points or less or OT Has game decided by 5 points or less or OT	3-1
Has game decided by 5 points or less or OT	1-1
Scores <60 points	0-1
Scores 60-69 points	
Scores 70-79 points	0-3
Scores 80-89 points	4-0
Scores 90+ points	2-0
Allows <60 points	0-0
Allows 60-69 points	3-0
Allows 70-79 points	1-3
Allows 80-89 points	0-2
Allows 90+ points	2-0
Wins the tip	
Loses the tip	3-2
White uniforms	4-3
Red uniforms	
Turquoise uniforms	1-0



<u>2021-22 Lobo Basketball 🚳</u>



KJ JENKINS

Guard | 6-2 | Atlanta, Ga. Creekview HS | North Georgia | Kilgore College

10.2 PPG | 1.8 RPG | 19.7 MPG

SEASON HIGHLIGHTS

- Tri-Captain
- Scored 11 points vs. UTEP (Dec. 12)
- · Scored all of his season-high 21 points in the second half vs. Denver (Dec. 9)
- Missed the Towson and at New Mexico State games due to injury
- · Had 20 points and five assists vs. Western New Mexico (Nov. 22)
- Scored 17 points (4-5 3FG) vs. Montana State (Nov. 20)
- Had 10 points in the season opener vs. FAU (Nov. 10)
- Scored 18 points in the exhibition vs. New Mexico Highlands (Nov. 5)

GAME-BY-GAME STATS

Opponent	MP	FG-A	3G-A	FT-A	O-D-T	PF	Α	TO	BS	ST	TP	
FÁU	25	4-6	2-3	0-0	1-2-3	1	0	1	0	1	10	
at Colorado	16	0-6	0-4	0-0	0-0-0	1	0	1	0	1	0	
Grambling State	10	2-5	2-4	0-0	0-1-1	4	0	0	0	0	6	
Montana State	27	4-8	4-5	5-7	2-1-3	3	3	0	0	1	17	
Western NM	25	7-10	4-7	2-2	0-1-1	2	5	2	0	3	20	
vs. UAB	4	0-2	0-2	0-0	0-0-0	1	0	0	0	0	0	
vs. Towson					-DNP-							
at NM State					-DNP-							
NM State	22	3-8	1-5	0-0	0-2-2	3	0	1	0	0	7	
Denver	25	7-14	5-11	2-2	0-1-1	3	2	0	0	0	21	
UTEP	23	2-5	2-4	5-5	0-5-5	1	0	1	0	1	11	

* game started

SINGLE GAME HIGHS (MCAA)

POINTS

CAREER: SEASON:	23 21	twice vs. Denver (12/9/21)
REBOUND CAREER: SEASON:	S 11 5	at Columbus State (2/12/20) ^{NG} vs. UTEP (12/12/21)
FIELD GOA CAREER:	ALS 8	twice

SEASON: 7 twice

FIELD GOAL ATTEMPTS

CAREER:	19	at Clayton State (2/29/20) NG
SEASON:	14	vs. Denver (12/9/21)

3-POINTERS

CAREER:	5	twice
SEASON:	5	vs. Denver (12/9/21)

3-POINT ATTEMPTS

CAREER:	11	vs. Denver (12/9/21)
SEASON:	11	vs. Denver (12/9/21)

FREE THROWS

CAREER: SEASON:	8	at Georgia College (2/22/20) ^{NG} twice
SEASON.	5	IWICE

FREE THROW ATTEMPTS

CAREER:	8	twice
SEASON:	7	vs. Montana State (11/20/21)

twice

ASSISTS

CAREER:	7	at Clayton State (2/29/20) NG
SEASON:	5	vs. Western New Mexico (11/22/21)

1

BLOCKS

CAREER: SEASON:

> STEALS 3

UAREER.	3
SEASON:	3

MINUTES

CAREER: SEASON:

33 at Georgia College (2/22/20) NG 27 vs. Montana State (11/20/21)

vs. Georgia Southwestern (2/5/20) NG

vs. Western New Mexico (11/22/21)

CAREER STATISTICS

Year	G-GS	Min-Avg.	FG-FGA	Pct.	3FG-3FGA	Pct.	FT-FTA	Pct.	Off-Def.	Reb-Avg.	PF-DQ	Ast	TO	Blk	Stl	Pts-Avg
2019-20%	20-0	483-24.2	91-225	.404	46-126	.365	59-69	.855	8-73	81-4.1	41-1	43	21	1	19	287-14.4
Conf	19-0	462-24.3	87-213	.408	43-119	.361	59-69	.855	8-72	80-4.2	40-0	41	18	1	19	276-14.5
2020-21^	23-23	686-29.8	116-269	.431	85-181	.470	47-54	.870	8-85	93-4.0	29-0	62	37	0	21	364-15.8
Conf	20-20	593-29.6	98-233	.421	70-153	.458	34-38	.895	6-68	74-3.7	24-0	56	30	0	17	300-15.0
2021-22	9-0	177-19.7	29-64	.453	20-45	.444	14-16	.875	3-13	16-1.8	19-0	10	6	0	7	92-10.2
Conf																
NCAA Tota	1 29-0	660-22.8	120-289	.415	66-171	.386	73-85	.859	11-86	97-3.3	60-1	53	27	1	26	379-13.1

% at North Georgia; ^ at Kilgore



2021-22 Lobo Basketball 🐼



SAQUAN SINGLETON

Guard | 6-6 | Bronx, N.Y. Monsignor Scanlan HS | Hutchinson CC

5.8 PPG | 4.2 RPG | 20.3 MPG

SEASON HIGHLIGHTS

- Tri-Captain
- · Had 11 points, nine rebounds and five assists vs. UTEP (Dec. 12)
- Had eight points and seven rebounds vs. New Mexico State (Dec. 6)
- Had eight points vs. UAB in season debut (Nov. 25)

· Missed the start of the season after having a heart abnormality discovered when returning from illness in October

COME BU COME STATE

Opponent	MP	FG-A	3G-A	FT-A	0-D-T	PF	Α	TO	BS	ST	TP	
FÁU					-DNP-							
at Colorado					-DNP-							
Grambling St					-DNP-							
Montana State					-DNP-							
Western NM					-DNP-							
vs. UAB	18	2-3	1-1	3-9	2-1-3	0	1	1	0	2	8	
vs. Towson	17	0-3	0-1	0-0	1-0-1	5	1	2	0	0	0	
at NM State	12	1-2	0-1	0-0	1-1-2	1	1	0	1	0	2	
NM State	22	2-6	0-0	4-7	3-4-7	2	1	2	2	2	8	
Denver	23	2-5	0-0	2-4	0-3-3	1	2	0	1	0	6	
UTEP	28	5-7	0-0	1-4	3-6-9	2	5	1	0	0	11	

* game started

SINGLE GAME HIGHS (NCAA)

CAREER:	17	at Dixie State (1/13/21)
SEASON:	11	vs. UTEP (12/12/21)

REBOUNDS

CAREER:	10	twice
SEASON:	9	vs. UTEP (12/12/21)

FIELD GOALS

vs.San Jose State (1/23/21) CAREER: 7 SEASON: 5 vs. UTEP (12/12/21)

> vs. Wyoming (2/17/21) vs. UAB (11/25/21)

FIELD GOAL ATTEMPTS

CAREER:	9	seven times
SEASON:	7	vs. UTEP (12/12/21)

3-POINTERS

CAREER:	2
SEASON:	1

3-POINT ATTEMPTS

CAREER: 4 vs. Wyoming (2/17/21) SEASON: three times

FREE THROWS

CAREER:	7	twice
SEASON:	4	vs. New Mexico State (12/6/21)

FREE THROW ATTEMPTS

CAREER: 10 twice SEASON: vs. UAB (11/25/21) 9

ASSISTS

CAREER:	13	at Air Force (2/22/21
SEASON:	5	vs. UTEP (12/12/21)

BLOCKS

CAREER: SEASON:

vs. New Mexico State (12/6/21) 2

at Colorado State (3/3/21)

8/21)

STEALS		
CAREER:	4	at UNLV (1/1
SEASON:	2	twice

3

twice 2

MINUTES

36 at Dixie State (1/13/21) CAREER: SEASON: vs. UTEP (12/12/21) 28

CAREEL	R STI	ATISTICS															
Year (G-GS	Min-Avg.	FG-FGA	Pct.	3FG-3FGA	Pct.	FT-FTA	Pct.	Off-Def.	Reb-Avg.	PF-DQ	Ast	TO	Blk	Stl	Pts-Avg	
2018-19^ 3	34-30	801-23.6	119-228	.522	1-9	.111	62-134	.463	40-156	196-5.8	101-5	96	74	20	48	301-8.9 ´	
2019-20^ 3	32-32	990-30.9	153-282	.543	0-1	.000	70-130	.538	65-168	233-7.3	77-3	154	100	27	47	376-11.8	
JUCO Total	66-62	1791-27.1	272-510	.533	1-10	.100	132-264	.500	105-324	429-6.5	178-8	250	174	47	95	677-10.3	
2020-21 2	22-22	566-25.7	59-142	.415	2-12	.167	57-111	.514	32-67	99-4.5	51-2	75	51	15	20	177-8.0	
Conf	17-17	436-25.6	42-111	.378	2-11	.182	43-84	.512	22-48	70-4.1	41-2	60	44	10	19	129-7.6	
2021-22	6-0	122-20.3	12-26	.462	1-3	.333	10-24	.417	10-15	25-4.2	11-1	11	6	4	4	35-5.8	
Conf																	
NCAA Total 2	28-22	690-24.7	71-168	.423	3-15	.200	67-135	.496	42-82	124-4.4	62-3	86	57	19	24	212-7.6	

^ at Hutchinson CC



2021-22 Lobo Basketball 🚳



SEBASTIAN FORSLING

Center | 7-0 | Floda, Sweden **RIG Mark**

2.2 PPG | 0.7 RPG | 7.4 MPG

SEASON HIGHLIGHTS

- · Scored a season-high seven points vs. Denver (Dec. 9)
- · Had two points vs. Western New Mexico (Nov. 22)
- Made first career start vs. Grambling State (Nov. 15)
- Scored his first collegiate points (four) at Colorado (Nov. 13)
- Played four minutes vs. FAU in collegiate debut (Nov. 10)
- · Had two points and two rebounds in the exhibition vs. New Mexico Highlands (Nov. 5)

GAME-BY-GAME STATS

Opponent	MP	FG-A	3G-A	FT-A	O-D-T	PF	Α	TO	BS	ST	TP	
FÁU	4	0-0	0-0	0-0	1-0-1	2	1	1	0	0	0	
at Colorado	7	2-2	0-0	0-0	0-0-0	2	0	0	0	0	4	
Grambling State*	3	0-0	0-0	0-0	0-0-0	0	0	0	0	0	0	
Montana State					-DNP-							
Western NM	10	1-1	0-0	0-0	0-1-1	1	0	0	0	1	2	
vs. UAB					-DNP-							
vs. Towson					-DNP-							
at NM State					-DNP-							
NM State					-DNP-							
Denver	18	3-5	0-0	1-1	1-1-2	2	1	2	1	0	7	
UTEP	2	0-0	0-0	0-0	0-0-0	0	0	0	0	0	0	

* game started

SINGLE GAME HIGHS

POINTS CAREER: SEASON:	7 7	vs. Denver (12/9/21) vs. Denver (12/9/21)
REBOUNI	DS	
CAREER:	2	vs. Denver (12/9/21)
SEASON:	2	vs. Denver (12/9/21)
FIELD GO	ALS	
CAREER:	3	vs. Denver (12/9/21)
SEASON:	3	vs. Denver (12/9/21)
	AL	ATTEMPTS
CAREER:	5	vs. Denver (12/9/21)
SEASON:	5	vs. Denver (12/9/21)
3-POINTE	RS	

CAREER: SEASON:

3-POINT ATTEMPTS

CAREER:

SEASON:

FREE THROWS

CAREER:	1	vs. Denver (12/9/21)
SEASON:	1	vs. Denver (12/9/21)

FREE THROW ATTEMPTS

CAREER: 1 vs. Denver (12/9/21) SEASON: 1 vs. Denver (12/9/21)

ASSISTS

CAREER: 1 twice SEASON: 1 twice

1

1

BLOCKS

CAREER: SEASON:

vs. Denver (12/9/21)

STEALS CAREER: SEASON:

vs. Western New Mexico (11/22/21) 1 vs. Western New Mexico (11/22/21) 1

vs. Denver (12/9/21)

MINUTES

18 vs. Denver (12/9/21) CAREER: SEASON: vs. Denver (12/9/21) 18

CARE	ER ST	ATISTIC	5													
Year	G-GS	Min-Avg.	FG-FGA	Pct.	3FG-3FGA	Pct.	FT-FTA	Pct.	Off-Def.	Reb-Avg.	PF-DQ	Ast	TO	Blk	Stl	Pts-Avg
2021-22	6-1	45-7.4	6-8	.750	0-0	.000	1-1	1.000	2-2	4-0.7	7-0	2	3	1	1	13-2.2
Conf																





EMMANUEL KUAC

Guard | 6-7 | Calgary, Alb. Kearns HS

3.0 PPG | 2.0 RPG | 13.5 MPG

SEASON HIGHLIGHTS

- · Missed the last three games due to injury
- Had six points, three rebounds and two blocks at New Mexico State (Nov. 30)
- Made season debut vs. Towson (Nov. 26)
- Missed the first six games due to injury
- Had eight points and six rebounds in the exhibition vs. New Mexico Highlands (Nov. 5)

GAME-BY-GAME STATS

CORECR STATISTICS

UHIIIE·DY·L	HIIIC	JIH	13									
Opponent	MP	FG-A	3G-A	FT-A	O-D-T	PF	Α	то	BS	ST	TP	
FAU at Colorado Grambling State Montana State Western NM vs. UAB					-DNP- -DNP- -DNP- -DNP- -DNP- -DNP-							
vs. Towson at NM State NM State Denver UTEP	4 23	0-0 2-2	0-0 0-0	0-0 2-4	1-0-1 0-3-3 -DNP- -DNP- -DNP-	0 3	0 0	0 2	0 2	0 0	0 6	
* game started												

SINGLE GAME HIGHS


POINTS

POINTS CAREER: SEASON:	9 6	twice at New Mexico State (11/30/21)
REBOUN	DS	
CAREER:	7	twice
SEASON:	3	at New Mexico State (11/30/21)
FIELD GO	ALS	
CAREER:	4	at Air Force (2/22/21)
SEASON:	2	at New Mexico State (11/30/21)
	AL A	ATTEMPTS
CAREER:	8	at Air Force (2/24/21)
SEASON:	2	at New Mexico State (11/30/21)
3-POINTE		
CAREER:	3	vs. Our Lady of the Lake (12/15/20)
SEASON:		
		MDTS
3-POINT		
CAREER:	7	at Air Force (2/24/21)
SEASON:		
FREE THE	o wo	'S
CAREER:	3	vs. Wyoming (2/17/21)
SEASON:	2	at New Mexico State (11/30/21)
	-	
FREE THE	NON	ATTEMPTS
CAREER:	4	three times
SEASON:	4	at New Mexico State (11/30/21)
ASSISTS	•	e
CAREER:	2	four times
SEASON:		
BLOCKS CAREER:	3	at Colorado State (3/3/21)
SEASON:	2	
SEASON.	2	at New Mexico State (11/30/21)
STEALS		
CAREER:	3	vs. Wyoming (2/19/21)
SEASON:		vo. vvyoning (2, 10,21)
MINUTES		
CAREER:	25	vs. San Jose State (1/21/21)
SEASON:	23	at New Mexico State (11/30/21)
		. ,
PF-DQ	Ast	TO Blk Stl Pts-Ava

IN 311	H] L]														
G-GS	Min-Avg.	FG-FGA	Pct.	3FG-3FGA	Pct.	FT-FTA	Pct.	Off-Def.	Reb-Avg.	PF-DQ	Ast	TO	Blk	Stl	Pts-Avg
19-0	118-6.Ž	12-23	.522	3-9	.333	1-6	.167	8-17	25-1.3	17-0	5	4	4	3	28-1.5
10-2	111-11.1	7-33	.212	1-11	.091	4-6	.667	1-12	13-1.3	10-0	10	12	0	4	19-1.9
21-5	350-16.7	26-84	.310	14-54	.259	6-11	.545	16-52	68-3.2	46-1	11	24	8	12	72-3.4
17-3	275-16.2	16-62	.258	10-43	.233	5-8	.625	12-39	51-3.0	36-0	6	17	6	10	47-2.8
2-0	27-13.5	2-2	1.000	0-0	.000	2-4	.500	1-3	4-2.0	3-0	0	2	2	0	6-3.0
42-5	491-11.7	40-109	.367	17-63	.270	9-21	.429	25-72	97-2.3	66-1	16	30	14	15	106-2.5
	G-GS 19-0 10-2 21-5 17-3 2-0 	G-GS Min-Avg. 19-0 118-6.2 10-2 111-11.1 21-5 350-16.7 17-3 275-16.2 2-0 27-13.5	19-0 118-6.2 12-23 10-2 111-11.1 7-33 21-5 350-16.7 26-84 17-3 275-16.2 16-62 2-0 27-13.5 2-2	G-GS Min-Avg. FG-FGA Pct. 19-0 118-6.2 12-23 .522 10-2 111-11.1 7-33 .212 21-5 350-16.7 26-84 .310 17-3 275-16.2 16-62 .258 2-0 27-13.5 2-2 1.000	G-GS Min-Avg. FG-FGA Pct. 3FG-3FGA 19-0 118-6.2 12-23 .522 3-9 10-2 111-11.1 7-33 .212 1-11 21-5 350-16.7 26-84 .310 14-54 17-3 275-16.2 16-62 .258 10-43 2-0 27-13.5 2-2 1.000 0-0	G-GS Min-Avg. FG-FGA Pct. 3FG-3FGA Pct. 19-0 118-6.2 12-23 .522 3-9 .333 10-2 111-11.1 7-33 .212 1-11 .091 21-5 350-16.7 26-84 .310 14-54 .259 17-3 275-16.2 16-62 .258 10-43 .233 2-0 27-13.5 2-2 1.000 0-0 .000	G-GS Min-Avg. FG-FGA Pct. 3FG-3FGA Pct. FT-FTA 19-0 118-6.2 12-23 .522 3-9 .333 1-6 10-2 111-11.1 7-33 .212 1-11 .091 4-6 21-5 350-16.7 26-84 .310 14-54 .259 6-11 17-3 275-16.2 16-62 .258 10-43 .233 5-8 2-0 27-13.5 2-2 1.000 0-0 .000 2-4	G-GS Min-Avg. FG-FGA Pct. 3FG-3FGA Pct. FT-FTA Pct. 19-0 118-6.2 12-23 .522 3-9 .333 1-6 .167 10-2 111-11.1 7-33 .212 1-11 .091 4-6 .667 21-5 350-16.7 26-84 .310 14-54 .259 6-11 .545 17-3 275-16.2 16-62 .258 10-43 .233 5-8 .625 2-0 27-13.5 2-2 1.000 0-0 .000 2-4 .500	G-GS Min-Avg. FG-FGA Pct. 3FG-3FGA Pct. FT-FTA Pct. Off-Def. 19-0 118-6.2 12-23 .522 3-9 .333 1-6 .167 8-17 10-2 111-11.1 7-33 .212 1-11 .091 4-6 .667 1-12 21-5 350-16.7 26-84 .310 14-54 .259 6-11 .545 16-52 17-3 275-16.2 16-62 .258 10-43 .233 5-8 .625 12-39 2-0 27-13.5 2-2 1.000 0-0 .000 2-4 .500 1-3	G-GS Min-Avg. FG-FGA Pct. 3FG-3FGA Pct. FT-FTA Pct. Off-Def. Reb-Avg. 19-0 118-6.2 12-23 .522 3-9 .333 1-6 .167 8-17 25-1.3 10-2 111-11.1 7-33 .212 1-11 .091 4-6 .667 1-12 13-1.3 21-5 350-16.7 26-84 .310 14-54 .259 6-11 .545 16-52 68-3.2 17-3 275-16.2 16-62 .258 10-43 .233 5-8 .625 12-39 51-3.0 2-0 27-13.5 2-2 1.000 0-0 .000 2-4 .500 1-3 4-2.0	G-GS Min-Avg. FG-FGA Pct. 3FG-3FGA Pct. FT-FTA Pct. Off-Def. Reb-Avg. PF-DQ 19-0 118-6.2 12-23 .522 3-9 .333 1-6 .167 8-17 25-1.3 17-0 10-2 111-11.1 7-33 .212 1-11 .091 4-6 .667 1-12 13-1.3 10-0 21-5 350-16.7 26-84 .310 14-54 .259 6-11 .545 16-52 68-3.2 46-1 17-3 275-16.2 16-62 .258 10-43 .233 5-8 .625 12-39 51-3.0 36-0 2-0 27-13.5 2-2 1.000 0-0 .000 2-4 .500 1-3 4-2.0 3-0	G-GS Min-Avg. FG-FGA Pct. 3FG-3FGA Pct. FT-FTA Pct. Off-Def. Reb-Avg. PF-DQ Ast 19-0 118-6.2 12-23 .522 3-9 .333 1-6 .167 8-17 25-1.3 17-0 5 10-2 111-11.1 7-33 .212 1-11 .091 4-6 .667 1-12 13-1.3 10-0 10 21-5 350-16.7 26-84 .310 14-54 .259 6-11 .545 16-52 68-3.2 46-1 11 17-3 275-16.2 16-62 .258 10-43 .233 5-8 .625 12-39 51-3.0 36-0 6 2-0 27-13.5 2-2 1.000 0-0 .000 2-4 .500 1-3 4-2.0 3-0 0	G-GS Min-Avg. FG-FGA Pct. 3FG-3FGA Pct. FT-FTA Pct. Off-Def. Reb-Avg. PF-DQ Ast TO 19-0 118-6.2 12-23 .522 3-9 .333 1-6 .167 8-17 25-1.3 17-0 5 4 10-2 111-11.1 7-33 .212 1-11 .091 4-6 .667 1-12 13-1.3 10-0 10 12 21-5 350-16.7 26-84 .310 14-54 .259 6-11 .545 16-52 68-3.2 46-1 11 24 17-3 275-16.2 16-62 .258 10-43 .233 5-8 .625 12-39 51-3.0 36-0 6 17 2-0 27-13.5 2-2 1.000 0-0 .000 2-4 .500 1-3 4-2.0 3-0 0 2	G-GS Min-Avg. FG-FGA Pct. 3FG-3FGA Pct. FT-FTA Pct. Off-Def. Reb-Avg. PF-DQ Ast TO Blk 19-0 118-6.2 12-23 .522 3-9 .333 1-6 .167 8-17 25-1.3 17-0 5 4 4 10-2 111-11.1 7-33 .212 1-11 .091 4-6 .667 1-12 13-1.3 10-0 10 12 0 21-5 350-16.7 26-84 .310 14-54 .259 6-11 .545 16-52 68-3.2 46-1 11 24 8 17-3 275-16.2 16-62 .258 10-43 .233 5-8 .625 12-39 51-3.0 36-0 6 17 6 2-0 27-13.5 2-2 1.000 0-0 .000 2-4 .500 1-3 4-2.0 3-0 0 2 2	G-GS Min-Avg. FG-FGA Pct. 3FG-3FGA Pct. FT-FTA Pct. Off-Def. Reb-Avg. PF-DQ Ast TO Blk Stl 19-0 118-6.2 12-23 .522 3-9 .333 1-6 .167 8-17 25-1.3 17-0 5 4 4 3 10-2 111-11.1 7-33 .212 1-11 .091 4-6 .667 1-12 13-1.3 10-0 10 12 0 4 21-5 350-16.7 26-84 .310 14-54 .259 6-11 .545 16-52 68-3.2 46-1 11 24 8 12 17-3 275-16.2 16-62 .258 10-43 .233 5-8 .625 12-39 51-3.0 36-0 6 17 6 10 2-0 27-13.5 2-2 1.000 0-0 .000 2-4 .500 1-3 4-2.0 3-0 0 2 <t< td=""></t<>



2021-22 Lobo Basketball 🚳



JAMAL MASHBURN, Jr.

Guard | 6-2 | Miami, Fla. Brewster Academy | Minnesota

18.3 PPG | 2.7 RPG | 33.0 MPG

SEASON HIGHLIGHTS

- Tri-Captain
- Matched a career high with 26 points vs. New Mexico State (Dec. 6)
- Scored 15 of his 19 points in the second half at New Mexico State (Nov. 30)
- · Matched his career high with 26 points vs. Towson (Nov. 26)
- · Scored a career-high 26 points vs. UAB (Nov. 25)
- Had 19 points vs. Western New Mexico (Nov. 22)
- · Scored 21 points vs. Montana State (Nov. 20)
- Scored 20 points at Colorado (Nov. 13)

GAME-BY-GAME STATS

Opponent	MP	FG-A	3G-A	FT-A	O-D-T	PF	Α	то	BS	ST	TP	
FÁU*	34	6-16	2-5	0-0	0-2-2	1	3	0	0	1	14	
at Colorado*	35	8-16	1-6	3-4	1-4-5	1	1	4	0	0	20	
Grambling State*	34	7-14	2-5	2-2	1-4-5	4	2	3	1	0	18	
Montana State*	37	8-13	1-2	4-7	0-1-1	1	4	1	0	2	21	
Western NM*	26	7-11	0-1	5-7	0-4-4	1	1	3	1	0	19	
vs. UAB*	36	9-15	2-7	6-6	0-2-2	1	3	5	0	1	26	
vs. Towson*	39	9-18	4-8	4-4	0-3-3	0	1	1	0	1	26	
at NM State*	28	6-13	2-4	5-6	0-1-1	2	3	1	0	0	19	
NM State*	42	10-17	3-3	3-3	1-2-3	2	3	0	0	0	26	
Denver*	21	2-11	0-4	6-8	1-2-3	1	2	2	0	0	10	
UTEP*	30	1-12	0-5	0-1	0-1-1	3	1	4	1	0	30	

* game started

SINGLE GAME HIGHS

POINTS		
CAREER:	26	three times
SEASON:	26	three times

REBOUNDS

C

CAREER:	6	twice
SEASON:	5	three times

FIELD GOALS

CAREER:	10	vs. New Mexico State (12/6/21)
SEASON:	10	vs. New Mexico State (12/6/21)

FIELD GOAL ATTEMPTS

CAREER:	22	vs. Ohio State (3/11/21) ™
SEASON:	18	vs. Towson (11/26/21)

3-POINTERS

CAREER:	4	vs. Towson (11/26/21)
SEASON:	4	vs. Towson (11/26/21)

3-POINT ATTEMPTS

CAREER:	8	vs. Towson (11/26/21)
SEASON:	8	vs. Towson (11/26/21)

FREE THROWS

CAREER: 6 three times SEASON: 6 twice

FREE THROW ATTEMPTS

CAREER:	8	vs. Denver (12/9/21)
SEASON:	8	vs. Denver (12/9/21)

ASSISTS

CAREER:	4	twice
SEASON:	4	vs. Montana State (11/20/21)

six times

three times

BLOCKS

CAREER: 1 SEASON: 1

STEALS CAREER:

SEASON:

2 twice 2 vs. Montana State (11/20/21)

MINUTES

42 CAREER: vs. New Mexico State (12/6/21) SEASON:


42 vs. New Mexico State (12/6/21)

CAREE	R ST	ATISTICS	,														
Year	G-GS	Min-Avg.	FG-FGA	Pct.	3FG-3FGA	Pct.	FT-FTA	Pct.	Off-Def.	Reb-Avg.	PF-DQ	Ast	TO	Blk	Stl	Pts-Avg	
2020-21 ^	29-8	641-22.1	85-243	.350	24-87	.276	43-54	.796	7-38	45-1.6	42-0	45	30	3	12	237-8.2	
Conf	20-6	489-24.5	62-182	.341	9-67	.284	33-40	825	4-35	39-2.0	33-0	29	24	2	8	176-8.8	
2021-22	11-11	363-33.0	73-156	.468	17-50	.340	38-48	.792	4-26	30-2.7	17-0	24	24	3	5	201-18.3	
Conf																	
CAREER	40-19	1003-25.1	158-399	.396	41-137	.299	81-102	.794	11-64	75-1.9	59-0	69	54	6	17	438-11.0	

^ at Minnesota



2021-22 Lobo Basketball 🐼



JAELEN HOUSE

Guard | 6-0 | Phoenix, Ariz. Shadow Mountain HS | Arizona State

16.7 PPG | 4.0 APG | 31.3 MPG

SEASON HIGHLIGHTS

- · Had 21 points vs. New Mexico State (Dec. 6)
- · Scored a career-high 31 points at New Mexico State (Nov. 30)
- Missed the Western New Mexico game due to injury (Nov. 22)
- Had 18 points and career highs of seven assists and eight steals vs. Grambling State (Nov. 15)
- Had a team-high 22 points at Colorado (Nov. 13)
- Had 30 points in the season-opener vs. FAU (Nov. 10), the 2nd-most points by a Lobo in their UNM debut
- Had 12 points and eight assists in the exhibition vs. New Mexico Highlands (Nov. 5)

GOME-RY-GOME STOTS

Opponent	MP	FG-A	3G-A	FT-A	0-D-T	PF	Α	TO	BS	ST	TP	
FÁU*	37	10-19	3-5	7-10	0-3-3	3	6	3	0	2	30	
at Colorado*	31	7-15	3-7	5-5	0-1-1	5	4	1	0	2	22	
Grambling State*	38	7-16	1-8	3-5	0-2-2	3	7	5	1	8	18	
Montana State*	18	3-7	0-2	2-2	0-2-2	4	1	4	0	1	8	
Western NM					-DNP-							
vs. UAB*	36	4-15	2-6	2-3	1-4-5	3	5	7	0	0	12	
vs. Towson*	36	2-8	2-6	2-2	1-3-4	3	4	0	0	1	8	
at NM State*	36	9-19	3-6	10-11	0-4-4	3	5	1	0	0	31	
NM State*	38	7-17	2-6	5-5	0-2-2	1	2	4	1	1	21	
Denver*	21	3-10	0-3	3-3	0-2-2	1	2	0	0	3	9	
UTEP*	22	2-7	1-2	3-3	0-2-2	4	4	4	0	3	8	

* game started

SINGLE GAME HIGHS

21

POINTS	
CADEED.	

	21) 21)
REBOUNDS CAREER: 7 at Utah (3/6/21) ASU SEASON: 5 vs. UAB (11/25/21)	

at New Maying State (11/20/21)

10

FIELD GOALS

CAREER:	10	vs. FAU (11/10/21)
SEASON:	10	vs. FAU (11/10/21)

FIELD GOAL ATTEMPTS

CAREER:	19	twice	
SEASON:	19	twice	

3-POINTERS

C

CAREER:	5	vs. Texas Southern (12/28/19) ASU
SEASON:	3	three times

3-POINT ATTEMPTS

CAREER:	8	vs. Grambling State (11/15/21)
SEASON:	8	vs. Grambling State (11/15/21)

FREE THROWS

CAREER:	10	at New Mexico State (11/30/21)
SEASON:	10	at New Mexico State (11/30/21)

FREE THROW ATTEMPTS

CAREER:	11	at New Mexico State (11/30/21)
SEASON:	11	at New Mexico State (11/30/21)

ASSISTS

S

CAREER:	7	vs. Grambling State (11/15/21
SEASON:	7	vs. Grambling State (11/15/21)

four times

twice

BLOCKS

CAREER: 1 SEASON: 1

STEALS CAREER:

8 vs. Grambling State (11/15/21) vs. Grambling State (11/15/21) 8

MINUTES

SEASON:

38 CAREER: twice

SEASON: 38 twice

CAREE	CAREER STATISTICS															
Year	G-GS	Min-Avg.	FG-FGA	Pct.	3FG-3FGA	Pct.	FT-FTA	Pct.	Off-Def.	Reb-Avg.	PF-DQ	Ast	TO	Blk	Stl	Pts-Avg
2019-20 ^	30-0	481-16.0	34-123	.276	16-60	.267	33-43	.767	11-46	57-1.9 [°]	52-0	35	25	2	38	117-3.9
Conf	18-0	238-13.2	7-50	.140	4-25	.160	13-20	.650	4-17	21-1.2	28-0	11	9	1	16	31-1.7
2020-21 ^	21-0	393-18.7	40-103	.388	23-59	.390	9-13	.692	4-38	42-2.0	33-0	31	26	0	34	112-5.3
Conf	14-0	275-19.6	30-72	.417	17-42	.405	5-9	.556	2-25	27-1.9	23-0	18	17	0	20	82-5.9
2021-22	10-10	313-31.3	54-133	.406	17-51	.333	42-49	.857	2-25	27-2.7	30-1	40	29	2	21	167-16.7
Conf																
CAREER	61-10	1184-19.4	128-359	.357	56-170	.329	84-105	.800	17-109	126-2.1	115-1	106	80	4	93	396-6.5

^ at Arizona State



2021-22 Lobo Basketball 🚳



JAVONTÈ JOHNSON

Guard | 6-6 | Colorado Springs, Colo. Cheyenne Mountain HS

9.5 PPG | 5.9 RPG | 28.2 MPG

SEASON HIGHLIGHTS

- Tied a career high of 16 points and had nine rebounds vs. UTEP (Dec. 12)
- Had 12 points (2-3 3FG, 6-6 FT) in a career-high 37 minutes at New Mexico State (Nov. 30)
- Had 13 points (5-6 FG, 3-3 3FG) vs. UAB (Nov.25)
- Scored 10 points vs. Western New Mexico (Nov. 22)
- Had eight points and seven rebounds in first start of the season vs Montana State (Nov. 20)
- Set career highs of 16 points and 10 rebounds for first career double-double vs. Grambling St. (Nov. 15)
- Had 10 points at Colorado (Nov. 13)
- Double-double (18 points, 11 rebounds) in the exhibition vs. New Mexico Highlands (Nov. 5)

GAME-BY-GAME STATS

Opponent	MP	FG-A	3G-A	FT-A	O-D-T	PF	Α	TO	BS	ST	TP	
FÁU	17	2-2	1-1	2-4	0-2-2	3	0	1	0	0	7	
at Colorado	23	3-5	2-3	2-2	0-3-3	3	0	1	0	1	10	
Grambling State	29	5-6	3-4	3-4	1-9-10	0	1	2	0	0	16	
Montana State*	34	3-9	2-6	0-1	2-5-7	0	0	0	0	0	8	
Western NM*	21	3-7	2-4	2-2	0-6-6	1	1	0	0	2	10	
vs. UAB*	33	5-6	3-3	0-0	0-2-2	4	1	2	0	0	13	
vs. Towson*	26	1-9	0-5	2-4	3-5-8	1	1	2	0	0	4	
at NM State*	37	2-6	2-3	6-6	2-3-5	3	2	0	0	1	12	
NM State*	39	1-5	0-1	1-3	4-4-8	1	2	1	0	1	3	
Denver*	21	1-3	1-3	2-2	0-5-5	1	1	0	1	0	5	
UTEP*	31	6-11	1-2	3-3	3-6-9	1	0	0	0	0	16	

* game started

SINGLE GAME HIGHS

POINTS		
CAREER:	16	twice
SEASON:	16	twice

REBOUNDS

CAREER:	10	vs. Grambling State (11/15/21)
SEASON:	10	vs. Grambling State (11/15/21)

FIELD GOALS

CAREER:	6	vs. UTEP (12/12/21)
SEASON:	6	vs. UTEP (12/12/21)

FIELD GOAL ATTEMPTS

CAREER:	11	vs. UTEP (12/12/21)
SEASON:	11	vs. UTEP (12/12/21)

3-POINTERS

C

CAREER:	3	twice
SEASON:	3	twice

3-POINT ATTEMPTS

CAREER:	6	vs. Montana State (11/20/21)
SEASON:	6	vs. Montana State (11/20/21)

FREE THROWS

CAREER:	6	at New Mexico State (11/30/21)
SEASON:	6	at New Mexico State (11/30/21)

FREE THROW ATTEMPTS

CAREER:	6	twice
SEASON:	6	at New Mexico State (11/30/21)

ASSISTS

2 CAREER: four times SEASON: 2 twice

1

BLOCKS

CAREER:
SEASON:

three times vs. Denver (12/9/21) 1

twice

STEALS

CAREER: 2 SEASON: 2

vs. Western New Mexico (11/22/21)

MINUTES

39 CAREER: vs. New Mexico State (12/6/21) SEASON: vs. New Mexico State (12/6/21) 39

CAREI	CAREER STATISTICS																
Year	G-GS	Min-Avg.	FG-FGA	Pct.	3FG-3FGA	Pct.	FT-FTA	Pct.	Off-Def.	Reb-Avg.	PF-DQ	Ast	TO	Blk	Stl	Pts-Avg	
2020-21	22-3	276-12.5	21-73	.288	6-34	.176	16-22	.727	14-21	35-1.6	21-0	7	4	2	7	64-2.9	
Conf	17-2	197-11.6	12-50	.240	4-26	.154	10-13	.769	9-13	22-1.3	19-0	4	4	2	4	38-2.2	
2021-22	11-8	310-28.2	32-69	.464	17-35	.486	23-31	.742	15-50	65-5.9	18-0	9	9	1	5	104-9.5	
Conf																	
CAREER	33-11	586-17.7	53-142	.373	23-69	.333	39-53	.736	29-71	100-3.0	39-0	16	13	3	12	168-5.1	





JAY ALLEN-TOVAR

PF A TO BS ST

TP

Forward | 6-9 | San Jose, Calif. Valley Christian HS | Salt Lake CC

7.1 PPG | 4.6 RPG | 21.1 MPG

SEASON HIGHLIGHTS

- Had nine points, 10 rebounds and three blocks vs. Denver (Dec. 9)
- Had 15 points and 11 rebounds for first career double-double at New Mexico State (Nov. 30)
- Scored 14 points vs. Western New Mexico (Nov. 22)
- · Had 18 points, eight rebounds and three blocks in the season-opener vs. FAU (Nov. 10)
- Had 17 points (7-9 FG) and three blocks in the exhibition vs. New Mexico Highlands (Nov. 5)

GAME·BY·GAME STATS MP FG-A 3G-A FT-A O-D-T Opponent

FAU*	33	7-14	3-8	1-1	3-5-8	1	0	2	3	0	18	
at Colorado*	20	1-5	0-3	1-2	1-1-2	2	1	1	1	0	3	
Grambling State	13	0-2	0-2	0-0	0-2-2	2	1	0	1	2	0	
Montana State	9	0-1	0-1	2-2	1-0-1	1	0	0	1	0	2	
Western NM	20	5-8	2-3	2-4	1-3-4	1	0	1	3	1	14	
vs. UAB	14	1-1	0-0	0-0	0-1-1	0	0	1	0	0	2	
vs. Towson	30	2-6	0-0	0-0	1-2-3	2	0	2	1	1	4	
at NM State	31	5-11	1-5	4-4	2-9-11	3	1	2	0	1	15	
NM State	23	3-10	0-6	0-1	0-4-4	1	0	0	2	0	6	
Denver	17	2-2	0-0	5-5	2-8-10	0	0	2	3	0	9	
UTEP	21	2-7	0-3	1-2	2-3-5	3	1	1	2	0	5	

* game started

SINGLE GAME HIGHS (MCAA)

21

POINTS

CAREER:	18	vs. FAU (11/10/21)
SEASON:	18	vs. FAU (11/10/21)

REBOUNDS

CAREER:	11	at New Mexico State (11/30/21)
SEASON:	11	at New Mexico State (11/30/21)

FIELD GOALS

CAREER:	7	vs. FAU (11/10/21)
SEASON:	7	vs. FAU (11/10/21)

FIELD GOAL ATTEMPTS

CAREER:	14	vs. FAU (11/10/21)
SEASON:	14	vs. FAU (11/10/21)

3-POINTERS

CAREER:	3	vs. FAU (11/10/21)
SEASON:	3	vs. FAU (11/10/21)

3-POINT ATTEMPTS

CAREER:	8	vs. FAU (11/10/21)
SEASON:	8	vs. FAU (11/10/21)

FREE THROWS

CAREER:	5	vs. Denver (12/9/21)
SEASON:	5	vs. Denver (12/9/21)

FREE THROW ATTEMPTS

CAREER:	5	vs. Denver (12/9/21)
SEASON:	5	vs. Denver (12/9/21)

ASSISTS CAREER:

four times SEASON: 1 four times

BLOCKS

3 CAREER: three times SEASON: three times 3

STEALS CAREER: 2

vs. Grambling State (11/15/21) vs. Grambling State (11/15/21) 2

MINUTES CAREER:

SEASON:

33 vs. FAU (11/10/21) 33 vs. FAU (11/10/21)

SEASON:

CAREER STATISTICS

Year	G-GS	Min-Avg.	FG-FGA	Pct.	3FG-3FGA	Pct.	FT-FTA	Pct.	Off-Def.	Reb-Avg.	PF-DQ	Ast	TO	Blk	Stl	Pts-Avg	
2019-20^	31-1	378-12.2	61-113	.540	11-37	.297	32-44	.727	18-65	83-2.7	28-0	19	23	20	6	165-5.3	
2020-21^	24-17	530-22.1	99-163	.607	12-47	.255	45-65	.692	44-112	156-6.5	31-0	25	23	30	16	255-10.6	
JUCO Tota	al 55-18	908-16.5	160-276	580	23-84	274	77-109	706	62-177	239-4.3	59-0	44	56	50	22	420-7.6	
2021-22	11-2	232-21.1	28-67	.418	6-31	.194	16-21	.762	13-38	51-4.6	16-0	4	12	17	5	78-7.1	
Conf																	

^ at Salt Lake CC





TARYN TODD

Guard | 6-5 | Vaughan, Ont. Findlay Prep | TCU

6.8 PPG | 2.8 RPG | 22.6 MPG

SEASON HIGHLIGHTS

- Scored eight points (8-10 FT) at New Mexico State (Nov. 30)
- Had 14 points vs. Towson (Nov. 26)
- Set career highs of 16 points and four blocks vs. Grambling State (Nov. 15)
- Set career highs of 12 points and seven steals at Colorado (Nov. 13)
- · Scored two points in the season opener vs. FAU (Nov. 10)
- · Scored six points in the exhibition vs. New Mexico Highlands (Nov. 5)

GAME-BY-GAME STATS

Opponent	MP	FG-A	3G-A	FT-A	0-D-T	PF	Α	TO	BS	ST	TP	
FAU*	18	0-1	0-0	2-2	0-1-1	1	2	0	0	0	2	
at Colorado*	20	4-6	0-0	4-5	0-0-0	5	0	0	0	7	12	
Grambling State*	33	6-12	2-4	2-2	1-2-3	1	1	1	4	1	16	
Montana State*	35	1-4	0-1	5-6	1-4-5	3	2	3	1	1	7	
Western NM*	18	1-1	0-0	0-0	0-2-2	4	1	4	0	1	2	
vs. UAB*	26	2-4	0-0	2-2	2-2-4	4	2	2	1	1	6	
vs. Towson*	31	5-12	2-5	2-3	3-1-4	3	1	1	2	1	14	
at NM State*	17	0-3	0-1	8-10	2-2-4	3	3	0	0	2	8	
NM State*	13	0-2	0-1	0-2	0-3-3	1	0	0	0	0	0	
Denver*	22	3-5	0-0	0-0	2-2-4	3	1	0	1	0	6	
UTEP*	16	1-3	0-1	0-0	0-1-1	5	1	1	0	1	2	

* game started

SINGLE GAME HIGHS

POINTS

CAREER: SEASON:	16 16	vs. Grambling State (11/15/21) vs. Grambling State (11/15/21)
REBOUNI CAREER: SEASON:	DS 5 5	twice vs. Montana State (11/20/21)
FIELD GC CAREER: SEASON:	0 ALS 6 6	vs. Grambling State (11/15/21) vs. Grambling State (11/15/21)
FIELD GO	AL A	TTEMPTS
CAREER:	12	three times
SEASON:	12	twice
3-POINTE	RS	
CAREER:	2	seven times

24

2	sever
2	twice
	-

3-POINT ATTEMPTS

CAREER:	5	three times
SEASON:	5	vs. Towson (11/26/21)

FREE THROWS

CA

CAREER:	8	at New Mexico State (11/30/21)
SEASON:	8	at New Mexico State (11/30/21)

FREE THROW ATTEMPTS

CAREER:	10	at New Mexico State (11/30/21)
SEASON:	10	at New Mexico State (11/30/21)

ASSISTS

CAREER:	4	twice
SEASON:	3	at New Mexico State (11/30/21)

BLOCKS

CAREER: SEASON:

SEASON:

SEASON:

vs. Grambling State (11/15/21) 4

vs. Grambling State (11/15/21)

STEALS CAREER:

4

7 at Colorado (11/13/21) at Colorado (11/13/21) 7

MINUTES

35 vs. Montana State (11/20/21) CAREER: 35 vs. Montana State (11/20/21)

CAREE	R ST	ATISTICS	;														
Year	G-GS	Min-Avg.	FG-FGA	Pct.	3FG-3FGA	Pct.	FT-FTA	Pct.	Off-Def.	Reb-Avg.	PF-DQ	Ast	TO	Blk	Stl	Pts-Avg	
2020-21 ^	26-5	457-17.6	43-104	.413	18-47	.383	13-23	.565	7-32	39-1.5	42-1	34	34	5	14	117-4.5	
Conf	16-2	300-18.8	24-59	.407	10-24	.417	8-12	.667	4-28	32-2.0	28-1	23	25	3	7	66-4.1	
2021-22	11-11	249-22.6	23-53	.434	4-13	.308	25-32	.781	11-20	31-2.8	33-2	14	12	9	15	75-6.8	
Conf																	
CAREER	37-16	709-19.2	66-157	.420	22-60	.367	38-55	.691	18-52	70-1.9	75-3	48	46	14	29	192-5.2	

^ at TCU





JEREMIAH FRANCIS III

Guard | 6-1 | Columbus, Ohio Pickerington Central HS | North Carolina

2.0 PPG | 2.3 APG | 11.0 MPG

SEASON HIGHLIGHTS

- · Had two points and two assists vs. Denver (Dec. 9)
- · Had six points and a career-high seven assists vs. Western New Mexico (Nov. 22)
- Made season debut vs. Grambling State (Nov. 15)
- Had three points and five assists in the exhibition vs. New Mexico Highlands (Nov. 5)

GAME-BY-GAME STATS

uniil'u i'u		JIN										
Opponent	MP	FG-A	3G-A	FT-A	O-D-T	PF	Α	TO	BS	ST	TP	
FAU					-DNP-							
at Colorado					-DNP-							
Grambling State	5	0-1	0-1	0-0	0-0-0	0	0	1	0	0	0	
Montana State	3	0-0	0-0	0-0	0-0-0	0	0	0	0	0	0	
Western NM*	29	3-7	0-1	0-1	0-1-1	1	7	0	0	0	6	
vs. UAB					-DNP-							
vs. Towson					-DNP-							
at NM State					-DNP-							
NM State					-DNP-							
Denver	7	1-1	0-0	0-0	0-2-2	0	2	0	0	0	2	
UTEP	-			• •	-DNP-	-	_	-	-	-	_	

* game started

SINGLE GAME HIGHS

POINTS CAREER: 19 vs. Fresno State (3/10/21) vs. Western New Mexico (11/22/21) SEASON: 6 REBOUNDS CAREER: 5 vs. Nevada (12/31/20) SEASON: 2 vs. Denver (12/9/21) **FIELD GOALS** vs. Fresno State (3/10/21) CAREER: 6 SEASON: 3 vs. Western New Mexico (11/22/21) FIELD GOAL ATTEMPTS CAREER: 13 twice SEASON: 7 vs. Western New Mexico (11/22/21)

vs. Fresno State (3/10/21)

3-POINTERS

CAREER: SEASON:

SEASON: --3-POINT ATTEMPTS

4

CAREER: 7 twice SEASON: 1 twice

FREE THROWS

CAREER: 9 vs. UCLA (12/21/19) UNC SEASON: --

FREE THROW ATTEMPTS

 CAREER:
 10
 vs. UCLA (12/21/19) ^{UNC}

 SEASON:
 1
 vs. Western New Mexico (11/22/21)

ASSISTS

 CAREER:
 7
 vs. Western New Mexico (11/22/21)

 SEASON:
 7
 vs. Western New Mexico (11/22/21)

at Rice (12/13/20)

twice

BLOCKS

CAREER: SEASON:

STEALS

CAREER: 3 SEASON: --

MINUTES

CAREER: 35

SEASON: 29

vs. Western New Mexico (11/22/21)

CAREE	ER ST	ATISTIC:	5													
Year	G-GS	Min-Avg.	FG-FGA	Pct.	3FG-3FGA	Pct.	FT-FTA	Pct.	Off-Def.	Reb-Avg.	PF-DQ	Ast	TO	Blk	Stl	Pts-Avg
2019-20 %	16-3	217-13.6	15-66	.227	4-20	.200	18-26	.692	1-19	20-1.3	18-0	26	19	0	7	52-3.3
Conf	10-2	111-11.1	7-33	.212	1-11	.091	4-6	.667	1-12	13-1.3	10-0	10	12	0	4	19-1.9
2020-21	21-11	477-22.7	46-140	.329	14-59	.237	28-38	.737	8-35	43-2.0	23-0	46	39	0	15	134-6.4
Conf	16-6	360-22.5	35-100	.350	9-38	.237	20-27	.741	6-23	29-1.8	17-0	33	30	0	8	99-6.2
2021-22	4-1	44-11.0	4-9	.444	0-2	.000	0-1	.000	0-3	3-0.8	1-0	9	1	0	0	8-2.0
Conf																
CAREER	41-15	736-18.0	65-215	.302	18-81	.222	46-65	.708	9-57	66-1.6	42-0	81	59	0	22	194-4.7

% at North Carolina



<u>2021-22 Lobo Basketball</u>



BIRIMA SECK

Forward | 6-11 | Dakar, Senegal Dream City Christian

0.3 PPG | 3.1 RPG | 11.0 MPG

SEASON HIGHLIGHTS

- · Scored first career points (two) vs. UAB (Nov. 25)
- · Set career highs of 10 rebounds and four blocks vs. Western New Mexico (Nov. 22)
- Had a team-high six rebounds at Colorado (Nov.13)
- · Had two rebounds and two assists in season-opener vs. FAU (Nov. 10)
- Had six points and eight rebounds in the exhibition vs. New Mexico Highlands (Nov. 5)

GAME-BY-GAME STATS

Opponent	MP	FG-A	3G-A	FT-A	O-D-T	PF	Α	TO	BS	ST	TP	
FÁU*	10	0-0	0-0	0-0	1-1-2	3	2	0	0	1	0	
at Colorado	20	0-1	0-0	0-0	1-5-6	5	0	1	0	0	0	
Grambling State*	11	0-1	0-0	0-0	0-2-2	1	2	0	1	0	0	
Montana State	6	0-0	0-0	0-0	0-1-1	2	0	0	0	0	0	
Western NM	25	0-1	0-1	0-0	0-10-10	3	1	1	4	1	0	
vs. UAB	7	1-1	0-0	0-0	0-1-1	0	0	0	0	0	2	
vs. Towson	7	0-2	0-0	0-0	1-1-2	2	1	0	0	0	0	
at NM State					-DNP-							
NM State					-DNP-							
Denver	3	0-0	0-0	0-0	0-1-1	0	0	0	0	0	0	
UTEP					-DNP-							

* game started

SINGLE GAME HIGHS

POINTS		
CAREER:	2	vs. UAB (11/25/21)
SEASON:	2	vs. UAB (11/25/21)

DEBOUNDS

KEBOOK		
CAREER:	10	vs. Western New Mexico (11/22/21)
SEASON:	10	vs. Western New Mexico (11/22/21)

FIELD GOALS

vs. UAB (11/25/21 CAREER: 1 SEASON: vs. UAB (11/25/21) 1

FIELD GOAL ATTEMPTS

CAREER:	2	vs. Towson (11/26/21)
SEASON:	2	vs. Towson (11/26/21)

3-POINTERS

CAREER:	
SEASON:	

3-POINT ATTEMPTS

vs. Western New Mexico (11/22/21) CAREER: 1 SEASON: vs. Western New Mexico (11/22/21) 1

FREE THROWS

CAREER:

SEASON: ___

FREE THROW ATTEMPTS

CAREER: SEASON:

ASSISTS

2 CAREER: twice SEASON: 2 twice

BLOCKS

CAREER: SEASON:

4 vs. Western New Mexico (11/22/21)

vs. Western New Mexico (11/22/21)

STEALS twice CAREER: 1 SEASON:

1 twice

4

MINUTES CAREER:

SEASON:

25 vs. Western New Mexico (11/22/21) vs. Western New Mexico (11/22/21) 25

CARE	ER ST	ATISTICS	7														
Year	G-GS	Min-Avg.	FG-FGA	Pct.	3FG-3FGA	Pct.	FT-FTA	Pct.	Off-Def.	Reb-Avg.	PF-DQ	Ast	TO	Blk	Stl	Pts-Avg	
2021-22	8-2	88-11.Ō	1-6	.167	0-1	.000	0-0	.000	3-22	25-3.1	16-1	6	2	5	2	2-0.3	
Conf																	





GETHRO MUSCADIN

Forward | 6-10 | Gonaives, Haiti Aspire Academy | Kansas

9.8 PPG | 5.6 RPG | 21.6 MPG

SEASON HIGHLIGHTS

- Had 14 points, six rebounds and three blocks vs. UTEP (Dec. 12)
- Had double-double of 12 points and 11 rebounds vs. Denver (Dec. 9)
- · Had 10 points and five rebounds vs. Western New Mexico (Nov. 22)
- Had 18 points and 10 rebounds vs. Montana State for first career double-double (Nov. 20)
- Had 12 points and eight rebounds vs. Grambling State (Nov. 15)
- · Had five points and five rebounds at Colorado in first career start (Nov. 13)
- Had 18 points (6-8 FG) in season-opener vs.FAU (Nov. 10)

GAME-BY-GAME STATS

Opponent	MP	FG-A	3G-A	FT-A	0-D-T	PF	Α	TO	BS	ST	TP	
FÁU	22	6-8	1-1	5-6	0-2-2	5	1	2	2	2	18	
at Colorado*	23	1-4	0-0	3-4	2-3-5	3	1	4	1	1	5	
Grambling St	24	4-11	0-0	4-4	3-5-8	1	0	0	1	0	12	
Montana State*	31	7-13	0-0	4-4	3-7-10	4	1	4	3	3	18	
Western NM*	14	5-7	0-0	0-0	1-4-5	0	0	2	2	0	10	
vs. UAB*	26	1-6	0-0	2-4	0-4-4	3	2	2	1	2	4	
vs. Towson*	10	1-4	0-0	0-0	0-0-0	5	0	2	0	0	2	
at NM State*	16	4-6	0-0	0-1	2-3-5	4	0	3	1	0	8	
NM State*	25	2-6	0-0	1-2	1-5-6	4	2	2	2	1	5	
Denver*	22	3-6	1-2	5-6	5-6-11	2	2	0	1	0	12	
UTEP*	26	4-6	0-1	6-8	4-2-6	3	2	3	3	0	14	

* game started

SINGLE GAME HIGHS

|--|

CAREER:	18	twice
SEASON:	18	twice

REBOUNDS

CAREER:	11	vs. Denver (12/9/21)
SEASON:	11	vs. Denver (12/9/21)

FIELD GOALS

CAREER:	7	vs. Montana State (11/20/21)
SEASON:	7	vs. Montana State (11/20/21)

FIELD GOAL ATTEMPTS

CAREER:	13	vs. Montana	State (11/20/21)
SEASON:	13	vs. Montana	State (11/20/21)

3-POINTERS

C

CAREER:	1	twice
SEASON:	1	twice

3-POINT ATTEMPTS

CAREER:	2	vs. Denver (12/9/21)
SEASON:	2	vs. Denver (12/9/21)

FREE THROWS

CAREER:	6	vs. UTEP (12/12/21))
SEASON:	6	vs. UTEP (12/12/21)	

FREE THROW ATTEMPTS

CAREER: 8 vs. UTEP (12/12/21) SEASON: 8 vs. UTEP (12/12/21)

ASSISTS		
CAREER:	2	four times
SEASON:	2	four times

	~	iour unico
SON:	2	four times

BLOCKS

3 CAREER: twice SEASON: twice 3

STEALS 2 CAREER:

3	vs. Montana State (11/20/21)
3	vs. Montana State (11/20/21)

MINUTES 31 CAREER:

SEASON:

vs. Montana State (11/20/21) SEASON: vs. Montana State (11/20/21) 31

CAREE	R ST	ATISTICS	7													
Year	G-GS	Min-Avg.	FG-FGA	Pct.	3FG-3FGA	Pct.	FT-FTA	Pct.	Off-Def.	Reb-Avg.	PF-DQ	Ast	TO	Blk	Stl	Pts-Avg
2020-21 ^	11-0	32-2.8	1-2	.500	0-0	.000	0-1	.000	2-8	10-0.8	7-0	0	1	2	0	2-0.2
Conf	5-0	13-2.6	0-0	.000	0-0	.000	0-0	.000	0-2	2-0.4	3-0	0	0	0	0	0-0.0
2021-22	11-9	238-21.6	38-77	.494	2-4	.500	30-39	.769	21-41	62-5.6	34-2	11	24	17	9	108-9.8
Conf																
CAREER	22-9	270-12.3	39-79	.494	2-4	.500	30-40	.750	23-49	72-3.3	41-2	11	25	19	9	110-5.0

^ at Kansas



Game Records

Berow	llenovO	Ното	VEWA	Neutral
Necol a			AWAY	
ALL GAMES	6-5	5-2	1-1	0-2
CONFERENCE	0-0	0-0	0-0	0-0
NON-CONFERENCE	6-5	5-2	1-1	0-2

Team Box Score Extended

D	I CALLI DUA JUOI C EALCIINCU		5																							
					Total	_	3-Poii	int	F-Throw	MO		Rebounds	spur													
		GP-GS	GP-GS MIN AVG	AVG	FG-FGA FG% 3FG-3FG	FG%	3FG-3FGA	A 3FG%	FT-FTA	FT%	OFF	DEF	TOT AV	AVG P	PF DQ	۲ ۲	A/G	5	TO/G	A/TO	O BLK	BLK/G	3 STL	STL/G	PTS	AVG
ŝ	5 MASHBURN, JR., Jamal	11-11	11-11 362:46 33.0	33.0	73-156	.468	17-50	.340	38-48	.792	4	26	0 M	2.7	17 (0 24	2.18	8 24	1 2.18	8 1.00	۳ 0	0.27	2	0.45	201	18.3
10 1	10 HOUSE, Jaelen	10-10	313:19 31.3	31.3	54-133	.406	17-51	.333	42-49	.857	2	25	27	2.7	30	1 40	4.00	0 29	9 2.90	0 1.38	8 2	0.20	21	2.10	167	16.7
0	0 JENKINS, KJ	0-6	177:14 19.7	19.7	29-64	.453	20-45	.444	14-16	.875	m	13	16	1.8	19 (10	1.1	1 6	5 0.67	7 1.67	7 0	00'0	7 7	0.78	92	10.2
35 1	35 MUSCADIN, Gethro	11-9	238:03 21.6	21.6	38-77	.494	2-4	.500	30-39	.769	21	41	62	5.6	34	11	1.00	0 24	1 2.18	8 0.46	6 17	1.55	6	0.82	108	9.8
13 J	13 JOHNSON, Javonté	11-8	310:23 28.2	28.2	32-69	.464	17-35	.486	23-31	.742	15	50	65	5.9	18	6	0.82	2 9	9 0.82	2 1.00	0 1	0.09	5	0.45	104	9.5
21 4	21 ALLEN-TOVAR, Jay	11-2	231:55 21.1	21.1	28-67	.418	6-31	.194	16-21	.762	13	38	51	4.6	16 (0 4	. 0.36	6 12	2 1.09	9 0.33	3 17	1.55	5	0.45	78	7.1
24 7	24 TODD, Taryn	11-11	249:05 22.6	22.6	23-53	.434	4-13	.308	25-32	.781	11	20	31 .	2.8	33	2 14	1.27	7 12	2 1.09	9 1.17	7 9	0.82	15	1.36	75	6.8
1	SINGLETON, Saquan	0-9	121:35 20.3	20.3	12-26	.462	1-3	.333	10-24	.417	10	15	25 4	4.2	11	E	1.83	3 6	5 1.00	0 1.83	6	0.67	4	0.67	35	5.8
20 F	20 PATTERSON, Clay	1-0	05:39 5.7	5.7	2-3	.667	1-1	1.000	0-0	000.	0	0	0	0.0	Ч	3	0.00	0	1 1.00	00.00	0	00.0	0	0.00	ŋ	5.0
4 X	KUAC, Emmanuel	2-0	27:11 13.6	13.6	2-2	1.000		000.	2-4	.500	Ч	Μ	4	2.0	m	0	00.00	0	2 1.00	00.00	0 2	1.00	0	0.00	9	3.0
ЭF	3 FORSLING, Sebastian	6-1	44:40 7.4	7.4	6-8	.750	0-0	000.	1-1	1.000	2	2	4	0.7) /	2	0.33	 м	3 0.50	0 0.67	7 1	0.17		0.17	13	2.2
30 F	30 FRANCIS, Jeremiah	4-1	43:54 11.0	11.0	4-9	.444	0-2	000.	0-1	000.	0	ω	m	0.8	-	6	2.25	5	l 0.25	5 9.00	0	00.0	0	0.00	œ	2.0
34 5	SECK, Birima	8-2	87:57	11.0	1-6	.167	0-1	000.	0-0	000.	m	22	25	3.1	16]	1 6	0.75	5 2	2 0.25	5 3.00	0 5	0.63	2	0.25	2	0.3
33 /	33 ARROYO, Jordan	2-0	11:19	5.7	0-3	000.	0-1	000.	0-0	.000	2	0	2	1.0	0	0 0	00.00	0	l 0.50	00.00	0 0	00'0	0 (0.00	0	0.0
Total	_	11	2225		304-676	.450	85-237	.359	201-266	.756	107	281	388 35	35.3 20	206 7	7 140	12.73	3 133	3 12.09	9 1.05	5 61	5.55	74	6.73	894	81.3
Oppo	Opponents	11	2225		306-681	.449	74-215	.344	170-228	.746	122	304 4	426 38	38.7 23	231 5	5 154	14.00	0 160	14.55	5 0.96	6 44	4.00	72	6.55	856	77.8

Score by Periods

Team	lst	2nd	OT	TOT
New Mexico	414	472	8	894
Opponents	389	457	10	856





2021-22 New Mexico Men's Basketball Team Game-by-Game All games

				Tota	I	3-Pointe	ers	Free th	rows		Rebo	ounds	;							
Opponent	Date	Score		FG-FGA	РСТ	3FG-3FGA	РСТ	FT-FTA	РСТ	OFF	DEF	тот	AVG	PF	Α	то	BLK	STL	PTS	AVG
Fla. Atlantic	11/10/2021	99-92	W	35-66	.530	12-23	.522	17-23	.739	7	18	25	25.0	20	15	10	5	7	99	99.0
at Colorado	11/13/2021	76-87	L	26-62	.419	6-23	.261	18-22	.818	8	19	27	26.0	27	7	13	2	12	76	87.5
Grambling	11/15/2021	86-61	W	31-68	.456	10-28	.357	14-17	.824	10	27	37	29.7	16	14	12	9	11	86	87.0
Montana St.	11/20/2021	81-78	W	26-55	.473	7-17	.412	22-29	.759	10	23	33	30.5	18	11	12	5	8	81	85.5
Western N.M.	11/22/2021	88-63	W	34-57	.596	9-19	.474	11-16	.688	5	34	39	32.2	15	16	15	10	9	88	86.0
vs UAB	11/25/2021	73-86	L	25-53	.472	8-19	.421	15-24	.625	9	18	27	31.3	16	14	20	2	6	73	83.8
vs Towson	11/26/2021	58-73	L	20-62	.323	8-25	.320	10-13	.769	12	19	31	31.3	21	9	10	3	4	58	80.1
at New Mexico St.	11/30/2021	101-94	W	29-62	.468	8-20	.400	35-42	.833	10	29	39	32.3	22	15	9	4	4	101	82.8
New Mexico St.	12/06/2021	76-78	Lot	28-71	.394	6-22	.273	14-23	.609	10	31	41	33.2	15	10	10	7	5	76	82.0
Denver	12/09/2021	87-67	W	27-62	.435	7-23	.304	26-31	.839	13	35	48	34.7	14	15	6	8	3	87	82.5
UTEP	12/12/2021	69-77	L	23-58	.397	4-18	.222	19-26	.731	13	28	41	35.3	22	14	16	6	5	69	81.3
Total		894		304-676	.450	85-237	.359	201-266	.756	107	281	388	35.3	206	140	133	61	74	894	81.3
Opponents		856		306-681	.449	74-215	.344	170-228	.746	122	304	426	38.7	231	154	160	44	72	856	77.8

New Mexico Averages

Garr Play		Points/ game	FG Pct	3FG Pct	FT Pct	Rebounds/ game	Assists/ game	Turnovers/ game	Assist/Turnover ratio	Steals/ game	Blocks/ game
	11	81.3	45.0	35.9	75.6	35.3	12.7	12.1	1.1	6.7	5.5





2021-22 New Mexico Men's Basketball Opponents Game-by-Game All games

				Tota	I	3-Point	ers	Free th	ows		Rebo	ounds								
Opponent	Date	Score		FG-FGA	РСТ	3FG-3FGA	РСТ	FT-FTA	РСТ	OFF	DEF	тот	AVG	PF	Α	то	BLK	STL	PTS	AVG
Fla. Atlantic	11/10/2021	99-92	W	32-65	.492	8-26	.308	20-23	.870	17	25	42	42.0	24	16	17	0	4	92	92.0
at Colorado	11/13/2021	76-87	L	28-57	.491	7-17	.412	24-33	.727	15	32	47	44.5	21	14	18	4	7	87	89.5
Grambling	11/15/2021	86-61	W	22-62	.355	5-12	.417	12-17	.706	14	29	43	44.0	20	13	23	5	7	61	80.0
Montana St.	11/20/2021	81-78	W	28-59	.475	6-18	.333	16-19	.842	8	24	32	41.0	23	18	15	4	8	78	79.5
Western N.M.	11/22/2021	88-63	W	24-64	.375	7-17	.412	8-12	.667	9	21	30	38.8	17	13	15	6	9	63	76.2
vs UAB	11/25/2021	73-86	L	32-65	.492	9-25	.360	13-15	.867	16	25	41	39.2	23	14	19	6	15	86	77.8
vs Towson	11/26/2021	58-73	L	24-51	.471	9-22	.409	16-23	.696	12	33	45	40.0	13	12	13	2	6	73	77.1
at New Mexico St.	11/30/2021	101-94	W	29-62	.468	9-31	.290	27-35	.771	8	27	35	39.4	29	10	9	4	2	94	79.3
New Mexico St.	12/06/2021	76-78	Lot	37-74	.500	2-15	.133	2-5	.400	7	38	45	40.0	20	21	14	5	5	78	79.1
Denver	12/09/2021	87-67	W	25-64	.391	7-19	.368	10-17	.588	8	24	32	39.2	18	15	8	2	4	67	77.9
UTEP	12/12/2021	69-77	L	25-58	.431	5-13	.385	22-29	.759	8	26	34	38.7	23	8	9	6	5	77	77.8
Total		856		306-681	.449	74-215	.344	170-228	.746	122	304	426	38.7	231	154	160	44	72	856	77.8
New Mexico		894		304-676	.450	85-237	.359	201-266	.756	107	281	388	35.3	206	140	133	61	74	894	81.3

Opponents Averages

Games Played	Points/ game	FG Pct	3FG Pct	FT Pct	Rebounds/ game	Assists/ game	Turnovers/ game	Assist/Turnover ratio	Steals/ game	Blocks/ game
11	77.8	44.9	34.4	74.6	38.7	14.0	14.5	1.0	6.5	4.0





2021-22 New Mexico Men's Basketball Points-rebounds-assists All games

				0	-	m	4	ъ	10	13	20	21	24	30
opponent	Date	score	-	ENKINS, KJ 5	JENKINS,KJ SINGLETON, F	ORSLING,S	ORSLING, S KUAC, EMMAN MASHBURN, HOUSE, JAEL JOHNSON, JA PATTERSON, ALLEN-TOVA TODD, TARYN FRANCIS, JE	MASHBURN,	HOUSE, JAEL	ALNOSNHOL.	PATTERSON,	ALLEN-TOVA	TODD, TARYN	FRANCIS, JE
Fla. Atlantic	11/10/2021	99-92	≥	10-3-0	DNP	0-1-1	DNP	14-2-3	30-3-6	7-2-0	DNP	18-8-0	2-1-2	DNP
at Colorado	11/13/2021	76-87	_	0-0-0	DNP	4-0-0	DNP	20-5-1	22-1-4	10-3-0	DNP	3-2-1	12-0-0	DNP
Grambling	11/15/2021	86-61	≥	6-1-0	DNP	0-0-0	DNP	18-5-2	18-2-7	16-10-1	DNP	0-2-1	16-3-1	0-0-0
Montana St.	11/20/2021	81-78	≥	17-3-3	DNP	DNP	DNP	21-1-4	8-2-1	8-7-0	DNP	2-1-0	7-5-2	0-0-0
Western N.M.	11/22/2021	88-63	≥	20-1-5	DNP	2-1-0	DNP	19-4-1	DNP	10-6-1	5-0-0	14-4-0	2-2-1	6-1-7
vs UAB	11/25/2021	73-86	_	0-0-0	8-3-1	DNP	DNP	26-2-3	12-5-5	13-2-1	DNP	2-1-0	6-4-2	DNP
vs Towson	11/26/2021	58-73	_	DNP	0-1-1	DNP	0-1-0	26-3-1	8-4-4	4-8-1	DNP	4-3-0	14-4-1	DNP
at New Mexico St.	11/30/2021 101-94	101-94	≥	DNP	2-2-1	DNP	6-3-0	19-1-3	31-4-5	12-5-2	DNP	15-11-1	8-4-3	DNP
New Mexico St.	12/06/2021 76-78 Lot	76-78	Lot	7-2-0	8-7-1	DNP	DNP	26-3-3	21-2-2	3-8-2	DNP	6-4-0	0-3-0	DNP
Denver	12/09/2021	87-67	≥	21-1-2	6-3-2	7-2-1	DNP	10-3-2	9-2-2	5-5-1	DNP	9-10-0	6-4-1	2-2-2
UTEP	12/12/2021 69-77	69-77	_	11-5-0	11-9-5	0-0-0	DNP	2-1-1	8-2-4	16-9-0	DNP	5-5-1	2-1-1	DNP
	ł	,		33	34	35								
Opponent	Date	score	-	RROYO, JOR	ARROYO, JOR SECK, BIRIM	MUSCADIN,G	(5							
Fla. Atlantic	11/10/2021	99-92	≥	DNP	0-2-2	18-2-1	1							
at Colorado	11/13/2021	76-87	_	0-2-0	0-9-0	5-5-1								
Grambling	11/15/2021	86-61	≥	DNP	0-2-2	12-8-0								
Montana St.	11/20/2021	81-78	≥	DNP	0-1-0	18-10-1								
Western N.M.	11/22/2021	88-63	≥	0-0-0	0-10-1	10-5-0								

4-4-2 2-0-0 8-5-0 5-6-2 12-11-2 14-6-2

2-1-0 0-2-1 DNP DNP 0-1-0 DNP

AND AND AND AND AND AND AND

 11/25/2021
 73-86
 L

 11/26/2021
 58-73
 L

 11/30/2021
 101-94
 W

 12/06/2021
 76-78
 Lot

 12/09/2021
 87-67
 W

 12/09/2021
 87-67
 W

at New Mexico St. New Mexico St.

Denver UTEP

vs Towson

vs UAB





2021-22 New Mexico Men's Basketball Combined Team Statistics All games

Game Records					Score by Periods				
Record	Overall	Home	Away	Neutral	Team	1st	2nd	ОТ	тот
ALL GAMES	6-5	5-2	1-1	0-2	New Mexico	414	472	0	894
CONFERENCE	0-0	0-0	0-0	0-0				0	
NON-CONFERENCE	6-5	5-2	1-1	0-2	Opponents	389	457	10	856

Team Box Score

No	Diavor				Total		3-Point		F-Throw		Rebounds											
NO.	. Player	GP-GS	MIN	AVG	FG-FGA	FG%	3FG-3FGA	3FG%	FT-FTA	FT%	OFF	DEF	тот	AVG	PF	DQ	Α	то	BLK	STL	PTS	AVG
5	MASHBURN, JR., Jamal	11-11	362:46	33.0	73-156	.468	17-50	.340	38-48	.792	4	26	30	2.7	17	0	24	24	3	5	201	18.3
10	HOUSE, Jaelen	10-10	313:19	31.3	54-133	.406	17-51	.333	42-49	.857	2	25	27	2.7	30	1	40	29	2	21	167	16.7
0	JENKINS, KJ	9-0	177:14	19.7	29-64	.453	20-45	.444	14-16	.875	3	13	16	1.8	19	0	10	6	0	7	92	10.2
35	MUSCADIN, Gethro	11-9	238:03	21.6	38-77	.494	2-4	.500	30-39	.769	21	41	62	5.6	34	2	11	24	17	9	108	9.8
13	JOHNSON, Javonté	11-8	310:23	28.2	32-69	.464	17-35	.486	23-31	.742	15	50	65	5.9	18	0	9	9	1	5	104	9.5
21	ALLEN-TOVAR, Jay	11-2	231:55	21.1	28-67	.418	6-31	.194	16-21	.762	13	38	51	4.6	16	0	4	12	17	5	78	7.1
24	TODD, Taryn	11-11	249:05	22.6	23-53	.434	4-13	.308	25-32	.781	11	20	31	2.8	33	2	14	12	9	15	75	6.8
1	SINGLETON, Saquan	6-0	121:35	20.3	12-26	.462	1-3	.333	10-24	.417	10	15	25	4.2	11	1	11	6	4	4	35	5.8
20	PATTERSON, Clay	1-0	05:39	5.7	2-3	.667	1-1	1.000	0-0	.000	0	0	0	0.0	1	0	0	1	0	0	5	5.0
4	KUAC, Emmanuel	2-0	27:11	13.6	2-2	1.000	0-0	.000	2-4	.500	1	3	4	2.0	3	0	0	2	2	0	6	3.0
3	FORSLING, Sebastian	6-1	44:40	7.4	6-8	.750	0-0	.000	1-1	1.000	2	2	4	0.7	7	0	2	3	1	1	13	2.2
30	FRANCIS, Jeremiah	4-1	43:54	11.0	4-9	.444	0-2	.000	0-1	.000	0	3	3	0.8	1	0	9	1	0	0	8	2.0
34	SECK, Birima	8-2	87:57	11.0	1-6	.167	0-1	.000	0-0	.000	3	22	25	3.1	16	1	6	2	5	2	2	0.3
33	ARROYO, Jordan	2-0	11:19	5.7	0-3	.000	0-1	.000	0-0	.000	2	0	2	1.0	0	0	0	1	0	0	0	0.0
Теа	m										20	23	43					1				
Tot	al	11	2225		304-676	.450	85-237	.359	201-266	.756	107	281	388	35.3	206	7	140	133	61	74	894	81.3
Ор	oonents	11	2225		306-681	.449	74-215	.344	170-228	.746	122	304	426	38.7	231	5	154	160	44	72	856	77.8

Team Statistics

	UNM	OPP
Scoring	894	856
Points per game	81.3	77.8
Scoring margin	+3.5	-
Field goals-att	304-676	306-681
Field goal pct	.450	.449
3 point fg-att	85-237	74-215
3-point FG pct	.359	.344
3-pt FG made per game	7.7	6.7
Free throws-att	201-266	170-228
Free throw pct	.756	.746
F-Throws made per game	18.3	15.5
Rebounds	388	426
Rebounds per game	35.3	38.7
Rebounding margin	-3.5	-
Assists	140	154
Assists per game	12.7	14.0
Turnovers	133	160
Turnovers per game	12.1	14.5
Turnover margin	+2.5	-
Assist/turnover ratio	1.1	1.0
Steals	74	72
Steals per game	6.7	6.5
Blocks	61	44
Blocks per game	5.5	4.0
Winning streak	0	-
Home win streak	0	-
Attendance	63803	13323
Home games-Avg/Game	7-9115	2-6662
Neutral site-Avg/Game	_	2-0

Team Results									
Date	Date Opponent								
11/10/2021	Fla. Atlantic	W	99-92	8553					
11/13/2021	at Colorado	L	76-87	7115					
11/15/2021	Grambling	W	86-61	8010					
11/20/2021	Montana St.	W	81-78	9084					
11/22/2021	Western N.M.	W	88-63	8047					
11/25/2021	vs UAB	L	73-86	0					
11/26/2021	vs Towson	L	58-73	0					
11/30/2021	at New Mexico St.	W	101-94	6208					
12/06/2021	New Mexico St.	Lot	76-78	13019					
12/09/2021	Denver	W	87-67	8046					
12/12/2021	UTEP	L	69-77	9044					

