neu mexico lobos 2021-22 MEN'S BASKETBA

2021-22 SCHEDULE/RESULTS

W, 101-72

W, 99-92

L, 76-87

W, 86-61

W, 81-78

W, 88-63

L, 73-86

L, 58-73

W, 101-94

L, 76-78 (ot)

W, 87-67

L, 69-77

L, 72-90

W, 68-54

L, 70-79

L, 56-85

L, 63-71

L, 74-80

L, 91-93

L, 60-65

W, 86-70

L, 47-72

W, 91-77

W, 78-46

W, 75-66

L. 68-83

2:00

8:00

2:00

8:00

CBSSN

FS1

FS1

PPD

L, 87-90 (ot)

PPD

NM HIGHLANDS (ex)

GRAMBLING STATE

WESTERN NEW MEXICO

MONTANA STATE

at New Mexico State

NEW MEXICO STATE

NORFOLK STATE

#20 COLORADO STATE *

NOVEMBER

FAU

at Colorado

vs. UAB ^

DENVER

at Nevada *

at UNLV *

UTAH STATE *

BOISE STATE *

FRESNO STATE *

SAN JOSÈ STATE *

at San Diego State *

at Wyoming *

at Air Force *

#22 WYOMING

SAN DIEGO STATE *

at #23 Colorado State *

UTEP

SMU

vs. Towson ^

5

10

13

15

20

22

25

26

30

6

9

12

19

21

28

8

11

15

15

19

22

25

28

31

5

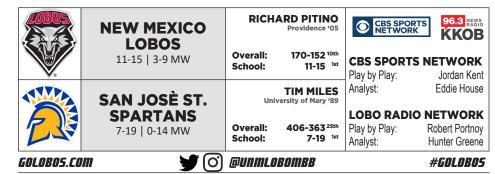
11

15

JANUARY

DECEMBER

GAME #27 | FEB. 20, 2022 | PROVIDENT CREDIT UNION EVENT CENTER | SAN JOSE, CA



LOBOS OPEN TWO-GAME ROAD TRIP AT SAN JOSÈ STATE

- New Mexico opens a two-game road trip with a Sunday afternoon game at San Josè State
- The Lobos are looking for a season sweep of the Spartans
- New Mexico is looking for its second conference road win of the season, which would be its most since 2017-18 (four MW road wins)
- With a win, the Lobos would double its win total from last season (six), the first time UNM would double its previous season's win total since 1963 (16 wins after six in 1962)
 - UNM is looking to snap a 10-game losing streak in California (last win at CSUN in 2018-19 opener)

SERIES HISTORY

- New Mexico leads the series 18-4
- . The Lobos lead 4-2 in San Jose, but the Spartans have won the last two at the Provident Credit Union Events Center
- New Mexico's last win in San Jose was a 71-68 win in 2018
- UNM won this year's first meeting, 86-70, on Jan. 28 at The Pit

THE FIRST MEETING

- The Lobos recorded their first Mountain West win of the season with an 86-70 win over the Spartans on Jan. 28 at The Pit
- · Jaelen House had 18 points and a conference-best 13 assists to lead UNM

WIN TOTAL ECLIPSED

- The Lobos have already had a five-win improvement this season from last (11 wins after six)
- · Richard Pitino has eclipsed the previous year's win total in his first season at each school of his career (FIU, Minnesota, UNM)
- At FIU, he led a 10-win improvement in his first season as a head coach
- · At Minnesota, he led a four-win improvement in his first season at the school

POSSIBLE STARTERS

No.	Pos.	Name	Yr.	Ht. / Wt.	PPG	RPG	Of Note
5	G	Jamal Mashburn, Jr.	So.*	6-2 / 185	17.9	2.8	Career-high 29 points vs. Utah State
10	G	Jaelen House	Jr.*	6-0 / 165	17.2	3.4	Only D1 player with 42pt game & 13asst gan
21	F	Jay Allen-Tovar	Jr.*	6-9 / 220	8.5	5.0	Career-high 25 pts (10-14 FG) at Wyoming
13	G	Javontè Johnson	So.*	6-6 / 200	8.0	4.5	Career-high 23 pts (7-9 3FG) vs Utah State
3	С	Sebastian Forsling	Fr.	7-0 / 250	2.0	2.6	Career-high seven points vs. Denver
KE	EY F	RESERVES					
No.	Pos.	Name	Yr.	Ht. / Wt.	PPG	RPG	Of Note
0	G	K.J. Jenkins	R-Jr.*	6-2 / 175	10.0	3.0	Career-high 26 points at UNLV
24	G	Taryn Todd	R-So.	*6-5 / 180	5.0	2.4	16 points and four blocks vs. Grambling
1	G	Saquan Singleton	Sr.*	6-6 / 190	4.7	3.1	14 pts (6-7 FG) at Nevada
30	G	Jeremiah Francis III	Jr.*	6-1 / 200	2.0	0.8	Career-high 19p vs. Fresno St in '21 MWT
34	F	Birima Seck	Fr.	6-11 / 200	0.4	2.6	Shot 70% FG in final high school season
33	F	Jordan Arroyo	Sr.*	6-7 / 225	0.2	1.0	Three career starts

* has a super senior year available due to COVID

17	COLORADO STATE
20	at San Josè State *
22	at Utah State *

FEBRUARY

AIR FORCE * Stadium 26 28 at Fresno State *

NORTHERN NEW MEXICO

MARCH

5	UNLV *	FS1	9:00
9-12	at Mountain West Tournament %		

All times Mountain and subject to change ^ Continental Tires Las Vegas Invitational (Las Vegas, NV) % Las Vegas, NV

COMMUNICATION	S
---------------	---

Steve Kirkland - Men's Basketball Contact

(434) 825-5241	cell	
kirkland@unm.edu	email	
@skirkland14	y	

LOBOS VS. S	PARTANS
Overall:	18-4
Away:	4-2 (4-2 Provident)
Streak:	W1
Last Game:	W, 86-70 ^H (1/28/22)
Last Away:	L, 85-88 (1/1/20)



HEAD COACH RICHARD PITINO



1st Season at New Mexico

COACHING RECORD

Year	School	Overall	Conf.
2013	FIU	18-14	11-9
2014	Minnesota	25-13	8-10
2015	Minnesota	18-15	6-12
2016	Minnesota	8-23	2-16
2017	Minnesota	24-10	11-7
2018	Minnesota	15-17	4-14
2019	Minnesota	22-14	9-11
2020	Minnesota	15-16	8-12
2021	Minnesota	14-15	6-14
2022 New Mexico		11-15	3-9
TOTALS		170-152	68-114

NOTABLE

Led Minnesota to the 2014 NIT Championship

• Led Minnesota to two NCAA Tournament appearances

• 2017 Big Ten Coach of the Year

• 2017 NABC District 7 Coach of the Year

• 18 wins over ranked teams in eight seasons at Minnesota

• Led FIU to 10-win improvement and first winning seasons in 12 years in 2012-13 in first season as a head coach

• Five NCAA appearances in seven years as an assistant coach

• While on his father's staff at Louisville, the Cardinals reached the 2012 Final Four, the Elite Eight in 2008 and 2009 and won two Big East Championships

• While on Billy Donovan's staff at Florida, the Gators reached the Elite Eight in 2011 and won one SEC Regular Season Title

• He and father, Rick (Iona), are the only father-son duo to be current Division I head coaches

COACHES WITH AT LEAST ONE AP RANKED WIN IN EACH YEAR SINCE 2015

Dana Altman • Rick Barnes • Chris Beard Tony Bennett • Mick Cronin • Scott Drew Mark Few • Greg Gard • Leonard Hamilton Chris Holtmann • Bob Huggins • Tom Izzo Mike Krzyzewski • Greg McDermott • Matt Painter **Richard Pitino** • Bill Self • Bruce Weber Mike White • Jay Wright

STATISTICAL IMPROVEMENT

 New Mexico has not only improved its record this season, it has improved its NET, KenPom Adjusted Offensive Rating and most other offensive categories, including all three shooting percentages (FG, 3FG, FT) and its turnover margin

• UNM only had one player average double figure scoring last season (Makuach Maluach - 15.9 ppg), but have three this season (Jamal Mashburn, Jr. - 17.9 ppg; Jaelen House - 17.2 ppg; KJ Jenkins - 10.0 ppg)

<u>SEASON COMPARISON</u>				
2020-21	2021-22			
6-16	11-15			
303	143			
65.3	76.2			
91.6	108.5			
.413	.444			
.275	.352			
.599	.750			
-1.27	+1.12			
	2020-21 6-16 303 65.3 91.6 .413 .275 .599			

LAST TIME OUT

- The Lobos suffered an 83-68 loss to Colorado State on Thursday at The Pit
- CSU took control of the game in the second half after UNM led 42-40 at halftime
- Jamal Mashburn, Jr. and Jay Allen-Tovar each had 17 points to lead New Mexico
- · Jaelen House had six steals, the most in a Mountain West conference game this season

FIVE FOR 20

• The Lobos have five players (Allen-Tovar, House, Jenkins, Johnson, Mashburn) that have posted a 20-point game in Mountain West play this season

• UNM is tied with Boise State for the most players to accomplish the feat this season

MOVING ON UP!

- The Lobos enter the game ranked No. 138 in KenPom, up 149 spots from their preseason rank of No. 287
- New Mexico is the fifth highest mover in KenPom from the preseason ranking to current ranking
- The Lobos have moved up 86 spots (from 224) since the start of Mountain West play
- In the NET, the Lobos are No. 143 after finishing last season at No. 303 in the NET

MOVERS	UP
+173	(74/247)
+164	(108/272)
+155	(112/267)
+152	(142/294)
+149	(138/287)
+147	(183/330)
+143	(40/183)
+143	(176/319)
	+173 +164 +155 +152 +152 +149 +147 +143

LOBOS FROM DEEP

• In Mountain West play, the Lobos lead the conference by making 9.3 3-pointers per game and shooting 38.2 percent from deep in Mountain West games

- The Lobos have made at least 10 3-pointers in five of their 12 Mountain West games after reaching that mark just twice in 14 non-conference games
- New Mexico made double-digit threes in three straight games (Boise State, at Colorado State, at Wyoming) for the first time since 2018-19
- UNM has shot at least 40 percent from deep in 11 games this season (only twice last season)
- Against Utah State on Jan. 8, UNM shot 17-of-34 from 3-point range, T-5th most threes in a game in program history

• Last season Makuach Maluach led UNM with 24 3-pointers, but five Lobos have already eclipsed that mark this season (Jenkins-51, Mashburn-43, House-41, Johnson-39, Allen-Tovar-25)

LIFE IN THE FAST LANE

 New Mexico ranks 23rd in the nation in adjusted tempo per KenPom at 71.6 possesions per game

- UNM has had at least 70 possessions in 18 of 26 games this season
- The Lobos' have had at least 75 possessions in 10 games this season

MEDIA	MEDIA SCHEDULE						
FEB. 20 Sunday	FEB. 21 Monday	FEB. 22 Tuesday	FEB. 23 Wednesday	FEB. 24 Thursday	FEB. 25 Friday	FEB. 26 Saturday	
GAMEDAY at San Jose St 2:00 pm MT		GAMEDAY at Utah State 8:00 pm		LOBO TALK 7-8 pm KKOB Radio Revel		GAMEDAY vs. Air Force 2:00 pm	



2021-22 Lobo Basketbal

ASSOCIATED PRESS (2/14)

A93	UCIAIED PRESS (2/14	•)	
1	Gonzaga (56)	21-2	1496
2 3 4	Auburn (4)	23-2	1413
3	Arizona	22-2	1370
4	Kentucky	21-4	1350
5	Purdue	22-4	1163
5 6	Kansas	20-4	1151
7	Baylor	21-4	1148
8	Providence	21-2	1093
9	Duke	21-4	1073
10	Villanova	19-6	911
11	Texas Tech	19-6	858
12	Illinois	18-6	778
13	UCLA	17-5	711
14	Houston	20-4	700
15	Wisconsin	19-5	631
16	Tennessee	18-6	595
17	USC	21-4	554
18	Ohio State	15-6	503
19	Michigan State	18-6	485
20	Texas	18-7	410
21	Murray State	24-2	290
22	Wyoming	21-3	190
23	Arkansas	19-6	158
24	UConn	17-7	112
25	Alabama	16-9	80
011-	and the second state of the second		Valian EA

Others receiving votes: Marquette 77, Xavier 51, Colorado State 29, Saint Mary's 22, LSU 18, Iowa 17, Notre Dame 17, SMU 14, Rutgers 10, Virginia 4, Toledo 3, South Dakota State 3, Miami 3, Boise State 3, San Francisco 2, Belmont 2, Vermont 1, Wake Forest 1

COACHES (2/14)

60/	ACHES (Z/ 14)		
1	Gonzaga (30)	21-2	798
2	Auburn (2)	23-2	734
3	Kentucky	21-4	731
4	Arizona	22-2	725
5	Duke	21-4	631
2 3 4 5 6 7	Kansas	20-4	603
7	Purdue	22-4	596
8	Baylor	21-4	583
9	Providence	21-2	577
10	Villanova	19-6	475
11	Texas Tech	19-6	451
12	Illinois	18-6	441
13	Tennessee	18-6	360
14	UCLA	17-5	358
15	Houston	20-4	351
16	Wisconsin	19-5	328
17	USC	21-4	288
18	Ohio State	15-6	278
19	Michigan State	18-6	244
20	Texas	18-7	170
21	Murray State	24-2	105
22	Wyoming	21-3	94
23	Marquette	16-9	87
24	UConn	17-7	68
	Arkansas	19-6	68

Others receiving votes: Alabama 55, Saint Mary's 45, Colorado State 33, Xavier 20, Notre Dame 18, Wake Forest 16, Miami 14, LSU 8, SMU 7, Loyola Chicago 7, Seton Hall 6, Rutgers 6, Boise State 6, Davidson 4, San Francisco 3, Iowa 2, North Carolina 2, Iowa State 2, TCU 1, Missouri State 1

2021-22 Opponents in Bold

MASHBURN'S 25 GAMES

· Jamal Mashburn, Jr. had four 25-point games in non-conference play, becoming the fifth Lobo in the last 40 years to post at least four 25-point games in a season in non-conference play

• His five 25-point games this season overall are the most by a Lobo since Elijah Brown had seven in 2016-17

MASHBURN LEADING BY EXAMPLE

· Jamal Mashburn, Jr. leads the team in scoring at 17.9 points per game and has scored in double-figures in 25 of 26 games this season

 Mashburn has 11 20-point games this season, the most by a Lobo since Elijah Brown had 13 in 2016-17

. He was the first Lobo to score double figures in each of the first 10 games of the season since Kendall Williams in 2013-14

30 FOR HOUSE

• Jaelen House has four 30-point games this year, most by a Lobo since Elijah Brown had six in 2015-16

• With 42 at Air Force (Feb. 5) and 34 vs. Wyoming (Feb. 15), he became the second Lobo in history to have at least 30 points in consecutive Mountain West games (Ruben Douglas - 2003) • His 76 points in those contests were the most by a Mountain West player in consecutive conference games since 2011 when BYU's Jimmer Fredette had a combined 82 in the semifinals and finals of the conference tournament

WHEN THE HOUSE IS ON FIRE

· Jaelen House has had the Mountain West season-best performance in four different categories this season

HOUSE'S MW SEASON-BESTS 42 at Air Force (2/5/22) Pts (tied) FGs 15 at Air Force (2/5/22) 13 vs. SJSU (1/28/22) Assists 8 vs. Grambling (11/15/21) Steals

<u>MOST PTS IN UNM DEBUT</u>

35

30

30

30

35

31

31

30

30

30

30

Vladimir McCrary vs. UTA, 11/23/90

Canonchet Neves vs. NM Highlands 12/1/92

Jaelen House vs. FAU, 11/10/21

Steve Logan vs. Idaho St. 11/22/91

MOST PTS IN SEASON OPENER Vladimir McCrarv vs. UTA. 11/23/90

Lamont Long vs. USC, 11/11/97

Ron Becker vs. CSUN. 12/1/69

Jaelen House vs. FAU. 11/10/21

Steve Logan vs. Idaho St, 11/22/91

Canonchet Neves vs. NM Highlands 12/1/92

Mel Daniels vs. Midwestern St. 12/1/65

 His 42 points at Air Force on Feb. 5 is tied for the highest scoring game in the MW this season, as he made a MW-high 15 FGs

· His 13 assists vs. San Jose State on Jan. 28 are the most by a MW player this year

· His eight steals vs. Grambling State on Nov. 15 are the most by a MW player this year

HOUSE SCORES ... HOUSE PASSES

• Jaelen House is the only player in the nation this season with a 42-point scoring game and a 13-assist game this season

. He is one of five players nationally to reach both those marks in the same season over the past decade (Jalen Pickett-Siena, 2018-19; Trae Young-Oklahoma, 2017-18; A.J. English-Iona, 2015-16; Russ Smith-Louisville, 2013-14)

 House had his first career double-double with 18 points and a career-high 13 assists vs. San Jose State on Jan. 28 (The first time in New Mexico history a player has had at least 18 points with 13 assists)

THAT'S HOW YOU MAKE AN ENTRANCE

 Jaelen House made a statement in his first game as a Lobo, scoring 30 points in the season opener vs. FAU on Nov. 10 · House's 30 points are tied for second most by a player in his

first game for the Lobos

· He becomes the seventh Lobo in history to score 30 points in a season opener, the first to accomplish the feat since Lamont Long had 31 points in the 1997-98 season-opening win over USC House shot 10-19 from the floor, including 3-5 from deep, and

was 7-10 from the line

QUICK FACTS

THE UNIVERSITY OF NEW MEXICO

Location	Albuquerque, N.M.
Founded	1889 by Territorial Legislature
Enrollment	22,225
Nickname	Lobos
Colors	Cherry (PMS 200) & Silver (PMS 428)
Conference	Mountain West
National Affiliation	on NCAA Division I

President		Dr. Garnett S. Stokes
Director of Athleti	CS	Eddie Nuñez
Deputy A.D. for E	xternal	Dave Williams
Deputy A.D. for Ir	nternal/SWA	Janice Ruggiero
Faculty Represer	ntative	Karen Gaudreault, Ph.D
Facility		The Pit
Capacity		15,411
Age	Built in 1966	6 (Renovated in 2009-10)

25.PT GAMES · NON-CONF (LAST 40 YR)

- Ruben Douglas (2002-03)
- 5 Lamont Long (1998-99)
- 4 Jamal Mashburn, Jr. (2021-22) 4 Hunter Greene (1987-88)
- 4 Kelvin Scarborough (1986-87)



2021-22 Lobo Basketball 🕷

Double time

DOUBLE-DOUBLES

	2021-22	CAREER	STREAK
Jay Allen-Tovar	1	1	-
Javonte Johnson	1	1	-
Jaelen House	1	1	-
Saguan Singleton	-	3	-

DOUBLE FIGURE POINTS

	2021-22	CAREER	STREAK
Jamal Mashburn, Jr.	25	37%	15
Jaelen House	18	25	4
Jay Allen-Tovar	11	11	4
KJ Jenkins	11	11	-
Javonte Johnson	10	11	-
Saguan Singleton	3	10	-
Taryn Todd	3	5%	-
Emmanuel Kuac	1	1	-
Jeremiah Francis III	-	8%	-

DOUBLE FIGURE REBOUNDS

	2021-22	CAREER	STREAM
Jay Allen-Tovar	3	3	-
Sebastian Forsling	1	1	-
Javonte Johnson	1	1	-
Birima Seck	1	1	-
Saquan Singleton	-	2	-

BIG TIME PERFORMANCES

20-POINT GAMES

	2021-22	CAREER	STREAK
Jamal Mashburn, Jr.	11	11	-
Jaelen House	7	9%	-
KJ Jenkins	3	3	-
Javonte Johnson	1	1	-
Jay Allen-Tovar	1	1	-

30-POINT GAMES (40 Point Games)

Jaelen House		CAREER 4 (1)	STREAK -
10-ASSIST GAMES	2021-22	CAREER	STREAK
Jaelen House Saguan Singleton	1	1	-

% Career totals include games at previous schools (NCAA Division I)

COUNT IT ... AND THE FOUL!

AND ONES

	2021-22	CAREER^
Jaelen House	11	11
Jamal Mashburn, Jr.	8	8
Saquan Singleton	5	10
Javontè Johnson	3 (1)	5 (1)
Jay Allen-Tovar	3`´	3
Taryn Todd	3	3
KJ Jenkins	2 (1)	2 (1)
Sebastian Forsling	1`´	1
Jeremiah Francis III	-	2

* made FG while fouled, followed by a made FT (#) four-point plays ^ UNM career only

KJ THE SUPER SUB

- KJ Jenkins is averaging 10.0 points per game this season
- He is the only player in the Mountain West this season to score at least 200 points off the bench • Jenkins has three 20-point games off the bench (leads the Mountain West)
- His 26-point game at UNLV was the most points by a Lobo off the bench since Elijah Brown scored 33 off the bench at San Jose State in 2016
- · He leads the Lobos with 51 3-pointers this season

JAVONTE EN FUEGO

- Sophomore wing Javontè Johnson leads the Lobos in 3-point percentage (.459) this season
- He is shooting 43.9 percent (18-41) from deep in Mountain West play
- Against Utah State on Jan. 8, he made 7-of-9 3-pointers, the most threes in a game by a Lobo

since 2018-19 (Anthony Mathis vs. Colorado) and the most made in a conference game this year

ALLEN-TOVAR FROM THE START

• In the last nine games since entering the starting lineup, Jay Allen-Tovar is averaging 12.6 points per game, shooting 60.0% (45-75) from the floor and 53.6% (15-28) from deep • Allen-Tovar had a career-high 25 points at Wyoming on Jan. 22 and career-high four blocks at Air Force on Feb. 5

SINGLETON RETURNS

· Senior guard Saguan Singleton, the Lobos' top returning scorer/rebounder/assist leader, returned to lineup on Nov. 25 against UAB after missing eight weeks when a heart abnormality was discovered in October upon returning from an illness

• Singleton was one of two Lobos to start every game last season, averaging 8.0 points and 4.5 rebounds per game, while leading the team with 75 assists

- At Nevada, he scored a season-high 14 points on 6-7 FGs, matching his conference career high
- He missed three games with a toe injury before returning against San Jose State on Jan. 28

MAKE IT 80s NIGHT

- 80 has been the magic number for the Lobos this season
- UNM is 8-2 this season when scoring at least 80 points (8-1 when scoring 80 in regulation) and
- 3-13 this season when scoring less than 80 points

BLOCK PARTY

- New Mexico is second in the Mountain West with 4.7 blocks per game
- Individually, Jay Allen-Tovar is second in the conference at 1.5 per game
- The school record for blocks/game for a season is 4.1, set in 2015-16

MISSING LOBOS

• UNM has had 31 man-games lost due to injury/illness this season (Kuac-20, Singleton-8, Jenkins-2, House-1)

- · Emmanuel Kuac suffered a season-ending leg injury on Jan. 8 against Utah State
- The Lobos have missed at least one player due to injury in all but four games this season

PITINO IN YEAR ONE

- Richard Pitino has continued a trend of successful first seasons at a school
- In his first season at FIU in 2012-13, the Panthers had a 10-win improvement from the previous year and their first winning season in 12 years
- In his first season at Minnesota in 2013-14, the Golden Gophers won the NIT and posted their first 25-win season in 17 years
- · Pitino has already led the Lobos to more five wins this season than the program had last year

THREE CAPTAINS FOR 2021-22

• Three Lobos were voted tri-captains for the 2021-22 season: Saguan Singleton, Jamal Mashburn, Jr., and KJ Jenkins

· Singleton is the Lobos' top-returning scorer and rebounder, while Mashburn and Jenkins are in their first season at UNM after transferring from Minnesota and Kilgore College, respectively



SEASON RECORD BOOK

SEASON STEAL LEADERS

Rk.	Player	Year	Stl
1.	Hunter Greene	1986-87	84
2.	Kelvin Scarborough	1984-85	80
3.	Kelvin Scarborough	1986-87	78
4. 5.	Phil Smith	1983-84	77
5.	Hunter Greene	1987-88	70
6.	Gabe Nava	1973-74	69
7.	Charles Smith	1995-96	66
8.	Danny Granger	2004-05	63
9.	Mark Walters	2005-06	62
	Willie Banks	1991-92	62
11.	Lamont Long	1999-00	61
	Willie Banks	1990-91	61
13.	Wayland White	2000-01	57
14.	Steve Logan	1992-93	56
	Darrell McGee	1988-89	56
16.	Jaelen House	2021-22	55
	Marlow White	1994-95	55

SEASON FT% LEADERS (min 2FT/G)

	Discours	Veer		A
<u>Rk.</u>	Player	Year	FT-FTA	Avg,
1.	Rob Robbins	1989-90	101-108	.935
2.	Rob Robbins	1988-89	77-84	.917
3.	Anthony Mathis	2018-19	87-98	.888
4.	Tommy Roberts	1971-72	118-135	.874
5.	Jaelen House	2021-22	106-122	.869
6.	Elijah Brown	2015-16	217-255	.851
7.	Rob Robbins	1990-91	73-86	.849
8.	Marlow White	1994-95	93-110	.845
9.	Tony Snell	2012-13	86-102	.843
10.	Pat King	1974-75	91-108	.843
11.	Ruben Douglas	2002-03	253-301	.841
12.	Ruben Douglas	2001-02	140-167	.838
13.	Dan Darrow	1952-53	141-169	.834
14.	Javin Tindall	2003-04	64-77	.831
15.	Elijah Brown	2016-17	182-220	.827
16.	Jamaal Smith	2006-07	66-80	.825
17.	Jim Howard	1965-66	70-85	.824
	Chad Toppert	2008-09	75-91	.824
19.	Ron Nelson	1967-68	120-146	.822
20.	Luc Longley	1989-90	161-196	.821
	Bob Martin	1956-57	101-123	.821
	Doo maran	1000 01	101 120	.021

SEASON 3FG% LEADERS (min 1 3FG/G)

Rk.	Player	Year	3FG-3FGA	Avg,
1.	Royce Olney	1997-98	80-156	.513
2.	Rob Robbins	1988-89	83-169	.491
3.	Tim Lightfoot	2001-02	39-80	.488
4.	Jamaal Smith	2007-08	38-78	.487
5.	Chad Toppert	2007-08	85-177	.480
6.	Anthony Mathis	2017-18	98-207	.473
7.	Chad Toppert	2006-07	85-183	.464
8.	Javonte Johnson	2021-22	39-85	.459
9.	Ike Williams	1992-93	71-155	.458
10.	Troy DeVries	2004-05	93-206	.451
11.	Ruben Douglas	2001-02	66-147	.449
12.	Troy DeVries	2003-04	54-121	.446
13.	Phillip McDonald	2011-12	47-107	.439
14.	Royce Olney	1995-96	38-87	.437
15.	Canonchet Neves	1992-93	47-108	.435
16.	Willie Banks	1991-92	33-76	.434
17.	Danny Granger	2004-05	45-104	.433
18.	Greg Brown	1992-93	51-119	.429
19.	Kelly Graves	1986-87	71-166	.428
20.	Kevin Henry	1998-99	102-239	.427

HISTORIC OPENING NIGHT LINEUP

• In the season-opener against FAU, the Lobos started five newcomers in Jamal Mashburn, Jr., Jaelen House, Jay Allen-Tovar, Taryn Todd and Birima Seck

• It was the first time in school history that UNM's starting lineup in the season opener was comprised of five players who were not on the roster the year before

YOU CAN GO HOME AGAIN

• The season opener against FAU was UNM's first regular season game in The Pit since Feb. 29, 2020, a span of 621 days

• It was the longest gap between home games for New Mexico since a 727 day gap from February 5, 1920 to Feb. 1, 1922 when the Lobos didn't field a team during the 1921 season

• The Lobos did not play a single game in the state of New Mexico during the 2020-21 season

due to the COVID-19 pandemic, playing 11 road games and 11 neutral site games

• New Mexico will play 18 regular season games this season at The Pit

LOBOS SIGN THREE FOR 2022

• New Mexico signed three players to its 2022 recruiting class

• Guards Braden Appelhans (Blue Springs, Mo.) and Donovan Dent (Corona, Calif.) and forward Quinton Webb (San Bernardino, Calif.) will join the Lobos this summer

• All three players are three-star recruits by 247Sports and Rivals and ranked among the top 300 players in this year's class

<u>UP NEXT</u>

- · New Mexico concludes the road trip with a visit to Utah State on Tuesday
- The Aggies edged the Lobos 90-87 in overtime on Jan. 8 at The Pit



2021-22 ROSTER

NO.	PLAYER	POS.	YR.	HT.	HOMETOWN	PPG	RPG	OTHER	MINUTES
0	KJ JENKINS	G	R-Jr.*	6-2	Atlanta. Ga.	10.0	3.0	51 3FG	21.9
• Ha	d 26 points at UNLV, most by a Lobo off the ben	ch in six years (Jan.	11)						
1	SAQUAN SINGLETON (SAY-qwan)	G	Sr.*	6-6	Bronx, N.Y.	4.7	3.1	1.4 apg	19.0
• Ma	tched a Mountain West career high with 14 poin								
2	SAFI FINO-A-LASELF (saw-FEE fee-NO-ah		Jr.*	5-11	Las Cruces, N.M.	3.0	3.0	•	3.0
	d three points and three rebounds in Lobo debu	t vs. Northern New N							
3	SEBASTIAN FORSLING	C	Fr.	7-0	Floda, Sweden	2.0	2.6	0.3 bpg	14.1
	ason-high seven points vs. Denver (Dec. 9)								
4	EMMANUEL KUAC (kwatch)	F	Jr.*	6-7	Calgary, Alb.	4.2	4.3	1.5 bpg	17.8
	I miss the rest of the season after suffering a leg								
5	JAMAL MASHBURN, JR.	G	So.*	6-2	Miami, Fla.	17.9	2.8	2.2 apg	33.9
	e 25-point games this season	•	• •						
10	JAELEN HOUSE	G	Jr.*	6-0	Phoenix, Ariz.	17.2	3.4	4.8 apg	32.0
	st career double-double with 18 points and 13 a	-							
13	JAVONTÈ JOHNSON (juh-VAHN-tay)	G	So.*	6-6	Colorado Springs, Colo.	8.0	4.5	46% 3FG	28.1
	reer-high 23 points (7-9 3FG) vs. Utah State (Ja		D A *			4.5			
20	CLAY PATTERSON	G	R-Sr.*	6-1	Rio Rancho, N.M.	4.5	0.0	-	6.0
	reer-high five points vs. Western New Mexico (N				0 1 0 117			4 = 1	
21	JAY ALLEN-TOVAR (toe-VAR)	F	Jr.*	6-9	San Jose, Calif.	8.5	5.0	1.5 bpg	23.8
	pred career-high 25 points (10-14 FG) at Wyomi		D 0 . *	0.5	Maurilian Ant	F 0	0.4	0.0	47.0
24	TARYN TODD	G G	R-So.*	6-5	Vaughan, Ont.	5.0	2.4	0.9 spg	17.3
	reer-high 16 points and four blocks vs. Gramblin		I*	6.4	Oshumburg Ohla	0.0	0.0	4.5	0.0
30	JEREMIAH FRANCIS III	G	Jr.*	6-1	Columbus, Ohio	2.0	0.8	1.5 apg	8.6
	reer-high 19 points vs. Fresno State in '21 Moun			07	A 11	• •	4.0	0.0 h	<u> </u>
33 	JORDAN ARROYO	F	Sr.*	6-7	Albuquerque, N.M.	0.2	1.0	0.3 bpg	6.8
	ee career starts over his first three seasons		Г.,	6 44	Delver Conorol	0.4	2.6	0.0 hms	0.0
34	BIRIMA SECK (birr-EE-ma)	F	Fr.	6-11	Dakar, Senegal	0.4	2.6	0.3 bpg	9.8
• Sh	ot 70% FG in final high school season								
Llood	Coach	Richard Pitino	1.	of Coco	an / Bravidanaa, 2005				
nead	Fundari F	Alcharu Pilino	B	si Segs	on / Providence, 2005				

Head Coach	Richard Pitino	1st Season / Providence, 2005
Assistant Coach	Andy Hill	1st Season / Eastern Washington, 2000
Assistant Coach	Isaac Chew	1st Season / Avila, 1999
Assistant Coach	Eric Brown	1st Season / CSUN,1998
Special Assistant to the Head Coach	Dan McHale	3rd Season / Kentucky, 2001
Strength & Conditioning Coach	Matthew Flores	1st Season / Arizona State, 2012
Video Coordinator	Robert Edwards	2nd Season / Nebraska, 2016
Administrative Assistant	Peyton Stephens	1st Season / Texas A&M, 2019
Sports Medicine	Aaron Estes	2nd Season / Alabama, 2020
Communications	Steve Kirkland	1st Season / Penn State, 2001

* has a super senior year available due to COVID



THE LAST TIME

- A NEW MEXICO PLAYER... Scored 30 points: Jaelen House (34) vs. Wyoming (2/15/22)
- Scored 35 points: Jaelen House (42) at Air Force (2/5/22)
- Scored 40 points: Jaelen House (42) at Air Force (2/5/22)
- Two players with 20 points: Jaelen House (42) and Jamal Mashburn, Jr. (20), at Air Force (2/5/22)
- Two players with 25 points: Vance Jackson (25) & JaQuan Lyle (25) at San Jose State (1/1/20)
- Three players with 20 points: Corey Manigault (28), Zane Martin (23) & Vance Jackson (20) vs.Wyoming (2/8/20) • 20-point game off the bench: KJ Jenkins (26) at UNLV (1/11/22)

- 20-points in one half: Jaelen House (22²) vs. Wyoming (21/5/22)
 A player with back-to-back 30-point games: Ruben Douglas (2/24/03-3/1/03)
 One player scored in double figures: at Air Force (2/24/21)
- No players scored in double figures: at Boise State (12/23/20)
 Five players scored in double figures: vs. San Jose State (1/28/22)
- All five starters scored in double figures: at UNLV (1/18/20) Six players scored in double figures: Wyoming (1/19/19)

- Had 15 rebounds: Carlton Bragg (17) vs. New Mexico State (12/14/19)
 Had 20 rebounds: Carlton Bragg (20) at Wyoming (3/9/19)
 Two players with 10 rebounds: Gethro Muscadin (11) & Jay Allen-Tovar (10) vs. Denver (12/6/21)
- Double-Double: Jaelen House vs. San Jose State (1/28/22)
- Two players had a double-double: Makuach Maluach & Bayron Matos vs. LeTourneau (12/17/20)
- Three players had a double-double: Corey Manigault, Zane Martin & Vance Jackson (20) vs. Wyoming (2/8/20)
- Double-Double with points and assists: Jaelen House vs. San Jose State (1/28/22)
- Four Double-Doubles in a row: Joe Furstinger (12/19/17-12/30/17)
- Triple-Double: Luc Longley vs. Penn State (3/28/90) N/T
 20 points and 20 rebounds: Carlton Bragg (22/20) at Wyoming (3/9/19)
 10 assists: Jaelen House (13) vs.San Jose State (1/28/22)
 5 Blocked Shots: Joe Furstinger (5) vs. Boise State (2/18/17)

- 5 Steals: Jaelen House (6) vs. Colorado State (2/17/22)
 Led UNM in Points, Rebounds and Assists: Makuach Malauch at Fresno State (1/30/21)
- Hit a last second shot to win a game (1.0 or later): Anthony Mathis at CSUN (11/6/18), 3-pointer with 0.3 left to win 87-84
- Played the entire game: Jaelen House at Air Force (2/5/22) Played 40 or more minutes: Jaelen House (42) at Air Force (2/5/22)

- NEW MEXICO TEAM... Won in Overtime: 95-86 vs. Fresno State (3/3/18) • Lost in Overtime: 87-90 vs. Utah State (1/8/22)

- Lost in Overtime: 87-90 vs. Utah State (1/8/22)
 Played Two Overtimes: W, 97-73 (2ot) vs. UAB (11/21/13)
 Played Three Overtimes: W, 104-99 (3ot) vs. Fresno State (3/8/96) WACT
 Shot 70 percent for a Half: 73.3 (22-30)², vs. Houston Baptist (12/22/19)
 Shot 60 percent in a Game: 64.1 (41-64) vs. Houston Baptist (12/22/19)
 Shot less than 30 percent in a Game: 26.8 (15-56) vs. Utah State (1/6/21)
 Shot 90 percent from the free throw line: 100.0 (9-9) vs. Northern NM (2/11/22)
 Shot less than 30 percent in a half: 29.6 (8-27)², at San Diego State (1/31/22)
 Shot less than 20 percent in a half: 19.2 (5-26)¹, vs. Utah State (1/6/21)
- Shot 55 percent or better and lost: 59.6 (31-52) vs. New Mexico State (11/17/18)
- Attempted 50 FTs: 52 at UTEP (1/2/08)
- Made 30 FTs: 35 at New Mexico State (11/30/21)
- Made 10 3-pt FGs: 10, vs. San Jose State (1/28/22)
 Failed to make a 3-pt FG: vs. Washington State (12/25/15)
 Had 50 rebounds: 79, vs. LeTourneau (12/17/20)
- Had 25 assists: 26, vs. San Jose State (1/23/21) Had 15 steals: 17, vs. McNeese (11/16/19)

- Had 15 steals: 17, vs. McNeese (11/16/19)
 Had 10 blocks: 10, vs. Western New Mexico (11/22/21)
 Scored 50 pts in a half: 57², at Wyoming (1/22/22)
 Scored 60 pts in a half: 61², vs. Houston Baptist (12/22/19)
 Scored 100 pts (MW): 108, at Colorado State (2/28/18)
 Scored 100 pts (non-conf): 101, at New Mexico State (11/30/21)
 Scored under 20 pts in 1st half: 19, at Fresno State (11/28/21)
 Scored under 20 pts in 2nd half: 18, at UNLV (1/18/21)
 Scored under 20 pts in 2nd half: 18, at UNLV (1/18/21)

- Scored under 50 pts in a game: 46, at UNLV (1/18/21) Never trailed: at Air Force (2/5/22)

AN OPPOSING PLAYER...

- Scored 30 points: David Roddy (31), Colorado State (2/17/22)
- Scored 35 points: Bryce Hamilton (35), UNLV (1/18/20)
- Scored 40 points: Jordan Caroline (45), Nevada (1/7/17)
- Two players with 20 points: Souley Boum (26) & Keonte Kennedy (22), UTEP (12/12/21)
- Two players with 25 points: Graham Ike (29) & Hunter Maldonado (25), at Wyoming (1/22/22)
- Three players with 20 points: Louis Adams (31), Justin James (23) & Hayden Dalton (21), Wyoming (2/20/18) • 20-point game off the bench: Max Rice (22), Boise State (12/23/20)
- One player scored in double figures: Our Lady of the Lake (12/15/20)
 No players scored in double figures: ULM (12/13/14)
 Five players scored in double figures: at Colorado State (1/19/22)
 All five starters scored in double figures: Utah State (1/8/22)
 Six players scored in double figures: Utah State (1/8/22)

- Had 15 rebounds: Graham Ike (15), at Wyoming (1/22/22)
 Had 20 rebounds: Ryan Watkins (22), Boise State (1/21/14)
- Two players with 10 rebounds: Warren Washington (11) & Will Baker (11), at Nevada (1/1/22)
- Double-Double: Keshad Johnson, at San Diego State (1/31/22)
- Two players had a double-double: Warren Washington, Will Baker & Grant Sherfield, at Nevada (1/1/22)
- Double-Double with points and assists: Grant Sherfield, at Nevada (1/1/22)
- Triple-Double: Marvin Coleman, at UNLV (1/18/20)
 10 assists: Grant Sherfield (10), at Nevada (1/1/22)
- 5 Blocked Shots: Neemias Queta (5), Utah State (1/6/21)
 5 Steals: Nathan Mensah (5), at San Diego State (1/31/22)
- Hit a last second shot to win a game (1.0 or later): Nate Pryor, New Mexico State
- (12/6/21), layup as time expired in overtime to win 78-76

OPPONENT TEAM...

- Shot 70 percent for a Half: 72.7 (16-22)², at Wyoming (1/22/22)
 Shot 60 percent in a Game: 60.0 (36-60) at Boise State (12/23/20)
 Shot less than 30 percent in a Game: 27.8 (22-79), LeTourneau (12/17/20)
- Shot 90 percent from the free throw line: 90.9 (10-11), at Colorado State (1/15/20)
- Shot 50 percent from 3-point line: 53.8 (7-13), Fresno State (1/25/22)
 Shot less than 30 percent in a half: 28.6 (10-35)², Northern New Mexico (2/11/22)
 Shot less than 20 percent in a half: 18.5 (5-27)¹, at Fresno State (1/28/21)
 Shot 55 percent or better and lost: 57.8 (37-64) at Wyoming (2/20/18)

Had 25 assists: 27, at Colorado State (3/3/21)
Had 15 steals: 15, UAB (11/25/21)
Had 10 blocks: 10, Utah State (1/6/21)
Scored 50 pts in a half: 52², at Wyoming (1/22/22)
Scored 60 pts in a half: 61², at Wyoming (2/20/18)
Scored 100 pts (MW): 105, at Colorado State (1/15/20)
Scored 100 pts (non-conf): 100, at New Mexico State (12/4/18)
Scored under 20 pts in 1st half: 19, at Fresno State (12/8/21)

Scored under 20 pts in 2nd half: 19, New Mexico State (12/3/14)
 Scored under 50 pts in a game: 46, Northern New Mexico (2/11/22)

Attempted 50 FTs: 50, New Mexico State (12/11/82)
Made 30 FTs: 35, Utah State (3/14/19)
Made 10 3-pt FGs: 13, Wyoning (2/17/21)
Failed to make a 3-pt FG: New Mexico State (12/16/15)
Had 50 rebounds: 52, Boise State (1/15/22)
Had 50 receiver 27, at Calcardo State (2/2/21)

Had 25 assists: 27, at Colorado State (3/3/21)

• Never trailed: at San Diego State (1/31/22)



NEW MU NM HIGI			5	101 72	No The	ME #0 v. 5, 21 e Pit (7 uquer)21 7,18	2)	ion		
NMHU 4 Sanchious* 13 Adams* 0 Brown* 1 Carpenter* 55 Bares-Thomplints 55 Archuleta 10 Ileleiji 11 Christmas 21 Domina-Lovato 23 Johnson 33 Rodgers 35 Harrison TEAM	3-5 0-1 1-6 3-3 2-4 2-3 0-1	3FG 0-2 0-0 1-7 1-4 5-9 2-3 0-1 0-2 0-0 0-0 0-0 0-1 0-0	FT 1-3 0-0 2-3 0-0 3-4 0-0 0-0 0-0 0-0 0-0 0-0 0-0 0-0	O-D-T 1-4-5 2-1-3 1-0-1 1-2-3 0-4-4 0-2-2 0-0-0 0-3-3 1-0-1 2-4-6 1-2-3 0-0-0 0-2-2	PF 2 4 3 2 2 0 0 3 0 2	TP 1 8 13 22 8 0 3 6 4 4 0	A 1 1 0 2 4 1 0 2 3 2 1 0	TO 1 2 2 1 4 0 0 0 3 1 1 1	BS 0 0 0 0 0 0 0 0 0 0 0 0 0 0 0	S 101111010000	MP 24 16 29 24 26 10 7 14 13 18 10 10
Totals UNM 21 Allen-Tovar ⁴ 34 Seck ⁴ 5 Mashburn [*] 10 House [*] 24 Todd [*] 0 Jenkins 3 Forsling 4 Kuac 13 Johnson 20 Patterson 30 Francis 33 Arroyo TEAM	28-73 FG 7-9 3-6 4-7 5-10 2-4 6-14 1-2 4-9 6-9 0-2 1-4 0-1	9-29 3FG 1-3 0-1 1-3 2-4 0-0 2-7 0-1 0-5 2-4 0-2 0-0 0-0 0-0 0-0	7-12 FT 2-2 0-0 2-3 0-0 2-2 4-4 0-0 0-0 4-4 0-0 1-3 0-0	9-24-33 O-D-T 0-2-2 3-5-8 0-2-2 0-2-2 2-2-4 0-5-5 1-1-2 2-4-6 2-9-11 0-0-0 0-2-2 1-2-3 2-3-5	21 PF 1 2 0 1 2 4 2 2 0 1 0	72 TP 17 6 11 2 6 18 2 8 18 0 3 0	17 A 0 1 0 8 1 3 0 0 2 0 5 1	15 TO 0 0 2 0 2 0 2 0 3 1 0 4 0	2 BS 3 0 0 2 0 0 0 0 0 0 0 0 0 0 0 0 0	6 S 0111003000	200 MP 21 24 18 16 17 20 14 15 22 3 22 7
Totals NM Highlands New Mexico	39-77	8-30 1st 33 58	15-18 2nd 39 43	2-3-3 13-39-52 Total 72 101	15	101 FG% 38.4 50.6	21 3FC 31.0 26.1	0	5 FT% 58.3 83.3	7	200

Points in the Paint-NMHU 26, UNM 48; Points off Turnovers-NMHU 10, UNM 14 2nd Chance Points-NMHU 8, UNM 17; Fast Break Points-NMHU 22, UNM 40 Bench Points-NMHU 25, UNM 49. Score Tiet-0 times. Lead changed-0 times. Largest lead-MMHU none, UNM by 36 2nd-340. NMHU led for 0:00, UNM led for 39:22, Game tied 0:38.

Officials: Larry Spaulding, Brad Ferrie, Ryan McDaniel Technicals: NMHU-Adams; UNM-Allen-Tovar

new ma Gramba				86 61	No Th	ME #3 v. 15,∷ e Pit (8 ouquer	202 ⁻ 3,01	0)			
GSU (0-3) 32 Lamin* 1 Christon* Kingsby* 10 Cowart* I 14 Taylor* Munford* 2 Munford* Singsby* 32 Mustantian Mustantian	FG 1-2 5-14 7-14 1-5 3-7 0-1 1-10 4-9 0-0	3FG 0-0 2-6 1-1 0-0 1-2 0-0 0-2 1-1 0-0	FT 1-2 2-2 5-6 0-1 1-2 0-0 1-2 2-2 0-0	O-D-T 2-7-9 2-3-5 0-2-2 0-2-2 3-4-7 0-00 1-5-6 2-3-5 0-1-1 4-2-6	PF 2 3 4 1 3 1 3 0	TP 3 14 20 2 8 0 3 11 0	A 2 1 3 2 0 0 4 1 0	TO 0 3 4 4 3 1 6 1 0 1	BS 2 1 0 2 0 0 0 0 0	S 100210120	MP 29 35 24 21 5 23 30 5
Totals UNM (2-1) 34 Seck* 3 Forsling* 5 Mashbum* 10 House* 24 Todd* 0 Jenkins 13 Johnson 21 Allen-Tovar 30 Francis 35 Muscadin TEAM	22-62 FG 0-1 0-0 7-14 7-16 6-12 2-5 5-6 0-2 0-1 4-11	5-12 3FG 0-0 2-5 1-8 2-4 2-4 3-4 0-2 0-1 0-0	12-17 FT 0-0 2-2 3-5 2-2 0-0 3-4 0-0 0-0 0-0 4-4	14-29-43 O-D-T 0-2-2 0-0-0 1-4-5 0-2-2 1-2-3 0-1-1 1-9-10 0-2-2 0-0-0 3-5-8 4-0-4	20 PF 1 0 4 3 1 4 0 2 0 1	61 TP 0 18 18 16 6 16 0 0 12	13 A 2 0 2 7 1 0 1 1 0 0	23 TO 0 3 5 1 0 2 0 1 0	5 BS 1 0 1 1 4 0 0 1 0 1	7 S 0 0 0 8 1 0 0 2 0 0	200 MP 11 34 38 33 10 29 13 5 24
Totals Grambling State New Mexico	31-68	10-28 1st 33 37	14-17 2nd 28 49	10-27-37 Total 61 86	16	86 FG% 35.5 45.6	14 3F(41. 35.	7	9 FT% 70.6 82.4	11	200

Points in the Paint-GSU 28, UNM 34; Points off Turnovers-GSU 15, UNM 29 2nd Chance Points-GSU 9, UNM 11; Fast Break Points-GSU 10, UNM 18 Bench Points-GSU 14, UNM 34. Score Tied-4 times. Lead changed-1 time. Largest lead-GSU by 6 1st-14:37, UNM by 25 2nd-0:45. GSU led for 6:49, UNM led for 30:56, Game tied 2:15. Officials: Randy McCall, Tommy Nunez, Ruben Ramos Technicals: CSU Lardor.

Technicals: GSU-Taylor

	ew me au	:XIC	.0		99 92	No Th	ME #1 v. 10, : e Pit (8 ouquer	3,55	3)			
50 2 11 15 20 1 3 10 21 23 35	(0-1) Goldin* Winchester* Forrest* Martin* Baruti* Niang Rosado Davis Ralat Weatherspoon Kapiti TEAM	FG 3-6 3-6 8-14 2-9 5-9 6-8 2-4 0-1 1-2 2-6 0-0	3FG 0-0 4-10 1-5 2-5 0-0 0-0 0-1 1-2 0-3 0-0	FT 4-5 2-2 6-7 0-1 3-3 2-2 2-2 0-0 0-0 1-1 0-0	O-D-T 2-2-4 1-1-2 0-6-6 1-5-6 3-6-9 2-1-3 3-0-3 1-2-3 1-0-1 0-1-1 0-0-0 3-1-4	PF 3 5 3 2 4 2 1 3 0 0	TP 10 8 26 5 15 14 6 0 3 5 0	A 1640100400	TO 1 4 4 3 0 0 3 1 0 1 0	BS 0 0 0 0 0 0 0 0 0 0	S 0 2 0 1 0 1 0 0 0 0 0	MF 29 28 23 26 19 8 11 17 17
Tota 21 34 5 10 24 0 3 13 35		32-65 FG 7-14 0-0 6-16 10-19 0-1 4-6 0-0 2-2 6-8	8-26 3FG 3-8 0-0 2-5 3-5 0-0 2-3 0-0 1-1 1-1	20-23 FT 1-1 0-0 0-0 7-10 2-2 0-0 0-0 2-4 5-6		24 PF 1 3 1 3 1 2 3 5	92 TP 18 0 14 30 2 10 0 7 18	16 0 2 3 6 2 0 1 0 1	17 2 0 3 0 1 1 2	0 BS 3 0 0 0 0 0 0 0 2	4 S 0 1 1 2 0 1 0 0 2	200 MF 33 10 34 37 18 25 25 21 17 22
Tota FAU	ls	35-66	12-23 1st 41 43	17-23 2nd 51 56	7-18-25 Total 92 99	20	99 FG% 49.2 53.0	15 3F(30. 52.	B	5 FT% 87.0 73.9		200

Points in the Paint-FAU 38, UNM 36; Points off Turnovers-FAU 12, UNM 24 2nd Chance Points-FAU 19, UNM 15; Fast Break Points-FAU 10, UNM 19 Bench Points-FAU 28, UNM 35; Score Tied-10 times. Lead changed-13 times. Largest lead-FAU by 5 2nd-13:39, UNM by 16 2nd-2:41. FAU led for 8:09, UNM led for 25:56, Came tied 5:55. Officials: David HaII, Veme Harris, Eric Curry Technicals: UNM-Team (flop warning)

new mi monta				81 78	No Th	ME #4 v. 20, e Pit (9 ouquer	9,08	4)			
MSU (1-3) 0 Mohamed* 13 Belo* 1 Bishop* 5 Adamu* 11 Patterson* 2 Gazelas 3 Osobor 21 Battle 24 Tynes 25 Lecholat	FG 4-8 5-10 3-6 3-9 5-12 0-0 3-5 4-7 1-1 0-1	3FG 0-2 0-1 2-3 0-1 2-7 0-0 0-0 2-3 0-0 0-1	FT 3-3 5-5 2-2 2-2 4-4 0-0 0-1 0-0 0-2 0-0	O-D-T 2-4-6 2-5-7 1-4-5 0-0-0 0-1-1 0-0-0 3-2-5 0-4-4 0-1-1 0-2-2	PF 3 4 3 2 3 0 0 2 4 2	TP 11 15 10 8 16 0 6 10 2 0	A 2152102320	TO 2 1 5 2 0 0 3 1 1 0	BS 1 1 0 0 0 0 0 2 0	S 2 0 0 2 0 0 2 0 0 3 1 0	MP 25 23 24 21 35 2 17 19 19
TEAM Totals UNM (3-1) 35 Muscadin* 5 Mashburn* 10 House* 13 Johnson* 24 Todd* 0 Jenkins 21 Allen-Tovar 30 Francis 34 Seck TEAM	28-59 FG 7-13 8-13 3-7 3-9 1-4 4-8 0-1 0-0 0-0	6-18 3FG 0-0 1-2 0-2 2-6 0-1 4-5 0-1 0-0 0-0	16-19 FT 4-4 2-2 0-1 5-6 5-7 2-2 0-0 0-0	0-1-1 8-24-32 O-D-T 3-7-10 0-1-1 0-2-2 2-5-7 1-4-5 2-1-3 1-0-1 0-0-0 0-1-1 1-2-3	23 PF 4 1 4 0 3 3 1 0 2	78 TP 18 21 8 7 17 2 0 0	18 A 1 4 1 0 2 3 0 0 0	15 TO 4 1 4 0 3 0 0 0 0	4 3 0 0 1 0 1 0	8 3 2 1 0 1 1 0 0 0	200 MP 31 37 18 34 35 27 9 3 6
Totals Montana State New Mexico	26-55	7-17 1st 33 36	22-29 2nd 45 45	10-23-33 10-23-33 Total 78 81	18	81 FG% 47.5 47.3	11 3F(33. 41.	3	5 FT% 84.2 75.9		200

Points in the Paint-MSU 42, UNM 20; Points off Turnovers-MSU 15, UNM 14 2nd Chance Points-MSU 6, UNM 8, Fast Break Points-MSU 14, UNM 10 Bench Points-MSU 18, UNM 19. Score Tied-6 times. Lead changed-6 times. Largest lead-MSU by 4 2nd-7:14, UNM by 8 2nd-13:31. MSU led for 4:23, UNM led for 30:56, Game tied 3:41. Officials: Eric Curry, D.G. Nelson, Rob Kueneman Derbeirals: cone. Technicals: none

COLOR New n		0	87 76	Nov CU	ME #2 v. 13, : Even ulder,	2021 ts Ce		⁻ (7,1	15)	
UNM (1-1) 21 Allen-Tov: 35 Muscadin 5 Mashburr 10 House* 24 Todd* 0 Jenkins 3 Forsling 13 Johnson 33 Arroyo 34 Seck TEAM	ar* 1-5 0 * 1-4 0 * 8-16 1 7-15 3 4-6 0 0-6 0 2-2 0 3-5 2 0-2 0	BFG FT)-3 1-2)-0 3-4 1-6 3-4 3-7 5-5)-0 4-5)-4 0-0)-2 2-2)-0 0-0 0-0 0-0 0-0 0-0 0-0 0-0	O-D-T 1-1-2 2-3-5 1-4-5 0-1-1 0-0-0 0-0-0 0-0-0 0-3-3 2-0-2 1-5-6 1-2-3	PF 2 3 1 5 5 1 2 3 0 5	TP 3 5 20 22 12 0 4 10 0 0	A 1 1 4 0 0 0 0 0	TO 1 4 1 0 1 0 1 0 1	BS 1 1 0 0 0 0 0 0 0 0	S 0 1 0 2 7 1 0 1 0 0	MP 20 23 35 31 20 16 7 23 6 20
Totals CU (2-0) 12 Walker* 23 da Silva* 3 Barthelen 24 Parquet* 0 O'Brien 2 Simpson 32 Clifford 34 Lovering TEAM	4-10 0 7-10 2 2-5 0 19* 5-10 3 3-5 1 0-1 0 2-5 1 2-6 0	3-23 18-2 3FG FT 9-4 9-12 2-2 0-0 0-1 0-0 3-4 7-8 1-2 3-4 1-2 3-4 1-2 1-3 1-2 1-3 1-2 1-3 1-2 1-3 1-2 1-3 1-2 1-3 1-2 1-3 1-2 1-3 1-2 1-3 1-2 1-3 1-2 1-3 1-2 1-3	2 8-19-27 O-D-T	27 PF 3 2 3 2 4 1 2 2 2	76 TP 17 16 4 20 10 0 6 8 6	7 0 1 2 3 3 0 3 1 1	13 2 2 1 7 0 2 1 3	2 BS 1 0 0 0 1 0 2 0	12 1 0 1 2 2 1 0 0 0	200 MF 29 30 22 28 32 5 18 25 10
Totals New Mexico Colorado	1	7-17 24-3 I st 2nd 36 40 42 45		21	87 FG% 41.9 49.1	14 3FG 26.1 41.2	1	4 FT% 81.8 72.7	7	200

Points in the Paint-UNM 32, CU 36; Points off Turnovers-UNM 18, CU 12 2nd Chance Points-UNM 8, CU 13; Fast Break Points-UNM 14, CU 22 Bench Points-UNM 14, CU 02. Score Tied-5 times. Lead changed-5 times. Largest lead-UNM by 4 1st-17:39, CU by 13 2nd-0:29. UNM led for 6-18, CU led for 28:45, Game tied 4:57. Officialis: Mike Reed, Deidre Carr, Kelly Pfeifer Technicals: UNM-Todd; CU-Walker

new ma Westel				88 63	No Th	AME #5 ov. 22, 1 he Pit (8 buquer	202 3,04	7)			
WNMU 23 Pedersen* 1 Cash* 4 Avalos* 15 Johnson* 21 Doss* 11 Leonard 13 Arnette 14 Banks 24 Menzano 30 Hohenstein 33 Turmer 34 Andrade TEAM	FG 0-3 1-2 6-8 1-4 8-16 4-11 1-4 2-7 0-0 0-4 1-5 0-0	3FG 0-0 1-1 1-1 0-0 1-4 4-9 0-0 0-2 0-0 0-0 0-0 0-0 0-0	FT 0-0 1-2 4-5 0-0 1-1 0-0 0-2 2-2 0-0 0-0 0-0 0-0 0-0	O-D-T 2-3-5 0-4-4 2-0-2 0-2-2 0-3-3 1-1-2 0-4-4 2-1-3 0-0-0 1-0-1 0-1-1 0-0-0 1-2-3	PF 2 2 4 1 2 0 1 3 0 2 0 0	TP 0 4 17 2 18 12 2 6 0 0 2 0	A 10530010021	TO 2 0 2 2 1 0 2 3 0 1 2 0	BS 2 0 0 1 0 1 1 0 1 0 0	S 0 1 1 1 1 0 2 2 0 0 1 0	
Totals UNM (4-1) 35 Muscadin* 5 Mashbum* 13 Johnson* 24 Todd* 30 Francis* 0 Jenkins 3 Forsling 20 Patterson 21 Allen-Tovar 33 Arroyo 34 Seck TEAM	24-64 FG 5-7 7-11 3-7 1-1 3-7 7-10 1-1 2-3 5-8 0-1 0-1	7-17 3FG 0-0 0-1 2-4 0-0 0-1 4-7 0-0 1-1 2-3 0-1 0-1	8-12 FT 0-0 5-7 2-2 0-0 0-1 2-2 0-0 0-0 2-4 0-0 0-0 0-0	9-21-30 9-21-30 0-D-T 1-4-5 0-4-4 0-6-6 0-2-2 0-1-1 0-1-1 0-1-1 0-1-1 0-0-0 1-3-4 0-0-0 0-10-10 3-2-5	17 PF 0 1 4 1 2 1 1 0 3	63 TP 10 19 10 2 6 20 2 5 14 0 0	13 A 0 1 1 7 5 0 0 0 0 1	15 2 3 0 4 0 2 0 1 1 1	6 BS 2 1 0 0 0 0 0 0 3 0 4	9 0 2 1 0 3 1 0 1 0 1	2
Totals Western New Me New Mexico	34-57 exico	9-19 1st 27 45	11-16 2nd 36 43	3-2-5 5-34-39 Total 63 88	15	88 FG% 37.5 59.6		G% 2	10 FT% 66.7 68.8		

Points in the Paint-WNMU 34, UNM 34; Points off Turnovers-WNMU 13, UNM 14 2nd Chance Points-WNMU 8, UNM 6; Fast Break Points-WNMU 8, UNM 19 Bench Points-WMMU 22, UNM 41, Score Tied-0 times. Lead changed-1 time. Largest lead-WNMU by 5 1st-18:23, UNM by33 2nd-5:39. WNMU leid for 245, UNM leid for 36:12, Game tied 1:03. Officials: Deron White, Bill Vinovich, Tommy Johnson Technicing and the second sec Technicals: none



uab new mi	EXIC	.0		86 73	No Orl	.ME #6 v. 25, : eans / s Vega	202 [,] Aren	a (45	52)		
UAB (5-1) 5 Buffen* 55 Jemison* 3 Lovan* 10 Walker* 13 Jackson* 0 Locure 2 Ertel 4 Brown 11 Johnson 23 LeBlanc 25 Gordon TEAM	FG 3-4 3-5 5-7 9-19 2-7 0-1 3-10 2-4 2-4 1-2 2-2	3FG 0-0 0-0 4-9 0-1 1-6 2-4 2-4 0-0 0-0	FT 2-2 5-6 2-3 4-4 0-0 0-0 0-0 0-0 0-0 0-0 0-0 0-0 0-0	O-D-T 2-4-6 6-6-12 2-2-4 0-3-3 0-2-2 0-0-0 0-0-0 2-0-2 0-3-3 2-2-4 2-2-4 2-2-4 0-1-1	PF 4 3 1 2 0 1 0 2 5 2	TP 8 11 226 4 0 7 6 2 4	A 2 0 0 6 3 0 3 0 0 0 0	TO 2 2 1 8 0 2 0 0 1 2 1	BS 2 2 1 0 0 0 0 0 0 1 0	S 1 2 2 2 3 2 1 0 2 0 0	MP 20 21 23 35 23 3 21 18 16 11 8
Totals UNM (4-2) 35 Muscadin* 5 Mashbum* 10 House* 13 Johnson* 24 Todd* 0 Jenkins 1 Singleton 21 Allen-Tovar 34 Seck TEAM	32-65 FG 1-6 9-15 4-15 5-6 2-4 0-2 2-3 1-1 1-1	9-25 3FG 0-0 2-7 2-6 3-3 0-0 0-2 1-1 0-0 0-0	13-15 FT 2-4 6-6 2-3 0-0 2-2 0-0 3-9 0-0 0-0	16-25-41 0- D-T 0-4-4 0-2-2 1-4-5 0-2-2 2-2-4 0-0-0 2-1-3 0-1-1 0-1-1 4-1-5	23 PF 3 1 3 4 1 0 0 0	86 TP 4 26 12 13 6 0 8 2 2	14 2 3 5 1 2 0 1 0 0	19 2 5 7 2 0 1 1 0	6 BS 1 0 0 1 0 0 0 0	15 2 1 0 1 0 2 0 0	200 MP 26 36 36 33 26 4 18 14 7
Totals UAB New Mexico Points in the Pair	25-53	8-19 1st 42 37	15-24 2nd 44 36	9-18-27 Total 86 73	16	73 FG% 49.2 47.2	14 3FC 36.0 42.1) 1	2 FT% 86.7 62.5		200

Points in the Paint-UAB 34, UNM 28; Points off Turnovers-UAB 25, UNM 2nd Chance Points-UAB 13, UNM 8; Fast Break Points-UAB 21, UNM 11 210 Charles Politis-UAB 25, UNW 61, Pask Bleak Arouns-UAB 21, UNW 11 Bench Points-UAB 25, UNW 11, Score Tied-11 times. Lead changed-12 times. Largest lead-UAB by 14 2nd-0:35, UNM by 2 2nd-8:35. UAB led for 31:40, UMM led for 3:10, Game tied 5:10. Officials: Shawn Lehigh, Thomas Sawyer, John Paul Guerrero Technicals: none

TOW (4.9)	50	250		0.D.T	DE	TD		то.	-	_	
TOW (4-3) 32 Thompson*	FG 2-3	3FG 0-0	FT 3-4	0-D-T 2-7-9	PF 1	TP 7	A 0	TO 1	BS 1	S 0	M 2
55 Holden*	4-9	1-2	7-9	3-7-10		16			1		3
1 Nolan*	6-18	2-9	1-5	2-2-4	3 2 2 2	15	2 5 3 2	2 3 0	ò	2 3	3
10 Hicks*	0-2	0-1	0-0	0-8-8	2	0	3	ŏ	ŏ	ĭ	3
25 Timberlake*		6-10	3-3	0-5-5	2	25	2	3	ŏ	ò	4(
13 Paar	3-3	0-0	2-2	2-1-3	Ō	8	Ō	1	ō	Ō	1
23 Jones	1-2	0-0	0-0	2-0-2	1	2	Ó	0	Ó	Ó	
35 Biekeu	0-0	0-0	0-0	0-1-1	2	0	Ó	1	0	Ó	
TEAM				1-2-3				2			
Totals	24-51	9-22	16-23		13	73	12	13	2	6	20
UNM (4-3)	FG	3FG	FT	O-D-T	PF	TP	Α	TO	BS	S	Μ
35 Muscadin*	1-4	0-0	0-0	0-0-0	5	2	0	2	0	0	1
5 Mashburn*	9-18	4-8	4-4	0-3-3	0	26	1	1	0	1	3
10 House*	2-8	2-6	2-2	1-3-4	3 1	8	4	0	0	1	3
13 Johnson*	1-9	0-5	2-4	3-5-8	1	4	1	2	0	0	2
24 Todd*	5-12	2-5	2-3	3-1-4	3 5	14	1	1 2	2	1	3
1 Singleton 4 Kuac	0-3 0-0	0-1 0-0	0-0 0-0	1-0-1 1-0-1	5 0	0	1 0	2	0	0	1
21 Allen-Tovar	2-6	0-0	0-0	1-0-1		4	0	2	1	1	3
34 Seck	0-2	0-0	0-0	1-2-3	2	0	1	0	0	ò	
TEAM	U-2	0-0	0-0	1-1-2	2	U	1	0	0	U	
Totals	20-62	8-25	10-13	12-19-31	21	58	9	10	3	4	20
101010	20-02	1st	2nd	Total	- 1	FG%			FT%		20

Points in the Paint-TOW 26, UNM 22: Points off Turnovers-TOW 13, UNM 13 2nd Chance Points-TOW 10, UNM 10; Fast Break Points-TOW 7, UNM 2 Bench Points-TOW 10, UNM 4. Score Tied-0 times. Lead changed-0 times. Largest lead-TOW by 20 1st-849, UNM none. TOW led for 39:56, UNM led for 0:00, Game tied 0:04. Officials: Ruben Ramos, Thomas Sawyer, Tony Thomas Technicals: none

new ma new ma				101 94	No Pa	ME #8 v. 30, ∷ n Ame s Cruc	202 [,] ricai	ו Ce	nter (6,20	08)
UNM (5-3) 35 Muscadin* 5 Mashbum* 10 House* 13 Johnson* 24 Todd* 1 Singleton 4 Kuac 21 Allen-Tovar	FG 4-6 6-13 9-19 2-6 0-3 1-2 2-2 5-11	3FG 0-0 2-4 3-6 2-3 0-1 0-1 0-0 1-5	FT 0-1 5-6 10-11 6-6 8-10 0-0 2-4 4-4	O-D-T 2-3-5 0-1-1 0-4-4 2-3-5 2-2-4 1-1-2 0-3-3 2-9-11	PF 4 2 3 3 1 3 3 3	TP 8 19 31 12 8 2 6 15	A 0 3 5 2 3 1 0 1	TO 3 1 1 0 0 0 2 2	BS 1 0 0 0 1 2 0	S 0 0 0 1 2 0 0 1	MF 16 28 30 37 12 23 31
TEAM Totals NMSU (5-2) 2 Tillman* 13 McNair* 35 McCants* 0 Allen* 10 Rice* 1 Avery 3 Pryor 4 McKinney 15 Peake 23 Williams 42 Alok	29-62 FG 1-3 6-10 2-2 8-16 5-8 3-4 0-0 1-3 1-2 2-3 0-1	8-20 3FG 0-0 0-1 0-0 3-9 2-11 1-2 0-0 0-2 1-2 2-3 0-1	35-42 FT 1-4 2-4 0-0 12-12 9-11 1-2 0-0 0-0 0-0 2-2 0-0	1-3-4 1-1-2 0-1-1 0-0-0 0-0-0 0-1-1 0-2-2	22 PF 5 2 5 4 4 3 0 2 3 1 0	101 TP 3 14 4 31 21 8 0 2 3 8 0	15 A 0 0 1 8 0 0 0 1 0 0	9 TO 20052000000000000000000000000000000000	4 BS 0 3 0 1 0 0 0 0 0 0 0 0	4 S 0 0 0 0 0 0 0 0 0 0 0 0 0 0 0 0 0 0 0	200 MF 27 35 13 38 38 38 15 22 2 2 2 2 2 2 2 2 2 2 2 2 2 2 2 2 2
TEAM Totals New Mexico New Mexico State	29-62 e	9-31 1st 49 42	27-35 2nd 52 52	3-3-6 8-27-35 Total 101 94	29	94 FG% 46.8 46.8	10 3FC 40.0 29.0)	4 FT% 83.3 77.1		200

Points in the Paint-UNM 28, NMSU 36; Points off Turnovers-UNM 13, NMSU 15 2nd Chance Points-UNM 13, NMSU 8; Fast Break Points-UNM 25, NMSU 4 Bench Points-UNM 23, MMSU 21. Score Tierd-6 times. Lead changed-9 times. Largest lead-UNM by 11 2nd-1:36, NMSU by 4 1st-13:29. UNM led for 30:15, NMSU led for 7:43, Game tied 2:02. Officials: Wind-al Greenstein, Chris Rastatter, Mike Scyphers Technicals: UNM-Muscadin, Team (flop warning); NMSU-McCants, Peake

	new ma new ma			T	78 01 76 01	De The	ME #9 c. 6, 2 e Pit (* uquer	13,0	19) , NM			
NM 13 35 0 4 10 1 3 15 23 42	SU (7-2) McNair* McCants* Allen* McKinney* Rice* Avery Pryor Peake Williams Alok TEAM	FG 2-7 6-9 10-21 1-3 2-7 0-1 4-7 3-4 0-2 9-13	3FG 0-0 0-1 0-5 0-0 1-4 0-0 0-0 1-2 0-2 0-1	FT 0-0 0-1 0-0 1-2 0-0 0-0 0-0 0-0 0-0 1-2	O-D-T 0-4-4 1-3-4 1-10-11 0-2-2 1-6-7 0-1-1 0-7-7 2-2-4 0-0-0 2-2-4 0-1-1	PF 0 4 1 1 1 0 4 2 3	TP 4 12 20 2 6 0 8 7 0 19	A 0 4 4 0 6 0 4 1 2 0	TO 0 2 3 2 2 0 2 0 2 0 0 0 0 3	BS 2 1 0 0 0 0 1 0 1	S 101010101010	MP 20 25 43 6 41 4 34 20 13 18
Tota 35 5 10 13 24 0 1 21		37-74 FG 2-6 10-17 7-17 1-5 0-2 3-8 2-6 3-10	2-15 3FG 0-0 3-3 2-6 0-1 0-1 1-5 0-0 0-6	2-5 FT 1-2 3-3 5-5 1-3 0-2 0-0 4-7 0-1	7-38-45 O-D-T 1-5-6 1-2-3 0-2-2 4-4-8 0-3-3 0-2-2 3-4-7 0-4-4 1-5-6	20 PF 4 2 1 1 3 2 1	78 TP 5 26 21 3 0 7 8 6	21 2 3 2 2 0 1 0	14 TO 2 0 4 1 0 1 2 0	5 BS 2 0 1 0 0 0 2 2	5 S 10110020	225 MP 25 42 38 39 13 22 22 23
		28-71 e	6-22 1st 27 31	14-23 2nd 41 37	10-31-41 OT Total 10 78 8 76	15	76 FG% 50.0 39.4	10 3FC 13.3 27.3	3	7 FT% 40.0 60.9	5	225

Points in the Paint-NMSU 66, UNM 32; Points off Turnovers-NMSU 8, UNM 12 Points in the Paint-INNSU 66, UNM 32; Points off Turnovers-NMSU 8, UNM 12 2nd Chance Points-NMSU 6, UNM 8; Fast Break Points-NMSU 11, UNM 14 Bench Points-NMSU 34, UNM 21, Score Tied-5 times. Lead changed-15 times. Largest lead-NMSU by 5 2nd-7:40, UNM by 10 1st-801. NMSU led for 11:13, UNM led for 28:13, Game tied 5:34. Officials: David Hall, Keith Kimble, Michael Irving Technicals: NMSU-Team (flop warning)

new me Denver		.0		87 67	De The	ME #1 c. 9, 2 e Pit (8 uquer	021 3,04				
DU (3-8) 24 Henn* 25 Tainamo* 1 Smith* 2 Hunt* 11 Johnson* 0 Moore 3 Hess 4 Gattin 5 Porter 15 Lopez Sanicerle 22 Green TEAM	FG 4-13 1-5 1-3 4-10 5-12 2-5 0-0 0-4 6-8 1-2 1-1 0-1	3FG 1-5 0-0 0-1 2-4 0-0 0-0 0-2 4-5 0-0 0-0 0-1	FT 0-0 2-7 2-3 0-0 0-1 0-0 2-2 3-3 1-1 0-0 0-0	O-D-T 0-6-6 0-3-3 0-1-1 0-5-5 0-0-0 4-1-5 0-0-0 0-3-3 0-1-1 2-1-3 0-0-0 0-1-1 2-2-4	PF 3224 120022000	TP 9 2 4 10 12 4 0 2 19 3 2 0	A 102721000200	TO 0 0 3 2 0 0 1 1 0 0 1	BS 0 2 0 0 0 0 0 0 0 0 0 0 0	S 000200001010	MP 21 17 21 33 30 16 1 20 21 15 2 4
Totals UNM (6-4) 35 Muscadin* 5 Mashburn* 10 House* 13 Johnson* 24 Todd* 0 Jenkins 1 Singleton 3 Forsling 21 Allen-Tovar 30 Francis 34 Seck TEAM	25-64 FG 3-6 2-11 3-10 1-3 3-5 7-14 2-5 3-5 2-2 1-1 0-0	7-19 3FG 1-2 0-4 0-3 1-3 0-0 5-11 0-0 0-0 0-0 0-0 0-0 0-0	10-17 FT 5-6 6-8 3-3 2-2 0-0 2-2 2-4 1-1 5-5 0-0 0-0	2-2-4 8-24-32 O-D-T 5-6-11 1-2-3 0-2-2 0-5-5 2-2-4 0-1-1 0-3-3 1-1-2 2-8-10 0-2-2 0-1-1 0-2-2 0-1-1	18 2 1 1 3 3 1 2 0 0	67 TP 12 10 9 5 6 21 6 7 9 2 0	15 A 2 2 2 1 1 2 2 1 0 2 0	8 0 2 0 0 0 0 0 0 2 2 0 0	2 BS 1 0 1 1 0 1 1 3 0 0	4 S 0 0 3 0 0 0 0 0 0 0 0 0 0 0 0 0 0 0 0	200 MP 22 21 21 22 25 23 18 17 7 3
Totals Denver New Mexico	27-62	7-23 1st 27 41	26-31 2nd 40 46	2-2-4 13-35-48 Total 67 87	14	87 FG% 39.1 43.5	15 3F(36.0 30.0	В	8 FT% 58.8 83.9	3	200

Points in the Paint-DU 30, UNM 30; Points off Turnovers-DU 9, UNM 11 2nd Chance Points-DU 6, UNM 23; Fast Break Points-DU 8, UNM 11 Bench Points-DU 30, UNM 45. Score Tied-0 times. Lead changed-0 times. Largest lead-DU none, UNM by 27 2nd-10:33. DU led for 0:00, UNM led for 38:59, Game tied 1:01. Officials: Eric Curry, Kelly Pfeifer, Rick O'Neill Technicals: con Technicals: none

UTEP NEW MA	EXICO		77 69	De Th	AME #1 ec. 12, le Pit (S buquer	202 9,04	4)			
UTEP (5-4) 15 Hollins* 20 Kalu* 2 Agnew* 3 Kennedy* 1 Verhoeven 5 White 11 Maring 12 Sibley 23 Saterfield TEAM	FG 3FC 1-5 0-0 2-3 0-0 6-15 1-3 1-8 0-3 8-13 2-4 2-5 0-0 0-1 0-0 2-2 0-0 0-0 0-0 3-6 2-3	FT 1-2 0-0 13-15 1-2 4-7 2-2 0-0 1-1 0-0 0-0	O-D-T 1-5-6 3-1-4 0-2-2 0-5-5 2-6-8 2-2-4 0-0-0 0-0-0 0-0-0 0-0-0 0-4-4 0-1-1	PF 5 3 4 2 3 4 1 0 1 0	TP 3 4 26 3 22 6 0 5 0 8	A 0 0 2 4 2 0 0 0 0 0 0	TO 0 2 1 4 1 0 0 1 0 0	BS 1 0 2 1 1 0 0 1 0	S 0 0 0 0 0 0 0 0 0 0 0 0 2	MP 18 10 37 36 40 24 7 4 3 20
Totals UNM (6-5) 35 Muscadin* 5 Mashbum* 10 House* 13 Johnson* 24 Todd* 0 Jenkins 1 Singleton 3 Forsling 21 Allen-Tovar TEAM	25-58 5-13 FG 3FG 4-6 0-1 1-12 0-5 2-7 1-2 6-11 1-2 1-3 0-1 2-5 2-4 5-7 0-0 0-0 0-0 2-7 0-3			23 PF 3 4 1 5 1 2 0 3	77 TP 14 2 8 16 2 11 11 0 5	8 A 2 1 4 0 1 0 5 0 1	9 3 4 0 1 1 0 1 1	6 BS 3 1 0 0 0 0 0 0 2	5 S 0 0 3 0 1 1 0 0 0 0	200 MP 26 30 22 31 16 23 28 2 21
Totals UTEP New Mexico	23-58 4-18 1st 33 30	3 19-26 2nd 44 39		22	69 FG% 43.1 39.7	14 3F(38. 22.	5	6 FT% 75.9 73.1		200

Points in the Paint-UTEP 36, UNM 36; Points off Turnovers-UTEP 24, UNM 12 2nd Chance Points-UTEP 11, UNM 16; Fast Break Points-UTEP 13, UNM 21 Bench Points-UTEP 19, UNM 27, Score Tied-3 times. Lead changed-1 time. Largest lead-UTEP by 18 2nd-13:46, UNM by 2 1st-18:51. UTEP leaf for 36:28, UNM led for 0:16, Game tied 3:16. Officials: John Higgins, Mike Reed, Gerry Pollard Technicals: UTEP-Boum; UNM-Team (flop warning), House, Allen-Tovar, Todd



SMU NEW MU	EXIC	.0		90 72	De Th	.ME #1 c. 19, e Pit (8 ouquer	202 3,39	4)			
SMU (9-3) 22 Jasey* 2 Smith* 3 Davis* 5 Bandoumel* 10 Nutall* 1 Phelps 13 Todorovic 23 Weathers 25 Clark 33 Aguanne 50 Weathers TEAM	FG 2-3 3-6 11-21 3-5 4-9 0-1 0-0 3-9 2-4 0-0 4-6	3FG 0-0 3-6 2-9 0-1 3-7 0-1 0-0 0-1 0-0 0-0 1-1	FT 0-0 9-9 0-0 0-0 0-0 0-0 3-4 1-3 0-0 4-6	O-D-T 1-3-4 0-2-2 1-4-5 1-1-2 1-4-5 1-1-2 0-0-0 2-8-10 2-4-6 1-0-1 3-4-7 2-2-4	PF 2 2 1 4 2 0 0 3 2 0 2	TP 4 9 33 6 11 0 9 5 0 13	A 0 2 3 1 1 2 0 1 3 0 0	TO 1 0 3 1 1 0 2 1 0 2 1	BS 1 0 0 0 0 0 2 1 0 0	S 00100001001	MP 17 29 35 12 25 9 3 26 17 6 21
Totals UNM (6-6) 3 Forsling* 5 Mashbum* 10 House* 13 Johnson* 24 Todd* 0 Jenkins 1 Singleton 4 Kuac 21 Allen-Tovar 35 Muscadin TEAM	32-64 FG 2-4 9-21 4-16 1-5 1-2 4-10 2-2 0-2 1-2 2-5	9-26 3FG 0-1 1-5 1-9 1-2 0-0 2-7 0-0 0-1 0-0 0-1	17-22 FT 0-1 6-8 7-8 1-1 0-0 0-0 0-0 0-0 0-0 1-2 0-0		18 PF 1 2 3 1 0 1 4 4 0 1	90 TP 4 25 16 4 2 10 4 0 3 4	13 0 3 7 0 1 0 0 1 0 0	12 TO 4 2 0 0 1 0 0 0	4 0 0 1 0 0 0 0 1 1 2	3 S 1010001100	200 MP 14 36 38 30 14 22 11 18 10 8
Totals SMU New Mexico	26-69	5-26 1st 46 30	15-20 2nd 44 42	3-2-5 13-19-32 Total 90 72	17	72 F G% 50.0 37.7	12 3FC 34.0 19.1	6	5 FT% 77.3 75.0	4	200

Points in the Paint-SMU 42, UNM 28; Points off Turnovers-SMU 9, UNM 18 2nd Chance Points-SMU 18, UNM 11; Fast Break Points-SMU 18, UNM 11 Bench Points-SMU 27, UNM 21. Score Tied-0 times. Lead changed-0 times Largest lead-SMU by 18 2nd-038, UNM none. SMU led for 38:52, UNM led for 0:00, Game tied 1:08. Officients Trace Oalebek, Det Morens VF. Brundett

Officials: Terry Oglesby, Pat Adams, K.B. Burdett Technicals: SMU-Weathers, Nutall; UNM-Singleton

UTAH STA New mex			90 87 01	Jan The	ME #1 i. 8, 20 e Pit (8 uquer) 22 3,33				
USU (10-5, 1-1) FG 4 Horvath* 4-5 34 Bean* 10 2 Bairstow* 5-6 5 Eytle-Rock* 6-6 15 Jones* 4-9 3 Ashworth 3-5 11 Shulga 0-1 24 Hamoda 0-1 32 Dorius 1-2 TEAM	1-3 17 1-2 0-2 0-1 0-3 0-3 0-1 0-1 0-1	FT 2-4 2-3 2-2 6-7 2-2 4-5 0-0 0-0 2-2	O-D-T 1-5-6 2-9-11 0-2-2 0-1-1 1-2-3 0-2-2 0-1-1 0-0-0 0-4-4 0-1-1	PF 5 3 1 2 0 2 0 0 3	TP 11 23 12 18 10 12 0 0 4	A 2 2 0 1 8 1 0 0 0	TO 2 5 2 0 2 1 0 0 0	BS 0 0 0 0 0 0 0 0 0	S 14 10 10 11 1	MP 25 43 36 33 20 12 5 15
	3FG 1-2 1-2 6 4-6 4 2-7 2 7-9 2-6 0-1 0-1	20-25 FT 1-1 0-0 9-12 0-0 0-0 0-0 2-4 0-0 0-0 0-0	4-27-31 O-D-T 1-3-4 0-1-1 0-2-2 0-6-6 2-4-6 1-1-2 1-0-1 0-3-3 2-2-4 3-3-6	16 PF 2 4 3 5 2 0 1 1 1	90 TP 10 5 29 8 23 6 2 2 2 2	14 1 0 8 6 1 1 0 1	13 2 3 1 2 2 3 0 0	0 BS 1 1 0 0 0 0 0 1 0	10 S 0 0 1 0 0 0 1	225 MP 34 15 38 37 14 18 20 10
	27	12-17 2nd 49 34	10-25-35 OT Total 14 90 11 87	19	87 FG% 55.0 44.6	19 3FC 25.0 50.0	17 3% 0	3 FT% 80.0 70.6	5	225

Points in the Paint-USU 54, UNM 20: Points off Turnovers-USU 13, UNM 16 Points in the Paint-USU 54, UNM 20; Points off Turnovers-USU 13, UNM 16 2nd Chance Points-USU 8, UNM 5; Fast Break Points-USU 23, UNM 2 Bench Points-USU 16, UNM 5; Post Break Points-USU 23, UNM 2 USU led for 550, UNM led for 31:43, Game ted 7:27. Officials: Verne Harris, Shawn Lehigh, Rob Kruger

Technicals: none

new ma norfol			E	68 54	De Th	ME #1 c. 21, e Pit (8 uquer	202 3,10	5)			
NSU (9-4) 21 Tate* 30 Bankston* 0 Ings* 4 Bryant* 5 Jankins* 1 Chambers 2 Jones 3 Hawkins 13 Anderson 31 Brown 32 Ford TEAM	FG 5-13 3-6 3-7 6-14 2-5 0-3 0-2 1-7 0-2 0-4 0-0	3FG 2-7 0-0 1-5 1-4 0-0 0-2 1-3 0-1 0-1 0-0	FT 1-1 2-2 3-3 1-1 1-2 0-0 0-0 0-0 0-0 0-0 0-0	O-D-T 0-6-6 2-6-8 3-2-5 1-5-6 2-1-3 0-1-1 0-2-2 0-0-0 0-1-1 0-0-0 2-3-5	PF 1 4 1 3 2 2 0 1 2 1 1	TP 13 7 8 16 6 1 0 3 0 0 0	A 2 0 1 4 3 0 0 1 0 0	TO 1 0 3 2 0 0 2 3 0 0 1	BS 0 1 0 0 1 0 0 0 0 1	S 1 0 0 2 0 0 0 0 1 0	MP 34 28 24 33 28 8 7 17 10 7 4
Totals UNM (7-6) 5 Mashburn* 10 House* 13 Johnson* 24 Todd* 0 Jenkins 1 Singleton 4 Kuac 21 Allen-Tovar 30 Francis TEAM	20-63 FG 0-1 5-19 4-8 2-5 3-6 1-10 1-1 5-7 2-8 1-4	5-23 3FG 0-0 3-11 2-5 2-4 0-2 0-8 0-0 0-1 0-2 1-2	9-11 FT 1-2 0-0 6-8 0-1 0-0 2-2 0-0 1-2 2-2 0-0	2-0-3 11-32-43 O-D-T 2-0-2 0-5-5 0-3-3 1-3-4 1-2-3 0-2-2 1-5-6 3-6-9 4-6-10 1-1-2 2-1-3	18 20 3 1 1 1 2 0 1	54 TP 1 13 16 6 4 2 11 6 3	11 A 0 0 6 0 0 0 3 2 1 2	12 0 2 1 0 0 2 0 2 0 1 0	3 BS 1 0 0 1 0 3 3 1	4 S 0 1 4 0 0 1 1 0 0 0	200 MP 17 30 27 24 17 12 21 23 16 13
Totals Norfolk State New Mexico	24-69	8-35 1st 21 37	12-17 2nd 33 31		12	68 FG% 31.7 34.8	14 3F(21. 22.	7	9 FT% 81.8 70.6	7	200

Points in the Paint-NSU 28, UNM 28; Points off Turnovers-NSU 5, UNM 7 2nd Chance Points-NSU 10, UNM 14; Fast Break Points-NSU 11, UNM 9 Bench Points-NSU 4, UNM 26; Score Tied-1 time. Lead changed-0 times. Largest lead-NSU none, UNM by 19 15t-107. NSU led for 0:00, UNM led for 39:20, Game tied 0:40. Officials: Michael Irving, Tommy Johnson, Justin Shamion Technicals: none

nevada new me		0		79 70	Jar Lav	ME #1 1, 20 vlor Ev no, N\	022 vents	s Ce	nter (7,22	24)
UNM (7-7, 0-1) 3 Forsing* 1 Singleton* 5 Mashburn* 10 House* 13 Johnson* 0 Jenkins 4 Kuac 21 Allen-Tovar 24 Todd 30 Francis TEAM	0-3 6-7 6-17 4-16 0-2 2-3 1-5 2-6 1-4	3FG 0-0 1-1 3-8 1-5 0-2 1-2 1-3 1-4 0-0 1-1	FT 1-2 2-3 9-10 0-0 0-0 0-0 0-0 0-1 2-4 0-0	O-D-T 2-1-3 1-3-4 0-3-3 0-1-1 0-3-3 0-0-0 1-8-9 5-3-8 2-2-4 0-0-0 4-0-4	PF 2 4 1 2 4 3 0 3 0 3 0	TP 1 14 17 18 0 5 3 5 4 3	A 1 3 1 6 0 0 2 0 0	TO 1 2 2 3 1 2 1 1 1 1 2	BS 0 0 0 0 0 0 0 0 0 0 0 0	S 0 1 1 3 2 0 1 0 0 0	MP 16 18 34 32 18 12 23 22 20 4
Totals NEV (7-5, 1-0) 5 Washington* 5 Baker* 1 Blackshear* 4 Cambridge* 25 Sherfield* 3 Huseinovic 14 Coleman 20 Foster TEAM	4-8 6-11 3-6 6-20 2-8 1-1 4-7	9-26 3FG 0-0 1-4 1-11 1-3 1-1 2-4 0-0	15-21 FT 4-6 0-2 2-2 5-5 5-6 2-3 3-4 0-0	15-24-39 O-D-T 7-4-11 5-6-11 0-5-5 1-4-5 0-6-6 0-0-0 0-4-4 0-0-0 1-0-1	22 PF 2 1 3 0 2 1 3 4	70 TP 12 12 9 18 10 5 13 0	13 A 3 1 2 0 10 1 0 1	17 TO 3 1 3 2 3 0 1 2	2 BS 4 0 0 1 0 0 0 0	8 1 0 1 3 0 0 1 0	200 MP 26 24 29 36 36 6 33 11
Totals New Mexico Nevada		6-23 1st 36 35	21-28 2nd 34 44	14-29-43 Total 70 79	16	79 FG% 35.9 42.6		5	5 FT% 71.4 75.0	6	200

Points in the Paint-UNM 22, NEV 38: Points off Turnovers-UNM 20, NEV 23 Points in the Paint-UNM 22, NEV 36; Points off 10movers-UNM 20, NEV 23 2nd Chance Points-UNM 13, NEV 16; Fast Break Points-UNM 13, NEV 16 Bench Points-UNM by 1st-10:10, NEV by 19 2nd-5:34. UNM led for 16:14, NEV led for 22:53, Game tied 0:57. Officials: Randy McCall, Tommy Nunez, Jim Schipper Technicals: NEV-Washington

UNLV NEW ME	XIC	0		85 56	Jan Tho	ME #1 11, 2 omas 8 : Vega	022 Ma	ick C	enter	(3,8	360)
3 Forsling* 1 Singleton* 5 Mashbum* 10 House* 13 Johnson* 0 Jenkins 21 Allen-Tovar 24 Todd 30 Francis 33 Arroyo	0-2 (1-1 (3-11 7 4-10 (2-6 7 8-17 5 1-4 (0-3 (0-1 (0-0 (0-0 0-0 1-6 0-4 1-4 5-13 0-1 0-2 0-1 0-2	FT 0-0 0-4 4-4 2-3 5-5 0-0 0-0 0-0 0-0 0-0 0-0	O-D-T 0-2-2 0-4-4 0-2-2 2-5-7 0-3-3 0-4-4 0-3-3 0-1-1 0-0-0 0-1-1 1-1-2 0-1-1	PF 3 2 3 4 1 1 1 2 3	TP 0 2 11 8 7 26 2 0 0 0 0	A 0 0 2 3 1 1 0 0 2 0 0	TO 5 1 2 4 0 2 0 1 0 0 0	BS 0 0 0 0 0 0 0 0 0 0 0 0	S 00020100010010	MP 24 17 30 23 31 30 10 15 4 9
Totals UNLV (9-6, 1-1) 3 Williams* 14 Hamm* 5 McCabe* 13 Hamilton* 20 Baker* 0 Iwuakor 1 Nuga 2 Webster 10 Gilbert 12 Muoka 15 Brown 24 Hurlburt 31 Coleman	FG 3 10-12 2 2-5 (1-2 5 5-17 2 -4 0 -2 (1-4 (1-3 (2-3 1 1-2 (0-0 (0-1 (3-7 ()	3FG 2-2 0-1 1-1 1-5 1-1 0-2 0-1 0-2 1-1 0-0 0-0 0-0 0-1 0-4	11-17 FT 7-8 0-0 6-7 0-0 2-2 0-0 2-2 0-0 1-1 0-0 0-0 0-0 0-0 0-0 0-0	0-1-1 3-27-30 O-D-T 1-1-2 4-9-13 0-3-3 1-5-6 0-0-0 0-0-0 0-1-1 0-2-2 2-3-5 3-5-8 0-0-0 0-0-0 0-0-0 0-0-0 0-2-3 0-0-0 0-5-5	21 PF 3 4 1 2 1 1 1 1 0 0 1 0	56 TP 29 11 3 17 5 0 4 2 6 2 0 0 6 0 0 6 0	9 A 00532010210020	15 TO 0 6 2 1 1 0 0 1 1 0 0 0 0 0 0	1 BS 0 1 0 0 0 0 0 0 0 0 0 0 0 0 0 0 0 0 0 0	4 S 1 0 1 1 2 0 1 1 0 0 0 2 0	200 MP 24 25 28 22 8 12 10 16 10 2 1 15 1
	1	1st 30	23-29 2nd 26 45	12-36-48 Total 56 85	18	85 FG% 34.5 45.2	16 3FC 22.6 28.6	5	1 FT% 64.7 79.3	9	200

Points in the Paint-UNM 20, UNLV 44: Points off Turnovers-UNM 11, UNLV 22 Points in the Paint-UNM 20, UNLV 44, Points off Umovers-UNN 11, UNLV 22 2nd Chance Points-UNM 2, UNLV 12; Fast Break Points-UNN 10, UNLV 15 Bench Points-UNM 20, UNLV 20. Score Tied-0 times. Lead changed-0 times. Largest lead-UNM none, UNLV by 30 2nd-1:44. UNM led for 0:00, UNLV led for 38:24, Game tied 1:36. Officials: Tony Padilla, Marques Pettigrew, Mike Scyphers Technicals: none

BOISE S NEW MI				71 63	Jar Th	ME #1 n. 15, : e Pit (8 euquer	2022 3,27	9)			
BSU (12-4, 3-0) 2 Degenhart* 24 Kigab* 33 Armus* 10 Shaver* 14 Akot* 1 Pryor 12 Rice 23 Smith 25 Milner TEAM	FG 3-6 2-10 5-11 2-9 0-1 1-4 6-13 1-2	3FG 1-1 0-0 3-7 0-4 0-1 0-2 2-4 0-0	FT 1-2 7-10 0-3 5-10 6-10 0-0 2-2 0-1 0-0	O-D-T 2-0-2 2-7-9 10-3-13 1-5-6 0-5-5 0-1-1 2-1-3 2-3-5 0-0-0 6-2-8	PF 2 4 2 3 1 0 0 1 0	TP 8 11 4 18 10 0 4 14 2	A 1 1 2 3 0 2 1 1	TO 0 3 1 1 2 0 1 1 0 2	BS 1 0 0 1 0 0 0 0	S 000300000000	MP 32 24 21 33 34 32 23 26 4
Totals UNM (7-10, 0-4) 3 Forsling* 1 Singleton* 5 Mashburn* 10 House* 13 Johnson* 0 Jenkins 21 Allen-Tovar 34 Seck TEAM Totals	22-62 FG 2-3 0-3 4-12 8-13 0-0 5-11 4-6 1-1 24-49	3FG 0-1 2-3 1-3 0-0 4-7 3-4 0-0	21-38 FT 0-0 0-4 0-0 4-7 0-1 1-2 0-0 0-0 5-14	25-27-52 O-D-T 3-5-8 0-3-3 0-0-0 0-3-3 0-4-4 0-1-1 0-4-4 0-1-1 0-4-4 3-25-28	13 PF 4 4 5 4 3 4 2 2 28	71 TP 4 0 10 21 0 15 11 2 63	12 A 0 1 0 7 0 2 0 0 10	11 TO 2 2 4 0 2 2 0 1 13	2 BS 1 1 0 1 1 0 3 0 7	3 0 0 2 1 0 0 0 3	200 MP 16 24 35 32 28 29 30 7 200
Boise State New Mexico	10	1st 32 22	2nd 39 41	Total 71 63		FG% 35.5 49.0	3F(30. 52.	3% 0	FT% 55.3 35.7		200

Points in the Paint-BSU 30, UNM 26; Points off Turnovers-BSU 12, UNM 3 2nd Chance Points-BSU 20, UNM 4; Fast Break Points-BSU 19, UNM 13 Bench Points-BSU 20, UNM 28. Score Tied-1 time. Lead changed-4 times. Largest lead-BSU by 16 2nd-702, UNM by 11st-17:37. BSU led for 37:49, UNM led for 0:48, Game tied 1:23. Officials: John Higgins, Kevin Brill, Kelly Pfeifer Technicals: none



1 1 3 0 8 7 8 0	PF TP 3 5 4 0	TO BS	S	
Ō	4 0 1 13 2 18 5 18 4 17 2 3 0 0	0 0 0 0 1 0 6 0 1 1 0 0 1 1 0 0 2	1 0 1 3 0 0 0 0	MP 28 26 36 30 27 14 3
P A 2 1 1 7 2 6 3 0 0 0 2 0 0 0 2 0 0 0		10 2 TO BS 2 1 3 0 0 0 0 0 1 0 0 0 0 0 1 1 0 0 0 0	0 1 0 2 1 0 0 0 1 2 0 7 %	200 MP 19 33 11 20 34 22 3 7 26 22 4 200
2	1 12 1 6 0 1 10 80 FC 51	0 0 0 0 0 0 0 0 0 0 0 0 0 0 0 0 0 0 0	2 0 1 1 0 0 0 0 0 0 1 0 15 8 2 3% 3FG% FT 0.0 42.4 50.	2 0 1 1 1 0 0 0 2 0 0 0 0 0 0 0 0 1 1 0 15 8 2 7 3% 3FG% FT% 1.0 42.4 50.0 1.9 30.0 76.9

Points in the Paint-UNM 20, CSU 36; Points off Turnovers-UNM 14, CSU 14 2nd Chance Points-UNM 8, CSU 11; Fast Break Points-UNM 7, CSU 12 Bench Points-UNM 20, CSU 29, Score Tied-3 times. Lead changed-9 times. Largest lead-UNM by 6 1st-15.41, CSU by 10 2nd-16.56. UNM led for 640, CSU led for 30.29, Game tied 2.51. Officials: Randy McCall, Eric Curry, Nate Harris Technicals: one Technicals: none

WYOMI NEW MI		.0		93 91	Ja Ar	AME #1 n. 22, : ena-Au ramie,	2022 Judito	rium	(5,36	68)	
UNM (7-12, 0-6) 21 Allen-Tovar* 3 Forsling* 5 Mashbum* 10 House* 13 Johnson* 0 Jenkins 24 Todd 30 Francis 33 Arroyo TEAM	FG 10-14 1-3 10-17 7-14 4-4 1-7 3-7 0-0 0-1	0-1	FT 1-2 0-0 4-4 1-2 3-3 0-0 0-0 0-0	O-D-T 0-6-6 1-1-2 0-3-3 0-1-1 0-1-1 0-3-3 0-1-1 0-0-0 0-1-1 4-1-5	PF 2 3 4 5 1 1 2	TP 25 2 22 18 11 5 8 0 0	A 0 0 4 4 2 0 2 0 0	TO 1 0 3 2 0 0 1 0 0	BS 1 0 2 0 0 0 0 0	S 114101000	M 3 3 3 2 1 0
Totals Totals UW (15-2, 4-0) 25 Oden* 33 Ike* 0 Jeffries* 5 Wenzel* 24 Maldonado* 10 Thompson 21 Reynolds TEAM	36-67 FG 3-6 9-14 3-5 4-8 9-16 0-0 1-1	10-26 3FG 0-3 0-1 3-5 4-8 1-2 0-0 0-0	9-11 FT 0-0 11-13 5-6 1-2 6-9 0-0 4-5	4-1-5 5-18-23 O-D-T 1-4-5 2-13-15 1-5-6 0-1-1 2-4-6 0-0-0 0-0-0 1-0-1	24 PF 1 4 1 2 3 0 5	91 TP 6 29 14 13 25 0 6	12 A 0 1 1 0 7 1	7 TO 1 3 2 3 3 0 1	3 BS 0 0 1 0 1 0	8 0 0 0 1 0 0	20 MI 21 33 33 33 33
Totals New Mexico Wyoming	29-50	8-19 1st 34 41	27-35 2nd 57 52	7-0-1 7-27-34 Total 91 93	16	93 FG% 53.7 58.0	11 3F (38. 42.	5	2 FT% 81.8 77.1		20

Points in the Paint-UNM 38, UW 40; Points off Turnovers-UNM 19, UW 11 2nd Chance Points-UNM 2, UW 11; Fast Break Points-UNM 4, UW 5 Bench Points-UNM 13, UW 6. Score Tied-6 times. Lead changed-9 times. Largest lead-UNM by 3 1st-16:36, UW by 10 2nd-18:22. UNM led for 3:40, UW led for 31:09, Game tied 5:11. Officials: Brent Meaux, Mike O'Neill, Ryan McDaniel Technicals: UNM-Coach

FRESN NEW N			65 60	Jar The	ME #2 1. 25, 2 e Pit (8 uquer	2022	3)			
FSU (14-5, 4-2 10 Robinson* 3 Hill* 5 Campbell* 23 Colimerio 25 Holland* 11 Yap 13 Stroud 22 Whitaker 30 Vaihola 34 Meah TEAM	FG 3F 4-7 0-(4-9 2-4 1-2 0-(3-4 0-(6-13 3-(1-5 1-2 2-3 1- 0-1 0-(0-1 0-(1-1 0-(0 3-4 4 0-1 0 0-0 0 0-0 6 7-9 2 2-2 1 0-0 0 0-0 0 1-4	O-D-T 1-3-4 0-1-1 1-4-5 3-5-8 0-0-0 0-1-1 0-0-0 2-8-10 0-1-1 0-1-1	PF 1 2 2 1 1 2 4 2 1	TP 11 10 2 6 22 5 5 0 1 3	A 3200010220	TO 1 4 1 0 1 3 1 0 0 1	BS 0 1 0 0 0 0 0 0 0 0	S 12012100000	MF 11 34 33 24 11 21 21
TIEAW Totals UNM (7-13, 0-7 21 Allen-Tova 3 Forsling* 5 Mashburn 10 House* 13 Johnson* 0 Jenkins 24 Todd 33 Arroyo TEAM	* 3-6 2-4 2-4 0- 4-12 0-2 6-12 1-4 2-9 0-6 3-11 2-7 0-1 0-0	G FT 4 2-2 1 0-0 2 7-9 4 6-6 6 0-0 7 0-0 0 0-0 0 0-0	7-25-32 O-D-T 1-6-7 4-1-5 0-1-1 1-4-5 1-0-1 2-4-6 0-1-1 0-2-2 1-2-3	17 PF 3 4 2 0 1 5 1 2	65 TP 10 4 15 19 4 8 0 0	10 A 0 1 1 5 0 0 0 0	12 TO 0 1 2 5 1 0 0 0 1	1 BS 1 0 1 0 1 1 1	7 0 1 0 2 0 0 3 0	200 MF 32 38 38 24 24 24 24 24 24 24 24 24 24 24 24 24
Totals Fresno State New Mexico	20-55 5-2 1s 41 26	t 2nd 24	10-21-31 Total 65 60	18	60 FG% 47.8 36.4	7 3F0 53.8 20.8	3	4 FT% 63.6 88.2	6	20

Points in the Paint-FSU 24, UNM 22; Points off Tumovers-FSU 15, UNM 5 2nd Chance Points-FSU 9, UNM 10; Fast Break Points-FSU 2, UNM 13 Bench Points-FSU 14, UNM 8. Score Tied-0 times. Lead changed-1 time. Largest lead-FSU by 17 1st-10-48, UMM by 3 1st-19.41. FSU led for 33.3, UMM led for 1:08, Game tied 0:19. Officials: Eric Curry, Brad Ferrie, Shawn Lehigh Technicals: none

new mu San Jos				86 70	Jar The	.ME #2 n. 28, 2 e Pit (8 ouquer	2022 3,27	7)			
SJSU (7-12, 0-7) 15 Anderson* 31 Gorener* 10 Moore* 13 Cardenas* 44 Smith* 0 Arney 1 Simmons 2 Robinson 42 O'Garro TEAM	FG 6-10 1-9 4-6 2-4 2-7 6-10 0-2 7-10 0-1	3FG 2-4 1-9 1-1 0-2 2-5 0-1 0-2 0-2 0-1	FT 0-0 0-0 5-7 0-0 0-0 0-2 0-0 3-3 0-0	O-D-T 1-1-2 0-2-2 0-7-7 0-0-0 0-2-2 1-1-2 0-0-0 1-6-7 0-0-0 0-1-1	PF 4 1 2 4 1 0 0 2 0	TP 14 3 14 6 12 0 17 0	A 1 0 7 3 0 0 1 2	TO 1 0 5 1 0 2 0 0 0	BS 0 1 0 0 0 0 3 0	S 0 1 1 0 2 1 1 0	MP 30 24 33 19 28 15 15 25 10
TEAM Totals UNM (8-13, 1-7) 21 Allen-Tovar* 3 Forsling* 5 Mashburn* 10 House* 13 Johnson* 0 Jenkins 1 Singleton 34 Seck TEAM	28-59 FG 8-12 1-3 9-12 5-10 4-8 4-12 1-1 0-1	6-27 3FG 2-2 0-0 3-5 2-4 0-2 3-9 0-0 0-0	8-12 FT 0-2 0-0 2-2 6-6 2-2 2-2 0-0 0-0	0-1-1 3-20-23 O-D-T 1-3-4 1-0-1 0-6-6 2-5-7 1-7-8 1-6-7 0-0-0 1-1-2 1-2-3	14 PF 3 2 1 1 2 3 0 0	70 TP 18 2 23 18 10 13 2 0	14 0 1 13 3 0 0	9 3 0 1 3 2 0 0 1	4 2 0 0 1 0 0 0	6 S 0 0 1 1 2 0 0 0	200 MP 34 14 38 35 31 3 8
Totals San Jose State New Mexico	32-59	10-22 1st 32 43	12-14 2nd 38 43	8-30-38 Total 70 86	12	86 FG% 45.7 54.2	21 3F(22. 45.	2	3 FT% 66.7 85.7		200

Points in the Paint-SJSU 44, UNM 36; Points off Turnovers-SJSU 10, UNM 9 2nd Chance Points-SJSU 2, UNM 14; Fast Break Points-SJSU 8, UNM 6 Bench Points-SJSU 29, UNM 15. Score Tied-0 times. Lead changed-0 times. Largest lead-SJSU none, UNM by 18 2nd-153. SJSU led for 0:00, UNM led for 39:38, Game tied 0:22. Officials: Chris Rastatter, D.G. Nelson, Glen Mayberry Technicals: UNM-Allen-Tovar

san die New me				72 47	Jar Vie	ME #2 i. 31, 2 jas Are n Dieg	2022 ena (10,9	51)		
UNM (8-14, 1-8) 21 Allen-Tovar* 5 Mashburn* 10 House* 13 Johnson* 0 Jenkins 1 Singleton 24 Todd 30 Francis 33 Arroyo 34 Seck TEAM	FG 1-6 1-3 3-11 1-4 1-4 6-13 0-3 2-4 1-2 0-0 0-2	3FG 1-3 0-0 1-5 1-3 1-2 3-8 0-0 0-0 0-0 0-1 0-0 0-0	FT 0-0 3-4 0-0 0-0 1-1 0-0 4-5 0-0 0-0 0-0	O-D-T 0-3-3 1-5-6 0-2-2 0-2-2 0-2-2 0-9-9 0-2-2 0-1-1 1-0-1 1-0-1 1-0-1 1-1-2 2-0-2	PF 0 2 2 3 1 1 4 0 2 2 1	TP 3 2 10 3 3 16 0 8 2 0 0	A 1 3 0 1 0 0 1 0 1 0	TO 1 3 4 5 0 2 1 0 0 1 2	BS 1 0 0 0 0 0 0 0 0 0 0 0 0 0	S 0 0 1 1 0 1 2 1 0 1 0	MP 26 21 29 19 28 20 10 7 8 13
Tetawi Totals SDSU (12-5, 4-2) Johnson* Mensah* H Pulliam* Bardley* Butler* Butler* Butler* Butler* Bardley* Ba	6-10 1-4 6-13 1-3 4-8 2-5 0-1 0-1 3-6 1-1 1-3 1-3 0-0	7-22 3FG 0-1 0-0 2-5 1-2 2-4 0-1 0-0 2-3 0-0 0-0 1-2 0-0 0-0 0-0	8-10 FT 2-3 3-4 0-0 0-0 0-0 1-1 0-0 0-0 0-0 0-0 0-0 3-4 2-2 0-0 0-0	2-0-2 6-27-33 O-D-T 4-6-10 1-2-3 0-5-5 0-4-4 1-5-6 0-0-0 0-0-0 0-2-2 0-0-0 0-3-3 0-2-2 0-0-0 0-3-3 0-2-2 0-0-0 0-1-1	16 PF 1 2 1 0 3 0 0 0 2 0 4 2 0 0	47 TP 14 5 14 3 9 7 0 0 8 2 5 5 0 0	8 A 2 1 3 6 4 1 0 0 0 1 0 1 0 0	2 19 TO 1 3 3 1 1 1 0 0 2 0 0 0 0 0	3 BS 0 4 0 1 0 0 0 0 0 0 0 0 0 0 0 0 0 0 0 0	7 S 151020003000000	200 MP 26 20 26 28 27 16 9 3 11 3 15 14 1
TEAM Fotals New Mexico San Diego State	26-58	9-20 1st 22 36	11-14 2nd 25 36		15	72 FG% 30.8 44.8	19 3FC 31.8 45.0	3	8 FT% 80.0 78.6	12	200

Points in the Paint-UNM 16, SDSU 30; Points off Turnovers-UNM 6, SDSU 17 2nd Chance Points-UNM 7, SDSU 4; Fast Break Points-UNM 1, SDSU 25 Bench Points-UNM 76, SDSU 27, Score Ted-1 time. Lead changed-0 times. Largest lead-UNM none, SDSU by 28 2nd-427. UNM led for 0:00, SDSU led for 39:25, Game tied 0:35. Officials: Veme Harris, David Hall, Nate Harris Technicals: UNM-Singleton; SDSU-Baker-Mazara

NEW MU AIR FOR		0		91 77	Fel Clu	ME #2 5, 5, 2 ne Are AFA, 0) 22 ina (2,72	3)		
UNM (9-14, 2-8) 21 Allen-Tovar* 0 Jenkins* 5 Mashburn* 10 House* 13 Johnson* 1 Singleton 3 Forsling 24 Todd 33 Arroyo 34 Seck TEAM	FG 4-5 2-6 7-14 15-22 2-6 3-3 0-0 0-0 0-0 0-0 0-0	3FG 0-0 1-3 1-1 4-7 2-5 0-0 0-0 0-0 0-0 0-0 0-0	FT 2-2 0-0 5-7 8-9 0-0 1-1 1-2 0-0 0-0 0-0	O-D-T 1-8-9 0-3-3 1-3-4 1-7-8 0-3-3 0-0-0 0-0-0 0-1-1 0-0-0 0-0-0 1-1-2	PF 3 5 3 2 4 4 1 2 0 1	TP 10 5 20 42 6 7 1 0 0	A 1 1 1 2 1 2 0 1 0 0	TO 2 1 6 1 0 0 0 1	BS 4 0 0 1 1 1 0 0 0	S 1 0 4 0 0 0 0 0 0 0	MP 35 24 39 40 31 19 2 5 3 3
Totals AFA (10-11, 3-7) 35 Moerman* 0 Octave* 3 Heidbreder* 10 Walker* 24 Mills* 4 Murphy 22 Jackson 30 Vander Zwaag TEAM	33-56 FG 1-3 7-11 7-10 6-12 0-2 0-3 1-10 4-6	8-16 3FG 0-1 0-2 3-4 2-6 0-0 0-3 0-3 2-2	17-21 FT 0-0 0-1 3-3 4-4 0-2 0-0 7-10 4-4	4-26-30 O-D-T 1-1-2 2-1-3 0-6-6 0-0-0 0-0-0 0-1-1 2-8-10 0-2-2 2-2-4	25 PF 0 1 4 5 0 4 3 1	91 TP 2 14 20 18 0 9 14	9 0 3 2 0 1 7	12 TO 1 1 4 1 0 1 1 2	7 BS 0 0 0 0 0 0 2 0	5 0 1 0 0 0 1	200 MP 10 20 40 39 14 17 30 30
Totals New Mexico Air Force	26-57	7-21 1st 43 30	18-24 2nd 48 47	7-21-28 Total 91 77	18	77 FG% 58.9 45.6	14 3FC 50.0 33.3	11 3% 0	2 FT% 81.0 75.0		200

Points in the Paint-UNM 40, AFA 36; Points off Turnovers-UNM 13, AFA 12 2nd Chance Points-UNM 4, AFA 7; Fast Break Points-UNM 10, AFA 11 Bench Points-UNM 8, AFA 23. Score Tied-0 times. Lead changed-0 times. Largest lead-UNM by 21 2nd-6:09, AFA none. UNM led for 39:40, AFA led for 0:00, Game tied 0:20. Officials: Tommy Nunez, Mark Riggs, Jeff Malham Technicals: onone.

Technicals: none



NEW MU Northe			,	78 46	Fel	ME #2 b. 11, 1 e Pit (8 uquer	2022 3,214	4)			
NNMC (12-3) 11 Weaver* 23 Jafan* 30 Thomas* 24 Zambrano* 25 Perez* 3 Harris 5 Saterfield 13 Keys 33 Guedes 42 Herrera 50 Hernandez TEAM	FG 8-16 2-5 1-8 3-5 0-3 1-6 3-11 0-0 0-0 0-0 0-4 1-1	3FG 1-5 0-2 2-4 0-1 0-2 0-2 0-0 0-0 0-0 0-0 0-0	FT 1-2 0-0 2-2 0-0 2-2 0-0 0-0 0-0 0-0 0-0 0	O-D-T 2-5-7 2-2-4 0-3-3 0-4-4 0-1-1 0-1-1 1-5-6 0-2-2 1-0-1 0-1-1 0-1-1 0-0-0 2-2-4	PF 1 0 3 1 3 1 0 1	TP 18 4 2 10 0 4 6 0 0 2	A 1 1 1 2 0 1 0 1 0 0	TO 2 1 3 2 2 4 1 3 0 0 0 2	BS 1 0 1 0 0 0 0 0 0 0	S 13011000000000000000000000000000000000	MP 35 25 16 28 25 18 21 13 5 10 2
Totals UNM (10-14) 21 Allen-Tovar* 5 Mashburn* 10 House* 13 Johnson* 0 Jenkins 3 Forsling 20 Patterson 23 Fino-A-Lasel 24 Todd 30 Francis 33 Arroyo 34 Seck TEAM Totals Northern NM New Mexico	19-59 FG 5-9 0-2 8-13 3-8 2-4 3-11 2-4 2-4 f1-1 1-6 2-4 1-1 1-2 31-69	3-20 3FG 0-1 0-1 2-4 2-3 1-3 1-6 0-0 0-2 1-1 0-3 0-2 0-0 0-0 7-26 1st 22 32	5-6 FT 0-0 3-3 2-2 0-0 0-0 0-0 0-0 0-0 0-0 0-0 0-0 0-0	8-26-34 O-D-T 0-3-3 0-2-2 0-0-0 1-2-3 1-3-4 0-2-2 6-4-10 0-3-3 0-3-3 0-3-3 0-3-3 0-2-2 0-0-0 2-5-7 2-4-6 12-33-45 Total 46 78	14 PF 1 1 1 0 0 4 1 0 0 1 0 0 2 11	46 TP 10 0 21 10 5 7 4 4 3 6 4 2 2 78 FG% 32.2 44.9	8 A 0 3 2 5 2 1 2 0 0 1 1 0 1 18 0 15 0 1 26 5 0 1 0 1 0 1 0 1 0 1 0 1 0 1 0 1 0 1 0	20 TO 1 2 2 3 1 0 0 0 1 1 0 0 1 1 3 %	2 BS 1 0 0 0 0 0 0 0 0 0 0 0 0 0 0 0 0 0 0		200 MP 18 17 25 20 21 15 17 7 3 20 21 15 17 7 3 20 21 15 17 7 3 20 21 21 20 21 21 25 20 21 21 25 20 21 20 21 25 20 21 20 20 21 20 20 20 20 20 20 20 20 20 20

Points in the Paint-NNMC 20, UNM 40; Points off Turnovers-NNMC 7, UNM 15 2nd Chance Points-NNMC 6, UNM 6; Fast Break Points-NNMC 4, UNM 16 Bench Points-NNMC 12, UNM 32, Score Tied-2 times. Lead changed-3 times. Largest lead-NNMC by 5 1st-17:51, UNM by 32 2nd-0:50. NNMC led for 5:55, UNM led for 32:15, Game tied 2:50. Officials: Michael Irving, James Ford, Tommy Johnson Technicals: one

Technicals: none

NEW ME #22 WYC				75 66	Fel	ME #2 5. 15, : 9 Pit (8 uquer	2022 3,389	9)			
53 DuSell	FG 5-5 10-20 2-10 3-6 2-12 1-2 0-1 0-1	3FG 1-1 0-0 1-9 3-5 0-1 1-2 0-0 0-1	FT 3-3 6-8 0-0 0-0 5-8 0-0 0-0 0-0 0-0	O-D-T 3-1-4 2-5-7 0-4-4 0-3-3 2-3-5 1-0-1 0-1-1 0-0-0	PF 1 4 1 2 1 4	TP 14 26 5 9 3 0 0	A 0 1 4 2 4 0 1 0	TO 0 4 0 0 8 0 1 1	BS 1 1 0 0 0 0 0 0	S 1 1 3 0 0 0 0 0 0	MF 30 32 40 33 40 8 40 13
	23-57 FG 5-9 0-0 7-13 12-23 0-0 1-2 2-4 0-1 0-0 27-52	6-19 3FG 2-5 0-0 1-2 4-8 0-0 1-1 0-1 0-1 0-0 8-18 1st 33 30	14-19 FT 3-5 0-0 3-4 6-6 0-0 0-0 1-2 0-0 0-1 13-18 2nd 33 45	O-D-T 2-6-8 0-2-2 0-2-2 1-3-4 0-4-4 4-3-7 0-2-2 0-0-0 0-2-2 2-0-2	15 PF 3 5 1 4 1 0 4 1 1 20	66 TP 15 0 18 34 0 3 5 0 0 75 FG% 40.4 51.9	12 A 1 0 2 6 0 0 0 0 0 9 3FC 31.6 44.4	5	2 BS 2 3 0 1 0 0 0 0 0 6 FT% 73.7 72.2		200 MP 34 17 38 37 20 20 19 1 5 200

Points in the Paint-UW 34, UNM 26; Points off Turnovers-UW 19, UNM 11 2nd Chance Points-UW 10, UNM 8; Fast Break Points-UW 6, UNM 15 Bench Points-UW 3, UNM 8. Score Tied-8 times. Lead changed-8 times. Largest lead-UW by 7 2nd-17:24, UNM by 10 2nd-0-16. UW led for 13:22, UNM led for 71:08, Game tied 5:30. Officials: Gregory Nixon, Gerry Pollard, Kevin Brill Technicals: none

	DLORA EW ME				83 68	Fel	ME #2 5. 17, : 9 Pit (8 uquer	202: 3,40	4)			
11 T 21 R 1 T 3 M 4 S 10 M 13 J 15 L 23 R	(21-3, 11-3) homas* koddy* ooje* hoore* kovens* hoors acobs ake kivera EAM	FG 2-3 14-20 4-7 2-6 5-9 1-1 2-6 3-10 0-1	3FG 1-1 1-3 0-2 1-4 2-2 0-0 0-2 2-7 0-1	FT 2-2 2-3 3-4 0-0 2-2 1-1 0-0 0-0	O-D-T 0-3-3 4-5-9 0-1-1 0-2-2 0-3-3 1-4-5 1-5-6 2-0-2 0-1-1 2-2-4	PF 0 3 2 2 1 2 2 1 2 1	TP 7 31 11 5 12 4 5 8 0	A 2 2 0 4 7 0 0 1 0	TO 0 1 2 3 2 1 1 0 0	BS 0 0 0 0 0 0 1 0 0	S 031120100	MP 11 33 28 39 15 24 12 4
Totals UNM 21 A 3 F 5 M 10 H 13 J 0 J 1 S		33-63 FG 7-9 1-1 5-16 3-11 3-6 4-9 1-2	7-22 3FG 3-4 0-0 1-5 1-5 1-5 1-4 1-4 0-0	10-12 FT 0-0 0-0 6-8 6-6 0-0 0-0 0-0 1-2	2-2-4 10-26-36 O-D-T 1-6-7 2-1-3 0-6-6 1-1-2 0-2-2 0-3-3 0-1-1 1-2-3	14 PF 1 3 0 3 4 1 2	83 TP 17 2 17 13 7 9 3	16 A 0 4 2 1 2	10 TO 3 1 5 0 0 1	1 2 0 0 0 3 0 0	8 0 1 6 1 0	200 MP 34 14 37 39 30 27 18
Totals		24-54	7-22 1st 40 42	13-16 2nd 43 26	5-22-27 Total 83 68	14	68 FG% 52.4 44.4	10 3F(31. 31.	8	5 FT% 83.3 81.3		200

Points in the Paint-CSU 44, UNIM 22; Points off Turnovers-CSU 18, UNIM 15 2nd Chance Points-CSU 10, UNIM 7; Fast Break Points-CSU 14, UNIM 10 Bench Points-CSU 17, UNIM 12. Score Tied-8 times. Lead changed-19 times. Largest lead-CSU by 17 2nd-1:00, UNIM by 3 1st-5:46. CSU led for 29:18, UNIM led for 6:50, Game tied 3:52. Officials: Chris Rastatter, Glen Mayberry, Scott Brown Technicals: one Technicals: none



33 (77-44) vs. Western New Mexico (Nov. 22)

18 (45-27), vs. Western New Mexico (Nov. 22)

30 (53-83) at UNLV (Jan. 11)

7, vs. Wyoming (Feb. 15)

17, vs. Utah State (Jan. 8)

16 (30-46), vs. SMU (Dec. 19)

3 (30-33), vs. Wyoming (Feb. 15) 15 (42-27), vs. Utah State (Jan. 8)

20, Western New Mexico (Nov. 22)

17, at UNLV (Jan. 11)

SUPERLATIVES...

LARGEST LEAD AT ANY TIME: LARGEST DEFICIT AT ANY TIME:

LARGEST DEFICIT OVERCOME TO WIN: LARGEST LEAD SURRENDERED IN A LOSS:

LARGEST HALFTIME LEAD: LARGEST HALFTIME DEFICIT:

LARGEST HALFTIME DEFICIT OVERCOME TO WIN: LARGEST HALFTIME LEAD SURRENDERED IN A LOSS:

MOST CONSECUTIVE POINTS SCORED: MOST CONSECUTIVE POINTS ALLOWED:

SPECIALTY STATS...

POINTS OFF TURNOVERS	NEW MEXICO	OPPONENT
Average	13.9	14.2
High	29 vs. Grambling State (Nov. 15)	25 vs. UAB (Nov. 25)
Low	3 vs. Boise State (Jan. 15)	5 vs. Norfolk State (Dec. 21)
2ND CHANCE POINTS	NEW MEXICO	OPPONENT
Average	9.2	10.3
High	23 vs. Denver (Dec. 9)	20, vs. Boise State (Jan. 15)
Low	2, twice	2, vs. San Jose State (Jan. 28)
POINTS IN THE PAINT	NEW MEXICO	OPPONENT
Average	28.3	36.5
High	40, twice	66 vs. New Mexico State (Dec. 6)
Low	16 at San Diego State (Jan. 31)	20 vs. Northern NM (Feb. 11)
FAST BREAK POINTS	NEW MEXICO	OPPONENT
Average	11.7	11.8
High	25 at NM State (Nov. 30)	25 at San Diego State (Jan. 31)
Low	1 at San Diego State (Jan. 31)	2 vs Fresno State (Jan. 25)
<u>BENCH POINTS</u>	NEW MEXICO	OPPONENT
Average	21.4	19.5
High	45 vs. Denver (Dec. 9)	34 vs. New Mexico State (Dec. 6)
Low	4 vs. Towson (Nov. 26)	3 vs. Wyoming (Feb. 15)

LOBO LEADERS...

POINTS Jaelen House Jamal Mashburn, Jr. KJ Jenkins Javonte Johnson Jay Allen-Tovar Saquan Singleton Jeremiah Francis III	2021-22 11 10 4 2 2 2 -	CAREER 11 10 4 2 2 3 3 1
ASSISTS Jaelen House	2021-22 19	CAREER 19
Jamal Mashburn, Jr.	7	7
Saquan Singleton		15
Jeremiah Francis III	3 2 1	7
KJ Jenkins	1	1
Gethro Muscadin	1	1
BLOCKS	2021-22	CAREER
Jay Allen-Tovar	11	11
Taryn Todd	7	7
Gethro Muscadin Emmanuel Kuac	6	6
Saquan Singleton	2	8
Javonte Johnson	2	2
Jaelen House	2	2
Jordan Arroyo	4 2 2 2 2 1	6 8 2 2 2 1
Birima Seck	1	1
Sebastian Forsling	1	1

REBOUNDS	2021-22	CAREER
Jay Allen-Tovar	8	8
Javonte Johnson	6	7
Jaelen House	3	3
Birima Seck	2	2
Gethro Muscadin	8 6 3 2 2 2 2 2 1	8 7 3 2 2 2 2 2 4 3
KJ Jenkins	2	2
Sebastian Forsling	2	2
Saquan Singleton		4
Emmanuel Kuac	1	3
Taryn Todd	1	1
STEALS	2021-22	CAREER
Jaelen House	14	14
Saquan Singleton	6	14
Taryn Todd	5 3 2 2 2 1	5 3 2 2 2 2 6
Javonte Johnson	3	3
Jamal Mashburn, Jr.	3	3
Jay Allen-Tovar	2	2
Sebastian Forsling KJ Jenkins	2	2
	2	2
Ioromiah Francis III	1	
Jeremiah Francis III Emmanuel Kuac	1	6 4

NEW MEXICO'S RECORD...

0.7

Home	
Road	
Neutral	0-2
Ranked Opponent (either AP or Coaches)	1-1
Unranked Öpponent	10-14
Leads at halftime	10-4
Trails at halftime	1-11
Tied at halftime	
Goes into overtime	
Leads by 10 or more points	10-2
Trails by 10 or more points	0-13
Shoots 50% or better	5-2
Shoots less than 50%	6-13
Shoots less than 45%	3-11
Shoots less than 40%	1_8
Opponent shoots 50% or better	0-6
Opponent shoots less than 50%	0-0 11_0
Opponent shoots less than 45%	11-9 6 /
Opponent shoots less than 40%	0-4
Has higher FG% than opponent	0.1
Has lower FG% than opponent	
	1-14
Has same FG% as opponent	1-0
Outrebounds its opponent	
Outrebounded by opponent	2-13
Has same rebounds as opponent	0-0
Has more offensive rebounds than opponent	
Has fewer offensive rebounds than opponent	
Has same offensive rebounds as opponent	
Has fewer turnovers than opponent	
Has more turnovers than opponent	
Has same turnovers as opponent	
Has fewer than 10 turnovers	
Opponent has fewer than 10 turnovers	
Shoots more FTs than opponent	
Shoots fewer FTs than opponent	2-12
Shoots the same FTs as opponent	
Has game decided by 10 points or less or OT Has game decided by 5 points or less or OT	4-7
Has game decided by 5 points or less or OT	1-4
Scores <60 points	0-3
Scores 60-69 points	1-4
Scores 70-79 points	2-6
Scores 80-89 points	5-1
Scores 90+ points	3-1
Allows <60 points	2-0
Allows 60-69 points	4-1
Allows 70-79 points	3-6
Allows 80-89 points	0-5
Allows 90+ points	2-3
Wins the tip	5-7
Loses the tip	
White uniforms	
Red uniforms	2-7
Turquoise uniforms	1-1





KJ JENKINS

Guard | 6-2 | Atlanta, Ga. Creekview HS | North Georgia | Kilgore College

10.0 PPG | 3.0 RPG | 21.9 MPG

SEASON HIGHLIGHTS

- Tri-Captain
- Had 16 points and a season-high nine rebounds at San Diego State (Jan. 31)
- Scored 17 points (5-9 3FG) at No. 23 Colorado State (Jan. 19)
- · Scored a career-high 26 points at UNLV (Jan. 11)
- · Scored all of his 21 points in the second half vs. Denver (Dec. 9)
- Missed the Towson and at New Mexico State games due to injury
- Had 20 points and five assists vs. Western New Mexico (Nov. 22)
- Scored 17 points (4-5 3FG) vs. Montana State (Nov. 20)

GAME-BY-GAME STATS

Opponent	MP	FG-A	3G-A	FT-A	O-D-T	PF	Α	то	BS	ST	TP	
FAU	25	4-6	2-3	0-0	1-2-3	1	0	1	0	1	10	
at Colorado	16	0-6	0-4	0-0	0-0-0	1	0	1	0	1	0	
Grambling State	10	2-5	2-4	0-0	0-1-1	4	0	0	0	0	6	
Montana State	27	4-8	4-5	5-7	2-1-3	3	3	0	0	1	17	
Western NM	25	7-10	4-7	2-2	0-1-1	2	5	2	0	3	20	
vs. UAB	4	0-2	0-2	0-0	0-0-0	1	0	0	0	0	0	
vs. Towson					-DNP-							
at NM State					-DNP-							
NM State	22	3-8	1-5	0-0	0-2-2	3	0	1	0	0	7	
Denver	25	7-14	5-11	2-2	0-1-1	3	2	0	0	0	21	
UTEP	23	2-5	2-4	5-5	0-5-5	1	0	1	0	1	11	
SMU	22	4-10	2-7	0-0	1-1-2	1	0	0	0	0	10	
Norfolk State	12	1-10	0-8	2-2	0-2-2	1	0	0	0	1	4	
at Nevada	12	2-3	1-2	0-0	0-0-0	3	0	2	0	0	5	
Utah State	14	2-9	2-6	0-0	1-1-2	0	1	2	0	0	6	
at UNLV	30	8-17	5-13	5-5	0-4-4	1	1	2	0	1	26	
Boise State	29	5-11	4-7	1-2	0-1-1	4	2	2	0	0	15	
at Colorado State	27	5-9	5-9	2-3	2-3-5	4	0	0	0	0	17	
at Wyoming	26	1-7	0-5	3-3	0-3-3	1	0	0	0	1	5	
Fresno State	29	3-11	2-7	0-0	2-4-6	5	0	0	0	0	8	
San Jose State	31	4-12	3-9	2-2	1-6-7	3	3	0	0	0	13	
at San Diego State	28	6-13	3-8	1-1	0-9-9	1	0	2	0	1	16	
at Air Force*	24	2-6	1-3	0-0	0-3-3	5	1	1	0	0	5	
Northern NM	15	3-11	1-6	0-0	0-2-2	4	1	0	0	1	7	
Wyoming	20	1-2	1-1	0-0	4-3-7	0	0	1	0	0	3	
Colorado State	27	4-9	1-4	0-0	0-3-3	1	1	0	0	1	9	
* game started												

CAREER STATISTICS

Year	G-GS	Min-Avg.	FG-FGA	Pct.	3FG-3FGA	Pct.	FT-FTA	Pct.	Off-Def.	Reb-Avg.	PF-DQ	Ast	TO	Blk	Stl	Pts-Avg
2019-20%	20-0	483-24.2	91-225	.404	46-126	.365	59-69	.855	8-73	81-4.1	41-1	43	21	1	19	287-14.4
Conf	19-0	462-24.3	87-213	.408	43-119	.361	59-69	.855	8-72	80-4.2	40-0	41	18	1	19	276-14.5
2020-21^	23-23	686-29.8	116-269	.431	85-181	.470	47-54	.870	8-85	93-4.0	29-0	62	37	0	21	364-15.8
Conf	20-20	593-29.6	98-233	.421	70-153	.458	34-38	.895	6-68	74-3.7	24-0	56	30	0	17	300-15.0
2021-22	24-1	525-21.9	80-204	.392	51-140	.364	30-34	.882	14-58	72-3.0	53-2	20	18	0	13	241-10.0
Conf	12-1	299-24.9	43-109	.394	28-74	.378	14-16	.875	10-40	50-4.2	28-2	9	12	0	4	128-10.7
NCAA Tota	44-1	1008-22.9	171-429	.399	97-266	.365	89-103	.864	22-131	153-3.5	94-3	63	39	1	32	528-12.0

% at North Georgia; ^ at Kilgore

SINGLE GAME HIGHS (MCAR)

POINTS

CAREER:	26	at UNLV (Jan. 11)
SEASON:	26	at UNLV (Jan. 11)

REBOUNDS

CAREER:	11	at Columbus State (2/12/20) NG
SEASON:	9	at San Diego State (1/31/22)

FIELD GOALS

CAREER:	8	three times
SEASON:	8	at UNLV (Jan. 11)

FIELD GOAL ATTEMPTS

CAREER:	19	at Clayton State (2/29/20) NG
SEASON:	17	at UNLV (Jan. 11)

3-POINTERS CAREER: 5

S

AREER:	5	four times
EASON:	5	three times

3-POINT ATTEMPTS

CAREER:	13	at UNLV (Jan. 11)
SEASON:	13	at UNLV (Jan. 11)

FREE THROWS

CAREER: SEASON:	8 5	at Georgia College (2/22/20) ^{NG} three times
SEASON:	5	three times

FREE THROW ATTEMPTS

CAREER:	8	twice
SEASON:	7	vs. Montana State (11/20/21)

ASSISTS

CAREER: 7 **SEASON:** 5

CAREER:

SEASON:

BLOCKS

1 vs. Georgia Southwestern (2/5/20) NG

at Clayton State (2/29/20) NG

vs. Western New Mexico (11/22/21)

vs. Western New Mexico (11/22/21)

STEALS

CAREER:	3
SEASON:	3

MINUTES

CAREER: SEASON: at Georgia College (2/22/20) ^{NG}
vs. San Jose State (1/28/22)

twice

1 vs. San Jose State (1/28/22



<u>2021–22 Lobo Basketball 🐼</u>



SAQUAN SINGLETON

Guard | 6-6 | Bronx, N.Y. Monsignor Scanlan HS | Hutchinson CC

4.7 PPG | 3.1 RPG | 19.0 MPG

SEASON HIGHLIGHTS

- Tri-Captain
- Missed three games due to a toe injury before returning vs.San Jose State (Jan. 28)
- Scored 10 points vs. Utah State (Jan. 8)
- Had a season-high 14 points in first start of season at Nevada (Jan. 1)
- Had 11 points, nine rebounds and five assists vs. UTEP (Dec. 12)
- Had eight points and seven rebounds vs. New Mexico State (Dec. 6)
- · Had eight points vs. UAB in season debut (Nov. 25)

· Missed the start of the season after having a heart abnormality discovered when returning from illness in October

COME BU COME STATE

UHIIIC·DT·U	HIIIC	JIH	כו									
Opponent	MP	FG-A	3G-A	FT-A	0-D-T	PF	Α	TO	BS	ST	TP	
FÁÚ					-DNP-							
at Colorado					-DNP-							
Grambling St					-DNP-							
Montana State					-DNP-							
Western NM					-DNP-							
vs. UAB	18	2-3	1-1	3-9	2-1-3	0	1	1	0	2	8	
vs. Towson	17	0-3	0-1	0-0	1-0-1	5	1	2	0	0	0	
at NM State	12	1-2	0-1	0-0	1-1-2	1	1	0	1	0	2	
NM State	22	2-6	0-0	4-7	3-4-7	2	1	2	2	2	8	
Denver	23	2-5	0-0	2-4	0-3-3	1	2	0	1	0	6	
UTEP	28	5-7	0-0	1-4	3-6-9	2	5	1	0	0	11	
SMU	11	2-2	0-0	0-0	1-1-2	4	0	1	0	1	4	
Norfolk State	21	1-1	0-0	0-0	1-5-6	1	3	2	0	1	2	
at Nevada*	18	6-7	1-1	1-1	1-3-4	4	3	2	0	1	14	
Utah State*	34	4-6	1-2	1-1	1-3-4	2	1	2	1	3	10	
at UNLV*	17	1-1	0-0	0-4	0-4-4	2	0	1	0	0	2	
Boise State*	24	0-3	0-1	0-4	0-3-3	4	1	2	1	0	0	
at Colorado State					-DNP-							
at Wyoming					-DNP-							
Fresno State					-DNP-							
San Jose State	3	1-1	0-0	0-0	0-0-0	0	0	0	0	0	2	
at San Diego State	20	0-3	0-0	0-0	0-2-2	4	0	1	0	2	0	
at Air Force	19	3-3	0-0	1-1	0-0-0	4	2	0	1	0	7	
Northern NM*	17	0-2	0-1	0-0	0-2-2	1	3	2	0	1	0	
Wyoming	19	2-4	0-1	1-2	0-2-2	4	0	2	0	1	5 3	
Colorado State	19	1-2	0-0	1-2	0-1-1	2	2	1	0	0	3	
* game started												
yanne stanteu												

CAREER STATISTICS

Year	G-GS	Min-Avg.	FG-FGA	Pct.	3FG-3FGA	Pct.	FT-FTA	Pct.	Off-Def.	Reb-Avg.	PF-DQ	Ast	TO	Blk	Stl	Pts-Avg	
2018-19^	34-30	801-23.6	119-228	.522	1-9	.111	62-134	.463	40-156	196-5.8 ँ	101-5	96	74	20	48	301-8.9	
2019-20^	32-32	990-30.9	153-282	.543	0-1	.000	70-130	.538	65-168	233-7.3	77-3	154	100	27	47	376-11.8	
JUCO Tota	al 66-62	1791-27.1	272-510	.533	1-10	.100	132-264	.500	105-324	429-6.5	178-8	250	174	47	95	677-10.3	
2020-21	22-22	566-25.7	59-142	.415	2-12	.167	57-111	.514	32-67	99-4.5	51-2	75	51	15	20	177-8.0	
Conf	17-17	436-25.6	42-111	.378	2-11	.182	43-84	.512	22-48	70-4.1	41-2	60	44	10	19	129-7.6	
2021-22	18-5	342-19.0	33-61	.541	3-9	.333	15-39	.385	14-41	55-3.1	43-1	26	22	7	14	84-4.7	
Conf	9-4	172-19.1	18-30	.600	2-5	.400	5-15	.333	2-18	20-2.2	26-0	9	11	3	7	43-4.8	
NCAA Tota	al 40-27	911-22.8	92-203	.453	5-21	.238	72-150	.480	46-108	154-3.9	94-3	101	73	22	34	261-6.5	

^ at Hutchinson CC

SINGLE GAME HIGHS (NCAR)

POINTS	
CAREER:	

CAREER:	17	at Dixie State (1/13/21)
SEASON:	14	at Nevada (1/1/22)

REBOUNDS

CAREER:	10	twice
SEASON:	9	vs. UTEP (12/12/21)

FIELD GOALS

CAREER:	7	vs.San Jose State (1/23/21)
SEASON:	6	at Nevada (1/1/22)

FIELD GOAL ATTEMPTS

CAREER:	9	seven times
SEASON:	7	twice

3-POINTERS

CAREER:	2	vs. Wyoming (2/17/21)
SEASON:	1	three times

3-POINT ATTEMPTS

CAREER: 4 vs. Wyoming (2/17/21) SEASON: 2 vs. Utah State (1/8/21)

twice

FREE THROWS

CAREER:	7	
SEASON:	4	

vs. New Mexico State (12/6/21)

at Colorado State (3/3/21)

vs. New Mexico State (12/6/21)

FREE THROW ATTEMPTS

CAREER:	10	twice
SEASON:	9	vs. UAB (11/25/21)

ASSISTS

CAREER: 13 at Air Force (2/22/21) SEASON: vs. UTEP (12/12/21) 5

BLOCKS

CAREER:
SEASON:

STEALS

3


2

CAREER:	4	at UNLV (1/18/21)
SEASON:	3	vs. Utah State (1/8/21)

MINUTES at Dixie State (1/13/21) CAREER: 36 SEASON:

vs. Utah State (1/8/21) 34





SEBASTIAN FORSLING

Center | 7-0 | Floda, Sweden **RIG Mark**

2.0 PPG | 2.6 RPG | 14.1 MPG

SEASON HIGHLIGHTS

- Had four points and a career-high 10 rebounds vs. Northern New Mexico (Feb. 11)
- Had four points and five rebounds vs. Fresno State (Jan. 25)
- Had four points and eight rebounds vs. Boise State (Jan. 15)
- Had four points and three rebounds vs. SMU (Dec. 19)
- Scored a season-high seven points vs. Denver (Dec. 9)
- Made first career start vs. Grambling State (Nov. 15)
- Scored his first collegiate points (four) at Colorado (Nov. 13)
- Played four minutes vs. FAU in collegiate debut (Nov. 10)

GAME-BY-GAME STATS

FAU	MP	FG-A	3G-A	FT-A	0-D-T	PF	Α	TO	BS	ST	TP	
	4	0-0	0-0	0-0	1-0-1	2	1	1	0	0	0	
at Colorado	7	2-2	0-0	0-0	0-0-0	2	0	0	0	0	4	
Grambling State*	3	0-0	0-0	0-0	0-0-0	0	0	0	0	0	0	
Montana State					-DNP-							
Western NM	10	1-1	0-0	0-0	0-1-1	1	0	0	0	1	2	
vs. UAB					-DNP-							
vs. Towson					-DNP-							
at NM State					-DNP-							
NM State					-DNP-							
Denver	18	3-5	0-0	1-1	1-1-2	2	1	2	1	0	7	
UTEP	2	0-0	0-0	0-0	0-0-0	0	0	0	0	0	0	
SMU*	14	2-4	0-1	0-1	2-1-3	1	0	0	0	1	4	
Norfolk State*	17	0-1	0-0	1-2	2-0-2	2	0	0	1	0	1	
at Nevada*	16	0-3	0-0	1-2	2-1-3	2	1	1	0	0	1	
Utah State	18	0-1	0-1	2-4	1-0-1	1	0	3	0	0	2	
at UNLV*	24	0-2	0-0	0-0	0-2-2	3	0	5	0	0	0	
Boise State*	16	2-3	0-1	0-0	3-5-8	4	0	0	1	0	4	
at Colorado State*	26	0-1	0-1	0-0	0-2-2	4	1	0	0	0	0	
at Wyoming*	12	1-3	0-1	0-0	1-1-2	3	0	0	0	1	2	
Fresno State*	21	2-4	0-1	0-0	4-1-5	4	1	1	0	1	4	
San Jose State*	14	1-3	0-0	0-0	1-0-1	2	1	0	0	0	2	
at San Diego State*	21	1-3	0-0	0-0	1-5-6	2	1	3	0	0	2	
at Air Force	2	0-0	0-0	1-2	0-0-0	1	0	0	1	0	1	
Northern NM	17	2-4	0-0	0-0	6-4-10	1	2	0	0	1	4	
Wyoming*	17	0-0	0-0	0-0	0-2-2	5	0	0	3	0	0	
Colorado State*	14	1-1	0-0	0-0	2-1-3	3	0	1	0	0	2	

CORFER STOTISTICS

Year	G-GS	Min-Avg.	FG-FGA	Pct.	3FG-3FGA	Pct.	FT-FTA	Pct.	Off-Def.	Reb-Avg.	PF-DQ	Ast	TO	Blk	Stl	Pts-Avg
2021-22	21-13	295-14.1	18-41	.439	0-6	.000	6-12	.500	27-27	54-2.6	45-1	9	17	7	5	42-2.0
Conf	12-10	202-16.8	8-24	.333	0-5	.000	4-8	.500	15-20	35-2.9	34-1	5	14	5	2	20-1.7

SINGLE	GA	ME HIGHS
POINTS CAREER: SEASON:	7 7	vs. Denver (12/9/21) vs. Denver (12/9/21)
REBOUND CAREER: SEASON:	95 10 10	vs. Northern New Mexico (2/11/22) vs. Northern New Mexico (2/11/22)
FIELD GO. Career: Season:	ALS 3 3	vs. Denver (12/9/21) vs. Denver (12/9/21)
 FIELD GO. Career: Season:	AL A 5 5	vs. Denver (12/9/21) vs. Denver (12/9/21)
3-POINTE CAREER: SEASON:	<u>RS</u> 	
3-POINT A CAREER: SEASON:	1 1	six times six times
FREE THR CAREER: SEASON:	2 2 2	5 vs. Utah State (1/8/21) vs. Utah State (1/8/21)
FREE THR CAREER: SEASON:	ow 4 4	ATTEMPTS vs. Utah State (1/8/21) vs. Utah State (1/8/21)
CAREER:	4	vs. Utah State (1/8/21)
CAREER: SEASON: ASSISTS CAREER:	4 4 2	vs. Utah State (1/8/21) vs. Utah State (1/8/21) vs. Northern New Mexico (2/11/22)
CAREER: SEASON: ASSISTS CAREER: SEASON: BLOCKS CAREER:	4 4 2 2 3	vs. Utah State (1/8/21) vs. Utah State (1/8/21) vs. Northern New Mexico (2/11/22) vs. Northern New Mexico (2/11/22) vs. Wyoming (2/15/22)
CAREER: SEASON: CAREER: SEASON: BLOCKS CAREER: SEASON: SEASON: STEALS CAREER:	4 4 2 2 3 3 3	vs. Utah State (1/8/21) vs. Utah State (1/8/21) vs. Northern New Mexico (2/11/22) vs. Northern New Mexico (2/11/22) vs. Wyoming (2/15/22) vs. Wyoming (2/15/22) five times





EMMANUEL KUAC

Guard | 6-7 | Calgary, Alb. Kearns HS

4.2 PPG | 4.3 RPG | 17.8 MPG

SEASON HIGHLIGHTS

- Will miss the rest of the season after suffering lower leg fractures in the Utah State game (Jan. 8)
- Missed nine of the first 11 games this season due to injury
- Had five points vs. Utah State in his first start of the season (Jan. 8)
- Set career highs with 11 points, nine rebounds, three blocks and two assists vs. Norfolk State (Dec. 21)
- Had six points, three rebounds and two blocks at New Mexico State (Nov. 30)
- Made season debut vs. Towson (Nov. 26)
- Had eight points and six rebounds in the exhibition vs. New Mexico Highlands (Nov. 5)

GAME-BY-GAME STATS

UHIIIC·DT·U	HIIIC	; JIH	כו									
Opponent	MP	FG-A	3G-A	FT-A	0-D-T	PF	Α	TO	BS	ST	TP	
FAU					-DNP-							
at Colorado					-DNP-							
Grambling State					-DNP-							
Montana State					-DNP-							
Western NM					-DNP-							
vs. UAB					-DNP-							
vs. Towson	4	0-0	0-0	0-0	1-0-1	0	0 0	0 2	0 2	0	0	
at NM State	23	2-2	0-0	2-4	0-3-3	3	0	2	2	0	6	
NM State					-DNP-							
Denver					-DNP-							
UTEP					-DNP-							
SMU	18	0-2	0-1	0-0	1-2-3	4	1	0	1	1	0	
Norfolk State	23	5-7	0-1	1-2	3-6-9	2 3	2	0	3 2	0	11	
at Nevada	23	1-5	1-3	0-0	1-8-9		0	1		1	3	
Utah State*	15	2-4	1-2	0-0	0-1-1	4	0	3	1	0	5	
at UNLV					-DNP-							
Boise State					-DNP-							
at Colorado State					-DNP-							
at Wyoming					-DNP-							
Fresno State					-DNP-							
San Jose State					-DNP-							
at San Diego State					-DNP-							
at Air Force					-DNP-							
Northern NM					-DNP-							
Wyoming					-DNP-							
Colorado State					-DNP-							
* nome stanted												
* game started												


CAREER STATISTICS

Year	G-GS	Min-Avg.	FG-FGA	Pct.	3FG-3FGA	Pct.	FT-FTA	Pct.	Off-Def.	Reb-Avg.	PF-DQ	Ast	TO	Blk	Stl	Pts-Avg
2019-20	19-0	118-6.2	12-23	.522	3-9	.333	1-6	.167	8-17	25-1.3	17-0	5	4	4	3	28-1.5
Conf	10-2	111-11.1	7-33	.212	1-11	.091	4-6	.667	1-12	13-1.3	10-0	10	12	0	4	19-1.9
2020-21	21-5	350-16.7	26-84	.310	14-54	.259	6-11	.545	16-52	68-3.2	46-1	11	24	8	12	72-3.4
Conf	17-3	275-16.2	16-62	.258	10-43	.233	5-8	.625	12-39	51-3.0	36-0	6	17	6	10	47-2.8
2021-22	6-1	107-17.8	10-20	.500	2-7	.286	3-6	.500	6-20	26-4.3	16-0	3	6	9	2	25-4.2
Conf	2-1	38-19.0	3-9	333	2-5	.400	0-0	.000	1-9	10-5.0	7-0	0	4	3	1	8-4.0
CAREER	46-6	570-12.4	48-127	.378	19-70	.271	10-23	.435	30-89	119-2.6	79-1	19	34	21	17	125-2.7

SINGLE GAME HIGHS

POINTS CAREER: SEASON:	11 11	vs. Norfolk State (12/21/21) vs. Norfolk State (12/21/21)
REBOUNI CAREER: SEASON:	DS 9 9	twice twice
FIELD GO	ALS	
CAREER: SEASON:	5 5	vs. Norfolk State (12/21/21) vs. Norfolk State (12/21/21)
FIELD GO		ATTEMPTS
CAREER:	8	at Air Force (2/24/21)
SEASON:	7	vs. Norfolk State (12/21/21)
3-POINTE	RS	
CAREER:	3	vs. Our Lady of the Lake (12/15/20)
SEASON:	1	twice
3-POINT	ATT	
CAREER:	7	at Air Force (2/24/21)
SEASON:	3	at Nevada (1/1/22)
FREE THE		
CAREER:	3	vs. Wyoming (2/17/21)
SEASON:	2	at New Mexico State (11/30/21)
	ROW	ATTEMPTS
CAREER:	4	three times
SEASON:	4	at New Mexico State (11/30/21)
ASSISTS	•	
CAREER: SEASON:	2 2	five times
SEASUN:	Ζ	vs. Norfolk State (12/21/21)
BLOCKS	2	4.4
CAREER:	3 3	twice vs. Norfolk State (12/21/21)
SEVCON.		
SEASON:	3	
STEALS	Ū	
STEALS CAREER:	3	vs. Wyoming (2/19/21)
STEALS	Ū	
STEALS CAREER: SEASON: MINUTES	3	vs. Wyoming (2/19/21) twice
STEALS CAREER: SEASON: MINUTES CAREER:	3 1 25	vs. Wyoming (2/19/21) twice vs. San Jose State (1/21/21)
STEALS CAREER: SEASON: MINUTES	3	vs. Wyoming (2/19/21) twice





JAMAL MASHBURN, Jr.

Guard | 6-2 | Miami, Fla. Brewster Academy | Minnesota

17.9 PPG | 2.8 RPG | 33.9 MPG

SEASON HIGHLIGHTS

- Tri-Captain
- Had 23 points (9-12 FG) and a career-high six rebounds vs. San Jose State (Jan. 28)
- Set career highs of 29 points and eight assists vs. Utah State (Jan. 8)
- Had 25 points vs. SMU (Dec. 19)
- Had 26 points vs. New Mexico State (Dec. 6)
- · Scored 15 of his 19 points in the second half at New Mexico State (Nov. 30)
- Had 26 points vs. Towson (Nov. 26)
- Scored 26 points vs. UAB (Nov. 25)

GAME-BY-GAME STATS

Opponent	MP	FG-A	3G-A	FT-A	O-D-T	PF	Α	TO	BS	ST	TP	
FAU*	34	6-16	2-5	0-0	0-2-2	1	3	0	0	1	14	
at Colorado*	35	8-16	1-6	3-4	1-4-5	1	1	4	0	0	20	
Grambling State*	34	7-14	2-5	2-2	1-4-5	4	2	3	1	0	18	
Montana State*	37	8-13	1-2	4-7	0-1-1	1	4	1	0	2	21	
Western NM*	26	7-11	0-1	5-7	0-4-4	1	1	3	1	0	19	
vs. UAB*	36	9-15	2-7	6-6	0-2-2	1	3	5	0	1	26	
vs. Towson*	39	9-18	4-8	4-4	0-3-3	0	1	1	0	1	26	
at NM State*	28	6-13	2-4	5-6	0-1-1	2	3	1	0	0	19	
NM State*	42	10-17	3-3	3-3	1-2-3	2	3	0	0	0	26	
Denver*	21	2-11	0-4	6-8	1-2-3	1	2	2	0	0	10	
UTEP*	30	1-12	0-5	0-1	0-1-1	3	1	4	1	0	2	
SMU*	36	9-21	1-5	6-8	1-1-2	2	3	4	0	0	25	
Norfolk State*	30	5-19	3-11	0-0	0-5-5	0	0	2	0	1	13	
at Nevada*	34	6-17	3-8	2-3	0-3-3	1	1	2	0	1	17	
Utah State*	38	8-16	4-6	9-12	0-2-2	3	8	3	0	0	29	
at UNLV*	30	3-11	1-6	4-4	0-2-2	3	2	2	0	0	11	
Boise State*	35	4-12	2-3	0-0	0-0-0	5	0	2	0	0	10	
at Colorado State*	36	6-18	1-8	0-0	0-4-4	1	0	1	0	1	13	
at Wyoming*	36	10-17	2-3	0-0	0-3-3	4	4	3	0	4	22	
Fresno State*	38	4-12	0-2	7-9	0-1-1	2	1	2	0	0	15	
San Jose State*	38	9-12	3-5	2-2	0-6-6	1	1	1	0	1	23	
at San Diego State*	27	3-11	1-5	3-4	0-2-2	2	3	4	0	1	10	
at Air Force*	39	7-14	1-1	5-7	1-3-4	3	1	1	0	0	20	
Northern NM*	25	8-13	2-4	3-3	0-0-0	1	2	2	0	1	21	
Wyoming*	38	7-13	1-2	3-4	0-2-2	1	2	3	0	0	18	
Colorado State*	37	5-16	1-5	6-8	0-6-6	0	4	1	0	1	17	
* game started												

CAREER STATISTICS

Year	G-GS	Min-Avg.	FG-FGA	Pct.	3FG-3FGA	Pct.	FT-FTA	Pct.	Off-Def.	Reb-Avq.	PF-DQ	Ast	TO	Blk	Stl	Pts-Avg
2020-21 ^	29-8	641-22.1	85-243	.350	24-87	.276	43-54	.796	7-38	45-1.6	42-0	45	30	3	12	237-8.2
Conf	20-6	489-24.5	62-182	.341	9-67	.284	33-40	825	4-35	39-2.0	33-0	29	24	2	8	176-8.8
2021-22	26-26	881-33.9	167-378	.442	43-124	.347	88-112	.786	6-66	72-2.8	46-1	56	57	3	16	465-17.9
Conf	12-12	427-35.6	72-169	.426	20-54	.370	41-53	.774	1-34	35-2.9	26-1	27	25	0	9	205-17.1
CAREER	55-34	1521-27.6	252-621	.406	67-211	.318	131-166	.789	13-104	117-2.1	88-1	101	87	6	28	702-12.8

^ at Minnesota

SINGLE GAME HIGHS

POINTS CAREER: SEASON:	29 29	vs. Utah State (1/8/21) vs. Utah State (1/8/21)
REBOUN	DS	

CAR

CAREER:	6	four times
SEASON:	6	twice

FIELD GOALS

CAREER: 10 twice SEASON: 10 twice

FIELD GOAL ATTEMPTS

CAREER:	22	vs. Ohio State (3/11/21) ™
SEASON:	21	vs. SMU (12/19/21)

3-POINTERS

CAREER:	4	twice
SEASON:	4	twice

3-POINT ATTEMPTS

CAREER: 11 vs. Norfolk State (12/21/21) SEASON: vs. Norfolk State (12/21/21) 11

FREE THROWS

vs. Utah State (1/8/21) CAREER: 9 SEASON: 9 vs. Utah State (1/8/21)

FREE THROW ATTEMPTS

12 vs. Utah State (1/8/21) CAREER: SEASON: 12 vs. Utah State (1/8/21)

ASSISTS

CAREER: 8 vs. Utah State (1/8/21) SEASON: 8 vs. Utah State (1/8/21)

six times

three times

BLOCKS

CAREER: 1 SEASON: 1

STEALS


CAREER: at Wyoming (1/22/22) 4 SEASON: 4 at Wyoming (1/22/22)

MINUTES CAREER:

42 vs. New Mexico State (12/6/21) SEASON: 42

vs. New Mexico State (12/6/21)





JAELEN HOUSE

Guard | 6-0 | Phoenix, Ariz. Shadow Mountain HS | Arizona State

17.2 PPG | 4.8 APG | 32.0 MPG

SEASON HIGHLIGHTS

- Had 34 points and six assists vs. No. 22 Wyoming (Feb. 15)
- Set career highs of 42 points (15-22 FG) and eight rebounds at Air Force (Feb. 5)
- First career double-double with 18 points and a career-high 13 assists vs. San Jose State (Jan. 28)
- Had 21 points and seven assists vs. Boise State (Jan. 15)
- Scored a career-high 31 points at New Mexico State (Nov. 30)
- Had 18 points, seven assists and a career-high eight steals vs. Grambling State (Nov. 15)
- Had a team-high 22 points at Colorado (Nov. 13)
- Had 30 points in the season-opener vs. FAU (Nov. 10), the 2nd-most points by a Lobo in their UNM debut

GAME-BY-GAME STATS

Opponent	MP	FG-A	3G-A	FT-A	O-D-T	PF	Α	то	BS	ST	TP	
FÁU*	37	10-19	3-5	7-10	0-3-3	3	6	3	0	2	30	
at Colorado*	31	7-15	3-7	5-5	0-1-1	5	4	1	0	2	22	
Grambling State*	38	7-16	1-8	3-5	0-2-2	3	7	5	1	8	18	
Montana State*	18	3-7	0-2	2-2	0-2-2	4	1	4	0	1	8	
Western NM					-DNP-							
vs. UAB*	36	4-15	2-6	2-3	1-4-5	3	5	7	0	0	12	
vs. Towson*	36	2-8	2-6	2-2	1-3-4	3	4	0	0	1	8	
at NM State*	36	9-19	3-6	10-11	0-4-4	3	5	1	0	0	31	
NM State*	38	7-17	2-6	5-5	0-2-2	1	2	4	1	1	21	
Denver*	21	3-10	0-3	3-3	0-2-2	1	2	0	0	3	9	
UTEP*	22	2-7	1-2	3-3	0-2-2	4	4	4	0	3	8	
SMU*	38	4-16	1-9	7-8	0-3-3	3	7	2	1	1	16	
Norfolk State*	27	4-8	2-5	6-8	0-3-3	3	6	1	0	4	16	
at Nevada*	32	4-16	1-5	9-10	0-1-1	2	6	3	0	3	18	
Utah State*	39	3-14	2-7	0-0	0-6-6	5	6	1	0	1	8	
at UNLV*	23	4-10	0-4	0-1	2-5-7	4	3	4	0	2	8	
Boise State*	32	8-13	1-3	4-7	0-3-3	4	7	4	1	2	21	
at Colorado State*	36	8-14	2-6	0-0	0-4-4	2	7	6	0	3	18	
at Wyoming*	30	7-14	0-2	4-4	0-1-1	4	4	2	2	1	18	
Fresno State*	36	6-12	1-4	6-6	1-4-5	0	5	5	1	2	19	
San Jose State*	38	5-10	2-4	6-6	2-5-7	1	13	3	0	1	18	
at San Diego State*	19	1-4	1-3	0-0	0-2-2	3	0	5	0	1	3	
at Air Force*	40	15-22	4-7	8-9	1-7-8	2	2	6	0	4	42	
Northern NM*	20	3-8	2-3	2-2	1-2-3	0	5	3	0	1	10	
Wyoming*	37	12-23	4-8	6-6	1-3-4	4	6	7	1	2	34	
Colorado State*	39	3-11	1-5	6-6	1-1-2	3	2	5	0	6	13	
* game started												

CAREER STATISTICS

Year	G-GS	Min-Avg.	FG-FGA	Pct.	3FG-3FGA	Pct.	FT-FTA	Pct.	Off-Def.	Reb-Avg.	PF-DQ	Ast	TO	Blk	Stl	Pts-Avg
2019-20 ^	30-0	481-16.0	34-123	.276	16-60	.267	33-43	.767	11-46	57-1.9 [°]	52-0	35	25	2	38	117-3.9
Conf	18-0	238-13.2	7-50	.140	4-25	.160	13-20	.650	4-17	21-1.2	28-0	11	9	1	16	31-1.7
2020-21 ^	21-0	393-18.7	40-103	.388	23-59	.390	9-13	.692	4-38	42-2.0	33-0	31	26	0	34	112-5.3
Conf	14-0	275-19.6	30-72	.417	17-42	.405	5-9	.556	2-25	27-1.9	23-0	18	17	0	20	82-5.9
2021-22	25-25	799-32.0	141-328	.430	41-126	.325	106-122	.869	11-75	86-3.4	70-2	119	86	8	55	429-17.2
Conf	12-12	401-33.4	76-163	.466	19-58	.328	49-55	.891	8-42	50-4.2	34-1	61	51	5	28	220-18.3
CAREER	76-25	1669-22.0	215-554	.388	80-245	.327	148-178	.831	26-159	185-2.4	155-2	185	137	10	127	658-8.7

^ at Arizona State

SINGLE GAME HIGHS

POINTS

10

PUINTS		
CAREER:	42	at Air Force (2/5/22)
SEASON:	42	at Air Force (2/5/22)
	12	
REBOUN	DS	
CAREER:	8	at Air Force (2/5/22)
SEASON:	8	at Air Force (2/5/22)
OLAOON.	0	
FIELD GC		
CAREER:	15	at Air Force (2/5/22)
SEASON:	15	at Air Force (2/5/22)
		(((((((((((((((((((((((((((((((((((((((
		TTEMPTS
		TTEMPTS
CAREER:	23	vs. Wyoming (2/15/22)
SEASON:	23	vs. Wyoming (2/15/22)
		, , ,
3-POINTE	DC	
	-	T 0 11 (40/00/40) ASH
CAREER:	5	vs. Texas Southern (12/28/19) ASU
SEASON:	4	twice
3-POINT	ΔΤΤΡ	MDTS
-		
CAREER:	9	vs. SMU (12/19/21)
SEASON:	9	vs. SMU (12/19/21)
FREE THI	ROW	S
CAREER:	10	at New Mexico State (11/30/21)
SEASON:	10	at New Mexico State (11/30/21)
FREE TH	ROW	ATTEMPTS
CAREER:	11	at New Mexico State (11/30/21)
SEASON:	11	at New Mexico State (11/30/21)
SEASUN:	11	at new mexico State (11/30/21)
ASSISTS		
CAREER:	13	vs. San Jose State (1/28/22)
SEASON:	13	vs. San Jose State (1/28/22)
OLAOON.	10	v3. Odi1 003e Otate (1/20/22)
BLOCKS		
CAREER:	2	at Wyoming (1/22/22)
SEASON:	2 2	at Wyoming (1/22/22)
02/100/11	-	
CTEALC		
STEALS		
CAREER:	8	vs. Grambling State (11/15/21)
SEASON:	8	vs. Grambling State (11/15/21)
	-	
MINUTES		
MINUTES		
CAREER:	40	at Air Force (2/5/22)
SEASON:	40	at Air Force (2/5/22)





JAVONTÈ JOHNSON

Guard | 6-6 | Colorado Springs, Colo. Cheyenne Mountain HS

8.0 PPG | 4.5 RPG | 28.1 MPG

SEASON HIGHLIGHTS

- Had 11 points (4-4 FG) at Wyoming (Jan. 22)
- Had 18 points (7-8 FG, 4-5 3FG) at No. 23 Colorado State (Jan. 19)
- Had 23 points (7-9 3FGs) for first career 20-point game vs. Utah State (Jan. 8)
- Had 16 points and nine rebounds vs. UTEP (Dec. 12)
- Had 12 points (2-3 3FG, 6-6 FT) in a career-high 37 minutes at New Mexico State (Nov. 30)
- Had 13 points (5-6 FG, 3-3 3FG) vs. UAB (Nov.25)
- Had eight points and seven rebounds in first start of the season vs Montana State (Nov. 20)
- Set career highs of 16 points and 10 rebounds for first career double-double vs. Grambling St. (Nov. 15)

GAME-BY-GAME STATS

Opponent	MP	FG-A	3G-A	FT-A	O-D-T	PF	Α	то	BS	ST	TP	
FÁU	17	2-2	1-1	2-4	0-2-2	3	0	1	0	0	7	
at Colorado	23	3-5	2-3	2-2	0-3-3	3	0	1	0	1	10	
Grambling State	29	5-6	3-4	3-4	1-9-10	0	1	2	0	0	16	
Montana State*	34	3-9	2-6	0-1	2-5-7	0	0	0	0	0	8	
Western NM*	21	3-7	2-4	2-2	0-6-6	1	1	0	0	2	10	
vs. UAB*	33	5-6	3-3	0-0	0-2-2	4	1	2	0	0	13	
vs. Towson*	26	1-9	0-5	2-4	3-5-8	1	1	2	0	0	4	
at NM State*	37	2-6	2-3	6-6	2-3-5	3	2	0	0	1	12	
NM State*	39	1-5	0-1	1-3	4-4-8	1	2	1	0	1	3	
Denver*	21	1-3	1-3	2-2	0-5-5	1	1	0	1	0	5	
UTEP*	31	6-11	1-2	3-3	3-6-9	1	0	0	0	0	16	
SMU*	30	1-5	1-2	1-1	2-2-4	1	0	0	0	0	4	
Norfolk State*	24	2-5	2-4	0-1	1-3-4	1	0	0	0	0	6	
at Nevada*	18	0-2	0-2	0-0	0-3-3	4	0	1	0	2	0	
Utah State*	37	8-12	7-9	0-0	2-4-6	2	1	2	0	0	23	
at UNLV*	31	2-6	1-4	2-3	0-3-3	1	1	0	0	0	7	
Boise State*	28	0-0	0-0	0-1	0-4-4	3	0	0	1	1	0	
at Colorado State*	30	7-8	4-5	0-1	0-2-2	5	0	0	1	0	18	
at Wyoming*	32	4-4	2-2	1-2	0-1-1	5	2	0	0	0	11	
Fresno State*	24	2-9	0-6	0-0	1-0-1	1	0	1	0	0	4	
San Jose State*	35	4-8	0-2	2-2	1-7-8	2	3	2	1	2	10	
at San Diego State*	19	1-4	1-2	0-0	0-2-2	1	1	0	0	0	3	
at Air Force*	31	2-6	2-5	0-0	0-3-3	4	1	1	1	0	6	
Northern NM*	21	2-4	1-3	0-0	1-3-4	0	2	1	0	1	5	
Wyoming*	30	0-0	0-0	0-0	0-4-4	1	0	0	0	3	0	
Colorado State*	30	3-6	1-4	0-0	0-2-2	4	1	0	3	1	7	
* game started												

CAREER STATISTICS

Year	G-GS	Min-Avg.	FG-FGA	Pct.	3FG-3FGA	Pct.	FT-FTA	Pct.	Off-Def.	Reb-Avg.	PF-DQ	Ast	TO	Blk	Stl	Pts-Avg
2020-21	22-3	276-12.5	21-73	.288	6-34	.176	16-22	.727	14-21	35-1.6	21-0	7	4	2	7	64-2.9
Conf	17-2	197-11.6	12-50	.240	4-26	.154	10-13	.769	9-13	22-1.3	19-0	4	4	2	4	38-2.2
2021-22	26-23	731-28.1	70-148	.473	39-85	.459	29-42	.690	23-93	116-4.5	53-2	21	17	8	15	208-8.0
Conf	12-12	345-28.8	33-65	.508	18-41	.439	5-9	.556	4-35	39-3.3	33-2	10	7	7	9	89-7.4
CAREER	48-26	1006-21.0	91-221	.412	45-119	.378	45-64	.703	37-114	151-3.1	74-2	28	21	10	22	272-5.7

SINGLE GAME HIGHS

2111955		
POINTS CAREER: SEASON:	23 23	vs. Utah State (1/8/21) vs. Utah State (1/8/21)
REBOUN	DS	
CAREER:	10	vs. Grambling State (11/15/21)
SEASON:	10	vs. Grambling State (11/15/21)
FIELD GO	ALS	
CAREER:	8	vs. Utah State (1/8/21)
SEASON:	8	vs. Utah State (1/8/21)
FIELD GO	AL A	TTEMPTS

13

CAREER:	12	vs. Utah State (1/8/21)
SEASON:	12	vs. Utah State (1/8/21)

3-POINTERS

CAREER:	7	vs. Utah State (1/8/21
SEASON:	7	vs. Utah State (1/8/21

3-POINT ATTEMPTS

CAREER:	9	vs. Utah State (1/8/21)
SEASON:	9	vs. Utah State (1/8/21)

FREE THROWS

CAREER:	6	at New Mexico State (11/30/21)
SEASON:	6	at New Mexico State (11/30/21)

FREE THROW ATTEMPTS

CAREER:	6	twice
SEASON:	6	at New Mexico State (11/30/21)

ASSISTS

 CAREER:
 3
 vs. San Jose State (1/28/22)

 SEASON:
 3
 vs. San Jose State (1/28/22)

BLOCKS CAREER: 3

CAREER: SEASON:

3 vs. Colorado State (2/17/22)

vs. Colorado State (2/17/22)

STEALS CAREER: 3 vs SEASON: 3 vs

3 vs. Wyoming (2/15/22) 3 vs. Wyoming (2/15/22)

MINUTES

CAREER: 39 vs. New Mexico State (12/6/21) SEASON: 39 vs. New Mexico State (12/6/21)





JAY ALLEN-TOVAR

Forward | 6-9 | San Jose, Calif. Valley Christian HS | Salt Lake CC

8.5 PPG | 5.0 RPG | 23.8 MPG

SEASON HIGHLIGHTS

- Had 17 points (7-9 FG, 3-4 3FG) and seven rebounds vs. Colorado State (Feb. 17)
- Had 15 points and eight rebounds vs. No. 22 Wyoming (Feb. 15)
- Had 10 points (4-5 FG), nine rebounds and a career-high four blocks at Air Force (Feb. 5)
- Had 18 points (8-12 FG) vs. San Jose State (Jan. 28)
- Scored a career-high 25 points (10-14 FG) and had six rebounds at Wyoming (Jan. 22)
- Had 15 points and 11 rebounds for first career double-double at New Mexico State (Nov. 30)
- · Scored 14 points vs. Western New Mexico (Nov. 22)
- Had 18 points, eight rebounds and three blocks in the season-opener vs. FAU (Nov. 10)

GAME-BY-GAME STATS

Opponent	MP	FG-A	3G-A	FT-A	O-D-T	PF	Α	то	BS	ST	TP	
FÁU*	33	7-14	3-8	1-1	3-5-8	1	0	2	3	0	18	
at Colorado*	20	1-5	0-3	1-2	1-1-2	2	1	1	1	0	3	
Grambling State	13	0-2	0-2	0-0	0-2-2	2	1	0	1	2	0	
Montana State	9	0-1	0-1	2-2	1-0-1	1	0	0	1	0	2	
Western NM	20	5-8	2-3	2-4	1-3-4	1	0	1	3	1	14	
vs. UAB	14	1-1	0-0	0-0	0-1-1	0	0	1	0	0	2	
vs. Towson	30	2-6	0-0	0-0	1-2-3	2	0	2	1	1	4	
at NM State	31	5-11	1-5	4-4	2-9-11	3	1	2	0	1	15	
NM State	23	3-10	0-6	0-1	0-4-4	1	0	0	2	0	6	
Denver	17	2-2	0-0	5-5	2-8-10	0	0	2	3	0	9	
UTEP	21	2-7	0-3	1-2	2-3-5	3	1	1	2	0	5	
SMU	10	1-2	0-0	1-2	0-1-1	0	0	0	1	0	3	
Norfolk State	16	2-8	0-2	2-2	4-6-10	0	1	1	3	0	6	
at Nevada	22	2-6	1-4	0-1	5-3-8	0	2	1	0	0	5	
Utah State	20	1-2	0-1	0-0	0-3-3	1	1	0	1	0	2	
at UNLV	10	1-4	0-1	0-0	0-3-3	1	0	0	0	0	2	
Boise State	30	4-6	3-4	0-0	0-4-4	2	0	2	3	0	11	
at Colorado State*	28	2-5	1-2	0-0	0-3-3	3	1	0	0	1	5	
at Wyoming*	38	10-14	4-7	1-2	0-6-6	2	0	1	1	1	25	
Fresno State*	32	3-6	2-4	2-2	1-6-7	3	0	0	1	0	10	
San Jose State*	34	8-12	2-2	0-2	1-3-4	3	0	3	2	0	18	
at San Diego State*	26	1-6	1-3	0-0	0-3-3	0	1	1	1	0	3	
at Air Force*	35	4-5	0-0	2-2	1-8-9	3	1	2	4	1	10	
Northern NM*	18	5-9	0-1	0-0	0-3-3	1	0	1	1	1	10	
Wyoming*	34	5-9	2-5	3-5	2-6-8	3	1	2	2	1	15	
Colorado State*	34	7-9	3-4	0-0	1-6-7	1	0	3	2	0	17	
* game started												

CAREER STATISTICS

Year	G-GS	Min-Avg.	FG-FGA	Pct.	3FG-3FGA	Pct.	FT-FTA	Pct.	Off-Def.	Reb-Avg.	PF-DQ	Ast	TO	Blk	Stl	Pts-Avg
2019-20^	31-1	378-12.2	61-113	.540	11-37	.297	32-44	.727	18-65	83-2.7	28-0	19	23	20	6	165-5.3
2020-21^	24-17	530-22.1	99-163	.607	12-47	.255	45-65	.692	44-112	156-6.5	31-0	25	23	30	16	255-10.6
JUCO Tota	al 55-18	908-16.5	160-276	580	23-84	274	77-109	706	62-177	239-4.3	59-0	44	56	50	22	420-7.6
2021-22	26-11	618-23.8	84-170	.494	25-71	.352	27-39	.692	28-102	130-5.0	39-0	12	29	39	10	220-8.5
Conf	12-8	342-28.5	48-84	.571	19-37	.514	8-14	.571	11-54	65-5.4	22-0	7	15	17	4	123-10.3

^ at Salt Lake CC

SINGLE GAME HIGHS (MCAA)

21

OINTS	
AREER:	25

POINTS CAREER: SEASON:	25 25	at Wyoming (1/22/22) at Wyoming (1/22/22)
REBOUND CAREER: SEASON:	95 11 11	at New Mexico State (11/30/21) at New Mexico State (11/30/21)
FIELD GO Career: Season:	ALS 10 10	at Wyoming (1/22/22) at Wyoming (1/22/22)
Field Go Career: Season:	AL A 14 14	TTEMPTS twice twice
3-POINTE CAREER: SEASON:	RS 4 4	at Wyoming (1/22/22) at Wyoming (1/22/22)
3-POINT / CAREER: SEASON:	8 8 8	ws. FAU (11/10/21) vs. FAU (11/10/21)
Free Thr Career: Season:	5 5	S vs. Denver (12/9/21) vs. Denver (12/9/21)
FREE THR CAREER: SEASON:	ow 5 5	ATTEMPTS twice twice
ASSISTS CAREER: SEASON:	2 2	at Nevada (1/1/22) at Nevada (1/1/22)
BLOCKS CAREER: SEASON:	4 4	at Air Force (2/5/22) at Air Force (2/5/22)
STEALS CAREER: SEASON:	2 2	vs. Grambling State (11/15/21) vs. Grambling State (11/15/21)
	20	at $M_{\rm H}$ are (1/22/22)

CAREER: 38 SEASON: 38

at Wyoming (1/22/22) at Wyoming (1/22/22)





TARYN TODD

Guard | 6-5 | Vaughan, Ont. Findlay Prep | TCU

5.0 PPG | 2.4 RPG | 17.3 MPG

SEASON HIGHLIGHTS

- Scored eight points at San Diego State (Jan. 31)
- Had eight points and two assists at Wyoming (Jan. 22)
- Scored eight points (8-10 FT) at New Mexico State (Nov. 30)
- Had 14 points vs. Towson (Nov. 26)
- Set career highs of 16 points and four blocks vs. Grambling State (Nov. 15)
- Set career highs of 12 points and seven steals at Colorado (Nov. 13)
- · Scored two points in the season opener vs. FAU (Nov. 10)
- Scored six points in the exhibition vs. New Mexico Highlands (Nov. 5)

GAME-BY-GAME STATS

Opponent	MP	FG-A	3G-A	FT-A	0-D-T	PF	Α	TO	BS	ST	TP	
FAU*	18	0-1	0-0	2-2	0-1-1	1	2	0	0	0	2	
at Colorado*	20	4-6	0-0	4-5	0-0-0	5	0	0	0	7	12	
Grambling State*	33	6-12	2-4	2-2	1-2-3	1	1	1	4	1	16	
Montana State*	35	1-4	0-1	5-6	1-4-5	3	2	3	1	1	7	
Western NM*	18	1-1	0-0	0-0	0-2-2	4	1	4	0	1	2	
vs. UAB*	26	2-4	0-0	2-2	2-2-4	4	2	2	1	1	6	
vs. Towson*	31	5-12	2-5	2-3	3-1-4	3	1	1	2	1	14	
at NM State*	17	0-3	0-1	8-10	2-2-4	3	3	0	0	2	8	
NM State*	13	0-2	0-1	0-2	0-3-3	1	0	0	0	0	0	
Denver*	22	3-5	0-0	0-0	2-2-4	3	1	0	1	0	6	
UTEP*	16	1-3	0-1	0-0	0-1-1	5	1	1	0	1	2	
SMU*	14	1-2	0-0	0-0	2-3-5	0	1	0	0	0	2	
Norfolk State*	17	3-6	0-2	0-0	1-2-3	1	0	0	1	0	6	
at Nevada	20	1-4	0-0	2-4	2-2-4	3	0	1	0	0	4	
Utah State	10	1-1	0-0	0-0	2-2-4	1	1	0	0	1	2	
at UNLV	14	0-3	0-2	0-0	0-1-1	1	0	1	1	0	0	
Boise State					-DNP-							
at Colorado State	14	1-3	1-2	0-0	0-1-1	2	0	1	1	0	3	
at Wyoming	15	3-7	2-6	0-0	0-1-1	1	2	1	0	0	8	
Fresno State	9	0-1	0-0	0-0	0-1-1	1	0	0	1	3	0	
San Jose State					-DNP-							
at San Diego State	10	2-4	0-0	4-5	0-1-1	0	0	0	0	1	8	
at Air Force	5	0-0	0-0	0-0	0-1-1	2	1	0	0	0	0	
Northern NM	20	1-6	0-3	4-4	0-3-3	1	1	1	1	1	6	
Wyoming	1	0-1	0-1	0-0	0-0-0	1	0	0	0	0	0	
Colorado State					-DNP-							
* game started												

CAREER STATISTICS

Year	G-GS	Min-Avg.	FG-FGA	Pct.	3FG-3FGA	Pct.	FT-FTA	Pct.	Off-Def.	Reb-Avg.	PF-DQ	Ast	TO	Blk	Stl	Pts-Avg
2020-21 ^	26-5	460-17.7	43-104	.413	18-47	.383	13-23	.565	7-32	39-1.5	42-1	34	34	5	14	117-4.5
Conf	16-2	300-18.8	24-59	.407	10-24	.417	8-12	.667	4-28	32-2.0	28-1	23	25	3	7	66-4.1
2021-22	23-13	397-17.3	36-91	.396	7-29	.241	35-45	.778	18-38	56-2.4	47-2	20	17	14	21	114-5.0
Conf	9-0	97-10.8	8-24	.333	3-11	.273	6-9	.667	4-10	14-1.6	12-0	4	4	3	5	25-2.8
CAREER	49-18	857-17.5	79-195	.405	25-76	.329	48-68	.706	25-70	95-1.9	89-3	54	51	19	35	231-4.7

^ at TCU



SINGLE GAME HIGHS

POINTS CAREER:16vs. Grambling State (11/15/21)SEASON:16vs. Grambling State (11/15/21)SEASON:5twiceFIELD GOALS CAREER:6vs. Grambling State (11/15/21)SEASON:6vs. Grambling State (11/15/21)SEASON:6vs. Grambling State (11/15/21)SEASON:6vs. Grambling State (11/15/21)SEASON:6vs. Grambling State (11/15/21)SEASON:12twiceSEASON:12twice3-POINTERS CAREER:2eight timesSEASON:2three timesSEASON:2three timesSEASON:6at Wyoming (1/22/22)SEASON:6at Wyoming (1/22/22)SEASON:6at New Mexico State (11/30/21)SEASON:8at New Mexico State (11/30/21)SEASON:10at New Mexico State (11/30/21)SEASON:10at New Mexico State (11/30/21)SEASON:3at New Mexico State (11/15/21)SEASON:3at New Mexico State (11/15/21)SEASON:3at Colorado (11/13/21)SEASON:7at Colorado (11/13/21)SEAS			
REBOUNDSCAREER:5three timesSEASON:5twiceFIELD GOALSvs. Grambling State (11/15/21)SEASON:6vs. Grambling State (11/15/21)SEASON:6vs. Grambling State (11/15/21)FIELD GOAL ATTEMPTSCAREER:12CAREER:12three timesSEASON:12twice3-POINTERScAREER:2cAREER:2eight timesSEASON:2three times3-POINT ATTEMPTSCAREER:6CAREER:6at Wyoming (1/22/22)SEASON:6at Wyoming (1/22/22)SEASON:6at Wyoming (1/22/22)SEASON:6at Wyoming (1/22/22)SEASON:6at Wyoming (1/22/22)SEASON:8at New Mexico State (11/30/21)SEASON:8at New Mexico State (11/30/21)SEASON:8at New Mexico State (11/30/21)SEASON:10at New Mexico State (11/30/21)SEASON:3at New Mexico State (11/30/21)SEASON:3at New Mexico State (11/130/21)SEASON:3at New Mexico State (11/15/21)SEASON:4vs. Grambling State (11/15/21)SEASON:4vs. Grambling State (11/15/21)SEASON:7at Colorado (11/13/21)MINUTES25vs. Montana State (11/20/21)	CAREER:		
CAREER:5three timesSEASON:5twiceFIELD GOALS CAREER:6vs. Grambling State (11/15/21)SEASON:6vs. Grambling State (11/15/21)SEASON:6vs. Grambling State (11/15/21)FIELD GOAL ATTEMPTS CAREER:12three timesSEASON:12twice3-POINTERS CAREER:2eight timesSEASON:2three times3-POINT ATTEMPTS CAREER:6at Wyoming (1/22/22)SEASON:6at Wyoming (1/22/22)SEASON:6at Wyoming (1/22/22)FREE THROWS CAREER:8at New Mexico State (11/30/21)SEASON:8at New Mexico State (11/30/21)SEASON:10at New Mexico State (11/30/21)SEASON:10at New Mexico State (11/30/21)SEASON:3at New Mexico State (11/130/21)SEASON:4vs. Grambling State (11/15/21)SEASON:4vs. Grambling State (11/15/21)SEASON:7at Colorado (11/13/21)MINUTES CAREER:35vs. Montana State (11/20/21)			3 . ,
CAREER:5three timesSEASON:5twiceFIELD GOALS CAREER:6vs. Grambling State (11/15/21)SEASON:6vs. Grambling State (11/15/21)SEASON:6vs. Grambling State (11/15/21)FIELD GOAL ATTEMPTS CAREER:12three timesSEASON:12twice3-POINTERS CAREER:2eight timesSEASON:2three times3-POINT ATTEMPTS CAREER:6at Wyoming (1/22/22)SEASON:6at Wyoming (1/22/22)SEASON:6at Wyoming (1/22/22)FREE THROWS CAREER:8at New Mexico State (11/30/21)SEASON:8at New Mexico State (11/30/21)SEASON:10at New Mexico State (11/30/21)SEASON:10at New Mexico State (11/30/21)SEASON:3at New Mexico State (11/130/21)SEASON:4vs. Grambling State (11/15/21)SEASON:4vs. Grambling State (11/15/21)SEASON:7at Colorado (11/13/21)MINUTES CAREER:35vs. Montana State (11/20/21)	REBOUND	S	
SEASON:5twiceFIELD GOALSCAREER:6vs. Grambling State (11/15/21)SEASON:6vs. Grambling State (11/15/21)SEASON:6vs. Grambling State (11/15/21)FIELD GOAL ATTEMPTSCAREER:12three timesSEASON:12twice3-POINTERSCAREER:2eight timesSEASON:2three times3-POINT ATTEMPTSCAREER:6at Wyoming (1/22/22)SEASON:6at Wyoming (1/22/22)SEASON:6at Wyoming (1/22/22)FREE THROWSCAREER:8at New Mexico State (11/30/21)SEASON:8at New Mexico State (11/30/21)SEASON:10at New Mexico State (11/30/21)SEASON:10at New Mexico State (11/30/21)ASSISTSCAREER:4twiceSEASON:3at New Mexico State (11/30/21)SEASON:3at New Mexico State (11/30/21)SEASON:3at New Mexico State (11/30/21)SEASON:4vs. Grambling State (11/15/21)SEASON:4vs. Grambling State (11/15/21)SEASON:7at Colorado (11/13/21)MINUTESCAREER:35vs. Montana State (11/20/21)			three times
FIELD GOALS CAREER: 6 vs. Grambling State (11/15/21) SEASON: 6 vs. Grambling State (11/15/21) SEASON: 6 vs. Grambling State (11/15/21) FIELD GOAL ATTEMPTS CAREER: 12 CAREER: 12 three times SEASON: 12 twice 3-POINTERS CAREER: 2 CAREER: 2 eight times SEASON: 2 three times 3-POINT ATTEMPTS CAREER: 6 CAREER: 6 at Wyoming (1/22/22) SEASON: 8 at New Mexico State (11/30/21) SEASON: 8 at New Mexico State (11/30/21) SEASON: 10 at New Mexico State (11/30/21) SEASON: 3 at New Mexico State (11/10/21) ASSISTS CAREER: 4 vs. Grambling State (11/15/21) SEASON:	····		twice
CAREER:6vs. Grambling State (11/15/21)SEASON:6vs. Grambling State (11/15/21)FIELD GOAL ATTEMPTS CAREER:12three times season:SEASON:12twice 3-POINTERS CAREER:2eight times season:SEASON:2three times 3-POINT ATTEMPTS CAREER:6at Wyoming (1/22/22)SEASON:6at Wyoming (1/22/22)FREE THROWS CAREER:6at New Mexico State (11/30/21)SEASON:8at New Mexico State (11/30/21)SEASON:8at New Mexico State (11/30/21)SEASON:10at New Mexico State (11/30/21)SEASON:10at New Mexico State (11/30/21)SEASON:3at New Mexico State (11/30/21)BLOCKS CAREER:4twiceCAREER:4twiceSEASON:3at Colorado (11/13/21)STEALS CAREER:7at Colorado (11/13/21)MINUTES CAREER:35vs. Montana State (11/20/21)	02/10011	Ŭ	
CAREER:6vs. Grambling State (11/15/21)SEASON:6vs. Grambling State (11/15/21)FIELD GOAL ATTEMPTS CAREER:12three times season:SEASON:12twice 3-POINTERS CAREER:2eight times season:SEASON:2three times 3-POINT ATTEMPTS CAREER:6at Wyoming (1/22/22)SEASON:6at Wyoming (1/22/22)FREE THROWS CAREER:6at New Mexico State (11/30/21)SEASON:8at New Mexico State (11/30/21)SEASON:8at New Mexico State (11/30/21)SEASON:10at New Mexico State (11/30/21)SEASON:10at New Mexico State (11/30/21)SEASON:3at New Mexico State (11/30/21)BLOCKS CAREER:4twiceCAREER:4twiceSEASON:3at Colorado (11/13/21)STEALS CAREER:7at Colorado (11/13/21)MINUTES CAREER:35vs. Montana State (11/20/21)	FIFI D GO	ΔΙς	
SEASON:6vs. Grambling State (11/15/21)FIELD GOAL ATTEMPTS CAREER:12three times season:SEASON:12twice 3-POINTERS CAREER:2eight times season:SEASON:2three times 3-POINT ATTEMPTS CAREER:6at Wyoming (1/22/22) FREE THROWS CAREER:8at New Mexico State (11/30/21)SEASON:8at New Mexico State (11/30/21)SEASON:8at New Mexico State (11/30/21) FREE THROW ATTEMPTS CAREER:10at New Mexico State (11/30/21) FREE THROW ATTEMPTS CAREER:10at New Mexico State (11/30/21) FREE THROW ATTEMPTS CAREER:10at New Mexico State (11/30/21) BLOCKS CAREER:4twiceSEASON:3at New Mexico State (11/15/21) STEALS CAREER:7at Colorado (11/13/21) MINUTES CAREER:7at Colorado (11/13/21) MINUTES CAREER:35vs. Montana State (11/20/21)			vs. Grambling State (11/15/21)
FIELD GOAL ATTEMPTS CAREER: 12 three times SEASON: 12 twice 3-POINTERS eight times SEASON: 2 three times SEASON: 2 three times 3-POINT ATTEMPTS CAREER: 6 at Wyoming (1/22/22) SEASON: 6 at Wyoming (1/22/22) EREE THROWS CAREER: 6 at New Mexico State (11/30/21) SEASON: 8 at New Mexico State (11/30/21) SEASON: 10 at New Mexico State (11/30/21) SEASON: 3 at New Mexico State (11/30/21) BLOCKS CAREER: 4 CAREER: 4 vs. Grambling State (11/15/21) SEASON: 4 vs. Grambling State (11/15/21) SEASON: 7 at Colorado (11/13/21) SEASON: 7 at Colorado (11/13/21) MINUTES Xs. Montana State (11/20/21)		-	
CAREER: 12 three times SEASON: 12 twice 3-POINTERS eight times CAREER: 2 eight times SEASON: 2 three times 3-POINT ATTEMPTS CAREER: 6 CAREER: 6 at Wyoming (1/22/22) SEASON: 6 at Wyoming (1/22/22) FREE THROWS CAREER: 8 CAREER: 8 at New Mexico State (11/30/21) SEASON: 8 at New Mexico State (11/30/21) FREE THROW ATTEMPTS CAREER: 10 CAREER: 10 at New Mexico State (11/30/21) SEASON: 10 at New Mexico State (11/30/21) SEASON: 3 at New Mexico State (11/30/21) ASSISTS CAREER: 4 CAREER: 4 twice SEASON: 3 at New Mexico State (11/30/21) BLOCKS CAREER: 4 vs. Grambling State (11/15/21) SEASON: 4 vs. Grambling State (11/15/21) SEASON: 7 at Colorado (11/13/21) SEASON: <th>OLAOON.</th> <th>0</th> <th></th>	OLAOON.	0	
CAREER: 12 three times SEASON: 12 twice 3-POINTERS eight times CAREER: 2 eight times SEASON: 2 three times 3-POINT ATTEMPTS CAREER: 6 CAREER: 6 at Wyoming (1/22/22) SEASON: 6 at Wyoming (1/22/22) FREE THROWS CAREER: 8 CAREER: 8 at New Mexico State (11/30/21) SEASON: 8 at New Mexico State (11/30/21) FREE THROW ATTEMPTS CAREER: 10 CAREER: 10 at New Mexico State (11/30/21) SEASON: 10 at New Mexico State (11/30/21) SEASON: 3 at New Mexico State (11/30/21) ASSISTS CAREER: 4 CAREER: 4 twice SEASON: 3 at New Mexico State (11/30/21) BLOCKS CAREER: 4 vs. Grambling State (11/15/21) SEASON: 4 vs. Grambling State (11/15/21) SEASON: 7 at Colorado (11/13/21) SEASON: <th></th> <th>ΔΙΔ</th> <th>TTEMDTS</th>		ΔΙΔ	TTEMDTS
SEASON: 12 twice 3-POINTERS CAREER: 2 eight times SEASON: 2 three times 3-POINT ATTEMPTS CAREER: 6 at Wyoming (1/22/22) SEASON: 6 at Wyoming (1/22/22) FREE THROWS CAREER: 8 at New Mexico State (11/30/21) SEASON: 8 at New Mexico State (11/30/21) FREE THROW ATTEMPTS CAREER: 10 CAREER: 10 at New Mexico State (11/30/21) SEASON : 10 at New Mexico State (11/30/21) SEASON : 3 at New Mexico State (11/30/21) ASSISTS CAREER : 4 CAREER: 4 twice SEASON: 3 at New Mexico State (11/30/21) BLOCKS CAREER : 4 CAREER: 4 vs. Grambling State (11/15/21) SEASON: 7 at Colorado (11/13/21) STEALS CAREER : 7 CAREER: 7 at Colorado (11/13/21) MINUTES Xs. Montana State (11/20/21) </th <th></th> <th></th> <th></th>			
3-POINTERS CAREER: 2 eight times SEASON: 2 three times 3-POINT ATTEMPTS CAREER: 6 at Wyoming (1/22/22) SEASON: 6 at Wyoming (1/22/22) SEASON: 6 at Wyoming (1/22/22) FREE THROWS CAREER: 8 at New Mexico State (11/30/21) SEASON: 8 at New Mexico State (11/30/21) FREE THROW ATTEMPTS CAREER: 10 at New Mexico State (11/30/21) SEASON: 10 at New Mexico State (11/30/21) SEASON: 10 at New Mexico State (11/30/21) ASSISTS CAREER: 4 twice SEASON: 3 at New Mexico State (11/30/21) BLOCKS CAREER: 4 vs. Grambling State (11/15/21) SEASON: 4 vs. Grambling State (11/15/21) SEASON: 7 at Colorado (11/13/21) SEASON: 7 at Colorado (11/13/21) MINUTES 25 vs. Montana State (11/20/21)	•		
CAREER:2eight timesSEASON:2three times 3-POINT ATTEMPTS CAREER:6at Wyoming (1/22/22)SEASON:6at Wyoming (1/22/22) FREE THROWS CAREER:8at New Mexico State (11/30/21) FREE THROW ATTEMPTS CAREER:10at New Mexico State (11/30/21) FREE THROW ATTEMPTS CAREER:10at New Mexico State (11/30/21) FREE THROW ATTEMPTS CAREER:10at New Mexico State (11/30/21) ASSISTS CAREER:4twiceSEASON:3at New Mexico State (11/30/21) BLOCKS CAREER:4vs. Grambling State (11/15/21) STEALS CAREER:7at Colorado (11/13/21) SEASON :7at Colorado (11/13/21) MINUTES CAREER:35vs. Montana State (11/20/21)	SEASON.	12	lwice
CAREER:2eight timesSEASON:2three times 3-POINT ATTEMPTS CAREER:6at Wyoming (1/22/22)SEASON:6at Wyoming (1/22/22) FREE THROWS CAREER:8at New Mexico State (11/30/21) FREE THROW ATTEMPTS CAREER:10at New Mexico State (11/30/21) FREE THROW ATTEMPTS CAREER:10at New Mexico State (11/30/21) FREE THROW ATTEMPTS CAREER:10at New Mexico State (11/30/21) ASSISTS CAREER:4twiceSEASON:3at New Mexico State (11/30/21) BLOCKS CAREER:4vs. Grambling State (11/15/21) STEALS CAREER:7at Colorado (11/13/21) SEASON :7at Colorado (11/13/21) MINUTES CAREER:35vs. Montana State (11/20/21)		DC	
SEASON:2three times 3-POINT ATTEMPTS CAREER:6at Wyoming (1/22/22) SEASON:SEASON:6at Wyoming (1/22/22) FREE THROWS CAREER:8at New Mexico State (11/30/21) SEASON: FREE THROW ATTEMPTS CAREER:10at New Mexico State (11/30/21) SEASON :8at New Mexico State (11/30/21) SEASON :10at New Mexico State (11/30/21) SEASON :10at New Mexico State (11/30/21) SEASON :10at New Mexico State (11/30/21) BLOCKS CAREER:4twice twice SEASON:3 STEALS CAREER:7at Colorado (11/13/21) STEALS CAREER:7at Colorado (11/13/21) MINUTES CAREER:35vs. Montana State (11/20/21)	-		aight times
3-POINT ATTEMPTS CAREER: 6 at Wyoming (1/22/22) SEASON: 6 at Wyoming (1/22/22) FREE THROWS CAREER: 8 CAREER: 8 at New Mexico State (11/30/21) SEASON: 8 at New Mexico State (11/30/21) FREE THROW ATTEMPTS CAREER: 10 CAREER: 10 at New Mexico State (11/30/21) SEASON: 10 at New Mexico State (11/30/21) SEASON: 10 at New Mexico State (11/30/21) ASSISTS CAREER: 4 CAREER: 4 twice SEASON: 3 at New Mexico State (11/30/21) BLOCKS CAREER: 4 CAREER: 4 vs. Grambling State (11/15/21) SEASON: 4 vs. Grambling State (11/15/21) STEALS CAREER: 7 CAREER: 7 at Colorado (11/13/21) MINUTES X X CAREER: 35 vs. Montana State (11/20/21)	•	2	0
CAREER:6at Wyoming (1/22/22)SEASON:6at Wyoming (1/22/22)FREE THROWSCAREER:8at New Mexico State (11/30/21)SEASON:8at New Mexico State (11/30/21)FREE THROW ATTEMPTSCAREER:10at New Mexico State (11/30/21)SEASON:10at New Mexico State (11/30/21)ASSISTSCAREER:4twiceSEASON:3at New Mexico State (11/30/21)BLOCKSCAREER:4twiceSEASON:3at New Mexico State (11/15/21)SEASON:4vs. Grambling State (11/15/21)SEASON:4vs. Grambling State (11/15/21)SEASON:7at Colorado (11/13/21)MINUTES7at Colorado (11/13/21)MINUTES35vs. Montana State (11/20/21)	SEASON:	Ζ	unee unes
CAREER:6at Wyoming (1/22/22)SEASON:6at Wyoming (1/22/22)FREE THROWSCAREER:8at New Mexico State (11/30/21)SEASON:8at New Mexico State (11/30/21)FREE THROW ATTEMPTSCAREER:10at New Mexico State (11/30/21)SEASON:10at New Mexico State (11/30/21)ASSISTSCAREER:4twiceSEASON:3at New Mexico State (11/30/21)BLOCKSCAREER:4twiceSEASON:3at New Mexico State (11/15/21)SEASON:4vs. Grambling State (11/15/21)SEASON:4vs. Grambling State (11/15/21)SEASON:7at Colorado (11/13/21)MINUTES7at Colorado (11/13/21)MINUTES35vs. Montana State (11/20/21)			MDTC
SEASON:6at Wyoming (1/22/22)FREE THROWS CAREER:8at New Mexico State (11/30/21)SEASON:8at New Mexico State (11/30/21)FREE THROW ATTEMPTS CAREER:10at New Mexico State (11/30/21)SEASON:10at New Mexico State (11/30/21)ASSISTS CAREER:4twiceSEASON:3at New Mexico State (11/30/21)BLOCKS CAREER:4twiceCAREER:4twiceSEASON:3at New Mexico State (11/15/21)SEASON:4vs. Grambling State (11/15/21)STEALS CAREER:7at Colorado (11/13/21)MINUTES CAREER:35vs. Montana State (11/20/21)			
FREE THROWSCAREER:8at New Mexico State (11/30/21)SEASON:8at New Mexico State (11/30/21)FREE THROW ATTEMPTSCAREER:10at New Mexico State (11/30/21)SEASON:10at New Mexico State (11/30/21)ASSISTSCAREER:4twiceSEASON:3at New Mexico State (11/30/21)BLOCKSCAREER:4twiceSEASON:3at New Mexico State (11/15/21)SEASON:4vs. Grambling State (11/15/21)STEALSCAREER:7CAREER:7at Colorado (11/13/21)SEASON:7at Colorado (11/13/21)MINUTES25vs. Montana State (11/20/21)			
CAREER:8at New Mexico State (11/30/21)SEASON:8at New Mexico State (11/30/21)FREE THROW ATTEMPTSCAREER:10at New Mexico State (11/30/21)SEASON:10at New Mexico State (11/30/21)ASSISTSCAREER:4twiceSEASON:3at New Mexico State (11/30/21)BLOCKSVs. Grambling State (11/30/21)SEASON:4vs. Grambling State (11/15/21)SEASON:4vs. Grambling State (11/15/21)STEALSCAREER:7CAREER:7at Colorado (11/13/21)MINUTES5vs. Montana State (11/20/21)	SEASON:	6	at wyoming (1/22/22)
CAREER:8at New Mexico State (11/30/21)SEASON:8at New Mexico State (11/30/21)FREE THROW ATTEMPTSCAREER:10at New Mexico State (11/30/21)SEASON:10at New Mexico State (11/30/21)ASSISTSCAREER:4twiceSEASON:3at New Mexico State (11/30/21)BLOCKSVs. Grambling State (11/30/21)SEASON:4vs. Grambling State (11/15/21)SEASON:4vs. Grambling State (11/15/21)STEALSCAREER:7CAREER:7at Colorado (11/13/21)MINUTES5vs. Montana State (11/20/21)		0 11	5
SEASON:8at New Mexico State (11/30/21)FREE THROW ATTEMPTSCAREER:10at New Mexico State (11/30/21)SEASON:10at New Mexico State (11/30/21)ASSISTSCAREER:4twiceSEASON:3at New Mexico State (11/30/21)BLOCKSCAREER:4vs. Grambling State (11/15/21)SEASON:4vs. Grambling State (11/15/21)STEALSCAREER:7CAREER:7at Colorado (11/13/21)SEASON:7at Colorado (11/13/21)MINUTES25vs. Montana State (11/20/21)		-	-
FREE THROW ATTEMPTSCAREER:10at New Mexico State (11/30/21)SEASON:10at New Mexico State (11/30/21)ASSISTS CAREER:4twiceSEASON:3at New Mexico State (11/30/21)BLOCKS CAREER:4vs. Grambling State (11/15/21)SEASON:4vs. Grambling State (11/15/21)STEALS CAREER:7at Colorado (11/13/21)STEALS CAREER:7at Colorado (11/13/21)MINUTES CAREER:35vs. Montana State (11/20/21)		-	
CAREER:10at New Mexico State (11/30/21)SEASON:10at New Mexico State (11/30/21)ASSISTS CAREER:4twice at New Mexico State (11/30/21)BLOCKS CAREER:4vs. Grambling State (11/15/21)SEASON:4vs. Grambling State (11/15/21)STEALS CAREER:7at Colorado (11/13/21)STEALS CAREER:7at Colorado (11/13/21)MINUTES CAREER:35vs. Montana State (11/20/21)	SEASON:	ö	at new Mexico State (11/30/21)
CAREER:10at New Mexico State (11/30/21)SEASON:10at New Mexico State (11/30/21)ASSISTS CAREER:4twice at New Mexico State (11/30/21)BLOCKS CAREER:4vs. Grambling State (11/15/21)SEASON:4vs. Grambling State (11/15/21)STEALS CAREER:7at Colorado (11/13/21)STEALS CAREER:7at Colorado (11/13/21)MINUTES CAREER:35vs. Montana State (11/20/21)			ATTEMPTS
SEASON:10at New Mexico State (11/30/21)ASSISTS CAREER:4twice at New Mexico State (11/30/21)BLOCKS CAREER:4vs. Grambling State (11/15/21)SEASON:4vs. Grambling State (11/15/21)STEALS CAREER:7at Colorado (11/13/21)STEALS CAREER:7at Colorado (11/13/21)MINUTES CAREER:35vs. Montana State (11/20/21)			
ASSISTS CAREER:4 twice at New Mexico State (11/30/21)BLOCKS CAREER:4 vs. Grambling State (11/15/21)SEASON:4vs. Grambling State (11/15/21)STEALS CAREER:7 at Colorado (11/13/21)SEASON:7at Colorado (11/13/21)MINUTES CAREER:35 vs. Montana State (11/20/21)			at New Mexico State (11/30/21)
CAREER:4twiceSEASON:3at New Mexico State (11/30/21)BLOCKS CAREER:4vs. Grambling State (11/15/21)SEASON:4vs. Grambling State (11/15/21)STEALS CAREER:7at Colorado (11/13/21)SEASON:7at Colorado (11/13/21)MINUTES CAREER:35vs. Montana State (11/20/21)	SEASON:	10	at new Mexico State (11/30/21)
CAREER:4twiceSEASON:3at New Mexico State (11/30/21)BLOCKS CAREER:4vs. Grambling State (11/15/21)SEASON:4vs. Grambling State (11/15/21)STEALS CAREER:7at Colorado (11/13/21)SEASON:7at Colorado (11/13/21)MINUTES CAREER:35vs. Montana State (11/20/21)	ACCICTC		
SEASON:3at New Mexico State (11/30/21)BLOCKS CAREER:4vs. Grambling State (11/15/21)SEASON:4vs. Grambling State (11/15/21)STEALS CAREER:7at Colorado (11/13/21)SEASON:7at Colorado (11/13/21)MINUTES CAREER:35vs. Montana State (11/20/21)		4	huine.
BLOCKS CAREER:4vs. Grambling State (11/15/21) vs. Grambling State (11/15/21)SEASON:4vs. Grambling State (11/15/21)STEALS CAREER:7at Colorado (11/13/21) at Colorado (11/13/21)MINUTES CAREER:35vs. Montana State (11/20/21)			
CAREER:4vs. Grambling State (11/15/21)SEASON:4vs. Grambling State (11/15/21)STEALS CAREER:7at Colorado (11/13/21)SEASON:7at Colorado (11/13/21)MINUTES CAREER:35vs. Montana State (11/20/21)	SEASON:	3	at new Mexico State (11/30/21)
CAREER:4vs. Grambling State (11/15/21)SEASON:4vs. Grambling State (11/15/21)STEALS CAREER:7at Colorado (11/13/21)SEASON:7at Colorado (11/13/21)MINUTES CAREER:35vs. Montana State (11/20/21)			
SEASON:4vs. Grambling State (11/15/21)STEALS CAREER:7at Colorado (11/13/21)SEASON:7at Colorado (11/13/21)MINUTES CAREER:35vs. Montana State (11/20/21)			
STEALS CAREER:7at Colorado (11/13/21) at Colorado (11/13/21)SEASON:7at Colorado (11/13/21)MINUTES CAREER:35vs. Montana State (11/20/21)	CAREER:	4	
CAREER: 7 at Colorado (11/13/21) SEASON: 7 at Colorado (11/13/21) MINUTES CAREER: 35 vs. Montana State (11/20/21)	0.540.01		
CAREER: 7 at Colorado (11/13/21) SEASON: 7 at Colorado (11/13/21) MINUTES CAREER: 35 vs. Montana State (11/20/21)	SEASON:	4	vs. Grambling State (11/15/21)
SEASON: 7 at Colorado (11/13/21) MINUTES CAREER: 35 vs. Montana State (11/20/21)		4	vs. Grambling State (11/15/21)
MINUTES CAREER: 35 vs. Montana State (11/20/21)	STEALS		
CAREER: 35 vs. Montana State (11/20/21)	STEALS CAREER:	7	at Colorado (11/13/21)
CAREER: 35 vs. Montana State (11/20/21)	STEALS CAREER:	7	at Colorado (11/13/21)
CAREER: 35 vs. Montana State (11/20/21) SEASON: 35 vs. Montana State (11/20/21)	STEALS CAREER: SEASON:	7	at Colorado (11/13/21)
SEASON: 35 vs. Montana State (11/20/21)	STEALS CAREER: SEASON: MINUTES	7 7	at Colorado (11/13/21) at Colorado (11/13/21)
	STEALS CAREER: SEASON: MINUTES CAREER:	7 7 35	at Colorado (11/13/21) at Colorado (11/13/21) vs. Montana State (11/20/21)





JEREMIAH FRANCIS III

Guard | 6-1 | Columbus, Ohio Pickerington Central HS | North Carolina

2.0 PPG | 1.5 APG | 8.6 MPG

SEASON HIGHLIGHTS

- Had four points vs. Northern New Mexico (Feb. 11)
- Scored two points at San Diego State (Jan. 31)
- · Had three points and two assists vs. Norfolk State (Dec. 21)
- Had two points and two assists vs. Denver (Dec. 9)
- Had six points and a career-high seven assists vs. Western New Mexico (Nov. 22)
- Made season debut vs. Grambling State (Nov. 15)
- Had three points and five assists in the exhibition vs. New Mexico Highlands (Nov. 5)

GAME-BY-GAME STATS

UHIIIC·DT·U	HIIC	JIH]]									
Opponent	MP	FG-A	3G-A	FT-A	0-D-T	PF	A	<u>T0</u>	BS	ST	TP	
FAU					-DNP-							
at Colorado					-DNP-							
Grambling State	5	0-1	0-1	0-0	0-0-0	0	0	1	0	0	0	
Montana State	3	0-0	0-0	0-0	0-0-0	0	0	0	0	0	0	
Western NM*	29	3-7	0-1	0-1	0-1-1	1	7	0	0	0	6	
vs. UAB					-DNP-							
vs. Towson					-DNP-							
at NM State					-DNP-							
NM State					-DNP-							
Denver	7	1-1	0-0	0-0	0-2-2	0	2	0	0	0	2	
UTEP					-DNP-							
SMU					-DNP-							
Norfolk State	13	1-4	1-2	0-0	1-1-2	1	2	0	1	0	3	
at Nevada	4	1-1	1-1	0-0	0-0-0	0	0	1	0	0	3	
Utah State					-DNP-							
at UNLV	4	0-1	0-1	0-0	0-0-0	0	2	0	0	0	0	
Boise State					-DNP-							
at Colorado State					-DNP-							
at Wyoming	0+	0-0	0-0	0-0	0-0-0	1	0	0	0	0	0	
Fresno State					-DNP-							
San Jose State	_				-DNP-							
at San Diego State	7	1-2	0-1	0-0	1-0-1	0	1	0	0	0	2	
at Air Force					-DNP-							
Northern NM	12	2-4	0-2	0-0	0-2-2	0	1	0	0	1	4	
Wyoming					-DNP-							
Colorado State					-DNP-							
* game started												

CAREER STATISTICS

Year	G-GS	Min-Avg.	FG-FGA	Pct.	3FG-3FGA	Pct.	FT-FTA	Pct.	Off-Def.	Reb-Avg.	PF-DQ	Ast	TO	Blk	Stl	Pts-Avg
2019-20 %	16-3	217-13.6	15-66	.227	4-20	.200	18-26	.692	1-19	20-1.3	18-0	26	19	0	7	52-3.3
Conf	10-2	111-11.1	7-33	.212	1-11	.091	4-6	.667	1-12	13-1.3	10-0	10	12	0	4	19-1.9
2020-21	21-11	477-22.7	46-140	.329	14-59	.237	28-38	.737	8-35	43-2.0	23-0	46	39	0	15	134-6.4
Conf	16-6	360-22.5	35-100	.350	9-38	.237	20-27	.741	6-23	29-1.8	17-0	33	30	0	8	99-6.2
2021-22	10-1	86-8.6	9-21	.429	2-9	.222	0-1	.000	2-6	8-0.8	3-0	15	2	1	1	20-2.0
Conf	4-0	16-4.0	2-4	.500	1-3	.333	0-0	.000	1-0	1-0.3	1-0	3	1	0	0	5-1.3
CAREER	47-15	778-16.5	70-227	.308	20-88	.227	46-65	.708	11-60	71-1.5	44-0	87	60	1	23	206-4.4

% at North Carolina

SINGLE GAME HIGHS

30

POINTS CAREER: SEASON:	19 6	vs. Fresno State (3/10/21) vs. Western New Mexico (11/22/21)
REBOUND CAREER: SEASON:	5 2	vs. Nevada (12/31/20) three times
FIELD GO Career: Season:	ALS 6 3	vs. Fresno State (3/10/21) vs. Western New Mexico (11/22/21)
 FIELD GO CAREER: SEASON:	AL A 13 7	TTEMPTS twice vs. Western New Mexico (11/22/21)
3-POINTE CAREER: SEASON:	RS 4 1	vs. Fresno State (3/10/21) twice
3-POINT A CAREER: SEASON:	7 2	twice twice
FREE THR CAREER: SEASON:	9 	S vs. UCLA (12/21/19) ^{υνς}
FREE THR CAREER: SEASON:	10 1	ATTEMPTS vs. UCLA (12/21/19) ^{UNC} vs. Western New Mexico (11/22/21)
ASSISTS Career: Season:	7 7	vs. Western New Mexico (11/22/21) vs. Western New Mexico (11/22/21)
BLOCKS CAREER: SEASON:	1 1	vs. Norfolk State (12/21/21) vs. Norfolk State (12/21/21)
STEALS CAREER: SEASON:	3 1	at Rice (12/13/20) vs. Northern New Mexico (2/11/22)
MINUTES CAREER: SEASON:	35 29	twice vs. Western New Mexico (11/22/21)





JORDAN ARROYO

Forward | 6-7 | Albuquerque, N.M. Atrisco Heritage Academy

0.2 PPG | 1.0 RPG | 6.8 MPG

SEASON HIGHLIGHTS

- Scored his first points of the season with a layup vs. Northern New Mexico (Feb. 11)
- Tied a career high with two blocks at San Diego State (Jan. 31)
- Had two rebounds in season debut at Colorado (Nov. 13)
- Had three rebounds in the exhibition vs. New Mexico Highlands (Nov. 5)

GAME·BY·GAME STATS

GAME-BY-G	llill	: <i>STA</i>	T 5											
Opponent	MP	FG-A	3G-A	FT-A	O-D-T	PF	Α	то	BS	ST	TP	 3-POINT	ERS	
FÁU*					-DNP-							CAREER: SEASON:		
at Colorado	6	0-2	0-0	0-0	2-0-2	0	0	0	0	0	0	SEASON.		
Grambling State*					-DNP-							3-POINT	ΔΤΤΙ	FMDTS
Montana State					-DNP-							CAREER:	1	twice
Western NM	5	0-1	0-1	0-0	0-0-0	0	0	1	0	0	0	SEASON:	1	vs. Western New Mexic
vs. UAB					-DNP-							OLAUUN.	'	
vs. Towson					-DNP-							FREE TH	ROW	S
at NM State					-DNP-							CAREER:	2	three times
NM State					-DNP-							SEASON:		
Denver					-DNP-									
UTEP					-DNP-							FREE TH	ROW	ATTEMPTS
SMU					-DNP-							CAREER:	4	at New Mexico State (12
Norfolk State					-DNP-							SEASON:	1	vs. Wyoming (2/15/22)
at Nevada					-DNP-									
Utah State					-DNP-							ASSISTS		
at UNLV	6	0-0	0-0	0-0	0-1-1	2	0	0	0	1	0	CAREER:	1	vs. San Diego State (1/2
Boise State					-DNP-							SEASON:		
at Colorado State					-DNP-									
at Wyoming	11	0-1	0-0	0-0	0-1-1	2	0	0	0	0	0	BLOCKS		
Fresno State	11	0-0	0-0	0-0	0-2-2	2	0	0	1	0	0	CAREER:	2	twice
San Jose State					-DNP-	•		•	•		•	SEASON:	2	at San Diego State (1/3
at San Diego State	8	0-0	0-0	0-0	1-0-1	2	0	0	2 0	1	0			
at Air Force	3	0-0	0-0	0-0	0-0-0	0	0	0		0	0	STEALS		. ,.
Northern NM	(1-1	0-0	0-0	0-0-0	0	0	1	0	0	2 0	CAREER:	1	six times
Wyoming	5	0-0	0-0	0-1	0-2-2	1	0	0	0	1	0	SEASON:	1	three times
Colorado State					-DNP-							MINUTES		
* and the standard												MINUTES	-	at Air Earoa (2/26/20)
* game started												CAREER:	22	at Air Force (2/26/20)

CAREER STATISTICS

Year	G-GS	Min-Avg.	FG-FGA	Pct.	3FG-3FGA	Pct.	FT-FTA	Pct.	Off-Def.	Reb-Avg.	PF-DQ	Ast	TO	Blk	Stl	Pts-Avg
2018-19	12-2	71-5.9	7-9	.778	0-0	.000	3-9	.333	7-6	13-1.1	8-0	0	2	3	2	17-1.4
Conf	4-0	10-2.5	0-0	.000	0-0	.000	1-2	.500	2-0	2-0.5	2-0	0	0	1	1	1-0.3
2019-20	14-1	105-7.5	5-12	.417	0-1	.000	4-6	.667	7-10	17-1.2	10-0	1	3	4	1	14-1.0
Conf	10-1	97-9.7	4-10	.400	0-1	.000	4-4	1.000	7-9	16-1.6	8-0	1	3	3	1	12-1.2
2020-21	2-0	4-2.0	0-0	.000	0-0	.000	0-0	.000	1-0	1-0.5	0-0	0	0	0	0	0-0.0
Conf	2-0	4-2.0	0-0	.000	0-0	.000	0-0	.000	1-0	1-0.5	0-0	0	0	0	0	0-0.0
2021-22	9-0	62-6.8	1-5	.200	0-1	.000	0-1	.000	3-6	9-1.0	9-0	0	2	3	3	2-0.2
Conf	6-0	43-7.2	0-1	.000	0-0	.000	0-1	.000	1-6	7-1.2	9-0	0	0	3	3	0-0.0
CAREER	37-3	243-6.6	13-26	.500	0-2	.000	7-16	.438	18-22	40-1.1	27-0	1	7	10	6	33-0.9

SINGLE GAME HIGHS

JIIIULC	UHI	ווכ הועחס
POINTS CAREER: SEASON:	6 2	at Univ. of the Southwest (12/30/18) vs. Northern New Mexico (2/11/22)
REBOUND CAREER: SEASON:	7 2	vs. San Diego State (1/29/20) three times
FIELD GO Career: Season:	ALS 3 1	at Univ. of the Southwest (12/30/18) vs. Northern New Mexico (2/11/22)
 FIELD GO, Career: Season:	AL A 4 2	xTTEMPTS vs. San Diego State (1/29/20) at Colorado (11/13/21)
3-POINTE CAREER: SEASON:	<u>RS</u> 	
<u>3-POINT /</u> CAREER: SEASON:	1 1	twice vs. Western New Mexico (11/22/21)
FREE THR CAREER: SEASON:	2 	S three times
FREE THR CAREER: SEASON:	OW 4 1	ATTEMPTS at New Mexico State (12/4/18) vs. Wyoming (2/15/22)
ASSISTS CAREER: SEASON:	1 	vs. San Diego State (1/29/20)
BLOCKS CAREER: SEASON:	2 2	twice at San Diego State (1/31/22)
STEALS CAREER: SEASON:	1 1	six times three times
MINUTES CAREER: SEASON:	22 11	at Air Force (2/26/20) twice



<u>2021-22 Lobo Basketball</u>



BIRIMA SECK

Forward | 6-11 | Dakar, Senegal **Dream City Christian**

0.4 PPG | 2.6 RPG | 9.8 MPG

SEASON HIGHLIGHTS

- · Had two points and seven rebounds vs. Northern New Mexico (Feb. 11)
- Had two points vs. Boise State (Jan. 15)
- Scored first career points (two) vs. UAB (Nov. 25)
- Set career highs of 10 rebounds and four blocks vs. Western New Mexico (Nov. 22)
- Had a team-high six rebounds at Colorado (Nov.13)
- Had two rebounds and two assists in season-opener vs. FAU (Nov. 10)
- Had six points and eight rebounds in the exhibition vs. New Mexico Highlands (Nov. 5)

GAME-BY-GAME STATS

unnic-vi-u	- III C										
Opponent	MP	FG-A	3G-A	FT-A	O-D-T	PF	Α	TO	BS	ST	TP
FAU*	10	0-0	0-0	0-0	1-1-2	3	2	0	0	1	0
at Colorado	20	0-1	0-0	0-0	1-5-6	5	0	1	0	0	0
Grambling State*	11	0-1	0-0	0-0	0-2-2	1	2	0	1	0	0
Montana State	6	0-0	0-0	0-0	0-1-1	2	0	0	0	0	0
Western NM	25	0-1	0-1	0-0	0-10-10	3	1	1	4	1	0
vs. UAB	7	1-1	0-0	0-0	0-1-1	0	0	0	0	0	2
vs. Towson	7	0-2	0-0	0-0	1-1-2	2	1	0	0	0	0
at NM State					-DNP-						
NM State					-DNP-						
Denver	3	0-0	0-0	0-0	0-1-1	0	0	0	0	0	0
UTEP					-DNP-						
SMU					-DNP-						
Norfolk State					-DNP-						
at Nevada					-DNP- -DNP-						
Utah State at UNLV	0	0-0	0-0	0-0		2	0	0	0	0	0
Boise State	9 7	0-0 1-1	0-0	0-0	1-1-2 0-1-1	3 2	0 0	0 0	0 0	0 0	0 2
at Colorado State	3	0-0	0-0	0-0	0-0-0	2	0	0	0	0	2
at Wyoming	3	0-0	0-0	0-0	-DNP-	0	0	0	0	0	0
Fresno State					-DNP-						
San Jose State	8	0-1	0-0	0-0	1-1-2	0	0	1	0	0	0
at San Diego State	13	0-2	0-0	0-0	1-1-2	1	1	1	Ő	0	0
at Air Force	3	0-0	0-0	0-0	0-0-0	1	Ö	1	Õ	Õ	Õ
Northern NM	18	1-2	0-0	0-0	2-5-7	2	1	0	Õ	Õ	2
Wyoming	10		00	00	-DNP-	-		Ũ	Ŭ	Ŭ	-
Colorado State					-DNP-						
* game started											
0											

CORFER STOTISTICS

Year	G-GS	Min-Avg.	FG-FGA	Pct.	3FG-3FGA	Pct.	FT-FTA	Pct.	Off-Def.	Reb-Avg.	PF-DQ	Ast	TO	Blk	Stl	Pts-Avg
2021-22	15-2	148-9.8	3-12	.250	0-1	.000	0-0	.000	8-31	39-2.6	25-1	8	5	5	2	6-0.4
Conf	6-0	42-7.0	1-4	.250	0-0	.000	0-0	.000	3-4	7-1.2	7-0	1	3	0	0	2-0.3

34

SINGLE GAME HIGHS

OINTS	
ADEED.	

POINTS CAREER: SEASON:	2 2	three times three times
REBOUND CAREER: SEASON:	10	vs. Western New Mexico (11/22/21) vs. Western New Mexico (11/22/21)
FIELD GO Career: Season:	ALS 1 1	three times three times
 FIELD GO Career: Season:		TTEMPTS three times three times
3-POINTE CAREER: SEASON:	<u>RS</u> 	
3-POINT / CAREER: SEASON:	1	vs. Western New Mexico (11/22/21) vs. Western New Mexico (11/22/21)
FREE THR CAREER: SEASON:		<u>S</u>
FREE THR CAREER: SEASON:		ATTEMPTS
ASSISTS CAREER: SEASON:	2 2	twice twice
BLOCKS CAREER: SEASON:	4 4	vs. Western New Mexico (11/22/21) vs. Western New Mexico (11/22/21)
STEALS CAREER: SEASON:	1 1	twice twice
MINUTES CAREER: SEASON:	25 25	



Game Records

Record	Overall	Home	Away	Neutral
ALL GAMES	11-15	6-7	2-6	0-2
CONFERENCE	6-E	2-4	1-5	0-0
NON-CONFERENCE	8-6	7-3	1-1	0-2

Team Box Score Extended

5			5																								
	1				Total		3-Point	Ļ	F-Throw	Ņ	-	Rebounds	Inds														
NO. Player		GP-GS MIN	MIN	AVG	FG-FGA	FG%	FG% 3FG-3FGA	3FG%	FT-FTA	FT%	OFF I	DEF 1	TOT A		D F	DQ A		A/G T	TO	TO/G A/	A/TO BI	BLK BL	BLK/G S1	STL ST	STL/G P1	PTS A	AVG
5 M	5 MASHBURN, JR., Jamal	26-26 880:46 33.9	80:46	33.9	167-378	.442	43-124	.347	88-112	.786	9	66	72	2.8	46	1 56		2.15	57 2	2.19 0.	0.98	0 M	0.12	16 0	0.62 4	465 1	17.9
10 HC	10 HOUSE, Jaelen	25-25 798:51 32.0	98:51	32.0	141-328	.430	41-126	.325	106-122	.869	11	75	86	3.4	70	2 11	9	4.76 8	86 3	3.44 1	1.38	8	.32	55 2	.20 4	429 1	7.2
0 JEI	0 JENKINS, KJ	24-1 524:47 21.9	24:47	21.9	80-204	.392	51-140	.364	30-34	.882	14	58	72	3.0	53	2 2	0	0.83	18 C	0.75 1.	1.11	0	00.	13 0	0.54 2	241 1(0.0
35 ML	35 MUSCADIN, Gethro	12-9 2,	45:34	245:34 20.5	40-82	.488	2-5	.400	30-39	.769	21	43	64	5.3	35	2 1	1 0	0.92 2	24 2	2.00 0.	0.46	19 1.	L.58	0	0.75 1	112	9.3
21 AL	21 ALLEN-TOVAR, Jay	26-11 617:44 23.8	17:44	23.8	84-170	.494	25-71	.352	27-39	.692	28	102	130	5.0	39	0	2 0	0.46 2	29 1	1.12 0.	0.41	39 1.	1.50	10 0	0.38 2	220	8.5
13 JO	13 JOHNSON, Javonté	26-23 730:56 28.1	30:56	28.1	70-148	.473	39-85	.459	29-42	.690	23	63	116	4.5	53	2 2	1 0	0.81	17 (0.65 1.	.24	.0 0	0.31	15 0	0.58 2	208	8.0
24 TC	24 TODD, Taryn	23-13 397:16 17.3	97:16	17.3	36-91	.396	7-29	.241	35-45	.778	18	38	56	2.4	47	2 2	0	0.87	17 (0.74 1.	.18	14 0.	0.61	21 0	1 16.0	114	0.0
1 SII	SINGLETON, Saquan	18-5 342:26 19.0	42:26	19.0	33-61	.541	3-9	.333	15-39	.385	14	41	55	3.1	43	1 2	26 1.	1.44 2	22 1	1.22 1.	1.18	7 0.	0.39	14 0	0.78	84	t.7
20 PA	20 PATTERSON, Clay	2-0	12:27	6.2	4-7	.571	1-3	.333	0-0	000.	0	0	0	0.0	Ч	0	0	0.00	1	0.50 0.	0.00	0	0.00	1 0	0.50	, б	1.5
4 KU	KUAC, Emmanuel	6-1 10	06:34	106:34 17.8	10-20	.500	2-7	.286	3-6	.500	9	20	26	4.3	16	0	0	0.50	9	1.00 0.1	0.50	9 1.	1.50	2 0	0.33	25	t.2
2 FIF	FINO-A-LASELF, Safi	1-0	02:37	2.6	1-1	1.000	1-1	1.000	0-0	000.	0	m	m	3.0	0	0	0	0.00	-	1.00 0.1	0.00	0	00.0	0	00.0	m	3.0
30 FR	30 FRANCIS, Jeremiah	10-1	85:32	8.6	9-21	.429	2-9	.222	0-1	000.	2	9	œ	0.8	m	0 15		1.50	2	0.20 7.	7.50	1 0.	0.10	1 0	0.10	20	2.0
з ЕС	3 FORSLING, Sebastian	21-13 295:14 14.1	95:14	14.1	18-41	.439	0-6	000.	6-12	.500	27	27	54	2.6	45	П	0	0.43	17 0	0.81 0.	0.53	7 0.	0.33	5 0	0.24	42	5.0
34 SE	34 SECK, Birima	15-2 147:44	47:44	9.8	3-12	.250	0-1	000.	0-0	000.	8	31	39	2.6	25	1	0	0.53	5	0.33 1.	1.60	5.0.	0.33	2 0	0.13	9	0.4
33 AF	33 ARROYO, Jordan	0-0	61:31	6.8	1-5	.200	0-1	000.	0-1	000.	С	9	6	1.0	6	0	0 0	0.00	2 C	0.22 0.	0.00	3 0	0.33	3 0	0.33	2	0.2
Total		26	5250		697-1569	.444	217-617	352	369-492	.750	229	657 8	886 3	34.1 4	485 1	14 320		12.31 31	316 12	12.15 1.	1.01 12	123 4.	4.73 16	167 6.	6.42 1980		76.2
Opponents	nents	26	5250		700-1554 .450 169-525	.450	169-525	.322	408-551	.740	272	710 9	982 3	37.8 4	463	8 357		13.73 34	345 13	13.27 1.	1.03	83 3.	3.19 16	162 6.	6.23 1977	77 76.0	0.

Score by Periods

Team	1st	2nd	OT	τοτ
New Mexico	915	1046	19	1980
Opponents	902	1051	24	1977





2021-22 New Mexico Men's Basketball Team Game-by-Game All games

				Total		3-Pointe	ers	Free th	rows		Rebo	ounds	;							
Opponent	Date	Score		FG-FGA	РСТ	3FG-3FGA	РСТ	FT-FTA	РСТ	OFF	DEF	тот	AVG	PF	A	то	BLK	STL	PTS	AVG
Fla. Atlantic	11/10/2021	99-92	W	35-66	.530	12-23	.522	17-23	.739	7	18	25	25.0	20	15	10	5	7	99	99.0
at Colorado	11/13/2021	76-87	L	26-62	.419	6-23	.261	18-22	.818	8	19	27	26.0	27	7	13	2	12	76	87.5
Grambling	11/15/2021	86-61	W	31-68	.456	10-28	.357	14-17	.824	10	27	37	29.7	16	14	12	9	11	86	87.0
Montana St.	11/20/2021	81-78	W	26-55	.473	7-17	.412	22-29	.759	10	23	33	30.5	18	11	12	5	8	81	85.5
Western N.M.	11/22/2021	88-63	W	34-57	.596	9-19	.474	11-16	.688	5	34	39	32.2	15	16	15	10	9	88	86.0
vs UAB	11/25/2021	73-86	L	25-53	.472	8-19	.421	15-24	.625	9	18	27	31.3	16	14	20	2	6	73	83.8
vs Towson	11/26/2021	58-73	L	20-62	.323	8-25	.320	10-13	.769	12	19	31	31.3	21	9	10	3	4	58	80.1
at New Mexico St.	11/30/2021	101-94	W	29-62	.468	8-20	.400	35-42	.833	10	29	39	32.3	22	15	9	4	4	101	82.8
New Mexico St.	12/06/2021	76-78	Lot	28-71	.394	6-22	.273	14-23	.609	10	31	41	33.2	15	10	10	7	5	76	82.0
Denver	12/09/2021	87-67	W	27-62	.435	7-23	.304	26-31	.839	13	35	48	34.7	14	15	6	8	3	87	82.5
UTEP	12/12/2021	69-77	L	23-58	.397	4-18	.222	19-26	.731	13	28	41	35.3	22	14	16	6	5	69	81.3
SMU	12/19/2021	72-90	L	26-69	.377	5-26	.192	15-20	.750	13	19	32	35.0	17	12	7	5	4	72	80.5
Norfolk St.	12/21/2021	68-54	W	24-69	.348	8-35	.229	12-17	.706	15	34	49	36.1	12	14	6	9	7	68	79.5
at Nevada	01/01/2022	70-79	L	23-64	.359	9-26	.346	15-21	.714	15	24	39	36.3	22	13	17	2	8	70	78.9
Utah St.	01/08/2022	87-90	Lot	29-65	.446	17-34	.500	12-17	.706	10	25	35	36.2	19	19	17	3	5	87	79.4
at UNLV	01/11/2022	56-85	L	19-55	.345	7-31	.226	11-17	.647	3	27	30	35.8	21	9	15	1	4	56	77.9
Boise St.	01/15/2022	63-71	L	24-49	.490	10-19	.526	5-14	.357	3	25	28	35.4	28	10	13	7	3	63	77.1
at Colorado St.	01/19/2022	74-80	L	29-58	.500	14-33	.424	2-4	.500	4	21	25	34.8	21	9	10	2	5	74	76.9
at Wyoming	01/22/2022	91-93	L	36-67	.537	10-26	.385	9-11	.818	5	18	23	34.2	23	12	7	3	8	91	77.6
Fresno St.	01/25/2022	60-65	L	20-55	.364	5-24	.208	15-17	.882	10	21	31	34.0	18	7	10	4	6	60	76.8
San Jose St.	01/28/2022	86-70	W	32-59	.542	10-22	.455	12-14	.857	8	30	38	34.2	12	21	10	3	4	86	77.2
at San Diego St.	01/31/2022	47-72	L	16-52	.308	7-22	.318	8-10	.800	6	27	33	34.1	16	8	19	3	7	47	75.8
at Air Force	02/05/2022	91-77	W	33-56	.589	8-16	.500	17-21	.810	4	26	30	34.0	25	9	12	7	5	91	76.5
Northern N.M.	02/11/2022	78-46	W	31-69	.449	7-26	.269	9-9	1.000	12	33	45	34.4	11	18	13	2	10	78	76.5
Wyoming	02/15/2022	75-66	W	27-52	.519	8-18	.444	13-18	.722	9	24	33	34.4	20	9	16	6	8	75	76.5
Colorado St.	02/17/2022	68-83	L	24-54	.444	7-22	.318	13-16	.813	5	22	27	34.1	14	10	11	5	9	68	76.2
Total		1980		697-1569	.444	217-617	.352	369-492	.750	229	657	886	34.1	485	320	316	123	167	1980	76.2
Opponents		1977		700-1554	.450	169-525	.322	408-551	.740	272	710	982	37.8	463	357	345	83	162	1977	76.0

New Mexico Averages

Games Played	Points/ game	FG Pct	3FG Pct	FT Pct	Rebounds/ game	Assists/ game	Turnovers/ game	Assist/Turnover ratio	Steals/ game	Blocks/ game
26	76.2	44.4	35.2	75.0	34.1	12.3	12.2	1.0	6.4	4.7





2021-22 New Mexico Men's Basketball Opponents Game-by-Game All games

				Total		3-Pointe	ers	Free thr	ows		Rebo	ounds	;							
Opponent	Date	Score		FG-FGA	РСТ	3FG-3FGA	РСТ	FT-FTA	РСТ	OFF	DEF	тот	AVG	PF	Α	то	BLK	STL	PTS	AVG
Fla. Atlantic	11/10/2021	99-92	W	32-65	.492	8-26	.308	20-23	.870	17	25	42	42.0	24	16	17	0	4	92	92.0
at Colorado	11/13/2021	76-87	L	28-57	.491	7-17	.412	24-33	.727	15	32	47	44.5	21	14	18	4	7	87	89.5
Grambling	11/15/2021	86-61	W	22-62	.355	5-12	.417	12-17	.706	14	29	43	44.0	20	13	23	5	7	61	80.0
Montana St.	11/20/2021	81-78	W	28-59	.475	6-18	.333	16-19	.842	8	24	32	41.0	23	18	15	4	8	78	79.5
Western N.M.	11/22/2021	88-63	W	24-64	.375	7-17	.412	8-12	.667	9	21	30	38.8	17	13	15	6	9	63	76.2
vs UAB	11/25/2021	73-86	L	32-65	.492	9-25	.360	13-15	.867	16	25	41	39.2	23	14	19	6	15	86	77.8
vs Towson	11/26/2021	58-73	L	24-51	.471	9-22	.409	16-23	.696	12	33	45	40.0	13	12	13	2	6	73	77.1
at New Mexico St.	11/30/2021	101-94	W	29-62	.468	9-31	.290	27-35	.771	8	27	35	39.4	29	10	9	4	2	94	79.3
New Mexico St.	12/06/2021	76-78	Lot	37-74	.500	2-15	.133	2-5	.400	7	38	45	40.0	20	21	14	5	5	78	79.1
Denver	12/09/2021	87-67	W	25-64	.391	7-19	.368	10-17	.588	8	24	32	39.2	18	15	8	2	4	67	77.9
UTEP	12/12/2021	69-77	L	25-58	.431	5-13	.385	22-29	.759	8	26	34	38.7	23	8	9	6	5	77	77.8
SMU	12/19/2021	72-90	L	32-64	.500	9-26	.346	17-22	.773	15	33	48	39.5	18	13	12	4	3	90	78.8
Norfolk St.	12/21/2021	68-54	W	20-63	.317	5-23	.217	9-11	.818	11	32	43	39.8	18	11	12	3	4	54	76.9
at Nevada	01/01/2022	70-79	L	26-61	.426	6-23	.261	21-28	.750	14	29	43	40.0	16	18	15	5	6	79	77.1
Utah St.	01/08/2022	87-90	Lot	33-60	.550	4-16	.250	20-25	.800	4	27	31	39.4	16	14	13	0	10	90	77.9
at UNLV	01/11/2022	56-85	L	28-62	.452	6-21	.286	23-29	.793	12	36	48	39.9	18	16	12	1	9	85	78.4
Boise St.	01/15/2022	63-71	L	22-62	.355	6-20	.300	21-38	.553	25	27	52	40.6	13	12	11	2	3	71	77.9
at Colorado St.	01/19/2022	74-80	L	27-52	.519	6-20	.300	20-26	.769	9	27	36	40.4	10	15	8	2	7	80	78.1
at Wyoming	01/22/2022	91-93	L	29-50	.580	8-19	.421	27-35	.771	7	27	34	40.1	16	11	13	2	1	93	78.8
Fresno St.	01/25/2022	60-65	L	22-46	.478	7-13	.538	14-22	.636	7	25	32	39.7	17	10	12	1	7	65	78.2
San Jose St.	01/28/2022	86-70	W	28-59	.475	6-27	.222	8-12	.667	3	20	23	38.9	14	14	9	4	6	70	77.8
at San Diego St.	01/31/2022	47-72	L	26-58	.448	9-20	.450	11-14	.786	6	30	36	38.7	15	19	12	8	12	72	77.5
at Air Force	02/05/2022	91-77	W	26-57	.456	7-21	.333	18-24	.750	7	21	28	38.3	18	14	11	2	3	77	77.5
Northern N.M.	02/11/2022	78-46	W	19-59	.322	3-20	.150	5-6	.833	8	26	34	38.1	14	8	20	2	6	46	76.2
Wyoming	02/15/2022	75-66	W	23-57	.404	6-19	.316	14-19	.737	12	20	32	37.8	15	12	15	2	5	66	75.8
Colorado St.	02/17/2022	68-83	L	33-63	.524	7-22	.318	10-12	.833	10	26	36	37.8	14	16	10	1	8	83	76.0
Total		1977		700-1554	.450	169-525	.322	408-551	.740	272	710	982	37.8	463	357	345	83	162	1977	76.0
New Mexico		1980		697-1569	.444	217-617	.352	369-492	.750	229	657	886	34.1	485	320	316	123	167	1980	76.2

Opponents Averages

Games Played	Points/ game	FG Pct	3FG Pct	FT Pct	Rebounds/ game	Assists/ game	Turnovers/ game	Assist/Turnover ratio	Steals/ game	Blocks/ game
26	76.0	45.0	32.2	74.0	37.8	13.7	13.3	1.0	6.2	3.2



NCM

2021-22 New Mexico Men's Basketball Points-rebounds-assists All games

	1			0	н	2	m	4	2	10	13	20	21	24
Opponent	Uate	Score		ENKINS, KJ	ENKINS, KJ SINGLETON, F		FORSLING,S	NO-A-LAS FORSLING,S KUAC,EMMAN MASHBURN, HOUSE,JAEL JOHNSON,JA PATTERSON, ALLEN-TOVA TODD,TARYN	MASHBURN,	HOUSE, JAEL	JOHNSON, JA	PATTERSON,	ALLEN-TOVA	TODD, TARYN
Fla. Atlantic	11/10/2021	99-92	×	10-3-0	DNP	DNP	0-1-1	DNP	14-2-3	30-3-6	7-2-0	DNP	18-8-0	2-1-2
at Colorado	11/13/2021	76-87	_	0-0-0	DNP	DNP	4-0-0	DNP	20-5-1	22-1-4	10-3-0	DNP	3-2-1	12-0-0
Grambling	11/15/2021	86-61	≥	6-1-0	DNP	DNP	0-0-0	DNP	18-5-2	18-2-7	16-10-1	DNP	0-2-1	16-3-1
Montana St.	11/20/2021	81-78	≥	17-3-3	DNP	DNP	DNP	DNP	21-1-4	8-2-1	8-7-0	DNP	2-1-0	7-5-2
Western N.M.	11/22/2021	88-63	≥	20-1-5	DNP	DNP	2-1-0	DNP	19-4-1	DNP	10-6-1	5-0-0	14-4-0	2-2-1
vs UAB	11/25/2021	73-86	_	0-0-0	8-3-1	DNP	DNP	DNP	26-2-3	12-5-5	13-2-1	DNP	2-1-0	6-4-2
vs Towson	11/26/2021	58-73	_	DNP	0-1-1	DNP	DNP	0-1-0	26-3-1	8-4-4	4-8-1	DNP	4-3-0	14-4-1
at New Mexico St.	11/30/2021	101-94	≥	DNP	2-2-1	DNP	DNP	6-3-0	19-1-3	31-4-5	12-5-2	DNP	15-11-1	8-4-3
New Mexico St.	12/06/2021	76-78	Lot	7-2-0	8-7-1	DNP	DNP	DNP	26-3-3	21-2-2	3-8-2	DNP	6-4-0	0-3-0
Denver	12/09/2021	87-67	≥	21-1-2	6-3-2	DNP	7-2-1	DNP	10-3-2	9-2-2	5-5-1	DNP	9-10-0	6-4-1
UTEP	12/12/2021	69-77	_	11-5-0	11-9-5	DNP	0-0-0	DNP	2-1-1	8-2-4	16-9-0	DNP	5-5-1	2-1-1
SMU	12/19/2021	72-90	_	10-2-0	4-2-0	DNP	4-3-0	0-3-1	25-2-3	16-3-7	4-4-0	DNP	3-1-0	2-5-1
Norfolk St.	12/21/2021	68-54	≥	4-2-0	2-6-3	DNP	1-2-0	11-9-2	13-5-0	16-3-6	6-4-0	DNP	6-10-1	6-3-0
at Nevada	01/01/2022	70-79	_	5-0-0	14-4-3	DNP	1-3-1	3-9-0	17-3-1	18-1-6	0-3-0	DNP	5-8-2	4-4-0
Utah St.	01/08/2022	87-90	Lot	6-2-1	10-4-1	DNP	2-1-0	5-1-0	29-2-8	8-6-6	23-6-1	DNP	2-3-1	2-4-1
at UNLV	01/11/2022	56-85	_	26-4-1	2-4-0	DNP	0-2-0	DNP	11-2-2	8-7-3	7-3-1	DNP	2-3-0	0-1-0
Boise St.	01/15/2022	63-71	_	15-1-2	0-3-1	DNP	4-8-0	DNP	10-0-0	21-3-7	0-4-0	DNP	11-4-0	DNP
at Colorado St.	01/19/2022	74-80	_	17-5-0	DNP	DNP	0-2-1	DNP	13-4-0	18-4-7	18-2-0	DNP	5-3-1	3-1-0
at Wyoming	01/22/2022	91-93	_	5-3-0	DNP	DNP	2-2-0	DNP	22-3-4	18-1-4	11-1-2	DNP	25-6-0	8-1-2
Fresno St.	01/25/2022	60-65	_	8-6-0	DNP	DNP	4-5-1	DNP	15-1-1	19-5-5	4-1-0	DNP	10-7-0	0-1-0
San Jose St.	01/28/2022	86-70	≥	13-7-3	2-0-0	DNP	2-1-1	DNP	23-6-1	18-7-13	10-8-3	DNP	18-4-0	DNP
at San Diego St.	01/31/2022	47-72	_	16-9-0	0-2-0	DNP	2-6-1	DNP	10-2-3	3-2-0	3-2-1	DNP	3-3-1	8-1-0
at Air Force	02/05/2022	91-77	≥	5-3-1	7-0-2	DNP	1-0-0	DNP	20-4-1	42-8-2	6-3-1	DNP	10-9-1	0-1-1
Northern N.M.	02/11/2022	78-46	≥	7-2-1	0-2-3	3-3-0	4-10-2	DNP	21-0-2	10-3-5	5-4-2	4-0-0	10-3-0	6-3-1
Wyoming	02/15/2022	75-66	≥	3-7-0	5-2-0	DNP	0-2-0	DNP	18-2-2	34-4-6	0-4-0	DNP	15-8-1	0-0-0
Colorado St.	02/17/2022	68-83	_	9-3-1	3-1-2	DNP	2-3-0	DNP	17-6-4	13-2-2	7-2-1	DNP	17-7-0	DNP





2021-22 New Mexico Men's Basketball Points-rebounds-assists All games

Opponent	Date	Score		30 FRANCIS,JE	33 Arroyo,jor	34 SECK, BIRIM	30 33 34 35 FRANCIS, JE ARROYO, JOR SECK, BIRIM MUSCADIN, G
Fla. Atlantic	11/10/2021	99-92	≥	DNP	DNP	0-2-2	18-2-1
at Colorado	11/13/2021	76-87	_	DNP	0-2-0	0-9-0	5-5-1
Grambling	11/15/2021	86-61	≥	0-0-0	DNP	0-2-2	12-8-0
Montana St.	11/20/2021	81-78	≥	0-0-0	DNP	0-1-0	18-10-1
Western N.M.	11/22/2021	88-63	≥	6-1-7	0-0-0	0-10-1	10-5-0
vs UAB	11/25/2021	73-86	_	DNP	DNP	2-1-0	4-4-2
vs Towson	11/26/2021	58-73	_	DNP	DNP	0-2-1	2-0-0
at New Mexico St.	11/30/2021	101-94	≥	DNP	DNP	DNP	8-5-0
New Mexico St.	12/06/2021	76-78	Lot	DNP	DNP	DNP	5-6-2
Denver	12/09/2021	87-67	≥	2-2-2	DNP	0-1-0	12-11-2
UTEP	12/12/2021	69-77	_	DNP	DNP	DNP	14-6-2
SMU	12/19/2021	72-90	_	DNP	DNP	DNP	4-2-0
Norfolk St.	12/21/2021	68-54	≥	3-2-2	DNP	DNP	DNP
at Nevada	01/01/2022	70-79	_	3-0-0	DNP	DNP	DNP
Utah St.	01/08/2022	87-90	Lot	DNP	DNP	DNP	DNP
at UNLV	01/11/2022	56-85	_	0-0-2	0-1-0	0-2-0	DNP
Boise St.	01/15/2022	63-71	_	DNP	DNP	2-1-0	DNP
at Colorado St.	01/19/2022	74-80	_	DNP	DNP	0-0-0	DNP
at Wyoming	01/22/2022	91-93	_	0-0-0	0-1-0	DNP	DNP
Fresno St.	01/25/2022	60-65	_	DNP	0-2-0	DNP	DNP
San Jose St.	01/28/2022	86-70	≥	DNP	DNP	0-2-0	DNP
at San Diego St.	01/31/2022	47-72	_	2-1-1	0-1-0	0-2-1	DNP
at Air Force	02/05/2022	91-77	≥	DNP	0-0-0	0-0-0	DNP
Northern N.M.	02/11/2022	78-46	≥	4-2-1	2-0-0	2-7-1	DNP
Wyoming	02/15/2022	75-66	≥	DNP	0-2-0	DNP	DNP
Colorado St.	02/17/2022	68-83	_	DNP	DNP	DNP	DNP





2021-22 New Mexico Men's Basketball Combined Team Statistics In Conference games

Game Records					Score by Periods				
Record	Overall	Home	Away	Neutral	Team	1st	2nd	ОТ	тот
ALL GAMES	3-9	2-4	1-5	0-0	New Mexico	402	455	11	868
CONFERENCE	3-9	2-4	1-5	0-0		-		11	
NON-CONFERENCE	0-0	0-0	0-0	0-0	Opponents	424	493	14	931

Team Box Score

Na	Diawar				Tota	I	3-Poir	nt	F-Thre	ow		Rebo	ounds									
NO.	Player	GP-GS	MIN	AVG	FG-FGA	FG%	3FG-3FGA	3FG%	FT-FTA	FT%	OFF	DEF	тот	AVG	PF	DQ	Α	то	BLK	STL	PTS	AVG
10	HOUSE, Jaelen	12-12	400:54	33.4	76-163	.466	19-58	.328	49-55	.891	8	42	50	4.2	34	1	61	51	5	28	220	18.3
5	MASHBURN, JR., Jamal	12-12	427:05	35.6	72-169	.426	20-54	.370	41-53	.774	1	34	35	2.9	26	1	27	25	0	9	205	17.1
0	JENKINS, KJ	12-1	298:35	24.9	43-109	.394	28-74	.378	14-16	.875	10	40	50	4.2	28	2	9	12	0	4	128	10.7
21	ALLEN-TOVAR, Jay	12-8	341:38	28.5	48-84	.571	19-37	.514	8-14	.571	11	54	65	5.4	22	0	7	15	17	4	123	10.3
13	JOHNSON, Javonté	12-12	345:29	28.8	33-65	.508	18-41	.439	5-9	.556	4	35	39	3.3	33	2	10	7	7	9	89	7.4
1	SINGLETON, Saquan	9-4	172:20	19.1	18-30	.600	2-5	.400	5-15	.333	2	18	20	2.2	26	0	9	11	3	7	43	4.8
4	KUAC, Emmanuel	2-1	38:15	19.1	3-9	.333	2-5	.400	0-0	.000	1	9	10	5.0	7	0	0	4	3	1	8	4.0
24	TODD, Taryn	9-0	97:22	10.8	8-24	.333	3-11	.273	6-9	.667	4	10	14	1.6	12	0	4	4	3	5	25	2.8
3	FORSLING, Sebastian	12-10	201:57	16.8	8-24	.333	0-5	.000	4-8	.500	15	20	35	2.9	34	1	5	14	5	2	20	1.7
30	FRANCIS, Jeremiah	4-0	16:17	4.1	2-4	.500	1-3	.333	0-0	.000	1	0	1	0.3	1	0	3	1	0	0	5	1.3
34	SECK, Birima	6-0	41:42	7.0	1-4	.250	0-0	.000	0-0	.000	3	4	7	1.2	7	0	1	3	0	0	2	0.3
33	ARROYO, Jordan	6-0	43:23	7.2	0-1	.000	0-0	.000	0-1	.000	1	6	7	1.2	9	0	0	0	3	3	0	0.0
Теа	im										21	18	39					10				
Tot	al	12	2425		312-686	.455	112-293	.382	132-180	.733	82	290	372	31.0	239	7	136	157	46	72	868	72.3
Op	ponents	12	2425		323-687	.470	78-241	.324	207-284	.729	116	315	431	35.9	182	3	171	141	30	77	931	77.6

Team Statistics

	UNM	OPP
Scoring	868	931
Points per game	72.3	77.6
Scoring margin	-5.3	-
Field goals-att	312-686	323-687
Field goal pct	.455	.470
3 point fg-att	112-293	78-241
3-point FG pct	.382	.324
3-pt FG made per game	9.3	6.5
Free throws-att	132-180	207-284
Free throw pct	.733	.729
F-Throws made per game	11.0	17.3
Rebounds	372	431
Rebounds per game	31.0	35.9
Rebounding margin	-4.9	-
Assists	136	171
Assists per game	11.3	14.3
Turnovers	157	141
Turnovers per game	13.1	11.8
Turnover margin	-1.3	-
Assist/turnover ratio	0.9	1.2
Steals	72	77
Steals per game	6.0	6.4
Blocks	46	30
Blocks per game	3.8	2.5
Winning streak	0	-
Home win streak	0	-
Attendance	49539	36642
Home games-Avg/Game	6-8257	6-6107
Neutral site-Avg/Game	-	0-0

Team Results				
Date	Opponent		Score	Att.
01/01/2022	at Nevada	L	70-79	7224
01/08/2022	Utah St.	Lot	87-90	8338
01/11/2022	at UNLV	L	56-85	3860
01/15/2022	Boise St.	L	63-71	8279
01/19/2022	at Colorado St.	L	74-80	6516
01/22/2022	at Wyoming	L	91-93	5368
01/25/2022	Fresno St.	L	60-65	8033
01/28/2022	San Jose St.	w	86-70	8277
01/31/2022	at San Diego St.	L	47-72	10951
02/05/2022	at Air Force	w	91-77	2723
02/15/2022	Wyoming	w	75-66	8208
02/17/2022	Colorado St.	L	68-83	8404





2021-22 New Mexico Men's Basketball Combined Team Statistics All games

Game Records					Score by Periods				
Record	Overall	Home	Away	Neutral	Team	1st	2nd	ОТ	тот
ALL GAMES	11-15	9-7	2-6	0-2	New Mexico	915	1046	19	1980
CONFERENCE	3-9	2-4	1-5	0-0					
NON-CONFERENCE	8-6	7-3	1-1	0-2	Opponents	902	1051	24	1977

Team Box Score

No	Diavor				Total		3-Point F-Throw			Rebounds												
NO.	Player	GP-GS	MIN	AVG	FG-FGA	FG%	3FG-3FGA	3FG%	FT-FTA	FT%	OFF	DEF	тот	AVG	PF	DQ	Α	то	BLK	STL	PTS	AVG
5	MASHBURN, JR., Jamal	26-26	880:46	33.9	167-378	.442	43-124	.347	88-112	.786	6	66	72	2.8	46	1	56	57	3	16	465	17.9
10	HOUSE, Jaelen	25-25	798:51	32.0	141-328	.430	41-126	.325	106-122	.869	11	75	86	3.4	70	2	119	86	8	55	429	17.2
0	JENKINS, KJ	24-1	524:47	21.9	80-204	.392	51-140	.364	30-34	.882	14	58	72	3.0	53	2	20	18	0	13	241	10.0
35	MUSCADIN, Gethro	12-9	245:34	20.5	40-82	.488	2-5	.400	30-39	.769	21	43	64	5.3	35	2	11	24	19	9	112	9.3
21	ALLEN-TOVAR, Jay	26-11	617:44	23.8	84-170	.494	25-71	.352	27-39	.692	28	102	130	5.0	39	0	12	29	39	10	220	8.5
13	JOHNSON, Javonté	26-23	730:56	28.1	70-148	.473	39-85	.459	29-42	.690	23	93	116	4.5	53	2	21	17	8	15	208	8.0
24	TODD, Taryn	23-13	397:16	17.3	36-91	.396	7-29	.241	35-45	.778	18	38	56	2.4	47	2	20	17	14	21	114	5.0
1	SINGLETON, Saquan	18-5	342:26	19.0	33-61	.541	3-9	.333	15-39	.385	14	41	55	3.1	43	1	26	22	7	14	84	4.7
20	PATTERSON, Clay	2-0	12:27	6.2	4-7	.571	1-3	.333	0-0	.000	0	0	0	0.0	1	0	0	1	0	1	9	4.5
4	KUAC, Emmanuel	6-1	106:34	17.8	10-20	.500	2-7	.286	3-6	.500	6	20	26	4.3	16	0	3	6	9	2	25	4.2
2	FINO-A-LASELF, Safi	1-0	02:37	2.6	1-1	1.000	1-1	1.000	0-0	.000	0	3	3	3.0	0	0	0	1	0	0	3	3.0
3	FORSLING, Sebastian	21-13	295:14	14.1	18-41	.439	0-6	.000	6-12	.500	27	27	54	2.6	45	1	9	17	7	5	42	2.0
30	FRANCIS, Jeremiah	10-1	85:32	8.6	9-21	.429	2-9	.222	0-1	.000	2	6	8	0.8	3	0	15	2	1	1	20	2.0
34	SECK, Birima	15-2	147:44	9.8	3-12	.250	0-1	.000	0-0	.000	8	31	39	2.6	25	1	8	5	5	2	6	0.4
33	ARROYO, Jordan	9-0	61:31	6.8	1-5	.200	0-1	.000	0-1	.000	3	6	9	1.0	9	0	0	2	3	3	2	0.2
Теа	m										48	48	96					12				
Tot	al	26	5250		697-1569	.444	217-617	.352	369-492	.750	229	657	886	34.1	485	14	320	316	123	167	1980	76.2
Ор	ponents	26	5250		700-1554	.450	169-525	.322	408-551	.740	272	710	982	37.8	463	8	357	345	83	162	1977	76.0

Team Results

Team Statistics

	UNM	OPP
Scoring	1980	1977
Points per game	76.2	76.0
Scoring margin	+0.1	-
Field goals-att	697-1569	700-1554
Field goal pct	.444	.450
3 point fg-att	217-617	169-525
3-point FG pct	.352	.322
3-pt FG made per game	8.3	6.5
Free throws-att	369-492	408-551
Free throw pct	.750	.740
F-Throws made per game	14.2	15.7
Rebounds	886	982
Rebounds per game	34.1	37.8
Rebounding margin	-3.7	-
Assists	320	357
Assists per game	12.3	13.7
Turnovers	316	345
Turnovers per game	12.2	13.3
Turnover margin	+1.1	-
Assist/turnover ratio	1.0	1.0
Steals	167	162
Steals per game	6.4	6.2
Blocks	123	83
Blocks per game	4.7	3.2
Winning streak	0	-
Home win streak	0	-
Attendance	138055	49965
Home games-Avg/Game	16-8628	8-6246
Neutral site-Avg/Game	-	2-0

Date Opponent Score Att. 11/10/2021 Fla. Atlantic W 99-92 8553 11/13/2021 at Colorado L 76-87 7115 11/15/2021 Grambling W 86-61 8010 11/20/2021 9084 Montana St. W 81-78 11/22/2021 Western N.M. W 88-63 8047 vs UAB 11/25/2021 L 73-86 0 11/26/2021 vs Towson 58-73 0 L at New Mexico St. W 101-94 6208 11/30/2021 12/06/2021 New Mexico St. Lot 76-78 13019 12/09/2021 Denver W 87-67 8046 UTEP 12/12/2021 T. 69-77 9044 12/19/2021 SMU L 72-90 8394 12/21/2021 Norfolk St. w 68-54 8105 01/01/2022 at Nevada L 70-79 7224 01/08/2022 Utah St. Lot 87-90 8338 01/11/2022 at UNLV L 56-85 3860 01/15/2022 Boise St. 63-71 8279 L 01/19/2022 at Colorado St. L 74-80 6516 01/22/2022 at Wyoming 91-93 5368 L 60-65 01/25/2022 Fresno St. L 8033 01/28/2022 San Jose St. W 86-70 8277 01/31/2022 at San Diego St. 47-72 10951 L 02/05/2022 at Air Force W 91-77 2723 02/11/2022 Northern N.M. W 78-46 8214 02/15/2022 75-66 8208 Wyoming w 02/17/2022 Colorado St. 68-83 8404 L

