# **2021-22 OKLAHOMA WOMEN'S GOLF STATISTICS**

## **TEAM RESULTS**

Date	Tournament	1st	2nd	3rd	4th	Score	+/-	Finish	Teams	Par	Top Individual
9/13-14	Sam Golden Invitational	281	279	287		847	-17	5th	15	72	Fortuna (T7, 207, -9)
9/26-27	Schooner Golf Classic	286	291	285		862	+22	7th	15	70	M. Winans (T21, 214, +4)
10/11-12	Illini Invitational	289	286	292		867	+3	10th	15	72	L. Winans/M. Winans (T27, 216, E)
10/17-18	Jim West Challenge	289	284	292		865	+1	T8th	15	72	Fortuna (T4, 207, -9)
10/25-26	Olde-Stone Intercollegiate	300	307	301		908	+44	T5th	14	72	Fernanda Martinez (T6, 223, +7)
2/27-28	Westbrook Invitational	287	292	289		868	+4	T8th	14	72	L. Winans (T4, 210, -6)
3/11-12	Clover Cup	300	286	296		882	+18	9th	17	72	Screen (T10, 212, -4)
3/18-19	Mountain View Collegiate	290	284	279		853	-11	T4th	16	72	Screen (T10, 210, -6)
4/3-4	Red Raider Match Play							0-3			
4/11-12	The Bruzzy	301	293	290		884		T9th	14	72	Fernanda Martinez (T20, 218, +2)
4/22-23	Big 12 Stroke Championship	302	301	298		901	+49	6th	9	71	Screen (T8, 221, +8)

## **INDIVIDUAL STATS**

			_										
											Rds.		
Player	Events	Rounds	Strokes	Low	Average	vs. Par	Wins	Top 5	Top 10	Top 20	in 60s	Low 54	Top Finish
M. Fernanda Marti	nez 9	27	1,993	66	73.81	2.15	0	0	1	2	2	215	T6 (Olde Stone)
M. Fortuna	9	27	1,977	67	73.22	1.56	0	1	2	3	4	207	T4 (Jim West)
Nina Lang	5	15	1,123	68	74.87	3.27	0	0	0	0	1	216	T27 (Schooner)
N. Martin Torre	1	3	249	81	83.00	13.00	0	0	0	0	0	249	80 (Schooner)
L. Miller	-	-	-	-	-	-	-	-	-	-	-	-	-
H. Screen	10	30	2,170	67	72.33	0.63	0	0	3	4	2	210	T8 (Big 12s)
Kaylee Vesely	4	12	921	71	76.75	5.25	0	0	0	1	0	215	T17 (Westbrook)
L. Winans	8	24	1,759	69	73.29	1.67	0	1	1	1	5	210	T4 (Westbrook)
M. Winans	10	30	2,240	68	74.67	2.97	0	0	0	0	3	214	T21 (Schooner)

## **LOW ROUNDS SUMMARY**

## **TEAM**

1.	279	Mountain View Collegiate, 3rd Round
	279	Sam Golden Invitational, 2nd Round
3.	281	Sam Golden Invitational, 1st Round
4.	284	Jim West Challenge, 2nd Round
5.	285	Schooner Fall Classic, 3rd Round
6.	286	Clover Cup, 2nd Round
	286	Shooner Fall Classic, 1st Round
	286	Illini Invitational, 2nd Round
9.	287	Sam Golden Inviational, 3rd Round
	287	Westbrook Invitational, 1st Round

## **INDIVIDUAL ROUNDS IN 60S**

1.	66	Martinez, Mountain View, 3rd Round
2.	67	Screen, Westbrook, 1st Round
	67	Fortuna, Jim West, 3rd Round
3.	68	M. Winans, Clove Cup, 2nd Round
	68	Martinez, Sam Golden, 1st Round
	68	Fortuna, Sam Golden, 2nd Round
	68	Lang, Schooner, 2nd Round
8.	69	L. Winans, The Bruzzy, 2nd Round
	69	M. Winans, Mountain View, 2nd Round
	69	L. Winans, Westbrook, 1st Round
	69	L. Winans, Westbrook, 2nd Round
	69	Screen, Jim West, 2nd Round
	69	Fortuna, Jim West, 2nd Round
	69	Fortuna, Sam Golden, 3rd Round
	69	M. Winans, Schooner, 1st Round
	69	L. Winans, Illini, 1st Round

### 2021-22 Team/Individual Bests

Low Individual 18-Hole Score:

66 (-6) Fernanda Martinez, Mountain View, 3rd Round

Low Individual 18-Hole Score vs. Par:

66 (-6) Fernanda Martinez, Mountain View, 3rd Round

Low Individual 54-Hole Score:

207 (-9) Fortuna, Jim West 207 (-9) Fortuna, Sam Golden

Low Individual 54-Hole Score vs. Par:

207 (-9) Fortuna, Jim West 207 (-9) Fortuna, Sam Goldem

Low Team 18-Hole Score:

279 (-9) Mountain View, 3rd Round 279 (-9) Sam Golden, 2nd Round

Low Team 18-Hole Score vs. Par:

279 (-9) Mountain View, 3rd Round 279 (-9) Sam Golden, 2nd Rd.

Low Team 54-Hole Score:

847 (-17) Sam Golden

Low Team 54-Hole Score vs. Par:

847 (-17) Sam Golden

\* Program record

# 2021-22 OKLAHOMA WOMEN'S GOLF STATISTICS

## INDIVIDUAL TOURNAMENT-BY-TOURNAMENT RESULTS

NINA LANG	Place	Score	To Par
Schooner Fall Classic (I)	T27	216	+6
Illini Invitational	T65	224	+8
Jim West Challenge	T59	224	+8
Olde Stone Intercollegiate	T38	234	+18
Westbrook Invitational	T61	225	+9

MARIA FERNANDA MARTINEZ	Place	Score	To Par
MANIA FERNANDA MARTINEZ	riace	36016	IU Fai
Sam Golden Invitational	T33	216	Е
Schooner Fall Classic	T38	218	+8
Jim West Challenge	T50	222	+6
Olde Stone Intercollegiate	T6	223	+7
Westbrook Invitational	T52	223	+7
Clover Cup (I)	T55	228	+12
Mountain View Collegiate	T25	215	-1
Red Raider Match Play			2-1
The Bruzzy	T20	218	+2
Big 12 Championship	T32	230	+17

MIKHAELA FORTUNA	Place	Score	To Par
Sam Golden Invitational	T7	207	-9
Schooner Fall Classic	T33	217	+7
Illini Invitational	T50	221	+5
Jim West Challenge	T4	207	-9
Olde Stone Intercollegiate	T20	227	+11
Clover Cup	T32	220	+4
Mountain View Collegiate	T61	227	+11
Red Raider Match Play			2-1
The Bruzzy	T54	226	+10
Big 12 Championship	T19	225	+12

NIEVES MARTIN TORRE	Place	Score To Par
Schooner Fall Classic (I)	80	249 +39

Place	Score	To Par
T28	215	-1
T27	216	+6
T37	218	+2
T29	217	+1
T22	228	+12
T13	213	-3
T10	212	-4
T10	210	-6
		2-1
T28	220	+4
T8	221	+8
	T28 T27 T37 T29 T22 T13 T10 T10	T28 215 T27 216 T37 218 T29 217 T22 228 T13 213 T10 212 T10 210 T28 220

KAYLEE VESELY	Place	Score	To Par
Schooner Fall Classic (I)	74	231	+21
Westbrook Invitational (I)	T17	215	-1
Clover Cup	T81	240	+24
Mountain View Collegiate (I)	81	235	+19

LIBBY WINANS	Place	Score	To Par
Sam Golden Invitational	T33	217	+1
Schooner Fall Classic	T48	221	+11
Illini Invitational	T27	216	Е
Westbrook Invitational	T4	210	-6
Clover Cup	T53	226	+10
Mountain View Collegiate	T22	214	-2
Red Raider Match Play			0-3
The Bruzzy	T46	224	+8
Big 12 Championship	35	231	+18

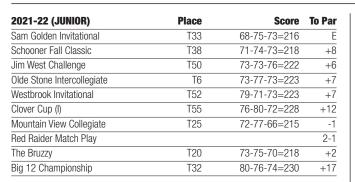
Place	Score	To Par
T28	215	-1
T21	214	+4
T27	216	Е
70	230	+14
T34	233	+17
T71	231	+15
T45	224	+8
T35	217	+1
		0-3
T69	231	+15
T29	229	+16
	T21 T27 70 T34 T71 T45 T35	T28 215 T21 214 T27 216 T0 230 T34 233 T71 231 T45 224 T35 217 T69 231

(I) Competed as an Individual

# **MARIA FERNANDA MARTINEZ**

R-JUNIOR • VERACRUZ, MEXICO

# **CAREER RESULTS**



2020-21 (SOPHOMORE)	Place	Score	To Par
Schooner Fall Classic	T19	73-71-74 = 218	+8
Longhorn Invitational	T33	77-76-73 = 226	+10
Moon Golf Invitational	T45	77-72-72 = 220	+4
Clover Cup	T45	77-73-77 = 227	+11
The Bruzzy	T22	76-71-72 = 219	+3
Big 12 Match Play			1-2
Big 12 Championship	T19	77-70-70 = 217	+1
NCAA Columbus Regional	84	75-83-81 = 239	+23

2019-20 (FRESHMAN)	Place	Score	To Par
Minnesota Invitational	T35	74-75 =149	+5
Schooner Fall Classic	T59	72-73-77 = 222	+12
Illini Women's Invitational	T50	75-74-75 = 224	+8
White Sands Invitational	T21	71-73-74 = 218	+2
Hurricane Invitational (I)	T44	79-72-79 = 230	+14

## PERSONAL RECORDS AT OKLAHOMA

Lowest 18-hole score: 66, Mountain View Collegiate (Spring 2022) Lowest 54-hole score: 215, Mountain View Collegiate (Spring 2022) Top-10 finishes: 1, last T6th, Olde Stone Intercollegiate (Fall 2021) Top-20 finishes: 4, last T20th, The Bruzzy (Spring 2022) Best finish: T6th, Olde Stone Intercollegiate (Fall 2021)

#### 2021-22

Competed in 10 events (nine stroke play events)... Posted a 73.81 scoring average ... Tied for sixth at the Olde Stone Intercollegiate and earned her first collegiate top-10 finish (7-over, 223) ... Earned T20th finish at The Bruzzy and finished the tournament with a 2-over 218 ... Two rounds in the 60s ... Named to the All-Big 12 Academic Second Team ... Fired a career low 66 in the final round of the Mountain View Collegiate ... Tied for 32nd at the Big 12 Championship (17-over, 230).

#### 2020-21

Played in every event for the Sooners ... Posted a 74.57 scoring average on the year and notched a pair of top-20 finishes ... T19 finish at the Big 12 Championship where she tallied career-low back-to-back 70s the close the tournament ... Went 1-2 at Big 12 match play, defeating Texas Tech's Amy Taylor 5&3 ... Closed season No. 12 on OU's all-time scoring list with a 74,54 scoring average ... Named to All-Big 12 Academic Team.

#### 2019-20

Appeared four times for the Sooners, posting a scoring average of 73.91 ... Fired a career-low round of 71 at the White Sands Invitational en route to a T21 finish ... Named to Academic All-Big 12 second team honors.

#### 2018-19

Redshirted.

#### **BEFORE COLLEGE**

Recorded career low competitive 18-hole score of 65 ... Collected three holes-in-one.

#### **MISCELLANEOUS**

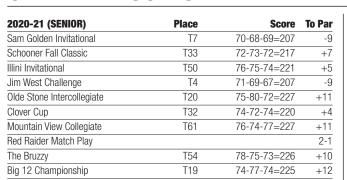
Born in Veracruz, Mexico ... Daughter of Juan Manuel Martinez Martin and Sara del Rosario Martinez ... Has one sister (Maria Jose) and two brothers (Juan Manuel and Ander) ... Plans to major in sports management.

											Rounds		
Year	Events	Rounds	Strokes	Low	Average	vs. Par	Wins	Top 5	Top 10	Top 20	in 60s	Low 54	Top Finish
2019-20	5	14	1,043	71	74.50	+3.82	0	0	0	0	0	218	T21 (White Sands Invitational)
2020-21	7	21	1,566	70	74.57	+2.38	0	0	0	2	0	217	T19 (Twice)
2021-22	9	27	1,993	66	73.81	+2.15	0	0	1	2	2	215	T6 (Olde Stone)
TOTAL	21	62	4,602	66	74.22	+2.56	0	0	1	4	2	215	T6 (Olde Stone)

# MIKHAELA FORTUNA

## SENIOR • MANILA, PHILIPPINES • DE LA SALLE SANTIAGO ZOBEL SCHOOL

## **CAREER RESULTS**



2020-21 (JUNIOR)	Place	Score	To Par
Moon Golf Invitational	T26	76-69-71 = 217	+1
The Bruzzy	T13	72-70-74 = 216	E
Big 12 Match Play			3-0
Big 12 Championship	T12	69-73-71 = 213	-3
NCAA Columbus Regional	T29	73-76-75 = 224	+8

2019-20 (SOPHOMORE)	Place	Score	To Par
Minnesota Invitational	T12	71-74 = 145	+1
Schooner Fall Classic	T7	68-67-74 = 209	-1
Illini Women's Invitational	T15	69-70-76 = 215	-1
Jim West Challenge	T53	73-72-78 = 223	+7
White Sands Invitational	T12	77-72-66 = 215	-1
Westbrook Invitational	T19	73-68-73 = 213	-3
Hurricane Invitational	T7	75-71-72 = 218	+2

2018-19 (FRESHMAN)	Place	Score	To Par
Schooner Fall Classic	T14	69-67-73 = 209	-4
Magnolia Invitational	T45	77-74 = 151	+7
Jim West Challenge	T19	71-71-74 = 216	Е
Battle at the Beach	T42	76-72-76 = 224	+11
Westbrook Invitational	T16	71-72-71 = 214	-2
Clover Cup	T45	75-77-80 = 232	+16

### PERSONAL RECORDS AT OKLAHOMA

Lowest 18-hole score: 66, White Sands Invitational (Fall 2019)
Lowest 54-hole score: 207, 2x, last at Sam Golden Inviational (Fall 2021)
Top-10 finishes: 4, last T4, Jim West Challenge (Fall 2021)
Top-20 finishes: 13, last T4, Jim West Challenge (Fall 2021)
Best finish: T4, Jim West Challenge (Fall 2021)

#### 2021-22 (SENIOR)

Competed in nine events ... Second on the team with a 73.22 scoring average ... Opened the year with a 9-under 207 at the Sam Golden Invitational and tied for seventh ... Matched her career-best 54-hole score with a 207 (-9) at the Jim West Challenge and earned her career-best finish (T4th) ... Finished Red Raider Match Play 2-1 ... One of two Sooners to finish in the top 20 (T19th) at the Big 12 Championship.

#### 2020-21(JUNIOR)

Sat out the fall 2020 season due to COVID-19 precaution ... Appeared in every event for the Sooners in the spring, notching 12 rounds played in stroke play ... Compiled stroke average of 72.50, second lowest on the team ... Season-best T12 finish at the 2021 Big 12 Championship ... Went 3-0 at Big 12 match play ... Ended the season ranked sixth all-time in career scoring average (73.09) and T10 all-time in par-orbetter rounds (24) ... Named to All-Big 12 Academic team.

#### 2019-20 (SOPHOMORE)

Competed in seven events in the shortened season, carding a scoring average of 71.90, the second lowest single-season individual scoring average in program history ... Finished in the top 20 in six of the seven tournaments ... Collected a pair of top-10 finishesm tying for seventh at the Schooner Fall Classic and Hurricane Invitational ... Wrapped up the season ranked No. 76 in Golfstat's final rankings.

### 2018-19 (FRESHMAN)

Saw action in nine events, producing a 74.27 stroke average ... Boasted three top-20 finishes in her rookie season ... Tied for 16th at the Westbrook Invitational ... Took 19th place at the Jim West Challenge ... Competed as an individual at the Schooner Fall Classic and posted two rounds in the 60s, finishing in a tie for 14th place ... Member of OU's postseason lineups at the Big 12 Championship and NCAA Norman Regional.

#### **BEFORE COLLEGE**

Captured second place in the 2018 Philippine Ladies Open ... Took second in the 2016 Women's Western Amateur Championship.

### MISCELLANEOUS

Born in Las Pinas, Philippines ... Daughter of Veo and Tere Fortuna ... Has one sister (Ashley) and two brothers (Kyle and Castel) ... Majoring in finance.

						Rounds									
Year	Events	Rounds	Strokes	Low	Average	vs. Par	Wins	Top 5	Top 10	Top 20	in 60s	Low 54	Top Finish		
2018-19	9	26	1,931	67	74.27	+2.50	0	0	0	3	2	209	T14 (Schooner Fall Classic)		
2019-20	7	20	1,438	66	71.90	+0.20	0	0	2	6	5	209	T7 (Schooner/Hurricane)		
2020-21	4	12	870	69	72.50	+0.50	0	0	0	2	2	213	T12 (Big 12s)		
2021-22	9	27	1,977	67	73.22	+1.56	0	1	2	3	4	207	T4 (Jim West)		
TOTAL	29	85	6,216	66	73.13	+1.38	0	1	4	14	13	207	T4 (Jim West)		

# **NINA LANG**

### SOPHOMORE • INGOLSTADT, GERMANY • BAYLOR

## CAREER RESULTS

2021-22 (SOPHOMORE)	Place	Score	To Par
Schooner Fall Classic (I)	T27	76-68-72=216	+6
Illini Invitational	T65	75-75-74=224	+8
Jim West Challenge	T59	71-73-80=224	+8
Olde Stone Intercollegiate	T38	78-77-79=234	+18
Westbrook Invitational	T61	73-78-74=225	+9

#### 2020-21 (FRESHMAN)\*

Transfered from Baylor



### PERSONAL RECORDS AT OKLAHOMA

Lowest 18-hole score: 68, Schooner Fall Classic (Fall 2021) Lowest 54-hole score: 216, Schooner Fall Classic (Fall 2021)

Top-10 finishes: N/A

Best finish: T27, Schooner Fall Classic (Fall 2021)

#### 2021-22 (Sophomore)

Competed in five events (one individual) ... Made first appearance in the Crimson and Cream at the Schooner Fall Classic as an individual and finished T27 (6-over, 216) ... Appeared in the OU lineup for the first time at the Illini Invitational (8-over

### 2020-21 (at Baylor)

Competed as an individual at four events, finishing inside the top-20 at three of them ... Career-best T8 finish at the Betsy Rawls Invitational where she posted three rounds of par-or-better ... Tallied 38 birdies on the season.

#### **BEFORE COLLEGE**

Finished prep career ranked No. 87 in European Golf Rankings ... Won 2019 Deutche Meisterschaft Madchen with scores of 72-71-71 ... Claimed medalist honors at 2019 Junior Orange Bowl International Girls Championship by shooting 72-67-67-72 ... Took second place in 2019 Bayerische Meisterschaft ... Finished third in 2018 Doral-Publix Junior Girls Golf Classic ... Won earlier tournament titles at 2015 PARS Florida International Junior, 2015 German National Girls U14 Championship, 2014 International Austrian Girls U14 Championship and 2014 PARS Florida International Junior U14 ... Finished second in 2016 Italian International Women's Amateur ... Member of Team Germany since 2016/17.

#### **MISCELLANEOUS**

Born in Munich, Germany ... Daughter of Michael and Kerstin Lang ... In addition to golf, competed in tennis, hockey and track & field ... Brother, Nico, played 2019-20 season on West Virginia men's golf team and is currently on Illinois' men's golf team.


						Rounds									
Year	Events	Rounds	Strokes	Low	Average	vs. Par	Wins	Top 5	Top 10	Top 20	in 60s	Low 54	Top Finish		
2020-21	* 4	12	870	67	72.50		0	0	1	3	1	213	T8 (Betsy Rawls)		
2021-22	5	15	1,123	68	74.87	3.27	0	0	0	0	1	216	T27 (Schooner)		
TOTAL^	5	15	1,123	68	74.87	3.27	0	0	0	0	1	216	T27 (Schooner)		

<sup>\*</sup> Competed for Baylor as a freshman ^Only OU career stat

# **NIEVES MARTIN TORRE**

R-FRESHMAN • SAN SEBASTIAN, SPAIN • REAL NUEVO CLUB GOLF BASOZABAL

## **CAREER RESULTS**





## PERSONAL RECORDS AT OKLAHOMA

Lowest 18-hole score: 81, Schooner Fall Classic (Fall 2021) Lowest 54-hole score: 249, Schooner Fall Classic (Fall 2021) Top-10 finishes: N/A Top-20 finishes: N/A Best finish: 80, Schooner Fall Classic (Fall 2021)

#### 2021-22 (R-Freshman)

Competed in the Schooner Fall Classic as an individual and finished 80th (39-over, 249).

### 2020-21

Redshirted.

#### **BEFORE COLLEGE**

Competed in the European Team Championship for Spain  $\dots$  played in the World Junior Girls' Championship.

#### **MISCELLANEOUS**

Daughter of Jesus Martin and Maria Torre ... brother, Borja, plays golf at Memphis ... business major

											Rounds		
Year	Events	Rounds	Strokes	Low	Average	vs. Par	Wins	Top 5	Top 10	Top 20	in 60s	Low 54	Top Finish
2021-22	! 1	3	249	81	83.00	13.00	0	0	0	0	0	249	80 (Schooner)
TOTAL	1	3	249	81	83.00	13.00	0	0	0	0	0	249	80 (Schooner)

# **LAYNE MILLER**

FRESHMAN • NORMAN • CHRISTIAN HERITAGE ACADEMY

# **CAREER RESULTS**

2021-22 (FRESHMAN)

Has yet to compete



#### PERSONAL RECORDS AT OKLAHOMA

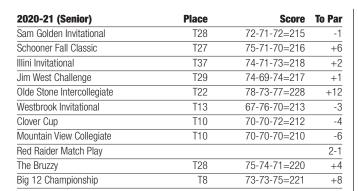
Lowest 18-hole score: N/A Lowest 54-hole score: N/A Top-10 finishes: N/A Top-20 finishes: N/A Best finish: N/A

											Rounds		
Year	Events	Rounds	Strokes	Low	Average	vs. Par	Wins	Top 5	Top 10	Top 20	in 60s	Low 54	Top Finish
2021-22							-	-	-	-	-		
TOTAL							-	-	-	-	-		

# **HANNAH SCREEN**

SENIOR • LONDON, ENGLAND • JOHN F. KENNEDY HS

## CAREER RESULTS



2020-21 (JUNIOR)	Place	Score	To Par
Schooner Fall Classic	T6	69-74-69 = 212	+2
Longhorn Invitational	3	69-69-68 = 206	-10
Cowgirl Classic (I)	T10	79-74-71 = 224	+10
Moon Golf Invitational	T31	73-72-73 = 218	+2
Clover Cup	T7	74-69-69 = 212	-4
The Bruzzy	T29	72-73-75 = 220	+4
Big 12 Match Play			2-1
Big 12 Championship	T4	70-69-69 = 208	-8
NCAA Columbus Regional	T13	72-79-69 = 220	+4

**SPENT 1.5 YEARS AT HOUSTON** 



#### PERSONAL RECORDS AT OKLAHOMA

Lowest 18-hole score: 67, Westbrook Invitational (Spring 2022) Lowest 54-hole score: 206 (-10), Betsy Rawls Invitational (Fall 2020) Top-10 finishes: 7x; last T10th at Mountain View Collegiate (Spring 2022) Top-20 finishes: 9x, last T10th at Mountain View Collegiate (Spring 2022) Best finish: 3rd, Betsy Rawls Invitational (Fall 2020)

#### 2021-22 (Senior)

2021-22 (Senior)
Competed in all 11 events (10 stroke play events) ... Team leader in stroke average (72.03) and score to par (+0.35) ... Opened the season at the Sam Golden Invitational and tied for 28th (1-under, 215) ... Recorded first top-25 finish of the season at the Olde Stone Intercollegiate (T22nd) ... Tied for 13th at the Westbrook Invitational (3-under 213) to open the spring ... Career-low 67 in the Westbrook Invitational opening round ... Back-to-back top-10 finishes at the Clover Cup (4-under 212) and Mountain View Collegiate 6-under 210) ... Finished Red Raider Match Play 2-1 Tied for eighth at the Rig 12 Championship (8-over 221) and earned Rig 12 2-1 ... Tied for eighth at the Big 12 Championship (8-over, 221) and earned Big 12 All-Tournament Team honors.

#### 2020-21 (Junior)

Appeared in team-high 24 rounds for the Sooners, producing scoring average of 71.67 which is second-best in program history ... Set Oklahoma record by playing 72 percent of her rounds at par-or-better ... Opened fall slate with back-to-backto-back top-10 finishes, including career-best third-place finish at the Betsy Rawls Invitational where she fired the sixth-lowest 54-hole score (206) in program history Rose as high as No. 6 in the national rankings in the fall ... Added two more top-10 placements in the spring, capped by a fourth-place finish at the Big 12 Champion-ship, securing her place on the Big 12 All-Tournament team ... Golfweek honorable mention All-American ... First team All-Big 12 ... All-Big 12 Academic team member ... Grabbed 14th in stroke play at the British Women's Am but was eliminated after 22 holes of play in the third round.

#### 2019-20 (at Houston)

Joined Oklahoma in the spring and sat out due to transfer rules ... Finished the season ranked No. 100 in Golfstat's final rankings ... Named to England's Overseas' Team ... Finished 27th at British Women's Amateur but lost in first round of match play.

### 2018-19 (at Houston)

Compiled five top-10 finishes, led by a season-best fifth-place finish at the Clover Cup ... Helped lead the Cougars to an American Athletic Conference championship ... Named to the All-American Athletic Conference Team.

### **BEFORE COLLEGE**

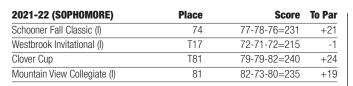
Won stroke-play portion of the 2018 British Women's Amateur, firing a 139 (-7) but was downed on the 19th hole in the second round of match play. Competed at the international level as a member of the English National Girls Team in 2016-18... Member of Southeast England Regional team from 2012-15... Competed as a

					Rounds							
Events	Rounds	Strokes	Low	Average	vs. Par	Wins	Top 5	Top 10	Top 20	in 60s	Low 54	Top Finish
						А	T HOUS	STON				
					SAT OL	JT DUE	TO TR	ANSFER	RULES			
8	24	1,720	68	71.43	0.00	0	2	5	6	10	206	3 (Longhorn Inv.)
10	30	2,170	67	72.33	+0.63	0	0	3	4	2	210	T8 (Big 12s)
18	54	3,890	67	72.03	+0.35	0	2	8	10	12	206	3 (Longhorn Inv.)
	8 10	8 24 10 30	8 24 1,720 10 30 2,170	8 24 1,720 68 10 30 2,170 67	8     24     1,720     68     71.43       10     30     2,170     67     72.33	SAT OL 8 24 1,720 68 71.43 0.00 10 30 2,170 67 72.33 +0.63	A SAT OUT DUE  8 24 1,720 68 71.43 0.00 0  10 30 2,170 67 72.33 +0.63 0	AT HOUSE SAT OUT DUE TO TR  8 24 1,720 68 71.43 0.00 0 2  10 30 2,170 67 72.33 +0.63 0 0	AT HOUSTON  SAT OUT DUE TO TRANSFER  8 24 1,720 68 71.43 0.00 0 2 5  10 30 2,170 67 72.33 +0.63 0 0 3	AT HOUSTON  SAT OUT DUE TO TRANSFER RULES  8 24 1,720 68 71.43 0.00 0 2 5 6  10 30 2,170 67 72.33 +0.63 0 0 3 4	Events         Rounds         Strokes         Low         Average         vs. Par         Wins         Top 5         Top 10         Top 20         in 60s           AT HOUSTON           SAT OUT DUE TO TRANSFER RULES           8         24         1,720         68         71.43         0.00         0         2         5         6         10           10         30         2,170         67         72.33         +0.63         0         0         3         4         2	Events         Rounds         Strokes         Low         Average         vs. Par         Wins         Top 5         Top 10         Top 20         in 60s         Low 54           AT HOUSTON           SAT OUT DUE TO TRANSFER RULES           8         24         1,720         68         71.43         0.00         0         2         5         6         10         206           10         30         2,170         67         72.33         +0.63         0         0         3         4         2         210

# **KAYLEE VESELY**

**SOPHOMORE • AUSTIN, TEXAS • VANDERGRIFT HS** 

## **CAREER RESULTS**



2020-21 (FRESHMAN)	Place	Score	To Par
Schooner Fall Classic (I)	T52	75-81-77 = 233	+23



#### PERSONAL RECORDS AT OKLAHOMA

Lowest 18-hole score: 71, Westbrook Invitational (Spring 2022) Lowest 54-hole score: 215, Westbrook Invitational (Spring 2022) Top-10 finishes: 0

Top-20 finishes: 1x, last T17, Westbrook Invitational (Spring 2022) Best finish: T17, Westbrook Invitational (Spring 2022)

#### 2021-22 (Sophomore)

Competed in four events and appeared in the OU lineup once ... Opened the season at the Schooner Fall Classic (21-over, 231) ... Career-best round (71), finish (T17th), 54-hole score (215) and score to par (-1) at the Westbrook Invitational ... Appeared in the OU lineup for the Clover Cup (24-over, 240).

#### 2020-21 (Freshman)

Played as an individual in the Schooner Fall Classic and finished T52.

#### BEFORE COLLEGE

Won the 2020 Bandit Jr. Classic by five strokes ... Finished as the runner-up at the TJGT Tour Championship Invitational and Traditions Fall Invite, both in 2019 ... won the 2019 George Hannon Invitational ... two-time Hannon Cup participant ... two-time winner of the Legends Winter Classic ... won the TaylorMade Invitational ... won the Lanny Watkins Junior Championship with a low round of 64 ... three-time top-five finisher at the Texas Girls Invite ... All-District, All-Regional and All-State golfer out of Vandergrift High School in Austin, Texas.

#### **MISCELLANEOUS**

Daughter of Greg and Kay Vesely ... majoring in business at Oklahoma.

											Rounds		
Year	Events	Rounds	Strokes	Low	Average	vs. Par	Wins	Top 5	Top 10	Top 20	in 60s	Low 54	Top Finish
2020-21	1	3	233	75	77.67	7.67	0	0	0	0	0	233	T52 (Schooner)
2021-22	4	12	921	71	76.75	5.25	0	0	0	1	0	215	T17 (Westbrook Invitational)
TOTAL	5	15	1,154	71	76.93	5.73	0	0	0	1	0	215	T17 (Westbrook Invitational)

2020-21 (SENIOR)

Sam Golden Invitational

Schooner Fall Classic

Westbrook Invitational

Mountain View Collegiate

Red Raider Match Play

Big 12 Championship

Illini Invitational

Clover Cup

The Bruzzy

# **LIBBY WINANS**

SENIOR • RICHARDSON, TEXAS • PLANO EAST HS

**Place** 

T37

T48

T27

T4

T53

T22

T46

35

75-69-73=217

74-76-71=221

69-70-77=216

69-69-72=210

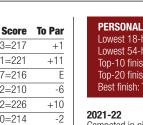
78-76-72=226

73-71-70=214

79-69-76=224

80-76-75=231

## CAREER RESULTS



2020-21 (JUNIOR)	Place	Score	To Par
Schooner Fall Classic	T15	76-72-69 = 217	+7
Longhorn Invitational	T4	76-68-64 = 208	-8
Moon Golf Invitational	T73	78-75-74 = 227	+11
Clover Cup	T17	76-73-69 = 218	+2
The Bruzzy	T22	71+74+74 = 219	+3
Big 12 Match Play			1-2
Big 12 Championship	34	76-71-76 = 223	+7
NCAA Columbus Regional	T29	71-80-73 = 224	+8

2019-20 (SOPHOMORE)	Place	Score	To Par
Minnesota Invitational	T41	76-74 = 150	+6
Schooner Fall Classic	T53	76-69-75 = 220	+10
Illini Women's Invitational	T58	75-74-77 = 226	+10
Jim West Challenge	T43	70-73-76 = 219	+3
White Sands Invitational	T51	73-76-75 = 224	+8
Westbrook Invitational	T8	64-73-71 = 208	-8
Hurricane Invitational	T14	78-74-70 = 222	+6

2018-19 (FRESHMAN)	Place	Score	To Par
Minnesota Invitational	T29	73+74+75 = 222	+6
Schooner Fall Classic	T7	72-64-70 = 206	-7
Magnolia Invitational	T10	71-73 = 143	-1
Jim West Challenge	T38	74-74-75 = 223	+7
Battle at the Beach	T16	77-70-70 = 217	+4
Moon Golf Invitational	T5	69-67-75 = 211	-5
Westbrook Invitational	T24	73-73-71 = 217	+1
Clover Cup	T1	74-73-68 = 214	-2
ASU Ping Invitational	T38	78-72-72 = 222	+6
Big 12 Championship	T3	72-77-76 = 225	+9
NCAA Norman Regional	T46	73-77-70 = 223	+7



#### PERSONAL RECORDS AT OKLAHOMA

Lowest 18-hole score: 64 (3x); last: Betsy Rawls Invitational (Fall 2020) Lowest 54-hole score: 206, Schooner Fall Classic (Fall 2018) Top-10 finishes: 8x; Last: T4, Westbrook Invitational (Spring 2022) Top-20 finishes: 12x; Last: T4, Westbrook Invitational (Spring 2022) Best finish: T1, Clover Cup (Spring 2019)

Competed in nine events (eight stroke play events) ... Opened the season at the Sam Golden Invitational (1-over, 217) ... Season-best finish (T4th), 54-hole score (210) and score to par (-6) at the Westbrook Invitational) ... Finished 2-under (214) at the Mountain View Collegiate and tied for 22nd ... Recorded five rounds in the 60s.

#### 2020-21

0-3

+8

+18

Tallied 21 rounds at seven events, posting a 73.14 scoring average good for 16th-lowest in a single season at 0U and second best on the 0U roster in 2020-21 ... Fired a 64 (-8) in the final round of the Betsy Rawls Invitational, becoming the first Sooner to tally three rounds of 64-or-better all-time ... Named to All-Big 12 Academic team for second year ... Concluded season with career-scoring average of 72.91 which is good for second all-time behind teammate Hannah Screen.

#### 2019-20

Played 17 rounds over six events in her sophomore campaign ... Carded a scoring average of 73.24 ... Round of 64 at Westbrook is the second-lowest round in program history ... Added two top-20 finishes ... Named to All-Big 12 Academic second-team.

#### 2018-19

Broke the program record for lowest season scoring average by a freshman with a 72.59 average ... Also owns the OU freshman record for par-or-better rounds with 5 ... Competed in 11 events, claiming six top-20 finishes and five top-10 showings ... Led the Sooners with a sixth-place finish in the 2019 Big 12 Championship, the highest finish in the tournament by an OU freshman since 2015 ... Named to the Big 12 All-Tournament Team ... Earned her first tournament win at the Clover Cup shooting a 214 (-2) ... Tied for fifth in the Moon Golf Invitational to earn her second-best collegiate finish scoring a 211 (-5) ... Back-to-back top-10 finishes at the Schooner Fall Classic and Magnolia Invitational.

#### **BEFORE COLLEGE**

Won the 2018 Texas 6A State Championship while also capturing district and regional crowns at Plano East High School ... Advanced to the match play portion of the 2018 U.S. Women's Amateur Championship and the round of 32 in the 2018 U.S. Girls' Junior Championship.

#### **MISCELLANEOUS**

Born in Plano, Texas ... Daughter of Stacy and David Winans ... Plans to major in health and exercise science ... Has one younger sister (Meagan).

											Rounds		
Year	Events	Rounds	Strokes	Low	Average	vs. Par	Wins	Top 5	Top 10	Top 20	in 60s	Low 54	Top Finish
2018-19	11	32	2,323	64	72.59	+0.78	1	3	5	6	3	206	T1 (Clover Cup)
2019-20	6	17	1,245	64	73.24	+2.06	0	0	1	2	2	208	8 (Westbrook Invitational)
2020-21	7	21	1,536	64	73.14	+1.43	0	1	1	3	4	208	T4 (Longhorn)
2021-22	8	24	1,759	69	73.29	+1.67	0	1	1	1	5	210	T4 (Westbrook)
TOTAL	32	94	6,863	64	73.01	+1.38	1	5	8	12	14	206	T1 (Clover Cup)

# **MEAGAN WINANS**

FRESHMAN • RICHARDSON, TEXAS • PLANO EAST HS

## **CAREER RESULTS**

2021-22 (FRESHMAN)	Place	Score	To Par
Sam Golden Invitational	T28	71-71-73=215	-1
Schooner Fall Classic	T21	69-73-72=214	+4
Illini Invitational	T27	71-70-75=216	Е
Jim West Challenge	70	76-79-75=230	+14
Olde Stone Intercollegiate	T34	74-80-79=233	+17
Westbrook Invitational	T71	78-76-77=231	+15
Clover Cup	T45	78-68-78=224	+8
Mountain View Collegiate	T35	76-69-73=217	+1
Red Raider Match Play			0-3
The Bruzzy	T69	75-80-76=231	+15
Big 12 Championship	T29	75-76-78=229	+16



#### PERSONAL RECORDS AT OKLAHOMA

Lowest 18-hole score: 68, Clover Cup (Spring 2022) Lowest 54-hole score: 214, Schooner Fall Classic (Fall 2021) Top-10 finishes: N/A Top-20 finishes: N/A

Best finish: T21, Schooner Fall Classic (Fall 2021)

#### 2021-22 (Freshman)

Competed in all 11 events (10 stroke-play events) for the Sooners ... Opened the season tied for 28th at the Sam Golden Invitational (1-under, 215) ... Led the Sooners at the Schooner Fall Classic and finished T21 (4-over, 214) ... Recorded third consecutive top-30 finish at the Illini Invitational and tied for 27th (E, 216) ... Fired a career-low 68 in the second round of the Clover Cup) ... Three rounds in the 60s.

#### REFORE COLLEGE

2020 AJGA All-American ... Named 6A All-District, All-Region and All-State golfer at Plano East High School ... Finished inside the top five at every high school tournament played in ... Won the 2020 Patrick Reed AJGA Junior Championship as the only player under par ... 2021 6A UlL runner-up ... Low Amateur at the 2019 Texas Women's Open ... Arrives at OU as the No. 24 player in the 2021 recruiting class and No. 4 in Texas.

#### **MISCELLANEOUS**

Born in Plano, Texas ... daughter of Stacy and David Winans ... undecided major ... older sister, Libby, is a senior on OU women's golf team.

												Rounds	
Year	Events	Rounds	Strokes	Low	Average	vs. Par	Wins	Top 5	Top 10	Top 20	in 60s	Low 54	Top Finish
2021-22	10	30	2,240	68	74.67	2.97	0	0	0	0	3	214	T21 (Schooner)
TOTAL	10	30	2,240	68	74.67	2.97	0	0	0	0	3	214	T21 (Schooner)