

FOOTBALL

2022 SCHEDULE / RESULTS

DATE	OPPONENT	TV	TIME (MT)/RESULT
Sept. 3 (SAT)	@Oregon State	ESPN	L, 34-17
Sept. 9 (FRI)	@New Mexico*	CBS SN	7 p.m.
Sept. 17 (SAT)	UT Martin	FS1	2 p.m.
Sept. 23 (FRI)	@UTEP	CBS SN	7 p.m.
Sept. 30 (FRI)	San Diego State*	FS1	6 p.m.
Oct. 8 (SAT)	Fresno State*	FOX/FS1/FS	2 TBD
Oct. 22 (SAT)	@Air Force*	CBS SN	5 p.m.
Oct. 29 (SAT)	Colorado State*	FOX/FS1/FS	2 TBD
Nov. 5 (SAT)	BYU	FOX/FS1/FS	2 TBD
Nov. 12 (SAT)	@Nevada*	CBS SN	8:30 p.m.
Nov. 19 (SAT)	@Wyoming*	CBS SN	5 p.m.
Nov. 25 (FRI)	Utah State*	CBS	10 a.m.

HOME GAMES IN BOLD

*Mountain West Game

BRONCO GAME NOTES

GAME 2 | @ NEW MEXICO



BOISE STATE O-1, O-0 MW

LEADERS
PASSING
......T. Green
.....(155.0 YPG)
RUSHING

. T. Green

.....(102.0 YPG)
RECEIVING
.....A. Jeanty
.....(52.0 YPG)
TACKLES

.

....... JL Skinner (12.0 TPG) SACKS N/A

INTERCEPTIONS
.....C. Biggers (1)
.....JL Skinner (1)



NEW MEXICO 1-0, 0-0 Pac-12

LEADERS PASSING

...... M. Kendrick (170.0 YPG)
RUSHING S. White (58.0 YPG)
RECEIVING G. Porter (54.0 YPG)

...... (54.0 YPG)
TACKLES
...... J. Reed II
...... (7.0 TPG)
SACKS
..... O. Darame (1)

.....R. Hannah (1)
INTERCEPTIONS
.....R. Wilson (1)

SERIES HISTORY

SEIGLS IIIS I OIG I
OVERALL RECORD: 11-1
HOME RECORD: 6-1
ROAD RECORD:
STREAK:
LONGEST STREAK:
MOST POINTS SCORED:
60; 60-49 (Nov. 8, 2014)
WIDEST MARGIN OF VICTORY:
45; 45-0 (Dec. 3, 2011)

DATE:	Friday, Sept. 9
TIME:	7 p.m. (MT)
LOCATION:	. Albuquerque, N.M.
STADIUM:	.University Stadium
CAPACITY:	39,224

RADIO: Bronco Radio Network Bob Behler (Play-by-Play) Pete Cavender (Analyst)

THE GAME

The Boise State football team will travel to Albuquerque, N.M., for its second-straight road contest of the 2022 season. The Broncos and the Lobos are scheduled to kick off at 7 p.m., MT and the game will air of CBS Sports Network.

This marks the first season the Broncos have played their first two games away from home in over a decade. During the 2011 season, the the Blue and Orange opened its campagin in Atlanta against Georgia (Sept. 3). Then, the team made the trek to Toledo, Ohio, to square off against Toledo (Sept. 16).

THE SERIES

Boise State and New Mexico have met 12 times previously, with the Broncos dominating the Lobos, coming away with 11 victories. In 2021, Boise State shutout New Mexico, 37-0.

TABLE OF CONTENTS

2 Weekly Schedule /
Notes /
Quick Facts
3 Boise State University 4 National Polls /
Poll Notes
5National Rankings
6
MW Schedule /
Series History /
7 Opponent Schedules /
Future Schedules 8 Depth Chart
9 Game Notes /
Record When
10 Game Notes /
Graduates
11 Games Notes /
Drive Summary 12 Offensive Notes /
Explosive Plays
13 Offensive Notes /
Broncos in the NFL
14 Defensive Notes /
The Hammer 15 Defensive Notes /
Defensive Notes /
16Special Team Notes /
2022 Watch Lists
17 Special Teams Notes /
MW Weekly Awards 18Individual Notes /
Captains
19Individual Notes /
Lyle Smith
20 Individual Notes /
Bronco Radio Network
21Sacks For Hunger /Games Against the A5
22 The Blue
23 Uniforms
24-25 Head Coach Andy Avalos
26 Bronco Assistant Coaches
27 Statistical Comparison
28 Starters / Participation 29-30 Ranking History
31Non-Saturday Games
32-33 National TV Games
34 Blocked Kicks /
Ranked Opponents /
OT Games 35-37 The Last Time
38-39
Pronunciation

THIS WEEK'S SCHEDULE

SUN 4

I OCATION

MON 5

TUE 6

WED 7 THU 8 FRI 9 SAT 10

1-1:30 p.m. Press Conference w/ Andy Avalos

1:30-1:45 p.m. Press Conference w/ Spencer Danielson

1:45-2 p.m.Press Conference w/ Tim Plough

Roise Idaho

Please contact Craig Lawson for media schedule. Please contact Craig Lawson for media schedule. 7 p.m. (MT) Boise State @ New Mexico (CBS SN)

Andy Avalos and Student-Athletes Following Game

QUICK FACTS

200 Allollillillilli Bolse, Idallo
FOUNDED: 1932
ENROLLMENT: 22,095
NICKNAME: Broncos
COLORS: Blue and Orange
STADIUM: Albertsons Stadium
(35,944)
SURFACE: Blue Field Turf
CONFERENCE: Mountain West
PRESIDENT: Dr. Marlene Tromp
DIRECTOR OF ATHLETICS:
Jeramiah Dickey
HEAD COACH: Andy Avalos
RECORD AT BOISE STATE:
7-6, Second Year

<u>SID STAFF</u> DIRECTOR/ ATHLETIC MEDIA RELATIONS

					Craig Lawson
				raiglav	wson@boisestate.edu
					(509) 432-9063

OVERALL RECORD: .7-6, Second Year

GRADUATE ASSISTANT/ ATHLETIC MEDIA RELATIONS

 Sarah Joram
 sarahjoram@boisestate.edu
 (336) 618-3223

ADDRESS

•	ADDRESS													
													1910 University Dr.	
													MS 1020	
													Boise, ID 83725	

BRONCO GAME NOTES

A BRONCO LEADS THE PROGRAM

Boise State is in its second season with Andy Avalos at the helm of the program. As a Bronco student-athlete, Avalos was a four-year letterwinner, served as team captain, earned a pair of first-team all-conference accolades at linebacker and was a member of the All-Blue Team – a selection of the 30 greatest players in school history, as voted on by the Bronco fanbase, in the 30th anniversary season of the world-famous turf. Avalos initially returned to The Blue in a coaching capacity in 2012 as defensive line coach, took over as linebackers coach in 2014 and was then promoted to defensive coordinator in 2016. After three seasons leading the Bronco defense, Avalos left for Oregon, where the Ducks captured a Rose Bowl victory in his first season and earned a spot in the Fiesta Bowl in his second.

BOWL ELIGIBILITY

Boise State achieved bowl-eligible status for the 24th-consecutive season in 2021, the third-longest active streak in the country. The Broncos trail only Ohio State (33) and Georgia (25) on the current list.

Entering 2022, Boise State was one of only 13 schools nationally to carry a streak of at least 12-consecutive seasons of reaching bowl eligibility into the season. That list also included the aforementioned schools and Clemson (23), Oklahoma (23), LSU (22), Wisconsin (20), Alabama (18), Oklahoma State (16), Miami, Fla. (14), Texas A&M (13), San Diego State (12) and Toledo (12).

CONFERENCE OPENERS

Boise State has won 22-straight conference openers spanning the Big West, WAC and Mountain West...Broncos last loss came Oct. 16, 1999 at North Texas as a member of the Big West...Boise State is 11-0 since joining the Mountain West.

This year's game is the earliest by date since Sept. 6, 2014 against Colorado State...game against the Rams was also the second contest of the season...only other Mountain West matchup to occur earlier on the schedule by game number was the season-opener against Utah State in the 2020 COVID-19 shortened season.

IT(9) P 5 IN INNOVATION U.S. News and World Report

We love Bronco Nation, and their engagement with us helps us achieve new heights at a university. Just as they cheer us on in athletic competition, they support us in trail-blazing teaching, research and service. The 'Blue Turf Thinking' they help us produce has earned us recognition as one of the Top 50 Most Innovative National Universities, according to U.S. News & World Report.

Our iconic blue football field is a powerful metaphor for our community's pathbreaking approaches to solving complex problems. Boise State has developed new strategies for how we do the work of a public university — serving our communities, engaging with industry, and supporting the thriving of idaho and idahoans.



IN THE POLLS

PRESEASON RANKINGS

Boise State entered its 2022 season receiving votes, but unranked in both the AP and Coaches Poll.

The Broncos have finished the year ranked after opening the season unranked eight times - 2002, 2003, 2004, 2006, 2008, 2014, 2017 and 2019. In two of those seasons, 2006 and 2014, the Broncos capped the year with a victory in the Fiesta Bowl.

SUCCESS WHEN RANKED

Boise State has an all-time record of 119-22 (.844) when ranked in the top 25 of the AP Poll, the Coaches Poll or the College Football Playoff Poll. A complete history of the Broncos in the rankings can be found on pages 30-31.

ASSOCIATED PRESS POLL

(Preseason)

Te	am R	ecor	d Pts	Pvs.
1	Alabama (54)	0-0	1566	2
2	Ohio St. (6)	0-0	1506	6
3	Georgia (3)	0-0	1455	1
4	Clemson	0-0	1292	14
5	Notre Dame	0-0	1242	8
6	Texas A&M	0-0	1212	NR
7	Utah	0-0	1209	12
8	Michigan	0-0	1203	3
9	Oklahoma	0-0	956	10
10	Baylor	0-0	884	5
11	Oregon	0-0	831	22
12	Oklahoma St.	0-0	814	7
13	NC State	0-0	752	20
14	USC	0-0	711	NR
15	Michigan St.	0-0	631	9
16	Miami, Fla.	0-0	476	NR
17	Pittsburgh	0-0	383	13
18	Wisconsin	0-0	365	NR
19	Arkansas	0-0	348	21
20	Kentucky	0-0	332	18
21	Ole Miss	0-0	324	11
22	Wake Forest	0-0	303	15
23	Cincinnati	0-0	265	4
24	Houston	0-0	263	17
25	BYU	0-0	234	19

Others receiving votes: Tennessee 180, Texas 164, Iowa 163, Penn State 160, LSU 55, Fresno State 32, Minnesota 31, UCF 27, Purdue 17, Auburn 15, Mississippi State 15, Kansas State 14, Florida 14, North Carolina 9, **Boise State 5,** Air Force 4, Appalachian State 4, San Diego State 2, South Carolina 2, UCLA 2, Utah State 2, Nebraska 1.

COACHES POLL

(Preseason)

Te	am	Recor	d Pts	Pvs.
1	Alabama (54	0-0	1634	2
2	Ohio St. (5)	0-0	1564	5
3	Georgia (6)	0-0	1542	1
4	Clemson	0-0	1356	16
5	Notre Dame	0-0	1284	9
6	Michigan	0-0	1232	3
7	Texas A&M	0-0	1219	25
8	Utah	0-0	1134	12
9	Oklahoma	0-0	1027	10
10	Baylor	0-0	891	6
11	Oklahoma St	. 0-0	859	7
11	Oregon	0-0	734	21
13	NC State	0-0	726	19
14	Michigan St.	0-0	711	8
15	USC	0-0	602	NR
16	Pittsburgh	0-0	450	13
17	Miami, Fla.	0-0	433	NR
18	Texas (1)	0-0	383	NR
19	Wake Forest	0-0	381	14
20	Wisconsin	0-0	369	NR
21	Kentucky	0-0	353	15
22	Cincinnati	0-0	339	4
23	Arkansas	0-0	334	20
24	Ole Miss	0-0	327	11
25	Houston	0-0	257	17

Others receiving votes: Iowa 248, Penn State 246, Tennessee 163, BYU 152, LSU 143, Auburn 98, UCF 55, North Carolina 34, San Diego State 25, Fresno State 21, Mississippi State 19, Florida 17, Air Force 12, Utah State 12, Appalachian State 10, Boise State 10, UCLA 10, Minnesota 6, South Carolina 5, Kansas State 4, Army 3, Iowa State 3, Coastal Carolina 2, Louisiana 2, Oregon State 2, Purdue 2, SMU 2, Florida State 1, Louisville 1, UTSA 1.

ALL-TIME WINNING PERCENTAGE

TE	<u>AM</u>	W	L	T	PCT
1.	Ohio State	943	329	53	.732
2.	Alabama	943	333	43	.731
3.	Notre Dame	929	331	42	.730
4.	Michigan	977	352	36	.729
5.	Oklahoma	929	331	53	.7277
6.	Boise State	472	178	2	.725
7.	Texas	929	385	33	.702
8.	USC	857	360	54	.696
9.	Penn State	910	404	41	.687
10.	Nebraska	909	410	40	.684
11.	Tennessee	857	408	53	.670
12.	Florida State	559	277	17	.665
13.	Georgia	854	428	54	.659
14.	LSU	823	428	47	.652
15.	App. State	649	344	29	.649

CONFERENCE WINNING % (SINCE 2000)

TE.	AM	RECORD	PCT						
1.	Boise State	149-20	.882						
2.	Ohio State	144-27	.842						
3.	Oklahoma	158-34	.823						
4.	Appalachian State	138-33	.807						
5.	Clemson	129-48	.729						
6.	Alabama	123-46	.728						
7.	Georgia	130-50	.722						
8.	Oregon	134-55	.709						
9.	USC	124-55	.693						
10.	LSU	122-58	.678						
11.	Florida	122-59	.674						
12.	Texas	124-63	.6631						
13.	TCU	122-62	.6630						
14.	Wisconsin	118-61	.659						
15.	Virginia Tech	117-60	.661						
*Mil	*Minimum 100 Games in FBS								

HOME WINNING % (SINCE 2000)

TEAM	RECORD	PCT
1. Oklahoma	125-11	.919
2. Boise State	125-13	.906
3. Ohio State	129-15	.896
4. Georgia	117-21	.8478
5. LSU	128-23	.8477
6. Appalachian State	124-24	.838
7. Oregon	118-23	.837
8. Clemson	129-28	.822
9. Alabama	115-26	.816
10. Wisconsin	122-28	.813
11. Florida	114-28	.803
12. Michigan	118-32	.787
13. TCU	103-29	.7803
14. Auburn	124-35	.7798
115. USC	99-31	.762

^{*}Minimum 100 Games in FBS

*Minimum 100 Games in FBS

OVERALL WINNING % (SINCE 2000)

TEAM	RECORD	PCT
1. Ohio State	226-46	.831
2. Boise State	231-51	.81914
3. Oklahoma	240-53	.81911
4. Alabama	209-65	.763
5. Georgia	221-70	.759
6. LSU	212-72	.746
7. Clemson	215-75	.741
8. Appalachian State	211-77	.733
9. Oregon	202-77	.724
10. Wisconsin	200-84	.704
11. TCU	194-82	.703
12. USC	184-79	.700
13. Florida	196-86	.695
14. Texas	194-86	.693
15. Virginia Tech	194-94	.674
*Minimum 100 Games in FBS		

HIGHEST-SCORING TEAMS (SINCE 2000)

TE	AM	GMS	PTS	AVG
1.	Oklahoma	293	11,424	38.99
2 .	Boise State	282	10,633	37.71
3.	Oregon	280	10,386	37.09
4.	Texas Tech	277	10,004	36.12
5.	Texas	280	9,722	34.72
6.	Ohio State	272	9,421	34.64
7.	Okla. State	279	9,662	34.63
8.	Alabama	274	9,310	33.98
9.	App. State	288	9,644	33.49
10.	Houston	275	9,204	33.47

WINS BY WESTERN TEAMS (SINCE 2000)

TE	AM	WINS
1.	Boise State	231
2.	Oregon	202
3.	USC	184
4.	Utah	182
5.	BYU	180
6.	Fresno State	163
7.	Stanford	153
8.	Arizona State	149
9.	Hawai'i	146
10.	UCLA	143

MOUNTAIN WEST STANDINGS

MOUNTAIN	MW	PCT	OVERALL	PCT
Air Force	0-0	.000	1-0	1.000
New Mexico	0-0	.000	1-0	1.000
Utah State	0-0	.000	1-1	.500
Wyoming	0-0	.000	1-1	.500
Boise State	0-0	.000	0-1	.000
Colorado State	0-0	.000	0-1	.000
WEST	MW	PCT	OVERALL	PCT
WEST Nevada	MW 0-0	PCT	OVERALL 2-0	PCT 1.000
			0 1	
Nevada	0-0	.000	2-0	1.000
Nevada Fresno State	0-0	.000	2-0	1.000
Nevada Fresno State UNLV	0-0 0-0 0-0	.000	2-0 1-0 1-0	1.000 1.000 1.000

SERIES HISTORY

NEW MEXICO						
DATE	LOC	W/L	SCORE	ATT	BSU	OPP
Sept. 25, 1999	Н	W	20-9	20,806		
Sept. 2, 2000	Α	W	31-14	22,090		
Dec. 3, 2011 *	Н	W	45-0	33,878	T9/8	
Sept. 29, 2012*	Α	W	32-29	28,270	24/NR	
Nov. 30, 2013 *	Н	W	45-17	31,645		
Nov. 8, 2014 *	Α	W	60-49	21,089		
Nov. 14, 2015 *	Н	L	24-31	32,780		
Oct. 7, 2016 *	Α	W	49-21	20,090	19/19	
Sept. 14, 2017 *	Н	W	28-14	28,385		
Nov. 16, 2018 *	Α	W	45-14	16,883	23/24	
Nov. 16, 2019 *	Н	W	42-9	31,492	19/19	
Nov. 20, 2021 *	Н	W	37-0	28,542		

MOUNTAIN WEST SCHEDULE

LAST WEEK

RESULT
FS, 35-7
SJSU, 21-17
MICH, 51-7
AF, 48-17
ARIZ, 38-20
WYO, 40-37
NEV, 38-14
ALA, 55-0
NM, 41-0
OSU, 34-17
WK, 49-17

THIS WEEK

DATE	TV	TIME (MT)
Sept. 9 (Friday) Boise State at New Mexico*	CBS SN	7 p.m.
Sept. 10 (Saturday)		
Colorado at Air Force	CBS	1:30 p.m.
UNLV at Cal	Pac-12 Bay Area	2 p.m.
Northern Colorado at Wyoming	MWN	2 p.m.
Middle Tennessee at Colorado State	MWN	2 p.m.
Incarnate Word at Nevada	MWN	3:30 p.m.
Weber State at Utah State	MWN	5 p.m.
San Jose State at Auburn	ESPNU	5:30 p.m.
Hawai'i at Michigan	Big Ten Net.	6 p.m.
Idaho State at San Diego State	MWN	6 p.m.
Oregon State at Fresno State	CBS SN	8:30 p.m.

FUTURE SCHEDULES

A look at Boise State's future nonconference schedules by year can be found below:

2023

Sept. 2 - @Washington

Sept. 9 - UCF

Sept. 16 - North Dakota

TBA - @Memphis

2024

Aug. 31 - @Georgia Southern

Sept. 7 - Oregon State

Sept. 14 - @Oregon

Sept. 21 - Houston

2025

Aug. 30 - @USF

Sept. 6 - Eastern Washington

Sept. 13 - Oregon

Sept. 20 - @Houston

2026

Sept. 5 - @Oregon

Sept. 12 - East Carolina

TBA - Memphis

2027

Sept. 11 - USF

Sept. 18 - @Marshall

2028

Sept. 2 - Cincinnati

Sept. 9 - @East Carolina

Sept. 16 - Georgia Southern

2029

Sept. 1 - @Cincinnati

Sept. 8 - @Washington

2030

Aug. 31 - @Memphis

2031

Sept. 13 - Memphis

2032

Sept. 4 - @Rice

Sept. 11 - Washington State

2033

Sept. 10 - @Washington State

2035

Sept. 8 - Rice

2022 OPPONENT SCHEDULES

at DATE	OREGON STATE - Sept.	3 (Pac-12) TIME (MT)	DATE	at AIR FORCE* - Oc	
9/3	Boise State	8:30 p.m.	9/3	Northwen Iowa	W, 48-17
9/10	at Fresno State	8:30 p.m,	9/10	Colorado	1:30 p.m.
9/17 9/24	Montana State	6 p.m.	9/16 9/23	at Wyoming*	6 p.m.
10/1	at I Itah*	TRA	9/23 10/1	Nevaua	0 p.iii.
10/8	at Stanford*	TBA	10/8	at Utah State*	TBA
10/15	Washington State*	TBA	10/15	at UNLV*	8:30 p.m.
10/22	Colorado*	TBA	10/22	Boise State*	5 p.m.
11/4	at Washington*	8:30 p.m.	11/5	vs. Army	9:30 a.m.
11/12 11/19	California*	IBA	11/12 11/19	New Mexico*	1:30 p.m.
11/26	OREGON STATE - Sept. OPP Boise State at Fresno State Montana State USC* at Utah* at Stanford* Washington State* Colorado* at Washington* California* at Arizona State* Oregon*	TBA	11/26	Northwen Iowa Colorado at Wyoming* Nevada* Navy at Utah State* at UNLV* Boise State* vs. Army New Mexico* Colorado State* at San Diego State*	7 p.m.
	at NEW MEXICO* - Se			COLORADO STATE* - 0	Oct. 29
DATE	OPP	TIME (MT)	DATE	OPP	TIME (MT)
9/3 9/9	Roise State*	7 n m	9/3 9/10	Middle Tennessee	L, 51-7
9/17	UTEP	6 p.m.	9/17	at Washington State	3 p.m.
9/24	at LSU	5:30 p.m.	9/24	Sacramento State	2 p.m.
9/30	at UNLV*	9 p.m.	10/7	at Nevada*	8:30 p.m.
10/8	Wyoming*	5 p.m.	10/15	Utah State*	5 p.m.
10/15	at NM State"	6 p.m.	10/22	Hawai'i*	2 p.m.
10/22 11/5	at I Itah State*	1·30 n m	10/29 11/5	at San Jose State*	TRΔ
11/12	at Air Force*	1:30 p.m.	11/12	Wyomina*	5 p.m.
11/18	San Diego State*	TBA	11/19	at Air Force*	TBA
11/25	Maine Boise State* UTEP at LSU at UNLV* Wyoming* at NM State* Fresno State* at Utah State* at Air Force* San Diego State* at Colorado State*	1:30 p.m.	11/25	colorado state* - (opp at Michigan Middle Tennessee at Washington State Sacramento State at Nevada* Utah State* Hawai'i* at Boise State* at San Jose State* Wyoming* at Air Force* New Mexico*	1:30 p.m.
DATE	UT MARTIN - Sept 17 (OPP Western Illinois at Missouri State at Boise State Lindenwood* Tennessee Tech* at Murray State* at Tennessee at Houston Baptist Kennesaw State at Tennessee State* Eastern Illinois*	OVC)		BYU - Nov. 5 (Indeper	ndent)
DATE 9/1	Western Illinois	5:30 n m	DATE 9/3	at South Florida	TIME (MT) W 50-21
9/8	at Missouri State	6 p.m.	9/10	Baylor	8:15 p.m.
9/17	at Boise State	2 p.m.	9/17	at Oregon	1:30 p.m.
9/24	Lindenwood*	5 p.m.	9/24	Wyoming	TBA
10/1	Tennessee Tech*	1 p.m.	9/29	Utah State	6 p.m.
10/8	at Murray State*	1 <u>p.m</u> .	10/8	vs. Notre Dame	5:30 <u>p.m</u> .
10/22	at lennessee	IBA	10/15	Arkansas	IBA
10/29 11/5	At Houston Baptist	1 p.m.	10/22 10/28	at Liberty	6 n m
11/12	at Tennessee State*	7 n m	11/5	at Roise State	TRA
11/19	Eastern Illinois*	1 p.m.	11/19	at South Florida Baylor at Oregon Wyoming Utah State vs. Notre Dame Arkansas at Liberty East Carolina at Boise State Utah Tech at Stanford	1:30 p.m.
	at UTEP - Sept. 23 (C-		11/26	at Stanford	IBA
	at 01EF - 3ept. 23 (C-	USA)			
DATE	OPP	USA) TIME (MT)	DATE	at NEVADA* - Nov.	12
8/27	OPP North Texas*	TIME (MT) L, 31-13	DATE	at NEVADA* - Nov.	12
8/27 9/3	OPP North Texas* at Oklahoma NM State	TIME (MT) L, 31-13 L, 45-13 7 p.m.	8/27	at NEVADA* - Nov. OPP at New Mexico State	12 TIME (MT) W, 23-12 W 38-14
8/27	OPP North Texas* at Oklahoma NM State at New Mexico	TIME (MT) L, 31-13 L, 45-13 7 p.m. 6 p.m.		at NEVADA* - Nov. OPP at New Mexico State	12 TIME (MT) W, 23-12 W 38-14
8/27 9/3 9/10 9/17 9/23	OPP North Texas* at Oklahoma NM State at New Mexico Boise State	TIME (MT) L, 31-13 L, 45-13 7 p.m. 6 p.m. 7 p.m.	8/27 9/3 9/10 9/17	at NEVADA* - Nov. OPP at New Mexico State	12 TIME (MT) W, 23-12 W 38-14
8/27 9/3 9/10 9/17 9/23 10/1	OPP North Texas* at Oklahoma NM State at New Mexico Boise State at Charlotte*	TIME (MT) L, 31-13 L, 45-13 7 p.m. 6 p.m. 7 p.m. 4 p.m.	8/27 9/3 9/10 9/17 9/23	at NEVADA* - Nov. OPP at New Mexico State	12 TIME (MT) W, 23-12 W 38-14
8/27 9/3 9/10 9/17 9/23 10/1 10/8	OPP North Texas* at Oklahoma NM State at New Mexico Boise State at Charlotte* at LA Tech*	TIME (MT) L, 31-13 L, 45-13 7 p.m. 6 p.m. 7 p.m. 4 p.m. 5 p.m.	8/27 9/3 9/10 9/17 9/23 10/7	at NEVADA* - Nov. OPP at New Mexico State Texas State Incarnate Word at lowa at Air Force* Colorado State*	TIME (MT) W, 23-12 W, 38-14 3:30 p.m. 5:30 p.m. 6 p.m. 8:30 p.m.
8/27 9/3 9/10 9/17 9/23 10/1 10/8 10/22	OPP North Texas* at Oklahoma NM State at New Mexico Boise State at Charlotte* at LA Tech* Florida Atlantic*	TIME (MT) L, 31-13 L, 45-13 7 p.m. 6 p.m. 7 p.m. 4 p.m. 5 p.m.	8/27 9/3 9/10 9/17 9/23 10/7	at NEVADA* - Nov. OPP at New Mexico State Texas State Incarnate Word at lowa at Air Force* Colorado State*	TIME (MT) W, 23-12 W, 38-14 3:30 p.m. 5:30 p.m. 6 p.m. 8:30 p.m.
8/27 9/3 9/10 9/17 9/23 10/1 10/8 10/22 10/29	OPP North Texas* at Oklahoma NM State at New Mexico Boise State at Charlotte* at LA Tech* Florida Atlantic* Middle Tennessee* at Dice*	TIME (MT) L, 31-13 L, 45-13 7 p.m. 6 p.m. 7 p.m. 4 p.m. 5 p.m. 2 p.m. 7 p.m.	8/27 9/3 9/10 9/17 9/23 10/7 10/15 10/22	at NEVADA* - Nov. OPP at New Mexico State Texas State Incarnate Word at lowa at Air Force* Colorado State*	TIME (MT) W, 23-12 W, 38-14 3:30 p.m. 5:30 p.m. 6 p.m. 8:30 p.m.
8/27 9/3 9/10 9/17 9/23 10/1 10/8 10/22 10/29 11/3	OPP North Texas* at Oklahoma NM State at New Mexico Boise State at Charlotte* at LA Tech* Florida Atlantic* Middle Tennessee* at Rice* FIU!*	TIME (MT) L, 31-13 L, 45-13 7 p.m. 6 p.m. 7 p.m. 4 p.m. 5 p.m. 7 p.m. 7 p.m.	8/27 9/3 9/10 9/17 9/23 10/7 10/15 10/22 10/29	at NEVADA* - Nov. OPP at New Mexico State Texas State Incarnate Word at lowa at Air Force* Colorado State*	TIME (MT) W, 23-12 W, 38-14 3:30 p.m. 5:30 p.m. 6 p.m. 8:30 p.m.
8/27 9/3 9/10 9/17 9/23 10/1 10/8 10/22 10/29	OPP North Texas* at Oklahoma NM State at New Mexico Boise State at Charlotte* at LA Tech* Florida Atlantic* Middle Tennessee* at UTSA*	TIME (MT) L, 31-13 L, 45-13 7 p.m. 6 p.m. 7 p.m. 4 p.m. 5 p.m. 2 p.m. 7 p.m. 5 p.m. 2 p.m. 1:30 p.m.	8/27 9/3 9/10 9/17 9/23 10/7 10/15 10/22 10/29 11/12 11/19	at NEVADA* - Nov. OPP at New Mexico State Texas State Incarnate Word at lowa at Air Force* Colorado State*	TIME (MT) W, 23-12 W, 38-14 3:30 p.m. 5:30 p.m. 6 p.m. 8:30 p.m.
8/27 9/3 9/10 9/17 9/23 10/1 10/8 10/22 10/29 11/3 11/19	OPP North Texas* at Oklahoma NM State at New Mexico Boise State at Charlotte* at LA Tech* Florida Atlantic* Middle Tennessee* at Rice* FIU* at UTSA* SAN DIEGO STATE* - Se	TIME (MT) L, 31-13 L, 45-13 7 p.m. 6 p.m. 7 p.m. 4 p.m. 5 p.m. 2 p.m. 7 p.m. 1:30 p.m.	8/27 9/3 9/10 9/17 9/23 10/7 10/15 10/22 10/29 11/12	at NEVADA* - Nov. OPP at New Mexico State Texas State Incarnate Word at lowa at Air Force* Colorado State* at Hawai'i* San Diego State* at San Jose State* Boise State* Fresno State* at UNLV*	TIME (MT) W, 23-12 W, 38-14 3:30 p.m. 5:30 p.m. 10 p.m. 8:30 p.m.
8/27 9/3 9/10 9/17 9/23 10/1 10/8 10/22 10/29 11/3 11/19	OPP North Texas* at Oklahoma NM State at New Mexico Boise State at Charlotte* at LA Tech* Florida Atlantic* Middle Tennessee* at Rice* FIU* at UTSA*	TIME (MT) L, 31-13 L, 45-13 7 p.m. 6 p.m. 7 p.m. 4 p.m. 5 p.m. 2 p.m. 7 p.m. 2 p.m. 1:30 p.m.	8/27 9/3 9/10 9/17 9/23 10/7 10/15 10/22 10/29 11/12 11/19	at NEVADA* - Nov. OPP at New Mexico State Texas State Incarnate Word at lowa at Air Force* Colorado State*	TIME (MT) W, 23-12 W, 38-14 3:30 p.m. 5:30 p.m. 6 p.m. 8:30 p.m. 10 p.m. 8:30 p.m. 8:30 p.m. 8:30 p.m. 8:30 p.m. 8:30 p.m.
8/27 9/30 9/10 9/17 9/23 10/1 10/22 10/29 11/3 11/19 11/26 DATE 9/3 9/10	OPP North Texas* at Oklahoma NM State at New Mexico Boise State at Charlotte* at LA Tech* Florida Atlantic* Middle Tennessee* at Rice* FIU* at UTSA* SAN DIEGO STATE* - Se OPP Arizona Idaho State	TIME (MT) L, 31-13 L, 45-13 7 p.m. 6 p.m. 7 p.m. 4 p.m. 5 p.m. 2 p.m. 7 p.m. 1:30 p.m. 1:30 p.m. 2 p.m. 1:4 p.m. 1:4 p.m. 2 p.m. 1:5 p.m. 2 p.m. 1:5 p.m. 2 p.m. 1:5 p.m.	8/27 9/3 9/10 9/17 9/23 10/7 10/15 10/22 10/29 11/12 11/19 11/26	at NEVADA* - Nov. OPP at New Mexico State Texas State Incarnate Word at lowa at Air Force* Colorado State* at Hawaiii* San Diego State* at San Jose State* Boise State* Fresno State* at UNLV* at WYOMING* - Nov. OPP at Illinois	TIME (MT) W, 23-12 W, 38-14 3:30 p.m. 5:30 p.m. 10 p.m. 8:30 p.m. 8:30 p.m. 8:30 p.m. 8:30 p.m. 8:30 p.m. 8:30 p.m. 8:30 p.m. 8:30 p.m. 10 p.m. 8:30 p.m. 10 p.m. 11 p.m. 12 p.m. 13 p.m. 14 p.m. 15 p.m. 16 p.m. 17 p.m. 18 p.
8/27 9/3 9/10 9/17 9/23 10/1 10/22 10/29 11/3 11/19 11/26 DATE 9/3 9/10 9/17	OPP North Texas* at Oklahoma NM State at New Mexico Boise State at Charlotte* at LA Tech* Florida Atlantic* Middle Tennessee* at Rice* FIU* at UTSA* SAN DIEGO STATE* - Se OPP Arizona Idaho State at Utah	TIME (MT) L, 31-13 L, 45-13 7 p.m. 6 p.m. 7 p.m. 4 p.m. 5 p.m. 2 p.m. 7 p.m. 1:30 p.m. 1:30 p.m. 2 pt. 30 TIME (MT) L, 38-20 6 p.m. 8 p.m.	8/27 9/3 9/10 9/17 9/23 10/7 10/15 10/29 11/12 11/19 11/26 DATE 8/27 9/3	at NEVADA* - Nov. OPP at New Mexico State Texas State Incarnate Word at lowa at Air Force* Colorado State* at Hawai'i* San Diego State* at San Jose State* Boise State* Fresno State* at UNLV* at WYOMING* - Nov. OPP at Illinois Tulsa	TIME (MT) W, 23-12 W, 38-14 3:30 p.m. 5:30 p.m. 6 p.m. 8:30 p.m. 8:30 p.m. 8:30 p.m. 8:30 p.m. 8:30 p.m. 4 p.m. V. 19 TIME (MT) L, 38-6 W, 40-37
8/27 9/3 9/10 9/17 9/23 10/1 10/8 10/22 10/29 11/3 11/19 11/26 DATE 9/3 9/10 9/17 9/24	OPP North Texas* at Oklahoma NM State at New Mexico Boise State at Charlotte* at LA Tech* Florida Atlantic* Middle Tennessee* at Rice* FIU* SAN DIEGO STATE* - Se OPP Arizona Idaho State at Utah Toledo	TIME (MT) L, 31-13 L, 45-13 7 p.m. 6 p.m. 4 p.m. 5 p.m. 2 p.m. 7 p.m. 5 p.m. 2 p.m. 1:30 p.m. 1:30 p.m. 2 p.m. 1:30 p.m. 2 p.m. 1:30 p.m. 2 p.m. 1:30 p.m. 1:30 p.m. 2 p.m. 1:30 p.m. 1:30 p.m. 2 p.m. 1:30 p.m. 1:30 p.m. 1:30 p.m.	8/27 9/3 9/10 9/17 9/23 10/7 10/15 10/22 10/29 11/19 11/26 DATE 8/27 9/3 9/10	at NEVADA* - Nov. OPP at New Mexico State Texas State Incarnate Word at lowa at Air Force* Colorado State* at Hawai'i* San Diego State* at San Jose State* Boise State* Fresno State* at UNLV* at WYOMING* - Nov. OPP at Illinois Tulsa Northern Colorado	TIME (MT) W, 23-12 W, 38-14 3:30 p.m. 5:30 p.m. 6 p.m. 10 p.m. 8:30 p.m. 8:30 p.m. 8:30 p.m. 4 p.m. 7. 19 TIME (MT) L, 38-6 W, 40-37 2 p.m.
8/27 9/3 9/10 9/17 9/27 10/8 10/22 10/29 11/3 11/19 11/26 DATE 9/3 9/10 9/17 9/24	OPP North Texas* at Oklahoma NM State at New Mexico Boise State at Charlotte* at LA Tech* Florida Atlantic* Middle Tennessee* at Rice* FIU* at UTSA* SAN DIEGO STATE* - Se OPP Arizona Idaho State at Utah Toledo at Boise State*	TIME (MT) L, 31-13 L, 45-13 7 p.m. 6 p.m. 7 p.m. 4 p.m. 5 p.m. 2 p.m. 7 p.m. 1:30 p.m. 1:30 p.m. 1:4 p.m. 2 p.m. 2 p.m. 1:5 p.m. 6 p.m. 8 p.m. TBA 6 p.m.	8/27 9/3 9/10 9/17 9/23 10/75 10/15 10/29 11/12 11/26 DATE 8/27 9/3 9/16	at NEVADA* - Nov. OPP at New Mexico State Texas State Incarnate Word at lowa at Air Force* Colorado State* at Hawaiii* San Diego State* at San Jose State* Boise State* Fresno State* at UNLV* at WYOMING* - Nov. OPP at Illinois Tulsa Northern Colorado Air Force*	TIME (MT) W, 23-12 W, 38-14 3:30 p.m. 5:30 p.m. 6 p.m. 10 p.m. 8:30 p.m. 8:30 p.m. 8:30 p.m. 8:30 p.m. 8:30 p.m. 4 p.m. V. 19 TIME (MT) L, 38-6 W, 40-37 2 p.m. 6 p.m. 6 p.m.
8/27 9/3 9/10 9/17 9/23 10/1 10/8 10/29 11/3 11/19 11/26 DATE 9/3 9/10 9/17 9/24 9/30 10/8	OPP North Texas* at Oklahoma NM State at New Mexico Boise State at Charlotte* at LA Tech* Florida Atlantic* Middle Tennessee* at Rice* FIU* at UTSA* SAN DIEGO STATE* - Se OPP Arizona Idaho State at Utah Toledo at Boise State* Hawai'i*	TIME (MT) L, 31-13 L, 45-13 7 p.m. 6 p.m. 7 p.m. 4 p.m. 5 p.m. 2 p.m. 7 p.m. 1:30 p.m. 1:30 p.m. 2 p.m. 1:30 p.m. 8 p.m. 8 p.m. 8 p.m. 8:30 p.m.	8/27 9/3 9/10 9/17 9/23 10/7 10/15 10/22 11/19 11/26 DATE 8/27 9/3 9/16 9/24	at NEVADA* - Nov. OPP at New Mexico State Texas State Incarnate Word at lowa at Air Force* Colorado State* at Hawai'i* San Diego State* at San Jose State* Boise State* Fresno State* at UNLV* at WYOMING* - Nov. OPP at Illinois Tulsa Northern Colorado Air Force* at BYU	TIME (MT) W, 23-12 W, 38-14 3:30 p.m. 5:30 p.m. 6 p.m. 8:30 p.m. 8:30 p.m. 8:30 p.m. 8:30 p.m. 8:30 p.m. 8:30 p.m. 4 p.m. V. 19 TIME (MT) L, 38-6 W, 40-37 2 p.m. 6 p.m. TBA
8/27 9/3 9/10 9/17 9/23 10/1 10/8 10/22 10/29 11/3 11/39 11/26 DATE 9/3 9/17 9/24 9/30 10/8	OPP North Texas* at Oklahoma NM State at New Mexico Boise State at Charlotte* at LA Tech* Florida Atlantic* Middle Tennessee* at Rice* FIU* at UTSA* SAN DIEGO STATE* - Se OPP Arizona Idaho State at Utah Toledo at Boise State* Hawai'i* at Nevada*	TIME (MT) L, 31-13 L, 45-13 7 p.m. 6 p.m. 4 p.m. 5 p.m. 2 p.m. 7 p.m. 5 p.m. 2 p.m. 1:30 p.m. 1:30 p.m. 2 p.m. 8 p.m.	8/27 9/3 9/10 9/17 9/23 10/75 10/29 11/12 11/19 11/26 DATE 8/27 9/16 9/16 9/24 10/1	at NEVADA* - Nov. OPP at New Mexico State Texas State Incarnate Word at lowa at Air Force* Colorado State* at Hawai'i* San Diego State* at San Jose State* Boise State* Fresno State* at UNLV* at WYOMING* - Nov. OPP at Illinois Tulsa Northern Colorado Air Force* at BYU San Jose State*	TIME (MT) W, 23-12 W, 38-14 3:30 p.m. 5:30 p.m. 6 p.m. 8:30 p.m. 8:30 p.m. 8:30 p.m. 8:30 p.m. 4 p.m. V. 19 TIME (MT) L, 38-6 W, 40-37 2 p.m. 6 p.m. TBA 5:30 p.m.
8/27 9/3 9/10 9/17 9/27 10/1 10/8 10/22 10/29 11/3 11/19 11/26 DATE 9/3 9/10 9/17 9/30 10/8 10/22 10/29	OPP North Texas* at Oklahoma NM State at New Mexico Boise State at Charlotte* at LA Tech* Florida Atlantic* Middle Tennessee* at Rice* FIU* at UTSA* SAN DIEGO STATE* - Se OPP Arizona Idaho State at Utah Toledo at Boise State* Hawai'i*	TIME (MT) L, 31-13 L, 45-13 7 p.m. 6 p.m. 7 p.m. 4 p.m. 5 p.m. 2 p.m. 7 p.m. 1:30 p.m. 1:30 p.m. 2 p.m. 1:30 p.m. 8 p.m. TIME (MT) L, 38-20 6 p.m. 8 p.m. TBA 6 p.m. 8:30 p.m. TBA	8/27 9/3 9/10 9/17 9/23 10/7 10/15 10/22 10/29 11/19 11/26 DATE 8/27 9/10 9/16 9/24 10/1	at NEVADA* - Nov. OPP at New Mexico State Texas State Incarnate Word at lowa at Air Force* Colorado State* at Hawai'i* San Diego State* at San Jose State* Boise State* Fresno State* at UNLV* at WYOMING* - Nov. OPP at Illinois Tulsa Northern Colorado Air Force* at BYU	TIME (MT) W, 23-12 W, 38-14 3:30 p.m. 5:30 p.m. 6 p.m. 8:30 p.m. 8:30 p.m. 8:30 p.m. 8:30 p.m. 8:30 p.m. 8:30 p.m. 4 p.m. V. 19 TIME (MT) L, 38-6 W, 40-37 2 p.m. 6 p.m. TBA
8/27 9/3 9/10 9/17 9/23 10/1 10/8 10/22 10/29 11/19 11/26 DATE 9/3 9/17 9/17 9/24 9/30 10/22 10/29 11/5 11/15	OPP North Texas* at Oklahoma NM State at New Mexico Boise State at Charlotte* at LA Tech* Florida Atlantic* Middle Tennessee* at Rice* FIU* at UTSA* SAN DIEGO STATE* - Se OPP Arizona Idaho State at Utah Toledo at Boise State* Hawai'i* at Nevada* at Fresno State*	TIME (MT) L, 31-13 L, 45-13 7 p.m. 6 p.m. 4 p.m. 5 p.m. 2 p.m. 7 p.m. 5 p.m. 2 p.m. 1:30 p.m. 1:30 p.m. 2 p.m. 8 p.m.	8/27 9/3 9/10 9/17 9/23 10/7 10/15 10/22 11/19 11/26 DATE 8/27 9/3 9/10 9/16 10/2 10/2 10/29	at NEVADA* - Nov. OPP at New Mexico State Texas State Incarnate Word at lowa at Air Force* Colorado State* at Hawairi* San Diego State* at San Jose State* Boise State* Fresno State* at UNLV* at WYOMING* - Nov. OPP at Illinois Tulsa Northern Colorado Air Force* at BYU San Jose State* at New Mexico*	TIME (MT) W, 23-12 W, 38-14 3:30 p.m. 5:30 p.m. 6 p.m. 8:30 p.m. 8:30 p.m. 8:30 p.m. 8:30 p.m. 8:30 p.m. 4 p.m. V. 19 TIME (MT) L, 38-6 W, 40-37 2 p.m. 6 p.m. TBA 5:30 p.m. 5 p.m.
8/27 9/3 9/10 9/17 9/23 10/1 10/8 10/22 10/29 11/39 11/26 DATE 9/3 9/17 9/17 9/24 9/30 10/22 10/29 11/5 11/12 11/18	OPP North Texas* at Oklahoma NM State at New Mexico Boise State at Charlotte* at LA Tech* Florida Atlantic* Middle Tennessee* at Rice* FIU* at UTSA* SAN DIEGO STATE* - Se OPP Arizona Idaho State at Utah Toledo at Boise State* Hawai'i* at Nevada* at Fresno State* UNLV* San Jose State* at New Mexico*	TIME (MT) L, 31-13 L, 45-13 7 p.m. 6 p.m. 7 p.m. 4 p.m. 5 p.m. 2 p.m. 5 p.m. 2 p.m. 1:30 p.m. 1:30 p.m. 8 p.m. 1 TBA 5 p.m. 1 TBA	8/27 9/3 9/10 9/17 9/23 10/7 10/15 10/22 10/29 11/12 11/19 11/26 DATE 8/27 9/3 9/16 9/24 10/1 10/8 10/22 10/29 11/12	at NEVADA* - Nov. OPP at New Mexico State Texas State Incarnate Word at lowa at Air Force* Colorado State* at Hawai'i* San Diego State* Boise State* Fresno State* at UNLV* at WYOMING* - Nov. OPP at Illinois Tulsa Northern Colorado Air Force* at BYU San Jose State* at BYU San Jose State* at Hawai'i* at Hawai'i* at Colorado State*	TIME (MT) W, 23-12 W, 38-14 3:30 p.m. 5:30 p.m. 10 p.m. 8:30 p.m. 5:30 p.m. 7 IME (MT) L, 38-6 W, 40-37 2 p.m. 6 p.m. TBA 5:30 p.m. 5 p.m.
8/27 9/3 9/10 9/17 9/23 10/1 10/8 10/22 10/29 11/19 11/26 DATE 9/3 9/17 9/17 9/24 9/30 10/22 10/29 11/5 11/15	OPP North Texas* at Oklahoma NM State at New Mexico Boise State at Charlotte* at LA Tech* Florida Atlantic* Middle Tennessee* at Rice* FIU* at UTSA* SAN DIEGO STATE* - Se OPP Arizona Idaho State at Utah Toledo at Boise State* Hawai'i* at Nevada* at Fresno State* UNLV* San Jose State*	TIME (MT) L, 31-13 L, 45-13 7 p.m. 6 p.m. 7 p.m. 4 p.m. 5 p.m. 2 p.m. 7 p.m. 1:30 p.m. 1:30 p.m. 1:30 p.m. 8 p.m. TIME (MT) L, 38-20 6 p.m. 8 p.m. TBA 6 p.m. 8:30 p.m. 8:30 p.m. TBA 5 p.m. TBA 5 p.m. TBA 5 p.m. TBA 5 p.m. TBA	8/27 9/3 9/10 9/17 9/23 10/7 10/15 10/22 10/29 11/12 11/26 DATE 8/27 9/3 9/16 9/24 10/8 10/22 10/29 11/12 11/19	at NEVADA* - Nov. OPP at New Mexico State Texas State Incarnate Word at lowa at Air Force* Colorado State* at Hawai'i* San Diego State* at San Jose State* Boise State* Fresno State* at UNLV* at WYOMING* - Nov. OPP at Illinois Tulsa Northern Colorado Air Force* at BYU San Jose State* at New Mexico* Utah State* at Hawai'i*	TIME (MT) W, 23-12 W, 38-14 3:30 p.m. 5:30 p.m. 6 p.m. 10 p.m. 8:30 p.m. 8:30 p.m. 8:30 p.m. 8:30 p.m. 8:30 p.m. 7 IME (MT) L, 38-6 W, 40-37 2 p.m. TBA 5:30 p.m. 5 p.m. 5 p.m.
8/27 9/3 9/10 9/17 9/23 10/1 10/8 10/22 10/29 11/3 11/39 11/26 DATE 9/3 9/10 9/10 9/10 10/29 11/5 11/18 11/18 11/26	OPP North Texas* at Oklahoma NM State at New Mexico Boise State at Charlotte* at LA Tech* Florida Atlantic* Middle Tennessee* at Rice* FIU* at UTSA* SAN DIEGO STATE* - Se OPP Arizona Idaho State at Utah Toledo at Boise State* Hawai'i* at Newada* at Fresno State* uNLV* San Jose State* at New Mexico* Air Force*	TIME (MT) L, 31-13 L, 45-13 7 p.m. 6 p.m. 4 p.m. 5 p.m. 2 p.m. 7 p.m. 1:30 p.m. 1:30 p.m. 1:30 p.m. 2 p.m. 1:30 p.m. 1:30 p.m. 8 p.m. 8:30 p.m. 8:30 p.m. TBA 6 p.m. 8:30 p.m. TBA 5 p.m. TBA 7 p.m. 1:30	8/27 9/3 9/10 9/17 9/23 10/7 10/15 10/22 10/29 11/12 11/19 11/26 DATE 8/27 9/3 9/16 9/24 10/1 10/8 10/22 10/29 11/12	at NEVADA* - Nov. OPP at New Mexico State Texas State Incarnate Word at lowa at Air Force* Colorado State* at Hawai'i* San Diego State* at San Jose State* Boise State* Fresno State* at UNLV* at WYOMING* - Nov. OPP at Illinois Tulsa Northern Colorado Air Force* at New Mexico* Utah State* at Hawai'i* at Colorado State* Boise State* at Fesno State* at Hawai'i* at Colorado State* Boise State* at Fresno State*	TIME (MT) W, 23-12 W, 38-14 3:30 p.m. 5:30 p.m. 6 p.m. 8:30 p.m. 8:30 p.m. 8:30 p.m. 8:30 p.m. 4 p.m. V. 19 TIME (MT) L, 38-6 W, 40-37 2 p.m. 6 p.m. TBA 5:30 p.m. 5 p.m. 5 p.m. 5 p.m. 8 p.m.
8/27 9/3 9/10 9/17 9/23 10/1 10/8 10/22 10/29 11/19 11/26 DATE 9/3 9/17 9/17 9/24 9/30 10/22 10/29 11/5 11/18	OPP North Texas* at Oklahoma NM State at New Mexico Boise State at Charlotte* at LA Tech* Florida Atlantic* Middle Tennessee* at Rice* FIU* at UTSA* SAN DIEGO STATE* - Se OPP Arizona Idaho State at Utah Toledo at Boise State* Hawai'i* at Nevada* at Fresno State* UNLV* San Jose State* at New Mexico* Air Force*	TIME (MT) L, 31-13 L, 45-13 7 p.m. 6 p.m. 7 p.m. 5 p.m. 2 p.m. 7 p.m. 1:30 p.m. 1:30 p.m. 1:30 p.m. 8 p.m. 8 p.m. TIME (MT) L, 38-20 6 p.m. 8 p.m. TBA 6 p.m. 8:30 p.m. 8:30 p.m. TBA 7 p.m. 1:30 p.m.	8/27 9/3 9/10 9/17 9/23 10/7 10/15 10/22 10/29 11/12 11/26 DATE 8/27 9/3 9/16 9/24 10/8 10/22 10/29 11/12 11/19	at NEVADA* - Nov. OPP at New Mexico State Texas State Incarnate Word at lowa at Air Force* Colorado State* at Hawai'i* San Diego State* Boise State* Fresno State* at UNLV* at WYOMING* - Nov. OPP at Illinois Tulsa Northern Colorado Air Force* at BYU San Jose State* at WYOMING* - Word OPP tulsa Northern Colorado Air Force* at BYU San Jose State* at Hawai'i* at Colorado State* at Hawai'i* at Colorado State* Boise State*	TIME (MT) W, 23-12 W, 38-14 3:30 p.m. 5:30 p.m. 6 p.m. 8:30 p.m. 8:30 p.m. 8:30 p.m. 8:30 p.m. 4 p.m. V. 19 TIME (MT) L, 38-6 W, 40-37 2 p.m. 6 p.m. TBA 5:30 p.m. 5 p.m. 5 p.m. 5 p.m. 8 p.m.
8/27 9/3 9/10 9/17 9/23 10/1 10/8 10/22 10/29 11/3 11/19 11/26 DATE 9/3 9/10 9/10 9/17 9/24 9/30 10/22 10/29 11/18 11/26 DATE 9/19 11/18	OPP North Texas* at Oklahoma NM State at New Mexico Boise State at Charlotte* at LA Tech* Florida Atlantic* Middle Tennessee* at Rice* FIU* at UTSA* SAN DIEGO STATE* - Se OPP Arizona Idaho State at Utah Toledo at Boise State* Hawai'i* at Nevada* at Fresno State* UNLV* San Jose State* at New Mexico* Air Force* FRESNO STATE* - Oc OPP	TIME (MT) L, 31-13 L, 45-13 7 p.m. 6 p.m. 7 p.m. 4 p.m. 5 p.m. 2 p.m. 1:30 p.m. 1:30 p.m. 2 p.m. 1:30 p.m. 8 p.m. TIME (MT) L, 38-20 6 p.m. 8 p.m. TBA 6 p.m. 8:30 p.m. 1:30 p.m	8/27 9/3 9/10 9/17 9/23 10/75 10/15 10/22 10/29 11/12 11/19 11/26 DATE 8/27 9/10 9/16 9/24 10/1 10/8 10/29 11/12 11/19 11/25 DATE 8/27	at NEVADA* - Nov. OPP at New Mexico State Texas State Incarnate Word at lowa at Air Force* Colorado State* at Hawaiii* San Diego State* Boise State* Fresno State* at UNLV* at WYOMING* - Nov. OPP at Illinois Tulsa Northern Colorado Air Force* at BYU San Jose State* at New Mexico* Utah State* at Hawaiii* at Colorado State* at Fresno State* at Fresno State*	TIME (MT) W, 23-12 W, 38-14 3:30 p.m. 5:30 p.m. 6 p.m. 10 p.m. 8:30 p.m. 8:30 p.m. 8:30 p.m. 8:30 p.m. 8:30 p.m. 7. 19 TIME (MT) L, 38-6 W, 40-37 2 p.m. 6 p.m. TBA 5:30 p.m. 5 p.m. 5 p.m. 5 p.m. 8 p.m.
8/27 9/3 9/10 9/17 9/17 9/21 10/1 10/8 10/22 10/29 11/3 11/19 11/26 DATE 9/3 9/10 9/17 9/30 10/29 11/5 11/18 11/26 DATE 9/1 11/18 11/26	OPP North Texas* at Oklahoma NM State at New Mexico Boise State at Charlotte* at LA Tech* Florida Atlantic* Middle Tennessee* at Rice* FIU* at UTSA* SAN DIEGO STATE* - So OPP Arizona Idaho State at Utah Toledo at Boise State* Hawai'i* at Nevada* at Fresno State* UNLV* San Jose State* UNLV* San Jose State* at New Mexico* Air Force* FRESNO STATE* - Oc OPP Cal Poly Oregon State at USC	TIME (MT) L, 31-13 L, 45-13 7 p.m. 6 p.m. 7 p.m. 4 p.m. 5 p.m. 2 p.m. 1:30 p.m. 1:30 p.m. 2 p.m. 1:30 p.m. 1:30 p.m. 1:30 p.m. 1:30 p.m. 2 p.m. 1:30 p.m. 1:30 p.m. 2 p.m. 1:30 p.m. 2 p.m. 1:30 p.m. 2 p.m. 3 p.m. 1 man 1 ma	8/27 9/3 9/10 9/17 9/23 10/75 10/22 10/29 11/12 11/19 11/26 DATE 8/27 9/3 9/16 9/24 10/1 10/8 10/29 11/12 11/19 11/25 DATE 8/27 9/3	at NEVADA* - Nov. OPP at New Mexico State Texas State Incarnate Word at lowa at Air Force* Colorado State* at Hawai'i* San Diego State* at San Jose State* Boise State* Fresno State* at UNLV* at WYOMING* - Nov. OPP at Illinois Tulsa Northern Colorado Air Force* at BYU San Jose State* at New Mexico* Utah State* at Hawai'i* at Colorado State* Boise State* at Fresno State* UTAH STATE* - Nov. OPP UConn at Alabama	TIME (MT) W, 23-12 W, 38-14 3:30 p.m. 5:30 p.m. 10 p.m. 8:30 p.m. 5:30 p.m. 7 IME (MT) L, 38-6 W, 40-37 2 p.m. 6 p.m. TBA 5:30 p.m. 5 p.m. 5 p.m. 5 p.m. 5 p.m. 5 p.m. 8 p.m.
8/27 9/37 9/10 9/17 9/23 10/1 10/8 10/29 11/3 11/19 11/26 DATE 9/3 9/10 9/17 9/29 11/5 11/12 11/12 11/12 11/12 11/12 11/12 11/12 11/12 11/12 11/12 11/12 11/12 11/12 11/12 11/12 11/12 11/12	OPP North Texas* at Oklahoma NM State at New Mexico Boise State at Charlotte* at LA Tech* Florida Atlantic* Middle Tennessee* at Rice* FIU* at UTSA* SAN DIEGO STATE* - Se OPP Arizona Idaho State at Utah Toledo at Boise State* Hawai'i* at Nevada* at Fresno State* UNLV* San Jose State* at New Mexico* Air Force* FRESNO STATE* - Oc OPP Cal Poly Oregon State at USC at UConn	TIME (MT) L, 31-13 L, 45-13 7 p.m. 6 p.m. 7 p.m. 4 p.m. 5 p.m. 2 p.m. 1:30 p.m. 1:30 p.m. 8:30 p.m. 8:30 p.m. 8:30 p.m. TBA 7 p.m. 5 p.m. 2 p.m. 8:30 p.m. 1:30 p.m. 1:30 p.m. 1:30 p.m. 2 p.m. 1:30 p.m. 1:30 p.m. 2 p.m. 1:30 p.m.	8/27 9/18 9/10 9/17 9/23 10/7 10/15 10/22 11/19 11/26 DATE 8/27 9/3 9/16 9/24 10/1 10/22 10/29 11/25 DATE 8/27 9/3 9/10/29 11/25	at NEVADA* - Nov. OPP at New Mexico State Texas State Incarnate Word at lowa at Air Force* Colorado State* at Hawai'i* San Diego State* Boise State* Fresno State* at UNLV* at WYOMING* - Nov. OPP at Illinois Tulsa Northern Colorado Air Force* at BYU San Jose State* at New Mexico* Utah State* at Hawai'i* at Colorado State* at Fresno State* at Fresno State* at Hawai'i* at Colorado State* Boise State* at Fresno State* at Fresno State* at Fresno State* UTAH STATE* - Nov. OPP UConn at Alabama Weber State	TIME (MT) W, 23-12 W, 38-14 3:30 p.m. 5:30 p.m. 10 p.m. 8:30 p.m. 10 p.m. 8:30 p.m. 8:30 p.m. 8:30 p.m. 8:30 p.m. 8:30 p.m. 8:30 p.m. 10 p.m. 5 p.m. 10 p.m. 5 p.m. 10 p.m. 5 p.m. 10 p.m.
8/27 9/3 9/10 9/17 9/23 10/18 10/22 10/29 11/3 11/19 11/26 DATE 9/3 9/10 9/17 9/24 10/22 10/29 11/18 11/18 11/16 11/18 11/26 DATE 9/1 10/19 11/18 11/26	OPP North Texas* at Oklahoma NM State at New Mexico Boise State at Charlotte* at LA Tech* Florida Atlantic* Middle Tennessee* at Rice* FIU* at UTSA* SAN DIEGO STATE* - Se OPP Arizona Idaho State at Utah Toledo at Boise State* Hawai'i* at Nevada* at Fresno State* UNLV* San Jose State* at New Mexico* Air Force* FRESNO STATE* - Oc OPP Cal Poly Oregon State at USC at UConn at Boise State*	TIME (MT) L, 31-13 L, 45-13 7 p.m. 6 p.m. 4 p.m. 5 p.m. 2 p.m. 7 p.m. 1:30 p.m. 1:30 p.m. 1:30 p.m. 8:30 p.m. 8:30 p.m. TBA 6 p.m. 8:30 p.m. TBA 7 p.m. 5 p.m. 1:30 p.m.	8/27 9/3 9/10 9/17 9/23 10/75 10/22 10/29 11/12 11/19 11/26 DATE 8/27 9/3 9/10 9/16 10/8 10/29 11/12 11/19 11/25 DATE 8/27 9/3 9/3 9/3 9/3 9/3 9/3 9/3 9/3 9/3 9/3	at NEVADA* - Nov. OPP at New Mexico State Texas State Incarnate Word at lowa at Air Force* Colorado State* at Hawai'i* San Diego State* at San Jose State* Boise State* Fresno State* at UNLV* at WYOMING* - Nov. OPP at Illinois Tulsa Northern Colorado Air Force* at BYU San Jose State* at New Mexico* Utah State* at Hawai'i* at Colorado State* Boise State* at Hawai'i* at Colorado State* at Hawai'i* at Colorado State* UTAH STATE* - Nov. OPP UConn at Alabama Weber State UNLV*	TIME (MT) W, 23-12 W, 38-14 3:30 p.m. 5:30 p.m. 10 p.m. 8:30 p.m. 5:30 p.m. 7 IME (MT) L, 38-6 W, 40-37 2 p.m. 6 p.m. TBA 5 p.m. 5 p.m. 5 p.m. 5 p.m. 7 p.m. 8 p.m. 8 p.m. 8 p.m. 7 p.m. 8 p.m. 8 p.m. 8 p.m. 7 p.m. 8 p.m. 8 p.m. 9 p.m.
8/27 9/3 9/10 9/17 9/29 10/1 10/8 10/29 11/3 11/19 11/26 DATE 9/3 9/10 9/17 10/29 11/5 11/18 11/26 DATE 9/1 11/18 11/26	OPP North Texas* at Oklahoma NM State at New Mexico Boise State at Charlotte* at LA Tech* Florida Atlantic* Middle Tennessee* at Rice* FIU* at UTSA* SAN DIEGO STATE* - So OPP Arizona Idaho State at Utah Toledo at Boise State* Hawai'i* at Newada* at Fresno State* UNLV* San Jose State* at New Mexico* Air Force* FRESNO STATE* - Oc OPP Cal Poly Oregon State at USC at UConn at Boise State* San Jose State* San Jose State	TIME (MT) L, 31-13 L, 45-13 7 p.m. 6 p.m. 7 p.m. 4 p.m. 5 p.m. 2 p.m. 1:30 p.m. 1:30 p.m. 1:30 p.m. 8 p.m. 8 p.m. 8 p.m. 8 p.m. 8 p.m. 1 TBA 5 p.m. 1 TBA 7 p.m. 1 TBA 7 p.m. 1:30 p.m. 1 TBA 7 p.m. 1 TBA	8/27 9/3 9/10 9/17 9/23 10/75 10/15 10/22 10/29 11/12 11/19 11/26 DATE 8/27 9/10 9/16 9/16 10/29 11/12 11/19 11/25 DATE 8/27 9/3 9/3 9/3 9/3 9/3 9/3 9/3 9/3 9/3 9/3	at NEVADA* - Nov. OPP at New Mexico State Texas State Incarnate Word at lowa at Air Force* Colorado State* at Hawai'i* San Diego State* at San Jose State* Boise State* fresno State* at UNLV* at WYOMING* - Nov. OPP at Illinois Tulsa Northern Colorado Air Force* at New Mexico* Utah State* at Hawai'i* at Colorado State* Boise State* at Hawai'i* at Colorado State* Boise State* at Fresno State* at Fresno State* UTAH STATE* - Nov. OPP UConn at Alabama Weber State UNLV* at BYU	TIME (MT) W, 23-12 W, 38-14 3:30 p.m. 5:30 p.m. 6 p.m. 8:30 p.m. 8:30 p.m. 8:30 p.m. 8:30 p.m. 4 p.m. V. 19 TIME (MT) L, 38-6 W, 40-37 2 p.m. 6 p.m. 5 p.m. 5 p.m. 5 p.m. 5 p.m. 5 p.m. 6 p.m. 6 p.m. 6 p.m. 7 EBA 10 p.m. 5 p.m. 6 p.m. 6 p.m. 6 p.m. 6 p.m. 7 EBA 10 p.m. 6 p.m. 6 p.m. 7 EBA 10 p.m. 6 p.m. 7 EBA 10 p.m. 6 p.m. 6 p.m. 7 EBA 10 p.m. 6 p.m. 7 EBA 10 p.m. 8 p.m. 7 EBA 10 p.m. 8 EBA 10 p.m.
8/27 9/3 9/10 9/17 9/23 10/1 10/8 10/22 10/29 11/3 11/19 11/26 DATE 9/3 9/10 9/17 9/30 10/29 11/5 11/12 11/12 11/26 DATE 9/10 9/17 10/29 11/5 11/12 11/26	North Texas* at Oklahoma NM State at New Mexico Boise State at Charlotte* at LA Tech* Florida Atlantic* Middle Tennessee* at Rice* FIU* at UTSA* SAN DIEGO STATE* - Se OPP Arizona Idaho State at Utah Toledo at Boise State* Hawai'i* at Nevada* at Fresno State* UNLV* San Jose State* at We Mexico* Air Force* FRESNO STATE* - Oc OPP Cal Poly Oregon State at UConn at Boise State* San Jose State* at UConn at Boise State* San Jose State* at UCons at UCons at Dose State* at USC at UCons at Boise State* San Jose State* at New Mexico*	TIME (MT) L, 31-13 L, 45-13 7 p.m. 6 p.m. 7 p.m. 2 p.m. 5 p.m. 2 p.m. 1:30 p.m. 1:30 p.m. 8 p.m. TIME (MT) L, 38-20 6 p.m. 8 p.m. TBA 6 p.m. 8:30 p.m. TBA 7 p.m. 1:30 p.m.	8/27 9/3 9/10 9/17 9/17 9/23 10/7 10/15 10/22 11/19 11/26 DATE 8/27 9/3 9/10 10/2 10/29 11/25 DATE 8/27 9/24 10/2 11/25 DATE 8/27 9/3 9/10/29 11/25	at NEVADA* - Nov. OPP at New Mexico State Texas State Incarnate Word at lowa at Air Force* Colorado State* at Hawai'i* San Diego State* Boise State* Fresno State* at UNLV* at WYOMING* - Nov. OPP at Illinois Tulsa Northern Colorado Air Force* at BYU San Jose State* at Hawai'i* at Colorado State* at Hawai'i* at Colorado State* at Hawai'i* at Colorado State* at Fresno State* at Hawai'i* at Fresno State* at Fresno State* UTAH STATE* - Nov. OPP UConn at Alabama Weber State UNLV* at BYU Air Force*	TIME (MT) W, 23-12 W, 38-14 3:30 p.m. 5:30 p.m. 10 p.m. 8:30 p.m. 5 p.m. 7 19 TIME (MT) L, 38-6 W, 40-37 2 p.m. 6 p.m. 5 p.m. 5 p.m. 8 p.m. 7 25 TIME (MT) W, 31-20 L, 55-0 5 p.m. 5 p.m. 5 p.m. 7 p.m. 6 p.m. 7 p.m. 7 p.m. 8 p.m. 7 p.m. 7 p.m. 8 p.m.
8/27 9/37 9/10 9/17 9/23 10/1 10/8 10/22 10/29 11/3 11/19 11/26 DATE 9/30 10/22 10/22 11/18 11/12 11/18 11/26 DATE 9/10 9/17 9/10 9/17 11/18 11/26	OPP North Texas* at Oklahoma NM State at New Mexico Boise State at Charlotte* at LA Tech* Florida Atlantic* Middle Tennessee* at Rice* FIU* at UTSA* SAN DIEGO STATE* - So OPP Arizona Idaho State at Utah Toledo at Boise State* Hawai'i* at Nevada* at Fresno State* UNLV* San Jose State* at New Mexico* Air Force* FRESNO STATE* - Oc OPP Cal Poly Oregon State at USC at UConn at Boise State* San Jose State* San Jose State* at USC at UConn at Boise State* San Jose State* San Jose State* San Jose State*	TIME (MT) L, 31-13 L, 45-13 7 p.m. 6 p.m. 7 p.m. 2 p.m. 7 p.m. 2 p.m. 1:30 p.m. 1:30 p.m. 1:30 p.m. 8 p.m. 1:30 p.m. 8 p.m. TIME (MT) L, 38-20 6 p.m. 8:30 p.m. TBA 7 p.m. TBA 7 p.m. 1:30 p.m. 1:30 p.m. 1:30 p.m. 1:30 p.m. TBA 7 p.m. 1:30 p.m. TBA 7 p.m. 1:30 p.m. TBA 7 p.m. 1:30 p.m.	8/27 9/3 9/10 9/17 9/17 10/15 10/22 10/29 11/19 11/26 DATE 8/27 9/3 9/10 10/22 11/12 11/25 DATE 8/27 9/3 9/3 9/29 10/29 11/25	at NEVADA* - Nov. OPP at New Mexico State Texas State Incarnate Word at lowa at Air Force* Colorado State* at Hawai'i* San Diego State* Boise State* Fresno State* at UNLV* at WYOMING* - Nov. OPP at Illinois Tulsa Northern Colorado Air Force* at BYU San Jose State* at New Mexico* Utah State* at Hawai'i* at Colorado State* at Fresno State* at Fresno State* at Hawai'i* at Colorado State* UTAH STATE* - Nov. OPP UConn at Alabama Weber State UNLV* at BYU Air Force* at Colorado State*	TIME (MT) W, 23-12 W, 38-14 3:30 p.m. 5:30 p.m. 10 p.m. 8:30 p.m. 6 p.m. TIME (MT) TIME (MT) L, 38-6 W, 40-37 2 p.m. 6 p.m. TBA 5:30 p.m. 5 p.m. 5 p.m. 5 p.m. 7 p.m. 6 p.m. 5 p.m. 7 p.m. 6 p.m. 7 p.m. 8 p.m. 7 p.m. 7 p.m. 8 p.m. 7 p.m. 8 p.m. 7 p.m. 9 p.m.
8/27 9/3 9/10 9/17 9/29 10/1 10/8 10/29 11/3 11/19 11/26 DATE 9/3 9/10 9/17 9/24 10/29 11/5 11/18 11/26 DATE 9/1 10/29 11/5 11/18 11/26	North Texas* at Oklahoma NM State at New Mexico Boise State at Charlotte* at LA Tech* Florida Atlantic* Middle Tennessee* at Rice* FIU* at UTSA* SAN DIEGO STATE* - Se OPP Arizona Idaho State at Utah Toledo at Boise State* Hawai'i* at Nevada* at Fresno State* UNLV* San Jose State* at We Mexico* Air Force* FRESNO STATE* - Oc OPP Cal Poly Oregon State at UConn at Boise State* San Jose State* at UConn at Boise State* San Jose State* at UCons at UCons at Dose State* at USC at UCons at Boise State* San Jose State* at New Mexico*	TIME (MT) L, 31-13 L, 45-13 7 p.m. 6 p.m. 7 p.m. 2 p.m. 5 p.m. 2 p.m. 1:30 p.m. 1:30 p.m. 8 p.m. TIME (MT) L, 38-20 6 p.m. 8 p.m. TBA 6 p.m. 8:30 p.m. TBA 7 p.m. 1:30 p.m.	8/27 9/3 9/10 9/17 9/17 9/23 10/7 10/15 10/22 11/19 11/26 DATE 8/27 9/3 9/10 10/2 10/29 11/25 DATE 8/27 9/24 10/2 11/25 DATE 8/27 9/3 9/10/29 11/25	at NEVADA* - Nov. OPP at New Mexico State Texas State Incarnate Word at lowa at Air Force* Colorado State* at Hawai'i* San Diego State* Boise State* Fresno State* at UNLV* at WYOMING* - Nov. OPP at Illinois Tulsa Northern Colorado Air Force* at BYU San Jose State* at Hawai'i* at Colorado State* at Hawai'i* at Colorado State* at Hawai'i* at Colorado State* at Fresno State* at Hawai'i* at Fresno State* at Fresno State* UTAH STATE* - Nov. OPP UConn at Alabama Weber State UNLV* at BYU Air Force*	TIME (MT) W, 23-12 W, 38-14 3:30 p.m. 5:30 p.m. 6 p.m. 8:30 p.m. 8:30 p.m. 8:30 p.m. 8:30 p.m. 4 p.m. V. 19 TIME (MT) L, 38-6 W, 40-37 2 p.m. 6 p.m. 5 p.m. 6 p.m. 7 EAA 10 p.m. 5 p.m. 6 p.m. 7 EBA 10 p.m. 5 p.m. 6 p.m. 7 EBA 10 p.m. 5 p.m. 6 p.m. 7 EBA 10 p.m. 7 EBA 7 EBA 7 EBA 8 P.m. 8 P.
8/27 9/37 9/10 9/17 9/23 10/1 10/8 10/22 10/29 11/3 11/19 11/26 DATE 9/30 10/29 11/5 11/12 11/18 11/26 DATE 9/10 9/10 9/10 9/10 10/29 11/5 11/12 11/18 10/29 11/3 10/1 10/1 10/1 10/2 11/1 10/1 10/2 11/1 10/2 11/1 10/2 11/1 11/1	OPP North Texas* at Oklahoma NM State at New Mexico Boise State at Charlotte* at LA Tech* Florida Atlantic* Middle Tennessee* at Rice* FIU* at UTSA* SAN DIEGO STATE* - Se OPP Arizona Idaho State at Utah Toledo at Boise State* Hawai'i* at Nevada* at Fresno State* UNLV* San Jose State* at New Mexico* Air Force* FRESNO STATE* - Oc OPP Cal Poly Oregon State at UConn at Boise State* at UConn at Boise State* san Jose State* at UConn at Boise State* at UConn at Boise State* at UConn at Boise State* at New Mexico* San Diego State* at New Mexico* San Diego State* Hawai'i* at UNLV* at Nevada*	TIME (MT) L, 31-13 L, 45-13 7 p.m. 6 p.m. 7 p.m. 2 p.m. 7 p.m. 2 p.m. 1:30 p.m. 1:30 p.m. 8:30 p.m. 8:30 p.m. 8:30 p.m. TBA 7 p.m. 1:30 p.m.	8/27 9/3 9/10 9/17 9/17 9/27 10/22 10/29 11/19 11/26 DATE 8/27 9/3 9/16 9/24 10/1 10/29 11/12 11/25 DATE 8/27 9/3 11/25 10/29 11/12 11/25 11/25 10/29 11/25 11/25 10/29 11/25	at NEVADA* - Nov. OPP at New Mexico State Texas State Incarnate Word at lowa at Air Force* Colorado State* at Hawai'i* San Diego State* at San Jose State* Boise State* Fresno State* at UNLV* at WYOMING* - Nov. OPP at Illinois Tulsa Northern Colorado Air Force* at BYU San Jose State* at New Mexico* Utah State* at Hawai'i* at Colorado State* at Fresno State* at Fresno State* at Hawai'i* at Colorado State* at Fresno State* at Fresno State* at Fresno State* at Hawai'i* at Colorado State* at BYU Air Force* at BYU Air Force* at Colorado State* at Wyoming* New Mexico* at Hawai'i* New Mexico* at Hawai'i*	TIME (MT) W, 23-12 W, 38-14 3:30 p.m. 5:30 p.m. 6:30 p.m. 10 p.m. 8:30 p.m. 4 p.m. 7 IIME (MT) L, 38-6 W, 40-37 2 p.m. 6 p.m. TBA 10 p.m. 5 p.m. 7 IIME (MT) W, 31-20 L, 55-0 5 p.m. 5 p.m. 5 p.m. 6 p.m. 7 IBA 1:30 p.m. 9 p.m.
8/27 9/30 9/10 9/17 9/20 10/21 10/8 10/22 10/29 11/3 11/19 11/26 DATE 9/3 9/10 9/17 9/30 10/29 11/5 11/12 11/26 DATE 9/1 9/10/29 11/5 11/12 10/29 11/5 11/12 10/29 11/1 10/1 10/2 10/29 11/3	OPP North Texas* at Oklahoma NM State at New Mexico Boise State at Charlotte* at LA Tech* Florida Atlantic* Middle Tennessee* at Rice* FIU* at UTSA* SAN DIEGO STATE* - So OPP Arizona Idaho State at Utah Toledo at Boise State* Hawai'i* at Nevada* at Fresno State* UNLV* San Jose State* at New Mexico* Air Force* FRESNO STATE* - Oc OPP Cal Poly Oregon State at UConn at Boise State* at UConn at Boise State* at New Mexico* San Diego State* at UNLV*	TIME (MT) L, 31-13 L, 45-13 7 p.m. 6 p.m. 7 p.m. 5 p.m. 2 p.m. 5 p.m. 2 p.m. 1:30 p.m. 1:30 p.m. 8 p.m. TIME (MT) L, 38-20 6 p.m. 8 p.m. TBA 5 p.m. TBA 7 p.m. 2 t. 8 TIME (MT) W, 35-7 8:30 p.m. 1:30 p.m.	8/27 9/3 9/10 9/17 9/23 10/75 10/22 10/29 11/12 11/19 11/26 DATE 8/27 9/3 9/10 9/16 9/24 10/29 11/19 11/25 DATE 8/27 9/3 9/10 9/16 9/24 10/29 11/25 10/29 10/29 10/8 10/12 11/15 10/12 11/15	at NEVADA* - Nov. OPP at New Mexico State Texas State Incarnate Word at lowa at Air Force* Colorado State* at Hawai'i* San Diego State* Boise State* Fresno State* at UNLV* at WYOMING* - Nov. OPP at Illinois Tulsa Northern Colorado Air Force* at BYU San Jose State* at Hawai'i* at WYOMING* - Nov. OPP USan Jose State* at Hawai'i* at Hawai'i* at Hawai'i* at Colorado State* Boise State* at Fresno State* at Fresno State* at Fresno State* at Hawai'i* at Colorado State* Boise State* at Fresno State* at Hawai'i* at Colorado State* at ByU Air Force* at Colorado State* at Wyoming* New Mexico*	TIME (MT) W, 23-12 W, 38-14 3:30 p.m. 5:30 p.m. 6 p.m. 10 p.m. 8:30 p.m. 8:30 p.m. 8:30 p.m. 8:30 p.m. 8:30 p.m. 7 p.m. 7 19 TIME (MT) L, 38-6 W, 40-37 2 p.m. TBA 10 p.m. 5 p.m. 5 p.m. 5 p.m. 8 p.m. 7 25 TIME (MT) W, 31-20 L, 55-0 5 p.m. 5 p.m. 6 p.m. 7 p.m. 7 p.m. 7 p.m. 8 p.m. 7 p.m. 9 p.m. 9 p.m. 9 p.m. 9 p.m. 1 p.m

2022 DEPTH CHART

OFFENS	E					
X		18	Billy Bowens	RS-SR	6-1	198
		80	Eric McAlister	RS-FR	6-3	195
	OR	9	Shea Whiting	RS-JR	6-2	205
Н		7	Latrell Caples	RS-SO	6-1	190
		17	Davis Koetter	6Y-SR	6-2	200
Z		5	Stefan Cobbs	RS-SR	6-0	192
		83	Cole Wright	RS-SO	6-0	180
LT		70	John Ojukwu	6Y-SR	6-6	315
		73	Joseph Amos	RS-FR	6-6	310
LG		69	Garrett Curran	RS-SR	6-5	305
		75	Will Farrar	6Y-SR	6-5	325
С		55	Kekaniokoa Holomalia-Gonzalez	RS-SR	6-2	305
		75	Will Farrar	6Y-SR	6-5	325
RG		66	Ben Dooley	RS-JR	6-5	320
		63	Mason Randolph	RS-FR	6-4	310
RT		71	Cade Beresford	RS-SR	6-7	305
		79	Cord Kringlen	RS-FR	6-4	280
TE		3	Riley Smith	RS-SR	6-5	245
		88	Tyneil Hopper	RS-SR	6-2	248
	OR	87	Kurt Rafdal	6Y-SR	6-7	245
QB		19	Hank Bachmeier	SR	6-1	210
		10	Taylen Green	RS-FR	6-6	220
RB		24	George Holani	RS-JR	5-11	208
		2	Ashton Jeanty	FR	5-8	205

DEFEN	ISE					
DE		44	George Tarlas	6Y-SR	6-3	255
		33	Cortez Hogans	RS-SR	6-3	265
NT		94	Jackson Cravens	RS-SR	6-2	305
	OR	98	Herbert Gums	RS-SO	6-1	305
		92	Michael Callahan	RS-JR	6-3	280
DT		99	Scott Matlock	RS-SR	6-4	300
		95	Divine Obichere	5Y-SR	6-3	290
EDGE		38	Demitri Washington	RS-SR	6-3	260
		30	Isaiah Bagnah	RS-JR	6-4	225
	OR	15	Deven Wright	JR	6-5	223
			=			
MIKE		7	Ezekiel Noa	6Y-SR	5-11	240
MIKE				6Y-SR RS-FR	5-11 6-3	
MIKE		7	Ezekiel Noa			240
		7 53	Ezekiel Noa Marco Notarainni	RS-FR	6-3	240 235
	OR	7 53 52	Ezekiel Noa Marco Notarainni D.J. Schramm	RS-FR RS-SR	6-3	240 235 235
		7 53 52 3	Ezekiel Noa Marco Notarainni D.J. Schramm Brandon Hawkins	RS-FR RS-SR RS-SR	6-3 6-0 6-2	240235235225
WILL		7 53 52 3 10	Ezekiel Noa Marco Notarainni D.J. Schramm Brandon Hawkins Andrew Simpson	RS-FR RS-SR RS-SR RS-FR	6-3 6-0 6-2 6-0	240 235 235 225 225
WILL		7 53 52 3 10 21	Ezekiel Noa Marco Notarainni D.J. Schramm Brandon Hawkins Andrew Simpson Tyreque Jones	RS-FR RS-SR RS-SR RS-FR	6-3 6-0 6-2 6-0	240 235 235 225 225 205
WILL N		7 53 52 3 10 21 31	Ezekiel Noa Marco Notarainni D.J. Schramm Brandon Hawkins Andrew Simpson Tyreque Jones Zion Washington	RS-FR RS-SR RS-FR 6Y-SR RS-FR	6-3 6-0 6-2 6-0 6-2 6-2	240 235 235 225 225 205 205

34 Alexander Teubner

23 Seyi Oladipo

OR 22 Tyric LeBeauf

14 Kaonohi Kaniho

4 Rodney Robinson RS-SO

RS-JR

SO

RS-SO

RS-SR

5-11

5-8

5-11

6-0

6-2

198

185

200

180

185

SPECIALISTS

FS

FCB

KO	45	Will Ferrin	RS-FR	6-3	180
Р	46	James Ferguson-Reynolds	FR	6-2	180
SNAP	42	Mason Hutton	RS-FR	6-6	230

HOLD	89	Connor Riddle	RS-JR	6-1	220
K	35	Jonah Dalmas	JR	5-8	172
KOR	5	Stefan Cobbs	RS-SR	6-0	192
PR	24	George Holani	RS-JR	5-11	208

BRONCOS WHEN...

OVERALL	. 0-1
MOUNTAIN WEST	.0-0
NONCONFERENCE	. 0-1
HOME	.0-0
AWAY	. 0-1
NEUTRAL	.0-0
CURRENT STREAK	L2
CURRENT HOME STREAK	N/A
CURRENT ROAD STREAK	
LAST WIN Nov. 20, 2021 (New Me	
LAST LOSS Sept. 3, 2022 (at Oregon	
DAY GAME	0-0
NIGHT GAME	0-1
ON TELEVISION	0-1
ABC	0-0
CBS	
CBS SN	
ESPN	
FS1	
SEPTEMBER	
OCTOBER	
NOVEMBER	
DECEMBER	
VS TOP 25	.0-0
VS UNRANKED	. 0-1
ON GRASS	
ON TURF	. 0-1
SCORING FIRST	.0-0
LEADING AFTER 1Q	.0-0
TRAILING AFTER 1Q	. 0-1
TIED AFTER 1Q	.0-0
LEADING AFTER 2Q	.0-0
TRAILING AFTER 2Q	. 0-1
TIED AFTER 2Q	
LEADING AFTER 3Q	.0-0
TRAILING AFTER 3Q	. 0-1
TIED AFTER 3Q	.0-0
OVERTIME	.0-0
SCORING <20 PTS	. 0-1
SCORING 20+	0-0
SCORING 30+	0-0
ALLOWING <20 PTS	
ALLOWING 20+	
ALLOWING 30+	0-1
100-YARD RUSHER	
ALLOWING 100-YARD RUSHER	
300-YARD PASSER	
ALLOWING 300-YARD PASSER	0-0
OUTGAIN OPPONENT	
TOTAL OFF 400+	
ALLOWING TOTAL OFF 400+	
WIN TURNOVER MARGIN	
EQUAL TURNOVER MARGIN	
LOSE TURNOVER MARGIN	
NO TURNOVERS	
<3 TURNOVERS	
3+ TURNOVERS	
NO TAKEAWAYS	.0-0
<3 TAKEAWAYS	.0-0
3+ TAKEAWAYS	. 0-1
WIN TIME OF POSSESSION	
LOSE TIME OF POSSESSION	. 0-1

GAME NOTES

COLLEGEPRESSBOX.COM

CollegePressBox.com is the official media website for Division I football. Access and download weekly game notes, quotes, statistics, media guides, headshots, logos and more for each conference and its member schools. Register for access at collegepressbox.com.

CONSECUTIVE CLASSES WITH A CHAMPIONSHIP

The Broncos' 2022 senior class is the 24th-straight group that will leave Boise State with at least one conference title. Of the 23 previous senior classes, 19 left with multiple championships, including 11 with three-or-more. This year's seniors helped capture a title in 2019. The last senior class without a league championship was the 1998 group. The streak of 24-straight classes is the longest active streak in the country, and the third-longest in NCAA history. BYU (30; 975-2004) and Nebraska (28; 1975-2002) boast the longest streaks in NCAA history. Oklahoma's current streak is 23 and is guaranteed a 24th-straight season in 2023.

CHAMPIONSHIP GAMES

Prior to missing out on a Mountain West championship game appearance in 2021, Boise State had made four-consecutive trips to the MW Championship Game, and five such appearances in the nine-year history of the game. The MW moved to its current format in the 2013 season. The Broncos' five appearances are the most in the league, and its four-consecutive appearances from 2017-20 is also a conference record.

MOST MW CHAMPIONSHIPS

Boise State's four conference titles in the Mountain West are the most by a current member of the league, and tied with BYU, Utah and TCU for the most in conference history - despite the Broncos being a member for just 11 of the conference's 23 seasons.

CONFERENCE RECORD

Since 2000, Boise State is a national-best 149-20 (.882) in conference regular-season play. Since joining the FBS in 1996, the Broncos have played in three leagues: the Big West (1996-2000), WAC (2001-10) and Mountain West (2011-Present). Over the campaigns in those three conferences, the Broncos have posted an all-time record of 159-29 (.846).

MW SUCCESS

In its 11 seasons in the Mountain West, Boise State has lost just 16 games against conference opponents, and only five of those losses have come by more than seven points. Additionally, just one of the Broncos' 11 conference foes boasts a winning record over the Broncos (San Diego State; 4-3).

CONFERENCE TITLES

The Broncos currently have 14 league titles since 1996, when it joined the Football Bowl Subdivision, tied with Oklahoma for the most in the country during that time. Ohio State (13) and Florida State (11) are the only other schools in the country to win double-digit conference titles during that time.

The Broncos have won 20 conference championships all-time, including four in the Mountain West, eight in the WAC, two in the Big West and six in the Big Sky.

PRESEASON FAVORITES ONCE AGAIN

For the 12th time in their 12 seasons in the Mountain West, the Broncos found themselves atop the predicted order of finish in a poll of media members that cover the league. The Broncos were predicted to win the Mountain Division in 2022 for the 10th-straight season, and were also predicted to win the league in 2011 and 2012 before the conference moved to a divisional format in 2013.

The Broncos received 14 of 28 first-place votes with a Mountain Division-best total of 151 points. Air Force (136, 10), Utah State (122, 3) and Colorado State (90, 1) each received at least one first-place vote. Wyoming (60, 0), and New Mexico (29, 0) rounded out the predictions.

Fresno State topped the West Division poll, garnering 20 first-place votes and 160 points. San Diego State (148) received the remaing eight votes to win the division followed by San José State (105), Nevada (66), UNLV (58) and Hawai'i (51).

PRESEASON HONORS

Junior kicker Jonah Dalmas, redshirt senior defensive tackle Scott Matlock, sixth-year offensive lineman John Ojukwu and senior safety JL Skinner were each selected to the 2022 Preseason All-Mountain West team.

ROAD WINS

Boise State is one of four schools nationally to post a winning record on the road for each of the last eight seasons. The other are college football royalty in Alabama, Georgia and Ohio State.

The Broncos are 14-1 in their last 15 Mountain West road games.

MOUNTAIN WEST GRADUATES



Mountain West student-athletes who already hold a degree will have a little something extra on their jerseys this season. In conjunction with a program that started in 2019, student-athletes who have earned a degree, but have remaining eligibility will see the MW logo on their jersey replaced with one that incorporates both the MW mark and the word "GRADUATE."

Those from Boise State that have already graduated are listed below:

Hank Bachmeier
Jackson Cravens
Will Farrar
Brandon Hawkins
Tyreques Jones
Davis Koetter
Ezekial Noa
John Ojukwu
Kurt Rafdal
Jared Reed
Riley Smith
George Tarlas
Demitri Washington

GAME NOTES

POSTSEASON AWARDS

Boise State earned a Mountain West Mountain Division-best 13 all-conference honors in 2021. Of those, eight return in 2022, inlcuding kicker Jonah Dalmas (first team), offensive lineman John Ojukwu (first team), junior punt returner Stefan Cobbs (second team), offensive lineman Ben Dooley (second team), defensive tackle Scott Matlock (second team), safety JL Skinner (second team), safety (moved to nickel in 2022) Tyreque Jones (honorable mention) and linebacker Ezekiel Noa (honorable mention).

CALL IT THE BLUE ZONE

Boise State's defense held Oregon State to one touchdown and two field goals in three trips inside the red zone during the 2022 season opener.

Last year, opponents reached the red zone 38 times, but more often than not were coming away with three or nothing. Of the 38 attempts, Boise State opponents scored 30 times, 17 of which were touchdowns. Put another way, in the red zone, Bronco opponents kicked 13 field goals and failed to score eight times – three or nothing on 21 of 38 trips inside the Boise State 20-yard line.

GAMES PLAYED RECORD

Prior to the 2021 season, the most games a Boise State football player could have possibly appeared in was 54.

Last season, nickel Kekaula Kaniho (60), punter Joel Velazquez (56) and linebacker Riley Whimpey (54) reached or surpassed that mark.

This season, offensive lineman John Ojukwu could join the club. He has appeared in 43 games. He has started 38 games, including 30-straight.

THE MIDDLE EIGHT

When Boise State wins the middle eight under Andy Avalos, it wins the game. In the Broncos' seven wins, during the final four minutes of the first half and the first four minutes of the second half, the team has outscored its opponents, 47-3. In the team's six losses, the Broncos have been outscored 52-10 in the middle eight.

In the 2022 season opener at Oregon State, the Broncos were outscored 7-3.

SCORING STREAK

Against Colorado State (Oct. 30, 2021), the Broncos moved up the NCAA's all-time list for consecutive games without being shut out, passing Air Force. Boise State now ranks eighth all-time with a streak of 312-consecutive such games.

The streak ranks behind Florida (423; 1988-present), TCU (367; 1991-present), Michigan (365; 1984-2014), BYU (361; 1975-2003), Virginia Tech (346; 1995-present), Georgia (343; 1995-present) and Nebraska (328; 1996-present).

CAPTAINS

Redshirt senior defensive tackle Scott Matlock and sixth-year senior offensive lineman John Ojukwu were named captains for 2022.

After appearing in two games as a freshman in 2018 and 12 more a redshirt freshman in 2019, Matlock has started each of the Broncos' 19 games over the last two seasons. In 2021, he registered a team-leading 8.5 tackles-for-loss, including seven sacks.

Ojukwu has started 38 games in his Boise State careeer, including 30-straight. He is in position to set a school record for games played by a Bronco offensive lineman.

Both student-athletes are Mountain West Preseason First Team selections and on the Outland Trophy Award Watch List.

ESTABLISHING A LEGACY

The Broncos are the second-winningest football program by percentage in the country since 2000 (231-51; .819), trailing only Ohio State (226-46; .831). Oklahoma (240-53; .819), Alabama (209-65; .763) and Georgia (221-70; .759) round out the top five. For the complete top 15, see page five.

DRIVE SUMMARY

1

DRIVE

YARDS

<0

0-9

10-19

20-29

30-39

40-49

50-59

60-69

70-79

80-89 90-99

E SCORING DRIVES
1
1

1

PRESEASON NATIONAL AWARD LISTS

The Broncos were well represented on preseason national awards watch lists, with a dozen different players earning a nod to at least one list. Hank Bachmeier (Johnny Unitas Golden Arm Award and Reese's Senior Bowl), Caleb Biggers (Reese's Senior Bowl), Stefan Cobbs (Earl Campbell Tyler Rose Award and Paul Hornung Award), Jonah Dalmas (Lou Groza Award), George Holani (Doak Walker Award, Maxwell Award and Polynesian College Football Player of the Year), Kekaniokoa Holomalia-Gonzalez (Polynesian College Football Player of the Year), Scott Matlock (Bednarik Award and Outland Trophy), Ezekiel Noa (Polynesian College Football Player of the Year), Divine Obichere (Reese's Senior Bowl), John Ojukwu (Outland Trophy, Reese's Senior Bowl and Wuerffel Trophy), Markel Reed (Reese's Senior Bowl), JL Skinner (Bronko Nagurski Trophy, Jim Thorpe Award and Reese's Senior Bowl) were all named to at least one watch list prior to the start of the season.

GAME NOTES

POSSESSIONS WITH PLAYS

INSIDE THE:		TD	FG
30-yd line	5	1	1
20-yd line	4	1	
15-yd line	4	1	
10-yd line	3	1	
5-yd line	2	1	

RED ZONE		TD	FG
Possessions	4	1	

TD% 25.0 SCORE% 25.0

	OPPONENT	•
DRIVE	TOTAL	SCORING
YARDS	DRIVES	DRIVES
<0	3	
0-9	3	1
10-19	1	
20-29	2	
30-39	1	
40-49		
50-59	2	2
60-69	2	2
70-79		
80-89		
90-99	1	1

POSSESSIONS WITH PLAYS

INSIDE THE:		TD	FG
30-yd line	5	2	2
20-yd line	3	1	2
15-yd line	3	1	2
10-yd line	2		2
5-yd line	2		2
RED ZONE		TD	FG
Possessions	3	1	2

TD% 33.3 SCORE% 100.0

EXPLOSIVE PLAYS

A complete game-by-game breakdown of explosive plays by both Boise State and its opponents during the 2022 season can be found below. For Boise State, explosive plays are defined as runs of 12-plus yards and passes of 15-plus.

OPPONENT	RUN	PASS	TOT
@Oregon St.	1	3	4
@N. Mexico*			
UT Martin			
@UTEP			
San Diego St.*			
Fresno St.*			
@Air Force*			
Colorado St.*			
BYU			
@Nevada*			
@Wyoming*			
Utah State*			
TOTAL			

A complete game-by-game breakdown of opponent explosive plays can be found below:

OPPONENT	RUN	PASS	TOT
@Oregon St.	5	5	10
@N. Mexico*			
UT Martin			
@UTEP			
San Diego St.*			
Fresno St.*			
@Air Force*			
Colorado St.*			
BYU			
@Nevada*			
@Wyoming*			
Utah State*			

GAME NOTES

OFFENSIVE NOTES

GREEN OFF AND RUNNING

Redshirt freshman quarterback Taylen Green came off the bench in the season opener to rush for 102 yards and two scores on 11 attempts.

He is the first Boise State quarterback to run for 100 or more yards since Grant Hedrick against New Mexico (131), Nov. 8, 2014.

Green scored on a 74-yard dash and a 4-yard carry to become the first Bronco signal caller to have two touchdowns on the ground since Montell Cozart against Wyoming, Oct. 21, 2017.

ASHTON JEANTY DEBUTS

Freshman running back Ashton Jeanty was Boise State's leading receiver against Oregon State with six catches for 52 yards. He averaged 4.0 yards per carry on four attempts and returned one kickoff or 22 yards.

REPLACING KHALIL SHAKIR

Khalil Shakir, drafted by the Buffalo Bills this offseason, led Boise State with 77 catches in 2021. Despite his loss, the Broncos return nine players who caught a pass in 2021. Wide receiver Stefan Cobbs played in nine of Boise State's 12 games last season and is tops among returnees with 34 receptions and five touchdowns.

Cobbs, tight end Tyneil Hopper (two), wide receiver David Koetter (one), tight end Kurt Rafdal (one), tight end Riley Smith (one) and defensive tackle Scott Matlock (one) each caught a touchdown pass last season.

Running back George Holani had receiving touchdowns in 2019 and 2020 as well.

SPREADING THE BALL AROUND

Quarterbacks Hank Bachmeier and Taylen Green combined for 23 completions in the season opener at Oregon State. Of those completions, 10 were to wide receivers, nine to running backs and four to tight ends.

1,000-YARD RUSHERS

Boise State carried a streak of 11-consecutive seasons with a 1,000-yard rusher into the 2020 season, a feat most recently accomplished by George Holani in 2019 (1,014). The 11-straight seasons was the longest active streak in the county, and tied for the second-longest in the history of college football with Texas (11; 1995-2005). Only North Carolina (12; 1973-84) has put together a longer streak in college football history.

OFFENSIVE LINE

Of the Broncos' 95 starts along the offensive line in over the 2020-21 seasons, 57 were made by student-athletes returning for the 2022 season.

Left tackle John Ojukwu has started the last 30 games overall, dating back to 2019. Left guard Garrett Curran all seven games in 2020 and eight last season.

Center Kekaniokoa Holomalia-Gonzalez made six starts in 2020 before sitting out last season with an injury.

Right guard Ben Booley started all 12 games on the right side of the line last season and Will Farrar started five times while playing three different positions.

LONG DRIVES

Boise State put together a pair of 97-yard touchdown drives last season against Colorado State (Oct. 30), matching the total number of 90-plus-yard scoring drives from the team's previous 37 games. Against the Rams, Hank Bachmeier connected with Octavius Evans on a 9-yard pass to cap the first 97-yard drive, and Stefan Cobbs put an exclamation mark on the second with an 11-yard touchdown reception from Bachmeier. The drives each went 13 plays, and took 6:09 and 4:08 off the clock, respectively.

A FAMILIAR NAME

Redshirt senior wide receiver Davis Koetter, a transfer from Portland State, got his first start as a Bronco against Oklahoma State (Sept. 18, 2021). He went on to record his first catch as a Bronco on the squad's first drive, and also caught his first touchdown as a Bronco against the Cowboys.

Davis's father, Dirk, was the Broncos' head coach from 1998-2000, and went on to become head coach at Arizona State (2001-06) before spending 2007-20 in the National Football League as an offensive coordinator (Jacksonville Jaguars, Atlanta Falcons and Tampa Bay Buccaneers) and head coach (Tampa Bay Buccaneers, 2016-18).

TOTAL

BRONCOS IN THE NFL

There are currently 14 Broncos on National Football League rosters (as of Sept. 4), and 11 teams had at least one former member of the Boise State football team on their roster. At least one Bronco has been selected in the NFL Draft in each of the last 13 seasons, and 29 players have been drafted during that time - including nine in the first two rounds.

A complete list of Broncos in the NFL can be found below:

Arizona Cardinals
Tanner Vallejo (LB)
Atlanta Falcons
Avery Williams (CB)
Buffalo Bills
Khalil Shakir (WR)
Dallas Cowboys
DeMarcus Lawrence (DE)
Leighton Vander Esch (LB)
Denver Broncos
Brett Rypien (QB)
Los Angeles Rams
Donte Deayon (CB)
Miami Dolphins
Cedric Wilson (WR)
Minnesota Vikings
Ezra Cleveland (OL)
Alexander Mattison (RB)
Pittsburgh Steelers Jeremy McNichols (RB; IR)
Tampa Bay Buccaneers
John Molchon (OL)
Washington Football Team
John Bates (TE)
Charles Leno, Jr. (OL)

IR = Injured Reserve PS = Practice Squad

GAME NOTES

TIGHT END TOUCHDOWNS

Redshirt junior tight end Tyneil Hopper hauled in a 51-yard touchodwon reception against Colorado State last season. The 51-yard reception for a TD was the longest by a Bronco tight end since Jeb Putzier, who was a sixth-round selection in the 2002 NFL Draft by the Denver Broncos, caught an 80-yard scoring pass against San Jose State, Nov. 17, 2001.

Riley Smith caught his first touchdown pass of the season against Wyoming (Nov. 12). It was the second TD grab of his career, and happened one year to the day of his first-career scoring reception, which came against Colorado State on The Blue, Nov. 12, 2020.

Against San Diego State in the regular-season finale (Nov. 26), Kurt Rafdal caught a 20-yard touchdown pass, his first-career scoring reception.

MULTIPLE RECEIVERS

Quarterback Hank Bachmeier connected with 11 different targets against UCF in the Broncos' 2021 season opener. The total was the highest by a Bronco quarterback since Brett Rypien also hit 11 receivers against Nevada, Nov. 4, 2017. Bachmeier then hit 10 different players in Week 2 against UTEP.

Against UCF, Bachmeier's first nine completions went to nine different players.

BIG PERFORMANCES FOR COBBS

Wide receiver Stefan Cobbs returned a punt 81 yards for a score in the first quarter against UTEP (Sept. 10) last season, tied with Avery Williams for sixth-longest return in school history. The return was the first for a score since Williams' 69-yarder against San Jose State in the 2020 Mountain West Championship. Cobbs added a 61-yard receiving touchdown in the second quarter to become the first Bronco since John Hightower (2018 vs. Connecticut) to have two 50-plus yard touchdowns in the same game.

Against Nevada (Oct. 2), Cobbs recorded his first-career 100-yard receiving game, finishing with a career-high 10 catches for 132 yards and a career-best two touchdowns.

THE HAMMER



Boise State selects one player to lead the team onto the field with The Dan Paul Hammer each game. The Hammer was renamed prior to the Hawai'i game, Oct. 12, 2019. Dan Paul, a former fullback from 2009-12, passed away in July of 2019, and symbolized the blue collar culture of the Boise State football team. Traditionally, the honor has gone to the individual that made the best special teams play the week prior. However, the offensive line has been selected in the past, and the entire team entered the field with The Hammer in the MW Championship Games from 2017-20.

@Oregon State DJ Schramm	
@New Mexico*	
UT MARTIN	
@UTEP	
SAN DIEGO STATE*	
FRESNO STATE*	
@Air Force*	
COLORADO STATE*	
BYU	
@Nevada*	
@Wyoming*	
UTAH STATE*	
OIAII 31A1L	

PREVIOUS WINNERS ON THE 2022 ROSTER

Jonah Dalmas
Wyoming, 2021 Brandon Hawkins
UTEP, 2021
Scott Matlock
Markel Reed
Oklahoma State, 2021
JL Skinner Utah State, 2021
Alexander Teubner Air Force, 2021

GAME NOTES

DEFENSIVE NOTES

TURNOVER PARTY

With 23 turnovers forced in 12 games last season, the Broncos ranked tied for 21st nationally in the statistical category. The mark includes 10 fumble recoveries (tied for 16th-most in the country) and 13 interceptions (tied for 33rd nationally). The total was also the most by a Bronco defense since 2012 when the team recorded 29 turnovers (14 interceptions and 15 fumble recoveries).

The team's turnover margin (plus-0.67 per game) was 17th nationally.

In the Broncos' 2021 home opener against UTEP (Sept. 10), Boise State forced six turnovers for the first time since also recording six against UT Martin, Sept. 7, 2013. The Broncos intercepted three passes against the Miners, the first such occurrence since Nov. 4, 2017, against Nevada, and picked off multiple passes in consecutive games for the first time since 2019 (at Colorado State/at Utah State).

Boise State also had three fumble recoveries against UTEP, the first such occurrence since Oct. 12, 2019 against Hawai'i. The Broncos followed with another three fumble recoveries against 10th-ranked BYU (Oct. 9).

In the 2022 season opener at Oregon State, the Broncos forced three turnovers. JL Skinner and Caleb Biggers each picked off a pass and Biggers recovered a fumble forced by Ezekiel Noa.

SCORING DEFENSE

The Broncos allowed just 19.0 points per game to opponents last season, ranking 12th nationally.

Boise State did not allow a touchdown in the second half or overtime of six games during the 2021 season.

Additionally, the Broncos held four-straight conference opponents – from Oct. 30-Nov. 20 – to fewer than 20 points for the first time since the 2017 season. Included was a shutout against New Mexico (Nov. 20), the Broncos' first since Oct. 3, 2015 (55-0) against Hawai'i.

DYNAMIC DUC

Defensive linemen Scott Matlock and Isaiah Bagnah each ranked among the top pass rushers in the Mountain West and nationally. Matlock (7.0 sacks; 0.58 per game) and Bagnah (6.0; 0.50) 56th and 89th nationally on a per-game basis, and eighth and 16th in the MW, respectively.

STOPPING ON FOURTH DOWN

In Week 5, Nevada became the first team in 2021 to convert a fourth down against the Bronco defense. Opponents finished 6-for-15 on fourth down, and the Broncos' defensive conversion percentage of .400 ranks tied for 18th nationally.

BECOMING A FORCE

Junior safety JL Skinner had a team-leading 92 tackles (66 solo) in 2021 season, an average of 7.7 per game.

He began the 2022 campaign with 12 tackles at Oregon State.

SACK ATTACK

Since the beginning of the 2010 season, Boise State ranks eighth nationally in sacks. Only Clemson, Alabama, Plttsburgh, Ohio State, Texas A&M, Penn State and Virginia Tech have more sacks during that time than Boise State (408).

EXPERIENCED SECONDARY

Boise State's secondary returns 47 starts from 2021. Leading the way are senior safety JL Skinner and sixth-year nickel (converted from safety) Tyreque Jones, who each started all 12 games a year ago.

Cornerback Caleb Biggers (eight), Kaonohi Kaniho (six), Tyric LeBeauf (five) and Markel Reed (four) each made starts last season.

BRONCO DEBUTS

The following players have made their Bronco debuts during the 2022 season. True freshmen are denoted by an asterisk:

@Oregon State
@New Mexico*
UT MARTIN
······
@UTEP
SAN DIEGO STATE*
FRESNO STATE*
@Air Force*
COLORADO STATE
BYU
@Nevada*
@Wyoming*
UTAH STATE*

GAME NOTES

BREAKOUT SECONDARY PERFORMANCES

Tyric LeBeauf, in his first-career start, registered two interceptions in the Broncos' 2021 season opener at UCF (Sept. 2), and he added his team-leading third against Utah State (Sept. 25). Safety Seyi Oladipo followed LeBeauf's breakout performance with one of his own, registering a pair of interceptions in his first extensive action on defense against UTEP, Sept. 10. For each, their single-game interception total was more than any single player had in all of 2020.

LeBeauf returned his first interception against the Knights 100 yards for a touchdown, and his 127 interception return yards on the game established a school record. His 128 interception return yards on the season are the most in the country in 2021. The 100-yard return for a score tied the Broncos' school record, initially set by Jamar Taylor against Arizona State in the 2011 MAACO Bowl Las Vegas. LeBeauf is the first Bronco to record multiple interceptions in a game since current Los Angeles Ram Donte Deayon did it against BYU, Sept. 12, 2015.

2022 WATCH LISTS

Hank Bachmeier

Johnny Unitas Golden Arm Award Reese's Senior Bowl

Caleb Biggers

Reese's Senior Bowl

Stefan Cobbs

Earl Campbell Tyler Rose Award Paul Hornung Award

Jonah Dalmas

Lou Groza Award

George Holani

Doak Walker Award Maxwell Award Polynesian College Football Player of the Year

Kekaniokoa Holomalia-Gonzalez

Polynesian College Football Player of the Year

Scott Matlock

Bednarik Award Outland Trophy

Ezekiel Noa

Polynesian College Football Player of the Year

Divine Obichere

Reese's Senior Bowl

John Ojukwu

Outland Trophy Reese's Senior Bowl Wuerffel Trophy

Markel Reed

Reese's Senior Bowl

JL Skinner

Bronko Nagurski Trophy Jim Thorpe Award Reese's Senior Bowl

GAME NOTES

SPECIAL TEAMS NOTES

MAKING THE MOST OF THE OPPORTUNITIES

The Broncos returned just 13 punts in 2021, but averaged 15.6 yards per return - the fifthbest mark nationally.

Additionally, thanks to a couple blocks that went for score against New Mexico (Nov. 20), the Broncos' three punt return touchdowns tied with Coastal Carolina for the most in the country.

PHENOMENAL START TO A CAREER

Prior to his fourth-quarter field goal attempt against Oklahoma State being blocked last season, kicker Jonah Dalmas had made two field goals against the Cowboys, pushing his start as a Bronco to 14-for-15. The mark tied Kyle Brotzman (2007-10) and Haden Hoggarth (2017) for best start for a kicker in school history.

Dalmas led the country in field goals per game (2.17) in 2021, and was ninth nationally in scoring (9.7 points per game).

His field goal percentage of .929 (26-of-28) in 2021 was seventh nationally, and second all-time on Boise State's single-season list.

His career field goal percentage of .917 (33-of-36) is the highest nationally amongst active kickers and a Boise State record. The 33 field goals made are ninth all-time in Bronco history.

Dalmas went 4-for-4 on field goal attempts in each of the Broncos' two victories on the road over ranked opponents (BYU, Oct. 9; Fresno State, Nov. 6), and had a streak of having a field goal in 12-straight games snapped against Colorado State (Oct. 30), when he did not attempt one. That was the longest streak by a Bronco since Tyler Rausa's 16-game stretch in 2015-16.

A Lou Groza Award semifinalist, Dalmas has made each of his last 18 field goal attempts, the longest active streak in the country. His 26 field goals in 2021 are the most in school history, and the second-most in Mountain West history.

Dalmas is on the Lou Groza Award Watch List in 2022.

MW WEEKLY AWARDS

The following players were named Mountain West Players of the Week during the 2022 season.

@Oregon State
@New Mexico*
UT MARTIN
@UTEP
SAN DIEGO STATE*
FRESNO STATE*
@Air Force*
COLORADO STATE
BYU
@Nevada*
@Wyoming*
UTAH STATE*
PREVIOUS WINNERS ON THE 2022 ROSTER
Jonah Dalmas K/P Special Teams Player of the WeekNov. 8, 2021
George Holani RB Offensive Player of the WeekNov. 4, 2019
Kaonohi Kaniho CB Freshman of the Week Oct. 11, 2021
Seyi Oladipo S Freshman of the Week Sept. 13, 2021

GAME NOTES

GAME-CHANGING SPECIAL TEAMS

Boise State is one of only three schools nationally (San Diego State and Kansas State) to have a punt return for a touchdown in each of the last five seasons.

Additionally, the Broncos tied for 10th nationally with four blocked kicks in 2021. Redshirt junior defensive tackle Scott Matlock blocked a field goal attempt against Utah State (Sept. 25), redshirt junior linebacker Brandon Hawkins blocked a punt against Colorado State (Oct. 30) and two Broncos – fifth-year senior defensive back Kekaula Kaniho and redshirt sophomore safety Alexander Teubner – blocked punts against New Mexico (Nov. 20). Boise State has blocked a punt in eight-straight seasons.

Against the Lobos, both blocked punts were returned for touchdowns, just the second time the feat has occurred in the school's FBS era (2020 vs. Colorado State). Three blocked punts this season marks the first time since 2010-11 Boise State has recorded multiple blocked punts in back-to-back seasons.

CAPTAINS

Boise State named sixth-year senior offensive lineman John Ojukwu and redshirt senior defensive tackle Scott Matlock captains for the 2022 season.





Boise State will also select two additional captains on a week-by-week basis, and a list of those individuals from this year can be found below:

@Oregon State Tyreque Jones Riley Smith
@New Mexico*
UT MARTIN
@UTEP
SAN DIEGO STATE*
FRESNO STATE*
@Air Force*
COLORADO STATE*
BYU
@Nevada*
@Wyoming*
UTAH STATE*

INDIVIDUAL NOTES

HANK BACHMEIER // QB

- >> Named to the preseason watch lists for the 2022 Johnny Unitas Golden Arm Award and 2023 Reese's Senior Bowl.
- >> Notched 2021-22 CoSIDA Academic All-District 7 honors.
- >> Set the CIF Southern Section career record with 156 touchdown passes, eclipsing the previous mark held by JT Daniels.
- >> Passed for over 13,000 yards, rushed for over 2,000 over his prep career.
- >> Holds an 18-8 record as the starting quarterback and has completed 63 percent of his passes.
- >> In his career, ranks seventh in attempts (776), completions (485), yards passing (6,108) and 200-yard passing games (20), eighth in completion percentage (.625) and total offense (6,151 yards) and 10th in touchdown passes (35).
- >> First true freshman to start a Boise State season opener in the team's FBS Era (1996-present).
- >> Threw for three touchdowns in the 2020 season-opening win against Utah State (Oct. 24), going 20-for-28 for 263 yards passing.
- >> Recorded his second-career 300-yard game against UTEP (Sept. 10, 2021), throwing for 340 yards. He first accomplished this feat in his collegiate debut at Florida State (Aug. 31, 2019).
- >> Became the 13th quarterback in school history to reach 4,000-career yards passing, finishing 23-for-34 for 242 yards against Oklahoma State (Sept. 18, 2021).
- >> Posted career bests in both completions and touchdowns against Nevada (Oct. 2, 2021), finishing 34-for-47 for 388 yards passing, four touchdowns and one interception. His 34 completions are the sixth-most in a single game in school history.
- >> Registered his second 300-yard game of the season and third of his career against Nevada (Oct. 2, 2021), tied for 10th in Boise State history.
- >> Concluded the 2021 season ranked ninth in attempts (401) and 10th in completions (252).

CALEB BIGGERS // CB

- >> Named to the 2023 Reese's Senior Bowl Watch List.
- >> Tabbed to the 2022 Phil Steele Preseason All-Mountain West Second Team.
- >> Made eight starts in his debut season as a Bronco in 2021, registering 34 tackles and five pass breakups, tied for the second-most among Boise State defenders.
- >> Recorded a team-high nine tackles at BYU (Oct. 9, 2021).
- >> Registered his first-career interception during the opening drive of the second half at Oregon State (Sept. 3).

STEFAN COBBS // WR

- >> Tabbed to the preseason watch lists for the 2022 Earl Campbell Tyler Rose Award and Paul Hornung Award.
- >> Recorded the second-most yards receiving (421) and touchdown receptions (five) and tied for the second-most receptions (34) among Broncos in 2021.
- >> Returned a punt 81 yards for a score in the first quarter against UTEP (Sept. 10, 2021), tied for the sixth-longest punt return in Boise State history.
- >> Notched his first-career game with 100-plus yards receiving against Nevada (Oct. 2, 2021), finishing with a career-high 10 receptions for 132 yards and two touchdowns.

JONAH DALMAS // K/P

- >> Named to the 2022 Athlon Sports Preseason All-America Third Team, Preseason All-Mountain West Team, Athlon Preseason All-MW First Team and Phil Steele Preseason All-MW First Team.
- >> 2021 All-MW First Team. First Bronco placekicker to be named to the All-MW First Team since 2015.
- >> Selected to the preseason watch list for the 2022 Lou Groza Award.
- >> 2021 Lou Groza Award Semifinalist.
- >> Two-time Lou Groza Award "Star of the Week" during the 2021 season.
- >> Made a school-record 26 field goals in 2021, the second-most in MW history.
- >> Led the country in field goals per game (2.17) and finished eighth nationally in scoring (9.7 points per game) in 2021.
- >> His field goal percentage of .929 (26-for-28) ranked seventh nationally In 2021, and his career field goal percentage of .917 (33-of-36) at the conclusion of last season was the highest amongst active kickers.
- >> Went 4-for-4 on field goals per game in each of the Broncos' two victories on the road over ranked opponents in 2021 (BYU, Oct. 9; Fresno State, Nov. 6).

LYLE SMITH



Lyle Smith, the "Father of Boise State Football," head football coach from 1947-67 and Boise State Athletics Director from 1967-81, passed away the morning of July 26, 2017, at the age of 101.

Smith came to Boise Junior College in 1946 as basketball coach and assistant football coach. In 1947, he became head coach of the BJC football program and didn't lose a game until his fourth season.

His 1958 team won the National Junior College championship.

Smith retired from coaching after the 1967 season. In his 20 years as the head football coach at BJC; he compiled a 156-25-6 record, a winning percentage of .850.

Smith continued to lead Boise State as AD until his retirement after the 1980-81 academic year. Smith guided Boise State's transition from a junior college power to a highly-successful NCAA Division I athletic program.

In his honor, a statue was erected at the southwest corner of Albertsons Stadium. He was present for its unveiling prior to the 2016 season.

INDIVIDUAL NOTES

GEORGE HOLANI // RB

>> Named a 2022 preseason candidate for the Doak Walker Award, Maxwell Award and Polynesian College Football Player of the Year.

>> Voted Mountain West Freshman of the Year and to the All-Mountain West Second Team in 2019.

- >> In his career, ranks 14th in yards per carry (5.09) and 19th in yards rushing (1,681).
- >> Ran for 1,014 yards and seven touchdowns in 2019.
- >> Scored 10 touchdowns in 2019, adding three receiving scores on 26 catches.
- >> Posted three 100-yard rushing games and three multi-touchdown games in 2019.
- >> Ran for a season-high 178 yards on just 16 carries (11.1 ypc) at Utah State (Nov. 23. 2019)
- >> Posted his fourth-career 100-yard game, going for exactly that total on 14 carries, with a touchdown, against Utah State (Oct. 24, 2020).
- >> Scored a touchdown on his first rushing attempt of the 2021 season against UTEP (Sept. 10).
- >> Surpassed 100 yards rushing in three-consecutive games during the 2021 season (Fresno State, Nov. 6; Wyoming, Nov. 12; New Mexico, Nov. 20).
- >> Registered a season-high 117 yards rushing and 69 yards receiving at Fresno State (Nov. 6, 2021).
- >> Caught a career-high six passes, finishing with 122 total yards (52 receiving and 70 rushing), at San Diego State (Nov. 26, 2021).

SCOTT MATLOCK // DT

>> Tabbed to a pair of 2022 preseason watch lists, the Bednarik Award and Outland Trophy.

>> Named to the 2022 Preseason All-Mountain West Team, Athlon Preseason All-MW First Team and Phil Steele Preseason All-MW First Team.

>> 2021 All-MW Second-Team honoree and 2020 All-MW Honorable Mention.

>> Blocked a field goal, which led to a 91-yard touchdown return against Colorado State (Nov. 12, 2020).

>> Led Boise State in tackles-for-loss (8.5) and sacks (7.0) in 2021, and his 41 tackles (29 solo) were the most among all Bronco defensive linemen.

>> Blocked a field goal in the first quarter at Utah State (Sept. 25, 2021) and added a sack in the second quarter, his third of the season.

>> Caught a three-yard touchdown reception in the fourth quarter at Utah State (Sept. 25, 2021), the first by a lineman since 2016.

>> Notched five tackles, including one sack, and recovered a fumble at BYU (Oct. 9, 2021).

>> Had a season-high eight tackles, including two sacks, against Air Force (Oct. 16).

EZEKIEL NOA // MLB

>> Named to the 2022 Polynesian College Football Player of the Award Year Watch List. >> A 2022 Athlon Preseason All-Mountain West Second Team and Phil Steele Preseason All-MW Second-Team honoree.

>> Two-time All-MW Honorable Mention (2020, 2021).

>> Recorded two fumble recoveries in 2021, tied for the second-most among Broncos, and his 66 tackles were the third-most among all players. Also notched 6.5 tackles-for-loss and three sacks.

>> Recovered two fumbles in the third quarter against UTEP (Sept. 10, 2021).

>> Notched a season-high 10 tackles, including his first sack since 2019, at Utah State (Sept. 25, 2021).

>> Had two sacks against New Mexico (Nov. 20, 2021).

>> Forced a fumble in the first quarter at Oregon State (Sept. 3), marking the third of his career and his first since Dec. 19, 2020 against San Jose State.

JOHN OJUKWU // OL

>> Selected to a trio of preseason watch lists, the 2022 Outland Trophy, 2023 Reese's Senior Bowl and 2022 Wuerffel Trophy.

>> Named to the 2022 Preseason All-Mountain West Team, Athlon Preseason All-MW First Team and Phil Steele Preseason All-MW First Team.

>> All-MW West First Team in 2021 and All-MW Second Team in 2020.

>> Has appeared in 43 games for the Broncos, starting 38.

>> Has made 30-consecutive starts on the offensive line.

BRONCO RADIO NETWORK

The Bronco Radio Network is comprised of 12 stations in Idaho and eastern Oregon, with KBOI 670 AM in Boise serving as the flagship.

The Bronco Sports Network includes the following stations:

IDAHO	
Boise KBOI 670 AM	Salmon KSRA 960 AM
KBOI 93.1 FM	KSKA 900 AI1
Idaho Falls KSPZ 980 AM KSPZ 98.7 FM KSPZ 103.7 FM KSPZ 105.1 FM	St. Maries *KOFE 1240 AM

McCall	Twin Falls
KDZY 98.3 FM	*KSNQ 98.3 FM

OREGOIN	
Baker City	La Grande
KBKR 1490 AM	KLBM 1450 AM

^{*}Does not air coach's show.

ODECON

The broadcasts are also available worldwide on The Varsity Network.



Bob Behler (left), a five-time Idaho Sportscaster of the Year, is in his 15th season calling play-by-play for the Broncos.

Former Boise State offensive lineman Pete Cavender is in his 14th season providing commentary.

Behler hosts the weekly coach's show with head coach Andy Avalos, staff and student-athletes, Thursday at 7 p.m.

Rick Worthington and Mike Prater host the two-hour Bronco Tailgate Show beginning three hours before kickoff.

Behler and Cavender begin their portion of the gameday broadcast with a pregame show one hour prior to kickoff.

INDIVIDUAL NOTES

MARKEL REED // CB

- >> Tabbed to the 2022 Reese's Senior Bowl Watch List
- >> Started four of the five games in which he appeared during the 2021 season, recording 21 tackles (16 solo), including 1.5 for-loss, and a pass breakup.
- >> Registered 0.5 tackles-for-loss among his season-high eight tackles against Oklahoma State (Sept. 18, 2021).

JL SKINNER // S

- >> Named to the preseason watch lists for the 2022 Bronko Nagurski Trophy, Jim Thorpe Award and Reese's Senior Bowl.
- >> Named to the 2022 Preseason All-Mountain West Team, Athlon Preseason All-MW First Team and Phil Steele Preseason All-MW First Team.
- >> 2021 All-MW Second Team.
- >> Led Boise State in tackles (92), solo tackles (66) and fumble recoveries (three) in 2021, and his two forced fumbles tied for the most among Bronco defenders.
- >> Recorded seven tackles-for-loss, five pass breakups and two interceptions, marks that tied for the second-most on the team in 2021.
- >> Had 13 tackles (nine solo) in the season-opening game at UCF (Sept. 2, 2021).
- >> Forced two fumbles against UTEP (Sept. 10, 2021).
- >> Notched a season-high 14 tackles, including 11 solo, at Utah State (Sept. 25, 2021).
- >> Recorded interceptions at Fresno State (Nov. 6, 2021) and against New Mexico (Nov. 20, 2021).
- >> Notched his fourth-career interception at Oregon State (Sept. 3) and led the Broncos' defense with 12 tackles.

SACKS FOR HUNGER



Boise State has once again teamed up with Albertsons and the Idaho Foodbank to tackle hunger in the Treasure Valley. CEACON

ODDONENT

For every sack by a member of the Boise State football team, Albertsons will donate \$500 to the Idaho Foodbank.

For every \$1 received, the Idaho Foodbank can provide five meals. Thus, every sack is worth the equivalent of 2,500 meals.

The Broncos' game-by-game sack totals, how much money has been raised and how many meals that equates to can be found below:

@Oregon State0
NEW MEXICO*
UT MARTIN
@UTEP
SAN DIEGO STATE*
FRESNO STATE*
@Air Force*
COLORDO STATE*
BYU
@Nevada*
@Wyoming*
UTAH STATE*

TOTAL SACKS: 0
TOTAL DONATION: \$0
TOTAL MEALS: 0

GAMES AGAINST THE AUTONOMOUS FIVE


The Broncos are 16-10 against schools from conferences that comprise the Autonomous Five since the start of the 2006 season.

Since notching its first such victory, a 34-16 win over Iowa State in the 2002 Humanitarian Bowl, the Broncos have gone 18-14. Boise State is 18-26 all-time in such games.

VA//I

SEASON	OPPONENT	LOC	W/L	SCORE
1986	Oregon State	Α	L	3-34
1989	Oregon State	Н	L	30-37
1996	Arizona State	Α	L	7-56
1997	Wisconsin	Α	L	24-28
1997	Washington State	Α	L	0-58
1998	Washington State	Н	L	21-33
1999	UCLA	Α	L	7-38
2000	Arkansas	Α	L	31-38
2000	Washington State	Α	L	35-42
2001	South Carolina	Α	L	13-32
2001	Washington State	Н	L	20-41
2002	Arkansas	Α	L	14-41
2002	Iowa State	Н	W	34-16
2003	Oregon State	Α	L	24-26
2004	Oregon State	Н	W	53-34
2005	Georgia	Α	L	13-48
2005	Oregon State	Α	L	27-30
2005	Boston College	Н	L	21-27
2006	Oregon State	Н	W	42-14
2006 (07)	Oklahoma	Ν	W	43-42 (OT)
2007	Washington	Α	L	10-24
2008	Oregon	Α	W	37-32
2009	Oregon	Н	W	19-8
2010	Virginia Tech	Ν	W	33-30
2010	Oregon State	Н	W	37-24
2011	Georgia	Ν	W	35-21
2011	Arizona State	Ν	W	56-24
2012	Michigan State	Α	L	13-17
2012	Washington	Ν	W	28-26
2013	Washington	Α	L	6-38
2013	Oregon State	Ν	L	23-38
2014	Ole Miss	Ν	L	13-35
2014	Arizona	Ν	W	38-30
2015	Washington	Н	W	16-13
2015	Virginia	Α	W	56-14
2016	Washington State	Н	W	31-28
2016	Oregon State	Α	W	38-24
2016	Baylor	Ν	L	12-31
2017	Washington State	Α	L	44-47 (3OT)
2017	Virginia	Н	L	23-42
2017	Oregon	Ν	W	38-28
2018	Oklahoma State	Α	L	21-44
2018	Boston College	Ν		NO CONTEST
2019	Florida State	Α	W	36-31
2019	Washington	Ν	L	7-38
2021	Oklahoma State	Н	L	20-21
2022	Oregon State	Α	L	17-34

ALBERTSONS STADIUM / THE BLUE



The home of Boise State football has seen many changes. Growing from an original seating capacity of 14,500 and a green AstroTurf field, to a current capacity of 35, 944 and the now-famous Blue field. In 2014, after being known for the past 44 years as Bronco Stadium, one of the great home fields in college football was changed to Albertsons Stadium. The change was made after Albertson's, LLC committed \$12.5 million over 15 years for the naming rights to the stadium.

While the name on the outside of the stadium has changed, the name on the field remains the same. Lyle Smith Field is named after the undisputed "father" of Bronco football. From from 1946 through 1967, Lyle Smith built one of the top junior college programs in the country. When he retired from his head coaching position to become the athletic director at Boise State, Smith had produced a record of 156-25-6 (.850).

The current stadium was completed during the summer of 1970 at a cost of \$2.2 million and has expanded four times. The last expansion was completed during the summer of 2012 when permanent steel bleachers were installed in the north and south end zones. Seating in the north end zone was increased to 3,750 while the south was increased to 5,000 at a cost of \$3.1 million.

Prior to the 2008 season, the stadium received its third major expansion with the completion of the Stueckle Sky Center. The four-level, \$35.9 million facility includes loge, club and luxury suite seating, along with a state-of-the-art press box.

The second major expansion came in 1997 when capacity was increased to 30,000 when seating was added in the southwest and southeast corners, construction of the Allen Noble Hall of Fame Gallery and completion of the Larry and Marianne Williams Plaza at a cost of \$10 million.

Albertsons Stadium was first expanded to 20,000 in 1974 when the east side upper deck was added. Portable end zone seating brought the capacity to 22,600 through the 1996 season.

Boise State established a first in 1986 by installing the country's first blue AstroTurf field. The second blue AstroTurf field was installed in 1995, with the third prior to the 2002 season. The first blue FieldTurf surface was installed in 2008. A second blue FieldTurf field was installed prior to the 2010 season, and a third prior to the 2019 season, making a total of six different blue fields at the stadium.

Boise State's was the first collegiate stadium to have the entire field produced in a special color. There were two previous green AstroTurf fields installed at Albertsons Stadium prior to 1986. The first was during the original construction of the current stadium in 1970, with the second installed prior to the 1978 season.

UNIFORM COMBINATIONS





We're so blue collar that our blue collars say "BLUE COLLAR."

Boise State unveiled a new look for the 2017 season, the first time the Broncos had overhauled their Nike uniforms since 2011.

Included in the new slate were blue, orange and white, and the jerseys featured new stripes on the sleeves and "Blue Collar" on the inside of the neck. The Broncos added a black set of uniforms that were unveiled against Air Force, Sept. 20, 2019.

The uniforms are from the Nike Vapor Untouchable line, with stretch woven material, a seamless front and shoulders and laser perforation fabric instead of mesh. The uniforms combine materials and science designed for speed and comfort for the players, based on four core principles – fit, durability, weight and core body temperature.

A look at the Broncos' 2022 combinations for each game can be found below:

Blue/White/White

OPP HELMET/JERSEY/PANTS

@Oregon State
@New Mexico*

UT MARTIN

@UTEP

SAN DIEGO STATE*

FRESNO STATE*

@Air Force*

COLORADO STATE*

BYU

@Nevada*

@Wyoming*

UTAH STATE*





THE FILE



ANDY AVALOS FILE

Coaching Experience
Boise State
Head Coach 2021
Oregon
Def. Coordinator/
Inside Linebackers 2019-20
Boise State
Def. Coordinator/
Linebackers2016-18
Linebackers2014-15
Defensive Line 2012-13
Sacramento State
Linebackers2011
Nebraska-Kearney
Defensive Line 2009-10
Colorado
Graduate Assistant 2006-08

Coaching Record

SCHOOL	YEAR	RECORD
Boise State	2021	7-5
Boise State	2022	0-1
OVERALL		7-6

HEAD COACH ANDY AVALOS

Andy Avalos is in his second season as the head football coach at Boise State. He is a former Bronco student-athlete, assistant coach and defensive coordinator.

In 2021, Boise State was bowl eligible (7-5) for a 24th-straight season while being ranked 12th nationally in points allowed (19.0 per game) and 17th in turnover margin (+0.67).

Avalos, a team captain and all-conference linebacker during his playing career (2000-04) under head coaches Dirk Koetter and Dan Hawkins, is just the second graduate of Boise State to lead the Broncos' football program (Bryan Harsin). He previously coached at Boise State from 2012-18 under head coaches Chris Petersen and Harsin, ascending to defensive coordinator for the 2016-18 seasons before accepting the same role at Oregon for the 2018-19 seasons under then-head coach Mario Cristobal.

In addition to coaching stops at Boise State (2012-18) and Oregon (2019-20), Avalos also spent time working under Hawkins at Colorado (2006-08), and also at Sacramento State (2011) and at Nebraska-Kearney (2009-10).

The Broncos achieved bowl-eligible status for the 24th-consecutive season in Avalos's head coaching debut, ultimately receiving an invitation to the Barstool Sports Arizona Bowl. Boise State's 24-straight seasons of bowl eligibility is the third-longest streak in the country, trailing only Ohio State (33) and Georgia (25). The Broncos also picked up a pair of road wins over top-25 teams for the first time in school history, and defeated five bowl-eligible teams, tied for the 14th-most in the country during the 2021 regular season.

The Broncos' 13 selections to All-Mountain West Teams were the most among Mountain Division schools in 2021, including first-team honorees Jonah Dalmas (K), John Ojukwu (OL) and Khalil Shakir (WR). Additionally, five student-athletes were named to the NCAA Division I CoSIDA Academic All-District First Team, the most among all schools in District 7, which encompasses Colorado, Idaho, Kansas, Nebraska, New Mexico, Oklahoma and Texas.

Shakir and fellow team captain, Kekaula Kaniho, received invitations to the Reese's Senior Bowl and the NFLPA Collegiate Bowl, respectively, slated to take place following the conclusion of the season.

During his five seasons as a defensive coordinator, Avalos established himself as one of college football's premier coordinators. He was named a semifinalist for the Broyles Award, which honors college football's top assistant coach, during his first season at Oregon in 2019.

The Ducks won Pac-12 championships each season with Avalos in charge of the defense, adding to three Mountain West Championships the Broncos captured with Avalos on staff (2012, 2014 and 2017) and two Rocky Mountain Athletic Conference championships while at Nebraska-Kearney (2009-10). As a student-athlete, Avalos won three Western Athletic Conference championships (2002, 2003, 2004) in his four years as a starting linebacker.

In Avalos' two seasons at Oregon, the Ducks earned a victory in the 2020 Rose Bowl and played in the 2021 Fiesta Bowl, a game the Broncos also appeared in during the 2014 season, defeating Arizona (38-30) for Boise State's third victory in the game. With Avalos on staff, Boise State also appeared in the Las Vegas Bowl (2012 and 2017), the Hawai'i Bowl (2013), the Poinsettia Bowl (2015) and the Cactus Bowl (2016), and was selected to play in the First Responder Bowl (2018). While Avalos was playing for the Broncos, Boise State appeared in the 2002 Humanitarian Bowl, the 2003 Fort Worth Bowl and the 2004 Liberty Bowl, a game in which he returned an interception 92 yards for a touchdown.

Avalos has overseen the development of 50 student-athletes that have garnered all-conference honors, and multiple All-Americans, of whom several will be familiar to Bronco Nation - DeMarcus Lawrence, Curtis Weaver and Leighton Vander Esch. Ducks defensive end Kayvon Thibodeaux picked up All-America accolades this past season, in addition to being one of four student-athletes to earn Freshman All-America honors in Avalos' two seasons with Oregon (linebacker Noah Seweill in 2020, and Thibodeaux, defensive back Verone McKinley III and linebacker Mase Funa in 2019). Thibodeaux and Sewell were

THE FILE

Bowl Experience

2021 Fiesta Bowl
2020 Rose Bowl
2018 First Responder Bowl
2017 Las Vegas Bowl
2016 Cactus Bowl
2015 Poinsettia Bowl
2014 Fiesta Bowl
2013 Hawaii Bowl
2012 MAACO Bowl Las Vegas
2007 Independence Bowl
2004 Liberty Bowl ^
2003 Fort Worth Bowl ^
2002 Humanitarian Bowl ^

^ - Denotes Bowl Games as a Student-Athlete

HEAD COACH ANDY AVALOS

named Pac-12 Freshman Defensive Player of the Year in back-to-back seasons (2019-20).

Vander Esch was named MW Defensive Player of the Year for the Broncos in 2017 before declaring early for the National Football League Draft and ultimately being selected in the first round by the Dallas Cowboys. Lawrence and Weaver also opted to forego their final seasons of eligibility with the Broncos, being selected in the second and fifth rounds, respectively.


Oregon led the Pac-12 in sacks over the course of his two seasons as coordinator, and ranked third in the conference in both rush defense and total defense. Oregon finished the 2019 season ninth in the nation in scoring defense, allowing just 16.5 points per game. The Ducks ranked 13th nationally in rushing defense (108.93 yards per game) and 22nd in total defense (329.1 YPG). Avalos' defense disrupted opposing offenses, finishing second in the country in interceptions (20), sixth in passes defended (76), 13th in sacks (41.0) and 21st in tackles-forloss (97.0).

Prior to joining the Oregon staff, Avalos spent seven seasons coaching at Boise State, including the final three as defensive coordinator. During his time as coordinator the Broncos led the MW in sacks, ranked second in rush defense and third in total defense. While at his alma mater he also served as defensive line coach (2012-13) and linebackers coach (2014-15).

Avalos started his coaching career in his hometown of Corona, Calif., where he coached linebackers at Corona High School. He then spent three seasons as a graduate assistant at Colorado before coaching two seasons at Nebraska-Kearney and one at Sacramento State.

A four-year letterwinner for the Broncos, Avalos earned first-team All-WAC honors at outside linebacker in each of his final two seasons. He completed his career ranked fourth all-time with 355 tackles, and led the Broncos in the statistical category in each of his final three seasons. He was named to the All-Blue Team during the 2016 season, a list of the 30 greatest players at Boise State since the inception of The Blue in 1986.

Avalos and his wife Summer had their first child, a daughter named Paityn, Jan. 31, 2014, and added a second daughter, Paige, April 12, 2016.



ONCE A BRONCO...

Entering the 2022 season, the Boise State coaching staff - including graduate assistants - boasts nearly five decades of experience with the Broncos, including 19 years in the program as student-athletes and 30 in a coaching role.

The full-time staff features three alumni (Avalos, Miller and Potter). A complete breakdown can be found below:

COACH	YRS/S-	A YRS/C
A. Avalos	5	8
K. Bhonapha		5
F. Maile		1
S. Danielson		5
T. Plough		1
K. Ioane		1
T. Keane		1
M. Miller	5	2
N. Potter	4	4

GRADUATE ASSISTANTSJ. Frazier 5 2

19

TOTAL

ASSISTANT COACHES



BHONAPHA
ASSOC HC /
STC / RB

KEITH



TIM KEANE

OL



FRANK MAILE

ASST HC / DL



MATT MILLER

WR



30

SPENCER DANIELSON

DC / ILB



KELLY POPPINGA

Co-STC / EDGE




TIM PLOUGH

OC/QB



NATE POTTER

RUN GAME COORD / TE



KANE IOANE

Co-DC / S



DEMARIO WARREN

СВ

NATIONAL STATISTICAL COMPARISON

STATISTIC	BOISE STATE	MW	FBS	NEW MEXICO	MW	FBS
Scoring Offense	17.0	9	103	41.0	3	39
Rushing Offense	126.0	9	88	267.0	2	19
Passing Offense	185.0	5	93	170.0	6	100
Total Offense	311.0	7	106	437.0	4	58
Passing Efficiency	90.39	10	114	181.65	3	26
Sacks Allowed	2.00	6	72	2.00	6	72
3rd Down Conv. Off %	30.8	7	95	75.0	1	5
Red Zone Offense %	25.0	11	122	85.7	4	67
Scoring Defense	34.0	7	92	0.0	1	1
Rushing Defense	178.0	9	95	22.0	1	4
Pass Defense	292.0	10	101	96.0	1	14
Total Defense	470.0	10	108	118.0	1	6
Pass Efficiency Defense	175.53	12	113	66.90	1	12
Sacks	-	-	-	3.00	2	24
Tackles for Loss	4.0	5	79	4.0	5	79
3rd Down Conv. Def %	30.8	6	51	7.7	1	1
Red Zone Defense %	100.0	8	78	0.0	1	1
Net Punting	37.40	6	82	30.0	11	110
Punt Returns	0.0	8	75	11.33	4	25
Kickoff Returns	17.0	6	73	-	-	-
Turnover Margin	-2.00	10	106	0.0	5	50

BOISE STATE INDIVIDUAL

CATEGORY	INDIVIDUAL	STAT	CONF	NATL
RUSH YDS	T. Green	102.0	3	42
PASS EFF	T. Green	107.2	8	100
TOTAL OFF	T. Green	257.0	3	55
REC	A. Jeanty	6.0	4	42
REC YDS	A. Jeanty	52.0	13	191
INT	C. Biggers	1.0	2	5
	JL Skinner	1.0	2	5
PUNTING	J. Ferguson-Reynolds	37.4	7	70
PUNT RET				
KO RET				
FG	J. Dalmas	1.00	5	36
SCORING	T. Green	12.0	3	21
PTS RESP FOR	T. Green	12.0	5	69
ALL-PURPOSE	T. Green	102.0	10	114
SACKS				
TACKLES				
TFL				

NEW MEXICO INDIVIDUAL

				_
CATEGORY	INDIVIDUAL	STAT	CONF	NATL
RUSH YDS	S. White	58.0	14	130
PASS EFF	M. Kendrick	181.6	2	27
TOTAL OFF	M. Kendrick	210.0	6	83
REC	G. Porter	5.0	7	86
REC YDS	G. Porter	54.0	12	178
INT	R. Wilson	1.0	2	5
PUNTING				
PUNT RET				
KO RET				
FG				
SCORING	S. White	12.0	3	21
	L. Wysong	12.0	3	21
PTS RESP FOR	M. Kendrick	12.0	5	69
	S. White	12.0	5	69
	L. Wysong	12.0	5	69
ALL-PURPOSE	L. Wysong	128.0	4	52
SACKS	R. Hannah	1.0	3	26
	O. Darame	1.0	3	
TACKLES				
TFL				

STARTERS/PARTICIPATION

	TING LINEUPS: (1.0		200	DT		14/5	\\/D	14/5	0.0	
9/3 9/9 9/17 9/23 9/30 10/8 10/15 10/29 11/5 11/12 11/19	@OPPONENT @Oregon St. @New Mexico* UT MARTIN @UTEP SAN DIEGO ST.* FRESNO ST.* @Air Force* COLORADO ST.* BYU @Nevada* @Wyoming* UTAH ST.*	LT Ojukwu	LG Curran F	C Iolomalia-Gonzale	RG Randolph	RT C. Beresford	TE Smith	WR Bowens	WR Caples	WR Cobbs	QB Bachmeier	RB Holani
	TING LINEUPS: [
9/3 9/9 9/17 9/23 9/30 10/8 10/15 10/29 11/5 11/12 11/19	@OPPONENT @Oregon St. @New Mexico* UT MARTIN @UTEP SAN DIEGO ST.* FRESNO ST.* GAIr Force* COLORADO ST.* BYU @Nevada* @Wyoming* UTAH ST.*	DE Taras	NT Gums	DT Matlock	EDGE D. Washingto	WLB on Schramm	MLB Ez. Noa	CB Biggers	S Robinson	S Skinner	CB M. Reed	N Jones

PARTICIPATION (GAMES PLAYED-STARTS)

Hank Bachme	eier	Russell Corriga	n	Herbert Gums		Kaonohi Kani	ho	Seyi Oladipo		Ty Tanner	
2019	8-8	2020	2-0	2020	1-0	2020	4-0	2021	12-0	2021	1-0
2020	5-5	2021	1-0	2021	7-0	2021	10-6	2022	1-0	TOTAL	1-0
2021	12-12	TOTAL	2-0	2022	1-1	2022	1-0	TOTAL	13-0	George Tarlas	
2022	1-1	Jackson Craver		TOTAL	9-1	TOTAL	15-6	Kurt Rafdal		2022	1-1
TOTAL	26-26	2020	5-0	Ahmed Hassan		Davis Koetter		2021	12-0	TOTAL	1-1
Isaiah Bagnal		2021	11-11	2021	9-0	2021	11-4	2022	1-0	Alexander Teu	
2019	1-0	2022	1-0	TOTAL	9-0	TOTAL	11-4	TOTAL	13-0	2019	2-0
2020	6-2	TOTAL	17-11	Brandon Hawk	ins	Cord Kringler	1	Mason Randol	ph	2020	5-0
2021	12-6	Tyler Crowe		2019	14-0	2022	1-0	2022	1-1	2021	12-0
2022	1-0	2019	1-0	2020	5-0	TOTAL	1-0	TOTAL	1-1	2022	1-0
TOTAL	20-8	2020	6-0	2021	12-0	Matt Lauter		Markel Reed		TOTAL	20-0
Cade Beresfo	ord	2021	12-0	2022	1-0	2022	1-0	2019	11-0	Gavin Wale	
2022	1-1	2022	1-0	TOTAL	32-0	TOTAL	1-0	2020	7-1	2020	1-0
TOTAL	1-1	TOTAL	20-0	George Holani		Tyric LeBeaut	f	2021	5-4	2021	0-0
Caleb Bigger	'S	Garrett Curran		2019	14-7	2019	12-0	2022	1-1	TOTAL	1-0
2021	12-8	2019	14-1	2020	3-2	2020	5-0	TOTAL	24-6	Demitri Wash	ington
2022	1-1	2020	7-7	2021	9-7	2021	8-5	Connor Riddle	•	2018	1-0
TOTAL	13-9	2021	9-8	2022	1-1	2022	1-0	2019	13-0	2019	14-0
Austin Bolt		2022	1-1	TOTAL	27-17	TOTAL	26-5	2020	7-0	2020	2-2
2020	2-0	TOTAL	31-17	Dallas Holliday		Scott Matlock		2021	12-0	2021	12-12
2021	12-0	Jonah Dalmas		2019	12-0	2018	2-0	2022	1-0	2022	1-1
2022	1-0	2020	7-0	2020	5-0	2019	12-0	TOTAL	33-0	TOTAL	30-15
TOTAL	15-0	2021	12-0	2021	5-0	2020	7-7	Rodney Robin	son	Zion Washing	ton
Billy Bowens		2022	1-0	2022	1-0	2021	12-12	2021	12-3	2021	2-0
2018	3-1	TOTAL	20-0	TOTAL	23-0	2022	1-1	2022	1-1	2022	1-0
2019	1-0	Ben Dooley		Kekaniokoa		TOTAL	34-20	TOTAL	13-4	TOTAL	3-0
2020	6-0	2020	3-0	Holomalia-Gon	ızalez	Ezekiel Noa		DJ Schramm		Shea Whiting	
2021	11-2	2021	12-12	2018	2-0	2018	10-3	2019	9-0	2019	3-0
2022	1-1	TOTAL	15-12	2019	5-2	2019	4-4	2020	7-0	2020	2-0
TOTAL	22-4	Will Farrar		2020	6-6	2020	7-7	2021	12-0	2021	6-0
Michael Calla		2021	8-5	2021	0-0	2021	12-12	2022	1-1	TOTAL	11-0
2019	1-0	2022	1-0	2022	1-1	2022	1-1	TOTAL	29-1	Cole Wright	
2020	7-0	TOTAL	9-5	TOTAL	14-9	TOTAL	34-27	Andrew Simps		2021	4-0
2021	9-1	Braxton Fely		Tyneil Hopper		Marco Notara		2022	1-0	2022	1-0
TOTAL	<u> 17-1</u>	2022	1-0	2019	13-0	2021	1-0	TOTAL	1-0	TOTAL	5-0
Latrell Caples		TOTAL	1-0	2020	7-4	2022	1-0	Julian Simpso		Deven Wright	
2021	6-0	James		2021	12-1	TOTAL	2-0	2021	1-0	2022	1-0
2022	1-1	Ferguson-Reyn		2022	1-0	Divine Obich		2022	1-0	TOTAL	1-0
TOTAL	7-1	2022	1-0	TOTAL	<u>33-5</u>	2020	7-2	TOTAL	2-0		
Jaylen Clark		TOTAL	1-0	Mason Hutton		2021	9-0	JL Skinner			
2020	4-0	Will Ferrin		2022	1-0	2022	1-0	2019	14-1		
2021	8-0	2021	3-0	TOTAL	1-0	TOTAL	17-2	2020	6-6		
2022	1-0	2022	1-0	Ashton Jeanty		John Ojukwu		2021	12-12		
TOTAL	13-0	TOTAL	4-0	2022	1-0	2018	12-7	2022	1-1		
Stefan Cobbs		Taylen Green		TOTAL	1-0	2019	11-11	TOTAL	33-20		
2019	6-0	2021	2-0	Tyreque Jones		2020	7-7	Riley Smith	10.6		
2020	7-0	2022	1-0	2018	12-5	2021	12-12	2019	10-0		
2021	9-8	TOTAL	3-0	2019	14-4	2022	1-1	2020	7-5		
2022	1-1			2020	6-5	TOTAL	43-38	2021	11-11		
TOTAL	23-9			2021	12-12			2022	1-1		
				2022	1-1			TOTAL	29-17		
				TOTAL	45-27						

GAMES PLAYED WHEN RANKED (119-22)

SEASON	OPPONENT	COACH	AP	W/L	SCORE
2002	Louisiana Tech	22		W	36-10
2002	Nevada	21	23	W	44-7
2002	Iowa State	15 12	18 15	W	34-16
<i>Final Rani</i> 2003	UTEP	23	24	W	51-21
2003	Fresno State	20	20	W	31-17
2003	Nevada	18	18	W	56-3
2003	Hawaii	17	18	W	45-28
2003	TCU	16	18	W	34-31
Final Ran	<i>king</i> UTEP	15	<u>16</u>	\ A /	47.71
2004 2004	BYU	23 21	23 21	W	47-31 28-27
2004	SMU	21	23	W	38-20
2004	Tulsa	18	21	W	45-42
2004	Fresno State	16	19	W	33-16
2004	Hawaii	15	18	W	69-3
2004	San Jose State	13 12	14 13	W	56-49 55-14
2004 2004	Louisiana Tech Nevada	10	10	W	55-14 58-21
2004	Louisville	10	10	Ĺ	40-44
Final Ran	king	13	12		
2005	Georgia	19	18	L	13-48
Final Ran		25	25	\ A /	41.74
2006 2006	Hawaii Utah	25 22	25 22	W	41-34 36-3
2006	Louisiana Tech	21	20	W	55-14
2006	New Mexico St.	19	20	W	40-28
2006	Idaho	17	18	W	42-26
2006	Fresno State	14	14	W	45-21
2006	San Jose State	13	14	W	23-20
2006 2006	Utah State Nevada	13 12	13 12	W	49-10 38-7
2006	Oklahoma	9	9		3-42 OT
Final Ran		6	5	•••	
2007	Weber State	23	24	W	56-7
2007	Washington	20	22	L	10-24
2007	San Jose State	22 19	21 19	W	42-7
2007 2007	Utah State Idaho	19 15	19	W	52-0 58-14
2007	Hawai'i	17	17	Ĺ	27-39
2007	East Carolina	22	24	Ĺ	38-41
Final Ran		-	-		
2008	Louisiana Tech	18	17	W	38-3
2008 2008	Southern Miss Hawai'i	16 16	15 15	W	24-7 27-7
2008	San Jose State	13	13	W	33-16
2008	New Mexico St.	11	11	W	49-0
2008	Utah State	10	9	W	49-14
2008	Idaho	9	9	W	49-10
2008	Nevada	9	9	W	41-34
2008 2008	Fresno State TCU	9 9	9 9	W L	61-10 16-17
Final Ran		1 3	<i>11</i>	_	10 17
2009	Oregon	16	14	W	19-8
2009	Miami (OH)	11	12	W	48-0
2009	Fresno State	10	10	W	51-34
2009 2009	Bowling Green UC Davis	8 5	8 5	W	49-14 34-16
2009	Tulsa	6	5	W	28-21
2009	Hawai'i	5	6	W	54-9
2009	San Jose State	5	6	W	45-7
2009	Louisiana Tech	5	5	W	45-35
2009 2009	Idaho	6 6	6 6	W	63-25 52-21
2009	Utah State Nevada	6	6	W	52-21 44-33
2009	New Mexico St.	6	6	W	42-7
2009	TCU	6	6	W	17-10
<u>Final Ran</u> i	king	4	4		

SEASON	OPPONENT	USAT	AP	CFP	W/L	.SCORE
2010	Virginia Tech	5	3		W	33-30
2010	Wyoming	3			W	51-6
2010	Oregon State	3	3		W	37-24
2010	New Mexico St.	3	3 3 3		W	59-0
2010	Toledo	4	4		W	57-14
2010	San Jose State	3	3		W	48-0
2010	Louisiana Tech	2	2		W	49-20
2010	Hawai'i	3	2		W	42-7
2010	Idaho	4	4		W	52-14
2010	Fresno State	3	3		W	51-0
2010	Nevada	3	3			-34 OT
2010	Utah State	10	9		W	50-14
2010	Utah	10	10		W	26-3
Final Rani		<i>7</i>	9		V V	20 3
2011	Georgia	7	5		W	35-21
2011	Toledo	4	4		W	40-15
2011	Tulsa	4	4		W	41-21
2011	Nevada	5	4		W	30-10
2011	Fresno State	6	5		W	57-7
2011	Colorado State	6	5		W	63-13
2011	Air Force	7	5 5		W	37-26
2011	UNLV	5	5		W	48-21
2011	TCU	5	5		L	35-36
2011	San Diego State	11	10		W	52-35
2011	Wyoming	8	7		W	36-14
2011	New Mexico	8	7 T9		W	45-0
2011	Arizona State	6	8		W	56-24
Final Rani		6	8		VV	30-24
2012	Michigan State	22	24		L	13-17
2012	BYU	22	24		W	7-6
2012	New Mexico		24		W	32-29
2012	Southern Miss	25	24		W	40-14
2012	Fresno State	22	24		W	20-10
2012	UNLV	22	24		W	32-7
2012	Wyoming	18	21		W	45-14
2012	San Diego State	14	19		L	19-21
2012	Hawai'i	24	15		W	49-14
2012	Colorado State	22			W	42-14
2012	Nevada	15	25		W	27-21
2012	Washington	15	20		W	28-26
Final Rani		14	18		vv	20 20
2013	Washington	19	19		L	6-38
Final Rank					_	0 00
2014	Utah State	25	25	23	W	50-19
2014	Fresno State	22	22	22	W	28-14
2014	Arizona	21	21	20	W	38-30
Final Rank		16	16		• •	00 00
2015	Washington	24	23		W	16-13
2015	BYU	22	20		L	24-35
2015	Colorado State	24	25		W	41-10
2015	Utah State	20	21		L	26-52
Final Rani		NR	NR		_	
		•				

CONTINUED ON NEXT PAGE

GAMES PLAYED WHEN RANKED (119-22)

SEASON	OPPONENT	USAT	AP	CFP	W/L	SCORE
2016	Utah State		24		W	21-10
2016	New Mexico	19	19		W	49-21
2016	Colorado State	15	15		W	28-23
2016	BYU	14	14		W	28-27
2016	Wyoming	13	13		L	28-30
2016	San Jose State	24	24		W	45-31
2016	Hawaii	24	24	22	W	52-16
2016	UNLV	23	22	20	W	42-25
2016	Air Force	19	20	19	L	20-27
Final Rani	king	NR	NR			
2017	Air Force			25	W	44-19
2017	Fresno State	24	25	23	L	17-28
2017	Oregon	25	25	25	W	38-28
Final Rank	king	22	22			
2018	Troy	22	22		W	56-20
2018	Connecticut	19	20		W	62-7
2018	Oklahoma St	17	17		L	21-44
2018	Wyoming	25			W	34-14
2018	San Diego St	24			L	13-19
2018	New Mexico	24	23	25	W	45-14
2018	Utah State	22	21	23	W	33-24
2018	Fresno State	20	19	22	L 16	-19 (OT)
2018	Boston College	24	23	25	NO C	CONTEST
Final Rani	king	24	23	<i>25</i>		
2019	Marshall	24	24		W	14-7
2019	Portland State	22	22		W	45-10
2019	Air Force	20	20		W	30-19
2019	UNLV	15	16		W	38-13
2019	Hawaii	14	14		W	59-37
2019	BYU	13	14		L	25-28
2019	San Jose State	21	21		W	52-42
2019	Wyoming	21	21	22	W	20-17
(OT)						
2019	New Mexico	19	19	21	W	42-9
2019	Utah State	19	20	20	W	56-21
2019	Colorado State	19	20	20	W	31-24
2019	Hawaii	17	19	19	W	31-10
2019	Washington	18	18	19	L	7-38
<u>Final Rani</u>		22	23	19	_	
2020	Air Force		25		W	49-30
2020	BYU	23	21		L	17-51

NON-SATURDAY GAMES

10/19/01	DATE	OPPONENT	DAY	W/L	SCORE
10/18/02	10/19/01		FRI	W	
12/31/02			FRI	W	
10/30/03	12/31/02	vs. Iowa State*	TUE	W	34-16
11/21/03			THUR	W	
12/23/03		_		W	
09/10/04 Oregon State FRI W 53-34 09/24/04 BYU FRI W 28-27 10/29/04 Hawaii FRI W 69-3 12/31/04 vs. Louisville* FRI L 40-44 09/21/05 Bowling Green WED W 48-20 11/10/05 @ Fresno State THUR L 7-27 12/28/05 vs. Boston College* WED L 21-27 08/31/06 Sacramento State THUR W 45-0 09/07/06 Oregon State THUR W 42-14 10/15/06 @ New Mexico State SUN W 40-28 11/01/07 vs. (7) Oklahoma* MON W 43-42 01/10/107 vs. (7) Oklahoma* FRI W 56-7 09/27/07 Southern Miss THUR W 38-16 10/07/07 New Mexico State SUN W 69-67 09/27/07 Outhern Miss THUR		_			
09/24/04 BYU FRI W 28-27 10/29/04 Hawaii FRI W 69-3 12/31/04 vs. Louisville* FRI L 40-44 09/21/05 Bowling Green WED W 48-20 1/10/05 ® Fresno State THUR L 7-27 12/28/05 vs. Boston College* WED L 21-27 08/31/06 Sacramento State THUR W 45-0 10/15/06 New Mexico State SUN W 40-28 11/01/06 Fresno State WED W 45-21 10/16/07 vs. (7) Oklahoma* MON W 43-42 09/27/07 Southern Miss THUR W 38-16 10/07/07 New Mexico State SUN W 56-7 09/27/07 Southern Miss THUR W 38-16 10/74/07 Revanda SUN W 58-0 10/14/07 Nevada FRI W					
10/29/04		_			
12/31/04					
09/21/05 Bowling Green WED W 48-20 11/10/05 @ Fresno State THUR L 7-27 12/28/05 vs. Boston College* WED L 21-27 08/31/06 Sacramento State THUR W 45-0 09/07/06 Oregon State THUR W 42-14 10/15/06 @ New Mexico State SUN W 40-28 11/01/06 Fresno State WED W 45-21 01/01/07 vs. (7) Oklahoma* MON W 43-42 09/27/07 Southern Miss THUR W 56-7 10/14/07 Nevada SUN W 58-0 10/14/07 Nevada SUN W 69-67 (4 OT) (10/26/07 @ Fresno State FRI W 34-21 11/23/07 vs. East Carolina* FRI L 27-39 10/14/07 Hawaii FRI L 38-31 10/17/08 Hawaii FRI	, ,				
11/10/05				W	
12/28/05 vs. Boston College* WED L 21-27 08/31/06 Sacramento State THUR W 45-0 09/07/06 Oregon State THUR W 42-14 10/15/06 © New Mexico State SUN W 40-28 11/01/07 Fresno State WED W 45-21 01/01/07 vs. (7) Oklahoma* MON W 43-42 09/27/07 Southern Miss THUR W 38-16 10/07/07 New Mexico State SUN W 69-67 09/27/07 Southern Miss THUR W 38-16 10/07/07 New Mexico State SUN W 69-67 09/14/07 Nevada SUN W 69-67 10/14/07 Nevada SUN W 69-67 11/28/07 @ (13) Hawaii FRI L 27-39 12/23/07 vs. East Carolina* FRI L 38-41 10/01/08 Louisiana Tech WED	, ,	_			
08/31/06 Sacramento State THUR W 45-0 09/07/06 Oregon State THUR W 42-14 10/15/06 @ New Mexico State SUN W 40-28 11/01/06 Fresno State WED W 45-21 01/01/07 vs. (7) Oklahoma* MON W 43-42 09/27/07 Southern Miss THUR W 38-16 10/07/07 New Mexico State SUN W 56-7 09/27/07 New Mexico State SUN W 58-0 10/14/07 Nevada SUN W 69-67 (4 OT) (4 OT) 10/26/07 @ Fresno State FRI W 34-21 10/24/07 @ Fresno State FRI L 27-39 11/23/07 w. East Carolina* FRI L 27-39 10/24/08 B. San Jose State FRI W 33-16 11/28/08 Fresno State FRI W 33-16 11/28/08 Fresno State FRI		_			
09/07/06 Oregon State THUR W 42-14 10/15/06 @ New Mexico State SUN W 40-28 11/01/06 Fresno State WED W 45-21 01/01/07 vs. (7) Oklahoma* MON W 43-42 08/31/07 Weber State FRI W 56-7 09/27/07 Southern Miss THUR W 38-16 10/07/07 New Mexico State SUN W 69-67 (4 OT) Wedad SUN W 69-67 (10/14/07 Nevada SUN W 69-67 (10/26/07 @ Fresno State FRI L 27-39 10/23/07 vs. East Carolina* FRI L 27-39 11/23/07 vs. East Carolina* FRI L 38-41 10/01/08 Louisiana Tech WED W 38-3 10/17/08 Hawaii FRI L 27-7 10/24/08 ® Fresno State FRI W				W	
10/15/06					
11/01/06					
01/01/07 vs. (7) Oklahoma* MON W 43-42					
COT)					
08/31/07 Weber State FRI W 56-7 09/27/07 Southern Miss THUR W 38-16 10/07/07 New Mexico State SUN W 58-0 10/14/07 Nevada SUN W 69-67 (4 OT) (4 OT) 10/26/07 @ Fresno State FRI W 34-21 11/23/07 @ (13) Hawaii FRI L 27-39 12/23/07 vs. East Carolina* FRI L 38-41 10/17/08 Louisiana Tech WED W 38-3 10/17/08 Hawaii FRI W 27-7 10/24/08 @ San Jose State FRI W 33-16 11/28/08 Fresno State FRI W 61-10 12/23/08 vs. (11) TCU* TUE L 16-17 09/30/90 (16) Oregon THUR W 19-8 09/18/09 @ Fresno State FRI W 51-34 10/14/09 @ Utah State <t< td=""><td>01/01/07</td><td>vs. (7) Oklarionia</td><td>11011</td><td>V V</td><td></td></t<>	01/01/07	vs. (7) Oklarionia	11011	V V	
09/27/07 Southern Miss THUR W 38-16 10/07/07 New Mexico State SUN W 58-0 10/14/07 Nevada SUN W 69-67 (4 OT) (10/26/07) @ Fresno State FRI W 34-21 11/23/07 @ (13) Hawaii FRI L 27-39 12/23/07 vs. East Carolina* FRI L 38-41 10/01/08 Louisiana Tech WED W 38-3 10/17/08 Hawaii FRI W 27-7 10/24/08 @ San Jose State FRI W 33-16 11/28/08 Fresno State FRI W 61-10 12/23/08 vs. (11) TCU* TUE L 16-17 09/03/09 (16) Oregon THUR W 19-8 09/18/09 @ Fresno State FRI W 51-34 10/14/09 @ Tulsa WED W 28-21 11/26/09 @ Utah State FRI W	08/31/07	Weber State	EDI	۱۸/	
10/07/07 New Mexico State SUN W 69-67 10/14/07 Nevada SUN W 69-67 10/26/07 @ Fresno State FRI W 34-21 11/23/07 @ (13) Hawaii FRI L 27-39 12/23/07 vs. East Carolina* FRI L 38-41 10/01/08 Louisiana Tech WED W 38-3 10/17/08 Hawaii FRI W 27-7 10/24/08 @ San Jose State FRI W 33-16 11/28/08 Fresno State FRI W 61-10 12/23/08 vs. (11) TCU* TUE L 16-17 09/03/09 (16) Oregon THUR W 19-8 09/18/09 @ Fresno State FRI W 51-34 10/14/09 @ Tulsa WED W 28-21 11/26/09 @ Utah State FRI W 45-35 11/27/09 Nevada FRI W <td< td=""><td>, ,</td><td></td><td></td><td></td><td></td></td<>	, ,				
10/14/07 Nevada SUN W 69-67 (4 OT) 10/26/07 @ Fresno State FRI W 34-21 11/23/07 @ (13) Hawaii FRI L 27-39 12/23/07 vs. East Carolina* FRI L 38-41 10/01/08 Louisiana Tech WED W 38-3 10/17/08 Hawaii FRI W 27-7 10/24/08 @ San Jose State FRI W 33-16 11/28/08 Fresno State FRI W 61-10 12/23/08 vs. (11) TCU* TUE L 16-17 09/03/09 (16) Oregon THUR W 19-8 09/18/09 @ Fresno State FRI W 51-34 10/14/09 @ Tulsa WED W 28-21 11/26/09 @ Louisiana Tech FRI W 45-35 11/27/09 Nevada FRI W 44-33 01/04/10 Vs. (10) Virginia Tech MON W 17-10 <	, ,				
(4 OT) 10/26/07					
10/26/07 @ Fresno State FRI W 34-21 11/23/07 @ (13) Hawaii FRI L 27-39 12/23/07 vs. East Carolina* FRI L 38-41 10/01/08 Louisiana Tech WED W 38-3 10/17/08 Hawaii FRI W 27-7 10/24/08 @ San Jose State FRI W 33-16 11/28/08 Fresno State FRI W 61-10 12/23/08 vs. (11) TCU* TUE L 16-17 09/03/09 (16) Oregon THUR W 19-8 09/18/09 @ Fresno State FRI W 51-34 10/14/09 @ Tulsa WED W 28-21 11/06/09 @ Louisiana Tech FRI W 45-35 11/20/09 @ Utah State FRI W 45-35 11/27/09 Nevada FRI W 44-33 01/04/10 (4) TCU* MON W 37-30	10/14/07	Nevada	3011	VV	
11/23/07 @ (13) Hawaii FRI L 27-39 12/23/07 vs. East Carolina* FRI L 38-41 10/01/08 Louisiana Tech WED W 38-3 10/17/08 Hawaii FRI W 27-7 10/24/08 @ San Jose State FRI W 33-16 11/28/08 Fresno State FRI W 61-10 12/23/08 vs. (11) TCU* TUE L 16-17 09/03/09 (16) Oregon THUR W 19-8 09/18/09 @ Fresno State FRI W 51-34 10/14/09 @ Tulsa WED W 28-21 11/06/09 @ Louisiana Tech FRI W 45-35 11/20/09 @ Utah State FRI W 44-33 01/04/10 (4) TCU* MON W 17-10 09/06/10 vs. (10) Virginia Tech MON W 33-30 09/26/10 Louisiana Tech TUE	10/26/07	© Fracha Stata	EDI	۱۸/	
12/23/07 vs. East Carolina* FRI L 38-41 10/01/08 Louisiana Tech WED W 38-3 10/17/08 Hawaii FRI W 27-7 10/24/08 @ San Jose State FRI W 33-16 11/28/08 Fresno State FRI W 61-10 12/23/08 vs. (11) TCU* TUE L 16-17 09/03/09 (16) Oregon THUR W 19-8 09/18/09 @ Fresno State FRI W 51-34 10/14/09 @ Tulsa WED W 28-21 11/06/09 @ Louisiana Tech FRI W 45-35 11/20/09 @ Utah State FRI W 45-35 11/27/09 Nevada FRI W 44-33 01/04/10 (4) TCU* MON W 17-10 09/06/10 vs. (10) Virginia Tech MON W 33-30 09/26/10 Louisiana Tech TUE W		_			
10/01/08 Louisiana Tech WED W 38-3 10/17/08 Hawaii FRI W 27-7 10/24/08 @ San Jose State FRI W 33-16 11/28/08 Fresno State FRI W 61-10 12/23/08 vs. (11) TCU* TUE L 16-17 09/03/09 (16) Oregon THUR W 19-8 09/18/09 @ Fresno State FRI W 51-34 10/14/09 @ Tulsa WED W 28-21 11/06/09 @ Louisiana Tech FRI W 52-21 11/20/09 @ Utah State FRI W 52-21 11/27/09 Nevada FRI W 44-33 01/04/10 (4) TCU* MON W 17-10 09/06/10 vs. (10) Virginia Tech MON W 33-30 09/26/10 Louisiana Tech TUE W 49-20 11/12/10 @ Idaho FRI W <td< td=""><td></td><td></td><td></td><td></td><td></td></td<>					
10/17/08 Hawaii FRI W 27-7 10/24/08 @ San Jose State FRI W 33-16 11/28/08 Fresno State FRI W 61-10 12/23/08 vs. (11) TCU* TUE L 16-17 09/03/09 (16) Oregon THUR W 19-8 09/18/09 @ Fresno State FRI W 51-34 10/14/09 @ Tulsa WED W 28-21 11/06/09 @ Louisiana Tech FRI W 45-35 11/20/09 @ Utah State FRI W 52-21 11/27/09 Nevada FRI W 44-33 01/04/10 (4) TCU* MON W 17-10 09/06/10 vs. (10) Virginia Tech MON W 33-30 09/26/10 Louisiana Tech TUE W 49-20 11/12/10 @ Idaho FRI W 52-14 11/19/10 Fresno State FRI W 51-0 11/26/10 @ (19) Nevada FRI L 31-34					
10/24/08 @ San Jose State FRI W 33-16 11/28/08 Fresno State FRI W 61-10 12/23/08 vs. (11) TCU* TUE L 16-17 09/03/09 (16) Oregon THUR W 19-8 09/18/09 @ Fresno State FRI W 51-34 10/14/09 @ Tulsa WED W 28-21 11/06/09 @ Louisiana Tech FRI W 45-35 11/20/09 @ Utah State FRI W 52-21 11/27/09 Nevada FRI W 44-33 01/04/10 (4) TCU* MON W 17-10 09/06/10 vs. (10) Virginia Tech MON W 33-30 09/26/10 Louisiana Tech TUE W 49-20 11/12/10 @ Idaho FRI W 52-14 11/19/10 Fresno State FRI W 51-0 11/26/10 @ (19) Nevada FRI L 31-34 (OT) 12/22/10 vs. (19) Utah* WED					
11/28/08 Fresno State FRI W 61-10 12/23/08 vs. (11) TCU* TUE L 16-17 09/03/09 (16) Oregon THUR W 19-8 09/18/09 @ Fresno State FRI W 51-34 10/14/09 @ Tulsa WED W 28-21 11/06/09 @ Louisiana Tech FRI W 45-35 11/20/09 @ Utah State FRI W 52-21 11/27/09 Nevada FRI W 44-33 01/04/10 (4) TCU* MON W 17-10 09/06/10 vs. (10) Virginia Tech MON W 33-30 09/26/10 Louisiana Tech TUE W 49-20 11/12/10 @ Idaho FRI W 52-14 11/19/10 Fresno State FRI W 51-0 11/26/10 @ (19) Nevada FRI L 31-34 (OT) 12/22/10 vs. (19) Utah* WED W 26-3 09/16/11 @ Toledo FRI W					
12/23/08 vs. (11) TCU* TUE L 16-17 09/03/09 (16) Oregon THUR W 19-8 09/18/09 @ Fresno State FRI W 51-34 10/14/09 @ Tulsa WED W 28-21 11/06/09 @ Louisiana Tech FRI W 45-35 11/20/09 @ Utah State FRI W 52-21 11/27/09 Nevada FRI W 44-33 01/04/10 (4) TCU* MON W 17-10 09/06/10 vs. (10) Virginia Tech MON W 33-30 09/26/10 Louisiana Tech TUE W 49-20 11/12/10 @ Idaho FRI W 52-14 11/19/10 Fresno State FRI W 51-0 11/26/10 @ (19) Nevada FRI L 31-34 (OT) 12/22/10 vs. (19) Utah* WED W 26-3 09/16/11 @ Fresno State FRI					
09/03/09 (16) Oregon THUR W 19-8 09/18/09 @ Fresno State FRI W 51-34 10/14/09 @ Tulsa WED W 28-21 11/06/09 @ Louisiana Tech FRI W 45-35 11/20/09 @ Utah State FRI W 52-21 11/27/09 Nevada FRI W 44-33 01/04/10 (4) TCU* MON W 17-10 09/06/10 vs. (10) Virginia Tech MON W 33-30 09/26/10 Louisiana Tech TUE W 49-20 11/12/10 @ Idaho FRI W 52-14 11/19/10 Fresno State FRI W 51-0 11/26/10 @ (19) Nevada FRI L 31-34 (OT) 12/22/10 vs. (19) Utah* WED W 26-3 09/16/11 @ Toledo FRI W 40-15 10/07/11 @ Fresno State FRI W 57-7 12/22/11 vs. Arizona State* THUR W 56-24 08/31/12 @ Michigan State FRI L 13-17 09/20/12 BYU THUR W 7-6					
09/18/09 @ Fresno State FRI W 51-34 10/14/09 @ Tulsa WED W 28-21 11/06/09 @ Louisiana Tech FRI W 45-35 11/20/09 @ Utah State FRI W 52-21 11/27/09 Nevada FRI W 44-33 01/04/10 (4) TCU* MON W 17-10 09/06/10 vs. (10) Virginia Tech MON W 33-30 09/26/10 Louisiana Tech TUE W 49-20 11/12/10 @ Idaho FRI W 52-14 11/19/10 Fresno State FRI W 51-0 11/26/10 @ (19) Nevada FRI L 31-34 (OT) 12/22/10 vs. (19) Utah* WED W 26-3 09/16/11 @ Toledo FRI W 40-15 10/07/11 @ Fresno State FRI W 57-7 12/22/11 vs. Arizona State* THUR					
10/14/09 @ Tulsa WED W 28-21 11/06/09 @ Louisiana Tech FRI W 45-35 11/20/09 @ Utah State FRI W 52-21 11/27/09 Nevada FRI W 44-33 01/04/10 (4) TCU* MON W 17-10 09/06/10 vs. (10) Virginia Tech MON W 33-30 09/26/10 Louisiana Tech TUE W 49-20 11/12/10 @ Idaho FRI W 52-14 11/19/10 Fresno State FRI W 51-0 11/26/10 @ (19) Nevada FRI L 31-34 (OT) 12/22/10 vs. (19) Utah* WED W 26-3 09/16/11 @ Toledo FRI W 40-15 10/07/11 @ Fresno State FRI W 57-7 12/22/11 vs. Arizona State* THUR W 56-24 08/31/12 @ Michigan State FRI L 13-17 09/20/12 BYU THUR W					
11/06/09 @ Louisiana Tech FRI W 45-35 11/20/09 @ Utah State FRI W 52-21 11/27/09 Nevada FRI W 44-33 01/04/10 (4) TCU* MON W 17-10 09/06/10 vs. (10) Virginia Tech MON W 33-30 09/26/10 Louisiana Tech TUE W 49-20 11/12/10 @ Idaho FRI W 52-14 11/19/10 Fresno State FRI W 51-0 11/26/10 @ (19) Nevada FRI L 31-34 (OT) (2/22/10 vs. (19) Utah* WED W 26-3 09/16/11 @ Toledo FRI W 40-15 10/07/11 @ Fresno State FRI W 57-7 12/22/11 vs. Arizona State* THUR W 56-24 08/31/12 @ Michigan State FRI L 13-17 09/20/12 BYU THUR W 7-6 09/20/13 @ Fresno State FRI L<		_			
11/20/09 @ Utah State FRI W 52-21 11/27/09 Nevada FRI W 44-33 01/04/10 (4) TCU* MON W 17-10 09/06/10 vs. (10) Virginia Tech MON W 33-30 09/26/10 Louisiana Tech TUE W 49-20 11/12/10 @ Idaho FRI W 52-14 11/19/10 Fresno State FRI W 51-0 11/26/10 @ (19) Nevada FRI L 31-34 (OT) (OT) (OT) (OT) 12/22/10 vs. (19) Utah* WED W 26-3 09/16/11 @ Toledo FRI W 40-15 10/07/11 @ Fresno State FRI W 57-7 12/22/11 vs. Arizona State* THUR W 56-24 08/31/12 @ Michigan State FRI L 13-17 09/20/12 BYU THUR W 7-6 09/20/13 @ Fresno State FRI L 40-41 <t< td=""><td></td><td></td><td></td><td></td><td></td></t<>					
11/27/09 Nevada FRI W 44-33 01/04/10 (4) TCU* MON W 17-10 09/06/10 vs. (10) Virginia Tech MON W 33-30 09/26/10 Louisiana Tech TUE W 49-20 11/12/10 @ Idaho FRI W 52-14 11/19/10 Fresno State FRI W 51-0 11/26/10 @ (19) Nevada FRI L 31-34 (OT) (OT) (OT) (OT) 12/22/10 vs. (19) Utah* WED W 26-3 09/16/11 @ Toledo FRI W 40-15 10/07/11 @ Fresno State FRI W 57-7 12/22/11 vs. Arizona State* THUR W 56-24 08/31/12 @ Michigan State FRI L 13-17 09/20/12 BYU THUR W 7-6 09/13/13 Air Force FRI L 40-41 10/25/13 @ BYU FRI L 20-37					
01/04/10 (4) TCU* MON W 17-10 09/06/10 vs. (10) Virginia Tech MON W 33-30 09/26/10 Louisiana Tech TUE W 49-20 11/12/10 @ Idaho FRI W 52-14 11/19/10 Fresno State FRI W 51-0 11/26/10 @ (19) Nevada FRI L 31-34 (OT) (OT) (OT) WED W 26-3 09/16/11 @ Toledo FRI W 40-15 10/07/11 @ Fresno State FRI W 57-7 12/22/11 vs. Arizona State* THUR W 56-24 08/31/12 @ Michigan State FRI L 13-17 09/20/12 BYU THUR W 7-6 09/13/13 Air Force FRI L 40-41 10/25/13 @ BYU FRI L 20-37					
09/06/10 vs. (10) Virginia Tech MON W 33-30 09/26/10 Louisiana Tech TUE W 49-20 11/12/10 @ Idaho FRI W 52-14 11/19/10 Fresno State FRI W 51-0 11/26/10 @ (19) Nevada FRI L 31-34 (OT) (OT) (OT) WED W 26-3 09/16/11 @ Toledo FRI W 40-15 10/07/11 @ Fresno State FRI W 57-7 12/22/11 vs. Arizona State* THUR W 56-24 08/31/12 @ Michigan State FRI L 13-17 09/20/12 BYU THUR W 7-6 09/13/13 Air Force FRI W 42-20 09/20/13 @ Fresno State FRI L 40-41 10/25/13 @ BYU FRI L 20-37					
09/26/10 Louisiana Tech TUE W 49-20 11/12/10 @ Idaho FRI W 52-14 11/19/10 Fresno State FRI W 51-0 11/26/10 @ (19) Nevada FRI L 31-34 (OT) 12/22/10 vs. (19) Utah* WED W 26-3 09/16/11 @ Toledo FRI W 40-15 10/07/11 @ Fresno State FRI W 57-7 12/22/11 vs. Arizona State* THUR W 56-24 08/31/12 @ Michigan State FRI L 13-17 09/20/12 BYU THUR W 7-6 09/13/13 Air Force FRI L 40-41 10/25/13 @ BYU FRI L 20-37					
11/12/10 @ Idaho FRI W 52-14 11/19/10 Fresno State FRI W 51-0 11/26/10 @ (19) Nevada FRI L 31-34 (OT) 12/22/10 vs. (19) Utah* WED W 26-3 09/16/11 @ Toledo FRI W 40-15 10/07/11 @ Fresno State FRI W 57-7 12/22/11 vs. Arizona State* THUR W 56-24 08/31/12 @ Michigan State FRI L 13-17 09/20/12 BYU THUR W 7-6 09/13/13 Air Force FRI W 42-20 09/20/13 @ Fresno State FRI L 40-41 10/25/13 @ BYU FRI L 20-37					
11/19/10 Fresno State FRI W 51-0 11/26/10 @ (19) Nevada FRI L 31-34 (OT) (2/22/10 vs. (19) Utah* WED W 26-3 09/16/11 @ Toledo FRI W 40-15 10/07/11 @ Fresno State FRI W 57-7 12/22/11 vs. Arizona State* THUR W 56-24 08/31/12 @ Michigan State FRI L 13-17 09/20/12 BYU THUR W 7-6 09/13/13 Air Force FRI W 42-20 09/20/13 @ Fresno State FRI L 40-41 10/25/13 @ BYU FRI L 20-37					
11/26/10 @ (19) Nevada FRI L 31-34 12/22/10 vs. (19) Utah* WED W 26-3 09/16/11 @ Toledo FRI W 40-15 10/07/11 @ Fresno State FRI W 57-7 12/22/11 vs. Arizona State* THUR W 56-24 08/31/12 @ Michigan State FRI L 13-17 09/20/12 BYU THUR W 7-6 09/13/13 Air Force FRI W 42-20 09/20/13 @ Fresno State FRI L 40-41 10/25/13 @ BYU FRI L 20-37					
COT) 12/22/10 Vs. (19) Utah* WED W 26-3 O9/16/11 @ Toledo FRI W 40-15 O7/11 @ Fresno State FRI W 57-7 12/22/11 Vs. Arizona State* THUR W 56-24 O8/31/12 @ Michigan State FRI L 13-17 O9/20/12 BYU THUR W 7-6 O9/13/13 Air Force FRI W 42-20 O9/20/13 @ Fresno State FRI L 40-41 O/25/13 @ BYU FRI L 20-37					
12/22/10 vs. (19) Utah* WED W 26-3 09/16/11 @ Toledo FRI W 40-15 10/07/11 @ Fresno State FRI W 57-7 12/22/11 vs. Arizona State* THUR W 56-24 08/31/12 @ Michigan State FRI L 13-17 09/20/12 BYU THUR W 7-6 09/13/13 Air Force FRI W 42-20 09/20/13 @ Fresno State FRI L 40-41 10/25/13 @ BYU FRI L 20-37	11/26/10	@ (19) Nevada	FRI	L	
09/16/11 @ Toledo FRI W 40-15 10/07/11 @ Fresno State FRI W 57-7 12/22/11 vs. Arizona State* THUR W 56-24 08/31/12 @ Michigan State FRI L 13-17 09/20/12 BYU THUR W 7-6 09/13/13 Air Force FRI W 42-20 09/20/13 @ Fresno State FRI L 40-41 10/25/13 @ BYU FRI L 20-37					
10/07/11 @ Fresno State FRI W 57-7 12/22/11 vs. Arizona State* THUR W 56-24 08/31/12 @ Michigan State FRI L 13-17 09/20/12 BYU THUR W 7-6 09/13/13 Air Force FRI W 42-20 09/20/13 @ Fresno State FRI L 40-41 10/25/13 @ BYU FRI L 20-37			WED		
12/22/11 vs. Arizona State* THUR W 56-24 08/31/12 @ Michigan State FRI L 13-17 09/20/12 BYU THUR W 7-6 09/13/13 Air Force FRI W 42-20 09/20/13 @ Fresno State FRI L 40-41 10/25/13 @ BYU FRI L 20-37					
08/31/12 @ Michigan State FRI L 13-17 09/20/12 BYU THUR W 7-6 09/13/13 Air Force FRI W 42-20 09/20/13 @ Fresno State FRI L 40-41 10/25/13 @ BYU FRI L 20-37		@ Fresno State	FRI	W	
09/20/12 BYU THUR W 7-6 09/13/13 Air Force FRI W 42-20 09/20/13 @ Fresno State FRI L 40-41 10/25/13 @ BYU FRI L 20-37		vs. Arizona State*	THUR	W	<u>56-24</u>
09/13/13 Air Force FRI W 42-20 09/20/13 @ Fresno State FRI L 40-41 10/25/13 @ BYU FRI L 20-37	08/31/12	@ Michigan State	FRI	L	13-17
09/20/13 @ Fresno State		BYU	THUR	W	
10/25/13 @ BYU FRI L 20-37	09/13/13	Air Force	FRI	W	42-20
	09/20/13	@ Fresno State	FRI	L	40-41
<u>12/24/13 vs. Oregon State * TUE L 23-38</u>	10/25/13	@ BYU	FRI	L	20-37
	12/24/13	vs. Oregon State *	TUE	L	23-38

DATE	OPPONENT	DAY	W/L	SCORE
08/28/14	vs. Ole Miss	THUR	Ĺ	13-35
10/17/14	Fresno State	FRI	W	37-27
10/24/14	BYU	FRI	W	55-30
12/31/14	Arizona *	WED	W	38-30
09/04/15	Washington	FRI	W	16-13
09/18/15	Idaho State	FRI	W	52-0
09/25/15	@ Virginia	FRI	W	56-14
10/16/15	@ Utah State	FRI	L	26-52
11/20/15	Air Force	FRI	L	30-37
11/27/15	@ San Jose State	FRI	W	40-23
12/23/15	vs. Northern Illinois *	WED	W	55-7
10/07/16	@ New Mexico	FRI	W	49-21
10/20/16	BYU	THUR	W	28-27
11/04/16	San Jose State	FRI	W	45-31
11/18/16	UNLV	FRI	W	42-25
11/25/16	@ Air Force	FRI	L	20-27
12/27/16	vs. Baylor *	TUE	L	12-31
09/14/17	New Mexico	THUR	W	28-14
09/22/17	Virginia	FRI	L	23-42
10/06/17	BYU	FRI	W	24-7
10/19/18	Colorado State	FRI	W	56-28
11/09/18	Fresno State	FRI	W	24-17
11/16/18	@ New Mexico	FRI	W	45-14
<u>12/26/18</u>	Boston College *	WED	<u>NC</u>	CONTEST
09/06/19	Marshall	FRI	W	14-7
09/20/19	Air Force	FRI	W	30-19
<u>11/29/19</u>	Colorado State	FRI	W	31-24
11/06/20	BYU	FRI	L	17-51
11/12/20	Colorado State	THU	W	52-21
12/04/20	@ UNLV	FRI	CAN	CELLED
09/02/21	@ UCF	THU	L	31-36
09/10/21	UTEP	FRI	W	54-13
11/12/21	WYOMING	FRI	W	23-13
11/26/21	@ San Diego State	FRI	L	16-27
* Bowl Gai	me			

Broken Down by Day of the Week:

DAY	REGULAR SEASON	BOWL
Monday	1-0	2-0
Tuesday	1-0	2-3
Wednesday	4-0	3-1
Thursday	9-3	1-0
Friday	38-11	0-2
Sunday	3-0	
TOTAL	56-14	8-6

ALL-TIME RECORD: 64-20

NATIONALLY TELEVISED GAMES (150-40)

DATE	OPPONENT	LOC	W/L	SCORE	TV	DATE	OPPONENT	LOC	W/L	SCOR	E TV
12/30/99	Louisville	Н	W	34-31	ESPN	09/06/10	Virginia Tech	Ν	W	33-30	ESPN
12/28/00	UTEP	Н	W	38-23	<u>ESPN</u>	09/18/10	Wyoming	Α	W	51-6	CBS CTV
10/19/01	Fresno State	. A	W	35-30	<u>ESPN</u>	09/25/10	Oregon State	Н	W	37-24	ABC
10/18/02	Fresno State		W	67-21	ESPN	10/26/10	Louisiana Tech	Н	W	49-20	ESPN2
12/31/02	Iowa State	Н	W	34-16	<u>ESPN</u>	11/06/10	Hawaii	Н	W		SPNU/3D
10/30/03	BYU	Α	W	50-12	ESPN	11/12/10	Idaho	Α	W		ESPN2/3D
11/02/03	Fresno State		W	31-17	ESPN2	11/19/10	Fresno State		W	51-0	ESPN2
12/06/03	Hawaii	Α	W	45-28	ESPN2	11/26/10	Nevada	Α	L	31-34 (C	
12/23/03	TCU	Ν	W	34-31	<u>ESPN</u>	12/22/10	Utah	Ν	W	26-3	ESPN
09/10/04	Oregon State	Н	W	53-34	ESPN	09/03/11	Georgia	Ν	W	35-21	ESPN
09/24/04	BYÜ	Н	W	28-27	ESPN	09/16/11	Toledo	Α	W	40-15	ESPN
10/23/04	Fresno State	Н	W	33-16	ESPN2	09/24/11	Tulsa	Н	W	41-21	CBS SN
10/29/04	Hawaii	Н	W	69-3	ESPN2	10/01/11	Nevada	Н	W	30-10	VERSUS
11/13/04	San Jose State	Α	W		T)ESPN2	10/07/11	Fresno State		W	57-7	ESPN
11/22/04	Nevada	Α	W	58-21	ESPN	10/15/11	Colorado State	Α	W	63-13	The Mtn.
12/31/04	Louisville	Ν	L	41-44	<u>ESPN</u>	10/22/11	Air Force	Н	W	37-26	VERSUS
09/03/05	Georgia	Α	L	13-48	ESPN	11/05/11	UNLV	Α	W	48-21	CBS SN
09/21/05	Bowling Green	Н	W	48-20	ESPN2	11/12/11	TCU	Н	L	35-36	VERSUS
11/10/05	Fresno State		L	7-27	ESPN	11/19/11	San Diego State	Α	W	52-35	CBS SN
12/28/05	Boston College	Н	L	20-27	ESPN	11/26/11	Wyoming	Н	W	36-14	The Mtn.
09/07/06	Oregon State	Н	W	42-14	ESPN	12/03/11	New Mexico	Н	W	45-0	The Mtn.
10/15/06	New Mexico St.	Α	W	40-28	ESPN	12/22/11	Arizona State	Ν	W	56-24	ESPN
11/01/06	Fresno State	· H	W	45-21	ESPN2	08/31/12	Michigan State	eΑ	L	13-17	ESPN
11/25/06	Nevada	Α	W	38-7	ESPN2	09/15/12	Miami (Ohio)		W	39-12	NBC SN
01/01/07	Oklahoma	Ν	W	43-42 (0	OT) FOX	09/20/12	BYU	Н	W	7-6	ESPN
09/27/07	Southern Miss	: Н	W	38-16	ESPN	10/13/12	Fresno State	Н	W	20-10	NBC SN
10/07/07	New Mexico St.	Н	W	58-0	ESPN	10/20/12	UNLV	Н	W	32-7	NBC SN
10/14/07	Nevada	Н	W	69-67 (40	T) ESPN	10/27/12	Wyoming	Α	W	45-14	CBS SN
10/26/07	Fresno State	A	W	34-21	ESPN2	11/03/12	San Diego State	Н	L	19-21	CBS SN
11/23/07	Hawaii	Α	L	27-39	ESPN2	11/10/12	Hawai'i	Α	W	49-14	NBC SN
12/23/07	East Carolina	Ν	L	38-41	ESPN	11/17/12	Colorado State	Н	W	42-14	NBC SN
10/01/08	Louisiana Tech	Н	W	38-3	ESPN	12/01/12	Nevada	Α	W	27-21	ABC
10/11/08	Southern Miss	: A	W	24-7	CBS CTV	12/22/12	Washington	Ν	W	28-26	ESPN
10/17/08	Hawaii	Н	W	27-7	ESPN	08/31/13	Washington	Α	L	6-38	FS1
10/24/08	San Jose State	Α	W	33-16	ESPN2	09/13/13	Air Force	Н	W	42-20	ESPN
11/21/08	Nevada	Α	W	41-34	ESPN2	09/20/13	Fresno State	Α	L	40-41	ESPN
11/28/08	Fresno State	· H	W	61-10	ESPN2	09/28/13	Southern Miss	Н	W	60-7	ESPNU
12/23/08	TCU	Ν	L	16-17	<u>ESPN</u>	10/12/13	Utah State	Α	W	34-23	CBS SN
09/03/09	Oregon	Н	W	19-8	ESPN	10/19/13	Nevada	Н	W	34-17	CBS SN
09/9/09	Fresno State	: A	W	51-34	ESPN	10/25/13	BYU	Α	L	20-37	ESPN
10/14/09	Tulsa	Α	W	28-21	ESPN	11/02/13	Colorado State	Α	W	42-30	CBS SN
11/06/09	Louisiana Tech	Α	W	45-35	ESPN2	11/16/13	Wyoming	Н	W	48-7	ESPN2
11/14/09	Idaho	Н	W	63-25	ESPNU	11/23/13	San Diego State	Α	L	31-34 (OT	CBS SN
11/20/09	Utah State	Α	W	52-21	ESPN2	11/30/13	New Mexico	Н	W	45-17	ESPN2
11/27/09	Nevada	Α	W	44-33	ESPN2	12/24/13	Oregon State	N	L	23-38	<u>ESPN</u>
01/04/10	TCU	N	W	17-10	FOX						
						CONITINII	ED ON NEVT D	ACE			

CONTINUED ON NEXT PAGE

NATIONALLY TELEVISED GAMES (150-40)

08/28/14 Ole Miss N L 13-35 ESPN 09/01/18 Troy A W 56-20 ESPNEW 09/06/14 Connecticut H W 37-24 ESPN 09/08/18 Connecticut H W 38-21 ABC/ESPN2 09/08/18 Connecticut H L 21-44 ESPN 09/08/21/14 Connecticut A W 38-21 ABC/ESPN2 09/08/18 Oklahoma St A L 21-44 ESPN 09/08/14 Louisiana H W 34-9 CBS SN 09/29/18 Wyoming A W 34-14 CBS SN 10/06/18 San Diego St H L 13-19 ESPNU 10/04/14 Nevada A W 51-46 CBS SN 10/05/18 San Diego St H L 13-19 ESPNU 10/07/14 Fresno State H W 37-27 ESPN 10/19/18 Colorado St H W 65-28 ESPN2 10/04/14 BYU H W 55-30 ESPN 10/02/18 Air Force A W 48-38 CBS SN 11/08/14 San Diego State H W 37-27 ESPN 10/19/18 Colorado St H W 24-16 ESPN 11/08/14 San Diego State H W 38-29 ESPNU 11/09/18 BYU H W 15-30 ESPN 10/09/18 BYU H W 24-17 ESPNS 11/22/14 Wyoming A W 63-14 ESPNS 11/09/18 BYU H W 24-17 ESPNS 11/29/14 Utah State H W 50-19 ESPN2 11/26/18 New Mexico A W 46-14 CBS SN 11/23/14 Arizona N W 38-30 ESPN 12/26/18 Boston Color II N 00/07 ESPN 12/26/18 BYU Washington H W 16-13 ESPN 20/07/19 Horida St A W 33-24 ESPNS 11/24/18 Utah State H W 52-0 CBS SN 09/14/19 Portland St A W 36-31 ESPNS 12/26/18 Boston Color II N 00/07 ESPN2 10/04/15 Utah State H W 52-0 CBS SN 09/14/19 Portland St A W 36-31 ESPNS 12/26/18 Boston Color II N 00/07 ESPN2 10/04/15 Utah State A W 41-10 CBS SN 09/04/19 Portland St A W 36-31 ESPNS 12/26/18 Boston Color II N 00/07/15 Utah State A W 43-10 CBS SN 10/05/19 Utah State A W 45-10 CBS SN 10/05/19 Utah State A W 45-10 CBS SN 10/05/19 Wyoming H W 34-14 ESPNS 11/02/19 San Jose St A W 52-24 CBS SN 10/03/15 Utah State A W 45-10 CBS SN 10/05/19 Wyoming H W 34-14 CBS SN 11/02/19 San Jose St A W 52-24 CBS SN 11/02/19 San Jose St A W 52-24 CBS SN 11/02/19 San Jose St A W 52-24 CBS SN 11/02/19 San Jose St A W 52-24 CBS SN 11/02/19 San Jose St A W 52-24 CBS SN 11/02/19 Wyoming H W 24-13 ESPNS 11/02/19 Wyoming H W 24-13 ESPNS 11/02/19 Washington N L 7-38 ABC CBS SN 11/02/19 Washington N L 7-38 ABC CBS SN 11/02/19 Washington St A W 31-24 CBS SN 11/02/19 Washington St A W 31-24 CBS SN 11/02/19 Washington St A	DATE	OPPONENT	LOC	W/L	SCORE	TV	DATE	OPPONENT	LOC	W/L	SCORE	TV
0.906/4 colorado State H W 37-24 ESPN2 09/08/18 Connecticut H W 62-7 ESPN2 09/03/14 Louisiana H W 34-9 CBS SN 09/29/18 Vyoming A W 34-14 CBS SN 09/29/14 Nevada A W 34-14 CBS SN 10/06/18 San Diego St H L 13-19 ESPN2 10/04/14 Fresno State H W 37-27 ESPN 10/07/18 Nevada A W 31-27 CBS SN 10/17/14 Fresno State H W 37-27 ESPN 10/17/18 Nevada A W 31-27 CBS SN 10/17/18 Nevada A W 31-27 CBS SN 10/24/14 BYU H W 55-30 ESPN 10/27/18 Air Force A U 48-38 CBS SN 11/08/14 San Diego State H W 30-29 ESPN 10/27/18 Air Force A U 41-12 ESPN 11/05/18 San Diego State H W 30-29 ESPN 10/05/18 New Mexico A W 60-49 CBS SN 11/03/18 BYU H W 21-16 ESPN2 11/25/14 Wyoming A W 63-14 ESPN2 11/16/18 New Mexico A W 45-14 CBS SN 11/29/14 Utah State H W 30-19 ESPN2 11/24/18 New Mexico A W 45-14 CBS SN 11/29/14 Utah State H W 30-19 ESPN2 11/24/18 New Mexico A W 45-14 CBS SN 11/29/14 Utah State H W 38-39 ESPN 11/24/18 New Mexico A W 45-14 CBS SN 11/29/14 Utah State H W 38-30 ESPN 11/24/18 New Mexico A W 45-14 CBS SN 11/29/14 Nathington H W 61-13 ESPN 03/15/19 Fresno State H W 33-34 ESPN 09/04/15 Nathington H W 61-13 ESPN 03/15/19 Fresno State H W 36-31 ESPNEW 09/12/15 Virginia A W 56-12 ESPN 03/15/19 Floridad St A W 36-31 ESPNEW 09/12/15 Virginia A W 56-12 ESPN 03/15/19 Portland St A W 30-19 ESPN2 10/06/15 Virginia A W 56-12 ESPN 03/15/19 Portland St A W 30-19 ESPN2 10/06/15 Utah State A W 45-10 ESPN2 10/05/19 Null-V A W 38-13 CBS SN 10/12/19 Portland St A W 30-19 ESPN2 10/05/15 Null-Wyoming H W 30-19 ESPN2 10/05/19 Null-V A W 38-13 CBS SN 10/12/19 San Jose State A W 40-27 CBS SN 10/12/19 San Jose St A W 56-21 CBS SN 10/12/19 San Jose St A W 56-21 CBS SN 10/12/15 San Jose State A W 40-27 CBS SN 10/12/19 New Mexico A W 49-30 CBS SN 10/12/19 New Mexico A W 49-30 CBS SN 10/05/16 New Mexico A W 49-31 ESPN2												
0.9/20/14 Louisiana H W 34-9 CBS SN 0.9/29/18 Wyoming A W 34-14 CBS SN 0.9/29/18 San Diego St H L 13-19 ESPNU 10/04/14 Nevada A W 31-27 CBS SN 10/17/14 Fresno State H W 37-27 ESPN 10/17/18 Nevada A W 31-27 CBS SN 10/04/14 BV	09/06/14	Colorado State	Н	W	37-24	ESPN2	09/08/18		Н	W	62-7	ESPNU
O9/22/14	09/13/14	Connecticut	Α	W	38-21 A	BC/ESPN2	09/15/18	Oklahoma St	: A	L	21-44	ESPN
10/04/14	09/20/14	Louisiana	Н	W	34-9	CBS SN	09/29/18	Wyoming	Α	W	34-14	CBS SN
10/17/14	09/27/14	Air Force	Α	L	14-28	CBS SN	10/06/18	San Diego St	: H	L	13-19	ESPNU
10/24/14	10/04/14	Nevada	Α	W	51-46	CBS SN	10/13/18	Nevada	Α	W	31-27	CBS SN
11/08/14	10/17/14	Fresno State	Н	W	37-27	ESPN	10/19/18	Colorado St	Н	W	56-28	ESPN2
11/15/14	10/24/14	BYU	Н	W	55-30	ESPN	10/27/18	Air Force	Α	W	48-38	CBS SN
	11/08/14	New Mexico	Α	W	60-49	CBS SN	11/03/18	BYU	Н	W	21-16	ESPN2
11/29/14	11/15/14	San Diego State	Н	W	38-29	ESPNU	11/09/18	Fresno St	Н	W	24-17	ESPN2
12/06/14	11/22/14	Wyoming	Α	W	63-14	ESPN2	11/16/18	New Mexico	Α	W	45-14	CBS SN
12/31/4	11/29/14	Utah State	Н	W	50-19		11/24/18	Utah State	Н	W		
09/04/15 Washington H W 16-13 ESPN Despired 09/31/19 Florida St. A W 36-31 ESPNES Despired 09/16/19 Marshall H H W 14-7 ESPNES Despired 09/06/19 Marshall H W 14-7 ESPNES Despired 09/06/19 Marshall H W 45-10 ESPNES Despired 09/06/19 Air Force H W 45-10 ESPNES Despired 09/20/19 Air Force H W 30-19 ESPNES Despired 09/20/19 Aux Force Aux Gespired Aux Gesp	12/06/14	Fresno State	Н	W	28-14		12/01/18	Fresno State	Н	L	16-19 (O	T) ESPN
09/18/15 BYU A L 24-35 ESPN2 09/06/19 Marshall H W 14-7 ESPN2 9/18/15 Idaho State H W 52-0 CBS SN 09/14/19 Portland St H W 45-10 ESPN2 10/03/15 Hawai'i H W 55-0 ESPN2 10/05/19 UNLV A W 38-13 CBS SN 10/16/15 Utah State A U 41-10 CBS SN 10/12/19 Hawai'i H W 59-37 ESPN2 10/24/15 Wyoming H W 34-14 ESPN2 11/02/19 BYU A L 25-22 ESPN2 10/24/15 Wyoming H W 34-14 ESPN2 11/02/19 San Jose St A W 52-42 CBS SN 10/31/15 ULL A W 55-27 ESPNU 11/09/19 Nyoming H W 20-17 (OT) ESPN 11/20/15 <td></td> <td><u> ESPN</u></td>												<u> ESPN</u>
9/18/15				W								
9/25/15 Virginia A W 56-12 ESPN 09/20/19 Air Force H W 30-19 ESPN2 10/03/15 Hawai'i H W 55-0 ESPN2 10/05/19 UNLV A W 38-13 CBS SN 10/19/19 SD 10/16/15 Utah State A W 41-10 CBS SN 10/19/19 BYU A L 25-28 ESPN2 10/24/15 Wyoming H W 34-14 ESPN2 11/02/19 San Jose St A W 52-42 CBS SN 10/31/15 UNLV A W 55-27 ESPN2 11/09/19 Wyoming H W 20-17 (OT) ESPN 11/4/15 New Mexico H L 24-31 ESPNU 11/09/19 Wyoming H W 20-17 (OT) ESPN 11/4/15 New Mexico H L 24-31 ESPNU 11/09/19 Wyoming H W 20-17 (OT) ESPN 11/20/15 Air Force H L 30-37 ESPN2 11/23/19 Utah State A W 56-21 CBS SN 12/23/15 N. Illinois N W 55-7 ESPN2 11/23/19 Utah State A W 56-21 CBS SN 12/23/15 N. Illinois N W 55-7 ESPN 11/29/19 Hawai'i H W 31-10 ESPN 21/23/15 N. Illinois N W 55-7 ESPN 12/07/19 Hawai'i H W 31-10 ESPN 20/24/20 Utah State H W 42-13 FS1 00/24/20 Utah State H W 42-13 FS1 10/01/16 Utah State H W 21-10 ESPN2 11/02/20 BYU H L 17-51 FS1 10/07/16 New Mexico A W 49-21 CBS SN 11/12/20 Colorado St H W 52-21 FS1 10/07/16 New Mexico A W 49-21 CBS SN 11/12/20 Colorado St H W 52-21 FS1 10/07/16 New Mexico A W 49-21 CBS SN 11/12/20 Colorado St H W 52-21 FS1 10/16/20 BYU H U 17-51 FS1 10/16/16 San Jose State H W 28-23 ESPN2 11/21/20 Colorado St H W 52-21 FS1 10/02/16 BYU H W 28-23 ESPN2 11/21/20 San Jose St H CANCELLED FOX 11/22/16 Wyoming A L 28-30 CBS SN 12/04/20 UNLV A CANCELLED CBS SN 11/02/16 San Jose State H W 42-25 ESPN2 11/21/20 Wyoming A W 17-9 CBS SN 11/12/16 Air Force A L 20-27 CBS SN 10/02/16 Air Force A L 20-27 CBS SN 10/02/16 Air Force A L 20-27 CBS SN 10/02/16 Air Force A L 20-27 CBS SN 10/02/21 UTEP H W 54-13 FS1 09/02/17 Troy H W 24-13 ESPN0 09/02/21 UTEP H W 54-13 FS1 09/02/17 Troy H W 24-13 ESPN0 09/02/21 UTEP H W 54-13 FS1 09/02/17 Troy H W 24-13 ESPN0 10/02/21 Nevada H L 31-41 FS1 09/14/17 New Mexico H W 24-14 ESPN0 10/06/21 Air Force H L 17-24 FS1 10/06/17 BYU wining H W 23-13 FS1 10/06/17 BYU A W 24-14 ESPN0 11/06/21 Air Force H L 17-24 FS1 10/06/17 BYU Wyoming H W 23-13 FS1 10/02/21 Wyoming H W 23-13 FS1 10/28/17 Wyoming H W 23-13 FS1 10/28/17 Wyo												
10/03/15												
10/10/15												
10/16/15		Hawai'i	Н									
10/24/15			Α	W								
10/31/15												
11/14/15												
11/20/15												
11/27/15 San Jose State A W 40-27 CBS SN 11/29/19 Colorado St A W 31-24 CBS SN 12/23/15 N. Illinois N W 55-7 ESPN 12/07/19 Hawai'i H W 31-10 ESPN 09/03/16 Louisiana A W 45-10 ASN 12/21/19 Washington N L 7-38 ABC 09/10/16 Washington St. H W 31-28 ESPN2 10/24/20 Utah State H W 49-10 ESPN2 10/24/20 Utah State H W 49-21 CBS SN 11/06/20 BYU H L 17-51 FS1 10/07/16 New Mexico A W 49-21 CBS SN 11/12/20 Colorado St H W 52-21 FS1 10/29/16 BYU H W 28-23 ESPN2 11/21/20 Hawaiii A W 45-31 ESPN2 12/12/20												
12/23/15												
09/03/16 Louisiana A W 45-10 ASN 12/21/19 Washington N L 7-38 ABC 09/10/16 Washington St. H W 31-28 ESPN2 10/24/20 Utah State H W 42-13 FS1 09/24/16 Oregon State A W 38-24 FS1 10/31/20 Air Force A W 49-30 CBS SN 10/07/16 Utah State H W 21-10 ESPN2 11/06/20 BYU H L 17-51 FS1 10/07/16 New Mexico A W 49-21 CBS SN 11/12/20 Colorado St H W 52-21 FS1 10/15/16 Colorado State H W 28-23 ESPN2 11/21/20 Hawaii' A W 40-32 CBS SN 10/29/16 Wyoming A L 28-30 CBS SN 12/04/20 UNLV A CANCELLED CBS SN 11/12/16 Hawaii												
09/10/16 Washington St. H W 31-28 ESPN2 10/24/20 Utah State H W 42-13 FS1 09/24/16 Oregon State A W 38-24 FS1 10/31/20 Air Force A W 49-30 CBS SN 10/01/16 Utah State H W 21-10 ESPN2 11/06/20 BYU H L 17-51 FS1 10/07/16 New Mexico A W 49-21 CBS SN 11/12/20 Colorado St H W 52-21 FS1 10/15/16 Colorado State H W 28-23 ESPN2 11/21/20 Hawaiii A W 40-32 CBS SN 10/29/16 Wyoming A L 28-30 CBS SN 12/04/20 UNLV A CANCELLED CBS SN 11/29/16 Wyoming A W 52-16 CBS SN 12/12/20 Wyoming A W 17-9 CBS SN												
09/24/16 Oregon State A W 38-24 FSI 10/31/20 Air Force A W 49-30 CBS SN 10/01/16 Utah State H W 21-10 ESPN2 11/06/20 BYU H L 17-51 FS1 10/07/16 New Mexico A W 49-21 CBS SN 11/12/20 Colorado St H W 52-21 FS1 10/15/16 Colorado State H W 28-23 ESPN2 11/21/20 Hawaiii A W 40-32 CBS SN 10/29/16 BYU H W 28-27 ESPN 11/28/20 San Jose St H CANCELLED FOX 10/29/16 Wyoming A L 28-30 CBS SN 12/20/4/20 UNLV A CANCELLED CBS SN 11/04/16 San Jose State H W 45-31 ESPN2 12/12/20 Wyoming A W 17-9 CBS SN 11/18/16												
10/01/16 Utah State H W 21-10 ESPN2 11/06/20 BYU H L 17-51 FS1 10/07/16 New Mexico A W 49-21 CBS SN 11/12/20 Colorado St H W 52-21 FS1 10/15/16 Colorado State H W 28-23 ESPN2 11/21/20 Hawaiii A W 40-32 CBS SN 10/20/16 BYU H W 28-27 ESPN 11/28/20 San Jose St H CANCELLED FOX 10/29/16 Wyoming A L 28-30 CBS SN 12/04/20 UNLV A CANCELLED CBS SN 11/04/16 San Jose State H W 45-31 ESPN2 12/12/20 Wyoming A W 17-9 CBS SN 11/12/16 Hawaii A W 42-25 ESPN2 09/02/21 UCF A L 31-36 ESPN 11/18/16		_										
10/07/16 New Mexico A W 49-21 CBS SN 11/12/20 Colorado St H W 52-21 FS1 10/15/16 Colorado State H W 28-23 ESPN2 11/21/20 Hawai'i A W 40-32 CBS SN 10/20/16 BYU H W 28-27 ESPN 11/28/20 San Jose St H CANCELLED FOX 10/29/16 Wyoming A L 28-30 CBS SN 12/04/20 UNLV A CANCELLED CBS SN 11/04/16 San Jose State H W 45-31 ESPN2 12/19/20 Wyoming A W 17-9 CBS SN 11/12/16 Hawaii A W 52-16 CBS SN 12/19/20 San Jose St A EOX EOX 11/18/16 UNLV H W 42-25 ESPN2 09/02/21 UCF A L 31-36 ESPN 11/25/16 Baylor N		_										
10/15/16 Colorado State H W 28-23 ESPN2 11/21/20 Hawai'i A W 40-32 CBS SN 10/20/16 BYU H W 28-27 ESPN 11/28/20 San Jose St H CANCELLED FOX 10/29/16 Wyoming A L 28-30 CBS SN 12/04/20 UNLV A CANCELLED CBS SN 11/04/16 San Jose State H W 45-31 ESPN2 12/12/20 Wyoming A W 17-9 CBS SN 11/12/16 Hawaii A W 52-16 CBS SN 12/19/20 San Jose St A L 7-9 CBS SN 11/18/16 UNLV H W 42-25 ESPN2 09/02/21 UCF A L 31-36 ESPN 11/25/16 Air Force A L 20-27 CBS SN 09/10/21 UTEP H W 54-13 FS1 12/27/16												
10/20/16 BYU H W 28-27 ESPN 11/28/20 San Jose St H CANCELLED FOX 10/29/16 Wyoming A L 28-30 CBS SN 12/04/20 UNLV A CANCELLED CBS SN 11/04/16 San Jose State H W 45-31 ESPN2 12/19/20 Wyoming A W 17-9 CBS SN 11/12/16 Hawaii A W 52-16 CBS SN 12/19/20 San Jose St A W 17-9 CBS SN 11/18/16 UNLV H W 42-25 ESPN2 09/02/21 UCF A L 31-36 ESPN 11/25/16 Air Force A L 20-27 CBS SN 09/10/21 UTEP H W 54-13 FS1 12/27/16 Baylor N L 12-31 ESPN 09/18/21 Oklahoma St H L 20-21 FS1 09/02/17 Troy <td></td>												
10/29/16 Wyoming A L 28-30 CBS SN 12/04/20 UNLV A CANCELLED CBS SN 11/04/16 San Jose State H W 45-31 ESPN2 12/12/20 Wyoming A W 17-9 CBS SN 11/12/16 Hawaii A W 52-16 CBS SN 12/19/20 San Jose St A FOX 11/18/16 UNLV H W 42-25 ESPN2 09/02/21 UCF A L 31-36 ESPN 11/25/16 Air Force A L 20-27 CBS SN 09/10/21 UTEP H W 54-13 FS1 12/27/16 Baylor N L 12-31 ESPN 09/18/21 Oklahoma St H L 20-21 FS1 09/02/17 Troy H W 24-13 ESPNU 09/25/21 Utah State A W 27-3 CBS 09/14/17 New Mexico H W 28-1												
11/04/16 San Jose State H W 45-31 ESPN2 12/12/20 Wyoming A W 17-9 CBS SN 11/12/16 Hawaii A W 52-16 CBS SN 12/19/20 San Jose St A FOX 11/18/16 UNLV H W 42-25 ESPN2 09/02/21 UCF A L 31-36 ESPN 11/25/16 Air Force A L 20-27 CBS SN 09/10/21 UTEP H W 54-13 FS1 12/27/16 Baylor N L 12-31 ESPN 09/18/21 Oklahoma St H L 20-21 FS1 09/02/17 Troy H W 24-13 ESPNU 09/25/21 Utah State A W 27-3 CBS 09/09/17 Washington St. A L 44-47 (30T) ESPN 10/02/21 Nevada H L 31-41 FS1 09/14/17 New Mexico H <t< td=""><td></td><td></td><td></td><td></td><td></td><td></td><td></td><td></td><td></td><td></td><td></td><td></td></t<>												
11/12/16 Hawaii A W 52-16 CBS SN 12/19/20 San Jose St A FOX 11/18/16 UNLV H W 42-25 ESPN2 09/02/21 UCF A L 31-36 ESPN 11/25/16 Air Force A L 20-27 CBS SN 09/10/21 UTEP H W 54-13 FS1 12/27/16 Baylor N L 12-31 ESPN 09/18/21 Oklahoma St H L 20-21 FS1 09/02/17 Troy H W 24-13 ESPNU 09/25/21 Utah State A W 27-3 CBS 09/09/17 Washington St. A L 44-47 (30T) ESPN 10/02/21 Nevada H L 31-41 FS1 09/14/17 New Mexico H W 28-14 ESPN 10/09/21 BYU A W 26-17 ABC 09/22/17 Virginia H		-										
11/18/16 UNLV H W 42-25 ESPN2 09/02/21 UCF A L 31-36 ESPN 11/25/16 Air Force A L 20-27 CBS SN 09/10/21 UTEP H W 54-13 FS1 12/27/16 Baylor N L 12-31 ESPN 09/18/21 Oklahoma St H L 20-21 FS1 09/02/17 Troy H W 24-13 ESPNU 09/25/21 Utah State A W 27-3 CBS 09/09/17 Washington St. A L 44-47 (30T) ESPN 10/02/21 Nevada H L 31-41 FS1 09/14/17 New Mexico H W 28-14 ESPN 10/09/21 BYU A W 26-17 ABC 09/22/17 Virginia H L 23-42 ESPN2 10/16/21 Air Force H L 17-24 FS1 10/06/17 BYU A W 24-7 ESPN 10/30/21 Colorado St A W										VV	17-9	
11/25/16 Air Force A L 20-27 CBS SN 09/10/21 UTEP H W 54-13 FS1 12/27/16 Baylor N L 12-31 ESPN 09/18/21 Oklahoma St H L 20-21 FS1 09/02/17 Troy H W 24-13 ESPNU 09/25/21 Utah State A W 27-3 CBS 09/09/17 Washington St. A L 44-47 (30T) ESPN 10/02/21 Nevada H L 31-41 FS1 09/14/17 New Mexico H W 28-14 ESPN 10/09/21 BYU A W 26-17 ABC 09/22/17 Virginia H L 23-42 ESPN2 10/16/21 Air Force H L 17-24 FS1 10/06/17 BYU A W 24-7 ESPN 10/30/21 Colorado St A W 28-19 CBS SN 10/14/17										1	71 76	
12/27/16 Baylor N L 12-31 ESPN 09/18/21 Oklahoma St H L 20-21 FS1 09/02/17 Troy H W 24-13 ESPNU 09/25/21 Utah State A W 27-3 CBS 09/09/17 Washington St. A L 44-47 (30T) ESPN 10/02/21 Nevada H L 31-41 FS1 09/14/17 New Mexico H W 28-14 ESPN 10/09/21 BYU A W 26-17 ABC 09/22/17 Virginia H L 23-42 ESPN2 10/16/21 Air Force H L 17-24 FS1 10/06/17 BYU A W 24-7 ESPN 10/30/21 Colorado St A W 28-19 CBS SN 10/14/17 San Diego State A W 31-14 CBS SN 11/06/21 Fresno St A W 40-14 CBS SN 10/												
O9/O2/17 Troy H W 24-13 ESPNU O9/25/21 Utah State A W 27-3 CBS O9/O9/17 Washington St. A L 44-47 (30T) ESPN 10/02/21 Nevada H L 31-41 FS1 O9/14/17 New Mexico H W 28-14 ESPN 10/09/21 BYU A W 26-17 ABC O9/22/17 Virginia H L 23-42 ESPN2 10/16/21 Air Force H L 17-24 FS1 10/06/17 BYU A W 24-7 ESPN 10/30/21 Colorado St A W 28-19 CBS SN 10/14/17 San Diego State A W 31-14 CBS SN 11/06/21 Fresno St A W 40-14 CBS SN 10/28/17 Utah State A W 24-14 ESPN2 11/12/21 Wyoming H W 23-13 FS1 <t< td=""><td></td><td></td><td></td><td></td><td></td><td></td><td></td><td></td><td></td><td></td><td></td><td></td></t<>												
09/09/17 Washington St. A L 44-47 (30T) ESPN 10/02/21 Nevada H L 31-41 FS1 09/14/17 New Mexico H W 28-14 ESPN 10/09/21 BYU A W 26-17 ABC 09/22/17 Virginia H L 23-42 ESPN2 10/16/21 Air Force H L 17-24 FS1 10/06/17 BYU A W 24-7 ESPN 10/30/21 Colorado St A W 28-19 CBS SN 10/14/17 San Diego State A W 31-14 CBS SN 11/06/21 Fresno St A W 40-14 CBS SN 10/21/17 Wyoming H W 24-14 ESPN2 11/12/21 Wyoming H W 23-13 FS1 10/28/17 Utah State A W 41-14 CBS SN 11/20/21 New Mexico H W 37-0 FS1												
09/14/17 New Mexico H W 28-14 ESPN 10/09/21 BYU A W 26-17 ABC 09/22/17 Virginia H L 23-42 ESPN2 10/16/21 Air Force H L 17-24 FS1 10/06/17 BYU A W 24-7 ESPN 10/30/21 Colorado St A W 28-19 CBS SN 10/14/17 San Diego State A W 31-14 CBS SN 11/06/21 Fresno St A W 40-14 CBS SN 10/21/17 Wyoming H W 24-14 ESPN2 11/12/21 Wyoming H W 23-13 FS1 10/28/17 Utah State A W 41-14 CBS SN 11/20/21 New Mexico H W 37-0 FS1		-										
09/22/17 Virginia H L 23-42 ESPN2 10/16/21 Air Force H L 17-24 FS1 10/06/17 BYU A W 24-7 ESPN 10/30/21 Colorado St A W 28-19 CBS SN 10/14/17 San Diego State A W 31-14 CBS SN 11/06/21 Fresno St A W 40-14 CBS SN 10/21/17 Wyoming H W 24-14 ESPN2 11/12/21 Wyoming H W 23-13 FS1 10/28/17 Utah State A W 41-14 CBS SN 11/20/21 New Mexico H W 37-0 FS1												
10/06/17 BYU A W 24-7 ESPN 10/30/21 Colorado St A W 28-19 CBS SN 10/14/17 San Diego State A W 31-14 CBS SN 11/06/21 Fresno St A W 40-14 CBS SN 10/21/17 Wyoming H W 24-14 ESPN2 11/12/21 Wyoming H W 23-13 FS1 10/28/17 Utah State A W 41-14 CBS SN 11/20/21 New Mexico H W 37-0 FS1												
10/14/17 San Diego State A W 31-14 CBS SN 11/06/21 Fresno St A W 40-14 CBS SN 10/21/17 Wyoming H W 24-14 ESPN2 11/12/21 Wyoming H W 23-13 FS1 10/28/17 Utah State A W 41-14 CBS SN 11/20/21 New Mexico H W 37-0 FS1		-										
10/21/17 Wyoming H W 24-14 ESPN2 11/12/21 Wyoming H W 23-13 FS1 10/28/17 Utah State A W 41-14 CBS SN 11/20/21 New Mexico H W 37-0 FS1												
10/28/17 Utah State A W 41-14 CBS SN 11/20/21 New Mexico H W 37-0 FS1												
	11/04/17	Nevada	Н	W	41-14	ESPNU	11/26/21	San Diego St		L	16-27	CBS
11/11/17 Colorado St A W 59-52 (OT) CBS SN 09/03/22 Oregon St A L 17-34 ESPN												
11/18/17 Air Force H W 44-19 ESPN2							50, 50, 22	2.033.100		_	• .	_0
11/25/17 Fresno St A L 17-28 CBS SN												
12/02/17 Fresno St H W 17-14 ESPN												
12/16/17 Oregon N W 38-28 ABC												

BLOCKED KICKS

The following is a breakdown of blocked kicks since 1990:

SEASON	PAT	FG	PUNT	TOTAL
1990	2	5	5	12
1991	0	2	1	3
1992	0	0	2	2
1993	3	3	1	7
1994	2	2	0	4
1995	1	1	0	2
1996	0	1	1	2
1997	0	2	1	3
1998	0	0	0	0
1999	0	2	3	5
2000	0	0	3	3
2001	0	0	1	1
2002	0	1	4	5
2003	0	1	4	5
2004	1	1	2	4
2005	1	1	1	3
2006	0	2	0	2
2007	3	4	4	11
2008	0	2	2	4
2009	0	0	1	1
2010	0	2	2	4
2011	3	0	4	7
2012	0	1	0	1
2013	0	3	0	3
2014	0	2	1	3
2015	0	1	1	2
2016	0	2	1	3
2017	0	0	1	1
2018	0	1	1	2
2019	1	0	1	2
2020	1	1	3	5
2021	0	1	3	4
2022	0	0	0	0

RANKED OPPONENTS

The following is a list of ranked opponents the Broncos have faced since joining the Football Bowl Subdivision in 1996:

SEASON	OPPONENT	BSU	LOC	W/L	. RES
1996	(5) Arizona State		A	L	7-56
1997	(15) Washington State		Α	L	0-58
1999	(17) UCLA		Α	L	7-38
2001	(21) South Carolina		Α	L	13-32
2001	(8) Fresno State		Α	W	35-30
2003	(19) TCU	(18)	Α	W	34-31
2004	(8) Louisville		Ν	L	40-44
2005	(13) Georgia	(18)	Α	L	13-48
2005	(20) Fresno State		Α	L	7-27
2005	(19) Boston College		Н	L	21-27
2006 ('07)	(7) Oklahoma	(9)	Ν	W	43-42 (OT)
2007	(13) Hawaii	(17)	Α	L	29-39
2008	(12) Oregon		Α	W	37-32
2008	(11) TCU	(9)	Ν	L	16-17
2009	(16) Oregon	(14)	Н	W	19-8
2009 ('10)	(4) TCU	(6)	Ν	W	17-10
2010	(10) Virginia Tech	(3)	Ν	W	33-30
2010	(24) Oregon State	(3)	Н	W	37-24
2010	(19) Nevada	(4)	Α	L	31-34 (OT)
2010	(20) Utah	(10)	Ν	W	26-3
2011	(19) Georgia	(5)	Ν	W	35-21
2011	(24) TCU	(5)	Н	L	35-36
2012	(13) Michigan State	(24)	Α	L	13-17
2013	(25) Fresno State		Α	L	40-41
2014	(18) Ole Miss		Ν	L	13-35
2014	(10) Arizona	(20)	Ν	W	38-30
2017	(20) Washington State		Α	L.	44-47 (3OT)
2017	(18) San Diego State		Α	W	31-14
2017	(25) Fresno State		Н	W	17-14
2018	(19) Oklahoma St	(17)	Α	L	21-44
2018	(16) Fresno State		Н	W	24-17
2018	(14) Utah State	(21)	Н	W	33-24
2018	(23) Fresno State	(19)	Н	L	16-19 (OT)
2020	(9) BYU	(21)	Н	L	17-51
2020	(25) San Jose State		Α	L	20-34
2021	(22) Oklahoma State		Н	L	20-21
2021	(10) BYU		Α	W	26-17
2021	(25) Fresno State		Α	W	40-14
2021	(22) San Diego State		Α	L	16-27

ALL-TIME RECORD: 16-22

OVERTIME GAMES

OPPONENT	LOC	W/L	SCORE	# OT
N. Arizona	Α	W	24-21	1
Nevada	Α	L	52-59	3
Idaho	Α	W	30-23	1
Idaho	Н	L	35-36	1
San Jose State	Α	W	56-49	2
Oklahoma	Ν	W	43-42	1
Nevada	Н	W	69-67	4
Nevada	Α	L	31-34	1
San Diego State	Α	L	31-34	1
Washington State	Α	L	44-47	3
Colorado State	Α	W	59-52	1
Fresno State	Н	L	16-19	1
Wyoming	Н	W	20-17	1
	N. Arizona Nevada Idaho Idaho San Jose State Oklahoma Nevada Nevada San Diego State Washington State Colorado State Fresno State	N. Arizona A Nevada A Idaho A Idaho H San Jose State A Oklahoma N Nevada H Nevada A San Diego State A Washington State A Fresno State H	N. Arizona A W Nevada A L Idaho A W Idaho H L San Jose State A W Oklahoma N W Nevada H W Nevada A L San Diego State A L Washington State A W Fresno State H L	N. Arizona A W 24-21 Nevada A L 52-59 Idaho A W 30-23 Idaho H L 35-36 San Jose State A W 56-49 Oklahoma N W 43-42 Nevada H W 69-67 Nevada A L 31-34 San Diego State A L 31-34 Washington State A L 44-47 Colorado State A W 59-52 Fresno State H L 16-19

ALL-TIME RECORD: 7-6

THE LAST TIME (INDIVIDUAL)

TOTAL OFFENSE	Passes Had Intercepted	Longest Run From Scrimmage
Yards	5+ Mike Virden (6)	80+ John Hightower (88)
500+Kellen Moore (507)	Oct. 28, 1989; Montana	Oct. 13, 2018; Nevada
Nov. 6, 2010; Hawai'i	4+ Grant Hedrick (4)	70+
400+ Brett Rypien (427)	Sept. 27, 2014; Air Force	Sept. 3, 2022; Oregon State
Oct. 20, 2016; BYU	3+ Brett Rypien (3)	60+ Taylen Green (74)
300+	Oct. 13, 2018; Nevada	Sept. 3, 2022; Oregon State
Oct. 2, 2021; Nevada	RUSHING	50+
PASSING	Yards	40+
Yards	250+Eron Hurley (254)	Sept. 3, 2022; Oregon State
500+ Brett Rypien (503)	Nov. 21, 1998; Idaho	
	200+Alexander Mattison (200)	RECEIVING
400+	Dec. 1, 2018; Fresno State	Receptions
Aug. 31, 2019; Florida State	150+ George Holani (178)	15+ Thomas Sperbeck (20)
300+Hank Bachmeier (388)	Nov. 23, 2019; Utah State	
Oct. 2, 2021; Nevada	100+ Taylen Green (102)	10+
700+ Passing at Halftime	Sept. 3, 2022; Oregon State	Oct. 2, 2021; Nevada 8+Khalil Shakir (8)
300+ Passing at Halftime Brett Rypien (317; 16-24)	100 Yards by Halftime	
Oct. 20, 2016; BYU		5+ Stefan Cobbs/George Holani/
		Khalil Shakir (6)
Attempts	, ,	
60+ Brett Rypien (75)	Multiple Players with 100+	
Nov. 14, 2015; New Mexico	Jeremy McNichols (158) /	10 Receptions at Halftime
50+	Alexander Mattison (100)	Shane Williams-Rhodes (10)
Aug. 31, 2019; Florida State	Nov. 4, 2016; San Jose State	Nov. 16, 2013; Wyoming
40+	Attempts	Yards
30+Hank Bachmeier (40)	35+ Alexander Mattison (40)	250+Thomas Sperbeck (281)
Nov. 26, 2021; San Diego State	Dec. 1, 2018; Fresno State	Nov. 14, 2015; New Mexico
3, 1, 1, 1, 1, 1, 1, 1, 1, 1, 1, 1, 1, 1,	30+Alexander Mattison (40)	200+ Cedrick Wilson (221)
	Dec. 1, 2018; Fresno State	Dec. 16, 2017; Oregon
Completions	25+ Andrew Van Buren (27)	150+ Khalil Shakir (166)
40+ Brett Rypien (40)	Nov. 21, 2020; Hawai'i	Sept. 10, 2021; UTEP
	20+	100+ Khalil Shakir (116)
30+	Nov. 26, 2021; San Diego State	Nov. 20, 2021; New Mexico
20+ Hank Bachmeier (21)	Yards Per Carry (Min. 10 Attempts)	100+ Receiving at Halftime
	10.0+ George Holani (11.1/16-178)	Khalil Shakir (6 rec. 112 yds.)
	Nov. 23, 2019; Utah State	Nov. 20, 2021; New Mexico
Pass Percentage (Min. 15 Attempts)	8.0+Taylen Green (9.3/11-102)	
.800+ Jack Sears (.850/17-20)	Sept. 3, 2022; Oregon State	Multiple Receivers w/ 10-plus Rec
Oct. 31, 2020; Air Force	6.0+ Taylen Green (9.3/11-102)	Shane Williams-Rhodes (14)/
.700+ Hank Bachmeier (.719/23-32)	Sept. 3, 2022; Oregon State	
	Touchdowns	Aug. 28, 2014; Ole Miss
	5+ Jay Ajayi (5)	Multiple 100-yard Receivers
	Nov. 29, 2014; Utah State	Khalil Shakir (7-111)/
Touchdown Passes	4+	John Hightower (4-105)
6+ Jim McMillan (6)	Nov. 2, 2019; San Jose State	Oct. 5, 2019; UNLV
Nov. 16, 1974; Montana	3+George Holani (4)	
5+ Brett Rypien (5)	Nov. 2, 2019; San Jose State	Yards Per Catch (Min. Five Rec.)
Oct. 27, 2018; Air Force		40.0+ Al Marshall (40.8/5-204)
4+		
3+		Oct. 10, 2015; Colorado State
Oct. 30, 2021; Colorado State		20.0+ Khalil Shakir (27.7/7-166 yds.)
22, 22, 22, 20.0.000 0000		Sept. 10, 2021; UTEP

THE LAST TIME (INDIVIDUAL)

Touchdowns	Interception Return for a TD	Punt Return Yardage
4+ Austin Pettis (4)	Tyric LeBeauf (100 yards)	150+ Quinton Jones (151)
Nov. 14, 2009; Idaho	Sept. 2, 2021; UCF	Dec. 28, 2005; Boston College
3+ Sean Modster (3)	Total Tables	100+
Nov. 16, 2018; New Mexico 2+Stefan Cobbs (2)	Total Tackles 25+ Scott Russell (28)	Sept. 2, 2017; Troy
Oct. 2, 2021; Nevada	Sept. 17, 1988; Northern Arizona	Longest Punt Return
	20+Scott Russell (28)	90+Kyle Wilson (90)
Longest Reception	Sept. 17, 1988; Northern Arizona	Nov. 28, 2008; Fresno State
90+Lawrence Bady (98)	15+ Sonatane Lui (16)	80+ Stefan Cobbs (81)
Oct. 18, 2003; SMU	Sept. 20, 2019; Air Force	Sept. 10, 2021; UTEP
80+A.J. Richardson (87) Nov. 18, 2017; Air Force	12+JL Skinner (12) Sept. 3, 2022; Oregon State	70+ Stefan Cobbs (81) Sept. 10, 2021; UTEP
70+CT Thomas (75)	Jept. 3, 2022, Oregon State	60+Stefan Cobbs (81)
Oct. 31, 2020; Air Force	Solo Tackles	Sept. 10, 2021; UTEP
60+ Khalil Shakir (69)	10+ JL Skinner (11)	50+ Stefan Cobbs (81)
Sept. 25, 2021; Utah State	Sept. 25, 2021; Utah State	Sept. 10, 2021; UTEP
50+	Sacks	Punt Return for a TD
Nov. 20, 2021, New Mexico	4+ Curtis Weaver (4.0)	Tyreque Jones (7)/
MISC.	Sept. 14, 2019; Portland State	Dylan Herberg (6) (81)
100+ Yard Rush/Receiving	3+ Isaiah Bagnah (3.0)	Nov. 20, 2021; New Mexico
Jeremy McNichols	Oct. 2, 2021; Nevada	
140 rushing/109 receiving	2+ Scott Malock (2.0)	Punts
Oct. 20, 2016; BYU	Oct. 16, 2021; Air Force	10+ Danny Weeks (11) Oct. 26, 1991; Nevada
Threw and Caught a TD Pass	Tackles For Loss	8+ Joel Velazquez (8)
Khalil Shakir	4+ Chase Hatada (4.0)	Oct. 5, 2019; UNLV
(2-yd pass/18-yd catch)	Dec. 21, 2019; Washington	6+ Joel Velazquez (7)
Nov. 16, 2019; New Mexico	3+ Kekaula Kaniho (3.0) Nov. 26, 2021; San Diego State	Nov. 26, 2021; San Diego State
Fumble Recovered for a TD		Punt Average (Min. Five Punts)
Sonatane Lui (24 yards)	SPECIAL TEAMS	50.0+ Joel Velazquez (50.7/6-304)
Sonatane Lui (24 yards)Nov. 16, 2019; New Mexico	Kickoff Returns	Sept. 2, 2021; UCF
Nov. 16, 2019; New Mexico	Kickoff Returns 7+ Jeremy McNichols (7)	Sept. 2, 2021; UCF 48.0+ Joel Velazquez (50.7/6-304)
Nov. 16, 2019; New Mexico Multiple Players Threw for TDs	Kickoff Returns 7+ Jeremy McNichols (7) Nov. 15, 2014; San Diego State	
Multiple Players Threw for TDs 4+	Kickoff Returns 7+ Jeremy McNichols (7) Nov. 15, 2014; San Diego State 6+	
Nov. 16, 2019; New Mexico Multiple Players Threw for TDs	Kickoff Returns 7+ Jeremy McNichols (7) Nov. 15, 2014; San Diego State	
Multiple Players Threw for TDs 4+	Kickoff Returns 7+ Jeremy McNichols (7) Nov. 15, 2014; San Diego State 6+CT Thomas (6)Oct. 2, 2021; Nevada	Sept. 2, 2021; UCF 48.0+ Joel Velazquez (50.7/6-304)
Multiple Players Threw for TDs 4+	Kickoff Returns 7+	Sept. 2, 2021; UCF 48.0+ Joel Velazquez (50.7/6-304)
Multiple Players Threw for TDs 4+	Kickoff Returns 7+	Sept. 2, 2021; UCF 48.0+ Joel Velazquez (50.7/6-304)
Multiple Players Threw for TDs 4+	Kickoff Returns 7+	Sept. 2, 2021; UCF 48.0+ Joel Velazquez (50.7/6-304)
Multiple Players Threw for TDs 4+	Kickoff Returns 7+	Sept. 2, 2021; UCF 48.0+ Joel Velazquez (50.7/6-304) Sept. 2, 2021; UCF 45.0+ Joel Velazquez (50.7/6-304) Sept. 2, 2021; UCF Field Goals 5+ Eric Sachse (5) Aug. 31, 2019; Florida State 4+ Jonah Dalmas (4) Nov. 6, 2021; Fresno State 3+ Jonah Dalmas (3)
Multiple Players Threw for TDs 4+	Kickoff Returns 7+	Sept. 2, 2021; UCF 48.0+ Joel Velazquez (50.7/6-304) Sept. 2, 2021; UCF 45.0+ Joel Velazquez (50.7/6-304) Sept. 2, 2021; UCF Field Goals 5+ Eric Sachse (5)
Multiple Players Threw for TDs 4+	Kickoff Returns 7+	Sept. 2, 2021; UCF 48.0+ Joel Velazquez (50.7/6-304) Sept. 2, 2021; UCF 45.0+ Joel Velazquez (50.7/6-304) Sept. 2, 2021; UCF Field Goals 5+ Eric Sachse (5) Aug. 31, 2019; Florida State 4+ Jonah Dalmas (4) Nov. 6, 2021; Fresno State 3+ Jonah Dalmas (3) Nov. 20, 2021; New Mexico
Multiple Players Threw for TDs 4+	Kickoff Returns 7+ Jeremy McNichols (7) Nov. 15, 2014; San Diego State 6+ Oct. 2, 2021; Nevada 5+ Oct. 2, 2021; Nevada Longest Kickoff Return 90+ Avery Williams (99) 80+ Nov. 21, 2020; Hawai'i 70+ Nov. 21, 2020; Hawai'i	Sept. 2, 2021; UCF 48.0+ Joel Velazquez (50.7/6-304) Sept. 2, 2021; UCF 45.0+ Joel Velazquez (50.7/6-304) Sept. 2, 2021; UCF Field Goals 5+ Eric Sachse (5) Aug. 31, 2019; Florida State 4+ Jonah Dalmas (4) Nov. 6, 2021; Fresno State 3+ Jonah Dalmas (3) Nov. 20, 2021; New Mexico Long Field Goals
Multiple Players Threw for TDs 4+	Kickoff Returns 7+ Jeremy McNichols (7) Nov. 15, 2014; San Diego State 6+ Oct. 2, 2021; Nevada 5+ Oct. 2, 2021; Nevada Longest Kickoff Return 90+ Avery Williams (99) 80+ Nov. 21, 2020; Hawai'i 70+ Nov. 21, 2020; Hawai'i 60+	
Multiple Players Threw for TDs 4+	Kickoff Returns 7+ Jeremy McNichols (7) Nov. 15, 2014; San Diego State 6+ Oct. 2, 2021; Nevada 5+ Oct. 2, 2021; Nevada Longest Kickoff Return 90+ Avery Williams (99) 80+ Nov. 21, 2020; Hawai'i 70+ Nov. 21, 2020; Hawai'i	Sept. 2, 2021; UCF 48.0+ Joel Velazquez (50.7/6-304) Sept. 2, 2021; UCF 45.0+ Joel Velazquez (50.7/6-304) Sept. 2, 2021; UCF Field Goals 5+ Eric Sachse (5) Aug. 31, 2019; Florida State 4+ Jonah Dalmas (4) Nov. 6, 2021; Fresno State 3+ Jonah Dalmas (3) Nov. 20, 2021; New Mexico Long Field Goals
Multiple Players Threw for TDs 4+	Kickoff Returns 7+ Jeremy McNichols (7) Nov. 15, 2014; San Diego State 6+ Oct. 2, 2021; Nevada 5+ Oct. 2, 2021; Nevada Longest Kickoff Return 90+ Avery Williams (99) 80+ Nov. 21, 2020; Hawai'i 70+ 60+ Nov. 21, 2020; Hawai'i 60+	## Sept. 2, 2021; UCF ## Field Goals ## Eric Sachse (5) ## Aug. 31, 2019; Florida State ## Jonah Dalmas (4) ## Nov. 6, 2021; Fresno State ## Jonah Dalmas (3) ## Nov. 20, 2021; New Mexico ## Long Field Goals ## Sept. 14, 1985; UC Davis ## So+ Jonah Dalmas (51/50) ## Dec. 19, 2020; San Jose State
Multiple Players Threw for TDs 4+	Kickoff Returns 7+ Jeremy McNichols (7) Nov. 15, 2014; San Diego State 6+ Oct. 2, 2021; Nevada 5+ Oct. 2, 2021; Nevada Longest Kickoff Return 90+ 90+ Avery Williams (99) Nov. 21, 2020; Hawai'i 80+ Avery Williams (99) Nov. 21, 2020; Hawai'i 70+ Avery Williams (99) Nov. 21, 2020; Hawai'i 50+ Avery Williams (99) Avery Williams (99) Avery Williams (99) Nov. 21, 2020; Hawai'i 50+ Avery Williams (99) Nov. 21, 2020; Hawai'i	## Sept. 2, 2021; UCF ## Field Goals ## Eric Sachse (5) ## Aug. 31, 2019; Florida State ## Jonah Dalmas (4) ## Nov. 6, 2021; Fresno State ## Jonah Dalmas (3) ## Nov. 20, 2021; New Mexico ## Long Field Goals ## Sept. 14, 1985; UC Davis ## So+
Multiple Players Threw for TDs 4+	Kickoff Returns 7+ Jeremy McNichols (7) Nov. 15, 2014; San Diego State 6+ Oct. 2, 2021; Nevada 5+ Oct. 2, 2021; Nevada Longest Kickoff Return 90+ Avery Williams (99) Nov. 21, 2020; Hawai'i 80+ Avery Williams (99) Nov. 21, 2020; Hawai'i 70+ Avery Williams (99) Nov. 21, 2020; Hawai'i 50+ Avery Williams (99) Nov. 21, 2020; Hawai'i 50+ Avery Williams (99) Nov. 21, 2020; Hawai'i Kickoff Return for a TD	## Sept. 2, 2021; UCF ## Field Goals ## Eric Sachse (5) ## Aug. 31, 2019; Florida State ## Jonah Dalmas (4) ## Nov. 6, 2021; Fresno State ## Jonah Dalmas (3) ## Nov. 20, 2021; New Mexico ## Long Field Goals ## Sept. 14, 1985; UC Davis ## So+ Jonah Dalmas (51/50) ## Dec. 19, 2020; San Jose State
Multiple Players Threw for TDs 4+	Kickoff Returns 7+ Jeremy McNichols (7) Nov. 15, 2014; San Diego State 6+ Oct. 2, 2021; Nevada 5+ Oct. 2, 2021; Nevada Longest Kickoff Return 90+ Avery Williams (99) Nov. 21, 2020; Hawai'i 80+ Avery Williams (99) Nov. 21, 2020; Hawai'i 70+ Avery Williams (99) Nov. 21, 2020; Hawai'i 50+ Avery Williams (99) Nov. 21, 2020; Hawai'i Kickoff Return for a TD Avery Williams (99)	Sept. 2, 2021; UCF 48.0+ Joel Velazquez (50.7/6-304) Sept. 2, 2021; UCF 45.0+ Joel Velazquez (50.7/6-304) Sept. 2, 2021; UCF Field Goals 5+ Eric Sachse (5) Aug. 31, 2019; Florida State 4+ Jonah Dalmas (4) Nov. 6, 2021; Fresno State 3+ Jonah Dalmas (3) Nov. 20, 2021; New Mexico Long Field Goals 55+ Roberto Moran (56) Sept. 14, 1985; UC Davis 50+ Jonah Dalmas (51/50) Dec. 19, 2020; San Jose State 45+ Jonah Dalmas (46) Nov. 20, 2021; New Mexico
Multiple Players Threw for TDs 4+	Kickoff Returns 7+ Jeremy McNichols (7) Nov. 15, 2014; San Diego State 6+ Oct. 2, 2021; Nevada 5+ Oct. 2, 2021; Nevada Longest Kickoff Return 90+ Avery Williams (99) Nov. 21, 2020; Hawai'i 80+ Avery Williams (99) Nov. 21, 2020; Hawai'i 70+ Avery Williams (99) Nov. 21, 2020; Hawai'i 50+ Avery Williams (99) Nov. 21, 2020; Hawai'i 50+ Avery Williams (99) Nov. 21, 2020; Hawai'i Kickoff Return for a TD	## Sept. 2, 2021; UCF ## Field Goals ## Eric Sachse (5) ## Aug. 31, 2019; Florida State ## Jonah Dalmas (4) ## Nov. 6, 2021; Fresno State ## Jonah Dalmas (3) ## Nov. 20, 2021; New Mexico ## Long Field Goals ## Sept. 14, 1985; UC Davis ## So+
Multiple Players Threw for TDs 4+	Kickoff Returns 7+	## Sept. 2, 2021; UCF ## Field Goals ## Eric Sachse (5) ## Aug. 31, 2019; Florida State ## Jonah Dalmas (4) ## Nov. 6, 2021; Fresno State ## Jonah Dalmas (3) ## Nov. 20, 2021; New Mexico ## Long Field Goals ## Sept. 14, 1985; UC Davis ## So+
Multiple Players Threw for TDs 4+	Kickoff Returns 7+ Jeremy McNichols (7) Nov. 15, 2014; San Diego State 6+ Oct. 2, 2021; Nevada 5+ Oct. 2, 2021; Nevada Longest Kickoff Return 90+ Nov. 21, 2020; Hawai'i 80+ Nov. 21, 2020; Hawai'i 70+ Nov. 21, 2020; Hawai'i 60+ Nov. 21, 2020; Hawai'i 50+ Nov. 21, 2020; Hawai'i Kickoff Return for a TD Avery Williams (99) Nov. 21, 2020; Hawai'i Kickoff Return for a TD Nov. 21, 2020; Hawai'i Punt Returns 9+	
Multiple Players Threw for TDs 4+	Kickoff Returns 7+	
Multiple Players Threw for TDs 4+	Kickoff Returns 7+ Jeremy McNichols (7) Nov. 15, 2014; San Diego State 6+ Oct. 2, 2021; Nevada 5+ Oct. 2, 2021; Nevada Longest Kickoff Return 90+ Nov. 21, 2020; Hawai'i 80+ Nov. 21, 2020; Hawai'i 70+ Nov. 21, 2020; Hawai'i 60+ Nov. 21, 2020; Hawai'i 50+ Nov. 21, 2020; Hawai'i Kickoff Return for a TD Avery Williams (99) Nov. 21, 2020; Hawai'i Very Williams (99)	Sept. 2, 2021; UCF 48.0+ Joel Velazquez (50.7/6-304) Sept. 2, 2021; UCF 45.0+ Joel Velazquez (50.7/6-304) Sept. 2, 2021; UCF Field Goals 5+ Eric Sachse (5) Aug. 31, 2019; Florida State 4+ Jonah Dalmas (4) Nov. 6, 2021; Fresno State 3+ Jonah Dalmas (3) Nov. 20, 2021; New Mexico Long Field Goals 55+ Roberto Moran (56) Sept. 14, 1985; UC Davis 50+ Jonah Dalmas (51/50) Dec. 19, 2020; San Jose State 45+ Jonah Dalmas (46) Nov. 20, 2021; New Mexico Points After Touchdown 10+ Anthony Montgomery (10) Nov. 19, 2005; Idaho 9+ Dan Goodale (9) Sept. 7, 2013; UT Martin 8+ Eric Sachse (8)
Multiple Players Threw for TDs 4+	Kickoff Returns 7+	

...... Nov. 12, 2020; Colorado State Nov. 12, 2020; Colorado State

THE LAST TIME (TEAM)

OFFENSE - TEAM	Rushing Touchdowns	Most Total Yards Allowed
Yards of Total Offense	8+ San Jose State (8)	600+ Air Force (607)
700+		
Sept. 8, 2018	7+	500+UCF (573)
600+ Florida State (621)	Aug. 30, 2007	Sept. 2, 2021
Aug. 31, 2019	6+ San Jose State (6)	400+ Oregon State (470)
500+ New Mexico (509)	Nov. 2, 2019	Sept. 3, 2022
Nov. 16, 2019	5+ San Jose State (6)	
Farmert Variety of Tabel Officers	Nov. 2, 2019	Fewest Passing Yards Allowed
Fewest Yards of Total Offense 100 Fresno State (69)	Points Scored	0 Northern Arizona (-4)
Sept. 17, 1977	70+ Idaho (70)	Oct. 25, 1975
200Montana (191)		50 New Mexico (18) Nov. 20, 2021
Oct. 12, 1991	60+Connecticut (62)	100 New Mexico (18)
300 San Jose State State (233)	Sept. 8, 2018	
Dec. 19, 2020	50+UTEP (54)	
	Sept. 10, 2021	Most Passing Yards Allowed
Passing Yards	40+ Fresno State (40)	600+ Louisiana Tech (602)
500+ New Mexico (503)	Nov. 6, 2021	Oct. 3, 1998
	To a District Control	500+ New Mexico State (526)
Aug. 31, 2019	Fewest Points Scored	Oct. 15, 2006
300+	0	400+
Oct. 2, 2021	7 Washington (7)	
	Dec. 21, 2019	Fewest Rushing Yards Allowed
Fewest Passing Yards	14 Washington (7)	0Northern Illinois (-5)
50 Northern Arizona (49)		Dec. 23, 2015
Nov. 11, 1978		50 San Jose State (45)
100	Scoring Differential (+)	Dec. 19, 2020
150Fresno State (125)	50+ Connecticut (62-7; +55) 	100 New Mexico (84)
Dec. 1, 2018	40+UTEP (54-13; +41)	Nov. 20, 2021
	Sept. 10, 2021	Most Rushing Yards Allowed
Passing Touchdowns	30+ New Mexico (37-0; +37)	400+Air Force (415)
6+		
Nov. 14, 2009	20+ New Mexico (37-0; +37)	300+ Air Force (307)
5+	Nov. 20, 2021	Oct. 16, 2021
Oct. 12, 2019 4+ Nevada (4)		200+ Air Force (307)
Oct. 2, 2021	DEFENSE - TEAM	Oct. 16, 2021
	Fumbles Recovered 6+ Northeastern Louisiana (6)	Fewest Points Allowed
Rushing Yards	Northeastern Edulatina (6)	0 New Mexico (0)
500+ Montana (531)	5+ Eastern Washington (5)	
Oct. 27, 1973	Oct. 14, 2000	3New Mexico (0)
400+		Nov. 20, 2021
300+ Connecticut (400)	Interceptions	7New Mexico (0)
Sept. 8, 2018	7+ Cal Poly (7) Nov. 17, 1979	Nov. 20, 2021
	6+ Northern Iowa (6)	Most Points Allowed
Fewest Rushing Yards	Nov. 24, 1990	60+Nevada (67)
0 Northern Arizona (-11)	5+	Oct. 14, 2007
Oct. 9, 1993 50 Nevada (22)	Nov. 14, 2009	50+ BYU (51)
Oct. 2, 2021	4+Virginia (4)	Nov. 6, 2020
100		40+
	Fewest Yards Allowed	
	50 Northern Illinois (33)	
	Dec. 23, 2015 100 Northern Illinois (33)	
	Dec. 23, 2015	
	150 New Mexico (102)	
	Nov. 20, 2021	

2022 ROSTERS

NUMERICAL

ALPHABETICAL

	NAME			NAME	DOC)A/T		-	HOMETOWN (US/IS)
NO	NAME JL Skinner	<u>POS</u> S	<u>NO.</u> 73	NAME Joseph Amos	POS OL	HT 6-6	WT 310	CL RS-FR	EX RS	HOMETOWN (HS/JC) Lancaster, Texas (Lancaster HS)
1	Caleb Biggers	СВ	19	Hank Bachmeier	QB	6-1	210	SR	3L	Murrieta, Calif. (Murrieta Valley HS)
2	Ashton Jeanty	RB	30	Isaiah Bagnah	EDGE		225	RS-JR		ethbridge, Alberta, Canada (Lethbridge Collegiate Institute)
3	Brandon Hawkins	WLB	71	Cade Beresford	OL	6-7	305	RS-SR	TR	Woodinville, Wash. (Woodinville HS/Washington State)
3	Riley Smith	TE	49	Jack Beresford	TE	6-3	250	RS-FR	TR	Woodinville, Wash. (Woodinville HS/Washington State)
4	Rodney Robinson	S	1	Caleb Biggers	CB	5-11	195	5Y-SR	1L	Baltimore, Md. (Calvert Hall College HS/Bowling Green)
4	Sam Vidlak	QB	81	Austin Bolt	WR	6-3	210	RS-SO	1L	Boise, Idaho (Borah HS)
5 7	Stefan Cobbs Latrell Caples	WR WR	18 25	Billy Bowens Isaiah Bradford	WR S	6-1 6-0	198 170	RS-SR RS-FR	2L 1L	Redlands, Calif. (Redlands East Valley HS) Redlands, Calif. (Redlands East Valley HS)
7	Ezekiel Noa	MLB	92	Michael Callahan	DT	6-3	280	RS-JR	2L	Yorba Linda, Calif. (Yorba Linda HS)
8	Markel Reed	CB	7	Latrell Caples	WR	6-1	190	RS-SO	1L	Lancaster, Texas (Lancaster HS)
9	Shea Whiting	WR	57	Nathan Cardona	OL	6-3	280	RS-SO	SQ	Yorba Linda, Calif. (Yorba Linda HS)
10	Taylen Green	QB	62	Roger Carreon	OL	6-5	310	FR	HS	Jal, N.M. (Jal HS)
10	Andrew Simpson	WLB	77	Kage Casey	OL	6-5	295	FR	HS	Happy Valley, Ore. (Clackamas HS)
14	Kaonohi Kaniho	СВ	41	Jaylen Clark	СВ	6-2	200	RS-SO	1L	Tacoma, Wash. (Lincoln HS)
14	Maddux Madsen	QB	32	Bryce Cleave	S	6-0	190	RS-FR	HS	Gig Harbor, Wash. (Peninsula HS)
15	Colt Fulton	QB	5	Stefan Cobbs	WR	6-0	192	RS-SR	3L	Fort Worth, Texas (Fossil Ridge HS)
15 16	Deven Wright Jared Reed	EDGE S	40 94	Russell Corrigan Jackson Cravens	TE	6-3 6-2	245 305	RS-SO RS-SR	SQ 2L	Hutchinson, Minn. (Hutchinson HS) Provo, Utah (Timpview HS/Utah)
17	Davis Koetter	WR	33	Tyler Crowe	NT RB	6-2 5-11	215	RS-JR	2L	Nampa, Idaho (Skyview HS)
18	Billy Bowens	WR	69	Garrett Curran	OL	6-5	305	RS-SR	3L	El Cajon, Calif. (Granite Hills HS)
19	Hank Bachmeier	QB	35	Jonah Dalmas	K/P	5-8	172	JR	2L	Meridian, Idaho (Rocky Mountain HS)
19	Keenan McCaddy	S	36	Justus Del Rio	S	5-11	175	RS FR	TR	Meridian, Idaho (Capital HS/San Diego)
21	Tyreque Jones	N	66	Ben Dooley	OL	6-5	320	RS-JR	1L	Fallon, Nev. (Churchill County HS)
22	Tyric LeBeauf	СВ	25	Kaden Dudley	RB	5-11	198	RS-FR	RS	Monument, Colo. (Palmer Ridge HS)
23	Seyi Oladipo	S	75	Will Farrar	OL	6-5	325	6Y-SR	1L	Richmond, Texas (Travis HS / Texas Tech)
24	George Holani	RB	90	Braxton Fely	DL	6-2	280	FR	HS	Orem, Utah (Timpview HS)
25	Isaiah Bradford	S	46	James Ferguson-Reynolds	P	6-2	180	FR	HS	Geelong, Australia
25	Kaden Dudley	RB	45	Will Ferrin	K/P	6-3	180	RS-FR	RS	Kaysville, Utah (Davis HS)
26 27	Taylor Marcum Dionte Thornton	RB	29 15	Ben Ford Colt Fulton	WR	5-11	195 105	RS-FR	RS	Eagle, Idaho (Eagle HS)
27 28	Seth Knothe	CB S	47	Alec Grant	QB LS	6-4 6-5	195 215	RS-FR SR	TR	Rancho Santa Margarita, Calif. (Santa Margarita HS) Arlington, Va. (St. John's HS/Franklin & Marshall)
29	Ben Ford	WR	10	Taylen Green	QB	6-6	220	RS-FR	RS	Lewisville, Texas (Lewisville HS)
30	Isaiah Bagnah	EDGE	98	Herbert Gums	NT	6-1	305	RS-SO	SQ	Diboll, Texas (Diboll HS)
31	Zion Washington	S	35	Gavin Hambrick	LB	6-4	225	FR	HS	Apple Valley, Calif. (Apple Valley, Calif.)
32	Bryce Cleave	S	91	Ahmed Hassanein	DT	6-3	290	SO	1L	Anaheim, Calif. (Loara HS)
32	Ethan Mikita	RB	3	Brandon Hawkins	WLB	6-2	225	RS-SR	3L	Georgetown, Texas (Georgetown HS)
33	Tyler Crowe	RB	33	Cortez Hogans	DL	6-3	265	RS-SR	TR	Palatine, Ill. (Palatine HS/Northern Illinois/Snow College)
33	Cortez Hogans	DL	24	George Holani	RB	5-11	208	RS-JR	3L	Bellflower, Calif. (St. John Bosco HS)
34	Alexander Teubner		72	Dallas Holliday	OL	6-3	315	RS-SR	2L	Sherman Oaks, Calif. (Oaks Christian HS)
35 35	Jonah Dalmas Gavin Hambrick	K/P LB	55 88	Kekaniokoa Holomalia-Gonzalez Tyneil Hopper	OL TE	6-2 6-2	305 248	RS-SR RS-SR	2L 3L	Santa Ana, Calif. (Mater Dei HS) Roswell, Ga. (Roswell HS)
36	Justus Del Rio	S	54	Gabe Hunter	EDGE		235	RS-SO	SQ	Pflugerville, Texas (Hendrickson HS)
36	Elelyon Noa	RB	42	Mason Hutton	LS	6-6	230	RS-FR	RS	Riverside, Calif. (Hillcrest HS)
37	Chip Mitchell	СВ	56	Mason Jacobsen	EDGE/L		245	FR	HS	Belgrade, Mont. (Rocky Mountain HS)
38	Demitri Washingto	n EDGE	2	Ashton Jeanty	RB	5-8	205	FR	HS	Jacksonville, Fla. (Lone Star HS <texas>)</texas>
39	Jalen Neal	СВ	21	Tyreque Jones	Ν	6-2	205	6Y-SR	4L	San Bernardino, Calif. (San Gorgonio HS)
39	Wyatt Redding	K	14	Kaonohi Kaniho	СВ	6-0	180	RS-SO	1L	Kahuku, Hawaii (Kahuku HS)
40	Russell Corrigan	TE	67	Bryson Kievit	DT	6-4	285	RS-FR	RS	Salem, Ore. (Sprague HS)
40	Jayden Virgin	EDGE	28	Seth Knothe	S	6-1	210	FR	HS	Meridian, Idaho (Bishop Kelly HS)
41	Jaylen Clark Mason Hutton	CB LS	17 79	Davis Koetter Cord Kringlen	WR	6-2 6-4	200	6Y-SR RS-FR	1L RS	Tampa, Fla. (Berkeley Prep/Portland State)
42 43	Jake Ripp	LB	85	Matt Lauter	OL TE	6-4	280 245	RS-FR	RS	Broomfield, Colo. (Holy Family HS) San Diego, Calif. (Torrey Pines HS)
43	Gavin Wale	Р	22	Tyric LeBeauf	CB	6-2	185	RS-SR	3L	Long Beach, Calif. (Long Beach Poly HS)
44	George Tarlas	EDGE	14	Maddux Madsen	QB	5-10	200	FR	HS	American Fork, Utah (American Fork HS)
45	Will Ferrin	K/P	26	Taylor Marcum	RB	6-0	180	FR	HS	Boise, Idaho (Timberline HS)
45	James Wilborn, Jr.	EDGE	99	Scott Matlock	DT	6-4	300	RS-SR	3L	Homedale, Idaho (Homedale HS)
46	James Ferguson-Rey	nolds P	80	Eric McAlister	WR	6-3	195	RS-FR	RS	Azle, Texas (Azle HS)
46	Hunter Steacker	WR	19	Keenan McCaddy	S	6-3	185	FR	HS	Honolulu, Hawaii (Moanalua HS)
47	Alec Grant	LS	84	Zamondre Merriweathe		6-2	198	FR	HS	Valencia, Calif. (Valencia HS)
49	Jack Beresford	TE	32	Ethan Mikita	RB	5-9	202	FR	HS	Eagle, Idaho (Eagle HS)
50 52	Dishawn Misa	LB MLD	50 77	Dishawn Misa	LB	6-3	235	FR DS-SD	HS	Tacoma, Wash. (Eastside Catholic HS)
52 53	DJ Schramm Marco Notarainni	MLB WLB	37 61	Chip Mitchell Tyson Molio'o	CB OL	6-3 6-2	205 315	RS-SR FR	HS HS	Midvale, Idaho (Tri-Valley HS) Harbor City, Calif. (St. John Bosco HS)
54	Gabe Hunter	EDGE	76	Rick Moore	OL	6-6	285	SO	TR	Los Gatos, Calif. (Los Gatos HS/College of San Mateo)

2022 ROSTERS

ALPHABETICAL

NUMERICAL

39	Jalen Neal	СВ	5-10	175	RS-FR	RS	Atlanta, Ga. (San Bernardino CC)	55	Kekaniokoa Holomalia-Gonzale	ez OL
36	Elelyon Noa	RB	5-8	200	JR	TR	Spring Valley, Calif. (Helix HS/Utah State)	56	Mason Jacobsen El	DGE/LS
7	Ezekiel Noa	MLB	5-11	240	6Y-SR	3L	Spring Valley, Calif. (Helix HS)	57	Nathan Cardona	OL
53	Marco Notarainni	WLB	6-3	235	RS-FR	RS	San Diego, Calif. (Torrey Pines HS)	58	Ty Tanner	MLB
93	Andy Nwaoko	EDGE	6-3	245	RS-SO	SQ	Saint George, Va. (Blue Ridge School)	59	Rejhan Tatum	MLB
95	Divine Obichere	DT	6-3	290	5Y-SR	2L	Los Angeles, Calif. (Westchester HS/Long Beach City College)	61	Tyson Molio'o	OL
70	John Ojukwu	OL	6-6	315	6Y-SR	4L	Boise, Idaho (Boise HS)	62	Roger Carreon	OL
23	Seyi Oladipo	S	5-11	200	SO	1L	Centennial, Colo. (Eaglecrest HS)	63	Mason Randolph	OL
87	Kurt Rafdal	TE	6-7	245	6Y-SR	1L	Carmel, Ind. (Carmel HS / Nebraska)	64	Austin Schultsmeie	r OL
63	Mason Randolph	OL	6-4	310	RS-FR	RS	Yorba Linda, Calif. (Yorba Linda HS)	65	Hall Schmidt	OL
39	Wyatt Redding	K	6-1	190	FR	HS	Sumner, Wash. (Sumner HS)	66	Ben Dooley	OL
8	Markel Reed	СВ	6-0	190	SR	3L	Temple, Texas (Temple HS)	67	Bryson Kievit	DT
16	Jared Reed	S	6-0	195	6Y-SR	SQ	Portland, Ore. (Central Catholic HS / Portland State / Utah State)	69	Garrett Curran	OL
89	Connor Riddle	WR	6-1	225	RS-SR	3L	Boise, Idaho (Timberline HS)	70	John Ojukwu	OL
43	Jake Ripp	LB	6-3	215	FR	HS	Los Gatos, Calif. (Los Gatos HS)	71	Cade Beresford	OL
4	Rodney Robinson	S	5-8	185	RS-SO	1L	San Bernardino, Calif. (Cajon HS)	72	Dallas Holliday	OL
65	Hall Schmidt	OL	6-6	290	FR	HS	Gig Harbor, Wash. (Peninsula HS)	73	Joseph Amos	OL
52	DJ Schramm	MLB	6-0	235	RS-SR	3L	Fresno, Calif. (Clovis West HS)	75	Will Farrar	OL
64	Austin Schultsmeier	OL	6-3	285	FR	HS	Boise, Idaho (Mountain View HS)	76	Rick Moore	OL
10	Andrew Simpson	WLB	6-0	225	RS-FR	RS	Norwalk, Calif. (St. John Bosco HS)	77	Kage Casey	OL
78	Julian Simpson	OL	6-1	335	RS-JR	SQ	San Jose, Calif. (Gunderson HS)	78	Julian Simpson	OL
0	JL Skinner	S	6-4	220	SR	3L	San Diego, Calif. (Point Loma HS)	79	Cord Kringlen	OL
3	Riley Smith	TE	6-5	245	RS-SR	3L	St. Augustine, Fla. (Bartram Trail HS)	80	Eric McAlister	WR
46	Hunter Steacker	WR	6-0	170	FR	HS	Meridian, Idaho (Rocky Mountain HS)	81	Austin Bolt	WR
97	JJ Talo	DL	6-2	280	FR	HS	Kearns, Utah (Kearns HS)	83	Cole Wright	WR
58	Ty Tanner	MLB	6-1	225	RS-FR	RS	Meridian, Idaho (Rocky Mountain HS)	84	Zamondre Merriweath	ner WR
44	George Tarlas	EDGE	6-3	255	6Y-SR	TR	Chalkida, Greece (Borah HS <idaho>/Weber State)</idaho>	85	Matt Lauter	TE
59	Rejhan Tatum	MLB	6-0	230	RS-FR	RS	Del City, Okla. (Del City HS)	86	Austin Terry	TE
86	Austin Terry	TE	6-5	245	FR	HS	Tumwater, Wash. (Tumwater HS)	87	Kurt Rafdal	TE
34	Alexander Teubner	S	5-11	198	RS-JR	2L	Seaside, Ore. (Seaside HS)	88	Tyneil Hopper	TE
27	Dionte Thornton	CB	6-3	195	FR	HS	Carson, Calif. (Lawndale HS)	89	Connor Riddle	WR
4	Sam Vidlak	QB	6-0	195	RS-FR	TR	Applegate, Ore. (Hidden Valley HS/Oregon State)	90	Braxton Fely	DL
40	Jayden Virgin	EDGE	6-3	240	FR	HS	San Diego, Calif. (Mt. Carmel HS)	91	Ahmed Hassanein	DT
96	Luke Voorhees	TE	6-3	235	RS-FR	RS	Arbuckle, Calif. (Pierce HS)	92	Michael Callahan	DT
43	Gavin Wale	Р	6-2	175	RS-JR	SQ	Henderson, Nev. (Coronado HS)	93	Andy Nwaoko	EDGE
38	Demitri Washington	EDGE	6-3	260	RS-SR	3L	Solana Beach, Calif. (Santa Fe Christian HS)	94	Jackson Cravens	NT
31	Zion Washington	S	6-2	205	RS-FR	RS	Frisco, Texas (Reedy HS)	95	Divine Obichere	DT
9	Shea Whiting	WR	6-2	205	RS-JR	2L	Houston, Texas (Alief Taylor HS)	96	Luke Voorhees	TE
45	James Wilborn, Jr.	EDGE	6-2	230	RS-FR	RS	Flint, Mich. (Avon Old Farms School <conn.>)</conn.>	97	JJ Talo	DL
83	Cole Wright	WR	6-0	180	RS-SO	SQ	Carlsbad, Calif. (Carlsbad HS)	98	Herbert Gums	NT
15	Deven Wright	EDGE	6-5	223	JR	TR	Tutwiler, Miss. (Desoto Central HS/Mississippi Gulf Coast CC)	99	Scott Matlock	DT
								•		

PRONUNCIATION GUIDE

Hank BachmeierBOCK-my-uhr	Ahmed Hassanein HA-saw-neen
Isaiah Bagnah EYE-zay-uh / BAN-yuh	George Holaniho-LAH-nee
Cade Beresford BEARS-ford	Kekaniokoa Holomalia-Gonzalez
Jack Bereseford BEARS-ford	kay-kah-nee-uh-KO-uh /
Latrell Caples luh-TRELL / CAPE-uhls	ho-lo-muh-LEE-uh
Nathan Cardona car-DOH-nuh	Tyneil Hopperty-NEEL
Stefan Cobbs stef-ON	Ashton Jeanty Jen-TEE
Russell Corrigan CORE-ih-gen	Kaonohi Kaniho kah-oh-NO-he /
Jackson Cravens CRAY-vens	kuh-NEE-ho
Tyler Crowecrow	Davis Koetter
Garrett Curran CUHR-en	Tyric LeBeauf ty-REEK / luh-BUFF
Jonah DalmasDAHL-muss	Ethan Mikita Muh-KEY-tuh
Kaden Dudley KAY-den	Elelyon Noa El-El-EE-On
Will Farrar FARE-uh	Ezekiel Noa ee-ZEE-keel / NO-uh
Braxton Felv FEE-lee	Andy Nwaokonuh-WO-ko

Divine Obichere oh-buh-CHAIR-ee
John Ojukwu oh-JOO-koo
Seyi Oladipo shay / oh-lah-DEEP-oh
Hunter Steacker ... STECK-uhr
Alexander Teubner ... TUBE-nuhr
Shea Whiting ... WHITE-ing