

COLORADO STATE

FOOTBALL.

15 CONFERENCE CHAMPIONSHIPS | 17 BOWL GAME APPEARANCES | 37 ALL-AMERICANS | 2021 JOHN MACKEY AWARD WINNER 259 FIRST-TEAM ALL-CONFERENCE SELECTIONS | 3 COLLEGE FOOTBALL HALL OF FAME SELECTIONS | 1995 JIM THORPE AWARD WINNER

Primary Contact: Kyle Neaves, Associate Athletic Director for Strategic Communications and Brand • Kyle.Neaves@colostate.edu • (228) 424-6921 • @KyleNeavesCSU Secondary Contact: Jeff Schmidt, Assistant Director for Strategic Communications and Brand • Jeff.Schmidt@colostate.edu • (970) 305-7382 • @ JeffSchmidt

GAME 12

New Mexico

1:30 p.m. | Nov. 25, 2022 | Canvas Stadium



Play-by-Play: John Sadak Analyst: Randy Cross





Play-by-Play: Brian Roth Analyst: Ricky Brewer Reporter: Marty Cesario

Colorado State Sports Network: KUAD 99.1 FM Internet Radio: SiriusXM 971/381 and Varsity Network App

COLORADO STATE RAMS (2-9, 2-5 MW)

DATE	OPPONENT	TIME (MT)	TV/RESULT
SEP	TEMBER		
3	at 6/8 Michigan	10 a.m.	L, 7-51
10	Middle Tennessee	2 p.m.	L, 19-34
17	at Washingon St.	3 p.m.	L, 7- 38
24	Sacramento St.	2 p.m.	L, 10-41
OCT(OBER		
7	at Nevada* (Fri.)	8:30 p.m.	W, 17-14
15	Utah State*	5 p.m.	L, 13-17
22	Hawai'i*	2 p.m.	W, 17-13
29	at Boise State*	5 p.m.	L, 10-49
NOV	EMBER		
5	at San Jose State*	8:30 p.m.	L, 16-28
12	Wyoming*	5 p.m.	L, 13-14
19	at Air Force*	7 p.m.	L, 12-24
25	New Mexico* (Fri.)	1:30 p.m.	CBS SN

ABOUT THE RAMS

FOOTBALL INFORMATION

Starters Ret. (O/D/S)	2 (0/2/0)
Starters Lost (O/D/S)	23(11/9/3)
Lettermen Ret. (O/D/S)	16 (3/13/0)
Lettermen Lost (O/D/S)	38 (17/16/5)
Newcomers	53 (25/21/7)
All-Time Record	534-608-33 (.470)
All-Time Conf. Record	344-337-21 (.506)

Starters and Lettermen Returning/Lost reflect only players on the 2021 Colorado State roster. Transfers are not included.

COACHING STAFF

NAME	POSITION
Jay Norvell	Head Coach
Matt Mumme	Assoc. HC/QBs
Freddie Banks	Defensive Coord./DBs
Bill Best	Offensive Line
James Finley	Tight Ends
Jeremy Moses	Running Backs
Marcus Patton	Cornerbacks
Tommy Perry	Special Teams Coord.
Adam Pilapil	Linebackers
Chad Savage	Recruit. Coord./WRs
Buddha Williams	Defensive Line

NOTING THE RAMS

- The Rams begin year one under head coach Jay Norvell who was named the
 program's 24th head coach on Dec. 6, 2021. Norvell led his Wolf Pack team onto
 Sonny Lubick Field in the season finale on Nov. 27 and was the final head coach
 to walk off the turf. He returned to Fort Collins nine days later as the Rams new
 head coach.
- Over his five years in Reno, (2017-21) he compiled four-straight seven-plus win seasons and led the Wolf Pack to four bowl games. Colorado State last won seven games in a season in 2017. Norvell is the fourth Colorado State head coach in the last nine seasons, dating back to Jim McElwain's final season in
- Colorado State's redshirt freshman quarterback Clay Millen became the first
 freshman quarterback to start a season opener for the Rams since true freshman
 Pete Thomas now the QB coach at Louisville in 2010 when he took the first
 snap at Michigan in Week 1. That season, Thomas set the freshman passing
 record with 2,662 yards in 12 starts.
- Colorado State last won a conference championship 20 seasons ago this year.
 That 2002 team won the third title in four seasons under coach Sonny Lubick, a four-year run that included a combined record of 35-15. However, since then, the program has not been able to replicate that level of sustained success.

 MORE ON PAGE 14
- Entering the season, Colorado State's roster featured 15 players with 10 or
 more starts at the FBS level but just six offensive and defensive starters
 overall. However, with the four-game redshirt rule and midseason transfers,
 those numbers have been whittled down to just two on defense. Only Dequan
 Jackson and Cam'Ron Carter eclipsed eight starts in 2021.
- Since becoming the primary punt returner at Nevada, Tory Horton is making an impact. At 18.1 yards per return, Horton would be No. 2 nationally in yards per return if he met the minimums (1.2 ret/g; currently at 0.9 ret/g). With one more return, he will meet the minimum for CSU's single-season record book and would currently ranked No. 2 there as well.

NOTING THE GAME

- Colorado State concludes the 2022 season at home on Friday when the program will honor 17 seniors.
- Though the 17 seniors will be honored pre-game, that does not necessarily
 mean the collegiate careers will be concluded for all. There are just 10 who will
 have exhausted their eligibility: OL Dante Bivens, K Michael Boyle, LB Cam'Ron
 Carter, OL Gray Davis, DL Brandon Hickerson-Rooks, LB Dequan Jackson, OL
 Dontae Keys, WR Justice McCoy, LS Jacob Raab, and DL C.J. Onyechi.
- The Rams are currently riding an 11-game winning streak over the Lobos dating back to 2010. It will be the 69th meeting between the two program, making UNM - the fifth most played opponent by the Rams behind Wyoming, Colorado, Utah, and Utah State.
- QB Clay Millen is chasing the program's single-season completion percentage record and is on-pace to finish the year well ahead of Pete Thomas' 2010 mark of .647. MORE ON PAGE 17

WHERE TO FIND IT

GENERAL

Media Information 2
Weekly Schedule2
Jay Norvell8-9
Norvell Record Book10
MW Standings18
CSU Rosters 16-17
What Returns17

ON THE GAME

Game Center
Depth Chart
Assistant Coaches
Record Breakdown12

NOTEBOOK

Offensive Notes5
Defensive Notes6
Special Teams Notes 7
Schedule Notes7
Notebook12
Start Chart13
Game Notables22
The Last Time 24-25

STATISTICS

Opening Drives	.20
Position/Game Starts	.21
By-Game Starters	.21
Explosive Plays	.22
Turnovers/Big Plays	.23
Drive Summaries	.26
Game Recaps28-	-37
2022 Statistic Pack	.39



Scan to view or download the 2022 media guide.

NUMBERS TO WATCH

1K

WR Tory Horton eclipsed 1,000 yards at Air Force, making it the eighth-consecutive season a Ram has gone for 1,000 yards (excluding 2020). 5

Colorado State's offense is relying on a significant number of redshirt and true freshmen with as many as five getting the majority of the offensive snaps. 6

Colorado State's 2022 roster includes just six players who accrued more than 200 offensive or defensive snaps on CSU's 2021 roster.



Media INFORMATION

CREDENTIALS: To request credentials, submit a request at CSURams.com/FootballCredentials. All requests should be made as early as possible and should be limited to working press only. Requests made on game day will not be approved. Credentials are issued to the individual

MEDIA/SCOUTS WILL CALL AND PARKING: Due to ease of pick up outside Canvas Stadium, credentials will NOT be mailed this season. Credential pick up is available at the northwest corner of Canvas Stadium at a ticket office window and begins two hours prior to kick off.

Parking passes will also be delivered digitally to media and scouts to the phone number listed on the credential application. Parking passes will be sending during game week.

MEDIA/STAFF ELEVATOR: An elevator is available for use throughout the game to allow media to travel between the field level, first floor, and sixth floor press box. However, this elevator is also used by food and beverage staff. The elevator may also be held for coaches of either team in the final minutes of each half, and media members are encouraged to use the stairwell if they are physically able to do so.

POST-GAME PRESS CONFERENCE: After a cooling off period and conversation with the team, head coach Jay Norvell and select players will be available to the media. Post-game video is available by request.

PHOTOGRAPHERS: Credentials for photographers will be issued on the basis of circulation, with priority granted to agencies covering the participating schools on a regular basis. Credentials will not be issued to freelance photographers unless they are employed by a reputable publication or the Communications office of the participating schools. Credentials are issued to photographers for the purpose of media coverage only, and images of the game may not be used for commercial purposes without the expressed, written permission of Colorado State Athletics.

SIDELINE AREAS: Excluding select portions of the game, media sideline access is reserved for photographers/videographers. Credentialed photographers/videographers who arrive without proper equipment will not be granted sideline access. When on the sideline, media must remain outside the bench area. This includes during pre-game activities.

LOCKER ROOM ACCESS: Colorado State's locker room is closed at all times.

RECRUITS: Per NCAA rule, media are not permitted to have contact with a prospect or family members of a prospect during their visit (official or unofficial) to campus, including prospects in attendance at practice or games. Contact includes in-person conversations, phone calls, text messages, e-mails, etc. Media are also asked to make every effort to keep distance from prospects on campus, including at practice, during pre-game activities on the sidelines and in the stands.

WEEKLY PRESS CONFERENCE: Each Monday during the season, with the exception of the bye week, head coach Jay Norvell holds his weekly press conference beginning at 11:30 a.m. Video will be available of the full availability courtesy of Colorado State Athletics.

PRACTICES: During the regular season, practices are open for stretch and individual periods - roughly the first 30 minutes - on Tuesday and Wednesday practices. Practices begin at approximately 8:30 a.m. each day. Team periods are closed. Media members should submit interview requests for student-athletes a day prior to the interview. Please let Kyle Neaves or Jeff Schmidt know in advance if you plan to attend.

COLORADO STATE STRATEGIC COMMUNICATIONS

Kyle Neaves Associate A.D./Strat. Comms & Brand Kyle.Neaves@colostate.edu Cell: (228) 424-6921 Primary Football Contact (Coaches)

Jeff.Schmidt Asst. Director/Strat. Comms & Brand
Jeff.Schmidt@colostate.edu Cell: (970) 305-7382
Secondary Football Contact (Student-Athletes)

Mike Brohard Asst. Director/Strat. Comms & Brand Mike.Brohard@colostate.edu

Vicki Dombeck Asst. Director/Strat. Comms & Brand

Vicki.Dombeck@colostate.edu

Ryan Pfeifer Asst. Director/Strat. Comms & Brand

Rvan.Pfeifer@colostate.edu

Brandon Randall Assistant Director/Digital Media

Brandon.Randall@colostate.edu

John Hirn Historian

football@coloradoaggies.com

Mailing Address:

Colorado State Athletic Communications Campus Delivery 0120 Fort Collins, CO 80523

WEEKLY PRESS CONFERENCE

Head Coach Jay Norvell will host a press conference at 11:30 a.m. on the Monday of a game week each Monday throughout the season. Those unable to participate in-person can contact Kyle Neaves for alternative access options.

Weekly Press Conference Dates:

 August 29
 October 17

 September 5
 October 24

 September 12
 October 31

 September 19
 November 7

 October 3
 November 14

 October 10
 November 21

COLLEGEPRESSBOX.COM

collegepressbox is the official media website for Division I football. Access and download game notes, quotes, statistics, media guides, headshots, logos and more for all FBS schools, conferences, postseason games, awards and the College Football Playoff. For access, please register for an account at collegepressbox.com/register.

WEEKLY SCHEDULE

SUNDAY MONE	DAY TU	IESDAY	WEDNESDAY	THURSDAY	FRIDAY	SATURDAY
No availability Weekly Confere » Jay No » Select ~12:30 p	p.m. ~11 Wee Sho	. Potts	No availability	<u>No availability</u>	Post Game Jay Norvell and select players available.	No availability



Game CENTER

LAST **MEETING**



Saturday, Oct. 16, 2021 | 15,403 University Stadium | Albuquerque, N.M.

SCORE	1	2	3	4	ОТ	FINAL
Colorado State	7	6	10	13		36
New Mexico	0	7	0	0		7

ALBUQUERQUE, N.M. — Domination from start to finish. That was Colorado State's defense on Saturday from University Stadium.

The Rams allowed just 69 yards of total offense to the Lobos, the second-fewest in school history and the fewest since 1948. So essentially the fewest since the invention of the forward pass. Offensively, the Rams took advantage of timely big plays from quarterback Todd Centeio and the reliable rightleg of kicker Cayden Camper who put five more field goals through the uprights at New Mexico.

Tight end Trey McBride tallied a career-high 135 receiving yards, Gary Williams scored his second career touchdown, and the Rams found more consistency in their receiving corps to spread the ball around.

TM QTR TIME	PLAY	PI-Yds	TOP	SCORE	
CSU 1st 02:57	BAILEY, D. 2 yd run (CAMPER, C. kick)	12-72	4:41	7-0	
CSU 2nd 11:59	CAMPER, C. 21 yd field goal	13-71	4:19	10-0	
UNM 2nd 07:47	Wysong, Luke 63 yd punt return (Shelley,Andrew kick)			10-7	
CSU 2nd 05:06	CAMPER, C. 47 yd field goal	7-46	2:41	13-7	
CSU 3rd 12:14	BAILEY, D. 2 yd run (CAMPER, C. kick)	6-75	2:46	20-7	
CSU 3rd 04:20	CAMPER, C. 46 yd field goal	44	1:41	23-7	
CSU 4th 11:38	CAMPER, C. 25 yd field goal	5-55	2:06	26-7	
CSU 4th 08:50	WILLIAMS, G. 43 yd pass from CENTEIO, T. (CAMPER kick)	4-62	1:38	33-7	
CSU 4th 05:56	CAMPER, C. 21 yd field goal	4-7	2:07	36-7	

	CSU	UNM
FIRST DOWNS	22	11
Rushing	10	7
Passing	11	0
Penalty	1	4
NET YARDS RUSHING	163	53
Rushing Attempts	54	36
Average Per Rush	3.0	1.8
Rushing Touchdowns	2	0
Yards Gained Rushing	193	109
Yards Lost Rushing	30	46
NET YARDS PASSING	289	16
Completions-Attempts-Int	16-26-0	4-20-2
Average Per Attempt	11.1	0.8
Average Per Completion	18.1	4.0
Passing Touchdowns	1	0
TOTAL OFFENSE YARDS	452	69
Total offense plays	80	56
Average Gain Per Play	5.7	1.2
Fumbles: Number-Lost	0-0	1-1
Penalties: Number-Yards	8-82	8-61
PUNTS-YARDS	5-259	9-376
Average Yards Per Punt	51.8	41.8
Net Yards Per Punt	35.8	38.7
Inside 20	3	1
50+ Yards	3	2
Touchbacks	1	1
Fair catch	1	3
KICKOFFS-YARDS	9-503	2-130
Average Yards Per Kickoff	55.9	65.0
Net Yards Per Kickoff	33.8	40.0
Touchbacks	1	2
Fair Catch Yards	0	0
Punt returns: Number-Yards-TD	2-8-0	2-60-1
Average Per Return	4.0	30.0
Kickoff returns: Number-Yds-TD	0-0-0	7-174-0
Average Per Return	0.0	24.9
Interceptions: Number-Yds-TD	2-8-0	0-0-0
Fumble Returns: Number-Yds-TD	0-0-0	0-0-0
Miscellaneous Yards	0	0
Possession Time	34:16	25:44
1st Quarter	9:18	5:42
2nd Quarter	9:54	5:06
3rd Quarter	8:28	6:32
4th Quarter	6:36	8:24
Third-Down Conversions	7 of 17	2 of 12
Fourth-Down Conversions	0 of 0	0 of 1
Red-Zone Scores-Chances	6-7	0-0
Touchdowns	2-7	0-0
Field goals	4-7	0-0
Sacks By: Number-Yards	6-31	4-23
PAT Kicks	3-3	1-1
Field Goals	5-6	0-0
Points off turnovers	13	0

STATISTICS LEADERS								
Colorado Stat	te							
PASSING	C-A-		Yd	ls T	D	LG	Sack	
Centeio,Todd	16-2	5-0	28	9 1		50	4	
RUSHING	No.	G	L	Net	TD	LG	Avg.	
BAILEY, David	21	59	1	58	2	13	2.8	
THOMAS, Jaylen	10	39	1	38	0	12	3.8	
CENTEIO, Todd	11	58	23	35	0	26	3.2	
RECEIVING	No		Yds		TD		Long	
McBRIDE, Trey	7		135		0		50	
McCULLOUCH, Ty	y 4		77		0		41	
WILLIAMS, Gary	1		43		1		43	
New Mexico								

PASSING	C-A-I	Yds	TD	LH	Sack
Montes,C.J.	3-19-2	11	0	6	4
Chavez,Isaiah	1-1-0	5	0	5	2

RUSHING	No.	G	L	Net	TD	LG	Avg.
Dumas, Aaron	14	68	0	68	0	15	4.9
Cole,Bobby	9	36	1	35	0	10	3.9
Hall,Trae	2	4	0	4	0	3	2.0
RECEIVING	No).	Yds		TD	ı	.ong
Scruggs, Jr., Za	3		10		0		5

Hall.Trae

QUICK **FACTS**

	COLORADO STATE	NEW MEXICO
Location	Fort Collins, Colo.	Albuquerque, N.M.
Founded	1870	1889
Enrollment	33,769	15,776
Nickname	Rams	Lobos
Colors	Green and Gold	Cherry and Silver
Home Stadium	Canvas Stadium	University Stadium
Stadium Capacity	36,500	39,224
Conference Affiliation	Mountain West	Mountain West
2021 Record	3-9	3-9
2021 Conference Record	2-6	1-7
2021 Conference Finish	5th, Mountain	6th, Mountain

TEAM **COMPARISON**

	COLOR		NE	
	STA	TE	MEX	ICO
	Value	Rank	Value	Rank
Scoring Offense	12.8	131	14.3	129
Scoring Defense	29.4	97	26.8	73
Rushing Yards	90.3	126	127.9	98
Rushing Defense	172.0	93	165.3	85
Passing Yards	193.7	109	108.8	127
Passing Defense	203.2	36	200.3	32
Total Offense	284.0	128	236.7	131
Total Defense	375.2	64	365.5	52
First Downs Offense	14.6	129	13.7	131
First Downs Defense	21.3	84	18.1	30
Penalty Yards	61.5	101	52.4	59
Turnover Margin	-0.36	97	0.27	45
Sacks For	1.7	91	1.9	85
Sacks Against	5.0	131	3.5	123
Third Down Offense	21.7	131	23.1	130
Third Down Defense	40.5	84	34.4	36
Red Zone TD Offense	22.7	131	46.4	122
Red Zone TD Defense	75.0	125	60.7	73

Data via CFBStats.com

SERIES BREAKDOWN

Rams lead, 43-25 // 19-11 in Fort Collins

Series Results since 2000

(Complete series history on page 218 in media guide)

DATE	LOCATION	W/L	SCORE	NOTES
Oct. 7, 2000	Fort Collins	W	17-14	
Nov. 17, 2001	Albuquerque	W	24-17	
Nov. 23, 2002	Fort Collins	W	22-14	
Nov. 7, 2003	Albuquerque	L	34-37	
Oct. 30, 2004	Fort Collins	L	17-26	
Oct. 28, 2005	Albuquerque	W	35-25	
Oct. 28, 2006	Fort Collins	L	19-20	
Nov. 10, 2007	Albuquerque	L	23-26	
Nov. 15, 2008	Fort Collins	W	20-6	
Nov. 21, 2009	Albuquerque	L	27-29	
Oct. 30, 2010	Fort Collins	W	38-14	
Sept. 3, 2011	Albuquerque	W	14-10	
Nov. 24, 2012	Fort Collins	W	24-20	
Nov. 16, 2013	Albuquerque	W	66-42	
Nov. 22, 2014	Fort Collins	W	58-20	
Nov. 21, 2015	Albuquerque	W	28-21	
Nov. 19, 2016	Fort Collins	W	49-31	
Oct. 20, 2017	Albuquerque	W	27-24	
Oct. 13, 2018	Fort Collins	W	20-18	
Oct. 11, 2019	Albuquerque	W	35-21	
Oct. 16, 2021	Albuquerque	W	36-7	



Depth CHART

OFFENSE

CAREER

				C	AKEEK
QB		HT	WT	CL	GP/GS
11	Clay Millen	6-3	210	r-Fr.	11/9
16	Brayden Fowler-Nicolosi	6-3	210	r-Fr.	3/1
	Diajacii i omici i neolosi	0 0			٥, .
RB					
25	Avery Morrow	5-11	210	Jr.	30/7
27	Jaylen Thomas	5-10		r-Jr.	32/0
21	Jaylett Hiomas	5 10	213	1 71.	32/0
TE					
89	Tanner Arkin	6-5	245	r_Er	15/0
84	Gary Williams	6-5 6-2	240	r-Fr. r-Sr.	15/9 30/5
04	dary williams	0-2	240	1-31.	30/3
WR					
	Tamellanton	<i>c</i> 2	100	I	22/12
14	Tory Horton	6-2 6-1	180	Jr.	32/13 25/0
18	Justice McCoy	6- I	190	Sr.	25/0
WR		<i>c</i> 2	200	Г.,	11/0
85	Justus Ross-Simmons	6-3 6-1	200 195	Fr. Fr.	11/9 7/0
88	Mehki Fox	6- I	195	Fr.	//0
WR					
83	Louis Brown	6-1	175	Fr.	9/1
81	Dane Olson	5-10	180	r-Jr.	8/2
LT					
75	Jacob Gardner	6-4	315	Jr.	32/32
78	Aaron Karas	6-5	285	Fr.	2/0
LG					
74	Dante Bivens Sammy Norris	6-4 5-9	325	Gr.	45/27 7/0
61	Sammy Norris	5-9	280	r-Fr.	7/0
C					
58	George Miki-Han	6-0	310	r-Fr.	5/5
76	Keegan Hamilton	6-4	295	Fr.	5/3
RG					
67	Gray Davis	6-4	300	Gr.	51/31
57	Gray Davis Trevyn Heil	6-2	290	r-Fr.	1/0
	•				
RT					
52	Dontae Kevs	6-4	325	Gr.	54/44
50	Dontae Keys Owen Snively	6-4	310	r-So.	8/2
			3.3	. 55.	٠, ـ

DEFENSE

				(AREER
DE		HT	WT		GP/GS
2	CJ Onyechi	6-0	245		54/26
43	Troy Golden	6-1	225		35/0
DT					
90		6-2		r-Fr.	13/9
95	Tyler Quinn	6-1	280	r-Fr.	5/0
DT					
94	Cam Bariteau	6-1	300	Jr.	18/9
91	James Mitchell	6-1 6-1	300 295	Jr.	18/9 22/0
DE					
8	Mohamed Kamara	6-1	250	Sr.	36/21 11/0
92	Mukendi Wa-Kalonji	6-4	240	r-Fr.	11/0
LB	C 12 C 1				== (==
12	Cam'Ron Carter	6-2	230	Sr.	50/33
49	Drew Kulick	6-2	195	r-Fr.	11/1
LB					
	Deguan Jackson	6-1	225	Gr	10/38
30	Dequan Jackson Chase Wilson	6-1 6-1	225	r-So	49/38 16/0
50	Chase Wilson	0 1	223	1 50.	10/0
СВ					
7	Chigozie Anusiem	6-1	200	Gr.	36/17 5/0
20	Langston Williams	5-9	165	r-Fr.	5/0
CB					
16	Brandon Guzman	5-11	175	r-So.	13/7 32/4
10	Greg Laday	6-0	195	r-Jr.	32/4
s					
<u>S</u>	Henry Blackburn	6-0	205	Jr.	20/16
32	Ayden Hector	6-0	210		12/8
-	7.9			. 50.	. 2, 0
S					
17	Jack Howell	5-10	200		21/15
34	Titus Jones	6-0	195	r-Fr.	20/0
NK					
	Ayden Hector	6-0	210		
20	Langston Williams	5-9	165	r-Fr.	5/0

SPECIAL TEAMS

				(AREER
K		HT	WT	CL	GP/GS
98	Michael Boyle	6-1	190	Sr.	13/-
65	Henry Katleman	5-10	215	r-Sr.	15/-
Ρ					
41	Paddy Turner	6-5	200	r-So.	11/-
98	Michael Boyle	6-1	190	Sr.	13/-
<u>H</u>					
41	Paddy Turner	6-5	200	r-Fr.	11/-
31	Matt Greenwald	6-0	190	r-So.	4-
SN					
44	Jacob Raab	6-2	250	r-Sr.	23/-
46	Cody Pettitt	6-0	215	r-Fr.	3/-
KR					
25	Avery Morrow	5-11	210	Jr.	30/7
PR					
14	Tory Horton	6-2	180	Jr.	32/13

PRONUNCIATION GUIDE

Audio of these pronunciations from the student-athletes is available on the official roster on CSURams.com.

	~	
2	C.J. ONYECHI	On-Yeah-Chee
5	DEQUAN Jackson	duh-KWON
7	CHIGOZIE ANUSIEM	Chee-Go-Zee
		AH-New-See-UM
10	Greg LADAY	Luh-Day
11	Clay MILLEN	Mill-In
12	GILES Pooler	Jye-lls
16	Brandon GUZMAN	Gooz-man
28	David AGGREY	AH-grey
38	Mason VEVE	Vee-vee
42	Mohamed KAMARA	Kah-MARE-Uh
44	Peter MONTINI	Mon-tee-nee
47	Jacob RAAB	Wra-B
49	Drew KULICK	Cool-ICK
53	NUER GATKUOTH	Newer GAT-Kooth
65	Henry KATLEMAN	Cattle-Men
71	Brian CRESPO-JAQUEZ	Cress-po HA-Kez
92	MUKENDI WA-KALONJI	Moo-Ken-Dee
		WAH-Kuh-LONE-jee

Tay-Viss Two-Ee-Oh-Tee

Bear-Ihh-Toe

93 TEIVIS TUIOTI

94 Cam BARITEAU





MATT MUMME SIDELINE



FREDDIE BANKS SIDELINE



BILL BEST SIDELINE



MARCUS PATTON SIDELINE



JAMES FINLEY SIDELINE



ADAM PILAPIL PRESS BOX



JEREMY MOSES PRESS BOX



WILLIAMS SIDELINE



CHAD SAVAGE SIDELINE



PERRY SIDELINE



8/6

1/2

67

17

85

0

Offensive **NOTES**

Car. Highs:

Career 30/10

9/9 150 210 71.4 1696

Year GP/GS Cmp Att. Pct. Yds TD/INT

3/1 17 37 45.9 194

35 100.0 261

17 37 45.9 194

Career 11/9 151 212 71.2 1698

ear GP/GS Rush Yds. Avg. TD

11/7 151 772 5.1

176 981 5.6

27 168 7.3





#11 Clay Millen

6-3, 210, r-Fr., Snoqualmie, Wash.

Was the first freshman to start an opener for CSU since 2010 (Pete Thomas)

Transfer in from Nevada where he previously backed up Carson Strong
Appeared in two games at Nevada and saw first action against New Mexico State (2021)
Father, Hugh, was with the Broncos (1994-95) when he met his mother, Michelle, a Colorado native

#16 Brayden Fowler-Nicolosi Appeared in his first game at Washington State as a true freshman 6-1, 185, Fr., Aledo, Texas

Completed his first passes and threw his first touchdown of his career against Sacramento State - a 52 yard pass to Tory Horton - finishing the game 6-for-15 wiwth 116 yards

Recorded back-to-back-to-back 100-yard games (at Nevada, vs. Utah State, vs. Hawaii)
Transfer from Nevada where he played in 19 games for Norvell and Co., tallying 25 rushes for 210 yards
Posted his career-long rush of 67 yards in a 17-13 win against Hawaii 5-11, 210, Jr., Seattle, Wash.

#27 Jaylen Thomas

#25 Avery Morrow

5-10, 215, r-Jr., Colorado Springs, Colo.

Has been a three-year member of the team, recording 222 rushing yards as a freshman reserve

Year GP/GS Rush Yds. Avg. TD Long Redshirted his sophomore season before adding 180 yards his redshirt sophomore season 10/0 16 34 2.1 Car. Highs: 14 62 4.8 1





#89 Tanner Arkin

6-5, 245, r-Fr., Fort Collins, Colo.

Preseason All-Mountain West Tight End Tallied just 12 receptions in his high school career due a pair of collarbone injuries

Multi-sport athlete who also participated in basketball and track as a prep

Taking over for the 2021 John Mackey Award Winner Trey McBride

Led CSU with five TD receptions in 2021 #84 Gary Williams 6-2, 240, r-Sr., Charlotte, N.C.

Set career bests with 6 catches, 92 yards and two TDs at Hawaii last season

Car. Highs: 3 31 Year GP/GS Rec. Yds. Avg. TD Long 11/2 2 24 12.0 0 Car. Highs: 43

Rec Yds. Avg. TD 61 1000 90.9 7

GP/GS Rec Yds. Avg. TD 11/7 14 125 11.4 0

Career 14/7 15 134 9.8 0

Career 32/13 133 1995 62.3 17





#14 Tory Horton

#18 Justice McCoy

6-2, 180, Jr., Fresno, Calif.

Is one-of-three players on the team to score a touchdown so far this season (Ross-Simmons, Morrow) Brother, Tim, was a two-time, first team All-Mountain West CB at Boise State and sister, Jeanne, is a pro

9th player in school history to have a 3 TD receiving game

Five-year member of the team, starting as a quarterback before moving to wide receiver

Significant contributor on multiple special teams units

Also participated in track and field at Pasadena HS

Year GP/GS Rec. Yds. Avg. TD Long 2022 9/0 0 0 0.0 0

9 196





#85 Justus Ross-Simmons

6-1, 195, Fr., Pasadena, Calif.

6-1, 190, 5th, New Orleans, La.

6-3, 200, Fr., Rochester, N.Y.

One-of-two true freshmen starters in the receiver corps (Louis Brown)

Finished his prep career with over 2,300 yards and 30 touchdowns

Caught his first touchdown of his career at Washington State - a 14-yard pass from Clay Millen

11/9 22 364 16.5 2 76 22 364 16.5 2 76

Year GP/GS Rec. Yds. Avg. TD Long 2022 5/1 0 0.0 0



#83 Louis Brown

#81 Dane Olson

#88 Mehki Fox

6-1, 175, Fr., South Los Angeles, Calif.

5-10, 180, r-Jr., San Diego, Calif.

Is one-of-two true freshman starters in the receiver corps (Justus Ross-Simmons)

Saw first game action primarily on special teams against Sacramento State

Caught 14 touchdowns during his senior season at Inglewood HS

Got first offensive snaps of his career late against Nevada

Two-time honorable mention selection while at Nevada

12 98 10.9 0 24 9/1 98 10.9 0

Year GP/GS Rec. Yds. Avg. TD Long 2022 8/2 18 2.3 0 15 Car. Highs: 15 15.0 0 15



#75 Jacob Gardner

6-4, 315, Jr., Rancho Cucamonga, Calif.

Has started every game he has appeared in over his career - including every game at CSU Was set to start at center before staying at left tackle where he has started every game

#78 Aaron Karas 6-5, 285, Fr., Arvada, Colo. One of four team captains and the second on offense (A'Jon Vivens) Saw his first collegiate action aginst Middle Tennessee as a true freshman

Lettered in track and field at Pomona HS

Brother, Adam, plays offensive line at Air Force

GP/GS Year 2022 Career 2/0



#74 Dante Rivens

6-4, 325, Gr., Houston, Texas

One of four transfer linemen in the five-man unit to begin the season

An honorable mention All-AAC pick in 2020 playing both guard positions at Tulsa

One of 14 players on the roster who has already earned his degree

45/27



#61 Sammy Norris

5-9, 280, r-Fr., Las Vegas, Nev.

Made his first appearance on the line at Washington State Walked on to the team in 2021 and was a contributor on scout team

Was also a wrestler in high school; father, grandfather, and cousin were all college athletes

GP/GS



#58 George Miki-Han

Saw his first collegiate action as a starter against Sacramento State and has started four games this season Comes from a family of college athletes; father played football at Hawaii, siblings were track and field athletes at Cal Poly

6-0, 310, r-Fr., Irvine, Calif.

#76 Keegan Hamilton

6-4, 295, Fr., Denver, Colo.

Made first collegiate appearance on the game winning drive against Hawaii at center

Started in place of the injured Miki-Han at Boise State

Walked on to the team over the summer from Rock Canyon HS

GP/GS Year 2022 5/3 5/3



#67 Gray Davis

6-4, 300, Gr., Dallas, Texas

One of two linemen transfers from Nevada in the starting unit and played multiple spots with the Wolf Pack One of two linemen who has appeared in over 40 games over his career (Dontae Keys)

Honorable mention All-Mountain West in 2021

#57 Trevyn Heil

6-2, 290, r-Fr., Aurora, Colo.

Won a state championship in high school in 2014

Transfer lineman from Nevada where he redshirted Was a three-sport athlete at Grandview HS, playing lacrosse and track & field

Year GP/GS 2022 1/0



#52 Dontae Keys

#50 Owen Snively

6-4, 325, Gr., Fayetteville, N.C.

The most experienced Ram on the roster with over 50 games played across time at North Carolina A&T and FIU

An All-MEAC second team selection in 2019 at NC A&T

One of 14 Rams on the roster who has already earned his degree

A seventh-year collegian, having begun his career at NC A&T in 2016

Has appeared in eight games this season, making his first collegiate start at Washington State Played three sports in high school including baseball and hockey; chose CSU over Rutgers the night before signing day

Year	GP/GS
Career	54/44
2022	9/9

2022

GP/GS

8/2

6-4, 310, r-So., Fremont, N.H.

@CSUStatsInfo • Nov. 25, 2022 • CBS Sports Network • 1:30 p.m. • New Mexico • GAME 12

Car. Highs:

Car. Highs:

Career 18/10

Car. Highs: Year GP/GS

Car. Highs:

Year GP/GS

2022 11/0

2022 11/11

2022 11/0 11 11 22

Car. Highs:

Career 36/17

Car. Highs:

Career 13/7

Car. Highs:

Car. Highs:

Car. Highs:

9/6

13/9



Defensive **NOTES**





#2 CJ Onyechi 6-0, 245, 5th, West Orange, N.J.

Spent five seasons at Rutgers (2017-21) where he tallied 87 tackles, including 12.5 tackles for loss and 5.0 Played in 43 total games over his career with 15 starts, including eight at defensive end in 2021.

#43 Troy Golden 6-1, 225, r-Sr., Orlando, Fla Begins his fifth season with Colorado State playing defensive end.

Has played in 23 career games, recording 13 total tackles, including one tackle for loss in 2020.

Career 54/26 64 139 8.5 19.0 Year GP/GS UT AT TT SACK TFL 2022 11/0 9 16

27 39

8 15 23

UT AT TT SACK

17 40

7 8

UT AT TT SACK

2

2022 11/10 25 42 67 0.5

Career 50/33 103 190 293 9.0

Year GP/GS UT AT TT SACK

ear GP/GS UT AT TT SACK

Career 49/38 139 172 311 4.5

Year GP/GS UT AT TT SACK

ear GP/GS UT AT TT TFL

Year GP/GS UT AT TT TFL INT/PD

UT AT TT

Year GP/GS UT AT TT TFL INT/PD

26

UT AT TT TFL INT/PD

6 14 1.0 Year GP/GS UT AT TT TFL INT/PD

14 36 22

23 52

11 26 0.5

17 15 32

47 25

39 50 89 0.0

2022 11/1 20 21 41 1.0

56 119 17.5

11 13 0.0

0.5

3.0

TFL

1.0

1.0

TFL

1.0

27.5

40

TFL

0.0

0.0

0.5

23.5

TFL

4.0

26.5

TFL

0.0

1.0

INT/PD

0/16

0/0

0/0

3/6

1/2



#90 Grady Kelly 6-2, 275, r-Fr., Navarre, Fla.

#95 Tyler Ouinn

Made his collegiate debut at No. 6/8 Michigan, totalling two tackles. First career action came at Hawai'i in 2021

Recorded his first tackle against Nevada in 2021

Made his collegiate debut at No. 6/8 Michigan

Year GP/GS UT AT TT Saw most extensive action of the season against Nevada, tallying his first solo tackle Car. Highs:





#94 Cam Bariteau 6-1, 300, Jr., Wareham, Mass.

6-1, 280, r-Fr., Duncanville, Texas

Made his collegiate debut at No. 6/8 Michigan helping on a pair of stops Appeared in six games in 2021 as a reserve defensive lineman

Recorded five tackles on the season

#91 James Mitchell 6-1, 295, Jr., Duncanville, Texas Appeared in nine games in 2021 as a reserve, including seven consecutive from Week 3 through Week 9

Finished the season with nine tackles and had a season-best three at Toledo





#8 Mohamed Kamara 6-1, 250, Sr., Newark, N.J.

#92 Mukendi Wa-Kalonji

6-4, 240, r-Fr., Aurora, Colo.

Started the 2022 season opener at No. 6/8 Michigan

Matched career-best of eight tackles and four solo stops vs. Air Force

Had career-bests in TFLs (3.5) and sacks (2.5) vs. Toled Recorded a career-best eight tackles vs. Wyoming in 2020

Had a 50-vard fumble returned for a touchdown at Nevada

Redshirted his freshman season.

Ranked as a three-star recruit out of high school.





#12 Cam'Ron Carter

6-1, 220, 5th, Tucker, Ga.

#49 Drew Kulick

Caught an interception against Utah State that led to a field goal

Led the Rams in 2021 with 101 total tackles

Set career best with 14 total tackles vs. Utah State. Had career-bests of 2.0 sacks and 3.0 tackles for loss vs. Made his collegiate debut at No. 6/8 Michigan and recorded a pair of solo tackles and assisted on another

stop to finsh with three Tallied three tackles for loss against Middle Tennessee this season





#5 Dequan Jackson

6-2, 195, r-Fr., Aurora, Colo.

6-1, 225, 5th, Jacksonville, Fla.

Named a team captain for the season - his fourth time as a captain Had personal-best 15 tackles vs. Utah State

Has surpassed 200 career tackles

Tallied eight solo stops twice in 2021 - at Toledo, at Utah State.

Appeared in four games prior to the season, including two in 2021 before missing the season due to injury

Mother, Linda, and sister, Taylor, played sports at Regis in Denver





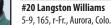
#7 Chigozie Anusiem

#30 Chase Wilson

6-1, 200, r-Sr., La Habra, Calif.

6-1, 225, r-So., Arvada, Colo.

Spent four seasons at Cal (2018-21) where he played 25 games with six starts. Tallied 40 tackles and seven pass break ups over his career with the Bears after redshirting in 2018.



Played in one game prior to the season, making his collegiate debut in the season finale against Nevada Was an All-State athlete in track and field at Eaglecrest HS, holding the school record in the 400 meters and

long jump



#16 Brandon Guzman

5-11, 175, r-So., Pasadena, Calif.

Appeared in four games on special teams in 2021 after redshirting in 2020

Played just three games as a senior in 2019 but returned a punt and interception for scores in those three games with five pass break ups



#10 Greg Laday 6-0, 195, r-Jr., Port Arthur, Texas Played three seasons at Northern Colorado, playing in 11 games with 38 tackles in 2021, added three pass

Appeared in 10 games in 2019, making eight tackles.



#11 Henry Blackburn

6-0, 205, Jr., Boulder, Colo.

Set a career-best 14 tackles at Boise State, including a sack and a forced fumble

First had 10 stops in 2020 finale at San Diego State

#32 Avden Hector

6-0, 210, r-So., Bellevue, Wash.

Broke up the first pass of his career at Boise State

Has two interceptions so far this season for 21 yards, including a game-ending pick vs. Hawaii

Transfer from WSU where he appeared in three games during the 2020 season; did not play in 2021

Was Pac-12 freshman of the week after recording four tackles, two FR, and an INT against Órego



#17 Jack Howell

5-10, 200, So., Fort Collins, Colo.

Made a career-high 17 tackles against Middle Tennessee, including six solo stops and an interception.

2021 Freshman All-American at safety

Made first career start vs. Toledo and had nine tackles

#34 Titus Jones

6-0, 195, r-Jr., Kingston, Ga.

Played in every game in 2021 as a key special teams performer Brother Manny was a five-time letterman on the defensive line for teh Rams, finishing in 2021

Started at Alabama A&M and redshirted





#32 Avden Hector

6-0, 210, r-So., Bellevue, Wash.

Has three interceptions so far this season for 21 yarvds, including a game-ending pick vs. Hawaii Transfer from WSU where he appeared in three games during the 2020 season; did not play in 2021 Was Pac-12 freshman of the week after recording four tackles, two FR, and an INT against Oregon

#20 Langston Williams 5-9, 165, r-Fr., Aurora, Colo. Played in one game prior to the season, making his collegiate debut in the season finale against Nevada Was an All-State athlete in track and field at Eaglecrest HS, holding the school record in the 400 meters and long jump

GP/GS	<u>ut</u>	<u>at</u>	<u> </u>	TFL	INT/PD
10/9	41	61	102	2.5	3/2
r 21/14	82	84	166	6.0	4/6
lighs:				1.5	1/2
GP/GS	UT	AT	TT	TFL	INT/PD
8/0	1	0	1	0.0	0/0
ighs:	4	1	5	0.0	0/0
GP/GS	UT	AT	TT	TFI	INT/PD
	10/9 r 21/14 ighs: GP/GS 8/0 ighs:	10/9 41 r 21/14 82 ighs: 11 GP/GS UT 8/0 1	10/9 41 61 r 21/14 82 84 ighs: 11 11 GP/GS UT AT 8/0 1 0 ighs: 4 1	10/9 41 61 102 r 21/14 82 84 166 ighs: 11 11 17 GP/GS UT AT TT 8/0 1 0 1 ighs: 4 1 5	10/9

2022	9/6	22	14	36	1.0	3/6
Caree	r 12/6	29	20	49	1.0	4/6
Car. H	ighs:	6		8	1.0	1/2
Year	GP/GS	UT	AT	TT	TFL	INT/PD

3/0 0 1 0.0 0/0 Car. Highs:



Special Teams NOTES





#98 Michael Boyle 6-1, 190, Sr., Camas, Wash.

#65 Henry Katleman

5-10, 215, r-Sr., Topanga, Calif.

Made his first field goal against Sacramento State - a 24-yarder in the first half

Hit a 43-yard game winnner at Nevada in Week 5 Appeared in his first game for the Rams at Washington State attempting a 44 yard field goal Started his collegiate career at Hawaii, seeing limited playing time as a kickoff specialist

Made his collegiate debut at No. 6/8 Micigan with a pair of kickoffs averaging 63.0 yards

Had his first touchback in the season opener against the Wolverines

Year	GP/GS	FG	FGA	Lg.	PAT	Pts.
2022	8/0	9	12	43	10-11	37
Caree	r 12/0	9	12	43	10-11	37
Car. Hi	ighs:	1	1_	43	2-2	7
Year	GP/GS	FG	FGA	Lg.	PAT	Pts
2022	11/0	0	0	0	0-0	0
Career	14/0				13-13	25





#41 Paddy Turner 6-5, 200, r-So., Ararat, VIC, Australia

Made his collegiate debut at No. 6/8 Michigan kicking five punts for a 35.8 average

Longest punt of the season so far is 53 yards at (RV) Washington State

Year	GP/GS	Punt	Yds.	Avg.	I-20	LG
2022	11/0	58	2271	39.2	10	56
Career	11/0	58	2271	39.2	10	56
Car. Hi	ghs	8	341	48.25	3	56





6-0, 235, Gr., Phoenix, Ariz.

Joined the team over the summer after transferring from San Diego State Appeared in all 14 games in 2021 for the Aztecs after two seasons at Saddleback College Father, Marc, played in the NFL with the San Diego Chargers and Washington- in the 90s







#25 Avery Morrow 5-11, 210, Jr., Seattle, Wash.

Transfer from Nevada where he played in 19 games for Norvell and Co., tallying 25 rushes for 210 yards

Posted his career-long rush of 42 yards against CSU in the 2021 season finale

Year	PR/Yds.	Lg.	KR/Yds.	Lg.	TD
2022	-/-	-	-/-	-	-
Career	-/-		-/-		
Car. Highs:	-/-	-	-/-	-	-





#14 Tory Horton 6-2, 180, Jr., Fresno, Calif.

Started fielding punts in the game at Nevada Had a season-long return of 28 yards against the Wolf Pack

Brother, Tim, was a two-time, first team All-Mountain West CB at Boise State and sister, Jeanne, is a pro volleyball player

Year	PR/Yds.	Lg.	KR/Yds.	Lg.	TD
2022	9/163	72	-/-	-	1
Career	9/163	72	-/-	-	1
Car. Highs:	3/92	72	-/-		1

2022 SCHEDULE NOTES AND RESULTS

DATE		OPPONENT (RECORD)	LOCATION	BROADCAST	TIME (MT)	RESULT/SERIES	NOTES
Sept. 3	M	at 6/8 MICHIGAN (11-0) Wolverines	Ann Arbor, Mich. Michigan Stadium	ABC	10 a.m.	L, 7-51	Rams fall in front of largest crowd in program history (109,575)
Sept. 10		MIDDLE TENNESSEE (6-5) Blue Raiders	Fort Collins, Colo. Canvas Stadium	Evoca/MWN Local3	2 p.m.	L, 19-34	Fell behind 34-0 and were unable to close the gap
Sept. 17	ALC.	at WASHINGTON STATE (7-4) Cougars	Pullman, Wash. Martin Stadium	Pac-12 Network	3 p.m.	L, 7-38	Failed to score in the first half while allowing 28 points
Sept. 24	S	SACRAMENTO STATE (11-0) Hornets	Fort Collins, Colo. Canvas Stadium	Evoca/MWN Local3	2 p.m	L, 10-41	Rams have been upset by FCS team three in last five games
Oct. 7	NEVADA	at NEVADA (2-9) Wolf Pack	Reno, Nev. Mackay Stadium	FS1	8:30 p.m	W, 17-14	Boyle hits 43-yard FG with no time left for first win of the season
Oct. 15	STATE	UTAH STATE (6-5) Aggies	Fort Collins, Colo. Canvas Stadium	CBS Sports Network	5 p.m.	L, 13-17	Rams suffered Homecoming loss in front of 4th largest crowd
Oct. 22		HAWAII (3-9) Rainbow Warriors	Fort Collins, Colo. Canvas Stadium	Spectrum Sports	2 p.m.	W, 17-13	Defense holds Hawaii to 38 yards of offense in second half
Oct. 29		at BOISE STATE (8-3) Broncos	Boise, Idaho Albertsons Stadium	FS1	5 p.m.	L, 10-49	Rams struggle at the blue turf with just three rushing yards
Nov. 5		at SAN JOSE STATE (6-4) Spartans	San Jose, Calif. CEFCU Stadium	NBC Sports Bay Area	8:30 p.m.	L, 16-28	Rams have highest offense output of the season with 468 yards
Nov. 12	A.S.	WYOMING (7-4) Cowboys	Fort Collins, Colo. Canvas Stadium	CBS Sports Network	5 p.m.	L, 13-14	Turnovers costly in Norvell's first Border War
Nov. 19	A _F	at AIR FORCE (8-3) Falcons	USAFA, Colo. Falcon Stadium	FS2	7 p.m.	L, 12-24	Rams unable to rally from 17-0 deficit at the Academy
Nov. 25		NEW MEXICO (2-9) Lobos	Fort Collins, Colo. Canvas Stadium	CBS Sports Network	1:30	CSU, 43-25	CSU riding an 11-game winning streak over UNM



Head Coach JAY NORVELL

2-9 OVERALL // FIRST YEAR

35-35 Overall/6th Year

Jay Norvell, who led the Nevada Wolf Pack to four bowl games in five seasons (2017-21) as head coach, is the 24th head football coach at Colorado State.

Norvell's offensive coaching acumen is unquestioned as he built a conference title contender at Nevada over his five seasons. Wolf Pack quarterback Carson Strong was a two-time MW Offensive Player of the Year as Nevada led the MW in passing offense in 2021 at 365.8 yards per game. The Wolf Pack have posted four-consecutive winning seasons under Norvell including a pair of bowl wins in 2018 (Arizona) and 2020 (Famous Idaho Potato).

Nevada enjoyed an immense turnaround under Norvell's leadership, and it paid off in the postseason honors as well. Including Strong's consecutive offensive player of the year awards, 16 Nevada student-athletes earned All-MW honors in 2021 led by first-team wide receiver Romeo Doubs, who finished the regular season ranked No. 12 nationally in receiving yards.

Norvell's work with Strong may result in the quarterback going in the early rounds of the 2022 NFL Draft this spring. Strong concluded his 2021 campaign ranked top-10 nationally in completions per game (3rd; 30.4), passing yards (4th; 4,175), passing yards per game (5th; 347.9), passing touchdowns (6th; 36), completion percentage (8th; 69.9) and total offense (8th; 330.6).

In May 2021, Norvell was named the 2020-21 College Coach of the Year by the National Coalition of Minority Football Coaches. He is the first Black head coach in program history, and the first sitting head coach to be hired since Earle Bruce in 1989.

Norvell's resume and experiences reaches to all corners of college and professional football. He has spent time in the Big 10, Big 12, Pac-12, and NFL with the Indianapolis Colts and Oakland Raiders – a period that included an AFC Championship and appearance in Super Bowl XXXVII in 2002 under head coach Bill Callahan.

During his time as an assistant, Norvell coached in every BCS bowl game during the BCS Era including the 2009 BCS National Championship with Oklahoma. Overall, he has been to 22 bowl games as both a player and a coach. An All-Big 10 defensive back during his playing career at lowa under legendary Hawkeyes coach Hayden Fry, Norvell got his first opportunity in coaching under Fry on the offensive side of the football. That move proved fruitful for the young graduate assistant in 1986.

Over stops at Oklahoma, Texas, and Arizona State, Norvell mixed his Air Raid-style offensive scheme with principles of under-center schemes employed in the NFL to put together a highly effective offensive machine. While coaching wide receivers at Oklahoma (2008-14), a period which also including serving as co-offensive coordinator (2011-14), Norvell mentored Oklahoma greats in Kenny Stills, Sterling Shephard and Ryan Broyles, who left Oklahoma as the NCAA's all-time leader in receptions.

His run as Oklahoma coincided with the careers of three of the top four players on OU's all-time receptions list: Broyles, Stills, and Juaquin Iglesias. He also oversaw five of the program's top six single-season reception marks and helped his receiving corps earn 10 all-conference and three academic all-conference first team honors.

The Sooners also enjoyed a potent rushing attack with Norvell on staff as they ranked No. 11 nationally in rushing offense in 2014 and No. 18 in 2013.

Prior to his appointment at Oklahoma, Norvell served as the offensive coordinator and quarterbacks coach at both UCLA (2007) and Nebraska (2004-06). The Cornhuskers were one of only two teams in the nation to rank in the top 25 in total offense, scoring offense, rushing offense and passing offense in 2006. That same year Nebraska totaled nine wins and finished the regular season as Big 12 North Division Champions.

Aside from the college game, Norvell coached for six seasons in the NFL, four of which were with the Colts and two with the Raiders. While with Oakland he coached tight ends for two seasons and worked alongside an offense that included Hall of Fame receivers Jerry Rice and Tim Brown. His trip to the Super Bowl in 2002 was led by an offense that led the NFL in total yards and passing yards per game. Norvell joined the Colts coaching staff in 1998 as the wide receivers coach and mentored Harrison to 385 receptions, 5,376 receiving yards and 48 touchdowns during his tenure. His time with the Colts was also the first four seasons of two-time Super Bowl champion Peyton Manning's career.

Norvell was assistant head coach at lowa State from 1995-97 where he worked with quarterbacks and receivers, including Sage Rosenfels, who went on to play with the Minnesota Vikings. From 1989-94, Norvell coached offensive line, receivers and special teams at Wisconsin, which followed his first full-time position as receivers coach at Northern lowa in 1988.

A 1986 graduate of lowa, Norvell was an All-Big Ten defensive back and recorded a league-high seven interceptions in 1985 as he helped the Hawkeyes put together a 10-2 record, a conference championship and a spot in the Rose Bowl. He was a member of the Chicago Bears in 1987 before he began his coaching career as a graduate assistant at his alma mater.

Norvell, who hails from Madison, Wis., has a wife, Kim, and son, Jaden. He is the author of a book, "Complete Wide Receiver," which was published in 2012.



The Norvell **FILE**

Birthdate: March 28, 1963 (59 years old) **Hometown:** Madison, Wisconsin

Education: lowa, 1986

Family: Wife: Kim, Son: Jaden

Coaching CAREER

1986-87	lowa	Offensive GA
1988	Northern Iowa	Wide Receivers
1989-94	Wisconsin	Offensive Line
		Wide Receivers
		Special Teams
1995-97	Iowa State	Asst. HC/Quarterbacks
		Wide Receivers
1998-01	Indianapolis Colts	Wide Receivers
2002-03	Oakland Raiders	Tight Ends
2004-06	Nebraska	OC/Quarterbacks
2007	UCLA	Offensive Coordinator
		Quarterbacks
2008-10	Oklahoma	Asst. OC/Wide Receivers
2011-14	Oklahoma	Co-OC/Wide Receivers
2015	Texas	Wide Receivers
2016	Arizona State	Wide Receivers

Passing Game Coord. **2017-21** Nevada Head Coach

2017-21 Nevada Head Coach

2022 Colorado State Head Coach

Year-by-Year **RECORDS**

Overall		35-35 (25-22)
2022	Colorado State	2-8 (2-5)
2021	Nevada	8-4 (5-3)
2020	Nevada	7-2 (6-2)
2019	Nevada	7-6 (4-4)
2018	Nevada	8-5 (5-3)
2017	Nevada	3-9 (3-5)

ALL-TIME RECORD **VS. OPPONENTS**

Opponent	Record
Air Force	1-3
Arkansas State	1-0
Boise State	1-3
California	1-0
Colorado State	2-1
Fresno State	2-3
Hawaii	4-2
Idaho State	1-1
Kansas State	0-1
Michigan	0-1
Middle Tennessee	0-1
Nevada	1-0
New Mexico	2-0
New Mexico State	1-0
Northwestern	0-1
Ohio	0-1
Oregon	0-1
Oregon State	1-0
Portland State	1-0
Purdue	1-0
Sacramento State	0-1
San Diego State	3-2
San Jose State	4-3
Toledo	1-1
Tulane	1-0
UNLV	4-1
Utah State	1-2
UTEP	1-0
Vanderbilt	0-1
Washington State	0-2
Weber State	1-0
Wyoming	1-2

Bold indicates opponent on 2022 schedule

Norvell YEAR-BY-YEAR

2017 Nevada Wolf Pack (3-9, 3-5 MW)					
S 2	at Northwestern	L, 31-20	-		
S 9	Toledo	L, 37-24	18,617		
S 16	Idaho State	L, 30-28	16,394		
S 23	at No. 18 Washington Sta	ate L, 45-7	-		
S 30	at Fresno State*	L, 41-21	-		
07	Hawai'i*	W, 35-21	16,566		
O 14	at Colorado State*	L, 44-42	-		
O 20	Air Force*	L, 45-42	16,789		
N 4	at Boise State*	L, 41-14	-		
N 11	San Jose State*	W, 59-14	14,604		
N 18	at San Diego State*	L, 42-23	-		
N 25	UNLV*	W, 23-16	17,359		
2010	Nevada Wolf Pack (8-5, 5-	2 M/M/)			
A 31	Portland State	W, 72-19	17,525		
58	at Vanderbilt	L. 41-10	17,525		
S 15		W. 37-35	20,462		
5 22	at Toledo	L, 63-44			
5 29	at Air Force*	W. 28-25	_		
	Fresno State*	L, 21-3	15,367		
	Boise State*	L, 31-27	21,431		
O 20	at Hawai'i*	W. 40-22	-		
0 27	San Diego State*	W, 28-24	14,545		
N 10	9	W, 49-10	13,755		
N 17	at San Jose State*	W, 21-12	-		
N 24	at UNLV*	L, 34-29	-		
D 29	vs. Arkansas State^	W, 16-13	-		
^ — N	^ — Nova Home Loans Arizona Bowl; Tucson, Ariz.				

2019 Nevada Wolf Pack (7-6, 4-4 MW)				
A 30	Purdue	W, 34-31	20,144	
S 7	at 16 Oregon	L. 77-6	20,144	
5 14	Weber State	,	1/17/	
		W, 19-13	14,174	
S 21	at UTEP	W, 37-21	-	
S 28	Hawai'i*	L 54-3	15,137	
O 12	San Jose State*	W, 41-38	15,311	
0 19	at Utah State*	L, 36-10	-	
0 26	at Wyoming*	L, 31-3	-	
N 2	New Mexico*	W, 21-10	15,631	
N 9	at 24 San Diego State*	W, 17-13	-	
N 23	at Fresno State*	W, 35-28	-	
N 30	UNLV*	L, 33-30 (OT)	16,683	
J 3	Ohio^	L, 30-21	-	
^ — Famous Idaho Potato Bowl; Boise, Idaho				

	rumous iduno rotato bowi, boise, iduno			
2020	Nevada Wolf Pack (7-2,	6-2 MW)		
0 24	Wyoming*	W 37-34	250	
O 31	at UNLV*	W 37-19	-	
N 5	Utah State*	W 34-9	250	
N 14	vs. New Mexico*	W 27-20	-	
N 21	San Diego State*	W 26-21	250	
N 28	at Hawai'i*	L 24-21	-	
D 5	Fresno State*	W 37-26	250	
D 12	vs. San Jose State*	L 30-20	-	
D 22	vs. Tulane^	W 38-27	-	
^ — F	amous Idaho Potato Bov	vl; Boise, Idaho		

2021	2021 Nevada Wolf Pack (8-4, 5-3 MW)						
S 4	at California	W, 22-17	35,117				
S 11	Idaho State	W, 49-10	23,965				
S 18	at 25 Kansas State	L, 38-17	48,768				
02	at Boise State*	W, 41-31	-				
09	New Mexico State	W, 55-28	21,448				
016	Hawai'i*	W, 34-17	22,098				
O 23	at Fresno State*	L, 32-34	33,012				
O 29	UNLV*	W, 51-20	28,960				
N 6	San Jose State*	W, 27-24	17,770				
N 13	at San Diego State*	L, 21-23	11,821				
N 19	Air Force*	L, 39-41	15,206				
N 27	at Colorado State*	W, 52-10	17,465				
2022	Colorado State Rams (2-	9, 2-5 MW)					
S 3	at Michigan	L, 7-51	109,575				
S 10	Middle Tennessee	L, 19-34	27,641				
S 17	at Washington State	L, 7-38	23,611				
S 24	Sacramento State	L, 10-41	25,445				
07	at Nevada*	W, 17-14	18,255				
O 15	Utah State*	L, 13-17	35,009				
O 22	Hawai'i*	W, 17-13	22,843				
O 29	at Boise State*	L, 10-49	33,895				
N 5	at San Jose State*	L, 16-28	16,382				

L, 13-14

L, 12-24

1:30 p.m.

30,300

20,121

CBS SN

N 12 Wyoming*

N 19 at Air Force*

N 25 New Mexico*



Norvell **RECORD BOOK**

PASSING

Pas	sing Yards	Opp.	Date.	Yards
1.	Carson Strong (Nev)	at Fresno State	10/23/21	476
2.	Ty Gangi (Nev)	at Colorado State	10/14/21	428
3.	Carson Strong (Nev)	Wyoming	10/24/20	420
4.	Carson Strong (Nev)	UNLV	10/29/21	417
5.	Ty Gangi (Nev)	at San Diego State	11/18/17	414

Τοι	uchdown Passes	Орр.	Date.	TDs
1.	Carson Strong (Nev)	New Mexico State	10/9/21	6
2.	Carson Strong (Nev)	vs. Tulane	12/22/20	5
	Carson Strong (Nev)	Fresno State	12/5/20	5
4	11 others with	_	_	4

Pas	s Attempts	Opp.	Date.	Atts.
1.	Carson Strong (Nev)	at Fresno State	10/23/21	61
2.	Ty Gangi (Nev)	at San Diego State	11/18/17	54
	Carson Strong (Nev)	UNLV	11/30/19	54
	Carson Strong (Nev)	San Jose State	11/6/21	54
	Carson Strong (Nev)	Hawaii	10/16/21	54

Pas	s Completions	Opp.	Date.	Cmps.
1.	Carson Strong (Nev)	at Fresno State	10/23/21	49
2.	Carson Strong (Nev)	Wyoming	10/14/20	39
3.	Carson Strong (Nev)	UNLV	10/29/21	37
4.	Carson Strong (Nev)	Utah State	11/5/20	36
	Carson Strong (Nev)	San Jose State	11/6/21	36

RECEIVING

Rec	eiving Yards	Орр.	Date.	Yards
1.	Romeo Doubs (Nev)	at UNLV	10/31/20	219
2.	Brendan O'Leary-Orange (Nev).	at SDSU	11/18/17	214
3.	Romeo Doubs (Nev) a	t Fresno State	10/23/21	203
4.	Elijah Cooks (Nev)	vs. Ohio	1/3/20	197
5.	Tory Horton (CSU) a	t San Jose St.	11/5/22	196

Red	eiving Touchdowns	Орр.	Date.	TDs
1.	Tory Horton (CSU)	Middle Tennessee	9/10/22	3
	Tory Horton (Nev)	Fresno State	12/5/20	3
	McLane Mannix (Nev)	Portland State	8/31/18	3
	Brendan O'Leary-Orange (Nev). at SDSU		11/18/17	3
	Romeo Doubs (Nev)	Utah State	11/5/20	3
	Romeo Doubs (Nev)	vs. New Mexico	11/14/20	3

Red	eptions	Орр.	Date.	Recs.
1.	Romeo Doubs (Nev)	at Fresno State	10/23/21	19
2.	Kaleb Fossum (Nev)	at Toledo	9/22/18	15
3.	Elijah Cooks (Nev)	vs. Ohio	1/3/20	14
4.	4 others with	-	_	12

RUSHING

Kus	sning Yaras	Орр.	Date.	Yaras
1.	Kelton Moore (Nev)	Hawaii	10/7/17	216
2.	Toa Taua (Nev)	at Toledo	9/22/18	170
3.	Avery Morrow (CSU)	at Nevada	10/7/22	168
4.	Toa Taua (Nev)	San Jose State	10/12/19	160
5.	Avery Morrow (CSU)	Hawaii	10/24/22	147


Rus	shing Touchdowns	Opp.	Date.	TDs
1.	Toa Taua (Nev)	at Toledo	9/22/18	3
2.	8 others with	-	-	2

Rus	sh Attempts	Opp.	Date.	Atts.
1.	Toa Taua (Nev)	San Jose State	10/12/19	34
2.	Toa Taua (Nev)	at San Jose State	11/17/18	29
3.	Avery Morrow (CSU)	Utah State	10/15/22	27
4.	Avery Morrow (CSU)	Hawaii	10/24/22	26
5.	Avery Morrow (CSU)	at Nevada	10/7/22	24

10	tal Yards	Yard:
1.	Nevada vs. Colorado State, 11/10/18	639
2	Nevada vs. Portland State, 8/31/18	636
3.	Nevada vs. Idaho State, 9/11/21	586
ŀ.	Nevada at Toledo, 9/22/18	582
·.	Nevada vs. Hawaii, 10/7/17	566
	tal Plays	Plays
	Nevada vs. Hawaii, 10/16/21	93
2.	Nevada vs. UNLV, 11/30/19	91
3.	Nevada vs. Idaho State, 9/16/17	89
١.	Nevada vs. San Jose State, 10/12/19	88
·.	Nevada vs. Weber State, 9/14/19	86
	(road game) Nevada at Toledo, 9/22/18	85
ot	tal Points	Points
	Nevada vs. Portland State, 8/31/18	72
2.	Nevada vs. San Jose State, 11/11/17	59
3.	Nevada vs. New Mexico State, 10/9/21	55
l.	Nevada at Colorado State, 11/27/21	52
5.	Nevada vs. UNLV, 10/29/21	51
lig	ghest Yards Per Play	YPF
	Nevada vs. Portland State, 8/31/18	10.1
2.	Nevada at UNLV, 10/31/20	9.2
3.	Nevada vs. Idaho State, 9/11/21	9.0
	Nevada vs. Colorado State, 11/10/18	9.0
5.	Nevada at Colorado State, 11/27/21	8.5
TE	EAM - DEFENSE	
Fe	west Yards Allowed	Yards
1.	Nevada vs. Weber State, 9/14/19	138
2.	Nevada at San Jose State, 11/17/18	200
3.	Nevada vs. Utah State, 11/5/20	210
1.	Nevada at Air Force, 9/29/18	250
5.	Nevada vs. Colorado State, 11/10/18	260
eı	west Points Allowed	Points
i.	Nevada vs. Utah State, 11/5/20	Ç
	Nevada vs. Colorado State, 11/10/18	10
_	Nevada vs. New Mexico, 11/2/19	10
_	Nevada vs. Idaho State, 9/11/21	10
_		
2.	Nevada at Colorado State, 11/27/21	10



This Week IN HISTORY



80 Yards in 40 Seconds wins in 1983 New Mexico Thriller By John Hirn, CSU Historian

Coach Leon Fuller, in his second season at the helm of Colorado State football continued to rebuild a program that just two years prior had not seen a win all year. By the October 29, 1983, game against New Mexico, his football team had a 3-5 record and were scrapping for wins along the way. They knew the rebuild would take time and effort and saw many legendary Rams coming of age. Quarterback Terry Nugent, wide receiver Jeff Champine, running back Steve Bartalo and tight end/H-back Keli McGregor had all begun to become stars.

The team was improving, but the New Mexico tilt would prove to be one of the greatest-come-from-behind victories in modern CSU football. While the game had little meaning on the season, it had more meaning on the team's ability to fight for a win and forget the 0-12 season of 1981.

Foregoing the previous 59:20 of the game in which New Mexico never lost the lead and skip to 40 seconds left in the fourth quarter with the Rams starting a drive at their own 20 and no timeouts left. CSU trailed 24-17 and had been fighting the Lobos tooth and nail all day, but it was these 40 seconds which would determine the outcome during an otherwise mediocre season.

Nugent took the ball and completed three passes to wide receiver Champine, the first for 19 yards, the second for 6 and last for 16. That took the Rams to the Lobo 39-yard line. Nugent then completed his fourth pass to McGregor, 17 yards to the 22-yard line. The clocked stopped to set the ball and Nugent knew he had to watch the time carefully.

On the next play, Nugent was rushed by the Lobo defense and rather than take a sack, he intentionally grounded the ball giving up the penalty for 15 yards. Nugent said after the game, "There was no way I was going to be sacked, if I got sacked, time would have run out. It was a good call. Hey, I'll take that call any day."

Now backed up to the Lobo 37-yard line and only seconds on the clock, Nugent called for the Hail Mary. The play is designed so that it is tipped in the air and an offensive player catches the ball. In this case, Nugent lofted the ball to the end zone, the 6-foot-7 McGregor tipped it and the Rams' Ron Jenkins dove to catch the ball on the 1-yard line. A great play, but not good enough with only 1 second left on the clock.

With fans cheering and hoping for the best, Nugent knew that as soon as the ball was set it needed to be put in play. Nugent, who had called his own plays on the drive didn't huddle and yelled at the top of his lungs so that the New Mexico defense and reporters in the back of the end zone could hear him, "quarterback sneak!" The play wasn't so sneaky, but the Lobos were caught off-guard, and Nugent plunged in for the touchdown.

Fuller said after the game, "With 40 seconds left, Terry had to call his own plays." Pausing for a quick smile, Fuller went on to say, "Maybe it's a good thing we didn't have time to send the plays in. What you just saw was a good example of how to run a 2-minute drill in 40 seconds."

The Rams still trailed by a point and Fuller wasn't going to go for the tie in the days before overtime in college football. The Rams lined up and Nugent dropped back to pass, he double pumped and then fired a strike into the arms of McGregor with no time left on the clock to win 25-24. Fans were jubilant; the players almost couldn't believe what they had just pulled off.

Fuller said after the game, "Our players never gave up. We knew we would pull it out."

The great ending overshadowed a career day for Nugent who completed 32-of-41 passes for 434 yards. Champine broke his own personal best by catching 14 passes for 192 yards. The 1983 Rams went on to a 5-7 record, a far cry from the 0-12 record in 1981 and in three years would put in their best performance of the decade. The New Mexico rivalry dates to 1935, but this game is likely the closest and best finish to a football game against the Lobos in the long history between these two teams.



SEASON CAPTAINS NAMED

At the conclusion of the 2022 camp calendar, Colorado State's players voted on their season-long captains. While there is no set number under head coach Jay Norvell, four players received the most votes from their teammates and will serve as captains for the team this season. *Vivens left the team prior to the Hawaii game*.

COLORADO STATE 2022 CAPTAINS

 LB Dequan Jackson
 Four-Time Captain (2019-22)
 RB A'Jon Vivens
 First-Time Captain

 OL Jacob Gardner
 Transfer in from Nevada
 P Paddy Turner
 Transfer in from Nevada

REPLACING TWO ALL-TIME GREATS

While the Rams have not enjoyed team success in recent years, individual achievement was still visible around the program. Departed from the 2021 roster are two Rams who etched their names solidly atop the record books and will always have a place in Colorado State Football lore: **TE Trey McBride and P Ryan Stonehouse.**

CAREER CAPSULES ON MCBRIDE AND STONEHOUSE

Trey McBride

- · 2021 John Mackey Award Winner
- First Unanimous All-American in program history
- Career record holder for TE receptions (164) and yards (2,100)
- Single-season record holder for TE receptions (90) and yards (1,121)
- The 1,121 yards were the fifth-most ever by an FBS tight end

Ryan Stonehouse

- FBS Record Holder for Career Punt Avg. (47.8)
- Owns three of the top-four single-season punt avg. marks in school history
- Tallied the longest punt in Canvas Stadium history (81 yards) and fourth-longest in school history

WELCOME TO FORT COLLINS, NEWBIES.

Speaking of replacing two greats, Norvell and company got that process started right away via the transfer portal, walk-on program, and first-year signees. In all, the Rams have **52** new players who were not a part of the 2021 roster, including **9** who followed Norvell and many of his coaches from Nevada. All totaled, **23** of those newcomers joined the program via the transfer portal or were a JUCO signee.

2022 FBS, FCS, AND JUCO NEWCOMERS

PLAYER	PREVIOUS SCHOOL
Chigozie Anusiem, DB	California
Dante Bivens, OL	Tulsa
Michael Boyle, K	Hawaii
Cameron Cooper, OL	UTEP
Gray Davis, OL	Nevada
Jacob Gardner, OL	Nevada
D'Andre Greeley	CC of San Francisco
Matt Greenwald, WR	Boise State
Ayden Hector, DB	Washington State
Brycen Heil, DL	Northern Colorado
Trevyn Heil, OL	Nevada
Tory Horton, WR	Nevada
Henry Katleman, K	Oregon

PREVIOUS SCHOOL
FIU
Northern Colorado
Nevada
Nevada
Nevada
Rutgers
San Diego State
El Camino CC
Nevada
Nevada

*WR Melquan Stovall and DB Angel King joined from Nevada but have since left the program.

GREEN (AND GOLD) QUARTERBACK ROOM

Colorado State's quarterback room this season fits the primary school colors - green. In all, the Rams have four quarterbacks with the word "freshman" in their classification, none had ever started a game prior to Millen's start at Michigan, and only Millen had even appeared in a game and attempted a pass (2-for-3 at New Mexico State for 18 yards) prior to this season.

The room is the youngest in the country and the only quarterback room without a sophomore or higher. In terms of cumulative passes attempted entering the season, they are - you guessed it - also the youngest.

COMBINED PASS ATTEMPTS FOR QUARTERBACK ROOMS ENTERING 2022

SCHOOL	TOTAL PASS ATTEMPTS		
Colorado State	3		
Ball State	34		
Kent State	38		
Iowa State	43		
Notre Dame	68		

NOTE **EXPANDED**

Millen, CSU's starter at Michigan, saw his first snaps at New Mexico State while at Nevada on Oct. 9, 2021. He also appeared in the season finale against Colorado State but did not throw a pass.

RECORD BREAKDOWN



COLORADO STATE START CHART

OFFENSE			
Player	2022	Streak	Career
Tanner Arkin, TE	7	-	7
Dante Bivens, OL	11	11	11/27
Louis Brown, WR	1	1	1
Brian Crespo-Jaquez, OL	1	-	1
Gray Davis, OL	11	11	11/31
Brayden Fowler-Nicolosi, QB	1	-	1
Mehki Fox, WR	1	-	1
Jacob Gardner, OL	11	11	11/32
Keegan Hamilton, OL	3	-	3
Tory Horton, WR	11	11	11/13
Dontae Keys, OL	9	7	9/44
George Miki-Han, OL	5	1	5
Clay Millen, QB	9	5	9
Peter Montini, TE	2	-	2
Avery Morrow, RB	7	5	7
Dirk Nelson, OL	1	-	1
Justus Ross-Simmons, WR	9	9	9
Dane Olson, WR	2	-	2
Giles Pooler, QB	1	-	1
Owen Snively, OL	2	-	2
Gary Williams, TE	2	-	5

D	E	F	E	N	S	E

Jordan Williams, TE

Player	2022	Streak	Career
Chigozie Anusiem, DB	11	11	11/17
Cam Bariteau, DL	10	9	10
Henry Blackburn, DB	9	7	16
Cam'Ron Carter, LB	10	9	33
Brandon Guzman, DB	7	-	7
Ayden Hector, DB	6	5	6/8
Brandon Hickerson-Rooks, LB	-	-	2
Jack Howell, DB	9	6	15
Dequan Jackson, LB	11	38	38
Mohamed Kamara, DL	11	12	21
Grady Kelly, DL	9	7	9
Drew Kulick, LB	1	-	1
Greg Laday, DB	4	1	4/13
CJ Onyechi, DL	11	11	11/26

Career numbers for Div. 1 transfers with starts shown as CSU games started/Career games started

2022 MOUNTAIN WEST **STANDINGS**

Overall	MW
8-3	7-0
7-4	5-2
6-5	5-2
8-3	4-3
2-9	2-4
2-9	0-7
7-4	6-1
7-4	5-2
6-4	4-3
4-7	2-5
3-9	2-5
2-9	0-7
	8-3 7-4 6-5 8-3 2-9 2-9 7-4 7-4 6-4 4-7 3-9

FRESHMEN STARTERS AT QUARTERBACK

Freshmen starting at quarterback are becoming more common across the nation, but they've been few and far between at Colorado State. When **Clay Millen** headed out for the first snap in Ann Arbor, he became the first freshman to start an opener for CSU since **Pete Thomas** started all 12 as a true freshman in 2010. Freshmen have been sporadic starters, particularly later in the season, however.

CSU FRESHMEN QUARTERBACK STARTS SINCE 2000

NAME, YEAR	GAMES STARTED
Clay Millen, 2022	9
Giles Pooler, 2022	1
Brayden Fowler-Nicolosi, 2022	1
Collin Hill, 2016	4
Garrett Grayson, 2011	3
Pete Thomas, 2010	12
Caleb Hanie, 2004	5

NOTE EXPANDED		
Freshman Records by a Colorado State QB		
Season, Yards	Pete Thomas - 2,662	
Game, Yards	Pete Thomas - 386 vs. Idaho	
Game, TD Passes	Collin Hill - 4 vs. N. Colorado	
First Start	Collin Hill - 315 vs. N. Colorado	

HOME GROWN RAMS

Colorado State's roster features 37 players from the state of Colorado - by far the most among the three FBS schools in the state - and eight from the Fort Collins/Loveland area. Of those eight, seven are expected to be contributors for the Rams this fall, and all seven grew up together playing pop warner football in the area: **TE Tanner Arkin, OL Brian Crespo-Jacquez, DB Duante Davis, DB Jack Howell, OL Justin Michael**, and **QB Giles Pooler**

WATCH LIST RAMS

Colorado State was well represented on the preseason watch lists as **11 Rams** earned preseason accolades or appeared on watch lists for national awards.

NAME	PRESEASON HONORS
Chigozie Anusiem, DB	Phil Steele, 3rd Team
Tanner Arkin, TE	MW Preseason
Dante Bivens, OL	Phil Steele, 4th Team
Cam'Ron Carter, LB	PFF, 1st Team
Gray Davis, OL	Phil Steele, 2nd Team
Jacob Gardner, OL	Phil Steele, 3rd Team
Tory Horton, WR	Athlon Sports, 2nd Team
	Phil Steele, 2nd Team
	PFF. 3rd Team

NAME	PRESEASON HONORS
Jack Howell, DB	Phil Steele, 2nd Team
	PFF, 2nd Team
Dequan Jackson, LB	Bednarik Award Watch List
	Athlon Sports, 2nd Team
	Phil Steele, 3rd Team
	PFF, Honorable Mention
Mohamed Kamara, DL	Phil Steele, 4th Team
Gary Williams, TE	PFF, 1st Team

THE PORTAL GIVETH, THE PORTAL TAKETH

In Jay Norvell's first signing class, the Rams brought in 16 scholarship players from Division 1 programs via the Transfer Portal - a powerful tool to begin building a roster for his program. However, since the end of spring practices, **20** scholarship players or key walk-on contributors (Camper, Floyd) have gone into the portal or will enter the portal once the window opens in December. As a result, the Rams have **59** scholarship players overall and **52** available to contribute (six out with season-ending injuries or ineligble). This number does not include six former walk-ons who were given scholarships following the Wyoming game.

SCHOLARSHIP BREAKDOWN BY CLASS

REMAINING YEARS (including 2022)	#
0 (COVID Year)	9
1	5
2	10
3	11
4	24

NOTE **expanded**

A number of Rams included in the chart on the left also have the opportunity to pursue a "COVID Year." That number is roughly 20.

In fact, as a result of the above transitions, there are just six players on the 2022 roster who tallied more than 200 offensive or defensive snaps on the 2021 Colorado State roster. Rank of snaps on offense/defense indicated

NAME	# of 2021 O/D SNAPS (RANK)
Cam'Ron Carter, LB	698 (4)
Dequan Jackson, LB	637 (6)
Jack Howell, DB	495 (10)

NAME	# of 2021 O/D SNAPS (RANK)
Gary Williams, TE	416 (11)
Mohamed Kamara, DL	373 (13)
Henry Blackburn, DB	339 (14)

in parentheses.



#NEXTLEVELRAMS

Colorado State will begin the 2022 NFL season with **10** Rams on rosters in the National Football League, either active, practice squad, or injured reserve. TE Trey McBride was a second round draft pick of the Arizona Cardinals and P Ryan Stonehouse made the 53-man roster in Tennessee after unseating 13-year NFL veteran Brett Kern during training camp.

NAME, POS. (Years Lettered)	TEAM	53	PS	INJ
Shaquill Barrett, DL (2011-13)	Tampa Bay Buccaneers	-	-	✓
Michael Gallup, WR (2016-17)	Dallas Cowboys	✓	-	-
Rashard Higgins, WR (2013-15)	Carolina Panthers	✓	-	-
Olabisi Johnson, WR (2015-18)	Minnesota Vikings	-	-	✓
Manny Jones (2018-21)	Arizona Cardinals	✓	-	-
Trey McBride (2018-21)	Arizona Cardinals	✓	-	-
Adam Prentice, FB (2017-19)	New Orleans Saints	✓	-	-
Trent Sieg, LS (2014-17)	Las Vegas Raiders	✓	-	-
Ryan Stonehouse (2018-21)	Tennessee Titans	✓	-	-
Preston Williams (2018)	Carolina Panthers	-	✓	-

20 YEARS SINCE THE 2002 MW CHAMPIONSHIP TEAM

Colorado State owns three Mountain West championships (1999, 2000, 2002) including three of the first four ever crowned since the league's creation in 1999. However, since that last title in 2002, success has been sporadic for the program. Below are the numbers of the 19 seasons since that championship which include 12 non-winning seasons, five bowl games, and six head coaches.

SINCE 2002 BY THE NUMBERS

YEAR	RECORD (MW)	NOTES
2003	7-6 (4-3)	
2004	4-7 (3-4)	
2005	6-6 (5-3)	
2006	4-8 (1-7)	
2007	3-9 (2-6)	Sonny Lubick's final season
2008	7-6 (4-4)	Steve Fairchild's first season
2009	3-9 (0-8)	
2010	3-9 (2-6)	
2011	3-9 (1-6)	
2012	3-8 (3-5)	Jim McElwain's first season
2013	8-6 (5-3)	New Mexico Bowl
2014	10-3 (6-2)	Las Vegas Bowl

YEAR	RECORD (MW)	NOTES
2015	7-6 (5-3)	Mike Bobo's first season
		Arizona Bowl
2016	7-6 (5-3)	Idaho Potato Bowl
2017	7-6 (5-3)	New Mexico Bowl
2018	3-9 (2-6)	
2019	4-8 (3-5)	
2020	1-3 (1-3)	Steve Addazio's first season
2021	3-9 (2-6)	<u> </u>
2022	2-9 (2-5)	Jay Norvell's first season

Overall: 96-139 (.414) Conference: 61-91 (.409)

R.A.M LIFE EXPANDS DEPARTMENT WIDE

Colorado State's player development program was re-imagined in 2020 - using Ohio State as a model - with the creation of **R.A.M. Life**. R.A.M stands for Real and Meaningful and provides Colorado State student-athletes with a playbook for life after their playing days.

The program assists with resume workshops, organizing weekly speakers, and coordinates job fairs to help Colorado State student-athletes secure internships while they earn their degrees. The program was piloted with football from 2020-21 and was expanded to cover the entire department in 2022.

THE NEW RAM WALK

Under head coach Jay Norvell, Colorado State is hosting **two** Ram Walks. One is the standard walk for the public to see the team enter Canvas Stadium prior to the game. The other is a more private affair.

On the night before every game, home and away, when the team goes to the stadium for walk-through, former CSU lettermen are invited back to walk the field, arms locked together, with the current players. Only current players and former players are allowed to participate, meaning Norvell and every staff member is prohibited from being involved.

At the end of the 100-yard walk, two alumni are selected to speak privately to the team about their experiences in the Green and Gold. Current players are encouraged to spend the first 50 yards thinking about the next day's game and the final 50 yards thinking about how they will honor the former players.

2022 MW PLAYERS OF THE WEEK

Aug. 29

Offense: Doug Brumfield, QB, UNLV
Defense: Isaiah Essissima, CB, Nevada
Special Teams: Brandon Talton, PK, Nevada
Freshman: Robert Briggs, RB, Utah State

Sept. 5

Offense: Andrew Peasley, QB, Wyoming Defense: Bentlee Sanders, DB, Nevada Special Teams: John Hoyland, K, Wyoming Freshman: Isaac Larsen, DB, Utah State

Sept. 12

Offense: Brad Roberts, RB, Air Force
Defense: Shae Suiaunoa, LB, Wyoming
Special Teams: John Hoyland, K, Wyoming
Freshman: Christian Washington, RB, New Mexico

Sept. 19

Offense: Aidan Robbins, RB, UNLV
Defense: Reco Hannah, LB, New Mexico
Special Teams: Jonah Dalmas, K, Boise State
Freshman: A.J. Haulcy, S, New Mexico

Sept. 26

Offense: Brad Roberts, RB, Air Force
Defense: Austin Ajiake, LB, UNLV
Special Teams: Jack Browning, PK/P, San Diego St.

Freshman: Jordan Pollard, LB, San Jose State

Oct. 3

Offense: Chevan Cordeiro, QB, San Jose State Defense: DJ Schramm, LB, Boise State Special Teams: Daniel Gutierrez, K, UNLV Freshman: Taylen Green, QB, Boise State

Oct. 10

Offense: Chevan Corderio, QB, San Jose State Defense: Ezekiel Noa, LB, Boise State Special Teams: Jonah Dalmas, PK, Boise State Freshman: Ashton Jeanty, RB, Boise State

Oct. 17

Offense: Brad Roberts, RB, Air Force
Defense: David Perales, DL, Fresno State
Special Teams: Stephen Kotsanlee, P, Utah State
Freshman: Bishop Davenport, QB, Utah State

Oct. 24

Offense: Titus Swen, RB, Wyoming Defense: Michael Shawcroft, LB, San Diego State Special Teams: Jonah Dalmas, K, Boise State

Freshman: A.J. Haulcy, DB, New Mexico

Oct. 31

Offense: Taylen Green, QB, Boise State
Defense: Viliami Fehoko, DE, San Jose State
Special Teams: John Hoyland, PK, Wyoming
Freshman: Taylen Green, QB, Boise State

Nov. 7

Offense: Jake Haener, QB, Fresno State
Defense: Dallas Branch, CB, San Diego State
Special Teams: Connor Coles, PK, Utah State
Freshman: Max Alford, LB, Utah State

Nov. 14

Offense: Jalen Mayden, QB, San Diego State Defense: Ike Larsen, S, Utah State Special Teams: Daniel Gutierrez, PK, UNLV Freshman: Ike Larsen, S, Utah State

Nov. 21

Offense: Jake Haener, QB, Fresno State
Defense: JL Skinner, DB, Boise State

Special Teams: Jack Browning, K, San Diego State

Freshman: Taylen Green, QB, Boise State

Nov. 28 Offense:

Defense: Special Teams: Freshman:

R

TRADITIONS AT CSU

Colorado State has a number of long-standing traditions around its football program. Some are celebrated each game, some only at home, and some only on Homecoming.

» HOMECOMING FLAG

Since 2014, each Homecoming game, one Colorado State player is selected to run out of the tunnel with an Aggie A flag from 1925. The flag was stolen by CU fans during the 1925 Homecoming game and returned for the playing of the 100th Homecoming game in 2014.

Then-head coach Jim McElwain started the tradition which has been carried on ever since.

YEAR	RESULT	RUNNER
2014	W, 16-13 (Utah State)	Max Morgan
2015	W, 38-23 (Air Force)	Sam Carlson
2016	W, 31-24 (Utah State)	CAM the Ram
2017	W, 44-42 (Nevada)	Jake Bennett
2018	W, 20-18 (New Mexico)	Olabisi Johnson
2019	L, 10-24 (San Diego State)	Brendan Fulton
2020	No Homecoming Game	-
2021	W, 32-14 (San Jose State)	Toby McBride
2021	L, 13-17 (Utah State	Henry Blackburn



» **COMATOSE**

Since 1920, military members from the institution have fired the deafening 75 mm cannon "Comatose," an intimidating exclamation point to opponents which just allowed a Rams touchdown, field goal or PAT. Fired today by CSU's Army ROTC, it is **the oldest continuous tradition** associated with CSU Athletics.

At Canvas Stadium, the cannon is located at field level in the southeast corner. The cannon was completely refurbished in Denver in the summer of 2018.



» LARRY LASASSO SPIRIT AWARD

A 1934 graduate of Colorado Agricultural College and former cheerleader for the Aggies, Larry LaSasso returned home from WWII to become the greatest cheerleader in CSU history. Director of Athletics, Harry Hughes, asked LaSasso to help bring some spirit back to Colorado A&M.

Beginning in 1946, LaSasso helped lead Aggie cheers and donned his old cheerleading sweater. He added onto his ensemble by wearing a kilt honoring his Scottish heritage, a beret and white gloves.

Fans around CSU came to recognize the "Aggie Cheerleader" and found his warm personality and love of CSU intoxicating. LaSasso continued to wear his sweater and kilt to homecoming games until 2002; he passed away August 1, 2004 at the age of 92.

In 1983, the Larry LaSasso Spirit Award was created to recognize individuals who have demonstrated exceptional and enduring spirit, enthusiasm, and support for Colorado State Athletics. The winner is presented annually during homecoming weekend.

PAST WINNERS

YEAR	WINNER	YEAR	WINNER
1983	John Schmidt,	2003	Dave & Pat Harder
1984	Jim & Nadine Henry	2004	Bill & Jan Woods
1985	Bob Pike	2005	Tim & Jackie O'Hara
1986	Fum McGraw	2006	George Colby
1987	Bob Reynolds	2007	Harlan Horst
1988	Ren & Sharon Jensen	2008	George Seward
1989	Don and Mae Wise	2009	Jim Smith
1990	John Holthorf	2010	Mike Pierce
1991	Jerry and Carol Rice	2011	Norma Lloyd
	Fred Frantz		Ned Steele
1992	Drew and Liz Case	2012	Jim & Jan Kincaid
1993	Mike Rosser	2013	Kevin Keefe
1994	Don & Rosamary	2014	Jan & Len Carpenter
	Weinmeister	2015	Jill & Randy Burge
1995	Alan & Mary Ashbaugh	2016	Carol & Brian Zick
1996	Mike Demma	2017	John Hirn
	Shorty Long	2018	Jack Capp
1997	Tom Field	2019	Stan Hornung
1998	Jay Laetsch	2020	Not Awarded
1999	John Toliver	2021	Joel Cantalamessa
2000	Barbara Joyce	2022	Mike & Traci Rowe
2001	Gene & Pat Markley		
2002	Dale & Sharon Carlson		

» TRAVELING TROPHIES

Colorado State football enjoys fierce rivalries with three front-range schools. The Rams and their foes battle for a trio of traveling trophies: The Centennial Cup (Colorado), the Bronze Boot (Wyoming) and the Ram-Falcon Trophy (Air Force).

The Bronze Boot is far and away the most important trophy associated with CSU Football and was created in 1968 from an actual leather boot worn by Cpt. Dan Romero during the Vietnam War.



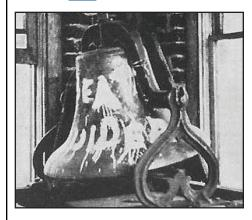
Notes and **TIDBITS**

» OLD MAIN BELL

The story of Colorado State's Old Main Bell, which rings before each home football game and housed in the Iris and Michael Smith Alumni Center and Canvas Stadium, is a long and twisting one.

The bell originally rang throughout the campus of Colorado Agricultural College around 1910 before being stolen in 1919 and hidden away in secrecy, it's location known only to a select few. The bell emerged in February 2016 and delivered by an unknown individual on the driveway of Kristi Bohlender, the Executive Director of CSU's Alumni Association.

A complete rundown of the story by CSU's *Source* can be read **HERE**.



» THE AGGIE A


The prominent white "A" displayed on the foothills overlooking the old Hughes Stadium site is the second-oldest ongoing tradition associated with Colorado State University.

At a special assembly on Dec. 4, 1923, the students of State Agricultural College agreed it was time to erect an emblem to support the University.

The college declared Dec. 12 a special holiday, and students worked from that morning until midafternoon to form the "A."

The following September, students lengthened and widened the "A" to its present size of 450 feet from top to bottom, and 210 feet across at the bottom.

Today, the "A" is an official landmark. Early each fall, freshman football players join forces with several other campus organizations to give the "A" a fresh coat of white paint.





Notes and **TIDBITS**

PUTTING THE FRESH IN FRESHMEN

It's no secret that Colorado State is in the midst of significant roster rebuild in Jay Norvell's first season, and no place is that more evident that in the starting lineup.

The Rams have started multiple freshmen in each game this season, peaking at six against San Jose State, including five on offense (four true freshmen).

GAME	TOT	AL S	STARTERS
at Michigan	3	Clay Millen, Ta	nner Arkin
		(Grady Kelly
Middle Tennesse	e 4	Clay Millen, Ta	nner Arkin
		Grady Kelly, D	Prew Kulick
at Wazzu	2	(Clay Millen
		Justus Ross	s-Simmons
Sacramento Stat	e 4	Clay Millen, Ta	nner Arkin
Geo	rge Miki	Han, Justus Ross	s-Simmons
at Nevada	5	Brayden Fowle	er-Nicolosi,
	Tanr	er Arkin, George	Miki-Han,
	Justus	Ross-Simmons, (Grady Kelly
Utah State	5	Giles Pooler, Ta	nner Arkin
George Miki-Ha	n, Justus	Ross-Simmons, (Grady Kelly
Hawaii	4	(Ilay Millen,
George Miki-Ha	n, Justus	Ross-Simmons, (Grady Kelly
Boise State	5	Clay Millen, (Grady Kelly
Tanner Arkin, Keeg	gan Ham	ilton, Justus Ross	s-Simmons
San Jose State	6	Clay Millen, (Grady Kelly
	M	ehki Fox, Keegan	Hamilton,
Jus	tus Ross	Simmons, Jorda	n Williams
Wyoming	5	Clay Millen, (Grady Kelly
Tanner Arkin, Keeg	gan Ham	ilton, Justus Ross	s-Simmons
Air Force	5	Clay Millen, (Grady Kelly
Jordan William	s, Louis E	Prown, Justus Ros	ss-Simmon

AND THE YOUTH SHALL LEAD THEM

Continuing the youth theme, the Rams starting lineup is comprised of one of the fewest totals of senior starters in the nation in 2022.

For the purpose of this note, senior starters would include anyone participating during their COVID season or with a COVID season remaining.

FEWEST SENIOR STARTERS

Rk./	School TOTA	AL SR. STARTERS
1.	Texas A&M, Wyoming	3
3.	Navy, North Texas, Temple, Ca	al 4
7.	Ball State, Northern Illinois, U	tah 5
10.	Old Dominion, LSU	7
12.	Colorado State, Illinois, Colo	rado 8
	New Mexico	

The eight senior starters for the Rams includes LG Dante Bivens, RG Gray Davis, RT Dontae Keys, DE CJ Onyechi, DE Mohamed Kamara, LB Cam'Ron Carter, LB Dequan Jackson, and CB Chigozie Anusiem.

WHO'S WHO IN THE LINEUP

Sticking with the starter theme, the Rams have utilized a carousel of starters to this point in the season to account for injuries and roster transition. Only three schools in the country have had more players earn a start this season than the Rams.

MOST TOTAL STARTERS

RS
50
49
48
45
43

WALKING ON TO A STARTING ROLE

Colorado State started walk-on redshirt freshman **Giles Pooler** against Utah State as **Clay Millen** recovered from an injury.

Pooler was likely the lone walk-on in the country to start for his team at quarterback that week and the first walk-on to start at quarterback for the Rams since **MJ McPeek** did so in 2012.

Not to be outdone, walk-on true freshman **Keegan Hamilton** started at center against Boise State and San Jose State. He was one of three walkons to start that game for the games (Dane Olson, Ayden Hector)

LET'S CALL IT AN OPPORTUNITY

Putting a silver lining on it - as we do - Colorado State is **one of six FBS programs** to start three different quarterbacks this season following Giles Pooler's start vs. Utah State.

Separating themselves from the pack, the Rams are the only school of the six to do so with three different freshmen.

SCHOOL	TOTAL QBs	CLASSES
Rutgers	4	Sr., So., So., Sr.
Colorado	3	So., Jr., Fr.
Colorado State	3	r-Fr., Fr., r-Fr.
Liberty	3	r-Sr., r-Jr., r-Fr.
Texas Tech	3	Sr., So., r-Fr.
Northern Illinois	3	r-Sr., r-Fr., So.

MORROW'S BREAKOUT

Prior to coming to Colorado State, Avery Morrow's career-best performance was a **five-carry**, **88-yard** night against the Rams to close the 2021 season. He's turned into the bell cow back in a hurry this season, tallying **four** 100-yard rushing games, including three straight.

It was longest streak of consecutive games since Dalyn Dawkins posted four-straight 100+ yard games in 2017.

GAME	CARRIES	YARDS	LONG
at Nevada	24	168	23
Utah State	27	116	26
Hawaii	26	147	67
at San Jose St	. 17	124	56
Wyoming	22	104	15

TAKING TWO

Against Nevada, the Rams jumped out to a 14-point lead on the heels of a pair of defensive scores. Nickelback **Ayden Hector** returned an interception 21 yards for the score, and defensive end **Mukendi Wa-Kalonji** snagged an ill-advised lateral attempt out of the air for a 50-yard fumble return

It was the first time the Rams have tallied a **pair of defensive touchdowns in the same game since Nov. 10, 2012** when **Shaq Barrett** had a 49-yard pick six and **Shaq Bell** had a 30-yard fumble return.

INTERCEPTION STREAK

Colorado State recorded an interception in **six consecutive games** - including three-straight from DB Jack Howell. It was the longest such streak for the program since the 2009 season when the Rams tallied at least one pick in **six consecutive games** to open the season. They are the longest pair of streaks since at least 2000.

BUILDING A LINE

As far as streaks go, Jay Norvell is aiming to snap one as the Rams' new head coach as he builds his roster for the program's future.

Colorado State last had an offensive lineman honored on the league's All-Conference First or Second teams in 2017 - four seasons ago. The Rams had a stellar run of honorees in that group with at least one from 2013 to 2017 for a total of eight first or second team all-conference lineman.

THE FRONT FIVE

Sticking with the offensive line, consistency within that group has been a challenge due to injuries all season. Colorado State started a different combination of the starting five up front in each of the first six games before settling in with the same five for games five, six, and seven. The Rams were back to their old tricks though in Game 8 when Miki-Han missed the game due to injury.

WK	LT	LG	C	RG	RT
1.	Crespo	Bivens	Gardner	Davis	Keys
2.	C. Jackson	Bivens	Gardner	Davis	Keys
3.	Gardner	Bivens	Nelson	Davis	Snively
4.	Gardner	Bivens	Miki-Han	Davis	Snively
5.	Gardner	Bivens	Miki-Han	Davis	Keys
6.	Gardner	Bivens	Miki-Han	Davis	Keys
7.	Gardner	Bivens	Miki-Han	Davis	Keys
8.	Gardner	Bivens	Hamilton	Davis	Keys
9.	Gardner	Bivens	Hamilton	Davis	Keys
10.	Gardner	Bivens	Hamilton	Davis	Keys
11.	Gardner	Bivens	Miki-Han	Davis	Keys



OVERCOMING A DEFICIT

Against Hawaii, the Rams did something that few teams in program history have done before them - they overcame a double-digit halftime deficit.

Trailing 13-3 at halftime, CSU rallied for a 17-13 victory. While it may not seem like much, since 1965, the Rams have trailed by double digits **186 times** and overcame them only **12 times**.

The game also snapped a **19-game streak** of failing to overcome a 4th quarter deficit. The program lost the final two such games under former HC Mike Bobo, all 12 such games under former HC Steve Addazio, and the first five this season under Jay Norvell.

GAME/DATE	HT SCORE	FINAL
at Idaho, Oct. 6, 1973	9-23 (-14)	33-30
UTEP, Nov. 10, 1984	10-24 (-14)	59-31
at Air Force, Nov. 2, 1996	14-28 (-14)	42-41
Utah State, Oct. 8, 2016	10-24 (-14)	31-24
at Hawaii, Sept. 17, 1977	0-13 (-13)	20-16
at New Mexico, Oct. 28, 2005	12-25 (-13)	35-25
vs. Wazzu, Dec. 21, 2013	23-35 (-13)	48-45
Hawaii, Oct. 22, 2022	3-13 (-10)	17-13
at UTEP, Oct. 8, 1977	7-17 (-10)	40-31
New Mexico, Oct. 29, 1983	7-17 (-10)	25-24
at New Mexico, Nov. 21, 1992	0-10 (-10)	14-10
at Fresno State, Nov. 28, 2005	14-24 (-10)	34-31

WALK ON TO SCHOLARSHIP

Following the Wyoming game, Norvell awarded scholarships to six current walk-on players, all of whom have played significant roles for the Rams in 2022, including three in-state players.

NAME, POS.	HOMETOWN
Michael Boyle, K	Camas, Wash.
Keegan Hamilton, OL	Denver, Colo.
Ayden Hector, DB	Bellevue, Wash.
Keegan Holles, RB	Greenwood Village, Colo.
Henry Katleman, K	Topanga, Calif.
Drew Kulick, LB	Aurora, Colo.

OVER 1,000 YARDS

Tory Horton reached 1,000 receiving yards on the season, making it eight-straight season for the program to have a 1,000 yard receiver. The 2020 COVID season is excluded since CSU played just four games.

NAME, YR.	TOTALS
Rashard Higgins, 2014	96 rec 1,750 yds.
Rashard Higgins, 2015	75 rec 1,062 yds.
Michael Gallup, 2016	76 rec 1,272 yds.
Michael Gallup, 2017	100 rec 1,413 yds.
Preston Williams, 2018	96 rec 1,345 yds.
Warren Jackson, 2019	77 rec 1,119 yds.
Trey McBride, 2021	90 rec 1,121 yds.
Tory Horton, 2022	61 rec 1,000 yds.

PINPOINT ACCURACY

Freshman quarterback Clay Millen is chasing history this season and is on-pace to set the program's single-season record for completion percentage in his first season as a starter. He may also become the first quarterback in school history to complete 70-plus percent of his passes.

SINGLE-SEASON COMPLETION PCT.

PLAYER, YEAR	PCT	TOTALS
Clay Millen, 2022	.714	150-210
Pete Thomas, 2010	.647	253-391
Garrett Grayson, 2014	.643	270-420
Nick Stevens, 2016	.642	129-201
Caleb Hanie, 2007	.642	188-293

Notes and **TIDBITS**

	Fl	JTURE SCHEDULES
2023		
Sept. 2		Washington State
Sept. 16	at	Colorado
Sept. 23	at	Middle Tennessee
Sept. 30		Utah Tech
TBD		Air Force
TBD		Boise State
TBD		Nevada
TBD	- 4	San Diego State
TBD	at	Utah State
TBD TBD	at	Wyoming Hawaii
TBD TBD	at at	UNLV
	at	ONEV
2024	a.t	Toyas
Aug. 31 Sept. 7	at	Texas Northern Colorado
Sept. 7		Colorado
Sept. 14		UTEP
TBD		Utah State
TBD		Wyoming
TBD		New Mexico
TBD		San Jose State
TBD	at	Air Force
TBD	at	Boise State
TBD	at	Fresno State
TBD	at	San Diego State
2025		
Aug. 30	at	Washington
Sept. 6		Texas Tech
Sept. 13		Northern Colorado
Sept. 27	at	Vanderbilt
TBD		Air Force
TBD		Fresno State
TBD		Hawaii
TBD		UNLV
TBD	at	New Mexico
TBD	at	Wyoming
TBD	at	Nevada
TBD	at	San Jose State
2026		
Sept. 5	at	Indiana
Sept. 12		Southern Utah
Sept. 19	at	Texas Tech
Sept. 26		Vanderbilt
2027		
Sept. 4		Arizona
Sept. 11	at	Sam Houston
Sept. 18	at	Wisconsin
Sept. 25		Houston Baptist
2028		
Sept. 2	at	Arizona
Sept. 9		Sam Houston
2029		
Sept. 15		Colorado
2030		
Sept. 14	at	Colorado
2033		
Sept. 17	at	Colorado
2034		
Sept. 16		Colorado
2037		
Sept. 19	at	Colorado
2038		





CANVAS STADIUM

Canvas Stadium is the new name for Colorado State University's 36,500-capacity multipurpose stadium that opened on the school's Fort Collins campus in 2017. Canvas Credit Union received naming rights to the facility through a \$37.7 million partnership agreement announced in April 2018. The agreement, which stands as one of the largest collegiate athletic venue naming agreements in history, was part of an ambitious re-branding initiative being undertaken by the previously branded Public Service Credit Union, under the direction of company President and CEO Todd Marksberry.

The \$220 million, 727,000-square-foot stadium proved immensely popular and attractive to fans in its inaugural season of 2017, and drew rave reviews from local and national media, as well national television networks that broadcast Colorado State's games to large audiences. The Rams set an all-time attendance record with a total of 192,369 fans and a per-game average of 32,062, representing a 16-percent attendance increase from 2016—eighth-highest in all of college football. Season ticket sales also reached an all-time high of 15,477, a 40-percent increase from the 2016 total of 11,054.

The return of CSU football games to campus from Hughes Stadium in 2017 brought the pageantry and celebration of Rams game days back to the heart of the university for the first time in 50 years, providing countless new engagement opportunities for the entire university. The stadium's design embraces Colorado's natural beauty, topography and visual connections to the Rocky Mountains from campus and ensures functionality for both game-day and non-game day usage.

The agreement with Canvas Credit Union combined with \$20 million given in 2016 to name Sonny Lubick Field brings the total naming rights revenues at Colorado State to \$57 million for the stadium. This compares favorably with the recently announced \$69 million United Airlines Memorial Coliseum at University of Southern California and the \$41 million Alaska Airlines Field at Husky Stadium at the University of Washington. The Colorado State agreement with Canvas Credit Union is for 15 years and includes annual escalator clauses for inflation, as well as a signing bonus, in recognition of the visibility and success of the stadium.

MOUNTAIN WEST SCHOOLS BY ELEVATION						
UNI	VERSITY	STADIUM	ELEVATION			
_1.	Wyoming	War Memorial Stadium	7,220 ft.			
2.	Air Force	Falcon Stadium	7,163 ft.			
3.	New Mexico	Dreamstyle Stadium	5,312 ft.			
4.	Colorado State	Canvas Stadium	5,004 ft.			
5.	Utah State	Maverik Stadium	4,778 ft.			
6.	Nevada	Mackay Stadium	4,505 ft.			
7.	Boise State	Albertson Stadium	2,842 ft.			
8.	UNLV	Sam Boyd Stadium	2,030 ft.			
9.	Fresno State	Bulldog Stadium	352 ft.			
10.	San Jose State	CEFCU Stadium	82 ft.			
11.	San Diego State	Snapdragon Stadium	46 ft.			
12.	Hawai'i	T.C. Ching Complex	18 ft.			

TOP 10 CROWDS IN CANVAS								
DATE	OPP.	ATT.						
8/26/17	Oregon State	37,584						
10/14/17	Nevada	36,765						
10/13/18	New Mexico	36,514						
10/15/22	Utah State	35,009						
10/9/21	San Jose State	34,780						
10/28/17	Air Force	33,074						
9/3/21	South Dakota St.	32,327						
11/11/17	Boise State	32,166						
10/26/18	Wyoming	32,125						
9/8/18	Arkansas	31,894						

2022 RULE CHANGES

Each offseason, college football's rules and regulations are reviewed. The below are three changes that will be in place for the 2021 season.

Targeting Carryover Appeal Process

In games that have instant replay, when a targeting foul occurs in the second half, the carryover penalty (of sitting out the first half of that player's next game) will be eligible for further appeal. The process will begin with a conference submitting a request to the NCAA national coordinator of officials, who would review video of the play. If it is obvious that a player was incorrectly penalized for targeting, the call would be overturned, and the player would be cleared to play in the first half of the next game.

Deceptive Injury Timeout Investigation Process

Schools and conferences will be able to report questionable scenarios to the national coordinator of officials, who will review and provide feedback to the conference for further action. Any penalties levied would be up to the conference office or school involved.

Blocking Below the Waist

The panel approved a proposal to improve safety and simplify the rules governing blocking below the waist. The proposal will allow blocking below the waist only by linemen and stationary backs inside the tackle box. Outside the tackle box on scrimmage plays, blocking below the waist will be prohibited. Analysis of available NCAA injury surveillance data indicates a decreasing knee injury trend that coincides with recent rules changes in this area.

The above information was provided by the National Football Foundation. For more information visit FootballFoundation.org.

GRADUATED RAMS

Colorado State's 2022 roster includes 13 student-athletes who have already earned their dearees.

David Aggrey

8. Henry Katleman

2. Chigozie Anusiem **Dante Bivens**

9. Dontae Keys

Michael Boyle

10. Greg Laday 11. Justice McCoy

Cameron Cooper **Gray Davis**

12. CJ Onyechi 13. Jacob Raab

Dequan Jackson



2022 **RAMS**

	NUMERICAL ROSTER
2	CJ OnyechiDL
5	Dequan JacksonLB
7	Chigozie AnusiemDB
8	Mohamed KamaraDL
10	Greg LadayDB
11	Henry BlackburnDB
11	Clay MillenQB
12	Cam'Ron CarterLB
12	Giles PoolerQB
13	Jordan WilliamsTE
14	Tory HortonWR
15	Brandon Hickerson-RooksLB
15	Jackson StrattonQB
16	Brayden Fowler-NicolosiQB
16	Brandon GuzmanDB
17	Jack HowellDB
18	Justice McCoyWR
19 20	D'Andre GreeleyDB Langston WilliamsDB
23	Jaseim MitchellLB
25	Avery MorrowRB
26	Duante DavisDB
27	Jaylen ThomasRB
28	David AggreyRB
28	Vann SchieldDB
30	Chase WilsonLB
31	Corey Lambert, JrDB
31	Matt GreenwaldWR
32	Ayden HectorDB
33	Keegan HollesRB
33	Tyson WilliamsDB
34	Titus JonesDB
35	Aaron MooreLB
36	Mychai WilliamsDB
37 38	Jace BellahDB
38	Liam HuberDB Mason VeveRB
39	Sanjay StricklandLB
40	Dawson MenegattiWR
41	Paddy TurnerP
43	Troy GoldenDL
44	DeAndre GillDL
44	Peter MontiniTE
45	Justin SanchezLB
46	Cody PettittLS
47	Jacob RaabLS
49	Drew KulickLB
50	Xavier NailLB
50	Owen SnivelyOL
51	Justin MichaelOL
52	Dontae KeysOL
52	Rocco SchrammLB
53 54	Nuer GatkuothDL
54	Aubrey ScottOL Trevyn HeilOL
58	George Miki-HanOL
59	Coby McNealDL
60	Cameron CooperOL
00	OL

No.	NAME	POS.	нт	WT	CL	HOMETOWN/LAST SCHOOL
80	Damir Abdullah	TE	6-3	200	r-FrRS	West Covina, Calif. (Charter Oak)
28	David Aggrey	RB	5-9	200	r-SrSQ*	Bronx, N.Y. (Rangeview (Colo.))
7	Chigozie Anusiem	DB	6-1	200	5th-TR*	La Habra, Calif. (Sonora/California)
89	Tanner Arkin	TE	6-5	245	r-FrRS	Fort Collins, Colo. (Fossil Ridge)
66	Trey Balsbaugh	Р	6-2	180	FrHS	Las Vegas, Nev. (Bishop Gorman)
94	Cam Bariteau	DL	6-1	300	Jr1L*	Wareham, Mass. (Peddie)
37	Jace Bellah	DB	5-11	180	FrHS	Pueblo, Colo. (Pueblo South)
74	Dante Bivens	OL	6-4	325	GrTR*	Houston, Texas (Klein Collins/Tulsa)
11	Henry Blackburn	DB	6-0	205	Jr2L*	Boulder, Colo. (Fairview)
98	Michael Boyle	K	6-1	190	SrTR	Camas, Wash. (Camas/Hawaii)
83	Louis Brown	WR	6-1	175	FrHS	South Los Angeles, Calif. (Inglewood)
12	Cam'Ron Carter	LB	6-1	220	5th-4L*	Tucker, Ga. (Tucker)
60	Cameron Cooper	OL	6-4	300	r-JrTR	Aurora, Colo. (Grandview)
71	Brian Crespo-Jaquez	OL	6-5	330	r-SoSQ	Fort Collins, Colo. (Poudre)
70	Vlad Dabovich	OL	6-2	270	FrHS	Pueblo, Colo. (Pueblo West)
26	Duante Davis	DB	5-8	180	r-FrRS	Fort Collins, Colo. (Poudre)
67	Gray Davis	OL	6-4	300	GrTR*	Dallas, Texas (Parish Episcopal/Nevada)
79	Tex Elliott	OL	6-4	295	r-SoSQ	Indianapolis, Ind. (Cathedral)
16	Brayden Fowler-Nicolosi		6-1	185	FrHS	Aledo, Texas (Aledo)
88	Mekhi Fox	WR	6-1	195	FrHS	Pasadena, Calif. (Pasadena)
75	Jacob Gardner	OL	6-4	315	JrTR*	Rancho Cucamonga, Calif. (Los Osos/Nevada)
53	Nuer Gatkuoth	DL	6-4	200	FrHS	Edmonton, AB (Champion Prep)
73	Gage Gaynor	OL	6-3	290	r-SoSQ*	
44	DeAndre Gill	DL	6-4	225	FrHS	Seattle, Wash. (Kentwood)
43	Troy Golden	DL	6-1	225	r-Sr2L*	Orlando, Fla. (Olympia)
19	D'Andre Greeley	DB	5-10	190	SoTR	Monroe, La. (CC of San Francisco)
31	Matt Greenwald	WR	6-0	190	r-SoTR*	Boulder, Colo. (Fairview)
16	Brandon Guzman	DB	5-11	175	r-SoSQ	Pasadena, Calif. (Covina)
76	Keegan Hamilton	OL	6-4	295	FrHS	Denver, Colo. (Rock Canyon)
64	Bryan Hansen	PK	6-3	185	FrHS	Colleyville, Texas (Colleyville Heritage)
32	Ayden Hector	DB	6-0	210		Bellevue, Wash. (Eastside Catholic/Washington St.)
99	Brycen Heil	DL	5-10	280	r-SoTR*	Aurora, Colo. (Grandview/Northern Colorado)
57	Trevyn Heil	OL	6-2	290	r-Fr-TR	Aurora, Colo. (Grandview/Northern Colorado) Aurora, Colo. (Grandview/Nevada)
15	Brandon Hickerson-Rooks		6-0	220	5th-1L*	Harrisburg, Pa. (Lackawanna CC)
						Greenwood Village, Colo. (Cherry Creek)
33 14	Keegan Holles	RB WR	6-1 6-2	190 180	FrHS	
	Tory Horton Jack Howell		5-10		JrTR*	Fresno, Calif. (Washington Union/Nevada)
17		DB		200	So1L	Fort Collins, Colo. (Hamilton (Ariz.))
38 5	Liam Huber	DB LB	5-9	180 225	r-FrRS	Boulder, Colo. (Fairview)
_	Dequan Jackson		6-1		5th-4L*	Jacksonville, Fla. (Robert E. Lee)
34	Titus Jones	DB	6-0	195	r-Jr1L	Kingston, Ga. (Woodland/Alabama A&M)
42	Mohamed Kamara	DL	6-1	250	Sr3L*	Newark, N.J. (Central)
78	Aaron Karas	OL	6-5	285	FrHS	Arvada, Colo. (Pomona)
65	Henry Katleman	PK	5-10	215	r-SrTR	Topanga, Calif. (Malibu/Oregon)
90	Grady Kelly	DL	6-2	275	r-FrRS	Navarre, Fla. (Navarre)
52	Dontae Keys	OL	6-4	325	GrTR*	Fayetteville, N.C. (Jack Britt/FIU)
49	Drew Kulick	LB	6-2	195	r-FrRS	Aurora, Colo. (Regis Jesuit)
10	Greg Laday	DB	6-0	195	r-JrTR	Port Arthur, Texas (Port Arthur/N. Colorado)
31	Corey Lambert, Jr.	DB 	5-11	190	FrHS	New Orleans, La. (Brother Martin)
87	Drake Martinez	TE	6-2	220	r-FrRS	Cypress, Texas (St. Thomas)
18	Justice McCoy	WR	6-1	190	5th-1L*	New Orleans, La. (Saint Augustine)
59	Coby McNeal	DL	6-5	250	r-FrRS	Dothan, Ala. (Ashford)
40	Dawson Menegatti	WR	6-2	185	r-SoSQ	Pueblo West, Colo. (Pueblo West)
51	Justin Michael	OL	6-4	285	r-FrRS	Fort Collins, Colo. (Poudre)
58	George Miki-Han	OL	6-0	310	r-FrRS	Irvine, Calif. (Mater Dei)
11	Clay Millen	QB	6-3	210	r-FrTR	Snoqualmie, Wash. (Mount Si/Nevada)



2022 RAMS

No.	NAME	POS.	нт	WT	CL	HOMETOWN/LAST SCHOOL
91	James Mitchell	DL	6-1	295	Jr1L*	Duncanville, Texas (Duncanville)
23	Jaseim Mitchell	LB	6-1	215	r-FrRS	Colorado Springs, Colo. (Harrison)
44	Peter Montini	TE	6-0	225	JrTR*	Plesanton, Calif. (Foothill/Nevada)
35	Aaron Moore	LB	6-0	220	r-So1L*	Oakland, Tenn. (Oakland)
25	Avery Morrow	RB	5-11	210	JrTR*	Seattle, Wash. (Garfield/Nevada)
50	Xavier Nail	LB	6-2	215	FrHS	Arvada, Colo. (Arvada West)
97	Clay Nanke	DL	6-6	215	r-FrRS	Denver, Colo. (Regis Jesuit)
72	Dirk Nelson	OL	6-1	300	r-SoSQ	Visalia, Calif. (Central Valley Christian)
61	Sammy Norris	OL	5-9	280	r-FrRS	Las Vegas, Nev. (Centennial)
62	Moritz Oberhofer	OL	6-4	295	FrHS	Altdorf, Bavaria, Germany (Nürnberg)
82	Ky Oday	WR	5-11	175	FrHS	Denver, Colo. (Cherry Creek)
81	Dane Olson	WR	5-10	180	r-JrSQ	San Diego, Calif. (San Marcos)
2	CJ Onyechi	DL	6-0	245	5th-TR*	West Orange, N.J. (West Orange/Rutgers)
96	Marshon Oxley	DL	6-2	215	FrHS	South Central Los Angeles, Calif. (Inglewood)
46	Cody Pettitt	LS	6-0	215	r-FrRS	Fort Collins, Colo. (Fossil Ridge)
12	Giles Pooler	QB	6-5	210	r-FrRS	Fort Collins, Colo. (St. Xavier (Ky.))
95	Tyler Quinn	DL	6-1	280	r-FrRS	DeSoto, Texas (Duncanville)
47	Jacob Raab	LS	6-2	250	r-SrTR	Del Mar, Calif. (Torrey Pines/San Diego State)
69	Brady Radz	LS	6-2	175	FrHS	Denver, Colo. (Cherry Creek)
85	Justus Ross-Simmons	WR	6-3	200	FrHS	Rochester, N.Y. (Inglewood (Calif.))
45	Justin Sanchez	LB	6-0	215	JrJC	Whittier, Calif. (La Serna/El Camino)
28	Vann Schield	DB	5-11	200	r-FrTR	Castle Pines, Colo. (Rock Canyon/CSU-Pueblo)
52	Rocco Schramm	LB	6-0	210	FrHS	Alamo, Calif. (Monte Vista)
54	Aubrey Scott	OL	6-5	270	FrHS	Compton, Calif. (Leuzinger)
50	Owen Snively	OL	6-4	310	r-SoSQ	Fremont, N.H. (Tilton)
15	Jackson Stratton	QB	6-5	195	FrTR	Mission Bay, Calif. (La Jolla)
39	Sanjay Strickland	LB	6-1	235	Jr1L*	Arvada, Colo. (Pomona)
27	Jaylen Thomas	RB	5-10	215	r-Jr2L	Colorado Springs, Colo. (Vista Ridge)
63	Joey Treccia	OL	6-1	290	FrHS	Parker, Colo. (Ponderosa)
93	Teivis Tuioti	DL	6-3	275	r-SoTR*	Laie, Hawaii (Southeast/Nevada)
41	Paddy Turner	Р	6-5	200	r-FrTR	Ararat, VIC, Australia (Marian/Nevada)
38	Mason Veve	RB	5-8	195	r-FrRS	Erie, Colo. (Erie)
92	Mukendi Wa-Kalonji	DL	6-4	240	r-FrRS	Aurora, Colo. (Grandview)
84	Gary Williams	TE	6-2	235	r-Sr1L*	Charlotte, N.C. (Vance)
13	Jordan Williams	TE	6-5	195	FrHS	Riverside, Calif. (St. Paul)
20	Langston Williams	DB	5-9	165	r-FrRS	Aurora, Colo. (Eaglecrest)
36	Mychai Williams	DB	6-0	170	FrHS	Los Angeles, Calif. (Dorsey)
33	Tyson Williams	DB	6-0	170	FrHS	Loveland, Colo. (Loveland)
30	Chase Wilson	LB	6-1	225	r-So1L*	Arvada, Colo. (Ralston Valley)

Offensive Starts Retu	rning
Dontae Keys, OL	(35)
Jacob Gardner, OL	(21)
Gray Davis, OL	(20)
Dante Bivens, OL	(16)
Gary Williams, TE	3
Tory Horton, WR	(2)

Defensive Starts Returning
Dequan Jackson, LB27
Cam'ron Carter, LB23
CJ Onyechi, DL(15)
Mohamed Kamara, DL10
Greg Laday, DB(9)
Henry Blackburn, DB7
Chigozie Anusiem, DB (6)
Ayden Hector, DB(2)
B. Hickerson-Rooks, LB2

Offensive Starts Lost	
Barry Wesley, OL	40
Trey McBride, TE	32
Cameron Butler, TE	29
Dante Wright, WR	22
David Bailey, RB	(19)
Adam Korutz, OL	16
Cam Reddy, OL	16
E.J. Scott, WR	16
Melguan Stovall, WR	
Todd Centeio, QB	12
Ty McCullouch, WR	10
Mike Ciaffoni, OL	5
Ches Jackson, OL	5
Elijah Johnson, OL	5
Vincent Picozzi, OL	
Jordan Kress, WR	2
Joctavis Phillips, OL	1
A'Jon Vivens, RB	
·	

Defensive Starts Lost	
Manny Jones, DL	36
Devin Phillips, DL	36
Rashad Ajayi, DB	34
Marshaun Cameron, DB	21
Logan Stewart, DB	18
Scott Patchan, DL	16
Toby McBride, DL	15
Tywan Francis, DB	13
Angel King, DB	. (8)
Tavian Brown, LB	5
Robert Floyd, DB	3

	NUMERICAL ROSTER
61	Sammy NorrisOL
62	Moritz OberhoferOL
63	Joey TrecciaOL
64	Bryan HansenPK
65	Henry KatlemanPK
66	Trey BalsbaughP
67	Gray DavisOL
69	Brady RadzLS
70	Vlad DabovichOL
71	Brian Crespo-JaquezOL
72	Dirk NelsonOL
73	Gage GaynorOL
74	Dante BivensOL
75	Jacob GardnerOL
76	Keegan HamiltonOL
78	Aaron KarasOL
79	Tex ElliottOL
80	Damir AbdullahTE
81	Dane OlsonWR
82	Ky OdayWR
83	Louis BrownWR
84	Gary WilliamsTE
85	Justus Ross-SimmonsWR
87	Drake MartinezTE
88	Mekhi FoxWR
89	Tanner ArkinTE
90	Grady KellyDL
91	James MitchellDL
92	Mukendi Wa-KalonjiDL
93	Teivis TuiotiDL
94	Cam BariteauDL
95	Tyler QuinnDL
96	Marshon OxleyDL
97	Clay NankeDL
98	Michael BoyleK
99	Brycen Heil DI



Experience BREAKDOWN

OFFENSE RETURNING LETTERMEN (3)

Running Backs (1)Jaylen Thomas

Offensive Line (0)

,

Tight Ends (1)Gary Williams

Wide Receivers (1)
Justice McCoy

DEFENSE RETURNING LETTERMEN (13)

Defensive Line (4) Cam Bariteau Troy Golden Mohamed Kamara

James Mitchell

Linebackers (6)
Cam'Ron Carter
Brandon HickersonRooks
Dequan Jackson
Aaron Moore
Sanjay Strickland
Chase Wilson

Secondary (3) Henry Blackburn Jack Howell Titus Jones SPECIALISTS (0)

CAREER CONSECUTIVE AND TOTAL STARTS BY YEAR ENTERING 2022

OFFENSE	Yr.	Total	Consec.	.	-Starts	by Year-	
		Starts	Starts	2021	2020	2019	2018
Dontae Keys, OL	Gr.	(35)	12	12	2	12	9
Jacob Gardner, OL	Jr.	(21)	21	12	9	-	-
Gray Davis, OL	Gr.	(20)	12	12	1	7	-
Dante Bivens, OL	Gr.	(16)	-	-	9	7	-
Gary Williams, TE	Sr.	3	-	3	-	-	-
Tory Horton, WR	Jr.	(2)	-	2	-	-	-

Numbers in parentheses include starts at previous Division I schools

DEFENSE	Yr.	Total	Consec.	9			
		Starts	Starts	2021	2020	2019	2018
Dequan Jackson, LB	Gr.	27	27	12	4	11	0
Cam'ron Carter, LB	Gr.	23	16	12	4	6	1
CJ Onyechi, DL	Gr.	(15)	-	8	5	2	-
Mohamed Kamara, DL	Sr.	10	1	3	3	4	-
Greg Laday, DB	Jr.	(9)	-	6	-	3	
Henry Blackburn, DB	Jr.	7	-	5	2	-	-
Chigozie Anusiem, DB	Gr.	(6)	-	3	2	1	-
Ayden Hector, DB	Jr.	(2)	-	-	2	-	-
Brandon Hickerson-Rooks, LB	Sr.	2	-	_	2	_	

GAME-OPENING DRIVES

		CS	U			C	PP	
	Plays	Yds.	TOP	Result	Plays	Yds.	TOP	Result
at Michigan	7	27	3:37	Punt	3	4	0:56	Punt
Middle Tenn.	1	0	0:09	Pick-6	5	18	2:29	Punt
at Washington St.	3	-5	1:57	Punt	4	46	1:01	Punt
Sacramento State	6	11	4:17	Punt	8	74	2:58	TD
at Nevada	3	7	1:54	Punt	3	1	1:13	Punt
Utah State	5	23	1:41	FG	5	41	1:34	INT
Hawaii	7	72	3:53	Downs	11	65	5:36	FG
at Boise State	3	5	1:31	Punt	3	7	2:03	Punt
at San Jose St.	3	75	1:17	TD	5	21	2:48	Punt
Wyoming	3	-4	1:22	Punt	3	3	2:12	Punt
at Air Force	4	24	2:56	Punt	15	80	9:24	TD
New Mexico	-	-	-	-	-	-	-	-

SECOND HALF-OPENING DRIVES

		CS	U			C	PP	
	Plays	Yds.	TOP	Result	Plays	Yds.	TOP	Result
at Michigan	6	20	2:48	Fumble	8	60	3:20	TD
Middle Tenn.	3	-5	1:53	Punt	4	75	1:19	TD
at Washington St.	7	38	3:20	INT	7	70	1:55	FG
Sacramento State	7	20	2:46	Fumble	7	20	4:07	Punt
at Nevada	7	28	4:47	Punt	3	4	1:26	Punt
Utah State	4	13	1:39	Punt	8	46	2:24	FG
Hawaii	10	75	5:37	TD	3	2	1:15	Punt
at Boise State	4	5	1:11	Downs	7	65	2:47	TD
at San Jose St.	6	57	2:40	INT	9	75	4:09	TD
Wyoming	6	10	4:13	Punt	12	62	6:24	Miss FG
at Air Force	8	25	3:32	Downs	3	8	1:51	Punt
New Mexico	-	-	-	-	-	-	-	-



Position STARTS



Howell - 15 Hector - 2



D. Jackson - 37

NK Hector - 6

Laday - 13 Guzman - 7 Onyechi - 27 Hickerson - 2 Bariteau - 10

DT Kelly - 9 I) = Kamara - 13 CB Anusiem - 17

Ross-Simmons - 9

Gardner - 30 Davis - 12 Keys - 2 Crespo - 1

Bivens - 20 Davis - 1 Miki-Han - 5 Gardner - 2 Hamilton - 3 Nelson - 1 Davis - 18 Keys - 12 Bivens - 7 Keys - 31 Snively - 2 Arkin - 7 G. Williams - 5 Montini - 2 J. Williams - 2 WR Horton - 13

WR Olson - 2

Brown - 1 Fox - 1 QB

Millen - 9 Fowler-Nicolosi - 1 Pooler - 1

RB Morrow - 7

Totals include all starts at Div. 1 programs

OFFENSIVE GAME-BY-GAME STARTERS

OPPONENT	QB	RB	WR	WR	WR/TE	LT	LG	С	RG	RT	11
at Michigan	Millen	Vivens	Horton	Stovall	Arkin	Crespo	Bivens	Gardner	Davis	Keys	McCullouch (WR)
Middle Tenn.	Millen	Vivens	Horton	Stovall	Arkin	C. Jackson	Bivens	Gardner	Davis	Keys	McCullouch (WR)
at Washington St.	Millen	Morrow	Horton	Stovall	Ross-Simmons	Gardner	Bivens	Nelson	Davis	Snively	McCullouch (WR)
Sacramento State	Millen	Bailey	Horton	Ross-Simmor	ns Arkin	Gardner	Bivens	Miki-Han	Davis	Snively	McCullouch (WR)
at Nevada	FowNic.	Morrow	Horton	Ross-Simmor	ns Arkin	Gardner	Bivens	Miki-Han	Davis	Keys	Williams (TE)
Utah State	Pooler	Vivens	Horton	Ross-Simmor	ns Arkin	Gardner	Bivens	Miki-Han	Davis	Keys	Montini (TE)
Hawaii	Millen	Morrow	Horton	Ross-Simmor	ns Olson	Gardner	Bivens	Miki-Han	Davis	Keys	Montini (TE)
at Boise State	Millen	Morrow	Horton	Ross-Simmor	ns Olson	Gardner	Bivens	Hamilton	Davis	Keys	Arkin (TE)
at San Jose St.	Millen	Morrow	Horton	Ross-Simmor	ns J. Williams	Gardner	Bivens	Hamilton	Davis	Keys	Fox (WR)
Wyoming	Millen	Morrow	Horton	Ross-Simmor	ns Arkin	Gardner	Bivens	Hamilton	Davis	Keys	Williams (TE)
at Air Force	Millen	Morrow	Horton	Ross-Simmor	ns Brown	Gardner	Bivens	Hamilton	Davis	Keys	Williams (TE)
New Mexico	-	-	-	-	-	-	-	-	-	-	-

DEFENSIVE GAME-BY-GAME STARTERS

OPPONENT	DE	DT	DT	DE	LB	LB	СВ	S	S CI	3	NK
at Michigan	Kamara	Bariteau	Kelly	Onyechi	Carter	Jackson	Laday	Blackburn	King Anusi	eum	Francis
Middle Tenn.	Kamara	Kelly	Phillips	Onyechi	Kulick	Jackson	Laday	Blackburn	Howell Anusi	eum	Francis
at Washington St.	Kamara	Bariteau	Phillips	Onyechi	Carter	Jackson	Laday	King	Howell Anusi	eum	Francis
Sacramento State	Kamara	Bariteau	Phillips	Onyechi	Carter	Jackson	Guzman	King	Howell Anusi	eum	Francis
at Nevada	Kamara	Bariteau	Kelly	Onyechi	Carter	Jackson	Guzman	Blackburn	King Anusi	eum	Hector
Utah State	Kamara	Bariteau	Kelly	Onyechi	Carter	Jackson	Guzman	Blackburn	Howell Anusi	eum	King
Hawaii	Kamara	Bariteau	Kelly	Onyechi	Carter	Jackson	Guzman	Blackburn	Howell Anusi	eum	Hector
at Boise State	Kamara	Bariteau	Kelly	Onyechi	Carter	Jackson	Guzman	Blackburn	Howell Anusi	eum	Hector
at San Jose St.	Kamara	Bariteau	Kelly	Onyechi	Carter	Jackson	Guzman	Blackburn	Howell Anusi	eum	Hector
Wyoming	Kamara	Bariteau	Kelly	Onyechi	Carter	Jackson	Guzman	Blackburn	Howell Anusi	eum	Hector
at Air Force	Kamara	Bariteau	Kelly	Onyechi	Carter	Jackson	Laday	Blackburn	Howell Anusi	eum	Hector
New Mexico	-	-	-	-	-	-	-	-			-

GAME 12 • New Mexico • 1:30 p.m. • CBS Sports Network • Nov. 25, 2022 • @**CSUFootball**



Explosive **PLAYS**

76PassMillen/JR-SBoise State2*72PuntHortonWyoming1*69PassMillen/HortonMiddle Tenn.3*67RushMorrowHawaii156RushMorrowSan Jose St.1*56PassMillen/HortonSac State150Fum.Wa-KalonjiNevada1*48PassMillen/HortonWyoming248PassMillen/HortonMiddle Tenn.3*42PassMillen/HortonSan Jose St.441PassMillen/JR-SSan Jose St.240PassMillen/HortonWyoming240PassMillen/HortonSan Jose St.240PassMillen/HortonSan Jose St.339IntCarterUtah State138PassMillen/HortonMichigan4*33PassMillen/HortonBoise State131PassMillen/JR-SHawaii328PassMillen/JR-SHawaii329PassMillen/JR-SSan Jose St.220PassMillen/JR-SSan Jose St.221PassMillen/ArkinSan Jose St.222PassMillen/ArkinSan Jose St.223PassMillen/HortonNevada425PassMorrowUtah State4 </th <th>Yds</th> <th>Туре</th> <th>Player</th> <th>Орр.</th> <th>Qtr.</th>	Yds	Туре	Player	Орр.	Qtr.
69 Pass Millen/Horton Middle Tenn. 3* 67 Rush Morrow Hawaii 1 56 Rush Morrow San Jose St. 1* 56 Pass Millen/Horton Sac State 1 50 Fum. Wa-Kalonji Nevada 1* 48 Pass Millen/Horton Middle Tenn. 3* 48 Pass Millen/Horton Middle Tenn. 3* 42 Pass Millen/Horton Middle Tenn. 3* 42 Pass Millen/Horton San Jose St. 4 41 Pass Millen/Horton San Jose St. 2 40 Pass Millen/Horton Wyoming 2 40 Pass Stratton/Horton Wyoming 2 40 Pass Stratton/Horton San Jose St. 4* 39 Int Carter Utah State 1 38 Pass Millen/Horton San Jose St. 3 38 Pass Millen/Horton Michigan 4* 39 Pass Millen/Horton Michigan 4* 30 Pass Millen/Horton Michigan 4* 31 Pass Millen/Horton Michigan 4* 32 Pass Millen/Horton Air Force 3* 38 Pass Millen/Horton Nevada 3 39 Pass Millen/Horton Nevada 3 40 Pass Millen/Forton Nevada 4 41 Pass Millen/Horton Nevada 4 42 Pass Millen/Arkin San Jose St. 4 48 Pass Millen/Arkin San Jose St. 4 49 Pass Millen/Arkin San Jose St. 4 40 Pass Millen/Morton Nevada 4 40 Pass Millen/Morton Nevada 4 41 Pass Millen/Morton Nevada 4 42 Pass Millen/Morton Nevada 4 43 Pass Pooler/Montini Utah State 4 44 Pass Millen/McCullouch Washington St. 1 45 Pass Millen/McCullouch Washington St. 1 46 Pass Pooler/Brown Utah State 1 47 Pass Millen/Morton Utah State 1 48 Pass Pooler/Williams Utah State 1 48 Pass Pooler/Williams Utah State 1 48 Pass Pooler/Williams Utah State 1 49 Pass Pooler/Williams Utah State 1	76	Pass	Millen/JR-S	Boise State	2*
67 Rush Morrow Hawaii 1 56 Rush Morrow San Jose St. 1* 56 Pass Millen/Horton Sac State 1 50 Fum. Wa-Kalonji Nevada 1* 48 Pass Millen/Horton Wyoming 2 48 Pass Millen/Horton Middle Tenn. 3* 42 Pass Millen/Horton San Jose St. 4 41 Pass Millen/JR-S San Jose St. 4 41 Pass Millen/JR-S San Jose St. 4 40 Pass Millen/Horton Wyoming 2 40 Pass Stratton/Horton Wyoming 2 40 Pass Millen/Horton San Jose St. 4* 39 Int Carter Utah State 1 38 Pass Millen/Horton San Jose St. 3 34 Pass Millen/Horton San Jose St. 3 34 Pass Millen/Horton Boise State 1 31 Pass Millen/Horton Michigan 4* 32 Pass Millen/Horton Nevada 3 42 Pass Millen/JR-S Hawaii 3 43 Pass Millen/JR-S Hawaii 3 44 Pass Millen/JR-S Hawaii 3 45 Pass Millen/Thomas Washington St. 3 46 Pass Millen/Thomas Washington St. 3 47 Pass Millen/JR-S San Jose St. 4 48 Pass Millen/JR-S San Jose St. 4 49 Pass Millen/Arkin San Jose St. 2 40 Pass Millen/Arkin San Jose St. 4 41 Pass Pooler/Montini Utah State 1 42 Pass Millen/Horton Wyoming 4 43 Pass Millen/Horton Washington St. 1 44 Pass Millen/Horton Wyoming 4 45 Pass Millen/Horton Wyoming 4 46 Pass Pooler/Brown Utah State 1 47 Pass Millen/Horton Wyoming 4 48 Pass Pooler/Williams Pass Nevada 2	72	Punt	Horton	Wyoming	1*
56RushMorrowSan Jose St.1*56PassMillen/HortonSac State150Fum.Wa-KalonjiNevada1*48PassMillen/HortonWyoming248PassMillen/HortonMiddle Tenn.3*42PassMillen/HortonSan Jose St.441PassMillen/HortonWyoming240PassMillen/HortonSan Jose St.4*39IntCarterUtah State138PassMillen/HortonSan Jose St.334PassMillen/HortonMichigan4*33PassMillen/HortonBoise State131PassMillen/HortonAir Force3*28PassMillen/JR-SHawaii327PassMillen/ThomasWashington St.326PassMillen/JR-SSan Jose St.226PassMillen/JR-SSan Jose St.226PassMillen/ArkinSan Jose St.226RushMorrowUtah State1*25PassPooler/MontiniUtah State425PassMillen/HortonWyomiing424PassMillen/HortonWyomiing424PassMillen/HortonWyomiing424PassPooler/BrownUtah State124PassPooler/Brown<	69	Pass	Millen/Horton	Middle Tenn.	3*
56PassMillen/HortonSac State150Fum.Wa-KalonjiNevada1*48PassMillen/HortonWyoming248PassMillen/HortonMiddle Tenn.3*42PassMillen/HortonSan Jose St.441PassMillen/HortonWyoming240PassMillen/HortonSan Jose St.4*39IntCarterUtah State138PassMillen/HortonSan Jose St.334PassMillen/HortonMichigan4*33PassMillen/HortonBoise State131PassMillen/HortonAir Force3*28PassMillen/HortonAir Force3*28PuntTory HortonNevada326PassMillen/JR-SSan Jose St.226PassMillen/JR-SSan Jose St.226PassMillen/ArkinSan Jose St.226RushMorrowUtah State1*26PassFooler/MontiniUtah State425PassMillen/HortonWyomiing424PassMillen/HortonWyomiing424PassMillen/HortonWyomiing424PassPooler/WilliamsUtah State123RushMorrowNevada2	67	Rush	Morrow	Hawaii	
50Fum.Wa-KalonjiNevada1*48PassMillen/HortonWyoming248PassMillen/HortonMiddle Tenn.3*42PassMillen/HortonSan Jose St.441PassMillen/JR-SSan Jose St.240PassMillen/HortonWyoming240PassMillen/HortonSan Jose St.4*39IntCarterUtah State138PassMillen/HortonMichigan4*33PassMillen/HortonBoise State131PassMillen/HortonAir Force3*28PassMillen/HortonAir Force3*29PuntTory HortonNevada320PassMillen/ThomasWashington St.326PassMillen/JR-SSan Jose St.426PassMillen/JR-SSan Jose St.226RushMorrowUtah State1*26PassFooler/MontiniUtah State425PassMillen/HortonWashington St.124PassMillen/HortonWyomiing424PassMillen/HortonWyomiing424PassPooler/BrownUtah State123PassPooler/WilliamsUtah State124PassPooler/WilliamsUtah State123RushMorrow	56	Rush	Morrow	San Jose St.	1*
48PassMillen/HortonWyoming248PassMillen/HortonMiddle Tenn.3*42PassMillen/HortonSan Jose St.441PassMillen/JR-SSan Jose St.240PassMillen/HortonWyoming240PassStratton/HortonSan Jose St.4*39IntCarterUtah State138PassMillen/HortonMichigan4*33PassMillen/HortonBoise State131PassMillen/JR-SHawaii328PassMillen/JR-SHawaii327PassMillen/JR-SHawaii326PassMillen/JR-SSan Jose St.326PassMillen/JR-SSan Jose St.426PassMillen/JR-SSan Jose St.226RushMorrowUtah State1*26PassFooler/MontiniUtah State425PassMillen/McCullouchWashington St.124PassMillen/HortonWyomiing424PassMillen/HortonWyomiing424PassPooler/BrownUtah State123PassPooler/WilliamsUtah State123RushMorrowNevada2	56	Pass	Millen/Horton	Sac State	
48 Pass Millen/Horton Middle Tenn. 3* 42 Pass Millen/Horton San Jose St. 4 41 Pass Millen/JR-S San Jose St. 2 40 Pass Millen/Horton Wyoming 2 40 Pass Stratton/Horton Wyoming 2 40 Pass Millen/Horton Wyoming 2 40 Pass Millen/Horton Wyoming 2 40 Pass Millen/Horton San Jose St. 4* 31 Pass Millen/Horton Michigan 4* 33 Pass Millen/Horton Michigan 4* 33 Pass Millen/Horton Michigan 4* 34 Pass Millen/JR-S Hawaii 3 28 Pass Millen/Horton Nevada 3 29 Pass Millen/JR-S Hawaii 3 20 Pass Millen/JR-S San Jose St. 4 20 Pass Millen/JR-S San Jose St. 2	50	Fum.	Wa-Kalonji	Nevada	1*
42 Pass Millen/Horton San Jose St. 4 41 Pass Millen/JR-S San Jose St. 2 40 Pass Millen/Horton Wyoming 2 40 Pass Millen/Horton San Jose St. 4* 39 Int Carter Utah State 1 38 Pass Millen/Horton Michigan 4* 31 Pass Millen/Horton Boise State 1 31 Pass Millen/JR-S Hawaii 3 28 Pass Millen/Horton Air Force 3* 28 Punt Tory Horton Nevada 3 27 Pass Millen/JR-S San Jose St. 4 26 Pass Millen/JR-S San Jose St. 2 26 Pass Millen/Arkin San Jose St. 2 26 Rush Morrow Utah State 1* 26 Pass Fooler/Montini Utah State 4 25 Pass Millen/McCullouch Washington St. 1 24 Pass Millen/McCullouch Washington St. 1 24 Pass Millen/Horton Wyomiing <	48	Pass	Millen/Horton	Wyoming	2
41 Pass Millen/JR-S San Jose St. 2 40 Pass Millen/Horton Wyoming 2 40 Pass Stratton/Horton San Jose St. 4* 39 Int Carter Utah State 1 38 Pass Millen/Horton Michigan 4* 33 Pass Millen/Horton Boise State 1 31 Pass Millen/JR-S Hawaii 3 28 Pass Millen/Horton Air Force 3* 28 Punt Tory Horton Nevada 3 27 Pass Millen/JR-S San Jose St. 4 26 Pass Millen/JR-S San Jose St. 4 26 Pass Millen/JR-S San Jose St. 2 26 Pass Millen/Horton Nevada 4 25 Pass Morrow Utah State 4 25 Pass Millen/Horton Washington St. 1	48	Pass	Millen/Horton	Middle Tenn.	3*
40PassMillen/HortonWyoming240PassStratton/HortonSan Jose St.4*39IntCarterUtah State138PassMillen/HortonSan Jose St.334PassMillen/HortonMichigan4*33PassMillen/HortonBoise State131PassMillen/JR-SHawaii328PassMillen/HortonAir Force3*28PuntTory HortonNevada327PassMillen/ThomasWashington St.326PassMillen/JR-SSan Jose St.426PassMillen/ArkinSan Jose St.226RushMorrowUtah State1*26PassFowNic./HortonNevada425PassPooler/MontiniUtah State425PassMillen/McCullouchWashington St.124PassMillen/HortonWyomiing424PassPooler/BrownUtah State123PassPooler/WilliamsUtah State323RushMorrowNevada2	42	Pass	Millen/Horton	San Jose St.	4
40PassMillen/HortonWyoming240PassStratton/HortonSan Jose St.4*39IntCarterUtah State138PassMillen/HortonSan Jose St.334PassMillen/HortonMichigan4*33PassMillen/HortonBoise State131PassMillen/JR-SHawaii328PassMillen/HortonAir Force3*28PuntTory HortonNevada327PassMillen/ThomasWashington St.326PassMillen/JR-SSan Jose St.426PassMillen/ArkinSan Jose St.226RushMorrowUtah State1*26PassFowNic./HortonNevada425PassPooler/MontiniUtah State425PassMillen/McCullouchWashington St.124PassMillen/HortonWyomiing424PassPooler/BrownUtah State123PassPooler/WilliamsUtah State323RushMorrowNevada2	41	Pass	Millen/JR-S	San Jose St.	2
39IntCarterUtah State138PassMillen/HortonSan Jose St.334PassMillen/HortonMichigan4*33PassMillen/HortonBoise State131PassMillen/JR-SHawaii328PassMillen/HortonAir Force3*28PuntTory HortonNevada327PassMillen/ThomasWashington St.326PassMillen/JR-SSan Jose St.426PassMillen/ArkinSan Jose St.226RushMorrowUtah State1*26PassFowNic./HortonNevada425PassPooler/MontiniUtah State425PassMillen/HortonWyomiing424PassMillen/HortonWyomiing124PassPooler/BrownUtah State123PassPooler/WilliamsUtah State323RushMorrowNevada2	40	Pass	Millen/Horton	Wyoming	2
38PassMillen/HortonSan Jose St.334PassMillen/HortonMichigan4*33PassMillen/HortonBoise State131PassMillen/JR-SHawaii328PassMillen/HortonAir Force3*28PuntTory HortonNevada327PassMillen/ThomasWashington St.326PassMillen/JR-SSan Jose St.426PassMillen/JR-SSan Jose St.226RushMorrowUtah State1*26PassFowNic./HortonNevada425PassPooler/MontiniUtah State425PassMillen/McCullouchWashington St.124PassMillen/HortonWyomiing424PassPooler/BrownUtah State123PassPooler/WilliamsUtah State323RushMorrowNevada2	40	Pass	Stratton/Horton	San Jose St.	4*
34PassMillen/HortonMichigan4*33PassMillen/HortonBoise State131PassMillen/JR-SHawaii328PassMillen/HortonAir Force3*28PuntTory HortonNevada327PassMillen/ThomasWashington St.326PassMillen/JR-SSan Jose St.426PassMillen/ArkinSan Jose St.226RushMorrowUtah State1*26PassFowNic./HortonNevada425RushMorrowAir Force425PassPooler/MontiniUtah State424PassMillen/HortonWyomiing424PassPooler/BrownUtah State123PassPooler/WilliamsUtah State323RushMorrowNevada2	39	Int	Carter	Utah State	1
33PassMillen/HortonBoise State131PassMillen/JR-SHawaii328PassMillen/HortonAir Force3*28PuntTory HortonNevada327PassMillen/ThomasWashington St.326PassMillen/JR-SSan Jose St.426PassMillen/ArkinSan Jose St.226RushMorrowUtah State1*26PassFowNic./HortonNevada425RushMorrowAir Force425PassPooler/MontiniUtah State424PassMillen/McCullouchWashington St.124PassMillen/HortonWyomiing424PassPooler/BrownUtah State123PassPooler/WilliamsUtah State323RushMorrowNevada2	38	Pass	Millen/Horton	San Jose St.	3
31PassMillen/JR-SHawaii328PassMillen/HortonAir Force3*28PuntTory HortonNevada327PassMillen/ThomasWashington St.326PassMillen/JR-SSan Jose St.426PassMillen/ArkinSan Jose St.226RushMorrowUtah State1*26PassFowNic./HortonNevada425RushMorrowUtah State425PassPooler/MontiniUtah State425PassMillen/McCullouchWashington St.124PassMillen/HortonWyomiing424PassPooler/BrownUtah State123PassPooler/WilliamsUtah State323RushMorrowNevada2	34	Pass	Millen/Horton	Michigan	4*
28PassMillen/HortonAir Force3*28PuntTory HortonNevada327PassMillen/ThomasWashington St.326PassMillen/JR-SSan Jose St.426PassMillen/ArkinSan Jose St.226RushMorrowUtah State1*26PassFowNic./HortonNevada425RushMorrowAir Force425PassPooler/MontiniUtah State425PassMillen/McCullouchWashington St.124PassMillen/HortonWyomiing424PassPooler/BrownUtah State123PassPooler/WilliamsUtah State323RushMorrowNevada2	33	Pass	Millen/Horton	Boise State	1
28PuntTory HortonNevada327PassMillen/ThomasWashington St.326PassMillen/JR-SSan Jose St.426PassMillen/ArkinSan Jose St.226RushMorrowUtah State1*26PassFowNic./HortonNevada425RushMorrowAir Force425PassPooler/MontiniUtah State425PassMillen/McCullouchWashington St.124PassMillen/HortonWyomiing424PassPooler/BrownUtah State123PassPooler/WilliamsUtah State323RushMorrowNevada2	31	Pass	Millen/JR-S	Hawaii	3
27PassMillen/ThomasWashington St.326PassMillen/JR-SSan Jose St.426PassMillen/ArkinSan Jose St.226RushMorrowUtah State1*26PassFowNic./HortonNevada425RushMorrowAir Force425PassPooler/MontiniUtah State425PassMillen/McCullouchWashington St.124PassMillen/HortonWyomiing424PassPooler/BrownUtah State123PassPooler/WilliamsUtah State323RushMorrowNevada2	28	Pass	Millen/Horton	Air Force	3*
26PassMillen/JR-SSan Jose St.426PassMillen/ArkinSan Jose St.226RushMorrowUtah State1*26PassFowNic./HortonNevada425RushMorrowAir Force425PassPooler/MontiniUtah State425PassMillen/McCullouchWashington St.124PassMillen/HortonWyomiling424PassPooler/BrownUtah State123PassPooler/WilliamsUtah State323RushMorrowNevada2	28	Punt	Tory Horton	Nevada	3
26 Pass Millen/Arkin San Jose St. 2 26 Rush Morrow Utah State 1* 26 Pass FowNic./Horton Nevada 4 25 Rush Morrow Air Force 4 25 Pass Pooler/Montini Utah State 4 25 Pass Millen/McCullouch Washington St. 1 24 Pass Millen/Horton Wyomiing 4 24 Pass Pooler/Brown Utah State 1 23 Pass Pooler/Williams Utah State 3 23 Rush Morrow Nevada 2	27	Pass	Millen/Thomas	Washington St	. 3
26 Rush Morrow Utah State 1* 26 Pass FowNic./Horton Nevada 4 25 Rush Morrow Air Force 4 25 Pass Pooler/Montini Utah State 4 25 Pass Millen/McCullouch Washington St. 1 24 Pass Millen/Horton Wyomiing 4 24 Pass Pooler/Brown Utah State 1 23 Pass Pooler/Williams Utah State 3 23 Rush Morrow Nevada 2	26	Pass	Millen/JR-S	San Jose St.	
26PassFowNic./HortonNevada425RushMorrowAir Force425PassPooler/MontiniUtah State425PassMillen/McCullouchWashington St.124PassMillen/HortonWyomiing424PassPooler/BrownUtah State123PassPooler/WilliamsUtah State323RushMorrowNevada2	26	Pass	Millen/Arkin	San Jose St.	2
25RushMorrowAir Force425PassPooler/MontiniUtah State425PassMillen/McCullouchWashington St.124PassMillen/HortonWyomiing424PassPooler/BrownUtah State123PassPooler/WilliamsUtah State323RushMorrowNevada2	26	Rush	Morrow	Utah State	1*
25PassPooler/MontiniUtah State425PassMillen/McCullouchWashington St.124PassMillen/HortonWyomiing424PassPooler/BrownUtah State123PassPooler/WilliamsUtah State323RushMorrowNevada2	26	Pass	FowNic./Horton	Nevada	4
25PassMillen/McCullouchWashington St.124PassMillen/HortonWyomiing424PassPooler/BrownUtah State123PassPooler/WilliamsUtah State323RushMorrowNevada2	25	Rush	Morrow	Air Force	4
24PassMillen/HortonWyomiing424PassPooler/BrownUtah State123PassPooler/WilliamsUtah State323RushMorrowNevada2	25	Pass	Pooler/Montini	Utah State	4
24PassPooler/BrownUtah State123PassPooler/WilliamsUtah State323RushMorrowNevada2	25	Pass	Millen/McCullouch	Washington St	. 1
23PassPooler/WilliamsUtah State323RushMorrowNevada2	24	Pass	Millen/Horton	Wyomiing	4
23 Rush Morrow Nevada 2	24	Pass	Pooler/Brown	Utah State	1
23 Rush Morrow Nevada 2	23	Pass	Pooler/Williams	Utah State	3
23 Pass Millen/Thomas Washington St. 1	23	Rush		Nevada	2
	23	Pass	Millen/Thomas	Washington St	. 1

Yds	Type	Player	Орр.	Qtr.
22	Pass	Millen/JR-S	Air Force	4
22	Pass	Millen/Horton	San Jose St.	2
22	Pass	Millen/Stovall	Washington St	. 3
21	Pass	Millen/Williams	Air Force	4*
21	Pass	Millen/Horton	Wyoming	4
21	Int	Hector	Nevada	1*
21	Pass	Millen/Horton	Michigan	3
20	Rush	Millen	Wyoming	1
20	Pass	Millen/Montini	Wyoming	3
20	Rush	Millen	San Jose St.	2
20	Pass	Millen/Horton	Hawaii	1
20	Pass	Millen/Horton	Middle Tenn.	2
20	Pass	Millen/Stovall	Michigan	1
19	Rush	Millen	Air Force	4
18	Rush	Stratton	San Jose St.	4
18	Rush	Morrow	Utah State	2
18	Rush	Holles	Washington St	. 4
17	Rush	Morrow	Hawaii	3
16	Rush	Morrow	Nevada	3
16	Punt	Horton	Utah State	2
15	Rush	Morrow	Wyoming	4
15	Punt	Horton	Utah State	2
15	Rush	Bailey	Sac State	1
1				

 st Indicates a touchdown-scoring play

BY TYPE (TOUCHDOWNS)
Passing (20+)34 (7)
Rushing (15+)15 (2)
Defensive Return 3 (2)
Kickoff Return (30+) 0 (0)
Punt Return (15+)3 (1)
TOTALS55 (12)
BY GAME
at Michigan3 (1)
Middle Tennessee
at Washington State
at Nevada
Utah State
Hawaii
at Boise State
Wyoming
at Air Force
New Mexico 0 (0)
BY QUARTER
1st21 (5)
2nd14 (2)
3rd20 (4)
4th19 (1)
PASSING (20+)
Clay Millen28 (5)
Jackson Stratton
Giles Pooler
Brayden Fowler-Nicolosi
514)4611161116111611611611611611611611611611
RECEIVING (20+)
Tory Horton
Justus Ross-Simmons 5 (1)
Peter Montini
Melguan Stovall
Jaylen Thomas 2 (0)
Tanner Arkin 1 (0)
Ty McCullouch 1 (0)
Louis Brown
Gary Williams 1 (0)
Jordan Williams 1 (0)
RUSHING (15+)
Avery Morrow
Clay Millen
Jackson Stratton
David Bailey
3
DEFENSIVE RETURN (20+)
Ayden Hector 1 (1)
Mukendi Wa-Kalonji 1 (1)
Cam'Ron Carter 1 (0)
PUNT RETURN (15+)
Tory Horton

GAME-BY-GAME NOTABLES

Opponent	Captains	Coin	Kick or	First	Kick	Game	Helmet	Jersey	Pants	Game
		Toss	Receive	Poss.	Time	Length	Style	Color	Color	Result
at Michigan	Season Captians	Won	Kick	Punt	12:07	3:13	Green	White	White	L, 7-51
Middle Tenn.	Season Captians	Won	Receive	INT	2:07	3:25	Green	Green	Gold	L, 19-34
at Washington St.	Season Captians	Lost	Receive	Punt	2:07	3:38	White	White	Green	L, 7-38
Sacramento State	Season Captians	Lost	Receive	Punt	2:07	2:57	Aggie	Orange	White	L, 10-41
at Nevada	Season Captians	Lost	Receive	Punt	7:41	3:31	Green	White	Gold	W, 17-14
Utah State	Season Captians	Won	Kick	FG	5:02	3:29	Green	Green	Gold	L, 13-17
Hawaii	Season Captians	Won	Kick	Downs	3:07	3:07	Pride	Pride	Pride	W, 17-13
at Boise State	Season Captians	Loss	Receive	Punt	5:10	3:16	Green	White	Gold	L, 10-49
at San Jose St.	Season Captians	Loss	Receive	TD	7:36	3:25	Green	White	Gold	L, 16-28
Wyoming	Season Captians	Won	Kick	Punt	5:02	3:09	Green	Green	Gold	L, 13-14
at Air Force	Season Captians	Loss	Receive	Punt	7:06	2:54	Green	White	Gold	L, 12-24
New Mexico	-	-	-	-	-	_	-	-	-	



Big Play **BREAKDOWN**

TURNOVERS

Forced by CSU					Pts. Off	Forced b	y Opponen	t		
Opponent	Fum	INT	Tot	Pts Off	Margin	Fum	INT	Tot	Pts Off	
at Michigan	0	0	0	0	-10	1	1	2	10	
Middle Tenn.	1	1	2	6	-11	2	2	4	17	
at Washington St.	1	1	2	0	0	1	1	2	0	
Sacramento State	0	1	1	7	0	1	0	1	7	
at Nevada	1	1	2	14	+14	1	2	3	0	
Utah State	1	1	2	6	+6	0	1	1	0	
Hawaii	0	1	1	0	0	0	0	0	0	
at Boise State	1	0	1	0	0	0	1	1	0	
at San Jose St.	0	1	1	0	0	0	2	2	0	
Wyoming	0	1	1	0	0	0	1	1	0	
at Air Force	1	0	0	6	6	0	0	0	0	
New Mexico	-	-	-	-	-	-	-	-	-	
TOTAL	6	8	14	39	+5	6	11	17	34	

COLORADO STATE BIG PLAYS

		Rus	hing			Pas	sing		Specia	l Teams	Defensi	ve Plays
Opponent	15-19	20-29	30-39	40+	20-29	30-39	40-49	50+	Block	Ret. TD	INT	TD
at Michigan	0	0	0	0	2	1	0	0	0	0	0	0
Middle Tenn.	0	0	0	0	2	0	1	1	0	0	1	0
at Washington St.	1	0	0	0	4	0	0	0	0	0	1	0
Sacramento State	1	0	0	0	0	0	0	2	0	0	1	0
at Nevada	1	1	0	0	1	0	0	0	0	0	1	2
Utah State	3	3	0	0	1	0	0	0	1	0	1	0
Hawaii	1	0	0	1	1	1	0	0	0	0	1	0
at Boise State	0	0	0	0	0	1	0	1	0	0	0	0
at San Jose St.	1	1	0	1	3	1	3	0	0	0	1	0
Wyoming	1	1	0	0	3	0	2	0	0	1	1	0
at Air Force	1	1	0	0	3	0	0	0	0	0	0	0
New Mexico	-	-	-	-	-	-	-	-	-	-	-	-
TOTAL	10	7	0	2	20	4	6	4	1	1	8	2

OPPONENT BIG PLAYS

		Rus	hing			Pas	sing		Specia	Teams	Defensiv	ve Plays
Opponent	15-19	20-29	30-39	40+	20-29	30-39	40-49	50+	Block	Ret. TD	INT	TD
at Michigan	3	1	0	1	1	0	0	0	0	0	1	1
Middle Tenn.	0	1	0	0	2	1	1	0	0	0	2	1
at Washington St.	0	3	1	0	4	1	0	0	0	0	1	0
Sacramento State	1	0	0	0	0	2	0	0	0	0	0	0
at Nevada	2	0	0	0	5	0	0	0	0	0	0	0
Utah State	3	2	0	0	0	1	0	0	0	0	1	0
Hawaii	2	0	0	0	2	0	0	0	0	0	0	0
at Boise State	1	1	0	0	5	2	0	0	0	0	1	0
at San Jose St.	0	0	1	0	1	2	0	0	0	0	2	0
Wyoming	0	0	0	0	0	1	0	0	0	0	1	0
at Air Force	3	0	2	0	0	0	0	0	0	0	0	0
New Mexico	-	-	-	-	-	-	-	-	-	-	-	-
TOTAL	15	8	4	1	20	10	1	0	0	0	9	2

SCORING DRIVES

Opponent	No.	Plays	Yards	Time	TD D	rives	Plays	Yards	Time	
at Michigan	1	9	75	5:13	•		9	75	5:13	
Middle Tenn.	3	4	55.6	1:33	3	3	4	55.6	1:33	
at Washington St.	1	11	70	5:18	•		11	70	5:18	
Sacramento State	2	8	80	4:05	•		8	89	3:47	
at Nevada	1	7	53	2:17	()	0	0	0:00	
Utah State	3	5	28.3	1:48	•		6	68	2:33	
Hawaii	3	10	65.6	5:33	2	2	11.5	65.7	6:26	
at Boise State	2	4.5	63	1:59	•	l	2	75	0:39	
at San Jose St.	3	6.7	70	3:25	2	2	4.5	69.5	2:20	
Wyoming	2	6.5	54.5	6:57	()	0	0	0:00	
at Air Force	2	5.5	86	2:28	2	2	5.5	86	2:28	
New Mexico	-	-	-	-			-	-	-	
AVERAGE	2.1	7.2	63.7	3:41	1.	.3	6.0	59.4	3:21	



The Last TIME...

COLORADO STATE - TEAM

Scored 70+ points:	76 at UTEP, Oct. 27, 1973
Scored 60-69 points:	63 at San Diego State, Nov. 26, 2016
Scored 50-59 points:	52 vs. Boise State, Nov. 11, 2017
Scored 40-49 points:	45 at Hawaii, Nov. 20, 2021
Won as a ranked team:	No. 22 vs. New Mexico, Nov. 22, 2014
Defeated a ranked opponent:	vs. 6/7 Colorado (Denver), Aug. 31, 2002
Shut out an opponent:	37-0 vs. Fresno State, Nov. 5, 2016
Did not allow a touchdown:	22-6 at Toledo, Sept. 18, 2021
Was shut out:	0-13 at Utah State, Nov. 23, 2013
600+ yards of total offense:	651 at Hawaii, Nov. 20, 2021
500-599 yards total offense:	551 at New Mexico, Nov. 11, 2019
90+ plays:	109 vs. Boise State, Nov. 2, 2013
80-89 total plays:	85 at Hawaii, Nov. 20, 2021
30+ first downs:	36 vs. Toledo, Sept. 21, 2019
400+ yards rushing:	412 vs. New Mexico, Nov. 19, 2016
300-399 yards rushing:	301 vs. San Jose State, Nov. 18, 2017
60+ rushing attempts:	60 at San Diego State, Nov. 16, 2002
50-59 rushing attempts:	51 vs. Nevada, Nov. 27, 2021
5 rushing touchdowns:	5 vs. Boise State, Nov. 11, 2017
4 rushing touchdowns:	4 at UNLV, Oct. 22, 2016
500+ yards passing	527 at Hawaii, Nov. 20, 2021
400-499 yards passing	420 at New Mexico, Oct. 11, 2019
300-399 yards passing:	333 at San Jose State, Nov. 5, 2022
50+ pass attempts:	54 vs. Toledo, Sept. 21, 2019
35+ pass completions:	36 vs. Boise State, Nov. 2, 2013
6+ touchdown passes:	7 vs. Nevada, Oct. 19, 1974
5 touchdown passes:	5 at Hawaii, Nov. 20, 2021
6+ turnovers:	6 (2 Fum., 4 INT) at USC, Sept. 11, 2004
4+ fumbles lost:	4 vs. Utah State, Nov. 28, 2019
4+ interceptions thrown:	4 vs. Air Force, Oct. 13, 2007
100-yard rusher and 100-yard r	eceiver: Wyoming, Nov. 12, 2022
(Toi	ry Horton - 168 rec.; Avery Morrow - 104 rush)
Two 100-yard rushers:	at San Diego State, Nov. 26, 2016
	(Izzy Mathews - 104; Dalyn Dawkins - 103)
Three 100-yard rushers:	vs. New Mexico, Nov. 19, 2016
	y - 127; Izzy Mathews - 107; Dalyn Dawkins - 102)
Two 100-yard receivers:	vs. South Dakota State, Sept. 3, 2021
	(Trey McBride - 116; Dante Wright - 103)
Three 100-yard receivers:	Vs. UNLV, Nov. 2, 2019 (A. Hawkins - 99 yds.)
Returned a kickoff for TD:	vs. UNI V. Nov. 2, 2019 (A. Hawkins - 99 vds.)
	15: 0:121/1:01:2/20:5 (1:1:01:1:1:1:1:1:1:1:1:1:1:1:1:1:1:1:1:
Returned the opening KO for TI	Same as above
Returned a punt for TD:	Same as above Nyoming, Nov. 12, 2022 (T. Horton - 72 yds.)
Returned a punt for TD: Name of the Name of TD: Name o	Same as above Myoming, Nov. 12, 2022 (T. Horton - 72 yds.) ns: at Fresno State, Nov. 28, 2015
Returned a punt for TD: No. Had 2 special teams touchdown (Joe Hansley - 75 and 6	Same as above Nyoming, Nov. 12, 2022 (T. Horton - 72 yds.) as: at Fresno State, Nov. 28, 2015 14 yd. punt returns; Kevin Nutt - 96 yd. kick return)
Returned a punt for TD: Had 2 special teams touchdown (Joe Hansley - 75 and 6 Returned an INT for TD:	Nyoming, Nov. 12, 2022 (T. Horton - 72 yds.) s: at Fresno State, Nov. 28, 2015 17 yd. punt returns; Kevin Nutt - 96 yd. kick return) at Nevada, Oct. 7, 2022 (A. Hector - 21 yds.)
Returned a punt for TD: Had 2 special teams touchdown (Joe Hansley - 75 and 6 Returned an INT for TD: Returned a fumble for a TD:	Nyoming, Nov. 12, 2022 (T. Horton - 72 yds.) s: at Fresno State, Nov. 28, 2015 17 yd. punt returns; Kevin Nutt - 96 yd. kick return) at Nevada, Oct. 7, 2022 (A. Hector - 21 yds.) t Nevada, Oct. 7, 2022 (M. Wa-Kalonji - 50 yds.)
Returned a punt for TD: Had 2 special teams touchdown (Joe Hansley - 75 and 6 Returned an INT for TD: Returned a fumble for a TD: at Returned a blocked punt for TD	Same as above Myoming, Nov. 12, 2022 (T. Horton - 72 yds.) ns: at Fresno State, Nov. 28, 2015 17 yd. punt returns; Kevin Nutt - 96 yd. kick return) at Nevada, Oct. 7, 2022 (A. Hector - 21 yds.) t Nevada, Oct. 7, 2022 (M. Wa-Kalonji - 50 yds.) Research on-going
Returned a punt for TD: Had 2 special teams touchdown (Joe Hansley - 75 and 6 Returned an INT for TD: Returned a fumble for a TD: at Returned a blocked punt for TD: Returned a blocked FG for TD:	Nyoming, Nov. 12, 2022 (T. Horton - 72 yds.) Ins: at Fresno State, Nov. 28, 2015 In yd. punt returns; Kevin Nutt - 96 yd. kick return) Int Nevada, Oct. 7, 2022 (A. Hector - 21 yds.) It Nevada, Oct. 7, 2022 (M. Wa-Kalonji - 50 yds.) It Research on-going Research on-going
Returned a punt for TD: Had 2 special teams touchdown (Joe Hansley - 75 and 6 Returned an INT for TD: Returned a fumble for a TD: at Returned a blocked punt for TD: Returned a blocked FG for TD: Returned a blocked XP for a sco	Same as above Nyoming, Nov. 12, 2022 (T. Horton - 72 yds.) ns: at Fresno State, Nov. 28, 2015 17 yd. punt returns; Kevin Nutt - 96 yd. kick return) at Nevada, Oct. 7, 2022 (A. Hector - 21 yds.) 18 Nevada, Oct. 7, 2022 (M. Wa-Kalonji - 50 yds.) 19 Research on-going Research on-going nre: Research on-going
Returned a punt for TD: Had 2 special teams touchdown (Joe Hansley - 75 and 6 Returned an INT for TD: Returned a fumble for a TD: at Returned a blocked punt for TD: Returned a blocked FG for TD: Returned a blocked XP for a sco	Same as above Myoming, Nov. 12, 2022 (T. Horton - 72 yds.) ns: at Fresno State, Nov. 28, 2015 17 yd. punt returns; Kevin Nutt - 96 yd. kick return) at Nevada, Oct. 7, 2022 (A. Hector - 21 yds.) t Nevada, Oct. 7, 2022 (M. Wa-Kalonji - 50 yds.) Research on-going Research on-going at Nevada, Oct. 7, 2022 at Nevada, Oct. 7, 2022
Returned a punt for TD: Had 2 special teams touchdown (Joe Hansley - 75 and 6 Returned an INT for TD: Returned a fumble for a TD: at Returned a blocked punt for TD: Returned a blocked FG for TD: Returned a blocked XP for a sco Had 2 defensive touchdowns: (Ayden Hector 21 yd. INT retu	Same as above Nyoming, Nov. 12, 2022 (T. Horton - 72 yds.) ns: at Fresno State, Nov. 28, 2015 17 yd. punt returns; Kevin Nutt - 96 yd. kick return) at Nevada, Oct. 7, 2022 (A. Hector - 21 yds.) 18 Nevada, Oct. 7, 2022 (M. Wa-Kalonji - 50 yds.) 19 Research on-going 10 Research on-going 10 Research on-going 11 Research on-going 12 Are; Mukendi Wa-Kalonji 50 yd. fumble return)
Returned a punt for TD: Had 2 special teams touchdown (Joe Hansley - 75 and 6 Returned an INT for TD: Returned a fumble for a TD: at Returned a blocked punt for TD: Returned a blocked FG for TD: Returned a blocked XP for a sco Had 2 defensive touchdowns: (Ayden Hector 21 yd. INT retu	Same as above Nyoming, Nov. 12, 2022 (T. Horton - 72 yds.) ns: at Fresno State, Nov. 28, 2015 17 yd. punt returns; Kevin Nutt - 96 yd. kick return) at Nevada, Oct. 7, 2022 (A. Hector - 21 yds.) 18 Nevada, Oct. 7, 2022 (M. Wa-Kalonji - 50 yds.) 19 Research on-going 10 Research on-going 10 Research on-going 11 Nevada, Oct. 7, 2022 12 rn; Mukendi Wa-Kalonji 50 yd. fumble return) 11 Utah State, Oct. 15, 2022 (D. Olson)
Returned a punt for TD: Had 2 special teams touchdown (Joe Hansley - 75 and 6 Returned an INT for TD: Returned a fumble for a TD: at Returned a blocked punt for TD: Returned a blocked FG for TD: Returned a blocked XP for a sco Had 2 defensive touchdowns: (Ayden Hector 21 yd. INT retu Blocked a punt: Blocked a field goal:	Nyoming, Nov. 12, 2022 (T. Horton - 72 yds.) Ins: at Fresno State, Nov. 28, 2015 It yd. punt returns; Kevin Nutt - 96 yd. kick return) at Nevada, Oct. 7, 2022 (A. Hector - 21 yds.) Research on-going Research on-going Research on-going at Nevada, Oct. 7, 2022 In; Mukendi Wa-Kalonji 50 yd. fumble return) Utah State, Oct. 15, 2022 (D. Olson) at New Mexico, Nov. 21, 2015 (D. Elliott)
Returned a punt for TD: Had 2 special teams touchdown (Joe Hansley - 75 and 6 Returned an INT for TD: Returned a fumble for a TD: at Returned a blocked punt for TD: Returned a blocked FG for TD: Returned a blocked XP for a scot Had 2 defensive touchdowns: (Ayden Hector 21 yd. INT retu Blocked a punt: Blocked a field goal: Blocked 2 field goals:	Nyoming, Nov. 12, 2022 (T. Horton - 72 yds.) Ins: at Fresno State, Nov. 28, 2015 It yd. punt returns; Kevin Nutt - 96 yd. kick return) at Nevada, Oct. 7, 2022 (A. Hector - 21 yds.) Research on-going Research on-going at Nevada, Oct. 7, 2022 In; Mukendi Wa-Kalonji 50 yd. fumble return) Utah State, Oct. 15, 2022 (D. Olson) at New Mexico, Nov. 21, 2015 (D. Elliott) vs. Cal Poly, Sept. 14, 2013 (S. Barrett, both)
Returned a punt for TD: Had 2 special teams touchdown (Joe Hansley - 75 and 6 Returned an INT for TD: Returned a fumble for a TD: at Returned a blocked punt for TD: Returned a blocked FG for TD: Returned a blocked XP for a sco Had 2 defensive touchdowns: (Ayden Hector 21 yd. INT retu Blocked a punt: Blocked a field goal:	Nyoming, Nov. 12, 2022 (T. Horton - 72 yds.) Ins: at Fresno State, Nov. 28, 2015 It yd. punt returns; Kevin Nutt - 96 yd. kick return) at Nevada, Oct. 7, 2022 (A. Hector - 21 yds.) Research on-going Research on-going at Nevada, Oct. 7, 2022 Ins: Research on-going at Nevada, Oct. 7, 2022 Ins: Mukendi Wa-Kalonji 50 yd. fumble return) Utah State, Oct. 15, 2022 (D. Olson) at New Mexico, Nov. 21, 2015 (D. Elliott) vs. Cal Poly, Sept. 14, 2013 (S. Barrett, both) at Boise State, Sept. 6, 2014 (J. Kawulok)
Returned a punt for TD: Had 2 special teams touchdown (Joe Hansley - 75 and 6 Returned an INT for TD: Returned a fumble for a TD: at Returned a blocked punt for TD: Returned a blocked FG for TD: Returned a blocked XP for a sco Had 2 defensive touchdowns: (Ayden Hector 21 yd. INT retu Blocked a punt: Blocked a field goal: Blocked 2 field goals: Blocked a PAT:	Nyoming, Nov. 12, 2022 (T. Horton - 72 yds.) Ins: at Fresno State, Nov. 28, 2015 It yd. punt returns; Kevin Nutt - 96 yd. kick return) at Nevada, Oct. 7, 2022 (A. Hector - 21 yds.) Research on-going Research on-going at Nevada, Oct. 7, 2022 In; Mukendi Wa-Kalonji 50 yd. fumble return) Utah State, Oct. 15, 2022 (D. Olson) at New Mexico, Nov. 21, 2015 (D. Elliott) vs. Cal Poly, Sept. 14, 2013 (S. Barrett, both)
Returned a punt for TD: Had 2 special teams touchdown (Joe Hansley - 75 and 6 Returned an INT for TD: Returned a fumble for a TD: at Returned a blocked punt for TD: Returned a blocked FG for TD: Returned a blocked XP for a sco Had 2 defensive touchdowns: (Ayden Hector 21 yd. INT retu Blocked a punt: Blocked a field goal: Blocked 2 field goals: Blocked a PAT: Missed a PAT:	Nyoming, Nov. 12, 2022 (T. Horton - 72 yds.) ns: at Fresno State, Nov. 28, 2015 if yd. punt returns; Kevin Nutt - 96 yd. kick return) at Nevada, Oct. 7, 2022 (M. Hector - 21 yds.) it Nevada, Oct. 7, 2022 (M. Wa-Kalonji - 50 yds.) it Research on-going Research on-going at Nevada, Oct. 7, 2022 rr; Mukendi Wa-Kalonji 50 yd. fumble return) Utah State, Oct. 15, 2022 (D. Olson) at New Mexico, Nov. 21, 2015 (D. Elliott) vs. Cal Poly, Sept. 14, 2013 (S. Barrett, both) at Boise State, Sept. 6, 2014 (J. Kawulok) at Air Force, Nov. 22, 2018 (W. Bryan) vs. Boise State, Oct. 30, 2021
Returned a punt for TD: Had 2 special teams touchdown (Joe Hansley - 75 and 6 Returned an INT for TD: Returned a fumble for a TD: at Returned a blocked punt for TD: Returned a blocked FG for TD: Returned a blocked XP for a sco Had 2 defensive touchdowns: (Ayden Hector 21 yd. INT retu Blocked a punt: Blocked a field goal: Blocked 2 field goals: Blocked a PAT: Missed a PAT: Had a punt blocked:	Nyoming, Nov. 12, 2022 (T. Horton - 72 yds.) Ins: at Fresno State, Nov. 28, 2015 If yd. punt returns; Kevin Nutt - 96 yd. kick return) at Nevada, Oct. 7, 2022 (M. Hector - 21 yds.) Research on-going Research on-going at Nevada, Oct. 7, 2022 (m. Wa-Kalonji - 50 yds.) Research on-going at Nevada, Oct. 7, 2022 Int; Mukendi Wa-Kalonji 50 yd. fumble return) Utah State, Oct. 15, 2022 (D. Olson) at New Mexico, Nov. 21, 2015 (D. Elliott) vs. Cal Poly, Sept. 14, 2013 (S. Barrett, both) at Boise State, Sept. 6, 2014 (J. Kawulok) at Air Force, Nov. 22, 2018 (W. Bryan) vs. Boise State, Oct. 30, 2021 at Boise State, Nov. 12, 2020
Returned a punt for TD: Had 2 special teams touchdown (Joe Hansley - 75 and 6 Returned an INT for TD: Returned a fumble for a TD: at Returned a blocked punt for TD: Returned a blocked FG for TD: Returned a blocked XP for a sco Had 2 defensive touchdowns: (Ayden Hector 21 yd. INT retu Blocked a punt: Blocked a field goal: Blocked 2 field goals: Blocked a PAT: Missed a PAT: Had a punt blocked: Had a field goal blocked: Had a field goal blocked: Had a PAT Blocked:	Nyoming, Nov. 12, 2022 (T. Horton - 72 yds.) ns:
Returned a punt for TD: Had 2 special teams touchdown (Joe Hansley - 75 and 6 Returned an INT for TD: Returned a fumble for a TD: at Returned a blocked punt for TD: Returned a blocked FG for TD: Returned a blocked XP for a sco Had 2 defensive touchdowns: (Ayden Hector 21 yd. INT retu Blocked a punt: Blocked a field goal: Blocked 2 field goals: Blocked 2 field goals: Blocked a PAT: Missed a PAT: Had a punt blocked: Had a field goal blocked: Had a PAT Blocked: Had an opp. to less than 10 firs	Nyoming, Nov. 12, 2022 (T. Horton - 72 yds.) Ins: at Fresno State, Nov. 28, 2015 If yd. punt returns; Kevin Nutt - 96 yd. kick return) at Nevada, Oct. 7, 2022 (M. Hector - 21 yds.) It Nevada, Oct. 7, 2022 (M. Wa-Kalonji - 50 yds.) Research on-going Research on-going Research on-going at Nevada, Oct. 7, 2022 In; Mukendi Wa-Kalonji 50 yd. fumble return) Utah State, Oct. 15, 2022 (D. Olson) at New Mexico, Nov. 21, 2015 (D. Elliott) vs. Cal Poly, Sept. 14, 2013 (S. Barrett, both) at Boise State, Sept. 6, 2014 (J. Kawulok) at Air Force, Nov. 22, 2018 (W. Bryan) vs. Boise State, Oct. 30, 2021 at Boise State, Nov. 12, 2020 at Air Force, Nov. 22, 2018 (Wyatt Bryan) t downs: 9 vs. N. Colorado, Sept. 10, 2011
Returned a punt for TD: Had 2 special teams touchdown (Joe Hansley - 75 and 6 Returned an INT for TD: Returned a fumble for a TD: at Returned a blocked punt for TD: Returned a blocked FG for TD: Returned a blocked XP for a sco Had 2 defensive touchdowns: (Ayden Hector 21 yd. INT retu Blocked a punt: Blocked a field goal: Blocked 2 field goals: Blocked a PAT: Missed a PAT: Had a punt blocked: Had a field goal blocked: Had a field goal blocked: Had a PAT Blocked:	Nyoming, Nov. 12, 2022 (T. Horton - 72 yds.) ns:
Returned a punt for TD: Had 2 special teams touchdown (Joe Hansley - 75 and 6 Returned an INT for TD: Returned a fumble for a TD: at Returned a blocked punt for TD: Returned a blocked FG for TD: Returned a blocked XP for a sco Had 2 defensive touchdowns: (Ayden Hector 21 yd. INT retu Blocked a punt: Blocked a field goal: Blocked 2 field goals: Blocked 2 field goals: Blocked a PAT: Missed a PAT: Had a punt blocked: Had a field goal blocked: Had a PAT Blocked: Held an opp. to less than 10 firs Intercepted 5+ passes:	Nyoming, Nov. 12, 2022 (T. Horton - 72 yds.) Ins: at Fresno State, Nov. 28, 2015 If yd. punt returns; Kevin Nutt - 96 yd. kick return) at Nevada, Oct. 7, 2022 (M. Hector - 21 yds.) Research on-going Research on-going Research on-going At Nevada, Oct. 7, 2022 Int Mukendi Wa-Kalonji 50 yd. fumble return) Utah State, Oct. 15, 2022 (D. Olson) at New Mexico, Nov. 21, 2015 (D. Elliott) vs. Cal Poly, Sept. 14, 2013 (S. Barrett, both) at Boise State, Sept. 6, 2014 (J. Kawulok) at Air Force, Nov. 22, 2018 (W. Bryan) vs. Boise State, Nov. 12, 2020 at Air Force, Nov. 22, 2018 (Wyatt Bryan) t downs: 9 vs. N. Colorado, Sept. 10, 2011 5 at New Mexico, Nov. 17, 2001
Returned a punt for TD: Had 2 special teams touchdown (Joe Hansley - 75 and 6 Returned an INT for TD: Returned a fumble for a TD: at Returned a blocked punt for TD: Returned a blocked FG for TD: Returned a blocked XP for a sco Had 2 defensive touchdowns: (Ayden Hector 21 yd. INT retu Blocked a punt: Blocked a field goal: Blocked 2 field goals: Blocked 2 field goals: Blocked a PAT: Missed a PAT: Had a punt blocked: Had a field goal blocked: Had a PAT Blocked: Held an opp. to less than 10 firs Intercepted 5+ passes: Intercepted 4 passes:	Nyoming, Nov. 12, 2022 (T. Horton - 72 yds.) Ins: at Fresno State, Nov. 28, 2015 If yd. punt returns; Kevin Nutt - 96 yd. kick return) at Nevada, Oct. 7, 2022 (M. Hector - 21 yds.) It Nevada, Oct. 7, 2022 (M. Wa-Kalonji - 50 yds.) Research on-going Research on-going Research on-going at Nevada, Oct. 7, 2022 Int; Mukendi Wa-Kalonji 50 yd. fumble return) Utah State, Oct. 15, 2022 (D. Olson) at New Mexico, Nov. 21, 2015 (D. Elliott) vs. Cal Poly, Sept. 14, 2013 (S. Barrett, both) at Boise State, Sept. 6, 2014 (J. Kawulok) at Air Force, Nov. 22, 2018 (W. Bryan) vs. Boise State, Oct. 30, 2021 at Air Force, Nov. 22, 2018 (Wyatt Bryan) t downs: 9 vs. N. Colorado, Sept. 10, 2011 5 at New Mexico, Nov. 17, 2001 4 at Wyoming, Sept. 29, 2001 3 vs. Oregon State, Aug. 26, 2017
Returned a punt for TD: Had 2 special teams touchdown (Joe Hansley - 75 and 6 Returned an INT for TD: Returned a fumble for a TD: at Returned a blocked punt for TD: Returned a blocked FG for TD: Returned a blocked XP for a sco Had 2 defensive touchdowns: (Ayden Hector 21 yd. INT retu Blocked a punt: Blocked a field goal: Blocked 2 field goals: Blocked a PAT: Had a punt blocked: Had a field goal blocked: Had a field goal blocked: Had a PAT Blocked: Held an opp. to less than 10 firs Intercepted 5+ passes: Intercepted 4 passes:	Nyoming, Nov. 12, 2022 (T. Horton - 72 yds.) Ins: at Fresno State, Nov. 28, 2015 If yd. punt returns; Kevin Nutt - 96 yd. kick return) at Nevada, Oct. 7, 2022 (M. Hector - 21 yds.) It Nevada, Oct. 7, 2022 (M. Wa-Kalonji - 50 yds.) Research on-going Research on-going Research on-going at Nevada, Oct. 7, 2022 Int; Mukendi Wa-Kalonji 50 yd. fumble return) Utah State, Oct. 15, 2022 (D. Olson) at New Mexico, Nov. 21, 2015 (D. Elliott) vs. Cal Poly, Sept. 14, 2013 (S. Barrett, both) at Boise State, Sept. 6, 2014 (J. Kawulok) at Air Force, Nov. 22, 2018 (W. Bryan) vs. Boise State, Oct. 30, 2021 at Air Force, Nov. 22, 2018 (Wyatt Bryan) t downs: 9 vs. N. Colorado, Sept. 10, 2011 5 at New Mexico, Nov. 17, 2001 4 at Wyoming, Sept. 29, 2001 3 vs. Oregon State, Aug. 26, 2017
Returned a punt for TD: Had 2 special teams touchdown (Joe Hansley - 75 and 6 Returned an INT for TD: Returned a fumble for a TD: at Returned a blocked punt for TD: Returned a blocked FG for TD: Returned a blocked XP for a sco Had 2 defensive touchdowns: (Ayden Hector 21 yd. INT retu Blocked a punt: Blocked a field goal: Blocked 2 field goals: Blocked a PAT: Missed a PAT: Had a punt blocked: Had a field goal blocked: Had a PAT Blocked: Had an opp. to less than 10 firs Intercepted 5+ passes: Intercepted 4 passes: Intercepted 3 passes:	Nyoming, Nov. 12, 2022 (T. Horton - 72 yds.) s: at Fresno State, Nov. 28, 2015 if yd. punt returns; Kevin Nutt - 96 yd. kick return) at Nevada, Oct. 7, 2022 (M. Hector - 21 yds.) t Nevada, Oct. 7, 2022 (M. Wa-Kalonji - 50 yds.) Research on-going Research on-going at Nevada, Oct. 7, 2022 rn; Mukendi Wa-Kalonji 50 yd. fumble return) Utah State, Oct. 15, 2022 (D. Olson) at New Mexico, Nov. 21, 2015 (D. Elliott) vs. Cal Poly, Sept. 14, 2013 (S. Barrett, both) at Boise State, Sept. 6, 2014 (J. Kawulok) at Air Force, Nov. 22, 2018 (W. Bryan) vs. Boise State, Oct. 30, 2021 at Air Force, Nov. 22, 2018 (Wyatt Bryan) t downs: 9 vs. N. Colorado, Sept. 10, 2011 5 at New Mexico, Nov. 17, 2001 4 at Wyoming, Sept. 29, 2001 3 vs. Oregon State, Aug. 26, 2017 200 yards: 69 at New Mexico, Oct. 16, 2021 vs. UTSA, Sept. 26, 2015

A COLORADO STATE PLAYER...

Had 400 yds. total offense:	Todd Centeio (54	4) at Hawaii, Nov. 20, 2021
Scored 4+ TDs:	Dee Hart (6) vs. N	lew Mexico, Nov. 22, 2014
Scored 3 TDs:	Tory Horton	(3) vs. MT, Sept. 10, 2022
Rushed 40+ times:	Kyle Bell (40)	vs. Colorado, Sept. 1, 2007
Rushed 30-39 times:	David Bailey (30) a	at Utah State, Oct. 22, 2021
Rushed for 300+ yds.:	Kapri Bibbs (312) vs. Nevada, Nov. 9, 2013
Rushed for 200-299 yds.:	Marvin Kinsey, Jr. (246	i) vs. Toledo, Sept. 21, 2019
Rushed for 100-199 yds.:	Avery Morrow (104) vs.	Wyoming, Nov. 12, 2022
Rushed for 200+ yards in co	nsecutive games:	Kapri Bibbs, 2013
(312 vs. Nevado	a, Nov. 9, 2013 and 291 at	New Mexico, Nov. 16, 2013)
Rushed for 100+ yards in co	nsecutive games:	Avery Morrow, 2022
(125	at San Jose St., Nov. 5; 1	105 vs. Wyoming, Nov. 12)
Rushed for 3+ TDs:	D 11 (E)	
nusileu ioi 5+ 1 Ds.	Dee Hart (5) vs. I	New Mexico, Nov. 22, 2014
nusiled for 3+ 1Ds.	Dee Hart (5) vs. I	New Mexico, Nov. 22, 2014
Passed for 400+ yards:		New Mexico, Nov. 22, 2014 .7) at Hawaii, Nov. 20, 2021
	Todd Centeio (52	
Passed for 400+ yards:	Todd Centeio (52 Patrick O'Brien (52	7) at Hawaii, Nov. 20, 2021
Passed for 400+ yards: Attempted 50+ passes:	Todd Centeio (52 Patrick O'Brien (52 Todd Centeio (4	.7) at Hawaii, Nov. 20, 2021 2) vs. Toledo, Sept. 21, 2019
Passed for 400+ yards: Attempted 50+ passes: Attempted 40-49 passes:	Todd Centeio (52 Patrick O'Brien (52 Todd Centeio (4 <i>Mark Driscoll</i> (6)	.7) at Hawaii, Nov. 20, 2021 2) vs. Toledo, Sept. 21, 2019 8) at Hawaii, Nov. 20, 2021
Passed for 400+ yards: Attempted 50+ passes: Attempted 40-49 passes: Threw 6 TD passes:	Todd Centeio (52 Patrick O'Brien (52 Todd Centeio (4 <i>Mark Driscoll</i> (6)	(7) at Hawaii, Nov. 20, 2021 (2) vs. Toledo, Sept. 21, 2019 (8) at Hawaii, Nov. 20, 2021 vs. Nevada, Oct. 19, 1974
Passed for 400+ yards: Attempted 50+ passes: Attempted 40-49 passes: Threw 6 TD passes:	Todd Centeio (52 Patrick O'Brien (52 Todd Centeio (4 Mark Driscoll (6) Todd Centeio ((7) at Hawaii, Nov. 20, 2021 (2) vs. Toledo, Sept. 21, 2019 (8) at Hawaii, Nov. 20, 2021 vs. Nevada, Oct. 19, 1974 (5) at Hawaii, Nov. 20, 2021

Had 100-199 yds. receiving:Tory Horton (168) vs. Wyoming, Nov. 12, 2022Caught 10+ passes:Trey McBride (10) vs. Boise State, Oct. 30, 2021Caught 3 TD passes:Tory Horton (3) vs. MT, Sept. 10, 2022Caught 2 TD passes:Cam Butler (2) & Garry Williams (2) at Hawaii, Nov. 20, 2021

Scored 15+ points kicking:Cayden Camper (18) at New Mexico, Oct. 16, 2021Made 5 field goals:Cayden Camper (5) at New Mexico, Oct. 16, 2021Kicked a 50+ yard FG:Cayden Camper (53) vs. San Jose St., Oct. 9, 2021Had a 60-69 yard punt:Ryan Stonehouse (64) at Wyoming, Nov. 6, 2021Had a 70+ yard punt:Ryan Stonehouse (72) vs. Air Force, Nov. 13, 2021

Tallied 15+ tacklesJack Howell (17) vs. MT, Sept. 10, 2022Intercepted 3 passes:Research on-goingIntercepted 2 passes:Logan Stewart (2) at Fresno State, Oct. 10, 2019Tallied 3+ sacks:Manny Jones (3.0) at Wyoming, Nov. 22, 2019Tallied 4+ tackles for loss:Scott Patchan (4.0) at Hawaii, Nov. 20, 2021

Avery Morrow (67) vs. Hawaii, Oct. 22, 2022

Had a 70-79 yard rush: Marvin Kinsey, Jr. (74) vs. Toledo, Sept. 21, 2019
Had an 80-89 yard rush: Kapri Bibbs (85) vs. Nevada, Nov. 9, 2013
Had a 90+ yard rush: Has never occured
Had a 70-79 yard catch: J. Ross Simmons (76) at Boise State, Oct. 29, 2022
Had an 80-89 yard catch: Warren Jackson (87) at New Mexico, Oct. 11, 2019
Had a 90+ yard catch: Ron Harris (94) vs. N. Colorado, Sept. 24, 1977

Bold and Italics indicates a school record

Had a 60-69 yard rush:

"WALK OFF" WINS AND LOSSES

Since 2000, there have been seven "walk-off" wins or defeats - games where the score changed on the final play of the game.

Date	Opponent	Score	Final Play
Oct. 7, 2022	at Nevada	W, 17-14	Michael Boyle, 43-yd FG
Oct. 13, 2018	New Mexico	W, 20-18	Wyatt Bryan, 28-yd FG
Oct. 18, 2014	Utah State	W, 16-13	Jared Roberts, 46-yd FG
Dec. 21, 2013	vs. Washington St.	W, 48-45	Jared Roberts, 41-yd FG
Sept. 7, 2013	at Tulsa	L, 27-30	Carl Salazar 34-yd FG
Sept. 6, 2008	Sacramento State	W, 23-20	Ben DeLine 20-yd FG
Sept. 16, 2000	at Arizona State	L, 10-13	Mike Barth 41-yd FG

Chevan Cordeiro (93), Hawaii, Nov. 20, 2021



The Last TIME...

COLORADO STATE'S OPPONENT

Failed to score a TD:	Toledo (6), Sept. 18, 2021
Was shutout:	Utah State, Nov. 23, 2013
Had 30+ first downs:	Boise State (30), Oct. 29, 2022
400+ yards rushing	Toledo (436), Sept. 21, 2019
300-399 yards rushing:	Air Force (359), Nov. 19, 2022
60+ rushing attempts:	Air Force (71), Nov. 19, 2022
50-59 rushing attempts:	Wyoming (57), Nov. 6, 2021
400+ yards passing:	Hawai'i (406), Nov. 20, 2021
300-399 yards passing:	Nevada (302), Nov. 27, 2021
Under 100 yards passing:	(0) Air Force, Nov. 19, 2022
50+ pass attempts:	San Jose State (51), Nov. 1, 2014
30+ pass completions:	Middle Tennessee (31), Sept. 10, 2022
5 touchdown passes:	Nevada, Oct. 14, 2017
4 touchdown passes:	Washington State, Sept. 17, 2022
600+ yards total offense:	Nevada (636), Nov. 10, 2018
500-599 yards total offense:	Boise State (514), Oct. 29, 2022
80+ total plays:	Air Force (80), Nov. 13, 2021
60+ points:	Idaho (61), Dec. 22, 2016
50-59 points:	Michigan (51), Sept. 3, 2022
40-49 points:	Boise State (49), Oct. 29, 2022
No turnovers:	Michigan, Sept. 3, 2022
5+ Turnovers:	Oregon State (5), Aug. 26, 2017
100-yd.+ rusher and 100-yd.+	
Two 100-yard+ rushers:	Air Force, Nov. 13 2021
Returned a	
kickoff for TD:	San Diego State, Dec. 5, 2020 (J. Byrd - 93 yds)
punt for TD:	New Mexico, Oct. 16, 2021 (L. Wysong - 63 yds)
	Tennessee, Sept. 10, 2022 (T. Fluellen - 32 yds)
fumble for a TD:	Michigan, Sept. 3, 2022 (D. Turner - 45 yds)
blocked punt for a TD:	Boise State, Nov. 12, 2020 (D Schramm - 20 yds)
Blocked a punt:	Boise State, Oct. 20, 2021
Missed a PAT:	San Diego State Dec. 5, 2020
Intercepted 3+ passes:	SDSU, Oct. 5, 2019
Scored a safety:	San Jose State, Oct. 6, 2018
Scored a 2-point conversion:	Hawai'i, Oct. 26, 2019

AN OPPOSING PLAYER...

Had an 80-89-yard pass: Had a 90-yard+ pass:

Rushed 30+ times:	Due d Debeute (27) et Air Ferre New 10 2022
	Brad Roberts (37), at Air Force, Nov. 19, 2022
Rushed for 200+ yds.:	Bryant Koback (228), Toledo, Sept. 21, 2019
Rushed for 150-199 yds.:	Brad Roberts (184), at Air Force, Nov. 19, 2022
Rushed for 100-149 yds.	George Holani (108), Boise State, Oct. 29, 2022
Rushed for 3+TDs:	George Holani (3), Boise State, Oct. 29, 2022
Passed for 400+ yds.:	Chevan Cordiero (406), Hawai'i, Nov. 20, 2021
Attempted 40+ passes:	Chevan Cordiero (42), San Jose St., Nov. 5, 2022
Threw 5+ TDs:	Connor Halliday (6), Washington State Dec. 21, 2013
Threw 4 TDs:	Carson Strong, Nevada, Nov. 27, 2021
Threw 3 TDs:	Jake Haener, Fresno State, Oct. 30, 2021
Had 400+ yards total offer	nse: Chevan Cordiero (440), Hawai'i, Nov. 20, 2021
Had 200+ yards rec.:	Laviska Shenault (208), Colorado, Aug. 31, 2018
Had 100-149 yards rec. in	a game: Tory Horton (113), Nevada, Nov. 27, 2021
Caught 10+ passes:	Izaiah Gathings (11), MT, Sept. 10, 2022
Caught 3 TD passes:	Kendal Keys, UNLV, Nov. 14, 2015
Caught 2 TD passes:	Tory Horton, Nevada, Nov. 27, 2021
	, , , , , , , , , , , , , , , , , , , ,
Kicked a 50-yard+ field go	Connor Limpert (54), Arkansas, Sept. 14, 2019
Had a 70-yard+ punt:	Bailey Flint (72), Toledo, Sept. 21, 2019
Intercepted 2 passes in a g	, , , , , , , , , , , , , , , , , , , ,
Had a 70-79-yard run:	Bryant Koback (75), Toledo, Sept. 21, 2019
Had an 80-yard+ run:	Titus Swen (87), Wyoming, Nov. 6, 2021
Had a 70-79-yard pass:	Chase Litton (76), Marshall, Dec. 16, 2017



Drive SUMMARIES

Sept. 3 at Michigan	Qtr.	Time	Plays	Yds.	Elapsed
Horton 34 pass from Millen	4	8:59	9	75	5:13
Sept. 10 vs. Middle Tennessee	Qtr.	Time	Plays	Yds.	Elapsed
Horton 48 pass from Millen	3	8:41	3	61	1:13
Horton 69 pass from Millen	3	6:02	2	70	0:43
Horton 17 pass from Millen	3	1:57	7	36	2:43
Sept. 17 at Washington State	Qtr.	Time	Plays	Yds.	Elapsed
Ross-Simmons 14 pass from Millen	4	11:07	11	70	5:18
Sept. 24 vs. Sacramento State		Time	Plays		Elapsed
Boyle 24 kick	2	13:31	8	71	4:23
Horton 52 pass from Fowler-Nicolosi	2	1:17	8	89	3:47
Oct. 7 at Nevada	Qtr.	Time	Plays	Yds.	Elapsed
Two Defensive Scores Not Included	-	-	-	-	-
Boyle 43 kick	4	0:00	7	53	2:17
Oct. 15 vs. Utah State		Time	Plays		Elapsed
Boyle 23 kick	1	11:45	5	23	1:41
Morrow 26 rush	2	14:21	6	68	2:33
Boyle 35 kick	4	14:08	4	-6	1:10
Oct. 22 vs. Hawaii	Qtr.	Time	Plays	Yds.	Elapsed
Oct. 22 vs. Hawaii Boyle 38 kick	Qtr.	Time 12:41	Plays 7	Yds. 42	Elapsed 3:47
Boyle 38 kick	2	12:41	7	42	3:47
Boyle 38 kick Morrow 1 rush Morrow 10 rush Oct. 29 at Boise State	2 3 4	12:41 9:23	7 10	42 75 80	3:47 5:37
Boyle 38 kick Morrow 1 rush Morrow 10 rush	2 3 4	12:41 9:23 1:28	7 10 13	42 75 80	3:47 5:37 7:16
Boyle 38 kick Morrow 1 rush Morrow 10 rush Oct. 29 at Boise State	2 3 4 Qtr.	12:41 9:23 1:28	7 10 13 Plays	42 75 80 Yds.	3:47 5:37 7:16 Elapsed
Boyle 38 kick Morrow 1 rush Morrow 10 rush Oct. 29 at Boise State Boyle 41 kick Ross-Simmons 76 pass from Millen Nov. 5 at San Jose State	2 3 4 Qtr. 1 2	12:41 9:23 1:28 Time 0:00 1:47 Time	7 10 13 Plays 7	42 75 80 Yds. 51 75	3:47 5:37 7:16 Elapsed 3:19
Boyle 38 kick Morrow 1 rush Morrow 10 rush Oct. 29 at Boise State Boyle 41 kick Ross-Simmons 76 pass from Millen Nov. 5 at San Jose State Morrow 56 rush	2 3 4 Qtr. 1 2 Qtr.	12:41 9:23 1:28 Time 0:00 1:47 Time 13:43	7 10 13 Plays 7 2 Plays 3	42 75 80 Yds. 51 75 Yds.	3:47 5:37 7:16 Elapsed 3:19 0:39 Elapsed 1:17
Boyle 38 kick Morrow 1 rush Morrow 10 rush Oct. 29 at Boise State Boyle 41 kick Ross-Simmons 76 pass from Millen Nov. 5 at San Jose State Morrow 56 rush Boyle 26 kick	2 3 4 Qtr. 1 2 Qtr. 1 2	12:41 9:23 1:28 Time 0:00 1:47 Time	7 10 13 Plays 7 2 Plays	42 75 80 Yds. 51 75 Yds. 75	3:47 5:37 7:16 Elapsed 3:19 0:39
Boyle 38 kick Morrow 1 rush Morrow 10 rush Oct. 29 at Boise State Boyle 41 kick Ross-Simmons 76 pass from Millen Nov. 5 at San Jose State Morrow 56 rush	2 3 4 Qtr. 1 2 Qtr.	12:41 9:23 1:28 Time 0:00 1:47 Time 13:43	7 10 13 Plays 7 2 Plays 3	42 75 80 Yds. 51 75 Yds.	3:47 5:37 7:16 Elapsed 3:19 0:39 Elapsed 1:17
Boyle 38 kick Morrow 1 rush Morrow 10 rush Oct. 29 at Boise State Boyle 41 kick Ross-Simmons 76 pass from Millen Nov. 5 at San Jose State Morrow 56 rush Boyle 26 kick Horton 40 pass from Stratton Nov. 12 vs. Wyoming	2 3 4 Qtr. 1 2 Qtr. 1 2 4	12:41 9:23 1:28 Time 0:00 1:47 Time 13:43 3:27 4:21 Time	7 10 13 Plays 7 2 Plays 3 11 6	42 75 80 Yds. 51 75 Yds. 75 71 64 Yds.	3:47 5:37 7:16 Elapsed 3:19 0:39 Elapsed 1:17 5:35 3:24 Elapsed
Boyle 38 kick Morrow 1 rush Morrow 10 rush Oct. 29 at Boise State Boyle 41 kick Ross-Simmons 76 pass from Millen Nov. 5 at San Jose State Morrow 56 rush Boyle 26 kick Horton 40 pass from Stratton Nov. 12 vs. Wyoming Boyle 40 kick	2 3 4 Qtr. 1 2 Qtr. 1 2 4 Qtr.	12:41 9:23 1:28 Time 0:00 1:47 Time 13:43 3:27 4:21 Time 14:10	7 10 13 Plays 7 2 Plays 3 11 6 Plays	42 75 80 Yds. 51 75 Yds. 75 71 64 Yds. 35	3:47 5:37 7:16 Elapsed 3:19 0:39 Elapsed 1:17 5:35 3:24 Elapsed 7:32
Boyle 38 kick Morrow 1 rush Morrow 10 rush Oct. 29 at Boise State Boyle 41 kick Ross-Simmons 76 pass from Millen Nov. 5 at San Jose State Morrow 56 rush Boyle 26 kick Horton 40 pass from Stratton Nov. 12 vs. Wyoming	2 3 4 Qtr. 1 2 Qtr. 1 2 4	12:41 9:23 1:28 Time 0:00 1:47 Time 13:43 3:27 4:21 Time	7 10 13 Plays 7 2 Plays 3 11 6	42 75 80 Yds. 51 75 Yds. 75 71 64 Yds.	3:47 5:37 7:16 Elapsed 3:19 0:39 Elapsed 1:17 5:35 3:24 Elapsed
Boyle 38 kick Morrow 1 rush Morrow 10 rush Oct. 29 at Boise State Boyle 41 kick Ross-Simmons 76 pass from Millen Nov. 5 at San Jose State Morrow 56 rush Boyle 26 kick Horton 40 pass from Stratton Nov. 12 vs. Wyoming Boyle 40 kick Boyle 23 kick Nov. 19 at Air Force	2 3 4 Qtr. 1 2 Qtr. 1 2 4 Qtr. 2 4	12:41 9:23 1:28 Time 0:00 1:47 Time 13:43 3:27 4:21 Time 14:10 12:55	7 10 13 Plays 7 2 Plays 3 11 6 Plays 14 12	42 75 80 Yds. 51 75 Yds. 75 71 64 Yds. 35 74 Yds.	3:47 5:37 7:16 Elapsed 3:19 0:39 Elapsed 1:17 5:35 3:24 Elapsed 7:32 6:23
Boyle 38 kick Morrow 1 rush Morrow 10 rush Oct. 29 at Boise State Boyle 41 kick Ross-Simmons 76 pass from Millen Nov. 5 at San Jose State Morrow 56 rush Boyle 26 kick Horton 40 pass from Stratton Nov. 12 vs. Wyoming Boyle 40 kick Boyle 23 kick Nov. 19 at Air Force Horton 28 pass from Millen	2 3 4 Qtr. 1 2 Qtr. 1 2 4 Qtr. 2 4 Qtr. 3	12:41 9:23 1:28 Time 0:00 1:47 Time 13:43 3:27 4:21 Time 14:10 12:55 Time 0:37	7 10 13 Plays 7 2 Plays 3 11 6 Plays 14 12 Plays	42 75 80 Yds. 51 75 Yds. 75 71 64 Yds. 35 74 Yds.	3:47 5:37 7:16 Elapsed 3:19 0:39 Elapsed 1:17 5:35 3:24 Elapsed 7:32 6:23 Elapsed 0:46
Boyle 38 kick Morrow 1 rush Morrow 10 rush Oct. 29 at Boise State Boyle 41 kick Ross-Simmons 76 pass from Millen Nov. 5 at San Jose State Morrow 56 rush Boyle 26 kick Horton 40 pass from Stratton Nov. 12 vs. Wyoming Boyle 40 kick Boyle 23 kick Nov. 19 at Air Force	2 3 4 Qtr. 1 2 Qtr. 1 2 4 Qtr. 2 4	12:41 9:23 1:28 Time 0:00 1:47 Time 13:43 3:27 4:21 Time 14:10 12:55	7 10 13 Plays 7 2 Plays 3 11 6 Plays 14 12	42 75 80 Yds. 51 75 Yds. 75 71 64 Yds. 35 74 Yds.	3:47 5:37 7:16 Elapsed 3:19 0:39 Elapsed 1:17 5:35 3:24 Elapsed 7:32 6:23
Boyle 38 kick Morrow 1 rush Morrow 10 rush Oct. 29 at Boise State Boyle 41 kick Ross-Simmons 76 pass from Millen Nov. 5 at San Jose State Morrow 56 rush Boyle 26 kick Horton 40 pass from Stratton Nov. 12 vs. Wyoming Boyle 40 kick Boyle 23 kick Nov. 19 at Air Force Horton 28 pass from Millen	2 3 4 Qtr. 1 2 Qtr. 1 2 4 Qtr. 2 4 Qtr. 3 4	12:41 9:23 1:28 Time 0:00 1:47 Time 13:43 3:27 4:21 Time 14:10 12:55 Time 0:37	7 10 13 Plays 7 2 Plays 3 11 6 Plays 14 12 Plays	42 75 80 Yds. 51 75 75 71 64 Yds. 35 74 Yds.	3:47 5:37 7:16 Elapsed 3:19 0:39 Elapsed 1:17 5:35 3:24 Elapsed 7:32 6:23 Elapsed 0:46

DRIVE SUPERLATIVES

Longest TD Drive (Yards) - 89 yds. vs. Sacramento State **Shortest TD Drive (Yards)** - 36 yds. vs. Middle Tennessee

Longest TD Drive (Time) - 7:16 vs. Hawaii **Shortest TD Drive (Time)** - 0:39 at Boise State

Most Plays on TD Drive - 13 vs. Hawaii

Fewest Plays on TD Drive - 2 vs. Middle Tennessee; 2 at Boise State



GAME 1



 SCORE
 1
 2
 3
 4
 OT FINAL

 Colorado State
 0
 0
 0
 7
 7

 Michigan
 10
 13
 14
 14
 51

GAME DETAILS									
Date	Sept. 3, 2022								
Kick Time	12:07 p.m. ET								
Stadium	Michigan Stadium								
Location	Ann Arbor, Mich.								
Attendance	109,575								

GAME **DETAILS**

ANN ARBOR, Mich. — In their first game under head coach Jay Norvell, with a newly formed offensive line and a freshman quarterback getting his first start, the Rams looked it.

Facing one the most physical front-seven they'll see all season, the Rams allowed seven sacks and new starter Clay Millen was never able to truly get comfortable. The Wolverines were in the backfield all day, producing a sack-fumble for a score and a long interception return for another en route to a 51-7 victory.

There were positives on the day, however, as the defense - despite the final score - proved stout in the redzone forcing three Michigan field goals. Millen was also 16-for-20 on the day and threw his first touchdown pass to Tory Horton, a long, arching throw that is typical of the Air

GAME BREAKD	OWN	
	CSU	UM
FIRST DOWNS	14	25
Rushing	6	14
Passing	8	11
Penalty	0	0
NET YARDS RUSHING	82	234
Rushing Attempts	39	40
Average Per Rush	2.1	5.8
Rushing Touchdowns	0	4
Yards Gained Rushing	134	246
Yards Lost Rushing	52	12
NET YARDS PASSING	137	206
Completions-Attempts-Int	16-20-1	18-28-0
Average Per Attempt	6.8	7.4
Average Per Completion	8.6	11.4
Passing Touchdowns	1	1
TOTAL OFFENSE YARDS	219	440
Total offense plays	59 3.7	68 6.5
Average Gain Per Play	1-1	
Fumbles: Number-Lost	0-0	0-0 1-10
Penalties: Number-Yards PUNTS-YARDS	5-179	
		2-94
Average Yards Per Punt	35.8	47.0 47
Net Yards Per Punt Inside 20	33.8	1
50+ Yards	0	1
Touchbacks	0	0
Fair catch	0	0
KICKOFF-YARDS	2-126	10-649
Average Yards Per Kickoff	63.0	64.9
Net Yards Per Kickoff	38.5	40
Touchbacks	1	9
Fair Catch Yards	0	24
Punt returns: Number-Yards-TD	2-0-0	1-10-00
Average Per Return	0.0	10.0
Kickoff returns: Number-Yds-TD	0-0-0	1-24-00
Average Per Return	0.0	24.0
Interceptions: Number-Yds-TD	0-0-0	1-37-0
Fumble Returns: Number-Yds-TD	0-0-0	1-45-1
Miscellaneous Yards	0	0
Possession Time	29:30	30:30
1st Quarter	05:55	09:05
2nd Quarter	07:32	07:28
3rd Quarter	09:07	05:53
4th Quarter	06:56	08:04
Third-Down Conversions	2-11	3-10
Fourth-Down Conversions	1-4	2-2
Red-Zone Scores-Chances	0-0	7-7
Touchdowns	0-0	4-7
Field goals	0-0	3-7
Sacks By: Number-Yards	1-8	7-50
PAT Kicks	1-1	6-6
2Pts Conversions	0-0	0-0
Field Goals	0-0	3-3
Points off Turnover	0	10

GAME **NOTES**

- Coin Toss/Result: Won toss; deferred to the second half
- Faces In The Crowd: The crowd of 109,575 at Michigan Stadium was the largest crowd ever for the Rams' program. They previously played in front of more than 100,000 fans once, at Alabama.
- For Starters: Clay Millen, Tanner Arkin, Brian Crespo-Jaquez, Cam Bariteau and Grady Kelly all made their first starts. It was the first game action ever for Crespo-Jaquez; the rest had appeared in games previously.
- QB Clay Millen: Made his first collegiate start after two prior appearances; Finished 16-of-20 passing for 137 yards; Threw his first career TD pass, a 34-yarder to Tory Horton; the 80% completion percentage was just outside a top-10 single-game performance (.813)

	SCORING SUMMARY									
Qtr	Time	Team	Scoring Play	PI.	TOP	Score				
1st	9:49	MICH	Wilson 61 yd pass from McNamara (Moody kick)	2-80	0:38	0-7				
1st	8:06	MICH	J.Moody 31 yd FG	4-0	0:55	0-10				
2nd	14:48	MICH	J.Moody 26 yd FG	14-71	6:48	0-13				
2nd	5:25	MICH	Corum 7 yd rush (Moody kick)	7-48	3:55	0-20				
2nd	0:11	MICH	J.Moody 34 yd FG	6-31	0:38	0-23				
3rd	12:12	MICH	D.Turner 45 yd fumble return (#13 J.Moody kick),		2:48	0-30				
3rd	6:08	MICH	#9 J.McCarthy 20 yd rush (#13 J.Moody kick)	8-60	3:20	0-37				
4th	14:12	MICH	#7 D.Edwards 1 yd rush (#13 J.Moody kick)	8-58	3:21	0-44				
4th	8:59	CSU	#14 T.Horton 34 yd pass from #11 C.Millen (#95 C.Camper kick)	9-75	5:13	7-44				
4th	1:43	MICH	#10 A.Orji 4 yd rush (#13 J.Moody kick)	14-72	7:10	7-51				

STATISTICS LEADERS

Colorado State

PASSING	C-A-I	Yds		TD	LC	3	SACK
Clay Millen	16-20-1	1.	37	1	34	1	7
RUSHING	No.	Gain	Loss	Net	TD	LG	Avg.
A'Jon Vivens	10	36	1	35	0	10	3.5
David Bailey	6	27	0	27	0	11	4.5
Avery Morrow	7	22	1	21	0	9	3.0
Jaylen Thomas	4	14	0	14	0	5	3.5
Clay Millen	12	35	50	-15	0	12	-1.2
Totals:	39	134	52	82	0	12	2.1
RECEIVING	TGT	No.	Yds	YAC	TD	LG	
Tory Horton	7	6	69	44	1	34	
Melquan Stovall	3	3	33	8	0	20	
Ty McCullouch	3	3	17	14	0	14	
A'Jon Vivens	3	2	1	5	0	2	
Tanner Arkin	1	1	9	9	0	9	
David Bailey	1	1	8	8	0	8	
Avery Morrow	1	0	0	0	0	0	
Totals:	19	16	137	88	1	34	

Michigan

Totals:

PASSING	C-A-I	Y	Yds		LC	;	SACK
Cade McNamara	9-18-0	1.	36	1	61		1
Alan Bowman	5-6-0	4	10	0	16	5	0
J.J. McCarthy	4-4-0	3	0	0	15	5	0
Totals:	18-28-0	2	06	1	61	I	1
RUSHING	No.	Gain	Loss	Net	TD	LG	Avg.
Blake Corum	13	80	4	76	1	19	5.8
Donovan Edwards	12	64	0	64	1	12	5.3
J.J. McCarthy	3	50	0	50	1	20	16.7
C.J. Stokes	6	35	0	35	0	18	5.8
Totals:	40	246	12	234	4	20	5.8
RECEIVING	TGT	No.	Yds	YAC	TD	LG	
Roman Wilson	3	2	65	7	1	61	
Cornelius Johnson	6	2	19	2	0	15	
Colston Loveland	2	2	18	18	0	16	
Erick All	2	1	22	15	0	22	

206 85



GAME 2



SCORE	1	2	3	4	ОТ	FINAL
Middle Tenn.	10	17	7	0	-	34
Colorado State	0	0	19	0	-	19

GAME DETAILS Date Sept. 10, 2022 Kick Time 2:07 p.m. Stadium Canvas Stadium Location Fort Collins, Colo. Attendance 27,641

FORT COLLINS — Jay Norvell's home opener was spoiled on Saturday by the visitors from Middle Tennessee who jumped out to a 27-0 halftime lead which blossomed to 34-0 before the Rams found some life.

An offensive line that was missing a pair of starters at tackles was once again unable to adequately protect the quarterback as the Rams, as a team, racked up nine sacks and ended the day with a negative rushing total

The bright spot came in the third quarter when quarterback Clay Millen and receiver Tory Horton got into a groove, connecting for three touchdowns over a seven-minute span. Jack Howell picked off a pass on the drive immediately following the score, but the Rams were unable to keep the momentum after a penalty and another sack halted the drive.

Horton became the 9th player in school history to tally three touchdown receptions in a game and the first since Preston Williams did it against Air Force in 2018.

GAME Breakd	OWN	
GAME BREAKD	OWN	
	MT	CSU
FIRST DOWNS	20	16
Rushing	5	3
Passing	11	10
Penalty	4	3
NET YARDS RUSHING	114	-10
Rushing Attempts	41	34
Average Per Rush	2.8	-0.3
Rushing Touchdowns	141	0
Yards Gained Rushing	27	68 78
Yards Lost Rushing NET YARDS PASSING	266	
Completions-Attempts-Int	31-39-1	20-30-2
Average Per Attempt	6.8	8.5
Average Per Completion	8.6	12.8
Passing Touchdowns	1	3
TOTAL OFFENSE YARDS	380	246
Total offense plays	80	64
Average Gain Per Play	4.8	3.8
Fumbles: Number-Lost	1-1	3-2
Penalties: Number-Yards	4-47	8-67
PUNTS-YARDS	5-212	6-242
Average Yards Per Punt	42.4	40.3
Net Yards Per Punt	36.4	38.3
Inside 20	2	0
50+ Yards	2	0
Touchbacks	1	0
Fair catch	0	4
KICKOFF-YARDS	7-444	4-258
Average Yards Per Kickoff	63.4	64.5
Net Yards Per Kickoff	38.7	40
Touchbacks	4	3
Fair Catch Yards	0	23
Punt returns: Number-Yards-TD	1-12-0	2-10-0
Average Per Return	12.0	5.0
Kickoff returns: Number-Yds-TD	0-0-0	3-73-0
Average Per Return	0.0	24.3
Interceptions: Number-Yds-TD	2-32-1	1-0-0
Fumble Returns: Number-Yds-TD	0-0-0	0-0-0
Miscellaneous Yards	0	0
Possession Time	31:19	28:41
1st Quarter	07:23	07:37
2nd Quarter	10:46	04:14
3rd Quarter	07:14	07:46
4th Quarter	05:56	09:04
Third-Down Conversions	7-17	3-14
Fourth-Down Conversions	2-3 4-4	2-3
Red-Zone Scores-Chances Touchdowns	2-4	1-3 1-3
Field goals Sacks By: Number-Yards	2-4 9-70	0-3 2-12
PAT Kicks	9-70 4-4	1-2
2Pts Conversions	0-0	0-1
Field Goals	2-2	0-1
Points off Turnover	10	6
	. 0	•

GAME **NOTES**

- Coin Toss/Result: Colorado State won toss; elected to receive.
- Attendance: The announced crowd was 27,641.
- Canvas, To Start: Canvas Stadium opened with a 58-27 victory over Oregon State in 2017. After Saturday's game, the Rams are 3-3 in home openers at the facility.
- One-Time Thing: The Rams are now 13-19-1 against teams they've faced just once in their history. Middle Tennessee will come off this list next year when CSU travels to Murfreesboro, Tenn.
- WR Tory Horton: Became just the ninth player in program history to score three receiving touchdowns in a single game, catching all three in the third quarter; also tallied a 100-yard game in consecutive appearances in Canvas Stadium, but on different teams

	SCORING SUMMARY							
Qtr	Time	Team	Scoring Play	PI.	TOP	Score		
1st	14:51	MT	Fluellen 32 yd interception return (Rankin kick)	-	0:09	7-0		
1st	5:02	MT	Rankin 25 yd FG	11-63	3:59	10-0		
2nd	11:37	MT	F.Peasant 1 yd rush (Rankin kick)	7-41	2:39	17-0		
2nd	2:26	MT	Z.Rankin 35 yd FG	17-76	6:35	20-0		
2nd	1:28	MT	F.Peasant 1 yd rush (Rankin kick)	3-18	0:40	27-0		
3rd	13:41	MT	Metcalf 42 yd pass from Cunningham (Rankin kick)	4-75	1:19	34-0		
3rd	8:41	CSU	Horton 48 yd pass from Millen (Camper kick missed)	3-61	1:13	34-6		
3rd	6:02	CSU	Horton 69 yd pass from Millen (Camper kick)	2-70	0:43	34-13		
3rd	1:57	CSU	Horton 17 yd pass from Millen (Pass failed)	7-36	2:43	34-19		

STATISTICS LEADERS

PASSING	C-A-I	Yds		TD	LC	3	SACK
Clay Millen	20-30-2	2.	56	3	69	9	9
RUSHING	No.	Gain	Loss	Net	TD	LG	Avg.
A'Jon Vivens	12	42	1	41	0	10	3.4
David Bailey	8	14	7	7	0	7	0.9
Avery Morrow	3	7	0	7	0	3	2.3
Clay Millen	11	5	70	-65	0	5	-5.9
Totals:	34	68	78	-10	0	10	-0.3
RECEIVING	TGT	No.	Yds	YAC	TD	LG	
Tory Horton	14	9	186	81	3	69	
Melquan Stovall	5	5	42	19	0	13	
Ty McCullouch	6	4	26	23	0	11	
A'Jon Vivens	2	1	6	11	0	6	
David Bailey	1	1	-4	2	0	0	
Avery Morrow	2	0	0	0	0	0	
Totals:	30	20	256	136	3	69	

Middle Tennessee

PASSING	C-A-I	Y	ds	TD	LC	SACK	
Chase Cunningham	31-39-1	26	56	1	42	2	2
RUSHING	No.	Gain	Loss	Net	TD	LG	Avg.
Frank Peasant	22	97	4	93	2	25	4.2
Chase Cunningham	12	36	12	24	0	11	2.0
Darius Bracy	6	8	9	-1	0	4	-0.2
A'Varius Sparrow	1	0	2	-2	0	0	-2.0
Totals:	41	141	27	114	2	25	2.8
RECEIVING	TGT	No.	Yds	YAC	TD	LG	
Izaiah Gathings	11	11	92	42	0	26	
Yusuf Ali	7	5	23	24	0	11	
A'Varius Sparrow	4	4	41	52	0	25	
Jaylin Lane	5	3	46	14	0	30	
Totals:	39	31	266	156	1	42	



GAME 3



SCORE	1	2	3	4	ОТ	FINAL
Colorado State	0	0	0	7	-	7
Washington St.	21	7	3	7	-	38

GAME DETAILS					
Date	Sept. 17, 2022				
Kick Time	2 p.m. PT				
Stadium	Martin Stadium				
Location	Pullman, Wash.				
Attendance	23,611				

PULLMAN, Wash. — Colorado State fell into another big halftime hole and was unable to recover, falling 38-7 at Washington State.

The Rams have yet to score in the opening half of the first three games this season, finding some life in the second half to keep from getting shutout. Quarterback Clay Millen was again under duress most of the day, taking seven sacks and getting hit on many other passing attempts and scrambles.

A rotated offensive line yielded slightly better results, however, as starting center Jacob Gardner moved back to left tackle and Dirk Nelson earned his first career start at center. Other first-time starters included right tackle Owen Sniveley and wide receiver Justus Ross-Simmons. The latter scored the teams' only points of the game, a 14-yard score in the 4th quarter.

GAME Breakdown						
	CSU	WSU				
FIRST DOWNS	14	21				
Rushing	3	6				
Passing	10	14				
Penalty	1	1				
NET YARDS RUSHING	37	148				
Rushing Attempts	31	27				
Average Per Rush	1.2	5.5				
Rushing Touchdowns	0	_1				
Yards Gained Rushing	92	168				
Yards Lost Rushing	55	20				
NET YARDS PASSING	212	294				
Completions-Attempts-Int	25-35-1	25-35-1				
Average Per Attempt	6.1 8.5	8.4 11.8				
Average Per Completion Passing Touchdowns	1	4				
TOTAL OFFENSE YARDS	249	442				
Total offense plays	66	62				
Average Gain Per Play	3.8	7.1				
Fumbles: Number-Lost	4-1	1-1				
Penalties: Number-Yards	10-76	5-45				
PUNTS-YARDS	5-170	2-100				
Average Yards Per Punt	34.0	50.0				
Net Yards Per Punt	34	50				
Inside 20	1	1				
50+ Yards	1	1				
Touchbacks	0	0				
Fair catch	1	0				
KICKOFF-YARDS	2-130	7-436				
Average Yards Per Kickoff	65.0	62.3				
Net Yards Per Kickoff	40	36.4				
Touchbacks	2	6				
Fair Catch Yards	0	0				
Punt returns: Number-Yards-TD	1-0-0	0-0-0				
Average Per Return	0.0	0.0				
Kickoff returns: Number-Yds-TD	0-0-0	0-0-0				
Average Per Return	0.0	0.0				
Interceptions: Number-Yds-TD	1-0-0	1-0-0				
Fumble Returns: Number-Yds-TD	0-0-0	0-0-0				
Miscellaneous Yards	0	0				
Possession Time	32:37	27:23				
1st Quarter 2nd Ouarter	10:38	04:22				
3rd Quarter	07:25 07:34	07:35 07:26				
4th Ouarter	07:00	08:00				
Third-Down Conversions	2-13	5-11				
Fourth-Down Conversions	1-5	0-1				
Red-Zone Scores-Chances	1-2	6-6				
Touchdowns	1-2	5-6				
Field goals	0-2	1-6				
Sacks By: Number-Yards	3-16	7-39				
PAT Kicks	1-1	5-5				
2Pts Conversions	0-0	0-0				
Field Goals	0-1	1-1				
Points off Turnover	0	0				

GAME **NOTES**

- Coin Toss/Result: Lost; Washington State deferred; Rams receive kick
- Lining Up: Just three weeks into the season, Colorado State has had three different starting offensive lines. Jacob Garner, Gray Davis and Dante Bivens have been the constants. Gardner, who started the first two games at center, moved to left tackle, with Dirk Nelson getting his first career start at center. Owen Snively made his first career start at right
- A First: Justus Ross-Simmons became the first true freshman to start a game this season. Avery Morrow made his first start at running back.

	SCORING SUMMARY						
Qtr	Time	Team	Scoring Play	PI.	TOP	Score	
1st	12:02	WSU	D.Ollie 17 yd pass from C.Ward (D.Janikowski kick)	4-46	1:01	0-7	
1st	9:59	WSU	D.Stribling 13 yd pass from C.Ward (D.Janikowski kick)	5-52	1:15	0-14	
1st	3:24	WSU	D.Stribling 19 yd pass from C.Ward (D.Janikowski kick)	5-73	2:06	0-21	
2nd	6:10	WSU	D.Ollie 2 yd pass from C.Ward (D.Janikowski kick)	13-82	5:09	0-28	
3rd	13:05	WSU	D.Janikowski 22 yd FG	7-70	1:55	0-31	
4th	11:07	CSU	J.Ross-Simmons 14 yd pass from C.Millen (M.Boyle kick)	11-70	5:18	7-31	
4th	1:07	WSU	K.Katzer 1 yd rush (D.Janikowski kick)	10-74	6:39	7-38	

STATISTICS LEADERS

Col	lorad	lo Sta	te

PASSING	C-A-I Yds		ds	TD	LG		SACK
Clay Millen	25-35-1	2	12	1	27	7	7
RUSHING	No.	Gain	Loss	Net	TD	LG	Avg.
Avery Morrow	8	28	0	28	0	9	3.5
Keegan Holles	4	23	0	23	0	18	5.8
Jaylen Thomas	4	2	1	1	0	2	0.2
Clay Millen	13	39	39	0	0	11	0.0
Ty McCullouch	1	0	1	-1	0	0	-1.0
TEAM	1	0	14	-14	0	0	-14.0
Totals:	31	92	55	37	0	18	1.2
RECEIVING	TGT	No.	Yds	YAC	TD	LG	
Jaylen Thomas	6	5	51	59	0	27	
Tory Horton	8	5	45	29	0	19	
Melquan Stovall	7	5	31	1	0	22	
Ty McCullouch	6	4	57	27	0	25	
J. Ross-Simmons	4	3	20	3	1	14	
Avery Morrow	4	3	8	13	0	6	
Totals:	35	25	212	132	1	27	

Washington State

PASSING	C-A-I	Y	ds	TD	LG		SACK
Cameron Ward	25-35-1	29	94	4	38	3	5
RUSHING	No.	Gain	Loss	Net	TD	LG	Avg.
Nakia Watson	8	74	0	74	0	39	9.2
Kannon Katzer	6	54	0	54	1	24	9.0
Jaylen Jenkins	8	37	2	35	0	14	4.4
TEAM	1	0	2	-2	0	0	-2.0
Cameron Ward	4	3	16	-13	0	3	-3.2
Totals:	27	168	20	148	1	39	5.5
RECEIVING	TGT	No.	Yds	YAC	TD	LG	
Donovan Ollie	11	7	82	5	2	18	
De'Zhaun Stribling	4	4	69	25	2	25	
Robert Ferrel	3	3	64	39	0	38	
Lincoln Victor	4	3	43	17	0	27	
Orion Peters	3	2	9	2	0	8	
Totals:	35	25	299	117	4	38	



GAME 4



GAME DETAILS						
Date	Sept. 24, 2022					
Kick Time	2:07 p.m.					
Stadium	Canvas Stadium					
Location	Fort Collins, Colo.					
Attendance	25,445					

FORT COLLINS — A nine-game slide for the program grew to 10 as the Rams fell to an FCS opponent in consecutive seasons with a 41-10 result vs. Sacramento State.

The Rams again were largely non-competitive against the No. 6 ranked Hornets, and after taking 23 sacks in the first three games, it was the 24th that finally knocked starting quarterback Clay Millen out of the contest. In Millen's place, true freshman Brayden Fowler-Nicolosi saw his first game action and provided a spark, leading the offense on it's longest scoring drive of the season just before halftime.

After the break, however, the Rams couldn't find the same spark and were shutout in the final two frames.

GAME BREAKD	OWN	
GAIML DREAKD	OWN	
	SAC	csu
FIRST DOWNS	25	10
Rushing	11	4
Passing	12	6
Penalty	2	0
NET YARDS RUSHING	160	75
Rushing Attempts	43	29
Average Per Rush	3.7	2.6
Rushing Touchdowns	3	0
Yards Gained Rushing	174	106
Yards Lost Rushing	14	31
NET YARDS PASSING	235	178
Completions-Attempts-Int	22-33-1	13-22-0
Average Per Attempt	7.1	8.1
Average Per Completion	10.7	13.7
Passing Touchdowns	2	1
TOTAL OFFENSE YARDS	395	253
Total offense plays	76	51
Average Gain Per Play	5.2	5.0
Fumbles: Number-Lost	2-0	1-1
Penalties: Number-Yards	1-5	3-29
PUNTS-YARDS	2-89	6-211
Average Yards Per Punt	44.5	35.2
Net Yards Per Punt	44.5	27.2
Inside 20	1	
50+ Yards	0	0
Touchbacks	0	0
Fair catch	0	2
KICKOFF-YARDS	7-455	3-195
Average Yards Per Kickoff	65.0	65.0
Net Yards Per Kickoff	41.7	40
Touchbacks	5	3
Fair Catch Yards	0	0
Punt returns: Number-Yards-TD	2-48-0	2-0-0
Average Per Return	24.0	0.0
Kickoff returns: Number-Yds-TD	0-0-0	2-38-0
Average Per Return	0.0	19.0
Interceptions: Number-Yds-TD	0-0-0	1-0-0
Fumble Returns: Number-Yds-TD	0-0-0	0-0-0
Miscellaneous Yards	0	0
Possession Time	33:58	26:02
1st Quarter	04:32	10:28
2nd Quarter	06:36	08:24
3rd Quarter	10:20	04:40
4th Quarter	12:30	02:30
Third-Down Conversions	8-12	3-13
Fourth-Down Conversions	1-1	1-3
Red-Zone Scores-Chances	5-5	1-1
Touchdowns	5-5	0-1
Field goals Sacks By: Number-Yards	0-5	1-1 2-9
PAT Kicks	2-25 5-5	1-1
2Pts Conversions	0-0	0-0
Field Goals	2-2	1-1
Points off Turnover	7	7
i omis on fulliovel	,	,

GAME **NOTES**

- Coin Toss/Result: Sacramento State deferred; Colorado State received.
- Attendance: The Ag Day crowd was 25,445.
- Four for Four: The Rams started their fourth offensive line combination in as many weeks. George Miki-Han made his first career start at center.
- At the Start: The Rams have started the season 0-4 for the first me since 2007, when the Rams began 0-6.

	SCORING SUMMARY							
Qtr	Time	Team	Scoring Play	PI.	TOP	Score		
1st	7:38	SACST	A.O'Hara 6 yd rush (K.Sentkowski kick)	8-74	2:58	7-0		
2nd	13:31	CSU	M.Boyle 24 yd FG	8-71	4:23	7-3		
2nd	9:11	SACST	P.Williams 5 yd pass from J.Dunniway (K.Sentkowski kick)	11-75	4:20	14-3		
2nd	6:25	SACST	M.Fulcher 14 yd pass from A.O'Hara (K.Sentkowski kick)	2-16	0:29	21-3		
2nd	1:17	CSU	T.Horton 52 yd pass from B.Fowler-Nicolosi (M.Boyle kick)	8-89	3:47	21-10		
2nd	0:00	SACST	K.Sentkowski 45 yd FG	8-49	1:17	24-10		
3rd	4:59	SACST	A.O'Hara 1 yd rush (K.Sentkowski kick)	8-32	3:08	31-10		
4th	14:50	SACST	K.Sentkowski 47 yd FG	8-28	3:15	34-10		
4th	2:47	SACST	C.Skattebo 1 yd rush (K.Sentkowski kick)	16-68	10:50	41-10		

STATISTICS LEADERS

PASSING	C-A-I	Yds	TD	LG	SACK
B. Fowler-Nicolosi	6-15-0	116	1	52	1
Clay Millen	7-7-0	62	0	56	1
Totals:	13-22-0	178	1	56	2

RUSHING	No.	Gain	Loss	Net	TD	LG	Avg.
A'Jon Vivens	10	36	5	31	0	7	3.1
David Bailey	6	27	0	27	0	15	4.5
Avery Morrow	4	14	1	13	0	10	3.2
B. Fowler-Nicolosi	3	15	11	4	0	14	1.3
Tanner Arkin	1	1	0	1	0	1	1.0
Jaylen Thomas	2	0	0	0	0	0	0.0
Clay Millen	3	13	14	-1	0	12	-0.3
Totals:	29	106	31	75	0	15	2.6

RECEIVING	TGT	No.	Yds	YAC	TD	LG	
J. Ross-Simmons	6	4	27	25	0	19	
Tory Horton	4	3	127	37	1	56	
Ty McCullouch	4	2	19	4	0	14	
Tanner Arkin	2	2	11	7	0	6	
Louis Brown	3	1	-1	0	0	0	
David Bailey	1	1	-5	1	0	0	
A'Jon Vivens	1	0	0	0	0	0	
Jaylen Thomas	1	0	0	0	0	0	
Totals:	22	13	178	74	1	56	

Sacramento State

Colorado State

PASSING	C-A-I	Yds	TD	LG	SACK
Jake Dunniway	12-23-1	164	1	35	2
Asher O'Hara	10-10-0	71	1	14	0
TOTALS:	22-33-1	235	2	35	2

RUSHING	No.	Gain	Loss	Net	TD	LG	Avg.
Cameron Skattebo	17	67	0	67	1	8	3.9
Marcus Fulcher	6	45	0	45	0	14	7.5
Asher O'Hara	11	42	3	39	2	15	3.5
Totals:	43	174	14	160	3	15	3.7

RECEIVING	TGT	No.	Yds	YAC	TD	LG	
Jared Gipson	7	5	50	16	0	18	
Cameron Skattebo	4	3	56	38	0	35	
Pierre Williams	7	3	26	5	1	17	
Totals:	33	22	235	160	2	35	



GAME 5



GAME DETAILS							
Date	Oct. 7, 2022						
Kick Time	7:30 p.m. PT						
Stadium	Mackay Stadium						
Location	Reno, Nev.						
Attendance	18,255						

RENO, Nev. — Jay Norvell returned to Reno where he led the Wolf Pack for five seasons and got his first win as head coach of the CSU program on Friday night.

In front of a Black Out crowd celebrating Mental Health Night, the Wolf Pack crowd created a hostile environment for the Rams who blocked out the noise and came away with the victory.

Two defensive touchdowns gave the Rams an early lead that they would never relinquish on a night when the offense was largely ineffective. True freshman quarterback Brayden Fowler-Nicolosi saw his first start in relief of the injured freshman Clay Millen.

Tied at 14-14, CSU took over with 2:17 remaining in the contest and drove 53 yards into field goal range for walk-on kicker Michael Boyle. After missing his first from 48, a five-yard penalty for running into the kicker gave Boyle new life. He didn't disappoint.

GAME BREAKD	OWN	
GAINE SILEARD	CSU	UNR
FIRST DOWNS	13	19
Rushing	8	5
Passing	3	12
Penalty	2	2
NET YÁRDS RUSHING	177	114
Rushing Attempts	33	39
Average Per Rush	5.4	2.9
Rushing Touchdowns	0	2
Yards Gained Rushing	194	143
Yards Lost Rushing	17	29
NET YARDS PASSING	78	244
Completions-Attempts-Int	11-22-02	20-42-1
Average Per Attempt	3.5	5.8
Average Per Completion	7.1	12.2
Passing Touchdowns	0	0
TOTAL OFFENSE YARDS	255	358
Total offense plays	55	81
Average Gain Per Play	4.6	4.4
Fumbles: Number-Lost	1-1	3-1
Penalties: Number-Yards	14-136	7-65
PUNTS-YARDS	8-306	8-331
Average Yards Per Punt	38.2	41.4
Net Yards Per Punt	38.2	37.4
nside 20	2	2
50+ Yards	2	0
Touchbacks	0	0
Fair catch	2	4
KICKOFF-YARDS	3-195	3-187
Average Yards Per Kickoff	65.0	62.3
Net Yards Per Kickoff	41.3	41.7
Touchbacks	2	2
Fair Catch Yards	0	0
Punt returns: Number-Yards-TD		
	3-40-0	2-0-0
Average Per Return	13.3	0.0
Kickoff returns: Number-Yds-TD	1-22-00 22.0	1-21-00
Average Per Return		21.0
nterceptions: Number-Yds-TD	1-21-01	2-3-00
Fumble Returns: Number-Yds-TD	1-50-1	0-0-0
Miscellaneous Yards	0	0
Possession Time	28:13	31:47
1st Quarter	06:00	09:00
2nd Quarter	04:45	10:15
Brd Quarter	07:56	07:04
4th Quarter	09:32	05:28
Third-Down Conversions	1-11	7-19
Fourth-Down Conversions	0-0	1-2
Red-Zone Scores-Chances	0-0	2-3
Touchdowns	0-0	2-3
field goals	0-0	0-3
Field goals	2-12	1-8
Sacks By: Number-Yards		
Sacks By: Number-Yards PAT Kicks	2-2	2-2
Sacks By: Number-Yards PAT Kicks 2Pts Conversions	2-2 0-0	2-2 0-0
Sacks By: Number-Yards PAT Kicks	2-2	2-2

GAME **NOTES**

- Coin Toss/Result: Nevada wins toss, defers; Colorado State received.
- Out Front: Colorado State produced its first lead of the season when Ayden Hector returned an interception 21 yards for a touchdown at the 9:03 mark of the first quarter.
- In a Pack: Colorado State's defense doubled up on scoring in the game, the first time since 2012 the Rams have had two defensive scores in a game. Mukendi Wa-Kalonji returned a fumble 50 yards for a score. In 2012, Shaquil Barrett returned an interception vs. UNLV 49 yards for a score, while Shaq Bell returned a fumble 30 yards for a TD.
- Walk It Off: Michael Boyle's 43-yard field goal to win the game was CSU's first walk-off winner since Wyatt Bryan did the same vs. New Mexico in 2018

	SCORING SUMMARY								
Qtr	Time	Team	Scoring Play	PI.	TOP:	Score			
1st	9:03	CSU	A.Hector 21 yd interception return (M.Boyle kick)	-	0:44	7-0			
1st	3:44	CSU	M.Wa-Kalonji 50 yd fumble return (M.Boyle kick)	-	1:40	14-0			
2nd	0:14	UNR	T.Taua 4 yd rush (M.Killam kick)	17-99	6:47	14-7			
4th	8:53	UNR	T.Taua 2 yd rush (M.Killam kick)	5-50	1:41	14-14			
4th	0:00	CSU	M.Boyle 43 yd FG	7-53	2:17	17-14			

STATISTICS LEADERS

PASSING	C-A-I	Yds	TD	LG	SACI
B. Fowler-Nicolosi	11-22-2	78	0	26	
DUGUING				TD 16	

RUSHING	No.	Gain	Loss	Net	TD	LG	Avg.
Avery Morrow	24	169	1	168	0	23	7.0
Tory Horton	1	9	0	9	0	9	9.0
B. Fowler-Nicolosi	2	10	8	2	0	10	1.0
A'Jon Vivens	5	6	6	0	0	3	0.0
Keegan Holles	1	0	2	-2	0	0	-2.0
Totals:	33	194	17	177	0	23	5.4

RECEIVING	TGT	No.	Yds	YAC	TD	LG	
Tory Horton	13	9	64	49	0	26	
Tanner Arkin	1	1	11	10	0	11	
Avery Morrow	1	1	3	8	0	3	
Justice McCoy	2	0	0	0	0	0	
Louis Brown	1	0	0	0	0	0	
Jordan Williams	2	0	0	0	0	0	
J. Ross-Simmons	2	0	0	0	0	0	
Totals:	22	11	78	67	0	26	

Nevada

Colorado State

PASSING	C-A-I	Υ	ds	TD	LC	3	SACK
Nate Cox	20-42-1	2	44	0	29	9	2
							_
RUSHING	No.	Gain	Loss	Net	TD	LG	Avg.
Toa Taua	23	86	6	80	2	15	3.5
Nate Cox	8	37	14	23	0	18	2.9
Devonte Lee	7	20	3	17	0	7	2.4
TEAM	1	0	6	-6	0	0	-6.0
Totals:	39	143	29	114	2	18	2.9
RECEIVING	TGT	No.	Yds	YAC	TD	LG	
BJ Casteel	12	9	87	60	0	21	
Jamaal Bell	11	3	53	14	0	23	
Toa Taua	3	3	40	49	0	29	
Jacob Munro	7	2	36	10	0	24	
Devonte Lee	2	2	24	22	0	17	
Dalevon Campbell	5	1	4	0	0	4	
Spencer Curtis	1	0	0	0	0	0	
Totals:	41	20	244	155	0	29	



GAME 6



SCORE	1	2	3	4	ОТ	FINAL
Utah State	7	0	10	0		17
Colorado State	3	7	0	3		13

Date Oct. 15, 2022 Kick Time 5:02 p.m. Stadium Canvas Stadium Location Fort Collins, Colo. Attendance 35,009

FORT COLLINS — In front of the 4th largest crowd in stadium history, the Rams couldn't hold on to a 10-7 halftime lead and fell to the defending Mountain West champions on homecoming.

Starting their third different freshman quarterback in as many weeks, the Rams were largely ineffective on offense while the defense turn in a stalwart effort for the second week in a row.

On the opening drive, Mohamed Kamara forced an errant throw from USU quarterback Cooper Legas that landed in the hands of Cam'Ron Carter to give the offense a short field. However, the Rams were able to move the ball just 23 yards - 19 coming from a trick play from WR Tory Horton throwing to RB A'Jon Vivens - to settle for a field goal.

Legas and his replacement, Levi Williams, were both knocked out of the game as true freshman Bishop Davenport rallied the Aggies to a third quarter score that proved to be the difference.

The Rams were just 12-for-33 passing on the day.

GAME BREAKD	OWN	
GAIML DREAKD	OWIN	
	USU	csu
FIRST DOWNS	24	14
Rushing	13	5
Passing	9	7
Penalty	2	2
NET YARDS RUSHING	252	99
Rushing Attempts	49	34
Average Per Rush	5.1	2.9
Rushing Touchdowns	1	1
Yards Gained Rushing	267	125
Yards Lost Rushing	15	26
NET YARDS PASSING	138	163
Completions-Attempts-Int	14-31-1	12-33-1
Average Per Attempt	4.5	4.9
Average Per Completion	9.9	13.6
Passing Touchdowns	1	0
TOTAL OFFENSE YARDS	390	262
Total offense plays	80	67
Average Gain Per Play	4.9	3.9
Fumbles: Number-Lost	2-1	1-0
Penalties: Number-Yards	10-93	10-90
PUNTS-YARDS	6-236	7-282
Average Yards Per Punt	39.3	40.3
Net Yards Per Punt	34.2	39.9
Inside 20	1	3
50+ Yards	3	0
Touchbacks	0	0
Fair catch	0	4
KICKOFF-YARDS	4-228	4-260
Average Yards Per Kickoff	57.0	65.0
Net Yards Per Kickoff	38.8	40
Touchbacks	2	4
Fair Catch Yards	0	0
Punt returns: Number-Yards-TD	1-3-00	3-50-0
Average Per Return	3.0	16.7
Kickoff returns: Number-Yds-TD	0-0-0	2-23-00
Average Per Return	0.0	11.5
Interceptions: Number-Yds-TD	1-31-00	1-39-0
Fumble Returns: Number-Yds-TD	0-0-0	0-0-0
Miscellaneous Yards	0	0
Possession Time	29:30	30:30
1st Quarter	08:14	06:46
2nd Quarter	04:19	10:41
3rd Quarter	06:46	08:14
4th Quarter	10:11	04:49
Third-Down Conversions	6-16	2-15
Fourth-Down Conversions	0-0 1-1	1-3 2-3
Red-Zone Scores-Chances Touchdowns	1-1	
Field goals	0-1	<u>0-3</u> 2-3
Sacks By: Number-Yards	3-18	1-8
PAT Kicks	2-2	1-8
2Pts Conversions	0-0	0-0
Field Goals	1-3	2-3
Points off Turnover	0	6
i omica on runnover	U	U

GAME NOTES

- Coin Toss/Result: Colorado State deferred; Utah State received.
- Attendance: The Homecoming Day crowd was 35,009. It is the fourthlargest crowd in Canvas Stadium history.
- QB Notes: Giles Pooler made his first start at quarterback, the third Ram to start at the position this season. He becomes the first lefty to start at QB since DJ Busch back in 2001, the first QB who began as a walk-on to start since MJ McPeek in 2008.
- Block Party: Dane Olson blocked a punt in the second quarter, the first for the Rams since 2019. That also came against Utah State, with Troy Golden doing the honors.

	SCORING SUMMARY								
Qtr	Time	Team	Scoring Play	PI.	TOP	Score			
1st	11:45	CSU	M.Boyle 23 yd FG	5-23	1:41	0-3			
1st	1:54	USU	J.McGriff 32 yd pass from C.Legas (C.Coles kick)	9-87	2:27	7-3			
2nd	14:21	CSU	A.Morrow 26 yd rush (M.Boyle kick)	6-68	2:33	7-10			
3rd	10:57	USU	C.Coles 48 yd FG	8-46	2:24	10-10			
3rd	7:34	USU	B.Davenport 4 yd rush (C.Coles kick)	8-59	2:28	17-10			
4th	14:08	CSU	M.Boyle 35 yd FG	46	1:10	17-13			

STATISTICS LEADERS

Co	lorac	lo S	tate

PASSING	C-A-I	Yds	TD	LG	SACK
Giles Pooler	11-32-1	144	0	25	3
Tory Horton	1-1-00	19	0	19	0
Totals:	12-33-1	163	0	25	3

RUSHING	No.	Gain	Loss	Net	TD	LG	Avg.
Avery Morrow	27	121	5	116	1	26	4.3
A'Jon Vivens	2	0	3	-3	0	0	-1.5
Giles Pooler	5	4	18	-14	0	4	-2.8
Totals:	34	125	26	99	1	26	2.9

RECEIVING	TGT	No.	Yds	YAC	TD	LG	
Louis Brown	7	4	52	25	0	24	
Tanner Arkin	4	2	14	3	0	11	
Peter Montini	1	1	25	1	0	25	
Gary Williams	1	1	23	14	0	23	
A'Jon Vivens	1	1	19	4	0	19	
Dane Olson	2	1	15	13	0	15	
Mekhi Fox	1	1	15	9	0	15	
Avery Morrow	3	1	0	2	0	0	
Tory Horton	9	0	0	0	0	0	
Jordan Williams	2	0	0	0	0	0	
J. Ross-Simmons	2	0	0	0	0	0	
Totals:	33	12	163	71	0	25	

Utah State

PASSING	C-A-I	Yds		Yds TD LG		3	SACK
Cooper Legas	9-12-01	8	35	1	32		0
RUSHING	No.	Gain	Loss	Net	TD	LG	Avg.
Calvin Tyler Jr.	24	131	2	129	0	20	5.4
Robert Briggs	6	38	0	38	0	12	6.3
Bishop Davenport	11	41	12	29	1	19	2.6
RECEIVING	TGT	No.	Yds	YAC	TD	LG	
Terrell Vaughn	10	6	48	37	0	15	
Justin McGriff	11	4	63	6	1	32	
Brian Cobbs	4	3	24	2	0	11	



GAME 7



SCORE	1	2	3	4	ОТ	FINAL
Hawaii	3	10	0	0	-	13
Colorado State	0	3	7	7	-	17

GAME DETAILS										
Date	Oct. 22, 2022									
Kick Time	2 p.m.									
Stadium	Canvas Stadium									
Location	Fort Collins, Colo.									
Attendance	22,843									

FORT COLLINS, Colo. — Facing his first assistant coach to become a head coach in Timmy Chang, Jay Norvell's Rams rallied for their first victory in Canvas Stadium in over a full calendar year with a come-frombehind victory over Hawaii.

The Rams overcame a 10-point halftime deficit for just the 12th time (out of 186 tries) in program history since 1965, and snapped a 19-game losing streak when trailing entering the 4th quarter. While not pretty, the game could serve as affirmation for a toughness that Norvell has been seeking from his team since taking over the program in December.

Avery Morrow rushed for 100+ yards for the third consecutive game, and Clay Millen returned after missing 2.5 games due to injury to lead the offense on a 13-play drive that covered 80 yards over seven minutes. Ayden Hector came up with the game-sealing interception in the final minute.

GAME Breakd	AWAI	
GAME DREAKD	OWN	
	UH	CSU
FIRST DOWNS	15	19
Rushina	6	9
Passing	7	10
Penalty	2	0
NET YARDS RUSHING	84	209
Rushing Attempts	22	40
Average Per Rush	3.8	5.2
Rushing Touchdowns	0	2
Yards Gained Rushing	99	220
Yards Lost Rushing	15	11
NET YARDS PASSING	173	177
Completions-Attempts-Int	18-30-1	17-24-0
Average Per Attempt	5.8	7.4
Average Per Completion	9.6	10.4
Passing Touchdowns	1	0
TOTAL OFFENSE YARDS	257	386
Total offense plays	52	64
Average Gain Per Play	4.9	6.0
Fumbles: Number-Lost	3-0	0-0
Penalties: Number-Yards	4-23	5-50
PUNTS-YARDS	5-207	2-65
Average Yards Per Punt	41.4	32.5
Net Yards Per Punt	37.4	32.5
Inside 20	_1	0
50+ Yards	1	0
Touchbacks	1	0
Fair catch	3 105	1 200
KICKOFF-YARDS	3-195	4-260
Average Yards Per Kickoff	65.0	65.0
Net Yards Per Kickoff Touchbacks	40	40.2
Fair Catch Yards	0	0
Punt returns: Number-Yards-TD	1-0-0	0-0-0
Average Per Return	0.0	0.0
Kickoff returns: Number-Yds-TD	1-24-00	0.0
Average Per Return	24.0	0.0
Interceptions: Number-Yds-TD	0-0-0	1-0-0
Fumble Returns: Number-Yds-TD	0-0-0	0-0-0
Miscellaneous Yards	0	0
Possession Time	24:15	35:06
1st Quarter	09:39	05:21
2nd Quarter	06:52	08:08
3rd Quarter	03:43	11:17
4th Ouarter	04:01	10:20
Third-Down Conversions	4-12	3-12
Fourth-Down Conversions	0-0	3-6
Red-Zone Scores-Chances	3-3	2-4
Touchdowns	1-3	2-4
Field goals	2-3	0-4
Sacks By: Number-Yards	0-0	0-0
PAT Kicks	1-1	2-2
2Pts Conversions	0-0	0-0
Field Goals	2-2	1-1
Points off Turnover	0	0

GAME **NOTES**

- Coin Toss/Result: CSU won the toss; deferred; Hawaii received.
- For Pride: Colorado State wore the State Pride uniforms for the game, the fourth time since their creation in 2017. Having not been worn in 2018 or 2020, the football team is now 2-2 when wearing the blue, red and white to honor the Colorado state flag.
- Homestand: Colorado State snapped a six-game losing streak at Canvas Stadium with the win.
- RB Avery Morrow
- Rushed for 147 yards on 26 carries with two touchdowns.
- Had a 67-yard run in the first quarter, the longest by a CSU back since Marvin Kinsey Jr. rushed 74 against Toledo.
- Became the first CSU back with three consecutive 100-yard games since Dalyn Dawkin had four to end the 2017 regular season.

	SCORING SUMMARY									
Qtr	Time	Team	Scoring Play	PI.	TOP	Score				
1st	9:24	HAW	M.Shipley 27 yd FG	11-6	5:36	3-0				
2nd	12:41	CSU	M.Boyle 38 yd FG	7-42	3:47	3-3				
2nd	7:15	HAW	C.Phillips 1 yd pass from B.Schager (M.Shipley kick)	10-76	5:17	10-3				
2nd	0:00	HAW	M.Shipley 23 yd FG	10-60	1:26	13-3				
3rd	9:23	CSU	A.Morrow 1 yd rush (M.Boyle kick)	10-75	5:37	13-10				
4th	1:28	CSU	A.Morrow 10 yd rush (M.Boyle kick)	13-80	7:16	13-17				

STATISTICS LEADERS

-					-		4 .
Col		-	М		•	ta	tο
CUI	w	ıa	ч	v	_	La	Ľ

PASSING	C-A-I	Y	Yds		LG		SACK
Clay Millen	17-24-0	1	177		31		0
RUSHING	No.	Gain	Loss	Net	TD	LG	Avg.
Avery Morrow	26	154	7	147	2	67	5.7
Clay Millen	9	53	0	53	0	12	5.9
Louis Brown	1	6	0	6	0	6	6.0
Peter Montini	2	7	3	4	0	7	2.0
Jaylen Thomas	1	0	0	0	0	0	0.0
TEAM	1	0	1	-1	0	0	-1.0
Totals:	40	220	11	209	2	67	5.2
RECEIVING	TGT	No.	Yds	YAC	TD	LG	
J. Ross-Simmons	4	4	64	39	0	31	
Louis Brown	5	4	24	18	0	12	
Tory Horton	8	3	47	46	0	20	
Tanner Arkin	3	3	31	23	0	13	
Avery Morrow	3	3	11	22	0	6	
Dane Olson	1	0	0	0	0	0	
Totals:	24	17	177	148	0	31	

Hawaii

PASSING	C-A-I	Υ	ds	TD	LC	3	SACK
Brayden Schager	18-30-1	1	73	1	26	5	0
RUSHING	No.	Gain	Loss	Net	TD	LG	Avg.
Dedrick Parson	15	74	3	71	0	17	4.7
Tylan Hines	2	21	0	21	0	18	10.5
Dior Scott	1	1	0	1	0	1	1.0
Brayden Schager	4	3	12	-9	0	3	-2.2
Totals:	22	99	15	84	0	18	3.8
RECEIVING	TGT	No.	Yds	YAC	TD	LG	
Dedrick Parson	7	6	29	19	0	7	
T. Mokiao-Atimalala	3	3	32	13	0	18	
Caleb Phillips	4	3	13	6	1	6	
Dior Scott	6	2	38	4	0	24	
Zion Bowens	4	2	38	3	0	26	
Jalen Walthall	5	1	18	0	0	18	
Greyson Morgan	1	1	5	4	0	5	
Totals:	30	18	173	49	1	26	



GAME 8



SCORE	1	2	3	4	ОТ	FINAL
Colorado State	3	7	0	0		10
Boise State	14	14	21	0		49

GAME **DETAILS**

Date	Oct. 29, 2022
Kick Time	5:10 p.m.
Stadium	Albertsons Stadium
Location	Boise, Idaho
Attendance	33,895

BOISE, Idaho — Starting a walk-on freshman center and two other walk-ons in key areas, Colorado State's youth was no match for Boise State on Saturday.

A 76-yard touchdown strike, snapped from true freshman Keegan Hamilton to redshirt freshman Clay Millen and caught by true freshman Justus Ross-Simmons was the main offensive highlight of the evening for Colorado State.

Avery Morrow, who entered the game with three consecutive 100-yard rushing performances, exited with a mild injury and saw limited time in the second half.

GAME Breakd	OWN	
	CSU	BSU
FIRST DOWNS	6	30
Rushing	3	12
Passing	2	15
Penalty	1	3
NET YARDS RUSHING	3	209
Rushing Attempts	20	47
Average Per Rush	0.2	4.4
Rushing Touchdowns	0	5
Yards Gained Rushing	41	228
Yards Lost Rushing	38	19
NET YARDS PASSING	167	305
Completions-Attempts-Int	14-26-1	24-32-0
Average Per Attempt	6.4	9.5
Average Per Completion	11.9	12.7
Passing Touchdowns	1	2
TOTAL OFFENSE YARDS	170	514
Total offense plays	46	79
Average Gain Per Play	3.7	6.5
Fumbles: Number-Lost	0-0	2-1
Penalties: Number-Yards	8-70	5-55
PUNTS-YARDS	8-341	3-145
Average Yards Per Punt	42.6	48.3
Net Yards Per Punt	42	48.3
Inside 20	3	2
50+ Yards	1	1
Touchbacks	0	0
Fair catch	3	1
KICKOFF-YARDS	3-188	8-473
Average Yards Per Kickoff	62.7	59.1
Net Yards Per Kickoff	36.7	38.4
Touchbacks	2	2
Fair Catch Yards	0	20
Punt returns: Number-Yards-TD	0-0-0	2-5-0
Average Per Return	0.0	2.5
Kickoff returns: Number-Yds-TD	5-96-0	0-0-0
Average Per Return	19.2	0.0
Interceptions: Number-Yds-TD	0-0-0	1-0-0
Fumble Returns: Number-Yds-TD	0-0-0	0-0-0
Miscellaneous Yards	0	0
Possession Time	22:25	37:35
1st Quarter	08:33	06:27
2nd Quarter	04:08	10:52
3rd Quarter	03:43	11:17
4th Ouarter	06:01	08:59
Third-Down Conversions	1-12	5-10
Fourth-Down Conversions	0-2	0-0
Red-Zone Scores-Chances	0-1	7-7
Touchdowns	0-1	7-7
Field goals	0-1	0-7
Sacks By: Number-Yards	1-8	5-30
PAT Kicks	1-1	7-7
2Pts Conversions	0-0	0-0
Field Goals	1-1	0-1
Points off Turnover	0	0

GAME **NOTES**

- Coin Toss/Result: Boise State wins, defers; Colorado State receives.
- Center of Attenion IV: Keegan Hamilton, a true freshman walk-on, became the team's fourth starting center this season. The offensive line combo to start was the sixth different grouping this year. Sammy Norris later came in at center, a fifth player to send back snaps.

	SCORING SUMMARY							
Qtr	Time	Team	Scoring Play	PI.	TOP	Score		
1st	8:04	BOISE	G.Holani 1 yd rush (J.Dalmas kick)	5-51	1:56	0-7		
1st	3:19	BOISE	G.Holani 1 yd rush (J.Dalmas kick)	6-47	2:28	0-14		
1st	0:00	CSU	M.Boyle 41 yd FG	7-51	3:19	3-14		
2nd	11:14	BOISE	R.Smith 8 yd pass from T.Green (J.Dalmas kick)	7-75	3:46	3-21		
2nd	2:26	BOISE	A.Jeanty 1 yd rush (J.Dalmas kick)	8-63	3:55	3-28		
2nd	1:47	CSU	J.Ross-Simmons 76 yd pass from C.Millen (M.Boyle kick)	2-75	0:39	10-28		
3rd	12:13	BOISE	T.Green 10 yd rush (J.Dalmas kick)	7-65	2:47	10-35		
3rd	8:41	BOISE	G.Holani 1 yd rush (J.Dalmas kick)	5-33	2:06	10-42		
3rd	0:29	BOISE	B.Bowens 15 yd pass from T.Green (J.Dalmas kick)	12-78	6:24	10-49		

STATISTICS LEADERS

-					-		4 .
Col		-	М		•	ta	tο
CUI	w	ıa	ч	v	_	La	Ľ

PASSING	C-A-I	Yds	TD	LG	SACK
Clay Millen	13-20-0	161	1	76	5
Jackson Stratton	1-6-1	6	0	6	0
Totals:	14-26-1	167	1	76	5

RUSHING	No.	Gain	Loss	Net	TD	LG	Avg.
Keegan Holles	4	25	4	21	0	14	5.2
Jaylen Thomas	4	11	1	10	0	5	2.5
Avery Morrow	5	5	3	2	0	2	0.4
Peter Montini	2	0	0	0	0	0	0.0
Clay Millen	5	0	30	-30	0	0	-6.0
Totals:	20	41	38	3	0	14	0.2

RECEIVING	TGT	No.	Yds	YAC	TD	LG	
Tory Horton	8	6	63	22	0	33	
Jaylen Thomas	3	2	12	23	0	8	
Keegan Holles	2	2	3	0	0	3	
J. Ross-Simmons	3	1	76	35	1	76	
Matt Greenwald	1	1	6	2	0	6	
Avery Morrow	2	1	4	7	0	4	
Dane Olson	1	1	3	7	0	3	
Justice McCoy	2	0	0	0	0	0	
Jordan Williams	2	0	0	0	0	0	
Totals:	24	14	167	96	1	76	

Boise State

DAGGING						-	C A C1/
PASSING	C-A-I	<u> </u>	/ds	TD	LC	3	SACK
Taylen Green	24-30-0	3	305 2		33	3	0
RUSHING	No.	Gain	Loss	Net	TD	LG	Avg.
George Holani	21	109	1	108	3	28	5.1
Elelyon Noa	7	47	0	47	0	15	6.7
Ashton Jeanty	9	37	0	37	1	11	4.1
RECEIVING	TGT	No.	Yds	YAC	TD	LG	
Stefan Cobbs	5	4	91	24	0	31	
Billy Bowens	5	4	73	27	1	25	
George Holani	4	4	18	34	0	15	



GAME 9



SCORE	1	2	3	4	ОТ	FINAL
Colorado State	7	3	0	6	-	16
San Jose State	0	7	7	14	-	28

Date Nov. 5, 2022 Kick Time 7:30 p.m. PT Stadium CEFCU Stadium Location San Jose, Calif. Attendance 16,382

SAN JOSE, Calif. — Colorado State jumped out to a quick 7-0 lead, scoring on their opening drive for the first time this season, and held a halftime lead, but ultimately surrendered 14 fourth-quarter points to fall at West division leader San Jose State.

Tory Horton tallied nearly 200 receiving yards and Avery Morrow went over the 100-yard mark for the fourth time this season in the best offensive showing of the season for the Rams.

GAME Breakdown						
	CSU	SJSU				
FIRST DOWNS	23	20				
Rushing	8	5				
Passing	12	13				
Penalty	3	2				
NET YARDS RUSHING	135	81				
Rushing Attempts	36	21				
Average Per Rush	3.8	3.9				
Rushing Touchdowns	1	2				
Yards Gained Rushing	203	101				
Yards Lost Rushing	68	20				
NET YARDS PASSING	333	275				
Completions-Attempts-Int	18-34-2	27-42-1				
Average Per Attempt	9.8	6.5				
Average Per Completion	18.5	10.2				
Passing Touchdowns	1 160	2				
TOTAL OFFENSE YARDS Total offense plays	468 70	356 63				
Average Gain Per Play	6.7	5.7				
Fumbles: Number-Lost	1-0	1-0				
Penalties: Number-Yards	13-101	8-75				
PUNTS-YARDS	5-180	6-233				
Average Yards Per Punt	36.0	38.8				
Net Yards Per Punt	36	35.5				
Inside 20	0	3				
50+ Yards	0	1				
Touchbacks	0	1				
Fair catch	4	3				
KICKOFF-YARDS	4-243	5-303				
Average Yards Per Kickoff	60.8	60.6				
Net Yards Per Kickoff	43	40.6				
Touchbacks	1	3				
Fair Catch Yards	23	0				
Punt returns: Number-Yards-TD	1-0-0	0-0-0				
Average Per Return	0.0	0.0				
Kickoff returns: Number-Yds-TD	2-25-0	2-23-0				
Average Per Return	12.5	11.5				
Interceptions: Number-Yds-TD	1-0-0	2-8-0				
Fumble Returns: Number-Yds-TD	0-0-0	0-0-0				
Miscellaneous Yards	0	0				
Possession Time	33:22	26:38				
1st Quarter	06:48	08:12				
2nd Quarter	09:40	05:20				
3rd Quarter	06:32	08:28				
4th Quarter Third-Down Conversions	10:22 5-15	<u>04:38</u> 3-12				
Fourth-Down Conversions	2-3	2-2				
Red-Zone Scores-Chances	1-4	3-3				
Touchdowns	0-4	3-3				
Field goals	1-4	0-3				
Sacks By: Number-Yards	2-14	9-58				
PAT Kicks	1-1	4-4				
2Pts Conversions	0-1	0-0				
Field Goals	1-1	0-0				
Points off Turnover	0	0				

GAME **NOTES**

- Coin Toss/Result: Lost, SJSU defers, received.
- For Starters: For the first time this season, the Rams scored a touchdown on their first drive of the game. Avery Morrow's 56-yard scoring run capped a three-play, 75-yard drive.
- Flag Day: For the fourth time this season, the Rams were flagged in double digits. They finished with 13 with 101 yards in losses. It is the only season in the past 22 years where the Rams have had four games with 10 or more penalties. Previously, they had 14 at Nevada, 11 against Utah State and 10 at Washington State.

SCORING SUMMARY							
Qtr	Time	Team	Scoring Play	PI.	TOP :	Score	
1st	13:43	CSU	A.Morrow 56 yd rush (M.Boyle kick)	3-75	1:17	7-0	
2nd	9:07	SJSU	D.Mazotti 2 yd pass from C.Cordeiro (T.Schive kick)	11-44	4:00	7-7	
2nd	3:27	CSU	M.Boyle 26 yd FG	11-71	5:35	10-7	
3rd	10:51	SJSU	K.Robinson 5 yd rush (T.Schive kick)	9-75	4:09	10-14	
4th	13:46	SJSU	E.Cooks 35 yd pass from C.Cordeiro (T.Schive kick)	2-54	0:32	10-21	
4th	4:21	CSU	T.Horton 40 yd pass from J.Stratton (2-pt failed)	6-64	3:24	16-21	
4th	2:22	SJSU	K.Robinson 1 yd rush (T.Schive kick)	6-86	1:55	16-28	

STATISTICS LEADERS

Colorado State

PASSING	C-A-I	Yds	TD	LG	SACK
Clay Millen	15-24-1	261	0	42	9
Jackson Stratton	3-10-1	72	1	40	0
Totals:	18-34-2	333	1	42	9

RUSHING	No.	Gain	Loss	Net	TD	LG	Avg.
Avery Morrow	17	129	5	124	1	56	7.3
Jackson Stratton	1	18	0	18	0	18	18.0
Clay Millen	17	56	59	-3	0	20	-0.2
Keegan Holles	1	0	4	-4	0	0	-4.0
Totals:	36	203	68	135	1	56	3.8
RECEIVING	TGT	No.	Yds	YAC	TD	IG	

RECEIVING	TGT	No.	Yds	YAC	TD	LG	
Tory Horton	16	9	196	35	1	42	
J. Ross-Simmons	7	3	84	40	0	41	
Tanner Arkin	3	2	27	4	0	26	
Avery Morrow	3	2	15	19	0	16	
Jordan Williams	2	1	10	0	0	10	
Gary Williams	1	1	1	2	0	1	
Justice McCoy	1	0	0	0	0	0	
Louis Brown	1	0	0	0	0	0	
Totals:	34	18	333	100	1	42	

San Jose State

PASSING	C-A-I	Y	ds	TD	LG		SACK
Chevan Cordeiro	27-42-1	2	75	2	37		2
RUSHING	No.	Gain	Loss	Net	TD	LG	Avg.
Kairee Robinson	12	68	4	64	2	38	5.3
Chevan Cordeiro	8	33	14	19	0	10	2.4
TEAM	1	0	2	-2	0	0	-2.0
Totals:	21	101	20	81	2	38	3.9
RECEIVING	TGT	No.	Yds	YAC	TD	LG	
Elijah Cooks	11	6	80	4	1	35	
Dominick Mazotti	6	5	30	11	1	12	
Sam Olson	6	4	34	6	0	19	
Jermaine Braddock	6	4	25	10	0	10	
Totals:	41	27	275	52	2	37	



Game **RECAPS**

GAME 10



SCORE	1	2	3	4	ОТ	FINAL
Wyoming	0	7	0	7	-	14
Colorado State	7	3	0	3	-	13

GAME	DETAILS
Date	Nov. 12, 2022
Kick Time	5:02 p.m.
Stadium	Canvas Stadium
Location	Fort Collins, Colo.
Attendance	30,300

FORT COLLINS, Colo. — Colorado State built a 10-0 lead midway through the first half, highlighted by a 72-yard punt return for touchdown from Tory Horton following Wyoming's first offensive drive of the game, but the Rams made costly mistakes late in the game to allow the Cowboys back into it.

Redzone woes continued to plague the Rams on offense as three redzone trips amounted to just six points and a missed field goal that proved to be the difference in the end.

Midway through the fourth quarter, after forcing another Wyoming three-and-out, the Rams muffed a punt which was recovered by Wyoming at their own 33 yard line. Two plays later, backup quarterback Jayden Clemmons found a leaping Alex Brown in the endzone for a 32-yard score that was the game winner.

GAME BREAKDOWN						
	WYO	CSU				
FIRST DOWNS	12	18				
Rushing	9	7				
Passing	3	10				
Penalty	0	1				
NET YARDS RUSHING	142	121				
Rushing Attempts	37	33				
Average Per Rush	3.8	3.7				
Rushing Touchdowns	1	0				
Yards Gained Rushing	158	149				
Yards Lost Rushing	16	28				
NET YARDS PASSING	94	251				
Completions-Attempts-Int	9-15-1	18-26-1				
Average Per Attempt	6.3	9.7				
Average Per Completion	10.4	13.9				
Passing Touchdowns	1	0				
TOTAL OFFENSE YARDS	236	372				
Total offense plays	52	59				
Average Gain Per Play	4.5	6.3				
Fumbles: Number-Lost	0-0	1-1				
Penalties: Number-Yards	5-40	3-35				
PUNTS-YARDS	6-288	3-142				
Average Yards Per Punt	48.0	47.3				
Net Yards Per Punt	32.7	47				
Inside 20	3	1				
50+ Yards	3	1				
Touchbacks	0	0				
Fair catch	2	0				
KICKOFF-YARDS	3-185	4-260				
Average Yards Per Kickoff	61.7	65.0				
Net Yards Per Kickoff	39	40				
Touchbacks	1	4				
Fair Catch Yards	1 1 0	0 2 02 1				
Punt returns: Number-Yards-TD	1-1-0	3-92-1				
Average Per Return Kickoff returns: Number-Yds-TD	1.0 0-0-0	30.7				
		1-10-0				
Average Per Return Interceptions: Number-Yds-TD	0.0 1-0-0	10.0 1-0-0				
Fumble Returns: Number-Yds-TD	0-0-0	0-0-0				
Miscellaneous Yards	0-0-0	0-0-0				
Possession Time	29:19	30:41				
1st Quarter	06:56	08:04				
2nd Ouarter	09:53	05:07				
3rd Quarter	06:24	08:36				
4th Ouarter	06:06	08:54				
Third-Down Conversions	5-13	6-13				
Fourth-Down Conversions	0-0	1-1				
Red-Zone Scores-Chances	1-2	2-3				
Touchdowns	1-2	0-3				
Field goals	0-2	2-3				
Sacks By: Number-Yards	5-27	2-13				
PAT Kicks	2-2	1-1				
2Pts Conversions	0-0	0-0				
Field Goals	0-1	2-3				
Points off Turnover	7	0				

GAME **NOTES**

	SCORING SUMMARY						
Qtr	Time	Team	Scoring Play	PI.	TOP	Score	
1st	12:48	CSU	T.Horton 72 yd punt return (M.Boyle kick)		2:12	0-7	
2nd	14:10	CSU	M.Boyle 40 yd FG	14-35	7:32	0-10	
2nd	0:34	WY0	J.Clemons 14 yd rush (J. Hoyland kick)	12-69	6:33	7-10	
4th	12:55	CSU	M.Boyle 23 yd FG	12-74	6:23	7-13	
4th	10:47	WY0	A.Brown 32 yd pass from J.Clemons (J.Hoyland kick)	2-33	0:35	14-13	


STATISTICS LEADERS

Colorado State	<u> </u>						
PASSING	C-A-I	Y	ds	TD	LC	;	SACK
Clay Millen	18-26-1	251 0		48		5	
RUSHING	No.	Gain	Loss	Net	TD	LG	Avg.
Avery Morrow	22	105	1	104	0	15	4.7
Clay Millen	11	44	27	17	0	20	1.5
Totals:	33	149	28	121	0	20	3.7
RECEIVING	TGT	No.	Yds	YAC	TD	LG	
Tory Horton	10	8	168	31	0	48	
J. Ross-Simmons	6	4	47	24	0	14	
Louis Brown	3	2	7	1	0	4	
Peter Montini	1	1	20	21	0	20	
Tanner Arkin	2	1	4	0	0	4	
Avery Morrow	1	1	3	6	0	2	
Jaylen Thomas	1	1	2	2	0	2	
Jordan Williams	1	0	0	0	0	0	
Totals:	25	18	251	85	0	48	
Wyoming							
DACCINIC							
PASSING	C-A-I	Y	ds	TD	LC	i	SACK
Jayden Clemons	7-11-0		ds 0	TD 1	32		0
Jayden Clemons Andrew Peasley	7-11-0 2-4-1	9		1	32 9	2	0
Jayden Clemons	7-11-0	9	0	1	32	2	
Jayden Clemons Andrew Peasley	7-11-0 2-4-1	9	0 1	1	32 9	2	0
Jayden Clemons Andrew Peasley Totals:	7-11-0 2-4-1 9-15-1	9 4 9	0 4 4	1 0 1	32 9 32	2	0 2 2
Jayden Clemons Andrew Peasley Totals: RUSHING	7-11-0 2-4-1 9-15-1 No.	9 9 Gain	0 4 4 Loss	1 0 1 Net	32 9 32 TD	2 LG	0 2 2 Avg.
Jayden Clemons Andrew Peasley Totals: RUSHING Titus Swen	7-11-0 2-4-1 9-15-1 No.	9 9 Gain 76	0 4 4 Loss 3	1 0 1 Net	32 9 32 TD 0	2 LG 14	0 2 2 2 Avg. 4.6
Jayden Clemons Andrew Peasley Totals: RUSHING Titus Swen Jayden Clemons	7-11-0 2-4-1 9-15-1 No. 16 5	9 9 Gain 76 32	0 4 4 Loss 3 0	1 0 1 Net 73 32	32 9 32 TD 0 1	2 2 LG 14 14	0 2 2 2 Avg. 4.6 6.4
Jayden Clemons Andrew Peasley Totals: RUSHING Titus Swen Jayden Clemons D.Q. James Dawaiian McNeely Will Pelissier	7-11-0 2-4-1 9-15-1 No. 16 5 6 6 1	9 9 Gain 76 32 24	0 4 4 Loss 3 0 0	1 0 1 Net 73 32 24	32 9 32 TD 0 1 0	LG 14 14 8	0 2 2 2 Avg. 4.6 6.4 4.0
Jayden Clemons Andrew Peasley Totals: RUSHING Titus Swen Jayden Clemons D.Q. James Dawaiian McNeely Will Pelissier Andrew Peasley	7-11-0 2-4-1 9-15-1 No. 16 5 6 6 1 3	9 Gain 76 32 24 21 1 4	0 4 4 Loss 3 0 0 0 0 0	1 0 1 Net 73 32 24 21 1 -9	32 9 32 TD 0 1 0 0 0	LG 14 14 8 10 1 4	0 2 2 2 4.6 6.4 4.0 3.5 1.0 -3.0
Jayden Clemons Andrew Peasley Totals: RUSHING Titus Swen Jayden Clemons D.Q. James Dawaiian McNeely Will Pelissier	7-11-0 2-4-1 9-15-1 No. 16 5 6 6 1	Gain 76 32 24 21 1	14 4 Loss 3 0 0 0	1 0 1 Net 73 32 24 21 1	32 9 32 TD 0 1 0 0	LG 14 14 8 10 1	0 2 2 Avg. 4.6 6.4 4.0 3.5 1.0
Jayden Clemons Andrew Peasley Totals: RUSHING Titus Swen Jayden Clemons D.Q. James Dawaiian McNeely Will Pelissier Andrew Peasley Totals: RECEIVING	7-11-0 2-4-1 9-15-1 No. 16 5 6 6 1 3	9 Gain 76 32 24 21 1 4 158	Loss 3 0 0 13 16	1 0 1 Net 73 32 24 21 1 -9 142 YAC	32 9 32 TD 0 1 0 0 0 0 1 TD	LG 14 14 8 10 1 4 14 LG	0 2 2 2 4.6 6.4 4.0 3.5 1.0 -3.0
Jayden Clemons Andrew Peasley Totals: RUSHING Titus Swen Jayden Clemons D.Q. James Dawaiian McNeely Will Pelissier Andrew Peasley Totals: RECEIVING Parker Christensen	7-11-0 2-4-1 9-15-1 No. 16 5 6 6 1 3 37 TGT	99 Gain 76 32 24 21 1 4 158 No.	Loss 3 0 0 13 16 Yds 32	1 0 1 Net 73 32 24 21 1 -9 142 YAC 23	32 9 32 TD 0 1 0 0 0 0 1 TD	LG 14 14 8 10 1 4 14 LG	0 2 2 2 4.6 6.4 4.0 3.5 1.0 -3.0
Jayden Clemons Andrew Peasley Totals: RUSHING Titus Swen Jayden Clemons D.Q. James Dawaiian McNeely Will Pelissier Andrew Peasley Totals: RECEIVING Parker Christensen Titus Swen	7-11-0 2-4-1 9-15-1 No. 16 5 6 6 1 3 37 TGT 6	99 Gain 76 32 24 21 1 4 158 No. 4	Loss 3 0 0 13 16 Yds 32 4	1 0 1 Net 73 32 24 21 1 -9 142 YAC 23 15	32 9 32 TD 0 1 0 0 0 0 1 TD	LG 14 14 8 10 1 4 14 LG 18 9	0 2 2 2 4.6 6.4 4.0 3.5 1.0 -3.0
Jayden Clemons Andrew Peasley Totals: RUSHING Titus Swen Jayden Clemons D.Q. James Dawaiian McNeely Will Pelissier Andrew Peasley Totals: RECEIVING Parker Christensen Titus Swen Alex Brown	7-11-0 2-4-1 9-15-1 No. 16 5 6 6 1 3 37 TGT 6 3	99 Gain 76 32 24 21 1 4 158 No. 4 2 1	Loss 3 0 0 13 16 Yds 32 4 32	1 0 1 Net 73 32 24 21 1 -9 142 YAC 23 15 0	32 9 32 TD 0 1 0 0 0 0 1 TD	LG 14 14 8 10 1 4 14 LG 18 9 32	0 2 2 2 4.6 6.4 4.0 3.5 1.0 -3.0
Jayden Clemons Andrew Peasley Totals: RUSHING Titus Swen Jayden Clemons D.Q. James Dawaiian McNeely Will Pelissier Andrew Peasley Totals: RECEIVING Parker Christensen Titus Swen Alex Brown Joshua Cobbs	7-11-0 2-4-1 9-15-1 No. 16 5 6 6 1 3 37 TGT 6 3 1	99 Gain 76 32 24 21 1 4 158 No. 4 2 1	Loss 3 0 0 0 0 13 16 Yds 32 4 32 18	1 0 1 Net 73 32 24 21 1 -9 142 YAC 23 15 0 16	32 9 32 TD 0 1 0 0 0 0 1 TD	LG 14 14 8 10 1 4 14 LG 18 9 32 18	0 2 2 2 4.6 6.4 4.0 3.5 1.0 -3.0
Jayden Clemons Andrew Peasley Totals: RUSHING Titus Swen Jayden Clemons D.Q. James Dawaiian McNeely Will Pelissier Andrew Peasley Totals: RECEIVING Parker Christensen Titus Swen Alex Brown Joshua Cobbs Treyton Welch	7-11-0 2-4-1 9-15-1 No. 16 5 6 6 1 3 37 TGT 6 3 1 1	99 Gain 76 32 24 21 1 4 158 No. 4 2 1 1 1	0 4 4 4 Loss 3 0 0 0 13 16 Yds 32 4 32 18 8	1 0 1 Net 73 32 24 21 1 -9 142 YAC 23 15 0 16 3	322 99 32 TD 0 0 0 0 0 1 TD 0 0 0 0 0	LG 14 8 10 1 4 4 14 18 9 32 18 8	0 2 2 2 4.6 6.4 4.0 3.5 1.0 -3.0
Jayden Clemons Andrew Peasley Totals: RUSHING Titus Swen Jayden Clemons D.Q. James Dawaiian McNeely Will Pelissier Andrew Peasley Totals: RECEIVING Parker Christensen Titus Swen Alex Brown Joshua Cobbs Treyton Welch J. Gyllenborg	7-11-0 2-4-1 9-15-1 No. 16 5 6 6 6 1 3 37 TGT 6 3 1 1 1	99 Gain 76 32 24 21 1 4 158 No. 4 2 1 1 0	Coss 3 0 0 0 13 16 Yds 32 4 32 18 8 0 0	1 0 1 Net 73 32 24 21 1 -9 142 YAC 23 15 0 16 3 0	322 99 322 TD 0 0 0 0 0 1 TD 0 0 0 0 0 0 0 0 0 0 0 0 0 0 0 0 0 0	LG 14 14 8 10 1 4 14 14 18 9 32 18 8 0	0 2 2 2 4.6 6.4 4.0 3.5 1.0 -3.0
Jayden Clemons Andrew Peasley Totals: RUSHING Titus Swen Jayden Clemons D.Q. James Dawaiian McNeely Will Pelissier Andrew Peasley Totals: RECEIVING Parker Christensen Titus Swen Alex Brown Joshua Cobbs Treyton Welch J. Gyllenborg Will Pelissier	7-11-0 2-4-1 9-15-1 No. 16 5 6 6 6 1 3 37 TGT 6 3 1 1 1 1	99 Gain 76 32 24 21 1 4 158 No. 4 2 1 1 1	0 4 4 4 Loss 3 0 0 0 13 16 Yds 32 4 32 18 8	1 0 1 Net 73 32 24 21 1 -9 142 YAC 23 15 0 16 3	322 99 32 TD 0 0 0 0 0 1 TD 0 0 0 0 0	LG 14 14 8 10 1 4 14 14 18 9 32 18 8 0 0	0 2 2 2 4.6 6.4 4.0 3.5 1.0 -3.0
Jayden Clemons Andrew Peasley Totals: RUSHING Titus Swen Jayden Clemons D.Q. James Dawaiian McNeely Will Pelissier Andrew Peasley Totals: RECEIVING Parker Christensen Titus Swen Alex Brown Joshua Cobbs Treyton Welch J. Gyllenborg	7-11-0 2-4-1 9-15-1 No. 16 5 6 6 6 1 3 37 TGT 6 3 1 1 1	99 Gain 76 32 24 21 1 4 158 No. 4 2 1 1 0	Coss 3 0 0 0 13 16 Yds 32 4 32 18 8 0 0	1 0 1 Net 73 32 24 21 1 -9 142 YAC 23 15 0 16 3 0	322 99 322 TD 0 0 0 0 0 1 TD 0 0 0 0 0 0 0 0 0 0 0 0 0 0 0 0 0 0	LG 14 14 8 10 1 4 14 14 18 9 32 18 8 0	0 2 2 2 4.6 6.4 4.0 3.5 1.0 -3.0



Game **RECAPS**

GAME 11



GAME	DETAILS
Date	Nov. 19, 2022
Kick Time	7:30 p.m.
Stadium	Falcon Stadium
Location	USAFA, Colo.
Attendance	20,121

USAFA, Colo. — Colorado State scored a pair of second-half touchdowns but were ultimately unable to stop the nation's No. 1 rushing offense on the road at Air Force.

12

24

With a frigid temperature at 21*, the Rams and Falcons squared off for the Ram-Falcon trophy in a place where the Rams haven't won since 2002.

Clay Millen - one of five freshmen starters for the Rams - completed 79 percent of his passes to remain one of the nation's leader in pass completions. Tory Horton tallied 35 receiving yards to eclipse 1,000 yards on the season, the eighth consecutive season for the program with a 1,000-yard receiver.

GAME BREAKD	OWN	
	CSU	AFA
FIRST DOWNS	15	22
Rushing	5	22
Passing	9	0
Penalty	1	0
NET YARDS RUSHING	65	359
Rushing Attempts	22	71
Average Per Rush	3.0	5.1
Rushing Touchdowns	0	3
Yards Gained Rushing	112	373
Yards Lost Rushing	47	14
NET YARDS PASSING	179	0
Completions-Attempts-Int	19-24-0	0-2-0
Average Per Attempt	7.5	0.0
Average Per Completion	9.4	0.0
Passing Touchdowns	2	0
TOTAL OFFENSE YARDS Total offense plays	244 46	359 73
Average Gain Per Play	5.3	4.9
Fumbles: Number-Lost	0-0	2-1
Penalties: Number-Yards	3-15	4-25
PUNTS-YARDS	4-193	2-56
Average Yards Per Punt	48.2	28.0
Net Yards Per Punt	43.2	28
Inside 20	0	1
50+ Yards	2	0
Touchbacks	1	0
Fair catch	0	0
KICKOFF-YARDS	2-104	4-243
Average Yards Per Kickoff	52.0	60.8
Net Yards Per Kickoff	34	47.5
Touchbacks	1	0
Fair Catch Yards	0	21
Punt returns: Number-Yards-TD	0-0-0	1-0-0
Average Per Return	0.0	0.0
Kickoff returns: Number-Yds-TD	3-32-0	1-11-0
Average Per Return	10.7	11.0
Interceptions: Number-Yds-TD	0-0-0	0-0-0
Fumble Returns: Number-Yds-TD	0-0-0	0-0-0
Miscellaneous Yards	0	0
Possession Time	22:31	37:29
1st Quarter	05:36	09:24
2nd Quarter	05:39	09:21
3rd Quarter	06:58	08:02
4th Quarter Third-Down Conversions	04:18 2-9	7-16
Fourth-Down Conversions	1-3	4-5
Red-Zone Scores-Chances	1-3	2-3
Touchdowns	1-1	2-3
Field goals	0-1	0-3
Sacks By: Number-Yards	2-4	7-46
PAT Kicks	0-0	3-3
2Pts Conversions	0-2	0-0
Field Goals	0-0	1-2
Points off Turnover	6	0
	-	

GAME **NOTES**

- Colorado State held an opponent without a completion for the first time since at least 2000 according to Sports Reference.
- WR Tory Horton reached 1,000 yards on the season, giving the program the 8th consecutive season with a 1,000 yard receiver.

	SCORING SUMMARY						
Qtr	Time	Team	Scoring Play	PI.	TOP	Score	
1st	2:35	AF	D.Hughes 11 yd rush (M.Dapore kick)	15-80	9:24	0-7	
2nd	2:36	AF	B.Roberts 34 yd rush (M.Dapore kick)	9-69	4:04	0-14	
2nd	0:00	AF	M.Dapore 44 yd FG	5-43	0:26	0-17	
3rd	4:03	AF	J.Eldridge III 4 yd rush (M.Dapore kick)	12-72	5:34	0-24	
3rd	0:37	CSU	T.Horton 28 yd pass from C.Millen (2-pt failed)	2-22	0:46	6-24	
4th	5:17	CSU	J.Williams 21 yd pass from C.Millen (2-pt failed)	9-64	4:10	12-24	

STATISTICS LEADERS

Co	lorad	lo State

PASSING	C-A-I	Υ	Yds		LG		SACK	
Clay Millen	19-24-0	1	79	2	28		7	
RUSHING	No.	Gain	Loss	Net	TD	LG	Avg.	
Avery Morrow	8	43	1	42	0	25	5.2	
Clay Millen	12	56	46	10	0	19	0.8	
Jaylen Thomas	1	9	0	9	0	9	9.0	
Louis Brown	1	4	0	4	0	4	4.0	
Totals:	22	112	47	65	0	25	3.0	
RECEIVING	TGT	No.	Yds	YAC	TD	LG		
Jaylen Thomas	6	6	49	30	0	16		
J. Ross-Simmons	3	3	46	17	0	22		
Tory Horton	5	3	35	10	1	28		
Avery Morrow	5	3	4	9	0	4		
Jordan Williams	2	2	26	5	1	21		
Louis Brown	1	1	16	11	0	16		
Tanner Arkin	1	1	3	3	0	3		
Dane Olson	1	0	0	0	0	0		

179 85

Air Force

Totals:

PASSING	C-A-I	Ye	ds	TD	LG		LG		SACK
Haaziq Daniels	0-2-0	()	0	0		2		
RUSHING	No.	Gain	Loss	Net	TD	LG	Avg.		
Brad Roberts	37	184	0	184	1	34	5.0		
DeAndre Hughes	6	74	2	72	1	34	12.0		
John Lee Eldridge III	6	50	0	50	1	15	8.3		
Emmanuel Michel	8	30	0	30	0	6	3.8		
Haaziq Daniels	9	28	4	24	0	11	2.7		
Ben Jefferson	1	7	0	7	0	7	7.0		
TEAM	4	0	8	-8	0	0	-2.0		
Totals:	71	373	14	359	3	34	5.1		
RECEIVING	TGT	No.	Yds	YAC	TD	LG			
John Lee Eldridge III	1	0	0	0	0	0			
David Cormier	1	0	0	0	0	0			
Totals:	2	0	0	0	0	0			



2022-23 Colorado St. Football Game Results All games

Page 1/1 as of Nov 21, 2022

Team Results

	Date	Opponent		Score	Overall	Conf	Time	Attend
	09/03/2022	at Michigan	L	7-51	0-1	0-0	3:13	109575
	09/10/2022	Middle Tenn.	L	19-34	0-2	0-0	3:26	27641
	09/17/2022	at Washington St.	L	7-38	0-3	0-0	3:38	23611
	09/24/2022	Sacramento St.	L	10-41	0-4	0-0	2:57	25445
*	10/07/2022	at Nevada	W	17-14	1-4	1-0	3:32	18255
*	10/15/2022	Utah St.	L	13-17	1-5	1-1	3:29	35009
*	10/22/2022	Hawaii	W	17-13	2-5	2-1	3:08	22843
*	10/29/2022	at Boise St.	L	10-49	2-6	2-2	3:17	33895
*	11/05/2022	at San Jose St.	L	16-28	2-7	2-3	3:26	16382
*	11/12/2022	Wyoming	L	13-14	2-8	2-4	3:09	30300
*	11/19/2022	at Air Force	L	12-24	2-9	2-5	2:54	20121



2022-23 Colorado St. Football Overall Team Statistics All games

Team Statistics

	CSU	OPP
Scoring	141	323
Points per game	12.8	29.4
Points Off Turnovers	39	34
First Downs	162	233
Rushing	61	108
Passing	87	107
Penalty	14	18
Rushing Yardage	993	1892
Yards gained rushing	1444	2098
Yards lost rushing	451	206
Rushing attempts	351	438
Average per rush	2.8	4.3
Average per game	90.3	172.0
TDs Rushing	4	24
Passing Yardage	2131	2235
Comp-Att-Int	183-296-11	207-328-8
Average per pass	7.2	6.8
Average per catch	11.6	10.8
Average per game	193.7	203.2
TDs Passing	10	15
Total offense	3124	4127
Total plays	647	766
Average per play	4.8	5.4
Average per game	284.0	375.2
Kick returns: #-Yards	19-319	6-103
Punt returns: #-Yards	15-173	12-79
Int returns: #-Yards	8-60	11-80
Kick return average	16.8	17.2
Punt return average	11.5	6.6
Int return average	7.5	7.3
Fumbles-Lost	13-7	17-6
Penalties-Yards	78-684	54-483
Average per game	62.2	43.9
Punts-Yards	59-2311	46-1941
Average per punt	39.2	42.2
Net punt average	37.5	37.0
Kickoffs-Yards	35-2219	61-3798
Average per kick	63.4	62.3
Net kick average	39.8	39.9
Time of possession / game	29:07	30:53
3rd-down conversion	30/138	60/148
3rd-down pct	22%	41%
4rd-down conversion	13/33	12/16





2022-23 Colorado St. Football Overall Team Statistics All games

Page 2/2 as of Nov 21, 2022

	CSU	OPP
4rd-down pct	39%	75%
Sacks by-Yards	19-109	55-371
Misc Yards	0	0
Touchdowns scored	17	41
Field goals - attempts	9-13	12-18
On-Side kicks	0-1	0-0
Red-zone scores	(11-22) 50%	(41-44) 93%
Red-zone touchdowns	(5-22) 23%	(33-44) 75%
PAT-attempts	(12-13) 92%	(41-41) 100%
2-point conversion-attempts	(0-4) 0%	(0-0) 0%
Attendance	141238	221839
Games / Avg per game	5/28248	6/36973
Neutral site games	-	0/0

Score by Periods

Team	1st	2nd	3rd	4th	ОТ	ТОТ
Colorado St.	34	33	32	42	0	141
Opponents	79	109	76	59	0	323





2022-23 Colorado St. Football Results and Comparison All games

Page 1/1 **as of Nov 21, 2022**

	Date	Opponent		Score	Overall	Conf	Time	Attend
	09/03/2022	at Michigan	L	7-51	0-1	0-0	3:13	109575
	09/10/2022	Middle Tenn.	L	19-34	0-2	0-0	3:26	27641
	09/17/2022	at Washington St.	L	7-38	0-3	0-0	3:38	23611
	09/24/2022	Sacramento St.	L	10-41	0-4	0-0	2:57	25445
*	10/07/2022	at Nevada	W	17-14	1-4	1-0	3:32	18255
*	10/15/2022	Utah St.	L	13-17	1-5	1-1	3:29	35009
*	10/22/2022	Hawaii	W	17-13	2-5	2-1	3:08	22843
*	10/29/2022	at Boise St.	L	10-49	2-6	2-2	3:17	33895
*	11/05/2022	at San Jose St.	L	16-28	2-7	2-3	3:26	16382
*	11/12/2022	Wyoming	L	13-14	2-8	2-4	3:09	30300
*	11/19/2022	at Air Force	L	12-24	2-9	2-5	2:54	20121

First Downs			Rushing	Passing		Total Offense	Return	Turn-			
Opponent	Score	Total	Rush	Pass	Pen	Number-Yards	Comp-AttInt	Yards	Plays-Yards	Yards	Overs
Michigan	7-51	14 / 25	6/14	8 / 11	0/0	39-82 / 40-234	16-20-1 / 18-28-0	137 / 206	59-219 / 68-440	0 / 116	2/0
Middle Tenn.	19-34	16 / 20	3/5	10 / 11	3 / 4	3410 / 41-114	20-30-2 / 31-39-1	256 / 266	64-246 / 80-380	83 / 44	4/2
Washington St.	7-38	14 / 21	3/6	10 / 14	1/1	31-37 / 28-143	25-35-1 / 24-34-1	212 / 299	66-249 / 62-442	0/0	2/2
Sacramento St.	10-41	10 / 25	4/11	6 / 12	0/2	29-75 / 43-160	13-22-0 / 22-33-1	178 / 235	51-253 / 76-395	38 / 48	1/1
Nevada	17-14	13 / 19	8 / 5	3 / 12	2/2	33-177 / 39-114	11-22-2 / 20-42-1	78 / 244	55-255 / 81-358	83 / 24	3/2
Utah St.	13-17	14 / 24	5 / 13	7/9	2/2	34-99 / 49-252	12-33-1 / 14-31-1	163 / 138	67-262 / 80-390	93 / 3	1/2
Hawaii	17-13	19 / 15	9/6	10 / 7	0/2	40-209 / 22-84	17-24-0 / 18-30-1	177 / 173	64-386 / 52-257	0 / 24	0/1
Boise St.	10-49	6 / 30	3 / 12	2 / 15	1/3	20-3 / 47-209	14-26-1 / 24-32-0	167 / 305	46-170 / 79-514	96 / 5	1/1
San Jose St.	16-28	23 / 20	8 / 5	12 / 13	3/2	36-135 / 21-81	18-34-2 / 27-42-1	333 / 275	70-468 / 63-356	25 / 31	2/1
Wyoming	13-14	18 / 12	7/9	10/3	1/0	33-121 / 37-142	18-26-1 / 9-15-1	251 / 94	59-372 / 52-236	102 / 1	2/1
Air Force	12-24	15 / 22	5 / 22	9/0	1/0	22-65 / 71-359	19-24-0 / 0-2-0	179 / 0	46-244 / 73-359	32 / 11	0/1
Totals	141-323	162 / 233	61 / 108	87 / 107	14 / 18	351-993 / 438-1892	183-296-11 / 207-328-8	2131 / 2235	647-3124 / 766-4127	552 / 307	18 / 14



2022-23 Colorado St. Football Combined Team Statistics All games

Team Results

	Date	Opponent		Score	Att.
	09/03/2022	at Michigan	L	7-51	109575
	09/10/2022	Middle Tenn.	L	19-34	27641
	09/17/2022	at Washington St.	L	7-38	23611
	09/24/2022	Sacramento St.	L	10-41	25445
*	10/07/2022	at Nevada	w	17-14	18255
*	10/15/2022	Utah St.	L	13-17	35009
*	10/22/2022	Hawaii	w	17-13	22843
*	10/29/2022	at Boise St.	L	10-49	33895
*	11/05/2022	at San Jose St.	L	16-28	16382
*	11/12/2022	Wyoming	L	13-14	30300
*	11/19/2022	at Air Force	L	12-24	20121

Rushing

Player	gp	att	gain	loss	net	avg	td	lg	avg/g
Avery Morrow	11	151	797	25	772	5.1	4	67	70.2
A'Jon Vivens	5	39	120	16	104	2.7	0	10	20.8
David Bailey	3	20	68	7	61	3.1	0	15	20.3
Keegan Holles	8	10	48	10	38	3.8	0	18	4.8
Jaylen Thomas	10	16	36	2	34	2.1	0	9	3.4
Jackson Stratton	3	1	18	0	18	18.0	0	18	6.0
Louis Brown	9	2	10	0	10	5.0	0	6	1.1
Tory Horton	11	1	9	0	9	9.0	0	9	0.8
Brayden Fowler-Nicolosi	3	5	25	19	6	1.2	0	14	2.0
Peter Montini	9	4	7	3	4	1.0	0	7	0.4
Tanner Arkin	11	1	1	0	1	1.0	0	1	0.1
Ty McCullouch	4	1	0	1	-1	-1.0	0	0	-0.3
Giles Pooler	2	5	4	18	-14	-2.8	0	4	-7.0
Clay Millen	9	93	301	335	-34	-0.4	0	20	-3.8
Team	11	2	0	15	-15	-7.5	0	0	-1.4
Total	11	351	1444	451	993	2.8	4	67	90.3
Opponents	11	438	2098	206	1892	4.3	24	39	172.0

Passing

Player	gp	effic	comp-att-int	pct	yds	td	lg	avg/g
Clay Millen	9	146.1	150-210-6	71.4	1696	8	76	188.4
Brayden Fowler-Nicolosi	3	88.1	17-37-2	45.9	194	1	52	64.7
Giles Pooler	2	65.9	11-32-1	34.4	144	0	25	72.0
Jackson Stratton	3	61.6	4-16-2	25.0	78	1	40	26.0
Tory Horton	11	259.6	1-1-0	100.0	19	0	19	1.7
Total	11	126.0	183-296-11	61.8	2131	10	76	193.7
Opponents	11	130.6	207-328-8	63.1	2235	15	61	203.2

Receiving

Receiving	eceiving									
Player	gp	no.	yds	avg	td	lg	avg/g			
Tory Horton	11	61	1000	16.4	7	69	90.9			
Justus Ross-Simmons	11	22	364	16.5	2	76	33.1			
Avery Morrow	11	15	48	3.2	0	16	4.4			
Jaylen Thomas	10	14	114	8.1	0	27	11.4			
Tanner Arkin	11	14	125	8.9	0	26	11.4			
Ty McCullouch	4	13	119	9.2	0	25	29.8			
Melquan Stovall	3	13	106	8.2	0	22	35.3			
Louis Brown	9	12	98	8.2	0	24	10.9			
A'Jon Vivens	5	4	26	6.5	0	19	5.2			
David Bailey	3	3	-1	-0.3	0	8	-0.3			
Jordan Williams	10	3	36	12.0	1	21	3.6			
Gary Williams	11	2	24	12.0	0	23	2.2			
Peter Montini	9	2	45	22.5	0	25	5.0			
Dane Olson	8	2	18	9.0	0	15	2.3			
Keegan Holles	8	2	3	1.5	0	3	0.4			
Matt Greenwald	4	1	6	6.0	0	6	1.5			
Total	11	183	2131	11.6	10	76	193.7			
Opponents	11	207	2235	10.8	15	61	203.2			

Game Records

Record	Overall	Home	Away	Neutral
ALL GAMES	2-9	1-4	1-5	0-0
CONFERENCE	2-5	1-2	1-3	0-0
NON-CONFERENCE	0-4	0-2	0-2	0-0

Team Statistics

leam Statistics		
	CSU	OPP
First Downs	162	233
Rushing	61	108
Passing	87	107
Penalty	14	18
Rushing Yardage	993	1892
Rushing attempts	351	438
Average per rush	2.8	4.3
Average per game	90.3	172.0
TDs Rushing	4	24
Passing Yardage	2131	2235
Comp-Att-Int	183-296-11	207-328-8
Average per pass	7.2	6.8
Average per catch	11.6	10.8
Average per game	193.7	203.2
TDs Passing	10	15
Total offense	3124	4127
Average per play	4.8	5.4
Average per game	284.0	375.2
Kick returns: #-Yards	19-319	6-103
Punt returns: #-Yards	15-173	12-79
Int returns: #-Yards	8-60	11-80
Fumbles-Lost	13-7	17-6
Penalties-Yards	78-684	54-483
Punts-Avg	59-39.2	46-42.2
Time of possession / game	29:07	30:53
3rd-down conversion	30/138	60/148
4rd-down conversion	13/33	12/16
PAT-attempts	(12-13) 92%	(41-41) 100%
2-point conversion-attempts	(0-4) 0%	(0-0) 0%

Interceptions

Player	no.	yds	avg	td	lg
Ayden Hector	3	21	7.0	1	21
Jack Howell	3	0	0.0	0	0
Cam'Ron Carter	1	39	39.0	0	39
Henry Blackburn	1	0	0.0	0	0
Total	8	60	7.5	1	39
Opponents	11	80	7.3	1	37





2022-23 Colorado St. Football Combined Team Statistics All games

Page 2/3 as of Nov 21, 2022

Field Goals Player f

Player	fg	pct.	01-19	20-29	30-39	40-49	50-99	lg	blk
Michael Boyle	9-12	75.0	0-0	4-4	2-3	3-5	0-0	43	0
Cayden Camper	0-1	0.0	0-0	0-0	0-0	0-1	0-0	0	0
Opponents	12-18	66.7	0-0	5-6	3-5	4-5	0-2	48	0

Scoring

				PAT					
Player	td	fg	kick	rush	rcv	pass	dxp	saf	pts
Tory Horton	8	-	-	-	-	-	-	-	48
Michael Boyle	-	9-12	10-10	-	-	-	-	-	37
Avery Morrow	4	-	-	-	-	-	-	-	24
Justus Ross-Simmons	2	-	-	-	-	-	-	-	12
Ayden Hector	1	-	-	-	-	-	-	-	6
Mukendi Wa-Kalonji	1	-	-	-	-	-	-	-	6
Jordan Williams	1	-	-	-	-	-	-	-	6
Cayden Camper	-	0-1	2-3	-	-	-	-	-	2
Total	17	9-13	12-13	0	0	0	0	0	141
Opponents	41	12-18	41-41	0	0	0	0	0	323

Score by Periods

Team	1st	2nd	3rd	4th	ОТ	тот
Colorado St.	34	33	32	42	0	141
Opponents	79	109	76	59	0	323

Punting

Player	no.	yds	avg	lg	tb	fc	i20	50+	blk
Paddy Turner	58	2271	39.2	56	1	20	10	7	0
Team	1	40	40.0	0	0	1	1	0	0
Total	59	2311	39.2	56	1	21	11	7	0
Opponents	46	1941	42.2	61	3	13	16	12	1

Punt Return:

ı	i une necurio					
1	Player	no.	yds	avg	td	lg
1	Tory Horton	9	163	18.1	1	72
ĺ	Melquan Stovall	4	10	2.5	0	5
l	Thomas Pannunzio	2	0	0.0	0	0
l	Total	15	173	11.5	1	72
l	Opponents	12	79	6.6	0	44

Kick Returns

Rick Returns					
Player	no.	yds	avg	td	lg
Keegan Holles	11	163	14.8	0	28
A'Jon Vivens	6	133	22.2	0	34
Gary Williams	1	0	0.0	0	0
Justus Ross-Simmons	1	23	23.0	0	23
Total	19	319	16.8	0	34
Opponents	6	103	17.2	0	24

All Purpose								
Player	g	rush	rcv	pr	kr	ir	total	avg/g
Tory Horton	11	9	1000	163	0	0	1172	106.5
Avery Morrow	11	772	48	0	0	0	820	74.5
Justus Ross-Simmons	11	0	364	0	23	0	387	35.2
A'Jon Vivens	5	104	26	0	133	0	263	52.6
Keegan Holles	8	38	3	0	163	0	204	25.5
Jaylen Thomas	10	34	114	0	0	0	148	14.8
Tanner Arkin	11	1	125	0	0	0	126	11.5
Ty McCullouch	4	-1	119	0	0	0	118	29.5
Melquan Stovall	3	0	106	10	0	0	116	38.7
Louis Brown	9	10	98	0	0	0	108	12.0
David Bailey	3	61	-1	0	0	0	60	20.0
Peter Montini	9	4	45	0	0	0	49	5.4
Cam'Ron Carter	11	0	0	0	0	39	39	3.5
Jordan Williams	10	0	36	0	0	0	36	3.6
Gary Williams	11	0	24	0	0	0	24	2.2
Ayden Hector	9	0	0	0	0	21	21	2.3
Jackson Stratton	3	18	0	0	0	0	18	6.0
Dane Olson	8	0	18	0	0	0	18	2.3
Matt Greenwald	4	0	6	0	0	0	6	1.5
Brayden Fowler-Nicolosi	3	6	0	0	0	0	6	2.0
Giles Pooler	2	-14	0	0	0	0	-14	-7.0
Clay Millen	9	-34	0	0	0	0	-34	-3.8
Total	11	993	2131	173	319	60	3676	334.2
Opponents	11	1892	2235	79	103	80	4389	399.0

Total Offense

Player		plays	rush	nacc	total	ave/e
-	g			pass		avg/g
Clay Millen	9	303	-34	1696	1662	184.7
Avery Morrow	11	151	772	0	772	70.2
Brayden Fowler-Nicolosi	3	42	6	194	200	66.7
Giles Pooler	2	37	-14	144	130	65.0
A'Jon Vivens	5	39	104	0	104	20.8
Jackson Stratton	3	17	18	78	96	32.0
David Bailey	3	20	61	0	61	20.3
Keegan Holles	8	10	38	0	38	4.8
Jaylen Thomas	10	16	34	0	34	3.4
Tory Horton	11	2	9	19	28	2.5
Louis Brown	9	2	10	0	10	1.1
Peter Montini	9	4	4	0	4	0.4
Tanner Arkin	11	1	1	0	1	0.1
Ty McCullouch	4	1	-1	0	-1	-0.3
Total	11	647	993	2131	3124	284.0
Opponents	11	766	1892	2235	4127	375.2

Team Defense

	Tackles	Sacks	Pass defense	Fumbles	blkd
## Player gp	ua a tot	tfl/yds no-yds	int-yds brup qbh	fr-yds ff	kick saf



2022-23 Colorado St. Football Combined Team Statistics All games

				Та	ckles		Sacks	Pass	defen	se	Fumb	les	blkd
##	Player	gp	ua	а	tot	tfl/yds	no-yds	int-yds	brup	qbh	fr-yds	ff	kick saf
	Jack Howell	10	41	61	102	2.5-4		3-0	2	· .		1	
5	Dequan Jackson	11	39	50	89	5.5-16						2	
12	Cam'Ron Carter	11	25	42	67	0.5-0	0.5-0	1-39			1-0		
2	CJ Onyechi	11	33	21	54	7.5-24	3.5-13			6	1-0	1	
11	Henry Blackburn	9	29	23	52	2-12	1-8	1-0	7		1-0	2	
49	Drew Kulick	11	20	21	41	4-18	1-8		1	1			
8	Mohamed Kamara	11	23	17	40	15-61	8.5-53			11	1-0	2	
90	Grady Kelly	11	12	26	38	2.5-5	1-3		2	1			
32	Ayden Hector	9	22	14	36	1-3		3-21	6	2			
8	Tywan Francis	4	19	13	32	2.5-10			2				
7	Chigozie Anusiem	11	17	15	32	1-2			9	1			
16	Brandon Guzman	10	15	11	26	0.5-1			4				
4	Angel King	6	14	10	24	1-4	0.5-3		3				
30	Chase Wilson	11	11	11	22				1			1	
94	Cam Bariteau	11	7	11	18	1-8	1-8				1-0		
10	Greg Laday	9	12	5	17				1				
43	Troy Golden	11	7	9	16	2.5-8	1-6					1	
91	James Mitchell	11	6	9	15	1.5-3				1			
93	Teivis Tuioti	9	6	8	14								
92	Mukendi Wa-Kalonji	11	2	11	13					1	1-0		
45	Justin Sanchez	6	4	7	11								
9	Tavian Brown	5	4	6	10								
40	Devin Phillips	4	3	4	7	1.5-5				2			
15	Brandon Hickerson-Rooks	7	2	2	4	2-10	1-7			2			
95	Tyler Quinn	6	2	1	3	1-1							
97	Clay Nanke	2		2	2								
47	Jacob Raab	9	2		2								
24	Robert Floyd	4	2		2								
44	Peter Montini	9	2		2								
14	Tory Horton	11	1		1								
65	Henry Katleman	11	1		1								
6	Ty McCullouch	4	1		1								
18	Thomas Pannunzio	4	1		1								
20	Langston Williams	3	1		1								
83	Louis Brown	9	1		1								
34	Titus Jones	8	1		1	_							
	Totals	11	388	410	798	55-195	19-109	8-60			6-0	10	1 0
	Opponents	11	345		725		55-371	11-80			7-45		0 0





Rushing

Kusning									
Player	gp	att	gain	loss	net	avg	td	lg	avg/g
Avery Morrow	11	151	797	25	772	5.1	4	67	70.2
A'Jon Vivens	5	39	120	16	104	2.7	0	10	20.8
David Bailey	3	20	68	7	61	3.1	0	15	20.3
Keegan Holles	8	10	48	10	38	3.8	0	18	4.8
Jaylen Thomas	10	16	36	2	34	2.1	0	9	3.4
Jackson Stratton	3	1	18	0	18	18.0	0	18	6.0
Louis Brown	9	2	10	0	10	5.0	0	6	1.1
Tory Horton	11	1	9	0	9	9.0	0	9	0.8
Brayden Fowler-Nicolosi	3	5	25	19	6	1.2	0	14	2.0
Peter Montini	9	4	7	3	4	1.0	0	7	0.4
Tanner Arkin	11	1	1	0	1	1.0	0	1	0.1
Ty McCullouch	4	1	0	1	-1	-1.0	0	0	-0.3
Giles Pooler	2	5	4	18	-14	-2.8	0	4	-7.0
Clay Millen	9	93	301	335	-34	-0.4	0	20	-3.8
Team	11	2	0	15	-15	-7.5	0	0	-1.4
Total	11	351	1444	451	993	2.8	4	67	90.3
Opponents	11	438	2098	206	1892	4.3	24	39	172.0

Passing

Player	gp	effic	comp-att-int	pct	yds	td	lg	avg/g
Clay Millen	9	146.1	150-210-6	71.4	1696	8	76	188.4
Brayden Fowler- Nicolosi	3	88.1	17-37-2	45.9	194	1	52	64.7
Giles Pooler	2	65.9	11-32-1	34.4	144	0	25	72.0
Jackson Stratton	3	61.6	4-16-2	25.0	78	1	40	26.0
Tory Horton	11	259.6	1-1-0	100.0	19	0	19	1.7
Total	11	126.0	183-296-11	61.8	2131	10	76	193.7
Opponents	11	130.6	207-328-8	63.1	2235	15	61	203.2

Receiving

Player	gp	no.	yds	avg	td	lg	avg/g
Tory Horton	11	61	1000	16.4	7	69	90.9
Justus Ross-Simmons	11	22	364	16.5	2	76	33.1
Avery Morrow	11	15	48	3.2	0	16	4.4
Jaylen Thomas	10	14	114	8.1	0	27	11.4
Tanner Arkin	11	14	125	8.9	0	26	11.4
Ty McCullouch	4	13	119	9.2	0	25	29.8
Melquan Stovall	3	13	106	8.2	0	22	35.3
Louis Brown	9	12	98	8.2	0	24	10.9
A'Jon Vivens	5	4	26	6.5	0	19	5.2
David Bailey	3	3	-1	-0.3	0	8	-0.3
Jordan Williams	10	3	36	12.0	1	21	3.6
Gary Williams	11	2	24	12.0	0	23	2.2
Peter Montini	9	2	45	22.5	0	25	5.0
Dane Olson	8	2	18	9.0	0	15	2.3
Keegan Holles	8	2	3	1.5	0	3	0.4
Matt Greenwald	4	1	6	6.0	0	6	1.5
Total	11	183	2131	11.6	10	76	193.7
Opponents	11	207	2235	10.8	15	61	203.2

Punt Returns

Player	no.	yds	avg	td	lg
Tory Horton	9	163	18.1	1	72
Melquan Stovall	4	10	2.5	0	5
Thomas Pannunzio	2	0	0.0	0	0
Total	15	173	11.5	1	72
Opponents	12	79	6.6	0	44

Interceptions

Player	no.	yds	avg	td	lg
Ayden Hector	3	21	7.0	1	21
Jack Howell	3	0	0.0	0	0
Cam'Ron Carter	1	39	39.0	0	39
Henry Blackburn	1	0	0.0	0	0
Total	8	60	7.5	1	39
Opponents	11	80	7.3	1	37

Kick Returns

Player	no.	yds	avg	td	lg
Keegan Holles	11	163	14.8	0	28
A'Jon Vivens	6	133	22.2	0	34
Gary Williams	1	0	0.0	0	0
Justus Ross-Simmons	1	23	23.0	0	23
Total	19	319	16.8	0	34
Opponents	6	103	17.2	0	24

Fumble Returns

no.	yds	avg	td	lg
1	0	0.0	1	0
1	0	0.0	0	0
1	0	0.0	0	0
1	0	0.0	0	0
1	0	0.0	0	0
1	0	0.0	0	0
6	0	0.0	1	0
7	45	6.4	1	45
	1 1 1 1 1 1 6	1 0 1 0 1 0 1 0 1 0 1 0 1 0 0 1 0 0 0 0	1 0 0.0 1 0 0.0 1 0 0.0 1 0 0.0 1 0 0.0 1 0 0.0 1 0 0.0 1 0 0.0 6 0 0.0	1 0 0.0 1 1 0 0.0 0 1 0 0.0 0 1 0 0.0 0 1 0 0.0 0 1 0 0.0 0 1 0 0.0 0 6 0 0.0 1





Page 2/4 as of Nov 21, 2022

Scoring

				PAT	•				
Player	td	fg	kick	rush	rcv	pass	dxp	saf	pts
Tory Horton	8	-	-	-	-	-	-	-	48
Michael Boyle	-	9-12	10-10	-	-	-	-	-	37
Avery Morrow	4	-	-	-	-	-	-	-	24
Justus Ross-Simmons	2	-	-	-	-	-	-	-	12
Ayden Hector	1	-	-	-	-	-	-	-	6
Mukendi Wa-Kalonji	1	-	-	-	-	-	-	-	6
Jordan Williams	1	-	-	-	-	-	-	-	6
Cayden Camper	-	0-1	2-3	-	-	-	-	-	2
Total	17	9-13	12-13	0	0	0	0	0	141
Opponents	41	12-18	41-41	0	0	0	0	0	323

Field Goals

Player	fg	pct.	01-19	20-29	30-39	40-49	50-99	lg	blk
Michael Boyle	9-12	75.0	0-0	4-4	2-3	3-5	0-0	43	0
Cayden Camper	0-1	0.0	0-0	0-0	0-0	0-1	0-0	0	0
Opponents	12-18	66.7	0-0	5-6	3-5	4-5	0-2	48	0

FG Sequence

i o sequence		
Team Name	Colorado St.	Opponents
Middle Tenn.	43	(25),(35)
Washington St.	44	(22)
Sacramento St.	(24)	(45),(47)
Nevada	,(43)	28
Utah St.	(23),39,(35)	45,52,(48)
Hawaii	(38)	(27),(23)
Boise St.	(41)	39
San Jose St.	(26)	
Wyoming	(40),(23),40	37
Michigan		(31),(26),(34)
Air Force		(44),53

Total Offense

Player	g	plays	rush	pass	total	avg/g
Clay Millen	9	303	-34	1696	1662	184.7
Avery Morrow	11	151	772	0	772	70.2
Brayden Fowler-Nicolosi	3	42	6	194	200	66.7
Giles Pooler	2	37	-14	144	130	65.0
A'Jon Vivens	5	39	104	0	104	20.8
Jackson Stratton	3	17	18	78	96	32.0
David Bailey	3	20	61	0	61	20.3
Keegan Holles	8	10	38	0	38	4.8
Jaylen Thomas	10	16	34	0	34	3.4
Tory Horton	11	2	9	19	28	2.5
Louis Brown	9	2	10	0	10	1.1
Peter Montini	9	4	4	0	4	0.4
Tanner Arkin	11	1	1	0	1	0.1
Ty McCullouch	4	1	-1	0	-1	-0.3
Team	11	0	-15	0	-15	-1.4
Total	11	647	993	2131	3124	284.0
Opponents	11	766	1892	2235	4127	375.2

Punting

Player	no.	yds	avg	lg	tb	fc	i20	50+	blk
Paddy Turner	58	2271	39.2	56	1	20	10	7	0
Team	1	40	40.0	0	0	1	1	0	0
Total	59	2311	39.2	56	1	21	11	7	0
Opponents	46	1941	42.2	61	3	13	16	12	1

Kickoffs

Player	no.	yds	avg	tb	ob	retn	net	ydln
Henry Katleman	34	2155	63.4	26	1			
Michael Boyle	1	64	64.0	0	0			
Total	35	2219	63.4	26	1	6	39.8	25
Opponents	61	3798	62.3	37	2	19	39.9	25

Numbers in (parentheses) indicate field goal was made





All Purpose

Player	g	rush	rcv	pr	kr	ir	total	avg/g
Tory Horton	11	9	1000	163	0	0	1172	106.5
Avery Morrow	11	772	48	0	0	0	820	74.5
Justus Ross-Simmons	11	0	364	0	23	0	387	35.2
A'Jon Vivens	5	104	26	0	133	0	263	52.6
Keegan Holles	8	38	3	0	163	0	204	25.5
Jaylen Thomas	10	34	114	0	0	0	148	14.8
Tanner Arkin	11	1	125	0	0	0	126	11.5
Ty McCullouch	4	-1	119	0	0	0	118	29.5
Melquan Stovall	3	0	106	10	0	0	116	38.7
Louis Brown	9	10	98	0	0	0	108	12.0
David Bailey	3	61	-1	0	0	0	60	20.0
Peter Montini	9	4	45	0	0	0	49	5.4
Cam'Ron Carter	11	0	0	0	0	39	39	3.5
Jordan Williams	10	0	36	0	0	0	36	3.6
Gary Williams	11	0	24	0	0	0	24	2.2
Ayden Hector	9	0	0	0	0	21	21	2.3
Jackson Stratton	3	18	0	0	0	0	18	6.0
Dane Olson	8	0	18	0	0	0	18	2.3
Matt Greenwald	4	0	6	0	0	0	6	1.5
Brayden Fowler-Nicolosi	3	6	0	0	0	0	6	2.0
Giles Pooler	2	-14	0	0	0	0	-14	-7.0
Clay Millen	9	-34	0	0	0	0	-34	-3.8
Team	11	-15	0	0	0	0	-15	-1.4
Total	11	993	2131	173	319	60	3676	334.2
Opponents	11	1892	2235	79	103	80	4389	399.0





Page 4/4 **as of Nov 21, 2022**



2022-23 Colorado St. Football Overall Defense Statistics All games

Team Defense

				Ta	ckles		Sacks	Pass	defen	se	Fumb	les	blkd
##	Player	gp	ua	а	tot	tfl/yds	no-yds	int-yds	brup	qbh	fr-yds	ff	kick sat
17	Jack Howell	10	41	61	102	2.5-4		3-0	2			1	
5	Dequan Jackson	11	39	50	89	5.5-16						2	
12	Cam'Ron Carter	11	25	42	67	0.5-0	0.5-0	1-39			1-0		
2	CJ Onyechi	11	33	21	54	7.5-24	3.5-13			6	1-0	1	
11	Henry Blackburn	9	29	23	52	2-12	1-8	1-0	7		1-0	2	
49	Drew Kulick	11	20	21	41	4-18	1-8		1	1			
8	Mohamed Kamara	11	23	17	40	15-61	8.5-53			11	1-0	2	
90	Grady Kelly	11	12	26	38	2.5-5	1-3		2	1			
32	Ayden Hector	9	22	14	36	1-3		3-21	6	2			
8	Tywan Francis	4	19	13	32	2.5-10			2				
7	Chigozie Anusiem	11	17	15	32	1-2			9	1			
16	Brandon Guzman	10	15	11	26	0.5-1			4				
4	Angel King	6	14	10	24	1-4	0.5-3		3				
30	Chase Wilson	11	11	11	22				1			1	
94	Cam Bariteau	11	7	11	18	1-8	1-8				1-0		
10	Greg Laday	9	12	5	17				1				
43	Troy Golden	11	7	9	16	2.5-8	1-6					1	
91	James Mitchell	11	6	9	15	1.5-3				1			
93	Teivis Tuioti	9	6	8	14								
92	Mukendi Wa-Kalonji	11	2	11	13					1	1-0		
45	Justin Sanchez	6	4	7	11								
9	Tavian Brown	5	4	6	10								
40	Devin Phillips	4	3	4	7	1.5-5				2			
15	Brandon Hickerson-Rooks	7	2	2	4	2-10	1-7			2			
95	Tyler Quinn	6	2	1	3	1-1							
47	Jacob Raab	9	2		2								
24	Robert Floyd	4	2		2								
97	Clay Nanke	2		2	2								
44	Peter Montini	9	2		2								
65	Henry Katleman	11	1		1								
34	Titus Jones	8	1		1								
83	Louis Brown	9	1		1								
14	Tory Horton	11	1		1								
20	Langston Williams	3	1		1								
6	Ty McCullouch	4	1		1								
18	Thomas Pannunzio	4	1		1								
81	Dane Olson	8											1 .
	Totals	11	388	410	798	55-195	19-109	8-60	38	28	6-0	10	1 0
	Opponents	11	345	380	725	100-464	55-371	11-80	27	34	7-45	10	0 0



2022-23 Colorado St. Football Team Game-by-Game All games

Page 1/1 as of Nov 21, 2022

			Rushii	ng		F	Receiv	ing		Pas	sing			Kic	k Re	tur	ns	Pur	nt Re	tur	ns	tot
Date	Opponent	no.	yds	td	lg	no.	yds	td	lg	cmp-att-int	yds	td	lg	no.	yds	td	lg	no.	yds	td	lg	off
09/03/2022	at Michigan	39	82	0	12	16	137	1	34	16-20-1	137	1	34	0	0	0	0	2	0	0	0	219
09/10/2022	Middle Tenn.	34	-10	0	10	20	256	3	69	20-30-2	256	3	69	3	73	0	34	2	10	0	5	246
09/17/2022	at Washington St.	31	37	0	18	25	212	1	27	25-35-1	212	1	27	0	0	0	0	0	0	0	0	249
09/24/2022	Sacramento St.	29	75	0	15	13	178	1	56	13-22-0	178	1	56	2	38	0	23	2	0	0	0	253
10/07/2022	at Nevada	33	177	0	23	11	78	0	26	11-22-2	78	0	26	1	22	0	22	3	40	0	28	255
10/15/2022	Utah St.	34	99	1	26	12	163	0	25	12-33-1	163	0	25	2	23	0	23	2	31	0	16	262
10/22/2022	Hawaii	40	209	2	67	17	177	0	31	17-24-0	177	0	31	0	0	0	0	0	0	0	0	386
10/29/2022	at Boise St.	20	3	0	14	14	167	1	76	14-26-1	167	1	76	5	96	0	28	0	0	0	0	170
11/05/2022	at San Jose St.	36	135	1	56	18	333	1	42	18-34-2	333	1	42	2	25	0	14	1	0	0	0	468
11/12/2022	Wyoming	33	121	0	20	18	251	0	48	18-26-1	251	0	48	1	10	0	10	3	92	1	72	372
11/19/2022	at Air Force	22	65	0	25	19	179	2	28	19-24-0	179	2	28	3	32	0	18	0	0	0	0	244
Colorado S	t.	351	993	4	67	183	2131	10	76	183-296-11	2131	10	76	19	319	0	34	15	173	1	72	3124
Opponents	3	438	1892	24	39	207	2235	15	61	207-328-8	2235	15	61	6	103	0	24	12	79	0	44	4127

Colorado St. Averages

Games	Avg/ rush	Avg/ catch	Pass effic	KR avg	PR avg	All purpose avg/game	Total offense avg/game
11	2.8	11.6	126.0	16.8	11.5	334.2	284.0

			7	Fackle	es	Sacks	Fu	mble	Pass	Defe	ıse	blkd	PAT a	ttempt	s		off	
Date	Opponent	ua	a	total	tfl-yds	no-yds	ff	fr-yds	int-yds	qbh	brup	kick	kick	rush r	cv	saf	t/o	pts
09/03/2022	at Michigan	42	20	62	2.0-12	1-8	0	0-0	0-0	2	1	0	1-1	0	0	0	0	7
09/10/2022	Middle Tenn.	42	58	100	12.0-37	2-12	1	1-0	1-0	1	3	0	1-2	0	0	0	6	19
09/17/2022	at Washington St.	30	28	58	6.0-26	4-21	1	1-0	1-0	2	3	0	1-1	0	0	0	0	7
09/24/2022	Sacramento St.	30	62	92	3.0-12	2-9	2	0-0	1-0	2	4	0	1-1	0	0	0	7	10
10/07/2022	at Nevada	43	26	69	9.0-25	2-12	2	1-0	1-21	8	3	0	2-2	0	0	0	14	17
10/15/2022	Utah St.	31	60	91	3.0-11	1-8	1	1-0	1-39	4	5	1	1-1	0	0	0	6	13
10/22/2022	Hawaii	23	30	53	3.0-5	0-0	0	0-0	1-0	2	6	0	2-2	0	0	0	0	17
10/29/2022	at Boise St.	50	24	74	5.0-21	1-8	1	1-0	0-0	1	3	0	1-1	0	0	0	0	10
11/05/2022	at San Jose St.	31	18	49	5.0-19	2-14	1	0-0	1-0	3	5	0	1-1	0	0	0	0	16
11/12/2022	Wyoming	13	62	75	4.0-21	2-13	0	0-0	1-0	3	4	0	1-1	0	0	0	0	13
11/19/2022	at Air Force	53	22	75	3.0-6	2-4	1	1-0	0-0	0	1	0	0-0	0	0	0	6	12
Colorado S	t.	388	410	798	55.0-195	19-109	10	6-0	8-60	28	38	1	12-13	0	0	0	39	141
Opponents		345	380	725	100.0-464	55-371	10	7-45	11-80	34	27	0	41-41	0	0	0	34	323

					Punt	ting					Field	l Goa	ls		Kic	koffs		
Date	Opponent	no.	yds	avg	long	blkd	tb	fc	50 +	i20	md-att	long	blkd	no.	yds	avg	tb	ob
09/03/2022	at Michigan	5	179	35.8	44	0	0	0	0	0	0-0	0	0	2	126	63.0	1	0
09/10/2022	Middle Tenn.	6	242	40.3	45	0	0	4	0	0	0-1	0	0	4	258	64.5	3	0
09/17/2022	at Washington St.	5	170	34.0	53	0	0	1	1	1	0-1	0	0	2	130	65.0	2	0
09/24/2022	Sacramento St.	6	211	35.2	43	0	0	2	0	1	1-1	24	0	3	195	65.0	3	0
10/07/2022	at Nevada	8	306	38.3	50	0	0	2	2	2	1-1	43	0	3	195	65.0	2	0
10/15/2022	Utah St.	7	282	40.3	49	0	0	4	0	3	2-3	35	0	4	260	65.0	4	0
10/22/2022	Hawaii	2	65	32.5	38	0	0	1	0	0	1-1	38	0	4	260	65.0	3	0
10/29/2022	at Boise St.	8	341	42.6	50	0	0	3	1	3	1-1	41	0	3	188	62.7	2	1
11/05/2022	at San Jose St.	5	180	36.0	40	0	0	4	0	0	1-1	26	0	4	243	60.8	1	0
11/12/2022	Wyoming	3	142	47.3	54	0	0	0	1	1	2-3	40	0	4	260	65.0	4	0
11/19/2022	at Air Force	4	193	48.3	56	0	1	0	2	0	0-0	0	0	2	104	52.0	1	0
Colorado S	t.	59	2311	39.2	56	0	1	21	7	11	9-13	43	0	35	2219	63.4	26	1
Opponents	1	46	1941	42.2	61	1	3	13	12	16	12-18	48	0	61	3798	62.3	37	2



2022-23 Colorado St. Football Opponents Game-by-Game All games

			Rushii	ng		F	Receivi	ng		Pas	sing			Kic	k Re	tur	ns	Pui	nt Re	tur	ns	tot
Date	Opponent	no.	yds	td	lg	no.	yds	td	lg	cmp-att-int	yds	td	lg	no.	yds	td	lg	no.	yds	td	lg	off
09/03/2022	at Michigan	40	234	4	20	18	206	1	61	18-28-0	206	1	61	1	24	0	24	1	10	0	10	440
09/10/2022	Middle Tenn.	41	114	2	25	31	266	1	42	31-39-1	266	1	42	0	0	0	0	1	12	0	12	380
09/17/2022	at Washington St.	28	143	1	39	24	299	4	38	24-34-1	299	4	38	0	0	0	0	0	0	0	0	442
09/24/2022	Sacramento St.	43	160	3	15	22	235	2	35	22-33-1	235	2	35	0	0	0	0	2	48	0	44	395
10/07/2022	at Nevada	39	114	2	18	20	244	0	29	20-42-1	244	0	29	1	21	0	21	2	0	0	2	358
10/15/2022	Utah St.	49	252	1	25	14	138	1	32	14-31-1	138	1	32	0	0	0	0	1	3	0	3	390
10/22/2022	Hawaii	22	84	0	18	18	173	1	26	18-30-1	173	1	26	1	24	0	24	1	0	0	0	257
10/29/2022	at Boise St.	47	209	5	28	24	305	2	33	24-32-0	305	2	33	0	0	0	0	2	5	0	6	514
11/05/2022	at San Jose St.	21	81	2	38	27	275	2	37	27-42-1	275	2	37	2	23	0	23	0	0	0	0	356
11/12/2022	Wyoming	37	142	1	14	9	94	1	32	9-15-1	94	1	32	0	0	0	0	1	1	0	1	236
11/19/2022	at Air Force	71	359	3	34	0	0	0	0	0-2-0	0	0	0	1	11	0	11	1	0	0	0	359
Opponents		438	1892	24	39	207	2235	15	61	207-328-8	2235	15	61	6	103	0	24	12	79	0	44	4127
Colorado S	t.	351	993	4	67	183	2131	10	76	183-296-11	2131	10	76	19	319	0	34	15	173	1	72	3124

Opponents Averages

Games	Avg/ rush	Avg/ catch	Pass effic	KR avg	PR avg	All purpose avg/game	Total offense avg/game
11	4.3	10.8	130.6	17.2	6.6	399.0	375.2

			7	Fackle	es	Sacks	Fu	mble	Pass	Defer	ıse	blkd	PAT at	temp	ts		off	
Date	Opponent	ua	a	total	tfl-yds	no-yds	ff	fr-yds	int-yds	qbh	brup	kick	kick	rush	rcv	saf	t/o	pts
09/03/2022	at Michigan	39	32	71	11.0-56	7-50	1	1-45	1-37	1	0	0	6-6	0	0	0	10	51
09/10/2022	Middle Tenn.	31	50	81	13.0-82	9-70	3	2-0	2-32	6	4	0	4-4	0	0	0	10	34
09/17/2022	at Washington St.	31	44	75	12.0-50	7-39	3	1-0	1-0	5	1	0	5-5	0	0	0	0	38
09/24/2022	Sacramento St.	28	36	64	7.0-39	2-25	1	1-0	0-0	2	1	0	5-5	0	0	0	7	41
10/07/2022	at Nevada	38	14	52	6.0-18	1-8	1	1-0	2-3	2	2	0	2-2	0	0	0	0	14
10/15/2022	Utah St.	30	38	68	8.0-26	3-18	1	0-0	1-0	3	7	0	2-2	0	0	0	0	17
10/22/2022	Hawaii	34	40	74	5.0-10	0-0	0	0-0	0-0	2	2	0	1-1	0	0	0	0	13
10/29/2022	at Boise St.	27	16	43	9.0-38	5-30	0	0-0	1-0	2	1	0	7-7	0	0	0	0	49
11/05/2022	at San Jose St.	39	26	65	14.0-69	9-58	0	0-0	2-8	4	3	0	4-4	0	0	0	0	28
11/12/2022	Wyoming	20	60	80	6.0-28	5-27	0	1-0	1-0	4	4	0	2-2	0	0	0	7	14
11/19/2022	at Air Force	28	24	52	9.0-48	7-46	0	0-0	0-0	3	2	0	3-3	0	0	0	0	24
Opponents	1	345	380	725	100.0-464	55-371	10	7-45	11-80	34	27	0	41-41	0	0	0	34	323
Colorado S	t.	388	410	798	55.0-195	19-109	10	6-0	8-60	28	38	1	12-13	0	0	0	39	141

					Punt	ing					Field	l Goa	ls		Kic	koffs		
Date	Opponent	no.	yds	avg	long	blkd	tb	fc	50 +	i20	md-att	long	blkd	no.	yds	avg	tb	ob
09/03/2022	at Michigan	2	94	47.0	51	0	0	0	1	1	3-3	34	0	10	649	64.9	9	0
09/10/2022	Middle Tenn.	5	212	42.4	53	0	1	0	2	2	2-2	35	0	7	444	63.4	4	0
09/17/2022	at Washington St.	2	105	52.5	61	0	0	0	1	0	1-1	22	0	7	436	62.3	6	1
09/24/2022	Sacramento St.	2	89	44.5	46	0	0	0	0	1	2-2	47	0	7	455	65.0	5	0
10/07/2022	at Nevada	8	331	41.4	47	0	0	4	0	2	0-1	0	0	3	187	62.3	2	0
10/15/2022	Utah St.	6	236	39.3	59	1	0	0	3	1	1-3	48	0	4	228	57.0	2	0
10/22/2022	Hawaii	5	207	41.4	52	0	1	3	1	1	2-2	27	0	3	195	65.0	3	0
10/29/2022	at Boise St.	3	145	48.3	57	0	0	1	1	2	0-1	0	0	8	473	59.1	2	0
11/05/2022	at San Jose St.	6	233	38.8	50	0	1	3	1	3	0-0	0	0	5	303	60.6	3	0
11/12/2022	Wyoming	5	233	46.6	54	0	0	2	2	2	0-1	0	0	3	185	61.7	1	1
11/19/2022	at Air Force	2	56	28.0	36	0	0	0	0	1	1-2	44	0	4	243	60.8	0	0
Opponents		46	1941	42.2	61	1	3	13	12	16	12-18	48	0	61	3798	62.3	37	2
Colorado S	t.	59	2311	39.2	56	0	1	21	7	11	9-13	43	0	35	2219	63.4	26	1





2022-23 Colorado St. Football Team Game Highs All games

Page 1/1 as of Nov 21, 2022

Colorado St. - Game Highs

RUSHES	40	Hawaii (10/22/2022)
YARDS RUSHING	209	Hawaii (10/22/2022)
YARDS PER RUSH	5.4	at Nevada (10/07/2022)
TD RUSHES	2	Hawaii (10/22/2022)
PASS ATTEMPTS	35	at Washington St. (09/17/2022)
PASS COMPLETIONS	25	at Washington St. (09/17/2022)
YARDS PASSING	333	at San Jose St. (11/05/2022)
YARDS PER PASS	9.8	at San Jose St. (11/05/2022)
TD PASSES	3	Middle Tenn. (09/10/2022)
TOTAL PLAYS	70	at San Jose St. (11/05/2022)
TOTAL OFFENSE	468	at San Jose St. (11/05/2022)
YARDS PER PLAY	6.7	at San Jose St. (11/05/2022)
POINTS	19	Middle Tenn. (09/10/2022)
SACKS BY	4	at Washington St. (09/17/2022)
FIRST DOWNS	23	at San Jose St. (11/05/2022)
PENALTIES	14	at Nevada (10/07/2022)
PENALTY YARDS	136	at Nevada (10/07/2022)
TURNOVERS	4	Middle Tenn. (09/10/2022)
PUNTS	8	at Nevada (10/07/2022)
	8	at Boise St. (10/29/2022)
PUNTING AVG	48.3	at Air Force (11/19/2022)
LONG PUNT	56	at Air Force (11/19/2022)
PUNTS INSIDE 20	3	at Boise St. (10/29/2022)
	3	Utah St. (10/15/2022)
LONG PUNT RETURN	72	Wyoming (11/12/2022)





2022-23 Colorado St. Football Opponent Match Highs All games

Page 1/1 as of Nov 21, 2022

Opponent - Game Highs

YARDS RUSHING 359 at Air Force (11/19/2022) YARDS PER RUSH 5.9 at Michigan (09/03/2022) TD RUSHES 5 at Boise St. (10/29/2022) PASS ATTEMPTS 42 at Nevada (10/07/2022) 42 at San Jose St. (11/05/2022) PASS COMPLETIONS 31 Middle Tenn. (09/10/2022) YARDS PASSING 305 at Boise St. (10/29/2022) YARDS PER PASS 9.5 at Boise St. (10/29/2022) TD PASSES 4 at Washington St. (09/17/2022) TOTAL PLAYS 81 at Nevada (10/07/2022) TOTAL OFFENSE 514 at Boise St. (10/29/2022) YARDS PER PLAY 7.1 at Washington St. (09/17/2022) POINTS 51 at Michigan (09/03/2022) SACKS BY 9 at San Jose St. (11/05/2022) PENALTIES 10 Utah St. (10/15/2022) PENALTIES 10 Utah St. (10/15/2022) PENALTY YARDS 93 Utah St. (10/15/2022) TURNOVERS 2 at Nevada (10/07/2022) 2 at Washington St. (09/17/2022) <th>opponent came ingin</th> <th></th> <th></th>	opponent came ingin		
YARDS PER RUSH 5.9 at Michigan (09/03/2022) TD RUSHES 5 at Boise St. (10/29/2022) PASS ATTEMPTS 42 at Nevada (10/07/2022) 42 at San Jose St. (11/05/2022) PASS COMPLETIONS 31 Middle Tenn. (09/10/2022) YARDS PASSING 305 at Boise St. (10/29/2022) YARDS PER PASS 9.5 at Boise St. (10/29/2022) TD PASSES 4 at Washington St. (09/17/2022) TOTAL PLAYS 81 at Nevada (10/07/2022) TOTAL OFFENSE 514 at Boise St. (10/29/2022) YARDS PER PLAY 7.1 at Washington St. (09/17/2022) POINTS 51 at Michigan (09/03/2022) SACKS BY 9 at San Jose St. (11/05/2022) PENALTIES 10 Utah St. (10/15/2022) PENALTIES 10 Utah St. (10/15/2022) PENALTY YARDS 93 Utah St. (10/15/2022) TURNOVERS 2 at Nevada (10/07/2022) 2 at Washington St. (09/17/2022) 2 at Washington St. (09/17/2022)	RUSHES		
TD RUSHES 5 at Boise St. (10/29/2022)	YARDS RUSHING		1
PASS ATTEMPTS	YARDS PER RUSH	5.9	at Michigan (09/03/2022)
A2 at San Jose St. (11/05/2022)	TD RUSHES	5	at Boise St. (10/29/2022)
PASS COMPLETIONS 31 Middle Tenn. (09/10/2022)	PASS ATTEMPTS	42	at Nevada (10/07/2022)
YARDS PASSING 305 at Boise St. (10/29/2022) YARDS PER PASS 9.5 at Boise St. (10/29/2022) TD PASSES 4 at Washington St. (09/17/2022) TOTAL PLAYS 81 at Nevada (10/07/2022) TOTAL OFFENSE 514 at Boise St. (10/29/2022) YARDS PER PLAY 7.1 at Washington St. (09/17/2022) POINTS 51 at Michigan (09/03/2022) SACKS BY 9 at San Jose St. (11/05/2022) 9 Middle Tenn. (09/10/2022) FIRST DOWNS 30 at Boise St. (10/29/2022) PENALTIES 10 Utah St. (10/15/2022) PENALTY YARDS 93 Utah St. (10/15/2022) TURNOVERS 2 at Nevada (10/07/2022) 2 Utah St. (10/15/2022) 2 at Washington St. (09/17/2022) 2 diddle Tenn. (09/10/2022) 2 at Nevada (10/07/2022) 2 at Washington St. (09/17/2022) 2 at Washington St. (09/17/2022) 4 at Washington St. (09/17/2022) 4 at Washington St. (09/17/2022) 5 at Washington St. (09/17/2022)		42	at San Jose St. (11/05/2022)
YARDS PER PASS 9.5 at Boise St. (10/29/2022) TD PASSES 4 at Washington St. (09/17/2022) TOTAL PLAYS 81 at Nevada (10/07/2022) TOTAL OFFENSE 514 at Boise St. (10/29/2022) YARDS PER PLAY 7.1 at Washington St. (09/17/2022) POINTS 51 at Michigan (09/03/2022) SACKS BY 9 at San Jose St. (11/05/2022) 9 Middle Tenn. (09/10/2022) 9 Middle Tenn. (09/10/2022) PENALTIES 10 Utah St. (10/15/2022) PENALTY YARDS 93 Utah St. (10/15/2022) TURNOVERS 2 at Nevada (10/07/2022) 2 Utah St. (10/15/2022) 2 utah St. (10/15/2022) 2 at Washington St. (09/17/2022) 2 diddle Tenn. (09/10/2022) PUNTS 8 at Nevada (10/07/2022) PUNTING AVG 52.5 at Washington St. (09/17/2022) LONG PUNT 61 at Washington St. (09/17/2022) PUNTS INSIDE 20 3 at San Jose St. (11/05/2022)	PASS COMPLETIONS	31	Middle Tenn. (09/10/2022)
TD PASSES 4 at Washington St. (09/17/2022) TOTAL PLAYS 81 at Nevada (10/07/2022) TOTAL OFFENSE 514 at Boise St. (10/29/2022) YARDS PER PLAY 7.1 at Washington St. (09/17/2022) POINTS 51 at Michigan (09/03/2022) SACKS BY 9 at San Jose St. (11/05/2022) 9 Middle Tenn. (09/10/2022) FIRST DOWNS 30 at Boise St. (10/29/2022) PENALTIES 10 Utah St. (10/15/2022) PENALTY YARDS 93 Utah St. (10/15/2022) TURNOVERS 2 at Nevada (10/07/2022) 2 at Washington St. (09/17/2022) PUNTS 8 at Nevada (10/07/2022) PUNTS 8 at Nevada (10/07/2022) PUNTS 8 at Nevada (10/07/2022) PUNTING AVG 52.5 at Washington St. (09/17/2022) LONG PUNT 61 at Washington St. (09/17/2022) PUNTS INSIDE 20 3 at San Jose St. (11/05/2022)	YARDS PASSING	305	at Boise St. (10/29/2022)
TOTAL PLAYS 81 at Nevada (10/07/2022) TOTAL OFFENSE 514 at Boise St. (10/29/2022) YARDS PER PLAY 7.1 at Washington St. (09/17/2022) POINTS 51 at Michigan (09/03/2022) SACKS BY 9 at San Jose St. (11/05/2022) 9 Middle Tenn. (09/10/2022) FIRST DOWNS 30 at Boise St. (10/29/2022) PENALTIES 10 Utah St. (10/15/2022) PENALTY YARDS 93 Utah St. (10/15/2022) TURNOVERS 2 at Nevada (10/07/2022) 2 Utah St. (10/15/2022) 2 2 Utah St. (10/15/2022) 3 at Washington St. (09/17/2022) 4 Middle Tenn. (09/10/2022) 5 2 at Washington St. (09/17/2022) 6 2 at Washington St. (09/17/2022) 8 4 Washington St. (09/17/2022) 1 4 Washington St. (09/17/2022) 2 4 Washington St. (09/17/2022) 3 4 Washington St. (11/05/2022)	YARDS PER PASS	9.5	at Boise St. (10/29/2022)
TOTAL OFFENSE 514 at Boise St. (10/29/2022) YARDS PER PLAY 7.1 at Washington St. (09/17/2022) POINTS 51 at Michigan (09/03/2022) SACKS BY 9 at San Jose St. (11/05/2022) 9 Middle Tenn. (09/10/2022) FIRST DOWNS 30 at Boise St. (10/29/2022) PENALTIES 10 Utah St. (10/15/2022) PENALTY YARDS 93 Utah St. (10/15/2022) TURNOVERS 2 at Nevada (10/07/2022) 2 Utah St. (10/15/2022) 2 at Washington St. (09/17/2022) 4 Middle Tenn. (09/10/2022) 4 Middle Tenn. (09/10/2022) 5 At Nevada (10/07/2022) 6 At Nevada (10/07/2022) 7 Middle Tenn. (09/10/2022) 8 At Nevada (10/07/2022) 9 At Washington St. (09/17/2022) 1 At Washington St. (09/17/2022) 1 At Washington St. (09/17/2022) 2 At Washington St. (09/17/2022) 3 At San Jose St. (11/05/2022)	TD PASSES	4	at Washington St. (09/17/2022)
YARDS PER PLAY 7.1 at Washington St. (09/17/2022) POINTS 51 at Michigan (09/03/2022) SACKS BY 9 at San Jose St. (11/05/2022) 9 Middle Tenn. (09/10/2022) 9 Middle Tenn. (09/10/2022) FIRST DOWNS 30 at Boise St. (10/29/2022) PENALTIES 10 Utah St. (10/15/2022) PENALTY YARDS 93 Utah St. (10/15/2022) TURNOVERS 2 at Nevada (10/07/2022) 2 Utah St. (10/15/2022) 2 utah St. (10/15/2022) 3 Washington St. (09/17/2022) 4 Washington St. (09/17/2022) PUNTS 8 at Nevada (10/07/2022) PUNTING AVG 52.5 at Washington St. (09/17/2022) LONG PUNT 61 at Washington St. (09/17/2022) PUNTS INSIDE 20 3 at San Jose St. (11/05/2022)	TOTAL PLAYS	81	at Nevada (10/07/2022)
POINTS 51 at Michigan (09/03/2022) SACKS BY 9 at San Jose St. (11/05/2022) 9 Middle Tenn. (09/10/2022) FIRST DOWNS 30 at Boise St. (10/29/2022) PENALTIES 10 Utah St. (10/15/2022) PENALTY YARDS 93 Utah St. (10/15/2022) TURNOVERS 2 at Nevada (10/07/2022) 2 Utah St. (10/15/2022) 2 at Washington St. (09/17/2022) 3 Middle Tenn. (09/10/2022) 4 Middle Tenn. (09/10/2022) 5 At Nevada (10/07/2022) 5 At Washington St. (09/17/2022) 6 At Washington St. (09/17/2022) 9 At Washington St. (09/17/2022) 1 At Washington St. (09/17/2022) 1 At Washington St. (09/17/2022) 2 At Washington St. (09/17/2022) 3 At San Jose St. (11/05/2022)	TOTAL OFFENSE	514	at Boise St. (10/29/2022)
SACKS BY 9 at San Jose St. (11/05/2022) 9 Middle Tenn. (09/10/2022) FIRST DOWNS 30 at Boise St. (10/29/2022) PENALTIES 10 Utah St. (10/15/2022) PENALTY YARDS 93 Utah St. (10/15/2022) TURNOVERS 2 at Nevada (10/07/2022) 2 Utah St. (10/15/2022) 2 at Washington St. (09/17/2022) 2 Middle Tenn. (09/10/2022) 2 Middle Tenn. (09/10/2022) 2 Middle Tenn. (09/10/2022) 2 Middle Tenn. (09/10/2022) 3 at Nevada (10/07/2022) 4 Middle Tenn. (09/10/2022) 5 at Washington St. (09/17/2022) 4 Middle Tenn. (09/10/2022) 5 at Washington St. (09/17/2022) 6 at Washington St. (09/17/2022) 7 PUNTS INSIDE 20	YARDS PER PLAY	7.1	at Washington St. (09/17/2022)
9 Middle Tenn. (09/10/2022) FIRST DOWNS 30 at Boise St. (10/29/2022) PENALTIES 10 Utah St. (10/15/2022) PENALTY YARDS 93 Utah St. (10/15/2022) TURNOVERS 2 at Nevada (10/07/2022) Utah St. (10/15/2022) 2 Utah St. (10/15/2022) 2 at Washington St. (09/17/2022) 2 Middle Tenn. (09/10/2022) PUNTS 8 at Nevada (10/07/2022) PUNTING AVG 52.5 at Washington St. (09/17/2022) LONG PUNT 61 at Washington St. (09/17/2022) PUNTS INSIDE 20 3 at San Jose St. (11/05/2022)	POINTS	51	at Michigan (09/03/2022)
Time	SACKS BY	9	at San Jose St. (11/05/2022)
PENALTIES 10 Utah St. (10/15/2022) PENALTY YARDS 93 Utah St. (10/15/2022) TURNOVERS 2 at Nevada (10/07/2022) 2 Utah St. (10/15/2022) 2 at Washington St. (09/17/2022) 2 Middle Tenn. (09/10/2022) 2 Middle Tenn. (09/10/2022) 2 at Nevada (10/07/2022) 2 at Washington St. (09/17/2022) 2 at Washington St. (09/17/2022) 3 at Washington St. (09/17/2022) 4 at Washington St. (09/17/2022) 4 at Washington St. (09/17/2022) 5 at Washington St. (11/05/2022)		9	Middle Tenn. (09/10/2022)
PENALTY YARDS 93 Utah St. (10/15/2022) TURNOVERS 2 at Nevada (10/07/2022) 2 Utah St. (10/15/2022) 2 at Washington St. (09/17/2022) 2 Middle Tenn. (09/10/2022) PUNTS 8 at Nevada (10/07/2022) PUNTING AVG 52.5 at Washington St. (09/17/2022) LONG PUNT 61 at Washington St. (09/17/2022) PUNTS INSIDE 20 3 at San Jose St. (11/05/2022)	FIRST DOWNS	30	at Boise St. (10/29/2022)
TURNOVERS 2 at Nevada (10/07/2022) 2 Utah St. (10/15/2022) 2 at Washington St. (09/17/2022) 2 Middle Tenn. (09/10/2022) PUNTS 8 at Nevada (10/07/2022) PUNTING AVG 52.5 at Washington St. (09/17/2022) LONG PUNT 61 at Washington St. (09/17/2022) PUNTS INSIDE 20 3 at San Jose St. (11/05/2022)	PENALTIES	10	Utah St. (10/15/2022)
2 Utah St. (10/15/2022) at Washington St. (09/17/2022) Middle Tenn. (09/10/2022) Middle Tenn. (09/10/2022) PUNTS 8 at Nevada (10/07/2022) PUNTING AVG 52.5 at Washington St. (09/17/2022) LONG PUNT 61 at Washington St. (09/17/2022) PUNTS INSIDE 20 3 at San Jose St. (11/05/2022)	PENALTY YARDS	93	Utah St. (10/15/2022)
2 at Washington St. (09/17/2022) Middle Tenn. (09/10/2022) PUNTS 8 at Nevada (10/07/2022) PUNTING AVG 52.5 at Washington St. (09/17/2022) LONG PUNT 61 at Washington St. (09/17/2022) PUNTS INSIDE 20 3 at San Jose St. (11/05/2022)	TURNOVERS	2	at Nevada (10/07/2022)
2 Middle Tenn. (09/10/2022) PUNTS 8 at Nevada (10/07/2022) PUNTING AVG 52.5 at Washington St. (09/17/2022) LONG PUNT 61 at Washington St. (09/17/2022) PUNTS INSIDE 20 3 at San Jose St. (11/05/2022)		2	
PUNTS 8 at Nevada (10/07/2022) PUNTING AVG 52.5 at Washington St. (09/17/2022) LONG PUNT 61 at Washington St. (09/17/2022) PUNTS INSIDE 20 3 at San Jose St. (11/05/2022)		2	
PUNTING AVG 52.5 at Washington St. (09/17/2022) LONG PUNT 61 at Washington St. (09/17/2022) PUNTS INSIDE 20 3 at San Jose St. (11/05/2022)		2	
LONG PUNT 61 at Washington St. (09/17/2022) PUNTS INSIDE 20 3 at San Jose St. (11/05/2022)	PUNTS	8	at Nevada (10/07/2022)
PUNTS INSIDE 20 3 at San Jose St. (11/05/2022)	PUNTING AVG	52.5	at Washington St. (09/17/2022)
	LONG PUNT	61	3
LONG PUNT RETURN 44 Sacramento St. (09/24/2022)	PUNTS INSIDE 20	3	
	LONG PUNT RETURN	44	Sacramento St. (09/24/2022)





2022-23 Colorado St. Football Individual Game Highs All games

Page 1/1 as of Nov 21, 2022

Colorado St. - Individual Game Highs

Colorado St Illulvidual Gaille Highs		
RUSHES	27	Avery Morrow vs Utah St. (10/15/2022)
YARDS RUSHING	168	Avery Morrow at Nevada (10/07/2022)
TD RUSHES	2	Avery Morrow vs Hawaii (10/22/2022)
LONG RUSH	67	Avery Morrow vs Hawaii (10/22/2022)
PASS ATTEMPTS	35	Clay Millen at Washington St. (09/17/2022)
PASS COMPLETIONS	25	Clay Millen at Washington St. (09/17/2022)
YARDS PASSING	261	Clay Millen at San Jose St. (11/05/2022)
TD PASSES	3	Clay Millen vs Middle Tenn. (09/10/2022)
LONG PASS	76	Clay Millen at Boise St. (10/29/2022)
RECEPTIONS	9	Tory Horton at San Jose St. (11/05/2022)
	9	Tory Horton at Nevada (10/07/2022)
	9	Tory Horton vs Middle Tenn. (09/10/2022)
YARDS RECEIVING	196	Tory Horton at San Jose St. (11/05/2022)
TD RECEPTIONS	3	Tory Horton vs Middle Tenn. (09/10/2022)
LONG RECEPTION	76	Justus Ross-Simmons at Boise St. (10/29/2022)
PUNTS	8	Paddy Turner at Boise St. (10/29/2022)
	8	Paddy Turner at Nevada (10/07/2022)
PUNTING AVG	48.3	Paddy Turner at Air Force (11/19/2022)
LONG PUNT	56	Paddy Turner at Air Force (11/19/2022)
PUNTS INSIDE 20	3	Paddy Turner at Boise St. (10/29/2022)
LONG PUNT RETURN	72	Tory Horton vs Wyoming (11/12/2022)
LONG KICKOFF RETURN	34	A'Jon Vivens vs Middle Tenn. (09/10/2022)
TACKLES	17	Jack Howell at Boise St. (10/29/2022)
	17	Jack Howell vs Middle Tenn. (09/10/2022)
SACKS	2	Mohamed Kamara at San Jose St. (11/05/2022)
	2	CJ Onyechi at Washington St. (09/17/2022)
TACKLES FOR LOSS	4	Mohamed Kamara at Nevada (10/07/2022)





2022-23 Colorado St. Football Opponent Individual Match Highs All games

Page 1/1 as of Nov 21, 2022

Opponent - Individual Game Highs

Brad Roberts at Air Force (11/19/2022) YARDS RUSHING 184 Brad Roberts at Air Force (11/19/2022) TD RUSHES 3 George Holani at Boise St. (10/29/2022) LONG RUSH 39 Nakia Watson at Washington St. (09/17/2022) PASS ATTEMPTS 42 Chevan Cordeiro at San Jose St. (11/05/2022) PASS ATTEMPTS 42 Chevan Cordeiro at San Jose St. (11/05/2022) PASS COMPLETIONS 31 Chase Cunningham vs. Middle Tenn. (09/10/2022) PASS COMPLETIONS 31 Chase Cunningham vs. Middle Tenn. (09/10/2022) YARDS PASSING 305 Taylen Green at Boise St. (10/29/2022) TD PASSES 4 Cameron Ward at Washington St. (09/17/2022) LONG PASS 61 Cade McNamara at Michigan (09/03/2022) RECEPTIONS 11 Izaiah Gathings vs. Middle Tenn. (09/10/2022) YARDS RECEIVING 92 Izaiah Gathings vs. Middle Tenn. (09/10/2022) TD RECEPTIONS 2 De'Zhaun Stribling at Washington St. (09/17/2022) LONG RECEPTION 61 Roman Wilson at Michigan (09/03/2022) LONG RECEPTION 61 Roman Wilson at Michigan (09/03/2022) LONG FIELD GOALS 48 Connor Coles vs. Utah. St. (10/15/2022) LONG FIELD GOALS 48 Connor Coles vs. Utah. St. (10/15/2022) Duntrs 5 Clayton Stewart vs. Wyoming (11/12/2022) Matthew Shipley vs. Hawaii (10/22/2022) Stephen Kotsaniee vs. Utah. St. (10/15/2022) Matthew Shipley vs. Hawaii (10/07/2022) File Dord
TD RUSHES
DONG RUSH 39 Nakia Watson at Washington St. (09/17/2022)
PASS ATTEMPTS
Mate Cox at Nevada (10/07/2022) PASS COMPLETIONS 31 Chase Cunningham vs Middle Tenn. (09/10/2022) YARDS PASSING 305 Taylen Green at Boise St. (10/29/2022) TD PASSES 4 Cameron Ward at Washington St. (09/17/2022) LONG PASS 61 Cade McNamara at Michigan (09/03/2022) RECEPTIONS 11 Izaiah Gathings vs Middle Tenn. (09/10/2022) YARDS RECEIVING 92 Izaiah Gathings vs Middle Tenn. (09/10/2022) TD RECEPTIONS 2 De'Novan Oillie at Washington St. (09/17/2022) TD RECEPTIONS 2 De'Novan Oillie at Washington St. (09/17/2022) LONG RECEPTION 61 Roman Wilson at Michigan (09/03/2022) LONG RECEPTION 61 Roman Wilson at Michigan (09/03/2022) LONG FIELD GOALS 3 Jake Moody at Michigan (09/03/2022) LONG FIELD GOALS 48 Connor Coles vs Utah St. (10/15/2022) LONG FIELD GOALS 5 Clayton Stewart vs Wyoming (11/12/2022) Stephen Kotsanlee vs Utah St. (10/15/2022) 5 Matt Freem at Nevada (10/07/2022) LONG FIELD GOALS 52.5 Nick Haberer at Washington St. (09/17/2022) LONG PUNT 61 Nick Haberer at Washington St. (09/17/2022) LONG PUNT 61 Nick Haberer at Washington St. (09/17/2022) LONG PUNT 61 Nick Haberer at Washington St. (09/17/2022) LONG PUNT SINSIDE 20 2 Clayton Stewart vs Wyoming (11/12/2022) Travis Benham at San Jose St. (11/05/2022) James Ferguson-Reynolds at Boise St. (10/29/2022) LONG PUNT RETURN 44 Marcus Fulcher vs Sacramento St. (09/24/2022) LONG FUNT RETURN 44 Marcus Fulcher vs Sacramento St. (09/24/2022)
PASS COMPLETIONS 31 Chase Cunningham vs Middle Tenn. (09/10/2022)
YARDS PASSING 305 Taylen Green at Boise St. (10/29/2022) TD PASSES 4 Cameron Ward at Washington St. (09/17/2022) LONG PASS 61 Cade McNamara at Michigan (09/03/2022) RECEPTIONS 11 Izaiah Gathings vs Middle Tenn. (09/10/2022) YARDS RECEIVING 92 Izaiah Gathings vs Middle Tenn. (09/10/2022) TD RECEPTIONS 2 De'Zhaun Stribling at Washington St. (09/17/2022) LONG RECEPTION 61 Roman Wilson at Michigan (09/03/2022) FIELD GOALS 3 Jake Moody at Michigan (09/03/2022) LONG FIELD GOALS 48 Connor Coles vs Utah St. (10/15/2022) PUNTS 5 Clayton Stewart vs Wyoming (11/12/2022) 5 Matthew Shipley vs Hawaii (10/22/2022) 5 Stephen Kotsanlee vs Utah St. (10/15/2022) 6 Matthew Shipley vs Hawaii (10/07/2022) 7 Kyle Ulbrich vs Middle Tenn. (09/10/2022) 8 Clayton Stewart vs Wyoming (11/12/2022) 9 Travis Benham at San Jose St. (11/05/2022) 1 Travis Benham at San Jose St. (11/05/2022) 2 Harry Webster at Nevada (10/07/2022)
TD PASSES 4 Cameron Ward at Washington St. (09/17/2022) LONG PASS 61 Cade McNamara at Michigan (09/03/2022) RECEPTIONS 11 Izaiah Gathings vs Middle Tenn. (09/10/2022) YARDS RECEIVING 92 Izaiah Gathings vs Middle Tenn. (09/10/2022) TD RECEPTIONS 2 De'Zhaun Stribling at Washington St. (09/17/2022) LONG RECEPTION 61 Roman Wilson at Michigan (09/03/2022) LONG RECEPTION 61 Roman Wilson at Michigan (09/03/2022) FIELD GOALS 3 Jake Moody at Michigan (09/03/2022) LONG FIELD GOALS 48 Connor Coles vs Utah St. (10/15/2022) PUNTS 5 Clayton Stewart vs Wyoming (11/12/2022) ### Matthew Shipley vs Hawaii (10/22/2022) ### Stephen Kotsanlee vs Utah St. (10/15/2022) ### PUNTING AVG 52.5 Nick Haberer at Washington St. (09/17/2022) LONG PUNT 61 Nick Haberer at Washington St. (09/17/2022) ### PUNTS INSIDE 20 2 Clayton Stewart vs Wyoming (11/12/2022) ### PUNTS INSIDE 20 2 Clayton Stewart vs Wyoming (11/12/2022) ### PUNTS INSIDE St. (11/05/2022) ### PUNTS INSIDE 20 2 Clayton Stewart vs Wyoming (11/12/2022) ### PUNTS INSIDE 20 2 Clayton Stewart vs Wyoming (11/12/2022) ### PUNTS INSIDE 20 2 Clayton Stewart vs Wyoming (11/12/2022) ### PUNTS INSIDE 20 2 Clayton Stewart vs Wyoming (11/12/2022) ### PUNTS INSIDE 20 2 Clayton Stewart vs Wyoming (11/12/2022) ### PUNTS INSIDE 20 2 Clayton Stewart vs Wyoming (11/12/2022) ### PUNTS INSIDE 20 2 Clayton Stewart vs Wyoming (11/12/2022) ### PUNTS INSIDE 20 2 Clayton Stewart vs Wyoming (11/12/2022) ### PUNTS INSIDE 20 2 Clayton Stewart vs Wyoming (11/12/2022) ### PUNTS INSIDE 20 2 Clayton Stewart vs Wyoming (11/12/2022) ### PUNTS INSIDE 20 2 Clayton Stewart vs Wyoming (11/12/2022) ### PUNTS INSIDE 20 2 Clayton Stewart vs Wyoming (11/12/2022) ### PUNTS INSIDE 20 2 Clayton Stewart vs Wyoming (11/12/2022) ### PUNTS INSIDE 20 2 Clayton Stewart vs Wyoming (11/12/2022) ### PUNTS INSIDE 20 2 Clayton Stewart vs Wyoming (11/12/2022) ### PUNTS INSIDE 20 2 Cla
Cade McNamara at Michigan (09/03/2022) RECEPTIONS 11 Izaiah Gathings vs Middle Tenn. (09/10/2022) YARDS RECEIVING 92 Izaiah Gathings vs Middle Tenn. (09/10/2022) TD RECEPTIONS 92 Izaiah Gathings vs Middle Tenn. (09/10/2022) TD RECEPTIONS 2 De'Zhaun Stribling at Washington St. (09/17/2022) Donovan Oillie at Washington St. (09/17/2022) LONG RECEPTION 61 Roman Wilson at Michigan (09/03/2022) LONG FIELD GOALS 3 Jake Moody at Michigan (09/03/2022) LONG FIELD GOALS 48 Connor Coles vs Utah St. (10/15/2022) PUNTS 5 Clayton Stewart vs Wyoming (11/12/2022) 5 Matthew Shipley vs Hawaii (10/22/2022) 5 Stephen Kotsanlee vs Utah St. (10/15/2022) 5 Matt Freem at Nevada (10/07/2022) 5 Kyle Ulbrich vs Middle Tenn. (09/10/2022) LONG PUNT 61 Nick Haberer at Washington St. (09/17/2022) PUNTS INSIDE 20 2 Clayton Stewart vs Wyoming (11/12/2022) Travis Benham at San Jose St. (11/05/2022) 2 James Ferguson-Reynolds at Boise St. (10/29/2022) LONG PUNT RETURN 44 Marcus Fulcher vs Sacramento St. (09/24/2022) LONG KICKOFF RETURN 24 Jalen Perdue vs Hawaii (10/22/2022)
Izaiah Gathings vs Middle Tenn. (09/10/2022) YARDS RECEIVING 92 Izaiah Gathings vs Middle Tenn. (09/10/2022) TD RECEPTIONS 2 De'Zhaun Stribling at Washington St. (09/17/2022) Donovan Ollie at Washi
VARDS RECEIVING 92 Izaiah Gathings vs Middle Tenn. (09/10/2022)
De'Zhaun Stribling at Washington St. (09/17/2022)
2 Donovan Ollie at Washington St. (09/17/2022) LONG RECEPTION 61 Roman Wilson at Michigan (09/03/2022) FIELD GOALS 3 Jake Moody at Michigan (09/03/2022) LONG FIELD GOALS 48 Connor Coles vs Utah St. (10/15/2022) PUNTS 5 Clayton Stewart vs Wyoming (11/12/2022) 5 Matthew Shipley vs Hawaii (10/22/2022) 5 Matthew Shipley vs Hawaii (10/22/2022) 6 Matthew Shipley vs Hawaii (10/15/2022) 7 Matthew Shipley vs Hawaii (10/07/2022) 8 Matthew Shipley vs Hawaii (10/07/2022) 9 Matthew Shipley vs Hawaii (10/07/2022) 9 Matthew Shipley vs Hawaii (10/07/2022) 1 Matthew Shipley vs Hawaii (10/07/2022) 1 Matthew Shipley vs Hawaii (10/07/2022) 2 Kyle Ulbrich vs Middle Tenn. (09/17/2022) 2 Matthew Shipley vs Hawaii (10/07/2022) 3 Matthew Shipley vs Hawaii (10/07/2022) 4 Marcus Fulcher vs Sacramento St. (09/14/2022) LONG FRETURN 44 Marcus Fulcher vs Sacramento St. (09/24/2022) LONG KICKOFF RETURN 24 Jalen Perdue vs Hawaii (10/22/2022)
Congression G1 Roman Wilson at Michigan (09/03/2022)
Title Titl
Title Titl
Connor Coles vs Utah St. (10/15/2022) PUNTS
Description
5 Matthew Shipley vs Hawaii (10/22/2022) 5 Stephen Kotsanlee vs Utah St. (10/15/2022) 5 Matt Freem at Nevada (10/07/2022) 5 Kyle Ulbrich vs Middle Tenn. (09/10/2022) 5 Kyle Ulbrich vs Middle Tenn. (09/10/2022) 5 Kyle Ulbrich vs Middle Tenn. (09/17/2022) 5 Kyle Ulbrich vs Middle Tenn. (09/17/2022) 5 Kyle Ulbrich vs Middle Tenn. (09/17/2022) 5 Kyle Ulbrich vs Washington St. (09/17/2022) 5 Kyle Ulbrich vs Wyoming (11/12/2022) 5 Kyle Ulbrich vs Middle Tenn. (09/10/2022) 5 Kyle Ulbrich vs Hawaii (10/22/2022)
Stephen Kotsanlee vs Utah St. (10/15/2022) Matt Freem at Nevada (10/07/2022) Kyle Ulbrich vs Middle Tenn. (09/10/2022) Kyle Ulbrich vs Middle Tenn. (09/17/2022) Kyle Ulbrich vs Middle Tenn. (09/17/2022) LONG PUNT
5 Kyle Ulbrich vs Middle Tenn. (09/10/2022) PUNTING AVG 52.5 Nick Haberer at Washington St. (09/17/2022) LONG PUNT 61 Nick Haberer at Washington St. (09/17/2022) PUNTS INSIDE 20 2 Clayton Stewart vs Wyoming (11/12/2022) 2 Travis Benham at San Jose St. (11/05/2022) 2 James Ferguson-Reynolds at Boise St. (10/29/2022) 2 Harry Webster at Nevada (10/07/2022) 2 Kyle Ulbrich vs Middle Tenn. (09/10/2022) LONG PUNT RETURN 44 Marcus Fulcher vs Sacramento St. (09/24/2022) LONG KICKOFF RETURN 24 Jalen Perdue vs Hawaii (10/22/2022)
PUNTING AVG 52.5 Nick Haberer at Washington St. (09/17/2022) LONG PUNT 61 Nick Haberer at Washington St. (09/17/2022) PUNTS INSIDE 20 2 Clayton Stewart vs Wyoming (11/12/2022) 2 Travis Benham at San Jose St. (11/05/2022) 2 James Ferguson-Reynolds at Boise St. (10/29/2022) 2 Harry Webster at Nevada (10/07/2022) 2 Kyle Ulbrich vs Middle Tenn. (09/10/2022) LONG PUNT RETURN 44 Marcus Fulcher vs Sacramento St. (09/24/2022) LONG KICKOFF RETURN 24 Jalen Perdue vs Hawaii (10/22/2022)
Description
PUNTS INSIDE 20 2 Clayton Stewart vs Wyoming (11/12/2022) 2 Travis Benham at San Jose St. (11/05/2022) 2 James Ferguson-Reynolds at Boise St. (10/29/2022) 4 Harry Webster at Nevada (10/07/2022) 5 Kyle Ulbrich vs Middle Tenn. (09/10/2022) 4 Marcus Fulcher vs Sacramento St. (09/24/2022) 4 Jalen Perdue vs Hawaii (10/22/2022)
2 Travis Benham at San Jose St. (11/05/2022) 2 James Ferguson-Reynolds at Boise St. (10/29/2022) 2 Harry Webster at Nevada (10/07/2022) 2 Kyle Ulbrich vs Middle Tenn. (09/10/2022) LONG PUNT RETURN 44 Marcus Fulcher vs Sacramento St. (09/24/2022) LONG KICKOFF RETURN 24 Jalen Perdue vs Hawaii (10/22/2022)
2 James Ferguson-Reynolds at Boise St. (10/29/2022) 2 Harry Webster at Nevada (10/07/2022) 2 Kyle Ulbrich vs Middle Tenn. (09/10/2022)
2 Harry Webster at Nevada (10/07/2022) 2 Kyle Ulbrich vs Middle Tenn. (09/10/2022) LONG PUNT RETURN
2 Kyle Ulbrich vs Middle Tenn. (09/10/2022) LONG PUNT RETURN 44 Marcus Fulcher vs Sacramento St. (09/24/2022) LONG KICKOFF RETURN 24 Jalen Perdue vs Hawaii (10/22/2022)
LONG PUNT RETURN44Marcus Fulcher vs Sacramento St. (09/24/2022)LONG KICKOFF RETURN24Jalen Perdue vs Hawaii (10/22/2022)
LONG KICKOFF RETURN 24 Jalen Perdue vs Hawaii (10/22/2022)
24 loe Taylor at Michigan (09/03/2022)
TACKLES 16 Logan Taylor vs Hawaii (10/22/2022)
SACKS 4 Vince Sanford at Air Force (11/19/2022)
TACKLES FOR LOSS5Vince Sanford at Air Force (11/19/2022)
INTERCEPTIONS 1 Deron Harrell vs Wyoming (11/12/2022)
1 Rahyme Johnson at San Jose St. (11/05/2022)
1 Nehemiah Shelton at San Jose St. (11/05/2022)
1 Gabe Hunter at Boise St. (10/29/2022)
1 Gurvan Hall, Jr. vs Utah St. (10/15/2022)
1 Bentlee Sanders at Nevada (10/07/2022)
1 Tyriq Mack at Nevada (10/07/2022)
1 Jaden Hicks at Washington St. (09/17/2022)
1 Decorian Patterson vs Middle Tenn. (09/10/2022)
1 Tra Fluellen vs Middle Tenn. (09/10/2022)
1 Rod Moore at Michigan (09/03/2022)



2022-23 Colorado St. Football Games Played All games

##	Player	GP-GS	Mich	MTSU	WSU	SacSt	Nevada	USU	Hawaii	Boise	SJSU	UW	USAFA
0	Melguan Stovall	3/3	START	START	START								
1	A'Jon Vivens	5/3	START	START		XXX	XXX	START					
2	Justice McCoy	9/0	xxx	XXX	XXX	XXX	XXX		XXX	XXX	XXX	XXX	
2	CJ Onyechi	11/11	START	START	START	START	START	START	START	START	START	START	START
3	E.J. Scott	3/0	XXX	XXX	XXX								
4	Angel King	6/5	START	XXX	START	START	START	START					
5	Deguan Jackson	11/11	START	START	START	START	START	START	START	START	START	START	START
6	Ty McCullouch	4/4	START	START	START	START							
7	Chigozie Anusiem	11/11	START	START	START	START	START	START	START	START	START	START	START
8	Tywan Francis	4/4	START	START	START	START							
8	Mohamed Kamara	11/11	START	START	START	START	START	START	START	START	START	START	START
9	Tavian Brown	5/0	XXX	XXX		XXX		XXX	XXX				
10	Greg Laday	9/4	START	START	START		XXX	XXX		XXX	XXX	XXX	START
11	Henry Blackburn	9/9	START	START			START	START	START	START	START	START	START
11	Clay Millen	9/9	START	START	START	START			START	START	START	START	START
12	Cam'Ron Carter	11/10	START	XXX	START	START	START	START	START	START	START	START	START
12	Giles Pooler	2/1	XXX					START					
13	Jordan Williams	10/2	XXX		XXX	XXX	XXX	XXX	XXX	XXX	START	XXX	START
14	Tory Horton	11/11	START	START	START	START	START	START	START	START	START	START	START
15	Brandon Hickerson-Rooks	7/0	XXX	XXX		XXX	XXX			XXX	XXX	XXX	
15	lackson Stratton	3/0				,,,,,	7001			XXX	XXX	XXX	
16	Brandon Guzman	10/7		XXX	XXX	START	START	START	START	START	START	START	XXX
16	Brayden Fowler-Nicolosi	3/1			XXX	XXX	START						
17	Jack Howell	10/9	XXX	START	START	START		START	START	START	START	START	START
18	Thomas Pannunzio	4/0	XXX	XXX	XXX	XXX							
19	D'Andre Greeley	0/0											
20	Langston Williams	3/0				XXX			XXX	XXX			
22	Dante Wright	2/0	XXX	XXX									
23	Jaseim Mitchell	11/0	XXX	XXX	XXX	XXX	XXX	XXX	XXX	XXX	XXX	XXX	XXX
24	Robert Floyd	4/0	XXX	XXX	XXX	XXX							
25	Avery Morrow	11/7	XXX	XXX	START	XXX	START	XXX	START	START	START	START	START
26	David Bailey	3/1	XXX	XXX		START	JIAIN		JIAN	JIAIII	JIAKI	JIANI	
26	Duante Davis	0/0											
27	Jaylen Thomas	10/0	XXX		 XXX	XXX	XXX	XXX	XXX	XXX	XXX	XXX	XXX
28	David Aggrey	5/0		XXX	XXX	XXX	XXX	7,7,7		XXX			XXX
28	Vann Schield	0/0											
29	Alex Berrouet	0/0		•••		•••							
30	Chase Wilson	11/0	XXX	 XXX	 XXX	 XXX	 XXX	 XXX	XXX	 XXX	 XXX	 XXX	 XXX
31	Matt Greenwald	4/0							XXX	XXX	XXX	XXX	
31	Corey Lambert, Jr.	0/0											
32	Ayden Hector	9/6			XXX	 XXX	 START	 XXX	 START	 START	 START	 START	START
33	Keegan Holles	8/0			XXX	XXX	XXX		XXX	XXX	XXX	XXX	XXX
33	Tyson Williams	1/0		•••		:	:				:		XXX
34	Titus Jones		XXX	 XXX	 XXX	 XXX	 XXX	 XXX				XXX	XXX
35	Aaron Moore	8/0 0/0		:	:	:		:	•••	•••	•••	i	
36	Mychai Williams	1/0										 XXX	
	Jace Bellah	0/0		•••		•••	•••	•••	•••		•••	:	
37	Mason Veve			•••			•••						
38		0/0		•••	•••	•••	•••	•••	•••	•••	•••	•••	
38	Liam Huber	0/0											
39	Sanjay Strickland	0/0						•••	•••		•••		
40	Devin Phillips	4/3		START	START	START	XXX						
40	Dawson Menegatti	2/0							XXX	XXX			
41	Paddy Turner	11/0	XXX	XXX	XXX	XXX	XXX	XXX	XXX	XXX	XXX	XXX	XXX
43	Troy Golden	11/0	XXX	XXX	XXX	XXX	XXX	XXX	XXX	XXX	XXX	XXX	XXX
44	Peter Montini	9/2			XXX	XXX	XXX	START	:	XXX	XXX	XXX	XXX
44	DeAndre Gill	1/0							XXX				
45	Justin Sanchez	6/0				XXX		XXX		XXX	XXX	XXX	XXX
46	Cody Pettitt	3/0									XXX	XXX	XXX
47	Jacob Raab	9/0	XXX	XXX	XXX	XXX	XXX	XXX	XXX	XXX	XXX		
49	Drew Kulick	11/1	XXX	START	XXX	XXX	XXX	XXX	XXX	XXX	XXX	XXX	XXX



2022-23 Colorado St. Football Games Played All games

##	Player	GP-GS	Mich	MTSU	WSU	SacSt	Nevada	USU	Hawaii	Boise	SJSU	UW	USAFA
50	Owen Snively	8/2	XXX	XXX	START	START	XXX	XXX	XXX		XXX		
50	Xavier Nail	0/0											
51	Justin Michael	0/0											
52	Dontae Keys	9/9	START	START			START	START	START	START	START	START	START
52	Rocco Schramm	0/0											
53	Nuer Gatkuoth	0/0											
54	Aubrey Scott	0/0											
56	Ches Jackson	3/1	XXX	START	XXX								
57	Trevyn Heil	1/0				XXX							
58	George Miki-Han	6/5				START	START	START	START			XXX	START
59	Coby McNeal	0/0											
60	Cameron Cooper	0/0											
61	Sammy Norris	4/0			XXX	XXX				XXX		XXX	
62	Moritz Oberhofer	0/0											
63	Joey Treccia	0/0											
64	Bryan Hansen	1/0											XXX
65	Henry Katleman	11/0	XXX	XXX	XXX	XXX	XXX	XXX	XXX	XXX	XXX	XXX	XXX
66	Trey Balsbaugh	0/0											
67	Gray Davis	11/11	START	START	START	START	START	START	START	START	START	START	START
69	Brady Radz	0/0											
70	Vlad Dabovich	0/0											
71	Brian Crespo-Jaquez	1/1	START										
72	Dirk Nelson	4/1	XXX	XXX	START				XXX				
73	Gage Gaynor	0/0											
74	Dante Bivens	11/11	START	START	START	START	START	START	START	START	START	START	START
75	Jacob Gardner	11/11	START	START		START	START	START	START	START	START	START	START
76	Keegan Hamilton	6/3				XXX			XXX	START	START	START	XXX
78	Aaron Karas	2/0		XXX								XXX	
79	Tex Elliott	0/0											
80	Damir Abdullah	0/0											
81	Dane Olson	8/2				XXX	XXX	XXX	START	START	XXX	XXX	XXX
82	Ky Oday	0/0							0.7				7001
83	Louis Brown	9/1	XXX		XXX	XXX	XXX	XXX	XXX		XXX	XXX	START
84	Gary Williams	11/2	XXX	XXX	XXX	XXX	START	XXX	XXX	XXX	XXX	START	XXX
85	Justus Ross-Simmons	11/9	XXX	XXX	START	START	START	START	START	START	START	START	START
86	Gerick Robinson	0/0						017					
87	Drake Martinez	0/0									•••		
88	Mekhi Fox	6/1			XXX			XXX	XXX	XXX	START		XXX
89	Tanner Arkin	11/7	START	START	XXX	START	START	START	XXX	START	XXX	START	XXX
90	Grady Kelly	11/9	START	START	XXX	XXX	START	START	START	START	START	START	START
91	James Mitchell	11/0	XXX	XXX	XXX	XXX	XXX	XXX	XXX	XXX	XXX	XXX	XXX
	Mukendi Wa-Kalonji	11/0	XXX	:	XXX	XXX	XXX	XXX	XXX	XXX	:	XXX	XXX
93	Teivis Tuioti	9/0	XXX	XXX			XXX	XXX	XXX	XXX	XXX	XXX	XXX
94	Cam Bariteau	11/10	START	XXX	:	START	START	START	START	START	START	START	START
95	Carri Banteau Cayden Camper	2/0	XXX	XXX									
95	Tyler Quinn	6/0	XXX	XXX		XXX	XXX	XXX			XXX	:	
96	Marshon Oxley	0/0											
97	Clay Nanke	2/0			•••			XXX	XXX				
98	Michael Boyle	8/0			 XXX	 XXX	 XXX	XXX	XXX	 XXX	 XXX	 XXX	
99	Brycen Heil	0/0											
33	: Di yceli nell	: 0/0											

