AIR FORCE FALCONS

GENERAL INFORMATION

ULIVEINAL INTO	
Location:	Colorado Springs, CO
Enrollment:	
Founded:	
Nickname:	Falcons
Colors (PMS):	Blue (661), Silver (421)
Stadium (Cap):	Falcon Stadium (46,692)
Surface:	FieldTurf (2018)
Conference:	Mountain West
Superintendent:	Lt. Gen. Richard Clark
Athletic Director:	Nathan Pine
Ticket Phone:	719-472-1895
	GoAirForceFalcons.com
Mailing Address:	
	USAF Academy, CO 80840
SID Contact:	Troy Garnhart
	Office: 719-333-9263
Email: troy.g	arnhart@afacademv.af.edu

COACHING STAFF

Name (Alma mater, year), Year, (Game Day) Troy Calhoun (Air Force, 1989), 16th year Head Coach (Field)

- Marc Bacote (James Madison, 2010), 1st year Tight Ends (Field)
- Jake Campbell (Air Force, 1996), 11th year Slot Backs (Field)
- Ari Confesor (Holy Cross, 2004), 4th year Wide Receivers (Field)
- Tim Horton (Arkansas, 1990), 2nd year RB/Special Teams Coord. (Field)
- Charlie Jackson (Air Force, 2000), 1st year Assistant Head Coach/DB (Field)
- Brian Knorr (Air Force, 1986), 11th year Defensive Coordinator/ILBs (Field)
- Ken Lamendola (Air Force, 2011), 1st year Outside Linebackers (Field)
- Steed Lobotzke (Air Force, 1992), 8th year Offensive Line (Field)

Matt McGettigan (Luther, 1987), 16th year Strength/Conditioning

Alex Means (Air Force, 2013), 5th year Defensive Line (Press Box)

Brett Skene (Air Force, 2011), 2nd year Specialists/Asst OL (Field)

Mike Thiessen (Air Force, 2001), 16th year Offensive Coord./QBs (Press Box)

Nick Toth (Ohio, 1999), 1st year Safeties (Field)

- E.J. Whitlow (Findlay, 2010), 1st year Defensive Ends (Field)
- Anthony Wright (Air Force, 2012), 1st year Defensive Assistant (Press Box)

FOLLOW THE FALCONS

Twitter:@AF_	_Football/@AF_Falcons
Facebook:	AirForceFootball
Instagram:	af_football

GAME 10: Air Force vs. New Mexico

Saturday, Nov. 12, 1:30 p.m. MT, Falcon Stadium (Colorado Springs, CO)



Air Force Falcons (6-3, 2-3 MW)

TEAM INFORMATION

Location:	Colorado Springs, CO
Website:	GoAirForceFalcons.com
Conference:	Mountain West
2021 Record:	10-3 (6-2 MW/T1st MD)
Current Streak:	W 1
Rankings (AP/Coa	ches):NR/NR
Last Week:	W 13-7 vs. Army
Next Week:	vs. Colorado State (11/19)
Head Coach:	Troy Calhoun
Alma Mater:	Air Force, 1989
Career Record:	117-78 (16th season)
Record at School:	Same
Record vs. Oppon	ent :10-5



New Mexico Lobos (2-7, 0-5 MW)

TEAM INFORMATION

Location:	Albuquerque, NM
Website:	GoLobos.com
Conference:	Mountain West
2021 Record:	3-9 (1-7 MW/6th MD)
Current Streak:	L 6
Rankings (AP/Coache	s):NR/NR
Last Week:	L 27-10 at Utah State
Next Week: vs.	San Diego State (11/18)
Head Coach:	Danny Gonzales
Alma Mater:	New Mexico, 1999
Career Record:	
Record at School:	Same
Record vs. Opponent:	

BROADCAST INFORMATION

• Television: CBS Sports Network

- Chris Lewis (play-by-play), Ross Tucker (analyst)
- Radio: KVOR AM 740 in Colorado Springs, 104.3 the Fan in Denver
- Jim Arthur (play-by-play), Jesse Kurtz (analyst)

STORYLINES

• Air Force is 27-8 the last three full seasons, excluding the COVID-shortened 2020 season. The Falcons are 15-6 in conference play during the same period. (Page 4)

• Air Force is 70-24 in Falcon Stadium under head coach Troy Calhoun. (Page 4)

• Air Force has held eight opponents to 21 points or less this season. The Falcons have held 18 of 22 opponents to 21 points or less over the last two seasons. Air Force is holding its opponents to 18.1 points per game overall the last two seasons. (Page 7)

• The Air Force football team is honoring the U.S. Space Force with the 2022 edition of the Air Power Legacy Series uniform. The Falcons wore the uniform vs. Navy earlier this season and will wear them again this week in honor of Veteran's Day. (Page 16)

• Falcon Stadium celebrates 60 years this season. (Page 18)

2022 AIR FORCE SCHEDULE

2022	2022 AIR FORCE SCHEDULE					
Day	Date	Time	Opponent (TV)Series/Result			
Sat.	Sept. 3	11 a.m.	Northern Iowa (Altitude)W 48-17			
Sat.	Sept. 10	1:30 p.m.	Colorado (CBS)			
Fri.	Sept. 16	6 p.m.	at Wyoming* (CBS SN) L 14-17			
Fri.	Sept. 23	6 p.m.	Nevada* (FS1)W 48-20			
Sat.	Oct. 1	10 a.m.	Navy (CBS)W 13-10			
Sat.	Oct. 8	5 p.m.	at Utah State* (Fox Sports Net)L 27-34			
Sat.	Oct. 15	7:30 p.m.	at UNLV* (CBS SN) W 42-7			
Sat.	Oct. 22	5 p.m.	Boise State* (CBS SN)L 14-19			
Sat.	Nov. 5	10:30 a.m.	vs. Army& (CBS) W 13-7			
Sat.	Nov. 12	1:30 p.m.	New Mexico* (CBS SN)AF leads 25-14			
Sat.	Nov. 19	ТВА	Colorado State* (Fox Sports Net) AF leads 37-21-1			
Sat.	Nov. 26	6 p.m.	at San Diego State* (CBS SN)AF leads 19-17			
*-Mou	*-Mountain West game; &-Commander's Classic, Arlington, TX; All times local to site					

MEDIA INFORMATION

MONDAY	TUESDAY	WEDNESDAY	THURSDAY	FRIDAY	SATURDAY	SUNDAY
(11-7)	(11-8)	(11-9)	(11-10)	(11-11)	(11-12)	(11-13)
Practice	Practice	Practice	Practice	Practice	Game Day	No Practice
4-5:45 p.m.	4-5:45 p.m.	4-5:45 p.m.	4-5:45	No practice	1:30 p.m. MT	
• No availability	 Coach Calhoun press conference, 12:30 p.m. Players (Select), 1-1:30 p.m. Photo/Video Pre-practice, periods 1-2 	• No availability	• No availability	• No availability	Post-Game • Players/Coach Calhoun available following 10-min- ute cooling-off period.	• No availability

MEDIA GUIDELINES

Air Force has media availability to practices Tuesday of each game week. Media is allowed to photograph and video for pre-practice and the first two periods (about 30 minutes). Coach Troy Calhoun and two Air Force players selected by the coach will be available on Tuesdays before practice. Calhoun will start at 12:30 p.m. followed by players from 1-1:30 p.m. All interviews will take place in the media room, located in the Cadet Field House. All photo and video must be done on the outside of the fields in a designated location. Media interested in a call-in number should contact Troy Garnhart no later than Monday at 5 p.m. MT.

Post-game interviews will take place in the media room in the tunnel at Falcon Stadium. Post-game for road games will be in a designated area, which will be announced each game. All interviews will be done in press conference style. Media wishing to come on base for any press conference or practice must notify Troy Garnhart to gain clearance to the base.

COACHES RADIO SHOW

Falcon Talk with Troy Calhoun, the weekly football radio show, airs each Wednesday on game weeks. The show will be broadcast live on KVOR AM 740 at the Rib and Chop House from 6:30 to 7:30 p.m. The show will be hosted by KVOR's Jim Arthur. Show dates include: Aug. 31, Sept. 7, 14, 21 and 28, Oct. 5, 12 and 19 and November 2, 9 and 16.

MEDIA CONTACTS

Troy Garnhart

Assoc. AD/Communications Office:.... 719-333-9263 Cell:...... 719-649-5003 Email:..... troy.garnhart@afacademy.af.edu

Dave Toller

Asst. AD/Media Relations Office:.... 719-333-3478 Cell:...... 719-396-0955 Email:..... dave.toller@afacademy.af.edu

Nick Arseniak

Assistant Director Office: ... 719-333-9251 Cell:...... 719-510-2684 Email:..... nicholas.arseniak@afacademy.af.edu

> Falcon Stadium Press Box Phone 719-333-1100

AIR FORCE FOOTBALL HIGHLIGHTS

Highlights from each game, plus post-game interviews from head coach Troy Calhoun and select players are available by contacting Brian Jerman in FalconVision (719-333-2368; brian.jerman@usafa.edu).

COLLEGEPRESSBOX.COM

CollegePressBox.com is the official media website for Division I football. Access and download game notes, quotes, statistics, media guides, headshots, logos and more for all FBS schools, conferences, postseason games, awards and the College Football Playoff. For access, please register for an account at collegepressbox.com/register.

collegepressbox

AIR FORCE FOOTBALL

THE SERIES

- Air Force leads the series, 25-14, and has a 20-12 advantage in conference games.
- Air Force is 14-3 at home, 11-10 at New Mexico and 0-1 in neutral site games.
- Air Force has won four straight overall following a three-game streak by New Mexico.
- Air Force has won nine straight in Falcon Stadium dating back to 2000.
- Air Force defeated UNM, 38-10, last season in Albuquerque.
- Air Force defeated UNM, 28-0, in 2020 in the last meeting in Falcon Stadium
- The teams first played in 1957 in Colorado Springs...Air Force won the game, 31-0.

Past Seasons

1957 - AF 31-0 H)	1998 - AF 56-14 (H)
1958 - AF 45-7 (A)	1999 - UNM 33-28 (
1959 - UNM 28-27 (H)	2000 - UNM 29-23 (
1961 - UNM 21-6 (A)	2001 - UNM 52-33 (
1963 - AF 30-8 (A)	2002 - AF 38-31 (H) C
1973 - AF 10-6 (H)	2003 - UNM 24-12 (
1981 - UNM 27-10 (A)	2004 - AF 28-23 (H)
1982 - UNM 49-37 (H)	2005 - AF 42-24 (A)
1984 - AF 23-9 (A)	2006 - AF 24-7 (H)
1985 - AF 49-12 (A)	2007 - UNM 34-31 (
1987 - AF 73-23 (A)	2008 - AF 23-10 (H)
1988 - AF 63-14 (H)	2009 - AF 37-13 (A)
1991 - UNM 34-32 (A)	2010 - AF 48-23 (H)
1992 - AF 33-32 (H)	2011 - AF 42-0 (A)
1995 - AF 27-24 (A)	2012 - AF 28-23 (H)

1998 - AF 56-14 (H) 1999 - UNM 33-28 (A) 2000 - UNM 29-23 (H) 2001 - UNM 52-33 (A) 2002 - AF 38-31 (H) OT 2003 - UNM 24-12 (A) 2004 - AF 28-23 (H) 2005 - AF 42-24 (A) 2006 - AF 24-7 (H) 2007 - UNM 34-31 (A) 2008 - AF 23-10 (H) 2009 - AF 37-13 (A) 2010 - AF 48-23 (H) 2011 - AF 42-0 (A)

2013 - UNM 45-37 (A) 2014 - AF 35-31 (H) 2015 - UNM 47-35 (A) 2016 - UNM 45-40 (N)* 2017 - UNM 56-38 (A) 2018 - AF 42-24 (H) 2019 - AF 44-22 (A) 2020 - AF 28-0 (H) 2021 - AF 38-10 (A) * - Cotton Bowl, Dallas, TX

(H/A) is for AFA

LAST SEASON

(Oct. 2, 2021) Air Force defeated New Mexico, 38-10, in Albuquergue to win its fourth straight in the series. The Falcons rolled to a 24-0 halftime lead behind touchdown runs by three different players and a field goal from Anthony Rodriguez. The defense held the Lobos to 46 total yards and one first down. DeAndre Hughes scored his first-career touchdown in the third quarter on a 53 yard dash to extend the lead to 31-0 before New Mexico got on the board with a Terry Wilson touchdown pass. Brad Roberts added the final score for the Falcons with his second touchdown run to cap a 29-carry, 142-yard rushing day. New Mexico added a late field goal to make up the final margin. The Falcons finished with 441 total yards, including 408 rushing. Hughes chipped in with 89 yards while Omar Fattah added 60. The defense was led by Vince Sanford, who had eight tackles, 3.5 sacks and a forced fumble. New Mexico finished with 226 total yards. Wilson led the way, hitting 14-23 passes for 179 yards and a touchdown.

LAST TIME IN FALCON STADIUM

(Nov. 20, 2020) Air Force defeated New Mexico, 28-0, to snap a two-game losing streak. The shutout was the first for Air Force since 2018 and first against a conference opponent since 2011. The Falcons scored on their first three drives with Haazig Daniels capping the opening drive with a four-yard scoring run. Brad Roberts added a pair of touchdown runs in the second quarter to give Air Force a 21-0 halftime lead. Following a mistake-filled third quarter that saw Air Force fumble three times and New Mexico miss three field goals, Roberts sealed the game with a 44-yard scoring run in the fourth quarter to make up the final margin. Air

STATISTICAL COMPARISON

Air Force (9 Games) Opponent	Category	UNM (9 Games) Opponent			
260/28.9141/15.7	Points/Gm	144/16.0			
186	First Downs	134			
(153-27-6) (59-63-4)	(R-P-Pen)	(80-37-17) (63-74-21)			
528-2,920 278-1,089	Rushing	353-1,266			
324.4	Rush Avg	140.7			
34-73-2114-192-7	Passing	100-184-8157-266-8			
7571,385	Pass Yards	9571,879			
84.1	Pass Avg	106.3			
601-3,677 470-2,474	Total Off.	537-,2223584-3,095			
408.6	Total Off Avg	247.0			
6.1	Avg/Play	4.1			
23-35.0 42-41.5	Punting	60-43.2			
15-96-6	Fumbles-Lost	12-4 12-6			
35-271 39-298	Penalties	60-519 60-621			
47 % (53-112)34% (33-97)	3rd Downs	24% (29-119)31% (39-124)			
77% (10-13) 40% (4-10)	4th Downs	33% (3-9)65% (11-17)			
35:37 24:23	ТОР	30:28 29:32			

LAST SEASON

Air Force 38, New Mexico 10 Oct. 2, Albuquerque, NM

Team	1	2	3	4	ОТ	Final
Air Force	7	17	7	7	0	38
UNM	0	0	7	3	0	10

Scoring

AF-Daniels 1 run (Rodriguez kick), 1/8:24 AF-Rodriguez 30 FG, 2/14:56 AF-Kinamon 3 run (Rodriguez kick), 2/10:34 AF-Roberts 2 run (Rodriguez kick), 2/1:03 AF-Hughes 53 run (Rodriguez, kick), 3/9:24 NM-Hall 21 pass-Wilson (Shelley kick), 3/7:21 AF-Roberts 1 run (Rodriguez kick), 4/14:13 NM-Shelley 49 FG, 4/10:21

Team Statistics	AF	UNM
First Downs	24	14
(R-P-Pen)	20-2-2	4-8-2
NET Rushing Att-Yds	73-408	20-47
NET PASSING YARDS	33	179
Passing (C-A-I)	1-2-0	14-23-1
TOTAL OFFENSE	75-441	43-226
Avg. Per Play	5.9	5.3
Fumbles	2-0	2-2
Penalties	6-55	9-79
Punts (#-Avg)	1-42.0	4-42.0
Punt Returns	0-0	0-0
Kickoff Returns	0-0	4-101
Interceptions	1-18	0-0
Fumble Returns	0-0	0-0
Possession Time	41:30	18:30
Third Downs	9-15	2-9
Fourth Downs	3-3	0-1
Sacks By:	4-43	1-1
Attendance: 13,158		

Individual Statistics

Rushing (Att-Yds-TD): AF- Roberts 29-142-2, Hughes 10-89-1, Fattah 6-60-0, Michel 7-37-0, Daniels 7-30-1, Davis 3-22-0, Kinamon 5-21-1, Robins 2-7-0, Terry 1-4-0, Larrier 1-4-0, TEAM 1-(-2)-0, Gidrey 1-(-6)-0. UNM - Cole 5-15-0, Dumas 3-15-0, Wilson 7-11-0, Alexander 2-9-0, Hall 3-(-3)-0.

Passing (Comp-Att-I-Yds-TD): AF- Daniels 1-2-0-33. UNM - Wi;son 14-23-1-179-1 Receiving (Att-Yds-TD): AF- Lewis 1-33-0. UNM - Wyson 6-70-0, Hall 3-23-1, Logan-Greene 3-23-0, Alexander 2-13-0, Erickson 2-26-0, Boone 1-15-0, Erickson 3-11-0, Cole 1-3-0, Dumas 1-0-0.

Tackle Leaders (UT-AT-TT): AF- Sanford 6-2-8, Taylor 5-1-6, Bugg III 1-3-4, Mock 3-0-3, Jackson 1-2-3, Thiergood 2-0-2, Herrera 1-1-2, Taylor 1-1-2, Goodwin 1-1-2, Castonguay 0-2-2, Erickson 1-0-1, Youngblood 1-0-1, Polk 1-0-1, Maxwell 1-0-1, Meeks 0-1-1, Honaker 0-1-1, Pescaia 0-1-1, Goff 0-1-1, Mack II 0-1-1, Jones 0-0-0. UNM - Noble 9-9-18, Reed II 10-4-14, Hightower 3-4-7, Combs 3-4-7, Riley 3-4-7, Saltonstall 3-3-6, Leutele 2-3-5, Harris 3-0-3, Moon 2-1-3, Collier 1-2-3, Martin 2-0-2, Wilson 1-1-2, Murry 1-1-2, Santana 0-2-2, Morenco 1-0-1, Hunt 1-0-1, Sanders 1-0-1, Dumas 1-0-1.

Force had 422 total yards, including 356 rushing while converting 9-13 third downs. Roberts led the Falcons with a career-high 177 yards and three touchdowns on 28 carries. New Mexico had 304 total yards, including 221 passing. Johnathan Youngblood led the Air Force defense with eight tackles.

AIR FORCE 27-8 LAST THREE SEASONS

• Air Force is 27-8 the last three full seasons, excluding the COVID-shortened 2020 season. Air Force is 6-3 this season, finished 10-3 last season and 11-2 in 2019. The losses have come at Wyoming, at Utah State and vs. Boise State this season, vs. Utah State, San Diego State and Army (N) last season and at Boise State and Navy in 2019.

• The Falcons are 15-6 in conference play, including a 2-3 mark this season. Air Force shared the Mountain Division title with a 6-2 mark last season and finished second with a 7-1 mark in 2019.

AIR FORCE AT HOME

• Air Force is 70-24 in Falcon Stadium under head coach Troy Calhoun.

• Air Force had a school-record 15-game winning streak from 2014 to Oct. 22, 2016.

• Air Force went 20-4 at home from 2014-17, posting the most wins in a four-year span, breaking the record of 19 set from 1982-85 and 1998-2001 when the program went 19-4 those years.

• Air Force set a record for the best three-year run from 2014-16 with a 17-1 record, breaking the mark of 15-2 from 1983-85.

• The Falcons have finished undefeated at home six times overall in school history, four coming under Calhoun.

Year Rec. Notes

rear	net.	Notes
2022	4-1	Air Force clinched .500 or better for 15th time in 16 seasons under Calhoun
2021	4-2	Air Force .500 or better for 14th time in 15 seasons under Calhoun
2020	2-1	Loss came to No. 25 Boise State
2019	6-0	Sixth undefeated season in program history, fourth under Calhoun
2018	4-2	Air Force posts four or more wins for ninth time in 12 seasons
2017	3-3	20 wins over four years is best four-year run in school history
2016	5-1	Air Force went 17-1 in home games from 2014-16
2015	6-0	Fifth 6-0 mark in AF history, third under Calhoun
2014	6-0	Fourth 6-0 mark in AF history, second under Calhoun
2013	2-5	Lone losing record in Calhoun era
2012	5-1	Second-best mark in school history
2011	4-3	Air Force goes 14-5 from 2009-11
2010	5-1	Combined with 2009, 10 wins in two seasons is third-best in AF history
2009	5-1	Second-best mark in school history
2008	3-3	Two losses at the hands of nationally ranked teams
2007	6-0	Just the third undefeated home record in school history
Total	70-24	

AN AIR FORCE WIN WOULD

• Air Force would improve to 7-3 overall and 3-3 in Mountain West play.

• Air Force would improve to 26-14 all-time vs. New Mexico, including a 21-12 mark in conference games.

• Air Force would improve to 15-3 at home vs. New Mexico and improve its home winning streak to 10 games vs. the Lobos dating back to 2000.

• Air Force would win its fifth straight overall in the series vs. New Mexico.

• Air Force would improve to 28-8 the last three full seasons, excluding the COVID-shortened 2020 season. The Falcons would improve to 16-6 in conference play, including a 3-3 mark this season over the same period.

• Air Force would improve to 71-24 in Falcon Stadium under head coach Troy Calhoun.

LAST WEEK

Air Force defeated Army, 13-7, in the 2022 Commanders' Classic in Arlington, Texas, at Globe Life Field. The victory secured the Academy's record 21st Commander-in-Chief's Trophy and first since 2016. Matthew Dapore opened the scoring with a 35-yard field goal to give Air Force a 3-0 lead. Army took a 7-3 lead into the half with a Jemel Jones three-yard rushing touchdown. Air Force opened the second half with a defensive stop, then took the lead for good with a Haaziq Daniels 17-yard touchdown run to make it 10-7. Dapore added 26-yard field goal to make up the final margin with 12:06 to play. Camby Goff ended the game with an interception in the final moments. Air Force held Army to just 145 total yards, including just two first downs and 20 total yards on 15 plays in the second half. Air Force limited Army to just 78 yards rushing on 35 carries. Michael Mack II and TD Blackmon led the defense with six tackles each. Air Force had 324 total yards, including 226 rushing. Brad Roberts led the way with 135 yards rushing on a career-high-tying 33 carries. Daniels added 89 yards rushing and a touchdown while hitting 6-13 passes for 98 yards.

INSIDE THE MOUNTAIN WEST

2022 STANDINGS

Mountain Division						
Team	MW	All Games				
Boise State	5-0	6-3				
Wyoming	4-1	6-3				
Utah State	3-2	4-5				
Air Force	2-3	6-3				
Colorado State	2-3	2-7				
New Mexico	0-5	2-7				
West Division						
Team	MW	All Games				
San Jose State	4-1	6-2				
Fresno State	4-1	5-4				
San Diego State	3-2	5-4				
UNLV	2-3	4-5				
Hawaii	1-4	2-8				
Nevada	0-5	2-7				

THIS WEEK

Friday, Nov. 11 Fresno State at UNLV (CBS SN), 7:30 p.m.

Saturday, Nov. 12

New Mexico at Air Force (CBS SN), 1:30 p.m. Wyoming at Colorado St. (CBS SN), 5 p.m. San Jose St. at San Diego St. (FS1), 7:30 p.m. Boise State at Nevada (CBS SN), 7:30 p.m. Utah State at Hawaii (Spectrum), 6 p.m.

LAST WEEK

Air Force 13, Army 7 Utah State 27, New Mexico 10 San Diego State 14, UNLV 10 BYU 31, Boise State 28 San Jose State 28, Colorado State 16 Fresno State 55, Hawaii 13

MW COMMUNICATIONS CONTACT

Stuart Buchanan Office: 719-488-4042 Cell: 970-988-6304 Email: sbuchanan@themw.com

LAST WEEK'S GAME NOTES

Team Notes

• Air Force clinched its record 21st Commander-in-Chief's Trophy and first since 2016. The Falcons improved to a series-best 65-37 record in CIC games.

• Air Force improved to 6-3 overall and clinched bowl eligibility for the 13th time in 16 seasons under head coach Troy Calhoun.

• Air Force snapped a two-game losing streak to Army and improved to 38-18-1 all-time vs. the Black Knights, including a 2-2-1 mark in neutral site games. The Falcons improved to 35-16 vs. Army in Commander-in-Chief's Trophy competition since 1972, including a 1-1 mark in neutral site games.

• Air Force improved to 4-0 this season in non-conference games. The Falcons are 8-1 against non-conference opponents the last two seasons.

• Air Force improved to 27-8 overall the last three full seasons, excluding the covid-shortened 2020 season. The Falcons are 6-3 this season, while finishing 10-3 last year and 11-2 in 2019. • Air Force head coach Troy Calhoun improved to 117-78 overall in his 16th season. Calhoun improved to 11-5 vs. Army and 19-13 in service academy games. Calhoun has guided the program to five Commander-in-Chief's Trophies.

• Air Force held Army to just 145 total yards and eight first downs. Army was held scoreless with just two first downs and 20 total yards on 15 plays in the second half.

• Air Force uses game captains. The captains for the Army game were seniors Haazig Daniels (QB), Brad Roberts (FB), Isaac Cochran (OL), Christopher Herrera (DL) and Vince Sanford (OLB).

Individual Notes

 Senior FB Brad Roberts rushed for 135 yards on a career-high-tying 33 carries to record his seventh 100-yard game of the season, which ties for second-most in a season in program history. He also rushed for 100 or more seven times last season and joins Beau Morgan (1995-96) as the only players to do it twice. The school record of nine was set by Brian Bream in 1970. Roberts went over the 1,000-yard mark for the second straight season (1,078), becoming just the fifth player in program history with multiple 1,000-yard season. He is one of just four to do it in back-to-back seasons, joining Beau Morgan (1995-96), Asher Clark (1010-11) and Jacobi Owens (2014-15). Roberts also moved into fifth place in program history in career carries with 569.

• Senior QB Haazig Daniels rushed for 89 yards on 14 carries and a touchdown. Daniels also completed 6-of-13 for 98 yards and one interception. The 89 yards rushing was his second-most in a game this season and the most in a service Academy game. Daniels was named the game's most valuable player.

• Senior WR David Cormier record a career-high four catches to go with 89 yards, which was his second-best on his career. Cormier hauled in a team-long 30-yard reception in the game.

• Junior DB Camby Goff recorded this third interception of the season.

• Senior ILB TD Blackmon tied for the team-high with six tackles and had a tackle for loss. Blackmon has recorded a tackle for loss in seven straight games.

• Junior DB Michael Mack II tied for team-high with six tackles and added a career-high 1.5 tackles for loss.

• Sophomore NG Payton Zdroik recorded a career-high five tackles. His previous high was three vs. Boise State earlier this season. Zdroik was credited with half a sack.

• Junior DB Trey Taylor had five tackles, a sack and pass breakup. His sack, the second of his career, was good for minus-15 yards.

• Senior WR Amari Terry recorded one catch for 15 yards. He has caught a pass in four straight games which ties the longest streak by a Falcon this season (Cormier).

• Sophomore PK Matthew Dapore was 2-of-3 on field goal attempts, making from 35 and 26 yards and missing from 49. Dapore's miss snapped a consecutive FG streak of seven. Dapore did not have any attempts the last two games vs. UNLV and Boise State.

INSIDE THE MOUNTAIN WEST

AIR FORCE TEAM F	RANKINS		
Category	Stats	MW	NCAA
Scoring Offense	28.9	2nd	70th
Scoring Defense	15.7	1st	7th
Passing Offense	84.1	12th	131st
Passing Defense	153.9	1st	2nd
Yards Per Comp.	22.6	1st	1st
Passing Efficiency	155.33	1st	21st
Passing Eff. Def.	122.99	4th	38th
Kickoff Returns	21.5	4th	43rd
Rushing Offense	324.4	1st	1st
Rushing Defense	121.0	3rd	30th
Total Offense	408.6	2nd	58th
Total Defense	274.9	2nd	9th
Punt Returns	4.0	12th	123rd
Net Punting	36.96	9th	100th
Turnover Margin	.22	3rd	49th
First Downs	186	2nd	68th
Opp. First Downs	126	2nd	6th
Third Down %	47.3	1st	19th
Third Down Def.	34.0	3rd	34th 130th
Sacks For	.89 .89	12th	
Sacks Against		1st	9th 2rd
Penalties 4th Downs%	30.11 76.9	1st	3rd
Time of Possession		1st 1st	4th 1st
Red Zone offense	90.0	2nd	23rd
Red Zone defense	76.2	3rd	231u 21st
Red Zone derense	70.2	Siu	2151
INDIVIDUAL			
INDIVIDUAL Player	Stats	MWC	NCAA
	Stats	MWC	NCAA
Player	Stats 119.8	MWC 1st	NCAA 11th
Player Brad Roberts Rushing Scoring			
Player Brad Roberts Rushing	119.8	1st	11th
Player Brad Roberts Rushing Scoring	119.8 8.7	1st 1st	11th
Player Brad Roberts Rushing Scoring Yards/Carry All-Purpose	119.8 8.7 5.21	1st 1st 1st	11th 23rd
Player Brad Roberts Rushing Scoring Yards/Carry All-Purpose Haaziq Daniels	119.8 8.7 5.21 119.8	1st 1st 1st 2nd	11th 23rd
Player Brad Roberts Rushing Scoring Yards/Carry All-Purpose Haaziq Daniels Total Offense	119.8 8.7 5.21 119.8 124.9	1st 1st 1st 2nd 9th	11th 23rd
Player Brad Roberts Rushing Scoring Yards/Carry All-Purpose Haaziq Daniels	119.8 8.7 5.21 119.8	1st 1st 1st 2nd	11th 23rd
Player Brad Roberts Rushing Scoring Yards/Carry All-Purpose Haaziq Daniels Total Offense Yards/Carry	119.8 8.7 5.21 119.8 124.9 4.76	1st 1st 1st 2nd 9th	11th 23rd
Player Brad Roberts Rushing Scoring Yards/Carry All-Purpose Haaziq Daniels Total Offense Yards/Carry John Lee Eldridge I	119.8 8.7 5.21 119.8 124.9 4.76	1st 1st 1st 2nd 9th	11th 23rd
Player Brad Roberts Rushing Scoring Yards/Carry All-Purpose Haaziq Daniels Total Offense Yards/Carry	119.8 8.7 5.21 119.8 124.9 4.76	1st 1st 2nd 9th 6th	11th 23rd
Player Brad Roberts Rushing Scoring Yards/Carry All-Purpose Haaziq Daniels Total Offense Yards/Carry John Lee Eldridge I	119.8 8.7 5.21 119.8 124.9 4.76	1st 1st 2nd 9th 6th	11th 23rd
Player Brad Roberts Rushing Scoring Yards/Carry All-Purpose Haaziq Daniels Total Offense Yards/Carry John Lee Eldridge I Rushing	119.8 8.7 5.21 119.8 124.9 4.76 II 63.8 85.7	1st 1st 2nd 9th 6th	11th 23rd
Player Brad Roberts Rushing Scoring Yards/Carry All-Purpose Haaziq Daniels Total Offense Yards/Carry John Lee Eldridge I Rushing Matthew Dapore	119.8 8.7 5.21 119.8 124.9 4.76	1st 1st 2nd 9th 6th 8th	11th 23rd 29th
Player Brad Roberts Rushing Scoring Yards/Carry All-Purpose Haaziq Daniels Total Offense Yards/Carry John Lee Eldridge I Rushing Matthew Dapore FG Pct.	119.8 8.7 5.21 119.8 124.9 4.76 II 63.8 85.7	1st 1st 1st 2nd 9th 6th 8th 2nd	11th 23rd 29th 26th
Player Brad Roberts Rushing Scoring Yards/Carry All-Purpose Haaziq Daniels Total Offense Yards/Carry John Lee Eldridge I Rushing Matthew Dapore FG Pct. Field Goals Scoring	119.8 8.7 5.21 119.8 124.9 4.76 II 63.8 85.7 1.33	1st 1st 2nd 9th 6th 8th 2nd 3rd	11th 23rd 29th 26th 30th
Player Brad Roberts Rushing Scoring Yards/Carry All-Purpose Haaziq Daniels Total Offense Yards/Carry John Lee Eldridge I Rushing Matthew Dapore FG Pct. Field Goals Scoring TD Blackmon	119.8 8.7 5.21 119.8 124.9 4.76 II 63.8 85.7 1.33 6.9	1st 1st 2nd 9th 6th 8th 2nd 3rd 6th	11th 23rd 29th 26th 30th
Player Brad Roberts Rushing Scoring Yards/Carry All-Purpose Haaziq Daniels Total Offense Yards/Carry John Lee Eldridge I Rushing Matthew Dapore FG Pct. Field Goals Scoring	119.8 8.7 5.21 119.8 124.9 4.76 II 63.8 85.7 1.33	1st 1st 2nd 9th 6th 8th 2nd 3rd	11th 23rd 29th 26th 30th
Player Brad Roberts Rushing Scoring Yards/Carry All-Purpose Haaziq Daniels Total Offense Yards/Carry John Lee Eldridge I Rushing Matthew Dapore FG Pct. Field Goals Scoring TD Blackmon Fumbles Rec.	119.8 8.7 5.21 119.8 124.9 4.76 II 63.8 85.7 1.33 6.9	1st 1st 2nd 9th 6th 8th 2nd 3rd 6th	11th 23rd 29th 26th 30th
Player Brad Roberts Rushing Scoring Yards/Carry All-Purpose Haaziq Daniels Total Offense Yards/Carry John Lee Eldridge I Rushing Matthew Dapore FG Pct. Field Goals Scoring TD Blackmon	119.8 8.7 5.21 119.8 124.9 4.76 II 63.8 85.7 1.33 6.9	1st 1st 2nd 9th 6th 8th 2nd 3rd 6th	11th 23rd 29th 26th 30th
Player Brad Roberts Rushing Scoring Yards/Carry All-Purpose Haaziq Daniels Total Offense Yards/Carry John Lee Eldridge I Rushing Matthew Dapore FG Pct. Field Goals Scoring TD Blackmon Fumbles Rec.	119.8 8.7 5.21 119.8 124.9 4.76 II 63.8 85.7 1.33 6.9 1	1st 1st 2nd 9th 6th 8th 2nd 3rd 6th 5th	11th 23rd 29th 26th 30th

TEAM NOTES

FALCONS AMONG ELITE ACADEMICALLY

The Air Force football team has established itself among the nation's elite academically. The Falcons ranked fifth nationally in Academic Progress Rate (APR) in 2021 with a score with a 994, according to the NCAA's latest multiyear NCAA Division I scores. This season marks the 10th straight year in the top 10. Air Force led the nation in 2019 with a 997 and was second in 2018 with a 993.

The NCAA announcement is part of the overall Division I academic reform effort and is intended to highlight teams that demonstrate a commitment to academic progress and retention of student-athletes by achieving the top APRs within their respective sports. The APR provides a real-time look at a team's academic success each semester by tracking the academic progress of each student-athlete on scholarship (recruited and on varsity roster for non-scholarship schools). The APR accounts for eligibility, retention and graduation and provides a measure of each team's academic performance.

Air Force APR Scores since 2018

Year	Score	National Rank
2021	994	T5th
2020	995	T3rd
2019	997	1st
2018	993	2nd

2021 NCAA APR Scores (FBS)

#	School	APR
1.	Clemson	999
	Mississippi	999
3.	Alabama	997
4.	Northwestern	995
5.	Rice	994

Air Force 994

OFFENSIVE NOTES

• Air Force leads the Mountain West in passing efficiency (155.33), rushing (324.4), thirddown percentage (47.3), sacks against (.89), yards per completion (22.6) and time of possession (35:37)...the Falcons rank in the top two in the MW in 10 categories overall and in the top 25 nationally in seven categories.

Category	Stat	MW	NCAA
Scoring Offense	28.9	2nd	70th
Yards Per Comp.	22.6	1st	1st
Passing Efficiency	155.33	1st	21st
Rushing Offense	324.4	1st	1st
Total Offense	408.6	2nd	58th
First Downs	186	2nd	68th
Third Down %	47.3	1st	19th
Sacks Against	.89	1st	9th
Time of Possession	35:37	1st	1st
Red Zone offense	90.0	2nd	23rd

• Air Force has led the time of possession battle in seven of nine games this season. The Falcons have held the ball for 35 minutes-plus four times.

• Air Force has rushed for 400-plus yards four times this season and are 4-0 when doing so... the Falcons have topped the 400-yard mark vs. Northern Iowa (582), Colorado (435), Nevada (461) and UNLV (406).

• Junior quarterback Ben Brittain's 80-yard touchdown pass to David Cormier ties as the eighth longest pass play in school history. The play is the third 80-yard touchdown of the season for the Falcons (80-yard run and 80-yard pass against Northern Iowa).

• Air Force had 541 yards of total offense vs. Nevada, the second time the Falcons have been over the 500-yards mark this season.

• Air Force did not punt in the Nevada game, the second time this season without a punt (Northern Iowa).

• Air Force had three runs of 70 yards or longer in the same game for the first time in school history in the win over Northern Iowa. Dane Kinamon and Brad Roberts each had 71-yard touchdown runs while Jalen Johnson scored on an 80-yard run.

• Air Force's 582 rushing yards vs. Northern Iowa are the sixth most in school history and the most since rushing for 595 vs. Tennessee State in 2011.

• Air Force's 691 yards of total offense vs. Northern Iowa are the fourth most in school history and the most since a school record 792 against Tennessee State in 2011.

AIR FORCE RUSHING

• Air Force leads the nation in rushing with a 324.4 average.

• Air Force won its second straight national rushing title in 2021 with a 327.7 average. Air Force led the nation in rushing in 2020 with a 305.7 average. The program has won three national titles in its history (2002).

• Air Force has ranked in the top two in rushing in conference play 40 consecutive years dating back to 1982. The Falcons have ranked in the nation's top 10 nine straight years and in 34 of the last 35.

RANKING	S		
Year	Stats	Conf.	National
1980	170.7	5th	79th
1981	185.1	4th	53rd
1982	301.7	1st	4th
1983	346.5	1st	2nd
1984	326.5	1st	2nd
1985	293.2	1st	6th
1986	232.6	1st	15th
1987	386.3	1st	2nd
1988	377.5	1st	2nd
1989	356.0	1st	3rd
1990	267.5	1st	7th
1991	338.1	1st	2nd
1992	242.4	2nd	7th
1993	284.9	1st	4th
1994	304.8	1st	2nd
1995	332.4	1st	2nd
1996	328.9	1st	2nd
1997	332.7	2nd	9th
1998	266.8	1st	3rd
1999	285.5	1st	2nd
2000	294.9	1st	2nd
2001	273.2	1st	3rd
2002	307.8	1st	1st
2003	280.6	1st	4th
2004	277.4	1st	4th
2005	246.5	1st	8th
2006	229.4	1st	3rd
2007	299.5	1st	2nd
2008	266.9	1st	6th
2009	283.5	1st	3rd
2010	306.5	1st	2nd
2011	314.8	1st	3rd
2012	316.2	1st	2nd
2013	262.7	2nd	13th
2014	273.1	2nd	6th
2015	319.4	1st	4th
2016	317.4	2nd	3rd
2017	307.4	1st	4th
2018	283.5	1st	5th
2019	298.5	1st	2nd
2020	305.7	1st	1st
2021	327.7	1st	1st
2022	324.4	1st	1st

WEEK-BY-WEEK RANKINGS

#	YDS	(IVIW/NCAA)		
1.	582.0	1/1	8. 336.8	1/1
2.	508.5	1/1	9. 336.8	1/1
3.	396.0	1/1	10. 324.4	1/1
4.	412.3	1/1		
5.	369.8	1/1		
6.	352.2	1/1		
7.	359.9	1/1		

AIR FORCE AMONG THE NATION'S BEST IN MULTIPLE CATEGORIES

• Air Force leads the nation in rushing with a 324.4 average and time of possession with a 35:37 mark. The Falcons rank second in passing yards allowed (153.9) and third in fewest penalty yards per game (30.11).

NCAA Time of Possession

2. Minnesota (Big Ten)

3. Michigan (Ben Ten)

1. Air Force (MW)

4. Illinois (Big Ten)

5. Navy (AAC)

Team

TOP

35:37

35:13

35:04

34:49

34:46

NCAA Fewest Penalties Yards Per Game

# Team		Yards/Game
1. Navy (AAC)		28.44
2. East Carolina	i (AAC)	29.33
3. Air Force (M	W)	30.11
4. Tulane (AAC))	32.44
5. Oklahoma St	ate (Big 12)	32.89

NCAA Passing Yards Allowed

# Team	Yards/Game
1. Illinois (Big Ten)	152.6
2. Air Force (MW)	153.9
3. Boise State (MW)	160.7
4. Minnesota (Big Ten)	162.9
5. Florida State (ACC)	165.0

AIR FORCE LEADS THE NATION IN RUSHING, AGAIN

• Air Force leads the nation in rushing with a 324.4 average, leading No. 2 Army by 21.9 yards per game. The Falcons have led the nation since the first week of the season and have tied the school record for consecutive weeks leading the nation. Air Force led the nation 10 straight week last season.

• Air Force rushed for 582 yards in the season opener vs. Northern Iowa, which is the sixth most in school history and the most since rushing for 595 vs. Tennessee State in 2011. Air Force won its second straight NCAA rushing title last season. The Falcons averaged 327.7 yards, winning the title by 47.1 yards per game over second place Army, who averaged 280.6. Air Force led the nation for a school-record 10 consecutive weeks during the season, breaking the record of eight weeks set in 2010. The Falcons out-rushed 12 of 13 opponents and topped the 400-yard mark five times. The Falcons averaged 498 yards their final two regular season games of the season, rushing for a season-high 511 vs. UNLV and 485 vs. Nevada. Air Force rushed for 400-plus in a school-record three straight games, gaining 437 vs. Utah State, 446 vs. FAU and 408 vs. New Mexico.

• Air Force won the national rushing title in 2020 with a 305.7 per-game average. The Falcons won their first title in 2002 with a 307.8 per-game average. Air Force has ranked among the nation's top 10 nine straight years and 34 of the last 35 overall.

Avg.

2022 NCAA Rushing Leaders

#	Team	(Conf.)
---	------	---------

1.	Air Force (MW)	3	24	.4

- 2. Army (Ind.) 302.5
- 3. Ole Miss (SEC) 267.4
- 4. Michigan (Big Ten) 250.0
- 5. Georgia State (Sun Belt) 248.1

DEFENSIVE NOTES

• Air Force has held eight opponents to 21 points or less this season. The Falcons have held 18 of 22 opponents to 21 points or less over the last two seasons. Air Force is holding its opponents to 18.1 points per game overall the last two seasons.

• Air Force leads the Mountain West in scoring defense (15.7) and passing defense (153.9). The Falcons rank seventh nationally in scoring defense and second in passing defense. Air Force is among the top three in the MW in five other categories.

Category	Stat	MW	NCAA
Scoring Defense	15.7	1st	7th
Passing Defense	153.9	1st	2nd
Passing Eff. Def.	122.99	4th	38th
Rushing Defense	121.0	3rd	30th
Total Defense	274.9	2nd	9th
Opp. First Downs	126	2nd	6th
Third Down Def.	34.0	3rd	34th
Red Zone defense	76.2	3rd	21st

• Air Force held Army to just 145 total yards and eight first downs. Army was held scoreless with just two first downs and 20 total yards on 15 plays in the second half.

• Air Force held Boise State scoreless and to just 122 total yards in the second half. The Broncos had just six first downs in the secone half.

• Air Force held UNLV to just 179 total yards on 35 plays. The Falcons held the Rebels to just

MORE AIR FORCE RUSHING

Air Force is 82-22 overall under Troy Calhoun (since 2007) when it has a 100-yard rusher.
The team is 6-2 this season and was 8-1 last season.

INSIDE THE NUMBERS 100-Yard games by season

Year	100-Games	#Players	Multiple
2022	11	3	3
2021	14	5	3
2020	5	4	1
2019	11	4	2
2018	5	4	1
2017	9	6	3
2016	8	4	1
2015	10	6	3
2014	8	3	1
2013	7	5	1
2012	8	2	
2011	5	2	
2010	6	3	
2009	5	2	1
2008	5	3	
2007	13	5	1

#Players - # of players with 100-yard games Multiple - Games with multiple 100-yard rushers

HITTING THE MARK

Current Falcons with 100-yard games

Brad Roberts

2022 Northern Iowa W (8-114-1) 2022 Colorado W (24-174-3) 2022 Nevada W (20-123-3) 2202 Navy W (23-108-0) 2022 Utah State L (29-136-1) 2022 UNLV W (29-144-4) 2022 Army W (33-135-0) 2021 Lafayette W (25-111-0) 2021 Utah State L (21-113-0) 2021 New Mexico W (29-142-2) 2021 Wyoming W (33-140-1) 2021 Boise State W (28-138-2) 2021 Colorado State W (32-151-2) 2021 Nevada W (28-117-1) 2020 New Mexico W (28-177-3) 2020 Navy W (10-103-1)

Emmanuel Michel

2021 Utah State L (11-133-2) 2021 UNLV W (12-123-1)

Haaziq Daniels

2022 Northern Iowa W (12-107-1) 2021 Utah State L (14-102-1) 2021 FAU W (17-164-2)

DeAndre Hughes

2021 Colorado State W (8-108-0) 2021 Nevada W (23-221-2)

John Lee Eldridge III

2022 Wyoming L (13-104-0) 2022 Nevada W (8-102-0) 2022 UNLV W (8-116-1) 90 yards on 29 plays outside of the lone UNLV scoring drive.

• Air Force held Navy to 243 total yards and 4.3 yards per play. The defense held the Mids to one first down and 28 yards in the first quarter.

• Air Force held Nevada to 242 total yards, including just 112 in the first three quarters. The Wolf Pack gained 130 yards in the fourth quarter against reserves. Air Force held Nevada to just 11 total first downs.

• Air Force held Colorado to just 162 total yards, including 62 yards on 38 plays in the second half. The Falcons held the Buffs scoreless in the second half and allowed just three first downs. Colorado had just eight first downs in the game.

• Air Force held Colorado to 1-11 on third downs. The Falcons rank third nationally in third down defense, allowing just 15.8 percent in two games (3-19).

• Air Force held Northern Iowa to just three points through three quarters. The Panthers scored two late fourth quarter touchdowns after trailing 48-3. UNI had just 235 total yards in the first three quarters. Northern Iowa was just 2-8 on third down.

SEASON NOTES

• Air Force didn't have any penalties in the game at Wyoming, marking the first time since Oct. 23, 2008 vs. New Mexico. The Falcons didn't turn the ball over, and along with the no penalties marks the first time since Sept. 9, 1995 vs. Wyoming that the team didn't have any penalties or turnovers in the same game.

• Air Force had won six straight games dating back to last season before falling at Wyoming, which was the third-longest active win streak in the nation.

• Air Force won its fourth straight game vs. a Power 5 team with a 41-10 vs. Colorado in Falcon Stadium. The program improved to 8-12 since 2003 against Power 5 teams. Air Force improved to 6-9 under head coach Troy Calhoun.

• Air Force won consecutive games against Colorado for the first time in series history, beating the Buffs, 41-10, Sept. 10 and 30-23 in overtime in 2019.

• Air Force improved to 21-33-2 all-time vs. the Pac-12 conference with the win over Colorado.

• Air Force win its 17th straight season opener to extend the nation's third-longest season-opening winning streak, dating back to 2007. Only Ohio State (23) and Alabama (21) have longer win streaks on opening day.

• Air Force improved to 26-0 all-time vs. teams from the Football Championship Subdivision. All 26 wins have come at home. Air Force Head Coach Troy Calhoun improved to 16-0 alltime vs. FCS teams.

AIR FORCE WITH TWO OR MORE TURNOVERS

Air Force is 33-4 over when forcing two or more turnovers the last eight seasons.

- Air Force is 13-2 on the road, 19-2 at home and 1-0 in neutral site games.
- The Falcons are 3-0 this season and have won 14 straight and 17 of the last 18.
- Air Force forced a season-high four turnovers (3 fumbles, INT) at UNLV.

Current Air Force streak

YearOpponent (# TOs)	. Result
2022 UNLV (4)	.W 42-7
Colorado (3)	.W 41-10
Northern Iowa (2)	.W 48-17
2021 UNLV (2)	.W 48-14
Colorado State (2)	.W 35-21
Boise State (2)	.W 24-17
Wyoming (2)	.W 24-14
New Mexico (3)	
2020 Utah State (2)	. W 35-7
New Mexico (2)	.W 28-0
Navy (2)	.W 40-7
2019 Wyoming (3)	.W 20-6
at Colorado State (2)	.W 38-21
at Hawaii (2)	.W 56-26
at Navy (3)	.L25-34
Colgate (2)	.W 48-7
2018 Colorado State (2)	
New Mexico (2)	.W 42-24

AIR FORCE IN THE MW

Air Force has several of the top marks in the Mountain West this season.

Team

- 691 yards of total offense vs. Northern Iowa
- 10.2 yards per play vs. Northern Iowa
- 582 yards rushing vs. Northern Iowa
- 76 rushing attempts vs. UNLV

AIR FORCE'S RECORD WHEN

Month August September October November December	2022 0-0 3-1 2-2 1-0 0-0	Calhoun 4-0 32-23 36-30 38-18 7-7
Air Force's Conference Reco at home on the road neutral	rd 1-1 1-2 0-0	39-20 309-31 0-1
Air Force's Non-Conference at home on the road neutral	Record 3-0 0-0 1-0	31-4 9-16 7-6
Air Force's record in games decided by 7 points or less decided by 3 points or less Away during the day Away at night Home during the day Home at night	1-2 1-1 0-0 1-2 3-0 1-0	18-24 13-11 19-28 23-21 50-13 19-10
Air Force's record when scor less than 20 points 20-29 points 30-39 points 40-49 points 50+ points	ing 2-2 0-1 0-0 4-0 0-0	8-32 24-31 38-11 39-5 8-0
Air Force's record when allo less than 20 points 20-29 points 30-39 points 40-49 points 50+ points	wing 5-2 1-0 0-1 0-0 0-0	62-7 41-21 12-25 2-19 0-6
Air Force's record when leading at halftime trailing at halftime tied at halftime	5-1 1-2 0-0	90-17 15-51 12-10
leading after 3rd quarter trailing after 3rd quarter when tied after 3rd quarter	6-0 0-3 0-0	107-11 9-62 1-5
when scoring first when opponent scores first	6-0 0-3	71-17 45-61
when out-rushing opponent when opponent out-rushes	6-2 0-1	109-49 11-29
with more total yards when opponent has more when total yards are even	6-0 0-3 0-0	95-25 23-50 0-1
with a 100-yard rusher	6-2	82-22
Air Force's record in Thursday night games Friday games Saturday games Bowl games Overtime games	0-0 1-1 5-2 0-0 0-0	6-3 13-6 93-65 6-5 2-3

- 9.4 yards per carry vs. Northern Iowa
- 6 rushing touchdowns vs. UNLV
- 26.7 yards per pass attempt vs. Nevada
- 28 rushing first downs vs. Nevada
- 3 fumble recoveries vs. UNLV

Individual

- 24 points scored by Brad Roberts vs. UNLV
- 4 rushing touchdowns by Brad Roberts vs. UNLV
- 7 100-yard rushing performances by Brad Roberts
- 33 carries by Brad Roberts vs. Army
- 36.3 yards per completion by Haaziq Daniels vs. Northern Iowa
- 80 yard rush by Jalen Johnson vs. Northern Iowa

BLOCKED KICKS

- Air Force has blocked at least one kick in each of Troy Calhoun's 15 previous seasons.
- Air Force got its only block of 2021 when Jordan Jackson blocked an extra point vs. Utah

State. The block was the second of Jackson's career, as he blocked a PAT at Colorado in 2019. • Air Force has blocked 43 kicks since 2007 under Calhoun (14 field goals, 19 extra points, 10 punts).

• Air Force has blocked 141 kicks since 1990 when the program began tracking them. The breakdown: 41 field goals, 39 PATs and 61 punts.

Blocked kicks since 2007

Year	Total	FG	PAT	Punt
2021	1	0	1	0
2020	1	1	0	0
2019	4	0	3	1
2018	3	0	1	2
2017	2	0	0	2
2016	3	0	1	2
2015	3	2	1	0
2014	3	1	1	1
2013	6	2	4	0
2012	1	0	1	0
2011	5	2	3	0
2010	4	1	1	2
2009	4	3	1	0
2008	1	0	1	0
2007	2	2	0	0
Total	43	14	19	10

FALCON STADIUM TURNS 60

Falcon Stadium celebrates 60 years during the 2022 season. Situated at 6,621 feet above sea level at the base of the Rampart Range of the Rocky Mountains, the donor-funded stadium opened in 1962 as the home of the Falcons. Eight U.S. presidents, starting with John F. Kennedy, has delivered graduation addresses there. **For more, please turn to page 18.**

AIR FORCE HAS FOUR COACHES WITH 10-PLUS YEARS AT SCHOOL

Air Force has four coaches that have been at the Academy for 10-plus years, which is tied for fourth nationally. Head Coach Troy Calhoun is in his 16th season, along with Offensive Coordinator/Quarterbacks Coach Mike Thiessen. Defensive Coordinator Brian Knorr and Slot Backs Coach Jake Campbell are each in their 11th year. Matt McGettigan, strength and conditioning coach, is in his 16th season as well, but only position coaches are included.

Schools with 10-plus year coaches

- # School Number of Coaches
- 1. Iowa 6
- 2. Navy 5
- Stanford5
- 4. Air Force......4 Oklahoma State......4

THIESSEN LONGEST TENURED OC

Air Force offensive coordinator Mike Thiessen is in his 16th season at Air Force overall and 13th as offensive coordinator. Thiessen is the longest-tenured offensive coordinator in the nation.

As offensive coordinator, Thiessen has led a unit over the last five years that has been in the top four of the nation in rushing each year, averaged 32 points per game, been in the top three nationally in passing yards per completion and among the top 10 in third-down percentage.

INSIDE THE NUMBERS

THIS IS AIR FORCE FOOTBALL

• Air Force has an all-time record of 420-338-13 in its 68th season of varsity football. The Falcons are 234-133-3 at home, 161-184-6 on the road and 24-22-4 in neutral site games. AFA has played in 28 bowl games and has a 14-13-1 all-time record. Air Force is 213-120-4 all-time in Falcon Stadium.

Air Force is playing in its 43rd year in a conference in 2022. Air Force has played in the Mountain West Conference since its inception. Prior to 1999, Air Force was a member of the Western Athletic Conference from 1980-98. The school was an independent prior to 1980.
Air Force is 95-83 as a member of the Mountain West. The team is 55-33 at home, 40-50 on the road. The Falcons are 166-123 overall since joining the MW in 1999, including marks of 96-44 at home, 57-70 on the road, 9-9 in neutral site games and 8-5 in bowls.

ALL-TIME OVERTIME RESULTS

Air Force is 9-7 overall and 6-3 in conference overtime games. The Falcons are 4-3 at home, 5-3 on the road, and 0-1 in neutral site games.

Year	Game	Result
2021	at Nevada	W 41-39 3 OT
2021	Army (N)	L 14-21 OT
2019	at Colorado	W 30-23
2016	Hawaii*	L 27-34
2014	Nevada*	W 45-38
2012	Navy	L 21-28
2011	Navy	W 35-34
2009	at Navy	L 13-16
	at Utah*	L 16-23
2007	TCU*	W 20-17
2003	Utah*	L 43-45 30T
2002	New Mexico*	W 38-31
2000	at Notre Dame	L 31-34
1997	San Diego State*	W 24-18
1996	at Notre Dame	W 20-17
	at Fresno State*	W 44-38

* - Conference game

ONLY IOWA HAS LONGER STREAK

Air Force has had just two head coaches the last 39 years, as Troy Calhoun is in his 16th season leading the program in 2022. He replaced the legendary Fisher DeBerry, who led the program for 23 years from 1984 to 2006. Iowa is the only other program in the nation with just two coaches during that span. The Hawkeyes have had just two head coaches in the last 45 years. Hayden Fry led the program from 1979 to 1998 before current head coach Kirk Ferentz took over in 1999.

AIR FORCE HEAD COACH TROY CALHOUN

Troy Calhoun leads all active Mountain West coaches in conference wins with 69. Calhoun is second all-time in conference history in wins, trailing only former New Mexico and San Diego State head coach Rocky Long, who had 91. Calhoun became just the second coach in MW history with 50 conference wins when Air Force defeated UNLV, 41-35, Oct. 19, 2018.
Calhoun ranks fourth nationally in most wins at one school among active head coaches. The coach is 117-78 in 16 seasons.

• Calhoun is in his 16th season as head coach at Air Force. His tenure is the longest in the Mountain West and fifth longest among active coaches in the nation.

Most Wins by an active FBS Coach at the Same School

Wins

- # Name, School
- 1. Dabo Swinney, Clemson 158
- 2. Mike Gundy, Oklahoma St. 155
- 3. Kyle Whittingham, Utah 151
- 4. Troy Calhoun, Air Force 117
- 5. Pat Fitzgerald, Northwestern 110

Longest-tenured head coaches at their current school

#	Head Coach, School	Years
1.	Kirk Ferentz, Iowa	24
2.	Kyle Whittingham, Utah	18
3.	Mike Gundy, Oklahoma State	17
	Rick Stockstill, Middle Tennessee	17
5.	Troy Calhoun, Air Force	16
	Pat Fitzgerald, Northwestern	16
	Nick Saban, Alabama	16

AIR FORCE VS. NON-CONFERENCE OPPONENTS

Air Force is 47-27 against non-conference opponents under head coach Troy Calhoun. The Falcons are 30-4 at home, 9-17 on the road and 8-6 in neutral site games. Air Force is 4-0 this season and 8-1 over the last two seasons.

2021-22 Non-Conference Results

vs. Northern Iowa	W 48-17
vs. Colorado	W 41-10
vs. Navy	W 13-10
vs. Army (N)	W 13-7
	vs. Colorado vs. Navy

2021

2022

Sept. 4	vs. Lafayette	W 35-14
Sept. 11	at Navy	W 23-3
Sept. 25	vs. Florida Atlantic	W 31-7
Nov. 6	vs. Army (N)	L 14-21 OT
Dec. 28	vs. Louisville (N)	W 31-28

COMMANDER-IN-CHIEF'S TROPHY

Air Force won its record 21st Commander-in-Chief's Trophy and first since 2016 this season. The Falcons defeated Navy, 13-10, Oct. 1, and Army, 13-7, Nov. 5 in the Commanders' Classic in Arlington, Texas. Air Force improved to a series-best 65-37 overall in CIC games. The 2022 season marks the 51st year of Commander-in-Chief's trophy competition. The trophy goes annually to the winning academy with the best record in the round-robin competition. The winning team goes to the White House to receive the trophy from the President of the United States.

Team	Record	Titles	Last
Air Force	65-37-0	21	2022
Navy	52-48-1	16	2019
Army	34-66-1	9	2020

Air Force outright CIC title years:

'82, '83, '85, '87, '89, '90, '91, '92, '94, '95, '97, '98, '99, '00, '01, '02, '10, '11, '14, '16, '22

AIR FORCE ACADEMY

Air Force Academy ranks with the best

The Academy was ranked third in the Top Public School category. The Academy also tied for third in Aerospace/Aeronautical/Astronautical Engineering at schools where doctorate degrees are not offered.

Several other categories in which the Academy scored significant rankings include:

• #10 Both Electrical/Electronic/Communications and Mechanical Engineering

- #28 National Liberal Arts College
- #29 Most Innovative Schools
- #43 Best in Undergraduate Teaching

Air Force Academy Mission

• To educate, train, and inspire men and women to become officers of character, motivated to lead the United States Air Force in service to our Nation.

Air Force Academy Vision

• The Air Force's premier institution for developing leaders of character.

General USAFA Information

• USAFA is on 18,500 acres at an average of 7,000 feet above sea level

 USAFA hosts over 1 million visitors per year consisting of tourists, sports fans and family members

In 1955, Lowry AFB became the temporary site of the Academy; on 29 August 1958, the Academy moved to its current location; in 1959, the first class of 207 graduated
Perhaps the most notable change in the Academy's history was the admission of women. In 1975, President Ford signed legislation permitting women to enter military acad-

emies; the first USAFA class including women

graduated in 1980.

Cadet Wing/Officer Development

• The Cadet Wing consists of approximately 4,300 cadets.

• USAFA hosts an average of 55 international students each year from 25 countries

• Cadets are organized into 40 squadrons,

each containing approximately 110 cadets.
Cadets Squadrons each have one Air Officer Commanding (AOC) and two Academy Military Trainers (AMTs) assigned as permanent party leadership.

• The Academy brings in approx. 1,200 cadets each summer during Basic Cadet Training (BCT). BCT is a 6-week program where cadets transition from civilian to military life.

• More than half of all Academy faculty and staff are currently serving or retired from the military. Exposing cadets to uniformed military and career civil servants enriches their understanding of Air Force careers and imparts the Air Force culture.

• Approximately 800 - 1,000 cadets graduate each year.

• Cadets must participate in an intercollegiate or intramural sport each semester.

Academics

• 27 academic majors and 11 academic minors.

• All cadets graduate with a Bachelor of Science degree.

THE RAM-FALCON TROPHY

Air Force and Colorado State compete each year for the Ram-Falcon Trophy. The 2022 season marks 42nd year of the trophy competition with Air Force holding a 26-15 lead. The Falcons secured their fifth straight trophy last season with a 35-21 win in Fort Collins Nov. 13. The trophy's origin is tracked back to Shelly Godkin, a former ROTC commander at Colorado State. He watched the teams play in 1978 and sought to translate his impressions into a trophy symbolic of an annual game. The first Ram-Falcon trophy game was in 1980.

AIR FORCE TO PLAY ARMY AT EMPOWER FIELD AT MILE HIGH NEXT SEASON

Empower Field at Mile High will play host to Air Force's home football game against Army on Saturday, Nov. 4, 2023, it was announced Sept. 18, the 75th anniversary of the Air Force. Kickoff time as well as more game information will be announced at a later date. Since the building opened in 2001, Empower Field at Mile High has hosted 18 Division I college football games. The game on Nov. 4 will mark the first time the stadium has hosted the Air Force-Army rivalry.

"We would like to thank [Director of Athletics] Nathan Pine and the staff at the Air Force Academy for the opportunity to host the Air Force Falcons and Army Black Knights at Empower Field at Mile High," Sr. Director of Events & Booking Jon Applegate said. "Our stadium, along with the Denver Sports Commission, look forward to hosting fans & service members from Colorado Springs and across the country for this celebrated matchup."

"We are looking forward to partnering with the Denver Broncos to host the Air Force vs. Army game next season," Air Force Director of Athletics Nathan Pine said. "Construction on our east side renovation project will not allow us to showcase the service academy rivalry game in Falcon Stadium the way we want to. While the end result at Falcon Stadium will be well worth it, hosting the game at Empower Field in 2023 and working closely with the Broncos staff will create a memorable experience for our players and our fans and will keep the important advantage of playing this game in Colorado."

Tickets to the Air Force vs. Army game at Empower Field at Mile High will go on sale February 2023. All Air Force football season ticket holders will receive tickets to the game included in their 2023 season ticket purchase. Additionally, each Air Force football season ticket holder account will receive one complimentary parking pass for the Army game at Empower Field at Mile High.

AIR FORCE ACADEMY 101

The Cadet Wing

• To prepare cadets for the life of an officer, the Cadet Wing at the U.S. Air Force Academy simulates the organization of an operational Air Force wing.

• Cadets are responsible for running and operating the wing, which affords them the opportunity to learn how to use a chain of command, how to function as part of various military formations and how military units organize to accomplish collective tasks.

• The wing is led by the Cadet Wing Commander who is the highest-ranking, first-class cadet.

• Within the Cadet Wing, first-class (senior) cadets hold the positions of cadet officers, second-class (junior) cadets act as the cadet non-commissioned officers and third-class (sophomore) cadets represent the cadet junior non-commissioned officers. Fourth-class cadets act as followers and function as cadet Airmen.

Cadet Squadrons

• The 4,000+ cadets who comprise the Cadet Wing are divided into four groups of 10 squadrons each. Cadets live, eat and take part in military training with their squadrons, which are comprised of roughly even numbers of cadets from all four class years. The squadron is the "home" or "family" for the cadets. Cadets typically forge very close bonds with their squadron-mates.

• When the first class entered the academy in the summer of 1955, they were divided into four squadrons. In the years following, the number of squadrons gradually increased at an average of four to eight per year. By 1970, the size in the cadet wing reached its peak of 40 squadrons. The number of squadrons dipped from 40 to 36 in 1999 but returned to its current strength of 40 squadrons in 2006. • Air Officers Commanding (AOC) supervise cadets and are located within each group and squadron. These Air Force officers oversee all cadet activities, provide instruction and serve as role models as the cadets experience firsthand the processes of command and organization to accomplish the mission. Academy Military Trainer (AMT) NCOs complement the AOCs and provide an enlisted role model perspective.

• Squadron patches were designed in the early 1960s.

BRAD ROBERTS HAVING RECORD-SETTING CAREER AT AIR FORCE

Senior fullback Brad Roberts continues his record-setting career at Air Force. Roberts leads the MW and ranks 11th nationally in rushing with a 119.8 per-game average. He leads the MW and ranks 23rd in the NCAA in scoring with an 8.7 average. He has rushed for 1,078 yards on 207 carries and scored 13 touchdowns. A closer look at where he ranks in the MW and NCAA this season follows.

Category	Stats	MW	NCAA
Rushing	119.8	1st	11th
Scoring	8.7	1st	23rd
Yards/Carry	5.21	1st	
All-Purpose	119.8	2nd	29th

• Roberts has topped the 100-yard mark in a conference-best seven games, three more than any other player. He rushed for 135 yards on a career-high-tying 33 carries vs. Army. Roberts rushed for 144 yards and a career-best four touchdowns at UNLV on 29 carries. He recorded 14 carries for first downs or touchdowns in the game, which is the most since the program began tracking the stat. He recorded 11 straight carries for 75 yards and a TD on the opening drive of the second half, recording every offensive play during the drive. Roberts was named MW offensive player of the week for the third time this season for his efforts. He rushed for 136 yards and a touchdown on 29 carries at Utah State. He rushed for 108 yards on 23 carries vs. Navy. Roberts rushed for 123 yards and tied a then-career high with three touchdowns vs. Nevada to earn Mountain West Offensive Player of the Week honors for the second time this season. Roberts rushed for 174 yards and three touchdowns vs. Colorado. He went over the 2,000-yard mark for his career in the game, becoming the 11th player in program history to hit the 2K mark and just the third fullback. Roberts earned Mountain West Offensive Player of the Week honors for his performance.

• Roberts has played in 26 career games and topped the 100-yard mark a school-record 16 times, breaking the record of 14 set by Beau Morgan (1994-96). He is averaging 111.2 yards per game in his career. He could become just the fourth player in program history to lead the team in rushing three straight years, joining Ken Wood (1974-76), John Kershner (1981-83) and Jacobi Owens (2014-16).

• Roberts has rushed for 2,891 yards and 31 touchdowns in his career, which are both school records for fullbacks. He ranks fifth in program history in rushing and is tied for sixth in rushing touchdowns. Roberts ranks fifth in program history in career rushing attempts with 569, which leads all fullbacks.

• Roberts went over the 1,000-yard mark vs. Army to record his second straight 1,000-yard season, making him the fifth player in program history to tie the school record with two 1,000-yard seasons. He is just the fourth to do it in back-to-back seasons (Beau Morgan, 1995-96; Asher Clark, 2010-11; Jacobi Owens, 2014-15).

• Roberts is the top returning rushing in the Mountain West and among the top nationally. He is one of 52 players named to the 2022 Walter Camp Award watch list, announced by the Walter Camp Football Foundation. He was also named to the Maxwell Award watch list earlier this season.

Air Force Career Rushing Yards

- # Player (Pos.), YearsYards
- 1. Dee Dowis (QB), 1986-89 3,612

- 4. Jacobi Owens (RB), 2014-16 3,005
- 5. Brad Roberts (FB), 2020-pres......2,891

Most 100-Yard Rushing Games in a season in Air Force History

- # Name, Year # of Games
- 1. Brian Bream, 1970......9
- - Beau Morgan, 19957

THE DIESEL ON JOE MOORE MID-SEASON HONOR ROLL

Air Force's offensive line has taken on a new identity the last few years. The group calls itself the Diesel, which represents an attitude of toughness and a willingness to block regardless of position. The players purchase hats with a diesel pump handle on it and hands them out to the members of the line. The linemen also hand them out a select few position players that they feel shares their attitude. The Diesel has powered the Air Force rushing attack to backto-back national rushing titles in 2020-21. Last season, the group became the first FBS nonpower five unit to be a finalist for the Joe Moore Award as the nation's top offensive line.

AIR FORCE FOOTBALL

AIR FORCE PICKED SECOND

Air Force was picked second in the Mountain Division in the preseason poll. The Falcons received 10 first-place votes and had 136 points overall.

Boise State was picked to win the Mountain Division, receiving 14 first-place votes and 151 points. Utah State was third with 122 points and three first-place votes. Colorado State was fourth with 90 points and one first-place vote. Wyoming was picked fifth with 60 points and New Mexico sixth with 29 points.

Fresno State was picked first in the West division, garnering 160 points and a conference-best 20 first-place votes. San Diego State was selected second with 148 points and eight first-place votes. San Jose State was third with 105 points, Nevada fourth (66), UNLV fifth (58) and Hawaii sixth (51).

PREDICTED ORDER OF FINISH MOUNTAIN DIVISION

#	Team (first-place votes)	Points	
1.	Boise State (14)	151	
2.	Air Force (10)	136	
3.	Utah State (3)	122	
4.	Colorado State (1)	90	
5.	Wyoming	60	
6.	New Mexico	29	
WEST DIVISION			

#	Team (first-place votes)	Points
1.	Fresno State (20)	160
2.	San Diego State (8)	148
3.	San José State	105
4.	Nevada	66
5.	UNLV	58
6.	Hawaiʻi	51

AIR FORCE HAS THREE NAMED TO ALL-MW PRESEASON TEAM

Air Force senior fullback Brad Roberts, senior offensive lineman Isaac Cochran and senior linebacker Vince Sanford were all named to the preseason all-Mountain West football team.

Roberts is the top returning rushing in the Mountain West and among the top nationally. Roberts rushed for 1,352 yards last season, an average of 104.0 per game. He ranks 14th nationally in yards per game and 12th in rushing yards among returning players.

Cochran anchors an offensive line that helped the Falcons lead the nation in rushing last year with a 327.7 per-game average. Air Force was the lone team to average 300-plus yards last season and won the national title by 47.1 yards per game. The offensive line became the first FBS team in history to earn finalist honors for the Joe Moore Award, given annually to the top offensive line in the nation. Sanford was among the most disruptive players in the nation last season. He finished fourth on the team in tackles with 59. He ranked fourth in the MW and 17th nationally in sacks and fourth in the conference and 23rd nationally in tackles for loss. This year's Diesel group was selected for the Joe Moore Award Mid-Season Honors list.
The Diesel has paved the way for the Falcons to lead the nation in rushing with a 324.4 average. The Diesel has allowed .89 sacks per game which leads the MW and ranks ninth nationally. The Falcons lead the nation time of possession with a 35:37 mark.

• The Diesel was impressive in the season opener vs. Northern Iowa, paving the way to 691 total yards and 582 yards on the ground. Air Force's 691 yards of total offense are the fourth most in school history and the most since a school record 792 against Tennessee State in 2011. Air Force's 582 rushing yards are the sixth most in school history and the most since rushing for 595 vs. Tennessee State in 2011.

COCHRAN BURLSWORTH NOMINEE, MID-SEASON ALL-AMERICA SELECTION

• Air Force senior offensive lineman Isaac Cochran has been named to the Sporting News Midseason All-America team. Cochran was also a preseason first-team all-Mountain West selection. Cochran began his career at Air Force as a walk-on. Air Force is a non-scholarship school, but Cochran recruited himself to the program. He anchors the offensive line, which has paved the way for the Falcons to lead the nation in rushing with a 324.4 average.

• Cochran was also one of 81 players announced as nominees for the 2022 Burlsworth Trophy. In the award's 13th year, the Trophy is named in honor of Brandon Burlsworth, former University of Arkansas Walk-On and All-American offensive lineman. Burlsworth's life is also the subject of a major motion picture, "GREATER", which was released in 2016. The Burlsworth Trophy is given to the most outstanding football player in American who began his career as a Walk-On and has shown outstanding performance on the field. Each nominee must have begun his first season of participation with FBS (D1) football program without financial aid of any kind from his university's athletic department.

The Burlsworth Trophy award ceremony to honor the three finalists and to announce the 2022 winner will on December 5th at 7:00pm CST at Crystal Bridges Museum in Bentonville, Arkansas.

DANIELS THE ONLY PLAYER TO HOLD BOTH

• Senior quarterback Haaziq Daniels is the only FBS player to hold school records for both longest run and pass. Daniels set both last season, setting the Air Force record for longest run with a 94-yard dash for a touchdown vs. Florida Atlantic. He set the passing record with a 92-yard touchdown toss to Brandon Lewis vs. Colorado State.

• Daniels is third on the team in rushing with 447 yards and second with five touchdowns. He has hit 33-of-70 passes for 677 yards and five touchdowns with two interceptions. Daniels has a quarterback efficiency rating of 146.2. Daniels threw 59 consecutive passes without an interception, dating back to the Colorado State game last season, before his first pick of the season at Utah State. The streak covered seven games.

• Daniels is climbing several career charts in program history. He is sixth in QB winning percentage (.667), 11th in career completion percentage (.504), third in passing efficiency (149.6) and third in average yards per completion (19.9).

• Daniels earned player of the game honors at the 2022 Commanders' Classic during Air Force's 13-7 win over Army. He rushed for 89 yards and the go-ahead touchdown, while hit-ting 6-13 passes for 98 yards.

• Daniels rushed for 65 yards on 14 carries vs. Navy and sealed the game with an 18-yard run on third-and-six for a first down, allowing the team kneel down three times to win the game. He completed six-of-eight passes for a season-high 165 yards and a 67-yard TD pass.

• Daniels hit 7-of-14 passes for 101 yards and matched his career high with two touchdown passes at Wyoming.

• Daniels opened the 2022 season with a special performance, recording his second-career 100-100 game. He rushed for 107 yards and a touchdown and hit 3-6 passes for 109 yards and a score. His touchdown pass covered 80 yards, the second-longest of his career and eighth-longest in program history.

SANFORD AMONG THE TOP RETURNERS IN MW, NCAA

Senior outside linebacker Vince Sanford is fourth on the team in tackles with 40. He has 3.0 tackles for loss for five yards and leads the team in QB hurries with seven. Sanford averaged 9.5 tackles in consecutive games earlier this season. He recorded nine tackles and a QB hurry at Utah State. Sanford recorded a career-high 10 tackles and 2.0 tackles for loss vs. Navy. • Sanford is among the national leaders among returning players in sacks and tackles for loss. He is the leading returner in the MW and eighth nationally in tackles for loss with an average of 1.3 per game in 2021. Sanford was second in the MW and 13th nationally in sacks with a .73 per-game average from last season. Sanford was among the most disruptive players in the nation last season. He finished fourth on the team in tackles with 59. He ranked fourth in the MW and 17th nationally in sacks and fourth in the conference and 23rd nationally in tackles for loss.

• Sanford was one of 90 players named to the 28th Chuck Bednarik Award watch list, announced today by the Maxwell Football Club. This is the second national award watch list this season for Sanford, who was named to the Bronko Nagurski Trophy list earlier.

A DAY IN THE LIFE

Brad Roberts Senior Fullback Major: Business Management Time..... Activity 6:15 a.m.... Wake up 6:45 a.m.... Morning Accountability Formation 7:00 a.m.... Breakfast 7:30 a.m.... Strategic Management 8:30 a.m.... Astronautical Engineering 9:30 a.m.... Investments 10:30 a.m...International Management 11:35 a.m.. Marching / Formation 11:50 a.m.. Lunch 12:30 p.m.. Officer Development 1:15 p.m.... Treatment 1:40 p.m.... Position Meeting 2:30 p.m.... Special Teams Meeting 3:10 p.m.... Team Lift 4:10 p.m.... Practice 6:00 p.m.... Shower and Treatment 7:15 p.m.... Dinner and Film 8:15 p.m.... Start Homework 11:00 p.m.. Bedtime

Haaziq Daniels Senior Quarterback Major: Economics

Time..... Activity 6:30 a.m.... Wake up 6:45 a.m.... Morning Accountability Formation 7:15 a.m.... Breakfast 8:30 a.m.... Geo 412 9:30 a.m.... Econ 377 Financial Markets 10:30 a.m.... Management 400 11:30 a.m.. Stan/Eval room checks 11:50 a.m.. Lunch 12:30 p.m.. Officer Development 1:15 p.m.... Treatment 1:55 p.m.... Position Meeting 3:10 p.m.... Team Lift 4:10 p.m.... Practice 6:15 p.m.... Shower and Treatment 7:15 p.m.... Dinner and Film 8:00 p.m.... Start Homework 11:30 a.m.. Bedtime

TD Blackmon Senior ILB

Major: Management Time..... Activity 6:30 a.m.....Wake up 6:45 a.m.....Morning Accountability Formation 7:00 a.m....Breakfast 7:30 a.m.....Principles of Negotiations 8:30 a.m....Business Ethics 9:30 a.m....Project Management 10:30 a.m.. Aeronautical Engineering 11:35 a.m.. Marching / Formation 11:50 a.m.. Lunch 12:30 p.m.. Officer Development 1:00 p.m.... Tape/Pre-Practice Warmup 1:40 p.m.... Position Meeting 2:30 p.m.... Special Teams Meeting 3:10 p.m.... Team Lift 4:10 p.m.... Practice 6:00 p.m.... Shower and Treatment 7:15 p.m.... Dinner and Film 8:10 p.m.... Start Homework 12:00 a.m.. Bedtime

SMALLEY NAMED TO OUTLAND TROPHY WATCH LIST

Air Force junior offensive lineman Everett Smalley was one of 89 returning standout interior linemen representing 10 Division I FBS conference and independents named to the 2022 Outland Trophy watch list, announced by the Football Writers Association of America. Smalley was part of an offensive line that was outstanding all season, as the unit had eight different starting lineups up front. The line started three different centers. Despite the changes, the unit helped the Falcons lead the nation in rushing (327.7) and time of possession (36:35). The group also helped set an Air Force record for consecutive weeks leading the nation in rushing with 10, breaking the record of eight set in 2010.

GOFF LEADS MOUNTAIN WEST LEADERS

Junior DB Camby Goff leads the Mountain West and ranks 21st nationally in passes defended with a 1.2 average. He has recorded eight pass breakups and three interceptions this season. He is fifth in the MW and 25th nationally in interceptions with a .30 average.

Goff recorded a pass breakup and grabbed his third interception of the season vs. Army. His INT come on Army's final drive to seal the game.

Goff had six tackles at Utah State and recorded two tackles and a pass breakup vs. Navy. The breakup came on third down on Navy's final possession in the game, forcing a punt. He recorded a pick in each of Air Force's first two games this season. He had the first of his career vs. Northern lowa and added a second, along with two pass breakups and four tackles vs. Colorado.

DAPORE KICKING IT

• Sophomore kicker Matthew Dapore ranks third in the Mountain West and 30th nationally in field goals with a 1.33 average. He is second in the MW and 26th nationally in field goal percentage with an 85.7 mark. Dapore is sixth in the conference in scoring with a 6.9 norm. • Dapore has hit 12 of 14 field goals this season and 16 of his last 18 dating back to last season. He has hit two field goals in six games.

• Dapore has hit 20 of 24 field goals in his career and his .833 percentage ranks fourth in program history.

Air Force Career Field Goal Percentage

(At least 10 made)

- 4. Matthew Dapore, 2021-pres. (20-24)833

MOCK LEADS THE WAY

Junior inside linebacker Alec Mock is third on the team in tackles with 45 and is third in tackles for loss with 4.0 for 11 yards. He is second on the team lead in quarter hurries with four. He had a hurry in four straight games and a tackle for loss in three straight and four of five overall until the Utah State game, where he left early due to injury. He returned to the lineup vs. Army after missing the last two games and had five tackles and a pass breakup. Mock recorded a career-high 13 tackles vs. Navy, had a career-best 1.5 tackles for loss for four yards and a quarterback hurry. His 13 stops are the most by a Falcon this season.

TAYLOR CONTINUES

Junior safety Trey Taylor leads the team in tackles with 54 and in solo stops with 35. He is second in interceptions (1-15). He also has two pass breakups. He had a season-high nine tackles and a tackle for loss at Utah State. Taylor had six tackles and a tackle for loss vs. Navy. He opened the season with a team-high eight tackles vs. Northern Iowa.

FALCONS RECEIVE PRESEASON HONORS

A rundown of honors won by Air Force players follows.

• 4 - Haazig Daniels, Senior, QB - Athlon Magazine pre-season fourth-team all-MW ... 2022 Commanders' Classic most valuable player award vs. Army

- 7 Trey Taylor, Junior, Safety Athlon Magazine pre-season first-team all-MW
- 7 David Cormier, Senior, WR Senior Bowl watch list
- 8 DeAndre Hughes, Senior, RB Athlon Magazine pre-season third-team all-MW

• 20 - Brad Roberts, Senior FB - Athlon Magazine pre-season first-team all-MW ... Phil Steele Magazine pre-season first-team all-MW ... Shrine Bowl 1000 selectee ... Maxwell Award and Walter Camp watch lists ... MW offensive player of the week vs. Colorado ... National Football Foundation, Colorado Chapter, player of the week vs. Colorado ... Doak Walker Award Running Back of the Week honorable mention vs. Colorado ... MW offensive player of the week vs. Nevada ... MW offensive player of the week vs. UNLV ... National Football Foundation, Colorado Chapter, player of the week vs. UNLV

• 26 - Vince Sanford, Senior OLB - Athlon Magazine pre-season first-team all-MW ... Phil Steele Magazine pre-season first-team all-MW ... Chuck Bednarik and Bronko Nagurski Tro-

A DAY IN THE LIFE

Vince Sanford Senior OLB **Major: Economics**

Time..... Activity 6:30 a.m.... Wake up 6:45 a.m.... Morning Accountability Formation 7:00 a.m.... Breakfast 7:30 a.m.... Principles of Negotiations 8:30 a.m.... Introduction to Game Theory 9:30 a.m.... Free period 10:30 a.m.. Comparative Economics 11:35 a.m.. Marching / Formation 11:50 a.m.. Lunch 12:30 p.m.. Officer Development 1:00 p.m.... Tape/Pre-Practice Warmup 1:40 p.m.... Position Meeting 2:30 p.m.... Special Teams Meeting 3:10 p.m.... Team Lift 4:10 p.m.... Practice 6:00 p.m.... Shower and Treatment 7:15 p.m.... Dinner and Film 8:00 p.m.... Start Homework 12:00 a.m.. Bedtime

Kyle Patterson Senior Tight End Major: Business Management

Time..... Activity 6:20 a.m.... Wake up 6:45 a.m.... Morning Accountability Formation 7:00 a.m.... Breakfast 7:30 a.m.... Strategic Management Capstone 8:30 a.m.... Strategic Management Capstone 9:30 a.m.... Managerial Economics 10:30 a.m... International Managment 11:35 a.m... Lunch Formation / Marching 11:50 a.m... Lunch 12:30 p.m.. Officer Development 1:00 p.m.... Treatment 1:55 p.m.... Position Meeting 2:40 p.m.... Special Teams Meeting 3:00 p.m.... Team Lift 4:10 p.m.... Practice 6:00 p.m.... Shower & Treatment 7:15 p.m.... Dinner & Film 8:00 p.m.... Start Homework 9:45 p.m.... Free Time 10:30 p.m.. Bedtime

Dane Kinamon Junior Wide Reciever Major: Civil Engineering

Time..... Activity 6:15 a.m.... Wake up 6:45 a.m.... Morning Accountability Formation 7:00 a.m.... Breakfast 7:30 a.m.... Leadership 400 8:30 a.m.... Behavior/Analysis of Structures 9:30 a.m.... Geotechnical Engineering 11:35 a.m.. Marching / Formation 11:50 a.m.. Lunch 12:30 p.m.. Officer Development 1:15 p.m.... Treatment 1:40 p.m.... Position Meeting 2:30 p.m.... Special Teams Meeting 3:10 p.m.... Team Lift 4:10 p.m.... Practice 6:00 p.m.... Shower and Treatment 7:15 p.m.... Dinner and Film 8:10 p.m.... Start Homework 12:00 a.m.. Bedtime

phy Watch lists.

• 40 - Alec Mock, Junior ILB - National Football Foundation, Colorado Chapter, player of the week honorable mention vs. Navy

• **49** - **Christopher Herrera, Senior DL** - Athlon Magazine pre-season second-team all-MW ... Phil Steele Magazine pre-season second-team all-MW

• 51 - Kaleb Holcomb, Junior OL - Athlon Magazine pre-season third-team all-MW

• 63 - Everett Smalley, Junior OL - Athlon Magazine pre-season first-team all-MW ... Phil Steele Magazine pre-season third-team all-MW ... Outland Trophy watch list

• 73 - Isaac Cochran, Senior OL - Athlon Magazine pre-season second-team all-MW ... Phil Steele Magazine pre-season second-team all-MW ... The Sporting News Mid-Season All-America team.

• 88 - Kyle Patterson, Senior TE - Athlon Magazine pre-season first-team all-MW ... Shrine Bowl 1000 selectee...Senior Bowl watch list

AIR FORCE FOOTBALL

Air Force Mountain West Player of the Week honors for current Falcons follows below.

Offensive Player of the week

- 2022 Brad Roberts vs. UNLV, Oct. 15 • 29 carries, 144 yards, career-high four touchdowns
- 2022 Brad Roberts vs. Nevada, Sept. 23 • 20 carries, 123 yards, career-high three touchdowns
- 2022 Brad Roberts vs. Colorado, Sept. 10 • 24 carries, 174 yards, career-high three touchdowns
- 2021 DeAndre Hughes vs. Nevada, Nov. 22 • Career highs of 22 carries, 208 yards, two touchdowns
- 2020 Brad Roberts vs. New Mexico, Nov. 23 • 28 carries, career-high 177 yards, three touchdowns, long run of 44 yards

Defensive Player of the Week 2022 - None

2021 - Vince Sanford vs. Wyoming, Oct. 11 • Six tackles, sack (-18), 1.5 TFL (-19), two forced fumbles, fumble recovery, pass breakup

2020 - None

Special Teams Player of the Week 2022 - None

2021 - None

2020 - None

Air Force's last special teams player of the week was in 2017 - Luke Strebel vs. Nevada, Oct. 23.

CHARTING THE FALCONS

CAREER RUSHING YARDS 1. Dee Dowis (QB), 1986-89 3,612 3. Beau Morgan (QB), 1994-96......3,379 4. Jacobi Owens (RB), 2014-16 3,005 5. Brad Roberts (FB), 2020-pres......2,891 6. John Kershner (FB), 1980-83...... 2,726 7. Chad Hall (TB/WR), 2005-07......2,606 8. Shaun Carney (QB), 2004-07 2,561 9. Chance Harridge (QB), 2001-03...... 2,324 10. Pat Evans (FB), 1984-86 2,284 Brian Bream (TB), 1969-71 2,284 12. Greg Johnson (HB), 1986-89......1,993 13. Tim Jefferson (QB) 2008-11......1,988 14. Jared Tew (FB) 2008-10 1,897 15. Tim McVey (RB), 2015-17 1,890 16. Marty Louthan (QB), 1980-83...... 1,860 17. Kadin Remsberg (TB), 2018-20 1,779 18. Jason Jones (FB), 1989-91......1,762 19. Rodney Lewis (FB), 1987-90 1,760 20. Rob Perez (QB), 1990-91 1,702 21. Andy Smith (FB), 1986-88 1,686 22. Bart Weiss (QB), 1983-85 1,677 23. Terry Isaacson (QB), 1961-63 1,633 24. Ken Wood (TB), 1974-76......1,630 25. Arion Worthman (QB), 2016-18 1,593 26. Cody Getz (TB), 2009-12 1,534 27. Shelby Ball (TB), 1976-79...... 1,551 28. Darnell Stephens (HB), 2002-04 1,537 29. Mike Thiessen (QB), 1998-00......1,534 30. Anthony Butler (HB), 2001-04 1,525 31. Taven Birdow (FB), 2017-19 1,489 32. Jake Campbell (HB), 1993-95 1,478 33. Haaziq Daniels (QB), 2020-pres.1,475 34. Leotis Palmer (HB), 1999-02 1,470 35. D.J. Johnson (FB), 2014-16......1,449 36. Qualario Brown (HB), 1997-00 1,406 37. Scotty McKay (HB), 1998-00 1,400 38. Shane Davern (FB), 2015-16 1,311 39. Nakia Addison (FB), 1994-96 1,296 40. Johnny Smith (FB), 1984-86......1,233 41. Jon Lee (TB), 2011-14 1,135 42. Mike Quinlan (HB), 1958-60 1,371 43. Spanky Gilliam (FB), 1996-98...... 1,354 44. Connor Dietz (QB), 2009-12......1,347 45. Larry Thomson (FB), 1956-58 1,347 46. Blane Morgan (QB), 1996-98......1,129 47. Curtis Martin (HB), 1968-70...... 1,091 48. Bill Berry (FB), 1971-73 1,074 49. Anthony LaCoste (TB), 2010-13 1,055 50. Cole Fagan (FB), 2017-18...... 1,024 51. Joel Carlson (TB), 1970-72 1,005

CAREER 100-YARD RUSHING GAMES

- 1. Brad Roberts (2020-pres.) 16
- 2. Beau Morgan (1994-96) 14

<u> </u>	bedd Molgan (1994 90)	T -1
3.	Dee Dowis (1986-88)	13

- 4. Jacoby Owens (2014-16)..... 12
- 5. John Kershner (1981-83) 11

CAREER RUSHING ATTEMPTS

1.	Shaun Carney (QB), 2004-07	652
2.	Asher Clark (RB) 2008-11	628
3.	Beau Morgan (QB), 1994-95-96	594
4.	Brian Bream (TB), 1969-71	572
5.	Brad Roberts, 2020-pres	569
6.	Jacobi Owens (RB), 2014-16	551
7.	Dee Dowis (QB), 1986-89	543
8.	John Kershner (FB), 1980-83	532
9.	Tim Jefferson (QB), 2008-11	496
10	. Pat Evans (FB), 1984-86	469

MOST RUSHING TOUCHDOWNS

1.	Beau Morgan (QB), 1994-96	
2.	Dee Dowis (QB), 1986-89	
3.	Chance Harridge (QB), 2001-03	
	Greg Johnson (HB), 1986-89	
5.	Tim Jefferson (QB) 2008-11	
6.	Shaun Carney (QB), 2004-07	
	Brad Roberts, 2020-pres	31
8.	Marty Louthan (QB), 1980-83	
9.	Tim McVey (RB), 2015-17	
10	. Asher Clark (RB), 2008-11	
	Brian Bream (TB), 1969-71	

QB WINNING PCT

(Min. 15 games)

- 3. Donald Hammond III, 2018-19 (12-4) .750
- 5. Haaziq Daniels, 2020-pres (18-9)667

CAREER QB WINS

- 2. Dee Dowis, 1986-89 (22-13-1)...... 22
- 3. Shaun Carney, 2004-07 (21-23) 21
- 4. Blane Morgan, 1996-98 (19-3)...... 19
- 5. Haaziq Daniels, 2020-pres. 18

~ ~ ~

BEST COMPLETION PERCENTAGE (At least 100 attempts)

11.	Haaziq Daniels, 2020-pres	.504
	Beau Morgan, 1994-96	
	Bart Weiss, 1983-85	
8.	Blane Morgan, 1996-98	
7.	Mike Thiessen, 1998-00	.539
6.	Cale Bonds, 1997-99	.543
5.	Tim Jefferson, 2008-11	.563
4.	Kale Pearson, 2013-14	.567
3.	Connor Dietz, 2009-12	.585
2.	Tim Murphy, 1964	.588
1.	Shaun Carney, 2004-07	.619

CAREER PASSING EFFICIENCY (NCAA Formula)

Donald Hammond III, 2018-19	164.09
Arion Worthman, 2015-18	160.48
Haaziq Daniels, 2020-pres	149.60
Connor Dietz, 2009-12	149.48
Shaun Carney, 2004-07	146.86
Tim Jefferson, 2008-11	146.12
Karson Roberts, 2012-15	145.59
Kale Pearson, 2013-14	143.45
Mike Thiessen, 1998-00	137.45
Blane Morgan, 1996-98	134.70
	Arion Worthman, 2015-18 Haaziq Daniels, 2020-pres. Connor Dietz, 2009-12 Shaun Carney, 2004-07 Tim Jefferson, 2008-11 Karson Roberts, 2012-15 Kale Pearson, 2013-14 Mike Thiessen, 1998-00

CAREER BEST AVG. GAIN PER COMPLETION

Arion Worthman, 2016-18	20.9
Donald Hammond III, 2018-19	20.6
Haaziq Daniels, 2020-pres	19.9
Jim Tomallo, 1986	19.8
Rob Perez, 1990-91	19.3
Karson Roberts, 2012-15	19.1
Preston McConnell, 1993-94	18.3
Dee Dowis, 1986-89	17.6
Marty Louthan, 1980-83	17.6
Bart Weiss, 1983-85	17.5
Blane Morgan, 1996-98	17.1
	Donald Hammond III, 2018-19 Haaziq Daniels, 2020-pres Jim Tomallo, 1986 Rob Perez, 1990-91 Karson Roberts, 2012-15 Preston McConnell, 1993-94 Dee Dowis, 1986-89 Marty Louthan, 1980-83 Bart Weiss, 1983-85

CAREER PASS INTERCEPTION AVOIDANCE

1.	Connor Dietz, 2009-12	023
2.	Mike Thiessen, 1998-00	029
3.	Shaun Carney, 2004-07	033
	Kale Pearson, 2013-14	034
	Tim Jefferson, 2008-11	034
	Keith Boyea, 2000-01	034
	Beau Morgan, 1994-96	034
8.	Haaziq Daniels, 2020-pres	035
	Bob Parker, 1969-70	035
10	. Rob Perez, 1990-91	038

CAREER FIELD GOAL PERCENTAGE (At least 10 made)

- 4. Matthew Dapore, 2021-pres. (20-24).....833
- 5. Jackson Whiting, 1998-99 (19-23)826

AIR POWER LEGACY SERIES

AIR FORCE TO HONOR U.S. SPACE FORCE WITH APLS SERIES IN 2022

The Air Force football team is honoring the U.S. Space Force with the 2022 edition of the Air Power Legacy Series uniform. The Falcons wore the uniform for the Navy game in Falcon Stadium on Oct. 1 and again for the New Mexico game in honor of Veteran's Day.

The helmet features the lightning bolt with a shared image between the U.S. Air Force and U.S. Space Force, representing dominance, quick strike and precision. The helmet base is gradient representing coming into the light. The roman numerals MMXIX (2019) represent the year the Space Force was created. Rear bumpers for each helmet have one of four slogans: Courage, Committment, Connection, Character.



The jersey features U.S. Space Force base patches on the left shoulder and a tonal United States flag on the right sleeve. The player name plate appears on the front and is opposite the swoosh on the right chest. The unit patches feature Space Base Delta 1 headquartered at Peterson Space Force Base and Space Base Delta 2 headquartered at Buckley Space Force Bases. Fusing together the official mark of the Air Force Academy, the AF, with the Polaris star and orbit appears at the center neck, showing the connection between the U.S. Air Force and U.S. Space Force. The back name plate has Semper Supra, the Space Force motto, meaning Always Above.

The U.S. Air Force Academy is the U.S. Space Force's academy, and commissions around 96 Guardians into the Space Force each year. The Academy has always been the place for space, housing one of the only undergraduate programs in the nation to design, develop and fly real-world satellites, and offering three space-focused majors. In Summer 2022, the Academy hosted Azimuth, a two-week program to introduce cadets to operations in the space domain modeled after NASA's two-year Astronaut Training Program.

AIR POWER LEGACY SERIES HISTORY

• The Air Power Legacy Series began in the **2016** season with the football team wearing an alternate uniform to celebrate the Tiger Shark teeth nose-art which has been represented on multiple Air Force aircraft dating back to World War II. During the WWII era, fighter plane pilots were called "Flying Tigers" and were part of the U.S. Army Air Corps, which later became the Air Force. The helmets worn for the game featured a shark-teeth design like those painted on the aircraft.

• While 2016 focused on the past, the Falcons honored the present, and future, of air power in **2017** with the F-35 theme. The F-35 completed its first flight in 2006. In 2012, the F-35 program increased to 30 aircraft. In 2016, the F-35A was declared combat ready by Gen. Hawk Carlisle, class of 1978, the commander of the Air Combat Command. The helmet had five different designs. On one side of every helmet will be the familiar Air Force logo often seen on aircraft, which includes the length-wise bars intersecting the roundel. On the other side was a decal representing one of the five Air Force F-35-A operational fighter squadrons in the Air Force.

• The team honored the AC-130 in **2018**. The helmet featured the AC-130 on one side, plus squadron patches on the other. The AC-130 gunship is a heavily armed, long-endurance ground-attack variant of the C-130 Hercules transport fixed-wing aircraft. It carries a wide array of anti-ground oriented weapons that are integrated with sophisticated sensors, navigation, and fire-control systems. Unlike other military fixed-wing aircraft, the AC-130 relies on visual targeting. Because its large profile and low operating altitudes (around 7,000 ft) make it an easy target, it usually flies close air support missions at night.

• Air Force honored the C-17, a large military transport in **2019**. The C-17 commonly performs tactical and strategic airlift missions, transporting troops and cargo throughout the world; additional roles include medical evacuation and airdrop duties. The C-17 is designed to operate from runways as short as 3,500 ft (1,100 m) and as narrow as 90 ft (27 m).

• The Falcons honored the Tuskegee Airmen with the **2020** edition. The uniform was gray with black lettering. The chrome base gray helmet featured the P-51 aircraft flown by the Tuskegee Airmen in combat with signature red tails and nose that helped identify the group. The helmet featured the four squadron emblems for the 99th, 100th, 301st and 302nd fighter squadrons. The pants featured an authentic stenciled information graphic on the side. The custom nameplate on the jersey said Red Tails, inspired by hand-lettered names painted on the side of the P-51 aircraft.


• The **2021** edition honored the B-52 Stratofortress. The helmet was designed after the B-52 that flew in Operation Linebacker II. The Strategic Air Command adored the right check of the uniform while the name plate used the orange outline with airport codes for Anderson AFB, U Tapo and the 7th Bomber Wing patch to represent all former B-52 unites. The left pant leg featured 11 B-52 plane silhouettes representing the 11 days of bombing during the conflict. The right side pant leg had the tail flash of the plane and the number on each player's pant leg matches their uniform number for the first time in the history of the series.

2022 APLS PHOTO GALLARY











FALCON STADIUM MODERNIZATION PLAN

FALCON STADIUM TURNS 60

Falcon Stadium celebrates 60 years during the 2022 season. Situated at 6,621 feet above sea level at the base of the Rampart Range of the Rocky Mountains, the donor-funded stadium opened in 1962 as the home of the Falcons. Eight U.S. presidents, starting with John F. Kennedy, has delivered graduation addresses there.

Since its opening, Falcon Stadium has undergone several



significant upgrades. In 1991, the Academy installed skyboxes and remodeled the press box. Renovations in the 1990s and 2000s to improve the fan experience increased food and beverage vendors and the additional space brought its capacity to the current 46,692 (down from 52,480). Permanent lights were installed in 2002. Going into the 2016 season, new scoreboards were installed, then in 2018 the turf was replaced and the home locker room renovated. Private contributions funded most of these improvements. The next phase of renovations are on tap following the 2022 season with the goal of trans-

forming the facility into a state-of-the-art, world-class venue. The Air Force Academy Foundation and the Air Force Academy Athletic Corporation have announced a proposed multiphase Falcon Stadium renovation project as part of the Defining Our Future campaign in support of the Air Force Academy, publicly launched on Sept. 10, 2021. Defining Our Future is a comprehensive campaign, the most significant in Academy history, with the Falcon Stadium modernization as a key component.

The investment required for the initial phase of the Falcon Stadium modernization is \$90 million, with philanthropic support from the Air Force Academy Foundation providing \$35 million as part of the campaign and the remaining half financed by Air Force Academy Athletic Corporation revenue. The current phase is part of a multiphase master plan to upgrade and transform Falcon Stadium into a world-class venue and will total about \$180 million when finished.

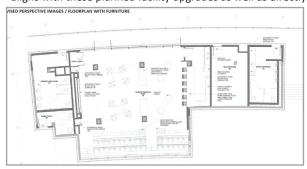
With most of the initial upgrades coming on the east side of the stadium, the proposed plans include a dramatic new stadium entrance, an updated event space, relocation of the cadet section and a heritage plaza. Improved seating, concessions areas, restrooms and merchandise space will offer fans a more modern and comfortable feel as they take in an event.

Superintendent's VIP Suite receiving comprehensive renovation

The existing Superintendent's VIP Suite at Falcon Stadium (approximately 1,200 SF) is receiving a comprehensive renovation. It is visually and aesthetically outdated, does not meet accessibility standards, does not have adequate seating, its heating / cooling systems are at the end of their life span, among other deficiencies. The Superintendent's VIP Suite needs to visually reinforce USAFA's mission and brand as the premier academic and training institution for the U.S. Air Force while also following the standards and examples of other National Collegiate Athletic Association



(NCAA) Division 1 athletic facility Distinguished Visitor suites around the nation. Furthermore, the long range USAFA strategic plans include upgrading many areas of Falcon stadium along with adding new facilities to bring the stadium to a state-of-the-art facility. This project scope aligns with these planned facility upgrades as well as directly supporting and enabling USAFA



Outreach efforts and the overall visitor experience. This project is expected to span eight months of construction with the newly renovated suite ready to host guests for the 2023 football season.

EAST SIDE RENOVATIONS




Club Level Banquet



Club Level Entry



Club Level Seating



Air Force Football

HEAD COACH TROY CALHOUN

Troy Calhoun is in his 16th season in 2022 as head coach at Air Force, where he has a 117-78 overall record and a 69-51 mark in Mountain West play. He has led Air Force to 11 bowl games, including a school-record six straight from 2007-12.

Calhoun, who won is 100th game during the 2020 season, has led the program to an 11-win season (2019), three 10-plus win seasons (2014, 2016, 2021), three nine-win seasons (2007, 2010, 2021) and three with eight wins (2008, 2009 and 2015). He has led the Falcons to the Commander-in-Chief's Trophy five times, including this season. Calhoun led the Falcons to an 8-6 overall record in 2015 and the Mountain Division championship and first-ever MW title game appearance. The 2019 Falcons posted an 11-2 overall record, the third-most wins in program history, and finished second in the MW Mountain Division with a school-record-tying 7-1 record.



Calhoun is the only coach in the 100-plus year history of service academy football to lead teams to at least seven wins and a bowl game in each of his first five seasons. Calhoun has been a semifinalist for the National Coach of the Year award three times (2007, 2010, 2019). Calhoun came to his alma mater in 2007 and took over a program that had three straight losing seasons. Air Force finished the 2007 season 9-4 overall and placed second in the Mountain West Conference with a 6-2 mark in Calhoun's first year. The Falcons earned their first bowl bid in five seasons, advancing to the Bell Helicopter Armed Forces Bowl in Fort Worth, Texas. The five-game turnaround from the previous season was the largest in the nation by a first-year head coach and tied as the third largest overall in the nation.

Calhoun was named the conference's coach of the year for his efforts. In addition, he was named coach of the year in Region 5 by the American Football Coaches Association and was one of eight finalists for national coach of the year honors.

Calhoun brought a wealth of experience and impressive resume at the collegiate and professional levels that is flooded with success at every stop to the Academy. Calhoun came to the Academy after serving as offensive coordinator and quarterbacks coach for the Houston Texans in 2006. The Texans were one of only two NFL teams to triple their number of wins from the previous year.

Calhoun became a well-rounded NFL coach, working as a defensive assistant, special teams assistant and offensive assistant with the Denver Broncos from 2003-05. He began his NFL coaching career by serving as the defensive assistant under defensive coordinator Larry Coyer in 2003.

Prior to the NFL, Calhoun was an offensive coordinator for six seasons on the collegiate level. He began his coaching career at Air Force, where he worked as a graduate assistant from 1989-90. He started at quarterback for the Academy in 1986 and was one of only two freshmen to letter for the 1985 team that finished fifth in the final polls with a 12-1 record that included wins over national powers Notre Dame and Texas.

Calhoun served his country from 1989-95 as an active-duty officer in the Air Force. He was the Falcons' recruiting coordinator and the junior varsity offensive coordinator in 1993-94. He moved to Ohio University in 1995 where he served as the quarterbacks coach for two seasons. Calhoun was promoted to offensive coordinator in 1997. Calhoun moved to Wake Forest in 2001 and remained there prior to his stint with the Broncos.

Groomed on the basics of integrity and passion, Calhoun is a native of Roseburg, Ore., and was raised in a home where both kids graduated from the Air Force Academy and were varsity letter winners on nationally ranked teams. He and his wife, Amanda, live in Colorado Springs and have two children, Tyler (20) and Amelia (18).

CALHOUN HEAD COACHING RECORD							
Year	School	Rec.	MW	Home	Away	Neu.	Bowl
2022	Air Force	6-3	2-3	4-1	1-2	1-0	
2021	Air Force	10-3	6-2/T1st	4-2	5-0	1-1	First Responder, Louisville (W 31-28)
2020	Air Force	3-3	2-2/5th	2-1	1-2	0-0	
2019	Air Force	11-2	7-1/2nd	6-0	4-2	1-0	Cheez-It, Washington St. (W 31-21)
2018	Air Force	5-7	3-5/4th	4-2	1-5	0-0	
2017	Air Force	5-7	4-4/4th	3-3	2-4	0-0	
2016	Air Force	10-3	5-3/4th	5-1	4-1	1-1	Arizona Bowl, So. Alabama (W 45-21)
2015	Air Force	8-6	6-2/1st	6-0	2-5	0-1	Armed Forces Bowl, Cal (L 36-55)
2014	Air Force	10-3	5-3/4th	6-0	3-3	1-0	Idaho Potato, W. Mich. (W 38-24)
2013	Air Force	2-10	0-8/6th	2-5	0-5	0-0	
2012	Air Force	6-7	5-3/4th	5-1	1-5	0-1	Armed Forces, Rice (L 14-33)
2011	Air Force	7-6	3-4/5th	4-3	3-2	0-1	Military Bowl, Toledo (L 41-42)
2010	Air Force	9-4	5-3/T3rd	5-1	3-3	1-0	Independence, Ga. Tech (W 14-7)
2009	Air Force	8-5	5-3/4th	5-1	2-4	1-0	Armed Forces, Houston (W 47-20)
2008	Air Force	8-5	5-3/4th	3-3	4-1	1-1	Armed Forces, Houston (L 28-34)
2007	Air Force	9-4	6-2/2nd	6-0	3-3	0-1	Armed Forces, California (L 36-42)
	Totals	117-78	69-51	70-24	39-47	8-7	Bowl Record: 6-5

THE CALHOUN FILE

PERSONAL

Hometown:	Roseburg, Ore.
Wife:	Amanda
Children:	Tyler, Amelia
AF/Career Record:	. 117-78 (16 years)

BACKGROUND/HONORS

- 1989 graduate of the Academy
- First Academy graduate to be head coach
- 4 years in the NFL
- 2007 MWC coach of the year
- Finalist for national coach of the year (2007)
 Tied as the winningest first-year head coach in school history
- Colorado Coach of the Year (NFF), 2007, '10
- Semifinalist for 2010/2019 National Coach of the Year honors

COACHING EXPERIENCE

Air Force, Head Coach	2007-Present
Houston Texans, Off. Coord./QBs	2006
Denver Broncos	2003-05
Asst. to Head Coach	2005
Off./Special Teams Asst	2004
Defensive Assistant	2003
Wake Forest, Offensive Coord	2001-02
Ohio, Offensive Coord	1996-00
Ohio, Quarterbacks	1995-96
Air Force, JV/Varsity Asst	1993-94
Air Force, Grad Asst	1989-90

CALHOUN VS. OPPONENTS

CALHOUN VS. OPPONENTS	
Army	
BYU	
Boise State	. 4-7
California##	. 0-2
Colorado	. 2-0
Colorado State	. 13-2
FAU	. 1-1
FCS	. 16-0
Fresno State	. 3-1
Georgia State	. 2-0
Georgia Tech#	. 1-0
Hawai'i*	. 3-1
Houston##	. 2-1
Louisville	. 1-0
Michigan	. 0-2
Michigan State	. 0-1
Minnesota	. 0-1
Navy	. 8-8
Nevada	
New Mexico	
Notre Dame	. 1-2
Oklahoma	. 0-1
Rice#	
San Diego State	. 3-9
San Jose State	
South Alabama#	
TCU	
Toledo#	
UNLV	
Utah	
Utah State	
Washington State#	
Western Michigan#	
Wyoming	. 8-7
# - Bowl Games	

2022 AIR FORCE FOOTBALL DEPTH CHART - NEW MEXICO

ОТ

OG

С

OG

ОТ

TE

QB

FB

ΤВ

WR

Offense 63 Everett Smalley (6-3, 260, Jr.) Tampa, FL Mason Carlan (6-3, 290, Jr.) North Little Rock, AR 74 56 Mark Hiestand (6-5, 285, Sr.) South Bend, IN 69 Wesley Ndago (6-2, 285, Jr.) Waco, TX Ayden McCollough (6-3, 305, Jr.) Brandon, MS 66 68 Thor Paglialong (6-4, 285, Jr.) Woodstock, IL 53 Steven Iles (6-2, 280, Jr.) Riverside, CA 64 Luke Hallstrom (6-2, 280, Jr.) Naperville, IL 73 Isaac Cochran (6-5, 325, Sr.) Concord, NC 75 Ethan Jackman (6-4, 300, Jr.) Chaska, MN 52 Tyler Casados (6-2, 295, Jr.) La Habra, CA 59 Adam Karas (6-4, 270, Jr.) Arvada, CO -- OR --51 Kaleb Holcomb (6-4, 265, Jr.) Dublin, OH 84 Caleb Rillos (6-5, 240, Jr.) Golden, CO 81 James Bryant (6-4, 215, Jr.) Roswell, GA 19 Rocky Beers (6-4, 220, So.) Littleton, CO 4 Haaziq Daniels (6-1, 205, Sr.) Franklin, NJ 5 Jensen Jones (6-2, 210, Jr.) Naples, FL -- OR --15 Ben Brittain (6-1, 200, Jr.) Hewitt, TX 20 Brad Roberts (5-11, 215, Sr.) Arvada, CO 44 Omar Fattah (5-11, 215, Sr.) Lakewood, OH 28 Emmanuel Michel (5-10, 215, Sr.) Lawrenceville, GA 24 John Lee Eldridge III (5-9, 195, Jr.) Lee's Summit, MO DeAndre Hughes (5-8, 175, Sr.) Phoenix, AZ 8 9 Zac Larrier (6-0, 190, Jr.) Youngstown, OH 22 Aiden Calvert (5-8, 190, So.) Chula Vista, CA 27 Ben Jefferson (5-11, 195, Sr.) Cypress, CA 2 Amari Terry (5-7, 190, Sr.) Jacksonville, FL 3 Cameron Breier (6-2, 190, So.) Pasco, WA 10 Jalen Johnson (5-10, 175, Jr.) Decatur, GA

- 7 WR David Cormier (6-3, 225, Sr.) Albuquerque, NM Brandon Engel (6-2, 210, So.) Dallas, TX 87
 - 11 Wyatt Wilson (6-3, 195, Jr.) New Canaan, CT

Defense

49	Christopher Herrera (6-5, 265, Sr.) League City, TX
13	PJ Ramsey (6-3, 245, Jr.) Phenix City, AL
46	Elijah Sanders (6-3, 230, So.) Clayton, NC
96	Payton Zdroik (6-0, 265, So.) Brentwood, CA
98	Kalawai'a Pescaia (6-0, 295, Sr.) Kailua, HI
55	Kupono Blake (6-2, 270, Jr.) Kalihi, HI
48	Jayden Thiergood (6-3, 250, Jr.) Chicago, IL
87	Caden Blum (6-5, 265, Jr.) Baraboo, WI
74	James Tomasi (6-0, 305, So.) Provo, UT
26	Vince Sanford (6-1, 225, Sr.) Hamilton, OH
8	Bo Richter (6-2, 240, Jr.) Naperville, IL
47	Robert Mbroh (6-3, 220, So.) Oklahoma City, OK
27	TD Blackmon (6-1, 230, Sr.) Maryville, TN
8	Bo Richter (6-2, 240, Jr.) Naperville, IL
45	Matt Devine (6-0, 225, So.) Cincinnati, OH
40	Alec Mock (6-3, 240, Jr.) Weddington, NC
35	Johnathan Youngblood (5-11, 215, Jr.) Atlanta, GA
32	Osaro Aihie (6-1, 220, So.) Oakland, CA
16	Jayden Goodwin (6-1, 190, Jr.) Houston, TX
12	Patrick Dahlen (6-3, 210, Jr.) Canton, GA
17	CJ Boyd (6-1, 220, So.) Milwaukee, WI
9	Michael Mack II (6-1, 190, Jr.) Glenn Dale, MD
25	Jamari Bellamy (6-2, 175, So.) Atlanta, GA
0	Trey Williams (5-10, 175, So.) Atlanta, GA
11	Camby Goff (6-1, 205, Jr.) Reynoldsburg, OH
22	Jerome Gaillard, Jr. (6-4, 195, So.) Kempner, TX
20	Jake Smith (6-1, 210, Jr.) Roswell, GA
7	Trey Taylor (6-0, 205, Jr.) Frisco, TX
10	Jalen Mergerson (5-11, 195, Jr.) Aurora, CO
15	Jake Martin (6-2, 200, So.) Monument, CO
2	Eian Castonguay (6-0, 195, Jr.) Garden City, MI
5	Corey Collins (5-11, 185, Jr.) Suwanee, GA
	46 98 55 48 87 74 26 8 47 27 8 47 27 8 45 32 16 12 17 9 25 0 11 22 20 7 10 15 22

Special Teams

РК	43 91	Matthew Dapore (6-0, 195, So.) Springboro, OH Anthony Rodriguez (5-9, 190, Jr.) Marietta, GA	LS	39 49	Brendan Bentley (6-2, 265, Sr.) Las Vegas, NV Kurt Chesney (6-0, 215, Fr.) Aliso Viejo, CA
КО	43 96	Matthew Dapore (6-0, 195, So.) Springboro, OH OR Luke Wieland (6-0, 195, Jr.) Colorado Springs, CO	н	95 98	Carson Bay (5-11, 160, So.) Tampa, FL Owen Konopacki (6-2, 205, So.) Sun Prairie, WI
Ρ	95 97 98	Carson Bay (5-11, 160, So.) Tampa, FL Luke Freer (6-3, 195, Fr.) Fairhope, AL Owen Konopacki (6-2, 205, So.) Sun Prairie, WI	PR	2 87	Amari Terry (5-7, 190, Sr.) Jacksonville, GA Brandon Engel (6-2, 210, So.) Dallas, TX
	98		KOR	27 2	Ben Jefferson (5-11, 195, Sr.) Cypress, CA Amari Terry (5-7, 190, Sr.) Jacksonville, GA

Air Force Football

2022 AIR FORCE FOOTBALL ROSTER - NUMERICAL

#	Name	Pos.	Ht.	Wt.	Yr.	Hometown (High School)
0	Trey Williams	DB	5-10	175	So.	Atlanta, GA (Loganville)
2	Eian Castonguay	DB	6-0	195	Jr.	Garden City, MI (Garden City)
2	Amari Terry	WR	5-7	190	Sr.	Jacksonville, FL (Bolles)
3	Cameron Breier	WR	6-2	190	So.	Pasco, WA (Chiawana)
3	Nate Polk	OLB	6-2	210	Jr.	Scottsdale, AZ (Saguaro)
4	Haaziq Daniels	QB	6-1	205	Sr.	Franklin, NJ (Saint John Vianney)
4	Dorian Maynard	DB	6-2	205	Jr.	Houston, TX (Morton Ranch)
5	Corey Collins	DB	5-11	185	Jr.	Suwanee, GA (Peachtree Ridge)
5	Jensen Jones	QB	6-2	210	Jr.	Naples, FL (St. John Neumann Catholic)
6 7	Matthew Malloy	OLB WR	6-3 6-3	215 225	Jr. Sr.	Scottsdale, AZ (Notre Dame Prep)
7	David Cormier Trey Taylor	DB	6-0	225	Jr.	Albuquerque, NM (Volcano) Frisco, TX (Frisco Long Star)
8	DeAndre Hughes	RB	5-8	175	Sr.	Phoenix, AZ (Tempe)
8	Bo Richter	ILB	6-2	240	Jr.	Naperville, IL (Naperville North)
9	Zac Larrier	RB	6-0	190	Jr.	Youngstown, OH (Monterey Trail)
9	Michael Mack II	DB	6-1	190	Jr.	Glenn Dale, MD (Bullis School)
10	Jalen Johnson	RB	5-10	175	Jr.	Decatur, GA (Collins Hills)
10	Jalen Mergerson	OLB	5-11	195	Jr.	Aurora, CO (Eaglecrest)
	Camby Goff	DB	6-1	205	Jr.	Reynoldsburg, OH (Reynoldsburg)
	Wyatt Wilson	WR	6-3	195	Jr.	New Canaan, CT (New Canaan)
	Patrick Dahlen	DB	6-3	210	Jr.	Canton, GA (Cherokee)
13	PJ Ramsey Colby Raphiel	OLB OLB	6-3 6-0	245 210	Jr. Jr.	Phenix City, AL (Central) Humble, TX (Summer Creek)
	Ben Brittain	QB	6-1	200	Jr.	Hewitt, TX (Reicher Catholic)
	Jake Martin	DB	6-2	200	So.	Monument, CO (Lewis-Palmer)
	Jackson Darlington	QB	6-0	195	So.	Enterprise, AL (Enterprise)
	Jayden Goodwin	DB	6-1	190	Jr.	Houston, TX (Cypress Falls)
17	CJ Boyd	DB	6-1	200	So.	Milwaukee, WI (University School)
17	Cannon Turner	QB	6-0	215	Jr.	Arkadelphia, AR (Arkadelphia)
	Kendin Alexander	WR	5-10	155	So.	Seattle, WA (Seattle Prep)
	Jace Waters	OLB	6-2	220	Sr.	Allen, TX (Allen)
	Rocky Beers	TE	6-4	220	So.	Littleton, CO (Valor Christian)
	Tristan Bentley Brad Roberts	DB	5-10 5-11	200 215	So. Sr.	Cleveland, OH (Glenville)
	Jake Smith	RB OLB	6-1	215	Jr.	Arvada, CO (Ralston Valley) Roswell, GA (Blessed Trinity Catholic)
	Cade Harris	WR	5-8	180	So.	South Weber, UT (Roy)
	Aiden Calvert	RB	5-10	190	So.	Chula Vista, CA (Mater Dei Catholic)
22	Jerome Gaillard, Jr.	DB	6-4	195	So.	Kempner, TX (Copperas Cove)
23	Dane Kinamon	WR	6-0	195	Jr.	Peachtree City, GA (McIntosh)
	John Lee Eldridge III	RB	5-9	195	Jr.	Lee's Summit, MO (Lee's Summit North)
	Jamari Bellamy	DB	6-2	175	So.	Atlanta, GA (McEachern)
25	Conner Carey	WR	5-11	190	Sr.	Edmond, OK (Heritage Hall)
26	Owen Burk	RB	5-11	220	Jr.	Grand Rapids, MI (Allendale)
26	Vince Sanford TD Blackmon	ILB ILB	6-1 6-1	225 230	Sr. Sr.	Hamilton, OH (Hamilton) Maryville, TN (Maryville)
27	Ben Jefferson	WR	5-11	195	Sr.	Cypress, CA (Pacifica)
	Emmanuel Michel	RB	5-10	215	Sr.	Lawrenceville, GA (Archer)
	William Westerling	OLB	6-3	195	Sr.	Moorpark, CA (Moorpark)
29	Jacob Tafoya	DB	6-2	215	So.	Clovis, CA (Clovis East)
	Kale Gibbs	RB	5-8	185	So.	LaGrange, GA (LaGrange)
30	Tyme Collins	DB	6-0	205	So.	Waldorf, MD (Bishop McNamara)
	Osaro Aihie	ILB	6-1	220	So.	Oakland, CA (San Leandro)
	Jesse Likens	DB	5-9	165	So.	Youngstown, OH (John F. Kennedy)
	Nasir Rashid	ILB	6-0	215	Jr.	Shaker Heights, OH (Shaker Heights) Atlanta, GA (E. L. Christian Academy)
	Johnathan Youngblood Sione Angilau	ILB RB	5-11 5-10	215 225	Jr. So.	Salt Lake City, UT (East)
	Aidan Plate	DB	6-2	200	So.	Dayton, OH (Kettering Archbishop Alter)
	Julian Williams	ILB	6-2	220	So.	Aurora, CO (Cherokee Trail)
39		OLB	6-1	225	So.	San Antonio, TX (Clemens)
	Brendan Bentley	LS	6-2	265	Sr.	Las Vegas, NV (Sierra Vista)
	Alec Mock	ILB	6-3	240	Jr.	Weddington, NC (Weddington)
41	J. Frank Melgarejo III	LS	6-0	225	Jr.	Plantation, FL (American Heritage)
43	Matthew Dapore	РК/Р	6-0	195	So.	Springboro, OH (Springboro)
	Omar Fattah	RB	5-11	215	Sr.	Lakewood, OH (St. Edward)
45		ILB	6-0	225	So.	Cincinnati, OH (St. Xavier)
46 47	Elijah Sanders Robert Mbroh	OLB ILB	6-3 6-3	230 220	So. So.	Clayton, NC (Clayton) Oklahoma City, OK (Heritage Hall)
47		DE	6-3 6-3	220 250	50. Jr.	Chicago, IL (Marian Central Catholic)
-0		22	55	200	51.	

ALPHABETICAL

#	Name	Pos.
32	Osaro Aihie	ILB
18	Kendin Alexander	WR
36	Sione Angilau	RB
95	Carson Bay	Р
	Rocky Beers	TE
25		DB
	Tristan Bentley	DB
39		LS
	TD Blackmon	ILB
55		NG
	Caden Blum	DE
93	0	DE
	Cameron Breier	WR
	Ben Brittain	QB
	Elijah Brockman	NG
81	,	TE
	CJ Boyd	DB
	Owen Burk	RB
	Aiden Calvert	RB
	Conner Carey	WR
	Mason Carlan	OT
52	,	OG
2	0.17	DB
	Kurt Chesney	LS
	Isaac Cochran	OG
5	Corey Collins	DB
30 7	Tyme Collins David Cormier	DB WR
	Patrick Dahlen	DB
4		QB
	Matthew Dapore	PK/P
16		QB
	Matt Devine	ILB
	John Lee Eldridge III	RB
	Brandon Engel	WR
	Omar Fattah	RB
	Luke Freer	P
	Jerome Gaillard, Jr.	DB
	Kale Gibbs	RB
	Camby Goff	DB
	Jayden Goodwin	DB
	Luke Hallstrom	OC
	Cade Harris	WR
49	Christopher Herrera	DE
	Mark Hiestand	ОТ
51	Kaleb Holcomb	ОТ
8	DeAndre Hughes	RB
53	Steven Iles	OC
75	Ethan Jackman	OG
27	Ben Jefferson	WR
10	Jalen Johnson	RB
5	Jensen Jones	QB
59	Adam Karas	OT
	Ryan Keating	OG
23	Dane Kinamon	DB
	Owen Konopacki	PK/P
9	Zac Larrier	RB
	Jesse Likens	DB
90	TJ Love	DT

2020 AIR FORCE FOOTBALL ROSTER - NUMERICAL

#	Name	Pos.	Ht.	Wt.	Yr.	Hometown (High School)
4 9		LS	6-0	215	Fr.	Aliso Viejo, CA (Aliso Niguel)
	Christopher Herrera	DE	6-5	265	Sr.	League City, TX (Clear Creek)
	Kaleb Holcomb	OT	6-4	265	Jr.	Dublin, OH (Coffman)
		-				
	Tyler Casados	OG	6-2	295	Jr.	La Habra, CA (La Habra)
	Steven Iles	OC	6-2	280	Jr.	Riverside, CA (Corona Centennial)
	Kupono Blake	NG	6-2	270	Jr.	Kalihi, HI (Kamehameha)
	Mark Hiestand	OT	6-5	285	Sr.	South Bend, IN (Saint Joseph)
	Cole Palmer	OLB	6-4	235	So.	Colorado Springs, CO (TCA)
	Kyle Niese	OL	6-3	305	So.	Avon, IN (Avon)
	Adam Karas	OT	6-4	270	Jr.	Arvada, CO (Pomona)
	Ryan Keating	OG	6-3	280	Jr.	Strongsville, OH (Strongsville)
	Everett Smalley	OT	6-3	260	Jr.	Tampa, FL (Plant)
	Luke Hallstrom	OC	6-2	280	Jr.	Naperville, IL (Naperville Central)
	Ayden McCollough	OT	6-3	305	Jr.	Brandon, MS (Brandon)
	Jim Schwaab	OC	6-4	270	So.	Waukesha, WI (Catholic Memorial)
	Thor Paglialong	OC	6-4	285	Jr.	Woodstock, IL (Marian Central Catholic)
	Wesley Ndago	OG	6-2	285	Jr.	Waco, TX (Midway)
	Ethan Schlundt	OL	6-4	290	So.	Tomball, TX (Tomball)
71	Michael McAnninch	OL	6-3	280	So.	Toledo, OH (Western)
73	Isaac Cochran	OG	6-5	325	Sr.	Concord, NC (Concord)
74	Mason Carlan	OT	6-3	290	Jr.	North Little Rock, AR (North Little Rock)
74	James Tomasi	DL	6-0	305	So.	Provo, UT (Provo)
75	Ethan Jackman	OG	6-4	300	Jr.	Chaska, MN (Chaska)
81	James Bryant	TE	6-4	215	Jr.	Roswell, GA (Blessed Trinity)
82	Connor McIntee	ΤE	6-3	235	Jr.	Sacramento, CA (Jesuit)
83	Rory White	WR	6-3	205	Jr.	Gallatin, TN (Pope John Paul II)
84	Caleb Rillos	ΤE	6-5	240	Jr.	Golden, CO (Ralston Valley)
87	Brandon Engel	WR	6-2	210	So.	Dallas, TX (Lake Dallas)
87	Caden Blum	DE	6-5	265	Jr.	Baraboo, WI (Baraboo)
88	Kyle Patterson	TE	6-6	250	Sr.	Gilbert, AZ (Perry)
	TJ Love	DT	6-4	280	Sr.	Centennial, CO (Kent Denver)
91	Anthony Rodriguez	РК	5-9	190	Jr.	Marietta, GA (North Cobb)
92	Elijah Brockman	NG	6-3	285	Sr.	Aurora, CO (Eaglecrest)
93	Andrew BoisD'Enghien	DE	6-3	280	Jr.	Pleasanton, CA (Braden River)
	Carter Potts	РК	5-8	170	So.	Franklin, TN (Centennial)
94	Kaleb Tompkins	DL	6-4	245	So.	Midlothian, TX (Midlothian)
	Carson Bay	P	5-11	160	So.	Tampa, FL (Robinson)
	Luke Nolan	DL	6-2	260	So.	Zionsville, IN (Zionsville Community)
	Luke Wieland	PK	6-0	195	Jr.	Colorado Springs, CO (Pine Creek)
	Payton Zdroik	DL	6-0	265	So.	Brentwood, CA (Liberty)
	Sam McNulty	DE	6-4	245	So.	Sandusky, OH (Perkins)
	Luke Freer	PK	6-3	195	Fr.	Fairhope, AL (Fairhope)
	Owen Konopacki	PK/P	6-2	205	So.	Sun Prairie, WI (Sun Prairie)
	Kalawai'a Pescaia	NG	6-0	205	Sr.	Kailua, HI (Kamehameha)
50				200	011	

PRONUNCIATION CHART

Eian Castonguay (CAST-own-yay)
 Haaziq Daniels (Hah-ZEEK)
 David Cormier (CORE-me-A)
 Bo Richter (RICK-terr)
 Patrick Dahlen (DAHL-un)
 Ben Brittain (Britten)
 Emmanuel Michel (Michelle)
 Osaro Aihie (O-SAR-O / I-HE)
 Masir Rashid (NAH-sear RAH-sheed)
 Sione Angilau

 (SIGH-Own-e' / Angel-LOU)
 Jackson Macias (Muh-SEE-us)
 Matthew Dapore (duh-POUR)
 Robert Mbroh (M-bro)
 Mayden Thiergood (THE-RR-good)
 Tyler Casados (cuh-SAW-dose)

53Steven Iles (I-uhls)
56 Mark Hiestand (HIGH-stand)
57Kyle Niese (Niece)
59Adam Karas (CARE-us)
68Thor Paglialong (PAG-le-ah-long)
69 Wesley Ndalgo (N-DAY-go)
71 Michael McAnninch (McAnn-ITCH)
84Caleb Rillos (RILL-oss)
93Andrew BoisD'Enghien
(Boyd-DEE-gahn)
96Luke Wieland (WEE-lund)
96 Payton Zdroik (zuh-DROYK)
98Kalawai'a Pescaia
(Kall-AH-why-UH / Pes-SKY-uh)
98Owen Konopacki (Kon-OH-pack-ee)

#	Name	Pos.
39		OLB
9	Michael Mack II	DB
6	Matthew Malloy	OLB
15		DB
	Dorian Maynard	DB
47	Robert Mbroh	ILB
71	Michael McAnninch	OL
66	Ayden McCollough	OT
82	Connor McIntee	TE
97	Sam McNulty	DE
41	J. Frank Melgarejo III	LS
10	Jalen Mergerson	OLB
28	Emmanuel Michel	RB
40	Alec Mock	ILB
69	Wesley Ndago	OG
57	Kyle Niese	OL
95	Luke Nolan	DL
68	Thor Paglialong	OC
56	Cole Palmer	OLB
88	Kyle Patterson	TE
98	Kalawai'a Pescaia	NG
37	Aidan Plate	DB
3	Nate Polk	OLB
94	Carter Potts	РК
13	PJ Ramsey	OLB
	, Colby Raphiel	DB
	Nasir Rashid	ILB
8	Bo Richter	ILB
84	Caleb Rillos	TE
20	Brad Roberts	RB
	Anthony Rodriguez	РК
	Elijah Sanders	OLB
	Vince Sanford	ILB
	Ethan Schlundt	OL
	Jim Schwaab	OC
	Everett Smalley	OT
	Jake Smith	OLB
	Jacob Tafoya	DB
7	Trey Taylor	DB
2	Amari Terry	WR
48		DE
74		DL
94	Kaleb Tompkins	DL
17		QB
18	Jace Waters	OLB
28		OLB
83	0	
83 96	Rory White Luke Wieland	WR PK
38	Julian Williams	
		ILB
0	Trey Williams	DB
11 25	Wyatt Wilson	WR
35	Johnathan Youngblood	ILB
96	Payton Zdroik	DL

#2 - Amari Terry, WR

5-7, 190, Sr., Jacksonville, FL (Bolles)

2022

• Played in nine games

 Four straight games with a catch, longest streak of his career and ties as the longest by a Falcon this season

• One catch for 15 yards vs. Army

• Career-high two catches for 35 yards vs. Boise State

• One catch for 14 yards at UNLV

• First-career TD on a career-long 40-yard TD catch at Utah State

• First-career catch at Wyoming for 15 yards and a first down

Career

Rushed for eight yards on two carries last season vs. Lafayette in first-career game
Returned to Academy after missing 2020

2022 Game-by-Game

Att 0 0 1 0 1 1 2 1	Yds 0 15 0 40 14 35 15	TD 0 0 0 0 1 0 0 0	Lg 15 40 14 22 15
Att 0 0 1 0 0 0 0 0 0	Yds 0 0 14 0 0 0 0 0	TD 0 0 0 0 0 0 0 0 0	Lg 14
Att 0 DNP	Yds 0	TD 0	Lg 0
DNP 0 DNP DNP DNP	0 0	0 0	0 0
0 0	0 0	0 0	0 0
DNP 0 DNP	0	0	0
y-Gam	ne		
Att 2 DNP	Yds 8	TD 0	Lg 4
1 1 DNP DNP	-1 4	0 0	-1 4
0 0	0 0	0 0	0 0
DNP 0 DNP	0	0	0
	0 0 1 0 1 2 1 Att 0 0 0 1 2 1 0 0 0 0 0 0 0 0 0 0 0 0 0	0 0 0 0 1 15 0 0 1 40 1 40 1 14 2 35 1 15 Att Yds 0 0 0 0 0 0 0 0 0 0 0 0 0 0 0	0 0 0 0 0 0 1 15 0 0 0 0 1 15 0 1 14 0 2 35 0 1 15 0 Att Yds TD 0 0 0 0 0 0 0 0 0 0 0 0 0 0 0 0 0 0 0 0 0 0 0 0 0 0 0 0 0 0 0 0 0 0 0 0 0 0 0 0 0 0 0 0 0 0 0 0 0 0 0 0 0 <td< td=""></td<>

Career Highs

 Receiving

 Catches:
 2, Boise State, 2022

 Yards:
 40, Utah State, 2022

 TDs:
 1, Utah State, 2022

 Long:
 40, Utah State, 2022

Career Highs

Rushing

Carries: 2, Lafayette, 2021 Yards:...... 14, Nevada, 2022 TDs: None Long:...... 14, Nevada, 2022

Career Statistics

Receiv	ving					
Year	G	Att	Yds	Avg	TDs	Lg
2022	9	6	119	19.8	1	40 (USU)
2021	6	0	0	0.0	0	
2019	0	0	0	0.0	0	
2018	0	0	0	0.0	0	
Total	15	6	119	19.8	1	

Career Statistics

Rushing								
Year	G	Att	Yds	Avg	TDs	Lg		
2022	9	1	14	14.0	0	14 (Nev)		
2021	6	4	11	2.8	0	4 (UNM)		
2019	0	0	0	0	0			
2018	0	0	0	0	0			
Total	15	5	25	5.0	0			

#4 - Haaziq Daniels, QB

6-1, 205, Sr., Franklin, NJ (Saint John Vianney)

2022

• Third on the team in rushing with 447 yards and second with five touchdowns...has hit 33-of-70 passes for 677 yards and five touchdowns with two interceptions

• Threw 59 consecutive passes without an interception, dating back to the Colorado State game last season, until his first INT of the season at Utah State...the streak covered seven games

• Rushed for 89 yards and the go-ahead TD vs. Army...also hit 6-13 passes for 98 yards... named Commanders' Classic most valuable player

Rushed for 70 yards and a TD vs. Boise State...also hit 4-8 passes for 96 yards
Rushed for 65 yards on 14 carries vs. Navy, recorded long run of 18 yards on third-andsix for a first down to allow AF to run out the clock...hit 6-8 passes for a season-high 156 yards and a TD...scoring toss was 67 yards on AF's third offensive play

• Hit 7-14 passes for 101 yards and matched his career high with two touchdowns at Wyo-ming...rushed for six yards on nine carries

Recorded second-career 100-100 game, rushing for 107 yards and a TD and hitting 3-6 passes for 109 yards and a TD vs. Northern lowa...TD pass of 80 yards is second longest of career and eighth-longest in AF history... averaged 8.9 yards per carry
Ranked as the No. 3 quarterback in the MW

following voting for all-conference team

Career

• Started 27 career games, posting a 18-9 record...his .667 winning percentage is fifth best in AF history.

• Third in AF history in quarterback efficiency (149.6) and average gain per completion (19.9)

• Rushed for 1,475 yards which ranks 33rd in AF history...became the 51st player in program history to hit the 1,000-yard mark...hit the mark vs. Nevada in 2021

• Second on team in rushing in 2021 with 731 yards and in rushing touchdowns with 11

• Hit 52-104 passes for 1,184 yards with seven TDs and three INTs in 2021

• Named MVP of First Responder Bowl, passed for career-high 252 yards and two touchdowns on 9-10 passing...completed touchdown passes of 64 and 61 yards, the third and fourth longest in a bowl game in program history...252 yards rank second in program history in a bowl...also rushed for 29 yards and two touchdowns, tying program record for rushing TDs in a bowl game

• His 255 yards passing in bowl ranked 26th among players in bowls, while his 25.2 yards per completion and QBR of 367.7 led all bowl players

• Only FBS player to hold school records for both longest run and pass...both last season, setting the Air Force record for longest run with a 94-yard dash for a touchdown vs. Florida Atlantic. He set the passing record with a 92-yard touchdown toss to Brandon Lewis vs. Colorado State.

• Hit 4-11 passes for 121 yards and a career-best two touchdowns at Colorado State...connected with Brandon Lewis on a school-record 92 yard scoring strike, breaking the record of 89 yards by Dave Ziebart vs. Wyoming in 1976

Hit 13-22 passes for 226 yards with a TD vs. Army...also rushed for 54 yards on 15 carries
Rushed for a career-high 164 yards and two touchdowns vs. FAU...broke a 50-year-old school record with a 94 yard TD run, breaking the record of 88 by Joel Carlson vs. Army in 1971...also hit 2-4 passes for 70 yards

 His 94 yard TD was the longest in the nation that week, longest by an FBS QB in 18 years (95 yards, Kyle Herm, Rice, vs. Nevada in 2003) and the longest by a MW player since Rashaad Penny of SDSU went 95 yards vs. Arizona State in 2017.

2022 Game-by-Game

Rushing UNI Colorado Wyoming Nevada Navy Utah State UNLV Boise State Army	Att 12 9 9 8 14 10 4 14 14	Yds 107 29 6 37 65 34 10 70 89	TD 1 1 0 0 1 0 1 1	Lg 40 9 6 16 18 10 6 27 17	
Passing UNI Colorado Wyoming Nevada Navy Utah State UNLV Boise State Army	A-C-Ir 3-6-0 1-5-0 7-14-(0-2-0 6-8-0 5-12-: 1-2-0 4-8-0 6-13-:	D 1	Yds 109 8 101 0 156 95 14 96 98	TD 1 0 2 0 1 1 0 0 0 0	Lg 80 8 41 67 40 14 37 30

Career

2021 Game-b Rushing Lafayette Navy Utah State FAU New Mexico Wyoming Boise State SDSU Army CSU	y-Gan 19 14 14 17 7 9 21 9 15 8	Yds 72 51 102 164 30 23 83 50 54 17	TD 3 1 2 1 0 1 0 0 0	Lg 19 28 39 94 25 9 25 14 13 9		
Nevada UNLV Louisville	7 DNP 15	59 29	0 2	21 10		
Passing Lafayette Navy Utah State FAU New Mexico Wyoming Boise State SDSU Army CSU Nevada UNLV Louisville	A-C-I 3-5-0 3-10- 6-12- 2-4-0	nt Y 0 5 0 2 0 3 0 5 2 2 1 1 1 1 2 2 1 1	/ds 50 19 182 70 33 110 59	TD 0 0 1 0 0 1 0 0 1 2 0 2	Lg 17 27 59 46 33 30 59 11 36 92 23 64	
Career Highs Passing Comps: 13, Army, 2021 Atts: 22, Army, 2021 Yards: 252, Louisville, 2021 TDs: 2, Wyoming, 2022 Long: 92, Colorado State, 2021						
Rushing Carries: 21, Boise State, 2021 Yards: 164, FAU, 2021 TDs: 3, Lafayette, 2021 Long: 94, FAU, 2021						
Career Statist Rushing Year G At 2022 9 94 2021 12 15 2020 6 55 Total 27 30	t Yd 4 44 54 73 5 29	7 4 1 4 7 5	Avg 4.8 4.8 5.4 4.9	11 94	g 0 (UNI) 4 (FAU) 7 (USU)	
2021 12 52- 2020 6 30-	-1 70-2 104-3 54-3 5 -228-8	.556	1,18 433	5 84 7 3	Lg 80 (UNI) 92 (CSU) 49 (USU)	

#5 - Jensen Jones, QB 6-2, 210, Jr., Naples, FL (St. John Neumann Catholic)

2022

- Played in five games
- Four carries for 18 yards vs. Boise State
- One carry for four yards at UNLV...also
- attempted the first pass of his career
- Two carries for 14 yards with a long of eight vs. Nevada
- Rushed for 18 yards and a TD on four carries vs. UNI

 Played in seven career games over the last three seasons Four carries for 27 yards and first-career touchdown vs. UNLV last season Two carries for 13 yards vs. Utah State in 2020 						
2022 Game-b Rushing UNI Colorado Wyoming Nevada Navy Utah State UNLV Boise State Army	Att Y 4 1 0 0 DNP 2 DNP 1 DNP 1	4 0	Lg 15 8 4 8			
Passing UNI Colorado Wyoming Nevada Navy Utah State UNLV Boise State Army	A-C-Int 0-0-0 DNP 0-0-0 DNP DNP 0-1-0 0-0-0 DNP	Yds 0 0 0 0	TD 0 0 0	Lg 		
2021 Game-b Rushing Lafayette Navy Utah State FAU New Mexico Wyoming Boise State SDSU Army CSU Nevada UNLV Louisville	Att Y DNP DNP DNP DNP DNP DNP DNP DNP DNP DNP	'ds TD 27 1	Lg 12			
Passing Lafayette Navy Utah State FAU New Mexico Wyoming Boise State SDSU Army CSU Nevada UNLV Louisville	A-C-Int DNP DNP DNP DNP DNP DNP DNP DNP DNP DNP	Yds 0	TD	Lg 0		
Career Highs Passing						

Career Statistics Rushing Att Yds Avg TDs Year G Lg 15 (UNI) 2022 5 11 54 4.9 1 12 (UNLV) 2021 1 4 27 6.8 1 2020 1 2 13 6.5 0 7 (USU) Total 7 17 94 5.5 2 Passing TD Lg Year G C-A-I Pct. Yds 2022 5 0-1-0 .000 0 0 ---2021 1 0-0-0 .000 0 0 ---2020 1 0 0-0-0 .000 0 ---

0

0 ---

#7 - David Cormier, WR

0-1-0 .000

6-3, 225, Sr., Albuquerque, NM (Volcano)

2

Receiving

Lafayette

Utah State

New Mexico

Wyoming

Boise State

Navy

FAU

SDSU

Army

CSU

Nevada

Louisville

UNLV

Total 7

 2022 Started all nine games Leads team in receiving with 11 catches for 337 yards and three TDsaveraging 30.6 yards per catch Has a catch in six of the last seven games Four straight games with a reception earlier this seasonstreak broke at UNLV Career-high four catches for 89 yards with a long of 30 vs. Army One catch for 15 yards at Utah State Career highs of three catches, 120 yards and a TD vs. Navyfirst-career 100-yard game Career-long 80-yard reception for a touchdown vs. Nevada First catch of the season, good for nine yards and his first-career TD reception at Wyoming Senior Bowl watch list 						
Career • Played in nine games, eight starts, in 2021 • Career highs with three catches for 53 yards and a long of 31 yards vs. Army • Returned to Academy after missing 2020 • Did not see any action in 2018 or 2019						
• Did not see any action in 2018 or 2019 2022 Game-by-Game Receiving Att Yds TD Lg UNI 0 0 Colorado 0 0 Wyoming 1 9 1 9 Nevada 1 80 1 80 Navy 3 120 1 67 Utah State 1 15 0 15 UNLV 0 0 Boise State 1 24 24 Army 4 89 0 30 30						
2021 Game-by-Game						

Yds

23

0

13

0

53

0

0

0

0

Att

1

0

1

0

DNP

DNP

DNP

DNP

3

0

0

0

0

TD

0

0

0

0

0

0

0

0

0

Lg

23

--

13

31

reer	Highs	
ssing	ξ	

Comps: None Atts: 1, UNLV, 2022 Yards:..... None TDs: None Long:..... None

Rushing

Carries: 4, Boise State, 2022 Yards:..... 27, UNLV, 2021 **TDs**: 1, Northern Iowa, 2022 Long:..... 15, Northern Iowa, 2022

Air Force Football

Career Highs
Receiving
Catches: 4, Army, 2022
Yards: 120, Navy, 2022
TDs: 1, Navy, 2022
Long: 80, Nevada, 2022
-
Career Statistics

Receiv	ving					
Year	G	Att	Yds	Avg	TDs	Lg
2022	9	11	337	30.6	3	80 (Nev)
2021	9	5	89	17.8	0	31 (Army)
Total	18	16	426	26.6	3	

#8 - DeAndre Hughes, RB

5-8, 175, Sr., Phoenix, AZ (Tempe)

2022

• Played in five games, missing four due to injury

• Returned to the lineup at UNLV after missing four games due to injury...rushed for five yards on two carries

• Rushed for four yards on two carries vs. Colorado

• Rushed for 16 yards on five carries vs. UNI... recorded one catch for a career-best 22 yards

Career

Fourth on the team in rushing with 497 yards and three TDs on 61 carries in 2021
Averaged 8.1 yards per carry

• Three carries for 50-plus yards: (53 at UNM, 56 at CSU, 52 at Nevada)

• Back-to-back 100-yards games: 208 at Nevada and 108 at Colorado State

Career highs in every category at Nevada with 23 carries, 208 yards and two touchdowns...his 208 yards are the most by a Falcon since 2018 and most by a tailback since 2013...he had 13 carries for first downs or touchdowns which is the second-most since the program began tracking the stat...scored the game-tying two-point conversion in the second overtime to force a third overtime
Eight carries for 108 yards at Colorado State...first-career 100-yard game

Returned to Academy after missing 2020
 Played in one career game prior to 2021, seeing action vs. Colgate in 2019 season opener, but not credited with any statistics.

2022 Game-by-Game

Rushing	Att	Yds	TD	Lg
UNI	5	17	0	7
Colorado	2	4	0	4
Wyoming	DNP			
Nevada	DNP			
Navy	DNP			
Utah State	DNP			
UNLV	2	5	0	3
Boise State	0	0	0	
Army	1	-2	0	-2

2021 Game-by-Game								
Rushing	Att	Yds	TD	Lg				
Lafayette	3	6	0	3				
Navy	3	10	0	5				
Utah State	5	16	0	5				
FAU	1	7	0	7				
New Mexico	10	89	1	53				
Wyoming	DNP							
Boise State	DNP							
SDSU	1	4	0	4				
Army	1	10	0	10				
CSU	8	108	0	56				
Nevada	23	221	2	52				
UNLV	DNP							
Louisville	7	39	0	13				

Career Highs Rushing

Carries: 23, Nevada, 2021 Yards:...... 208, Nevada, 2021 TDs: 2, Nevada, 2021 Long:...... 56, Colorado State, 2021

Career Statistics

Rushi	ng					
Year	G	Att	Yds	Avg	TDs	Lg
2022	5	10	23	2.3	0	7 (UNI)
2021	10	61	497	8.1	3	56 (CSU)
2019	2	0	0	0.0	0	
2018	0	0	0	0.0	0	
Total	17	71	520	7.3	3	

#9 - Zac Larrier, RB 6-0, 190, Jr.

Youngstown, OH (Monterey Trail)

2022

• Played in four games, missing five due to injury

• First-career reception vs. Boise State, good for 37 yards

• Returned to the lineup at UNLV, rushing for four yards on three carries

• Rushed for 60 yards on six carries vs. Colorado...had a career-long run of 28 yards and averaged 10.0 yards per carry

Career

• Career highs in every rushing category vs. UNLV last season with nine carries for 80 yards and his first-career touchdown...season-long run of 18 yards

Returned to Academy after missing 2020
Two-time MW track champion in the

200-meters

• Played in one game in 2019, seeing action in the season opener vs. Colgate

2022 Game-by-Game

Rushing	Att	Yds	TD	Lg
UNI	DNP			
Colorado	6	60	0	28
Wyoming	DNP			
Nevada	DNP			
Navy	DNP			
Utah State	DNP			
UNLV	3	4	0	6
Boise State	1	-6	0	-6
Army	2	2	0	2

			_			
Receiving	Att	Yds	;	TD	Lg	
UNI Colorado Wyoming Nevada Navy Utah State	DNP 0 DNP DNP DNP DNP	0		0		
UNLV Boise State Army	0 1 1	0 37 -6		0 0 0	 37 -6	
Passing UNI Colorado Wyoming Nevada	A-C-II DNP 0-0-0 DNP DNP	nt	Yd: 0	S	ΤD Ο	Lg
Navy Utah State UNLV Boise State Army	DNP DNP 0-0-0 0-0-0 0-0-0		0 0 0		0 0 0	
2021 Game-b Rushing Lafayette Navy	Att 1 DNP	re Yds 6		TD 0	Lg 6	
Utah State FAU New Mexico Wyoming Boise State	DNP DNP 1 DNP DNP	4		0	4	
SDSU Army CSU	1 DNP DNP	16		0	16	
Nevada UNLV Louisville	0 9 DNP	0 80		0 1	 18	
Passing Lafayette Navy Utah State	A-C-II 0-0-0 DNP DNP	nt	Yd : 0	s	TD 0	Lg
FAU New Mexico Wyoming	DNP 0-0-0 DNP		0		0	
Boise State SDSU Army	DNP 0-0-0 DNP		0		0	
CSU Nevada UNLV Louisville	DNP 0-0-0 0-0-0 DNP		0 0		0 0	
Career Highs Rushing Carries: 9, Yards: 80 TDs: 1,), UNL	V, 20)21			

Receiving

Carries: 1, Army, 2022 Yards:...... 37, Boise State, 2022 TDs: None Long:...... 37, Boise State, 2022

Passing

Comps:	None
Atts:	None
Yards:	None
TDs:	None
Long:	None

Caree Rushi Year 2022 2021 2019 Tota		Att 12 12 1 1 25	Yds 60 106 -3 163	Avg 5.0 8.8 -3.0 6.5	TDs 0 1 0 1	Lg 28 (CU) 18 (UNLV) -3 (Colg)
Receiv Year 2022 Total	ving G 4 4	Att 1 1	Yds 37 37	Avg 37.0 37.0	TDs 0 0	Lg 37 (BSU) 37 (BSU)
Passir Year 2022 2021 2019 Total	g 4 5 1 10	C-A-I 0-0-0 0-0-0 0-0-0 0-0-0	Pct. .000 .000 .000 .000	Yds 0 0 0 0	TD 0 0 0 0	Lg

#11 - Wyatt Wilson, WR

6-3, 195, Jr., New Canaan, CT (New Canaan)

2022

• Played in three games, seeing action vs. Nevada, UNLV and Boise State

• Traveled with team to Wyoming, but DNP

Missed two games due to injury

Career

 Played in three games last season...seeing action vs. Lafayette, Florida Atlantic and UNLV

2022 Game-b Receiving UNI Colorado	Att DNP DNP	ne Yds	TD	Lg		
Wyoming Nevada Navy	DNP 0 DNP	0	0			
Utah State	DNP 0	0	0			
Boise State Army	0 DNP	0	0			
2021 Game-by-Game						
Receiving	Att	Yds	TD	Lg		
Lafayette	0	0	0	0		
Navy	DNP					
Utah State FAU	DNP 0	0	0	0		
New Mexico	DNP	0	0	0		
Wyoming	DNP					
Boise State	DNP					
SDSU	DNP					
Army	DNP					
CSU	DNP					
Nevada	DNP					
UNLV	0	0	0	0		
Louisville	DNP					
Career Highs Rushing Carries: None						

Carries: None Yards: None

	e
Long: Non	e

Caree Receiv			cs			
Year	G	Att	Yds	Avg	TDs	Lg
2022	3	0	0	0.0	0	
2021	3	0	0	0.0	0	
2020	0	0	0	0.0	0	
Total	6	0	0	0.0	0	

#15 - Ben Brittain, QB 6-1, 200, Jr., Hewitt, TX (Reicher Catholic)

2022

• Played in four games

• Missed his only pass attempt vs. Boise State

• Threw a career-long 80 yard touchdown pass on his only attempt vs. Nevada on his first play of the game...80-yard completion ties as eighth longest in program history...pass attempt was his first since 2020...returned to the game later and recorded career highs in rushing with 25 yards on three carries with a long of 19

Career

• Career passing: 2-3 for 111 yards and a touchdown

• Played in two games in 2020, seeing action vs. Boise State and Utah State...hit only pass attempt of season in Boise State game, good for a 31 yard completion

2022 Game-b	y-Gam	e				
Rushing	Att	Yds	; TC)	Lg	
UNI	0	0	0			
Colorado	DNP					
Wyoming	DNP					
Nevada	3	25	0		19	
Navy	DNP					
Utah State	DNP					
UNLV	0	0	0			
Boise State	0	0	0			
Army	DNP					
Dessive			Vala			1
Passing	A-C-I	nt	Yds	Т	C	Lg
UNI	0-0-0	nt	Yds 0	ті 0	C	Lg
UNI Colorado	0-0-0 DNP	nt			D	Lg
UNI Colorado Wyoming	0-0-0 DNP DNP	nt	0	0	D	
UNI Colorado Wyoming Nevada	0-0-0 DNP DNP 1-1-0	nt			C	Lg 80
UNI Colorado Wyoming Nevada Navy	0-0-0 DNP DNP 1-1-0 DNP	nt	0	0	D	
UNI Colorado Wyoming Nevada Navy Utah State	0-0-0 DNP DNP 1-1-0 DNP DNP	nt	0 80	0	D	
UNI Colorado Wyoming Nevada Navy Utah State UNLV	0-0-0 DNP DNP 1-1-0 DNP DNP 0-0-0	nt	0	0	D	
UNI Colorado Wyoming Nevada Navy Utah State	0-0-0 DNP DNP 1-1-0 DNP DNP	nt	0 80 0	0	D	

Career Highs

 Rushing

 Carries:
 3, Nevada, 2022

 Yards:
 25, Nevada, 2022

 TDs:
 None

 Long:
 19, Nevada, 2022

Career Highs

Comps: 1, Nevada, 2022 Atts: 1, Boise State, 2022 Yards: 80, Nevada, 2022 TDs: 1, Nevada, 2022 Long: 80, Nevada, 2022

Career Statistics Rushing Avg TDs Lg Year G Att Yds 2022 4 3 25 8.3 0 19 (Nev 2021 0 0 0 0.0 0 0 8 (BSU) 2020 2 15 4 3.8 0 Total 6 7 40 5.7 0 Passing

rassii	ıß					
Year	G	C-A-I	Pct.	Yds	TD	Lg
2022	4	1-2-0	.500	80	1	80 (Nev)
2021	0	0-0-0	.000	0	0	
2020	2	1-1-0	1.000	31	0	31 (BSU
Total	6	2-3-0	.667	111	1	

#20 - Brad Roberts, FB 5-11, 215, Sr., Arvada, CO (Ralston Valley)

2022

Leads the MW and is 11th nationally in rushing with a 119.8 average...leads the MW and ranks 23rd nationally in scoring (8.7)
Leads the MW in 100-yard rushing games with seven (UNI, Colorado, Nevada, Navy, Utah State, UNLV, Army)...three more than any other player in the league

• Started 25 straight games dating back to 2020 season

• Rushed for a game-high 135 yards on a career-high-tying 33 carries vs. Army...went over the 1,000-yard mark for the second straight season

• Rushed for a game-high 90 yards and a touchdown on 25 carries vs. Boise State...became the all-time leading rusher in program history for fullbacks

• Rushed for 144 yards on 29 carries and scored a career-high four touchdowns at UNLV...four rushing touchdowns ties as the sixth most in program history and ties as the most by a fullback...gained a first down or touchdown on 14 carries, the most since the program began tracking the stat...carried 11 straight times for 75 yards and a touchdown on the opening drive of the second half, accounting for every play of the drive...recorded his school-record 15th career 100-yard rushing game, breaking the record of 14 set by Beau Morgan (1994-96)...named MW offensive player of the week for his efforts

• Rushed for a game-high 136 yards and a TD on a season-high 29 carries at Utah State to tied the school record in 100-yard games with his 14th

• Rushed for a game-high 108 yards on 23 carries vs. Navy...10 carries for 61 yards in the fourth quarter when AF took the lead and ran out the clock

• Rushed for a game-high 123 yards and matched his career high with three touchdowns on 20 carries vs. Nevada...named MW offensive player of the week for the second time this season for his efforts

• Rushed for 54 yards on 16 carries at Wyoming, held under 100 yards for the first time this season

• Rushed for 174 yards and matched his career high with three touchdowns on 24

carries vs. Colorado...averaged 7.2 yards per carry and had a long run of 46 yards...scored on a 14-yard TD on Air Force's first offensive play...went over the 2,000-yard mark for his career in the game...named MW offensive player of the week honors

Rushed for game-high 114 yards and a TD on eight carries...scored on career-long 71 yard run...averaged 14.3 yards per carry
Top returning rusher in the Mountain West and among the top nationally...14th nationally in yards per game (104.0) and 12th in rushing yards (1,352) among returning players
Athlon Magazine pre-season first-team all-MW ... Phil Steele Magazine pre-season first-team all-MW ... Shrine Bowl 1000 selectee ... Maxwell Award and Walter Camp Award watch list

Career

Played in 26 career games, recording 100-plus rushing yards a school-record 16 times... averaging 111.2 yards per game in his career
Ranks fifth in Air Force history in career rushing yards with 2,891, most among full-backs...ranks fifth in career carries with 569... tied for sixth in career rushing touchdowns with 31, most among fullbacks...needs 109 yards to become just the fifth player in program history to rush for 3,000 yards

• Went over the 1,000-yard mark for his career at New Mexico in 2021, becoming the 50th player in program history to hit the century mark

• Two straight 1,000-yard seasons...fifth player in program history to tie the program record with two 1,000-yard season, becoming the first fullback to do it...just the fourth to do it in back-to-back seasons (Beau Morgan, 1995, 96; Asher Clark, 2010, 11; Jacobi Owens, 2014, 15)...second-fastest to reach 1,000 yards in a season, doing it in his ninth game (Beau Morgan is fastest with eight games in 1996)

• Career 100-yard games (Team is 14-2 when he rushes for 100-plus yards)

rushes for 100-plus yalus)	
-2022 Army W (33-135-0)	
-2022 UNLV W (29-144-4)	
-2022 Utah State L (29-136-1)	
-2022 Navy W (23-108-0)	
-2022 Nevada W (20-123-3)	
-2022 Colorado W (24-174-3)	
-2022 Northern Iowa W (8-114-1)	
-2021 Nevada W (28-117-1)	
-2021 Colorado State W (32-151-2)
-2021 Boise State W (28-138-2)	
-2021 Wyoming W (33-140-1)	
-2021 New Mexico W (29-142-2)	
-2021 Utah State L (21-113-0)	
<u>-2021 Lafayette W (25-111-0)</u>	
-2020 New Mexico W (28-177-3)	
-2020 Navy W (10-103-1)	

• Second in the Mountain West and 17th nationally in rushing last season with an average of 104.0 yards per game on a school-record 298 carries, which was the second-most in the nation...rushed for 1,352 yards which is the third-most in AF history and most since Chad Hall had 1,478 in 2007 • First-team all-MW honors...first Falcon running back to earn first-team all-MW since Chad Hall in 2007

• Led the Mountain West with seven 100yard rushing games in 2021...the seven in one season is tied for second in Air Force history, trailing only Brian Bream, who had nine in 1970...his seven is the most by a fullback in program history, breaking the mark of five set by Larry Thompson (1956) and Pat Evans (1984)

• Just the fifth fullback to rush for 1,000 or more yards in a season in program history and first since Rodney Lewis had 1,073 in 1989...Roberts' 1,352 in a new single season program record for fullbacks

Rushed for 13 touchdowns, the most by a Falcon since Tim Jefferson had 15 in 2010
Rushed for 138 yards and two touchdowns on 28 carries at Boise State...his second TD put the Falcons ahead for good

• Rushed for 140 yards and a TD on a career-best 33 carries vs. Wyoming...33 carries are the most by a Falcon since 2017, are the third-most in program history by a fullback and most since Kevin Fagan had 34 in 2018 and 10th most by any player in program history

• Led the Falcons in rushing with 461 yards and five touchdowns in 2020

Would have led the MW in rushing with a 115.2 average, but a player must play in 75 percent of the team's game to qualify
Career highs of 177 yards, three touch-downs and long run of 44 yards vs. New Mexico in his first-career start in 2020...carries (28), yards and TDs were the most by a Falcon on the year...named MW offensive player of the week

2022 Game-by-Game

LULL Guine D	, Gui			
Rushing	Att	Yds	TD	Lg
UNI	8	114	1	71
Colorado	24	174	3	46
Wyoming	16	54	0	7
Nevada	20	123	3	27
Navy	23	108	0	24
Utah State	29	136	1	30
UNLV	29	144	4	9
Boise State	25	90	1	7
Army	33	135	0	15
,				
2021 Game-b	y-Gan	ne		
Rushing	Att	Yds	TD	Lg
Lafayette	25	111	0	17
Lafayette Navy	25 29	111 97	0 2	
				17
Navý	29	97	2	17 11
Navý Utah State	29 21	97 113	2 0	17 11 33
Navý Utah State FAU New Mexico	29 21 13	97 113 77	2 0 1	17 11 33 24
Navý Utah State FAU	29 21 13 29	97 113 77 142	2 0 1 2 1	17 11 33 24 17
Navy Utah State FAU New Mexico Wyoming Boise State	29 21 13 29 33	97 113 77 142 140	2 0 1 2 1 2	17 11 33 24 17 21
Navý Utah State FAU New Mexico Wyoming Boise State SDSU	29 21 13 29 33 28 7	97 113 77 142 140 138 27	2 0 1 2 1 2 0	17 11 33 24 17 21 21 11
Navý Utah State FAU New Mexico Wyoming Boise State SDSU Army	29 21 13 29 33 28 7 18	97 113 77 142 140 138 27 68	2 0 1 2 1 2 0 0	17 11 33 24 17 21 21 11 11
Navý Utah State FAU New Mexico Wyoming Boise State SDSU Army CSU	29 21 13 29 33 28 7 18 32	97 113 77 142 140 138 27 68 151	2 0 1 2 1 2 0 0 2	17 11 33 24 17 21 21 11 11 18
Navý Utah State FAU New Mexico Wyoming Boise State SDSU Army CSU Nevada	29 21 13 29 33 28 7 18 32 28	97 113 77 142 140 138 27 68 151 117	2 0 1 2 1 2 0 0 2 1	17 11 33 24 17 21 21 11 11 18 11
Navý Utah State FAU New Mexico Wyoming Boise State SDSU Army CSU	29 21 13 29 33 28 7 18 32	97 113 77 142 140 138 27 68 151	2 0 1 2 1 2 0 0 2	17 11 33 24 17 21 21 11 11 18

Career Highs

Carries: 33, Army, 2022 Yards:...... 177, New Mexico, 2020 TDs: 43, UNLV, 2022 Long:....... 71, Northern Iowa, 2022

Career Statistics

Rushii	٦g					
Year	G	Att	Yds	Avg	TDs	Lg
2022	9	207	1,078	5.2	13	71 (UNI)
2021	13	298	1,352	4.5	13	33 (USU)
2020	4	64	461	7.2	5	44 (UNM)
Total	26	569	2,891	5.1	31	

#21 - Cade Harris, WR

5-8, 180, So., South Weber, UT (Roy)

2022

• Played in four games...missed the last five due to injury

 Career highs with two catches for 45 yards and a long of 41 yards at Wyoming...first-career touchdown, scoring on a 41-yard strike to give AF a 14-10 lead in the fourth quarter
 First-career game vs. UNI

Ισ

Career

Did not see any action in 2021

2022 Game-by-Game Receiving Att Yds TD

neccenting	~~~	103		-ъ
UNI	0	0	0	
Colorado	0	0	0	
Wyoming	2	45	1	41
Nevada	0	0	0	
Navy	DNP			
Utah State	DNP			
UNLV	DNP			
Boise State	DNP			
Army	DNP			

2022 Game-by-Game

Rushing	Att	Yds	TD	Lg
UNI	0	0	0	
Colorado	0	0	0	
Wyoming	0	0	0	
Nevada	1	2	0	2
Navy	DNP			
Utah State	DNP			
UNLV	DNP			
Boise State	DNP			

Career Highs

Receiving Catches:.... 2, Wyoming, 2022 Yards:...... 45, Wyoming, 2022 TDs: 1, Wyoming, 2022 Long:...... 41, Wyoming, 2022

Career Statistics

Recei	ving					
Year	G	Att	Yds	Avg	TDs	Lg
2022	4	2	45	22.5	1	41

#23 - Dane Kinamon, WR

6-0, 195, Jr., Peachtree City, GA (McIntosh)

2022

• Played in three games...missed six games due to injury

 Returned to the lineup for Army game after missing the last six due to injury...had no statistics

• Rushed for 21 yards on three carries vs.

Colorado...one catch for eight yards

Recorded career highs in rushing and

receiving vs. UNI, rushing for 77 yards on two carries with a career-long 71 yard TD rush... career-high 80 yards receiving on a career-long 80 yard TD catch, the eighth longest in program history and longest in the MW this season...career-best 157 all-purpose yards

Career

Played in 12 games last season
Rushed for 165 yards and five touchdowns and was second on the team in receiving with 10 catches for 141 yards and two TDs
Career-highs eight carries for 65 yards at Colorado State with long run of 16 yards... also caught two passes for 21 yards and a touchdown

• Career highs in receiving with four catches for 66 yards and first-career receiving TD vs. Army...also had one carry for three yards

• Returned to the Academy after missing 2020

Played in 11 games in 2019

2022 Game-by-Game

Receiving UNI Colorado Wyoming Nevada Navy Utah State UNLV Boise State Army	Att 1 DNP DNP DNP DNP DNP DNP DNP 0	Yds 80 8	TD 1 0	Lg 80 8
Rushing UNI Colorado Wyoming Nevada Navy Utah State UNLV Boise State Army	Att 2 3 DNP DNP DNP DNP DNP DNP 0	Yds 77 21	TD 1 0	Lg 71 9
2021 Game-b Receiving Lafayette Navy Utah State FAU New Mexico Wyoming Boise State SDSU Army CSU Nevada UNLV Louisville	y-Gam 0 0 0 0 0 0 1 4 2 0 DNP 3	Yds 0 0 0 0 0 0 0 0 14 66 21 0 40	TD 0 0 0 0 0 0 0 0 1 1 0 0	Lg 14 23 20 15
Rushing Lafayette Navy Utah State FAU New Mexico Wyoming Boise State SDSU Army CSU Nevada UNLV Louisville	Att 0 1 2 5 5 2 1 3 1 8 6 DNP 3	Yds 0 1 10 29 21 -3 -1 13 3 65 22 5	TD 0 1 0 1 1 0 1 0 0 1 0 0	Lg 1 7 14 9 2 -1 6 3 16 7 9

Receiving
Catches: 4, Army, 2021
Yards: 80, Northern Iowa, 2022
TDs: 1, Northern Iowa, 2022
Long:
Rushing
Carries: 8, Colorado State, 2021
Yards: 77, Northern Iowa, 2022
TDs : 1, Northern Iowa, 2022
Long:
Career Statistics

Career Highs

Recen	- ···ъ					
Year	G	Att	Yds	Avg	TDs	Lg
2022	3	2	88	44.0	1	80 (UNI)
2021	12	10	141	14.1	2	23 (Army)
2019	11	0	0	0.0	0	, , , ,
Total	26	12	229	19.0	3	
Rushi	ng					
Rushiı Year	ng G	Att	Yds	Avg	TDs	Lg
Year	<u> </u>	Att 5	Yds 98	Avg 19.6	TDs 1	Lg 71 (UNI)
Year	Ğ					
Year 2022	G 3	5	98	19.6	1	71 (UNI)

#24 - John Lee Eldridge III, RB 5-9, 195, Jr., Lee's Summit, MO (LS North)

2022

Second on the team in rushing with 574 yards and two touchdowns...averaging 8.7 yards per carry...averaging 63.8 yards per game, which would rank eighth in the MW, but he lacks enough attempts to qualify
At least one 25-yard carry in five games
Rushed for a career-high 116 yards and a touchdown on eight carries at UNLV...scored on a career-long 60 yard run...third 100-yard game of the season

Nine carries for 52 yards at Utah State
Back-to-back 100-yard games (102 vs. Nevada, 104 at Wyoming)

• Rushed for a career high in the first three games this season, just missed making it the first four games by two yards

• Rushed for 102 yards on just eight carries with a career long run of 48 yards vs. Nevada...second-career 100-yard game

Career high 13 carries for 104 yards at Wyoming, recording his first-career 100-yard game
Rushed for then-career-high 88 yards and a touchdown on eight carries with a long run of 40 yards vs. Colorado...second straight game with career high in rushing

• Record eight carries for a then-career-high 85 yards vs. Northern Iowa, averaged 10.6 yards per carry...long run of 27 yards

Career

 Played in nine games in 2021 with one start ... rushed for 21 yards on three carries on the season, averaging 7.0 yards per carry ... first-career carry came at Colorado State, scoring on a season-long 16-yard run ... rushed for five yards on two carries vs. UNLV in his first-career start.

• Played in one game in 2020, seeing action vs. Boise State ... was not credited with any statistics.

2022 Game-by-Game

	y-Gan			
Rushing	Att	Yds	TD	Lg
UNI	8	85	1	27
Colorado	8	88	1	40
Wyoming	13	104	0	35
Nevada	8	102	0	48
Navy	7	29	0	7
Utah State	9	52	0	16
UNLV	8	116	1	60
Boise State	4	-2	0	7
Army	1	0	0	0
2021 Game-b	v-Gam	1e		
Rushing	Att	Yds	TD	١a
				Lg
Lafayette	0	0	0	
Navy	0	0	0	
Utah State	DNP			
FAU	0	0	0	
FAU New Mexico	0 DNP	-	0	
FAU New Mexico Wyoming	0 DNP 0	0	0	
FAU New Mexico Wyoming Boise State	0 DNP 0 0	0	0	
FAU New Mexico Wyoming	0 DNP 0 0 0	0 0 0	0 0 0	
FAU New Mexico Wyoming Boise State	0 DNP 0 0	0	0	
FAU New Mexico Wyoming Boise State SDSU	0 DNP 0 0 0	0 0 0	0 0 0	 16
FAU New Mexico Wyoming Boise State SDSU Army	0 DNP 0 0 0 0	0 0 0 0	0 0 0 0	
FAU New Mexico Wyoming Boise State SDSU Army CSU	0 DNP 0 0 0 0 1	0 0 0 0	0 0 0 0	
FAU New Mexico Wyoming Boise State SDSU Army CSU Nevada	0 DNP 0 0 0 0 1 DNP	0 0 0 0 16	0 0 0 0 1	16

Career Highs

Carries: 13, Wyoming, 2022 Yards:...... 116, UNLV, 2022 TDs: 1, UNLV, 2021 Long:...... 60, UNLV, 2022

Career Statistics

Rushing									
Year	G	Att	Yds	Avg	TDs	Lg			
2022	9	66	574	8.7	2	60 (LV)			
2021	9	3	21	7.0	1	16 (CSU)			
Total	18	69	595	8.5	3	. ,			

#27 - Ben Jefferson, WR 5-11, 195, Sr., Cypress, CA Pacifica)

2022

Played in nine games, starting seven
One catch for 17 yards vs. Navy, first of his career...catch went for first down in fourth quarter to help setup game-winning field goal
Two carries for three yards vs. Nevada

Rushed for career-high 48 yards on a ca-

reer-long 48-yard carry, his first of the season, vs. Colorado

Career

- Played in nine games in 2021, starting one
- First-career start came vs. UNLV in home
- finale...one carry for 12 yardsTwo carries for five yards and a TD vs.
- Nevada
- Did not see any action prior to 2021

2022 Game-by-Game

Receiving	Att	Yds	TD	Lg
UNI	0	0	0	
Colordo	0	0	0	
Wyoming	0	0	0	
Nevada	0	0	0	
Navy	1	17	0	17
Utah State	0	0	0	
UNLV	0	0	0	
Boise State	0	0	0	
Army	0	0	0	

Rushing	Att	Yds	TD	Lg
UNI	0	0	0	
Colorado Wyoming	1 1	48 3	0 0	48 3
Nevada	2	3	0	3
Navy	0	0	0	
Utah State UNLV	0 0	0 0	0 0	
Boise State	Ő	0	Ő	
Army	0	0	0	
2021 Game-b				
Receiving Lafayette	Att 0	Yds 0	TD 0	Lg
Navy	DNP	0	U	
Utah State	0	0	0 0	
FAU New Mexico	0 DNP	0	0	
Wyoming	0	0	0	
Boise State SDSU	DNP 0	0	0	
Army	0	0	Ő	
CSU	0	0	0	
Nevada UNLV	0 0	0 0	0 0	
Louisville	DNP	Ū	U	
2021 Game-b	y-Gan	ne		
Rushing	Att	Yds	TD	Lg
Lafayette Navy	0 DNP	0	0	
Utah State	0	0	0	
FAU New Mexico	0 DNP	0	0	
Wyoming	0	0	0	
Boise State	DNP	0	0	
SDSU Army	0 0	0 0	0 0	
CSU	0	0	0	
Nevada UNLV	2 1	5 12	1 0	4 12
Louisville	DNP	12	0	12
Career Highs Receiving Carries: 1, Yards: 1 TDs: N Long: 1	7, Navy one	y, 2022		
Rushing	Neuro	da 20'	24	
Carries: 2, Yards: 4				
TDs: 1, Long: 43	Neva	da, 202	21	
		nauo,	2022	
Career Statist Receiving	ics			
	tt Yo	ds Av	g T	Ds Lg
2022 9 1 2021 9 0	17 0	7 17 0.0		(- //
2021 9 0		0.0		
2019 0 0		0.0		
Total 18 0	0	0.0) 0	
Rushing	L V.I.		~ **	
Year G At 2022 9 4	tt Yds 54	5 Av)s Lg 48 (CU)
2021 9 3	17	5.7	' 1	12 (UNLV)
2020 0 0 2019 0 0	0 0	0.0 0.0		
Total 18 7	71	10		

# 28 - Emm 5-10, 215, Sr.,						
2022 • Played in sev • Season high: touchdown at • Three carries • Rushed for 3 seven carries • Rushed for 3 rado • Rushed for 2	s of 11 UNLV s for 12 9 yard /s. Nev 5 yard	carries 2 yards ls and a /adas ls on si	at Utal a touch season l x carrie	h State down on long run of s vs. Colo-		
 Rushed for 24 yards on five carries vs. UNI Career Played in 12 games in 2021 Third on the team in rushing with 427 yards on 73 carries Two 100-yard rushing games (Utah State, UNLV) Two 50-plus yard runs this year (55 vs. Utah State, 64 vs. UNLV) 12 carries for 123 yards and a TD vs. UNLV had a career-long run of 64 yards Career-high 14 carries for 51 yards at Nevada Recorded 11 carries for a career-high 133 yards and first two touchdowns of his career 						
vs. Utah State first time in hi • Did not see sons in 2019 a	led t s caree any act	he tear er tion in	m in rus	shing for the		
2022 Game-by Rushing UNI Colorado Wyoming Nevada Navy Utah State UNLV Boise State Army	/-Gam 5 6 DNP 7 DNP 3 11 1 0	e Yds 24 35 39 12 52 4 0	TD 0 1 0 1 0 0 0	Lg 9 7 26 5 8 4 		
2021 Game-by Rushing Lafayette Navy Utah State FAU New Mexico Wyoming Boise State SDSU Army CSU Nevada UNLV Louisville	Att 1 1 1 1 7 5 1 4 DNP 5 14 12 4	e Yds 3 133 30 37 21 5 1 14 51 123 6	TD 0 2 0 0 0 0 0 0 0 0 0 0 1 0	Lg 3 55 9 8 8 8 5 4 5 11 64 2		
Louisville 4 6 0 2 Career Highs Rushing Carries: 14, Nevada, 2021 Yards: 133, Utah State, 2021 TDs: 2, Utah State, 2021 Long: 64, UNLV, 2021 Career Statistics Rushing Year G Att Yds Avg TDs Lg						

#44 - Omar Fattah, FB 5-11, 215, Sr., Lakewood, OH (St. Edward)

2022

- Played in eight games, DNP vs. Navy
- One carry for three yards vs. Army
- Three carries for 13 yards at UNLV
- Rushed for a season-high 44 yards on six carries with a season-long run of 11 yards vs.
- Nevada • Rushed for 20 yards on six carries vs. CU
- Rushed for 19 yards on five carries vs. UNI

Career

- Played in 10 games with one start in 2021 • Fifth on the team in rushing with 49 carries for 220 yards • Career-high 12 carries for 41 yards vs. Army
- Six carries for a career-high 60 yards with a career-long run of 43 at New Mexico • 11 carries for 46 yards vs. FAU
- Returned to the Academy after missing 2020 • Played in one game in 2019, seeing action against Colgate
- Three carries for 15 yards with a long run of
- eight yards ... averaged 5.0 yards per carry
- Did not see any action in 2018

2022 Game-by-Game							
Rushing	Att	Yds	TD	Lg			
UNI	5	19	0	9			
Colorado	6	20	0	5			
Wyoming	1	4	0	4			
Nevada	6	44	0	11			
Navy	DNP						
Utah State	2	9	0	8			
UNLV	3	13	0	5			
Boise State	1	1	0	1			
Army	1	3	0	3			
2021 Game-b	y-Gam	пе					
Rushing	Att	Yds	TD	Lg			
Lafayette	5	18	0	10			
Navy	1	5	0	10 5			
Navy Utah State	1 0	5 0	0 0	5			
Navy Utah State FAU	1 0 11	5 0 46	0 0 0	5 10			
Navy Utah State FAU New Mexico	1 0 11 6	5 0 46 60	0 0 0 0	5 10 43			
Navy Utah State FAU New Mexico Wyoming	1 0 11 6 2	5 0 46 60 3	0 0 0 0 0	5 10 43 2			
Navy Utah State FAU New Mexico Wyoming Boise State	1 0 11 6 2 4	5 0 46 60 3 17	0 0 0 0 0 0	5 10 43 2 8			
Navy Utah State FAU New Mexico Wyoming Boise State SDSU	1 0 11 6 2 4 8	5 0 46 60 3 17 30	0 0 0 0 0 0 0	5 10 43 2 8 8			
Navy Utah State FAU New Mexico Wyoming Boise State SDSU Army	1 0 11 6 2 4 8 12	5 0 46 60 3 17	0 0 0 0 0 0	5 10 43 2 8			
Navy Utah State FAU New Mexico Wyoming Boise State SDSU Army CSU	1 0 11 6 2 4 8 12 DNP	5 0 46 60 3 17 30	0 0 0 0 0 0 0	5 10 43 2 8 8			
Navy Utah State FAU New Mexico Wyoming Boise State SDSU Army CSU Nevada	1 0 11 6 2 4 8 12 DNP DNP	5 0 46 60 3 17 30	0 0 0 0 0 0 0	5 10 43 2 8 8			
Navy Utah State FAU New Mexico Wyoming Boise State SDSU Army CSU Nevada UNLV	1 0 11 6 2 4 8 12 DNP DNP DNP	5 0 46 60 3 17 30 41	0 0 0 0 0 0 0	5 10 43 2 8 8			
Navy Utah State FAU New Mexico Wyoming Boise State SDSU Army CSU Nevada	1 0 11 6 2 4 8 12 DNP DNP	5 0 46 60 3 17 30	0 0 0 0 0 0 0	5 10 43 2 8 8			

Career Highs

26 (Nev)

64 (UNLV)

5.0 2

5.8 3

5.6 5

33 166

2021 12 73 427

Total 19 106 593

Rushing Carries: 11, FAU, 2021 Yards:...... 60, New Mexico, 2021 TDs: None Long:..... 43, New Mexico

Career Statistics

Rushing									
Year	G	Att	Yds	Avg	TDs	Lg			
2022	8	25	113	4.5	0	11 (Nev)			
2021	10	49	220	4.5	0	43 (UNM)			
2019	1	3	15	5.0	0	8 (Colgate)			
Total	19	77	348	4.4	0				

2022 7

# 81 - Jam 6-4, 215, Jr., F				Trinity)	202 Rec
 2022 Played in ni Played in fii vs. UNIreco seven yards 	rst-care	er gam			Nav Utal FAU Nev Wyc Bois
Career • Did not see	any ac	tion in	previo	us two years	SDS Arm CSU
2022 Game-k Receiving UNI Colorado Wyoming Nevada Navy Utah State UNLV Boise State Army	by-Gam Att 1 0 0 0 0 0 0 0 0 0 0 0 0 0	e Yds 7 0 0 0 0 0 0 0 0 0	TD 0 0 0 0 0 0 0 0 0 0	Lg 7 	Care Care Cate Yare TDs Lon Care Rece Yea
Career Highs Catches: 1, Northern Iowa, 2022 Yards:					
Career Statis Receiving Year G At 2022 9 1 2021 0 0 2020 0 0 Total 9 1		7.0	0 0 0	Lg 7 (UNI) 	#8 6-2, 202 • Pla • Tv seas

#84 - Caleb Rillos

6-6, 240, Jr., Golden, CO (Ralston Valley)

2022

• Played in nine games, starting three

• First catch of season at Utah State, good for 15 yards

· First career start vs. UNI in the season opener...had no statistics, but was targeted once

Career

• Played in eight games in 2021...recorded his first career catch vs. Louisville in the bowl game, good for 40 yards.

Did not see any action prior to last season

2022 Game-by-Game

Receiving	Att	Yds	TD	Lg
UNI	0	0	0	
Colorado	0	0	0	
Wyoming	0	0	0	
Nevada	0	0	0	
Navy	0	0	0	
Utah State	1	15	0	15
UNLV	0	0	0	
Boise State	0	0	0	
Army	0	0	0	

2021 Game-b Receiving Lafayette Navy Utah State FAU New Mexico	Att DNP DNP DNP DNP DNP DNP DNP	ne Yds	TD	Lg
Wyoming	0	0	0	
Boise State	0	0	0	
SDSU	0	0	0	
Army	0	0	0	
CSU	0	0	0	
Nevada	0	0	0	
UNLV	0	0	0	
Louisville	1	40	0	40
Career Highs				

eer Highs

t**ches**:.... 1, Louisville, 2021 ds:...... 40, Louisville, 2021 s: None ng:...... 40, Louisville, 2021

eer Statistics

Receiv	ving					
Year	G	Att	Yds	Avg	TDs	Lg
2022	9	0	0	0.0	0	
2021	8	1	40	40.0	0	40 (LU)
2020	0	0	0	0.0	0	
Total	17	1	40	40.0	0	

7 - Brandon Engel, WR

, 210, So., Dallas, TX (Lake Dallas)

22

layed in nine games

wo straight games with a catch earlier this son, streak snapped at UNLV • Career highs of two catches for 25 yards at

Utah State • One catch for 15 yards vs. Navy, first catch of his career

• Played in the first game of his career in opener vs. UNI, no statistics

Career

• Did not see any action in 2021

2022 Game-by-Game

Receiving	Att	Yds	TD	Lg
UNI	0	0	0	
Colorado	0	0	0	
Wyoming	0	0	0	
Nevada	0	0	0	
Navy	1	15	0	15
Utah State	2	25	0	14
UNLV	0	0	0	
Boise State	0	0	0	
Army	0	0	0	
Army	U	0	U	

Career Highs

Catches: 2, Utah State, 2022 Yards:...... 25, Utah State, 2022 TDs: None Long:..... 15, Navy, 2022

Career Statistics

Receiv	ving					
Year	G	Att	Yds	Avg	TDs	Lg
2022	9	3	40	13.3	0	15 (Navy)
2021	0	0	0	0.0	0	
Total	9	3	40	13.3	0	

#88 - Kyle Patterson, TE 6-6, 250, Sr., Gilbert, AZ (Perry)

2022

• Played in seven games, missing two due to injury

Three catches for 32 yards at Wyoming

Career

• Started the first four games in 2021 before missing the last nine games due to injury Three catches for 81 yards on the year... averaging 27.0 yards per catch • One catch for a career-long 59 yards vs. Utah State • Started all five games he played in 2020, missed the Utah State game • Led the team in receiving with 12 catches for 205 yards and two TDs First TE to lead the team in receiving since Adam Strecker in 2002 (12-205)...could become first TE to lead the team twice in program history • Career highs with three catches for 65 yards and a touchdown at Army ... • Played in one game in 2019 2022 Game-by-Game

Receiving	Att	Yds	TD	Lg
UNI	0	0	0	
Colorado	0	0	0	
Wyoming	3	32	0	11
Nevada	0	0	0	
Navy	0	0	0	
Utah State	DNP			
UNLV	0	0	0	
Boise State	0	0	0	
Army	DNP			

2021 Game-by-Game

2021 Game-by-Game						
Receiving	Att	Yds	TD	Lg		
Lafayette	0	0	0			
Navy	2	22	0	12		
Utah State	1	59	0	59		
FAU	0	0	0			
New Mexico	DNP					
Wyoming	DNP					
Boise State	DNP					
SDSU	DNP					
Army	DNP					
CSU	DNP					
Nevada	DNP					
UNLV	DNP					
Louisville	DNP					

Catches:.... 3, Wyoming, 2022 Yards:..... 65, Army, 2020 **TDs**: 1, Army, 2020 Long:..... 59, Utah State, 2021

Career Statistics Receiving							
Year	G	Att	Yds	Avg	TDs	Lg	
2022	7	3	32	10.7	0	11 (Wyo)	
2021	4	3	81	27.0	0	59 (USU)	
2020	5	12	205	17.1	2	39 (Army)	
2019	1	0	0	0.0	0		
Total	17	18	318	17.6	2		

#0 - Tre 5-10, 175,				ganvil	le)	
 5-10, 175, So., Atlanta, GA (Loganville) 2022 Played in eight games, starting one First-career start in the Boise State game finished with one tackle Matched his career high with two tackles at UNLV Two tackles vs. Nevada, first two of his career (both unassisted) 						
Career • Did not	see any	action	in 20	21		
2022 Gan Defense UNI Colorado Wyoming Nevada Navy Utah Stat UNLV Boise Stat Army	UT- 0-0 0-0 2-0 0-0 e 0-0 0-2))))	Other 	r	
Career Highs UT:2, Nevada, 2022 AT:2, UNLV, 2022 TOT:2, UNLV, 2022 TFL:None						
Career Hi Tackles Year G 2022 8 2021 0 Total 8	UT-AT 2-3	TOT 5 0 5	TFL 0.0-(0.0-(0.0- (0 0.0 0 0.0	ocks 0-0 0-0 0-0	0-0 0-0

#2 - Eian Castonguay, CB

6-0, 195, Jr., Garden City, MI (Garden City)

2022

- Played in eight games, starting seven
- Averaged 4.5 tackles per game the last two
- Recorded four tackles vs. Army
- Season-high five tackles vs. Boise State
- One tackle and his first-career TFL at UNLV
- Two tackles and a career-best two pass
- breakups at Utah State
- Three tackles vs. Navy

• Started first two games...missed Wyoming game due to injury...snapping a streak of five straight starts dating back to 2021

Career

• Played in 12 games in 2021, starting the last three

- One solo tackle vs. Louisville in bowl game
- Team- and career-high eight tackles at Nevada...first-career start and first time to lead the team in tackles in a game
- Did not see any action in 2020

2022 Game-b Defense UNI Colorado Wyoming Nevada Navy Utah State UNLV Boise State Army	by-Game UT-AT 0-1 1-0 DNP 1-0 2-1 0-2 0-1 3-2 3-1	TOT 1 1 3 2 1 5 4	Other 2 PBU 0.5 TFL
2021 Game-b Defense Lafayette Navy Utah State FAU New Mexico Wyoming Boise State SDSU Army CSU Nevada UNLV Louisville	y-Game UT-AT 0-0 0-0 1-0 0-0 0-2 0-0 0-0 0-0 0-0 0-0 0-0 0-0 8-0 1-1 1-0	TOT 0 1 0 2 0 0 0 0 0 0 8 2 1	Other

Career Highs

Career Statistics

Tackles						
Year	G	UT-AT	тот	TFL	Sacks	INT
2022	8	10-8	18	0.5-1	0.0-0	0-0
2021	12	11-4	15	0.0-0	0.0-0	0-0
Total	20	21-12	33	0.5-1	0.0-0	0-0

#5 - Corey Collins, CB

5-11, 185, Jr., Suwanee, GA (Peachtree Ridge)

2022

- Played in five games...stepped away from football after the opening game of the season (missing two games) before returning for the Nevada game
- Career-best two tackles vs. Nevada
- Career-best two tackles vs. UNI

Career

- Did not see any action in 2021
- Played in three games in 2020, seeing action
- vs. Navy, Boise State and Utah State
- One assisted tackle vs. Navy

2022 Game-by-Game						
Defense	UT-AT	TOT	Other			
UNI	2-0	2				
Colorado	DNP					
Wyoming	DNP					
Nevada	1-1	2				
Navy	DNP					
Utah State	DNP					
UNLV	0-0	0				
Boise State	0-0	0				
Army	0-0	0				

Career Highs

UT:	. 2, Northern Iowa, 2022
AT:	. 1, Nevada, 2022
тот:	2, Nevada, 2022
TFL:	2, Northern Iowa, 2022 1, Nevada, 2022 2, Nevada, 2022 None

Career

Tackle	es					
Year	G	UT-AT	TOT	TFL	Sacks	INT
2022	4	3-1	4	0.0-0	0.0-0	0-0
2021	0	0-0	0	0.0-0	0.0-0	0-0
2020	3	0-1	1	0.0-0	0.0-0	0-0
Total	7	UT-AT 3-1 0-0 0-1 3-2	5	0.0-0	0.0-0	0-0

#6 - Matthew Malloy, OLB

6-3, 215, Jr., Scottsdale, AZ (Notre Dame Prep)

2022

Missed the last eight games due to injury
Recorded one tackle vs. UNI...first action since missing last eight games of 2021

Career

• Played in five games in 2021...missed the last seven

 Moved from inside linebacker to outside and from No. 41 to 6

• Played in five games in 2020, recording nine tackles, a sack and an interception

 Career-high six tackles at Utah State, including a sack, and recorded his first-career INT

2022 Game-by-Game

Defense	UT-AT	TOT	Other
UNI	0-1	1	
Colorado	DNP		
Wyoming	DNP		
Nevada	DNP		
Navy	DNP		
Utah State	DNP		
UNLV	DNP		
Boise State	DNP		
Army	DNP		

2021 Game-by-Game

Defense	ÚT-AT	тот	Other
Lafayette	0-0	0	
Navy	0-0	0	
Utah State	0-0	0	
FAU	0-0	0	
New Mexico	0-0	0	
Wyoming	DNP		
Boise State	DNP		
SDSU	DNP		
Army	DNP		
CSU	DNP		
Nevada	DNP		
UNLV	DNP		
Louisville	DNP		

Career Highs

UT:	3, Utah State, 2020
AT:	3, Utah State, 2020
тот:	6, Utah State, 2020
TFL:	1.0, Utah State, 2020

Career Statistics

Tackle	s					
Year	G	UT-AT	TOT	TFL	Sacks	INT
2022	1	0-1	1	0.0-0	0.0-0	0-0
2021	5	0-0	0	0.0-0	0.0-0	0-0
2020	5	6-3	9	1.0-2	1.0-2	1-6
Total	11	6-4	10	1.0-2	1.0-2	1-6

#7 - Trey Taylor, FS

6-0, 205, Jr., Frisco, TX (Frisco Long Star)

2022

- Leads the team in tackles with 54 and solo stops with 35
- Eight or more tackles in a game three times • Five tackles and a sack for 15 yards vs.
- Army...also had a PBU
- Eight tackles vs. Boise State • Five tackles at UNLV...went over the
- 100-tackle mark for his career
- Season-high nine tackles and a TFL at Utah State
- Six tackles and a TFL vs. Navy
- Three tackles vs. Nevada
- Six tackles, a tackle for loss and second INT of his career at Wyoming
- Four tackles vs. Colorado
- Team-best eight tackles vs. UNI, including six unassisted...also had a pass breakup

Career

- Played in 10 games in 2021, all starts
- Second on the team in tackles with 62
- Led team with three 10-plus tackle games
- Team- and game-high 10 tackles vs. Louis-
- ville in bowl game...also had a PBU
- Eight tackles and first-career INT at Colorado State
- Back-to-back games with 10-plus tackles, averaging 10.5 per game
- Team-best 10 tackles vs. Army
- Career-high 11 tackles vs. SDSU, tied as the most by a Falcon in 2021
- Missed the first three games of the season
- Returned to Academy after missing 2020

2022 Game-by-Game

Defense	UT-AT	TOT	Other
UNI	6-2	8	PBU
Colorado	2-2	4	
Wyoming	4-2	6	TFL, INT
Nevada	2-1	3	
Navy	6-0	6	TFL
Utah State	3-6	9	TFL
UNLV	3-2	5	
Boise State	6-2	8	
Army	3-2	5	Sack, PBU

2021 Game-b			
Defense	UT-AT	TOT	Other
Lafayette	DNP		
Navy	DNP		
Utah State	DNP		
FAU	4-0	4	Sack, FF, 3 PBU
New Mexico	1-1	2	
Wyoming	3-4	7	
Boise State	5-1	6	
SDSU	9-2	11	
Army	8-2	10	
CSU	1-7	8	INT
Nevada	1-0	1	PBU
UNLV	0-3	3	TFL
Louisville	7-3	10	PBU

Career Highs

UT:	9, San Diego State, 2021
AT:	7, Colorado State, 2021
TOT:	11, San Diego State, 2021
TFL:	1.0, Navy, 2022

Career Statistics

Tackles Year G UT-AT TOT TFL Sacks INT 2022 9 35-19 54 4.0-18 1.0-15 1-15 2021 10 39-23 62 1.5-15 1.0-11 1-0 Total 19 74-42 116 5.5-33 2.0-26 2-15

8 - Bo Richter, ILB

6-2, 240, Jr., Naperville, IL (Naperville North)

2022

- Played in nine games, starting four...plays DE, ILB and OLB
- Second on the team in TFLs with 5.5 for 20 yards
- Two tackles and 0.5 TFL vs. Army
- Two tackles and a QB hurry vs. Boise State • Four tackles and 1.5 TFL for nine yards at Utah State
- Career highs of seven tackles and 1.5 TFL vs. Navy
- One tackle and a TFL vs. Nevada
- Two tackles at Wyoming
- Two tackles, a TFL and a QB hurry vs. CU
- Recorded two tackles vs. UNI

Career

- Played in 11 games in 2021, starting two
- Three tackles and 0.5 TFL vs. Louisville in bowl game
- Career-high-tying four tackles vs. UNLV in his
- first-career start...also had a sack for -7 yards Career-high four tackles and first-career INT
- at Nevada
- Did not see any action in 2020

2022 Game-by-Game

Defense	UT-AT	TOT	Other
UNI	0-2	2	
Colorado	1-1	2	TFL, QBH
Wyoming	0-2	2	
Nevada	1-0	1	TFL
Navy	0-7	7	1.5 TFL
Utah State	2-2	4	1.5 TFL
UNLV	1-0	1	
Boise State	0-2	2	QBH
Army	1-1	2	TFL

2021 Game-by-Game						
Defense	Other					
Lafayette	0-1	1				
Navy	0-0	0				
Utah State	1-0	1				
FAU	0-0	0				
New Mexico	0-0	0				
Wyoming	0-0	0				
Boise State	0-0	0				
SDSU	0-0	0				
Army	0-0	0				
CSU	0-1	1				
Nevada	3-1	4	INT			
UNLV	1-3	4	Sack			
Louisville	0-3	3	0.5 Sack			

Career Highs

AT: 7, Navy, 2022 TOT: 7, Navy, 2022 TFL: 1.5, Utah State, 2022

Career Statistics ckla

Гаскіе	S					
Year	G	UT-AT	тот	TFL	Sacks	INT
2022	9	6-17	23	5.5-20	0.0-0	0-0
2021	11	5-8	13	1.5-7	1.5-7	1-6
Total	20	11-25	36	TFL 5.5-20 1.5-7 7.0-27	1.5-7	1-6

#9 - Michael Mack II, CB

6-1, 190, Jr., Glenn Dale, MD (Bullis School)

- Played in nine games, starting seven
- Fifth on the team in tackles with 38...also has 2.5 TFL for seven vards
- Team-high six tackles, career-high 1.5 tackles for loss and a PBU vs. Army
- Five tackles and first-career INT vs. Boise State
- Seven tackles and first-career TFL vs. Navv Led the team in tackles in two games (Colo-
- rado, Wyoming) · Career and team-high eight tackles at Wyo-
- ming, including a career-best seven unassisted stops
- Team-best six tackles and a PBU vs. CU
- Recorded two tackles, including one un-
- assisted, vs. UNI...also recorded first-career fumble recovery and pass breakup

Career

- Played in eight games in 2021, starting four
- Career-high eight tackles at Colorado State
- Six tackles vs. Army
- Four tackles at Boise State in his first-career start
- Played in one game in 2020, seeing action vs. Navy...not credited with any statistics.

2022 Game-by	/-Game		
Defense	UT-AT	тот	Other
UNI	1-1	2	FR, PBU
Colorado	3-3	6	PBU
Wyoming	7-1	8	
Nevada	2-0	2	
Navy	6-1	7	TFL
Utah State	0-0	0	
UNLV	0-2	2	
Boise State	4-1	5	INT
Army	4-2	6	1.5 TFL, PBU
2021 Game-by	/-Game		
Defense	UT-AT	тот	Other
Lafayette	DNP		
Navy	DNP		
Utah State	0-0	0	
FAU	1-0	1	
New Mexico	0-1	1	
Wyoming	2-1	3	PBU
Boise State	2-2	4	
SDSU	2-1	3	
Army	6-0	6	
CSU	1-7	8	
Nevada	DNP		
UNLV	DNP		
Louisville	DNP		
Career Highs			
UT:7,			
AT : 7,	Colorado	o State,	2021

TFL: 1.5, Army, 2022

Career Statistics

Tackle	es					
Year	G	U-A	TOT	TFL	Sacks	INT
2022	9	27-11	38	2.5-7	0.0-0	1-11
2021	8	14-12	26	0.0-0	0.0-0	0-0
2019	1	0-0	0	0.0-0	0.0-0	0-0
Total	18	41-23	64	2.5-7	0.0-0	1-11

#10 - Jalen Mergerson, FS

5-11, 195, Jr., Aurora, CO (Eaglecrest)

2022

• Played in nine games

- Career-best four tackles at UNLV
- One tackle vs. Nevada

Career

Played in 13 games last season, starting two

- Three tackles and a pass breakup vs. Lafay-
- ette...first-career game played and started
- Did not see any action in 2020

2022 Game-by-Game Dofonco LIT-AT TOT Other

Defense	UI-AI	101	other	
UNI	0-0	0		
Colorado	0-0	0		
Wyoming	0-0	0		
Nevada	1-0	1		
Navy	0-0	0		
Utah State	0-0	0		
UNLV	1-3	4		
Boise State	0-0	0		
Army	0-0	0		

2021 Game-by-Game Defense UT-AT TOT Other Lafayette 0-3 3 PBU Navy 1-0 1 --Utah State 0-0 0 ---FAU 1-0 1 --New Mexico 0-0 0 ---Wyoming 0-0 0 ---Boise State 0 0-0 --1-0 SDSU 1 ---Army 0-0 0 ---้ดรบไ 0-1 --1 Nevada 0-0 0 ---

0-0

0-0

Louis	sville	9		

UNLV

Career Highs UT:...... 1, UNLV, 2022 **TOT**: 4, UNLV, 2022

TFL: None

Career Statistics

Tackle	s					
Year	G	U-A	TOT	TFL	Sacks	INT
2022	9	2-3	5	0.0-0	0.0-0	0-0
2021	13	3-4	7	0.0-0	0.0-0	0-0
Total	22	5-7	12	0.0-0	0.0-0	0-0

0

0

#11 - Camby Goff, SS

6-1, 205, Jr., Reynoldsburg, OH (Reynoldsburg)

2022

- Leads the MW and is 21st nationally in passes defended with a 1.2 mark...fifth in MW and 25th nationally in INTs with .30 average • One tackle, an INT and a PBU vs. Army...INT clinched the game on Army's final drive
- One tackle and a QB hurry vs. Boise State
- Four tackles at UNLV
- Six tackles at Utah State
- Two tackles and PPU vs. Navy...PBU was on third down in fourth quarter on Navy's last drive, forcing a punt...Navy didn't get the ball back
- Two tackles and a PBU vs. Nevada

• Season-high eight tackles and career-best two pass breakups at Wyoming...career-best six unassisted tackles

• Four tackles, INT and two PBU vs. Colorado Recorded three tackles and first-career INT

vs. UNI, returning it 14 yards...also had a pass breakup

Career

• Played in 11 games in 2021, eight starts

Six tackles and a TFL vs. Louisville in bowl

• Four tackles and a TFL at Nevada...deflected a pass on the two-point conversion attempt in the third OT

• Team- and career-best 10 tackles, a TFL and two PBU at Colorado State...first time to lead the team in tackles

- Played in five games in 2020, recording 13 total tackles
- Three tackles vs. Navy in his first game

Defense UT-AT TOT Other UNI 1-2 3 INT, PBU Colorado 2-2 4 INT, 2 PBU Wyoming 6-2 8 2 PBU Nevada 0-2 2 PBU Navy 2-0 2 PBU Utah State 3-3 6	i zuzz Game-b	2022 Game-by-Game						
Colorado 2-2 4 INT, 2 PBU Wyoming 6-2 8 2 PBU Nevada 0-2 2 PBU Navy 2-0 2 PBU		•	тот	Other				
Wyoming 6-2 8 2 PBU Nevada 0-2 2 PBU Navy 2-0 2 PBU	UNI	1-2	3	INT, PBU				
Nevada 0-2 2 PBU Navy 2-0 2 PBU	Colorado	2-2	4	INT, 2 PBU				
Navy 2-0 2 PBU	Wyoming	6-2	8	2 PBU				
	Nevada	0-2	2	PBU				
Utah State 3-3 6	Navy	2-0	2	PBU				
	Utah State	3-3	6					
UNLV 0-4 4	UNLV	0-4	4					
Boise State 1-0 1 QBH	Boise State	1-0	1	QBH				
Army 0-1 1 INT, PBU	Army	0-1	1	INT, PBU				
		~						
2021 Game-by-Game		•		0.1				
Defense UT-AT TOT Other				Other				
Lafayette 1-1 2	Lafayette	1-1	2					
,	,		-					
	Navý	DNP	-					
	Navý Utah State	0-0	0					
	Navý Utah State FAU	2.11	2	 FF				
	Navý Utah State	0-0 2-0	2 1	 FF 				
	Navý Utah State FAU New Mexico	0-0 2-0 0-1	2 1 2					
SDSU 4-1 5	Navý Utah State FAU New Mexico Wyoming	0-0 2-0 0-1 1-1	2 1 2 8	 PBU				
Army DNP	Navy Utah State FAU New Mexico Wyoming Boise State	0-0 2-0 0-1 1-1 4-4	2 1 2	 PBU				
CSU 5-5 10 TFL, 2 PBU	Navy Utah State FAU New Mexico Wyoming Boise State SDSU	0-0 2-0 0-1 1-1 4-4 4-1	2 1 2 8	 PBU				
Nevada 3-1 4 TFL	Navy Utah State FAU New Mexico Wyoming Boise State SDSU Army	0-0 2-0 0-1 1-1 4-4 4-1 DNP	2 1 2 8 5	 PBU FF, TFL (-6) 				
UNLV 1-1 2 Sack (-7)	Navý Utah State FAU New Mexico Wyoming Boise State SDSU Army CSU	0-0 2-0 0-1 1-1 4-4 4-1 DNP 5-5	2 1 2 8 5	 PBU FF, TFL (-6) TFL, 2 PBU				

Louisville Career Highs

UT: 6, Wyoming, 2022 AT: 5, Colorado State, 2021 **TOT**: 10, Colorado State, 2021 **TFL**: 1.0, UNLV, 2021

3-3

6

TFL

Career Statistics acklos

Iackie						
Year	G	U-A	тот	TFL	Sacks	INT
2022	9	15-16	31	0.0-0	0.0-0	3-25
2021	11	24-18	42	4.5-32	2.0-25	0-0
2020	6	6-7	13	0.5-1	0.0-0	0-0
Total	26	45-41	86	5.0-33	2.0-25	3-25

#12 - Patrick Dahlen, DB

6-3, 210, Jr., Canton, GA (Cherokee)

2022

• Played in nine games

First tackle of the season at UNLV

Career

- Played in one game in 2021, seeing action vs. UNLV
- Played in one game in 2020, seeing action vs. New Mexico...one assisted tackle

2022 Game-by-Game

Defense	UT-AT	TOT	Other
UNI	0-0	0	
Colorado	0-0	0	
Wyoming	0-0	0	
Nevada	0-0	0	
Navy	0-0	0	
Utah State	0-0	0	
UNLV	0-1	1	
Boise State	0-0	0	
Army	0-0	0	
•			

2021 Game-b	y-Game		
Defense	UT-AT	тот	Other
Lafayette	DNP		
Navy	DNP		
Utah State	DNP		
FAU	DNP		
New Mexico	DNP		
Wyoming	DNP		
Boise State	DNP		
SDSU	DNP		
Army	DNP		
CSU	DNP		
Nevada	DNP		
UNLV	0-0	0	
Louisville	DNP		

Career Highs

UT:..... None AT: 1, UNLV, 2022 **TOT**: 1, UNLV, 2022 TFL: None

Career Statistics

Tackle	s					
Year	G	U-A	TOT	TFL	Sacks	INT
2022	9	0-1	1	0.0	0.0-0	0-0
2021	1	0-0	0	0.0-0	0.0-0	0-0
2020	1	0-1	1	0.0-0	0.0-0	0-0
Total	11	0-2	2	0.0-0	0.0-0	0-0

#13 - PJ Ramsey, OLB 6-3, 245, Jr., Phenix City, AL (Central)

2022

- Played in seven games
- One tackle vs. Army
- One tackle and a sack at UNLV
- Two tackles at Utah State
- Career-high three tackles and first-career
- TFL (-9) vs. Nevada
- Recorded one tackle vs. UNI

Career

• Played in one game in 2021, seeing action in the bowl game vs. Louisville

• Played in two games in 2020, seeing action vs. Boise State and Utah State...recorded one tackle vs. Utah State

2022 Game-by-Game

Defense	UT-AT	тот	Other
UNI	0-1	1	
Colorado	0-0	0	
Wyoming	DNP		
Nevada	1-2	3	TFL
Navy	DNP		
Utah State	0-2	2	
UNLV	1-0	1	Sack
Boise State	1-0	1	
Army	1-0	1	

2021 Game-by-Game						
Defense	UT-AT	TOT	Other			
Lafayette	DNP					
Navy	DNP					
Utah State	DNP					
FAU	DNP					
New Mexico	DNP					
Wyoming	DNP					
Boise State	DNP					
SDSU	DNP					
Army	DNP					
CSU	DNP					
Nevada	DNP					
UNLV	DNP					
Louisville	0-0	0				

Career Highs

UT:.....1, Army, 2022 AT: 2, Nevada, 2022 TOT: 3, Nevada, 2022 TFL: 1.0, UNLV, 2022

Career Highs

lackle	es					
Year	G	UT-AT	TOT	TFL	Sacks	INT
2022	7	4-5	9	2.0-11	1.0-2	0-0
2021	1	0-0	0	0.0-0	0.0-0	0-0
2020	2	0-1	1	0.0-0	0.0-0	0-0
Total	10	4-6	10	2.0-11	1.0-2	0-0

#16 - Jayden Goodwin, SS 6-1, 190, Jr., Houston, TX (Cypress Falls)

2022

- Played in nine games, starting seven
- Two straight games with a PBU

 Career- and team-high nine tackles vs. Boise State...also had a pass breakup that led to an INT

 Three tackles and a fumble recovery at UNLV

• Three tackles and first-career INT at Utah

- State...returned the INT 14 yards
- One tackle vs. Navy
- Two tackles and a PBU vs. Nevada
- Two straight games with career high in tackles earlier this season
- Career-high seven tackles at Wyoming
- Then-career-best five tackles vs. CU, including a forced fumble at the goal line
- Recorded two tackles vs. UNI

2022 Came by Came

Career

• Played in 13 games in 2021, one start (Utah St.)

• Matched his career high with five tackles vs. Utah State...also had a pass breakup

- Played five games in 2020, starting two
- Career-high five tackles and a pass breakup vs. New Mexico in his first-career start

2022 Game-by-Game						
Defense	UT-AT	TOT	Other			
UNI	0-2	2				
Colorado	5-0	5	FF			
Wyoming	4-3	7				
Nevada	1-1	2	PBU			
Navy	0-1	1				
Utah State	0-3	3	INT			
UNLV	2-1	3	FR			
Boise State	4-5	9	BPU			
Army	0-0	0	PBU			
2021 Game-l	by-Game					
Defense	UT-AT	тот	Other			
Lafayette	1-0	1				
Navy	0-0	0				
Utah State	4-1	5	PBU			
FAU	0-0	0	2 PBU			

Navy	0-0	0	
Utah State	4-1	5	PBU
FAU	0-0	0	2 PBL
New Mexico	1-1	2	
Wyoming	1-1	2	
Boise State	1-0	1	
SDSU	1-0	1	
Army	1-0	1	
CSU	0-1	1	
Nevada	0-0	0	
UNLV	0-0	0	
Louisville	0-1	1	

Career Highs

UT: 5, Colorado, 2022 AT: 5, Boise State, 2022 TFL: None

Career Statistics

Tackle	es					
Year	G	UT-AT	тот	TFL	Sacks	INT
2022	9	16-16	32	0.0-0	0.0-0	1-14
2021	13	10-5	15	0.0-0	0.0-0	0-0
2020	5	5-2	7	0.0-0	0.0-0	0-0
Total	27	31-23	54	0.0-0	0.0-0	1-14

#17 - CJ Boyd, DB

6-1, 200, So., Milwaukee, WI (University School)

2022

- Played in nine games
- Two tackles at UNLV
- One tackle vs. Nevada
- First career game vs. UNI, recording four unassisted tackles to rank second on team

Career

Did not see any action last season

2022 Game-by-Game

Defense	UT-AT	TOT	Other
UNI	4-0	4	
Colorado	0-0	0	
Wyoming	0-0	0	
Nevada	0-1	1	
Navy	0-0	0	
Utah State	0-0	0	
UNLV	1-1	2	
Boise State	0-0	0	
Army	0-0	0	

Career Highs

UT:	4, Northern Iowa, 2022
AT:	1, Nevada, 2022
тот:	4, Northern Iowa, 2022 1, Nevada, 2022 4, Northern Iowa, 2022 None
TFL:	None

Career Highs

Tackle	es	-				
Year	G	UT-AT	TOT	TFL	Sacks	INT
2022	9	5-2	7	0.0-0	0.0-0	0-0
Total	9	UT-AT 5-2 5-2	7	0.0-0	0.0-0	0-0

#18 - Jace Waters, OLB

6-2, 220, Sr., Allen, TX (Allen)

2022

- Played in two games, missing the last seven due to injury
- Recorded one unassisted tackle vs. UNI

Career

• Played in five games in 2021, recording four tackles

• Played in two games in 2020, seeing action vs. Navy and Utah State

2022 Game-by-Game

Defense	UT-AT	TOT	Other
UNI	1-0	1	
Colorado	0-0	0	
Wyoming	DNP		
Nevada	DNP		
Navy	DNP		
Utah State	DNP		
UNLV	DNP		
Boise State	DNP		
Army	DNP		

2021 Game-by-Game

Defense	UT-AT	TOT	Other
Lafayette	1-0	1	
Navy	0-1	1	
Utah State	0-1	1	
FAU	0-0	0	
New Mexico	DNP		
Wyoming	DNP		
Boise State	DNP		
SDSU	DNP		
Army	DNP		
CSU	DNP		
Nevada	DNP		
UNLV	DNP		
Louisville	1-0	1	

Career Statistics

Tackle	es					
Year	G	UT-AT	тот	TFL	Sacks	INT
2022	2	1-0	1	0.0-0	0.0-0	0-0
2021	5	2-2	4	0.0-0	0.0-0	0-0
2020	2	0-1	1	0.0-0	0.0-0	0-0
Total	9	3-3	6	0.0-0	0.0-0	0-0

#20 - Jake Smith, OLB

6-1, 220, Jr. Roswell, GA (Blessed Trinity Catholic)

2022

Played in nine games

• Two tackles vs. Nevada, the first tackles of his career

• Moved from quarterback to defense

Career

Did not see any action his first two years
Returned to the Academy last year after missing the 2020 season

2022 Game-by-Game

Defense	UT-AT	TOT	Other
UNI	0-0	0	
Colorado	0-0	0	
Wyoming	0-0	0	
Nevada	1-1	2	
Navy	0-0	0	
Utah State	1-1	2	
UNLV	0-0	0	
Boise State	0-0	0	
Army	0-0	0	

Career Highs

UT:	1, Nevada, 2022
AT:	1, Nevada, 2022
тот:	2, Nevada, 2022
TFL:	None

Career Statistics

lackle	es					
Year	G	UT-AT	TOT	TFL	Sacks	INT
2022	9	2-2	4	0.0-0	0.0-0	0-0
Total	9	2-2	4	0.0-0	0.0-0	0-0

#22 - Jerome Gaillard, Jr., DB 6-4, 195, So., Kempner, TX (Copperas Cove)

2022

• Played in nine games

One tackle at UNLV

• First-career game vs. UNI, recorded two total tackles, including one unassisted

Career

• Did not see any action in 2021

2022 Game-by-Game					
Defense	UT-AT	TOT	Other		
UNI	1-1	2			
Colorado	0-0	0			
Wyoming	0-0	0			
Nevada	0-0	0			
Navy	0-0	0			
Utah State	0-0	0			
UNLV	0-1	1			
Boise State	0-0	0			
Army	0-0	0			

Career Highs

Career Statistics

Tackle	es					
Year	G	UT-AT	тот	TFL	Sacks	INT
2022	9	1-2	3	0.0-0	0.0-0	0-0
2021	0	0-0	0	0.0-0	0.0-0	0-0
Total	9	1-2	3	0.0-0	0.0-0	0-0

#25 - Jamari Bellamy, CB 6-2, 175, So., Atlanta, GA (McEachern)

2022

- Played in nine games, starting three
- Two tackles and first-career INT at UNLV
 Career highs of 10 tackles and 0.5 TFL at Utah State
- Started first game of his career at Wyoming, recording a career-high three tackles

• First-career game vs. UNI, recorded two unassisted tackles

Career

• Did not see any action in 2021

2022 Game-by-Game						
Defense	UT-AT	TOT	Other			
UNI	2-0	2				
Colorado	0-0	0				
Wyoming	2-1	3				
Nevada	1-0	1				
Navy	0-0	0				
Utah State	6-4	10	0.5 TFL			
UNLV	1-1	2	INT			
Boise State	0-0	0				
Army	0-0	0				

Career Highs

UT:	6, Utah State, 2022
AT:	4, Utah State, 2022
тот:	10, Utah State, 2022
TFL:	0.5, Utah State, 2022

Career Statistics

Tackles						
Year	G	UT-AT	тот	TFL	Sacks	INT
2022	9	12-6	18	0.5-2	0.0-0	1-8
2021	0	0-0	0	0.0-0	0.0-0	0-0
Total	9	12-6	18	0.5-2	0.0-0	1-8

#26 - Vince Sanford, ILB 6-1, 225, Sr., Hamilton, OH (Hamilton)

2022

- Started all nine games
- Leads the team in QB hurries with seven
- Four tackles and a QBH vs. Army
- Three tackles and two QBHs vs. Boise State
 Two tackles at UNLV, hitting the 100-tackle
- more for his career
- Nine tackles and a QB hurry at Utah State
- Career-high 10 tackles, 2.0 TFLs vs. Navy
- Seven tackles and a tackle for loss at Wyo-
- mingThree tackles, pass breakup and QB hurry
- vs. Colorado
- Recorded two tackles and QB hurry vs. UNI
- Preseason first-team all-MW
- Bednarik Award and Bronko Nagurski Trophy watch list

Career

- Played in all 13 games in 2021
- Among the MW and national leaders in three categories (Stat, MW, NCAA ranks)

-Forced Fumbles	.31	6th	19th
-Sacks	.73	4th	23rd
-Tackles for Loss	1.3	4th	17th

- Second-team all-MW selection
- Led team with 17 tackles for loss for 118 yards...his 118 yards ranks sixth in program history for a single season
- Had 9.5 sacks for 91 yards...his 9.5 sacks ranks eighth in Air Force history while his 91 yards is second, trailing only Chad Hennings, who had 182 during his Outland Trophy-winning season of 1987
- Recorded six tackles, 2.0 sacks for 21 yards and 3.0 tackles for loss for 28 yards at Nevada...he also had a forced fumble and quarterback hurry.
- Recorded six tackles, a sack for minus 18 yards, 1.5 tackles for loss for 19 yards, two forced fumbles, a fumble recovery and a pass breakup vs. Wyoming...named MW defensive player of the week for his efforts
- Recorded a team-high eight tackles, including six unassisted, with a career-high 3.5 sacks for 36 yards at New Mexico...his 36 yards of losses is the third most in program history and most since Dave Scott set the school record of 44 vs. Pacific in 1976...the 3.5 sacks stops behind the line of scrimmage are the most by a Falcon since 2019
- Career-high nine tackles vs. Utah State...led
- the team for the first time in his career • Played in seven games in 2019, recording seven total tackles
- Played in two games in 2018, seeing action vs. New Mexico and Wyoming

2022 Game-by-Game						
Defense	UT-AT	TOT	Other			
UNI	1-1	2	QBH			
Colorado	1-2	3	BPU, QBH			
Wyoming	4-3	7	TFL, QBH			
Nevada	0-0	0	QBH			
Navy	2-8	10	2.0 TFL			
Utah State	2-7	9	QBH			
UNLV	0-2	2				
Boise State	1-2	3	2 QBH			
Army	4-0	4	QBH			

2021 Game-by-Game							
Defense	UT-AT	тот	Other				
Lafayette	1-0	1					
Navý	4-1	5	TFL (-2)				
Utah State	8-1	9					
FAU	2-0	2	QB Hurry				
New Mexico	6-2	8	3.5 Sacks, FF				
Wyoming	3-3	6	Sack, 1.5 TFL				
, 0			2 FF, FR				
Boise State	0-0	0	3 QB hurry, PBU				
SDSU	4-1	5	//				
Army	6-1	7	3.0 TFL (-10)				
CSU	0-1	1	TFL (-2)				
Nevada	5-1	6	2.0 Sacks, 3.0 TFL				
UNLV	4-2	6	Sack, 2.0 TFL				
Louisville	2-1	3	'				
Career Highs							
UT: 8,	Utah Sta	ate, 20	21				
AT:							

AT: 8, Navy, 202 TOT: 10, Navy, 2022

Career Statistics

Tackle	Tackles							
Year	G	UT-AT	TOT	TFL	Sacks			
2022	9	15-25	40	3.0-5	0.0-0			
2021	13	46-13	59	17.0-118	9.5-91			
2019	7	4-3	7	0.0-0	0.0-0			
2018	2	1-0	1	0.0-0	0.0-0			
Total	31	66-41	107	28.0-123	9.5-91			

#27 - TD Blackmon, ILB

6-1, 230, Sr., Maryville, TN (Maryville)

2022

- Played all nine games
- Leads the team in TFL with 9.0 for 54 yards
- and sacks with 3.5 for 32 yards
- Second on the team with 51 total tackles
- Seven straight games with a TFL
- Team-high six tackles and a TFL vs. Army
- Eight tackles and a sack vs. Boise State
- Three tackles, 1.0 sacks for 12 yards, 2.0
- TFL for 13 yards, FF, FR and PBU at UNLV... recorded a QB sack and forced and recovered a fumble on the same play
- Career highs of 12 tackles and 3.0 TFL for 20 yards at Utah State
- Seven tackles, a sack and a QB hurry vs. Navy
- Three tackles and 0.5 TFL vs. Nevada
- Three tackles and a TFL at Wyoming
- Five tackles vs. Colorado
- Recorded four total tackles and forced a fumble vs. UNI

Career

- Played in nine games in 2021
- Two tackles and a sack vs. Louisville in bowl game
- Eight tackles, 1.0 tackles for loss and a forced fumble vs. Army
- Season highs of 11 tackles and 1.5 TFL at
- Navy in first-career start...also had a QB hurry Returned to the Academy after missing 2020
- Did not see any action in 2019
- Played in two games in 2018... one tackle vs. Wyoming

Uni Colorado Wyoming Nevada Navy Utah State UNLV Boise State Army	UI-AI 3-1 3-2 3-0 0-3 4-3 5-7 2-1 4-4 2-4	4 5 3 7 12 3 8 6	FF TFL 0.5 TFL 1.0 Sacks, QBH 3.0 TFL, Sack 2.0 TFL, Sack FF, FR, BPU 0.5 Sack TFL
2021 Game-b Defense Lafayette Navy Utah State FAU New Mexico Wyoming	y-Game UT-AT 1-1 5-6 2-2 DNP DNP DNP	TOT 2 11 4	Other 1.5 TFL 1.5 TFL
Boise State SDSU Army CSU Nevada UNLV Louisville	0-0 0-0 4-4 1-4 1-0 DNP 2-0	0 0 8 5 1 2	 TFL, FF Sack

2022 Game-by-Game

IIT_AT

TOT

Othor

Dofonco

Career Highs

UT:..... 5, Utah State, 2022 AT: 7, Utah State, 2022 TOT: 12, Utah State, 2022 TFL: 3.0, Utah State, 2022

Career Statistics

Tackles						
Year	G	UT-AT	тот	TFL	Sacks	INT
2022	9	26-25	51	9.0-54	3.5-32	0-0
2021	9	16-17	33	5.0-9	1.0-2	0-0
2018	2	1-0	1	0.0-0	0.0-0	0-0
Total	20	43-42	83	14-62	4.5-34	0-0

#35 - Johnathan Youngblood, ILB 5-11, 215, Jr., Atlanta, GA (E.L. Christian Academy)

2022

- Played in nine games, starting three
- Three straight games with a season high in tackles earlier this season
- Matched his career high with eight tackles vs. Boise State
- Then-season- and team-high six tackles and a FF at UNLV
- Then-season-high four tackles at Utah State
- One tackle vs. Colorado
- One tackle vs. UNI

Career

- Played in 13 games in 2021, two starts
- Season-high four tackles vs. Utah State
- Played in five games in 2020, starting three
- Sixth on the team in tackles with 22...tied
- for third in tackles for loss with 1.5
- Career-high eight tackles and 1.0 tackles for loss vs. New Mexico

2022 Game-b	y-Game					
Defense	UT-AT	тот	Other			
UNI	1-0	1				
Colorado	1-0	1				
Wyoming	0-0	0				
Nevada	0-0	0				
Navy	0-0	0				
Utah State	0-4	4				
UNLV	2-4	6	FF			
Boise State	2-6	8				
Army	1-1	2				
2021 Game-b	v-Game					
Defense	UT-AT	тот	Other			
Lafavette	1-0	1				
Navy	0-1	1				
Utah State	2-2	4				
FAU	0-0	0	QB Hurry			
New Mexico	1-0	1	/			
Wyoming	0-0	0				
Boise State	3-0	3				
SDSU	2-0	2				
Army	1-0	1	Sack (-6)			
CSU	0-1	1				
Nevada	0-0	0				
UNLV	0-0	0				
Louisville	0-0	0				
Company Milely						
Career Highs	Daisa Ct	ata 20	21			
UT:	Boise St	ate, 20	21			
AT: 6,						
TOT :						

TFL: 1.0, Army, 2021

Career Statistics

Таскіе	S					
Year	G	U-A	тот	TFL	Sacks	INT
2022	9	7-15	22	0.0-0	0.0-0	0-0
2021	13	10-5	15	1.0-6	1.0-6	0-0
2020	5	11-11	22	1.5-5	0.0-0	0-0
Total	27	28-31	59	TFL 0.0-0 1.0-6 1.5-5 2.5-11	1.0-6	0-0

#40 - Alec Mock, ILB

6-3, 240, Jr., Weddington, NC (Weddington)

2022

• Started seven games, missing two due to injury

• Third on the team in tackles with 45 and is third in tackles for loss with 4.0 for 11 yards... second on the team in QB hurries with four... tied for team lead in fumble recoveries with one

 Back-to-back games with season/career highs in tackles earlier this season

• Returned to the lineup for Army game after missing two games due to injury...recorded five total tackles and a PBU

- Five tackles at Utah State
- QB hurry in four straight games
- Career highs of 13 tackles and 1.5 TFL vs.
- Navy...also had a QB hurry
- Then-season-high eight tackles, 0.5 TFL and a QBH vs. Nevada
- Six tackles, a TFL and a QB hurry at Wyoming
- Five tackles, fumble recovery and QB hurry vs. Colorado
- Recorded three total tackles and a TFL for one yard vs. UNI

Career

• Played in 11 games in 2021, starting nine

2022 AIR FORCE FOOTBALL BIOS -- DEFENSE

Fifth on the team in tackles with 53...also had 1.5 TFL, a sack and a forced fumble
Six tackles vs. Louisville in bowl game

• Career-high 11 tackles and a TFL at Boise State...had a tackle on fourth-and-goal to prevent a score...11 stops tied as the most by a Falcon in 2021

Played in three games in 2020, starting two
 Four tackles at San Jose State in his first-career start

• Tied for the team lead in tackles with seven vs. Navy in his first-career game...also had a sack for seven yards

2022 Game-by-Game

Defense UNI Colorado Wyoming Nevada Navy Utah State UNLV Boise State	UT-AT 1-2 1-4 4-2 5-3 2-11 1-4 DNP DNP DNP 2-2	TOT 3 5 6 8 13 5	Other TFL FR, QBH TFL, QBH 0.5 TFL, QBH 1.5 TFL, QBH 				
Army	2-3	5	PBU				
	2021 Game-by-Game						
Defense	UT-AT	TOT	Other				
Lafayette	2-2	4					
Navy	DNP						
	DINF						
Utah State	0-2	2					
Utah State FAU		2 7					
	0-2		 FF				
FAU	0-2 4-3	7	 FF 0.5 TFL				
FAU New Mexico	0-2 4-3 3-0	7 3					
FAU New Mexico Wyoming	0-2 4-3 3-0 1-3	7 3 4	0.5 TFL				
FAU New Mexico Wyoming Boise State	0-2 4-3 3-0 1-3 7-4	7 3 4 11	0.5 TFL				
FAU New Mexico Wyoming Boise State SDSU	0-2 4-3 3-0 1-3 7-4 3-1	7 3 4 11	0.5 TFL				
FAU New Mexico Wyoming Boise State SDSU Army	0-2 4-3 3-0 1-3 7-4 3-1 DNP	7 3 4 11 4	0.5 TFL				
FAU New Mexico Wyoming Boise State SDSU Army CSU	0-2 4-3 3-0 1-3 7-4 3-1 DNP 1-2	7 3 4 11 4 3	0.5 TFL				

Career Highs

Career Statistics

Tackle	es					
Year	G	U-A	TOT	TFL	Sacks	INT
2022	7	17-28	45	4.0-11	0.0-0	0-0
2021	11	32-21	53	1.5-1	1.0-1	0-0
2020	3	3-10	13	1.0-7	1.0-7	0-0
Total	21	52-59	111	6.5-19	2.0-8	0-0

#48 - Jayden Thiergood, DL 6-3, 250, Jr., Chicago, IL (Marian Central Catholic)

2022

• Played in six games...missed three due to injury

• Recorded a TFL in four of six games he has played

- Two tackles vs. Army
- Matched his season high with four tackles, plus a TFL and QBH vs. Boise State
- One tackle and a TFL at UNLV
- Three tackles at Utah State

• Returned to lineup vs. Navy after missing three games...recorded a career-high four tackles

Missed the last three games due to injury
Recorded one tackle and a TFL for two yards vs. UNI

Career

- Played in nine games in 2021, starting the last four
- Two tackles and a QB hurry vs. Louisville
 Two tackles, a sack and 2.0 TFL for 10 yards at Nevada

 Played in three games in 2020, one start (Utah State)...had two total tackles and a QB hurry

2022 Game-by-Game

2022 Game-by-Game					
Defense	UT-AT	TOT	Other		
UNI	1-0	1	TFL		
Colorado	DNP				
Wyoming	DNP				
Nevada	DNP				
Navy	3-1	4	TFL		
Utah State	1-2	3			
UNLV	0-1	1	TFL		
Boise State	2-2	4	TFL, QBH		
Army	2-0	2			
2021 Game-b	y-Game				
Defense	UT-AT	TOT	Other		
Lafayette	DNP				
Lafayette Navy	DNP DNP				
· ·	DNP DNP				
Navý	DNP	0			
Navý Utah State	DNP DNP	0 2			
Navý Utah State FAU	DNP DNP 0-0				
Navý Utah State FAU New Mexico	DNP DNP 0-0 2-0	2 0			
Navý Utah State FAU New Mexico Wyoming	DNP DNP 0-0 2-0 DNP 0-0 0-0	2 0 0			
Navy Utah State FAU New Mexico Wyoming Boise State SDSU Army	DNP DNP 0-0 2-0 DNP 0-0 0-0 0-0	2 0 0 0			
Navý Utah State FAU New Mexico Wyoming Boise State SDSU	DNP DNP 0-0 2-0 DNP 0-0 0-0 0-0 0-0 0-3	2 0 0 0 3	 		
Navý Utah State FAU New Mexico Wyoming Boise State SDSU Army CSU Nevada	DNP DNP 0-0 2-0 DNP 0-0 0-0 0-0 0-0 0-3 2-0	2 0 0 3 2	 Sack, 2.0 TFL		
Navý Utah State FAU New Mexico Wyoming Boise State SDSU Army CSU Nevada UNLV	DNP DNP 0-0 2-0 DNP 0-0 0-0 0-0 0-3 2-0 1-0	2 0 0 3 2 1	 Sack, 2.0 TFL Sack		
Navý Utah State FAU New Mexico Wyoming Boise State SDSU Army CSU Nevada	DNP DNP 0-0 2-0 DNP 0-0 0-0 0-0 0-0 0-3 2-0	2 0 0 3 2			

Career Highs

Career Statistics

Tackle	es				
Year	G	U-A	TOT	TFL	Sacks
2022	6	9-6	15	3.5-5	0.0-0
2021	9	5-5	10	3.0-12	1.0-8
2020	3	2-0	2	0.0-0	0.0-0
Total	17	16-11	27	6-17	1.0-8

#49 - Christopher Herrera, DE 6-5, 265, Sr., League City, TX (Clear Creek)

2022

- Started all nine games
- Leads all DL on team with 23 tackles

• Season high in tackles the last two games, averaging 4.5 per game...has a TFL in each game

- Season-high five tackles and a TFL vs. Army
 Four tackles vs. Boise State, also had a TFL and 0.5 sacks
- Three tackles at Utah State
- Three tackles and a QB hurry vs. Navy
- Season-high three tackles at Wyoming
- One tackle and a FR vs. Colorado

2020

- Started all 13 games in 2021
- Four straight games with a TFL at one point
- Three tackles and 2.0 sacks for 11 yards at Nevada
- Season-high six tackles, a half sack and two QB hurries at Colorado State
- Returned to the Academy after missing 2020
- 202

• Played in nine games in 2019, starting the last six

 Recorded 21 total tackles, 2.0 sacks, one FF and one FR

• Career-high seven tackles at Colorado State...also had a sack

2022 Game-b			
Defense	UT-AT	тот	Other
UNI	1-0	1	
Colorado	0-1	1	FR
Wyoming	1-2	3	
Nevada	0-2	2	
Navy	1-2	3	QBH
Utah State	0-3	3	
UNLV	0-1	1	
Boise State	2-2	4	TFL, 0.5 Sack
Army	2-3	5	0.5 TFL
,			
2021 Game-b	v-Game		
Defense	UT-AT	тот	Other
Defense Lafayette		тот 3	Other QB Hurry
	UT-AT		
Lafayette	UT-AT 0-3	3	QB Hurry
Lafayette Navy	UT-AT 0-3 1-3	3 4 5	QB Hurry 1.5 TFL, Sack
Lafayette Navy Utah State	UT-AT 0-3 1-3 3-2 1-2	3 4	QB Hurry 1.5 TFL, Sack TFL, QB Hurry
Lafayette Navy Utah State FAU New Mexico	UT-AT 0-3 1-3 3-2 1-2	3 4 5 3	QB Hurry 1.5 TFL, Sack
Lafayette Navy Utah State FAU	UT-AT 0-3 1-3 3-2 1-2 1-1	3 4 5 3 2	QB Hurry 1.5 TFL, Sack TFL, QB Hurry QB Hurry
Lafayette Navy Utah State FAU New Mexico Wyoming	UT-AT 0-3 1-3 3-2 1-2 1-1 1-3	3 4 5 3 2 4	QB Hurry 1.5 TFL, Sack TFL, QB Hurry QB Hurry 0.5 TFL
Lafayette Navy Utah State FAU New Mexico Wyoming Boise State SDSU	UT-AT 0-3 1-3 3-2 1-2 1-1 1-3 1-2	3 4 5 3 2 4 3 1	QB Hurry 1.5 TFL, Sack TFL, QB Hurry QB Hurry 0.5 TFL QB hurry
Lafayette Navy Utah State FAU New Mexico Wyoming Boise State	UT-AT 0-3 1-3 3-2 1-2 1-1 1-3 1-2 1-0	3 4 5 3 2 4 3	QB Hurry 1.5 TFL, Sack TFL, QB Hurry QB Hurry 0.5 TFL

Career Higl	hs
UT:	2, UNLV, 2021
AT:	5, Colorado State, 2021
тот:	7, Colorado State, 2019

3-0

2-1

2-2

3

3

4

2.0 Sacks

Sack

--

TFL:...... 2.0, Nevada, 2021

Career Statistics

Nevada

Louisville

UNIV

Tackle	es				
Year	G	U-A	TOT	TFL	Sacks
Tackle Year 2022	9	7-16	23	1.5-8	0.5-7
2021	13	19-25	44	7.5-25	3.5-19
2019	9	7-14	21	2.0-13	2.0-13
Total	31	19-25 7-14 33-55	88	11-46	6-39

#87 - Caden Blum, DE

6-5, 265, Jr., Baraboo, WI (Baraboo)

2022

- Played in three games
- Moved from tight end to defensive end

Career

- Played in 12 games in 2021, mostly on special teams and as a backup tight end...did not record any catches
- Played in two games in 2020, seeing action vs. New Mexico and Utah State

2022 AIR FORCE FOOTBALL BIOS -- DEFENSE

2022 Game-b	y-Game		
Defense	UT-AT	TOT	Other
UNI	0-0	0	
Colorado	DNP		
Wyoming	DNP		
Nevada	0-0	0	
Navy	DNP		
Utah State	DNP		
UNLV	0-0	0	
Boise State	0-0	0	
Army	DNP		

Career Highs

UT:	None
AT:	None
тот:	None
TFL:	None

Career Statistics

Tackle	S				
Year	G	U-A	TOT	TFL	Sacks
2022	3	0-0	0	0.0-0	0.0-0
2021	12	0-0	0	0.0-0	0.0-0
2020	2	0-0	0	0.0-0	0.0-0
Total	17	0-0	0	0.0-0	0.0-0

#92 - Elijah Brockman, NG

6-3, 285, Sr., Aurora, CO (Eaglecrest)

2022

• Played in six games

Career

• Played in 10 games in 2021, one start

- Two tackles vs. Army, first-career start
- Career-high four tackles and a TFL vs. SDSU
- Three tackles and a sack at Navy
- Did not see any action in 2019 or 2020

2022 Game-by-Game

Defense	ÚT-AT	TOT	Other
UNI	0-0	0	
Colorado	0-0	0	
Wyoming	DNP		
Nevada	0-0	0	
Navy	DNP		
Utah State	0-0	0	
UNLV	0-0	0	
Boise State	0-0	0	
Army	DNP		

Career Highs

U2021 Game-by-Game				
Defense	UT-AT	TOT	Other	

Lafayette	1-0	1	
Navý	0-3	3	Sack (-3)
Utah State	0-1	1	QB Hurry
FAU	0-1	1	
New Mexico	DNP		
Wyoming	0-0	0	
Boise State	0-0	0	QB Hurry
SDSU	3-1	4	TFL (-2)
Army	2-0	2	
CSU	DNP		
Nevada	0-0	0	
UNLV	0-0	0	
Louisville	DNP		

Career Highs

UT:...... 3, San Diego State, 2021 TFL: 1.0, San Diego State, 2021

Career Statistics Tackles							
Year 2022	G	U-A	тот	TFL	Sacks		
2022	5	0-0	0	0.0-0	0.0-0		
2021	10	6-6	12	2.5-10	1.0-3		
2021 Total	15	6-6	12	2.5-10	1.0-3		
1							

#96 - Payton Zdroik, DL 6-0, 265, So., Brentwood, CA (Liberty)

2022

- Played in nine games, starting six
- Second among all DL in tackles with 19
- Three straight games with a TFL
- Career-high five tackles and 0.5 sacks vs. Army
- Three tackles and a TFL vs. Boise State
- Two tackles and a TFL at UNLV
- Recorded a QB hurry vs. Navy
- Career-best three tackles at Wyoming
- Two tackles and a sack vs. Colorado
- Played in the first game of his career, making first-career start vs. UNI...recorded two tackles, one unassisted

Career

• Did not see any action in 2021

Traveled with the team to the bowl game

2022 Game-by-Game

Defense	UT-AT	тот	Other
UNI	1-1	2	
Colorado	2-0	2	Sack
Wyoming	1-2	3	
Nevada	0-1	1	
Navy	0-0	0	QBH
Utah State	0-1	1	
UNLV	2-0	2	TFL
Boise State	2-1	3	TFL
Army	3-2	5	TFL

Career Highs

Career Highs					
UT:	2, Boise State, 2022				
AT:	2, Wyoming, 2022				
тот:	3, Boise State, 2022				
TFL:	1.0, UNLV, 2022				

Career Statistics

Tackles							
Year	G	U-A	TOT	TFL	Sacks		
2022	8	8-6	14	3.0-14	1.0-9		
Total	8	8-6	14	3.0-14	1.0-9		

#98 - Kalawai'a Pescaia, NG

6-0, 295, Sr., Kailua, HI (Kamehameha)

2022

- Played in nine games, starting four
- Two tackles and a TFL vs. Boise State
- Started first game of season vs. Nevada
- One tackle vs. Navy
- One tackle each vs. UNI and Colorado

Career

- Started first eight games in 2021...missed last five
- Eight total tackles, 2.0 TFL and 0.5 sacks
- Recorded two tackles and 0.5 sacks vs. Lafayette...first-career start and first TFL of career

• First-career start vs. New Mexico, recorded two unassisted tackles and his first-career fumble recovery.

Played in five games in 2020, starting three

• Did not see any action in 2019

2022 Game-by-Game							
Defense	UT-AT	TOT	Other				
UNI	0-1	1					
Colorado	0-1	1					
Wyoming	0-0	0					
Nevada	0-0	0					
Navy	0-1	1					
Utah State	0-0	0					
UNLV	0-0	0					
Boise State	0-2	2	TFL				
Army	0-0	0					
2021 Game-b	2021 Game-by-Game						
Defense	UT-AT	TOT	Other				
Lafayette	1-1	2	0.5 Sacks				
Navy	1-1	2	0.5 TFL				
Utah State	0-0	0	2 QB Hurries				
FAU	1-1	2	1.0 TFL				
New Mexico	0-1	1	QB Hurry				
Wyoming	0-0	0					
Boise State	1-0	1					
SDSU	0-0	0					
Army	DNP						
CSU	DNP						
Nevada	DNP						
UNLV	DNP						
Louisville	DNP						

Career Highs

UT:	2, New Mexico, 2020
AT:	2, Boise State, 2022
TOT:	2, Boise State, 2022
TFL:	1.0, FAU, 2021

Career Statistics

Tackle	es				
Year	G	U-A	TOT	TFL	Sacks
2022	9	0-5	5	0.5-2	0.0-0
2021		4-4	8	2.0-9	0.5-6
2020	5	2-0	2	0.0-0	0.0-0
Total	22	6-9	15	2.5-11	0.5-6

2022 AIR FORCE FOOTBALL BIOS -- KICKERS

#43 - Matthew Dapore, PK 6-0, 195, So., Springboro, OH (Springboro)

2022

• Ranks second in the MW and 26th nationally in FG pct (.857), third in the MW and 30th nationally in field goals (1.33) and sixth in the MW in scoring (6.9)

• Has hit 12-14 field goals, including 16 of his 18 dating back to last season

- Has hit two field goals in six games
- Hit 2-2 field goals, hitting from 40 and 51 yards, at Utah State

• Hit 2-2 field goals vs. Navy, including the game-winner from 22 yards with 4:14 left in the game

• Kicked two FGs vs. Colorado, including a career-long 54 yarder which ties as the 13th longest in program history...also hit from 47 yards, third-longest of his career

• Kicked two field goals, hitting from 30 and 33 yards and kicked five PATs vs. UNI...also kicked off seven times with three touchbacks

Career

• Hit 20-24 FGs in his career....833 career FG percentage is fourth best in AF history

- Played 10 games in 2021, starting nine
- Hit 31-32 PATs and 8-10 FGs for 55 points
- Ranked fourth in the MW in FG pct (.800)
 Hit 26 yard field goal in bowl vs. Louisville to

give AF 10-point lead with 5:28 left • Hit field goals of 37 and 38 yards vs. UNLV to

Hit a career-long 49 yard FG on the final play of first half at Nevada

Hit 2-2 field goals, hitting from 39 and 30 yards, vs. Army...his 30 yarder forced OT with 23 seconds left in 4Q

• Kicked a 28 yard FG at Boise State to make it 24-14 in the fourth quarter...first action since Utah State game

 Hit his first-career field goal, a 22-yarder vs. Utah State

2022 Game-by-Game

Kicking	PATs	FGs/(G)NG	KOs-TBs
UNI	5-5	(30), (33)	7-3
Colorado	2-2	(54), (47)	5-4
Wyoming	0-1	53	0-0
Nevada	2-2	(41), (51)	6-3
Navy	2-2	(23), (22)	4-3
Utah State	3-3	(40), (51)	5-2
UNLV	5-5		6-0
Boise State	2-2		2-2
Army	1-1	(35),49,(26)	4-0

2021 Game-by-Game

Kicking	PATs	FGs/(G)NG	KOs-TBs
Lafayette	3-4		6-3
Navy	3-3	35	4-1
Utah State	6-6	(22)	8-4
FAU	DNP		
New Mexico	DNP		
Wyoming	DNP		
Boise State	0-0	(28)	0-0
SDSU	2-2		0-0
Army	0-0	(39), (30)	2-0
CSU	5-5	37	0-0
Nevada	4-4	(49)	0-0
UNLV	4-4	(37), (38)	0-0
Louisville	4-4	(26)	3-0

Career Statistics Kicking G Long PATs Year FGs Points 2022 9 12-14 54 26-26 62 2021 10 8-10 49 31-32 55 Total 19 117 20-24 57-58 ---

#91 - Anthony Rodriguez, PK 5-9, 190, Jr., Marietta, GA (North Cobb)

-5, 150, Ji., Marietta, GA (

2022

- Played in three games...6-6 in PATs
- Kicked two PATs vs. Nevada
- Kicked three PATs vs. Colorado
- Kicked one PAT vs. UNI

Career

- Perfect in 23 career PAT attempts
- Played in four games in 2021, all starts
 Hit 3-3 PATs and kicked a 26 yard field goal vs. Wyoming...the field goal made it a two
- score game in the fourth quarter
- Hit 1-2 FGs at New Mexico, hitting from 30 yards and missing from 33
- Hit his first-career field goal attempt, hitting for 31 yards...hit 4-4 PATs
- Played in three games in 2020, seeing action vs. Navy, Boise State and Army
- Kicked two PATs, making both...one each vs. Navy and Army

2022 Game-by-Game

Kicking	PATs	FGs/(G)NG	KOs-TBs				
UNI	1-1		0-0				
Colorado	3-3		0-0				
Wyoming	DNP						
Nevada	2-2		0-0				
Navy	DNP						
Utah State	DNP						
UNLV	DNP						
Boise State	DNP						
Army	DNP						

2021 Game-by-Game						
Kicking	PATs	FGs/(G)NG	KOs-TBs			
Lafayette	DNP					
Navy	DNP					
Utah State	DNP					
FAU	4-4	(31) 22	0-0			
New Mexico	5-5	(30) 33	0-0			
Wyoming	3-3	(26)	0-0			
Boise State	3-3	30	0-0			
SDSU	DNP					
Army	DNP					
Nevada	DNP					
UNLV	DNP					
Louisville	DNP					
Career Statistics						
Kicking						

KICKIII	Б				
Year	G	FGs	Long	PATs	Pts
2022	3	0-0		6-6	6
2021	4	3-6	31	15-15	24
2020	3	0-0		2-2	2
Total	10	3-6	31	23-23	32

#95 - Carson Bay, P

5-11, 160, So., Tampa, FL (Robinson)

2022

- Started all nine games
- Averaging 40.5 yards per punt with a long of 59 yards
- Averaged 44.5 yards on two punts at Utah State
- Punted four times for 41.0 avg vs. Navy,
- including a career-long of 59 yards
- Averaged 42.8 yards on a career-high five punts at Wyoming, had a career-long 53 yarder
- Two punts for a 46.0 average vs. Colorado

Career

- Played in seven games in 2021, starting the last six
- Team-best 40.9 average on 16 punts
 Punted three times for 42.0 average vs. Louisville in bowl
- Best day of his career vs. Army, punting three times for a career-best 46.0 average with a long punt of 49 yards...three longest punts of his career in the game, all over 40 yards
- Four punts for a 39.8 average with a long of 42 vs. SDSU in his first-career start

Career Highs

Punts:	. 5, Wyoming, 2022
Avg:	. 46.0, Army, 2021
Long:	.53, Wyoming, 2022

Career Statistics

Punti	ng						
Year	G	#	Avg.	120	50+	ΤВ	Long
2022	9	17	40.5	8	2	3	59 (Navy)
2021	8	16	40.9	5	0	1	49 (Army)
Total	17	33	40.7	13	2	4	

#96 - Luke Wieland, PK

6-0, 265, Jr., Colorado Springs, CO (Pine Creek)

2022

- Played in six games
- 10 kickoffs on the year, four TBs
- Three kickoffs with three TBs at Wyoming
- Kicked off twice with one touchback vs. UNI
- in his first-career game

Career

Did not see any action his first two years

Career Statistics

Year G FGs Long PATs Poin 2022 5 0-0 0-0 0											
Year	G	FGs	Long	PATs	Points						
2022	5	0-0		0-0	0						

#97 - Luke Freer, P

6-3, 195, Fr., Fairhope, AL (Fairhope)

2022

• Played in one games, seeing first action vs. Boise State...punted twice for a 47.5 average with punts of 47 and 48 yards...one downed inside the 20

Career Highs Punts: 2, Boise State, 2022 Avg: 47.5, Boise State, 2022 Long: 48, Boise State, 2022

Career Statistics

Punti	ng						
Year	G	#	Avg.	120	50+	ΤВ	Long
2022	1	2	47.5	1	0	0	48 (BSU)
Total	1	2	47.5	1	0	0	48 (BSU)



2022-23 Air Force Football Game Results All games

Team Results

	Date	Opponent		Score	Overall	Conf	Time	Attend
	09/03/2022	UNI	W	48-17	1-0	0-0	3:00	31180
	09/10/2022	Colorado	W	41-10	2-0	0-0	3:13	33647
*	09/16/2022	at Wyoming	L	14-17	2-1	0-1	2:47	18277
*	09/23/2022	Nevada	W	48-20	3-1	1-1	3:06	20506
	10/01/2022	Navy	W	13-10	4-1	1-1	3:07	36947
*	10/08/2022	at Utah St.	L	27-34	4-2	1-2	3:11	19105
*	10/15/2022	at UNLV	W	42-7	5-2	2-2	2:47	23847
*	10/22/2022	Boise St.	L	14-19	5-3	2-3	3:38	25254
	11/05/2022	vs Army West Point	W	13-7	6-3	2-3	3:05	33912





Team Statistics

	USAFA	OPP
Scoring	260	141
Points per game	28.9	15.7
Points Off Turnovers	45	20
First Downs	186	126
Rushing	153	59
Passing	27	63
Penalty	6	4
Rushing Yardage	2920	1089
Yards gained rushing	3066	1248
Yards lost rushing	146	159
Rushing attempts	528	278
Average per rush	5.5	3.9
Average per game	324.4	121.0
TDs Rushing	26	10
Passing Yardage	757	1385
Comp-Att-Int	34-73-2	114-192-7
Average per pass	10.4	7.2
Average per catch	22.3	12.1
Average per game	84.1	153.9
TDs Passing	6	6
Total offense	3677	2474
Total plays	601	470
Average per play	6.1	5.3
Average per game	408.6	274.9
Kick returns: #-Yards	2-43	21-363
Punt returns: #-Yards	1-4	7-39
Int returns: #-Yards	7-73	2-22
Kick return average	21.5	17.3
Punt return average	4.0	5.6
Int return average	10.4	11.0
Fumbles-Lost	15-9	6-6
Penalties-Yards	35-271	39-298
Average per game	30.1	33.1
Punts-Yards	23-949	42-1847
Average per punt	41.3	44.0
Net punt average	35.0	41.5
Kickoffs-Yards	54-3202	34-2175
Average per kick	59.3	64.0
Net kick average	38.2	40.1
Time of possession / game	35:37	24:23
3rd-down conversion	53/112	33/97
3rd-down pct	47%	34%
4rd-down conversion	10/13	4/10





2022-23 Air Force Football Overall Team Statistics All games

	USAFA	OPP
4rd-down pct	77%	40%
Sacks by-Yards	8-66	8-16
Misc Yards	0	0
Touchdowns scored	32	16
Field goals - attempts	12-14	10-12
On-Side kicks	0-0	0-0
Red-zone scores	(27-30) 90%	(16-21) 76%
Red-zone touchdowns	(20-30) 67%	(9-21) 43%
PAT-attempts	(32-32) 100%	(15-16) 94%
2-point conversion-attempts	(0-0) 0%	(0-0) 0%
Attendance	147534	61229
Games / Avg per game	5/29507	3/20410
Neutral site games	-	1/33912

Score by Periods

Team	1st	2nd	3rd	4th	ОТ	тот
Air Force	71	62	69	58	0	260
Opponents	26	53	7	55	0	141





Rushing

Player	gp	att	gain	loss	net	avg	td	lg	avg/g
Brad Roberts	9	207	1085	7	1078	5.2	13	71	119.8
John Lee Eldridge III	9	66	586	12	574	8.7	2	60	63.8
Haaziq Daniels	9	94	495	48	447	4.8	5	40	49.7
Emmanuel Michel	7	33	170	4	166	5.0	2	26	23.7
Omar Fattah	8	25	113	0	113	4.5	0	11	14.1
Jalen Johnson	5	2	102	0	102	51.0	1	80	20.4
Dane Kinamon	3	5	98	0	98	19.6	1	71	32.7
Zachary Larrier	4	12	70	10	60	5.0	0	28	15.0
Jet Harris	2	13	59	0	59	4.5	0	9	29.5
Jensen Jones	5	11	54	0	54	4.9	1	15	10.8
Ben Jefferson	9	4	54	3	51	12.8	0	48	5.7
Aiden Calvert	3	4	45	0	45	11.3	1	15	15.0
Owen Burk	5	16	45	2	43	2.7	0	9	8.6
Ben Brittain	4	3	25	0	25	8.3	0	19	6.3
DeAndre Hughes	5	10	26	3	23	2.3	0	7	4.6
Amari Terry	9	1	14	0	14	14.0	0	14	1.6
Cannon Turner	2	2	12	0	12	6.0	0	9	6.0
Wesley Erwin	1	1	5	0	5	5.0	0	5	5.0
Kale Gibbs	1	1	4	0	4	4.0	0	4	4.0
Sione Angilau	1	1	2	0	2	2.0	0	2	2.0
Cade Harris	4	1	2	0	2	2.0	0	2	0.5
Team	9	16	0	57	-57	-3.6	0	0	-6.3
Total	9	528	3066	146	2920	5.5	26	80	324.4
Opponents	9	278	1248	159	1089	3.9	10	40	121.0

Punt Returns

Player	no.	yds	avg	td	lg
Amari Terry	1	4	4.0	0	4
Total	1	4	4.0	0	4
Opponents	7	39	5.6	0	15

Interceptions

Player	no.	yds	avg	td	lg
Camby Goff	3	25	8.3	0	14
Jayden Goodwin	1	14	14.0	0	14
Michael Mack II	1	11	11.0	0	11
Trey Taylor	1	15	15.0	0	15
Jamari Bellamy	1	8	8.0	0	8
Total	7	73	10.4	0	15
Opponents	2	22	11.0	0	14

Kick Returns

Player	no.	yds	avg	td	lg
Amari Terry	2	43	21.5	0	23
Total	2	43	21.5	0	23
Opponents	21	363	17.3	0	45

Fumble Returns

Player	no.	yds	avg	td	lg
Jayden Goodwin	1	4	4.0	0	4
TD Blackmon	1	0	0.0	0	0
Christopher Herrera	1	0	0.0	0	0
Michael Mack II	1	0	0.0	0	0
Alec Mock	1	0	0.0	0	0
William Westerling	1	0	0.0	0	0
Total	6	4	0.7	0	4
Opponents	9	0	0.0	0	0

Passing

Player	gp	effic	comp-att-int	pct	yds	td	lg	avg/g
Haaziq Daniels	9	146.2	33-70-2	47.1	677	5	80	75.2
Ben Brittain	4	551.0	1-2-0	50.0	80	1	80	20.0
Jensen Jones	5	0.0	0-1-0	0.0	0	0	0	0.0
Total	9	155.3	34-73-2	46.6	757	6	80	84.1
Opponents	9	123.0	114-192-7	59.4	1385	6	58	153.9

Receiving

Player	gp	no.	yds	avg	td	lg	avg/g
David Cormier	9	11	337	30.6	3	80	37.4
Amari Terry	9	6	119	19.8	1	40	13.2
Kyle Patterson	7	3	32	10.7	0	11	4.6
Brandon Engel	9	3	40	13.3	0	15	4.4
Zachary Larrier	4	2	31	15.5	0	37	7.8
Dane Kinamon	3	2	88	44.0	1	80	29.3
Cade Harris	4	2	45	22.5	1	41	11.3
DeAndre Hughes	5	1	22	22.0	0	22	4.4
Ben Jefferson	9	1	17	17.0	0	17	1.9
John Lee Eldridge III	9	1	4	4.0	0	4	0.4
James Bryant	9	1	7	7.0	0	7	0.8
Caleb Rillos	9	1	15	15.0	0	15	1.7
Total	9	34	757	22.3	6	80	84.1
Opponents	9	114	1385	12.1	6	58	153.9





2022-23 Air Force Football **Individual Statistics** All games

Scoring											Total Offense	2									
					PAT	-					Player		g	plays	s rus	sh	ра	SS	total	av	g/g
Player		td	fg	kick	rush	rcv	pass	dxp	saf	pts	Haaziq Daniel	s	9	164	447	'	67	7	1124	124	4.9
Brad Roberts		13			-	-	-	-	-	78	Brad Roberts		9	207	107	8	0		1078	119	9.8
Matthew Dapore		-	12-1-	1 26-26	-	-	-	-	-	62	John Lee Eldri	dge l	II 9	66	574		0		574	63.	8
Haaziq Daniels		5			-	-	-	-	-	30	Emmanuel Mi	chel	7	33	166	;	0		166	23.	7
David Cormier		3			-	-	-	-	-	18	Omar Fattah		8	25	113	;	0		113	14.	1
Dane Kinamon		2			-	-	-	-	-	12	Ben Brittain		4	5	25		80		105	26.	3
John Lee Eldridge	Ш	2			-	-	-	-	-	12	Jalen Johnson		5	2	102		0		102	20.	4
Emmanuel Michel		2			-	-	-	-	-	12	Dane Kinamo	n	3	5	98		0		98	32.	7
Anthony Rodrigue	z	-		- 6-6	-	-	-	-	-	6	Zachary Larri	er	4	12	60		0		60	15.	0
Jensen Jones		1			-	-	-	-	-	6	Jet Harris		2	13	59		0		59	29.	5
Amari Terry		1			-	-	-	-	-	6	Jensen Jones		5	12	54		0		54	10.	8
Jalen Johnson		1			-	-	-	-	-	6	Ben Jefferson		9	4	51		0		51	5.7	
Aiden Calvert		1			-	-	-	-	-	6	Aiden Calvert		3	4	45		0		45	15.	0
Cade Harris		1			-	-	-	-	-	6	Owen Burk	k		16	43		0		43	8.6	,
Total		32	12-14	32-32	0	0	0	0	0	260	DeAndre Hug	hes	nes 5		23		0		23	4.6)
Opponents		16	10-12	15-16	0	0	0	0	0	141	Amari Terry		9	1	14		0		14	1.6	,
				1							Cannon Turne	er	2	2	12		0		12	6.0	I
Field Goals						,					Wesley Erwin		1	1	5		0		5	5.0	1
Player	1	fg	pct. 0	1-19 20-	29 30	-39 '	40-49	50-9	9	g blk	Kale Gibbs		1	1	4		0		4	4.0	ł.
Matthew Dapore	12-14	4 8	35.7	0-0 3-	3 3	-3	3-4	3-4	5	4 0	Sione Angilau		1	1	2		0		2	2.0	ł
Opponents	10-1	28	3.3	0-0 3-	3 4	-5	2-2	1-2	: 5	10	Cade Harris		4	1	2		0		2	0.5)
											Team		9	0	-57		0		-57	-6.3	3
FG Sequence											Total		9	601	292	20	75	7	3677	40	8.6
Team Name			Air Fo				onent	s			Opponents		9	470	108	39	13	85	2474	274	4.9
UNI			(30),(3			(28),	.52				-										
Colorado			(54),(4	7)	((41)					Punting										
Wyoming			53			(20)					Player	no.	yd			<u> </u>	tb	fc	i20 !	50+	blk
Nevada			(41),(•							Carson Bay	20	809	40	.5 5	59	3	3	8	2	0
Navy			(23),(2			(37),					Luke Freer	2	95	47	-	18	0	0	1 (0	0
Utah St.			(40),(51)		(30),	(30)				Team	1	45	45	.0 0)	0	0	0	0	1
Army West Point			(35),4	9,(26)							Total 23 949) 41	.3 5	59	3	3	9	2	1	
Boise St.						(42),	(29),(51),(3	(9		Opponents	42	184	17 44	.0 6	58	5	19	9	B	0

Numbers in (parentheses) indicate field goal was made

Kickoffs

Player	no.	yds	avg	tb	ob	retn	net	ydln
Matthew Dapore	41	2421	59.0	18	1			
Luke Wieland	10	612	61.2	4	1			
John Olson	2	114	57.0	1	0			
Reagan Tubbs	1	55	55.0	0	0			
Total	54	3202	59.3	23	2	21	38.2	26
Opponents	34	2175	64.0	26	0	2	40.1	24





2022-23 Air Force Football Individual Statistics All games

All Purpose

Player	g	rush	rcv	pr	kr	ir	total	avg/g
Brad Roberts	9	1078	0	0	0	0	1078	119.8
John Lee Eldridge III	9	574	4	0	0	0	578	64.2
Haaziq Daniels	9	447	0	0	0	0	447	49.7
David Cormier	9	0	337	0	0	0	337	37.4
Dane Kinamon	3	98	88	0	0	0	186	62.0
Amari Terry	9	14	119	4	43	0	180	20.0
Emmanuel Michel	7	166	0	0	0	0	166	23.7
Omar Fattah	8	113	0	0	0	0	113	14.1
Jalen Johnson	5	102	0	0	0	0	102	20.4
Zachary Larrier	4	60	31	0	0	0	91	22.8
Ben Jefferson	9	51	17	0	0	0	68	7.6
Jet Harris	2	59	0	0	0	0	59	29.5
Jensen Jones	5	54	0	0	0	0	54	10.8
Cade Harris	4	2	45	0	0	0	47	11.8
Aiden Calvert	3	45	0	0	0	0	45	15.0
DeAndre Hughes	5	23	22	0	0	0	45	9.0
Owen Burk	5	43	0	0	0	0	43	8.6
Brandon Engel	9	0	40	0	0	0	40	4.4
Kyle Patterson	7	0	32	0	0	0	32	4.6
Camby Goff	9	0	0	0	0	25	25	2.8
Ben Brittain	4	25	0	0	0	0	25	6.3
Caleb Rillos	9	0	15	0	0	0	15	1.7
Trey Taylor	9	0	0	0	0	15	15	1.7
Jayden Goodwin	9	0	0	0	0	14	14	1.6
Cannon Turner	2	12	0	0	0	0	12	6.0
Michael Mack II	9	0	0	0	0	11	11	1.2
Jamari Bellamy	9	0	0	0	0	8	8	0.9
James Bryant	9	0	7	0	0	0	7	0.8
Wesley Erwin	1	5	0	0	0	0	5	5.0
Kale Gibbs	1	4	0	0	0	0	4	4.0
Sione Angilau	1	2	0	0	0	0	2	2.0
Team	9	-57	0	0	0	0	-57	-6.3
Total	9	2920	757	4	43	73	3797	421.9
Opponents	9	1089	1385	39	363	22	2898	322.0





2022-23 Air Force Football Overall Defense Statistics All games

Team Defense

			Tackles S		Sacks	Pass	se	Fumble	blkd				
##	Player	gp	ua	а	tot	tfl/yds	no-yds	int-yds	brup	qbh	fr-yds	ff	kick sa
7	Trey Taylor	9	35	19	54	4-18	1-15	1-15	2	•		•	•
27	TD Blackmon	9	26	25	51	9-54	3.5-32		1	2	1-0	2	
40	Alec Mock	7	17	28	45	4-11			1	4	1-0		•
26	Vince Sanford	9	15	25	40	3-5			2	7			
9	Michael Mack II	9	27	11	38	2.5-7		1-11	3		1-0		
16	Jayden Goodwin	9	16	16	32			1-14	3		1-4	1	
11	Camby Goff	9	15	16	31			3-25	8	1			
8	Bo Richter	9	6	17	23	5.5-20				2			
49	Christopher Herrera	9	7	16	23	1.5-8	1-7			1	1-0		
35	Johnathan Youngblood	8	7	15	22					•		1	
96	Payton Zdroik	9	11	8	19	3.5-15	1.5-10			1			
25	Jamari Bellamy	9	12	6	18	0.5-2		1-8					
2	Eian Castonguay	9	10	8	18	0.5-1			3				•
48	Jayden Thiergood	6	9	6	15	3.5-5				1			
13	PJ RAMSEY	7	4	5	9	2-11	1-2						
17	CJ Boyd	9	5	2	7								
98	Kalawai'a Pescaia	9		5	5	0.5-2				•			
0	Trey Williams	8	2	3	5								
10	Jalen Mergerson	8	2	3	5								
5	Corey Collins	5	3	1	4								
32	Osaro Aihie	9	1	3	4					1			
20	Jake Smith	9	2	2	4					•			
15	Jake Martin	9	2	1	3								
44	Omar Fattah	8	3		3								
22	Jerome Gaillard, Jr.	8	1	2	3								
74	James Tomasi	3		3	3								
3	Cameron Breier	8	1	1	2								
46	Elijah Sanders	3	1	1	2					•			
19	Tristan Bentley	1		1	1								
18	Jace Waters	2	1		1								
3	Nate Polk	2		1	1								
20	Brad Roberts	9	1		1								
19	Rocky Beers	8	1		1							1	
12	Patrick Dahlen	9		1	1								
44	Alesandro Maxwell	2	1		1								
29	Jacob Tafoya	2	1		1					•			
34	Nasir Rashid	1		1	1								
30	Tyme Collins	2	1		1					•			
6	Matthew Malloy	1		1	1								
47	Robert Mbroh	2		1	1					•			
7	David Cormier	9	1		1							_	
			i						i		·i		;





2022-23 Air Force Football Overall Defense Statistics All games

				Tackles			Sacks	Pass	se	Fumbl	es	blkd		
##	Player	gp	ua	а	tot	tfl/yds	no-yds	int-yds	brup	qbh	fr-yds	ff	kick	saf
94	Kaleb Tompkins	3	1		1	1-1				•		•		
45	Matt Devine	1	1		1							•		
41	K.C. Beard	2							1			•		
27	Ben Jefferson	9							1	•		•		
28	William Westerling	3								•	1-0	•		
	Totals	9	249	254	503	41-160	8-66	7-73	25	20	6-4	5	0	0
	Opponents	9	347	308	655	31-78	8-16	2-22	9	11	9-0	8	1	0





2022-23 Air Force Football Individual Game Highs All games

Air Force - Individual Game Highs

RUSHES	33	Brad Roberts vs Army West Point (N) (11/05/2022)
YARDS RUSHING	174	Brad Roberts vs Colorado (09/10/2022)
TD RUSHES	4	Brad Roberts at UNLV (10/15/2022)
LONG RUSH	80	Jalen Johnson vs UNI (09/03/2022)
PASS ATTEMPTS	14	Haaziq Daniels at Wyoming (09/16/2022)
PASS COMPLETIONS	7	Haaziq Daniels at Wyoming (09/16/2022)
YARDS PASSING	156	Haaziq Daniels vs Navy (10/01/2022)
TD PASSES	2	Haaziq Daniels at Wyoming (09/16/2022)
LONG PASS	80	Ben Brittain vs Nevada (09/23/2022)
	80	Haaziq Daniels vs UNI (09/03/2022)
RECEPTIONS	4	David Cormier vs Army West Point (N) (11/05/2022)
YARDS RECEIVING	120	David Cormier vs Navy (10/01/2022)
TD RECEPTIONS	1	
	1	David Cormier vs Navy (10/01/2022)
	1	David Cormier vs Nevada (09/23/2022)
	1	Cade Harris at Wyoming (09/16/2022)
	1	David Cormier at Wyoming (09/16/2022)
	1	Dane Kinamon vs UNI (09/03/2022)
LONG RECEPTION	80	David Cormier vs Nevada (09/23/2022)
	80	Dane Kinamon vs UNI (09/03/2022)
PUNTS	5	Carson Bay at Wyoming (09/16/2022)
PUNTING AVG	47.5	Luke Freer vs Boise St. (10/22/2022)
LONG PUNT	59	Carson Bay vs Navy (10/01/2022)
PUNTS INSIDE 20	3	Carson Bay at Wyoming (09/16/2022)
LONG PUNT RETURN	4	,
LONG KICKOFF RETURN	23	Amari Terry at Utah St. (10/08/2022)
TACKLES	13	Alec Mock vs Navy (10/01/2022)
SACKS	1	Trey Taylor vs Army West Point (N) (11/05/2022)
	1	TD Blackmon at UNLV (10/15/2022)
	1	PJ RAMSEY at UNLV (10/15/2022)
	1	
	1	
,		
	1	Payton Zdroik vs Colorado (09/10/2022)





Air Force - Game Highs

RUSHES	76	at UNLV (10/15/2022)
YARDS RUSHING	582	UNI (09/03/2022)
YARDS PER RUSH	9.4	UNI (09/03/2022)
TD RUSHES	6	at UNLV (10/15/2022)
PASS ATTEMPTS	14	at Wyoming (09/16/2022)
PASS COMPLETIONS	7	at Wyoming (09/16/2022)
YARDS PASSING	156	Navy (10/01/2022)
YARDS PER PASS	26.7	Nevada (09/23/2022)
TD PASSES	2	at Wyoming (09/16/2022)
TOTAL PLAYS	79	at UNLV (10/15/2022)
TOTAL OFFENSE	691	UNI (09/03/2022)
YARDS PER PLAY	10.2	UNI (09/03/2022)
POINTS	48	UNI (09/03/2022)
	48	Nevada (09/23/2022)
SACKS BY	2	vs Army West Point (N) (11/05/2022)
	2	at UNLV (10/15/2022)
FIRST DOWNS	30	Nevada (09/23/2022)
PENALTIES	7	at Utah St. (10/08/2022)
PENALTY YARDS	58	at Utah St. (10/08/2022)
TURNOVERS	3	Colorado (09/10/2022)
PUNTS	5	at Wyoming (09/16/2022)
	5	Boise St. (10/22/2022)
PUNTING AVG	46.0	Colorado (09/10/2022)
LONG PUNT	59	Navy (10/01/2022)
PUNTS INSIDE 20	3	
LONG PUNT RETURN	4	vs Army West Point (N) (11/05/2022)





2022-23 Air Force Football Opponent Individual Match Highs All games

Opponent - Individual Game Highs

RUSHES21jernel Jones vs. Army West Point (N) (11/05/2022)YARDS RUSHING109Calvin Tyler Jr. at Utah St. (10/08/2022)TD RUSHES2Toa Taua vs. Nevada (09/23/2022)PASS ATTEMPTS32Theo Day vs. UNI (09/03/2022)PASS OMPLETIONS20Theo Day vs. UNI (09/03/2022)YARDS RASES20Theo Day vs. UNI (09/03/2022)YARDS PASSING20Theo Day vs. UNI (09/03/2022)YARDS PASSING20Cooper Legas at Utah St. (10/08/2022)LONG PASS58Nate Cox. vs. Nevada (09/23/2022)RECEPTIONS8Brian Cobbs at Utah St. (10/08/2022)LONG PASS58Nate Cox. vs. Nevada (09/23/2022)TD RECEPTIONS8Brian Cobbs at Utah St. (10/08/2022)TD RECEPTIONS11Ricky White at UNLV (01/05/2022)TD RECEPTIONS12Ricky White at UNLV (01/05/2022)TD RECEPTIONS13Brian Cobbs at Utah St. (10/08/2022)TD RECEPTIONS14Ricky White at UNLV (09/03/2022)LONG RECEPTION58Jamal Beil vs. Nevada (09/23/2022)LONG RECEPTION59Jonah Dalmas vs. Boise St. (10/22/2022)PUNTS INSIDE 2032Colorada (09/10/2022)LONG PUNT RE		1	
TD RUSHES2Toa Taua vs Nevada (09/23/2022)LONG RUSH40Toa Taua vs Nevada (09/23/2022)PASS ATTEMPTS32Theo Day vs UNI (09/03/2022)PASS COMPLETIONS20Theo Day vs UNI (09/03/2022)YARDS PASSING286Theo Day vs UNI (09/03/2022)TD PASSES2Cooper Legas at Utah St. (10/08/2022)LONG PASS58Nate Cox vs Nevada (09/23/2022)LONG PASS58Nate Cox vs Nevada (09/23/2022)RECEPTIONS8Brian Cobbs at Utah St. (10/08/2022)YARDS RECEIVING136Brian Cobbs at Utah St. (10/08/2022)TD RECEPTIONS8Brian Cobbs at Utah St. (10/08/2022)YARDS RECEIVING136Brian Cobbs at Utah St. (10/08/2022)TD RECEPTIONS1Rick White at UNLV (10/15/2022)1Terrell Vaughn at Utah St. (10/08/2022)1Terrell Vaughn at Utah St. (10/08/2022)1Terrell Vaughn at Utah St. (10/08/2022)1Terrell Vaughn at Utah St. (10/08/2022)1Logan Wolf vs UNI (09/03/2022)1Logan Wolf vs UNI (09/03/2022)1Logan Wolf vs Nevada (09/12/2022)1Logan Wolf vs Nevada (09/12/2022)1Logan Wolf vs Nevada (09/12/2022)1Logan Wolf vs Nevada (09/12/2022)2Nath Dalmas vs Boise St. (10/22/2022)2PUNTS7Billy Boehlke vs Army West Point (N) (11/05/2022)2Cooper Jonas at Utah St. (10/08/2022)2Cooper Jonas at Utah St. (10/08/2022)2Cooper Jones at Utah S	RUSHES	21	Jemel Jones vs Army West Point (N) (11/05/2022)
LONG RUSH40Toa Taua vs Nevada (09/23/2022)PASS ATTEMPTS32Theo Day vs UNI (09/03/2022)PASS COMPLETIONS20Theo Day vs UNI (09/03/2022)YARDS PASSING266Theo Day vs UNI (09/03/2022)TD PASSES2Cooper Legas at Utah St. (10/08/2022)LONG PASS58Nate Cox vs Nevada (09/23/2022)LONG PASS58Nate Cox vs Nevada (09/23/2022)RECEPTIONS8Brian Cobbs at Utah St. (10/08/2022)YARDS RECEIVING10Brian Cobbs at Utah St. (10/08/2022)TD RECEPTIONS1Ricky White at UNLY (10/15/2022)TD RECEPTIONS1Ricky White at UNLY (10/08/2022)LONG RECEPTIONS1Ricky White at UNLY (10/08/2022)LONG RECEPTIONS1Ricky White at UNA St. (10/08/2022)LONG RECEPTION58Jamaal Bell vs Nevada (09/23/2022)LONG RECEPTION59Jamaal Bell vs Nevada (09/23/2022)LONG RECEPTION59Jamaal Bell vs Nevada (09/23/2022)PUNTS7Billy Boehike vs Army West Point (N) (11/05/2022)LONG FIELD GOALS51Jonah Dalmas vs Boise St. (10/22/2022)PUNTS7Billy Boehike vs Navy (10/01/2022)PUNTS INSIDE 2026Cooper Jones at Utah St. (10/08/2022)LONG PUNT68Kellen Grave de Peralta vs Navy (10/01/2022)DUNT INSIDE 2020Cooper Jones at Utah St. (10/02/202)LONG PUNT68Kellen Grave de Peralta vs Navy (10/01/2022)LONG PUNT RETURN15Cooper Jones at Utah St. (10/02/202) <t< th=""><th></th><th>109</th><th></th></t<>		109	
PASS ATTEMPTS32Theo Day vs UNI (09/03/2022)PASS COMPLETIONS20Theo Day vs UNI (09/03/2022)YARDS PASSING286Theo Day vs UNI (09/03/2022)TD PASSES2Cooper Legas at Utah St. (10/08/2022)LONG PASS58Nate Cox vs Nevada (09/23/2022)LONG PASS58Nate Cox vs Nevada (09/23/2022)RECEPTIONS8Brian Cobbs at Utah St. (10/08/2022)YARDS RECEIVING136Brian Cobbs at Utah St. (10/08/2022)TD RECEPTIONS1Ricky White at UNLV (10/15/2022)TD RECEPTIONS1Ricky White at UNLV (10/15/2022)UD RECEPTIONS1Ricky White at UNLV (10/15/2022)TD RECEPTIONS1Ricky White at UNLV (10/15/2022)TD RECEPTIONS1Ricky White at UNLV (10/15/2022)LONG RECEPTION15Jamaal Bell vs Nevada (09/23/2022)LONG RECEPTION58Jamaal Bell vs Nevada (09/23/2022)LONG RECEPTION59Jamaal Bell vs Nevada (09/23/2022)LONG RECEPTION51Jonah Dalmas vs Boise St. (10/22/2022)LONG FIELD GOALS51Jonah Dalmas vs Boise St. (10/22/2022)PUNTS7Rilly Boehlke vs Army West Point (N) (11/05/2022)LONG PUNT68Kellen Grave de Peralta vs Navy (100/1/2022)LONG PUNT RETURN15Cooper Jones at Utah St. (10/08/2022)LONG PUNT RETURN15Cooper Jones at Utah St. (10/22/2022)LONG FUNT RETURN45Nikko Reed vs Colorado (09/10/2022)LONG PUNT RETURN15Cooper Jones at UNI (09/03/2022)<	TD RUSHES	2	Toa Taua vs Nevada (09/23/2022)
PASS COMPLETIONS20Theo Day vs UNI (09/03/2022)YARDS PASSING286Theo Day vs UNI (09/03/2022)TD PASSES2Cooper Legas at Utah St. (10/08/2022)LONG PASS58Nate Cox vs Nevada (09/23/2022)LONG PASS58Nate Cox vs Nevada (09/23/2022)YARDS RECEIVING136Brian Cobbs at Utah St. (10/08/2022)YARDS RECEIVING136Brian Cobbs at Utah St. (10/08/2022)TD RECEPTIONS8Brian Cobbs at Utah St. (10/08/2022)YARDS RECEIVING136Brian Cobbs at Utah St. (10/08/2022)TD RECEPTIONS1Ricky White at UNLV (10/15/2022)TD RECEPTIONS1Ricky White at UNLV (10/15/2022)TERECEPTIONS1Ricky White at UNLV (10/08/2022)TEVENDWEICH AT WORMING (09/16/2022)1Logan Wolf vs UNI (09/03/2022)LONG RECEPTION58Jamaal Bell vs Nevada (09/23/2022)LONG RECEPTION58Jamaal Bell vs Nevada (09/23/2022)LONG FIELD GOALS51Jonah Dalmas vs Boise St. (10/22/2022)LONG FIELD GOALS51Jonah Dalmas vs Boise St. (10/22/2022)PUNTS7Billy Boehlke vs Army West Point (N) (11/05/2022)PUNTING AVG52.7Kellen Grave de Peraita vs Navy (10/01/2022)LONG PUNT68Kellen Grave de Peraita vs Navy (10/01/2022)LONG PUNT RETURN15Cooper Jones at Utah St. (10/08/2022)LONG PUNT RETURN15Cooper Jones at Utah St. (10/08/2022)LONG PUNT RETURN2020LONG PUNT RETURN2020 <td< th=""><th>LONG RUSH</th><th>-</th><th></th></td<>	LONG RUSH	-	
YARDS PASSING286Theo Day vs UNI (09/03/2022)TD PASSES2Coope Legs at Utah St. (10/08/2022)LONG PASS58Nate Cox vs Nevada (09/23/2022)RECEPTIONS58Brian Cobbs at Utah St. (10/08/2022)YARDS RECEIVING136Brian Cobbs at Utah St. (10/08/2022)TD RECEPTIONS1Ricky White at UNLV (10/15/2022)TD RECEPTIONS1Ricky White at UNLV (10/15/2022)TERELEPTIONS1Ricky White at UNLV (10/15/2022)TOR RECEPTION58Jamaal Bell vs Nevada (09/23/2022)LONG RECEPTION58Jamaal Bell vs Nevada (09/23/2022)PUNTS7Billy Boehike vs Army West Point (N) (11/05/2022)PUNTS7Billy Boehike vs Army West Point (N) (11/05/2022)PUNTING AVG52.7Kellen Grave de Peralta vs Navy (10/01/2022)PUNTS3Cael Loecher vs UNI (09/03/2022)PUNTS NISIDE 203Cael Loecher vs UNI (09/12022)LONG PUNT RETURN15Cooper Jones at Utah St. (10/28/2022)LONG PUNT RETURN45Nikko Reed vs Colorado (09/10/2022)LONG KICKOFF RETURN45Nikko Reed vs Colorado (09/10/2022)LONG KICKOFF RETURN45Nikko Reed vs Colorado (09/10/2022)LONG PUNT RETURN15Cooper Jones at Utah St. (10/28/2022) <th>PASS ATTEMPTS</th> <th>32</th> <th>Theo Day vs UNI (09/03/2022)</th>	PASS ATTEMPTS	32	Theo Day vs UNI (09/03/2022)
TD PASSES2Cooper Legas at Utah St. (10/08/2022) The Day vs UNI (09/03/2022)LONG PASS558Nate Cox vs Nevada (09/23/2022)RECEPTIONS8Brian Cobbs at Utah St. (10/08/2022)YARDS RECEIVING136Brian Cobbs at Utah St. (10/08/2022)TD RECEPTIONS1Ricky White at UNLV (10/15/2022)TD RECEPTIONS1Ricky White at UNLV (10/15/2022)1Brian Cobbs at Utah St. (10/08/2022)1Brian Cobbs at Utah St. (10/08/2022)1Terrell Vaughn at Utah St. (10/08/2022)1Terrell Vaughn at Utah St. (10/08/2022)1Terrell Vaughn at Utah St. (10/08/2022)1Sergio Morarcy vs UNI (09/03/2022)1Logan Wolf vs UNI (09/03/2022)1Sergio Morarcy vs UNI (09/03/2022)1Sergio Morarcy vs UNI (09/03/2022)1Jonah Dalmas vs Boise St. (10/22/2022)1Jonah Dalmas vs Boise St. (10/22/2022)2PUNTING AVG2S2.72Rellen Grave de Peralta vs Navy (10/01/2022)2LONG PUNT6Kellen Grave de Peralta vs Navy (10/01/2022)2LONG FRETURN45Nikko Reed vs Colorado (09/10/2022)2LONG KICKOFF RETURN45Nikko Reed vs Colorado (09/10/2022)2Adutin Ajiake at UNLY (10/15/2022)3SACKS2Demitri Washington vs Boise St. (10/22/2022)3Cooper Jones at Utah St. (10/02/2022)4Advin Ajiake at UNLY (10/15/2022)3Cael Loecher vs UNI (09/	PASS COMPLETIONS	20	Theo Day vs UNI (09/03/2022)
2Theo Day vs UNI (09/03/2022)LONG PASS58Nate Cox vs Nevada (09/23/2022)RECEPTIONS8Brian Cobbs at Utah St. (10/08/2022)YARDS RECEIVING136Brian Cobbs at Utah St. (10/08/2022)TD RECEPTIONS1Ricky White at UNLV (10/15/2022)TD RECEPTIONS1Brian Cobbs at Utah St. (10/08/2022)1Brian Cobbs at Utah St. (10/08/2022)1Terrell Vaughn at Utah St. (10/08/2022)1Treyton Welch at Wyoming (09/16/2022)1Logan Wolf vs UNI (09/03/2022)1Sergio Morancy vs UNI (09/03/2022)1Sergio Morancy vs UNI (09/03/2022)1Sergio Morancy vs UNI (09/03/2022)1Sergio Morancy vs UNI (09/03/2022)1Long RECEPTION58Jamaal Bell vs Nevada (09/23/2022)1Long FIELD GOALS1Jonah Dalmas vs Boise St. (10/22/2022)1Dorah Dalmas vs Boise St. (10/22/2022)2Nor Punts7Billy Boehlke vs Army West Point (N) (11/05/2022)2Asthon Logan vs Colorado (09/10/2022)2Nikko Reed vs Colorado (09/10/2022)2Dong Punt Retrupn68Kellen Grave de Peralta vs Navy (10/01/2022)2Dong Punt Retrupn68Nikko Reed vs Colorado (09/10/2022)2Dong KiCKOFF RETURN45Nikko Reed vs Colorado (09/10/2022)2Adstin Ajjake at UNLV (10/15/2022)3SackS2Demitri Washington vs Boise St. (10/22/2022)3Addre vs Colora	YARDS PASSING	286	Theo Day vs UNI (09/03/2022)
LONG PASS58Nate Cox vs Nevada (09/23/2022)RECEPTIONS8Brian Cobbs at Utah St. (10/08/2022)YARDS RECEIVING136Brian Cobbs at Utah St. (10/08/2022)TD RECEPTIONS1Ricky White at UNLV (10/15/2022)TD RECEPTIONS1Ricky White at UNLV (10/15/2022)1Brian Cobbs at Utah St. (10/08/2022)1Treryell Vaughn at Utah St. (10/08/2022)1Image Comparison1Ricky White at UNLV (10/15/2022)1Sergio Morancy vs UNI (09/03/2022)1Logan Wolf vs UNI (09/03/2022)1Sergio Morancy vs UNI (09/03/2022)1Jonah Dalmas vs Boise St. (10/22/2022)1Jonah Dalmas vs Boise St. (10/22/2022)PUNTS78Billy Boehlke vs Army West Point (N) (11/05/2022)PUNTING AVG52.71Kellen Grave de Peralta vs Navy (10/01/2022)1LONG PUNT68Kellen Grave de Peralta vs Navy (10/01/2022)1Cooper Jones at Utah St. (10/08/2022)1LONG FURT RETURN15Cooper Jones at Utah St. (10/08/2022)10NG FULT RETURN4515Nikko Reed vs Colorado (09/10/2022)10NG FULT S220Austin Ajiake at UNLV (10/15/2022)3SACKS20Austin Ajiake at UNLV (10/15/2022)3Cael Loecher vs UNI (09/03/2022)3Cael Caer II vs Army West Point (N) (11/05/2022)3Cael Care II vs Army West Point (N) (11/05/2022)3Cael Caer II vs Army West P	TD PASSES	2	Cooper Legas at Utah St. (10/08/2022)
RECEPTIONS8Brian Cobbs at Utah St. (10/08/2022)YARDS RECEIVING136Brian Cobbs at Utah St. (10/08/2022)TD RECEPTIONS1Ricky White at UNLV (10/15/2022)TD RECEPTIONS1Ricky White at UNLV (10/15/2022)1Brian Cobbs at Utah St. (10/08/2022)1Terrell Vaughn at Utah St. (10/08/2022)1Terrell Vaughn at Utah St. (10/08/2022)1Terrell Vaughn at Utah St. (10/08/2022)1Logan Wolf vs UNI (09/03/2022)21Sergio Morancy vs UNI (09/03/2022)21Sergio Morancy vs UNI (09/03/2022)211Jonah Dalmas vs Boise St. (10/22/2022)212121313141414141414151515141414141515151414141414141515151414141414141414141		2	Theo Day vs UNI (09/03/2022)
YARDS RECEIVING136Brian Cobbs at Utah St. (10/08/2022)TD RECEPTIONS1Ricky White at UNLV (10/15/2022)Tarell Vaughn at Utah St. (10/08/2022)1Terrell Vaughn at Utah St. (10/08/2022)1Terrell Vaughn at Utah St. (10/08/2022)1Terrell Vaughn at Utah St. (10/08/2022)1Logar Wolf vs UNI (09/03/2022)1Sergio Morancy vs UNI (09/03/2022)LONG RECEPTION58Jamaal Bell vs Nevada (09/23/2022)FIELD GOALS4Jonah Dalmas vs Boise St. (10/22/2022)LONG FIELD GOALS51Jonah Dalmas vs Boise St. (10/22/2022)PUNTS7Billy Boehike vs Army West Point (N) (11/05/2022)Ashton Logan vs Colorado (09/10/2022)PUNTING AVG52.7Kellen Grave de Peralta vs Navy (10/01/2022)PUNTS INSIDE 203Cael Loecher vs UNI (09/03/2022)LONG KICKOFF RETURN45Nikko Reed vs Colorado (09/10/2022)TACKLES20Austin Ajiake at UNLV (10/15/2022)SACKS2Demitri Washington vs Boise St. (10/22/2022)TACKLES FOR LOSS2Andre Carter II vs Army West Point (N) (11/05/2022)Demitri Washington vs Boise St. (10/22/2022)TACKLES FOR LOSS2Andre Carter II vs Army West Point (N) (11/05/2022)Demitri Washington vs Boise St. (10/22/2022)TACKLES FOR LOSS2Andre Carter II vs Army West Point (N) (11/05/2022)Edwin Dearman vs UNI (09/03/2022)INTERCEPTIONS1 <td< th=""><th>LONG PASS</th><th>58</th><th>Nate Cox vs Nevada (09/23/2022)</th></td<>	LONG PASS	58	Nate Cox vs Nevada (09/23/2022)
TD RECEPTIONS1Ricky White at UNLV (10/15/2022) Brian Cobbs at Utah St. (10/08/2022) Terrell Vaughn at Utah St. (10/08/2022) Terrell Vaughn at Utah St. (10/08/2022) Logan Wolf vs UNI (09/03/2022) Sergio Morancy vs UNI (09/03/2022)LONG RECEPTION58Jamaal Bell vs Nevada (09/23/2022)FIELD GOALS4Jonah Dalmas vs Boise St. (10/22/2022)LONG FIELD GOALS51Jonah Dalmas vs Boise St. (10/22/2022)PUNTS7Billy Boehlke vs Army West Point (N) (11/05/2022)PUNTS7Sergio Morave vs UNI (09/03/2022)PUNTING AVG52.7Kellen Grave de Peralta vs Navy (10/01/2022)LONG PUNT68Kellen Grave de Peralta vs Navy (10/01/2022)PUNTS INSIDE 203Cael Loecher vs UNI (09/03/2022)LONG KICKOFF RETURN45Nikko Reed vs Colorado (09/10/2022)LONG KICKOFF RETURN45Nikko Reed vs Colorado (09/10/2022)TACKLES20Austin Ajiake at UNLV (10/15/2022)SACKS2Demitri Washington vs Boise St. (10/22/2022)TACKLES FOR LOSS2Andre Carter II vs Army West Point (N) (11/05/2022)INTERCEPTIONS1Marquel Broughton vs Army West Point (N) (11/05/2022)	RECEPTIONS	8	Brian Cobbs at Utah St. (10/08/2022)
Brian Cobbs at Utah St. (10/08/2022)1Terrell Vaughn at Utah St. (10/08/2022)1Treyton Welch at Wyoming (09/16/2022)1Logan Wolf vs UNI (09/03/2022)2LONG RECEPTION58Jamaal Bell vs Nevada (09/23/2022)FIELD GOALS4Jonah Dalmas vs Boise St. (10/22/2022)PUNTS7878787879PUNTS787878878999101010101111121314141515151616171818191010101010111213141415151616171818191919101010101112131414151516161718<	YARDS RECEIVING	136	Brian Cobbs at Utah St. (10/08/2022)
Image: space s	TD RECEPTIONS	1	Ricky White at UNLV (10/15/2022)
Image: state in the state in		1	Brian Cobbs at Utah St. (10/08/2022)
Image: constant of the section of the secting of the secting of the secting of t		1	Terrell Vaughn at Utah St. (10/08/2022)
Image: constraint of the section of the secting of the secting of the secting of		1	Treyton Welch at Wyoming (09/16/2022)
LONG RECEPTION58Jamaal Bell vs Nevada (09/23/2022)FIELD GOALS4Jonah Dalmas vs Boise St. (10/22/2022)LONG FIELD GOALS51Jonah Dalmas vs Boise St. (10/22/2022)PUNTS7Billy Boehlke vs Army West Point (N) (11/05/2022)PUNTS7Ashton Logan vs Colorado (09/10/2022)PUNTING AVG52.7Kellen Grave de Peralta vs Navy (10/01/2022)LONG PUNT68Kellen Grave de Peralta vs Navy (10/01/2022)PUNTS INSIDE 203Cael Loecher vs UNI (09/03/2022)LONG PUNT RETURN15Cooper Jones at Utah St. (10/08/2022)LONG KICKOFF RETURN45Nikko Reed vs Colorado (09/10/2022)TACKLES20Austin Ajiake at UNLV (10/15/2022)SACKS2Demitri Washington vs Boise St. (10/22/2022)TACKLES FOR LOSS2Andre Carter II vs Army West Point (N) (11/05/2022)INTERCEPTIONS1Marquel Broughton vs Army West Point (N) (11/05/2022)		1	Logan Wolf vs UNI (09/03/2022)
FIELD GOALSI onah Dalmas vs Boise St. (10/22/2022)LONG FIELD GOALS51PUNTS7Billy Boehlke vs Army West Point (N) (11/05/2022)PUNTING AVG52.7Kellen Grave de Peralta vs Navy (10/01/2022)PUNTS INSIDE 2068LONG PUNT RETURN68LONG KICKOFF RETURN45Nikko Reed vs Colorado (09/10/2022)SACKS20Austin Ajiake at UNLV (10/15/2022)SACKS20Austin Ajiake at UNLV (10/15/2022)SACKS21Demitri Washington vs Boise St. (10/22/2022)INTERCEPTIONS11Marquel Broughton vs Army West Point (N) (11/05/2022)		1	Sergio Morancy vs UNI (09/03/2022)
LONG FIELD GOALS51Jonah Dalmas vs Boise St. (10/22/2022)PUNTS7Billy Boehlke vs Army West Point (N) (11/05/2022)PUNTING AVG52.7Kellen Grave de Peralta vs Navy (10/01/2022)LONG PUNT68Kellen Grave de Peralta vs Navy (10/01/2022)PUNTS INSIDE 203Cael Loecher vs UNI (09/03/2022)LONG PUNT RETURN15Cooper Jones at Utah St. (10/08/2022)LONG KICKOFF RETURN45Nikko Reed vs Colorado (09/10/2022)TACKLES20Austin Ajiake at UNLV (10/15/2022)SACKS22Demitri Washington vs Boise St. (10/22/2022)TACKLES FOR LOSS22Andre Carter II vs Army West Point (N) (11/05/2022)INTERCEPTIONS1Marquel Broughton vs Army West Point (N) (11/05/2022)	LONG RECEPTION	58	Jamaal Bell vs Nevada (09/23/2022)
PUNTS7Billy Boehlke vs Army West Point (N) (11/05/2022) Ashton Logan vs Colorado (09/10/2022)PUNTING AVG52.7Kellen Grave de Peralta vs Navy (10/01/2022)LONG PUNT68Kellen Grave de Peralta vs Navy (10/01/2022)PUNTS INSIDE 203Cael Loecher vs UNI (09/03/2022)LONG PUNT RETURN15Cooper Jones at Utah St. (10/08/2022)LONG KICKOFF RETURN45Nikko Reed vs Colorado (09/10/2022)SACKS20Austin Ajiake at UNLV (10/15/2022)SACKS20Demitri Washington vs Boise St. (10/22/2022)TACKLES FOR LOSS2Andre Carter II vs Army West Point (N) (11/05/2022)INTERCEPTIONS1Marquel Broughton vs Army West Point (N) (11/05/2022)	FIELD GOALS	4	Jonah Dalmas vs Boise St. (10/22/2022)
PUNTING AVG7Ashton Logan vs Colorado (09/10/2022)PUNTING AVG52.7Kellen Grave de Peralta vs Navy (10/01/2022)LONG PUNT68Kellen Grave de Peralta vs Navy (10/01/2022)PUNTS INSIDE 203Cael Loecher vs UNI (09/03/2022)LONG PUNT RETURN15Cooper Jones at Utah St. (10/08/2022)LONG KICKOFF RETURN45Nikko Reed vs Colorado (09/10/2022)TACKLES20Austin Ajiake at UNLV (10/15/2022)SACKS20Austin Ajiake at UNLV (10/15/2022)TACKLES FOR LOSS2Demitri Washington vs Boise St. (10/22/2022)INTERCEPTIONS1Marquel Broughton vs Army West Point (N) (11/05/2022)	LONG FIELD GOALS	51	Jonah Dalmas vs Boise St. (10/22/2022)
PUNTING AVG52.7Kellen Grave de Peralta vs Navy (10/01/2022)LONG PUNT68Kellen Grave de Peralta vs Navy (10/01/2022)PUNTS INSIDE 203Cael Loecher vs UNI (09/03/2022)LONG PUNT RETURN15Cooper Jones at Utah St. (10/08/2022)LONG KICKOFF RETURN45Nikko Reed vs Colorado (09/10/2022)TACKLES20Austin Ajiake at UNLV (10/15/2022)SACKS22Demitri Washington vs Boise St. (10/22/2022)TACKLES FOR LOSS2Demitri Washington vs Boise St. (10/22/2022)INTERCEPTIONS1Marquel Broughton vs Army West Point (N) (11/05/2022)	PUNTS	7	Billy Boehlke vs Army West Point (N) (11/05/2022)
LONG PUNT68Kellen Grave de Peralta vs Navy (10/01/2022)PUNTS INSIDE 203Cael Loecher vs UNI (09/03/2022)LONG PUNT RETURN15Cooper Jones at Utah St. (10/08/2022)LONG KICKOFF RETURN45Nikko Reed vs Colorado (09/10/2022)TACKLES20Austin Ajiake at UNLV (10/15/2022)SACKS22Demitri Washington vs Boise St. (10/22/2022)TACKLES FOR LOSS2Andre Carter II vs Army West Point (N) (11/05/2022)Edwin Dearman vs UNI (09/03/2022)Edwin Dearman vs UNI (09/03/2022)INTERCEPTIONS1Marquel Broughton vs Army West Point (N) (11/05/2022)		7	
PUNTS INSIDE 20Cael Loecher vs UNI (09/03/2022)LONG PUNT RETURN15Cooper Jones at Utah St. (10/08/2022)LONG KICKOFF RETURN45Nikko Reed vs Colorado (09/10/2022)TACKLES20Austin Ajiake at UNLV (10/15/2022)SACKS22Demitri Washington vs Boise St. (10/22/2022)TACKLES FOR LOSS2Andre Carter II vs Army West Point (N) (11/05/2022)INTERCEPTIONS1Marquel Broughton vs Army West Point (N) (11/05/2022)	PUNTING AVG	52.7	Kellen Grave de Peralta vs Navy (10/01/2022)
LONG PUNT RETURN15Cooper Jones at Utah St. (10/08/2022)LONG KICKOFF RETURN45Nikko Reed vs Colorado (09/10/2022)TACKLES20Austin Ajiake at UNLV (10/15/2022)SACKS2Demitri Washington vs Boise St. (10/22/2022)TACKLES FOR LOSS2Andre Carter II vs Army West Point (N) (11/05/2022)2Demitri Washington vs Boise St. (10/22/2022)2Edwin Dearman vs UNI (09/03/2022)INTERCEPTIONS1Marquel Broughton vs Army West Point (N) (11/05/2022)	LONG PUNT	68	Kellen Grave de Peralta vs Navy (10/01/2022)
LONG KICKOFF RETURN45Nikko Reed vs Colorado (09/10/2022)TACKLES20Austin Ajiake at UNLV (10/15/2022)SACKS2Demitri Washington vs Boise St. (10/22/2022)TACKLES FOR LOSS2Andre Carter II vs Army West Point (N) (11/05/2022)Demitri Washington vs Boise St. (10/22/2022)2Demitri Washington vs Boise St. (10/22/2022)Demitri Washington vs Boise St. (10/22/2022)Demitri Washington vs Boise St. (10/22/2022)Demitri Washington vs Boise St. (10/22/2022)INTERCEPTIONS1	PUNTS INSIDE 20	3	Cael Loecher vs UNI (09/03/2022)
TACKLES 20 Austin Ajiake at UNLV (10/15/2022) SACKS 2 Demitri Washington vs Boise St. (10/22/2022) TACKLES FOR LOSS 2 Andre Carter II vs Army West Point (N) (11/05/2022) 2 Demitri Washington vs Boise St. (10/22/2022) 2 2 Demitri Washington vs Boise St. (10/22/2022) 2 2 Demitri Washington vs Boise St. (10/22/2022) 2 3 Edwin Dearman vs UNI (09/03/2022) 3 1 Marquel Broughton vs Army West Point (N) (11/05/2022)	LONG PUNT RETURN	15	Cooper Jones at Utah St. (10/08/2022)
SACKS 2 Demitri Washington vs Boise St. (10/22/2022) TACKLES FOR LOSS 2 Andre Carter II vs Army West Point (N) (11/05/2022) 2 Demitri Washington vs Boise St. (10/22/2022) 2 2 Demitri Washington vs Boise St. (10/22/2022) 2 2 Edwin Dearman vs UNI (09/03/2022) 2 1 Marquel Broughton vs Army West Point (N) (11/05/2022)	LONG KICKOFF RETURN	45	Nikko Reed vs Colorado (09/10/2022)
TACKLES FOR LOSS 2 Andre Carter II vs Army West Point (N) (11/05/2022) 2 Demitri Washington vs Boise St. (10/22/2022) 2 Edwin Dearman vs UNI (09/03/2022) INTERCEPTIONS 1	TACKLES	20	Austin Ajiake at UNLV (10/15/2022)
2 Demitri Washington vs Boise St. (10/22/2022) 2 Edwin Dearman vs UNI (09/03/2022) INTERCEPTIONS 1	SACKS	2	Demitri Washington vs Boise St. (10/22/2022)
INTERCEPTIONS 2 Edwin Dearman vs UNI (09/03/2022) INTERCEPTIONS 1 Marquel Broughton vs Army West Point (N) (11/05/2022)	TACKLES FOR LOSS	2	Andre Carter II vs Army West Point (N) (11/05/2022)
INTERCEPTIONS 1 Marquel Broughton vs Army West Point (N) (11/05/2022)		2	Demitri Washington vs Boise St. (10/22/2022)
		2	Edwin Dearman vs UNI (09/03/2022)
1 Ajani Carter at Utah St. (10/08/2022)	INTERCEPTIONS	1	Marquel Broughton vs Army West Point (N) (11/05/2022)
		1	Ajani Carter at Utah St. (10/08/2022)





Opponent - Game Highs

RUSHES	40	Boise St. (10/22/2022)
YARDS RUSHING	199	at Utah St. (10/08/2022)
YARDS PER RUSH	6.2	
TD RUSHES	3	Nevada (09/23/2022)
PASS ATTEMPTS	32	UNI (09/03/2022)
PASS COMPLETIONS	20	UNI (09/03/2022)
YARDS PASSING	286	UNI (09/03/2022)
YARDS PER PASS	9.5	Boise St. (10/22/2022)
TD PASSES	2	UNI (09/03/2022)
	2	at Utah St. (10/08/2022)
TOTAL PLAYS	64	Boise St. (10/22/2022)
TOTAL OFFENSE	414	at Utah St. (10/08/2022)
YARDS PER PLAY	7.2	UNI (09/03/2022)
POINTS	34	at Utah St. (10/08/2022)
SACKS BY	2	Boise St. (10/22/2022)
	2	Navy (10/01/2022)
FIRST DOWNS	21	UNI (09/03/2022)
	21	at Utah St. (10/08/2022)
PENALTIES	9	Boise St. (10/22/2022)
PENALTY YARDS	70	Boise St. (10/22/2022)
TURNOVERS	4	at UNLV (10/15/2022)
PUNTS	7	vs Army West Point (N) (11/05/2022)
	7	Colorado (09/10/2022)
PUNTING AVG	51.5	at Wyoming (09/16/2022)
LONG PUNT	68	Navy (10/01/2022)
PUNTS INSIDE 20	3	UNI (09/03/2022)
LONG PUNT RETURN	15	at Utah St. (10/08/2022)





2022-23 Air Force Football Team Game-by-Game All games

			Rushi	ng		R	leceivi	ng		Pas	sing			Kio	k Re	tur	ns	Pu	nt R	etu	rns	tot
Date	Opponent	no.	yds	td	lg	no.	yds	td	lg	cmp-att-int	yds	td	lg	no.	yds	td	lg	no.	yds	td	lg	off
09/03/2022	UNI	62	582	5	80	3	109	1	80	3-6-0	109	1	80	0	0	0	0	0	0	0	0	691
09/10/2022	Colorado	70	435	5	48	1	8	0	8	1-5-0	8	0	8	0	0	0	0	0	0	0	0	443
09/16/2022	at Wyoming	40	171	0	35	7	101	2	41	7-14-0	101	2	41	0	0	0	0	0	0	0	0	272
09/23/2022	Nevada	75	461	5	48	1	80	1	80	1-3-0	80	1	80	0	0	0	0	0	0	0	0	541
10/01/2022	Navy	47	200	0	24	6	156	1	67	6-8-0	156	1	67	0	0	0	0	0	0	0	0	356
10/08/2022	at Utah St.	55	264	2	30	5	95	1	40	5-12-1	95	1	40	1	23	0	23	0	0	0	0	359
10/15/2022	at UNLV	76	406	6	60	1	14	0	14	1-3-0	14	0	14	0	0	0	0	0	0	0	0	420
10/22/2022	Boise St.	50	175	2	27	4	96	0	37	4-9-0	96	0	37	1	20	0	20	0	0	0	0	271
11/05/2022	vs Army West Point	53	226	1	17	6	98	0	30	6-13-1	98	0	30	0	0	0	0	1	4	0	4	324
Air Force		528	2920	26	80	34	757	6	80	34-73-2	757	6	80	2	43	0	23	1	4	0	4	3677
Opponents		278	1089	10	40	114	1385	6	58	114-192-7	1385	6	58	21	363	0	45	7	39	0	15	2474

Air Force Averages

Games	Avg/ rush	Avg/ catch	Pass effic	KR avg	PR avg	All purpose avg/game	Total offense avg/game
9	5.5	22.3	155.3	21.5	4.0	421.9	408.6

			Т	ackle	s	Sacks	Fu	mble	Pass I	Defei	nse	blkd	PAT a	ttemp	ots		off	
Date	Opponent	ua	а	total	tfl-yds	no-yds	ff	fr-yds	int-yds	qbh	brup	kick	kick	rush	rcv	saf	t/o	pts
09/03/2022	UNI	32	20	52	2.0-3	0-0	1	1-0	1-14	0	4	0	6-6	0	0	0	10	48
09/10/2022	Colorado	27	20	47	3.0-13	1-9	1	2-0	1-10	5	6	0	5-5	0	0	0	14	41
09/16/2022	at Wyoming	36	20	56	4.0-10	0-0	0	0-0	1-15	2	2	0	2-2	0	0	0	0	14
09/23/2022	Nevada	20	20	40	3.0-15	0-0	0	0-0	0-0	2	3	0	6-6	0	0	0	0	48
10/01/2022	Navy	28	36	64	9.0-22	1-5	0	0-0	0-0	4	1	0	1-1	0	0	0	0	13
10/08/2022	at Utah St.	26	52	78	6.0-32	1-8	0	0-0	1-14	1	2	0	3-3	0	0	0	0	27
10/15/2022	at UNLV	17	32	49	5.0-17	2-14	3	3-4	1-8	0	1	0	6-6	0	0	0	21	42
10/22/2022	Boise St.	32	34	66	4.0-23	1-14	0	0-0	1-11	5	1	0	2-2	0	0	0	0	14
11/05/2022	vs Army West Point	31	20	51	5.0-25	2-16	0	0-0	1-1	1	5	0	1-1	0	0	0	0	13
Air Force		249	254	503	41.0-160	8-66	5	6-4	7-73	20	25	0	32-32	0	0	0	45	260
Opponents		347	308	655	31.0-78	8-16	8	9-0	2-22	11	9	1	15-16	0	0	0	20	141

					Punt	ing					Field	Goa	ls		Kio	koffs		
Date	Opponent	no.	yds	avg	long	blkd	tb	fc	50+	i20	md-att	long	blkd	no.	yds	avg	tb	ob
09/03/2022	UNI	0	0	0.0	0	0	0	0	0	0	2-2	33	0	9	553	61.4	4	1
09/10/2022	Colorado	2	92	46.0	46	0	0	0	0	1	2-2	54	0	8	502	62.8	4	0
09/16/2022	at Wyoming	5	214	42.8	53	0	1	2	1	3	0-1	0	0	3	195	65.0	3	0
09/23/2022	Nevada	0	0	0.0	0	0	0	0	0	0	2-2	51	0	10	545	54.5	5	1
10/01/2022	Navy	4	164	41.0	59	0	1	0	1	1	2-2	23	0	4	259	64.8	3	0
10/08/2022	at Utah St.	2	89	44.5	49	0	0	0	0	0	2-2	51	0	6	320	53.3	2	0
10/15/2022	at UNLV	1	31	31.0	31	0	0	1	0	1	0-0	0	0	7	415	59.3	0	0
10/22/2022	Boise St.	5	220	44.0	48	0	1	0	0	1	0-0	0	0	3	179	59.7	2	0
11/05/2022	vs Army West Point	4	139	34.8	45	1	0	0	0	2	2-3	35	0	4	234	58.5	0	0
Air Force		23	949	41.3	59	1	3	3	2	9	12-14	54	0	54	3202	59.3	23	2
Opponents		42	1847	44.0	68	0	5	19	8	9	10-12	51	0	34	2175	64.0	26	0





2022-23 Air Force Football Opponents Game-by-Game All games

			Rushi	ng		R	eceivi	ng		Pas	sing			Kio	k Re	tur	ns	Pu	nt R	etu	rns	tot
Date	Opponent	no.	yds	td	lg	no.	yds	td	lg	cmp-att-int	yds	td	lg	no.	yds	td	lg	no.	yds	td	lg	off
09/03/2022	UNI	24	119	0	16	20	286	2	40	20-32-1	286	2	40	3	44	0	17	0	0	0	0	405
09/10/2022	Colorado	32	111	1	25	5	51	0	19	5-21-1	51	0	19	4	103	0	45	1	11	0	11	162
09/16/2022	at Wyoming	35	180	1	23	18	162	1	29	18-23-1	162	1	29	0	0	0	0	1	0	0	0	342
09/23/2022	Nevada	18	112	3	40	12	130	0	58	12-20-0	130	0	58	4	60	0	20	0	0	0	0	242
10/01/2022	Navy	36	114	1	18	11	129	0	27	11-20-0	129	0	27	0	0	0	0	1	3	0	3	243
10/08/2022	at Utah St.	38	199	2	32	18	215	2	36	18-23-1	215	2	36	4	51	0	20	2	15	0	15	414
10/15/2022	at UNLV	20	61	0	26	10	118	1	31	10-15-1	118	1	31	4	78	0	24	0	0	0	0	179
10/22/2022	Boise St.	40	115	1	15	16	227	0	44	16-24-1	227	0	44	1	10	0	10	1	1	0	1	342
11/05/2022	vs Army West Point	35	78	1	9	4	67	0	31	4-14-1	67	0	31	1	17	0	17	1	9	0	9	145
Opponents		278	1089	10	40	114	1385	6	58	114-192-7	1385	6	58	21	363	0	45	7	39	0	15	2474
Air Force		528	2920	26	80	34	757	6	80	34-73-2	757	6	80	2	43	0	23	1	4	0	4	3677

Opponents Averages

Games	Avg/ rush	Avg/ catch	Pass effic	KR avg	PR avg	All purpose avg/game	Total offense avg/game
9	3.9	12.1	123.0	17.3	5.6	322.0	274.9

			Т	ackle	S	Sacks	Fu	mble	Pass I	Defer	ise	blkd	PAT at	tem	ots		off	
Date	Opponent	ua	а	total	tfl-yds	no-yds	ff	fr-yds	int-yds	qbh l	brup	kick	kick	rush	rcv	saf	t/o	pts
09/03/2022	UNI	41	22	63	3.0-7	0-0	2	2-0	0-0	0	0	0	2-2	0	0	0	7	17
09/10/2022	Colorado	42	36	78	2.0-4	0-0	2	3-0	0-0	0	2	0	1-1	0	0	0	3	10
09/16/2022	at Wyoming	33	24	57	5.0-10	1-2	0	0-0	0-0	8	1	0	2-2	0	0	0	0	17
09/23/2022	Nevada	54	26	80	4.0-13	1-5	0	0-0	0-0	0	0	0	2-3	0	0	0	0	20
10/01/2022	Navy	36	22	58	4.0-5	2-3	2	2-0	0-0	0	1	0	1-1	0	0	0	0	10
10/08/2022	at Utah St.	31	48	79	1.0-4	0-0	1	1-0	1-8	0	2	0	4-4	0	0	0	7	34
10/15/2022	at UNLV	23	92	115	2.0-4	1-1	1	0-0	0-0	0	1	0	1-1	0	0	0	0	7
10/22/2022	Boise St.	36	26	62	4.0-14	2-4	0	1-0	0-0	2	1	0	1-1	0	0	0	3	19
11/05/2022	vs Army West Point	51	12	63	6.0-17	1-1	0	0-0	1-14	1	1	1	1-1	0	0	0	0	7
Opponents		347	308	655	31.0-78	8-16	8	9-0	2-22	11	9	1	15-16	0	0	0	20	141
Air Force		249	254	503	41.0-160	8-66	5	6-4	7-73	20	25	0	32-32	0	0	0	45	260

					Punt	ing					Field	Goa	ls		Kio	koffs		
Date	Opponent	no.	yds	avg	long	blkd	tb	fc	50+	i20	md-att	long	blkd	no.	yds	avg	tb	ob
09/03/2022	UNI	4	177	44.3	51	0	1	0	2	3	1-2	28	0	4	257	64.3	3	0
09/10/2022	Colorado	7	290	41.4	55	0	0	5	1	2	1-1	41	0	3	195	65.0	3	0
09/16/2022	at Wyoming	4	206	51.5	66	0	1	1	2	1	1-1	20	0	4	260	65.0	4	0
09/23/2022	Nevada	6	243	40.5	49	0	0	5	0	0	0-0	0	0	4	257	64.3	3	0
10/01/2022	Navy	6	289	48.2	68	0	3	1	2	0	1-2	37	0	2	120	60.0	1	0
10/08/2022	at Utah St.	2	85	42.5	44	0	0	0	0	0	2-2	30	0	7	440	62.9	3	0
10/15/2022	at UNLV	3	135	45.0	55	0	0	2	1	1	0-0	0	0	2	130	65.0	2	0
10/22/2022	Boise St.	3	122	40.7	44	0	0	1	0	1	4-4	51	0	6	386	64.3	5	0
11/05/2022	vs Army West Point	7	300	42.9	49	0	0	4	0	1	0-0	0	0	2	130	65.0	2	0
Opponents		42	1847	44.0	68	0	5	19	8	9	10-12	51	0	34	2175	64.0	26	0
Air Force		23	949	41.3	59	1	3	3	2	9	12-14	54	0	54	3202	59.3	23	2





2022-23 Air Force Football Games Played All games

_	Player	GP-GS	UNI	CU	UW	Nevada		USU	UNLV	Boise	ARM
0	Trey Williams	8/1	XXX	XXX	XXX	XXX	XXX	XXX	XXX	START	
2	Eian Castonguay	9/7	START	START	XXX	XXX	0		517411	0	START
2	Amari Terry	9/0	XXX	XXX	XXX	XXX	XXX	XXX	XXX	XXX	XXX
3	Nate Polk	2/0				XXX				XXX	
3	Cameron Breier	8/0		XXX	XXX	XXX	XXX	XXX	XXX	XXX	XXX
4	Haaziq Daniels	9/9	START	START	START	START	START	START	START	START	START
4	Dorian Maynard	0/0									
5	Corey Collins	5/0	XXX			XXX			XXX	XXX	XXX
5	Jensen Jones	5/0	XXX	XXX		XXX			XXX	XXX	
6	Matthew Malloy	1/0	XXX								
7	David Cormier	9/9	START	0	START	START	-	START	START	START	START
7	Trey Taylor	9/9	START	START	START	START	START	START	START	START	START
8	DeAndre Hughes	5/2	START	START					XXX	XXX	XXX
8	Bo Richter	9/4	XXX	START	START	XXX	START	XXX	XXX	XXX	START
9	Zachary Larrier	4/0		XXX					XXX	XXX	XXX
9	Michael Mack II	9/7	START	START	START	START	-	START	XXX	XXX	START
10	Jalen Mergerson	8/0	XXX	XXX	XXX	XXX	XXX		XXX	XXX	XXX
10	Jalen Johnson	5/0	XXX		XXX	XXX		XXX	XXX		
11	Camby Goff	9/9	START	START	START	START	START	START	START	START	START
11	Wyatt Wilson	3/0				XXX			XXX	XXX	
12	Patrick Dahlen	9/0	XXX	XXX	XXX	XXX	XXX	XXX	XXX	XXX	XXX
13	PJ RAMSEY	7/0	XXX	XXX		XXX		XXX	XXX	XXX	XXX
14	Colby Raphiel	2/0				XXX				XXX	
14	Ty Black	1/0	XXX								
15	Ben Brittain	4/0	XXX			XXX			XXX	XXX	
15	Jake Martin	9/0	XXX	XXX	XXX	XXX	XXX	XXX	XXX	XXX	XXX
16	Jayden Goodwin	9/7	START	START	START	START	XXX	START	START	START	XXX
16	Jackson Darlington	0/0									
17	Cannon Turner	2/0	XXX			XXX					
17	CJ Boyd	9/0	XXX	XXX	XXX	XXX	XXX	XXX	XXX	XXX	XXX
18	Jace Waters	2/0	XXX	XXX							
18	Kendin Alexander	3/0	XXX	XXX		XXX					
19	Rocky Beers	8/0	XXX	XXX		ХХХ	XXX	XXX	XXX	XXX	XXX
19	Tristan Bentley	1/0								XXX	
20	Jake Smith	9/0	XXX	XXX	XXX	XXX	XXX	XXX	XXX	XXX	XXX
20	Brad Roberts	9/9	START	START	START	START	START	START	START	START	START
21	Cade Harris	4/0	XXX	XXX	XXX	ХХХ					
22	Aiden Calvert	3/0	XXX			XXX			XXX		
22	Jerome Gaillard, Jr.	8/0	XXX	XXX	XXX	XXX	XXX	XXX	XXX	XXX	
23	Dane Kinamon	3/2	START	START							XXX
24	John Lee Eldridge III	9/7	XXX	XXX	START	START	START		START	START	START
25	Jamari Bellamy	9/3	XXX	XXX	START	START	XXX	XXX	START	XXX	XXX
25	Conner Carey	4/0	XXX	XXX		XXX		XXX			
26	Vince Sanford	9/9	START	START	START	START	START	START	START	START	START
26	Owen Burk	5/0	XXX	XXX		XXX		XXX	XXX		
27	TD Blackmon	9/8	START	START		START	START	START	:		XXX
27	Ben Jefferson	9/7	XXX	XXX	START	START	START			START	START
28	Emmanuel Michel	7/0	XXX	XXX		ХХХ		XXX	XXX	XXX	ХХХ
28	William Westerling	3/0				ххх	XXX		XXX		
29	Jacob Tafoya	2/0		ХХХ		ХХХ					
29	Evan Rau	0/0									
30	Kale Gibbs	1/0	XXX								
30	Tyme Collins	2/0		XXX		ХХХ					
31	Ryder Fitch	0/0									
32	Osaro Aihie	9/0	XXX	ххх	ххх	ххх	ххх	XXX	XXX	ххх	ххх
33	Jet Harris	2/0	ХХХ			ХХХ					
33	Jesse Likens	0/0									
34	Nasir Rashid	1/0				ХХХ					
35	Johnathan Youngblood	8/3	ххх	ххх		ХХХ	ххх	ххх	START	START	START
35	Wesley Erwin	1/0	ХХХ								





2022-23 Air Force Football Games Played All games

	Player	GP-GS	UNI	CU	UW	Nevada	Navy	USU	UNLV	Boise	ARM
36	Sione Angilau	1/0	XXX								
36	Kendall Newsom	0/0									
37	Aidan Plate	0/0									
38	Julian Williams	1/0					XXX				
39	Brendan Bentley	9/0	XXX	XXX	XXX	XXX	XXX	XXX	XXX	XXX	XXX
39	Jackson Macias	0/0									
40	Alec Mock	7/7	START	START	START	START	START	START			START
41	, ,	1/0				XXX					
41	K.C. Beard	2/0	XXX			XXX					
42	Jakobi McGowan	0/0									
43	Matthew Dapore	9/0	XXX	XXX	XXX	XXX	XXX	XXX	XXX	XXX	XXX
44		8/0	XXX	XXX	XXX	XXX		XXX	XXX	XXX	XXX
44	Alesandro Maxwell	2/0	XXX	XXX							
45	Matt Devine	1/0	XXX								
46	Elijah Sanders	3/0	XXX	XXX					XXX		
47	Robert Mbroh	2/0	XXX			XXX					
48	Jayden Thiergood	6/6	START				START	START	START	START	START
48	Anthony DeBerardino	0/0									
49	Christopher Herrera	9/9	START	START	START	START	START	START	START	START	START
49	Kurt Chesney	1/0		XXX							
50	Grant Uyl	0/0									
51	Kaleb Holcomb	9/2	START	START	XXX	XXX	XXX	XXX	XXX	XXX	XXX
52	Tyler Casados	2/0		XXX		XXX					
53	Steven lles	9/0	XXX	XXX	XXX	XXX	XXX	XXX	XXX	XXX	XXX
54	Jackson Kohal	1/0				XXX					
55	Kupono Blake	2/0	XXX			XXX					
56	Mark Hiestand	2/0	XXX	XXX							
56		0/0									
57	Kyle Niese	2/0	XXX			XXX					
58	Aiden Swartz	0/0									
59	Adam Karas	9/7	XXX	XXX	START	START	START	START	START	START	START
60	John Gordon, Jr.	1/0				XXX					
61	Ryan Keating	1/0				XXX					
62	Matthew Heitmann	0/0									
63	Everett Smalley	9/9	START	517411	START	START	START	START	START	START	START
64	Luke Hallstrom	4/0	XXX	XXX		XXX			XXX		
66	Ayden McCollough	7/0	XXX	XXX		XXX	XXX	XXX	XXX	XXX	
67		0/0									
68	Thor Paglialong	9/9	START	START	START	START	START	START	START	START	START
69	Wesley Ndago	9/9	START	START	START	START	START	START	START	START	START
70		1/0				XXX		•••			
71		0/0									
73		9/9		START							
74		3/0	XXX			XXX			XXX		
74		3/0	XXX	XXX					XXX		
75	Ethan Jackman	8/0	XXX	XXX		XXX	XXX	XXX	XXX	XXX	XXX
76		1/0				XXX					
79		1/0				XXX					
80	Chris d'Alencon	1/0			 VVV	XXX					
81		9/0	XXX	XXX	XXX	XXX	XXX	XXX	XXX	XXX	XXX
82 82	Connor McIntee	2/0	XXX	 VVV		XXX					
83		3/0	XXX	XXX		XXX		 CTADT			
84 85	Caleb Rillos	9/3	START	XXX	XXX	XXX	XXX	START	XXX	XXX	START
85	Reagan Tubbs	1/0		XXX							
86	Jared Roznos	1/0				XXX					
87		3/0	XXX			XXX			XXX		
87	Brandon Engel	9/0	XXX	XXX	XXX	XXX	XXX	XXX	XXX	XXX	XXX
88	Kyle Patterson	7/6	XXX	START			START		START		
89	Parker St. John	0/0									
90	TJ Love	0/0									





2022-23 Air Force Football Games Played All games

##	Player	GP-GS	UNI	CU	UW	Nevada	Navy	USU	UNLV	Boise	ARM
91	Anthony Rodriguez	3/0	XXX	XXX		XXX					
91	Nate Hoffman	0/0									
92	Elijah Brockman	5/0	XXX	ХХХ		XXX		ХХХ		XXX	
92	John Olson	1/0				XXX					
93	Andrew BoisD'Enghien	0/0									
94	Kaleb Tompkins	3/0	XXX	XXX		XXX					
95	Carson Bay	9/0	XXX	XXX	XXX	XXX	XXX	ХХХ	ХХХ	XXX	XXX
95	Luke Nolan	0/0									
96	Luke Wieland	7/0	XXX	XXX	XXX	XXX		XXX	ХХХ	XXX	
96	Payton Zdroik	9/6	START	START	START	START	START	START	XXX	XXX	XXX
97	Sam McNulty	1/0					XXX				
97	Luke Freer	1/0								XXX	
98	Kalawai'a Pescaia	9/4	XXX	XXX	XXX	START	XXX	ХХХ	START	START	START
98	Owen Konopacki	0/0									



2022 GAME-BY-GAME STARTERS

GAME SUMMERIES

-	Sco	ring			-		First Downs	Rushing	Passing	Total Offense	Fum	Pen	Punts	KOR	3rd	4th	
Game	1	2	3	4	OT 1	Tot	TOT (R-P-Pn)	Att-Yds-Avg-TD	C-Att-I -Yds-Avg-TD	PI-Yds-Avg	#-L	#-Yds	#-Avg	#-Yds-TD	G-A	G-A	TOP
N. Iowa	3	0	0	14	:	17	21 (4-17-0)	24-119-5.0-0	20-32-1-286-14.3-2	56-405-7.2	1-1	2-15	4-44.3	3-44-0	2-8	0-0	24:58
Air Force	14	13	14	7	4	48	24 (22-2-0)	62-582-9.4-5	3-6-0-109-36.3-1	68-691-10.2	2-2	5-21	0-0.0	0-0-0	7-11	0-0	35:02
Colorado	0	10	0	0	1	10	8 (5-2-1)	32-111-3.5-1	5-21-0-51-10.2-0	53-162-3.1	2-2	4-40	7-41.4	4-103-0	1-11	0-2	21:38
Air Force	13	7	7	14	4	41	25 (24-0-1)	70-435-6.2-5	1-5-0-8-8.0-0	75-443-5.9	5-3	3-25	2-46.0	0-0-0	4-12	1-2	38:22
Wyoming	3	7	0	7	1	17	18 (9-9-0)	35-180-5.1-1	18-23-1-162-9.0-1	58-342-5.9	0-0	3-20	4-51.5	0-0-0	6-11	0-0	30:34
Air Force	0	0	7	7	1	14	14 (9-5-0)	40-171-4.3-0	7-14-0-101-14.4-2	54-272-5.0	0-0	0-0	5-42.8	0-0-0	6-13	1-1	29:26
Nevada	0	7	0	13	2	20	11 (6-4-1)	18-112-6.2-3	12-20-0-130-10.8-0	38-242-6.4	0-0	4-30	6-40.5	4-60-0	4-9	0-0	16:19
Air Force	10	14	17	7	4	48	30 (28-1-1)	75-461-6.1-5	1-3-0-80-80.0-1	78-541-6.9	0-0	5-50	0-0.0	0-0-0	10-15	3-3	43:41
Navy	0	3	0	7	2	10	13 (7-5-1)	36-114-3.2-1	11-20-0-129-11.7-0	56-243-4.3	0-0	5-38	6-48.2	0-0-0	4-13	0-1	27:41
Air Force	10	0	0	3	1	13	16 (10-5-1)	47-200-4.3-0	6-8-0-156-26.0-1	55-356-6.5	3-2	5-45	4-41.0	0-0-0	3-11	0-0	32:19
Utah State	10	3	7	14	3	34	21 (13-7-1)	38-199-5.2-2	18-23-1-215-11.9-2	61-414-6.8	0-0	8-65	2-42.5	4-51-0	5-12	2-2	25:44
Air Force	7	7	3	10	2	27	20 (14-4-2)	55-264-4.8-2	5-12-1-95-7.9-1	67-359-5.4	1-1	7-58	2-44.5	1-23-0	7-13	2-2	34:16
UNLV	0	7	0	0	7	7	9 (3-6-0)	20-61-3.0-0	10-15-1-118-7.9-1	35-179-5.1	3-3	0-0	3-45.0	4-78-0	2-6	0-1	16:50
Air Force	14	14	14 (0	4	42	26 (25-1-0)	76-406-5.3-6	1-3-0-14-14.0-0	79-420-5.3	1-0	1-10	1-31.0	0-0-0	4-9	3-4	43:10
Boise State	e 10	9	0 0	0	1	19	16 (7-9-0)	40-115-2.9-1	16-24-1-207-12.9-0	64-322-5.0	0-0	9-70	3-40.7	1-10-0	5-13	1-1	33:05
Air Force	0	7	0	7	1	14	14 (9-4-1)	50-175-3.5-2	4-9-0-96-24.0-0	59-271-4.6	3-1	4-22	5-44.0	1-20-0	6-14	0-1	26:55
Army	0	7	0	0	7	7	8 (5-3-0)	35-78-2.2-1	4-14-1-67-16.8-0	49-145-3.0	0-0	4-20	7-42.9	1-17-0	4-14	1-3	25:11
Air Force	3	0	7	3	1	13	18 (13-5-0)	53-226-4.3-1	6-13-1-98-16.3-0	66-324-4.9	0-0	5-40	4-34.8	0-0-0	6-14	0-0	34:49

AIR FORCE GAME-BY-GAME LEADERS Receiving Tackles **TFL (Includes Sacks)** Rushing Passing Game Att-Yds-TD C-A-I-Yds-TD C-Yds-TD UT-AT-TOT #-Yds Northern Iowa Brad Roberts 8-114-1 Haaziq Daniels 3-6-0-109-1 Dan Kinamon 1-80-1 Trey Taylor 6-2-8 Alec Mock, 1.0-0 Jayden Thiergood 1.0-0 Haaziq Daniels 12-107-1 <u>Colorado</u> Brad Roberts 24-174-3 Haaziq Daniels 1-5-0-8-0 Dane Kinamon 1-8-0 Michael Mack II 3-3-6 Payton Zdroik 1.0-9 Wyoming John Lee Eldridge III Haaziq Daniels 7-14-0-101-2 Kyle Patterson 3-32-0 Michael Mack II 7-1-8 Alec Mock 1.0-5 13-104-0 Vince Sanford 1.0-1 Camby Goff 6-2-8 Trey Taylor 1.0-1 TD Blckmon 1.0-3 Nevada Brad Roberts 20-123-3 Ben Brittain 1-1-0-80-1 David Cormier 1-80-1 Alec Mock 5-3-8 PJ Ramsey 1.0-9 Bo Richter 1.0-4 <u>Navy</u> Brad Roberts 23-108-0 Haaziq Daniels 6-8-0-156-1 David Cormier 3-120-1 Alec Mock 2-11-13 Vince Sanford 2.0-4 Brad Roberts 29-136-1 Brandon Engel 2-25-0 TD Blackmon 5-7-12 TD Blackmon 3.0-20 Utah State Haaziq Daniels 5-12-1-95-1 UNLV Brad Roberts 29-144-4 Joh. Youngblood 2-4-6 TD Blackmon 2.0-13 Haaziq Daniels 1-2-0-14-0 Amari Terry 1-14-0 **Boise State** Brad Roberts 25-90-1 Haaziq Daniels 4-8-0-96-0 Amari Terry 2-35-0 Jayden Goodwin 4-5-9 Christopher Herrera 1.0-8 Jayden Thiergood 1.0-2 Payton Zdroik 1.0-4 Brad Roberts 33-135-0 Haaziq Daniels 6-13-1-98-0 David Cormier 4-89-0 Michael Mack II 4-2-6 Michael Mack II 1.5-3 Army TD Blackmon 2-4-6

2022 GAME-BY-GAME STARTERS

OFFENSE

Game	WR	TE	LT	LG	С	RG	RT	QB	FB	тв	WR
No. Iowa	Kinamon	Rillos	Smalley	Ndago	Paglialong	Cochran	Holcomb	Daniels	Roberts	Hughes	Cormier
Colorado	Kinamon	Patterson	Smalley	Ndago	Paglialong	Cochran	Holcomb	Daniels	Roberts	Hughes	Cormier
Wyoming	Jefferson	Patterson	Smalley	Ndago	Paglialong	Cochran	Karas	Daniels	Roberts	Eldridge II	I Cormier
Nevada	Jefferson	Patterson	Smalley	Ndago	Paglialong	Cochran	Karas	Daniels	Roberts	Eldridge II	I Cormier
Navy	Jefferson	Patterson	Smalley	Ndago	Paglialong	Cochran	Karas	Daniels	Roberts	Eldridge II	I Cormier
Utah State	Jefferson	Rillos	Smalley	Ndago	Paglialong	Cochran	Karas	Daniels	Roberts	Eldridge II	I Cormier
UNLV	Jefferson	Patterson	Smalley	Ndago	Paglialong	Cochran	Karas	Daniels	Roberts	Eldridge II	I Cormier
Boise State	Jefferson	Patterson	Smalley	Ndago	Paglialong	Cochran	Karas	Daniels	Roberts	Eldridge II	I Cormier
Army	Jefferson	Rillos	Smalley	Ndago	Paglialong	Cochran	Karas	Daniels	Roberts	Eldridge II	I Cormier
New Mexico											
Colorado St.											
San Diego St.											

DEFENSE

Game	DE	NG	DT	OLB	ILB	ILB	OLB	СВ	SS	FS	CB
No. Iowa	Herrera	Zdroik	Thiergood	Sanford	Blackmon	Mock	Goodwin	Mack II	Goff	Taylor	Castonguay
Colorado	Herrera	Zdroik	Richter	Sanford	Blackmon	Mock	Goodwin	Mack II	Goff	Taylor	Castonguay
Wyoming	Herrera	Zdroik	Richter	Sanford	Blackmon	Mock	Goodwin	Mack II	Goff	Taylor	Bellamy
Nevada	Herrera	Zdroik	Pescaia	Sanford	Blackmon	Mock	Goodwin	Mack II	Goff	Taylor	Bellamy
Navy	Herrera	Zdroik	Thiergood	Sanford	Blackmon	Mock	Richter	Mack II	Goff	Taylor	Castonguay
Utah State	Herrera	Zdroik	Thiergood	Sanford	Blackmon	Mock	Goodwin	Mack II	Goff	Taylor	Castonguay
UNLV	Herrera	Pescaia	Thiergood	Sanford	Blackmon	Youngblood	Goodwin	Bellamy	Goff	Taylor	Castonguay
Boise State	Herrera	Pescaia	Thiergood	Sanford	Blackmon	Youngblood	Goodwin	Williams	Goff	Taylor	Castonguay
Army	Herrera	Pescaia	Thiergood	Sanford	Youngblood	Mock	Richter	Mack II	Goff	Taylor	Castonguay
New Mexico											
Colorado St.											

San Diego St.

SPECIAL TEAMS

Game	КО	KOR	KOR	PR	Р	РК	н	LS
No. Iowa	Dapore	Kinamon	Jefferson	Kinamon	Bay	Dapore	Bay	Bentley
Colorado	Dapore	Kinamon	Jefferson	Kinamon	Bay	Dapore	Bay	Chesney
Wyoming	Wieland	Terry	Jefferson	Terry	Вау	Dapore	Bay	Bentley
Nevada	Wieland	Terry	Jefferson	Terry	Вау	Dapore	Bay	Bentley
Navy	Dapore	Terry	Jefferson	Terry	Вау	Dapore	Bay	Bentley
Utah State	Dapore	Terry	Jefferson	Terry	Вау	Dapore	Bay	Bentley
UNLV	Dapore	Terry	Jefferson	Terry	Вау	Dapore	Bay	Bentley
Boise State	Wieland	Terry	Jefferson	Terry	Вау	Dapore	Bay	Bentley
Army	Dapore	Terry	Jefferson	Terry	Вау	Dapore	Bay	Bentley
New Mexico								

Colorado St.

San Diego St.

2022 AIR FORCE PERSONNEL CHART

	2022 AIR FORGE I											
<u>#</u>	Name, Yr., Pos.	2019	2020	2021	2022	Career	# Name, Yr.,Pos.	2019	2020	2021	2022	Career
0	Trey Williams, So., DB			0/0/0	8/1/1	8/1/1	56 Mark Hiestand, Sr., OT	0/0		8/0/0	3/0/0	11/0/0
2	lan Castonguay, Jr., DB	0/0		13/3/3	8/7/5	20/10/5	59 Adam Karas, Jr., OT			9/2/1	9/7/7	18/9/7
2	Amari Terry, Sr., WR	0/0		6/0/0	9/0/0	15/0/0	63 Everett Smalley, Jr., OT		3/0	12/11/0	9/9/9	24/20/9
3	Cameron Breier, So., WR			0/0/0	8/0/0	8/0/0	64 Luke Hallstrom, Jr., OC		0/0	8/6/0	4/0/0	12/7/0
3	Nate Polk, Jr, OLB		0/0	1/0/0	2/0/0	3/0/0	66 Ayden McCollough, Jr., OT		2/0	9/0/0	7/0/0	18/0/0
4	Haaziq Daniels, Sr., QB	0/0	6/6	12/12/1		27/27/10	68 Thor Palialong, Jr., OC		0/0	11/5/3	9/9/9	20/14/12
5	Jensen Jones, Jr., QB		1/0	1/0/0	5/0/0	7/0/0	69 Wesley Ndago, Jr. OG		0/0	13/5/0	9/9/9	22/14/9
5	Corey Collins, Jr., DB		3/0/0	3/0/0	5/0/0	11/0/0	73 Isaac Cochran, Sr., OG	11/0		11/9/1		30/18/10
6	Matthew Malloy, Jr., OLB		5/0	5/0/0	1/0/0	11/0/0	75 Ethan Jackman, Jr., OG		0/0	6/0/0	8/0/0	14/0/0
7	David Cormier, Sr., WR	0/0		9/8/4		18/17/13	81 James Bryant, Jr., TE		0/0	1/0/0	9/0/0	10/0/0
7	Trey Taylor, Jr., DB	0/0		10/10/10	9/9/9		83 Rory White, Jr., WR		0/0	0/0/0	3/0/0	3/0/0
8	DeAndre Hughes, Sr., RB	1/0		10/7/1	5/2/0	16/9/0	84 Caleb Rillos, Jr., TE		0/0/0	8/0/0	9/3/1	17/3/1
8	Bo Richter, Jr., ILB		0/0	13/2/2	8/4/1	22/6/1	87 Caden Blum, Jr., DL		2/0	13/0/0	3/0/0	18/0/0
9	Zachary Larrier, Jr., QB	1/0		5/0/0	4/0/0	10/0/0	87 Brandon Engel, So., WR			0/0/0	9/0/0	9/0/0
9	Michael Mack II, Jr., DB		1/0	8/4/0	9/7/1	17/11/1	88 Kyle Patterson, Sr., TE	1/0	5/5	4/4/0	7/6/0	17/15/0
) Jalen Mergerson, Jr., OLB	0/0	0/0	13/1/0	9/0/0	21/1/0	90 TJ Love, Sr., DT	0/0	1/0	0/0/0	0/0/0	1/0/0
) Jalen Johnson, So., RB			0/0/0	5/0/0	5/0/0	91 Anthony Rodriguez, Jr., P		3/0	4/4/0	3/0/0	10/4/0
	L Camby Goff, Jr., DB		6/0	11/8/4		26/17/13	92 Elijah Brockman, Sr., NG	0/0		10/1/0	5/0/0	15/1/0
	Wyatt Wilson, Jr., WR		1/0	4/0/0	2/0/0	7/0/0	93 And. BoisD'Enghien, Jr., DE			0/0/0	0/0/0	0/0/0
	Patrick Dahlen, Jr., DB		2/0	1/0/0	9/0/0	12/0/0	94 Kaleb Thompkins, So., DL			0/0/0	3/0/0	3/0/0
13	B PJ Ramsey, Jr., OLB		2/0	1/0/0	7/0/0	10/0/0	95 Carson Bay, So., P			8/6/6	9/9/9	17/15/15
15	5 Ben Brittain, Jr., QB		2/0	0/0/0	4/0/0	6/0/0	96 Luke Wieland, Jr., PK		0/0	0/0/0	5/0/0	5/0/0
	5 Jayden Goodwin, Jr., DB		4/2	13/1/0	9/7/0	26/10/0	96 Payton Zdroik, So., NG			0/0/0	9/6/0	7/6/0
	3 Jace Waters, Sr., OLB	0/0	2/0	6/0/0	2/0/0	10/0/0	98 Kalawai'a Pescaia, Sr. NG	0/0/0	5/2	8/8/0	9/4/3	22/14/3
) Brad Roberts, Sr., FB	0/0	4/3	13/13/13	9/9/9	26/25/25						
) Jake Smith, Jr., DB			0/0/0	9/0/0	9/0/0						
	B Dane Kinamon, Jr., WR	11/0		12/7/1	3/2/0	26/9/0	Кеу					
	I. Lee Eldridge III, Jr., RB		1/0	10/1/1	9/9/9	20/8/7	Games Played / Games Start	ed / Co	nsecutiv	e Games	Started	
	5 Jamari Bellamy, So., DB			0/0/0	9/4/0	9/4/0						
	o Owen Burk, Jr., RB		1/0	4/0/0	4/0/0	9/0/0						
	5 Vince Stanford, Sr., ILB	2/0	7/0	13/13/13	9/9/9	31/22/22						
	TD Blackmon, Sr., ILB	2/0	0/0	9/5/0	9/8/0	20/13/0						
	7 Ben Jefferson, Sr., WR	0/0	0/0	10/1/0	9/7/7	19/9/7						
	8 Emmanuel Michel, Sr., RB		0/0	12/0/0	8/0/0	21/0/0						
	Nasir Rashid, Jr., OLB		3/0	1/0/0	0/0/0	4/0/0						
	5 Joh. Youngblood, Jr., OLB		5/3	13/2/0	9/3/3	27/8/3						
	Brendan Bentley, Sr., LS		3/0	11/11/8	9/8/7	22/19/7						
) Alec Moch, Jr., ILB		3/2	11/9/3	7/7/1							
	J. Frank Melgarjo III, Jr., LS		0/0	0/0/0	1/0/0	1/0/0						
	B Michael Dapore, Fr., PK			10/9/6		19/18/15						
	l Omar Fattah, Jr., So, PK			10/1/0	8/0/0	19/1/0						
	Elijah Sanders, So., OLB			0/0/0	3/0/0	3/0/0						
	7 Robert Mbroh, So., ILB			0/0/0	3/0/0	3/0/0						
	3 Jayden Thiergood, Jr., DL		3/1	10/4/4	6/6/5	19/11/5						
	Christopher Herrera, Sr., DE	9/6		13/13/13	9/9/9							
	Kaleb Holcomb, Jr., OL		0/0	10/9/9	9/2/0	19/11/0						
	3 Steven Iles, Jr., OC		0/0	1/0/0	9/0/0	10/0/0						
55	5 Kupono Blake, Jr. DL		4/0	0/0/0	3/0/0	7/0/0						

2022 MISCELLANEOUS STATISTICS

RED ZONE OFFENSE										
Game	Stats	Results								
No. Iowa	6-6	TD, TD, FG, FG, TD, TD								
Colorado	4-5	TD, TD, TO, TD, TD								
Wyoming	1-1	TD								
Nevada	4-4	TD, TD, FG, TD								
Navy	2-3	FG, FG, EOG								
Utah St.	2-2	TD, TD								
UNLV	5-5	TD, TD, TD, TD, TD								
Boise St.	2-3	TD, TD, Downs								
Army	3-3	FG, TD, FG								
UNM										
Colorado St.										
SDSU										
Total										
RED ZONE	DFFF	NSF								

KED ZONE DEFENSE

Game	Stats	<u>Results</u>
No. Iowa	2-2	FG, TD
Colorado	0-1	ТО
Wyoming	3-3	FG, TD, TD
Nevada	2-2	TD, TD
Navy	2-3	FG, MFG, TD
Utah St.	2-2	TD, TD
UNLV	0-1	ТО
Boise St.	3-3	TD, FG, FG
Army	1-1	TD
UNM		
Colorado St.		
SDSU		
Total		

OPENING DRIVE

Game	AF	Opponent
No. Iowa	TD	Punt
Colorado	TD	ТО
Wyoming	MFG	FG
Nevada	FG	TD
Navy	TD	Downs
Utah St.	Punt	TD
UNLV	TD	TO
Boise St.	Punt	Punt
Army	Punt	Punt
UNM		
Colorado St.		
SDSU		
2nd Half	AF	Opponent

		Opponent
No. Iowa	TD	Punt
Colorado	Downs	TO
Wyoming	TD	Punt
Nevada	Punt	Punt
Navy	Punt	Punt
Utah St.	FG	Punt
UNLV	TD	TO
Boise St.	Punt	TO
Army	TD	Punt
UNM		
Colorado St.		
SDSU		

TURNOVERS

Giveaways										
Game	Fum	Int	Tot	Pts Off						
No. Iowa	2	0	2	7						
Colorado	3	0	3	0						
Wyoming	0	0	0	0						
Nevada	0	0	0	0						
Navy	2	0	2	3						
Utah St.	1	1	2	7						
UNLV	0	0	0	0						
Boise St.	1	0	1	3						
Army	0	1	1	0						
UNM										
Colorado St.										
SDSU										

Totals

AIR FORCE DRIVE ANALYSIS

Game	Total	TDs	FG	MFG	Punt	TO	Downs	3&Out	End of Half
No. Iowa	11	6	2	0	0	2	0	1	1
Colorado	15	5	2	0	2	2	1	2	2
Wyoming	9	2	0	1	5	0	0	2	0
Nevada	10	6	2	0	0	0	0	0	2
Navy	10	1	2	0	4	2	0	3	1
Utah St.	10	3	2	0	2	2	0	1	1
UNLV	10	6	0	0	1	0	1	0	1
Boise St.	10	2	0	0	5	1	1	4	1
Army	11	1	2	1	4	1	0	1	2
UNM									
Colorado St.									
SDSU									

Takeways

Fum Int

0

0

1

0

0

4

1

1

0

0

0

0

Margin

Total

0

-2

-1

0

0

Total Pts Off

10

14 0

0

0

0

0

0

AIR FORCE LONG DRIVE

Cateogry	Stat	Opponent	Drive	Result
Plays:	17	Nevada	17-48-9:02	Field Goal
Yards:	96	Northern Iowa	17-96-10:58	Touchdown
TOP:	10:58	Northern Iowa	17-96-10:58	Touchdown

Quickest Scoring Drive (TD): 00:04 (1-14-00:14)

OPPONENT DRIVE ANALYSIS

Game	Total	TDs	FG	MFG	Punt	то	Downs	3&Out	End of Half
No. Iowa	11	2	1	0	4	2	0	0	0
Colorado	14	1	1	0	7	3	2	5	0
Wyoming	9	2	1	0	4	1	0	0	1
Nevada	9	3	0	0	6	0	0	3	0
Navy	10	1	1	1	6	0	0	4	0
Utah St.	10	4	2	0	2	1	0	2	1
UNLV	8	1	0	0	3	4	1	3	0
Boise St.	10	1	4	0	3	1	0	1	1
Army	10	1	0	0	7	1	1	4	0
UNM									
Colorado St.									
SDSU									

OPPONENT LONG DRIVE

Cateogry	Stat	Opponent	Drive	Result
Plays:	15	Wyoming	15-73-7:32	Field Goal
Yards:	89	UNLV	6-89-1:37	Touchdown
TOP:	7:32	Wyoming	15-73-7:32	Field Goal

Quick Scoring Drive (TD): 00:33 (2-64-:33)

2022 GAME-BY-GAME STATISTICS

PASSING

(Comp-Att-Int-Yards-TDs-Lg)

Opponent	Daniels	Jones	Brittain
Northern Iowa	3-6-0-109-1-80	0-0-0-0	0-0-0-0
Colorado	1-5-0-8-0-8	0-0-0-0	DNP
Wyoming	7-14-0-101-2-41	DNP	DNP
Nevada	0-2-0-0-0	0-0-0-0	1-1-0-80-1-80
Navy	6-8-0-156-1	0-0-0-0	0-0-0-0
Utah State	5-12-1-95-1-40	DNP	DNP
UNLV	1-2-0-14-0-14	0-1-0-0-0	0-0-0-0
Boise State	4-8-0-96-0-37	0-0-0-0	0-1-0-0-0
Army	6-13-1-98-0-30	DNP	DNP
New Mexico			
Colorado St.			
SDSU			

RUSHING

1		
(Att-	Yds-	TD-Lg

(Att-Yas-ID-L	3)											
Player	NIU	CU	WYO	Nev	Navy	USU	UNLV	BSU	Army	UNM	CSU	SDSU
2-Terry	0-0-0-0	0-0-0-0	0-0-0-0	1-14-0-14	0-0-0-0	0-0-0-0	0-0-0-0	0-0-0-0	0-0-0-0			
4-Daniels	12-107-1-40	9-29-1-9	9-6-0-6	8-37-0-16	14-65-0-18	10-34-1-10	4-10-0-6	14-70-1-27	14-89-1-17			
5-Jones	4-18-1-15	0-0-0-0	DNP	2-14-0-8	DNP	DNP	1-4-0-4	4-18-0-8	DNP			
8-Hughes	5-16-0-7	2-4-0-4	DNP	DNP	DNP	DNP	2-5-0-3	0-0-0-0	1-(-2)-0-(-2)			
9-Larrier	DNP	6-60-0-28	DNP	DNP	DNP	DNP	3-4-0-6	1-(-6)-0-(-6)	2-2-0-2			
10-Johnson	1-80-1-80	DNP	0-0-0-0	0-0-0-0	DNP	1-22-0-22	0-0-0-0	DNP	DNP			
15-Brittain	0-0-0-0	DNP	DNP	3-25-0-19	DNP	DNP	0-0-0-0	0-0-0-0	DNP			
17-Turner	1-9-0-9	DNP	DNP	1-3-0-3	DNP	DNP	DNP	DNP	DNP			
20-Roberts	8-114-2-71	24-174-3-46	16-54-0-7	20-123-3-27	23-108-0-24	29-136-1-30	29-144-4-9	25-90-1-7	33-135-0-15			
21-Harris	0-0-0-0	0-0-0-0	0-0-0-0	1-2-0-2	DNP	DNP	DNP	DNP	DNP			
22-Calvert	1-15-0-15	DNP	DNP	1-6-1-6	DNP	DNP	2-24-0-15	DNP	DNP			
23-Kinamon	2-77-1-71	3-21-0-9	DNP	DNP	DNP	DNP	DNP	DNP	0-0-0-0			
24-Eldridge	8-85-0-27	8-88-1-40	13-104-0-35	8-102-0-48	7-29-0-7	9-52-0-16	8-116-1-60	4-(-2)-0-7	1-0-0-0			
26-Burk	2-(-2)-0-(-2)	DNP	DNP	3-9-0-4	DNP	DNP	11-36-0-9	DNP	DNP			
27-Jefferson	0-0-0-0	1-48-0-48	1-3-0-3	3-0-0-3	0-0-0-0	0-0-0-0	0-0-0-0	0-0-0-0	0-0-0-0			
28-Michel	5-24-0-9	6-35-0-7	DNP	7-39-1-26	0-0-0-0	3-12-0-5	11-52-1-8	1-4-0-4	0-0-0-0			
30-Gibbs	1-4-0-4	DNP	DNP	DNP	DNP	DNP	DNP	DNP	DNP			
33-Harris	2-15-0-9	DNP	DNP	11-44-0-9	DNP	DNP	DNP	DNP	DNP			
35-Erwin	1-5-0-5	DNP	DNP	DNP	DNP	DNP	DNP	DNP	DNP			
36-Angilau	1-2-0-2	DNP	DNP	DNP	DNP	DNP	DNP	DNP	DNP			
44-Fattah	5-19-0-9	6-20-0-5	1-4-0-4	6-44-0-11	DNP	2-9-0-8	3-13-0-5	1-1-0-1	1-3-0-3			

RECEIVING (Att-Yds-TD-Lg)

Player	NIU	CU	WYO	Nev	Navy	USU	UNLV	BSU	Army	UNM	CSU	SDSU
2-Terry	0-0-0-0	0-0-0-0	1-15-0-15	0-0-0-0	0-0-0-0	1-40-1-40	1-14-0-14	2-35-0-22	1-15-0-15			
7-Cormier	0-0-0-0	0-0-0-0	1-9-1-9	1-80-1-80	3-0120-1-67	1-15-0-15	0-0-0-0	1-24-0-24	4-89-0-25			
8-Hughes	1-22-0-22	0-0-0-0	DNP	DNP	DNP	DNP	0-0-0-0	0-0-0-0	0-0-0-0			
9-Larrier	DNP	0-0-0-0	DNP	DNP	DNP	DNP	0-0-0-0	1-37-0-37	0-(-6)-0-(-6)			
21-Harris	0-0-0-0	0-0-0-0	2-45-1-41	0-0-0-0	DNP	DNP	DNP	DNP	DNP			
23-Kinamon	1-80-1-80	1-8-0-8	DNP	DNP	DNP	DNP	DNP	DNP	0-0-0-0			
24-EldridgeIII	0-0-0-0	0-0-0-0	0-0-0-0	0-0-0-0	1-4-0-4	0-0-0-0	0-0-0-0	0-0-0-0	0-0-0-0			
27-Jefferson	0-0-0-0	0-0-0-0	0-0-0-0	0-0-0-0	1-17-0-17	0-0-0-0	0-0-0-0	0-0-0-0	0-0-0-0			
81-Bryant	1-7-0-7	DNP	0-0-0-0	0-0-0-0	0-0-0-0	0-0-0-0	0-0-0-0	0-0-0-0	0-0-0-0			
84-Rillos	0-0-0-0	DNP	0-0-0-0	0-0-0-0	0-0-0-0	1-15-0-15	0-0-0-0	0-0-0-0	0-0-0-0			
87-Engel	0-0-0-0	0-0-0-0	0-0-0-0	0-0-0-0	1-15-0-15	2-25-0-14	0-0-0-0	0-0-0-0	0-0-0-0			
88-Patterson	DNP	0-0-0-0	3-32-0-11	0-0-0-0	0-0-0-0	DNP	0-0-0-0	0-0-0-0	DNP			

2022 GAME-BY-GAME STATISTICS

TACKLES												
Player	NIU	CU	WYO	Nev	Navy	USU	UNLV	BSU	Army	UNM	CSU	SDSU
0-Williams	0-0-0	0-0-0	0-0-0	2-0-2	0-0-0	0-0-0	0-2-2	0-1-1	DNP			
2-Castonguay	0-1-1	1-0-1	DNP	1-0-1	2-1-3	0-2-2	0-1-1	3-2-5	3-1-4			
3-Polk	DNP	DNP	DNP	0-0-0	DNP	DNP	DNP	0-1-1	DNP			
5-Collins	2-0-2	DNP	DNP	1-1-2	DNP	DNP	0-0-0	0-0-0	0-0-0			
6-Malloy	0-1-1	DNP	DNP	DNP	DNP	DNP	DNP	DNP	DNP			
7-Taylor	6-2-8	2-2-4	4-2-6	2-1-3	0-6-6	3-6-9	3-2-5	6-2-8	3-2-5			
8-Richter	0-2-2	1-1-2	0-2-2	1-0-1	0-7-7	2-2-4	1-0-1	0-2-2	1-1-2			
9-Mack	1-1-2	3-3-6	7-1-8	2-0-2	6-1-7	0-0-0	0-2-2	4-1-5	4-2-9			
10-Mergerson		0-0-0	0-0-0	0-0-0	0-0-0	0-0-0	1-3-4	0-0-0	0-0-0			
11-Goff	1-2-3	2-2-4	6-2-8	0-2-2	2-0-2	3-3-6	0-4-4	1-0-1	0-1-1			
12-Dahlen	0-0-0	0-0-0	0-0-0	0-0-0	0-0-0	0-0-0	0-1-1	0-0-0	0-0-0			
13-Ramsey	0-1-1	DNP	DNP	1-2-3	DNP	0-2-2	1-0-1	1-0-1	1-0-1			
15-Martin	1-0-1	1-0-1	0-0-0	0-1-1	0-0-0	0-0-0	0-0-0	0-0-0	0-0-0			
16-Goodwin	0-2-2	5-0-5	4-3-7	1-1-2	0-1-1	0-3-3	2-1-3	4-5-9	0-0-0			
17-Boyd	4-0-4	DNP	0-0-0	0-1-1	0-0-0	0-0-0	1-1-2	0-0-0	0-0-0			
18-Waters	1-0-1	DNP	DNP	DNP	DNP	DNP	DNP	DNP	DNP			
19-Bentley	DNP	DNP	DNP	DNP	DNP	DNP	DNP	0-1-1	0-0-0			
20-Smith	0-0-0	0-0-0	0-0-0	0-0-0	0-0-0	1-1-2	0-0-0	0-0-0	0-0-0			
22-Gaillard	1-1-2	DNP	0-0-0	0-0-0	0-0-0	0-0-0	0-1-1	0-0-0	0-0-0			
25-Bellamy	2-0-2	DNP	2-1-3	1-0-1	0-0-0	6-4-10	1-1-2	0-0-0	0-0-0			
26-Sanford	1-1-2	1-2-3	4-3-7	0-0-0	2-8-10	2-7-9	0-2-2	1-2-3	4-0-4			
27-Blackmon	3-1-4	3-2-5	3-0-3	0-3-3	4-3-7	5-7-12	2-1-3	4-4-8	2-4-6			
29-Tafoya	0-0-0	1-0-1	DNP	0-0-0	DNP	DNP	DNP	DNP	DNP			
32-Aihie	1-0-1	0-1-1	0-0-0	0-0-0	DNP	0-0-0	0-2-2	DNP	DNP			
35-Youngblood		1-0-1	0-0-0	0-0-0	0-0-0	0-4-4	2-4-6	2-6-8	1-1-2			
40-Mock	2-1-3	1-4-5	4-2-6	5-3-8	2-11-13	1-4-5	DNP	DNP	2-3-5			
41-Beard	0-0-0	DNP	DNP	0-0-0	DNP	DNP	DNP	DNP	DNP			
45-Devine	1-0-1	DNP	DNP	DNP	DNP	DNP	0-0-0	DNP	DNP			
46-Sanders	1-1-2	DNP	DNP	DNP	DNP	DNP	0-0-0	DNP	DNP			
47-Mbroh	0-1-1	DNP	DNP	0-0-0	DNP	DNP	0-0-0	DNP	DNP			
48-Thiergood		DNP	DNP	DNP	3-1-4	1-2-3	0-0-0	2-2-4	2-0-2			
49-Herrera	1-0-1	0-1-1	1-2-3	0-2-2	1-2-3	0-3-3	0-1-1	2-2-4	2-3-5			
74-Tomasi	0-0-0	0-1-1	DNP	0-2-2	DNP	DNP	0-2-2	DNP	DNP			
94-Thompkins		1-0-1	DNP	0-0-0	DNP	DNP	DNP	DNP	DNP			
94-mompkins 96-Zdroik	1-1-2	2-0-2	1-2-3	0-0-0	0-0-0	0-1-1	2-0-2	2-1-3	3-2-5			
				0-0-0		0-0-0	2-0-2 0-0-0					
98-Pescaia	0-1-1	0-1-1	0-0-0	0-0-0	0-1-1	0-0-0	0-0-0	0-2-2	0-0-0			
TACKLES F	OR LOSS											
(#-Yds)												
Player	NIU	CU	WYO	Nev	Navy	USU	UNLV	BSU	Army	UNM	CSU	SDSU
2-Castonguay							0.5-1					
7-Taylor			1.0-1		1.0-1	1.0-1			1.0-15			
8-Richter		1.0-3		1.0-4	1.5-3	1.5-9			0.5-1			
9-Mack II					1.0-4				1.5-3			
13-Ramsey				1.0-9			1.0-2					
25-Bellamy						0.5-2						
26-Sanford			1.0-1		2.0-4							
27-Blackmon			1.0-3	0.5-1	1.0-5	3.0-20	2.0-13	0.5-7	1.0-5			
40-Mock	1.0-1		1.0-5	0.5-1	1.5-4	0.0 20	210 20	0.0 /	210 0			
48-Thiergood					1.0-1		0.5-0	1.0-2				
49-Herrera								1.0-8	0.5-0			
94-Tompkins		1.0-1										
96-Zdroik		1.0-9					1.0-1	1.0-4	0.5-1			
98-Pescaia		1.0 5					1.0 1	0.5-2	0.0 1			
Totals	2.0-3	3.0-13	4.0-10	3.0-15	9.0-22	6.0-32	5.0-17	4.0-23	5.0-25			
	-					-	-					
QUARTER	BACK SAC	KS										
(#-Yds)			110/0									
Player	NIU	CU	WYO	Nev	Navy	USU	UNLV	BSU	Army	UNM	CSU	SDSU
Player	None		None	None								
7-Taylor									1.0-15			
13-Ramsey							1.0-2					
27-Blackmon					1.0-5	1.0-8	1.0-12	0.5-7				
49-Herrera								0.5-7	0.5-0			
96-Zdroik		1.0-9							0.5-1			
Totals	0.0-0	1.0-9	0.0-0	0.0-0	1.0-5	1.0-8	2.0-14	1.0-14	2.0-16			

2022 INDIVIDUAL CAREER HIGHS

RUSHING				
# Name	Attempts	Yards	TDs	Long
2 Terry	2, Lafayette, 2021	8, Lafayette, 2021	0	4, Lafayette, 2021
4 Daniels	21, Boise State, 2021	164, FAU, 2021	3, Lafayette, 2021	94, FAU, 2021
5 J. Jones	4, Boise State, 2022	27, UNLV 2021	1, Northern Iowa, 2022	15, Northern Iowa, 2022
8 Hughes	23, Nevada, 2021	208, Nevada, 2021	2, Nevada, 2021	56, Colorado State, 2021
9 Larrier	9, UNLV, 2021	80, UNLV, 2021	1, UNLV, 2021	28, Colorado, 2022
10 J. Johnson	1, Utah State, 2022	80, Northern Iowa, 2022	1, Northern Iowa, 2022	80, Northern Iowa, 2022
<u>15 Brittain</u>	3, Nevada, 2022	25, Nevada 2022	0	19, Nevada, 2022
17 Turner	1, Nevada, 2022	3, Nevada, 2022	0	3, Nevada, 2022
20 Roberts	33, Army, 2022	177, New Mexico, 2020	4, UNLV, 2022	71, Northern Iowa, 2022
21 Harris	1, Nevada, 2022	2, Nevada, 2022	0	2, Nevada, 2022
22 Calvert	2, UNLV, 2022	24, UNLV, 2022	1, Nevada, 2022	15, UNLV, 2022
23 Kinamon	8, Colorado State, 2021	77, Northern Iowa, 2022	1, Northern Iowa, 2022	71, Northern Iowa, 2022
24 Eldridge III	13, Wyoming, 2022	116, UNLV, 2022	1, UNLV, 2022	60, UNLV, 2022
26 Burk	11, UNLV, 2022	36, UNLV, 2022	0	9, UNLV, 2022
28 Michel	14, Nevada, 2021	133, Utah State, 2021	2, Utah State, 2021	64, UNLV, 2021
33 J. Harris	11, Nevada, 2022	44, Nevada, 2022	0	9, Nevada, 2022
44 Fattah	12, Army, 2021	60, New Mexico, 2021	0	43, New Mexico, 2021

PASSING

#	Name	Completions	Attempts	Yards	TDs	Long
4	Daniels	13, Army, 2021	22, Army, 2021	252, Louisville, 2021	2, Louisville, 2021	92, Colo. State, 2021
5	Jensen	0	1, UNLV, 2022	0	0	0
<u>15</u>	Brittain	1, Nevada, 2022	1, Boise State, 2022	80, Nevada, 2022	1, Nevada 2022	80, Nevada, 2022

RECEIVING

#	Name	Catches	Yards	TDs	Long
2	Terry	1, Army, 2022	40, Utah State, 2022	1, Utah State, 2020	40, Utah State, 2022
7	Cormier	4, Army, 2022	120, Navy, 2022	1, Navy, 2022	80, Nevada, 2022
9	Larrier	1, Army, 2022	37, Boise State, 2022	0	37, Boise State, 2022
21	Harris	2, Wyoming, 2022	45, Wyoming, 2022	1, Wyoming, 2022	41, Wyoming, 2022
<u>23</u>	Kinamon	4, Army, 2021	80, Northern Iowa, 2022	1, Northern Iowa, 2022	80, Northern Iowa, 2022
<u>24</u>	Eldridge III	1, Navy, 2022	4, Navy, 2022	0	4, Navy, 2022
<u>81</u>	Bryant	1, Northern Iowa, 2022	7, Northern Iowa, 2022	0	7, Northern Iowa, 2022
<u>84</u>	Rillos	1, Utah State, 2021	40, Louisville, 2021	0	40, Louisville, 2021
<u>87</u>	Engel	2, Utah State, 2022	25, Utah State, 2022	0	15, Navy, 2022
<u>88</u>	Patterson	3, Wyoming, 2022	65, Army, 2020	1, Army, 2020	59, Utah State, 2021

2022 INDIVIDUA	L CAREER HIGHS			
TACKLES				
# Name	UT	AT	Total Tackles	TFLs (Includes sacks)
0 Trey Williams	2, Nevada, 2022	2, UNLV, 2022	2, UNLV, 2022	
2 Eian Castonguay	8, Nevada, 2021	2, Boise State, 2022	8, Nevada, 2021	0.5, UNLV, 2022
3 Nate Polk	0	1, Boise State, 2022	1, Boise State, 2022	
6 Matthew Malloy	3, Utah State, 2020	3, Utah State, 2020	6, Utah State, 2020	1.0, Utah State, 2020
7 Trey Taylor	9, San Diego State, 2021	7, Colorado State, 2021	11, San Diego, 2021	1.0, FAU, 2021
8 Bo Richter	3, Nevada, 2021	7, Navy, 2022	7, Navy, 2022	1.5, Utah State, 2022
9 Michael Mack II	7, Wyoming, 2022	7, Colorado State, 2021	8, Wyoming, 2022	1.5, Army, 2022
10 Jalen Mergerson	1, UNLV, 2022	3, UNLV, 2022	4, UNLV, 2022	
11 Camby Goff	6, Wyoming, 2022	5, Colorado State, 2021	10, Colorado State, 2021	1.0, Louisville, 2021
13 PJ Ramsey	1, Army, 2022	2, Utah State, 2022	3, Nevada, 2022	1.0, UNLV, 2022
15 Jake Martin	1, Colorado, 2022	1, Nevada, 2022	1, Nevada, 2022	
16 Jayden Goodwin	5, Colorado, 2022	5, Boise State, 2022	9, Boise State, 2022	
17 CJ Boyd	4, Northern Iowa, 2022	1, UNLV, 2022	4, Northern Iowa, 2022	
18 Jace Waters	1, Northern Iowa, 2022	1, Utah State, 2021	1, Northern Iowa, 2022	
19 Tristan Bentley	0	1, Boise State, 2022	1, Boise State, 2022	
22 Jermone Gaillard, Jr.	1, Northern Iowa, 2022	1, UNLV, 2022	2, Northern Iowa, 2022	
25 Jamari Bellamy	6, Utah State, 2022	4, Utah State, 2022	10, Utah State, 2022	0.5, Utah State, 2022
26 Vince Sanford	8, Utah State, 2021	8, Navy, 2022	10, Navy, 2022	3.5, New Mexico, 2021
27 TD Blackmon	5, Utah State, 2022	7, Utah State, 2022	12, Utah State, 2022	3.0, Utah State, 2022
32 Osaro Aihie	1, Northern Iowa, 2022	2, UNLV, 2022	2, UNLV, 2022	
34 Nasir Rashid	0	1, Navy, 2020	1, Navy, 2020	
35 Johnathan Youngblood	3, Boise State, 2021	6, Boise State, 2022	8, Boise State, 2022	1.0, Army, 2021
40 Alec Mock	7, Boise State, 2021	11, Navy, 2022	13, Navy, 2022	1.5, Navy, 2022
41 K.C. Beard	0	0	0	
46 Elijah Sanders	1, Northern Iowa, 2022	1, Northern Iowa, 2022	2, Northern Iowa, 2022	
47 Robert Mbroh	0	1, Northern Iowa, 2022	1, Northern Iowa, 2022	
48 Jayden Thiergood	3, Navy, 2022	3, Colorado Statem 2021	4, Boise State, 2022	2.0, Nevada, 2021
49 Christopher Herrera	3, Nevada, 2021	5, Colorado St., 2021	7, Colorado St., 2019	2.0, Nevada, 2021
55 Kupono Blake	1, Navy, 2020	1, Army, 2020	1, Army, 2020	
90 TJ Love	0	1, Navy, 2020	1, Navy, 2020	
92 Elijah Brockman	3, San Diego State, 2021	3, Navy, 2021	4, San Diego State, 2021	1.0, SDSU, 2021
96 Payton Zdroik	3, Army, 2022	2, Army, 2022	5, Army, 2022	1.0, Boise State, 2022
98 Kalawi'a Pescaia	2, New Mexico, 2020	2, Boise State, 2022	2, Boise State, 2022	0.5, Boise State, 2022

2022 THE LAST TIME	
A kickoff was returned for a touchdown By AF: Tim McVey vs. Georgia State, Sept. 10, 2016 (99 yards) By Opp: Jawhar Jordan, Louisville, Dec. 28, 2021 (100 yds)	A defensive extra point was scored By AF: Air Force vs. New Mexico, Nov. 23, 2019 (Milton Bugg III) By Opp: Utah, Nov. 12, 1994
A punt was returned for a touchdown By AF: Garrett Brown vs. Morgan State, Sept 5, 2015 (75 yds) By Opp: Donovan Peoples-Jones, Michigan, Sept. 16, 2017 (79 yds)	An Air Force player had two interceptions in a game Jeremy Fejedelem vs. Wyoming, Nov. 30, 2019 (2 INTs)
An interception was returned for touchdown By AF: Zane Lewis vs. Colorado State, Nov. 16, 2019 (99 yards) By Opp: Calvin Munson, San Diego State, Nov. 21, 2014 (56 yds)	There was a scoreless tie with Air Force Air Force vs. Wyoming, Sept. 10, 1977 There was a scoreless tie at halftime
A fumble was returned for a touchdown	Air Force vs. Army, Nov. 6, 2021 (Army 21, Air Force 14)
By AF: Christopher Musselman vs. Utah St., Sept. 22, 2018 (21 yards) By Opp: Mohamed Kamara, Colorado State, Nov. 16, 2019 (63 yards)	Air Force was shutout in the first-half Air Force vs. Wyoming, Sept. 16, 2022 (Trailed 10-0) (FINAL: Wyoming 17, Air Force 14)
A punt was blocked By AF: Price Morgan vs. Wyoming, Nov. 30, 2019 By Opp: Kaelin Himphill, San Diego State, Oct. 12, 2018	Two Air Force players had two interceptions in a game Antony Wright (3), Chris Thomas (2) vs. Houston, Dec. 31, 2009
A blocked punt resulted in a touchdown By AF: Garrett Kauppila vs. FAU, Sept. 8, 2018 (Recovered by Lakota Wills and returned 5 yards for a TD)	Air Force did not have a turnover Air Force vs. UNLV, Oct. 15, 2022
By Opp: Kaelin Himphill, San Diego State, Oct. 12, 2018 (Trenton Thompson recovered and ran back 19 yds for a TD)	Air Force did not have any penalties Air Force vs. Wyoming, Sept. 16, 2022
A field goal was blocked By AF: Michael Purcell vs. New Mexico, Nov. 20, 2020 By Opp: David Nixon, BYU, Nov. 15, 2008	Air Force didn't have any penalties or turnovers Air Force vs. Wyoming, Sept. 16, 2022
A blocked field goal resulted in a touchdown By AF: Terry Maki and A.J. Scott vs. Notre Dame, Oct. 5, 1985	Air Force did not punt in a game Air Force vs. Nevada, Sept. 23, 2022
(Maki blocked Carney's 37-yard field goal and Scott returned it 77 yards for a TD) By Opp: Trevor Laws and Terrail Lambert, Notre Dame, Nov. 11, 2006	Air Force played an overtime game Air Force vs. Nevada, Nov. 19, 2021 (AF 41, Nevada 39 3OT)
(Laws blocked kick and Lambert returned it 76 yards for a TD)	Air Force had two or more players rush for 100 or more yards Air Force vs. UNLV, Oct. 15, 2022 (Brad Robers 29-144-4, John Lee Eldridge III 8-116-1)
By AF: Jordan Jackson vs. Utah State, Sept. 18, 2021 By Opp: San Jose State, Sept. 27, 2019	Air Force had two players with 100 or more yards receiving
A safety was scored By AF: Team (Navy snap over punter's head) vs.	Air Force vs. New Mexico, Nov. 23, 2019 (Ben Waters 171, Geraud Sanders 156)
Navy, Sept. 11, 2021 By Opp: Utah, Sept. 20, 2008 (Punter Ryan Harrison fumbled out of end zone)	An Air Force player had 100 yards rushing and receiving Timothy McVey at New Mexico, Nov. 28, 2015 (105 rush, 157 receiving)
AFA had two safeties in a game By AF: Brandon Reeves and Jake Paulson vs. Southern Utah, Aug. 30, 2008	An Air Force player had 200 yards passing and 100 yards rushing Isaiah Sanders at UNLV, Oct. 19, 2018 (217 passing, 173 rushing)
There was a shutout By AF: Air Force vs. New Mexico, Nov. 20, 2020 (28-0)	Air Force didn't have a rushing touchdown Air Force vs. Navy, Oct. 1, 2022
By Opp: Army, Nov. 4, 2017 (21-0) There was a 100-yard rusher	Air Force had more passing yards than rushing yards Air Force vs. Louisville, Dec. 28, 2021 (Rushing 170, Passing 252)
By AF: Brad Roberts vs. Army, Nov. 5 2022 (135 yards) By Opp: Calvin Tyler, Utah State, Oct. 8, 2022 (109 yards)	Air Force had more passing yards than the opponent Air Force vs. Army, Nov. 5, 2022 (AF 98, Army 67)
There was a 100-yard receiver By AF: David Cormier vs. Navy, Oct. 1, 2022 (120 yards) By Opp: Brian Cobbs, Utah State, Oct. 8, 2022 (136 yards)	Air Force was out-rushed by an opponent Air Force vs. Wyoming, Sept. 16, 2022 (AF 171, Wyoming 180)
There was a 300-yard passer By AF: Donald Hammond III, New Mexico, Nov. 23, 2019 (327 yards)	Air Force was held under 100 yards rushing Air Force vs. Army, Nov. 4, 2017 (95 yards rushing)
By Opp: Carson Strong, Nevada, Nov. 19, 2021 (340 yards) The team did not score a touchdown	Air Force scored two defensive touchdowns in the same game Reggie Rembert (47 fumble), Anthony Wright (47 int), SDSU, Sept. 26, 2009
By AF: Air Force vs. Army, Nov. 4, 2017 (L 21-0) By Opp: Navy, Sept. 11, 2021 (L 23-3)	Air Force had two non-offensive touchdowns in the same game Roland Ladipo (22 INT), Garrett Brown (75 PR), Morgan State, Sept. 5,
A player blocked two kicks in a game By AF: Alex Hansen vs. UNLV, Nov. 21, 2013 (2 PATs) By Opp: Ray Jackson, CSU, Sept. 16, 1995 (PAT/FG)	2015 Air Force converted a two point conversion after a touchdown
A team blocked more than one kick in a game By AF: Air Force vs. UNLV, Nov. 21, 2013 (2 PATs) By Opp: Navy, Oct. 4, 2008 (2 Punts - both returned for touchdowns)	Air Force vs. Nevada, Nov. 19, 2021 (DeAndre Hughes run)

2022 GAME RECAPS Air Force 48, UNI 17 1 Sept. 3, Falcon Stadium Team 1 2 3 4 ΟΤ Final 0 14 No. Iowa 3 0 ---17 14 13 14 7 48 Air Force ---Scoring

AF-Kinamon 80 pass-Daniels (Dapore kick), 1/9:28 UNI-Cook 28 FG, 1/4:46 AF-Kinamon 71 run (Dapore kick), 1/3:59 AF-Dapore 30 FG, 2/9:31 AF-Dapore 33 FG, 2/5:47 AF-Daniels 12 run (Dapore kick), 2/:20 AF-Roberts 71 run (Dapore kick), 3/14:10 AF-J.Jones 1 run (Dapore kick), 3/:02 AF-J.Johnson 80 run (Rodriguez kick), 1/11:13 UNI-Wolf 10 pass-Day (Cook kick), 4/8:45 UNI-Morancy 14 pass-Day (Cook kick), 4/6:54

Team Statistics First Downs (R-P-Pen) NET Rushing Att-Yds NET PASSING YARDS Passing (C-A-I) TOTAL OFFENSE Avg. Per Play Fumbles Penalties Punts (#-Avg) Punt Returns Kickoff Returns Interceptions Fumble Returns Possession Time Third Downs Fourth Downs Sacks By:	UNI 21 (4-17-0) 24-119 296 20-32-1 56-405 7.2 1-1 2-15 4-44.3 0-0 3-44 0-0 2-0 24:58 2-8 0-0 0-0	AF 24 (22-2-0) 62-582 109 3-6-0 68-691 10.2 2-2 5-21 0-0.0 0-0 0-0 1-14 1-0 35:02 7-11 0-0 0-0
Sacks By:		
Attendance: 31,180		

Individual Statistics

Rushing (Att-Yds-TD): AF- Roberts 8-114-1, Daniels 12-107-1, Eldridge 8-85-0, J. Johnson 1-80-1, Kinamon 2-77-1, Michel 5-24-0, Fattah 5-19-0, J. Jones 4-18-1, Hughes 5-16-0, Calvert 1-15-0, J. Harris 2-15-0. **Northern Iowa** - Williams 11-45-0, McShane 8-31-0, Pesek-Hickson 3-27-0, Day 2-17-0.

Passing (Comp-Att-I-Yds-TD): AF- Daniels 3-6-0-109-1. Northern Iowa - Day 20-32-1-286-2. Receiving (Att-Yds-TD): AF- Kinamon 1-80-1, Hughes 1-22-0, Bryant 1-7-0. Northern Iowa - McShane 5-66-0, Morancy 4-31-1, Schnee 3-22-0, Hampton 2-38-0, Wolf 2-22-1, Williams 1-40-0, Allen 1-27-0, Bey-Buie 1-21-0, Hutson 1-19-0.

Tackle Leaders (UT-AT-TT): AF- Taylor 6-2-8, Boyd 4-0-4, Blackmon 3-1-4, Goff 1-2-3, Mock 2-1-3, Collins 2-0-2, Richter 0-2-2, Mack 1-1-2, Goodwin 0-2-2, Gaillard 1-1-2, Bellamy 2-0-2, Sanford 1-1-2, Sanders 1-1-2, Zdroik 1-1-2, Castonguay 0-1-1, Malloy 0-1-1, Ramsey 0-1-1, Martin 1-0-1, Waters 1-0-1, Aihie 1-0-1, Devine 1-0-1, Mbroh 0-1-1, Thiergood 1-0-1, Herrera 1-0-1, Pescaia 0-1-1. Northern Iowa (Leaders only) - Sander 6-5-11, Landenberg 3-3-6, Cuvelier 4-1-5, Boyd 3-2-5, Sapp 2-2-4, Bailey 2-2-4.

Air Force 41, Colorado 10 2 Sept. 10, Falcon Stadium

Team	1	2	3	4	от	Final
Colorado	0	10	0	0		10
Air Force	13	7	7	14		41

Scoring

AF-Roberts 14 run (Dapore kick), 1/14:27 AF-Dapore 54 FG, 1/9:42 AF-Dapore 47 FG, 1/:07 AF-Roberts 20 run (Dapore kick), 2/12:55 CU-Smith 25 run (Becker kick), 2/10:55 CU-Becker 41 FG, 2/:41 AF-Daniels 1 run (Rodriguez kick), 3/2:31 AF-Roberts 46 run (Rodriguez kick), 4/11:12 AF-Eldridge 11 run (Rodriguez kick), 4/3:03

Team Statistics First Downs (R-P-Pen) NET Rushing Att-Yds NET PASSING YARDS Passing (C-A-I) TOTAL OFFENSE Avg. Per Play Fumbles Penalties Punts (#-Avg) Punt Returns Kickoff Returns Interceptions Fumble Returns Possession Time Third Downs Fourth Downs	CU 8 (5-2-1) 32-111 51 53-162 3.1 2-2 4-40 7-41.4 1-11 4-103 0-0 0-0 21:38 1-11 0-2	AF 25 (24-0-1) 70-435 8 1-5-0 75-443 5.9 5-3 3-25 2-46.0 0-0 0-0 1-10 0-0 38:22 4-12 1-2
Third Downs	1-11	4-12
Sacks By: Attendance: 33,647	0-2	1-2 1-9

Individual Statistics

Rushing (Att-Yds-TD): AF- Roberts 24 174-3, Eldridge III 8-88-1, Larrier 6-60-0, Jefferson 1-48-0, Michel 6-35-0, Daniels 9-29-1, Kinamon 3-21-0, Fittah 6-20-0, Hughes 2-4-0, TEAM 5-(-44)-0. Colorado - Smith 11-59-1, Fontenot 12-53-0, Offerdahl 1-5-0, Shrout 6-3-0, Stacks 1-(-1)-0.

Passing (Comp-Att-I-Yds-TD): AF- Daniels 1-5-0-8-0. Coloradoa - Shrout 5-21-1-51-0. Receiving (Att-Yds-TD): AF- Kinamon 1-8-0. Colorado - Arias 2-36-0, Sneed 1-7-0, Tyson 1-6-0, Fontenot 1-2-0.

Tackle Leaders (UT-AT-TT): AF- Mack II 3-3-6, Goodwin 5-0-5, Blackmon 3-2-5, Mock 1-4-5, Taylor 2-2-4, Goff 2-2-4, Sanford 1-2-3, Zdroik 2-0-2, Richter 1-1-2, Youngblood 1-0-1, Maxwell 1-0-1, Martin 1-0-1, Castonguay 1-0-1, Breier 1-0-1, Tafoya 1-0-1, Tompkins 1-0-1, Pescaia 0-1-1, Herrera 0-1-1, Aihie 0-1-1, Tomasi 0-1-1. **Colorado** - Perry 9-8-17, Chandler-Semedo 5-5-10, Woods 6-2-8, Rodman 1-4-5, Sami 3-1-4, Martin 2-2-4, Ham 2-2-4, Reed 2-2-4, Lewis 2-1-3, Thomas 1-2-3, Moore 2-0-2, Lang 1-1-2, Dixson 1-1-2, Bethel 1-0-1, Main 1-0-1, Arias 1-0-1, Barnes 1-0-1, Jackson 1-0-1, Montgomery 0-1-1, Oliver 0-1-1, Grant 0-1-1, Maddox 0-1-1, Mack 0-1-1.

Wyoming 17, Air Force 14 Sept. 16, Laramie, WY

Team	1	2	3	4	от	Final
Wyoming	3	7	0	7		17
Air Force	0	0	7	7		14

Scoring

3

W-Hoyland 20 FG, 1/7:28

W-Welch 14 pass-Peasley (Hoyland kick), 2/7:21 AF-Cormier 9 pass-Daniels (Dapore kick), 3/9:58 AF-Harris 41 pass-Daniels (Dapore kick), 4/9:58 W-Swen 5 run (Hoyland kick), 4/6:06

Team Statistics	WYO	AF
First Downs	18	14
(R-P-Pen)	(9-9-0)	(9-5-0)
NET Rushing Att-Yds	35-180	40-171
NET PASSING YARDS	162	101
Passing (C-A-I)	18-23-1	7-14-0
TOTAL OFFENSE	58-342	54-272
Avg. Per Play	5.9	5.0
Fumbles	0-0	0-0
Penalties	3-20	0-0
Punts (#-Avg)	4-51/5	5-42.8
Punt Returns	0-0	0-0
Kickoff Returns	0-0	0-0
Interceptions	0-0	1-15
Fumble Returns	0-0	0-0
Possession Time	30:34	29:26
Third Downs	6-11	6-13
Fourth Downs	0-0	1-1
Sacks By:	1-2	0-0
Attendance: 18,277		

Individual Statistics

Rushing (Att-Yds-TD): AF- Eldridge III 13-104-0, Roberts 16-54-0, Daniels 9-6-0, Fattah 1-4-0, Jefferson 1-3-0. **Wyoming** - Swen 19-102-1, McNeeley 7-42-0, Peasley 5-36-0, Marquez 1-6-0, Pelissier 1-1-0.

Passing (Comp-Att-I-Yds-TD): AF- Daniels 7-14-0-101-2. Wyoming - Peasley 18-23-1-162-1. Receiving (Att-Yds-TD): AF- Patterson 3-32-0, Harris 2-45-1, Terry 1-15-0, Cormer 1-9-1. Wyoming - Cobbs 6-45-0, Pelissier 3-21-0, Wieland 2-33-0, Christensen 2-30-0, Swen 2-8-0, Welch 1-14-1, Marquez 1-6-0, Brown 1-5-0. Tackle Leaders (UT-AT-TT): AF- Mack II 7-1-8, Goff 6-2-8, Goodwin 4-3-7, Sanford 4-3-7, Mock 4-2-6, Taylor 4-2-6, Blackmon 3-0-3, Bellamy 2-1-3, Herrera 1-2-3, Zdroik 1-2-3, Richter 0-2-2. Wyoming - Godbout 4-5-9, Siders 6-0-6, Gibbs 3-3-6, Bertagnole 1-5-6, Suiaunoa 4-0-4, White 3-1-4, Glinton 1-3-4, Sunn 1-3-4, Harris 2-1-3, Omotosho 2-1-3, Ekeler 2-0-2, DeMarzo 1-1-2, Pregnon 1-0-1, Robinson 1-0-1, Meyer 1-0-1, Hawkins 0-1-1.

2022 GAME RECAPS

Air Force 48, Nevada 20

Sept. 23, Falcon Stadium

Team	1	2	3	4	от	Final
Nevada	0	7	0	13		20
Air Force	10	14	17	7		48

Scoring

AF-Dapore 41 FG, 1/4:36 AF-Cormier 80 pass-Brittain (Dapore kick), 1/2:11 N-Cox 10 run (Killam kick), 2/12:16 AF-Roberts 27 run (Dapore kick), 2/9:17 AF-Roberts 1 run (Dapore kick), 2/9:17 AF-Roberts 9 run (Dapore kick), 2/17 AF-Dapore 51 FG, 3/5:44 AF-Dapore 51 FG, 3/5:44 AF-Michel 26 run (Rodriguez kick), 3/125 N-Taua 40 run (Killam kick), 4/13:17 AF-Calvert 6 run (Rodriguez kick), 4/3:35 N-Taua 6 run (Millam kick NG), 4/2:52

Individual Statistics

Rushing (Att-Yds-TD): AF- Roberts 20-123-3, Eldridge III 8-102-0, Fatth 6-44-0, Harris 11-44-0, Michel 7-39-1, Daniels 8-37-0, Brittain 3-25-0, Jones 2-14-0, Terry 1-14-0, Burk 3-9-0, Calver 1-6-1, Turner 1-3-0, Harris 1-2-0, Jefferson 2-0-0, TEAM 1-(-1)-0-(-1). **Nevada** - Taua 7-73-2, Lee 5-20-0, Cox 6-19-1.

Passing (Comp-Att-I-Yds-TD): AF- Daniels 0-2-0-0, Brittain 1-1-0-80-1. Nevada - Cox 12-20-0-130-0

Receiving (Att-Yds-TD): AF- Cormier 1-80-1. Nevada - MBell 3-65-0, Taua 3-17-0, Campbell 3-9-0, Casteel 1-15-0, Curtis 1-15-0, Paggett 1-9-0.

Tackle Leaders (UT-AT-TT): AF- Mock 5-3-8, Taylor 2-1-3, Ramsey 1-2-3, Blackmon 0-3-3, Mack II 2-0-2, Williams 2-0-2, Goodwin 1-1-2, Smith 1-1-2, Collins 1-1-2, Goff 0-2-2, Herrera 0-2-2, Castonguay 1-0-1, Bellamy 1-0-1, Richter 1-0-1, Mergerson 1-0-1, Collins 1-0-1, Zdroik 0-1-1, Boyd 0-1-1, Martin 0-1-1. **Nevada (Leaders)** - Watts 7-4-11, Sanders 6-2-8, Mateialona 5-1-6, Williams 4-2-6, Wilmer 4-2-6, Robbins 3-2-5, Essissima 3-1-4, Dedman 3-0-3, Witte 2-1-3, Hansen 2-1-3, Washington 2-1-3, Love 2-1-3, Smalley 1-2-3.

Oct. 1, Falcon Stadium							
Team	1	2	3	4	от	Final	
Navy	0	3	0	7		10	
Air Force	10	0	0	3		13	
Scoring AF-Cormier 67 pass-Daniels (Dapore kick), 1/13:36 AF-Dapore 23 FG, 1/4:17 N-Davies 37 FG, 2/:00 N-Lavatai 5 run (Davies kick), 4/10:50 AF-Dapore 23 FG, 4/4:14							
Team Statis	stics		I	Navy		AF	
First Downs	S		:	13		16	
(R-P-Pen)			((7-5-1)		(10-5-1)	
NET Rushin	ig Att	-Yds	3	36-11	L4	47-200	
NET PASSIN	IG YA	RDS		129		156	
Passing (C-	A-I)			11-20	0-0	6-8-0	
TOTAL OFFI	ENSE		!	56-24	13	55-356	
Avg. Per Pla	ау			4.3		6.5	
Fumbles			(0-0		3-2	
Penalties				5-38		5-45	
Punts (#-Av	0,			6-48.2		4-41.0	
Punt Retur				1-3		0-0	
Kickoff Retu				0-0		0-0	
Interceptions			0-0		0-0		
Fumble Returns			0-0		0-0		
Possession			-	27:41	_	32:19	
Third Dowr				4-13		3-11	
Fourth Dov	vns)-1		0-0	
Sacks By:				2-3		1-5	
Attendance	2: 36,	947					

Air Force 13, Navy 10

Б

Individual Statistics

Rushing (Att-Yds-TD): AF- Roberts 23-108-0, Daniels 14-65-0, Eldridge III 7-29-0. Navy - Lavatai 12-34-1, Haywood 8-32-0, Terrell II 5-29-0, Fofana 7-10-0, Arline 3-10-0, Hall 1-(-1)-0. Passing (Comp-Att-I-Yds-TD): AF- Daniels 6-8-0-156-1. Navy - Lavatai 11-20-0-129-0 Receiving (Att-Yds-TD): AF- Cormier 3-120-1, Jefferson 1-17-0, Engel 1-15-0, Eldridge III 1-4-0. Navy - Umbarger 4-71-0, Haywood 3-8-0, Walker 2-49-0, Puailoa 1-2-0, Terrell II 1-(-1)-0. Tackle Leaders (UT-AT-TT): AF- Mock 2-11-13, Sanford 2-8-10, Mack II 6-1-7, Blackmon 4-3-7, Richter 0-7-7, Taylor 6-0-6, Thiergood 3-1-4, Castonguay 2-1-3, Herrera 1-2-3, Goff 2-0-2, Pescaia 0-1-1, Goodwin 0-1-1. Navy - Lane 7-2-9, Busic 5-1-6, Marshall 3-3-6, Ramos 1-5-6, Gibbons 5-0-5, Straw 4-1-5, Fletcher 2-3-5, Woodson-Brooks 2-2-4, Harbour 2-2-4, Larry 2-0-2, Reed 1-1-2, Berniard 1-1-2, Williams 1-0-1, Cormwell 0-1-1.

Utah State 34, Air Force 27 Oct. 8, Logan, UT

Team	1	2	3	4	от	Final
Utah State	10	3	7	14		34
Air Force	7	7	3	10		27

Scoring

6

USU-Cobbs 31 pass-Legas (Coles kick), 1/9:29 AF-Roberts 1 run (Dapore kick), 1/4:54 USU-Coles 30 FG, 1/1:18 AF-Daniels 1 run (Dapore kick), 2/7:02 USU-Coles 30 FG, 2/2:41 AF-Dapore 40 FG, 3/7:59 USU-Tyler 21 run (Coles kick), 3/1:45 AF-Terry 40 pass-Daniels (Dapore kick), 4/13:33 USU-Vaughn 34 pass-Legas (Coles kick), 4/10:15 USU-Legas 32 run (Coles kick), 4/7:00 AF-Dapore 51 FG, 4/1:42

Team Statistics	USU	AF
First Downs	21	20
(R-P-Pen)	(13-7-1)	(14-2-2)
NET Rushing Att-Yds	199	264
NET PASSING YARDS	215	95
Passing (C-A-I)	18-23-1	5-12-1
TOTAL OFFENSE	414	359
Avg. Per Play	6.8	5.4
Fumbles	0-0	1-1
Penalties	8-65	7-58
Punts (#-Avg)	2-42.5	2-44.5
Punt Returns	2-15	0-0
Kickoff Returns	4-51	1-23
Interceptions	1-8	1-14
Fumble Returns	1-0	0-0
Possession Time	25:44	34:16
Third Downs	5-12	7-13
Fourth Downs	2-2	2-2
Sacks By:	0-0	1-8
Attendance: 19,105		

Individual Statistics

Rushing (Att-Yds-TD): AF- Roberts 29-136-1, Eldridge III 9-52-0, Daniels 10-34-1, Johnson 1-22-0, Michel 3-12-0, Fattah 1-(-1)-0. Utah State - Tyler 19-109-1, Legas 13-76-1, Vaughn 1-15-0, Briggs 2-2-0, TEAM 3-(-3)-0. Passing (Comp-Att-I-Yds-TD): AF- Daniels 5-12-1-95-1. Utah State - Legas 18-23-1-215-2. Receiving (Att-Yds-TD): AF- Engel 2-25-0, Terry 1-40-1, Cormier 1-15-0, Rillos 1-15-0. Utah State - Cobbs 8-136-1, Vaughn 4-52-1, Davis 3-20-0, Tyler 2-1-0, McGriff 1-6-0. Tackle Leaders (UT-AT-TT): AF- Blackmon 5-7-12, Bellamy 6-4-10, Taylor 3-6-9, Sanford 2-7-9, Goff 3-3-6, Mock 1-4-5, Richter 2-2-4, Youngblood 0-4-4, Thiergood 1-2-3, Goodwin 0-3-3, Herrera 0-3-3, Ramsey 0-2-2, Castonguay 0-2-2, Zdroik 0-1-1. Utah State - Tafisi 4-9-13, Vongphachanh 1-12-13, Grayson 5-2-7, Carter 4-3-7, Vaughns 4-3-7, Reynolds 3-3-6, Coleman 3-1-4, Tatum 2-2-4, Joyner 1-2-3, Motu'apuaka 1-2-3, Grzesik 0-3-3, Hall 1-1-2, Okeke 1-0-1, Maile 1-0-1, Tia 0-1-1, Ward 0-1-1, Migao 0-1-1, Vakauta 0-1-1, Alofipo 0-1-1.

2022 GAME RECAPS Air Force 42, UNLV 7 Oct. 15, Las Vegas, NV Team 1 2 3 4 ΟΤ Final UNLV 0 7 0 0 7 42 14 14 14 0 Air Force ---Scoring AF-Eldridge 60 run (Dapore kick), 1/7:57 AF-Roberts 5 run (Dapore kick), 1/5:52 AF-Roberts 5 run (Dapore kick), 2/13:42 AF-Roberts 3 run (Dapore kick), 2/11:44 LV-White 31 pass-Friel (Gutierrez kick), 2/1:00 AF-Roberts 3 run (Dapore kick), 3/8:16 AF-Michel 1 run (Dapore kick), 3/1:41 **Team Statistics** UNLV AF **First Downs** 9 26 (R-P-Pen) (3-6-0)(25 - 1 - 0)**NET Rushing Att-Yds** 20-61 76-406 NET PASSING YARDS 118 14 Passing (C-A-I) 10-15-1 1-3-0 TOTAL OFFENSE 79-420 35-179 Avg. Per Play 5.1 5.3 Fumbles 3-3 1-0 Penalties 0-0 1-10 Punts (#-Avg) 3-45.0 1-31.0 Punt Returns 0-0 0-0 **Kickoff Returns** 4-78 0-0 0-0 1-8 Interceptions **Fumble Returns** 0-0 1-4 Possession Time 16:50 43:10 Third Downs 4-9 2-6Fourth Downs 0-1 3-4 2 - 14

Sacks By: Attendance: 23,847

Individual Statistics

Rushing (Att-Yds-TD): AF- Roberts 29-144-4, Eldridge III 8-116-1, Michel 11-52-1, Burk 11-36-0, Calvert 2-24-0, Fattah 3-13-0, Daniels 4-10-0, Hughes 2-5-0, Larrier 3-4-0, Jones 1-4-0. UNLV - Reese 5-37-0, Robbins 8-30-0, Humphrey 4-5-0, Friel 3-(-11)-3. Passing (Comp-Att-I-Yds-TD): AF- Daniels 1-2-0-14-0, Jones 0-1-0-0. UNLV - Friel 8-10-1-108-1, Bailey 2-5-0-10-0.

1-1

Receiving (Att-Yds-TD): AF- Terry 1-14-0. UNLV - White 4-58-1, Zeon III 2-19-0, Humphrey 2-11-0, Robbins 1-22-0, McKie 1-8-0. Tackle Leaders (UT-AT-TT): AF- Youngblood 2-4-6, Taylor 3-2-5, Mergerson 1-3-4, Goff 0-4-4, Goodwin 2-1-3, Blackmon 2-1-3, Zdroik 2-0-2, Bellamy 1-1-2, Boyd 1-1-2, Sanford 0-2-2, Mack II 0-2-2, Williams 0-2-2, Aihie 0-2-2, Tomasi 0-2-2, Ramsey 1-0-1, Richter 1-0-1, Herrera 0-1-1, Dahlen 0-1-1, Gaillard 0-1-1, Castonguay 0-1-1, Thiergood 0-1-1. UNLV - Ajiake 4-16-20, Johnson 3-13-16, Holloway 3-6-9, Keeler 1-6-7, Dixon 1-6-7, Williams 1-4-5, Beaudry 0-5-5, Thompkins 0-5-5, Oliver 3-1-4, Jensen 2-2-4, McDuffie 1-3-4, Morgan 1-3-4, Baldwin 0-4-4, Williams 0-4-4, Ehimare 1-2-3, Malakius 0-3-3, Shelton 0-3-3, Williams 0-3-3, Key 1-1-2, Wright 1-0-1, Sayles 0-1-1, Walden, Jr. 0-1-1.

Boise State 19, Air Force 14 8 Oct. 22, Falcon Stadium Team 1 2 3 4 ΟΤ Final Boise State 10 9 0 0 19 Air Force 7 0 7 14 0 Scoring BSU-Jeanty 1 run (Dalmas kick), 1/5:14 BSU-Dalmas 42 FG, 1/2:38 BSU-Dalsmas 29 FG, 2/13:26 BSU-Dalmas 51 FG, 2/9:40 AF-Daniels 15 run (Dapore kick), 2/6:18 BSU-Dalmas 39 FG, 2/1:49

AF-Roberts 3 run (Dapore kick), 4/9:15

Team Statistics	BSU	AF
First Downs	16	Аг 14
(R-P-Pen)	(7-9-0)	(9-4-1)
NET Rushing Att-Yds	40-115	50-175
NET PASSING YARDS	207	96
Passing (C-A-I)	16-24-1	4-9-0
TOTAL OFFENSE	64-322	59-271
Avg. Per Play	5.0	4.6
Fumbles	0-0	3-1
Penalties	9-70	4-22
Punts (#-Avg)	3-40.7	5-44.0
Punt Returns	1-1	0-0
Kickoff Returns	1-10	1-20
Interceptions	0-0	1-11
Fumble Returns	0-0	0-0
Possession Time	33:05	26:55
Third Downs	5-13	6-14
Fourth Downs	1-1	0-1
Sacks By:	2-4	1-14
Attendance: 25,254		

Individual Statistics

Rushing (Att-Yds-TD): AF- Roberts 25-90-1, Daniels 14-70-1, Jones 4-18-0, Michel 1-4-, Fattah 1-1-0, Eldridge III 4-(-2)-0, Larrier 1-(-6)-0. BSU - Jeanty 15-53-1, Noa 17-45-0, Green 5-16-0, Dudley 1-3-0. Passing (Comp-Att-I-Yds-TD): AF- Daniels 4-8-0-96-0. BSU - Green 16-24-1-207-0. Receiving (Att-Yds-TD): AF- Terry 2-35-0, Larrier 1-37-0, Cormier 1-24-0. BSU - Caples 4-40-0, Smith 3-21-0, Hopper 3-16-0, McAlister 1-44-0, Jeanty 1-42-0, Cobbs 1-21-0, Noa 1-9-0, Bowens 1-8-0, Crowe 1-6-0. Tackle Leaders (UT-AT-TT): AF- Goodwin 4-5-9, Taylor 6-2-8, Blackmon 4-4-8, Youngblood 2-6-8, Mack 4-1-5, Castonguay 3-2-5, Herrera 2-2-4, Thiergood 2-2-4, Zdroik 2-1-3, Sanford 1-2-3, Pascaia 0-2-2, Richter 0-2-2, Goff 1-0-1, Ramsey 1-0-1, Polk 0-1-1, Bentley 0-1-1, Williams 0-1-1. BSU - Noa 4-3-7, Matlock 3-4-7, Tarlas 2-5-7, Schramm 1-6-7, Cravens 4-1-5, Washington 4-0-4, Robinson 3-1-4, Jones 2-2-4, Kaniho 3-0-3, Skinner 2-1-3, Gums 1-2-3, Biggers 2-0-2, Hawkins 1-0-1, Olidipo 1-0-1, Bagnah 1-0-1, Noa 1-0-1, LaBeauf 1-0-1, Callahan 0-1-1.

Air Force 13, Army 7 Nov. 5, Arlington, TX

Team	1	2	3	4	ОТ	Final
Army	0	7	0	0		7
Air Force	3	0	7	3		13

Scoring

1

9

AF-Dapore 35 FG, 1/:19 Army-J. Jones 3 run (Maretzki kick), 2/6:24 AF-Daniels 17 run (Dapore kick), 3/9:32 AF-Dapore 26 FG, 4/12:06

Team Statistics	Army	AF
First Downs	8	18
(R-P-Pen)	(5-3-0)	(13-5-0)
NET Rushing Att-Yds	35-78	53-226
NET PASSING YARDS	67	98
Passing (C-A-I)	4-14-1	6-13-1
TOTAL OFFENSE	49-145	66-324
Avg. Per Play	3.0	4.9
Fumbles	0-0	0-0
Penalties	4-20	5-40
Punts (#-Avg)	7-42.9	4-34.8
Punt Returns	1-9	1-4
Kickoff Returns	1-17	0-0
Interceptions	1-14	1-1
Fumble Returns	0-0	0-0
Possession Time	25:11	34:49
Third Downs	4-14	6-14
Fourth Downs	1-3	0-0
Sacks By:	1-1	2-16
Attendance: 33,912		

Individual Statistics

Rushing (Att-Yds-TD): AF- Roberts 33-135-0, Daniels 14-89-1, Fattah 1-3-0, Larrier 2-2-0, Eldridge III 1-0-0, TEAM 1-(-1)-0, Hughes 1-(-2)-0. Army - Jones 21-37-1, Riley 6-20-0, Tyler 3-14-0, Buchanan 4-9-0, Marshall 1-(-2)-0. Passing (Comp-Att-I-Yds-TD): AF- Daniels 6-13-1-98-0. Army - Jones 4-14-1-67-0. Receiving (Att-Yds-TD): AF- Cormier 4-89-0, Terry 1-15-0, Larrier 1-(-6)-0. Army - Alston 2-34-0, Marshall 1-31-0, Riley 1-2-0. Tackle Leaders (UT-AT-TT): AF-Mack 4-2-6, Blackmon 2-4-6, Tayloer 3-2-5, Zdroik 3-2-5, Herrera 2-3-5, Mock 2-3-5, Sanford 4-0-4, Castonguay 3-1-4, Thiergood 2-0-2, Richter 1-1-2, Youngblood 1-1-2, Ramsey 1-0-1, Smith 1-0-1, Goff 0-1-1. Army - Broughton 9-1-10, Hammonds 7-3-10, Lowin 7-1-8, Hill 6-1-7, Bonsu 4-1-5, Carter II 4-1-5, DiDomenico 3-1-4, Moore 3-0-3, Crummie 3-0-3, Ciarlo 2-1-3, Nicolas-Paul 1-2-3, Richardson 2-0-2.