IEU MERICO LOBOS 2022-23 MEN'S BASKETBALL

2022-23 SCHEDULE/RESULTS

<u>OCTOBER</u>

29	CSU PUEBLO (ex)	W,	85-53	
NOV	EMBER			
7	SOUTHERN UTAH	W.	89-8 [,]	
11	SOUTH ALABAMA		80-74	
15	at SMU		84-63	
25	JACKSONVILLE STATE		79-6	
26	NORTH DAKOTA STATE	^ W	76-5	
27	NORTHERN COLORADO		98-74	
30	at Saint Mary's		69-6	
50	at Gaint Mary S	۷۷,	00-00	
DEC	EMBER			
6	WESTERN NEW MEXICO		02-6	
10	UTSA	MW NETWORK	2:00	
12	vs. San Francisco &		9:30	
18	IONA	FS1	4:30	
20	PRAIRIE VIEW A&M	MW NETWORK	7:00	
28	COLORADO STATE *	CBSSN	2:00	
31	at Wyoming *	FS1	2:00	
JAN	JARY			
3	at Fresno State *	CBSSN	9:00	
7	UNLV *	CBSSN	7:30	
14	at San Diego State *	CBSSN	7:00	
17	SAN JOSE STATE *	F\$1	7:00	
20	BOISE STATE *	F\$1	9:00	
23	at Nevada *	CBSSN	7:00	
27	AIR FORCE *	CBSSN	8:00	
FEDI				
1	RUARY at Utah State *	FS1	8:30	
7	NEVADA *	FS1	8:30	
10	at Air Force *	FS1	7:00	
14	WYOMING *	CBSSN	8:00	
17	at San Jose State *	CBSSN	8:30	
22	at Boise State *	FS1	8:30	
25	SAN DIEGO STATE *	CBSSN	8:00	
28	FRESNO STATE *	FS1	8:30	
20	TRESNO STATE		0.50	
MAR	СН			
3		FS1	9:00	
	at Mountain West Champie	onship %		
	nes Mountain and subject to ch	lange		
[^] Lobo Classic (Albuquerque, NM)				

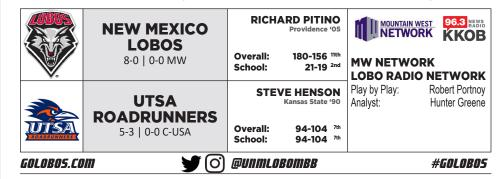
- & Jack Jones Hoopfest (Las Vegas, NM)
- % Mountain West Tournament (Las Vegas, NV)

COMMUNICATIONS

Steve Kirkland - Men's Basketball Contact

(434) 825-5241	cell
kirkland@unm.edu	email
@skirkland14	y

GAME *9 | DEC. 10, 2022 | THE PIT | ALBUQUERQUE, NM



LOBOS CONCLUDE HOMESTAND AGAINST UTSA

- · New Mexico concludes a two-game homestand Saturday by hosting UTSA
- The Lobos are looking to start the season 9-0 for the ninth time in program history and the first time since 2012-13 when they began the season with 12 straight victories
- New Mexico is one of 10 remaining undefeated teams in Division I
- As of Dec. 9, the Lobos are No. 28 in the NET rankings

SERIES HISTORY

- · First all-time meeting
- UTSA is the final of four first-time opponents for the Lobos this
- season (South Alabama, Jacksonville State, North Dakota State)

• The Lobos have won 11 straight against first-time opponents, dating back to a loss to Maryland in the 2017 Emerald Classic in Florida

Lobos vs. Roadrunners

0-0

Overall:

WE'RE GOING STREAKING

• The Lobos have opened the season with an eight-game win streak, not just their best start to a season since 2012-13, but the longest overall win streak since an eight-game win streak in December of 2019

• With a win today, it would be the Lobos' first nine-game win streak since the 12-game win streak to start the 2012-13 season

Dating back to the end of last season, UNM has won eight straight games at The Pit, its longest home win streak since a 15-game home win streak from March of 2019 to January of 2020
 The Lobos' eight-game win streak matches the longest win streak in Richard Pitino's career

(matching eight-game win streaks at Minnesota in February/March of 2017 and November/December of 2014)

PROBABLE STARTERS

		ADEL SIAN					
No.	Pos.	Name	Yr.	Ht. / Wt.	PPG	RPG	Of Note
24	F	Morris Udeze	Grad.	6-8 / 240	18.5	6.1	Mountain West Player of the Week (Nov. 28)
5	G	Jamal Mashburn, Jr.	Jr.*	6-2 / 195	16.4	3.5	Preseason All-Mountain West
10	G	Jaelen House	Sr.*	6-0 / 170	15.9	3.0	Leads MW in steals at 3.0 spg
53	F	Josiah Allick	Sr.*	6-8 / 235	9.3	8.5	Third in MW in rebounding
13	G	Javontè Johnson	Jr.*	6-6 / 215	5.0	4.3	45.5% 3-point percentage last season
KE	EY F	RESERVES					
No.	Pos.	Name	Yr.	Ht. / Wt.	PPG	RPG	Of Note
0	G	KJ Jenkins	R-Sr.*	6-2 / 180	7.3	2.1	60 3-pointers last season
2	G	Donovan Dent	Fr.	6-2 / 170	6.4	2.6	2022 Mr. Basketball in California
34	F	Birima Seck	So.	6-11 / 200	2.1	2.0	Career-high 10 rebounds last yr. vs. WNMU
3	С	Sebastian Forsling	So.	7-0 / 245	1.6	1.3	Represented Sweden at FIBA U20 Euros
1	G	Braden Appelhans	Fr.	6-7 / 185	1.3	1.3	One of the top 3pt shooters in Missouri histor
4	G	Emmanuel Kuac	R-Jr.*	6-7 / 205	0.0	1.0	Played just 6 games last year due to injury
11	G	Quinton Webb	Fr.	6-6 / 205			Two-time All-CIF Southern Section
* ha	s a su	per senior year availa	ble due	to COVID			



2022-23 Lobo Basketball 🕷

Head Coach Richard Pitino



2nd Season at New Mexico

COACHING RECORD

Year	School	Overall	Conf.
2013	FIU	18-14	11-9
2014	Minnesota	25-13	8-10
2015	Minnesota	18-15	6-12
2016	Minnesota	8-23	2-16
2017	Minnesota	24-10	11-7
2018	Minnesota	15-17	4-14
2019	Minnesota	22-14	9-11
2020	Minnesota	15-16	8-12
2021	Minnesota	14-15	6-14
2022	New Mexico	13-19	5-12
2023	New Mexico	8-0	0-0
TOTALS		180-156	70-117

NOTABLE

 Led Minnesota to the 2014 NIT Championship · Led Minnesota to two NCAA Tournament

appearances

· 2017 Big Ten Coach of the Year

2017 NABC District 7 Coach of the Year

 18 wins over ranked teams in eight seasons at Minnesota

 Led FIU to 10-win improvement and first winning seasons in 12 years in 2012-13 in first season as a head coach

· Five NCAA appearances in seven years as an assistant coach

· While on his father's staff at Louisville, the Cardinals reached the 2012 Final Four, the Elite Eight in 2008 and 2009 and won two Big East Championships

· While on Billy Donovan's staff at Florida, the Gators reached the Elite Eight in 2011 and won one SEC Regular Season Title

PITINO vs. 2022-	23 OF	PONENTS
Air Force	2-0	(2-0 UNM)
Boise State	0-1	(0-1 UNM)
Colorado St	0-2	(0-2 UNM)
Fresno St	0-2	(0-2 UNM)
lona	0-0	(0 2 0 1)
Jacksonville State	1-0	(1-0 UNM)
Nevada	0-2	(0-2 UNM)
North Dakota St	1-0	(1-0 UNM)
Northern Colorado	1-0	(1-0 INM)
Prairie View A&M	0-0	
Saint Mary's	2-0	(1-0 Minnesota/1-0 UNM)
San Diego St	0-1	(0-1 UNM)
San Francisco	0-0	
San Jose St	1-1	(1-1 UNM)
SMU	2-1	(1-0 Minnesota/1-1 UNM)
South Alabama	1-2	(0-2 FIU/1-0 UNM)
Southern Utah	1-0	(1-0 UNM)
Utah State	0-2	(0-2 UNM)
UTSA	0-0	(0.0.1.0.0.0)
Western NM	2-0	(2-0 UNM)
Wyoming	1-1	(1-1 UNM)

LAST TIME OUT

- New Mexico improved to 8-0 with a 102-63 victory over Western New Mexico
- The 102 points were the most UNM scored in a game since a 104-65 win over Our Lady of the Lake in 2020-21
- · Morris Udeze led the Lobos with 18 points
- Birima Seck (11 pts), Braden Appelhans (5 pts), Josiah Allick (13 rebs) and Donovan Dent (7 assts) were among the Lobos with career-high performances in the game

MOVING ON UP!

. The Lobos enter the weekend ranked No. 82 in KenPom, their highest mark since Nov. 24, 2016

UNM has moved up 212 spots from the final ranking of 2020-21, when Richard Pitino was hired

· New Mexico is the highest mover in KenPom during that time (since April 2021)

TAKING CARE OF THE BALL

• The Lobos rank 17th in the nation in turnover percentage, with a turnover on just 15.2 percent of their possesions this season

• New Mexico ranks 22nd nationally in assist/turnover ratio at 1.53 this season as five of its top six scorers have a positive assist/turnover ratio

GET THE BALL INSIDE

 New Mexico has made it focus to get the ball inside this season, with just 24.9 percent of their field goal attempts this season coming from 3-point range, the third fewest rate nationally (national average is 37.6 percent)

• The Lobos are averaging 39.3 points per game in the paint (up from 28.4 points per game in the paint last season)

NOVEMBER TO REMEMBER

- The Lobos went 7-0 in November, their first perfect November since 2012-13
- · UNM had numerous milestones during the opening month of the season, including...
- Snapping Saint Mary's school-record 23-game home winning streak with a 69-65 victory
- Winning 84-63 at SMU, the Mustangs' largest margin of defeat at Moody Coliseum in nonconference play since a 97-58 loss to No. 5 Kansas in 1994-95
- Winning the Lobo Classic with wins over Jacksonville State, North Dakota State and Northern Colorado, UNM's first tournament title in 10 seasons

HOUSE SCORING AND ASSISTING

· Jaelen House has opened the season strong, both scoring and passing

· With 23 points and seven assists vs. Southern Utah and 21 points and seven assists vs. South Alabama, he was the first Lobo with consecutive 20pt/7asst games since Kendall Williams in 2013-14 (vs. Charleston Southern & UAB)

20-20 VISION WITH MASHBURN & HOUSE

• The season opener marked the fifth time that Jamal Mashburn, Jr. & Jaelen House have both scored at least 20 points in the same game

- They are just the sixth Lobo duo over the past 40 years to have at least five games with both scoring at least 20 points

UNM MOST 20.20 GAMES (LAST 40 YRS) Elijah Brown/Tim Williams Hunter Greene/Kelvin Scarborough 8 Cameron Bairstow/Kendall Williams 6 Greg Brown/Marlow White 6 Hunter Greene/Charlie Thomas 6 Jaelen House/Jamal Mashburn, Jr. 5

• Mashburn (16.4 ppg) and House (15.9 ppg) rank fifth and sixth in scoring in the Mountain West

MEDIA SCHEDULE

DEC. 10	DEC. 11	DEC. 12	DEC. 13	DEC. 14	DEC. 15	DEC. 16
Saturday	Sunday	Monday	Tuesday	Wednesday	Thursday	Friday
GAMEDAY vs. UTSA 2:00 pm		GAMEDAY vs. USF Las Vegas 9:30 pm MT		LOBO TALK 7-8 pm KKOB Radio Salt Yard East	INTERVIEWS TBA Pit Press Room	

TOP KENPOM SINCE END OI		
New Mexico	+212	(294/82)
Portland	+205	(321/116)
Towson	+201	(298/97)
Middle Tenn.	+183	(306/123)



2022-23 Lobo Basketball 🕷

		J)	
1	Houston (37)	8-0	1502
2 3	Texas (14)	6-0	1473
3	Virginia (3)	7-0	1416
4	Purdue (8)	8-0	1411
5 6	UConn	9-0	1295
6	Kansas	8-1	1131
7	Tennessee	7-1	1046
8	Alabama	7-1	1029
9	Arkansas	7-1	1021
10	Arizona	7-1	1013
11	Auburn	8-0	853
12	Baylor	6-2	841
13	Maryland	8-0	811
14	Indiana	7-1	759
15	Duke	8-2	745
16	Kentucky	6-2	596
17	Illinois	6-2	554
18	Gonzaga	5-3	517
19	UCLA	7-2	479
20	Iowa St.	7-1	376
21	Creighton	6-3	346
22	San Diego St.	6-2	265
23	Mississippi St.	8-0	187
24	TCU	6-1	113
25	Ohio St.	6-2	81
011		70 0 "	101

Others receiving votes: Iowa 70, Coll of Charles-ton 54, Miami 29, Virginia Tech 27, Arizona St 20, Utah 16, Wisconsin 16, **UNLV 14**, Texas Tech 10, West Virginia 8, Marquette 7, Xavier 6, **NEW MEXICO 3**, Michigan St. 3, Memphis 3, Missouri 2, North Carolina 1, Kansas St 1.

COACHES (12/5)

CU/	ACHES (12/5)		
1	Houston (21)	8-0	757
2 3 4 5 6	Texas (4)	6-0	736
3	Virginia	7-0	706
4	Purdue (6)	8-0	697
5	UConn	9-0	651
6	Kansas	8-1	572
7	Tennessee	7-1	525
8	Arkansas	7-1	499
9	Arizona	7-1	490
10	Alabama	7-1	442
11	Indiana	7-1	384
12	Baylor	6-2	382
13	Maryland	8-0	372
14	Auburn	8-0	338
15	Duke	8-2	333
16	Kentucky	6-2	326
17	Illinois	6-2 5-3	294 267
18	Gonzaga UCLA	5-3 7-2	267
20	Iowa State	7-2	239
20	Creighton	6-3	239
22	San Diego State	6-3 6-2	141
23	Ohio State	6-2	68
24	lowa	6-1	57
25	TCU	6-1	45
20	100		

Others receiving votes: Mississippi State 42, Virginia Tech 39, Miami 35, North Carolina 22, Charleston 21, Texas Tech 19, Wisconsin 18, West Virginia 10, Marguette 10, Rutgers 7, Xavier 6, Kansas State 6, UNLV 5, NEW MEXICO 5, Michigan State 5, Utah State 4, Memphis 3, Oklahoma 2, Missouri 2

2022-23 Opponents in Bold

HOUSE IN RARE COMPANY WITH 7&6 ASSISTS & STEALS

- · Jaelen House had seven assists and six steals in the season opener against Southern Utah
- Last year, he had seven assists and eight steals in the win over Grambling State, one of only 20
- seven assist/six steal games in Division I in 2021-22, and the only one by a Mountain West player Since the start of 2018-19, House is one of 11 players nationally to have multiple 7&6 games
- against Division I opposition
- · House's two career 7&6 games matches the total from every other Mountain West school combined over the last 13 seasons (since 2010-11) [UNLV with one, Wyoming with one]
- House's game against Grambling State last season was the first seven assist/six steal game by
- a Lobo since a Steve Logan had an eight assist/six steal game at San Diego State in 1993

LOBO FRONTCOURT HAS ITS "MOJO"

· New Mexico's frontcourt of transfers Morris Udeze and Josiah Allick have made an immediate impact over the first seven games

- Udeze is second in the Mountain West in scoring at 18.5 ppg and in FG% shooting at 63.3%
- Allick ranks third in the MW in rebounding at 8.5 rpg

GOTTA GO TO MO

· Morris Udeze was dominant during November's Lobo Classic, earning tournament MVP honors and being named Mountain West Player of the Week

• Udeze averaged 22.3 points per game in the tournament on 66.7% (24-36) shooting from the floor and 90.5% (19-21) shooting from the free throw line, in addition to 7.3 rebounds and 2.3 assists per game

In the win over Jacksonville State, he matched his previous career high with 22 points (9-11 FG)

• In the victory over Northern Colorado, he had career highs of 33 points and 14 boards, the first

33/14 game by a Lobo in 20 years and the only 33/14 game in the nation this season

PRESEASON POLL

 The Lobos were picked fifth in the preseason Mountain West poll, their highest selection in three years (third in 2019-20)

· Jamal Mashburn, Jr. was named to the five-player preseason All-Mountain West Team, the first Lobo selected since 2016-17 (Elijah Brown and Tim Williams)

TALE OF TWO OFFSEASONS

 The Lobos returned nine letterwinners, including five starters from last season

• It is significant difference from the previous offseason when UNM returned six letterwinners (four scholarship) and one starter as Richard Pitino took over the program

<u>RETURNING PRODUCTION</u>			
Stat	2021-22	2022-23	
Scoring	31.4%	83.9%	
Rebounding	32.6%	76.5%	
Assists	51.6%	78.5%	
Minutes	38.5%	79.0%	

• New Mexico returned nearly 84% of its scoring from last season, including its top five scorers by total points (Mashburn, House, Jenkins, Allen-Tovar, Johnson)

• UNM returned at least 76% of its rebounding, assists and minutes from 2021-22

HOME SWEET HOME IN THE PIT

 Including the exhibition against CSU Pueblo, the Lobos will play 20 games at The Pit this season

• The 19 regular season home games are New Mexico's most since the 2004-05 season when the Lobos went 18-1 at The Pit

 The home schedule includes the return of the Lobo Classic (UNM's first home tournament since 2007-08

QUICK FACTS

THE UNIVERSITY OF NEW MEXICO

Location Albuquerque, N.M. 1889 by Territorial Legislature Founded Enrollment 21,638 Nickname Lobos Colors Cherry (PMS 200) & Silver (PMS 428) Conference Mountain West National Affiliation NCAA Division I

President	Dr. Garnett S. Stokes
Director of Athleti	cs Eddie Nuñez
Deputy A.D.	Dave Williams
Facility	The Pit
Capacity	15,411
Age	Built in 1966 (Renovated in 2009-10)



2022-23 Lobo Basketball

Double time

DOUBLE-DOUBLES

	2022-23	CAREER	STREAK
Morris Udeze	1	3%	-
Josiah Allick	-	9%	-
Javonte Johnson	-	1	-
Jaelen House	_	1	-

DOUBLE FIGURE POINTS

	2022-23	CAREER	STREAM
Jamal Mashburn, Jr.	8	51%	29
Morris Udeze	8	37%	8
Jaelen House	6	36	-
Josiah Allick	4	42%	-
KJ Jenkins	2	15	1
Donovan Dent	2	2	2
Birima Seck	1	1	1
Javonte Johnson	-	13	-
Emmanuel Kuac	-	1	-

DOUBLE FIGURE REBOUNDS

	2022-23	CAREER	STREA
Josiah Allick	1	10%	1
Morris Udeze	1	6%	-
Sebastian Forsling	-	1	-
Javonte Johnson	-	1	-
Birima Seck	-	1	-

BIG TIME PERFORMANCES

20-POINT GAMES

	2022-23	CAREER	STREAK
Jaelen House	3	13%	-
Morris Udeze	3	5%	-
Jamal Mashburn, Jr.	1	15	-
Josiah Allick	-	9%	-
KJ Jenkins	-	3	-
Javonte Johnson	-	1	-

30-POINT GAMES (40 Point Games)

Morris Udeze Jaelen House	2022-23 1 -	CAREER 1 4 (1)	STREAK 1 -
10-ASSIST GAMES	2022.22	CAREER	STDEAK
Jaelen House	-	1	-

% Career totals include games at previous schools (NCAA Division I)

COUNT IT ... AND THE FOUL!

AND ONES...

	2022-23	CAREER [^]
Morris Udeze	6	6
Josiah Allick	3	3
Jaelen House	2	16
Jamal Mashburn, Jr.	2	13
Javontè Johnson	-	6 (1)
KJ Jenkins	-	3 (1)
Sebastian Forsling	-	1

* made FG while fouled, followed by a made FT (#) four-point plays

[\] UNM career only

HIGH SCORING DUO BACK

• With Jamal Mashburn, Jr. and Jaelen House returning, New Mexico is one of four Division I schools in the nation to have two 500-point scorers from last season return to the roster this season (North Carolina-3; Northern Colorado; Wyoming)

· Mashburn and House are the second-highest returning scoring duo

in the nation at 35.1 combined points per game last season

· Mashburn and House are the second-highest returning scoring duo in New Mexico history, trailing only Elijah Brown/Tim Williams in 2016-17

RETURNING VETERANS

 The Lobos returned nine letterwinners from last year's squad, their most returning players since returning 10 letterwinners in 2016-17

• New Mexico returned its leader in total points (Mashburn), rebounds (Allen-Tovar), assists (House), 3-pointers (Jenkins), blocks (Allen-Tovar) and steals (House)

• The only other year when New Mexico had its top performer in each of those categories return the following year came in 1996-97 when the 1995-96 leaders of Charles Smith (points, 3-pointers, steals), Kenny Thomas (rebounds, blocks) and David Gibson (assists) all returned

RETURNING SCORING

Κ

• In addition to its top five scorers returning, New Mexico added two transfers who averaged double figure scoring last season (Josiah Allick - 12.9ppg at Kansas City; Morris Udeze - 10.2ppg at Wichita State)

• When you combine the scoring average of the nine returning players (70.4 ppg) with the two transfers (23.1 ppg), the Lobos' roster features players who combined to average 93.5 points per game at the Division I level last season

IN THE RANKINGS

• New Mexico received three votes this week in the Associated Press poll and five votes in the coaches' poll

• It marked the first time UNM had votes in consecutive weeks of the AP poll since the end of the 2013-14 season

ON THE AIR

• All 18 on New Mexico's Mountain West games this season will be televised nationally (all on FS1 or CBSSN)

· New Mexico and San Diego State are the only MW teams to have all conference games on

• The last time every UNM conference game was on national TV was 2011-12

CAPTAINS NAMED

· Redshirt junior guard KJ Jenkins and junior guard Jamal Mashburn, Jr. were named the captains for the 2022-23 season

· Both are serving as a captain for the second straight season for the Lobos

TOPPIN SIGNS WITH UNM

• On Nov. 9, New Mexico signed forward Jadyn Toppin to a National Letter of Intent to join the Lobos in summer of 2023

• A 6-9 native of Dallas, Toppin helped Faith Family Academy of Oak Cliff to the 2022 Texas Class 4A state championship

• He is the No. 38 ranked power forward nationally and the No. 17 overall player in Texas by 247

UP NEXT

. The Lobos will travel to Las Vegas to play San Francisco on Monday in the Jack Jones Hoopfest

• Game time at the Michelob ULTRA Arena at Mandalay Bay is 8:30 p.m. PT and the game is available to watch on SportsNetworkLLC.com for a fee

TOP UNM RETURNING SCORING DUOS

Brown/T.Williams (2016-17)	38.5
Mashburn/House (2022-23)	35.1
C.Smith/Thomas (1996-97)	34.2
Longley/Robbins (1990-91)	32.4

HIGHEST RETURNING SCORING DUOS Wyoming (Ike & Maldonado) UNM (Mashburn & House) 38.0 35.1 ORU (Abmas & McBride) 35 1 N.Colo (Kountz & Johnson) 34.6 Liberty (McGhee & Robinson) 34 1

national TV



2022-23 ROSTER

NO.	PLAYER		POS.	YR.	HT.	HOMETOWN	PPG	RPG	OTHER	MINUTES
0	KJ JENKINS		G	R-Sr.*	6-2	Atlanta. Ga.	7.3	2.1	1.3 apg	17.5
• At 2	2.0 3FG per game last season, best among re	turning MW pla	ayers							
1	BRADEN APPELHANS (apple-hahns)		G	Fr.	6-7	Blue Springs, Mo.	1.3	1.3	•	6.5
	e of the top 3-point shooters in Missouri High S	School history								
2	DONOVAN DENT	111 400	G	Fr.	6-2	Riverside, Calif.	6.4	2.6	3.9 apg	19.0
	22 Mr. Basketball in California and No. 17 in Li	ndy's top 100 i				Flade Cueden	4.0	4.0		7.0
3	SEBASTIAN FORSLING	oncon Champ	C	So.	7-0	Floda, Sweden	1.6	1.3	•	7.2
• <u>Rep</u> 4	presented Sweden at the 2022 FIBA U-20 Eur EMMANUEL KUAC (kwatch)	opean Ghamp	ronsnips E	R-Jr.*	6-7	Calgary, Alb.	0.0	1.0	1.0 bpg	2.0
-	fered season-ending injury on Jan. 8 last seas	on and racaiv	F od modi				0.0	1.0	1.0 upg	2.0
5	JAMAL MASHBURN, JR.		G	Jr.*	6-2	Miami, Fla.	16.4	3.5	1.7 apg	31.2
-	st Lobo to be named Preseason All-Mountain V	Nest in six vea	-	V 1.	0-2	marn, ra.	10.4	0.0	i.i apg	01.2
10	JAELEN HOUSE	voor in one you	G	Sr.*	6-0	Phoenix, Ariz.	15.9	3.0	4.9 apg	27.9
	e of 16 returning Division I players to have at I	least 525 point	ts and 13	-				••••		
11	QUINTON WEBB	/	G	Fr.	6-6	San Bernardino, Calif.	•	-	-	-
• Two	p-time All-CIF Southern Section									
13	JAVONTÈ JOHNSON (juh-VAHN-tay)		G	Jr.*	6-6	Colorado Springs, Colo.	5.0	4.3	0.6 apg	23.4
	th in UNM history at 45.5% 3-pointers last sea									
20	SAFI FINO-A-LASELF (saw-FEE fee-NO-a		G	Sr.*	5-11	Las Cruces, N.M.	0.7	0.0	0.3apg	1.7
	pred three points vs. Northern New Mexico las	t season	-	<u> </u>				• •		
24	MORRIS UDEZE (ooh-DEZZ-zay)		G	Grad.		Houston, Texas	18.5	6.1	1.7 apg	27.8
-	oo Classic MVP after 33 point-14 rebound perf	ormance vs. N					0.7	0.7		4.0
32	MAC MANZANARES (man-zan-AIR-is) 22 Class 1A-3A State Player of the Year in Nev	v Movico	F	Fr.	6-5	Albuquerque, N.M.	0.7	0.7	-	1.2
<u>34</u>	BIRIMA SECK (birr-EE-ma)	VIVIEXICO	F	So.	6-11	Dakar, Senegal	2.1	2.0	0.3 bpg	5.8
	reer-high 11 points vs. Western New Mexico D	lec 6)	I	50.	0-11	Dakai, Selleyai	2.1	2.0	0.5 nhà	5.0
53	JOSIAH ALLICK (AL-ick)	00.0/	F	Sr.*	6-8	Lincoln, Neb.	9.3	8.5	1.9 apg	29.2
	norable Mention All-Summit League in 2020-2	1 at Kansas C	-	•	•••		0.0	0.0	ne apg	
Head	Coach	Richard Pitin	0	2	nd Seas	son / Providence, 2005				
Assist	tant Coach	Isaac Chew		2	nd Seas	son / Avila, 1999				
Assist	tant Coach	Eric Brown		2	nd Seas	son / CSUN,1998				
Assist	tant Coach	Tarvish Felto	n	1	st Seas	on / Southern Utah, 1999				
Speci	al Assistant to the Head Coach	Dave Pilipov	ich	2	nd Seas	son / Thiel, 1986				
	gth & Conditioning Coach	Matthew Flor				son / Arizona State, 2012				
	Coordinator	Danny Walte				on / Texas A&M, 2020				
	histrative Assistant	Peyton Stepl				son / Texas A&M, 2019				
	s Medicine	Ben Felz				on / Eastern Kentucky, 2009				
	nunications	Steve Kirklar	nd			son / Penn State, 2001				
Comm	numoations		iu ii	2						

* has a super senior year available due to COVID



2022-23 Lobo Basketball 🐼

THE LAST TIME

- A NEW MEXICO PLAYER... Scored 30 points: Morris Udeze (33) vs. Northern Colorado (11/27/22)
- Scored 35 points: Jaelen House (42) at Air Force (2/5/22)
- Scored 40 points: Jaelen House (42) at Air Force (2/5/22)
- Two players with 20 points: Morris Údeze (33) and Jaelén House (22), vs. Northern Colorado (11/27/22)
- Two players with 25 points: Vance Jackson (25) & JaQuan Lyle (25) at San Jose State (1/1/20)
- Three players with 20 points: Corey Manigault (28), Zane Martin (23) & Vance Jackson (20) vs.Wyoming (2/8/20) • 20-point game off the bench: KJ Jenkins (26) at UNLV (1/11/22)

- 20-points in one half: Jamal Mashburn, Jr. (20²) at Fresno State (2/28/22)
 A player with back-to-back 30-point games: Ruben Douglas (2/24/03-3/1/03)
- One player scored in double figures: at Air Force (2/24/21)
- No players scored in double figures: at Boise State (12/23/20)
 Five players scored in double figures: vs. Western New Mexico (12/6/22)
- All five starters scored in double figures: at UNLV (1/18/20) Six players scored in double figures: Wyoming (1/19/19)

- Had 15 rebounds: Carlton Bragg (17) vs. New Mexico State (12/14/19)
 Had 20 rebounds: Carlton Bragg (20) at Wyoming (3/9/19)
 Two players with 10 rebounds: Gethro Muscadin (11) & Jay Allen-Tovar (10) vs. Denver (12/6/21)
- Double-Double: Morris Udeze vs. Northern Colorado (11/27/22)
- Two players had a double-double: Makuach Maluach & Bayron Matos vs. LeTourneau (12/17/20)
- Three players had a double-double: Corey Manigault, Zane Martin & Vance Jackson (20) vs. Wyoming (2/8/20)
- Double-Double with points and assists: Jaelen House vs. San Jose State (1/28/22)
- Four Double-Doubles in a row: Joe Furstinger (12/19/17-12/30/17)
- Four Double-Doubles in a row: Joe Furstinger (12/19/17-12/30/17)
 Triple-Double: Luc Longley vs. Penn State (3/28/90) N/T
 20 points and 20 rebounds: Carlton Bragg (22/20) at Wyoming (3/9/19)
 10 assists: Jaelen House (13) vs.San Jose State (1/28/22)
 5 Blocked Shots: Joe Furstinger (5) vs. Boise State (2/18/17)
 5 Steals: Jaelen House (6) at Saint Mary's (11/30/22)
 Lod UNM in Depictor Debounds and Assists: Makuach Malauch at Fresho

- Led UNM in Points, Rebounds and Assists: Makuach Malauch at Fresno State (1/30/21)
- Hit a last second shot to win a game (1.0 or later): Anthony Mathis at CSUN (11/6/18), 3-pointer with 0.3 left to win 87-84
- Played the entire game: Jaelen House at Air Force (2/5/22) Played 40 or more minutes: Jaelen House (40) at Air Force (2/5/22)

- NEW MEXICO TEAM... Won in Overtime: 95-86 vs. Fresno State (3/3/18)
- Lost in Overtime: 87-90 vs. Utah State (1/8/22)

- Lost in Overtime: 87-90 vs. Utah State (1/8/22)
 Played Two Overtimes: W, 97-73 (2ot) vs. UAB (11/21/13)
 Played Three Overtimes: W, 104-99 (3ot) vs. Fresno State (3/8/96) WACT
 Shot 70 percent for a Half: 73.3 (22-30)², vs. Houston Baptist (12/22/19)
 Shot 60 percent in a Game: 64.1 (41-64) vs. Houston Baptist (12/22/19)
 Shot less than 30 percent in a Game: 26.8 (15-56) vs. Utah State (1/6/21)
 Shot 90 percent from the free throw line: 95.0 (19-20) vs. N. Colorado (11/27/22)
 Shot 50 percent from 3-point line: 50.0 (5-10) at Saint Mary's (11/30/22)
 Shot less than 30 percent in a half: 27.6 (8-29)¹, vs. Jitah State (1/6/21)
 Shot less than 20 percent in a half: 19.2 (5-26)¹, vs. Utah State (1/6/21)
- Shot 55 percent or better and lost: 59.6 (31-52) vs. New Mexico State (11/17/18)
- Attempted 50 FTs: 52 at UTEP (1/2/08)
- Made 30 FTs: 35 at New Mexico State (11/30/21)
- Made 10 3-pt FGs: 10, vs. Nevada (3/9)22) MWT
- Failed to make a 3-pt FG: vs. Washington State (12/25/15)
- Had 50 rebounds: 52, vs. Western New Mexico (12/6/22)
- Had 25 assists: 26, vs. San Jose State (1/23/21) Had 15 steals: 17, vs. McNeese (11/16/19)

- Had 15 steals: 17, vs. McNeese (11/16/19)
 Had 10 blocks: 10, vs. Western New Mexico (12/6/22)
 Scored 50 pts in a half: 53², vs. Western New Mexico (12/6/22)
 Scored 60 pts in a half: 61², vs. Houston Baptist (12/22/19)
 Scored 100 pts (MW): 108, at Colorado State (2/28/18)
 Scored 100 pts (non-conf): 102, vs. Western New Mexico (12/6/22)
 Scored under 20 pts in 1st half: 19, at Fresno State (1/28/21)
 Scored under 20 pts in 2nd half: 18, at UNLV (1/18/21)

- Scored under 50 pts in a game: 46, at UNLV (1/18/21)
- Never trailed: vs. Jacksonville State (11/25/22)

AN OPPOSING PLAYER...

- Scored 30 points: David Roddy (31), Colorado State (2/17/22)
- Scored 35 points: Bryce Hamilton (35), UNLV (1/18/20)
- Scored 40 points: Jordan Caroline (45), Nevada (1/7/17)
- Two players with 20 points: Souley Boum (26) & Keonte Kennedy (22), UTEP (12/12/21)
- Two players with 25 points: Graham Ike (29) & Hunter Maldonado (25), at Wyoming (1/22/22)
- Three players with 20 points: Louis Adams (31), Justin James (23) & Hayden Dalton (21), Wyoming (2/20/18) • 20-point game off the bench: Max Rice (22), Boise State (12/23/20)
- One player scored in double figures: Our Lady of the Lake (12/15/20)
 No players scored in double figures: ULM (12/13/14)
 Five players scored in double figures: at Colorado State (1/19/22)
 All five starters scored in double figures: Utah State (1/8/22)
 Six players scored in double figures: Utah State (1/8/22)

- Had 15 rebounds: Graham Ike (15), at Wyoming (1/22/22)
 Had 20 rebounds: Ryan Watkins (22), Boise State (1/21/14)
- Two players with 10 rebounds: Warren Washington (11) & Will Baker (11), at Nevada (1/1/22)
- Double-Double: Dalton Knecht, Northern Colorado (11/27/22)
- Two players had a double-double: Warren Washington, Will Baker & Grant Sherfield, at Nevada (1/1/22)
- Double-Double with points and assists: Isaiah Moore, South Alabama (11/11/22)
 Triple-Double: Omari Moore, at San Jose State (2/20/22)
 10 assists: Isaiah Moore (13), South Alabama (11/11/22)

- 5 Blocked Shots: Neemias Queta (5), Utah State (1/6/21)
 5 Steals: Mitchell Saxen (5), at Saint Mary's (11/30/22)
- Hit a last second shot to win a game (1.0 or later): Nate Pryor, New Mexico State
- (12/6/21), layup as time expired in overtime to win 78-76

OPPONENT TEAM...

- Shot 70 percent for a Half: 74.1 (20-27)², at San Jose State (2/20/22)
 Shot 60 percent in a Game: 60.0 (36-60) at Boise State (12/23/20)
 Shot less than 30 percent in a Game: 27.8 (22-79), LeTourneau (12/17/20)
- Shot 90 percent from the free throw line: 90.0 (9-10), at Utah State (2/22/22)
- Shot 50 percent from 3-point line: 53.8 (7-13), Fresno State (1/25/22)
 Shot less than 30 percent in a half: 29.0 (9-31)¹, Western New Mexico (12/6/22)
 Shot less than 20 percent in a half: 18.5 (5-27)¹, at Fresno State (1/28/21)
 Shot 55 percent or better and lost: 57.8 (37-64) at Wyoming (2/20/18)

- Attempted 50 FTs: 50, New Mexico State (12/11/82) Made 30 FTs: 35, Utah State (3/14/19)

Had 25 assists: 27, at Colorado State (3/3/21)

• Never trailed: at San Diego State (1/31/22)

COMEBACKS...

Trailing at Half

Trailing w/8:00 left

Trailing w/4:00 left

Trailing w/2:00 left

Trailing w/1:00 left

Trailing any pt in final 30 sec of 2nd half or 30 sec of OT

- Made 10 3-pt FGs: 12, Northern Colorado (11/27/22) • Failed to make a 3-pt FG: New Mexico State (12/16/15) • Had 50 rebounds: 52, Boise State (1/15/22)

Had 25 assists: 27, at Colorado State (3/3/21)
Had 15 steals: 15, UAB (11/25/21)
Had 10 blocks: 10, Utah State (1/6/21)
Scored 50 pts in a half: 52², at Wyoming (1/22/22)
Scored 60 pts in a half: 61², at Wyoming (2/20/18)
Scored 100 pts (MW): 105, at Colorado State (1/15/20)
Scored 100 pts (non-conf): 100, at New Mexico State (12/4/18)
Scored under 20 pts in 1st half: 19, at Fresno State (12/8/21)

Scored under 20 pts in 2nd half: 19, New Mexico State (12/3/14)
 Scored under 50 pts in a game: 46, Northern New Mexico (2/11/22)

New Mexico Comeback

Air Force (2/26/22) 24-30 / 69-65

Utah St (2/29/20) 55-57 / 66-64 Utah St (2/29/20) 59-60 / 66-64

Utah St (2/29/20) 61-63 / 66-64

UNLV (2/15/18) 88-90(:30) / 91-90

Montana St (11/20/21) 60-62 / 81-78

Opponent Comeback

Nevada (3/9/22) 34-35 / 79-72

at Fresno St (2/28/22) 54-59 / 71-68

at Fresno St (2/28/22) ^{61.63/71.68} NM State (12/6/21) ^{64.65/78.76(ot)} Utah St (1/8/22) ^{72.73/90.87(ot)}

NM State (12/6/21) 66-68(:12) / 78-76(ot)



new me CSU pue				85 53	Oct The	ME #0 :. 29, 2 e Pit (7 uquer	2022	: 9)	ion		
10 Payne* 13 Cooper* 1 Morris* 4 Lamberth* 11 Ramiro* 0 Howery 2 Dvorsky 3 Robinson 5 Damalek 15 Thompson 21 Hallgrimsson 22 Moleon	FG 2-7 2-6 2-6 1-3 5-13 0-3 0-0 0-0 0-0 2-5 0-5 4-5 0-1	3FG 0-1 0-0 1-3 0-2 4-6 0-2 0-0 0-0 0-0 0-0 0-2 0-3 0-0 0-0	FT 0-0 2-2 2-2 0-0 0-0 1-1 0-0 0-0 2-4 3-4 0-0 4-6 0-2	O-D-T 2-1-3 1-1-2 2-4-6 0-3-3 0-0-0 0-1-1 0-0-0 0-4-4 0-0-0 2-4-6 1-3-4 0-1-1 0-0-0 1-6-7	PF 1 2 4 0 2 2 0 1 1 1 2 4 1	TP 4 7 2 14 1 0 2 7 0 12 0	A 10110300220000	TO 1 3 1 0 2 1 0 1 4 0 0 1 0	BS 2 0 0 0 0 0 0 0 0 0 0 0 0 0 0 0 0 0 0	S 1000010010000000000000000000000000000	MP 21 19 15 24 20 2 10 15 24 17 12 2
Totals UNM 24 Udeze* 53 Alick* 5 Mashbum* 10 House* 13 Johnson* 0 Jenkins 1 Appelhans 2 Dent 4 Kuac 11 Webb 20 Fino-A-Laseff 21 Allen-Tovar 32 Manzanares	18-54 FG 3-7 4-4 5-10 8-11 0-2 1-5 2-3 6-11 1-1 0-0 0-6 0-0 2-2	5-19 3FG 1-1 0-0 1-1 4-5 0-1 1-3 0-0 1-2 1-1 0-0 0-0 0-0 0-0 0-0 0-0	12-21 FT 2-2 2-3 0-0 0-1 1-2 2-2 0-0 3-4 0-0 0-2 0-0 2-5 0-0 0-1	9-28-37 9-28-37 3-4-7 2-1-3 1-2-3 0-1-1 0-2-2 0-2-2 1-2-3 0-7-7 0-2-2 1-1-2 0-0-0 1-4-5 0-0-0 1-4-5 0-0-0 1-1-2 2-1-3	21 PF 3 2 0 1 0 2 2 1 0 3 0 2 0 3	53 TP 9 10 11 20 1 5 4 16 3 0 2 0 4	10 A 2 3 2 3 1 2 0 0 0 0 0 0 1	14 TO 2 0 0 0 0 1 1 0 2 0 1 0 1 0 1 0 1 0 1 0 0 1 1 0 0 0 0 0 0 0 0 0 0 0 0 0	4 BS 0 0 0 0 0 0 0 0 0 0 0 0 0 0 0 0 0 0	3 S 10012100011002	200 MP 16 19 16 15 16 20 23 6 10 1 21 17
	32-63	9-16 1st 25 49	12-22 2nd 28 36	12-30-42 Total 53 85	19	85 FG% 33.3 50.8	14 3FC 26.3 56.3	3	9 FT% 57.1 54.5	9	200

Points in the Paint-CSUP 22, UNM 38; Points off Tumovers-CSUP 7, UNM 18 2nd Chance Points-CSUP 1, UNM 11; Test Break Points-CSUP 6, UNM 17 Bench Points-CSUP 22, UNM 34. Score Tied-0 times. Lead changed-4 times. Largest lead-CSUP by 1 1st-18:13, UNM by 32 2nd-0:34. CSUP led for 1:44, UNM led for 38:00, Game tied 0:16. Officials: Randy McCall, Verne Harris, David Hall Technicals: none

new m Smu	EXIC	.0		84 63	GAME *3 Nov. 15, 2022 Moody Coliseum (3,662) Dallas, TX						
UNM (3-0) 24 Udeze* 53 Allick* 5 Mashbum* 10 House* 13 Johnson* 0 Jenkins 2 Dent 3 Forsling 21 Allen-Tovar 34 Seck TEAM	FG 6-12 8-9 7-14 4-7 1-4 3-7 1-2 0-1 0-0 1-3 0-0	3FG 0-0 1-3 1-3 0-2 2-6 1-2 0-0 0-0 0-1 0-0	FT 3-7 2-2 9-10 0-0 0-0 0-0 1-2 1-2 0-0 0-0	O-D-T 3-5-8 1-8-9 0-4-4 0-2-2 1-5-6 0-3-3 0-1-1 0-2-2 0-0-0 0-2-2 0-0-0 0-1-1	PF 1 2 3 1 0 1 1 2 2 0	TP 15 18 16 18 2 8 3 1 1 2 0	A 20051407020	TO 1 0 3 1 1 1 0 0 0 2	BS 0 2 0 0 1 0 2 0 1 0	S 0 1 3 0 2 0 0 0 0	MP 29 29 30 25 21 19 5 20 6 15 0+
Totals SMU (1-2) 11 Williamson* 23 Odigie* 0 Koulibaly* 1 Phelps* 10 Nutall* 2 Smith 3 Todorovic 5 Wright 3 Todorovic 5 Wright 13 Njie 20 Foster 22 Ambrose-Hyltic 4 Lanier 33 Agunane TEAM	31-59 FG 2-7 3-7 1-3 5-11 4-11 1-2 3-8 1-5 1-5 0-1 n1-2 0-0 1-2	5-17 3FG 0-1 0-0 1-2 1-4 2-5 1-1 1-4 0-2 0-0 0-0 0-0 0-0 0-0 0-0	17-25 FT 0-0 1-2 0-0 5-7 3-4 0-0 2-3 0-0 0-2 0-1 0-0 0-0 0-0 0-0	0-1-1 2-3-5 0-9-9 0-1-1 0-1-1 0-1-1 0-2-2 0-2-2 2-2-4 0-0-0 2-3-5 0-0-0 1-1-2 0-0-0 1-1-2 0-0-0 4-2-6	16 PF 1 2 3 3 1 2 2 0 2 1 2 3 0	84 TP 4 7 3 16 13 3 9 2 2 0 2 0 2 0 2	21 A 0 0 1 3 1 0 0 0 0 0 0 0 0 0 0 0 0 0	10 TO 2 4 1 3 3 0 0 0 0 0 1 0 1 0 1 0 1 0 1 0 1 0 0 0 0 0 0 0 1 0 1 0 0 0 0 0 0 0 0 0 0 0 0 0	6 BS 0 0 0 0 0 0 0 0 0 0 0 0 0 0 0 0 0 0	9 S 0 0 0 1 3 0 0 0 0 0 0 0 0 0 0 0 0 0 0 0 0 0 0 0	200 MP 23 22 9 27 29 23 21 8 8 3 12 10 3
Totals New Mexico SMU	23-64	6-19 1st 45 32	11-19 2nd 39 31	11-26-37 Total 84 63	22	63 FG% 52.5 35.9	9 3F(29 31.	4	1 FT% 68.0 57.9		200

Points in the Paint-UNM 40, SMU 28; Points off Turnovers-UNM 20, SMU 9 2nd Chance Points-UNM 11, SMU 5; Fast Break Points-UNM 21, SMU 4 Bench Points-UNM 15, SMU 20. Score Tied-4 times. Lead changed-3 times. Largest lead-UNM by 25 2nd-58; SMU by 41 st-1648. UNM led for 33:22, SMU led for 4:28, Game tied 2:10. Officials: David Hall, Tommy Nunez, Scott Brown Technicals: UNM-Mashburn

SOUTHE			111	81	Alb	uquer	que	, ŃM			
SUU (0-1) 12 Fausett* 15 Butler* 14 Spurgin* 3 Allen* 55 Jones* 0 Anderson 1 Lemetti 10 Healy 13 Barnes 22 Fallah 33 Williams TEAM	FG 6-14 2-7 2-5 2-5 10-19 4-4 0-0 0-3 3-7 1-1 1-1	3FG 1-6 0-3 1-2 0-0 6-12 1-1 0-0 0-2 2-6 0-0 0-0	FT 0-0 2-2 1-2 1-4 2-2 0-0 0-0 2-2 0-1 0-0 0-0 0-0	O-D-T 4-8-12 0-6-6 2-1-3 1-2-3 0-5-5 1-0-1 0-1-1 0-2-2 4-1-5 1-0-1 0-1-1 0-0-0	PF 3 3 4 5 4 2 0 3 4 0 2	TP 13 6 5 28 9 0 2 8 2 2 2	A 4 3 1 5 0 0 0 0 1 0 0	TO 2 6 2 2 2 4 0 1 1 0 0	BS 2 0 0 0 0 0 0 0 0 0 0	S 1 1 0 0 1 1 0 0 0 0 0	MP 37 25 21 30 24 15 2 14 24 1 8
TEAWN Totals UNM (1-0) 24 Udeze* 53 Allick* 5 Mashburn* 10 House* 13 Johnson* 13 Johnson* 14 Appelhans 2 Dent 21 Allen-Tovar 34 Seck TEAM	31-66 FG 7-11 0-1 7-13 6-15 2-6 3-5 0-1 0-1 3-6 1-1	11-32 3FG 0-0 2-3 3-7 1-3 1-3 0-1 0-0 0-1 0-0	8-13 FT 0-1 0-2 8-9 8-12 4-4 2-3 0-0 2-5 0-0 0-0 0-0	13-27-40 O-D-T 1-7-8 2-3-5 1-2-3 2-4-6 0-3-3 0-0-0 1-0-1 4-3-7 0-0-0 1-3-4	30 PF 4 3 4 0 1 0 0 1 3	81 14 24 23 9 0 2 6 2	14 1 0 4 7 1 0 3 0 0	20 2 3 2 1 2 1 0 0 0	2 BS 0 1 0 0 0 0 0 1 1 0	4 S 2 0 0 6 0 1 0 0 0 0	200 MP 23 21 36 32 32 13 3 11 23 6
Totals Southern Utah New Mexico	29-60	7-19 1st 33 39	24-36 2nd 48 50	12-26-38 Total 81 89	20	89 FG% 47.0 48.3	17 3F(34.4 36.5	4	3 FT% 61.5 66.7		200

Points in the Paint-SUU 36, UNM 30; Points off Turnovers-SUU 18, UNM 22 2nd Chance Points-SUU 13, UNM 11; Fast Break Points-SUU 6, UNM 24 Bench Points-SUU 23, UNM 19, Score Tied-1 times. Lead changed-0 times. Largest lead-SUU none, UNM by 11 1st-628. SUÜ led for 0:00, UNM bet for 39:06, Game tied 0:54. Officialis: Sharu Lehigh, Mike O Neill, Ronnie Herrandez Technicalis: SUU-Fausett (flop); UNM-Allen-Tovar

new ma South				80 74	No Th	ME #2 v. 11, : e Pit (9 ouquer	2022 9,46	6)			
USA (1-1) 21 Samuel* 0 Jones* 2 Parham* 4 Moore* 22 White* 1 Franklin 20 Kearing 24 Shirley 25 Brown TEAM	FG 5-7 3-6 5-10 8-17 4-6 2-5 4-8 0-0 0-2	3FG 0-0 1-3 0-1 3-5 2-4 1-3 0-0 0-2	FT 0-0 2-2 0-0 3-3 0-1 0-0 0-0 0-0 0-0	O-D-T 2-4-6 0-1-1 0-3-3 2-5-7 0-3-3 0-0-0 1-6-7 0-0-0 0-1-1 1-5-6	PF 3 2 1 5 0 4 2 0	TP 10 8 11 19 11 6 9 0 0	A 0 2 13 0 0 0 1	TO 2 2 2 6 2 0 1 0 0	BS 3 0 1 0 1 0 0 0	S 0110000000000000000000000000000000000	M 2 1 3 3 3 3 2 1 1
TEAM Totals UNM (2-0) 24 Udeze* 33 Allick* 5 Mashbum* 10 House* 13 Johnson* 0 Jenkins 2 Dent 3 Forsling 21 Allen-Tovar 34 Seck TEAM	31-61 FG 8-14 6-8 6-15 5-14 1-4 2-6 0-3 1-1 0-0 0-1	7-20 3FG 0-0 2-6 3-6 0-2 1-4 0-0 0-0 0-0 0-0 0-0	5-6 FT 5-10 1-1 2-2 8-10 0-0 0-0 0-0 0-0 0-0 0-0 0-0 0-0	6-28-34 O-D-T 2-5-7 1-8-9 0-3-3 1-1-2 0-1-1 1-1-2 0-1-1 1-1-2 0-1-1 0-0-0 0-1-1 2-1-3 3-2-5	20 PF 2 0 3 1 0 0 0 1 2 0	74 TP 21 13 16 21 2 5 0 2 0 0	16 2 3 7 1 2 1 0 0	15 TO 1 0 3 1 0 0 0 0 0	5 BS 1 0 0 0 0 0 0 0 0 0 0 0	2 S 1 0 0 1 0 2 0 0 0 0	20 M 33 32 21
Totals South Alabama New Mexico	29-66	6-19 1st 35 36	16-23 2nd 39 44	5-2-5 10-24-34 Total 74 80	9	80 FG% 50.8 43.9	19 3F(35. 31.	0	1 FT% 83.3 69.6		20

Points in the Paint-USA 38, UNM 36; Points off Turnovers-USA 3, UNM 22 2nd Chance Points-USA 9, UNM 10; Fast Break Points-USA 13, UNM 22 Bench Points-USA 15, UNM 7. Score Tied-4 times. Lead changed-6 times. Largest lead-USA by 5 2nd-15:49, UNM by 10 1st-16:51. USA led for 3:04, UNM led for 33:31, Game tied 3:25. Officials: Largy Spaulding, D. G.Nelson, Brad Ferrie Technicals: UNM-Mashburn (flop)

new mu Jackso			ST	79 61	No The	ME #4 v. 25, : e Pit (9 uquer	9,03	3)			
JSU (2-3) 10 Perdue* 3 Zeliznak* 1 King* 5 Potter* 13 Daniels* 4 Brigham 11 Roberts 15 Platt 25 Jackson 50 Nicholson TEAM	4-11 4-7 3-8 4-10 3-8 2-3 0-2 1-3 1-6	0-0 3-6 3-8 3-5 1-1 0-1 0-0 0-3	FT 0-0 0-2 2-2 1-2 0-0 0-0 0-1 4-4 0-0	O-D-T 0-5-5 1-1-2 0-2-2 0-2-2 0-2-2 0-4-4 0-1-1 1-3-4 1-1-2 1-2-3 1-2-3 2-1-3	PF 2 4 2 4 1 4 0 2 3 0	TP 8 9 13 10 5 0 2 6 0	A 0 3 1 3 1 0 4 1 0	TO 1 0 2 0 5 0 2 2 0 1	BS 0 1 0 2 1 0 0 0 0	S 0 1 0 1 0 1 0 1 3 0	MP 23 18 28 27 14 11 22 25 4
TeAM Totals UMM (4-0) 24 Udeze* 53 Allick* 5 Mashburn* 10 House* 13 Johnson* 0 Jenkins 1 Appelhans 2 Dent 3 Forsling 34 Seck TEAM	FG 9-11 1-6 4-11 2-9 4-8 3-8 0-1 2-3 1-1	0-2 1-3 0-2 1-4 1-3 0-1 0-0	7-11 FT 4-4 5-8 3-4 0-0 0-0 3-6 0-0 5-6 0-0 0-0 0-0	2-1-3 6-24-30 O-D-T 1-5-6 1-5-6 1-5-6 0-1-1 1-8-9 1-1-2 0-1-1 1-2-3 1-0-1 3-0-3 4-3-7	22 PF 1 1 2 2 1 1 2 0 2	61 TP 22 7 12 4 9 10 0 9 2 4	13 1 1 3 0 0 7 0	13 2 0 2 1 1 0 0 1 0 1	4 0 1 0 0 0 0 0 0 1	6 S 0102110010	200 MP 29 28 29 16 26 21 8 24 7 12
Totals Jacksonville State New Mexico)	3-15 1st 21 42	20-28 2nd 40 37	14-31-45 Total 61 79	13	79 FG% 37.9 44.4	14 3FC 41.1 20.0	7	2 FT% 63.6 71.4	6	200

Points in the Paint-JSU 24, UNM 40; Points off Turnovers-JSU 10, UNM 16 2nd Chance Points-JSU 9, UNM 13; Fast Break Points-JSU 9, UNM 18 Bench Points-JSU 13, UNM 25. Score Tied-0 times. Lead changed-0 times. Largest lead-SUU none, UNM by 23 2nd-18:45. JSU led for 0:00, UNM hel for 39:37. Game tied 0:23. Officials: David Hall, Deron White, Mike 0'Neill Technicals: none

new me n.dakot				76 55	No The	ME #5 v. 26, : e Pit (8 uquer	3,71	5)			
NDSU (1-6) 4 Nelson* 2 Miller* 10 Wheeler-Thomas* 14 Skunberg* 5 Yoder 12 Waddles 22 Streit 33 Hastreiter TEAM	FG 1-7 9-13 2-13 0-2 4-14 1-4 1-3 0-0 0-3	3FG 0-3 0-1 1-10 0-1 4-10 1-3 1-3 0-0 0-3	FT 1-2 4-7 1-2 2-2 2-2 2-4 0-0 0-0	O-D-T 0-4-4 2-6-8 2-3-5 0-1-1 1-5-6 0-2-2 0-2-2 2-1-3 2-2-4 1-1-2	PF 5 3 2 1 4 3 0	TP 3 22 6 1 14 4 5 0 0	A 0 2 1 2 4 3 0 1 0	TO 1 1 3 0 4 3 0 0 0 1	BS 1 0 0 0 0 0 1 0	S 1 0 0 0 0 0 1	MP 20 29 30 18 29 22 12 18 22
Totals UNM (5-0) 24 Udaze* 53 Allick* 10 House* 13 Johnson* 0 Jenkins 2 Dent 1 Appelhans 2 Dent 20 Finc-A-Lasel 20 Finc-A-Lasel 20 Finc-A-Lasel 20 Finc-A-Lasel 20 Finc-A-Lasel		7-34 3FG 0-0 0-2 1-2 0-1 0-2 2-2 0-0 0-0 0-0 0-0 0-0 0-0 0-0	12-21 FT 2-4 6-8 6-7 2-2 2-2 1-2 0-0 2-4 0-0 0-0 0-0 0-0 0-0	10-27-37 0-27-37 0-2-2 4-5-9 0-5-5 0-5-5 0-5-5 0-5-5 0-5-5 0-0-0 0-3-3 0-0-0 0-0-0 0-1-1 3-4-7	22 PF 4 1 3 3 2 0 1 2 0 0 2	55 TP 12 10 19 14 8 7 0 6 0 0 0 0	13 A 3 0 6 2 0 0 0 0 1	13 TO 2 0 1 1 0 0 4 1 0 0 0	2 BS 1 0 0 3 0 0 0 0 0 0 0 0 0 0 0 0 0 0 0	2 S 022200021000	200 MP 32 33 31 20 13 1 21 7 0+ 0+ 8
Totals North Dakota St. New Mexico	26-56	3-9 1st 25 32	21-29 2nd 30 44	9-33-42 Total 55 76	19	76 FG% 30.5 46.4	15 3FC 20.6 33.3	5	4 FT% 57.1 72.4	9	200

Points in the Paint-NDSU 18, UNM 38; Points off Turnovers-NDSU 5, UNM 19 2nd Chance Points-NDSU 12, UNM 9; Fast Break Points-NDSU 4, UNM 23 Bench Points-NDSU 9, UNM 13. Score Tied-4 times. Lead changed-3 times. Largest lead-NDSU by 3 1st-17:49, UNM by 22 2nd-1:27. NDSU led for 3:00, UNM led for 34:52, Game tied 2:08. Officials: David Hall,Rick O'Neill, Eric Anderson Technicals: UNM-House (flop); NDSU-Miller (flop)



new me n. coloi				98 74	No The	ME #6 v. 27, 2 e Pit (8 uquer	2022 3,434	4)			
15 Ramírez* 32 Hughes* 1 Kountz* 2 Johnson* 5 Knecht* 12 Creech 14 Wisne 22 Abercrombie 30 Shaw	FG 0-4 0-0 4-7 1-7 12-21 0-1 2-3 5-6 4-8	3FG 0-0 2-4 1-5 4-8 0-1 0-0 4-5 1-5	FT 0-0 1-1 0-0 1-2 1-2 1-2 0-0 0-0 3-6	O-D-T 3-0-3 0-0-0 1-2-3 0-1-1 2-9-11 0-1-1 0-0-0 0-1-1 0-1-1	PF 1 4 5 3 2 0 4 1 2	TP 0 11 3 29 1 4 14 12	A 1 0 8 4 3 0 0 1 2	TO 1 0 7 2 4 0 0 1 3	BS 0 0 0 0 0 0 0 0 0 0	S 101210200	MP 10 11 33 39 34 7 14 25 26
UNM (6-0) 24 Udeze* 53 Allick* 5 Mashburn* 10 House* 13 Johnson* 0 Jenkins 1 Appelhans 2 Dent 3 Forsing		12-28 3FG 0-0 1-3 1-1 3-6 1-1 0-2 0-0 1-2 0-0 0-0 0-0 0-1 0-0	6-11 FT 13-13 0-0 0-0 5-5 0-0 0-0 0-0 0-0 0-0 0-0 0-0	1-0-1 7-15-22 O-D-T 4-10-14 6-1-7 0-1-1 0-4-4 1-2-3 0-0-0 0-1-1 0-2-2 2-1-3 1-0-1 0-0-0 0-0-0 0-0-0 0-0-0 3-2-5	22 PF 2 0 2 2 1 0 0 2 2 1 0 0 2 2 1 1 0	74 TP 33 9 15 22 7 4 0 8 0 0 0 0	19 3 2 3 0 2 0 4 0 0 0 0	1 19 TO 1 2 1 2 4 0 0 3 0 0 0 0 1	0 BS 1 1 0 2 1 0 0 1 0 1 0 0	7 S 091402010000	200 MP 35 28 31 32 23 20 2 19 2 2 2 1
	36-67 D	7-16 1st 42 50	19-20 2nd 32 48	17-24-41 Total 74 98	13	98 FG% 49.1 53.7	17 3FC 42.9 43.8	14 3%	7 FT% 54.5 95.0	8	200

Points in the Paint-UNC 30, UNM 48; Points off Turnovers-UNC 17, UNM 28 2nd Chance Points-UNC 3, UNM 15; Fast Break Points-UNC 10, UNM 24 Bench Points-UNC 31, UNM 12. Score Tied-3 times. Lead changed-2 times. Largest lead-UNC b 1 1st-17-53, UNM by 25 2nd-114. UNC led for 0:14, UNM led for 38:34, Game tied 1:12. Officials: Deron White, Eric Anderson, Mike O'Neill Technicals: one

saint n	IHK	¥'5		65		CU Pav praga,		1 (3,0	00)		
UNM (7-0) 24 Udeze* 53 Allick* 5 Mashburn* 10 House* 13 Johnson* 0 Jenkins 2 Dent 3 Forsling 34 Seck	FG 5-8 4-7 5-14 5-11 0-1 1-1 5-8 0-1 0-0	3FG 0-0 0-1 1-2 3-5 0-1 0-0 1-1 0-0- 0-0-	FT 3-3 2-2 1-1 4-4 0-0 2-2 2-4 0-0 0-0	O-D-T 1-4-5 3-4-7 0-1-1 0-5-5 0-2-2 0-0-0 0-6-6 0-0-0 0-1-1	PF 4 3 2 1 1 1 2 2	TP 13 10 12 17 0 4 13 0 0	A 0 2 1 1 0 1 2 0 0	TO 2 2 3 0 1 3 2 1	BS 0 0 1 0 1 0 0	S 0 1 2 6 0 1 1 0 0	MF 23 31 33 20 15 25
TEAM Totals SMC (6-2) 14 Bowen* 11 Saxen* 0 Johnson* 3 Marciulionis* 44 Ducas* 1 Wessels 5 Jefferson 20 Mahaney 33 Barrett TEAM	25-51 FG 2-2 3-8 2-8 3-7 7-10 0-2 0-0 4-9 0-1	5-10 3FG 1-1 0-0 0-2 1-4 3-4 0-0 0-0 1-6 0-1	14-16 FT 0-0 5-12 0-0 0-0 8-8 2-2 0-2 2-3 0-0	1-0-1 5-23-28 O-D-T 0-2-2 2-7-9 0-4-4 0-1-1 1-3-4 3-0-3 1-0-1 0-2-2 0-1-1 1-0-1	17 PF 5 5 0 3 1 0 2 3 1	69 TP 5 11 4 7 25 2 0 11 0	7 A 123101011	17 0 3 2 0 2 2 1 5 0	2 0 2 0 1 0 1 0 0 0	11 S 252000210	200 MF 21 33 40 21 35 12 21 12
Totals New Mexico Saint Marv's	21-47	6-18 1st 27 23	17-27 2nd 42 42	8-20-28 Total 69 65	20	65 FG% 49.0 44.7	10 3F(50. 33	0	4 FT% 87.5 63.0		200

Points in the Paint-UNM 34, SMC 26, Points off Turnovers-UNM 16, SMC 15 2nd Chance Points-UNM 7, SMC 12, Fast Break Points-UNM 9, SMC 2 Bench Points-UNM 17, SMC 13. Score Tied-1 times. Lead changed-1 times. Largest lead-UNM by 9 2nd-9-41, SMC by 11 1st-12:58. UNM led for 20-49, SMC led for 17/20, Game lied 1:51. Officials: Verme Harris, Randy McCall, Eric Curry Technicals: UNM-Udeze

new m Westel				102 63	De Th	AME #8 ec. 6, 2 e Pit (8 ouquer	022 3,32				
WNMU (6-2) 30 Hohenstein* 0 Littles* 4 Avalos* 5 White* 14 Lewis* 13 Johnson 21 McFadden 22 Andrade 24 Manzano 32 Potnack TEAM	FG 0-1 3-5 1-7 1-9 1-4 0-4 7-12 3-9 0-4 5-7 0-3 0-1	3FG 0-0 1-2 0-1 1-4 0-0 0-1 0-0 3-7 0-1 2-2 0-1 0-0	FT 0-0 3-9 0-2 0-0 0-2 0-0 3-5 2-3 3-4 3-3 0-0 0-0	0-D-T 0-1-1 2-3-5 1-1-2 0-4-4 0-1-1 1-6-7 0-2-2 1-1-2 1-2-3 0-0-0 0-0-0 0-0-0 5-2-7	PF 52221 5330 1201	TP 0 10 2 3 2 0 17 11 3 15 0 0	A 0 1 2 0 1 2 2 1 2 0 2 0	TO 0 2 1 0 2 1 5 0 2 0 0 1	BS 0 0 0 1 0 0 0 1 0 0 0	S 0 1 0 1 1 0 1 2 0 0 0	MI 1: 2 2 2 2 2 1 2 2 2 2 2 2 1
LEAW Totals UNM (8-0) 24 Udeze* 53 Allick* 5 Mashbum* 10 House* 13 Johnson* 0 Jenkins 2 Dent 3 Forsling 20 Fino-ALase 32 Manzanares 34 Seck TEAM		7-19 3FG 0-0 0-2 1-4 1-1 1-4 1-4 1-3 0-0 0-0 0-1 0-0 0-0	14-28 FT 4-5 3-3 2-3 1-2 0-0 2-2 0-2 2-2 4-4 0-0 0-0 3-5	5-2-7 11-24-35 O-D-T 2-4-6 3-10-13 0-3-3 0-2-2 0-2-2 0-2-2 0-2-2 0-2-2 0-2-2 0-5-5 0-3-3 1-4-5 0-0-0 2-0-2 3-5-8 1-0-1	25 PF 1 3 1 2 2 2 3 4 0 1 5	63 TP 18 7 17 8 3 11 5 12 6 2 2 11	13 A 1 4 1 7 0 0 1 7 1 0 0	14 TO 3 1 2 0 1 0 1 0 0 0 0 0	2 BS 3 0 1 0 1 0 1 2 1 0 0 1	6 S 0 0 2 0 2 1 1 1 0 0 0 0	20 MI 1: 2: 2: 2: 2: 2: 1: 1: 1: 2: 2: 2: 1: 1: 1: 2: 2: 2: 1: 1: 2: 2: 1: 1: 2: 2: 1: 1: 2: 2: 1: 1: 2: 2: 1: 1: 2: 2: 1: 1: 2: 2: 1: 1: 2: 2: 1: 1: 2: 2: 1: 1: 2: 2: 1: 1: 2: 1: 1: 2: 1: 1: 2: 1: 1: 2: 1: 1: 1: 2: 1: 1: 1: 2: 1: 1: 1: 2: 1: 1: 1: 2: 1: 1: 1: 1: 1: 1: 1: 1: 1: 1: 1: 1: 1:
Totals Western New Me New Mexico	38-70 exico	5-19 1st 20 49	21-28 2nd 43 53	12-40-52 Total 63 102	25	102 FG% 31.8 54.3	23 3F(36. 26.	8	10 FT% 50.0 75.0		20

Points in the Paint-WNMU 26, UNM 48; Points off Turnovers-WNMU 7, UNM 14 2nd Chance Points-WNMU 8, UNM 18; Fast Break Points-WNMU 13, UNM 21 Bench Points-WNMU 46, UNM 49. Score Tied-1 time. Lead changed-4 times. Largest lead-WNMU by 2 1st-18:47, UNM by 45 2nd-3:55. WNMU led for 1:13, UNM led for 37:12, Game tied 1:35. Officials: Shawn Lehigh, Kelly Plefier, Nate Harris Technicals: WNMU-Quest (flop)



POINTS OFF TURNOVERS	NEW MEXICO	OPPONENT
SPECIALTY STATS		
MOST CONSECUTIVE POINTS SCORED: MOST CONSECUTIVE POINTS ALLOWED:	16 vs. No	rthern Colorado (Nov. 27) 8, twice
LARGEST HALFTIME DEFICIT OVERCOME TO WIN: LARGEST HALFTIME LEAD SURRENDERED IN A LOSS	:	
LARGEST HALFTIME LEAD: LARGEST HALFTIME DEFICIT:	29 (49-20), vs. Wes	tern New Mexico (Dec. 6)
LARGEST DEFICIT OVERCOME TO WIN: LARGEST LEAD SURRENDERED IN A LOSS:	11 (2-13)	at Saint Mary's (Nov. 30)
LARGEST LEAD AT ANY TIME: LARGEST DEFICIT AT ANY TIME:		tern New Mexico (Dec. 6) at Saint Mary's (Nov. 30)
SUPERLATIVES		

POINTS OFF TURNOVERS	NEW MEXICO	OPPONENT
Average	19.6	10.5
High	28 vs. N.Colorado (Nov. 27)	18 by So. Utah (Nov. 7)
Low	14 vs Western NM (Dec. 6)	3 by South Alabama (Nov. 11)
2ND CHANCE POINTS	NEW MEXICO	OPPONENT
Average	11.8	8.9
High	18 vs. Western NM (Dec. 6)	13 by So. Utah (Nov. 7)
Low	7 at Saint Mary's (Nov. 30)	3 by N.Colorado (Nov. 27)
POINTS IN THE PAINT	NEW MEXICO	OPPONENT
Average	39.3	28.3
High	48. twice	38 by South Alabama (Nov. 11)
Low	30 vs. So. Utah (Nov. 7)	18 by ND State (Nov. 26)
LOW	30 VS. 30. Otali (NOV. 7)	10 by ND State (100. 20)
FAST BREAK POINTS	NEW MEXICO	OPPONENT
Average	20.3	8.4
High	24, twice	13, twice
Low	9 at Saint Mary's (Nov. 30)	2 at Saint Mary's (Nov. 30)
BENCH POINTS	NEW MEXICO	OPPONENT
Average	19.6	21.3
High	29 vs. Western NM (Dec. 6)	46 by Western NM (Dec. 6)
Low	7 vs. South Alabama (Nov. 11)	9 by ND State (Nov. 26)
2011		0.0, 112 01010 (1101.20)

LOBO LEADERS...

POINTS Morris Udeze Jaelen House Jamal Mashburn, Jr. Josiah Allick KJ Jenkins Javonte Johnson	2022-23 4 3 2 1 -	CAREER 4 16 16 1 4 2
ASSISTS Donovan Dent Jaelen House Josiah Allick Jamal Mashburn, Jr. KJ Jenkins Javonte Johnson	2022-23 5 4 1 - -	CAREER 5 27 1 9 1 1
BLOCKS Josiah Allick Jaelen House Donovan Dent Morris Udeze Jay Allen-Tovar Birima Seck Emmanuel Kuac Sebastian Forsling Javonte Johnson	2022-23 3 3 2 1 1 - -	CAREER 3 6 3 2 15 2 6 3 3 3

REBOUNDS Josiah Allick Javonte Johnson Morris Udeze Jaelen House KJ Jenkins Emmanuel Kuac Birima Seck Sebastian Forsling	2022-23 6 1 - - - -	CAREER 6 9 1 3 3 3 2 2
STEALS Jaelen House Jamal Mashburn, Jr. KJ Jenkins Javonte Johnson Josiah Allick Donovan Dent Emmanuel Kuac Sebastian Forsling	2022-23 6 2 1 1 1 - -	CAREER 25 5 4 4 1 1 4 2

NEW MEXICO'S RECORD...

Home	
Road	
Neutral	0-0
Ranked Opponent (either AP or Coaches)	0-0
Unranked Opponent	8-0
Leads at halftime	8-0
Trails at halftime	0-0
Tied at halftime	0-0
Goes into overtime	
Leads by 10 or more points	
Trails by 10 or more points	1-0
Shoots 50% or better	3-0
Shoots less than 50%	5-0
Shoots less than 45%	2_0
Shoots less than 40%	0_0
Opponent shoots 50% or better	1 0
Opponent shoots 50% of better	
Opponent shoots less than 50%	
Opponent shoots less than 45%	
Has higher FG% than opponent	
Has lower FG% than opponent	1-0
Has same FG% as opponent	
Outrebounds its opponent	
Outrebounded by opponent	1-0
Has same rebounds as opponent	
Has more offensive rebounds than opponent	
Has fewer offensive rebounds than opponent	
Has same offensive rebounds as opponent	0-0
Has fewer turnovers than opponent	
Has more turnovers than opponent	1-0
Has same turnovers as opponent	0-0
Has fewer than 10 turnovers	
Opponent has fewer than 10 turnovers	0-0
Shoots more FTs than opponent	6-0
Shoots fewer FTs than opponent	1-0
Shoots the same FTs as opponent	1-0
Has game decided by 10 points or less or OT . Has game decided by 5 points or less or OT	3-0
Has game decided by 5 points or less or OT	1-0
Scores <60 points	0-0
Scores 60-69 points	1-0
Scores 70-79 points	
Scores 80-89 points	3-0
Scores 90+ points	
Allows <60 points	1-0
Allows 60-69 points	4-0
Allows 70-79 points	
Allows 80-89 points	1-0
Allows 90+ points	0-0
Wins the tip	
Loses the tip	
White uniforms	6-0
Red uniforms	
Turquoise uniforms	



2022-23 Lobo Basketball 🚳



KJ JENKINS

R-Senior | Guard | 6-2 | Atlanta, Ga. Creekview HS | North Georgia | Kilgore College

7.3 PPG | 2.1 RPG | 17.5 MPG

SEASON HIGHLIGHTS

- Co-Captain
- Had 11 points vs. Western New Mexico (Dec. 6)
- · Had seven points and five rebounds vs. North Dakota State (Nov. 26)
- Had 10 points vs. Jacksonville State (Nov. 25)
- Had eight points, four assists and three steals at SMU (Nov. 15)
- Had nine points vs. Southern Utah (Nov. 7)
- · Scored five points in the exhibition vs. CSU Pueblo (Oct. 29)

GAME-BY-GAME STATS

Opponent	MP	FG-A	3G-A	FT-A	O-D-T	PF	Α	TO	BS	ST	TP	
Southern Utah	13	3-5	1-3	2-3	0-3-3	1	1	1	0	1	9	
South Alabama	17	2-6	1-4	0-0	1-1-2	0	2	0	0	2	5	
at SMU	19	3-7	2-6	0-0	0-3-3	0	4	1	0	3	8	
Jacksonville State	21	3-8	1-3	3-6	1-1-2	1	0	0	0	1	10	
North Dakota State	13	2-2	2-2	1-2	0-5-5	2	0	0	0	0	7	
Northern Colorado	21	2-5	0-2	0-0	0-0-0	0	2	0	0	2	4	
at Saint Mary's	15	1-1	0-0	2-2	0-0-0	1	1	1	0	1	4	
Western NM	22	4-8	1-4	2-2	0-2-2	2	0	1	0	1	11	

SINGLE GAME HIGHS (NCAR)

SINGLE	GA	ME HIGHS (MCAA)
POINTS CAREER: SEASON:	26 11	at UNLV (1/11/22) vs. Western NM (12/6/22)
REBOUNE CAREER: SEASON:	DS 11 5	at Columbus State (2/12/20) ^{NG} vs. North Dakota State (11/26/22)
FIELD GO CAREER: SEASON:	ALS 8 4	three times vs. Western NM (12/6/22)
 FIELD GO CAREER: SEASON:	AL A 19 8	ATTEMPTS at Clayton State (2/29/20) ^{NG} twice
3-POINTE CAREER: SEASON:	5 2	four times twice
3-POINT / CAREER: SEASON:	ATTE 13 6	at UNLV (1/11/22) at SMU (11/15/22)
FREE THE CAREER: SEASON:	8 3	S at Georgia College (2/22/20) ^{NG} vs. Jacksonville State (11/25/22)
	wo	ATTEMPTS
CAREER: SEASON:	8 6	twice vs. Jacksonville State (11/25/22)
ASSISTS CAREER: SEASON:	7 4	at Clayton State (2/29/20) ^{NG} at SMU (11/15/22)
BLOCKS CAREER: SEASON:	1 	vs. Georgia Southwestern (2/5/20) $^{\mbox{\tiny NG}}$
STEALS CAREER: SEASON:	3 3	three times at SMU (11/15/22)
MINUTES CAREER: SEASON:	33 22	at Georgia College (2/22/20) ^{NG} vs. Western NM (12/6/22)

CAREER STATISTICS Year 2019-20% <u>G-GS</u> 20-0 Min-Avg. 483-24.2 Pts-Avg FG-FGA Pct 3FG-3FGA Pct FT-FTA Pct Off-Def Reb-Avg. PF-DQ Stl Ast TO Blk 8-73 8-72 91-225 .404 .365 59-69 .855 41-1 19 287-14.4 46-126 81-4.1 43 21 <u>Conf</u> 2020-21^ 19-0 87-213 .408 43-119 361 59-69 .855 80-4.2 40-0 41 18 19 276-14.5 462-24.3 686-29.8 .470 .870 93-4.0 23-23 116-269 .431 85-181 47-54 8-85 29-0 62 37 21 364-15.8 .421 .382 <u>70-153</u> 60-174 <u>74-3.7</u> 95-3.2 <u>30</u> 25 <u>98-233</u> 99-259 <u>.458</u> .345 <u>34-38</u> 35-39 <u>24-0</u> 66-3 <u>300-15.0</u> <u>20-20</u> 30-4 56 <u>Conf</u> 2021-22 593-29.6 685-22.8 .895 .897 6-68 17 14-81 24 15 293-9.8 17-4 434-25.5 58-151 35-98 357 18-20 10-60 70-4.1 15 5 169-9.9 384 900 12 Conf 36-2 0 2022-23 8-0 140-17.5 20-42 .476 8-24 .333 10-15 667 2-15 17-2.1 10 11 58-7.3 7-0 4 0 Conf NCAA Total 58-4 1308-22.6 210-526 .399 114-324 .352 104-123 .846 24-169 193-3.3 114-4 50 45 638-11.0 77 1 112-2.9 34 29 ò 38-4 119-301 .395 68-198 .343 45-54 .833 16-96 73-3 26 351-9.2 825-217 UNM Total





BRADEN APPELHANS

Freshman | Guard | 6-7 | Blue Springs, Mo. Western Reserve Academy

apple-hahns

1.3 PPG | 1.3 RPG | 6.5 MPG

SEASON HIGHLIGHTS

- · Had five points and five rebounds vs. Western New Mexico (Dec. 6)
- Scored first career points (three) at SMU (Nov. 15)
- Made collegiate debut in season opener vs. Southern Utah (Nov. 7)
- · Scored four points in the exhibition vs. CSU Pueblo (Oct. 29)

GAME-BY-GAME STATS

Opponent	MP	FG-A	3G-A	FT-A	O-D-T	PF	Α	TO	BS	ST	TP	
Southern Utah	3	0-1	0-1	0-0	0-0-0	0	0	0	0	0	0	
South Alabama					-DNP-							
at SMU	5	1-2	1-2	0-0	0-1-1	1	0	1	0	0	3	
Jacksonville State	8	0-1	0-1	0-0	0-1-1	1	0	0	0	0	0	
North Dakota State	1	0-0	0-0	0-0	0-0-0	0	0	0	0	0	0	
Northern Colorado	2	0-0	0-0	0-0	0-1-1	0	0	0	0	0	0	
at Saint Mary's					-DNP-							
Western NM	21	2-4	1-3	0-2	0-5-5	2	1	0	1	1	5	

SINGLE GAME HIGHS

POINTS		
CAREER:	5	

REBOUNDS	
SEASON: 5 vs.	Western NM (12/6/22)
CAREER: 5 vs.	Western NM (12/6/22)

CAREER: 5 vs. Western NM (12/6/22)

CAREER:	5	vs. western ww (12/0/22)
SEASON:	5	vs. Western NM (12/6/22)

FIELD GOALS

CAREER:	2	vs. Western NM (12/6/22)
SEASON:	2	vs. Western NM (12/6/22)

FIELD GOAL ATTEMPTS

CAREER:	4	vs. Western NM (12/6/22)
SEASON:	4	vs. Western NM (12/6/22)

3-POINTERS

CAREER:	1	twice
SEASON:	1	twice

3-POINT ATTEMPTS

CAREER:	3	vs. Western NM (12/6/22)
SEASON:	3	vs. Western NM (12/6/22)

FREE THROWS

CAREER: SEASON:

FREE THROW ATTEMPTS

CAREER:	2	vs. Western NM (12/6/22
SEASON:	2	vs. Western NM (12/6/22

ASSISTS

SEASON:

 CAREER:
 1
 vs. Western NM (12/6/22)

 SEASON:
 1
 vs. Western NM (12/6/22)

BLOCKS CAREER: 1 vs. Western NM (12/6/22)

CAREER: 1 vs. Western NM (12/6/22) SEASON: 1 vs. Western NM (12/6/22)

STEALS

 CAREER:
 1
 vs. Western NM (12/6/22)

 SEASON:
 1
 vs. Western NM (12/6/22)

MINUTES CAREER: 21 vs. Weste

21 vs. Western NM (12/6/22) 21 vs. Western NM (12/6/22)

CARE	ER ST	ATISTIC	5														
Year	G-GS	Min-Avg.	FG-FGA	Pct.	3FG-3FGA	Pct.	FT-FTA	Pct.	Off-Def.	Reb-Avg.	PF-DQ	Ast	TO	Blk	Stl	Pts-Avg	
2022-23	6-0	39-6.5	3-8	.375	2-7	.286	0-2	.000	0-8	8-1.3	4-0	1	1	1	1	8-1.3	
Conf																	



2022-23 Lobo Basketball 🚳



DONOVAN DENT

Freshman | Guard | 6-2 | Riverside, Calif. **Centennial HS**

6.4 PPG | 3.9 APG | 19.0 MPG

SEASON HIGHLIGHTS

- MW Freshman of the Week (Dec. 5)
- · Had 12 points and seven assists vs. Western New Mexico (Dec. 6)
- Had 13 points and six rebounds at Saint Mary's (Nov. 30)
- Had eight points and four assists vs. Northern Colorado (Nov. 27)
- · Had six points and two steals vs. North Dakota State (Nov. 26)
- Had nine points and seven assists vs. Jacksonville State (Nov. 25)
- · Had seven assists, two steals and two blocks at SMU (Nov. 15)
- · Had two points and three assists in collegiate debut vs. Southern Utah (Nov. 7)

GOME-RY-GOME STOTS

Opponent	MP	FG-A	3G-A	FT-A	O-D-T	PF	Α	то	BS	ST	TP	
Southern Utah	11	0-1	0-0	2-5	1-0-1	0	3	0	1	0	2	
South Alabama	7	0-3	0-0	0-0	0-1-1	0	1	0	0	0	0	
at SMU	20	0-1	0-0	1-2	0-2-2	1	7	1	2	2	1	
Jacksonville State	24	2-3	0-0	5-6	1-2-3	2	7	1	0	0	9	
North Dakota State	21	2-3	0-0	2-4	0-3-3	1	0	4	0	2	6	
Northern Colorado	19	3-6	1-2	1-2	0-2-2	2	4	3	1	1	8	
at Saint Mary's	25	5-8	1-1	2-4	0-6-6	1	2	3	1	1	13	
Western NM	25	5-8	0-0	2-2	0-3-3	3	7	1	2	1	12	

SINGLE GAME HIGHS

POINTS CAREER: SEASON:	13 13	at Saint Mary's (11/30/22) at Saint Mary's (11/30/22)
REBOUNE CAREER: SEASON:	6 6	at Saint Mary's (11/30/22) at Saint Mary's (11/30/22)

FIELD GOALS

CAREER: 5 twice SEASON: 5 twice

FIELD GOAL ATTEMPTS

CAREER:	8	twice
SEASON:	8	twice

3-POINTERS

CI

A

CAREER:	1	twice
SEASON:	1	twice

3-POINT ATTEMPTS

CAREER:	2	vs. Northern Colorado (11/27/22)
SEASON:	2	vs. Northern Colorado (11/27/22)

FREE THROWS

CAREER:	5	vs. Jacksonville State (11/25/22)
SEASON:	5	vs. Jacksonville State (11/25/22)

FREE THROW ATTEMPTS

CAREER:	6	vs. Jacksonville State (11/25/22)
SEASON:	6	vs. Jacksonville State (11/25/22)

SSISTS

CAREER:	7	three times
SEASON:	7	three times

BLOCKS CAREER: 2 twice

SEASON: 2 twice STEALS

CAREER: 2 twice SEASON: 2 twice

MINUTES 25 CAREER: twice

SEASON: 25 twice


AREER	STATISTICS	

ſ

Year	G-GS	Min-Avg.	FG-FGA	Pct.	3FG-3FGA	Pct.	FT-FTA	Pct.	Off-Def.	Reb-Avg.	PF-DQ	Ast	TO	Blk	Stl	Pts-Avg
2022-23	8-0	152-19.0	17-33	.515	2-3	.667	15-25	.600	2-19	21-2.6	10-0	31	13	7	7	51-6.4
Conf																



Т



SEBASTIAN FORSLING

Sophomore | Center | 7-0 | Floda, Sweden **RIG Mark**

TP

Ō

6

1.6 PPG | 1.3 RPG | 7.2 MPG

SEASON HIGHLIGHTS

- Had six points and five rebounds vs. Western New Mexico (Dec. 6)
- Had two points vs. Jacksonville State (Nov. 25)

CORFER STOTISTICS

- · Made season debut with two points vs.South Alabama (Nov. 11)
- Missed the season opener vs. Southern Utah due to injury (Nov. 7)

UHIIIE·KY·U	:///E	: 51H	כו							
Opponent	MP	FG-A	3G-A	FT-A	0-D-T	PF	Α	TO	BS	ST
Southern Utah					-DNP-					
South Alabama	4	1-1	0-0	0-0	0-0-0	1	0	0	0	0
at SMU	7	0-0	0-0	1-2	0-0-0	2	0	0	0	0
Jacksonville State	7	1-1	0-0	0-0	1-0-1	0	0	0	0	1
North Dakota State	7	0-0	0-0	0-0	0-0-0	2	0	1	0	1
Northern Colorado	2	0-1	0-0	0-0	2-1-3	2	0	0	0	0
at Saint Mary's	8	0-1	0-0	0-0	0-0-0	2	0	2	0	0
Western NM	16	1-1	0-0	4-4	1-4-5	4	1	0	1	0

SINGLE	GA	ME HIGHS
POINTS CAREER: SEASON:	7 6	vs. Denver (12/9/21) vs. Western NM (12/6/22)
REBOUNI CAREER: SEASON:	DS 10 5	vs. Western NM (11/22/21) vs. Western NM (12/6/22)
FIELD GO CAREER: SEASON:	ALS 3 1	vs. Denver (12/9/21) three times
FIELD GO CAREER: SEASON:	AL 4 5 1	VS. Denver (12/9/21) five times
<u>3-POINTE</u> CAREER: SEASON:	1 	vs. Nevada (3/9/22)
3-POINT CAREER: SEASON:	ATTE 1 	EMPTS seven times
FREE THE Career: Season:	ROW 4 4	S vs. Western NM (12/6/22) vs. Western NM (12/6/22)
FREE THE	vow	ATTEMPTS
CAREER: SEASON:	4 4	twice vs. Western NM (12/6/22)
ASSISTS CAREER: SEASON:	2 1	three times vs. Western NM (12/6/22)
BLOCKS CAREER: SEASON:	3 1	vs. Wyoming (2/15/22) vs. Western NM (12/6/22)
STEALS CAREER: SEASON:	1 1	eight times twice
MINUTES CAREER: SEASON:	26 16	at Colorado State (1/19/22) vs. Western NM (12/6/22)
. PF-DQ	Ast	TO Blk Stl Pts-Avg

CHILL																
Year	G-GS	Min-Avg.	FG-FGA	Pct.	3FG-3FGA	Pct.	FT-FTA	Pct.	Off-Def.	Reb-Avg.	PF-DQ	Ast	TO	Blk	Stl	Pts-Avg
2021-22	27-13	391-14.5	24-48	.500	1-7	.143	7-16	.438	34-31	65-2.4	63-2	13	19	9	6	56-2.1
Conf	17-10	277-16.3	12-28	.429	0-5	.000	4-10	.400	21-24	45-2.6	47-1	9	15	7	2	28-1.6
2022-23	7-0	50-7.2	3-5	.600	0-0	.000	5-6	.833	4-5	9-1.3	13-0	1	3	1	2	11-1.6
Conf																
Total	34-13	441-13.0	27-53	.509	1-7	.143	12-22	.545	38-36	74-2.2	76-2	14	22	10	8	67-2.0





SEASON HIGHLIGHTS

EMMANUEL KUAC

R-Junior | Guard | 6-7 | Calgary, Alb.

Kearns HS

SINGLE GAME HIGHS

r	L	2	N			5
C	Δ	R	F	F	R	

11 SEASON:

vs. Norfolk State (12/21/21)

kwatch

REBOUNDS

CAREER:	9
SEASON:	1

twice vs. Northern Colorado (11/27/22)

FIELD GOALS

vs. Norfolk State (12/21/21) CAREER: 5 SEASON:

FIELD GOAL ATTEMPTS

CAREER:	8	at Air Force (2/24/21)
SEASON:	1	vs. Northern Colorado (11/27/22)

3-POINTERS

CAREER: SEASON:

vs. Our Lady of the Lake (12/15/20) 3

3-POINT ATTEMPTS

CAREER: 7 at Air Force (2/24/21) SEASON:

FREE THROWS

CAREER: 3 vs. Wyoming (2/17/21) SEASON:

FREE THROW ATTEMPTS

CAREER: 4 three times SEASON: ---

ASSISTS CAREER: 2 five times SEASON: ---

3

1

BLOCKS

CAREER: SEASON:

vs. Northern Colorado (11/27/22)

STEALS CAREER: SEASON:

3 vs. Wyoming (2/19/21) ---

twice

MINUTES

CAREER: SEASON:

25 vs. San Jose State (1/21/21) 2 vs. Northern Colorado (11/27/22)

CARE	ER ST	ATISTICS	5														
Year	G-GS	Min-Avg.	FG-FGA	Pct.	3FG-3FGA	Pct.	FT-FTA	Pct.	Off-Def.	Reb-Avg.	PF-DQ	Ast	TO	Blk	Stl	Pts-Avg	
2019-20	19-0	118-6.Ž	12-23	.522	3-9	.333	1-6	.167	8-17	25-1.3	17-0	5	4	4	3	28-1.5	
Conf	10-2	111-11.1	7-33	.212	1-11	.091	4-6	.667	1-12	13-1.3	10-0	10	12	0	4	19-1.9	
2020-21	21-5	350-16.7	26-84	.310	14-54	.259	6-11	.545	16-52	68-3.2	46-1	11	24	8	12	72-3.4	
Conf	17-3	275-16.2	16-62	.258	10-43	.233	5-8	.625	12-39	51-3.0	36-0	6	17	6	10	47-2.8	
2021-22	6-1	107-17.8	10-20	.500	2-7	.286	3-6	.500	6-20	26-4.3	16-0	3	6	9	2	25-4.2	
Conf	2-1	38-19.0	3-9	333	2-5	.400	0-0	.000	1-9	10-5.0	7-0	0	4	3	1	8-4.0	
2022-23	1-0	2-2.0	0-1	.000	0-0	.000	0-0	.000	1-0	1-1.0	1-0	0	0	1	0	0-0.0	
Conf																	
Total	47-6	572-12.2	48-128	.375	19-70	.271	10-23	.435	31-89	120-2.6	80-1	19	34	22	17	125-2.7	



сотс ви сотс стотс

· Made season debut vs. Northern Colorado and had one block (Nov. 27)

• Had three points in the exhibition vs. CSU Pueblo (Oct. 29)

UHIIIC-DT-UI	:///L	:] H]]									
Opponent	MP	FG-A	3G-A	FT-A	0-D-T	PF	Α	TO	BS	ST	TP	
Southern Utah					-DNP-							
South Alabama					-DNP-							
at SMU					-DNP-							
Jacksonville State					-DNP-							
North Dakota State					-DNP-							
Northern Colorado	2	0-1	0-0	0-0	1-0-1	1	0	0	1	0	0	
at Saint Mary's					-DNP-							
Western NM					-DNP-							





JAMAL MASHBURN, Jr.

Junior | Guard | 6-2 | Miami, Fla. **Brewster Academy | Minnesota**

16.4 PPG | 3.5 RPG | 31.2 MPG

SEASON HIGHLIGHTS

- Preseason All-Mountain West
- Co-Captain
- Lobo Classic All-Tournament Team
- · Had 19 points and five rebounds vs. North Dakota State (Nov. 26)
- Had 16 points at SMU (Nov. 15)
- Had 16 points, including the game-sealing three in the final minute, vs. South Alabama (Nov. 11)
- Had 24 points and four assists vs. Southern Utah (Nov. 7)
- Had 11 points in the exhibition vs. CSU Pueblo (Oct. 29)

GAME-BY-GAME STATS

Opponent	MP	FG-A	3G-A	FT-A	O-D-T	PF	Α	TO	BS	ST	TP	
Southern Utah*	36	7-13	2-3	8-9	2-3-5	3	4	2	0	0	24	
South Alabama*	34	6-15	2-6	2-2	0-3-3	3	3	0	0	0	16	
at SMU*	30	7-14	1-3	1-2	0-4-4	3	0	0	0	1	16	
Jacksonville State*	29	4-11	1-3	3-4	1-5-6	1	1	2	0	0	12	
North Dakota State*	33	6-15	1-2	6-7	0-5-5	1	0	0	0	2	19	
Northern Colorado*	31	7-13	1-1	0-0	0-1-1	2	3	1	0	1	15	
at Saint Mary's*	37	5-14	1-2	1-1	0-1-1	2	1	3	0	2	12	
Western NM*	20	7-14	1-4	2-3	0-3-3	1	1	1	1	2	17	

SINGLE GAME HIGHS

POINTS CAREER: SEASON:	29 24	vs. Utah State (1/8/22) vs. Southern Utah (11/7/22)
REBOUN Career: Season:	DS 6 6	five times vs. Jacksonville State (11/25/22)

FIELD GOALS

CAREER:	10	twice
SEASON:	7	four times

FIELD GOAL ATTEMPTS

CAREER:	22	twice
SEASON:	15	twice

3-POINTERS

C

CAREER:	4	twice
SEASON:	2	twice

3-POINT ATTEMPTS

CAREER:	11	vs. Norfolk State (12/21/21)
SEASON:	6	vs. South Alabama (11/11/22)

FREE THROWS

CAREER:	10	vs. Air Force (2/26/22)
SEASON:	8	vs. Southern Utah (11/7/22)

FREE THROW ATTEMPTS

CAREER:	12	twice
SEASON:	9	vs. Southern Utah (11/7/22)

ASSISTS

CAREER:	8	vs. Utah State (1/8/22)
SEASON:	4	vs. Southern Utah (11/7/22)

1

1

BLOCKS

CAREER: SEASON:

vs. Western NM (12/6/22)

eight times

- STEALS CAREER: 4 SEASON:
 - at Wyoming (1/22/22) 2 three times

MINUTES

CAREER: SEASON:

42 vs. New Mexico State (12/6/21) 37 at Saint Mary's (11/30/22)

CAREE	ER ST	ATISTICS	5													
Year	G-GS	Min-Avg.	FG-FGA	Pct.	3FG-3FGA	Pct.	FT-FTA	Pct.	Off-Def.	Reb-Avg.	PF-DQ	Ast	TO	Blk	Stl	Pts-Avg
2020-21 ^	29-8	641-22.1	85-243	.350	24-87	.276	43-54	.796	7-38	45-1.6	42-0	45	30	3	12	237-8.2
Conf	20-6	489-24.5	62-182	.341	9-67	.284	33-40	825	4-35	39-2.0	33-0	29	24	2	8	176-8.8
2021-22	32-32	1084-33.9	207-484	.428	50-146	.342	118-150	.787	8-79	87-2.7	58-1	67	66	4	19	582-18.2
Conf	17-17	600-35.3	107-260	.412	24-71	.338	69-89	.775	3-45	48-2.8	36-1	36	32	1	11	307-18.1
2022-23	8-8	250-31.2	49-109	.450	10-24	.417	23-28	.821	3-25	28-3.5	16-0	13	9	1	8	131-16.4
Conf																
Total	69-48	1974-28.6	341-836	.408	84-257	.327	184-232	.793	18-142	160-2.3	116-1	125	105	8	39	950-13.8
UNM Total	40-40	1334-33.4	256-593	.432	60-170	.353	141-178	.792	11-104	115-2.9	74-1	80	75	5	27	713-17.8







JAELEN HOUSE

Senior | Guard | 6-0 | Phoenix, Ariz. Shadow Mountain HS | Arizona State

15.9 PPG | 4.9 APG | 27.9 MPG

SEASON HIGHLIGHTS

- Had 17 points, five rebounds and six steals at Saint Mary's (Nov. 30)
- · Had 22 points, three assists and four steals vs. Northern Colorado (Nov. 27)
- Had 14 points, six assists and three blocks vs. North Dakota State (Nov. 26)
- Had 18 points, five assists and three steals at SMU (Nov. 15)
- Had 21 points and seven assists vs. South Alabama (Nov. 11)
- Had 23 points, seven assists and six steals vs. Southern Utah (Nov. 7)
- Had 20 points (8-11 FG, 4-5 3FG) in the exhibition vs. CSU Pueblo (Oct. 29)

GOME-RY-GOME STOTS

Opponent	MP	FG-A	3G-A	FT-A	O-D-T	PF	Α	TO	BS	ST	TP	
Southern Utah*	32	6-15	3-7	8-12	1-2-3	4	7	1	0	6	23	
South Alabama*	36	5-14	3-6	8-10	1-1-2	1	7	3	0	1	21	
at SMU*	25	4-7	1-3	9-10	0-2-2	3	5	3	0	3	18	
Jacksonville State*	16	2-9	0-2	0-0	0-1-1	2	3	1	0	2	4	
North Dakota State*	31	6-16	0-1	2-2	2-3-5	3	6	1	3	2	14	
Northern Colorado*	32	7-12	3-6	5-5	0-4-4	2	3	2	2	4	22	
at Saint Mary's*	33	5-11	3-5	4-4	0-5-5	1	1	3	1	6	17	
Western NM*	18	3-4	1-1	1-2	0-2-2	1	7	2	0	0	8	

SINGLE GAME HIGHS

POINTS CAREER: SEASON:	42 23	at Air Force (2/5/22) vs. Southern Utah (11/7/22)

REBOUNDS С

CAREER:	8	at Air
SEASON:	5	twice

FIELD GOALS

CAREER:	15	at Air Force (2/5/22)
SEASON:	7	vs. Northern Colorado (11/27/22)

Air Force (2/5/22)

FIELD GOAL ATTEMPTS

	-	
CAREER:	23	vs. Wyoming (2/15/22)
SEASON:	16	vs. North Dakota State (11/26/22)

vs. Texas Southern (12/28/19) ASU

3-POINTERS

CAREER:
SEASON:

3 **3-POINT ATTEMPTS**

5

CAREER:	9	vs. SMU (12/19/21)
SEASON:	7	vs. Southern Utah (11/7/22)

four times

FREE THROWS

CAREER:	12	vs. UNLV (3/5/22)
SEASON:	9	at SMU (11/15/22)

FREE THROW ATTEMPTS

3

CAREER:	13	vs. UNLV (3/5/22)
SEASON:	12	vs. Southern Utah (11/7/22)

ASSISTS CAREER: SEASON:

13 vs. San Jose State (1/28/22) three times 7

BLOCKS

CAREER: SEASON:

vs. North Dakota State (11/26/22) 3

vs. North Dakota State (11/26/22)

STEALS

CAREER: SEASON: 8 vs. Grambling State (11/15/21) 6 twice

MINUTES

40 CAREER: SEASON: 36

at Air Force (2/5/22) vs. South Alabama (11/11/22)

CAREER STATISTICS

Year	G-GS	Min-Avg.	FG-FGA	Pct.	3FG-3FGA	Pct.	FT-FTA	Pct.	Off-Def.	Reb-Avg.	PF-DQ	Ast	TO	Blk	Stl	Pts-Avg	
2019-20 ^	30-0	481-16.0	34-123	.276	16-60	.267	33-43	.767	11-46	57-1.9	52-0	35	25	2	38	117-3.9	
Conf	18-0	238-13.2	7-50	.140	4-25	.160	13-20	.650	4-17	21-1.2	28-0	11	9	1	16	31-1.7	
2020-21 ^	21-0	393-18.7	40-103	.388	23-59	.390	9-13	.692	4-38	42-2.0	33-0	31	26	0	34	112-5.3	
Conf	14-0	275-19.6	30-72	.417	17-42	.405	5-9	.556	2-25	27-1.9	23-0	18	17	0	20	82-5.9	
2021-22	31-31	995-32.1	167-403	.414	47-148	.318	144-162	.889	16-97	113-3.6	85-2	139	105	9	68	525-16.9	
Conf	17-17	568-33.4	98-228	.430	24-76	.316	77-84	.917	13-59	72-4.2	45-1	74	66	6	39	297-17.5	
2022-23	8-8	223-27.9	38-88	.432	14-31	.452	37-45	.822	4-20	24-3.0	17-0	39	16	6	24	127-15.9	
Conf																	
Total	90-39	2089-23.2	279-717	.389	100-298	.336	223-263	.848	35-201	236-2.6	187-2	244	172	17	164	881-9.8	
UNM Total	39-39	2018-31.2	205-491	418	61-179	341	181-207	874	20-117	137-3.5	102-2	178	121	15	92	652-16 7	







QUINTON WEBB

Guard | 6-6 | San Bernardino, Calif. Etiwanda HS

0.0 PPG | 0.0 RPG | 0.0 MPG

SEASON HIGHLIGHTS

· Had two rebounds in the exhibition vs. CSU Pueblo (Oct. 29)

SINGLE GAME HIGHS

POINTS	
CAREER:	
SEASON:	

REBOUNDS

CAREER: --SEASON: --

FIELD GOALS

CAREER: --SEASON: --

FIELD GOAL ATTEMPTS

CAREER: --SEASON: --

3-POINTERS

CAREER: --SEASON: --

3-POINT ATTEMPTS

CAREER: --

SEASON: --

FREE THROWS

CAREER: --SEASON: --

FREE THROW ATTEMPTS CAREER: --

CAREER: SEASON:

ASSISTS

CAREER: --SEASON: --

BLOCKS CAREER: --

SEASON: STEALS

CAREER: --SEASON: --

MINUTES CAREER:

SEASON: --


CAREER STATISTICS

Year G-GS Min-Avg. FG-FGA Pct. 3FG-3FGA Pct. FT-FTA Pct. Off-Def. Reb-Avg. PF-DQ Ast TO Blk Stl Pts-Avg 2022-23 Conf

GAME-BY-G	AME	STA	TS								
Opponent	MP	FG-A	3G-A	FT-A	0-D-T	PF	Α	TO	BS	ST	TP
Southern Utah					-DNP-						
South Alabama					-DNP-						
at SMU					-DNP-						
Jacksonville State					-DNP-						
North Dakota State					-DNP-						
Northern Colorado					-DNP-						
at Saint Mary's					-DNP-						
Western NM					-DNP-						



2022-23 Lobo Basketball 🔯



JAVONTÉ JOHNSON

Junior | Guard | 6-6 | Colorado Springs, Colo. **Chevenne Mountain HS**

TP

9

2

2 9

8 7

0

3

2

juh-VAHN-tay

5.0 PPG | 4.3 RPG | 23.4 MPG

SEASON HIGHLIGHTS

- · Had seven points (3-3 FG) vs. Northern Colorado (Nov. 27)
- · Had eight points and five rebounds vs. North Dakota State (Nov. 26)
- Had nine points and nine rebounds vs. Jacksonville State (Nov. 25)
- · Had nine points and six rebounds vs. Southern Utah (Nov. 7)
- · Had two rebounds in the exhibition vs. CSU Pueblo (Oct. 29)

20

19

at Saint Mary's*

Western NM*

0-1

1-7

0-1

1-4

GAME·BY·GAME STATS Opponent MP FG-A 3G-A FT-A O-D-T PF TO BS ST Southern Utah* 32 4-4 2-6 1-3 2-4-6 0 0 0 South Alabama* 27 1-4 0-2 0-0 0-1-1 0 0 0 1 at SMU* 21 1-4 0-2 0-0 1-5-6 1 0 1 1 1 2 3 Jacksonville State* 26 4-8 1-4 0-0 1-8-9 0 0 1 1 20 23 3-5 3-3 North Dakota State* 0-2 2-2 0-5-5 2 1 0 0 0 1-1 0-0 1-2-3 0 Northern Colorado* 1 4 1

0-0

0-0

0-2-2

0-2-2

0 0 0 0

0

0

1

2

SINGLE GAME HIGHS

POINTS	
CAREER:	

SEASON:

23	vs. Utah State (1/8/22)
9	twice

REBOUNDS

CAREER:	10	vs. Grambling State (11/15/21)
SEASON:	9	vs. Jacksonville State (11/25/22)

FIELD GOALS

CAREER:	8	vs. l
SEASON:	4	vs. J

90	JALS	
:	8	vs. Utah State (1/8/22)
:	4	vs. Jacksonville State (11/25/22)

vs. Utah State (1/8/22)

FIELD GOAL ATTEMPTS

CAREER:	12	vs. Utah State (1/8/22)
SEASON:	8	vs. Jacksonville State (11/25/22)

four times

3-POINTERS 7

CAREER:	
SEASON:	

1 **3-POINT ATTEMPTS**

CAREER:	9	vs. Utah State (1/8/22)
SEASON:	4	twice

FREE THROWS

CAREER:	6	at New Mexico State (11/30/21)
SEASON:	4	vs. Southern Utah (11/7/22)

FREE THROW ATTEMPTS

CAREER:	6	twice
SEASON:	4	vs. Southern Utah (11/7/22)

ASSISTS

CAREER:	3	vs. San Jose State (1/28/22)
SEASON:	2	vs. North Dakota State (11/26/22)

3

BLOCKS

CAREER: SEASON:

1

STEALS CAREER:

3 vs. Wyoming (2/15/22) vs. Western NM (12/6/22)

three times

2

MINUTES

SEASON:

39 CAREER: SEASON: 32

vs. New Mexico State (12/6/21) vs. Southern Utah (11/7/22)

vs. Colorado State (2/17/22)

CARE	ER ST	ATISTICS	,														
Year	G-GS	Min-Avg.	FG-FGA	Pct.	3FG-3FGA	Pct.	FT-FTA	Pct.	Off-Def.	Reb-Avg.	PF-DQ	Ast	TO	Blk	Stl	Pts-Avg	
2020-21	22-3	276-12.5	21-73	.288	6-34	.176	16-22	.727	14-21	35-1.6	21-0	7	4	2	7	64-2.9	
Conf	17-2	197-11.6	12-50	.240	4-26	.154	10-13	.769	9-13	22-1.3	19-0	4	4	2	4	38-2.2	
2021-22	32-29	916-28.6	83-178	.466	45-99	.455	34-49	.694	30-118	148-4.6	60-2	27	21	10	18	245-7.7	
Conf	17-17	492-28.9	41-87	.471	21-49	.429	9-14	.643	9-56	65-3.8	38-2	14	9	9	12	112-6.6	
2022-23	8-8	188-23.4	15-38	.395	4-19	.211	6-6	1.000	5-29	34-4.3	10-0	5	10	3	3	40-5.0	
Conf																	
Total	62-40	1378-22.2	119-289	.412	55-152	.362	56-77	.727	49-168	217-3.5	91-2	39	35	15	28	349-5.6	



2022-23 Lobo Basketball 🚳





MORRIS UDEZE

Graduate | Forward | 6-8 | Houston, Texas Fort Bend Travis HS | Wichita State

ooh-DEZZ-zay

18.5 PPG | 6.1 RPG | 27.8 MPG

SEASON HIGHLIGHTS

- Named MW Player of the Week (Nov. 28) after Lobo Classic MVP performance
- · Had 18 points, six rebounds and three blocks vs. Western New Mexico (Dec. 6)
- Had 13 points and five rebounds at Saint Mary's (Nov. 30)
- Had career-highs of 33 points (10-16 FG, 13-13 FT) and 14 rebounds vs. Northern Colorado (Nov. 27)
- Had 22 points (9-11 FG) vs. Jacksonville State (Nov. 25)
- Had 15 points and eight rebounds at SMU (Nov. 15)
- Had 21 points and seven rebounds vs South Alabama (Nov. 11)
- Had 14 points (7-11 FG) in Lobo debut vs. Southern Utah (Nov. 7)

GAME-BY-GAME STATS

ODEED ETOTIETIEE

Opponent	MP	FG-A	3G-A	FT-A	O-D-T	PF	Α	TO	BS	ST	TP	
Southern Utah*	23	7-11	0-0	0-1	0-1-1	4	1	2	0	2	14	
South Alabama*	32	8-14	0-0	5-10	2-5-7	2	2	1	1	1	21	
at SMU*	29	6-12	0-0	3-7	3-5-8	1	2	1	0	0	15	
Jacksonville State*	29	9-11	0-0	4-4	1-5-6	1	1	2	0	0	22	
North Dakota State*	32	5-9	0-0	2-4	0-2-2	4	3	2	1	0	12	
Northern Colorado*	35	10-16	0-0	13-13	4-10-14	2	3	1	1	0	33	
at Saint Mary's*	23	5-8	0-0	3-3	1-4-5	4	0	2	0	0	23	
Western NM*	19	7-9	0-0	4-5	2-4-6	1	1	3	3	0	18	

SINGLE GAME HIGHS

JIIIULC	ЧНІ	nc niuns
DOINTS		
POINTS CAREER:	33	va Narthara Calarada (11/07/00)
SEASON:	зз 33	vs. Northern Colorado (11/27/22)
SEASON:	33	vs. Northern Colorado (11/27/22)
REBOUND		
CAREER:	14	vs. Northern Colorado (11/27/22)
SEASON:	14	vs. Northern Colorado (11/27/22)
SEASON.	14	
FIELD GO		
CAREER:	10	vs. Northern Colorado (11/27/22)
SEASON:	10	vs. Northern Colorado (11/27/22)
	10	
FIELD GO	AL A	TTEMPTS
CAREER:	16	vs. Northern Colorado (11/27/22)
SEASON:	16	vs. Northern Colorado (11/27/22)
3-POINTE	RS	
CAREER:	1	vs. Jacksonville State (11/9/21) WSU
SEASON:		
3-POINT /		
CAREER:	2	vs. Jacksonville State (11/9/21) WSU
SEASON:		
		-
FREE THR		
CAREER:	13	vs. Northern Colorado (11/27/22)
SEASON:	13	vs. Northern Colorado (11/27/22)
		ATTEMPTS
CAREER:	13	vs. Northern Colorado (11/27/22)
SEASON:	13	vs. Northern Colorado (11/27/22)
SLASON.	15	
ASSISTS		
CAREER:	4	vs. South Florida (2/12/22) WSU
SEASON:	3	twice
	·	
BLOCKS		
CAREER:	5	vs. Houston (2/18/21) WSU
SEASON:	3	vs. Western NM (12/6/22)
		× ,
STEALS		
CAREER:	2	five times
SEASON:	2	vs. Southern Utah (11/7/22)
MINUTES		
CAREER:	35	three times
SEASON:	35	vs. Northern Colorado (11/27/22)

LHKE	EK 511	H 15 1LS															
Year	G-GS	Min-Avg.	FG-FGA	Pct.	3FG-3FGA	Pct.	FT-FTA	Pct.	Off-Def.	Reb-Avg.	PF-DQ	Ast	TO	Blk	Stl	Pts-Avg	
2018-19 %	5 16-0	201-12.5	24-43	.558	0-0	.000	5-13	.385	18-33	51-3.2 [°]	30-0	6	10	7	3	53-3.3	
Conf	4-0	32-8.0	1-2	.500	0-0	.000	1-1	1.000	4-6	10-2.5	4-0	1	2	0	0	3-0.8	
2019-20 %	28-5	290-10.4	46-75	.613	0-0	.000	27-56	.482	33-45	78-2.8	66-0	6	17	7	7	119-4.3	
<u>Conf</u>	15-0	137-9.1	15-23	.652	0-0	.000	11-27	.407	11-21	32-2,1	29-0	2	8	2	3	41-2.7	
2020-21 %	22-22	523-23.8	88-146	.603	0-2	.000	51-75	.680	30-73	103-4.7	70-4	10	38	18	15	227-10.3	
Conf	13-13	306-23.5	51-77	662	0-0	.000	24-34	.706	17-46	63-4.8	45-3	6	25	8	6	126-9.7	
2021-22 %	27-27	669-24.8	103-204	.505	1-5	.200	69-95	.726	61-103	164-6.1	90-5	13	52	25	11	276-10.2	
Conf	14-14	351-25.1	48-107	.449	0-1	.000	30-42	.714	35-56	91-6.5	48-3	9	21	14	3	126-9.0	
2022-23	8-8	222-27.8	57-90	.633	0-0	.000	34-47	.723	13-36	49-6.1	19-0	13	14	6	3	148-18.5	
Conf																	
Total	101-62	1905-18.9	318-558	.570	1-7	.143	186-286	.650	155-290	445-4.4	275-9	48	131	63	39	823-8.1	
% at Wich	ita State																





BIRIMA SECK

Sophomore | Forward | 6-11 | Dakar, Senegal Dream City Christian HS

birr-EE-ma

2.1 PPG | 2.0 RPG | 5.8 MPG

PF

Α

TO BS ST

TP

SEASON HIGHLIGHTS

CODECD CTATICTICS

- Scored a career-high 11 points and grabbed eight rebounds vs. Western New Mexico (Dec. 6)
- Had four points vs. Jacksonville State (Nov.25)
- Had three rebounds vs. South Alabama (Nov. 11)
- Had two points vs. Southern Utah (Nov. 7)
- Had four points and five blocks in the exhibition vs. CSU Pueblo (Oct. 29)

GAME-BY-C	FAME	STA	TS		
Opponent	MP	FG-A	3G-A	FT-A	O-D-T
		4 4	0.0	0.0	0 0 0

Southern Utah	6	1-1	0-0	0-0	0-0-0	3	0	1	0	0	2	
South Alabama	4	0-1	0-0	0-0	2-1-3	0	0	0	0	0	0	
at SMU	0+	0-0	0-0	0-0	0-0-0	0	0	0	0	0	0	
Jacksonville State	12	2-5	0-0	0-0	3-0-3	2	1	1	1	0	4	
North Dakota State	8	0-1	0-0	0-0	0-1-1	2	1	0	0	0	0	
Northern Colorado	3	0-0	0-0	0-0	0-0-0	0	0	0	0	0	0	
at Saint Mary's	2	0-0	0-0	0-0	0-1-1	2	0	1	0	0	0	
Western NM	11	4-6	0-0	3-5	3-5-8	5	0	0	1	0	11	

SINGLE GAME HIGHS

POINTS CAREER: SEASON:	11 11	vs. Western NM (12/6/22) vs. Western NM (12/6/22)							
REBOUNI	DS								
CAREER:	10	vs. Western NM (11/22/21)							
SEASON:	8	vs. Western NM (12/6/22)							
FIELD GO	ALS								
CAREER:	4	vs. Western NM (12/6/22)							
SEASON:	4	vs. Western NM (12/6/22)							
FIELD GO	EIELD GOAL ATTEMPTS								

	/AL F	AT TEMPTS
CAREER:	6	vs. Western NM (12/6/22)
SEASON:	6	vs. Western NM (12/6/22)

3-POINTERS

CAREER:	
SEASON:	

3-POINT ATTEMPTS

CAREER: 1 twice SEASON: --

FREE THROWS

CAREER:	3	vs. Western NM (12/6/22)
SEASON:	3	vs. Western NM (12/6/22)

FREE THROW ATTEMPTS

CAREER:	5	vs. Western NM (12/6/22
SEASON:	5	vs. Western NM (12/6/22

ASSISTS

CAREER: 2 twice SEASON: 1 twice

BLOCKS

CAREER: SEASON: vs. Western New Mexico (11/22/21) twice

STEALS

twice

4

1

CAREER: 1 SEASON: --

MINUTES

CAREER:

vs. Western New Mexico (11/22/21)vs. Jacksonville State (11/25/22)

SEASON:	12	vs. Jacksonville Sta

LNIIL		1 I J J I I L J														
Year	G-GS	Min-Avg.	FG-FGA	Pct.	3FG-3FGA	Pct.	FT-FTA	Pct.	Off-Def.	Reb-Avg.	PF-DQ	Ast	TO	Blk	Stl	Pts-Avg
2021-22	18-2	167-9.3	5-16	.313	0-2	.000	1-2	.500	10-37	47-2.6	32-1	8	6	5	2	11-0.6
Conf	9-0	61-6.8	3-8	.375	0-1	.000	1-2	.500	5-10	15-1.7	14-0	1	4	0	0	7-0.8
2022-23	8-0	46-5.8	7-14	.500	0-0	.000	3-5	.600	8-8	16-2.0	14-1	2	3	2	0	17-2.1
Conf																
Total	26-2	214-8.1	12-30	.400	0-2	.000	4-7	.571	18-45	63-2.4	46-2	10	9	7	2	28-1.1







JOSIAH ALLICK

Senior | Forward | 6-8 | Lincoln, Neb. Lincoln North Star HS | Kansas City

9.3 PPG | 8.5 RPG | 29.2 MPG

SEASON HIGHLIGHTS

- Had seven points and matched a career high with 13 rebounds vs. Western New Mexico (Dec. 6)
- Had 10 points and seven rebounds at Saint Mary's (Nov. 27)
- Had 10 points and a game-high nine rebounds vs. North Dakota State (Nov. 26)
- Had 18 points (8-9 FG) and nine rebounds at SMU (Nov. 15)
- Had 13 points (6-8 FG) and a game-high nine rebounds vs.South Alabama (Nov. 11)
- Had a team-high eight rebounds in Lobo debut vs. Southern Utah (Nov. 7)
- · Had 16 points and seven rebounds in the exhibition vs. CSU Pueblo (Oct. 29)

GAME-BY-GAME STATS

Opponent	MP	FG-A	3G-A	FT-A	0-D-T	PF	Α	TO	BS	ST	TP	
Southern Utah*	21	0-1	0-1	0-2	1-7-8	4	0	3	1	0	0	
South Alabama*	33	6-8	0-1	1-1	1-8-9	0	3	1	0	0	13	
at SMU*	29	8-9	0-0	2-2	1-8-9	2	0	0	2	0	18	
Jacksonville State*	28	1-6	0-2	5-8	1-5-6	1	1	0	1	1	7	
North Dakota State*	33	2-5	0-2	6-8	4-5-9	1	3	2	0	2	10	
Northern Colorado*	28	4-9	1-3	0-0	6-1-7	0	2	2	1	0	9	
at Saint Mary's*	37	4-7	0-1	2-2	3-4-7	3	2	2	0	1	10	
Western NM*	24	2-4	0-2	3-3	3-10-13	3	4	1	0	0	7	

	SINGLE	GA	ME HIGHS
	POINTS CAREER: SEASON:	29 18	vs. Greenville (11/27/20) $^{\rm kc}$ at SMU (11/15/22)
	REBOUNE CAREER: SEASON:	25 13 13	three times vs. Western NM (12/6/22)
	FIELD GO CAREER: SEASON:	ALS 12 8	vs. Greenville (11/27/20) ^{кс} at SMU (11/15/22)
_	FIELD GO CAREER: SEASON:	AL A 17 9	vs. Morehead State (11/27/21) ^{KC} twice
	3-POINTE CAREER: SEASON:	RS 3 1	vs. South Dakota (1/8/21) ^{кс} vs. Northern Colorado (11/27/22)
	3-POINT CAREER: SEASON:	ATTE 7 3	EMPTS twice vs. Northern Colorado (11/27/22)
	Free The Career: Season:	8 6	<u>S</u> vs. Kansas Christian (11/17/21) ^{κc} vs. North Dakota State (11/26/22)
	free thr Career:	20W 9	ATTEMPTS twice
	SEASON: ASSISTS	8	twice
	CAREER: SEASON:	5 4	twice vs. Western NM (12/6/22)
	BLOCKS CAREER: SEASON:	2 2	five times at SMU (11/15/22)
	STEALS CAREER: SEASON:	3 2	vs. South Dakota (2/24/22) ^{кс} vs. North Dakota State (11/26/22)
	MINUTES CAREER:	40	three times

at Saint Mary's (11/30/22)

SEASON:

37

AL-ick

CAREL	ER ST	ATISTICS	5														
Year	G-GS	Min-Avg.	FG-FGA	Pct.	3FG-3FGA	Pct.	FT-FTA	Pct.	Off-Def.	Reb-Avg.	PF-DQ	Ast	TO	Blk	Stl	Pts-Avg	
2019-20 %	30-12	489-16.3	59-118	.500	8-31	.258	44-67	.657	37-81	118-3.9	91-3	10	31	18	16	170-5.7	
Conf	15-8	274-18.3	31-62	.500	3-14	.214	25-39	.641	24-45	69-4.6	49-2	5	17	5	9	90-6.0	
2020-21 %	22-22	592-26.9	133-232	.573	16-45	.356	48-74	.649	41-91	132-6.0	66-5	27	44	7	20	330-15.0	
Conf	12-12	346-28.8	67-122	.549	11-27	.407	28-41	.683	13-51	64-5.3	49-5	12	33	3	6	173-14.4	
2021-22 %	17-16	448-26.4	82-149	.550	13-36	.361	42-56	.750	23-81	104-6.1	53-2	19	39	8	9	219-12.9	
Conf	6-5	170-28.3	34-58	.586	3-6	.500	21-24	.875	10-35	45-7.5	21-1	5	14	2	4	92-15.3	
2022-23	8-8	234-29.2	27-49	.551	1-12	.083	19-26	.731	20-48	68-8.5	14-0	15	11	5	4	74-9.3	
Conf																	
Total	77-58	1777-23.1	301-548	.549	38-124	.306	153-223	.686	121-301	422-5.5	224-10	71	125	38	49	793-10.3	

% at Kansas City



Game Records

	Overall	Home	Away	Neutral
ALL GAMES	8-0	9-0	2-0	0-0
CONFERENCE	0-0	0-0	0-0	0-0
NON-CONFERENCE	8-0	9-0	2-0	0-0

Team Box Score Extended

J		1511)	5																							
					Total	_	3-Point	ř	F-Throw	MC		Rebounds	spui													
		GP-GS	NIM	AVG	GP-GS MIN AVG FG-FGA FG% 3FG-3FG	FG%	3FG-3FGA	A 3FG%	FT-FTA	FT%	OFF	DEF T	TOT AVG	7G PF	ğ	◄	A/G	2	TO/G	A/T0	BLK B	BLK BLK/G STL	STL S	STL/G I	PTS /	AVG
24	24 UDEZE, Morris	8-8	8-8 222:08 27.8	27.8	57-90	.633	0-0	000.	34-47	.723	13	36	49 6	6.1 19	0	13	1.63	14	1.75	0.93	9	0.75	m	0.38	148	18.5
ъ	MASHBURN, JR., Jamal	8-8	249:49 31.2	31.2	49-109	.450	10-24	.417	23-28	.821	m	25	28 3	3.5 16	0 9	13	1.63	б	1.13	1.44	н	0.13	00	1.00	131	16.4
10	10 HOUSE, Jaelen	8-8	223:02 27.9	27.9	38-88	.432	14-31	.452	37-45	.822	4	20	24 3	3.0 17	7 0	39	4.88	16	2.00	2.44	9	0.75	24	3.00	127	15.9
53	53 ALLICK, Josiah	8-8	233:39 29.2	29.2	27-49	.551	1-12	.083	19-26	.731	20	48	68 8	8.5 14	4 0	15	1.88	11	1.38	1.36	ъ	0.63	4	0.50	74	9.3
0	0 JENKINS, KJ	8-0	140:07 17.5	17.5	20-42	.476	8-24	.333	10-15	.667	2	15	17 2		7 0	10	1.25	4	0.50	2.50	0	0.00	11	1.38	58	7.3
2	2 DENT, Donovan	8-0	151:59 19.0	19.0	17-33	.515	2-3	.667	15-25	.600	2	19	21 2	2.6 1(10 0	31	3.88	13	1.63	2.38	7	0.88	7	0.88	51	6.4
13	13 JOHNSON, Javonté	8-8	187:32 23.4	23.4	15-38	.395	4-19	.211	9-9	1.000	ъ	29	34 4	1.3 10	000	2	0.63	10	1.25	0.50	m	0.38	m	0.38	40	5.0
21	21 ALLEN-TOVAR, Jay	3-0	45:32 15.2	15.2	4-9	.444	0-2	000.	0-0	000.	4	9	10 3	3.3	5 0	2	0.67	0	00.00	2.00	2	0.67	0	00.0	ω	2.7
34	SECK, Birima	8-0	46:21	5.8	7-14	.500	0-0	000.	3-5	.600	8	œ	16 2	2.0 14	4 1	2	0.25	ω	0.38	0.67	2	0.25	0	0.00	17	2.1
Μ	FORSLING, Sebastian	7-0	50:17	7.2	3-5	.600	0-0	000.	5-6	.833	4	ß	9 1	1.3 13	3	Ч	0.14	Μ	0.43	0.33	н	0.14	2	0.29	11	1.6
	1 APPELHANS, Braden	0-9	39:05	6.5	3-8 Э	.375	2-7	.286	0-2	000.	0	8	8 1	1.3	4 0	Ч	0.17	Ч	0.17	1.00	н	0.17	-	0.17	ω	1.3
20	20 FINO-A-LASELF, Safi	3-0	04:60	1.7	1-5	.200	0-2	000.	0-0	000.	0	0	0	0.0	1 0	Ч	0.33	0	0.00	1.00	0	0.00	0	0.00	2	0.7
32	32 MANZANARES, Mac	3-0 3-0	03:40	1.2	1-1	1.000	0-0	000.	0-0	000.	2	0	2 0	7.7	1 0	0	0.00	0	0.00	00.0	0	0.00	0	0.00	2	0.7
4	4 KUAC, Emmanuel	1-0	01:49	1.8	0-1	000.	0-0	000.	0-0	000.	-	0	1 1	1.0	1 0	0	0.00	0	0.00	00.0	Ч	1.00	0	0.00	0	0.0
Total	al	8	1600	-	242-492	.492	41-124	.331	152-205	.741	84 2	234 3	318 39.8	.8 132	٦	133	16.63	87	10.88	1.53	35	4.38	63	7.88	677 8	84.6
Opp	Opponents	8	1600		195-478	.408	66-194	.340	80-136	.588	72	191 2	263 32.9	.9 183	8 8	107	13.38	124	15.50	0.86	20	2.50	43	5.38	536 (67.0

Score by Periods

Team	1st	2nd	OT	тот
New Mexico	320	357	0	677
Opponents	231	305	0	536





2022-23 New Mexico Men's Basketball Team Game-by-Game All games

				Tota	I	3-Point	ers	Free th	ows		Rebo	ounds	6							
Opponent	Date	Score		FG-FGA	РСТ	3FG-3FGA	РСТ	FT-FTA	РСТ	OFF	DEF	тот	AVG	PF	Α	то	BLK	STL	PTS	AVG
Southern Utah	11/07/2022	89-81	W	29-60	.483	7-19	.368	24-36	.667	12	26	38	38.0	20	17	12	3	9	89	89.0
South Alabama	11/11/2022	80-74	W	29-66	.439	6-19	.316	16-23	.696	10	24	34	36.0	9	19	6	1	4	80	84.5
at SMU	11/15/2022	84-63	W	31-59	.525	5-17	.294	17-25	.680	5	33	38	36.7	16	21	10	6	9	84	84.3
Jacksonville St.	11/25/2022	79-61	W	28-63	.444	3-15	.200	20-28	.714	14	31	45	38.8	13	14	8	2	6	79	83.0
North Dakota St.	11/26/2022	76-55	W	26-56	.464	3-9	.333	21-29	.724	9	33	42	39.4	19	15	11	4	9	76	81.6
Northern Colo.	11/27/2022	98-74	W	36-67	.537	7-16	.438	19-20	.950	17	24	41	39.7	13	17	14	7	8	98	84.3
at Saint Mary's (CA)	11/30/2022	69-65	W	25-51	.490	5-10	.500	14-16	.875	5	23	28	38.0	17	7	17	2	11	69	82.1
Western N.M.	12/06/2022	102-63	W	38-70	.543	5-19	.263	21-28	.750	12	40	52	39.8	25	23	9	10	7	102	84.6
Total		677		242-492	.492	41-124	.331	152-205	.741	84	234	318	39.8	132	133	87	35	63	677	84.6
Opponents		536		195-478	.408	66-194	.340	80-136	.588	72	191	263	32.9	183	107	124	20	43	536	67.0

New Mexico Averages

Game Playe	-	Points/ game	FG Pct	3FG Pct	FT Pct	Rebounds/ game	Assists/ game	Turnovers/ game	Assist/Turnover ratio	Steals/ game	Blocks/ game
	8	84.6	49.2	33.1	74.1	39.8	16.6	10.9	1.5	7.9	4.4





2022-23 New Mexico Men's Basketball Opponents Game-by-Game All games

				Tota	I	3-Pointe	ers	Free th	rows		Reb	ounds	5							
Opponent	Date	Score		FG-FGA	РСТ	3FG-3FGA	РСТ	FT-FTA	РСТ	OFF	DEF	тот	AVG	PF	Α	то	BLK	STL	PTS	AVG
Southern Utah	11/07/2022	89-81	W	31-66	.470	11-32	.344	8-13	.615	13	27	40	40.0	30	14	20	2	4	81	81.0
South Alabama	11/11/2022	80-74	W	31-61	.508	7-20	.350	5-6	.833	6	28	34	37.0	20	16	15	5	2	74	77.5
at SMU	11/15/2022	84-63	W	23-64	.359	6-19	.316	11-19	.579	11	26	37	37.0	22	9	15	1	4	63	72.7
Jacksonville St.	11/25/2022	79-61	W	22-58	.379	10-24	.417	7-11	.636	6	24	30	35.3	22	13	13	4	6	61	69.8
North Dakota St.	11/26/2022	76-55	W	18-59	.305	7-34	.206	12-21	.571	10	27	37	35.6	22	13	13	2	2	55	66.8
Northern Colo.	11/27/2022	98-74	W	28-57	.491	12-28	.429	6-11	.545	7	15	22	33.3	22	19	19	0	7	74	68.0
at Saint Mary's (CA)	11/30/2022	69-65	W	21-47	.447	6-18	.333	17-27	.630	8	20	28	32.6	20	10	15	4	12	65	67.6
Western N.M.	12/06/2022	102-63	W	21-66	.318	7-19	.368	14-28	.500	11	24	35	32.9	25	13	14	2	6	63	67.0
Total		536		195-478	.408	66-194	.340	80-136	.588	72	191	263	32.9	183	107	124	20	43	536	67.0
New Mexico		677		242-492	.492	41-124	.331	152-205	.741	84	234	318	39.8	132	133	87	35	63	677	84.6

Opponents Averages

Games Played	Points/ game	FG Pct	3FG Pct	FT Pct	Rebounds/ game	Assists/ game	Turnovers/ game	Assist/Turnover ratio	Steals/ game	Blocks/ game
8	67.0	40.8	34.0	58.8	32.9	13.4	15.5	0.9	5.4	2.5





2022-23 New Mexico Men's Basketball Points-rebounds-assists All games

	-t-C		_	0	-	7	m	4	ŋ	10	13	50	21	24
Upponent	Date	SCOLE	=	ENKINS,KJ A	JENKINS,KJ APPELHANS, D	JONOU	FORSLING,	DENT, DONOV FORSLING, S KUAC, EMMAN MASHBURN, HOUSE, JAEI	MASHBURN	, HOUSE, JAEL	JOHNSON, JA	FINO-A-LAS	ALLEN-TOVA	-JOHNSON, JA FINO-A-LAS ALLEN-TOVA UDEZE, MORR
Southern Utah	11/07/2022	89-81	×	9-3-1	0-0-0	2-1-3	DNP	DNP	24-5-4	23-3-7	9-6-1	DNP	6-7-0	14-1-1
South Alabama	11/11/2022	80-74	≥	5-2-2	DNP	0-1-1	2-0-0	DNP	16-3-3	21-2-7	2-1-1	DNP	0-1-0	21-7-2
at SMU	11/15/2022	84-63	×	8-3-4	3-1-0	1-2-7	1-0-0	DNP	16-4-0	18-2-5	2-6-1	DNP	2-2-2	15-8-2
Jacksonville St.	11/25/2022	79-61	8	10-2-0	0-1-0	9-3-7	2-1-0	DNP	12-6-1	4-1-3	0-6-6	DNP	DNP	22-6-1
North Dakota St.	11/26/2022	76-55	×	7-5-0	0-0-0	6-3-0	0-0-0	DNP	19-5-0	14-5-6	8-5-2	0-0-0	DNP	12-2-3
Northern Colo.	11/27/2022	98-74	≥	4-0-2	0-1-0	8-2-4	0-3-0	0-1-0	15-1-3	22-4-3	7-3-0	0-0-0	DNP	33-14-3
at Saint Mary's (CA) 11/30/2022	11/30/2022	69-65	×	4-0-1	DNP	13-6-2	0-0-0	DNP	12-1-1	17-5-1	0-2-0	DNP	DNP	13-5-0
Western N.M.	12/06/2022 102-63	102-63	8	11-2-0	5-5-1	12-3-7	6-5-1	DNP	17-3-1	8-2-7	3-2-0	2-0-1	DNP	18-6-1
				32	34	53	_							
opponent	Date	alooc	2	ANZANARE	MANZANARES SECK, BIRIM	M ALLICK, JOS								
Southern Utah	11/07/2022	89-81	3	DNP	2-0-0	0-8-0								
South Alabama	11/11/2022	80-74	8	DNP	0-3-0	13-9-3								
at SMU	11/15/2022	84-63	×	DNP	0-0-0	18-9-0								
Jacksonville St.	11/25/2022	79-61	8	DNP	4-3-1	7-6-1								
North Dakota St.	11/26/2022	76-55	8	0-0-0	0-1-1	10-9-3								
Northern Colo.	11/27/2022	98-74	3	0-0-0	0-0-0	9-7-2								
at Saint Mary's (CA) 11/30/2022 69-65	11/30/2022	69-65	>	DNP	0-1-0	10-7-2								
Western N.M.	12/06/2022 102-63	102-63	8	2-2-0	11-8-0	7-13-4								





2022-23 New Mexico Men's Basketball Combined Team Statistics All games

Game Records					Score by Periods				
Record	Overall	Home	Away	Neutral	Team	1st	2nd	ОТ	тот
ALL GAMES	8-0	6-0	2-0	0-0	New Mexico	320	257	0	677
CONFERENCE	0-0	0-0	0-0	0-0	New Mexico		221	0	
NON-CONFERENCE	8-0	6-0	2-0	0-0	Opponents	231	305	0	536

Team Box Score

Na	Player				Tota	al	3-Poir	nt	F-Thr	ow		Rebe	ounds	5								
NO.	Player	GP-GS	MIN	AVG	FG-FGA	FG%	3FG-3FGA	3FG%	FT-FTA	FT%	OFF	DEF	тот	AVG	PF	DQ	Α	то	BLK	STL	PTS	AVG
24	UDEZE, Morris	8-8	222:08	27.8	57-90	.633	0-0	.000	34-47	.723	13	36	49	6.1	19	0	13	14	6	3	148	18.5
5	MASHBURN, JR., Jamal	8-8	249:49	31.2	49-109	.450	10-24	.417	23-28	.821	3	25	28	3.5	16	0	13	9	1	8	131	16.4
10	HOUSE, Jaelen	8-8	223:02	27.9	38-88	.432	14-31	.452	37-45	.822	4	20	24	3.0	17	0	39	16	6	24	127	15.9
53	ALLICK, Josiah	8-8	233:39	29.2	27-49	.551	1-12	.083	19-26	.731	20	48	68	8.5	14	0	15	11	5	4	74	9.3
0	JENKINS, KJ	8-0	140:07	17.5	20-42	.476	8-24	.333	10-15	.667	2	15	17	2.1	7	0	10	4	0	11	58	7.3
2	DENT, Donovan	8-0	151:59	19.0	17-33	.515	2-3	.667	15-25	.600	2	19	21	2.6	10	0	31	13	7	7	51	6.4
13	JOHNSON, Javonté	8-8	187:32	23.4	15-38	.395	4-19	.211	6-6	1.000	5	29	34	4.3	10	0	5	10	3	3	40	5.0
21	ALLEN-TOVAR, Jay	3-0	45:32	15.2	4-9	.444	0-2	.000	0-0	.000	4	6	10	3.3	5	0	2	0	2	0	8	2.7
34	SECK, Birima	8-0	46:21	5.8	7-14	.500	0-0	.000	3-5	.600	8	8	16	2.0	14	1	2	3	2	0	17	2.1
3	FORSLING, Sebastian	7-0	50:17	7.2	3-5	.600	0-0	.000	5-6	.833	4	5	9	1.3	13	0	1	3	1	2	11	1.6
1	APPELHANS, Braden	6-0	39:05	6.5	3-8	.375	2-7	.286	0-2	.000	0	8	8	1.3	4	0	1	1	1	1	8	1.3
20	FINO-A-LASELF, Safi	3-0	04:60	1.7	1-5	.200	0-2	.000	0-0	.000	0	0	0	0.0	1	0	1	0	0	0	2	0.7
32	MANZANARES, Mac	3-0	03:40	1.2	1-1	1.000	0-0	.000	0-0	.000	2	0	2	0.7	1	0	0	0	0	0	2	0.7
4	KUAC, Emmanuel	1-0	01:49	1.8	0-1	.000	0-0	.000	0-0	.000	1	0	1	1.0	1	0	0	0	1	0	0	0.0
Tea	im										16	15	31					3				
Tot	al	8	1600		242-492	.492	41-124	.331	152-205	.741	84	234	318	39.8	132	1	133	87	35	63	677	84.6
Op	ponents	8	1600		195-478	.408	66-194	.340	80-136	.588	72	191	263	32.9	183	8	107	124	20	43	536	67.0

Team Statistics

	UNM	OPP
Scoring	677	536
Points per game	84.6	67.0
Scoring margin	+17.6	-
Field goals-att	242-492	195-478
Field goal pct	.492	.408
3 point fg-att	41-124	66-194
3-point FG pct	.331	.340
3-pt FG made per game	5.1	8.3
Free throws-att	152-205	80-136
Free throw pct	.741	.588
F-Throws made per game	19.0	10.0
Rebounds	318	263
Rebounds per game	39.8	32.9
Rebounding margin	+6.9	-
Assists	133	107
Assists per game	16.6	13.4
Turnovers	87	124
Turnovers per game	10.9	15.5
Turnover margin	+4.6	-
Assist/turnover ratio	1.5	0.9
Steals	63	43
Steals per game	7.9	5.4
Blocks	35	20
Blocks per game	4.4	2.5
Winning streak	8	-
Home win streak	6	-
Attendance	52158	6750
Home games-Avg/Game	6-8693	2-3375
Neutral site-Avg/Game	-	0-0

Date	Opponent		Score	Att.
11/07/2022	Southern Utah	W	89-81	8181
11/11/2022	South Alabama	W	80-74	9466
11/15/2022	at SMU	W	84-63	3662
11/25/2022	Jacksonville St.	W	79-61	9033
11/26/2022	North Dakota St.	W	76-55	8715
11/27/2022	Northern Colo.	W	98-74	8434
11/30/2022	at Saint Mary's (CA)	w	69-65	3088
12/06/2022	Western N.M.	W	102-63	8329

