# **2023 NEW MEXICO BASEBALL** GAME NOTES

#### EVAN O'KELLY | ASSISTANT DIRECTOR OF ATHLETIC COMMUNICATIONS | EVANOKELLY@UNM.EDU | CELL: 503-841-0938

### MW CIMMION 700, 72, 75, 74, 77 [ MW TOURNAMENT CIMMION 71, 72, 73

Result W, 7-2 W, 3-1 -, 14-6 -3 (12) Y, 30-1 Y, 11-3 i-2 (7) eather) -4 (8) -, 17-8 i-3 (7) -6 (7) 1 PM 6 PM 2 PM

Noon 2 PM 7 PM 5 PM 2 PM 6 PM

35 PM

35 PM 05 PM

2 PM 6 PM 2 PM

Noon 6 PM

6 PM 2 PM

6 PM

**2 PM** 6 PM

3 PM

Noor 6 PM

6 PM 2 PM

6 PM

7 PM 1 PM 1 PM

6 PM 2 PM

Noon 7 PM 7 PM

TBD

TBD

TBD

### <u>2023 | SCHEDULE AND RESULTS</u>

Overall Record:	<i>9</i> ·2
MW RECORD:	
Home Record:	
Road Record:	0.0
NEUTRAL RECORD:	
<b>S</b> ткеак:	W2

Date	Opponent		ime/Re
	!#23 Oregon State	Surprise, Ariz.	W,
	!UC Santa Barbara	Surprise, Ariz.	W
	!#23 Oregon State	Surprise, Ariz.	L, 1
	!Minnesota		W, 4-3
	Northern Colorado	Santa Ana Star Field	W, 3 W,
2/25	Northern Colorado	Santa Ana Star Field	w,
2/25	Northern Colorado		W, 18-2
2/26	Northern Colorado	Santa Ana Star Field Cancel	
3/3	St. Bonaventure		W, 14-4
3/4	St. Bonaventure	Santa Ana Star Field	L, 1
3/4	St. Bonaventure	Santa Ana Star Field	N, 20-3
3/5	St. Bonaventure	Santa Ana Star Field	<b>W, 16-6</b> 1
3/7 <b>3/10</b>	Texas Tech *Air Force	Santa Ana Star Field	6
3/10	*Air Force	Santa Ana Star Field	2
3/12	*Air Force	Santa Ana Star Field	Ň
3/14	Grand Canyon	Phoenix, Ariz.	2
3/17	*Fresno State	Fresno, Calif.	7
3/18	*Fresno State	Fresno, Calif.	4:05
3/19	*Fresno State	Fresno, Calif.	2
3/21	New Mexico State	Santa Ana Star Field	6
3/24	*Nevada	Reno, Nev.	7:35
3/25	*Nevada	Reno, Nev.	5:35
3/26	*Nevada	Reno, Nev.	2:05
3/28	Texas Tech	Santa Ana Star Field	2
3/31	*San Diego State	Santa Ana Star Field	6
4/1	*San Diego State	Santa Ana Star Field	2
4/2	*San Diego State	Santa Ana Star Field	N
	New Mexico State	Las Cruces, N.M.	6
4/6	*San Jose State	Santa Ana Star Field	6
4/7	*San Jose State	Santa Ana Star Field	2
4/8	*San Jose State	Santa Ana Star Field	N
4/11	Colorado State-Pueblo	Santa Ana Star Field	6
<b>4/12</b> 4/18	Colorado State-Pueblo	Santa Ana Star Field	<b>2</b> 6
4/18	New Mexico State *Air Force	Las Cruces, N.M.	3
4/21	*Air Force	Colorado Springs, Colo. Colorado Springs, Colo.	N N
4/23	*Air Force	Colorado Springs, Colo.	N
4/25	Arizona	Tucson, Ariz.	6
4/28	*Fresno State	Santa Ana Star Field	6
4/29	*Fresno State	Santa Ana Star Field	2
4/30	*Fresno State	Santa Ana Star Field	N
5/2	New Mexico State	Santa Ana Star Field	6
5/5	*UNLV	Las Vegas, Nev.	7
5/6	*UNLV	Las Vegas, Nev.	1
5/7	*UNLV	Las Vegas, Nev.	1
5/12	*Nevada	Santa Ana Star Field	6
5/13	*Nevada	Santa Ana Star Field	2
5/14	*Nevada	Santa Ana Star Field	N
5/18	*San Diego State	San Diego, Calif.	7
5/19	*San Diego State	San Diego, Calif.	7
5/20	*San Diego State	San Diego, Calif.	2
	n West Tournament		
5/25-27	MW Tourney	Fresno, Calif.	Т
NCAA Re			
6/1-4	Regionals	TBD	Т
	per Regionals		
6/8-11	Super Regionals	TBD	Т
	ollege World Series		
6/16-26	College World Series	Omaha, Neb.	Т
	ain West game	! - College Baseball Classi	C
Bold - ho	ome game at Santa Ana	star Field	
6	o datas 8 tirras are Mari	ntain time and subject to a	barr
Gam	e dates & times are Mou	ntain time and subject to c	nange

NEW MEXICO	Game Information           Game Number:           Date:           Location:           Venue:           Series History           Overall:           On the road:           Current Streak:           First Meeting:           Last Meeting:           Broadcast Informat           Live Stream:           Radio         Texas	48-79-1 20-53 W1 4/19/1962 .4/19/2022 ion ESPN+ Tech Sports Network statbroadcast.com/	Texas Tech Red Raiders
LOBO5 Record (MW)			Record (Big 12)
9-2 (0-0 MW)*			11-2 (0-0 B12)
Head Coach	na, 1994 nd year)	Alma Mate Record at	chTim Tadlock er, YrTexas Tech, 1992 TTU

### LEADING OFF · LOBOS KEEP BATS HOT VS. SBU

LOBOS LEAD NCAA IN BATTING: Through its first 11 games of the season, UNM compiled a team batting average of .376 and as of March 6 ranked No. 1 in the NCAA. The Lobos' average of 12.6 runs per game also leads the NCAA, and UNM is second in hits with 156, fourth in runs with 137, and fifth in on-base percentage at .466.

NO ONE'S PERFECT: After going the first five games of the season without committing an error - a string of 47 consecutive innings - the Lobos finally had their first miscue in the second game of the series against Northern Colorado. Through the first 11 games of the year, UNM has committed just six errors for a fielding percentage of .985 which ranked them 19th in the NCAA as of March 6.

EGGS SUNNY SIDE UP: Two-time Mountain West Pitcher of the Week Riley Egloff ranks second nationally with three wins this spring, as he went five innings for his third straight start last Friday against St. Bonaventure. Egloff owns a 2.65 earned run average while leading the team with 17 innings pitched and 20 strikeouts while issuing just two walks. The opposition is hitting just .206 off the senior, and he carries a WHIP of 0.88.

#### 25-STRAIGHT FOR DITZENBERGER: Senior

third baseman Dylan Ditzenberger extended his reached-base streak to 25 games, as he got aboard in all four games against St. Bonaventure last week. Ditzenberger is hitting an even .500 on the year (21-for-42), and he extended his streak by way of his first home run in a Lobo uniform on Sunday. Entering this week, Ditzenberger ranks second in the NCAA in runs (24) and runs per game (2.18), 12th in hits (21), and 16th in batting average (.500) and hits per game (1.91).

ASHBY'S HIT STREAK SNAPPED AT 15: Lenny Junior Ashby's team-leading hit streak came to an end on Saturday at 15 games, as he went 0-for-1 with a pair of walks in UNM's 20-3 rout of St. Bonaventure. Ashby's reached base streak of 17 games remains intact, as he is reaching base at a clip of .480 this spring while hitting .405 and slugging .524. Ashby continues to lead the team with 19 RBIs, a figure that ranks him 27th nationally.

**PERSISTENCE PAYS OFF FOR DAVID:** A day full of good outcomes at the plate made for a frustrating stat line for Jeffrey David on

### PROBABLE PITCHING MATCHUPS

VS

#### Game One (3/7/23, 1 p.m. MT)

RHP Wil Bannister (Jr.) 0-0, 2.25 ERA TBA

### www.golobos.com | @unmlobobaseball | #golobos





### LEADING OFF · WEEKEND PREVIEW

Saturday, who hit most of his seven balls in play on the screws to deep parts of the field but didn't come away with a hit. He kept the momentum going on Sunday and it paid off, as he doubled and tripled while driving in a run and scoring twice. David's three triples this spring rank him fourth in the NCAA, and he holds a .319 batting average while starting all 11 games mixed between center field and second base.

**SPENRATH SHOWING DISCIPLINE:** Reed Spenrath has drawn all 13 of his walks this season in the last six games, as he boosted his on-base percentage to .469 over the weekend. He delivered his team-leading fourth home run of the year and added a pair of doubles, as eight of his 10 hits this year have gone for extra bases on the way to a .743 slugging percentage. Spenrath has also driven in 14 runs, ranking him fourth on the team.

**HOLLAND GOES WAY DEEP:** Jake Holland homered three times over the weekend, including his first-career multi-homer game with a pair of long balls in the series opener. Not only were they long balls, but Holland's first two home runs were absolute no-doubters with one colliding with The Pit and the other clearing the hitter's eye in straightaway center. In his first season with the Lobos, Holland is hitting .433 with 14 RBIs and is tied with Spenrath for the team lead in home runs.

**RUNION HAS CAREER GAME:** Senior rightfielder Braydon Runion caught fire amid the series against St. Bonaventure, going 4-for-5 with five RBIs and three runs scored in Game 3. Runion had a streak of six consecutive hits during the series, and he carries a seven-game hitting streak into this week. Two of Runion's hits on Saturday were doubles, marking the first time in his five-year collegiate career he has had multiple doubles in a single game. Runion also homered in the game, upping his career totals to 33 doubles and 32 home runs.

**PIGFORD EXTENDS STREAK:** Lobo newcomer Deylan Pigford has reached base in all 11 games this spring, and made it a five-game hitting streak with knocks in all four games last weekend. Pigford is second on the team with 17 runs scored, and he holds a stellar slash line of .421/.522/.605 while starting all 11 games.

**DIXON MAGNIFICENT WITH GLOVE:** Despite committing his first error of the season, snapping a streak of 24 consecutive plays without a miscue, infielder Devon Dixon more than made up for it both with his glove and his bat. Dixon made 10 stellar plays defensively over the weekend, while going 4-for-10 at the plate with a double, a home run, and six RBIs. In his first year with the Lobos, Dixon is batting .385 with 10 RBIs and 12 runs scored in his seven starts. He is reaching base at a clip of .515 and slugging .731 as well.

**GALLEGOS SHUTS DOWN BONNIES:** Claiming a victory on the mound for the second week in-a-row, junior right-hander Isaac Gallegos put forth five shutout innings on Sunday against St. Bonaventure. He has thrown five innings in each of his three starts, striking out 13 hitters and allowing just seven hits. His WHIP of 0.73 ranks him in the top-40 in the NCAA.

**JACKSON EARNS FIRST UNM WIN:** After having his turn canceled by a windstorm last week, junior left-hander Jaren Jackson made the most of his second start of the year on Saturday and picked up his first win in a Lobo uniform. He struck out four and walked just one, while allowing three runs – two earned – on three hits in six strong innings of work.

**ITURRALDE QUIETLY EXCELLING IN 'PEN:** Senior right-hander Adolfo Iturralde has quietly put together a string of five consecutive outings without surrendering an earned run dating back to last spring. In three appearances so far in 2023, Iturralde has allowed just one baserunner while striking out four hitters in his 2 1/3 innings of work out of the bullpen.

**DEBUT TO REMEMBER FOR DEWYER:** Albuquerque native Trent Dewyer made his Lobo debut on Saturday, allowing one baserunner in 1 2/3 scoreless innings of relief.

**OLSON'S 7TH HIT WINS IT:** Junior Justin Olson has gone 7-for-19 (.368) this year, with hits in all but one of his appearances. His most recent knock ended the series against the Bonnies, as he put UNM ahead 16-6 in the bottom of the seventh for a run-rule victory. Olson is slugging .579 and has driven in four runs on the young season.

**SMITH NOTCHES FIRST HR:** Kyle Smith hit his first home run of the 2023 season last Sunday, clearing the fence in center field for the eighth overall of his collegiate career. Smith had his second multi-RBI game of the season thanks to the long ball, and defensively he has been perfect in 41 chances behind the plate handling the Lobo pitching staff.

**WEISSENBORN PRODUCING STEADILY:** Junior Chase Weissenborn continued his steady production at the bottom of the UNM lineup, scoring six runs while driving in three last weekend. Weissenborn has scored 13 runs this season, while maintaining a slash line of .353/.439/.471 in his 11 starts at shortstop.

### **Lobos NCAA Statistics Rankings**

#### Top-100 | through games March 5, 2023 Team Hitting Stat Amount Rank .376 Avg. Runs/Gm 12.5 Hits 156 137 4 5 7 9 22 28 30 32 37 Runs OBP .466 3B/Gm. 0.73 3B 8 Sla. Pct .612 71 Walks 2B 28 2B/Gm 2 5 5 18 HR/Gm. 1.64 12 ac Flies

### **Team Pitching**

<u>Stat</u> BB/9

K/BI

Fld.

DP WHI DP/0

S S S V K V V H

	Amount	Rank
9	2.11	5
3	3.59	13
Pct.	.985	19
	9	46
P	1.35	58
Gm.	0.82	66

### **Individual Hitting**

	man	vidual mitting	
itat	Amount	Player	Rank
Runs	24	Dylan Ditzenberger	2
Runs/Gm.	2.18	Dylan Ditzenberger	2 2 4 8
В	3	Jeffrey David	4
B/Gm.	0.27	Jeffrey David	8
lits	21	Dylan Ditzenberger	12
В	2	Deylan Pigford	15
Avg.	.500	Dylan Ditzenberger	16
lits/Gm.	1.91	Dylan Ditzenberger	16
RBI/Gm.	1.73	Lenny Junior Ashby	18
BB	13	Reed Spenrath	21
Runs/Gm.	1.55	Deylan Pigford	26
RBI	19	Lenny Junior Ashby	27
Runs	17	Deylan Pigford	32
F	2	Jeffrey David	34
3B/Gm.	1.18	Reed Spenrath	35
lits	19	Braydon Runion	42
Avg.	.463	Braydon Runion	42
iB/Gm.	0.18	Deylan Pigford	42
DBP	.560	Dylan Ditzenberger	46
RBI	17	Jeffrey David	46
lits/Gm.	1.73	Braydon Runion	47
RBI/Gm.	1.55	Jeffrey David	59
Runs	15	Reed Spenrath	70
Runs/Gm.	1.36	Reed Spenrath	71
IR	4	Jake Holland	75
łR	4	Reed Spenrath	75
RBI	15	Dylan Ditzenberger	85
в	32	Braydon Runion	89

### Individual Pitching

tat	Amount	Player	Rank
Vins	3	Riley Egloff	2
tarts	3	Riley Egloff	13
tarts	3	Isaac Gallegos	13
tarts	3	Tristin Lively	13
aves	2	Brian McBroom	24
VHIP	0.73	Isaac Gallegos	40
/BB	10.00	Riley Egloff	41
Vins	2	Isaac Gallegos	41
Vins	2	Tristin Lively	41
lits/9	4.20	Isaac Gallegos	46
B/9	1.06	Riley Egloff	50
B/9	1.29	Tristin Lively	67
/BB	6.50	Tristin Lively	93
VHIP	0.88	Riley Egloff	97
aves	1	Wil Bannister	100





### UNIVERSITY OF NEW MEXICO

	Albuquerque, N.M. 389 by Territorial Legislature
Enrollment	
Nickname	Lobos
Colors Cherry (PMS 200	) & Silver (PMS Cool Gray 6)
Conference	Mountain West Conference
National Affiliation	NCAA Division I
President	Dr. Garnett Stokes
Director of Athletics	Eddie Nuñez
Faculty Representative	Karen Gaudreault

### FACILITY INFORMATION

Home Field	
Capacity	

### **PROGRAM HISTORY**

First Season	
Overall Record	
Overall Mountain West Record	
Years in NCAA Postseason6 (1962	2, 2010, '11, '12, '13, '16)
Conference Titles7 (1962, 20	000, '11, '12, '13, '14, '17)
Conference Tournament Titles	

### TEAM INFORMATION

2022 Overall Record	
2022 Mountain West Record (Finish)	
2022 Home Record	
2022 Away Record	
2022 Neutral Record	0-4
2023 Pitchers Returning / Lost	
2023 Letterwinners Returning / Lost	
2023 Newcomers	

### COACHING STAFF

Head Coach	Tod Brown
Phone	(505) 925-5500
Email	.todbrown21@unm.edu
Years at UNM	2nd season
Record at UNM	
Four-year Institution Record	
Overall Record	
Pitching Coach	
Phone	(505) 925-5500
Email	
Years at UNM	
Asst. Coach/Recruiting Coordin	
Phone	
Email	ncausey@unm.edu
Years at UNM	
Volunteer Assistant Coach	Matt Risdon
Years at UNM	1st season
Director of Operations	Lance Russell
Athletic Trainer	
Student Manager	Estevan Padilla
Student Manager	Michael Hernandez

### **MULTIMEDIA INFORMATION**

Athletics Website	www.GoLobos.com
Main University Web Site	www.unm.edu
Conference Web Site	www.TheMW.com
Facebook www.facebook.	,
Twitter	@UNMLobos
Baseball Twitter & Instagram	0
Baseball Facebook	/UNMLobosBaseball

### **MEDIA RELATIONS**

Baseball Contact	Evan O'Kelly
Cell Phone (Preferred)	5
Email	evanokelly@unm.edu
Address:	

Department of Athletics Colleen J. Maloof Administration Building MSC04 2680 1 University of New Mexico Albuguergue, NM 87131-0001

» Five Mountain West Regular Season Championships « » 2000, 2012, 2013, 2014, 2017 «

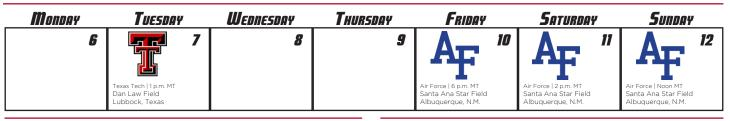
» Three Mountain West Tournament Championships « » 2011, 2012, 2016 «

> » Six NCAA Regional Appearances « » 1962, 2010, 2011, 2012, 2013, 2016 «





### THE WEEK AHEAD



### mw standings

2023 Standings (Mountain West Conference) as of March 6				
MWC	Pct.	Overall	Pct.	Streak
2-0	1.000	4-4	.500	W2
2-1	.667	4-6	.400	L1
1-2	.333	5-6	.455	W1
0.0	.000	<i>9·2</i>	.818	W2
0-0	.000	6-5	.545	W3
0-0	.000	4-9	.308	W1
0-2	.000	5-5	.500	L2
	<b>MWC</b> 2-0 2-1 1-2 <b>0-0</b> 0-0 0-0	MWC         Pct.           2-0         1.000           2-1         .667           1-2         .333           0-0         .000           0-0         .000           0-0         .000	MWC         Pct.         Overall           2-0         1.000         4-4           2-1         .667         4-6           1-2         .333         5-6           0-0         .000         9-2           0-0         .000         6-5           0-0         .000         4-9	MWC         Pct.         Overall         Pct.           2-0         1.000         4-4         .500           2-1         .667         4-6         .400           1-2         .333         5-6         .455           0.0         .000         \$.2         .818           0-0         .000         6-5         .545           0-0         .000         4-9         .308

#### The Conference Slate

#### Tuesday, March 7

**NEW MERICO AT TEXAS TECH | 1 P.M. MT** UNLV at Oklahoma | 2 p.m. MT San Francisco at San Jose State | 2:05 p.m. MT San Diego State at UC Riverside | 7 p.m. MT Pacific at Fresno State | 7:05 p.m. MT

#### Wednesday, March 8

UNLV at Oklahoma | Noon MT Nevada at USC | 7 p.m. MT

#### Friday, March 10

San Diego State at San Jose State\* | 2:05 p.m. MT **AIR FORCE AT NEW MEXICO\* | 6 P.m. MT** UNLV at Cal Poly | 7 p.m. MT Nevada at Fresno State\* | 7:05 p.m. MT

#### Saturday, March 11

**AIR FORCE AT NEW MEXICO\* | 2 P.M. MT** San Diego State at San Jose State\* | 2:05 p.m. MT Nevada at Fresno State\* | 4:05 p.m. MT UNLV at Cal Poly | 5 p.m. MT

#### Sunday, March 12

UNLV at Cal Poly | 11 a.m. MT **AIR FORCE AT NEW MEXICO\* | 1000 MT** San Diego State at San Jose State\* | 2:05 p.m. MT Nevada at Fresno State\* | 2:05 p.m. MT





### HOW NM STACKS UP IN THE MW

Team Rank	ings (2023) as of N	1arch 5
Category	Stat	Rank
Batting Average		1st
Slugging Percentage		1st
On-Base Percentage		1st
Runs Scored		1st
Hits		1st
Runs Batted In		1st
Doubles		1st
Triples		1st
Home Runs		1st
Total Bases		1st
Earned Run Average		4th
Opponent Batting Average		4th
Innings Pitched		
Batters Struck Out		
Saves		
Hits Allowed		5th
Runs Allowed		
Earned Runs Allowed		
Fielding Percentage	985	
Errors		
Fielding Double Plays		

#### Individual Rankings (2023) as of March 5

	The dat it at it. it. go (		
Category	Player	Stat	Rank
Batting Avg	Konner Kinkade	556	1st
Slugging %	Braydon Runion		2nd
On-Base %	Konner Kinkade	692	1st
Runs Scored	Dylan Ditzenberger		1st
Hits	Dylan Ditzenberger		2nd
Runs Batted In	Lenny Junior Ashby		1st
Doubles	B. Runion/R. Spenrath	4	4th
Triples	Jeffrey David		1st
Home Runs	J. Holland/R. Spenrat	h4	T2nd
Total Bases	Braydon Runion		T1st
Earned Run Avg.	Isaac Gallegos	1.80	3rd
Opp. Batting Avg	I Isaac Gallegos	137	1st
	Riley Egloff		
Batters Struck Ou	ut Riley Egloff		T1st
	Riley Egloff		
Saves	Brian McBroom		1st

Week 1 (Feb. 13-19)	PLAYERS OF Week 6 (March 20-26)	Week 11 (April 24-30)
Player - Hunter Dorraugh, SJSU	Player -	Player -
Pitcher - RIley Egloff, UNM	Pitcher -	Pitcher -
Week 2 (Feb. 20-26)	Week 7 (March 27-April 2)	Week 12 (May 1-7)
Player - Dylan Ditzenberger, UNM	Player -	Player -
Pitcher - Riley Egloff, UNM	Pitcher -	Pitcher -
Week 3 (Feb. 27-March 5)	Week 8 (April 3-9)	Week 13 (May 8-14)
Player -	Player -	Player -
Pitcher -	Pitcher -	Pitcher -
Week 4 (March 6-12)	Week 9 (April 10-16)	Week 14 (May 15-21
Player -	Player -	Player -
Pitcher -	Pitcher -	Pitcher -
Week 5 (March 13-19 Player - Pitcher -	Week 10 (April 17-23) Player - Pitcher -	





# INSIDE THE TEAM MATCHUPS

	General	
New Mexico		Texas Tech
9-2	.2023 Record.	11-2

### Hitting

.376	Batting Avg	
137	Runs	
28		
8		9
18	HRs	
126		
.612	SLG%	
.466	On-Base%	
7	Sacrifice Flies.	
1	Sacrifice Hits.	
10-11	SB-SBA	

### Defense

282	Putouts	
116	Assists	
6	Errors	
.985	FLD%	

### Pitching

5.07	ERA	
3	Saves	1
94.0	Innings Pitched	
105	Hits Allowed	
56	Runs Allowed	
53	Earned Runs Allowed	
22	Walks	65
79	Strikeouts	
21	2Bs Allowed	14
2	3Bs Allowed	5
12	HRs Allowed	
.285	Batting Avg. Against.	

# LAST TIME IT HAPPENED

### HITTING (Individual)

HITTING (Individual)	
Grand slam:Lenny Junior Ashby vs. Air	
Hit for the cycle: Danny Collier vs. Ai	r Force, 3/24/18
Five hits: Jeffrey David vs. Northern Co	
Six hits:Carl Stajduhar vs. Fr	esno St., 4/9/16
Eight at bats: Josh Mader vs. A	
Four runs: Reed Spenrath vs. St. Bona	
Five runs:Sean Stephens at	Nevada, 5/7/22
Six runs:Justin Howard vs. Cop	
Five RBI:Braydon Runion vs. St. Bona	venture, 3/4/23
Six RBI:Spenrath & David vs. Northern Co	
Seven RBI:Carl Stajduhar vs. Texa	as Tech, 4/26/17
Eight RBI: DJ Peterson at No. 2	
10 RBI:Brian Cavazos-Galvez vs. Air F	orce, 4/12/08*#
Three doubles:Kyle Landers at New Me>	
Four doubles: Reece Weber vs. San .	José St., 5/10/15
Four extra-base hits: Reece Weber vs. San .	
Two triples:Willie Cano vs. Holy	/ Cross, 2/25/22
Back-to-back-to-back triples: Mike Brownstein,	· · · · · · · · · · · · · · · · · · ·
Brian Cavazos-Galvez vs. TAMU-CC (G	
Inside-the-Park home run:DJ Peterson	
Walk-off home run: Jeffrey David vs. Texa	
Two home runs: Reed Spenrath vs. Northern Co	lorado, 2/24/23
Three home runs: Reed Spenrath vs. Northern Co	
Four home runs: Brian Cavazos-Galvez vs. Air F	
Two home runs in one inning: Josh Mader	at Utah, 4/8/04
Two+ players with multi-homers: Brian Cava	azos-Galvez (4),
Kevin Atkinson (2) vs. Ai	r Force, 4/12/08
Back-to-back homers: Kamron Willman, Lenny	Junior Ashby vs.
New Mexico St., 5/10/22	
Back-to-back-to-back homers:Daniel Stova	
Ian Hollick vs. Hawa	
Multiple back-to-back homers in same game:	(2), Joe Salas,
Daniel Stovall, vs. Air	
HR in three straight games: Jeff Deimling vs. SJS	
Three + sacrifice bunts in a game:	lolley at Nevada
4/20/13	
Four strikeouts: Devon Dixon vs. Orego	
Three HBP: Jared Holley vs	
Three stolen bases:Luke Campbell a	
Four Walks: Justin Watari ve	
Five Walks: DJ Peterson vs. UC R	verside, 3/9/13*

### HITTING (Team)

Five + home runs (t	team): 5, vs. Northern Colo. (W, 30-1), 2/24/23
<b>20+ hits:</b> 20,	vs. Northern Colorado (W, 18-2), 2/25/23 (G2)
25+ hits:	28, vs. Northern Colorado (W, 30-1), 2/24/23
30+ hits:	
Allowed 20 + hits: .	
20+ runs:	
Allowed 20 + runs:	25, vs. Air Force (L, 25-6), 5/19/22
30+ runs:	30, vs. Northern Colorado (W, 30-1), 2/24/23
20+ RBI:	
40+ total bases:	





## LAST TIME IT HAPPENED

No strikeouts:	
No walks:	
10+ strikeouts:	11, vs. Minnesota, 2/20/23
10+ walks:	10, vs. St. Bonaventure (Game 1), 3/4/23
15+ walks:	15, Fresno St., 3/31/17
5+ HBP:	5, vs. San Jose State, 4/29/22
	ame):at Utah, 4/21/90 ame):at Wichita St., 3/20/90

#### PITCHING (Individual)

No-hitter (7-inning game): ..... Mike Connell vs. N.M. Highlands, 3/24/77

No-hitter (9-inning game):	Jim Kremmel vs. Arizona, 4/17/70
One-hitter:	Tyler Stevens vs. Air Force, 4/12/15
Complete game:	

Cody Dye vs. UNLV, 4/21/18.....

Justin Armbruester at San Jose State, 5/22/21 (7 innings)

Complete-game shutout: ..... Colton Thomson vs. Nevada, 5/26/16 10+ strikeouts: ...12, Justin Armbruester at San Jose State, 5/22/21 15+ strikeouts: ......17, Justin Armbruester at Fresno State, 3/13/21 No walks (complete game): Justin Armbruester at San Jose State, 5/22/21

#### **PITCHING (Team)**

10+ strikeouts:	
15+ strikeouts:	
No strikeouts:	
(J. Tripp 30 BF; D. G	illespie 5 BF, A. Isenhart 1 BF, C. Tripp 8 BF)
No walks:	vs. St. Bonaventure, 3/5/23
10 + walks:	at California, 5/14/22

#### FIELDING

Five+ errors (Team):	5, at UNLV, 4/22/22
Three+ errors (Ind.):	
	vs. Central Michigan, 2/22/18
Eight+ assists:	8, Lance Russell
	vs. Fresno State, 3/13/22
Caught three runners stealing:	Mitch Garver
	vs. Texas Tech, 4/25/12
15 + putouts:	16, Kyle Landers
-	vs. Holy Cross, 2/25/22
UNM turned a triple play:	5/13/16 vs. Nevada (4-6-3-2)
UNM hit into a triple play:	4/23/09 at BYU

#### SCORING AND MISCELLANEOUS

Stole home:	Harry Fullerton vs. Nevada, 3/27/21
Stole seven+ bases:	7, 4/17/13 vs. New Mexico St. (W, 13-6)
Tied:	
Shut out:	
Shut out opponent:	
Shut out at home:	
Shut out on the road:	
Shut out opponent at home 9-0)	:2/23/20 vs. Northern Colorado (W,
Shut out opponent on road:	:3/18/22 at Wichita State (W, 4-0)
Recorded back-to-back shu	touts:
	vs. Air Force (5-0, 10-0)
Recorded three straight shu	<b>utouts:</b> 2/24-3/3, 1973
vs. New Mexico St. (1-0)	and New Mexico Highlands (7-0, 4-0)

## LAST TIME IT HAPPENED

Shut out in back-to-back games: .....3/14-15/2017 at Oklahoma St. Most runs in three-game series: .73, vs. Air Force (4/13-14, 2006) Consecutive one-run games: 2, vs. San Jose State (4/29-30, 2022) Four straight one-run games: .....vs. BYU, Gonzaga, Northern Colorado, 2/15-23, 2020

Five straight one-run games: ...... March 18-24, 2015\*

#### **EXTRA INNINGS**

Won an extra-inning game: ....2/20/23 vs. Minnesota (4-3, 12 inn.) Lost an extra-inning game: .4/15/22 vs. San Diego State (13-14, 10 inn.)

Extra inning games in a row: ....2, 4/23-4/24, 2021 at Washington 3 straight extra-inning games: .....at Utah, 4/9-11, 2009 Played a 10-inning game: ....vs. San Diego State, 4/15/22 (L, 13-14) Played an 11-inning game: .....vs. Fresno State, 3/13/22 (W, 9-8) Played a 12-inning game: .....vs. Kinnesota, 2/20/22 (W, 4-3) Played a 13-inning game: .....vs. Columbia, 6/1/13 (L, 6-5, NCAA Tourn.) Played a 14-inning game: ....vs. Eastern N.M., 2/5-6, 1996 (W, 8-7)

Played a 14-inning game: ....VS. Eastern N.M., 2/5-6, 1996 (W, 8-7) Played a 15-inning game: .....at New Mexico St., 2/9/02 (L, 4-3)

#### **IN AN INNING**

10+ runs in an inning:11, vs. S	St. Bonaventure (3rd), 3/5/23
15+ runs in an inning:	15, vs. Savannah St., 3/11/05
4+ homers in an inning:	
5+ doubles in an inning:	5, at Nevada, 4/21/13
4+ triples in an inning:4, vs. T	AMU-CC (Game 2), 2/21/09^
10+ hits in an inning:	.11, vs. Grand Canyon, 3/22/17
10+ consecutive hits:	11, vs. Savannah St., 3/11/05*
10+ consecutive batters reach base:	12, vs. Fresno St., 4/13/13
15+ consecutive batters reach base:	.16, vs. Savannah St., 3/11/05
Player w/hits from both sides of pla	te: Sam Haggerty
	vs. Fresno St. 4/12/13

#### **UNM SCORING IN AN INNING**

UNM SCORING IN AN INNING
Most runs in top of 1st:11, at Air Force (5/14/09)
Most runs in top of 2nd: 10, 2x, last at Air Force (4/15/97)
Most runs in top of 3rd:8, 3x, last at Air Force (4/25/10, Game
One)
Most runs in top of 4th:12, at Air Force (4/15/07)
<b>Most runs in top of 5th</b> :12, at Air Force (4/17/04)
Most runs in top of 6th:10, at Air Force (5/19/16)
<b>Most runs in top of 7th</b> :9, at Air Force (4/16/07)
Most runs in top of 8th: 12, at Utah (4/1/00)
Most runs in top of 9th:
Most runs in top of 10th:4, at Texas St. (2/11/06)
Most runs in top of 11th:
Most runs in top of 12th:
Most runs in top of 13th:N/A
Most runs in top of 14th:N/A
Most runs in top of 15th:1, vs. Gonzaga at Fresno St. (3/31/72)
Most runs in bottom of 1st: 11, 2x, last vs. St. Bonaventure. (3/4/23)
Most runs in bottom of 2nd:15, vs. Savannah St. (3/11/05)
Most runs in bottom of 3rd:13, vs. NM Highlands (2/28/90)
Most runs in bottom of 4th: 12, vs. Air Force at UNLV (5/27/04)
Most runs in bottom of 5th:10, 2x, last vs. Utah (4/22/06)
Most runs in bottom of 6th:
Most runs in bottom of 7th: 11, vs. Texas St. (2/18/05)
<b>Most runs in bottom of 8th</b> :12, 3x, last vs. Fresno St. (4/13/13)

Most runs in bottom of 9th: ......9, 2x, last vs. New Mexico St.

(3/26/02)



# University of new mexico 2023 BASEBALL

### LAST TIME IT HAPPENED

#### Most runs in bottom of 10th: .....7, vs. Louisiana Tech (3/13/10) Most runs in bottom of 11th: ......2, 2x, last vs. Fresno St. (3/13/22) Most runs in bottom of 12th: .....2, vs. UNLV (3/9/14) **Most runs in bottom of 13th**: 1, 2x, last vs. Northwestern (3/7/03) Most runs in bottom of 14th: ......1, 2x, last vs. ENMU (2/5-6, 1996) Most runs in bottom of 15th: .....N/A

#### **OPPONENT SCORING IN AN INNING**

Most runs in top of 1st:12, vs. BYU (3/2	6/94)
Most runs in top of 2nd:9, vs. UC Riverside (4/	18/19)
Most runs in top of 3rd:12, vs. Wichita St. (3/1	6/89)
Most runs in top of 4th:11, vs. Rice (4/	11/98)
Most runs in top of 5th:10, 2x, last vs. UNLV (4/	'3/22)
Most runs in top of 6th:10, vs. BYU (4/	11/02)
Most runs in top of 7th:11, vs. BYU (4/	6/00)
Most runs in top of 8th:8, 2x, last vs. Rice (4/1	2/98)
Most runs in top of 9th:12, vs. BYU (3/18/05, Game	Two)
Most runs in top of 10th:	8/06)
Most runs in top of 11th: 6, vs. Nevada at Las Vegas, Nev. (5/	23/14)
Most runs in top of 12th:1, 4x, last vs. UNLV (3,	/9/14)
Most runs in top of 13th:1, 2x, last vs. Columbia (6	/1/13)
Most runs in top of 14th:	N/A
Most runs in top of 15th:	N/A

Most runs in bottom of 1st: 11, at Arizona St. (2/9/80, Game One)
Most runs in bottom of 2nd:16, at Texas Tech (3/15/22)*
<b>Most runs in bottom of 3rd</b> :15, at Hawaii (4/22/89)
Most runs in bottom of 4th: 12, 2x, last at Air Force (4/15/90)
Most runs in bottom of 5th: 12, at Cal St. Fullerton (3/7/86)
Most runs in bottom of 6th:
Most runs in bottom of 7th:
Most runs in bottom of 8th:11, vs. Oregon State (2/18/22)
Most runs in bottom of 9th:4, 7x, last at Air Force (4/15/07)
<b>Most runs in bottom of 10th</b> : 4, at Air Force (4/24/65)
Most runs in bottom of 11th: 2, vs. BYU at San Diego St. (3/31/06)
Most runs in bottom of 12th: 2, vs. BYU at San Diego St. (3/31/06)
Most runs in bottom of 13th:N/A
Most runs in bottom of 14th:N/A
Most runs in bottom of 15th:1, at New Mexico St. (2/9/02)

#### SERIES

Swept non-conf. series, home: ..vs. Northern Colo., 2/24-26, 2023 Swept non-conf. series, road: at No. 23 Oklahoma St., 3/14-15, 2017 Swept in non-conf. series, home: .... vs. Dallas Baptist, 3/4-6, 2016 Swept in non-conf. series, road: .....at California, 5/13-15/2022 Swept MW series, home: .....vs. Air Force, 2/27-28, 2021 Swept MW series, road: ..... at San Jose State, 5/22-23, 2021 ......at Air Force, vs. San José St., at UNLV Swept in MW series, home: ..... vs. San Diego State, 4/14-16, 2022 Swept in MW series, road: .....at Air Force, 5/8-9, 2021 ......at San Diego State, vs. Fresno State, at Air Force

WALK-OFFS	
Won on last at-bat:	
VS	St. Bonaventure (16-6, 7 innings)
Lost on last at-bat:	
	at Washington (2-3, 9 innings)
Scored two runs in last at-bat: .	
	vs. Air Force (13-12, 9 innings)

Scored three runs in last at-bat:	
vs. Texa	
Scored four runs in last at-bat:	5/20/22
Scored five runs in last at-bat:	
vs. Air	
Scored six runs in last at-bat:	
vs. Air	Force (13-12, 9 innings)
Scored seven runs in last at-bat:	
Scored nine runs in last at-bat:	
Allowed two runs in last at-bat:	
at	San Diego State (9-10)
Allowed three runs in last at-bat:	
at	San Diego State (9-10)
Allowed four runs in last at-bat:	
at	
Allowed five runs in last at-bat:	
at	: San Diego State (9-10)
Allowed six runs in last at-bat:at	

#### \* = School record

# = Mountain West record

^ = NCAA record

Coach Brow	n vs. 202.	s Oppone	nts
Opponent	Overall	UNM	Last
Air Force	3-3	3-3	5/21/22
Arizona	2-11	1-1	3/23/22
Colorado State-Puek	olo 0-0	0-0	
Fresno State	3-3	3-3	4/10/22
Grand Canyon	0-2	O-1	4/26/22
Minnesota	11-16	1-0	2/20/23
Nevada	2-2	1-2	5/8/22
New Mexico State	4-0	4-0	5/17/22
Northern Colorado	20-14	0-0	2/25/23
Oregon State	1-4	1-3	2/19/23
San Diego State	0-3	0-3	4/16/22
San Jose State	2-4	2-4	5/1/22
St. Bonaventure	6-5	3-1	3/5/23
Texas Tech	1-2	1-2	4/19/22
UC Santa Barbara	1-0	1-0	2/18/23
UNLV	1-5	1-5	4/24/22

### Caach Brown vs. 2027 Oppoports







**TOD BROWN** was named the head Lobo baseball coach on June 17, 2021 and is in his second season in charge of the program in 2023.

Brown came to New Mexico after a successful 14 years and 341 wins with North Dakota State. At the end of his tenure at NDSU, he was the secondwinningest coach in program history and was the all-time leader in wins per season (24.4). In 2021, Brown led the Bison to the 2021 NCAA Tournament, winning their first Division I postseason

game 6-1 over Mountain West opponent Nevada. In the same season, NDSU broke a school record with 20 Summit League victories, besting the previous mark of 19 set by his 2017 team, and posted an overall record of 42-19. The Bison also led the nation with 25 road wins and set school records in strikeouts (474) and putouts (1,567) in a single season.

Brown is no stranger to winning as he owns the two highest single season win totals in NDSU history (42 wins in 2021, 40 wins in 2012), and the only two 40-plus win seasons by the program. Brown also owns three of the top-five single-season win totals in NDSU history. Under Brown's leadership, NDSU played in five Summit League championship games, winning it outright in 2021 and 2014, and qualified for the league's baseball championship eight out of his last 11 years.

Brown took the helm of NDSU in 2008 and turned around a program that had faced three consecutive losing seasons, posting just 38 wins from 2005-07. In 2012, NDSU won a then-school-record 40 games, including an 8-2 win over a No. 5-ranked Arizona team that went on to win the 2012 College World Series. North Dakota State had a school-record .973 fielding percentage and posted a team ERA of 3.38, which was the program's lowest ERA in 37 years.

In 2016, the Bison posted a 29-25 overall record and set a record for home wins at Newman Outdoor Field with 17 victories. In addition, North Dakota State set a single season record in saves (17). NDSU defeated No. 19-ranked Minnesota on April 26 in Fargo, marking the second-ever win over an NCAA Division I top-25 opponent.

In the Summit League, Brown has coached two Summit League Players of the Year, one Summit League Newcomer of the Year, 46 All-Summit League selections, 22 Summit League Players of the Week, and 30 Summit League Pitchers of the Week. Under his leadership, Brown has also led players to two Collegiate Baseball Freshmen All-America selections and two College Baseball National Players of the Week.

Not only does Brown produce talent on the field, but also in the classroom. During his tenure at NDSU, Brown had three NCAA Postgraduate Scholarship Winners, one Senior CLASS Award All-America, one CoSIDA Academic All-America Athlete of the Year, nine CoSIDA Academic All-America selections, 11 CoSIDA Academic All-District selections, one Summit League Scholar-Athlete of the Year, 16 Summit League Academic All-League selections, and was twice honored by NCAA with Public Recognition for perfect APR scores (2012-13 and 2015-16).

The Tucson, Ariz., native was a left-handed pitcher for the Arizona Wildcats from 1989-94, leading the team in 1992 to a Pac-10 Championship. In 1993 he won six games and saved eight, setting a record with 35 appearances as Arizona fell one game short of the College World Series.

Brown then made a career out of coaching college ball in the northern tier of the country. He came to NDSU after eight seasons in Ohio as the pitching coach and recruiting coordinator for Bowling Green State University.

During this time, he recruited or helped develop eight players who have reached the major leagues, including former UNM pitching standout Jamie Vermilyea, who played for the Lobos from 2001-03. This list also includes Jay Flaa, J.J. Hardy, and pitcher Tim Wood from Sabino High School, in Tucson, Ariz., outfielder Shelley Duncan and pitchers Josh Pearce and Ben Diggins at the University of Arizona, and pitcher Burke Badenhop and outfielder Nolan Reimold from Bowling Green.

After two years as the pitching coach at Sabino High School in Tucson, Ariz., Brown began his collegiate coaching career in 1999 as a volunteer assistant for Arizona. He worked with pitchers and catchers and was the first-base coach for the Wildcats, who qualified for an NCAA regional.

Brown was also a head coach for the San Francisco Seals of the California Coastal Collegiate League in the summer of 1999, compiling a 43-29 record and making a fourth-place finish in the National Baseball Congress World Series.

Brown and his wife Janet have a son, Brooks, and a daughter, Blake.

### THE BROWN FILE

ducation
----------

University of Arizona	1989-94
-----------------------	---------

#### **Coaching Experience**

2008-2021	Head Coach	North Dakota State
2022-Present	Head Coach	University of New Mexico

### Career Coaching Record (Year-By-Year)

School	Year	Record	Win Pct.
NDSU	2008	15-30	.333
NDSU	2009	16-28	.372
NDSU	2010	22-30	.423
NDSU	2011	22-32	.407
NDSU	2012	40-20	.667
NDSU	2013	26-27	.491
NDSU	2014	25-26	.490
NDSU	2015	21-30	.412
NDSU	2016	29-25	.537
NDSU	2017	31-25	.554
NDSU	2018	26-24	.520
NDSU	2019	19-24	.442
NDSU	2020*	8-9	.471
NDSU	2021	42-19	.689
NDSU	14 yrs	341-350	.493
UNM	2022	21-33	.390
UNM	2023	9-2	.818
UNM	2 yrs	30-35	.462
Career	16 yrs	371-385	.491

\*Incomplete season due to COVID-19





### 2023 UNM BASEBALL ROSTER

No.	Name	Pos.	Ητ.	WT.	B/T	CL.	Exp.	Hometown (Previous Schools)
1	Jordan Martinez	RHP	5-11	185	R/R	FR	HS	Albuquerque, N.M. (Sandia HS)
2	Tristin Lively	RHP	6-0	195	R/R	SR*	4V	Las Cruces, N.M. (Las Cruces HS)
3	Devon Dixon	INF	6-1	165	R/R	JR	JC	Phoenix, Ariz. (Mountain Pointe HS/Central Arizona Coll.)
4	Deylan Pigford	OF	5-11	170	L/R	SR*	TR	Farmington, N.M. (Piedra Vista HS/Midland Coll./CSU Fullerton)
5	Adrien Martin	OF/INF	6-1	210	L/R	FR	HS	Albuquerque, N.M. (Sandia HS)
6	Brian McBroom	RHP	6-0	180	R/R	JR	1V	Oakley, Calif. (Freedom HS/Howard Coll.)
7	JEFFREY DAVID	OF/INF	6-2	205	R/R	JR*	1V	Georgetown, Texas (Georgetown HS/Dallas Baptist)
8	Konner Kinkade	INF	5-10	190	R/R	JR*	JC	Pullman, Wash. (Pullman HS/CSU Bakersfield/Orange Coast Coll.)
9	Trent Dewyer	RHP	5-10	180	R/R	SR*	TR	Albuquerque, N.M. (Atrisco Heritage Acad./Luna CC/Kansas Wesleyan)
10	RILEY EGLOFF	RHP	6-5	215	R/R	SR*	2V	LITTLETON, COLO. (HERITAGE HS/YAVAPAI COLL.)
11	SEAN STEPHENS	OF	5-11	190	R/R	JR*	1V	Forney, Texas (Forney HS/Odessa Coll.)
12	CHASE WEISSENBORN	INF	5-11	185	R/R	JR	2V	Albuquerque, N.M. (Albuquerque Academy)
13	BRETT RUSSELL	RHP	6-1	200	R/R	JR*	1V	Wichita Falls, Texas (Enid HS/Seminole State Coll.)
14	Akili Carris	INF	6-2	185	R/R	FR	HS	Albuquerque, N.M. (La Cueva HS)
15	Braydon Runion	OF	6-1	220	R/R	SR*	1V	Florence, Ky. (Cooper HS/Walters State CC/Texas Tech)
16	JUNIOR FLORES	LHP	5-8	190	L/L	SO	TR	Maricopa, Ariz. (Mountain Pointe HS/Hawaii)
18	Jake Holland	C/1B	6-4	235	R/R	JR*	JC	Orlando, Fla. (Montverde Academy/Georgia Tech/Chipola Coll.)
19	JUSTIN STILL	LHP	6-2	200	L/L	SO	1V	Chandler, Ariz. (Perry HS)
20	Kam Walton	RHP	6-4	205	R/R	SO	SQ	Fort Worth, Texas (Cleburne HS)
22	Benjamin Baker-Livingston	RHP	6-2	185	R/R	SO	1V	Richardson, Texas (Plano East Senior HS)
23	JAREN JACKSON	LHP	6-3	225	L/L	JR*	JC	Albuquerque, N.M. (Cleveland HS/Pima CC)
24	Kyle Smith	C/1B	6-0	205	R/R	JR	1V	WILMINGTON, N.C. (New HANOVER HS/ST. JOHNS RIVER STATE COLL.)
25	JUSTIN OLSON	1B	6-3	225	L/L	JR*	1V	Colorado Springs, Colo. (Pine Creek HS/Kentucky/Southern Nevada)
26	BAILEY SEEGER	С	5-11	205	R/R	SR*	TR	Highlands Ranch, Colo. (Thunder Ridge HS/Feather River Coll./Pima CC/CSU Bakersfield)
27	Isaac Gallegos	RHP	6-3	215	R/R	JR	JC	Grants, N.M. (Grants HS/Trinidad State Coll.)
28	SEBASTIAN KIRCHNER	RHP	6-0	180	R/R	JR*	TR	Rocklin, Calif. (Rocklin HS/Folsom Lake CC/Cal Poly)
29	Caleb Herd	С	5-9	178	R/R	FR	HS	Vail, Ariz. (Cienega HS)
30	Reed Spenrath	1B/OF	6-5	230	L/R	JR*	TR	EL CAMPO, TEXAS (EL CAMPO HS/TEXAS A&M/CISCO COLL./TCU)
31	Jack DeDonato	LHP	6-4	235	L/L	FR	RS	Mercer Island, Wash. (Mercer Island HS/Washington State)
32	MATTHEW DINAE	LHP	6-5	245	L/L	FR	HS	Albuquerque, N.M. (La Cueva HS)
33	Dylan Ditzenberger	INF	6-0	195	L/R	SR*	TR	Allen, Texas (Allen HS/Kansas)
34	LENNY JUNIOR ASHBY	OF	5-7	210	L/L	JR*	1V	Oranjestad, Aruba (Maria College Mavo/Odessa Coll.)
35	ARTHUR STEINKAMP	LHP	6-0	175	L/L	JR*	3V	Los Alamos, N.M. (Los Alamos HS)
36	TERRELL HUDSON	RHP	6-4	245	R/R	JR*	3V	Phoenix, Ariz. (Goldwater HS)
40	WIL BANNISTER	RHP	6-2	205	R/R	JR	JC	Las Cruces, N.M. (Centennial HS/Pima CC)
42	ALEC STANFIELD	RHP	6-1	185	R/R	JR	JC	Albuquerque, N.M. (Rio Rancho HS/South Mountain CC)
44	Dominic Felix	INF	6-0	205	R/R	FR	HS	Tucson, Ariz. (Canyon Del Oro HS)
48	JACOB STRMISKA	RHP	6-3	190	R/R	JR	1V	GEORGETOWN, TEXAS (ROUND ROCK HS/WABASH VALLEY COLL.)
49	Adolfo Iturralde	RHP	6-1	185	R/R	SR*	1V	Los Lunas, N.M. (Valencia HS/Lamar CC)

\*-INDICATES PLAYER UTILIZED EXTRA YEAR OF ELIGIBILITY DUE TO CORONAVIRUS PANDEMIC.

#### COACHING STAFF

concline Jinii	
Head Coach	Tod Brown (2nd season)
Pitching Coach	Michael Lopez (2nd season)
Assistant Coach/Recruiting Coordinator	Nate Causey (4th season)
Volunteer Assistant Coach	Matt Risdon (1st season)
Director of Operations	Lance Russell
Student Manager	Estevan Padilla
Student Manager	Michael Hernandez
Athletic Trainer	Robert Rimorin
Athletic Communications	Evan O'Kelly

#### PRONUNCIATION GUIDE 2 - LIVE-lee

2 – LIVE-lee	
3 – DEVV-in	
4 – DEY-lin	27 - guy-EGG-ohs
8 – kinn-KADE	28 – KIRSH-nurr
9 – DEW-yurr	31 - day-duh-NAH-toh
10 – EGG-loff	32 – dih-NAY
12 – WIZE-en-born	35 – STYNE-camp
14 – uh-KILL-ee	36 – tuh-RELL
15 – RUN-yin	48 – stir-MISS-cuh
	49 - ee-turr-ALL-day




# TU/PHOTO ROSTER















NN

IARDE

**16 JUNIOR FLORES** 

I ARAS

**25 JUSTIN OLSON** 

33 DYLAN DITZENBERGER

48 JACOB STRMISKA

RHP | 6-3 | JF





1 ARAC

**3 DEVON DIXON** 









49 ADOLFO ITURRALDE RHP | 6-1 | SR





















ADAR

29 CALEB HERD

Ń

**36 TERRELL HUDSON** 

LOBOS

NATE CAUSEY



I ARAG

13 BRETT RUSSELL

Lobos

ŇM

I ARAG

30 REED SPENRATH

INDAC

40 WIL BANNISTER

I ARAC

MICHAEL LOPEZ

BEN BAKER-LIV

















#### 2023 UNM BASEBALL ROSTER (ALPHABETICAL) Hт р/т 14/-Haussen (Damasu

No.         Nume         Page         Hr.         Wr.         6/T         C. Ero.         Hosterow Granous Scaoos)           34         Assert, Leaw Junco         OF         5-7         20         L/L         JR*         W         Ownerscon, Essay (Manue Courses Manu/Obersan Cours)           28         Buser-Leaw Junco         OF         5-7         20         K         N         Ownerscon, Essay (Manue Courses Manu/Obersan Cours)           40         Buserstre, WL.         RHP         6-2         205         R/R         JR         L         Lac Cauces, NM (Cartenau, HSP) (Auce Cause)           70         Dawn, Jerner         OF/INF         6-2         205         R/R         JR         L         Rescent Susce, Masser Manue Acau (Lacue AHS)           71         Dawn, Jerner         OF/IN         6-5         245         L/L         FR         HS         Audoursmut, NM (Mace Cauce ALD)         L/R         S/R           72         Dawa, Martnew         LHP         6-5         245         L/L         FR         HS         Audoursmut, NM (Mace Cauce ALD)         L/R         S/R         N/R         Audoursmut, NM (Mace Cauce ALD)         L/R         S/R         N/R         N/R         Audoursmut, NM (Maceauce ALD)         L/R         S/R									
22         BAREF-LINNECTON, BRUMANN         RHP         6-2         185         R/R         S.O.         IV         Recursoon, Trace (Puice) Early (Fault Shure, HS)           40         BARNISTER, WL.         RHP         6-2         205         R/R         R         H.J.         Las Cauces, N.M. (Centramu, HS/Phac CO)           7         Davin, Jerriery         OF/INF         6-2         205         R/R         R         H.S. Jacuestence, M.M. (La Cueva HS)           9         Devroes, Teerri         RHP         5-10         180         R/R         RR         H.S. Jacuestence, MM. (Astroco HS/MASH, MASH,	No.	NAME	Pos.	Hτ.	Wτ.	B/T	CL.	Exp.	Hometown (Previous Schools)
40         Bawnster, Wu         RHP         6-2         205         R/R         JR         JC         Ls Cuces, NM. (Cucusa, HS/Paa, CC)           14         Cares, Aku         INF         6-2         185         R/R         FR         HS         Alasubceaue, NM. (Cucusa, HS/Dalas, Barnist)           31         DeBoward, Jack         LHP         6-4         235         L/L         FR         RS         Macsochestics, Blank HS/Dalas, Barnist)           32         Dewar, Tearr         RHP         5-10         180         R/R         SR         RTR         RS         Alasubceaue, NM. (Anscochestica, Blank HS/PMack)           33         Drzmberger, Druan         INF         6-1         165         R/R         RT         HS         Alasubceaue, NM. (Anscochestica, Blank ACA), Unax CC/Kansas Wessewn)           34         Drax, Devon         INF         6-1         165         R/R         R/R         ST         JU         Line, Tess, Guard, Cucus HS/Kansas           35         Drzmberger, Druan         INF         6-5         255         R/R         RR         RT         Line, Tess, Guard, Cucus HS/Kansas           10         Escore, Rue         INF         6-5         255         R/R         RR         RT         JU <td< td=""><td>34</td><td>ASHBY, LENNY JUNIOR</td><td>OF</td><td>5-7</td><td>210</td><td>L/L</td><td>JR*</td><td>1V</td><td>Oranjestad, Aruba (Maria College Mavo/Odessa Coll.)</td></td<>	34	ASHBY, LENNY JUNIOR	OF	5-7	210	L/L	JR*	1V	Oranjestad, Aruba (Maria College Mavo/Odessa Coll.)
14         CARRES, ANUL         INF         6-2         185         R/R         F.R         H.S         Ausuguenue, NM. (La Cueva HS)           7         Davio, Jernery         OF/INF         6-2         205         R/R         JR         TV         Georetrown, Texas (Georetown, HS/Dallaus Barrist)           9         Devorse, Tesnir         RHP         6-4         235         L/L         FR         RS         Ausuguenue, NM. (La Cueva HS)           32         Dwae, Matthew         LHP         6-1         165         R/R         JR         Ausuguenue, NM. (La Cueva HS)           33         Duron, Dexon         INF         6-1         165         R/R         R/R         JR         C Pacewa, Aaz, (Mountan Power HS/Central, Anzona Coll.)           34         Fear, Downo         INF         6-1         165         R/R         S/R         R         Ausuguenue, C. (Hentrae HS/Mayana)         Coll.)           35         Doron, Ruer         RHP         6-3         215         R/R         R/R         S/R         Naza, (Mountan Power HS/Mayan)         Coll.)           36         Houso, Texnel         C/HB         6-4         235         R/R         JR         JC Conson Acaz, (Mountan Power HS/Mayan)         Coll.)         AusuguenueN <td>22</td> <td>Baker-Livingston, Benjamin</td> <td>RHP</td> <td>6-2</td> <td>185</td> <td>R/R</td> <td>SO</td> <td>1V</td> <td>Richardson, Texas (Plano East Senior HS)</td>	22	Baker-Livingston, Benjamin	RHP	6-2	185	R/R	SO	1V	Richardson, Texas (Plano East Senior HS)
7         DAVID, JEFFREY         OF/INF         6-2         205         R/R         J/R         IV         Georgetown, Texas (Georgetown, Texas (Georgetown, Texas (Georgetown, Texas (Georgetown, Texas (Auson HS/Massimotow State))           31         DEDONARO, JACK         LHP         6-4         235         L/L         FR         RS         Mercer BLAND, Washingtow State)           32         Davae, Mathew         LHP         6-5         245         L/L         FR         HS         Ausousenaue, NM. (Atrisco Hastrane Acao, Luna CC/Kansas Westervin)           33         Diffenserence, Druan         INF         6-0         195         L/R         SR         TR         Autent, Texas (Autent HS/Kansas)           10         Eduors, Ruery         RHP         6-5         215         R/R         SR         TX         Autent, Texas (Autent HS/Kansas)           10         Eduors, Ruery         NHP         6-5         215         R/R         SR         TX         Autent, Texas (Autent HS/Kansas)           110         Eduors, Taxan         INF         6-0         205         R/R         R/R         ST         Yuanuad Caunual (Curve HS)           26         Gautesos, Isaac         RHP         6-1         185         R/R         R/R         ST         Yuanua	40	Bannister, Wil	RHP	6-2	205	R/R	JR	JC	Las Cruces, N.M. (Centennial HS/Pima CC)
31         DEDONATO, JACK         LHP         6-4         255         L/L         FR         R         Mencer Island, Wash, (Mencer Island) HS/Washington State)           9         Dewver, Treistr         RHP         5-10         180         R/R         SR*         TR         AllouderRole, NM. (LA Cleve HS)           31         Dirzenseener, Mathew         LHP         6-5         245         L/L         FR         HS         AllouderRole, NM. (LA Cleve HS)           33         Dirzenseener, Druan         INF         6-1         165         R/R         SR*         TR         AllouerRole, NM. (LA Cleve HS)           444         Feux, Downic         INF         6-0         205         R/R         SR*         ZV         Limiterro, Cou. (Hermade HS//Manan Coul.)           444         Feux, Downic         INF         6-0         205         R/R         FR         HS         Tuscon, Aaz         Controb, Coul. (Hermade HS//Manan Coul.)           27         Gallesos, Isaac         RHP         6-3         215         R/R         JR         JC         Ganutrian Pomme HS//Manan)           28         Hero, Catea         C         5-9         178         R/R         JR         JC         Canuanone, Land (Montrobe Acuzer/ Coul.)         SR <td>14</td> <td>Carris, Akili</td> <td>INF</td> <td>6-2</td> <td>185</td> <td>R/R</td> <td>FR</td> <td>HS</td> <td>Albuquerque, N.M. (La Cueva HS)</td>	14	Carris, Akili	INF	6-2	185	R/R	FR	HS	Albuquerque, N.M. (La Cueva HS)
9         Dewrer, Treint         RHP         5-10         180         P/R         SP         TR         ALBUQUERQUE, N.M. (ATRISCO HERITAGE ACAD/LUNA CC/KARSAS WESLEVAN)           32         Divac, Martnew         LHP         6-5         245         L/L         FR         HS         ALBUQUERQUE, N.M. (ATRISCO HERITAGE ACAD/LUNA CC/KARSAS WESLEVAN)           33         Ditzewernder, Davian         INF         6-0         195         L/R         SR*         TR         ALBUQUERQUE, N.M. (ATRISCO HERITAGE ACAD/LUNA CC/L)           44         Feitz, Dommic         INF         6-0         195         L/R         SR*         TR         ALEN, TEXAS (ALEN HS/KARSAS)           10         Educer, Ruery         RHP         6-5         215         R/R         SR*         TR         ALEN, TEXAS (ALEN HS/KARSAS)           10         Educers, Junor         INF         6-0         205         R/R         SR*         TR         ALEN, TEXAS (ALEN HS/KARSAS)           12         GALLECOS, ISAAC         RHP         6-3         215         R/R         JR*         JR         JZ         GRAITS, M.M. (GRAITS HS/TAWARA COLL)           14         HEURAN, JAKE         C/IB         6-4         245         R/R         JR*         JR*         JX*         Pro	7	David, Jeffrey	OF/INF	6-2	205	R/R	JR*	1V	Georgetown, Texas (Georgetown HS/Dallas Baptist)
32         Divise, Marthew         LHP         6-5         245         L/L         FR         HS         ALBUQUERQUE, N.M. (LA CLEVA HS)           3         Dizon, Devon         INF         6-1         165         R/R         JR         JC         Proteix, Araz, CMOUNAN POINTE H5/CENTRAL ARIZONA COLL)           3         Dizzenerg, Ruzy         NINF         6-0         195         R/R         SR         2V         Titterson, Calcu, Hernace HS/Chansa, Coll.)           444         Feux, Domanic         INF         6-0         205         R/R         SR         2V         Titterson, Calcu, Chernace HS/Chansa, Coll.)           76         Fours, Junice         INF         6-0         205         R/R         FR         HS         Tucson, Araz, CONTON Devon Devon HS)           71         Factors, Junice         ILH         SO         215         R/R         R/R         JR         JC         Gravity, N.M. (Garvity, HS/Tanual)           78         Herbo, Calee         C         5-9         178         R/R         JR         JC         Cenaris, N.M. (Garvity, HS/Tanual)         Filterson, Clean Lace         Col.           79         Herba, Calee         C         5-9         178         R/R         JR         JC         Cenarish	31	DeDonato, Jack	LHP	6-4	235	L/L	FR	RS	Mercer Island, Wash. (Mercer Island HS/Washington State)
3         Duxon, Devon         INF         6-1         165         P/R         JR         JC         Photenix, Araz, (Mountain Pointe HS/Central Arazona Coll.)           33         Dirzenserger, Durun         INF         6-0         195         L/R         SR*         TR         Auter, Texa, Club, HS/KANASA)           44         Feilx, Dominic         INF         6-5         215         R/R         SR*         TR         Auter, Texa, Club, HS/KANASA)           16         Fuces, Junior         INF         6-0         205         R/R         FR         HS         Tucson, Araz, (Canvon Del Oro HS)           16         Fuces, Junior         I.HP         5-8         190         L/L         SO         TR <march (ganuts="" cantra,="" hs="" marana)<="" mark,="" nm,="" td="">           29         Hero, CaleB         C         5-9         178         R/R         R         SV         Clearan, RAR, Cloaran Academ M/Georgia Tech/Clarol Acoll.)           29         Hero, CaleB         C         5-9         178         R/R         R         SV         Produk, Araz, (Gourourare HS)           18         Houlson, Tarrella, Abolico         Rik (Mourara, Portra, Araz, Gourare HS)         SV         All All All All All All All All All All</march>	9	Dewyer, Trent	RHP	5-10	180	R/R	SR*	TR	Albuquerque, N.M. (Atrisco Heritage Acad./Luna CC/Kansas Wesleyan)
33         DITZENBERGER, DYLAN         INF         6-0         195         L/R         S.R*         T.R         ALLEN, TEXAS (ÅLEN HS/KANSAS)           10         EGLOFF, RLEY         RHP         6-5         215         R/R         S.R*         2.V         LITTLETON, COL, OL, CHENTAGE US, ANAZ, CLANVAR JCUL.)           14         FELX, DOWNC         I.HP         5-8         190         L/L         SO         T.R         MARICOPA, ARIZ, (MOUNTAIN POINTE HS/HAWANI)           27         GALLEGOS, ISAAC         RHP         6-3         215         R/R         F.R         TSCON, ARIZ, (CANVOR DE LON DO STATE COLL.)           29         HERO, CALEB         C         5-9         TIR         R/R         F.R         S.V.L., (MOUNTAINS D'ALEO COLL.)           36         HOLGON, TERREL         RHP         6-4         235         R/R         J.R*         J.C. ORLAND, F.L. (MOUNTAIN FLANKARC, COLL.)           37         HURDON, TERREL         RHP         6-4         245         R/R         J.R*         J.C. ORLAND, F.L. (MOUNTAIN FLANKARC, COLLAND, ALEX, COLLAND, ALE	32	Dinae, Matthew	LHP	6-5	245	L/L	FR	HS	Albuquerque, N.M. (La Cueva HS)
10         Eacoff, Ruley         RHP         6-5         215         R/R         SR*         2V         LittleTon, Colo. (Hentrace HS/Yavashi Coll.)           44         Faux, Donnic         INF         6-0         205         R/R         FR         HS         Tucson, Aarz. (Country PL, Oako)         DL/L         SO         TR         Maccoan, Aarz. (Mountry Pointer HS/Havan)           27         GALLEGOS, ISAAC         RHP         6-3         215         R/R         JR         JC         GRANTS, N.M. (GRANTS HS/TRINIDAD STATE Coll.)           29         Hero, CALEB         C         5-9         178         R/R         FR         HS         VAUL, ABIZ. (GRANTS HS/TRINIDAD STATE Coll.)           36         Hudson, Jake         C/HB         6-4         245         R/R         JR*         VC         Oncanon, FL, M(Mountry Edec Acodery/Georgia Tech/Chronic Acoll.)           36         Hudson, Jake         LHP         6-4         245         R/R         JR*         IC         Pullman, Maccolle, MM. (Valencian HS/Lawar, CC)           37         JACKSON, Jaken         LHP         6-4         245         R/R         JR*         IC         Pullman, Wash. (Pullman HS/CSU Bakerspele)/Oranse Coast Coll.)           38         Kinkkade, Konner         INF         5-10	3	Dixon, Devon	INF	6-1	165	R/R	JR	JC	Phoenix, Ariz. (Mountain Pointe HS/Central Arizona Coll.)
44         FELIX, DOMINIC         INF         6-0         205         R/R         FR         HS         TUCSON, ARIZ, (CANYON DEL ORO HS)           16         FLORES, JUNIOR         LHP         5-8         190         L/L         SO         TR         MARICORA, ARIZ, (MONTRIN POINTE HS/HAWII)           27         GALLEGOS, ISAAC         RHP         6-3         215         R/R         JR         JC         GRANTS, N.M. (GRANTS HS/TRINDAD STATE COLL.)           29         HERO, CALEB         C         5-9         178         R/R         JR         JC         GRANTS, N.M. (GRANTS HS/TRINDAD STATE COLL.)           36         HOUCLAND, JAKE         C/IB         6-4         235         R/R         JR         JC         ORLAND, ARIZ, (GOLEWATE HS)           36         HUDSON, TERRELL         RHP         6-1         185         R/R         NL         LO         LUNAN, NAR, (CLEVELIND HS/FOLDARAE CC)           38         KINKADE, KONNER         LHP         6-3         225         L/L         JR         R         COCLUMAN, NAR, (CLEVELIND HS/FOLDARAE CC)           38         KINKADE, KONNER         INF         5-10         190         R/R         SR         VL         LAS CRUCES, N.M. (LEVELIND HS/FOLDARAE CC)           38	33	Ditzenberger, Dylan	INF	6-0	195	L/R	SR*	TR	Allen, Texas (Allen HS/Kansas)
16         FLORES, JUNIOR         LHP         5-8         190         L/L         SO         TR         MARICOPA, ARIZ, (MOUNTAIN POINTE HS/HAWAII)           27         GALLEGOS, ISAAC         RHP         6-3         215         R/R         JR         JC         GRAINTS, MM, (GRANTS HS/TRINIDAD STATE COLL.)           29         HERD, CALEB         C         5-9         178         R/R         FR         HS         VAIL, ARIZ, (GENEGA BS)           31         HOLSON, TERRELL         RHP         6-4         235         R/R         JR         JC         CRLANDO, FLA. (MONTVERDE ACADEMY/GEORGIA TECH/CHIPOLA COLL.)           36         HUDSON, TERRELL         RHP         6-4         245         R/R         SR         TV         LOS LUNAS, N.M. (VALENCIA HS/LAMAR CC)           31         JACKSON, JAREN         LHP         6-3         225         L/L         JR*         JC         ABUQUEROUE, N.M. (ACUEVILANA HS/CSU BAKERFIELD/ORANGE COAST COLL)           38         KINKADE, KONNER         INF         5-10         190         R/R         JR*         JR         CULIANA, WASH. (PULINAN HS/CSU BAKERFIELD/ORANGE COAST COLL)           28         KINCADE, KONNER         INF         5-10         190         R/R         SR*         R         AUJUNAN, WASH. (PU	10	Egloff, Riley	RHP	6-5	215	R/R	SR*	2V	Littleton, Colo. (Heritage HS/Yavapai Coll.)
27         GALLEGOS, ISAAC         RHP         6-3         215         R/R         JR         JC         GRANTS, N.M. (GRANTS HS/TRINDAD ŠTATE Coll.)           29         HERO, CALEB         C         5-9         178         R/R         FR         HS         Vail, ARZ, Cleakeca HS)           18         HOLLAND, JAKE         C/IB         6-4         235         R/R         JR*         JC         ORLANDO, FLARELL         CHP         6-4         245         R/R         JR*         JC         ORLANDO, FLARELL         CHP         6-1         185         R/R         JR*         JC         ORLANDO, FLARELL         CALE         ADVISON, AREN         LHP         6-3         225         L/L         JR*         JC         ALBUQUEROUE, NM. (CLEVELAND HS/PMACC)           28         KIRCHNER, SEBASTIAN         RHP         6-0         180         R/R         JR*         TR         ROCKLIN, CLEVE, NISTIN         RHP         6-0         180         R/R         FR         HS         ALBUQUEROUE, NM. (LAS CRUES HS)         JC         MARTIN, ADRIEN         OF/INF         6-1         210         L/R         FR         HS         ALBUQUEROUE, NM. (LAS CRUES HS)         JC         JC         L/R         R/R         R/R         ALBUQUEROUE, NM. (LAS CRUES	44	Felix, Dominic	INF	6-0	205	R/R	FR	HS	Tucson, Ariz. (Canyon Del Oro HS)
29         HERO, CALEB         C         5-9         178         R/R         FR         HS         ValL, ARZ, (Clexega HS)           18         HOLLAND, JAKE         C/IB         6-4         235         R/R         J.R*         3V         Photon, FLar, (Montreence Academy/Georgia TEch/ChipoLa Coll.)           36         HUDSON, TERRELL         RHP         6-4         245         R/R         J.R*         3V         Photon, FLar, ARX, (Montreence Academy/Georgia TEch/ChipoLa Coll.)           36         HUDSON, TERRELL         RHP         6-4         245         R/R         J.R*         3V         Photenix, Aziz, (Goldwarter HS)           23         JACKSON, JAREN         LHP         6-3         225         L/L         J.R*         J.C         Auloueraue, N.M. (CleveLand HS/LMAN HCC)           24         Kirkcher, Sebastian         RHP         6-0         180         R/R         J.R*         R         Rockun, Calle, Gockuin HS/Colson Lake CC/Cal Poly)           25         Martinez, Jordan         RHP         6-1         100         L/R         F.R         HS         Alabuqueraue, N.M. (Sanbia HS)           1         Martinez, Jordana         RRIAN         RR         RS         Alabuqueraue, N.M. (Sanbia HS)           2         Livey, Tristr	16	FLORES, JUNIOR	LHP	5-8	190	L/L	SO	TR	Maricopa, Ariz. (Mountain Pointe HS/Hawaii)
18         HOLLAND, JAKE         C/IB         6-4         235         R/R         JR*         JC         ORLANDO, FLA. (MONTVERDE ACADEMY/GEORGIA TECH/CHIPOLA COLL.)           36         HUDSON, TERRELL         RHP         6-4         245         R/R         JR*         3C         ORLANDO, FLA. (MONTVERDE ACADEMY/GEORGIA TECH/CHIPOLA COLL.)           36         HUDSON, TERRELL         RHP         6-1         185         R/R         SR*         TV         Loc LUNDA, NLM, (VLALENCIA LENCIA HS/LAMAR CC)           23         JACKSON, JAREN         LHP         6-3         225         L/L         JR*         JC         ALBUQUEROUE, N.M. (CLEVELAND HS/PMA CC)           28         KIRCHNER, SEBASTIAN         RHP         6-0         180         R/R         JR*         TR         ROCKLIN, CALLE, (ROCKLIN, HS/FOLSOM LAKE CC/CAL POLY)           2         LIVEY, TINSTIN         RHP         6-0         195         R/R         SR*         ALBUQUEROUE, N.M. (SANDIA HS)           5         MARTIN, ADRIEN         OF/INF 6-1         100         R/R         R         ALBUQUEROUE, N.M. (SANDIA HS)           6         MCBROOM, BRIAN         RHP         6-0         180         R/R         R         TR         ALBUQUEROUE, N.M. (SANDIA HS)           7         U	27	Gallegos, Isaac	RHP	6-3	215	R/R	JR	JC	GRANTS, N.M. (GRANTS HS/TRINIDAD STATE COLL.)
36         Hubson, Terrell         RHP         6-4         245         R/R         JR*         3V         Phoenix, Ariz, Goldwater HS)           49         ITURRALE, ADOLFO         RHP         6-1         185         R/R         SR*         IV         Los Luvas, N.M. (VALENCIA HS/LAMAR CC)           23         JACKSON, JAREN         LHP         6-3         225         L/L         JR*         JC         ALBUQUERQUE, N.M. (CLEVELAND HS/PIMA CC)           24         KIRKADE, KONNER         INF         5-10         190         R/R         JR*         TR         ROCKLIN, CLEVELAND HS/CSU BAKERSFIELD/ORANGE COAST COLL)           28         KIRCHNER, SEBASTIAN         RHP         6-0         180         R/R         JR*         TR         ROCKLIN, CLEVEN, MASH, (PULLMAN HS/CSU BAKERSFIELD/ORANGE COAST COLL)           24         LIVELY, TRISTIN         RHP         6-0         180         R/R         SR         4V         Las CRUCES, N.M. (Las CRUCES HS)           5         MARTIN, ADRIEN         OF/INF         6-1         180         R/R         SR         ALBUQUERQUE, N.M. (SANDIA HS)           6         MCBROOM, BRAN         RHP         6-1         180         R/R         JR         ALBUQUERQUE, N.M. (SANDIA HS)           1         MAR	29	Herd, Caleb	С	5-9	178	R/R	FR	HS	Vail, Ariz. (Cienega HS)
49       ITURRALDE, ADOLFO       RHP       6-1       185       R/R       SR*       IV       Los Lunas, N.M. (Valencia HS/Lamar CC)         23       JACKSON, JAREN       LHP       6-3       225       L/L       JR*       JC       Albuquerque, N.M. (CLEVELAND HS/PIMA CC)         8       KINKADE, KONNER       INF       5-10       190       R/R       JR*       JC       Albuquerque, N.M. (CLEVELAND HS/PIMA CC)         28       KIRCHNER, SEBASTIAN       RHP       6-0       180       R/R       JR*       TR       Rocklin, Caller, (Rocklin HS/Folsom Lake CC/Cal Poly)         28       KIRCHNER, SEBASTIAN       RHP       6-0       195       R/R       SR*       V       Las CRUCES, N.M. (Las CRUCES HS)         5       MARTIN, ADRIEN       OF/INF       6-1       210       L/R       FR       HS       Albuquerque, N.M. (SANDIA HS)         6       MCBROM, BRIAN       RHP       6-0       180       R/R       JR       IV       Colorado Sprinos, Colo. (Pine Creek HS/Kentruckr/Southern Nevada)         15       MARTIN, Abrien       DF       5-11       170       L/L       JR*       IV       Colorado Sprinos, Colo. (Pine Creek HS/Kentruckr/Southern Nevada)         16       MCBROM, BRIAN       RHP       6-1	18	Holland, Jake	C/1B	6-4	235	R/R	JR*	JC	Orlando, Fla. (Montverde Academy/Georgia Tech/Chipola Coll.)
23       JACKSON, JAREN       LHP       6-3       225       L/L       JR*       JC       ALBUQUERQUE, N.M. (CLEVELIND HS/PINA CC)         8       Kinkade, Konner       INF       5-10       190       R/R       JR*       JC       PULLMAN, WASH. (PULLMAN HS/CSU BAKERSFIELD/ORANGE COAST COLL.)         28       Kinchner, Stebastian       RHP       6-0       180       R/R       JR*       TR       ROCKLIN, CALIE. (ROCKLIN HS/CSU BAKERSFIELD/ORANGE COAST COLL.)         2       Lively, Tristin       RHP       6-0       195       R/R       SR*       4V       Las Cruces, N.M. (Las Cruces HS)         5       MARTIN, ADRIEN       OF/INF       6-1       210       L/R       FR       HS       ALBUQUERQUE, N.M. (SANDIA HS)         1       MARTINA, DARIEN       OF/INF       6-1       210       L/R       FR       HS       ALBUQUERQUE, N.M. (SANDIA HS)         1       MARTINA, DARIEN       OF       5-11       185       R/R       FR       HS       ALBUQUERQUE, N.M. (SANDIA HS)         1       MARTINA, DARIEN       OF       5-11       170       L/R       SR*       TR       FARMINGTON, N.M. (SANDIA HS)         1       MARTINA, DARIEN       OF       5-11       170       L/R       SR	36	Hudson, Terrell	RHP	6-4	245	R/R	JR*	3V	Phoenix, Ariz. (Goldwater HS)
8Kinkade, KonnerINF5-10190R/RJR*JCPullman, Wash. (Pullman HS/CSU Bakersfield/Orange Coast Coll.)28Kirchner, SebastianRHP6-0180R/RJR*TRRocklin, Calif. (Rocklin HS/Folsom Lake CC/Cal Poly)2Lively, ThistinRHP6-0195R/RSR*4VLas Cruces, N.M. (Las Cruces HS)5Martin, AbrienOF/INF6-1210L/RFRHSAlbuquerque, N.M. (Sandia HS)1Martin, JorianRHP5-11185R/RFRHSAlbuquerque, N.M. (Sandia HS)6MCBroow, BianRHP6-0180R/RJRIVOaktey, Calif. (Freedom HS/Howard Coll.)25OLSON, JUSTIN1B6-3225L/LJR*IVColorado Springs, Colo. (Pine Creek HS/Kentrucky/Southern Nevada)4Pidforo, DevilanOF5-11170L/RSR*TRFarmington, N.M. (Piedra Vista HS/Midland Coll./CSU Fullerton)15Runion, BravbonOF6-1220R/RSR*TRHoghlands Rave, Colo. (Thunder Ribge HS/Eatine River Coll.)26Seeger, BalleyC5-11200R/RJR*TVVicinta Falls, Texas (Ein DIS/Seminole State Coll.)26Seeger, BalleyC/IB6-0205R/RJR*TRHighlands Rave, Colo. (Thunder Ribge HS/Eatine River Coll.)30Spenrath, Reed1B/OF6-5230L/RJR*TREl Campo, Texas (El Campo HS	49	Iturralde, Adolfo	RHP	6-1	185	R/R	SR*	1V	Los Lunas, N.M. (Valencia HS/Lamar CC)
28Kirchher, SebastianRHP6-0180R/RJR*TRRocklin, Calif. (Rocklin HS/Folsom Lake CC/Cal Poly)2Lively, TristinRHP6-0195R/RSR*4VLas Cruces, N.M. (Las Cruces HS)5Martin, AbrienOF/INF6-1210L/RFRHSAlbuquerque, N.M. (Sandia HS)1Martinez, JordanRHP5-11185R/RFRHSAlbuquerque, N.M. (Sandia HS)6McBroom, BrianRHP6-0180R/RJR1VOakley, Calif. (Freedom HS/Howard Coll.)25Olson, Justin1B6-3225L/LJR*1VOakley, Calif. (Freedom HS/Howard Coll.)4PigFord, DevLanOF5-11170L/RSR*TRFarmington, N.M. (Piedra Vista HS/Kentucky/Southern Nevada)15Runion, BravdonOF6-1200R/RJR*1VVicienta Fals, Texas (Enit HS/Feather River Coll.)26Seeger, BalleyC5-11205R/RSR*TRHighLands Ranch, Colo. (Thunder Ridge HS/Feather River Coll.)28Stanfield, AlecC/1B6-0205R/RJR*TREL Campo, Texas (EL Campo HS/South Mountain CC)24Smith, KyleC/1B6-0205R/RJR*TREL Campo, Texas (EL Campo HS/Texas A&M/Cisco Coll.)/TCU)24Stanfield, AlecRHP6-1185R/RJRJCAlbuquerque, N.M. (Los Alamos RS, Oci.)30Speinka	23	Jackson, Jaren	LHP	6-3	225	L/L	JR*	JC	Albuquerque, N.M. (Cleveland HS/Pima CC)
2LIVELY, TRISTINRHP6-0195R/RSR*4VLAS CRUCES, N.M. (LAS CRUCES HS)5MARTIN, ADRIENOF/INF6-1210L/RFRHSALBUQUERQUE, N.M. (SANDIA HS)1MARTINEZ, JORDANRHP5-11185R/RFRHSALBUQUERQUE, N.M. (SANDIA HS)6MCBROOM, BRIANRHP6-0180R/RJR1VOAKLEY, CALIF. (FREEDOM HS/HOWARD COLL.)25OLSON, JUSTIN1B6-3225L/LJR*1VCOLORADO SPRINGS, COLO. (PINE CREEK HS/KENTUCKY/SOUTHERN NEVADA)4PIGFORD, DEYLANOF5-11170L/RSR*TRFARMINGTON, N.M. (PIEDRA VISTA HS/MIDLAND COLL./CSU FULLERTON)15RUNON, BRAYDONOF6-1200R/RSR*TVFLORENCE, KV. (COOPER HS/WAILERS STATE COLL)26SEEGER, BAILEYC5-11205R/RSR*TRHIGHLANDS RANCH, COLO. (THUNDER RIDER HS/FEATHER RIVER COLL./PIMA CC/CSU BAKERSFIELD)24SMITH, KYLEC/1B6-0205R/RJR*TREL CAMPO, TEXAS (EL CAMPO HS/ST. JOHNS RIVER STATE COLL.)26SEEGER, BAILEYC5-11205R/RJRTVWILMINGTON, N.C. (NEW HANOVER HS/ST. JOHNS RIVER STATE COLL.)27SMITH, KYLEC/1B6-0205R/RJRTVWILMINGTON, N.C. (NEW HANOVER HS/ST. JOHNS RIVER STATE COLL.)28STEINKAMP, ARTHURLHP6-1185R/RJRJCALBOQUERQUE, N.M.	8	Kinkade, Konner	INF	5-10	190	R/R	JR*	JC	Pullman, Wash. (Pullman HS/CSU Bakersfield/Orange Coast Coll.)
5       Martin, Adrien       OF/INF       6-1       210       L/R       FR       HS       Albuouerque, N.M. (Sandia HS)         1       Martinez, Jordan       RHP       5-11       185       R/R       FR       HS       Albuouerque, N.M. (Sandia HS)         6       McBroom, Brian       RHP       6-0       180       R/R       JR       IV       Oakley, Calif. (Freepom HS/Howard Coll.)         25       OLSon, Justin       1B       6-3       225       L/L       JR*       IV       Colonado Sprinss, Colo. (Pine Creek HS/Kentucky/Southern Nevada)         4       PigFord, DeyLan       OF       5-11       170       L/R       SR*       TR       Familiston, N.M. (Piedra Vista HS/MidLand Coll./CSU Fullerton)         15       Ruinon, Bravdon       OF       6-1       200       R/R       SR*       TR       Familiston, N.M. (Piedra Vista HS/MidLand Coll.)         26       Seeder, Bailey       C       5-11       205       R/R       SR*       TR       HighLandore, N.M. (Sandia HS)         24       Smith, Krue       C/1B       6-0       205       R/R       JR       IV       Wicinita Faustis, Texas (End HS/Stanter Coll.)         24       Smith, Krue       C/1B       6-0       205       R/R	28	Kirchner, Sebastian	RHP	6-0	180	R/R	JR*	TR	Rocklin, Calif. (Rocklin HS/Folsom Lake CC/Cal Poly)
1Martinez, JordanRHP5-11185R/RFRHSAlbuQuerQue, N.M. (SANDIA HS)6McBroom, BRIANRHP6-0180R/RJR1VOakley, Calif. (Freedom HS/Howard Coll.)25OLSon, Justin1B6-3225L/LJR*1VColorado Springs, Colo. (Pine Creek HS/Kentucky/Southern Nevada)4PigFord, DeylanOF5-11170L/RSR*TRFarmington, N.M. (Piedra Vista HS/MidLand Coll./CSU Fullerton)15RUNION, BraydonOF6-1220R/RSR*IVFlorence, Kv. (Cooper HS/Waiters State CC/Texas Tech)13RUSSELL, BRETTRHP6-1200R/RJR*IVWichtra Falls, Texas (Enid HS/Seminole State Coll.)26Seeger, BaileyC5-11205R/RSR*TRHighlands Ranch, Colo. (Thunber Ridge HS/Feather River Coll./Pina CC/CSU Bakersfield)24Smith, KyleC/1B6-0205R/RJRIVWillmington, N.C. (New Hanover HS/St. Johns River State Coll.)30Spenrath, Reed1B/OF6-5230L/RJR*TREL Campo, Texas (EL Campo HS/Texas A&M/Cisco Coll./TCU)42Stanfield, AlecRHP6-1185R/RJRJCAlebuderQue, N.M. (Rio Rancho HS/South Mountain CC)35Steinkamp, ArthurLHP6-0175L/LJR*3VLos Alamos, N.M. (Los Alamos, N.M.48Stremkska, JacobRHP6-3190R/RJR*<	2	Lively, Tristin	RHP	6-0	195	R/R	SR*	4V	Las Cruces, N.M. (Las Cruces HS)
6       McBroom, Brian       RHP       6-0       180       R/R       JR       IV       OAkLeY, CALIF. (FREEDOM HS/HOward Coll.)         25       OLSON, JUSTIN       1B       6-3       225       L/L       JR*       IV       Colorado Springs, Colo. (Pine Creek HS/Kentucky/Southern Nevada)         4       PigFord, Deylan       OF       5-11       170       L/R       SR*       TR       Farmington, N.M. (Piedra Vista HS/MidLand Coll./CSU Fullerton)         15       Runion, Braydon       OF       6-1       220       R/R       SR*       TV       Florence, KY. (Cooper HS/Walters State CC/Texas Tech)         13       Russell, Brett       RHP       6-1       200       R/R       SR*       TV       Florence, KY. (Cooper HS/Walters State CC/Texas Tech)         26       Seeger, Balley       C       5-11       205       R/R       SR*       TR       HichLands Ranch, Colo. (THUNDER Ridder HS/Feather River Coll./Pima CC/CSU Bakersfield)         24       Smith, Kyte       C/1B       6-0       205       R/R       JR*       TR       EL Campo, Texas (EL Campo HS/Texas A&M/Cisco Coll./TCU)         24       Stanfield, Alec       RHP       6-1       185       R/R       JR       JC       Aleuguerque, N.M. (Rio Rancho HS/South Mountain CC)       35	5	Martin, Adrien	OF/INF	6-1	210	L/R	FR	HS	Albuquerque, N.M. (Sandia HS)
25OLSON, JUSTIN1B6-3225L/LJR*1VCOLORADO SPRINGS, COLO. (PINE CREEK HS/KENTUCKY/SOUTHERN NEVADA)4PIGFORD, DEYLANOF5-11170L/RSR*TRFARMINGTON, N.M. (PIEDRA VISTA HS/MIDLAND COLL/CSU FULLERTON)15RUNION, BRAYDONOF6-1220R/RSR*TVFLORENCE, KY. (COOPER HS/WALTERS STATE CC/TEXAS TECH)13RUSSELL, BRETTRHP6-1200R/RJR*IVWICHITA FALLS, TEXAS (ENID HS/SEMINOLE STATE COLL.)26SEEGER, BAILEYC5-11205R/RSR*TRHICHLANDS RANCH, COLO. (THUNDER RIDGE HS/FEATHER RIVER COLL./PIMA CC/CSU BAKERSFIELD)24SMITH, KYLEC/1B6-0205R/RJR*TVWILMINGTON, N.C. (NEW HANOVER HS/ST. JOHNS RIVER STATE COLL.)30SPENRATH, REED1B/OF6-5230L/RJR*TREL CAMPO, TEXAS (EL CAMPO HS/SOUTH MOUNTAIN CC)42STANFIELD, ALECRHP6-1185R/RJRJCALBUQUERQUE, N.M. (RIO RANCH OH S/SOUTH MOUNTAIN CC)35STEINKAMP, ARTHURLHP6-0175L/LJR*3VLOS ALAMOS, H.M. (LOS ALAMOS HS)11STEPHENS, SEANOF5-11190R/RJR*IVFORNEY HS/ODESSA COLL.)19STILI, JUSTINLHP6-2200L/LSOIVCHANDLER, ARIZ. (PERRY HS)48STRMISKA, JACOBRHP6-3190R/RJRIVGEORGETOWN, TEXAS (	1	Martinez, Jordan	RHP	5-11	185	R/R	FR	HS	Albuquerque, N.M. (Sandia HS)
4       Pigford, Deylan       OF       5-11       170       L/R       SR* TR       Farmington, N.M. (Piedra Vista HS/Midland Coll./CSU Fullerton)         15       RUNION, Braydon       OF       6-1       220       R/R       SR* TR       Farmington, N.M. (Piedra Vista HS/Midland Coll./CSU Fullerton)         13       Russell, Brett       RHP       6-1       200       R/R       JR* 1V       Wichtra Falls, Texas (Enid HS/Seminole State Coll.)         26       Seeger, Bailey       C       5-11       205       R/R       SR* TR       Highlands Ranch, Colo. (Thunder Ridge HS/Feather River Coll./Pima CC/CSU Bakersfield)         24       Smith, Kyle       C/IB       6-0       205       R/R       JR       IV       Wilmington, N.C. (New Hanover HS/St. Johns River State Coll.)         30       Speinrath, Reed       IB/OF       6-5       230       L/R       JR* TR       El Campo, Texas (El Campo HS/Texas A&M/Cisco Coll./TCU)         42       Stanfield, Alec       RHP       6-1       185       R/R       JR       JC       Albuderque, N.M. (Rio Rancho HS/South Mountain CC)         35       Steinkamp, Arthur       LHP       6-0       175       L/L       JR* 3V       Los Alamos, N.M. (Los Alamos HS)       I1         11       Stephens, Sean       OF	6	McBroom, Brian	RHP	6-0	180	R/R	JR	1V	Oakley, Calif. (Freedom HS/Howard Coll.)
15       RUNION, BRAYDON       OF       6-1       220       R/R       SR*       IV       FLORENCE, KY. (COOPER HS/WALTERS STATE CC/TEXAS TECH)         13       RUSSELL, BRETT       RHP       6-1       200       R/R       JR*       IV       WICHITA FALLS, TEXAS (END HS/SEMINOLE STATE COLL.)         26       SEEGER, BAILEY       C       5-11       205       R/R       SR*       TR       HIGHLANDS RANCH, COLO. (THUNDER RIDGE HS/FEATHER RIVER COLL./PIMA CC/CSU BAKERSFIELD)         24       SMITH, KYLE       C/1B       6-0       205       R/R       JR       IV       WILMINGTON, N.C. (NEW HANOVER HS/ST. JOHNS RIVER STATE COLL.)         30       SPENRATH, REED       1B/OF       6-5       230       L/R       JR*       TR       EL CAMPO, TEXAS (EL CAMPO HS/TEXAS A&M/CISCO COLL/TCU)         42       STANFIELD, ALEC       RHP       6-1       185       R/R       JR       JC       ALBUQUERQUE, N.M. (RIO RANCH HS/SOUTH MOUNTAIN CC)         35       STEINKAMP, ARTHUR       LHP       6-0       175       L/L       JR*       3V       LOS ALAMOS, N.M. (LOS ALAMOS HS)       II         11       STEPHENS, SEAN       OF       5-11       190       R/R       JR*       IV       FORNEY HS/OBESSA COLL.)         19       ST	25	Olson, Justin	1B	6-3	225	L/L	JR*	1V	COLORADO SPRINGS, COLO. (PINE CREEK HS/KENTUCKY/SOUTHERN NEVADA)
15RUNION, BRAYDONOF6-1220R/RSR*IVFLORENCE, KY. (COOPER HS/WALTERS STATE CC/TEXAS TECH)13RUSSELL, BRETTRHP6-1200R/RJR*IVWICHITA FALLS, TEXAS (END HS/SEMINOLE STATE COLL.)26SEEGER, BAILEYC5-11205R/RSR*TRHIGHLANDS RANCH, COLO. (THUNDER RIDGE HS/FEATHER RIVER COLL./PIMA CC/CSU BAKERSFIELD)24SMITH, KYLEC/IB6-0205R/RJRIVWILMINGTON, N.C. (NEW HANOVER HS/ST. JOHNS RIVER STATE COLL.)30SPENRATH, REEDIB/OF6-5230L/RJR*TREL CAMPO, TEXAS (EL CAMPO HS/TEXAS A&M/CISCO COLL/TCU)42STANFIELD, ALECRHP6-1185R/RJRJCALBUQUERQUE, N.M. (RIO RANCH OH S/SOUTH MOUNTAIN CC)35STEINKAMP, ARTHURLHP6-0175L/LJR*3VLOS ALAMOS, N.M. (LOS ALAMOS HS)11STEPHENS, SEANOF5-11190R/RJR*1VFORNEY, TEXAS (FORNEY HS/OBESSA COLL.)19STILL, JUSTINLHP6-2200L/LSOIVCHANDLER, ARIZ. (PERRY HS)48STRMISKA, JACOBRHP6-3190R/RJRIVGEORGETOWN, TEXAS (ROUND ROCK HS/WABASH VALLEY COLL.)20WALTON, KAMRHP6-4205R/RSOSQFort WORTH, TEXAS (CLEBURNE HS)	4	Pigford, Deylan	OF	5-11	170	L/R	SR*	TR	Farmington, N.M. (Piedra Vista HS/Midland Coll./CSU Fullerton)
26       SEEGER, BAILEY       C       5-11       205       R/R       SR*       TR       HighLands Ranch, Colo. (Thunder Ridge HS/Feather River Coll./Pima CC/CSU Bakersfield)         24       SMITH, KYLE       C/1B       6-0       205       R/R       JR       IV       Willmington, N.C. (New Hanover HS/St. Johns River State Coll.)         30       Spenrath, Reed       1B/OF       6-5       230       L/R       JR*       TR       EL CAMPO, Texas (EL CAMPO HS/Texas A&M/Cisco Coll./TCU)         42       Stanfeld, Alec       RHP       6-1       185       R/R       JR       JC       Alebiqueroue, N.M. (Rio Rancho HS/South Mountain CC)         35       Steinkamp, Arthur       LHP       6-0       175       L/L       JR*       TV       Forney HS/Obessa Coll.)         11       Stephens, Sean       OF       5-11       190       R/R       JR*       TV       Forney HS/Obessa Coll.)         19       Still, Justin       LHP       6-2       200       L/L       SO       TV       Chandler, Anz. (Perry HS)         48       Stmiska, Jacob       RHP       6-3       190       R/R       JR       TV       Georgetrown, Texas (Cleburne HS)         20       Walton, Kam       RHP       6-4       205	15	RUNION, BRAYDON	OF	6-1	220	R/R	SR*	1V	
24SMITH, KyleC/IB6-0205R/RJRIVWilmington, N.C. (New Hanover HS/St. Johns River State Coll.)30Spenrath, ReedIB/OF6-5230L/RJR*TREL CAMPO, Texas (EL CAMPO HS/Texas A&M/Cisco Coll./TCU)42Stanfield, AlecRHP6-1185R/RJRJCAlbuquerque, N.M. (Rio Rancho HS/South Mountain CC)35Steinkamp, ArthurLHP6-0175L/LJR*3VLos Alamos, N.M. (Los Alamos HS)11Stephens, SeanOF5-11190R/RJR*1VForney, Texas (Forney HS/Obessa Coll.)19Still, JustinLHP6-2200L/LSO1VChandler, Ariz. (Perry HS)48Strmiska, JacobRHP6-3190R/RJR1VGeorgetown, Texas (Cound Rock HS/Wabash Valley Coll.)20Walton, KamRHP6-4205R/RSOSQFort Worth, Texas (Cleburne HS)	13	Russell, Brett	RHP	6-1	200	R/R	JR*	1V	WICHITA FALLS, TEXAS (ENID HS/SEMINOLE STATE COLL.)
30Spekirath, Reed1B/OF6-5230L/RJR*TREL CAMPO, TEXAS (EL CAMPO HS/TEXAS A&M/CISCO COLL/TCU)42Stanfield, AlecRHP6-1185R/RJRJCAlbuquerque, N.M. (Rio Rancho HS/South Mountain CC)35Steinkamp, ArthurLHP6-0175L/LJR*3VLos Alamos, N.M. (Los Alamos HS)11Stephens, SeanOF5-11190R/RJR*1VForney, Texas (Forney HS/Odessa Coll.)19Still, JustinLHP6-2200L/LSO1VChandler, Ariz. (Perry HS)48Strmiska, JacobRHP6-3190R/RJR1VGeorgetown, Texas (Cound Rock HS/Wabash Valley Coll.)20Walton, KamRHP6-4205R/RSOSQFort Worth, Texas (Cleburne HS)	26	SEEGER, BAILEY	С	5-11	205	R/R	SR*	TR	HIGHLANDS RANCH, COLO. (THUNDER RIDGE HS/FEATHER RIVER COLL/PIMA CC/CSU BAKERSFIELD)
42       Stanfield, Alec       RHP       6-1       185       R/R       JR       JC       Aleuquerque, N.M. (Rio Rancho HS/South Mountain CC)         35       Steinkamp, Arthur       LHP       6-0       175       L/L       JR*       3V       Los Alamos, N.M. (Rio Rancho HS/South Mountain CC)         11       Stephens, Sean       OF       5-11       190       R/R       JR*       1V       Forney, Texas (Forney HS/Odessa Coll.)         19       Still, Justin       LHP       6-2       200       L/L       SO       1V       Chandler, Ariz. (Perry HS)         48       Strmiska, Jacob       RHP       6-3       190       R/R       JR       1V       Georgetown, Texas (Round Rock HS/Wabash Valley Coll.)         20       Walton, Kam       RHP       6-4       205       R/R       SO       SQ       Fort Worth, Texas (Cleburne HS)	24	Smith, Kyle	C/1B	6-0	205	R/R	JR	1V	WILMINGTON, N.C. (New Hanover HS/St. Johns River State Coll.)
35       Steinkamp, Arthur       LHP       6-0       175       L/L       JR*       3V       Los Alamos, N.M. (Los Alamos HS)         11       Stephens, Sean       OF       5-11       190       R/R       JR*       1V       Forney, Texas (Forney HS/Odessa Coll.)         19       Still, Justin       LHP       6-2       200       L/L       SO       1V       Chandler, Ariz. (Perry HS)         48       Strmiska, Jacob       RHP       6-3       190       R/R       JR       1V       Georgetown, Texas (Round Rock HS/Wabash Valley Coll.)         20       Walton, Kam       RHP       6-4       205       R/R       SO       SQ       Fort Worth, Texas (Cleburne HS)	30	Spenrath, Reed	1B/OF	6-5	230	L/R	JR*	TR	EL CAMPO, TEXAS (EL CAMPO HS/TEXAS A&M/CISCO COLL./TCU)
11       Stephens, Sean       OF       5-11       190       R/R       JR*       1V       Forney, Texas (Forney HS/Odessa Coll.)         19       Still, Justin       LHP       6-2       200       L/L       SO       1V       Chandler, Ariz. (Perry HS)         48       Strmiska, Jacob       RHP       6-3       190       R/R       JR       1V       Georgetown, Texas (Round Rock HS/Wabash Valley Coll.)         20       Walton, Kam       RHP       6-4       205       R/R       SO       SQ       Fort Worth, Texas (Cleburne HS)	42	STANFIELD, ALEC	RHP	6-1	185	R/R	JR	JC	Albuquerque, N.M. (Rio Rancho HS/South Mountain CC)
19     Still, Justin     LHP     6-2     200     L/L     SO     IV     Chandler, Ariz. (Perry HS)       48     Strmiska, Jacob     RHP     6-3     190     R/R     JR     IV     Georgetown, Texas (Round Rock HS/Wabash Valley Coll.)       20     Walton, Kam     RHP     6-4     205     R/R     SO     SQ     Fort Worth, Texas (Cleburne HS)	35	STEINKAMP, ARTHUR	LHP	6-0	175	L/L	JR*	3V	Los Alamos, N.M. (Los Alamos HS)
48         Strmiska, Jacob         RHP         6-3         190         R/R         JR         IV         Georgetown, Texas (Round Rock HS/Wabash Valley Coll.)           20         Walton, Kam         RHP         6-4         205         R/R         SO         SQ         Fort Worth, Texas (Cleburne HS)	11	STEPHENS, SEAN	OF	5-11	190	R/R	JR*	1V	Forney, Texas (Forney HS/Odessa Coll.)
48         Strmiska, Jacob         RHP         6-3         190         R/R         JR         IV         Georgetown, Texas (Round Rock HS/Wabash Valley Coll.)           20         Walton, Kam         RHP         6-4         205         R/R         SO         SQ         Fort Worth, Texas (Cleburne HS)				6-2	200	,			
20 Walton, Kam RHP 6-4 205 R/R SO SQ Fort Worth, Texas (Cleburne HS)						,			
						,			
	12	WEISSENBORN, CHASE		5-11	185	,		2V	

\*-INDICATES PLAYER UTILIZED EXTRA YEAR OF ELIGIBILITY DUE TO CORONAVIRUS PANDEMIC.

DIT	THERE (91)	
	Alec Stanfield	S S J S S S J J J J
Lef 16 19 23 31 32 35	Justin Still. Jaren Jackson Jack DeDonato	So J R-F F

<u>Cat</u>	CHERS (3)	<u> </u>
18	Jake HollandJr.	Fresh
24	Kyle SmithJr.	Soph
29	Caleb HerdFr.	Junic
		Senic
INF	ELDERS (9)	
3	Devon DixonJr.	HOME
5	Adrien MartinFr.	New
8	Konner KinkadeJr.	Texas
	Chase Weissenhern	Arizo

ssenborn	Jr.	Arizona
		Colorado
n		California
rath	Jr.	Washington
enberger	Sr.	Aruba
elix	Fr.	Florida
		Kentucky
		North Carolina

.Sr

.Jr

Jr.

.Sr.

Jr

#### OUTFIELDERS (5) 4 Deylan Pigford. 7 Jeffrey David... Sean Stephens. 15 Braydon Runion.. 34 Lenny Junior Ashby.

14 Akili Carris. 25 Justin Olsoi

30 Reed Spenr 33 Dylan Ditze 44 Dominic Fe

1.1.0.0111110111	
Sophomore	2
Junior	20
Senior	7
HOME STATE	
New Mexico	14
Texas	8
Arizona	6
Colorado	2
California	

BREAKDOWN nman

Aruba	
-lorida	
Kentucky	
North Carolina	



# UNIVERSITY OF NEW MEXICO 2023 BASEBALL



0.0

### **BATTING STREAKS** Consecutive Games W/Hit

### **PITCHING STREAKS** Consecutive Shutout Innings

	Consecutiv	e Games w/ Hit			consecutive	Shutout in	nings
	Active		2023 Long		Active		2023 Long
Gms.	Player	Start	Gms.	IP	Player	Start	IP
7	Dylan Ditzenberger	2/24/23	7	6.0	Isaac Gallegos	2/25/23	6.0
7	Braydon Runion	2/24/23	7	5.0	Riley Egloff	3/3/23	9.0
5	Jake Holland	2/24/23	5	3.2	Jacob Strmiska	5/8/22	0.0
5	Deylan Pigford	2/25/23	5	3.0	Justin Still	5/21/22	2.0
3	Justin Olson	3/4/23	4	2.1	Adolfo Iturralde	2/19/23	2.1
3	Chase Weissenborn	3/4/23	4	2.1	Arthur Steinkamp	5/19/22	2.0
2	Sean Stephens	3/4/23	2	2.1	Trent Dewyer	5/16/22*	1.2
1	Lenny Junior Ashby	3/5/23	9	2.0	Sebastian Kirchner	4/9/22*	0.0
1	Jeffrey David	3/5/23	3	1.2	Ben Baker-Livingston	2/24/23	1.2
1	Devon Dixon	3/5/23	3	1.0	Wil Bannister	3/4/23	2.0
1	Kyle Smith	3/5/23	2	0.0	Tristin Lively		6.0
1	Reed Spenrath	3/5/23	2	0.0	Jaren Jackson		4.0
1	Konner Kinkade	3/5/23	1	0.0	Terrell Hudson		3.0
0	Caleb Herd		2	0.0	Brian McBroom		2.0
0	Akili Carris		1	0.0	Jordan Martinez		1.2
0	Dominic Felix		0	0.0	Jack DeDonato		0.0
0	Adrien Martin		0	0.0	Matthew Dinae		0.0
				0.0	Junior Flores		0.0
				0.0	Brett Russell		0.0
				0.0	Alec Stanfield		0.0
*Indic	ates streak began durin	g career at prior team.		0.0	Kam Walton		0.0

\*Indicates streak began during career at prior team.

	Consecutive Ga	ames Reached	Base		<b>Consecutive Inn</b>	<u>ings, No Ef</u>	R Allowed
	Active		2023 Long		Active		2023 Long
Gms.	Player	Start	Gms.	IP	Player	Start	IP
25	Dylan Ditzenberger	4/20/22*	11	6.0	Isaac Gallegos	2/25/23	6.0
17	Lenny Junior Ashby	5/14/22	11	5.0	Riley Egloff	3/5/23	9.0
12	Deylan Pigford	5/28/22*	11	3.2	Jacob Strmiska	5/8/22	0.0
9	Braydon Runion	2/19/23	9	3.1	Adolfo Iturralde	5/10/22	2.1
8	Jake Holland	2/17/23	8	3.0	Justin Still	5/21/22	2.0
7	Devon Dixon	2/17/23	7	2.1	Arthur Steinkamp	5/19/22	2.0
7	Reed Spenrath	2/24/23	7	2.1	Trent Dewyer	5/16/22*	1.2
5	Kyle Smith	2/24/23	5	2.0	Sebastian Kirchner	4/9/22*	0.0
3	Chase Weissenborn	3/4/23	6	1.2	Ben Baker-Livingston	2/24/23	1.2
3	Justin Olson	3/4/23	4	1.0	Wil Bannister	3/4/23	2.0
2	Sean Stephens	3/4/23	2	0.0	Tristin Lively		6.0
1	Jeffrey David	3/5/23	7	0.0	Jaren Jackson		4.0
1	Konner Kinkade	3/5/23	3	0.0	Terrell Hudson		3.0
0	Caleb Herd		2	0.0	Brian McBroom		2.0
0	Akili Carris		1	0.0	Jordan Martinez		1.2
0	Dominic Felix		1	0.0	Jack DeDonato		0.0
0	Adrien Martin		0	0.0	Matthew Dinae		0.0
				0.0	Junior Flores		0.0
*India	ates streak began durin	g career at prior team.		0.0	Brett Russell		0.0
	0	- /		0.0	Alec Stanfield		0.0
1				1			

0.0

Kam Walton

\*Indicates streak began during career at prior team.







# Jordan Martinez



Pos: Pitcher CL: Freshman Ht: 5-11 Wt: 185 B/T: R/R Exp: HS Hometown: Albuquerque, N.M. - High School: Sandia ('22)

CAREER STATISTICS	<u>CAREER SINGLE-GAME BESTS</u>
MARTINEZ, Jordan           aar         avg gogs ab r         h         2b         hr         r         h         2b         hr         r         h         2b         hr         r         h         sig%         bb         hb         hr         r         h         2b         hr         r         h         2b         hr         r         h         2b         hr         r         h         2b         h         sb         att         po         a         fld%           023         .000         2-0         0	STAT         AMT.         DAT.           IP         3.0         3/4/2.           SO         0         -           ERA         12.00         3/4/2.           PITCHES         39         3/4/2.           PO         0         -
ear       era       wild       app       qs       cq       sho       sv       ip       h       r       er       bb       so       20       30       hr       bf       bavq       wp       hbp       bk       sfa       sha         023       21.00       0-0       2       0       0       00       0       30       6       7       7       2       0       1       16       .429       0	A 1 3/4/23 *Date of last occurrence if (multiple) *Minimum 2.0 IP to qualify for ERA
2023 New Mexico Basebali         Individual Game-by-Game for New Mexico (as of Mar 05, 2023)         #1 MARTINEZ, Jordan - 1 game (All games)         gene for New Mexico (as of Mar 05, 2023)         #1 MARTINEZ, Jordan - 1 game (All games)         gene for New Mexico (as of Mar 05, 2023)         (4/2023 ST. BONAVENTURE-1         p       0	2023 SERSON SIMGLE-GAME BESTSSTATAMT.DATEOPPONENTIP3.03/4/23St. BonaventurSO0ERA12.003/4/23St. BonaventurPITCHES393/4/23St. BonaventurPO0
ate Opponent GS IP H R ER BB SO 2B 3B HR WP BK HBP IBB Score W-L Sv ERA NP /19/2023 vs Oregon State 0.0 1 3 3 2 0 0 0 0 0 0 0 0 0 6-14 0-0 999.00 16 /12/2023 ST. BONAVENTURE-1 3.0 5 4 0 1 0 1 0 0 0 0 6-17 0-0 0 21.00 39 otals 0 3.0 6 7 7 2 0 1 0 1 0 0 0 0 14-31 0-0 0 21.00 -	A 1 3/4/23 St. Bonaventu *Date of last occurrence if multiple
	<b>2023 SEASON HIGHLIGHTS</b> -Threw a season-high 3.0 innings on March 4 against St. Bonaventure. -Made collegiate debut on Feb. 19 against Oregon State.
Inew mexico         STAT       OPPONENT         SAME       2/19/23       Oregon State         STAT       2/19/23       Oregon State         VIN	





#2

# TRISTIN LIVELY



Pos: PITCHER CL: SENIOR HT: 6-0 WT: 195 B/T: R/R EXP: 4v

2022 - New Mexico - Junior

2021 - New Mexico - Sophomore

2020 - New Mexico - Sophomore (COVID)


2019 - New Mexico - Freshman

HOMETOWN: LAS CRUCES, N.M. - HIGH SCHOOL: LAS CRUCES ('18)

# CAREER STATISTICS

								LIVE	ELY, 1	rist	in													
Year	avg	gp-gs	ab	r	h	2b	3b	hr	rbi	tb	slg%	bb	hbp	SO	gdp	ob%	sf	sh	sb-at		ро	а	е	fld%
2019	.000	0-0	0	0	0	0	0	0	0	0	.000	0	0	0	0	.000	0	0	0-0		2	0	0	1.000
2020	.000	0-0	0	0	C	0	0	0	0	0	.000	0	0	0	0	.000	0	0	0-0		0	1	0	1.000
2021	.000	0-0	0	0	C	0	0	0	0	0	.000	0	0	0	0	.000	0	0	0-0		3	1	0	1.000
2022	.000	7-7	0	0	C	0	0	0	0	0	.000.	0	0	0	0	.000	0	0	0-0		1	2	0	1.000
2023	.000	3-3	0	0	C	0	0	0	0	0	.000.	0	0	0	0	.000	0	0	0-0		0	0	1	.000
TOTAL	.000	10-10	0	0	C	0	0	0	0	0	.000	0	0	0	0	.000	0	0	0-0		6	4	1	.909
Year	era	W-	app	gs	cg	sho	SV	ip	h	r	er	bb	SO	2b	3b	hr		bf	bavg	wp	hbp	bk	sfa	sha
2019	7.32	1-1	11	4	0	0/0	0	19.2	19	18	16	24	17	3	0	1	1(	04	.253	2	4	0	0	1
2020	2.95	2-0	5	5	0	0/1	0	21.1	19	9	7	11	23	2	1	1	9	96	.232	2	0	0	3	C
2021	4.59	2-2	7	7	0	0/0	0	33.1	22	20	17	18	36	4	0	2	14	42	.186	4	5	0	0	1
2022	9.79	1-3	7	7	0	0/0	0	26.2	37	30	29	23	21	7	1	4	13	36	.343	6	4	0	1	C
2023	4.50	2-0	3	3	0	0/0	0	14.0	17	7	7	2	13	5	0	1	(	60	.309	1	2	0	1	C
TOTAL	5.95	8-6	33	26	0	0/1	0	115.0	114	84	76	78	110	21	2	9	5	38	.260	15	15	0	5	2

## 2023 GAME-BY-GAME STATISTICS



#### CAREER SINGLE-GAME BESTS

STAT	AMT.	DATE
IP	8.0	3/7/21
SO	11	3/7/21
ERA	0.00	(6)2/18/23
PITCHES	105	3/7/21
PO	1	3/6/22
А	1	3/27/22
*Date of last occurrence if (mo	ultiple)	

\*Minimum 2.0 IP to qualify for ERA

### 2023 SEASON SINGLE-GAME BESTS

<u>stat</u>	AMT.	DATE	<u>OPPONENT</u>
IP	6.0 (2)	2/25/23	Northern Colo.
SO	7	2/18/23	UCSB
ERA	0.00	2/18/23	UCSB
PITCHES	91	2/25/23	Northern Colo.
PO	0		
А	0		
*Date of las	st occur	rence if mul	tiple

### <u>2023 SEASON HIGHLIGHTS</u>

-Earned second win of the season on Feb. 25 with six strikeouts and no walks in 6.0 innings against Northern Colorado.

-Earned first win of the season on Feb. 18, going 6.0 shutout innings against UCSB.

-Had a season-high seven strikeouts on Feb. 18 against UCSB.



# DEVON DIXON

fld%

971

.971

18 .915

4 .986





Pos: Infielder CL: Junior HT: 6-1 WT: 165 B/T: R/R EXP: JC
2022 - Central Arizona College - Sophomore
2021 - Central Arizona College - Freshman
Hometown: Phoenix, Ariz. - High School: Mountain Pointe ('20)

**PRONUNCIATION** DEVV-in

	<b>CAREER STATISTICS</b>																					
								DI	XON,	Dev	on											
	avg	gp-gs	ab	r	h	2b	3b	hr	rbi	tb	slg%	bb	hbp	SO	gdp	ob%	sf	sh	sb-att	po	а	
L		55-55 48-48 10-7 10-7	168 125 26 26	43 21 12 12	56 31 10 10	10 13 3 3	0 0 0 0	5 1 2 2	42 21 10 10	81 47 19 19	.482 .376 .731 .731	21 12 7 7	7 1 0 0	43 35 5 5	4 4 1 1	.420 .310 .515 .515	4 4 0 0	4 1 0 0	6-11 4-5 0-0 0-0	75 229 13 13	119 44 21 21	

\* Statistics from prior team/school

Year

2021\*

2022\*

2023

All\*

TOTAL

### 2023 GAME-BY-GAME STATISTICS

#3 DIXON, Devon - 10 games (All games)

.304 113-110 319 76 97 26 0 8 73 147 .461 40 8 83 9 .387 8 5 10-16 317 184 23 .956

Date Opponent 2/17/2023 vs Oregon Stz 2/18/2023 vs Oregon Stz 2/20/2023 vs Minnesota 2/24/2023 NORTHERN ( 2/25/2023 NORTHERN ( 3/4/2023 ST. BONAVE 3/4/2023 ST. BONAVE 3/4/2023 ST. BONAVE 3/5/2023 ST. BONAVE Totals	ate * Barbara a te * COLORA * COLORA * NTURE * NTURE-1 * NTURE-2 *	Pos         AB           2b         4           2b         0           ss         0           2b/3b         5           2b/ss         4           2b/ss         4           2b/ss         2           2b/ss         2           2b/ss         2           2b/ss         2           2b/ss         2           2b/ss         2	R H 0 0 0 0 0 0 1 4 3 3 2 1 2 0 0 3 0 1 2 12 10	0 0 0 3 1 2	B 3B 0 0 0 0 0 0 0 0 0 0 0 0 0 0 0 0 0 0 0	HR BB 0 1 0 0 0 0 0 0 1 2 7	SB CS 0 0 0 0 0 0 0 0 0 0 0 0 0 0 0 0 0 0 0		AC SF 0	GDP 0 0 0 0 1 0 0 0 0 0 0 0 0 0 1	K PO 4 2 0 0 0 0 0 0 0 0 2 0 0 0 0 0 0 0 0 0	A 2 1 0 3 2 3 3 3 0 3 3 4 21	Avg .000 .000 .143 .333 .375 .385 .385
<u> </u>	IEW MEXICO		<u>Careel</u>	<u>i Firs</u>	<u>575</u>		<u>over</u> i	<u>ALL</u>					
STAT GAME START AT-BAT RUN HIT DOUBLE TRIPLE	DATE 2/17/23 2/17/23 2/17/23 2/24/23 2/20/23 2/24/23	Ore Ore Ore Northern	PPOINEIIT gon State gon State Colorado Minnesota Colorado	STAT GAMI STAR AT-BA RUN HIT DOUE TRIPL			001 2/3/ 2/3/ 2/3/ 2/3/ 2/3/ 2/13/		Colo. N Colo. N Colo. N Colo. N	OPPOI lorther lorther lorther lorther lorther Sat Lak	n CC n CC n CC n CC		
HOME RUN RBI	2/24/23 2/24/23		Colorado Colorado	HOMI RBI						lorther lorther			

	CAREER S	SINGLE-GA	ime be	<u>'STS</u>
	new	MEXICO	0	VERALL
<u>Stat</u>	AMT.	DATE	AMT.	DATE
AB	5	2/24/23	6	6/2/21
R	4	2/24/23	4	2/24/23
Н	3	2/24/23	4 (2)	3/17/22
RBI	3 (2)	3/5/23	4 (3)	3/17/22
2B	2	2/24/23	2 (2)	2/24/23
3B	0		0	
HR	1 (2)	3/5/23	1 (8)	3/5/23
BB	3	3/4/23	3	3/4/23
SB	0		1 (10)	3/28/22
PO	3	3/3/23	16	4/12/22
А	4	3/5/23	6	6/3/21
*Date	of last occur	rrence if (mu	ltiple)	

5TOT	<u>amt.</u>	DATE	<u>GAME BESTS</u> OPPONENT
AB	5	2/24/23	Northern Colo.
R	4	2/24/23	Northern Colo.
н	3	2/24/23	Northern Colo.
RBI	3 (2)	3/5/23	St. Bonaventure
2B	2	2/24/23	Northern Colo.
3B	0		
HR	1 (2)	3/5/23	St. Bonaventure
BB	3	3/4/23	St. Bonaventure
SB	0		
PO	3	3/3/23	St. Bonaventure
А	4	3/5/23	St. Bonaventure
*Date of	last occu	rrence if mult	iple

#### <u>2023 SEASON HIGHLIGHTS</u>

-Drew a career-high three walks on March 4 against St. Bonaventure. -Scored a career-high four runs on Feb. 24 against Northern Colo., & hit first HR in a Lobo uniform. -Collected first hit as a Lobo on Feb.

20 against Minnesota. -Made UNM debut on Feb. 17 against Oregon State.





PRONUNCIATION

DAY-lin

#4

# DEYLAN PIGFORD



Pos: Outfielder CL: Senior HT: 5-11 WT: 170 B/T: L/R Exp: TR

**2022** - CAL STATE FULLERTON - JUNIOR

**2021** - CAL STATE FULLERTON - SOPHOMORE

2020 - MIDLAND COLLEGE - SOPHOMORE (COVID)

2019 - MIDLAND COLLEGE - FRESHMAN

HOMETOWN: FARMINGTON, N.M. - HIGH SCHOOL: PIEDRA VISTA ('18)

## CAREER STATISTICS

								PIG	FORI	D, De	eylan												
Year	avg	gp-gs	ab	Г	h	2b	3b	hr	rbi	tb	slg%	bb	hbp	SO	gdp	ob%	sf	sh	sb-att	po	а	e	fld%
2019*	.287	50-50	174	45	50	9	2	4	27	75	.431	28	4	47	0	.392	3	1	5-5	80	2	7	.921
2020*	.361	19-19	72	30	26	6	2	4	17	48	.667	10	2	9	0	.452	0	0	3-3	35	3	2	.950
2021*	.277	45-45	130	19	36	12	1	3	18	59	.454	10	3	33	0	.340	1	5	2-3	62	6	3	.958
2022*	.230	31-31	61	3	14	1	0	1	4	18	.295	1	0	22	1	.242	0	5	1-1	33	1	2	.944
2023	.421	11-11	38	17	16	3	2	0	5	23	.605	7	1	7	0	.522	0	0	2-2	23	1	0	1.000
TOTAL	.421	11-11	38	17	16	3	2	0	5	23	.605	7	1	7	0	.522	0	0	2-2	23	1	0	1.000
All*	.299	156-156	475	114	142	31	7	12	71	223	.469	56	10	118	1	.382	4	11	13-14	233	13	14	.946

\* Statistics from prior team/school

## 2023 GAME-BY-GAME STATISTICS

#### #4 PIGFORD, Deylan - 11 games (All games) SF 0 0 0 0 2B 0 0 HR 0 0 SAC 0 0 GDP 0 0 PO 2 1 Date Opponenti 2/17/2023 vs Oregon State 2/18/2023 vs UC Santa Barbara 2/19/2023 vs Oregon State 2/20/2023 vs Minnesota 2/24/2023 NORTHERN COLORA 2/25/2023 NORTHERN COLORA 2/25/2023 NORTHERN COLORA 2/25/2023 NORTHERN COLORA AR DRI 3B BB HRP Avg .500 .429 .300 .333 .368 .350 .375 .414 .406 .400 .421 0000 0 0000 \*of/of \*of \*of \*of \*of \*of/of \*of/of 333 Ō 10 000021 02 22 0 0 0 0 Ő 54 0 0 0 3 0 0 0 0 0 3 000 0 2 2 Ŏ 000 Ő Ŏ 32 0000000 1 2/23/2/23 NORTHERN COLORA 3/3/2023 ST. BONAVENTURE 3/4/2023 ST. BONAVENTURE-1 3/4/2023 ST. BONAVENTURE-2 3/5/2023 ST. BONAVENTURE Totals Ŏ 050 53 2 3 1 0 1 0 1 1 0 0 0 0 0 0 \*of \*of 11gs 2 Ó 0 0 0 0 3 1 1 0 0 0

CAREER SINGLE-GAME BESTS OVERALL NEW MEXICO STAT AMT. DATE DATE 3/3/23 5/7/21 AB 5 (2) 7 R 3/5/23 3/27/21 3 4 (2) Н 3 3/3/23 4 3/11/20 3/5/23 4/19/19 RBI 6 2 2B 1 (3) 3/5/23 2 (3) 4/16/21 3B 3/5/23 1(3) 3/5/23 1(2) 4/19/19 HR 0 2 BB 2 2/25/23 3 (2) 5/4/19 SB 3/3/23 1(2) 3/3/23 1 (13) PO 5 3/4/23 8 3/22/19 3/4/23 2 2/29/20 А 1 \*Date of last occurrence if (multiple)

202	3 SEASI	on single	GAME BESTS
STAT	AMT.	DATE	<u>OPPONENT</u>
AB	5 (2)	3/3/23	St. Bonaventure
R	3	3/5/23	St. Bonaventure
Н	3	3/3/23	St. Bonaventure
RBI	2	3/5/23	St. Bonaventure
2B	1 (3)	3/5/23	St. Bonaventure
3B	1 (2)	3/5/23	St. Bonaventure
HR	0		
BB	2	2/25/23	Northern Colo.
SB	1 (2)	3/3/23	St. Bonaventure
PO	5	3/4/23	St. Bonaventure
А	1	3/4/23	St. Bonaventure
*Date of	last occu	rrence if mult	iple

### <u>2023 SEASON HIGHLIGHTS</u>

-Reached base in first 11 games of Lobo career (active streak). -Had a season-high five putouts on March 4 against St. Bonaventure. -Hit a triple in first-career at-bat as a Lobo on Feb. 17 against Oregon State.

#### CAREER FIRSTS

	<u>new mexico</u>			<u>overall</u>	
STAT	DATE	<i>OPPONENT</i>	STAT	DATE	<b>OPPONENT</b>
GAME	2/17/23	Oregon State	GAME	1/31/20	McLennan CC
START	2/17/23	Oregon State	START		
AT-BAT	2/17/23	Oregon State	AT-BAT		
RUN	2/17/23	Oregon State	RUN	1/31/20	
HIT	2/17/23	Oregon State	HIT	1/31/20	
DOUBLE	2/20/23	Minnesota	DOUBLE		
TRIPLE	2/17/23	Oregon State	TRIPLE	2/14/20	
HOME RUN			HOME RUN	2/14/20	
RBI	2/25/23	Northern Colorado	RBI		
STOLEN BASE	2/25/23	Northern Colorado	STOLEN BASE		
RUN HIT DOUBLE TRIPLE HOME RUN RBI STOLEN BASE WALK OFF			WALK OFF		





#5



# Adrien martin



# 2023 GAME-BY-GAME STATISTICS

**CAREER STATISTICS** 

	<u>CAREER SINGLE-GAME BESTS</u>										
<u>Stat</u>		AMT.	DATE								
AB		0									
R		0									
Н		0									
RBI		0									
2B		0									
3B		0									
HR		0									
BB		0									
SB		0									
PO		0									
А		0									
*Date	*Date of last occurrence if (multiple)										



<u>2023 SEASON HIGHLIGHTS</u>







# BRIAN MCBROOM

#6


Pos: Pitcher CL: Junior HT: 6-0 WT: 180 B/T: R/R EXP: 1v 2022 - New Mexico - Sophomore 2021 - Howard College - Freshman Hometown: Oakley, Calif. - High School: Freedom ('20)

	CAREER STATISTICS																						
								MCB	ROO	M, B	rian												
Year	avg	gp-gs	ab	r	h	2b	3b	hr	rbi	tb	slg%	bb	hbp	SO	gdp	ob%	sf :	sh sb-a	tt	ро	а	е	fld%
2021*	.000	0-0	0	0	0	0	0	0	0	0	.000	0	0	0	0	.000	0	0 0-0	)	1	1	0	1.000
2022	.000	17-0	0	0	0	0	0	0	0	0	.000	0	0	0	0	.000	0	0 0-0	)	5	3	0	1.000
2023	.000	4-0	0	0	0	0	0	0	0	0	.000	0	0	0	0	.000	0	0 0-0	)	0	1	0	1.000
TOTAL	.000	21-0	0	0	0	0	0	0	0	0	.000	0	0	0	0	.000	0	0 0-0	)	5	4	0	1.000
All*	.000	21-0	0	0	0	0	0	0	0	0	.000	0	0	0	0	.000	0	0 0-0	)	6	5	0	1.000
Year	era	w-l	app	gs	cg	sho	SV	ip	o h		r er	bb	) SO	2b	3b	hr	bi	bavg	wp	hbp	bk	sfa	sha
2021*	12.91	0-0	4	0	0	0/0	0	7.2	2 13	1	1 11	5	i 7	0	0	1	0	.591	0	0	0	0	0
2022	6.23	2-2	17	0	0	0/1	3	39.0	) 52	34	4 27	10	28	12	3	5	184	.321	3	9	0	2	. 1
2023	6.30	0-0	4	0	0	0/0	2	10.0	) 12		97	' 1	10	4	0	1	46	.300	0	3	1	0	2
TOTAL	6.24	2-2	21	0	0	0/1	5	49.0	64	43	3 34	11	38	16	3	6	230	.317	3	12	1	2	3
All*	7.15	2-2	25	0	0	0/1	5	56.2	2 77	54	4 45	16	6 45	16	3	7	230	.344	3	12	1	2	3

CA.	REER S	INGLE-GAI	ne Bes	575								
	NEW MEXICO OVERALL											
<u>Stat</u>	AMT.	DATE	AMT.	DATE								
IP	4.0 (2)	2/17/23	4.0 (2)	2/17/23								
SO	6	2/17/23	6	2/17/23								
ERA	0.00 (4)	2/17/23	0.00 (	4)2/17/23								
PITCHES	61	4/2/22	61	4/2/22								
PO	2	3/13/22	2	3/13/22								
А	1 (2)	2/20/23	1 (3)	2/20/23								
*Date of la	st occurr	ence if (multi	iple)									
*Minimum	20 IP to	qualify for FR	24									

\* Statistics from prior team/school

## 2023 GAME-BY-GAME STATISTICS



#### 2023 SEASON SINGLE-GAME BESTS

STAT	AMT.	DATE	<u>OPPONENT</u>
IP	4.0	2/17/23	Oregon State
SO	6	2/17/23	Oregon State
ERA	0.00	2/17/23	Oregon State
PITCHES	60	2/17/23	Oregon State
PO	0		
А	1	2/20/23	Minnesota
*Date of la	st occu	rrence if mult	iple

#### <u>2023 SEASON HIGHLIGHTS</u>

-Earned second save of the season on Feb. 25, throwing final three frames against Northern Colorado. -Earned first save of the season on Feb. 17, with a career-high six strikeouts in a career-high four innings against No. 23 Oregon State.







# JEFFREY DAVID

Pos: Utility CL: Junior HT: 6-2 WT: 205 B/T: R/R EXP: 1v 2022 - New Mexico - Sophomore 2021 - Dallas Baptist University - Freshman 2020 - Dallas Baptist University - Freshman (COVID) Hometown: Georgetown, Texas - High School: Georgetown ('19)

2022 Mountain West 2nd-Team All-Conference

## CAREER STATISTICS

								DA	AVID	. Jeff	rey												
Year	avg	gp-gs	ab	r	h	2b	3b	hr	rbi	tb	slg%	bb	hbp	SO	gdp	ob%	sf	sh	sb-att	ро	а	e	fld%
2020*	.351	15-15	57	10	20	4	0	2	15	30	.526	1	1	12	0	.367	1	0	2-2	26	27	1	.981
2021*	.170	39-16	47	8	8	1	1	0	2	11	.234	9	2	19	1	.328	0	2	4-4	39	0	2	.951
2022	.316	52-51	209	40	66	14	4	4	37	100	.478	19	4	43	1	.384	0	0	5-7	122	6	4	.970
2023	.319	11-11	47	10	15	3	3	1	17	27	.574	5	1	8	1	.382	2	0	2-2	23	14	2	.949
TOTAL	.316	63-62	256	50	81	17	7	5	54	127	.496	24	5	51	2	.383	2	0	7-9	145	20	6	.965
All*	.303	117-93	360	68	109	22	8	7	71	168	.467	34	8	82	3	.373	3	2	13-15	210	47	9	.966

\* Statistics from prior team/school

### 2023 GAME-BY-GAME STATISTICS

			#7 D	AVIE	), Jeff	rey -	11 ga	ames	(All	game	es)									
Date Opponent 2/17/2023 vs Oregon State 2/18/2023 vs UC Santa Barbara 2/19/2023 vs Oregon State	Pos *of *2b/of *2b	AB 6 3	R 0 1	H 1 0 2	RBI 2 0 3	2B 0 0	3B 0 0	HR 0 0	BB 0 1	SB 1 0	CS O O	HBP S 0 0	SAC 0 0	SF 0 0	GDP 0 0	К 1 1	PO 3 2	A 0 2 4	E 0 0	Avg .167 .111 .250
2/20/2023 vs Minnesota 2/24/2023 NORTHERN COLORA 2/25/2023 NORTHERN COLORA	*of/of *of/of *2b	5 7 3	031	350	060	0 1 0	0 1 0	000	1 0 2	0 0 1	0000	0	0000	0	000	1 1 2	631	1 0 1	000	.353 .458 .407
2/25/2023 NORTHERN COLORA 3/3/2023 ST. BONAVENTURE 3/4/2023 ST. BONAVENTURE-1 3/4/2023 ST. BONAVENTURE-2	*of *of/of *2b *of/of	3 5 4 4	0	1	3 1 0	0 1 0	1 0 0	0	0	0	0	1 0 0	000	000	0	1	1 0 2	0	0 2 0	.400 .371 .333 .302
3/4/2023 ST. BONAVENTURE <u>3/5/2023 ST. BONAVENTURE</u> Totals	*of/of 11as	4	2 10	2 15	1	1	1	0	1	0	0	0	0	0	1	0	2	0	0	.302 .319 .319

<b>[</b>	AREER .	<u>SINGLE-GA</u>	ime be	<u>STS</u>
	ПЕЦ	I MEXICO	0	VERALL
<u>Stat</u>	AMT.	DATE	AMT.	<u>DATE</u>
AB	7	2/24/23	7	2/24/23
R	3 (3)	2/24/23	3 (4)	2/24/23
Н	5 (2)	2/24/23	5 (2)	2/24/23
RBI	6	2/24/23	6	2/24/23
2B	2 (2)	3/27/22	2 (2)	3/27/22
3B	1 (7)	3/5/23	1 (8)	3/5/23
HR	1 (5)	2/19/23	1 (7)	2/19/23
BB	3	2/25/22	3	2/25/22
SB	1 (7)	2/25/23	1 (13)	2/25/23
PO	7 (2)	5/20/22	7 (2)	5/20/22
А	6	3/4/23	6	3/4/23
*Data of	last occu	rranca if (mu	ltip(a)	

202	<u>3 SEHS</u>	<u> </u>	<u>-GAME BESTS</u>
<u>stat</u>	AMT.	DATE	<u>OPPONENT</u>
AB	7	2/24/23	Northern Colo.
R	3	2/24/23	Northern Colo.
Н	5	2/24/23	Northern Colo.
RBI	6	2/24/23	Northern Colo.
2B	1 (3)	3/5/23	St. Bonaventure
3B	1 (3)	3/5/23	St. Bonaventure
HR	1	2/19/23	Oregon State
BB	2	2/25/23	Northern Colo.
SB	1 (2)	2/25/23	Northern Colo.
PO	6	2/20/23	Minnesota
А	6	3/4/23	St. Bonaventure
*Date of	last occu	rrence if mult	tiple

<u>2023 SEASON HIGHLIGHTS</u>

-Had a career-high six assists on March 4 against St. Bonaventure. -Had career-highs of 7 AB, 5 H, 6 RBIs on Feb. 24 against Northern Colorado,

coming a home run shy of hitting for the cycle.

-Hit first home run of the year on Feb. 19 against Oregon State.

CAR	REER	FIR.	<b>STS</b>

	<u>new mexico</u>			<u>overall</u>	
STAT	DATE	<i>OPPONENT</i>	STAT	DATE	<i>OPPONENT</i>
GAME START AT-BAT RUN	2/18/22 2/18/22 2/18/22 2/18/22 2/18/22	Oregon State Oregon State Oregon State Gonzaga	GAME START AT-BAT RUN	2/15/20 2/15/20 2/15/20 2/15/20 2/15/20	South Dakota State South Dakota State South Dakota State South Dakota State
HIT DOUBLE TRIPLE	2/18/22 2/18/22 3/27/22	Oregon State Gonzaga Air Force	HIT DOUBLE TRIPLE	2/15/20 2/23/20 4/18/21	South Dakota State North Carolina Air Force
HOME RUN RBI STOLEN BASE WALK OFF	2/20/22 2/19/22 2/19/22 4/19/22	Oregon State Gonzaga Gonzaga Texas Tech	HOME RUN RBI STOLEN BASE WALK OFF		South Dakota State South Dakota State Arkansas State Texas Tech







# Konner Kinkade

Pos: Infielder CL: Junior Ht: 5-10 Wt: 190 B/T: R/R Exp: TR
2022 - Orange Coast College - Sophomore
2021 - Cal State Bakersfield - Freshman
2020 - Cal State Bakersfield - Freshman (COVID)

HOMETOWN: PULLMAN, WASH. - HIGH SCHOOL: PULLMAN ('19)

**PRONUNCIATION** kin-KADE

KINKADE Konner

								IN IN	VIDL	_, NU	//IIIG												
Year	avq	qp-qs	ab	r	h	2b	3b	hr	rbi	tb	slg%	bb	hbp	SO	qdp	ob%	sf	sh	sb-att	po	а	e	fld%
2020*	.000	2-1	6	0	0	0	0	0	0	0	.000	0	0	2	0	.000	0	0	0-0	1	1	1	.667
2021*	.227	15-2	22	4	5	1	0	0	2	6	.273	3	2	5	0	.370	0	0	0-0	2	0	0	1.000
2022*	.283	30-30	99	17	28	9	2	0	9	41	.414	10	2	16	2	.354	2	1	0-3	107	36	3	.979
2023	.556	9-0	9	3	5	2	0	0	1	7	.778	4	0	1	0	.692	0	0	0-0	5	5	1	.909
TOTAL	.556	9-0	9	3	5	2	0	0	1	7	.778	4	0	1	0	.692	0	0	0-0	5	5	1	.909
All*	.279	56-33	136	24	38	12	2	0	12	54	.397	17	4	24	2	.371	2	1	0-3	115	42	5	.969

\* Statistics from prior team/school

### 2023 GAME-BY-GAME STATISTICS

Date 2/19/2023	Opponent vs Oregon State	Pos ph	AB 1	R 0	H 0	RBI 0	2B 0	3B 0	HR 0	BB 0	SB 0	CS 0	HBP 3	SAC 0	SF (	GDP 0	К 1	PO 0	A 0	E 0	Avg .000
2/20/2023	vs Minnesota	pr/2b	1	0	0	0	0	0	0	0	0	0	0	0	0	0	0	1	0	0	.000
	NORTHERN COLORA	ph/2b	2	2	2	1	1	0	0	1	0	0	0	0	0	0	0	0	1	0	.500
	NORTHERN COLORA	ph/dh	1	0	0	0	0	0	0	1	0	0	0	0	0	0	0	0	0	0	.400
2/25/2023	NORTHERN COLORA	2b/of	2	0	2	0	1	0	0	0	0	0	0	0	0	0	0	3	1	0	.571
3/3/2023	ST. BONAVENTURE	ph/2b	0	0	0	0	0	0	0	1	0	0	0	0	0	0	0	0	0	0	.571
3/4/2023	ST. BONAVENTURE-1	ph/of	0	1	0	0	0	0	0	1	0	0	0	0	0	0	0	0	0	0	.571
3/4/2023	ST. BONAVENTURE-2	ph/2b	1	0	Ó	0	Ó	Ó	Ó	0	0	0	0	Ó	0	Ó	Ó	0	2	1	.500
3/5/2023	ST. BONAVENTURE	2b	1	0	1	0	0	0	Ó	0	0	0	0	0	0	Ó	0	1	1	0	.556
Totals		0qs	9	3	5	1	2	0	0	4	0	0	0	0	0	0	1	5	5	1	.556

#8 KINKADE, Konner - 9 games (All games)

	CHIICCH .	JIII GCC-G		<u></u>
	пеш	MEXICO	0	VERALL
<u>Stat</u>	AMT.	DATE	AMT.	<u>DATE</u>
AB	2 (2)	2/25/23	5 (4)	2/25/22
R	2	2/24/23	3	4/26/22
Н	2 (2)	2/25/23	2 (11)	2/25/23
RBI	1	2/24/23	2	4/23/22
2B	1 (2)	2/25/23	1 (12)	2/25/23
3B	0		1 (2)	4/8/22
HR	0		0	
BB	1 (4)	3/4/23	2 (2)	4/13/22
SB	0		0	
PO	3	2/25/23	10 (2)	4/8/22
А	2	3/4/23	6	2/15/22
*Date	of last occur	rrence if (m	ultiple)	

CORFER SINGLE.GOME RESTS

<u>amt.</u>	DATE	<u>OPPONENT</u>
2 (2)	2/25/23	Northern Colo.
2	2/24/23	Northern Colo.
2 (2)	2/25/23	Northern Colo.
1	2/24/23	Northern Colo.
1 (2)	2/25/23	Northern Colo.
0		
0		
1 (4)	3/4/23	St. Bonaventure
0		
3	2/25/23	Northern Colo.
2	3/4/23	St. Bonaventure
	2 (2) 2 2 (2) 1 1 (2) 0 0 1 (4) 0 3	2 (2)       2/25/23         2       2/24/23         1       2/25/23         1 (2)       2/25/23         0          1 (4)       3/4/23         0          3       2/25/23

### 2023 SEASON HIGHLIGHTS

-Had first hit, RBI, and double in a Lobo uniform on Feb. 24 against Northern Colorado.

-Made Lobo debut on Feb. 19 against Oregon State.

ET	CIDC	CD	DE	гп
		EN	nc	
	rin	EN	nc	LH

	new mexico	2		<u>overall</u>	
STAT	DATE	<i>OPPONENT</i>	STAT	DATE	<i>OPPONENT</i>
GAME START	2/19/23	Oregon State 	GAME START	3/2/20 3/7/20 3/2/20	Holy Cross Santa Clara
AT-BAT RUN	2/19/23 2/24/23	Oregon State Northern Colorado	AT-BAT RUN	3/2/20 2/27/21	Holy Cross Fresno State
HIT DOUBLE	2/24/23 2/24/23 2/24/23	Northern Colorado Northern Colorado	HIT DOUBLE	2/28/21 5/30/21	Fresno State UCSB
TRIPLE	2/24/25		TRIPLE		Southwestern
HOME RUN RBI	2/24/23	 Northern Colorado	HOME RUN RBI		 Fresno State
STOLEN BASE WALK OFF		Ξ.	STOLEN BASE WALK OFF		 Sacramento City Coll.





PRONUNCIATION

DOO-yur

# TRENT DEWYER



Pos: Pitcher CL: Senior HT: 5-10 WT: 180 B/T: R/R Exp: TR

2022 - Kansas Wesleyan University - Junior

2021 - Kansas Wesleyan University - Sophomore

2020 - LUNA COMMUNITY COLLEGE - SOPHOMORE (COVID)

2019 - LUNA COMMUNITY COLLEGE - FRESHMAN

Hometown: Albuquerque, N.M. - High School: Atrisco Heritage ('18)

	CAREER STATISTICS	CAREER SINGLE-GAME BESTS New Mexico Overall						
Year 2019* 2021* 2023 TOTAL All* Year 2019* 2021* 2022* 2022* 2022* 2023 TOTAL All*	DEWYER, Trent           avg         gp-gs         ab         r         h         2b         3b         hr         rbit         bb         hbp         so         gdp         ob%         sf         sh         sb-att         po         a         e         fld%           000         4-0         4         0         0         0         0         1         0         0000         2         0         3         0 </th <th>STAT         AMT.         DATE         AMT.         DATE           IP         1.2         3/4/23         N/A            SO         0          N/A            ERA         0          N/A            PITCHES         17         3/4/23         N/A            PO         0          N/A            A         0          N/A            *Date of last occurrence if (multiple)         *         *         *</th>	STAT         AMT.         DATE         AMT.         DATE           IP         1.2         3/4/23         N/A            SO         0          N/A            ERA         0          N/A            PITCHES         17         3/4/23         N/A            PO         0          N/A            A         0          N/A            *Date of last occurrence if (multiple)         *         *         *						
* Statistics from prior Date Opponn 3/4/2023 ST. Br Totals	team/school           good Gamme.by.Gamme statustics           #9 DEWYER, Trent - 1 appearance (All games)           ent         GS         IP         H         R         BB         SO         2B         3B         H         WH         SV         ERA         NP           ONAVENTURE-1         GS         IP         H         R         BB         SO         2B         3B         H         WH         SV         ERA         NP           ONAVENTURE-1         GS         IP         H         R         B         SO         2B         SB         H         N         COLSPANE         SUM         SO         COLSPANE         SUM         SO         COLSPANE         SUM         SO         COLSPANE         SUM         SUM         SUM         SUM <th colspan="6" s<="" t<="" th=""><th>2023 SEASON SINGLE-GAME BESTSSTATAMIT.DATEOPPONENTIP1.23/4/23St. BonaventureSO0ERA0.003/4/23St. BonaventurePITCHES173/4/23St. BonaventurePO0A0*Date of last occurrence if multiple</th></th>	<th>2023 SEASON SINGLE-GAME BESTSSTATAMIT.DATEOPPONENTIP1.23/4/23St. BonaventureSO0ERA0.003/4/23St. BonaventurePITCHES173/4/23St. BonaventurePO0A0*Date of last occurrence if multiple</th>						2023 SEASON SINGLE-GAME BESTSSTATAMIT.DATEOPPONENTIP1.23/4/23St. BonaventureSO0ERA0.003/4/23St. BonaventurePITCHES173/4/23St. BonaventurePO0A0*Date of last occurrence if multiple
		<b>2023 SEASON HIGHLIGHTS</b> -Made Lobo debut with 1 2/3 shutout innings against St. Bonaventure on March 4.						
STAT GAME START WIN LOSS SAVE STRIKEOUT CG SHUTOUT	CAREER FIRSTS NEW MEXICO DOTE OPPONENT 3/4/23 St. Bonaventure 							





PRONUNCIATION

EGG-loff

#10

# **RILEY EGLOFF**




Pos: Pitcher CL: Senior HT: 6-5 WT: 215 B/T: R/R Exp: 2v 2022 - New Mexico - Junior 2021 - New Mexico - Sophomore 2020 - Yavapai College - Sophomore (COVID) 2019 - Yavapai College - Freshman

HOMETOWN: LITTLETON, COLO. - HIGH SCHOOL: HERITAGE ('18)

### CAREER STATISTICS

								EGL	.OFF,	, Rile	ey													
Year	avg	gp-gs	ab	r	h	2b	3b	hr	rbi	tb s	slg%	bb	hbp	SO	gdp	ob%	sf	sh	sb-att		po	а	е	fld%
2019*	.000	23-3	0	0	0	0	0	0	0	0	.000	0	0	0	0	.000	0	0	0-0		0	8	3	.727
2020*	.000	7-6	0	0	0	0	0	0	0	0	.000	0	0	0	0	.000	0	0	0-0		3	4	2	.778
2021	.000	0-0	0	0	0	0	0	0	0	0	.000	0	0	0	0	.000	0	0	0-0		4	4	0	1.000
2022	.000	15-9	0	0	0	0	0	0	0	0	.000	0	0	0	0	.000	0	0	0-0		2	2	0	1.000
2023	.000	3-3	0	0	0	0	0	0	0	0	.000	0	0	0	0	.000	0	0	0-0		2	3	0	1.000
TOTAL	.000	18-12	0	0	0	0	0	0	0	0	.000	0	0	0	0	.000	0	0	0-0		8	9	0	1.000
All*	.000	48-21	0	0	0	0	0	0	0	0	.000	0	0	0	0	.000	0	0	0-0		11	21	5	.865
Year	era	w-l	app	qs	cg	sho	SV	ip	h	г	er	bb	SO	2b	3b	hr		bf	bavg	wp	hbp	bk	sfa	i sha
2019*	2.40	3-3	23	3	1	1/0	4	48.2	49	28	13	17	36	0	0	2		0 99	.000	2	4	0	0	0
2020*	2.18	3-2	7	6	1	0/0	0	33.0	35	23	8	8	37	0	0	3		0 99	.000.	0	1	0	0	0
2021	9.00	1-2	15	2	0	0/0	0	34.0	58	35	34	10	31	11	6	5	16	67	.384	1	2	0	4	0
2022	6.90	6-5	15	9	0	0/2	0	61.1	92	57	47	18	52	18	1	9	30	)2	.339	5	6	1	4	3
2023	2.65	3-0	3	3	0	0/0	0	17.0	13	5	5	2	20	1	1	2	6	67	.206	1	1	0	0	) 1
TOTAL	6.89	10-7	33	14	0	0/2	0	112.1	163	97	86	30	103	30	8	16	53	36	.336	7	9	1	8	4
All*	4.96	16-12	63	23	2	1/2	4	194.0	247	148	107	55	176	30	8	21	53	20	.509	9	14	4	8	4

# 2023 GAME-BY-GAME STATISTICS



		Ŧ	#10 E	EGLC	)FF, F	Riley	- 3 ap	peara	nces	(All g	james	)							
ate Opponent 17/2023 vs Oregon State 124/2023 NORTHERN COLORA 13/2023 ST. BONAVENTURE otals	GS * * 3	5.0 5.0 7.0 17.0	H 5 1 7 13	R 1 0 4 5	ER 1 0 4 5	BB 1 1 0 2	SO 7 8 5 20	2B 0 1	3B 0 1	HR 1 0 1 2	WP 0 1 0	BK 0 0 0	HBP 0 1 0	IBB 0 0 0	Score 7-2 30-1 14-4 51-7	₩-L 1-0 2-0 <u>3-0</u> 3-0	Sv 0 0 0	ERA 1.80 0.90 2.65 2.65	NP 90 62 93

# CONCECR FIRSTS DEW MEXICO OVERALL STAT OPPONENT GAME 2/20/21 Oregon State STAT DATE OPPONENT GAME 2/20/21 Oregon State START 2/3/19 Central Arizona Coll. VIN 5/16/21 Utah Valley WIN 2/9/19 Phoenix Coll. LOSS 3/6/21 UNLV LOSS 2/19/19 Phoenix Coll. STRIKEOUT 2/20/21 Oregon State STRIKEOUT 2/3/19 Pima CC STRIKEOUT 2/20/21 Oregon State STRIKEOUT 2/3/19 Central Arizona Coll. SHUTOUT SHUTOUT 4/27/19 Eastern Arizona Coll.

<u>CA</u>	<u>REER</u>	SINGLE-GA	me B	ESTS
	llEl	U MEXICO		OVERALL
<u>Stat</u>	AMT.	DATE	AMT.	<u>DATE</u>
IP	8.0	3/18/22	8.0	3/18/22
SO	9	3/18/22	9	3/18/22
ERA	0.00	(5)2/24/23	0.00	(15)2/24/23
PITCHES	112	5/7/22	112	5/7/22
PO	1 (8)	3/3/23	2	2/21/20
А	2 (2)	3/3/23	2 (2)	3/3/23
*Date of la	st occi	urrence if (mult	iple)	
*Minimum	2.0 IP	to qualify for E	RA	

<u>2023</u>	SEASI	on single	GAME BESTS
<u>Stat</u>	AMT.	DATE	OPPONENT
IP	7.0	3/3/23	St. Bonaventure
SO	8	2/24/23	Northern Colo.
ERA	0.00	2/24/23	Northern Colo.
PITCHES	93	3/3/23	St. Bonaventure
PO	1 (2)	3/3/23	St. Bonaventure
А	2	3/3/23	St. Bonaventure

\*Date of last occurrence if multiple

### 2023 SEASON HIGHLIGHTS

-Earned third consecutive win on March 3, throwing a season-high 7.0 innings against St. Bonaventure. -Named MW Pitcher of the Week for second consecutive week, after shutting out Northern Colorado over five innings on Feb. 24.

-Named MW Pitcher of the Week after leading the Lobos to a win against No. 23 Oregon State on Feb. 17.





#1

OVERALL



# SEAN STEPHENS



## CAREER STATISTICS

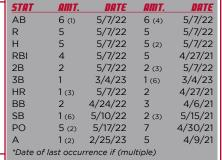
							PHE	NS, S	Sean														
Year	avg	gp-gs	ab	ſ	h	2b	3b	hr	rbi	tb	slg%	bb	hbp	SO	gdp	ob%	sf	sh	sb-att	po	а	e	fld%
2020*	.414	22-22	70	25	29	3	3	1	20	41	.586	8	2	8	0	.476	2	0	7-8	27	0	1	.964
2021*	.349	42-42	149	42	52	8	2	5	33	79	.530	17	5	22	0	.433	0	0	15-18	82	43	8	.940
2022	.277	37-25	112	31	31	4	0	3	14	44	.393	14	2	30	0	.364	1	1	6-7	62	1	2	.969
2023	.286	10-0	14	1	4	0	1	0	2	6	.429	0	0	4	0	.286	0	0	0-0	7	1	0	1.000
TOTAL	.278	47-25	126	32	35	4	1	3	16	50	.397	14	2	34	0	.357	1	1	6-7	69	2	2	.973
All*	.336	111-89	345	99	116	15	6	9	69	170	.493	39	9	64	0	.414	3	1	28-33	178	45	11	.953

\* Statistics from prior team/school

### 2023 GAME-BY-GAME STATISTICS

#11\_STEPHENS\_Sean - 10 games (All games)

L						L110)	obai	0	gam	00 (0	in gai	1100)										
	Date Opponent 2/18/2023 vs UC Santa Barbara	Pos pr/of	AB 0	R 0	H 0	RBI 0	2B 0	3B 0	HR 0	BB 0	SB 0	CS 0	HBP 3	SAC 0	SF 0	GDP 0	К 0	PO 2	A 0	E O	Avg .000	
L	2/19/2023 vs Oregon State	ph	1	0	0	0	0	0	0	0	0	0	0	0	0	0	1	0	0	0	.000	
L	2/20/2023 vs Minnesota	pr/of	2	0	1	1	0	0	0	0	0	0	0	0	0	0	0	1	0	0	.333	
L	2/24/2023 NORTHERN COLORA	ph/of	3	0	1	1	0	0	0	0	0	0	0	0	0	0	2	0	0	0	.333	
L	2/25/2023 NORTHERN COLORA	ph/of	2	0	0	0	0	0	0	0	0	0	0	0	0	0	0	Ó	1	Ó	.250	
L	2/25/2023 NORTHERN COLORA	ph/of	1	0	0	0	0	0	0	0	0	0	0	0	0	0	0	0	0	0	.222	
L	3/3/2023 ST. BONAVENTURE	of	1	0	0	0	0	0	0	0	0	0	0	0	0	0	0	1	0	0	.200	
L	3/4/2023 ST. BONAVENTURE-1	ph/of	2	0	0	0	0	0	0	0	0	0	0	0	0	0	1	1	0	0	.167	
L	3/4/2023 ST. BONAVENTURE-2	of	1	1	1	0	0	1	0	0	0	0	0	0	0	0	0	0	0	0	.231	
L	3/5/2023 ST. BONAVENTURE	of	1	0	1	0	0	0	0	0	0	0	0	0	0	0	0	2	0	0	.286	
L	Totals	Oas	14	1	4	2	0	1	0	0	0	0	0	Ó	0	0	4	7	1	0	.286	



CAREER SINGLE-GAME BESTS

NEW MEXICO

2023 SEASON SINGLE-GAME BESTS <u>Stat</u> AMT. DATE <u>OPPONENT</u> 3/4/23 R St. Bonaventure 3/5/23 St. Bonaventure 2/24/23 Northern Colo. 2B 3/4/23 3/5/23 St. Bonaventure 1 2/25/23 Northern Colo. А \*Date of last occurrence if multiple

### <u>2023 SEASON HIGHLIGHTS</u>

-Hit first triple as a Lobo on March 4 against St. Bonaventure. -Delivered first-career walk-off hit on Feb. 20 in B12 against Minnesota.

|--|

	<u>new mexico</u>			<u>overall</u>	
STAT	DATE	<b>OPPONENT</b>	STAT	DATE	<i>OPPONENT</i>
GAME	2/26/22	Holy Cross	GAME		Cisco Coll.
START	3/19/22	Wichita State	START		Cisco Coll.
AT-BAT	3/12/22	Fresno State	AT-BAT		Cisco Coll.
RUN	3/13/22	Fresno State	RUN		Cisco Coll.
HIT	3/12/22	Fresno State	HIT		Cisco Coll.
DOUBLE	3/29/22	New Mexico State	DOUBLE		Murray State Coll.
TRIPLE	3/4/23	St. Bonaventure	TRIPLE	2/22/20	Temple Coll.
HOME RUN	4/3/22	UNLV	HOME RUN		Western Oklahoma St
RBI	3/12/22	Fresno State	RBI		Cisco Coll.
STOLEN BASE	3/19/22	Wichita State	STOLEN BASE		Cisco Coll.
WALK OFF	2/20/23	Minnesota	WALK OFF		Minnesota





**PRONUNCIATION** WIZE-in-born

#12



# CHASE WEISSENBORN

Pos: Infielder CL: Junior Ht: 5-11 Wt: 185 B/T: R/R Exp: 2v 2022 - New Mexico - Sophomore 2021 - New Mexico - Freshman Hometown: Albuquerque, N.M. - High School: Albuquerque Academy ('20)

				4	Ti	íE		Ň	2				<u> </u>		42								
							W	eiss	ENB	ORN	, Chas	e											
Year	avg	gp-gs	ab	r	h	2b	3b	hr	rbi	tb	slg%	bb	hbp	SO	gdp	ob%	sf	sh	sb-att	ро	а	е	fld%
2021	.234	30-28	94	17	22	6	0	0	8	28	.298	11	2	16	3	.324	1	0	3-6	52	65	4	.967
2022	.277	43-38	137	27	38	7	2	0	18	49	.358	14	5	42	0	.358	3	1	1-1	52	128	12	.938
2023	.353	11-11	34	13	12	2	1	0	5	16	.471	6	0	6	1	.439	1	0	0-0	10	24	1	.971
TOTAL	.272	84-77	265	57	72	15	3	0	31	93	.351	31	7	64	4	.357	5	1	4-7	114	217	17	.951

CODEED ETATIETICE

### 2023 GAME-BY-GAME STATISTICS

#12	WEISSENBORN,	Chase - 11	games	(All games)	

Date Opponent	Pos	AB	R	Н	RBI	2B	3B	HR	BB	SB	CS	HBP 3	SAÇ	SF	GDP	K	PO	A	E	Avg
2/17/2023 vs Oregon State	*ss	5	0	0	0	0	0	0	0	0	0	0	0	0	0	1	0	1	0	.000
2/18/2023 vs UC Santa Barbara	*ss	3	1	0	0	0	0	0	1	0	0	0	0	0	0	1	0	3	0	.000
2/19/2023 vs Oregon State	*ss	2	1	0	0	0	0	0	1	0	0	0	0	0	1	1	0	1	0	.000
2/20/2023 vs Minnesota	*ss	5	1	4	1	0	0	0	0	0	0	0	0	0	0	0	1	2	0	.267
2/24/2023 NORTHERN COLORA	*ss	2	2	1	1	0	1	0	1	0	0	0	0	1	0	0	0	1	0	.294
2/25/2023 NORTHERN COLORA	*ss	4	0	2	0	0	0	0	0	0	0	0	0	0	0	1	3	3	1	.333
2/25/2023 NORTHERN COLORA	*ss	3	2	2	0	1	0	0	0	0	0	0	0	0	0	1	2	0	0	.375
3/3/2023 ST. BONAVENTURE	*ss	3	0	0	0	0	0	0	0	0	0	0	0	0	0	0	1	4	0	.333
3/4/2023 ST. BONAVENTURE-1	*ss/2b	3	2	1	0	0	0	0	1	0	0	0	0	0	0	0	1	5	0	.333
3/4/2023 ST. BONAVENTURE-2	*ss	2	2	1	3	1	0	0	1	0	0	0	0	0	0	0	2	2	0	.344
3/5/2023 ST. BONAVENTURE	*ss	2	2	1	0	0	0	0	1	0	0	0	0	0	0	1	0	2	0	.353
Totals	11gs	34	13	12	5	2	1	0	6	0	0	0	0	1	1	6	10	24	1	.353

#### **STAT** AMT DATE 5/2/21 AB 6 5/7/22 R 3 (2) Н 4 2/20/23 RBI 3/4/23 3 (3) 2B 2 5/2/21 3B 1(2) 2/24/23 HR 0 BΒ 2 (4) 5/7/22 SB 1 (4) 4/30/22 PO 4 (7) 4/23/22 7 (3) 5/7/22 А

CAREER SINGLE-GAME BESTS

\*Date of last occurrence if (multiple)

<u>2023 SEASON SINGLE-GAME BESTS</u>											
<u>Stat</u>	AMT.	DATE	<u>OPPONENT</u>								
AB	5	2/17/23	Oregon State								
R	2 (5)	3/5/23	St. Bonaventure								
н	4	2/20/23	Minnesota								
RBI	3	3/4/23	St. Bonaventure								
2B	1 (2)	3/5/23	St. Bonaventure								
3B	1	2/24/23	Northern Colo.								
HR	0										
BB	1 (6)	3/5/23	St. Bonaventure								
SB	0										
PO	3	2/25/23	Northern Colo.								
А	5	3/4/23	St. Bonaventure								
*Date of last occurrence if multiple											

### <u>2023 SEASON HIGHLIGHTS</u>

-Matched career high with three RBIs on March 4 against St. Bonaventure. -Had a season-high five assists on March 4 against St. Bonaventure. -Had a career-high four hits on Feb. 20 against Minnesota.

	<u>CAREER FIRSTS</u>	
	<u>new mexico</u>	
STAT	DATE	<u>OPPONENT</u>
GAME	2/20/21	Oregon State
START	2/21/21	Kansas State
AT-BAT	2/20/21	Oregon State
RUN	2/27/21	Air Force
HIT	2/22/21	Oregon State
DOUBLE	2/27/21	Air Force
TRIPLE	3/11/22	Fresno State
HOME RUN		
RBI	2/22/21	Oregon State
STOLEN BASE	2/28/21	Air Force
WALK OFF		





#13



# **BRETT RUSSELL**

Pos: Pitcher CL: Junior Ht: 6-1 Wt: 200 B/T: R/R Exp: 1v 2022 - New Mexico - Junior 2021 - Seminole State College - Freshman 2020 - Seminole State College - Freshman (COVID)

HOMETOWN: WICHITA FALLS, TEXAS - HIGH SCHOOL: ENID ('19)

### CAREER STATISTICS

								RUS	SELL	_, Br	ett													
Year	avg	gp-gs	ab	r	h	2b	3b	hr	rbi	tb	slg%	bb	hbp	SO	gdp	ob%	sf	sh	sb-att		ро	а	е	fld%
2020*	.000	7-6	0	0	0	0	0	0	0	0	.000	0	0	0	0	.000	0	0	0-0		1	1	1	.667
2021*	.000	14-11	0	0	0	0	0	0	0	0	.000	0	0	0	0	.000	0	0	0-0		3	1	1	.800
2022	.000	15-14	0	0	0	0	0	0	0	0	.000	0	0	0	0	.000	0	0	0-0		4	9	2	.867
2023	.000	2-0	0	0	0	0	0	0	0	0	.000	0	0	0	0	.000	0	0	0-0		0	0	0	.000
TOTAL	.000	17-14	0	0	0	0	0	0	0	0	.000	0	0	0	0	.000	0	0	0-0		4	9	2	.867
All*	.000	38-31	0	0	0	0	0	0	0	0	.000	0	0	0	0	.000	0	0	0-0		8	11	4	.826
Year	era	w-l	app	gs	cg	sho	SV	ip	h	r	er	bb	SO	2b	3b	hr		bf	bavg	wp	hbp	bk	sfa	sha
2020*	3.41	3-0	7	6	0	0/0	0	29.0	19	13	11	20	46	1	0	1		0	.213	2	1	2	0	0
2021*	6.38	5-5	14	11	0	0/0	0	55.0	50	59	39	34	77	0	0	7		0	.287	6	8	1	0	0
2022	8.69	1-6	15	14	0	0/0	0	59.0	107	69	57	29	46	25	2	9	3	17	.386	9	6	1	2	3
2023	18.00	0-1	2	0	0	0/0	0	3.0	8	6	6	2	2	2	1	1		19	.500	0	0	0	1	0
TOTAL	9.15	1-7	17	14	0	0/0	0	62.0	115	75	63	31	48	27	3	10	3	36	.392	9	6	1	3	3
All*	6.97	9-12	38	31	0	0/0	0	146.0	184	147	113	85	171	28	3	18	3	36	.331	17	15	4	3	3

	<u>CAI</u>	REER S	ingle-gan	ne Bes	5 <u>75</u>							
		new	MEXICO	<b>D</b> U	ERALL							
l	<u>Stat</u>	AMT.	DATE	AMT.	DATE							
	IP	6.2	3/5/22	6.2 (2)	3/5/22							
	SO	8	3/5/22	13	3/11/21							
	ERA	0.00	3/26/22	0.00 (5	5)3/26/22							
	PITCHES	105 (2)	5/20/22	105 (2)	5/20/22							
	PO	3		3	3/26/22							
	А	2	5/20/22	2	5/20/22							
	*Date of last occurrence if (multiple)											
	*Minimum 2	2.0 IP to	qualify for ER	?A								

#### \* Statistics from prior team/school

## 2023 GAME-BY-GAME STATISTICS

		#	13 R	USSI	ELL,	Brett	- 2 ap	opeara	inces	(All g	games	5)							
Date Opponent 2/19/2023 vs Oregon State 3/5/2023 ST, BONAVENTURE	GS	₽ 2.1 0.2	∺ 5 3	R 3 3	ER 3	BB 2 0	SO 2 0	2B 1	3B 1 0	HR 1 0	WP 0	BK 1 0 0	HBP 0 0	IBB 0	Score 6-14 16-6	₩-L 0-1 0-1	Sv 0	ERA 11.57 18.00	NP 63 19
Totals	0	3.0	8	6	ē	2	2	2	1	1	Ō	Ō	Ō	Ō	22-20	0-1	Ō	18.00	-

### 2023 SEASON SINGLE-GAME BESTS

SIHI	<u>HIII.</u>	UHIE	
IP	2.1	2/19/23	Oregon State
SO	2	2/19/23	Oregon State
ERA	11.57	2/19/23	Oregon State
PITCHES	63	2/19/23	Oregon State
PO	0		
А	0		
*Date of la	st occur	rence if multiple	;

#### 2023 SEASON HIGHLIGHTS

-Made season debut on Feb. 19 against Oregon State.

		<u>Careek</u>	<u>r FIRSTS</u>		
	<u>new mexico</u>			<u>overall</u>	
GAME START WIN LOSS SAVE STRIKEOUT CG	2/18/22 2/20/22 3/26/22 2/20/22 2/20/22 2/20/22	OPPONENT Gonzaga Oregon State Air Force Oregon State Oregon State	<u>STAT</u> GAME START WIN LOSS SAVE STRIKEOUT CG	DATE 2/3/20 2/3/20 2/3/20 2/6/21  2/3/20	Oklahoma Wesleyan Oklahoma Wesleyan Oklahoma Wesleyan Grayson College  Oklahoma Wesleyan
SHUTOUT			SHUTOUT		





#14

**DATE** 2/24/23 2/24/23 2/24/23

3/4/23 2/24/23

3



**PRONUNCIATION** uh-KILL-ee CARE-iss



				<b>C (</b>	];	<b>R</b> E	E	R	5	T	97		57		5	,							Ĺ	AREER S	ngle-gam	<u>E BE</u>	<u>'STS</u>
					_	_		_				_											<u>STAT</u>			<u>977.</u>	DI
								U	ARRI	S, Al	<iii< th=""><th></th><th></th><th></th><th></th><th></th><th></th><th></th><th></th><th></th><th></th><th></th><th>AB</th><th></th><th>2</th><th>2</th><th>2/24,</th></iii<>												AB		2	2	2/24,
Year	avq	qp-qs	ab	r	h	2b	3b	hr	rbi	tb	slg%	bb	hbp	SO	qdp	ob%	sf	sh	sb-att	po	а	e fld%	R		2	2	2/24,
2023	.200	4-0	5	2	1	0	0	0	0	1	.200	0	1	2	0	.333	0	0	0-0	2	3	0 1.000	Н		1		2/24,
TOTAL	.200	4-0	5	2	1	0	0	0	0	1	.200	0	1	2	0	.333	0	0	0-0	2	3	0 1.000	RBI		(	5	
																							2B		(	) C	
																							3B		(	5	
																							HR		(	5	
																							BB		(	5	
		<b>N</b> 7		n						'n			ſ		<b>n</b> 1		-	-	F				SB		(	5	
	<b>20</b>	ZĴ	U	H	TL	Ľ	Ď	T	·U	F I	TL	C	2				7		LS				PO		1	(2)	3/4/

#14 CARRIS, Akili - 4 games (All games)

Date Opponent	Pos	AB	R	Н	RBI	2B	3B	HR	BB	SB	CS	HBP SA	С	SF (	GDP	К	PO	А	E	Ava
2/24/2023 NORTHERN COLORA	ph/2b	2	2	1	0	0	0	0	0	0	0	1	0	0	0	0	1	3	0	.500
2/25/2023 NORTHERN COLORA	ph/2b	1	0	0	0	0	0	0	0	0	0	0	0	0	0	1	0	0	0	.333
3/4/2023 ST. BONAVENTURE-1	ph	1	0	0	0	0	0	0	0	0	0	0	0	0	0	0	0	0	0	.250
3/4/2023 ST. BONAVENTURE-2	ph/2b	1	0	0	0	0	0	0	0	0	0	0	0	0	0	1	1	0	0	.200
Totals	Ogs	5	2	1	0	0	0	0	0	0	0	1	0	0	0	2	2	3	0	.200

<u>stat</u>	<u>amt.</u>	DATE	<u>opponent</u>
AB	2	2/24/23	Northern Colo.
R	2	2/24/23	Northern Colo.
Н	1	2/24/23	Northern Colo.
RBI	0		
2B	0		
3B	0		
HR	0		
BB	0		
SB	0		
PO	1 (2)	3/4/23	St. Bonaventur
А	3	2/24/23	Northern Colo.

\*Date of last occurrence if (multiple)

А

### 2023 SEASON HIGHLIGHTS

-Got a hit in first official collegiate at-bat on Feb. 24 against Northern Colorado.

	<u>CAREER FIRS</u>	<u>. 75</u>
	<u>new mexico</u>	
STAT	DATE	<b>OPPONENT</b>
GAME	2/24/23	Northern Colorado
START		
AT-BAT	2/24/23	Northern Colorado
RUN	2/24/23	Northern Colorado
HIT	2/24/23	Northern Colorado
DOUBLE		
TRIPLE		
HOME RUN		
RBI		
STOLEN BASE		
WALK OFF		





PRONUNCIATION

RUN-yin

#15

# BRAYDON RUNION



Pos: Outfielder CL: Senior HT: 6-1 WT: 220 B/T: R/R Exp: 1v

2022 - New Mexico - Junior

2021 - TEXAS TECH - SOPHOMORE

2020 - Walters State Community College - Sophomore (COVID)

2019 - Walters State Community College - Freshman

HOMETOWN: FLORENCE, KY. - HIGH SCHOOL: COOPER ('18)

## **CAREER STATISTICS**

						RUN	NOI	, Bra	ydon												
Year	avg gp-g	s ab	г	h 2b	3b	hr	rbi	tb	slg%	bb	hbp	SO	gdp	ob%	sf	sh	sb-att	ро	а	е	fld%
2019*	.348 52-5	2 158	51 5	5 12	1	11	44	102	.646	28	13	44	3	.480	1	0	8-9	61	4	4	.942
2020*	.349 27-2	7 83	30 2	97	2	4	16	52	.627	15	4	15	1	.471	0	0	2-2	26	5	0	1.000
2021*	.195 18-1	1 41	10	83	0	1	4	14	.341	6	2	16	2	.327	0	0	0-0	3	0	1	.750
2022	.280 43-4	0 150	31 4	2 7	2	13	38	92	.613	11	6	42	2	.347	3	0	0-0	50	12	4	.939
2023	.463 11-1	1 41	14 1	94	0	3	14	32	.780	3	1	10	0	.500	1	0	1-1	12	1	0	1.000
TOTAL	.319 54-5	1 191	45 6	1 11	2	16	52	124	.649	14	7	52	2	.380	4	0	1-1	62	13	4	.949
All*	.323 151-1	41 473	136 15	3 33	5	32	116	292	.617	63	26	127	8	.427	5	0	11-12	152	22	9	.951

\* Statistics from prior team/school

# 2023 GAME-BY-GAME STATISTICS

I			#1	D KI	JINIO	IN, DI	ayuu	1 - 11	yan	ies (P	ni ya	mes)									
	Date Opponent	Pos	AB	R	Н	RBI	2B	3B	HR	BB	SB	CS	HBP	SAC	SF	GDP	Κ	PO	А	Е	Avq
I	2/17/2023 vs Oregon State	*of	4	1	2	1	1	0	0	0	0	0	1	0	0	0	2	1	0	0	.50Ŭ
I	2/18/2023 vs UC Santa Barbara	*of	4	0	0	0	0	0	0	0	0	0	0	0	0	0	3	1	0	0	.250
I	2/19/2023 vs Oregon State	*of	4	1	2	0	0	0	0	0	0	0	0	0	0	0	0	1	0	0	.333
I	2/20/2023 vs Minnesota	*of	3	0	0	0	0	0	0	1	0	0	0	0	0	0	0	2	1	0	.267
I	2/24/2023 NORTHERN COLORA	*of	3	2	2	2	0	0	0	0	0	0	0	0	1	0	0	1	0	0	.333
I	2/25/2023 NORTHERN COLORA	*of	4	2	2	2	0	0	1	1	0	Q	Q	0	0	0	1	2	0	0	.364
I	2/25/2023 NORTHERN COLORA	*of	4	2	3	2	0	0	1	0	0	0	0	0	0	0	1	0	0	0	.423
I	3/3/2023 ST. BONAVENTURE	*of	3	2	1	Q	0	0	0	1	0	Q	Q	0	0	0	1	0	0	0	.414
I	3/4/2023 ST. BONAVENTURE-1	*of	4	0	1	1	Q	0	Q	0	0	0	Q	0	0	0	1	2	0	0	.394
I	3/4/2023 ST. BONAVENTURE-2	*of	4	3	4	5	2	0	1	0	Q	0	0	0	0	0	Q	1	0	0	.459
I	3/5/2023 ST. BONAVENTURE	*of	4		2		1	0	0	0		0	0	0	0	0	1		0	0	.463
	Totals	11as	41	14	19	14	4	0			1	0	1	0	1	0	10	12	1	0	463

<u>CAREER FIRSTS</u>

	<u>new mexico</u>			<u>overall</u>	
<u>Stat</u>	DATE	<u>OPPONENT</u>	STAT	DATE	<b>OPPONENT</b>
GAME	2/26/22	Holy Cross	GAME	1/26/19	USC Salkehatchie
START	2/26/22	Holy Cross	START		USC Salkehatchie
AT-BAT	2/26/22	Holy Cross	AT-BAT		USC Salkehatchie
RUN	3/4/22	San Jose State	RUN		USC Salkehatchie
HIT	2/26/22	Holy Cross	HIT		USC Salkehatchie
DOUBLE	3/23/22	Ārizona	DOUBLE		USC Union
TRIPLE	3/4/22	San Jose State	TRIPLE	4/24/19	Tusculum
HOME RUN	3/6/22	San Jose State	HOME RUN	2/9/19	Georgia Highlands
RBI	2/26/22	Holy Cross	RBI	1/26/19	USC Salkehatchie
STOLEN BASE	3/5/23	St. Bonaventure	STOLEN BASE		USC Union
WALK OFF			WALK OFF		

	CAREER S	5INGLE-GI	AME BE	<u>'STS</u>
	new	MEXICO	0	VERALL
<u>Stat</u>	AMT.	DATE	AMT.	DATE
AB	6	5/7/22	6	5/7/22
R	3 (4)	3/4/23	5	4/24/19
н	4 (2)	3/4/23	4 (5)	3/4/23
RBI	5 (3)	3/4/23	5 (3)	3/4/23
2B	2	3/4/23	2	3/4/23
3B	1 (2)	4/1/22	1 (5)	4/1/22
HR	3	4/15/22	3	4/15/22
BB	2 (2)	4/16/22	2 (8)	4/16/22
SB	1	3/5/23	1 (11)	3/5/23
PO	13	4/9/22	13	4/9/22
А	3	3/6/22	3 (2)	3/6/22
*Date	of last occur	rrence if (mu	ıltiple)	

<u>202</u>	3 SEAS	on single	-GAME BESTS
STAT	AMT.	DATE	<u>OPPONENT</u>
AB	4 (8)	3/5/23	St. Bonaventure
R	3	3/4/23	St. Bonaventure
н	4	3/4/23	St. Bonaventure
RBI	5	3/4/23	St. Bonaventure
2B	2	3/4/23	St. Bonaventure
3B	0		
HR	1 (3)	3/4/23	St. Bonaventure
BB	1 (3)	3/3/23	St. Bonaventure
SB	1	3/5/23	St. Bonaventure
PO	2 (3)	3/4/23	St. Bonaventure
А	1	2/20/23	Minnesota
*Date of	flast occu	rrence if mult	iple

### <u>2023 SEASON HIGHLIGHTS</u>

-Stole first base as a Lobo on March 5 against St. Bonaventure. -Matched career high with four hits and five RBIs on March 4 against St. Bonaventure, and had first-career game with two doubles. -Hit a home run in back-to-back games on Feb. 25, giving him 31 HR in his collegiate career. -Made season debut on Feb. 17 against Oregon State.





#16



# **JUNIOR FLORES**



CAREER STATISTICS	<u>CAREER SINGLE-GAME BESTS</u> New Mexico overall
FLORES, Junior           Year         avg         gp-qs         ab         r         h         2b         3b         hr         rbi         tb         slg%         bb         hbp         so         qdp         ob%         sls-att         po         a         e         fld%           2022*         .000         9-0         0	STAT         AMT.         DATE         AMT.         DATE           IP         0.1         2/19/23         2.0         3/12/22           SO         0          1 (4)         5/27/22           ERA         0          4.50         3/12/22           PITCHES         30         2/19/23         45         3/4/22           PO         0          0            A         0          0            A         0          0            *Date of last occurrence if (multiple)         *         *         *           *Minimum 2.0 IP to qualify for ERA
* Statistics from prior team/school 2023 GAME-BY-GAME STATISTICS	
#16 FLORES, Junior - 1 appearance (All games) Date Opponent GS IP H R ER B8 S0 28 38 HR WP BK HBP IBB Score W4. Sv FRA NP <u>2/19/2023 vs Oregon State 0 1 4 3 3 1 0 0 0 1 0 0 0 6-14 0-0 0 81.00 3</u> Totals 0 0.1 4 3 3 1 0 0 0 1 0 0 0 0 6-14 0-0 0 81.00 -	2023 SERSON SINGLE-GAME BESTS         STAT       AMT.       DATE       OPPONENT         IP       0.1       2/19/23       Oregon State         SO       0           ERA       81.00       2/19/23       Oregon State         PITCHES       30       2/19/23       Oregon State         PO       0           A       0           *Date of last occurrence if multiple           *Date of last occurrence if multiple           Made Lobo debut on Feb. 19 against       No. 23 Oregon State.
CORRER FIRSTS           DITE OPPONENT           GAME 2/19/23 Oregon State           STAT         OREGON ENTE           GAME 2/19/23 Oregon State           STAT         OREGON ENTE           STAT         OREGON ENTE           STAT         OREGON ENTE           STAT         OREGON ENTE           STARKEOUT	

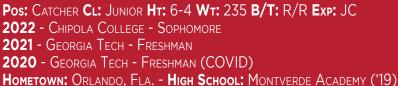




#18

# Pos: Catcher CL: 2022 - Chipola ( 2021 - Georgia 1

# JAKE HOLLAND



## CAREER STATISTICS

								HO	LLA	VD, J	lake												
Year	avg	gp-gs	ab	r	h	2b	3b	hr	rbi	tb	slg%	bb	hbp	SO	gdp	ob%	sf	sh	sb-att	po	а	e	fld%
2020*	.158	15-14	38	2	6	3	0	0	3	9	.237	3	1	19	1	.233	1	0	0-0	125	6	3	.978
2021*	.158	15-8	38	4	6	1	1	1	6	12	.316	4	0	17	1	.238	0	0	0-0	47	4	2	.962
2022*	.221	32-32	95	14	21	3	0	6	17	42	.442	5	0	35	3	.257	1	1	0-0	201	2	5	.976
2023	.433	8-7	30	8	13	1	0	4	14	26	.867	2	0	5	0	.469	0	0	0-0	42	2	0	1.000
TOTAL	.433	8-7	30	8	13	1	0	4	14	26	.867	2	0	5	0	.469	0	0	0-0	42	2	0	1.000
All*	.229	70-61	201	28	46	8	1	11	40	89	.443	14	1	76	5	.280	2	1	0-0	415	14	10	.977

\* Statistics from prior team/school

### 2023 GAME-BY-GAME STATISTICS

I																					
I	Date Opponent	Pos	AB	R	Н	RBI	2B	3B	HR	BB	SB	CS	HBP S	AC	SF (	GDP	Κ	PO	А	E	Avq
I	2/17/2023 vs Oregon State	*c	5	2	3	0	0	0	0	0	0	0	0	0	0	0	1	13	0	0	.60Ŏ
I	2/19/2023 vs Oregon State	*c	4	0	1	0	0	0	0	0	0	0	0	0	0	0	0	8	1	0	.444
I	2/20/2023 vs Minnesota	ph	0	0	0	0	0	0	0	1	0	0	0	0	0	0	0	0	0	0	.444
I	2/24/2023 NORTHERN COLORA	*C	3	2	1	1	0	0	1	1	0	0	0	0	0	0	1	8	0	0	.417
I	2/25/2023 NORTHERN COLORA	*c	4	0	2	4	0	0	0	0	0	0	0	0	0	0	0	5	1	0	.438
I	3/3/2023 ST. BONAVENTURE	*c	5	2	- 3	5	0	0	2	0	0	0	0	0	0	0	0	6	0	0	.476
I	3/4/2023 ST. BONAVENTURE-1	*dh	5	1	1	2	0	0	1	0	0	0	0	0	0	0	3	0	0	0	.423
I	3/4/2023 ST. BONAVENTURE-2	<u>*c</u>	4	1	2	2		0	0	0	0	0	0	0	0	0	0			0	.433
1	Totals	7as	30	8	13	14	1	0	4	2	0	0	0	0	0	0	5	42	2	0	.433

#18 HOLLAND, Jake - 8 games (All games)

LHKEEK FIKSIS									
<u>new mexico</u>			<u>overall</u>						
DATE	<b>OPPONENT</b>	STAT	DATE						
2/17/23	Oregon State	GAME	2/14/20						
2/17/23	Oregon State	START							
2/17/23	Oregon State	AT-BAT							
2/17/27	Orogon State	DUN							

Oregon St St. Bonavent Northern Colora Northern Colora

2/17/23 3/5/23

	CAREER :	SINGLE-GI	ame be	<u>'STS</u>
	new	MEXICO	0	VERALL
<u>Stat</u>	AMT.	DATE	AMT.	<u>DATE</u>
AB	5 (3)	3/4/23	5 (5)	3/4/23
R	2 (3)	3/3/23	2 (4)	3/3/23
Н	3 (2)	3/3/23	3 (2)	3/3/23
RBI	5	3/3/23	5 (2)	3/3/23
2B	1	3/4/23	2	4/8/22
3B	0		1	4/20/21
HR	2	3/3/23	2	3/3/23
BB	1 (2)	2/24/23	1 (11)	2/24/23
SB	0		0	
PO	13	2/17/23	14	5/6/22
А	1 (2)	2/25/23	2 (2)	2/16/20
*Date	of last occu	rrence if (mu	ıltiple)	

<u>stat</u>	AMT.	DATE	<u>OPPONEN</u>
AB	5 (3)	3/4/23	St. Bonaventu
R	2 (3)	3/3/23	St. Bonaventu
Н	3 (2)	3/3/23	St. Bonaventu
RBI	5	3/3/23	St. Bonaventu
2B	1	3/5/23	St. Bonaventu
3B	0		-
HR	2	3/3/23	St. Bonaventu
BB	1 (2)	2/24/23	Northern Cold
SB	0		-
PO	13	2/17/23	Oregon State
А	1 (2)	2/25/23	Northern Cold

### <u>2023 SEASON HIGHLIGHTS</u>

-Had first-career multi-home run game w/career-high five RBIs on March 3 against St. Bonaventure. -Had a season-high four RBIs on Feb. 25 against Northern Colorado. -Hit first HR as a Lobo on Feb. 24 against Northern Colorado. -Had a career-high three hits in UNM debut on Feb. 17 against Oregon State.







# JUSTIN STILL



Pos: Pitcher CL: Sophomore HT: 6-2 WT: 200 B/T: L/L Exp: 1v 2022 - New Mexico - Freshman Hometown: Chandler, Ariz. - High School: Perry ('21)

		CAREE	r statis	TICS			CAREER SINGLE	
Year 2022 2023 TOTAL Year 2022 2023 TOTAL	10.20 1-4 0.00 0-0 9.56 1-4	ab         r         h         2b         3b           0         0         0         0         0         0           0         0         0         0         0         0           0         0         0         0         0         0         0           0         0         0         0         0         0         0         0           pp         gs         cg         sho         sV         13         5         0         0/0         0           1         0         0         0         0         0         14         5         0         0/0         0	0         0         0         .000         0	solution         solution	0 0-0 0 0-0 63 .361 7 8 .167 0 71 .353 7	DO         a         e         fld%           1         5         1         .857           0         0         0.000           1         5         1         .857           hbp         bk         sfa         sha           9         0         0         3           0         0         0         0           9         0         0         3	STAT IP SO ERA PITCHES PO A *Date of last occurrence if (i *Minimum 2.0 IP to qualify for	· ·
Date Opponen 2/20/2023 vs Minn Totals	nt GS	#19 STILL, .				Sv ERA NP 0 0.00 42 0 0.00 -	2023         SEASON         SIME           STAT         AMT.         DAT           IP         2.0         2/20/23           SO         2         2/20/23           ERA         0.00         2/20/23           PITCHES         42         2/20/23           PO         0         -           A         0         -           *Date of last occurrence if m         -	E OPPONENT Minnesota Minnesota Minnesota Minnesota 
							<b>2023 SEASON</b> -Threw two shutout ir Minnesota in season o	inings against
STAT GAME START WIN LOSS SAVE SAVE STRIKEOUT CG SHUTOUT	<b>CAREER FIRS</b> <b>NEW MEXICO</b> <b>DATE</b> 2/20/22 4/26/22 3/19/22 3/6/22 							





#20

# KAM WALTON



Pos: Pitcher Cl: Sophomore Ht: 6-4 Wt: 205 B/T: R/R Exp: SQ 2022 - New Mexico - Freshman Hometown: Fort Worth, Texas - High School: Cleburne ('21)

# CAREER STATISTICS

#### CAREER SINGLE-GAME BESTS

STAT	AMT.	DATE
IP	0	
SO	0	
ERA	0	
PITCHES	0	
PO	0	
А	0	
*Date of last occurrence if	(multiple)	
*Minimum 2.0 IP to qualify	for ERA	

### 2023 GAME-BY-GAME STATISTICS

### 2023 SEASON SINGLE-GAME BESTS

<u>Stat</u>	AMT.	DATE	<u>OPPONENT</u>
IP	0		
SO	0		
ERA	0		
PITCHES	0		
PO	0		
А	0		
*Date of las	st occur	rence if multiple	

2023 SEASON HIGHLIGHTS

CAREER FIRSTS											
	<u>new mexico</u>										
<u>Stat</u>	DATE	<u>opponent</u>									
GAME											
START											
WIN											
LOSS											
SAVE											
STRIKEOUT CG											
SHUTOUT											
3H01001											







# **BENJAMIN BAKER-LIVINGSTON** #22

Pos: Pitcher CL: Sophomore Ht: 6-2 Wt: 185 B/T: R/R Exp: 1v 2022 - New Mexico - Freshman Hometown: Richardson, Texas - High School: Plano East Senior ('21)

					RE	E	? S	T	17	5		5							<u>CAREE</u>	R SINGL	.E·GAN	ne be:	<u>575</u>
								INGST										<u>STAT</u>				<u>AMT.</u>	
<sup>Nar</sup> 022 023 DTAL	.000 .000 .000	gp-gs 12-2 3-0 15-2	ab 0 0 0		h 2b 0 0 0 0 0 0	0	hr rb 0 0 0 0 0 0	0	<u>slg%</u> .000 .000 .000	bb hbp 0 0 0 0 0 0	0	9 <u>dp ob</u> 0.00 0.00 0.00	0 0 0 0 0 0	sh sb-a 0 0-( 0 0-( 0 0-(	) )	1 3 0 0 1 3	e fld% 0 1.000 0 .000 0 1.000	IP SO ERA PITCH PO	IES			5.0 5 2.25 83 1	5/17/22 5/10/22 5/10/22 5/10/22 5/21/22
)22 )23 OTAL	era 10.72 12.27 10.94	0-0	3	0 (	g sho 0 0/0 0 0/0 0 0/0	0 0 0	3.2	h r 41 27 9 5 50 32	5	bb s 11 1 1 12 2	22	0	n <u>r bi</u> 1 120 0 21 1 141	) .394 .474	8 0	1000 bk 3010 1040	0 0		of last oc num 2.0 IF		if (multip		5/21/22
	20	23	<b>_</b>	<b>A</b>	<b>NE</b>	- <i>B</i>	<b>Y.</b> [	<u>त}</u>	ÎII	<u>E S</u>		97	5		5								
								3en - 3 a			0												
ate Oppor 19/2023 vs Or 24/2023 NOR 5/2023 ST. B otals	nent regon State RTHERN COLC BONAVENTUR	RA	0 0	0.0 3.0 0.2 3.2	3 4 2	R ER 4 4 1 1 0 0 5 5	BB 5 1 0 1	SO 21 0 2 0 2 2	3B 2 0 0 0 0 0 2 0	HR 0 0 0	WP 1 0 0 0	BK HBP 0 0 0 1 0 0 0 1	IBB 0 0 0 0	Score 6-14 30-1 <u>16-6</u> 52-21	W-L 0-0 0-0 0-0 0-0	Sv 0 99 0 1 0 1 0 1	ERA NP 9.00 14 5.00 34 2.27 12 2.27 -	STAT IP SO	23 5EA Am 3.0 2	T. 0 2/24 2/24	<b>ATE</b> /23 /23	North North	<b>OPPOIIEIIT</b> ern Colo. ern Colo.
																		PO	0.0 HES 34 0	0 3/5 2/24			naventur ern Colo. 
																		A *Date	0 of last oc	currence	 if multip	le	
																		-Toss 5 aga -Mad	inst St.	scorele Bonav n debu	ss inni enture	ngs o	<b>HTS</b> n March against
TAT AME TART		<b>B F H</b> <b>MEXIO</b> <b>DATE</b> 20/22 10/22 10/22 10/22	.0	Ori Iew Me	PPONE egon St exico St	ate ate																	
'IN DSS AVE FRIKEOUT G HUTOUT	4/3	10/22 50/22  19/22 	— N	San	exico St Jose St Texas T	ate 																	





#23



# JAREN JACKSON

Pos: Pitcher CL: Junior Ht: 6-3 Wt: 225 B/T: L/L Exp: JC
2022 - Pima Community College - Sophomore
2021 - Pima Community College - Freshman
2020 - Pima Community College - Freshman (COVID)
Hometown: Albuquerque, N.M. - High School: Cleveland ('19)

### <u>CAREER STATISTICS</u>

						JACKSON, Jaren																		
Year	avg	gp-gs	ab	r	h	2b	3b	hr	rbi	tb	slg%	bb	hbp	SO	gdp	ob%	sf	sh	sb-at		ро	а	е	fld%
2020*	.000	5-5	0	0	0	0	0	0	0	0	.000	0	0	0	0	.000	0	0	0-0		1	1	1	.667
2021*	.000	12-12	0	0	0	0	0	0	0	0	.000	0	0	0	0	.000	0	0	0-0		5	6	0	1.000
2022*	.000	13-13	0	0	0	0	0	0	0	0	.000	0	0	0	0	.000	0	0	0-0		5	3	0	1.000
2023	.000	2-2	0	0	0	0	0	0	0	0	.000	0	0	0	0	.000	0	0	0-0		0	1	0	1.000
TOTAL	.000	2-2	0	0	0	0	0	0	0	0	.000	0	0	0	0	.000	0	0	0-0		0	1	0	1.000
All*	.000	32-32	0	0	0	0	0	0	0	0	.000	0	0	0	0	.000	0	0	0-0		11	11	1	.957
Year	era	w-l	app	as	са	sho	SV	ip	h		r er	bb	) SO	2b	) 3b	hr		bf	bavo	WD	hbp	bk	sfa	sha
2020*	5.79	2-1	5	5	0	0/0	0	23.1	25	18	3 15	10	) 23	C	0 0	0		09	9.000	2	3	0	0	0 0
2021*	6.20	7-2	12	12	0	0/0	0	65.1	76	55	5 45	22	67	C	0	5		09	9.000	4	2	0	0	0 0
2022*	2.88	6-2	13	13	3	2/0	0	65.2	61	29	9 21	22	2 58	C	0	0		09	9.000	2	3	0	0	0
2023	2.45	1-0	2	2	0	0/0	0	11.0	10	4	4 3	2	2 7	3	0 8	1		45	.233	0	0	0	0	0
TOTAL	2.45	1-0	2	2	0	0/0	0	11.0	10	4	4 3	2	2 7	3	0 8	1		45	.233	0	0	0	0	0
All*	4.57	16-5	32	32	3	2/0	0	165.1	172	106	6 84	56	5 155	3	0	6		45	4.000	8	8	0	0	0


<u>CAI</u>		SINGLE·GI Mexico		<u>STS</u> VERALL
<u>Stat</u>	AMT.	DATE	AMT.	DATE
IP	6.0	3/4/23	7.0 (4)	4/6/21
SO	4	3/4/23	10	2/23/21
ERA	1.80	2/20/23	0.00 (10	))4/26/22
PITCHES	95	2/20/23	N/A	
PO	0		2	4/26/22
А	1	2/20/23	1 (11)	2/20/23
*Date of las	st occu	rrence if (mu	ıltiple)	
*Minimum 2	2.0 IP t	o qualify for	ERA	

\* Statistics from prior team/school

## 2023 GAME-BY-GAME STATISTICS



On base pct. .000 • Slugging pct. .000



### 2023 SEASON SINGLE-GAME BESTS

	<u>stat</u>	AMT.	DATE	<u>OPPONENT</u>
	IP	6.0	3/4/23	St. Bonaventure
ŀ	SO	4	3/4/23	St. Bonaventure
	ERA	1.80	2/20/23	Minnesota
	PITCHES	95	2/20/23	Minnesota
	PO	0		
	А	1	2/20/23	Minnesota
	*Date of la	st occu	rrence if multip	le

### <u>2023 SEASON HIGHLIGHTS</u>

-Earned first win in a Lobo uniform on March 4 against St. Bonaventure. -Made Lobo debut on Feb. 20 against Minnesota.

		<u>Career</u>	r FIRSTS		
	<u>new mexico</u>			<u>overall</u>	
STAT GAME START WIN LOSS SAVE STRIKEOUT CG SHUTOUT	2/20/23 2/20/23 3/4/23  2/20/23    	OPPONENT Minnesota St. Bonaventure  Minnesota  	STAT GAME START WIN LOSS SAVE STRIKEOUT CG SHUTOUT	DATE 1/31/20 1/31/20 2/25/20  1/31/20 2/25/20  1/31/22 2/19/22 2/19/22	Colorado Northwest Colorado Northwest Colorado Northwest Colorado Northwest Colorado Northwest Community Christian Community Christian





#2



# KYLE SMITH

Pos: Catcher CL: Junior HT: 6-0 WT: 205 B/T: R/R EXP: 1v
2022 - New Mexico - Sophomore
2021 - St. Johns River State College - Freshman
Hometown: Wilmington, N.C. - High School: New Hanover ('20)

## **CAREER STATISTICS**

								S	MITH	H, Ky	le												
Year	avg	gp-gs	ab	r	h	2b	3b	hr	rbi	tb	slg%	bb	hbp	SO	gdp	ob%	sf	sh	sb-att	ро	а	е	fld%
2021*	.294	49-49	170	36	50	15	2	4	28	81	.476	16	19	41	1	.411	2	0	4-4	289	11	6	.980
2022	.286	32-10	63	10	18	3	2	3	18	34	.540	6	0	11	0	.348	0	0	0-0	39	2	1	.976
2023	.190	8-5	21	2	4	0	1	1	4	9	.429	6	1	7	0	.393	0	0	0-0	34	7	0	1.000
TOTAL	.262	40-15	84	12	22	3	3	4	22	43	.512	12	1	18	0	.361	0	0	0-0	73	9	1	.988
All*	.283	89-64	254	48	72	18	5	8	50	124	.488	28	20	59	1	.395	2	0	4-4	362	20	7	.982

\* Statistics from prior team/school

### 2023 GAME-BY-GAME STATISTICS

#24 SMITH, Kyle - 8 games (All games)

Date Opponent	Pos	AB	R	Н	RBI	2B	3B	HR	BB	SB	CS	HBP	SAC	SF	GDP	K	PO	A	E	Avg
2/18/2023 vs UC Santa Barbara	*c	4	0	1	0	0	1	0	0	0	0	0	0	0	0	2	9	2	0	.250
2/19/2023 vs Oregon State	ph	0	0	0	0	0	0	0	0	0	0	1	0	0	0	0	0	0	0	.250
2/20/2023 vs Minnesota	*c	5	0	0	0	0	0	0	0	0	0	0	0	0	0	1	8	2	0	.111
2/24/2023 NORTHERN COLORA	ph/dh	2	0	1	0	0	0	0	1	0	0	0	0	0	0	1	0	0	0	.182
2/25/2023 NORTHERN COLORA	*Ċ	4	0	1	2	0	0	0	1	0	0	0	0	0	0	2	9	2	0	.200
3/4/2023 ST. BONAVENTURE-1	*c	3	0	0	0	0	0	0	2	0	0	0	0	0	0	1	2	1	0	.167
3/4/2023 ST. BONAVENTURE-2	ph/1b	0	0	0	0	0	0	0	1	0	0	0	0	0	0	0	1	0	0	.167
3/5/2023 ST. BONAVENTURE	*C	3	2	1	2	0	0	1	1	0	0	0	0	0	0	0	5	0	0	.190
Totals	5gs	21	2	4	4	0	1	1	6	0	0	1	0	0	0	7	34	7	0	.190

	<u>CAREER :</u>	<u>SINGLE-GA</u>	ime be	<u>STS</u>
	new	MEXICO	0	VERALL
<u>Stat</u>	AMT.	DATE	AMT.	<u>DATE</u>
AB	5 (4)	2/20/23	5 (11)	2/20/23
R	2 (2)	3/5/23	3 (2)	3/7/21
н	4	4/24/22	4	4/24/22
RBI	2 (6)	3/5/23	4	4/9/21
2B	1 (3)	5/6/22	2 (4)	3/20/21
3B	1 (3)	2/18/23	1 (5)	2/18/23
HR	1 (4)	3/5/23	1 (8)	3/5/23
BB	2 (2)	3/4/23	2 (3)	3/4/23
SB	0		1 (4)	4/25/21
PO	9 (3)	2/25/23	13	3/8/21
А	2 (3)	2/25/23	2 (4)	2/25/23
*Date	of last occui	rrence if (mu	ltiple)	

202	3 SEAS	on single	-GAME BESTS
STAT	AMT.	DATE	<u>OPPONENT</u>
AB	5	2/20/23	Minnesota
R	2	3/5/23	St. Bonaventure
Н	1 (4)	3/5/23	St. Bonaventure
RBI	2 (2)	3/5/23	St. Bonaventure
2B	0		
3B	1	2/18/23	UCSB
HR	1	3/5/23	St. Bonaventure
BB	2	3/4/23	St. Bonaventure
SB	0		
PO	9 (2)	2/24/23	Northern Colo.
А	2 (3)	2/25/23	Northern Colo.
*Date of	last occu	rrence if mult	iple

#### <u>2023 SEASON HIGHLIGHTS</u>

-Hit first home run of the season on March 5 against St. Bonaventure. -Had first RBIs of the season on Feb. 25 against Northern Colorado. -Made season debut on Feb. 18 against UC Santa Barbara.

		<u>Career</u>	<u>FIRSTS</u>		
	<u>new mexico</u>			<u>overall</u>	
STAT	DATE	<i>OPPONENT</i>	STAT	DATE	<i>OPPONENT</i>
GAME	2/18/22	Oregon State	GAME	1/24/21	East Georgia Coll.
START	3/15/22	Texas Tech	START		
AT-BAT	2/19/22	Gonzaga	AT-BAT		
RUN	3/20/22	Wichita State	RUN		
HIT	2/25/22	Holy Cross	HIT		
DOUBLE	3/15/22	Texas Tech	DOUBLE		
TRIPLE	2/25/22	Holy Cross	TRIPLE		
HOME RUN	3/20/22	Wichita State	HOME RUN		
RBI	2/25/22	Holy Cross	RBI		East Georgia Coll.
STOLEN BASE			STOLEN BASE		
WALK OFF	5/20/22	Air Force	WALK OFF		





#24

# JUSTIN OLSON



Pos: First Baseman CL: Junior HT: 6-3 WT: 225 B/T: L/L Exp: 1v

2022 - New Mexico - Sophomore

2021 - College of Southern Nevada - Redshirt Freshman

2020 - University of Kentucky - Redshirt Freshman (COVID)

2019 - UNIVERSITY OF KENTUCKY - REDSHIRT

HOMETOWN: COLORADO SPRINGS, COLO. - HIGH SCHOOL: PINE CREEK ('18)

# **CAREER STATISTICS**

								UL	-301	v, Jus	วนม												
Year	avg	gp-gs	ab	r	h	2b	3b	hr	rbi	tb	slg%	bb	hbp	SO	gdp	ob%	sf	sh	sb-att	po	а	e	fld%
2021*	.341	46-39	123	38	42	7	2	7	36	74	.602	31	1	35	0	.474	1	0	0-0	171	7	3	.983
2022	.239	37-23	88	16	21	7	0	4	18	40	.455	19	0	28	0	.374	0	0	0-0	182	13	2	.990
2023	.368	8-3	19	3	7	1	0	1	4	11	.579	1	0	9	0	.400	0	0	0-0	7	0	0	1.000
TOTAL	.262	45-26	107	19	28	8	0	5	22	51	.477	20	0	37	0	.378	0	0	0-0	189	13	2	.990
All*	.304	91-65	230	57	70	15	2	12	58	125	.543	51	1	72	0	.431	1	0	0-0	360	20	5	.987

\* Statistics from prior team/school

2/18/22 2/18/22

## 2023 GAME-BY-GAME STATISTICS

		#25 OLSON,	Justin - 8 gam	es (All games)		
Date Opponent 2/18/2023 vs UC Santa Barbara 2/19/2023 vs Oregon State 2/24/2023 NORTHERN COLORA 2/25/2023 NORTHERN COLORA 3/4/2023 NORTHERN COLORA 3/4/2023 ST. BONAVENTURE-1 3/5/2023 ST. BONAVENTURE-2 3/5/2023 ST. BONAVENTURE Totals	Pos AB *dh 4 ph/dh 2 *'dh 3 ph/dh 2 ph/dh 2 ph/1b 2 3gs 19	R H RB 0 1 C 0 1 1 1 1 1 1 1 0 0 1 C 0 1 1 1 0 0 1 C 0 1 1 1 3 7 4	0     0     0     0       1     0     0     0       1     0     0     1       0     0     0     0       0     0     0     0       0     0     0     0       0     0     0     0       0     0     0     0       0     0     0     0	$\begin{array}{cccccccccccccccccccccccccccccccccccc$	SAC         SF         GDP         K         I           0         0         0         2         0         0         2         0 <td>PO         A         E         Avg         Avg           0         0         0.250         3.300         3.300           3         0         0.300         3.00         3.300           0         0         0.326         3.333         0         0         3.333           0         0         0         3.333         0         0         3.368           7         0         0         3.688         3.668         3.668</td>	PO         A         E         Avg         Avg           0         0         0.250         3.300         3.300           3         0         0.300         3.00         3.300           0         0         0.326         3.333         0         0         3.333           0         0         0         3.333         0         0         3.368           7         0         0         3.688         3.668         3.668
	ſ	AREER FI	IRST5			
Inew mexil           Stat         Date           GAME         2/18/22           START         2/18/22           AT-BAT         2/18/22           RUN         3/4/22	CO OP Oreg Oreg Oreg	PONENT on State on State on State A	TAT AME TART JBAT UN	<u>OVERALL</u> DATE 1/30/21 1/30/21 1/30/21 1/30/21	<b>OPPONENT</b> Salt Lake CC Salt Lake CC Salt Lake CC Salt Lake CC Salt Lake CC	

	'ADCCD	SINGLE-GI	nmc po	ETC
		SINULC'UI MEXICO		
			_	VERALL
<u>Stat</u>	AMT.	DATE	<u>AMT.</u>	<u> </u>
AB	5 (2)	4/19/22	5 (5)	4/19/22
R	2 (2)	5/10/22	3 (2)	5/21/21
Н	2 (6)	5/8/22	3 (2)	5/21/21
RBI	4	3/23/22	4	3/23/22
2B	2	4/19/22	2	4/19/22
3B	0		1 (2)	2/26/21
HR	2	5/8/22	2	5/8/22
BB	2 (5)	5/10/22	3	5/14/21
SB	0		0	
PO	14	3/13/22	14	3/13/22
А	5	3/26/22	5	3/26/22
*Date of	last occui	rrence if (mu	ltiple)	

<u>202</u>	3 SEASI	on single	- <i>GAME BESTS</i>
STAT	AMT.	DATE	<u>OPPONENT</u>
AB	4 (2)	2/19/23	Oregon State
R	1 (3)	3/4/23	St. Bonaventure
Н	1 (7)	3/5/23	St. Bonaventure
RBI	1 (4)	3/5/23	St. Bonaventure
2B	1	2/24/23	Northern Colo.
3B	0		
HR	1	2/25/23	Northern Colo.
BB	1	2/24/23	Northern Colo.
SB	0		
PO	4	3/5/23	St. Bonaventure
А	0		
*Date of	last occu	rrence if mult	iple

### <u>2023 SEASON HIGHLIGHTS</u>

-Had the winning hit in UNM's run-rule victory over St. Bonaventure on March 5.

-Hit first home run of the season on Feb. 25 against Northern Colo. -Made season debut on Feb. 18 against UC Santa Barbara.





#2



# ISAAC GALLEGOS

Pos: PITCHER CL: JUNIOR HT: 6-3 WT: 215 B/T: R/R Exp: JC **2022** - TRINIDAD STATE COLLEGE - SOPHOMORE 2021 - TRINIDAD STATE COLLEGE - FRESHMAN HOMETOWN: GRANTS, N.M. - HIGH SCHOOL: GRANTS ('20)

PRONUNCIATION guy-EGG-ohs

<u>GAME BESTS</u>

MT.

9.0 14

N/A 2

2 (2) multiple)

OVERALL DATE

5/6/22


5/6/22 0.00 (9)3/26/22

> 3/16/21 5/12/22

					<u>]</u>	RE	E	R	5	T!	Π	15			5									<u>CI</u>		<u>5INGLE-GI</u> MEXICO	<u>AME</u>
								GALL																IP	<b>6777.</b> 5.0 (3)		9.0
Year 2021* 2022* 2023 TOTAL All*	1.000 .000 .000 .000 1.000	16-8 3-3	ab 2 0 0 0 2	•	h 2 0 0 0 2	2b 0 0 0 0 0	3b 0 0 0 0 0	hr 0 0 0 0 0	0 0 0 0 0 0	2 1 0 0 0	<u>slq%</u> .000 .000 .000 .000 .000	0 0 0 0 0	0 0 0 0 0 0	0 0 0 0 0	0 0 0 0 0 0	0b% 1.000 .000 .000 .000 1.000	sf s 0 0 0 0 0	sh         sb-           0         1-           0         0-           0         0-           0         0-           0         0-           0         0-           0         0-           0         1-           0         1-	-1 -0 -0 -0	2 4 0 0 6		0 0 0 0	fld% 1.000 1.000 1.000 1.000 1.000	SO ERA PITCHES PO A	5 0.00 5 78 0 1	3/5/23 3/5/23 2/19/23  2/25/23	14 0.0 N/2 2 (1
<u>Year</u> 2021* 2022* 2023 TOTAL All*			app 15 16 3 3 34	gs 5 8 3 3 16	5 0	sho 0/0 1/0 0/0 0/0 1/0	SV 0 0 0 0 0	ip 54.2 97.1 15.0 15.0 167.0	70	3 44 7 3 7 3	er 44 33 3 3 80	29 25 4 4 58	80 138 13 13 13 231	2b 0 0 0 0 0	3b 0 0 0 0 0	hr 12 9 2 2 23	bf 0 56 56 56	.32 .20 .13 .13	0 15 1 7 7 1 7 1	5 8 7 14 1 1	8 0 0 0 0	sfa 0 0 0 0 0	sha 0 0 0 0 0			rence if (mu o qualify for	, ,

\* Statistics from prior team/school

# 2023 GAME-BY-GAME STATISTICS



2023 SEASO	n SINGLE.	GAME B	ESTS

<u>stat</u>	AMT.	DATE	<u>OPPONENT</u>
IP	5.0 (3)	3/5/23	St. Bonaventure
SO	5	3/5/23	St. Bonaventure
ERA	0.00	3/5/23	St. Bonaventure
PITCHES	78	2/19/23	Oregon State
PO	0		
А	1	2/25/23	Northern Colo.
*Date of last occurrence if multiple			

#### 2023 SEASON HIGHLIGHTS

-Won second straight game with five shutout innings on March 5 against St. Bonaventure.

-Earned first win as a Lobo on Feb. 25 against Northern Colorado. -Made Lobo debut on Feb. 19 against No. 23 Oregon State.





#28

# SEBASTIAN KIRCHNER



Pos: Pitcher CL: Junior Ht: 6-0 Wt: 180 B/T: R/R Exp: TR 2022 - Cal Poly - Sophomore 2021 - Folsom Lake Community College - Freshman 2020 - Folsom Lake Community College - Freshman (COVID) Hometown: Rocklin, Calif. - High School: Rocklin ('19) **PRONUNCIATION** KURSH-nurr

	[	li	E	E	R	5	T	97		57	5		
	[			Κ	IRCH	INER	, Se	pastia	n				
 		6	25	26	h -		41-	-1-0/			 	0/	

Year	avg	gp-gs	ab	r	h	2b	3b	hr	rbi	tb	slg%	bb	hbp	SO	gdp	ob%	sf	sh	sb-att		ро	а	е	fld%
2021* 2022* All*	.000 .000 .000	1-0 3-0 4-0	0 0 0	0 0 0	0 0 0	0	0 0 0	0 0 0	0 0 0	0 0 0	.000 .000 .000	0 0 0	0 0 0	0 0 0	0 0 0	.000. .000 .000.	0 0 0	0 0 0	0-0 0-0 0-0		0 0 0	0 2 2		.000 1.000 1.000
Year	era	w-l	app	gs	cg	sho	SV	ip	h		r er	bb	S0	2b	3b	hr		bf	bavg	wp	hbp	bk	sfa	sha
2021* 2022* All*	0.00 9.00 6.35	0-0 0-0 0-0	1 3 4	0 0 0	0 0 0	0/0 0/0 0/0	0 0 0	1.2 4.0 5.2	0 7 7		20 44 64	2	5	0 0 0	0 0 0	0 1 1			.000 9.000 1.167	2 0 2		0 0 0	0 0 0	0

<u>CA</u>	REER S	Ingle-gai	ne bes	5 <u>75</u>
	new n	nexico	01	VERALL
<u>Stat</u>	AMT.	DATE	AMT.	<u>DATE</u>
IP	0		2.0	4/9/22
SO	0		4	4/23/21
ERA	0		13.50	4/9/22
PITCHES	0		56	4/23/21
PO	0		0	
А	0		1 (2)	4/9/22
*Date of la	st occurre	ence if (multi	iple)	
*Minimum	20 IP to	qualify for El	24	

\* Statistics from prior team/school

## 2023 GAME-BY-GAME STATISTICS

### 2023 SEASON SINGLE-GAME BESTS

STAT	AMT.	DATE	<u>OPPONENT</u>
IP	0		
SO	0		
ERA	0		
PITCHES	0		
PO	0		
А	0		
*Date of las	st occur	rence if multiple	

2023 SEASON HIGHLIGHTS

		<u>Career</u>	r FIRSTS		
	<u>new mexico</u>			<u>overall</u>	
STAT	DATE	<b>OPPONENT</b>	STAT	DATE	<i>OPPONENT</i>
GAME			GAME	4/23/21	Cosumnes River
START			START		
WIN			WIN		
LOSS			LOSS		
SAVE			SAVE		
STRIKEOUT			STRIKEOUT		
CG			CG		
SHUTOUT			SHUTOUT		





#29



# CALEB HERD



Pos: Catcher CL: Freshman HT: 5-9 WT: 178 B/T: R/R Exp: HS HOMETOWN: VAIL, ARIZ. - HIGH SCHOOL: CIENEGA ('22)

	CAREER STATISTICS																						
				I				Н	ERD,	Cale	eb												
Year	avg	gp-gs	ab	г	h	2b	3b	hr	rbi	tb	slg%	bb	hbp	SO	gdp	ob%	sf	sh	sb-att	ро	а	е	fld%
2023 TOTAL	.400 .400		5 5	2 2	2 2	1 1	0 0	0 0	1 1	3 3	.600 .600	2 2	0 0	0 0	-	.571 .571	0 0	0 0	0-0 0-0	8 8	0 0		1.000 1.000

## 2023 GAME-BY-GAME STATISTICS

#29 HERD, Caleb - 6 games (All games)

Date Opponent 2/19/2023 vs Oregon State 2/24/2023 NORTHERN COLORA 2/25/2023 NORTHERN COLORA 3/4/2023 ST. BONAVENTURE-1 3/4/2023 ST. BONAVENTURE-2 3/5/2023 ST. BONAVENTURE	Pos ph c ph/c ph pr/c c	AB 1 2 1 0 1 0	R 0 1 0 1 0	H 0 1 0 0 0	RBI 0 0 0 1	2B 0 1 0 0 0	3B 0 0 0 0 0	HR 0 0 0 0 0	BB 0 1 0 1 0	SB 0 0 0 0 0	CS 0 0 0 0 0 0 0	HBP 3 0 0 0 0 0	SAC 0 0 0 0 0 0	SF 0 0 0 0 0 0 0	GDP 0 0 0 0 0	K 0 0 0 0 0 0 0	PO 0 4 1 0 3 0	A 0 0 0 0 0 0 0		Avg .000 .333 .500 .500 .400 .400
3/5/2023 ST. BONAVENTURE	C	0	0	Ó	0	Ó	Ó	Ó	Ó	Ó	Ó	Ó	Ó	Ó	Ó	Ó	Ó	Ó	Ó	.400
Totals	0gs	5	2	2	1	1	0	0	2	0	0	0	0	0	0	0	8	0	Ó	.400

## CAREER SINGLE-GAME BESTS

STAT	AMT.	DATE
AB	2	2/24/23
R	1 (2)	3/4/23
Н	1 (2)	2/25/23
RBI	1	3/4/23
2B	1	2/25/23
3B	0	
HR	0	
BB	1 (2)	3/4/23
SB	0	
PO	4	2/24/23
А	0	
*Date of last occurrence if (mult	tiple)	

STOT	AMT.	DATE	<u>GAME BESTS</u> OPPONENT
AB	2	2/24/23	Northern Colo.
R	1(2)	3/4/23	St. Bonaventure
н	1 (2)	2/25/23	Northern Colo.
RBI	1	3/4/23	St. Bonaventure
2B	1	2/25/23	Northern Colo.
3B	0		
HR	0		
BB	1 (2)	3/4/23	St. Bonaventure
SB	0		
PO	4	2/24/23	Northern Colo.
А	0		
*Date of	last occu	rrence if mult	iple

### 2023 SEASON HIGHLIGHTS

-Had first collegiate RBI on March 4 against St. Bonaventure. -Had first collegiate hit on Feb. 24 against Northern Colorado. -Made collegiate debut on Feb. 19 against No. 23 Oregon State.

	<u>CAREER FIRS</u>	i <u>TS</u>
	<u>new mexico</u>	
STAT	DATE	<b>OPPONENT</b>
GAME START	2/19/23	Oregon State
AT-BAT	2/19/23	Oregon State Northern Colorado
RUN HIT	2/25/23 2/24/23	Northern Colorado
DOUBLE TRIPLE	2/25/23	Northern Colorado
HOME RUN		
RBI STOLEN BASE	3/4/23	St. Bonaventure
WALK OFF		

www.golobos.com | @unmlobobaseball





#31



# **REED SPENRATH**



HOMETOWN: EL CAMPO, TEXAS - HIGH SCHOOL: EL CAMPO ('18)

## CAREER STATISTICS

Year	gvs	gp-gs	ab	ſ	h	2b	3b	hr	rbi	tb	slg%	bb	hbp	SO	gdp	ob%	sf	sh	sb-att	po	а	e	fld%
2020*	.479	23-23	73	24	35	5	0	7	38	61	.836	18	0	18	0	.576	1	0	4-4	121	9	3	.977
2021*	.402	58-58	194	61	78	18	3	13	70	141	.727	37	3	47	0	.498	3	0	3-4	237	11	2	.992
2022*	.209	32-25	91	12	19	3	0	4	13	34	.374	14	1	40	0	.318	1	0	1-1	26	1	1	.964
2023	.286	11-11	35	15	10	4	0	4	14	26	.743	13	0	13	0	.469	1	0	2-2	84	3	0	1.000
TOTAL	.286	11-11	35	15	10	4	0	4	14	26	.743	13	0	13	0	.469	1	0	2-2	84	3	0	1.000
All*	.361	124-117	393	112	142	30	3	28	135	262	.667	82	4	118	0	.470	6	0	10-11	468	24	6	.988

\* Statistics from prior team/school

### 2023 GAME-BY-GAME STATISTICS

#30	SPENRATH,	Reed	- 11	games	(All	games)	
-----	-----------	------	------	-------	------	--------	--

Date Opponent	Pos	AB	R	H	RBI	2B	3B	HR	BB	SB	CS	HBP	SAC	SE	GDP	K	PO	A	E	Avq
2/17/2023 vs Oregon State	*1b	5	0	1	1	1	0	0	0	0	0	0	0	0	0	2	6	0	0	.20Ŏ
2/18/2023 vs UC Santa Barbara	*1b	4	0	0	0	0	0	0	0	0	0	0	0	0	0	3	7	0	0	.111
2/19/2023 vs Oregon State	*1b	4	1	1	1	1	0	0	0	0	0	0	0	0	0	1	5	0	0	.154
2/20/2023 vs Minnesota	*1b	5	0	0	0	0	0	0	0	0	0	0	0	0	0	3	12	0	0	.111
2/24/2023 NORTHERN COLORA	*1b	4	3	3	6	0	0	3	0	0	0	0	0	0	0	1	4	1	0	.227
2/25/2023 NORTHERN COLORA	*1b	2	1	0	0	0	0	0	3	1	0	0	0	0	0	0	8	1	0	.208
2/25/2023 NORTHERN COLORA	*1b	2	2	1	0	0	0	0	3	0	0	0	0	0	0	1	7	0	0	.231
3/3/2023 ST. BONAVENTURE	*1b	3	4	- 3	3	1	0	1	2	0	0	0	0	0	0	0	12	1	0	.310
3/4/2023 ST. BONAVENTURE-1	*1b	1	1	0	1	0	0	0	3	0	0	0	0	1	0	0	13	0	0	.300
3/4/2023 ST. BONAVENTURE-2	*1b	3	1	Q	Q	Q	0	0	1	Q	0	0	Q	0	0	1	7	0	0	.273
3/5/2023 ST. BONAVENTURE	*1b	2			2	1	0	0	1		0	0	0	0	0		3	0	0	.286
Totals	11as	35	15	10	14	4	0	4	13	2	0	0	0	1	0	13	84	- 3	0	.286

#### **CAREER FIRSTS**

	new mexico			<u>overall</u>	
STAT	DATE	<i>OPPONENT</i>	STAT	DATE	<i>OPPONENT</i>
GAME START	2/17/23 2/17/23	Oregon State Oregon State	GAME START	1/29/20 1/29/20	Brookhaven Coll. Brookhaven Coll.
AT-BAT	2/17/23	Oregon State	AT-BAT	1/29/20	Brookhaven Coll.
RUN HIT	2/17/23 2/17/23	Oregon State	RUN	1/29/20	Brookhaven Coll.
DOUBLE	2/17/23	Oregon State Oregon State	HIT DOUBLE	1/29/20 2/8/20	Brookhaven Coll. Wavland Baptist
TRIPLE			TRIPLE	2/21/21	Howard Payne
HOME RUN RBI	2/24/23 2/17/23	Northern Colorado Oregon State	HOME RUN RBI	1/29/20 1/29/20	Brookhaven Coll. Brookhaven Coll.
STOLEN BASE	2/25/23	Northern Colorado	STOLEN BASE		Wayland Baptist
WALK OFF			WALK OFF		

		CAREER S	SINGLE-GA	ime be.	<u>STS</u>
		new	MEXICO	0	VERALL
٦	<u>Stat</u>	AMT.	DATE	AMT.	DATE
	AB	5 (2)	2/20/23	6	3/6/20
	R	4	3/3/23	4 (3)	3/3/23
	Н	3 (2)	3/3/23	4 (3)	5/2/21
	RBI	6	2/24/23	6	2/24/23
	2B	1 (4)	3/5/23	2 (3)	4/14/21
	3B	0		1 (3)	5/2/21
	HR	3	2/24/23	3	2/24/23
	BB	3 (2)	2/25/23	3 (4)	2/25/23
	SB	1 (2)	3/5/23	2	2/12/20
	PO	13	3/4/23	13 (2)	3/4/23
	А	1 (3)	3/3/23	2 (2)	3/7/20
1	*Date o	f last occur	rrence if (mu	ltiple)	

2023 SEASON SINGLE-GAME BESTS <u>Stat</u> AMT. DATE <u>OPPONENT</u> Minnesota 3/3/23 4 R 3 (2) 3/3/23 St. Bonaventure 2/24/23 Northern Colo. 6 3/5/23 St. Bonaventure 2/24/23 Northern Colo. 3 3 (2) 2/25/23 Northern Colo. 3/5/23 St. Bonaventure 13 3/4/23 St. Bonaventure А 1(3) 3/3/23 \*Date of last occurrence if multiple

### <u>2023 SEASON HIGHLIGHTS</u>

-Extended reached base streak to seven games (March 5). -Matched career high with four

runs scored on March 3 against St. Bonaventure.

-Had a career-high three home runs and six RBIs on Feb. 24 against Northern Colorado.

-Made Lobo debut on Feb. 17 against Oregon State.

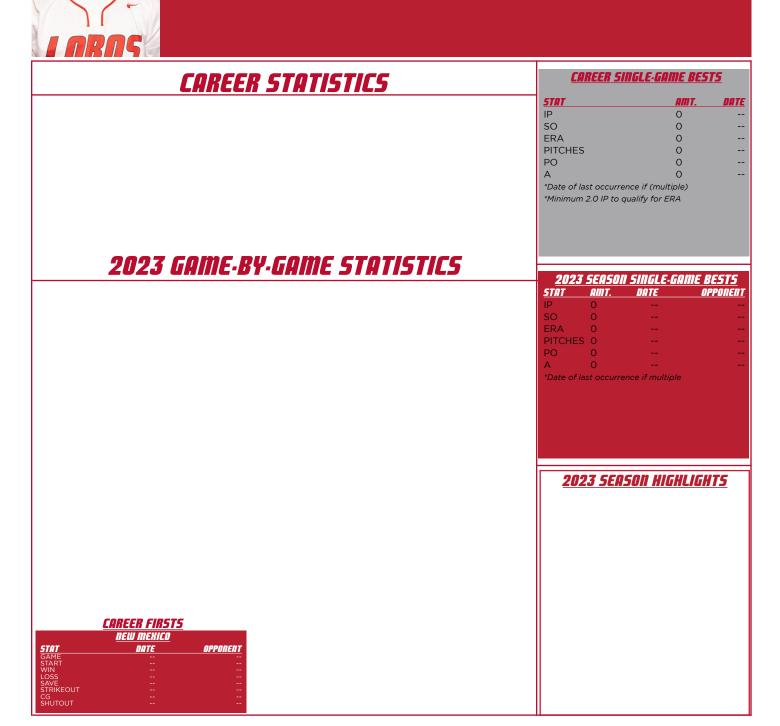
### www.golobos.com | @unmlobobaseball



# JACK DEDONATO

Pos: Pitcher CL: Redshirt Freshman Ht: 6-4 Wt: 235 B/T: L/L Exp: RS 2022 - Washington State University - Redshirt Hometown: Mercer Island, Wash. - High School: Mercer Island ('21) **PRONUNCIATION** dee-duh-NAH-toe

#3







#32



бнотоот

# MATTHEW DINAE

Pos: Pitcher CL: Freshman Ht: 6-5 Wt: 245 B/T: L/L Exp: HS Hometown: Albuquerque, N.M. - High School: La Cueva ('22) **PRONUNCIATION** dih-NAY

.UB05	
CAREER STATISTICS	CAREER SINGLE-GAME BESTS
	STAT AMT. D
	IP 0
	SO O
	ERA O
	PITCHES 0
	PO 0
	Α Ο
	*Date of last occurrence if (multiple)
	*Minimum 2.0 IP to qualify for ERA
2023 GAME-BY-GAME STATISTICS	2023 SEASON SINGLE-GAME BEST
	STAT AMT. DATE OPPON
	IP 0
	SO 0
	ERA O
	PITCHES 0
	PO 0
	A O *Date of last occurrence if multiple
	2023 SEASON HIGHLIGHTS
CAREER FIRSTS	
<u>NEW MEXICO</u> T PATE ADDAUGUT	
T <u>DATE</u> OPPONENT E	







Pos: Third Baseman CL: Senior HT: 6-0 WT: 195 B/T: L/R Exp: TR

2022 - Kansas - Junior

2021 - Kansas - Sophomore

2020 - Kansas - Sophomore (COVID)

2019 - Kansas - Redshirt Freshman

2018 - Kansas - Redshirt

HOMETOWN: ALLEN, TEXAS - HIGH SCHOOL: ALLEN ('17)

## **CAREER STATISTICS**

DITZENBERGER, Dylan

Year	avg	gp-gs	ab	r	h	2b	3b	hr	rbi	tb	slg%	bb	hbp	SO	gdp	ob%	sf	sh	sb-att	po	а	e	fld%
2019*	.228	52-52	145	24	33	5	1	0	21	40	.276	22	3	32	0	.333	4	3	4-5	209	21	4	.983
2020*	.152	12-12	33	3	5	0	0	0	4	5	.152	4	0	9	0	.243	0	2	1-1	43	3	0	1.000
2021*	.274	55-55	197	23	54	10	1	3	31	75	.381	13	3	34	0	.324	3	5	6-7	261	39	2	.993
2022*	.262	47-47	168	30	44	9	0	1	16	56	.333	22	4	31	0	.361	0	4	10-12	31	69	7	.935
2023	.500	11-11	42	24	21	2	0	1	15	26	.619	7	0	6	1	.560	1	1	3-3	3	23	0	1.000
TOTAL	.500	11-11	42	24	21	2	0	1	15	26	.619	7	0	6	1	.560	1	1	3-3	3	23	0	1.000
All*	.268	177-177	585	104	157	26	2	5	87	202	.345	68	10	112	1	.350	8	15	24-28	547	155	13	.982

\* Statistics from prior team/school

## 2023 GAME-BY-GAME STATISTICS

#### #33 DITZENBERGER, Dylan - 11 games (All games)

Date Opponent	Pos	AB	R	H	RBI	2B	3B	HR	BB	SB	CS	HBP	SAÇ	SF	GDP	K	PO	A	E	Avg
2/17/2023 vs Oregon State	*3b	6	2	4	- 3	1	0	0	0	0	0	0	0	0	0	1	0	2	0	.667
2/18/2023 vs UC Santa Barbara	*3b	4	1	2	0	0	0	0	0	0	0	0	0	0	0	1	2	1	0	.600
2/19/2023 vs Oregon State	*3b	4	1	2	0	0	0	0	0	0	0	Ó	0	0	Ó	0	0	1	0	.571
2/20/2023 vs Minnesota	*3b	5	1	0	0	0	0	0	1	0	0	0	0	0	1	1	0	2	0	.421
2/24/2023 NORTHERN COLORA	*3b	3	4	3	3	0	0	0	1	1	0	Ó	0	0	0	0	Ó	0	Ó	.500
2/25/2023 NORTHERN COLORA	*3b	3	4	1	1	0	0	0	2	1	0	0	0	0	0	0	0	4	0	.480
2/25/2023 NORTHERN COLORA	*3b	2	3	2	2	1	0	0	1	0	0	Ó	0	1	Ó	0	Ó	2	Ó	.519
3/3/2023 ST. BONAVENTURE	*3b	4	2	1	1	0	0	0	1	1	0	0	0	0	0	1	0	4	0	.484
3/4/2023 ST. BONAVENTURE-1	*3b	4	2	2	0	0	0	0	1	0	0	Ó	0	0	Ó	1	1	3	Ó	.486
3/4/2023 ST. BONAVENTURE-2	*3b	4	3	3	3	0	0	0	0	0	0	0	0	0	0	0	0	1	0	.513
3/5/2023 ST. BONAVENTURE	*3b	3	1	1	2	0	0	1	Ó	Ó	0	Ó	1	0	Ó	1	Ó	3	Ó	.500
Totals	11qs	42	24	21	15	2	0	1	7	3	0	0	1	1	1	6	3	23	0	.500

3/3/23 SB 1 (3) 3/3/23 1 (24) PO 3/19/21 2 2/18/23 13 4 (2) 3/3/23 6 5/20/22 А \*Date of last occurrence if (multiple) 2023 SEASON SINGLE-GAME BESTS STAT <u>AMT. DATE</u> <u>opponent</u> 2/24/23 4 (2) Oregon State 4 3 (3) 3/4/23

CAREER SINGLE-GAME BESTS

DATE

2/17/23

2/25/23

2/17/23

3/4/23

3/5/23

2/25/23

2/25/23

OVERALL

ПT.

7 (2)

4 (2)

4 (5)

4

2

1 (2)

1 (5)

3

DATE

4/23/22

2/25/23

2/17/23

3/20/21

3/19/21

5/9/21

3/5/23

2/19/22

NEW MEXICO

AMT.

4 (2)

3 (3)

1(2)

0

1

2

6

4

**STAT** 

AB

R

H.

RBI

2B

3B

HR

BB

20	1 (2)	2/23/23	Northern Colo.
3B	0		
HR	1	3/5/23	St. Bonaventure
BB	2	2/25/23	Northern Colo.
SB	1 (3)	3/3/23	St. Bonaventure
PO	2	2/18/23	UCSB
А	4 (2)	3/3/23	St. Bonaventure

\*Date of last occurrence if multipl

### <u>2023 SEASON HIGHLIGHTS</u>

-Ranked No. 2 in NCAA in runs (24) and runs per game (2.18) as of March 5. -Hit first home run as a Lobo on March 5 against St. Bonaventure. -Extended reached-base streak to 25 games and hitting streak to seven

25 games and hitting streak to seven games (March 5). - Made Lobe debut on Eeb 17 against

-Made Lobo debut on Feb. 17 against No. 23 Oregon State, collecting four hits.

#### **CAREER FIRSTS**

	<u>new mexico</u>			<u>overall</u>	
STAT	DATE	<b>OPPONENT</b>	STAT	DATE	<b>OPPONENT</b>
GAME	2/17/23	Oregon State	GAME	2/18/19	USC Upstate
START	2/17/23	Oregon State	START	2/23/19	Texas Southern
AT-BAT	2/17/23	Oregon State	AT-BAT		USC Upstate
RUN	2/17/23	Oregon State	RUN		Texas Southern
HIT	2/17/23	Oregon State	HIT		USC Upstate
DOUBLE	2/17/23	Oregon State	DOUBLE		Texas Southern
TRIPLE			TRIPLE		Kansas State
HOME RUN	3/5/23	St. Bonaventure	HOME RUN		TCU
RBI	2/17/23	Oregon State	RBI		USC Upstate
STOLEN BASE	2/24/23	Northern Colorado	STOLEN BASE		Wichita State
WALK OFF			WALK OFF		Oklahoma State





#34



# LENNY JUNIOR ASHBY

Pos: Outfielder CL: Junior HT: 5-7 WT: 210 B/T: L/L EXP: 1v 2022 - New Mexico - Sophomore

2021 - Odessa College - Freshman

2020 - Odessa College - Freshman (COVID)

HOMETOWN: ORANJESTAD, ARUBA - HIGH SCHOOL: MARIA COLLEGE MAVO ('18)

2022 Mountain West 2nd-Team All-Conference

CAREER STATISTICS	
ASHBY, Lenny Junior	

Year	avg	gp-gs	ab	r	h	2b	3b	hr	rbi	tb	slg%	bb	hbp	SO	gdp	ob%	sf	sh	sb-att	ро	а	е	fld%
2020*	.453	22-22	64	26	29	8	3	5	32	58	.906	15	1	8	0	.549	2	0	1-3	33	0	1	.971
2021*	.399	46-46	168	49	67	16	0	10	46	113	.673	25	7	26	0	.495	0	0	0-0	61	1	1	.984
2022	.342	54-54	219	42	75	18	1	17	59	146	.667	21	6	35	2	.406	5	0	3-3	87	1	1	.989
2023	.405	11-11	42	10	17	2	0	1	19	22	.524	7	0	4	2	.480	1	0	0-1	7	0	0	1.000
TOTAL	.352	65-65	261	52	92	20	1	18	78	168	.644	28	6	39	4	.419	6	0	3-4	94	1	1	.990
All*	.381	133-133	493	127	188	44	4	33	156	339	.688	68	14	73	4	.463	8	0	4-7	188	2	3	.984

\* Statistics from prior team/schoo

## 2023 GAME-BY-GAME STATISTICS

								5.		· .		. /								
Date Opponent 2/17/2023 vs Oregon State	Pos <b>*dh</b>	AB 4	R 0	н 1	RBI 0	2B 0	3B 0	HR 0	BB 2	SB 0	CS 0	HBP 0	SAC 0	SF 0	GDP 0	к 1	PO 0	A 0	E 0	Avg .250
2/18/2023 vs UC Santa Barbara	*of	3	0	2	2	0	0	0	1	0	0	0	0	0	0	0	1	0	0	.429
2/19/2023 vs Oregon State	*of	4	0	2	1	0	0	0	0	0	0	0	0	0	1	1	5	0	0	.455
2/20/2023 vs Minnesota	*dh	6	1	1	2	0	0	1	0	0	0	0	0	0	1	2	0	0	0	.353
2/24/2023 NORTHERN COLORA	*dh	3	2	1	1	0	0	0	1	0	0	0	0	0	0	0	0	0	0	.350
2/25/2023 NORTHERN COLORA	*of	5	0	2	3	Ó	Ó	Ó	0	Ó	1	0	Ó	Ó	0	Ó	1	Ó	0	.360
2/25/2023 NORTHERN COLORA	*dh	3	2	2	5	Ó	Ó	Ó	Ó	Ó	0	0	Ó	1	0	Ó	0	Ó	0	.393
3/3/2023 ST. BONAVENTURE	*dh	5	1	2	1	Ó	Ó	Ó	Ó	Ó	0	0	Ó	0	0	Ó	0	Ó	0	.394
3/4/2023 ST. BONAVENTURE-1	*of	4	0	2	4	1	Ó	Ó	Ó	Ó	0	0	Ó	Ó	0	Ó	0	Ó	0	.405
3/4/2023 ST. BONAVENTURE-2	*dh	1	2	0	0	0	Ó	Ó	2	Ó	0	0	Ó	Ó	0	Ó	0	Ó	0	.395
3/5/2023 ST. BONAVENTURE	*dh	4	2	Ž	Õ	1	Õ	Õ	1	Õ	Õ	Õ	Õ	Õ	Õ	Õ	Õ	Õ	Ő	.405
Totals	1105	42	10	17	19	2	Ó	1	7	0	1	Ô	Ô	1	2	4	7	0	0	405

#34 ASHBY, Lenny Junior - 11 games (All games)

<u>CAREER FIRSTS</u>

	<u>new mexico</u>			<u>overall</u>	
STAT	DATE	<i>OPPONENT</i>	STAT	DATE	<i>OPPONENT</i>
GAME	2/18/22	Oregon State	GAME		Cisco Coll.
START	2/18/22	Oregon State	START		Cisco Coll.
AT-BAT	2/18/22	Oregon State	AT-BAT		Cisco Coll.
RUN	2/19/22	Gonzaga	RUN		Cisco Coll.
HIT	2/18/22	Gonzaga	HIT		Cisco Coll.
DOUBLE	3/5/22	San Jose State	DOUBLE		Murray State Coll.
TRIPLE	3/27/22	Air Force	TRIPLE		Laredo Coll.
HOME RUN	2/26/22	Holy Cross	HOME RUN		Western Oklahoma St
RBI	2/25/22	Holy Cross	RBI		Cisco Coll.
STOLEN BASE	2/18/22	Gonzaga	STOLEN BASE		Coastal Bend Coll.
WALK OFF			WALK OFF		

		CAREER !	SINGLE-G	ame be	<u>STS</u>
		ПЕШ	MEXICO	0	VERALL
1	<u>Stat</u>	AMT.	DATE	AMT.	<u>DATE</u>
	AB	6 (3)	2/20/23	7	4/6/21
	R	3	5/10/22	3 (11)	5/10/22
	Н	4	4/29/22	4 (5)	4/29/22
	RBI	5 (2)	2/25/23	6	2/29/21
	2B	2	4/5/22	2 (4)	4/5/22
	3B	1	3/27/22	1 (4)	3/27/22
	HR	2	5/10/22	2	5/10/22
	BB	2 (3)	3/4/23	3 (2)	5/1/21
	SB	1	4/23/22	1 (4)	4/23/22
	PO	5	2/19/23	5 (3)	2/19/23
	А	1	5/19/22	1 (2)	5/19/22
	*Data	of loop a course		(tim la)	



### <u>2023 SEASON HIGHLIGHTS</u>

-Carries a 17-game reached base streak into game on March 6.

-Snapped a 15-game hitting streak on March 4.

-Had a season-high five RBIs on Feb. 25 against Northern Colorado.

-Hit a go-ahead 2-run home run in B8 against Minnesota on Feb. 17, his first HR of the year.

-Matched a career-high with five putouts on Feb. 19 vs. Oregon State.



## University of new mexico 2023 BASEBALL



PRONUNCIATION

STYNE-camp

#35



2020

2021

2022

2023

2020

2021

2022

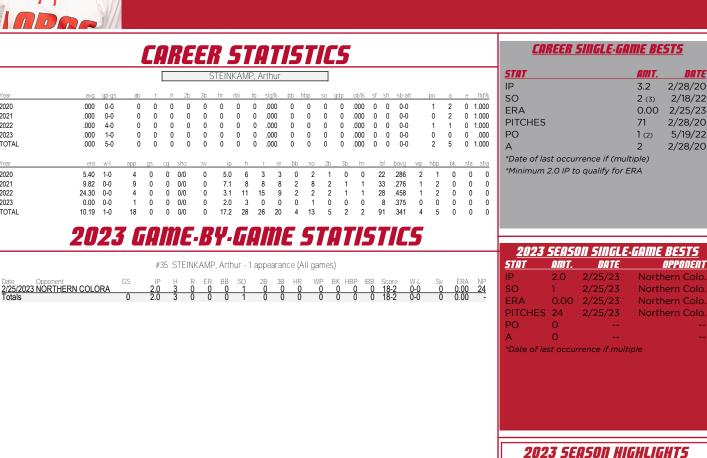
2023

TOTAL

TOTAL

# ARTHUR STEINKAMP

Pos: Pitcher CL: JUNIOR HT: 6-0 WT: 180 B/T: L/L Exp: 3v 2022 - New Mexico - Sophomore 2021 - New Mexico - Freshman 2020 - New Mexico - Freshman (COVID) HOMETOWN: LOS ALAMOS, N.M. - HIGH SCHOOL: LOS ALAMOS ('19)



 Made season debut with 2.0 shutout innings against Northern Colorado on Feb. 25.

	<u>CAREER FIRSTS</u>	
	<u>new mexico</u>	
STAT	DATE	<b>OPPONENT</b>
GAME	2/17/20	Gonzaga
START		
WIN	3/7/20	Hofstra
LOSS		
SAVE		
STRIKEOUT	2/28/20	BYU
CG		
SHUTOUT		



# TERRELL HUDSON

0-0

0-0

0-0

0 1.000

0 1.000

.833



2020

2021

2022

Pos: Pitcher CL: JUNIOR HT: 6-5 WT: 245 B/T: R/R Exp: 3v 2022 - New Mexico - Sophomore 2021 - New Mexico - Freshman 2020 - New Mexico - Freshman (COVID) HOMETOWN: PHOENIX, ARIZ. - HIGH SCHOOL: GOLDWATER ('19)

PRONUNCIATION tuh-RELL

#36

**OPPONENT** 

			[	li	<b>}</b> E	E	R	5	T	97		57		[5			
							HU	DSOI	V, Te	rrell							
avg	gp-gs	ab	r	h	2b	3b	hr	rbi	tb	slg%	bb	hbp	SO	gdp	ob%	sf	sh
.250	4-1	4	1	1	1	0	0	0	2	.500	3	0	2	0	.571	0	0
.000	0-0	0	0	0	0	0	0	0	0	.000	0	0	0	0	.000	0	0
.000	15-2	0	0	0	0	0	0	0	0	.000	0	0	0	0	.000	0	0

2023 TOTAL	.000 .250	3-0 22-3	0 4	-	C 1	0 1	0 0	0 0	0 0		000 500	0 3	0 0	0 2	0 0	.000 .571	0 0			0 4	1 11	0 · 1	1.000 .938
Year	era	w-l	app	gs	cg	sho	SV	ip	h	r	er	bb	SO	2b	3b	hr	bf	bavg	wp	hbp	bk	sfa	sha
2020	4.22	0-0	6	0	0	0/2	2	10.2	8	5	5	3	10	1	0	1	43	.211	0	1	1	0	1
2021	7.07	1-5	11	0	0	0/0	0	14.0	22	12	11	7	12	5	1	1	71	.379	3	0	0	0	6
2022	8.55	2-0	15	2	0	0/0	1	33.2	50	37	32	12	21	11	0	5	162	.352	3	3	0	3	2
2023	7.71	1-0	3	0	0	0/0	0	4.2	7	4	4	1	4	1	0	2	21	.389	0	1	0	0	1
TOTAL	7.43	4-5	35	2	0	0/2	3	63.0	87	58	52	23	47	18	1	9	297	.340	6	5	1	3	10

## 2023 GAME-BY-GAME STATISTICS

		#	436 H	HUDS	SON,	Terre	- 1	gam	e (All	gam	es)								
Date Opponent 2/20/2023 vs Minnesota	Pos D	AB 0	R 0	H 0	RBI 0	2B 0	3B 0	HR 0	BB 0	SB 0	CS 0	HBP SAC	SF 0	GDP 0	К 0	PO 0	A 1	E 0	Avg .000
Totals	Ogs	0	0	0	0	Ó	0	0	0	0	Ó	0 0	0	Ó	Ó	Ó	1	0	.000

On base pct. .000 • Slugging pct. .000

#36 HUDSON, Terrell - 3 appearances (All games)

Date Opponent 2/18/2023 vs UC Santa Barbara 2/20/2023 vs Minnesota 3/5/2023 ST. BONAVENTURE Totals	GS 0	1.0 3.0 0.2 4.2	H 1 3 7	R 1 0 3 4	ER 1 0 3 4	BB 0 1 0	SO 3 1 0 4	2B 0 0 1	3B 0 0 0	HR 1 0 1 2	WP 0 0 0	BK 0 0 0	HBP 0 1 1	IBB 0 0 0	Score 3-1 4-3 16-6 23-10	W-L 0-0 1-0 1-0 1-0	Sv 0 0 0	ERA 9.00 2.25 7.71 7.71	NP 12 34 13
--	---------	--------------------------	------------------	-----------------------	------------------------	-------------------	------------------------	-------------------	-------------------	------------------------	-------------------	-------------------	--------------------	--------------------	--------------------------------------	---------------------------------	-------------------	-------------------------------------	----------------------

### CAREER SINGLE-GAME BESTS

STAT	AMT.	<u>DATE</u>
IP	4.1	5/1/22
SO	5	4/5/22
ERA	0.00	(7)2/20/23
PITCHES	92	5/20/22
PO	2	2/15/20
А	2 (2)	2/19/22
*Date of last occurrence if (multi	iple)	

\*Minimum 2.0 IP to qualify for ERA

<u>stat amt.</u>

### DATE

2023 SEASON SINGLE-GAME BESTS

SO	3	2/18/23	UCSB
ERA	0.00	2/20/23	Minnesota
PITCHES	34	2/20/23	Minnesota
PO	0		
А	1	2/20/23	Minnesota
*Date of las	st occui	rrence if multiple	

### 2023 SEASON HIGHLIGHTS

-Earned fourth career win with three scoreless frames against Minnesota on Feb. 20.

-Made season debut on Feb. 18 against UCSB.

	<u>Career firs</u>	<u>TS</u>
	<u>new mexico</u>	
STAT	DATE	<b>OPPONENT</b>
GAME	2/14/20	Oregon State
START	4/5/22	New Mexico State
WIN	4/24/21	Washington
LOSS	3/7/21	UNLV
SAVE	2/28/20	BYU
STRIKEOUT	2/17/20	Gonzaga
CG		
SHUTOUT		





#41



# WIL BANNISTER


Pos: Pitcher CL: Junior HT: 6-3 WT: 205 B/T: R/R EXP: JC 2022 - Pima Community College - Sophomore 2021 - Pima Community College - Freshman Hometown: Las Cruces, N.M. - High School: Centennial ('20)

								BAN	INIST	ER,	Wil													
Year	avq	qp-qs	ab	r	h	2b	3b	hr	rbi	tb	slq%	bb	hbp	SO	qdp	ob%	sf	sh	sb-att		po	а	е	fl
2021*	.000	11-10	0	0	0	0	0	0	0	0	.000	0	0	0	0	.000	0	0	0-0		5	6	0	1.0
2022*	.000	18-1	0	0	0	0	0	0	0	0	.000	0	0	0	0	.000	0	0	0-0		2	5	0	1.0
2023	.000	3-0	0	0	0	0	0	0	0	0	.000	0	0	0	0	.000	0	0	0-0		0	1	0	1.0
TOTAL	.000	3-0	0	0	0	0	0	0	0	0	.000	0	0	0	0	.000	0	0	0-0		0	1	0	1.0
All*	.000	32-11	0	0	0	0	0	0	0	0	.000	0	0	0	0	.000	0	0	0-0		7	12	0	1.0
Year	era	w-l	app	gs	cg	sho	SV	i	o h	I	r er	bb	) SO	2t	) 3b	hr		bf l	bavg	wp	hbp	bk	sfa	9
2021*	5.62	4-3	11	10	2	2/0	1	49.3	2 59	3	8 31	20	) 42	(	) ()	8		0 99	.000	1	9	0	0	
2022*	3.77	3-1	18	1	0	0/0	4	31.0	24	1	9 13	13	37	(	) ()	0		0 99	.000	0	2	0	0	
2023	2.25	0-0	3	0	0	0/0	1	4.0	) 3	; ·	1 1	0	) 1	(	) ()	0	1	15	.214	0	0	0	0	
TOTAL	2.25	0-0	3	0	0	0/0	1	4.0	) 3		1 1	0	) 1	(	) ()	0	1	15	.214	0	0	0	0	
All*	4.78	7-4	32	11	2	2/0	6	84.3	2 86	5	8 45	33	80		) ()	8	1	56	.143	1	11	0	0	

CAL	REER S	SINGLE-GA	me bes	5 <b>TS</b>
	new	MEXICO	01	<b>VERALL</b>
<b>STAT</b>	AMT.	DATE	AMT.	DATE
IP	2.0	2/18/23	7.0 (2)	3/30/21
SO	1	3/4/23	9	2/23/21
ERA	0.00	2/18/23	0.00 (	8)2/18/23
PITCHES	25	2/18/23	N/A	
PO	0		2 (3)	4/5/22
А	1	2/20/23	4	3/30/22
*Date of la	st occur	rrence if (mult	iple)	
*Minimum .	2.0 IP to	o qualify for E	RA	

\* Statistics from prior team/school

## 2023 GAME-BY-GAME STATISTICS



### 2023 SEASON SINGLE-GAME BESTS

<u>stat</u>	<u>amt.</u>	DATE	<u> </u>
IP	2.0	2/18/23	UCSB
SO	1	3/4/23	St. Bonaventure
ERA	0.00	(2) 3/4/23	St. Bonaventure
PITCHES	25	2/18/23	UCSB
PO	0		
А	1	2/20/23	Minnesota
*Date of la	st occu	irrence if mul	ltiple

### <u>2023 SEASON HIGHLIGHTS</u>

-Notched first strikeout as a Lobo on March 4 with a scoreless inning against St. Bonaventure.

-Earned a save in UNM debut on Feb. 18 against UCSB.





#42



# ALEC STANFIELD

Pos: Pitcher CL: Junior Ht: 6-1 Wt: 185 B/T: R/R Exp: JC 2022 - South Mountain Community College - Sophomore 2021 - South Mountain Community College - Freshman Hometown: Albuquerque, N.M. - High School: Rio Rancho ('20)

			<u>Car</u>	<b>EE</b>	<b>R 57</b> stanfield	ATI S	<u>571C</u>	<u>'5</u>				L STAT		MEXICO	I <u>ME BESTS</u> OVERALL AMT. DATE
21* 22* 23 TAL * 21* 21* 22* 23 TAL	avg         gp-gs           .000         13-5           .000         14-1           .000         1-0           .000         28-6           era         w-l           7.80         2-2           .3.24         0-2           54.00         0-0           54.00         0-0           6.02         2-4	ab 0 0 0 0 0 13 14 1 1 28	5 0 0 1 0 0 0 0 0	2b         3b           0         0           0         0           0         0           0         0           0         0           0         0           0         0           0         0           0         0           0         0           0         0           0/0         0           0/0         0           0/0         0           0/0         1           0/0         1	hr rbi ti 0 0 0 0 0 0 0 0 0	stq%         bb           0         stq%         bb           0         .000         0           0         .000         0           0         .000         0           0         .000         0           0         .000         0           0         .000         0           13         9         9           2         2         2           2         2         2           50         37         36	0 0 0 0 0 0 0 0 0 0 0 0 <u>so 2b</u> <u>31 0</u> <u>33 0</u> 0 1 <u>1</u> 0 1	idp         ob%           0         .000           0         .000           0         .000           0         .000           0         .000           3b         hr           0         3           0         2           0         0           0         0           0         5	sf         sh         sb-alt           0         0         0-0           0         0         0-0           0         0         0-0           0         0         0-0           0         0         0-0           0         0         0-0           0         0         0-0           bf         bavq           6         1.000           6         .270	4 9 6 6 1 0 1 0	0 1.000 0 0 .000 0 0 .000	IP SO ERA PITCHI PO A *Date o	0.1 0 0		5.0 2/8/22 6 3/20/21 0.00 (5) 3/9/22 N/A 1 (6) 4/9/22 1 (3) 2/8/22 ( <i>tiple</i> )
tatistics from prior team/		-	<b>.</b>							_			7 66060	n cinci c	
	<i>202</i> .	5 L				ppearance (A						IP	<b>AMT.</b> 0.1	<u>DATE</u> 3/4/23	<b>GAME BESTS</b> OPPONENT St. Bonaventure
ate Opponent 14/2023 ST. BONAV otals	VENTURE-1	GS 0	IP H 0.1 3 0.1 3	R ER 2 2 2 2	BB SO 2 0 2 0	2B 3B H		k hbp ie 0 0 0 0	B Score W 0 8-17 0 0 8-17 0	L Sv 0 0 0 0	ERA NP 54.00 19 54.00 -	SO ERA PITCHI PO		 3/4/23 3/4/23	 St. Bonaventur St. Bonaventur
															<u>GHLIGHTS</u>
													Lobo de naventur		larch 4 against
<b>TAT</b>	<u>NEW ME</u> DATE			<u>ANREER</u> PONENT	FIRSTS STAT		<u>OVERAL</u> DATE		OPPONEN						





#44



# DOMINIC FELIX



	1	CAREER ST	<b>ATISTIC</b>	.5		<u>CAREER :</u>	<u>SINGLE-GAME BESTS</u>
ear 023 OTAL	avg gp-gs ab .000 5-0 7 .000 5-0 7	FELIX, Do	minic	gdp ob% sf sh sb-att 2 .125 0 0 0-0 2 .125 0 0 0-0	po a e fld% 0 2 0 1.000 0 2 0 1.000	<b>5111</b> AB R H RBI 2B 3B HR BB	AMT.         DATE           3         2/24/23           1         2/24/23           0            1         2/24/23           0            0            0            0            0            0            1         2/24/23           1         2/24/23
	2023 G	AME-BY-GI	AME STI	ATISTIC.	5	SB PO A	0 0 1 (2) 2/25/23
ate Oppon 124/2023 NORT 125/2023 NORT 14/2023 ST. Bu 15/2023 ST. Bu totals	ent Pos IHERN COLORA ph/3t IHERN COLORA ph/3t IHERN COLORA ph/3t ONAVENTURE-1 ph ONAVENTURE-2 ph/3t ONAVENTURE ph/3t Ogs			HBP       SAC       SF       GDP       K         0       0       0       1       0         0       0       0       1       0         0       0       0       1       0         0       0       0       0       0         0       0       0       0       0         0       0       0       0       0         0       0       0       2       0	0 1 0 .000 0 0 0 .000	STAT         AIIIT.           AB         3           R         1           H         0           RBI         1           2B         0           3B         0           HR         0           BB         1           SB         0           PO         0           A         1(2)           *Date of last occur	Image: Contract of the second seco
STAT SAME START AT-BAT RUN HIT SOUBLE RIPLE HOME RUN RBI STOLEN BASE WALK OFF	 2/24/23 No 2/24/23 No    	OPPOINCENT orthern Colorado orthern Colorado    orthern Colorado         					





#48



# JACOB STRMISKA

.000

0 .000

0 .000

Pos: Pitcher CL: Junior HT: 6-3 WT: 190 B/T: R/R Exp: 1v
2022 - New Mexico - Sophomore
2021 - Wabash Valley College - Freshman
2020 - Wabash Valley College - Freshman (COVID)
Hometown: Georgetown, Texas - High School: Round Rock ('19)

**PRONUNCIATION** stir-MISS-kuh

			5	li	E	E	R	5	T	77	1	57		5						
			[				STR	MISK	A, J	acob										
avg	gp-gs	ab	г	h	2b	3b	hr	rbi	tb	slg%	bb	hbp	SO	gdp	ob%	sf	sh	sb-att	ро	
.000	9-0	0	0	0	0	0	0	0	0	.000	0	0	0	0	.000	0	0	0-0	0	
.000	11-0	0	0	0	0	0	0	0	0	.000	0	0	0	0	.000	0	0	0-0	0	
.000	11-0	0	0	0	0	0	0	0	0	.000	0	0	0	0	.000	0	0	0-0	0	
000	20-0	0	0	0	0	0	0	0	٥	000	0	0	٥	0	000	0	٥	0-0	0	

All	.000	20-0	0	U	Ľ	, ,	U	0	U	0.0	000	U	U	U	U	.000	0 1	J 0-0		U	U	U	.000
Year	era	w-l	app	gs	cg	sho	SV	ip	h	r	er	bb	SO	2b	3b	hr	bf	bavg	wp	hbp	bk	sfa	sha
2021*	1.04	1-0	9	0	0	0/0	0	8.2	7	2	1	6	13	0	0	0	0	99.000	2	1	0	0	0
2022	8.10	1-0	11	0	0	0/0	0	13.1	19	13	12	3	8	6	0	0	67	.333	6	5	0	2	0
TOTAL	8.10	1-0	11	0	0	0/0	0	13.1	19	13	12	3	8	6	0	0	67	.333	6	5	0	2	0
All*	5.32	2-0	20	0	0	0/0	0	22.0	26	15	13	9	21	6	0	0	67	.456	8	6	0	2	0

CAI	REER S	SINGLE-GA	me Bes	5 <b>TS</b>							
	new	MEXICO	01	VERALL							
<u>Stat</u>	AMT.	DATE	AMT.	<u>DATE</u>							
IP	2.0 (2)	3/20/22	2.0 (3)	3/20/22							
SO	2 (3)	4/22/22	3 (2)	4/17/21							
ERA	4.50	3/20/22	0.00	4/22/21							
PITCHES	45	3/15/22	45	3/15/22							
PO	0		0								
А	0		0								
*Date of last occurrence if (multiple)											
*Minimum	2.0 IP to	qualify for E	RA								

\* Statistics from prior team/school

Year 2021\*

2022

TOTAL

## 2023 GAME-BY-GAME STATISTICS

### 2023 SEASON SINGLE-GAME BESTS

<u>stat</u>	<u>amt.</u>	<u>DATE</u>	<u>opponent</u>								
IP	0										
SO	0										
ERA	0										
PITCHES	0										
PO	0										
А	0										
*Date of last occurrence if multiple											

2023 SEASON HIGHLIGHTS

CAREER FIRSTS								
	<u>new mexico</u>			<u>overall</u>				
<u>Stat</u>	DATE	OPPONENT	<b>STAT</b>	DATE	<b>OPPOIIEIIT</b>			
GAME	2/19/22	Gonzaga	GAME	3/6/21	Heartland CC			
START WIN	 3/23/22	 Arizona	START					
LOSS SAVE STRIKEOUT	  3/12/22	  Fresno State	LOSS SAVE STRIKEOUT	  3/30/21				
CG SHUTOUT	 		CG SHUTOUT					





#49



# ADOLFO ITURRALDE

Pos: Pitcher CL: Junior HT: 6-1 WT: 185 B/T: R/R EXP: 1v
2022 - New Mexico - Sophomore
2021 - Lamar Community College - Freshman
2020 - Lamar Community College - Freshman (COVID)
Hometown: Los Lunas, N.M. - High School: Valencia ('19)

**PRONUNCIATION** ee-turr-ALL-day

[]	AREER	<b>STAT</b>	<b>15</b> T	<b>IC5</b>
	ITUR	RALDE Adolfo		

							1	IUKK	ALDI	_, A(	0110													
Year	avg	gp-gs	ab	r	h	2b	3b	hr	rbi	tb	slg%	bb	hbp	SO	gdp	ob%	sf	sh	sb-att		po	а	е	fld%
2020*	.000	5-4	0	0	0	0	0	0	0	0	.000	0	0	0	0	.000	0	0	0-0		5	0	0	1.000
2021*	.000	15-7	0	0	0	0	0	0	0	0	.000.	0	0	0	0	.000	0	0	0-0		8	7	3	.833
2022	.000	2-0	0	0	0	0	0	0	0	0	.000.	0	0	0	0	.000	0	0	0-0		0	1	0	1.000
2023	.000	3-0	0	0	0	0	0	0	0	0	.000.	0	0	0	0	.000	0	0	0-0		0	0	0	.000
TOTAL	.000	5-0	0	0	0	0	0	0	0	0	.000	0	0	0	0	.000	0	0	0-0		0	1	0	1.000
All*	.000	25-11	0	0	0	0	0	0	0	0	.000	0	0	0	0	.000	0	0	0-0		13	8	3	.875
Year	era	w-l	app	gs	cg	sho	SV	ip	h	r	er	bb	50	2b	3b	hr		bf	bavg	wp	hbp	bk	sfa	<u>sha</u>
2020*	5.01	0-3	5	4	0	0/0	0	23.1	27	23	13	12	26	0	0	0		0	.314	6	3	0	0	0 (
2021*	8.70	5-4	15	7	1	1/0	0	69.1	92	80	67	48	79	0	0	12		0	.369	3	13	0	0	) ()
2022	9.00	0-0	2	0	0	0/0	0	1.0	2	3	1	3	0	0	0	0		9	.333	2	0	0	0	) ()
2023	0.00	0-0	3	0	0	0/0	0	2.1	1	0	0	0	4	1	0	0		9	.125	0	1	0	0	0 (
TOTAL	2.70	0-0	5	0	0	0/0	0	3.1	3	3	1	3	4	1	0	0		18	.214	2	1	0	0	) ()
All*	7.59	5-7	25	11	1	1/0	0	96.0	122	106	81	63	109	1	0	12		18	.350	11	17	0	0	0 0

CAREER SINGLE-GAME BESTS New Mexico Overall												
<u>STAT</u>	AMT.	DATE	AMT.	DATE								
IP	1.0 (3)	3/3/23	8.0	2/21/20								
SO	2	2/24/23	11	3/27/21								
ERA	0		0.00	2/3/21								
PITCHES	28	5/10/22	N/A									
PO	0		3	2/1/20								
А	1	5/10/22	3	2/13/21								
*Date of last occurrence if (multiple)												
*Minimum	2.0 IP to	qualify for E	RA									

\* Statistics from prior team/school

## 2023 GAME-BY-GAME STATISTICS

		#49	IIU	RRA	LDE,	Adol	to - 3	appea	aranc	es (A	ll gam	ies)							
Date Opponent 2/19/2023 vs Oregon State	GS	⊮ 0.1	H 0	R 0	ER 0	BB 0	SO 1	2B 0	3B 0	HR 0	WP 0	BK 0	HBP 0	IBB 0	Score 6-14	W-L 0-0	Sv 0	ERA 0.00	NP 4
2/24/2023 NORTHERN COLORA		1.0	0	0	0	0	2	0	0	0	0	0	1	0	30-1	0-0	0	0.00	21
3/3/2023 ST. BONAVENTURE		1.0	1	0	0	0	1	1	0	0	0	0	0	0	14-4	0-0	0	0.00	17
Totals	0	2.1	1	0	0	0	4	1	0	0	0	0	1	0	50-19	0-0	0	0.00	-

### 2023 SEASON SINGLE-GAME BESTS

<u>Stat</u>	AMT.	DATE	<u>OPPONENT</u>
IP	1.0 (2)	3/3/23	St. Bonaventure
SO	2	2/24/23	Northern Colo.
ERA	0.00	(3) 3/3/23	St. Bonaventure
PITCHES	21	2/24/23	Northern Colo.
PO	0		
А	0		
*Date of la	st occur	rrence if mul	tiple

### 2023 SEASON HIGHLIGHTS

-Made season debut on Feb. 19 against No. 23 Oregon State.

	<u>Career</u>	<u>FIRSTS</u>		
<u>new mexico</u>			<u>overall</u>	
DATE	OPPONENT	STAT	DATE	OPPONENT
3/8/22	Arizona		2/1/20	Garden City CC
		WIN		
		LOSS		
2/19/23	Oregon State			
		CG		
		SHUTOUT		
	2/19/23	DATE         OPPONENT           3/8/22         Arizona	NEW MEXICO         STAT           OPPONENT         STAT           3/8/22         Arizona            START            START            VIN            START           VIN         VIN            START            START           VIN         START            START           VIN         START            START            START           2/19/23         Oregon State            CG            CG	NEW MEXICO         OUERALL           0ATE         OPPONENT         STAT         OATE           3/8/22         Arizona         START         2/1/20             START         2/15/20             WIN         4/10/21           LOSS         2/1/20         SAVE         2/1/20           2/19/23         Oregon State         STRIKEOUT         2/1/20             STRIKEOUT         2/1/20





## TEAM GAME-BY-GAME

2023 New Mexico Baseball

Team Game-by-Game for New Mexico (as of Mar 05, 2023)

Batting (All games)

Date	Opponent	ab	r	h	rbi	2b	3b	hr	tb	bb	ibb	sb	CS	hbp	sac	sf	gdp	k	ро	а	е	lob	avg
2/17/2023	vs Oregon State	43	7	14	7	3	1	0	19	4	0	1	0	1	0	0	0	14	27	5	0	14	.326
2/18/2023	vs UC Santa Barbara	32	3	7	2	0	1	0	9	3	0	0	0	0	0	0	0	14	27	9	0	5	.280
2/19/2023	vs Oregon State	35	6	11	6	1	0	1	15	1	0	0	0	2	0	1	2	9	24	7	0	6	.291
2/20/2023	vs Minnesota	45	4	12	4	1	0	1	16	4	0	0	0	0	0	0	2	11	36	15	0	10	.284
2/24/2023	NORTHERN COLORAD	50	30	28	27	5	2	5	52	10	0	1	0	1	0	2	2	6	27	10	0	9	.351
2/25/2023	NORTHERN COLORAD	32	11	9	9	0	0	2	15	12	1	4	1	0	0	0	0	8	27	12	2	9	.342
2/25/2023	NORTHERN COLORAD	36	18	20	18	4	1	1	29	7	0	0	0	1	0	2	1	5	21	9	0	10	.370
3/3/2023	ST. BONAVENTURE	38	14	16	14	3	0	3	28	5	0	2	0	0	0	0	0	3	24	14	0	7	.376
3/4/2023	ST. BONAVENTURE	36	8	9	8	1	0	1	13	10	0	0	0	0	0	1	0	8	27	17	2	12	.363
3/4/2023	ST. BONAVENTURE	34	20	13	17	4	1	1	22	9	0	0	0	0	0	1	0	2	21	8	2	6	.365
3/5/2023	ST. BONAVENTURE	34	16	17	14	6	2	3	36	6	0	2	0	0	1	0	1	7	21	10	0	7	.376
Totals		415	137	156	126	28	8	18	254	71	1	10	1	5	1	7	8	87	282	116	6	95	.376

2023 New Mexico Baseball Team Game-by-Game for New Mexico (as of Mar 05, 2023) Pitching (All games)

Date	Opponent	ip	h	r	er	bb	SO	2b	3b	hr	wp	bk	hbp	dp	ibb	score	W-I	SV	era
2/17/2023	vs Oregon State	9.0	7	2	2	1	13	2	0	1	0	0	1	0	0	7-2	1-0	1	2.00
2/18/2023	vs UC Santa Barbara	9.0	6	1	1	1	10	1	0	1	0	0	0	0	0	3-1	2-0	2	1.50
2/19/2023	vs Oregon State	8.0	15	14	14	9	7	3	1	2	0	0	1	1	0	6-14	2-1	2	5.88
2/20/2023	vs Minnesota	12.0	14	3	3	5	7	2	0	0	0	0	0	0	0	4-3	3-1	2	4.74
2/24/2023	NORTHERN COLORAD	9.0	5	1	1	1	12	0	0	0	1	0	3	1	0	30-1	4-1	2	4.02
2/25/2023	NORTHERN COLORAD	9.0	11	3	3	0	7	3	0	0	1	0	0	1	0	11-3	5-1	3	3.86
2/25/2023	NORTHERN COLORAD	7.0	5	2	2	1	5	0	0	2	0	0	0	1	0	18-2	6-1	3	3.71
3/3/2023	ST. BONAVENTURE	8.0	8	4	4	0	6	2	1	1	0	0	0	1	0	14-4	7-1	3	3.80
3/4/2023	ST. BONAVENTURE	9.0	20	17	15	3	2	5	0	3	1	1	4	2	0	8-17	7-2	3	5.06
3/4/2023	ST. BONAVENTURE	7.0	3	3	2	1	5	1	0	1	0	0	0	1	0	20-3	8-2	3	4.86
3/5/2023	ST. BONAVENTURE	7.0	11	6	6	0	5	2	0	1	1	0	1	1	0	16-6	9-2	3	5.07
Totals		94.0	105	56	53	22	79	21	2	12	4	1	10	9	0	137-56	9-2	3	5.07



## **BATTING LEADERS**



2023 New Mexico Baseball Batting Leaders for New Mexico (as of Mar 05, 2023) (All games)

## Hitting minimums - 1 Games 1 AB 1 TPA Pitching minimums - 1 Games

.867

.780

2 2 1

11

Slugging pct 1. 18 HOLLAND, Jake 2. 15 RUNION, Braydon

Batting avg 1. 8 KINKADE, Konner 2. 33 DITZENBERGER, Dylan 3. 15 RUNION, Braydon 4. 18 HOLLAND, Jake 5. 4 PIGFORD, Deylan	.556 .500 .463 .433 .421
Runs scored 1. 33 DITZENBERGER, Dylan 2. 4 PIGFORD, Deylan 3. 30 SPENRATH, Reed 4. 15 RUNION, Braydon 5. 12 WEISSENBORN, Chase	24 17 15 14 13
Doubles 1. 30 SPENRATH, Reed 15 RUNION, Braydon 3. 7 DAVID, Jeffrey 4 PIGFORD, Deylan 3 DIXON, Devon	4 4 3 3
Total bases 1. 15 RUNION, Braydon 2. 7 DAVID, Jeffrey 3. 33 DITZENBERGER, Dylan 18 HOLLAND, Jake 30 SPENRATH, Reed	32 27 26 26 26
Sac bunts 1. 33 DITZENBERGER, Dylan	1
Caught stealing 1. 34 ASHBY, Lenny Junior	1
Strikeouts 1. 30 SPENRATH, Reed 2. 15 RUNION, Braydon 3. 25 OLSON, Justin 4. 7 DAVID, Jeffrey 5. 2 tied at	13 10 9 8 7
At bats 1. 7 DAVID, Jeffrey 2. 33 DITZENBERGER, Dylan 34 ASHBY, Lenny Junior 4. 15 RUNION, Braydon 5. 4 PIGFORD, Deylan	47 42 42 41 38
Games as sub	

### Games as sub

1. 11 STEPHENS, Sean	10
2. 8 KINKADE, Konner	9
3. 29 HERD, Caleb	6
4. 25 OLSON, Justin	5
44 FELIX, Dominic	5

<ol> <li>IS KONKADE, Konner</li> <li>8 KINKADE, Konner</li> <li>30 SPENRATH, Reed</li> <li>3 DIXON, Devon</li> </ol>	.778 .743 .731
Hits 1. 33 DITZENBERGER, Dylan 2. 15 RUNION, Braydon 3. 34 ASHBY, Lenny Junior 4. 4 PIGFORD, Deylan 5. 7 DAVID, Jeffrey	21 19 17 16 15
Triples 1. 7 DAVID, Jeffrey 2. 4 PIGFORD, Deylan 3. 11 STEPHENS, Sean 24 SMITH, Kyle 12 WEISSENBORN, Chase	3 2 1 1 1
Walks 1. 30 SPENRATH, Reed 2. 34 ASHBY, Lenny Junior 3 DIXON, Devon 33 DITZENBERGER, Dylan 4 PIGFORD, Deylan	13 7 7 7 7
Sac flies 1. 7 DAVID, Jeffrey 2. 5 tied at	2 1
Steal attempts	
<ol> <li>33 DITZENBERGER, Dylan</li> <li>4 PIGFORD, Deylan</li> <li>7 DAVID, Jeffrey</li> <li>30 SPENRATH, Reed</li> <li>2 tied at</li> </ol>	3 2 2 2 1

Grounded into DP	
<ol> <li>34 ASHBY, Lenny Junior 44 FELIX, Dominic</li> <li>4 tied at</li> </ol>	

Games played	
1. 7 tied at	

<ol> <li>8 KINKADE, Konner</li> <li>29 HERD, Caleb</li> <li>33 DITZENBERGER, Dylan</li> <li>4 PIGFORD, Deylan</li> <li>3 DIXON, Devon</li> </ol>	.692 .571 .560 .522 .515
Runs batted in 1. 34 ASHBY, Lenny Junior 2. 7 DAVID, Jeffrey 3. 33 DITZENBERGER, Dylan 4. 3 tied at	19 17 15 14
Home runs 1. 30 SPENRATH, Reed 18 HOLLAND, Jake 3. 15 RUNION, Braydon 4. 3 DIXON, Devon 5. 5 tied at	4 4 3 2 1
Hit by pitch 1. 24 SMITH, Kyle 15 RUNION, Braydon 14 CARRIS, Akili 4 PIGFORD, Deylan 7 DAVID, Jeffrey	1 1 1 1 1
Stolen bases 1. 33 DITZENBERGER, Dylan 2. 4 PIGFORD, Deylan 30 SPENRATH, Reed 7 DAVID, Jeffrey 5. 15 RUNION, Braydon	3 2 2 2 1
Stolen base pct 1. 7 DAVID, Jeffrey 33 DITZENBERGER, Dylan 15 RUNION, Braydon 4 PIGFORD, Deylan 30 SPENRATH, Reed	$1.000 \\ 1.000 \\ 1.000 \\ 1.000 \\ 1.000 \\ 1.000 $
<b>Total plate appearances</b> 1. 7 DAVID, Jeffrey 2. 33 DITZENBERGER, Dylan 3. 34 ASHBY, Lenny Junior 4. 30 SPENRATH, Reed 5. 2 tied at	55 51 50 49 46
Game starts 1. 7 tied at	11

On base pct







## **PITCHING LEADERS**



#### 2023 New Mexico Baseball Pitching Leaders for New Mexico (as of Mar 05, 2023) (All games)



#### Hitting minimums - 1 Games 1 AB 1 TPA Pitching minimums - 1 Games

Earned run avg		Opposing bat avg		Won-loss pct	
1. 49 ITURRALDE, Adolfo 35 STEINKAMP, Arthur 19 STILL, Justin 9 DEWYER, Trent 5. 27 GALLEGOS, Isaac	$0.00 \\ 0.00 \\ 0.00 \\ 0.00 \\ 1.80$	1. 49 ITURRALDE, Adolfo 2. 27 GALLEGOS, Isaac 3. 19 STILL, Justin 4. 9 DEWYER, Trent 5. 10 EGLOFF, Riley	.125 .137 .167 .200 .206	1. 10 EGLOFF, Riley 2 LIVELY, Tristin 27 GALLEGOS, Isaac 23 JACKSON, Jaren 36 HUDSON, Terrell	$1.000 \\ 1.000 \\ 1.000 \\ 1.000 \\ 1.000 \\ 1.000$
Wins 1. 10 EGLOFF, Riley 2. 27 GALLEGOS, Isaac 2 LIVELY, Tristin 4. 36 HUDSON, Terrell 23 JACKSON, Jaren	3 2 2 1 1	Losses 1. 13 RUSSELL, Brett	1	Saves 1. 6 MCBROOM, Brian 2. 40 BANNISTER, Wil	2 1
Innings pitched		Batters struck out		Appearances	
1. 10 EGLOFF, Riley 2. 27 GALLEGOS, Isaac 3. 2 LIVELY, Tristin 4. 23 JACKSON, Jaren 5. 6 MCBROOM, Brian	17.0 15.0 14.0 11.0 10.0	1. 10 EGLOFF, Riley 2. 2 LIVELY, Tristin 27 GALLEGOS, Isaac 4. 6 MCBROOM, Brian 5. 23 JACKSON, Jaren	20 13 13 10 7	1. 6 MCBROOM, Brian 2. 7 tied at	4 3
Games started		Games finished		Games in relief	
<ol> <li>10 EGLOFF, Riley</li> <li>2 LIVELY, Tristin</li> <li>27 GALLEGOS, Isaac</li> <li>23 JACKSON, Jaren</li> </ol>	3 3 2	<ol> <li>49 ITURRALDE, Adolfo</li> <li>36 HUDSON, Terrell</li> <li>6 MCBROOM, Brian</li> <li>40 BANNISTER, Wil</li> <li>2 tied at</li> </ol>	3 2 2 2 1	<ol> <li>6 MCBROOM, Brian</li> <li>36 HUDSON, Terrell</li> <li>22 BAKER-LIVINGSTON,Ben</li> <li>49 ITURRALDE, Adolfo</li> <li>40 BANNISTER, Wil</li> </ol>	4 3 3 3 3
Wild pitches		Balks	_	Hit batters	
<ol> <li>10 EGLOFF, Riley</li> <li>2 LIVELY, Tristin</li> <li>27 GALLEGOS, Isaac</li> <li>42 STANFIELD, Alec</li> </ol>	1 1 1 1	1. 6 MCBROOM, Brian	1	<ol> <li>6 MCBROOM, Brian</li> <li>2 LIVELY, Tristin</li> <li>5 tied at</li> </ol>	3 2 1
Intentional BB allowed		Runners picked off		Batters SO out looking	
				<ol> <li>10 EGLOFF, Riley</li> <li>2 LIVELY, Tristin</li> <li>3 6 MCBROOM, Brian</li> <li>49 ITURRALDE, Adolfo</li> <li>5 36 HUDSON, Terrell</li> </ol>	9 6 4 3 2
Sac bunts allowed		Sac flies allowed	_	Hits allowed	
<ol> <li>6 MCBROOM, Brian</li> <li>36 HUDSON, Terrell</li> <li>10 EGLOFF, Riley</li> <li>40 BANNISTER, Wil</li> </ol>	2 1 1 1	1. 2 LIVELY, Tristin 42 STANFIELD, Alec 13 RUSSELL, Brett	1 1 1	<ol> <li>49 ITURRALDE, Adolfo</li> <li>19 STILL, Justin</li> <li>9 DEWYER, Trent</li> <li>42 STANFIELD, Alec</li> <li>35 STEINKAMP, Arthur</li> </ol>	1 1 3 3
Runs allowed	2	Earned runs allowed	2	Walks allowed	2
1. 49 ITURRALDE, Adolfo 19 STILL, Justin 9 DEWYER, Trent 35 STEINKAMP, Arthur 5. 40 BANNISTER, Wil	0 0 0 1	1. 49 ITURRALDE, Adolfo 19 STILL, Justin 9 DEWYER, Trent 35 STEINKAMP, Arthur 5. 40 BANNISTER, Wil	0 0 0 1	<ol> <li>49 ITURRALDE, Adolfo</li> <li>40 BANNISTER, Wil</li> <li>9 DEWYER, Trent</li> <li>35 STEINKAMP, Arthur</li> <li>6 MCBROOM, Brian</li> </ol>	0 0 0 1
Doubles allowed	2	Triples allowed	_	Home runs allowed	2
1. 27 GALLEGOS, Isaac 40 BANNISTER, Wil 9 DEWYER, Trent 35 STEINKAMP, Arthur 19 STILL, Justin	0 0 0 0 0	1. 27 GALLEGOS, Isaac 40 BANNISTER, Wil 9 DEWYER, Trent 35 STEINKAMP, Arthur 19 STILL, Justin	0 0 0 0	1. 22 BAKER-LIVINGSTON,Ben 49 ITURRALDE, Adolfo 40 BANNISTER, Wil 9 DEWYER, Trent 35 STEINKAMP, Arthur	0 0 0 0



## **GAMES SUMMARY**



2023 New Mexico Baseball Games Summary for New Mexico (as of Mar 05, 2023) (All games)



<b>Score by innings</b> New Mexico Opponents	<b>1</b> 17 3	<b>2</b> 20 11	<b>3</b> 34 4	<b>4</b> 21 4	5 10 1	<b>6</b> 18 11	<b>7</b> 8 7	<b>8</b> 8 14	<b>9</b> 0 1	<b>EX</b> 1 0		o <b>tal</b> 137 56
Record w Cont Non-Cont Home Away Neut Day Night vs Left	9-: 0-( 9-: 0-( 3-: 8-: 1-( 3-	0 2 1 0 1 2 0 1				After 	t 7 le t t	railin tie eadin railin tie	, מק מ מק מ מ מק	8-0 0-2 1-0 5-0 0-2 1-0 5-0 0-2 0-0		
vs Right 1-Run 2-Run 5+Run Extra	6- 1-( 1-( 7-) 1-(	0 0 2 0		Hit 0 home runs 1 home run 2+ home runs						2-0 3-2 4-0		
SI Scoring O 3 6	0-0 0-0 2-0 1-2	0		Орр			hon 2		n Is	3-0 5-0 1-2 7-1		
10	 6-( 4-(	0					1	erroi erroi	or	0-0 2-1		
3	Opponent 0-2 runs 3-5 runs 6-9 runs 10+ runs					1 error 4						1-1 4-0 4-1
Scored in 1st Opp. scored Scor Opp. scor	d in 19 es firs	st st	5-( 2-( 4- 5-	0 1		Out-hit by opponent 2-2						7-0 2-2 0-0
Record when team so           Runs         0         1           W-L         0-0         0-0         0	2 2 2-0	3 1-0	2 1-	1 -0	5 0-0	6 0-		7 1-0		8 -1	9 0-0	10+ 6-0
Record when oppone           Runs         0         1           W-L         0-0         2-0         2	<b>nt sc</b> o 2 2-0	ores: 3 3-0	2	1 -0	5 0-0	6 1-		7 0-0	-	3 -0	9 0-0	10+ 0-2
<b>Record when leading</b> Inn. 1 2 W-L 5-0 5-1	<b>after</b> 3 7-1	4 8-1	8-		6 8-0	7 5-0		8 5-0				
Inn. 1 2						7 0-2		8 0-2				
Record when tied afterInn.12W-L4-21-0	<b>er:</b> 3 1-0	4 1-0	5 1-	5 •0	6 1-0	7 1-(		8 0-0				
Current winning streak: Longest winning streak: Longest losing streak:	: 5											
Home attendance : 26 Away attendance : 52 Total attendance : 782	516( 08( 4( 9	5 da 4 da 9 date	tes a tes a es av	avg = vg = g =	= 52 = 130 869	23) 02) ∂)						



## GAME HIGHS



#### 2023 New Mexico Baseball Season Game Highs for New Mexico (as of Mar 05, 2023) (All games)



### TEAM GAME HIGHS

#### Batting

At bats:50-vs Northern Colorado (2/24/2023)Runs scored:30-vs Northern Colorado (2/24/2023)Hits:28-vs Northern Colorado (2/24/2023)RBIs:27-vs Northern Colorado (2/24/2023)Doubles:6-vs St. Bonaventure (3/5/2023)	
Hits: 28 - vs Northern Colorado (2/24/2023) RBIs: 27 - vs Northern Colorado (2/24/2023)	
RBIs: 27 - vs Northern Colorado (2/24/2023)	
Doublest 6 vs St Bonoventure $(2/5/2022)$	
Doubles. $0 - vs St. Donaventure (3/3/2023)$	
Triples: 2 - vs Northern Colorado (2/24/2023)	
2 - vs St. Bonaventure (3/5/2023)	
Home runs: 5 - vs Northern Colorado (2/24/2023)	
Total bases: 52 - vs Northern Colorado (2/24/2023)	
Walks: 12 - vs Northern Colorado (2/25/2023)	
Strikeouts: 14 - vs Oregon State (2/17/2023 at Surprise, AZ)	
14 - vs UC Santa Barbara (2/18/2023 at Surprise, AZ	.)
Sac hits: 1 - vs St. Bonaventure (3/5/2023)	
Sac flies: 2 - vs Northern Colorado (2/24/2023)	
2 - vs Northern Colorado (2/25/2023)	
Stolen bases: 4 - vs Northern Colorado (2/25/2023)	
Hit by pitch: 2 - vs Oregon State (2/19/2023 at Surprise, AZ)	
Caught stealing: 1 - vs Northern Colorado (2/25/2023)	
Runners LOB: 14 - vs Oregon State (2/17/2023 at Surprise, AZ)	
Hit into DP: 2 - vs Oregon State (2/19/2023 at Surprise, AZ)	
2 - vs Minnesota (2/20/2023 at Surprise, AZ)	
2 - vs Northern Colorado (2/24/2023)	
Fielding	
Fielding	
Putouts: 36 - vs Minnesota (2/20/2023 at Surprise, AZ)	
Assists: 17 - vs St. Bonaventure (3/4/2023)	
Errors: 2 - vs Northern Colorado (2/25/2023)	
2 - vs St. Bonaventure (3/4/2023)	
2 - vs St. Bonaventure (3/4/2023)	
Passed balls: 1 - vs UC Santa Barbara (2/18/2023 at Surprise, AZ	)
DPs turned: $2 - vs$ St. Bonaventure (3/4/2023)	
Pitching	
Innings pitched: 12.0 - vs Minnesota (2/20/2023 at Surprise, AZ)	
Runs allowed: 17 - vs St. Bonaventure (3/4/2023)	
Earned runs: 15 - vs St. Bonaventure (3/4/2023)	
Walks allowed: 9 - vs Oregon State (2/19/2023 at Surprise, AZ)	
Strikeouts: 13 - vs Oregon State (2/17/2023 at Surprise, AZ)	
Hits allowed: 20 - vs St. Bonaventure (3/4/2023)	
Doubles allowed: 5 - vs St. Bonaventure (3/4/2023)	
Triples allowed: 1 - vs Oregon State (2/19/2023 at Surprise, AZ)	
1 - vs St. Bonaventure (3/3/2023)	
Homers allowed: 3 - vs St. Bonaventure (3/4/2023)	
Wild pitches: 1 - (4 times )	
Hit batters: 4 - vs St. Bonaventure (3/4/2023)	





### 2023 New Mexico Baseball Season Game Highs for New Mexico (as of Mar 05, 2023) (All games)



### INDIVIDUAL GAME HIGHS

#### Batting

At bats: Runs scored: Hits: RBIs: Doubles: Triples: Home runs: Total bases: Walks: Strikeouts: Sac hits: Sac hits: Sac flies: Stolen bases: Hit by pitch: Caught stealing: Runners LOB:	$\begin{array}{cccccccccccccccccccccccccccccccccccc$	DAVID, Jeffrey vs Northern Colorado (2/24/2023) (4 times ) DAVID, Jeffrey vs Northern Colorado (2/24/2023) SPENRATH, Reed vs Northern Colorado (2/24/2023) DAVID, Jeffrey vs Northern Colorado (2/24/2023) DIXON, Devon vs Northern Colorado (2/24/2023) RUNION, Braydon vs St. Bonaventure (3/4/2023) (8 times ) SPENRATH, Reed vs Northern Colorado (2/24/2023) SPENRATH, Reed vs Northern Colorado (2/24/2023) (4 times ) DIXON, Devon vs Oregon State (2/17/2023 at Surprise, AZ) DITZENBERGER, Dylan vs St. Bonaventure (3/5/2023) (7 times ) (10 times ) (5 times ) ASHBY, Lenny Junior vs Northern Colorado (2/25/2023) SPENRATH, Reed vs Oregon State (2/17/2023 at Surprise, AZ) HOLLAND, Jake vs St. Bonaventure (3/4/2023)
		Fielding
Putouts: Assists: Errors: Passed balls:	13 - 6 - 2 -	HOLLAND, Jake vs Oregon State (2/17/2023 at Surprise, AZ) SPENRATH, Reed vs St. Bonaventure (3/4/2023) DAVID, Jeffrey vs St. Bonaventure (3/4/2023) DAVID, Jeffrey vs St. Bonaventure (3/4/2023) SMITH, Kyle vs UC Santa Barbara (2/18/2023 at Surprise, AZ)
		Pitching
Innings pitched: Runs allowed: Earned runs: Walks allowed: Strikeouts: Hits allowed: Doubles allowed: Triples allowed: Homers allowed: Wild pitches: Hit batters:	6 - 5 - 8 - 2 - 1 - 1 - 2 - 1 - 2 - 1 - 2 -	EGLOFF, Riley vs St. Bonaventure (3/3/2023) MCBROOM, Brian vs St. Bonaventure (3/4/2023) LIVELY, Tristin vs St. Bonaventure (3/4/2023) GALLEGOS, Isaac vs Oregon State (2/19/2023 at Surprise, AZ) EGLOFF, Riley vs Northern Colorado (2/24/2023) LIVELY, Tristin vs Northern Colorado (2/25/2023) (5 times ) RUSSELL, Brett vs Oregon State (2/19/2023 at Surprise, AZ) EGLOFF, Riley vs St. Bonaventure (3/3/2023) GALLEGOS, Isaac vs Northern Colorado (2/25/2023) (4 times ) MCBROOM, Brian vs St. Bonaventure (3/4/2023) LIVELY, Tristin vs St. Bonaventure (3/4/2023)



## **GAME RESULTS**



### 2023 New Mexico Baseball Game Results for New Mexico (as of Mar 05, 2023) (All games)



Date	Opponent		Score	Inns	Overall	MW	Pitcher of record	Attend	Time
# 2/17/2023	vs #23 Oregon State	w	7-2	9	1-0-0	0-0-0	EGLOFF, R. (W 1-0)	2191	3:11
# 2/18/2023	vs UC Santa Barbara	W	3-1	9	2-0-0	0-0-0	LIVELY, T. (W 1-0)	431	2:20
# 2/19/2023	vs #23 Oregon State	L	6-14	9	2-1-0	0-0-0	RUSSELL, B. (L 0-1)	2305	3:13
# 2/20/2023	vs Minnesota	W	4-3	(12)	3-1-0	0-0-0	HUDSON, T. (W 1-0)	281	3:59
2/24/2023	NORTHERN COLORADO	W	30-1	9	4-1-0	0-0-0	EGLOFF, R. (W 2-0)	518	2:55
2/25/2023	NORTHERN COLORADO-1	W	11-3	9	5-1-0	0-0-0	LIVELY, T. (W 2-0)	-	2:41
2/25/2023	NORTHERN COLORADO-2	w	18-2	7	6-1-0	0-0-0	GALLEGOS, I. (W 1-0)	484	2:03
3/3/2023	ST. BONAVENTURE	W	14-4	8	7-1-0	0-0-0	EGLOFF, R. (W 3-0)	487	2:17
3/4/2023	ST. BONAVENTURE-1	L	8-17	9	7-2-0	0-0-0	None	-	
3/4/2023	ST. BONAVENTURE-2	W	20-3	7	8-2-0	0-0-0	JACKSON, J. (W 1-0)	548	2:02
3/5/2023	ST. BONAVENTURE	w	16-6	7	9-2-0	0-0-0	GALLEGOS, I. (W 2-0)	579	2:19

# = Sanderson Ford College Baseball Classic

\* = Conference game

() extra inning game





## GAME SUMMARIES & BOX SCORES

### GAME 1: OREGON STATE (FEB. 17 AT SURPRISE, AZ)

SURPRISE, Ariz. - Riley Egloff and Brian McBroom combined for 13 strikeouts on Friday afternoon at Surpris Stadium, propelling the New Mexico baseball team to a stunning 7-2 upset of No. 23 Oregon State University on opening day at the Sanderson Ford Classic.

Egloff earned the win, allowing just one run in his five innings of work, before McBroom tossed the final four Egion control with a lower place one dama in this the animage of which, bence a great start from Riley," said UNM head coach Tod Brown, whose team snapped a nine-game losing streak to the perennial powerhouse Beavers. "He threw three pitches for strikes today, competed in the zone, and challenged hitters. Defensively we were outstanding with no errors. We made all the plays, and that helps out our staff. Then Brian came in, threw four quality innings, and competed in the zone. They were both outstanding today."

The Lobos (1-0) racked up 14 hits, had runners on base in every inning, and took advantage of an uncharacteristic three errors by the Beavers (0-1) to grab momentum midway through the game. In his Lobo debut, Dylan Ditzenberger went 4-for-6 with three RBIs and a pair of runs scored. Newcomers Reed Sperrath, Jake Holland, and Deylan Pigford each also had hits in their Lobo debuts, while Jeffrey David delivered what proved to be the winning hit with a two-run single in the top of the fourth. "Offensively we were really good," said Brown. "We left a lot of runners on base early and had a lot more opportunities, but they're a good team and you can't get them all."

The Lobos overcame five runners left on base in the first three innings, as they threatened on multiple occa-sions but failed to break through before their three-run fourth. After that, UNM added one in the sixth, two in her seventh, and one in the eighth to solidify their first win over a ranked opponent since last year's 12-7 win over No. 11 Arizona on March 23, 2022. "It's huge for us," Brown said. "We've got to get off to good starts, an Riley certainly did that. When he got into trouble he didn't panic, and we played good quality baseball. The guys competed at a high level today."

Ditzenberger led the game off with his first hit in a Lobo uniform, and Lenny Junior Ashby drew a patient walk on a 3-2 pitch to give UNM a pair of baserunners in the top of the first. OSU starter Trent Sellers got out of the jam, but had to work hard to do so as he therway 25 pitches in the opening frame. Egloff, who led the team a season ago with 52 punch outs, got off to a good start with his first strikeout of the year amid a clean first inning.

Pigford took after Ditzenberger's lead and blasted a deep drive to the gap in right-center for a triple in the first at-bat of his Lobo career. Sellers shook off the one-out trouble however, ending the second inning with back-to-back strikewust to keep the score at 0-0. 'Our offense did what it needed to today,' said Egloff. "Pigford put it in perspective with that first triple that we are here to play, and everyone was locked in. If we can do that every time, we are going to have a good season. When the pitching and offense are both doing their is the strike it eaver to one on the huma and drive it wore het?" job, it makes it easy to go on the bump and give it your best."



The Beavers struck first in the bottom of the second, with the first home run of the year by Gavin Turley kicking off a string of three consecutive hits with one out. Egloff did well to limit the damage, stranding two runners on base and ending the inning with the score at 1-0.

Scan the QR code to continue reading

#### GAME 2: UC SANTA BARBARA (FEB. 18 AT SURPRISE, AZ)

SURPRISE. Ariz. - Tristin Lively struck out seven hitters in six shutout innings of work Saturday a Surprise Stadium, pitching the New Mexico baseball team to a 3-1 victory over UC Santa Barbara at the Sanderson Ford College Classic.

Lively was remarkably efficient in his debut outing of the 2023 season, needing just 74 pitches to get through his six frames of work. The right-hander earned his seventh-career victory, scattering four hits and issuing just one walk. "Baseball is all dictated by the starting pitcher, and after the first hitter he was really good," said UNM head coach Tod Brown. "He settled in and threw a lot of strikes, and the defense made all the plays the were supposed to

After issuing a walk - his only free pass of the afternoon - to the leadoff hitter, Lively settled into a groove and was lights out. "We have a great team, and I had confidence in the defense behind us and the pitches being called," said Lively, a fifth-year Lobo senior. "I went out there and tried to attack the zone, and make as many quality pitches as I could."

Wil Bannister earned a six-out save in his first outing as a Lobo, allowing just one baserunner to seal UNM's second straight victory to start the season.

The Gauchos (I-1) received an equally impressive outing from starter Matt Ager, who finished with a ca-reer-high 10 strikeouts in six innings of work. Alex Schrier and Nick Welch combined to keep the Lobos quiet over the final three innings, but the big third inning proved to be enough to lift UNM to the win. "Their starter was really good," said Brown. "We had some tough at-bats, then made some adjustments and got a rally there. At that time we didn't know it would be enough to win, but our guys competed at high level and our bullpen did a nice job as well. I'm very happy for the guys, and the message to them was to stay hungry and stay humble

Dylan Ditzenberger stayed red hot atop the lineup, picking up two more hits to push his total to 6-for-9 through the first two games of the year. Lenny Junior Ashby was 2-for-3 and had the game-winning hit in the third inning, but no other Lobo had more than one hit in the quiet offensive game. "Having a guy like Ditz both in the box and at third is huge for us," Lively said on the Lobo newcomer. "I know anything hit his way he's going to make the play and the great effort. Having plays like that amps you up and keeps you in the game

The Lobos (2-0) dodged a bullet in the bottom of the first inning, when an apparent 2-run home run off the bat of Christian Kirtley was overruled and called a foul ball. Ditzenberger then then took away what would have been an RBI-single with a leaping snag of a line drive, and Lively finished the inning with a punch out to keep the game scoreless. "Coach (Michael) Lopez talks to us about not being emotional on the mound," said Lively. "I shook off the first batter and the weird home run call, and went back to work. I tried to stay on the attack, and keep my head up."

Ager continued to cruise early, striking out the side in the top of the second on just 10 pitches

Scan the QR code to continue reading.



	2	023	Nev	v١
	Ne	w N	1exi	co

Mexico Baseball vs Oregon State Feb 17, 2023 at Surprise, Ariz.

### Oregon State 2 (0-1)

0 1 0 0 0 0 0

0 0 0

0 0 0 0 0 0 0

0 0 0 0 0 0

0 0 0 0 0

0 0 ō 0 0 1 0 0 0

1 0 0 2 1 5 0 0 0

000000 0 1 2 2 0 1 1 1

0 0 1 0 14 0

0 0 0 0

1 13 27

0 0 0

New Mexico 7 (1-0	,									Oregon State 2
Player	ab	r	h	rbi	bb	so	ро	а	lob	Player
DITZENBERGER, Dylan 3b	6	2	4	3	0	1	0	2	0	Bazzana, Travis 2b
DAVID, Jeffrey cf	6	0	1	2	0	1	3	0	0	Talt, Easton If
ASHBY, Lenny Junior dh	4	0	1	0	2	1	0	0	3	McDowell, Micah If
RUNION, Braydon rf	4	1	2	1	0	2	1	0	0	Cedillo, Ruben cf
SPENRATH, Reed 1b	5	0	1	1	0	2	6	0	6	Forrester, Garret 1b
HOLLAND, Jake c	5	2	3	0	0	1	13	0	0	Kasper, Brady dh
PIGFORD, Deylan If	4	2	2	0	1	1	2	0	0	Turley, Gavin rf
DIXON, Devon 2b	4	0	0	0	1	4	2	2	2	Smith, Tanner c
WEISSENBORN, Chase ss	5	0	0	0	0	1	0	1	3	Kane, Mikey 3b
EGLOFF, Riley p	0	0	0	0	0	0	0	0	0	Wheeler, TJ ph
MCBROOM, Brian p	0	0	0	0	0	0	0	0	0	Guerra, Mason 3b
Totals	43	7	14	7	4	14	27	5	14	Dernedde, Kyle ss
										Macias, Dallas ph
										Sellers, Trent p
										Lawson, Ian p
										Lattery, AJ p
										Boisvert, Braden p
										Jimenez, Aiden p
										Hutcheson, AJ p
										Totals

core by Innings	1	2	3	4	5	6	7	8	9	R	н	Е	
ew Mexico	0	0	0	3	0	1	2	1	0	7	14	0	
regon State	0	1	0	0	0	0	0	1	0	2	7	3	

E - Talt; Cedillo; Dernedde. LOB - UNM 14; OSU 7. 2B - DITZENBERGER; RUNION, B.; SPENRATH, R.; McDowell; Kasper. 3B - PIGFORD, D., HR - Turley. HBP - RUNION, B.; Turley. SB - DAVID, J.; Cedil

exico	ip	h	r	er	bb	so	ab	bf	np	Oregon State	ip	h	r	er	bb	so	ab	bf	np	
F, Riley	5.0	5	1	1	1	7	20	21	90	Sellers, Trent	3.0	5	2	1	1	7	15	16	80	
OM, Brian	4.0	2	1	1	0	6	14	15	60	Lawson, Ian	2.0	3	1	1	0	3	10	10	35	
										Lattery, AJ	1.0	2	1	1	1	1	5	6	20	
										Boisvert, Braden	0.1	2	2	2	2	0	3	5	16	
										Jimenez, Aiden	0.2	2	1	1	0	0	4	5	15	
										Hutcheson, AJ	2.0	0	0	0	0	3	6	6	31	

Win - EGLOFF, R. (1-0), Loss - Sellers (0-1), Save - MCBROOM, B. (1), 

Umpires - HP: David Buck 1B: Will Thornewell 2B: Travis Reininger 3B: Michael Chuckerman

Start: 12:02pm Time: 3:11 Attendance: 2191 Weather: 60 Degrees, Sunny

Sellers faced 2 batters in the 4th Jimenez faced 3 batters in the 8th

v Mexico 7 (1-0)



New Mexico 3 (2-0)

N N O

New Me EGLOFF MCBRO

#### 2023 New Mexico Baseball New Mexico vs UC Santa Barbara 18, 2023 at Surprise, Ariz. (Surprise Stadiu

#### UC Santa Barbara 1 (1-1)

New Mexico 5 (2 0)	, ,									Se Santa Barbara	- ( -	-,							
Player	ab	r	h	rbi	bb	so	ро	a	lob	Player	ab	r	h	rbi	ьь	so	ро	а	lob
DITZENBERGER, Dylan 3b	4	1	2	0	0	1	2	1	2	LeTrey McCollum 1b	3	0	1	0	1	0	5	1	2
DAVID, Jeffrey 2b/rf	3	1	0	0	1	1	2	2	0	Christian Kirtley dh	4	0	0	0	0	1	0	0	1
ASHBY, Lenny Junior If	3	0	2	2	1	0	1	0	0	Zander Darby 3b	4	0	1	0	0	0	1	1	0
STEPHENS, Sean pr/cf	0	0	0	0	0	0	2	0	0	Ivan Brethowr If	4	0	0	0	0	2	3	0	1
RUNION, Braydon rf	4	0	0	0	0	3	1	0	1	Broc Mortensen rf	4	1	2	1	0	0	0	0	0
DIXON, Devon 2b	0	0	0	0	0	0	2	1	0	Nick Oakley 2b	4	0	0	0	0	1	1	1	1
SPENRATH, Reed 1b	4	0	0	0	0	3	7	0	2	Jonah Sebring cf	2	0	0	0	0	2	1	0	0
SMITH, Kyle c	4	0	1	0	0	2	9	2	0	Josh Williams ph/cf	1	0	0	0	0	1	0	0	0
OLSON, Justin dh	4	0	1	0	0	3	0	0	0	Aaron Parker c	3	0	1	0	0	2	15	1	0
WEISSENBORN, Chase ss	3	1	0	0	1	1	0	3	0	Corey Nunez ss	3	0	1	0	0	1	1	3	0
PIGFORD, Deylan cf/lf	3	0	1	0	0	0	1	0	0	Matt Ager p	0	0	0	0	0	0	0	0	0
LIVELY, Tristin p	0	0	0	0	0	0	0	0	0	Alex Schrier p	0	0	0	0	0	0	0	0	0
HUDSON, Terrell p	0	0	0	0	0	0	0	0	0	Nick Welch p	0	0	0	0	0	0	0	0	0
BANNISTER, Wil p	0	0	0	0	0	0	0	0	0	Totals	32	1	6	1	1	10	27	7	5
Totals	32	3	7	2	3	14	27	9	5										
Score by Innings 1	2	3		4	5 (	5	7	8	9	RHE									

ew Mexico	0	0	3	0	0	0	0	0	0	3	7	0
C Santa Barbara	0	0	0	0	0	0	1	0	0	1	6	1

Ager. DP - UCSB 1. LOB - UNM 5; UCSB 5. 2B - L. McCollum(1). 3B - SMITH, K.. HR - B. Mortensen(1). SB L. McCollum(1). CS - N. Oakley(1).

co ip	h	r	er	bb	50	ab	bf	np	UC Santa Barbara	ip	h	r	er
LIVELY, Tristin 6.0	4	0	0	1	7	21	22	74	Matt Ager 6	6.0	4	3	3
HUDSON, Terrell 1.0	1	1	1	0	3	4	4	12	Alex Schrier 2	2.0	3	0	0
BANNISTER, WII 2.0	1	0	0	0	0	7	7	25	Nick Welch 1	1.0	0	0	0

Win - LIVELY, T. (1-0). Loss - M. Ager (0-1). Save - BANNISTER, W (1). WP - M. Ager, PB - SMITH, K., Inherited runners/scored; None, Pitches/st strikes: LIVELY, T. 74/54: HUDSON, T. 12/11:

BANNISTER, W 25/18; M. Ager 87/56; A. Schrier 38/25; N. Welch 13/8. Umpires - HP: Will Thornewell 1B: Travis Reininger 2B: Michael Chuckerman 3B: Dave Buck

Start: 5:02pm Time: 2:20 Attendance: 431 Weather: 70 Degrees, Sunny

www.golobos.com | @unmlobobaseball

....



## University of new mexico 2023 BASEBALL



## GAME SUMMARIES & BOX SCORES

#### GAME 3: OREGON STATE (FEB. 19 AT SURPRISE, AZ)

SURPRISE, Ariz. - Pulling away in its final at-bat on Sunday afternoon at Surprise Stadium, No. 23 Oregon State University topped the New Mexico baseball team 14-6 on Day 3 of the Sanderson Ford College Classic

The Beavers (2-1) led just 7-6 after seven innings of play, but blew the game open with a seven-run eighth inning in what proved to be the difference. OSU's Tanner Smith had a grand slam in the momentum-changing inning, as the Beavers avenged Friday's 7-2 loss to the Lobos. "We were playing at an extremely high level, and ran into some pitching issues in the late innings," said UNN head coach Tod Brown." Im proud of how the guys came out and competed. We just have to clean up in the bullpen, and be ready to go tomorrow."

The Lobos (2-1) got a third straight strong outing from their starting pitcher, this time riding a five-inning effort from right-hander laac Gallegos in his UNM debut. "He was really good, and had excellent command today," Brown said on the junior from Grants, N.M. "He had really good velocity and life on his breaking ball and changeup. He competed and gave us a good chance to win that game."

Jeffrey David hit the Lobos' first home run of the season, and finished the game 2-for-3 with three RBIs to lead UNM offensively. The Lobos stranded six runners on base in the game

OSU starter Jaren Hunter worked around a one-out single by David in the first, coaxing a double-play ball off the bat of Lenny Junior Ashby to end the inning.

Ashby and Braydon Runion each did their part in a clean bottom of the first inning, making a pair of running catches to help Gallegos set the side down in order. After making his sliding catch in right field, Runion promptly led off the top of the second with a line-drive single on the first pitch from Hunter. Jake Holland smashed a single off the glove of Beaver third baseman Mikey Kane, and Justin Olson delivered an RBI-single to the gap in right center to give UNM a 1-0 advantage.

Gallegos faced his first test in the bottom of the second, when the Beavers placed runners at the corners wi one out. After his first strikeout as a Lobo to get the first out of the inning, Gallegos struck out the final two he faced to strand a pair and keep UNM in front.

David had a pair of web gems in the third inning, twice making sliding stops in shallow right field to take a pair of hits away from the Beavers. Reed Spenrath displayed outstanding footwork on both plays, scrambling to get to the bag on the first and using all of his 6-foot-5 frame to snag David's throw on the second.

Runion laced his second knock of the game into left field to lead off the fourth, and Spenrath blasted a deep drive off the wall in left to double UNM's lead at 2-0. Dylan Ditzenberger extended his reached base streak to 17 games with a base hit in the top of the fifth, which set up David's tworun home run to left-center

Scan the QR code to continue reading.



### GAME 4: MINNESOTA (FEB. 20 AT SURPRISE, AZ)

SURPRISE, Ariz. - In a game filled with clutch, dramatic moments, New Mexico junior Sean Stephens deliv-ered the final blow as his walk-off single in the bottom of the 12th inning lifted the Lobos to a 4-3 win over Minnesota in the finale of the Sanderson Ford College Baseball Classic at Surprise Stadium on Monday.

After working ahead in the count 2-1 against Minnesota reliever Connor Wietegrefe - who had allowed just three hits in 3 2/3 shutout innings of work to that point - Stephens punched a line drive into the gap in right-center that was deep enough to score Chase Weissenborn from second base and end the four-hour referencing that have been as deep indication of the second and the second acceleration of the second and looked over at my teammates who were getting hyped. It was an adrenaline rush.

Stephens' first-career walk-off hit came after the biggest defensive play of the season in the top of the inning With a runner on third and one out, Jeffrey David caught a line drive before firing a strike to home plate from right field for a double play that prevented the Gophers from taking the lead. "That ball was a top-spun line drive that I caught on the run, and I had momentum going in," David said. "Kyle (Smith) made a great play on the short hop, and it was a great play all around."

Lenny Junior Ashby's first home run of the year was equally as important as Stephens' walk-off hit, as it came with the Lobos trailing 2-1 in the bottom of the eighth inning. On a day where he had a career-high four hits, Weissenborn got the eighth inning started with his third hit of the day. That set the table for Ashby to win an eight-pitch at-bad against Gopher reliever Seth Clauson and blast the 3-2 pitch over the fence in right field for a 2-run shot. "I told some of my teammates that was probably one of the best and most clutch at bats live ever seen," Stephens said on Ashby's home run. "Their guy was throwing 94, and Lenny already hit two foul bombs in the same at bat. Watching the third one go out fair was incredible. It was a crazy at-bat."

Terrell Hudson earned his first win of the year and fourth in his Lobo career, throwing three shutout frames with three hits, a strikeout, and a walk to finish the game on the mound. UNM improved to 3-1 with the victory while Minnesota slipped to 0-4 at the outset of its 2023 campaign.

vid was 3-for-5 for UNM, Weissenborn was 4-for-5, and Deylan Pigford had a pair of hits in a game where the Lobos totaled 12 knocks and left eight on base.

Brady Counsell led the Gophers with a 4-for-5 performance at the plate. while Sam Hunt was 3-for-4 with two RBIs and two walks. Minnesota had 14 hits and 14 runners left on.

Hunt got the Gophers on the board in the top of the second inning, roping an RBI-double into the left-field corner to bring Riley Swenson across the plate. UNM starter Jaren Jackson did well to limit the damage to a single run, digging deep for back-to-back strikeouts and a ground out to strand two runners in scoring position

Scan the QR code to continue reading.



2023 New Mexico Baseball New Mexico vs Oregon State

Oregon State 14 (2-1)



#### New Mexico 6 (2-1)

	<b>,</b>										,								
Player	ab	r	h	rbi	bb	so	ро	а	lob	Player	ab	r	h	rbi	bb	so	ро	а	lob
DITZENBERGER, Dylan 3b	4	1	2	0	0	0	0	1	0	McDowell, Micah If/rf	5	1	3	1	1	0	0	0	0
KINKADE, Konner ph	1	0	0	0	0	1	0	0	0	Bazzana, Travis 2b	6	0	3	2	0	1	2	5	2
DAVID, Jeffrey 2b	3	1	2	3	0	0	1	4	0	Turley, Gavin rf	4	2	1	0	1	1	0	0	2
STEPHENS, Sean ph	1	0	0	0	0	1	0	0	0	Macias, Dallas ph/lf	1	0	0	0	0	1	0	0	2
ASHBY, Lenny Junior If	4	0	2	1	0	1	5	0	0	Cedillo, Ruben cf	4	2	1	1	1	1	3	0	0
HERD, Caleb ph	1	0	0	0	0	0	0	0	0	Forrester, Garret 1b	4	3	3	3	1	0	9	0	0
RUNION, Braydon rf	4	1	2	0	0	0	1	0	1	Kasper, Brady dh	1	2	1	0	3	0	0	0	0
SPENRATH, Reed 1b	4	1	1	1	0	1	5	0	2	Guerra, Mason ph	0	1	0	0	1	0	0	0	0
HOLLAND, Jake c	4	0	1	0	0	0	8	1	0	Kane, Mikey 3b	4	2	1	1	0	1	2	1	0
OLSON, Justin dh	4	0	1	1	0	2	0	0	1	Smith, Tanner c	4	1	1	4	1	1	9	0	2
WEISSENBORN, Chase ss	2	1	0	0	1	1	0	1	1	Dernedde, Kyle ss	4	0	1	2	0	1	2	5	2
SMITH, Kyle ph	0	0	0	0	0	0	0	0	0	Hunter, Jaren p	0	0	0	0	0	0	0	0	0
DIXON, Devon ss	0	0	0	0	0	0	0	0	0	Quinn, Victor p	0	0	0	0	0	0	0	0	0
PIGFORD, Deylan cf	3	1	0	0	0	2	4	0	1	Mejia, Tyler p	0	0	0	0	0	0	0	0	0
GALLEGOS, Isaac p	0	0	0	0	0	0	0	0	0	Hutcheson, AJ p	0	0	0	0	0	0	0	0	0
BAKER-LIVINGSTON,Ben p	0	0	0	0	0	0	0	0	0	Totals	37	14	15	14	9	7	27	11	10
RUSSELL, Brett p	0	0	0	0	0	0	0	0	0										
MARTINEZ, Jordan p	0	0	0	0	0	0	0	0	0										
FLORES, Junior p	0	0	0	0	0	0	0	0	0										
ITURRALDE, Adolfo p	0	0	0	0	0	0	0	0	0										
Totals	35	6	11	6	1	9	24	7	6										

Score by Innings 0 1 0 1 2 0 2 0 **6 11** 0 0 0 0 1 5 1 7 X **14 15** Oregon State

DP - UNM 1; OSU 2. LOB - UNM 6; OSU 10. 28 - SPENRATH, R.(2); Bazzana(2); Cedillo(1); Forrester, G Bazzana(1): HR - DAVID, J(1); Forrester, G(1); Smith(1). HBP - SMITH, K.; PIGFORD, D.; Kane. SF - D J.(1); Dernedde(1): SB - Kasper(1).

New Mexico	ip	h	r	er	bb	so	ab	bf	np	Oregon State	ip	h	r	er	ьь	so	ab	bf	np
GALLEGOS, Isaac	5.0	2	1	1	3	4	16	20	78	Hunter, Jaren	6.0	9	4	4	0	5	25	25	69
BAKER-LIVINGSTON,Ben	0.0	3	4	4	1	0	3	4	14	Quinn, Victor	0.0	0	2	2	1	0	0	2	13
RUSSELL, Brett	2.1	5	3	3	2	2	11	14	63	Mejia, Tyler	0.1	2	0	0	0	0	2	3	9
MARTINEZ, Jordan	0.0	1	3	3	2	0	1	3	16	Hutcheson, AJ	2.2	0	0	0	0	4	8	9	34
FLORES, Junior	0.1	4	3	3	1	0	5	6	30										
ITURRALDE, Adolfo	0.1	0	0	0	0	1	1	1	4										

Win - Hutcheson (1-0). Loss - RUSSELL, B. (0-1). Save - None. HBP - by GALLEGOS, I. (Kane); by Quinn (PIGFORD, D.); by Hutcheson (SMITH, K.). Inherited runners/scored: RUSSELL, B. 2/2; FLORES, J. 2/2; TIVRRANGE, A 2/0; Meja - Z/2; Hutcheson 2/0. Pitches/strikes: GALLEGOS, I. 78/43; BAKER-LIVING 14/6; RUSSELL, B. 63/39; MARTINEZ, J. 16/5; FLORES, J. 30/17; ITURRALDE, A 4/3; Hunter 69/46; Quinn 13/5; Mejia 9/5; Hutcheson 34/25.

Umpires - HP: Travis Reininger 18: Michael Chuckerman 28: David Buck 38: Will Thornewell Start: 12:01pm Time: 3:13 Attendance: 2305 Weather: 68 Degrees, Mostly Sunny BAKER-LVINIG faced 4 batters in the 6th. Quinn faced 2 batters in the 7th. MARTINEZ, J. faced 3 batters in the 8th.

## 2023 New Mexico Baseball

Minnesota at New Mexico Feb 20, 2023 at Surprise, Ariz. (Surprise Stadium)

#### Minnesota 3 (0-4)

#### New Mexico 4 (3-1)

Plaver	,	ab		h	rbi	bb	50	no	a	lot		Plaver	ab		h	rbi	bb	50	no	a	lob
Brett Bateman cf		6	1	1	0	0		3	0			DITZENBERGER, Dylan 3b	5	1	0	0	1	1	0	2	1
Boston Merila dh		4	0	1	0	0	0	0	0	0		DAVID, Jeffrey cf/rf	5	0	3	0	1	1	6	1	0
Easton Fritcher ph		0	0	0	0	0	0	0	0	0		ASHBY, Lenny Junior dh	6	1	1	2	0	2	0	0	2
Brady Counsell 2b		5	0	4	1	1	1	2	3	0		RUNION, Braydon rf	3	0	0	0	1	0	2	1	0
Jake Perry 3b		5	1	1	0	1	0	1	1	4	Ļ.	STEPHENS, Sean pr/cf	2	0	1	1	0	0	1	0	0
Riley Swenson c		5	1	2	0	0	1	11	0	2		SPENRATH, Reed 1b	5	0	0	0	0	3	12	0	3
Jake Larson ss		4	0	2	0	0	0	6	3	0		SMITH, Kyle c	5	0	0	0	0	1	8	2	0
Sam Hunt rf		4	0	3	2	2	0	3	0	0		PIGFORD, Deylan If	5	1	2	0	0	3	3	0	0
Weber Neels 1b		2	0	0	0	1	1	7	0	0		DIXON, Devon 2b	3	0	1	0	0	0	2	3	1
Drew Berkland If		2	0	0	0	0	1	2	0	0		HOLLAND, Jake ph	0	0	0	0	1	0	0	0	0
Ike Mezzenga ph/lf		3	0	0	0	0	1	0	0	5		KINKADE, Konner pr/2b	1	0	0	0	0	0	1	0	0
Richard Holetz p		0	0	0	0	0	0	0	0	0		WEISSENBORN, Chase ss	5	1	4	1	0	0	1	2	1
Kris Hokenson p/1b		3	0	0	0	0	1	0	1	1		JACKSON, Jaren p	0	0	0	0	0	0	0	1	0
Seth Clausen p		0	0	0	0	0	0	0	0	0		STILL, Justin p	0	0	0	0	0	0	0	0	0
Connor Wietegrefe p		1	0	0	0	0	1	0	0	0		MCBROOM, Brian p	0	0	0	0	0	0	0	1	0
Totals	4	44	3	14	3	5	7	35	8	14		BANNISTER, Wil p	0	0	0	0	0	0	0	1	0
												HUDSON, Terrell p	0	0	0	0	0	0	0	1	0
												Totals	45	4	12	4	4	11	36	15	10
Constant Translation						_		-													
Score by Innings	0	2	3		4	-	6	7	8	9	_	<u>0 11 12 R H E</u>									
Minnesota	-	1	0		0	-	0	0	1	1	0										
New Mexico	0	0	1		0	0	0	0	2	0	0	0 1 <b>4 12 0</b>									

lote: 2 outs, 2 runners LOB when the game ended

DP - Minnesota 2. LOB - Minnesota 14; UNM 10. 2B - Counsell(2); Hunt(1); PIGFORD, D.(1). HR - ASHBY, L.(1). SH - Fritcher(1); Swenson(1); Larson 2(2). SB - Counsell(2). CS - Larson(1).

Minnesota	ip	h	r	er	bb	so	ab	bf	np	New Mexico	ip	h	r	er	bb	so	ab	bf
Richard Holetz	5.0	4	1	1	1	3	18	19	80	JACKSON, Jaren	5.0	7	1	1	1	3	21	22
Kris Hokenson	2.0	2	0	0	0	1	7	7	25	STILL, Justin	2.0	1	0	0	2	2	6	8
Seth Clausen	1.0	2	2	2	1	1	5	6	29	MCBROOM, Brian	1.0	1	1	1	1	1	3	6
Connor Wietegrefe	3.2	4	1	1	2	6	15	17	69	BANNISTER, WII	1.0	2	1	1	0	0	4	5
										HUDSON, Terrell	3.0	3	0	0	1	1	10	12

Win - HUDSON, T. (1-0). Loss - Wietegrefe (0-1). Save - None

WP - Holetz (ausen(1). Inherited runners/scored: Hokenson 2/0. Pitches/strikes: Holetz 80/45; Hokenson 25/15; Clausen 29/18; Wietegrefe 69/47; JACKSON, J. 95/59; STILL, J. 42/23; MCBROOM, B. 23/15; BANNISTER, W 18/15; HUDSON, T. 34/25.

res - HP: Michael Chuckerman 1B: David Buck 2B: Randy Sutton 3B: Travis Reininge Start: 10:00am Time: 3:59 Attendance: 281 Weather: Sunny



## University of new mexico 2023 BASEBALL



## GAME SUMMARIES É BOX SCORES

#### GAME 5: NORTHERN COLORADO (FEB. 24 AT ALBUQUERQUE, NM)

ALBUQUERQUE, N.M. - Reed Spenrath hit three home runs in the first four innings on Friday afternoon at Santa Ana Star Field, as the New Mexico baseball team blasted Northern Colorado 30-1 in the 2023 home opener

The Lobos (4-1) used an eight-run second and a 10-run third inning to blow the game open right away, and never looked back on the way to tying the second-highest run total in program history

Spenrath went 3-for-4 with six RBIs and three runs scored, and was the first Lobo to hit three homers in game since Braydon Runion achieved the feat on April 15, 2022 against San Diego State. Jeffrey David had a career-high six RBIs and matched his career high with five hits, delivering a double and a triple.

Leadoff man Dylan Ditzenberger extended his reached base streak to 19 games, going 3-for-3 with a ca reer-high four runs while adding three RBIs and stealing a base. Devon Dixon was 3-for-5 with a career-high four runs while hitting his first home run in a Lobo uniform and driving in three runs. Jake Holland also hit his first home run as a Lobo, as UNM tallied a season-high five long balls on the day.

Reigning Mountain West Pitcher of the Week Riley Egloff was magnificent again on the mound, allowing one hit and one walk while striking out eight in five shutout innings of work to earn his second win of the seaso Egloff needed just 62 pitches to get through his efficient start, and he was one strikeout off his career high while earning his ninth-career victory.

Benjamin Baker-Livingston allowed one run on four hits with two strikeouts and no walks in three innings of relief, and Adolfo Iturralde struck out a pair in a scoreless ninth inning to finish the game.

Northern Colorado starter Ely Ruiz allowed 13 runs on 10 hits with two strikeouts and three walks in his 2 1/3 innings of work. Four relievers slogged through the Lobo lineup in a forgettable day of pitching for the visi-tors. No Bear had more than one hit in the game, as Northern Colorado managed just one run on five knocks while striking out 12 times. The Bears fell to 2-2 on the season with the lopsided loss.

New Mexico was one run away from tying the school record of 31, set on April 17, 2004 against Air Force. UNM also missed tying the single-game RBI record of 28 (which has been achieved three times) by one. The Lobos' 28 hits in the game were tied for sixth-most in single-game history, and UNM racked up 51 total bases on Friday.

Fifteen different New Mexico players had a hit, 13 scored at least one run and a dozen drove in at least one run. Freshmen Caleb Herd and Akili Car-ris each recorded their first-career hits in the game, and freshman Dominic Felix also made his collegiate debut while picking up his first RBI.

In addition to the headline day at the plate, New Mexico was perfect defensively for the fifth consecutive game and has made zero errors in the first 47 defensive innings of the 2023 season.



Scan the QR code to continue reading

### GAME 6: NORTHERN COLORADO (FEB. 25 AT ALBUQUERQUE, NM

ALBUQUERQUE, N.M. - Taking both ends of a doubleheader on Saturday at Santa Ana Star Field, New N co's baseball team topped visiting Northern Colorado twice to extend its winning streak to four games.

The Lobos (6-1) rallied late on their way to an 11-3 triumph in Game 1, before blowing the Bears away in a 18-2 rout in the seven-inning Game 2

Braydon Runion homered in each game for UNM, finishing the day going 5-for-8 with four RBIs and four scored. Justin Olson hit his first home run of the year in Game 1, and Jake Holland added his first as a Lot in Game 2. Lenny Junior Ashby led the team with eight RBIs in the doubleheader, as he went 4-for-8 at ti plate on the day.

Dylan Ditzenberger extended his reached base streak to 20 games, going 3-for-5 with seven runs scorec and adding three walks, a sacrifice fly, and a stolen base. A staff of four Lobo pitchers combined to strike 12 hitters while issuing just one walk in the doubleheader, as Tristin Lively and Isaac Gallegos each earned victories on Saturday

Northern Colorado (2-4) managed 16 hits in the doubleheader, with Jake King and Caden Wagner each hitting a solo home run in the second game

#### me 1 – New Mexico 11. Northern Colorado 3

The Lobos took the lead in the bottom of the first inning and never looked back, on the way to their third straight victory

Lively and Northern Colorado starter Trey Cruz duked it out over the first four innings, with UNM holding The fifth and drove him from the game with two on and one out. Runion followed with an RBI-single to m the fifth and drove him from the game with two on and one out. Runion followed with an RBI-single to m the score 4-1, and New Mexico piled on from there with seven runs over its final three innings.

Lively got through six innings of work, allowing two runs on eight hits with six strikeouts and no walks to his second victory of the season. Brian McBroom tossed the final three innings to collect his second save the year, allowing one run on three hits with a strikeout and no walks.

Zack Herrick and Jake Storey combined to throw the final 3 2/3 innings for the Bears, allowing seven rur five hits with eight walks and two strikeouts

King, Austin Bunn, and Wagner each had a pair of hits for Northern Colorado, as it totaled 11 knocks, thre RBIs, and six runners left on base in Game 1.

### 

2023 New Mexico Baseball Northern Colorado at New Mexico 3 at Albuquerque, NM (S

New Mexico 30 (4-1)



#### Northern Colorado 1 (2-2)

Player	ab	r	h	rbi	bb	so	ро	а	lob	avg	Player	ab	r	h	rbi	bb	so	ро	a	lob	avg
Hayden Heinze cf	3	0	1	0	0	0	2	0	0	.400	DITZENBERGER, Dylan 3b	3	4	3	3	1	0	0	0	0	.560
Jake King If	3	0	0	0	0	2	2	0	0	.238	KINKADE, Konner ph	2	2	2	1	1	0	0	1	0	.667
Jacob Banister ph	1	0	1	0	0	0	0	0	0	.667	DAVID, Jeffrey cf	7	3	5	6	0	1	3	0	0	.516
Austin Bunn rf	2	0	0	0	0	2	2	0	1	.182	ASHBY, Lenny Junior dh	3	2	1	1	1	0	0	0	1	.348
Cade Moeller rf	2	0	0	0	0	0	0	0	0	.000	SMITH, Kyle ph	2	0	1	0	1	1	0	0	0	.231
Caden Wagner 1b	2	0	1	0	0	0	3	0	0	.353	RUNION, Braydon rf	3	2	2	2	0	0	1	0	0	.381
Bradley Hallock 1b	2	0	1	1	0	1	4	1	1	.429	STEPHENS, Sean ph	3	0	1	1	0	2	0	0	2	.333
Craig Kenny c	1	0	0	0	1	0	3	0	0	.333	SPENRATH, Reed 1b	4	3	3	6	0	1	4	1	1	.308
Jackson Meier c	2	1	1	0	0	1	4	0	0	.400	OLSON, Justin ph	2	1	1	1	1	0	3	0	2	.333
James Wright dh	2	0	0	0	0	2	0	0	0	.182	HOLLAND, Jake c	3	2	1	1	1	1	8	0	0	.400
Bryce Moore ph	1	0	0	0	0	0	0	0	0	.286	HERD, Caleb c	2	0	1	0	1	0	4	0	2	.400
Jackson Romero 2b	3	0	0	0	0	2	1	3	0	.333	PIGFORD, Deylan If	4	2	2	0	0	0	1	0	0	.391
Carson Gross ph	0	0	0	0	0	0	0	0	0	.143	FELIX, Dominic ph	3	1	0	1	0	0	0	1	0	.000
Zain Zinicola 3b	2	0	0	0	0	1	0	0	2	.000	DIXON, Devon 2b	5	4	3	3	2	0	1	2	0	.412
Luke Byler 3b	2	0	0	0	0	0	0	1	1	.000	WEISSENBORN, Chase ss	2	2	1	1	1	0	0	1	0	.316
Don Palma ss	3	0	0	0	0	1	2	4	2	.263	CARRIS, Akili ph	2	2	1	0	0	0	1	3	1	.500
Ely Ruiz p	0	0	0	0	0	0	0	0	0	-	EGLOFF, Riley p	0	0	0	0	0	0	1	1	0	-
Kevin Sharp p	0	0	0	0	0	0	0	1	0	-	BAKER-LIVINGSTON,Ben p	0	0	0	0	0	0	0	0	0	-
Jake Carvajal p	0	0	0	0	0	0	0	0	0	-	ITURRALDE, Adolfo p	0	0	0	0	0	0	0	0	0	
Iain Isdale p	0	0	0	0	0	0	1	1	0	-	Totals	50	30	28	27	10	6	27	10	9	
Griffin Webb p	0	0	0	0	0	0	0	0	0	-											
Totals	31	1	5	1	1	12	24	11	7												

Score by Innings	1	2	3	4	5	6	7	8	9	R	н	Е	
Northern Colorado	0	0	0	0	0	0	1	0	0	1	5	6	
New Mexico	1	8	10	2	0	6	3	0	0	30	28	0	

E - King, J. 2(2); Moeller, C.; Wagner, C.(1); Kenny, C.(2); Palma, D.(1). DP - UNC 2; UNM 1. LOB - UNC 7; UNM 9. 28 - KINKADE, K.(1); DAVID, J.(1); OLSON, J.(1); DIXON, D. 2(2). 38 - DAVID, J.(1); WEISSENBORN(1). HR -SPENRATH, R. 3(3); HOLLAND, J.(1); DIXON, D.(1). HBP - Heinze, H., Wright, J.; Gross, C.; CARRIS, A., SF -RUNION, B.(1); WEISSENBORN(1). SB - Heinze, H.(1); DITZENBERGER(1).

Northern Colorado		ip	h	r	er	bb	so	ab	bf	np	era	New Mexico	ip	h	r	er	bb	so	ab	bf	np	era
Ely Ruiz	2	.1	10	13	11	3	2	17	21	66	34.94	EGLOFF, Riley	5.0	1	0	0	1	8	16	18	62	0.60
Kevin Sharp	2	.2	8	8	4	3	2	15	19	80	13.50	BAKER-LIVINGSTON, Ben	3.0	4	1	1	0	2	12	13	34	9.00
Jake Carvajal	0	1.1	5	6	6	1	0	6	8	31	162.0	ITURRALDE, Adolfo	1.0	0	0	0	0	2	3	4	21	0.00
Iain Isdale	1	.2	5	3	2	1	2	10	11	44	10.80											
Griffin Webb	1	.0	0	0	0	2	0	2	4	15	0.00											

Win - EGLOFF, R. (2-0). Loss - Ruiz, E. (0-1). Save - None.
WP - Ruiz, E.(1); Sharp, K. 2; Carvajal, J.; Isdale, I.; EGLOFF, R.(1). HBP - by EGLOFF, R. (Heinze, H.); by
Carvaja, J. (2KARIS, A.); by BAKE-LUVING (Wingth, J.); by TURRALDE, A (Gross, C.). Inherited runners/ss
Sharp, K. J/1; Isdale, I. 3/2. Pitches/strikes: Ruiz, E. 66/39 (Sharp, K. 80/47); Carvajal, J. 31/16; Isdale, I.
4/42/4; Webb, G. 15/6; EGLOFF, R. 62/47; BAKER-LUVING 34/22; ITURRALDE, A (J1). s/scored

Umpires - HP: Jason Starkovich 1B: Cole Allenbrand 2B: Garrett Wilson 3B: Joseph Penna Start: 2:03 pm Time: 2:55 Attendance: 518

		I				ern	Ċ	ol	or	ac	lo	at	Nev	w	Baseball Mexico ( Santa Ana S			.)						ACC I
Northern Colora	ido 3	; (2	2-3	)									Nev	v٨	lexico 11	(5-1)								
Player		ab									lob		Playe										00	
Hayden Heinze cf		4	0		0		) 2		3		1				BERGER, Dylan		34		1		2 (			4
Jake King If			1			(	) (		3		0		DAVI	D, 1	Jeffrey 2b		3 1				2 2		1	
Austin Bunn rf			2			(	) :	1	1	0	0		ASHE	3Y, I	Lenny Junior It		5 C	2	3	(	) (	)	1	0
Caden Wagner 1b		4	0	2	1	(	) (	)	3	1	1		RUNI	ON,	, Braydon rf	4	4 2	2	2	1	L 1	L	2	0
Bryce Moore 3b		3	0	0	1	(	) :	L	0	0	0		SPEN	IRA'	TH, Reed 1b		21	0	0	3	3 (	)	8	1
Carson Gross 3b		1	0	1	1	(	) (	)	0	1	0		SMIT	н, і	Kyle c		4 C	1	2	1	Lź	2	9	2
Garrett Fisher c		2	0	0	0	(	) :	L	6	1	0		OLSC	DN,	Justin dh		3 1	1	1	(	) 2	2	0	0
Jackson Meier ph/c		2	0	1	0	(	) (	)	3	1	0		KIN	KAL	DE, Konner ph	/dh :	1 0	0	0	1	ι (	)	0	0
Bradley Hallock dh		4	0	1	0	(	) :	L	0	0	2		PIGF	ORE	), Deylan cf	1	1 2	0	0	2	2 (	)	3	0
Jackson Romero 2b		3	0	1	0	(	) (	)	0	3	1		STE	PHE	ENS, Sean ph/	cf 2	2 0	0	0	(	) (	)	0	1
Luke Byler ph		1	0	0	0	0	) (	5	0	0	0				NBORN, Chase		4 C	2	0	(	) 1		3	3
Don Palma ss		3	0	1	0	(	) (	5	4	1	0				Tristin p		) C	0	0	(	5 (	)	0	0
Zain Zinicola ph			ō	0	ō		) :		0		1				OM, Brian p		5 0				5 0		ō	
Trey Cruz p		Ô			ŏ		5 0		1		Ô		Total		ion, bhan p								27 1	
Zack Herrick p		-	ő		0		5 0	-	ô	-	0		rotai	5		5.								-
Jake Storey p		-	ő	-	0		5 0	-	0	-	0													
Jayden Brown p		0	0		0			-	õ	-	0													
Totals		36		11		_			-	8	6													
(otal)		50	5		5					č	0													
Score by Innings		2				5			78			R		E										
Northern Colorado	0		0			0			0 1				11	2										
New Mexico	1	0	0		1	2	4	0	0 3	3	х	11	. 9	2										
E - Bunn, A.(2); Brow	n 1·1	VET	CCF	NR				VEI	vт	. (1	۰ D	۰D -		1 1	OB - UNC 6: I	NMO	B.	Kin	- 1	(2).				
Bunn, A.(1); Wagner,																								
R.(1); PIGFORD, D.(1)															indentite (i z),	0,010,	J.(2	,, 5			,			
Northern Colorado	ip 4.1							bf					New	-		ip 6.0	<u>h</u> 8		er 2				bf	
Trey Cruz															Tristin									9:
Zack Herrick	1.0												мСВН	KUU	M, Brian	3.0	3	T	T	U	T	11	11	4:
Jake Storey	0.2																							
Jayden Brown	2.0	1	ک	3	5	1	1	12	53	3														
Win - LIVELY, T. (2-0)	Loc		`r117	т	(0.	.1)	<b>c</b> -	ve -	м	BD	001	м	B (2)											
WP - Storey, J.(4); Br															rrick 7 2/1·9	torev	1 2/	2						
Pitches/strikes: Cruz,																			BD	ОМ	B			
	1. 93/	55;	ner	- ICF	, Z	. 24	, 10	, 50	Jue	<b>7</b> , J	. 10	ηo;	BIOWI	, J.	. 55/29, LIVEL	1, 1. 91	/0/	m	שתנ	JOM	, D.			
41/30.																								
															ason Starkovid									





## GAME SUMMARIES & BOX SCORES

### GAME 7: NORTHERN COLORADO (FEB. 25 AT ALBUQUERQUE, NM)

#### Game 2 - New Mexico 18, Northern Colorado 2 (7 Innings)

In his second start in a Lobo uniform, Isaac Gallegos allowed two runs on two hits with four strikeouts and a walk in five innings. The Grants, N.M., native earned his first victory pitching for UNM, and the 16th of his collegiate career overall.

The Lobos didn't waste any time offensively, plating three runs in the bottom of the first including Runion's second home run of the day. UNM added five more in the second, with the rally highlighted by a two-run triple off the bat of Jeffrey David.

UNM left no doubt with a six-run fourth inning, which featured key knocks from Ashby and Holland to put the game out of reach.

Veteran left-hander Arthur Steinkamp tossed the final two innings for UNM, allowing three hits while striking out one and walking none in his 2023 season debut.

LOBO NOTES: UNM is now 30-10 all-time against Northern Colorado and is 30-9 in home games against the Bears...the Lobos' 12 walks drawn in Game 1 Saturday were the most in a game by the team since it drew 11 on May 7, 2022 against Nevada...the Lobos' streak of consecutive innings without an error came to an end in the second inning of Game 1, after UNM started the 2023 campaign with 48 straight frames of spotless defense...Ditzenberger matched his career single-game best for runs scored for the second game in-a-row, leading the Lobos with four runs in Game 1...Olson's home run in Game 1 was the fifth of his UNM career and the 12th of his collegiate career overall...with his two home runs Saturday, Runion upped his Lobo career total to 15 and his overall college career total to 31...Game 2 marked the second time in Ashby's UNM career he has reached five RBIs, as he achieved the feat on April 29, 2022...his collegiate high is six, which he achieved on Feb. 29, 2021 during his career at Odessa College...Holland was one RBI off his collegiate high of five, which he set on Jan. 28, 2022 during his career at Chipola College...Spenrath matched his career high with three walks in Game 2...UNM is off to its best start since going 6-1 at the outset of the 2016 campaign.

MF 8- 5T	RONOUFNTIIR	F (MORCH 3 OT OF RUGHEROME DM)	

ALBUQUERQUE, N.M. - Jake Holland and Reed Spenrath combined for three home runs and eight RBIs on Friday afternoon at Santa Ana Star Field, propelling the New Mexico baseball team to a 14-4 run-rule victory over visiting St. Bonaventure in the opening game of the series.

Holland homered twice and drove in five runs, while Spenrath reached base five times, including his team-leading fourth home run of the year. The big offensive output backed senior ace Riley Egloff, who won his third straight game with a season-high seven innings of work.

Deylan Pigford was 3-for-5 at the plate, and had the winning hit in the bottom of the eighth as he nudged the Lobos ahead by double figures. UNM won its fifth consecutive game, and improved to 7-1 on the 2023 season

Bonaventure lost its fifth straight game to start the season, but gave the Lobos a scare with a second inning to jump ahead. Jackson DeJohn's first home run of the season was a two-run shot during the rally, and Mark Darakjy and Artin Biageyian followed with RBIs to spot the visitors the early advantage

Egloff shook off a laborious second inning, and put up five straight zeroes after that. The right hander allowe four runs on seven hits with five strikeouts and no walks in his seven innings of work

Devon Dixon helped Egloff to a clean top of the first inning, making a diving back-hand stop and throwing out Adam Rankie by a half step in the defensive play of the day. It was 1 of 6 plays made by Dixon on the day, who was stellar both at second base and at shortstop in the late innings.

enny Junior Ashby extended his hitting streak to 14 games with a knock in the bottom of the first, but SBU starter Bryce Hediger ended the frame with a strikeout.

The Bonnies struck in the top of the second inning, when Thomas Grilli punched a one-out double into the left-field corner and DeJohn followed with a home run to left-center. Darakiy delivered an RBI-triple to center and Biagevian executed a squeeze bunt to perfection to make the score 4-0.

New Mexico responded in the bottom of the third, with an RBI-single off the bat of Ashby getting his team of the board. Spenrath followed with a three-run home run to left field to tie the score, and Dixon delivered an RBI-single to give the Lobos their first lead of the day.

Braydon Runion led off the fifth with a single, and an ensuing walk issued to Spenrath spelled the end of the line for Hediger. The right-hander allowed five runs on eight hits with one strikeout and three walks in his four innings of work.

Holland's second home run of the year was a no-doubter to left-center. with his towering three-run drive crashing off the top of The Pit. UNM added two more on an RBI-single by Dylan Ditzenberger and an RBI-dou ble by Jeffrey David to make the score 11-4.

Scan the QR code to continue reading

FQ



		N				n (	Col	or	ad	lo at	exico Baseball t New Mexico (Ga ue, N.M. (Santa Ana Star			2)					and the second s			ł
Northern Colorad	o 2 (	2-4	4)								New Mexico 18 (6-	1)										
Player	ab									avg	Player	ab					so j				avg	
Jake King If	2	1	1	1	0	0	1	0	0	.333	DITZENBERGER, Dylan 3b			2	2	1	-	0	-		.519	
Zain Zinicola cf	1	0	1			0	2	0		.250	FELIX, Dominic ph	1	-					0		-	.000	
Don Palma ss	3	0	0	0	0	1	1	2		.261	DAVID, Jeffrey cf	3	2	1	3	0		1	-		.400	
Austin Bunn rf	3	0	1	0	0	1	3	0		.312	STEPHENS, Sean ph	1	0	0	0	0		0			.222	
Caden Wagner 1b	2	1	1	1	1	0	3			.381	ASHBY, Lenny Junior dh	3				0					.393	
Craig Kenny c	2	0	0	0	0	0	4			.308	OLSON, Justin ph	1		0	0					2	.286	
Garrett Fisher c	1	0	0	0	0	1	1	0	0	.333	RUNION, Braydon rf	4	2	3		0		0	0	0	.423	
Bryce Moore 3b	2	0	0	0	0	0	0	0	0	.182	CARRIS, Akili ph	1	0	0	0	0			0	0	.333	
Luke Byler 3b	1	0	1	0	0	0	1	1		.250	SPENRATH, Reed 1b	2	_			3			-	-	.231	
Jackson Romero 2b	1	0	0	0	0	1	0	1	-	.375	HOLLAND, Jake c	4	-	2		0		5	-	-	.438	
Carson Gross ph	2	0	0	0	0	0	0	0	0	.200	HERD, Caleb ph	1	1	1	0	0		1			.500	
James Wright dh	2	0	0	0	0	1	0	0	0	.182	PIGFORD, Deylan If	4	1			1	0	2	0	3	.375	
Jacob Banister ph	1	0	0	0	0	0	0	-	1	.333	DIXON, Devon 2b	4	3	2	1	1		0	-		.375	
Hayden Heinze cf	1	0	0	0	0	0		0	0	.318	WEISSENBORN, Chase ss	3			0	0					.375	
Cade Moeller If	1	0	0	0	0	0	1	0	0	.000	KINKADE, Konner 2b	2			0	0		3			.571	
Dylan Smith p	0	0	0	0	0	0	1	1	0	-	GALLEGOS, Isaac p	0					0		1		-	
Andrew Isdale p	0	0	0	0	0	0	0	0	0	-	STEINKAMP, Arthur p	0					0		0		-	
Jake Storey p	0	0	0	0	0	0	0	0	0	-	Totals	36	18	20	18	7	5 2	21	9 1	10		
Jake Carvajal p	0	0	0	0	0	0	0	0	0	-												
Totals	25	2	5	2	1	5	18	5	3													
Score by Innings	1 2			4	5	6		7	R	н	E											
Northern Colorado	1 0	0 0		1	0	0		0	2	5	1											
New Mexico	3 5	5 2		6	0	2		0	18	20	0											
E - Romero, J.(1). DP - L	JNC 1	UN	IM 1	. L(	ЭB-	- UN	IC 3	; UI	NM 1	LO. 2B	- DITZENBERGER(2); HERD	, C.(	(1);	WE	ISSI	ENB	ORN	(1)	;			
KINKADE, K.(2). 3B - DA	VID,	l.(2)	). HI	R -	Kine	а, J.	(1);	Wa	agne	er, C.(	3); RUNION, B.(2). HBP - DA	VID	, j.,	SF	-							
DITZENBERGER(1); ASH	BY, L.	(1).																				
Northern Colorado	ip h	. r	er	bb	sc	ab	bf	n	р	era	New Mexico	ip	h	r	er	bb	50	ab	bf	n	p e	ra
Dylan Smith 3	3.0 12	10					24	8	5 12	2.00	GALLEGOS, Isaac	5.0	2	2	2	1	4	17	18	6	1 2.	70
Andrew Isdale 0	).1 C				1		4		0 20	).25	STEINKAMP, Arthur	2.0	3	0	0	0	1	8	8	2	4	-
	2.0 7						16		1 14	1.29												
Jake Carvajal 0	).2 1	. 0	0	C	0	) 2	2		7 54	1.00												
Win - GALLEGOS, I. (1-0	). Lo:	ss -	Sm	ith,	D.	(1-1	.). :	Sav	e - I	None.												
HBP - by Storey, J. (DAV	ID, J.	). In	her	ited	l rui	nne	s/so	core	d: 5	Storey,	J. 3/3; Carvajal, J. 2/0. Pito	hes	/str	ikes								
Smith, D. 85/54; Isdale,	A. 20	/8; :	Stor	·ey,	J. (	51/3	82; 0	Can	/aja	I, J. 7/	4; GALLEGOS, I. 61/40; STE	INK	AM	Р, А	24/	16.						

Jmpires - HP: Garrett Wilson 1B: Joseph Penna 2B: Jason Starkovich 3B: Cole Allenbrand

0 1 4 0 0 0 1 0 0 2 1 2

0 2 0

22

0

Start: 3 pm Time: 2:03 Attendance: 484 Weather: 58F, Cloudy

 Player
 ab
 r
 h rbi
 bb
 so

 THARNISH, Jayce cf
 4
 0
 1
 0
 0
 1

 VERCOLLONE, Conner cf
 0
 0
 0
 0
 0
 0
 0

 HOALCRAFT, Chris 2b
 4
 0
 0
 0
 0
 2

4 0 4 0 1 1 0 0 0 0 0 3 1 0

4 1 1 0 0 0 0 0

 $\begin{array}{cccc} 2 & 0 & 0 \\ 0 & 0 & 0 \end{array}$ 1 0 0

0 0

0

31

0 0 0

0 0 0 0

0 0

0 1 1 1 2

> 0 0 0 0 0

> > 0 0 0

0 0 0 0

#### 2023 New Mexico Baseball St. Bonaventure at New Mexico 3/3/2023 at Albuquerque, NM (Santa Ana Star Field)

St. Bonaventure 4 (0-5)

RANKIE, Adam If

PUTNEY, Jack 3b

DARAKJY, Mark rf BIAGEYIAN, Artin ss

BREEN, Tripp p

BHAT, Rushil p

Totals

GRILLI, Thomas dh DeJOHN, Jackson c SZABLEWSKI, Chet 1b

HEDIGER, Bryce p ROGGENBURK, Luke p CARINGI, Kyle p

New Mexico 14 (7-1)

ро	а	lob	Player	ab	r	h	rbi	bb	so	DO	а	lob
4	0	0	DITZENBERGER, Dylan 3b	4	2	1	1	1	1	0	4	1
1	0	0	DAVID, Jeffrey cf/rf	5	0	1	1	0	1	0	0	0
1	2	0	ASHBY, Lenny Junior dh	5	1	2	1	0	0	0	0	0
3	0	2	RUNION, Braydon rf	3	2	1	0	1	1	0	0	2
1	1	1	STEPHENS, Sean cf	1	0	0	0	0	0	1	0	0
0	0	1	SPENRATH, Reed 1b	3	4	3	3	2	0	12	1	0
3	0	0	HOLLAND, Jake c	5	2	3	5	0	0	6	0	0
4	0	0	PIGFORD, Deylan If	5	2	3	1	0	0	0	0	0
4	0	0	DIXON, Devon 2b/ss	4	1	2	2	0	0	3	3	0
1	1	0	WEISSENBORN, Chase ss	3	0	0	0	0	0	1	4	3
0	0	0	KINKADE, Konner ph/2b	0	0	0	0	1	0	0	0	0
0	0	0	EGLOFF, Riley p	0	0	0	0	0	0	1	2	0
0	0	0	ITURRALDE, Adolfo p	0	0	0	0	0	0	0	0	0
0	0	0	Totals	38	14	16	14	5	3	24	14	7
0	Ω	0										

Score by Innings	1	2	3	4	5	6	7	8	R	н	E
St. Bonaventure	0	4	0	0	0	0	0	0	4	8	1
New Mexico	0	0	5	0	6	2	0	1	14	16	0

lote: 1 out, 1 runner LOB when the game ended

E - Roggenburk(1). DP - UNM 1. LOB - SBU 4; UNM 7. 2B - Putney(2); Grilli(2); DAVID, J.(2); SPENRATH, R.(3); PIGFORD, D.(2). 3B - Darakjy(1). HR - DeJohn(1); SPENRATH, R.(4); HOLLAND, J. 2(3). SH - Biageyian(2). SB -Hoalcraft(1); DITZENBERGER(3); PIGFORD, D.(2).

St. Bonaventure	ip	h	r	er	bb	50	ab	bf	np
HEDIGER, Bryce	4.0	8	7	7	3	1	20	23	81
ROGGENBURK, Luke	0.1	5	4	4	0	0	6	6	21
CARINGI, Kyle	1.2	1	2	2	2	1	6	8	31
BREEN, Tripp	1.0	0	0	0	0	1	3	3	14
BHAT, Rushil	0.1	2	1	1	0	0	3	3	9

Win - EGLOFF, R. (3-0). Loss - Hediger (0-2). Save - None Inherited runners/scored: Roggenburk 2/2; Caringi 1/0. Pitches/strikes: Hediger 81/43; Roggenburk 21/15; Caringi 31/15; Breen 14/11; Bhat 9/5; EGLOFF, R. 93/68; ITURRALDE, A 17/9.

Umpires - HP: Mark Roberts 1B: Tyler Wall 2B: Neil Turner 3B: Dale Gardner

Start: 2:01 PM Time: 2:17 Attenda ce: 487 Weather: 50 F, Clear Skies, Wind 2 MPH Hediger faced 2 batters in the 5th.





## University of new mexico 2023 BASEBALL



r h rbi bb so po 2 2 0 1 1 1

0 0 0 0 0 0 1 0

0 0 0 0 0

0 0 0 0  $\begin{array}{cc} 0 & 0 \\ 0 & 1 \end{array}$ 0 0 2 6 0

0 0

 $\begin{smallmatrix}0&1&0&0\\4&0&1&1\end{smallmatrix}$ 

 $\begin{smallmatrix} 0 & 0 & 0 & 0 \\ 0 & 0 & 0 & 0 \end{smallmatrix}$ 

0 0 0 0

8 9 10 8 27 17

0 0

1

2 0 0 0 2 0 4 a lob

 $\begin{smallmatrix}1&0\\0&0\end{smallmatrix}$ 2 0

0 0 2 0 0

0

0 0 0

0

0 0 2

#### GAME 9: ST. BONAVENTURE (MARCH 4 AT ALBUQUERQUE, NM)

ALBUQUERQUE, N.M. - Responding to a Game 1 loss to visiting St. Bonaventure on Saturday afternoon at Santa Ana Star Field, the New Mexico Baseball team's bats came alive in the nightcap of a doubleheader s

The Bonnies (1-6) jumped on the Lobos for a 17-8 win in the opener, before UNM responded with a resounding 20-3 triumph to move its record on the season to 8-2

Dylan Ditzenberger and Braydon Runion each went 5-for-8 in the doubleheader, with the latter driving in six runs and hitting his third home run of the season. Jake Holland was 3-for-9 in the doubleheader with his third home run of the series and fourth of the season, and Chase Weissenborn went 2-for-5 with four runs scored and 10 plays without an error on defense.

Jaren Jackson earned his first win in a Lobo uniform, going six strong innings in the nightcap to lead his tean to victory.

#### Game 1 - St. Bonaventure 17, New Mexico 8

SBU's Danny Manion was 5-for-5 with seven RBIs, homering twice to help the Bonnies set the tone and run away with the opening game of the doubleheader

UNM starter Tristin Lively battled early command struggles in the top of the first, using a double play turned by Jeffrey David and Weissenborn to work around a walk and a hit batter

SBU starter Gabe Watts worked around an error in the bottom of the first, and got through a bases-loaded jam with a pair of strikeouts and a ground out to keep the game scoreless.

Just as they did on Friday in the series opener, the Bonnies struck first in the top of the second inning Manion's first hit of the season was a loud one, as he crushed a two-run home run over the fence in left field to put SBU up 2-0. Jayce Tharnish followed with a ground-rule double on a deep drive to left-center, Adam Rankie drove in a run with a sacrifice fly to center, and Jack Putney made the score 5-0 with a two-out, RBI-double that reached the wall in left. The big blow proved to end Lively's day early, as the senior righty went two innings in his second start of the year

Manion struck again in the top of the third, hitting an 0-2 pitch well over the fence in left to up his team's lead to 7-0. After a clean bottom of the third by Watts, his offense rewarded him with two more runs including Manion's fifth RBI of the game on a sinale

Holland's third home run of the series kick-started a five-run fourth inning, as he turned around on an inside pitch for a two-run shot to left field. Lenny Junior Ashby extended his hitting streak to 15 games with a clutch, two-out two-run single, and Runion capped the rally with an RBI-single to cut the deficit to 11-5 after the fourth inning.



Scan the QR code to continue reading

### GAME 10: ST. BONAUENTURE (MARCH 4 AT ALBUQUERQUE, NM)

#### Game 2 - New Mexico 20. St. Bonaventure 3 (7 Innings)

4-for-4 with five RBIs by the fourth inning, as he stood out in a game where UNM was ahead 11-2 after the first inning and never looked back. Jackson allowed three runs - two earned - on three hits with four strikeouts and one walk in his six innings of work. Wil Bannister finished the game off with a perfect seventh inning, as UNM claimed the run-rule victory for the second day in-a-row.

Tharnish led off the game with a double to right field, helping the Bonnies capitalize for a pair of runs early to take a 2-0 lead

The early mishap was quickly brushed away however, as UNM scored a season-high single-inning total of 11 runs in the bottom of the first. The frame included RBIs by five different players, six hits, and two errors by the Bonnies. SBU starter Noah Czajkowksi was driven from the game after recording just one out

UNM added three more runs in the second, with Runion crushing his second double of the game off the wall in right to make him 3-for-3 with three RBIs through the first two frames of the game. The senior slugg blasted a two-run home run over the fence in left in the bottom of the fourth, amid a three-run inning to mak the score 19-2.

Jackson put together a stretch of 11 consecutive batters retired in the first-through fourth innings, before using a double play turned by Weissenborn and Konner Kinkade and his third strikeout of the day to get through the fifth.

LOBO NOTES: UNM is now 2-1 all-time against St. Bonaventure...the first inning in Game 2 was the second time this season UNM has scored 10 or more runs in an inning...the Lobos plated 10 runs in the bottom of the third inning against Northern Colorado on Feb. 24...the 11 runs tied the program record for most runs scored in the bottom of the first inning, matching the mark set by the team on March 25, 1976 against Colorado State Ditzenberger extended his reached base streak to 24 games, as he reached in both ends of the doublehead er...Ashby's hitting streak came to an end in Game 2, as he went 0-for-1 with a pair of walks.

UP NEXT: The series concludes on Sunday with a noon first pitch scheduled for the fourth and final game The Lobos will then face a quick turnaround with a Tuesday afternoon road game at No. 24 Texas Tech - their final game before beginning Mountain West Conference play next week at home against Air Force.

St. Bonaventure 17	(	1-	5)										New	/ Me	ex	ic	0 8	8 (	7-3	2)
Player	a	b	r	h	rbi	ь	ь	so	ро	а	lol		Playe	r						
THARNISH, Jayce cf		4	2	2	1		2	0	5	0	(	5	DITZE	NBE	RC	GER	R, D	ylar	n 3t	5
RANKIE, Adam If		4	0	0	1		0	0	0	0	2	2	FELI	X, D	om	nin	ic p	h		
PUTNEY, Jack 3b		6	1	3	1		0	1	2	1	1	L	DAVI	), Je	ffr	ey	2b			
GRILLI, Thomas dh	1	5	1	2	0		0	0	0	0	2	2	STER	PHEN	IS,	s	ean	ı ph		
HOALCRAFT, Chris pr		1	1	0	0		0	0	0	0	0	)	ASHB	Y, Le	enr	۱y	Jun	ior I	f	
DeJOHN, Jackson c		6	3	3	1		0	1	9	0	(	)	KIN	ADE	E, F	Ко	nne	r ph		
DARAKJY, Mark rf	- 2	2	2	0	1		0	0	2	0	0	)	RUNIO	DN, E	Bra	ayo	lon	rf		
VERCOLLONE, Conner rf		1	0	0	1		0	0	1	0	1	L	OLS	ON, 3	Jus	stir	n ph	n		
MANION, Danny 1b	1	5	2	5	7		0	0	4	1	0	)	DIX	DN, E	Der	voi	n ss	6		
DIETER, Evan pr	- (	0	1	0	0		0	0	0	0	(	)	SPENI	RATH	i, i	Re	ed :	1b		
SZABLEWSKI, Chet 1b		0	0	0	0		0	0	0	0	0	)	HOLL	AND,	Ja	ake	e dh	1		
BIAGEYIAN, Artin ss	1	3	2	2	1		1	0	1	2	(	)	SMITH	н, Ky	/le	с				
BISCAILUZ, Jake 2b	1	5	2	3	1		0	0	2	2	1	L	PIGFC	NRD,	De	eyl	an (	cf		
WATTS, Gabe p	- (	0	0	0	0		0	0	1	0	(	)	HER	D, C	ale	2b	ph			
O'CONNELL, Ryan p		0	0	0	0		0	0	0	0	0	)	WEIS	SENE	301	RN	i, Cl	hase	e ss	
DEVINE, Liam p		0	0	0	0		0	0	0	0	(	)	CAR	RIS,	Ak	kili	ph			
Totals	4	2	17	20	15		3	2	27	6	7	7	LIVEL	Y, Tr	ist	in	р			
													MCB	ROO	М,	в	rian	гр		
													MAR	TINE	z,	Jo	orda	an p		
													STA	NFIE	LD	), A	lec	р		
													DEW	YER	, т	re	nt p	)		
													Totals							
Score by Innings	1	2	3		4	5	6		7	8	9	10	R	н		Е				
St. Bonaventure	0	5	4		2	0	1		1	4	0	0	17	20		2				
New Mexico	0	n	0		5	0	2		0	1	0	~		۵		2				

0 0 0 5 0 2 0 1 0 X **8 9 2** 

E - DeJohn(4); Biageyian(2); DAVID, J. 2(2). DP - UNM 2. LOB - SBU 7; UNM 12. 2B - Tharnish(1); Putney(3); DeJohn 2(2); Manion(1); ASHBY, L.(1). HR - Manion 2(2); Biageyian(1); HOLLAND, J.(4). HBP - Rankie; Darakjy 2; Biageyian. SF - Rankie(1); Vercollone(1); SPENRATH, R.(1). SB - Biageyian(1). CS - Biageyian(1).

St. Bonaventure	ip	h	r	er	bb	so	ab	bf	np	New Mexico	ip	h	r	er	bb	so	ab	bf	
WATTS, Gabe	3.1	2	5	5	6	3	13	19	75	LIVELY, Tristin	2.0	5	5	5	1	0	9	13	
O'CONNELL, Ryan	2.1	5	2	2	0	1	12	12	42	MCBROOM, Brian	2.0	6	6	4	0	2	12	14	
DEVINE, Liam	3.1	2	1	1	4	4	11	16	68	MARTINEZ, Jordan	3.0	5	4	4	0	0	13	13	
										STANFIELD, Alec	0.1	3	2	2	2	0	3	6	
										DEWYER, Trent	1.2	1	0	0	0	0	5	5	

2023 New Mexico Baseball

St. Bonaventure at New Mexico (Game 1) 3/4/2023 at Albuquerque. NM (Santa Ana Star Field

St. Bonaventure 3 (1-6)

Win - O'Connell (1-0). Loss - LIVELY, T. (2-1). Save - Devine (1). WP - O'Connell(2); STANFIELD, A. HBP - by LIVELY, T. (Rankie); by LIVELY, T. (Darakjy); by MCBROOM, B. (Darakjy); W Collinet, J. Sharitz, K. Hur - Y Links, J. K. Watts (1); MCBROOM, B. (1). Inherited runners/scored: O'Connell 3/3; Devine 1/0 STAFFIELD, A 2/2; DEWYER, T. 3/0. Pitches/strikes: Watts 75/37; O'Connell 42/30; Devine 68/38; LIVELY, T. 44/23; MCBROOM, B. 46/34; MARTINEZ, J. 39/28; STANFIELD, A 19/8; DEWYER, T. 17/13.

Jmpires - HP: Dale Gardner 1B: Mark Roberts 2B: Tyler Wall 3B: Neil Tur Start: 12:05 PM Time: 3:12 Attendance: Weather: 51 F, Clear Skies, Wind 2 MPH



										1011 110×100 20 (0	-,								
Player	ab	r	h	rbi	bb	so	ро	а	lob	Player		r	h	rbi	bb	so	ро	а	lob
THARNISH, Jayce cf	2	1	1	0	0	0	3	0	0	DITZENBERGER, Dylan 3b	4	3	3	3	0	0	0	1	0
VERCOLLONE, Conner ph/cf	1	0	0	0	0	1	0	0	0	FELIX, Dominic ph/3b	1	0	0	0	0	0	0	0	0
RANKIE, Adam If	2	0	0	0	0	0	1	0	0	DAVID, Jeffrey cf/rf	4	0	0	1	0	0	2	0	1
SZABLEWSKI, Chet ph/lf	1	1	1	1	0	0	0	0	0	ASHBY, Lenny Junior dh	1	2	0	0	2	0	0	0	0
GRILLI, Thomas rf	2	1	0	1	0	0	4	0	0	OLSON, Justin ph/dh	2	1	1	0	0	0	0	0	0
DIETER, Evan ph/rf	1	0	0	0	0	1	0	0	0	RUNION, Braydon rf	4	3	4	5	0	0	1	0	0
DeJOHN, Jackson dh	3	0	1	0	0	1	0	0	0	STEPHENS, Sean cf	1	1	1	0	0	0	0	0	0
MANION, Danny 1b	2	0	0	0	1	0	5	3	0	SPENRATH, Reed 1b	3	1	0	0	1	1	7	0	1
HENDERSHOT, Pierce 3b	3	0	0	1	0	0	0	0	0	SMITH, Kyle ph/1b	0	0	0	0	1	0	1	0	0
HOALCRAFT, Chris 2b	2	0	0	0	0	1	0	3	2	HOLLAND, Jake c	4	1	2	2	0	0	2	0	0
PAWLOWICZ, Jack ph	1	0	0	0	0	1	0	0	0	HERD, Caleb pr/c	1	1	0	1	0	0	3	0	0
BIAGEYIAN, Artin ss	1	0	0	0	0	0	0	0	0	PIGFORD, Deylan If	3	2	1	1	1	0	0	0	2
BISHOP, Teddy c	2	0	0	0	0	0	1	0	0	CARRIS, Akili ph/2b	1	0	0	0	0	1	1	0	0
BISCAILUZ, Jake c/ss	2	0	0	0	0	0	3	1	0	DIXON, Devon 2b/ss	2	3	0	1	3	0	2	3	1
CZAJKOWSKI, Noah p	0	0	0	0	0	0	0	0	0	WEISSENBORN, Chase ss	2	2	1	3	1	0	2	2	0
KLODOWSKI, Nathan p	0	0	0	0	0	0	0	1	0	KINKADE, Konner ph/2b	1	0	0	0	0	0	0	2	1
FINN, Bobby p	0	0	0	0	0	0	0	0	0	JACKSON, Jaren p	0	0	0	0	0	0	0	0	0
LINTELL, Jonny p	0	0	0	0	0	0	1	0	0	BANNISTER, Wil p	0	0	0	0	0	0	0	0	0
Totals	25	3	3	3	1	5	18	8	2	Totals	34	20	13	17	9	2	21	8	6

Score by Innings	1	2	3	4	5	6	7	R	н	E
St. Bonaventure	2	0	0	0	0	1	0	3	3	4
New Mexico	11	3	2	3	0	1	Х	20	13	2

E - Tharnish(1); Grilli 2(2); Czajkowski(1); DIXON, D.(1); KINKADE, K.(1). DP - UNM 1. LOB - SBU 2; UNM 6. 2B -Tharnish(2); RUNION, B. 2(3); HOLLAND, 1.(1); WEISSENBORN(2). 3B - STEPHENS, S.(1). HR - Szablewski(1); RUNION, B.(3). SF - DAVID, J.(2).

St. Bonaventure	ip	h	r	er	bb	50	ab	bf	np
CZAJKOWSKI, Noah	0.1	3	8	7	4	0	5	9	42
KLODOWSKI, Nathan	0.2	3	3	1	1	0	6	7	23
FINN, Bobby	2.0	3	5	3	3	1	9	13	55
LINTELL, Jonny	3.0	4	4	3	1	1	14	15	51

New Mexico	ip	h	r	er	bb	50	ab	bf	np
JACKSON, Jaren	6.0	3	3	2	1	4	22	23	87
BANNISTER, Wil	1.0	0	0	0	0	1	3	3	7

Win - JACKSON, J. (1-0). Loss - Czajkowski (0-2). Save - None. WP - Klodowski(1); Finn(1). BK - Finn(2). Inherited runners/scored: Klodow

ski 1/1. Pitches/strikes: Czajkowski 42/19; Klodowski 23/10; Finn 55/25; Lintell 51/28; JACKSON, J. 87/57; BANNISTER, W 7/5.

Umpires - HP: Neil Turner 1B: Dale Gardner 2B: Mark Roberts 3B: Tyler Wall Start: 4:02 PM Time: 2:02 Attendance: 548 Weather: 54F, Clear skies, wind 0 MPH





 ab
 r
 h
 bb
 so
 po
 a

 3
 1
 1
 2
 0
 1
 0
 3

 1
 0
 0
 0
 0
 0
 0
 0
 3

 4
 2
 2
 1
 1
 0
 2
 0

 $\begin{array}{cccc} 2 & 2 & 0 \\ 1 & 2 & 1 \end{array}$ 1 0 0 1  $\begin{array}{cc} 0 & 0 \\ 1 & 0 \end{array}$ 1 0

 $\begin{array}{ccc} 0 & 1 & 0 \\ 2 & 1 & 2 \end{array}$ 0 1 0 1

34 16 17 14

1

2

a lob 3 0

21 10

0 0

0 1

0

0

0

### GAME 11: ST. BONAVENTURE (MARCH 5 AT ALBUQUERQUE, NM)

ALBUQUERQUE, N.M. - A stellar start by Isaac Gallegos was backed by another stalwart offensive perfor-mance as New Mexico's baseball team scored early and often in a 16-6 run-rule victory over St. Bonaventure on Sunday afternoon at Santa Ana Star Field.

The Lobos (9-2) were up 15-0 after the third inning, plating 11 runs in the third inning to leave no doubt in the series finale between the teams. St. Bonaventure slipped to 1-7 on the season with the defeat, and the Lobos claimed the four-game set 3-1.

Gallegos earned his second win in a Lobo uniform with a rock-solid 64-pitch outing that covered five innings of work. The right-hander scattered three hits in his shutout performance, while striking out five and walking none

Gallegos found his groove from the start, striking out a pair of hitters in the top of the first inning. Jeffrey David blasted a one-out double into the left-field corner in the bottom of the inning, and Braydon Runion put the Lobos ahead 1-0 with his fifth consecutive hit.

The Lobos played solid defense in the top of the second, with Chase Weissenborn making a head's up play to catch the lead runner at third base on a routine ground ball. Deylan Pigford then chased down a deep drive in left-center, negotiating with the sun to secure his first catch of the game.

After a one-out walk to Pigford in the bottom of the second, Devon Dixon delivered his second home run of the season with a no-doubt shot to left field to put the Lobos ahead 3-0. David kept his hot bat alive, following Dixon's homer with an RBI-triple after Weissenborn legged out an infield single.

Dixon had the defensive play of the day in the top of the third, handling a tricky hop on a sharp ground ball that took him into center field before gunning down Javce Tharnish by half a step

Runion led off the big third inning with a double, and Kyle Smith drove his first home run of the season deep over the fence in center to make the score 7-0. Smith's homer drove SBU starter Andrew Ayers from the game, after allowing seven runs on eight hits with two strikeouts and two walks. Dylan Ditzenberger extended his reached base streak to 25 games with his first home run of the season, a two-run shot over the fence in right that made the score 10-0. Reed Spenrath added a two-run double, Pigford delivered a two-run triple, and Dixon ended the II-run frame by just missing his second home run with an RBI-double off the top of the wall to make the score 15-0

Lenny Junior Ashby punched a double into left center with one out in the fourth, giving every Lobo starter at least one hit and one run scored in the blowout victory

Scan the QR code to continue reading



	1
Ĩ	
	1 A A

St. Bonaventure 6 (1-7)

#### New Mexico 16 (9-2)

2023 New Mexico Baseball

St. Bonaventure at New Mexico 3/5/2023 at Albuquerque, NM (Santa Ana Star Field)

Player	ab	r	h	rbi	bb	so	ро	а	lob	Player
THARNISH, Jayce cf	2	0	0	0	0	0	0	0	0	DITZENBERGER, Dylan 3b
VERCOLLONE, Conner cf	2	2	2	0	0	0	0	0	0	FELIX, Dominic ph/3b
RANKIE, Adam If	4	1	3	0	0	0	1	0	0	DAVID, Jeffrey cf/rf
PUTNEY, Jack 3b	2	0	0	0	0	1	0	1	1	ASHBY, Lenny Junior dh
HENDERSHOT, Pierce 3b	2	2	2	3	0	0	1	1	0	RUNION, Braydon rf
GRILLI, Thomas dh	2	0	0	0	0	1	0	0	1	STEPHENS, Sean cf
DIETER, Evan ph/dh	1	1	1	1	0	0	0	0	0	SPENRATH, Reed 1b
DeJOHN, Jackson c	2	0	1	0	0	0	6	0	0	OLSON, Justin ph/1b
BISHOP, Teddy c	2	0	0 0	0	0	0	1	0	0	SMITH, Kyle c
MANION, Danny 1b	3	0	1	1	0	1	5	0	0	HERD, Caleb c
SZABLEWSKI, Chet rf	3	0	1	1	0	0	1	0	0	PIGFORD, Deylan If
BIAGEYIAN, Artin ss	2	0	0	0	0	1	1	0	1	DIXON, Devon 2b/ss
HOALCRAFT, Chris ss	1	0	0	0	0	0	1	1	2	WEISSENBORN, Chase ss
BISCAILUZ, Jake 2b	3	0	0	0	0	1	1	1	0	KINKADE, Konner 2b
AYERS, Andrew p	0	0	0	0	0	0	0	0	0	GALLEGOS, Isaac p
FENTON, Tucker p	0	0	0	0	0	0	0	0	0	RUSSELL, Brett p
BREEN, Tripp p	0	0	0	0	0	0	0	0	0	BAKER-LIVINGSTON,Ben p
KLODOWSKI, Nathan p	0	0	0	0	0	0	0	0	0	HUDSON, Terrell p
Totals	31	6	11	6	0	5	18	4	5	Totals

Score by Innings	1	2	3	4	5	6	7	R	н	E
St. Bonaventure	0	0	0	0	0	3	3	6	11	1
New Mexico	1	3	11	0	0	0	1	16	17	0

Note: None out, 2 runners LOB when the game ended.

E - Biscaliuz(2). DP - SBU 1; UNM 1. LOB - SBU 5; UNM 7. 2B - Vercollone(2); Rankie(2); DAVID, 1.(4); ASHBY, L.(3); RUNION, B.(5); SPENRATH, R.(5); PIGFORD, D.(4); DIXON, D.(4). 3B - DAVID, 1.(4); PIGFORD, D.(3). HR Hendershot(2); DTIZZNBERGER(2); SMITH, K.(2); DIXON, D.(3). HBP - Dieter. SH - DITZZNBERGER(2). SB - RUN B.(2); SPENRATH, R.(3).

. Bonaventure	ip	h	r	er	bb	so	ab	bf	np
AYERS, Andrew	2.0	7	7	7	2	2	12	15	53
ENTON, Tucker	0.1	2	5	5	3	1	3	6	24
EEN, Tripp	2.2	4	3	3	1	4	13	14	54
ODOWSKI, Nathan	1.0	4	1	1	0	0	6	6	12

Win - GALLEGOS, I. (2-0). Loss - Ayers (0-1). Save - None.
WP - Ayers 2(4); Fenton 2(5); GALLEGOS, 1(2). HBP - by HUDSON, T. (Dieter). BK - Ayers(2); Fenton(2). Inherited
runner/scoret/stren2/2; BAKER-LVINN 2/2, Vitches/strikes: Ayers 53/28; Fenton 24/8; Breen 54/34; Klodowski 12/9; GALLEGOS, I. 64/43; RUSSELL, B. 19/14; BAKER-LIVING 12/8; HUDSON, T. 13/9.

Umpires - HP: Tyler Wall 118: Neil Turner 28: Dale Gardner 38: Mark Roberts Start: 12:02 PM Time: 2:19 Attendance: 579 Weather: 60 F, Clear Skies, Wind 5 MPH Ayers faced 5 batters in the 3rd. Klodowski faced 3 batters in the 7th.





## TEAM OVERALL STATISTICS



### 2023 New Mexico Baseball Overall Statistics for New Mexico (as of Mar 05, 2023) (All games Sorted by Fielding pct)

Player	с	ро	а	е	fld%	dp	sba	csb	sba%	pb	ci
30 SPENRATH. Reed	87	84	3	0	1.000	<u>_</u> 7	0	0		0	0
18 HOLLAND, Jake	44	42	2	0	1.000	0	4	0	1.000	0	0
24 SMITH, Kyle	41	34	7	0	1.000	0	3	5	.375	1	0
33 DITZENBERGER, Dylan	26	3	23	0	1.000	0	0	0		0	0
4 PIGFORD, Deylan	24	23	1	0	1.000	0	0	0		0	0
15 RUNION, Braydon	13	12	1	0	1.000	0	0	0		0	0
11 STEPHENS, Sean	8	7	1	0	1.000	0	0	0		0	0
29 HERD, Caleb	8	8	0	0	1.000	0	0	0		0	0
25 OLSON, Justin	7	7	0	0	1.000	2	0	0		0	0
34 ASHBY, Lenny Junior	7	7	0	0	1.000	0	0	0		0	0
10 EGLOFF, Riley	5	2	3	0	1.000	1	3	0	1.000	0	0
14 CARRIS, Akili	5	2	3	0	1.000	1	0	0		0	0
44 FELIX, Dominic	2	0	2	0	1.000	1	0	0		0	0
40 BANNISTER, Wil	1	0	1	0	1.000	0	0	0		0	0
1 MARTINEZ, Jordan	1	0	1	0	1.000	0	0	0		0	0
36 HUDSON, Terrell	1	0	1	0	1.000	0	0	0		0	0
23 JACKSON, Jaren	1	0	1	0	1.000	0	1	0	1.000	0	0
27 GALLEGOS, Isaac	1	0	1	0	1.000	0	1	0	1.000	0	0
6 MCBROOM, Brian	1	0	1	0	1.000	0	0	2	.000	0	0
3 DIXON, Devon	35	13	21	1	.971	3	0	0		0	0
12 WEISSENBORN, Chase	35	10	24	1	.971	5	0	0		0	0
7 DAVID, Jeffrey	39	23	14	2	.949	4	0	0		0	0
8 KINKADE, Konner	11	5	5	1	.909	3	0	0		0	0
2 LIVELY, Tristin	1	0	0	1	.000	0	2	2	.500	0	0
19 STILL, Justin	0	0	0	0	.000	0	0	1	.000	0	0
22 BAKER-LIVINGSTON, Be	0	0	0	0	.000	0	0	0		0	0
35 STEINKAMP, Arthur	0	0	0	0	.000	0	0	0		0	0
42 STANFIELD, Alec	0	0	0	0	.000	0	0	0		0	0
13 RUSSELL, Brett	0	0	0	0	.000	0	0	0		0	0
49 ITURRALDE, Adolfo	0	0	0	0	.000	0	0	0		0	0
9 DEWYER, Trent	0	0	0	0	.000	0	0	0		0	0
16 FLORES, Junior	0	0	0	0	.000	0	0	0		0	0
Totals	404	282	116	6	.985	9	7	5	.583	1	0
Opponents	363	267	75	21	.942	9	10	1	.909	0	0

Hitting minimums - 1 Games 1 AB 1 TPA Pitching minimums - 1 Games



## TEAM OVERALL STATISTICS



#### 2023 New Mexico Baseball Overall Statistics for New Mexico (as of Mar 05, 2023) (All games Sorted by Batting avg)



Record: 9-2 Home: 6-1 Away: 0-0 Neutral: 3-1 MW: 0-0

Player	avg	gp-gs	ab	r	h	2b	3b	hr	rbi	tb	slg%	bb	hp	so	gdp	ob%	sf	sh	sb-att	ро	а	e fld%
8 KINKADE, Konner	.556	9-0	9	3	5	2	0	0	1	7	.778	4	0	1	0	.692	0	0	0-0	5	5	1 .909
33 DITZENBERGER, Dylan	.500	11-11	42	24	21	2	0	1	15	26	.619	7	0	6	1	.560	1	1	3-3	3	23	0 1.000
15 RUNION, Braydon	.463	11-11	41	14	19	4	0	3	14	32	.780	3	1	10	0	.500	1	0	1-1	12	1	0 1.000
18 HOLLAND, Jake	.433	8-7	30	8	13	1	0	4	14	26	.867	2	0	5	0	.469	0	0	0-0	42	2	0 1.000
4 PIGFORD, Deylan	.421	11-11	38	17	16	3	2	0	5	23	.605	7	1	7	0	.522	0	0	2-2	23	1	0 1.000
34 ASHBY, Lenny Junior	.405	11-11	42	10	17	2	0	1	19	22	.524	7	0	4	2	.480	1	0	0-1	7	0	0 1.000
29 HERD, Caleb	.400	6-0	5	2	2	1	0	0	1	3	.600	2	0	0	0	.571	0	0	0-0	8	0	0 1.000
3 DIXON, Devon	.385	10-7	26	12	10	3	0	2	10	19	.731	7	0	5	1	.515	0	0	0-0	13	21	1 .971
25 OLSON, Justin	.368	8-3	19	3	7	1	0	1	4	11	.579	1	0	9	0	.400	0	0	0-0	7	0	0 1.000
12 WEISSENBORN, Chase	.353	11-11	34	13	12	2	1	0	5	16	.471	6	0	6	1	.439	1	0	0-0	10	24	1 .971
7 DAVID, Jeffrey	.319	11-11	47	10	15	3	3	1	17	27	.574	5	1	8	1	.382	2	0	2-2	23	14	2.949
30 SPENRATH, Reed	.286	11-11	35	15	10	4	0	4	14	26	.743	13	0	13	0	.469	1	0	2-2	84	3	0 1.000
11 STEPHENS, Sean	.286	10-0	14	1	4	0	1	0	2	6	.429	0	0	4	0	.286	0	0	0-0	7	1	0 1.000
14 CARRIS, Akili	.200	4-0	5	2	1	0	0	0	0	1	.200	0	1	2	0	.333	0	0	0-0	2	3	0 1.000
24 SMITH, Kyle	.190	8-5	21	2	4	0	1	1	4	9	.429	6	1	7	0	.393	0	0	0-0	34	7	0 1.000
44 FELIX, Dominic	.000	5-0	7	1	0	0	0	0	1	0	.000	1	0	0	2	.125	0	0	0-0	0	2	0 1.000
Totals	.376	11	415	137	156	28	8	18	126	254	.612	71	5	87	8	.466	7	1	10-11	282	116	6 .985
Opponents	.285	11	368	56	105	21	2	12	54	166	.451	22	10	79	9	.340	3	5	7-12	267	75	21 .942

LOB - Team (95), Opp (70). DPs turned - Team (9), Opp (9). IBB - Team (1), SPENRATH, R. 1.

### (All games Sorted by Earned run avg)

Player	era	w-l	app gs	cg	sho	sv	ip	h	r	er	bb	so	2b	Зb	hr b/a	vg	wp	hp	bk s	fa s	sha
49 ITURRALDE, Adolfo	0.00	0-0	30	0	0/0	0	2.1	1	0	0	0	4	1	0	0.1	.25	0	1	0	0	0
35 STEINKAMP, Arthur	0.00	0-0	1 0	0	0/0	0	2.0	3	0	0	0	1	0	0	0.3	75	0	0	0	0	0
19 STILL, Justin	0.00	0-0	1 0	0	0/0	0	2.0	1	0	0	2	2	0	0	0.1	.67	0	0	0	0	0
9 DEWYER, Trent	0.00	0-0	1 0	0	0/0	0	1.2	1	0	0	0	0	0	0	0.2	00	0	0	0	0	0
27 GALLEGOS, Isaac	1.80	2-0	33	0	0/0	0	15.0	7	3	3	4	13	0	0	2.1	.37	1	1	0	0	0
40 BANNISTER, Wil	2.25	0-0	30	0	0/0	1	4.0	3	1	1	0	1	0	0	0.2	14	0	0	0	0	1
23 JACKSON, Jaren	2.45	1-0	22	0	0/0	0	11.0	10	4	3	2	7	3	0	1.2	33	0	0	0	0	0
10 EGLOFF, Riley	2.65	3-0	33	0	0/0	0	17.0	13	5	5	2	20	1	1	2.2	06	1	1	0	0	1
2 LIVELY, Tristin	4.50	2-0	33	0	0/0	0	14.0	17	7	7	2	13	5	0	1.3	09	1	2	0	1	0
6 MCBROOM, Brian	6.30	0-0	4 0	0	0/0	2	10.0	12	9	7	1	10	4	0	1.3	00	0	3	1	0	2
36 HUDSON, Terrell	7.71	1-0	30	0	0/0	0	4.2	7	4	4	1	4	1	0	2.3	89	0	1	0	0	1
22 BAKER-LIVINGSTON,Be	12.27	0-0	30	0	0/0	0	3.2	9	5	5	1	2	2	0	0.4	74	0	1	0	0	0
13 RUSSELL, Brett	18.00	0-1	2 0	0	0/0	0	3.0	8	6	6	2	2	2	1	1.5	00	0	0	0	1	0
1 MARTINEZ, Jordan	21.00	0-0	2 0	0	0/0	0	3.0	6	7	7	2	0	1	0	1.4	29	0	0	0	0	0
42 STANFIELD, Alec	54.00	0-0	1 0	0	0/0	0	0.1	3	2	2	2	0	1	0	0 1.0	000	1	0	0	1	0
16 FLORES, Junior	81.00	0-0	1 0	0	0/0	0	0.1	4	3	3	1	0	0	0	1.8	00	0	0	0	0	0
Totals	5.07	9-1	11 11	0	0/0	3	94.0	105	56	53	22	79	21	2	12 .	285	4	10	1	3	5
Opponents	12.24	1-9	11 11	0	0/0	0	89.0	156	137	121	71	87	28	8	18 .	376	20	5	4	7	1