

GAMES 18-20: VS. NEVADA, MARCH 15-17



NEW MEXICO (11-6, 3-0 MW)

Head Coach: Tod Brown (58-64, 3rd season) [399-414 overall]

2023 Record: 26-25 (13-17 Mountain West) Home: 17-10 | Away: 6-14 | Neutral: 3-1



NEVADA (6-8, 2-1 MW)

Head Coach: Willie Bloomquist

2023 Record: 20-33 (10-20 Mountain West) Home: 11-14 | Away: 8-18 | Neutral: 1-1

LEADING OFF...

- Fresh off a loud sweep of UNLV and its first road win over Arizona State since 2014, New Mexico Baseball (11-6, 3-0 MW) heads to Reno for its first conference road series of the season at Nevada (6-7, 2-1 MW) March 15-17.
- The Lobos are winners of four straight after a loud sweep of UNLV that saw them score a record-tying 31 runs in a chaotic Game Two (31-15) and hold off the Rebels late in a pair of one-run contests in Game One (7-6) and Game Three (6-5), following up with a midweek win over a Power-5 opponent on the road at ASU (6-4). They're the lone undefeated team in Mountain West conference play with every team having completed at least one weekend series.
- UNM batted .401 as a team on the week and is outbatting its opponents by average on the season for the first time this spring – the Lobos's .339 average currently ranks No. 11 in the NCAA and No.1 in the Mountain West. It's the fourth consecutive week that their average has improved.
- Through 16 games, the Lobos also rank No. 4 in NCAA D-I in total doubles (46), No. 5 in total hits (192), No. 6 in total double plays (17), No. 11 in total walks (110), No. 15 in team on-base percentage (.457) and No. 25 in runs per nine innings (No. 25) – they lead the Mountain West in each of those categories.

COACH BROWN NEARLY TO 400 WINS UNM Head Coach Tod Brown needs just one more win to crack 400 in his career as an NCAA head coach – he currently holds a 398-414 record (North Dakota State 2008-2021,

New Mexico 2022-present). He picked up his 399th career win on Tuesday in Phoenix, the Lobos' first win on the road at ASU since 2014.

ALL-TIME SERIES

UNM is 28-31 against Nevada all-time and 28-29 since the Wolfpack joined the conference in 2012, but the Lobos are 13-11 against them on the road and won four of their six meetings in 2023 and three of their last five in Reno. Head Coach Tod Brown is 5-4 against the Wolfpack during his tenure at UNM.

WOOD HITTING TO ALL FIELDS

Tye Wood is pacing the Lobos with a .434 batting average that ranks as the best in the Mountain West – he's now up to No. 2 nationally in on base percentage (.665) and leads the conference in that category as well as slugging (.703), OPS (1.359), walks per game (1.13) and HBP per game (0.47). He's scored a run in 13 out of his 14 appearances for the Lobos, drawing multiple walks in four with a pair of multi-hit games in UNM's sweep of the Rebels.

CARRIS' BIG WEEK

Originally intended to redshirt until Josh McAlister's injury pushed him into the starting lineup, Albuquerque native Akili Carris turned last week into a coming-out party with a big showing on both sides of the ball – he racked up seven RBI while batting .438 with two doubles and made some impressive plays at third, generating seven putouts and eight assists. He finished with a career-high three RBI on three hits in UNM's 31-15 win over UNLV on Saturday. Prior to this weekend, Carris had yet to double or drive in a run – he had one hit in seven at-bats as a true

CONTINUED ON PAGE 2



1962 2010 2011 2012 2013 2016 1

 1962
 2000
 2011

 2011
 2012
 2013

 2014
 2016
 2017

REGULAR SEASON CHAMPIONS TOURNAMENT CHAMPIONS

2024 SCHEDULE

HOME: 8-4 AWAY: 1-0 NEUTRAL: 2-2

HOME. 6		KAL. 2-2
DATE	OPPONENT TIME	
2/16	Oregon State [^]	L, 6-15
2/17	CSU Bakersfield [^]	W, 4-3
2/18	Minnesota [^]	L, 2-11
2/19	CSU Bakersfield [^]	W, 6-2
2/22	S. Dakota St.	L, 5-11
2/23	S. Dakota St.	W, 12-11
2/24	S. Dakota St.	W, 9-8
2/24	S. Dakota St.	W (7), 13-2
3/1	Hofstra	L, 9-10
3/2	Hofstra	L, 15-16
3/2	Hofstra	W, 11-7
3/3	Hofstra	W, 9-6
3/5	Texas Tech	L, 8-11
3/8	UNLV*	W, 7-6
3/9	UNLV*	W, 31-15
3/10	UNLV*	W, 6-5
3/12	Arizona State	W, 6-4
3/15	Nevada*	7:05 p.m.
3/16	Nevada*	3:05 p.m.
3/17	Nevada*	1:05 p.m.
3/19	New Mexico St.	6 p.m.
3/22	San Jose St.*	6 p.m.
3/23	San Jose St.*	2 p.m.
3/24	San Jose St.*	12 p.m.
3/28	San Diego St.*	7 p.m.
3/29	San Diego St.*	7 p.m.
3/30	San Diego St.*	2 p.m.
4/2	Arizona	6 p.m.
4/5	Sam Houston St.	6 p.m.
4/6	Sam Houston St.	2 p.m.
4/7	Sam Houston St.	12 p.m.
4/9	New Mexico St.	6 p.m.
4/12	Fresno State*	6 p.m.
4/13	Fresno State*	2 p.m.
4/14	Fresno State*	12 p.m.
4/16	CSU-Pueblo	6 p.m.
4/19	Air Force*	3:05 p.m.
4/20	Air Force*	1:05 p.m.
4/21	Air Force*	12:05 p.m.
4/23	Texas Tech	1 p.m.
4/26	San Diego St.*	6 p.m.
4/27	San Diego St.*	2 p.m.
4/28	San Diego St.*	12 p.m.
4/30	New Mexico St.	6 p.m.
5/3	UNLV*	7:05 p.m.
5/4	UNLV*	3:05 p.m.
5/5	UNLV*	1:05 p.m.
5/5 5/7	New Mexico St.	6 p.m.
5/1 5/10	Nevada*	6 p.m.
5/11	Nevada*	2 p.m.
5/12	Nevada*\$	12 p.m.
5/16	San Jose St.*	7:05 p.m.
5/17	San Jose St.*	3:05 p.m.
5/18	San Jose St.*	1:05 p.m.

- ^ Sanderson Ford College Baseball Classic
- * Mountain West Conference Game
- \$ Senior Day

Home Games in **Bold**

University of New Mexico

Landing	Allananna manna NLM
Location	Albuquerque, N.M.
Founded	1889
Enrollment	8,800
Nickname	Lobos
Colors	Cherry and Silver
Affiliation	NCAA Division I
Conference	Mountain West
President	Garnett Stokes
Director of Athletics	Eddie Nunez
Faculty Representative	Karen Gaudreault
Athletic Dept. Phone	(505) 925-5521
Ticket Operations	(505) 925-5627

BASEBALL STADIUM

Home Field	Santa Ana Star Field
Capacity	1,000
Dimensions	338 (LF); 408 (LC); 420 (CF); 408 (RC) 338 (RF)

UNM BASEBALL HISTORY

First Season	1899
Overall Record	1,943-1,795-18 (.519)
Overall MW Record	340-260-1 (.564)
Years in NCAA Postse	ason 6
(10	062 2010 '11 '12 '13 '16

Conference Titles 7 (1962, 2000, '11, '12, '13, '14, '17)

Conference Tournament Titles 3

(2011, '12, '16)

COACHING STAFF

Head Coach	Tod Brown
Phone	(505) 925-5500
Email	todbrown21@unm.edu
Years at UNM	3rd season
Record at UNM	57-64 (3 yr.)
Overall Record	398-414 (15 yrs.)
Pitching Coach	Michael Lopez
Phone	(505) 925-5500
Email	mlopez41@unm.edu
Years at UNM	3rd season
Asst. Coad	h/Recruiting Coord.Matt Risdon
Phone	(847) 630-6105
Email	mrisdon@unm.edu
Years at UNM	2nd season
Assistant Coach	/Hitting Justin Mitchell
Years at UNM	1st season
Athletic Trainer	Robert Rimorin

2023 REVIEW

Overall Record	26-25
MWC Record (Finish)	13-17 (5th)
Home Record	17-10
Away Record	6-14
Neutral Record	3-1
Starters Returning/Lost	7/6
Pitchers Returning/Lost	8/8
Letterwinners Returning/Lost	15/19
Newcomers	24

5 THINGS TO KNOW

UNM finished 2023 with the third-best team batting average (.328) in D-I and are up to .339 after last weekend.

The Lobos improved from 21-33 in Brown's first season to 26-25 in '23, going from a 9.06 ERA as a team to a 5.95.

UNM is coming off its first sweep of UNLV since 2018, plating 51 runs in three games

The Lobos lead the MW in doubles, batting avg, HR, total runs, total hits, double plays and BB, ranking Top-15 in NCAA in all.

UNM lost three starting pitchers from last season but bolster their pitching depth with 12 newcomers.

freshman in 2023.

LOPEZ SHINING AS FRIDAY GUY RHP David Lopez was a revelation in a career-high seven innings on the mound on Friday, holding the lineup that entered the week with the best batting average in the conference to just two earned runs in that span on six hits while striking out four and walking two. Lopez only allowed one extra base hit while totaling a career-high 107 pitches, picking up momentum as his pitch count rose — he gave up just one hit over his final three innings, retiring eight in a row for the second time in that game to close out his time on the mound.

LOBOS TRENDING UP

Three Lobo batters are riding double-digit on base streaks - Reed Spenrath (16), Josh McAlister (11) and Sean Stephens (10). Khalil Walker has come up with a hit in nine straight games, with Tye Wood and Stephens both up to a six-game streak each. As a team, UNM's streak of 10 straight games with double-digit hits came to an end on Sunday with an eight-hit outing against the Rebels.

The Lobos finished with multiple doubles in each of their 12 consecutive home games from Feb. 22 to March 10, with six games of four or more two-baggers and two games with six.

WALKER SEEING IT WELL

Khalil Walker led the Lobos in batting average (.588) in the leadoff spot over a 3-1 week that included an 11-8 loss to No. 17 Texas Tech and a three-game sweep of UNLV (7-6, 31-15, 6-5). Walker led UNM in hits (10) and runs (9) over that four-game stretch, hitting two doubles and adding five RBI while drawing four walks. He finished the week with a 1.342 OPS, only striking out once all weekend while collecting 14 putouts without an error in center.

Walker had five hits in UNM's recordmatching 31-run game on Saturday, scoring two runs and driving in three more – he finished with multiple hits in three of four games and with multiple runs in three of four as well.

31-RUN MADNESS

The Lobos matched a program record set in 2004 with 31 runs scored in their series-clinching win over UNLV on Saturday, racking up 29 hits and getting multiple RBI from six different Lobos in the process. Will Asby drove in a team-high nine runs – the second-most in a single game in program history and the most since 2010 – and Kyle Smith added six more. UNM's 29 hits in total are the most in a single game since 2010 and fourth-most in a single game in program history.

Asby was 2-for-2 with two doubles and 4 RBI in the first inning alone as the Lobos plated 20 runs in the first three frames. UNLV scored 15 runs in total and looked to get within striking distance late after plating eight between the fourth and sixth innings, but RHP Josh Barnhouse calmed things down in relief, allowing just one hit over 3.2 innings of work while striking out four and walking two to calm things down and earn the first win of his UNM career.

MOUNTAIN WEST BREAKDOWN

Through 16 games, the Lobos lead the Mountain West in 13 statistical categories:

- Batting Average (.339)
- Slugging Percentage (.530)
- On Base Percentage (.457)
- Runs Scored (153)
- Hits (192)
- Runs Batted In (142)
- Doubles (46)
- Home Runs (18)
- Walks (110)
- Putouts (417)
- Sac Flies (10)
- Double Plays (17)

CONTINUED ON PAGE 3

PRESEASON MWC COACHES' POLL

2024 Predicted Order of Finish

RANK	SCHOOL	POINTS
1.	San José State (4)	33
2.	Fresno State (2)	28
3.	Air Force (1)	27
4.	San Diego State	19
5.	New Mexico	15
5.	UNLV	15
7.	Nevada	10

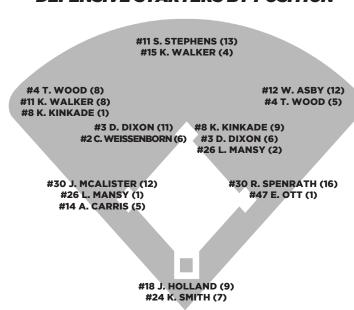
PRESEASON ALL-MOUNTAIN WEST

Name	Yr.	Pos.	,	Institution
Sam Kulasing	gam	Sr.	INF	Air Force
Jay Thomaso	n	Sr.	INF	Air Force
Jake Dixon		GR.	Р	Fresno State
Murf Gray		So.	INF	Fresno State
Tommy Hopf	fe	Jr.	UTL	Fresno State
Reed Spenra	ıth	Sr.	INF	New Mexico
Chris Canada	9	Jr.	Р	San Diego State
Omar Serran	10	Jr.	Р	San Diego State
Hunter Dorra	augh	Sr.	INF	San José State
Robert Ham	chuk	Sr.	OF	San José State
Theo Hardy		Sr.	INF	San José State
Mickey Thon	npson	Sr.	Р	San José State
Rylan Charle	S	Sr.	OF	UNLV

THE WEEK AHEAD

TUESDAY	Wednesday	THURSDAY	Friday Saturday		Sunday	Monday
VS ARIZONA STATE 2 P.M. MT PHOENIX MUNICIPAL PHOENIX, ARIZ.	13	14		VS NEVADA 3.05 P.M. MDT RENO, NEV.	VS NEVADA 1:05 P.M. MDT RENO, NEV.	18

DEFENSIVE STARTERS BY POSITION



COACH BROWN VS. 2024 OPPONENTS

OPPONENT	OVERALL	UNM	LAST
Air Force	6-6	6-6	4/23/23
Arizona	2-12	1-2	4/25/23
Arizona State	2-1	2-1	3/23/22
Colorado State-Pueblo	1-1	1-1	4/12/23
CSU Bakersfield	2-0	2-0	2/19/24
Fresno State	7-5	7-5	4/30/23
Hofstra	2-2	2-2	3/3/24
Minnesota	11-17	1-1	2/18/24
Nevada	6-4	5-4	3/25/23
New Mexico State	6-2	6-2	5/16/23
Northern Colorado	20-14	0-0	2/25/23
Oregon State	1-5	1-4	2/19/23
San Diego State	0-9	0-9	4/2/23
San Jose State	3-6	3-6	4/8/23
South Dakota State	34-36	3-1	2/24/2
Texas Tech	2-4	2-4	3/5/24
UNLV	5-7	5-7	3/10/24

- Saves (4)
Tye Wood, Khalil Walker and
Reed Spenrath rank No. 1, 2
and 3 in the conference among
individual MW players in on base
percentage and walks.
Will Asby leads the league in
doubles (7) and RBI (23) and
has the second-most home runs
(5) and total bases (41).
With every team now having

played at least one weekend series, New Mexico (11-6, 3-0 MW) is the lone undefeated team in MW play, ahead of three other teams at 2-1 in MW matchups – Fresno State (11-4), Nevada (6-7) and Air Force (6-9). All three teams that have played two conference series sit at 2-4 in conference play – UNLV (9-6), San Jose State

KEY POSITION PLAYER LOSSES

Player, Pos.	Avg.	R	Н	2B	3B	HR	RBI
#4 Deylan Pigford, 2B	.297	39	43	9	3	5	13
#7 Jeffrey David, INF/OF	.306	38	59	13	5	3	41
#15 Braydon Runion, OF	.357	48	76	23	4	9	56
#33 Dylan Ditzenberger, OF	.437	42	59	9	1	2	27
#34 Lenny Junior Ashby, OF	.381	46	80	18	0	9	51

KEY PITCHING LOSSES

Name, Pos.	ERA	APP	ΙP	W-L	SV	BB	K
#2 Tristin Lively, SP	4.42	13	77.1	6-4	0	23	62
#10 Riley Egloff, SP	6.05	13	74.1	7-3	0	21	67
#27 Isaac Gallegos SP	4 35	12	70 1	4-2	0	32	60

TOP RETURNING POSITION PLAYERS

Player, Pos., Yr.	Avg.	R	Н	2B	3B	HR	RBI
#2 Chase Weissenborn, SS, Sr.	.291	36	52	10	2	1	27
#3 Devon Dixon, 2B, Sr.	.274	38	45	10	0	6	27
#11 Sean Stephens, OF Sr.	.349	11	22	5	1	1	8
#19 Jake Holland, C, Sr.	.333	29	50	7	1	12	39
#30 Reed Spenrath, 1B, Sr.	.321	54	61	11	4	19	65
#24 Kyle Smith, C/DH, Sr.	.271	17	19	3	3	5	13

TOP RETURNING PITCHERS

Pitcher, Yr.	ERA	APP	ΙP	W-L	SV	BB	K
#6 Brian McBroom, RHP, Jr.	5.53	25	40.2	4-2	3	11	39
#19 Justin Still, LHP, Jr.	5.91	17	21.1	0-1	0	16	20
#23 Jaren Jackson, LHP, Sr.	7.46	12	44.2	3-2	1	12	32
#35 Arthur Steinkamp, LHP, Sr.	2.81	15	25.2	0-1	0	4	12
#46 Ben Baker-Livingston, RHP, Jr.	8.62	10	24.0	0-4	0	10	10

TOP NEWCOMERS

Pos.	Name	Yr.	'23 School
RHP/INF	Andrew Neil	Jr.	Folsom Lake CC
3B	Josh McAlister	Jr.	Ohio State
OF	Tye Wood	Jr.	Iowa Western
RHP	Dayne Pengelly	Jr.	Pima CC
RHP	David Lopez	Jr.	Wharton County JC
1B/OF	Ethan Ott	Jr.	UNC Pembroke
OF/DH	Will Asby	Sr.	San Francisco

(6-9) and San Diego State (5-10). Both UNM and Fresno – the top two teams in the conference as of Monday by overall win % – are winners of three straight, while Nevada and Air Force have won two in a row. San Jose State and San Diego State have both been handed back-to-back losses, while UNLV's 0-4 weekend extended their skid to five straight losses after starting the season 9-1.

SPENRATH BACK TO BUSINESS

- The Lobos' leading home run producer in 2023 with 19 in total, Reed Spenrath went hitless in his first four games in Surprise before heating up over UNM's 12-game home stretch, batting .360 in that span. He hit a triple and six doubles but didn't touch 'em all until Sunday's series finale against UNLV, when he crushed a three-run shot more

than 450 feet out of Santa Ana Star Field to put the Lobos up 5-4 late. He followed up with another momentum-swinging multirun homer in the Lobos' midweek win over Arizona State on Tuesday.

- He's still riding a 20-game on base streak that dates to last season and has picked up two hits in each of his last two games since snapping a 10-game hit streak in UNM's chaotic 31-15 win over UNLV in Game Two of a doubleheader on Saturday. He's up to seven multi-hit games and three multi-RBI games on the season.
- Prior to the season, Spenrath was named to D1Baseball.com's Top 50 first baseman rankings, coming in at No. 46 in the nation. A first-team all-conference selection in first season with the Lobos, Spenrath led the team and ranked second in the conference in 2023 with 19 home runs the sixth-most in a single season in program history and 65 RBIs. The 6'5" power hitter also led the team and ranked third in the conference with 54 runs scored, batting .321 while reaching base at a clip of .421. He finished the season with 16 multi-hit games and 18 multi-RBI games.

SEASON-OPENING NOTES / EARLY RETURNS

- UNM looks to improve its standing in the Mountain West for a third consecutive season the Lobos finished sixth (10-20 MW) in Brown's first season as head coach in 2022 and narrowly missed out on the conference tournament with a fifth-place finish (13-17 MW) in 2023.
- The Lobos' offense in 2023 was one of their most productive in recent memory – UNM's .328 team batting average was the third-best in the NCAA and best in the Mountain West, as well as the Lobos' best since 2013.
- UNM's 26-25 record in 2023 was the most wins since 2017 and first winning season since then (not counting UNM's 14-4 record in the canceled COVID season of 2020).
- Reed Spenrath has been named to the Mountain West Baseball Preseason All-Conference Team, with the Lobos picked fifth in the preseason poll as voted on by the league's coaches. Spenrath was named to D1Baseball.com's Top 50 First Baseman rankings last week, coming in at No. 46 in the nation. He was named one of three captains for this year's Lobos squad along with fellow seniors Chase Weissenborn and Brett Russell.
- BROWN'S PROGRAM-BUILDING RESUME In his first five seasons as head coach at North Dakota State, Brown's teams improved their winning percentage in each season, going from 15-30 (.333) in his first season in 2008 to 40-20 (.667) in 2012 and finishing each of the next nine seasons above .400. The Bison reached the Summit League tournament eight times in that span, advancing to NCAA Regionals in 2014 and 2021.
- Brown coached the Bison to 40-win seasons in 2012 and 2021.

- In Brown's second season at UNM, the Lobos improved to 26-25 from 21-33 the year prior, with the highest team batting average since 2013 (.328) and lowest team ERA since 2016 (5.95).
- In 16 years as a D-I Head Coach, Brown has finished the season above .400 13 times and above .500 five times the only three seasons in which he's finished below .400 were his first two years in Fargo (2008, 2009) and his first season in Albuquerque (2022).

YOUR 2024 LOBOS ROSTER

- UNM's 2024 roster includes 16 returning players with 24 newcomers the Lobos return seven position players who started at least 10 games in 2023 and losing six.
- Of the Lobos' newcomers, 8 are freshmen and 16 are transfers – 12 from junior colleges and four from four-year institutions.
- 29 players are upperclassmen 13 seniors and 16 juniors – the most upperclassmen Brown has had on a roster in Albuquerque.

2023 BY THE NUMBERS

- UNM's .328 batting average in 2023 was its highest since 2013 The Lobos led the Mountain West in that category and ranked third nationally.
- The Lobos hit 87 home runs their most since 2003. That total led the Mountain West and is the third most in program history.
- UNM slugged .559 on the season, the sixth-highest in program history and highest since 2003, leading the Mountain West.
- With a .974 fielding percentage secondhighest in program history (2017) – the Lobos led the Mountain West.
- Improving from a a 9.06 ERA as a team in Brown's first season to a 5.95, UNM only allowed 3.20 walks per nine innings, its lowest average since 2014 and the best in the Mountain West. The Lobos' 1.59 WHIP was its lowest since 2015.
- UNM scored 441 runs (most since 2017, led MW) and racked up 617 hits (most since 2017, led MW) to go with 24 triples (most since 2015, led MW) and 411 RBI (most since 2017, led MW).
- Lobo batters reached base at a .406 clip, UNM's best average since 2017 (Led MW).
 UNM turned 48 double plays in 51 games, the most in the MW and 33rd-most in the nation. The Lobos' .94 double plays per game ranked No. 9 in the nation.

A LOOK AT THE SCHEDULE

- UNM's 54-game 2024 schedule, including 30 Mountain West Conference games, features five different teams that reached NCAA Regionals last spring Oregon State, Texas Tech, Arizona, San Jose State and Sam Houston State with 27 games against nine opponents that ranked in the Top 150 in the nation in last season's final RPI rankings.
- UNM will play 30 games at Santa Ana Star Field in Albuquerque and 24 games on the road throughout the regular season.

UNM played its first true road game of the

ALL-TIME SERIES VS. NEVADA

Series Record: 28-31

Home: 14-17; Away: 13-11; Neutral: 1-3 (Joined Mountain West in 2012)

(• /
3/16/94	Fresno, Calif.	L, 1-7
3/19/94	Fresno, Calif.	L, 5-7
2/17/12	Albuquerque, N.M.	L, 3-5
2/18/12	Albuquerque, N.M.	W, 3-2
2/19/12	Albuquerque, N.M.	L, 8-9
3/22/13	Albuquerque, N.M.	W, 9-8
3/24/13	Albuquerque, N.M.	L, 2-3
3/24/13	Albuquerque, N.M.	W, 7-5
4/19/13	Reno, Nev.	W, 5-2
4/20/13	Reno, Nev.	W, 7-2
4/21/13	Reno, Nev.	W, 15-11
5/23/13	Fresno, Calif.	W, 7-3
5/9/14	Reno, Nev.	W, 5-4
5/10/14	Reno, Nev.	L, 5-6
5/11/14	Reno, Nev.	W, 6-5
5/23/14		L, 4-9 (11)
3/13/15	Reno, Nev.	W, 3-1
3/14/15	Reno, Nev.	L, 1-3
3/15/15	Reno, Nev.	L, 2-9
5/1/15	Albuquerque, N.M.	L, 1-8
5/2/15	Albuquerque, N.M.	L, 3-8
5/3/15	Albuquerque, N.M.	L, 9-14
5/21/15	Reno, Nev. (MW Trn.)	W, 14-4
3/11/16	Reno, Nev.	W, 8-3
3/12/16	Reno, Nev.	W, 3-2
3/13/16	Reno, Nev.	L, 6-7
5/13/16	Albuquerque, N.M.	W, 5-4
5/14/16	Albuquerque, N.M.	L, 11-17
5/15/16	Albuquerque, N.M.	L, 9-13
5/26/16	Albuquerque, N.M. (MW Tourn.)	W, 3-0
5/28/16	Albuquerque, N.M. (MW Tourn.)	W, 14-4
5/18/17	Albuquerque, N.M.	L, 2-5
5/19/17	Albuquerque, N.M.	L, 9-17
5/20/17	Albuquerque, N.M.	W, 13-6
5/25/17	Albuquerque, N.M. (MW Tourn.)	W, 7-2
3/2/18	Albuquerque, N.M.	L, 5-9
3/3/18		
	Albuquerque, N.M.	W, 8-5
3/4/18	Albuquerque, N.M.	L, 8-13
4/13/18	Reno, Nev.	L, 2-15
4/14/18	Reno, Nev.	L, 2-5
4/15/18	Reno, Nev.	L, 1-14
3/15/19	Reno, Nev.	L, 3-5
3/16/19	Reno, Nev.	W, 9-3
3/17/19	Reno, Nev.	L, 4-6
4/12/19	Albuquerque, N.M.	W, 6-4
4/13/19	Albuquerque, N.M.	L, 0-3
4/14/19	Albuquerque, N.M.	L, 8-14
3/27/21	Albuquerque, N.M.	W, 6-5
3/27/21	Albuquerque, N.M.	L, 7-9
3/28/21	Albuquerque, N.M.	W, 5-1
5/6/22	Reno, Nev.	L, 10-18
5/7/22	Reno, Nev.	W, 17-10
5/8/22	Reno, Nev.	L, 4-13
3/24/23	Reno, Nev.	W, 9-5
3/25/23	Reno, Nev.	W, 12-1
5/12/23	Albuquerque, N.M.	W, 9-5
5/12/23	Albuquerque, N.M.	L, 8-9
5/13/23	Albuquerque, N.M.	L, 6-8
5/14/23	Albuquerque, N.M.	W, 7-3
caseon i	with a midweek matchun at A	rizona

season with a midweek matchup at Arizona State (March 12) – this weekend's three-game conference swing with Nevada in Reno (March 15-17) will be their first true road weekend series.

- The first of four Rio Grande Rivalry matchups with New Mexico State will take place on March 19 at home before UNM plays host to defending MW Champions San Jose State (March 22-24). They'll face the Aggies twice more in Las Cruces (April 9, April 30) before concluding the four-game season series at home on May 7.
- After a MW series with San Diego State

notes, continued

on the road March 28-30, the Lobos get four consecutives matchups with 2023 NCAA Regional qualifiers, set for a midweek matchup with Arizona in Tucson on April 2 before returning home to host 2023 WAC Champions Sam Houston State for a three-game set April 5-7 – UNM's final multi-game nonconference series of the season.

 - Up next, another four-game homestand includes UNM's only MW series with Fresno State April 12-14 before a matchup with D-II CSU-Pueblo on April 16. The Lobos then travel to Air Force – another MW opponent they'll only face in one series – for a threegame series April 19-21 before heading down to Lubbock, Texas for their second and final meeting with Texas Tech April 23. Rematches with San Diego State at home (April 26-28), UNLV on the road (May 3-5), Nevada at home (May 10-12) and San Jose State on the road (May 16-18) comprise the remainder of UNM's regular season, with Senior Day set for May 12.

- Should the Lobos finish among the Top

Four in the Mountain West standings, they'll earn a berth to the MWC Championships May 23-25, hosted this year by San Diego State. The winner earns the conference's automatic berth to an NCAA Regional.

LOBO HOME RUN TRACKER

NO.	PLAYER	GM#	DATE	OPPONENT	ON BASE	INN	OUTS	COUNT	SCORE	FINAL
1.	Jake Holland (1)	1	Feb 16	vs Oregon State	0	8	1	0-0	1-15	L, 6-15
2.	Josh McAlister (1)	2	Feb 17	vs CSU Bakersfield	0*	2	0	0-0	0-0	W, 4-3
3.	Will Asby (1)	2	Feb 17	vs CSU Bakersfield	0	2	0	3-1	1-0	W, 4-3
4.	Will Asby (2)	2	Feb 17	vs CSU Bakersfield	0	4	2	1-1	2-1	W, 4-3
5.	Will Asby (3)	8	Feb 24	South Dakota State	1	1	1	2-1	0-0	W, 13-2
6.	Gene Trujillo (1)	8	Feb 24	South Dakota State	1	7	0	1-1	11-2	W, 13-2
7.	Will Asby (4)	9	Mar 01	Hofstra	1	8	1	0-1	6-10	L, 9-10
8.	Kyle Smith (1)	10	Mar 02	Hofstra	1	6	0	3-2	7-8	L, 15-16
9.	Ethan Ott (1)	11	Mar 02	Hofstra	1	3	1	1-1	2-6	W, 11-7
10.	Jake Holland (2)	11	Mar 02	Hofstra	1	5	1	0-0	5-7	W, 11-7
11.	Tye Wood (1)	11	Mar 02	Hofstra	0	5	1	3-1	7-7	W, 11-7
12.	Jake Holland (3)	11	Mar 02	Hofstra	2	6	2	1-0	8-7	W, 11-7
13.	Jake Holland (4)	12	Mar 03	Hofstra	1	2	0	1-2	0-0	W, 9-6
14.	Tye Wood (2)	12	Mar 03	Hofstra	3#	4	2	0-1	3-2	W, 9-6
15.	Ethan Ott (2)	14	Mar 09	UNLV	0	2	1	0-0	0-1	W, 7-6
16.	Will Asby (5)	15	Mar 09	UNLV	3#	3	1	0-0	16-7	W, 31-15
17.	Kyle Smith (2)	15	Mar 09	UNLV	2	6	2	1-0	22-15	W, 31-15
18.	Reed Spenrath (1)	16	Mar 10	UNLV	2	6	1	1-2	2-4	W, 6-5
19.	Reed Spenrath (2)	17	Mar 12	at Arizona State	1	4	1	2-1	0-3	W, 6-4
20.	Devon Dixon (1)	17	Mar 12	at Arizona State	2	6	1	2-0	3-3	W, 6-4

^{* -} Leadoff Home Run

<u> 2024 NEW MEXICO PITCH MIXES AND VELO RANGES</u>

#6 BRIAN MCBROOM (RHP)

2-SEAM FB 87-90 SL 77-79 CH 76-77

#13 BRETT RUSSELL (RHP)

FB 90-94 CB 80-83 SPLT 81-83

#17 CRISTIAN MOGEN (RHP)

FB 88-91 CB 74-76 CH 78-80

#19 JUSTIN STILL (LHP)

FB 88-90 SL 78-80 SPLT 74-76

#23 JAREN JACKSON (LHP)

FB 89-93 SL 78-80 CH 76-78

#27 DAVID LOPEZ (RHP)

FB 90-96 SL 82-84 CB 74-77 SPLT 84-87

#29 WYATT HARDY (RHP)

FB 89-92 SL 76-78 CUT 81-83 CB 72-74 CH 79-81

#31 DAYNE PENGELLY (RHP)

FB 92-95 (97) SL 83-85 CH 85-87

#33 DAXTON PURSER (LHP)

FB 88-92 CB 74-76 SL 71-73

#34 JOSH BARNHOUSE (RHP)

FB 88-90 CB 73-75 SL 79-82 CH 79-81

#40 WIL BANNISTER (RHP)

FB 88-91 CUT 77-79 SL 73-75 CB 68-70

^{# -} Grand Slam

2024 NEW MEXICO BASEBALL ROSTER

NO.	NAME	POS.	HT.	WT.	в/т	YR.	HOMETOWN/PREV SCHOOL
1	Jordan Martinez	RHP	5-11	185	R/R	SO	Albuquerque, NM / Sandia HS
2	Chase Weissenborn	INF	5-11	185	R/R	SR	Albuquerque, NM / Albuquerque Academy
3	Devon Dixon	INF	6-1	185	R/R	SR	Phoenix, AZ / Mountain Pointe HS / C. Arizona Coll.
4	Tye Wood	OF	5-11	185	S/L	JR	Gardner, KS / Gardner Edgerton HS / Iowa Western
5	Cooper Brass	INF	5-10	170	R/R	FR	Chandler, AZ / Hamilton HS
6	Brian McBroom	RHP	6-0	180	R/R	SR	Oakley, CA / Freedom HS / Howard Coll.
7	Derek Montijo	INF/OF	6-0	175	R/R	FR	Rio Rico, AZ / Nogales HS
8	Konner Kinkade	INF	5-10	190	R/R	SR	Pullman, WA/Pullman HS/CSU Bakersfield/Orange Coast Coll.
9	Josh McAlister	INF	6-2	185	R/R	JR	Homewood, IL / Flossmoor HS / Ohio State
10	Austin Munguia	С	5-10	190	R/R	JR	Round Rock, TX / Round Rock HS / Cisco College
11	Sean Stephens	OF	5-11	190	R/R	SR	Forney, TX / Forney HS / Odessa College
12	Will Asby	OF	5-11	200	L/R	SR	Sacramento, CA/Jesuit HS/Sacramento City Coll./San Francisco
13	Brett Russell	RHP	6-0	200	R/R	SR	Enid, OK / Enid HS / Seminole St. Coll.
14	Akili Carris	INF	6-2	185	R/R	SO	Albuquerque, NM / La Cueva HS
15	Khalil Walker	OF	5-10	170	L/L	JR	Mansfield, TX / Mansfield Timberview HS / E. Arizona Coll.
17	Cristian Mogen	RHP	6-0	180	R/R	FR	Peoria, AZ / Centennial HS
18	Jake Holland	С	6-4	235	R/R	SR	Orlando, FL/Montverde Academy/Georgia Tech/Chipola Coll.
19	Justin Still	LHP	6-3	215	L/L	JR	Chandler, AZ / Perry HS
20	Luke Banister	С	5-10	200	R/R	JR	Round Rock, TX / Hutto HS / Temple Coll. / Cleveland Coll.
22	Ben Baker-Livingston	RHP	6-2	185	R/R	JR	Richardson, TX / Plano East HS
23	Jaren Jackson	LHP	6-3	225	L/L	SR	Albuquerque, NM / Cleveland HS / Pima CC
24	Kyle Smith	С	6-0	205	R/R	SR	Wilmington, NC / New Hanover HS / St. Johns River St. Coll.
25	Luke Wiseman	RHP	6-0	215	R/R	JR	Wylie, TX / Wylie HS / Odessa Coll.
26	Luke Mansy	INF/OF	5-10	180	L/R	SO	San Diego, CA/St. Augustine HS/Santa Clara/Grossmont Coll.
27	David Lopez	RHP	5-10	170	R/R	JR	Mission, TX / Sharyland Pioneer HS / Wharton County JC
29	Wyatt Hardy	RHP	6-2	185	R/R	JR	Valor, CO / Valor Christian / Pima CC
30	Reed Spenrath	1B/OF	6-5	230	L/R	SR	El Campo, TX / El Campo HS / Texas A&M / Cisco Coll. / TCU
31	Dayne Pengelly	RHP	6-2	195	L/R	JR	Rio Rancho, NM / Cleveland HS / Pima CC
33	Daxton Purser	LHP	6-1	225	L/L	JR	Providence, UT / Ridgeline HS / Salt Lake CC
34	Josh Barnhouse	RHP	6-5	220	R/R	JR	Prosper, TX / Prosper HS / Crowder College
35	Arthur Steinkamp	LHP	6-0	180	L/L	SR	Los Alamos, NM / Los Alamos HS
38	Blake Lehmbeck	RHP	6-1	195	R/R	FR	Tucson, AZ / Canyon Del Oro HS
39	Ryan Castillo	RHP	6-2	180	R/R	FR	Los Lunas, NM / Los Lunas HS
40	Wil Bannister	RHP	6-3	205	R/R	SR	Las Cruces, NM / Centennial HS / New Mexico St. / Pima CC
41	Blane Romero	RHP	6-0	180	R/R	SR	Spring, TX / Oak Ridge HS / Sam Houston St.
43	Gene Trujillo	1B	6-5	230	L/R	FR	Albuquerque, NM / St. Pius X
44	Vascon Smith	OF	6-0	185	R/R	FR	Rio Rancho, NM / Rion Rancho HS
47	Ethan Ott	1B/OF	6-2	215	R/R	JR	Chesapeake, VA/Greenbriar Christian Academy/UNC Pembroke
48	Andrew Neil	RHP/INF	5-11	185	L/R	JR	Oakley, CA / Freedom HS / Folsom Lake CC
49	Cayne Killion	LHP	6-0	200	L/L	FR	Mesa, AZ / Red Mountain HS

COACHING STAFF

HEAD COACH: Tod Brown (3rd season)

ASSISTANT COACH/PITCHING: Michael Lopez (3rd season)

ASSISTANT COACH/RECRUITING COORDINATOR: Matt Risdon (2nd season)

ASSISTANT COACH/HITTING: Justin Mitchell (1st season)

PRONUNCIATIONS

2 – WIZE-en-born 10 – mun-jee-yuh 31 – Pen-GHELL-ee 48 -- neal 3 – DEVV-in 14 – uh-KILL-ee 35 -- stine-camp 7 – mon-TI-HO 15 – Kuhleel 38 -- lem-beck 8 – kinn-KADE 17 -- Mow-gen 43 -- Tru-hee-yo 44 -- vas-kun 9 – micALister 27 – Dah-veed

2024 NEW MEXICO OVERALL STATS

Record: 11-6 Home: 8-4 Away: 1-0 Neutral: 2-2 MW: 3-0

	Date	Opponent	Score	Player	avg	slua	ob%	a	ab	r	h	2b	3b	hr	rbi	bb	so	sb	cs	e
		vs #7 Oregon State	∟ 6-15	WOOD, Tye	.432	.703	.656	_	37	20	16	4	0	2	11	17	10	7	1	3
2	2/17	vs CSU Bakersfield	w 4-3	WALKER, Khalil	.400	.460	.523	14	50	18	20	3	0	0	9	14	8	1	2	1
		vs Minnesota	∟ 2-11	STEPHENS, Sean	.400	.500	.508	14	50	10	20	1	2	0	8	10	6	8	3	0
2	2/19	vs CSU Bakersfield	w 6-2	SMITH, Kyle	.389	.667	.500	10	36	13	14	4	0	2	15	6	8	1	1	1
2	2/22	SOUTH DAKOTA STATE	L 5-11	KINKADE, Konner	.350	.400	.462	15	40	10	14	2	0	0	15	7	9	0	0	3
2	2/23	SOUTH DAKOTA STATE	w 12-11	OTT, Ethan	.349	.581	.453	11	43	9	15	4	0	2	12	7	15	0	0	0
2	2/24	SOUTH DAKOTA STATE	w 9-8	SPENRATH, Reed	.313	.531	.457	17	64	14	20	6	1	2	11	16	17	1	0	2
2	2/24	SOUTH DAKOTA STATE	w 13-2	HOLLAND, Jake	.308	.744	.318	11	39	8	12	5	0	4	12	1	10	0	0	1
3	3/1	HOFSTRA	L 9-10	ASBY, Will	.297	.641	.403	17	64	16	19	7	0	5	23	9	6	0	0	0
3	3/2	HOFSTRA	∟ 15-16	MCALISTER, Josh	.295	.455	.380	12	44	9	13	2	1	1	7	5	10	3	0	1
3	3/2	HOFSTRA	w 11-7	DIXON, Devon	.276	.379	.391	16	58	14	16	3	0	1	9	10	16	0	0	2
3	3/3	HOFSTRA	w 9-6																	
3	3/5	#17 TEXAS TECH	∟ 8-11	MUNGUIA, Austin	1.000	1.000	1.000	2	1	0	1	0	0	0	0	0	0	0	0	0
* 3	3/9	UNLV	w 7-6	TRUJILLO, Gene	.500	1.250	.400	4	4	2	2	0	0	1	3	0	2	0	0	0
* 3	3/9	UNLV	w 31-15	CARRIS, Akili	.350	.450	.391	5	20	6	7	2	0	0	7	2	6	0	0	0
* 3	3/10	UNLV	w 6-5	MANSY, Luke	.222	.259	.432	11	27	8	6	1	0	0	3	10	4	0	0	0
3	3/12	at Arizona State	w 6-4	WEISSENBORN, C	.174	.304	.174	7	23	0	4	3	0	0	3	0	7	0	0	1
	3/12 at Alizolia State w 0-4		NEIL, Andrew	.000	.000	.000	2	0	2	0	0	0	0	0	0	0	0	0	0	
* =	= Cor	nference game		Totals	.332	.523	.449	17	600	159	199	47	4	20	148	114	134	21	7	20
				Opponents	.329	.532	.413	17	626	143	206	50	7	21	132	74	126	23	4	23

LOB - Team (170), Opp (149). DPs turned - Team (19), Opp (11). IBB - Team (2), SPENRATH, R. 1, MCALISTER, J 1. Picked off - WOOD, T. 1, WALKER, K. 1, STEPHENS, S. 1.

Player	era	w-l	арр	gs	сg	sh	sv	ip	h	r	er	bb	so	avg	hr
LOPEZ, David	4.98	2-0	4	4	0	0	0	21.2	26	14	12	7	16	.299	1
BANNISTER, Wil	5.79	1-0	4	3	0	0	0	18.2	29	12	12	7	10	.354	2
STILL, Justin	0.00	1-0	5	0	0	0	1	7.0	4	2	0	7	7	.167	0
MOGEN, Cristian	0.00	1-0	1	0	0	0	0	2.0	2	0	0	0	0	.250	0
BAKER-LIVINGSTON	3.00	0-0	2	2	0	0	0	6.0	6	2	2	1	8	.286	0
STEINKAMP, Arthur	6.10	0-1	6	0	0	0	0	10.1	13	9	7	4	4	.295	0
PURSER, Daxton	6.92	0-0	5	2	0	0	0	13.0	13	11	10	11	9	.265	1
MCBROOM, Brian	7.56	1-0	6	0	0	0	3	8.1	11	7	7	1	8	.306	2
BARNHOUSE, Josh	8.76	1-0	6	0	0	0	0	12.1	19	14	12	8	13	.358	3
LEHMBECK, Blake	9.00	0-0	1	0	0	0	0	1.0	3	1	1	0	2	.500	0
PENGELLY, Dayne	9.31	2-1	3	1	0	0	0	9.2	15	10	10	8	11	.357	0
CASTILLO, Ryan	10.38	0-0	2	0	0	0	0	4.1	6	6	5	2	2	.333	0
RUSSELL, Brett	11.77	1-0	3	1	0	0	0	13.0	17	19	17	5	13	.309	2
JACKSON, Jaren	12.83	1-3	4	2	0	0	0	13.1	27	20	19	7	14	.422	8
HARDY, Wyatt	17.55	0-1	4	1	0	0	1	6.2	15	13	13	3	9	.429	2
NEIL, Andrew	40.50	0-0	1	1	0	0	0	0.2	0	3	3	3	0	.000	0
Totals	7.91	11-6	17	17	0	0	5	148.0	206	143	130	74	126	.329	21
Opponents	9.11	6-11	17	17	0	0	3	140.1	199	159	142	114	134	.332	20

PB - Team (2), HOLLAND, J. 2, Opp (2). Pickoffs - Team (2), RUSSELL, B. 1, BARNHOUSE, J 1, Opp (3). SBA/ATT - SMITH, K. (13-13), HOLLAND, J. (10-13), LOPEZ, D. (5-5), RUSSELL, B. (4-4), STEINKAMP, A (3-3), PURSER, D. (1-3), BARNHOUSE, J (2-3), JACKSON, J. (1-2), PENGELLY, D. (2-2), BANNISTER, W (2-2), HARDY, W. (1-1), STILL, J. (1-1), NEIL, A. (1-1).

Score by innings	1	2	3	4	5	6	7	8	9	EX	Total
New Mexico	15	20	19	21	16	25	19	16	7	1	159
Opponents	26	17	11	20	19	17	9	14	8	2	143

Win-loss breakouts: Day 9-5; Night 2-1; vs Left 1-1; vs Right 10-5; 1-run games 5-2; 2-run games 1-0; 5+run games 2-3; Extra inns 0-1; Shutouts 0-0. Current streak: Won 4; Longest winning streak: 4; Longest losing streak: 2. Attendance: Home 4869 (avg 486); Away 6954 (avg 1390); Total 11823 (avg 788).

MOUNTAIN WEST STATS LEADERS

			_	_										
TEAM BATTING	<u>g</u>	avg	<u>ab</u>	<u>r h</u>					SO		att_	HICCINC IV	20	-
UNLV	12	.316		11 137	30				81			HIGGINS-LV	20	
New Mexico	12	.315 .291		01 129								TURNER, Colby-SD	20	
Nevada Fresno State	10 11	.291		62 104 71 101								CADENA, Nathan-SJ SALDIVAR, Eddie-FS	18 18	
San Diego State	12	.260		73 111					136			4 tied with 17 hit(s)	10	
Air Force	12	.247		60 96					128			4 tied with 17 flit(s)		
San Jose State	12	.245		71 102					106			RUNS SCORED		
Totals	40			71 102 549 780					715			HIGGINS-LV	17	-
. 6 (4.15		,,	_,,	,,,,,,,,,,,,,,,,,,,,,,,,,,,,,,,,,,,,,,,					, 10	-		SALDIVAR, Eddie-FS	16	
TEAM PITCHING	g	era	ı w	l s	v	ip	h	r	er	bb	so	HAMCHUK, Robert-SJ	13	
Fresno State	11	3.06	8	3	2	97.0	86	42	33	30	105	Jay Thomason-AF	13	
UNLV	12	3.62	9		2 1	07.0	100	54	43	42	97	5 tied with 12 run(s) scored		
San Diego State	12	5.67	' 4	8	1 1	08.0	94	86	68	71	129			
Nevada	10	5.76	6 4	6	0	86.0	89	60	55	43	81	RUNS BATTED IN		_
Air Force	12					98.0		80	69	57	80	KRYSZCZUK-LV	20	
San Jose State	12					03.0			91	60	71	Chris Stallings-AF	14	
New Mexico	12					03.0			92	50	98	ASBY, WNM	14	
Totals	40	5.78	3 40	40 1	1 7	702.0	762	533	451	353	661	MCCOMBS, Jacob-SD	13	
						_	_	_			_	WILSON, Nolan-NV	13	
TEAM FIELDING	g					<u>pct</u>	<u>dp</u>	pb		<u>ba-at</u>				
San Jose State	12					974	9	3		9-14		DOUBLES		_
UNLV	12					971	5	0		5-7		HOPFE, Tommy-FS	6	
Fresno State	11					971	12	1	_	3-6		HIGGINS-LV	6	
New Mexico	12					967	14	2		20-24		5 tied with 5 double(s)		
Nevada	10					967	6	2		13-17		TDTD: 50		
San Diego State	12					955	11	6		18-26		TRIPLES		-
Air Force	12					951	7	2		23-30		HARDY, Theo-SJ	3	
Totals	40	2106	773	105		965	64	16	g	91-124	1	TURNER, Colby-SD	3	
THE TAX TO												STEPHENS, SNM	2	
INDIVIDUAL BATTING									٠.			HAMCHUK, Robert-SJ	2	
Min 2.5 AB/Team gam	<u>e</u>	<u>g</u>	avg		<u>r</u>	<u>h</u>	<u>rbi</u>	2 <u>b</u>	<u>3b</u>	<u>hr</u>	<u>bb</u>	SALDIVAR, Eddie-FS	2	
SALDIVAR, Eddie-FS		11	.429		16	18	12	2	2	2	5	HOME BUNG		
TURNER, Colby-SD		12	.426		11	20	12	4	3	1	3	HOME RUNS		-
STEPHENS, SNM		11 12	.425 .408		17	17 20	6	1 6	2	1	7	BOWLING, Dalton-SJ	5 4	
HIGGINS-LV		11	.405		6	17	12	5	1	3	5	HOLLAND, JNM	4	
MORGAN, Grady-FS SCHMIDT-LV		11	.394		12	13	7	1	1	0	7	ASBY, WNM DORRAUGH, Hunter-SJ	4	
HARVEY, Jake-NV		8	.393		6	11	2	2	0	0	3	HARDY, Theo-SJ	4	
WILSON, Nolan-NV		10	.390		7	16	13	4	1	1	4	HARDI, HIEO-33	7	
DITMAR-LV		10	.387		7	12	9	4	0	1	4	TOTAL BASES		
KRYSZCZUK-LV		12	.378		12	17	20	4	1	3	9	TURNER, Colby-SD	33	-
CADENA, Nathan-SJ		12	.375		5	18	11	5	1	1	2	MORGAN, Grady-FS	33	
PIERCE, Jesse-NV		10	.375		10	15	7	2	Ō	1	7	HARDY, Theo-SJ	33	
Chris Stallings-AF		12	.366		10	15	14	3	ő	2	11	KRYSZCZUK-LV	32	
OTT, ENM		8	.355		5	11	10	3	Ö	1	5	3 tied with 31 total base(s)	52	
HEFFT-LV		12	.348		12	16	7	4	1	ī	5	5 tied With 51 total base(5)		
Jay Thomason-AF		12	.347		13	17	8	3	1	3	6	STOLEN BASES	sb-att	
FREETHY, JR-NV		10	.342		9	13	6	5	0	2	5	Chris Stallings-AF	6-6	-
HOPFE, Tommy-FS		11	.333		7	14	9	6	0	1	6	Chase Spencer-AF	6-6	
ASBY, WNM		12	.325		11	13	14	3	0	4	8	STEPHENS, SNM	6-8	
BALL, Michael-NV		10	.324		7	12	8	3	0	2	1	SCHMIDT-LV	5-6	
•												PIERCE, Jesse-NV	4-5	
INDIVIDUAL PITCHING												•		
Min 1.0 IP/Team game	2	арр	era	w-l s	V	ip	h	r	er	bb	so	STRIKEOUTS		so
RIDING, Jake-FS		4	0.75			12.0	7	1	1	3	10	CATES-LV		21
ANKER, Jack-FS		3	0.90	3-0	0	20.0	12	2	2	2	21	ANKER, Jack-FS		21
SIMON-LV		3	0.92			19.2	14	6	2	6	14	DIXON, Jake-FS		20
DIXON, Jake-FS		3	1.00	2-0	0	18.0	17	3	2	7	20	Seungmin Shim-AF	15.2	19
SERRANO, Omar-SD		3	2.55	1-0		17.2	11	5	5	6	13	DOKTORCZYK, Jason-NV	18.2	19
CATES-LV		3	2.81			16.0	19	5	5	4	21			
Seungmin Shim-AF		3	2.87			15.2	21	8	5	3	19			
DOKTORCZYK, Jason-NV		3	2.89	2-0	0	18.2	12	6	6	2	19			
RIORDAN, Jacob-SD		5				14.1	15	7	7	9	16			
CARDENAS, Xavier-SD		3				14.1	12	10	9	8	13			
BANNISTER, W-NM		3	5.68			12.2	19	8	8	5	9			
BEAL, Noah-FS		3	6.00			15.0	24	14	10	2	17			
LOPEZ, DNM		3	6.14			14.2	20	12	10	5	12			
FOSHER, Peyton-NV		3	6.14			14.2	20	12	10	4	8			
MARKS, Easton-NV		3	6.57	1-1	0	12.1	12	9	9	12	11			

ncaa ranking summary (team)

Statistic	National Confere Rank R	nce Value National Leader ank	Value Conference Value Leader
Base on Balls (295 ranked)	13	1 114 South Carolina	148 New Mexico 114
Batting Average (295 ranked)	14	1 0.332 Wofford	0.381 New Mexico 0.332
Double Plays (295 ranked)	5	1 19 Coastal Carolina Michigan	22 New Mexico 19 22
Double Plays Per Game (295 ranked)	12	1 1.12 Washington	1.33 New Mexico 1.12
Doubles (295 ranked)	4	1 47 Texas Tech	57 New Mexico 47
Doubles Per Game (295 ranked)	5	1 2.76 Texas Tech	3.56 New Mexico 2.76
Earned Run Average (295 ranked)	239	7 7.91 Texas A&M	2.01 Fresno St. 3.42
Fielding Percentage (295 ranked)	145	4 0.968 Washington St.	0.987 Fresno St. 0.969
Hit Batters (295 ranked)	127	5 22 Northern Colo.	51 San Diego St. 36
Hit by Pitch (295 ranked)	123	4 22 Coastal Carolina	51 Fresno St. 33
Hits (295 ranked)	7	1 199 Nicholls	225 New Mexico 199
Hits Allowed Per Nine Innings (295 ranked)	272	7 12.53 South Carolina	6.12 San Diego St. 7.8
Home Runs (293 ranked)	72	1 20 Georgia	52 New Mexico 20
Home Runs Per Game (294 ranked)	93	1 1.18 Georgia	2.89 New Mexico 1.18
On Base Percentage (295 ranked)	18	1 0.449 Wofford	0.503 New Mexico 0.449
Runs (295 ranked)	18	1 159 Nicholls	211 New Mexico 159
Sacrifice Bunts (249 ranked)	160	5 4 Western Ky.	25 Air Force 8 Fresno St. 8
Sacrifice Flies (288 ranked)	37	1 10 Nicholls	22 New Mexico 10
Scoring (295 ranked)	26	1 9.4 Wofford	13.8 New Mexico 9.4
Shutouts (41 ranked)		Texas A&M	6 Fresno St. 2 UNLV 2
Slugging Percentage (295 ranked)	41	1 0.523 Georgia	0.684 New Mexico 0.523
Stolen Bases (295 ranked)	99	2 21 Jackson St.	59 Air Force 27
Stolen Bases Per Game (294 ranked)	129	2 1.24 Wofford	3.86 Air Force 1.80
Strikeout-to-Walk Ratio (295 ranked)	159	5 1.70 Arkansas	4.84 Fresno St. 3.95
Strikeouts Per Nine Innings (295 ranked)	220	4 7.7 Arkansas	13.9 San Diego St. 10.8
Triple Plays (1 ranked)		Tennessee	1
Triples (234 ranked)	70	3 4 UIW	13 San Jose St. 8
Triples Per Game (271 ranked)	103	5 0.24 UIW	0.72 San Jose St. 0.50
WHIP (295 ranked)	231	7 1.89 Texas A&M	1.00 Fresno St. 1.16
WL Pct (289 ranked)	75	2 0.647 Florida St. Texas A&M	1.000 Fresno St. 0.750 1.000
Walks Allowed Per Nine Innings (295 ranked)	104	4 4.50 Nebraska	2.44 Fresno St. 2.47

MOUNTAIN WEST BY RPI

Team	Conference	Adj. RPI	Adj. RPI Value	Prev Adj. RPI	RPI	Orig RPI Value	WL	Adj. Non- Conf RPI	Non- Conf Record	Conf. Record	Road WL	Quad 1	Quad 2	Quad 3	Quad 4	vs TOP 100	vs below 150	NC SOS	SOS
Air Force	Mountain West	87	0.54013	83	87	0.54013	6-9	76	4-8	2-1	3-6	0-2	1-3	2-4	3-0	1-5	5-2	14	33
Nevada	Mountain West	108	0.52460	106	108	0.52460	6-8	114	4-7	2-1	6-8	0-0	0-3	4-4	2-1	0-0	6-5	65	101
Fresno St.	Mountain West	114	0.52003	99	114	0.52003	12-4	97	10-3	2-1	3-2	1-1	0-0	3-2	8-1	1-1	9-2	257	253
New Mexico	Mountain West	147	0.50335	138	147	0.50335	11-6	195	8-6	3-0	1-0	0-1	1-1	2-2	8-2	3-4	8-2	243	188
San Diego St.	Mountain West	198	0.46935	189	198	0.46935	6-10	212	4-6	2-4	1-3	0-1	1-3	1-3	4-3	1-4	3-1	111	93
San Jose St.	Mountain West	214	0.45600	202	214	0.45600	6-11	190	4-7	2-4	2-7	0-0	0-0	3-8	3-3	1-2	4-8	80	124
UNLV	Mountain West	230	0.44698	215	230	0.44698	9-7	228	7-3	2-4	4-5	0-0	0-0	1-4	8-3	0-0	8-2	301	281

NCAA RANKING SUMMARY (INDIVIDUALS)

Statistic	Player	National (Rank	Conference Rank		National Leader	Value	Conference Leader	Value
Base on Balls (105 ranked)	Tye Wood	42	1		Jackson Ross, Ole Miss	24	Tye Wood, New Mexico	17
	Reed Spenrath Khalil Walker	65 105	2					
Base on Balls Per Game (144 ranked)	Tve Wood	34	1		Myles Smith, UC Irvine	1.62	Tye Wood, New Mexico	1.13
	Khalil Walker	72	2				, , , , , , , , , , , , , , , , , , , ,	
Dattion Assessment (OAZ results al)	Reed Spenrath	104				0.500	To a Manager Name Andrew	0.404
Batting Average (247 ranked)	Tye Wood Sean Stephens	53 124	1 2		Charlie Condon, Georgia	0.569	Tye Wood, New Mexico	0.432
	Khalil Walker	124	2	0.400				
Complete Games (3 ranked)					Armando Sierra, Mississippi Val.	2	Omar Serrano, San Diego St.	
Develop (110 yearly of)	MACH Ash.		1	7	Isaiah Zavala, UIW Damian Bravo, Texas Tech	2	Mill Aslaw Naw Marrian	
Doubles (110 ranked)	Will Asby Reed Spenrath	50 110	3			14	Will Asby, New Mexico JR Freethy, Nevada	
Doubles Per Game (142 ranked)	Will Asby	142	3		Damian Bravo, Texas Tech	0.88	JR Freethy, Nevada	0.50
Earned Run Average (199 ranked)					Luke Holman, LSU	0.00	Jake Riding, Fresno St.	1.59
					Ryan Prager, Texas A&M	0.00		
Compac Chambard (10 manufaced)	Davidlana	10	-	1	Jamie Arnold, Florida St.	0.00		
Games Started (19 ranked)	David Lopez	19	1	4	Owen Boerema, Kansas St. Chase Hennessey, Utah Valley	6	16 players tied	4
					Nate Knowles, William & Mary	6		
Hit Batters (67 ranked)					Brett Gastman, Charleston So.	9	Jacob Riordan, San Diego St.	1
					Evan Hurlburt, Alabama A&M Linden Rearburn, Saint Peter's	9		
Hit By Pitch Per Game (135 ranked)	Tye Wood	51	1	0.47	Matt Masciangelo, Sacramento St.		Tye Wood, New Mexico	0.47
Hit by Pitch (146 ranked)	Tye Wood	36	1		Matt Masciangelo, Sacramento St.		Rocco Peppi, Fresno St.	0.4
The by Their (140 fallica)	Tyc Wood			'	Water Wassiangers, Sacramento St.	"	Tye Wood, New Mexico	-
Hits (120 ranked)					Charlie Condon, Georgia	37	Eddie Saldivar, Fresno St.	26
Hits Allowed Per Nine Innings (143 ranked)					RJ Sales, UNCW	1.69	Jack Anker, Fresno St.	5.40
Hits Per Game (130 ranked)					Cam Smith, Florida St.	2.20	Eddie Saldivar, Fresno St.	1.62
Home Runs (113 ranked)	Will Asby	113	1	5	Charlie Condon, Georgia		4 players tied	
Home Runs Per Game (137 ranked)					Grant Knipp, Campbell		Jay Thomason, Air Force	0.33
On Base Percentage (149 ranked)	Tye Wood Khalil Walker	97	1		Charlie Condon, Georgia	0.670	Tye Wood, New Mexico	0.656
	Sean Stephens	140	2	0.508				
Pitching Appearances (46 ranked)					Coby Greiner, Arkansas St.	11	Issac Araiza, San Diego St.	8
, , , , , , , , , , , , , , , , , , ,					A.J. Wilson, Charlotte		Garvey Rumary, San Diego St.	
Runs (132 ranked)	Tye Wood	92	2	20	Sam Antonacci, Coastal Carolina Charlie Condon, Georgia	31	Eddie Saldivar, Fresno St.	22
Runs Batted In (123 ranked)	Will Asby	46	1	23	Will Butcher, Troy		Will Asby, New Mexico	23
Truns Datted III (123 fallked)	Will Asby	40	'	20	Alec Makarewicz, NC State	34		20
Runs Batted In Per Game (146 ranked)	Will Asby	86	2	1.35	Alec Makarewicz, NC State	2.27	Austin Kryszczuk, UNLV	1.40
Runs Per Game (150 ranked)	Tye Wood	77	2		Marshall Toole, Wofford	1.93	Eddie Saldivar, Fresno St.	1.38
	Khalil Walker	102	3	1.29				
Sacrifice Bunts (126 ranked)					Garrison Weiss, Prairie View		Michael McKernan, Fresno St.	3
Sacrifice Bunts Per Game (133 ranked)	Jake Holland	25	1	2	Garrison Weiss, Prairie View		Michael McKernan, Fresno St.	0.21
Sacrifice Flies (98 ranked)	Konner Kinkade	25 98	1 4	2	Marco Dinges, Florida St.	6	Jake Holland, New Mexico	3
			•	_			Alex Pimentel, UNLV	3
Saves (159 ranked)	Brian McBroom	19	1		Charlie Beilenson, Duke	7	Tommy Hopfe, Fresno St.	3
	Wyatt Hardy Justin Still	159 159	4				Brian McBroom, New Mexico	3
Slugging Percentage (249 ranked)	Tye Wood	176	1		Charlie Condon, Georgia	1 308	Tye Wood, New Mexico	0.703
Stolen Bases (125 ranked)	Sean Stephens	56			Marshall Toole, Wofford		Chase Spencer, Air Force	10
(120 1411104)	Tye Wood	79	2 3	7	,		onace openion, 7 iii 1 eree	
Stolen Bases Per Game (150 ranked)	Sean Stephens	53	2	0.57	Marshall Toole, Wofford	1.07	Chase Spencer, Air Force	0.67
Christoput to Mally Batta (4.40	Tye Wood	98	3	0.47		0.00	Mach Deal France C	11
Strikeout-to-Walk Ratio (148 ranked)					4 players tied		Noah Beal, Fresno St.	14.50
Strikeouts (136 ranked) Strikeouts Per Nine Innings (150 ranked)					Riley Huge, Winthrop Hagen Smith, Arkansas		Noah Beal, Fresno St.	11.86
Total Bases (137 ranked)	Will Asby	137	2	Δ1	Charlie Condon, Georgia		Jay Thomason, Air Force	42
Toughest to Strike Out (150 ranked)	Will Asby	83	4		Bruer Webster, Utah		Austin Kryszczuk, UNLV	19.0
			7	,	Logan Haskell, Binghamton	0.0		
Triples (21 ranked)	Sean Stephens	21	4	2	Patrick Clohisy, Saint Louis	5	Robert Hamchuk, San Jose St.	
							Theo Hardy, San Jose St.	3
Triples Per Game (150 ranked)	Sean Stephens	43	4	0.14	Patrick Clohisy, Saint Louis	0.21	Colby Turner, San Diego St. Robert Hamchuk, San Jose St.	
mples rei dame (150 fanked)	Sean Stephens	43	4	0.14	Franck Cionisy, Samt Louis	0.31	Colby Turner, San Diego St.	0.20
Victories (131 ranked)	David Lopez	131	2	2	Matthew Matthijs, North Carolina	7	Jack Anker, Fresno St.	0.2
	Dayne Pengelly	131	2 2	2	· , ,			
WHIP (150 ranked)					Luke Holman, LSU		Jack Anker, Fresno St.	0.72
Walks Allowed Per Nine Innings (149 ranked	d)				4 players tied	0.00	Noah Beal, Fresno St.	0.82

PITCHING GAME LOGS & CAREER HIGHS

	AN MCBROO							YNE PENGEL					
	uts							uts					
DATE			<u>IP</u>	<u>H</u>	R/ER		DATE		RESULT	<u>IP</u>	<u> </u>	R/ER	
2/17	CSU Bakersfie		1.1	0	0/0	2/0	2/18	Minnesota		1.0	5	6/6	1/3
2/23	S. Dakota St.	W (1-0)	2.0	4	2/2	3/0	3/3	Hofstra		4.1	7	4/4	5/2
3/2	Hofstra	ND (L, 15-16)		2	1/1	0/0	3/12	Arizona State	W (2-1)	4.1	3	0/0	5/3
3/4	Hofstra	SV (2)	1.0	0	0/0	1/0	77 5	AVTON BUBGE		-	NDED.	DITCH	
3/9		ND (W, 7-6)		5	4/4	0/1		AXTON PURSE					
3/12	Arizona State	SV (3)	1.0	0	0/0	2/0							
17 00	ETT DUCCELL	LCD LDICII	T	IDED	DITCH	ED		uts				R/ER	
	ETT RUSSELL						2/18	OPPONENT Minnesota	ND (L, 2-11)		<u>Н</u> 0	0/0	2/1
Strikoo	uts	00	South		56 31. 3 5 St 21	22/24)	2/16	S. Dakota St.			3	2/2	3/2
	OPPONENT	RESULT	IP	H	R/ER		3/1	Hofstra	ND (V, 9-6) ND (L, 9-10)		1	0/0	1/2
2/22	S. Dakota St.	ND (L, 5-11)		2	4/2	8/0	3/3	11-6-4	ND (L, 9-10) ND (W, 9-6)		4	2/2	0/3
3/2	Hofstra				7/7	3/3	3/9		ND (W, 31-15)		4	212	0/3
3/9	UNLV	ND (W, 31-15)		7	8/8	2/2	0/0	OINLV	(VV, 31-13)	,			
3/3	OINLV	ND (VV, 31-13)) 3.0	,	0/0	212	34 10	OSH BARNHOU	ISE ID DI	GHT-I	HAND	FD DIT	CHED
17 CR	ISTIAN MOGE	N FR FRIG	нт-ни	ANDE	D PITC	HFR	Innings		3	1 (vs	S Dak	ota St	2/24)
								uts					
	uts						DATE			IP	H	R/ER	
DATE		RESULT	IP	Н			2/16	Oregon St.	ND (L, 15-6)		7	7/7	4/3
2/19	CSU Bakersfie		2.0	2	0/0	0/0	2/24	S. Dakota St.	ND (W 9-8)	3.1	7	4/2	3/1
2/10	OOO Bakershe	/Id VV (1-0)	2.0	_	0/0	0/0	3/1	Hofstra	ND (L, 9-10)		ó	0/0	1/1
19 111	STIN STILL J	ID I FFT-HA	NDF	DIT	HFD		3/2	Hofstra	ND (L, 15-16)	0.2	3	3/3	1/1
						15/22)	3/9	UNLV	W (1-0)	3.2	1	0/0	4/2
Strikeo	uts		.0.0 (a	t Califo	ornia 5/	15/22)	3/12	Arizona State			i	0/0	0/0
	OPPONENT		IP (a	Н	R/ER		0/12	7 ti izona otato	11B (VV, O 1)	0.2		0/0	0/0
2/18		ND (L, 2-11)	3.0	0	0/0	3/2	35 I AI	RTHUR STEINK	AMP ISR II	FFT-	HAND	FD PIT	CHER
2/24	S. Dakota St.			1	0/0	0/0							
3/1	Hofstra	ND (L, 9-10)		1		1/0		uts					
3/2	Hofstra	SV (1)	2.0	0	0/0	4/3	DATE			IP .	H	R/ER	
3/12		ND (W, 6-4)		Ô	1/0	0/1	2/16	Oregon St.	ND (L, 15-6)		1	0/0	1/1
• · · -		(, , , , ,					2/23	S. Dakota St.			4	2/1	1/0
22 BE	N BAKER-LIVIN	IGSTON JR.	RIGHT	-HAN	DED PI	TCHER	3/2	Hofstra	ND (L, 15-16)		4	3/3	0/1
							3/3	Hofstra	ND (W, 11-7)		0	0/0	0/0
	uts						3/5	Texas Tech	L (0-1)	4.0	3	4/3	1/1
	OPPONENT	RESULT		Н	R/ER		3/12	Arizona State	ND (W. 6-4)	1.1	1	0/0	1/1
2/19	CSU Bakersfie	ld ND (W, 6-2)	4.0	3	0/0	5/1			(, ,				
2/24	S. Dakota St.	ND (W, 9-8)	2.0	3	2/2	3/0	38 BI	LAKE LEHMBE	CK FR. RIC	GHT-H	IANDI	ED PIT	CHER
		,					Innings		1	.0 (vs.	Minne	sota 2/1	8/24)
23 JA	REN JACKSO	N SR. LEF	1AH-T	NDED	PITCH	IER	Strikeo	uts		.2 (vs.	Minne	sota 2/1	8/24)
Innings		7.0	(vs. C	SU Pu	eblo 4/	11/23)	DATE			ΙĖ	H	R/ER	K/BB
Strikeou	uts	6 (2x, last vs	South	Dakota	a St. 2/2	22/24)	2/18	Minnesota	ND (L, 2-11)	1.0	3	1/1	2/0
DATE	OPPONENT	RESULT	IP	<u>H</u>	R/ER	K/BB							
2/16	Oregon St.	L (0-1)	3.1	9	8/8	4/3		YAN CASTILLO					
2/22	S. Dakota St.	L (0-2)	4.0	9	7/7	6/0							
3/2	Hofstra	L (0-3)	3.0	3	4/3	2/4		uts					
3/10	UNLV	W (1-3)	3.0	5	1/1	2/0	DATE			<u>IP</u>	<u>H</u>	R/ER	
!-						_	2/18	Minnesota	ND (L, 2-11)		2	4/3	0/2
	AVID LOPEZ						3/5	Texas Tech	ND (L, 8-11)	4.0	4	2/2	2/0
							40 1 14						
	uts							IL BANNISTE					
	OPPONENT	RESULT	<u> </u>	<u>H</u>	R/ER								
2/17	CSU Bakersfie		5.0	4	2/2	2/2		uts OPPONENT					'
2/23	S. Dakota St.			11	7/6	5/2			RESULT	<u>IP</u>	<u>H</u>	R/ER	
3/1	Hofstra	ND (L, 9-10)		5 6	3/2	5/1	2/17	CSU Bakersfiel		2.2	3	1/1	0/0
3/9	UNLV	W (2-0)	7.0	О	2/2	4/2	2/24	S. Dakota St.	W (1-0)	5.0	7 9	2/2	5/2
20 14/	YATT HARDY	LID I DICUT	LIAN	DED	DITCHI	ED	3/2 3/10	Hofstra UNLV	ND (L, 15-16)	5.0	9	5/5	4/3
							3/10	UNLV	ND (W, 6-5)				
	 uts						⊿1 DI	ANE ROMERO) SD DIGU	T_U ^	NDED	DITC	IED
DATE			IP	H	R/ER			ANE ROMERO					
2/19	CSU Bakersfie		3.0	3	2/2	4/0		uts					
2/19	S. Dakota St.			2	0/0	3/0		playing for Sam				10 0 , 2/20	120)
2/2 4 3/1	Hofstra	L (0-1)	0.2	6	6/6	3/0 1/0	vviille	piayiriy iti Salli	1 10031011 31. (2	UZZ, Z	023)		
3/5	Texas Tech	ND (L, 8-11)		4	5/5	1/0	42 I A	NDREW NEIL	ID DICUT	-H A N	DED B	ITCHE	D
5/5	10709 16011	IND (L, 0-11)	1.0	4	3/3	1/3		MDREW NEIL					
								uts					
							DATE	OPPONENT	RESULT	IP.	Н	R/ER	
							3/12	Arizona State	ND (W, 6-4)	0.2	0	3/3	0/3
							- · · - -		(, /		-		

BATTING/FIELDING SEASON & GAME HIGHS

Hits 1	SSENBORN SK.	SHORTSTOP		BY SR. OUTFIELDER	
	'24 SEASON	CAREER		'24 SEASON	CAREER
Dunc		, 3/12)4 (2x, last 3/11/23)	Hits	4 (2x, last vs. UNLV, 3/9)	Same
nui is		3 (2x, last 5/7/22)	Runs	4 (2x, last vs. UNLV, 3/9))	Same
RBIs 3	(vs. Oregon St., 2/16/2	24)3 (4x, last 3/11/23)		9 (vs. UNLV, 3/9)	
		2 (5x, last 4/6/23)	Walks	. 2 (3x, last vs. S. Dakota St. 2	2/24) 2 (3x last 2/24/24)*
		5 (vs. AFA 4/23/23)		3 (4x, last vs. UNLV, 3/10)	
Λασίσ τ α <i>Γ</i>	(V3. C3OD, 2/17))	Λ a si a t a	. 3 (4x, last vs. OINLV, 3/10)	2 (va Can Laga Ct. 5 (0 (22))
ASSISTS 5	(2x, last vs. UNLV, 3/10	0)8 (vs. AFA 3/10/23)	ASSISTS		2 (vs. San Jose St., 5/9/23)
Hit Streak 2	games (2/19-3/9)	8 games (5/2 - 5/14/23)		4 games (2/23 - 3/1)	
On Base Streak 2	games (2/19-3/9)	16 games (3/15 - 4/19/22)	On Base Streak	6 games (2/23 - 3/2)	9 games (3/15 - 4/2/23) ³
	ON SR. SECONI	BASEMAN		RRIS SO. INFIELDER	2
CATEGORY	'24 SEASON	CAREER	CATEGORY	'24 SEASON	CAREER
		3 (5x, last 3/9/24)		. 3 (vs. UNLV, 3/9)	Same
Dunc 3	(ve 1 INI V 3 /Q)	4 (vs. N. Colo., 2/24/23)	Dunc	4 (vs. UNLV, 3/9)	Samo
			DDIa	2 (vs. UNLV, 3/9)	
		4 (2x, last vs. Arizona St., 3/12)	KDIS	. 3 (vs. UNLV, 3/9)	Same
		3 (vs. St. Bona., 3/4/23)		1 (2x, last vs. UNLV 3/9)	
		4 (4x, last 5/12/23)	Putouts	3 (vs. UNLV, 3/10)	Same
Assists 7	(vs. Arizona State 3/12).	7 (2x, last 3/12/24)	Assists	4 (vs. UNLV, 3/9)	Same
		8 games (4/28 - 5/12/23)	Hit Streak	4 games (3/5-3/10)	Same
			On Base Streak	. 4 games (3/5-3/10)	Same
4 TVE WOOD	JR. OUTFIELDE	:D	15 KHALII V	VALKER JR. OUTFIE	II DED
CATECORY	134 CEACON	CADEED	CATECODY	TALKER JK. OUTFIE	LUEK
CATEGORY	'24 SEASON	CAREER	CATEGORY	'24 SEASON	CAREER
		Same		5 (vs. UNLV, 3/9)	Same
Runs 4	(vs. UNLV, 3/9)	Same	Runs	5 (vs. UNLV, 3/9)	Same
		Same		3 (vs. UNLV, 3/9)	
		Same	Malks	3 (vs. Oregon St., 2/16)	Samo
			Putouts	5 (vs. Ofegori 3t., 2/10) 6 (vs. UNLV, 3/10)	
		/24) Same			
		Same			
		/10) Same		10 games (2/22 - present)	
On Base Streak 7	games (3/2 - 3/12)	Same	On Base Streak	10 games (2/22 - present)	Same
8 KONNER KII	NKADE SR. INF	ELD/OUTFIELD	18 JAKE HO	LLAND SR. CATCHE	R
CATEGORY	124 SEASON	CAREER		'24 SEASON	CAREER
	(Fr. last vs. LINII \ 2 \ 2 \ 2 \ 1	2 (7x, last 3/1/24)		3 (vs. UNLV 3/9)	2 /Fy lost 2/0/24
		Same	Runs	2 (3x, last vs. UNLV 3/9)	2 (11x, last 3/9/24)
RBIs 4	(vs. Texas Tech 3/5)	Same	RBIs	5 (vs. Hofstra 3/2)	5 (2x, last vs. Hofstra 3/2)
Walks2	(2x, last vs. Hofstra 3/	2)2 (3x, last 2/24/24)	Walks	1 (vs. CSUB 2/19)	
		4 (5x, last 3/5/24)		. 14 (vs. S. Dakota St. 2/22)	
		8 (vs. TTU, 3/28/23)		2 (vs. Hofstra 3/2)	
		Same 9 games (2x, last 2/19 - 3/2)	On Base Streak	2 games (3x, last 3/2 - 3/3) 5 games (2/16 - 2/24)	10 games
		-			1 · garries
9 JOSH MCAL	ISTER JR. INFIE		24 KYLE SM	ITH SR. CATCHER	
CATEGORY	'24 SEASON	CAREER	CATEGORY	'24 SEASON	CAREER
Hits 3	(vs. Hofstra 3/2)	4 (vs. CSUB 4/11/23)*	Hits	. 5 (vs. UNLV 3/9)	Same
)2 (7x, last 2/16/24)*		4 (vs. UNLV 3/9)	
		Same		7 (vs. Hofstra 3/2)	
Walks	(5x, last vs. Hoistra, 3/3)	3 (vs. Missis. St., 3/3/23)*		2 (2x, last vs. Hofstra 3/2)	
		7 (vs. CSUB, 3/11/23)*		10 (vs. CSUB, 2/19)	
Assists 3	(vs. Minnesota 2/18)	5 (vs. Maryland, 4/14/23)*	Assists	1 (2x, last vs. UNLV 3/9)	2 (5x, last 4/7/23)
Hit Streak 4	games (2/19-24)	5 games (2/18 - 25/23)*	Hit Streak	3 games (2/19 - 2/24)	7 games
		10 games (3/5 - 25/23)*		5 games (2/16 - 2/24)	
	_	_			_
	JNGUIA JR. CA	CAREER CAREER		NSY SO. INFIELDER '24 SEASON	R/OUTFIELDER CAREER
CATEGORY	'24 SEASON		CATEGORY		
		Same		3 (vs. S. Dakota St. 2/24)	
Runs				3 (vs. S. Dakota St. 2/24)	
RBIs			RBIs	2 (vs. S. Dakota St. 2/23)	Same
				3 (vs. Hofstra 3/3)	
Putouts 2	(vs Minnesota 2/18)	Same		3 (vs. UNLV, 3/9)	
. αισαισ	(* 3. IVIII III C30(a, 2/10).				
				4 (vs. S. Dakota St. 2/23)	
HIT STreak				3 games (2/19 - 2/24) 5 games (2/19 - 3/2)	
On Base Streak	HENCI CD I CHIT	HELDER		ENRATH SR. FIRST	BASEMAN CAREER
On Base Streak 11 SEAN STEP		CADEED			
On Base Streak 11 SEAN STEP CATEGORY	'24 SEASON	CAREER	CATEGORY	'24 SEASON	
On Base Streak 11 SEAN STEP CATEGORY Hits	'24 SEASON (2x, last vs. Hofstra, 3/	1)5 (vs. Nevada, 5/7/22)	Hits	3 (vs. Hofstra 3/1)	4 (4x, last 4/8/23)
On Base Streak 11 SEAN STEP CATEGORY Hits	'24 SEASON (2x, last vs. Hofstra, 3/ (3x, last vs. Hofstra 3/	(1)5 (vs. Nevada, 5/7/22) 3)5 (vs. Nevada, 5/7/22)	Hits Runs	3 (vs. Hofstra 3/1) 3 (vs. S. Dakota St. 2/24)	4 (4x, last 4/8/23) 4 (vs. St. Bona., 3/3/23)
On Base Streak 11 SEAN STEP CATEGORY Hits	'24 SEASON (2x, last vs. Hofstra, 3/ (3x, last vs. Hofstra 3/	(1)5 (vs. Nevada, 5/7/22) 3)5 (vs. Nevada, 5/7/22)	Hits Runs	3 (vs. Hofstra 3/1) 3 (vs. S. Dakota St. 2/24)	4 (4x, last 4/8/23 4 (vs. St. Bona., 3/3/23
On Base Streak 11 SEAN STEP CATEGORY Hits	'24 SEASON (2x, last vs. Hofstra, 3/ (3x, last vs. Hofstra 3/ (4x, last vs. Texas Tech 3	(1)	Hits Runs RBIs	3 (vs. Hofstra 3/1) 3 (vs. S. Dakota St. 2/24) 3 (vs. S. Dakota St. 2/23)	4 (4x, last 4/8/23) 4 (vs. St. Bona., 3/3/23) 6 (2x, last 4/6/23)
On Base Streak 11 SEAN STEP CATEGORY Hits	'24 SEASON (2x, last vs. Hofstra, 3/ (3x, last vs. Hofstra 3/ (4x, last vs. Texas Tech 3 (3x, last vs. Hofstra 3/	(1)5 (vs. Nevada, 5/7/22) 3)5 (vs. Nevada, 5/7/22) /5)4 (vs. Nevada, 5/7/22) 2)2 (2x, last 2/19/24)	Hits Runs RBIs Walks	3 (vs. Hofstra 3/1)	4 (4x, last 4/8/23) 4 (vs. St. Bona., 3/3/23) 6 (2x, last 4/6/23) Same
On Base Streak 11 SEAN STEP CATEGORY Hits	'24 SEASON (2x, last vs. Hofstra, 3/ (3x, last vs. Hofstra 3/ (4x, last vs. Texas Tech 3 (3x, last vs. Hofstra 3/ (2x, last vs. Hofstra 3/	(1)	Hits Runs RBIs Walks Putouts	3 (vs. Hofstra 3/1)	4 (4x, last 4/8/23) 4 (vs. St. Bona., 3/3/23) 6 (2x, last 4/6/23) Same 15 (vs. NM St., 3/21/23)
On Base Streak 11 SEAN STEP CATEGORY Hits	'24 SEASON (2x, last vs. Hofstra, 3/ (3x, last vs. Hofstra 3/ (4x, last vs. Texas Tech 3 (3x, last vs. Hofstra 3/ (2x, last vs. Hofstra 3/	(1)	HitsRuns Runs RBIs RBIs Walks Assists Runs RSIS RSIS RSIS RSIS RSIS RSIS RSIS RSI	3 (vs. Hofstra 3/1)	
On Base Streak 11 SEAN STEP CATEGORY Hits	'24 SEASON (2x, last vs. Hofstra, 3/ (3x, last vs. Hofstra 3/ (4x, last vs. Texas Tech 3 (3x, last vs. Hofstra 3/ (2x, last vs. Hofstra 3/ games (2/24 - 3/5)	(1)	HitsRunsRunsRBIs	3 (vs. Hofstra 3/1)	

BATTING/FIELDING SEASON & GAME HIGHS

	/ NEIL JR. INFIELDER/PITCHER '24 SEASON	CAREER
	Z-T SZAGON	
	1 (2x, last vs. S. Dakota St. 2/24)	
Walks		
Assists		
Hit Streak		
On Base Streak		

47 ETHAN	OTT JR. INFIELD	ER/DH
CATEGORY	'24 SEASON	CAREER
Hits	3 (vs. Hofstra 3/2)	4 (4x, last 3/10/23)*
Runs	3 (vs. Hofstra 3/2)	5 (vs. VA Wise, 2/10/23)*
RBIs	3 (vs. Hofstra 3/2)	5 (vs. Clarion, 3/6/22)*
Walks	3 (vs. CSUB 2/19)	4 (vs. Erskine, 4/1/23)*
Putouts	7 (vs. CSUB 2/19)	14 (2x, last 5/20/23)*
Assists	4 (vs. Southern Wesleyan 2/19/22)*
Hit Streak	7 games (2/23 - 3/9)	11 games (3/4 - 4/6/23)*
On Base Streak.	10 games (2/16 - 3/9)	21 games*

2024 BATTING STREAKS

Multiple Hit Games	2	3	4	5+	Total
30 SPENRATH, Reed	6	1	-	-	7
11 STEPHENS, Sean	5	2	-	-	7
15 WALKER, Khalil	5	-	-	1	6
47 OTT, Ethan	4	1	-	-	5
8 KINKADE, Konner	5	-	-	-	5
12 ASBY, Will	1	1	2	-	4
9 MCALISTER, Josh	3	1	-	-	4
18 HOLLAND, Jake	3	1	-	-	4
4 WOOD, Tye	2	1	-	-	3
24 SMITH, Kyle	1	-	1	1	3
3 DIXON, Devon	1	2	-	-	3
14 CARRIS, Akili	1	1	-	-	2
26 MANSY, Luke	-	1	-	-	1
TEAM	37	12	3	2	54

Multiple RBI Games	2	3	4	5+	Total
12 ASBY, Will	2	1	1	1	5
8 KINKADE, Konner	2	1	1	-	4
11 STEPHENS, Sean	4	-	-	-	4
4 WOOD, Tye	2	-	1	-	3
47 OTT, Ethan	2	1	-	-	3
30 SPENRATH, Reed	1	2	-	-	3
15 WALKER, Khalil	1	1	-	-	2
18 HOLLAND, Jake	1	-	-	1	2
14 CARRIS, Akili	1	1	-	-	2
24 SMITH, Kyle	-	-	-	2	2
9 MCALISTER, Josh	-	-	1	-	1
2 WEISSENBORN, Chase	-	1	-	-	1
26 MANSY, Luke	1	-	-	-	1
43 TRUJILLO, Gene	1	-	-	-	1
3 DIXON, Devon	-	-	1	-	1
TEAM	18	8	5	4	35

Hitting Streaks	Longest	Current
30 SPENRATH, Reed	10	2
15 WALKER, Khalil	10	10
47 OTT, Ethan	9	-
11 STEPHENS, Sean	7	7
8 KINKADE, Konner	6	2
3 DIXON, Devon	6	3
4 WOOD, Tye	6	-
9 MCALISTER, Josh	4	2
14 CARRIS, Akili	4	-
12 ASBY, Will	4	-
24 SMITH, Kyle	3	-
26 MANSY, Luke	3	-
43 TRUJILLO, Gene	2	2
2 WEISSENBORN, Chase	2	1
18 HOLLAND, Jake	2	-
10 MUNGUIA, Austin	1	1

Reached Base Streaks	Longest	Current
30 SPENRATH, Reed	17	17
9 MCALISTER, Josh	11	11
11 STEPHENS, Sean	11	11
47 OTT, Ethan	10	-
15 WALKER, Khalil	10	10
3 DIXON, Devon	8	5
8 KINKADE, Konner	7	2
4 WOOD, Tye	7	7
12 ASBY, Will	6	-
18 HOLLAND, Jake	5	-
26 MANSY, Luke	5	2
24 SMITH, Kyle	5	2
14 CARRIS, Akili	4	-
43 TRUJILLO, Gene	2	2
2 WEISSENBORN, Chase	2	1
10 MUNGUIA, Austin	1	1

MOUNTAIN WEST-ONLY STATS

Record: 3-0 Home: 3-0 Away: 0-0 MW: 3-0

Player	avg	gp-gs	ab	r	h	2b	3b	hr	rbi	tb	slg%	bb	hp	so g	jdp	ob%	sf	sh	sb-att	ро	а	e fld%
24 SMITH, Kyle	.714	1-1	7	4	5	0	0	1	6	8	1.143	0	0	0	0	.714	0	0	1-1	4	1	0 1.000
8 KINKADE, Konner	.667	2-1	3	3	2	0	0	0	2	2	.667	0	2	0	0	.800	0	0	0-0	1	2	1 .750
15 WALKER, Khalil	.643	3-3	14	7	9	2	0	0	4	11	.786	2	0	1	0	.647	1	0	0-0	9	0	0 1.000
4 WOOD, Tye	.600	3-3	10	6	6	3	0	0	4	9	.900	5	2	1	0	.765	0	0	0-0	5	0	0 1.000
14 CARRIS, Akili	.545	3-3	11	5	6	1	0	0	6	7	.636	2	0	0	1	.571	1	1	0-0	7	7	0 1.000
18 HOLLAND, Jake	.375	2-2	8	2	3	2	0	0	1	5	.625	0	0	3	0	.333	1	0	0-0	6	1	0 1.000
3 DIXON, Devon	.364	3-3	11	4	4	0	0	0	3	4	.364	4	0	3	0	.533	0	0	0-0	4	8	0 1.000
12 ASBY, Will	.333	3-3	15	5	5	3	0	1	9	11	.733	1	1	1	0	.412	0	0	0-0	7	0	0 1.000
47 OTT, Ethan	.333	3-3	12	4	4	1	0	1	2	8	.667	2	1	2	0	.467	0	0	0-0	0	0	0 .000
30 SPENRATH, Reed	.267	3-3	15	2	4	0	0	1	3	7	.467	2	0	3	0	.353	0	0	1-1	33	0	0 1.000
2 WEISSENBORN, Chase	.143	2-2	7	0	1	0	0	0	0	1	.143	0	0	0	0	.143	0	0	0-0	0	10	0 1.000
43 TRUJILLO, Gene	1.000	1-0	1	1	1	0	0	0	1	1	1.000	0	0	0	0	.500	1	0	0-0	0	0	0 .000
10 MUNGUIA, Austin	1.000	1-0	1	0	1	0	0	0	0	1	1.000	0	0	0	0	1.000	0	0	0-0	2	0	0 1.000
26 MANSY, Luke	.000	1-0	2	1	0	0	0	0	0	0	.000	1	0	0	0	.333	0	0	0-0	3	2	0 1.000
11 STEPHENS, Sean	.000	1-0	0	0	0	0	0	0	0	0	.000	0	0	0	0	.000	0	0	0-0	0	0	0 .000
Totals	.436	3	117	44	51	12	0	4	41	75	.641	19	6	14	1	.521	4	1	2-2	81	35	1 .991
Opponents	.336	3	116	26	39	8	1	1	26	52	.448	12	3	16	2	.406	2	2	0-0	72	24	4 .960

LOB - Team (31), Opp (28). DPs turned - Team (2), Opp (2). Picked off - WOOD, T. 1, WALKER, K. 1.

(MW games only Sorted by Earned run avg)

Player	era	w-l	арр д	s	сg	sho	sv	ip	h	r	er	bb	so	2b	3b	hr I	b/avg	wp	hp	bk s	sfa s	sha_
34 BARNHOUSE, Josh	0.00	1-0	1	0	0	0/0	0	3.2	1	0	0	2	4	0	0	0	.091	0	0	0	0	0
27 LOPEZ, David	2.57	1-0	1	1	0	0/0	0	7.0	6	2	2	2	4	1	0	0	.240	0	0	0	0	1
23 JACKSON, Jaren	3.00	1-0	1	0	0	0/0	0	3.0	5	1	1	0	2	0	0	0	.357	0	0	0	0	0
40 BANNISTER, Wil	6.00	0-0	1	1	0	0/0	0	6.0	10	4	4	2	1	2	0	0	.370	1	1	0	0	1
6 MCBROOM, Brian	18.00	0-0	1	0	0	0/0	0	2.0	5	4	4	1	0	1	0	0	.500	0	1	1	1	0
33 PURSER, Daxton	23.14	0-0	1	1	0	0/0	0	2.1	5	7	6	3	3	2	0	0	.385	1	1	0	0	0
13 RUSSELL, Brett	24.00	0-0	1	0	0	0/0	0	3.0	7	8	8	2	2	2	1	1	.438	3	0	0	1_	0
Totals	8.33	3-0	3	3	0	0/0	0	27.0	39	26	25	12	16	8	1	1	.336	5	3	1	2	2
Opponents	15.38	0-3	3	3	0	0/0	0	24.0	51	44	41	19	14	12	0	4	.436	1	6	0	4	1

Pickoffs - Team (0), Opp (2).

2024 SEASON / CAREER STATS COMPARISON

	SEASON													CAREER												
Player	Avg	G-GS	AB	R	Н	2B	3B	HR	RBI	BBH	Hbp	SO	Sb-Att	Avg	G-GS	AB	R	Н	2B	3B	HR	RBI	BBH	lbp	SO	Sb-Att_
4 WOOD, Tye	.432	15-13	37	20	16	4	0	2	11	17	7	10	7-8	.432	15-13	37	20	16	4	0	2	11	17	7	10	7-8
11 STEPHENS, Sean	.400	14-13	50	10	20	1	2	0	8	10	1	6	8-11	.324	88-48	225	52	73	10	3	4	30	27	4	47	18-24
15 WALKER, Khalil	.400	14-12	50	18	20	3	0	0	9	14	0	8	1-3	.400	14-12	50	18	20	3	0	0	9	14	0	8	1-3
24 SMITH, Kyle	.389	10-8	36	13	14	4	0	2	15	6	2	8	1-2	.302	70-38	169	40	51	10	5	10	46	28	12	36	3-4
8 KINKADE, Konner	.350	15-10	40	10	14	2	0	0	15	7	3	9	0-0	.302	50-20	96	23	29	6	0	2	27	22	4	17	0-0
47 OTT, Ethan	.349	11-11	43	9	15	4	0	2	12	7	2	15	0-0	.349	11-11	43	9	15	4	0	2	12	7	2	15	0-0
30 SPENRATH, Reed	.313	17-16	64	14	20	6	1	2	11	16	1	17	1-1	.319	67-66	254	68	81	17	5	21	76	50	2	87	4-4
18 HOLLAND, Jake	.308	11-10	39	8	12	5	0	4	12	1	1	10	0-0	.328	52-44	189	37	62	12	1	16	51	9	2	42	0-0
12 ASBY, Will	.297	17-15	64	16	19	7	0	5	23	9	3	6	0-0	.297	17-15	64	16	19	7	0	5	23	9	3	6	0-0
9 MCALISTER, Josh	.295	12-11	44	9	13	2	1	1	7	5	1	10	3-3	.295	12-11	44	9	13	2	1	1	7	5	1	10	3-3
3 DIXON, Devon	.276	16-16	58	14	16	3	0	1	9	10	1	16	0-0	.275	65-61	222	52	61	13	0	7	36	26	3	45	2-3
10 MUNGUIA, Austin	1.000	2-0	1	0	1	0	0	0	0	0	0	0	0-0	1.000	2-0	1	0	1	0	0	0	0	0	0	0	0-0
43 TRUJILLO, Gene	.500	4-0	4	2	2	0	0	1	3	0	0	2	0-0	.500	4-0	4	2	2	0	0	1	3	0	0	2	0-0
14 CARRIS, Akili	.350	5-5	20	6	7	2	0	0	7	2	0	6	0-0	.296	13-5	27	8	8	2	0	0	7	2	1	8	0-0
26 MANSY, Luke	.222	11-6	27	8	6	1	0	0	3	10	0	4	0-0	.222	11-6	27	8	6	1	0	0	3	10	0	4	0-0
2 WEISSENBORN, Chase	.174	7-7	23	0	4	3	0	0	3	0	0	7	0-0	.268	131-124	433	80	116	26	4	1	56	44	9	102	7-10
48 NEIL, Andrew	.000	2-0	0	2	0	0	0	0	0	0	0	0	0-0	.000	2-0	0	2	0	0	0	0	0	0	0	0	0-0
Totals	.332	17-17	600	159	199	47	4	20	148	114	22	134	21-28													
Opponents	.329	17-17	626	143	206	50	7	21	132	74	22	126	23-27													

														•												
								(All gar	nes So	rted by	/ Earne	d run	avg)												
							SEAS				•			0′					С	AREE	R					
Player	ERA	W-L	App	GS	CG	Sho	Sv	IΡ	Н	R	ER	BB	SO	ERA	W-L	App	GS (CG	Sho	Sv	IΡ	Н	R	ER	BB	SO
27 LOPEZ, David	4.98	2-0	4	4	0	0	0	21.2	26	14	12	7	16	4.98	2-0	4	4	0	0	0	21.2	26	14	12	7	16
40 BANNISTER, Wil	5.79	1-0	4	3	0	0	0	18.2	29	12	12	7	10	7.65	2-3	20	4	0	0	1	37.2	60	33	32	15	21
19 STILL, Justin	0.00	1-0	5	0	0	0	1	7.0	4	2	0	7	7	7.41	2-5	35	5	0	0	1	58.1	74	56	48	41	60
17 MOGEN, Cristian	0.00	1-0	1	0	0	0	0	2.0	2	0	0	0	0	0.00	1-0	1	0	0	0	0	2.0	2	0	0	0	0
22 BAKER-LIVINGSTON,B	3.00	0-0	2	2	0	0	0	6.0	6	2	2	1	8	8.89	2-5	24	8	0	0	0	52.2	87	53	52	22	36
35 STEINKAMP, Arthur	6.10	0-1	6	0	0	0	0	10.1	13	9	7	4	4	6.10	1-2	38	0	0	0	0	51.2	65	47	35	12	28
33 PURSER, Daxton	6.92	0-0	5	2	0	0	0	13.0	13	11	10	11	9	6.92	0-0	5	2	0	0	0	13.0	13	11	10	11	9
6 MCBROOM, Brian	7.56	1-0	6	0	0	0	3	8.1	11	7	7	1	8	6.03	7-4	48	0	0	0	9	88.0	110	69	59	22	75
34 BARNHOUSE, Josh	8.76	1-0	6	0	0	0	0	12.1	19	14	12	8	13	8.76	1-0	6	0	0	0	0	12.1	19	14	12	8	13
38 LEHMBECK, Blake	9.00	0-0	1	0	0	0	0	1.0	3	1	1	0	2	9.00	0-0	1	0	0	0	0	1.0	3	1	1	0	2
31 PENGELLY, Dayne	9.31	2-1	3	1	0	0	0	9.2	15	10	10	8	11	9.31	2-1	3	1	0	0	0	9.2	15	10	10	8	11
39 CASTILLO, Ryan	10.38	0-0	2	0	0	0	0	4.1	6	6	5	2	2	10.38	0-0	2	0	0	0	0	4.1	6	6	5	2	2
13 RUSSELL, Brett	11.77	1-0	3	1	0	0	0	13.0	17	19	17	5	13	9.85	2-7	23	15	0	0	0	77.2	140	100	85	38	66
23 JACKSON, Jaren	12.83	1-3	4	2	0	0	0	13.1	27	20	19	7	14	8.69	4-5	16	10	0	0	1	58.0	88	58	56	19	46
29 HARDY, Wyatt	17.55	0-1	4	1	0	0	1	6.2	15	13	13	3	9	17.55	0-1	4	1	0	0	1	6.2	15	13	13	3	9
48 NEIL, Andrew	40.50	0-0	1	1	0	0	0	0.2	0	3	3	3	0	40.50	0-0	1	1	0	0	0	0.2	0	3	3	3	0
Totals	7.91	11-6	17	17	0	0	5	148.0	206	143	130	74	126													
Opponents	9.11	6-11	17	17	0	0	3	140.1	199	159	142	114	134													

2024 SEASON / CAREER FIELDING COMPARISON

	I				SEASC	N				- 1					CAREE	R				
Player	CH	PO	Α	Ε	Fld%	SBA	CSB	SBA%	PB	CI	Ch	PO	Α	Ε	Fld%	SBA	CSB	SBA%	PB	CI
11 STEPHENS, Sean	27	27	0	0	1.000	0	0		0	0	135	130	2	3	.978	0	0		0	0
12 ASBY, Will	21	21	0	0	1.000	0	0		0	0	21	21	0	0	1.000	0	0		0	0
26 MANSY, Luke	17	7	10	0	1.000	0	0		0	0	17	7	10	0	1.000	0	0		0	0
14 CARRIS, Akili	15	7	8	0	1.000	0	0		0	0	22	9	12	1	.955	0	0		0	0
27 LOPEZ, David	8	1	7	0	1.000	5	0	1.000	0	0	8	1	7	0	1.000	5	0	1.000	0	0
47 OTT, Ethan	7	7	0	0	1.000	0	0		0	0	7	7	0	0	1.000	0	0		0	0
10 MUNGUIA, Austin	4	4	0	0	1.000	0	0		0	0	4	4	0	0	1.000	0	0		0	0
23 JACKSON, Jaren	2	0	2	0	1.000	1	1	.500	0	0	6	0	6	0	1.000	9	1	.900	0	0
43 TRUJILLO, Gene	1	1	0	0	1.000	0	0		0	0	1	1	0	0	1.000	0	0		0	0
22 BAKER-LIVINGSTON,B	1	0	1	0	1.000	0	0		0	0	13	3	10	0	1.000	2	1	.667	0	0
33 PURSER, Daxton	1	0	1	0	1.000	1	2	.333	0	0	1	0	1	0	1.000	1	2	.333	0	0
31 PENGELLY, Dayne	1	0	1	0	1.000	2	0	1.000	0	0	1	0	1	0	1.000	2	0	1.000	0	0
29 HARDY, Wyatt	1	1	0	0	1.000	1	0	1.000	0	0	1	1	0	0	1.000	1	0	1.000	0	0
48 NEIL, Andrew	1	1	0	0	1.000	1	0	1.000	0	0	1	1	0	0	1.000	1	0	1.000	0	0
19 STILL, Justin	1	1	0	0	1.000	1	0	1.000	0	0	13	3	9	1	.923	5	3	.625	0	0
18 HOLLAND, Jake	74	67	6	1	.986	10	3	.769	2	0	319	285	31	3	.991	35	9	.795	2	0
30 SPENRATH, Reed	147	135	10	2	.986	0	0		0	0	525	493	28	4	.992	0	0		0	0
24 SMITH, Kyle	56	53	2	1	.982	13	0	1.000	0	0	228	204	22	2	.991	21	10	.677	2	0
3 DIXON, Dévon	73	22	49	2	.973	0	0		0	0	277	91	178	8	.971	0	0		0	0
15 WALKER, Khalil	33	32	0	1	.970	0	0		0	0	33	32	0	1	.970	0	0		0	0
2 WEISSENBORN, Chase	30	10	19	1	.967	0	0		0	0	561	169	367	25	.955	0	0		0	0
9 MCALISTER, Josh	17	3	13	1	.941	0	0		0	0	17	3	13	1	.941	0	0		0	0
8 KINKADE, Konner	47	19	25	3	.936	0	0		0	0	119	49	63	7	.941	0	0		0	0
4 WOOD, Tye	26	22	1	3	.885	0	0		0	0	26	22	1	3	.885	0	0		0	0
34 BARNHOUSE, Josh	4	1	2	1	.750	2	1	.667	0	0	4	1	2	1	.750	2	1	.667	0	0
13 RUSSELL, Brett	3	1	1	1	.667	4	0	1.000	0	0	18	5	10	3	.833	17	1	.944	0	0
35 STEINKAMP, Arthur	4	1	1	2	.500	3	0	1.000	0	0	19	5	12	2	.895	4	0	1.000	0	0
40 BANNISTER, Wil	2	0	1	1	.500	2	0	1.000	0	0	6	1	3	2	.667	2	0	1.000	0	0
17 MOGEN, Cristian	0	0	0	0	.000	0	0		0	0	0	0	0	0	.000	0	0		0	0
39 CASTILLO, Ryan	0	0	0	0	.000	0	0		0	0	0	0	0	0	.000	0	0		0	0
38 LEHMBECK, Blake	0	0	0	0	.000	0	0		0	0	0	0	0	0	.000	0	0		0	0
6 MCBROOM, Brian	0	0	0	0	.000	0	0		0	0	13	6	6	1	.923	3	4	.429	0	0
Totals	624	444	160	20	.968	23	4	.852	2	0										
Opponents	582	421	138	23	.960	21	7	.750	2	0										

2024 SITUATIONAL HITTING ANALYSIS

			vs left		\	s right		w/r	unners	w/l	oases	empty	w/b	ases	loaded		as le	eadoff	fly	gnd	fly/
Player	h	ab	avg	h	ab	avg	h	ab	avg	h	ab	avg	h	ab	avg	rch	ops	pct	out	out	gnd
12 ASBY, Will	2	11	.182	17	48	.354	12	39	.308	7	20	.350	3	7	.429	5	13	.385	22	13	1.7
14 CARRIS, Akili	2	3	.667	5	13	.385	4	7	.571	3	9	.333	0	0		1	6	.167	5	2	2.5
3 DIXON, Devon	3	9	.333	12	46	.261	8	34	.235	7	21	.333	0	2	.000	3	8	.375	7	18	0.4
18 HOLLAND, Jake	2	7	.286	10	32	.313	5	19	.263	7	20	.350	0	2	.000	3	8	.375	12	8	1.5
8 KINKADE, Konner	3	9	.333	11	31	.355	10	24	.417	4	16	.250	1	2	.500	3	8	.375	13	6	2.2
26 MANSY, Luke	1	4	.250	5	23	.217	3	14	.214	3	13	.231	0	2	.000	2	7	.286	7	10	0.7
9 MCALISTER, Josh	3	9	.333	10	35	.286	7	26	.269	6	18	.333	0	5	.000	9	16	.563	10	11	0.9
10 MUNGUIA, Austin	0	0		1	1	1.000	1	1	1.000	0	0		0	0		0	0		0	0	0.0
47 OTT, Ethan	2	7	.286	13	36	.361	10	28	.357	5	15	.333	0	2	.000	2	4	.500	7	5	1.4
24 SMITH, Kyle	3	7	.429	11	26	.423	12	24	.500	2	9	.222	2	6	.333	3	7	.429	7	6	1.2
30 SPENRATH, Reed	2	10	.200	16	50	.320	8	31	.258	10	29	.345	1	4	.250	5	17	.294	16	8	2.0
11 STEPHENS, Sean	6	11	.545	13	34	.382	10	23	.435	9	22	.409	0	1	.000	7	17	.412	5	15	0.3
43 TRUJILLO, Gene	1	2	.500	1	2	.500	2	4	.500	0	0		0	0		0	0		1	0	99.9
15 WALKER, Khalil	4	8	.500	14	37	.378	9	23	.391	9	22	.409	0	1	.000	9	15	.600	8	11	0.7
2 WEISSENBORN, Cha	2	3	.667	1	16	.063	2	10	.200	1	9	.111	1	2	.500	1	2	.500	6	5	1.2
4 WOOD, Tve	4	6	.667	12	30	.400	12	23	.522	4	13	.308	1	2	.500	4	6	.667	5	6	0.8
Totals	40	106	.377	152	460	.330	115		.348	77	236	.326	9	38	.237	57	134	.425	131	124	1.1
Opponents		173	.324	145		.344	103		.323		275	.356	8	30	.267		152	.428	140	137	1.0
-			1															1			
					w/r	unners	w/ru	nner	on 3rd			- 1		S	uccess	2-	rnrs				
									OII OI G			- 1		0	ucccss	_	11113				
	р	inch	hitting	in	scori	ng pos			T 2 out		with	2 outs			unners	out	adv	rnrs	rch	rch	
Player	h	ab	avg	h	ab	avg	rbi	and L ops	T 2 out pct	h	ab	avg	adv	adv r ops	unners pct	out rbi	adv w/out	lob	err	fc	kl
12 ASBY, Will	h 1	ab 2	J	h 11	ab 31	avg .355	rbi 8	and L ops 11	T 2 out pct . 727	4	ab 15	avg .267	adv 27	adv r ops 46	unners pct .587	out rbi 4	adv w/out	lob 16	err 2	fc 1	0
12 ASBY, Will 14 CARRIS, Akili	1 0	2 0	avg	11 4	31 6	.355 .667	rbi	and Lops 11 5	T 2 out pct .727 .800	4	ab 15 4	.267 .750	27 7	adv r ops 46 10	unners pct .587 .700	out rbi 4 2	adv w/out 8 2	16 2	err 2 0	fc 1 1	0 2
12 ASBY, Will 14 CARRIS, Akili 3 DIXON, Devon	1 0 0	2 0 0	.500	11 4 6	31 6 26	.355 .667 .231	rbi 8 4 2	ops 11 5 5	T 2 out pct .727 .800 .400	4 3 4	15 4 17	.267 .750 .235	27 7 19	adv r ops 46 10 39	unners pct .587 .700 .487	out rbi 4 2 2	adv w/out 8 2 8	16 2 17	2 0 0	fc 1 1 1	0 2 8
12 ASBY, Will 14 CARRIS, Akili 3 DIXON, Devon 18 HOLLAND, Jake	1 0 0 0	2 0 0 1	.500	11 4	31 6 26 11	.355 .667 .231 .273	rbi 8 4	ops 11 5 5 6	T 2 out pct .727 .800 .400 .500	4 3 4 2	15 4 17 9	.267 .750 .235 .222	27 7 19 10	adv r ops 46 10 39 23	nners pct .587 .700 .487 .435	out rbi 4 2	adv w/out 8 2 8 5	16 2 17 5	err 2 0 0	fc 1 1 1 1	0 2 8 1
12 ASBY, Will 14 CARRIS, Akili 3 DIXON, Devon 18 HOLLAND, Jake 8 KINKADE, Konner	1 0 0 0	2 0 0 1	.500 .000	11 4 6 3 7	31 6 26 11 19	.355 .667 .231 .273	7bi 8 4 2 3 9	ops 11 5 5 6 10	7 2 out pct .727 .800 .400 .500 .900	4 3 4 2 6	15 4 17 9	.267 .750 .235 .222 .500	27 7 19 10 21	adv r ops 46 10 39 23 31	.587 .700 .487 .435 .677	out rbi 4 2 2 3 5	adv w/out 8 2 8 5 7	16 2 17 5 5	2 0 0 0	fc 1 1 1 1	0 2 8 1 3
12 ASBY, Will 14 CARRIS, Akili 3 DIXON, Devon 18 HOLLAND, Jake 8 KINKADE, Konner 26 MANSY, Luke	1 0 0 0 0	2 0 0 1 0 3	.500 .000	11 4 6 3	31 6 26 11 19	.355 .667 .231 .273 .368 .091	8 4 2 3 9 2	ops 11 5 5 6 10 3	7 2 out pct .727 .800 .400 .500 .900 .667	4 3 4 2 6 2	15 4 17 9 12 10	.267 .750 .235 .222 .500 .200	27 7 19 10 21 8	adv r ops 46 10 39 23 31 16	.587 .700 .487 .435 .677	out rbi 4 2 2 3 5	adv w/out 8 2 8 5 7 5	16 2 17 5 5 12	err 2 0 0	fc 1 1 1 1 1	0 2 8 1 3 0
12 ASBY, Will 14 CARRIS, Akili 3 DIXON, Devon 18 HOLLAND, Jake 8 KINKADE, Konner 26 MANSY, Luke 9 MCALISTER, Josh	1 0 0 0 0 1	2 0 0 1 0 3 0	.500 .000	11 4 6 3 7 1 5	31 6 26 11 19	.355 .667 .231 .273 .368 .091 .278	7bi 8 4 2 3 9	ops 11 5 5 6 10 3	7 2 out pct .727 .800 .400 .500 .900	4 3 4 2 6 2 3	15 4 17 9	.267 .750 .235 .222 .500 .200 .188	27 7 19 10 21 8 12	adv r ops 46 10 39 23 31 16 28	.587 .700 .487 .435 .677 .500 .429	out rbi 4 2 2 3 5 1 3	adv w/out 8 2 8 5 7 5 6	16 2 17 5 5	err 2 0 0 0 0 0 1 1 1	fc 1 1 1 1 1 1 1	0 2 8 1 3 0 2
12 ASBY, Will 14 CARRIS, Akili 3 DIXON, Devon 18 HOLLAND, Jake 8 KINKADE, Konner 26 MANSY, Luke	1 0 0 0 0	2 0 0 1 0 3	.500 .000 .333	11 4 6 3 7	31 6 26 11 19	.355 .667 .231 .273 .368 .091	8 4 2 3 9 2	ops 11 5 5 6 10 3	7 2 out pct .727 .800 .400 .500 .900 .667 .667	4 3 4 2 6 2	15 4 17 9 12 10	.267 .750 .235 .222 .500 .200	27 7 19 10 21 8	adv r ops 46 10 39 23 31 16 28 1	.587 .700 .487 .435 .677	out rbi 4 2 2 3 5	adv w/out 8 2 8 5 7 5	16 2 17 5 5 12 23 0	2 0 0 0 0	fc 1 1 1 1 1	0 2 8 1 3 0 2
12 ASBY, Will 14 CARRIS, Akili 3 DIXON, Devon 18 HOLLAND, Jake 8 KINKADE, Konner 26 MANSY, Luke 9 MCALISTER, Josh	1 0 0 0 0 1	2 0 0 1 0 3 0	.500 .000 .333	11 4 6 3 7 1 5	31 6 26 11 19 11 18	.355 .667 .231 .273 .368 .091 .278 1.000 .143	8 4 2 3 9 2 2	ops 11 5 5 6 10 3	7 2 out pct .727 .800 .400 .500 .900 .667 .667	4 3 4 2 6 2 3	15 4 17 9 12 10 16 1	267 .750 .235 .222 .500 .200 .188 1.000 .214	27 7 19 10 21 8 12 1 21	adv r ops 46 10 39 23 31 16 28	unners pct .587 .700 .487 .435 .677 .500 .429 1.000 .656	out rbi 4 2 2 3 5 1 3	adv w/out 8 2 8 5 7 5 6	16 2 17 5 5 12 23	err 2 0 0 0 0 0 1 1 1	fc 1 1 1 1 1 1 1	0 2 8 1 3 0 2 0 3
12 ASBY, Will 14 CARRIS, Akili 3 DIXON, Devon 18 HOLLAND, Jake 8 KINKADE, Konner 26 MANSY, Luke 9 MCALISTER, Josh 10 MUNGUIA, Austin	1 0 0 0 0 1 0	2 0 0 1 0 3 0	.500 .000 .333 	11 4 6 3 7 1 5	31 6 26 11 19 11 18 1 14	.355 .667 .231 .273 .368 .091 .278 1.000	8 4 2 3 9 2 2 0	ops 11 5 6 10 3 3	7 2 out pct .727 .800 .400 .500 .900 .667 .667	4 3 4 2 6 2 3 1	15 4 17 9 12 10 16 1	.267 .750 .235 .222 .500 .200 .188 1.000	27 7 19 10 21 8 12	adv r ops 46 10 39 23 31 16 28 1	unners pct .587 .700 .487 .435 .677 .500 .429 1.000	out rbi 4 2 2 3 5 1 3 0	adv w/out 8 2 8 5 7 5 6 0	16 2 17 5 5 12 23 0	err 2 0 0 0 0 1 1	fc 1 1 1 1 1 1 1 1 0	0 2 8 1 3 0 2
12 ASBY, Will 14 CARRIS, Akili 3 DIXON, Devon 18 HOLLAND, Jake 8 KINKADE, Konner 26 MANSY, Luke 9 MCALISTER, Josh 10 MUNGUIA, Austin 47 OTT, Ethan	h 1 0 0 0 0 1 0 0	2 0 0 1 0 3 0 0	.500 .000 .333 	h 11 4 6 3 7 1 5 1 2	31 6 26 11 19 11 18 1 14 17 22	355 .667 .231 .273 .368 .091 .278 1.000 .143 .412 .273	8 4 2 3 9 2 2 0 5	ops 11 5 6 10 3 0 6	7 2 out pct 727 .800 .400 .500 .900 .667 .667833	4 3 4 2 6 2 3 1 3	15 4 17 9 12 10 16 1 14 14	267 .750 .235 .222 .500 .200 .188 1.000 .214	27 7 19 10 21 8 12 1 21 18 14	adv r ops 46 10 39 23 31 16 28 1 32 29 33	unners pct .587 .700 .487 .435 .677 .500 .429 1.000 .656	out rbi 4 2 2 3 5 1 3 0 2	adv w/out 8 2 8 5 7 5 6 0 9	16 2 17 5 5 12 23 0	err 2 0 0 0 0 1 1 1 0 2	fc 1 1 1 1 1 1 1 0	0 2 8 1 3 0 2 0 3
12 ASBY, Will 14 CARRIS, Akili 3 DIXON, Devon 18 HOLLAND, Jake 8 KINKADE, Konner 26 MANSY, Luke 9 MCALISTER, Josh 10 MUNGUIA, Austin 47 OTT, Ethan 24 SMITH, Kyle	h 1 0 0 0 0 1 0 0 0 1 1	2 0 0 1 0 3 0 0 0	.500 .000 .333 .500	11 4 6 3 7 1 5 1 2 7	31 6 26 11 19 11 18 1 14 17	355 .667 .231 .273 .368 .091 .278 1.000 .143 .412	8 4 2 3 9 2 2 0 5 3	ops 11 5 5 6 10 3 3 0 6 4	7 2 out pct 727 .800 .400 .500 .900 .667833 .750	4 3 4 2 6 2 3 1 3 4	15 4 17 9 12 10 16 1 14 14	avg .267 .750 .235 .222 .500 .200 .188 1.000 .214	27 7 19 10 21 8 12 1 21 18	adv r ops 46 10 39 23 31 16 28 1 32 29	unners pct .587 .700 .487 .435 .677 .500 .429 1.000 .656 .621	out rbi 4 2 3 5 1 3 0 2 7	adv w/out 8 2 8 5 7 5 6 0 9	16 2 17 5 5 12 23 0 10 21	err 2 0 0 0 0 1 1 1 0 2	fc 1 1 1 1 1 1 1 1 0 1 2	0 2 8 1 3 0 2 0 3 3
12 ASBY, Will 14 CARRIS, Akili 3 DIXON, Devon 18 HOLLAND, Jake 8 KINKADE, Konner 26 MANSY, Luke 9 MCALISTER, Josh 10 MUNGUIA, Austin 47 OTT, Ethan 24 SMITH, Kyle 30 SPENRATH, Reed	h 1 0 0 0 0 1 0 0 0	2 0 0 1 0 3 0 0 0 2	333500 .500 .000 .000	h 11 4 6 3 7 1 5 1 2 7 6	31 6 26 11 19 11 18 1 14 17 22	355 .667 .231 .273 .368 .091 .278 1.000 .143 .412 .273	8 4 2 3 9 2 2 0 5 3 5	ops 11 5 5 6 10 3 3 0 6 4 9	T 2 out pct .727 .800 .400 .500 .900 .667 .667833 .750 .556	4 3 4 2 6 2 3 1 3 4 6	15 4 17 9 12 10 16 1 14 14	avg .267 .750 .235 .222 .500 .200 .188 1.000 .214 .286 .375	27 7 19 10 21 8 12 1 21 18 14	adv r ops 46 10 39 23 31 16 28 1 32 29 33	unners pct .587 .700 .487 .435 .677 .500 .429 1.000 .656 .621 .424	out rbi 4 2 2 3 5 1 3 0 2 7 0	adv w/out 8 2 8 5 7 5 6 0 9	16 2 17 5 5 12 23 0 10 21	err 2 0 0 0 0 0 1 1 0 2 0 1	fc 1 1 1 1 1 1 1 0 1 2 0	0 2 8 1 3 0 2 0 3 3 3
12 ASBY, Will 14 CARRIS, Akili 3 DIXON, Devon 18 HOLLAND, Jake 8 KINKADE, Konner 26 MANSY, Luke 9 MCALISTER, Josh 10 MUNGUIA, Austin 47 OTT, Ethan 24 SMITH, Kyle 30 SPENRATH, Reed 11 STEPHENS, Sean	h 1 0 0 0 0 1 0 0 0 1 0 0	2 0 0 1 0 3 0 0 0 2 1	.500 .000 .333 .500 .000	11 4 6 3 7 1 5 1 2 7 6 7	31 6 26 11 19 11 18 1 14 17 22 19	355 .667 .231 .273 .368 .091 .278 1.000 .143 .412 .273 .368	8 4 2 3 9 2 2 0 5 3 5	11 5 5 6 10 3 3 0 6 4 9 2	T 2 out pct .727 .800 .400 .500 .900 .667 .667833 .750 .556 1.000	4 3 4 2 6 2 3 1 3 4 6 8	15 4 17 9 12 10 16 1 14 14 16 17	267 .750 .235 .222 .500 .200 .188 1.000 .214 .286 .375 .471	27 7 19 10 21 8 12 1 21 18 14 23	adv r ops 46 10 39 23 31 16 28 1 32 29 33 29	unners pct .587 .700 .487 .435 .677 .500 .429 1.000 .656 .621 .424 .793	out rbi 4 2 2 3 3 5 1 3 0 2 7 0 6	adv w/out 8 2 8 5 7 5 6 0 9 0 5	16 2 17 5 5 12 23 0 10 21 15 5	err 2 0 0 0 0 0 1 1 0 2 0 1 2	fc 1 1 1 1 1 1 1 0 1 2 0 4	0 2 8 1 3 0 2 0 3 3 2
12 ASBY, Will 14 CARRIS, Akili 3 DIXON, Devon 18 HOLLAND, Jake 8 KINKADE, Konner 26 MANSY, Luke 9 MCALISTER, Josh 10 MUNGUIA, Austin 47 OTT, Ethan 24 SMITH, Kyle 30 SPENRATH, Reed 11 STEPHENS, Sean 43 TRUJILLO, Gene	1 0 0 0 0 1 0 0 0 1 0 0 0 0 0 0 0 0 0 0	ab 2 0 0 1 1 0 3 3 0 0 0 2 1 1 0 4	.500 .000 .333 .500 .000 .500	11 4 6 3 7 1 5 1 2 7 6 7	31 6 26 11 19 11 18 1 14 17 22 19 2	355 .667 .231 .273 .368 .091 .278 1.000 .143 .412 .273 .368 .000	8 4 2 3 9 2 2 0 5 3 5 2	ops 111 5 5 6 10 3 3 0 6 4 9 2 2 2	T 2 out pct .727 .800 .400 .500 .900 .667 .667833 .750 .556 1.000 .500	4 3 4 2 6 2 3 1 3 4 6 8 0	15 4 17 9 12 10 16 1 14 14 16 17	267 .750 .235 .222 .500 .200 .188 1.000 .214 .286 .375 .471	27 7 19 10 21 8 12 1 21 18 14 23 3	adv r ops 46 10 39 23 31 16 28 1 32 29 33 29 5	unners pct .587 .700 .487 .435 .677 .500 .429 1.000 .656 .621 .424 .793 .600	out rbi 4 2 2 3 5 1 3 0 2 7 0 6 0	adv w/out 8 2 8 5 7 5 6 0 9 0 5 2 2	16 2 17 5 5 12 23 0 10 21 15 5	err 2 0 0 0 0 1 1 1 0 2 0 1 2	fc 1 1 1 1 1 1 1 0 1 2 0 4 0	0 2 8 1 3 0 2 0 3 3 2 1 2
12 ASBY, Will 14 CARRIS, Akili 3 DIXON, Devon 18 HOLLAND, Jake 8 KINKADE, Konner 26 MANSY, Luke 9 MCALISTER, Josh 10 MUNGUIA, Austin 47 OTT, Ethan 24 SMITH, Kyle 30 SPENRATH, Reed 11 STEPHENS, Sean 43 TRUJILLO, Gene 15 WALKER, Khalil	1 0 0 0 0 1 0 0 0 1 0 0 0 0 0 0 0 0 0 0	ab 2 0 0 1 0 3 0 0 0 0 2 1 0 0 4 0 0	.500 .500 .000 .333 	11 4 6 3 7 1 5 1 2 7 6 7 0 9	31 6 26 11 19 11 18 1 17 22 19 2 18	355 .667 .231 .273 .368 .091 .278 1.000 .143 .412 .273 .368 .000 .500	8 4 2 3 9 2 2 0 5 3 5 2 1 4	ops 11 5 5 6 10 3 3 0 6 4 9 2 2 4	T 2 out pct .727 .800 .400 .500 .900 .667 .667833 .750 .556 1.000 .500 1.000	4 3 4 2 6 2 3 1 3 4 6 8 0 7 2	15 4 17 9 12 10 16 1 14 14 16 17 1 16 7	267 .750 .235 .222 .500 .200 .188 1.000 .214 .286 .375 .471 .000 .438	adv 27 7 19 10 21 8 12 1 21 18 14 23 3 20 2	adv r ops 46 10 39 23 31 16 28 1 32 29 33 29 5	unners pct .587 .700 .487 .435 .677 .500 .429 1.000 .656 .621 .424 .793 .600 .690	out rbi 4 2 2 3 5 1 3 0 2 7 0 6 0 4	adv w/out 8 2 8 5 7 5 6 0 9 0 5 2 2 2 5	16 2 17 5 5 12 23 0 10 21 15 5 2	err 2 0 0 0 1 1 1 0 2 0 1 2 0	fc 1 1 1 1 1 1 1 1 0 1 2 0 4 0 1 1 0 0 0	0 2 8 1 3 0 2 0 3 3 2 1 2 2 2 3 2
12 ASBY, Will 14 CARRIS, Akili 3 DIXON, Devon 18 HOLLAND, Jake 8 KINKADE, Konner 26 MANSY, Luke 9 MCALISTER, Josh 10 MUNGUIA, Austin 47 OTT, Ethan 24 SMITH, Kyle 30 SPENRATH, Reed 11 STEPHENS, Sean 43 TRUJILLO, Gene 15 WALKER, Khalil 2 WEISSENBORN, Cha	1 0 0 0 0 1 0 0 0 1 0 0 0 0 0 0 0 0 0 0	ab 2 0 0 0 1 0 0 0 0 0 0 0 0 0 0 0 0 0 0 0	.500 .500 .000 .333 	11 4 6 3 7 1 5 1 2 7 6 7 0 9	31 6 26 11 19 11 18 1 17 22 19 2 18 5	355 .667 .231 .273 .368 .091 .278 1.000 .143 .412 .273 .368 .000 .500	8 4 2 3 9 2 2 0 5 3 5 2 1 4 0	nnd L ops 11 5 6 10 3 3 0 6 4 9 2 2 4 1	T 2 out pct .727 .800 .400 .500 .900 .667 .667833 .750 .556 1.000 .500 1.000	4 3 4 2 6 2 3 1 3 4 6 8 0 7	15 4 17 9 12 10 16 1 14 14 16 17 1 16 7	267 .750 .235 .222 .500 .200 .188 1.000 .214 .286 .375 .471 .000 .438 .286	adv 27 7 19 10 21 8 12 1 21 18 14 23 3 20 2	adv r ops 46 10 39 23 31 16 28 1 32 29 5 29 10 29	unners pct .587 .700 .487 .435 .677 .500 .429 1.000 .656 .621 .424 .793 .600 .690 .200	out rbi de rbi d	adv w/out 8 2 8 5 7 5 6 0 9 0 5 2 2 2 5	16 2 17 5 5 12 23 0 10 21 15 5 2	err 2 0 0 0 0 1 1 1 0 2 0 1 2 0 0	fc 1 1 1 1 1 1 1 1 0 4 0 4 0	0 2 8 1 3 0 2 0 3 3 2 1 2 2 2 3

1 T.L.	T. 1 ' T.	T : : T		1
 		/// // /	4 · - 1 ·	
/	,,,,,,	ME-B		

Date	Opponent	h/ab	Left	Right	Runners	Empty	Loaded	2-outs	RBI-op	Leadoff	LT 2out	LOB
Feb 16	vs Oregon State	10-38	3-6	7-32	6-22	4-16	1-1	4-14	2-13	1-9	0-0	12
Feb 17	vs CSU Bakersfield	5-29	0-0	5-29	1-8	4-21	0-0	3-11	1-2	2-8	0-0	4
Feb 18	vs Minnesota	4-32	1-13	3-19	2-16	2-16	0-1	2-11	2-8	3-9	0-1	10
Feb 19	vs CSU Bakersfield	9-29	3-9	6-20	5-21	4-8	1-4	2-7	3-13	5-8	4-7	11
Feb 22	SOUTH DAKOTA STATE	8-35	4-16	4-19	3-13	5-22	0-2	6-15	2-9	1-9	2-3	9
Feb 23	SOUTH DAKOTA STATE	16-41	3-3	13-38	10-26	6-15	1-4	4-12	7-22	5-9	8-8	13
Feb 24	SOUTH DAKOTA STATE	12-35	0-0	12-35	7-25	5-10	0-1	1-8	5-15	6-9	4-6	8
Feb 24	SOUTH DAKOTA STATE	15-29	2-6	13-23	11-23	4-6	1-4	4-8	9-20	5-7	3-4	8
Mar 01	HOFSTRA	14-40	0-0	14-40	7-23	7-17	0-1	7-16	6-22	5-9	3-5	12
Mar 02	HOFSTRA	10-37	3-10	7-27	8-27	2-10	1-5	5-13	4-18	5-10	4-7	14
Mar 02	HOFSTRA	14-31	0-0	14-31	7-16	7-15	0-0	2-8	4-12	3-6	2-2	5
Mar 03	HOFSTRA	12-33	6-11	6-22	6-19	6-14	1-6	1-8	2-11	4-8	3-5	8
Mar 05	TEXAS TECH	12-40	9-21	3-19	7-21	5-19	0-1	6-16	7-19	1-9	1-3	12
*Mar 09	UNLV	14-38	0-0	14-38	7-21	7-17	0-3	5-13	4-16	3-8	3-5	12
*Mar 09	UNLV	29-50	6-11	23-39	24-38	5-12	3-5	8-16	17-29	4-8	13-16	16
*Mar 10	UNLV	8-29	0-0	8-29	4-11	4-18	0-0	4-12	3-6	4-8	2-2	3
Totals		192-566	40-106	152-460	115-330	77-236	9-38	64-188	78-235	57-134	52-74	157
		.339	.377	.330	.348	.326	.237	.340	.332	.425	.703	

2024 SITUATIONAL PITCHING ANALYSIS

	I		vs left		vs right	l	w/rur	ners	w/h	ases	empty		VS	eadoff	1	with 1	2 outs	fly	and	fly/	
Player	h	ab	avg	h ab	0	h		avg	h	ab	avg	rch	ops .	pct	h		avg	out	J	٠.	gdp
22 BAKER-LIVINGSTON	3	8	.375	3 13		3	12	.250	3	9	.333	2	7	.286			.000	4	4	1.0	2
40 BANNISTER, Wil	14	37	.378	15 45		14	46	.304	15	36	.417	8	23	.348		28	.393	29	16	1.8	1
34 BARNHOUSE, Josh	7	20	.350	11 30	.367	12	28	.429	6	22	.273	6	12	.500	5	16	.313	9	10	0.9	2
39 CASTILLO, Ryan	2	8	.250	4 10	.400	3	9	.333	3	9	.333	3	5	.600	0	5	.000	6	4	1.5	1
29 HARDY, Wyatt	5	14	.357	10 21	.476	8	16	.500	7	19	.368	2	8	.250	7	13	.538	5	6	8.0	0
23 JACKSON, Jaren	12	23	.522	15 41	.366	10	29	.345	17	35	.486	9	16	.563	6	19	.316	13	11	1.2	1
38 LEHMBECK, Blake	2	2	1.000	1 4	.250	2	5	.400	1	1	1.000	1	1	1.000	1	2	.500	0	1	0.0	0
27 LOPEZ, David	10	37	.270	16 50	.320	14	42	.333	12	45	.267	7	24	.292	4	23	.174	18	28	0.6	2
6 MCBROOM, Brian	6	15	.400	5 17	.294	5	17	.294	6	15	.400	3	6	.500	1	9	.111	12	4	3.0	0
17 MOGEN, Cristian	1	2	.500	1 6	.167	0	5	.000	2	3	.667	1	2	.500	0	2	.000	3	3	1.0	0
31 PENGELLY, Dayne	5	11	.455	7 16	.438	7	19	.368	5	8	.625	3	6	.500	1	6	.167	3	6	0.5	0
33 PURSER, Daxton	6	18	.333	7 31	.226	7	27	.259	6	22	.273	8	17	.471	3	14	.214	16	10	1.6	2
13 RUSSELL, Brett	7	19	.368	10 36	.278	11	26	.423	6	29	.207	6	13	.462	4	15	.267	8	16	0.5	2
35 STEINKAMP, Arthur	5	12	.417	7 27	.259	5	23	.217	7	16	.438	4	8	.500	3	13	.231	11	12	0.9	1
19 STILL, Justin	0	6	.000	4 15		2		.133	2	6	.333	2	4	.500			.286	3		0.5	2
Totals	85	232	.366	116 362			319	.323	98 2	275	.356	65	152	.428		176	.273	140	137	1.0	16
Opponents	75	225	.333	117 341	.343	115	330	.348	77 2	236	.326	57	134	.425	64	188	.340	131	124	1.1	8
			·					-			•				-						
Player	арр	gs	ip/app		*r/g	*er/g	*bb/g	*S0/		/bb	*2b/g	*3b/g		nr/g	*fo/g	*go/g	*bf/g			p	oct
22 BAKER-LIVINGSTON	2	2	3.00		3.00	3.00	1.50			8.0	1.50	0.00			6.00	6.00	37.50		0		
40 BANNISTER, Wil	4	3	4.67		5.79	5.79	3.38			1.4	2.41	0.96			3.98	7.71	44.36		2	1.00	
34 BARNHOUSE, Josh	5	0	2.33		10.80	9.26	6.17		-	1.6	4.63	0.00			6.94	7.71	45.51	_	3	.66	67
39 CASTILLO, Ryan	2	0	2.17		12.46	10.38	4.15	4.1	-	1.0	4.15	4.15	-		2.46	8.31	45.69		0		
29 HARDY, Wyatt	4	1	1.67	20.25	17.55	17.55	4.05			3.0	2.70	0.00			6.75	8.10	51.30		1	1.00	
23 JACKSON, Jaren	4	2	3.33		13.50	12.83	4.72	9.4		2.0	4.05	0.00			8.78	7.43	51.98		2	.50	00
38 LEHMBECK, Blake	1	0	1.00		9.00	9.00	0.00	18.0		9.0	18.00	0.00	-	.00	0.00	9.00	54.00		0		
27 LOPEZ, David	4	4	5.42		5.82	4.98	2.91	6.6		2.3	2.49	0.00	-	.42	7.48	11.63	41.12		5	1.00	00
6 MCBROOM, Brian	5	0	1.47		8.59	8.59	1.23	7.3		6.0	2.45	0.00			4.73	4.91	42.95	-	0		
17 MOGEN, Cristian	1	0	2.00		0.00	0.00	0.00	0.0		0.0	4.50	0.00			3.50	13.50	36.00		0		
31 PENGELLY, Dayne	2	1	2.67		16.88	16.88	8.44			1.2	3.38	1.69			5.06	10.12	62.44		1	1.00	
33 PURSER, Daxton	5	2	2.60		7.62	6.92	7.62			0.8	2.77	0.00	-		1.08	6.92	42.92	1	3		33
13 RUSSELL, Brett	3	1	4.33		13.15	11.77	3.46			2.6	4.15	0.69			5.54	11.08	42.92		4	1.00	
35 STEINKAMP, Arthur	5	0	1.80		9.00	7.00	3.00	3.0		1.0	5.00	1.00			1.00	12.00	45.00		3	1.00	
19 STILL, Justin	4	0	1.50		1.50	0.00	9.00			1.2	0.00	0.00			4.50	9.00	42.00		1	1.00	
Totals	16	16	8.69		9.00	8.22	4.27	7.6	-	1.8	3.24	0.45			9.06	8.87	45.00	1 -	25		40
Opponents	16	16	8.21	13.16	10.48	9.32	7.54	8.2	2	1.1	3.15	0.27	1	.23	8.98	8.50	48.72	18	24	.75	50

^{* =} average based on 9-inning game

$\overline{}$	$\overline{}$	$\overline{}$			_		$\overline{}$		_			
	I , la	, al I	7 I 7	11			111	E-R	<i>I I -</i>			
			111			пп	'			ПІ	,,,,	
 			,,,,			• • • •				' I . I	'	44

		Total	VS	VS	With	Bases	Bases	With	With	Reach as	3rd and	
Date	Opponent	h/ab	Left	Right	Runners	Empty	Loaded	2-outs	RBI-op	Leadoff	LT 2out	LOB
Feb 16	vs Oregon State	10-38	3-6	7-32	6-22	4-16	1-1	4-14	2-13	1-9	0-0	12
Feb 17	vs CSU Bakersfield	5-29	0-0	5-29	1-8	4-21	0-0	3-11	1-2	2-8	0-0	4
Feb 18	vs Minnesota	4-32	1-13	3-19	2-16	2-16	0-1	2-11	2-8	3-9	0-1	10
Feb 19	vs CSU Bakersfield	9-29	3-9	6-20	5-21	4-8	1-4	2-7	3-13	5-8	4-7	11
Feb 22	SOUTH DAKOTA STATE	8-35	4-16	4-19	3-13	5-22	0-2	6-15	2-9	1-9	2-3	9
Feb 23	SOUTH DAKOTA STATE	16-41	3-3	13-38	10-26	6-15	1-4	4-12	7-22	5-9	8-8	13
Feb 24	SOUTH DAKOTA STATE	12-35	0-0	12-35	7-25	5-10	0-1	1-8	5-15	6-9	4-6	8
Feb 24	SOUTH DAKOTA STATE	15-29	2-6	13-23	11-23	4-6	1-4	4-8	9-20	5-7	3-4	8
Mar 01	HOFSTRA	14-40	0-0	14-40	7-23	7-17	0-1	7-16	6-22	5-9	3-5	12
Mar 02	HOFSTRA	10-37	3-10	7-27	8-27	2-10	1-5	5-13	4-18	5-10	4-7	14
Mar 02	HOFSTRA	14-31	0-0	14-31	7-16	7-15	0-0	2-8	4-12	3-6	2-2	5
Mar 03	HOFSTRA	12-33	6-11	6-22	6-19	6-14	1-6	1-8	2-11	4-8	3-5	8
Mar 05	TEXAS TECH	12-40	9-21	3-19	7-21	5-19	0-1	6-16	7-19	1-9	1-3	12
*Mar 09	UNLV	14-38	0-0	14-38	7-21	7-17	0-3	5-13	4-16	3-8	3-5	12
*Mar 09	UNLV	29-50	6-11	23-39	24-38	5-12	3-5	8-16	17-29	4-8	13-16	16
*Mar 10	UNLV	8-29	0-0	8-29	4-11	4-18	0-0	4-12	3-6	4-8	2-2	3
Mar 12	at Arizona State	7-34	6-21	1-13	3-16	4-18	0-0	2-11	2-10	3-9	1-1	6
Totals		199-600	46-127	153-473	118-346	81-254	9-38	66-199	80-245	60-143	53-75	163
		.332	.362	.323	.341	.319	.237	.332	.327	.420	.707	

2024 NEW MEXICO GAMES SUMMARY

Score by in New Mexico Opponents	nings	1 15 26	2 20 17	3 19 11	4 21 20	5 16 19	6 25 17	7 19 9	8 16 14	9 7 8	EX 1 2		otal 159 143
	Non-Co Hom Awa Neu Da Nigh vs Lef	Overa nferend nferend e game y game utral si y game t game t starte	all ce ce es te es es es	11- 3- 8- 1- 2- 9- 2-	0 6 4 0 2 5 1				After	t 7 le t t	railir tie eadir railir tie	ng ed ng ng ed ng	9-2 2-4 0-0 8-1 1-4 0-1 8-0 1-5 0-1
	2-Ru 5+Ru	n game n game n game n game	es es es	10- 5- 1- 2- 0-	2 0 3				Hit 0 h 1 . 2+ h	hon	าe rเ	ın	3-3 2-3 6-0
		Shutou	ts	0- 0-			Op	pone 	ent 0 h 1	hon	e rur ne ru + HF	ın	5-2 5-1 1-3
		3-5 rur 6-9 rur .0+ rur	ns ns	1- 6- 4-	3					1	erro . erro erro	or	5-1 3-2 3-3
C	pponent 1	3-5 rur 6-9 rur	าร าร	2- 3- 4- 2-	0 0				. mad	1	err	or	3-1 4-2 4-3
	ored in 1: Opp. score Sco Opp. sco	ed in 1 ores fir	st st	4- 4- 5- 6-	6 0		(O Out-	ut-hit hit by Hit	opp	onei onei e tie	nţ	7-2 4-4 0-0
Record whe Runs 0 W-L 0-0	en team s 1 0-0	scores 2 0-1	3 0-0		4 -0	5 0-1		5 -1	7 1-0		8 -1	9 2-1	10+ 4-1
Record whe Runs 0 W-L 0-0	en oppon 1 0-0	ent sc 2 2-0	ores: 3 1-0	4	4 -0	5 1-0		5 -0	7 1-0		8 -0	9 0-0	10+ 2-6
Record whe Inn. 1 W-L 3-0	2	3	4 5-0		5 -2	6 9-2		7 -1	8 8-0				
Record whe Inn. 1 W-L 3-6	2	3	•• 4 3-5		5 -4	6 2-4	-	7 -4	8 1-5				
Record whe Inn. 1 W-L 5-0	n tied af 2 2-0	ter: 3 2-1	4 3-1		5 -0	6 0-0		7 -1	8 0-1				
Current winn Longest winr Longest losin	ing strea	k: 4											
Home attend Away attenda Total attenda	ance: 6	954 (5 da	tes a	vg =	: 13	90)						

2024 NEW MEXICO LINE SCORES

```
Feb 24, 2024 at Albuquerque, N.M.
Score by Innings
South Dakota State 0 0 1 0 1 0 0 - 2 9 0
New Mexico
                   2 2 2 1 3 1 2- 13 15
WP-BANNISTER, Wil (1-0) LP-Will Kent (0-1) T-2:03 A-413
HR SODAK - Thatcher Kozal (2)
HR UNM - ASBY, Will (3), TRUJILLO, Gene (1)
Mar 01, 2024 at Albuquerque, N.M.
Score by Innings
                   2 1 0 0 0 0 0 7 0 - 10 13 0
Hofstra
New Mexico
                   1 1 0 0 0 3 1 2 1-
                                           9 14 2
WP-Kelleher, Danny (2-0) LP-HARDY, Wyatt (0-1) T-3:24 A-423
HR UNM - ASBY, Will (4)
Mar 02, 2024 at Albuquerque, N.M.
Score by Innings
                1 2 3 4 5
Hofstra
                   1 1 0 3 0 3 3 3 0 2 - 16 22 3
New Mexico
                  0 1 2 0 4 2 2 3 0 1 - 15 10
WP-Hunter, Russell (1-0) Save-Henry, Cade(1) LP-JACKSON, Jaren (0-3) T-4:03 A-503
HR HOFSTRA - Rosso, Santino (4), McCoy, Alex (2)
HR UNM - SMITH, Kyle (1)
Mar 02, 2024 at Albuquerque, N.M.
Score by Innings
                  1 2 3 4 5
                   4 1 1 0 1 0 0 - 7 10
New Mexico
                   2 0 2 0 4 3 X - 11 14 3
WP-RUSSELL, Brett (1-0) Save-STILL, Justin(1) LP-Martinez, Carlos (1-1) T-2:14 A-503 A-503 rlos
HR HOFSTRA - Harrington, Steve (1)
HR UNM - OTT, Ethan (1), HOLLAND, Jake 2 (3), WOOD, Tye (1)
Mar 03, 2024 at Albuquerque, N.M.
Score by Innings
                   0 0 0 2 1 1 1 1 0 - 6 11 1
New Mexico
                  0 2 0 5 2 0 0 0 X- 9 12 1
WP-PENGELLY, Dayne (1-1) Save-MCBROOM, Brian(2) LP-Haggerty, Matt (0-1) T-2:30 A-473 A-473 tt
HR UNM - HOLLAND, Jake (4), WOOD, Tye (2)
Mar 05, 2024 at Albuquerque, N.M.
Score by Innings
                  1 2 3 4 5
                   5 2 0 0 0 4 0 0 0 - 11 11 2
Texas Tech
                   0 4 3 0 1 0 0 0 0 - 8 12 2
New Mexico
WP-Petty, Zane (1-0) Save-Parish, Trendan(1) LP-STEINKAMP, Arthur (0-1) T-3:01 A-545 A-545 rthur
HR TTU - Kash, Gavin (5)
Mar 09, 2024 at Albuquerque, N.M.
Score by Innings
                  1 2 3 4 5 6 7 8 9
UNLV
                   1 0 0 1 0 0 0 0 4-
                                            6 11
                   0 1 0 0 0 4 2 0 X - 7 14 0
New Mexico
WP-LOPEZ, David (2-0) LP-Cates, Austin (2-2) T-2:20 A-0
HR UNM - OTT, Ethan (2)
Mar 09, 2024 at Albuquerque, N.M.
Score by Innings
                   1 2 3 4 5
                                  7 8 9
UNLV
                  3 0 4 2 1 5 0 0 0 - 15 13
                                                   3
New Mexico
                  9 4 7 2 0 4 2 3 X - 31 29
WP-BARNHOUSE, Josh (1-0) LP-Roblez, Albert (1-2) T-3:20 A-545
HR UNLV - O'Sullivan, Brendan (2)
HR UNM - ASBY, Will (5), SMITH, Kyle (2)
Mar 10, 2024 at Albuquerque, N.M.
Score by Innings
                  0 1 1 2 0 0 0 1 0 - 0 2 0 0 0 3 0 1 X -
UNLV
                                            5 15
                                             6 8 0
New Mexico
WP-JACKSON, Jaren (1-3) LP-Gonzalez, Jesus (0-1) T-2:10 A-465
HR UNM - SPENRATH, Reed (1)
Mar 12, 2024 at Phoenix, Ariz.
Score by Innings
New Mexico
                  0 0 0 3 0 3 0 0 0 - 6 7 3
                  3 0 0 0 0 0 0 1 0-
                                            4
Arizona State
WP-PENGELLY, Dayne (2-1) Save-MCBROOM, Brian(3) LP-Fitzpatrick (0-1) T-3:00 A-2691
HR UNM - SPENRATH, Reed (2), DIXON, Devon (1)
```

2024 BATTING LEADERS

Hitting minimums - 1 Games 1 AB 2.0 AB/Game 1 TPA 2.0 TPA/Game Pitching minimums - 1 Games 1.0 IP/Game

		_			
Batting avg		Slugging pct		On base pct	
1. 4 WOOD, Tye	.432	1. 18 HOLLAND, Jake	.744	1. 4 WOOD, Tye	.656
2. 15 WALKER, Khalil	.400	2. 4 WOOD, Tye	.703	2. 15 WALKER, Khalil	.523
11 STEPHENS, Sean	.400	3. 24 SMITH, Kyle	.667	3. 11 STEPHENS, Sean	.508
4. 24 SMITH, Kyle	.389	4. 12 ASBY, Will	.641	4. 24 SMITH, Kyle	.500
8 KINKADE, Konner	.350	5. 47 OTT, Ethan	.581	8 KINKADE, Konner	.462
Runs scored		Hits		Runs batted in	
 4 WOOD, Tye 	20	1. 30 SPENRATH, Reed	20	1. 12 ASBY, Will	23
2. 15 WALKER, Khalil	18	15 WALKER, Khalil	20	2. 24 SMITH, Kyle	15
3. 12 ASBY, Will	16	11 STEPHENS, Sean	20	8 KINKADE, Konner	15
4. 3 DIXON, Devon	14	4. 12 ASBY, Will	19	4. 18 HOLLAND, Jake	12
30 SPENRATH, Reed	14	5. 2 tied at	16	47 OTT, Ethan	12
Doubles		Triples		Home runs	
1. 12 ASBY, Will	7	1. 11 STEPHENS, Sean	2	1. 12 ASBY, Will	5 4 2
2. 30 SPENRATH, Reed	6	2. 30 SPENRATH, Reed	1	2. 18 HOLLAND, Jake	1
					4
3. 18 HOLLAND, Jake	5	9 MCALISTER, Josh	1	3. 4 tied at	2
4. 3 tied at	4				
Total bases		Walks		Hit by pitch	
1. 12 ASBY, Will	41	1. 4 WOOD, Tye	17	1. 4 WOOD, Tye	7
					,
2. 30 SPENRATH, Reed	34	2. 30 SPENRATH, Reed	16	8 KINKADE, Konner	3
3. 18 HOLLAND, Jake	29	15 WALKER, Khalil	14	12 ASBY, Will	3
4. 4 WOOD, Tye	26	4. 3 tied at	10	4. 24 SMITH, Kyle	3 3 2 2
5. 2 tied at	25			47 OTT, Ethan	2
				,,	
Sac bunts		Sac flies		Stolen bases	
	-		2		0
1. 3 DIXON, Devon	1	1. 18 HOLLAND, Jake	3	1. 11 STEPHENS, Sean	8
9 MCALISTER, Josh	1	8 KINKADE, Konner	2	2. 4 WOOD, Tye	7
26 MANSY, Luke	1	3. 5 tied at	1	9 MCALISTER, Josh	3
14 CARRIS, Akili	1			4. 3 tied at	1
,					
Caught stealing		Stool attempts		Stolon base not	
Caught stealing	2	Steal attempts		Stolen base pct	1 000
1. 11 STEPHENS, Sean	3	1. 11 STEPHENS, Sean	11	1. 30 SPENRATH, Reed	1.000
2. 15 WALKER, Khalil	2	2. 4 WOOD, Tye	8	9 MCALISTER, Josh	1.000
3. 24 SMITH, Kyle	1	9 MCALISTER, Josh	3	3. 4 WOOD, Tye	.875
4 WOOD, Tye	1	15 WALKER, Khalil	3	4. 11 STEPHENS, Sean	.727
		5. 24 SMITH, Kyle	2	5. 24 SMITH, Kyle	.500
		3. 21 Shirm, Ryle	_	3. 21 31 II 11, Kyle	.500
Strikeouts		Grounded into DP		Total plate appearance	-
			2	Total plate appearance	
 30 SPENRATH, Reed 	17	 3 DIXON, Devon 	2	 30 SPENRATH, Reed 	81
3 DIXON, Devon	16	18 HOLLAND, Jake	2	2. 12 ASBY, Will	77
3. 47 OTT, Ethan	15	24 SMITH, Kyle	2	3. 3 DIXON, Devon	70
4. 3 tied at	10	4. 3 tied at	1	4. 15 WALKER, Khalil	65
			=	5. 2 tied at	61
				3. Z tied dtiiiiii	01
At hata		Campo played		Cama starts	
At bats	C 4	Games played		Game starts	1.0
1. 30 SPENRATH, Reed	64	1. 30 SPENRATH, Reed	17	1. 3 DIXON, Devon	16
12 ASBY, Will	64	12 ASBY, Will	17	30 SPENRATH, Reed	16
3. 3 DIXON, Devon	58	3. 3 DIXON, Devon	16	3. 12 ASBY, Will	15
4. 11 STEPHENS, Sean	50	4. 4 WOOD, Tye	15	4. 4 WOOD, Tye	13
15 WALKER, Khalil	50	8 KINKADE, Konner	15	11 STEPHENS, Sean	13
20	50	5	-5		-5
Games as sub					
Games as sub	_				
1. 26 MANSY, Luke	5				
8 KINKADE, Konner	5				
43 TRUJILLO, Gene	4				
4. 6 tied at	2				

4. 6 tied at....

2024 PITCHING LEADERS

Hitting minimums - 1 Games 1 AB 2.0 AB/Game 1 TPA 2.0 TPA/Game Pitching minimums - 1 Games 1.0 IP/Game

Earned run avg		Opposing bat avg		Won-loss pct	
1. 27 LOPEZ, David 2. 40 BANNISTER, Wil	4.98 5.79	1. 27 LOPEZ, David 2. 40 BANNISTER, Wil	.299 .354	1. 27 LOPEZ, David 40 BANNISTER, Wil	1.000 1.000
Wins		Losses		Saves	2
 27 LOPEZ, David 31 PENGELLY, Dayne 7 tied at 	2 2 1	 23 JACKSON, Jaren 29 HARDY, Wyatt 35 STEINKAMP, Arthur PENGELLY, Dayne 	3 1 1 1	 6 MCBROOM, Brian 19 STILL, Justin 29 HARDY, Wyatt 	3 1 1
Innings pitched		Batters struck out		Appearances	
1. 27 LOPEZ, David 2. 40 BANNISTER, Wil	21.2 18.2	 27 LOPEZ, David 23 JACKSON, Jaren 34 BARNHOUSE, Josh 13 RUSSELL, Brett 31 PENGELLY, Dayne 	16 14 13 13 11	1. 34 BARNHOUSE, Josh 6 MCBROOM, Brian 35 STEINKAMP, Arthur 4. 19 STILL, Justin 33 PURSER, Daxton	6 6 5 5
Games started		Games finished		Games in relief	
 27 LOPEZ, David 40 BANNISTER, Wil 22 BAKER-LIVINGSTON,Ben JACKSON, Jaren PURSER, Daxton 	4 3 2 2 2	 6 MCBROOM, Brian 35 STEINKAMP, Arthur 19 STILL, Justin 29 HARDY, Wyatt 34 BARNHOUSE, Josh 	6 2 2 2 2	 34 BARNHOUSE, Josh 35 STEINKAMP, Arthur 6 MCBROOM, Brian 19 STILL, Justin 2 tied at 	6 6 5 3
Wild pitches		Balks		Hit batters	
 31 PENGELLY, Dayne 13 RUSSELL, Brett 48 NEIL, Andrew 39 PURSER, Daxton 40 BANNISTER, Wil 	4 4 2 2 2	 6 MCBROOM, Brian 31 PENGELLY, Dayne 	1	 31 PENGELLY, Dayne 23 JACKSON, Jaren 5 tied at 	4 3 2
Intentional BB allowed		Runners picked off		Batters SO out looking	
		1. 34 BARNHOUSE, Josh 13 RUSSELL, Brett	1 1	 23 JACKSON, Jaren 13 RUSSELL, Brett 33 PURSER, Daxton LOPEZ, David BARNHOUSE, Josh 	8 6 4 4 4
Sac bunts allowed		Sac flies allowed		Hits allowed	
 27 LOPEZ, David 23 JACKSON, Jaren 40 BANNISTER, Wil 	3 1 1	1. 23 JACKSON, Jaren 2. 7 tied at	2	1. 27 LOPEZ, David 2. 40 BANNISTER, Wil	26 29
Runs allowed		Earned runs allowed		Walks allowed	
1. 40 BANNISTER, Wil 2. 27 LOPEZ, David	12 14	1. 40 BANNISTER, Wil 27 LOPEZ, David	12 12	1. 27 LOPEZ, David 40 BANNISTER, Wil	7
Doubles allowed		Triples allowed		Home runs allowed	
1. 40 BANNISTER, Wil	5	1. 27 LOPEZ, David	0	1. 27 LOPEZ, David	1
2. 27 LOPEZ, David	6	2. 40 BANNISTER, Wil	2	2. 40 BANNISTER, Wil	2

2024 FIELDING LEADERS

Fielding pct 1. 11 STEPHENS, Sean 12 ASBY, Will 26 MANSY, Luke 14 CARRIS, Akili 47 OTT, Ethan	1.000 1.000 1.000 1.000 1.000	Chances 1. 30 SPENRATH, Reed 147 2. 18 HOLLAND, Jake 74 3. 3 DIXON, Devon 73 4. 24 SMITH, Kyle 56 5. 8 KINKADE, Konner 47
Assists		Errors
 3 DIXON, Devon 8 KINKADE, Konner 2 WEISSENBORN, Chase 9 MCALISTER, Josh 2 tied at 	49 25 19 13 10	1. 8 KINKADE, Konner 3 4 WOOD, Tye 3
Stolen bases against		Caught stealing by
1. 24 SMITH, Kyle 2. 18 HOLLAND, Jake 3. 27 LOPEZ, David 4. 13 RUSSELL, Brett 5. 35 STEINKAMP, Arthur	13 10 5 4 3	1. 18 HOLLAND, Jake 3 2. 33 PURSER, Daxton 2 3. 23 JACKSON, Jaren 1 34 BARNHOUSE, Josh 1
Passed balls		Catchers interference
1. 18 HOLLAND, Jake	2	

147 74 73 56
47
3
2 2
2
3 2 1 1

Putouts	
 30 SPENRATH, Reed 18 HOLLAND, Jake 24 SMITH, Kyle 15 WALKER, Khalil 11 STEPHENS, Sean 	135 67 53 32 27
Fielding double plays	
1. 30 SPENRATH, Reed 2. 3 DIXON, Devon 3. 8 KINKADE, Konner 4. 2 WEISSENBORN, Chase 5. 2 tied at	18 13 8 7 2
Steal attempts against	
1. 18 HOLLAND, Jake 24 SMITH, Kyle 3. 27 LOPEZ, David 4. 13 RUSSELL, Brett 5. 3 tied at	13 13 5 4 3

2024 STARTERS BY POSITION / LINEUP

Starting Lineup By Position (Team W-L record when starter))		Starting Lineup By Lineup Spot (Team W-L record when starter)			30 SPENRATH, Reed 24 SMITH, Kyle	1 1	(1-0) (1-0)
PITCHER: 27 LOPEZ, David	4	(3-1)	LEADOFF: 15 WALKER, Khalil	8	(5-3)	8TH SPOT: 3 DIXON, Devon 14 CARRIS, Akili	10 3	(7-3) (3-0)
40 BANNISTER, Wil	3	(2-1)	11 STEPHENS, Sean	5	(4-1)	15 WALKER, Khalil	2	(0-2)
33 PURSER, Daxton	2 2 2 1	(2-0)	8 KINKADE, Konner	3	(1-2)	8 KINKADE, Konner	1	(0-1)
22 BAKER-LIVINGSTON,Ben	2	(2-0)	2ND SPOT:			9TH SPOT:	•	(0 1)
23 JACKSON, Jaren	2	(0-2)	26 MANSY, Luke	5 5	(4-1)	11 STEPHENS, Sean	7	(3-4)
13 RUSSELL, Brett		(1-0)	12 ASBY, Will	5	(3-2)	2 WEISSENBORN, Chase	5	(4-1)
31 PENGELLY, Dayne	1	(0-1)	8 KINKADE, Konner	3	(2-1)	15 WALKER, Khalil	1	(0-1)
29 HARDY, Wyatt	1	(0-1)	24 SMITH, Kyle	1	(1-0)	9 MCALISTER, Josh	i	(1-0)
CATCHER:		<i>(</i> - <i>1</i>)	4 WOOD, Tye	1	(0-1)	3 DIXON, Devon	i	(1-0)
18 HOLLAND, Jake	9 7	(5-4)	2 WEISSENBORN, Chase	1	(0-1)	8 KINKADE, Konner	i	(1-0)
24 SMITH, Kyle	7	(5-2)	3RD SPOT:			o rando de La radinici	į	(10)
FIRST BASE:			12 ASBY, Will	7	(5-2)			
30 SPENRATH, Reed	15	(9-6)	18 HOLLAND, Jake	6	(4-2)			
47 OTT, Ethan	1	(1-0)	47 OTT, Ethan	2	(0-2)			
SECOND BASE:			24 SMITH, Kyle	1	(1-0)			
8 KINKADE, Konner	9 5 2	(4-5)	CLEANUP:					
3 DIXON, Devon	5	(4-1)	30 SPENRATH, Reed	8	(4-4)			
26 MANSY, Luke	2	(2-0)	47 OTT, Ethan	6	(6-0)			
THIRD BASE:		(a =)	12 ASBY, Will	1	(0-1)			
9 MCALISTER, Josh	11	(6-5)	24 SMITH, Kyle	1	(0-1)			
14 CARRIS, Akili	4	(3-1)	5TH SPOT:					
26 MANSY, Luke	1	(1-0)	30 SPENRATH, Reed	5	(4-1)			
SHORTSTOP:		(a 1)	47 OTT, Ethan	3	(2-1)			
3 DIXON, Devon	10	(6-4)	9 MCALISTER, Josh	3	(2-1)			
2 WEISSENBORN, Chase	6	(4-2)	24 SMITH, Kyle	3 2 2	(1-1)			
LEFT FIELD:			18 HOLLANĎ, Jake		(0-2)			
4 WOOD, Tye	8	(7-1)	26 MANSY, Luke	1	(1-0)			
15 WALKER, Khalil	7	(2-5)	6TH SPOT:					
8 KINKADE, Konner	1	(1-0)	4 WOOD, Tye	6	(3-3)			
CENTER FIELD:		<i>(</i> - -)	9 MCALISTER, Josh	5	(3-2)			
11 STEPHENS, Sean	12	(7-5)	18 HOLLAND, Jake	2	(2-0)			
15 WALKER, Khalil	4	(3-1)	12 ASBY, Will	1	(1-0)			
RIGHT FIELD:		(0.0)	30 SPENRATH, Reed	1	(0-1)			
12 ASBY, Will	12	(9-3)	24 SMITH, Kyle	1	(1-0)			
4 WOOD, Tye	4	(1-3)	7TH SPOT:					
DESIGNATED HITTER:	40	(7 .0)	4 WOOD, Tye	5	(5-0)			
47 OTT, Ethan	10	(7-3)	3 DIXON, Devon	4	(2-2)			
26 MANSY, Luke	3	(2-1)	8 KINKADE, Konner	2	(1-1)			
12 ASBY, Will	2	(0-2)	9 MCALISTER, Josh	2	(0-2)			
18 HOLLAND, Jake	1	(1-0)	14 CARRIS, Akili	1	(0-1)			

2024 TEAM SINGLE-GAME HIGHS

Batting

Runs scored:	31	_	vs UNLV (Mar 09, 2024)
Hits:	29		
RBIs:	28		
Doubles:	6		
	6	-	
Triples:	1	-	
Home runs:	4	_	`
Total bases:	39		
Walks:	17		
Strikeouts:	14		
Sac hits:	1	-	· · ·
Sac flies:	3	-	vs UNLV (Mar 09, 2024)
Stolen bases:	4	-	vs Texas Tech (Mar 05, 2024)
Hit by pitch:	4	-	vs South Dakota State (Feb 24, 2024)
• •	4	-	vs Hofstra (Mar 02, 2024)
	4	-	
Caught stealing:	1	-	(7 times)
Runners LOB:	16	-	vs South Dakota State (Feb 23, 2024)
	16	-	vs UNLV (Mar 09, 2024)
Hit into DP:	3	-	vs South Dakota State (Feb 24, 2024)
			Fielding
Putouts:	30	_	vs Hofstra (Mar 02, 2024)
Assists:	14		
Errors:	3	_	
	3	-	
	3	-	
Passed balls:	1	-	vs Minnesota (Feb 18, 2024 at Surprise, Ariz.)
	1	-	vs South Dakota State (Feb 24, 2024)
DPs turned:	4	-	vs South Dakota State (Feb 24, 2024)
			Pitching
			riching
Innings pitched:			vs Hofstra (Mar 02, 2024)
Runs allowed:	16	-	vs Hofstra (Mar 02, 2024)
Earned runs:	15	-	
	15	-	vs Hofstra (Mar 02, 2024)
Walks allowed:	9	-	vs Hofstra (Mar 02, 2024)
Strikeouts:	14	-	vs South Dakota State (Feb 22, 2024)
Hits allowed:	22	-	vs Hofstra (Mar 02, 2024)
Doubles allowed:	6	-	vs South Dakota State (Feb 23, 2024)
	6	-	vs Hofstra (Mar 02, 2024)
Triples allowed:	2	-	vs South Dakota State (Feb 24, 2024)
Homers allowed:	7	-	vs Oregon State (Feb 16, 2024 at Surprise, Ariz.)
Wild pitches:	4	-	vs UNLV (Mar 09, 2024)
Hit batters:	4	-	vs Minnesota (Feb 18, 2024 at Surprise, Ariz.)
	4	-	vs Texas Tech (Mar 05, 2024)

At bats: 50 - vs UNLV (Mar 09, 2024)

2024 INDIVIDUAL SINGLE-GAME HIGHS

Batting

At bats: 7 - MCALISTER, Josh vs Hofstra (Mar 02, 2024)

7 - SMITH, Kyle vs UNLV (Mar 09, 2024)

Runs scored: 5 - WALKER, Khalil vs UNLV (Mar 09, 2024)

Hits: 5 - SMITH, Kyle vs UNLV (Mar 09, 2024)

5 - WALKER, Khalil vs UNLV (Mar 09, 2024)

RBIs: 9 - ASBY, Will vs UNLV (Mar 09, 2024)

Doubles: 3 - SPENRATH, Reed vs Hofstra (Mar 01, 2024)

3 - ASBY, Will vs UNLV (Mar 09, 2024)

Triples: 1 - (4 times)

Home runs: 2 - ASBY, Will vs CSU Bakersfield (Feb 17, 2024 at Surprise, Ariz.)

2 - HOLLAND, Jake vs Hofstra (Mar 02, 2024)

Total bases: 10 - ASBY, Will vs UNLV (Mar 09, 2024)

Walks: 4 - SPENRATH, Reed vs Hofstra (Mar 02, 2024)

Strikeouts: 3 - (7 times)
Sac hits: 1 - (4 times)
Sac flies: 1 - (10 times)

Stolen bases: 3 - STEPHENS, Sean vs Hofstra (Mar 01, 2024)
Hit by pitch: 2 - KINKADE, Konner vs UNLV (Mar 09, 2024)

Caught stealing: 1 - (7 times)

Runners LOB: 7 - SMITH, Kyle vs CSU Bakersfield (Feb 19, 2024 at Surprise, Ariz.)

Fielding

Putouts: 14 - HOLLAND, Jake vs South Dakota State (Feb 22, 2024)

Assists: 7 - DIXON, Devon at Arizona State (Mar 12, 2024)

Errors: 1 - (20 times)

Passed balls: 1 - HOLLAND, Jake vs Minnesota (Feb 18, 2024 at Surprise, Ariz.)

HOLLAND, Jake vs South Dakota State (Feb 24, 2024)

Pitching

Innings pitched: 7.0 - LOPEZ, David vs UNLV (Mar 09, 2024)

Runs allowed: 8 - JACKSON, Jaren vs Oregon State (Feb 16, 2024 at Surprise, Ariz.)

8 - RUSSELL, Brett vs UNLV (Mar 09, 2024)

Earned runs: 8 - JACKSON, Jaren vs Oregon State (Feb 16, 2024 at Surprise, Ariz.)

B - RUSSELL, Brett vs UNLV (Mar 09, 2024)

Walks allowed: 4 - JACKSON, Jaren vs Hofstra (Mar 02, 2024)

Strikeouts: 8 - RUSSELL, Brett vs South Dakota State (Feb 22, 2024)
Hits allowed: 11 - LOPEZ, David vs South Dakota State (Feb 23, 2024)
Doubles allowed: 4 - LOPEZ, David vs South Dakota State (Feb 23, 2024)
Triples allowed: 2 - BANNISTER, Wil vs South Dakota State (Feb 24, 2024)

Homers allowed: 4 - JACKSON, Jaren vs Oregon State (Feb 16, 2024 at Surprise, Ariz.)

4 - JACKSON, Jaren vs South Dakota State (Feb 22, 2024)

Wild pitches: 3 - PENGELLY, Dayne vs Hofstra (Mar 03, 2024)

3 - RUSSELL, Brett vs UNLV (Mar 09, 2024)

Hit batters: 3 - PENGELLY, Davne vs Minnesota (Feb 18, 2024 at Surprise, Ariz.)

2024 GAME BY GAME BATTING

UNM SINGLE-GAME RECORDS

	<u> </u>	11 2	MULE-UHI	HE KELU	ΚŪ	5
AT-	BATS	24	vs. Utah	4/23/94	l W	ALKS
58	vs. New Mexico St2/9/02			, -, -	17	at Hawai'i2/21/16
57	vs. Fresno St	DO	UBLES		16	vs. Air Force4/17/04
56	vs. Air Force5/14/09	13	vs. N.M. Highlands	2/0/07	15	vs. Fresno St
56	vs. Binghamton	10	vs. Coppin St		14	at UNLV3/24/17
56	vs. Air Force	9	at Nevada		14	at Utah
55	vs. Fresno St4/9/16	9	vs. Northern Colora		'4	at Otari4/ 4/ 0/
55 54	vs. Hawaii3/14/97			, ,		
54 54	vs. New Mexico St2/24/72	9	vs. Utah			OLEN BASES
	· · ·	9	vs. UNLV		9	vs. Wayland Baptist4/13/94
53	vs. Oklahoma St2/16/13	8	at New Mexico State		8	vs. Maine3/18/94
3	vs. Coppin St	8	vs. Fresno St		8	vs. New Mexico St2/11/00
3	vs. New Mexico St	8	vs. San Jose St	, ,	8	vs. Brigham Young 4/8/00
3	vs. Colorado St	8	vs. San Jose St		7	vs. New Mexico St4/17/13
3	vs. Northern Colorado2/27/05	8	vs. San Diego St	3/17/00	7	vs. Toledo3/10/02
		8	vs. Fresno St		7	vs. N.M. Highlands2/10/98
lUS	NS	8	vs. Rice	4/12/98	7	vs. Grand Canyon5/4/96
1	vs. Air Force 4/17/04 (W, 31-11)	8	vs. UTEP	4/18/80	1	2 2 2 2 2 2 2 2 2 2 2 2 2 2 2 2 2 2 2 2
0	vs. Northern Colo. 2/24/23 (W, 30-1)	8	vs. Southern Colora		110	NGEST GAME (Innings)
0	vs. Binghamton 3/7/09 (W, 30-2)			-, , -		
9	at UNLV				15	NMSU 4, UNM 32/9/02
9	vs. Coppin St4/18/10 (W, 29-3)	TD	PLES		15	UNM 10, Gonzaga 8 3/31/72
8	vs. N.M. Highlands . 2/9/03 (W, 28-5)			-1 - 7/07/76	14	UNM 8, ENMU 72/5-6/96
		7	vs. Southern Colora		14	UNM 9, Colorado St. 8 3/17/73
8	vs. N.M. St	6	vs. TAMU-CC			
7	vs. Fresno St4/1/99 (W, 27-26)	6	vs. Hartford			
7	vs. Rice4/12/98 (W, 27-26)	5	vs. Holy Cross			
7	vs. lowa3/24/85 (W, 27-13)	4	vs. Coppin St			
7	vs. Creighton3/26/71 (W, 27-5)	4	vs. ENMU	4/30/97		
6	vs. Air Force4/12/08 (W, 26-9)	4	vs. Colorado St			
6	vs. Air Force 4/14/06 (W, 26-11)	4	vs. NE Illinois	4/18/78		
6	vs. Utah3/13/93 (W, 26-8)	4	vs. UTEP	5/11/73		
		4	vs. Northern Illinois.	3/27/72	1	
<u>IIT</u>						
2	vs. Fresno St4/1/99	HO	ME RUNS			
1	vs. Binghamton3/7/09	10	vs. New Mexico St	3/30/99	1	
0	vs. Hawaii3/14/97	8	vs. Air Force	4/12/08	1	
9	vs. Coppin St	8	vs. Air Force		1	
9	vs. Air Force 4/17/04	7	vs. Fresno State	, ,	1	
3	vs. Northern Colo2/24/23	6	vs. Air Force		1	
3	at Air Force3/4/17	6	vs. Binghamton		1	
3	vs. Air Force4/12/08	6	vs. Fresno St		1	
3	vs. New Mexico St3/30/99	6	vs. Air Force, 4		1	
7	vs. Air Force	6	vs. Air Force,4		1	
6	vs. San Diego St	6			1	
6	vs. Northwestern		vs. UNLV		1	
6		6	vs. Rice		1	
O	vs. Washington3/26/95	6	vs. New Mexico St		1	
		6	vs. Utah	-, -, -	1	
BI		6	vs. Air Force		1	
8	vs. Coppin St	6	vs. Air Force	4/25/86	1	
8	vs. Binghamton3/7/09				1	
8	vs. Air Force 4/17/04	TO	TAL BASES		1	
7	vs. Northern Colo	63	vs. New Mexico St	3/30/99	1	
7	vs. lowa	61	vs. Air Force		1	
6	vs. Air Force	54	vs. Fresno St	, ,	1	
6	vs. N.M. Highlands2/9/03	I ~ .	. 3 55 6 56	1, 1, 55	1	
26	vs. Now Moviso St. 7/70/00	1			1	

vs. New Mexico St......3/30/99

vs. Rice4/12/98 vs. Air Force4/14/06

vs. UNLV3/24/17

vs. Fresno St......4/1/99

26 26

25 24

24

2	ND.	4 II	FIII	me	KILU	ROSE	ROI I	• 26

LAST TIME IT HAPPENED...

HITTING (Individual)	PITCHING (Individual)
Grand slam: Tye Wood vs. Hofstra, 3/3/24	No-hitter (7-inning game): Mike Connell vs. N.M. Highlands,
Hit for the cycle:	3/24/77
Five hits:	No-hitter (9-inning game):Jim Kremmel vs. Arizona, 4/17/70
Six hits:	One-hitter:Tyler Stevens vs. Air Force, 4/12/15
Eight at bats:	Complete game:
Four runs:Reed Spenrath vs. St. Bonaventure, 3/4/23	Cody Dye vs. UNLV, 4/21/18
Sean Stephens at Nevada, 5/7/22	Justin Armbruester at San Jose State, 5/22/21 (7 innings)
Six runs:	Complete-game shutout: Colton Thomson vs. Nevada, 5/26/16
Five RBI:	10+ strikeouts:12, Justin Armbruester at San Jose State, 5/22/21
	15+ strikeouts:17, Justin Armbruester at Fresno State, 3/13/21
Seven RBI:	No walks (complete game): Justin Armbruester at San Jose State,
10 RBI:	5/22/21
hree doubles:Reed Spenrath vs. Hofstra, 3/1/24 our doubles:Reece Weber vs. San José St., 5/10/15	PITCHING (Team)
our extra-base hits: Braydon Runion vs. New Mexico St., 5/2/23	10+ strikeouts: 11, at UNLV, 5/5/23
wo triples:Willie Cano vs. Holy Cross, 2/25/22	15+ strikeouts: 16, vs. Nevada, 3/27/21
Back-to-back-triples: Mike Brownstein, Dane Hamilton,	No strikeouts:
	(J. Tripp 30 BF; D. Gillespie 5 BF, A. Isenhart 1 BF, C. Tripp 8 BF)
Brian Cavazos-Galvez vs. TAMU-CC (Game 2), 2/21/09 nside-the-Park home run:DJ Peterson vs. TCU, 5/20/11	No walks:vs. South Dakota State, 2/22/24
Walk-off home run:Jake Holland vs. Texas Tech, 3/28/23	10 + walks: at California, 5/14/22
Two home runs:Jake Holland vs. Texas Tech, 3/28/25	
Three home runs:Jake Holland vs. Hollstra, 3/2/24	FIELDING
Four home runs: Brian Cavazos-Galvez vs. Air Force, 4/12/08*#	Five+ errors (Team):
Two home runs in one inning:	Three+ errors (Ind.):
Two+ players with multi-homers: Brian Cavazos-Galvez (4),	vs. Central Michigan, 2/22/18
	Eight+ assists:
Back-to-back homers:Josh McAlister, Will Asby	vs. Texas Tech, 3/28/23
vs. CSUB, 2/17/24	Caught three runners stealing: Mitch Garver
Back-to-back-to-back homers:Daniel Stovall, Matt Hibbitts,	vs. Texas Tech, 4/25/12
lan Hollick vs. Hawaii-Hilo, 4/28/07	15 + putouts:15, Reed Spenrath
Multiple back-to-back homers in same game:(2), Joe Salas,	vs. New Mexico State, 3/21/23
	UNM turned a triple play: 5/13/16 vs. Nevada (4-6-3-2)
HR in 3 straight games: Lenny Junior Ashby vs Nevada, 5/12-13/23	UNM hit into a triple play:4/23/09 at BYU
Three + sacrifice bunts in a game: 3, Jared Holley at Nevada	
4/20/13	SCORING AND MISCELLANEOUS
Four strikeouts: Deylan Pigford vs. Fresno State, 4/28/23	Stole home:Harry Fullerton vs. Nevada, 3/27/21
Fhree HBP: Jared Holley vs. LaSalle, 3/5/13	Stole seven+ bases: 7, 4/17/13 vs. New Mexico St. (W, 13-6)
Three stolen bases:Luke Campbell at UNLV, 3/16/13	Tied: 4/28/19 at Fresno St. (T, 6-6)
Four Walks: Justin Watari vs. UNLV, 5/11/19	Shut out: 5/16/23 vs. New Mexico State (L, 0-8/7 Inn.)
Five Walks:	Shut out opponent: 4/18/23 at New Mexico State (W, 13-0)
	Shut out at home: 3/21/23 vs. New Mexico State (L, 0-2)
HITTING (Team)	Shut out on the road: 5/16/23 at New Mexico State (L, 0-8/7 Inn)
Five + home runs (team): 7, vs. Fresno State (W, 17-7), 4/29/23	Shut out opponent at home: 3/11/23 vs. Air Force (W, 15-0)
20+ hits: 20, vs. Northern Colorado (W, 18-2), 2/25/23 (G2)	Shut out opponent on road: .4/18/23 at New Mexico St. (W, 13-0)
25+ hits:	Recorded back-to-back shutouts:5/6-5/7, 2011
30+ hits:	vs. Air Force (5-0, 10-0)
Allowed 20 + hits:	Recorded three straight shutouts:2/24-3/3, 1973
20+ runs:	vs. New Mexico St. (1-0) and New Mexico Highlands (7-0, 4-0)
Allowed 20 + runs: 25, vs. Air Force (L, 25-6), 5/19/22	Shut out in back-to-back games: 3/14-15/2017 at Oklahoma St.
30+ runs: 30, vs. Northern Colorado (W, 30-1), 2/24/23	Most runs in three-game series: .73, vs. Air Force (4/13-14, 2006)
20+ RBI:	Consecutive one-run games: 2, vs. San Jose State (4/29-30, 2022)
40+ total bases:	Four straight one-run games:vs. BYU, Gonzaga, Northern
50+ total bases:	Colorado, 2/15-23, 2020
60+ total bases:	Five straight one-run games: March 18-24, 2015*
No strikeouts:	
No walks:	
10+ strikeouts:	
10+ walks:	
15+ walks:	
5+ HBP:	
Was no-hit (7-inning game): at Utah, 4/21/90	
Was no-hit (9-inning game): at Wichita St., 3/20/90	
Trad no me (o mining game)at vvicinta 3t., 3/20/30	

LAST TIME IT HAPPENED... CONTINUED

EVED A INIVINICA	Machine in her of 10th One Con Francisco (7/10/06)
EXTRA INNINGS	Most runs in top of 10th:
Won an extra-inning game: 4/30/23 vs. Fresno State (6-5, 10 inn.)	Most runs in top of 11th: 6, vs. Nevada at Las Vegas, Nev. (5/23/14)
Lost an extra-inning game: 3/2/24 vs. Hofstra (15-16, 10 lnn.)	Most runs in top of 12th:
Extra inning games in a row:2, 4/23-4/24, 2021 at Washington	Most runs in top of 14th:
3 straight extra-inning games: at Utah, 4/9-11, 2009 Played a 10-inning game: vs. Hofstra, 3/2/24	Most runs in top of 15th:
Played an 11-inning game:vs. Fresno State, 3/13/22 (W, 9-8)	7/1
Played a 12-inning game: vs. 1 Teshlo State, 3/13/22 (W, 9-6)	Most runs in bottom of 1st: 11, at Arizona St. (2/9/80, Game One)
Played a 13-inning game: vs. Columbia, 6/1/13 (L, 6-5, NCAA	Most runs in bottom of 2nd:16, at Texas Tech (3/15/22)*
Tourn.)	Most runs in bottom of 3rd :15, at Hawaii (4/22/89)
Played a 14-inning game: vs. Eastern N.M., 2/5-6, 1996 (W, 8-7)	Most runs in bottom of 4th : 12, 2x, last at Air Force (4/15/90)
Played a 15-inning game:at New Mexico St., 2/9/02 (L, 4-3)	Most runs in bottom of 5th :12, at Cal St. Fullerton (3/7/86)
	Most runs in bottom of 6th :12, at LMU (3/11/86)
IN AN INNING	Most runs in bottom of 7th :
10+ runs in an inning: 10, vs. Air Force (8th), 3/11/23	Most runs in bottom of 8th :11, vs. Oregon State (2/18/22)
15+ runs in an inning: 15, vs. Savannah St., 3/11/05	Most runs in bottom of 9th :4, 7x, last at Air Force (4/15/07)
4+ homers in an inning: 4, at Air Force, 5/19/05	Most runs in bottom of 10th :
5+ doubles in an inning:	Most runs in bottom of 11th: 2, vs. BYU at San Diego St. (3/31/06)
4+ triples in an inning: 4, vs. TAMU-CC (Game 2), 2/21/09^	Most runs in bottom of 12th: 2, vs. BYU at San Diego St. (3/31/06)
10+ hits in an inning: 10, vs. New Mexico State, 5/2/23	Most runs in bottom of 13th:
10+ consecutive hits:	Most runs in bottom of 15th:1, at New Mexico St. (2/9/02)
10+ consecutive batters reach base:12, vs. Fresno St., 4/13/13	1.231.4113 III 2011011 01 10111
15+ consecutive batters reach base: .16, vs. Savannah St., 3/11/05	SERIES
Player w/hits from both sides of plate:	Swept non-conf. series, home:vs. Northern Colo., 2/24-26, 2023
Vs. Fresho St. 4/12/13	Swept non-conf. series, road: at No. 23 Oklahoma St., 3/14-15, 2017
LINIM CCORING IN AN INDING	Swept in non-conf. series, home: vs. Dallas Baptist, 3/4-6, 2016
UNM SCORING IN AN INNING	Swept in non-conf. series, road:at California, 5/13-15/2022
Most runs in top of 1st:11, at Air Force (5/14/09) Most runs in top of 2nd:10, 2x, last at Air Force (4/15/97)	Swept MW series, home:vs. Fresno State, 4/28-30, 2023
Most runs in top of 3rd:8, 3x, last at Air Force (4/25/10, Game	Swept MW series, road:at San Jose State, 5/22-23, 2021
One)	Swept multiple MW series in a row:3, 3/3/17-3/26/17
Most runs in top of 4th:12, at Air Force (4/15/07)	at Air Force, vs. San José St., at UNLV
Most runs in top of 5th:12, at Air Force (4/17/04)	Swept in MW series, home:vs. San Diego State, 3/31-4/2, 2023
Most runs in top of 6th :10, at Air Force (5/19/16)	Swept in MW series, road:at Air Force, 5/8-9, 2021
Most runs in top of 7th :	Swept in multiple MW series in a row:
Most runs in top of 8th :12, at Utah (4/1/00)	at San Diego State, vs. Flesho State, at All Force
Most runs in top of 9th:	WALK-OFFS
Most runs in top of 10th :4, at Texas St. (2/11/06)	Won on last at-bat:
Most runs in top of 11th :	Gene Trujillo (PH) vs. S. Dakota State (13-2 run rule, 7 innings)
Most runs in top of 12th :	Back-to-back games won in last at-bat:2/24/24
Most runs in top of 13th:	vs. South Dakota State (9-8, 13-2 [run rule, 7 Inn.])
Most runs in top of 14th:	Back-to-back games won in last at-bat:2/23-2/24/24
riost runs in top of 15th	vs. S. Dakota State (12-11, 9-8, 13-2)
Most runs in bottom of 1st: 11, 2x, last vs. St. Bonaventure. (3/4/23)	Lost on last at-bat:
Most runs in bottom of 2nd :15, vs. Savannah St. (3/11/05)	at Fresno State (8-9, 9 innings) Scored two runs in last at-bat: 5/20/22
Most runs in bottom of 3rd : 13, vs. NM Highlands (2/28/90)	
Most runs in bottom of 4th: 12, vs. Air Force at UNLV (5/27/04)	Scored three runs in last at-bat:
Most runs in bottom of 5th :10, 2x, last vs. Utah (4/22/06)	vs. Texas Tech (11-10, 9 innings)
Most runs in bottom of 6th :20, vs. Utah (3/13/93)*	Scored four runs in last at-bat:
Most runs in bottom of 7th:11, vs. Texas St. (2/18/05)	vs. Air Force (13-12, 9 innings)
Most runs in bottom of 8th :12, 3x, last vs. Fresno St. (4/13/13)	Scored five runs in last at-bat: 5/20/22
Most runs in bottom of 9th :	vs. Air Force (13-12, 9 innings)
Most runs in bottom of 10th:7, vs. Louisiana Tech (3/13/10)	Scored six runs in last at-bat:
Most runs in bottom of 11th :2, 2x, last vs. Fresno St. (3/13/22)	vs. Air Force (13-12, 9 innings)
Most runs in bottom of 12th:2, vs. UNLV (3/9/14)	Scored seven runs in last at-bat:
Most runs in bottom of 13th: 1, $2x$, last vs. Northwestern $(3/7/03)$	vs. Air Force (13-12, 9 innings) Scored nine runs in last at-bat:
Most runs in bottom of 14th: 1, 2x, last vs. ENMU (2/5-6, 1996)	vs. TCU (17-16)
Most runs in bottom of 15th:N/A	Allowed two runs in last at-bat:3/18/23
	at Fresno State (8-9)
OPPONENT SCORING IN AN INNING	Allowed three runs in last at-bat:4/2/21
Most runs in top of 1st:12, vs. BYU (3/26/94)	at San Diego State (9-10)
Most runs in top of 2nd:	Allowed four runs in last at-bat:4/2/21
Most runs in top of 3rd:12, vs. Wichita St. (3/16/89)	at San Diego State (9-10)
Most runs in top of 4th:	Allowed five runs in last at-bat:4/2/21
Most runs in top of 5th:	at San Diego State (9-10)
Most runs in top of 6th:	Allowed six runs in last at-bat:at San Diego State (9-10)
Most runs in top of 8th:	at San Diego State (9-10)
Most runs in top of 9th:12, vs. BYU (3/18/05, Game Two)	

2023 NEW MEXICO OVERALL STATS

Record: 26-25 Home: 17-11 Away: 6-13 Neutral: 3-1 MW: 13-17

	Record. 2	5-25 Hollie: 17-11	. Awa	iy. U-1	LO INC	uu	ai. J	т .	I*I VV .	15-	1/							
Date Opponent	Score	Player	avg	slug	ob%	g	ab	r	h	2b	3b	hr	rbi	bb	so	sb	cs	<u>e</u>
#2/17 vs #23 Oregon State	w 7-2	DITZENBERGER, D	.437	.563	.490	37	135	42	59	9	1	2	27	15	19	6	0	2
#2/18 vs UC Santa Barbara	w 3-1	ASHBY, Lenny Juni	.381	.595	.455	51	210	46	80	18	0	9	51	26	25	0	1	4
#2/19 vs #23 Oregon State	∟ 6-14	RUNION, Braydon	.357	.629	.398	51	213	48	76	23	4	9	56	11	51	1	2	1
#2/20 vs Minnesota	w 4-3	HOLLAND, Jake	.333	.633	.371	41	150	29	50	7	1	12	39	8	32	0	0	2
2/24 NORTHERN COLORADO	w 30-1	SPENRATH, Reed	.321	.721	.421	50	190	54	61	11	4	19	65	34	70	3	0	2
2/25 NORTHERN COLORADO		DAVID, Jeffrey	.306	.472	.349	42	193	38	59	13	5	3	41	11	27	3	2	6
2/25 NORTHERN COLORADO	w 18-2	PIGFORD, Deylan	.297	.503	.389	45	145	39	43	9	3	5	13	17	35	8	2	4
3/3 ST. BONAVENTURE	w 14-4	WEISSENBORN, C	.291	.385	.360	51	179	36	52	10	2	1	27	19	37	3	0	8
3/4 ST. BONAVENTURE	∟ 8-17	DIXON, Devon	.274	.445	.346	49	164	38	45	10	0	6	27	16	29	2	1	6
3/4 ST. BONAVENTURE	w 20-3																	
3/5 ST. BONAVENTURE	w 16-6	HERD, Caleb	.429	.571	.556	9	7	3	3	1	0	0	1	2	1	0	0	0
3/7 at Texas Tech	L 3-6	OLSON, Justin	.367	.822	.504	37	90	24	33	2	0	13	31	25	27	0	0	2
*3/10 AIR FORCE	L 7-9	STEPHENS, Sean	.349	.508	.388	37	63	11	22	5	1	1	8	3	11	4	2	1
*3/11 AIR FORCE	w 15-0	SMITH, Kyle	.271	.614	.469	28	70	17	19	3	3	5	13	16	17	2	0	0
*3/12 AIR FORCE	w 11-4	KINKADE, Konner	.268	.446	.425	35	56	13	15	4	0	2	12	15	8	0	0	4
3/14 at Grand Canyon	∟ 8-11	CARRIS, Akili	.143	.143	.250	8	7	2	1	0	0	0	0	0	2	0	0	1
*3/17 at Fresno State	L 3-5	FELIX, Dominic	.000	.000	.125	6	7	1	0	0	0	0	1	1	0	0	0	1
*3/18 at Fresno State	L 8-9	DEWYER, Trent	.000	.000	.000	2	0	0	0	0	0	0	0	0	0	0	0	0
*3/19 at Fresno State	w 7-2	STANFIELD, Alec	.000	.000	.000	1	0	0	0	0	0	0	0	0	0	0	0	0
3/21 NEW MEXICO STATE	L 0-2	STEINKAMP, Arthu	.000	.000	.000	15	0	0	0	0	0	0	0	0	0	0	0	0
*3/24 at Nevada	w 9-5	STILL, Justin	.000	.000	.000	17	0	0	0	0	0	0	0	0	0	0	0	0
*3/25 at Nevada	w 12-1	JACKSON, Jaren	.000	.000	.000	12	0	0	0	0	0	0	0	0	0	0	0	0
3/28 #22 TEXAS TECH	w 11-10	ITURRALDE, Adolfo	.000	.000	.000	8	0	0	0	0	0	0	0	0	0	0	0	0
*3/31 SAN DIEGO STATE	L 3-5	FLORES, Junior	.000	.000	.000	1	0	0	0	0	0	0	0	0	0	0	0	0
*4/1 SAN DIEGO STATE	L 1-3	MARTINEZ, Jordan	.000	.000	.000	5	0	0	0	0	0	0	0	0	0	0	0	0
*4/2 SAN DIEGO STATE	L 7-19	RUSSELL, Brett	.000	.000	.000	5	0	0	0	0	0	0	0	0	0	0	0	0
*4/6 SAN JOSE STATE	w 16-8	BAKER-LIVINGSTO	.000	.000	.000	10	0	0	0	0	0	0	0	0	0	0	0	0
*4/7 SAN JOSE STATE	L 3-8	GALLEGOS, Isaac	.000	.000	.000	12	0	0	0	0	0	0	0	0	0	0	0	0
*4/8 SAN JOSE STATE	L 3-14	HUDSON, Terrell	.000	.000	.000	10	0	0	0	0	0	0	0	0	0	0	0	0
4/11 CSU PUEBLO	w 8-7	LIVELY, Tristin	.000	.000	.000	13	0	0	0	0	0	0	0	0	0	0	0	1
4/12 CSU PUEBLO	L 6-8	MCBROOM, Brian	.000	.000	.000	25	0	0	0	0	0	0	0	0	0	0	0	1
4/18 at New Mexico State	w 13-0	EGLOFF, Riley	.000	.000	.000	13	0	0	0	0	0	0	0	0	0	0	0	2
*4/21 at Air Force	L 6-9	BANNISTER, Wil	.000	.000	.000	16	0	0	0	0	0	0	0	0	0	0	0	1
*4/23 at Air Force	w 12-1	Totals	.329	.560	.407	51	1879	441	618	125	24	87	412	219	391	32	10	49
*4/23 at Air Force	L 8-13	Opponents	.304	.464	.370	51	1770	324	538	112	23	42	300	155	341	32	16	61
4/25 at Arizona	∟ 8-11																	
*4/28 FRESNO STATE	w 16-10	LOB - Team (414)	, Opp	(376)	. DPs t	urn	ned -	Tear	n (4	8), (Орр	(33)	. CI	- Te	am ((0),	Орр	
*4/29 FRESNO STATE	w 17-7	(1). IBB - Team (
*4/30 FRESNO STATE	w 6-5	off - PIGFORD, D.											•	•••	,			
5/2 NEW MEXICO STATE	w 14-6	,	•	•	•			•	•		•							
*5/5 at UNLV	w 13-5	Player	era	w-l	арр	gs	cg s	h sv	,	ip	h	r	er	bb	so	a	vg I	hr
*5/6 at UNLV	L 5 -7	GALLEGOS, Isaac	4.35	4-2				0 0		70.1	69	46	34	32	60		53	4
*5/7 at UNLV	L 3-8	LIVELY, Tristin	4.42				1			77.1					62		77	5
E /12 NEVADA	0 5	,					_											

*5/20 at San Diego State L 6-8 J # = Sanderson Ford College Baseball Classi

w 9-5

L 8-9

L 6-8

w 7-3 L 0-8

L 3-5

L 3-4

*5/12 NEVADA

*5/12 NEVADA

*5/13 NEVADA

*5/14 NEVADA

5/16 at New Mexico State

*5/18 at San Diego State

*5/19 at San Diego State

	LIVELY, Tristin	4.42	6-4	13	13	1	0	0	77.1	83	42	38	23	62	.277	5
	EGLOFF, Riley	6.05	7-3	13	13	0	0	0	74.1	95	55	50	21	67	.310	12
	DEWYER, Trent	0.00	0-0	2	0	0	0	0	2.2	3	0	0	0	1	.300	0
	STEINKAMP, Arthur	2.81	0-1	15	0	0	0	0	25.2	27	12	8	4	12	.273	1
	ITURRALDE, Adolfo	4.00	0-0	8	0	0	0	0	9.0	9	5	4	2	9	.281	1
	MCBROOM, Brian	5.53	4-2	25	0	0	0	3	40.2	47	28	25	11	39	.290	3
	STILL, Justin	5.91	0-1	17	0	0	0	0	21.1	22	14	14	16	20	.268	1
	JACKSON, Jaren	7.46	3-2	12	8	0	0	1	44.2	61	38	37	12	32	.318	2
	HUDSON, Terrell	8.10	1-2	10	0	0	0	0	13.1	18	12	12	4	10	.327	4
S	BEAKER-LIVINGSTON	8.62	0-4	10	4	0	0	0	24.0	40	24	23	10	10	.374	1
	BANNISTER, Wil	9.47	1-3	16	1	0	0	1	19.0	31	21	20	8	11	.369	3
	MARTINEZ, Jordan	12.86	0-0	5	0	0	0	0	7.0	10	10	10	5	1	.357	1
	RUSSELL, Brett	17.47	0-1	5	0	0	0	0	5.2	16	12	11	4	7	.500	3
	STANFIELD, Alec	54.00	0-0	1	0	0	0	0	0.1	3	2	2	2	0	1.000	0
	FLORES, Junior	81.00	0-0	1	0	0	0	0	0.1	4	3	3	1	0	.800	1
	Totals	5.95	26-25	51	51	1	2	5	435.2	538	324	288	155	341	.304	42
	Opponents	8.02	25-26	51	51	1	2	15	433.1	618	441	386	219	391	.329	87

PB - Team (2), SMITH, K. 2, Opp (2). Pickoffs - Team (2), EGLOFF, R. 2, Opp (3). SBA/ATT - HOLLAND, J. (25-31), SMITH, K. (7-17), GALLEGOS, I. (7-10), LIVELY, T. (5-9), JACKSON, J. (8-8), EGLOFF, R. (6-8), MCBROOM, B. (1-4), ITURRALDE, A (1-3), BAKER-LIVING (2-3), STILL, J. (1-2), STEINKAMP, A (1-1).

^{* =} Conference game

2023 NCAA RANKING SUMMARY

	National Confe	rence			Conference	
Statistic	Rank	Rank	Value National Leader	Value	Conference Leader	Value
Base on Balls (295 ranked)	214	3	219 Wake Forest	424	Air Force	258
Batting Average (295 ranked)	3	1	0.329 Alabama St.	0.332	New Mexico	0.329
Double Plays (294 ranked)	33	2	48 Southern III.	61	San Jose St.	49
			UNC Greensboro	61		
Double Plays Per Game (295 ranked)	9	1	0.94 Southern III.		New Mexico	0.94
Doubles (295 ranked)	43	3	125 Virginia		Air Force	140
Doubles Per Game (295 ranked)	5	1	2.45 Virginia		New Mexico	2.45
Earned Run Average (295 ranked)	148	4	5.95 Wake Forest	2.83	San Diego St.	4.87
Fielding Percentage (295 ranked)	78	2	0.974 Oral Roberts	0.984	Air Force	0.975
Hit Batters (295 ranked)	282	7	43 lona	121	Nevada	71
Hit by Pitch (295 ranked)	286	7	37 Campbell	146	Air Force	72
Hits (295 ranked)	32	2	618 Virginia	766	Air Force	631
Hits Allowed Per Nine Innings (295 ranked)	253	5	11.11 Wake Forest	6.59	San Diego St.	8.48
Home Runs (295 ranked)	53	1	87 Florida	146	New Mexico	87
Home Runs Per Game (295 ranked)	31	1	1.71 FGCU	2.37	New Mexico	1.71
On Base Percentage (295 ranked)	31	1	0.407 Campbell	0.439	New Mexico	0.407
Runs (295 ranked)	57	1	441 LSU	634	New Mexico	441
Sacrifice Bunts (293 ranked)	291	7	4 Wofford	86	Fresno St.	25
Sacrifice Flies (295 ranked)	260	7	15 UC Irvine	52	UNLV	34
Scoring (295 ranked)	10	1	8.6 FGCU	9.6	New Mexico	8.6
Shutouts (165 ranked)	100	3	2 LSU	12	Fresno St.	4
					San Diego St.	4
Slugging Percentage (295 ranked)	4	1	0.560 FGCU	0.592	New Mexico	0.560
Stolen Bases (295 ranked)	262	3	32 VMI	192	San Diego St.	72
Stolen Bases Per Game (295 ranked)	250	3	0.63 VMI	3.49	San Diego St.	1.36
Strikeout-to-Walk Ratio (295 ranked)	59	3	2.20 Wake Forest	4.26	Fresno St.	2.45
Strikeouts Per Nine Innings (295 ranked)	263	6	7.0 Wake Forest	12.1	San Diego St.	9.7
Triple Plays (2 ranked)			Lafayette	2		
Triples (295 ranked)	5	1	24 Michigan St.	30	New Mexico	24
Triples Per Game (295 ranked)	5	1	0.47 Michigan St.	0.55	New Mexico	0.47
WHIP (295 ranked)	130	3	1.59 Wake Forest	1.05	San Diego St.	1.41
WL Pct (295 ranked)	149	3	0.510 Wake Forest	0.818	San Jose St.	0.534
Walks Allowed Per Nine Innings (295 ranked)	10	1	3.20 Wofford	2.38	New Mexico	3.20

2023 MOUNTAIN WEST BY RPI

Team	Conference	Adj. RPI	Adj. RPI Value	Prev Adj. RPI	RPI	Orig RPI Value	WL	Adj. Non- Conf RPI	Non- Conf Record	Conf. Record	Road WL	Q1	Q2	Q3	Q4	vs TOP 100	vs below 150	NC SOS	SOS
San Jose St.	Mountain West	105	0.51683	105	105	0.51683	31-27	123	10-15	21-12	14-16	1-3	0-3	1-3	29-18	2-9	21-8	28	116
Air Force	Mountain West	140	0.49908	140	140	0.49908	28-31	162	9-16	19-15	9-20	0-1	0-3	4-6	24-21	4-10	13-12	101	139
San Diego St.	Mountain West	148	0.49538	149	148	0.49538	24-29	200	6-16	18-13	8-16	1-3	0-1	2-11	21-14	3-15	15-7	23	88
Fresno St.	Mountain West	177	0.48199	178	177	0.48199	30-27	192	13-12	17-15	7-13	0-0	0-1	3-4	27-22	3-5	22-11	184	205
UNLV	Mountain West	209	0.47164	211	209	0.47164	21-30	129	9-12	12-18	7-18	0-2	1-2	1-4	19-22	2-8	10-11	92	175
Nevada	Mountain West	220	0.46668	221	220	0.46668	20-33	140	10-13	10-20	9-18	0-0	1-1	2-5	17-27	3-6	9-16	68	138
New Mexico	Mountain West	243	0.45326	244	241	0.45506	25-24	225	12-7	13-17	6-13	0-0	2-2	1-2	22-20	3-4	18-9	299	290

2023 NEW MEXICO CONFERENCE STATS

Record: 13-17 Home: 8-8 Away: 5-9 MW: 13-17

Date Opponent	Score	Player	avg	slug	ob%	a	ab	r	h	2b	3b	hr	rbi	bb	so	sb	cs	e
*3/10 AIR FORCE	L 7-9	DITZENBERGER, D	.405	.544	.440		79	16	32	6	1	1	12	5	11	2	0	_ _
*3/11 AIR FORCE	w 15-0	ASHBY, Lenny Juni	.373	.579	.449	30	126	25	47	11	0	5	27	14	17	0	0	3
*3/12 AIR FORCE	w 11-4	SPENRATH, Reed	.353	.793	.433	29	116	32	41	6	3	13	37	17	44	1	0	2
*3/17 at Fresno State	L 3-5	RUNION, Braydon	.316	.579	.361	30	133	24	42	14	3	5	31	7	31	0	2	1
*3/18 at Fresno State	L 8-9	HOLLAND, Jake	.309	.521	.343	25	94	15	29	5	0	5	17	4	17	0	0	2
*3/19 at Fresno State	w 7-2	WEISSENBORN, C	.286	.384	.352	30	112	18	32	6	1	1	18	12	24	3	0	7
*3/24 at Nevada	w 9-5	DIXON, Devon	.274	.415	.325	29	106	22	29	6	0	3	13	7	19	1	0	3
*3/25 at Nevada	w 12-1	DAVID, Jeffrey	.272	.379	.324	22	103	17	28	7	2	0	16	6	13	0	1	4
*3/31 SAN DIEGO STATE	L 3-5	PIGFORD, Deylan	.243	.446	.341	25	74	16	18	4	1	3	4	8	20	3	2	4
*4/1 SAN DIEGO STATE	L 1-3																	
*4/2 SAN DIEGO STATE	∟ 7-19	HERD, Caleb	.500	.500	.500	3	2	1	1	0	0	0	0	0	1	0	0	0
*4/6 SAN JOSE STATE	w 16-8	STEPHENS, Sean	.394	.606	.459	20	33	8	13	4	0	1	5	3	6	4	2	1
*4/7 SAN JOSE STATE	∟ 3-8	OLSON, Justin	.310	.793	.481	22	58	18	18	1	0	9	22	19	16	0	0	1
*4/8 SAN JOSE STATE	∟ 3-14	SMITH, Kyle	.297	.703	.490	15	37	14	11	2	2	3	8	8	8	1	0	0
*4/21 at Air Force	∟ 6-9	KINKADE, Konner	.231	.436	.362	19	39	7	9	2	0	2	9	8	6	0	0	3
*4/23 at Air Force	w 12-1	CARRIS, Akili	.000	.000	.000	1	1	0	0	0	0	0	0	0	0	0	0	1
*4/23 at Air Force	∟ 8-13	MARTINEZ, Jordan	.000	.000	.000	1	0	0	0	0	0	0	0	0	0	0	0	0
*4/28 FRESNO STATE	w 16-10	RUSSELL, Brett	.000	.000	.000	1	0	0	0	0	0	0	0	0	0	0	0	0
*4/29 FRESNO STATE	w 17-7	FELIX, Dominic	.000	.000	.000	1	0	0	0	0	0	0	0	0	0	0	0	1
*4/30 FRESNO STATE	w 6-5	BAKER-LIVINGSTO	.000	.000	.000	1	0	0	0	0	0	0	0	0	0	0	0	0
*5/5 at UNLV	w 13-5	ITURRALDE, Adolfo	.000	.000	.000	3	0	0	0	0	0	0	0	0	0	0	0	0
*5/6 at UNLV	∟ 5-7	STEINKAMP, Arthu	.000	.000	.000	10	0	0	0	0	0	0	0	0	0	0	0	0
*5/7 at UNLV	L 3-8	JACKSON, Jaren	.000	.000	.000	5	0	0	0	0	0	0	0	0	0	0	0	0
*5/12 NEVADA	w 9-5	HUDSON, Terrell	.000	.000	.000	5	0	0	0	0	0	0	0	0	0	0	0	0
*5/12 NEVADA	∟ 8-9	GALLEGOS, Isaac	.000	.000	.000	9	0	0	0	0	0	0	0	0	0	0	0	0
*5/13 NEVADA	L 6-8	LIVELY, Tristin	.000	.000	.000	10	0	0	0	0	0	0	0	0	0	0	0	0
*5/14 NEVADA	w 7-3	STILL, Justin	.000	.000	.000	11	0	0	0	0	0	0	0	0	0	0	0	0
*5/18 at San Diego State	L 3-5	BANNISTER, Wil	.000	.000	.000	8	0	0	0	0	0	0	0	0	0	0	0	1
*5/19 at San Diego State	L 3-4	EGLOFF, Riley	.000	.000	.000	10	0	0	0	0	0	0	0	0	0	0	0	2
*5/20 at San Diego State	L 6-8	MCBROOM, Brian	.000	.000	.000	14	0	0	0	0	0	0	0	0	0	0	0	0
		Totals	.314	.542	.390	30	1113	233	350	74	13	51	219	118	233	15	7	38

^{# =} Sanderson Ford College Baseball Classicopponents

LOB - Team (245), Opp (234). DPs turned - Team (31), Opp (15). CI - Team (0), Opp (1). IBB - Team (5), OLSON, J. 2, SPENRATH, R. 2, PIGFORD, D. 1, Opp (7). Picked off - PIGFORD, D. 1, STEPHENS, S. 1, DAVID, J. 1.

.296 .450 .372 30 1057 199 313 59 16 24 181 105 207 19 8 31

Player	era	w-l	арр	gs	cg	sh	sv	ip	h	r	er	bb	so	avg	<u>hr</u>
LIVELY, Tristin	4.41	4-3	10	10	1	0	0	63.1	66	35	31	21	49	.269	4
GALLEGOS, Isaac	5.04	2-2	9	9	0	0	0	55.1	62	43	31	28	47	.279	2
EGLOFF, Riley	7.06	4-3	10	10	0	0	0	57.1	82	50	45	19	47	.337	10
MARTINEZ, Jordan	0.00	0-0	1	0	0	0	0	1.1	0	0	0	1	0	.000	0
STEINKAMP, Arthur	2.55	0-1	10	0	0	0	0	17.2	17	9	5	1	9	.243	1
ITURRALDE, Adolfo	4.50	0-0	3	0	0	0	0	2.0	2	1	1	1	1	.286	1
JACKSON, Jaren	4.72	1-1	5	1	0	0	1	13.1	12	7	7	6	9	.240	0
MCBROOM, Brian	6.35	2-2	14	0	0	0	1	22.2	26	17	16	8	20	.286	2
STILL, Justin	9.82	0-1	11	0	0	0	0	11.0	17	12	12	9	13	.347	1
HUDSON, Terrell	10.12	0-2	5	0	0	0	0	5.1	7	6	6	3	4	.304	1
BANNISTER, Wil	13.50	0-2	8	0	0	0	0	8.2	16	14	13	6	5	.400	1
BAKER-LIVINGSTON	13.50	0-0	1	0	0	0	0	1.1	3	2	2	2	0	.429	0
RUSSELL, Brett	18.00	0-0	1	0	0	0	0	1.0	3	3	2	0	3	.429	1
Totals	5.84	13-17	30	30	1	1	2	260.1	313	199	169	105	207	.296	24
Opponents	7.23	17-13	30	30	0	0	9	261.1	350	233	210	118	233	.314	51

PB - Team (1), SMITH, K. 1, Opp (1). Pickoffs - Team (2), EGLOFF, R. 2, Opp (2). SBA/ATT - HOLLAND, J. (16-21), GALLEGOS, I. (6-9), SMITH, K. (3-6), LIVELY, T. (3-5), EGLOFF, R. (3-5), JACKSON, J. (4-4), ITURRALDE, A (1-1), MCBROOM, B. (1-1), BAKER-LIVING (0-1), STEINKAMP, A (1-1).

Score by innings	1	2	3	4	5	6	7	8	9	EX	Total
New Mexico	24	37	37	28	18	27	14	31	16	1	233
Opponents	29	15	13	24	14	27	40	22	13	2	199

^{* =} Conference game

TU / PHOTO ROSTER































































































TOD BROWN HEAD COACH

Tod Brown was named the 12th Lobo Baseball Head Coach on June 17, 2021. He enters the 2024 season in his third year at the helm.

In Brown's second season, the Lobos posted their best winning percentage in a full season since 2017 (.510), finishing fifth in the Mountain West standings (26-25, 13-17 MW) and leading the league in a variety of categories including team batting average (.328), runs (441), RBI (411), triples (24), home runs (87), slugging % (.559) and

on-base % (.406). UNM also improved from a 9.06 ERA as a team in Brown's first season to a 5.95 ERA — the program's lowest in a single season since 2016 — while averaging only 3.20 walks per nine innings, its fewest since 2014. Following the completion of that season, RHP Isaac Gallegos became the first UNM player coached by Brown to be selected in the MLB Draft, going in the 16th Round to the Atlanta Braves.

The 2023 Lobos ranked in the Top 10 in the country in a variety of team statistical categories:

No. 3 in Batting Average (.329)

No. 9 in Double Plays per Game (0.94)

No. 5 in Doubles Per Game (2.45)

No. 10 in Runs per Game (8.60)

No. 4 in Slugging Percentage (.560)

No. 5 in Triples (24) and Triples per Game (0.47)

No. 10 in Walks Allowed per Nine Innings (3.20)

Following the 2023 season, the Lobos also got three All-MW selections — first baseman Reed Spenrath was a first-team selection, while third baseman Dylan Ditzenberger and left fielder Lenny Junior Ashby were second-team selections. Ditzenberger went on to be named a CSC Academic All-American for his efforts on the field and in the classroom. Both UNM teams that Brown has coached (2022, 2023) have earned the ABCA Team Academic Excellence Award for their academic accomplishments.

In the 2022 season — Brown's first season in Albuquerque — UNM went 21-33 and finished sixth in the MW standings, with Lenny Junior Ashby and Jeffrey David named to the All-MW Second Team.

PRIOR TO UNM

Brown came to New Mexico after a successful 14 years and 341 wins with North Dakota State, where he currently sits as the second-winningest coach in program history and is the all-time leader in wins per season (24.4). In 2021, Brown led the Bison to the 2021 NCAA Tournament, winning its first Division I postseason game 6-1 over Mountain West opponent Nevada. In the same season, NDSU broke a school record with 20 Summit League victories, besting the previous record of 19 set by his 2017 team, and posted an overall record of 42-19. The Bison also led the nation with 25 road wins and set new school records in strikeouts (474) and putouts (1,567) in a single season.

Brown is no stranger to winning -- he owns the two highest single season win totals in NDSU history (42 wins in 2021, 40 wins in 2012), and the only two 40+ win seasons by the program. Brown also owns three of the top-five single-season win totals in NDSU history. Under Brown's leadership, NDSU has played in five Summit League championship games, winning it outright in 2021 and 2014, and qualified for the league's baseball championship eight out of the last 11 years.

Brown took the helm of NDSU in 2008 and turned around a program that had faced three consecutive losing seasons, posting just 38 wins from 2005-07. In 2012, NDSU won a then-school-record 40 games, including an 8-2 win over a No. 5-ranked Arizona team that went on to win the 2012 College World Series. North Dakota State had a school-record .973 fielding percentage and posted a team ERA of 3.38, which was the program's lowest ERA in 37 years.

In 2016, the Bison posted a 29-25 overall record and set a new record for home wins at Newman Outdoor Field with 17 victories. In addition, North Dakota State set a new single season record in saves (17). NDSU defeated No. 19-ranked Minnesota on April 26 in Fargo, marking the second-ever win over an NCAA Division I top-25 opponent. In the Summit League, Brown has coached two Summit League Players of the Year, one Summit League Newcomer of the Year, 46 All-Summit League selections, 22 Summit

THE BROWN FILE

Education

University of Arizona

1989-94

Coaching Experience

2008-2021 Head Coach North Dakota State 2022-Present Head Coach University of New Mexico

Career Coaching Record (Year-By-Year)

School	Year	Record	Win Pct.
NDSU	2008	15-30	.333
NDSU	2009	16-28	.372
NDSU	2010	22-30	.423
NDSU	2011	22-32	.407
NDSU	2012	40-20	.667
NDSU	2013	26-27	.491
NDSU	2014	25-26	.490
NDSU	2015	21-30	.412
NDSU	2016	29-25	.537
NDSU	2017	31-25	.554
NDSU	2018	26-24	.520
NDSU	2019	19-24	.442
NDSU	2020*	8-9	.471
NDSU	2021	42-19	.689
NDSU	14 yrs	341-350	.493
UNM	2022	21-33	.390
UNM	2023	26-25	.541
UNM	2 yrs	47-57	.465
Career	16 vrs	388-407	.490

*Incomplete season due to COVID-19

League Players of the Week, and 30 Summit League Pitchers of the Week. Under his leadership, Brown has also led players to two Collegiate Baseball Freshmen All-America selections and two College Baseball National Players of the Week.

Not only does Brown produce talent on the field, but also in the classroom. During his tenure at NDSU, Brown has had three NCAA Postgraduate Scholarship Winners, one Senior CLASS Award All-America, one CoSIDA Academic All-America Athlete of the Year, nine CoSIDA Academic All-America selections, 11 CoSIDA Academic All-District selections, one Summit League Scholar-Athlete of the Year, 16 Summit League Academic All-League selections, and was twice honored by NCAA with Public Recognition for perfect APR scores (2012-13 and 2015-16).

The Tucson, Ariz. native, was a left-handed pitcher for the Arizona Wildcats from 1989-94, leading the team in 1992 to a Pac-10 Championship. In 1993 he won six games and saved eight, setting a record with 35 appearances as Arizona fell one game short of Omaha. Brown then made a career out of coaching college ball in the northern tier of the country. He came to NDSU after eight seasons in Ohio as the pitching coach and recruiting coordinator for Bowling Green State University.

During this time, he recruited or helped develop eight players who have reached the major leagues, including former UNM pitching standout Jamie Vermilyea, who played for the Lobos from 2001-03. This list also includes Jay Flaa, who made his MLB debut this year, J.J. Hardy and pitcher Tim Wood from Sabino High School, in Tucson, Ariz., outfielder Shelley Duncan and pitchers Josh Pearce and Ben Diggins at the University of Arizona, and pitcher Burke Badenhop and outfielder Nolan Reimold from Bowling Green. After two years as the pitching coach at Sabino High School in Tucson, Ariz., Brown began his collegiate coaching career in 1999 as a volunteer assistant for Arizona. He worked with pitchers and catchers and was the first-base coach for the Wildcats, who qualified for an NCAA regional.

Brown was also a head coach for the San Francisco Seals of the California Coastal Collegiate League in the summer of 1999, compiling a 43-29 record and making a fourth-place finish in the National Baseball Congress World Series.

Tod and his wife Janet have a 23-year old son, Brooks, and a 20-year old daughter, Rlake



MICHAEL LOPEZASSISTANT COACH: PITCHING

Michael Lopez, who previously served as head coach at Howard Community College in Big Spring, Texas, joined the Lobos in the 2021-22 season as a pitching coach. Lopez joined the Lobo squad after spending two seasons at the helm of the Howard program, bolstering a 48-19 overall record.

In the second season with Lopez coordinating UNM's pitching, the team's ERA improved from

9.06 to 5.95 — UNM's lowest since 2016. UNM pitchers under Lopez also posted their lowest WHIP (1.59) since 2015 and fewest walks per nine innings (3.20) since 2014 in the process, with RHP Isaac Gallegos selected in the 2023 MLB Draft following the season's completion.

Under Lopez, two Howard Hawks were named to the 2021 All-Region V Baseball Team, including pitcher Kris Anglin, who led the league in strikeouts (103). Howard's Ethan Coombes was second in the league in strikeouts, retiring 82 throughout the season. Prior to becoming the head coach of the Hawks, Lopez spent three years as an assistant coach under previous head coach, Rob Martinez.

During his time at Howard College, Lopez worked primarily with the pitchers and served as the recruiting coordinator. He has had over 40 players sign with Division I

schools during his tenure, three players sign contracts with professional teams, and three players selected as NJCAA All-Americans.

Lopez originally came to Howard College after a one-year stint with a brand-new NAIA program, Marymount California University (MCU). During his one year at MCU, Lopez was named the associate head coach and helped with day-to-day recruiting. In the first year of the program, Lopez helped the Mariners win the CAL PAC Conference Championship and reach the 2016 West Grouping Championship. Lopez had three players selected to the 2016 All-California Pacific Conference Team while also coaching the CAL PAC conference player of the year and the CAL PAC Freshman of the year.

Prior to coaching at Marymount California University, Lopez was the volunteer assistant coach for two seasons at the University of Arizona under head coach Andy Lopez. Lopez assisted with the pitchers during practices and helped run the bullpen during games. Off the field, his job consisted of preparing scouting reports on opposing teams, directing the Andy Lopez Baseball Camp, and assisting with recruiting. Lopez's collegiate career in baseball includes four years (2009-2012) at the University of Arizona. Lopez was named captain of the 2012 team, which won the NCAA National Championship in Omaha, Nebraska.

Lopez graduated from The University of Arizona in 2013 with a bachelor's degree in family studies.



MATT RISDUM ASSISTANT COACH / RECRUITING COORDINATOR

Matt Risdon joined the Lobo Family in 2022 as a volunteer assistant coach, and he currently serves recruiting coordinator and assistant coach. Risdon was previously at Lenoir-Rhyne University for three seasons. Risdon was a Division I catcher at Western Illinois for two seasons and served on the coaching staff for the Fighting Leathernecks from August 2015-July 2019. Last season, Risdon-coached hitters posted

UNM's highest team batting average since 2013 (.328) — good for best in the conference and No. 3 in NCAA D-I — while leading the MWC in OPS, hits, runs, triples, RBI and home runs. The Lobos' .974 fielding percentage in 2022 was the second-best in program history and best in the MWC, and their 48 double plays turned was the most in the conference.

In 2022, Risdon helped Lenoir-Rhyne University to the best season in program history with a 46-13 overall record and a record 25 wins at home. The Bears would post a 19-game winning streak, the longest in program history, and were ranked as high as

No. 11 in the nation. The Bears would capture just the third SAC Tournament title in program history and advanced to just the second NCAA Tournament appearance in team history. Risdon was the catching coach and assisted with hitting and recruiting. In 2022 the Bears broke multiple offensive records such as: home runs, runs, RBIs, walks, HBPs, hits, as well as many other team records. The Bears season was capped off with their senior catcher, Nick Clarno, signing with the Atlanta Braves. Risdon began his coaching career as the Director of Baseball Operations with WIU in August 2015 and served in that role for one season before being named the program's graduate assistant. After finishing his Master in Sports Management in May 2017, Risdon earned the title of assistant coach and recruiting coordinator prior to the 2018 campaign. Risdon was primarily responsible for catchers and assisted with hitting and infielders while also serving as the third base coach. Risdon helped with defensive positioning and discussed hitting approach with players during game review. Risdon also helped with administrative duties such as: travel, team meals, fundraising, scouting, and monitoring student-athlete academic eligibility. Risdon played in 40 career games for Western Illinois. He earned his bachelor's degree in exercise science in 2015.



JUSTIN MITCHELL ASSISTANT COACH: HITTING

Justin Mitchell joined the Lobo Family in August of 2023 and he serves as assistant coach. He will handle UNM's catchers as well as hitting for head coach Tod Brown.

Mitchell spent the 2023 season as a graduate assistant coach at K-State under Pete Hughes. The 2023 Wildcats went 35-24 and advanced to the semifinals of the Big 12 Championship. His G.A. stint came after he

played one season at K-State, hitting .308 with five homers and 22 RBIs over 52 games, playing catcher as a grad transfer. Mitchell played four seasons at Oklahoma, where he graduated. Over his time he played in 116 games, hitting .261 with two homers and 38 RBIs. He recorded 991 career putouts as a catcher. He graduated from Oklahoma in 2022.



Jordan Martinez

RHP • 5-11 • SO. Albuquerque, N.M. • Sandia HS



2023 (FRESHMAN): In debut collegiate season pitched in five games out of the bullpen...made collegiate debut on Feb. 19 vs. Oregon State...notched first collegiate strikeout on April 12 vs. CSU Pueblo...threw a season-high three innings on March 4 vs. St. Bonaventure...had first shutout appearance with 1 1/3 scoreless frames on April 23 at Air Force.

SANDIA HS (CLASS OF 2022): Two-time first team all-state selection...two-time first team all-district selection...four-year letterwinner on the diamond...earned the all-academic award.

					2023	3 GA	ME-E	BY-GA	ME								
Date Opponent 2/19/2023 vs Oregon State 3/4/2023 ST. BONAVENTURE-1 4/12/2023 CSU PUEBLO 4/23/2023 at Air Force-2 5/2/2023 NEW MEXICO STATE	GS	0.0 3.0 0.2 1.1 2.0	1 5 2 0 2	R 3 4 1 0 2	ER 3 4 1 0 2	BB 2 0 1 1 1 1	SO 0 0 1 0	2B 0 1 1 0	3B 0 0 0 0	HR 0 1 0 0	WP 0 0 0 0	BK HBP 0 0 0 0 0 0 0 1	IBB 0 0 0 0	Score 6-14 8-17 6-8 8-13 14-6	₩-L 0-0 0-0 0-0 0-0 0-0	Sv ERA 0 999.00 0 21.00 0 19.64 0 14.40 0 12.86	39 1 19 29
Totals	0	7.0	10	10	10	5	1	2	1	1	1	0 1	Ŏ	42-58	0-0	0 12.86	

							CA	AREEF	R SU	MIM	ARY													
Year	era	w-l	app	gs	cg	sho	SV	ip	h	r	er	bb	SO	2b	3b	hr	bf	bavg	wp	hbp	bk	sfa	sha	
2023	12.86	0-0	5	0	0	0/0	0	7.0	10	10	10	5	1	2	1	1	35	.357	1	1	0	1	0	
TOTAL	12.86	0-0	5	0	0	0/0	0	7.0	10	10	10	5	1	2	1	1	35	.357	1	1	0	1	0	



CHASE WEISSENBORN

Albuquerque, N.M. • ABQ Academy



2023 (JUNIOR): In third season with the Lobos was 1 of 3 players to start all 51 games...batted .291 while reaching base at .360 and slugging .385...totaled 10 doubles, two triples, and one home run...drove in 27 runs and scored 36 times...stole three bases in three attempts...tied for the team lead with three sacrifice flies...led the team with 155 assists defensively...posted a fielding percentage of .963 across 218 chances...had a season-high four hits on three occasions...had a season-high three RBIs on four occasions...racked up a season-high eight total bases with first collegiate home run and two doubles on May 5 at UNLV... had a season-high eight assists on March 10 vs. Air Force...had a season-high five putouts on April 23 at Air Force...helped the Lobos turn 28 double plays.

2022 (SOPHOMORÉ): In second season with the Lobos hit .277 with 18 RBIs...played in 43 games...had seven doubles and a pair of triples...scored 27 runs...had a season-high three hits on May 17 against New Mexico State...posted a .937 fielding percentage in 191 total chances.

2021 (FRESHMAN): Saw action in 30 games as a true freshman...posted a slash line of .234/.324/.298...had six doubles and eight RBIs...scored 17 runs...notched first collegiate hit on Feb. 22 at Oregon State...academic all-conference selection.


ALBUQUERQUE ACADEMY (CLASS OF 2020): All-state shortstop as a junior...named the district player of the year and all-district as a junior...named district player of the year and all-district as a junior...named

district player of the year and first-team shortstop as a junior...honorable mention all-state as a junior...honorable mention all-state as a freshman and first team all-district.

					20	24 G	AMI	E-BY	-GAI	VIE											
Pate Feb 16 Feb 17 Feb 18 Feb 19 Mar 09 Mar 10 Mar 12	Opponent vs Oregon State vs CSU Bakersfield vs Minnesota vs CSU Bakersfield UNLV-1 UNLV at Arizona State	Pos *SS *SS *SS *SS *SS *SS *SS *SS	AB 5 3 3 1 4 4 3 4	R 0 0 0 0 0	H 1 0 0 1 1 0	RBI 3 0 0 0 0 0 0 0 0 0 0 0 0 0 0 0 0 0 0	2B 1 0 0 1 0	3B 0 0 0 0	HR 0 0 0 0 0 0 0 0	BB 0 0 0 0	SB 0 0 0 0	CS 0 0 0	HBP S 0 0 0 0 0 0	5AC 0 0 0 0	SF 0 0 0 0 0 0	O O O O	X 2 2 1 0 0 0	PO 1 4 3 0 0 0 0 2 2	A 3 1 2 0 5 5 3	E 1 0 0 0 0	.200 .125 .091 .167 .188 .158
Totals		7gs	23	0	4	3	3	0	0	0	0	0	0	0	0	0	7	10	19	1	.174

On base pct. .174 • Slugging pct. .304

							CA	REE	R S	UMI	MAR	1											
<u>Year</u>	avg	gp-gs	ab	r	h	2b	3b	hr	rbi	tb	slg%	bb	hbp	SO	gdp	ob%	sf	sh	sb-att	ро	а	е	fld%
2021 2022		30-28 43-38	94 137	17 27	22 38	6	0	0	8 18	28 49	.298 .358	11 14	2 5	16 42	3	.324 .358	1 3	0	3-6 1-1	52 52	65 128	4 12	.967 .938
2023	.291	51-51	179	36	52	10	2	1	27	69	.385	19	2	37	3	.360	3	0	3-3	55	155	8	.963 .955
TOTAL	.273	124-117	410	80	112	23	4	1	53	146	.356	44	9	95	6	.351	7	1	7-10	159	348	24	



Devon Dixon

INF • 6-1 • SR. Phoenix, Ariz. • Mountain Pointe



2023 (JUNIOR): Started 45 games and played in 49 primarily at second base during debut season with the Lobos...posted a fielding percentage of .971 with 69 putouts and 129 assists...helped the team turn 29 double plays...slashed .274/.346/.445 in 164 at-bats...finished with 10 doubles, six home runs, and 27 RBIs...scored 38 runs...stole a pair of bases...had 13 multi-hit games and seven multi-RBI games...had a season-high three hits on three different occasions...scored a season-high four runs on Feb. 24 vs. Northern Colorado...had a season-high four RBIs on March 18 at Fresno State...racked up a season-high eight total bases on Feb. 24 vs. Northern Colorado...drew a season-high three walks on March 4 vs. St. Bonaventure...hit first home run in a Lobo uniform on Feb. 24 vs. Northern Colorado...had a season-high seven assists on May 12 vs. Nevada.

2022 (SOPHOMORE, C. ARIZONA COLLEGE): Saw action in 48 games, posting a .248 batting average...scored 21 runs and drove in 21...stole four bases...had a season-high four hits and four RBIs on March 17 against Frasier Valley.

2021 (FRESHMAN, C. ARIZONA COLLEGE): Played in 55 games in debut collegiate season...hit five home runs and drove in 42...posted a slash line of .333/.420/.482...hit 10 doubles...scored 43 runs...stole six bases.

					20	24 G	MA	E-B\	Y-GAI	ME											
Feb 16 Feb 17 Feb 19 Feb 22 Feb 23 Feb 24 Feb 24 Mar 01 Mar 02 Mar 02 Mar 03 Mar 05 Mar 09 Mar 10 Mar 12 Totals	Opponent vs Oregon State vs CSU Bakersfield vs CSU Bakersfield SOUTH DAKOTA STA SOUTH DAKOTA STA SOUTH DAKOTA STA SOUTH DAKOTA STA HOFSTRA HOFSTRA-1 HOFSTRA-2 HOFSTRA TEXAS TECH UNLV-1 UNLV-2 UNLV at Arizona State	*2b *2b *2b *2b *8 *8 *8 *8 *8 *8 *8 *8 *8 *8 *8 *8 *8	AB 4 3 3 4 5 4 4 4 4 2 4 4 4 5 2 3 5 8	R 0 0 1 2 0 1 1 2 1 0 0 1 0 1 1 0 1 1 0 1 1 0 1 0	H 0 0 1 1 1 1 2 0 1 0 3 0 3 1 1 16	RBI 0 0 0 0 1 1 1 0 0 0 0 0 1 1 1 1 1 4 9 9	2B 0 0 0 1 0 0 0 1 0 0 0 0 1 0 0 0 0 0 0	3B 0 0 0 0 0 0 0 0 0 0 0 0 0 0 0 0 0 0 0	HR 0 0 0 0 0 0 0 0 0 0 1 1	BB 0 0 0 0 0 0 0 1 1 2 1 1 1 1 1 1 1 1 1 1	SBB 0 0 0 0 0 0 0 0 0 0 0 0 0 0 0 0 0 0	CS 000000000000000000000000000000000000	HBP 0 0 0 0 0 0 1 0 0 0 0 0 0 0	SAC 0 0 1 0 0 0 0 0 0 0 0 0 0 0 0 0 1 1		G G G G G G G G G G G G G G G G G G G	0000001000100000	K PO 1 2 1 1 2 2 2 2 2 2 2 2 2 2 2 2 2 2 2 2	33		.000 .000 .100 .143 .154 .174 .192 .233 .206 .222 .200 .250 .229 .264 .273
On base	pct391 • Slugging pct	.379			C#	AREE	ER S	UMI	MAR'	Y											
Year	avg gp-g	s ab	r h	2b	3b	hr	rbi	tb	slg%	bb	hbp	S0	gdp	ob%	sf	sh	sb-att	ро	а	е	fld%
2021*	.333 55-5	5 168	43 56	10	0	5	42	81	.482	21	7	43	4	.420	4	4	6-11	75	119	18	.915
2022*	.248 48-4		21 31	13	0	1	21	47	.376	12	1	35	4	.310	4	1	4-5	229		4	.986
2023	.274 49-4		38 45	10	0	6	27	73	.445	16	2	29	5	.346	0	0	2-3	69		6	071
TOTAL	.274 49-4		38 45	10	0	6	27	73	.445	16	2	29	5	.346	0	0	2-3	69		6	1
All*	.289 152-1	48 457 1	102 132	33	0	12	90	201	.440	49	10	107	13	.365	8	5	12-19	373	292	4] 0



TYE WOOD

Gardner, Kan. • Gardner Edgerton

2023 (SOPHOMORE, IOWA WESTERN): Saw action in 44 games, posting a .413 batting average...scored 59 runs and drove in 29...stole a league-leading 23 bases for the second year in a row ... Named First Team All-Region for second consecutive

season.

2022 (FRESHMAN, IOWA WESTERN): Played in 44 games for lowa Western, batting .375 on the season with six doubles, four triples and a homer ... stole 23 bases ... drove in 21 runs with a .375/.500/.508 slash line ... Named First Team All-Region following the season's conclusion.

COACH BROWN ON WOOD: "He's had a nice spring so far – he's a guy that we expect to see a lot of playing action early."

					20)24 (SAM	E-BY	-GA	ME											
Date Feb 16 Feb 18 Feb 22 Feb 23 Feb 24 Feb 24 Mar 02 Mar 02 Mar 05 Mar 09 Mar 10 Mar 11 Totals	Opponent vs Oregon State vs Minnesota vs CSU Bakersfield SOUTH DAKOTA STA SOUTH DAKOTA STA SOUTH DAKOTA STA SOUTH DAKOTA STA HOFSTRA-1 HOFSTRA-2 HOFSTRA TEXAS TECH UNLV-1 UNLV-2 UNLV at Arizona State	Pos *of *of *of pr *of pr/of *of *of *of *of *of *of *of *of *of *	AB 33 22 30 4 1 1 32 4 3 4 3 1	R 1 1 1 1 1 1 1 1 1 1 1 1 1 1 1 1 1 1 1	H 1 1 1 1 1 1 1 1 1 1 1 1 1 1 1 1 1 1 1	RBI 0 0 0 0 1 1 0 1 4 0 2 2 0 0	2B 0 0 0 0 0 1 0 0 0 1 1 0 0	3B 0 0 0 0 0 0 0 0 0 0 0 0 0 0 0 0	HR 0 0 0 0 0 0 0 0 0 0 0 0 0 0 0 0 0 0 0	BB 0 1 2 1 0 1 2 0 1 1 1 1 3 1 2 17	SB 0 0 1 0 1 1 0 0 2 0 0 2	CS 0 0 0 0 0 0 1 0 0 0 0 0 0 0 0 1	HBP S 1 1 0 0 0 0 1 1 0 0 1 1 0 0 1 1 7 7	AC000000000000000000000000000000000000	SF 0 0 0 0 0 0 0 0 0 0 0 0 0 0 0 0 0 0 0	GDP 0 0 0 0 0 0 0 0 0 0 0 0 0 0 0 0 0 0 0	K 1 0 0 1 0 2 0 1 1 0 2 0 1 0 1 0	PO 0 0 1 2 0 0 6 1 0 4 3 2 3 0 0 2 2 2 2 2	A 0 0 0 0 0 0 0 0 0 0 0 0 0 0 0 0 0 0 0	E 0 0 0 0 0 0 0 1 1 0 0 0 1 3	Avg .333 .335 .364 .364 .333 .375 .353 .350 .409 .385 .414 .454 .432 .432

On base pct. .656 • Slugging pct. .703



COOPER BRASS

INF • 5-10 • FR.



HAMILTON HS (CLASS OF 2023): Two-time 6A State Champion ... 1st Team All-Arizona, 1st Team All State 6A, 1st Team All Region, 1st Team All District ... Hit .415 his senior year with a .516 OBP and 1.050 OPS, only striking out five times all season.



Brian McBroom

RHP • 6-0 • JR. Oakley, Calif. • Freedom HS



2023 (JUNIOR): In second season with the Lobos led the team with 25 appearances all out of the bullpen...led the team and ranked seventh in the conference with three saves...struck out 39 hitters in 40 2/3 innings pitched...held an ERA of 5.53...earned four victories on the season...threw a season-high 4 2/3 innings on May 12 vs. Nevada...had a season-high six strikeouts on Feb. 17 vs. Oregon State and on April 6 vs. San Jose State...allowed zero or one earned runs in 20 of 25 appearances...had 12 shutout appearances including five in-a-row from March 17 to March 28...had a scoreless inning streak of 8 1/3.
2022 (SOPHOMORE): Key relief arm in first season with the Lobos...pitched in 17 games out of the bullpen...earned two saves...logged 39 innings while striking out 28 and walking just 10...earned two wins on the season...posted an ERA of 6.23...had a season-high four strikeouts on March 13 against Fresno State, and earned first collegiate win...earned first collegiate save on March 11 against Fresno State...threw a season-high four innings on two occasions...academic all-conference selection.
2021 (FRESHMAN, HOWARD COLLEGE): Pitched in four games in first collegiate season...totaled 7 2/3 innings, striking out seven hitters.

FREEDOM HS (CLASS OF 2020): First-team all-BVAL selection in 2019...graduated in the spring of 2020.

					:	2024	GA	ME-B	Y-GA	ME										
Pate Feb 17 Feb 23 Mar 02 Mar 03 Mar 09 Mar 12 Totals	Opponent vs CSU Bakersfield SOUTH DAKOTA STA HOFSTRA-1 HOFSTRA UNLV-1 at Arizona State	GS 0	1.1 2.0 1.0 1.0 2.0 1.0 8.1	H 0 4 2 0 5 0	0 2 1 0 4 0	ER 0 2 1 0 4 0	BB 0 0 0 0 1	SO 2 3 0 1 0 2 8	2B 0 1 0 0 1 0	3B 0 0 0 0 0	HR 0 1 1 0 0 0	WP 0 0 0 0 0 0	BK 0 0 0 0 1 0 1	HBP 0 0 0 1 0	0 0 0 0 0 0	Score 4-3 12-11 15-16 9-6 7-6 6-4 53-46	W-L 0-0 1-0 1-0 1-0 1-0 1-0	Sv 1 1 1 2 2 3	ERA 0.00 5.40 6.23 5.06 8.59 7.56	13 38 18 16 46 13

							C	AVEEL	130	VIIVI	ANI												
Tear		e H	77	£	g	=	=			,	-	-	=	-	3	•	¥		7			=	=
2021°	125	Ю	4	0	0	00		72	13	11	11	5	7			1	0	.591					
2022	123	2-2	17	0	0	O'I	3	3)	.22	34	3		2	Z	3	5	184	32	3	•		Z	1
202	553	4-2	25	0	0	O'I	3	40Z	47	2	25	11	3	14	Z	3	122	7	1	5	Z	Z	Z
TOTAL	5.07	64	42	0	0	0 Z	6	792	9	2	52	21	W	Z	5		35	3	4	14	Z	4	3
All*	£49	64	45	0	0	07	6	U 7.1	112	73	₹	X	74	X	5	•	35	374	4	14	Z	4	3



DEREK MONTIJO

INF/OF • 6-0 • FR. Rio Rico, Ariz. • Nogales HS

NOGALES HS (CLASS OF 2023): 1st Team All Region, 2nd Team All Conference, 5A State Runner Up ... batted .383 in his senior season.



KONNER KINKADE

INF • 5-10 • SR. Pullman, Wash. • Pullman HS



2023 (JUNIOR): In debut season with the Lobos played in 35 games and earned 10 starts in the infield...batted .268 in 56 at-bats with four doubles and two home runs...supplied a walk-off sacrifice fly on April 11 vs. CSU Pueblo...connected on first collegiate home run on April 7 vs. San Jose State...reached base at a clip of .425 and slugged .446...matched season high of two hits on two occasions...had a career-high eight assists on March 28 vs. Texas Tech...had a season-high four putouts on April 2 vs. San Diego State...drove in 12 runs and crossed the plate 13 times...posted a fielding percentage of .944 with 30 putouts, 38 assists, and four errors...had a hand in 11 of the Lobos' 48 double plays.

2022 (SOPHOMORE, CSU BAKERSFIELD): Made 15 appearances and two starts, contributing mainly as a pinch hit option off the CSUB bench...Finished 5-for-22 with a double and a pair of RBI...Walked three times, was hit twice for a .370 on-base percentage and scored four runs. Drove in a run with a pinch-hit single in the team's win at Fresno State.

percentage and scored four runs...Drove in a run with a pinch-hit single in the team's win at Fresno State...Plated the winning run with an RBI ground out in a 2-1 victory over Pacific...2-for-4 in series at UC Santa Barbara.

2021 (FRESHMAN, CSU BAKERSFIELD): Made two appearances and one start during freshman campaign...Made

first-career start at Santa Clara on Mar. 7.

PULLMAN HS (CLASS OF 2019): Named team and Great Northern League MVP as a senior...Led team to league championships in 2018 and 2019...

Earned All-State accolades in 2019...Also competed in football and basketball...Named League MVP and earned All-State selection in football during senior season.

On base pct. .462 • Slugging pct. .400

							C/	AREI	ER SI	UMI	MAR	1											
Year	avg	gp-gs	ab	Г	h	2b	3b	hr	rbi	tb	slg%	bb	hbp	SO	gdp	ob%	sf	sh	sb-att	ро	а	е	fld%
2020*	.000	2-1	6	0	0	0	0	0	0	0	.000	0	0	2	0	.000	0	0	0-0	1	1	1	.667
2021*	.227	15-2	22	4	5	1	0	0	2	6	.273	3	2	5	0	.370	0	0	0-0	2	0	0	1.000
2022*	.283	30-30	99	17	28	9	2	0	9	41	.414	10	2	16	2	.354	2	1	0-3	107	36	3	.979
2023	.268	35-10	56	13	15	4	0	2	12	25	.446	15	1	8	1	.425	1	0	0-0	30	38	4	.944
TOTAL	.268	35-10	56	13	15	4	0	2	12	25	.446	15	1	8	1	.425	1	0	0-0	30	38	4	.944
All*	.262	82-43	183	34	48	14	2	2	23	72	.393	28	5	31	3	.370	3	1	0-3	140	75	8	.964



JOSH MCALISTER

INF • 6-2 • JR. Homewood, III. • Homewood HS



2023 (SOPHOMORE, OHIO STATE): Played in 36 games and started in 35 ... Batted .200 with 26 runs scored, 22 hits, four homeruns and 18 RBIs ... Went 8-for-9 in stolen bases ... Had a season-high three RBIs three times.

2022 (FRESHMAN, OHIO STATE): Played in 18 games during his freshman campaign, starting 11 of them at shortstop. Batted .257 with three doubles and nine runs scored across 35 at-bats, reaching base at a .447 clip ... In games he played from March 11 at West Virginia through April 1 against Nebraska, McAlister had a five-game hit streak ... On May 19 against Cincinnati, McAlister had two doubles and an RBI in the 5-3 win.

COACH BROWN ON MCALISTER: "Very athletic, good defensive player; has some juice in his bat and can hit doubles and home runs. He brings some experience at the Division I level coming in."

					20	24 G	AME	-BY-	GAN	ΛE											
Date Feb 16	Opponent vs Oregon State	Pos * 3b	AB 4	R 1	H 2	RBI 1	2B 0	3B 0	HR 0	BB 0	SB 0	CS 0	HBP :	SAC 0	SF 0	GDP 0	K 1	PO 0	A 1	E 0	Avg . 500
Feb 17	vs CSŬ Bakersfield	*3b	4	1	1	1	0	0	1	0	0	0	0	0	0	0	0	0	0	0	.375
Feb 18	vs Minnesota	*3b/ss	3	0	0	0	0	0	0	1	0	0	0	0	0	0	2	0	3	0	.273
Feb 19	vs CSU Bakersfield	*3b	3	1	1	0	0	0	0	1	2	0	0	0	0	0	1	0	2	0	.286
Feb 22	SOUTH DAKOTA STA	*3b	5	0	1	0	0	0	0	0	0	0	0	0	0	0	2	0	1	0	.263
Feb 23	SOUTH DAKOTA STA	*3b	5	1	1	0	0	0	0	1	0	0	0	0	0	0	0	1	2	1	.250
Feb 24	SOUTH DAKOTA STA	*3b	4	1	2	1	0	0	0	0	1	0	0	1	0	0	0	1	2	0	.286
Feb 24	SOUTH DAKOTA STA	*3b	3	1	0	0	0	0	0	0	0	0	1	0	0	1	0	0	0	0	.258
Mar 01	HOFSTRA	*3b	3	1	0	0	0	0	0	1	0	0	0	0	0	0	1	0	0	0	.235
Mar 02	HOFSTRA-1	*3b	7	1	3	4	1	1	0	0	0	0	0	0	0	0	3	1	1	0	.268
Mar 02	HOFSTRA-2	3b	0	0	0	0	0	0	0	0	0	0	0	0	0	0	0	0	0	0	.268
Mar 03	HOFSTRA	*3b	3	1	2	0	1_	0	0	1_	0	0	0	0	0	0	0	0	1_	0	.295 .295
Totals		11gs	44	9	13	7	2	1	1	5	3	0	1	1	0	1	10	3	13	1	.295

							C#	AREI	ER S	UMI	MAR	Y											
<u>Year</u>	avg	gp-gs	ab	r	h	2b	3b	hr	rbi	tb	slg%	bb	hbp	so	gdp	ob%	sf	sh	sb-att	ро	а	е	fld%
2022	.257	18-11	35	9	9	3	0	0	2	12	.343	8	4	11	1	.447	0	1	0-0	12	15	7	.794
2023	.200	36-35	110	26	22	1	2	4	18	39	.355	25	4	32	0	.364	1	2	8-9	63	83	7	.954
TOTAL	.214	54-46	145	35	31	4	2	4	20	51	.352	33	8	43	1	.385	1	3	8-9	75	98	14	.925



AUSTIN MUNGUIA

C • 5-10 • JR.
Round Rock, Texas • Round Rock HS



2023 (SOPHOMORE, CISCO COLLEGE): Hit .396 on the season as a sophomore, finishing the season with 44 hits, six doubles, two triples, four homers and 34 RBI while drawing 13 walks and stealing three bases. **2022 (FRESHMAN, NAVARRO COLLEGE):** Played in five games, finishing the season with four hits and an RBI for a .286 batting average.

2024 GAME-BY-GAME

Date Feb 18	Opponent vs Minnesota	Pos pr/c	AB Q	R 0	H 0	RBI Q	2B Q	3B 0	HR 0	BB 0	SB 0	CS 0	HBP :	SAC 0	SF 0	GDP 0	K 0	PO 2	A 0	E 0	.000
Mar 09	UNLV-2	С	1_	0	1	0	0	0	0	0	0	0	0	0	0	0	0	2	0	0	1.000
Totals		0gs	1	0	1	0	0	0	0	0	0	0	0	0	0	0	0	4	0	0	1.000

On base pct. 1.000 • Slugging pct. 1.000

SEAN STEPHENS

OF • 5-11 • SR. Forney, Texas • Forney HS





2023 (JUNIOR): In second season with the Lobos played in 37 games and made 10 starts primarily in center field...batted .349 in 63 at-bats with five doubles, one triple, and one home run...reached base at a clip of .388 and slugged .508...stole four bases in six attempts...committed just one error in 43 chances for a fielding percentage of .977...scored 11 runs and drove in eight...had a season-high three hits on April 25 at Arizona and April 29 vs. Fresno State...sent the Lobos home victorious with a walk-off single on Feb. 20 against Minnesota...had a season-high five putouts on April 25 at Arizona and May 19 at San Diego State.

2022 (SOPHOMORE): In first season with the Lobos saw action in 37 games primarily as the right fielder...led the team with six stolen bases...had four doubles and three home runs...drove in 14 runs...batted .277 and scored 31 runs...had a season-high five hits and four RBIs on May 7 at Nevada...academic all-conference selection.

five hits and four RBIs on May 7 at Nevada...academic all-conference selection. **2021 (FRESHMAN, ODESSA COLLEGE):** Played in 42 games in second season...posted a slash line of .349/.433/.530...racked up eight doubles, two triples, and five home runs...drove in 33 runs...led the team with 15 stolen bases... ranked third on the team with 42 runs scored...had a season-high five RBIs on April 27 against Midland.

2020 (COVID FRESHMAN, ODESSA COLLEGE): In his debut collegiate season played in 22 games before the coronavirus pandemic canceled the campaign...batted .414 with three doubles, three triples, and one home run...ranked third on the team with 20 RBIs and 25 runs scored...stole seven bases... put together an OPS of 1.052...picked up first collegiate hit in first game on Feb. 1 against Cisco College...hit first collegiate home run on Feb. 8 against Western Oklahoma State.

FORNEY HS (CLASS OF 2019): As a senior in 2019 batted .420 while striking out just seven times in 117 plate appearances...helped the team to a runner-up finish at the state tournament in 2018...collected 42 stolen bases in prep career...also competed in football, where he was a first team all-district running back... member of the National Honor Society and was in the top-10 percent of his school academically.

					20	24 G	AMI	E-BY	-GAI	ME											
									Ÿ	÷											
Date Feb 16	Opponent vs Oregon State	Pos *of	AB 1	R 1	H 2	RBI n	2B n	3B	HR n	BB	SB	CS I	HBP S/	4C n	SF (SDP N	K	PO 1	Α	E	.500
Feb 17	vs CSU Bakersfield	*of	$\frac{7}{4}$	Ó	Ō	Õ	Õ	Õ	Õ	Õ	Õ	Õ	0	0	Õ	Ô	0	2	0	Õ	.250
Feb 19	vs CSU Bakersfield	*of	3	Ŏ	Ĭ	Ŏ	Ŏ	Ŏ	Ŏ	Ž	Ŏ	Ŏ	Ŏ	Ŏ	Ŏ	Ŏ	Ŏ	4	Ŏ	Ŏ	.273
Feb 22	SOUTH DAKOTA STA	*of	3	0	1	2	Ō	1	0	1	Q	0	0	0	0	0	1	0	0	0	.286
Feb 23	SOUTH DAKOTA STA	*of	3	2	3	Ŏ	1	1	0	2	1	0	0	Ŏ	0	0	0	3	0	Ŏ	.412
Feb 24 Feb 24	SOUTH DAKOTA STA SOUTH DAKOTA STA	*of *of	3	0	Ü	Ü	Ü	Ü	Ŭ	1	U	U	Ŭ	0	Ü	0	Ü	1	0	0	.350 .375
Mar 01	HOFSTRA	*of	4	1	3	2	0	0	Õ	1	3	Ó	ñ	0	0	Ó	0	3	0	0	.429
Mar 02	HOFSTRA-1	*of	3	ż	ĭ	Ō	ŏ	ŏ	ŏ	ż	ŏ	ŏ	ĭ	ŏ	ŏ	ŏ	ŏ	4	ŏ	ŏ	.419
Mar 02	HOFSTRA-2	*of	4	1	2	0	0	0	0	0	0	0	0	0	0	0	2	1	0	0	.429
Mar 03	HOFSTRA	*of	5	2	2	0	0	0	0	Q	1	1	Õ	Ŏ	Õ	Õ	Q	2	0	Õ	.425
Mar 05	TEXAS TECH	*of	5	1	2	2	0	0	0	1	2	0	0	0	Ŏ	0	1	3	0	0	.422
Mar 10 Mar 12	UNLV at Arizona State	ot *of	5	0	1	0	0	0	0	0	0	1	0	0	0	0	0	0	0	0	.422 .400
Totals	at Anzona State	13gs	50	10	20	8	1	2	0	10	8	3	1	0	0	1	6	27	0	0	.400

On base pct. .508 • Slugging pct. .500

							C	ARE	ER S	UM	MAR	Y											
<u>Year</u>	avg	gp-gs	ab	г	h	2b	3b	hr	rbi	tb	slg%	bb	hbp	SO	gdp	ob%	sf	sh	sb-att	ро	а	е	fld%
2020*)20* .414 22-22 70 25 29 3 3 1 20 41 .586 8 2 8 0 .476 2 0 7-8 27 0 1 .96															.964							
2021*																.940							
2022	.277	37-25	112	31	31	4	0	3	14	44	.393	14	2	30	0	.364	1	1	6-7	62	1	2	.969
2023	.349	37-10	63	11	22	5	1	1	8	32	.508	3	1	11	0	.388	0	0	4-6	41	1	1	.977
TOTAL	.303	74-35	175	42	53	9	1	4	22	76	.434	17	3	41	0	.372	1	1	10-13	103	2	3	.972
All*	.340	138-99	394	109	134	20	6	10	75	196	.497	42	10	71	0	.414	3	1	32-39	212	45	12	.955



WILL ASBY

OF • 5-11 • SR. Sacramento, Calif. • Jesuit HS



2023 (JUNIOR, SAN FRANCISCO): Played in 41 games and started 38 ... batted .263 on the season with 40 hits, 10 doubles, a triple and seven homers while driving in 26 RBI ... Posted a .982 fielding percentage in the outfield. **2022 (SOPHOMORE, SACRAMENTO CITY COLLEGE)**: Appeared in 34 games, batting .316 on the season ... Posted a slash line of .316/.401/.470 with 4 home runs and a team-high 26 RBI to go along with 20 runs scored, 15 walks and two stolen bases.

stolen bases.

2021 (FRESHMAN, SACRAMENTO CITY COLLEGE): Played in 11 games in his first collegiate season, driving in five runs on three hits.

					20	24 G	AMI	E-BY	-GAI	ME											
Date	Opponent	Pos	AB	R	Н	RBI	2B	3B	HR	BB	SB	CS	HBP S	AC	SF (GDP	K	PO	Α	Ε	Avg
Feb 16	vs Oregon State	ph *of	1	Q	0	Q	Q	0	Q	Q	Q	Q	Q	0	Q	Q	0	Q	Q	Q	.000
Feb 17	vs CSŬ Bakersfield	*of	3	2	3	3	Q	0	2	Ō	Q	Q	Q	Ō	Q	Q	Q	3	Q	Q	.750
Feb 18	vs Minnesota	*of	2	Q	Q	Q	0	0	Q	2	Q	Q	Q	Ō	Q	Q	Q	2	Q	Q	.500
Feb 19	vs CSU Bakersfield	*of	4	0	1	1	0	0	0	0	0	0	0	0	0	0	1	1	0	0	.400
Feb 22	SOUTH DAKOTA STA	*dh	5	0	Ō	0	0	0	0	0	0	0	0	0	0	0	1	0	0	0	.267
Feb 23	SOUTH DAKOTA STA	*of	4	0	1	Q	0	0	0	2	0	0	0	0	0	0	0	2	0	0	.263
Feb 24	SOUTH DAKOTA STA	ph *of	1	0	1	1	Ō	0	Q	0	0	0	0	0	0	0	0	Ō	0	0	.300
Feb 24	SOUTH DAKOTA STA	*of	3	2	2	4	1	0	1	2	0	0	0	0	0	0	Q	1	0	0	.348
Mar 01	HOFSTRA	*of	5	1	1	2	0	0	1	1	0	0	Ō	0	0	0	1	0	0	0	.321
Mar 02	HOFSTRA-1	*of	4	2	Q	1	0	0	0	1	0	0	1	0	0	0	0	3	0	0	.281
Mar 02	HOFSTRA-2	*of	4	4	4	0	2	0	0	0	0	0	0	0	Ō	0	0	0	0	0	.361
Mar 03	HOFSTRA	*of	4	0	Q	2	Ō	0	0	0	0	0	Ō	0	1	0	0	2	0	0	.325
Mar 05	TEXAS TECH	*dh	4	0	1	0	1	0	0	0	0	0	1	0	0	0	0	Ō	0	0	.318
Mar 09	UNLV-1	*of	5	Q	Q	0	0	0	Q	Q	0	0	Ō	0	0	0	Q	1	0	0	.286
Mar 09	UNLV-2	*of	6	4	4	9	3	0	1	1	0	0	1	0	0	0	1	3	0	0	.327
Mar 10	UNLV	*of	4	1	1	0	0	0	0	0	0	0	0	0	0	0	0	3	0	0	.322
<u>Mar 12</u>	at Arizona State	*dh/of	5_	0	0	0	<u>0</u>	0	<u>0</u>	0	0	0	<u> 0</u>	<u>0</u>	<u> </u>	0	2	0	0	0	.297
Totals		15gs	64	16	19	23	7	0	5	9	0	0	3	0	1	0	6	21	0	0	.297

On base pct. .403 • Slugging pct. .641

CAREER SUMMARY (SAN FRANCISCO 2023)

ı		AVG	GP	GS	АВ	R	н	2В	3B	HR	RBI	SLG%	ВВ	НВР	so	GDP	OB%	SF	SH	SB
	2023	.263	41	38	152	20	40	10	1	7	26	.480	16	3	33	7	.341	2	0	2



BRETT RUSSELL

RHP • 6-0 • SR. Enid, Okla. • Enid HS



2023 (JUNIOR): Voted team captain by players...in second season with Lobos pitched in five games out of the bullpen...totaled 5 2/3 innings pitched... struck out seven hitters...threw a season-high 2 1/3 innings on Feb. 19 vs. Oregon State...threw one shutout inning at Grand Canyon on March 14...had a season-high three strikeouts on April 8 vs. San Jose State.

2022 (SŎPHOMORE): In first season on the Lobo staff pitched in 15 games and led the team with 14 starts...ranked second on the team with 59 innings pitched and 46 strikeouts...earned first win as a Lobo on March 26 at Air Force...had a season-high eight strikeouts on March 5 at San Jose State... academic all-conference selection...named a Mountain West Scholar Athlete.

academic all-conference selection...named a Mountain West Scholar Athlete.

2021 (FRESHMAN, SEMINOLE STATE COLLEGE): Pitched in 14 games, making 11 starts and picking up five wins in second collegiate season...logged 55 innings while striking out 77 for an average of 12.6 strikeouts per game...reached double-figure strikeouts on two occasions, including a season-high 13 strikeouts on March 11 against Northeastern Oklahoma A&M...threw a season-high 6 2/3 innings on April 1 against Connors State College... NJCAA Academic All-American for the second straight season.

2020 (COVID FRESHMAN, SEMINOLE STATE COLLEGE): Pitched in seven games during the coronavirus-shortened 2020 season...made six starts and collected three wins...struck out 46 hitters in 29 innings, for a strikeout-per-game rate of 14.28...named an NJCAA Academic All-American.

ENID HS (CLASS OF 2019): Helped his team to the 2018 Class 6A district championship...graduated in the spring of 2019.

						2024	4 GA	ME-E	BY-GA	ME									
Date Feb 22 Mar 02 Mar 09	Opponent SOUTH DAKOTA STA HOFSTRA-2 UNLV-2	GS *	5.0 5.0 3.0	H 2 8 7	R 4 7 8	ER 2 7 8	BB 0 3	SO 8 3 2	2B 1 3	3B 0 0	HR 0 1	WP 1 0 3	BK HBP 0 1 0 0 0 0	IBB 0 0	Score 5-11 11-7 31-15	W-∟ 0-0 1-0 1-0	Sv 0 0	3.60 8.10 11.77	NP 74 96 71
Totals		1	13.0	17	19	17	5	13	6	1	2	4	0 1	0	47-33	1-0	0	11.77	-

							C	AREEF	R SU	MM	ARY												
Year	era	W-l	app	gs	cg	sho	SV	ip	h	Г	er	bb	SO	2b	3b	hr	bf	bavg	wp	hbp	bk	sfa	sha
2020*	3.41	3-0	7	6	0	0/0	0	29.0	19	13	11	20	46	1	0	1	0	.213	2	1	2	0	0
2021*	6.38	5-5	14	11	0	0/0	0	55.0	50	59	39	34	77	0	0	7	0	.287	6	8	1	0	0
2022	8.69	1-6	15	14	0	0/0	0	59.0	107	69	57	29	46	25	2	9	317	.386	9	6	1	2	3
2023	17.47	0-1	5	0	0	0/0	0	5.2	16	12	11	4	7	3	1	3	37	.500	0	0	0	1	0
TOTAL	9.46	1-7	20	14	0	0/0	0	64.2	123	81	68	33	53	28	3	12	354	.398	9	6	1	3	3
All*	7.14	9-12	41	31	0	0/0	0	148.2	192	153	118	87	176	29	3	20	354	.336	17	15	4	3	3



AKILI CARRIS

INF • 6-2 • SO. Albuquerque, N.M. • La Cueva HS



2023 (FRESHMAN): In debut collegiate season saw action in eight games coming off the bench...picked up first collegiate hit in career debut on Feb. 24 vs. Northern Colorado...went 1-for-7 on the season...scored a pair of runs...made a season-high four defensive plays on Feb. 24 vs. Northern Colorado ... Represented Greece at the Euro Baseball Championships in fall of '23, LA CUEVA HS (CLASS OF 2022): Helped team to a state championship in 2021...two-time first-team all-state and all-district shortstop...two-time Albuquerque Metro Player of the Year...named the 2022 district player of the year...two-time first-team all-academic...as a senior in 2022 hit .495 with seven home runs, 15 doubles, and 38 RBIs...reached base at a clip of .564...as a junior in 2021 hit .456 with 10 doubles, 34 RBIs, and a .512 on-base percentage...named the La Cueva male science student of the year in 2022...also competed for the Albuquerque Baseball Academy.

					20	24 (MAG	E-BY	-GAI	ME										
Date Mar 05 Mar 09 Mar 09 Mar 10 Mar 12	Opponent TEXAS TECH UNLV-1 UNLV-2 UNLV at Arizona State	Pos *3b *3b *3b *3b *3b	AB 5 3 5 3	R 1 1 4 0	1 2 3 1	RBI 1 2 3 1	2B 1 1 0 0	3B 0 0 0	HR 0 0 0	BB 0 1 1 0	SB 0 0 0	CS 0 0 0	HBP SAC 0 0 0 0 0 1 0 0	SF 0 0 1	GDP 0 0 0	X 3 0 0 0	PO 0 2 2 3 0	A 1 4 0 3	0 0 0 0	Avg .200 .375 .462 .438 .350
Totals	at 7 th 2011a Otato	5gs	20	6	7	7	2	Ŏ	Ŏ	2	Ŏ	Ŏ	0 1	1	1	6	7	8	Ŏ	.350

On base pct. .391 • Slugging pct. .450

							C	ARE	ER S	UM	MAR	Υ											
<u>Year</u>	avg	gp-gs	ab	Г	h	2b	3b	hr	rbi	tb	slg%	bb	hbp	SO	gdp	ob%	sf	sh	sb-att	po	а	е	fld%
2023	.143	8-0	7	2	1	0	0	0	0	1	.143	0	1	2	0	.250	0	0	0-0	2	4	1	.857
TOTAL	.143	8-0	7	2	1	0	0	0	0	1	.143	0	1	2	0	.250	0	0	0-0	2	4	1	.857



KHALIL WALKER

OF • 5-10 • JR.
Mansfield, Texas • Timberview HS


2022-23 (FRESHMAN/SOPHOMORE, EASTERN ARIZONA COLLEGE): First Team All ACCAC 2022 & 2023. Second Team NJCAA All Region 2022 & 2023. Arizona NJCAA Gold Glove 2022 & 2023.

MANSFIELD TIMBERVIEW HS (CLASS OF 2021): District 5-5A Offensive MVP following 2021 season... grathat spring.

20	2/1	GAI	ME-	RV_	GAI	ME
-20	4 4 '	JA	VIE-	D1-	JAI	VIE

Date Feb 16	Opponent vs Oregon State	Pos *of	AB 2	R 1	H 0	RBI 0	2B 0	3B 0	HR 0	BB 3	SB 0	CS 1	HBP S	AC 0	SF (GDP 0	K 0	PO 1	A 0	E 0	. 000
Feb 17	vs CSŬ Bakersfield	of	0	0	0	0	0	0	0	0	0	0	0	0	0	0	0	2	0	0	.000
Feb 18	vs Minnesota	*of	4	1	1	0	1	0	0	1	0	0	0	0	0	0	2	0	0	0	.167
Feb 19	vs CSU Bakersfield	of	1	0	0	0	0	0	0	0	0	0	0	0	0	0	1	0	0	0	.143
Feb 22	SOUTH DAKOTA STA	*of	4	0	1	1	0	0	0	1	0	0	0	0	0	0	2	3	0	0	.182
Feb 23	SOUTH DAKOTA STA	*of	4	3	2	1	0	0	0	2	0	0	0	0	0	0	0	1	0	0	.267
Feb 24	SOUTH DAKOTA STA	*of	4	1	1	0	0	0	0	1	0	0	0	0	0	0	0	3	0	0	.263
Mar 01	HOFSTRA	*of	5	1	2	2	0	0	0	0	0	0	0	0	0	0	0	2	0	0	.292
Mar 02	HOFSTRA-1	*of	4	2	1	0	0	0	0	2	0	1	0	0	0	0	1	4	0	1	.286
Mar 05	TEXAS TECH	*of	3	2	1	1	0	0	0	2	0	0	0	0	0	0	0	5	0	0	.290
Mar 09	UNLV-1	*of	5	0	2	1	1	0	0	Q	0	0	0	0	Q	0	1	3	0	0	.306
Mar 09	UNLV-2	*of	6	5	5	3	Q	0	Q	1	Q	0	Ō	0	1	Ō	0	Q	0	0	.381
Mar 10	UNLV	*of/of	3	2	2	0	1	0	0	1	Q	0	0	0	0	0	0	6	0	0	.400
<u>Mar 12</u>	at Arizona State	*of	5_	0	2	0	0	0	0	0	1_	0	0	0	0	0	1_	2_	0	0	.400
Totals		12as	50	18	20	q	3	Λ	Λ	14	1	2	Λ	Λ	1	Λ	8	32	n	1	400

On base pct. .523 • Slugging pct. .460



CRISTIAN MOGEN

INF/RHP • 6-0 • FR. Peoria, Ariz. • Centennial HS



CENTENNIAL HS (CLASS OF 2023): 1st Team All-Region, 1st Team All-State ... Led a 22-win Centennial team with .462 batting average, 40 runs scored, 37 hits, 30 RBI to go with a 7-2 record and 1.52 ERA on the mound.

						202	4 GA	ME-I	BY-GA	AME									
Date Feb 19	Opponent vs CSU Bakersfield	GS	.IP 2.0	H 2	R 0	ER 0	ВВ 0	SO 0	2B 1	3B 0	HR 0	WP 0	ВК НВ 0	P IBE	Score 6-2	W-∟ 1-0	Sv 0	ERA 0.00	NP 26
Totals		0	2.0	2	0	0	0	0	1	0	0	0	0	0 0	6-2	1-0	0	0.00	_

JAKE HOLLAND

C • 6-4 • SR. Orlando, Fla. • Montverde Academy



2023 (JUNIOR): In first season with the Lobos earned mention on the Buster Posey National Collegiate Catcher of the Year Award watch list...started 34 games and played in 41 behind the plate...ranked third on the team and fifth in the conference with 12 home runs...ranked third on the team and fifth in the conference with a sluggling percentage of .633...reached base at a clip of .371...hit a walk-off home run on March 28 vs. Texas Tech...hit two home runs on March 3 vs. St. Bonaventure and again on April 23 at Air Force...added seven doubles and a triple among 50 hits...totaled 39 RBIs and 29 runs scored...batted .333 on the season...defensively committed just two errors in 245 chances for a fielding percentage of .992...had a season-high three hits on four occasions...had a season-high five RBIs and nine total bases on March 3 vs. St. Bonaventure...had a season-high 13 putouts on Feb. 17 vs. Oregon State...had a season-high three assists on April 30 vs. Fresno State.

2022 (SOPHOMORE, CHIPOLA COLLEGE): As a sophomore played in 32 games primarily as a catcher...tallied six home runs and 17 RBIs...slashed .221/.257/.442...posted a .976 fielding percentage in 208 chances...drove in a season-high five runs on Jan. 28 against College of Central Florida.

2021 (FRESHMAN, GEORGIA TECH): Played in 15 games, making eight starts in second season in the program...had one home run and six RBIs in 38 at-bats...hit first collegiate home run on Feb. 19 against Eastern Kentucky...had a season-high two hits on Feb. 28 at NC State... committed just two errors in 47 defensive chances. 2023 (JUNIOR): In first season with the Lobos earned mention on the Buster Posey National Collegiate Catcher of the Year

committed just two errors in 47 defensive chances.

2020 (COVID FRESHMAN, GEORGIA TECH): Appeared in 15 games, making 14 starts at catcher in the shortened 2020 season ... Finished with six hits, three doubles and three RBI on the year ... Drew three walks ... Recorded a .978 fielding percentage behind the dish ... Caught four would-be base thieves ... Finished the year hitting .158 ... Was a part of the first all-freshmen Opening Day battery in Georgia Tech history on Feb. 14 against St. Peter's with Zach Maxwell ... Had two crucial hits, including a double, in the come-from-behind win at Georgia Southern (Feb. 18) ... Recorded a hit and a walk against then-No. 4 Georgia (Feb. 28) ... Also recorded an RBI single against then-No. 14 Auburn (March 10) to close the season...ACC academic honor roll selection.

	2024 GAME-BY-GAME																			
Date	Opponent	Pos	AB	R	H	RBI	2B	3B	HR 1	BB	SB	CS	HBP SAG	SF	GDP	K	PO	A	E	Avg
Feb 16 Feb 18	vs Oregon State vs Minnesota	*C *C	4	0	1	- 1	- 1	0	Ü	0	0	0	0 () (0	2	6	Ü	0	.500 .375
Feb 19	vs CSU Bakersfield	*dh	$\bar{2}$	ŏ	Ó	Ó	Ó	ŏ	ŏ	ĭ	ŏ	ŏ	ŏ	Ó	1	1	ŏ	ŏ	ŏ	.300
Feb 22	SOUTH DAKOTA STA	*C	4	0	1	1	1	Ō	0	0	Ó	Ō	0 () 1	0	0	14	Ó	0	.286
Feb 24	SOUTH DAKOTA STA	*c	4	1	1	Q	Õ	Õ	Õ	0	Õ	Ŏ	1 () 0	1	0	9	Q	0	.278
Mar 01	HOFSTRA	*C	4	Ŏ	Ŏ	1	Ŏ	Ŏ	Ŏ	Ŏ	Ŏ	Ŏ	0 () 1	Ü	2	9	1	Q	.227
Mar 02 Mar 03	HOFSTRA-2 HOFSTRA	*c *c	4	4	2	ວ	0	0	<u> </u>	0	0	0	0 () (0	1	7	<u> </u>	0	.269 .300
Mar 05	TEXAS TECH	ph	7	ó	0	0	0	Õ	Ó	0	Õ	Õ	0 () (0	ó	ó	Ó	0	.290
Mar 09	UNLV-1	*C	5	2	3	Ŏ	2	Ŏ	Ŏ	ŏ	ŏ	Ŏ	ŏò	Ó	Ŏ	2	š	Ĭ	Ŏ	.333
Mar 10	UNLV	*c	3	0	0	1_	0	0	0	0	0	0	0 () 1	0	1_	3	0	0	.308
Totals		10gs	39	8	12	12	5	0	4	1	0	0	1 (3	2	10	67	6	1	.308

On base pct. .318 • Slugging pct. .744

							C	ARE	ER S	SUM	MAR	Υ											
Year	avg	gp-gs	ab	Г	h	2b	3b	hr	rbi	tb	slg%	bb	hbp	SO	gdp	ob%	sf	sh	sb-att	ро	а	е	fld%
2020*	.158	15-14	38	2	6	3	0	0	3	9	.237	3	1	19	1	.233	1	0	0-0	125	6	3	.978
2021*	.158	15-8	38	4	6	1	1	1	6	12	.316	4	0	17	1	.238	0	0	0-0	47	4	2	.962
2022*	.221	32-32	95	14	21	3	0	6	17	42	.442	5	0	35	3	.257	1	1	0-0	201	2	5	.976
2023	.333	41-34	150	29	50	7	1	12	39	95	.633	8	1	32	1	.371	0	0	0-0	218	25	2	.992
TOTAL	.333	41-34	150	29	50	7	1	12	39	95	.633	8	1	32	1	.371	0	0	0-0	218	25	2	.992
All*	.259	103-88	321	49	83	14	2	19	65	158	.492	20	2	103	6	.304	2	1	0-0	591	37	12	.981



JUSTIN STILL

LHP • 6-3 • JR. Chandler, Ariz. • Perry HS



2023 (SOPHOMORE): In second season with the Lobos pitched in 17 games out of the bullpen...posted an ERA of 5.91 across 21 1/3 innings pitched...totaled 20 strikeouts and limited the opposition to a batting average of .268...posted a scoreless inning streak of 7.0 from season debut on Feb. 20-March 28, a span of six consecutive scoreless outings...had a season-high five strikeouts in final outing of the year on May 13 vs. Nevada...allowed no runs in 10 of 17 appearances overall...threw a season-high 42 pitches on Feb. 20 vs. Minnesota...threw a season-high 2 1/3 innings on April 12 vs. CSU Pueblo. **2022 (FRESHMAN)**: As a true freshman saw action in 13 games and made five starts on the hill...totaled 30 innings and had 33 strikeouts against 18 walks...earned first collegiate win on March 19 at Wichita State...had a season-high six strikeouts on May 15 at California.

15 at California...academic all-conference selection...named a Mountain West Scholar Athlete.

PERRY HS (CLASS OF 2021): Two-time pitcher of the year – in 2019 and 2021...as a senior totaled 47 strikeouts on the season...broke his school record for strikeouts-per-9 innings.

	2024 GAME-BY-GAME																			
Date Feb 18 Feb 24 Mar 01 Mar 02 Mar 12	Opponent vs Minnesota SOUTH DAKOTA STA HOFSTRA HOFSTRA-2 at Arizona State	GS	3.0 1.0 0.0 2.0	H 0 1 1 2	R 0 0 1	ER 0 0 0	BB 2 0 1 3 1	SO 3 0 0 4 0	2B 0 0 0 0	3B 0 0 0 0		WP 1 0 0 0	BK 0 0 0 0	HBP 0 1 0 0	IBB 0 0 0 0	Score 2-11 9-8 9-10 11-7 6-4	W-L 0-0 1-0 1-0 1-0	Sv 0 0 0 1	ERA 0.00 0.00 0.00 0.00 0.00	NP 38 15 11 50 23
Totals		0	7.0	4	2	Ö	7	7	Ŏ	Ö	Ö	Ť	Ŏ	1	Ŏ	37-40	1-0	1	0.00	-

							C	AREEF	SU	MM	ARY												
Year	era	w-l	app	gs	cg	sho	SV	ip	h	г	er	bb	SO	2b	3b	hr	bf	bavg	wp	hbp	bk	sfa	sha
2022	10.20	1-4	13	5	0	0/0	0	30.0	48	40	34	18	33	10	2	10	163	.361	7	9	0	0	3
2023	5.91	0-1	17	0	0	0/1	0	21.1	22	14	14	16	20	5	1	1	105	.268	1	4	0	1	2
TOTAL	8.42	1-5	30	5	0	0/1	0	51.1	70	54	48	34	53	15	3	11	268	.326	8	13	0	1	5



LUKE BANISTER

C • 5-10 • JR. Round Rock, Texas • Hutto HS



2023 (SOPHOMORE, CLEVELAND CC): Had a breakout year at Cleveland College, batting .314 with twice as many RBI (18) as strikeouts (9) ... hit five doubles and three triples ...drew 12 walks. **2022 (FRESHMAN, TEMPLE COLLEGE):** Appeared in 36 games in his first collegiate season, driving in four runs on

nine hits with two doubles.

2021 (FRESHMAN, BLINN COLLEGE): Redshirted.

HUTTO HS (CLASS OF 2020): Three-year letter winner for Coach Jay Elmore at Hutto High School... Newcomer of the Year Sophomore year... First Team All-District Catcher Junior year... AP Scholar Senior year... helped team recah second round of playoffs Junior year... Ranked 16th best catcher in the state 123rd nationally on PerfectGame... played summer ball for MVP



Ben Baker-Livingston

RHP • 6-2 • JR. Richardson, Texas • Plano East HS



2023 (SOPHOMORE): In second season with the Lobos pitched in 10 games including four starts...totaled 24 innings...threw a season-high five innings on March 21 vs. New Mexico State, allowing one run on four hits...had a season-high three strikeouts on March 14 at Grand Canyon...had a career-high five assists on April 12 vs. CSU Pueblo. **2022 (FRESHMAN)**: Pitched in 12 games as a true freshman, earning a pair of starts...logged 22 2/3 innings with a 10.72

ERA...had 18 strikeouts against 11 walks...earned two wins on the season...earned first collegiate win on May 10 against New Mexico State, and had a season-high five strikeouts in the game...was twice named the Mountain West Freshman of the Week... threw a season-best five innings on May 17 against New Mexico State...had a pair of shutout performances on the season... allowed just one home run...named academic all-conference...named a Mountain West Scholar Athlete.

PLANO EAST HS (CLASS OF 2021): Graduated in the spring of 2021...three-time academic all-district selection...first-

team all-district outfielder in 2021.

						202	4 GA	ME-	BY-G	AME										
Date Feb 19 Feb 24 Totals	Opponent vs CSU Bakersfield SOUTH DAKOTA STA	GS * *	4.0 2.0 6.0	3 3 6	R 0 2 2	ER 0 2	BB 1 0	50 5 3 8	2B 0 1	3B 0 0	HR 0 0	WP 1 0	BK H 0 0	1 1 1 2	0 0 0	Score 6-2 9-8 15-10	₩-L 0-0 0-0 0-0	Sv 0 0	0.00 3.00 3.00	NP 59 40

							C	AREEF	R SU	MM	ARY	,											
<u>Year</u>	era	W-l	app	gs	cg	sho	SV	ip	h	Г	er	bb	SO	2b	3b	hr	bf	bavg	wp	hbp	bk	sfa	sha
2022	10.72	2-1	12	2	0	0/0	0	22.2	41	27	27	11	18	6	5	1	120	.394	8	3	0	2	0
2023	8.62	0-4	10	4	0	0/0	0	24.0	40	24	23	10	10	12	0	1	122	.374	3	1	0	1	3
TOTAL	9.64	2-5	22	6	0	0/0	0	46.2	81	51	50	21	28	18	5	2	242	.384	11	4	0	3	3



JAREN JACKSON

LHP • 6-3 • SR. Albuquerque, N.M. • Cleveland HS



2023 (JUNIOR): In debut season with the Lobos pitched in 12 games and made eight starts...ranked fourth on the team with 44 2/3 innings pitched...struck out 32 hitters against 12 walks...had a season-high six strikeouts in a five-inning shutout performance at New Mexico State on April 18...allowed three or fewer earned runs in 7 of 12 appearances including his last four outings of the season...earned first win as a Lobo on March 4 vs. St. Bonaventure...earned first collegiate save on April 29 vs. Fresno State...threw a season-high 101 pitches on May 14 vs. Nevada, across 6 2/3

2022 (SOPHOMORE, PIMA CC): Second-team all-ACCAC pitcher...made 13 starts on the mound as a sophomore...earned six wins and tossed three complete games...logged 65 2/3 innings while striking out 58 to go against 22 free passes...notched a 2.88 ERA...had a season-high eight strikeouts on Feb. 19 against Community Christian.

2021 (FRESHMAN, PIMA CC): Made 12 starts in second collegiate season...earned seven victories...logged 65 1/3 innings, striking out 67

and walking just 22...threw a season-high seven innings on three occasions...had a season-high 10 strikeouts on Feb. 23 at Paradise Valley CC. **2020 (COVID FRESHMAN, PIMA CC):** Made five starts during the coronavirus-shortened 2020 season...earned two wins and notched a 5.79 ERA...logged 23 1/3 innings...struck out 23 hitters while allowing just 10 walks...earned first collegiate win in first collegiate start, on Jan. 31

against Colorado Northwestern CC...had a season-high seven strikeouts in the victory.

CLEVELAND HS (CLASS OF 2019): First-team all-state pitcher as a senior in 2019...first-team all-state first baseman as a junior in 2018...also competed in football...graduated in

the spring of	of 2019.																		
						2024	4 GA	ME-I	BY-GA	ME									
Pate Feb 16 Feb 22 Mar 02 Totals	Opponent vs Oregon State SOUTH DAKOTA STA HOFSTRA-1	GS * *	3.1 4.0 3.0 10.1	9 9 4 22	R 8 7 4	ER 8 7 3	BB 3 0 4 7	SO 4 6 2 12	2B 3 2 1	3B 0 0 0	HR 4 4 0 8	WP 0 0 0	BK HB 0 0 0 0 0	P IBE 0 (2 2 (1 1 (3	Score 0 6-15 1 5-11 1 15-16 1 26-42	W-L 0-1 0-2 0-3 0-3	Sv 0 0 0	21.60 18.41 15.68 15.68	NP 79 79 87
						CAR	REER	SUN	1MAF	RY									
Date Feb 16 Feb 22 Mar 02 Mar 10 Totals	Opponent vs Oregon State SOUTH DAKOTA STA HOFSTRA-1 UNLV	GS * *	3.1 4.0 3.0 3.0 13.1	9 9 4 5 27	8 7 4 1	ER 8 7 3 1	BB 3 0 4 0	SO 4 6 2 2 14	2B 3 2 1 0	3B 0 0 0 0	HR 4 4 0 0 0 8	WP 0 0 0 0	BK HB 0 0 0 0) (BE) (2 (C) 1 (C) 3 (C)	Score 0 6-15 1 5-11 15-16 0 6-5 0 32-47	W-L 0-1 0-2 0-3 1-3	Sv 0 0 0 0	21.60 18.41 15.68 12.83	NP 79 79 87 49



KYLE SMITH

C • 6-0 • SR. Wilmington, N.C. • New Hanover HS



2023 (JUNIOR): In second season with the Lobos played in 28 games while making 20 starts behind the plate...batted .271 in 70 at-bats...had three doubles, three triples, and five home runs on the way to a slugging percentage of .508...reached base at a clip of .388...totaled 13 RBIs and 17 runs scored...drew 16 walks and led the team with 10 hit by pitch against just 17 strikeouts... stole two bases in two attempts...posted a perfect 1.000 fielding percentage in 130 chances behind the plate...had a season-high three hits on April 23 at Air Force...had five multi-RBI games...had a season-high telepate bases on April 23 at Air Force...had in a season-high three hits on April 23 at Air Force...had in the plate and a season-high telepate bases on April 23 at Air Force...had in the plate and a season-high telepate base on April 23 at Air Force...had in the plate and a season-high telepate bases on April 23 at Air Force...had in the plate and a season-high telepate base on April 23 at Air Force...had in the plate and a season-high telepate base on April 23 at Air Force...had in the plate and a season-high telepate base on April 23 at Air Force...had in the plate and a season-high telepate base on April 23 at Air Force...had in the plate and a season-high telepate base on April 23 at Air Force...had in the plate and a season-high telepate base on April 23 at Air Force...had in the plate and a season-high telepate base on April 23 at Air Force...had in the plate and a season-high telepate base on April 23 at Air Force...had in the plate and a season-high telepate base on April 23 at Air Force...had in the plate and a season-high telepate base on April 23 at Air Force...had in the plate and a season-high telepate base on April 23 at Air Force...had in the plate and a season-high telepate base on April 23 at Air Force...had in the plate and a season-high telepate base on April 23 at Air Force...had in the plate and a season-high telepate base on April 23 at Air Force...had in the plate and a season-high telepate base o three hits on April 23 at Air Force...had five multi-RBI games...had a season-high eight total bases on April 23 at Air Force...had a season-high nine putouts on two occasions...had a season-high two assists on five occasions...reached base in 18 consecutive games from Feb. 24-May 6...had a seven-game hitting streak...named a CSC academic all-district selection...

2022 (SOPHOMORE): In first season with the Lobos hit .286 with three home runs and 18 RBIs...suited up in 32 games and logged 63 at-bats...added three doubles and two triples for a slugging percentage of .540...had a season-high four hits and six RBIs on April 24 at UNLV...academic all-conference selection...named a Mountain West Scholar Athlete.

2021 (FRESHMAN, ST. JOHNS RIVER STATE COLLEGE): In second collegiate season played 49 games and hit .294 with four home runs and 28 RBIs...ranked second on the team with 15 doubles...was a perfect 4-for-4 in stolen base attempts...posted an OPS of .887...ranked second on the team with 36 runs scored...posted a .980 fielding percentage in a team-high 306 chances...had a season-high four RBIs on April 9 against Florida State College at Jacksonville.

NEW HANOVER HS (CLASS OF 2019): Helped team to back-to-back state championships in 2018 and 2019...graduated in the top-10 percent of his class in the spring of 2019.

in the spring of 2019...committed more than 80 volunteer hours.

					20	24 @	AM	E-BY	-GAI	VIE .	,										
Date Feb 16	Opponent vs Oregon State	Pos ph	AB 1	R Q	H 1	RBI 0	2B 0	3B 0	HR 0	BB 0	SB 0	CS 0	HBP S	AC 0	SF (GDP 0	K 0	PO 0	A 0	E 0	1.000
Feb 17 Feb 19 Feb 23	vs CSU Bakersfield vs CSU Bakersfield SOUTH DAKOTA STA	*C *C *C	3 5 4	0	1 2	0 1 1	0	0	0	0	0	1	0	0	0	1	1	10 q	0	0	.250 .222 .308
Feb 24 Mar 01	SOUTH DAKOTA STA HOFSTRA	*c ph	2 1	2	1	0	1	0	0	1	0	0	1	Ŏ	0	0	0 1	8	0	0	.333 .312
Mar 02 Mar 05	HOFSTRA-1 TEXAS TECH	*'c *c	5 5	3	4 0	7	0	0	1 0	0	0	0	0	0	0	0	1	7	0	0	.429 .346
Mar 09 <u>Mar 12</u> Totals	UNLV-2 at Arizona State	*c *c 8gs	3 36	4 1 13	5 0 14	0 15	0 0 4	0	1 0 2	0 1 6	1 0 1	0 0 1	0	0	0	1 2	0 2 8	4 8 53	1 0 2	0 0 1	.424 .389 .389

On base pct. .500 • Slugging pct. .667

							C	ARE	ER S	UM	MAR	Y											
Year	avg	gp-gs	ab	г	h	2b	3b	hr	rbi	tb	slg%	bb	hbp	SO	gdp	ob%	sf	sh	sb-att	ро	а	е	fld%
2021*	.294	49-49	170	36	50	15	2	4	28	81	.476	16	19	41	1	.411	2	0	4-4	289	11	6	.980
2022	.286	32-10	63	10	18	3	2	3	18	34	.540	6	0	11	0	.348	0	0	0-0	39	2	1	.976
2023	.271	28-20	70	17	19	3	3	5	13	43	.614	16	10	17	0	.469	0	0	2-2	112	18	0	1.000
TOTAL	.278	60-30	133	27	37	6	5	8	31	77	.579	22	10	28	0	.418	0	0	2-2	151	20	1	.994
All*	.287	109-79	303	63	87	21	7	12	59	158	.521	38	29	69	1	.414	2	0	6-6	440	31	7	.985



LUKE WISEMAN

RHP • 6-0 • JR. Wylie, Texas • Wylie HS



2022-23 (FRESHMAN/SOPHOMORE, ODESSA COLLEGE): Named to 2023 WJCAC All-Conference and All-Academic teams for Odessa College ... Made 21 appearances with one start in the 2023 season for a total of 37.1 IP ... Struck out 53 in that span while picking up one win and one save ... Finished the season with a 3.71 ERA.

WYLIE HS (CLASS OF 2021): 2021 District 9-6A MVP, 0.71 ERA in Senior year of highschool.



LUKE MANSY

INF/OF • 5-10 • SO. San Diego, Calif. • St. Augustine



2023 (FRESHMAN, GROSSMONT COLLEGE): Appeared in 43 games for Grossmont in 2023, batting .297 on the season while racking up 31 RBI ... Finished the season with almost twice as many walks (30) as K's (16) ... Hit nine doubles, two triples and three homers, getting on base at a .415 clip. **2022 (REDSHIRT FRESHMAN, SANTA CLARA):** Did not play.

ST. AUGUSTINE HS (CLASS OF 2021): A 2021 graduate of St. Augustine High School in San Diego ... four-year varsity starter for the Saints.

					20	24 G	MAG	E-BY	-GAI	ME											
Date Feb 16 Feb 17 Feb 18 Feb 23 Feb 24 Mar 01 Mar 02 Mar 02 Mar 03 Mar 09	Opponent vs Oregon State vs CSU Bakersfield vs Minnesota vs CSU Bakersfield SOUTH DAKOTA STA SOUTH DAKOTA STA HOFSTRA HOFSTRA-1 HOFSTRA-2 HOFSTRA UNLV-2	Pos ph *dh 3b ph/dh *2b *dh ph *dh *3b *2b/3b ph/2b	AB 13114504422277	R 0 0 0 1 0 3 1 1 0 1	H 0 0 0 1 1 3 0 0 0 1 0	RBI 0 0 0 0 2 0 0 0 1	2B 0 0 0 0 0 1 0 0 0	3B 0 0 0 0 0 0	HR 0 0 0 0 0 0 0 0 0 0 0 0 0 0 0 0 0 0 0	BB 0 1 0 1 1 1 0 1 2 0 3 1	SB 0 0 0 0 0 0 0 0 0 0 0 0 0 0 0 0 0 0 0	CS	HBP : 0 0 0 0 0 0 0 0 0 0 0 0 0 0 0 0 0 0	SAC 0 0 0 0 0 0 0	SF 0 0 0 0 0 0 0 0 0 0 0 0 0 0 0 0 0 0 0	GDP 0 0 0 0 0 0 0 0 0 0 0 0 0 0 0 0 0 0 0	K 1 1 0 0 0 0 1 1 0	PO 0 0 0 0 2 0 0 1 1 3 7	A 0 0 0 4 0 0 2 2 2 10	E 0 0 0 0 0 0 0	Avg .000 .000 .000 .167 .200 .333 .333 .263 .217 .240 .222
Mar 03	HOFSTRA	*2b/3b	2 2 27	1 1 8	1 0 6	0 0 3	0 0	0	0	3 1 10	0	0	0	0 0	0	0	0 0	1 1 3 7	2 2 2 10	0	.240

On base pct. .432 • Slugging pct. .259



DAVID LOPEZ

RHP • 6-2 • JR. Mission, Texas • Sharyland Pioneer

2023 (SOPHOMORE, WHARTON COUNTY JC): In second season with WCJC, pitching 57.0 innings over 13 appearances -- 10 starts ... Finished the season with a 4-2 record and one save, striking out 51 while posting a 1.42 WHIP and 5.37 ERA **2022 (FRESHMAN, WHARTON COUNTY JC):** As a true freshman saw action in 18 games, starting 9 ... Pitched 42.2 innings, posting a 2-4 record with one save ... struck out 37 (7.80 K/9) and finished the season with a 6.96 ERA. **SHARYLAND PIONEER HS (CLASS OF 2021):** Finished third place in the State of Texas ULA ... Represented his birth country of Mexico at the 11U level in 2014 before representing the USA at the 16U level in 2018.

						2024	4 GA	ME-E	3Y-GA	ME										
											-									
Date Feb 17	Opponent vs CSU Bakersfield	GS *	^{IP} 5.0	H 1	R 2	ER 2	BB 2	SO 2	2B 0	3B 0	HR 0	WP 1	BK 0	HBP 0	IBB 0	Score 4-3	W-L 1-0	Sv n	ERA 3.60	NP 73
Feb 23	SOUTH DAKOTA STA	*	4.2	11	7	6	2	5	4	ŏ	ĭ	Ó	ŏ	ŏ	ŏ	12-11	1-0	Ŏ	7.45	83
Mar 01	HOFSTRA	*	5.0	5	3	2	1	5	1	0	0	0	0	2	0	9-10	1-0	0	6.14	97
Mar 09	UNLV-1	*	7.0	6	2	2	2	4	1_	0	0	0	0	0	0	7-6	2-0	0	4.98	107
Totals		4	21.2	26	14	12	7	16	6	0	1	1	0	2	0	32-30	2-0	0	4.98	-



WYATT HARDY

RHP • 6-2 • JR. Parker, Colo. • Valor Christian



2023 (SOPHOMORE, PIMA CC): Made 20 appearances for a total of 27.1 IP on the season ... Accumulated a 3-0 record with one save, striking out 26 while finishing with a 1.43 WHIP and 5.93 ERA.
2022 (FRESHMAN, WASHBURN UNIVERSITY): Pitched 18 1/3 innings in 10 games and made two starts on the mound ... finished the season with a 1-3 record and 13 strikeouts ... earned first win against Oklahoma Baptist (Feb. 13) and allowed one run on two hits and zero walks in two innings of work while striking out two ... recorded a season-high four strikeouts in 2 2/3 frames against No. 4 Central Missouri in the MIAA Tournament (May 14) ... named to MIAA Academic Honor Roll.
VALOR CHRISTIAN (CLASS OF 2021): Tossed two no-hitters in his freshman season ... led the team in wins and strikeouts as a freshman and sophomore ... did not have a high school season his junior year due to the COVID-19 pandemic ... played on a club team, the Slammers, and received multiple national awards and recognition through Perfect Game ... as a senior, was named second team all-conference and helped the team advance to the state championship, finishing as the runner-up.

														•						
						202	4 GA	ME-I	BY-GA	ME										
Date Feb 19 Feb 24	Opponent vs CSU Bakersfield SOUTH DAKOTA STA	GS	 3.0 2.0	H 3 2	R 2 0	ER 2 0	BB 0	SO 4 3	2B 0	3B 0	HR 1	WP 1	ВК 0	HBP 0 0	IBB 0	Score 6-2 13-2	W-∟ 0-0 0-0	Sv 1	ERA 6.00 3.60	NP 49 30
Mar 01 Mar 05	HOFSTRA TEXAS TECH	*	0.2 1.0	6	6	6	0	1	2	0	0 1	0	0	0	0	9-10 8-11	0-1 0-1	1	12.71 17.55	27 49
Totals		1	6.2	15	13	13	3	9	2	0	2	1	0	0	0	36-25	0-1	1	17.55	-

REED SPENRATH

1B • 6-5 • SR. El Campo, Texas • El Campo HS



2023 (JUNIOR): First-team all-conference selection in first season with the Lobos...led the team and ranked second in the conference with 19 home runs...ranked second on the team and third in the conference with a slugging percentage off. 716...ranked third in the conference with an OPS of 1.133...led the team and ranked second in the conference with 65 RBIs...led the team and ranked third in the conference with 54 runs scored...started 50 of 51 games...made 36 starts at first base and 14 in right field...batted .321 while reaching base at a clip of .421...home run total was tied for sixth highest in UNM single-season history...was a perfect 3-for-3 in stolen base attempts...defensively in 378 chances committed just two errors for a fielding percentage of .995...helped the Lobos turn 32 double plays...had a season-high four hits on April 6 and April 8 vs. San Jose State...scored a season-high four runs on March 3 vs. St. Bonaventure...had a season-high six RBIs on Feb. 24 vs. Northern Colorado and on April 6 vs. San Jose State...hit three home runs vs. Northern Colorado on Feb. 24, racking up a season-high 12 total bases in the game... had a season-high 15 putouts on March 21 vs. New Mexico State...had a season-high two assists on two occasions...homered in three consecutive games from May 2-6...had 16 multi-hit games and 18 multi-RBI games.

2022 (SOPHOMORE, TCU): Started 25 games as part of 32 appearances on the season...made 21 starts as the designated hitter and four at first base...hit .209 on the year with a .374 slugging percentage and a .318 on-base percentage...totaled 19 hits, three of which were doubles and four were home runs...tallied 13 RBIs, six of which came with two outs...recorded a hit in 15 games and reached safely in 32...collected three multi-hit games and two multiple-RBI contests...made season debut on F5.20 against Houston...went 2-for-4 with four RBIs against the Cougars...was 1-for-2 with an RBI in the with over Stephen F. Austin... started all three games against Nebraska (Feb. 25-27)...collected two hits in the series with a double and an RBI...had a double in a start against Army (March 12)...connected on first home run of the season off the bench at UT Arlington (April 5)...hit safely in both starts at Texas (April 9-10)...homered in start at Dallas Baptist (April 12)...went 3-for-5 with a home run and 2 RBIs in the series finale against Texas Tech (April 16)...went 2-for-4 with an RBI in a win over UT Arlington (April 19)...started all three games of the Oklahoma State series (April 22-24)...homered in the series finale against the Cowboys (April 24)...tallied a hit in each of the last two games against Oklahoma (May 7-8)...drew three walks and scored twice as a pinch hitter at Kansas (May 14)...drew six walks in his final four appearances of the season.

2020-21 (FRESHMAN, CISCO COLLEGE): Played two seasons at Cisco College... was a third-team JUCO All-American as a sophomore... earned first-team all-region honors in 2021...tabbed an all-conference performer...earned NTJCAC Baseball Player of the Week honors (May 2-8, 2021)...played in 68 games as a sophomore...hit .423 as a sophomore with 16 home runs and 84 RBIs...in a shortened 2020 campaign, hit .479 with seven home runs and 38 RBIs. **2019 (REDSHIRT FRESHMAN, TEXAS A&M):** Did not compete.

EL CAMPO HS (CLASS OF 2018): Four-year letterwinner at El Campo High School ... earned Rawlings/Perfect Game All-American Honorable Mention and Rawlings/Perfect Game Texas All-Region Honorable Mention in 2018...named Collin Street Bakery/Texas Sports Writers Association Class 4A All-State Honorable Mention in 2016 and '17...batted .385 with 17 extra-base hits and 31 RBI as a junior...hit .380 with 36 runs, seven doubles, two triples, six home runs and 41 RBI as a sophomore...selected for the Victoria Advocate All-Area Second team in 2017 (1B) and 2018 (DH)...tabbed All-District 27-4A Second Team in 2016 and All-District 26-4A in 2017 and '18...earned District 27-4A Newcomer of the year in 2015...picked up District 26-4 All-Academic First Team as a junior and senior.

On base pct. .457 • Slugging pct. .531

							С	ARE	ER S	SUM	MAR	RY											
Year	avg	gp-gs	ab	г	h	2b	3b	hr	rbi	tb	slg%	bb	hbp	SO	gdp	ob%	sf	sh	sb-att	ро	а	е	fld%
2020*	.479	23-23	73	24	35	5	0	7	38	61	.836	18	0	18	0	.576	1	0	4-4	121	9	3	.977
2021*	.402	58-58	194	61	78	18	3	13	70	141	.727	37	3	47	0	.498	3	0	3-4	237	11	2	.992
2022*	.209	32-25	91	12	19	3	0	4	13	34	.374	14	1	40	0	.318	1	0	1-1	26	1	1	.964
2023	.321	50-50	190	54	61	11	4	19	65	137	.721	34	1	70	1	.421	3	0	3-3	358	18	2	.995
TOTAL	.321	50-50	190	54	61	11	4	19	65	137	.721	34	1	70	1	.421	3	0	3-3	358	18	2	.995
All*	.352	163-156	548	151	193	37	7	43	186	373	.681	103	5	175	1	.453	8	0	11-12	742	39	8	.990



DAYNE PENGELLY

RHP • 6-2 • JR. Rio Rancho, N.M. • Cleveland HS



2023 (SOPHOMORE, PIMA CC): Struck out 31 over 29.1 innings of work, making 21 appearances in relief ... Finished the season with a 2-0 record to go with 3.38 ERA and 1.67 WHIP ...
2022 (FRESHMAN, EMBRY-RIDDLE AERONAUTICAL UNIVERSITY): As a true freshman saw action in 18 games, starting 2 ... finished the season with a 2-2 record ... Struck out 37 over 23.0 IP.
V. SUE CLEVELAND HS (CLASS OF 2021): 1st Team All-State Pitcher, 2nd Team All-State First Baseman ... Connie

Mack World Series All-Tournament Pitcher ... Graduated in 2021.

						202	4 GA	ME-I	BY-G <i>F</i>	ME									
Date Feb 18 Mar 03 Mar 12 Totals	Opponent vs Minnesota HOFSTRA at Arizona State	G\$ *	1.0 4.1 4.1 9.2	5 7 3	R 6 4 0	ER 6 4 0	BB 3 2 3	SO 1 5 5	2B 1 1 0	3B 0 1 0	HR 0 0 0	WP 0 3 1	BK HE 0 1 0	3 1 0 4	Score 0 2-11 0 9-6 0 6-4 0 17-21	W-L 0-1 1-1 2-1 2-1	Sv 0 0 0	54.00 16.88 9.31 9.31	NP 44 82 75



DAXTON PURSER

LHP • 6-2 • JR. Providence, Utah • Ridgeline HS



2023 (SOPHOMORE, SALT LAKE CC): Posted a 2.70 ERA on the season ... Made seven appearances on the mound -- all starts -- striking out 41 over 36.2 IP ... Struck out at least four in each outing, always lasting at least four innings.

2022 (FRESHMAN, SALT LAKE CC): NJCAA All-American, All-Conference First Team in second year at SLCC ... threw 74.1 innings, finishing the season with a 1.70 ERA and 92 punchouts to only 30 walks ... Left the mound in eight games without surrendering an earned run.

2021 (FRESHMAN, SALT LAKE CC): Threw 17.1 innings over 13 appearances in his first collegiate action, striking out

RIDGELINE HS (CLASS OF 2020): Graduated in 2020 ... Ranked as the No. 2 LHP in his class in the state of Utah and No. 19 overall.

						2024	4 GA	ME-I	BY-GA	ME										
Date Feb 18 Feb 24 Mar 01 Mar 03 Mar 09	Opponent vs Minnesota SOUTH DAKOTA STA HOFSTRA HOFSTRA UNLV-2	GS * *	2.2 2.2 2.0 3.1 2.1	H 0 3 1 4 5	R 0 2 0 2 7	ER 0 2 0 2 6	BB 1 2 2 3 3	SO 2 3 1 0 3	2B 0 1 0 1 2	3B 0 0 0 0	HR 0 1 0 0	WP 1 0 0 1	BK 0 0 0 0 0 0 0 0 0 0 0 0 0 0 0 0 0 0	HBP 1 0 0 0	IBB 0 0 0 0	Score 2-11 9-8 9-10 9-6 31-15	W-L 0-0 0-0 0-0 0-0	Sv 0 0 0 0	ERA 0.00 3.38 2.45 3.38 6.92	NP 39 45 29 56 77
Totals		2	13.0	13	11	10	11	9	4	0	1	2	0	2	0	60-50	0-0	0	6.92	-



Josh Barnhouse

RHP • 6-6 • JR. Prosper, Texas • Prosper HS



2023 (SOPHOMORE, CROWDER JC): Made 12 appearances in his second season at Crowder, starting six ... Accumulated a 6-1 record with two saves ... Struck out 54 over 47.2 IP on the season ... 4.34 ERA and 1.22 WHIP on the season. 2022 (FRESHMAN, CROWDER JC): As a true freshman, threw 39.2 innings of work, striking out 55 (12.48 K/9) ... 3.18 ERA and 1.03 WHIP.

PROSPER HS (CLASS OF 2021): Named to NTHSBCA All-Star Game following senior year in 2021.

						202	4 GA	ME-	BY-G	AME										
							-		1.1		`	J	,							
Pate Feb 16 Feb 24 Mar 01 Mar 02 Mar 09 Mar 12	Opponent vs Oregon State SOUTH DAKOTA STA HOFSTRA HOFSTRA-1 UNLV-2 at Arizona State	GS	2.2 3.1 1.1 0.2 3.2 0.2	7 7 0 3 1	7 4 0 3 0	7 2 0 3 0	BB 3 1 1 1 2	SO 4 3 1 1 4 0	2B 1 3 0 2 0	3B 0 0 0 0	HR 3 0 0 0	WP 1 0 0 0	BK 0 0 0 0	HBP 0 0 0 0 0	0 0 0 0 0	Score 6-15 9-8 9-10 15-16 31-15 6-4	W-L 0-0 0-0 0-0 0-0 1-0	Sv 0 0 0 0	23.62 13.50 11.05 13.50 9.26 8.76	NP 75 64 20 22 54
Totals		0	12.1	19	14	12	8	13	6	Ŏ	3	1	Ö	Ö	Ŏ	76-68	1-0	Ŏ	8.76	_



ARTHUR STEINKAMP

Los Alamos, N.M. • Los Alamos HS



2023 (JUNIOR): Led the team with a 2.81 ERA across 15 appearances out of the bullpen...logged 25 2/3 innings in relief... struck out 12 batters while issuing just four walks...posted a streak of 14 1/3 consecutive scoreless innings from April 28-May 18... threw a season-high 4 1/3 shutout innings on April 28 vs. Fresno State...had a season-high four strikeouts on May 18 at San Diego State, including a career-high 71 pitches...allowed one home run among 108 batters faced...named a CSC academic all-district selection.

2022 (SOPHOMORE): In third season with the Lobos saw innings in four different games out of the bullpen...had a season-high two strikeouts on Feb. 18 at Oregon State...academic all-conference for the third straight season...named a Mountain West Scholar Athlete for the third straight season.

2021 (FRESHMAN): In second season with UNM pitched in nine games out of the bullpen...totaled 7 1/3 innings and eight strikeouts...had a season-high two strikeouts on April 3 at San Diego State...academic all-conference for the second straight season...named a Mountain West Scholar Athlete for the second straight season.

2020 (COVID FRESHMAN): In the coronavirus-shortened campaign, pitched in four games out of the bullpen...notched a 5.40 ERA in his five innings of work...earned first collegiate victory on March 7 against Hofstra...had a season-high two strikeouts on Feb. 28 against BYU...academic all-conference selection... named a Mountain West Scholar Athlete.

LOS ALAMOS HS (CLASS OF 2019): Competed in baseball and soccer...graduated in 2019...was named the New Mexico Soccer Player of the Year in 2018...played for Four Corners Frackers...in baseball posted a 2.20 ERA in 11 starts, striking out 82 hitters in 57 innings pitched...as a senior batted .400...team captain...two-time first-team all-state selection...three-time first-team all-district selection...in soccer broke school record with 48 goals and 11 assists in 24 games... two-time district player of the year...two-time first-team all-state selection...named to the USC all-region team...named the 2019 LAHS Athlete of the Year.

					20	24 G <i>A</i>	ME-	BY-G	AME											
Date Feb 16 Feb 23 Mar 02 Mar 03 Mar 05 <u>Mar 12</u> Totals	Opponent vs Oregon State SOUTH DAKOTA STA HOFSTRA-1 HOFSTRA TEXAS TECH at Arizona State	GS 0	2.0 2.1 0.1 0.1 4.0 1.1	1 4 4 0 3 1	R E 0 2 3 0 4 0 9	R BB 0 1 1 0 3 1 0 0 3 1 0 1 7 4	SO 1 1 0 0 1 1	2B 0 1 2 0 2 0	3B 0 1 0 0 0	HR 0 0 0 0 0	WP 0 0 0 0 0 0 0 0 0 0 0 0 0 0 0 0 0 0 0	BK 0 0 0 0 0 0 0 0 0	HBP 0 0 0 0 2 0	IBB 0 0 0 0 0	Score 6-15 12-11 15-16 9-6 8-11 6-4 56-63	W-L 0-0 0-0 0-0 0-1 0-1		Sv 0 0 0 0 0 0 0 0 0 0	ERA 0.00 2.08 7.71 7.20 7.00 6.10	NP 25 38 16 2 75 27
					C	AREEF	SUI	MMA	.RY											
Year	era w-l	app	gs co	sho	SV	ip	h	Г	er l	ob so	2b	3b	hr	bf	bavg	wp h	bp	bk	sfa s	sha_
2020 2021 2022 2023 TOTAL	5.40 1-0 9.82 0-0 24.30 0-0 2.81 0-1 6.10 1-1	4 9 4 15 32	0 (0 0 (0 0 (0 0 (0	0 0/0 0 0/0 0 0/0 0 0/0 0 0/0	0 0 0 0	5.0 7.1 3.1 25.2 41.1	6 8 11 27 52	3 8 15 12 38	3 8 9 8 28	0 2 2 8 2 2 4 12 8 24	2	0 1 1 1 3	0 1 1 1 3	22 33 28 108 191	.286 .276 .458 .273 .301	2 1 1 1 5	1 2 2 4 9	0 0 0 0	0 0 0 0	0 0 0 1



BLAKE LEHMBECK

Tucson, Ariz. • Canyon Del Oro



2023 (FRESHMAN): Greyshirted.
CANYON DEL ORO HS (CLASS OF 2022): Helped lead team to the 2022 Arizona state championship...named the Southern Arizona High School Pitcher of the Year...participated on the Arizona high school all-star team...as a senior in 2022 struck out 87 hitters in 67 innings while compiling a 1.90 ERA...graduated in the top-10 of his class...also competed for the Baseball Next Level club.

						2024	4 GA	ME-E	BY-GA	ME										
Date Feb 18	Opponent vs Minnesota	GS	IP 1.0	∃ 3	R 1	ER 1	ВВ 0	SO 2	2B 2	3B 0	HR 0	WP 0	ВК 0	HBP 0	IBB 0	Score 2-11	W-∟ 0-0	Sv 0	ERA 9.00	NP 26
Totals		0	1.0	3	1	1	0	2	2	0	0	0	0	0	0	2-11	0-0	0	9.00	-



RYAN CASTILLO

Los Lunas, N.M. • Los Lunas HS



LOS LUNAS HS (CLASS OF 2023): Named NM All-State as well as competing in the State All-Star Game ...Multiple-time All-Metro, All-District ... Named District Player of the Year following senior season in 2023.

						2024	GA	ME-E	BY-GA	ME										
Date Feb 18 Mar 05	Opponent vs Minnesota TEXAS TECH	GS	0.1 4.0	H 2 4	R 4 2	ER 3 2	BB 2 0	SO 0 2	2B 0 2	3B 1	HR 0 0	WP 1 0	BK 0 0	HBP 0 2	IBB 0 0	Score 2-11 8-11	₩-L 0-0 0-0	Sv 0 0	ERA 81.00 10.38	NP 17 55
Totals		0	4.1	6	6	5	2	2	2	2	0	1	0	2	0	10-22	0-0	0	10.38	-



IL BANNISTER

RHP • 6-3 • SR. Las Cruces, N.M. • Centennial HS



2023 (JUNIOR): In first season with the Lobos appeared in 16 games including one start on the mound...racked up 19 innings pitched with 11 strikeouts against eight walks...earned first win as a Lobo on May 2 with a two-inning performance against New Mexico State, including a season-high three strikeouts...earned first save as a Lobo on Feb. 18 vs. UC Santa Barbara with two shutout innings...threw a season-high 2 1/3 innings on March 10 vs. Air Force...had multiple strikeouts in three appearances 2022 (SOPHOMORE, PIMA CC): As a sophomore posted a 3.77 ERA across 18 appearances primarily out of the bullpen...led the team with four saves...struck out 37 hitters while walking just 13 in 31 innings of work...earned three wins on the season...had a season-high six strikeouts on Feb. 2 against Northeastern Junior College...threw a season-high five innings on Feb. 18 against Community Christian College.

2021 (FRESHMAN, PIMA CC): As a true freshman logged 49 2/3 innings across 11 appearances...made 10 starts...carried a 5.62 ERA...had 42 strikeouts against 20 walks...tossed a pair of complete games...earned four wins and one save on the season...had a season-high nine strikeouts on Feb. 23 at Paradise Valley CC...threw first collegiate shutout on March 9 in a 7-0 win over Phoenix College...logged a one-hit shutout in an 8-0 win over Glendale CC on March 30.

2020 (COVID FRESHMAN, NEW MEXICO STATE): Pitched in two games out of the bullpen...struck out two hitters in one inning of work.

						2024	4 GA	ME-E	BY-GA	ME	•	J	,							
Pate Feb 17 Feb 24 Mar 02 Mar 10 Totals	Opponent vs CSU Bakersfield SOUTH DAKOTA STA HOFSTRA-1 UNLV	GS * * *	2.2 5.0 5.0 6.0 18.2	3 7 9 10 29	1 2 5 4 12	ER 1 2 5 4	BB 0 2 3 2	50 0 5 4 1	2B 1 1 1 2 5	3B 0 2 0 0	HR 0 1 1 0	WP 1 0 0 1 2	0 0 0 0	HBP 0 0 0 1	0 0 0 0 0	Score 4-3 13-2 15-16 6-5 38-26	W-L 0-0 1-0 1-0 1-0	Sv 0 0 0 0	3.38 3.52 5.68 5.79 5.79	NP 43 83 98 91
						CAF	REER	SUN	1MAF	RY										

							C	AREE	R SU	MM	IAR۱	1											
Year	era	W-l	арр	gs	cg	sho	SV	ip	h	г	er	bb	SO	2b	3b	hr	bf ba	avg	wp	hbp	bk	sfa	sha
2021*	5.62	4-3	11	10	2	2/0	1	49.2	59	38	31	20	42	0	0	8	0 99.0	000	1	9	0	0	0
2022*	3.77	3-1	18	1	0	0/0	4	31.0	24	19	13	13	37	0	0	0	0 99.0	000	0	2	0	0	0
2023	9.47	1-3	16	1	0	0/1	1	19.0	31	21	20	8	11	3	0	3	98 .3	369	3	3	0	0	3
TOTAL	9.47	1-3	16	1	0	0/1	1	19.0	31	21	20	8	11	3	0	3	98 .3	369	3	3	0	0	3
All*	5.78	8-7	45	12	2	2/1	6	99.2	114	78	64	41	90	3	0	11	98 1.3	357	4	14	0	0	3



BLANE ROMERO

RHP • 6-0 • SR. Spring, Texas • Oak Ridge HS



2023 (JUNIOR, SAM HOUSTON): Made six appearances for Sam Houston for a total of 9.1 IP ... struck out seven and held batters to a .265 average ... finished the season with a 7.71 ERA. **2022 (SOPHOMORE, SAM HOUSTON):** Made 17 appearances out of the bullpen for a total of 20 1/3 IP ... Struck out 20

2022 (SOPHOMORE, SAM HOUSTON): Made 17 appearances out of the bullpen for a total of 20 1/3 IP ... Struck out 20 and walked 9 in that span, finishing the season with a 6.64 ERA.

2020-21 (FRESHMAN, BLINN COLLEGE): Was part of Buccaneer squad in both 2020 and 2021 ... had 16 strikeouts in 15.0 IP ... made 9 appearances in 2021, punching out 7 in 8.2 IP

OAK RIDGE HS (CLASS OF 2019): Led prep team to district title in and state playoffs in 2018 and 2019 ... twice named all-district at pitcher and second base ... also a standout in football, earning all-state honors at quarterback ... named ORHS offensive MVP and academic all-state

				(CAR	EER S	UMI	VIARY	(SA	МН	ous	TON	I STA	ATE)									
Year	era w-l app gs cg sho sv ip h r er bb so 2b 3b hr bf bavg wp hbp bk															sfa	sha						
2022	6.64	1-0	17	0	0	0/0	0	20.1	25	17	15	9	21	5	0	2	98	.301	5	4	1	1	1
2023	7.71	0-0	6	0	0	0/0	0	9.1	9	8	8	6	7	3	0	1	42	.265	2	1	0	1	0
TOTAL	6.98	1-0	23	0	0	0/0	0	29.2	34	25	23	15	28	8	0	3	140	.291	7	5	1	2	1



GENE TRUJILLO


Albuquerque, N.M. • St. Pius X



ST. PIUS X (CLASS OF 2023): .597 batting average and 12 homers in senior season ... Ranked as the No. 1 First Baseman in his class in New Mexico and No. 3 overall (Perfect Game) ... Ranked as the No. 24 First Baseman in his class nationally. Three-time preseason All-American (Perfect Game).

					20	24 G	AMI	E-BY	-GAI	ΜE											
Date Feb 16	Opponent vs Oregon State	Pos ph	AB 1	R 0	H 0	RBI 0	2B 0	3B 0	HR 0	BB 0	SB 0	CS 0	HBP SA	С 0	SF (GDP 0	K 1	PO 0	A 0	E 0	.000
Feb 18 Feb 24	vs Minnesota SOUTH DAKOTA STA	ph/1b ph	1	0	0	0	0	0	0	0	0	0	0	0	0	0	1	1	0	0	.000
Totals	JOUTH DANOTA STA	0gs	3	1	1	2	0	0	1	0	0	0	0	Ŏ	0	0	2	1	0	0	.333

On base pct. .333 • Slugging pct. 1.333



VASCON SMITH

OF • 6-0 • FR. Rio Rancho, N.M. • Rio Rancho HS



RIO RANCHO HS (CLASS OF 2023): 2022 and 2023 First Team All-Metro ... 2022 and 2023 5A District 1st team ... 2023 5A All-State First Team ... 2023 NM District 1 5A Co-Player of the Year ... 2023 NM All-Stars First Team ... Won a state champion-ship in his senior year, posting a .523 batting average to go with 41 RBI, 41 runs and seven homers, getting on base at a .593 clip ... 2022 All-Metro First Team (Football).



ETHAN OTT

1B/OF • 6-2 • JR. Chesapeake, Va. • Greenbriar Christian



2023 (SOPHOMORE, UNC PEMBROKE): Improved his batting average to .369 in his second season, once again earning All-Conference honors .. Started all 55 games for UNCP ... Hit 10 homers and 10 doubles while drawing 35 walks .. stole seven bases.

2022 (FRESHMAN, UNC PEMBROKE): Conference Carolinas Freshman of the Year ... Hit .345 on the season while driving in a team-high 57 runs ... 14 2B, 1 3B and nine homers. **GREENBRIAR CHRISTIAN ACADEMY (CLASS OF 2021):** Prepped at Greenbriar Christian Academy for coach

GREENBRIAR CHRISTIAN ACADEMY (CLASS OF 2021): Prepped at Greenbriar Christian Academy for coach Patrick Nichols ... Earned first team all-area, all-conference and conference player of the year laurels as a senior after hitting .500 with 10 extra-base hits, 30 RBI and 30 runs scored ... Junior campaign was canceled due to COVID restrictions.

					20	24 G	AME	E-BY	-GAN	ΛE											
Date	Feb 16 vs Oregon State															Avg					
	Feb 18 vs Minnesota															.250					
Feb 18		*dh	5	Ũ	1	Ũ	Q	Ũ	Ũ	Q	Q	Q	Ũ	Ũ	Ũ	Ũ	3	0	Q	Q	.222
Feb 19	vs CSU Bakersfield	*1b	0	0	0	2	0	0	0	3	0	0	0	0	0	0	0	7	0	0	.222
Feb 23	SOUTH DAKOTA STA	*dh	5	1	2	2	0	0	0	0	0	0	0	0	1	0	1	0	0	0	.286
Feb 24	SOUTH DAKOTA STA	*dh	5	0	2	1	1	0	0	0	0	0	0	0	0	0	2	0	0	0	.316
Mar 01	HOFSTRA	*dh	4	0	1	1	1	0	0	0	0	0	1	0	0	0	2	0	0	0	.304
Mar 02	HOFSTRA-2	*dh	3	3	3	3	0	0	1	1	0	0	0	0	0	0	0	0	0	0	.385
Mar 03	HÖFSTRA	*dh	5	1	1	1	1	0	0	0	0	Ó	Ó	Ó	Ó	0	3	Ó	0	Ó	.355
Mar 09	UNLV-1	*dh	4	2	2	1	1	0	1	Ó	Ó	Ó	1	Ó	Ó	0	1	Ó	0	Ó	.371
Mar 09	UNLV-2	*dh	4	2	2	1	0	0	0	2	0	0	0	0	0	0	0	0	0	0	.385
Mar 10	UNLV	*dh	4	0	0	0	0	0	0	0	0	0	0	0	0	0	1	0	0	0	.349
Totals		11gs	43	9	15	12	4	0	2	7	0	0	2	0	1	0	15	7	0	0	.349

On base pct. .453 • Slugging pct. .581



ANDREW NEIL

INF/RHP • 5-11 • JR.
Oakley, Calif. • Freedom HS



2023 (SOPHOMORE, FOLSOM LAKE CC): First Team All-Conference Utility player after hitting .320 on the season while also pitching 79 innings .. struck out 73 and finished the season with a 4.44 ERA ... three homers, one triple and eight doubles while driving in 25 RBI ...

2022 (FRESHMĂN, LOS MEDANOS JC): Conference MVP, Freshman Pitcher of the Year, JUCO All-American ... hit .331 while scoring a team-high 52 runs and driving in 28 more ... threw 79 innings in total with a 2.39 ERA and 1.01 WHIP while striking out 89 in that span.

FREEDOM HS (CLASS OF 2021): First-team all-BVAL selection in 2021 ... Graduated that spring.

W -																		
					20	24 G/	AME-B	Y-GA	ME									
Date Feb 23 Feb 24 Mar 12 Totals	Opponent SOUTH DAKOTA STA SOUTH DAKOTA STA at Arizona State	Pos pr pr *p 1gs	AB 0 0 0	R 1 1 0 2	0 0 0 0	RBI 0 0 0	2B 3B 0 0 0 0 0 0 0 0 0	HR 0 0 0	BB 0 0 0	SB 0 0 0	CS HE 0 0 0	BP SAC 0 0 0 0 0 0	SF 0 0 0	GDP 0 0 0	K PO 0 0 0 0 1 0 1	A 0 0 0 0	E 0 0 0	Avg .000 .000 .000
On base	pct000 • Slugging pct.	.000					1.1		,	J	,							
Date Mar 12 Totals	Opponent at Arizona State	G\$ *	0.2 0.2	0 0	3	R BB 3 3 3 3	SO 0	2B 0 0	3B 0 0	HR 0 0	WP 2 2	BK HBP 0 1 0 1	IBB 0 0	Score 6-4 6-4	W-∟ 0-0 0-0	Sv 0 0	ERA 40.50 40.50	NP 21 -



CAYNE KILLION

LHP • 6-0 • FR. Mesa. Ariz. • Red Mountain HS



RED MOUNTAIN HS (CLASS OF 2023): Ranked as the No. 4 LHP prospect in the state of Arizona in his class by Perfect Game and No. 39 in the state overall ... Top-500 recruit nationally, No. 164 LHP in the nation for class of '23.

NEW MEXICO 2024 FIELDING STATS

Player	С	ро	а	е	fld%	dp	sba	csb	sba%	pb	ci
11 STEPHENS, Sean	27	27	0	0	1.000	0	0	0		0	0
12 ASBY, Will	21	21	0	0	1.000	0	0	0		0	0
26 MANSY, Luke	17	7	10	0	1.000	2	0	0		0	0
14 CARRIS, Akili	15	7	8	0	1.000	0	0	0		0	0
27 LOPEZ, David	8	1	7	0	1.000	0	5	0	1.000	0	0
47 OTT, Ethan	7	7	0	0	1.000	1	0	0		0	0
10 MUNGUIA, Austin	4	4	0	0	1.000	0	0	0		0	0
23 JACKSON, Jaren	2	0	2	0	1.000	0	1	1	.500	0	0
43 TRUJILLO, Gene	1	1	0	0	1.000	0	0	0		0	0
48 NEIL, Andrew	1	1	0	0	1.000	0	1	0	1.000	0	0
19 STILL, Justin	1	1	0	0	1.000	0	1	0	1.000	0	0
31 PENGELLY, Dayne	1	0	1	0	1.000	0	2	0	1.000	0	0
33 PURSER, Daxton	1	0	1	0	1.000	0	1	2	.333	0	0
22 BAKER-LIVINGSTON,Be	1	0	1	0	1.000	0	0	0		0	0
29 HARDY, Wyatt	1	1	0	0	1.000	0	1	0	1.000	0	0
18 HOLLAND, Jake	74	67	6	1	.986	0	10	3	.769	2	0
30 SPENRATH, Reed	147	135	10	2	.986	18	0	0		0	0
24 SMITH, Kyle	56	53	2	1	.982	0	13	0	1.000	0	0
3 DIXON, Devon	73	22	49	2	.973	13	0	0		0	0
15 WALKER, Khalil	33	32	0	1	.970	0	0	0		0	0
2 WEISSENBORN, Chase	30	10	19	1	.967	7	0	0		0	0
9 MCALISTER, Josh	17	3	13	1	.941	2	0	0		0	0
8 KINKADE, Konner	47	19	25	3	.936	8	0	0		0	0
4 WOOD, Tye	26	22	1	3	.885	0	0	0		0	0
34 BARNHOUSE, Josh	4	1	2	1	.750	0	2	1	.667	0	0
13 RUSSELL, Brett	3	1	1	1	.667	0	4	0	1.000	0	0
35 STEINKAMP, Arthur	4	1	1	2	.500	0	3	0	1.000	0	0
40 BANNISTER, Wil	2	0	1	1	.500	0	2	0	1.000	0	0
39 CASTILLO, Ryan	0	0	0	0	.000	0	0	0		0	0
38 LEHMBECK, Blake	0	0	0	0	.000	0	0	0		0	0
17 MOGEN, Cristian	0	0	0	0	.000	0	0	0		0	0
6 MCBROOM, Brian	0	0	0	0	.000	0	0	0		0	0
Totals	624	444	160	20	.968	19	23	4	.852	2	0
Opponents	582	421	138	23	.960	11	21	7	.750	2	0

Hitting minimums - 1 Games 1 AB 2.0 AB/Game 1 TPA 2.0 TPA/Game Pitching minimums - 1 Games 1.0 IP/Game

NEW MEXICO 2024 OVERALL STATS

Record: 11-6 Home: 8-4 Away: 1-0 Neutral: 2-2 MW: 3-0

Player	avg	gp-gs	ab	r	h	2b	3b	hr	rbi	tb	slg%	bb	hp	so (gdp	ob%	sf	sh	sb-att	ро	а	е	fld%
4 WOOD, Tye	.432	15-13	37	20	16	4	0	2	11	26	.703	17	7	10	0	.656	0	0	7-8	22	1	3	.885
15 WALKER, Khalil	.400	14-12	50	18	20	3	0	0	9	23	.460	14	0	8	0	.523	1	0	1-3	32	0	1	.970
11 STEPHENS, Sean	.400	14-13	50	10	20	1	2	0	8	25	.500	10	1	6	1	.508	0	0	8-11	27	0	0	1.000
24 SMITH, Kyle	.389	10-8	36	13	14	4	0	2	15	24	.667	6	2	8	2	.500	0	0	1-2	53	2	1	.982
8 KINKADE, Konner	.350	15-10	40	10	14	2	0	0	15	16	.400	7	3	9	0	.462	2	0	0-0	19	25	3	.936
47 OTT, Ethan	.349	11-11	43	9	15	4	0	2	12	25	.581	7	2	15	0	.453	1	0	0-0	7	0	0	1.000
30 SPENRATH, Reed	.313	17-16	64	14	20	6	1	2	11	34	.531	16	1	17	0	.457	0	0	1-1	135	10	2	.986
18 HOLLAND, Jake	.308	11-10	39	8	12	5	0	4	12	29	.744	1	1	10	2	.318	3	0	0-0	67	6	1	.986
12 ASBY, Will	.297	17-15	64	16	19	7	0	5	23	41	.641	9	3	6	0	.403	1	0	0-0	21	0	0	1.000
9 MCALISTER, Josh	.295	12-11	44	9	13	2	1	1	7	20	.455	5	1	10	1	.380	0	1	3-3	3	13	1	.941
3 DIXON, Devon	.276	16-16	58	14	16	3	0	1	9	22	.379	10	1	16	2	.391	0	1	0-0	22	49	2	.973
10 MUNGUIA, Austin	1.000	2-0	1	0	1	0	0	0	0	1	1.000	0	0	0	0	1.000	0	0	0-0	4	0	0	1.000
43 TRUJILLO, Gene	.500	4-0	4	2	2	0	0	1	3	5	1.250	0	0	2	0	.400	1	0	0-0	1	0	0	1.000
14 CARRIS, Akili	.350	5-5	20	6	7	2	0	0	7	9	.450	2	0	6	1	.391	1	1	0-0	7	8	0	1.000
26 MANSY, Luke	.222	11-6	27	8	6	1	0	0	3	7	.259	10	0	4	0	.432	0	1	0-0	7	10	0	1.000
2 WEISSENBORN, Chase	.174	7-7	23	0	4	3	0	0	3	7	.304	0	0	7	0	.174	0	0	0-0	10	19	1	.967
48 NEIL, Andrew	.000	2-0	0	2	0	0	0	0	0	0	.000	0	0	0	0	.000	0	0	0-0	1	0	0	1.000
Totals	.332	17	600	159	199	47	4	20	148	314	.523	114	22	134	9	.449	10	4	21-28	444	160	20	.968
Opponents	.329	17	626	143	206	50	7	21	132	333	.532	74	22	126	18	.413	9	5	23-27	421	138	23	.960

LOB - Team (170), Opp (149). DPs turned - Team (19), Opp (11). IBB - Team (2), SPENRATH, R. 1, MCALISTER, J 1. Picked off - WOOD, T. 1, WALKER, K. 1, STEPHENS, S. 1.

(All games Sorted by Earned run avg)

Player	era	w-l	app gs	cg	sho	sv	ip	h	r	er	bb	so	2b	3b	hr	b/avg	wp	hp	bk s	sfa s	sha
27 LOPEZ, David	4.98	2-0	4 4	0	0/0	0	21.2	26	14	12	7	16	6	0	1	.299	1	2	0	0	3
40 BANNISTER, Wil	5.79	1-0	4 3	0	0/0	0	18.2	29	12	12	7	10	5	2	2	.354	2	1	0	1	1
19 STILL, Justin	0.00	1-0	5 0	0	0/0	1	7.0	4	2	0	7	7	0	0	0	.167	1	1	0	0	0
17 MOGEN, Cristian	0.00	1-0	1 0	0	0/0	0	2.0	2	0	0	0	0	1	0	0	.250	0	0	0	0	0
22 BAKER-LIVINGSTON,Be	3.00	0-0	2 2	0	0/0	0	6.0	6	2	2	1	8	1	0	0	.286	1	2	0	1	0
35 STEINKAMP, Arthur	6.10	0-1	6 0	0	0/0	0	10.1	13	9	7	4	4	5	1	0	.295	0	2	0	1	0
33 PURSER, Daxton	6.92	0-0	5 2	0	0/0	0	13.0	13	11	10	11	9	4	0	1	.265	2	2	0	0	0
6 MCBROOM, Brian	7.56	1-0	6 0	0	0/0	3	8.1	11	7	7	1	8	2	0	2	.306	0	1	1	1	0
34 BARNHOUSE, Josh	8.76	1-0	6 0	0	0/0	0	12.1	19	14	12	8	13	6	0	3	.358	1	0	0	1	0
38 LEHMBECK, Blake	9.00	0-0	1 0	0	0/0	0	1.0	3	1	1	0	2	2	0	0	.500	0	0	0	0	0
31 PENGELLY, Dayne	9.31	2-1	3 1	0	0/0	0	9.2	15	10	10	8	11	2	1	0	.357	4	4	1	1	0
39 CASTILLO, Ryan	10.38	0-0	2 0	0	0/0	0	4.1	6	6	5	2	2	2	2	0	.333	1	2	0	0	0
13 RUSSELL, Brett	11.77	1-0	3 1	0	0/0	0	13.0	17	19	17	5	13	6	1	2	.309	4	1	0	1	0
23 JACKSON, Jaren	12.83	1-3	4 2	0	0/0	0	13.1	27	20	19	7	14	6	0	8	.422	0	3	0	2	1
29 HARDY, Wyatt	17.55	0-1	4 1	0	0/0	1	6.2	15	13	13	3	9	2	0	2	.429	1	0	0	0	0
48 NEIL, Andrew	40.50	0-0	1 1	0	0/0	0	0.2	0	3	3	3	0	0	0	0	.000	2	1	0	0	0
Totals	7.91	11-6	17 17	0	0/0	5	148.0	206	143	130	74	126	50	7	21	.329	20	22	2	9	5
Opponents	9.11	6-11	17 17	0	0/0	3	140.1	199	159	142	114	134	47	4	20	.332	22	22	3	10	4

PB - Team (2), HOLLAND, J. 2, Opp (2). Pickoffs - Team (2), RUSSELL, B. 1, BARNHOUSE, J 1, Opp (3). SBA/ATT - SMITH, K. (13-13), HOLLAND, J. (10-13), LOPEZ, D. (5-5), RUSSELL, B. (4-4), STEINKAMP, A (3-3), PURSER, D. (1-3), BARNHOUSE, J (2-3), JACKSON, J. (1-2), PENGELLY, D. (2-2), BANNISTER, W (2-2), HARDY, W. (1-1), STILL, J. (1-1), NEIL, A. (1-1).