

GAMES 22-24: VS. SAN JOSÉ STATE, MARCH 22-24



NEW MEXICO (13-8, 4-2 MW)

Head Coach: Tod Brown (60-66, 3rd season) [401-416 overall] 2024 Home: 9-4 | 2024 Away: 2-2 | 2024 Neutral: 2-2 2023 Record: 26-25 (13-17 Mountain West)



À VS. SAN JOSÉ STATE (7-14, 3-6 MW)

Head Coach: Brad Sanfilippo (126-176, 7th season) 2024 Home: 5-6 | 2024 Away: 2-8 | 2024 Neutral: 0-0 2023 Record: 31-27 (18-11 MW)

LEADING OFF...

- Winners of six of their last eight and tied for second in the league standings, the New Mexico Lobos (13-8, 4-2 MW) host San José State (7-14, 3-6 MW) in Mountain West action this weekend, March 22-24.
- The Lobos are 3-2 over their last five, picking up their first road win over Arizona State since 2014 (6-4) last Tuesday but dropping the weekend series against the Wolf Pack (2-13, 3-4, 10-8) before run-ruling New Mexico State 14-4 in a midweek rivalry matchup this Tuesday. They're looking to snap a streak of three straight series losses to the Spartans and secure their second weekend series win of the season.
- The Lobos have hit 16 homers in their last 10 games, with five in their last two – they've won eight straight games in which they hit at least one homer and have yet to lose a game in which they hit multiple (8-0). After hitting his first no-doubter of the season in his 17th game on March 10, Preseason All-MW First Baseman Reed Spenrath has hit four of UNM's last eight homers, driving in 13 of his 19 RBI this season in that six-game span. In conference matchups, UNM is batting .359 as a team with a team OPS of 1.002 while averaging 9.83 runs and 13 hits per game.
- Through 21 games, UNM also ranks No. 4 in NCAA D-I in total doubles (58), No. 5 in total double plays (23), No. 9 in total hits (243), No. 11 in batting average (.331), No. 16 in team on-base percentage (.443), No. 22 in total walks (129) and No. 23 in runs scored (178) they lead the Mountain West in all of those categories.

THE ALL-TIME SERIES

UNM leads the all-time series with the Spartans 27-19-1, with an 18-6 mark against them at home and a 24-16-1 record since they joined the Mountain West in 2014. The Lobos have won at least one game in each of their last four weekend series with San Jose State but haven't taken a weekend series from the Spartans since a three-game sweep May 22-23, 2021 (6-2, 14-2 [7 Inn.], 8-4). They only faced each other three times last season, with UNM winning the series opener in Albuquerque 16-8 but falling in the next two (3-8, 3-14 [8 Inn.]). UNM Head Coach Tod Brown is 3-6 against the Spartans since taking the helm in Albuquerque ahead of the 2022 season.

SCOUTING THE SPARTANS

San Jose State – the reigning 2023 MW Regular Season and Tournament Champions – returns seven of its top nine hitters from last season but lost four of its five most-used pitchers (230.1 IP



REGIONAL APPEARANCES

combined). The Spartans are coming off a 1-2 Mountain West weekend against Fresno State and a midweek loss at Santa Clara that dropped them to 7-14 on the season and 3-6 in MW play. They've yet to win two out of three on a weekend series but have defeated the top two teams in the league by RPI – Air Force and Fresno State – once each.

Dalton Bowling had a stellar weekend against the Bulldogs, batting .583 over the weekend with seven hits, two home runs and a double and going 4-for-4 in the game two win on Saturday. He leads the Mountain West in home runs with eight, followed by Hunter Dorraugh, who matches UNM's Will Asby for second with six.

The Spartans as a team are second behind the Lobos in the Mountain West in home runs (24) and lead the league in triples (9).

COACH BROWN BREAKS 400

UNM's 10-8 win over Nevada on Sunday was the 400th of UNM Head Coach Tod Brown's career (North Dakota State 2008-2021, UNM 2022-present) -- he's one of only three UNM coaches to surpass 400 wins in their careers, trailing only Rich Alday (515-313 [1990-2007]) and Ray Birmingham (414-341 [2008-2020]) - the second and third-longest tenured Lobo Baseball coaches in program history – for the most career wins. Brown has posted a 60-66 record since becoming UNM's 12th Baseball coach in the summer of 2021.

RUN-RULE RIVALRY WIN

UNM opened up its Rio Grande Rivalry season series with New Mexico State with an emphatic 14-4 run-rule victory in seven innings at Santa Ana Star Field on Tuesday, racking up 17 hits with three home runs in the process.

The Lobos weathered an early three-spot in the top of the third from the Aggies (10-11, 1-2 C-USA) after plating the first run of the game in the bottom of the second, blowing the game open with an eight-run inning – punctuated by Will Asby's second grand slam at Santa Ana Star Field and sixth homer this season – and keeping their foot on the gas the rest of the way with five more runs — and two more homers from Reed Spenrath and Devon Dixon — over the next four frames.

With the win, UNM Head Coach Tod Brown improves to 7-2 against the Lobos' rivals to the south. The Rio Grande Rivalry will continue with two more meetings in Las Cruces, N.M. on April 9 and 30 before the four-game season series comes to a conclusion at Santa Ana Star Field on May 7.

"Really solid pitching today — got ourselves out of jams early in the game, and the bats really came alive the second time through

CONTINUED ON PAGE 2



REGULAR SEASON CHAMPIONS TOURNAMENT CHAMPIONS



^ - Sanderson Ford College Baseball Classic

* - Mountain West Conference Game

\$ - Senior Day Home Games in **Bold**

University of new mexico

Location	Albuquerque, N.M
Founded	1889
Enrollment	8,800
Nickname	Lobos
Colors	Cherry and Silver
Affiliation	NCAA Division
Conference	Mountain Wes
President	Garnett Stokes
Director of Athletics	Eddie Nunez
Faculty Representative	Karen Gaudreaul
Athletic Dept. Phone	(505) 925-5521
Ticket Operations	(505) 925-5627

BASEBALL STADIUM

Home Field	Santa Ana Star Field
Capacity	1,000
Dimensions	338 (LF); 408 (LC); 420 (CF); 408 (RC) 338 (RF)

UNM BASEBALL HISTORY

First Season	1899
Overall Record	1,946-1,797-18 (.520)
Overall MW Record	341-261-1 (.566)
Years in NCAA Postseas	son 6
(1962	2, 2010, '11, '12, '13, '16)
Conference Titles	7
(1962, 200	00, '11, '12, '13, '14, '17)
Conference Tournament	Titles 3
	(2011, '12, '16)

COACHING STAFF

Head Coach	Tod Brown
Phone	(505) 925-5500
Email	todbrown21@unm.edu
Years at UNM	3rd season
Record at UNM	60-66 (3 yr.)
Overall Record	401-416 (17 yrs.)
Pitching Coach	Michael Lopez
Phone	(505) 925-5500
Email	mlopez41@unm.edu
Years at UNM	3rd season
Asst. Coach/Recru	iting Coord.Matt Risdon
Phone	(847) 630-6105
Email	mrisdon@unm.edu
Years at UNM	2nd season
Assistant Coach/Hitting	Justin Mitchell
Years at UNM	1st season
Athletic Trainer	Robert Rimorin

2023 REVIEW

Overall Record	26-25
MWC Record (Finish)	13-17 (5th)
Home Record	17-10
Away Record	6-14
Neutral Record	3-1
Starters Returning/Lost	7/6
Pitchers Returning/Lost	8/8
Letterwinners Returning/Lost	15/19
Newcomers	24

5 THINGS TO KNOW

UNM finished 2023 with the third-best team batting average (.328) in D-I and are up to .339 after last weekend. The Lobos improved from 21-33 in Brown's first season to 26-25 in '23, going from a 9.06 ERA as a team to a 5.95.

UNM is coming off its first sweep of UNLV since 2018, plating 51 runs in three games

The Lobos lead the MW in doubles, batting avg, HR, total runs, total hits, double plays and BB, ranking Top-25 in NCAA in all.

UNM lost three starting pitchers from last season but bolster their pitching depth with 12 newcomers.

the order," Brown said. "Asby's grand slam was a gamechanger — the guys in front of him took their walks and kept things going to break the game open."

SEEING DOUBLE

The Lobos have excelled at both double plays and hitting doubles this season, ranking No. 5 in NCAA D-I in total double plays (23) and No. 4 in total doubles (58). They rank No. 12 in double plays per game (1.12) and No. 5 in doubles per game (2.76), leading the MW in all four categories. Will Asby and Jake Holland are both tied for the MW lead and No. 31 in NCAA D-I in doubles with nine each, with Asby among the Top 100 in the nation in doubles per game (0.43) UNM ranks No. 2 in the MW in assists (188) and putouts (540), with Reed Spenrath ranking No. 2 in total putouts (157) and Devon Dixon ranking No. 3 in total assists (58) - Spenrath has been a part of 22 double plays (No. 1 in the MW), while Dixon has helped stitch 17 (No. 2 in the MW) with Chase Weissenborn pitching in on 10 (T-No. 7 in the MW) in just 11 games.

DIGGING THE LONG BALL

The Lobos have hit 16 homers in their last 10 games, with five in their last two - they've won eight straight games in which they hit at least one homer and have yet to lose a game in which they hit multiple (8-0). Nine different Lobos have hit a homer this season for a total of 25 through 21 games - 17 have been at Santa Ana Star Field.

Will Asby leads the Lobos with six homers and Jake Holland has five - Reed Spenrath has four, all of which came in UNM's last five games since last Sunday's series finale against UNLV. Devon Dixon hit his first homer of the season against Arizona State in Phoenix last Tuesday and followed with his second exactly a week later against NM State at home.

MOUNTAIN WEST RPI CHECK-IN

With a 4-2 record in their first two MW series, the Lobos are currently projected to finish third in the league behind Fresno State and Air Force by Warren Nolan after opening the season picked to finish fifth in the coaches' poll - they have the third-best RPI (139) in the MW through games played Tuesday and are one of four MW teams that rank among the Top 150 in the nation by RPI along with Air Force (No. 81), Nevada (No. 113) and Fresno State (No. 150).

UNM and Fresno State are the only two teams in the league that have posted a record above .500 in their last ten games they've both won seven of their last 10. UNM's .619 overall win percentage through 21 games is also second to Fresno; they're one of two MW teams that are entering the weekend coming off back-to-back wins along with UNLV (2-4, 12-8). San Jose State (7-14, 3-6) is one of four MW teams on multi-game losing streaks

WOOD SWINGING A HOT BAT

Tye Wood is pacing the Lobos with a .400 batting average that ranks as the best in the Mountain West - he's sitting at No. 3

PRESEASON MWC COACHES' POLL 2024 Predicted Order of Finish

RANK	SCHOOL	POINTS
1.	San José State (4)	33
2.	Fresno State (2)	28
3.	Air Force (1)	27
4.	San Diego State	19
5.	New Mexico	15
5.	UNLV	15
7.	Nevada	10

nationally in on base percentage (.615) and leads the conference in that category as well as walks per game (1.00, No. 53 in NCAA D-I) and HBP per game (0.47, No. 36) while getting on base in all 17 games in which he got multiple at-bats. He's scored a run in 16 out of his 19 appearances for the Lobos, drawing multiple walks in four games with three multi-hit games in conference matchups. He's hit two homers on the season -the second being UNM's first grand slam of the season.

CARRIS' BIG WEEK

Originally intended to redshirt until Josh McAlister's injury pushed him into the starting lineup, Albuquerque native Akili Carris turned UNM's four-game homestand against Texas Tech and UNLV into a coming-out party with a big showing on both sides of the ball - he racked up seven RBI while batting 438 with two doubles and made some impressive plays at third, generating seven putouts and eight assists. He finished with a career-high three RBI on three hits in UNM's 31-15 win over UNLV on Saturday. Prior to that weekend, Carris had yet to double or drive in a run - he had one hit in seven at-bats as a true freshman in 2023.

In Tuesday's midweek matchup, Carris finished with two hits, scoring two runs and driving in another to reach nine RBI and three doubles on the season

LOPEZ SETTLING IN AS FRIDAY GUY

RHP David Lopez was a revelation in a career-high seven innings on the mound in UNM's MW opener with UNLV on March 9, holding the lineup that entered the week with the best batting average in the conference to just two earned runs in that span on six hits while striking out four and walking two. Lopez only allowed one extra base hit while totaling a career-high 107 pitches, picking up momentum as his pitch count rose - he gave up just one hit over his final three innings, retiring eight in a row for the second time in that game to close out his time on the mound

Lopez has pitched the most innings (24.2) of the Lobos' staff and is tied with RHP Josh Barnhouse for most strikeouts (18). Of his 429 pitches thrown this season, 62% were for strikes. He'll get the start again on Friday against the Spartans, looking to bounce back after a rough outing in Reno against the Wolf Pack (3.0 IP, 8 H, 8 R/7ER, 2 BB, 2 K) resulted in his first loss of the season

HOLLAND AND ASBY BRINGING THE POWER

Jake Holland and Will Asby have combined for 11 of UNM's 25 homers with 18 doubles and 42 RBI so far this season, with the two highest slugging percentages on the team at .808 and .646 respectively.

Holland went 4-for-5 with three doubles and a homer in UNM's series finale against Nevada - he's slugging .857 with an OPS of 1.292 over his last five games, with six doubles in that span. He's up to five multi-hit games and three multi-RBI games so far

CONTINUED ON PAGE 3

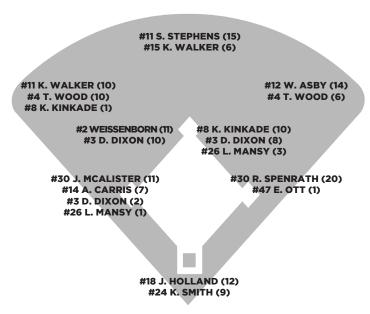
PRESEASON ALL-MOUNTAIN WEST

Name	Yr.	POS.		Institution
Sam Kulasinga	am	Sr.	INF	Air Force
Jay Thomasor	n	Sr.	INF	Air Force
Jake Dixon		GR.	Р	Fresno State
Murf Gray		So.	INF	Fresno State
Tommy Hopfe		Jr.	UTL	Fresno State
Reed Spenrat	h	Sr.	INF	New Mexico
Chris Canada		Jr.	Р	San Diego State
Omar Serranc)	Jr.	Р	San Diego State
Hunter Dorra	ugh	Sr.	INF	San José State
Robert Hamch	nuk	Sr.	OF	San José State
Theo Hardy		Sr.	INF	San José State
Mickey Thom	pson	Sr.	Р	San José State
Rylan Charles	-	Sr.	OF	UNLV

THE WEEK AHEAD

Friday	Saturday	Sunday	Monday	Tuesday	Wednesday	Thursday
VS. SAN JOSE ST. I G PM. MT	VS. SAN JOSE ST 2 PM. MI	VS. SAN JOSE ST. 12 P.M. MT	18	12	13	14
	SANTA ANA STAR FIELD ALBUQUERQUE, N.M.	SANTA ANA STAR FIELD ALBUQUERQUE, N.M.				

DEFENSIVE STARTERS BY POSITION



COACH BROWN VS. 2024 OPPONENTS

OPPONENT	OVERALL	UNM	LAST
Air Force	6-6	6-6	4/23/23
Arizona	2-12	1-2	4/25/23
Arizona State	2-1	2-1	3/23/22
Colorado State-Pueblo	1-1	1-1	4/12/23
CSU Bakersfield	2-0	2-0	2/19/24
Fresno State	7-5	7-5	4/30/23
Hofstra	2-2	2-2	3/3/24
Minnesota	11-17	1-1	2/18/24
Nevada	7-6	6-6	3/17/24
New Mexico State	7-2	7-2	3/19/24
Northern Colorado	20-14	0-0	2/25/23
Oregon State	1-5	1-4	2/19/23
San Diego State	0-9	0-9	4/2/23
San Jose State	3-6	3-6	4/8/23
South Dakota State	34-36	3-1	2/24/2
Texas Tech	2-4	2-4	3/5/24
UNLV	5-7	5-7	3/10/24

this season with nine doubles (T-No. 1 in MW) and five homers (T-No. 4 in MW) despite only starting in 13 of UNM's 21 games. Batting .304 on the season, Will Asby lead the Lobos in multi-RBI games with six and overall RBI with 27 (No. 1 in the MW, No. 52 in NCAA D-I) – he's been rung up the fewest times of any Lobo (Min. 2.5 AB/game) with a 12-7 strikeout to walk ratio (1.71) that ranks as the Lobos' second best just behind Tye Wood (1.73).

The grad transfer by way of University of San Francisco has already driven in more runs in 21 games with the Lobos than he did all season across 38 appearances for the Dons in 2023 (26). He ranks second in the league with a team-high six homers -- he's hit two of UNM's three grand slams already this season, against UNLV on March 9 (W, 31-15) and New Mexico State on Tuesday (W, 14-4). Tuesday was his third game this season with four or more RBI; he drove in career-high nine runs in UNM's 31-15 win over UNLV on March 9, good for the second-most in a single game in program history. The Lobos matched the program record for single-game scoring with their 31 runs that night.

KEY POSITION PLAYER LOSSES

Player, Pos.	Avg.	R	н	2B	3B	HR	RBI
#4 Deylan Pigford, 2B	.297	39	43	9	3	5	13
#7 Jeffrey David, INF/OF	.306	38	59	13	5	3	41
#15 Braydon Runion, OF	.357	48	76	23	4	9	56
#33 Dylan Ditzenberger, OF	.437	42	59	9	1	2	27
#34 Lenny Junior Ashby, OF	.381	46	80	18	0	9	51

KEY PITCHING LOSSES

Name, Pos.	ERA	APP	IP	W-L	SV	BB	κ
#2 Tristin Lively, SP	4.42	13	77.1	6-4	0	23	62
#10 Riley Egloff, SP	6.05	13	74.1	7-3	0	21	67
#27 Isaac Gallegos, SP	4.35	12	70.1	4-2	0	32	60

TOP RETURNING POSITION PLAYERS

						-	
Player, Pos., Yr.	Avg.	R	н	2B	3B	HR	RBI
#2 Chase Weissenborn, SS, Sr.	.291	36	52	10	2	1	27
#3 Devon Dixon, 2B, Sr.	.274	38	45	10	0	6	27
#11 Sean Stephens, OF Sr.	.349	11	22	5	1	1	8
#19 Jake Holland, C, Sr.	.333	29	50	7	1	12	39
#30 Reed Spenrath, 1B, Sr.	.321	54	61	11	4	19	65
#24 Kyle Smith, C/DH, Sr.	.271	17	19	3	3	5	13

TOP RETURNING PITCHERS

			_				
Pitcher, Yr.	ERA	APP	IP	W-L	SV	BB	κ
#6 Brian McBroom, RHP, Jr.	5.53	25	40.2	4-2	3	11	39
#19 Justin Still, LHP, Jr.	5.91	17	21.1	0-1	0	16	20
#23 Jaren Jackson, LHP, Sr.	7.46	12	44.2	3-2	1	12	32
#35 Arthur Steinkamp, LHP, Sr.	2.81	15	25.2	0-1	0	4	12
#46 Ben Baker-Livingston, RHP, Jr.	8.62	10	24.0	0-4	0	10	10

TOP NEWCOMERS

Pos.	Name	Yr.	'23 School
RHP/INF	Andrew Neil	Jr.	Folsom Lake CC
3B	Josh McAlister	Jr.	Ohio State
OF	Tye Wood	Jr.	Iowa Western
RHP	Dayne Pengelly	Jr.	Pima CC
RHP	David Lopez	Jr.	Wharton County JC
1B/OF	Ethan Ott	Jr.	UNC Pembroke
OF/DH	Will Asby	Sr.	San Francisco

THE BIG MAN IS BACK

After mashing 19 homers in his first season in Albuquerque, Reed Spenrath was productive at the plate through his first 16 games (.300/.455/.483) but with just one thing missing – a home run. He finally broke through with his first of the year and the Lobos' 18th of the season in the weekend finale against UNLV, driving a three-run shot more than 450 feet out of Santa Ana Star Field to put the Lobos up 5-4 late.

He's done so again three more times since then with two more multi-run homers against Arizona State (March 12) and Nevada (March 17) and a solo shot against New Mexico State (March 19). UNM is 4-0 in games in which

Spenrath hits a home run, and he's finished with multiple hits in five of his six games since that first homer of the year on March 10. Through five weeks of Baseball, Spenrath has accumulated 19 RBI while hitting seven doubles and three triples, connecting on 27 hits and drawing 17 walks. He has nine multi-hit games and four multi-RBI games, starting all but one game at first while racking up 157 putouts and 12 assists. He's been a part of 22 of UNM's 23 double plays (No. 5 in NCAA D-I) this season. Spenrath was named to D1Baseball.com's Top 50 first baseman rankings, coming in at No. 46 in the nation. A first-team all-conference selection in first season with the Lobos,

TEAM STATISTICS COMPARISON

NEW MEXICO SAN JOSÉ STATE 26-25 (13-17 MW) 2023 RECORD 31-27 (18-11 MW) 13-8 (4-2 MW) 2024 RECORD 7-14 (3-6 MW)

HITTING

.331	BATTING AVG	
188	RUNS	
243	HITS	
58		
6		
	HRS	
176		
.528		
.443	ON-BASE%	
10	SACRIFICE FLIES	6
7	SACRIFICE HITS	
23-32	SB-SBA	

DEFENSE

540	PUTOUTS	
188.	ASSISTS	
23	FRRORS	22
.969		

PITCHING

7.90	ERA	6.75
6	SAVES	2
180.0	INNINGS PITCHED	
250	HITS ALLOWED	
172	RUNS ALLOWED	
158	EARNED RUNS ALLOWED	
94	WALKS	
161	STRIKEOUTS	
62	2BS ALLOWED	51
8		7
26	HRS ALLOWED	
.330	BATTING AVG. AGAINST	

Spenrath led the team and ranked second in the conference in 2023 with 19 home runs – the sixth-most in a single season in program history – and 65 RBIs. The 65° power hitter also led the team and ranked third in the conference with 54 runs scored, batting .321 while reaching base at a clip of .421. He finished the season with 16 multi-hit games and 18 multi-RBI games.

OTHER BULLPEN NOTES

RHP Brian McBroom (1-0, 8.1 IP, 8.64 ERA, 3 SV, 2 BB, 8 K) has the second-most saves in the MW this season with three – he's up to eight saves in his three-year Lobo career. He's held opponents to one run or fewer in five of his seven outings in 2024 – striking out eight and walking just two over 8.1 innings

-- and UNM is 5-2 in games in which he takes the mound. LHP Daxton Purser (0-0, 19 IP, 4.74 ERA, 15 BB, 15 K) went the longest of any Lobo pitcher this season without giving up a run in Saturday's Game Two against Nevada in Reno, finishing with new career-highs in strikeouts (6) and innings pitched (6.0) while holding the Wolf Pack scoreless on two hits and four walks the entire time he was on the mound. It was his third scoreless outing of the season for the big lefty, who threw a career-high 99 pitches in the process.

RHP Josh Barnhouse (1-0, 16 IP, 7.88 ERA) is tied with David Lopez for most strikeouts on the squad with 18, doing so in just 16 innings of work to Lopez's 24.2 IP. He has taken the mound in three of UNM's last five games, holding opponents to two earmed runs on three hits in total while striking out five and walking just one batter in that span.

Barnhouse matched a career-high of four strikeouts for the third time this season in three innings of scoreless relief to earn his first save of the season – it was his second scoreless relief outing of the week after a entering the game to get a clutch two

outs against Arizona State last Tuesday that got the Lobos out of a jam.

MOUNTAIN WEST BREAKDOWN

Through 21 games, the Lobos lead the Mountain West in 11 statistical categories:

- Batting Average (.331)
- Slugging Percentage (.528)
- On Base Percentage (.443)
- Runs Scored (188)
- Hits (243)
- Runs Batted In (176)
- Doubles (58)
- Walks (129)
- Double Plays (23)
- Total Bases (338)
- Saves (6)

They rank second in the league in nine more:

- Home Runs (22)
- Putouts (519)
- Batters Struck Out Looking (52
- Wins (13)
- Sac Flies (10)
- Stolen Bases (23)
- Innings Pitched (180.0)
- -Assists (188)
- Putouts (540)

With every team now having played at least two weekend series, New Mexico (13-8, 4-2 MW) sits in a three-way tie for second in the league standings behind first-place Air Force (9-10, 5-1 MW) along with Fresno State (14-6, 4-2) and Nevada

•	4W in 2014)	
Series Rec	ord: 27-19-1	
Home: 18-	6; Away: 9-10-1; Neutral:	0-0
3/13/98	Albuquerque, N.M.	W, 8-3
3/14/98	Albuquerque, N.M.	W, 6-5
5/11/98	Albuquerque, N.M.	W, 15-14
3/5/99	San Jose, Calif.	L, 2-4
3/6/99	San Jose, Calif.	L, 0-3
3/7/99	San Jose, Calif.	L, 1-15
3/21/14	Albuquerque, N.M.	W, 10-1
3/22/14	Albuquerque, N.M.	L, 5-8
3/23/14	Albuquerque, N.M.	W, 9-4
4/18/14	San Jose, Calif.	W, 14-2
4/18/14	San Jose, Calif.	W, 5-2
4/19/14	San Jose, Calif.	W, 11-6
5/8/15	Albuquerque, N.M.	W, 12-5
5/9/15	Albuquerque, N.M.	W, 21-7
5/10/15	Albuquerque, N.M.	W, 19-8
3/18/16	Albuquerque, N.M.	W, 9-6
3/19/16	Albuquerque, N.M.	W, 3-2
3/20/16	Albuquerque, N.M.	W, 11-1
4/15/16	San Jose, Calif.	L, 8-9
4/16/16	San Jose, Calif.	W, 6-2
4/17/16	San Jose, Calif.	W, 10-3
3/10/17	Albuquerque, N.M.	W, 11-1
3/11/17	Albuquerque, N.M.	W, 16-8
3/12/17	Albuquerque, N.M.	W, 8-3
4/7/17 4/9/17	San Jose, Calif. San Jose, Calif.	L, 1-2 T, 5-5
4/9/1/ 4/27/18	San Jose, Calif.	L, 5-6
4/28/18	San Jose, Calif.	L, 5-0 L, 4-5
4/29/18	San Jose, Calif.	L, 4-3 L, 2-3
3/1/19	Albuquerque, N.M.	W, 14-2
3/2/19	Albuquerque, N.M.	W, 14-2 W, 7-6
3/3/19	Albuquerque, N.M.	L, 18-22
4/5/19	San Jose, Calif.	L, 2-4
4/6/19	San Jose, Calif.	L, 2 4 L, 3-8
4/7/19	San Jose, Calif.	L, 1-5
5/22/21	San Jose, Calif.	W, 6-2
5/22/21	San Jose, Calif.	W, 14-2 (7)
5/23/21	San Jose, Calif.	W, 8-4
3/4/22	San Jose, Calif.	W, 5-0
3/5/22	San Jose, Calif.	L, 1-3
3/6/22	San Jose, Calif.	L, 2-4
4/29/22	Albuquerque, N.M.	L, 16-17
4/30/22	Albuquerque, N.M.	L, 6-7
5/1/22	Albuquerque, N.M.	W, 9-7
4/6/23	Albuquerque, N.M.	W, 16-8
4/7/23	Albuquerque, N.M.	L, 3-8
4/8/23	Albuquerque, N.M.	L, 3-14 (8)

(8-10, 4-2). Heading into their home series this weekend, UNM and Air Force are the only two teams that have yet to drop a conference game at home.

STREAKS AND MORE

As a team, UNM's season-best streak of 10 straight games with double-digit hits came to an end on March 10 with an eight-hit outing against the Rebels. The Lobos finished with multiple doubles in each of their 12 consecutive home games from Feb. 22 to March 10, with six games of four or more two-baggers and two games with six.

UNM has hit at least one double in 19 consecutive games, with 15 games with multiple doubles in that span and nine with three or more.

Josh McAlister (out with injury since March 3) has the longest active on-base streak for the Lobos at 11, with Tye Wood just behind with 10 and Dixon with eight. Five other Lobos have active on base streaks of at least three games. Wood and Jake Holland both have the longest active hit streaks on the team with 3 each.

31-RUN MADNESS

The Lobos matched a program record set in 2004 with 31 runs scored in their series-clinching win over UNLV on March 9, racking up 29 hits and getting multiple RBI from six different Lobos in the process. Will Asby drove in a team-high nine runs – the second-most in a single game in program history and the most since 2010 – and Kyle Smith added six more. UNM's 29 hits in total are the most in a single game since 2010 and fourth-most in a single game in program history. Asby was 2-for-2 with two doubles and 4 RBI in the first inning alone as the Lobos plated 20 runs in the first three frames.

ALL-TIME SERIES (Joined MW in 2014)

notes, continued

UNLV scored 15 runs in total and looked to get within striking distance late after plating eight between the fourth and sixth innings, but RHP Josh Bamhouse calmed things down in relief, allowing just one hit over 3 linnings of work while striking out four and walking two to calm things down and earn the first win of his UNM career.

SEASON-OPENING NOTES / EARLY RETURNS

 - UNM looks to improve its standing in the Mountain West for a third consecutive season – the Lobos finished sixth (10-20 MW) in Brown's first season as head coach in 2022 and narrowly missed out on the conference tournament with a fifth-place finish (13-17 MW) in 2023.

- The Lobos' offense in 2023 was one of their most productive in recent memory – UNM's .328 team batting average was the third-best in the NCAA and best in the Mountain West, as well as the Lobos' best since 2013.

- UNM's 26-25 record in 2023 was the most wins since 2017 and first winning season since then (not counting UNM's 14-4 record in the canceled COVID season of 2020).

 Reed Spenrath was named to the Mountain West Baseball Preseason All-Conference Team, with the Lobos picked fifth in the preseason poll as voted on by the league's coaches.
 Spenrath was named to D1Baseball.com's Top 50 First Baseman rankings ahead of the season, coming in at No. 46 in the nation. He was named one of three captains for this year's Lobos squad along with fellow seniors Chase Weissenborn and Brett Russell.

BROWN'S PROGRAM-BUILDING RESUME

- In his first five seasons as head coach at North Dakota State, Brown's teams improved their winning percentage in each season, going from 15-30 (.333) in his first season in 2008 to 40-20 (.667) in 2012 and finishing each of the next nine seasons above .400. The Bison reached the Summit League tournament eight times in that span, advancing to NCAA Regionals in 2014 and 2021.

- Brown coached the Bison to 40-win seasons in 2012 and 2021.

- In Brown's second season at UNM, the Lobos improved to 26-25 from 21-33 the year prior, with the highest team batting

average since 2013 (.328) and lowest team ERA since 2016 (5.95).

- In 16 years as a D-I Head Coach, Brown has finished the season above .400 13 times and above .500 five times – the only three seasons in which he's finished below .400 were his first two years in Fargo (2008, 2009) and his first season in Albuquerque (2022).

YOUR 2024 LOBOS ROSTER

- UNM's 2024 roster includes 16 returning players with 24 newcomers – the Lobos return seven position players who started at least 10 games in 2023 and losing six.

- Of the Lobos' newcomers, 8 are freshmen and 16 are transfers
- 12 from junior colleges and four from four-year institutions.
- 29 players are upperclassmen 13 seniors and 16 juniors
 the most upperclassmen Brown has had on a roster in Albuquerque.

THE REMAINING SCHEDULE

 - UNM's 54-game 2024 schedule, including 30 Mountain West Conference games, features five different teams that reached NCAA Regionals last spring – Oregon State, Texas Tech, Arizona, San Jose State and Sam Houston State – with 27 games against nine opponents that ranked in the Top 150 in the nation in last season's final RPI rankings.

- UNM will play 30 games at Santa Ana Star Field in Albuquerque and 24 games on the road throughout the regular season.

 The first of four Rio Grande Rivalry matchups with New Mexico State ended with a 14-4 run-rule win, UNM plays host to defending MW Champions San Jose State (March 22-24).
 They'll face the Aggies twice more in Las Cruces (April 9, April 30) before concluding the four-game season series at home on May 7.

 After a MW series with San Diego State on the road March 28-30, the Lobos get four consecutive matchups with 2023 NCAA Regional qualifiers, set for a midweek matchup with Arizona in Tucson on April 2 before returning home to host 2023 WAC Champions Sam Houston State for a three-game set April 5-7 – UNM's final multi-game nonconference series of the season. - Up next, another four-game homestand includes UNM's only MW series with Fresno State April 12-14 before a matchup with D-II CSU-Pueblo on April 16. The Lobos then travel to Air Force – another MW opponent they'll only face in one series – for a three-game series April 19-21 before heading down to Lubbock, Texas for their second and final meeting with Texas Tech April 23. Rematches with San Diego State at home (April 26-28), UNLV on the road (May 3-5), Nevada at home (May 10-12) and San Jose State on the road (May 16-18) comprise the remainder of UNM's regular season, with Senior Day st for May 12

- Should the Lobos finish among the Top Four in the Mountain West standings, they'll earn a berth to the MWC Championships May 23-25, hosted this year by San Diego State. The winner earns the conference's automatic berth to an NCAA Regional.

2023 BY THE NUMBERS

- UNM's .328 batting average in 2023 was its highest since 2013 - The Lobos led the Mountain West in that category and ranked third nationally.

The Lobos hit 87 home runs – their most since 2003. That total led the Mountain West and is the third most in program history.
UNM slugged .559 on the season, the sixth highest in program history and highest since 2003, leading the Mountain West.

- The Lobos finished the season with a .974 fielding percentage - the second highest in program history (2017) – that also led the Mountain West.

- Improving from a a 9.06 ERA as a team in Brown's first season to a 5.95, UNM only allowed 3.20 walks per nine innings, its lowest average since 2014 and the best in the Mountain West. The Lobos' 1.59 WHIP was its lowest since 2015.

 - UNM scored 441 runs (most since 2017, led MW) and racked up 617 hits (most since 2017, led MW) to go with 24 triples (most since 2015, led MW) and 411 RBI (most since 2017, led MW).

- Lobo batters reached base at a .406 clip, UNM's best average since 2017 (Led MW).

 - UNM turned 48 double plays in 51 games, the most in the MW and 33rd-most in the nation. The Lobos' .94 double plays per game ranked No. 9 in the nation.

DOUBLE PLAYS IN ORDER

<u># GM#</u>	DATE	OPPONENT	PITCHER	SCORING	FIELDERS	INN	OUTS
1 1	Feb 16	vs Oregon State	BARNHOUSE	36 GDP	SPENRATH-WEISSENBORN	5	1
2 1	Feb 16	vs OregonState	STEINKAMP	643 GDP	WEISSENBORN-DIXON-SPENRATH	7	1
32	Feb 17	vs CSUB	LOPEZ	36 GDP	SPENRATH-WEISSENBORN	4	1
4 3	Feb 18	vs Minnesota	PURSER	643 GDP	WEISSENBORN-KINKADE-SPENRATH	2	0
53	Feb 18	vs Minnesota	STILL	363 GDP INT	SPENRATH-WEISSENBORN-SPENRATH	7	1
64	Feb 19	vs CSUB	BAKER-LIVINGSTON	643 GDP	DIXON-KINKADE-OTT	4	1
75	Feb 22	S. Dakota St.	JACKSON	643 GDP	DIXON-KINKADE-SPENRATH	1	1
86	Feb 23	S. Dakota St.	LOPEZ	543 GDP	MCALISTER-MANSY-SPENRATH	5	0
97	Feb 24	S. Dakota St.	BAKER-LIVINGSTON	643 GDP	DIXON-KINKADE-SPENRATH	1	1
10 7	Feb 24	S. Dakota St.	BARNHOUSE	53 DP	MCALISTER-SPENRATH	4	0
11 7	Feb 24	S. Dakota St.	PURSER	63 GDP	DIXON-SPENRATH	8	0
12 7	Feb 24	S. Dakota St.	STILL	463 GDP	KINKADE-DIXON-SPENRATH	9	0
13 10	Mar 02	Hofstra	BANNISTER	463 GDP	KINKADE-DIXON-SPENRATH	5	1
14 11	Mar 02	Hofstra	RUSSELL	63 GDP	DIXON-SPENRATH	3	1
15 13	Mar 05	TexasTech	CASTILLO	463 GDP	KINKADE-DIXON-SPENRATH	5	0
16 15	Mar 09	UNLV	RUSSELL	643 GDP	DIXON-KINKADE-SPENRATH	3	1
17 15	Mar 09	UNLV	BARNHOUSE	643 GDP	DIXON-MANSY-SPENRATH	9	1
18 17	Mar 12	at ArizonaState	PENGELLY	463 GDP	DIXON-WEISSENBORN-SPENRATH	3	0
19 17	Mar 12	at ArizonaState	STILL	463 GDP	DIXON-WEISSENBORN-SPENRATH	7	1
20 18	Mar 15	at Nevada	STILL	463 GDP	DIXON-WEISSENBORN-SPENRATH	4	0
21 20	Mar 17	at Nevada	BARNHOUSE	463 GDP	DIXON-WEISSENBORN-SPENRATH	7	1
22 21	Mar 19	New Mexico St.	RUSSELL	43 DP	DIXON-SPENRATH	4	1
23 21	Mar 19	New Mexico St.	STILL	643 DP	WEISSENBORN-DIXON-SPENRATH	6	1

2024 NEW MEXICO PITCH MIXES AND VELO RANGES

#6 BRIAN MCBROOM (RHP)

2-SEAM FB 87-90 SL 77-79 CH 76-77

#13 BRETT RUSSELL (RHP)

FB 90-94 CB 80-83 SPLT 81-83

#17 CRISTIAN MOGEN (RHP) FB 88-91 CB 74-76 CH 78-80

#19 JUSTIN STILL (LHP) FB 88-90

SL 78-80 SPLT 74-76

#23 JAREN JACKSON (LHP)

FB 89-93 SL 78-80 CH 76-78

#27 DAVID LOPEZ (RHP)

FB 90-96 SL 82-84 CB 74-77 SPLT 84-87

#29 WYATT HARDY (RHP)

FB 89-92 SL 76-78 CUT 81-83 CB 72-74 CH 79-81

#34 JOSH BARNHOUSE (RHP)

FB 88-90 CB 73-75 SL 79-82 CH 79-81

#40 WIL BANNISTER (RHP)

FB 88-91 CUT 77-79 SL 73-75 CB 68-70

#31 DAYNE PENGELLY (RHP)

FB 92-95 (97) SL 83-85 CH 85-87

#33 DAXTON PURSER (LHP)

FB 88-92 CB 74-76 SL 71-73

BY PITCH COUNT

Pitchers	vs	BF	NP	Avg	Balls	Strikes	%Strik	BB	к	н	Fly	Gnd I	nPlay
BAKER-LIVING	all	25	99	4.0	33	66	66.7	1	8	6	4	4	14
BANNISTER, W	all	113	376	3.3	136	240	63.8	8	13	38	33	18	89
BARNHOUSE, J	all	75	303	4.0	111	192	63.4	9	18	21	13	13	48
CASTILLO, R.	all	36	128	3.6	51	77	60.2	3	8	10	7	6	23
HARDY, W.	all	38	155	4.1	55	100	64.5	3	9	15	5	6	26
JACKSON, J.	all	85	317	3.7	120	197	62.1	7	14	31	16	12	61
LEHMBECK, B.	all	6	26	4.3	9	17	65.4	0	2	3	0	1	4
LOPEZ, D.	all	118	429	3.6	163	266	62.0	9	18	34	21	32	89
MCBROOM, B.	all	42	157	3.7	55	102	65.0	2	8	12	13	4	30
MOGEN, C.	all	8	26	3.2	9	17	65.4	0	0	2	3	3	8
NEIL, A.	all	12	47	3.9	32	15	31.9	5	2	1	1	1	3
PENGELLY, D.	all	55	201	3.7	88	113	56.2	8	11	15	6	10	32
PURSER, D.	all	86	345	4.0	149	196	56.8	15	15	15	23	14	53
RUSSELL, B.	all	63	243	3.9	87	156	64.2	5	13	17	9	16	44
STEINKAMP, A	all	65	226	3.5	74	152	67.3	5	6	17	17	16	52
STILL, J.	all	37	160	4.3	75	85	53.1	8	8	6	3	9	20

LOBO HOME RUN TRACKER

NO.	PLAYER	GM#	DATE	OPPONENT	ON BASE	INN	OUTS	COUNT	SCORE	FINAL
1.	Jake Holland (1)	1	Feb 16	vs Oregon State	0	8	1	0-0	1-15	L, 6-15
2.	Josh McAlister (1)	2	Feb 17	vs CSU Bakersfield	0*	2	0	0-0	0-0	W, 4-3
3.	Will Asby (1)	2	Feb 17	vs CSU Bakersfield	0	2	0	3-1	1-0	W, 4-3
4.	Will Asby (2)	2	Feb 17	vs CSU Bakersfield	0	4	2	1-1	2-1	W, 4-3
5.	Will Asby (3)	8	Feb 24	South Dakota State	1	1	1	2-1	0-0	W, 13-2
6.	Gene Trujillo (1)	8	Feb 24	South Dakota State	1	7	0	1-1	11-2	W, 13-2
7.	Will Asby (4)	9	Mar 01	Hofstra	1	8	1	0-1	6-10	L, 9-10
8.	Kyle Smith (1)	10	Mar 02	Hofstra	1	6	0	3-2	7-8	L, 15-16
9.	Ethan Ott (1)	11	Mar 02	Hofstra	1	3	1	1-1	2-6	W, 11-7
10.	Jake Holland (2)	11	Mar 02	Hofstra	1	5	1	0-0	5-7	W, 11-7
11.	Tye Wood (1)	11	Mar 02	Hofstra	0	5	1	3-1	7-7	W, 11-7
12.	Jake Holland (3)	11	Mar 02	Hofstra	2	6	2	1-0	8-7	W, 11-7
13.	Jake Holland (4)	12	Mar 03	Hofstra	1	2	0	1-2	0-0	W, 9-6
14.	Tye Wood (2)	12	Mar 03	Hofstra	3#	4	2	0-1	3-2	W, 9-6
15.	Ethan Ott (2)	14	Mar 09	UNLV	0	2	1	0-0	0-1	W, 7-6
16.	Will Asby (5)	15	Mar 09	UNLV	3#	3	1	0-0	16-7	W, 31-15
17.	Kyle Smith (2)	15	Mar 09	UNLV	2	6	2	1-0	22-15	W, 31-15
18.	Reed Spenrath (1)	16	Mar 10	UNLV	2	6	1	1-2	2-4	W, 6-5
19.	Reed Spenrath (2)	17	Mar 12	at Arizona State	1	4	1	2-1	0-3	W, 6-4
20.	Devon Dixon (1)	17	Mar 12	at Arizona State	2	6	1	2-0	3-3	W, 6-4
21.	Reed Spenrath (3)	20	Mar 17	at Nevada	2	1	1	1-0	0-0	W, 10-8
22.	Jake Holland (5)	20	Mar 17	at Nevada	1	7	0	0-1	8-7	W, 10-8
23.	Will Asby (6)	21	Mar 19	New Mexico State	3#	3	2	3-1	3-5	W, 14-4
24.	Devon Dixon (2)	21	Mar 19	New Mexico State	0	4	2	1-1	9-3	W, 14-4
25.	Reed Spenrath (4)	21	Mar 19	New Mexico State	0	6	1	2-0	9-4	W, 14-4
* - Leao	loff Home Run		# - Gran	d Slam						

BY PLATE APPEARANCE

Batters	vs	ТРА	NP	Avg	Balls	Strikes	%Strik	BB	к	н	Fly	Gnd 1	nPlay
ASBY, W.	all	91	328	3.6	135	193	58.8	12	6	21	26	19	69
CARRIS, A.	all	29	114	3.9	42	72	63.2	2	8	8	6	4	19
DIXON, D.	all	82	360	4.4	145	215	59.7	12	16	18	12	22	53
HOLLAND, J.	all	58	173	3.0	52	121	69.9	2	12	18	14	11	43
KINKADE, K.	all	57	219	3.8	89	130	59.4	7	11	16	13	7	36
MANSY, L.	all	41	169	4.1	87	82	48.5	11	5	6	7	11	25
MCALISTER, J	all	49	182	3.7	66	116	63.7	4	10	12	10	11	34
MUNGUIA, A.	all	2	9	4.5	2	7	77.8	0	0	1	1	0	2
OTT, E.	all	53	194	3.7	76	118	60.8	7	15	15	7	5	29
SMITH, K.	all	48	179	3.7	74	105	58.7	7	9	14	8	7	29
SPENRATH, R.	all	93	382	4.1	164	218	57.1	16	20	24	19	12	56
STEPHENS, S.	all	70	237	3.4	105	132	55.7	10	9	20	7	19	49
TRUJILLO, G.	all	5	19	3.8	6	13	68.4	0	2	2	1	0	3
WALKER, K.	all	80	310	3.9	130	180	58.1	14	11	21	12	20	55
WEISSENBORN	all	34	131	3.9	44	87	66.4	1	9	9	9	6	24
WOOD, T.	all	74	297	4.0	154	143	48.1	18	10	20	7	10	37

2024 NEW MEXICO BASEBALL ROSTER

NO.	NAME	POS.	HT.	WT.	B/T	YR.	HOMETOWN/PREV SCHOOL
1	Jordan Martinez	RHP	5-11	185	R/R	SO	Albuquerque, NM / Sandia HS
2	Chase Weissenborn	INF	5-11	185	R/R	SR	Albuquerque, NM / Albuquerque Academy
3	Devon Dixon	INF	6-1	185	R/R	SR	Phoenix, AZ / Mountain Pointe HS / C. Arizona Coll.
4	Tye Wood	OF	5-11	185	S/L	JR	Gardner, KS / Gardner Edgerton HS / Iowa Western
5	Cooper Brass	INF	5-10	170	R/R	FR	Chandler, AZ / Hamilton HS
6	Brian McBroom	RHP	6-0	180	R/R	SR	Oakley, CA / Freedom HS / Howard Coll.
7	Derek Montijo	INF/OF	6-0	175	R/R	FR	Rio Rico, AZ / Nogales HS
8	Konner Kinkade	INF	5-10	190	R/R	SR	Pullman, WA/Pullman HS/CSU Bakersfield/Orange Coast Coll.
9	Josh McAlister	INF	6-2	185	R/R	JR	Homewood, IL / Flossmoor HS / Ohio State
10	Austin Munguia	С	5-10	190	R/R	JR	Round Rock, TX / Round Rock HS / Cisco College
11	Sean Stephens	OF	5-11	190	R/R	SR	Forney, TX / Forney HS / Odessa College
12	Will Asby	OF	5-11	200	L/R	SR	Sacramento, CA/Jesuit HS/Sacramento City Coll./San Francisco
13	Brett Russell	RHP	6-0	200	R/R	SR	Enid, OK / Enid HS / Seminole St. Coll.
14	Akili Carris	INF	6-2	185	R/R	SO	Albuquerque, NM / La Cueva HS
15	Khalil Walker	OF	5-10	170	L/L	JR	Mansfield, TX / Mansfield Timberview HS / E. Arizona Coll.
17	Cristian Mogen	RHP	6-0	180	R/R	FR	Peoria, AZ / Centennial HS
18	Jake Holland	С	6-4	235	R/R	SR	Orlando, FL/Montverde Academy/Georgia Tech/Chipola Coll.
19	Justin Still	LHP	6-3	215	L/L	JR	Chandler, AZ / Perry HS
20	Luke Banister	С	5-10	200	R/R	JR	Round Rock, TX / Hutto HS / Temple Coll. / Cleveland Coll.
22	Ben Baker-Livingston	RHP	6-2	185	R/R	JR	Richardson, TX / Plano East HS
23	Jaren Jackson	LHP	6-3	225	L/L	SR	Albuquerque, NM / Cleveland HS / Pima CC
24	Kyle Smith	С	6-0	205	R/R	SR	Wilmington, NC / New Hanover HS / St. Johns River St. Coll.
25	Luke Wiseman	RHP	6-0	215	R/R	JR	Wylie, TX / Wylie HS / Odessa Coll.
26	Luke Mansy	INF/OF	5-10	180	L/R	SO	San Diego, CA/St. Augustine HS / Santa Clara / Grossmont Coll.
27	David Lopez	RHP	6-2	230	R/R	JR	Mission, TX / Sharyland Pioneer HS / Wharton County JC
29	Wyatt Hardy	RHP	6-2	185	R/R	JR	Valor, CO / Valor Christian / Pima CC
30	Reed Spenrath	1B/OF	6-5	230	L/R	SR	El Campo, TX / El Campo HS / Texas A&M / Cisco Coll. / TCU
31	Dayne Pengelly	RHP	6-2	195	L/R	JR	Rio Rancho, NM / Cleveland HS / Pima CC
33	Daxton Purser	LHP	6-1	225	L/L	JR	Providence, UT / Ridgeline HS / Salt Lake CC
34	Josh Barnhouse	RHP	6-5	220	R/R	JR	Prosper, TX / Prosper HS / Crowder College
35	Arthur Steinkamp	LHP	6-0	180	L/L	SR	Los Alamos, NM / Los Alamos HS
38	Blake Lehmbeck	RHP	6-1	195	R/R	FR	Tucson, AZ / Canyon Del Oro HS
39	Ryan Castillo	RHP	6-2	180	R/R	FR	Los Lunas, NM / Los Lunas HS
40	Wil Bannister	RHP	6-3	205	R/R	SR	Las Cruces, NM / Centennial HS / New Mexico St. / Pima CC
41	Blane Romero	RHP	6-0	180	R/R	SR	Spring, TX / Oak Ridge HS / Sam Houston St.
43	Gene Trujillo	1B	6-5	230	L/R	FR	Albuquerque, NM / St. Pius X
44	Vascon Smith	OF	6-0	185	R/R	FR	Rio Rancho, NM / Rion Rancho HS
47	Ethan Ott	1B/OF	6-2	215	R/R	JR	Chesapeake, VA/Greenbriar Christian Academy/UNC Pembroke
48	Andrew Neil	RHP/INF	5-11	185	L/R	JR	Oakley, CA / Freedom HS / Folsom Lake CC
49	Cayne Killion	LHP	6-0	200	L/L	FR	Mesa, AZ / Red Mountain HS

COACHING STAFF

HEAD COACH: Tod Brown (3rd season) ASSISTANT COACH/PITCHING: Michael Lopez (3rd season) ASSISTANT COACH/RECRUITING COORDINATOR: Matt Risdon (2nd season) ASSISTANT COACH/HITTING: Justin Mitchell (1st season)

PRONUNCIATIONS

- 2 WIZE-en-born 3 – DEVV-in 7 – mon-TI-HO 8 – kinn-KADE 9 – micALister
- 10 mun-jee-yuh 14 – uh-KILL-ee 15 – Kuhleel 17 -- Mow-gen 27 – Dah-veed

31 – Pen-GHELL-ee 35 -- stine-camp 38 -- lem-beck 43 -- Tru-hee-yo 44 -- vas-kun 48 -- neal

2024 NEW MEXICO OVERALL STATS

Record: 13-8 Home: 9-4 Away: 2-2 Neutral: 2-2 MW: 4-2

Date	Opponent	Score	Player	avg	slug	ob% g	ab	r	h	2b	3b	hr	rbi	bb	so	sb	cs	е
2/16	vs #7 Oregon State	∟ 6-15	WOOD, Tye	.400	.600	.615 19	50	23	20	4	0	2	12	19	11	9	2	3
2/17	vs CSU Bakersfield	w 4-3	SMITH, Kyle	.381	.643	.509 13	42	13	16	5	0	2	16	7	9	1	1	1
2/18	vs Minnesota	L 2-11	KINKADE, Konner	.356	.400	.456 17	45	10	16	2	0	0	15	7	11	0	0	4
2/19	vs CSU Bakersfield	w 6-2	OTT, Ethan	.349	.581	.453 11	43	9	15	4	0	2	12	7	15	0	0	0
2/22	SOUTH DAKOTA STATE	L 5-11	HOLLAND, Jake	.346	.808	.362 14	52	12	18	9	0	5	15	2	12	0	0	1
2/23	SOUTH DAKOTA STATE	w 12-11	STEPHENS, Sean	.345	.431	.457 18	58	10	20	1	2	0	8	10	9	8	4	0
2/24	SOUTH DAKOTA STATE	w 9-8	SPENRATH, Reed	.333	.642	.455 21	81	19	27	7	3	4	19	17	20	1	0	2
2/24	SOUTH DAKOTA STATE	w 13-2	WALKER, Khalil	.328	.373	.446 18	67	20	22	3	0	0	9	15	12	1	2	2
3/1	HOFSTRA	L 9-10	ASBY, Will	.304	.646	.417 21	79	23	24	9	0	6	27	12	7	0	0	0
3/2	HOFSTRA	L 15-16	MCALISTER, Josh	.295	.455	.380 12	44	9	13	2	1	1	7	5	10	3	0	1
3/2	HOFSTRA	w 11-7	DIXON, Devon	.278	.417	.388 20	72	16	20	4	0	2	14	12	16	0	0	2
3/3	HOFSTRA	w 9-6																
3/5	#17 TEXAS TECH	L 8-11	MUNGUIA, Austin	.500	.500	.500 3	2	0	1	0	0	0	0	0	0	0	0	0
*3/9	UNLV	w 7-6	TRUJILLO, Gene	.429	1.000	.444 5	7	4	3	1	0	1	3	1	2	0	0	0
*3/9	UNLV	w 31-15	CARRIS, Akili	.370	.481	.419 8	27	8	10	3	0	0	9	3	8	0	0	0
*3/10	UNLV	w 6-5	WEISSENBORN, C	.324	.405	.342 11	37	2	12	3	0	0	7	1	9	0	0	2
3/12	at Arizona State	w 6-4	MANSY, Luke	.207	.241	.425 12	29	8	6	1	0	0	3	11	5	0	0	0
*3/15	at Nevada	L 2-13	NEIL, Andrew	.000	.000	.000 2	0	2	0	0	0	0	0	0	0	0	0	0
*3/16	at Nevada	L 3-4	Totals	.331	.528	.443 21	735	188	243	58	6	25	176	129	156	23	9	23
*3/17	at Nevada	w 10-8	Opponents	.330	.536	.418 21	758	172	250	62	8	26	159	94	161	26	5	24
3/19	NEW MEXICO STATE	w 14-4																
			100 Teams (100)	0	(100)			T	- 12	\sim	/	1 4 1	חחד	т.		(2)		

* = Conference game

LOB - Team (199), Opp (186). DPs turned - Team (23), Opp (14). IBB - Team (2), SPENRATH, R. 1, MCALISTER, J 1. Picked off - STEPHENS, S. 2, WALKER, K. 2, WOOD, T. 1, WEISSENBORN 1.

Player	era	w-l	app	gs	cg	sh	sv	ip	h	r	er	bb	so	avg	hr
LOPEZ, David	6.93	2-1	5	5	0	0	0	24.2	34	22	19	9	18	.327	2
BANNISTER, Wil	7.48	1-0	5	4	0	0	0	21.2	38	18	18	8	13	.380	2
MOGEN, Cristian	0.00	1-0	1	0	0	0	0	2.0	2	0	0	0	0	.250	0
STILL, Justin	0.93	1-0	7	0	0	0	1	9.2	6	3	1	9	10	.188	1
BAKER-LIVINGSTON	3.00	0-0	2	2	0	0	0	6.0	6	2	2	1	8	.286	0
PURSER, Daxton	4.74	0-0	6	3	0	0	0	19.0	15	11	10	15	15	.221	1
STEINKAMP, Arthur	6.08	1-1	7	0	0	0	0	13.1	17	11	9	5	6	.298	0
BARNHOUSE, Josh	7.88	1-0	8	0	0	0	1	16.0	21	16	14	9	18	.328	3
MCBROOM, Brian	8.64	1-0	7	0	0	0	3	8.1	12	8	8	2	8	.324	3
PENGELLY, Dayne	9.00	2-1	4	2	0	0	0	13.0	21	13	13	12	16	.368	0
LEHMBECK, Blake	9.00	0-0	1	0	0	0	0	1.0	3	1	1	0	2	.500	0
CASTILLO, Ryan	9.82	0-0	3	0	0	0	0	7.1	10	9	8	3	8	.333	1
RUSSELL, Brett	10.80	2-0	5	1	0	0	0	15.0	18	20	18	6	14	.295	2
JACKSON, Jaren	12.27	1-4	5	2	0	0	0	14.2	31	21	20	7	14	.431	9
HARDY, Wyatt	16.71	0-1	5	1	0	0	1	7.0	15	13	13	3	9	.417	2
NEIL, Andrew	27.00	0-0	2	1	0	0	0	1.1	1	4	4	5	2	.200	0
Totals	7.90	13-8	21	21	0	0	6	180.0	250	172	158	94	161	.330	26
Opponents	8.84	8-13	21	21	0	0	3	174.0	243	188	171	129	156	.331	25

PB - Team (2), HOLLAND, J. 2, Opp (2). Pickoffs - Team (3), RUSSELL, B. 1, BARNHOUSE, J 1, PURSER, D. 1, Opp (6). SBA/ATT - HOLLAND, J. (12-15), SMITH, K. (14-14), LOPEZ, D. (6-6), PURSER, D. (1-4), RUSSELL, B. (4-4), PENGELLY, D. (3-3), BARNHOUSE, J (2-3), STEINKAMP, A (3-3), BANNISTER, W (2-2), JACKSON, J. (1-2), CASTILLO, R. (1-1), STILL, J. (1-1), HARDY, W. (1-1), NEIL, A. (1-1).

Score by innings	1	2	3	4	5	6	7	8	9	EX	Total
New Mexico	18	23	29	23	19	27	24	16	8	1	188
Opponents	29	23	14	27	20	17	16	15	9	2	172

Win-loss breakouts: Day 11-6; Night 2-2; vs Left 1-1; vs Right 12-7; 1-run games 5-3; 2-run games 2-0; 5+run games 3-4; Extra inns 0-1; Shutouts 0-0. Current streak: Won 2; Longest winning streak: 4; Longest losing streak: 2. Attendance: Home 5490 (avg 499); Away 9235 (avg 1154); Total 14725 (avg 775).

MOUNTAIN WEST STATS LEADERS

TEAM BATTING	g	avg	ab	r	h 2	2b 3b	o h	r bb	so	sb-	att
New Mexico	21	.331		.88 24			5 25				
UNLV	19	.309		62 21			7 16				
Nevada	18			19 18			$\frac{3}{2}$				
Fresno State Air Force	20 19		680 1 626 1				520 12				
San Diego State	19	.255		96 16			$\frac{1}{12}$		195		
San Jose State	21	.242		.07 17			$\frac{1}{2}$		182		
Totals	68			920 134		98 38			1153		
TEAM PITCHING	g	era	w	Т	sv	ip	h	r	er	bb	so
Fresno State	20	3.92		6	5	177.0	172	93	77	50	183
Air Force	19	5.55		10		159.0	174	113	98		136
San Diego State	19	5.77		13		167.0	157	137		112	199
Nevada UNLV	18	5.92 6.29		10		155.0 166.0	169 199	110 133	102 116		147 155
San Jose State	19 21	6.75		8 14		184.0			138		134
New Mexico	21	7.90		8		180.0		172	158		161
Totals	68	6.03		69		1188.0		917	796	589	1115
TEAM FIELDING	g	ро	а	e	1	pct	dp	pb		ba-at	t
Fresno State	20	531				.974	19	2		6-9	
Nevada	18	465				.974	12	3		29-35	
San Jose State	21 21	552				.971	14	3		23-29	
New Mexico UNLV	19	540 498				.969 .968	23 9	2 0		26-31 12-16	
Air Force	19	477				.959	9	3		24-34	
San Diego State	19	501				.955	15	12		34-46	
Totals	68	3564				.967	101	25		54-20	
INDIVIDUAL BATTING											
Min 2.5 AB/Team gam	е	g	avg	ab			rbi	<u>2b</u>	<u>3b</u>	hr	bb
HARVEY, Jake-NV		16	.392				6	3	0	1	12
HEFFT-LV TURNER, Colby-SD		19 17	.390 .385		-		14 17	6 4	2 3	1 3	8
BALL, Michael-NV		18	.380				21	9	0	4	3
Jay Thomason-AF		19	.364				13	5	1	5	11
HIGGINS-LV		18	.360	75	20) 27	9	7	1	1	9
PIERCE, Jesse-NV		14	.358				9	3	0	1	8
SALDIVAR, Eddie-FS		20	.357		-		15	4	2	2	8
KRYSZCZUK-LV		19 16	.348				25 11	4	1	4	17
SCHMIDT-LV STEPHENS, SNM		18	.347				8	2	2	0 0	11 10
SPENRATH, RNM		21	.333				19	7	3	4	17
Chase Spencer-AF		19	.333				14	4	1	0	6
NEWTON, Ben-FS		20	.333	69	20) 23	12	7	1	0	12
PANARO-LV		16	.333				10	1	0	0	8
PEPPI, Rocco-FS		20	.329	-			20	7	0	3	4
WALKER, KNM DITMAR-LV		18 15	.328 .327				9 11	3 4	0 0	0 1	15 4
FREETHY, JR-NV		18	.324				13	8	0	4	7
CADENA, Nathan-SJ		21	.321				16	5	1	2	5
INDIVIDUAL PITCHING	5										
Min 1.0 IP/Team game		арр	era	w-I	sv	ip	h	r	er	bb	so
ANKER, Jack-FS		5	1.76	4-0	0	30.2	20	7	6	3	29
MILLAS, Theo-NV		4	1.89	1-0	0	19.0	19	4	4	4	17
SERRANO, Omar-SD		5	2.17	1-2	0	29.0	25	12	7	11	26
Dylan Rogers-AF		5 7	2.33 2.66	3-1 3-0	0 0	19.1 20.1	15 16	7 6	5 6	5 4	18 17
RIDING, Jake-FS DIXON, Jake-FS		5	2.73	2-1	0	26.1	30	14	8	9	25
CATES-LV		5	3.21	3-2	ŏ	28.0	33	10	10	5	35
DOKTORCZYK, Jason-NV		5	3.23	3-1	Ō	30.2	28	12	11	7	29
Seungmin Shim-AF		5	3.25	2-1	0	27.2	31	14	10	10	35
Doyle Gehring-AF		9	3.26	1-1	3	19.1	15	7	7	7	20
SIMON-LV		5	3.34	2-1	0	29.2	28	15	11	11	18
BEAL, Noah-FS RIORDAN, Jacob-SD		5 7	4.33 5.04	1-3 2-1	0 0	27.0 25.0	34 21	17 17	13 14	4 22	36 28
Ben Weber-AF		5	5.40	1-1	0	23.1	26	18	14	7	14
FOSHER, Peyton-NV		5	5.55	1-1	Õ	24.1	30	17	15	5	12
. ,											

LITC		
HITS SALDIVAR, Eddie-FS HEFFT-LV Jay Thomason-AF 3 tied with 27 hit(s)	-	0 0 8
RUNS SCORED SALDIVAR, Eddie-FS Jay Thomason-AF ASBY, WNM WOOD, TNM 4 tied with 20 run(s) scored	2 2 2 2	3
RUNS BATTED IN ASBY, WNM KRYSZCZUK-LV BALL, Michael-NV BOWLING, Dalton-SJ PEPPI, Rocco-FS		0
DOUBLES HOLLAND, JNM ASBY, WNM HOPFE, Tommy-FS BALL, Michael-NV FREETHY, JR-NV		9 9 9 9 8
TRIPLES HAMCHUK, Robert-SJ TURNER, Colby-SD HARDY, Theo-SJ SPENRATH, RNM 3 tied with 2 triple(s)		4 3 3 3
HOME RUNS BOWLING, Dalton-SJ ASBY, WNM DORRAUGH, Hunter-SJ Jay Thomason-AF HOLLAND, JNM		8 6 5 5
TOTAL BASES BOWLING, Dalton-SJ SPENRATH, RNM ASBY, WNM Jay Thomason-AF BALL, Michael-NV	5 5 5 5 4	2 1 0
STOLEN BASES Chase Spencer-AF WOOD, TNM Chris Stallings-AF STEPHENS, SNM 3 tied with 5 stolen base(s)	sb-atl 15-18 9-11 8-8 8-12	
STRIKEOUTS BEAL, Noah-FS CATES-LV Seungmin Shim-AF ANKER, Jack-FS DOKTORCZYK, Jason-NV	ip 27.0 28.0 27.2 30.2 30.2	so 36 35 35 29 29

MOUNTAIN WEST STANDINGS/RESULTS

		MOUNTAIN WEST											
SCHOOL (RK)	W	Ŀ	<u>PCT.</u>	HOME	AWAY	NEUT.							
Air Force	5	1	.833	3-0	2-1	0-0							
Fresno State	4	2	.667	2-1	2-1	0-0							
New Mexico	4	2	.667	3-0	1-2	0-0							
Nevada	4	2	.667	2-1	2-1	0-0							
San José State	3	6	.333	2-4	1-2	0-0							
UNLV	2	4	.333	2-1	0-3	0-0							
San Diego State	2	7	.222	1-2	1-5	0-0							

AL	L GAMES							
W	L	I	<u>PCT.</u>	HOME	AWAY	<u>NEUT.</u>	<u>LAST 10</u>	<u>STRK</u>
9	10	0	.474	3-0	3-7	3-3	5-5	L1
14	6	0	.700	9-3	5-3	0-0	7-3	L1
13	8	0	.619	9-4	2-2	2-2	7-3	W2
8	10	0	.444	2-1	6-9	0-0	4-6	L2
7	14	0	.333	5-6	2-8	0-0	3-7	L2
11	8	0	.579	7-3	4-5	0-0	3-7	W1
6	13	0	.316	5-6	1-7	0-0	3-7	L3

MW Regular-Season Champions; % MW Tournament Champions

<u>Wednesday, March 20</u> Air Force at Texas Saint Mary's at UNLV	4 p.m. CT 2:05 p.m. PT
Friday, March 22 San José State at New Mexico* (MWN) Air Force at Fresno State* (MWN) UNLV at Nevada* (NSN/MWN) San Diego State at Hawai'i	6 p.m. MT 6:05 p.m. PT 6:05 p.m. PT 6:30 p.m. HT
<u>Saturday, March 23</u> San José State at New Mexico * (MWN) UNLV at Nevada * (NSN/MWN) Air Force at Fresno State * (MWN) San Diego State at Hawai'i	2 p.m. MT 2:05 p.m. PT 3:05 p.m. PT 6:30 p.m. HT
<u>Sunday, March 24</u> San José State at New Mexico * (MWN) Air Force at Fresno State * (MWN) UNLV at Nevada * (NSN/MWN) San Diego State at Hawai'i	Noon MT 1:05 p.m. PT 12:05 p.m. PT 1 p.m. HT
<u>Monday, March 25</u> Arizona State at UNLV	6:05 p.m. PT
<u>Tuesday, March 26</u> Air Force at Saint Mary's San Francisco at San José State (MWN) Fresno State at USC Nevada at Pacific	3 p.m. PT 5:05 p.m. PT 6 p.m. PT 6 p.m. PT
Thursday, March 28 New Mexico at San Diego State* (MWN) Air Force at Nevada* Fresno State at UNLV* (MWN) San José State at UC Santa Barbara	6 p.m. PT 6:05 p.m. PT 6:05 p.m. PT 6:35 p.m. PT
Friday, March 29 San José State at UC Santa Barbara New Mexico at San Diego State* Air Force at Nevada* Fresno State at UNLV* (MWN)	4:35 p.m. PT 6 p.m. PT 6:05 p.m. PT 6:05 p.m. PT
Saturday, March 30 Fresno State at UNLV* (MWN) San José State at UC Santa Barbara New Mexico at San Diego State* Air Force at Nevada* (NSN/MWN)	12:05 p.m. PT 12:05 p.m. PT 1 p.m. PT 2:05 p.m. PT

A LOOK BACK AT THE MW

Tuesday, March 19 Texas 6, Air Force 5 (10) New Mexico 14, New Mexico State 4 Sacramento State 21, Nevada 9 LMU 12, Fresno State 8 UNLV 8, Saint Mary's 7 Santa Clara 7, San José State 1	(MWN) (MWN)
Sunday, March 17 Air Force 13, San Diego State 3* Fresno State 6, San José State 2* New Mexico 10, Nevada 8* Santa Clara 9, UNLV 5	(MWN) (MWN) (MWN)
Saturday, March 16 Air Force 7, San Diego State 5* UNLV 5, Santa Clara 0 Air Force 10, San Diego State 3* San José State 4, Fresno State 2* Nevada 4, New Mexico 3*	(MWN) (MWN) (MWN)
Friday, March 15 Fresno State 9, San José State 6* New Mexico 13, Nevada 2*	(MWN)
<u>Wednesday, March 13</u> San Francisco 7, San José State 6 (11) Cal Poly 19, UNLV 7	
Tuesday, March 12 UNLV at UC Santa Barbara Saint Mary's 7, San José State 1 New Mexico 6, Arizona State 4 Fresno State 5, Sacramento State 4 San Diego State 5, UC Riverside 4	Postponed (MWN)

Monday, March 11 UC San Diego 7, Nevada 6

MOUNTAIN WEST NETWORK APP

All games streamed on the Mountain West Network will be available on the Mountain West App. Be sure to download the app, which is available on Android, IOS, Apple TV, Roku and Android TV. For more information visit TheMW.com.

ncaa Ranking Summary (team)

	National	Conference			Value Loador		
Statistic	Rank		Value	National Leader	Value	Conference Leader	Value
Base on Balls (295 ranked)	23	1	129	South Carolina	172	New Mexico	129
Batting Average (295 ranked)	11	1	0.331	Wofford	0.356	New Mexico	0.331
Double Plays (295 ranked)	7	1	23	Purdue	26	New Mexico	23
Double Plays Per Game (295 ranked)	11	1	1.1(Georgetown Washington Washington St.	1.20 1.20 1.20		1.10
Doubles (295 ranked)	4	1	58	Texas Tech	63	New Mexico	58
Doubles Per Game (295 ranked)	5	2	2.76	Texas Tech	3.00	Nevada	2.78
Earned Run Average (295 ranked)	237	7	7.90	Arkansas	2.35	Fresno St.	3.92
Fielding Percentage (295 ranked)	130	4	0.969	Florida	0.986	Fresno St.	0.974
Hit Batters (295 ranked)	120	4	28	Saint Peter's	59	San Diego St.	. 40
Hit by Pitch (295 ranked)	126	4	28	Coastal Carolina	60	Fresno St.	39
Hits (295 ranked)	11	1	243	3 Virginia	274	New Mexico	243
Hits Allowed Per Nine Innings (295 ranked)	272	7	12.50) Arkansas	5.77	San Diego St.	. 8.46
Home Runs (295 ranked)	89	1	25	Georgia	63	New Mexico	25
Home Runs Per Game (295 ranked)	107	1	1.19	Georgia	2.86	New Mexico	1.19
On Base Percentage (295 ranked)	16	1	0.443	3 Wofford	0.474	New Mexico	0.443
Runs (295 ranked)	26	1	188	Coastal Carolina	241	New Mexico	188
Sacrifice Bunts (272 ranked)	130	3	7	Prairie View	30	Air Force	12
Sacrifice Flies (294 ranked)	84	2	10	Nicholls	24	Nevada	11
Scoring (295 ranked)	36	1	9.0	Wofford	11.6	New Mexico	9.0
Shutouts (53 ranked)				Texas A&M	6	UNLV	3
Slugging Percentage (295 ranked)	36	1	0.528	Virginia Tech	0.684	New Mexico	0.528
Stolen Bases (295 ranked)	140	2	23	Jackson St.	70	Air Force	40
Stolen Bases Per Game (294 ranked)	157	3	1.10	Radford	3.42	Air Force	2.00
Strikeout-to-Walk Ratio (295 ranked)	159	5	1.71	Arkansas	4.64	Fresno St.	3.66
Strikeouts Per Nine Innings (295 ranked)	199	5	8.1	Arkansas	13.6	San Diego St.	. 10.7
Triple Plays (1 ranked)				Tennessee	1		
Triples (263 ranked)	56	3	6	Oakland UIW	13 13	San Jose St.	9
Triples Per Game (281 ranked)	71	3	0.29	UIW	0.68	San Jose St.	0.43
WHIP (295 ranked)	237	7	1.91	Arkansas	0.97	Fresno St.	1.25
WL Pct (293 ranked)	82	2	0.619	Florida St.	1.000	Fresno St.	0.700
Walks Allowed Per Nine Innings (295 ranked)	129	5	4.70	Fresno St.	2.54	Fresno St.	2.54

MOUNTAIN WEST BY RPI

Team	Conference	Adj. RPI	Adj. RPI Value	Prev Adj. RPI	RPI	Orig RPI Value	WL	Adj. Non- Conf RPI	Non- Conf Record	Conf. Record	Road WL	Quad 1	Quad 2	Quad 3	Quad 4	vs TOP 100	vs below 150	NC SOS	SOS
Air Force	Mountain West	83	0.53799	81	83	0.53799	9-11	86	4-10	5-1	3-8	0-4	1-3	2-3	6-1	1-7	8-2	14	74
Nevada	Mountain West	113	0.51505	113	113	0.51505	8-10	138	4-8	4-2	6-9	0-0	0-3	2-3	6-4	0-3	6-6	93	118
New Mexico	Mountain West	142	0.50104	139	142	0.50104	13-8	190	9-6	4-2	2-2	0-1	2-2	0-1	11-4	1-2	8-3	235	186
Fresno St.	Mountain West	150	0.49522	150	150	0.49522	14-6	127	10-4	4-2	5-3	0-0	3-2	2-1	9-3	1-1	11-4	272	285
UNLV	Mountain West	173	0.48602	191	173	0.48602	12-8	133	10-4	2-4	4-5	0-0	0-1	2-5	10-2	1-2	11-2	253	240
San Jose St.	Mountain West	199	0.47020	195	199	0.47020	7-14	198	4-8	3-6	2-8	0-0	0-1	4-9	3-4	2-3	4-9	74	67
San Diego St.	Mountain West	248	0.43571	248	248	0.43571	6-13	234	4-6	2-7	1-3	0-0	0-2	2-8	4-3	1-8	2-1	156	154

ncaa Ranking Summary (Individuals)

Statistic	Player	National Rank	Conference Rank	Value	National Leader	Value Conference Leader	Value
Base on Balls (116 ranked)	Tye Wood Reed Spenrath	67 116	1		Jimmy Obertop, Clemson	29 Tye Wood, New Mexico	19
Base on Balls Per Game (147 ranked)	Tye Wood	53	1	1.00	Jimmy Obertop, Clemson	1.45 Tye Wood, New Mexico	1.00
Batting Average (248 ranked)	Tye Wood	96	1		Charlie Condon, Georgia	0.513 Tye Wood, New Mexico	0.400
Complete Games (6 ranked)					Armando Sierra, Mississippi Val.	3 Omar Serrano, San Diego St.	1
Doubles (78 ranked)	Will Asby Jake Holland	33	1	9	Damian Bravo, Texas Tech	14 4 players tied	9
Doubles Per Game (150 ranked)	Will Asby	95	4	0.43	Damian Bravo, Texas Tech	0.74 Michael Ball, Nevada	0.50
Earned Run Average (196 ranked)					Jamie Arnold, Florida St.	0.33 Jack Anker, Fresno St.	1.76
Games Started (25 ranked)	David Lopez	25	1	5	Chase Hennessey, Utah Valley	9 15 players tied	5
Hit Batters (149 ranked)					4 players tied	10 Jacob Riordan, San Diego St.	8
Hit By Pitch Per Game (150 ranked)	Tye Wood	34	1	0.47	Matt Masciangelo, Sacramento St.	0.75 Tye Wood, New Mexico	0.47
Hit by Pitch (88 ranked)	Tye Wood	26	1		Matt Masciangelo, Sacramento St. Cade McGee, Texas Tech	15 Tye Wood, New Mexico 15	g
Hits (132 ranked)					Joshua Kuroda-Grauer, Rutgers	42 Jason Hefft, UNLV	32
Hits Allowed Per Nine Innings (147 ranked)					Hagen Smith, Arkansas	3.13 Jack Anker, Fresno St.	5.87
Hits Per Game (149 ranked)					Carter Dorighi, Butler	2.06 Jason Hefft, UNLV	1.60
Home Runs (120 ranked)	Will Asby	120	2	6	Grant Knipp, Campbell	15 Dalton Bowling, San Jose St.	8
Home Runs Per Game (141 ranked)					Grant Knipp, Campbell	0.75 Dalton Bowling, San Jose St.	0.38
On Base Percentage (150 ranked)	Tye Wood	3	1	0.615	Charlie Condon, Georgia	0.636 Tye Wood, New Mexico	0.615
Pitching Appearances (131 ranked)					Gavin Galy, Nicholls Coby Greiner, Arkansas St. A.J. Wilson, Charlotte	13 4 players tied 13 13	9
Runs (139 ranked)	Will Asby Tye Wood	139 139	2		Gage Miller, Alabama	37 Eddie Saldivar, Fresno St.	25
Runs Batted In (146 ranked)	Will Asby	60	1	27	Grant Knipp, Campbell	39 Will Asby, New Mexico	27
Runs Batted In Per Game (149 ranked)	Will Asby	96	2	1.29	Grant Knipp, Campbell	1.95 Austin Kryszczuk, UNLV	1.30
Runs Per Game (150 ranked)	Tye Wood	123	2	1.21	Grant Knipp, Campbell	1.80 Eddie Saldivar, Fresno St.	1.25
Sacrifice Bunts (71 ranked)					Garrison Weiss, Prairie View	12 Connor Christenson, Air Force Michael McKernan, Fresno St.	3
Sacrifice Bunts Per Game (135 ranked)					Garrison Weiss, Prairie View	0.52 Connor Christenson, Air Force	0.20
Sacrifice Flies (41 ranked)	Jake Holland	41	2	3	Marco Dinges, Florida St.	6 Michael Ball, Nevada	4
Saves (223 ranked)	Brian McBroom Wyatt Hardy Justin Still Josh Barnhouse	35 223 223 223 223	2 5 5 5 5	1	Charlie Beilenson, Duke	8 Tommy Hopfe, Fresno St.	4
Slugging Percentage (250 ranked)	Will Asby	250	4		Grant Knipp, Campbell	1.250 Colby Turner, San Diego St.	0.677
Stolen Bases (101 ranked)	Tye Wood Sean Stephens	79 101	2	9	Trent Rice, Oakland	19 Chase Spencer, Air Force	15
Stolen Bases Per Game (148 ranked)	Tye Wood Sean Stephens	93 105	2		Trent Rice, Oakland	1.00 Chase Spencer, Air Force	0.75
Strikeout-to-Walk Ratio (148 ranked)				İ	Duncan Howard, Houston	0.00 Jack Anker, Fresno St.	9.67
Strikeouts (136 ranked)					Riley Huge, Winthrop	62 Noah Beal, Fresno St.	36
Strikeouts Per Nine Innings (149 ranked)					Hagen Smith, Arkansas	19.57 Noah Beal, Fresno St.	12.00
Total Bases (130 ranked)	Reed Spenrath	130	2	52	Charlie Condon, Georgia	93 Dalton Bowling, San Jose St.	57
Toughest to Strike Out (150 ranked)	Will Asby	57	3	11.3	Logan Haskell, Binghamton	0.0 Austin Kryszczuk, UNLV	17.8
Triples (42 ranked)	Reed Spenrath Sean Stephens	7 42	2 5		Patrick Clohisy, Saint Louis	5 Robert Hamchuk, San Jose St.	. 4
Triples Per Game (117 ranked)	Reed Spenrath Sean Stephens	33 81	3 5		Patrick Clohisy, Saint Louis	0.26 Robert Hamchuk, San Jose St	. 0.20
Victories (48 ranked)					Matthew Matthijs, North Carolina	8 Jack Anker, Fresno St.	4
WHIP (150 ranked)					A.J. Wilson, Charlotte	0.66 Jack Anker, Fresno St.	0.75
Walks Allowed Per Nine Innings (149 ranked					Duncan Howard, Houston	0.00 Jack Anker, Fresno St.	0.88

MOUNTAIN WEST-ONLY STATS

	I		ι.			~ .														I		6 10/
Player	avg	gp-gs	ab	r	h	2b	30	nr	rbi	tb	slg%	DD	hp	50 <u>(</u>	Jap	ob%	sf	sn	sb-att	ро	а	e fld%
4 WOOD, Tye	.500	6-6	20	9	10	3	0	0	5	13	.650	6	4	1	0	.667	0	0	2-3	6	0	0 1.000
14 CARRIS, Akili	.467	5-4	15	5	7	1	0	0	7	8	.533	2	0	2	1	.500	1	2	0-0	7	8	0 1.000
18 HOLLAND, Jake	.429	5-5	21	6	9	6	0	1	4	18	.857	1	0	5	1	.435	1	0	0-0	32	3	0 1.000
15 WALKER, Khalil	.370	6-6	27	8	10	2	0	0	4	12	.444	2	0	4	0	.400	1	2	0-0	20	0	0 1.000
2 WEISSENBORN, Chase	.353	5-5	17	0	6	0	0	0	1	6	.353	1	0	2	0	.389	0	0	0-0	4	16	1 .952
47 OTT, Ethan	.333	3-3	12	4	4	1	0	1	2	8	.667	2	1	2	0	.467	0	0	0-0	0	0	0 .000
30 SPENRATH, Reed	.296	6-6	27	5	8	1	2	2	8	19	.704	3	0	6	0	.367	0	0	1-1	49	2	0 1.000
3 DIXON, Devon	.286	6-6	21	4	6	1	0	0	6	7	.333	6	0	3	0	.444	0	0	0-0	7	13	0 1.000
12 ASBY, Will	.280	6-6	25	9	7	4	0	1	9	14	.560	4	2	1	0	.419	0	0	0-0	13	0	0 1.000
43 TRUJILLO, Gene	1.000	1-0	1	1	1	0	0	0	1	1	1.000	0	0	0	0	.500	1	0	0-0	0	0	0.000
24 SMITH, Kyle	.556	3-2	9	4	5	0	0	1	6	8	.889	1	1	1	0	.636	0	0	1-1	4	1	0 1.000
8 KINKADE, Konner	.500	4-2	8	3	4	0	0	0	2	4	.500	0	2	2	1	.600	0	0	0-0	2	3	2.714
10 MUNGUIA, Austin	.500	2-0	2	0	1	0	0	0	0	1	.500	0	0	0	0	.500	0	0	0-0	4	0	0 1.000
11 STEPHENS, Sean	.000	4-2	8	0	0	0	0	0	0	0	.000	0	1	3	0	.111	0	0	0-0	5	0	0 1.000
26 MANSY, Luke	.000	2-1	4	1	0	0	0	0	0	0	.000	2	0	1	0	.333	0	0	0-0	3	3	0 1.000
Totals	.359	6	217	59	78	19	2	6	55	119	.548	30	11	33	3	.454	4	4	4-5	156	56	3.986
Opponents	.341	6	223	51	76	18	1	6	49	114	.511	26	7	43	4	.419	4	3	2-3	153	60	5 .977

Record: 4-2 Home: 3-0 Away: 1-2 MW: 4-2

LOB - Team (54), Opp (56). DPs turned - Team (4), Opp (5). Picked off - WOOD, T. 1, WALKER, K. 1, WEISSENBORN 1.

(MW games only Sorted by Earned run avg)

Player	era	w-l	app ge	C	, sho	sv	ip	h	r	er	bb	so	2b	3b	hr	b/avg	wp	hp	bk s	fa s	sha
34 BARNHOUSE, Josh	2.45	1-0	3 (() 0/0	1	7.1	3	2	2	3	9	1	0	0	.136	0	0	0	1	0
33 PURSER, Daxton	6.48	0-0	2 2	. (0/0	0	8.1	7	7	6	7	9	3	0	0	.219	1	1	0	0	1
27 LOPEZ, David	8.10	1-1	2 2	(0/0	0	10.0	14	10	9	4	6	3	0	1	.333	0	0	0	0	1
40 BANNISTER, Wil	10.00	0-0	2 2	. (0/0	0	9.0	19	10	10	3	4	4	0	0	.422	2	3	0	0	1
23 JACKSON, Jaren	4.15	1-1	2 ((0/0	0	4.1	9	2	2	0	2	0	0	1	.409	0	0	0	0	0
35 STEINKAMP, Arthur	6.00	1-0	1 ((0/0	0	3.0	4	2	2	1	2	3	0	0	.308	2	0	0	0	0
39 CASTILLO, Ryan	9.00	0-0	1 ((0/0	0	3.0	4	3	3	1	6	1	0	1	.333	0	0	0	1	0
19 STILL, Justin	9.00	0-0	1 ((0/0	0	1.0	2	1	1	1	1	0	0	1	.500	0	0	0	0	0
48 NEIL, Andrew	13.50	0-0	1 ((0/0	0	0.2	1	1	1	2	2	0	0	0	.333	0	1	1	0	0
13 RUSSELL, Brett	21.60	0-0	2 ((0/0	0	3.1	7	8	8	2	2	2	1	1	.412	3	0	0	1	0
6 MCBROOM, Brian	22.50	0-0	2 ((0/0	0	2.0	6	5	5	2	0	1	0	1	.545	0	2	1	1	0
Totals	8.48	4-2	6 6		0/0	1	52.0	76	51	49	26	43	18	1	6	.341	8	7	2	4	3
Opponents	9.88	2-4	6 6		0/0	0	51.0	78	59	56	30	33	19	2	6	.359	2	11	0	4	4

Pickoffs - Team (1), PURSER, D. 1, Opp (3). SBA/ATT - HOLLAND, J. (2-2), LOPEZ, D. (1-1), CASTILLO, R. (1-1), PURSER, D. (0-1).

2024 SEASON / CAREER STATS COMPARISON

Record: 13-8 Home: 9-4 Away: 2-2 Neutral: 2-2 MW: 4-2

		SEASON 1 G-GS AB R H 2B 3B HR RBI BB Hbp SO Sb-A																	CAR	EER						
Player	Avg	G-GS	AB	R	Н	2B	3B	HR	RBI	BBH	Hbp	SO	Sb-Att	Avg	G-GS	AB	R	Н	2B	3B	HR	RBI	BBH	łbp	SO	Sb-Att
4 WOOD, Tye	.400	19-17	50	23	20	4	0	2	12	19	9	11	9-11	.400	19-17	50	23	20	4	0	2	12	19	9	11	9-11
24 SMITH, Kyle	.381	13-10	42	13	16	5	0	2	16	7	4	9	1-2	.303	73-40	175	40	53	11	5	10	47	29	14	37	3-4
8 KINKADE, Konner	.356	17-11	45	10	16	2	0	0	15	7	3	11	0-0	.307	52-21	101	23	31	6	0	2	27	22	4	19	0-0
47 OTT, Ethan	.349	11-11	43	9	15	4	0	2	12	7	2	15	0-0	.349	11-11	43	9	15	4	0	2	12	7	2	15	0-0
18 HOLLAND, Jake	.346	14-13	52	12	18	9	0	5	15	2	1	12	0-0	.337	55-47	202	41	68	16	1	17	54	10	2	44	0-0
11 STEPHENS, Sean	.345	18-15	58	10	20	1	2	0	8	10	2	9	8-12	.313	92-50	233	52	73	10	3	4	30	27	5	50	18-25
30 SPENRATH, Reed	.333	21-20	81	19	27	7	3	4	19	17	1	20	1-1	.325	71-70	271	73	88	18	7	23	84	51	2	90	4-4
15 WALKER, Khalil	.328	18-16	67	20	22	3	0	0	9	15	0	12	1-3	.328	18-16	67	20	22	3	0	0	9	15	0	12	1-3
12 ASBY, Will	.304	21-19	79	23	24	9	0	6	27	12	4	7	0-0	.304	21-19	79	23	24	9	0	6	27	12	4	7	0-0
9 MCALISTER, Josh	.295	12-11	44	9	13	2	1	1	7	5	1	10	3-3	.295	12-11	44	9	13	2	1	1	7	5	1	10	3-3
3 DIXON, Devon	.278	20-20	72	16	20	4	0	2	14	12	1	16	0-0	.275	69-65	236	54	65	14	0	8	41	28	3	45	2-3
10 MUNGUIA, Austin	.500	3-0	2	0	1	0	0	0	0	0	0	0	0-0	.500	3-0	2	0	1	0	0	0	0	0	0	0	0-0
43 TRUJILLO, Gene	.429	5-1	7	4	3	1	0	1	3	1	0	2	0-0	.429	5-1	7	4	3	1	0	1	3	1	0	2	0-0
14 CARRIS, Ákili	.370	8-7	27	8	10	3	0	0	9	3	0	8	0-0	.324	16-7	34	10	11	3	0	0	9	3	1	10	0-0
2 WEISSENBORN, Chase	.324	11-11	37	2	12	3	0	0	7	1	0	9	0-0	.277	135-128	447	82	124	26	4	1	60	45	9	104	7-10
26 MANSY, Luke	.207	12-7	29	8	6	1	0	0	3	11	0	5	0-0	.207	12-7	29	8	6	1	0	0	3	11	0	5	0-0
48 NEIL, Andrew	.000	2-0	0	2	0	0	0	0	0	0	0	0	0-0	.000	2-0	0	2	0	0	0	0	0	0	0	0	0-0
Totals	.331	21-21	735	188	243	58	6	25	176	129	28	156	23-32													
Opponents	.330	21-21	758	172	250	62	8	26	159	94	28	161	26-31													

(All games Sorted by Earned run avg)																										
SEASON CAREER																										
Player	ERA	W-L	Арр	GS	CG	Sho	Sv	IP	Н	R	ER	BB	SO	ERA	W-L	Арр	GS	CG	Sho	Sv	IP	Н	R	ER	BB	SO
27 LOPEZ, David	6.93	2-1	5	5	0	0	0	24.2	34	22	19	9	18	6.93	2-1	5	5	0	0	0	24.2	34	22	19	9	18
40 BANNISTER, Wil	7.48	1-0	5	4	0	0	0	21.2	38	18	18	8	13	8.41	2-3	21	5	0	0	1	40.2	69	39	38	16	24
17 MOGEN, Cristian	0.00	1-0	1	0	0	0	0	2.0	2	0	0	0	0	0.00	1-0	1	0	0	0	0	2.0	2	0	0	0	0
19 STILL, Justin	0.93	1-0	7	0	0	0	1	9.2	6	3	1	9	10	7.23	2-5	37	5	0	0	1	61.0	76	57	49	43	63
22 BAKER-LIVINGSTON,B		0-0	2	2	0	0	0	6.0	6	2	2	1	8	8.89	2-5	24	8	0	0	0	52.2	87	53	52	22	36
33 PURSER, Daxton	4.74	0-0	6	3	0	0	0	19.0	15	11	10	15	15	4.74	0-0	6	3	0	0	0	19.0	15	11	10	15	15
35 STEINKAMP, Arthur	6.08	1-1	7	0	0	0	0	13.1	17	11	9	5	6	6.09	2-2	39	0	0	0	0	54.2	69	49	37	13	30
34 BARNHOUSE, Josh	7.88	1-0	8	0	0	0	1	16.0	21	16	14	9	18	7.88	1-0	8	0	0	0	1	16.0	21	16	14	9	18
6 MCBROOM, Brian	8.64	1-0	7	0	0	0	3	8.1	12	8	8	2	8	6.14	7-4	49	0	0	0	9	88.0	111	70	60	23	75
31 PENGELLY, Dayne	9.00	2-1	4	2	0	0	0	13.0	21	13	13	12	16	9.00	2-1	4	2	0	0	0	13.0	21	13	13	12	16
38 LEHMBECK, Blake	9.00	0-0	1	0	0	0	0	1.0	3	1	1	0	2	9.00	0-0	1	0	0	0	0	1.0	3	1	1	0	2
39 CASTILLO, Ryan	9.82	0-0	3	0	0	0	0	7.1	10	9	8	3	8	9.82	0-0	3	0	0	0	0	7.1	10	9	8	3	8
13 RUSSELL, Brett	10.80	2-0	5	1	0	0	0	15.0	18	20	18	6	14	9.72	3-7	25	15	0	0	0	79.2	141	101	86	39	67
23 JACKSON, Jaren	12.27	1-4	5	2	0	0	0	14.2	31	21	20	7	14	8.65	4-6	17	10	0	0	1	59.1	92	59	57	19	46
29 HARDY, Wyatt	16.71	0-1	5	1	0	0	1	7.0	15	13	13	3	9	16.71	0-1	5	1	0	0	1	7.0	15	13	13	3	9
48 NEIL, Andrew	27.00	0-0	2	1	0	0	0	1.1	1	4	4	5	2	27.00	0-0	2	1	0	0	0	1.1	1	4	4	5	2
Totals	7.90	13-8	21	21	0	0	6	180.0	250	172	158	94	161	1												
Opponents	8.84	8-13	21	21	0	0	3	174.0	243	188	171	129	156													

2024 SEASON / CAREER FIELDING COMPARISON

					SEASC	N									CAREE	R				
Player	CH	PO	A	E	Fld%	SBA	CSB	SBA%	PB	CL	Ch	PO	A	E	Fld%	SBA	CSB	SBA%	PB	CI
11 STEPHENS, Sean	32	32	0	0	1.000	0	0		0	0	140	135	2	3	.979	0	0		0	0
12 ASBY, Will	27	27	0	0	1.000	0	0		0	0	27	27	0	0	1.000	0	0		0	0
26 MANSY, Luke	18	7	11	0	1.000	0	0		0	0	18	7	11	0	1.000	0	0		0	0
14 CARRIS, Akili	17	7	10	0	1.000	0	0		0	0	24	9	14	1	.958	0	0		0	0
27 LOPEZ, David	8	1	7	0	1.000	6	0	1.000	0	0	8	1	7	0	1.000	6	0	1.000	0	0
47 OTT, Ethan	7	7	0	0	1.000	0	0		0	0	7	7	0	0	1.000	0	0		0	0
10 MUNGUIA, Austin	6	6	0	0	1.000	0	0		0	0	6	6	0	0	1.000	0	0		0	0
33 PURSER, Daxton	3	0	3	0	1.000	1	3	.250	0	0	3	0	3	0	1.000	1	3	.250	0	0
23 JACKSON, Jaren	2	0	2	0	1.000	1	1	.500	0	0	6	0	6	0	1.000	9	1	.900	0	0
31 PENGELLY, Dayne	2	0	2	0	1.000	3	0	1.000	0	0	2	0	2	0	1.000	3	0	1.000	0	0
19 STILL, Justin	1	1	0	0	1.000	1	0	1.000	0	0	13	3	9	1	.923	5	3	.625	0	0
48 NEIL, Andrew	1	1	0	0	1.000	1	0	1.000	0	0	1	1	0	0	1.000	1	0	1.000	0	0
39 CASTILLO, Ryan	1	0	1	0	1.000	1	0	1.000	0	0	1	0	1	0	1.000	1	0	1.000	0	0
43 TRUJILLO, Gene	1	1	0	0	1.000	0	0		0	0	1	1	0	0	1.000	0	0		0	0
22 BAKER-LIVINGSTON,B	1	0	1	0	1.000	0	0		0	0	13	3	10	0	1.000	2	1	.667	0	0
29 HARDY, Wyatt	1	1	0	0	1.000	1	0	1.000	0	0	1	1	0	0	1.000	1	0	1.000	0	0
18 HOLLAND, Jake	102	93	8	1	.990	12	3	.800	2	0	347	311	33	3	.991	37	9	.804	2	0
30 SPENRATH, Reed	171	157	12	2	.988	0	0		0	0	549	515	30	4	.993	0	0		0	0
24 SMITH, Kyle	65	62	2	1	.985	14	0	1.000	0	0	237	213	22	2	.992	22	10	.688	2	0
3 DIXON, Devon	88	28	58	2	.977	0	0		0	0	292	97	187	8	.973	0	0		0	0
15 WALKER, Khalil	45	43	0	2	.956	0	0		0	0	45	43	0	2	.956	0	0		0	0
2 WEISSENBORN, Chase	42	14	26	2	.952	0	0		0	0	573	173	374	26	.955	0	0		0	0
9 MCALISTER, Josh	17	3	13	1	.941	0	0		0	0	17	3	13	1	.941	0	0		0	0
8 KINKADE, Konner	50	20	26	4	.920	0	0		0	0	122	50	64	8	.934	0	0		0	0
4 WOOD, Tye	30	26	1	3	.900	0	0		0	0	30	26	1	3	.900	0	0		0	0
34 BARNHOUSE, Josh	4	1	2	1	.750	2	1	.667	0	0	4	1	2	1	.750	2	1	.667	0	0
13 RUSSELL, Brett	3	1	1	1	.667	4	0	1.000	0	0	18	5	10	3	.833	17	1	.944	0	0
35 STEINKAMP, Arthur	4	1	1	2	.500	3	0	1.000	0	0	19	5	12	2	.895	4	0	1.000	0	0
40 BANNISTER, Wil	2	0	1	1	.500	2	0	1.000	0	0	6	1	3	2	.667	2	0	1.000	0	0
6 MCBROOM, Brian	0	0	0	0	.000	0	0		0	0	13	6	6	1	.923	3	4	.429	0	0
38 LEHMBECK, Blake	0	0	0	0	.000	0	0		0	0	0	0	0	0	.000	0	0		0	0
17 MOGEN, Cristian	0	0	0	0	.000	0	0		0	0	0	0	0	0	.000	0	0		0	0
Totals	751	540	188	23	.969	26	5	.839	2	0										
Opponents	729	522	183	24	.967	23	9	.719	2	0										

2024 NEW MEXICO GAMES SUMMARY

Score b New Me Oppone	xico	ngs	1 18 29	2 23 23	3 29 14	4 23 27	5 19 20	6 27 17	7 24 16	8 16 15	9 8 9	EX 1 2	Т	otal 188 172
		Non-Co Hom Awa Ne Da Nigh vs Le	Overa nference e game y game utral sin y game t game	all ce ce ce ce ce ce ce ce ce ce ce ce ce	13- 9- 2- 2- 11- 2- 1-	2 6 4 2 2 6 2 1				After 	t 7 le t t 8 le t	railin tie eadin railin tie		11-3 2-5 0-0 9-1 1-6 0-1 9-0 1-7 0-1
		2-Ru 5 <u>+</u> Ru	n game n game n game a inning	es es es	12- 5- 2- 3- 0-	3 0 4				Hit 0 / 1 . 2+ /	hom	ne ru e rur	in Is	3-5 2-3 8-0
	S	Scoring	Shutou 0-2 rur	าร	0- 0-	2		Ор		nt 0 h 1	hon		In	7-2 5-1 1-5
			3-5 rur 6-9 rur L0+ rur	าร าร	1- 6- 6-	3 1					1	erroi erroi	or	6-1 4-4 3-3
	Орј		3-5 rur 6-9 rur	าร าร	2- 4- 5- 2-	1 0				. mad	1	. erro	or	5-2 4-3 4-3
	Op	red in 1 op. scor Sco Opp. sco	ed in 1 pres fir	st st	5- 5- 7- 6-	6 2			0 Out-l	ut-hit hit by Hit	opp	oner oner re tie	nt	8-3 5-5 0-0
Record Runs W-L	when 0 0-0	team s 1 0-0	2 0-2	3 0-1		4 -0	5 0-1		5 -1	7 1-0		8 -1	9 2-1	10+ 6-1
Record Runs W-L	when 0 0-0	oppon 1 0-0	ent sc 2 2-0	ores: 3 1-0		4 -1	5 1-0		5 -0	7 1-0		8 -0	9 0-0	10+ 2-7
Record Inn. W-L	when 1 3-0	leadin 2 6-1	g afte i 3 7-2	: 4 6-1		5 -3	6 11-3	-	7 -1	8 9-0				
Record Inn. W-L	when 1 3-6	trailin 2 5-7	g after 3 4-5	• 4 4-6	4- 4-	5 -5	6 2-5		7 -6	8 1-7				
Record Inn. W-L	when 1 7-2	tied a 2 2-0	fter: 3 2-1	4 3-1		5 -0	6 0-0		7 -1	8 0-1				
Current Longest Longest	winnin	ig strea	k: 4											
Home a Away at Total at	tendan	ice: 9	235 (8 da	tes a	vg =	: 11	54)						

2024 BATTING LEADERS

Hitting minimums - 1 Games 1 AB 2.0 AB/Game 1 TPA 2.0 TPA/Game Pitching minimums - 1 Games 1.0 IP/Game

	B	
2. 3. 4.	Batting avg 4 WOOD, Tye 24 SMITH, Kyle 8 KINKADE, Konner 47 OTT, Ethan 18 HOLLAND, Jake	.400 .381 .356 .349 .346
3. 4.	Runs scored 12 ASBY, Will 4 WOOD, Tye 15 WALKER, Khalil 30 SPENRATH, Reed 3 DIXON, Devon	23 23 20 19 16
3. 4.	Doubles 18 HOLLAND, Jake 12 ASBY, Will 30 SPENRATH, Reed 24 SMITH, Kyle 3 tied at	9 9 7 5 4
2. 3.	Total bases 30 SPENRATH, Reed 12 ASBY, Will 18 HOLLAND, Jake 4 WOOD, Tye 3 DIXON, Devon	52 51 42 30 30
1. 3.	Sac bunts 15 WALKER, Khalil 14 CARRIS, Akili 3 DIXON, Devon 26 MANSY, Luke 9 MCALISTER, Josh	2 2 1 1 1
2.	Caught stealing 11 STEPHENS, Sean 15 WALKER, Khalil 4 WOOD, Tye 24 SMITH, Kyle	4 2 2 1
2. 3.	Strikeouts 30 SPENRATH, Reed 3 DIXON, Devon 47 OTT, Ethan 18 HOLLAND, Jake 15 WALKER, Khalil	20 16 15 12 12
2. 3. 4.	At bats 30 SPENRATH, Reed 12 ASBY, Will 3 DIXON, Devon 15 WALKER, Khalil 11 STEPHENS, Sean	81 79 72 67 58
2. 3.	Games as sub 8 KINKADE, Konner 26 MANSY, Luke 43 TRUJILLO, Gene 3 tied at	6 5 4 3

5	
Slugging pct 1. 18 HOLLAND, Jake 2. 12 ASBY, Will 3. 24 SMITH, Kyle 4. 30 SPENRATH, Reed 5. 4 WOOD, Tye	.808 .646 .643 .642 .600
Hits 1. 30 SPENRATH, Reed 2. 12 ASBY, Will 3. 15 WALKER, Khalil 4. 3 tied at	27 24 22 20
Triples 1. 30 SPENRATH, Reed 2. 11 STEPHENS, Sean 3. 9 MCALISTER, Josh	3 2 1
Walks	
 4 WOOD, Tye 30 SPENRATH, Reed 15 WALKER, Khalil 3 DIXON, Devon 12 ASBY, Will 	19 17 15 12 12
Sac flies 1. 18 HOLLAND, Jake 2. 8 KINKADE, Konner 3. 5 tied at	3 2 1
Steal attempts	
 11 STEPHENS, Sean 4 WOOD, Tye 15 WALKER, Khalil 9 MCALISTER, Josh 24 SMITH, Kyle 	12 11 3 3 2
Grounded into DP 1. 18 HOLLAND, Jake	2
2. 3 DIXON, Devon 24 SMITH, Kyle 4. 4 tied at	3 2 2 1
Games played	21
 12 ASBY, Will 30 SPENRATH, Reed 3 DIXON, Devon 4 WOOD, Tye 2 tied at 	21 21 20 19 18

On base pct	
 4 WOOD, Tye 24 SMITH, Kyle 11 STEPHENS, Sean 8 KINKADE, Konner 30 SPENRATH, Reed 	.615 .509 .457 .456 .455
Runs batted in	
1. 12 ASBY, Will 2. 30 SPENRATH, Reed 3. 24 SMITH, Kyle 4. 18 HOLLAND, Jake 8 KINKADE, Konner	27 19 16 15 15
Home runs	
 12 ASBY, Will 18 HOLLAND, Jake 30 SPENRATH, Reed 4 tied at 	6 5 4 2
Hit by pitch	
 4 WOOD, Tye 12 ASBY, Will 24 SMITH, Kyle 8 KINKADE, Konner 2 tied at 	9 4 3 2
Stolen bases	
1. 4 WOOD, Tye 2. 11 STEPHENS, Sean 3. 9 MCALISTER, Josh 4. 3 tied at	9 8 3 1
Chalan haas nat	
Stolen base pct 1. 30 SPENRATH, Reed 9 MCALISTER, Josh 3. 4 WOOD, Tye 4. 11 STEPHENS, Sean 5. 24 SMITH, Kyle	1.000 1.000 .818 .667 .500
Total plate appearances	
 30 SPENRATH, Reed 12 ASBY, Will 3 DIXON, Devon 15 WALKER, Khalil 4 WOOD, Tye 	99 96 86 85 78
Game starts	
 3 DIXON, Devon 30 SPENRATH, Reed 12 ASBY, Will 4 WOOD, Tye 15 WALKER, Khalil 	20 20 19 17 16

2024 PITCHING LEADERS

Hitting minimums - 1 Games 1 AB 2.0 AB/Game 1 TPA 2.0 TPA/Game Pitching minimums - 1 Games 1.0 IP/Game

		2			
Earned run avg		Opposing bat avg		Won-loss pct	
1. 27 LOPEZ, David 2. 40 BANNISTER, Wil	6.93 7.48	1. 27 LOPEZ, David 2. 40 BANNISTER, Wil	.327 .380	1. 40 BANNISTER, Wil 2. 27 LOPEZ, David	1.000 .667
Wins		Losses		Saves	
1. 13 RUSSELL, Brett 31 PENGELLY, Dayne 27 LOPEZ, David 4. 7 tied at	2 2 2 1	1. 23 JACKSON, Jaren 2. 31 PENGELLY, Dayne 27 LOPEZ, David 35 STEINKAMP, Arthur 29 HARDY, Wyatt	4 1 1 1 1	 6 MCBROOM, Brian 19 STILL, Justin 29 HARDY, Wyatt 34 BARNHOUSE, Josh 	3 1 1 1
Innings pitched		Batters struck out		Appearances	
1. 27 LOPEZ, David 2. 40 BANNISTER, Wil	24.2 21.2	 34 BARNHOUSE, Josh 27 LOPEZ, David 31 PENGELLY, Dayne 33 PURSER, Daxton 2 tied at 	18 18 16 15 14	 34 BARNHOUSE, Josh 6 MCBROOM, Brian 35 STEINKAMP, Arthur 19 STILL, Justin 33 PURSER, Daxton 	8 7 7 7 6
Games started		Games finished		Games in relief	
1. 27 LOPEZ, David 2. 40 BANNISTER, Wil 3. 33 PURSER, Daxton 4. 3 tied at	5 4 3 2	 6 MCBROOM, Brian 29 HARDY, Wyatt 34 BARNHOUSE, Josh 4 tied at 	6 3 3 2	 34 BARNHOUSE, Josh 35 STEINKAMP, Arthur 6 MCBROOM, Brian 19 STILL, Justin 2 tied at 	8 7 7 7 4
Wild pitches		Balks		Hit batters	
1. 31 PENGELLY, Dayne 2. 13 RUSSELL, Brett 3. 40 BANNISTER, Wil 4. 3 tied at	5 4 3 2	1. 48 NEIL, Andrew 31 PENGELLY, Dayne 6 MCBROOM, Brian	1 1 1	1. 31 PENGELLY, Dayne 2. 19 STILL, Justin 40 BANNISTER, Wil 23 JACKSON, Jaren 5. 7 tied at	4 3 3 2
Intentional BB allowed		Runners picked off		Batters SO out looking	
		1. 13 RUSSELL, Brett 34 BARNHOUSE, Josh 33 PURSER, Daxton	1 1 1	 23 JACKSON, Jaren 33 PURSER, Daxton 34 BARNHOUSE, Josh RUSSELL, Brett 31 PENGELLY, Dayne 	8 7 6 5
Sac bunts allowed		Sac flies allowed		Hits allowed	
 27 LOPEZ, David 33 PURSER, Daxton 40 BANNISTER, Wil 31 PENGELLY, Dayne 23 JACKSON, Jaren 	3 1 1 1 1	 23 JACKSON, Jaren 34 BARNHOUSE, Josh 7 tied at 	2 2 1	1. 27 LOPEZ, David 2. 40 BANNISTER, Wil	34 38
Runs allowed		Earned runs allowed		Walks allowed	
1. 40 BANNISTER, Wil 2. 27 LOPEZ, David	18 22	1. 40 BANNISTER, Wil 2. 27 LOPEZ, David	18 19	1. 40 BANNISTER, Wil 2. 27 LOPEZ, David	8 9
Doubles allowed		Triples allowed		Home runs allowed	
1. 40 BANNISTER, Wil 2. 27 LOPEZ, David	7 8	1. 27 LOPEZ, David 2. 40 BANNISTER, Wil	0 2	1. 40 BANNISTER, Wil 27 LOPEZ, David	2 2

2024 FIELDING LEADERS

Fielding pct	
1. 11 STEPHENS, Sean 12 ASBY, Will 26 MANSY, Luke 14 CARRIS, Akili	1.000 1.000 1.000 1.000
47 OTT, Ethan	1.000
Assists	
 3 DIXON, Devon 8 KINKADE, Konner 2 WEISSENBORN, Chase 9 MCALISTER, Josh 30 SPENRATH, Reed 	58 26 26 13 12
Stolen bases against	
1. 24 SMITH, Kyle 2. 18 HOLLAND, Jake 3. 27 LOPEZ, David 4. 13 RUSSELL, Brett 5. 2 tied at	14 12 6 4 3
Passed balls	
1. 18 HOLLAND, Jake	2

Chances 1. 30 SPENRATH, Reed 2. 18 HOLLAND, Jake 3. 3 DIXON, Devon 4. 24 SMITH, Kyle 5. 8 KINKADE, Konner	171 102 88 65 50
Errors 1. 8 KINKADE, Konner 2. 4 WOOD, Tye 3. 5 tied at	4 3 2
Caught stealing by 1. 33 PURSER, Daxton 18 HOLLAND, Jake 3. 34 BARNHOUSE, Josh 23 JACKSON, Jaren	3 3 1 1

Putouts

Putouts	
 30 SPENRATH, Reed 18 HOLLAND, Jake 24 SMITH, Kyle 15 WALKER, Khalil 11 STEPHENS, Sean 	157 93 62 43 32
Fielding double plays	
 30 SPENRATH, Reed 3 DIXON, Devon 2 WEISSENBORN, Chase 8 KINKADE, Konner 2 tied at 	22 17 10 8 2
Steal attempts against	
 18 HOLLAND, Jake 24 SMITH, Kyle 27 LOPEZ, David 13 RUSSELL, Brett 33 PURSER, Daxton 	15 14 6 4 4

2024 MISC. HITTING

Catchers interference

Multiple Hit Games	2	3	4	5+	Total
30 SPENRATH, Reed	8	2	-	-	10
11 STEPHENS, Sean	5	2	-	-	7
8 KINKADE, Konner	6	-	-	-	6
15 WALKER, Khalil	5	-	-	1	6
47 OTT, Ethan	4	1	-	-	5
18 HOLLAND, Jake	3	1	1	-	5
12 ASBY, Will	1	2	2	-	5
3 DIXON, Devon	2	2	-	-	4
9 MCALISTER, Josh	3	1	-	-	4
24 SMITH, Kyle	2	-	1	1	4
4 WOOD, Tye	3	1	-	-	4
14 CARRIS, Akili	2	1	-	-	3
2 WEISSENBORN, Chase	1	2	-	-	3
26 MANSY, Luke	-	1	-	-	1
TEAM	45	16	4	2	67

Multiple RBI Games	2	3	4	5+	Total
12 ASBY, Will	2	1	2	1	6
30 SPENRATH, Reed	1	3	-	1	5
8 KINKADE, Konner	2	1	1	-	4
11 STEPHENS, Sean	4	-	-	-	4
47 OTT, Ethan	2	1	-	-	3
18 HOLLAND, Jake	2	-	-	1	3
4 WOOD, Tye	2	-	1	-	3
3 DIXON, Devon	2	-	1	-	3
15 WALKER, Khalil	1	1	-	-	2
24 SMITH, Kyle	-	-	-	2	2
2 WEISSENBORN, Chase	-	2	-	-	2
14 CARRIS, Akili	1	1	-	-	2
9 MCALISTER, Josh	-	-	1	-	1
43 TRUJILLO, Gene	1	-	-	-	1
26 MANSY, Luke	1	-	-	-	1
TEAM	21	10	6	5	42

Current

-

-

3

3

-

Hitting Streaks	Longest	Current	Reached Base Streaks	Longest
15 WALKER, Khalil	11	1	30 SPENRATH, Reed	17
30 SPENRATH, Reed	10	3	11 STEPHENS, Sean	12
47 OTT, Ethan	9	-	9 MCALISTER, Josh	11
11 STEPHENS, Sean	7	-	4 WOOD, Tye	11
4 WOOD, Tye	6	-	15 WALKER, Khalil	11
3 DIXON, Devon	6	2	47 OTT, Ethan	10
8 KINKADE, Konner	6	1	3 DIXON, Devon	9
14 CARRIS, Akili	4	2	8 KINKADE, Konner	7
9 MCALISTER, Josh	4	2	12 ASBY, Will	6
12 ASBY, Will	4	1	26 MANSY, Luke	5
2 WEISSENBORN, Chase	3	1	2 WEISSENBORN, Chase	5
24 SMITH, Kyle	3	1	24 SMITH, Kyle	5
18 HOLLAND, Jake	3	3	18 HOLLAND, Jake	5
43 TRUJILLO, Gene	3	3	14 CARRIS, Akili	4
26 MANSY, Luke	3	-	43 TRUJILLO, Gene	3
10 MUNGUIA, Austin	1	-	10 MUNGUIA, Austin	1

2024 TEAM SINGLE-GAME HIGHS

Batting

At bats: Runs scored: Hits: RBIs: Doubles: Triples: Home runs: Total bases: Walks: Strikeouts: Sac hits: Sac hits: Stolen bases: Hit by pitch: Caught stealing: Runners LOB:	50 31 29 28 6 2 4 39 17 14 2 3 4 4 4 4 1 16 16		vs UNLV (Mar 09, 2024) vs UNLV (Mar 09, 2024) vs UNLV (Mar 09, 2024) vs UNLV (Mar 09, 2024) vs Hofstra (Mar 01, 2024) vs UNLV (Mar 09, 2024) at Nevada (Mar 16, 2024) vs Hofstra (Mar 02, 2024) vs UNLV (Mar 09, 2024) vs Hofstra (Mar 02, 2024) at Arizona State (Mar 12, 2024) at Nevada (Mar 16, 2024) vs UNLV (Mar 09, 2024) vs UNLV (Mar 09, 2024) vs South Dakota State (Feb 24, 2024) vs UNLV (Mar 09, 2024) (9 times) vs South Dakota State (Feb 23, 2024) vs UNLV (Mar 09, 2024)
Hit into DP:	3	-	vs South Dakota State (Feb 24, 2024)
			Fielding
Putouts: Assists: Errors: Passed balls: DPs turned:	30 14 3 3 1 1 4	- - - -	vs UNLV (Mar 09, 2024) vs South Dakota State (Feb 23, 2024) vs Hofstra (Mar 02, 2024) at Arizona State (Mar 12, 2024) vs Minnesota (Feb 18, 2024 at Surprise, Ariz.) vs South Dakota State (Feb 24, 2024)
			Pitching
Innings pitched: Runs allowed: Earned runs:	10.0 16 15 15	- - -	vs Hofstra (Mar 02, 2024) vs Hofstra (Mar 02, 2024) vs Oregon State (Feb 16, 2024 at Surprise, Ariz.) vs Hofstra (Mar 02, 2024)
Walks allowed: Strikeouts: Hits allowed: Doubles allowed:	9 14 22 6 6	- - -	vs Hofstra (Mar 02, 2024) vs South Dakota State (Feb 22, 2024) vs Hofstra (Mar 02, 2024) vs South Dakota State (Feb 23, 2024) vs Hofstra (Mar 02, 2024)
Triples allowed: Homers allowed: Wild pitches: Hit batters:	6 2 7 4 4	- - -	vs Horstra (Mar 02, 2024) vs South Dakota State (Feb 24, 2024) vs Oregon State (Feb 16, 2024 at Surprise, Ariz.) vs UNLV (Mar 09, 2024) vs Minnesota (Feb 18, 2024 at Surprise, Ariz.)

4 - vs Texas Tech (Mar 05, 2024)

2024 INDIVIDUAL SINGLE-GAME HIGHS

Batting

At bats:	7	-	MCALISTER, Josh vs Hofstra (Mar 02, 2024)
	7	-	SMITH, Kyle vs UNLV (Mar 09, 2024)
Runs scored:	5	-	WALKER, Khalil vs UNLV (Mar 09, 2024)
Hits:	5	-	SMITH, Kyle vs UNLV (Mar 09, 2024)
	5	-	WALKER, Khalil vs UNLV (Mar 09, 2024)
RBIs:	9	-	ASBY, Will vs UNLV (Mar 09, 2024)
Doubles:	3	-	SPENRATH, Reed vs Hofstra (Mar 01, 2024)
	3	-	ASBY, Will vs UNLV (Mar 09, 2024)
	3	-	HOLLAND, Jake at Nevada (Mar 17, 2024)
Triples:	2	-	SPENRATH, Reed at Nevada (Mar 16, 2024)
Home runs:	2	-	ASBY, Will vs CSU Bakersfield (Feb 17, 2024 at Surprise, Ariz.)
	2	-	HOLLAND, Jake vs Hofstra (Mar 02, 2024)
Total bases:	10	-	ASBY, Will vs UNLV (Mar 09, 2024)
	10	-	HOLLAND, Jake at Nevada (Mar 17, 2024)
Walks:	4	-	SPENRATH, Reed vs Hofstra (Mar 02, 2024)
Strikeouts:	3	-	(7 times)
Sac hits:	2	-	WALKER, Khalil at Nevada (Mar 16, 2024)
Sac flies:	1	-	(10 times)
Stolen bases:		-	
Hit by pitch:		-	
Caught stealing:	1		
Runners LOB:	7	-	
			, ,
			Fielding
			Ŭ
Putouts:	14	-	HOLLAND, Jake vs South Dakota State (Feb 22, 2024)
Assists:	7	-	
Errors:	1	-	· · · · · · · · · · · · · · · · · · ·
Passed balls:	1	-	HOLLAND, Jake vs Minnesota (Feb 18, 2024 at Surprise, Ariz.)
	1	-	HOLLAND, Jake vs South Dakota State (Feb 24, 2024)
			Pitching
Innings pitched:	7.0	-	LOPEZ, David vs UNLV (Mar 09, 2024)
Runs allowed:	8	-	JACKSON, Jaren vs Oregon State (Feb 16, 2024 at Surprise, Ariz.)
	8	-	RUSSELL, Brett vs UNLV (Mar 09, 2024)
	8	-	LOPEZ, David at Nevada (Mar 15, 2024)
Earned runs:	8	-	JACKSON, Jaren vs Oregon State (Feb 16, 2024 at Surprise, Ariz.)
	8	-	RUSSELL, Brett vs UNLV (Mar 09, 2024)
Walks allowed:	4	-	JACKSON, Jaren vs Hofstra (Mar 02, 2024)
	4	-	PURSER, Daxton at Nevada (Mar 16, 2024)
	4	-	PENGELLY, Dayne vs New Mexico State (Mar 19, 2024)
Strikeouts:	8	-	RUSSELL, Brett vs South Dakota State (Feb 22, 2024)
Hits allowed:	11	-	LOPEZ, David vs South Dakota State (Feb 23, 2024)
Doubles allowed:	4	-	LOPEZ, David vs South Dakota State (Feb 23, 2024)
Triples allowed:	2	-	BANNISTER, Wil vs South Dakota State (Feb 24, 2024)
Homers allowed:	4	-	JACKSON, Jaren vs Oregon State (Feb 16, 2024 at Surprise, Ariz.)
	4	-	JACKSON, Jaren vs South Dakota State (Feb 22, 2024)
Wild pitches:	3	-	PENGELLY, Dayne vs Hofstra (Mar 03, 2024)
	3	-	RUSSELL, Brett vs UNLV (Mar 09, 2024)
	J		

2024 GAME BY GAME BATTING

Date	Opponent	ab	r	h	rbi	2b	3b	hr	tb	bb	ibb	sb	CS	hbp	sac	sf	gdp	k	ро	а	е	lob	avg
Feb 16	vs Oregon State	38	6	10	5	2	0	1	15	6	0	0	1	1	0	0	0	10	24	10	1	12	.263
Feb 17	vs CSU Bakersfield	29	4	5	4	0	0	3	14	2	0	0	0	1	0	0	0	11	27	9	0	4	.224
Feb 18	vs Minnesota	32	2	4	1	2	0	0	6	6	0	0	0	1	0	0	0	13	24	9	0	10	.192
Feb 19	vs CSU Bakersfield	29	6	9	6	1	0	0	10	11	0	2	1	0	1	0	2	8	27	9	0	11	.219
Feb 22	SOUTH DAKOTA STAT	35	5	8	5	2	1	0	12	5	0	1	0	0	0	1	0	11	27	6	1	9	.221
Feb 23	SOUTH DAKOTA STAT	41	12	16	11	4	1	0	22	10	1	1	0	0	0	1	0	2	27	10	3	16	.255
Feb 24	SOUTH DAKOTA STAT	35	9	12	6	2	1	0	16	6	0	1	0	1	1	1	1	5	27	10	1	10	.268
Feb 24	SOUTH DAKOTA STAT	29	13	15	13	4	0	2	25	7	0	2	1	4	0	0	3	3	21	2	0	9	.295
Mar 01	HOFSTRA	40	9	14	9	6	0	1	23	6	0	3	0	1	0	1	0	9	27	10	2	12	.302
Mar 02	HOFSTRA	37	15	10	13	3	1	1	18	17	1	1	1	4	1	1	0	9	30	7	2	15	.299
Mar 02	HOFSTRA	31	11	14	11	2	0	4	28	3	0	0	1	0	0	0	0	10	21	10	3	5	.311
Mar 03	HOFSTRA	33	9	12	9	2	0	2	20	6	0	1	1	1	0	1	1	7	27	11	1	8	.315
Mar 05	TEXAS TECH	40	8	12	8	4	0	0	16	6	0	4	0	1	0	0	0	8	27	10	2	12	.314
*Mar 09	UNLV	38	7	14	7	6	0	1	23	3	0	1	0	2	0	0	0	7	27	14	0	12	.318
*Mar 09	UNLV	50	31	29	28	4	0	2	39	13	0	1	0	4	1	3	0	4	27	10	1	16	.343
*Mar 10	UNLV	29	6	8	6	2	0	1	13	3	0	0	0	0	0	1	1	3	27	11	0	3	.339
Mar 12	at Arizona State	34	6	7	6	1	0	2	14	4	0	3	1	1	0	0	1	14	27	12	3	6	.332
*Mar 15	at Nevada	34	2	9	1	1	0	0	10	3	0	2	0	2	0	0	0	7	24	8	1	10	.328
*Mar 16	at Nevada	34	3	10	3	1	2	0	15	3	0	0	0	1	2	0	1	6	24	7	1	10	.326
*Mar 17	at Nevada	32	10	8	10	5	0	2	19	5	0	0	1	2	1	0	1	6	27	6	0	3	.323
Mar 19	NEW MEXICO STATE	35	14	17	14	4	0	3	30	4	0	0	1	1	0	0	0	3	21	7	1	6	.331
Totals		735	188	243	176	58	6	25	388	129	2	23	9	28	7	10	11	156	540	188	23	199	.331

2024 GAME BY GAME PITCHING

Date	Opponent	ip	h	r	er	bb	SO	2b	3b	hr	wp	bk	hbp	dp	ibb	score	W-I	SV	era
Feb 16	vs Oregon State	8.0	17	15	15	7	9	4	0	7	1	0	0	2	0	6-15	0-1	0	16.88
Feb 17	vs CSU Bakersfield	9.0	7	3	3	2	4	1	0	0	2	0	0	1	0	4-3	1-1	1	9.53
Feb 18	vs Minnesota	8.0	10	11	10	8	8	3	1	0	3	0	4	2	0	2-11	1-2	1	10.08
Feb 19	vs CSU Bakersfield	9.0	8	2	2	1	9	1	0	1	2	0	1	1	0	6-2	2-2	2	7.94
Feb 22	SOUTH DAKOTA STAT	9.0	11	11	9	0	14	3	0	4	1	0	3	1	0	5-11	2-3	2	8.16
Feb 23	SOUTH DAKOTA STAT	9.0	19	11	9	2	9	6	1	2	0	0	0	1	0	12-11	3-3	2	8.31
Feb 24	SOUTH DAKOTA STAT	9.0	14	8	6	3	9	5	0	1	0	0	2	4	0	9-8	4-3	2	7.97
Feb 24	SOUTH DAKOTA STAT	7.0	9	2	2	2	8	1	2	1	0	0	0	0	0	13-2	5-3	2	7.41
Mar 01	HOFSTRA	9.0	13	10	8	5	8	3	0	0	0	0	2	0	0	9-10	5-4	2	7.48
Mar 02	HOFSTRA	10.0	22	16	15	9	7	6	0	2	0	0	1	1	0	15-16	5-5	2	8.17
Mar 02	HOFSTRA	7.0	10	7	7	6	7	3	0	1	0	0	0	1	0	11-7	6-5	3	8.23
Mar 03	HOFSTRA	9.0	11	6	6	5	6	2	1	0	3	1	1	0	0	9-6	7-5	4	8.04
Mar 05	TEXAS TECH	9.0	11	11	10	4	4	4	1	1	0	0	4	1	0	8-11	7-6	4	8.20
*Mar 09	UNLV	9.0	11	6	6	3	4	2	0	0	0	1	1	0	0	7-6	8-6	4	8.03
*Mar 09	UNLV	9.0	13	15	14	7	9	4	1	1	4	0	1	2	0	31-15	9-6	4	8.45
*Mar 10	UNLV	9.0	15	5	5	2	3	2	0	0	1	0	1	0	0	6-5	10-6	4	8.22
Mar 12	at Arizona State	9.0	5	4	3	8	8	0	0	0	3	0	1	2	0	6-4	11-6	5	7.91
*Mar 15	at Nevada	8.0	15	13	12	6	11	3	0	3	0	1	1	1	0	2-13	11-7	5	8.19
*Mar 16	at Nevada	8.0	9	4	4	5	7	2	0	2	0	0	1	0	0	3-4	11-8	5	8.01
*Mar 17	at Nevada	9.0	13	8	8	3	9	5	0	0	3	0	2	1	0	10-8	12-8	6	8.01
Mar 19	NEW MEXICO STATE	7.0	7	4	4	6	8	2	1	0	1	0	2	2	0	14-4	13-8	6	7.90
Totals		180.0	250	172	158	94	161	62	8	26	24	3	28	23	0	188-172	13-8	6	7.90

2024 PER-GAME STATISTICS

Record: 13-8 Home: 9-4 Away: 2-2 Neutral: 2-2 MW: 4-2

Player	g	ab	h/g	2b/g	3b/g	hr/g	bb/g	so/g	rbi/g	sb/g	r/g	*ab	۲*	*h	*rbi	*bb	*k	*tb	*fly	*gnd
4 WOOD, Tye	19	50	1.05	.21	.00	.11	1.00	.58	.63	.47	1.21	64	29	25	15	24	14	38	11	12
24 SMITH, Kyle	13	42	1.23	.38	.00	.15	.54	.69	1.23	.08	1.00	79	24	30	30	13	16	50	18	13
8 KINKADE, Konner	17	45	.94	.12	.00	.00	.41	.65	.88	.00	.59	78	17	28	26	12	19	31	22	12
47 OTT, Ethan	11	43	1.36	.36	.00	.18	.64	1.36	1.09	.00	.82	81	16	28	22	13	28	47	13	9
18 HOLLAND, Jake	14	52	1.29	.64	.00	.36	.14	.86	1.07	.00	.86	89	20	31	25	3	20	72	24	18
11 STEPHENS, Sean	18	58	1.11	.06	.11	.00	.56	.50	.44	.44	.56	82	14	28	11	14	12	35	10	27
30 SPENRATH, Reed	21	81	1.29	.33	.14	.19	.81	.95	.90	.05	.90	81	19	27	19	17	20	52	20	13
15 WALKER, Khalil	18	67	1.22	.17	.00	.00	.83	.67	.50	.06	1.11	78	23	25	10	17	14	29	15	24
12 ASBY, Will	21	79	1.14	.43	.00	.29	.57	.33	1.29	.00	1.10	82	23	25	28	12	7	53	28	19
9 MCALISTER, Josh	12	44	1.08	.17	.08	.08	.42	.83	.58	.25	.75	86	17	25	13	9	19	39	19	21
3 DIXON, Devon	20	72	1.00	.20	.00	.10	.60	.80	.70	.00	.80	83	18	23	16	13	18	34	15	26
10 MUNGUIA, Austin	3	2	.33	.00	.00	.00	.00	.00	.00	.00	.00	100	0	50	0	0	0	50	50	0
43 TRUJILLO, Gene	5	7	.60	.20	.00	.20	.20	.40	.60	.00	.80	77	44	33	33	11	22	77	22	11
14 CARRIS, Akili	8	27	1.25	.38	.00	.00	.38	1.00	1.13	.00	1.00	81	24	30	27	9	24	39	18	15
2 WEISSENBORN, Ch	11	37	1.09	.27	.00	.00	.09	.82	.64	.00	.18	97	5	31	18	2	23	39	23	18
26 MANSY, Luke	12	29	.50	.08	.00	.00	.92	.42	.25	.00	.67	70	19	14	7	26	12	17	17	26
Totals	21	735	11.57	2.76	.29	1.19	6.14	7.43	8.38	1.10	8.95	80	20	26	19	14	17	42	18	18
Opponents	21	758	11.90	2.95	.38	1.24	4.48	7.67	7.57	1.24	8.19	84	19	27	17	10	17	45	20	18

* = average based on 100 plate appearances

(All games Sorted by Earned run avg)

Player	app	qi	ip/app	w-l	+ip	+h	+r	+er	+bb	+S0	+2b	+3b	+hr	+bf	+era	+fly	+gnd
27 LOPEZ, David	app 5	24.2	4.2	2-1	9.0	12.4	8.0	6.9	3.3	6.6	⁺²⁰		0.7	43.1	6.93	7.7	11.7
40 BANNISTER, Wil	5	21.2	4.1	1-0	9.0	15.8	7.5	7.5	3.3	5.4	2.9	0.8	0.8	46.9	7.48	13.7	7.5
	5	21.2	7.1	1-0	5.0	10.0	1.5	1.5	0.0	0.4	2.5	0.0	0.0	-0.5	7.40	10.7	1.5
17 MOGEN, Cristian	1	2.0	2.0	1-0	9.0	9.0	0.0	0.0	0.0	0.0	4.5			36.0	0.00	13.5	13.5
19 STILL, Justin	7	9.2	1.1	1-0	9.0	5.6	2.8	0.9	8.4	9.3			0.9	41.0	0.00	2.8	10.2
22 BAKER-LIVINGSTON,	2	6.0	3.0	0-0	9.0	9.0	3.0	3.0	1.5	12.0	1.5			37.5	3.00	6.0	6.0
33 PURSER, Daxton	6	19.0	3.0	0-0	9.0	7.1	5.2	4.7	7.1	7.1	2.4		0.5	40.7	4.74	10.9	6.6
35 STEINKAMP, Arthur	7	13.1	1.2	1-1	9.0	11.5	7.4	6.1	3.4	4.1	5.4	0.7		43.9	6.08	11.5	10.8
34 BARNHOUSE. Josh	8	16.0	2.0	1-1	9.0	11.5	9.0	7.9	5.4 5.1	10.1	3.9		1.7	43.9	7.88	7.3	7.3
,	-																
6 MCBROOM, Brian	7	8.1	1.0	1-0	9.0	13.0	8.6	8.6	2.2	8.6	2.2		3.2	45.4	8.64	14.0	4.3
31 PENGELLY, Dayne	4	13.0	3.0	2-1	9.0	14.5	9.0	9.0	8.3	11.1	2.1	1.4		51.9	9.00	6.2	8.3
38 LEHMBECK, Blake	1	1.0	1.0	0-0	9.0	27.0	9.0	9.0	0.0	18.0	18.0			54.0	9.00	0.0	9.0
39 CASTILLO, Ryan	3	7.1	2.1	0-0	9.0	12.3	11.0	9.8	3.7	9.8	3.7	2.5	1.2	44.2	9.82	8.6	7.4
13 RUSSELL, Brett	5	15.0	3.0	2-0	9.0	10.8	12.0	10.8	3.6	8.4	4.2	0.6	1.2	41.4	10.80	7.2	9.6
23 JACKSON, Jaren	5	14.2	2.2	1-4	9.0	19.0	12.9	12.3	4.3	8.6	3.7		5.5	52.2	12.27	9.8	7.4
29 HARDY, Wyatt	5	7.0	1.1	0-1	9.0	19.3	16.7	16.7	3.9	11.6	2.6		2.6	50.1	16.71	6.4	9.0
48 NEIL, Andrew	2	1.1	0.2	0-0	9.0	6.8	27.0	27.0	33.8	13.5				81.0	27.00	6.8	6.8
Totals	21	180.0	8.1	13-8	9.0	12.5	8.6	7.9	4.7	8.1	3.1	0.4	1.3	44.9	7.90	9.0	8.5
Opponents	21	174.0	8.0	8-13	9.0	12.6	9.7	8.8	6.7	8.1	3.0	0.3	1.3	47.0	8.84	8.7	8.8

+ = average based on 9-inning game

Hitting minimums - 1 Games 1 AB 2.0 AB/Game 1 TPA 2.0 TPA/Game Pitching minimums - 1 Games 1.0 IP/Game

UNM SINGLE-GAME RECORDS

AT-	BATS
58	vs. New Mexico St
57	vs. Fresno St
56	vs. Air Force
56	vs. Binghamton
56	vs. Air Force
55	vs. Fresno St
54	vs. Hawaii
54	vs. New Mexico St
53	vs. Oklahoma St
53 53	vs. Coppin St 4/18/10
53 53	
53 53	vs. New Mexico St
	vs. Colorado St
53	vs. Northern Colorado2/27/05
RUN	
31	vs. Air Force 4/17/04 (W, 31-11)
30	vs. Northern Colo. 2/24/23 (W, 30-1)
30	vs. Binghamton 3/7/09 (W, 30-2)
29	at UNLV
29	vs. Coppin St4/18/10 (W, 29-3)
28	vs. N.M. Highlands. 2/9/03 (W, 28-5)
28	vs. N.M. St
27	vs. Fresno St 4/1/99 (W, 27-26)
27	vs. Rice
27	vs. Iowa
27	vs. Creighton
26	vs. Air Force
26	vs. Air Force 4/14/06 (W, 26-11)
26	vs. Utah 3/13/93 (W, 26-8)
ніт	S
32	vs. Fresno St
31	vs. Binghamton
30	vs. Hawaii
29	vs. Coppin St 4/18/10
29	vs. Air Force 4/17/04
28	vs. Northern Colo
28	at Air Force
28	vs. Air Force
28	vs. New Mexico St
27	vs. Air Force
26	vs. San Diego St
26	vs. Northwestern
26	vs. Washington
20	· · · · · · · · · · · · · · · · · · ·

RBI

28	vs. Coppin St	4/18/10
28	vs. Binghamton	
28	vs. Air Force	
27	vs. Northern Colo	2/24/23
27	vs. Iowa	3/24/85
26	vs. Air Force	4/12/08
26	vs. N.M. Highlands	2/9/03
26	vs. New Mexico St	3/30/99
26	vs. Rice	4/12/98
25	vs. Air Force	
24	vs. UNLV	
24	vs. Fresno St	

24 vs. Utah......4/23/94 | WALKS

DOUBLES

13	vs. N.M. Highlands	2/9/03
10	vs. Coppin St	4/18/10
9	at Nevada	4/21/13
9	vs. Northern Colorado	3/5/06
9	vs. Utah	3/16/02
9	vs. UNLV	4/4/98
8	at New Mexico State	3/29/22
8	vs. Fresno St	3/31/17
8	vs. San Jose St	
8	vs. San Jose St	5/10/15
8	vs. San Diego St	
8	vs. Fresno St	4/1/99
8	vs. Rice	
8	vs. UTEP	4/18/80
8	vs. Southern Colorado	5/17/75

TRIPLES

7	vs. Southern Colorado	3/27/76
6	vs. TAMU-CC	2/21/09
6	vs. Hartford	3/16/86
5	vs. Holy Cross	2/25/22
4	vs. Coppin St	4/18/10
4	vs. ENMU	4/30/97
4	vs. Colorado St	3/20/75
4	vs. NE Illinois	4/18/78
4	vs. UTEP	5/11/73
4	vs. Northern Illinois	3/27/72

HOME RUNS

10	vs. New Mexico St 3/30/99
8	vs. Air Force 4/12/08
8	vs. Air Force 4/18/04
7	vs. Fresno State
6	vs. Air Force 5/6/17
6	vs. Binghamton 2/18/17
6	vs. Fresno St 4/9/16
6	vs. Air Force, 4/13/06 (Game 2)
6	vs. Air Force, 4/17/04
6	vs. UNLV 5/9/99
6	vs. Rice
6	vs. New Mexico St2/25/98
6	vs. Utah5/15/94
6	vs. Air Force4/26/86
6	vs. Air Force4/25/86

TOTAL BASES

63	vs. New Mexico St	3/30/99
61	vs. Air Force	4/12/08
54	vs. Fresno St	

17	at Hawai'i	
16	vs. Air Force	
15	vs. Fresno St	
14	at UNLV	
14	at Utah	

STOLEN BASES

9	vs. Wayland Baptist	4/13/94
8	vs. Maine	3/18/94
8	vs. New Mexico St	
8	vs. Brigham Young	
7	vs. New Mexico St	
7	vs. Toledo	
7	vs. N.M. Highlands	2/10/98
7	vs. Grand Canyon	

LONGEST GAME (Innings)

15	NMSU 4, UNM 3	
15	UNM 10, Gonzaga 8	
14	UNM 8, ENMU 7	
14	UNM 9, Colorado St. 8	

LAST TIME IT HAPPENED...

HITTING (Individual)

Grand slam:Tye Wood vs. Hofstra, 3/3/24	
Hit for the cycle: Danny Collier vs. Air Force, 3/24/18	
Five hits: Jeffrey David vs. Northern Colorado, 2/24/23	
Six hits: Carl Stajduhar vs. Fresno St., 4/9/16	
Eight at bats: Josh Mader vs. Air Force, 5/2/03	
Four runs: Reed Spenrath vs. St. Bonaventure, 3/4/23	
Five runs:	
Six runs:Justin Howard vs. Coppin St., 4/18/10*	
Five RBI: Justin Olson vs. Fresno State, 4/29/23	
Six RBI: Justin Olson vs. Fresno State, 4/29/23	
Seven RBI: Justin Olson vs. Fresno State, 4/29/23	
Eight RBI: Justin Olson vs. Fresno State, 4/29/23	
10 RBI:Brian Cavazos-Galvez vs. Air Force, 4/12/08*#	
Three doubles:Reed Spenrath vs. Hofstra, 3/1/24	
Four doubles: Reece Weber vs. San José St., 5/10/15	
Four extra-base hits: Braydon Runion vs. New Mexico St., 5/2/23	
Two triples: Willie Cano vs. Holy Cross, 2/25/22	
Back-to-back-to-back triples: Mike Brownstein, Dane Hamilton,	
Brian Cavazos-Galvez vs. TAMU-CC (Game 2), 2/21/09	
Inside-the-Park home run:DJ Peterson vs. TCU, 5/20/11	
Walk-off home run:Jake Holland vs. Texas Tech, 3/28/23	
Two home runs:Jake Holland vs. Hofstra, 3/2/24	
Three home runs: Justin Olson vs. Fresno State, 4/29/23	
Four home runs: Brian Cavazos-Galvez vs. Air Force, 4/12/08*#	
Two home runs in one inning: Josh Mader at Utah, 4/8/04	
Two+ players with multi-homers: Brian Cavazos-Galvez (4),	
Back-to-back homers:Josh McAlister, Will Asby	
vs. CSUB, 2/17/24	
Back-to-back-to-back homers: Daniel Stovall, Matt Hibbitts,	
Ian Hollick vs. Hawaii-Hilo, 4/28/07	
Multiple back-to-back homers in same game:(2), Joe Salas,	
Daniel Stovall, vs. Air Force, 5/16/04	
HR in 3 straight games: Lenny Junior Ashby vs Nevada, 5/12-13/23	5
Three + sacrifice bunts in a game:	ł
4/20/13	
Four strikeouts: Deylan Pigford vs. Fresno State, 4/28/23	
Three HBP: Jared Holley vs. LaSalle, 3/5/13	
Three stolen bases:Luke Campbell at UNLV, 3/16/13	

Four Walks:	Justin Watari vs.	UNLV, 5/11/19
Five Walks:	. DJ Peterson vs. UC Riv	erside, 3/9/13*

HITTING (Team)

Five + home runs (tean	n): 7, vs. Fresno State (W, 17-7), 4/29/23
20+ hits:20, vs.	Northern Colorado (W, 18-2), 2/25/23 (G2)
25+ hits:	, vs. Northern Colorado (W, 30-1), 2/24/23
30+ hits:	
20+ runs:	20, vs. St. Bonaventure (W, 20-3), 3/4/23
Allowed 20 + runs:	
30+ runs: 30), vs. Northern Colorado (W, 30-1), 2/24/23
20+ RBI:	
40+ total bases:	
60+ total bases:	61, vs. Air Force, 4/12/08
No strikeouts:	
	3/31/23 vs. San Diego State (34 at-bats)
10+ strikeouts:	13, vs. Minnesota 2/18/24
10+ walks:	11, vs. CSUB, 2/19/24
	15, Fresno St., 3/31/17
5+ HBP:	5, vs. San Jose State, 4/29/22
	ame):at Utah, 4/21/90
Was no-hit (9-inning g	ame):at Wichita St., 3/20/90

PITCHING (Individual)

No-hitter (7-inning game):	Mike Connell vs. N.M. Highlands,
3/24/77	
No-hitter (9-inning game):	Jim Kremmel vs. Arizona, 4/17/70
One-hitter:	Tyler Stevens vs. Air Force, 4/12/15
Complete game:	

Cody Dye vs. UNLV, 4/21/18.....

Justin Armbruester at San Jose State, 5/22/21 (7 innings)

Complete-game shutout: Colton Thomson vs. Nevada, 5/26/16 **10+ strikeouts:** ..12, Justin Armbruester at San Jose State, 5/22/21 **15+ strikeouts:**17, Justin Armbruester at Fresno State, 3/13/21 **No walks (complete game):** Justin Armbruester at San Jose State, 5/22/21

PITCHING (Team)

10+ strikeouts:	11, at UNLV, 5/5/23
15+ strikeouts:	
No strikeouts:	
(J. Tripp 30 BF; D. Gillespie 5 B	F, A. Isenhart 1 BF, C. Tripp 8 BF)
No walks:	vs. South Dakota State, 2/22/24
10 + walks:	at California, 5/14/22

FIELDING

Five+ errors (Team):	6, vs. San Jose State, 4/8/23
Three+ errors (Ind.):	
	vs. Central Michigan, 2/22/18
Eight+ assists:	
	vs. Texas Tech, 3/28/23
Caught three runners stealing:	Mitch Garver
	vs. Texas Tech, 4/25/12
15 + putouts:	15, Reed Spenrath
	vs. New Mexico State, 3/21/23
UNM turned a triple play:	5/13/16 vs. Nevada (4-6-3-2)
UNM hit into a triple play:	4/23/09 at BYU

SCORING AND MISCELLANEOUS

Stole home:
Stole seven+ bases:
Tied:
Shut out:
Shut out opponent:
Shut out at home:
Shut out on the road: 5/16/23 at New Mexico State (L, 0-8/7 Inn)
Shut out opponent at home:
Shut out opponent on road: .4/18/23 at New Mexico St. (W, 13-0)
Recorded back-to-back shutouts:
vs. Air Force (5-0, 10-0)
Recorded three straight shutouts: 2/24-3/3, 1973
vs. New Mexico St. (1-0) and New Mexico Highlands (7-0, 4-0)
Shut out in back-to-back games: 3/14-15/2017 at Oklahoma St.
Most runs in three-game series: .73, vs. Air Force (4/13-14, 2006)
Consecutive one-run games: 2, vs. San Jose State (4/29-30, 2022)
Four straight one-run games:vs. BYU, Gonzaga, Northern
Colorado, 2/15-23, 2020
Five straight one-run games: March 18-24, 2015*

LAST TIME IT HAPPENED... CONTINUED

EXTRA INNINGS

Won an extra-inning game: 4/30/23 vs. Fresno State (6-5, 10 inn.)
Lost an extra-inning game:
Extra inning games in a row:2, 4/23-4/24, 2021 at Washington
3 straight extra-inning games:at Utah, 4/9-11, 2009
Played a 10-inning game:vs. Hofstra, 3/2/24
Played an 11-inning game:vs. Fresno State, 3/13/22 (W, 9-8)
Played a 12-inning game: vs. Minnesota, 2/20/22 (W, 4-3)
Played a 13-inning game: vs. Columbia, 6/1/13 (L, 6-5, NCAA
Tourn.)
Played a 14-inning game:vs. Eastern N.M., 2/5-6, 1996 (W, 8-7)
Played a 15-inning game:at New Mexico St., 2/9/02 (L, 4-3)

IN AN INNING

10+ runs in an inning:	10, vs. Air Force (8th), 3/11/23
15+ runs in an inning:	
4+ homers in an inning:	
5+ doubles in an inning:	5, at Nevada, 4/21/13
4+ triples in an inning:	4, vs. TAMU-CC (Game 2), 2/21/09^
10+ hits in an inning:	10, vs. New Mexico State, 5/2/23
10+ consecutive hits:	11, vs. Savannah St., 3/11/05*
10+ consecutive batters read	ch base: 12, vs. Fresno St., 4/13/13
15+ consecutive batters read	ch base: .16, vs. Savannah St., 3/11/05
Player w/hits from both side	es of plate: Sam Haggerty
	vs. Fresno St. 4/12/13

UNM SCORING IN AN INNING

Most runs in top of 1st:	
Most runs in top of 2nd:	10, 2x, last at Air Force (4/15/97)
Most runs in top of 3rd:8, 3	x, last at Air Force (4/25/10, Game
One)	
Most runs in top of 4th:	
Most runs in top of 5th:	
Most runs in top of 6th:	
Most runs in top of 7th:	
Most runs in top of 10th:	4, at Texas St. (2/11/06)
Most runs in top of 11th:	
Most runs in top of 12th:	
Most runs in top of 13th:	N/A
Most runs in top of 14th:	N/A
Most runs in top of 15th:1, v	rs. Gonzaga at Fresno St. (3/31/72)

Most runs in bottom of 1st: 11, 2x, last vs. St. Bonaventure. (3/4/23)
Most runs in bottom of 2nd:15, vs. Savannah St. (3/11/05)
Most runs in bottom of 3rd:13, vs. NM Highlands (2/28/90)
Most runs in bottom of 4th: 12, vs. Air Force at UNLV (5/27/04)
Most runs in bottom of 5th:10, 2x, last vs. Utah (4/22/06)
Most runs in bottom of 6th:20, vs. Utah (3/13/93)*
Most runs in bottom of 7th: 11, vs. Texas St. (2/18/05)
Most runs in bottom of 8th: 12, 3x, last vs. Fresno St. (4/13/13)
Most runs in bottom of 9th:
(3/26/02)
Most runs in bottom of 10th:7, vs. Louisiana Tech (3/13/10)
Most runs in bottom of 11th :2, 2x, last vs. Fresno St. (3/13/22)
Most runs in bottom of 12th:2, vs. UNLV (3/9/14)
Most runs in bottom of 13th : 1, 2x, last vs. Northwestern (3/7/03)
Most runs in bottom of 14th: 1, 2x, last vs. ENMU (2/5-6, 1996)
Most runs in bottom of 15th:N/A

OPPONENT SCORING IN AN INNING

Most runs in top of 1st:	
Most runs in top of 2nd:	
Most runs in top of 3rd:	
Most runs in top of 4th:	11, vs. Rice (4/11/98)
Most runs in top of 5th:	10, 2x, last vs. UNLV (4/3/22)
Most runs in top of 6th:	
Most runs in top of 7th:	11, vs. BYU (4/6/00)
Most runs in top of 8th:	
Most runs in top of 9th:	12, vs. BYU (3/18/05, Game Two)

Most runs in top of 10th:	9, vs. San Francisco (3/18/06)
Most runs in top of 11th: 6, vs. Neva	ada at Las Vegas, Nev. (5/23/14)
Most runs in top of 12th:	1, 4x, last vs. UNLV (3/9/14)
Most runs in top of 13th:	. 1, 2x, last vs. Columbia (6/1/13)
Most runs in top of 14th:	N/A
Most runs in top of 15th:	N/A

Most runs in bottom of 1st: 11, at Arizona St. (2/9/80, Game One)
Most runs in bottom of 2nd:16, at Texas Tech (3/15/22)*
Most runs in bottom of 3rd :15, at Hawaii (4/22/89)
Most runs in bottom of 4th: 12, 2x, last at Air Force (4/15/90)
Most runs in bottom of 5th:
Most runs in bottom of 6th:
Most runs in bottom of 7th:
Most runs in bottom of 8th:11, vs. Oregon State (2/18/22)
Most runs in bottom of 9th:4, 7x, last at Air Force (4/15/07)
Most runs in bottom of 10th: 4, at Air Force (4/24/65)
Most runs in bottom of 11th: 2, vs. BYU at San Diego St. (3/31/06)
Most runs in bottom of 12th: 2, vs. BYU at San Diego St. (3/31/06)
Most runs in bottom of 13th:N/A
Most runs in bottom of 14th:N/A
Most runs in bottom of 15th:1, at New Mexico St. (2/9/02)

SERIES

WALK-OFFS

WALK-OFF5	
Won on last at-bat:	
Gene Trujillo (PH) vs. S. Dakota State	(13-2 run rule, 7 innings)
Back-to-back games won in last at-bat:	
vs. South Dakota State (9	-8, 13-2 [run rule, 7 Inn.])
Back-to-back-to-back games won in last	at-bat: 2/23-2/24/24
vs. S. Dako	
Lost on last at-bat:	
at Fres	sno State (8-9, 9 innings)
Scored two runs in last at-bat:	
vs. South Dakota State	(13-2, run rule 7 innings)
Scored three runs in last at-bat:	
vs. Texa	
Scored four runs in last at-bat:	
vs. Air	Force (13-12, 9 innings)
Scored five runs in last at-bat:	
vs. Air	
Scored six runs in last at-bat:	
vs. Air	Force (13-12, 9 innings)
Scored seven runs in last at-bat:	
vs. Air	Force (13-12, 9 innings)
Scored nine runs in last at-bat:	
Allowed two runs in last at-bat:	
Allowed three runs in last at-bat:	
ai	t San Diego State (9-10)
Allowed four runs in last at-bat:	
ai	t San Diego State (9-10)
Allowed five runs in last at-bat:	
ai	
Allowed six runs in last at-bat:	
ai	t San Diego State (9-10)

2023 NEW MEXICO OVERALL STATS

Record: 26-25 Home: 17-11 Away: 6-13 Neutral: 3-1 MW: 13-17

Date Opponent	Score	Player	avg	slug	ob%	~	ab	r	h	2b	3b	hr	rbi	bb	so	sb	cs	_
	7-2	DITZENBERGER, D	.437	.563	.490		135	42	59	9	1	2	27	15	19	6	0	<u>е</u> 2
. 5	3-1	ASHBY, Lenny Juni	.381	.595	.455		210	46	80	18	0	9	51	26	25	0	1	4
	6-14	RUNION, Braydon	.357	.629	.398		213	48	76	23	4	9	56	11	51	1	2	1
#2/20 vs Minnesota w	4-3	HOLLAND, Jake	.333	.633	.371	41	150	29	50	7	1	12	39	8	32	0	0	2
2/24 NORTHERN COLORADO w	30-1	SPENRATH, Reed	.321	.721	.421	50	190	54	61	11	4	19	65	34	70	3	0	2
2/25 NORTHERN COLORADO w	11-3	DAVID, Jeffrey	.306	.472	.349	42	193	38	59	13	5	3	41	11	27	3	2	6
2/25 NORTHERN COLORADO w	18-2	PIGFORD, Deylan	.297	.503	.389	45	145	39	43	9	3	5	13	17	35	8	2	4
3/3 ST. BONAVENTURE w	14-4	WEISSENBORN, C	.291	.385	.360	51	179	36	52	10	2	1	27	19	37	3	0	8
3/4 ST. BONAVENTURE L	8-17	DIXON, Devon	.274	.445	.346	49	164	38	45	10	0	6	27	16	29	2	1	6
	20-3																	
	16-6	HERD, Caleb	.429	.571	.556	9	7	3	3	1	0	0	1	2	1	0	0	0
	. 3-6	OLSON, Justin	.367	.822	.504		90	24	33	2	0	13	31	25	27	0	0	2
	. 7-9	STEPHENS, Sean	.349	.508	.388		63	11	22	5	1	1	8	3	11	4	2	1
	15-0	SMITH, Kyle	.271	.614	.469		70	17	19	3	3	5	13	16	17	2	0	0
	11-4	KINKADE, Konner	.268	.446	.425		56	13	15	4	0	2	12	15	8	0	0	4
	. 8-11	CARRIS, Akili	.143	.143	.250		7	2	1	0	0	0	0	0	2	0	0	1
	. 3-5	FELIX, Dominic	.000	.000	.125		7	1	0	0	0	0	1	1	0	0	0	1
*3/18 at Fresno State		DEWYER, Trent	.000	.000	.000		0	0	0	0	0	0	0	0	0	0	0	0
*3/19 at Fresno State w 3/21 NEW MEXICO STATE L		STANFIELD, Alec	.000	.000	.000		0	0	0	0	0 0	0	0	0	0	0	0	0
*3/24 at Nevada w		STEINKAMP, Arthu STILL, Justin	.000 .000	.000. .000	.000. 000.		0 0	0 0	0 0	0 0	0	0 0	0 0	0 0	0 0	0 0	0 0	0 0
	12-1	JACKSON, Jaren	.000	.000	.000		0	0	0	0	0	0	0	0	0	0	0	0
	11-10	ITURRALDE, Adolfo	.000	.000	.000		0	0	0	0	0	0	0	0	0	0	0	0
	. 3-5	FLORES, Junior	.000	.000	.000		0	0	0	0	0	0	0	0	0	0	0	0
	1-3	MARTINEZ, Jordan	.000	.000	.000		0	0	0	0	0	0	0	0	0	0	0	0
	7-19	RUSSELL, Brett	.000	.000	.000		0	0	0	0	0	0	0	0	0	0	0	0
	16-8	BAKER-LIVINGSTO	.000	.000	.000		0	0	0	0	0	0	0	0	0	0	0	0
	3-8	GALLEGOS, Isaac	.000	.000	.000		0	0	0	0	0	0	0	0	0	0	0	0
	3-14	HUDSON, Terrell	.000	.000	.000		0	0	0	0	0	0	0	0	0	0	0	0
4/11 CSU PUEBLO w	8-7	LIVELY, Tristin	.000	.000	.000	13	0	0	0	0	0	0	0	0	0	0	0	1
4/12 CSU PUEBLO	6-8	MCBROOM, Brian	.000	.000	.000	25	0	0	0	0	0	0	0	0	0	0	0	1
4/18 at New Mexico State w	13-0	EGLOFF, Riley	.000	.000	.000	13	0	0	0	0	0	0	0	0	0	0	0	2
*4/21 at Air Force	6-9	BANNISTER, Wil	.000	.000	.000	16	0	0	0	0	0	0	0	0	0	0	0	1
*4/23 at Air Force w	12-1	Totals	.329	.560	.407	51	1879	441	618	125	24	87	412	219	391	32	10	49
*4/23 at Air Force	8-13	Opponents	.304	.464	.370	51	1770	324	538	112	23	42	300	155	341	32	16	61
	8-11																	
*4/28 FRESNO STATE w	16-10	LOB - Team (414)																
	17-7	(1). IBB - Team (6											1, 0	pp (8). F	Picke	d	
*4/30 FRESNO STATE w		off - PIGFORD, D.	1, DIX	ON, D). 1, S	TEF	PHEN	s, s	. 1, C	DAVI	[D, J	. 1.						
	14-6							_		_								
	13-5	Player	era	<u>w-l</u>			cg s			ip	<u>h</u>	r	er	bb	SO	a		<u>1r</u>
*5/6 at UNLV		GALLEGOS, Isaac	4.35	4-2				0 0		0.1	69	46	34	32	60	.25		4
	3-8	LIVELY, Tristin	4.42	6-4		3 13		0 0		7.1		42	38	23	62	.27		5
*5/12 NEVADA w		EGLOFF, Riley	6.05	7-3	13	3 13	0	0 0) /	4.1	95	55	50	21	67	.31	10 1	.2
	. 8-9		0.00	0.0	-						2	0	0	0	-	20	20	~
*5/13 NEVADA L *5/14 NEVADA w		DEWYER, Trent	0.00	0-0		20		0 0		2.2	3	0	0	0	1	.30		0
	7-3 0-8	STEINKAMP, Arthur	2.81 4.00	0-1	15			0 0		5.2 9.0	27 9	12 5	8 4	4 2	12 9	.27 .28		1
	3-5	ITURRALDE, Adolfo MCBROOM, Brian	4.00 5.53	0-0 4-2	8 25			0 0 3		9.0 0.2		28	4 25	2 11	9 39	.20		1 3
	. 3-4	STILL, Justin	5.91	0-1	17			0 0		1.1	22		25 14	16	20	.26		1
	. 6-8	JACKSON, Jaren	7.46	3-2	17			0 1		4.2		38	37	12	32	.20		2
5/20 at 3an Diego State		HUDSON, Terrell	8.10	1-2	10			0 0		3.1			12	4	10	.32		4
# = Sanderson Ford College Basel	ball Class			0-4	10			0 0		4.0	40	24	23	10	10	.37		1
* = Conference game		BANNISTER, Wil	9.47	1-3	16			0 1		9.0	31	24		8	11	.36		3
Somerchee guine		MARTINEZ, Jordan	12.86	0-0	5			0 0		7.0	10		10	5	1	.35		1
		RUSSELL, Brett	17.47	0-1		5 0		0 0		5.2		12		4	7	.50		3
		STANFIELD, Alec	54.00	0-0		Ĺ		0 0		0.1	3	2	2	2	0	1.00		0
		FLORES, Junior	81.00	0-0	1			0 0		0.1	4	3	3	1	0	.80		1
		Totals	5.95	26-25			. 1						288					12
		Opponents	8.02			L 51							386					37

PB - Team (2), SMITH, K. 2, Opp (2). Pickoffs - Team (2), EGLOFF, R. 2, Opp (3). SBA/ATT - HOLLAND, J. (25-31), SMITH, K. (7-17), GALLEGOS, I. (7-10), LIVELY, T. (5-9), JACKSON, J. (8-8), EGLOFF, R. (6-8), MCBROOM, B. (1-4), ITURRALDE, A (1-3), BAKER-LIVING (2-3), STILL, J. (1-2), STEINKAMP, A (1-1).

2023 NCAA RANKING SUMMARY

	National Co	onference		Conference Value			
Statistic	Rank	Rank	Value National Leader	Value Conference V Leader			
Base on Balls (295 ranked)	214	3	219 Wake Forest	424 Air Force	258		
Batting Average (295 ranked)	3	1	0.329 Alabama St.	0.332 New Mexico	0.329		
Double Plays (294 ranked)	33	2	48 Southern III.	61 San Jose St.	49		
			UNC Greensboro	61			
Double Plays Per Game (295 ranked)	9	1	0.94 Southern III.	1.07 New Mexico	0.94		
Doubles (295 ranked)	43	3	125 Virginia	172 Air Force	140		
Doubles Per Game (295 ranked)	5	1	2.45 Virginia	2.65 New Mexico	2.45		
Earned Run Average (295 ranked)	148	4	5.95 Wake Forest	2.83 San Diego St.	4.87		
Fielding Percentage (295 ranked)	78	2	0.974 Oral Roberts	0.984 Air Force	0.975		
Hit Batters (295 ranked)	282	7	43 Iona	121 Nevada	71		
Hit by Pitch (295 ranked)	286	7	37 Campbell	146 Air Force	72		
Hits (295 ranked)	32	2	618 Virginia	766 Air Force	631		
Hits Allowed Per Nine Innings (295 ranked)	253	5	11.11 Wake Forest	6.59 San Diego St.	8.48		
Home Runs (295 ranked)	53	1	87 Florida	146 New Mexico	87		
Home Runs Per Game (295 ranked)	31	1	1.71 FGCU	2.37 New Mexico	1.71		
On Base Percentage (295 ranked)	31	1	0.407 Campbell	0.439 New Mexico	0.407		
Runs (295 ranked)	57	1	441 LSU	634 New Mexico	441		
Sacrifice Bunts (293 ranked)	291	7	4 Wofford	86 Fresno St.	25		
Sacrifice Flies (295 ranked)	260	7	15 UC Irvine	52 UNLV	34		
Scoring (295 ranked)	10	1	8.6 FGCU	9.6 New Mexico	8.6		
Shutouts (165 ranked)	100	3	2 LSU	12 Fresno St.	4		
				San Diego St.	4		
Slugging Percentage (295 ranked)	4	1	0.560 FGCU	0.592 New Mexico	0.560		
Stolen Bases (295 ranked)	262	3	32 VMI	192 San Diego St.	72		
Stolen Bases Per Game (295 ranked)	250	3	0.63 VMI	3.49 San Diego St.	1.36		
Strikeout-to-Walk Ratio (295 ranked)	59	3	2.20 Wake Forest	4.26 Fresno St.	2.45		
Strikeouts Per Nine Innings (295 ranked)	263	6	7.0 Wake Forest	12.1 San Diego St.	9.7		
Triple Plays (2 ranked)			Lafayette	2			
Triples (295 ranked)	5	1	24 Michigan St.	30 New Mexico	24		
Triples Per Game (295 ranked)	5	1	0.47 Michigan St.	0.55 New Mexico	0.47		
WHIP (295 ranked)	130	3	1.59 Wake Forest	1.05 San Diego St.	1.41		
WL Pct (295 ranked)	149	3	0.510 Wake Forest	0.818 San Jose St.	0.534		
Walks Allowed Per Nine Innings (295 ranked)	10	1	3.20 Wofford	2.38 New Mexico	3.20		

2023 MOUNTAIN WEST BY RPI

Team	Conference	Adj. RPI	Adj. RPI Value	Prev Adj. RPI	RPI	Orig RPI Value	WL	Adj. Non- Conf RPI	Non- Conf Record	Conf. Record	Road WL	Q1	Q2	Q3	Q4	vs TOP 100	vs below 150	NC SOS	SOS
San Jose St.	Mountain West	105	0.51683	105	105	0.51683	31-27	123	10-15	21-12	14-16	1-3	0-3	1-3	29-18	2-9	21-8	28	116
Air Force	Mountain West	140	0.49908	140	140	0.49908	28-31	162	9-16	19-15	9-20	0-1	0-3	4-6	24-21	4-10	13-12	101	139
San Diego St.	Mountain West	148	0.49538	149	148	0.49538	24-29	200	6-16	18-13	8-16	1-3	0-1	2-11	21-14	3-15	15-7	23	88
Fresno St.	Mountain West	177	0.48199	178	177	0.48199	30-27	192	13-12	17-15	7-13	0-0	0-1	3-4	27-22	3-5	22-11	184	205
UNLV	Mountain West	209	0.47164	211	209	0.47164	21-30	129	9-12	12-18	7-18	0-2	1-2	1-4	19-22	2-8	10-11	92	175
Nevada	Mountain West	220	0.46668	221	220	0.46668	20-33	140	10-13	10-20	9-18	0-0	1-1	2-5	17-27	3-6	9-16	68	138
New Mexico	Mountain West	243	0.45326	244	241	0.45506	25-24	225	12-7	13-17	6-13	0-0	2-2	1-2	22-20	3-4	18-9	299	290

2023 NEW MEXICO CONFERENCE STATS

Record: 13-17 Home: 8-8 Away: 5-9 MW: 13-17

Date Opponent	Score	Player	avg	slug	ob%	a	ab	r	h	2b	3b	hr	rbi	bb	so	sb	cs	е
*3/10 AIR FORCE	∟ 7-9	DITZENBERGER, D	.405	.544	.440		79	16	32	6	1	1	12	5	11	2	0	2
*3/11 AIR FORCE	w 15-0	ASHBY, Lenny Juni	.373	.579	.449	30	126	25	47	11	0	5	27	14	17	0	0	3
*3/12 AIR FORCE	w 11-4	SPENRATH, Reed	.353	.793	.433	29	116	32	41	6	3	13	37	17	44	1	0	2
*3/17 at Fresno State	∟ 3-5	RUNION, Braydon	.316	.579	.361	30	133	24	42	14	3	5	31	7	31	0	2	1
*3/18 at Fresno State	∟ 8-9	HOLLAND, Jake	.309	.521	.343	25	94	15	29	5	0	5	17	4	17	0	0	2
*3/19 at Fresno State	w 7-2	WEISSENBORN, C	.286	.384	.352	30	112	18	32	6	1	1	18	12	24	3	0	7
*3/24 at Nevada	w 9-5	DIXON, Devon	.274	.415	.325	29	106	22	29	6	0	3	13	7	19	1	0	3
*3/25 at Nevada	w 12-1	DAVID, Jeffrey	.272	.379	.324	22	103	17	28	7	2	0	16	6	13	0	1	4
*3/31 SAN DIEGO STATE	∟ 3-5	PIGFORD, Deylan	.243	.446	.341	25	74	16	18	4	1	3	4	8	20	3	2	4
*4/1 SAN DIEGO STATE	∟ 1-3																	
*4/2 SAN DIEGO STATE	∟ 7-19	HERD, Caleb	.500	.500	.500	3	2	1	1	0	0	0	0	0	1	0	0	0
*4/6 SAN JOSE STATE	w 16-8	STEPHENS, Sean	.394	.606	.459	20	33	8	13	4	0	1	5	3	6	4	2	1
*4/7 SAN JOSE STATE	∟ 3-8	OLSON, Justin	.310	.793	.481	22	58	18	18	1	0	9	22	19	16	0	0	1
*4/8 SAN JOSE STATE	∟ 3-14	SMITH, Kyle	.297	.703	.490	15	37	14	11	2	2	3	8	8	8	1	0	0
*4/21 at Air Force	∟ 6-9	KINKADE, Konner	.231	.436	.362	19	39	7	9	2	0	2	9	8	6	0	0	3
*4/23 at Air Force	w 12-1	CARRIS, Akili	.000	.000	.000	1	1	0	0	0	0	0	0	0	0	0	0	1
*4/23 at Air Force	∟ 8-13	MARTINEZ, Jordan	.000	.000	.000	1	0	0	0	0	0	0	0	0	0	0	0	0
*4/28 FRESNO STATE	w 16-10	RUSSELL, Brett	.000	.000	.000	1	0	0	0	0	0	0	0	0	0	0	0	0
*4/29 FRESNO STATE	w 17-7	FELIX, Dominic	.000	.000	.000	1	0	0	0	0	0	0	0	0	0	0	0	1
*4/30 FRESNO STATE	w 6-5	BAKER-LIVINGSTO	.000	.000	.000	1	0	0	0	0	0	0	0	0	0	0	0	0
*5/5 at UNLV	w 13-5	ITURRALDE, Adolfo	.000	.000	.000	3	0	0	0	0	0	0	0	0	0	0	0	0
*5/6 at UNLV	∟ 5-7	STEINKAMP, Arthu	.000	.000	.000	10	0	0	0	0	0	0	0	0	0	0	0	0
*5/7 at UNLV	∟ 3-8	JACKSON, Jaren	.000	.000	.000	5	0	0	0	0	0	0	0	0	0	0	0	0
*5/12 NEVADA	w 9-5	HUDSON, Terrell	.000	.000	.000	5	0	0	0	0	0	0	0	0	0	0	0	0
*5/12 NEVADA	∟ 8-9	GALLEGOS, Isaac	.000	.000	.000	9	0	0	0	0	0	0	0	0	0	0	0	0
*5/13 NEVADA	∟ 6-8	LIVELY, Tristin	.000	.000	.000	10	0	0	0	0	0	0	0	0	0	0	0	0
*5/14 NEVADA	w 7-3	STILL, Justin	.000	.000	.000	11	0	0	0	0	0	0	0	0	0	0	0	0
*5/18 at San Diego State	∟ 3-5	BANNISTER, Wil	.000	.000	.000	8	0	0	0	0	0	0	0	0	0	0	0	1
*5/19 at San Diego State	∟ 3-4	EGLOFF, Riley	.000	.000	.000	10	0	0	0	0	0	0	0	0	0	0	0	2
*5/20 at San Diego State	∟ 6-8	MCBROOM, Brian	.000	.000	.000	14	0	0	0	0	0	0	0	0	0	0	0	0
		Totals	.314	.542	.390	30	1113	233	350	74	13	51	219	118	233	15	7	38
# = Sanderson Ford College E	Baseball Clas	Siopponents	.296	.450	.372	30	1057	199	313	59	16	24	181	105	207	19	8	31

* = Conference game

LOB - Team (245), Opp (234). DPs turned - Team (31), Opp (15). CI - Team (0), Opp (1). IBB - Team (5), OLSON, J. 2, SPENRATH, R. 2, PIGFORD, D. 1, Opp (7). Picked off - PIGFORD, D. 1, STEPHENS, S. 1, DAVID, J. 1.

Player	era	w-l	app	gs	cg	sh	sv	ip	h	r	er	bb	so	avg	hr
LIVELY, Tristin	4.41	4-3	10	10	1	0	0	63.1	66	35	31	21	49	.269	4
GALLEGOS, Isaac	5.04	2-2	9	9	0	0	0	55.1	62	43	31	28	47	.279	2
EGLOFF, Riley	7.06	4-3	10	10	0	0	0	57.1	82	50	45	19	47	.337	10
MARTINEZ, Jordan	0.00	0-0	1	0	0	0	0	1.1	0	0	0	1	0	.000	0
STEINKAMP, Arthur	2.55	0-1	10	0	0	0	0	17.2	17	9	5	1	9	.243	1
ITURRALDE, Adolfo	4.50	0-0	3	0	0	0	0	2.0	2	1	1	1	1	.286	1
JACKSON, Jaren	4.72	1-1	5	1	0	0	1	13.1	12	7	7	6	9	.240	0
MCBROOM, Brian	6.35	2-2	14	0	0	0	1	22.2	26	17	16	8	20	.286	2
STILL, Justin	9.82	0-1	11	0	0	0	0	11.0	17	12	12	9	13	.347	1
HUDSON, Terrell	10.12	0-2	5	0	0	0	0	5.1	7	6	6	3	4	.304	1
BANNISTER, Wil	13.50	0-2	8	0	0	0	0	8.2	16	14	13	6	5	.400	1
BAKER-LIVINGSTON	13.50	0-0	1	0	0	0	0	1.1	3	2	2	2	0	.429	0
RUSSELL, Brett	18.00	0-0	1	0	0	0	0	1.0	3	3	2	0	3	.429	1
Totals	5.84	13-17	30	30	1	1	2	260.1	313	199	169	105	207	.296	24
Opponents	7.23	17-13	30	30	0	0	9	261.1	350	233	210	118	233	.314	51

PB - Team (1), SMITH, K. 1, Opp (1). Pickoffs - Team (2), EGLOFF, R. 2, Opp (2). SBA/ATT - HOLLAND, J. (16-21), GALLEGOS, I. (6-9), SMITH, K. (3-6), LIVELY, T. (3-5), EGLOFF, R. (3-5), JACKSON, J. (4-4), ITURRALDE, A (1-1), MCBROOM, B. (1-1), BAKER-LIVING (0-1), STEINKAMP, A (1-1).

Score by innings	1	2	3	4	5	6	7	8	9	EX	Total
New Mexico	24	37	37	28	18	27	14	31	16	1	233
Opponents	29	15	13	24	14	27	40	22	13	2	199

TV / PHOTO ROSTER

Inne

4 TYE WOOD

NY.

INDAG

II SEAN STEPHENS

NY

INDAC

19 JUSTIN STILL

INDAC

27 DAVID LOPEZ

38 BLAKE LEHMBECK

NM

Ð

ମ୍ହ

78

















25

























































NY.

INDAC

22 BEN BAKER-LIVINGSTON

I ARAS

30 REED SPENRATH

NY

ภา

51

40



INF | 6-



















TOD BROWN Head coach

Tod Brown was named the 12th Lobo Baseball Head Coach on June 17, 2021. He enters the 2024 season in his third year at the helm. In Brown's second season, the Lobos posted their best winning percentage in a full season since 2017 (.510), finishing fifth in the Mountain West standings (26-25, 13-17 MW) and leading the league in a variety of categories including team batting average (.328), runs (441), RBI (411), triples (24), home runs (87), slugging % (.559) and

on-base % (.406). UNM also improved from a 9.06 ERA as a team in Brown's first season to a 5.95 ERA — the program's lowest in a single season since 2016 — while averaging only 3.20 walks per nine innings, its fewest since 2014. Following the completion of that season, RHP Isaac Gallegos became the first UNM player coached by Brown to be selected in the MLB Draft, going in the 16th Round to the Atlanta Braves. The 2023 Lobos ranked in the Top 10 in the country in a variety of team statistical categories:

- No. 3 in Batting Average (.329)
- No. 9 in Double Plays per Game (0.94)
- No. 5 in Doubles Per Game (2.45)
- No. 10 in Runs per Game (8.60)
- No. 4 in Slugging Percentage (.560)
- No. 5 in Triples (24) and Triples per Game (0.47)
- No. 10 in Walks Allowed per Nine Innings (3.20)

Following the 2023 season, the Lobos also got three All-MW selections — first baseman Reed Spenrath was a first-team selection, while third baseman Dylan Ditzenberger and left fielder Lenny Junior Ashby were second-team selections. Ditzenberger went on to be named a CSC Academic All-American for his efforts on the field and in the classroom. Both UNM teams that Brown has coached (2022, 2023) have earned the ABCA Team Academic Excellence Award for their academic accomplishments.

In the 2022 season — Brown's first season in Albuquerque — UNM went 21-33 and finished sixth in the MW standings, with Lenny Junior Ashby and Jeffrey David named to the All-MW Second Team.

PRIOR TO UNM

Brown came to New Mexico after a successful 14 years and 341 wins with North Dakota State, where he currently sits as the second-winningest coach in program history and is the all-time leader in wins per season (24.4). In 2021, Brown led the Bison to the 2021 NCAA Tournament, winning its first Division I postseason game 6-1 over Mountain West opponent Nevada. In the same season, NDSU broke a school record with 20 Summit League victories, besting the previous record of 19 set by his 2017 team, and posted an overall record of 42-19. The Bison also led the nation with 25 road wins and set new school records in strikeouts (474) and putouts (1,567) in a single season.

Brown is no stranger to winning -- he owns the two highest single season win totals in NDSU history (42 wins in 2021, 40 wins in 2012), and the only two 40+ win seasons by the program. Brown also owns three of the top-five single-season win totals in NDSU history. Under Brown's leadership, NDSU has played in five Summit League champion-ship games, winning it outright in 2021 and 2014, and qualified for the league's baseball championship eight out of the last 11 years.

Brown took the helm of NDSU in 2008 and turned around a program that had faced three consecutive losing seasons, posting just 38 wins from 2005-07. In 2012, NDSU won a then-school-record 40 games, including an 8-2 win over a No. 5-ranked Arizona team that went on to win the 2012 College World Series. North Dakota State had a school-record .973 fielding percentage and posted a team ERA of 3.38, which was the program's lowest ERA in 37 years.

In 2016, the Bison posted a 29-25 overall record and set a new record for home wins at Newman Outdoor Field with 17 victories. In addition, North Dakota State set a new single season record in saves (17). NDSU defeated No. 19-ranked Minnesota on April 26 in Fargo, marking the second-ever win over an NCAA Division I top-25 opponent. In the Summit League, Brown has coached two Summit League Players of the Year, one Summit League Newcomer of the Year, 46 All-Summit League selections, 22 Summit

THE BROWN FILE

Education

University of Ari	zona	1989-94
Coaching Exper	ience	
2000 2021	Llaad Caaab	Narth Daliata Ctata

2008-2021	Head Coach	North Dakota State
2022-Present	Head Coach	University of New Mexico

Career Coaching Record (Year-By-Year) School Year Record Win Pct. 15-30 NDSU 2008 .333 NDSU 2009 16-28 .372 NDSU 2010 22-30 .423

NDSU	2011	22-32	.407
NDSU	2012	40-20	.667
NDSU	2013	26-27	.491
NDSU	2014	25-26	.490
NDSU	2015	21-30	.412
NDSU	2016	29-25	.537
NDSU	2017	31-25	.554
NDSU	2018	26-24	.520
NDSU	2019	19-24	.442
NDSU	2020*	8-9	.471
NDSU	2021	42-19	.689
NDSU	14 yrs	341-350	.493
UNM	2022	21-33	.390
UNM	2023	26-25	.541
UNM	2024	13-8	
UNM	2 yrs	47-57	.465
Career	16 yrs	388-407	.490

*Incomplete season

due to COVID-19 League Players of the Week, and 30 Summit League Pitchers of the Week. Under his leadership, Brown has also led players to two Collegiate Baseball Freshmen All-America selections and two College Baseball National Players of the Week.

Not only does Brown produce talent on the field, but also in the classroom. During his tenure at NDSU, Brown has had three NCAA Postgraduate Scholarship Winners, one Senior CLASS Award All-America, one CoSIDA Academic All-America Athlete of the Year, nine CoSIDA Academic All-America selections, 11 CoSIDA Academic All-District selections, one Summit League Scholar-Athlete of the Year, 16 Summit League Academic All-League selections, and was twice honored by NCAA with Public Recognition for perfect APR scores (2012-13 and 2015-16).

The Tucson, Ariz. native, was a left-handed pitcher for the Arizona Wildcats from 1989-94, leading the team in 1992 to a Pac-10 Championship. In 1993 he won six games and saved eight, setting a record with 35 appearances as Arizona fell one game short of Omaha. Brown then made a career out of coaching college ball in the northern tier of the country. He came to NDSU after eight seasons in Ohio as the pitching coach and recruiting coordinator for Bowling Green State University.

During this time, he recruited or helped develop eight players who have reached the major leagues, including former UNM pitching standout Jamie Vermilyea, who played for the Lobos from 2001-03. This list also includes Jay Flaa, who made his MLB debut this year, J.J. Hardy and pitcher Tim Wood from Sabino High School, in Tucson, Ariz., outfielder Shelley Duncan and pitchers Josh Pearce and Ben Diggins at the University of Arizona, and pitcher Burke Badenhop and outfielder Nolan Reimold from Bowling Green. After two years as the pitching coach at Sabino High School in Tucson, Ariz., Brown began his collegiate coaching career in 1999 as a volunteer assistant for Arizona. He worked with pitchers and catchers and was the first-base coach for the Wildcats, who qualified for an NCAA regional.

Brown was also a head coach for the San Francisco Seals of the California Coastal Collegiate League in the summer of 1999, compiling a 43-29 record and making a fourth-place finish in the National Baseball Congress World Series.

Tod and his wife Janet have a 23-year old son, Brooks, and a 20-year old daughter, Blake.



MICHAEL LOPEZ ASSISTANT COACH: PITCHING

Michael Lopez, who previously served as head coach at Howard Community College in Big Spring, Texas, joined the Lobos in the 2021-22 season as a pitching coach. Lopez joined the Lobo squad after spending two seasons at the helm of the Howard program, bolstering a 48-19 overall record.

In the second season with Lopez coordinating UNM's pitching, the team's ERA improved from

9.06 to 5.95 — UNM's lowest since 2016. UNM pitchers under Lopez also posted their lowest WHIP (1.59) since 2015 and fewest walks per nine innings (3.20) since 2014 in the process, with RHP Isaac Gallegos selected in the 2023 MLB Draft following the season's completion.

Under Lopez, two Howard Hawks were named to the 2021 All-Region V Baseball Team, including pitcher Kris Anglin, who led the league in strikeouts (103). Howard's Ethan Coombes was second in the league in strikeouts, retiring 82 throughout the season. Prior to becoming the head coach of the Hawks, Lopez spent three years as an assistant coach under previous head coach, Rob Martinez.

During his time at Howard College, Lopez worked primarily with the pitchers and served as the recruiting coordinator. He has had over 40 players sign with Division I

schools during his tenure, three players sign contracts with professional teams, and three players selected as NJCAA All-Americans.

Lopez originally came to Howard College after a one-year stint with a brand-new NAIA program, Marymount California University (MCU). During his one year at MCU, Lopez was named the associate head coach and helped with day-to-day recruiting. In the first year of the program, Lopez helped the Mariners win the CAL PAC Conference Championship and reach the 2016 West Grouping Championship. Lopez had three players selected to the 2016 All-California Pacific Conference Team while also coaching the CAL PAC conference player of the year and the CAL PAC Freshman of the year.

Prior to coaching at Marymount California University, Lopez was the volunteer assistant coach for two seasons at the University of Arizona under head coach Andy Lopez. Lopez assisted with the pitchers during practices and helped run the bullpen during games. Off the field, his job consisted of preparing scouting reports on opposing teams, directing the Andy Lopez Baseball Camp, and assisting with recruiting. Lopez's collegiate career in baseball includes four years (2009-2012) at the University of Arizona. Lopez was named captain of the 2012 team, which won the NCAA National Championship in Omaha, Nebraska.

Lopez graduated from The University of Arizona in 2013 with a bachelor's degree in family studies.



MATT RISDOM assistant coach / recruiting coordinator

Matt Risdon joined the Lobo Family in 2022 as a volunteer assistant coach, and he currently serves recruiting coordinator and assistant coach. Risdon was previously at Lenoir-Rhyne University for three seasons. Risdon was a Division I catcher at Western Illinois for two seasons and served on the coaching staff for the Fighting Leathernecks from August 2015-July 2019. Last season, Risdon-coached hitters posted

UNM's highest team batting average since 2013 (.328) — good for best in the conference and No. 3 in NCAA D-I — while leading the MWC in OPS, hits, runs, triples, RBI and home runs. The Lobos' .974 fielding percentage in 2022 was the second-best in program history and best in the MWC, and their 48 double plays turned was the most in the conference.

In 2022, Risdon helped Lenoir-Rhyne University to the best season in program history with a 46-13 overall record and a record 25 wins at home. The Bears would post a 19-game winning streak, the longest in program history, and were ranked as high as

No. 11 in the nation. The Bears would capture just the third SAC Tournament title in program history and advanced to just the second NCAA Tournament appearance in team history. Risdon was the catching coach and assisted with hitting and recruiting. In 2022 the Bears broke multiple offensive records such as: home runs, runs, RBIs, walks, HBPs, hits, as well as many other team records. The Bears season was capped off with their senior catcher, Nick Clarno, signing with the Atlanta Braves. Risdon began his coaching career as the Director of Baseball Operations with WIU in August 2015 and served in that role for one season before being named the program's graduate assistant. After finishing his Master in Sports Management in May 2017, Risdon earned the title of assistant coach and recruiting coordinator prior to the 2018 campaign. Risdon was primarily responsible for catchers and assisted with hitting and infielders while also serving as the third base coach. Risdon helped with defensive positioning and discussed hitting approach with players during game review. Risdon also helped with administrative duties such as: travel, team meals, fundraising, scouting, and monitoring student-athlete academic eligibility. Risdon played in 40 career games for Western Illinois. He earned his bachelor's degree in exercise science in 2015.



JUSTIN MITCHELL assistant coach: hitting

Justin Mitchell joined the Lobo Family in August of 2023 and he serves as assistant coach. He will handle UNM's catchers as well as hitting for head coach Tod Brown. Mitchell spent the 2023 season as a graduate assistant coach at K-State under Pete Hughes. The 2023 Wildcats went 35-24 and advanced to the semifinals of the Big 12 Championship. His G.A. stint came after he played one season at K-State, hitting .308 with five homers and 22 RBIs over 52 games, playing catcher as a grad transfer. Mitchell played four seasons at Oklahoma, where he graduated. Over his time he played in 116 games, hitting .261 with two homers and 38 RBIs. He recorded 991 career putouts as a catcher. He graduated from Oklahoma in 2022.



Jordan Martinez

RHP • 5-11 • SO. Albuquerque, N.M. • Sandia HS



2023 (FRESHMAN): In debut collegiate season pitched in five games out of the bullpen...made collegiate debut on Feb. 19 vs. Oregon State...notched first collegiate strikeout on April 12 vs. CSU Pueblo...threw a season-high three innings on March 4 vs. St. Bonaventure...had first shutout appearance with 1 1/3 scoreless frames on April 23 at Air Force.

SANDIA HS (CLASS OF 2022): Two-time first team all-state selection...two-time first team all-district selection...four-year letterwinner on the diamond...earned the all-academic award.

CAREER SUMMARY

Year	era	W-	app	gs	cg	sho	SV	ip	h	ſ	er	bb	SO	2b	3b	hr	bf	bavg	wp	hbp	bk	sfa	sha
2023	12.86	0-0	5	0	0	0/0	0	7.0	10	10	10	5	1	2	1	1	35	.357	1	1	0	1	0
TOTAL	12.86	0-0	5	0	0	0/0	0	7.0	10	10	10	5	1	2	1	1	35	.357	1	1	0	1	0



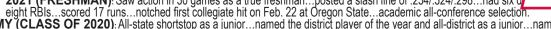
CHASE WEISSENBORN

SS • 5-11 • SR. Albuquerque, N.M. • ABQ Academy

2023 (JUNIOR): In third season with the Lobos was 1 of 3 players to start all 51 games...batted .291 while reaching base at ...360 and slugging .385...totaled 10 doubles, two triples, and one home run...drove in 27 runs and scored 36 times...stole three bases in three attempts...tied for the team lead with three sacrifice flies...led the team with 155 assists defensively...posted a fielding percentage of ...963 across 218 chances...had a season-high four hits on three occasions...had a season-high three RBIs on four occasions...racked up a season-high eight total bases with first collegiate home run and two doubles on May 5 at UNLV... had a season-high eight assists on March 10 vs. Air Force...had a season-high five putouts on April 23 at Air Force...helped the Lobos turn 28 double plays.

Cools turn 28 double plays.
 Cools turn 28 double plays.
 Cools turn 28 double plays.
 Cools turn 28 double plays.
 Cools turn 28 double plays.
 Cools turn 28 double plays.
 Cools turn 28 double plays.
 Cools turn 28 double plays.
 Cools turn 28 double plays.
 Cools turn 28 double plays.
 Cools turn 28 double plays.
 Cools turn 28 double plays.
 Cools turn 28 double plays.
 Cools turn 28 double plays.
 Cools turn 28 double plays.
 Cools turn 28 double plays.
 Cools turn 28 double plays.
 Cools turn 28 double plays.
 Cools turn 28 double plays.
 Cools turn 28 double plays.
 Cools turn 28 double plays.
 Cools turn 28 double plays.
 Cools turn 28 double plays.
 Cools turn 28 double plays.
 Cools turn 28 double plays.
 Cools turn 28 double plays.
 Cools turn 28 double plays.
 Cools turn 28 double plays.
 Cools turn 28 double plays.
 Cools turn 28 double plays.
 Cools turn 28 double plays.
 Cools turn 28 double plays.
 Cools turn 28 double plays.
 Cools turn 28 double plays.
 Cools turn 28 double plays.
 Cools turn 28 double plays.
 Cools turn 28 double plays.
 Cools turn 28 double plays.
 Cools turn 28 double plays.
 Cools turn 28 double plays.
 Cools turn 28 double plays.
 Cools turn 28 double plays.
 Cools turn 28 double plays.
 Cools turn 28 double plays.
 Cools turn 28 double plays.
 Cools turn 28 double plays.
 Cools turn 28 double plays.
 Cools turn 28 double plays.
 Cools turn 28 double plays.
 Cools turn 28 double pla





all-district.

2024 GAME-BY-GAME

		_		_							~ ~									_	
Date Feb 16	Opponent vs Oregon State	Pos *SS	AB	R	H 1	RBI 2	2B 1	3B	HR O	BB	SB	CS	HBP 3	SAC	SF (GDP	К 2	PO 1	A A	L 1	Avg .200
			2	Ň		2		v v	Ň	Ň	Ň	Ň	Ň	Ň	Ň	Ň	2		2		.200
Feb 17	vs CSŬ Bakersfield	*ss	3	0	0	0	0	0	0	0	0	0	0	0	0	0	2	4	1	0	.125
Feb 18	vs Minnesota	*ss	3	0	0	0	0	0	0	0	0	0	0	0	0	0	1	3	2	0	.091
Feb 19	vs CSU Bakersfield	*ss	1	0	1	0	1	0	0	0	0	0	0	0	0	0	0	0	0	0	.167
Mar 09	UNLV-1	*ss	4	0	1	0	0	0	0	0	0	0	0	0	0	0	0	0	5	0	.188
Mar 10	UNLV	*ss	3	0	0	0	0	0	0	0	0	0	0	0	0	0	0	0	5	0	.158
Mar 12	at Arizona State	*ss	4	0	1	0	1	0	0	0	0	0	0	0	0	0	2	2	3	0	.174
Mar 15	at Nevada	*ss	3	0	2	0	0	0	0	0	0	0	0	0	0	0	0	2	2	1	.231
Mar 16	at Nevada	*ss	4	0	3	1	0	0	0	0	0	0	0	0	0	0	1	1	0	0	.300
Mar 17	at Nevada	*ss	3	0	0	0	0	0	0	1	0	0	0	0	0	0	1	1	4	0	.273
<u>Mar 19</u>	NEW MEXICO STATE	*ss	4	2	3	3	0	0	0	0	0	0	0	0	0	0	0	0	1	0	.324
Totals		11gs	37	2	12	7	3	0	0	1	0	0	0	Ō	0	0	9	14	26	2	.324

On base pct. .342 • Slugging pct. .405

	CAREER SUMMARY																				
Year	avg gp-gs	ab	r	h 2b	3b	hr	rbi	tb	slg%	bb	hbp	SO	gdp	ob%	sf	sh	sb-att	ро	а	е	fld%
2021	.234 30-28	94	17 2	22 6	0	0	8	28	.298	11	2	16	3	.324	1	0	3-6	52	65	4	.967
2022	.277 43-38	137	27 🗧	38 7	2	0	18	49	.358	14	5	42	0	.358	3	1	1-1	52	128	12	.938
2023	.291 51-51	179	36	52 10	2	1	27	69	.385	19	2	37	3	.360	3	0	3-3	55	155	8	.963
TOTAL	.273 124-117	410	80 1 ⁻	12 23	4	1	53	146	.356	44	9	95	6	.351	7	1	7-10	159	348	24	.955



DEVON DIXON

INF • 6-1 • SR. Phoenix, Ariz. • Mountain Pointe



2023 (JUNIOR): Started 45 games and played in 49 primarily at second base during debut season with the Lobos...posted a fielding percentage of .971 with 69 putouts and 129 assists...helped the team turn 29 double plays...slashed .274/.346/.445 in 164 at-bats...finished with 10 doubles, six home runs, and 27 RBIs...scored 38 runs...stole a pair of bases...had 13 multi-hit games and seven multi-RBI games...had a season-high three hits on three different occasions...scored a season-high four runs on Feb. 24 vs. Northern Colorado...had a season-high four RBIs on March 18 at Fresno State...racked up a season-high eight total bases on Feb. 24 vs. Northern Colorado...had a season-high three walks on March 4 vs. St. Bonaventure...hit first home run in a Lobo uniform on Feb. 24 vs. Northern Colorado...had a season-high seven assists on May 12 vs. Nevada.
2022 (SOPHOMORE, C. ARIZONA COLLEGE): Saw action in 48 games, posting a .248 batting average...scored 21 runs and drove in 21...stole four bases...had a season-high four hits and four RBIs on March 17 against Frasier Valley.
2021 (FRESHMAN, C. ARIZONA COLLEGE): Played in 55 games in debut collegiate season...hit five home runs and drove in 42...posted a slash line of .333/.420/.482...hit 10 doubles...scored 43 runs...stole six bases.

2024 GAME-BY-GAME

Date Feb 16 Feb 17 Feb 19 Feb 22 Feb 23 Feb 24 Feb 24 Mar 01 Mar 02 Mar 02 Mar 03 Mar 05 Mar 09 Mar 10 Mar 12	Opponent vs Oregon State vs CSU Bakersfield vs CSU Bakersfield SOUTH DAKOTA STA SOUTH DAKOTA STA SOUTH DAKOTA STA SOUTH DAKOTA STA HOFSTRA HOFSTRA-1 HOFSTRA-1 HOFSTRA-2 HOFSTRA TEXAS TECH UNLV-1 UNLV-2 UNLV at Arizona State	Pos *2b *2b *ss *ss *ss *ss *ss *ss *ss *ss *ss *s	AB 43345434424445223	R0012011210010311	H0011111201030311	RBI 0 0 1 1 0 0 0 0 0 0 0 0 0 0 1 1 1 4	2B 0 0 1 0 0 0 1 0 0 0 0 0 0 0 0 0	3B 000000000000000000000000000000000000	HR 000000000000000000000000000000000000	BB 0 0 0 0 0 0 0 0 0 0 0 0 0 0 0 0 0 0	SB 000000000000000000000000000000000000		HBP 0 0 0 0 0 0 0 0 0 0 0 0 0 0 0 0 0 0 0	SAC 0 1 0 0 0 0 0 0 0 0 0 0 0 0 0 0 0 0 0	SF 000000000000000000000000000000000000	GDP 0 0 0 0 0 0 0 0 0 0 0 0 0 0 0 0 0 0	K1222011000212101	PO 3100120331223100	A 3 3 4 2 0 4 1 2 2 3 4 6 2 4 2 7	E 0 0 0 0 0 0 0 0 0 0 0 0 0 0 0 0 1 0 0 0 0 1	Avg .000 .100 .143 .158 .174 .192 .233 .206 .222 .200 .250 .229 .264 .273 .276
Mar 09	UNEV-2	*ss	4	0	0	1	0	0	0	1	0	0	0	0	0	0	2	3	4	0	.264
		^2b *2b *2b/ss	23	1 1 0	1 1 1	1 4 0	0	0	0 1 0	1 1 1	0	0	0	0	0	0	0 1 0	0	2 7 3	0 1 0	
Mar 16 Mar 17 Mar 19	at Nevada at Nevada NEW MEXICO STATE	*3b *3b/2b *2b	3	0	0	1	0	Ŭ 0	0	1	Ŭ 0	0 0	Ŭ O	Ŭ O	Ŭ O	Ŭ 0	Ŭ 0	1	1	Ŭ O	.266 .265 .278
Totals		20gs	72	16	20	14	4	0	2	12	0	0	1	1	0	2	16	28	58	2	.278

On base pct. .388 • Slugging pct. .417

							C/	ARE	ER S	UM	MAR	Y											
Year	avg	gp-gs	ab	r	h	2b	3b	hr	rbi	tb	slg%	bb	hbp	SO	gdp	ob%	sf	sh	sb-att	ро	а	е	fld%
2021*	.333	55-55	168	43	56	10	0	5	42	81	.482	21	7	43	4	.420	4	4	6-11	75	119	18	.915
2022*	.248	48-48	125	21	31	13	0	1	21	47	.376	12	1	35	4	.310	4	1	4-5	229	44	4	.986
2023	.274	49-45	164	38	45	10	0	6	27	73	.445	16	2	29	5	.346	0	0	2-3	69	129	6	.971
TOTAL	.274	49-45	164	38	45	10	0	6	27	73	.445	16	2	29	5	.346	0	0	2-3	69	129	6	.971
All*	.289	152-148	457	102	132	33	0	12	90	201	.440	49	10	107	13	.365	8	5	12-19	373	292	28	.960







2023 (SOPHOMORE, IOWA WESTERN): Saw action in 44 games, posting a .413 batting average...scored 59 runs and drove in 29...stole a league-leading 23 bases for the second year in a row ... Named First Team All-Region for second consecutive

season. 2022 (FRESHMAN, IOWA WESTERN): Played in 44 games for lowa Western, batting .375 on the season with six dou-bles, four triples and a homer ... stole 23 bases ... drove in 21 runs with a .375/.500/.508 slash line ... Named First Team All-Region following the season's conclusion. COACH BROWN ON WOOD: "He's had a nice spring so far – he's a guy that we expect to see a lot of playing action early."

					20	24 0		C-DI	-GA												
Date Feb 16 Feb 18 Feb 19 Feb 22 Feb 23	Opponent vs Oregon State vs Minnesota vs CSU Bakersfield SOUTH DAKOTA STA SOUTH DAKOTA STA	Pos *of *of *of/of *of pr *of	AB 33 23 0	R 1 1 1	H 1 1 1 0	RBI 0 0 0 0	2B 0 0 0 0 0	3B 0 0 0 0 0	HR 0 0 0 0	BB 0 1 2 1 0	SB 0 0 0 1	CS 0 0 0 0	HBP 3 1 0 0 0	SAC 0 0 0 0	SF 0 0 0 0	GDP 0 0 0 0	K 1 0 1 0	PO 0 1 2 0			Avg .333 .333 .375 .364 .364
Feb 24 Feb 24 Mar 02 Mar 02 Mar 03 Mar 05	SOUTH DAKOTA STA SOUTH DAKOTA STA HOFSTRA-1 HOFSTRA-2 HOFSTRA TEXAS TECH	*of pr/of *of *of *of	4 1 3 2 4	0 2 1 1 2	1 1 1 2 1	1 0 1 4 0	1 0 0 0 0		0 0 1 1 0	1 2 0 1 1	0 1 0 0 2	0 0 1 0 0	0 1 0 1 0		000000000000000000000000000000000000000		20 1 10 20	0 6 1 0 4 3	0 0 0 1 0	0 0 0 1	.333 .375 .353 .350 .409 .385
Mar 09 Mar 09 Mar 10 Mar 12 Mar 15 Mar 16 Mar 17	UNLV-1 UNLV-2 UNLV at Arizona State at Nevada at Nevada at Nevada	*of *of *of *of *of *of *dh	3431343	4 1 2 0 1	2 3 1 0 2 1	2 0 0 0 0	1 1 0 0 0			1 3 1 2 0 1 0	0002200	0 0 0 0 0	1 0 1 1 0				0 1 0 1 0 0	2 3 0 0 0 1 0		0 0 1 0 0	.414 .455 .444 .432 .450 .432 .426
<u>Mar 19</u> Totals	NEW MEXICO STATE	*of 17gs	<u>3</u> 50	0 23	0 20	0 12	0 4	0 0	0 2	1 19	<u>0</u> 9	0	<u>)</u> 9	0 0	0 0	0 0	1	3 26	0	0 3	.400

2024 GAME-BY-GAME

On base pct. .615 • Slugging pct. .600



COOPER BRASS

TYE WOOD

INF • 5-10 • FR. Chandler, Ariz. • Hamilton



HAMILTON HS (CLASS OF 2023): Two-time 6A State Champion ... 1st Team All-Arizona, 1st Team All State 6A, 1st Team All Region, 1st Team All District ... Hit .415 his senior year with a .516 OBP and 1.050 OPS, only striking out five times all season.



BRIAN MCBROOM

RHP • 6-0 • JR. Oakley, Calif. • Freedom HS



2023 (JUNIOR): In second season with the Lobos led the team with 25 appearances all out of the bullpen...led the team and ranked seventh in the conference with three saves...struck out 39 hitters in 40 2/3 innings pitched...held an ERA of 5.53...earned four victories on the season...threw a season-high 4 2/3 innings on May 12 vs. Nevada...had a season-high six strikeouts on Feb. 17 vs. Oregon State and on April 6 vs. San Jose State...allowed zero or one earned runs in 20 of 25 appearances...had 12 shutout appearances including five in-a-row from March 17 to March 28...had a scoreless inning streak of 8 1/3.
2022 (SOPHOMORE): Key relief arm in first season with the Lobos...pitched in 17 games out of the bullpen...earned two saves...logged 39 innings while striking out 28 and walking just 10...earned first collegiate win...earned first collegiate save on March 11 against Fresno State...threw a season-high four innings on two occasions...academic all-conference selection.
2021 (FRESHMAN, HOWARD COLLEGE): Pitched in four games in first collegiate season...totaled 7 2/3 innings, striking out seven hitters. striking out seven hitters.

FREEDOM HS (CLASS OF 2020): First-team all-BVAL selection in 2019...graduated in the spring of 2020.

2024 GAME-BY-GAME

Date Feb 17 Feb 23 Mar 02 Mar 03 Mar 09 Mar 12 Mar 16	Opponent vs CSU Bakersfield SOUTH DAKOTA STA HOFSTRA-1 HOFSTRA UNLV-1 at Arizona State at Nevada	GS	IP 1.1 2.0 1.0 1.0 2.0 1.0 0.0	[⊥] 0420501	R 02 1 0 4 0 1	ER 0 1 0 4 0	BB 0 0 0 1 0	SO 2 3 0 1 0 2 0	2B 0 1 0 0 1 0 0	3B 0 0 0 0 0 0 0	HR 0 1 0 0 0	WP 0 0 0 0 0 0 0	BK 0 0 0 1 0	HBP 0 0 0 1 0 1	IBB 0 0 0 0 0 0 0 0	Score 4-3 12-11 15-16 9-6 7-6 6-4 3-4	W-L 0-0 1-0 1-0 1-0 1-0 1-0 1-0	Sv 1112233	ERA 0.00 5.40 6.23 5.06 8.59 7.56 8.64	NP 13 38 16 46 13 13
Totals		0	8.1	12	8	8	2	8	2	Ő	3	Ő	Ĩ	2	Ŏ	56-50	1-0	3	8.64	-

CAREER SUMMARY																							
Year	era	W-l	app	gs	сg	sho	SV	ip	h	r	er	bb	SO	2b	3b	hr	bf	bavg	wp	hbp	bk	sfa	sha
2021*	12.91	0-0	4	0	0	0/0	0	7.2	13	11	11	5	7	0	0	1	0	.591	0	0	0	0	0
2022	6.23	2-2	17	0	0	0/1	3	39.0	52	34	27	10	28	12	3	5	184	.321	3	9	0	2	1
2023	5.53	4-2	25	0	0	0/1	3	40.2	47	28	25	11	39	14	2	3	182	.290	1	5	2	2	2
TOTAL	5.87	6-4	42	0	0	0/2	6	79.2	99	62	52	21	67	26	5	8	366	.306	4	14	2	4	3
All*	6.49	6-4	46	0	0	0/2	6	87.1	112	73	63	26	74	26	5	9	366	.324	4	14	2	4	3



DEREK MONTIJO

INF/OF • 6-0 • FR. Rio Rico, Ariz. • Nogales HS

NOGALES HS (CLASS OF 2023): 1st Team All Region, 2nd Team All Conference, 5A State Runner Up ... batted .383 in his senior season.



Konner Kinkade

INF • 5-10 • SR. Pullman, Wash. • Pullman HS



2023 (JUNIOR): In debut season with the Lobos played in 35 games and earned 10 starts in the infield...batted .268 in 56 at-bats with four doubles and two home runs...supplied a walk-off sacrifice fly on April 11 vs. CSU Pueblo...connected on first collegiate home run on April 7 vs. San Jose State...reached base at a clip of .425 and slugged .446...matched season high of two hits on two occasions...had a career-high eight assists on March 28 vs. Texas Tech...had a season-high four putouts on April 2 vs. San Diego State...drove in 12 runs and crossed the plate 13 times...posted a fielding percentage of .944 with 30 putouts, 38 assists, and four errors...had a hand in 11 of the Lobos' 48 double plays.
 2022 (SOPHOMORE, CSU BAKERSFIELD): Made 15 appearances and two starts, contributing mainly as a pinch hit option off the CSUB bench...Finished 5-for-22 with a double and a pair of RBI...Walked three times, was hit twice for a .370 on-base percentage and scored four runs.

percentage and scored four runs...Drove in a run with a pinch-hit single in the team's win at Fresno State...Plated the winning run with an RBI ground out in a 2-1 victory over Pacific...2-for-4 in series at UC Santa Barbara. 2021 (FRESHMAN, CSU BAKERSFIELD): Made two appearances and one start during freshman campaign...Made

PULLMAN HS (CLASS OF 2019): Named team and Great Northern League MVP as a senior...Led team to league championships in 2018 and 2019... Earned All-State accolades in 2019...Also competed in football and basketball...Named League MVP and earned All-State selection in football during senior season.

2024 GAME-BY-GAME

Data	Opponent	Dee		D		וחח	20	20			CD	00	, תחו		сг .		IZ.	DO	٨	F	A
Date Feb 16	Opponent vs Oregon State	Pos	AB	R		RBI	2B 0	3B	HR	BB 1	SB	CS	HBP 3	SAC	SF	GDP	K	PO	A A		Avg .000
Feb 17	vs CSU Bakersfield	ph *of	3	ŏ	1	õ	ŏ	ŏ	ŏ	Ó	ŏ	ŏ	Ő	ŏ	ŏ	ŏ	1	2	ŏ	ŏ	.333
Feb 18	vs Minnesota	*2b	4	ŏ	ò	ŏ	ŏ	ŏ	ŏ	ŏ	ŏ	ŏ	ŏ	ŏ	ŏ	ŏ	1	2	ž	ŏ	.143
Feb 19	vs CSU Bakersfield	pr/2b	3	Ž	1	Ž	Ŏ	Ŏ	Ŏ	Ŏ	Ŏ	Ŏ	Ŏ	Ŏ	Ŏ	Ŏ	Ó	1	1	Ŏ	.200
Feb 22	SOUTH DAKOTA STA	*2b	3	2	1	0	Ó	Ó	Ó	1	Ó	Ó	0	Ó	Ó	Ó	1	1	2	Ó	.231
Feb 23	SOUTH DAKOTA STA	2b	1	0	1	1	1	0	0	0	0	0	0	0	0	0	0	0	0	0	.286
Feb 24	SOUTH DAKOTA STA	*2b	3	1	2	1	0	0	0	1	0	0	0	0	1	0	Q	2	4	0	.353
Feb 24	SOUTH DAKOTA STA	*2b	3	1	2	3	Q	0	0	2	0	0	0	0	0	0	1	2	1	Q	.400
Mar 01	HOFSTRA	*2b	6	1	2	1	1	0	0	0	Q	Q	Q	0	0	0	1	2	5	1	.385
Mar 02	HOFSTRA-1	*2b	3	0	Q	1	0	0	Q	2	Q	0	1	0	1	0	1	1	4	0	.345
Mar 02	HOFSTRA-2	*2b	3	0	Q	Q	Q	Q	Q	Q	Q	Q	0	Q	Q	0	3	0	1	1	.312
Mar 03	HOFSTRA	pr/2b	õ	0	0	0	0	0	0	0	0	0	0	0	0 0	0 0	0	1	1	0	.312
Mar 05	TEXAS TECH	*2b	5	0	4	4	0	Ŭ	0	Ŭ	0	0	0	0	0	0	0	4	4	0	.324
Mar 09	UNLV-2	*2b	3	3	2	2	0	0	0	0	0	0	2	Ŭ 0	0	U U	0		2		.350
Mar 10 Mar 15	UNLV at Nevada	pr 2b	1	0	0	0	0	0	0	0	0	0	0	0	0	0	1	0	0	0	.350 .341
Mar 15	at Nevada	*2b		Ő	2	0	ň	ň	ň	ň	ŏ	ŏ	0	ň	0	1	1	1	1	1	.356
Totals		11gs	45	10	16	15	2	ŏ	Ŏ	7	Ŏ	Ŏ	3	Ŏ	2	1	11	20	26	4	.356

On base pct. .456 • Slugging pct. .400

							C/	AREI	ER S	UMI	MAR	(
Year	avg	gp-gs	ab	r	h	2b	3b	hr	rbi	tb	slg%	bb	hbp	SO	gdp	ob%	sf	sh	sb-att	ро	а	е	fld%
2020*	.000	2-1	6	0	0	0	0	0	0	0	.000	0	0	2	0	.000	0	0	0-0	1	1	1	.667
2021*	.227	15-2	22	4	5	1	0	0	2	6	.273	3	2	5	0	.370	0	0	0-0	2	0	0	1.000
2022*	.283	30-30	99	17	28	9	2	0	9	41	.414	10	2	16	2	.354	2	1	0-3	107	36	3	.979
2023	.268	35-10	56	13	15	4	0	2	12	25	.446	15	1	8	1	.425	1	0	0-0	30	38	4	.944
TOTAL	.268	35-10	56	13	15	4	0	2	12	25	.446	15	1	8	1	.425	1	0	0-0	30	38	4	.944
All*	.262	82-43	183	34	48	14	2	2	23	72	.393	28	5	31	3	.370	3	1	0-3	140	75	8	.964



JOSH MCALISTER

INF • 6-2 • JR. Homewood, Ill. • Homewood HS



2023 (SOPHOMORE, OHIO STATE): Played in 36 games and started in 35 ... Batted .200 with 26 runs scored, 22 hits, four homeruns and 18 RBIs ... Went 8-for-9 in stolen bases ... Had a season-high three RBIs three times.

2022 (FRESHMAN, OHIO STATE): Played in 18 games during his freshman campaign, starting 11 of them at shortstop. Batted .257 with three doubles and nine runs scored across 35 at-bats, reaching base at a .447 clip ... In games he played from March 11 at West Virginia through April 1 against Nebraska, McAlister had a five-game hit streak ... On May 19 against Cincinnati, McAlister had two doubles and an RBI in the 5-3 win.

COACH BROWN ON MCALISTER: "Very athletic, good defensive player; has some juice in his bat and can hit doubles and home runs. He brings some experience at the Division I level coming in."

					20	24 G	AME	E-BY-	-GAN	ЛЕ											
Date Feb 16	Opponent vs Oregon State	Pos *3b	AB 4	R 1	H 2	RBI 1	2B 0	3B 0	HR 0	BB 0	SB 0	CS 0	HBP SA	AC 0	SF (GDP 0	к 1	PO 0	A 1	E O	Avg . 500
Feb 17 Feb 18	vs CSŬ Bakersfield vs Minnesota	*3b *3b/ss	4	1 0	1	1 0	0	0	1	0	0	0	0	0 0	0	0	0	0	0	0	.375 .273
Feb 19 Feb 22	vs CSU Bakersfield SOUTH DAKOTA STA	*3b *3b	3	1	1	Ő	Ő	Ő	Ő	1	2	Ő	Ő	Õ	Ő	Ő	1	Ő	2	Ő	.286 .263
Feb 23	SOUTH DAKOTA STA	*3b	5	1	1	0	Ő	Ő	Ő	1	Ŏ	Ő	Ő	Ŏ	Ő	Ő	Ő	1	2	1	.250
Feb 24 Feb 24	SOUTH DAKOTA STA SOUTH DAKOTA STA	*3b *3b	4	1	0	0	0	0	0	0	0	0	1	0	0	1	0	0	0	0	.286 .258
Mar 01 Mar 02	HOFSTRA HOFSTRA-1	*3b *3b	3	1	0	0	0	0	0	1	0	0	0	0	0	0	1	0	0	0	.235 .268
Mar 02 Mar 03	HÖFSTRA-2	3b *3b	ò	Ó	Ŏ	Ö	Ó	Ö	Ŏ	Ŏ	Ŏ	Ŏ	Ŏ	Ŏ	Ŏ	Ŏ	Ŏ	Ö	Ó	Ŏ	.268
Totals	HOFSTRA	11gs	44	9	13	7	2	1	1	5	3	0	1	1	0	1	10	3	13	1	.295

							C/	AREI	ER S	UM	MAR	Y											
Year	avg	gp-gs	ab	r	h	2b	3b	hr	rbi	tb	slg%	bb	hbp	SO	gdp	ob%	sf	sh	sb-att	ро	а	е	fld%
2022	.257	18-11	35	9	9	3	0	0	2	12	.343	8	4	11	1	.447	0	1	0-0	12	15	7	.794
2023	.200	36-35	110	26	22	1	2	4	18	39	.355	25	4	32	0	.364	1	2	8-9	63	83	7	.954
TOTAL	.214	54-46	145	35	31	4	2	4	20	51	.352	33	8	43	1	.385	1	3	8-9	75	98	14	.925



AUSTIN MUNGUIA

C • 5-10 • JR. Round Rock, Texas • Round Rock HS

2023 (SOPHOMORE, CISCO COLLEGE): Hit .396 on the season as a sophomore, finishing the season with 44 hits, six doubles, two triples, four homers and 34 RBI while drawing 13 walks and stealing three bases.
 2022 (FRESHMAN, NAVARRO COLLEGE): Played in five games, finishing the season with four hits and an RBI for a .286 batting average.

			20	24 G	AME	-BY-	GAN	٧E										
Date Oppo Feb 18 vs M Mar 09 UNL Totals	innesota p	R 0 0	⊢ 0 1	RBI 0 0	2B 0 0	3B 0 0	HR 0 0	BB 0 0	SB 0 0	CS H O	HBP SAC 0 0 0 0	SF 0 0	GDP 0 0	K 0 0	PO 2 2 4	A 0 0	E 0 0	Avg .000 <u>1.000</u> 1.000

On base pct. 1.000 • Slugging pct. 1.000



SEAN STEPHENS

OF • 5-11 • SR. Forney, Texas • Forney HS



2023 (JUNIOR): In second season with the Lobos played in 37 games and made 10 starts primarily in center field...batted .349 in 63 at-bats with five doubles, one triple, and one home run...reached base at a clip of .388 and slugged .508...stole four bases in six attempts...committed just one error in 43 chances for a fielding percentage of .977...scored 11 runs and drove in eight...had a season-high three hits on April 25 at Arizona and April 29 vs. Fresno State...sent the Lobos home victorious with a walk-off single on Feb. 20 against Minnesota...had a season-high five putouts on April 25 at Arizona and May 19 at San Diego State.
2022 (SOPHOMORE): In first season with the Lobos saw action in 37 games primarily as the right fielder...led the team with six stolen bases...had four doubles and three home runs...drove in 14 runs...batted .277 and scored 31 runs...had a season-high five hits and four RUN at Nevada...academic all-conference selection.

2021 (FRESHMAN, ODESSA COLLEGE): Played in 42 games in second season...posted a slash line of ...349/.433/.530...racked up eight doubles, two triples, and five home runs...drove in 33 runs...led the team with 15 stolen bases... ranked third on the team with 42 runs scored...had a season-high five RBIs on April 27 against Midland.

2020 (COVID FRESHMAN, ODESSA COLLEGE): In his debut collegiate season played in 22 games before the coronavirus pandemic canceled the campaign...batted .414 with three doubles, three triples, and one home run...ranked third on the team with 20 RBIs and 25 runs scored...stole seven bases... put together an OPS of 1.052...picked up first collegiate hit in first game on Feb. 1 against Cisco College...hit first collegiate home run on Feb. 8 against Western Oklahoma State.

FORNEY HS (CLASS OF 2019): As a senior in 2019 batted .420 while striking out just seven times in 117 plate appearances...helped the team to a runner-up finish at the state tournament in 2018...collected 42 stolen bases in prep career...also competed in football, where he was a first team all-district running back... member of the National Honor Society and was in the top-10 percent of his school academically.

2024 GAME-BY-GAME

Date	Opponent	Pos	AB	R	Н	RBI	2B	3B	HR	BB	SB	CS	HBP S	SAC	SF	GDP	К	PO	A	E	Avg
Feb 16 Feb 17	vs Oregon State vs CSU Bakersfield	*of *of	4		2	0	0	0	0	0	0	0	0	0	0	0	0	2	0	0	.500 .250
Feb 19	vs CSU Bakersfield	*of	4	Ň	1	0	Ň	Ň	Ň	2	ň	Ň	0	0	0	Ň	0	7	0	0	.273
Feb 22	SOUTH DAKOTA STA	*of	3	ň	1	2	ň	1	ň	1	ň	ň	ň	ň	ň	ň	1	1	ň	ň	.286
Feb 23	SOUTH DAKOTA STA	*of	3	2	2	0	1	1	ň	2	1	ň	ŏ	ň	ň	ň	0	ž	ň	ň	.412
Feb 24	SOUTH DAKOTA STA	*of	3	0	ň	ň	0	0	ŏ	1	0	ŏ	ŏ	ň	ň	ň	ň	1	ň	ň	.350
Feb 24	SOUTH DAKOTA STA	*of	4	ŏ	2	2	ŏ	ŏ	ŏ	0	1	1	ŏ	ŏ	ŏ	1	ŏ	1	ŏ	ŏ	.375
Mar 01	HOFSTRA	*of	4	Ĭ	3	2	ŏ	ŏ	ŏ	Ĭ	3	Ó	ŏ	ŏ	ŏ	Ó	ŏ	3	ŏ	ŏ	.429
Mar 02	HOFSTRA-1	*of	3	Ż	ĭ	ō	ŏ	ŏ	ŏ	2	ŏ	ŏ	ĭ	ŏ	ŏ	ŏ	ŏ	ă	ŏ	ŏ	.419
Mar 02	HOFSTRA-2	*of	4	1	2	Ŏ	Ŏ	ŏ	ŏ	Ō	ŏ	ŏ	Ó	Ŏ	ŏ	Ŏ	Ž	1	ŏ	ŏ	.429
Mar 03	HÖFSTRA	*of	5	Ż	2	Ŏ	Ŏ	Ŏ	Ŏ	Ŏ	1	1	Ŏ	Ŏ	Ŏ	Ŏ	ō	Ż	Ŏ	Ŏ	.425
Mar 05	TEXAS TECH	*of	5	1	2	Ž	Ő	Ŏ	Õ	1	2	Ó	Ő	Õ	Ő	Õ	1	3	Õ	Ŏ	.422
Mar 10	UNLV	of	Ő	0	0	0	Ó	Ó	Ó	0	0	Ó	Ó	Ó	Ó	Ó	0	Ó	0	Ó	.422
Mar 12	at Arizona State	*of	5	0	1	0	0	0	0	0	0	1	0	0	0	0	2	2	0	0	.400
Mar 15	at Nevada	*of	3	0	0	0	0	0	0	0	0	0	1	0	0	0	1	2	0	0	.377
Mar 16	at Nevada	ph	1	0	0	0	0	0	0	0	0	0	0	0	0	0	1	0	0	0	.370
Mar 17	at Nevada	*of	4	0	0	0	0	0	0	0	0	0	0	0	0	0	1	3	0	0	.345
<u>Mar 19</u>	NEW MEXICO STATE	pr/of	0	0	0	0	0	0	0	0	0		0	0	0	0	0	0	0	0	.345
Totals		15gs	58	10	20	8	1	2	0	10	8	4	2	0	0	1	9	32	0	0	.345

On base pct. .457 • Slugging pct. .431

							C/	ARE	ER S	UM	MAR	Y											
Year	avg	gp-gs	ab	r	h	2b	3b	hr	rbi	tb	slg%	bb	hbp	SO	gdp	ob%	sf	sh	sb-att	ро	а	е	fld%
2020*	.414	22-22	70	25	29	3	3	1	20	41	.586	8	2	8	0	.476	2	0	7-8	27	0	1	.964
2021*	.349	42-42	149	42	52	8	2	5	33	79	.530	17	5	22	0	.433	0	0	15-18	82	43	8	.940
2022	.277	37-25	112	31	31	4	0	3	14	44	.393	14	2	30	0	.364	1	1	6-7	62	1	2	.969
2023	.349	37-10	63	11	22	5	1	1	8	32	.508	3	1	11	0	.388	0	0	4-6	41	1	1	.977
TOTAL	.303	74-35	175	42	53	9	1	4	22	76	.434	17	3	41	0	.372	1	1	10-13	103	2	3	.972
All*	.340	138-99	394	109	134	20	6	10	75	196	.497	42	10	71	0	.414	3	1	32-39	212	45	12	.955



WILL ASBY

OF • 5-11 • SR. Sacramento, Calif. • Jesuit HS



2023 (JUNIOR, SAN FRANCISCO): Played in 41 games and started 38 ... batted .263 on the season with 40 hits, 10 doubles, a triple and seven homers while driving in 26 RBI ... Posted a .982 fielding percentage in the outfield. **2022 (SOPHOMORE, SACRAMENTO CITY COLLEGE)**: Appeared in 34 games, batting .316 on the season ... Posted a slash line of .316/.401/.470 with 4 home runs and a team-high 26 RBI to go along with 20 runs scored, 15 walks and two stolen bases.

Stolen bases.
 2021 (FRESHMAN, SACRAMENTO CITY COLLEGE): Played in 11 games in his first collegiate season, driving in five runs on three hits.

2024 GAME-BY-GAME

Date Feb 16	Opponent vs Oregon State	Pos ph	AB 1	R 0	H 0	rbi 0	2B 0	3B 0	HR 0	BB 0	SB 0	CS 0	HBP S	SAC 0	SF (0	GDP 0	К 0	PO 0	A 0	E 0	Avg .000
Feb 17	vs CSŬ Bakersfield	*of	3	2	3	3	0	0	2	0	0	0	0	0	0	0	0	3	0	0	.750
Feb 18	vs Minnesota	*of	2	0	Q	Q	Q	0	Q	2	0	0	0	0	0	0	Q	2	0	0	.500
Feb 19	vs CSU Bakersfield	*of	4	0	1	1	Q	Q	Q	0	0	0	0	0	0	0	1	1	0	0	.400
Feb 22	SOUTH DAKOTA STA	*dh	5	0	Q	0	Q	Q	Q	0	0	Q	0	0	0	0	1	0	0	0	.267
Feb 23	SOUTH DAKOTA STA	*of	4	0	1	Q	Q	Q	Q	2	0	0	0	0	0	0	0	2	0	0	.263
Feb 24	SOUTH DAKOTA STA	ph *of	1	0	1	1	Q	Q	Q	0	0	Q	0	0	0	0	0	Q	0	0	.300
Feb 24	SOUTH DAKOTA STA	*ot	3	2	2	4	1	0	1	2 2	0	0	0	0	0	0	Q	1	0	0	.348
Mar 01	HOFSTRA	*of	5	1	1	2	Q	0	1	1	0	Q	Q	0	0	0	1	0	0	0	.321
Mar 02	HOFSTRA-1	*of	4	2	Q	1	0	0	0	1	0	0	1	0	0	0	0	3	0	0	.281
Mar 02	HOFSTRA-2	*of	4	4	4	0	2	0	0	0	0	0	0	0	Q	0	0	0	0	0	.361
Mar 03	HOFSTRA	*of	4	0	Q	2	Q	0	0	0	0	0	Q	0	1	0	0	2	0	0	.325
Mar 05	TEXAS TECH	*dh	4	0	1	0	1	Q	0	0	0	0	1	Q	Q	Q	0	Q	Q	Q	.318
Mar 09	UNLV-1	*of	5	Q	Q	0	Q	Q	Q	Q	0	0	Q	0	0	0	Q	1	0	0	.286
Mar 09	UNLV-2	*of	6	4	4	9	3	Q	1	1	Q	0	1	0	Q	Q	1	3	Q	Q	.327
Mar 10	UNLY	*of	4	1	1	0	Q	Q	Ŭ,	Q	0 0	Ŭ,	Ŭ	Q	0 0	0	Q	3	0	Q	.322
Mar 12	at Arizona State	*dh/of	5	Q	0	Ŭ,	Q	Q	Ŭ	Q	Q	Q	Ŭ	Q	Q	Q	2	Ŭ	Q	Q	.297
Mar 15	at Nevada	*dh	4	0	1	0	1	0 0	Ŭ,	Q	0 0	Ŭ,	Ŭ	Q	0 0	0	Q	Ŭ	Q	Q	.294
Mar 16	at Nevada	*of	5	1	1	Q	Q	0 0	0	Q	Q	0 0	0	Q	0	0	Q	3	0	Q	.288
Mar 17	at Nevada	*of	1	3	0	Ŭ	0	0	0	3	0 0	0	1	0 0	0	0	0	3	Ŭ	Q	.284
<u>Mar 19</u>	NEW MEXICO STATE	*of	5	3	3	4	1	<u> 0</u>	1	0	<u> <u> </u></u>	<u> 0</u>	<u> </u>	<u> </u>	<u> </u>	<u> v</u>	1		<u> </u>	<u> </u>	.304
Totals		19gs	79	23	24	27	9	0	6	12	0	0	4	0	1	U	1	27	0	0	.304

On base pct. .417 • Slugging pct. .646

CAREER SUMMARY (SAN FRANCISCO 2023)

	AVG	GP	GS	AB	R	н	2B	3B	HR	RBI	SLG%	BB	НВР	SO	GDP	OB%	SF	SH	SB
2023	.263	41	38	152	20	40	10	1	7	26	.480	16	3	33	7	.341	2	0	2

RHP • 6-0 • SR. Enid, Okla. • Enid HS



2023 (JUNIOR): Voted team captain by players...in second season with Lobos pitched in five games out of the bullpen...totaled 5 2/3 innings pitched... struck out seven hitters...threw a season-high 2 1/3 innings on Feb. 19 vs. Oregon State...threw one shutout inning at Grand Canyon on March 14...had a season-high three strikeouts on April 8 vs. San Jose State.

2022 (SOPHOMORE): In first season on the Lobo staff pitched in 15 games and led the team with 14 starts...ranked second on the team with 59 innings pitched and 46 strikeouts...earned first win as a Lobo on March 26 at Air Force...had a season-high eight strikeouts on March 5 at San Jose State... academic all-conference selection...named a Mountain West Scholar Athlete.
 2021 (FRESHMAN, SEMINOLE STATE COLLEGE): Pitched in 14 games, making 11 starts and picking up five wins in second collegiate

2021 (FRESHMAN, SEMINOLE STATE COLLEGE): Pitched in 14 games, making 11 starts and picking up five wins in second collegiate season...logged 55 innings while striking out 77 for an average of 12.6 strikeouts per game...reached double-figure strikeouts on two occasions, including a season-high 13 strikeouts on March 11 against Northeastern Oklahoma A&M...threw a season-high 6 2/3 innings on April 1 against Connors State College... NJCAA Academic All-American for the second straight season.

2020 (COVID FRESHMAN, SEMINOLE STATE COLLEGE): Pitched in seven games during the coronavirus-shortened 2020 season...made six starts and collected three wins...struck out 46 hitters in 29 innings, for a strikeout-per-game rate of 14.28...named an NJCAA Academic All-American. ENID HS (CLASS OF 2019): Helped his team to the 2018 Class 6A district championship...graduated in the spring of 2019.

2024 GAME-BY-GAME

BRETT RUSSELL

Date Feb 22	Opponent SOUTH DAKOTA STA	GS	۱Р 5 0	H 2	R ⊿	ER 2	BB O	SO 8	2B 1	3B	HR O	WP 1	BK O	HBP 1	IBB	Score 5-11	₩-L 0-0	Sv	ERA 3.60	NP 74
Mar 02	HOFSTRA-2	*	5.0	8	7	7	3	3	3	ŏ	1	Ó	ŏ	Ó	ŏ	11-7	1-0	ŏ	8.10	96
Mar 09	UNLV-2		3.0	7	8	8	2	2	2	1	1	3	Ó	Ó	Ó	31-15	1-0	Ó	11.77	71
Mar 15	at Nevada		0.1	Q	Q	Q	Q	Q	Q	0	0	0	0	0	0	2-13	1-0	0	11.48	_2
<u>Mar 19</u>	NEW MEXICO STATE		1.2	1	1	1	1	1	1	0	0	0	0	0	0	14-4	2-0	0	10.80	25
Totals		1	15.0	18	20	18	6	14	7	1	2	4	0	1	0	63-50	2-0	0	10.80	-

							C	AREEF	r su	MM	ARY	,											
Year	era	w-l	app	gs	сg	sho	SV	ip	h	٢	er	bb	SO	2b	3b	hr	bf	bavg	wp	hbp	bk	sfa	sha
2020*	3.41	3-0	7	6	0	0/0	0	29.0	19	13	11	20	46	1	0	1	0	.213	2	1	2	0	0
2021*	6.38	5-5	14	11	0	0/0	0	55.0	50	59	39	34	77	0	0	7	0	.287	6	8	1	0	0
2022	8.69	1-6	15	14	0	0/0	0	59.0	107	69	57	29	46	25	2	9	317	.386	9	6	1	2	3
2023	17.47	0-1	5	0	0	0/0	0	5.2	16	12	11	4	7	3	1	3	37	.500	0	0	0	1	0
TOTAL	9.46	1-7	20	14	0	0/0	0	64.2	123	81	68	33	53	28	3	12	354	.398	9	6	1	3	3
All*	7.14	9-12	41	31	0	0/0	0	148.2	192	153	118	87	176	29	3	20	354	.336	17	15	4	3	3



AKILI CARRIS

INF • 6-2 • SO. Albuquerque, N.M. • La Cueva HS



2023 (FRESHMAN): In debut collegiate season saw action in eight games coming off the bench...picked up first collegiate hit in career debut on Feb. 24 vs. Northern Colorado...went 1-for-7 on the season...scored a pair of runs...made a season-high four defensive plays on Feb. 24 vs. Northern Colorado ... Represented Greece at the Euro Baseball Championships in fall of '23, LA CUEVA HS (CLASS OF 2022): Helped team to a state championship in 2021...two-time first-team all-state and all-district shortstop...two-time Albuquerque Metro Player of the Year...named the 2022 district player of the year...two-time first-team all-academic...as a senior in 2022 hit .495 with seven home runs, 15 doubles, and 38 RBIs...reached base at a clip of .564...as a junior in 2021 hit .456 with 10 doubles, 34 RBIs, and a .512 on-base percentage...named the La Cueva male science student of the year in 2022...also competed for the Albuquerque Baseball Academy.

2024 GAME-BY-GAME

Date Mar 05	Opponent TEXAS TECH	Pos *3b	AB 5	R 1	H 1	RBI 1	2B 1	3B 0	HR 0	BB 0	SB 0	CS 0	HBP : 0	SAC 0	SF 0	GDP 0	К З	PO 0	A 1	E 0	Avg .200
Mar 09	UNLV-1	*3b	3	1	2	2	1	0	0	1	0	0	0	0	0	0	0	2	4	0	.375
Mar 09	UNLV-2	*3b	5	4	3	3	0	0	0	1	0	0	0	1	1	0	0	2	0	0	.462
Mar 10	UNLV	*3b	3	0	1	1	0	0	0	0	0	0	0	0	0	1	0	3	3	0	.438
Mar 12	at Arizona State	*3b	4	0	0	0	0	0	0	0	0	0	0	0	0	0	3	0	0	0	.350
Mar 15	at Nevada	*3b	4	0	1	1	0	0	0	0	0	0	0	0	0	0	2	0	1	0	.333
Mar 17	at Nevada	3b	0	0	0	0	0	0	0	0	0	0	0	1	0	0	0	0	0	0	.333
Mar 19	NEW MEXICO STATE	*3b	3	2	2	1	1	0	0	1	0	0	0	0	0	0	0	0	1	0	.370
Totals		7gs	27	8	10	9	3	0	0	3	0	0	0	2	1	1	8	7	10	0	.370

On base pct. .419 • Slugging pct. .481

							C	ARE	ER S	UM	IMAR	Y											
Year	avo	gp-gs	ab	ſ	h	2b	3b	hr	rbi	tb	slg%	bb	hbp	SO	gdp	ob%	sf	sh	sb-att	ро	а	e	fld%
2023	.143	8-0	7	2	1	0	0	0	0	1	.143	0	1	2	0	.250	0	0	0-0	2	4	1	.857
TOTAL	.143	8-0	7	2	1	0	0	0	0	1	.143	0	1	2	0	.250	0	0	0-0	2	4	1	.857



KHALIL WALKER

OF • 5-10 • JR. Mansfield, Texas • Timberview HS



2022-23 (FRESHMAN/SOPHOMORE, EASTERN ARIZONA COLLEGE): First Team All ACCAC 2022 & 2023. Second Team NJCAA All Region 2022 & 2023. Arizona NJCAA Gold Glove 2022 & 2023. MANSFIELD TIMBERVIEW HS (CLASS OF 2021): District 5-5A Offensive MVP following 2021 season... graduated that spring.

2024 GAME-BY-GAME

Date Feb 16 Feb 17 Feb 18 Feb 22 Feb 23 Feb 24 Mar 01 Mar 02 Mar 05	Opponent vs Oregon State vs CSU Bakersfield vs Minnesota vs CSU Bakersfield SOUTH DAKOTA STA SOUTH DAKOTA STA SOUTH DAKOTA STA HOFSTRA-1 TEXAS TECH	Pos *of of *of *of *of *of *of *of	AB 2 4 1 4 4 5 4 3	R 1 0 1 0 3 1 1 2 2	H 0 1 0 1 2 1 2 1 1	RBI 0 0 1 1 0 2 0 1	2B 0 1 0 0 0 0 0 0 0 0 0	3B 0 0 0 0 0 0 0 0 0 0 0 0		BB 3 0 1 0 1 2 1 0 2 2	SB 0 0 0 0 0 0 0 0 0 0 0 0 0	CS 1 0 0 0 0 0 0 0 1 0	HBP 3 0 0 0 0 0 0 0 0 0 0 0 0 0 0	SAC 0 0 0 0 0 0 0 0 0 0 0 0 0	SF 0 0 0 0 0 0 0 0 0 0 0 0	GDP 0 0 0 0 0 0 0 0 0 0 0 0 0	K 0 2 1 2 0 0 0 1 0	PO 1 2 0 3 1 3 2 4 5		E 0 0 0 0 0 0 0 0	Avg .000 .167 .143 .182 .267 .263 .292 .286 .290
Mar 09 Mar 09	UNLV-1 UNLV-2	*of *of	Ğ	5	5	3	Ó	ŏ	ŏ	Ĭ	ŏ	ŏ	ŏ	ŏ	Ĭ	ŏ	Ó	ŏ	ŏ	ŏ	.306 .381
Mar 10	UNLV	*of/of	3	2	2	0	1	0	0	1	0	0	0	0	0	0	0	6	0	0	.400
Mar 12	at Arizona State	*of	5	0	2	0	0	0	0	0	1	0	0	0	0	0	1	2	0	0	.400
Mar 15	at Nevada	*of	5	Q	1	0	0	0	0	0	0	0	0	0	0	0	1	1	0	0	.382
Mar 1 <u>6</u>	at Nevada	*of	3	1	0	0	0	0	0	0	0	0	0	2	0	0	0	5	0	0	.362
Mar 17	at Nevada	*of	5	0	0	Q	Q	Q	Q	0	Q	Q	Q	0	0	0	2	5	Q	0	.333
<u>Mar 19</u>	NEW MEXICO STATE	*of/of	4			0	0	0	<u> 0</u>	1	0	<u> 0</u>	<u> 0 </u>	0		<u> 0</u>	1		0	1	.328
Totals		16gs	67	20	22	9	3	0	0	15	1	- 2	0	2	1	0	12	43	U	2	.328

On base pct. .446 • Slugging pct. .373

CRISTIAN MOGEN

INF/RHP • 6-0 • FR. Peoria, Ariz. • Centennial HS





CENTENNIAL HS (CLASS OF 2023): 1st Team All-Region, 1st Team All-State ... Led a 22-win Centennial team with .462 batting average, 40 runs scored, 37 hits, 30 RBI to go with a 7-2 record and 1.52 ERA on the mound.

						202	4 GA	ME-I	BY-GA	AME										
Date Feb 19	Opponent vs CSU Bakersfield	GS	1₽ 2.0	∺ 2	R 0	er 0	BB 0	SO 0	2B 1	3B 0	HR 0	WP 0	BK 0	HBP 0	IBB 0	Score 6-2	₩-L 1-0	Sv 0	ERA 0.00	NP 26
Totals		0	2.0	2	0	0	0	0	1	0	0	0	0	0	0	6-2	1-0	0	0.00	-



JAKE HOLLAND

C • 6-4 • SR. Orlando, Fla. • Montverde Academy

2023 (JUNIOR): In first season with the Lobos earned mention on the Buster Posey National Collegiate Catcher of the Year Award watch list...started 34 games and played in 41 behind the plate...ranked third on the team and fifth in the conference with 12 home runs...ranked third on the team and fifth in the conference with a slugging percentage of .633...reached base at a clip of .371...hit a walk-off home run on March 28 vs. Texas Tech...hit two home runs on March 3 vs. St. Bonaventure and again on April 23 at Air Force...added seven doubles and a triple among 50 hits...totaled 39 RBIs and 29 runs scored...batted .333 on the season...defensively committed just two errors in 245 chances for a fielding percentage of .992...had a season-high three hits on four occasions...had a season-high five RBIs and nine total bases on March 3 vs. St. Bonaventure...had a season-high five RBIs and nine total bases on March 3 vs. St. Bonaventure...had a season-high five RBIs and nine total bases on March 3 vs. St. Bonaventure and a season-high five RBIs and nine total bases on March 3 vs. St. Bonaventure...had a season-high three hits on four occasions...had a season-high three assists on April 30 vs. Fresno State. **2022 (SOPHOMORE, CHIPOLA COLLEGE):** As a sophomore played in 32 games primarily as a catcher...tallied six home runs and 17 RBIs...slashed .221/.257/.442...posted a .976 fielding percentage in 208 chances...drove in a season-high five runs on Jan. 28 against College of Central Florida.

2021 (FRESHMAN, GEORGIA TECH): Played in 15 games, making eight starts in second season in the program...had one home run and six RBIs in 38 at-bats...hit first collegiate home run on Feb. 19 against Eastern Kentucky...had a season-high two hits on Feb. 28 at NC 47 defensive chances

State...committed just two errors in 47 defensive chances. **2020 (COVID FRESHMAN, GEORGIA TECH):** Appeared in 15 games, making 14 starts at catcher in the shortened 2020 season ... Finished with six hits, three doubles and three RBI on the year ... Drew three walks ... Recorded a .978 fielding percentage behind the dish ... Caught four would-be base thieves ... Finished the year hitting .158 ... Was a part of the first all-freshmen Opening Day battery in Georgia Tech history on Feb. 14 against St. Peter's with Zach Maxwell ... Had two crucial hits, including a double, in the come-from-behind win at Georgia Southern (Feb. 18) ... Recorded a hit and a walk against then-No. 4 Georgia (Feb. 28) ... Also recorded an RBI single against then-No. 14 Auburn (March 10) to close the season...ACC academic honor roll selection.

2024 GAME-BY-GAME

Date Feb 16 Feb 18 Feb 29 Feb 22 Feb 24 Mar 01 Mar 02 Mar 03 Mar 05 Mar 09 Mar 10	Opponent vs Oregon State vs CSU Bakersfield SOUTH DAKOTA STA SOUTH DAKOTA STA HOFSTRA HOFSTRA-2 HOFSTRA TEXAS TECH UNLV-1 UNLV	Pos *c *c *c *c *c *c *c *c *c *c	AB 4 2 4 4 4 4 4 4 1 5 3	R20001021020	H21011022030	RBI 1 0 1 0 1 5 2 0 0	2B 1 0 1 0 0 0 0 0 0	3B 0 0 0 0 0 0 0 0 0	HR 100000210002	BB 0 1 0 0 0 0 0 0 0	SB 000000000000000000000000000000000000		HBP 3 0 0 1 0 0 0 0 0 0	5AC 000000000000000000000000000000000000	SF 00010100001	GDP 0 1 0 1 0 0 0 0 0	K02100211021	PO 960 1499 7033	A 10000 1210 100	E 0 0 0 0 0 0 0 0 0 0	Avg .500 .375 .300 .286 .278 .227 .269 .300 .290 .333 .308
Mar 09	UNLV-1	*Ċ	53	2	3	0	2	0	0	0	0	Ő	0	0	0	0	2	33	1	0	.333
Mar 15 Mar 16	at Nevada at Nevada	*C *C	35	Ŭ Q	1	0	0	0	0	1	Ŭ O	Ŭ O	0	Ŭ O	0	0	02	9 7	02	0	.310 .298
<u>Mar 17</u> Totals	at Nevada	<u>*c</u> 13gs	<u>5</u> 52	12	<u>4</u> 18	15	<u> </u>	0	5	2	0	0	1	0	3	3	12	<u>10</u> 93	8	1	<u>.346</u> .346

On base pct. .362 • Slugging pct. .808

							C	ARE	ER S	UM	MAR	Y											
Year	avg	gp-gs	ab	ſ	h	2b	3b	hr	rbi	tb	slg%	bb	hbp	SO	gdp	ob%	sf	sh	sb-att	po	а	е	fld%
2020*	.158	15-14	38	2	6	3	0	0	3	9	.237	3	1	19	1	.233	1	0	0-0	125	6	3	.978
2021*	.158	15-8	38	4	6	1	1	1	6	12	.316	4	0	17	1	.238	0	0	0-0	47	4	2	.962
2022*	.221	32-32	95	14	21	3	0	6	17	42	.442	5	0	35	3	.257	1	1	0-0	201	2	5	.976
2023	.333	41-34	150	29	50	7	1	12	39	95	.633	8	1	32	1	.371	0	0	0-0	218	25	2	.992
TOTAL	.333	41-34	150	29	50	7	1	12	39	95	.633	8	1	32	1	.371	0	0	0-0	218	25	2	.992
All*	.259	103-88	321	49	83	14	2	19	65	158	.492	20	2	103	6	.304	2	1	0-0	591	37	12	.981



JUSTIN STILL

LHP • 6-3 • JR. Chandler, Ariz. • Perry HS



2023 (SOPHOMORE): In second season with the Lobos pitched in 17 games out of the bullpen...posted an ERA of 5.91 across 21 1/3 innings pitched...totaled 20 strikeouts and limited the opposition to a batting average of .268...posted a scoreless inning streak of 7.0 from season debut on Feb. 20-March 28, a span of six consecutive scoreless outings...had a season-high five strikeouts in final outing of the year on May 13 vs. Nevada...allowed no runs in 10 of 17 appearances overall...threw a season-high 42 pitches on Feb. 20 vs. Minnesota...threw a season-high 2 1/3 innings on April 12 vs. CSU Pueblo. **2022 (FRESHMAN):** As a true freshman saw action in 13 games and made five starts on the hill...totaled 30 innings and had 33 strikeouts against 18 walks...earned first collegiate win on March 19 at Wichita State...had a season-high six strikeouts on May 15 st California academic all-conference selection area of a Mountain West Scholar Athlete.

15 at California...academic all-conference selection...named a Mountain West Scholar Athlete. **PERRY HS (CLASS OF 2021):** Two-time pitcher of the year – in 2019 and 2021...as a senior totaled 47 strikeouts on the

season...broke his school record for strikeouts-per-9 innings.

2024 GAME-BY-GAME

Date Feb 18 Feb 24 Mar 01 Mar 02 Mar 12 Mar 15	Opponent vs Minnesota SOUTH DAKOTA STA HOFSTRA HOFSTRA-2 at Arizona State at Nevada	GS	3.0 1.0 0.0 2.0 1.0 1.0	±0112020	R 0 1 0 1	ER 0 0 0 0 0	BB 2 0 1 3 1	SO 3 0 4 0 1	2B 0 0 0 0 0	3B 0 0 0 0 0	HR 0 0 0 0 0	WP 1 0 0 0 0	BK 0 0 0 0 0	HBP 0 1 0 0 0	IBB 0 0 0 0 0 0	Score 2-11 9-8 9-10 11-7 6-4 2-13	W-L 0-0 1-0 1-0 1-0 1-0	Sv 0 0 1 1	ERA 0.00 0.00 0.00 0.00 0.00 1.12	NP 38 15 11 50 23 23
<u>Mar 19</u>	NEW MEXICO STATE		1.2	0	0	0	1	2	0	0	0	0	0	2	0	14-4	1-0	1	0.93	33
Totals		0	9.2	6	3	1	9	10	0	0	1	1	0	3	0	53-57	1-0	1	0.93	-

CAREER SUMMARY

Year	era	w-l	app	gs	сg	sho	SV	ip	h	Г	er	bb	SO	2b	3b	hr	bf	bavg	wp	hbp	bk	sfa	sha
2022			13																				
2023	5.91	0-1	17	0	0	0/1	0	21.1	22	14	14	16	20	5	1	1	105	.268	1	4	0	1	2
TOTAL	8.42	1-5	30	5	0	0/1	0	51.1	70	54	48	34	53	15	3	11	268	.326	8	13		_	Ŵ



LUKE BANISTER

C • 5-10 • JR. Round Rock, Texas • Hutto HS

2023 (SOPHOMORE, CLEVELAND CC): Had a breakout year at Cleveland College, batting .314 with twice as many RBI (18) as strikeouts (9) ... hit five doubles and three triples ...drew 12 walks.
 2022 (FRESHMAN, TEMPLE COLLEGE): Appeared in 36 games in his first collegiate season, driving in four runs on

nine hits with two doubles

2021 (FRESHMAN, BLINN COLLEGE): Redshirted. HUTTO HS (CLASS OF 2020): Three-year letter winner for Coach Jay Elmore at Hutto High School... Newcomer of the Year Sophomore year... First Team All-District Catcher Junior year... AP Scholar Senior year... helped team recah second round of playoffs Junior year... Ranked 16th best catcher in the state 123rd nationally on PerfectGame... played summer ball for MVP Baseball

BEN BAKER-LIVINGSTON

RHP • 6-2 • JR. Richardson, Texas • Plano East HS



2023 (SOPHOMORE): In second season with the Lobos pitched in 10 games including four starts...totaled 24 innings...threw a season-high five innings on March 21 vs. New Mexico State, allowing one run on four hits...had a season-high three strikeouts on March 14 at Grand Canyon...had a career-high five assists on April 12 vs. CSU Pueblo. 2022 (FRESHMAN): Pitched in 12 games as a true freshman, earning a pair of starts...logged 22 2/3 innings with a 10.72

ERA...had 18 strikeouts against 11 walks...earned two wins on the season...earned first collegiate win on May 10 against New Mexico State, and had a season-high five strikeouts in the game...was twice named the Mountain West Freshman of the Week... threw a season-best five innings on May 17 against New Mexico State...had a pair of shutout performances on the season... allowed just one home run...named academic all-conference...named a Mountain West Scholar Athlete. **PLANO EAST HS (CLASS OF 2021):** Graduated in the spring of 2021...three-time academic all-district selection...first-

team all-district outfielder in 2021.

						202	4 GA	IME-	BY-G/	AME										
Date Feb 19 Feb 24	Opponent vs CSU Bakersfield SOUTH DAKOTA STA	GS *	⊮ 4.0 2.0	H 3	R 0 2	ER 0 2	BB 1 0	SO 5 3	2B 0 1	3B 0	HR 0	WP 1 0	BK H O	HBP 1 1	IBB 0	Score 6-2 9-8	₩-L 0-0 0-0	Sv O	ERA 0.00 3.00	NP 59 40
Totals		2	6.0	6	2	2	Ť	8	1	Ŏ	Ŏ	1	Ŏ	2	Ŏ	15-10	<u>0-0</u>	Ŏ	3.00	

CAREER SUMMARY

Year	era	w-l	app	gs	cg	sho	SV	ip	h	r	er	bb	SO	2b	3b	hr	bf	bavg	wp	hbp	bk	sfa	sha
2022	10.72	2-1	12	2	0	0/0	0	22.2	41	27	27	11	18	6	5	1	120	.394	8	3	0	2	0
2023	8.62	0-4	10	4	0	0/0	0	24.0	40	24	23	10	10	12	0	1	122	.374	3	1	0	1	3
TOTAL	9.64	2-5	22	6	0	0/0	0	46.2	81	51	50	21	28	18	5	2	242	.384	11	4	0	3	3



JAREN JACKSON

LHP • 6-3 • SR. Albuquerque, N.M. • Cleveland HS



2023 (JUNIOR): In debut season with the Lobos pitched in 12 games and made eight starts...ranked fourth on the team with 44 2/3 innings pitched...struck out 32 hitters against 12 walks...had a season-high six strikeouts in a five-inning shutout performance at New Mexico State on April 18...allowed three or fewer earned runs in 7 of 12 appearances including his last four outings of the season...earned first win as a Lobo on March 4 vs. St. Bonaventure...earned first collegiate save on April 29 vs. Fresno State...threw a season-high 101 pitches on May 14 vs. Nevada, across 6 2/3 shutout innings

2022 (SOPHOMORE, PIMA CC): Second-team all-ACCAC pitcher...made 13 starts on the mound as a sophomore...earned six wins and tossed three complete games...logged 65 2/3 innings while striking out 58 to go against 22 free passes...notched a 2.88 ERA...had a season-high eight strikeouts on Feb. 19 against Community Christian.

2021 (FRESHMAN, PIMA CC): Made 12 starts in second collegiate season...earned seven victories...logged 65 1/3 innings, striking out 67 and walking just 22...threw a season-high seven innings on three occasions...had a season-high 10 strikeouts on Feb. 23 at Paradise Valley CC. 2020 (COVID FRESHMAN, PIMA CC): Made five starts during the coronavirus-shortened 2020 season...earned two wins and notched a 5.79 ERA...logged 23 1/3 innings...struck out 23 hitters while allowing just 10 walks...earned first collegiate win in first collegiate start, on Jan. 31

against Colorado Northwestern CC...had a season-high seven strikeouts in the victory. CLEVELAND HS (CLASS OF 2019): First-team all-state pitcher as a senior in 2019...first-team all-state first baseman as a junior in 2018...also competed in football...graduated in the spring of 2019.

2024 GAME-BY-GAME

Date Feb 16 Feb 22 Mar 02 Mar 10	Opponent vs Oregon State SOUTH DAKOTA STA HOFSTRA-1 UNI V	GS *		⊢ 9 4 5	R 8 7 4	ER 8 7 3	BB 3 0 4 0	SO 4 6 2 2	2B 3 2 1 0	3B 0 0 0	HR 4 0 0	WP 0 0 0	BK 0 0 0	HBP 0 2 1 0	IBB 0 0 0	Score 6-15 5-11 15-16 6-5	W-L 0-1 0-2 0-3 1-3	Sv 0 0 0	ERA 21.60 18.41 15.68 12.83	NP 79 79 87 49
Mar 10	UNLV		3.0	5	1	1	0	2	0	0	0	0	0	0	0	6-5	1-3	0		49
Mar 16	at Nevada		1.1	4	1	1	0	0	0	0	1	0	0	0	0	3-4	1-4	0	12.27	23
Totals		2	14.2	31	21	20	7	14	6	0	9	0	0	3	0	35-51	1-4	0	12.27	-

							CA	REER	SUI	MM	ARY											
Year	era	w-l	app	gs	сg	sho	SV	ip	h	Г	er	bb	SO	2b	3b	hr	bf bavg	wp	hbp	bk	sfa	sha
2020*	5.79	2-1	5	5	0	0/0	0	23.1	25	18	15	10	23	0	0	0	0 99.000	2	3	0	0	0
2021*	6.20	7-2	12	12	0	0/0	0	65.1	76	55	45	22	67	0	0	5	0 99.000	4	2	0	0	0
2022*	2.88	6-2	13	13	3	2/0	0	65.2	61	29	21	22	58	0	0	0	0 99.000	2	3	0	0	0
2023	7.46	3-2	12	8	0	0/1	1	44.2	61	38	37	12	32	17	4	2	210 .318	1	3	0	2	1
TOTAL	7.46	3-2	12	8	0	0/1	1	44.2	61	38	37	12	32	17	4	2	210 .318	1	3	0	2	1
All*	5.34	18-7	42	38	3	2/1	1	199.0	223	140	118	66	180	17	4	7	210 1.161	9	11	0	2	1







2023 (JUNIOR): In second season with the Lobos played in 28 games while making 20 starts behind the plate...batted .271 in 70 at-bats...had three doubles, three triples, and five home runs on the way to a slugging percentage of .508...reached base at a clip of .388...totaled 13 RBIs and 17 runs scored...drew 16 walks and led the team with 10 hit by pitch against just 17 strikeouts... stole two bases in two attempts...posted a perfect 1.000 fielding percentage in 130 chances behind the plate...had a season-high three hits on April 23 at Air Force...had five multi-RBI games...had a season-high eight total bases on April 23 at Air Force...had a

three hits on April 23 at Air Force...had tive multi-RBI games...had a season-high eight total bases on April 23 at Air Force...had a season-high two assists on five occasions...reached base in 18 consecutive games from Feb. 24-May 6...had a seven-game hitting streak...named a CSC academic all-district selection. **2022 (SOPHOMORE):** In first season with the Lobos hit .286 with three home runs and 18 RBIs...suited up in 32 games and logged 63 at-bats...added three doubles and two triples for a slugging percentage of .540...had a season-high four hits and six RBIs on April 24 at UNLV...academic all-conference selection...named a Mountain West Scholar Athlete. **2021 (FRESHMAN, ST. JOHNS RIVER STATE COLLEGE):** In second collegiate season played 49 games and hit .294 with four home runs and 28 RBIs...ranked second on the team with 15 doubles...was a perfect 4-for-4 in stolen base ason-high four RBIs on April 9 against Florida State College at Jacksonville. **NEW HANOVER HS (CLASS OF 2019)**: Helped team to back-to-back state championships in 2018 and 2019...graduated in the top-10 percent of his class in the spring of 2019. committed more than 80 volunteer hours.

in the spring of 2019...committed more than 80 volunteer hours.

2024 GAME-BY-GAME

Date Feb 16 Feb 17 Feb 23 Feb 24 Mar 01 Mar 02 Mar 05 Mar 09 Mar 12 Mar 15 Mar 16	Opponent vs Oregon State vs CSU Bakersfield vs CSU Bakersfield SOUTH DAKOTA STA SOUTH DAKOTA STA HOFSTRA HOFSTRA-1 TEXAS TECH UNLV-2 at Arizona State at Nevada at Nevada	Pos ph *c *c *c *c ph *c *c *c *c ph *dh	AB 135 42 155 730 24	R0102203041000	H1012104050000	RBI 0 1 1 0 7 0 6 0 0 0	2B 00 11 02 00 00 00	^{3B} 0 0 0 0 0 0 0 0 0 0 0 0	HR 0000001001000000000000000000000000000	BB 0 0 2 1 0 2 0 0 1 1 0	SB 000000000000000000000000000000000000		HBP 0 1 0 0 1 0 0 0 0 0	SAC 0 0 0 0 0 0 0 0 0 0 0 0 0 0 0 0 0	SF 0 00000000000000000000000000000000000	GDP 0 1 0 0 0 0 0 0 0	K0211011002010	PO 4 10 9 8 0 7 3 4 8 0 0	A000000110000		Avg 1.000 .250 .333 .312 .346 .429 .346 .424 .389 .389 .389
Mar 19 Totals	NEW MEXICO STATE	*c 10gs	42	0 13	2 16	1 16	1 5	0	0	0	0 1	0 1	1	0 0	0 0	0 2	<u>0</u> 9	9 62	0 2	0 1	.381 .381

On base pct. .509 • Slugging pct. .643

							C	ARE	ER S	UM	MAR	Y											
Year	avg	gp-gs	ab	r	h	2b	3b	hr	rbi	tb	slg%	bb	hbp	SO	gdp	ob%	sf	sh	sb-att	ро	а	е	fld%
2021*	.294	49-49	170	36	50	15	2	4	28	81	.476	16	19	41	1	.411	2	0	4-4	289	11	6	.980
2022	.286	32-10	63	10	18	3	2	3	18	34	.540	6	0	11	0	.348	0	0	0-0	39	2	1	.976
2023	.271	28-20	70	17	19	3	3	5	13	43	.614	16	10	17	0	.469	0	0	2-2	112	18	0	1.000
TOTAL	.278	60-30	133	27	37	6	5	8	31	77	.579	22	10	28	0	.418	0	0	2-2	151	20	1	.994
All*	.287	109-79	303	63	87	21	7	12	59	158	.521	38	29	69	1	.414	2	0	6-6	440	31	7	.985



LUKE WISEMAN

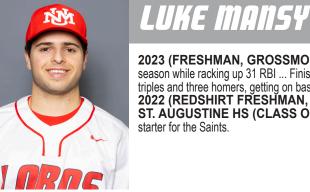
KYLE SMITH

RHP • 6-0 • JR. Wylie, Texas • Wylie HS



2022-23 (FRESHMAN/SOPHOMORE, ODESSA COLLEGE): Named to 2023 WJCAC All-Conference and All-Academic teams for Odessa College ... Made 21 appearances with one start in the 2023 season for a total of 37.1 IP ... Struck out 53 in that span while picking up one win and one save ... Finished the season with a 3.71 ERA. WYLIE HS (CLASS OF 2021): 2021 District 9-6A MVP, 0.71 ERA in Senior year of highschool.





2023 (FRESHMAN, GROSSMONT COLLEGE): Appeared in 43 games for Grossmont in 2023, batting .297 on the season while racking up 31 RBI ... Finished the season with almost twice as many walks (30) as K's (16) ... Hit nine doubles, two triples and three homers, getting on base at a .415 clip.

2022 (REDSHIRT FRESHMAN, SANTA CLARA): Did not play.

ST. AUGUSTINE HS (CLASS OF 2021): A 2021 graduate of St. Augustine High School in San Diego ... four-year varsity starter for the Saints.

2024 GAME-BY-GAME

Date Feb 16 Feb 17 Feb 18 Feb 23 Feb 24 Mar 01 Mar 02 Mar 02 Mar 02 Mar 02	Opponent vs Oregon State vs CSU Bakersfield vs Minnesota vs CSU Bakersfield SOUTH DAKOTA STA SOUTH DAKOTA STA HOFSTRA HOFSTRA-1 HOFSTRA-2 HOFSTRA	Pos ph 3b ph/dh *2b *dh ph *dh *3b *2b/3b	AB 131 1450 4422	R 0 0 0 1 0 3 1 1 0 1	H00011300010	RBI 0 0 0 0 2 0 0 0 0 0	2B 0 0 0 0 0 0 0 0 0 0 0 0 0	3B 0 0 0 0 0 0 0 0 0		BB 0 1 0 1 1 0 1 2 0 3	SB 000000000000000000000000000000000000			SAC 0 0 0 0 0 0 0 0 0 0 0	SF 0 00000000000000000000000000000000000	GDP 0 0 0 0 0 0 0 0 0 0	K11000001100	PO 00020001112	A 0 0 0 0 4 0 0 0 2 2 3		Avg .000 .000 .167 .200 .333 .333 .263 .217 .240
Mar 03	HOFSTRA	*2b/3b	2	Ĭ	1	Ó	Ŏ	Ŏ	Ŏ	ğ	Ŏ	Ŏ	Ŏ	Ŏ	Ŏ	Ŏ	Ó	1	2	Ŏ	.240
Mar 09 Mar 17	UNLV-2 at Nevada	ph/2b *2b	2	1	0	0	0	0	0	1	0	0	0	0	0	0	0	3	2	0	.222 .207
Totals		7gs	29	8	Ğ	ž	Ĭ	ŏ	Ŏ	11	ŏ	ŏ	Ŏ	1	Ŏ	ŏ	5	7	11	Ŏ	.207

On base pct. .425 • Slugging pct. .241



DAVID LOPEZ

RHP • 6-2 • JR. Mission, Texas • Sharyland Pioneer



2023 (SOPHOMORE, WHARTON COUNTY JC): In second season with WCJC, pitching 57.0 innings over 13 appear-ances -- 10 starts ... Finished the season with a 4-2 record and one save, striking out 51 while posting a 1.42 WHIP and 5.37 ERA **2022 (FRESHMAN, WHARTON COUNTY JC)**: As a true freshman saw action in 18 games, starting 9 ... Pitched 42.2 innings, posting a 2-4 record with one save ... struck out 37 (7.80 K/9) and finished the season with a 6.96 ERA. **SHARYLAND PIONEER HS (CLASS OF 2021)**: Finished third place in the State of Texas ULA ... Represented his birth country of Mexico at the 11U level in 2014 before representing the USA at the 16U level in 2018.

2024 GAME-BY-GAME

Date	Opponent	GS	IP	Н	R	ER	BB	SO	2B	3B	HR	WP	ΒK	HBP	IBB	Score	W-L	Sv	ERA	NP
Feb 17	vs CSU Bakersfield	*	5.0	4	2	2	2	2	0	0	0	1	0	0	0	4-3	1-0	0	3.60	73
Feb 23	SOUTH DAKOTA STA	*	4.2	11	7	6	2	5	4	0	1	0	0	0	0	12-11	1-0	0	7.45	83
Mar 01	HOFSTRA	*	5.0	5	3	2	1	5	1	0	0	0	0	2	0	9-10	1-0	0	6.14	97
Mar 09	UNLV-1	*	7.0	6	2	2	2	4	1	0	0	0	0	0	0	7-6	2-0	0	4.98	107
Mar 15	at Nevada	*	3.0	8	8	7	2	2	2	0	1	0	0	0	0	2-13	2-1	0	6.93	69
Totals		5	24.2	34	22	19	9	18	8	0	2	1	0	2	0	34-43	2-1	0	6.93	-



WYATT HARDY

RHP • 6-2 • JR. Parker, Colo. • Valor Christian



2023 (SOPHOMORE, PIMA CC): Made 20 appearances for a total of 27.1 IP on the season ... Accumulated a 3-0 record with one save, striking out 26 while finishing with a 1.43 WHIP and 5.93 ERA.
 2022 (FRESHMAN, WASHBURN UNIVERSITY): Pitched 18 1/3 innings in 10 games and made two starts on the mound ... finished the season with a 1-3 record and 13 strikeouts ... earned first win against Oklahoma Baptist (Feb. 13) and allowed one run on two hits and zero walks in two innings of work while striking out two ... recorded a season-high four strikeouts in 2 2/3 frames against No. 4 Central Missouri in the MIAA Tournament (May 14) ... named to MIAA Academic Honor Roll.
 VALOR CHRISTIAN (CLASS OF 2021): Tossed two no-hitters in his freshman season ... led the team in wins and strikeouts as a freshman and sophomore ... did not have a high school season his junior year due to the COVID-19 pandemic ... played on a club team, the Slammers, and received multiple national awards and recognition through Perfect Game ... as a senior, was named second team all-conference and helped the team advance to the state championship, finishing as the runner-up.

2024 GAME-BY-GAME

Date Feb 19 Feb 24	Opponent vs CSU Bakersfield SOUTH DAKOTA STA	GS	⊡ 3.0 2.0	⊢ 3 2	R 2 0	ER 2 0	BB 0 0	SO 4 3	2B 0 0	3B 0 0	HR 1 0	WP 1 0	BK 0 0	HBP 0 0	IBB 0 0	Score 6-2 13-2	₩-L 0-0 0-0	Sv 1 1	ERA 6.00 3.60	NP 49 30
Mar 01	HOFSTRA		0.2	6	6	6	0	1	2	0	0	0	0	0	0	9-10	0-1	1	12.71	27
Mar 05	TEXAS TECH	*	1.0	4	5	5	3	1	0	0	1	0	0	0	0	8-11	0-1	1	17.55	49
Mar 19	NEW MEXICO STATE		0.1	0	0	0	0	0	0	0	0	0	0	0	0	14-4	0-1	1	16.71	2
Totals		1	7.0	15	13	13	3	9	2	0	2	1	0	0	0	50-29	0-1	1	16.71	-



REED SPENRATH

1B • 6-5 • SR. El Campo, Texas • El Campo HS

2023 (JUNIOR): First-team all-conference selection in first season with the Lobos...led the team and ranked second in the conference with 19 home runs...ranked second on the team and third in the conference with a slugging percentage off .716...ranked third in the conference with an OPS of 1.133...led the team and ranked second in the conference with 65 RBIs...led the team and ranked third in the conference with 54 runs scored...started 50 of 51 games...made 36 starts at first base and 14 in right field...batted ...batted .. total was tied for sixth highest in UNM single-season history...was a perfect 3-for-3 in stolen base attempts...defensively in 378 chances commit-ted just two errors for a fielding percentage of .995...helped the Lobos turn 32 double plays...had a season-high four hits on April 6 and April 8 vs. San Jose State...scored a season-high four runs on March 3 vs. St. Bonaventure...had a season-high six RBIs on Feb. 24 vs. Northern Colorado and on April 6 vs. San Jose State ... hit three home runs vs. Northern Colorado on Feb. 24, racking up a season-high 12 total bases in the game ... had a season-high 15 putouts on March 21 vs. New Mexico State...had a season-high two assists on two occasions...homered in three consecutive games from May 2-6...had 16 multi-hit games and 18 multi-RBI games.

2022 (SOPHOMORE, TCU): Started 25 games as part of 32 appearances on the season...made 21 starts as the designated hitter and four at first base...hit .209 on the year with a .374 slugging percentage and a .318 on-base percentage...totaled 19 hits, three of which were doubles and four were home runs...tallied 13 RBIs, six of which came with two outs...recorded a hit in 15 games and reached safely in 32...collected three multi-hit games and two

multiple-RBI contests...made season debut on Feb. 20 against Houston...went 2-for-4 with four RBIs against the Cougars...was 1-for-2 with an RBI in the win over Stephen F. Austin... started all three games against Nebraska (Feb. 25-27)...collected two hits in the series with a double and an RBI...had a double in a start against Army (March 12)...connected on first home run of the season off the bench at UT Arlington (April 5)...hit safely in both starts at Texas (April 9-10)...homered in start at Dallas Baptist (April 12)...went 3-for-5 with a home run and 2 RBIs in the series finale against Texas Tech (April 16) ... went 2-for-4 with an RBI in a win over UT Arlington (April 19) ... started all three games of the Oklahoma State series (April 22-24)...homered in the series finale against the Cowboys (April 24)...tallied a hit in each of the last two games against Oklahoma (May 7-8)...drew three walks and scored twice as a pinch hitter at Kansas (May 14)...drew six walks in his final four appearances of the season.

2020-21 (FRESHMAN, CISCO COLLEGE): Played two seasons at Cisco College...was a third-team JUCO All-American as a sophomore...earned first-team all-region honors in 2021...tabbed an all-conference performer...earned NTJCAC Baseball Player of the Week honors (May 2-8, 2021)...played in 68 games as a sophomore...hit .423 as a sophomore with 16 home runs and 84 RBIs...in a shortened 2020 campaign, hit .479 with seven home runs and 38 RBIs. 2019 (REDSHIRT FRESHMAN, TEXAS A&M): Did not compete.


EL CAMPO HS (CLASS OF 2018): Four-year letterwinner at El Campo High School...earned Rawlings/Perfect Game All-American Honorable Mention and Rawlings/Perfect Game Texas All-Region Honorable Mention in 2018...named Collin Street Bakery/Texas Sports Writers Association Class 4A All-State Honorable Mention in 2016 and '17...batted ...385 with 17 extra-base hits and 31 RBI as a junior...hit .380 with 36 runs, seven doubles, two triples, six home runs and 41 RBI as a sophomore...selected for the Victoria Advocate All-Area Second team in 2017 (1B) and 2018 (DH)...tabbed All-District 27-4A Second Team in 2016 and All-District 26-4A in 2017 and '18...earned District 27-4A Newcomer of the year in 2015...picked up District 26-4 All-Academic First Team as a junior and senior.

2024 GAME-BY-GAME

Date	Opponent	Pos	AB	R	Ц	RBI	2B	3B	HR	BB	SB	CS	HBP	SAC	SF	GDP	ĸ	DΟ	Δ	F	Avg
Feb 16	vs Oregon State	*1b	4	Ò	0	0	0	0	0	1	Ő	Ő	0	Ŏ	0	0	1	9	1	Ō	.000
Feb 17	vs CSU Bakersfield	*1b	3	Ő	Õ	Õ	Õ	Õ	Õ	1	Ő	Ŏ	Õ	Õ	Õ	Ő	3	8	2	Õ	.000
Feb 18	vs Minnesota	*1b	2	0	0	0	0	0	0	1	0	0	0	0	0	0	1	7	2	0	.000
Feb 19	vs CSU Bakersfield	ph/1b	1	0	0	0	0	0	0	1	0	0	0	0	0	0	1	2	1	0	.000
Feb 22	SOUTH DAKOTA STA	*1b	4	Q	1	0	Q	0	0	1	0	0	0	0	0	0	1	7	Q	0	.071
Feb 23	SOUTH DAKOTA STA	*1b	6	1	2	3	1	Q	0	0	0	0	0	0	0	0	0	7	1	0	.150
Feb 24	SOUTH DAKOTA STA	*1b	3	3	1	1	0	1	Q	2	0	Q	Q	Q	Q	Q	0	9	Q	Q	.174
Feb 24	SOUTH DAKOTA STA	*1b	4	0	2	1	1	0	0	0	0	0	0	0	0	0	1	3	0	0	.222
Mar 01	HOFSTRA	*1b	4	1	3	0	3	Ŭ	0	1	0	Ŭ	0	0	0	0	1	ğ	0	1	.290
Mar 02 Mar 02	HOFSTRA-1 HOFSTRA-2	*1b *1b	2	2	1	1	0	0	0	4	0	0	1	0	0	0	1	6 10	0	0	.303
Mar 02 Mar 03	HOFSTRA	*1b	4	2	2		0	0	0	1	0	0	0	0	0	0	4	8		0	.297 .317
Mar 05	TEXAS TECH	*1b	4	1	1	0	1	0	0	1	Ň	0	0	0	0	Ň	1	0	0	1	.317
Mar 09	UNLV-1	*1b	5	1	2	ŏ	6	ň	ň	6	1	ň	Ő	ň	ň	ň	1	13	ň	0	.320
Mar 09	UNLV-2	*1b	ĕ	0	ō	ŏ	ŏ	ŏ	ŏ	2	ó	ŏ	ŏ	ŏ	ŏ	ŏ	1	8	ŏ	ŏ	.286
Mar 10	UNLV	*1Ď	ŭ	Ĭ	Ž	3	ŏ	ŏ	Ĭ	ō	ŏ	ŏ	ŏ	ŏ	ŏ	ŏ	1	12	ŏ	ŏ	.300
Mar 12	at Arizona State	*1Ď	4	Ż	2	Ž	Ŏ	ŏ	<u>i</u>	Ŏ	Ŏ	ŏ	Ŏ	Ŏ	Ŏ	Ŏ	Ò	11	Ž	Ŏ	.312
Mar 15	at Nevada	*1b	4	0	Ō	Ō	Õ	Õ	Ó	Õ	Õ	Ő	Õ	Õ	Õ	Ő	2	6	1	Õ	.294
Mar 16	at Nevada	*1b	3	1	2	0	0	2	0	1	0	0	0	0	0	0	0	5	1	0	.310
Mar 17	at Nevada	*1b	5	2	2	5	1	0	1	0	0	0	0	0	0	0	1	5	0	0	.316
<u>Mar 19</u>	NEW MEXICO STATE	*1b	5	2	3	3	0	0	1	0	0	0	0	0	0	0	0	6	0	0	<u>.333</u>
Totals		20gs	81	19	27	19	7	3	4	17	1	0	1	0	0	0	20	157	12	2	.333

On base pct. .455 • Slugging pct. .642

							С	ARE	ER	SUM	IMAR	Y											
Year	avg	gp-gs	ab	r	h	2b	3b	hr	rbi	tb	slg%	bb	hbp	SO	gdp	ob%	sf	sh	sb-att	ро	а	е	fld%
2020*	.479	23-23	73	24	35	5	0	7	38	61	.836	18	0	18	0	.576	1	0	4-4	121	9	3	.977
2021*	.402	58-58	194	61	78	18	3	13	70	141	.727	37	3	47	0	.498	3	0	3-4	237	11	2	.992
2022*	.209	32-25	91	12	19	3	0	4	13	34	.374	14	1	40	0	.318	1	0	1-1	26	1	1	.964
2023	.321	50-50	190	54	61	11	4	19	65	137	.721	34	1	70	1	.421	3	0	3-3	358	18	2	.995
TOTAL	.321	50-50	190	54	61	11	4	19	65	137	.721	34	1	70	1	.421	3	0	3-3	358	18	2	.995
All*	.352	163-156	548	151	193	37	7	43	186	373	.681	103	5	175	1	.453	8	0	11-12	742	39	8	.990



DAYNE PENGELLY

RHP • 6-2 • JR. Rio Rancho, N.M. • Cleveland HS



2023 (SOPHOMORE, PIMA CC): Struck out 31 over 29.1 innings of work, making 21 appearances in relief ... Finished the season with a 2-0 record to go with 3.38 ERA and 1.67 WHIP ...
 2022 (FRESHMAN, EMBRY-RIDDLE AERONAUTICAL UNIVERSITY): As a true freshman saw action in 18 games, starting 2 ... finished the season with a 2-2 record ... Struck out 37 over 23.0 IP.
 V. SUE CLEVELAND HS (CLASS OF 2021): 1st Team All-State Pitcher, 2nd Team All-State First Baseman ... Connie Mack World Series All-Tournament Pitcher ... Graduated in 2021.

						2024	4 GA	ME-I	BY-GA	ME										
Date Feb 18 Mar 03 Mar 12 <u>Mar 19</u> Totals	Opponent vs Minnesota HOFSTRA at Arizona State NEW MEXICO STATE	GS * 2	1.0 4.1 4.1 <u>3.1</u> 13.0	⊢ 5 7 3 6 21	R 6 4 0 3 13	ER 6 4 0 3 13	BB 3 2 3 4 12	SO 1 5 5 5 16	2B 1 0 1 3	^{3B} 0 1 0 1 2	HR 0 0 0 0	WP 0 3 1 1 5	BK 0 0 0	HBP 3 1 0 0 4	IBB 0 0 0 0 0	Score 2-11 9-6 6-4 14-4 31-25	W-L 0-1 1-1 2-1 2-1 2-1	Sv 0 0 0 0	ERA 54.00 16.88 9.31 <u>9.00</u> 9.00	NP 44 82 75 90



DAXTON PURSER

LHP • 6-2 • JR. Providence, Utah • Ridgeline HS



2023 (SOPHOMORE, SALT LAKE CC): Posted a 2.70 ERA on the season ... Made seven appearances on the mound
 -- all starts -- striking out 41 over 36.2 IP ... Struck out at least four in each outing, always lasting at least four innings.
 2022 (FRESHMAN, SALT LAKE CC): NJCAA All-American, All-Conference First Team in second year at SLCC ... threw 74.1 innings, finishing the season with a 1.70 ERA and 92 punchouts to only 30 walks ... Left the mound in eight games without surrendering an earned run.

2021 (FRĚSHMAN, SALT LAKE CC): Threw 17.1 innings over 13 appearances in his first collegiate action, striking out 15.

RIDGELINE HS (CLASS OF 2020): Graduated in 2020 ... Ranked as the No. 2 LHP in his class in the state of Utah and No. 19 overall.

2024 GAME-BY-GAME

Date Feb 18 Feb 24 Mar 01 Mar 03 Mar 09	Opponent vs Minnesota SOUTH DAKOTA STA HOFSTRA HOFSTRA UNLV-2	GS *	2.2 2.2 2.0 3.1 2.1	⊢ 0 3 1 4 5	R 0 2 0 2 7	ER 0 2 0 2 6	BB 1 2 3 3	SO 2 3 1 0 3	2B 0 1 0 1 2	3B 0 0 0 0	HR 0 1 0 0	WP 1 0 0 0	BK 0 0 0 0	HBP 1 0 0 0	IBB 0 0 0 0	Score 2-11 9-8 9-10 9-6 31-15	₩-L 0-0 0-0 0-0 0-0 0-0	Sv 0 0 0 0	ERA 0.00 3.38 2.45 3.38 6.92	NP 39 45 29 56 77
Mar 09		î.	2.1	5	(6	3	3	2	Q	Ũ	1	Ũ	1	Q		0-0	Q		11
Mar 16	at Nevada	*	6.0	2	0	0	4	6	1	0	0	0	0	0	0	3-4	0-0	0	4.74	99
Totals		3	19.0	15	11	10	15	15	5	0	1	2	0	2	0	63-54	0-0	0	4.74	-



JOSH BARNHOUSE

RHP • 6-6 • JR. Prosper, Texas • Prosper HS



2023 (SOPHOMORE, CROWDER JC): Made 12 appearances in his second season at Crowder, starting six ... Accumulated a 6-1 record with two saves ... Struck out 54 over 47.2 IP on the season ... 4.34 ERA and 1.22 WHIP on the season. **2022 (FRESHMAN, CROWDER JC):** As a true freshman, threw 39.2 innings of work, striking out 55 (12.48 K/9) ... 3.18 ERA and 1.03 WHIP.

PROSPER HS (CLASS OF 2021): Named to NTHSBCA All-Star Game following senior year in 2021.

2024 GAME-BY-GAME

Date Feb 16 Feb 24 Mar 01 Mar 02 Mar 09 Mar 12 Mar 16 Mar 17	Opponent vs Oregon State SOUTH DAKOTA STA HOFSTRA HOFSTRA-1 UNLV-2 at Arizona State at Nevada at Nevada	GS	2.2 3.1 1.1 0.2 3.2 0.2 0.2 0.2	H 7 0 3 1 1 2 0	R 7 4 0 3 0 2 0	ER 7 0 3 0 0 2 0	BB 3 1 1 2 0 0	SO 4 3 1 4 0 1 4	2B 1 3 0 2 0 0 1 0	3B 0 0 0 0 0 0 0	HR 3000000000000000000000000000000000000	WP 1 0 0 0 0 0 0	BK 0 0 0 0 0 0 0 0	HBP 0 0 0 0 0 0 0 0		Score 6-15 9-8 9-10 15-16 31-15 6-4 3-4 10-8	W-L 0-0 0-0 0-0 1-0 1-0 1-0	SV 0 0 0 0 0 0 0	ERA 23.62 13.50 11.05 13.50 9.26 8.76 9.69 7.88	NP 75 64 20 22 54 9 23 36
Totals		0	16.0	21	16	14	9	18	7	0	3	1	0	0	0	89-80	1-0	1	7.88	-



ARTHUR STEINKAMP

LHP • 6-0 • SR. Los Alamos, N.M. • Los Alamos HS



2023 (JUNIOR): Led the team with a 2.81 ERA across 15 appearances out of the bullpen...logged 25 2/3 innings in relief... struck out 12 batters while issuing just four walks...posted a streak of 14 1/3 consecutive scoreless innings from April 28-May 18... threw a season-high 4 1/3 shutout innings on April 28 vs. Fresno State...had a season-high four strikeouts on May 18 at San Diego State, including a career-high 71 pitches...allowed one home run among 108 batters faced...named a CSC academic all-district selection.

2022 (SOPHOMORE): In third season with the Lobos saw innings in four different games out of the bullpen...had a season-high two strikeouts on Feb. 18 at Oregon State...academic all-conference for the third straight season...named a Mountain West Scholar Athlete for the third straight season.

2021 (FRESHMAN):In second season with UNM pitched in nine games out of the bullpen...totaled 7 1/3 innings and eight strikeouts...had a season-high two strikeouts on April 3 at San Diego State...academic all-conference for the second straight season...named a Mountain West Scholar Athlete for the second straight season.

2020 (COVID FRESHMAN): In the coronavirus-shortened campaign, pitched in four games out of the bullpen...notched a 5.40 ERA in his five innings of work...earned first collegiate victory on March 7 against Hofstra...had a season-high two strikeouts on Feb. 28 against BYU...academic all-conference selection... named a Mountain West Scholar Athlete.

LOS ALAMOS HS (CLASS OF 2019): Competed in baseball and soccer...graduated in 2019...was named the New Mexico Soccer Player of the Year in 2018...played for Four Corners Frackers...in baseball posted a 2.20 ERA in 11 starts, striking out 82 hitters in 57 innings pitched...as a senior batted .400...team captain...two-time first-team all-state selection...three-time first-team all-district selection...in soccer broke school record with 48 goals and 11 assists in 24 games... two-time district player of the year...two-time first-team all-state selection...named to the USC all-region team...named the 2019 LAHS Athlete of the Year.

						2024	GA	ME-B	SY-GA	ME										
Date Feb 16 Feb 23 Mar 02 Mar 03 Mar 05 Mar 12 <u>Mar 17</u> Totals	Opponent vs Oregon State SOUTH DAKOTA STA HOFSTRA-1 HOFSTRA TEXAS TECH at Arizona State at Nevada	GS 0	2.0 2.1 0.1 0.1 4.0 1.1 <u>3.0</u> 13.1	H 4 4 0 3 1 4 17	R 2 3 0 4 0 2 11	ER 0 1 3 0 3 0 2 9	BB 1 0 1 1 1 1 5	SO 1 0 1 1 2 6	2B 0 1 2 0 2 0 3 8	3B 0 1 0 0 0 0 0	HR 0 0 0 0 0 0 0	WP 0 0 0 0 0 0 2 2	BK 0 0 0 0 0 0 0 0	HBP 0 0 0 2 0 0 0 2	IBB 0 0 0 0 0 0 0 0	Score 6-15 12-11 15-16 9-6 8-11 6-4 10-8 66-71	W-L 0-0 0-0 0-0 0-1 0-1 1-1	SV 000000000000000000000000000000000000	ERA 0.00 2.08 7.71 7.20 7.00 6.10 6.08 6.08	NP 25 38 16 27 27 43

							CA	REER	SU	MM	ARY												
Year	era	W-	app	gs	cg	sho	SV	ip	h	r	er	bb	SO	2b	3b	hr	bf	bavg	wp	hbp	bk	sfa	sha
2020	5.40	1-0	4	0	0	0/0	0	5.0	6	3	3	0	2	1	0	0	22	.286	2	1	0	0	0
2021	9.82	0-0	9	0	0	0/0	0	7.1	8	8	8	2	8	2	1	1	33	.276	1	2	0	0	0
2022	24.30	0-0	4	0	0	0/0	0	3.1	11	15	9	2	2	2	1	1	28	.458	1	2	0	0	0
2023	2.81	0-1	15	0	0	0/0	0	25.2	27	12	8	4	12	6	1	1	108	.273	1	4	0	0	1
TOTAL	6.10	1-1	32	0	0	0/0	0	41.1	52	38	28	8	24	11	3	3	191	.301	5	9	0	0	1



BLAKE LEHMBECK

Tucson, Ariz. • Canyon Del Oro



2023 (FRESHMAN): Greyshirted. **CANYON DEL ORC HS (CLASS OF 2022):** Helped lead team to the 2022 Arizona state championship...named the Southern Arizona High School Pitcher of the Year...participated on the Arizona high school all-star team...as a senior in 2022 struck out 87 hitters in 67 innings while compiling a 1.90 ERA...graduated in the top-10 of his class...also competed for the Baseball Next Level club.

						202	4 GA	ME-I	BY-GA	ME										
Date Feb 18	Opponent vs Minnesota	GS	∣P 1.0	∺ 3	R 1	ER 1	вв 0	so 2	2B 2	3B 0	HR 0	WP 0	BK 0	HBP 0	IBB 0	Score 2-11	₩-L 0-0	Sv O	era 9.00	NP 26
Totals		0	1.0	3	1	1	0	2	2	0	0	0	0	0	0	2-11	0-0	0	9.00	-



RYAN CASTILLO

RHP • 6-2 • FR. Los Lunas, N.M. • Los Lunas HS



LOS LUNAS HS (CLASS OF 2023): Named NM All-State as well as competing in the State All-Star Game ...Multiple-time All-Metro, All-District ... Named District Player of the Year following senior season in 2023.

					-	2024	GA	VIE-E	SY-GA	INF										
Date Feb 18 Mar 05 <u>Mar 15</u> Totals	Opponent vs Minnesota TEXAS TECH at Nevada	GS O	0.1 4.0 <u>3.0</u> 7.1	H 2 4 4 10	R 4 2 3 9	ER 3 2 3 8	BB 2 0 1 3	SO 0 2 6 8	^{2B} 0 2 1 3	3B 1 1 0 2	HR 0 0 1	WP 1 0 0	BK F 0 0 0	HBP 0 2 0 2	IBB 0 0 0	Score 2-11 8-11 2-13 12-35	₩-L 0-0 0-0 0-0 0-0	Sv 0 0 0	ERA 81.00 10.38 <u>9.82</u> 9.82	NP 17 55 56



WIL BANNISTER

RHP • 6-3 • SR. Las Cruces, N.M. • Centennial HS



2023 (JUNIOR): In first season with the Lobos appeared in 16 games including one start on the mound...racked up 19 innings pitched with 11 strikeouts against eight walks...earned first win as a Lobo on May 2 with a two-inning performance against New bexico State, including a season-high three strikeouts...earned first save as a Lobo on Feb. 18 vs. UC Santa Barbara with two shubut innings...threw a season-high three strikeouts...earned first save as a Lobo on Feb. 18 vs. UC Santa Barbara with two shubut innings...threw a season-high three strikeouts...earned first win as a Lobo on Feb. 18 vs. UC Santa Barbara with two shubut innings...threw a season-high three strikeouts...earned first win as a Lobo on Feb. 18 vs. UC Santa Barbara with two shubut innings...threw a season-high three strikeouts and three vins on the shubut innings...threw a season-high six strikeouts on Feb. 2 against 10 vs. Air Force...had multiple strikeouts in three appearances primarily out of the bullpen...led the team with four saves...struck out 37 hitters while walking just 13 in 31 innings of work...earned first win as a Sophomore posted a 3.77 ERA across 18 appearances primarily out of the season...had a season-high six strikeouts on Feb. 2 against Northeastern Junior College...threw a season-high five innings on Feb. 18 against Community Christian College.
2021 (FRESHMAN, PIMA CC): As a true freshman logged 49 2/3 innings across 11 appearances...made 10 starts...caried a 5.62 ERA...had 42 strikeouts against 20 walks...tossed a pair of complete games...earned four wins and one save on the season...had a season-high nine strikeouts on Feb. 23 at Paradise Valley CC...threw first collegiate shutout on March 9 in a 7-0 win over Phoenix College...logged a one-hit shutout in an 8-0 win over Glendale CC on March 30.
2020 (COVID FRESHMAN, NEW MEXICO STATE): Pitched in two games out of the bullpen...struck out two hitters in one inning of work.

2024 GAME-BY-GAME

Date	Opponent	GS		Н	R	ER	BB	SO	2B	3B	HR	WP	BK	HBP	IBB	Score	W-L	Sv	ERA	NP
Feb 17 Feb 24	vs CSU Bakersfield SOUTH DAKOTA STA	*	2.2	3	2	2	2	5		2	1	0	0	0	0	4-3	0-0	0	3.38 3.52	43 83
Mar 02	HOFSTRA-1	*	5.0	9	5	5	3	4	1	2	1	Ő	Ő	Ő	Ő	13-2	1-0	Ő	5.68	98
Mar 10	UNLV	*	6.0	1Ŏ	Ă	Ă	Ž	1	2	Ŏ	Ó	Ĩ	Ŏ	1	Ŏ	6-5	1-0	Ŏ	5.79	91
Mar 17	at Nevada	*	3.0	9	6	6	1	3	2	0	0	1	0	2	0	10-8	1-0	0	7.48	61
Totals		4	21.2	38	18	18	8	13	7	2	2	3	0	3	0	48-34	1-0	0	7.48	-

CAREER SUMMARY

Year	era	W-	app	gs	cg	sho	SV	ip	h	r	er	bb	SO	2b	3b	hr	bf	bavg	wp	hbp	bk	sfa	sha
2021*	5.62	4-3	11	10	2	2/0	1	49.2	59	38	31	20	42	0	0	8	0 9	99.000	1	9	0	0	0
2022*	3.77	3-1	18	1	0	0/0	4	31.0	24	19	13	13	37	0	0	0	0 9	9.000	0	2	0	0	0
2023	9.47	1-3	16	1	0	0/1	1	19.0	31	21	20	8	11	3	0	3	98	.369	3	3	0	0	3
TOTAL	9.47	1-3	16	1	0	0/1	1	19.0	31	21	20	8	11	3	0	3	98	.369	3	3	0	0	3
All*	5.78	8-7	45	12	2	2/1	6	99.2	114	78	64	41	90	3	0	11	98	1.357	4	14	0	0	3



BLANE ROMERO

RHP • 6-0 • SR. Spring, Texas • Oak Ridge HS



2023 (JUNIOR, SAM HOUSTON): Made six appearances for Sam Houston for a total of 9.1 IP ... struck out seven and held batters to a .265 average ... finished the season with a 7.71 ERA. 2022 (SOPHOMORE, SAM HOUSTON): Made 17 appearances out of the bullpen for a total of 20 1/3 IP ... Struck out 20

and walked 9 in that span, finishing the season with a 6.64 ERA.

2020-21 (FRESHMAN, BLINN COLLEGE): Was part of Buccaneer squad in both 2020 and 2021 ... had 16 strikeouts in 15.0 IP ... made 9 appearances in 2021, punching out 7 in 8.2 IP

OAK RIDGE HS (CLASS OF 2019): Led prep team to district title in and state playoffs in 2018 and 2019 ... twice named all-district at pitcher and second base ... also a standout in football, earning all-state honors at quarterback ... named ORHS offensive MVP and academic all-state

				L C	.ARI	EKS		ΊΑΚΥ	(SAI		UUS		1 214	ALE)									
Year	era	w-l	арр	gs	cg	sho	sv	ір	h	r	er	bb	so	2b	3b	hr	bf	bavg	wp	hbp	bk	sfa	sha
2022	6.64	1-0	17	0	0	0/0	0	20.1	25	17	15	9	21	5	0	2	98	.301	5	4	1	1	1
2023	7.71	0-0	6	0	0	0/0	0	9.1	9	8	8	6	7	3	0	1	42	.265	2	1	0	1	0
TOTAL	6.98	1-0	23	0	0	0/0	0	29.2	34	25	23	15	28	8	0	3	140	.291	7	5	1	2	1



Gene Trujillo

Albuquerque, N.M. • St. Pius X



ST. PIUS X (CLASS OF 2023): .597 batting average and 12 homers in senior season ... Ranked as the No. 1 First Baseman in his class in New Mexico and No. 3 overall (Perfect Game) ... Ranked as the No. 24 First Baseman in his class nationally. Three-time preseason All-American (Perfect Game).

2024 GAME-BY-GAME

Date Feb 16	Opponent vs Oregon State	Pos ph	AB 1	R 0	H 0	rbi 0	2B 0	3B 0	HR 0	BB 0	SB 0	CS 0	HBP S	AC 0	SF 0	GDP 0	К 1	PO 0	A 0	E 0	Avg .000
Feb 18	vs Minnesota	ph/1b	1	0	0	0	0	0	0	0	0	0	0	0	0	0	1	1	0	0	.000
Feb 24	SOUTH DAKOTA STA	ph	1	1	1	2	0	0	1	0	0	0	0	0	0	0	0	0	0	0	.333
Mar 09	UNLV-2	ph/dh	1	1	1	1	0	0	0	0	0	0	0	0	1	0	0	0	0	0	.500
Mar 19	NEW MEXICO STATE	*ḋh	3	2	1	0	1	0	0	1	0	0	0	0	0	0	0	0	0	0	.429
Totals		1gs	7	4	3	3	1	0	1	1	0	0	0	0	1	0	2	1	0	0	.429

On base pct. .444 • Slugging pct. 1.000



VASCON SMITH

OF • 6-0 • FR. Rio Rancho, N.M. • Rio Rancho HS



RIO RANCHO HS (CLASS OF 2023): 2022 and 2023 First Team All-Metro ... 2022 and 2023 5A District 1st team ... 2023 5A All-State First Team ... 2023 NM District 1 5A Co-Player of the Year ... 2023 NM All-Stars First Team ... Won a state championship in his senior year, posting a .523 batting average to go with 41 RBI, 41 runs and seven homers, getting on base at a .593 clip ... 2022 All-Metro First Team (Football).



1B/OF • 6-2 • JR. Chesapeake, Va. • Greenbriar Christian



2023 (SOPHOMORE, UNC PEMBROKE): Improved his batting average to .369 in his second season, once again earning All-Conference honors .. Started all 55 games for UNCP ... Hit 10 homers and 10 doubles while drawing 35 walks .. stole seven bases.

2022 (FRESHMAN, UNC PEMBROKE): Conference Carolinas Freshman of the Year ... Hit .345 on the season while driving in a team-high 57 runs ... 14 2B, 1 3B and nine homers.

GREENBRIAR CHRISTIAN ACADEMY (CLASS OF 2021): Prepped at Greenbriar Christian Academy for coach Patrick Nichols ... Earned first team all-area, all-conference and conference player of the year laurels as a senior after hitting .500 with 10 extra-base hits, 30 RBI and 30 runs scored ... Junior campaign was canceled due to COVID restrictions.

2024 GAME-BY-GAME

Date Feb 16	Opponent vs Oregon State	Pos *dh	AB 4	R 0	H 1	RBI 0	2B 0	3B 0	HR 0	BB 1	SB 0	CS 0	HBP S	GAC	SF 0	GDP	K 2	PO 0	A 0	E O	Avg .250
Feb 18	vs Minnesota	*dh	5	Ŏ	1	Ŏ	Ŏ	Ŏ	Ŏ	Ó	Ŏ	Ŏ	Ŏ	Ŏ	Ŏ	Ŏ	3	Ŏ	Ŏ	Ŏ	.222
Feb 19	vs CSU Bakersfield	*1b	Ő	0	0	2	Ó	0	Ó	3	0	0	Ó	Ó	Ó	Ó	Ó	7	0	Ó	.222
Feb 23	SOUTH DAKOTA STA	*dh	5	1	2	2	0	0	0	0	0	0	0	0	1	0	1	0	0	0	.286
Feb 24	SOUTH DAKOTA STA	*dh	5	0	2	1	1	0	0	0	0	0	0	0	0	0	2	0	0	0	.316
Mar 01	HOFSTRA	*dh	4	0	1	1	1	0	0	0	0	0	1	0	0	0	2	0	0	0	.304
Mar 02	HOFSTRA-2	*dh	3	3	3	3	0	0	1	1	0	0	0	0	0	0	0	0	0	0	.385
Mar 03	HOFSTRA	*dh	5	1	1	1	1	0	0	0	0	0	0	0	0	0	3	0	0	0	.355
Mar 09	UNLV-1	*dh	4	2	2	1	1	0	1	0	0	0	1	0	0	0	1	0	0	0	.371
Mar 09	UNLV-2	*dh	4	2	2	1	0	0	0	2	0	0	0	0	0	0	0	0	0	0	.385
Mar 10	UNLV	*dh	4	0	0	0	0	0	0	0	0	0	0	0	0	0	1	0	0	0	.349
Totals		11gs	43	9	15	12	4	0	2	7	0	0	2	0	1	0	15	7	0	0	.349

On base pct. .453 • Slugging pct. .581



ANDREW NEIL

INF/RHP • 5-11 • JR. Oakley, Calif. • Freedom HS



2023 (SOPHOMORE, FOLSOM LAKE CC): First Team All-Conference Utility player after hitting .320 on the season while also pitching 79 innings .. struck out 73 and finished the season with a 4.44 ERA ... three homers, one triple and eight doubles while driving in 25 RBI ...

2022 (FRESHMĂN, LOS MEDANOS JC): Conference MVP, Freshman Pitcher of the Year, JUCO All-American ... hit .331 while scoring a team-high 52 runs and driving in 28 more ... threw 79 innings in total with a 2.39 ERA and 1.01 WHIP while striking out 89 in that span.

FREEDOM HS (CLASS OF 2021): First-team all-BVAL selection in 2021 ... Graduated that spring.

2024 GAME-BY-GAME

Date Feb 23 Feb 24 <u>Mar 12</u> Totals	Opponent SOUTH DAKOTA STA SOUTH DAKOTA STA at Arizona State	Pos pr pr *p 1gs	AB 0 0 0	R 1 0 2			1 2E 0 C 0 C	3B 0 0 0 0	HR 0 0 0	BB 0 0 0	SB 0 0 0	CS 0 0 0	HBP 0 0 0	SAC 0 0 0 0	SF 0 0 0	GDP 0 0 0	K 0 0 0 0	PO 0 1 1	A 0 0 0	0 0	Avg .000 .000 .000 .000
On base	pct000 • Slugging pct.	.000																			
Date <u>Mar 12</u> Totals	Opponent at Arizona State	GS *	0.2 0.2	H 0 0	R 3 3	ER 3 3	BB 3 3	SO 0 0	2B 0	3B 0 0	HR 0 0	WP 2 2	ВК 0 0	HBP 1 1	IBB 0 0	Score 6-4 6-4	0. 0.		Sv 0 0	ERA 40.50 40.50	NP 21 -



CAYNE KILLION

LHP • 6-0 • FR. Mesa, Ariz. • Red Mountain HS



RED MOUNTAIN HS (CLASS OF 2023): Ranked as the No. 4 LHP prospect in the state of Arizona in his class by Perfect Game and No. 39 in the state overall ... Top-500 recruit nationally, No. 164 LHP in the nation for class of '23.

NEW MEXICO 2024 FIELDING STATS

Player	с	ро	а	е	fld%	dp	sba	csb	sba%	pb	ci
11 STEPHENS, Sean	32	32	0	0	1.000	0	0	0		0	0
12 ASBY, Will	27	27	0	0	1.000	0	0	0		0	0
26 MANSY, Luke	18	7	11	0	1.000	2	0	0		0	0
14 CARRIS, Akili	17	7	10	0	1.000	0	0	0		0	0
27 LOPEZ, David	8	1	7	0	1.000	0	6	0	1.000	0	0
47 OTT, Ethan	7	7	0	0	1.000	1	0	0		0	0
10 MUNGUIA, Austin	6	6	0	0	1.000	0	0	0		0	0
33 PURSER, Daxton	3	0	3	0	1.000	0	1	3	.250	0	0
23 JACKSON, Jaren	2	0	2	0	1.000	0	1	1	.500	0	0
31 PENGELLY, Dayne	2	0	2	0	1.000	0	3	0	1.000	0	0
19 STILL, Justin	1	1	0	0	1.000	0	1	0	1.000	0	0
29 HARDY, Wyatt	1	1	0	0	1.000	0	1	0	1.000	0	0
48 NEIL, Andrew	1	1	0	0	1.000	0	1	0	1.000	0	0
39 CASTILLO, Ryan	1	0	1	0	1.000	0	1	0	1.000	0	0
43 TRUJILLO, Gene	1	1	0	0	1.000	0	0	0		0	0
22 BAKER-LIVINGSTON,Be	1	0	1	0	1.000	0	0	0		0	0
18 HOLLAND, Jake	102	93	8	1	.990	0	12	3	.800	2	0
30 SPENRATH, Reed	171	157	12	2	.988	22	0	0		0	0
24 SMITH, Kyle	65	62	2	1	.985	0	14	0	1.000	0	0
3 DIXON, Devon	88	28	58	2	.977	17	0	0		0	0
15 WALKER, Khalil	45	43	0	2	.956	0	0	0		0	0
2 WEISSENBORN, Chase	42	14	26	2	.952	10	0	0		0	0
9 MCALISTER, Josh	17	3	13	1	.941	2	0	0		0	0
8 KINKADE, Konner	50	20	26	4	.920	8	0	0		0	0
4 WOOD, Tye	30	26	1	3	.900	0	0	0		0	0
34 BARNHOUSE, Josh	4	1	2	1	.750	0	2	1	.667	0	0
13 RUSSELL, Brett	3	1	1	1	.667	0	4	0	1.000	0	0
35 STEINKAMP, Arthur	4	1	1	2	.500	0	3	0	1.000	0	0
40 BANNISTER, Wil	2	0	1	1	.500	0	2	0	1.000	0	0
17 MOGEN, Cristian	0	0	0	0	.000	0	0	0		0	0
6 MCBROOM, Brian	0	0	0	0	.000	0	0	0		0	0
38 LEHMBECK, Blake	0	0	0	0	.000	0	0	0		0	0
Totals	751	540	188	23	.969	23	26	5	.839	2	0
Opponents	729	522	183	24	.967	14	23	9	.719	2	0

Hitting minimums - 1 Games 1 AB 2.0 AB/Game 1 TPA 2.0 TPA/Game Pitching minimums - 1 Games 1.0 IP/Game

NEW MEXICO 2024 OVERALL STATS

Record: 13-8 Home: 9-4 Away: 2-2 Neutral: 2-2 MW: 4-2

Player	avg	gp-gs	ab	r	h	2b	Зb	hr	rbi	tb	slg%	bb	hp	so	gdp	ob%	sf	sh	sb-att	ро	а	e f	fld%
4 WOOD, Tye	.400	19-17	50	23	20	4	0	2	12	30	.600	19	9	11	0	.615	0	0	9-11	26	1	3	.900
24 SMITH, Kyle	.381	13-10	42	13	16	5	0	2	16	27	.643	7	4	9	2	.509	0	0	1-2	62	2	1	.985
8 KINKADE, Konner	.356	17-11	45	10	16	2	0	0	15	18	.400	7	3	11	1	.456	2	0	0-0	20	26	4	.920
47 OTT, Ethan	.349	11-11	43	9	15	4	0	2	12	25	.581	7	2	15	0	.453	1	0	0-0	7	0	0	1.000
18 HOLLAND, Jake	.346	14-13	52	12	18	9	0	5	15	42	.808	2	1	12	3	.362	3	0	0-0	93	8	1	.990
11 STEPHENS, Sean	.345	18-15	58	10	20	1	2	0	8	25	.431	10	2	9	1	.457	0	0	8-12	32	0	0	1.000
30 SPENRATH, Reed	.333	21-20	81	19	27	7	3	4	19	52	.642	17	1	20	0	.455	0	0	1-1	157	12	2	.988
15 WALKER, Khalil	.328	18-16	67	20	22	3	0	0	9	25	.373	15	0	12	0	.446	1	2	1-3	43	0	2	.956
12 ASBY, Will	.304	21-19	79	23	24	9	0	6	27	51	.646	12	4	7	0	.417	1	0	0-0	27	0	0	1.000
9 MCALISTER, Josh	.295	12-11	44	9	13	2	1	1	7	20	.455	5	1	10	1	.380	0	1	3-3	3	13	1	.941
3 DIXON, Devon	.278	20-20	72	16	20	4	0	2	14	30	.417	12	1	16	2	.388	0	1	0-0	28	58	2	.977
10 MUNGUIA, Austin	.500	3-0	2	0	1	0	0	0	0	1	.500	0	0	0	0	.500	0	0	0-0	6	0	0	1.000
43 TRUJILLO, Gene	.429	5-1	7	4	3	1	0	1	3	7	1.000	1	0	2	0	.444	1	0	0-0	1	0	0	1.000
14 CARRIS, Akili	.370	8-7	27	8	10	3	0	0	9	13	.481	3	0	8	1	.419	1	2	0-0	7	10	0	1.000
2 WEISSENBORN, Chase	.324	11-11	37	2	12	3	0	0	7	15	.405	1	0	9	0	.342	0	0	0-0	14	26	2	.952
26 MANSY, Luke	.207	12-7	29	8	6	1	0	0	3	7	.241	11	0	5	0	.425	0	1	0-0	7	11	0	1.000
48 NEIL, Andrew	.000	2-0	0	2	0	0	0	0	0	0	.000	0	0	0	0	.000	0	0	0-0	1	0	0	1.000
Totals	.331	21	735	188	243	58	6	25	176	388	.528	129	28	156	11	.443	10	7	23-32	540	188	23	.969
Opponents	.330	21	758	172	250	62	8	26	159	406	.536	94	28	161	21	.418	11	7	26-31	522	183	24	.967

LOB - Team (199), Opp (186). DPs turned - Team (23), Opp (14). IBB - Team (2), SPENRATH, R. 1, MCALISTER, J 1. Picked off - STEPHENS, S. 2, WALKER, K. 2, WOOD, T. 1, WEISSENBORN 1.

(All games Sorted by Earned run avg)

Player	era	w-l	app gs	cg	sho	sv	ip	h	r	er	bb	so	2b	3b	hr l	b/avg	wp	hp	bk s	fa s	sha
27 LOPEZ, David	6.93	2-1	55	0	0/0	0	24.2	34	22	19	9	18	8	0	2	.327	1	2	0	0	3
40 BANNISTER, Wil	7.48	1-0	54	0	0/0	0	21.2	38	18	18	8	13	7	2	2	.380	3	3	0	1	1
17 MOGEN, Cristian	0.00	1-0	1 0	0	0/0	0	2.0	2	0	0	0	0	1	0	0	.250	0	0	0	0	0
19 STILL, Justin	0.93	1-0	70	0	0/0	1	9.2	6	3	1	9	10	0	0	1	.188	1	3	0	0	0
22 BAKER-LIVINGSTON,Be	3.00	0-0	22	0	0/0	0	6.0	6	2	2	1	8	1	0	0	.286	1	2	0	1	0
33 PURSER, Daxton	4.74	0-0	63	0	0/0	0	19.0	15	11	10	15	15	5	0	1	.221	2	2	0	0	1
35 STEINKAMP, Arthur	6.08	1-1	70	0	0/0	0	13.1	17	11	9	5	6	8	1	0	.298	2	2	0	1	0
34 BARNHOUSE, Josh	7.88	1-0	8 0	0	0/0	1	16.0	21	16	14	9	18	7	0	3	.328	1	0	0	2	0
6 MCBROOM, Brian	8.64	1-0	70	0	0/0	3	8.1	12	8	8	2	8	2	0	3	.324	0	2	1	1	0
31 PENGELLY, Dayne	9.00	2-1	42	0	0/0	0	13.0	21	13	13	12	16	3	2	0	.368	5	4	1	1	1
38 LEHMBECK, Blake	9.00	0-0	1 0	0	0/0	0	1.0	3	1	1	0	2	2	0	0	.500	0	0	0	0	0
39 CASTILLO, Ryan	9.82	0-0	3 0	0	0/0	0	7.1	10	9	8	3	8	3	2	1	.333	1	2	0	1	0
13 RUSSELL, Brett	10.80	2-0	51	0	0/0	0	15.0	18	20	18	6	14	7	1	2	.295	4	1	0	1	0
23 JACKSON, Jaren	12.27	1-4	52	0	0/0	0	14.2	31	21	20	7	14	6	0	9	.431	0	3	0	2	1
29 HARDY, Wyatt	16.71	0-1	51	0	0/0	1	7.0	15	13	13	3	9	2	0	2	.417	1	0	0	0	0
48 NEIL, Andrew	27.00	0-0	21	0	0/0	0	1.1	1	4	4	5	2	0	0	0	.200	2	2	1	0	0
Totals	7.90	13-8	21 21	0	0/0	6	180.0	250	172	158	94	161	62	8	26	.330	24	28	3	11	7
Opponents	8.84	8-13	21 21	0	0/0	3	174.0	243	188	171	129	156	58	6	25	.331	23	28	3	10	7

PB - Team (2), HOLLAND, J. 2, Opp (2). Pickoffs - Team (3), RUSSELL, B. 1, BARNHOUSE, J 1, PURSER, D. 1, Opp (6). SBA/ATT - HOLLAND, J. (12-15), SMITH, K. (14-14), LOPEZ, D. (6-6), PURSER, D. (1-4), RUSSELL, B. (4-4), PENGELLY, D. (3-3), BARNHOUSE, J (2-3), STEINKAMP, A (3-3), BANNISTER, W (2-2), JACKSON, J. (1-2), CASTILLO, R. (1-1), STILL, J. (1-1), HARDY, W. (1-1), NEIL, A. (1-1).