

GAMES 29-31: VS. SAM HOUSTON, APRIL 5-7



NEW MEXICO (16-12, 7-5 MW)

Head Coach: Tod Brown (63-670, 3rd season) [404-420 overall] 2024 Home: 11-5 | 2024 Away: 3-5 | 2024 Neutral: 2-2 | Streak: L3 2023 Record: 26-25 (13-17 Mountain West)

<u>e</u>g

VS. SAM HOUSTON (17-13, 3-6 C-USA) Head Coach: Jay Sirianni

2024 Home: 12-5 | 2024 Away: 5-8 | 2024 Neutral: 0-0 | Streak: L4 2023 Record: 39-25 (22-8 WAC)

LEADING OFF...

- New Mexico Baseball returns home after a four-game road swing to host Sam Houston (17-13, 3-6 C-USA) for a three-game non conference weekend series at Santa Ana Star Field April 5-7.
- The Lobos (16-12, 7-5 MW) are looking to get back in the win column after dropping three straight for the first time this season, falling in both games of a doubleheader at San Diego State on March 29 (6-8; 0-13) and on the road in midweek action at Arizona on Tuesday (1-9).
- This weekend's opener will be the second of four consecutive matchups with 2023 NCAA Regional qualifiers for UNM after Tuesday's matchup with the Wildcats – Sam Houston won the WAC Tournament to qualify for the Baton Rouge Regional in 2023, defeating Tulane but falling to Oregon State twice to be eliminated.
 - The Lobos will be hoping a return to playing at elevation will help them break out of a mini-slump after not homering in three of their last four for the first time since February. Entering last week as the Mountain West's leaders in nearly every offensive category after a week in which they averaged 13 hits and 12.75 runs per game, the Lobos have been held to 4.75 hits and 3.0 runs per game in their last four games despite defeating the San Diego State 5-2 in the series opener for their first win over the Aztecs since 2021. They were held hitless in a seven-inning game for the first time since 1990 in the finale, avoiding being shut out in back-to-back games for the first time since 2017 after Ott drove in a run on a sacrifice hit in the sixth inning on Tuesday.
- Regardless, the Lobos are still batting .312 as a team with an OPS of .993 while averaging 9.23 runs and 11.6 hits per nine innings to lead the Mountain West in nearly every offensive category. Jake Holland is leading the league in homers (10), RBI (33) and batting average (.377).
- On the season, UNM also ranks No. 6 in all of D-I



college baseball in total double plays (30), No. 17 in team on-base percentage (.431), No. 13 in total doubles (69), No. 19 in base on balls (171), No. 27 in batting average (.311), No. 36 in runs scored (237), No. 41 in runs per game (8.5), No. 36 in total hits (297) and No. 38 in slugging (.508) – the Lobos lead the Mountain West in all of those categories.

ALL-TIME SERIES

This will be the first meeting between New Mexico and Sam Houston – the two teams have never faced each other. The Lobos will be only the second Mountain West team the Bearkats have faced – they are 2-1 against Nevada all-time after taking a weekend series from the Wolf Pack in 2017. Coach Brown never squared off with SHSU during his tenure at North Dakota State either.

LAST TIME OUT

The Lobos couldn't keep up with a 12-hit night from Arizona in road midweek action Tuesday night, avoiding being shut out in back-to-back games for the first time since 2017 but falling 9-1 to the Wildcats (14-13, 7-5 Pac-12) at Hi Corbett Field in their lone meeting this season.

UNM pitched Tuesday night's game by committee, with seven different pitchers seeing the mound – RHP Josh Barnhouse (2.1 IP), LHP Arthur Steinkamp (0.2 IP), RHP Brett Russell (1.1 IP), LHP Justin Still (0.1 IP), RHP Wyatt Hardy (0.1 IP), RHP Will Bannister (2.0 IP) and LHP Jaren Jackson (1.0 IP) – the most in a single game for UNM this year.

Barnhouse (2 H, 2 ER, 3 BB, 0 K) opened his first career start with two scoreless frames before allowing a two-run homer in the third that cued his exit from the game to preserve his arm for this weekend's series. Even with a variety of different looks, the Lobos struggled to stop the bleeding — the Wildcats proceeded to push across five more runs on seven hits over the next three frames to take control before two scoreless frames from Bannister (2.0 IP, 0 R, 0 H, 0 BB, 3 K) calmed things down. Bannister retired all six batters he faced on just 24 pitches – he and Russell (1.1 IP, 0 R, 0 H, 0 BB, 1 K) were the only two Lobo pitchers to not be tagged for an earned run.

The Lobos finished with six hits, with Reed Spenrath

CONTINUED ON PAGE 2



REGULAR SEASON CHAMPIONS TOURNAMENT CHAMPIONS

2024 NEW MEXICO BASEBALI	7



DATE	OPPONENT TIME	
2/16	Oregon State [^]	L, 6-15
2/17	CSU Bakersfield [^]	W, 4-3
2/17	Minnesota [^]	L, 2-11
2/18	CSU Bakersfield [^]	W, 6-2
2/22	S. Dakota St.	L, 5-11
2/23	S. Dakota St.	W, 12-11
2/24	S. Dakota St.	W, 9-8
2/24	S. Dakota St.	W (7), 13-2
3/1	Hofstra	L, 9-10
3/2	Hofstra	L, 15-16
3/2	Hofstra	W, 11-7
3/3	Hofstra	W, 9-6
3/5	Texas Tech	L, 8-11
3/8	UNLV*	W, 7-6
3/9	UNLV*	W, 31-15
3/10	UNLV*	W, 6-5
3/12	Arizona State	W, 6-4
3/15	Nevada*	L, 2-13
3/16	Nevada*	L, 3-4
3/17	Nevada*	W, 10-8
3/19	New Mexico St.	W (7), 14-4
3/22	San Jose St.*	L, 13-16
3/23	San Jose St.*	W, 7-5
3/24	San Jose St.*	W (7), 17-4
3/28	San Diego St.*	W, 5-2
3/29	San Diego St.*	L, 6-8
3/30	San Diego St.*	L (7), 0-13
4/2	Arizona	L, 1-9
4/5	Sam Houston St.	6 p.m.
4/6	Sam Houston St.	2 p.m.
4/7	Sam Houston St.	12 p.m.
4/9	New Mexico St.	6 p.m.
4/ 12	Fresno State*	6 p.m.
4/13	Fresno State*	2 p.m.
4/13	Fresno State*	
		12 p.m.
4/16	CSU-Pueblo	6 p.m.
4/19	Air Force*	3:05 p.m.
4/20	Air Force*	1:05 p.m.
4/21	Air Force*	12:05 p.m.
4/23	Texas Tech	1 p.m.
4/26	San Diego St.*	6 p.m.
4/27	San Diego St.*	2 p.m.
4/28	San Diego St.*	12 p.m.
4/30	New Mexico St.	6 p.m.
5/3	UNLV*	7:05 p.m.
5/4	UNLV*	3:05 p.m.
5/5	UNLV*	1:05 p.m.
5/7	New Mexico St.	6 p.m.
5/10	Nevada*	6 p.m.
5/11	Nevada*	2 p.m.
5/12	Nevada*\$	12 p.m.
5/16	San Jose St.*	7:05 p.m.
5/17	San Jose St.*	3:05 p.m.
5/18	San Jose St.*	1:05 p.m.

^ - Sanderson Ford College Baseball Classic

* - Mountain West Conference Game

\$ - Senior Day Home Games in **Bold**

UNIVERSITY OF NEW MEXICO

Location	Albuquerque, N.M
Founded	1889
Enrollment	8,800
Nickname	Lobos
Colors	Cherry and Silve
Affiliation	NCAA Division
Conference	Mountain Wes
President	Garnett Stokes
Director of Athletics	Eddie Nunez
Faculty Representative	Karen Gaudreaul
Athletic Dept. Phone	(505) 925-5521
Ticket Operations	(505) 925-5627

BASEBALL STADIUM

Home Field	Santa Ana Star Field
Capacity	1,000
Dimensions	338 (LF); 408 (LC); 420

UNM BASEBALL HISTORY

First Season	1899
Overall Record	1,949-1,801-18 (.520)
Overall MW Record	344-265-1 (.564)
Years in NCAA Postseas	son 6
(196	2, 2010, '11, '12, '13, '16)
Conference Titles	7
(1962, 200	00, '11, '12, '13, '14, '17)
Conference Tournament	Titles 3
	(2011, '12, '16)

COACHING STAFF

Head Coach	Tod Brown
Phone	(505) 925-5500
Email	todbrown21@unm.edu
Years at UNM	3rd season
Record at UNM	63-70 (3 yr.)
Overall Record	404-420 (17 yrs.)
Pitching Coach	Michael Lopez
Phone	(505) 925-5500
Email	mlopez41@unm.edu
Years at UNM	3rd season
Asst. Coach/Recru	iting Coord.Matt Risdon
Phone	(847) 630-6105
Email	mrisdon@unm.edu
Years at UNM	2nd season
Assistant Coach/Hitting	Justin Mitchell
Years at UNM	1st season
Athletic Trainer	Robert Rimorin

2023 REVIEW

Overall Record	26-25
MWC Record (Finish)	13-17 (5th)
Home Record	17-10
Away Record	6-14
Neutral Record	3-1
Starters Returning/Lost	7/6
Pitchers Returning/Lost	8/8
Letterwinners Returning/Lost	15/19
Newcomers	24

5 THINGS TO KNOW

UNM finished 2023 with the third-best team batting average (.328) in D-I and are batting .313 after last weekend. The Lobos improved from 21-33 in Brown's first season to 26-25 in '23, going from a 9.06 ERA as a team to a 5.95. UNM is 1-1 against Pac-12 foes this season, falling to OSU on opening day but defeating Arizona State on the road. The Lobos lead the MW in doubles, batting avg, HR, total runs, total hits, double plays and BB, ranking Top-30 in NCAA in all. Jake Holland was named MW POTW after a dominant weekend against SJSU (.727 avg, 4 HR, 2 2B, 14 RBI)

leading the way with two - a double and a triple - while scoring UNM's lone run. It's Spenrath's 13th multi-hit game this season and eighth in his last 13 games as well as his fifth game this season with multiple extra base hits. Konner Kinkade, Jake Holland, Akili Carris and Ethan Ott all came up with a base knock each, but the Lobos struck out eight times and were retired in order in each of the last three frames as the Wildcats' bats picked up.

ON DECK

After this weekend's three-game set, the Lobos head south to face in-state rivals New Mexico State (11-6, 1-5 C-USA) for the second time this season on Tuesday in Las Cruces before a home series against the No. 1 team in the MW Standings next weekend when UNM hosts Fresno State (19-9, 9-3 MW) April 12-14.

MW AWARDS SWEEP

UNM swept the MW Weekly honors last Monday, with Jake Holland winning Player of the Week and Ryan Castillo winning Freshman & Pitcher of the Week for their respective performances over the weekend. Holland led the Lobos with a .727 batting average and 2.000% slugging (2.750 OPS) with 14 RBI over three games last weekend, homering four times and hitting two doubles in the process. He batted .750 with runners in scoring position (6-for-8) and .667 in two-out situations (4-for-6) in that span. The senior catcher finished with multiple hits, runs and RBI in all three games, homering in each — Holland scored eight runs on the weekend, drawing three walks and only striking out once. He also started behind the dish in all three games, generating 25 putouts and three assists without any errors. A weekend in review for the Orlando, Fla. native:

- Led the Lobos with five RBI on a homer and two doubles in the series opener on Friday and homered twice in the series finale while racking up seven RBI to help the Lobos run-rule the Spartans, 17-4 in seven innings.

- In a pivotal Game Two on Saturday – the first game of the doubleheader - he got on the base paths all in all five at-bats via a home run, two singles, a walk and a HBP. His seventh-inning solo shot tied the game up at 4-all and his RBI base knock in the eighth put the Lobos up 7-5a lead they'd hold onto through nine.

- Drove in the first run for the Lobos with a sac fly in Game Two on Saturday after they fell behind 3-0 early

- he hit his third homer of the weekend for 3 RBI in the next inning to cap off a five-run frame that changed the complexion of the game entirely. Added his fourth nodoubter in the penultimate frame to yield three more runs

PRESEASON MWC COACHES' POLL 2024 Predicted Order of Finish

RANK	SCHOOL	POINTS
1.	San José State (4)	33
2.	Fresno State (2)	28
3.	Air Force (1)	27
4.	San Diego State	19
5.	New Mexico	15
5.	UNLV	15
7.	Nevada	10

and put UNM up by 13.

Castillo – a true freshman making just his fourth appearance of the season on Saturday - was a revelation in relief in Game Two, earning his first career win while notching career-highs in innings pitched (5) and strikeouts (7) without surrendering a single earned run. He retired 13 of 15 batters he faced, allowing only two hits without any walks.

Entering the game in the third with runners on second and third and nobody out, Castillo allowed one unearned run on a sac fly and shut down the Spartans' bats the rest of the way - he struck out the side in order in the fifth and then two more to open the sixth and reach five batters struck out in succession before a grounder made it another 1-2-3 frame. Castillo used only 65 pitches over those five frames — 38 strikes — while inducing five grounders and one flyout.

MOUNTAIN WEST BY THE NUMBERS

- Through four conference weekend series, the Lobos have the fourth-best RPI in the MW (197) behind Air Force (117), Fresno State (138) and Nevada (179). Even after a tough finish to the weekend in San Diego, the Lobos sit in fourth place in the league standings, two games back of first-place Fresno State (19-9, 9-3) - they are 5-5 in their last 10.

- At 16-12 overall, the Lobos have the second-most wins and second-best winning percentage (.571) in the conference behind Fresno State (19-9; .679). Their .833 winning percentage in conference matchups at home (5-1) leads the league.

- In MW matchups only, UNM is batting a league-best .313 – they also lead the MW in slugging (.511) and on base percentage (.435), with a 81/72 strikeout-walk ratio (55/54) in conference play.

-Through 28 games, the Lobos lead the Mountain West

- in 11 statistical categories:
- Batting Average (.312)
- Slugging Percentage (.508)
- On Base Percentage (.431)
- Runs Scored (237)
- Hits (297)
- Runs Batted In (221) – Home Runs (34)
- Walks (172)
- Double Plays (30) - Total Bases (484)
- Saves (7)

They rank second in the league in six more:

CONTINUED ON PAGE 3

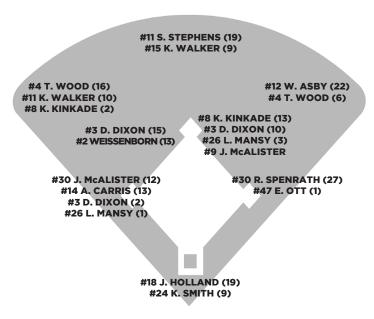
PRESEASON ALL-MOUNTAIN WEST Doc Namo ٧r Institution

Name	п.	PUS.		Institution
Sam Kulasing	am	Sr.	INF	Air Force
Jay Thomaso	n	Sr.	INF	Air Force
Jake Dixon		GR.	Р	Fresno State
Murf Gray		So.	INF	Fresno State
Tommy Hopfe	ē	Jr.	UTL	Fresno State
Reed Spenra	th	Sr.	INF	New Mexico
Chris Canada		Jr.	Р	San Diego State
Omar Serrand	C	Jr.	Р	San Diego State
Hunter Dorra	ugh	Sr.	INF	San José State
Robert Hamc	huk	Sr.	OF	San José State
Theo Hardy		Sr.	INF	San José State
Mickey Thom	pson	Sr.	Р	San José State
Rylan Charles	;	Sr.	OF	UNLV

THE WEEK AHEAD

Friday	Saturday	Sunday	Monday	TUESDAY	Wednesday	THURSDAY
VS. SAM HOUSTON 6 P.M. MT SANTA ANA STAR FIELD ALBUQUERQUE, N.M.	VS. SAM HOUSTON 2 P.M. MT SANTA ANA STAR FIELD ALBUQUERQUE, N.M.	VS. SAM HOUSTON 12 P.M. MT SANTA ANA STAR FIELD ALBUQUERQUE, NM.	8	9 @ NM STATE 6 P.M. MT PRESLEY ASKEW FIELD LAS CRUCES, N.M.	10	11

DEFENSIVE STARTERS BY POSITION



COACH BROWN VS. 2024 OPPONENTS

OPPONENT	OVERALL	UNM	LAST
Air Force	6-6	6-6	4/23/23
Arizona	2-13	1-3	4/2/24
Arizona State	2-1	2-1	3/23/22
Colorado State-Pueblo	1-1	1-1	4/12/23
CSU Bakersfield	2-0	2-0	2/19/24
Fresno State	7-5	7-5	4/30/23
Hofstra	2-2	2-2	3/3/24
Minnesota	11-17	1-1	2/18/24
Nevada	7-6	6-6	3/17/24
New Mexico State	7-2	7-2	3/19/24
Northern Colorado	20-14	0-0	2/25/23
Oregon State	1-5	1-4	2/19/23
San Diego State	1-11	1-11	3/29/24
San Jose State	5-7	5-7	3/24/24
South Dakota State	34-36	3-1	2/24/2
Texas Tech	2-4	2-4	3/5/24
UNLV	5-7	5-7	3/10/24

surpass 400 wins in their careers, trailing

only Rich Alday (515-313 [1990-2007])

and Ray Birmingham (414-341 [2008-

2020]) - the second and third-longest

program history - for the most career

since becoming UNM's 12th Baseball

SEEING DOUBLE

wins. Brown has posted a 63-70 record

coach in the summer of 2021 and is 404-

420 (.491) in his career as a Head Coach.

The Lobos have excelled at getting two

tenured Lobo Baseball coaches in

- Doubles (69)
- Batters Struck Out Looking (68)
- Wins (16)
- Sac Flies (12)
- Stolen Bases (28)
- Assists (254)

BROWN BREAKS 400

UNM's 10-8 win over Nevada on March 17 was the 400th of UNM Head Coach Tod Brown's career (North Dakota State 2008-2021, UNM 2022-present) — he's one of only three UNM coaches to

KEY POSITION PLAYER LOSSES

Player, Pos.	Avg.	R	н	2B	3B	HR	RBI
#4 Deylan Pigford, 2B	.297	39	43	9	3	5	13
#7 Jeffrey David, INF/OF	.306	38	59	13	5	3	41
#15 Braydon Runion, OF	.357	48	76	23	4	9	56
#33 Dylan Ditzenberger, OF	.437	42	59	9	1	2	27
#34 Lenny Junior Ashby, OF	.381	46	80	18	0	9	51

KEY PITCHING LOSSES

Name, Pos.	ERA	APP	IP	W-L	SV	BB	κ
#2 Tristin Lively, SP	4.42	13	77.1	6-4	0	23	62
#10 Riley Egloff, SP	6.05	13	74.1	7-3	0	21	67
#27 Isaac Gallegos, SP	4.35	12	70.1	4-2	0	32	60

TOP RETURNING POSITION PLAYERS

						-	
Player, Pos., Yr.	Avg.	R	н	2B	3B	HR	RBI
#2 Chase Weissenborn, SS, Sr.	.291	36	52	10	2	1	27
#3 Devon Dixon, 2B, Sr.	.274	38	45	10	0	6	27
#11 Sean Stephens, OF Sr.	.349	11	22	5	1	1	8
#19 Jake Holland, C, Sr.	.333	29	50	7	1	12	39
#30 Reed Spenrath, 1B, Sr.	.321	54	61	11	4	19	65
#24 Kyle Smith, C/DH, Sr.	.271	17	19	3	3	5	13

TOP RETURNING PITCHERS

Pitcher, Yr.	ERA	APP	IP	W-L	SV	BB	κ				
#6 Brian McBroom, RHP, Jr.	5.53	25	40.2	4-2	3	11	39				
#19 Justin Still, LHP, Jr.	5.91	17	21.1	0-1	0	16	20				
#23 Jaren Jackson, LHP, Sr.	7.46	12	44.2	3-2	1	12	32				
#35 Arthur Steinkamp, LHP, Sr.	2.81	15	25.2	0-1	0	4	12				
#46 Ben Baker-Livingston, RHP, Jr.	8.62	10	24.0	0-4	0	10	10				

TOP NEWCOMERS

Pos.	Name	Yr.	'23 School
RHP/INF	Andrew Neil	Jr.	Folsom Lake CC
3B	Josh McAlister	Jr.	Ohio State
OF	Tye Wood	Jr.	Iowa Western
RHP	Dayne Pengelly	Jr.	Pima CC
RHP	David Lopez	Jr.	Wharton County JC
1B/OF	Ethan Ott	Jr.	UNC Pembroke
OF/DH	Will Asby	Sr.	San Francisco

for one this season, ranking No. 6 in NCAA D-I in total double plays (30) and No. 13 in total doubles (69). They rank No. 7 in double plays per game (1.07) and No. 16 in doubles per game (2.46). Jake Holland is tied for the second-most two-baggers in the MW and No. 6 in NCAA D-I in doubles per game (0.52), with Asby (10 doubles) at No. 91 in the nation.

UNM ranks No. 2 in the MW in assists (254) and No. 3 in putouts (708), with Reed Spenrath ranking No. 3 in total putouts (207) and Devon Dixon ranking No. 3 in total assists (77) – Spenrath has

been a part of 29 double plays (No. 1 in the MW), while Dixon has helped stitch 24 (No. 2 in the MW) with Chase Weissenborn pitching in on 14 (T-No. 7 in the MW) in just 13 games.

DIGGING THE LONG BALL The Lobos found a penchant for the long ball in the month of March – after homering four times in their first eight games, they've connected on 30 for a total of 65 RBI since March 1. UNM is 10-1 in games this season in which the

Lobos hit multiple homers.

UNM is 12-4 in games in which the Lobos go yard at least once. The Lobos are slugging a MW-best .508 as a team after mashing 10 over four games last week and two more in a weekend series at San Diego State. Nine different Lobos have hit a homer this season for a total of 34 through 27 games – 24 have been at Santa Ana Star Field.

Jake Holland leads the Lobos with 10 homers and Will Asby has seven – Reed Spenrath has five, all of which have come in the last three weeks since hitting his first of the season on March 10 against UNLV. Devon Dixon hit his first homer of the season against Arizona State in Phoenix two weeks ago and followed with his second exactly a week later against NM State at home to lead four other Lobos – Tye Wood, Kyle Smith, Gene Trujillo and Josh McAlister – that have two each on the season.

HOLLAND AND ASBY BRINGING THE POWER

Jake Holland and Will Asby have combined for 17 of UNM's 34 homers with 21 doubles and 64 RBI between the duo so far this season – they tout the two highest slugging percentages on the team at .945 and .641, respectively. They both lead the team in multi-RBI games with seven each.

This week, Holland was ranked as the No. 29 catcher in the nation by D1Baseball.com, with Asby cracking the Top 100 at No. 94 amongst the nation's best outfielders. Holland won MW Player of the Week honors last week after batting for a .727 batting average and 2.000% slugging (2.750 OPS) with 14 RBI over three games last weekend, homering four times and hitting two doubles in the process. He batted .750 with runners in scoring position (6-for-8) and .667 in two-out situations (4-for-6) in that span. The senior catcher finished with multiple hits, runs and RBI in all three games, homering in each — Holland scored eight runs on the weekend drawing

— Holland scored eight runs on the weekend, drawing three walks and only striking out once. He also started behind the dish in all three games, generating 25 putouts and three assists without any errors. He's now up to eighth multi-hit games and six multi-RBI games so far this season with 11 doubles (T-No. 1 in MW) and nine homers (T-No. 1 in MW) despite only starting in 16 of UNM's 24 games.

Batting .308 on the season, Will Asby leads the Lobos in multi-RBI games with seven and overall RBI with 31 (T-No. 2 in the MW, No. 115 in NCAA D-I) — he's been rung up the fewest times of any Lobo (Min. 2.5 AB/game) with a 13-16 strikeout to walk ratio.

The grad transfer by way of University of San Francisco has already driven in more runs in 28 games with the Lobos than he did all season across 38 appearances for the Dons in 2023 (26). He has also already matched his homer output from last season with seven bombs – the third-most in the league — and has hit two of UNM's three grand slams already this season, against UNLV on March 9 (W, 31-15) and New Mexico State on Tuesday (W, 14-4).

That 31-run game on March 9 was Asby's third game this season with four or more RBI; he drove in career-high nine runs that night, good for the second-most in a single game in program history. The Lobos matched the program record for single-game scoring with their 31 runs that night.

SPENRATH BACK TO FORM

- After mashing 19 homers in his first season in Albuquerque, Reed Spenrath was productive at the plate through his first 16 games (.300/.455/.483) but with just one thing missing - a home run. He finally broke through with his first of the year and the Lobos' 18th of the season in the weekend finale against UNLV on March 10, smacking a three-run shot more than 450 feet out of Santa Ana Star Field to put the Lobos up 5-4 late. - He's done so again four more times since then with two more multi-run homers against Arizona State (March 12) and Nevada (March 17) before hitting solo shots against New Mexico State (March 19) and San Diego State (March 28). UNM is 4-1 in games in which Spenrath hits a home run, and he's averaging 1.32 hits per game since hitting his first no-doubter, with eight multi-hit games in that span.

Through seven weeks of Baseball, Spenrath has accumulated 22 RBI while hitting nine doubles and four triples, connecting on 35 hits and drawing 24 walks. Spenrath has 11 multi-hit games and five multi-RBI games, starting all but one game at first while racking up 207 putouts and 17 assists. He's been a part of 29 of UNM's 30 double plays (No. 6 in NCAA D-I) this season. Spenrath was named to D1Baseball.com's Top 50 first baseman rankings (No. 46) and Preseason All-MW ahead of this season. A first-team all-conference selection in his first season with the Lobos in 2023, Spenrath led the team and ranked second in the conference in 2023 with 19 home runs - the sixth-most in a single season in program history - to go with 65 RBIs. The 6'5" power hitter also led the team and ranked third in the conference with 54 runs scored, batting .321 while reaching base at a clip of .421. He finished the season with 16 multi-hit games and 18 multi-RBI games.

STREAKS SUMMARY / LOBO GRAB BAG

 UNM's season-best streak of 10 straight games with double-digit hits came to an end on March 10 with an eight-hit outing against the Rebels. The Lobos finished with multiple doubles in each of their 12 consecutive home games from Feb. 22 to March 10, with six games of four or more two-baggers and two games with six. – UNM didn't hit a double in their loss to SDSU in Friday's Game Two for the first time this season – the Lobos have finished 19 games with multiple doubles in that span and nine with three or more. They've have now homered in six of their last eight games, with multiple in five of those games.

– Josh McAlister (out with injury since March 3) extended his team-best on-base streak to 14 games since returning to action, with Will Asby reaching base in 10 consecutive games and Reed Spenrath doing so in nine. Four other Lobos – Chase Weissenborn (7), Konner Kinkade (4) and Luke Mansy (4) – all have active on-base streaks of at least four games.

 Holland leads UNM with seven multi-RBI games and three of five or more – Asby also has seven multi-RBI games.

– Khalil Walker's 11-game hit streak from 2/22 to 3/15 was the longest by a Lobo this season.

 Spenrath got aboard in 17 consecutive games to start the season – 20 if you count the end of the 2023 season – for UNM's longest streak of that variety this year. He did so despite going hitless in his first four games to start the season.

RETURN OF THE MAC

In the series finale with San Jose State, Josh McAlister made his first start at third base since exiting the Lobos' 9-6 win over Hofstra with injury on March 3 and showed little signs of rust, going 3-for-3 with three runs and three RBI. He finished a triple short of the cycle while drawing a walk, extending his team-best active on-base streak to 12 games.

Last season at Ohio State, McAlister batted .200 with 18 RBI in 36 games played – through just 15 games in 2024 at UNM, he's batting .314 with 10 RBI. He'd started 12 of UNM's 13 games at the hot corner until his injury.

31-RUN MADNESS

The Lobos matched a program record set in 2004 with 31 runs scored in their series-clinching win over UNLV on March 9, racking up 29 hits and getting multiple RBI from six different Lobos in the process. Will Asby drove in a team-high nine runs – the second-most in a single game in program history and the most since 2010 – and Kyle Smith added six more. UNM's 29 hits in total are the most in a single game since 2010 and fourth-most in a single game in program history.

Asby was 2-for-2 with two doubles and 4 RBI in the first

CONTINUED ON PAGE 5

Hitting Streaks	Longest	Current	Reached Base Streaks	Longest	Current
15 WALKER, Khalil	11	-	30 SPENRATH, Reed	17	10
30 SPENRATH, Reed	10	1	9 MCALISTER, Josh	14	-
47 OTT, Ethan	9	1	4 WOOD, Tye	13	-
11 STEPHENS, Sean	7	-	11 STEPHENS, Sean	12	-
3 DIXON, Devon	6	-	3 DIXON, Devon	11	2
14 CARRIS, Akili	6	1	15 WALKER, Khalil	11	-
4 WOOD, Tye	6	-	12 ASBY, Will	10	-
8 KINKADE, Konner	6	1	47 OTT, Ethan	10	1
18 HOLLAND, Jake	6	1	18 HOLLAND, Jake	8	1
43 TRUJILLO, Gene	5	-	2 WEISSENBORN, Chase	7	7
12 ASBY, Will	4	-	24 SMITH, Kyle	7	-
9 MCALISTER, Josh	4	-	8 KINKADE, Konner	7	5
26 MANSY, Luke	3	-	14 CARRIS, Akili	6	1
24 SMITH, Kyle	3	-	26 MANSY, Luke	5	4
2 WEISSENBORN, Chase	3	-	43 TRUJILLO, Gene	5	-
10 MUNGUIA, Austin	1	-	10 MUNGUIA, Austin	1	-

notes, continued

inning alone as the Lobos plated 20 runs in the first three frames. UNLV scored 15 runs in total and looked to get within striking distance late after plating eight between the fourth and sixth innings, but RHP Josh Barnhouse calmed things down in relief, allowing just one hit over 3 I innings of work while striking out four and walking two to calm things down and earn the first win of his UNM career.

SEASON-OPENING NOTES / EARLY RETURNS

UNM looks to improve its standing in the Mountain West for a third consecutive season – the Lobos finished sixth (10-20 MW) in Brown's first season as head coach in 2022 and narrowly missed out on the conference tournament with a fifth-place finish (13-17 MW) in 2023.
The Lobos' offense in 2023 was one of their most productive in recent memory – UNM's .328 team batting average was the third-best in the NCAA and best in the Mountain West, as well as the Lobos' best since 2013.
UNM's 26-25 record in 2023 was the most wins since 2017 and first winning season since then (not counting UNM's 14-4 record in the canceled COVID season of 2020).

– Reed Spenrath was named to the Mountain West Baseball Preseason All-Conference Team, with the Lobos picked fifth in the preseason poll as voted on by the league's coaches. Spenrath was named to D1Baseball. com's Top 50 First Baseman rankings ahead of the season, coming in at No. 46 in the nation. He was named one of three captains for this year's Lobos squad along with fellow seniors Chase Weissenborn and Brett Russell.

BROWN'S PROGRAM-BUILDING RESUME

– In his first five seasons as head coach at North Dakota State, Brown's teams improved their winning percentage in each season, going from 15-30 (.333) in his first season in 2008 to 40-20 (.667) in 2012 and finishing each of the next nine seasons above .400. The Bison reached the Summit League tournament eight times in that span, advancing to NCAA Regionals in 2014 and 2021.

- Brown coached the Bison to 40-win seasons in 2012 and 2021.

 In Brown's second season at UNM, the Lobos improved to 26-25 from 21-33 the year prior, with the highest team batting average since 2013 (.328) and lowest team ERA since 2016 (5.95).

– In 16 years as a D-I Head Coach, Brown has finished the season above .400 13 times and above .500 five times – the only three seasons in which he's finished below .400 were his first two years in Fargo (2008, 2009) and his first season in Albuquerque (2022).

YOUR 2024 LOBOS ROSTER

 UNM's 2024 roster includes 16 returning players with 24 newcomers – the Lobos return seven position players who started at least 10 games in 2023 and losing six.
 Of the Lobos' newcomers, 8 are freshmen and 16 are transfers – 12 from junior colleges and four from four-year institutions.

 29 players are upperclassmen – 13 seniors and 16 juniors – the most upperclassmen Brown has had on a roster in Albuquerque.

THE REMAINING SCHEDULE

– UNM's 54-game 2024 schedule, including 30 Mountain West Conference games, features five different teams that reached NCAA Regionals last spring – Oregon State, Texas Tech, Arizona, San Jose State and Sam Houston State – with 27 games against nine opponents that ranked in the Top 150 in the nation in last season's final RPI rankings.

- UNM will play 30 games at Santa Ana Star Field in Albuquerque and 24 games on the road throughout the

TEAM STATISTICS COMPARISON

GENERAL

NEW MEXICO	 SAM HOUSTON
26-25 (13-17 MW)	
16-12 (7-5 MW)	 17-13 (3-6 C-USA)

	HITTING									
.312	BATTING AVG									
237	RUNS									
297	HITS									
69										
8										
	HRS									
221										
.508										
.431	ON-BASE%									
12										
9	SACRIFICE HITS									
28-37	SB-SBA									

DEFENSE 708 PUTOUTS 787 254 ASSISTS 231 34 ERRORS 23 966 FLD% 978

PITCHING

7.97	ERA	4.70
7		7
236.0	INNINGS PITCHED	
334	HITS ALLOWED	
229	RUNS ALLOWED	
209	EARNED RUNS ALLOWED	
119	WALKS	
212	STRIKEOUTS	
82		
11		9
36	HRS ALLOWED	
.334	BATTING AVG. AGAINST	

regular season.

– The first of four Rio Grande Rivalry matchups with New Mexico State ended with a 14-4 run-rule win – They'll face the Aggies twice more in Las Cruces (April 9, April 30) before concluding the four-game season series at home on May 7.

– Up next after this weekend, another four-game homestand includes UNM's only MW series with Fresno State April 12-14 before a matchup with D-II CSU-Pueblo on April 16. The Lobos then travel to Air Force – another MW opponent they'll only face in one series – for a three-game series April 19-21 before heading down to Lubbock, Texas for their second and final meeting with Texas Tech April 23. Rematches with San Diego State at home (April 26-28), UNLV on the road (May 3-5), Nevada at home (May 10-12) and San Jose State on the road (May 16-18) comprise the remainder of UNM's regular season, with Senior Day set for May 12. – Should the Lobos finish among the Top Four in the Mountain West standings, they'll earn a berth to the MWC Championships May 23-25. hosted this year by San

Mountain West standings, they'll earn a berth to the MWC Championships May 23-25, hosted this year by San Diego State. The winner earns the conference's automatic berth to an NCAA Regional.

2023 BY THE NUMBERS

- UNM's .328 batting average in 2023 was its highest

since 2013 – The Lobos led the Mountain West in that category and ranked third nationally.

– The Lobos hit 87 home runs – their most since 2003. That total led the Mountain West and is the third most in program history.

– UNM slugged .559 on the season, the sixth highest in program history and highest since 2003, leading the Mountain West.

 The Lobos finished the season with a .974 fielding percentage – the second highest in program history (2017) – that also led the Mountain West.

– Improving from a a 9.06 ERA as a team in Brown's first season to a 5.95, UNM only allowed 3.20 walks per nine innings, its lowest average since 2014 and the best in the Mountain West. The Lobos' 1.59 WHIP was its lowest since 2015.

– UNM scored 441 runs (most since 2017, led MW) and racked up 617 hits (most since 2017, led MW) to go with 24 triples (most since 2015, led MW) and 411 RBI (most since 2017, led MW).

- Lobo batters reached base at a .406 clip, UNM's best average since 2017 (Led MW).

 UNM turned 48 double plays in 51 games, the most in the MW and 33rd-most in the nation. The Lobos' .94 double plays per game ranked No. 9 in the nation.

DOUBLE PLAYS IN ORDER

# GM#	DATE	OPPONENT	PITCHER	SCORING	FIELDERS	INN	OUTS
1 1	Feb 16	vs Oregon State	BARNHOUSE	36 GDP	SPENRATH-WEISSENBORN	5	1
2 1	Feb 16	vs OregonState	STEINKAMP	643 GDP	WEISSENBORN-DIXON-SPENRATH	7	1
32	Feb 17	vs CSŬB	LOPEZ	36 GDP		4	1
4 3	Feb 18	vs Minnesota	PURSER	643 GDP	WEISSENBORN-KINKADE-SPENRATH	2	0
53	Feb 18	vs Minnesota	STILL	363 GDP INT	SPENRATH-WEISSENBORN-SPENRATH	7	1
64	Feb 19	vs CSUB	BAKER-LIVINGS.	643 GDP	DIXON-KINKADE-OTT	4	1
75	Feb 22	S. Dakota St.	JACKSON	643 GDP 543 GDP	DIXON-KINKADE-SPENRATH	1	1
86	Feb 23	S. Dakota St.	LOPEZ	543 GDP	McALISTER-MANSY-SPENRATH	5	0
97	Feb 24	S. Dakota St.	BAKER-LIVINGS.	643 GDP	DIXON-KINKADE-SPENRATH	1	1
10 7	Feb 24	S. Dakota St.	BARNHOUSE	53 DP	McALISTER-SPENRATH	4	0
11 7	Feb 24	S. Dakota St.	PURSER	63 GDP	DIXON-SPENRATH	8	0
12 7	Feb 24	S. Dakota St.	STILL	463 GDP		9	0
13 10	Mar 02	Hofstra	BANNISTER	463 GDP	KINKADE-DIXON-SPENRATH	8 9 5 3 5 3 9	1
14 11	Mar 02	Hofstra	RUSSELL	63 GDP	DIXON-SPENRATH	3	1
15 13	Mar 05	TexasTech	CASTILLO	463 GDP	KINKADE-DIXON-SPENRATH	5	0
16 15	Mar 09	UNLV	RUSSELL		DIXON-KINKADE-SPENRATH	3	1
17 15	Mar 09	UNLV	BARNHOUSE	643 GDP	DIXON-MANSY-SPENRATH	9	1
18 17	Mar 12	at ArizonaState	PENGELLY	463 GDP	DIXON-WEISSENBORN-SPENRATH	3	0
19 17	Mar 12	at ArizonaState	STILL	463 GDP	DIXON-WEISSENBORN-SPENRATH	7	1
20 18	Mar 15	at Nevada	STILL	463 GDP	DIXON-WEISSENBORN-SPENRATH	4	0
21 20	Mar 17	at Nevada	BARNHOUSE	463 GDP		7	1
22 21	Mar 19	New Mexico St.	RUSSELL	43 DP	DIXON-SPENRATH	4	1
23 21	Mar 19	New Mexico St.	STILL	643 DP	WEISSENBORN-DIXON-SPENRATH	6	1
24 22	Mar 22	San Jose State	LOPEZ, D. LOPEZ, D.	643 GDP	WEISSENBORN-DIXON-SPENRATH	2 4	1
25 22	Mar 22	San Jose State	LOPEZ, D.	643 GDP	WEISSENBORN-DIXON-SPENRATH		1
26 22	Mar 22	San Jose State	STEINKAMP, A	643 GDP	WEISSENBORN-DIXON-SPENRATH	5 6 7	1
27 22	Mar 22	San Jose State	STEINKAMP, A	463 GDP	DIXON-WEISSENBORN-SPENRATH	6	1
28 24		San Jose State	CASTILLO, R.	463 GDP		7	1
29 25	Mar 28	at San Diego St.	JACKSON, J.	463 DP		6	0
30 27	Mar 29		CASTILLO, R.	463 GDP	McALISTER-DIXON-SPENRATH	1	0

STOLEN BASE ATTEMPTS IN ORDER

GM#	DATE	OPPONENT	RUNNER	BASE	RESULT	INN	OUTS	COUNT	SCORE	RATIO	FINAL
1	Feb 16	vs Oregon St.	WALKER, K.	2	CS	1	0	3-3	0-0	0-1	L, 6-15
4	Feb 19	vs CSUB	MCALISTER, J	2	SB	5	0	-	4-0	1-2	W, 6-2
4	Feb 19	vs CSUB	SMITH, K.	2	CS	6	2	1-0	6-0	1-3	W, 6-2
4	Feb 19	vs CSUB	MCALISTER, J	2	SB	7	1	-	6-0	2-4	W, 6-2
5	Feb 22	S. Dakota St.	WOOD, T.	2	SB	2	1	-	0-3	3-5	L, 5-11
6	Feb 23	S. Dakota St.	STEPHENS, S.	2	SB	7	1	-	8-9	4-6	W, 12-11
7	Feb 24	S. Dakota St.	MCALISTER, J	2	SB	6	1	-	3-6	5-7	W, 9-8
8	Feb 24	S. Dakota St.	STEPHENS, S.	2	SB	3	2	-	6-1	6-8	W, 13-2
8	Feb 24	S. Dakota St.	WOOD, T.	2	SB	5	0	-	7-2	7-9	W, 13-2
9	Mar 01	Hofstra	STEPHENS, S.	2	SB	5	0	-	2-3	8-10	L, 9-10
9	Mar 01	Hofstra	STEPHENS, S.	3	SB	5	0	-	2-3	9-11	L, 9-10
9	Mar 01	Hofstra	STEPHENS, S.	2	SB	8	0	-	6-10	10-12	L, 9-10
10	Mar 02	Hofstra	WOOD, T.	2	SB	8	2 2	-	12-14	11-13	L, 15-16
10	Mar 02	Hofstra	WALKER, K.	2	CS	9		1-0	14-14	11-14	L,15-16
11	Mar 02	Hofstra	WOOD, T.	2	CS	4	0	-	4-6	11-15	W,11-7
12	Mar 03	Hofstra	STEPHENS, S.	2	SB	2	2	-	2-0	12-16	W, 9-6
12	Mar 03	Hofstra	STEPHENS, S.	2	CS	7	1	-	9-5	12-17	W, 9-6
13	Mar 05	Texas Tech	WOOD, T.	2	SB	2	1	-	0-7	13-18	L, 8-11
13	Mar 05	Texas Tech	WOOD, T.	2	SB	3	1	-	4-7	14-19	L, 8-11
13	Mar 05	Texas Tech	STEPHENS, S.	2	SB	7	2	-	8-11	15-20	L, 8-11
13	Mar 05	Texas Tech	STEPHENS, S.	2	SB	9	2	-	8-11	16-21	L, 8-11
14	Mar 09	UNLV	SPENRATH, R.	2	SB	7	0	3-3	5-2	17-22	W, 7-6
15	Mar 09	UNLV	SMITH, K.	2	SB	1	1	-	5-3	18-23	W, 31-15
17	Mar 12	at Arizona St.	WOOD, T.	2	SB	4	1	-	2-3	19-24	W, 6-4
17	Mar 12	at Arizona St.	WALKER, K.	2	SB	5	2	-	3-3	20-25	W, 6-4
17	Mar 12	at Arizona St.	WOOD, T.	2	SB	8	1	-	6-3	21-26	W, 6-4
17	Mar 12	at Arizona St.	STEPHENS, S.	2	CS	9	1	-	6-4	21-27	W, 6-4
18	Mar 15	at Nevada	WOOD, T.	2	SB	2	0	-	0-0	22-28	L, 2-13
18	Mar 15	at Nevada	WOOD, T.	2	SB	4	0	-	1-5	23-29	L, 2-13
20	Mar 17	at Nevada	WOOD, T.	2	CS	5	0	-	8-7	23-30	Ŵ, 10-8
22	Mar 22	San Jose St.	SPENRATH, R.	2	SB	1	2	-	1-1	24-31	L, 13-16
24	Mar 23	San Jose St.	SPENRATH, R.	2	SB	2	2	-	6-3	25-32	Ŵ, 17-4
25	Mar 28	at San Diego St.	ASBY, W.	2	SB	4	2	-	0-0	26-33	W, 5-2
25	Mar 28	at San Diego St.	DIXON, D.	2	SB	6	1	-	5-0	27-34	W, 5-2
27	Mar 29	at San Diego St.	SPENRATH, R.	2	SB	4	1	3-3	0-6	28-35	L, 0-13
				-		·	•				_, • .•

2024 NEW MEXICO PITCH MIXES AND VELO RANGES

#6 BRIAN MCBROOM (RHP)

2-SEAM FB 87-90 SL 77-79 CH 76-77

#13 BRETT RUSSELL (RHP)

FB 90-94 CB 80-83 SPLT 81-83

#17 CRISTIAN MOGEN (RHP)

FB 88-91 CB 74-76 CH 78-80

#19 JUSTIN STILL (LHP)

FB 88-90 SL 78-80 SPLT 74-76

#23 JAREN JACKSON (LHP)

FB 89-93 SL 78-80 CH 76-78

#27 DAVID LOPEZ (RHP)

FB 90-96 SL 82-84 CB 74-77 SPLT 84-87

#29 WYATT HARDY (RHP)

FB 89-92 SL 76-78 CUT 81-83 CB 72-74 CH 79-81

#33 DAXTON PURSER (LHP)

FB 88-92 CB 74-76 SL 71-73

#34 JOSH BARNHOUSE (RHP)

FB 88-90 CB 73-75 SL 79-82 CH 79-81

#40 WIL BANNISTER (RHP)

FB 88-91 CUT 77-79 SL 73-75 CB 68-70

FB 92-95 (97)

#31 DAYNE PENGELLY (RHP)

SL 83-85 ` CH 85-87

BY PITCH COUNT

Pitchers	vs	BF	NP	Avg	Balls	Strikes	%Strik	BB	к	н	Fly	Gnd I	nPlay
BAKER-LIVING	all	25	99	4.0	33	66	66.7	1	8	6	4	4	14
BANNISTER, W	all	137	461	3.4	173	288	62.5	11	17	42	40	22	105
BARNHOUSE, J	all	101	399	4.0	150	249	62.4	13	21	29	19	17	66
CASTILLO, R.	all	66	239	3.6	89	150	62.8	3	17	21	8	14	44
HARDY, W.	all	43	173	4.0	62	111	64.2	3	10	18	5	7	30
JACKSON, J.	all	129	496	3.8	187	309	62.3	11	25	42	25	18	91
LEHMBECK, B.	all	6	26	4.3	9	17	65.4	0	2	3	0	1	4
LOPEZ, D.	all	161	577	3.6	222	355	61.5	12	22	47	28	45	124
MCBROOM, B.	all	46	170	3.7	61	109	64.1	3	8	14	13	4	33
MOGEN, C.	all	8	26	3.2	9	17	65.4	0	0	2	3	3	8
NEIL, A.	all	12	47	3.9	32	15	31.9	5	2	1	1	1	3
PENGELLY, D.	all	96	373	3.9	157	216	57.9	13	22	25	13	17	57
PURSER, D.	all	129	528	4.1	215	313	59.3	20	23	24	33	20	81
RUSSELL, B.	all	73	281	3.8	101	180	64.1	6	15	18	14	17	52
STEINKAMP, A	all	92	316	3.4	108	208	65.8	7	10	28	20	21	72
STILL, J.	all	58	239	4.1	110	129	54.0	11	10	13	7	12	34

LOBO HOME RUN TRACKER

NO.	PLAYER	GM#	DATE	OPPONENT	ON BASE	INN	OUTS	COUNT	SCORE	FINAL
1.	Jake Holland (1)	1	Feb 16	vs Oregon State	0	8	1	0-0	1-15	L, 6-15
2.	Josh McAlister (1)	2	Feb 17	vs CSU Bakersfield	0*	2	0	0-0	0-0	W, 4-3
3.	Will Asby (1)	2	Feb 17	vs CSU Bakersfield	0	2	0	3-1	1-0	W, 4-3
4.	Will Asby (2)	2	Feb 17	vs CSU Bakersfield	0	4	2	1-1	2-1	W, 4-3
5.	Will Asby (3)	8	Feb 24	South Dakota State	1	1	1	2-1	0-0	W, 13-2
6.	Gene Trujillo (1)	8	Feb 24	South Dakota State	1	7	0	1-1	11-2	W, 13-2
7.	Will Asby (4)	9	Mar 01	Hofstra	1	8	1	0-1	6-10	L, 9-10
8.	Kyle Smith (1)	10	Mar 02	Hofstra	1	6	0	3-2	7-8	L, 15-16
9.	Ethan Ott (1)	11	Mar 02	Hofstra	1	3	1	1-1	2-6	W, 11-7
10.	Jake Holland (2)	11	Mar 02	Hofstra	1	5	1	0-0	5-7	W, 11-7
11.	Tye Wood (1)	11	Mar 02	Hofstra	0	5	1	3-1	7-7	W, 11-7
12.	Jake Holland (3)	11	Mar 02	Hofstra	2	6	2	1-0	8-7	W, 11-7
13.	Jake Holland (4)	12	Mar 03	Hofstra	1	2	0	1-2	0-0	W, 9-6
14.	Tye Wood (2)	12	Mar 03	Hofstra	3#	4	2	0-1	3-2	W, 9-6
15.	Ethan Ott (2)	14	Mar 09	UNLV	0	2	1	0-0	0-1	W, 7-6
16.	Will Asby (5)	15	Mar 09	UNLV	3#	3	1	0-0	16-7	W, 31-15
17.	Kyle Smith (2)	15	Mar 09	UNLV	2	6	2	1-0	22-15	W, 31-15
18.	Reed Spenrath (1)	16	Mar 10	UNLV	2	6	1	1-2	2-4	W, 6-5
19.	Reed Spenrath (2)	17	Mar 12	at Arizona State	1	4	1	2-1	0-3	W, 6-4
20.	Devon Dixon (1)	17	Mar 12	at Arizona State	2	6	1	2-0	3-3	W, 6-4
21.	Reed Spenrath (3)	20	Mar 17	at Nevada	2	1	1	1-0	0-0	W, 10-8
22.	Jake Holland (5)	20	Mar 17	at Nevada	1	7	0	0-1	8-7	W, 10-8
23.	Will Asby (6)	21	Mar 19	New Mexico State	3#	3	2	3-1	3-5	W, 14-4
24.	Devon Dixon (2)	21	Mar 19	New Mexico State	0	4	2	1-1	9-3	W, 14-4
25.	Reed Spenrath (4)	21	Mar 19	New Mexico State	0	6	1	2-0	9-4	W, 14-4
26.	Jake Holland (6)	22	Mar 22	San Jose State	2	2	2	2-0	3-3	L, 13-16
27.	Will Asby (7)	23	Mar 23	San Jose State	0*	5	0	0-0	2-2	W, 7-5
28.	Jake Holland (7)	23	Mar 23	San Jose State	0*	7	0	0-0	3-4	W, 7-5
29.	Gene Trujillo (2)	24	Mar 23	San Jose State	0*	2	0	1-0	1-3	W, 17-4
30.	Jake Holland (8)	24	Mar 23	San Jose State	2	2	2	0-0	3-3	W, 17-4
31.	Josh McAlister (2)	24	Mar 23	San Jose State	1	5	2	1-2	12-4	W, 17-4
32.	Jake Holland (9)	24	Mar 23	San Jose State	2	6	1	0-0	14-4	W, 17-4
33.	Jake Holland (10)	26	Mar 29	at San Diego State	2	8	1	0-0	0-5	L, 6-8
34.	Reed Spenrath (5)	26	Mar 29	at San Diego State	0	8	1	0-0	3-5	L, 6-8
	,			-						

* - Leadoff Home Run

- Grand Slam

MULTI-HIT, MULTI-RBI GAMES LISTING

Multiple Hit Games	2	3	4	5+	Total
30 SPENRATH, Reed	11	2	-	-	13
18 HOLLAND, Jake	5	3	1	-	9
12 ASBY, Will	2	4	2	-	8
15 WALKER, Khalil	7	-	-	1	8
11 STEPHENS, Sean	5	2	-	-	7
8 KINKADE, Konner	6	-	-	-	6
47 OTT, Ethan	4	1	-	-	5
9 MCALISTER, Josh	3	2	-	-	5
24 SMITH, Kyle	2	-	1	1	4
3 DIXON, Devon	2	2	-	-	4
4 WOOD, Tye	3	1	-	-	4
14 CARRIS, Akili	2	1	-	-	3
2 WEISSENBORN, Chase	1	2	-	-	3
26 MANSY, Luke	-	1	-	-	1
43 TRUJILLO, Gene	1	-	-	-	1
TEAM	54	21	4	2	81

Multiple RBI Games	2	3	4	5+	Total
18 HOLLAND, Jake	3	1	-	3	7
12 ASBY, Will	3	1	2	1	7
30 SPENRATH, Reed	1	4	-	1	6
11 STEPHENS, Sean	5	-	-	-	5
8 KINKADE, Konner	2	1	1	-	4
4 WOOD, Tye	3	-	1	-	4
14 CARRIS, Akili	1	2	-	-	3
3 DIXON, Devon	2	-	1	-	3
47 OTT, Ethan	2	1	-	-	3
2 WEISSENBORN, Chase	-	2	-	-	2
43 TRUJILLO, Gene	2	-	-	-	2
15 WALKER, Khalil	1	1	-	-	2
24 SMITH, Kyle	-	-	-	2	2
9 MCALISTER, Josh	-	1	1	-	2
26 MANSY, Luke	1	-	-	-	1
TEAM	26	14	6	7	53

2024 NEW MEXICO BASEBALL ROSTER

NO.	NAME	POS.	HT.	WT.	B/T	YR.	HOMETOWN/PREV SCHOOL
1	Jordan Martinez	RHP	5-11	185	R/R	SO	Albuquerque, NM / Sandia HS
2	Chase Weissenborn	INF	5-11	185	R/R	SR	Albuquerque, NM / Albuquerque Academy
3	Devon Dixon	INF	6-1	185	R/R	SR	Phoenix, AZ / Mountain Pointe HS / C. Arizona Coll.
4	Tye Wood	OF	5-11	185	S/L	JR	Gardner, KS / Gardner Edgerton HS / Iowa Western
5	Cooper Brass	INF	5-10	170	R/R	FR	Chandler, AZ / Hamilton HS
6	Brian McBroom	RHP	6-0	180	R/R	SR	Oakley, CA / Freedom HS / Howard Coll.
7	Derek Montijo	INF/OF	6-0	175	R/R	FR	Rio Rico, AZ / Nogales HS
8	Konner Kinkade	INF	5-10	190	R/R	SR	Pullman, WA / Pullman HS / CSU Bakersfield / Orange Coast Coll.
9	Josh McAlister	INF	6-2	185	R/R	JR	Homewood, IL / Flossmoor HS / Ohio State
10	Austin Munguia	С	5-10	190	R/R	JR	Round Rock, TX / Round Rock HS / Cisco College
11	Sean Stephens	OF	5-11	190	R/R	SR	Forney, TX / Forney HS / Odessa College
12	Will Asby	OF	5-11	200	L/R	SR	Sacramento, CA/Jesuit HS/Sacramento City Coll./San Francisco
13	Brett Russell	RHP	6-0	200	R/R	SR	Enid, OK / Enid HS / Seminole St. Coll.
14	Akili Carris	INF	6-2	185	R/R	SO	Albuquerque, NM / La Cueva HS
15	Khalil Walker	OF	5-10	170	L/L	JR	Mansfield, TX / Mansfield Timberview HS / E. Arizona Coll.
17	Cristian Mogen	RHP	6-0	180	R/R	FR	Peoria, AZ / Centennial HS
18	Jake Holland	С	6-4	235	R/R	SR	Orlando, FL / Montverde Academy / Georgia Tech / Chipola Coll.
19	Justin Still	LHP	6-3	215	L/L	JR	Chandler, AZ / Perry HS
20	Luke Banister	С	5-10	200	R/R	JR	Round Rock, TX / Hutto HS / Temple Coll. / Cleveland Coll.
22	Ben Baker-Livingston	RHP	6-2	185	R/R	JR	Richardson, TX / Plano East HS
23	Jaren Jackson	LHP	6-3	225	L/L	SR	Albuquerque, NM / Cleveland HS / Pima CC
24	Kyle Smith	С	6-0	205	R/R	SR	Wilmington, NC / New Hanover HS / St. Johns River St. Coll.
25	Luke Wiseman	RHP	6-0	215	R/R	JR	Wylie, TX / Wylie HS / Odessa Coll.
26	Luke Mansy	INF/OF	5-10	180	L/R	SO	San Diego, CA/St. Augustine HS/Santa Clara/Grossmont Coll.
27	David Lopez	RHP	6-2	220	R/R	JR	Mission, TX / Sharyland Pioneer HS / Wharton County JC
29	Wyatt Hardy	RHP	6-2	185	R/R	JR	Valor, CO / Valor Christian / Pima CC
30	Reed Spenrath	1B/OF	6-5	230	L/R	SR	El Campo, TX / El Campo HS / Texas A&M / Cisco Coll. / TCU
31	Dayne Pengelly	RHP	6-2	195	L/R	JR	Rio Rancho, NM / Cleveland HS / Pima CC
33	Daxton Purser	LHP	6-1	225	L/L	JR	Providence, UT / Ridgeline HS / Salt Lake CC
34	Josh Barnhouse	RHP	6-5	220	R/R	JR	Prosper, TX / Prosper HS / Crowder College
35	Arthur Steinkamp	LHP	6-0	180	L/L	SR	Los Alamos, NM / Los Alamos HS
38	Blake Lehmbeck	RHP	6-1	195	R/R	FR	Tucson, AZ / Canyon Del Oro HS
39	Ryan Castillo	RHP	6-2	180	R/R	FR	Los Lunas, NM / Los Lunas HS
40	Wil Bannister	RHP	6-3	205	R/R	SR	Las Cruces, NM / Centennial HS / New Mexico St. / Pima CC
41	Blane Romero	RHP	6-0	180	R/R	SR	Spring, TX / Oak Ridge HS / Sam Houston St.
43	Gene Trujillo	1B	6-5	230	L/R	FR	Albuquerque, NM / St. Pius X
44	Vascon Smith	OF	6-0	185	R/R	FR	Rio Rancho, NM / Rion Rancho HS
47	Ethan Ott	1B/OF	6-2	215	R/R	JR	Chesapeake, VA/Greenbriar Christian Academy/UNC Pembroke
48	Andrew Neil	RHP/INF	- 5-11	185	L/R	JR	Oakley, CA / Freedom HS / Folsom Lake CC
49	Cayne Killion	LHP	6-0	200	L/L	FR	Mesa, AZ / Red Mountain HS

COACHING STAFF

HEAD COACH: Tod Brown (3rd season) ASSISTANT COACH/PITCHING: Michael Lopez (3rd season) ASSISTANT COACH/RECRUITING COORDINATOR: Matt Risdon (2nd season) ASSISTANT COACH/HITTING: Justin Mitchell (1st season)

PRONUNCIATIONS

- 2 WIZE-en-born 3 – DEVV-in 7 – mon-TI-HO 8 – kinn-KADE 9 – micALister
- 10 mun-jee-yuh 14 – uh-KILL-ee 15 – Kuhleel 17 -- Mow-gen 27 – Dah-veed
- 31 Pen-GHELL-ee 35 -- stine-camp 38 -- lem-beck 43 -- Tru-hee-yo 44 -- vas-kun

48 -- neal

2024 NEW MEXICO OVERALL STATS

Record: 16-12 Home: 11-5 Away: 3-5 Neutral: 2-2 MW: 7-5

Date	Opponent	Score	Player	avg	slug	ob%	g	ab	r	h	2b	3b	hr	rbi	bb	so	sb	cs	е
2/16	vs #7 Oregon State	∟ 6-15	HOLLAND, Jake	.377	.909	.416	21	77	21	29	11	0	10	33	6	17	0	0	2
2/17	vs CSU Bakersfield	w 4-3	SPENRATH, Reed	.333	.638	.462	28	105	25	35	9	4	5	22	24	28	4	0	3
2/18	vs Minnesota	L 2-11	WALKER, Khalil	.329	.367	.438	25	79	23	26	3	0	0	10	16	14	1	2	2
2/19	vs CSU Bakersfield	w 6-2	STEPHENS, Sean	.315	.384	.438	24	73	11	23	1	2	0	11	12	13	8	4	0
2/22	SOUTH DAKOTA STATE	L 5-11	KINKADE, Konner	.310	.345	.432	22	58	14	18	2	0	0	15	9	14	0	0	4
2/23	SOUTH DAKOTA STATE	w 12-11	ASBY, Will	.308	.617	.419	28	107	31	33	10	1	7	31	16	13	1	0	1
2/24	SOUTH DAKOTA STATE	w 9-8	WOOD, Tye	.300	.443	.520	25	70	24	21	4	0	2	14	23	17	9	2	3
2/24	SOUTH DAKOTA STATE	w 13-2	DIXON, Devon	.237	.355	.363	27	93	19	22	5	0	2	16	17	23	1	0	5
3/1	HOFSTRA	L 9-10																	
3/2	HOFSTRA	∟15-16	MUNGUIA, Austin	.500	.500	.500	4	2	0	1	0	0	0	0	0	0	0	0	0
3/2	HOFSTRA	w 11-7	TRUJILLO, Gene	.462	1.000	.556	9	13	7	6	1	0	2	5	3	4	0	0	0
3/3	HOFSTRA	w 9-6	SMITH, Kyle	.333	.574	.455	16	54	16	18	7	0	2	16	8	11	1	1	1
3/5	#17 TEXAS TECH	∟ 8-11	OTT, Ethan	.327	.531	.460		49	10	16	4	0	2	14	10	18	0	0	0
*3/9	UNLV	w 7-6	CARRIS, Akili	.313	.417	.358	14	48	11	15	5	0	0	14	4	11	0	0	1
*3/9	UNLV	w 31-15	MCALISTER, Josh	.308	.519	.410	16	52	13	16	3	1	2	10	8	12	3	0	3
•	UNLV	w 6-5	WEISSENBORN, C	.279	.349	.340	13	43	2	12	3	0	0	7	4	12	0	0	2
	at Arizona State	w 6-4	MANSY, Luke	.200	.233	.429	13	30	8	6	1	0	0	3	12	5	0	0	0
	at Nevada	∟ 2-13	NEIL, Andrew	.000	.000	.000	2	0	2	0	0	0	0	0	0	0	0	0	0
*3/16	at Nevada	L 3-4	Totals	.312	.508	.431	28	953	237	297	69	8	34	221	172	212	28	9	34
*3/17	at Nevada	w 10-8	Opponents	.334	.546	.420	28	1000	229	334	82	11	36	210	119	212	31	7	33
	NEW MEXICO STATE	w 14-4																	
	SAN JOSE STATE	∟13-16	LOB - Team (253)																
	SAN JOSE STATE	w 7-5	MCALISTER, J 1, S		ATH, R	а. 1. P	icke	d off	- W	ALKE	R, K	ά. 2,	STE	PHE	NS, S	S. 2,	WOC	D,	
	SAN JOSE STATE	w 17-4	T. 1, WEISSENBOR	RN 1.															
	at San Diego State	w 5-2																	
	at San Diego State	∟ 6-8	Player	era	w-l			cgs			ip	h	r	er	bb	SO	av		<u>hr</u>
	at San Diego State	∟ 0-13	LOPEZ, David	7.29	2-1	7	76	0	0 0	0 3	33.1	47	31	27	12	22	.33	6	4
4/2	at Arizona	L 1-9																	
			MOGEN, Cristian	0.00	1-0	1			0 0		2.0	2	0	0	0	0	.25		0
* = Co	nference game		BAKER-LIVINGSTON	3.00	0-0	2			0 (6.0	6	2	2	1	8	.28		0
			STILL, Justin	3.75	1-0	10			0 1		2.0	13	7	5	11	10	.29		1
																			2
			PURSER, Daxton	4.94	0-1	8					27.1	24	18	15	20	23	.23		
			PURSER, Daxton PENGELLY, Dayne	6.50	3-1	8	53	0	0 0	0 1	.8.0	26	13	13	13	22	.33	8	0
			PURSER, Daxton PENGELLY, Dayne BANNISTER, Wil	6.50 7.09	3-1 1-0	5	53 55	0 0	0 0	0 1 0 2	.8.0 26.2	26 42	13 22	13 21	13 11	22 17	.33 .35	8 0	2
			PURSER, Daxton PENGELLY, Dayne BANNISTER, Wil CASTILLO, Ryan	6.50 7.09 8.16	3-1 1-0 1-1	8 5 5	53 555	0 0 0	0 0 0 0	0 1 0 2 0 1	.8.0 26.2 .4.1	26 42 21	13 22 15	13 21 13	13 11 3	22 17 17	.33 .35 .35	8 0 6	2 1
			PURSER, Daxton PENGELLY, Dayne BANNISTER, Wil CASTILLO, Ryan STEINKAMP, Arthur	6.50 7.09 8.16 8.50	3-1 1-0 1-1 1-1	8 5 5 10	53 555 00	0 0 0 0	0 (0 0 (0 0 (0 0 (0	0 1 0 2 0 1 0 1	.8.0 26.2 .4.1 .8.0	26 42 21 28	13 22 15 19	13 21 13 17	13 11 3 7	22 17 17 10	.33 .35 .35 .34	8 0 6 6	2 1 1
			PURSER, Daxton PENGELLY, Dayne BANNISTER, Wil CASTILLO, Ryan STEINKAMP, Arthur LEHMBECK, Blake	6.50 7.09 8.16 8.50 9.00	3-1 1-0 1-1 1-1 0-0	8 5 8 10 10	5 3 3 5 5 1 0 0	0 0 0 0	0 0 0 0 0 0 0 0	0 1 2 0 1 0 1 0 0 1	.8.0 26.2 .4.1 .8.0 1.0	26 42 21 28 3	13 22 15 19 1	13 21 13 17 1	13 11 3 7 0	22 17 17 10 2	.33 .35 .35 .34 .50	8 0 6 6 0	2 1 1 0
			PURSER, Daxton PENGELLY, Dayne BANNISTER, Wil CASTILLO, Ryan STEINKAMP, Arthur LEHMBECK, Blake BARNHOUSE, Josh	6.50 7.09 8.16 8.50 9.00 9.30	3-1 1-0 1-1 1-1 0-0 1-2	8 5 10 10	5 3 3 5 5 1 0 0 1 0		0 0 0 0 0 0 0 0 0 0 0 0 0 0	0 1 0 2 0 1 0 1 0 1 0 1 0 1 2	8.0 6.2 4.1 8.0 1.0 20.1	26 42 21 28 3 29	13 22 15 19 1 23	13 21 13 17 1 21	13 11 3 7 0 13	22 17 17 10 2 21	.33 .35 .35 .34 .50 .34	8 0 6 6 0 1	2 1 1 0 7
			PURSER, Daxton PENGELLY, Dayne BANNISTER, Wil CASTILLO, Ryan STEINKAMP, Arthur LEHMBECK, Blake BARNHOUSE, Josh JACKSON, Jaren	6.50 7.09 8.16 8.50 9.00 9.30 9.89	3-1 1-0 1-1 1-1 0-0 1-2 2-4	8 5 10 10 10 8	5 3 5 5 5 1 0 0 1 0 1 3 2		0 0 0 0 0 0 0 0 0 0 0 1 0 1	D 1 D 2 D 1 D 1 D 1 1 2 1 2	.8.0 26.2 .4.1 .8.0 1.0 20.1 23.2	26 42 21 28 3 29 42	13 22 15 19 1 23 28	13 21 13 17 1 21 26	13 11 3 7 0 13 11	22 17 17 10 2 21 25	.33 .35 .35 .34 .50 .34 .38	8 0 6 0 1 9	2 1 0 7
			PURSER, Daxton PENGELLY, Dayne BANNISTER, Wil CASTILLO, Ryan STEINKAMP, Arthur LEHMBECK, Blake BARNHOUSE, Josh JACKSON, Jaren RUSSELL, Brett	6.50 7.09 8.16 8.50 9.00 9.30 9.89 9.92	3-1 1-0 1-1 1-1 0-0 1-2 2-4 2-0	8 5 10 10 8 8 6	5 3 5 1 5 1 0 0 1 0 1 1 3 2 5 1	0 0 0 0 0 0 0 0 0 0	0 0 0 0 0 0 0 0 0 0 0 1 0 1 0 0 0 0	D 1 D 2 D 1 D 1 D 1 D 1 D 1 D 1 D 1 D 1	8.0 26.2 .4.1 .8.0 1.0 20.1 23.2 .6.1	26 42 21 28 3 29 42 18	13 22 15 19 1 23 28 20	13 21 13 17 1 21 26 18	13 11 3 7 0 13 11 6	22 17 17 10 2 21 25 15	.33 .35 .34 .50 .34 .38 .27	8 0 6 0 1 9 7	2 1 0 7 10 2
			PURSER, Daxton PENGELLY, Dayne BANNISTER, Wil CASTILLO, Ryan STEINKAMP, Arthur LEHMBECK, Blake BARNHOUSE, Josh JACKSON, Jaren RUSSELL, Brett MCBROOM, Brian	6.50 7.09 8.16 8.50 9.00 9.30 9.89 9.92 10.80	3-1 1-0 1-1 1-1 0-0 1-2 2-4 2-0 1-0	8 5 5 10 10 10 8 6 8 8 8	5 3 5 1 5 1 0 0 1 0 1 0 1 3 2 5 1 5 1 3 0	0 0 0 0 0 0 0 0 0 0 0 0 0 0 0 0 0 0 0	0 0 0 0 0 0 0 0 0 1 0 1 0 1 0 0 0 2 0 2	D 1 D 2 D 1 D 1 D 1 D 1 D 1 D 1 D 1 D 1 D 1 D 1 D 1 D 1 D 1	8.0 26.2 4.1 8.0 1.0 20.1 23.2 6.1 8.1	26 42 21 28 3 29 42 18 14	13 22 15 19 1 23 28 20 10	13 21 13 17 1 21 26 18 10	13 11 3 7 0 13 11 6 3	22 17 17 10 2 21 25 15 8	.33 .35 .34 .50 .34 .38 .27 .35	8 0 6 1 9 7 9	2 1 0 7 10 2 3
			PURSER, Daxton PENGELLY, Dayne BANNISTER, Wil CASTILLO, Ryan STEINKAMP, Arthur LEHMBECK, Blake BARNHOUSE, Josh JACKSON, Jaren RUSSELL, Brett MCBROOM, Brian HARDY, Wyatt	6.50 7.09 8.16 8.50 9.00 9.30 9.89 9.92 10.80 19.64	3-1 1-0 1-1 1-1 0-0 1-2 2-4 2-0 1-0 0-1	8 5 5 10 10 10 8 8 8 8 8 8 8 8 8 8 8 8 8 8 8	5 3 5 1 5 1 0 0 1 0 1 0 1 0 1 0 1 0 1 1 5 1 5 1		0 0 0 0 0 0 0 0 0 1 0 1 0 1 0 0 0 1 0 1	D 1 D 2 D 1 D 1 D 1 D 1 D 1 D 1 D 1 D 1 D 1 D 1 D 1 D 1 J 1 J 1 J 1	8.0 26.2 4.1 8.0 1.0 20.1 23.2 6.1 8.1 7.1	26 42 21 28 3 29 42 18 14 18	13 22 15 19 1 23 28 20 10 16	13 21 13 17 1 21 26 18 10 16	13 11 3 7 0 13 11 6 3 3	22 17 17 20 21 25 15 8 10	.33 .35 .34 .50 .34 .38 .27 .35 .45	8 0 6 0 1 9 7 9 0	2 1 0 7 10 2 3 3
			PURSER, Daxton PENGELLY, Dayne BANNISTER, Wil CASTILLO, Ryan STEINKAMP, Arthur LEHMBECK, Blake BARNHOUSE, Josh JACKSON, Jaren RUSSELL, Brett MCBROOM, Brian HARDY, Wyatt NEIL, Andrew	6.50 7.09 8.16 8.50 9.00 9.30 9.89 9.92 10.80 19.64 27.00	3-1 1-0 1-1 1-1 0-0 1-2 2-4 2-0 1-0 0-1 0-0	8 5 5 10 10 10 8 8 8 8 8 8 8 8 8 8 8 8 8 8 8	5 3 5 1 5 1 0 0 1 0		0 0 0 0 0 0 0 0 0 1 0 1 0 1 0 1	D 1 D 2 D 1 D 1 D 1 D 1 D 1 D 1 D 1 D 1 D 1 D 1 D 1 D 1 D 1 D 1	8.0 26.2 4.1 8.0 1.0 20.1 23.2 6.1 8.1 7.1 1.1	26 42 21 28 3 29 42 18 14 18 18 1	13 22 15 19 1 23 28 20 10 16 4	13 21 13 17 1 21 26 18 10 16 4	13 11 3 7 0 13 11 6 3 3 5	22 17 17 21 25 15 8 10 2	.33 .35 .34 .50 .34 .38 .27 .35 .45 .20	8 0 6 0 1 9 7 9 0 0	2 1 0 7 10 2 3 3 0
			PURSER, Daxton PENGELLY, Dayne BANNISTER, Wil CASTILLO, Ryan STEINKAMP, Arthur LEHMBECK, Blake BARNHOUSE, Josh JACKSON, Jaren RUSSELL, Brett MCBROOM, Brian HARDY, Wyatt <u>NEIL, Andrew</u> Totals	6.50 7.09 8.16 8.50 9.00 9.30 9.89 9.92 10.80 19.64 27.00 7.97	3-1 1-0 1-1 1-1 0-0 1-2 2-4 2-0 1-0 0-1 0-0 16-12	٤ ٤ ٤ 10 10 10 ٤ ٤ ٤ ٤ ٤ ٤ 2 2 2 2	5 3 3 5 5 1 0 0 1 0		0 0 0 0 0 0 0 0 0 1 0 1 0 1 0 1	D 1 D 2 D 1	8.0 6.2 4.1 8.0 1.0 20.1 23.2 6.1 8.1 7.1 1.1 36.0	26 42 21 28 3 29 42 18 14 18 14 334	13 22 15 19 1 23 28 20 10 16 4 229	13 21 13 17 1 21 26 18 10 16 4 209	13 11 3 7 0 13 11 6 3 3 5 119	22 17 17 20 21 25 15 8 10 2 212	.33 .35 .34 .50 .34 .38 .27 .35 .45 .20 .33	8 6 6 1 9 1 7 9 0 0 0	2 1 0 7 10 2 3 3 0 36
			PURSER, Daxton PENGELLY, Dayne BANNISTER, Wil CASTILLO, Ryan STEINKAMP, Arthur LEHMBECK, Blake BARNHOUSE, Josh JACKSON, Jaren RUSSELL, Brett MCBROOM, Brian HARDY, Wyatt NEIL, Andrew	6.50 7.09 8.16 8.50 9.00 9.30 9.89 9.92 10.80 19.64 27.00 7.97	3-1 1-0 1-1 1-1 0-0 1-2 2-4 2-0 1-0 0-1 0-0	٤ ٤ ٤ 10 10 10 ٤ ٤ ٤ ٤ ٤ ٤ 2 2 2 2	5 3 3 5 5 1 0 0 1 0		0 0 0 0 0 0 0 0 0 1 0 1 0 1 0 1	D 1 D 2 D 1	8.0 6.2 4.1 8.0 1.0 20.1 23.2 6.1 8.1 7.1 1.1 36.0	26 42 21 28 3 29 42 18 14 18 14 334	13 22 15 19 1 23 28 20 10 16 4 229	13 21 13 17 1 21 26 18 10 16 4 209	13 11 3 7 0 13 11 6 3 3 5	22 17 17 20 21 25 15 8 10 2 212	.33 .35 .34 .50 .34 .38 .27 .35 .45 .20 .33	8 0 6 0 1 9 7 9 0 0	2 1 0 7 10 2 3 3 0 36
			PURSER, Daxton PENGELLY, Dayne BANNISTER, Wil CASTILLO, Ryan STEINKAMP, Arthur LEHMBECK, Blake BARNHOUSE, Josh JACKSON, Jaren RUSSELL, Brett MCBROOM, Brian HARDY, Wyatt <u>NEIL, Andrew</u> Totals Opponents	6.50 7.09 8.16 8.50 9.00 9.30 9.89 9.92 10.80 19.64 27.00 7.97 7.91	3-1 1-0 1-1 1-1 0-0 1-2 2-4 2-0 1-0 0-1 0-0 16-12 12-16	8 5 10 10 10 8 8 8 8 8 8 8 8 8 2 2 2 2 8 5 28	5 3 5 3 5 1 0 0 1 0 1 0 1 0 1 3 2 1 3 0 1 5 1 1 2 1 2 1 2 2 3 28	0 0 0 0 0 0 0 0 0 0 0 0 0 0 0 0 0 0 0	0 0 0 0 0 0 0 0 0 1 0 0 0 0 0 1 0 0 0 0 1 4	0 1 0 1 0 1 0 1 1 2 0 1 3 1 0 2 7 2 4 2	8.0 26.2 4.1 8.0 1.0 20.1 23.2 6.1 8.1 7.1 1.1 36.0 31.0	26 42 21 28 3 29 42 18 14 18 1 334 297	13 22 15 19 1 23 28 20 10 16 4 229 237	13 21 13 17 1 21 26 18 10 16 4 209 203	13 11 3 7 0 13 11 6 3 3 5 119 172	22 17 17 20 21 25 15 8 10 2 212 212	.33 .35 .34 .50 .34 .38 .27 .35 .45 .20 .33	8 6 6 1 9 1 7 9 0 0 0	2 1 0 7 10 2 3 3 0 36
			PURSER, Daxton PENGELLY, Dayne BANNISTER, Wil CASTILLO, Ryan STEINKAMP, Arthur LEHMBECK, Blake BARNHOUSE, Josh JACKSON, Jaren RUSSELL, Brett MCBROOM, Brian HARDY, Wyatt <u>NEIL, Andrew</u> Totals Opponents PB - Team (2), HC	6.50 7.09 8.16 8.50 9.00 9.30 9.89 9.92 10.80 19.64 27.00 7.97 7.91	3-1 1-0 1-1 1-1 0-0 1-2 2-4 2-0 1-0 0-1 0-1 12-16 0, J. 2,	8 5 10 10 10 8 6 8 6 2 2 2 2 8 5 28 5 28 5 28 5 28	5 3 5 1 5 1 0 0 1 0 1 0 1 1 3 2 5 1 2 1 2 1 3 28 3 28 (3). (3).	0 0 0 0 0 0 0 0 0 0 0 0 0 1 0 0 0 0 0 0	0 0 0 0 0 0 0 0 0 1 0 1 0 1 0 1	0 1 0 2 0 1 0 1 0 1 0 1 1 2 1 2 1 2 1 2 1 2 1 2 1 2 2 1 2 2 4 2 7 2 3 4 2 7 2 3 4 2	8.0 26.2 4.1 8.0 1.0 20.1 23.2 6.1 8.1 7.1 1.1 36.0 31.0 am (26 42 21 28 3 29 42 18 14 18 1 334 297 3), F	13 22 15 19 1 23 28 20 10 16 4 229 237	13 21 13 17 1 21 26 18 10 16 4 209 203	13 11 3 7 0 13 11 6 3 3 5 119 172 , B.	22 17 17 22 21 25 15 8 10 2 212 212 212	.33 .35 .34 .50 .34 .38 .27 .35 .45 .20 .33 .31	8 0 6 0 1 9 7 9 0 0 0 4 2	2 1 0 7 10 2 3 3 0 36
			PURSER, Daxton PENGELLY, Dayne BANNISTER, Wil CASTILLO, Ryan STEINKAMP, Arthur LEHMBECK, Blake BARNHOUSE, Josh JACKSON, Jaren RUSSELL, Brett MCBROOM, Brian HARDY, Wyatt <u>NEIL, Andrew</u> Totals Opponents PB - Team (2), HC BARNHOUSE, J 1,	6.50 7.09 8.16 8.50 9.00 9.30 9.89 9.92 10.80 19.64 27.00 7.97 7.91	3-1 1-0 1-1 1-1 0-0 1-2 2-4 2-0 1-0 0-1 0-1 12-16 0, J. 2, R, D.	8 5 10 10 10 8 6 8 6 2 2 2 8 5 2 8 5 2 8 5 2 8 5 2 8 5 2 8 5 2 8 5 2 8 5 2 8 5 2 8 5 2 8 5 2 8 5 7 8 5 7 9 7 9 7 8 8 8 8 8 8 8 9 9 7 9 7 9 7 9	5 3 5 3 5 1 5 1 0 1 0 1 3 2 1 3 2 1 3 2 1 3 2 8 3 2 8 (3). (3).	0 0 0 0 0 0 0 0 0 0 0 0 0 1 0 0 0 0 0 0	0 0 0 0 0 0 0 0 0 0 1 0 1 0 1 0 1	D 1 D 1 D 1 D 1 D 1 D 1 D 1 D 1 D 1 D 1 D 1 D 1 D 1 D 1 D 1 D 1 D 1 D 1 D 1 D 2 T 2 - Teat - Teat	.8.0 26.2 .4.1 .8.0 1.0 20.1 23.2 .6.1 8.1 7.1 1.1 36.0 31.0 HOL	26 42 21 28 3 29 42 18 14 18 1 334 297 3), F LAN	13 22 15 19 1 23 28 20 10 16 4 229 237 RUSS D, J.	13 21 13 17 1 21 26 18 10 16 4 209 203 SELL (17	13 11 3 7 0 13 11 6 3 3 5 119 172 , B. -22)	22 17 17 10 2 21 25 15 8 10 2 212 212 212 1, SM	.33 .35 .34 .50 .34 .38 .27 .35 .45 .20 .33 .31	8 0 6 0 1 9 1 7 9 0 0 0 4 2 5 K.	2 1 0 7 10 2 3 3 0 36
			PURSER, Daxton PENGELLY, Dayne BANNISTER, Wil CASTILLO, Ryan STEINKAMP, Arthur LEHMBECK, Blake BARNHOUSE, Josh JACKSON, Jaren RUSSELL, Brett MCBROOM, Brian HARDY, Wyatt <u>NEIL, Andrew</u> Totals Opponents PB - Team (2), HC BARNHOUSE, J 1, (14-14), LOPEZ, D	6.50 7.09 8.16 8.50 9.00 9.30 9.89 9.92 10.80 19.64 27.00 7.97 7.91 DLLAND PURSE 0. (7-7)	3-1 1-0 1-1 1-1 0-0 1-2 2-4 2-0 1-0 0-1 10-0 16-12 12-16 0, J. 2, 5R, D. 0, PUR	8 5 10 10 8 6 8 6 2 2 2 8 5 2 8 5 2 8 5 2 8 5 2 8 5 2 8 5 2 8 5 2 8 5 2 8 5 2 8 5 2 8 5 2 8 5 2 8 5 7 8 6 8 8 8 8 8 8 8 8 8 8 8 8 8 8 8 8 8	5 3 3 5 1 0 0 0 1 0 1 0 1 0 1 0 1 0 1 3 2 5 1 3 28 3 28 (3). p (6 D. (0 0 0 0 0 0 0 0 0 0 0 0 0 0 0 0 0 0 0	0 0 0 0 0 0 0 0 0 0 0 0 0 0 0 0 0 0 0	0 1 2 2 1 2 1 2 1 2 1 2 1 2 1 2 1	.8.0 26.2 .4.1 .8.0 1.0 20.1 23.2 .6.1 8.1 7.1 1.1 36.0 31.0 HOL L, B.	26 42 21 28 3 29 42 18 14 18 1 334 297 3), F LAN (5-	13 22 15 19 1 23 28 20 10 16 <u>4</u> 229 237 RUSS D, J. 5), S	13 21 13 17 1 21 26 18 10 16 4 209 203 5ELL (17 5TEI	13 11 3 7 0 13 11 6 3 3 5 119 172 , B. -22) NKAI	22 17 17 10 2 21 25 15 8 10 2 212 212 212 1, SM	.33 .35 .34 .50 .34 .38 .27 .35 .45 .20 .33 .31	8 0 6 0 1 9 1 7 9 0 0 0 4 2 5 K.	2 1 0 7 10 2 3 3 0 36
			PURSER, Daxton PENGELLY, Dayne BANNISTER, Wil CASTILLO, Ryan STEINKAMP, Arthur LEHMBECK, Blake BARNHOUSE, Josh JACKSON, Jaren RUSSELL, Brett MCBROOM, Brian HARDY, Wyatt <u>NEIL, Andrew</u> Totals Opponents PB - Team (2), HC BARNHOUSE, J 1,	6.50 7.09 8.16 8.50 9.00 9.30 9.89 9.92 10.80 19.64 27.00 7.97 7.91 DLLAND PURSE 0. (7-7) -3), CA	3-1 1-0 1-1 1-1 0-0 1-2 2-4 2-0 1-0 0-1 0-0 16-12 12-16 0, J. 2, R, D.), PUR STILL	8 5 10 10 10 8 6 8 6 2 2 2 8 5 2 8 5 2 8 5 2 8 5 2 8 5 2 8 5 2 8 5 2 8 5 2 8 5 2 8 5 2 8 5 2 8 5 2 8 5 2 8 5 7 8 6 8 6 8 7 9 7 9 7 8 7 9 7 9 7 9 7 9 7 9 7 9 7	5 3 5 1 5 1 0 0 1 0 1 0 1 0 1 0 1 0 1 0 1	0 0 0 0 0 0 0 0 0 0 0 0 0 0 0 0 0 0 0	0 0 0 0 0 0 0 0 0 0 1 0 1 0 0 0 0	D 1 D 1	.8.0 26.2 .4.1 .8.0 1.0 20.1 23.2 .6.1 7.1 1.1 36.0 31.0 31.0 HOL L, B. J. (2	26 42 21 28 3 29 42 18 14 18 <u>1</u> 334 297 3), F LAN (5- 2-3),	13 22 15 19 1 23 28 20 10 16 4 229 237 RUSS D, J. 5), S PEN	13 21 13 17 1 26 18 10 16 4 209 203 5ELL (17 5TEI IGEL	13 11 3 7 0 13 11 6 3 3 5 119 172 , B. -22) NKAI	22 17 17 10 2 21 25 15 8 10 2 212 212 212 1, SM	.33 .35 .34 .50 .34 .38 .27 .35 .45 .20 .33 .31	8 0 6 0 1 9 1 7 9 0 0 0 4 2 5 K.	2 1 0 7 10 2 3 3 0 36

Score by innings	1	2	3	4	5	6	7	8	9	EX	Total
New Mexico	20	35	33	29	27	34	27	21	10	1	237
Opponents	39	26	20	36	27	22	21	23	13	2	229

Win-loss breakouts: Day 13-7; Night 3-5; vs Left 3-3; vs Right 13-9; 1-run games 5-3; 2-run games 3-1; 5+run games 4-6; Extra inns 0-1; Shutouts 0-1. Current streak: Lost 3; Longest winning streak: 4; Longest losing streak: 3. Attendance: Home 6807 (avg 486); Away 14187 (avg 1182); Total 20994 (avg 807).

MOUNTAIN WEST STATS LEADERS

TEAM BATTING g a	vg	ab	r I	h 2	b 3t	b h	r bb	so	sb-	att
New Mexico 28 .3	312	953 2	37 29	76	98	3 34	1 172	212	28-	
			12 28			3 30		201		
			00 27			7 32		197		
			59 25 40 24			327 715		195 263		
			40 24			5 17				
			50 24					260		
			42 184						153-	
TEAM PITCHINGgFresno State28	era 4.25		9	<u>sv</u> 6 2	<u>ip</u> 245.2	<u>h</u> 241	<u>r</u> 136	er 116	<u>bb</u> 76	so 255
Nevada 25	5.39		13		222.0		146	133		213
San Diego State 27	6.17		18		235.0		199			253
Air Force 27	6.42		16		227.0	266	184	162	115	179
UNLV 27	6.47		14		235.0		191		105	
San Jose State 28	6.76		19		242.1					184
New Mexico 28 Totals 95	7.97 6.20		12 101		236.0					
Totals 95	0.20	00	101	20 1	643.0	1029	1300	1132	024 .	1494
TEAM FIELDING g	ро		e		pct	dp	pb		ba-at	t
Fresno State 28	737		26		974	23	2		9-16	
Nevada 25 UNLV 27	666 705		24 32		974 967	18 12	3		35-44 19-25	
New Mexico 28	708				966	30	2		31-38	
Air Force 27	681				964	20	é		31-42	
San Jose State 28	727				963	18	5		31-39	
San Diego State 27	705	225	41		958	21	14		45-61	
Totals 95	4929	1748	231		.967	142	33	2	01-26	5
INDIVIDUAL BATTING										
Min 2.5 AB/Team game	g	avg	ab	r		rbi	2b	3b	hr	bb
HOLLAND, JNM	21	.377	77	21		33	11	0	10	6
BALL, Michael-NV	25	.375	104	23		26	13	0	5	3
TURNER, Colby-SD PEPPI, Rocco-FS	25 28	.375	96 106	20 23		24 30	6 11	3 0	4 6	6 5
SALDIVAR, Eddie-FS	28	.364		33		19	8	3	3	10
MORGAN, Grady-FS	28	.350	103	21		27	9	1	6	16
HEFFT-LV	27	.349	109	26		18	7	2	2	9
HOLDER, Taylor-NV	21	.343	70	19	24	18	6	1	5	6
HIGGINS-LV	26	.336		25		13	11	1	2	11
SPENRATH, RNM	28	.333	105	25		22	9	4	5	24
PIERCE, Jesse-NV Jay Thomason-AF	20 27	.333	78 106	17 29		12 13	4 6	0	2 5	11 18
WALKER, KNM	25	.329	79	29		10	3	0	0	16
KRYSZCZUK-LV	27	.327	98	24		33	7	1	6	21
HOPFE, Tommy-FS	28	.321	112	22	36	23	11	1	3	14
HAMCHUK, Robert-SJ	27	.317		26		18	7	4	4	10
DORRAUGH, Hunter-SJ	21	.316		16		15	2	1	6	10
STEPHENS, SNM	24	.315		11		11	1	2	0	12
HARVEY, Jake-NV BOWLING, Dalton-SJ	22 25	.315 .314		15 22		7 24	3 11	0	1 9	13 5
	25	.514	102	~~~	52	27		0)	5
INDIVIDUAL PITCHING		017		~`'	in	Ь	-		b b	~~
Min 1.0 IP/Team game ANKER, Jack-FS	app 7	era 2.13	<u>w-l</u> : 5-0	<u>sv</u> 0	ip 38.0	<u>h</u> 27	<u>r</u> 10	<u>er</u> 9	<u>bb</u> 5	so 35
DOKTORCZYK, Jason-NV	7	2.85	3-1	0	47.1	43	16	15	7	47
Seungmin Shim-AF	7	2.91	3-1	0	43.1	44	19	14	12	44
DIXON, Jake-FS	7	2.97	2-1	0	39.1	43	19	13	11	41
CATES-LV	7	3.00	3-2	0	42.0	44	14	14	7	51
MILLAS, Theo-NV	6	3.31	2-1	0	32.2	35	13	12	6	22
SERRANO, Omar-SD	7	3.43	2-3	0	39.1	39	21	15	15	32
	9	3.60 4.06	3-1 4-2	0 0	35.0 31.0	22 27	17 16	14 14	30 7	39 29
RIORDAN, Jacob-SD	7	-T.UU	-T - Z	U		21	10	14	/	23
RIORDAN, Jacob-SD Dylan Rogers-AF	7	4.25	2-3	0	36.0	42	21	17	8	43
RIORDAN, Jacob-SD Dylan Rogers-AF BEAL, Noah-FS	7 7 6	4.25 5.16	2-3 2-1	0 0	36.0 29.2	42 34	21 19	17 17	8 5	43 14
RIORDAN, Jacob-SD Dylan Rogers-AF	7	4.25 5.16 6.32	2-3 2-1 2-3	-	36.0 29.2 37.0				8 5 13	
RIORDAN, Jacob-SD Dylan Rogers-AF BEAL, Noah-FS FOSHER, Peyton-NV SIMON-LV CARDENAS, Xavier-SD	7 6 7 7	5.16 6.32 7.11	2-1 2-3 1-3	0 0 0	29.2 37.0 31.2	34 43 30	19 30 27	17 26 25	5 13 25	14 23 25
RIORDAN, Jacob-SD Dylan Rogers-AF BEAL, Noah-FS FOSHER, Peyton-NV SIMON-LV	7 6 7	5.16 6.32	2-1 2-3	0 0	29.2 37.0	34 43	19 30	17 26	5 13	14 23

HITS SALDIVAR, Eddie-FS PEPPI, Rocco-FS BALL, Michael-NV HAMCHUK, Robert-SJ HEFFT-LV	3 3 3	3 9 9 8 8
RUNS SCORED SALDIVAR, Eddie-FS ASBY, WNM Jay Thomason-AF CHARLES-LV 2 tied with 26 run(s) scored	3 2	3 1 9 8
RUNS BATTED IN KRYSZCZUK-LV HOLLAND, JNM ASBY, WNM PEPPI, Rocco-FS MORGAN, Grady-FS	3 3 3	3 3 1 0 7
DOUBLES BALL, Michael-NV 5 tied with 11 double(s)	1	3
TRIPLES HARDY, Theo-SJ HAMCHUK, Robert-SJ SPENRATH, RNM TURNER, Colby-SD SALDIVAR, Eddie-FS		4 4 3 3
HOME RUNS HOLLAND, JNM BOWLING, Dalton-SJ CHARLES-LV ASBY, WNM 5 tied with 6 home run(s)	1	0 9 7 7
TOTAL BASES BOWLING, Dalton-SJ HOLLAND, JNM CHARLES-LV PEPPI, Rocco-FS 2 tied with 67 total base(s)	7 6	0 0 8 8
STOLEN BASES Chase Spencer-AF WOOD, TNM Chris Stallings-AF Jay Thomason-AF STEPHENS, SNM	sb-at 17-22 9-11 8-8 8-9 8-12	
STRIKEOUTS CATES-LV DOKTORCZYK, Jason-NV Seungmin Shim-AF BEAL, Noah-FS DIXON, Jake-FS	ip 42.0 47.1 43.1 36.0 39.1	so 51 47 44 43 41

MOUNTAIN WEST STANDINGS/RESULTS

		MOUNTAIN WEST													
SCHOOL (RK)	W	Ŀ	<u>PCT.</u>	HOME	AWAY	NEUT.									
Fresno State	9	3	.750	4-2	5-1	0-0									
Nevada	7	4	.636	5-3	2-1	0-0									
Air Force	7	4	.636	3-0	4-4	0-0									
New Mexico	7	5	.583	5-1	2-4	0-0									
San José State	4	8	.333	2-4	2-4	0-0									
San Diego State	4	8	.333	3-3	1-5	0-0									
UNLV	3	9	.250	2-4	1-5	0-0									

AL	L GAMES							
W	L	I	<u>PCT.</u>	HOME	AWAY	NEUT.	<u>LAST 10</u>	<u>STRK</u>
19	9	0	.679	11-4	8-5	0-0	6-4	L1
12	13	0	.480	5-4	7-9	0-0	5-5	L2
11	16	0	.407	3-1	5-12	3-3	3-7	L1
16	12	0	.571	11-5	3-5	2-2	5-5	L3
9	19	0	.321	6-7	3-12	0-0	3-7	W1
9	18	0	.333	7-7	2-11	0-0	3-7	W1
13	14	0	.481	8-7	5-7	0-0	4-6	L6

MW Regular-Season Champions; % MW Tournament Champions

A LOOK AHEAD IN THE MW

Friday, April 5 Sam Houston State at New Mexico (MWN) Air Force at UNLV* (MWN) Nevada at Fresno State* (MWN)	6 p.m. MT 6:05 p.m. PT 6:05 p.m. PT		<u>Wednes</u> Norther San Die
San Diego State at San José State* Saturday, April 6 Sam Houston State at New Mexico (MWN) San Diego State at San José State* Nevada at Fresno State*(MWN) Air Force at UNLV* (MWN)	6:05 p.m. PT 2 p.m. MT 2:05 p.m. PT 3:05 p.m. PT 6:05 p.m. PT		Tuesday Arizona CSU Ba San Jos Cal Poly Sacram
<u>Sunday, April 7</u> Sam Houston State at New Mexico (MWN) Air Force at UNLV * (MWN) San Diego State at San José State * Nevada at Fresno State * (MWN)	Noon MT 12:05 p.m. PT 12:05 p.m. PT 1:05 p.m. PT		<u>Saturda</u> Fresno Air Forc <u>Friday,</u> UC San San Die
<u>Tuesday, April 9</u> Northern Colorado at Air Force (MWN) San José State at Arkansas (SEC Network+) Fresno State at Cal Poly New Mexico at New Mexico State Long Beach State at San Diego State (MWN) Utah Tech at UNLV	3 p.m. MT 6 p.m. CT 5 p.m. PT 6 p.m. MT 6 p.m. PT 6:05 p.m. PT		Air Forc San Die Fresno Fresno Fresno Fresno Fresno Nevada New Me
Wednesday, April 10 San José State at Arkansas (SEC Network+) Utah Tech at UNLV San Diego State at UC San Diego (ESPN+)	3 p.m. CT 2:05 p.m. PT 6 p.m. PT		Fresno Tuesday Saint M San Fra USC 10
Friday, April 12 Dallas Baptist at Air Force (MWN) Fresno State at New Mexico*(MWN) UNLV at San Diego State* (MWN) San José State at Nevada* (MWN)	3 p.m. MT 6 p.m. MT 6 p.m. PT 6:05 p.m. PT	ļ	Nevada <u>Monday</u> Arizona
<u>Saturday, April 13</u> Dallas Baptist at Air Force (MWN) Fresno State at New Mexico* (MWN) San José State at Nevada* UNLV at San Diego State* (MWN)	1 p.m. MT 2 p.m. MT 2:05 p.m. PT 6 p.m. PT		
<u>Sunday, April 14</u> Dallas Baptist at Air Force (MWN) Fresno State at New Mexico* (MWN) San José State at Nevada* (NSN/MWN) UNLV at San Diego State* (MWN)	Noon MT Noon MT 12:05 p.m. PT 1 p.m. PT		All ga availa the a and A

A LOOK BACK AT THE MW

<u>Wednesday, April 3</u> Northern Colorado 8, Air Force 5 San Diego State 8, Cal Poly 7	(MWN) (ESPN+)
Tuesday, April 2 Arizona 9, New Mexico 1 CSU Bakersfield 7, Fresno State 6 San José State 11, Santa Clara 8 Cal Poly 6, San Diego State 3 Sacramento State 7, Nevada 3	(Pac-12 Network) (ESPN+) (MWN) (ESPN+) (MWN)
<u>Saturday, March 30</u> Fresno State 5, UNLV 3* Air Force at Nevada* (NSN/MWN)	(MWN) Halted
Friday, March 29 UC Santa Barbara 9, San José State 3 San Diego State 8, New Mexico 6* Air Force 11, Nevada 4* San Diego State 13, New Mexico 0* Fresno State 14, UNLV 9*	(MWN)
Thursday, March 28 Nevada 5, Air Force 4* UC Santa Barbara 3, San José State 2 New Mexico 5, San Diego State 2* Fresno State 6, UNLV 5*	(MWN) (MWN)
Tuesday, March 26 Saint Mary's 15, Air Force 5 San Francisco 5, San José State 2 USC 10, Fresno State 1 Nevada 7, Pacific 2	(MWN)
Monday, March 25 Arizona State 10, UNLV 9	(MWN)

MOUNTAIN WEST NETWORK APP

All games streamed on the Mountain West Network will be available on the Mountain West App. Be sure to download the app, which is available on Android, IOS, Apple TV, Roku and Android TV. For more information visit TheMW.com.

LAST WEEK'S STATS (VS. SAN DIEGO ST.)

Player	avg	gp-gs	ab	r	h	2b	3b	hr	rbi	tb	slg%	bb	hp	so g	jdp	ob%	sf	sh	sb-att	ро	а	e fld%
30 SPENRATH, Reed	.333	3-3	9	1	3	1	0	1	3	7	.778	3	0	4	0	.500	0	0	1-1	19	3	1 .957
15 WALKER, Khalil	.250	3-2	8	0	2	0	0	0	0	2	.250	0	0	2	0	.250	0	0	0-0	4	1	0 1.000
14 CARRIS, Akili	.222	3-3	9	1	2	2	0	0	3	4	.444	0	0	3	0	.222	0	0	0-0	2	3	1 .833
18 HOLLAND, Jake	.200	3-3	10	1	2	0	0	1	4	5	.500	1	0	3	0	.273	0	0	0-0	23	3	1 .963
3 DIXON, Devon	.125	3-3	8	1	1	1	0	0	0	2	.250	2	1	3	1	.364	0	0	1-1	3	3	1 .857
12 ASBY, Will	.100	3-3	10	2	1	0	0	0	0	1	.100	2	1	1	0	.308	0	0	1-1	7	0	0 1.000
8 KINKADE, Konner	.000	2-2	6	2	0	0	0	0	0	0	.000	1	1	0	0	.250	0	0	0-0	4	2	0 1.000
4 WOOD, Tye	.000	2-2	6	0	0	0	0	0	0	0	.000	2	0	3	1	.250	0	0	0-0	1	0	0 1.000
43 TRUJILLO, Gene	.333	2-1	3	0	1	0	0	0	0	1	.333	0	1	1	0	.500	0	0	0-0	0	0	0 .000
11 STEPHENS, Sean	.200	2-1	5	1	1	0	0	0	0	1	.200	1	0	2	0	.333	0	0	0-0	3	0	0 1.000
9 MCALISTER, Josh	.000	2-2	4	1	0	0	0	0	0	0	.000	2	0	1	0	.333	0	1	0-0	1	7	2 .800
47 OTT, Ethan	.000	3-2	3	1	0	0	0	0	1	0	.000	3	1	3	0	.571	0	0	0-0	0	0	0 .000
24 SMITH, Kyle	.000	1-0	2	0	0	0	0	0	0	0	.000	0	0	0	0	.000	0	0	0-0	0	0	0 .000
26 MANSY, Luke	.000	1-0	1	0	0	0	0	0	0	0	.000	1	0	0	0	.500	0	0	0-0	1	0	0 1.000
Totals	.155	3	84	11	13	4	0	2	11	23	.274	18	5	26	2	.336	0	1	3-3	69	25	7 .931
Opponents	.343	3	102	23	35	9	0	3	19	53	.520	9	5	22	1	.415	2	2	2-2	75	18	1 .989

Record: 1-2 Home: 0-0 Away: 1-2 MW: 1-2

LOB - Team (22), Opp (28). DPs turned - Team (2), Opp (3).

(MW games only vs San Diego State Sorted by Earned run avg)

Player	era	w-l	app	gs	cg	sho	sv	ip	h	r	er	bb	so	2b	3b	hr b/av	w la	p ł	ו קו	bk s	fa s	ha
31 PENGELLY, Dayne	0.00	1-0	1	1	0	0/0	0	5.0	5	0	0	1	6	1	0	0.25		1	0	1	0	1
27 LOPEZ, David	3.86	0-0	1	0	0	0/0	0	4.2	6	3	2	1	3	2	0	1 .30		1	0	0	0	1
23 JACKSON, Jaren	4.50	0-0	1	0	0	0/0	1	4.0	2	2	2	1	4	0	0	0.16	7	1	2	0	1	0
33 PURSER, Daxton	8.10	0-1	1	1	0	0/0	0	3.1	6	5	3	2	7	1	0	1 .35	3	0	2	0	0	0
40 BANNISTER, Wil	0.00	0-0	1	0	0	0/0	0	1.0	1	0	0	0	0	0	0	0.25		0	0	0	0	0
35 STEINKAMP, Arthur	13.50	0-0	1	0	0	0/0	0	1.1	1	2	2	1	0	0	0	1 .16	7	0	0	0	0	0
19 STILL, Justin	16.20	0-0	1	0	0	0/0	0	1.2	3	3	3	2	0	1	0	0.50		1	0	0	1	0
39 CASTILLO, Ryan	22.50	0-1	1	1	0	0/0	0	2.0	9	6	5	0	2	3	0	0.60)	0	0	0	0	0
6 MCBROOM, Brian	99.00	0-0	1	0	0	0/0	0	0.0	2	2	2	1	0	1	0	0 1.00		0	1	0	0	0
Totals	7.43	1-2	3	3	0	0/0	1	23.0	35	23	19	9	22	9	0	3.34	3	4	5	1	2	2
Opponents	3.60	2-1	3	3	1	1/0	1	25.0	13	11	10	18	26	4	0	2.15	5	0	5	0	0	1

PB - Team (0), Opp (1). SBA/ATT - HOLLAND, J. (2-2), CASTILLO, R. (1-1), JACKSON, J. (1-1).

Batting (MW games only vs San Diego State)

Date	Opponent	ab	r	h	rbi	2b	3b	hr	tb	bb	ibb	sb	CS	hbp s	ac	sf	gdp	k	ро	а	е	lob	avg
*03-28-24	at San Diego State	28	5	4	5	2	0	0	6	8	0	2	0	2	1	0	1	9	27	10	2	7	.143
*03-29-24	at San Diego State	35	6	9	6	2	0	2	17	4	0	0	0	2	0	0	1	9	24	8	3	8	.206
*03-29-24	at San Diego State	21	0	0	0	0	0	0	0	6	0	1	0	1	0	0	0	8	18	7	2	7	.155
Totals		84	11	13	11	4	0	2	23	18	0	3	0	5	1	0	2	26	69	25	7	22	.155

Pitching (MW games only vs San Diego State)

Date	Opponent	ip	h	r	er	bb	SO	2b	3b	hr	wp	bk	hbp	dp	ibb	score	w-l	SV	era
*03-28-24	at San Diego State	9.0	7	2	2	2	10	1	0	0	2	1	2	1	0	5-2	1-0	1	2.00
*03-29-24	at San Diego State	8.0	12	8	5	3	10	3	0	2	1	0	2	0	0	6-8	1-1	1	3.71
*03-29-24	at San Diego State	6.0	16	13	12	4	2	5	0	1	1	0	1	1	0	0-13	1-2	1	7.43
Totals		23.0	35	23	19	9	22	9	0	3	4	1	5	2	0	11-23	1-2	1	7.43

ncaa Ranking Summary (team)

	National	Conference				Conference	
Statistic	Rank		Value	National Leader	Value	Conference Leader	Value
Base on Balls (295 ranked)	19	1	172	South Carolina	219	New Mexico	172
Batting Average (295 ranked)	27	1	0.312	2 Wofford	0.366	New Mexico	0.312
Double Plays (295 ranked)	6	1	30	Coastal Carolina	35	New Mexico	30
Double Plays Per Game (294 ranked)	7	1	1.07	Coastal Carolina	1.25	New Mexico	1.07
Doubles (295 ranked)	13	2	69	Virginia	87	Fresno St.	72
Doubles Per Game (295 ranked)	19	3	2.46	Virginia	3.00	Nevada	2.76
Earned Run Average (295 ranked)	255	7	7.97	7 Arkansas	2.59	Fresno St.	4.25
Fielding Percentage (295 ranked)	180	4	0.966	Duke	0.985	Fresno St.	0.974
Hit Batters (295 ranked)	106	4	40	Saint Peter's	77	San Diego St.	60
Hit by Pitch (293 ranked)	137	4	37	San Francisco	79	Fresno St.	48
Hits (295 ranked)	36	1	297	Virginia	369	New Mexico	297
Hits Allowed Per Nine Innings (295 ranked)	286	7	12.74	Arkansas	6.13	San Diego St.	8.43
Home Runs (294 ranked)	87	1	34	Georgia	84	New Mexico	34
Home Runs Per Game (295 ranked)	92	1	1.21	Georgia	2.90	New Mexico	1.21
On Base Percentage (295 ranked)	17	1	0.431	Wofford	0.482	New Mexico	0.431
Runs (295 ranked)	36	1	237	Wofford	322	New Mexico	237
Sacrifice Bunts (290 ranked)	151	4	9	Western Ky.	37	Air Force	17
Sacrifice Flies (294 ranked)	123	2	12	2 Nicholls	30	Nevada	15
Scoring (295 ranked)	41	1	8.5	Wofford	11.9	New Mexico	8.5
Shutouts (78 ranked)				Arkansas Texas A&M	6	UNLV	3
Slugging Percentage (295 ranked)	38	1	0.508	Georgia	0.660	New Mexico	0.508
Stolen Bases (294 ranked)	160	2	28	3 VMI	104	Air Force	48
Stolen Bases Per Game (295 ranked)	170	2	1.00	VMI	3.25	Air Force	1.78
Strikeout-to-Walk Ratio (295 ranked)	146	4	1.78	Arkansas	4.34	Fresno St.	3.36
Strikeouts Per Nine Innings (295 ranked)	186	4	8.1	Arkansas	13.2	San Diego St.	9.7
Triple Plays (1 ranked)				Houston Christian Niagara Tennessee	1 1 1		
Triples (283 ranked)	49	2	8	3 Wofford	18	San Jose St.	10
Triples Per Game (290 ranked)	61	3	0.29	Wofford	0.67	San Jose St.	0.36
WHIP (295 ranked)	252	7	1.92	2 Arkansas	1.02	Fresno St.	1.29
WL Pct (295 ranked)	102	2	0.571	Texas A&M	0.897	Fresno St.	0.679
Walks Allowed Per Nine Innings (295 ranked)	107	4	4.54	UT Arlington	2.73	Fresno St.	2.78

MOUNTAIN WEST BY RPI (THRU 3/28)

Team	Conference	Adj. RPI	Adj. RPI Value	Prev Adj. RPI	RPI	Orig RPI Value	WL	Adj. Non- Conf RPI	Non- Conf Record	Conf. Record	Road WL	Quad 1	Quad 2	Quad 3	Quad 4	vs TOP 100	vs below 150	NC SOS	SOS
Air Force	Mountain West	117	0.51700	90	117	0.51700	11-16	133	4-12	7-4	5-12	1-7	0-2	4-6	6-1	1-9	9-5	18	76
Fresno St.	Mountain West	138	0.50175	132	138	0.50175	19-9	164	10-6	9-3	8-5	1-1	0-1	8-3	10-4	1-1	16-6	288	277
Nevada	Mountain West	179	0.48210	156	179	0.48210	12-13	200	5-9	7-4	7-9	0-0	0-3	4-5	8-5	0-3	11-9	219	205
New Mexico	Mountain West	197	0.47386	200	197	0.47386	16-12	193	9-7	7-5	3-5	0-2	1-0	2-6	13-4	1-3	15-8	238	253
San Diego St.	Mountain West	217	0.46261	220	217	0.46261	9-18	204	5-10	4-8	2-10	0-0	2-8	1-6	6-4	1-5	5-4	96	110
San Jose St.	Mountain West	218	0.46102	228	218	0.46102	9-19	225	5-11	4-8	4-12	0-2	1-1	4-9	4-7	2-3	5-11	102	111
UNLV	Mountain West	220	0.45896	215	220	0.45896	13-14	156	10-5	3-9	5-7	0-0	0-1	3-7	10-6	1-2	11-7	276	227

ncaa Ranking Summary (Individuals)

Statistic	Player	National Rank	Conference Rank	Value	National Leader	Value Conference Leader	Value
Base on Balls (131 ranked)	Reed Spenrath Tye Wood	73 100	1 2		Cameron Leary, Boston College Austin Turner, Tennessee Tech	37 Reed Spenrath, New Mexico 37	24
Base on Balls Per Game (148 ranked)	Tye Wood Reed Spenrath	74 116	1 2	0.92 0.86	Jacob Friend, Davidson	1.52 Tye Wood, New Mexico	0.92
Batting Average (250 ranked)	Jake Holland	141	1	0.377	Edwin Delacruz, ArkPine Bluff	0.500 Jake Holland, New Mexico	0.377
Complete Games (10 ranked)					Armando Sierra, Mississippi Val.	3 Jacob Riordan, San Diego St. Omar Serrano, San Diego St.	1
Doubles (91 ranked)	Jake Holland Will Asby	50 91	2 7	11 10	Michael Carpentier, California Baptist	17 Michael Ball, Nevada	13
Doubles Per Game (139 ranked)	Jake Holland	6	1	0.52	Michael Carpentier, California Baptist	0.59 Jake Holland, New Mexico	0.52
Earned Run Average (199 ranked)					Jamie Arnold, Florida St.	0.66 Jack Anker, Fresno St.	2.13
Games Started (25 ranked)					Chase Hennessey, Utah Valley	12 10 players tied	7
Hit Batters (113 ranked)					Evan Hurlburt, Alabama A&M	16 Chris Canada, San Diego St. Jacob Riordan, San Diego St.	10 10
Hit By Pitch Per Game (149 ranked)	Tye Wood	93	1	0.36	Kody Watanabe, San Francisco	0.69 Tye Wood, New Mexico	0.36
Hit by Pitch (143 ranked)	Tye Wood	78	2	9	Kody Watanabe, San Francisco	18 Rocco Peppi, Fresno St.	10
Hits (135 ranked)					Ben Miller, Duke	54 Eddie Saldivar, Fresno St.	43
Hits Allowed Per Nine Innings (150 ranked)					Ryan Gallagher, UC Santa Barbara	3.71 Jacob Riordan, San Diego St.	5.66
Hits Per Game (150 ranked)					Caden Kendle, UC Irvine	1.90 Michael Ball, Nevada	1.56
Home Runs (121 ranked)	Jake Holland	54	1	10	Charlie Condon, Georgia	19 Jake Holland, New Mexico	10
Home Runs Per Game (138 ranked)	Jake Holland	18	1	0.48	Grant Knipp, Campbell	0.68 Jake Holland, New Mexico	0.48
On Base Percentage (150 ranked)	Tye Wood	47	1	0.520	Travis Bazzana, Oregon St.	0.606 Tye Wood, New Mexico	0.520
Pitching Appearances (82 ranked)					Gavin Galy, Nicholls	18	
Runs (141 ranked)	Will Asby	112	2	31	Gage Miller, Alabama	50 Eddie Saldivar, Fresno St.	33
Runs Batted In (142 ranked)	Jake Holland Will Asby	79 115	1 3	33 31	Braden Montgomery, Texas A&M	51 Jake Holland, New Mexico Austin Kryszczuk, UNLV	33
Runs Batted In Per Game (149 ranked)	Jake Holland	9	1	1.57	Grant Knipp, Campbell	1.82 Jake Holland, New Mexico	1.57
Runs Per Game (150 ranked)					Gage Miller, Alabama	1.79 Eddie Saldivar, Fresno St.	1.18
Sacrifice Bunts (64 ranked)					Garrison Weiss, Prairie View	12 Michael McKernan, Fresno St. Chase Spencer, Air Force	4
Sacrifice Bunts Per Game (148 ranked)					Garrison Weiss, Prairie View	0.43 Michael McKernan, Fresno St.	0.15
Sacrifice Flies (91 ranked)	Jake Holland	26	2	4	Matt King, UTSA Crew Parke, Washington St.	7 Michael Ball, Nevada	5
Saves (321 ranked)	Brian McBroom Wyatt Hardy Jaren Jackson Josh Barnhouse Justin Still	88 321 321 321 321 321	3 6 6 6 6	1	Charlie Beilenson, Duke Micah Ashman, Utah Ethan Bates, Louisiana Tech	8 Tommy Hopfe, Fresno St. 8 8	5
Slugging Percentage (249 ranked)	Jake Holland Reed Spenrath	6 217	1 6	0.909 0.638	Grant Knipp, Campbell	1.156 Jake Holland, New Mexico	0.909
Stolen Bases (122 ranked)					Trent Rice, Oakland Marshall Toole, Wofford Cooper Weiss, Auburn	24 Chase Spencer, Air Force 24 24	17
Stolen Bases Per Game (148 ranked)					Trent Rice, Oakland Marshall Toole, Wofford Cooper Weiss, Auburn	0.89 Chase Spencer, Air Force 0.89 0.89	0.63
Strikeout-to-Walk Ratio (150 ranked)					Calvin Bickerstaff, Kent St.	16.50 Austin Cates, UNLV	7.29
Strikeouts (139 ranked)					Chase Burns, Wake Forest	82 Austin Cates, UNLV	51
Strikeouts Per Nine Innings (150 ranked)					Hagen Smith, Arkansas	18.51 Austin Cates, UNLV	10.93
Total Bases (145 ranked)	Jake Holland	116	1	70	Charlie Condon, Georgia	122 Dalton Bowling, San Jose St. Jake Holland, New Mexico	70 70
Toughest to Strike Out (150 ranked)					Ethan Bates, Louisiana Tech	31.8 Rocco Peppi, Fresno St.	11.8
Triples (93 ranked)	Reed Spenrath Sean Stephens	8 93	1 6	4 2	Ethan Conrad, Marist	8 Robert Hamchuk, San Jose St. Theo Hardy, San Jose St. Reed Spenrath, New Mexico	. 4
Triples Per Game (132 ranked)	Reed Spenrath Sean Stephens	17 132	2 6	0.14 0.08	Ethan Conrad, Marist	0.31 Robert Hamchuk, San Jose St.	. 0.15
Victories (54 ranked)					Matthew Matthijs, North Carolina	11 Jack Anker, Fresno St.	5
WHIP (150 ranked)					Brett Sears, Nebraska	0.67 Jack Anker, Fresno St.	0.84
Walks Allowed Per Nine Innings (148 ranked	d)				Kyle Roche, Richmond	0.42 Jack Anker, Fresno St.	1.18

MOUNTAIN WEST-ONLY STATS

Record: 7-5 Home: 5-1 Away: 2-4 MW: 7-5

Date	Opponent	Score	Player	avg	gp-gs	ab	r	h	2b	Зb	hr	rbi	bb	hbp	so	sb-att
*3/9	UNLV	w 7-6	18 HOLLAND, Jake	.452	11-11	42	15	19	8	0	6	22	5	1	9	0-0
*3/9	UNLV	w 31-15	15 WALKER, Khalil	.368	12-9	38	11	14	2	0	0	5	3	0	6	0-0
*3/10	UNLV	w 6-5	14 CARRIS, Akili	.333	10-9	33	8	11	3	0	0	12	3	0	5	0-0
*3/15	at Nevada	∟ 2-13	12 ASBY, Will	.327	12-12	49	17	16	5	1	2	13	8	3	5	1-1
*3/16	at Nevada	L 3-4	4 WOOD, Tye	.297	11-11	37	10	11	3	0	0	7	10	4	7	2-3
*3/17	at Nevada	w 10-8	30 SPENRATH, Ree	.292	12-12	48	10	14	2	2	3	11	10	0	14	4-4
*3/22	SAN JOSE STATE	∟13-16	3 DIXON, Devon	.200	12-12	40	7	8	2	0	0	8	10	1	9	1-1
*3/23	SAN JOSE STATE	w 7-5														
*3/23	SAN JOSE STATE	w 17-4	43 TRUJILLO, Gene	.667	4-2	6	4	4	0	0	1	3	2	1	1	0-0
*3/28	at San Diego State	w 5-2	10 MUNGUIA, Austi	.500	2-0	2	0	1	0	0	0	0	0	0	0	0-0
*3/29	at San Diego State	∟ 6-8	9 MCALISTER, Josh	.429	3-3	7	4	3	1	0	1	3	3	0	1	0-0
*3/29	at San Diego State	∟ 0-13	24 SMITH, Kyle	.333	6-4	21	7	7	2	0	1	6	2	1	3	1-1
			8 KINKADE, Konne	.294	8-5	17	7	5	0	0	0	2	2	4	4	0-0
* = Cor	nference game		47 OTT, Ethan	.267	6-5	15	5	4	1	0	1	3	5	2	5	0-0
			2 WEISSENBORN,	.261	7-7	23	0	6	0	0	0	1	4	0	5	0-0
			11 STEPHENS, Sean	.150	9-5	20	1	3	0	0	0	3	2	3	6	0-0

.000

.313

.344

3-1

12

12

26 MANSY, Luke

Totals

Opponents

LOB - Team (103), Opp (110). DPs turned - Team (11), Opp (12). Picked off - WOOD, T. 1, WEISSENBORN 1, WALKER, K. 1.

1

430 99 148 36

403 107 126

0 0

29

5

0

3 15 99 72 20

0 0 3 0

92 47 19 88

2 14

1

81 9-10

0-0

6-9

Player	era	w-l	app	gs	cg	sh	sv	ip	h	r	er	bb	so
23 JACKSON, Jaren	5.11	2-1	4	0	0	0	1	12.1	18	7	7	3	13
33 PURSER, Daxton	5.94	0-1	4	4	0	0	0	16.2	16	14	11	12	17
27 LOPEZ, David	8.20	1-1	4	3	0	0	0	18.2	27	19	17	7	10
40 BANNISTER, Wil	9.75	0-0	4	3	0	0	0	12.0	23	14	13	6	5
31 PENGELLY, Dayn	0.00	1-0	1	1	0	0	0	5.0	5	0	0	1	6
34 BARNHOUSE, Jo	6.75	1-1	4	0	0	0	1	9.1	9	7	7	4	12
39 CASTILLO, Ryan	7.20	1-1	3	1	0	0	0	10.0	15	9	8	1	15
35 STEINKAMP, Art	11.57	1-0	3	0	0	0	0	7.0	12	9	9	3	5
19 STILL, Justin	12.00	0-0	3	0	0	0	0	3.0	7	4	4	3	1
48 NEIL, Andrew	13.50	0-0	1	0	0	0	0	0.2	1	1	1	2	2
13 RUSSELL, Brett	21.60	0-0	2	0	0	0	0	3.1	7	8	8	2	2
6 MCBROOM, Brian	31.50	0-0	3	0	0	0	0	2.0	8	7	7	3	0
Totals	8.28	7-5	12	12	0	0	2	100.0	148	99	92	47	88
Opponents	7.91	5-7	12	12	1	1	1	99.0	126	107	87	72	81

PB - Team (0), Opp (1). Pickoffs - Team (1), PURSER, D. 1, Opp (3). SBA/ATT - HOLLAND, J. (6-8), CASTILLO, R. (2-3), PURSER, D. (0-2), LOPEZ, D. (2-2), STEINKAMP, A (1-1), JACKSON, J. (1-1).

Score by innings	1	2	3	4	5	6	7	8	9	Total
New Mexico	14	21	13	9	11	18	9	9	3	107
Opponents	17	10	9	20	7	7	12	8	9	99

Win-loss breakouts: Day 6-2; Night 1-3; vs Left 2-1; vs Right 5-4; 1-run games 2-1; 2-run games 2-1; 5+run games 2-2; Extra inns 0-0; Shutouts 0-1. Current streak: Lost 2; Longest winning streak: 3; Longest losing streak: 2. Attendance: Home 2327 (avg 465); Away 4408 (avg 734); Total 6735 (avg 612).

2024 SEASON / CAREER STATS COMPARISON

						SEA	SON												CAR	EER						
Player	Avg	G-GS	AB	R	Н	2B	3B	HR	RBI	BBI	Hbp	SO	Sb-Att	Avg	G-GS	AB	R	Н	2B	3B	HR	RBI	BBH	lbp	SO	Sb-Att
18 HOLLAND, Jake	.377	21-20	77	21	29	11	0	10	33	6	2	17	0-0	.348	62-54	227	50	79	18	1	22	72	14	3	49	0-0
30 SPENRATH, Reed	.333	28-27	105	25	35	9	4	5	22	24	1	28	4-4	.325	78-77	295	79	96	20	8	24	87	58	2	98	7-7
15 WALKER, Khalil	.329	25-19	79	23	26	3	0	0	10	16	0	14	1-3	.329	25-19	79	23	26	3	0	0	10	16	0	14	1-3
11 STEPHENS, Sean	.315	24-19	73	11	23	1	2	0	11	12	4	13	8-12	.306	98-54	248	53	76	10	3	4	33	29	7	54	18-25
8 KINKADE, Konner	.310	22-15	58	14	18	2	0	0	15	9	5	14	0-0	.289	57-25	114	27	33	6	0	2	27	24	6	22	0-0
12 ASBY, Will	.308	28-26	107	31	33	10	1	7	31	16	5	13	1-1	.308	28-26	107	31	33	10	1	7	31	16	5	13	1-1
4 WOOD, Tye	.300	25-23	70	24	21	4	0	2	14	23	9	17	9-11	.300	25-23	70	24	21	4	0	2	14	23	9	17	9-11
3 DIXON, Devon	.237	27-27	93	19	22	5	0	2	16	17	2	23	1-1	.261	76-72	257	57	67	15	0	8	43	33	4	52	3-4
10 MUNGUIA, Austin	.500	4-0	2	0	1	0	0	0	0	0	0	0	0-0	.500	4-0	2	0	1	0	0	0	0	0	0	0	0-0
43 TRUJILLO, Gene	.462	9-3	13	7	6	1	0	2	5	3	1	4	0-0	.462	9-3	13	7	6	1	0	2	5	3	1	4	0-0
24 SMITH, Kyle	.333	16-12	54	16	18	7	0	2	16	8	4	11	1-2	.294	76-42	187	43	55	13	5	10	47		14	39	3-4
47 OTT, Ethan	.327	15-14	49	10	16	4	0	2	14	10	3	18	0-0	.327	15-14	49	10	16	4	0	2	14	10	3	18	0-0
14 CARRIS, Akili	.313	14-13	48	11	15	5	0	0	14	4	0	11	0-0	.291	22-13	55	13	16	5	0	0	14	4	1	13	0-0
9 MCALISTER, Josh	.308	16-14	52	13	16	3	1	2	10	8	1	12	3-3	.308	16-14	52	13	16	3	1	2	10	8	1	12	3-3
2 WEISSENBORN, Chase	.279	13-13	43	2	12	3	0	0	7	4	0	12	0-0	.274	137-130	453	82	124	26	4	1	60	48	9	107	7-10
26 MANSY, Luke	.200	13-7	30	8	6	1	0	0	3	12	0	5	0-0	.200	13-7	30	8	6	1	0	0	3	12	0	5	0-0
48 NEIL, Andrew	.000	2-0	0	2	0	0	0	0	0	0	0	0	0-0	.000	2-0	0	2	0	0	0	0	0	0	0	0	0-0
Totals	.312	28-28	953	237	297	69	8	34	221	172	37	212	28-37													
Opponents	.334	28-28	1000	229	334	82	11	36	210	119	40	212	31-38													

									(All gaı	mes So	orted by	y Earne	ed run	avg)												
							SEAS	ON											C	CAREE	ER					
Player	ERA	W-L	Арр	GS	CG	Sho	Sv	IP	Н	R	ER	BB	SO	ERA	W-L	Арр	GS	CG	Sho	Sv	IP	Н	R	ER	BB	SO
27 LOPEZ, David	7.29	2-1	7	6	0	0	0	33.1	47	31	27	12	22	7.29	2-1	7	6	0	0	0	33.1	47	31	27	12	22
17 MOGEN, Cristian	0.00	1-0	1	0	0	0	0	2.0	2	0	0	0	0	0.00	1-0	1	0	0	0	0	2.0	2	0	0	0	0
22 BAKER-LIVINGSTON,B	3.00	0-0	2	2	0	0	0	6.0	6	2	2	1	8	8.89	2-5	24	8	0	0	0	52.2	87	53	52	22	36
19 STILL, Justin	3.75	1-0	10	0	0	0	1	12.0	13	7	5	11	10	7.53	2-5	40	5	0	0	1	63.1	83	61	53	45	63
33 PURSER, Daxton	4.94	0-1	8	5	0	0	0	27.1	24	18	15	20	23	4.94	0-1	8	5	0	0	0	27.1	24	18	15	20	23
31 PENGELLY, Dayne	6.50	3-1	5	3	0	0	0	18.0	26	13	13	13	22	6.50	3-1	5	3	0	0	0	18.0	26	13	13	13	22
40 BANNISTER, Wil	7.09	1-0	8	5	0	0	0	26.2	42	22	21	11	17	8.08	2-3	24	6	0	0	1	45.2	73	43	41	19	28
39 CASTILLO, Ryan	8.16	1-1	5	1	0	0	0	14.1	21	15	13	3	17	8.16	1-1	5	1	0	0	0	14.1	21	15	13	3	17
35 STEINKAMP, Arthur	8.50	1-1	10	0	0	0	0	18.0	28	19	17	7	10	6.83	2-2	42	0	0	0	0	59.1	80	57	45	15	34
38 LEHMBECK, Blake	9.00	0-0	1	0	0	0	0	1.0	3	1	1	0	2	9.00	0-0	1	0	0	0	0	1.0	3	1	1	0	2
34 BARNHOUSE, Josh	9.30	1-2	10	1	0	0	1	20.1	29	23	21	13	21	9.30	1-2	10	1	0	0	1	20.1	29	23	21	13	21
23 JACKSON, Jaren	9.89	2-4	8	2	0	0	1	23.2	42	28	26	11	25	8.30	5-6	20	10	0	0	2	68.1	103	66	63	23	57
13 RUSSELL, Brett	9.92	2-0	6	1	0	0	0	16.1	18	20	18	6	15	9.56	3-7	26	15	0	0	0	81.0	141	101	86	39	68
6 MCBROOM, Brian	10.80	1-0	8	0	0	0	3	8.1	14	10	10	3	8	6.34	7-4	50	0	0	0	9	88.0	113	72	62	24	75
29 HARDY, Wyatt	19.64	0-1	6	1	0	0	1	7.1	18	16	16	3	10	19.64	0-1	6	1	0	0	1	7.1	18	16	16	3	10
48 NEIL, Andrew	27.00	0-0	2	1	0	0	0	1.1	1	4	4	5	2	27.00	0-0	2	1	0	0	0	1.1	1	4	4	5	2
Totals	7.97	16-12	28	28	0	0	7	236.0	334	229	209	119	212	1												
Opponents	7.91	12-16	28	28	1	1	4	231.0	297	237	203	172	212													

2024 SEASON / CAREER FIELDING COMPARISON

					SEASO										CAREE					
Player	CH	PO	A	E	Fld%	SBA	CSB	SBA%	PB	CI	Ch	PO	A	E	Fld%	SBA	CSB	SBA%	PB	CI
11 STEPHENS, Sean	43	43	0	0	1.000	0	0		0	0	151	146	2	3	.980	0	0		0	0
26 MANSY, Luke	19	8	11	0	1.000	0	0		0	0	19	8	11	0	1.000	0	0		0	0
27 LOPEZ, David	11	2	9	0	1.000	7	0	1.000	0	0	11	2	9	0	1.000	7	0	1.000	0	0
47 OTT, Ethan	7	7	0	0	1.000	0	0		0	0	7	7	0	0	1.000	0	0		0	0
10 MUNGUIA, Austin	6	6	0	0	1.000	0	0		0	0	6	6	0	0	1.000	0	0		0	0
39 CASTILLO, Ryan	3	0	3	0	1.000	2	1	.667	0	0	3	0	3	0	1.000	2	1	.667	0	0
23 JACKSON, Jaren	2	0	2	0	1.000	2	1	.667	0	0	6	0	6	0	1.000	10	1	.909	0	0
31 PENGELLY, Dayne	2	0	2	0	1.000	3	0	1.000	0	0	2	0	2	0	1.000	3	0	1.000	0	0
19 STILL, Justin	1	1	0	0	1.000	1	0	1.000	0	0	13	3	9	1	.923	5	3	.625	0	0
29 HARDY, Wyatt	1	1	0	0	1.000	1	0	1.000	0	0	1	1	0	0	1.000	1	0	1.000	0	0
48 NEIL, Andrew	1	1	0	0	1.000	1	0	1.000	0	0	1	1	0	0	1.000	1	0	1.000	0	0
43 TRUJILLO, Gene	1	1	0	0	1.000	0	0		0	0	1	1	0	0	1.000	0	0		0	0
22 BAKER-LIVINGSTON,B	1	0	1	0	1.000	0	0		0	0	13	3	10	0	1.000	2	1	.667	0	0
18 HOLLAND, Jake	164	146	16	2	.988	17	5	.773	2	0	409	364	41	4	.990	42	11	.792	2	0
30 SPENRATH, Reed	227	207	17	3	.987	0	0		0	0	605	565	35	5	.992	0	0		0	0
24 SMITH, Kyle	65	62	2	1	.985	14	0	1.000	0	0	237	213	22	2	.992	22	10	.688	2	0
12 ASBY, Will	41	40	0	1	.976	0	0		0	0	41	40	0	1	.976	0	0		0	0
14 CARRIS, Akili	31	14	16	1	.968	0	0		0	0	38	16	20	2	.947	0	0		0	0
15 WALKER, Khalil	52	49	1	2	.962	0	0		0	0	52	49	1	2	.962	0	0		0	0
2 WEISSENBORN, Chase	49	16	31	2	.959	0	0		0	0	580	175	379	26	.955	0	0		0	0
3 DIXON, Devon	121	39	77	5	.959	0	0		0	0	325	108	206	11	.966	0	0		0	0
8 KINKADE, Konner	64	25	35	4	.938	0	0		0	0	136	55	73	8	.941	0	0		0	0
4 WOOD, Tye	35	31	1	3	.914	0	0		0	0	35	31	1	3	.914	0	0		0	0
9 MCALISTÉR, Josh	28	4	21	3	.893	0	0		0	0	28	4	21	3	.893	0	0		0	0
34 BARNHOUSE, Josh	4	1	2	1	.750	2	1	.667	0	0	4	1	2	1	.750	2	1	.667	0	0
33 PURSER, Daxton	4	0	3	1	.750	1	4	.200	0	0	4	0	3	1	.750	1	4	.200	0	0
35 STEINKAMP, Arthur	6	3	1	2	.667	4	0	1.000	0	0	21	7	12	2	.905	5	0	1.000	0	0
13 RUSSELL, Brett	3	1	1	1	.667	5	0	1.000	0	0	18	5	10	3	.833	18	1	.947	0	0
40 BANNISTER, Wil	4	0	2	2	.500	2	0	1.000	0	0	8	1	4	3	.625	2	0	1.000	0	0
17 MOGEN, Cristian	0	0	0	0	.000	0	0		0	0	0	0	0	0	.000	0	0		0	0
6 MCBROOM, Brian	0	0	0	0	.000	0	0		0	0	13	6	6	1	.923	3	4	.429	0	0
38 LEHMBECK, Blake	0	0	0	0	.000	0	0		0	0	0	0	0	0	.000	0	0		0	0
Totals	996	708	254	34	.966	31	7	.816	2	0										
Opponents	956	693	230	33	.965	28	9	.757	3	0										

2024 NEW MEXICO GAMES SUMMARY

Score k New Me Oppone	xico	ngs	1 20 39	2 35 26	3 33 20	4 29 36	5 27 27	6 34 22	7 27 21	8 21 23	9 10 13	EX 1 2	т	otal 237 229
		ecord Co Non-Co Hom Awa Ne Da Nigh vs Le	16-1 7- 9- 11- 3- 13- 3- 3- 13-	5 7 5 5 2 7 5 3				After	t - 7 le t - 8 le t	railin tie eadin railin tie	ad a ad a a	14-4 2-8 0-0 11-2 1-8 0-1 11-1 1-9 0-1		
		2-Ru 5+Ru Extra	n game n game n game a inning	es es es Js	5- 3- 4- 0-	3 1 6 1				. 2+	hon hom	ne ru e rur	4-7 2-4 10-1	
	S	Scoring	Shutou 0-2 rur	າຣ	0- 0-	4		Op	pone 	ent 0 1	hon	e rur 1e ru + HR	n	9-2 6-2 1-8
		······	2- 7- 7-	4 2					1	erroi erroi erroi	or	6-2 5-5 5-5		
	Орј	3- 6- 5- 2-	1 2				. mac	1	. erro	or	6-4 5-4 5-4			
	Op	red in 1 op. scor Sco Opp. sc	ed in 1 ores fir	st st	6- 6- 9- 7-1	9 2				ut-hit hit by Hi	' opp		nt	10-3 6-9 0-0
Record Runs W-L	when 0 0-1	team s 1 0-1	2 0-2	3 0-1		4 -0	5 1-1		5 -2	7 2-0		8 -1	9 2-1	10+ 7-2
Record Runs W-L	0	1	ent sc 2 3-0	3	2	4 -1	5 2-0	(2-	5 -0	7 1-0	2	8 -1	9 0-1	
Record Inn. W-L	1	leadin 2 7-2	3	4		5 -4	6 14-4		7 2	8 11-1				
Record Inn. W-L	1	2	g afte r 3 4-8	4	ی 4-	5 -8	6 2-8	-	7 -8	8 1-9				
Record when tied after: Inn. 1 2 3 4 5 6 7 8 W-L 9-4 4-1 3-1 4-1 1-0 0-0 0-1 0-1														
Current losing streak: 3 Longest winning streak: 4 Longest losing streak: 3														
Home a Away at Total at	Home attendance : 6807 (14 dates avg = 486) Away attendance : 14187 (12 dates avg = 1182) Total attendance: 20994 (26 dates avg = 807)													

2024 BATTING LEADERS

Hitting minimums - 1 Games 1 AB 2.0 AB/Game 1 TPA 2.0 TPA/Game Pitching minimums - 1 Games 1.0 IP/Game

	Batting avg	
2. 3. 4.	18 HOLLAND, Jake 30 SPENRATH, Reed 15 WALKER, Khalil 11 STEPHENS, Sean 8 KINKADE, Konner	.377 .333 .329 .315 .310
1. 2. 3. 4.	Runs scored 12 ASBY, Will 30 SPENRATH, Reed 4 WOOD, Tye 15 WALKER, Khalil 18 HOLLAND, Jake	31 25 24 23 21
2. 3. 4.	Doubles 18 HOLLAND, Jake 12 ASBY, Will 30 SPENRATH, Reed 24 SMITH, Kyle 2 tied at	11 10 9 7 5
2. 3. 4.	Total bases 18 HOLLAND, Jake 30 SPENRATH, Reed 12 ASBY, Will 3 DIXON, Devon 2 tied at	70 67 66 33 31
2.	Sac bunts 15 WALKER, Khalil 14 CARRIS, Akili 9 MCALISTER, Josh 3 DIXON, Devon 26 MANSY, Luke	3 2 2 1 1
2.	Caught stealing 11 STEPHENS, Sean 15 WALKER, Khalil 4 WOOD, Tye 24 SMITH, Kyle	4 2 1
2. 3.	Strikeouts 30 SPENRATH, Reed 3 DIXON, Devon 47 OTT, Ethan 18 HOLLAND, Jake 4 WOOD, Tye	28 23 18 17 17
2. 3. 4.	At bats 12 ASBY, Will 30 SPENRATH, Reed 3 DIXON, Devon 15 WALKER, Khalil 18 HOLLAND, Jake	107 105 93 79 77
2.	Games as sub 8 KINKADE, Konner 26 MANSY, Luke 15 WALKER, Khalil 43 TRUJILLO, Gene 11 STEPHENS, Sean	7 6 6 5

Slugging pct 1. 18 HOLLAND, Jake 2. 30 SPENRATH, Reed 3. 12 ASBY, Will 4. 4 WOOD, Tye 5. 11 STEPHENS, Sean	.909 .638 .617 .443 .384
Hits 1. 30 SPENRATH, Reed 2. 12 ASBY, Will 3. 18 HOLLAND, Jake 4. 15 WALKER, Khalil 5. 11 STEPHENS, Sean	35 33 29 26 23
Triples 1. 30 SPENRATH, Reed 2. 11 STEPHENS, Sean 3. 9 MCALISTER, Josh 12 ASBY, Will	4 2 1 1
Walks	
 30 SPENRATH, Reed 4 WOOD, Tye 3 DIXON, Devon 15 WALKER, Khalil 12 ASBY, Will 	24 23 17 16 16
Sac flies 1. 18 HOLLAND, Jake 2. 8 KINKADE, Konner 3. 6 tied at	4 2 1
Steal attempts	
 11 STEPHENS, Sean 4 WOOD, Tye 30 SPENRATH, Reed 9 MCALISTER, Josh 15 WALKER, Khalil 	12 11 4 3 3
Grounded into DP	
 3 DIXON, Devon 4 WOOD, Tye 24 SMITH, Kyle 18 HOLLAND, Jake 11 STEPHENS, Sean 	4 3 3 2
Games played	
 30 SPENRATH, Reed 12 ASBY, Will 3 DIXON, Devon 15 WALKER, Khalil 4 WOOD, Tye 	28 28 27 25 25

On base pct 1. 4 WOOD, Tye 2. 30 SPENRATH, Reed 3. 11 STEPHENS, Sean 4. 15 WALKER, Khalil 5. 8 KINKADE, Konner	.520 .462 .438 .438 .432
Runs batted in 1. 18 HOLLAND, Jake 2. 12 ASBY, Will 3. 30 SPENRATH, Reed 4. 3 DIXON, Devon 24 SMITH, Kyle	33 31 22 16 16
Home runs 1. 18 HOLLAND, Jake 2. 12 ASBY, Will 3. 30 SPENRATH, Reed 4. 6 tied at	10 7 5 2
Hit by pitch 1. 4 WOOD, Tye 2. 8 KINKADE, Konner 12 ASBY, Will 4. 24 SMITH, Kyle 11 STEPHENS, Sean	9 5 5 4 4
Stolen bases 1. 4 WOOD, Tye 2. 11 STEPHENS, Sean 3. 30 SPENRATH, Reed 4. 9 MCALISTER, Josh 5. 4 tied at	9 8 4 3 1
Stolen base pct 1. 12 ASBY, Will 30 SPENRATH, Reed 3 DIXON, Devon 4. 4 WOOD, Tye 5. 11 STEPHENS, Sean	1.000 1.000 1.000 .818 .667
Total plate appearances1. 30 SPENRATH, Reed2. 12 ASBY, Will3. 3 DIXON, Devon4. 4 WOOD, Tye5. 15 WALKER, Khalil	130 129 114 102 99
Game starts 1. 30 SPENRATH, Reed 3 DIXON, Devon 3. 12 ASBY, Will 4. 4 WOOD, Tye 5. 18 HOLLAND, Jake	27 27 26 23 20

2024 PITCHING LEADERS

Hitting minimums - 1 Games 1 AB 2.0 AB/Game 1 TPA 2.0 TPA/Game Pitching minimums - 1 Games 1.0 IP/Game

	1100				
Earned run avg		Opposing bat avg		Won-loss pct	
1. 27 LOPEZ, David	7.29	1. 27 LOPEZ, David	.336	1. 27 LOPEZ, David	.667
Wins 1. 31 PENGELLY, Dayne 2. 13 RUSSELL, Brett 27 LOPEZ, David 23 JACKSON, Jaren 5. 7 tied at	3 2 2 2 1	Losses 1. 23 JACKSON, Jaren 2. 34 BARNHOUSE, Josh 3. 6 tied at	4 2 1	Saves 1. 6 MCBROOM, Brian 2. 34 BARNHOUSE, Josh 19 STILL, Justin 29 HARDY, Wyatt 23 JACKSON, Jaren	3 1 1 1 1
Innings pitched		Batters struck out		Appearances	
1. 27 LOPEZ, David	33.1	 23 JACKSON, Jaren 33 PURSER, Daxton 31 PENGELLY, Dayne 27 LOPEZ, David 34 BARNHOUSE, Josh 	25 23 22 22 21	1. 19 STILL, Justin 35 STEINKAMP, Arthur 34 BARNHOUSE, Josh 4. 4 tied at	10 10 10 8
Games started		Games finished		Games in relief	
 27 LOPEZ, David 33 PURSER, Daxton 40 BANNISTER, Wil 31 PENGELLY, Dayne 2 tied at 	6 5 3 2	 6 MCBROOM, Brian 23 JACKSON, Jaren 29 HARDY, Wyatt STILL, Justin BARNHOUSE, Josh 	6 5 3 3 3	 19 STILL, Justin 35 STEINKAMP, Arthur 34 BARNHOUSE, Josh 6 MCBROOM, Brian 23 JACKSON, Jaren 	10 10 9 8 6
Wild pitches		Balks		Hit batters	
 1. 31 PENGELLY, Dayne 2. 13 RUSSELL, Brett 3. 40 BANNISTER, Wil 35 STEINKAMP, Arthur 5. 6 tied at 	6 4 3 2	 31 PENGELLY, Dayne 33 PURSER, Daxton 6 MCBROOM, Brian 48 NEIL, Andrew 	2 2 1 1	 1. 33 PURSER, Daxton 2. 23 JACKSON, Jaren 3. 27 LOPEZ, David 40 BANNISTER, Wil 31 PENGELLY, Dayne 	6 5 4 4 4
Intentional BB allowed		Runners picked off		Batters SO out looking	
		1. 34 BARNHOUSE, Josh 33 PURSER, Daxton 13 RUSSELL, Brett	1 1 1	 33 PURSER, Daxton 23 JACKSON, Jaren 34 BARNHOUSE, Josh 13 RUSSELL, Brett 40 BANNISTER, Wil 	12 11 7 6 6
Sac bunts allowed		Sac flies allowed		Hits allowed	
1. 27 LOPEZ, David 2. 31 PENGELLY, Dayne 3. 40 BANNISTER, Wil 23 JACKSON, Jaren 33 PURSER, Daxton	4 2 1 1 1	1. 23 JACKSON, Jaren 2. 34 BARNHOUSE, Josh 39 CASTILLO, Ryan 4. 8 tied at	4 2 1	1. 27 LOPEZ, David	47
Dune allowed				Walke allowed	
Runs allowed 1. 27 LOPEZ, David	31	Earned runs allowed 1. 27 LOPEZ, David	27	Walks allowed 1. 27 LOPEZ, David	12
Doubles allowed 1. 27 LOPEZ, David	12	Triples allowed 1. 27 LOPEZ, David	0	Home runs allowed 1. 27 LOPEZ, David	4

2024 FIELDING LEADERS

Chances

Fielding pct 1. 11 STEPHENS, Sean 26 MANSY, Luke 47 OTT, Ethan 10 MUNGUIA, Austin 43 TRUJILLO, Gene	1.000 1.000 1.000 1.000 1.000
Assists	
 3 DIXON, Devon 8 KINKADE, Konner 2 WEISSENBORN, Chase 9 MCALISTER, Josh 30 SPENRATH, Reed 	77 35 31 21 17
Stolen bases against	
1. 18 HOLLAND, Jake 2. 24 SMITH, Kyle 3. 27 LOPEZ, David 4. 13 RUSSELL, Brett 5. 35 STEINKAMP, Arthur	17 14 7 5 4
Passed balls	
1. 18 HOLLAND, Jake	2

Chances	
 30 SPENRATH, Reed 18 HOLLAND, Jake 3 DIXON, Devon 24 SMITH, Kyle 8 KINKADE, Konner 	227 164 121 65 64
Errors	
 3 DIXON, Devon 8 KINKADE, Konner 30 SPENRATH, Reed 4 WOOD, Tye 9 MCALISTER, Josh 	5 4 3 3 3
Caught stealing by	
 18 HOLLAND, Jake 33 PURSER, Daxton 39 CASTILLO, Ryan 34 BARNHOUSE, Josh 23 JACKSON, Jaren 	5 4 1 1 1

Fullouis	
1. 30 SPENRATH, Reed	207
2. 18 HOLLAND, Jake	146
3. 24 SMITH, Kyle	62
4. 15 WALKER, Khalil	49
5. 11 STEPHENS, Sean	43
Fielding double plays	
1. 30 SPENRATH, Reed	29
2. 3 DIXON, Devon	24
3. 2 WEISSENBORN, Chase	14
4. 8 KINKADE, Konner	9
	-
5. 9 MCALISTER, Josh	4
Steal attempts against	
1. 18 HOLLAND, Jake	22
2. 24 SMITH, Kyle	14
3. 27 LOPEZ, David	7
4. 33 PURSER, Daxton	5
13 RUSSELL, Brett	5
IJ ROJJELL, DIELL	J

Putouts

1. 18 HOLLAND, Jake

Catchers interference

				20	24	! 5	T A	<i>R</i> 7	Ei	!5	5 1	IMI	NA k	?4							
						Pa	osition									Batti	ng Orc	ler			
Player	GS	р	С	1b	2b	3b	SS	lf	cf	rf	of	dh	1st	2nd	3rd	4th	5th	6th	7th	8th	9th
3 DIXON, Devon	27				10	2	15											4	8	14	1
30 SPENRATH, Reed	27			27												18	6	2	1		
12 ASBY, Will	26									22		4		15	8	2		1			
4 WOOD, Tye	23							16		6		1		2			7	9	5		
18 HOLLAND, Jake	20		19									1			16		2	2			
15 WALKER, Khalil	19							10	9				14							2	3
11 STEPHENS, Sean	19								19				6	1							12
8 KINKADE, Konner	15				13			2					6	3					3	1	2
9 MCALISTER, Josh	14				2	12											3	6	4		1
47 OTT, Ethan	14			1								13			2	6	6				
2 WEISSENBORN, Cha	13						13							1					1	4	7
14 CARRIS, Akili	13					13													5	6	2
24 SMITH, Kyle	12		9									3	2	1	2	2	3	1	1		
26 MANSY, Luke	7				3	1						3		5			1			1	
27 LOPEZ, David	6	6																			
40 BANNISTER, Wil	5	5																			
33 PURSER, Daxton	5	5																			
43 TRUJILLO, Gene	3											3						3			
31 PENGELLY, Dayne	3	3																			
22 BAKER-LIVINGSTON	2	2																			
23 JACKSON, Jaren	2	2																			
48 NEIL, Andrew	1	1																			
13 RUSSELL, Brett	1	1																			
29 HARDY, Wyatt	1	1																			
34 BARNHOUSE, Josh	1	1																			
39 CASTILLO, Ryan	1	1																			

2024 TEAM SINGLE-GAME HIGHS

Batting

At bats:	50	-	vs UNLV (Mar 09, 2024)
Runs scored:	31	-	vs UNLV (Mar 09, 2024)
Hits:	29	-	vs UNLV (Mar 09, 2024)
RBIs:	28	-	vs UNLV (Mar 09, 2024)
Doubles:	6	-	vs Hofstra (Mar 01, 2024)
	6	-	vs UNLV (Mar 09, 2024)
Triples:	2	-	at Nevada (Mar 16, 2024)
Home runs:	4	-	vs Hofstra (Mar 02, 2024)
	4	-	vs San Jose State (Mar 23, 2024)
Total bases:	39	-	vs UNLV (Mar 09, 2024)
Walks:	17	-	vs Hofstra (Mar 02, 2024)
Strikeouts:	14	-	at Arizona State (Mar 12, 2024)
Sac hits:	2	-	at Nevada (Mar 16, 2024)
Sac flies:	3	-	vs UNLV (Mar 09, 2024)
Stolen bases:	4	-	vs Texas Tech (Mar 05, 2024)
Hit by pitch:	4	-	vs South Dakota State (Feb 24, 2024)
	4	-	vs Hofstra (Mar 02, 2024)
	4	-	vs UNLV (Mar 09, 2024)
Caught stealing:	1	-	(9 times)
Runners LOB:	16	-	vs South Dakota State (Feb 23, 2024)
	16	-	vs UNLV (Mar 09, 2024)
Hit into DP:	3	-	vs South Dakota State (Feb 24, 2024)

Fielding

Putouts:	30	-	vs Hofstra (Mar 02, 2024)
Assists:	14	-	vs UNLV (Mar 09, 2024)
	14	-	vs San Jose State (Mar 22, 2024)
Errors:	3	-	(4 times)
Passed balls:	1	-	vs Minnesota (Feb 18, 2024 at Surprise, Ariz.)
	1	-	vs South Dakota State (Feb 24, 2024)
DPs turned:	4	-	vs South Dakota State (Feb 24, 2024)
	4	-	vs San Jose State (Mar 22, 2024)

Pitching

Innings pitched:	10.0	-	vs Hofstra (Mar 02, 2024)
Runs allowed:	16	-	vs Hofstra (Mar 02, 2024)
	16	-	vs San Jose State (Mar 22, 2024)
Earned runs:	16	-	vs San Jose State (Mar 22, 2024)
Walks allowed:	9	-	vs Hofstra (Mar 02, 2024)
Strikeouts:	14	-	vs South Dakota State (Feb 22, 2024)
Hits allowed:	22	-	vs Hofstra (Mar 02, 2024)
	22	-	vs San Jose State (Mar 22, 2024)
Doubles allowed:	6	-	vs South Dakota State (Feb 23, 2024)
	6	-	vs Hofstra (Mar 02, 2024)
Triples allowed:	2	-	vs South Dakota State (Feb 24, 2024)
	2	-	at Arizona (Apr 02, 2024)
Homers allowed:	7	-	vs Oregon State (Feb 16, 2024 at Surprise, Ariz.)
Wild pitches:	4	-	vs UNLV (Mar 09, 2024)

2024 INDIVIDUAL SINGLE-GAME HIGHS

Batting

			Ĵ
At bats:	7	-	MCALISTER, Josh vs Hofstra (Mar 02, 2024)
	7	-	· · · · · · · · · · · · · · · · ·
Runs scored:	5	-	
Hits:	5	-	SMITH, Kyle vs UNLV (Mar 09, 2024)
	5	-	WALKER, Khalil vs UNLV (Mar 09, 2024)
RBIs:	9	-	ASBY, Will vs UNLV (Mar 09, 2024)
Doubles:	3	-	SPENRATH, Reed vs Hofstra (Mar 01, 2024)
2000100.	3	-	ASBY, Will vs UNLV (Mar 09, 2024)
	3	-	HOLLAND, Jake at Nevada (Mar 17, 2024)
Triples:	2	_	SPENRATH, Reed at Nevada (Mar 16, 2024)
Home runs:	2	_	ASBY, Will vs CSU Bakersfield (Feb 17, 2024 at Surprise, Ariz.)
nome runs.	2	_	HOLLAND, Jake vs Hofstra (Mar 02, 2024)
	2	-	HOLLAND, Jake vs holstra (Mar 02, 2024)
Total bases:	10	-	ASBY, Will vs UNLV (Mar 09, 2024)
TOLAI DASES.			
\\/ell/e	10	-	HOLLAND, Jake at Nevada (Mar 17, 2024)
Walks:	4	-	SPENRATH, Reed vs Hofstra (Mar 02, 2024)
Strikeouts:	3	-	
Sac hits:	2	-	WALKER, Khalil at Nevada (Mar 16, 2024)
Sac flies:	1	-	
Stolen bases:	3	-	
Hit by pitch:	2	-	
	2	-	,
Caught stealing:	1	-	
Runners LOB:	7	-	SMITH, Kyle vs CSU Bakersfield (Feb 19, 2024 at Surprise, Ariz.)
			Fielding
Dutauta	4.4		LIQUE AND Later on Cruth Datata Otata (Eat. 00, 2024)
Putouts:	14		
Assists:	7	-	,
F	7	-	,
Errors:	2	-	,
Passed balls:	1	-	
	1	-	HOLLAND, Jake vs South Dakota State (Feb 24, 2024)
			Disting
			Pitching
Inningo nitohod:	70		LOPEZ, David vs UNLV (Mar 09, 2024)
Innings pitched:	7.0	-	
Runs allowed:	8	-	JACKSON, Jaren vs Oregon State (Feb 16, 2024 at Surprise, Ariz.)
	8	-	RUSSELL, Brett vs UNLV (Mar 09, 2024)
F	8	-	LOPEZ, David at Nevada (Mar 15, 2024)
Earned runs:	8	-	JACKSON, Jaren vs Oregon State (Feb 16, 2024 at Surprise, Ariz.)
	8	-	RUSSELL, Brett vs UNLV (Mar 09, 2024)
Walks allowed:	4	-	JACKSON, Jaren vs Hofstra (Mar 02, 2024)
	4	-	PURSER, Daxton at Nevada (Mar 16, 2024)
	4	-	PENGELLY, Dayne vs New Mexico State (Mar 19, 2024)
Strikeouts:	8	-	RUSSELL, Brett vs South Dakota State (Feb 22, 2024)
Hits allowed:	11	-	LOPEZ, David vs South Dakota State (Feb 23, 2024)
Doubles allowed:	4	-	LOPEZ, David vs South Dakota State (Feb 23, 2024)
Triples allowed:	2	-	BANNISTER, Wil vs South Dakota State (Feb 24, 2024)
Homers allowed:	4	-	JACKSON, Jaren vs Oregon State (Feb 16, 2024 at Surprise, Ariz.)

2024 GAME BY GAME BATTING

Date	Opponent	ab	r	h	rbi	2b	3b	hr	tb	bb	ibb	sb	CS	hbp	sac	sf	gdp	k	ро	а	е	lob	avg
Feb 16	vs Oregon State	38	6	10	5	2	0	1	15	6	0	0	1	1	0	0	0	10	24	10	1	12	.263
Feb 17	vs CSU Bakersfield	29	4	5	4	0	0	3	14	2	0	0	0	1	0	0	0	11	27	9	0	4	.224
Feb 18	vs Minnesota	32	2	4	1	2	0	0	6	6	0	0	0	1	0	0	0	13	24	9	0	10	.192
Feb 19	vs CSU Bakersfield	29	6	9	6	1	0	0	10	11	0	2	1	0	1	0	2	8	27	9	0	11	.219
Feb 22	SOUTH DAKOTA STAT	35	5	8	5	2	1	0	12	5	0	1	0	0	0	1	0	11	27	6	1	9	.221
Feb 23	SOUTH DAKOTA STAT	41	12	16	11	4	1	0	22	10	1	1	0	0	0	1	0	2	27	10	3	16	.255
Feb 24	SOUTH DAKOTA STAT	35	9	12	6	2	1	0	16	6	0	1	0	1	1	1	1	5	27	10	1	10	.268
Feb 24	SOUTH DAKOTA STAT	29	13	15	13	4	0	2	25	7	0	2	1	4	0	0	3	3	21	2	0	9	.295
Mar 01	HOFSTRA	40	9	14	9	6	0	1	23	6	0	3	0	1	0	1	0	9	27	10	2	12	.302
Mar 02	HOFSTRA	37	15	10	13	3	1	1	18	17	1	1	1	4	1	1	0	9	30	7	2	15	.299
Mar 02	HOFSTRA	31	11	14	11	2	0	4	28	3	0	0	1	0	0	0	0	10	21	10	3	5	.311
Mar 03	HOFSTRA	33	9	12	9	2	0	2	20	6	0	1	1	1	0	1	1	7	27	11	1	8	.315
Mar 05	TEXAS TECH	40	8	12	8	4	0	0	16	6	0	4	0	1	0	0	0	8	27	10	2	12	.314
*Mar 09	UNLV	38	7	14	7	6	0	1	23	3	0	1	0	2	0	0	0	7	27	14	0	12	.318
*Mar 09	UNLV	50	31	29	28	4	0	2	39	13	0	1	0	4	1	3	0	4	27	10	1	16	.343
*Mar 10	UNLV	29	6	8	6	2	0	1	13	3	0	0	0	0	0	1	1	3	27	11	0	3	.339
Mar 12	at Arizona State	34	6	7	6	1	0	2	14	4	0	3	1	1	0	0	1	14	27	12	3	6	.332
*Mar 15	at Nevada	34	2	9	1	1	0	0	10	3	0	2	0	2	0	0	0	7	24	8	1	10	.328
*Mar 16	at Nevada	34	3	10	3	1	2	0	15	3	0	0	0	1	2	0	1	6	24	7	1	10	.326
*Mar 17	at Nevada	32	10	8	10	5	0	2	19	5	0	0	1	2	1	0	1	6	27	6	0	3	.323
Mar 19	NEW MEXICO STATE	35	14	17	14	4	0	3	30	4	0	0	1	1	0	0	0	3	21	7	1	6	.331
*Mar 22	SAN JOSE STATE	39	13	11	10	4	0	1	18	10	0	1	0	0	0	0	2	10	27	14	0	9	.328
*Mar 23	SAN JOSE STATE	34	7	11	7	1	1	2	20	6	0	0	0	3	0	0	1	5	27	9	1	12	.328
*Mar 23	SAN JOSE STATE	29	17	13	16	1	0	4	26	8	0	1	0	1	1	2	1	7	21	11	2	6	.332
*03-28-24	at San Diego State	28	5	4	5	2	0	0	6	8	0	2	0	2	1	0	1	9	27	10	2	7	.326
*03-29-24	at San Diego State	35	6	9	6	2	0	2	17	4	0	0	0	2	0	0	1	9	24	8	3	8	.323
*03-29-24	at San Diego State	21	0	0	0	0	0	0	0	6	0	1	0	1	0	0	0	8	18	7	2	7	.316
Apr 02	at Arizona	32	1	6	1	1	1	0	9	1	0	0	0	0	0	0	1	8	24	7	1	5	.312
Totals		953	237	297	221	69	8	34	484	172	2	28	9	37	9	12	18	212	708	254	34	253	.312

2024 GAME BY GAME PITCHING

Date	Opponent	ip	h	r	er	bb	SO	2b	3b	hr	wp	bk	hbp	dp	ibb	score	w-l	SV	era
Feb 16	vs Oregon State	8.0	17	15	15	7	9	4	0	7	1	0	0	2	0	6-15	0-1	0	16.88
Feb 17	vs CSU Bakersfield	9.0	7	3	3	2	4	1	0	0	2	0	0	1	0	4-3	1-1	1	9.53
Feb 18	vs Minnesota	8.0	10	11	10	8	8	3	1	0	3	0	4	2	0	2-11	1-2	1	10.08
Feb 19	vs CSU Bakersfield	9.0	8	2	2	1	9	1	0	1	2	0	1	1	0	6-2	2-2	2	7.94
Feb 22	SOUTH DAKOTA STAT	9.0	11	11	9	0	14	3	0	4	1	0	3	1	0	5-11	2-3	2	8.16
Feb 23	SOUTH DAKOTA STAT	9.0	19	11	9	2	9	6	1	2	0	0	0	1	0	12-11	3-3	2	8.31
Feb 24	SOUTH DAKOTA STAT	9.0	14	8	6	3	9	5	0	1	0	0	2	4	0	9-8	4-3	2	7.97
Feb 24	SOUTH DAKOTA STAT	7.0	9	2	2	2	8	1	2	1	0	0	0	0	0	13-2	5-3	2	7.41
Mar 01	HOFSTRA	9.0	13	10	8	5	8	3	0	0	0	0	2	0	0	9-10	5-4	2	7.48
Mar 02	HOFSTRA	10.0	22	16	15	9	7	6	0	2	0	0	1	1	0	15-16	5-5	2	8.17
Mar 02	HOFSTRA	7.0	10	7	7	6	7	3	0	1	0	0	0	1	0	11-7	6-5	3	8.23
Mar 03	HOFSTRA	9.0	11	6	6	5	6	2	1	0	3	1	1	0	0	9-6	7-5	4	8.04
Mar 05	TEXAS TECH	9.0	11	11	10	4	4	4	1	1	0	0	4	1	0	8-11	7-6	4	8.20
*Mar 09	UNLV	9.0	11	6	6	3	4	2	0	0	0	1	1	0	0	7-6	8-6	4	8.03
*Mar 09	UNLV	9.0	13	15	14	7	9	4	1	1	4	0	1	2	0	31-15	9-6	4	8.45
*Mar 10	UNLV	9.0	15	5	5	2	3	2	0	0	1	0	1	0	0	6-5	10-6	4	8.22
Mar 12	at Arizona State	9.0	5	4	3	8	8	0	0	0	3	0	1	2	0	6-4	11-6	5	7.91
*Mar 15	at Nevada	8.0	15	13	12	6	11	3	0	3	0	1	1	1	0	2-13	11-7	5	8.19
*Mar 16	at Nevada	8.0	9	4	4	5	7	2	0	2	0	0	1	0	0	3-4	11-8	5	8.01
*Mar 17	at Nevada	9.0	13	8	8	3	9	5	0	0	3	0	2	1	0	10-8	12-8	6	8.01
Mar 19	NEW MEXICO STATE	7.0	7	4	4	6	8	2	1	0	1	0	2	2	0	14-4	13-8	6	7.90
*Mar 22	SAN JOSE STATE	9.0	22	16	16	4	7	4	1	4	0	0	4	4	0	13-16	13-9	6	8.29
*Mar 23	SAN JOSE STATE	9.0	10	5	5	5	8	3	0	1	0	2	2	0	0	7-5	14-9	6	8.14
*Mar 23	SAN JOSE STATE	7.0	5	4	3	3	8	2	0	0	1	0	1	1	0	17-4	15-9	6	7.99
*03-28-24	at San Diego State	9.0	7	2	2	2	10	1	0	0	2	1	2	1	0	5-2	16-9	7	7.74
*03-29-24	at San Diego State	8.0	12	8	5	3	10	3	0	2	1	0	2	0	0	6-8	16-10	7	7.66
*03-29-24	at San Diego State	6.0	16	13	12	4	2	5	0	1	1	0	1	1	0	0-13	16-11	7	7.93
Apr 02	at Arizona	8.0	12	9	8	4	6	2	2	2	2	0	0	0	0	1-9	16-12	7	7.97
Totals		236.0	334	229	209	119	212	82	11	36	31	6	40	30	0	237-229	16-12	7	7.97

2024 WHERE-HIT ANALYSIS

Batters	VS	tpa	in play	р	С	1b		Total 3b	SS				_	р			2b		SS				_				2b		SS					р	С	1b	2b			lf	cf	rf
ASBY, W.	all left right	129 34 95	97 27 70	2		2	1	3 1 2	4	7	5	5	-	-	-	-	-	-	-	3	2	3	-	-	-	-	-	-		4	10 3 7	2	-	4 2 2	-	2	9 1 8	1	-		-	
Carris, A.	all left right	55 19 36	41 14 27		-	4 2 2	6 2 4	2 - 2	6 4 2	8 2 6	1		1	-	-	-	-	-	-	2	1	2	-	-	-	-	1	-	1 1 -	-	-	1	_	-		1 - 1	-		5 3 2			
dixon, d.	all left right	114 29 85	74 18 56	-	3 - 3	-			16 4 12					-																												-
Holland, J.	all left right	89 21 68	65 14 51	1 - 1	2 - 2	2 - 2	2 - 2	7 1 6	-	5	4	4	-	-	-	-	-	-	-	4	2	2	-	-	-	-	-	-	-	1	6 2 4	2	-	1 - 1	-	-	-	1	2 - 2		-	
Kinkade, K.	all left right	74 18 56	50 12 38	-	2 - 2	1	4 - 4	5 - 5	4 1 3	11 3 8	3	4	-		-	-	-	-	-	1	2	2	-	-	-	1	-	-	1 1 -	2	1	2	-	•		-	2 - 2	2 - 2	3 - 3			
MANSY, L.	all left right	43 6 37	27 4 23		2 - 2	1	1	2 - 2	2 - 2	-	1	1	-	-	-	-	-	-	-	-	-	1	-	-	-	-	-	-	-	-	1	-	-	-	-	1	-	-	-	-		•
Mcalister, J	all left right	63 16 47	42 10 32	1	1 1 -	-	3 - 3	6 1 5	9 1 8																													1	4 1 3			
Munguia, a.	all left right	2 0 2	0	-	-	-	-	-	-	-	-	-	-		-	-	-	-	-	-	-	-	-	-	-	-	-	-	-	-	-	-	-	-	-	-					•	
OTT, E.	all left right	63 14 49	33 9 24		-	-	3 1 2	4 2 2	3 - 3	-	6 2 4			-																				-	-	-	1	2	2 - 2	-		-
smith, K.	all left right		43 11 32	1	1 - 1	-		6 1 5	6 2 4	11 3 8	2	7 1 6	-	•	-	-	-	-	-	3	2	-	-	-	-	-	-	-	-	-	-	1				-	1		2	-		-
Spenrath, r.	all left right	35	78 22 56		3 2 1	5 1 4	6 3 3	9 3 6	1		4	5	-		-	-	-	2	-	2	2	5	-	-	-	-	-	-	-	1	2	-		-		-		3 - 3	1	-		-
Stephens, S.	all left right	89 26 63	61 22 39	1	1	3	2	2	1	3	4	4	1	1 1 -	-	2	-	1	-	3	2	1	-	-	-	-	-	-	-	-	2	3	-	-	-	1	2	-	1	-		-
rujillo, g.	all left right	18 6 12		-	-	-		-	-	-	2	1	-		-	-	-	-	-	-	1	1	-	-	-	-	-	-	-	-	1			-	-	-	-	-		-	-	-
Valker, K.	all left right	99 19 80	69 13 56				6 2 4																-	-	-	•	-	•	1 - 1	7 1 6	5 1 4	2 - 2	-	4 - 4	1 - 1	6 1 5	6 2 4	2 1 1	6 1 5	•	-	
VEISSENBORN	all left right	13	32 9 23		1 - 1	1 - 1	3 - 3	2 - 2	10 1 9	4 2 2	4 2 2	7 4 3	-			-	-	1 - 1	2 - 2	4 2 2	3 2 1	2 1 1	-	-	-	1 - 1	3 - 3		1 - 1		1 - 1	5 3 2	-	-	•	-	-	1 - 1	7 1 6	-	-	
WOOD, T.	all left right	102 32 70	54 17 37	2 1 1	2 - 2	2 - 2	6 2 4	2 1 1	7 2 5	11 4 7	12 3 9	10 4 6	- -		-	-	-	1 - 1	1 - 1	7 3 4	5 - 5	7 2 5	-	-	-	1 - 1	1 1 -		1 - 1	4 1 3	7 3 4	3 2 1	- -	2 1 1	1 - 1	1 - 1	5 1 4	1 1 -	5 2 3		-	

2024 PER-GAME STATISTICS

Player	g	ab	h/g	2b/g	3b/g	hr/g	bb/g	so/g	rbi/g	sb/g	r/g	*ab	۲*	*h	*rbi	*bb	*k	*tb	*fly	*gnd
18 HOLLAND, Jake	21	77	1.38	.52	.00	.48	.29	.81	1.57	.00	1.00	86	23	32	37	6	19	78	25	12
30 SPENRATH, Reed	28	105	1.25	.32	.14	.18	.86	1.00	.79	.14	.89	80	19	26	16	18	21	51	17	12
15 WALKER, Khalil	25	79	1.04	.12	.00	.00	.64	.56	.40	.04	.92	79	23	26	10	16	14	29	15	26
11 STEPHENS, Sean	24	73	.96	.04	.08	.00	.50	.54	.46	.33	.46	82	12	25	12	13	14	31	12	25
8 KINKADE, Konner	22	58	.82	.09	.00	.00	.41	.64	.68	.00	.64	78	18	24	20	12	18	27	27	10
12 ASBY, Will	28	107	1.18	.36	.04	.25	.57	.46	1.11	.04	1.11	82	24	25	24	12	10	51	24	20
4 WOOD, Tye	25	70	.84	.16	.00	.08	.92	.68	.56	.36	.96	68	23	20	13	22	16	30	16	14
3 DIXON, Devon	27	93	.81	.19	.00	.07	.63	.85	.59	.04	.70	81	16	19	14	14	20	28	18	23
10 MUNGUIA, Austin	4	2	.25	.00	.00	.00	.00	.00	.00	.00	.00	100	0	50	0	0	0	50	50	0
43 TRUJILLO, Gene	9	13	.67	.11	.00	.22	.33	.44	.56	.00	.78	72	38	33	27	16	22	72	16	5
24 SMITH, Kyle	16	54	1.13	.44	.00	.13	.50	.69	1.00	.06	1.00	81	24	27	24	12	16	46	21	16
47 OTT, Ethan	15	49	1.07	.27	.00	.13	.67	1.20	.93	.00	.67	77	15	25	22	15	28	41	11	11
14 CARRIS, Akili	14	48	1.07	.36	.00	.00	.29	.79	1.00	.00	.79	87	20	27	25	7	20	36	23	18
9 MCALISTER, Josh	16	52	1.00	.19	.06	.13	.50	.75	.63	.19	.81	82	20	25	15	12	19	42	15	23
2 WEISSENBORN, Ch	13	43	.92	.23	.00	.00	.31	.92	.54	.00	.15	91	4	25	14	8	25	31	23	17
26 MANSY, Luke	13	30	.46	.08	.00	.00	.92	.38	.23	.00	.62	69	18	13	6	27	11	16	18	25
Totals	28	953	10.61	2.46	.29	1.21	6.14	7.57	7.89	1.00	8.46	80	20	25	18	14	17	40	19	18
Opponents	28	1000	11.93	2.93	.39	1.29	4.25	7.57	7.50	1.11	8.18	84	19	28	17	10	17	46	19	18

* = average based on 100 plate appearances

(All games Sorted by Earned run avg)

Player	app	ip	ip/app	W-I	+ip	+h	+ſ	+er	+bb	+S0	+2b	+3b	+hr	+bf	+era	+fly	+gnd
27 LOPEZ, David	7	33.1	4.2	2-1	9.0	12.7	8.4	7.3	3.2	5.9	3.2		1.1	43.5	7.29	7.6	12.2
17 MOGEN, Cristian	1	2.0	2.0	1-0	9.0	9.0	0.0	0.0	0.0	0.0	4.5			36.0	0.00	13.5	13.5
22 BAKER-LIVINGSTON,	2	6.0	3.0	0-0	9.0	9.0	3.0	3.0	1.5	12.0	1.5			37.5	3.00	6.0	6.0
19 STILL, Justin	10	12.0	1.0	1-0	9.0	9.8	5.2	3.8	8.2	7.5	0.8	0.8	0.8	44.2	3.75	6.0	9.0
33 PURSER, Daxton	8	27.1	3.1	0-1	9.0	7.9	5.9	4.9	6.6	7.6	2.0		0.7	42.5	4.94	10.9	6.6
31 PENGELLY, Dayne	5	18.0	3.1	3-1	9.0	13.0	6.5	6.5	6.5	11.0	2.0	1.0		48.5	6.50	6.5	8.5
40 BANNISTER, Wil	8	26.2	3.1	1-0	9.0	14.2	7.4	7.1	3.7	5.7	3.0	0.7	0.7	46.2	7.09	13.5	7.4
39 CASTILLO, Ryan	5	14.1	2.2	1-1	9.0	13.2	9.4	8.2	1.9	10.7	3.8	1.3	0.6	41.4	8.16	5.0	8.8
35 STEINKAMP, Arthur	10	18.0	1.2	1-1	9.0	14.0	9.5	8.5	3.5	5.0	5.0	1.5	0.5	46.0	8.50	10.0	10.5
38 LEHMBECK, Blake	1	1.0	1.0	0-0	9.0	27.0	9.0	9.0	0.0	18.0	18.0			54.0	9.00	0.0	9.0
34 BARNHOUSE, Josh	10	20.1	2.0	1-2	9.0	12.8	10.2	9.3	5.8	9.3	3.5		3.1	44.7	9.30	8.4	7.5
23 JACKSON, Jaren	8	23.2	2.2	2-4	9.0	16.0	10.6	9.9	4.2	9.5	3.4		3.8	49.1	9.89	9.5	6.8
13 RUSSELL, Brett	6	16.1	2.2	2-0	9.0	9.9	11.0	9.9	3.3	8.3	3.9	0.6	1.1	40.2	9.92	7.7	9.4
6 MCBROOM, Brian	8	8.1	1.0	1-0	9.0	15.1	10.8	10.8	3.2	8.6	3.2		3.2	49.7	10.80	14.0	4.3
29 HARDY, Wyatt	6	7.1	1.0	0-1	9.0	22.1	19.6	19.6	3.7	12.3	3.7		3.7	52.8	19.64	6.1	8.6
48 NEIL, Andrew	2	1.1	0.2	0-0	9.0	6.8	27.0	27.0	33.8	13.5				81.0	27.00	6.8	6.8
Totals	28	236.0	8.1	16-12	9.0	12.7	8.7	8.0	4.5	8.1	3.1	0.4	1.4	45.2	7.97	8.9	8.5
Opponents	28	231.0	8.0	12-16	9.0	11.6	9.2	7.9	6.7	8.3	2.7	0.3	1.3	46.1	7.91	8.9	8.4

+ = average based on 9-inning game

Hitting minimums - 1 Games 1 AB 2.0 AB/Game 1 TPA 2.0 TPA/Game Pitching minimums - 1 Games 1.0 IP/Game

SINGLE-GAME RECORDS

AT-	BATS
58	vs. New Mexico St
57	vs. Fresno St 4/1/99
56	vs. Air Force
56	vs. Binghamton
56	vs. Air Force
55	vs. Fresno St 4/9/16
55 54	vs. Hawaii
54	vs. New Mexico St
53	vs. Oklahoma St
53	vs. Coppin St
53	vs. New Mexico St
53	vs. Colorado St
53	vs. Northern Colorado2/27/05
RUN	15
31	vs. UNLV
31	vs. Air Force 4/17/04 (W, 31-11)
30	vs. Northern Colo. 2/24/23 (W, 30-1)
30	vs. Binghamton 3/7/09 (W, 30-2)
29	at UNLV
29	vs. Coppin St
28	vs. N.M. Highlands. 2/9/03 (W, 28-5)
28	vs. N.M. St
27	vs. Fresno St
27	vs. Rice
27	vs. lowa
27	
	vs. Creighton
26	vs. Air Force
26	vs. Air Force
26	vs. Utah 3/13/93 (W, 26-8)
HIT:	
32	vs. Fresno St
31	vs. Binghamton
30	vs. Hawaii
29	vs. UNLV
29	vs. Coppin St 4/18/10
29	vs. Air Force 4/17/04
28	vs. Northern Colo
28	at Air Force
28	vs. Air Force 4/12/08
28	vs. New Mexico St 3/30/99
27	vs. Air Force
26	vs. San Diego St
26	vs. Northwestern
26	vs. Washington
-	
RBI	
28	vs. UNLV
28	vs. Coppin St 4/18/10
28	vs. Binghamton
28	vs. Air Force 4/17/04
27	vs. Northern Colo
27	vs. Iowa
26	1/12/00
	vs. Air Force 4/12/08
26	vs. N.M. Highlands

vs. Fresno St	
vs. San Jose St	5/9/15
vs. San Jose St	5/10/15
vs. San Diego St	3/17/00
vs. Fresno St	
vs. Rice	4/12/98
vs. UTEP	4/18/80
vs. Southern Colorado	5/17/75

TRIPLES

vs. Southern Colorado	3/27/76
vs. TAMU-CC	2/21/09
vs. Hartford	3/16/86
vs. Holy Cross	2/25/22
vs. Coppin St	4/18/10
vs. ENMU	4/30/97
vs. Colorado St	3/20/75
vs. NE Illinois	4/18/78
vs. UTEP	
vs. Northern Illinois	3/27/72

HOME RUNS

10	vs. New Mexico St 3/30/99)
8	vs. Air Force 4/12/08	3
8	vs. Air Force 4/18/04	ŀ
7	vs. Fresno State 4/29/23	5
6	vs. Air Force 5/6/17	/
6	vs. Binghamton 2/18/17	/
6	vs. Fresno St 4/9/16	5
6	vs. Air Force, 4/13/06 (Game 2))
6	vs. Air Force, 4/17/04	ŀ
6	vs. UNLV 5/9/99)
6	vs. Rice4/12/98	
6	vs. New Mexico St	3
6	vs. Utah5/15/94	ŀ
6	vs. Air Force	5
6	vs. Air Force	5

TOTAL BASES

63	vs. New Mexico St	3/30/99
61	vs. Air Force	4/12/08
54	vs. Fresno St	4/1/99

WALKS

17	vs. Hofstra	
17	at Hawai'i	
16	vs. Air Force	
15	vs. Fresno St	
14	at UNLV	
14	at Utah	4/4/87

STOLEN BASES

9	vs. Wayland Baptist	4/13/94
8	vs. Maine	
8	vs. New Mexico St	
8	vs. Brigham Young	4/8/00
7	vs. New Mexico St	
7	vs. Toledo	3/10/02
7	vs. N.M. Highlands	2/10/98
7	vs. Grand Canyon	5/4/96

LONGEST GAME (Innings)

15	NMSU 4, UNM 3	
15	UNM 10, Gonzaga 8	3/31/72
14	UNM 8, ENMU 7	2/5-6/96
14	UNM 9, Colorado St. 8	3/17/73

SINGLE GAME STRIKEOUTS

	Jim Kremmel 3/30/70
	vs. ENMU
18	Jim Kalk
	vs. Colorado St. (7 innings)
17	Justin Armbruester 3/13/21
	at Fresno State
17	Jim Serrano2/17/98
	vs. Point Loma
17	Tommy Bruskas
17	at NMSU
17	Cliff Fowler
17	Bob McAulay
17	vs. Arizona St.
16	Gig Brummel
10	vs. New Mexico St. (7 innings)
16	Gary Jacobs
	vs. Colorado St.
16	Arnie Marzullo
	vs. Colorado
15	Jim Kalk
	vs. Air Force
15	Jim Kalk4/11/64
	vs. New Mexico St.
15	Bob McAulay 4/7/66
	vs. UTEP (7 innings)
15	Bob McAulay
15	vs. UTEP
15	Jim Kremmel
15	Chris Cooper
IJ	vs. Southern Utah
	vs. southern otan

INNINGS PITCHED

12	Jim Coleman	
		vs. San Diego St.
11	Tom Bepko	
		vs. South Dakota St.

17	vs. Hofstra	
17	at Hawai'i	
16	vs. Air Force	
15	vs. Fresno St	
14	at UNLV	
14	at Utah	

DOUBLES

13	vs. N.M. Highlands	
10	vs. Coppin St	4/18/10
9	at Nevada	4/21/13
9	vs. Northern Colorado	3/5/06
9	vs. Utah	3/16/02
9	vs. UNLV	4/4/98

vs. New Mexico St..... 3/30/99

vs. Air Force 4/14/06

vs. Fresno St...... 4/1/99

vs. Utah......4/23/94

PROGRAM RECORDS

AT-BATS

Same:8Done 3 times	
Hank Garcia1972	
vs. Gonzaga (3/31)	
Chris Armstrong 1999	
vs. Fresno St. (4/1)	
Josh Mader2003	
vs. Air Force (5/2)	
Geason:275Tony Cairns(2001)	
Career:960Daniel Stovall (2004-07)	

RUNS

Game: 6	Done 6 times
	Justin Howard2010
	vs. Coppin St. (4/18)
	Dane Hamilton2009
	vs. Binghamton (3/7)
	Brian Cavazos-Galvez 2009/08
	vs. AF (5/16) & (4/12)
	Sean Murray2004
	vs. Air Force (5/15)
	Lon Yamaguchi 1998
	vs. N.M. St. (2/25)
Season:86.	Jim Fregosi(1985)
Career 248	I on Yamaguchi (1996-99)

Career:...248 ...Lon Yamaguchi.... (1996-99)

HITS

Game:6	Done 8 times
	John Pustay2012
	at Air Force (4/5)
	Justin Howard2010
	vs. Coppin St. (4/18)
	Mike Brownstein2009
	vs. Air Force (5/14)
	Dane Hamilton2009
	vs. Binghamton (3/7)
	Brian Cavazos-Galvez 2008
	vs. Air Force (4/12)
	Cory Robbins 1999
	vs. N.M. St. (3/23)
	Ronnie Meng1995
	vs. Nebraska (3/19)
	Aaron Santini1993
	vs. Regis (3/6)
Season:125	Keith Hagman(1980)
Career:340	Travis Young(1994-97

RBI

Jonathan Gallegos	1993
vs. Utah (3/13)	
.Brian Cavazos-Gal	vez 2008
vs. Air Force (4/12)
Mark Gulseth	1992
vs. San Diego St. (4	4/19)
Keith Hagman	(1980)
Daniel Stovall (2004-07)
	vs. Utah (3/13) .Brian Cavazos-Gal vs. Air Force (4/12 Mark Gulseth vs. San Diego St. (.Keith Hagman

DOUBLES

TRIPLES

Game:3Ji	m Economides1957
V	s. Denver
Season:17K	eith Hagman (1980
1)	NCAA record)
Career:31La	arry Harrison(1980-83)

HOME RUNS

Game:.....4Brian Cavazos-Galvez.2008 vs. Air Force (4/12) Season:...25......Chris Alexander (2003) Career:....53......Aaron Sisk............ (1998-00)

GRAND SLAMS

Game:2	Mark Gulseth	
	vs. San Diego	St. (4/19)
Season:3	Mark Wulfert	(1995)
Career:5	Mark Wulfert	(1993-95)

TOTAL BASES

Game:19	Brian Cavazos	-Galvez.2008
vs. Air Force (4/12)		
Season:207.	Keith Hagman	(1980
Career:550.	Daniel Stovall	(2004-07)

STOLEN BASES

Game:5	.Cory Robbins	
	vs. N.M. Highla	inds (2/10)
Season:56	.Luke Oglesby	(1993)
Career:123	.Travis Young .	(1994-97)

1000

WALKS

Game:5	Done 2 times	
	DJ Peterson	
	vs. UC Riversio	de (3/9)
	Luke Oglesby	1993
	vs. Texas Tech	n (2/25)
Season:56	Mike Foote	(1980)
Career:152	Lon Yamagucl	hi(1996-99)

HIT BY PITCH

Game:3	.Done 3 times:	
	Jared Holley	2013
	vs. LaSalle (3/5)	
	Jordan Pacheco	2006
	vs. New Mexico St. (2	2/28)
	Paul Huitt	1990
	vs. N.M. Highlands (2	2/28)
Season:19	.Aaron Santini	(1992)
Career:40	.Jared Holley	2013-16)

SEASON STATISTICAL RECORDS

BATTI	NG AVERAGE	
1.	.363	
2.	.361	
3.	.355	
4.	.354	
5.	.346	
6.	.3454	
7.	.3451	
8.	.3444	
9.	.3443	
10.	.338	

WIN PCT. (min. 40 games)

1.	.740 (37-13-0)	
2.	.712 (42-17-0)	
3.	.674 (29-14-0)	
4.	.651 (41-22-0)	
5.	.649 (37-20-0)	
6.	.647 (37-20-1)	2014
7.	.633 (38-22-0)	
8.	.629 (39-23-0)	
9.	.627 (37-22-0)	
10.	.625 (35-21-0)	
	.625 (35-21-0	

ERA		
1.	2.87	
2.	3.40	
3.	3.86	
4.	3.92	
5.	4.07	
6.	4.13	
7.	4.21	
8.	4.23	2014
9.	4.29	
	4.29	

FIELDING PCT 1.

	INC PCI.	
1.	.976	
2.	.974	2023
	.974	
4.	.973	2008
5.	.972	
6.	.971	
	.971	2016
	.971	2010
9.	.970	2007
10.	.969	2013
	.969	

SLUGGING PCT.

1.	.604	
2.	.572	
4.	.567	
5.	.564	
6.	.560	
7.	.554	
8.	.545	
9.	.542	
10.	.515	

ON BASE PERCENTAGE 1.

1.	.445	
2.	.444	
3.	.443	
4.	.440	
5.	.432	
6.	.424	
7.	.422	2013
8.	.422	
9.	.420	
10.	.419	1994

LAST TIME IT HAPPENED...

HITTING (Individual)

HITTING (Indiv	
Grand slam:	Will Asby vs. New Mexico St., 3/19/24
Hit for the cycle:	
Five hits:	Jeffrey David vs. Northern Colorado, 2/24/23
Six hits:	Carl Stajduhar vs. Fresno St., 4/9/16
Eight at bats:	Josh Mader vs. Air Force, 5/2/03
Four runs:	Jake Holland at Nevada, 3/17/24
	Khalil Walker vs. UNLV, 3/9/24
Six runs:	Justin Howard vs. Coppin St., 4/18/10*
	Jake Holland vs. San Jose St., 3/22/24
Six RBI:	
Eight RBI:	Justin Olson vs. Fresno State, 4/29/23
Nine RBI:	Will Asby vs. UNLV, 3/9/24
10 RBI:	Brian Cavazos-Galvez vs. Air Force, 4/12/08*#
Three doubles:	Jake Holland at Nevada, 3/17/24
	ts:Jake Holland at Nevada, 3/17/24
	ack triples: Mike Brownstein, Dane Hamilton,
	avazos-Galvez vs. TAMU-CC (Game 2), 2/21/09
	me run:DJ Peterson vs. TCU, 5/20/11
	:Jake Holland vs. Texas Tech. 3/28/23
Two home runs:	Jake Holland vs. San Jose St., 3/23/24
Three home runs:	
Four home runs:	Brian Cavazos-Galvez vs. Air Force, 4/12/08*#
	one inning:Josh Mader at Utah, 4/8/04
Two+ players with	multi-homers: Brian Cavazos-Galvez (4),
	ers:Jake Holland, Reed Spenrath
	at SDSU, 3/29/24
Back-to-back-to-b	ack homers:Daniel Stovall, Matt Hibbitts,
	Ian Hollick vs. Hawaii-Hilo, 4/28/07
	ack homers in same game:(2), Joe Salas,
	mes: Jake Holland vs. San Jose St., 3/22-24/24
	mes: . Jake Holland vs. SNMSU, SJSU, 3/17-24/24
	unts in a game:
4/20/13	
	Jared Holley vs. LaSalle, 3/5/13
	:
	Reed Spenrath vs. Hofstra, 3/2/24
	D L Detersor va LLC Diverside $\frac{7}{0}$ /17*

HITTING (Team)

Five + home runs (team): ... 7, vs. Fresno State (W, 17-7), 4/29/23 Was no-hit (7-inning game):at San Diego State, 3/29/24 Was no-hit (9-inning game):at Wichita St., 3/20/90

PITCHING (Individual)

	Mike Connell vs. N.M. Highlands,
3/24/77	
No-hitter (9-inning game):	Jim Kremmel vs. Arizona, 4/17/70
One-hitter:	Tyler Stevens vs. Air Force, 4/12/15
Complete game:	-

Cody Dye vs. UNLV, 4/21/18.....

Justin Armbruester at San Jose State, 5/22/21 (7 innings) Complete-game shutout: Colton Thomson vs. Nevada, 5/26/16 10+ strikeouts: ...12, Justin Armbruester at San Jose State, 5/22/21 15+ strikeouts:17, Justin Armbruester at Fresno State, 3/13/21 No walks (complete game): Justin Armbruester at San Jose State, 5/22/21

PITCHING (Team)

10+ strikeouts:	14, vs. South Dakota St. 2/22/24
15+ strikeouts:	
No strikeouts:	
(J. Tripp 30 BF; D. Gillespie 5 E	3F, A. Isenhart 1 BF, C. Tripp 8 BF)
No walks:	vs. South Dakota State, 2/22/24
10 + walks:	at California, 5/14/22

FIELDING

6, vs. San Jose State, 4/8/23
vs. Central Michigan, 2/22/18
vs. Texas Tech, 3/28/23
Mitch Garver
vs. Texas Tech, 4/25/12
15, Reed Spenrath
vs. New Mexico State, 3/21/23
5/13/16 vs. Nevada (4-6-3-2)
4/23/09 at BYU

SCORING AND MISCELLANEOUS

	Harry Fullerton vs. Nevada, 3/27/21
Stole seven+ bases:	7, 4/17/13 vs. New Mexico St. (W, 13-6)
	3/29/24 at San Diego State (L, 0-13/7 Inn.)
Shut out opponent:	4/18/23 at New Mexico State (W, 13-0)
Shut out at home:	
Shut out on the road:	
Shut out opponent at ho	ome:
Shut out opponent on ro	bad: .4/18/23 at New Mexico St. (W, 13-0)
Recorded back-to-back	shutouts:
	vs. Air Force (5-0, 10-0)
Recorded three straight	shutouts:
vs. New Mexico St. (1	I-0) and New Mexico Highlands (7-0, 4-0)
Shut out in back-to-back	k games: 3/14-15/2017 at Oklahoma St.
Most runs in three-game	e series: 73, vs. Air Force (4/13-14, 2006)
Consecutive one-run ga	mes:2, vs. UNLV, at ASU (3/10-12/24)
Four straight one-run ga Colorado, 2/15-23, 2020	ames:vs. BYU, Gonzaga, Northern
	mes: March 18-24, 2015*

LAST TIME IT HAPPENED... CONTINUED

EXTRA INNINGS

IN AN INNING

10+ runs in an inning:	10, vs. Air Force (8th), 3/11/23
15+ runs in an inning:	
4+ homers in an inning:	
5+ doubles in an inning:	5, at Nevada, 4/21/13
4+ triples in an inning:	4, vs. TAMU-CC (Game 2), 2/21/09^
10+ hits in an inning:	
10+ consecutive hits:	11, vs. Savannah St., 3/11/05*
10+ consecutive batters rea	ach base: 12, vs. Fresno St., 4/13/13
15+ consecutive batters rea	ach base: .16, vs. Savannah St., 3/11/05
Player w/hits from both sid	les of plate:Sam Haggerty
	vs. Fresno St. 4/12/13

UNM SCORING IN AN INNING

Most runs in top of 1st:	
Most runs in top of 2nd:	10, 2x, last at Air Force (4/15/97)
Most runs in top of 3rd:8, 3	5x, last at Air Force (4/25/10, Game
One)	
Most runs in top of 4th:	
Most runs in top of 5th:	
Most runs in top of 6th:	
Most runs in top of 7th:	
Most runs in top of 8th:	
Most runs in top of 9th:	
Most runs in top of 10th:	
Most runs in top of 11th:	
Most runs in top of 12th:	
Most runs in top of 13th:	N/A
Most runs in top of 14th:	N/A
Most runs in top of 15th:1, v	vs. Gonzaga at Fresno St. (3/31/72)

Most runs in bottom of 1st: 11, 2x, last vs. St. Bonaventure. (3/4/23) Most runs in bottom of 2nd:15, vs. Savannah St. (3/11/05) Most runs in bottom of 3rd:
Most runs in bottom of 5th:10, 2x, last vs. Utah (4/22/06)
Most runs in bottom of 6th:20, vs. Utah (3/13/93)*
Most runs in bottom of 7th: 11, vs. Texas St. (2/18/05)
Most runs in bottom of 8th : 12, 3x, last vs. Fresno St. (4/13/13)
Most runs in bottom of 9th:
(3/26/02)
Most runs in bottom of 10th:7, vs. Louisiana Tech (3/13/10)
Most runs in bottom of 11th:2, 2x, last vs. Fresno St. (3/13/22)
Most runs in bottom of 12th:2, vs. UNLV (3/9/14)
Most runs in bottom of 13th: 1, 2x, last vs. Northwestern (3/7/03)
Most runs in bottom of 14th: 1, 2x, last vs. ENMU (2/5-6, 1996)
Most runs in bottom of 15th:

OPPONENT SCORING IN AN INNING

Most runs in top of 1st:	
Most runs in top of 2nd:	
Most runs in top of 3rd:	
Most runs in top of 4th:	
Most runs in top of 5th:	
Most runs in top of 6th:	
Most runs in top of 7th:	11, vs. BYU (4/6/00)
Most runs in top of 8th:	
Most runs in top of 9th:	12, vs. BYU (3/18/05, Game Two)

Most runs in top of 10th:	9, vs. San Francisco (3/18/06)
Most runs in top of 11th: 6, vs. Neva	ada at Las Vegas, Nev. (5/23/14)
Most runs in top of 12th:	1, 4x, last vs. UNLV (3/9/14)
Most runs in top of 13th:	. 1, 2x, last vs. Columbia (6/1/13)
Most runs in top of 14th:	N/A
Most runs in top of 15th:	N/A

Most runs in bottom of 1st: 11, at Arizona St. (2/9/80, Game One)
Most runs in bottom of 2nd:16, at Texas Tech (3/15/22)*
Most runs in bottom of 3rd:15, at Hawaii (4/22/89)
Most runs in bottom of 4th: 12, 2x, last at Air Force (4/15/90)
Most runs in bottom of 5th: 12, at Cal St. Fullerton (3/7/86)
Most runs in bottom of 6th:
Most runs in bottom of 7th:
Most runs in bottom of 8th:11, vs. Oregon State (2/18/22)
Most runs in bottom of 9th :4, 7x, last at Air Force (4/15/07)
Most runs in bottom of 10th: 4, at Air Force (4/24/65)
Most runs in bottom of 11th: 2, vs. BYU at San Diego St. (3/31/06)
Most runs in bottom of 12th: 2, vs. BYU at San Diego St. (3/31/06)
Most runs in bottom of 13th:N/A
Most runs in bottom of 14th:N/A
Most runs in bottom of 15th:1, at New Mexico St. (2/9/02)

SERIES

WALK-OFFS

Won on last at-bat:	
Back-to-back games won in last at-bat:	2/24/24
vs. Sout	
Lost on last at-bat:	
	vs. San Jose State
Scored two runs in last at-bat:	
vs. South Dakota State	
Scored three runs in last at-bat:	
vs. Tex	
Scored four runs in last at-bat:	
Scored five runs in last at-bat:vs. A	
Scored six runs in last at-bat:	
vs. Ai	
Scored seven runs in last at-bat:	
vs. A	
Scored nine runs in last at-bat:	
Allowed two runs in last at-bat:	
Allowed three runs in last at-bat:	
Allowed four runs in last at-bat:	
Allowed five runs in last at-bat:	
Allowed six runs in last at-bat:	
Allowed six runs in last at-bat:	$\frac{4}{2}$

* = School record

= Mountain West record

2023 NEW MEXICO OVERALL STATS

Record: 26-25 Home: 17-11 Away: 6-13 Neutral: 3-1 MW: 13-17

	-			_			_					_						
Date Opponent	Score	Player	avg	slug	ob%		ab	<u>r</u>	<u>h</u>		<u>3b</u>			bb	SO	sb	cs	<u>e</u>
#2/17 vs #23 Oregon Sta		DITZENBERGER, D	.437	.563	.490		135	42	59	9	1	2	27	15	19 25	6	0	2
#2/18 vs UC Santa Barba		ASHBY, Lenny Juni	.381	.595	.455		210	46	80	18	0	9	51	26	25	0	1	4
#2/19 vs #23 Oregon Sta		RUNION, Braydon	.357	.629	.398		213	48	76	23	4	9	56	11	51	1	2	1
#2/20 vs Minnesota	w 4-3	HOLLAND, Jake	.333	.633	.371		150	29	50	7	1	12	39	8	32	0	0	2
2/24 NORTHERN COLOR		SPENRATH, Reed	.321	.721	.421		190	54	61	11	4	19	65	34	70	3	0	2
2/25 NORTHERN COLOR		DAVID, Jeffrey	.306	.472	.349		193	38	59	13	5	3	41	11	27	3	2	6
2/25 NORTHERN COLOR		PIGFORD, Deylan	.297	.503	.389		145	39	43 52	9	3 2	5	13	17	35	8 3	2 0	4 8
3/3 ST. BONAVENTURE 3/4 ST. BONAVENTURE		WEISSENBORN, C	.291	.385	.360		179	36	52	10	2	1	27 27	19	37 29	3 2	1	8 6
· · · · · · · · · · · · · · · · · · ·		DIXON, Devon	.274	.445	.346	49	164	38	45	10	0	6	27	16	29	2	1	0
3/4 ST. BONAVENTURE 3/5 ST. BONAVENTURE		HERD, Caleb	.429	.571	.556	0	7	3	3	1	0	0	1	2	1	0	0	0
3/7 at Texas Tech	⊥ 3-6	OLSON, Justin	.429	.822	.556		90	24	33	2	0	13	1 31	2 25	27	0	0	2
*3/10 AIR FORCE	L 7-9	STEPHENS, Sean	.349	.508	.388		63	24 11	22	2 5	1	13	8	23	27 11	4	2	2
*3/11 AIR FORCE	w 15-0	SMITH, Kyle	.271	.508	.366		70	17	22 19	3	3	5	13	16	17	2	2	0
*3/12 AIR FORCE	w 15 0 w 11-4	KINKADE, Konner	.268	.446	.425		56	13	15	4	0	2	12	15	8	0	0	4
3/14 at Grand Canyon	⊾ 8-11	CARRIS, Akili	.208	.143	.250	8	7	2	1	0	0	2	0	0	2	0	0	4
*3/17 at Fresno State	L 3-5	FELIX, Dominic	.000	.000	.125		, 7	1	0	0	0	0	1	1	0	0	0	1
*3/18 at Fresno State	L 8-9	DEWYER, Trent	.000	.000	.000		0	0	0	0	0	0	0	0	0	0	0	0
*3/19 at Fresno State	w 7-2	STANFIELD, Alec	.000	.000	.000		0	0	0	0	0	0	0	0	0	0	0	0
3/21 NEW MEXICO STAT		STEINKAMP, Arthu	.000	.000	.000		0	0	0	0	0	0	0	0	0	0	0	0
*3/24 at Nevada	w 9-5	STILL, Justin	.000	.000	.000		0	0	0	0	0	0	0	0	0	0	0	0
*3/25 at Nevada	w 12-1	JACKSON, Jaren	.000	.000	.000		0	0	0	0	0	0	0	0	0	0	0	0
3/28 #22 TEXAS TECH	w 11-10	ITURRALDE, Adolfo	.000	.000	.000		0	0	0	0	0	0	0	0	0	0	0	0
*3/31 SAN DIEGO STATE		FLORES, Junior	.000	.000		1	0	0	0	0	0	0	0	0	0	0	0	0
*4/1 SAN DIEGO STATE		MARTINEZ, Jordan	.000	.000	.000		0	0	0	0	0	0	0	0	0	0	0	0
*4/2 SAN DIEGO STATE		RUSSELL, Brett	.000	.000	.000		0	0	0	0	0	0	0	0	0	0	0	0
*4/6 SAN JOSE STATE	w 16-8	BAKER-LIVINGSTO	.000	.000	.000		0	0	0	0	0	0	0	0	0	0	0	0
*4/7 SAN JOSE STATE	L 3-8	GALLEGOS, Isaac	.000	.000	.000		0	0	0	0	0	0	0	0	0	0	0	0
*4/8 SAN JOSE STATE	L 3-14	HUDSON, Terrell	.000	.000	.000		0	0	0	0	0	0	0	0	0	0	0	0
4/11 CSU PUEBLO	w 8-7	LIVELY, Tristin	.000	.000	.000		0	0	0	0	0	0	0	0	0	0	0	1
4/12 CSU PUEBLO	L 6-8	MCBROOM, Brian	.000	.000	.000		0	0	0	0	0	0	0	0	0	0	0	1
4/18 at New Mexico Stat		EGLOFF, Riley	.000	.000	.000		0	0	0	0	0	0	0	0	0	0	0	2
*4/21 at Air Force	∟ 6-9	BANNISTER, Wil	.000	.000	.000		0	0	0	0	0	0	0	0	0	0	0	1
*4/23 at Air Force	w 12-1	Totals	.329	.560			1879	441	618	125	24	87	412	219	391	32	10	49
*4/23 at Air Force	∟ 8-13	Opponents	.304	.464	.370	51	1770	324	538	112	23	42	300	155	341	32	16	61
4/25 at Arizona	∟ 8-11																	
*4/28 FRESNO STATE	w 16-10	LOB - Team (414)	, Opp	(376).	DPs	turr	ned -	Tear	n (48	3), (Dpp	(33)	. CI	- Te	am ((0), (Орр	
*4/29 FRESNO STATE	w 17-7	(1). IBB - Team (6), SPE	NRAT	H, R.	3, 0	OLSO	N, J.	2, P	IGF	ORD	, D.	1, 0	pp (8). F	Picke	d	
*4/30 FRESNO STATE	w 6-5	off - PIGFORD, D.	1, DIX	(ON, E). 1, S	STEP	PHEN	s, s.	. 1, C	AVI	D, J	. 1.						
5/2 NEW MEXICO STAT	TE w 14-6																	
*5/5 at UNLV	w 13-5	Player	era	w-l	app) gs	cg s	h sv	/	ip	h	r	er	bb	so	a١	/g ł	۱r
*5/6 at UNLV	∟ 5 -7	GALLEGOS, Isaac	4.35	4-2	12	2 12	0	0 0	7	0.1	69	46	34	32	60	.25	53	4
*5/7 at UNLV	L 3-8	LIVELY, Tristin	4.42	6-4				0 0		7.1		42	38	23	62	.27		5
*5/12 NEVADA	w 9-5	EGLOFF, Riley	6.05	7-3	13	3 13	0	0 0	7	4.1	95	55	50	21	67	.3	10 1	12
*5/12 NEVADA	∟ 8-9																	
*5/13 NEVADA	∟ 6-8	DEWYER, Trent	0.00	0-0	2	2 0	0	0 0)	2.2	3	0	0	0	1	.30	00	0
*5/14 NEVADA	w 7-3	STEINKAMP, Arthur	2.81	0-1	15	5 0	0	0 0	2	5.2	27	12	8	4	12	.27	73	1
5/16 at New Mexico Stat		ITURRALDE, Adolfo	4.00	0-0	8	3 0	0	0 0		9.0	9	5	4	2	9	.28		1
*5/18 at San Diego State		MCBROOM, Brian	5.53	4-2	25	5 0	0 (0 3	8 4	0.2	47	28	25	11	39	.29		3
*5/19 at San Diego State		STILL, Justin	5.91	0-1	17			0 0		1.1	22	14	14	16	20	.26		1
*5/20 at San Diego State	∟ 6-8	JACKSON, Jaren	7.46	3-2	12			0 1		4.2	61	38	37	12	32	.3:		2
		HUDSON, Terrell	8.10	1-2	10			0 0		3.1			12	4	10	.32		4
# = Sanderson Ford Colleg	e Baseball Clas			0-4	10) 4	0	0 0		4.0	40	24	23	10	10	.37		1
* = Conference game		BANNISTER, Wil	9.47	1-3	16			0 1		9.0	31	21		8	11	.36		3
		MARTINEZ, Jordan	12.86	0-0	5			0 0		7.0	10		10	5	1	.3		1
		RUSSELL, Brett	17.47	0-1		50		0 0		5.2	16	12	11	4	7	.50		3
		STANFIELD, Alec	54.00	0-0		L 0		0 0		0.1	3	2	2	2	0	1.00		0
		FLORES, Junior	81.00	0-0		1 0		0 0		0.1	4	3	3	1	0	.80		1
		Totals	5.95	26-25			. 1						288					42
		Opponents	8.02	25-26	51	1 51	. 1	2 15	43	3.1	618	441	386	219	391	.3	29 8	87

PB - Team (2), SMITH, K. 2, Opp (2). Pickoffs - Team (2), EGLOFF, R. 2, Opp (3). SBA/ATT - HOLLAND, J. (25-31), SMITH, K. (7-17), GALLEGOS, I. (7-10), LIVELY, T. (5-9), JACKSON, J. (8-8), EGLOFF, R. (6-8), MCBROOM, B. (1-4), ITURRALDE, A (1-3), BAKER-LIVING (2-3), STILL, J. (1-2), STEINKAMP, A (1-1).

2023 NEW MEXICO CONFERENCE STATS

Record: 13-17 Home: 8-8 Away: 5-9 MW: 13-17

Date Opponent	Score	Player	avq	slua	ob%	a	ab	r	h	2b	3b	hr	rbi	bb	so	sb	cs	e
*3/10 AIR FORCE	∟ 7-9	DITZENBERGER, D	.405	.544	.440		79	16	32	6	1	1	12	5	11	2	0	2
*3/11 AIR FORCE	w 15-0	ASHBY, Lenny Juni	.373	.579	.449	30	126	25	47	11	0	5	27	14	17	0	0	3
*3/12 AIR FORCE	w 11-4	SPENRATH, Reed	.353	.793	.433	29	116	32	41	6	3	13	37	17	44	1	0	2
*3/17 at Fresno State	∟ 3-5	RUNION, Braydon	.316	.579	.361	30	133	24	42	14	3	5	31	7	31	0	2	1
*3/18 at Fresno State	∟ 8-9	HOLLAND, Jake	.309	.521	.343	25	94	15	29	5	0	5	17	4	17	0	0	2
*3/19 at Fresno State	w 7-2	WEISSENBORN, C	.286	.384	.352	30	112	18	32	6	1	1	18	12	24	3	0	7
*3/24 at Nevada	w 9-5	DIXON, Devon	.274	.415	.325	29	106	22	29	6	0	3	13	7	19	1	0	3
*3/25 at Nevada	w 12-1	DAVID, Jeffrey	.272	.379	.324	22	103	17	28	7	2	0	16	6	13	0	1	4
*3/31 SAN DIEGO STATE	∟ 3-5	PIGFORD, Deylan	.243	.446	.341	25	74	16	18	4	1	3	4	8	20	3	2	4
*4/1 SAN DIEGO STATE	L 1-3																	
*4/2 SAN DIEGO STATE	L 7-19	HERD, Caleb	.500	.500	.500	3	2	1	1	0	0	0	0	0	1	0	0	0
*4/6 SAN JOSE STATE	w 16-8	STEPHENS, Sean	.394	.606	.459	20	33	8	13	4	0	1	5	3	6	4	2	1
*4/7 SAN JOSE STATE	L 3-8	OLSON, Justin	.310	.793	.481	22	58	18	18	1	0	9	22	19	16	0	0	1
*4/8 SAN JOSE STATE	L 3-14	SMITH, Kyle	.297	.703	.490	15	37	14	11	2	2	3	8	8	8	1	0	0
*4/21 at Air Force	∟ 6-9	KINKADE, Konner	.231	.436	.362	19	39	7	9	2	0	2	9	8	6	0	0	3
*4/23 at Air Force	w 12-1	CARRIS, Akili	.000	.000	.000	1	1	0	0	0	0	0	0	0	0	0	0	1
*4/23 at Air Force	∟ 8-13	MARTINEZ, Jordan	.000	.000	.000	1	0	0	0	0	0	0	0	0	0	0	0	0
*4/28 FRESNO STATE	w 16-10	RUSSELL, Brett	.000	.000	.000	1	0	0	0	0	0	0	0	0	0	0	0	0
*4/29 FRESNO STATE	w 17-7	FELIX, Dominic	.000	.000	.000	1	0	0	0	0	0	0	0	0	0	0	0	1
*4/30 FRESNO STATE	w 6-5	BAKER-LIVINGSTO	.000	.000	.000	1	0	0	0	0	0	0	0	0	0	0	0	0
*5/5 at UNLV	w 13-5	ITURRALDE, Adolfo	.000	.000	.000	3	0	0	0	0	0	0	0	0	0	0	0	0
*5/6 at UNLV	∟ 5-7	STEINKAMP, Arthu	.000	.000	.000	10	0	0	0	0	0	0	0	0	0	0	0	0
*5/7 at UNLV	L 3-8	JACKSON, Jaren	.000	.000	.000	5	0	0	0	0	0	0	0	0	0	0	0	0
*5/12 NEVADA	w 9-5	HUDSON, Terrell	.000	.000	.000	5	0	0	0	0	0	0	0	0	0	0	0	0
*5/12 NEVADA	∟ 8-9	GALLEGOS, Isaac	.000	.000	.000	9	0	0	0	0	0	0	0	0	0	0	0	0
*5/13 NEVADA	∟ 6-8	LIVELY, Tristin	.000	.000	.000	10	0	0	0	0	0	0	0	0	0	0	0	0
*5/14 NEVADA	w 7-3	STILL, Justin	.000	.000	.000	11	0	0	0	0	0	0	0	0	0	0	0	0
*5/18 at San Diego State	∟ 3-5	BANNISTER, Wil	.000	.000	.000	8	0	0	0	0	0	0	0	0	0	0	0	1
*5/19 at San Diego State	∟ 3-4	EGLOFF, Riley	.000	.000	.000	10	0	0	0	0	0	0	0	0	0	0	0	2
*5/20 at San Diego State	∟ 6-8	MCBROOM, Brian	.000	.000	.000	14	0	0	0	0	0	0	0	0	0	0	0	0
		Totals	.314	.542	.390	30	1113	233	350	74	13	51	219	118	233	15	7	38
# = Sanderson Ford College I	Baseball Clas	Siopponents	.296	.450	.372	30	1057	199	313	59	16	24	181	105	207	19	8	31

* = Conference game

LOB - Team (245), Opp (234). DPs turned - Team (31), Opp (15). CI - Team (0), Opp (1). IBB - Team (5), OLSON, J. 2, SPENRATH, R. 2, PIGFORD, D. 1, Opp (7). Picked off - PIGFORD, D. 1, STEPHENS, S. 1, DAVID, J. 1.

Player	era	w-I	app	gs	cg	sh	sv	ip	h	r	er	bb	so	avg	hr
LIVELY, Tristin	4.41	4-3	10	10	1	0	0	63.1	66	35	31	21	49	.269	4
GALLEGOS, Isaac	5.04	2-2	9	9	0	0	0	55.1	62	43	31	28	47	.279	2
EGLOFF, Riley	7.06	4-3	10	10	0	0	0	57.1	82	50	45	19	47	.337	10
MARTINEZ, Jordan	0.00	0-0	1	0	0	0	0	1.1	0	0	0	1	0	.000	0
STEINKAMP, Arthur	2.55	0-1	10	0	0	0	0	17.2	17	9	5	1	9	.243	1
ITURRALDE, Adolfo	4.50	0-0	3	0	0	0	0	2.0	2	1	1	1	1	.286	1
JACKSON, Jaren	4.72	1-1	5	1	0	0	1	13.1	12	7	7	6	9	.240	0
MCBROOM, Brian	6.35	2-2	14	0	0	0	1	22.2	26	17	16	8	20	.286	2
STILL, Justin	9.82	0-1	11	0	0	0	0	11.0	17	12	12	9	13	.347	1
HUDSON, Terrell	10.12	0-2	5	0	0	0	0	5.1	7	6	6	3	4	.304	1
BANNISTER, Wil	13.50	0-2	8	0	0	0	0	8.2	16	14	13	6	5	.400	1
BAKER-LIVINGSTON	13.50	0-0	1	0	0	0	0	1.1	3	2	2	2	0	.429	0
RUSSELL, Brett	18.00	0-0	1	0	0	0	0	1.0	3	3	2	0	3	.429	1
Totals	5.84	13-17	30	30	1	1	2	260.1	313	199	169	105	207	.296	24
Opponents	7.23	17-13	30	30	0	0	9	261.1	350	233	210	118	233	.314	51

PB - Team (1), SMITH, K. 1, Opp (1). Pickoffs - Team (2), EGLOFF, R. 2, Opp (2). SBA/ATT - HOLLAND, J. (16-21), GALLEGOS, I. (6-9), SMITH, K. (3-6), LIVELY, T. (3-5), EGLOFF, R. (3-5), JACKSON, J. (4-4), ITURRALDE, A (1-1), MCBROOM, B. (1-1), BAKER-LIVING (0-1), STEINKAMP, A (1-1).

Score by innings	1	2	3	4	5	6	7	8	9	EX	Total
New Mexico	24	37	37	28	18	27	14	31	16	1	233
Opponents	29	15	13	24	14	27	40	22	13	2	199

TV / PHOTO ROSTER

Inne

4 TYE WOOD

NY.

INDAG

II SEAN STEPHENS

NY

INDAC

19 JUSTIN STILL

INDAC

27 DAVID LOPEZ

38 BLAKE LEHMBECK

NM

Ð

ମ୍ହ

78

ŃM

) (

3 DEVON DIXON

10 AUSTIN MUNGUIA

NM

18 JAKE HOLLAND

1 NY

APAR

















25


NY ۲Ľ

43

-2

34 JOSH BARNHOUSE

43 GENE TRUJILLO













MICHAEL LOPEZ






















5

17

ภา

51

40

NY

13 BRETT RUSSELL

NY.

INDAC

22 BEN BAKER-LIVINGSTON

I ARAS

NY











49 CAYNE KILLION LHP | 6-0 | FR



2024 NEW MEXICO BASEBALL • 33



TOD BROWN Head coach

Tod Brown was named the 12th Lobo Baseball Head Coach on June 17, 2021. He enters the 2024 season in his third year at the helm. In Brown's second season, the Lobos posted their best winning percentage in a full season since 2017 (.510), finishing fifth in the Mountain West standings (26-25, 13-17 MW) and leading the league in a variety of categories including team batting average (.328), runs (441), RBI (411), triples (24), home runs (87), slugging % (.559) and

on-base % (.406). UNM also improved from a 9.06 ERA as a team in Brown's first season to a 5.95 ERA — the program's lowest in a single season since 2016 — while averaging only 3.20 walks per nine innings, its fewest since 2014. Following the completion of that season, RHP Isaac Gallegos became the first UNM player coached by Brown to be selected in the MLB Draft, going in the 16th Round to the Atlanta Braves. The 2023 Lobos ranked in the Top 10 in the country in a variety of team statistical categories:

- No. 3 in Batting Average (.329)
- No. 9 in Double Plays per Game (0.94)
- No. 5 in Doubles Per Game (2.45)
- No. 10 in Runs per Game (8.60)
- No. 4 in Slugging Percentage (.560)
- No. 5 in Triples (24) and Triples per Game (0.47)
- No. 10 in Walks Allowed per Nine Innings (3.20)

Following the 2023 season, the Lobos also got three All-MW selections — first baseman Reed Spenrath was a first-team selection, while third baseman Dylan Ditzenberger and left fielder Lenny Junior Ashby were second-team selections. Ditzenberger went on to be named a CSC Academic All-American for his efforts on the field and in the classroom. Both UNM teams that Brown has coached (2022, 2023) have earned the ABCA Team Academic Excellence Award for their academic accomplishments.

In the 2022 season — Brown's first season in Albuquerque — UNM went 21-33 and finished sixth in the MW standings, with Lenny Junior Ashby and Jeffrey David named to the All-MW Second Team.

PRIOR TO UNM

Brown came to New Mexico after a successful 14 years and 341 wins with North Dakota State, where he currently sits as the second-winningest coach in program history and is the all-time leader in wins per season (24.4). In 2021, Brown led the Bison to the 2021 NCAA Tournament, winning its first Division I postseason game 6-1 over Mountain West opponent Nevada. In the same season, NDSU broke a school record with 20 Summit League victories, besting the previous record of 19 set by his 2017 team, and posted an overall record of 42-19. The Bison also led the nation with 25 road wins and set new school records in strikeouts (474) and putouts (1,567) in a single season.

Brown is no stranger to winning -- he owns the two highest single season win totals in NDSU history (42 wins in 2021, 40 wins in 2012), and the only two 40+ win seasons by the program. Brown also owns three of the top-five single-season win totals in NDSU history. Under Brown's leadership, NDSU has played in five Summit League champion-ship games, winning it outright in 2021 and 2014, and qualified for the league's baseball championship eight out of the last 11 years.

Brown took the helm of NDSU in 2008 and turned around a program that had faced three consecutive losing seasons, posting just 38 wins from 2005-07. In 2012, NDSU won a then-school-record 40 games, including an 8-2 win over a No. 5-ranked Arizona team that went on to win the 2012 College World Series. North Dakota State had a school-record .973 fielding percentage and posted a team ERA of 3.38, which was the program's lowest ERA in 37 years.

In 2016, the Bison posted a 29-25 overall record and set a new record for home wins at Newman Outdoor Field with 17 victories. In addition, North Dakota State set a new single season record in saves (17). NDSU defeated No. 19-ranked Minnesota on April 26 in Fargo, marking the second-ever win over an NCAA Division I top-25 opponent. In the Summit League, Brown has coached two Summit League Players of the Year, one Summit League Newcomer of the Year, 46 All-Summit League selections, 22 Summit

THE BROWN FILE

Education

University of Ari	zona	1989-94
Coaching Exper	ience	
2000 2021	Llaad Caaab	Narth Daliata Ctata

2008-2021	Head Coach	North Dakota State
2022-Present	Head Coach	University of New Mexico

Career Coaching Record (Year-By-Year) School Year Record

301001	Ieai	Record	VVIII PCL
NDSU	2008	15-30	.333
NDSU	2009	16-28	.372
NDSU	2010	22-30	.423
NDSU	2011	22-32	.407
NDSU	2012	40-20	.667
NDSU	2013	26-27	.491
NDSU	2014	25-26	.490
NDSU	2015	21-30	.412
NDSU	2016	29-25	.537
NDSU	2017	31-25	.554
NDSU	2018	26-24	.520
NDSU	2019	19-24	.442
NDSU	2020*	8-9	.471
NDSU	2021	42-19	.689
NDSU	14 yrs	341-350	.493
UNM	2022	21-33	.390
UNM	2023	26-25	.541
UNM	2024	16-11	.593
UNM	3 yrs	63-69	.477
Career	17 yrs	404-419	.491

*Incomplete season due to COVID-19

Win Pct

League Players of the Week, and 30 Summit League Pitchers of the Week. Under his leadership, Brown has also led players to two Collegiate Baseball Freshmen All-America selections and two College Baseball National Players of the Week.

Not only does Brown produce talent on the field, but also in the classroom. During his tenure at NDSU, Brown has had three NCAA Postgraduate Scholarship Winners, one Senior CLASS Award All-America, one CoSIDA Academic All-America Athlete of the Year, nine CoSIDA Academic All-America selections, 11 CoSIDA Academic All-District selections, one Summit League Scholar-Athlete of the Year, 16 Summit League Academic All-League selections, and was twice honored by NCAA with Public Recognition for perfect APR scores (2012-13 and 2015-16).

The Tucson, Ariz. native, was a left-handed pitcher for the Arizona Wildcats from 1989-94, leading the team in 1992 to a Pac-10 Championship. In 1993 he won six games and saved eight, setting a record with 35 appearances as Arizona fell one game short of Omaha. Brown then made a career out of coaching college ball in the northern tier of the country. He came to NDSU after eight seasons in Ohio as the pitching coach and recruiting coordinator for Bowling Green State University.

During this time, he recruited or helped develop eight players who have reached the major leagues, including former UNM pitching standout Jamie Vermilyea, who played for the Lobos from 2001-03. This list also includes Jay Flaa, who made his MLB debut this year, J.J. Hardy and pitcher Tim Wood from Sabino High School, in Tucson, Ariz., outfielder Shelley Duncan and pitchers Josh Pearce and Ben Diggins at the University of Arizona, and pitcher Burke Badenhop and outfielder Nolan Reimold from Bowling Green. After two years as the pitching coach at Sabino High School in Tucson, Ariz., Brown began his collegiate coaching career in 1999 as a volunteer assistant for Arizona. He worked with pitchers and catchers and was the first-base coach for the Wildcats, who qualified for an NCAA regional.

Brown was also a head coach for the San Francisco Seals of the California Coastal Collegiate League in the summer of 1999, compiling a 43-29 record and making a fourth-place finish in the National Baseball Congress World Series.

Tod and his wife Janet have a 23-year old son, Brooks, and a 20-year old daughter, Blake.



MICHAEL LOPEZ ASSISTANT COACH: PITCHING

Michael Lopez, who previously served as head coach at Howard Community College in Big Spring, Texas, joined the Lobos in the 2021-22 season as a pitching coach. Lopez joined the Lobo squad after spending two seasons at the helm of the Howard program, bolstering a 48-19 overall record.

In the second season with Lopez coordinating UNM's pitching, the team's ERA improved from

9.06 to 5.95 — UNM's lowest since 2016. UNM pitchers under Lopez also posted their lowest WHIP (1.59) since 2015 and fewest walks per nine innings (3.20) since 2014 in the process, with RHP Isaac Gallegos selected in the 2023 MLB Draft following the season's completion.

Under Lopez, two Howard Hawks were named to the 2021 All-Region V Baseball Team, including pitcher Kris Anglin, who led the league in strikeouts (103). Howard's Ethan Coombes was second in the league in strikeouts, retiring 82 throughout the season. Prior to becoming the head coach of the Hawks, Lopez spent three years as an assistant coach under previous head coach, Rob Martinez.

During his time at Howard College, Lopez worked primarily with the pitchers and served as the recruiting coordinator. He has had over 40 players sign with Division I

schools during his tenure, three players sign contracts with professional teams, and three players selected as NJCAA All-Americans.

Lopez originally came to Howard College after a one-year stint with a brand-new NAIA program, Marymount California University (MCU). During his one year at MCU, Lopez was named the associate head coach and helped with day-to-day recruiting. In the first year of the program, Lopez helped the Mariners win the CAL PAC Conference Championship and reach the 2016 West Grouping Championship. Lopez had three players selected to the 2016 All-California Pacific Conference Team while also coaching the CAL PAC conference player of the year and the CAL PAC Freshman of the year.

Prior to coaching at Marymount California University, Lopez was the volunteer assistant coach for two seasons at the University of Arizona under head coach Andy Lopez. Lopez assisted with the pitchers during practices and helped run the bullpen during games. Off the field, his job consisted of preparing scouting reports on opposing teams, directing the Andy Lopez Baseball Camp, and assisting with recruiting. Lopez's collegiate career in baseball includes four years (2009-2012) at the University of Arizona. Lopez was named captain of the 2012 team, which won the NCAA National Championship in Omaha, Nebraska.

Lopez graduated from The University of Arizona in 2013 with a bachelor's degree in family studies.



MATT RISDOM assistant coach / recruiting coordinator

Matt Risdon joined the Lobo Family in 2022 as a volunteer assistant coach, and he currently serves recruiting coordinator and assistant coach. Risdon was previously at Lenoir-Rhyne University for three seasons. Risdon was a Division I catcher at Western Illinois for two seasons and served on the coaching staff for the Fighting Leathernecks from August 2015-July 2019. Last season, Risdon-coached hitters posted

UNM's highest team batting average since 2013 (.328) — good for best in the conference and No. 3 in NCAA D-I — while leading the MWC in OPS, hits, runs, triples, RBI and home runs. The Lobos' .974 fielding percentage in 2022 was the second-best in program history and best in the MWC, and their 48 double plays turned was the most in the conference.

In 2022, Risdon helped Lenoir-Rhyne University to the best season in program history with a 46-13 overall record and a record 25 wins at home. The Bears would post a 19-game winning streak, the longest in program history, and were ranked as high as

No. 11 in the nation. The Bears would capture just the third SAC Tournament title in program history and advanced to just the second NCAA Tournament appearance in team history. Risdon was the catching coach and assisted with hitting and recruiting. In 2022 the Bears broke multiple offensive records such as: home runs, runs, RBIs, walks, HBPs, hits, as well as many other team records. The Bears season was capped off with their senior catcher, Nick Clarno, signing with the Atlanta Braves. Risdon began his coaching career as the Director of Baseball Operations with WIU in August 2015 and served in that role for one season before being named the program's graduate assistant. After finishing his Master in Sports Management in May 2017, Risdon earned the title of assistant coach and recruiting coordinator prior to the 2018 campaign. Risdon was primarily responsible for catchers and assisted with hitting and infielders while also serving as the third base coach. Risdon helped with defensive positioning and discussed hitting approach with players during game review. Risdon also helped with administrative duties such as: travel, team meals, fundraising, scouting, and monitoring student-athlete academic eligibility. Risdon played in 40 career games for Western Illinois. He earned his bachelor's degree in exercise science in 2015.



JUSTIN MITCHELL assistant coach: hitting

Justin Mitchell joined the Lobo Family in August of 2023 and he serves as assistant coach. He will handle UNM's catchers as well as hitting for head coach Tod Brown. Mitchell spent the 2023 season as a graduate assistant coach at K-State under Pete Hughes. The 2023 Wildcats went 35-24 and advanced to the semifinals of the Big 12 Championship. His G.A. stint came after he played one season at K-State, hitting .308 with five homers and 22 RBIs over 52 games, playing catcher as a grad transfer. Mitchell played four seasons at Oklahoma, where he graduated. Over his time he played in 116 games, hitting .261 with two homers and 38 RBIs. He recorded 991 career putouts as a catcher. He graduated from Oklahoma in 2022.

NEW MEXICO 2024 FIELDING STATS

Player	с	ро	а	е	fld%	dp	sba	csb	sba%	pb	ci
11 STEPHENS, Sean	43	43	0	0	1.000	0	0	0		0	0
26 MANSY, Luke	19	8	11	0	1.000	2	0	0		0	0
27 LOPEZ, David	11	2	9	0	1.000	0	7	0	1.000	0	0
47 OTT, Ethan	7	7	0	0	1.000	1	0	0		0	0
10 MUNGUIA, Austin	6	6	0	0	1.000	0	0	0		0	0
39 CASTILLO, Ryan	3	0	3	0	1.000	0	2	1	.667	0	0
31 PENGELLY, Dayne	2	0	2	0	1.000	0	3	0	1.000	0	0
23 JACKSON, Jaren	2	0	2	0	1.000	0	2	1	.667	0	0
43 TRUJILLO, Gene	1	1	0	0	1.000	0	0	0		0	0
48 NEIL, Andrew	1	1	0	0	1.000	0	1	0	1.000	0	0
22 BAKER-LIVINGSTON,Be	1	0	1	0	1.000	0	0	0		0	0
19 STILL, Justin	1	1	0	0	1.000	0	1	0	1.000	0	0
29 HARDY, Wyatt	1	1	0	0	1.000	0	1	0	1.000	0	0
18 HOLLAND, Jake	164	146	16	2	.988	0	17	5	.773	2	0
30 SPENRATH, Reed	227	207	17	3	.987	29	0	0		0	0
24 SMITH, Kyle	65	62	2	1	.985	0	14	0	1.000	0	0
12 ASBY, Will	41	40	0	1	.976	0	0	0		0	0
14 CARRIS, Akili	31	14	16	1	.968	0	0	0		0	0
15 WALKER, Khalil	52	49	1	2	.962	0	0	0		0	0
2 WEISSENBORN, Chase	49	16	31	2	.959	14	0	0		0	0
3 DIXON, Devon	121	39	77	5	.959	24	0	0		0	0
8 KINKADE, Konner	64	25	35	4	.938	9	0	0		0	0
4 WOOD, Tye	35	31	1	3	.914	0	0	0		0	0
9 MCALISTER, Josh	28	4	21	3	.893	4	0	0		0	0
34 BARNHOUSE, Josh	4	1	2	1	.750	0	2	1	.667	0	0
33 PURSER, Daxton	4	0	3	1	.750	0	1	4	.200	0	0
35 STEINKAMP, Arthur	6	3	1	2	.667	0	4	0	1.000	0	0
13 RUSSELL, Brett	3	1	1	1	.667	0	5	0	1.000	0	0
40 BANNISTER, Wil	4	0	2	2	.500	0	2	0	1.000	0	0
38 LEHMBECK, Blake	0	0	0	0	.000	0	0	0		0	0
17 MOGEN, Cristian	0	0	0	0	.000	0	0	0		0	0
6 MCBROOM, Brian	0	0	0	0	.000	0	0	0		0	0
Totals	996	708	254	34	.966	30	31	7	.816	2	0
Opponents	956	693	230	33	.965	22	28	9	.757	3	0

Hitting minimums - 1 Games 1 AB 2.0 AB/Game 1 TPA 2.0 TPA/Game Pitching minimums - 1 Games 1.0 IP/Game

NEW MEXICO 2024 OVERALL STATS

Record: 16-12 Home: 11-5 Away: 3-5 Neutral: 2-2 MW: 7-5

Player	avg	gp-gs	ab	r	h	2b	Зb	hr	rbi	tb	slg%	bb	hp	so	gdp	ob%	sf	sh	sb-att	ро	а	e f	fld%
18 HOLLAND, Jake	.377	21-20	77	21	29	11	0	10	33	70	.909	6	2	17	3	.416	4	0	0-0	146	16	2	.988
30 SPENRATH, Reed	.333	28-27	105	25	35	9	4	5	22	67	.638	24	1	28	0	.462	0	0	4-4	207	17	3	.987
15 WALKER, Khalil	.329	25-19	79	23	26	3	0	0	10	29	.367	16	0	14	0	.438	1	3	1-3	49	1	2	.962
11 STEPHENS, Sean	.315	24-19	73	11	23	1	2	0	11	28	.384	12	4	13	2	.438	0	0	8-12	43	0	0	1.000
8 KINKADE, Konner	.310	22-15	58	14	18	2	0	0	15	20	.345	9	5	14	1	.432	2	0	0-0	25	35	4	.938
12 ASBY, Will	.308	28-26	107	31	33	10	1	7	31	66	.617	16	5	13	0	.419	1	0	1-1	40	0	1	.976
4 WOOD, Tye	.300	25-23	70	24	21	4	0	2	14	31	.443	23	9	17	3	.520	0	0	9-11	31	1	3	.914
3 DIXON, Devon	.237	27-27	93	19	22	5	0	2	16	33	.355	17	2	23	4	.363	1	1	1-1	39	77	5	.959
10 MUNGUIA, Austin	.500	4-0	2	0	1	0	0	0	0	1	.500	0	0	0	0	.500	0	0	0-0	6	0	0	1.000
43 TRUJILLO, Gene	.462	9-3	13	7	6	1	0	2	5	13	1.000	3	1	4	0	.556	1	0	0-0	1	0	0	1.000
24 SMITH, Kyle	.333	16-12	54	16	18	7	0	2	16	31	.574	8	4	11	3	.455	0	0	1-2	62	2	1	.985
47 OTT, Ethan	.327	15-14	49	10	16	4	0	2	14	26	.531	10	3	18	0	.460	1	0	0-0	7	0	0	1.000
14 CARRIS, Akili	.313	14-13	48	11	15	5	0	0	14	20	.417	4	0	11	1	.358	1	2	0-0	14	16	1	.968
9 MCALISTER, Josh	.308	16-14	52	13	16	3	1	2	10	27	.519	8	1	12	1	.410	0	2	3-3	4	21	3	.893
2 WEISSENBORN, Chase	.279	13-13	43	2	12	3	0	0	7	15	.349	4	0	12	0	.340	0	0	0-0	16	31	2	.959
26 MANSY, Luke	.200	13-7	30	8	6	1	0	0	3	7	.233	12	0	5	0	.429	0	1	0-0	8	11	0	1.000
48 NEIL, Andrew	.000	2-0	0	2	0	0	0	0	0	0	.000	0	0	0	0	.000	0	0	0-0	1	0	0	1.000
Totals	.312	28	953	237	297	69	8	34	221	484	.508	172	37	212	18	.431	12	9	28-37	708	254	34	.966
Opponents	.334	28	1000	229	334	82	11	36	210	546	.546	119	40	212	27	.420	16	9	31-38	693	230	33	.965

LOB - Team (253), Opp (247). DPs turned - Team (30), Opp (22). IBB - Team (2), MCALISTER, J 1, SPENRATH, R. 1. Picked off - WALKER, K. 2, STEPHENS, S. 2, WOOD, T. 1, WEISSENBORN 1.

Player	era	w-l	app gs	cg	sho	sv	ip	h	r	er	bb	so	2b	Зb	hr l	b/avg	wp	hp	bk s	sfa s	sha
27 LOPEZ, David	7.29	2-1	76	0	0/0	0	33.1	47	31	27	12	22	12	0	4	.336	2	4	0	1	4
17 MOGEN, Cristian	0.00	1-0	1 0	0	0/0	0	2.0	2	0	0	0	0	1	0	0	.250	0	0	0	0	0
22 BAKER-LIVINGSTON,Be	3.00	0-0	22	0	0/0	0	6.0	6	2	2	1	8	1	0	0	.286	1	2	0	1	0
19 STILL, Justin	3.75	1-0	10 0	0	0/0	1	12.0	13	7	5	11	10	1	1	1	.295	2	3	0	1	0
33 PURSER, Daxton	4.94	0-1	85	0	0/0	0	27.1	24	18	15	20	23	6	0	2	.235	2	6	2	0	1
31 PENGELLY, Dayne	6.50	3-1	53	0	0/0	0	18.0	26	13	13	13	22	4	2	0	.338	6	4	2	1	2
40 BANNISTER, Wil	7.09	1-0	85	0	0/0	0	26.2	42	22	21	11	17	9	2	2	.350	3	4	0	1	1
39 CASTILLO, Ryan	8.16	1-1	51	0	0/0	0	14.1	21	15	13	3	17	6	2	1	.356	2	2	0	2	0
35 STEINKAMP, Arthur	8.50	1-1	10 0	0	0/0	0	18.0	28	19	17	7	10	10	3	1	.346	3	3	0	1	0
38 LEHMBECK, Blake	9.00	0-0	1 0	0	0/0	0	1.0	3	1	1	0	2	2	0	0	.500	0	0	0	0	0
34 BARNHOUSE, Josh	9.30	1-2	10 1	0	0/0	1	20.1	29	23	21	13	21	8	0	7	.341	1	1	0	2	0
23 JACKSON, Jaren	9.89	2-4	82	0	0/0	1	23.2	42	28	26	11	25	9	0	10	.389	2	5	0	4	1
13 RUSSELL, Brett	9.92	2-0	61	0	0/0	0	16.1	18	20	18	6	15	7	1	2	.277	4	1	0	1	0
6 MCBROOM, Brian	10.80	1-0	8 0	0	0/0	3	8.1	14	10	10	3	8	3	0	3	.359	0	3	1	1	0
29 HARDY, Wyatt	19.64	0-1	61	0	0/0	1	7.1	18	16	16	3	10	3	0	3	.450	1	0	0	0	0
48 NEIL, Andrew	27.00	0-0	2 1	0	0/0	0	1.1	1	4	4	5	2	0	0	0	.200	2	2	1	0	0
Totals	7.97	16-12	28 28	0	0/0	7	236.0	334	229	209	119	212	82	11	36	.334	31	40	6	16	9
Opponents	7.91	12-16	28 28	1	1/0	4	231.0	297	237	203	172	212	69	8	34	.312	26	37	3	12	9

PB - Team (2), HOLLAND, J. 2, Opp (3). Pickoffs - Team (3), RUSSELL, B. 1, BARNHOUSE, J 1, PURSER, D. 1, Opp (6). SBA/ATT - HOLLAND, J. (17-22), SMITH, K. (14-14), LOPEZ, D. (7-7), PURSER, D. (1-5), RUSSELL, B. (5-5), STEINKAMP, A (4-4), BARNHOUSE, J (2-3), CASTILLO, R. (2-3), JACKSON, J. (2-3), PENGELLY, D. (3-3), BANNISTER, W (2-2), STILL, J. (1-1), HARDY, W. (1-1), NEIL, A. (1-1).