<u>NIVERSITY OF NEW MEXICO SOFTBALL</u>

2024 SCHEDULE

ZOZT SCHLDOLL		
OVERALL: 14-37 • MW: 6-13 • H: 5-6 • A: 3-23 • N: 6-8		
DATE	OPPONENT	TIME/SCORE
2/9	Tennessee State	W, 7-6
2/9	at RV McNeese	L, 12-4 (6)
		. , ,
	na Classics	Lafayette, La.
2/10	Chattanooga	L, 4-2
2/10		L, 16-3 (5)
2/11	at No. 21 Louisiana	L, 10-2 (5)
2/14	at UTEP	L, 4-3 (8)
2/14	at UTEP	L, 4-2
	urnament	Abilene, Texas
2/16		W, 13-3
	at Abilene Christian	L, 7-3
	Houston Christian	L, 3-1
	Marist	W, 10-7
2/18	at Abilene Christian	L, 8-0 (5)
UNT Ir	ivite	Denton, Texas
2/23		W, 6-3
	at North Texas	L, 3-1
2/24 2/24	Stephen F. Austin at North Texas	L, 13-1 (5) L, 1-0 (8)

Purple	e Classic	Phoenix, Ariz.
3/1	Pacific	L, 5-2
3/1	Montana	W, 3-2
3/2	Toledo	W, 5-1
3/2	at Grand Canyon	L, 5-2

Minnesota

2/28 Texas Tech

Rainbo	ow Wahine Classic	Honolulu, Hawai'i
3/7	Cleveland State	L, 3-1
3/7	at Hawai'i	L, 3-1
3/8	UConn	L, 3-1
3/8	at Hawai'i	W, 5-4
3/12	at Texas Tech	L, 9-1 (5)
3/12	at Texas Tech	L, 14-5 (5)
3/15	at San José State *	W, 6-5 (8)
3/16	at San José State *	L, 4-1
3/17	at San José State *	L, 9-3
3/19	UTEP	W, 6-1
3/22	UNLV *	L, 7-5
3/23	UNLV *	W, 2-1 (8)
3/23	UNLV *	L, 8-2

4/3 4/3	San Diego State * San Diego State *	L, 4-2 L, 12-8
3/28	at Nevada *	L, 5-4
3/28	at Nevada *	L, 8-2
3/29	at Nevada *	L, 10-0 (5)
3/26	at New Mexico State	L, 9-1 (5)
3/26	at New Mexico State	L, 8-4

4/3	San Diego State *	L, 12-8
4/6 4/7	at Colorado State * at Colorado State *	L, 12-4 (5) L, 16-0 (5)
4/16	New Mexico State	L, 4-3

4/19	Utah State *	W, 9-6
4/20	Utah State *	W, 3-2
4/21	Utah State *	W, 6-5
4/26 4/27	at Boise State * at Boise State *	

4/20	at boise state	L, 0-4
5/2 5/3 5/4	Fresno State * Fresno State * Fresno State *	6 p.m. 1 p.m. 10 a.m.

5/8-11 MW Conference Tournament Boise, Idaho

All times are MT **Bold** denotes home games *denotes Mountain West game



Record 14-37, 6-13 MW **Head Coach:** Record at UNM: Career Record: 202-191 (8th yr.)

FRESNO STATE Record 32-16, 11-7 MW Last Five: Last Season: Head Coach: Stacy May-Johnson Record at FS: Career Record: 110-118 (5th yr.)

THE OPPONENT

UNM closes its season at home against Fresno State, with Fresno State entering the series after winning its last series against Colorado State. The Bulldogs swept the series last season in Fresno, with the Lobos winning the series the year previously in Albuquerque. FS has series wins over CSU, UNLV, SJSU, USU and BSU and is 5-4 on the road this season.

vs. FS Overall: 9-55 Last Five: 2-3 Last Game: 4/2/23 (L. 4-1) Last Win: 4/16/22 (4-1) Series Trend: L3

13-1 (5) 1-0 (8) L, 10-1

L. 9-2

LOBO NOTES

FRESH PERSPECTIVE

- The Lobos revamped their roster with 12 freshmen and a total of 15 newcomers.
- Of the freshmen, UNM added four pitchers, three outfielders, three utility players and two
- UNM also added three transfers in junior catcher/infielder Sydney Carithers, junior pitcher Emily Brouse and sophomore outfielder Taylor Morgan. Of the transfers Carithers leads with 48 starts - 15 at catcher and 33 at third, playing in 50.

FRESHMEN IMPACT

- Nine freshmen have earned a spot in the starting lineup this season and six freshmen (De-Nae Vasquez-Dickson, Katherine Brunner, McKenna Guest, Hayden Luderer, Karly Smith and Macie Andrews) have played in over 20 games.
- Of the freshmen, Brunner has played in 48 games with 43 starts- 24 as the designated player, 12 games at third and seven at second. Vasquez-Dickson has started in 43 games with 26 in center, 12 in left and five in right and played in 50 games, and Luderer with 15 starts and playing in 29 games with eight starts in center, six in right and one in left. Smith has played in 24 games with nine starts, seven as the designated player and two in right. Gabrielle Briones has started in five games, two at third, two at second and one as the designated player with an appearance in 18 games and Macie Andrews has started 12
- games, nine in left and three in right, and played in 29 games.

 McKenna Guest leads the Lobos' pitching staff with 23 starts and 38 appearances and a team-high 142.1 innings, Brooke Umali has made four starts and 18 appearances, throwing 28.0 innings and Kenzie Jones has appeared in 10 games with one start and 11.2 innings.
- 28.0 Innings and Kenzie Jones has appeared in IO games with one start and II.2 Innings. Vasquez-Dickson has played in 98.0% of the games, 93.7% of the innings and started in 84.3% of the games. Brunner has played in 94.1% of the games, starting in 84.3%, and playing in 85.7% of the innings.

 In the circle, Guest has started 45.1% of the games, made an appearance in 74.5% of the games and pitched in 45.1% of the innings. The RHP has accounted for 55.4% of UNM's strikeouts this season with 87 of UNM's 157.
- UNM started five freshmen against UConn, in the March 19 game against UTEP and the first game at Nevada, 11 games with four freshmen starting and 23 games with three fresh-
- Brunner is tied for third on the team in RBI (17) and tied for fourth in home runs (two), while Vasquez-Dickson leads in sac bunts (15), is third in home runs (three), fifth in RBI (16), fourth in runs scored (17), third in stolen bases (five) and fifth in total bases (41), and Smith is tied for fifth in walks (eight). Vasquez-Dickson leads the MW in sac bunts and is fourth in the NCAA in sac bunts per game (.30) and third in number of sac bunts.

KEY CONTRIBUTOR

- Keyannah Chavez leads in slugging percentage (.634), on-base percentage (.455), total bases (78), triples (five) and walks (17). Chavez is second in batting average (.374), home runs (six), runs scored (28), hits (46), RBI (22), tied for second in sac flies (two) and third in sac bunts (five).
- Chavez is tied for the lead in triples in the Mountain West and leads against MW opponents with three. She is 20th in the NCAA in triples.

 The sophomore is 17-37 (.459) as the leadoff in an inning, 38-67 (.567) in successfully advancing runners, 4-8 (.500) with runners on third and less than two outs, and of her 22 RBI, 11 are with two outs.
- She's had 13 multiple-hit games (10 games with two hits and three games with three), besting her total from her freshman season, and six multiple RBI games (five games with two RBI and a game with four), with the four the most RBI in a game by a Lobo this sea-
- son. Chavez has surpassed her season total from her freshman season in total bases with 78 (from 52) and RBI at 22 (from 19) and has increased her batting average (.315 to .374),



2024 QUICK FACTS

Name of School	University of New Mexico
Founded	1889 by Territorial Legislature
Enrollment	27,413
Nickname	Lobos
School Colors	Cherry & Silver
Conference	Mountain West
Affiliation	NCAA Division I
Venue	Lobo Softball Field
Dimensions.	205-225-205
Capacity	1,500
President	Dr. Garnett Stokes
Athletic Director _	Eddie Nuñez

PROGRAM HISTORY

First Year of Softball	1978
All-Time Record	1074-1262-3
Mountain West Record	150-352-1
NCAA Tournament Appearance	s 3
1980 (AIAW), 1981 (AIAW) and 1983	(NCAA)
Last NCAA Postseason Oppone	nt Cal St. Fullerton
Last NCAA Postseason Result C	SUF won series 2-1
Conference Championships	3
1980 (Intermountain), 1981 (Intermountain	n) and
1983 (High Country)	

TEAM INFORMATION

2023 Overall Record	19-31
2023 MW Record	6-16 (9th)
Letterwinners Returning/Lost	13/12
Pitchers Returning/Lost	2/4
Starters Returning/Lost	6/3
Newcomers	15

SOFTBALL STAFF

icole Dickson (2nd season)
33-68
202-191 (Eighth season)
an Spearman (2nd season)
Skylar Black (2nd season)
ohie Hannabas (1st season)

COMMUNICATIONS

Softball Contact	Allison Weiss
Email	allisonweiss@unm.edu
Cell Phone (Preferred) _	(661) 313-5402

DIGITAL MEDIA

Athletics Website	GoLobos.com
Main University Web Site	unm.edu
Conference Website	TheMW.com
X	@UNMLoboSB
Instagram	@UNMLoboSB
Facebook	@UNMLoboSB

INTERVIEW REQUESTS

All interviews with UNM student-athletes and coaches are to be coordinated through the athletics communications office. Interviews may be arranged by contacting Allison Weiss in the athletics communications office (allisonweiss@unm.edu). All interview requests should be made at least 24 hours in advance.

on-base percentage (.410 to .455) and slugging percentage (.364 to .634) from her freshman season to this season. She has also hit five triples and six home runs after not having either last season.

She hit back-to-back home runs with a two-run home run against New Mexico State that tied the game at two and another two-run home run in Friday's game against Utah State that gave UNM the 8-6 lead.

In MW play this season, Chavez has improved her batting average (.246 to .318), slugging percentage (.279 to .545) and on-base percentage (.378 to .436) from her freshman season last year to this year.

GUEST APPEARANCE

Freshman McKenna Guest has been a frequent presence in the circle for the Lobos, appearing in a team-high 38 games, starting a team-high 23 games and throwing

rine complete games.

The RHP has thrown a team-high 142.1 innings, 73.1 more innings than the next Lobo pitcher, and has a team-best 87 strikeouts, accounting for 55.4% of UNM's total strikeouts and 59 more than the next Lobo pitcher. Guest has also been the pitcher on record in 10 of UNM's wins and earned her first save in the win against Marist.

Guest struck out a season-high nine at UTEP and followed that up two days later with seven strikeouts in the first game against Marist.

with seven strikeouts in the first game against Marist. She is averaging 4.3 strikeouts per game, 3.2 innings per appearance and a 1.3 k/bb rate behind 28 games with at least one strikeout and 23 games with multiple strikeouts, including five games with five or more.

Nationally, Guest has thrown the 81st-most innings in the NCAA and the 11th most by a freshman pitcher. Her 23 starts are tied for the 64th most by a pitcher and is tied for the fifth most by a freshman pitcher and her 38 appearances are the fourth most by a pitcher and the most by a freshman in the NCAA.

In the March 19 game against UTEP, Guest took a no-hitter into one out of the seventh inning, retired nine consecutive Miners between the fourth and seventh innings and finished with six strikeouts, no walks allowed, two hits and one run in the win. Guest and the Lobo defense retired the side in order in the first third fifth

the win. Guest and the Lobo defense retired the side in order in the first, third, fifth

In Saturday's win against UNLV, Guest threw a season-high 8.0 innings and 148 pitches. Guest retired the side in order in second and third innings with two strikeouts in the second and another strikeout in the third. Between the first and third innings, Guest retired seven consecutive Rebels. She later retired the side in order in the eighth with a final strikeout. Of the 36 batters faced, the Lobo allowed one run on four hits and struck out five, and of her 148 pitches, 73 went for strikes.

In her first collegiate appearance, Guest entered in the fourth inning with bases loaded and struck out the first two batters she faced. She then limited the Tigers to one hit in both the sixth and seventh innings to keep the Lobos within reach, recording a strikeout in each inning. Guest finished with 4.0 innings pitched, no runs or walk allowed with four hits and four strikeouts.

The Pattonville, Texas native followed the first weekend up with a complete game in the first game at UTEP and of her nine strikeouts, she struck out the side in the

sixth. Guest retired the side in order in both the fifth and sixth. In the win against SFA, Guest went 7.0 innings and allowed three runs (two earned) on five hits, with five scoreless innings including the last three of the game. She retired the side in order in both the sixth and seventh innings and recorded outs against the final nine batters she faced.

YEATTS GOES YARD

• Chloe Yeatts hit home runs in consecutive games for the third time this season with a solo home run in Saturday's game and a three-run home run in Sunday's game at Boise State. The sophomore also hit a solo home run against UTEP and followed that with a two-run home run in the seventh inning against UNLV.

Yeatts started off her sophomore season with a two-run home run in the season opener against Tennessee State and again with another two-run home run against

McNesse, with both in the first inning.

The Oklahoma native leads the team in home runs with nine and in RBI (32), is tied for the lead in doubles (seven) and is second in slugging percentage (.496), third in total bases (78) and hits (36), and fifth in batting average (.255), and in on-base percentage (.310).

Yeatts has improved her home run total from her freshman season from five to nine as well as her total in total bases (56 last year), her slugging percentage (.448) and in hits (34 last year) and RBI (31 last year).

SHAKING UP THE LINEUP

In the 51 games this season, the Lobos have used 46 different lineup combinations. UNM has used the same batting order in the McNeese and Chattanooga games the first weekend, the same lineup in the Montana and Toledo games, the same lineup against SJSU on March 17 and in the UNLV game on March 22, both SDSU games and the same lineup in the first two Utah State games.

The Lobos have used three different players in the leadoff spot, five in the second spot, four in the third spot, seven in the cleanup, 11 in the fifth spot, 10 in the sixth spot, 11 in the seventh spot in the

lineup.

Rachael Hathoot has led off in 40 games, Sydney Carithers has hit ninth in 35 games and DeNae Vasquez-Dickson second in 30 games for the most frequency in the lineup. Elizabeth Baylor has hit seventh in 20 games, Chloe Yeatts cleanup in 19 games, Carithers has batted eighth in 11 games, Keyannah Chavez third in 21 games, Emma Bramson fifth in 16 games, and Katherine Brunner sixth in 16 games for the most appearances in each spot of the order.

Most appearances in each spot of the order. Keyannah Chavez and Ashley Archuleta have made the most movement in the batting order appearing in seven different spots. Chavez has hit the most often third (21 games), followed by leadoff and second (eight games), as well as three games in the cleanup spot, two times in each the sixth and eighth spot and hit fifth in one game. Archuleta has hit third in 15 games, fifth in 11 games, cleanup in seven games, leadoff in three games, seventh in four games, second in four games and one game in sixth

In the field, UNM has used five different players in left, six in right field, four at third, three behind the plate, three in center, three at second base and two at first base. UNM has also had 10 different players as the designated player.

Only Hathoot has started every game at shortstop, while Bramson has started every

game, but has played 36 games at first, four at third, eight as the designated player and three games in right field.

The Lobos have reached double figures in hits five times this season: UNM's win against Tennessee State in the season opener, where the Lobos finished with 12 hits, 15 hits in the win against Marist on Feb. 16, 12 hits in the March 22 game against UNLV, 13 hits in game two against San Diego State and 10 hits in the last game against Utah State.

UNM is 8-1 when scoring at least six runs, 10-3 when scoring at least five runs, 9-6 when outhitting its opponent, 8-5 in one-run games and 2-2 in extra-inning games.

- If the Lobos can score in the first inning and hold a lead after the first inning, the Lobos are 8-4 when leading after the first, 7-3 after the third, 9-2 after the fourth inning, 12-3 when leading after the fifth and 11-0 when leading after the sixth inning. UNM is 44-80 (.550) with a runner on third and less than two outs, going 5-5 in the first game against Marist, 3-3 in the second game against the Red Foxes, 2-2 in the win against Toledo and in the first game at Boise State and 4-4 in Sunday's game against Utah State. UNM also went 3-4 in the win against SFA. In the series at S.JSU, the Lobos were a combined 5-5 in the series.

 The Lobos have had their leadoff hitter reach 36.2% of the time (121-334), with all seven reaching in the first game against Marist, 4-6 at McNeese and in the second game against Marist, 5-7 in the game at GCU and 4-6 in Friday and Sunday's game against USU.

- Emma Bramson has played a total of four positions this season and a total of six in her three years at UNM.
- Bramson has started all 51 games with eight games as the designated player, four games at third, three games in right and the last 36 games at first. Last season, the Valencia, California native started 39 games at third and five games at second, and as a freshman started 25 at third and 21 games at shortstop.

STEAL YOUR BASE

- UNM is 34-40 on the season in stolen bases with 10 different players recording at least one. UNM successfully stole on its first 24 attempts.
- •Archuleta leads UNM going 7-8 with Bramson 6-6, Rachael Hathoot 4-4 and DeNae Vasquez-Dickson 5-6, Elizabeth Baylor 3-3 and Gabrielle Briones, Katherine Brunner and Hayden Luderer 1-1. Keyannah Chavez is 3-5 and Sydney Carithers is 3-4 on the season. Chavez's three stolen bases against Tennessee State were the most for a Lobo in a single game since 2017, when D'Andra DeFlora had three against Santa Clara on 3/11/17.
- UNM's six stolen bases in the season opener were the most in a game since 2018, when UNM had six against Howard on 3/10/18. In addition to Chavez's three, Archuleta had two stolen bases and Brunner had one stolen base.
- The Lobos then stole seven bases against Marist on Feb. 16, the most in a single game for UNM since 2010.
 - Bramson and Baylor each stole two, with Carithers, Vasquez-Dickson and Archuleta each stealing one.

- MIDDLE (WO)MEN
 The Lobos are anchored in the middle infield with the stability and experience of Ashley Archuleta (second) and Rachael Hathoot (shortstop).
- This season, Hathoot leads the Lobos in hits (62), runs scored (35) and in batting average (.380), and is second in sac bunts (six), on-base percentage (.425), and in total bases (75), and third in slugging percentage (.460) and tied for third in doubles (five). She is 32-72 (.444) as the leadoff hitter in an inning and 33-66 (.500) in advancing runners. The Lobo is fourth in the MW in hits, ninth in batting average and second in assists (113). Nationally, Hathoot is 45th in the NCAA in hits.

 Hathoot has also recorded a hit in 28 of the last 30 games. She has a team-high 18 multiple-hit games (16 with two hits, two games
- with three).
- Of her season highlights was the walk-off home run to give UNM the 2-1 win over UNLV to start the eighth inning.
- Archuleta leads the Lobos in stolen bases (seven), is tied for the team lead in doubles (seven), third in on-base percentage (.326) and runs scored (18), fourth in batting average (.256), total bases (48), and in slugging percentage (.372), and tied for third in RBI (17). She
- went a career-best 4-4 in the March 22 game against UNLV.

 To date, Archuleta has started in 143 games with 138 starts at second.

 •The Rio Rancho, New Mexico native is coming off of her best season as a Lobo in terms of home runs (three), triples (five), batting average (.331), slugging percentage (.508) and RBI (25).
- She finished the season on a 10-game hitting streak and had 13 games with multiple hits and eight games with multiple RBI.
 In MW games, was second in hits (31), fifth in batting average (.437), sixth in slugging % (.676), 10th in on-base % (.481)
 Hathoot has started all 51 games this season and all 50 games last season at shortstop, and has started all 173 games during her UNM career. The redshirt senior has shown her versatility, playing 42 games at second and four as a catcher her sophomore season (2021) and 26 games at third her freshman season. Hathoot missed 2022 due to injury.
 - •She is also coming off her best season as a Lobo with 59 hits, nine doubles, seven triples, 31 RBI, 91 total bases, 12 walks, 38 runs

 - *She is also confing of her best season as a Lobo with 39 hits, fille doubles, seven triples, 31 kBi, 91 total bases, 12 walks, 36 fulls scored, a .396 batting average, .452 on-base percentage and .611 slugging percentage.
 *She was 23-53 (.434) with runners in scoring position, 19-37 (.514) as the leadoff and 4-8 with bases loaded last season.
 *Her seven triples tied for the third most in a single season in program history, last done in 1998. It also ranked fifth in the NCAA and her 0.14 triples per game ranked seventh.
 *Hathoot led the team in batting average, slugging percentage, on-base percentage, doubles, triples, runs scored and total bases.
 - and she tied for the team high in RBI
 - Her 59 hits were more than her freshman and sophomore season combined, as were her 91 total bases.
 - Hathoot had a career-best 15-game hit streak and career-best 20-game streak of reaching base and led the team with 18 multiple hit games, five games with three hits while also having seven multiple RBI games.

- After a strong week in the circle, New Mexico freshman pitcher McKenna Guest was named MW Freshman of the Week by the conference on March 25. The Texas native went 2-0 on the week, throwing 16.2 innings and appearing in three of the four games with two ence on March 25. The texas fidure went 2-0 of the week, throwing 16.2 fillings and appearing in three of the four games with two complete games. Guest finished with a 1.26 ERA and struck out 13, which included throwing a season-high 8.0 innings and 148 pitches in the win against UNLV. Opponents hit .138 in her three appearances, with Guest getting the ball for 16.2 of UNM's 29.0 innings and accounting for all 13 of UNM's strikeouts on the week. Further, in UNM's two wins on the week, she held a 0.93 ERA with 11 strikeouts and a .120 opponent batting average while throwing all 15.0 innings.

 Among her highlights on the week, Guest carried a no-hitter through one out in the seventh inning against UTEP on Tuesday, finishing
- with six strikeouts and no walks, one run allowed on two hits. She retired the Miners in order in the first inning, which included her first strikeout of the game, and added two more strikeouts in the second. The freshman again retired the side in order in the third, needing just seven pitches. Additionally, the Lobo retired nine consecutive Miners between the fourth and seventh innings. During that stretch, the right-hander struck out one in the fourth on three pitches and added a strikeout in the sixth. She closed the game with a final strikeout in the seventh en route to the complete-game win.
- Later in the week, Guest threw 8.0 innings in the game two win against UNLV, retiring the side in order in the second, which included Later in the week, Guest threw 8.0 innings in the game two win against UNLV, retiring the side in order in the second, which included two strikeouts, and the third, adding another strikeout. Between the first and third innings, Guest retired seven consecutive Rebels. The Lobo also demonstrated her defensive versatility, catching a liner back to the circle in the sixth inning with runners on first and second for the third out to keep the game tied at one, and in the seventh, left bases loaded after fielding a grounder back to the circle and throwing home for the third out. Guest retired the side in order in the top of the eighth, recording the second out on a grounder to the pitcher and striking out a Rebel on a 3-2 count for the final out. The freshman finished with five strikeouts and one run allowed on four hits for her second win of the week and second complete game.
- In addition, Guest entered in relief in Friday's game in the sixth inning, getting the two Rebels she faced in the inning out to leave two stranded and followed that up by striking out two in the seventh.
- Guest is the first Lobo to win a weekly conference award this season.

- Following a week in which she led the Lobos at the plate, Katherine Brunner was selected as the Mountain West Freshman of the Week on April 22.
- Brunner led the Lobos with a .636 batting average as well as a .615 on-base percentage, behind a team-high seven hits and driving in a

team-best five RBI. In addition, Brunner also tied for the team high in slugging percentage at 1.000.

- The Katy, Texas native recorded a hit in all four games, including three games with two hits, and contributed three RBI in Sunday's win against Utah State, the most for a Lobo in a game on the week. Starting as the designated player in all four games, the freshman was 2-2 when leading off an inning, 4-7 in successfully advancing runners and 2-3 with runners on third and less than two outs.

 Among her highlights on the week, she accounted for the first three UNM runs in Sunday's game, hitting a single to center field that scored two runs in the bottom of the first to give the Lobos the 2-1 lead, and in the bottom of the third, singled to center to plate a
- run that tied the game at three. In Saturday's game, Brunner hit a sacrifice fly in the fourth inning to bring in UNM's first run, with the
- Lobos tying the game on the next at-bat in the eventual 3-2 win.

 She started the Utah State series going 2-2 with a double and a home run and drew a walk. Her double led off the fourth inning, which turned into a five-run inning that gave the Lobos the 8-6 lead, and in the next inning, hit a solo home run for the final run of the 9-6 win.
- In the series sweep over Utah State, Brunner finished with five hits, five RBI, a .625 batting average, 1.125 slugging percentage and .600 on-base percentage.

A LITTLE HISTORY LESSON

- The Lobos recorded a sweep of Utah State, making some history in the process. It marked the first sweep over the Aggies since 1989 and the first sweep of a Mountain West opponent since 2016 (Colorado State). Further, UNM won the series against USU for the first time since 2021.
- Combined with the win in the series finale in 2023, the now four-game win streak matches the all-time longest win streak against the
- Combined with the win in the series finale in 2023, the now four-game win streak matches the all-time longest win streak against the Aggies, that was last done between April 15, 1988 and April 22, 1989.

 UNM hit five home runs in Friday's game from five different batters, the first time since 2012 that the Lobos finished with five home runs in a game, and the third time UNM has hit multiple home runs in a game this season.

 Dating back to the last 20 years, it is the second-most home runs hit in a game, with six the most hit back on March 22, 2015 against Utah State.
- In Friday's game, the Lobos hit consecutive home runs for the second time this season (Ashley Archuleta and Chloe Yeatts in the fourth inning), joined by back-to-back home runs by Keyannah Chavez and Yeatts in the third inning against UTEP on March 19 and hit multiple home runs in an inning for the third time, with UNM hitting two against UNLV on March 22 in the bottom of the seventh. UNM hit a total of three home runs in the fourth inning of Friday's game.

 The five runs in the fourth inning was the second-most runs scored in an inning this year, only behind seven runs scored in the second-
- inning of the Feb. 18 game against Marist.

TAKE ME HOME COUNTRY ROADS

• On the season, the Lobos travelled to the home states for 19 Lobos in Arizona (two), California (five), Hawai'i (one), Louisiana (one) and Texas (10).

LAST ONE, BEST ONE FOR RACHAEL

- After earning Mountain West All-Conference First Team last season, New Mexico shortstop Rachael Hathoot has been selected by the conference coaches to the All-Mountain West Preseason Team, one of 12 position players and the only Lobo to earn the preseason distinction.
- "Rachael is a top three player in the Mountain West Conference," commented head softball coach Nicole Dickson. "She is talented, competitive and has a high game IQ. She's been a leader and set the tone from day 1. Her mentality, work ethic and drive are consistent, and I believe her best softball is in front of her this season."
- Hathoot enters the season after hitting .414 with a .643 slugging percentage and a .468 on-base percentage in 22 MW games in 2023. Against conference opponents, Hathoot recorded 29 hits, which included five doubles, four triples and a home run for 45 total bases and accounted for 19 runs and 13 RBI.
- The Albuquerque native led the Lobos in runs scored, was second in batting average, slugging percentage, on-base percentage, hits and total bases, tied for the team lead in triples and was third in runs batted in. Hathoot had nine multiple hit games with at least one hit in 18 conference games as well as seven MW games with at least one RBI and three games with multiple RBI.

 Among the MW, Hathoot finished tied for second in triples, fifth in hits, sixth in batting average, ninth in total bases, 11th in slugging percentage, 13th in on-base percentage and tied for 13th in runs scored. In addition, Hathoot turned six double plays, tied for the sec-
- ond most among conference players, and was third in assists (54).

NO LET UP IN NON-CONFERENCE

- Entering her second season at UNM, Coach Dickson put together a schedule that includes seven teams that competed in the NCAA Tournament last season (McNeese, Cal, Louisiana, Marist, Minnesota, GCU, and San Diego State from the MW) with a team that advanced to the Super Regionals, 15 teams that won over 30 games and three teams that won over 40 games last season. The Lobos faced three Power 5 teams in Cal (Pac-12), Minnesota (Big Ten) and Texas Tech (Big 12).

LIFE ON THE ROAD

- The Lobos have 14 of 54 total games at home.
- UNM's first 17 games of the season were on the road, taking the Lobos to Louisiana and three times to Texas with the home opener on Feb. 28 against Texas Tech.
- Fell. 20 against feets. Fell. 28 home game, the Lobos didn't have another home game until March 19 against UTEP and will remain at home with the MW series against UNLV starting on March 22. Among their road tour included a recent prolonged 10-day stay on the road with a tournament in Phoenix and the Lobos heading straight to Honolulu.

 The breakdown of the home games: one in February, four in March, six in April and three in May.

A LOOK BACK AT 2023

- The Lobos made statistical improvements in Coach Nicole Dickson's first year at UNM, both in NCAA rankings and among program single-season stats.
- When it comes to program milestones:
 - The .299 batting average was the best batting average since 2015 and tied the best batting average in the last 11 years. UNM's 231 runs were the most since 2016, the 399 hits were the most since 2015, the 14 triples were the most since 2010, the 214 RBI the most since 2015 as was the .368 on-base percentage. The 40 stolen bases were the most since 2013.
 - UNM pitched 4 shutouts, the most since 2013 and turned 22 double plays, the most since 2015.
- UNM improved from 2022 to 2023 in 8 NCAA statistical categories:
 - The Lobos improved 141 spots in double plays turned per game (finished 27th with .44), improved 88 spots in triples per game (29th at .28), 87 spots in stolen bases per game (192nd at .80), 86 spots in batting average (45th at .299), 49 spots in runs per game (95th at 4.62), 46 spots in on-base percentage (68th at .368), 16 spots in shutouts (189 at 4) and 12 spots in slugging percentage (88th at .422).
- On opening weekend last season, UNM beat No. 19 Oregon State 8-0 in five innings for the first win against a ranked opponent since 2016 and the first run-rule of a ranked opponent since 2012.
- 2016 and the first run-rule of a ranked opponent since 2012.

 UNM had two players finish in the top 4 in the MW in batting average, with one returner in Rachael Hathoot (second at .396), and Hathoot also finished in the top 5 in the MW in hits (fifth at 59). Both Hathoot and Ashley Archuleta were among the top 2 in triples with Hathoot leading with seven and Archuleta tied for second with five.

 The Lobos had two MW Freshman of the Week and Player of the Week award winners and one MW Pitcher of the Week winner.

 UNM also had two First Team All-Mountain West players in Archuleta and Hathoot, the second for Archuleta and first for Hathoot, and the first time that UNM has had two earn spots on the first team since 2014.

FIRST GAME, FIRST WIN

• Coach Dickson became just the second coach to win in their Lobo coaching debut, doing so with the largest margin of victory (+9) when UNM run-ruled Nicholls 12-3 in five on Feb. 9, 2023. Erica Beach was the other head coach to win in her first game (a 10-2, five inning win against Utah Valley on Feb. 12, 2011).

NUMERICAL ROSTER

NC	MERICAL RUST	EK				
#	NAME	POS	HT	YR	B/T	HOMETOWN (PREVIOUS SCHOOL)
00	DeNae Vasquez-Dickson	OF	5-4	Fr.	L/L	Grapevine, Texas (Colleyville Heritage HS)
1	Gabrielle Briones	UTIL	5-3	Fr.	R/R	Mesquite, Texas (Mesquite HS)
2	Savana Martinez	С	5-3	RS-Jr.	R/R	Albuquerque, N.M. (Rio Rancho HS)
3	Rachael Hathoot	INF	5-8	RS-Sr.	R/R	Albuquerque, N.M. (La Cueva HS)
4	Macie Andrews	OF	5-3	Fr.	R/R	Enid, Okla. (Chisholm HS)
5	Kenzie Jones	Р	5-8	Fr.	R/R	Crawford, Texas (Crawford HS)
6	Alina Ortiz	Р	5-6	Fr.	R/R	Corona, Calif. (Centennial HS)
7	Ashley Archuleta	INF	5-4	Jr.	L/R	Rio Rancho, N.M. (Cleveland HS)
8	Katherine Brunner	INF	5-7	Fr.	R/R	Katy, Texas (James E. Taylor HS)
9	Jewels Hanawahine	UTIL	5-9	Fr.	R/R	Waimanalo, Hawaii (Kamehameha Kapalama)
12	Savannah Braun	INF	5-10	Sr.	R/R	Tualatin, Ore. (Tualatin HS)
13	Elizabeth Baylor	OF	5-8	So.	R/R	Richmond, Texas (Churchill Fulshear HS)
14	Taylor Snow	Р	5-10	RS-Jr.	R/R	Columbia, La. (Louisiana)
16	Brooke Umali	Р	5-3	Fr.	L/L	Burlingame, Calif. (Aragon HS)
17	Amber Linton	Р	6-0	Sr.	R/R	Franklin, Ind. (Indiana)
18	Grace Rana	С	5-6	So.	R/R	Queen Creek, Ariz. (Queen Creek HS)
20	Emma Bramson	INF	5-7	Jr.	R/R	Valencia, Calif. (Valencia HS)
21	Taylor Morgan	OF	5-6	So.	R/R	Gallup, N.M. (Trinidad State College)
23	McKenna Guest	Р	5-6	Fr.	R/R	Pattonville, Texas (Prairiland HS)
24	Diamond Sandoval	OF	5-3	Sr.	R/R	Norwalk, Calif. (St. Paul HS)
25	Chloe Yeatts	C/INF	5-9	So.	R/R	Ardmore, Okla. (Lone Grove HS)
26	Karly Smith	OF	5-10	Fr.	L/R	Scottsdale, Ariz. (Horizon HS)
27	Hayden Luderer	UTIL	5-5	Fr.	R/R	Thousand Oaks, Calif. (Louisville HS)
28	Emily Brouse	Р	6-0	Jr.	R/R	Harlan, Iowa (Odessa College)
33	Sydney Carithers	C/INF	5-6	Jr.	R/R	Fort Worth, Texas (Stephen F. Austin)
38	Keyannah Chavez	OF	5-1	So.	L/L	Leander, Texas (Glen HS)
44	Lauren Garcia	INF	5-11	RS-So.	R/R	El Paso, Texas (Montwood HS)
55	Amanda Croteau	INF	5-3	Fr.	R/R	Katy, Texas (Cinco Ranch HS)

COACHING STAFF

Head Coach: Nicole Dickson	2nd season	Eastern New Mexico
Assistant Coach: Morgan Spearman	2nd season	Angelo State
Assistant Coach: Skylar Black	2nd season	Stephen F. Austin
Assistant Coach: Sophie Hannabas	1st season	Stephen F. Austin

HOME

ARIZONA (2)

Grace Rana, Karly Smith

CALIFORNIA (5)

Emma Bramson, Hayden Luderer, Alina Ortiz, Diamond Sandoval, Brooke Umali

HAWAII (1)

Jewels Hanawhine

INDIANA (1)

Amber Linton

IOWA (1)

Emily Brouse

LOUISIANA (1)

Taylor Snow

NEW MEXICO (4)

Ashley Archuleta, Rachael Hathoot, Savana Martinez, Taylor Morgan

OKLAHOMA (2)

Macie Andrews, Chloe Yeatts

OREGON (1)

Savannah Braun

TEXAS (10)

Elizabeth Baylor, Gabrielle Briones, Katherine Brunner, Sydney Carithers, Keyannah Chavez, Amanda Croteau, Lauren Garcia, McKenna Guest, Kenzie Jones, Danae Vasquez-Dickson

PR	ONUNCIATION GUID	E
3	RACHAEL HATHOO	T Ray-chel HAT-hoot
9	Jewels HANAWAHIN	IE HA-nah-WHA-he-nay
12	Savannah BRAUN	BRAWN
16	Brooke UMALI	OOH-mall-e
18	Grace RANA	RAIN-ah
	Chloe YEATTS	rhymes with Gates
27	Hayden LUDERER	Lew-DUR-urr
28	Emily BROUSE	rhymes with house
	Amanda CROTEAU	Crow-toe
*aı	idio pronunciations ai	re available on their

bio online	
CLASS SENIORS (4) 17 Amber Linton 12 Savannah Braun 3 Rachael Hathoot (RS) 24 Diamond Sandoval	RHP INF INF OF
JUNIORS (6)	INF
20 Emma Bramson 28 Emily Brouse 33 Sydney Carithers 2 Savana Martinez (RS) 14 Taylor Snow (RS)	INF INF P C C RHP
SOPHOMORES (6) 13 Elizabeth Baylor	OF
38 Keyannah Chavez 44 Lauren Garcia (RS) 21 Taylor Morgan 18 Grace Rana 25 Chloe Yeatts FRESHMEN (12)	OF INF OF C
4 Macie Andrews 1 Gabrielle Briones 8 Katherine Brunner 55 Amanda Croteau 23 McKenna Guest 9 Jewels Hanawahine 5 Kenzie Jones 27 Hayden Luderer 6 Alina Ortiz 26 Karly Smith	OF INF INF RHP INF RHP UTIL P
16 Brooke Umali	LHP

00 DeNae Vasquez-Dickson POSITIONAL BREAKDOWN PITCHERS (7)

5 Kenzie Jones

Alina Ortiz Taylor Snow

Brooke Umali

16 17 Amber Linton

23 McKenna Guest

23 McKenna Guest
28 Emily Brouse
CATCHERS (2)
2 Savana Martinez
18 Grace Rana
CATCHER/INFIELDER (2)
25 Chloe Yeatts
33 Sydney Carithers
INFIELDERS (7)
3 Rachael Hathoot
7 Ashley Archuleta
8 Katherine Brunner
12 Savannah Braun

12 Savannah Braun 20 Emma Bramson

44 Lauren Garcia

55 Amanda Croteau **OUTFIELDERS (7)**

00 DeNae Vasquez-Dickson

4 Macie Andrews

13 Elizabeth Baylor

24 Diamond Sandoval

26 Karly Smith 38 Keyannah Chavez UTILITY (3)

1 Gabrielle Briones

Jewels Hanawahine 27 Hayden Luderer

OF



DeNae Vasquez-Dickson OF • 5-4 • FR. • L/L Grapevine, Texas



Gabrielle Briones UTIL • 5-3 • FR. • R/R Mesquite, Texas



Savana Martinez C • 5-3 • RS-JR. • R/R Albuquerque, N.M.



Rachael Hathoot INF • 5-8 • RS-SR. • R/R Albuquerque, N.M.



Macie Andrews OF • 5-3 • FR. • R/R Enid, Okla.



Kenzie Jones P • 5-8 • FR. • R/R Crawford, Texas



Alina Ortiz P • 5-6 • FR. • R/R Corona, Calif.



Ashley Archuleta INF • 5-4 • JR. • L/R Rio Rancho, N.M.



Katherine Brunner INF • 5-7 • FR. • R/R Katy, Texas



Jewels Hanawahine UTIL • 5-9 • FR. • R/R Waimanalo, Hawai'i



Savannah Braun INF • 5-10 • SR. • R/R Tualatin, Ore.



Elizabeth Baylor OF • 5-8 • SO. • R/R Richmond, Texas



Taylor SnowP • 5-10 • RS-JR. • R/R
Columbia, La.



Brooke Umali P • 5-3 • FR. • L/L Burlingame, Calif.



Amber Linton
P • 6-0 • SR. • R/R
Franklin, Ind.



Grace Rana C • 5-6 • SO. • R/R Queen Creek, Ariz.



Emma Bramson INF • 5-7 • JR. • R/R Valencia, Calif.



Taylor Morgan OF • 5-6 • SO. • R/R Gallup, N.M.



McKenna Guest P • 5-6 • FR. • R/R Pattonville, Texas



Diamond Sandoval OF • 5-3 • SR. • R/R Norwalk, Calif.



Chloe Yeatts C/INF • 5-9 • SO. • R/R Ardmore, Okla.



Karly Smith OF • 5-10 • FR. • L/R Scottsdale, Ariz.



Hayden Luderer UTIL • 5-5 • FR. • R/R Thousand Oaks, Calif.



Emily Brouse P • 6-0 • JR. • R/R Harlan, Iowa



Sydney Carithers C/INF • 5-6 • JR. • R/R Fort Worth, Texas



Keyannah Chavez OF • 5-1 • SO. • L/L Leander, Texas



Lauren Garcia INF • 5-11 • RS-SO. • R/R El Paso, Texas



Amanda Croteau INF • 5-3 • FR. • R/R Katy, Texas



Nicole Dickson Head Coach



Morgan Spearman Assistant Coach



Skylar Black Assistant Coach



Sophie Hannabas Assistant Coach

HEAD COACH NICOLE DICKSON



Nicole Dickson enters her second season as head coach of the Lobo softball program in 2023-24. Hired on June 3, 2022, Dickson is the sixth head coach in program history.

The Lobos took significant statistical strides in her first year in Albuquerque, producing numbers that hadn't been achieved in several years. Of note, UNM's .299 batting average was the best since 2015 and tied the best average for the program in the last 11 years. The 399 hits and 231 runs scored were the most since 2015 and 2016, respectively, and the 214 RBI and .368 on-base percentage were the highest since 2015. The team's 14 triples were the most in a single season since 2010 and the Lobos' 40 stolen bases were the most since 2013. Defensively, the Lobos led the MW with 22 double plays, the most turned since 2015 and the four shutouts were the most since 2013.

Additionally, UNM jumped in the NCAA rankings from a season ago in eight categories: batting average (a ranking improvement of 86 spots), triples per game (88 spots), stolen bases per game (87 spots), runs (49 spots), on-base percentage (46 spots), slugging percentage (12 spots), shutouts (16 spots) and double plays turned (141 spots). The Lobos ranked 45th in batting average, 27th in double plays per game, 29th in triples per game, 68th in on-base percentage and 88th in slugging percentage.

It didn't take long to see the potential as with UNM's season-opening win over Nicholls, Dickson became just the second Lobo head coach in program history to win in their coaching debut, doing so with the largest margin of victory (12-3 in five innings). Three games later, Dickson and the Lobos made more history, beating No. 19 Oregon State 8-0 in five innings for UNM's first win over a ranked opponent since 2016 and UNM's first run-rule win over a ranked opponent since 2012.

During the season, Dickson guided the Lobos to their first series win over Nevada since 2015, UNM's 8-0 win over SJSU on March 25 was the first shutout against the Spartans since May 8, 2015, and the 12 runs scored against CSU on April 16 were the most runs the Lobos have scored against the Rams since April 15, 2016. In the March 19th win at Utah State, the Lobos finished with 18 hits, 15 runs and struck out 14 Aggies, with the 18 hits the most since 2018 and the 15 runs were the most since 2018 and the 15 runs were the most since 2018.

Among the conference, UNM had players in the top four in the MW in batting average (Rachael Hathoot second at .396 and Peyton Robinson fourth at .380), two players in the top 5 in the MW in hits (Robinson fourth at 60 and Hathoot fifth at 59), two players in the top 2 in triples (Hathoot first at seven and Ashley Archuleta tied for second at 5) and had two MW Player of the Week, one Pitcher of the Week and two Freshman of the Week honors.

UNM produced two All-Mountain West First Team members in Archuleta and Hathoot, who each had their best seasons in a Lobo uniform.

Hathoot produced her best season as a Lobo with 59 hits, nine doubles, seven triples, 31 RBI, 91 total bases, 12 walks, 38 runs scored, a .396 batting average, .452 on-base percentage and .611 slugging percentage and her seven triples tied for the third most in a single season in program history, last done in 1998. Her 59 hits were more than her freshman and sophomore seasons combined, as were her total bases. Further, she had a career-best 15-game hit streak and career-best 20-game streak of reaching base, while also leading the team with 18 multiple hit games, five games with these hits and had seven multiple RBI games with a career-high five RBI against NMSU. Among the MW, the Lobo led the MW in triples and assists (114), was second in fielding double plays, second in batting average, fifth in hits, eighth in slugging percentage and total bases and ninth in on-base percentage. Archuleta finished with 43 hits, four doubles, five triples (tied for the ninth most in a single season in program history) and three hits and 66 total bases, had a .508 slugging percentage and solve triples, batting average, slugging percentage and stolen bases.

In the circle, Amber Linton recorded a MW-best 164 strikeouts and set a program record in strikeouts per game at 7.24, besting her own program record of 6.97 she set in 2022. Her 14 complete games doubled her total from the previous year and she also registered 15 games with five or more strikeouts and three games with 10-plus strikeouts, an improvement over last season as well.

Nationally, Hathoot finished 53rd in the NCAA in batting average, fifth in triples and seventh in triples per game, Archuleta finished 28th in triples and 30th in triples per game, Robinson finished 30th in sacrifice bunts and Linton finished 58th in strikeouts.

"I am excited to have Nicole join the Lobo Family," said Vice President/Director of Athletics Eddie Nuñez at the time of her hire. "She has been highly successful at multiple levels and she has a history of building programs. Her vision for what Lobo Softball can be, and how to build it, is what we need to bring our program to a championship level."

Prior to arriving at UNM, Dickson spent six seasons as the head coach at Stephen F. Austin, with the Ladyjacks surpassing 30 wins in four of five seasons and were on pace for another stellar result in the shortened 2020 season with a 19-4 record. Through her six seasons, Dickson compiled a 169-123 record and was named the 2021 Southland Conference Coach of the Year.

Under her leadership, SFA had 20 all-conference selections, as well as two hitter of the year and pitcher of the year selections, a player of the year and a freshman of the

"I am grateful for the opportunity to join UNM Athletics," Dickson stated upon her selection as the new Lobo head coach. "I really value, and aligned with, the core values and vision for the program. Both Eddie Nuñez and Deputy A.D. for External Affairs Dave Williams are all in, and are willing to support the student-athletes to have a quality experience and want to see softball be successful. I loved the community and coaches and the beautiful campus sells itself.

"I am excited to work with the student-athletes and develop a competitive, hard-working culture focused on getting better every day. The goal is to compete for championships and represent the campus and community positively on and off the field."

In her last season at SFA, the Ladyjacks went 18-6 in conference play and 31-27 overall, winning the Southwest Division and advancing to the WAC Tournament final as the No. 2 seed. The Ladyjacks had three players make the All-WAC feam with Kassidy Wilbur claiming Pitcher of the Year. Wilbur struck out a conference-best 219 batters, holding the opposition to a .211 batting average while recording a WAC-high 37 appearances and tying the WAC lead in wins with 19. In her 18 complete games, she recorded a conference-high six shutouts.

Prior to that, the Ladyjacks won their second Southland Conference regular season title in 2021 with a 35-12 overall and 25-2 conference record, resulting in Dickson being selected Coach of the Year.

As a result of Dickson's and the Ladyjacks' success, three players were named to the 2021 NFCA All-Region Division I teams, with two first team selections and a third team selection. In addition, under her guidance, SFA had seven named to the all-conference teams that included the Southland Conference's Pitcher of the Year, Hitter of the Year and Player of the Year. Wilbur was also named Southland Conference Pitcher and Player of the Year in the league, the first time a Ladyjack has collected both honors simultaneously, as well as named a JWOS All-American Second Team.

Further, in 2021, the program set three program records. SFA's 25 league wins and just two conference losses were a program best, with the team setting another program record with 18 consecutive wins.

In the shortened 2020 season, Dickson and the Ladyjacks went 19-4 and set a program record with a then-13 consecutive wins with a NCAA Division I best nine true road wins. In the 2019, SFA went 36-23, compiling wins over Power Five programs Illinois, Mississippi State, Indiana and Baylor.

Before taking the helm at SFA, Dickson gained experience as the head coach at Tyler Junior College (2013-16) and a spent a year as the head coach at Paris Junior College (2012-13). Dickson got her start in coaching as a graduate assistant at Hardin-Simmons in 2008 before getting her first coaching job as an assistant coach at Howard College in 2010.

Dickson earned a B.S. in health and physical education from Eastern New Mexico in 2008 and earned a master's in sports management and kinesiology from Hardin-Simmons in 2009.

In addition, Coach Dickson's first win at SFA was against UNM (a 5-1 win on Feb. 17, 2017).

HEAD COACH NICOLE DICKSON

YEAR-B	Y-YEAR
--------	--------

/ \ \ \ \ \ \ \ \ \ \ \ \ \ \ \ \ \ \	. =/ \ \ \		
YEAR	SCHOOL	OVERALL	CONFERENCE
2024	New Mexico	14-37 (.275)	6-13 (.316)
2023	New Mexico	19-31 (.380)	6-16 (.273)
2022	Stephen F. Austin	31-27 (.534)	18-6 (.750)
2021	Stephen F. Austin	35-12 (.745)	25-2 (.926)
2020	Stephen F. Austin	19-4 (.826)	3-0 (1.000)
2019	Stephen F. Austin	36-23 (.610)	18-9 (.667)
2018	Stephen F. Austin	31-24 (.564)	18-9 (.667)
2017	Stephen F. Austin	17-33 (.340)	9-15 (.375)
2016	Tyler JC	60-6 (.909)	27-1 (.964)
2015	Tyler JC	39-18 (.684)	18-10 (.643)
2014	Tyler JC	Hired to start soft	ball program
2013	Paris JC		
2012	Paris JC		

COACHING HISTORY

2017-22: Stephen F. Austin, Head Coach 2013-16: Tyler Junior College, Head Coach 2012-13: Paris Junior College, Head Coach 2010-12: Howard College, Assistant Coach 2008-09:Hardin-Simmons, Graduate Assistant

COACH DICKSON UNM RECORDS

COACH DICKSON UNI	M RECORDS			
OPPONENT	Series	Н	A	N
Abilene Christian	0-2		0-2	
Arizona State	0-1		0-1	
Boise State	1-5	0-3	1-2	
Buffalo	3-0			3-0
Cal	0-1			0-1
Cal State Bakersfield	2-0	2-0		
Charlotte	1-0			1-0
Chattanooga	0-1			0-1
Cleveland State	0-1			0-1
Colorado State	1-3	1-1	0-2	
Creighton	1-0			1-0
Fresno State	0-3		0-3	
Grand Canyon	0-2		0-2	
Hawai'i'	1-1		1-1	
Houston	1-0			1-0
Houston Christian	0-1			0-1
Louisiana	0-1		0-1	
LSU	0-2		0-2	
Manhattan	1-0		V _	1-0
Marist	2-0			2-0
McNeese	0-1		0-1	
Minnesota	0-1		0 1	0-1
Montana	1-0			1-0
Nebraska	0-2			0-2
Nevada	2-4	2-1	0-3	0 2
New Mexico State	1-4	1-1	0-3	
Nicholls	1-0		1-0	
North Texas	0-2		0-2	
Oklahoma State	0-1		0 2	0-1
Oregon State	1-1			1-1
Pacific	0-1			0-1
San Diego State	0-5	0-2	0-3	0 1
San José State	3-3	2-1	1-2	
Santa Clara	0-1	2-1	1-2	0-1
Stephen F. Austin	1-1			1-1
Tennessee State	1-0			1-0
Texas Tech	0-6	0-1	0-4	0-1
Toledo	1-0	0-1	0-4	1-0
UConn	0-1			0-1
UNLV	1-4	1-2	0-2	0-1
Utah State	4-2	3-0	1-2	
UTEP	2-3	2-1	0-2	
Washington	0-1	2-1	0-2	0-1
wasnington	33-68	14-13	5-40	14-15
	33-00	14-13	3-40	14-1.
RANKED WINS AT UNM				
No. 19 Oregon State	8-0 (5)	2/11/23		
No. 13 Oregon State	0-0 (3)	2/11/23		
OVERALL RANKED WINS				
No. 16 Indiana	1-0	3/1/19		
No. 24 Mississippi St.	1-0	2/10/19		
No. 24 Mississippi St. No. 25 Illinois	7-2	2/10/19 2/23/19		
	. –	2/23/19 2/11/23		
No. 19 Oregon State	8-0 (5)	2/11/23		

OPPONENT	Series 9-11	Н	Α	N
Abilene Christian Arizona State	9-11	2-4	7-7 0-1	
Arkansas-Pine Bluff	0-1 1-0		0-1	1-0
Austin Peav	1-0 1-3 1-0			1-0
Baylor Belmont	1-3 1-0	0-1	1-2	1-0
Boise State	1-5	0-3	1-2	
Bowling Green	0-1			0-1
Buffalo Butler	3-0 1-1			3-0 1-1
Cal Cal State Bakersfield	0-1			0-1
		2-0 2-1	4-4	0-1
Cellular Arkalisas Charlotte Chattanooga Cleveland State Colorado State Coppin State Creighton Drake Evansville Fresno State Georgia State Gerambling State	1-0	2-1	4-4	1-0
Chattanooga	0-1			0-1
Colorado State	0-1 1-3	1-1	0-2	0-1
Coppin State	i-ŏ		0 2	1-0
Creighton	1-0			1-0
Drake Evansville	1-0 0-1			1-0 0-1
Fresno State	0-3 0-1		0-3	
Georgia State Grambling State Grand Canyon Hawai'i	0-1 1-0			0-1 1-0
Grand Canvon	1-3		0-2	1-2
			1-1	1.0
Hofstra Houston	1-0 1-2		0-2	1-0 1-0
Houston Baptist	10-3	7-2	3-Ō	0-1
Illinois	1-0			1-0
Illinois State Incarnate Word	0-1 11-1	2-1	9-0	0-1
Indiana	1-0		3 0	1-0
Jackson State Jacksonville	3-0 1-1	1-0		2-0 1-1
Jacksonville St.	1-0			1-0
Kansas	0-3 1-0			0-3
Kent State Lamar	1-0 15-6	7-5	8-1	1-0
Louisiana	0-3	7-5	0-3 4-2	
Louisiana-Monroe	0-3 6-3	1-1	4-2	1-0
LSU Louisiana Tech	()-b	2-1	0-6 0-2	0-1
Manhattan	2-4 1-0	2 1	0 2	1-0
Marist	2-0			2-0
Maryland McNeese	1-0 4-10	4-3	0-5	1-0 0-2
Memphis	3-∩	4-3 2-0	0 0	1-0
Middle Tennessee Minnesota	4-0 0-1 1-3	1-0		3-0 0-1
Mississippi State	1-3		1-3	
Mississippi State Mississippi Valley	2-1 0-1 1-5		0.1	2-1
Missouri Missouri State	U-1 1-5		0-1 0-1	1-4
Montana	1-0 0-2		0 1	1-0
Nebraska	0-2	2.1	0.7	0-2
Nevada New Mexico	2-4 2-0	2-1	0-3	2-0
New Mexico State	1-4	1-1	0-3	2 0
INICHOUS	5-5 0-6	4-2	1-3 0-6	
North Texas Northern Iowa			0-6	2-0
Northern Iowa Northwestern State Oklahoma State Ole Miss	8-3 0-1	6-3	1-0	1-0
Oklahoma State	0-1 0-3		0-3	0-1
Oregon	0-1		0-3	0-1
Oregon State Pacific	1-1			1-1
Pitt	0-1 0-1			0-1 0-1
Prairie View	6-0	2-0	4-0	
Purdue Sam Houston State	2-0 13-6	5-1	0.4	2-0 0-1
San Diego State	0-5	0-2	8-4 0-3	0-1
San Diego State San José State	0-5 3-3 0-1 2-0	2-1	1-2	0.1
Santa Clara Seattle	0-1 2-0			0-1 2-0
South Alahama	2-3 0-1		2-3	
	0-1 1-3		1.0	0-1
Southeastern La.	1-5 3-0		1-2	0-1 3-0
Southern Southern Illinois Southern Miss	0-1			0-1
Southern Miss Stephen F. Austin	1-1		1-1	1 1
Svracuse	1-1 O-1			1-1 0-1
Syracuse Tarleton State	6-2	2-1	3-0	1-1
Tennessee State Tennessee Tech	1-0 1-1			1-0 1-1
lexas Arlington	1-1 2-3	1-1	1-2	1-1
Texas A&M	2-3 0-5		0-5	
Texas A&M-CC	8-1 8-0	3-0 3-0	5-1 4-0	1-0
Texas Southern Texas Tech	0-7	0-1	0-4	0-2
loledo	1-0			1-0
UConn UMKC	0-1 0-2			0-1 0-2
ÜNLV	1-4	1-2	0-2	
UNLV USC Upstate UTEP	0-1 2-7	2_1	0.2	0-1
Utah State	2-3 4-2	2-1 3-0	0-2 1-2	
UT Martin	1-0			1-0
Valparaiso Washington	1-0 0-1			1-0 0-1
Western Kentucky	0-2			0-2
Western Michigan	3-0	71 40	70 101	3-0
	202-191	71-40	72-101	59-50

COACH DICKSON ALL-TIME RECORDS

SERIES HISTORY

FRESNO STATE **SERIES NOTES SERIES RECORD: 9-55** 3/14/81 W 2-1 Last win: 4/16/22 (4-1) Last loss: 4/2/23 (4-1) 3/2/90 3-1 L 2/28/91 15-4 Last home win: 4/16/22 (4-1) 1 4/4/93 W 5-3 (11) Last home loss: 4/14/22 (7-6/8) 4/493 1-0 Last season sweep: NA Last season swept: 2023 5/15/93 W 2-1 Last series win: 2022 5/15/93 L 10-0 (6) 3/18/94 Last five games: 2-3 4-0 L 3/18/94 L 4-2 Last 10 games: 2-8 4/23/94 L 5-0 Last shutout win: NA Last shutout loss: 4/1/23 (1-0) 4/23/94 L 6-1 3/18/95 10-0 (5) L 3/18/95 4-3 L 4/21/95 11-2 4/21/95 7-4 4/12/96 8-1 L 4/12/96 4-0 L 7-0 4/27/96 L 4/27/96 L 4-1 3/29/97 1-0 3/29/97 L 4-0 4/17/97 3-0 L 4/19/97 W 3-1 4/5/98 9-0 4/5/98 L 5-3 4/25/98 2-1 L 4/25/98 L 3-2 3/26/99 L 6-1 3/27/99 5-1 4-1 3/27/99 L 2/18/01 4-0 L 2/16/03 10-0 1 2/10/07 8-1 No. 21 3/21/10 8-2 3-0 5/3/13 L 5/4/13 2-1 1 5/5/13 L 4-0 4/4/14 11-9 (8) 4/5/14 L 9-0 4/6/14 20-0 (5) L 4/7/15 7-1 1 4/8/15 L 4-0 4/8/15 L 4-1 4/8/16 L 11-5 No. 23 4/9/16 6-2 1 4/9/16 L 11-1 (5)No. 23 5/5/17 5-0 L 5/6/17 L 10-1 (5) 5/7/17 L 3-1 3/29/18 4-3 W 3/30/18 14-4 (5) L 3/31/18 L 10-0 (5) 4/26/19 9-1 (5) 5-1 4/27/19 1 4/28/19 L 4-0 4/2/21 L 6-0 4/2/21 9-1(6) 4/3/21 L 14-0 (5) 4/14/22 7-6 (8) L 4/15/22 W 6-5 4/16/22 W 4-1 3/31/23 L 3-1 1-0 4/1/23 L 4/2/23 4-1

L

STAT COMPARISON

	UNM	FS
OFFENSE AVG. OB % SLG% RUNS AVG. HITS AVG. BB AVG. RBI HR SB-ATT	.256 .322 .362 170 3.3 325 6.4 103 2.0 149 25 34-40	.310 .377 .432 222 4.6 403 8.4 105 2.2 202 20 29-42
PITCHING ERA SO AVG. BB AVG. OPP. AVG.	6.08 157 3.1 172 3.4 .309	2.91 245 5.1 122 2.5 .260
FIELDING DP FLD %	14 .957	17 .966

CIALL AAL		~ * * A / N E O	IRAL
STAT		AWAY (26)	
RUNS	48	66	56
Opp	59	186	79
BAVG.	.312	.212	.284
Орр	.266	.330	.309
HITS	92	131	102
Opp	81	215	114
HR	12	10	3
SO	45	99	59
Opp	31	71	55
BB	21	35	47
Opp	35	90	47
ERA	4.85	7.50	4.80
Opp	4.12	1.96	3.63

UNM WHEN HOME/AWAY/NEUTRAL

BY MONTH

BATTIN	А	G
--------	---	---

MONTH	AVG.	G	AB	R	Н	2B	3B	HR	RBI	TB	SLG%	BB	SO	OB%	SF	SH	SB	SBA
Feb.	.252	18	445	61	112	15	3	4	53	145	.326	41	72	.328	5	11	24	26
March	.239	22	549	62	131	15	3	10	55	182	.332	43	83	.304	5	20	9	11
April	.295	11	278	47	82	12	3	11	41	133	.478	19	48	.349	4	10	1	3
May																		
TOT	.256	51	1272	170	325	42	9	25	149	460	.362	103	203	.322	14	41	34	40

PITCHING

Month	ERA	W-L	G	CG	SHO	SV	IP	Н	R	ER	SO	BB	2B	3B	HR	AVG.	WP	<u>HBP</u>
Feb.	5.92	4-14	18	6	0	1	110.0	158	123	93	68	68	33	3	13	.327	8	12
March	5.85	6-16	22	6	0	0	136.1	166	124	114	57	55	26	12	31	.297	6	12
April	6.80	4-7	11	0	0	1	69.0	86	77	67	32	49	16	3	16	.304	1	11
May																		
TOT	6.08	14-37	51	12	Ο	2	315.1	410	324	274	157	172	75	18	60	.309	15	35

2024 MW PLAYERS OF THE WEEK

PLAYER OF THE WEEK PITCHER OF THE WEEK

FRESHMAN OF THE WEEK McKenna Guest- March 25 Katherine Brunner- April 22

GAME-BY-GAME STARTERS BY POSITION

DATE	OPPONENT	SP	С	1B	2B	SS	3B	LF	CF	RF	DP
2/9	Tennessee St.	Linton	Carithers	Yeatts	Archuleta	Hathoot	Bramson	Andrews	Chavez	Baylor	Brunner
2/9	McNeese	Snow	Carithers	Yeatts	Archuleta	Hathoot	Bramson	Andrews	Chavez	Baylor	Brunner
2/10	Chattanooga	Guest	Carithers	Yeatts	Archuleta	Hathoot	Bramson	Andrews	Chavez	Baylor	Brunner
2/10	Cal	Snow	Carithers	Yeatts	Archuleta	Hathoot	Brunner	Baylor	Chavez	Bramson	Garcia
2/11	Louisiana	Guest	Carithers	Yeatts	Briones	Hathoot	Brunner	Baylor	Chavez	Bramson	Archuleta
2/14	UTEP	Guest	Carithers	Yeatts	Archuleta	Hathoot	Brunner	=		Baylor	Bramson
2/14	UTEP	Linton	Carithers	Yeatts	Archuleta	Hathoot	Brunner	Andrews	Chavez	Baylor	Bramson
2/16	Marist	Guest	Rana	Yeatts	Archuleta	Hathoot	Brunner	Vasquez-Dickson		Baylor	Bramson
2/16	ACU	Brouse	Carithers	Yeatts	Archuleta	Hathoot	Brunner	Vasquez-Dickson		Baylor	Bramson
2/17	HCU	Guest	Carithers	Yeatts	Archuleta	Hathoot	Brunner	Vasquez-Dickson	Chavez	Baylor	Bramson
2/18	Marist	Jones	Carithers	Yeatts	Archuleta	Hathoot	Brunner	Vasquez-Dickson	Chavez	Baylor	Bramson
2/18	ACU	Guest	Rana	Yeatts	Archuleta	Hathoot	Bramson	Vasquez-Dickson		Baylor	Brunner
2/23	SFA	Guest	Carithers	Yeatts	Archuleta	Hathoot	Brunner	Luderer	Chavez	Baylor	Bramson
2/23	North Texas	Snow	Carithers	Yeatts	Archuleta	Hathoot	Briones	Baylor	Luderer	Bramson	Chavez
2/24	SFA	Guest	Carithers	Yeatts	Archuleta	Hathoot	Briones	Vasquez-Dickson	Chavez	Baylor	Bramson
2/24	North Texas	Snow	Rana	Bramson	Archuleta	Hathoot	Brunner	Vasquez-Dickson	Luderer	Baylor	Smith
2/25	Minnesota	Guest	Carithers	Bramson	Archuleta	Hathoot	Brunner	Vasquez-Dickson	Luderer	Baylor	Chavez
2/28	Texas Tech	Guest	Yeatts	Bramson	Archuleta	Hathoot	Carithers	Vasquez-Dickson	Chavez	Baylor	Brunner
3/1	Pacific	Snow	Yeatts	Bramson	Archuleta	Hathoot	Carithers	Vasquez-Dickson	Chavez	Smith	Brunner
3/1	Montana	Umali	Yeatts	Bramson	Archuleta	Hathoot	Carithers	Vasquez-Dickson	Chavez	Luderer	Smith
3/2	Toledo	Guest	Yeatts	Bramson	Archuleta	Hathoot	Carithers	Chavez	Luderer	VDickson	Smith
3/2	GCU	Snow	Rana	Bramson	Brunner	Hathoot	Carithers	Chavez	Luderer	VDickson	Yeatts
3/7	Cleveland St.	Guest	Yeatts	Bramson	Brunner	Hathoot	Carithers	Chavez	Luderer	VDickson	Baylor
3/7	Hawai'i	Snow	Yeatts	Bramson	Brunner	Hathoot	Carithers	Chavez	Luderer	VDickson	Smith
3/8	UConn	Guest	Yeatts	Bramson	Brunner	Hathoot	Carithers	Chavez	Luderer	VDickson	Smith
3/8	Hawai'i	Brouse	Yeatts	Bramson	Brunner	Hathoot	Carithers	Chavez	VDickson	Baylor	Smith
3/12	Texas Tech	Brouse	Yeatts	Bramson	Brunner	Hathoot	Carithers	Chavez	VDickson	Baylor	Archuleta
3/12	Texas Tech	Guest	Rana	Bramson	Brunner	Hathoot	Carithers	Chavez	VDickson	Baylor	Archuleta
3/15	San José St.	Snow	Yeatts	Bramson	Archuleta	Hathoot	Carithers	Chavez	VDickson	Baylor	Brunner
3/16	San José St.	Guest	Yeatts	Bramson	Archuleta	Hathoot	Carithers	Chavez	vDickson	Luderer	Briones
3/17	San José St.	Snow	Yeatts	Bramson	Archuleta	Hathoot	Carithers	Chavez	vDickson	Luderer	Brunner
3/19	UTEP	Guest	Yeatts	Bramson	Briones	Hathoot	Carithers	Chavez	vDickson	Luderer	Brunner
3/22	UNLV	Snow	Yeatts	Bramson	Archuleta	Hathoot	Carithers	Chavez	vDickson	Luderer	Brunner
3/23	UNLV	Guest	Yeatts	Bramson	Archuleta	Hathoot	Carithers	Chavez	vDickson	Baylor	Brunner
3/23	UNLV	Snow	Yeatts	Bramson	Archuleta	Hathoot	Carithers	Chavez	V-Dickson	Baylor	Brunner
3/26	New Mexico St.	Guest	Yeatts	Bramson	Archuleta	Hathoot	Carithers	Andrews	vDickson	Baylor	Brunner
3/26	New Mexico St.	Snow	Yeatts	Bramson	Archuleta	Hathoot	Carithers	Andrews	vDickson	Baylor	Smith
3/28	Nevada	Guest	Yeatts	Bramson	Archuleta	Hathoot	Carithers	Andrews	vDickson	Smith	Brunner
3/28	Nevada	Snow	Carithers	Bramson	Archuleta	Hathoot	Brunner	Andrews	vDickson	Luderer	Yeatts
3/29	Nevada	Guest	Yeatts	Bramson	Archuleta	Hathoot	Carithers	Andrews	vDickson	Baylor	Rana
4/3	San Diego St.	Guest	Yeatts	Bramson	Archuleta	Hathoot	Carithers	Chavez	vDickson	Andrews	Brunner
4/3	San Diego St.	Umali	Yeatts	Bramson	Archuleta	Hathoot	Carithers	Chavez	vDickson	Andrews	Brunner
4/6	Colorado St.	Guest	Yeatts	Bramson	Archuleta	Hathoot	Carithers	Chavez	vDickson	Andrews	Baylor
4/7	Colorado St.	Linton	Yeatts	Bramson	Archuleta	Hathoot	Carithers	Chavez	VDickson	Baylor	Brunner
4/16	New Mexico St.	Brouse	Yeatts	Bramson	Archuleta	Hathoot	Carithers	Chavez	vDickson	Baylor	Brunner
4/19	Utah St.	Umali	Yeatts	Bramson	Archuleta	Hathoot	Carithers	Chavez	vDickson	Baylor	Brunner
4/20	Utah St.	Umali	Yeatts	Bramson	Archuleta	Hathoot	Carithers	Chavez	VDickson	Baylor	Brunner
4/21	Utah St.	Linton	Yeatts	Bramson	Archuleta	Hathoot	Carithers	Chavez	VDickson	Baylor	Brunner
4/26	Boise St.	Linton	Yeatts	Bramson	Archuleta	Hathoot	Carithers	Chavez	VDickson	Baylor	Brunner
4/27	Boise St.	Guest	Yeatts	Bramson	Archuleta	Hathoot	Carithers	Chavez	VDickson	Baylor	Brunner
4/28	Boise St.	Linton	Yeatts	Bramson	Archuleta	Hathoot	Carithers	Chavez	VDickson	Baylor	Brunner
5/2	Fresno St.										
	Fresno St. Fresno St.										

BREAKDOWN

SP	С	1B	2B	SS	3B	LF	CF	RF	DP
Guest (23)	Yeatts (31)	Bramson (36)	Archuleta (42)	Hathoot (51)	Carithers (33)	Chavez (26)	VasD (26)	Baylor (32)	Brunner (24)
Snow (13)	Carithers (15)	Yeatts (15)	Brunner (7)		Brunner (12)	VasD (12)	Chavez (17)	Luderer (6)	Bramson (8)
Linton (6)	Rana (5)		Briones (2)		Bramson (4)	Andrews (9)	Luderer (8)	VDickson (5)	Smith (7)
Brouse (4)					Briones (2)	Baylor (3)		Andrews (3)	Archuleta (3)
Umali (4)						Luderer (1)		Bramson (3)	Baylor (2)
Jones (1)								Smith (1)	Chavez (2)
									Yeatts (2)
									Briones (1)
									Garcia (1)

GAME-BY-GAME STARTERS

BY BATTING ORDER

DATE	OPPONENT	1	2	3	4	5	6	7	8	9
2/9	Tennessee St.	Hathoot	Chavez	Archuleta	Yeatts	Bramson		Baylor	Carithers	Andrews
2/9	McNeese	Hathoot	Archuleta	Yeatts	Chavez	Brunner	Baylor	Carithers	Bramson	Andrews
2/10	Chattanooga	Hathoot	Archuleta	Yeatts	Chavez	Brunner	Baylor	Carithers	Bramson	Andrews
2/10	Cal	Archuleta	Hathoot	Yeatts	Chavez	Garcia	Brunner	Baylor	Bramson	Carithers
2/11	Louisiana	Chavez	Hathoot	Yeatts		Archuleta		Baylor	Briones	Carithers
2/14	UTEP	Hathoot	Chavez	Yeatts	Archuleta		Brunner	Baylor	Carithers	V Dickson
2/14	UTEP	Hathoot	Bramson	Yeatts	Archuleta		Baylor	Brunner	Carithers	Andrews
2/16	Marist	Hathoot	VDickson	Archuleta	Bramson	Brunner	Yeatts	Baylor	Chavez	Rana
2/16	ACU	Hathoot	VDickson	Archuleta	Bramson	Brunner	Yeatts	Baylor	Chavez	Carithers
2/17	HCU	Hathoot	Chavez	Archuleta	Bramson	Yeatts	Brunner	Baylor	Carithers	VDickson
2/18	Marist	Hathoot	Archuleta	Yeatts	Brunner	Bramson	Chavez	Baylor	Carithers	VDickson
2/18	ACU	Hathoot	Archuleta	Yeatts	Brunner	Bramson	Chavez	Baylor	Rana	VDickson
2/23	SFA	Hathoot	Chavez	Archuleta	Yeatts	Bramson	Brunner	Baylor	Carithers	Luderer
2/23	North Texas	Hathoot	Chavez	Archuleta	Yeatts	Bramson	Briones	Baylor	Carithers	Luderer
2/24	SFA	Hathoot	Chavez	Archuleta	Yeatts	Bramson	Baylor	Briones	Carithers	VDickson
2/24	North Texas	Archuleta	VDickson	Hathoot	Brunner	Bramson	Smith	Baylor	Rana	Luderer
2/25	Minnesota	Archuleta	Chavez	Hathoot	Bramson	Brunner	Baylor	VDickson	Carithers	Luderer
2/28	Texas Tech	Chavez	Hathoot	Archuleta	Bramson	Yeatts	Brunner	Baylor	Carithers	VDickson
3/1	Pacific	Chavez	Hathoot	Archuleta	Yeatts	Bramson	VDicksor	Brunner	Smith	Carithers
3/1	Montana	Chavez	Hathoot	Archuleta	Yeatts	VDickson	Bramson	Smith	Luderer	Carithers
3/2	Toledo	Chavez	Hathoot	Archuleta	Yeatts	VDickson	Bramson	Smith	Luderer	Carithers
3/2	GCU	Chavez	Hathoot	Yeatts	Brunner	VDickson	Bramson	Rana	Luderer	Carithers
3/7	Cleveland St.	Chavez	Hathoot	Yeatts	Bramson	VDickson	Brunner	Baylor	Luderer	Carithers
3/7	Hawai'i	Chavez	VDickson	Hathoot	Yeatts	Bramson	Brunner	Smith	Luderer	Carithers
3/8	UConn	Hathoot	Chavez	Yeatts	VDickson	Brunner	Smith	Bramson	Carithers	Luderer
3/8	Hawai'i	Hathoot	VDickson	Chavez	Brunner	Yeatts	Smith	Bramson	Baylor	Carithers
3/12	Texas Tech	Hathoot	VDickson	Chavez	Brunner	Archuleta	Bramson	Yeatts	Baylor	Carithers
3/12	Texas Tech	Hathoot	VDickson	Chavez	Brunner	Archuleta	Bramson	Rana	Baylor	Carithers
3/15	San José St.	Hathoot	VDickson	Chavez	Archuleta	Yeatts	Bramson	Brunner	Baylor	Carithers
3/16	San José St.	Hathoot	VDickson	Chavez	Archuleta	Bramson	Yeatts	Briones	Luderer	Carithers
3/17	San José St.	Hathoot	VDickson	Chavez	Yeatts	Archuleta	Brunner	Bramson	Luderer	Carithers
3/19	UTEP	Hathoot	VDickson	Chavez	Yeatts	Briones	Brunner	Bramson	Luderer	Carithers
3/22	UNLV	Hathoot	VDickson	Chavez	Yeatts	Archuleta	Brunner	Bramson	Luderer	Carithers
3/23	UNLV	Hathoot	VDickson	Chavez	Yeatts	Archuleta	Baylor	Brunner	Bramson	Carithers
3/23	UNLV	Hathoot	VDickson	Chavez	Yeatts	Archuleta	Brunner	Baylor	Bramson	Carithers
3/26	New Mexico S	t. Hathoot	VDickson	Archuleta	Yeatts	Bramson	Brunner	Baylor	Andrews	Carithers
3/26	New Mexico S	t. Hathoot	VDickson	Archuleta	Yeatts	Smith	Bramson	Baylor	Andrews	Carithers
3/28	Nevada	Hathoot	VDickson	Archuleta	Yeatts		Andrews		Smith	Carithers
3/28	Nevada	Hathoot	VDickson	Yeatts	Archuleta			Brunner	Luderer	Carithers
3/29	Nevada	Hathoot	VDickson	Archuleta	Bramson	Andrews	Yeatts	Baylor	Rana	Carithers
4/3	San Diego St.	Hathoot	VDickson	Chavez	Archuleta			Andrews	Brunner	Carithers
4/3	San Diego St.	Hathoot	VDickson	Chavez	Archuleta			Andrews	Brunner	Carithers
4/6	Colorado St.	Hathoot	VDickson	Chavez	Yeatts	Archuleta		-	Andrews	Carithers
4/7	Colorado St.	Hathoot	VDickson	Chavez	Yeatts			Archuleta		Carithers
4/16	New Mexico S		VDickson	Chavez	Yeatts	Archuleta			Brunner	Carithers
4/19	Utah St.	Hathoot	VDickson	Chavez	Bramson			Archuleta	Yeatts	Carithers
4/20	Utah St.	Hathoot	VDickson	Chavez	Bramson	=		Archuleta	Yeatts	Carithers
4/21	Utah St.	Hathoot	VDickson	Chavez	Brunner		Archuleta		Baylor	Carithers
4/26	Boise St.	Hathoot	VDickson	Chavez	Brunner			Archuleta	Yeatts	Carithers
4/27	Boise St.	Hathoot	VDickson	Chavez	Baylor	Archuleta			Yeatts	Carithers
4/28	Boise St.	Hathoot	VDickson	Chavez	Baylor	Archuleta	Yeatts	Brunner	Bramson	Carithers
5/2	Fresno St.									
5/3	Fresno St.									

BREAKDOWN

LEADOFF

Hathoot (40) Chavez (8) Archuleta (3) **2ND**

Vasquez-Dickson (30)

Chavez (8) Hathoot (8)

Archuleta (4) Bramson (1) **3RD**

Chavez (21) Archuleta (15) Yeatts (12)

Hathoot (3) **CLEANUP**

Yeatts (19) Bramson (10)

Brunner (9) Archuleta (7)

Chavez (3) Baylor (2)

Vasquez-Dickson (1)

5TH

Bramson (16) Archuleta (11) Brunner (6)

Yeatts (6)

Vasquez-Dickson (4)

Baylor (3) Andrews (1)

Briones (1) Chavez (1)

Garcia (1) Smith (1)

6TH

Brunner (16) Bramson (13)

Baylor (7)

Yeatts (5) Smith (3)

Andrews (2)

Chavez (2)

Archuleta (1)

Briones (1)

Vasquez-Dickson (1) **7TH**

Baylor (20) Brunner (8)

Bramson (5)

Archuleta (4)

Smith (3) Andrews (2)

Briones (2)

Carithers (2)

Rana (2) Yeatts (2)

Vasquez-Dickson (1)

HT8

Carithers (11) Luderer (10)

Bramson (6)

Baylor (5)

Brunner (4)

Yeatts (4)

Andrews (3)

Rana (3) Chavez (2)

Smith (2)

Briones (1) **9TH**

Carithers (35) Vasquez-Dickson (6)

Luderer (5) Andrews (4)

Rana (1)

5/4

Fresno St.

NEW MEXICO OVERALL STATISTICS

Record: 14-37 Home: 5-6 Away: 3-23 Neutral: 6-8 MW: 6-13

Player	avg	gp-gs	ab	r	h	2b	3b	hr	rbi	tb	slg%	bb	hp	so	gdp	ob%	sf	sh	sb-att	ро	а	е	fld%
3 HATHOOT, Rachael	.380	51-51	163	35	62	5	1	2	12	75	.460	10	4	11	0	.425	2	6	4-4	73	113	14	.930
38 CHAVEZ, Keyannah	.374	46-45	123	28	46	4	5	6	22	78	.634	17	3	12	0	.455	2	5	3-5	81	2	4	.954
13 BAYLOR, Elizabeth	.263	43-37	99	13	26	2	1	1	8	33	.333	7	1	16	2	.315	1	0	3-3	44	1	2	.957
7 ARCHULETA, Ashley	.256	46-45	129	18	33	7	1	2	17	48	.372	12	2	28	0	.326	1	0	7-8	77	50	7	.948
25 YEATTS, Chloe	.255	50-48	141	13	36	7	0	9	32	70	.496	7	5	28	5	.310	2	2	0-0	158	14	5	.972
8 BRUNNER, Katherine	.223	48-43	112	6	25	4	0	2	17	35	.313	8	1	24	1	.276	2	1	1-1	33	18	3	.944
20 BRAMSON, Emma	.220	51-51	141	15	31	1	1	0	10	34	.241	5	4	11	2	.261	3	4	6-6	230	6	5	.979
0 VASQUEZ-DICKSO	.218	50-43	124	17	27	5	0	3	16	41	.331	7	1	19	0	.265	0	15	5-6	79	4	1	.988
33 CARITHERS, Sydney	.175	50-48	97	10	17	3	0	0	9	20	.206	12	4	13	1	.289	1	4	3-4	96	60	11	.934
9 HANAWAHINE, Jewels	.333	3-0	3	0	1	0	0	0	0	1	.333	0	0	2	0	.333	0	0	0-0	0	0	0	.000
4 ANDREWS, Macie	.267	29-12	30	5	8	1	0	0	2	9	.300	0	2	12	0	.313	0	1	0-1	21	0	2	.913
1 BRIONES, Gabrielle	.217	18-5	23	2	5	2	0	0	0	7	.304	1	0	5	1	.250	0	1	1-1	5	7	0	1.000
26 SMITH, Karly	.114	24-9	35	1	4	1	0	0	2	5	.143	8	0	9	0	.279	0	0	0-0	1	0	0	1.000
18 RANA, Grace	.100	12-6	10	1	1	0	0	0	1	1	.100	1	1	2	0	.250	0	1	0-0	16	0	2	.889
27 LUDERER, Hayden	.091	29-15	33	6	3	0	0	0	0	3	.091	5	1	9	0	.231	0	1	1-1	24	0	0	1.000
24 SANDOVAL, Diamond	.000	6-0	5	0	0	0	0	0	0	0	.000	1	0	1	0	.167	0	0	0-0	0	0	0	.000
44 GARCIA, Lauren	.000	4-1	3	0	0	0	0	0	1	0	.000	2	0	0	0	.400	0	0	0-0	0	0	0	.000
12 BRAUN, Savannah	.000	1-0	1	0	0	0	0	0	0	0	.000	0	0	1	0	.000	0	0	0-0	0	0	0	.000
Totals	.256	51	1272	170	325	42	9	25	149	460	.362	103	29	203	12	.322	14	41	34-40	946	332	58	.957
Opponents	.309	51	1325	324	410	75	18	60	302	701	.529	172	35	157	6	.398	17	26	94-105	995	408	57	.961

LOB - Team (296), Opp (307). DPs turned - Team (14), Opp (21). CI - Team (1), RANA 1, Opp (1). IBB - Team (1), HATHOOT 1, Opp (1). Picked off - CARITHERS 1.

(All games Sorted by Earned run avg)

Player	era	w-l	app g	s ce	sho	sv	ip	h	r	er	bb	so	2b	3b	hr	b/avg	wp	hp	bk	sfa	sha
23 GUEST, McKenna	5.07	10-19	38 23	3 9	0/0	1	142.1	158	116	103	67	87	26	8	23	.281	7	19	0	11	11
17 LINTON, Amber	5.63	2-4	14 (5 (0/0	1	46.0	62	46	37	36	28	11	0	3	.316	3	7	0	0	5
16 UMALI, Brooke	6.25	0-0	18	1 (0/0	0	28.0	36	28	25	13	14	5	3	9	.305	1	1	0	0	1
14 SNOW, Taylor	7.10	2-13	25 13	3 3	0/0	0	69.0	108	83	70	25	15	22	4	16	.347	3	5	0	4	8
28 BROUSE, Emily	9.55	0-1	11 4	1 (0/0	0	18.1	24	28	25	17	10	6	1	5	.308	1	2	0	1	1
5 JONES, Kenzie	12.00	0-0	10	L (0/0	0	11.2	22	23	20	14	3	5	2	4	.373	0	1	0	1	0
Totals	6.08	14-37	51 5	1 12	0/0	2	315.1	410	324	274	172	157	75	18	60	.309	15	35	0	17	26
Opponents	2.89	37-14	51 5	1 19	4/0	4	331.2	325	170	137	103	203	42	9	25	.256	25	29	0	14	41

PB - Team (8), YEATTS 4, RANA 2, CARITHERS 2, Opp (10). Pickoffs - Team (1), CARITHERS 1, Opp (1). SBA/ATT - YEATTS (42-49), CARITHERS (43-47), GUEST (38-45), SNOW (25-25), LINTON (14-16), RANA (8-8), BROUSE (6-7), JONES (6-6), UMALI (4-5).

2024 MOUNTAIN WEST STATS

Record: 6-13 Home: 4-4 Away: 2-9 MW: 6-13

Player	avg	gp-gs	ab	r	h	2b	3b	hr	rbi	tb	slg%	bb	hp	so	gdp	ob%	sf	sh	sb-att	ро	а	е	fld%
13 BAYLOR, Elizabeth	.412	16-12	34	7	14	1	1	1	6	20	.588	4	0	6	0	.462	1	0	1-1	22	1	2	.920
3 HATHOOT, Rachael	.375	19-19	64	13	24	1	1	1	3	30	.469	3	3	4	0	.429	0	2	0-0	27	40	7	.905
38 CHAVEZ, Keyannah	.318	16-16	44	12	14	1	3	1	5	24	.545	9	1	4	0	.436	1	0	0-1	31	1	2	.941
25 YEATTS, Chloe	.314	19-19	51	7	16	2	0	5	16	33	.647	3	1	10	1	.351	2	2	0-0	51	6	4	.934
7 ARCHULETA, Ashley	.283	19-19	53	8	15	2	0	2	9	23	.434	3	0	8	0	.316	1	0	1-1	37	24	3	.953
0 VASQUEZ-DICKSO	.246	19-19	57	9	14	4	0	3	9	27	.474	2	1	13	0	.283	0	7	3-4	31	1	0	1.000
20 BRAMSON, Emma	.185	19-19	54	4	10	0	0	0	3	10	.185	1	2	4	2	.228	0	1	2-2	112	2	1	.991
8 BRUNNER, Katherine	.175	17-16	40	2	7	1	0	1	6	11	.275	1	0	8	1	.186	2	1	0-0	1	2	0	1.000
33 CARITHERS, Sydney	.146	19-19	41	1	6	0	0	0	2	6	.146	4	2	6	0	.255	0	1	0-0	23	24	3	.940
4 ANDREWS, Macie	.286	15-6	14	2	4	0	0	0	2	4	.286	0	2	7	0	.375	0	1	0-1	13	0	1	.929
1 BRIONES, Gabrielle	.200	8-1	10	1	2	1	0	0	0	3	.300	1	0	2	0	.273	0	0	0-0	0	0	0	.000
26 SMITH, Karly	.000	8-1	11	1	0	0	0	0	0	0	.000	0	0	1	0	.000	0	0	0-0	0	0	0	.000
27 LUDERER, Hayden	.000	9-4	8	1	0	0	0	0	0	0	.000	2	1	1	0	.273	0	0	0-0	8	0	0	1.000
24 SANDOVAL, Diamond	.000	2-0	2	0	0	0	0	0	0	0	.000	0	0	0	0	.000	0	0	0-0	0	0	0	.000
18 RANA, Grace	.000	2-1	1	1	0	0	0	0	0	0	.000	0	0	0	0	.000	0	0	0-0	0	0	0	.000
12 BRAUN, Savannah	.000	1-0	1	0	0	0	0	0	0	0	.000	0	0	1	0	.000	0	0	0-0	0	0	0	.000
Totals	.260	19	485	69	126	13	5	14	61	191	.394	33	13	75	4	.320	7	15	7-10	360	116	24	.952
Opponents	.315	19	502	130	158	26	10	29	124	291	.580	67	15	51	2	.403	11	12	30-32	375	135	22	.959

 $LOB-Team\ (109), Opp\ (117).\ DPs\ turned-Team\ (3), Opp\ (6).\ Picked\ off-CARITHERS\ 1.$

(MW games only Sorted by Earned run avg)

Player	era	w-l	арр	gs	cg	sho	sv	ip	h	r	er	bb	so	2b	3b	hr	b/avg	wp	hp	bk	sfa	sha
17 LINTON, Amber	5.25	2-2	6		0	0/0	1	22.2	27	21	17	14	7	3	0	1	.297	1	5	0	0	3
23 GUEST, McKenna	5.59	4-6	16	7	2	0/0	0		62	49	45	32	31	13	6	11	.279	3	5	0	9	5
16 UMALI, Brooke	6.63	0-0	8	3	0	0/0	0	12.2	18	15	12	7	7	2	1	4	.321	1	1	0	0	0
14 SNOW, Taylor	8.83	0-5	9	5	0	0/0	0	23.0	39	31	29	6	4	6	2	8	.368	0	3	0	1	4
5 JONES, Kenzie	15.27	0-0	4	0	0	0/0	0	3.2	8	9	8	7	2	2	1	3	.444	0	1	0	1	0
28 BROUSE, Emily	21.00	0-0	2	0	0	0/0	0	1.2	4	5	5	1	0	0	0	2	.444	0	0	0	0	0
Totals	6.77	6-13	19	19	2	0/0	1	120.0	158	130	116	67	51	26	10	29	.315	5	15	0	11	12
Opponents	3.02	13-6	19	19	7	2/0	2	125.0	126	69	54	33	75	13	5	14	.260	5	13	0	7	15

PB - Team (1), YEATTS 1, Opp (1). Pickoffs - Team (0), Opp (1). SBA/ATT - YEATTS (27-29), GUEST (20-20), SNOW (5-5), UMALI (3-4), CARITHERS (2-2), LINTON (1-2).

LAST WEEK STATISTICS

Record: 1-2 Home: 0-0 Away: 1-2 MW: 1-2

Player	avg	gp-gs	ab	r	h	2b	3b	hr	rbi	tb	slg%	bb	hp	so	gdp	ob%	sf	sh	sb-att	ро	а	е	fld%
13 BAYLOR, Elizabeth	.556	3-3	9	4	5	0	0	1	2	8	.889	2	0	3	0	.636	0	0	0-0	6	1	2	.778
7 ARCHULETA, Ashley	.500	3-3	8	3	4	1	0	1	2	8	1.000	1	0	0	0	.500	1	0	0-0	6	6	1	.923
25 YEATTS, Chloe	.375	3-3	8	2	3	0	0	2	5	9	1.125	1	1	1	0	.500	0	0	0-0	9	2	0	1.000
38 CHAVEZ, Keyannah	.200	3-3	10	1	2	0	0	0	0	2	.200	1	0	2	0	.273	0	0	0-0	1	1	2	.500
3 HATHOOT, Rachael	.182	3-3	11	1	2	0	0	0	0	2	.182	1	0	0	0	.250	0	0	0-0	9	5	0	1.000
33 CARITHERS, Sydney	.167	3-3	6	0	1	0	0	0	1	1	.167	1	0	0	0	.286	0	1	0-0	4	2	0	1.000
8 BRUNNER, Katherine	.125	3-3	8	0	1	0	0	0	0	1	.125	0	0	4	0	.125	0	0	0-0	0	0	0	.000
0 VASQUEZ-DICKSO	.100	3-3	10	1	1	1	0	0	0	2	.200	1	0	4	0	.182	0	1	1-1	3	1	0	1.000
20 BRAMSON, Emma	.100	3-3	10	0	1	0	0	0	0	1	.100	0	0	2	0	.100	0	0	0-0	17	1	1	.947
26 SMITH, Karly	.000	1-0	2	0	0	0	0	0	0	0	.000	0	0	0	0	.000	0	0	0-0	0	0	0	.000
1 BRIONES, Gabrielle	.000	1-0	1	0	0	0	0	0	0	0	.000	0	0	1	0	.000	0	0	0-0	0	0	0	.000
4 ANDREWS, Macie	.000	3-0	0	0	0	0	0	0	0	0	.000	0	0	0	0	.000	0	0	0-0	0	0	0	.000
Totals	.241	3	83	12	20	2	0	4	10	34	.410	8	1	17	0	.312	1	2	1-1	57	19	6	.927
Opponents	.286	3	77	16	22	2	0	2	14	30	.390	14	4	9	1	.421	0	0	4-4	63	14	5	.939

LOB - Team (20), Opp (22). DPs turned - Team (2), Opp (1).

(BSU series Sorted by Earned run avg)

Player	era	w-l	арр	gs	cg	sho	sv	ip	h	r	er	bb	so	2b	3b	hr	b/avg	wp	hp	bk	sfa	sha
16 UMALI, Brooke	0.00	0-0	1	0	0	0/0	0	3.0	1	1	0	3	3	0	0	0	.100	0	0	0	0	0
17 LINTON, Amber	3.77	1-1	3	2	0	0/0	0	13.0	15	9	7	8	5	1	0	0	.288	1	2	0	0	0
14 SNOW, Taylor	4.20	0-1	1	0	0	0/0	0	1.2	3	2	1	0	1	0	0	1	.375	0	1	0	0	0
23 GUEST, McKenna	21.00	0-0	2	1	0	0/0	0	1.1	3	4	4	3	0	1	0	1	.429	0	1	0	0	0
Totals	4.42	1-2	3	3	0	0/0	0	19.0	22	16	12	14	9	2	0	2	.286	1	4	0	0	0
Opponents	3.33	2-1	3	3	0	0/0	0	21.0	20	12	10	8	17	2	0	4	.241	0	1	0	1	2

SBA/ATT - YEATTS (4-4), UMALI (2-2), LINTON (1-1), GUEST (1-1).



GAME-BY-GAME STATISTICS

Date	Opponent	ab	r	h	rbi	2b	3b	hr	tb	bb	ibb	sb	CS	hbps	a.c	sf	adp	V	oq	а	e	lob	avq
Feb 09	vs Tennessee St.	31	7	12	5	0	0	1	15	3	0	6	0	0	0	1	0	4	21	6	1	8	.387
Feb 09	at McNeese	26	4	9	4	Õ	1	i	14	2	Ő	0	0	Õ	Õ	1	Õ	4	16	9	4	7	.368
Feb 10	vs Chattanooga	23	2	4	2	Õ	Ö	Ò	4	4	ŏ	1	Õ	2	Ŏ	1	1	5	21	9	3	7	.312
Feb 10	vs California	21	3	5	3	Õ	Ö	Õ	5	1	Ö	1	Ö	0	Õ	Ó	Ó	2	12	3	2	4	.297
Feb 11	at Louisiana	21	2	6	1	1	Ô	Õ	7	Ö	Õ	1	Õ	Õ	Ŏ	Õ	1	1	13	5	1	4	.295
Feb 14	at UTEP	31	3	6	2	2	0	0	8	0	0	3	0	Õ	Õ	Ô	0	1	23	7	1	4	.275
Feb 14	at UTEP	22	2	3	1	1	Ŏ	Õ	4	Õ	Õ	1	Õ	1	2	Ŏ	Õ	4	18	5	i	ż	.257
Feb 16	vs Marist	32	13	15	11	4	0	Õ	19	4	0	7	0	2	3	1	Õ	3	21	6	0	8	.290
Feb 16	at Abilene Christian	28	3	7	3	1	1	Õ	10	1	Õ	3	Õ	1	1	Ò	Õ	5	18	3	Õ	7	.285
Feb 17	vs Houston Christia	23	1	5	1	1	0	Õ	6	7	0	1	0	Ó	1	0	1	6	18	7	1	9	.279
Feb 18	vs Marist	26	10	9	9	1	Ž	Ö	12	9	1	0	1	1	Ó	Ö	Ó	5	21	7	2	8	.285
Feb 18	at Abilene Christian	17	0	2	0	0	0	0	2	0	0	0	0	0	0	0	0	0	13	5	2	3	.276
Feb 23	vs SFA	27	6	8	6	1	0	1	12	2	0	0	0	2	1	1	0	3	21	12	1	9	.277
Feb 23	at UNT	23	1	3	1	1	0	0	4	0	0	0	0	3	1	0	0	8	18	6	0	5	.268
Feb 24	vs SFA	20	1	7	1	1	0	0	8	1	0	0	1	0	0	0	0	1	12	1	1	5	.272
Feb 24	at UNT	22	0	0	0	0	0	0	0	2	0	0	0	0	1	0	1	8	22	7	0	2	.257
Feb 25	vs Minnesota	26	1	5	1	0	0	0	5	2	0	0	0	0	1	0	1	4	21	12	2	7	.253
Feb 28	TEXAS TECH	26	2	6	2	1	0	1	10	3	0	0	0	0	0	0	0	8	21	7	1	6	.252
Mar 01	vs Pacific	28	2	9	2	1	0	0	10	2	0	0	0	2	1	0	1	5	18	9	0	10	.256
Mar 01	vs Montana	27	3	7	3	0	0	1	10	3	0	1	0	0	1	0	0	6	21	9	0	7	.256
Mar 02	vs Toledo	25	5	5	5	2	1	0	9	1	0	1	0	0	1	0	0	3	21	7	2	4	.253
Mar 02	at Grand Canyon	27	2	7	1	2	0	0	9	1	0	0	0	1	2	0	0	4	18	6	0	8	.254
Mar 07	vs Cleveland State	26	1	7	0	2	0	0	9	3	0	0	0	1	1	0	0	4	18	8	1	9	.254
Mar 07	at Hawaii	23	1	4	1	2	0	0	6	2	0	0	0	0	2	0	0	1	18	10	1	5	.251
Mar 08	vs UCONN	24	1	4	1	0	0	0	4	5	0	0	0	0	1	0	0	8	21	5	0	8	.248
Mar 08	at Hawaii_	24	5	5	5	0	0	1	8	3	0	0	1	0	1	0	0	2	21	7	0	2	.247
Mar 12	at Texas Tech	18	1	4	_ 1_	0	0	0	4	1	0	0	0	0	0	0	0	6	13	6	0	3	.246
Mar 12	at Texas Tech	20	5	6	5	2	0	1	11	2	0	0	0	0	0	1	0	5	13	4	1	3	.247
*Mar 15	at San Jose State	30	6	8	5	1	0	0	9	3	0	3	0	0	1	2	0	2	24	11	2	6	.248
*Mar 16	at San Jose State	25	1	3	1	0	0	0	3	0	0	1	0	2	0	٠.	0	5	18	6	2	6	.244
*Mar 17	at San Jose State	29	3	8	3	0	0	0	8	1	0	0	0	0	1	0	0	2	18 21	2	2	7	.245 .248
Mar 19 *Mar 22	UTEP	23 32	6 5	8 12	6 5	0	1	2	14 20	0	0	0	0	0	2	0	0	3	21	9	1	10	.248
*Mar 23	UNLV UNLV	24	2	5	2	0	1	1	10	2	0	0	0	0	2	0	0	2	24	7	1	5	.253
*Mar 23	UNLV	28	2	8	1	0	0	0	8	3	0	2	0	2	0	0	0	4	21	6	0	10	.252
Mar 26	at NM State	19	1	4	0	0	0	0	4	3	0	0	0	0	1	0	0	5	14	4	1	7	.253
Mar 26	at NM State	31	4	9	2	2	0	1	14	2	0	0	0	0	1	0	1	1	18	4	1	9	.253
*Mar 28	at Nevada	27	4	5	4	1	0	Ó	6	0	0	0	0	0	1	0	0	1	18	7	2	3	.251
*Mar 28	at Nevada	25	2	2	2	Ó	Õ	1	5	3	ő	Õ	Õ	1	Ó	Õ	Õ	10	18	3	1	6	.247
*Mar 29	at Nevada	14	0	1	0	0	0	Ó	1	0	0	0	1	i	1	0	0	1	12	3	Ó	1	.244
*Apr 03	SAN DIEGO STATE	27	2	7	1	Õ	Õ	Õ	7	Õ	Õ	Õ	Ò	ò	1	Õ	1	4	21	6	1	5	.245
*Apr 03	SAN DIEGO STATE	34	8	13	5	3	1	Õ	18	Õ	Ö	0	Õ	Õ	2	1	Ö	5	21	8	Ö	8	.249
*Apr 06	at Colorado State	16	4	5	4	2	i	1	12	1	Õ	Õ	Õ	3	2	Ò	1	3	12	4	1	3	.250
*Apr 07	at Colorado State	17	Ö	4	Ö	0	Ö	Ö	4	Ö	Õ	0	2	0	0	0	Ö	3	12	4	2	2	.250
Apr 16	NM STATE	27	3	8	3	1	ŏ	1	12	1	ŏ	ŏ	0	ŏ	1	Õ	1	3	21	11	4	5	.251
*Apr 19	UTAH STATE	26	9	9	9	<u>i</u>	1	5	27	1	Ö	Ö	Ö	1	1	0	Ö	4	21	12	3	2	.253
*Apr 20	UTAH STATE	23	3	6	3	Ó	Ö	Õ	-6	4	Ŏ	Ŏ	Õ	1	Ó	1	Ŏ	6	21	6	Õ	8	.253
*Apr 21	UTAH STATE	25	6	10	6	3	Ō	0	13	4	Ō	0	0	0	1	1	Ĭ.	3	21	6	Ō	7	.257
*Apr 26	at Boise State	26	4	5	4	1	0	2	12	3	0	0	0	0	0	0	0	6	18	6	3	4	.255
*Apr 27	at Boise State	27	4	7	3	1	0	1	11	1	0	1	0	1	1	1	0	5	21	7	0	6	.255
*Apr 28	at Boise State	30	4	8	3	0	0	_1	11	4	0	0	0	0	1_	0	0	6	18	6	3	10	.256
Totals		1272	170	325	149	42	9	25	460	103	1	34	6	29	41	14	12	203	946	332	58	296	.256



GAME-BY-GAME STATISTICS

Date	Opponent	qi	h	Г	er	bb	SO	2b	3b	hr	qw	bk	hbp	dр	ibb	score	w-l	SV	ега
Feb 09	vs Tennessee St.	7.0	9	6	6	5	9	2	0	0	1	0	1	0	0	7-6	1-0	0	6.00
Feb 09	at McNeese	5.1	10	12	6	8	0	5	0	0	1	0	0	0	0	4-12	1-1	0	6.81
Feb 10	vs Chattanooga	7.0	11	4	2	4	5	1	0	1	0	0	0	0	0	2-4	1-2	0	5.07
Feb 10	vs California	4.0	15	16	.6	4	2	1	0	2	0	0	0	1	0	3-16	1-3	0	6.00
Feb 11	at Louisiana	4.1	8	10	9	6	3	1	0	1	0	0	1	0	0	2-10	1-4	0	7.34
Feb 14	at UTEP	7.2	9	4	4	2	9	Ó	Ō	2	Ō	Ō	0	1	Ö	3-4	1-5	Ō	6.54
Feb 14	at UTEP	6.0	8	4	4	3	5	3	Õ	0	Õ	Õ	ĭ	Ò	Õ	2-4	1-6	Õ	6.27
Feb 16	vs Marist	7.0	5	3	3	6	9	Õ	Ŏ	Õ	Ĭ.	Ö	Ò	Ŏ	Ŏ	13-3	2-6	Õ	5.79
Feb 16	at Abilene Christian	6.0	10	7	7	5	5	4	Õ	1	1	Õ	Õ	Õ	Õ	3-7	2-7	Õ	6.06
Feb 17	vs Houston Christia	6.0	5	3	3	2	3	2	Õ	Ö	1	Ŏ	1	Õ	Õ	1-3	2-8	Õ	5.80
Feb 18	vs Marist	7.0	10	7	7	5	6	3	Õ	ĭ	2	Ŏ	i	Ŏ	Õ	10-7	3-8	1	5.93
Feb 18	at Abilene Christian	4.1	8	8	4	Õ	1	2	Õ	Ö	0	Ö	3	Õ	Õ	0-8	3-9	i	5.96
Feb 23	vs SFA	7.0	5	3	ż	3	Ó	0	Õ	1	Õ	Õ	Õ	1	Õ	6-3	4-9	i	5.61
Feb 23	at UNT	6.0	7	3	3	2	4	Õ	Õ	Ö	0	0	Ô	i	Õ	1-3	4-10	i	5.46
Feb 24	vs SFA	4.0	12	13	10	4	2	2	1	1	0	0	1	Ó	0	1-13	4-11	1	6.00
Feb 24	at UNT	7.1	3	1	0	0	2	1	Ó	Ó	0	0	Ó	0	0	0-1	4-12	1	5.54
Feb 25	vs Minnesota	7.0	13	10	9	6	2	4	1	0	1	0	2	1	0	1-10	4-13	- 1	5.78
Feb 28	TEXAS TECH	7.0	10	9	8	3	1	2	1	3	0	0	1	1	0	2-9	4-14	1	5.92
Mar 01	vs Pacific	6.0	8	5	5	3	Ó	2	Ó	1	1	0	2	1	0	2-5	4-15	1	5.91
Mar 01	vs Montana	7.0	7	2	2	2	3	0	1	1	Ó	0	0	2	0	3-2	5-15	1	5.69
Mar 02	vs Toledo	7.0	5	1	1	0	4	1	Ó	Ó	0	0	0	1	0	5-2 5-1	6-15	1	5.44
Mar 02		6.0	8	5	5	0	3	3	1	1	0	0	0	0	0	2-5	6-16	1	
	at Grand Canyon		-	3		1		2		0	0	0	1	0	-			1	5.46
Mar 07	vs Cleveland State	6.0	4		2		5	1	0	-	-	-	0	-	0	1-3	6-17	1	5.32
Mar 07	at Hawaii	6.0	5	3	2	1	0	0	0	1	0	0	1	0	0	1-3	6-18	1	5.20
Mar 08	vs UCONN	7.0	5	4		2	5	•	0	1	0	0	1	0	0	1-3 5-4	6-19	1	5.10
Mar 08	at Hawaii	7.0	5	9	4	7	4	0	ı	2	•	•	0	•	0	• .	7-19		5.06
Mar 12	at Texas Tech	4.1	8	•		4	0		0		0	0	•	0	0	1-9	7-20	1	5.30
Mar 12	at Texas Tech	4.1	14	14	13	4	1	2	1	3	1	0	0	0	1	5-14	7-21	1	5.70
*Mar 15	at San Jose State	8.0	6	5	5	2	2	1	1	0	0	0	0	0	0	6-5	8-21	1	5.64
*Mar 16	at San Jose State	6.0	6	4	3	2	2	0	1	0	1	0	0	1	0	1-4	8-22	1	5.57
*Mar 17	at San Jose State	6.0	12	9	7	0	1	2	1	0	1	0	0	0	0	3-9	8-23	1	5.65
Mar 19	UTEP	7.0	2	1	1	0	6	0	0	1	0	0	2	1	0	6-1	9-23	1	5.49
*Mar 22	UNLV	7.0	10	7	7	2	2	2	1	1	0	0	1	0	0	5-7	9-24	1	5.54
*Mar 23	UNLV	8.0	4	1	1	7	5	1	0	0	1	0	1	0	0	2-1	10-24	1	5.37
*Mar 23	UNLV	7.0	11	8	8	2	0	0	0	5	0	0	0	0	0	2-8	10-25	1	5.45
Mar 26	at NM State	4.2	6	9	7	6	3	0	1	2	0	0	1	0	0	1-9	10-26	1	5.55
Mar 26	at NM State	6.0	11	8	8	3	_ 1	2	0	1	0	0	0	0	0	4-8	10-27	1	5.65
*Mar 28	at Nevada	6.0	9	5	5	0	4	2	3	0	0	0	1	0	0	4-5	10-28	1	5.66
*Mar 28	at Nevada	6.0	9	8	6	4	4	2	0	3	1	0	0	0	0	2-8	10-29	1	5.69
*Mar 29	at Nevada	4.0	11	10	10	3	2	1	0	4	0	0	1	0	0	0-10	10-30	1	5.88
*Apr 03	SAN DIEGO STATE	7.0	8	4	4	4	2	3	0	0	0	0	0	0	0	2-4	10-31	1	5.83
*Apr 03	SAN DIEGO STATE	7.0	12	12	12	4	3	3	0	4	0	0	1	0	0	8-12	10-32	1	6.00
*Apr 06	at Colorado State	4.0	11	12	12	4	3	4	1	3	0	0	2	0	0	4-12	10-33	1	6.22
*Apr 07	at Colorado State	4.0	9	16	14	10	3	1	1	4	0	0	2	0	0	0-16	10-34	1	6.50
Apr 16	NM STATE	7.0	6	4	3	4	3	1	0	0	0	0	0	0	0	3-4	10-35	1	6.41
*Apr 19	UTAH STATE	7.0	7	6	3	2	3	0	1	2	0	0	0	0	0	9-6	11-35	1	6.32
*Apr 20	UTAH STATE	7.0	4	2	2	3	4	1	0	0	0	0	0	0	0	3-2	12-35	1	6.22
*Apr 21	UTAH STATE	7.0	7	5	5	4	2	1	0	1	0	0	2	0	0	6-5	13-35	2	6.19
*Apr 26	at Boise State	6.0	8	5	3	3	3	0	0	1	0	0	2	1	0	4-5	13-36	2	6.14
*Apr 27	at Boise State	7.0	8	3	3	3	2	1	0	0	0	0	2	1	0	4-3	14-36	2	6.06
*Apr 28	at Boise State	6.0	6	8	6	8	4	1	0	1_	1	0	0	0	0	4-8	14-37	2	6.08
Totals		315.1	410	324	274	172	157	75	18	60	15	0	35	14	1	170-324	14-37	2	6.08

RECORD AND INNING BREAKDOWN

Score by innings	1	2	3	4	5	6	7	8	Total
New Mexico	29	19	29	22	32	20	16	3	170
Opponents	63	48	59	38	55	42	16	3	324

		Reco	ord when	١							
		Nec	Ove		14-37			Δft	er 4 lead	ing	9-2
			Conferer		6-13				trail		2-31
		Non-	-Conferer		8-24				t		3-4
			lome gan		5-6			Δft	er 5 lead		12-3
			Away gan		3-23				trail	_	1-20
			Neutral s		6-8				t		1-4
			Day gan		11-31			Aft	er 6 lead		11-0
		1	Night gan		3-6				trail	_	1-23
			Left star		1-4				t		2-3
			Right star		13-33						
			-Run gan		8-5			Hit () home ri	ıns	6-27
			-Run gan		0-9				1 home	-	6-8
			+Run gan		2-16				home ri		2-2
			xtra innii		2-2						
		_	Shuto	_	0-4		Or	ponent () home ri	ıns	7-13
							- 1		1 home		5-12
		Scor	ing 0-2 ru	uns	1-23				2+ H		2-12
			3-5 ri		5-13					-	
			6-9 ri		6-1			M	ade 0 err	ors	7-10
			10+ rı	uns	2-0				1 er		3-15
					-				2+ err		4-12
		noggO	ent 0-2 ru	uns	5-1						
			3-5 rı		6-15			Opp. m	ade 0 err	ors	8-14
			6-9 ri		3-11				1 er		0-11
			10+ rı	uns	0-10				2+ err	ors	6-12
									•		
			in 1st inn		10-8				it oppon		9-6
		Opp. s	cored in		5-20			Out-hit b			2-30
			Scores f		8-11				Hits are t	ied	3-1
		Орр	. scores f	irst	6-26						
Record v	when tea	m scores	:								
Runs	0	1	2	3	4	5	6	7	8	9	10+
W-L	0-4	0-10	1-9	2-5	1-6	2-2	4-0	1-0	0-1	1-0	2-0
	when opp			•		_	_	_			40
Runs	0	1	2	3	4	5	6	7	8	9	10+
W-L	0-0	3-1	2-0	3-5	1-6	2-4	2-0	1-2	0-5	0-4	0-10
Record v	when lead	ding afte	r:								
Inn.	1	2	3	4	5	6					
W-L	8-4	6-6	7-3	9-2	12-3	11-0					
Record	when trai	ling after	··								
Inn.	1	2	3	4	5	6					
W-L	3-17	5-24	4-29	2-31	1-20	1-23					
VV L	3 17	J 24	7 23	2-91	1-20	1 23					
Record v	when tied	l after:									
Inn.	1	2	3	4	5	6					
W-L	3-16	3-7	3-5	3-4	1-4	2-3					

TEAM SITUATION

GAME-BY-GAME STATISTICS

		Total	VS	VS	With	Bases	Bases	With	With	Reach as		
Date	Opponent	h/ab	Left	Right	Runners	Empty	Loaded	2-outs	RBI-op		LT 2out	LOB
Feb 09	vs Tennessee St.	12-31	0-0	12-31	7-16	5-15	0-3	4-10	3-9	3-7	1-3	5
Feb 09	at McNeese	9-26	3-11	6-15	2-14	7-12	0-1	2-8	1-7	4-6	1-3	7
Feb 10	vs Chattanooga	4-23	0-0	4-23	2-13	2-10	0-0	2-8	2-7	2-7	1-2	7
Feb 10	vs California	5-21	0-0	5-21	1-9	4-12 3-9	1-1	3-8	1-5	2-5	1-1	4
Feb 11	at Louisiana	6-21 6-31	2-12	4-9 6-31	3-12	3-9	0-1 0-0	1-6 2-11	3-6 3-9	2-5 1-9	0-1 0-1	4
Feb 14 Feb 14	at UTEP	3-22	0-0 3-19	0-3	3-11 1-5	3-20 2-17	0-0	1-8	3-9 1-5	2-8	1-1	4 2
Feb 16	at UTEP vs Marist	15-32	0-0	15-32	10-24	5-8	1-1	4-10	9-20	7-7	5-5	2
Feb 16	at Abilene Christian	7-28	0-0	7-28	2-14	5-14	0-0	4-10	1-7	2-7	1-1	8 7
Feb 17	vs Houston Christian	5-23	0-0	5-23	2-14	3-14	0-0	0-6	1-6	1-7	0-0	á
Feb 18	vs Marist	9-26	0-0	9-26	5-18	4-8	3-3	3-8	4-11	4-6	3-3	9 7
Feb 18	at Abilene Christian	2-17	0-0	2-17	0-7	2-10	0-0	0-5	0-2	2-5	0-0	3
Feb 23	vs SFA	8-27	0-0	8-27	4-16	4-11	1-3	0-6	3-9	3-6	3-4	9
Feb 23	at UNT	3-23	0-0	3-23	1-10	2-13	0-0	0-6	1-7	3-7	0-0	5
Feb 24	vs SFA	7-20	4-11	3-9	2-10	5-10	0-2	1-4	0-6	1-5	1-3	5
Feb 24	at UNT	0-22	0-0	0-22	0-5	0-17	0-0	0-7	0-2	0-7	0-1	9 5 5 2
Feb 25	vs Minnesota	5-26	0-0	5-26	2-14	3-12	0-0	1-8	0-7	3-7	1-1	7
Feb 28	TEXAS TECH	6-26	0-0	6-26	2-10	4-16	0-0	3-9	1-7	2-7	0-1	6
Mar 01	vs Pacific	9-28	0-0	9-28	4-19	5-9	1-2	2-8	1-11	4-7	0-3	10
Mar 01	vs Montana	7-27	0-0	7-27	3-12	4-15	0-0	0-7	1-7	0-7	0-0	7
Mar 02	vs Toledo	5-25	5-25	0-0	3-13	2-12	0-0	2-9	2-9	3-6	2-2	4
Mar 02	at Grand Canyon	7-27	0-0	7-27	1-15	6-12	0-1	0-7	0-9	5-7	0-1	8 9
Mar 07	vs Cleveland State	7-26	0-0	7-26	3-12	4-14	0-1	1-8	0-7	2-7	0-2	9
Mar 07	at Hawaii	4-23	0-0	4-23	1-6	3-17	0-0	3-10	0-4	1-7	0-0	5
Mar 08	vs UCONN	4-24	2-16	2-8	2-14	2-10	0-0	1-8	1-12	4-7	0-0	5 8 2
Mar 08	at Hawaii	5-24	0-0	5-24	3-8	2-16	0-0	2-9	3-4	2-7	0-0	2
Mar 12	at Texas Tech	4-18	0-0	4-18	2-7	2-11	0-1	0-4	1-5	2-5	1-3	3
Mar 12	at Texas Tech	6-20	0-0	6-20	3-9	3-11	0-0	1-5	2-6	1-5	2-3	3
*Mar 15	at San Jose State	8-30	7-26	1-4	5-11	3-19	1-1	4-11	4-10	1-8	3-3	4
*Mar 16	at San Jose State	3-25	0-0	3-25	1-10	2-15	0-0	0-7	0-5	1-7	1-1	6
*Mar 17	at San Jose State	8-29	3-20	5-9	5-16	3-13	0-0	3-10	3-9	4-7	1-1	7
Mar 19	UTEP	8-23	3-11	5-12	4-9	4-14	0-0	2-8	3-6	3-6	1-2	2
*Mar 22	UNLV	12-32	10-27	2-5	5-18	7-14	0-1	4-11	1-5	2-7	0-0	10
*Mar 23	UNLV	5-24	0-0	5-24	2-8	3-16	0-0	3-10	1-6	3-8	0-0	5
*Mar 23	UNLV	8-28	3-8	5-20	5-15	3-13	0-1	6-13	2-5	3-7	1-1	10
Mar 26	at NM State	4-19 9-31	0-0	4-19 9-31	1-11	3-8	0-0	1-7	0-5	2-5	0-1	7
Mar 26 *Mar 28	at NM State	5-27	0-0 0-0	5-27	2-18 2-10	7-13 3-17	0-0 1-2	3-10 1-8	1-12 1-8	3-7 2-7	0-1 1-2	9
*Mar 28	at Nevada at Nevada	2-25	0-0	2-25	1-10	1-15	0-0	0-7	0-2	1-7	0-1	6
*Mar 29	at Nevada	1-14	0-0	1-14	0-3	1-13	0-0	0-7	0-2	2-5	0-0	1
*Apr 03	SAN DIEGO STATE	7-27	0-0	7-27	2-12	5-15	0-0	1-7	1-6	2-3	0-0	
*Apr 03	SAN DIEGO STATE	13-34	6-14	7-20	9-20	4-14	1-2	6-15	7-15	2-7	1-4	5 8
*Apr 06	at Colorado State	5-16	0-0	5-16	2-7	3-9	0-0	1-4	1-4	2-5	1-2	3
*Apr 07	at Colorado State	4-17	0-0	4-17	1-5	3-12	0-0	1-5	0-1	1-5	0-0	3 2
Apr 16	NM STATE	8-27	0-0	8-27	4-10	4-17	0-0	2-8	2-6	2-7	1-2	5
*Apr 19	UTAH STATE	9-26	3-7	6-19	4-10	5-16	0-0	2-8	2-5	4-6	0-2	2
*Apr 20	UTAH STATE	6-23	0-0	6-23	4-13	2-10	1-3	2-8	3-7	1-6	2-3	8
*Apr 21	UTAH STATE	10-25	0-0	10-25	7-18	3-7	0-0	0-5	5-14	4-6	4-4	7
*Apr 26	at Boise State	5-26	0-0	5-26	2-10	3-16	0-0	0-7	1-4	2-7	2-2	4
*Apr 27	at Boise State	7-27	0-0	7-27	3-12	4-15	0-1	3-10	2-8	3-7	1-2	6
*Apr 28	at Boise State	8-30	0-0	8-30	4-18	4-12	0-0	0-7	1-11	3-7	0-0	10
Totals		325-127	54-207	271-106		176-665	11-31	88-404	86-362	121-334	44-80	290
		.256	.261	.254	.245	.265	.355	.218	.238	.362	.550	

SITUATIONAL BREAKDOWN

		VS	left	VS	right		w/ru	nners	w/ba	ses	em ptv l	w/ba	ses	loade		as le	adoff	fly	gnd	fly/
Player	h	ab :	avg	h ab	avg	h	ab	avg	h	ab	avg	h	ab	avg	rch	ор	pct	out	out	gnd
4 ANDREWS, Maci	2		400	6 25	.240	4	16	.250	4	14	.286	1	2	.500	1	6	.167	4	6	0.7
7 ARCHULETA, As	6 2	22 .2	273	27 10	.252	20	66	.303	13	63	.206	0	0		7	26	.269	26	37	0.7
13 BAYLOR, Elizabe	_		200	24 89	.270	15	48	.313	11	51	.216	2	4	.500	7	21	.333	21	36	0.6
20 BRAMSON, Emm	9 2		391	22 11	.186		67	.179	19	74	.257	2	6	.333	12		.333	53	51	1.0
12 BRAUN, Savann	0	0		0 1	.000	0	0		0	1	.000	0	0		0	1	.000	0	0	0.0
1 BRIONES, Gabrie	2		333	3 17	.176	2		.154	3	10	.300	0	3	.000	2	4	.500	4	9	0.4
8 BRUNNER, Kathe			267	21 97	.216	14	58	.241	11	54	.204	1	3	.333		28	.357	32	29	1.1
33 CARITHERS, Sy			118	15 80	.188	9	54	.167	8	43	.186	1	4	.250	. 7	20	.350	29	36	0.8
38 CHAVEZ, Keyan			391	37 10	.370	20	55	.364	26	68	.382	1	3	.333	17		.459	47	25	1.9
44 GARCIA, Lauren	0	0		0 3	.000	0	1	.000	0	2	.000	0	0		0	2	.000	1	2	0.5
9 HANAWAHINE, J	0	0		1 3	.333	0	1	.000	1	2	.500	0	0		1		.000	0	0	0.0
3 HATHOOT, Rach			391	53 14	.379	18		.316	44	10	.415	0	0		32		.444	53	42	1.3
27 LUDERER, Hayd			100	2 23	.087	1	15	.067	2	18	.111	0	0		3	8	.375	4	17	0.2
18 RANA, Grace	0	0		1 10	.100	0	5	.000	1	5	.200	0	0		2	5	.400	3	5	0.6
24 SANDOVAL, Dia	0		000	0 4	.000	0	2	.000	0	3	.000	0	0		0	2	.000	3	1	3.0
26 SMITH, Karly	0		000	4 27	.148		17	.118	2	18	.111	0	0		3	11	.273	7	13	0.5
0 VASQUEZ-DICKS			143	24 10	.233	12		.200	15	64	.234	3	5 1	.600	9	25	.360	25	59	0.4
25 YEATTS, Chloe	5 2		.261	271 106	.263	149	72	.278	16 176	665	.232	11	31	.000	121	29	.362	46 358	397	1.6 0.9
	36 1		.305	374 120	.254	221		.311	176		.308	11	31 51	.355	136		.422	358 417	397	1.2
Opponents	30 1	10	.305	3/4 120	.3101	221	7 1 1	.3111	109	014	.3001	19	51	.3/3	130	322	.422	417	331	1.2
				w/ru	nners	w/ru	nner	on 3r					SU	ccess	2-	rnrs				
	pino	ch hitt	ting	w/ru in scorin				on 3r 2 out	V	vith 2	2 outs	ad		ccess	2- out	rnrs adv	rnrs	rch	rch	
Player			ting avg		g pos avg		d LT		v h	vith 2 ab	avg	ac adv			_		rnrs lob	rch err	rch fc	k1_
Player 4 ANDREWS, Maci		ab i	9	in scorin h ab	g pos	an	d LT op 2	2 out pct .000		ab		adv 5	op 17	nners	out	adv				5
	h	ab : 3 .0 1 .0	avg	in scorin h ab 3 9 12 38	g pos avg	an rbi	d LT op 2	2 out pct .000 1.000	h	14 43	avg .429 .209	5 36	op 17 73	nners pct	out rbi	adv w/o	lob	err	fc	
4 ANDREWS, Maci	0 0 2	3 .0 1 .0 5 .4	avg 000	in scorin h ab 3 9 12 38 8 24	g pos avg .333 .316 .333	an rbi 0 6 1	d LT op 2 6 5	2 out pct .000 1.000 .200	6 9 8	14 43 31	avg . 429	adv 5	op 17 73	nners pct .294 .493 .471	out rbi 2 5 6	adv w/o 1 10 8	10 29 11	err 1 6 1	fc 0 7 3	5 11 3
4 ÁNDREWS, Maci 7 ARCHULETA, As	0 0	3 .0 1 .0 5 .4	avg 000 000 400	in scorin h ab 3 9 12 38 8 24 8 43	g pos avg .333 .316	an rbi 0 6	d LT op 2 6 5 9	2 out pct .000 1.000	6 9	14 43 31 50	avg .429 .209	5 36 24	op 17 73	nners pct .294 .493	out rbi 2 5	adv w/o 1 10	10 29	err 1 6	fc 0 7 3 9	5 11
4 ANDREWS, Maci 7 ARCHULETA, As 13 BAYLOR, Elizabe 20 BRAMSON, Emm 12 BRAUN, Savann	0 0 2 0 0	3 .0 1 .0 5 .4 0 1 .0	avg 000 000 400 	in scorin h ab 3 9 12 38 8 24	g pos avg .333 .316 .333 .186	an rbi 0 6 1	2 6 5 9	2 out pct .000 1.000 .200 .556	6 9 8 8 0	14 43 31 50 0	.429 .209 .258 .160	5 36 24 28 0	op 17 73 51	.294 .493 .471 .368	out rbi 2 5 6 4 0	adv w/o 1 10 8 10 0	10 29 11 39 0	err 1 6 1 2 0	fc 0 7 3 9	5 11 3 3
4 ANDREWS, Maci 7 ARCHULETA, As 13 BAYLOR, Elizabe 20 BRAMSON, Emm 12 BRAUN, Savann 1 BRIONES, Gabrie	h 0 0 0 2 0 0 1	3 .0 1 .0 5 .4 0 1 .0 8 .1	avg 000 000 400 000 125	in scorin h ab 3 9 12 38 8 24 8 43 0 0 1 7	g pos avg .333 .316 .333 .186 	an rbi 0 6 1 5 0	d LT op 2 6 5 9 0 2	2 out pct .000 1.000 .200 .556	6 9 8 8 0 1	14 43 31 50 0	.429 .209 .258 .160 	5 36 24 28 0 6	73 51 76 0	.294 .493 .471 .368 	out rbi 2 5 6 4 0	adv w/o 1 10 8 10 0 4	10 29 11 39 0 8	err 1 6 1 2 0	fc 0 7 3 9 0	5 11 3 3 1 2
4 ANDREWS, Maci 7 ARCHULETA, As 13 BAYLOR, Elizabe 20 BRAMSON, Emm 12 BRAUN, Savann 1 BRIONES, Gabrie 8 BRUNNER, Kathe	0 0 2 0 0 1	3 .0 1 .0 5 .4 0 1 .0 8 .7 3 .0	avg 000 000 400 	in scorin h ab 3 9 12 38 8 24 8 43 0 0 1 7 11 40	g pos avg .333 .316 .333 .186 .143 .275	an rbi 0 6 1 5 0 0 5	d LT op 2 6 5 9 0 2 11	2 out pct .000 .200 .556000 .455	6 9 8 8 0 1	14 43 31 50 0 9	.429 .209 .258 .160 .111 .282	5 36 24 28 0 6 21	73 51 76 0 14 62	.294 .493 .471 .368 .429	out rbi 2 5 6 4 0 0 7	adv w/o 1 10 8 10 0 4 8	10 29 11 39 0 8 33	err 1 6 1 2 0 1 4	fc 0 7 3 9 0 1 5	5 11 3 3 1 2 6
4 ANDREWS, Maci 7 ARCHULETA, As 13 BAYLOR, Elizabe 20 BRAMSON, Emm 12 BRAUN, Savann 1 BRIONES, Gabrie 8 BRUNNER, Kathe 33 CARITHERS, Sy	0 0 2 0 0 1 0	3 .0 1 .0 5 .4 0 1 .0 8 .7 3 .0	avg 000 000 400 000 125 000	in scorin h ab 3 9 12 38 8 24 8 43 0 0 1 7 11 40 7 37	g pos avg .333 .316 .333 .186 .143 .275 .189	an rbi 0 6 1 5 0 0 5 4	d LT op 2 6 5 9 0 2 11 6	2 out pct .000 .200 .556000 .455 .667	6 9 8 8 0 1 11 3	14 43 31 50 0 9 39 41	.429 .209 .258 .160 .111 .282 .073	5 36 24 28 0 6 21 28	73 51 76 0 14 62 63	.294 .493 .471 .368 .429 .339 .444	out rbi 2 5 6 4 0 0 7 2	adv w/o 1 10 8 10 0 4 8 7	10 29 11 39 0 8 33 36	err 1 6 1 2 0 1 4 7	fc 0 7 3 9 0 1 5	5 11 3 3 1 2 6 2
4 ANDREWS, Maci 7 ARCHULETA, As 13 BAYLOR, Elizabe 20 BRAMSON, Emm 12 BRAUN, Savann 1 BRIONES, Gabrie 8 BRUNNER, Kathe 33 CARITHERS, Sy 38 CHAVEZ, Keyan	0 0 2 0 0 1 0 0	3 .0 1 .0 5 .4 0 1 .0 8 .7 3 .0	avg 000 000 400 000 125 000 	in scorin h ab 3 9 12 38 8 24 8 43 0 0 1 7 11 40 7 37 9 37	g pos avg .333 .316 .333 .186 .143 .275 .189 .243	an rbi 0 6 1 5 0 0 5 4 4	d LT op 2 6 5 9 0 2 11 6 8	2 out pct .000 1.000 .200 .556000 .455 .667	6 9 8 8 0 1 11 3	14 43 31 50 0 9 39 41 39	avg .429 .209 .258 .160 .111 .282 .073 .385	5 36 24 28 0 6 21 28 38	73 51 76 0 14 62 63 67	.294 .493 .471 .368 .429 .339 .444 .567	out rbi 2 5 6 4 0 7 2 11	adv w/o 1 10 8 10 0 4 8 7	10 29 11 39 0 8 33 36 20	err 1 6 1 2 0 1 4 7 0	fc 0 7 3 9 0 1 5 7	5 11 3 3 1 2 6 2
4 ANDREWS, Maci 7 ARCHULETA, As 13 BAYLOR, Elizabe 20 BRAMSON, Emm 12 BRAUN, Savann 1 BRIONES, Gabrie 8 BRUNNER, Kathe 33 CARITHERS, Sy 38 CHAVEZ, Keyan 44 GARCIA, Lauren	0 0 0 2 0 0 1 0 0	3 .0 1 .0 5 .4 0 1 .0 8 .7 3 .0 0	avg 000 000 400 000 125 000 000	in scorin h ab 3 9 12 38 8 24 8 43 0 0 1 7 11 40 7 37 9 37 0 1	g pos avg .333 .316 .333 .186 .143 .275 .189 .243	an rbi 0 6 1 5 0 0 5 4 4 0	2 6 5 9 0 2 11 6 8	2 out pct .000 .1.000 .200 .556000 .455 .667 .500	6 9 8 8 0 1 11 3 15	14 43 31 50 0 9 39 41 39	.429 .209 .258 .160 .111 .282 .073 .385	5 36 24 28 0 6 21 28 38	73 51 76 0 14 62 63 67 2	.294 .493 .471 .368 .429 .339 .444 .567	out rbi 2 5 6 4 0 7 2 11 1	adv w/o 1 10 8 10 0 4 8 7 17	10 29 11 39 0 8 33 36 20 2	err 1 6 1 2 0 1 4 7 0 0 0	fc 0 7 3 9 0 1 5 7 2	5 11 3 3 1 2 6 2 2
4 ANDREWS, Maci 7 ARCHULETA, As 13 BAYLOR, Elizabe 20 BRAMSON, Emm 12 BRAUN, Savann 1 BRIONES, Gabrie 8 BRUNNER, Kathe 33 CARITHERS, Sy 38 CHAVEZ, Keyan 44 GARCIA, Lauren 9 HANAWAHINE, J	0 0 2 0 0 1 0 0 0	ab 3 .0 3 .0 5 .4 0 1 .0 8 .2 3 .0 0 0 1 .0 3 .3	avg 000 000 400 000 125 000 000 333	in scorin h ab 3 9 12 38 8 24 8 43 0 0 1 7 11 40 7 37 9 37 0 1 0 1	g pos avg .333 .316 .333 .186 .143 .275 .189 .243 .000	an rbi	2 6 5 9 0 2 11 6 8 0	2 out pct .000 .1.000 .200 .556000 .455 .667 .500	6 9 8 8 0 1 11 3 15 0	14 43 31 50 0 9 39 41 39	avg .429 .209 .258 .160 .111 .282 .073 .385 .000	5 36 24 28 0 6 21 28 38 1	73 51 76 0 14 62 63 67 2	.294 .493 .471 .368 .429 .339 .444 .567 .500	out rbi 2 5 6 4 0 0 7 2 11 1 0	adv w/o 1 10 8 10 0 4 8 7 17 0	10 29 11 39 0 8 33 36 20 2	err 1 6 1 2 0 1 4 7 0 0 0 0	fc 0 7 3 9 0 1 5 7 2 0 0	5 11 3 3 1 2 6 2 2 0
4 ANDREWS, Maci 7 ARCHULETA, As 13 BAYLOR, Elizabe 20 BRAMSON, Emm 12 BRAUN, Savann 1 BRIONES, Gabrie 8 BRUNNER, Kathe 33 CARITHERS, Sy 38 CHAVEZ, Keyan 44 GARCIA, Lauren 9 HANAWAHINE, J 3 HATHOOT, Rach	0 0 2 0 0 1 0 0 0 0	ab 3 .0 1 .0 5 .4 0 1 .0 8 .7 3 .0 0 0 1 .0 3 .3 0	avg 000 000 400 000 125 000 000 333 	in scorin h ab 3 9 12 38 8 24 8 43 0 0 1 7 11 40 7 37 9 37 0 1 0 1 9 28	g pos avg .333 .316 .333 .186 .143 .275 .189 .243 .000 .000 .321	an rbi 0 6 1 5 0 0 5 4 4 0 0 4	2 6 5 9 0 2 11 6 8 0 0 8	2 out pct .000 .200 .200 .556000 .455 .667 .500500	6 9 8 8 0 1 11 3 15 0	14 43 31 50 0 9 39 41 39 1 1 36	avg .429 .209 .258 .160 .111 .282 .073 .385 .000 .000 .278	36 24 28 0 6 21 28 38 1 0 33	73 51 76 0 14 62 63 67 2 1 66	.294 .493 .471 .368 .429 .339 .444 .567 .500 .000	out rbi 2 5 6 4 0 7 2 11 1 0 4	adv w/o 1 10 8 10 0 4 8 7 17 0 0	10 29 11 39 0 8 33 36 20 2	err 1 6 1 2 0 1 4 7 0 0 0 3	fc 0 7 3 9 0 1 5 7 2 0 0 5	5 11 3 3 1 2 6 2 2 0 1
4 ANDREWS, Maci 7 ARCHULETA, As 13 BAYLOR, Elizabe 20 BRAMSON, Emm 12 BRAUN, Savann 1 BRIONES, Gabrie 8 BRUNNER, Kathe 33 CARITHERS, Sy 38 CHAVEZ, Keyan 44 GARCIA, Lauren 9 HANAWAHINE, J 3 HATHOOT, Rach 27 LUDERER, Hayd	0 0 2 0 0 1 0 0 0 0	ab 3 .0 1 .0 5 .4 0 1 .0 8 .7 0 0 0 1 .0 3 .3 0 0 3 .0 3	avg 000 000 400 000 125 000 000 333 000	in scorin h ab 3 9 12 38 8 24 8 43 0 0 1 7 11 40 7 37 9 37 0 1 9 28 0 9	g pos avg .333 .316 .333 .186 .143 .275 .189 .243 .000 .000 .321	an rbi 0 6 1 5 0 0 5 4 4 0 0 4 0	2 6 5 9 0 2 11 6 8 0 0 8	2 out pct	6 9 8 8 0 1 11 3 15 0 0	ab 14 43 31 50 0 9 39 41 39 1 1 36 10	.429 .209 .258 .160 .111 .282 .073 .385 .000 .000 .278	36 24 28 0 6 21 28 38 1 0 33 7	73 51 76 0 14 62 63 67 2 1 66 18	.294 .493 .471 .368 .429 .339 .444 .567 .500 .000 .500	out rbi 2 5 6 4 0 7 2 11 1 0 4 0	adv w/o 1 10 8 10 0 4 8 7 17 0 0 10 2	10 29 11 39 0 8 33 36 20 2 1 25	err 1 6 1 2 0 1 4 7 0 0 0 3 1 1	fc 0 7 3 9 0 1 5 7 2 0 0 5 3	5 11 3 3 1 2 6 2 2 0 1 4
4 ANDREWS, Maci 7 ARCHULETA, As 13 BAYLOR, Elizabe 20 BRAMSON, Emm 12 BRAUN, Savann 1 BRIONES, Gabrie 8 BRUNNER, Kathe 33 CARITHERS, Sy 38 CHAVEZ, Keyan 44 GARCIA, Lauren 9 HANAWAHINE, J 3 HATHOOT, Rach 27 LUDERER, Hayd 18 RANA, Grace	0 0 2 0 0 1 0 0 0 0 1 0 0	3 .0 5 .4 0 1 .0 8 .7 3 .0 0 0 1 .0 3 .3 0 3 .0 1 .0	avg 000 000 400 000 125 000 000 333 000 000	in scorin h ab 3 9 12 38 8 24 8 43 0 0 1 7 11 40 7 37 9 37 0 1 0 1 9 28 0 9 0 2	g pos avg .333 .316 .333 .186 .143 .275 .189 .243 .000 .000 .321 .000	an rbi 0 6 1 5 0 0 5 4 4 0 0 4 0 1	d LT op 2 6 5 9 0 2 11 6 8 0 0 8 1	2 out pct	6 9 8 8 0 1 11 3 15 0 0 10 0	ab 14 43 31 50 0 9 39 41 39 1 1 36 10	.429 .209 .258 .160 .111 .282 .073 .385 .000 .000 .278 .000	36 24 28 0 6 21 28 38 1 0 33 7	73 51 76 0 14 62 63 67 2 1 66 18 7	.294 .493 .471 .368 .429 .339 .444 .567 .500 .000 .500 .389 .857	out rbi 2 5 6 4 0 7 2 11 1 0 4 0 0	adv w/o 1 10 8 10 0 4 8 7 17 0 0 10 2 7	10 29 11 39 0 8 33 36 20 2 1 25 12	err 1 6 1 2 0 1 4 7 0 0 0 3 1 0	fc 0 7 3 9 0 1 5 7 2 0 0 5 3	5 11 3 3 1 2 6 2 2 0 1 4 2
4 ANDREWS, Maci 7 ARCHULETA, As 13 BAYLOR, Elizabe 20 BRAMSON, Emm 12 BRAUN, Savann 1 BRIONES, Gabrie 8 BRUNNER, Kathe 33 CARITHERS, Sy 38 CHAVEZ, Keyan 44 GARCIA, Lauren 9 HANAWAHINE, J 3 HATHOOT, Rach 27 LUDERER, Hayd 18 RANA, Grace 24 SANDOVAL, Dia	0 0 2 0 0 1 0 0 0 0 1 0 0 0	ab a 3 .0 .0 .1 .0 .0 .0 .0 .0 .0 .0 .0 .0 .0 .0 .0 .0	avg 000 000 400 000 125 000 000 333 000 000 000	in scorin h ab 3 9 12 38 8 24 8 43 0 0 1 7 11 40 7 37 9 37 0 1 0 1 9 28 0 9 0 2 0 0	9 pos avg .333 .316 .333 .186 .143 .275 .189 .243 .000 .000 .321 .000	an rbi	d LT op 2 6 5 9 0 2 11 6 8 0 0 8 1 1 0	2 out pct	h 6 9 8 8 0 1 11 3 15 0 0 10 0	ab 14 43 31 50 0 9 39 41 39 1 1 36 10 1 2	.429 .209 .258 .160 .111 .282 .073 .385 .000 .000 .278 .000	36 24 28 0 6 21 28 38 1 0 33 7 6	0p 17 73 51 76 0 14 62 63 67 2 1 66 18 7	.294 .493 .471 .368 .429 .339 .444 .567 .500 .000 .500 .389 .857	out rbi 2 5 6 4 0 7 2 11 1 0 4 0 0 0	adv w/o 11 10 8 10 0 4 8 7 17 0 0 10 2 7	10 29 11 39 0 8 33 36 20 2 1 25 12	err 1 6 1 2 0 1 4 7 0 0 0 3 1 0 0 0	fc 0 7 3 9 0 1 5 7 2 0 0 5 3 0 0	5 11 3 3 1 2 6 2 2 0 1 4 2 1
4 ANDREWS, Maci 7 ARCHULETA, As 13 BAYLOR, Elizabe 20 BRAMSON, Emm 12 BRAUN, Savann 1 BRIONES, Gabrie 8 BRUNNER, Kathe 33 CARITHERS, Sy 38 CHAVEZ, Keyan 44 GARCIA, Lauren 9 HANAWAHINE, J 3 HATHOOT, Rach 27 LUDERER, Hayd 18 RANA, Grace 24 SANDOVAL, Dia 26 SMITH, Karly	0 0 2 0 0 1 0 0 0 0 1 0 0 0 0	3 .0 5 .4 0 1 .0 8 .7 3 .0 0 1 .0 3 .3 0 1 .0 4 .0 13 .0	avg 000 000 400 000 125 000 000 333 000 000 000	in scorin h ab 3 9 12 38 8 24 8 43 0 0 1 7 11 40 7 37 9 37 0 1 9 28 0 9 0 2 0 0 0 10	9 pos avg .333 .316 .333 .186 .143 .275 .189 .243 .000 .000 .321 .000	an rbi	d LT op 2 6 5 9 0 2 11 6 8 0 0 8 1 1 0 2	2 out pct	h 6 9 8 8 0 1 11 3 15 0 0 10 0	3b 14 43 31 50 0 9 39 41 36 10 1 2 13	.429 .209 .258 .160 .111 .282 .073 .385 .000 .278 .000 .000 .000	33 7 6 0 7	17 73 51 76 0 14 62 63 67 2 1 666 18 7 2 19	.294 .493 .471 .368 .429 .339 .444 .567 .500 .000 .389 .857 .000 .368	out rbi 2 5 6 4 0 7 2 11 1 0 4 0 0 0 0	adv w/o w/o 1 1 1 1 1 1 1 1 1 1 1 1 1 1 1 1 1 1 1	10 29 11 39 0 8 33 36 20 2 1 25 12 1 1 8	err 1 6 1 2 0 1 4 7 0 0 0 3 1 0 0 2	fc 0 7 3 9 0 1 5 7 2 0 0 5 3 0 0	5 11 3 3 1 2 6 2 2 0 1 4 2 1 1 3
4 ANDREWS, Maci 7 ARCHULETA, As 13 BAYLOR, Elizabe 20 BRAMSON, Emm 12 BRAUN, Savann 1 BRIONES, Gabrie 8 BRUNNER, Kathe 33 CARITHERS, Sy 38 CHAVEZ, Keyan 44 GARCIA, Lauren 9 HANAWAHINE, J 3 HATHOOT, Rach 27 LUDERER, Hayd 18 RANA, Grace 24 SANDOVAL, Dia 26 SMITH, Karly 0 VASQUEZ-DICKS	0 0 0 2 0 0 1 0 0 0 0 0 1 0 0 0 0 1 0 0 0 0	3 .0 1 .0 5 .4 0 1 .0 8 .7 3 .0 0 1 .0 3 .0 0 1 .0 4 .0 4 .0 4 .0 4 .0 4 .0	avg 000 000 400 000 125 000 000 333 000 000 000	in scorin h ab 3 9 12 38 8 24 8 43 0 0 1 7 11 40 7 37 9 37 0 1 0 1 9 28 0 9 0 2 0 0 0 10 7 35	9 pos avg .333 .316 .333 .186 .143 .275 .189 .243 .000 .000 .321 .000 .000	an rbi	d LT op 2 6 5 9 0 2 11 6 8 0 0 8 1 1 0 2 7	2 out pct .000 1.000 .200 .556000 .455 .667 .500500 .000 1.000 1.000 .571	6 9 8 8 0 1 11 3 15 0 0 10 0 0	14 43 31 50 0 9 39 41 36 10 1 2 13 31	.429 .209 .258 .160 .111 .282 .073 .385 .000 .278 .000 .000 .000 .000	33 36 24 28 0 6 21 28 38 1 0 33 7 6 0 7	17 73 51 76 0 14 62 63 67 2 1 66 18 7 2 19 78		out rbii rbii rbii rbii rbii rbii rbii rbi	advw/o w/o 1 1 100 8 8 100 0 4 4 8 7 7 7 7 7 0 0 0 100 2 2 7 7 7 0 0 0 0 0 0 0 0 0 0 0 0 0 0	10 10 29 11 39 0 8 33 36 20 2 1 25 12 1 1 8 29	err 1 6 1 2 0 1 4 7 0 0 0 3 1 0 0 2 7	fc 0 7 3 9 0 1 5 7 2 0 0 5 3 0 0 2 9	5 11 3 3 1 2 6 2 0 1 4 2 1 1 3 5
4 ANDREWS, Maci 7 ARCHULETA, As 13 BAYLOR, Elizabe 20 BRAMSON, Emm 12 BRAUN, Savann 1 BRIONES, Gabrie 8 BRUNNER, Kathe 33 CARITHERS, Sy 38 CHAVEZ, Keyan 44 GARCIA, Lauren 9 HANAWAHINE, J 3 HATHOOT, Rach 27 LUDERER, Hayd 18 RANA, Grace 24 SANDOVAL, Dia 26 SMITH, Karly 0 VASQUEZ-DICKS 25 YEATTS, Chloe	0 0 0 2 0 0 1 0 0 0 0 0 1 0 0 0 0 1 0 0 0 0	3 .0 1 .0 5 .4 0 1 .0 8 .7 3 .0 0 1 .0 3 .0 0 1 .0 4 .0 13 .0 4 .0 13 .0 4 .0 6 .0 14 .0 15 .0 16 .0 17 .0 18 .0	avg 000 000 400 000 125 000 000 3333 000 000 0077 250 	in scorin h ab 3 9 12 38 8 24 8 43 0 0 1 7 11 40 7 37 9 37 0 1 0 1 9 28 0 9 0 2 0 0 0 10 7 35 11 41	9 pos avg .333 .316 .333 .186 .143 .275 .189 .243 .000 .000 .321 .000 .000 .000 .200 .200	ann rbi	d LT op 2 6 5 9 0 2 11 6 8 0 0 8 1 1 0 2 7 12	2 out pct .000 .000 .200 .556000 .455 .667 .500500 .000 1.000 .571 .667	h 66 9 8 8 8 0 1 1 11 3 3 15 0 0 0 0 0 1 0 0 1 0 1 0 0 0 0 0 0 0	14 43 31 50 0 9 39 41 36 10 1 2 13 31 43	.429 .209 .258 .160 .111 .282 .073 .385 .000 .278 .000 .000 .000 .077 .161 .256	38 36 24 28 0 6 21 28 38 1 0 33 7 6 0 7 40	0p 17 73 51 76 0 14 62 63 67 2 1 66 18 7 2 19 78 81	.294 .493 .471 .368 .429 .339 .444 .567 .500 .000 .500 .389 .857 .000 .368 .513 .494	out rbi	adv w/o w/o 11 100 88 100 0 44 88 77 177 0 0 100 22 77 0 33 233 15	10 b 10 29 11 39 0 8 33 36 20 2 1 25 12 1 8 29 25	err 1 6 1 2 0 1 4 7 0 0 0 3 1 0 0 2 7 6	fc 0 7 3 9 0 1 5 7 2 0 0 5 3 0 0 2 9 0 6	5 11 3 3 1 2 6 2 2 0 1 4 2 1 1 3 5 6
4 ANDREWS, Maci 7 ARCHULETA, As 13 BAYLOR, Elizabe 20 BRAMSON, Emm 12 BRAUN, Savann 1 BRIONES, Gabrie 8 BRUNNER, Kathe 33 CARITHERS, Sy 38 CHAVEZ, Keyan 44 GARCIA, Lauren 9 HANAWAHINE, J 3 HATHOOT, Rach 27 LUDERER, Hayd 18 RANA, Grace 24 SANDOVAL, Dia 26 SMITH, Karly 0 VASQUEZ-DICKS	0 0 0 2 0 0 1 0 0 0 0 0 0 1 0 0 0 0 0 0	3 .0 5 .4 0 1 .0 8 .7 3 .0 0 1 .0 8 .7 3 .0 0 1 .0 4 .0 1 .0 4 .0 5 .4 6 .7 6 .7 6 .7 6 .7 7 .7 8 .	avg 000 000 400 000 125 000 000 333 000 000 000	in scorin h ab 3 9 12 38 8 24 8 43 0 0 1 7 11 40 7 37 9 37 0 1 0 1 9 28 0 9 0 2 0 0 0 10 7 35	9 pos avg .333 .316 .333 .186 .143 .275 .189 .243 .000 .000 .321 .000 .000	an rbi	d LT op 2 6 5 9 0 2 11 6 8 0 0 8 1 1 0 2 7	2 out pct .000 1.000 .200 .556000 .455 .667 .500500 .000 1.000 1.000 .571	6 9 8 8 0 1 11 3 15 0 0 10 0 0	14 43 31 50 0 9 39 41 39 1 1 36 10 1 2 13 31 43	.429 .209 .258 .160 .111 .282 .073 .385 .000 .278 .000 .000 .000 .000	33 36 24 28 0 6 21 28 38 1 0 33 7 6 0 7	0p 17 73 51 76 0 14 62 63 67 2 1 66 18 7 2 19 78 81		out rbii rbii rbii rbii rbii rbii rbii rbi	advw/o w/o 1 1 100 8 8 100 0 4 4 8 7 7 7 7 7 0 0 0 100 2 2 7 7 7 0 0 0 0 0 0 0 0 0 0 0 0 0 0	10 10 29 11 39 0 8 33 36 20 2 1 25 12 1 1 8 29	err 1 6 1 2 0 1 4 7 0 0 0 3 1 0 0 2 7	fc 0 7 3 9 0 1 5 7 2 0 0 5 3 0 0 2 9	5 11 3 3 1 2 6 2 0 1 4 2 1 1 3 5

Success Advancing Runners = percentage of times the batter advanced at least one runner during a plate appearance #Rnrs Adv w/Out = TOTAL number of runners advanced when the player made an out

										, .												
			vs left		VS	right		w/ru	inners	w/ba	ses e	empty		VS I	eadoff	\	vith 2	2 outs	fly	gnd	fly/	
Player	h	ab	avg	h	ab	avg	h	ab	avg	h	ab	avg	rch	ор	pct	h	ab	avg	out	out	gn	gd
28 BROUSE, Emily	12	32	.375	12	46	.261	14	43	.326	10	35	.286	6	18	.333	13	30	.433	28	15	1.	0
23 GUEST, McKenn	81	22	.365	77	34	.226	81	28	.281	77	27	.280	58	14	.395	37	17	.218	176	148	1.	3
5 JONES, Kenzie	6	24	.250	16	35	.457	13	37	.351	9	22	.409	8	13	.615	1	14	.071	17	15	1.	0
17 LINTON, Amber	28	72	.389	34	12	.274	34	11	.291	28	79	.354	28	49	.571	18	61	.295	40	62	0.	1
14 SNOW, Taylor	39	12	.320	69	18	.365	60	15	.377	48	15	.316	25	69	.362	34	99	.343	103	83	1.	1
16 UMALI, Brooke	11	41	.268	25	77	.325	19	67	.284	17	51	.333	11	26	.423	10	36	.278	53	14	3.	1
Totals	177	513	.345	233	812	.287	221	711	.311	189	614	.308	136	322	.422	113	410	.276	417	337	1.2	6
Opponents	110	411	.268	215	861	.250	149	607	.245	176	665	.265	121	334	.362	88	404	.218	358	397	0.9	12

<u>Player</u>	ap gs	ip/app	*h/g	*r/g	*er/g	*bb/	*so/	k/bb	*2b/	*3b/	*hr/g	*fo/g	*go/	*bf/g	sba	att	pct
28 BROUSE, Emil	11 4	1.67	9.16	10.6	9.55	6.49	3.82	0.6	2.29	0.38	1.91	10.6	5.73	37.8	6	7	.85
23 GUEST, McKe	38 23	3.75	7.77	5.70	5.07	3.30	4.28	1.3	1.28	0.39	1.13	8.66	7.28	33.0	38	45	.84
5 JONES, Kenzie	10 1	1.17	13.2	13.8	12.0	8.40	1.80	0.2	3.00	1.20	2.40	10.2	9.00	45.0	6	6	1.00
17 LINTON, Amb	14 6	3.29	9.43	7.00	5.63	5.48	4.26	0.8	1.67	0.00	0.46	6.09	9.43	37.1	14	16	.87
14 SNOW, Taylor	25 13	2.76	10.9	8.42	7.10	2.54	1.52	0.6	2.23	0.41	1.62	10.4	8.42	35.8	25	25	1.00
16 UMALI, Brook	18 4	1.56	9.00	7.00	6.25	3.25	3.50	1.1	1.25	0.75	2.25	13.2	3.50	33.2	4	5	.80
Totals	51 51	6.18	9.10	7.19	6.08	3.82	3.49	0.9	1.66	0.40	1.33	9.26	7.48	34.9	94	10	.89
Opponents	51 51	6.50	6.86	3.59	2.89	2.17	4.28	2.0	0.89	0.19	0.53	7.56	8.38	30.8	34	40	.85

^{* =} average based on 7-inning game

LEADERS

Batting avg		Slugging pct		On base pct	
1. 3 HATHOOT, Rachael	.380	1. 38 CHAVEZ, Keyannah	.634	1. 38 CHAVEZ, Keyannah	.455
2. 38 CHAVEZ, Keyannah	.374	2. 25 YEATTS, Chloe	.496	2. 3 HATHOOT, Rachael	.425
3. 13 BAYLOR, Elizabeth	.263	3. 3 HATHOOT, Rachael	.460	3. 7 ARCHULETA, Ashley	.326
4. 7 ARCHULETA, Ashley	.256	4. 7 ARCHULETA, Ashley	.372	4. 13 BAYLOR, Elizabeth	.315
5. 25 YEATTS, Chloe	.255	13 BAYLOR, Elizabeth	.333	5. 25 YEATTS, Chloe	.310
Runs scored		Hits		Runs batted in	
1. 3 HATHOOT, Rachael	35	1. 3 HATHOOT, Rachael	62	1. 25 YEATTS, Chloe	32
2. 38 CHAVEZ, Keyannah	28	2. 38 CHAVEZ, Keyannah	46	2. 38 CHAVEZ, Keyannah	22
3. 7 ARCHULETA, Ashley	18	3. 25 YEATTS, Chloe	36	3. 8 BRUNNER, Katherine	17
4. 0 VASQUEZ-DICKSON, DeN	17 15	4. 7 ARCHULETA, Ashley	33	7 ARCHULETA, Ashley	17 16
5. 20 BRAMSON, Emma	15	5. 20 BRAMSON, Emma	31	5. 0 VASQUEZ-DICKSON, DeN	16
Doubles		Triples		Home runs	
1. 25 YEATTS, Chloe	7	1. 38 CHAVEZ, Keyannah	5	1. 25 YEATTS, Chloe	9
7 ARCHULETA, Ashley	, 7	2. 13 BAYLOR, Elizabeth	1	2. 38 CHAVEZ, Keyannah	6
3. 3 HATHOOT, Rachael	5	7 ARCHULETA, Ashley	1	3. 0 VASQUEZ-DICKSON, DeN	3
0 VASQUEZ-DICKSON, DeN	5	20 BRAMSON, Emma	1	4. 3 tied at	2
5. 2 tied at	4	3 HATHOOT, Rachael	1		
Total bases		Walks		Hit by pitch	
1. 38 CHAVEZ, Keyannah	78	 38 CHAVEZ, Keyannah 	17	1. 25 YEATTS, Chloe	5
2. 3 HATHOOT, Rachael	75	2. 33 CARITHERS, Sydney	12	3 HATHOOT, Rachael	4
3. 25 YEATTS, Chloe	70	7 ARCHULETA, Ashley	12	20 BRAMSON, Emma	4
4. 7 ARCHULETA, Ashley	48	4. 3 HATHOOT, Rachael	10	33 CARITHERS, Sydney	4
5. 0 VASQUEZ-DICKSON, DeN	41	5. 2 tied at	8	5. 38 CHAVEZ, Keyannah	3
Sac bunts		Sac flies		Stolen bases	
1. 0 VASQUEZ-DICKSON, DeN	15	1. 20 BRAMSON, Emma	3	1. 7 ARCHULETA, Ashley	7
2. 3 HATHOOT, Rachael	6	2. 25 YEATTS, Chloe	2	2. 20 BRAMSON, Emma	6
3. 38 CHAVEZ, Keyannah	5	3 HATHOOT, Rachael	2	3. 0 VASQUEZ-DICKSON, DeN	5
4. 20 BRAMSON, Emma	4	38 CHAVEZ, Keyannah	2	4. 3 HATHOOT, Rachael	4
33 CARITHERS, Sydney	4	8 BRUNNER, Katherine	2	5. 3 tied at	3
		,			
Caught stealing		Steal attempts		Stolen base pct	
 38 CHAVEZ, Keyannah 	2	 7 ARCHULETA, Ashley 	8	 3 HATHOOT, Rachael 	1.000
4 ANDREWS, Macie	1	2. 20 BRAMSON, Emma	6	20 BRAMSON, Emma	1.000
0 VASQUEZ-DICKSON, DeN	1	0 VASQUEZ-DICKSON, DeN	6	8 BRUNNER, Katherine	1.000
33 CARITHERS, Sydney	1	4. 38 CHAVEZ, Keyannah	5	13 BAYLOR, Elizabeth	1.000
7 ARCHULETA, Ashley	1	5. 2 tied at	4	7 ARCHULETA, Ashley	.875
Challes and		Constructed into DD		Tabel alaba anno anno	
Strikeouts	28	Grounded into DP 1. 25 YEATTS, Chloe	5	Total plate appearances 1. 3 HATHOOT, Rachael	185
 7 ARCHULETA, Ashley 25 YEATTS, Chloe 	28	2. 13 BAYLOR, Elizabeth	2	2. 20 BRAMSON, Emma	157
3. 8 BRUNNER, Katherine	24	20 BRAMSON, Emma	2	25 YEATTS, Chloe	157
4. 0 VASQUEZ-DICKSON, DeN	19	4. 3 tied at	1	4. 38 CHAVEZ, Keyannah	151
5. 13 BAYLOR, Elizabeth	16	4. 5 fied dt	-	5. 0 VASQUEZ-DICKSON, DeN	147
At bats		Games played		Game starts	
 3 HATHOOT, Rachael 	163	 3 HATHOOT, Rachael 	51	 3 HATHOOT, Rachael 	51
2. 20 BRAMSON, Emma	141	20 BRAMSON, Emma	51	20 BRAMSON, Emma	51
25 YEATTS, Chloe	141	0 VASQUEZ-DICKSON, DeN	50	3. 25 YEATTS, Chloe	48
7 ARCHULETA, Ashley	129	33 CARITHERS, Sydney	50	33 CARITHERS, Sydney	48
5. 0 VASQUEZ-DICKSON, DeN	124	25 YEATTS, Chloe	50	5. 2 tied at	45
Camaaaaaah					
Games as sub 1. 4 ANDREWS, Macie	17				
2. 26 SMITH, Karly	15				
3. 27 LUDERER, Hayden	14				
4. 1 BRIONES, Gabrielle	13				
5. 0 VASQUEZ-DICKSON, DeN	7				
Fielding pct		Chances		Putouts	
1. 27 LUDERER, Hayden	1.000	1. 20 BRAMSON, Emma	241	1. 20 BRAMSON, Emma	230
1 BRIONES, Gabrielle	1.000	2. 3 HATHOOT, Rachael	200	2. 25 YEATTS, Chloe	158
26 SMITH, Karly	1.000	3. 25 YEATTS, Chloe	177	3. 33 CARITHERS, Sydney	96
4. 0 VASQUEZ-DICKSON, DeN	.988	4. 33 CARITHERS, Sydney	167	4. 38 CHAVEZ, Keyannah	81
5. 20 BRAMSON, Emma	.979	5. 7 ARCHULETA, Ashley	134	0 VASQUEZ-DICKSON, DeN	79
Assists		Errors		Fielding double plays	
1. 3 HATHOOT, Rachael	113	1. 3 HATHOOT, Rachael	14	1. 20 BRAMSON, Emma	7
2. 33 CARITHERS, Sydney	60	2. 33 CARITHERS, Sydney	11	2. 3 HATHOOT, Rachael	5
3. 7 ARCHULETA, Ashley	50	3. 7 ARCHULETA, Ashley	7	33 CARITHERS, Sydney	5
4. 23 GUEST, McKenna	22	4. 20 BRAMSON, Emma	5	4. 25 YEATTS, Chloe	3 2
5. 8 BRUNNER, Katherine	18	25 YEATTS, Chloe	5	5. 4 tied at	Z
Stolen bases against		Caught stealing by		Steal attempts against	
1. 33 CARITHERS, Sydney	43	1. 23 GUEST, McKenna	7	1. 25 YEATTS, Chloe	49
2. 25 YEATTS, Chloe	42	25 YEATTS, Chloe	7	2. 33 CARITHERS, Sydney	47
3. 23 GUEST, McKenna	38	3. 33 CARITHERS, Sydney	4	3. 23 GUEST, McKenna	45
4. 14 SNOW, Taylor	25	4. 17 LINTON, Amber	2	4. 14 SNOW, Taylor	25
5. 17 LINTON, Amber	14	5. 2 tied at	1	5. 17 LINTON, Amber	16

Earned run avg		Opposing bat avg		Won-loss pct	
 23 GUEST, McKenna 	5.07	 23 GUEST, McKenna 	.281	 23 GUEST, McKenna 	.345
2. 17 LINTON, Amber	5.63	2. 16 UMALI, Brooke	.305	2. 17 LINTON, Amber	.333
3. 16 UMALI, Brooke	6.25	3. 28 BROUSE, Emily	.308	3. 14 SNOW, Taylor	.133
4. 14 SNOW, Taylor	7.10	4. 17 LINTON, Amber	.316	4. 28 BROUSE, Emily	.000
5. 28 BROUSE, Emily	9.55	5. 14 SNOW, Taylor	.347	5. 16 UMALI, Brooke	.000
3. 20 2 y	3.33	5. 1 . 5 5		3. 10 0.1	.000
Wins		Losses		Saves	
 23 GUEST, McKenna 	10	 23 GUEST, McKenna 	19	 17 LINTON, Amber 	1
2. 17 LINTON, Amber	2	2. 14 SNOW, Taylor	13	23 GUEST, McKenna	1
14 SNOW, Taylor	2	3. 17 LINTON, Amber	4		
		4. 28 BROUSE, Emily	1		
Innings pitched		Batters struck out		Appearances	
1. 23 GUEST, McKenna	142.1	1. 23 GUEST, McKenna	87	1. 23 GUEST, McKenna	38
· ·				•	
2. 14 SNOW, Taylor	69.0	2. 17 LINTON, Amber	28	2. 14 SNOW, Taylor	25
3. 17 LINTON, Amber	46.0	3. 14 SNOW, Taylor	15	3. 16 UMALI, Brooke	18
4. 16 UMALI, Brooke	28.0	4. 16 UMALI, Brooke	14	4. 17 LINTON, Amber	14
5. 28 BROUSE, Emily	18.1	5. 28 BROUSE, Emily	10	5. 28 BROUSE, Emily	11
Games started		Games finished		Games in relief	
1. 23 GUEST, McKenna	23	1. 23 GUEST, McKenna	10	1. 23 GUEST, McKenna	15
2. 14 SNOW, Taylor	13	2. 16 UMALI, Brooke	9	2. 16 UMALI, Brooke	14
3. 17 LINTON, Amber	6	3. 14 SNOW, Taylor	7	3. 14 SNOW, Taylor	12
4. 16 UMALI, Brooke	4	4. 5 JONES, Kenzie	5	4. 5 JONES, Kenzie	9
28 BROUSE, Emily	4	17 LINTON, Amber	5	5. 17 LINTON, Amber	8
20 BROOSE, Elliny	7	17 EINTON, AITIDE	3	3. 17 Elivion, Allidei	O
Wild pitches		Balks		Hit batters	
 23 GUEST, McKenna 	7			 23 GUEST, McKenna 	19
14 SNOW, Taylor	3			2. 17 LINTON, Amber	7
17 LINTON, Amber	3			3. 14 SNOW, Taylor	5
4. 28 BROUSE, Emily	1			4. 28 BROUSE, Emily	2
16 UMALI, Brooke	1			5. 2 tied at	1
Intentional BB allowed		Runners picked off		Batters SO out looking	
1. 16 UMALI, Brooke	1	 33 CARITHERS, Sydney 	1	1. 23 GUEST, McKenna	24
				2. 17 LINTON, Amber	10
				3. 14 SNOW, Taylor	4
				4. 16 UMALI, Brooke	2
				5 JONES, Kenzie	2
Sac bunts allowed		Sac flies allowed		Hits allowed	
1. 23 GUEST, McKenna	11	1. 23 GUEST, McKenna	11	1. 5 JONES, Kenzie	22
2. 14 SNOW, Taylor	8	2. 14 SNOW, Taylor	4	2. 28 BROUSE, Emily	24
3. 17 LINTON, Amber				· · · · · · · · · · · · · · · · · · ·	
· · · · · · · · · · · · · · · · · · ·	5	3. 5 JONES, Kenzie	1	3. 16 UMALI, Brooke	36
4. 28 BROUSE, Emily	1	28 BROUSE, Emily	1	4. 17 LINTON, Amber	62
16 UMALI, Brooke	1			5. 14 SNOW, Taylor	108
Runs allowed		Earned runs allowed		Walks allowed	
1. 5 JONES, Kenzie	23	1. 5 JONES, Kenzie	20	1. 16 UMALI, Brooke	13
2. 28 BROUSE, Emily	28	2. 28 BROUSE, Emily	25	2. 5 JONES, Kenzie	14
16 UMALI, Brooke	28	16 UMALI, Brooke	25	3. 28 BROUSE, Emily	17
4. 17 LINTON, Amber	46	4. 17 LINTON, Amber	37	4. 14 SNOW, Taylor	25
5. 14 SNOW, Taylor	83	5. 14 SNOW, Taylor	70	5. 17 LINTON, Amber	36
		. ,		•	
Doubles allowed		Triples allowed		Home runs allowed	_
1. 16 UMALI, Brooke	5	1. 17 LINTON, Amber	0	1. 17 LINTON, Amber	3
5 JONES, Kenzie	5	2. 28 BROUSE, Emily	1	2. 5 JONES, Kenzie	4
3. 28 BROUSE, Emily	6	3. 5 JONES, Kenzie	2	3. 28 BROUSE, Emily	5
4. 17 LINTON, Amber	11	4. 16 UMALI, Brooke	3	4. 16 UMALI, Brooke	9
5. 14 SNOW, Taylor	22	5. 14 SNOW, Taylor	4	5. 14 SNOW, Taylor	16

MISC. STATS

Multiple Hit Games	2	3	4	5+	Total
3 HATHOOT, Rachael	16	2	-	-	18
38 CHAVEZ, Keyannah	10	3	-	-	13
13 BAYLOR, Elizabeth	6	1	-	-	7
7 ARCHULETA, Ashley	4	1	1	-	6
25 YEATTS, Chloe	5	-	-	-	5
8 BRUNNER, Katherine	4	1	-	-	5
20 BRAMSON, Emma	4	-	-	-	4
0 VASQUEZ-DICKSON, DeN	3	-	-	-	3
4 ANDREWS, Macie	2	-	-	-	2
26 SMITH, Karly	1	-	-	-	1
33 CARITHERS, Sydney	1	-	-	-	1
TEAM	56	8	1	0	65

Multiple RBI Games	2	3	4	5+	Total
25 YEATTS, Chloe	4	3	-	-	7
38 CHAVEZ, Keyannah	5	-	1	-	6
0 VASQUEZ-DICKSON, DeN	6	-	-	-	6
8 BRUNNER, Katherine	2	2	-	-	4
20 BRAMSON, Emma	2	-	-	-	2
7 ARCHULETA, Ashley	2	-	-	-	2
13 BAYLOR, Elizabeth	1	1	-	-	2
33 CARITHERS, Sydney	2	-	-	-	2
3 HATHOOT, Rachael	1	-	-	-	1
4 ANDREWS, Macie	1	-	-	-	1
TEAM	26	6	1	0	33

Hitting Streaks	Longest	Current
3 HATHOOT, Rachael	17	2
38 CHAVEZ, Keyannah	7	2
25 YEATTS, Chloe	6	6
20 BRAMSON, Emma	6	1
8 BRUNNER, Katherine	4	-
13 BAYLOR, Elizabeth	4	4
7 ARCHULETA, Ashley	4	1
0 VASQUEZ-DICKSON, DeN	3	-
33 CARITHERS, Sydney	3	1
4 ANDREWS, Macie	3	-
27 LUDERER, Hayden	2	-
1 BRIONES, Gabrielle	2	-
9 HANAWAHINE, Jewels	1	-
18 RANA, Grace	1	-
26 SMITH, Karly	1	-

Barahad Bara Glassia		
Reached Base Streaks	Longest	Current
3 HATHOOT, Rachael	27	2
38 CHAVEZ, Keyannah	9	9
25 YEATTS, Chloe	7	6
20 BRAMSON, Emma	7	1
33 CARITHERS, Sydney	5	1
0 VASQUEZ-DICKSON, DeN	5	-
8 BRUNNER, Katherine	5	-
7 ARCHULETA, Ashley	4	1
27 LUDERER, Hayden	4	1
4 ANDREWS, Macie	4	4
13 BAYLOR, Elizabeth	4	4
26 SMITH, Karly	4	-
18 RANA, Grace	2	-
1 BRIONES, Gabrielle	2	-
44 GARCIA, Lauren	2	-
9 HANAWAHINE, Jewels	1	-
24 SANDOVAL, Diamond	1	-

CONFERENCE STANDINGS

		MC	UNTAIN	WEST			ALL GAMES							
Team	W	L	Pct.	Н	Α	N	W	L	T	Pct.	Н	A N	Streak	Last 10
San Diego State&	14	5	.737	7-4	7-1	0-0	27	16	0	.628	11-10 10-	3 6-3	W1	7-3
Nevada&	14	8	.636	8-3	6-5	0-0	38	14	0	.731	12-3 11-	6 15-5	L1	6-4
Fresno State&	12	7	.632	6-4	5-3	0-0	32	16	0	.667	20-11 5-	4 7-1	L1	6-4
UNLV&	12	7	.632	6-2	6-5	0-0	29	16	0	.644	12-9 10-	6 7-1	W1	6-4
Boise State&	10	9	.526	6-5	4-4	0-0	30	21	0	.588	10-6 10-1	2 10-3	W1	5-5
Colorado State&	9	9	.500	4-3	5-6	0-0	26	17	0	.605	14-3 6-1	0 6-4	W1	8-2
New Mexico	6	13	.316	4-4	2-9	0-0	14	37	0	.275	5-6 3-2	3 6-8	L1	4-6
Utah State	5	14	.263	4-5	1-10	0-0	22	25	0	.468	5-4 6-1	6 11-5	L3	1-9
San José State	4	14	.222	3-8	1-6	0-0	15	27	0	.357	10-10 3-1	1 2-6	L1	3-7

#Regular-Season Chamion; &MW Tournament Team; %MW Tournament Champion



FR • OF • 5-1 • L/L
Grapevine, Texas (Colleyville Heritage HS)

SEASON BESTS

Hits	2	3x, last: Utah State, 4-21-24
Doubles	1	5x, last: Boise State, 4-27-24
Triples		
Home Runs	1	3x, last: Utah State, 4-19-24
RBI	2	6x, last: Utah State, 4-19-24
Runs	2	2x, last: UNLV, 3-22-24
Walks	1	7x, last: Boise State, 4-26-24
Stolen Bases	1	5x, last: Boise State, 4-27-24

CAREER BESTS

Hits	Same
Doubles	Same
Triples	
Home Runs	Same
RBI	Same
Runs	Same
Walks	Same
Stolen Bases	Same

STREAKS

	Current	Career Best
Hitting		3
On-Base		5

MULTI-HIT GAMES

	2	3	4	5+	TOTAL
2024	3				3

MULTI-RBI GAMES

	2	3	4	5+	TOTAL	
2024	6				6	

2024 GAME-BY-GAME

DATE	OPPONENT	POS	АВ	R	н	тв	2B	3B	HR	RBI	вв	НВР	so	SB-ATT	E
2/9	Tennessee State	pr	0	0	0	0	0	0	0	0	0	0	0	0-0	0
2/9	McNeese	ph/of	Ĩ.	Ô	Õ	Õ	Õ	Õ	Õ	Õ	Õ	Õ	Ô	0-0	Õ
2/10	Chattanooga	ph/of	1	Ö	Ō	Õ	Õ	Õ	Õ	Õ	Õ	Ö	Õ	0-0	Õ
2/10	Cal	hα	1	0	0	0	0	0	0	0	0	0	0	0-0	0
2/11	Louisiana	of	Ó	Ö	Ō	Õ	Õ	Õ	Õ	Õ	Õ	Ö	Õ	0-0	Õ
2/14	UTFP	*of	3	Ô	Õ	Õ	Õ	Õ	Õ	Õ	Õ	Õ	Ô	0-0	Õ
2/14	UTFP	ph/of	1	Ĩ.	1	1	Õ	Ō	Õ	Ō	Õ	Ö	Õ	0-0	Õ
2/16	Marist	*of	4	i	1	1	Õ	0	Ö	2	0	Ô	Ô	1-1	0
2/16	Abilene Christian	*of	4	i	1	1	Ö	Ö	Ö	1	Ö	Ö	1	1-1	Ö
2/17	Houston Christian	*of	2	Ó	Ô	0	0	0	0	Ô	1	0	Ô	0-0	0
2/18	Marist	*of	4	1	2	2	0	0	Ö	2	Ò	Ö	1	0-0	1
2/18	Abilene Christian	*of	2	Ò	Ō	0	Õ	Õ	Ô	0	0	Ô	Ô	0-0	Ò
2/23	Stephen F. Austin	0.	_	Ü	Ü		-DNP-	-	Ŭ	0	•	•		0 0	•
2/23	North Texas	ph/of	0	0	0	0	0	0	0	0	0	0	0	0-0	0
2/24	Stephen F. Austin	*of	2	Ö	Ö	Ö	Ö	Ö	Ö	Ö	Ö	Ö	Ö	0-0	Ö
2/24	North Texas	*of	2	0	0	0	0	0	0	0	1	0	1	0-0	0
2/25	Minnesota	*of	3	Ô	1	1	Ö	Ö	Ö	Ö	Ö	Ö	Ö	0-0	Ö
2/28	Texas Tech	*of	2	1	i	i	0	0	Ö	Ö	1	Ô	Ô	0-0	0
3/1	Pacific	*of	4	Ó	2	3	1	0	Ö	2	Ó	0	Ö	0-0	Ö
3/1	Montana	*of	2	0	0	0	Ó	0	0	0	1	0	1	0-0	0
3/2	Toledo	*of	3	0	0	Ö	0	0	Ö	Ö	Ó	0	Ö	0-0	Ö
3/2	Grand Canyon	*of	2	0	1	1	0	0	0	Ö	0	0	0	0-0	0
3/7	Cleveland State	*of	2	1	i	i	0	0	Ö	Ö	Ö	Ö	Ö	0-0	Ö
3/7	Hawai'i	*of	3	Ó	Ó	Ó	0	0	0	Ö	0	0	Ô	0-0	0
3/8	UConn	*of	3	0	0	0	0	0	0	0	0	0	1	0-0	0
3/8	Hawai'i	*of	2	0	0	0	0	0	0	0	0	0	Ó	0-0	0
3/12	Texas Tech	*of	2	0	1	1	Ö	0	Ö	Ö	Ö	Ö	Ö	0-0	Ö
3/12	Texas Tech	*of	2	1	Ó	Ö	Ô	Ö	Ö	Ö	1	Ö	1	0-0	Ö
3/15	San José State	*of	4	2	1	1	0	0	Ö	Ö	Ó	Ö	Ö	1-1	Ö
3/16	San José State	*of	3	0	i	i	0	0	0	0	0	0	Ô	1-1	0
3/17	San José State	*of	3	0	i	i	0	0	Ö	2	0	0	0	0-0	0
3/19	UTEP	*of	2	Ö	Ó	Ó	Ö	Ö	Ö	Ó	Ö	Ö	Ö	0-0	Ö
3/22	UNLV	*of	4	2	1	4	0	0	1	1	Ö	Ö	1	0-0	Ö
3/23	UNLV	*of	3	0	Ó	Ö	Ô	Ö	Ó	Ó	Ö	Ö	i	0-0	Ö
3/23	UNIV	*of	3	Ô	1	1	0	0	Ô	Ö	Ô	1	i	0-0	0
3/26	New Mexico State	*of	2	Õ	Ö	Ö	Õ	0	Ö	Ö	0	Ö	Ö	0-0	Ö
3/26	New Mexico State	*of	3	1	1	1	Ö	Ö	Ö	Ö	Ö	Ö	Ö	0-0	Ö
3/28	Nevada	*of	3	i	i	2	1	Ö	Ö	1	Ö	Ö	Ö	0-0	Ö
3/28	Nevada	*of	4	i	i	4	Ò	0	1	2	Ö	Ö	1	0-0	Ö
3/29	Nevada	*of	i	Ó	Ó	0	0	0	Ó	0	0	0	Ö	0-0	Ö
4/3	San Diego State	*of	3	Ô	1	1	0	Ö	Ö	Ö	Ö	Ö	Ö	0-0	0
4/3	San Diego State	*of	3	Ö	1	2	1	Ö	Ö	Ö	Ö	Ö	1	0-0	Ö
4/6	Colorado State	*of	1	0	Ó	0	Ô	0	Ö	Ö	0	0	i	0-0	Ö
4/7	Colorado State	*of	2	Ö	1	1	Ö	Ö	Ö	Ö	Ö	Ö	Ö	0-1	Ö
4/16	New Mexico State	*of	3	Ô	Ó	Ó	0	0	Ô	0	Ô	Ô	Ô	0-0	0
4/19	Utah State	*of	4	1	1	4	Ö	Ö	1	2	Ö	Ö	1	0-0	Ö
4/20	Utah State	*of	3	Ó	Ó	Ō	Ö	Ö	Ó	Ó	1	Ö	i	0-0	Ö
4/21	Utah State	*of	3	1	2	3	1	Ö	Ö	1	Ó	Ö	i	0-0	Ö
4/26	Boise State	*of	3	Ó	0	0	0	0	0	Ô	1	0	2	0-0	0
4/27	Boise State	*of	4	1	1	2	1	0	0	0	Ó	0	1	1-1	0
4/28	Boise State	*of	3	Ó	Ó	0	Ô	0	0	0	0	0	1	0-0	0
5/2	Fresno State	OI	5	U	U	J	J	U	U	U	J	J	1	0-0	J
5/3	Fresno State														
5/4	Fresno State														
J/4	i resiio state	43	124	17	27	41	5	0	3	16	7	1	19	5-6	_ 1
		45	124	17	21	41	3	U	5	10	/	1	19	3-6	1

CAREER STATS

SEASON	GP	GS	AVG.	AB	R	Н	2B	3B	HR	RBI	TB	SLG%	BB	SO	HBP	OB%	SF	SH	SB-SA	PO	Α	E	FLD%
2024	50	43	.218	124	17	27	5	0	3	16	41	.331	7	19	1	.265	0	15	5-6	79	4	1	.988
TOTAL	50	43	.218	124	17	27	5	0	3	16	41	.331	7	19	1	.265	0	15	5-6	79	4	1	.988

- Started 12 games in left, 26 in center, 5 in right
- Majoring in exercise science and wants to be a physical therapist
- Played for Glory Adkinds Gold 18U



Gabrielle Briones

FR • UTIL • 5-3 • R/R Mesquite, Texas (North Mesquite HS)

SEASON BESTS

Hits	1	5x, last: San Diego State, 4-3-24
Doubles	1	2x, last: San Diego State, 4-3-24
Triples		
Home Runs		
RBI		
Runs	1	2x, last: San Diego State, 4-3-24
Walks	1	Utah State, 4-21-24
Stolen Rases	1	Cal. 2-10-24

CAREER BESTS

Hits	Same
Doubles	Same
Triples	
Home Runs	
RBI	
Runs	Same
Walks	Same
Stolen Bases	Same

STREAKS Current Career Best

	Current	Career Desc	
Hitting		2	
On-Base		2	

MULTI-HIT GAMES

	2	3	4	5+	TOTAL
2024					

4/26

4/27 4/28

5/2

Boise State

Boise State

Boise State

Fresno State Fresno State Fresno State

MULTI-RBI GAMES

	2	3	4	5+	TOTAL
2024					

DATE	OPPONENT	POS	АВ	R	н	тв	2B	3B	HR	RBI	вв	нвр	so	SB-ATT	E
2/9	Tennessee State					-DNP-									
2/9	McNeese					-DNP-									
2/10	Chattanooga					-DNP-									
2/10	Cal	ph/2b	2	1	1	0	0	0	0	0	0	0	1	1-1	0
2/11	Louisiana	*2b	2	0	0	0	0	0	0	0	0	0	0	0-0	0
2/14	UTEP					-DNP-									
2/14	UTEP					-DNP-									
2/16	Marist					-DNP-									
2/16	Abilene Christian					-DNP-									
2/17	Houston Christian					-DNP-									
2/18	Marist					-DNP-									
2/18	Abilene Christian					-DNP-									
2/23	Stephen F. Austin	3b	2	0	1	1	0	0	0	0	0	0	0	0-0	0
2/23	North Texas	*3b	2	0	0	0	0	0	0	0	0	0	1	0-0	0
2/24	Stephen F. Austin	*3b	1	0	0	0	0	0	0	0	0	0	0	0-0	0
2/24	North Texas					-DNP-									
2/25	Minnesota	3b	0	0	0	0	0	0	0	0	0	0	0	0-0	0
2/28	Texas Tech	ph	1	0	0	0	0	0	0	0	0	0	0	0-0	0
3/1	Pacific					-DNP-									
3/1	Montana					-DNP-									
3/2	Toledo					-DNP-									
3/2	Grand Canyon					-DNP-									
3/7	Cleveland State					-DNP-									
3/7	Hawai'i	ph	0	0	0	0	0	0	0	0	0	0	0	0-0	0
3/8	UConn					-DNP-									
3/8	Hawai'i					-DNP-									
3/12	Texas Tech					-DNP-									
3/12	Texas Tech	3b	1	0	1	2	1	0	0	0	0	0	0	0-0	0
3/15	San José State	ph/dp	2	0	1	1	0	0	0	0	0	0	0	0-0	0
3/16	San José State	*dp/3b	3	0	0	0	0	0	0	0	0	0	0	0-0	0
3/17	San José State					-DNP-									
3/19	UTEP	*2b	2	0	0	0	0	0	0	0	0	0	1	0-0	0
3/22	UNLV	ph	1	0	0	0	0	0	0	0	0	0	1	0-0	0
3/23	UNLV					-DNP-									
3/23	UNLV					-DNP-									
3/26	New Mexico State					-DNP-									
3/26	New Mexico State					-DNP-									
3/28	Nevada		_	_	_	-DNP-			_	_	_	_			_
3/28	Nevada	ph	1	0	0	0	0	0	0	0	0	0	0	0-0	0
3/29	Nevada					-DNP-									
4/3	San Diego State		_			-DNP-			_	_	_	_			_
4/3	San Diego State	ph	1	1	1	2	1	0	0	0	0	0	0	0-0	0
4/6	Colorado State					-DNP-									
4/7	Colorado State	ph	1	0	0	0	0	0	0	0	0	0	0	0-0	0
4/16	New Mexico State					-DNP-									
4/19	Utah State					-DNP-									
4/20	Utah State				_	-DNP-				_					_
4/21	Utah State	ph	0	0	0	0	0	0	0	0	1	0	0	0-0	0

2024 GAME-BY-GAME

CAREER STATS

-DNP-

-DNP-

0 0

0 0 0

0 0

ph

5

23

SEASON	GP	GS	AVG.	AB	R	Н	2B	3B	HR	RBI	TB	SLG%	BB	SO	HBP	OB%	SF	SH	SB-SA	PO	Α	Ε	FLD%
2024	18	5	.217	23	2	5	2	0	0	0	7	.304	1	5	0	.250	0	1	1-1	5	7	0	1.000
TOTAL	18	5	.217	23	2	5	2	0	0	0	7	.304	1	5	0	.250	0	1	1-1	5	7	0	1.000

HIGHLIGHTS

- Majoring in criminology and wants to be either a criminal investigator or criminal/forensic psychologist
- Named the 2022 District 10-6A Defensive Player of the Year and the 2021 District 10-6A Offensive Player of the Year
- Played club ball for Texas Glory

0-0

1-1

0

5

0



2 Savana Martinez

RS-JR • C • 5-3 • R/R Albuquerque, N.M. (Rio Rancho HS)

SEASON BESTS

Hits
Doubles
Triples
Home Runs
RBI
Runs
Walks
Runner CS

CAREER BESTS

Hits	2	Maine, 3-12-23
Doubles	1	2x, last: Wisconsin, 3-13-22
Triples		
Home Runs		
RBI	1	3x, last:Utah State, 3-19-23
Runs	1	2x, last: Wisconsin, 3-13-22
Walks	1	3x, last: Colorado State, 4-9-22
Runner CS	1	2x, last: Arizona St., 3-3-23

STREAKS

	Current	Career Best	
Hitting		2	
On-Base		3	

MULTI-HIT GAMES

	2	3	4	5+	TOTAL
2022	1	-	-	-	1
2023	-	-	-	-	0
2024					

MULTI-RBI GAMES

	2	3	4	5+	TOTAL	
2022	-	-	-	-	0	
2023	-	-	-	-	0	
2024						

			2024	GAM	IE-BY-	GA	ME					
DATE	OPPONENT	POS	AB R		TB 2B	3B	HR	RBI	вв	НВР	so	SB-ATT E
2/9	Tennessee State				-DNP-							
2/9	McNeese				-DNP-							
2/10	Chattanooga				-DNP-							
2/10	Cal				-DNP-							
2/11	Louisiana				-DNP-							
2/14	UTEP				-DNP-							
2/14	UTEP				-DNP-							
2/16	Marist				-DNP-							
2/16	Abilene Christian				-DNP-							
2/17	Houston Christian				-DNP-							
2/18	Marist				-DNP-							
2/18 2/23	Abilene Christian Stephen F. Austin				-DNP- -DNP-							
2/23	North Texas				-DNP-							
2/23	Stephen F. Austin				-DNP-							
2/24	North Texas				-DNP-							
2/25	Minnesota				-DNP-							
2/28	Texas Tech				-DNP-							
3/1	Pacific				-DNP-							
3/1	Montana				-DNP-							
3/2	Toledo				-DNP-							
3/2	Grand Canyon				-DNP-							
3/7	Cleveland State				-DNP-							
3/7	Hawai'i				-DNP-							
3/8	UConn				-DNP-							
3/8	Hawai'i				-DNP-							
3/12	Texas Tech				-DNP-							
3/12	Texas Tech				-DNP-							
3/15	San José State				-DNP-							
3/16	San José State				-DNP-							
3/17	San José State				-DNP-							
3/19	UTEP				-DNP-							
3/22	UNLV				-DNP-							
3/23	UNLV				-DNP-							
3/23	UNLV				-DNP-							
3/26	New Mexico State				-DNP-							
3/26	New Mexico State				-DNP-							
3/28	Nevada				-DNP-							
3/28	Nevada				-DNP-							
3/29	Nevada				-DNP-							
4/3	San Diego State San Diego State				-DNP- -DNP-							
4/3 4/6	Colorado State				-DNP-							
4/7	Colorado State				-DNP-							
4/16	New Mexico State				-DNP-							
4/19	Utah State				-DNP-							
4/20	Utah State				-DNP-							
4/21	Utah State				-DNP-							
4/26	Boise State				-DNP-							
4/27	Boise State				-DNP-							
4/28	Boise State				-DNP-							
5/2	Fresno State											
5/3	Fresno State											
5/4	Fresno State											

CAREER STATS

SEASON	GP	GS	AVG.	AB	R	н	2B	3B	HR	RBI	TB	SLG%	BB	SO	HBP	OB%	SF	SH	SB-SA	PO	Α	E	FLD%
2022	12	7	.200	20	2	4	2	0	0	2	6	.300	3	7	0	.304	0	0	0-0	33	1	0	1.000
2023	10	2	.125	8	0	1	0	0	0	1	1	.125	0	7	0	.125	0	0	0-0	15	1	3	.842
2024																							
TOTAL	22	9	.179	28	2	5	2	0	0	3	7	.250	3	14	0	.258	0	0	0-0	48	2	3	.943

- All 9 starts were at catcher
- Has thrown out a runner in each of her 2 seasons
- First collegiate hit and RBI came against Maine on March 12, 2022



Rachael Hathoot

RS-SR • INF • 5-8 • R/R Albuquerque, N.M. (La Cueva HS)

SEASON BESTS

Hits	3	2x, last: San Diego State, 4-3-24
Doubles	1	5x, last: Colorado State, 4-6-24
Triples	1	Utah State, 4-19-24
Home Runs	1	2x, last: NMSU, 3-26-24
RBI	2	Hawai'i, 3-8-24
Runs	3	Utah State, 4-19-24
Walks	2	UConn, 3-8-24
Stolen Bases	1	4x, last: UTEP, 3-19-24

CAREER BESTS

Hits	3	7x, last: San Diego State, 4-3-24
Doubles	2	2x, last: San José State, 5-8-21
Triples	1	10x, last: Utah State, 4-19-24
Home Runs	1	10x, last: NMSU, 3-26-24
RBI	5	Colorado St., 4-16-23
Runs	3	2x, last: Utah State, 4-19-24
Walks	2	2x, last: UConn, 3-8-24
Stolen Bases	2	Texas 3-20-21

STREAKS

	Current	Career Best	
Hitting	2	17	
On-Base		27	

MULTI-HIT GAMES

						-
	2	3	4	5+	TOTAL	
2020	5	-	-	-	5	
2021	8	-	-	-	8	
2023	13	5	-	-	18	
2024	16	2			18	

MULTI-RBI GAMES

	2	3	4	5+	IOIAL
2020	4	-	-	-	4
2021	4	1	-	-	5
2023	4	1	1	1	7
2024	1				1

2024 GAME-BY-GAME														
DATE	OPPONENT	POS	AB	R	н	ТВ	2B	3B	HR	RBI	ВВ	НВР	so	SB-ATT E
2/9	Tennessee State	*ss	4	0	1	1	0	0	0	0	0	0	0	0-0 1
2/9	McNeese	*ss	3	0	1	1	0	0	0	1	0	0	0	0-0
2/10	Chattanooga	*ss	4	0	0	0	0	0	0	0	0	0	0	0-0 1
2/10	Cal	*ss	2	0	0	0	0	0	0	0	0	0	0	0-0
2/11	Louisiana	*ss	3	1	2	2	0	0	0	0	0	0	0	1-1 O
2/14	UTEP	*ss	4	1	2	3	1	0	0	1	0	0	0	1-1 O
2/14	UTEP	*ss	2	0	0	0	0	0	0	0	0	0	0	0-0
2/16	Marist	*ss	4	2	1	1	0	0	0	0	1	0	1	0-0 0
2/16	Abilene Christian	*ss	3	0	1	1	0	0	0	0	0	0	0	0-0
2/17	Houston Christian	*ss	4	0	2	2	0	0	0	0	0	0	0	0-0 1
2/18	Marist	*ss	3	1	1	1	0	0	0	0	1	0	0	0-0
2/18	Abilene Christian	*ss	2	0	0	0	0	0	0	0	0	0	0	0-0
2/23	Stephen F. Austin	*ss	3	2	2	2	0	0	0	1	0	0	0	0-0
2/23	North Texas	*ss	2	1	0	0	0	0	0	0	0	1	1	0-0
2/24	Stephen F. Austin	*ss	3	0	2	3	1	0	0	0	0	0	0	0-0
2/24	North Texas	*SS	3	0	0	0	0	0	0	0	0	0	0	0-0
2/25	Minnesota	*ss	2	1	1	1	0	0	0	0	1	0	0	0-0
2/28	Texas Tech	*ss	4	0	1	1	0	0	0	1	0	0	0	0-0
3/1	Pacific	*SS	4	0	2	2	0	0	0	0	0	0	1	0-0
3/1	Montana	*ss	4	1	2	2	0	0	0	0	0	0	0	0-0
3/2	Toledo	*ss	3	1	0	0	0	0	0	0	0	0	1	1-1 O
3/2	Grand Canyon	*ss	3	1	1	1	0	0	0	0	0	0	0	0-0
3/7	Cleveland State	*ss	3	0	2	3	1	0	0	0	1	1	1	0-0
3/7	Hawai'i	*ss	3	1	1	1	0	0	0	0	0	0	0	0-0 1
3/8	UConn	*ss	2	1	1	1	0	0	0	0	2	0	1	0-0
3/8	Hawai'i	*ss	3	2	2	2	0	0	0	2	1	0	0	0-0
3/12	Texas Tech	*SS	3	0	2	2	0	0	0	0	0	0	1	0-0
3/12	Texas Tech	*SS	3	2	1	2	1	0	0	1	0	0	0	0-0 0
3/15	San José State	*ss	4	0	1	1	0	0	0	0	0	0	0	0-0 1
3/16	San José State	*SS	4	0	1	1	0	0	0	0	0	0	1	0-0 1
3/17	San José State	*SS	4	1	3	3	0	0	0	0	0	0	0	0-0 0
3/19	UTEP	*ss	3	1	2	2	0	0	0	1	0	0	0	1-1 O
3/22	UNLV	*ss	3	0	1	1	0	0	0	0	0	1	0	0-0 1
3/23	UNLV	*SS	3	1	1	4	0	0	1	1	0	0	0	0-0
3/23	UNLV	*ss	4	0	1	1	0	0	0	0	0	0	1	0-0
3/26	New Mexico State	*ss	3	1	2	2	0	0	0	0	0	0	0	0-0 1
3/26	New Mexico State	*ss	4	1	2	5	0	0	1	1	0	0	0	0-0
3/28	Nevada	*ss	4	1	2	2	0	0	0	0	0	0	0	0-0 1
3/28	Nevada	*ss	3	1	0	0	0	0	0	0	1	0	2	0-0
3/29	Nevada	*SS	2	0	1	1	0	0	0	0	0	0	0	0-0 0
4/3	San Diego State	*ss	3	0	1	1	0	0	0	1	0	0	0	0-0
4/3	San Diego State	*SS	5	2	3	3	0	0	0	0	0	0	0	0-0 0
4/6	Colorado State	*ss	2	1	1	2	1	0	0	0	0	1	0	0-0
4/7	Colorado State	*ss	2	0	1	1	0	0	0	0	0	0	0	0-0 1
4/16	New Mexico State	*ss	4	1	1	1	0	0	0	0	0	0	0	0-0 2
4/19	Utah State	*ss	3	3	2	4	0	1	0	0	0	1	0	0-0 2
4/20	Utah State	*ss	3	1	1	1	0	0	0	0	1	0	0	0-0
4/21	Utah State	*ss	4	1	2	2	0	0	0	1	0	0	0	0-0
4/26	Boise State	*ss	4	0	0	0	0	0	0	0	0	0	0	0-0
4/27	Boise State	*ss	4	1	1	1	0	0	0	0	0	0	0	0-0 0
4/28			3	0	1	1	0	0	0	0	1	0	0	0-0 0
5/2	Fresno State													
5/3	Fresno State													
5/4	Fresno State													
		51	163	35	62	75	5	1	2	12	10	4	11	4-4 14

CAREER STATS

SEASON	GP	GS	AVG.	AB	R	н	2B	3B	HR	RBI	ТВ	SLG%	ВВ	so	HBP	OB%	SF	SH	SB-SA	PO	Α	Е	FLD%
2020	26	26	.250	84	19	21	6	2	1	12	34	.405	7	8	3	.330	0	2	0-1	38	47	6	.934
2021	46	46	.241	133	18	32	10	0	4	20	54	.406	9	25	2	.299	0	2	9-12	96	79	11	.941
2023	50	50	.396	149	38	59	9	7	3	31	91	.611	12	15	4	.452	1	4	5-5	79	114	12	.941
2024	51	51	.380	163	35	62	5	1	2	12	75	.460	10	11	4	.425	2	6	4-4	73	113	14	.930
TOTAL	173	173	329	529	110	174	30	10	10	75	254	480	38	59	13	386	3	14	18-22	286	353	43	937

- 2024 All-Mountain West Preseason Team
- 2023 MW All-Conference First Team
- Named Mountain West Player of the Week on May 11, 2021
- Has started every game in her 4 years
- Missed 2022 season due to injury
- Started all 50 games last season at shortstop
- \bullet Started all 46 games, playing second for 42 games and catcher for 4 in 2021
- Started all 26 games at third base as a freshman
- · Graduated with degree in speech and hearing sciences and psychology, working on master's in project management



Macie Andrews

FR • OF • 5-3 • R/R Enid, Okla. (Chisholm HS)

SEASON BESTS

2x, last: San Diego State, 4-3-24 Hits Doubles NMSU, 3-26-24 Triples Home Runs RBI Nevada, 3-28-24 Runs 5x, last: Utah State, 4-21-24 Walks Stolen Bases

CAREER BESTS

Doubles Home Runs Walks Stolen Bases

STREAKS

Hitting Reach Base

MULTI-HIT GAMES

2 3 4 5+ TOTAL

MULTI-RBI GAMES

	2024 GAME-BY-GAME DATE OPPONENT POS AB R H TB 2B 3B HR RBI BB HBP SO SB-ATT E														
DATE	OPPONENT	POS	AB	R	н	TB	2B	3B	HR	RBI	BB	HBP	so	SB-ATT	E
2/9	Tennessee State	*of	3	0	1	1	0	0	0	0	0	0	0	0-0	<u> </u>
2/9	McNeese	*of	2	1	0	0	0	0	0	0	0	0	1	0-0	0
2/10	Chattanooga	*of	2	0	0	0	0	0	0	0	0	0	0	0-0	1
2/10	Cal						-DNP-								
2/11	Louisiana						-DNP-								
2/14	UTEP						-DNP-								
2/14	UTEP	*of	1	0	0	0	0	0	0	0	0	0	1	0-0	0
2/16	Marist						-DNP-								
2/16	Abilene Christian						-DNP-								
2/17	Houston Christian	ph	1	0	0	0	0	0	0	0	0	0	1	0-0	0
2/18	Marist	pr	0	0	0	0	0	0	0	0	0	0	0	0-0	0
2/18	Abilene Christian						-DNP-								
2/23	Stephen F. Austin						-DNP-								
2/23	North Texas						-DNP-								
2/24	Stephen F. Austin						-DNP-								
2/24	North Texas						-DNP-								
2/25	Minnesota		0	0	_	0	-DNP-	_	_	_	_	_	_	0.0	0
2/28	Texas Tech	pr	0	0	0	0	0	0	0	0	0	0	0	0-0	0
3/1	Pacific						-DNP-								
3/1	Montana Toledo						-DNP-								
3/2 3/2	Grand Canyon	nr	0	0	0	0	-DINP-	0	0	0	0	0	0	0-0	0
3/2	Cleveland State	pr	O	O	O	O	-DNP-	0	O	O	U	O	O	0-0	O
3/7	Hawai'i						-DNP-								
3/8	UConn	ph	1	0	0	0	0	0	0	0	0	0	0	0-0	0
3/8	Hawai'i	рп	į.	0	0	O	-DNP-	0	0	0	0	O	0	0 0	0
3/12	Texas Tech						-DNP-								
3/12	Texas Tech	ph	1	0	0	0	0	0	0	0	0	0	1	0-0	0
3/15	San José State	р.,		Ü	Ŭ	Ü	-DNP-	Ŭ	Ŭ	•	•	Ü		0 0	Ü
3/16	San José State	pr	0	1	0	0	0	0	0	0	0	0	0	0-0	0
3/17	San José State	pr	Ö	Ó	Õ	Õ	Õ	Õ	Õ	Õ	Õ	Õ	Õ	0-0	Õ
3/19	UTEP	pr	0	1	0	0	0	0	0	0	0	0	0	0-0	0
3/22	UNLV	pr	0	0	0	0	0	O	0	0	0	O	Ō	0-0	0
3/23	UNLV						-DNP-								
3/23	UNLV	pr	0	0	0	0	0	0	0	0	0	0	0	0-0	0
3/26	New Mexico State	*of	2	0	1	1	0	0	0	0	0	0	1	0-0	0
3/26	New Mexico State	*of	3	1	2	3	1	0	0	0	0	0	0	0-0	0
3/28	Nevada	*of	2	0	1	1	0	0	0	2	0	0	0	0-0	0
3/28	Nevada	*of	3	0	0	0	0	0	0	0	0	0	2	0-0	0
3/29	Nevada	*of	1	0	0	0	0	0	0	0	0	1	0	0-1	0
4/3	San Diego State	*of	3	0	1	1	0	0	0	0	0	0	2	0-0	0
4/3	San Diego State	*of	4	0	2	2	0	0	0	0	0	0	2	0-0	0
4/6	Colorado State	*of	1	0	0	0	0	0	0	0	0	1	1	0-0	1
4/7	Colorado State						-DNP-								
4/16	New Mexico State	pr	0	0	0	0	0	0	0	0	0	0	0	0-0	0
4/19	Utah State						-DNP-								
4/20	Utah State	pr	0	0	0	0	0	0	0	0	0	0	0	0-0	0
4/21	Utah State	pr	0	1	0	0	0	0	0	0	0	0	0	0-0	0
4/26	Boise State	pr	0	0	0	0	0	0	0	0	0	0	0	0-0	0
4/27	Boise State	pr	0	0	0	0	0	0	0	0	0	0	0	0-0	0
4/28	Boise State	pr	0	0	0	0	0	0	0	0	0	0	0	0-0	0
5/2	Fresno State														
5/3	Fresno State														
5/4	Fresno State		7.0									_	10		_
		12	30	5	8	9	1	0	0	2	0	2	12	0-1	2

CAREER STATS

SEASON	GP	GS	AVG.	AB	R	н	2B	3B	HR	RBI	TB	SLG%	BB	SO	HBP	OB%	SF	SH	SB-SA	PO	Α	Ε	FLD%
2024	29	12	.267	30	5	8	1	0	0	2	9	.300	0	12	2	.313	0	1	0-1	21	0	2	.913
TOTAL	29	12	.267	30	5	8	1	0	0	2	9	.300	0	12	2	.313	0	1	0-1	21	0	2	.913

- Played both middle infield and outfield in high school
- Wears #4 because her dad wore #4 growing up and wears it to follow in his footsteps
- Majoring in business administration and wants to be a medical sales rep



FR • P • 5-8 • R/R

Crawford, Texas (Crawford HS)

SEASON BESTS

IP (high)	2.2	Colorado State, 4-7-24
H (low)	2	5x, last: San Diego State, 4-3-24
R (low)	2	5x, last: San Diego State, 4-3-24
ER (low)	1	McNeese, 2-9-24
BB (low)	0	2x, last: San Diego State, 4-3-24
SO (high)	1	3x, last: Colorado State, 4-7-24
BF (high)	18	Colorado State, 4-7-24
NP (high)	73	Colorado State, 4-7-24

CAREER BESTS(MIN. 3.0 IP)

IP (high)
H (low)
R (low)
ER (low)
BB (low)
SO (high)
BF (high)
NP (high)

PITCHING SUPERLATIVES (MIN. 4.0 IP)

	Season	Career
5+ K		
10+ K		
1 R or Less		
Shutout		

	2024 GAME-BY-GAME DATE OPPONENT W-L FRA CG IP H R FR BB SO 2B 3B HR BE HBP														
DATE	OPPONENT	W-L	ERA	CG	ΙP	н	R	ER	вв	so	2B	3B	HR	BF	HBP
2/9	Tennessee St.					_	_	-DNP-							
2/9	McNeese		5.25	0	1.1	2	3	1	2	0	1	0	0	9	0
2/10 2/10	Chattanooga Cal		8.40	0	1.2	3	2	-DNP-	0	0	0	0	0	9	0
2/10	Louisiana		0.40	0	1.2	J	_	-DNP-	-	O	O	O	O	5	O
2/14	UTEP							-DNP-							
2/14	UTEP							-DNP-							
2/16	Marist							-DNP-							
2/16	Abilene Christian		42.00	0	0.1	2	2	2	1	0	0	0	0	5	0
2/17 2/18	Houston Christian Marist		63.00	0	0.1	2	3	-DNP-	1	0	1	0	0	4	0
2/18	Abilene Christian		03.00	U	0.1	2	3	-DNP-		U	1	U	U	4	O
2/23	Stephen F. Austin							-DNP-							
2/23	North Texas							-DNP-							
2/24	Stephen F. Austin							-DNP-							
2/24	North Texas							-DNP-							
2/25	Minnesota							-DNP-							
2/28	Texas Tech							-DNP-							
3/1 3/1	Pacific Montana							-DNP-							
3/1	Toledo							-DNP-							
3/2	Grand Canyon							-DNP-							
3/7	Cleveland State							-DNP-							
3/7	Hawai'i							-DNP-							
3/8	UConn							-DNP-							
3/8	Hawai'i			_		_	_	-DNP-							
3/12 3/12	Texas Tech Texas Tech		6.00 7.00	0	2.1 2.0	2	2	2	2	0	1 O	0	1 O	11 10	0
3/12	San José State		7.00	U	2.0	5		-DNP-		- 1	U	1	U	10	U
3/16	San José State			0	0.0	1	1	1	1	0	0	0	0	2	0
3/17	San José State			Ü	0.0		·	-DNP-		Ü	•	Ü	Ŭ	_	Ü
3/19	UTEP							-DNP-							
3/22	UNLV							-DNP-							
3/23	UNLV							-DNP-							
3/23	UNLV							-DNP-							
3/26 3/26	New Mexico State New Mexico State							-DNP-							
3/28	Nevada							-DNP-							
3/28	Nevada							-DNP-							
3/29	Nevada							-DNP-							
4/3	San Diego State							-DNP-							
4/3	San Diego State		14.00	0	1.0	2	2	2	0	1	1	0	1	5	0
4/6	Colorado State			0	0.0	1	0	0	1	0	1	0	0	2	0
4/7 4/16	Colorado State New Mexico State		13.13	0	2.2	4	6	5 -DNP-	5	1	0	1	2	18	1
4/19	Utah State							-DNP-							
4/20	Utah State							-DNP-							
4/21	Utah State							-DNP-							
4/26	Boise State							-DNP-							
4/27	Boise State							-DNP-							
4/28	Boise State							-DNP-							
5/2	Fresno State														
5/3 5/4	Fresno State Fresno State														
<u> </u>	i resno state	0-0	12.00	0	11.2	22	23	20	14	3	5	2	4	75	
		0 0	.2.00	_						_	~	-		. 0	•

CAREER STATS

SEASON	GS	APP	CG	W-L	ERA	SHO	SV	IP	н	R	ER	ВВ	SO	2B	3B	HR	BF	NP-STK	WP	HBP	PO	Α	Ε	FLD%
2024	1	10	0	0-0	12.00	0 0	0	11.2	22	23	20	14	3	5	2	4	75	292-158	0	1	0	1	0	1.000
TOTAL	1	10	0	0-0	12.00	0 0	0	11 2	22	23	20	14	3	5	2	4	75	292-158	0	1	0	1	0	1.000

- Ranked 79th pitcher by Extra Innings in 2020, 59th in 2021 and ranked 50th in the Extra Innings Elite 100 in 2023
- Recorded 87 strikeouts as a freshman before COVID cut the season short, 287 strikeouts her sophomore year and 239 strikeouts her junior year
- HS team won the 2A State Championship and was named 2A State MVP in 2022
- Also lettered in basketball and cheer
- Pre-med major



FR • P • 5-6 • R/R Corona, Calif. (Centennial HS)

SEASON BESTS

IP (high)
H (low)
R (low)
ER (low)
BB (low)
SO (high)
BF (high)
NP (high)

CAREER BESTS(MIN. 3.0 IP)

IP (high)
H (low)
R (low)
BB (low)
SO (high)
BF (high)
NP (high)

PITCHING SUPERLATIVES (MIN. 4.0 IP)

Season Career 5+ K 10+ K 1 R or Less Shutout

2024 GAME-BY-GAME														
DATE	OPPONENT	W-L	ERA	CG	IP	н	R	ER BB	so	2B	3B	HR	BF	HBP
2/9	Tennessee St.							-DNP-						
2/9	McNeese							-DNP-						
2/10	Chattanooga							-DNP-						
2/10	Cal							-DNP-						
2/11	Louisiana							-DNP-						
2/14	UTEP							-DNP-						
2/14	UTEP							-DNP-						
2/16	Marist							-DNP-						
2/16	Abilene Christian							-DNP-						
2/17	Houston Christian							-DNP-						
2/18	Marist							-DNP-						
2/18	Abilene Christian							-DNP-						
2/23	Stephen F. Austin							-DNP-						
2/23	North Texas							-DNP-						
2/24	Stephen F. Austin							-DNP-						
2/24	North Texas							-DNP-						
2/25	Minnesota							-DNP-						
2/28	Texas Tech							-DNP-						
3/1	Pacific							-DNP-						
3/1	Montana							-DNP-						
3/2	Toledo							-DNP-						
3/2	Grand Canyon							-DNP-						
3/7	Cleveland State							-DNP-						
3/7	Hawai'i							-DNP-						
3/8	UConn							-DNP-						
3/8	Hawai'i							-DNP-						
3/12	Texas Tech							-DNP-						
3/12	Texas Tech							-DNP-						
3/15	San José State							-DNP-						
3/16	San José State							-DNP- -DNP-						
3/17 3/19	San José State UTEP							-DNP- -DNP-						
3/19	UNLV							-DNP- -DNP-						
3/23	UNLV							-DNP- -DNP-						
3/23	UNLV							-DNP-						
3/26	New Mexico State							-DNP-						
3/26	New Mexico State							-DNP-						
3/28	Nevada							-DNP-						
3/28	Nevada							-DNP-						
3/29	Nevada							-DNP-						
4/3	San Diego State							-DNP-						
4/3	San Diego State							-DNP-						
4/6	Colorado State							-DNP-						
4/7	Colorado State							-DNP-						
4/16	New Mexico State							-DNP-						
4/19	Utah State							-DNP-						
4/20	Utah State							-DNP-						
4/21	Utah State							-DNP-						
4/26	Boise State							-DNP-						
4/27	Boise State							-DNP-						
4/28	Boise State							-DNP-						
5/2	Fresno State													
5/3	Fresno State													
5/4	Fresno State													

CAREER STATS

<u>SEASON GS APP CG W-L ERA SHO SV IP H R ER BB SO 2B 3B HR BF NP-STK WP HBP PO A E FLD% 2024</u>

TOTAL



Ashley Archuleta

JR • INF • 5-4 • R/R Rio Rancho, N.M. (Cleveland HS)

SEASON BESTS

Hits	4	UNLV, 3-22-24
Doubles	1	7x, last: Boise State, 4-26-24
Triples		
Home Runs	1	2x, last: Boise State, 4-26-24
RBI	2	2x, last: Utah State, 4-19-24
Runs	2	3x, last: Boise State, 4-26-24
Walks	2	3x, last: Marist, 2-18-24
Stolen Bases	2	Tennessee State, 2-9-24

CAREER BESTS

Hits	4	UNLV, 3-22-24
Doubles	2	NMSU, 3-8-22
Triples	1	6x, last: San Diego St., 4-23-23
Home Runs	2	Fresno State, 4-15-22
RBI	4	Fresno State, 4-15-22
Runs	2	13x, last: San José State, 3-15-24
Walks	3	Nevada, 4-23-22
Stolen Bases	2	Tennessee State, 2-9-24

STREAKS

Current	Career Best	
1	13	
1	22	
	Current 1	

MULTI-HIT GAMES

	2	3	4	5+	TOTAL	
2022	12	3	-	-	15	
2023	12	1	-	-	13	
2024	4	1	1		6	

MULTI-RBI GAMES

	2	3	4	5+	TOTAL
2022	3	1	1	-	5
2023	5	3	-	-	8
2024	2				2

2.2/19 McNeese				20	24	GAI	ME-	BY	-GA	ME						
2.2/19 McNeese	DATE	OPPONENT	POS									ВВ	НВР	so	SB-ATT	E
2/10			*2b	4	2			0	0	0	0	0	0	0		0
2/10							_	-	-	-		-	-			1
2/11																0
2/14					-	-		-	-		-	-	-			2
2/14				_			_		-	-	-	-	-	-		0
2/16																Ö
2/16					-						-					Ö
2/18		Abilene Christian	*2b	3	0	1	2	1	0	0	1	1	0	1	1-1	0
2/18					-						-					0
2/23						-	-	-	-	-		_	-	_		0
2/23 North Texas					-											0
2/24 Stephen F. Austin												-				0
2/24 North Texas *2b 3 0 0 0 0 0 0 0 0 0 0 0 1 0-0 0 0 2 0 0 0 0 0 0 0 0 0 0 0 0 0 0 0					-		_		-	-		-	-			0
2/25																Ö
2/28 Texas Tech					-			-			-	-				Ö
3/1 Montana *2b 4 0 1 1 0 0 0 0 0 0 0 2 0-0 0 3/2 7-10ledo *2b 3 1 1 3 0 1 0 1 0 0 0 0 0 0 0 0 0 0 0 0		Texas Tech	*2b	3	0	1	2	1	0	0	0	0	0	1	0-0	0
3/2		Pacific				1						-			0-0	0
3/2 Grand Canyon 3/7 Cleveland State 3/8 UConn 3/8 UConn 3/8 Hawai'i 3/12 Texas Tech					-			-	-	-	-	-	-	_		0
3/7 Cleveland State 3/8 UConn 3/8 Hawai'i 3/12 Texas Tech			*2b	3	1	1	3	0		_	1	0	0	0	0-0	1
3/7 Hawai'i 3/8 UConn 3/8 Hawai'i 3/8 Texas Tech																
3/8 UConn 3/8 Hawaii 3/12 Texas Tech *dp 2 0 0 0 0 0 0 0 0 0 0 0 0 0 0 0 0 0 0	· .															
3/8 Hawai'i 3/12 Texas Tech *dp 2 0 0 0 0 0 0 0 0 0 0 2 0-0 0 3/12 Texas Tech *dp 2 0 0 0 0 0 0 0 0 0 0 0 0 0 0 0 3/15 San José State *2b 3 2 1 1 0 0 0 0 1 1 0 1 1-1 0 3/16 San José State *2b 3 0 0 0 0 0 0 0 0 0 0 2 0-0 0 3/17 San José State *2b 3 0 0 0 0 0 0 0 0 0 0 1 1 0 0 1 1-1 0 3/18 San José State *2b/dp 2 0 0 0 0 0 0 0 0 0 0 0 2 0-0 0 3/19 UTEP ph 1 0 0 0 0 0 0 0 0 0 0 1 0 0 0 1 0-0 0 3/22 UNLV *2b 4 0 4 4 0 0 0 1 0 0 0 0 0 0 0 0 0 0 0 0																
3/12 Texas Tech																
3/15 San José State *2b 3 2 1 1 0 0 0 1 1 0 1 1-1 0 3/16 San José State *2b 3 0 0 0 0 0 0 0 0 0 2 0-0 0 3/17 San José State *2b/dp 2 0 0 0 0 0 0 0 0 0 0 0 0	· .		*dp	2	0	0	0	0			0	0	0	2	0-0	0
3/16 San José State *2b 3 0 0 0 0 0 0 0 0 0 0 2 0-0 0 3/17 San José State *2b/dp 2 0 0 0 0 0 0 0 0 0 0 0 1 0-0 0 3/19 UTEP ph 1 0 0 0 0 0 0 0 0 0 0 1 0-0 0 3/22 UNLV *2b 4 0 4 4 0 0 0 1 1 0 0 0 0 0 0 0 0 0 0 0	3/12	Texas Tech	*dp	2	0	0	O	0	0	0	0	0	0	0	0-0	0
3/17 San José State *2b/dp 2 0 0 0 0 0 0 0 0 0 0 1 0-0 2 3/19 UTEP ph 1 0 0 0 0 0 0 0 0 0 0 0 1 0-0 0 3/22 UNLV *2b 4 0 4 4 0 0 0 1 0 0 0 0 0 0 0 0 0 0 0 0	3/15							-	-	-			-			0
3/19 UTEP ph 1 0 0 0 0 0 0 0 0 0 0 0 0 0 0 0 0 0 0	· .				-	-	-	-	-	-	-	-	-	_		0
3/22 UNLV *2b 4 0 4 4 0 0 0 1 0 0 0 0 0 0 0 0 0 0 0 0																2
3/23 UNLV *2b 3 0 0 0 0 0 0 0 0 0 0 0 0 0 0 0 0 0 0		~ . — .			-	-	-	-	-	-	-	-	-			0
3/23 UNLV *2b 4 0 1 1 0 0 0 0 0 0 0 0 0 0 0 0 0 0 0 0					-			-	-	-		-	-	-		0
3/26 New Mexico State *2b 2 0 1 1 0 0 0 0 1 0 1 0 0 0 0 0 0 0 0 0																0
3/26 New Mexico State *2b 4 1 0 0 0 0 0 0 0 0 0 0 0 0 0 0 0 0 0 0					-			-	-	-	-	-	-	-		0
3/28 Nevada *2b 3 1 0 0 0 0 1 0 0 0 0 0 0 0 0 0 0 0 0 0					-			-	-	-	-		-			Ö
3/29 Nevada *2b 2 0 0 0 0 0 0 0 0 0 0 0 0 0 0 0 0 0 0		Nevada	*2b	3	1	0	0	0	0	0	1	0	0	0	0-0	0
4/3 San Diego State *2b 3 0 1 1 0 0 0 0 0 0 0 1 0-0 0 4/3 San Diego State *2b 4 0 1 1 0 </td <td></td> <td></td> <td></td> <td></td> <td>-</td> <td></td> <td>0</td>					-	-	-	-	-	-	-	-	-	-		0
4/3 San Diego State *2b 4 0 1 1 0 0 1 0 0 1 0 0 1 0 0 1 0																0
4/6 Colorado State *2b 2 0					-			-	-	-	-	-	-			0
4/7 Colorado State *2b 1 0					-			-	-	-		-	-			0
4/16 New Mexico State *2b 3 0				_	-	-	-	-	-	-	-	-	-	-		0
4/19 Utah State *2b 3 1 1 4 0 0 1 2 0					-	-	-	-	-	-	-	-	-			0
4/20 Utah State *2b 3 0 1 1 0 0 1 0 0 1 0 0 1 0 0 1 0 0 0 1 0					-	-	-	-	-	-		-	-			0
4/21 Utah State *2b 2 1 1 2 1 0 0 0 1 0 0 0-0 0 4/26 Boise State *2b 3 2 2 6 1 0 1 1 0 0 0 0-0 0 4/27 Boise State *2b 2 0	, -							-	-		_	-	-	-		0
4/26 Boise State *2b 3 2 2 6 1 0 1 1 0 0 0 0 0 4/27 Boise State *2b 2 0 0 0 0 0 1 0 0 0 0 0 4/28 Boise State *2b 3 1 2 2 0 <td></td> <td></td> <td></td> <td></td> <td>-</td> <td></td> <td></td> <td>-</td> <td>-</td> <td>-</td> <td></td> <td>-</td> <td>-</td> <td></td> <td></td> <td>Ö</td>					-			-	-	-		-	-			Ö
4/28 Boise State *2b 3 1 2 2 0 0 0 1 0 <td>· .</td> <td></td> <td></td> <td></td> <td></td> <td></td> <td>_</td> <td>1</td> <td>-</td> <td>-</td> <td>-</td> <td></td> <td>-</td> <td>-</td> <td></td> <td>1</td>	· .						_	1	-	-	-		-	-		1
5/2 Fresno State 5/3 Fresno State 5/4 Fresno State	,	Boise State										-		0		0
5/3 Fresno State 5/4 Fresno State			*2b	3	1	2	2	0	0	0	0	1	0	0	0-0	0
5/4 Fresno State																
45 129 18 33 48 7 1 2 17 12 2 28 7-8 7	5/4	Fresno State		15.5												_
			45	129	18	33	48	7	1	2	17	12	2	28	/-8	7

CAREER STATS

SEASO	ON GP	GS	AVG.	AB	R	Н	2B	3B	HR	RBI	TB	SLG%	BB	SO	HBP	OB%	SF	SH	SB-SA	PO	Α	E	FLD%
2022	53	53	.326	172	29	56	9	1	2	21	73	.424	20	36	3	.405	0	1	1-1	86	100	15	.926
2023	47	45	.331	130	22	43	4	5	3	25	66	.508	16	25	0	.401	1	2	2-2	82	89	9	.950
2024	46	45	.256	129	18	33	7	1	2	17	48	.372	12	28	2	.326	1	0	7-8	77	50	7	.948
TOTAL	146	143	.306	431	69	132	20	7	7	63	187	.434	48	89	5	.381	2	3	10-11	245	239	31	.940

- All-Conference First Team in 2022 and 2023
- First two-time first team all-conference player for UNM since Brandi Heimburg (2014 and 2015)
- Played 45 games at second her sophomore season
- Played 51 games at second, 1 game at shortstop and 1 game as DP freshman season
- Ended 2023 on a 10-game hitting streak
- 2nd on the team in total bases (73), hits (56) and doubles (9) as a freshman
- Majoring in biochemistry



🖁 Katherine Brunner

FR • INF • 5-7 • R/R Katy, Texas (James E. Taylor HS)

SEASON BESTS

Hits	3	Marist, 2-16-24
Doubles	1	4x, last: Utah State, 4-19-24
Triples		
Home Runs	1	2x, last: Utah State, 4-19-24
RBI	3	2x, last: Utah State, 4-21-24
Runs	2	Utah State, 4-19-24
Walks	2	2x, last: UConn, 3-8-24
Stolen Bases	1	Tennessee State, 2-9-24

CAREER BESTS

Hits	Same
Doubles	Same
Triples	
Home Runs	Same
RBI	Same
Runs	Same
Walks	Same
Stolen Bases	Same

STREAKS

	Current	Career Best
Hitting		4
On-Base		5

MULTI-HIT GAMES

	2	3	4	5+	TOTAL	
2024	4	1			5	

MULTI-RBI GAMES

	2	3	4	5+	TOTAL
2024	2	2			4

			20	24 (GAI	ME-	BY-	-GA	ME						
DATE	OPPONENT	POS	AB	R	н	ТВ	2B	3B	HR	RBI	ВВ	НВР	so	SB-ATT	E
2/9	Tennessee State	*dp	3	1	1	1	0	0	0	0	1	0	1	1-1	0
2/9	McNeese	*dp	3	0	1	1	0	0	0	0	0	0	0	0-0	0
2/10	Chattanooga	*dp/3b	1	1	0	0	0	0	0	0	2	0	0	0-0	0
2/10	Cal	*3b	2	0	0	0	0	0	0	0	0	0	0	0-0	0
2/11	Louisiana	*3b	2	0	1	1	0	0	0	0	0	0	0	0-0	0
2/14	UTEP	*3b	2	0	0	0	0	0	0	0	0	0	0	0-0	0
2/14	UTEP	*3b	2	0	1	2	1	0	0	0	0	1	0	0-0	0
2/16	Marist	*3b	5	0	3	4	1	0	0	3	0	0	1	0-0	0
2/16	Abilene Christian	*3b	3	0	1	1	0	0	0	1	0	0	1	0-0	0
2/17	Houston Christian	*3b	2	0	0	0	0	0	0	0	1	0	1	0-0	0
2/18	Marist	*3b	4	1	1	1	0	0	0	2	0	0	2	0-0	1
2/18	Abilene Christian	*dp/3b	2	0	0	0	0	0	0	0	0	0	0	0-0	0
2/23	Stephen F. Austin	*3b	2	0	1	1	0	0	0	0	0	0	0	0-0	1
2/23	North Texas	ph	1	0	0	0	0	0	0	0	0	0	0	0-0	0
2/24	Stephen F. Austin	ph/3b	1	0	0	0	0	0	0	0	0	0	0	0-0	0
2/24	North Texas	*3b	3	0	0	0	0	0	0	0	0	0	1	0-0	0
2/25	Minnesota	*3b	3 2	0	0	0	0	0	0	1 0	0	0	1 1	0-0 0-0	1
2/28	Texas Tech Pacific	*dp	2	0	0	0	0	0	0	0	0	0	2	0-0	0
3/1	Montana	*dp	1	0	0	0	0	0	0	0	0	0	1	0-0	0
3/1 3/2	Toledo	ph	ļ	U	U	-	-DNP-	-	U	U	U	U	1	0-0	U
3/2	Grand Canyon	*2b	4	0	0	0	0	. 0	0	0	0	0	1	0-0	0
3/7	Cleveland State	*2b	3	0	1	1	0	0	0	0	0	0	1	0-0	0
3/7	Hawai'i	*2b	3	0	2	3	1	0	0	0	0	0	Ó	0-0	0
3/8	UConn	*2b	1	Ö	1	1	Ó	Ö	Ö	1	2	Ö	0	0-0	Ö
3/8	Hawai'i	*2b	3	1	i	4	0	0	1	2	0	0	0	0-0	0
3/12	Texas Tech	*2b	2	Ó	Ó	Ö	0	0	Ó	0	0	Õ	1	0-0	0
3/12	Texas Tech	*2b	2	0	0	0	0	0	0	0	0	Õ	1	0-0	0
3/15	San José State	*dp	2	Ö	Ö	Ö	0	Ö	Ö	0	Ö	Ö	0	0-0	Ö
3/16	San José State	ph/dp	1	Ö	Ö	Ö	Ö	Ö	Ö	1	Ö	Ö	Ö	0-0	Ö
3/17	San José State	*dp/2b	3	Õ	Ö	Ö	Ô	Ö	Ö	Ô	Ö	Ö	Ö	0-0	Ö
3/19	UTEP	*dp	3	Õ	1	1	Ô	Ô	Õ	1	Õ	Ô	Ô	0-0	Ô
3/22	UNLV	*dp	3	Õ	Ó	Ó	Ö	Õ	Õ	Ó	Õ	Õ	Õ	0-0	Ö
3/23	UNLV	*dp	1	O	0	0	0	0	0	0	0	O	O	0-0	0
3/23	UNLV	*dp	4	0	0	0	0	0	0	0	0	0	0	0-0	0
3/26	New Mexico State	*dp	2	0	0	0	0	0	0	0	0	0	0	0-0	0
3/26	New Mexico State	ph	0	0	0	0	0	0	0	0	1	0	0	0-0	0
3/28	Nevada	*dp	2	0	0	0	0	0	0	0	0	0	0	0-0	0
3/28	Nevada	*3b	2	0	0	0	0	0	0	0	0	0	2	0-0	0
3/29	Nevada						-DNP-	-							
4/3	San Diego State	*dp	3	0	1	1	0	0	0	0	0	0	0	0-0	0
4/3	San Diego State	*dp	2	0	0	0	0	0	0	0	0	0	0	0-0	0
4/6	Colorado State						-DNP-	-							
4/7	Colorado State	*dp	1	0	0	0	0	0	0	0	0	0	1	0-0	0
4/16	New Mexico State	*dp	3	0	2	2	0	0	0	0	0	0	0	0-0	0
4/19	Utah State	*dp	2	2	2	6	1	0	1	1	1	0	0	0-0	0
4/20	Utah State	*dp	2	0	1	1	0	0	0	1	0	0	0	0-0	0
4/21	Utah State	*dp	4	0	2	2	0	0	0	3	0	0	1	0-0	0
4/26	Boise State	*dp	3	0	0	0	0	0	0	0	0	0	2	0-0	0
4/27	Boise State	*dp	3	0	1	1	0	0	0	0	0	0	1	0-0	0
4/28	Boise State	*dp	2	0	0	0	0	0	0	0	0	0	1	0-0	0
5/2	Fresno State														
5/3	Fresno State														
5/4	Fresno State														_
		43	112	6	25	35	4	0	2	17	8	1	24	1-1	3

CAREER STATS

SEASON	GP	GS	AVG.	AB	R	Н	2B	3B	HR	RBI	TB	SLG%	BB	SO	HBP	OB% SF	SH	SB-SA	PO	Α	E	FLD%
2024	48	43	.223	112	6	25	4	0	2	17	35	.313	8	24	1	.276 2	1	1-1	33	18	3	.944
TOTAL	48	43	.223	112	6	25	4	0	2	17	35	.313	8	24	1	.276 2	1	1-1	33	18	3	.944

- Named MW Freshman of the Week April 22
- Majoring in business administration
- #8 was the first number she wore when she started playing softball at age 6.
- Played for the Bombers, the Lady Dukes and Prolific
- Also lettered in basketball in high school



FR • UTIL • 5-9 • R/R Waimanalo, Hawai'i (Kamehameha Kapalama)

Hits 1 Texas Tech, 2-28-24 Doubles Triples Home Runs RBI Runs Walks Stolen Bases

CAREER	BESTS
Hits	Same
Doubles	
Triples	
Home Runs	
RBI	
Runs	
Walks	
Stolen Bases	

STRE	EAK	S			
		Current	Care	er Bes	t
Hitting				1	
On-Base				1	
MUL'	TI-H	IIT G	AΜ	IES	
	2	3	4	5+	TOTAL
2027					

MUL	TI-R	BI (SAM	<u>IES</u>	
	2	3	4	5+	TOTAL
2023					

			20	24 (GAI	ME-	-BY-	GΑ	ME						
DATE	OPPONENT	POS	АВ	R	н	ТВ	2B	3B	HR	RBI	ВВ	НВР	so	SB-ATT	E
2/9	Tennessee State						-DNP-								
2/9	McNeese						-DNP-								
2/10	Chattanooga						-DNP-								
2/10	Cal						-DNP-								
2/11	Louisiana						-DNP-								
2/14	UTEP						-DNP-								
2/14	UTEP						-DNP-								
2/16	Marist						-DNP-								
2/16	Abilene Christian						-DNP-								
2/17	Houston Christian						-DNP-								
2/18	Marist						-DNP-								
2/18	Abilene Christian						-DNP-								
2/23	Stephen F. Austin						-DNP-								
2/23	North Texas	ph	1	0	0	0	0	0	0	0	0	0	1	0-0	0
2/24	Stephen F. Austin						-DNP-								
2/24	North Texas						-DNP-								
2/25	Minnesota						-DNP-								
2/28	Texas Tech	ph	1	0	1	1	0	0	0	0	0	0	0	0-0	0
3/1	Pacific						-DNP-								
3/1	Montana						-DNP-								
3/2	Toledo						-DNP-								
3/2	Grand Canyon						-DNP-								
3/7	Cleveland State						-DNP-								
3/7	Hawai'i	ph	1	0	0	0	0	0	0	0	0	0	1	0-0	0
3/8	UConn						-DNP-								
3/8	Hawai'i						-DNP-								
3/12	Texas Tech						-DNP-								
3/12	Texas Tech						-DNP-								
3/15	San José State						-DNP-								
3/16	San José State						-DNP-								
3/17	San José State						-DNP-								
3/19	UTEP						-DNP-								
3/22	UNLV						-DNP-								
3/23	UNLV						-DNP-								
3/23	UNLV						-DNP-								
3/26	New Mexico State						-DNP-								
3/26	New Mexico State						-DNP-								
3/28	Nevada						-DNP-								
3/28	Nevada						-DNP-								
3/29	Nevada						-DNP-								
4/3	San Diego State						-DNP-								
4/3	San Diego State						-DNP-								
4/6	Colorado State						-DNP-								
4/7	Colorado State						-DNP-								
4/16	New Mexico State						-DNP-								
4/19	Utah State						-DNP-								
4/20	Utah State						-DNP-								
4/21	Utah State						-DNP-								
4/26	Boise State						-DNP-								
4/27	Boise State						-DNP-								
4/28	Boise State						-DNP-								
5/2	Fresno State														
5/3	Fresno State														
5/4	Fresno State														
			3	0	1	1	0	0	0	0	0	0	2	0-0	0

CAREER STATS																						
SEASON	GP	GS	AVG.	АВ	R	н	2B	3B	HR	RBI	ТВ	SLG%	ВВ	so	НВР	OB% SF	SH	SB-SA	РО	Α	Е	FLD%
2024	3	0	.333	3	0	1	0	0	0	0	1	.333	0	2	0	.333 0	0	0-0	0	0	0	.000
		_		_	_	-	_	_	_	_			_	_	_	.333 0	_		_	_	_	000

- Construction management major
- Played for Firecrackers Rico 18U, Firecrackers Brasher Smith and Firecrackers Hawaii
- · Wears #9 because she and her two siblings were all born on the 9th of different months



Z Savailliali Brau

SR • INF • 5-10 • R/R Tualatin, Ore. (Tualatin HS)

SEASON BESTS

Hits
Doubles
Triples
Home Runs
RBI
Runs
Walks
Stolen Bases

CAREER BESTS

Hits	1	4x, last: NMSU, 3-22-22
Doubles		
Triples		
Home Runs	1	at NMSU, 3-22-22
RBI	3	at NMSU, 3-22-22
Runs	1	2x, last: at NMSU, 3-22-22
Walks	1	3x, last: Maine, 3-12-22
Total Bases	4	at NMSU, 3/22/23

STREAKS

	Current	Career Best
Hitting		2
On-Base		2

MULTI-HIT GAMES

	2	3	4	5+	TOTAL
2021	-	-	-	-	-
2022	-	-	-	-	-
2023	-	-	-	-	-
2024					

MULTI-RBI GAMES

	2	3	4	5+	TOTAL	
2021	-	-	-	-	-	
2022	-	1	-	-	1	
2023	-	-	-	-	-	
2024						

			202	24 (1A6	1E	-BY-	GΑ	ME						
DATE	OPPONENT	POS	AB	R	н	ТВ	2B	3B	HR	RBI	ВВ	НВР	so	SB-AT	ΤE
2/9	Tennessee State						-DNP-								
2/9	McNeese						-DNP-								
2/10	Chattanooga						-DNP-								
2/10	Cal						-DNP-								
2/11	Louisiana						-DNP-								
2/14	UTEP						-DNP-								
2/14	UTEP						-DNP-								
2/16	Marist						-DNP-								
2/16	Abilene Christian						-DNP-								
2/17	Houston Christian						-DNP-								
2/18	Marist						-DNP-								
2/18	Abilene Christian						-DNP-								
2/23	Stephen F. Austin						-DNP-								
2/23	North Texas						-DNP-								
2/24	Stephen F. Austin						-DNP-								
2/24	North Texas						-DNP-								
2/25	Minnesota						-DNP-								
2/28	Texas Tech						-DNP-								
3/1	Pacific						-DNP-								
3/1	Montana						-DNP-								
3/2	Toledo						-DNP-								
3/2	Grand Canyon						-DNP-								
3/7	Cleveland State						-DNP-								
3/7	Hawai'i						-DNP-								
3/8	UConn						-DNP-								
3/8	Hawai'i						-DNP-								
3/12	Texas Tech						-DNP-								
3/12	Texas Tech						-DNP-								
3/15	San José State						-DNP-								
3/16	San José State						-DNP-								
3/17	San José State						-DNP-								
3/19	UTEP						-DNP-								
3/22	UNLV						-DNP-								
3/23	UNLV	ph	1	0	0	0	0	0	0	0	0	0		0-0	0
3/23	UNLV						-DNP-								
3/26	New Mexico State						-DNP-								
3/26	New Mexico State						-DNP-								
3/28	Nevada						-DNP-								
3/28	Nevada						-DNP-								
3/29	Nevada						-DNP-								
4/3	San Diego State						-DNP-								
4/3	San Diego State						-DNP-								
4/6	Colorado State						-DNP-								
4/7	Colorado State						-DNP-								
4/16	New Mexico State						-DNP-								
4/19	Utah State						-DNP-								
4/20	Utah State						-DNP-								
4/21	Utah State						-DNP-								
4/26	Boise State						-DNP-								
4/27	Boise State						-DNP-								
4/28	Boise State						-DNP-								
5/2	Fresno State						D . VI								
5/3	Fresno State														
5/4	Fresno State														
5/4	i resilo state		1	0	0	Ω	0	0	0	0	0	0		1 0-0	0
			1	J	J	U	J	J	J	J	J	J		. 0-0	J

CAREER STATS

SEASON	GP	GS	AVG.	AB	R	н	2B	3B	HR	RBI	ТВ	SLG%	ВВ	so	НВР	ОВ% 9	F S	н	SB-SA	РО	Α	Е	FLD%
2021	4	1	.500	4	0	2	0	0	0	0	2	.500	2	2	0	.667	0	0	0-0	0	0	0	.000
2022	5	0	.500	4	2	2	0	0	1	4	5	1.250	1	1	0	.600	0	0	0-0	0	0	0	.000
2023											DID	NOT PLA	Υ										
2024	1	0	.000	1	0	0	0	0	0	0	0	.000	0	1	0	.000	0	0	0-0	0	0	0	.000
TOTAL	10	1	.444	8	2	4	0	0	1	4	7	.778	3	4	0	.583	0	0	0-0	0	0	0	.000

- Hit a pinch-hit 3-run HR at New Mexico on March 22 for her first collegiate HR
- Hit against Tarleton on Feb. 27 ended the game in a run-rule win
- Start was as the designated player against Utah State on May 15, 2021
- Majoring in community health education



13 Elizabeth Baylor

SO • OF • 5-8 • R/R Richmond, Texas (Churchill Fulshear HS)

SEASON BESTS

Hits	3	Marist, 2-16-24
Doubles	1	2x, last: NMSU, 4-16-24
Triples	1	San Diego State, 4-3-24
Home Runs	1	Boise State, 4-26-24
RBI	3	San Diego State, 4-3-24
Runs	2	3x, last: Boise State, 4-28-24
Walks	1	7x, last: Boise State, 4-28-24
Stolen Bases	2	Marist, 2-16-24

CAREER BESTS

Hits		Same
Doubles		Same
Triples		Same
Home Runs		Same
RBI		Same
Runs		Same
Walks	1	10x, last: Boise State, 4-28-24
Stolen Bases		Same

STREAKS Current Career Best

	Current	Career Best
Hitting	4	2
On-Base	4	4

MULTI-HIT GAMES

	2	3	4	5+	TOTAL
2023	1	-	-	-	1
2024	6	1			7

MULTI-RBI GAMES


	2	3	4	5+	TOTAL
2023	-	-	-	-	-
2024	1	1			2

			20	24 (GAI	ME-	BY-	-GA	ME					
DATE	OPPONENT	POS	АВ	R	н	ТВ	2B	3B	HR	RBI	ВВ	НВР	so	SB-ATT E
2/9	Tennessee State	*of	3	0	1	1	0	0	0	0	0	0	1	0-0 0
2/9	McNeese	*of	2	0	0	0	0	0	0	0	0	0	2	0-0 0
2/10	Chattanooga	*of	2	1	1	1	0	0	0	0	0	1	0	0-0 0
2/10	Cal	*of	2	0	0	0	0	0	0	0	0	0	0	0-0 0
2/11	Louisiana	*of	2	0	1	1	0	0	0	0	0	0	0	0-0 0
2/14	UTEP	*of	3	1	1	1	0	0	0	0	0	0	0	0-0 0
2/14	UTEP	*of	3	0	0	0	0	0	0	0	0	0	0	0-0 0
2/16	Marist	*of	4	2	3	3	0	0	0	0	0	0	0	2-2 0
2/16	Abilene Christian	*of	3	0	1	1	0	0	0	0	0	0	1	0-0 0
2/17	Houston Christian	*of	2	0	0	0	0	0	0	0	1	0	1	0-0 0
2/18	Marist	*of	3	1	1	1	0	0	0	2	1	0	0	0-0 0
2/18	Abilene Christian	*of	2	0	0	0	0	0	0	0	0	0	0	0-0 0
2/23	Stephen F. Austin	*of	3	0	0	0	0	0	0	0	0	0	0	0-0 0
2/23	North Texas	*of	3	0	0	0	0	0	0	0	0	0	1	0-0 0
2/24	Stephen F. Austin	*of	1	0	1	1	0	0	0	0	1	0	0	0-0 0
2/24	North Texas	*of	3	0	0	0	0	0	0	0	0	0	0	0-0 0
2/25	Minnesota	*of	3	0	0	0	0	0	0	0	0	0	0	0-0 0
2/28	Texas Tech	*of	2	0	0	0	0	0	0	0	0	0	1	0-0 0
3/1	Pacific	of	1	0	0	0	0	0	0	0	0	0	0	0-0 0
3/1	Montana						-DNP-							
3/2	Toledo						-DNP-							
3/2	Grand Canyon						-DNP-							
3/7	Cleveland State	*dp	3	0	0	0	0	0	0	0	0	0	1	0-0 0
3/7	Hawai'i						-DNP-							
3/8	UConn	ph/of	2	0	0	0	0	0	0	0	0	0	0	0-0 0
3/8	Hawai'i	*of	3	0	0	0	0	0	0	0	0	0	0	0-0 0
3/12	Texas Tech	*of	2	0	0	0	0	0	0	0	0	0	0	0-0 0
3/12	Texas Tech	*of	2	1	1	1	0	0	0	0	0	0	1	0-0 0
3/15	San José State	*of	2	0	0	0	0	0	0	0	0	0	0	0-0 0
3/16	San José State	ph	1	0	0	0	0	0	0	0	0	0	0	0-0 0
3/17	San José State						-DNP-							
3/19	UTEP	1 / 6	0	0	0		-DNP-		0	_	_	_	_	0.0
3/22	UNLV	ph/of	2	0	2	2	0	0	0	0	0	0	0	0-0 0 0-0 0
3/23	UNLV	*of		0	-	0	0	-	0	-		-	1	
3/23	UNLV	*of	2	1	1	0	0	0	0	0	1	0	0	1-1 O O-O O
3/26	New Mexico State	*of *of	2	0	0	0	0	0	0	0	0	0	0	0-0 0
3/26 3/28	New Mexico State Nevada	.01	2	U	U	_	-DNP-	_	U	U	U	U	U	0-0
3/28	Nevada	ph/of	1	0	0	0	0	. 0	0	0	0	0	0	0-0 0
3/20	Nevada	*of	1	0	0	0	0	0	0	0	0	0	0	0-0 0
4/3	San Diego State	OI	'	O	U	_	-DNP-	-	O	O	O	O	O	0-0 0
4/3	San Diego State	ph/dp	2	1	2	4	0	1	0	3	0	0	0	0-0 0
4/6	Colorado State	*dp	2	Ó	2	3	1	Ó	0	0	0	0	0	0-0 0
4/7	Colorado State	*of	2	Ö	0	0	Ó	0	0	Ö	0	0	0	0-0 0
4/16	New Mexico State	*of	2	0	1	2	1	0	0	0	0	0	1	0-0 0
4/19	Utah State	*of	3	0	Ó	Ó	Ô	Ö	0	0	Ö	0	Ó	0-0 0
4/20	Utah State	*of	3	0	0	0	0	0	0	0	0	0	2	0-0 0
4/21	Utah State	*of	2	1	2	2	Ô	Ö	Ö	1	Ö	Ö	0	0-0 0
4/26	Boise State	*of	3	2	2	5	Ô	Ö	1	i	Ö	Ö	1	0-0 0
4/27	Boise State	*of	3	Ó	2	2	0	0	Ó	i	1	Ö	Ö	0-0 0
4/28	Boise State	*of	3	2	1	1	0	0	0	Ó	1	0	2	0-0 0
5/2	Fresno State	Oi	J	_	ļ	'	O	U	O	0	- '	O	_	0 0 2
5/3	Fresno State													
5/4	Fresno State													
<u> </u>	i icano atate	37	99	13	26	33	2	1	1	8	7	1	16	3-3 2
		٠,		.0		55	-		i	_	,		.0	00 2

CAREER STATS

SEASON	GP	GS	AVG.	AB	R	н	2B	3В	HR	RBI	ТВ	SLG%	ВВ	so	НВР	OB%	SF	SH	SB-SA	РО	Α	Е	FLD%
2023	21	9	.167	24	1	4	0	0	0	1	4	.167	3	9	0	.259	0	0	1-1	19	2	0	1.000
2024	43	37	.263	99	13	26	2	1	1	8	33	.333	7	16	1	.315	1	0	3-3	44	1	2	.957
TOTAL	64	16	2//	122	1/1	30	2	1	1	۵	27	301	10	25	1	304	1	Ω	1-1	63	3	2	071

- Psychology major
- 32 starts in right, 3 starts in left, 2 as DP
- Played in 21 games with 9 starts, 8 in right field and 1 as DP as a freshman
- Played for the Houston Power, Aces Express and Texas Bombers.
- Named to the 4A Second Team All-District and the 5A Second Team All-District and was the school record holder for stolen bases



RS-JR • P • 5-10 • R/R Columbia, La.. (Louisiana)

SEASON BESTS

IP (high)	7.1	North Texas, 2-24-24
H (low)	1	2x, last: San Diego State, 4-3-24
R (low)	0	2x, last: San Diego State, 4-3-24
ER (low)	0	3x, last: San Diego State, 4-3-24
BB (low)	0	7x, last: Boise State, 4-26-24
SO (high)	4	North Texas, 2-23-24
BF (high)	27	UNLV, 3-22-24
NP (high)	96	North Texas, 2-23-24

CAREER BESTS(MIN. 3.0 IP)

IP (high)		Same
H (low)	3	North Texas, 2-24-24
R (low)	0	3x, last: Montana, 3-1-24
ER (low)	0	6x, last: Montana, 3-1-24
BB (low)	0	9x, last: San José State, 3-17-24
SO (high)		Same
BF (high)	29	CSUB, 2-23-23
NP (high)	101	CSUB, 2-23-23

PITCHING SUPERLATIVES (MIN. 4.0 IP)

	Season	Career
5+ K		
10+ K		
1 R or Less	1	5
Shutout		

2024 GAME-BY-GAME															
DATE	OPPONENT	W-L	ERA	CG	IP	Н	R	ER	ВВ	so	2B	3B	HR	BF	НВР
2/9	Tennessee St.						-DNP-								
2/9	McNeese	O-1	16.80	0	1.2	6	6	4	2	0	2	0	0	12	0
2/10	Chattanooga						-DNP-								
2/10	Cal	O-1	21.00	0	0.1	2	5	1	1	0	0	0	1	6	0
2/11	Louisiana		10.50	0	1.1	1	2	2	1	1	0	0	0	8	0
2/14 2/14	UTEP UTEP		10.50	0	0.2	2	-DNP-	1	0	0	1	0	0	4	0
2/14	Marist		10.50	O	0.2	_	-DNP-	'	O	O	'	O	O	4	O
2/16	Abilene Christian	O-1	7.64	0	3.2	7	4	4	1	1	3	0	1	19	0
2/17	Houston Christian	-		-			-DNP-				-	-			-
2/18	Marist	1-0	4.20	0	1.2	3	1	1	2	1	0	0	1	11	0
2/18	Abilene Christian						-DNP-								
2/23	Stephen F. Austin						-DNP-								
2/23	North Texas	O-1	3.50	1	6.0	7	3	3	2	4	0	0	0	26	0
2/24	Stephen F. Austin	0.1	0.00	1	71	_	-DNP-	0	0	_	1	0	0	٥٢	0
2/24 2/25	North Texas Minnesota	O-1	0.00 21.00	1 O	7.1 1.1	2	1 5	0	0 3	2	1 1	0	0	25 12	0
2/28	Texas Tech		7.00	0	3.0	5	4	3	2	0	1	0	2	18	1
3/1	Pacific	0-1	10.50	Ö	2.0	4	3	3	Ô	Ö	2	Ö	0	11	i
3/1	Montana	1-0	0.00	0	3.2	3	Ö	0	1	1	0	0	0	14	Ô
3/2	Toledo						-DNP-								
3/2	Grand Canyon	O-1	7.00	0	3.0	4	3	3	0	1	2	1	0	13	0
3/7	Cleveland State						-DNP-								
3/7	Hawai'i	O-1	2.33	1	6.0	5	3	2	1	0	1	0	1	25	0
3/8	UConn						-DNP-								
3/8	Hawai'i Texas Tech						-DNP-								
3/12 3/12	Texas Tech		25.20	0	1.2	6	-DINP-	6	2	0	1	0	1	13	0
3/15	San José State		6.46	0	4.1	5	4	4	1	0	1	0	Ó	20	0
3/16	San José State		0.10	0		0	-DNP-			0		0	O	20	Ü
3/17	San José State	O-1	5.73	0	3.2	4	4	3	0	1	1	1	0	16	0
3/19	UTEP						-DNP-								
3/22	UNLV	O-1	7.88	0	5.1	8	6	6	2	0	1	1	1	27	1
3/23	UNLV			_		_	-DNP-	_		_			_		
3/23	UNLV	O-1	7.00	0	3.0	5	3	3	1	0	0	0	2	15	0
3/26 3/26	New Mexico State New Mexico State		10.50	0	2.2	7	-DNP-	4	1	0	1	0	1	16	0
3/28	Nevada		10.50	O	2.2	/	-DNP-	4	1	O	'	O	1	10	O
3/28	Nevada	0-1	21.00	0	1.0	3	3	3	0	1	0	0	3	6	0
3/29	Nevada		14.00	Õ	3.0	7	6	6	2	1	Ĩ.	Õ	ī	19	1
4/3	San Diego State		0.00	0	1.0	1	0	0	0	0	1	0	0	5	0
4/3	San Diego State			0	0.0	3	3	3	0	0	1	0	0	3	0
4/6	Colorado State						-DNP-								
4/7	Colorado State						-DNP-								
4/16	New Mexico State						-DNP-								
4/19 4/20	Utah State						-DNP-								
4/20	Utah State Utah State						-DNP-								
4/26	Boise State	0-1	4.20	0	1.2	3	2	1	0	1	0	0	1	9	1
4/27	Boise State	0 1	1.20	0	1.2	0	-DNP-		0		0	0		9	
4/28	Boise State						-DNP-								
5/2	Fresno State														
5/3	Fresno State														
5/4	Fresno State	0.17	710		00.6	10-		7.0					1.0		
		2-13	7.10	3	69.0	108	83	70	25	15	22	4	16	353	5

CAREER STATS

SEASON	GS	APP	CG	W-L	ERA	SHO	SV	IP.	<u>H</u>	R	ER	BB	SO	2B	3B	HR	BF	NP-STK	WP	HBP	PO	Α_	E	FLD%
2023	14	29	2	5-10	4.86	0	0	90.2	128	83	63	29	28	27	2	13	441	1547-917	3	10	0	12	1	.923
2024	13	25	3	2-13	7.10	0	0	69.0	108	83	70	25	15	22	4	16	353	1182-687	3	5	0	10	1	.909
TOTAL	27	54	5	7-23	5.83	0	0	159.2	236 1	L66	133	54	43	49	6	29	794	2729-1604	6	15	0	22	2	.917

- Majoring in psychology
- First collegiate start came at LSU
- First signee for Coach Dickson and staff (signed June 17, 2022)
- Redshirted at Louisiana
- Was a three-time first team all-state and all-district pitcher and pitched the Tigers to three consecutive state championship game appearances, earning the title her freshman season



16 Brooke Umali

FR • P • 5-3 • L/L Burlingame, Calif. (Aragon HS)

SEASON BESTS

IP (high)	5.0	San Diego State, 4-3-24
H (low)	0	4x, last: NMSU, 4-16-24
R (low)	0	4x, last: NMSU, 4-16-24
ER (low)	0	5x, last: Boise State, 4-28-24
BB (low)	0	7x, last: Utah State, 4-20-24
SO (high)	3	Boise State, 4-28-24
BF (high)	20	San Diego State, 4-3-24
NP (high)	73	San Diego State, 4-3-24

CAREER BESTS(MIN. 3.0 IP)

IP (high)		Same
H (low)	2	Texas Tech, 2-28-24
R (low)	1	2x, last: Boise State, 4-28-24
ER (low)	0	Boise State, 4-28-24
BB (low)	1	Texas Tech, 2-28-24
SO (high)		Same
BF (high)		Same
NP (high)		Same

PITCHING SUPERLATIVES (MIN. 4.0 IP)

		Seaso	n	Career	
5+ K					
10+ K					
1 R or	Less	1		1	
Shuto	ut				

			202	24	GAN	1E-	BY	-GA	ME						
DATE	OPPONENT	W-L	ERA	CG	IP	н	R	ER	ВВ	so	2B	3B	HR	BF	НВР
2/9	Tennessee St.							-DNP-							
2/9	McNeese							-DNP-							
2/10	Chattanooga							-DNP-							
2/10	Cal							-DNP-							
2/11	Louisiana							-DNP-							
2/14	UTEP							-DNP-							
2/14	UTEP							-DNP-							
2/16	Marist							-DNP-							
2/16	Abilene Christian							-DNP-							
2/17	Houston Christian							-DNP-							
2/18	Marist							-DNP-							
2/18	Abilene Christian							-DNP-							
2/23	Stephen F. Austin							-DNP-							
2/23	North Texas							-DNP-							
2/24	Stephen F. Austin		3.00	0	2.1	2	1	1	2	2	0	0	1	11	0
2/24	North Texas							-DNP-							
2/25	Minnesota		0.00	0	0.2	0	0	0	0	0	0	0	0	2	0
2/28	Texas Tech		4.67	0	3.0	2	2	2	1	0	1	1	0	11	0
3/1	Pacific							-DNP-							
3/1	Montana		4.20	0	3.1	4	2	2	1	2	0	1	1	14	0
3/2	Toledo							-DNP-							
3/2	Grand Canyon		8.40	0	1.2	4	2	2	0	1	1	0	1	9	0
3/7	Cleveland State							-DNP-							
3/7	Hawai'i							-DNP-							
3/8	UConn		0.00	0	2.2	0	0	0	0	2	0	0	0	8	0
3/8	Hawai'i			0	0.0	2	1	1	0	0	0	0	1	2	0
3/12	Texas Tech		63.00	0	0.1	2	3	3	1	0	0	0	1	4	0
3/12	Texas Tech		42.00	0	0.1	2	2	2	1	0	1	0	0	5	0
3/15	San José State							-DNP-							
3/16	San José State							-DNP-							
3/17	San José State			0	0.0	2	2	2	0	0	0	0	0	2	0
3/19	UTEP							-DNP-							
3/22	UNLV							-DNP-							
3/23	UNLV							-DNP-							
3/23	UNLV		6.00	0	2.1	4	2	2	0	0	0	0	2	11	0
3/26	New Mexico State							-DNP-							
3/26	New Mexico State							-DNP-							
3/28	Nevada			_				-DNP-		_		_		_	_
3/28	Nevada		0.00	0	O.1	0	0	0	0	0	0	0	0	1	0
3/29	Nevada							-DNP-							
4/3	San Diego State			_		_		-DNP-		_	_		_		_
4/3	San Diego State		1.40	0	5.0	3	1	1	2	2	1	0	1	20	1
4/6	Colorado State			0	0.0	3	4	4	1	0	0	0	0	4	0
4/7	Colorado State		0.00	_		_	_	-DNP-		_		_		_	
4/16	New Mexico State		0.00	0	1.0	0	0	0	0	0	0	0	0	3	0
4/19	Utah State		7.00	0	1.0	2	3	1	1	2	0	1	1	7	0
4/20	Utah State		14.00	0	1.0	3	2	2	0	0	1	0	0	6	0
4/21	Utah State							-DNP-							
4/26	Boise State							-DNP-							
4/27	Boise State		0.00	_	7.0	-	-1	-DNP-		-	_	0	0	17	0
4/28	Boise State		0.00	0	3.0	1	1	0	3	3	0	0	0	13	0
5/2	Fresno State														
5/3	Fresno State														
5/4	Fresno State	0-0	6.25	0	28.0	36	28	25	13	14	5	3	9	133	
		0-0	ნ.∠ე	U	28.0	30	28	25	15	14	Э	5	9	155	1

CAREER STATS

SEASON	GS	APP	CG	W-L	ERA	SHO	SV	IP	_ н_	R	ER	BB S	50	2B	3B	HR	BF	NP-STK	WP	HBP	PO	Α	_E	FLD%
2024	4	18	0	0-0	6.25	0	0	28.0	36	28	25	13 1	14	5	3	9	133	513-298	1	1	1	7	0	1.000
TOTAL	4	18	0	0-0	6.25	0	0	28.0	36	28	25	13 1	14	5	3	9	133	513-298	1	1	1	7	0	1.000

- First collegiate start was against Montana
- Majoring in business administration
- Played for Warrior Academy
- Wore 16 since she started playing softball at age 7



SR • P • 6-0 • R/R

Franklin, Ind. (Indiana)

SEASON BESTS

IP (high)	6.0	Utah State, 4-19-24
H (low)	1	Marist, 2-16-24
R (low)	0	Marist, 2-16-24
ER (low)	0	Marist, 2-16-24
BB (low)	1	3x, last: Utah State, 4-19-24
SO (high)	5	2x, last: UTEP, 2-14-24
BF (high)	26	UTEP, 2-14-24
NP (high)	108	UTEP, 2-14-24

CAREER BESTS(MIN. 3.0 IP)

VALUE.		
IP (high)	11.0	UTEP, 3-1-23
H (low)	0	Boise State, 5-8-22
R (low)	0	5x, last: SJSU, 3-25-23
ER (low)	0	7x, last: SJSU, 3-25-23
BB (low)	0	5x, last: Nevada, 4-28-23
SO (high)	14	Utah State,3-17-23
BF (high)	48	UTEP, 3-1-23
NP (high)	201	Utah State, 3-17-23

PITCHING SUPERLATIVES (MIN. 4.0 IP)

	Season	Career	
5+ K	1	28	
10+ K		5	
1 R or Less	1	11	
Shutout		3	

			20	24	GAN	1E-	BY	-GA	ME							
DATE	OPPONENT	W-L	ERA	CG	IP	н	R	ER	ВВ	so	2B	3B	-	HR	BF	НВР
2/9	Tennessee St.		14.00	0	3.0	5	6	6	5	5	1	0		0	20	1
2/9	McNeese		3.00	0	2.1	2	3	1	4	0	2	0		0	14	0
2/10	Chattanooga		2.80	0	5.0	7	3	2	2	3	1	0		1	24	0
2/10	Cal		10.50	0	2.0	6	3	3	1	2	0	0		1	11	0
2/11	Louisiana		21.00	0	1.0	3	4	3	4	1	1	0		0	10	0
2/14	UTEP			_		_	_	-DNP-		_	_			_		_
2/14	UTEP	O-1	3.94	0	5.1	6	3	3	3	5	2	0		0	26	1
2/16	Marist		0.00	0	1.0	1	0	0	1	2	0	0		0	5	0
2/16	Abilene Christian Houston Christian							-DNP-								
2/17 2/18	Marist															
2/18	Abilene Christian							-DNP-								
2/23	Stephen F. Austin							-DNP-								
2/23	North Texas							-DNP-								
2/24	Stephen F. Austin							-DNP-								
2/24	North Texas							-DNP-								
2/25	Minnesota							-DNP-								
2/28	Texas Tech							-DNP-								
3/1	Pacific							-DNP-								
3/1	Montana							-DNP-								
3/2	Toledo							-DNP-								
3/2	Grand Canyon							-DNP-								
3/7	Cleveland State							-DNP-								
3/7	Hawai'i							-DNP-								
3/8	UConn							-DNP-								
3/8	Hawai'i							-DNP-								
3/12	Texas Tech							-DNP-								
3/12	Texas Tech							-DNP-								
3/15	San José State							-DNP-								
3/16	San José State							-DNP-								
3/17	San José State							-DNP-								
3/19 3/22	UTEP UNLV							-DNP-								
3/23	UNLV							-DNP-								
3/23	UNLV							-DNP-								
3/23 3/26	New Mexico State							-DNP-								
3/26	New Mexico State							-DNP-								
3/28	Nevada							-DNP-								
3/28	Nevada							-DNP-								
3/29	Nevada							-DNP-								
4/3	San Diego State							-DNP-								
4/3	San Diego State							-DNP-								
4/6	Colorado State							-DNP-								
4/7	Colorado State	O-1	35.00	0	1.0	3	6	5	3	1	1	0		0	10	1
4/16	New Mexico State	0-1	3.82	0	3.2	5	3	2	2	3	1	0		0	21	0
4/19	Utah State	1-0	2.33	0	6.0	5	3	2	1	1	0	0		1	25	0
4/20	Utah State							-DNP-								
4/21	Utah State		7.88	0	2.2	4	3	3	2	0	1	0		0	16	2
4/26	Boise State		3.23	0	4.1	5	3	2	3	2	0	0		0	22	1
4/27	Boise State	1-0	1.24	0	5.2	6	1	1	2	2	0	0		0	25	1
4/28	Boise State	O-1	9.33	0	3.0	4	5	4	3	1	1	0		0	15	0
5/2	Fresno State															
5/3	Fresno State															
5/4	Fresno State	0 1	F 07		46.6		4.0		7.0		10			7	011	
		2-4	5.63	0	46.0	62	46	37	36	28	11	0		3	244	7

							C	ARE	ER	ST	AT	S								
SEASON	GS	APP	CG	W-L	ERA	SHO	SV	IP	н	R	ER	ВВ	SO	2B	3B	HR	BF	NP-STK	WP	
2021	4	19	0	4-3	3.79	0	0	44.1	52	33	24	24	21	12	2	2	214	159-82	1	
2022	27	38	7	12-14	4.02	0	3	156.2	181	125	90	73	156	22	4	6	779	2512-1503	11	
2023	25	32	14	11-13	3.71	3	1	158.2	171	103	84	70	164	33	1	12	742	3086-1844	4	
2024	6	14	0	2-4	5.63	0	1	46.0	62	46	37	36	28	11	0	3	244	1002-559	3	
TOTAL	62	103	21	29-34	4.04	3	5	405.2	466	307	234	203	369	78	7	23	1917	6759-3988	19	
HIGHLIGHTS																				

- 2 highest strikeouts per game in program history: 7.24 strikeouts per game in 2023 was the single-season program record, breaking her own record of 6.97 she set in 2022
- 156 strikeouts in 2022 were the 6th most in a single-season in program history; 164 in 2023 were the 5th most in a single-season.
- Named MW Pitcher of the Week on March 1, 2022
- Pitched a team-high 158.2 innings with team-high 14 complete games and 3 shutouts last season
- Accounting major



SO • C • 5-6 • R/R Queen Creek, Ariz. (Queen Creek HS)

SEASON BESTS

Hits	1	ACU, 2-18-24
Doubles		
Triples		
Home Runs		
RBI	1	Marist, 2-16-24
Runs	1	Nevada, 3-28-24
Walks	1	Marist, 2-18-24
Stolen Bases		

CAREER BESTS

Hits		Same
Doubles		
Triples		
Home Runs		
RBI		Same
Runs	1	7x, last: Nevada, 3-28-24
Walks		Same
Stolen Bases	1	Oregon State 2-11-23

STREAKS

Current	Career Best
Hitting	1
On-Base	2

MULTI-HIT GAMES

	2	3	4	5+	TOTAL
2023	-	-	-	-	0
2024					

MULTI-RBI GAMES

	2	3	4	5+	TOTAL
2023	-	-	-	-	0
2024					

	2024 GAME-BY-GAME DATE OPPONENT POS AB R H TB 2B 3B HR RBI BB HBP SO SB-ATT E														
DATE	OPPONENT	POS	AB	R	н	ТВ	2B	3B	HR	RBI	ВВ	НВР	so	SB-ATT	E
2/9 2/9	Tennessee State McNeese						-DNP-								
2/10	Chattanooga						-DNP-								
2/10	Cal						-DNP-								
2/11	Louisiana						-DNP-								
2/14	UTEP						-DNP-								
2/14	UTEP	* -	1	_	0	0	-DNP-	_	_	1	0	0	0	0.0	0
2/16 2/16	Marist Abilene Christian	*C	1	0	0	0	O -DNP-	0	0	1	0	0	0	0-0	0
2/10	Houston Christian						-DNP-								
2/18	Marist	ph/c	1	0	0	0	0	0	0	0	1	1	0	0-0	0
2/18	Abilene Christian	*C	2	Ö	1	1	Ö	Ö	Ö	Ö	Ö	Ö	Ö	0-0	1
2/23	Stephen F. Austin						-DNP-								
2/23	North Texas						-DNP-								
2/24	Stephen F. Austin						-DNP-								
2/24	North Texas	*C	1	0	0	0	0	0	0	0	0	0	1	0-0	0
2/25	Minnesota						-DNP-								
2/28	Texas Tech			_		_	-DNP-	_			_				
3/1	Pacific	pr	0	0	0	0	0	0	0	0	0	0	0	0-0	0
3/1	Montana Toledo	10.14	0	0	0	0	-DNP-	0	0	0	0	0	0	0-0	0
3/2 3/2	Grand Canyon	pr *c	2	0	0	0	0	0	0	0	0	0	0	0-0	0
3/2	Cleveland State	C	2	O	O	O	-DNP-	U	O	O	O	O	O	0-0	O
3/7	Hawai'i						-DNP-								
3/8	UConn						-DNP-								
3/8	Hawai'i						-DNP-								
3/12	Texas Tech						-DNP-								
3/12	Texas Tech	*C	1	0	0	0	0	0	0	0	0	0	1	0-0	1
3/15	San José State						-DNP-								
3/16	San José State						-DNP-								
3/17	San José State						-DNP-								
3/19	UTEP	ph	1	0	0	0	0	0	0	0	0	0	0	0-0	0
3/22	UNLV						-DNP-								
3/23	UNLV UNI V						-DNP-								
3/23 3/26	New Mexico State						-DNP-								
3/26	New Mexico State	pr	0	0	0	0	0	0	0	0	0	0	0	0-0	0
3/28	Nevada	pr	0	1	Ö	Ö	Ö	Ö	Ö	Ö	0	Ö	0	0-0	0
3/28	Nevada	Pi	O		0	0	-DNP-	Ü	0	0	0	O	Ü	0 0	Ü
3/29	Nevada	*dp	1	0	0	0	0	0	0	0	0	0	0	0-0	0
4/3	San Diego State	•					-DNP-								
4/3	San Diego State						-DNP-								
4/6	Colorado State						-DNP-								
4/7	Colorado State						-DNP-								
4/16	New Mexico State						-DNP-								
4/19	Utah State						-DNP-								
4/20 4/21	Utah State						-DNP-								
4/26	Utah State Boise State						-DNP-								
4/27	Boise State						-DNP-								
4/28	Boise State						-DNP-								
5/2	Fresno State						2.11								
5/3	Fresno State														
5/4	Fresno State														
		6	10	1	1	1	0	0	0	1	1	1	2	0-0	2

CAREER STATS

SEASON	GP	GS	AVG.	AB	R	Н	2B	3B	HR	RBI	TB	SLG%	BB	SO	HBP	OB% S	F :	SH	SB-SA	PO	Α	Ε	FLD%
2023	20	0	.000	1	6	0	0	0	0	0	0	.000	0	0	0	.000	0	0	1-1	0	0	0	.000
2024	12	6	.100	10	1	1	0	0	0	1	1	.100	1	2	1	.250	0	1	0-0	16	0	2	.889
TOTAL	32	6	.091	11	7	1	0	0	0	1	1	.091	1	2	1	.231	0	1	1-1	16	0	2	.889

- Psychology major
- Appeared in 20 games, primarily as a pinch runner last season
- Made first career start and recorded first career hit against Marist on Feb. 16
- At-bat last season came against Boise State on April 7, 2023
- Named to the All-Region Second Team in 2019
- Played for the AZ Hotshots- Delsante



JR • INF • 5-7 • R/R

Valencia, Calif. (Valencia HS)

SEASON BESTS

Hits	2	4x, last: San Diego State, 4-3-24
Doubles	1	HCU, 2-17-24
Triples	1	McNeese, 2-9-24
Home Runs		
RBI	2	2x, last: SFA, 2-23-24
Runs	2	San Diego State, 4-3-24
Walks	1	5x, last: Nevada, 3-28-24
Stolen Bases	2	Marist, 2-16-24

CAREER BESTS

Hits	4	Utah State, 3-19-23
Doubles	2	Utah State, 3-19-23
Triples		
Home Runs	2	UC Santa Barbara, 3-3-22
RBI	5	UC Santa Barbara, 3-3-22
Runs	4	Utah State, 3-19-23
Walks	3	2x, last: Utah State, 3-17-23
Stolen Bases	2	Marist, 2-16-24

STREAKS

	Current	Career Best	
Hitting	1	8	
On-Base	1	8	

MULTI-HIT GAMES

	2	3	4	5+	TOTAL	
2022	9	1	-	-	10	
2023	5	1	1	-	7	
2024	4				4	

MULTI-RBI GAMES

	2	3	4	5+	TOTAL
2022	3	-	-	1	4
2023	1	-	-	-	1
2024	2				2

	2024 GAME-BY-GAME DATE OPPONENT POS AB R H TB 2B 3B HR RBI BB HBP SO SB-ATT E														
DATE	OPPONENT	POS	AB			ТВ	2B	3B	HR	RBI	ВВ	НВР	so	SB-ATT	E
2/9	Tennessee State	*3b	4	0	0	0	0	0	0	0	0	0	2		0
2/9 2/10	McNeese Chattanooga	*3b *3b/dp	2 2	1	2	4 1	0	1 O	0	0	1 0	0	0	0-0	1
2/10	Cal	*of	2	1	2	2	0	0	0	0	0	0	0	0 0	Ó
2/11	Louisiana	*of	2	Ò	1	1	0	Ö	Ö	1	0	Ô	0	0-0	1
2/14	UTEP	*dp	3	Õ	1	1	Ö	Õ	Ö	Ó	Ö	Ö	Ö	1-1	Ó
2/14	UTEP	*dp	3	1	1	1	0	0	0	0	0	0	0		0
2/16	Marist	*dp	3	1	0	0	0	0	0	1	0	1	0		0
2/16	Abilene Christian	*dp	4	1	0	0	0	0	0	0	0	0	0		0
2/17 2/18	Houston Christian Marist	*dp *dp	3 3	1	1	2	1	0	0	0	1 1	0	0		0
2/18	Abilene Christian	*3b/dp	2	Ó	0	0	0	0	0	0	0	0	0	0-0	1
2/23	Stephen F. Austin	*dp	3	Ö	1	1	Ö	Ö	Ö	2	Ö	1	Ö		Ó
2/23	North Texas	*of/dp	3	0	0	0	0	0	0	0	0	0	0	0-0	0
2/24	Stephen F. Austin	*dp/1b	2	1	2	2	0	0	0	0	0	0	0		0
2/24	North Texas	*1b	2	0	0	0	0	0	0	0	0	0	0		0
2/25	Minnesota	*1b	2	0	1	1	0	0	0	0	0	0	0		0
2/28 3/1	Texas Tech Pacific	*1b *1b	3 4	0	0	0	0	0	0	0	0	0	2 1		0
3/1	Montana	*1b	2	0	1	1	0	0	0	0	0	0	0		0
3/2	Toledo	*1b	3	1	i	1	Ö	Ö	Ö	0	0	Ô	0		Ö
3/2	Grand Canyon	*1b	3	Ó	1	1	Õ	Õ	Õ	Õ	Ö	Ö	Õ		Ö
3/7	Cleveland State	*1b	4	0	1	1	0	0	0	0	0	0	0	0-0	0
3/7	Hawai'i	*1b	3	0	0	0	0	0	0	0	0	0	0		0
3/8	UConn	*1b	3	0	1	1	0	0	0	0	0	0	0		0
3/8	Hawai'i Texas Tech	*1b *1b	3 2	1 O	1	1 0	0	0	0	0	0	0	O 1		0
3/12 3/12	Texas Tech	*1b	2	0	1	1	0	0	0	0	0	0	0		0
3/15	San José State	*1b	4	0	i	1	0	Ö	0	1	0	0	0		0
3/16	San José State	*1b	2	Ö	Ö	Ö	Ö	Ö	Ö	Ö	Ö	1	Ö		Ö
3/17	San José State	*1b	3	1	1	1	0	0	0	0	0	0	0	0-0	0
3/19	UTEP	*1b	2	0	0	0	0	0	0	1	0	0	0		0
3/22	UNLV	*1b	4	0	1	1	0	0	0	0	0	0	0		0
3/23	UNLV UNLV	*1b *1b	3 3	0	0	0	0	0	0	0	0	0	0		0
3/23 3/26	New Mexico State	*1b	2	0	Ó	0	0	0	0	0	1	0	1		0
3/26	New Mexico State	*1b	3	0	Ö	Ö	0	Ö	Ö	0	Ó	Ô	Ó		0
3/28	Nevada	*1b	3	Õ	1	1	Õ	Õ	Õ	Ō	Ō	Ö	Ö	0-0	Ō
3/28	Nevada	*1b	2	0	0	0	0	0	0	0	1	0	0	0-0	0
3/29	Nevada	*1b	2	0	0	0	0	0	0	0	0	0	0		0
4/3	San Diego State	*1b	3	0	0	0	0	0	0	0	0	0	0		0
4/3 4/6	San Diego State Colorado State	*1b *1b	3 2	2	2	2	0	0	0	0	0	0	0		0
4/6	Colorado State	*1b	2	0	0	0	0	0	0	0	0	0	0		0
4/16	New Mexico State	*1b	3	1	1	1	0	0	0	0	0	0	0		0
4/19	Utah State	*1b	3	Ö	i	1	Ö	Ö	Ö	1	Ö	Ö	Ö		Ö
4/20	Utah State	*1b	2	1	1	1	0	0	0	1	0	1	1	0-0	0
4/21	Utah State	*1b	3	0	0	0	0	0	0	0	0	0	1		0
4/26	Boise State	*1b	3	0	0	0	0	0	0	0	0	0	1	0-0	1
4/27	Boise State	*1b	3	0	0	0	0	0	0	0	0	0	1		0
4/28 5/2	Boise State Fresno State	*1b	4	0	1	1	0	0	0	0	0	0	0	0-0	0
5/2	Fresno State														
5/4	Fresno State														
<u>~, .</u>		51	141	15	31	34	1	1	0	10	5	4	11	6-6	5

CAREER STATS

SEASO	I GP	GS	AVG.	AB	R	Н	2B	3B	HR	RBI	TB	SLG%	BB	SO	HBP	OB%	SF	SH	SB-SA	PO	Α	E	FLD%
2022	46	46	.245	139	24	34	4	0	6	23	56	.403	11	20	1	.301	2	1	0-0	45	69	9	.926
2023	44	44	.314	121	18	38	5	0	1	11	46	.380	8	16	2	.361	2	2	2-2	41	67	9	.923
2024	51	51	.220	141	15	31	1	1	0	10	34	.241	5	11	4	.261	3	4	6-6	230	6	5	.979
TOTAL	141	141	.257	401	57	103	10	1	7	44	136	.339	24	47	7	.305	7	7	8-8	316	142	23	.952

- Named MW Freshman of the Week on Feb. 22, 2022
- Had a 7-game streak of reaching base and 6-game hitting streak this season
- Career-high 9 total bases against UC Santa Barbara on March 3, 2022
- Started in 44 games, 39 games at third and 5 games at second as a sophomore
- Played 25 games at third base and 21 games at shortstop as a freshman
- Majoring in sociology with a psychology minor



21 Taylor Morgan

SO • OF • 5-6 • R/R Gallup, N.M. (Trinidad State College)

SEASON BESTS

Hits
Doubles
Triples
Home Runs
RBI
Runs
Walks
Stolen Bases

CAREER BESTS

Hits
Doubles
Triples
Home Runs
RBI
Runs
Walks
Stolen Bases

STREAKS

Current Career Best Hitting On-Base

MULTI-HIT GAMES

2 3 4 5+ TOTAL 2024

MULTI-RBI GAMES

2 3 4 5+ TOTAL 2024

OPPONENT		2024 GAME-BY-GAME													
2/9 Tennessee State -DNP- 2/9 McNeese -DNP- 2/10 Chattanooga -DNP- 2/10 Cal -DNP- 2/11 Louisiana -DNP- 2/14 UTEP -DNP- 2/16 Marist -DNP- 2/16 Abilene Christian -DNP- 2/17 Houston Christian -DNP- 2/18 Abilene Christian -DNP- 2/18 Marist -DNP- 2/23 Stephen F. Austin -DNP- 2/23 North Texas -DNP- 2/24 Stephen F. Austin -DNP- 2/24 North Texas -DNP- 2/25 Minnesota -DNP- 3/1 Pacific -DNP- 3/1 Pacific -DNP- 3/2 Grand Canyon -DNP-															
2/9 McNeese -DNP- 2/10 Chattanooga -DNP- 2/10 Cal -DNP- 2/11 Louisiana -DNP- 2/14 UTEP -DNP- 2/16 Marist -DNP- 2/16 Marist -DNP- 2/16 Abilene Christian -DNP- 2/18 Marist -DNP- 2/18 Abilene Christian -DNP- 2/18 Abilene Christian -DNP- 2/23 Stephen F. Austin -DNP- 2/23 Stephen F. Austin -DNP- 2/24 Stephen F. Austin -DNP- 2/24 Stephen F. Austin -DNP- 2/24 Stephen F. Austin -DNP- 2/25 Minnesota -DNP- 2/24 Stephen F. Austin -DNP- 3/1 Pacific -DNP- 3/1 Pacific -DNP- 3/1 Pacific -DNP- 3/2 Toledo -DNP-			POS	AB	R	Н			HR	RBI	ВВ	НВР	so	SB-ATT E	
2/10															
2/10 Cal -DNP- 2/11 Louisiana -DNP- 2/14 UTEP -DNP- 2/16 Marist -DNP- 2/16 Abilene Christian -DNP- 2/17 Houston Christian -DNP- 2/18 Marist -DNP- 2/18 Maliene Christian -DNP- 2/18 Abilene Christian -DNP- 2/23 Stephen F. Austin -DNP- 2/23 Stephen F. Austin -DNP- 2/24 Stephen F. Austin -DNP- 2/25 Minnesota -DNP- 2/24 Stephen F. Austin -DNP- 3/1 Pacific -DNP- 3/1 Pacific -DNP- 3/1 Pacific -DNP- 3/2 Toledo -DNP- 3/2 Toledo -DNP- <td></td>															
2/11 Louisiana -DNP- 2/14 UTEP -DNP- 2/16 Marist -DNP- 2/17 Houston Christian -DNP- 2/18 Marist -DNP- 2/18 Marist -DNP- 2/218 Maliene Christian -DNP- 2/23 Stephen F. Austin -DNP- 2/23 North Texas -DNP- 2/24 Stephen F. Austin -DNP- 2/24 North Texas -DNP- 2/24 North Texas -DNP- 2/24 North Texas -DNP- 2/24 North Texas -DNP- 2/25 Minnesota -DNP- 2/26 Texas Tech -DNP- 3/1 Pacific -DNP- 3/1 Pacific -DNP- 3/2 Grand Canyon -DNP- 3/2 Grand Canyon -DNP- 3/7 Hawai'i -DNP- 3/8 HConn -DNP- 3/12 Texas Tech -DNP- 3/12 Texas Tech															
2/14 UTEP -DNP- 2/16 Marist -DNP- 2/16 Abilene Christian -DNP- 2/17 Houston Christian -DNP- 2/18 Marist -DNP- 2/18 Marist -DNP- 2/18 Marist -DNP- 2/18 Abilene Christian -DNP- 2/23 Stephen F. Austin -DNP- 2/23 North Texas -DNP- 2/24 Stephen F. Austin -DNP- 2/24 Stephen F. Austin -DNP- 2/24 North Texas -DNP- 2/25 Minnesota -DNP- 2/26 Texas Tech -DNP- 3/1 Pacific -DNP- 3/1 Montana -DNP- 3/2 Toledo -DNP- 3/2 Toledo -DNP- 3/2 Toledo -DNP- 3/2 Grand Canyon -DNP- 3/3 Hawai'i -DNP- 3/8<															
2/14 UTEP -DNP- 2/16 Abilene Christian -DNP- 2/17 Houston Christian -DNP- 2/18 Marist -DNP- 2/18 Marist -DNP- 2/18 Abilene Christian -DNP- 2/23 Stephen F. Austin -DNP- 2/24 Stephen F. Austin -DNP- 2/24 North Texas -DNP- 2/25 Minnesota -DNP- 2/25 Minnesota -DNP- 2/28 Texas Tech -DNP- 3/1 Pacific -DNP- 3/1 Montana -DNP- 3/2 Grand Canyon -DNP- 3/2 Toledo -DNP- 3/2 Toledo -DNP- 3/3 Hawai'i -DNP- 3/8 HConn -DNP- 3/8 Hawai'i -DNP- 3/12 Texas Tech -DNP- 3/12 Texas Tech -DNP- 3/15															
2/16 Marist -DNP- 2/16 Abilene Christian -DNP- 2/17 Houston Christian -DNP- 2/18 Abilene Christian -DNP- 2/23 Stephen F. Austin -DNP- 2/23 North Texas -DNP- 2/24 Stephen F. Austin -DNP- 2/24 North Texas -DNP- 2/25 Minnesota -DNP- 2/28 Texas Tech -DNP- 3/1 Pacific -DNP- 3/1 Pacific -DNP- 3/1 Montana -DNP- 3/2 Toledo -DNP- 3/2 Grand Canyon -DNP- 3/2 Grand State -DNP- 3/7 Cleveland State -DNP- 3/8 Hawai'i -DNP- 3/8 Hawai'i -DNP- 3/12 Texas Tech -DNP- 3/12 Texas Tech -DNP- 3/12 Texas Tech -DNP- 3/15 San José State -DNP- 3/23 U															
2/16 Abilene Christian -DNP- 2/17 Houston Christian -DNP- 2/18 Marist -DNP- 2/18 Abilene Christian -DNP- 2/23 Stephen F. Austin -DNP- 2/24 Stephen F. Austin -DNP- 2/24 North Texas -DNP- 2/25 Minnesota -DNP- 2/28 Texas Tech -DNP- 3/1 Pacific -DNP- 3/1 Montana -DNP- 3/2 Toledo -DNP- 3/2 Grand Canyon -DNP- 3/2 Grand Canyon -DNP- 3/7 Hawai'i -DNP- 3/8 UConn -DNP- 3/8 UConn -DNP- 3/12 Texas Tech -DNP- 3/12 Texas Tech -DNP- 3/12 Texas Tech -DNP- 3/15 San José State -DNP- 3/17 San José State -DNP- 3/19 UTEP -DNP- 3/23 UNLV															
2/17 Houston Christian -DNP- 2/18 Marist -DNP- 2/23 Stephen F. Austin -DNP- 2/23 North Texas -DNP- 2/24 Stephen F. Austin -DNP- 2/24 North Texas -DNP- 2/25 Minnesota -DNP- 2/28 Texas Tech -DNP- 3/1 Pacific -DNP- 3/2 Toledo -DNP- 3/2 Grand Canyon -DNP- 3/2 Grand Canyon -DNP- 3/7 Hawai'i -DNP- 3/8 Hawai'i -DNP- 3/8 Hawai'i -DNP- 3/12 Texas Tech -DNP- 3/12 Texas Tech -DNP- 3/12 Texas Tech -DNP- 3/15 San José State -DNP- 3/16 San José State -DNP- 3/17 San José State -DNP- 3/19 UTEP -DNP- 3/20 New Mexico State -DNP- 3/28 Newada															
2/18 Marist -DNP- 2/18 Abilene Christian -DNP- 2/23 Stephen F. Austin -DNP- 2/24 Stephen F. Austin -DNP- 2/24 Stephen F. Austin -DNP- 2/24 North Texas -DNP- 2/25 Minnesota -DNP- 2/28 Texas Tech -DNP- 3/1 Pacific -DNP- 3/1 Montana -DNP- 3/2 Toledo -DNP- 3/2 Toledo -DNP- 3/2 Toledo -DNP- 3/2 Toledo -DNP- 3/3 UConn -DNP- 3/7 Cleveland State -DNP- 3/8 UConn -DNP- 3/8 UConn -DNP- 3/8 Hawai'i -DNP- 3/12 Texas Tech -DNP- 3/12 Texas Tech -DNP- 3/15 San José State -DNP- 3/16 San José State -DNP- 3/17 San José State -															
2/8 Abilene Christian -DNP- 2/23 Stephen F. Austin -DNP- 2/24 Stephen F. Austin -DNP- 2/24 Stephen F. Austin -DNP- 2/24 North Texas -DNP- 2/25 Minnesota -DNP- 2/28 Texas Tech -DNP- 3/1 Pacific -DNP- 3/1 Pacific -DNP- 3/2 Toledo -DNP- 3/2 Grand Canyon -DNP- 3/2 Grand Canyon -DNP- 3/7 Cleveland State -DNP- 3/7 Alwaii' -DNP- 3/8 UConn -DNP- 3/8 UConn -DNP- 3/12 Texas Tech -DNP- 3/12 Texas Tech -DNP- 3/12 Texas Tech -DNP- 3/15 San José State -DNP- 3/16 San José State -DNP- 3/17 San José State -DNP- 3/19 UTEP -DNP- 3/23 UNLV <td></td> <td>Marist</td> <td></td>		Marist													
2/23 North Texas -DNP- 2/24 Stephen F. Austin -DNP- 2/25 Minnesota -DNP- 2/28 Texas Tech -DNP- 3/1 Pacific -DNP- 3/1 Montana -DNP- 3/2 Toledo -DNP- 3/2 Grand Canyon -DNP- 3/2 Grand Canyon -DNP- 3/7 Hawai'i -DNP- 3/8 UConn -DNP- 3/8 Hawai'i -DNP- 3/12 Texas Tech -DNP- 3/12 Texas Tech -DNP- 3/12 Texas Tech -DNP- 3/15 San José State -DNP- 3/16 San José State -DNP- 3/17 San José State -DNP- 3/19 UTEP -DNP- 3/23 UNLV -DNP- 3/23 UNLV -DNP- 3/26 New Mexico State -DNP- 3/28 Nevada -DNP- 3/29 Nevada -DNP- </td <td></td> <td>Abilene Christian</td> <td></td> <td></td> <td></td> <td></td> <td>-DNP-</td> <td></td> <td></td> <td></td> <td></td> <td></td> <td></td> <td></td>		Abilene Christian					-DNP-								
2/24 Stephen F. Austin -DNP- 2/24 North Texas -DNP- 2/25 Minnesota -DNP- 2/28 Texas Tech -DNP- 3/1 Pacific -DNP- 3/1 Montana -DNP- 3/2 Toledo -DNP- 3/2 Grand Canyon -DNP- 3/2 Grand State -DNP- 3/7 Hawai'i -DNP- 3/8 Hawai'i -DNP- 3/8 Hawai'i -DNP- 3/12 Texas Tech -DNP- 3/12 Texas Tech -DNP- 3/12 Texas Tech -DNP- 3/15 San José State -DNP- 3/16 San José State -DNP- 3/17 San José State -DNP- 3/19 UTEP -DNP- 3/23 UNLV -DNP- 3/23 UNLV -DNP- 3/23 UNLV -DNP- 3/26 New Mexico State -DNP- 3/28 Nevada -DNP- <td>2/23</td> <td>Stephen F. Austin</td> <td></td> <td></td> <td></td> <td></td> <td>-DNP-</td> <td></td> <td></td> <td></td> <td></td> <td></td> <td></td> <td></td>	2/23	Stephen F. Austin					-DNP-								
2/24 North Texas -DNP- 2/25 Minnesota -DNP- 3/1 Pacific -DNP- 3/1 Montana -DNP- 3/2 Toledo -DNP- 3/2 Grand Canyon -DNP- 3/7 Cleveland State -DNP- 3/7 Hawai'i -DNP- 3/8 UConn -DNP- 3/8 Hawai'i -DNP- 3/12 Texas Tech -DNP- 3/12 Texas Tech -DNP- 3/12 Texas Tech -DNP- 3/15 San José State -DNP- 3/16 San José State -DNP- 3/17 San José State -DNP- 3/19 UTEP -DNP- 3/23 UNLV -DNP- 3/23 UNLV -DNP- 3/23 UNLV -DNP- 3/26 New Mexico State -DNP- 3/28 Nevada -DNP- 3/29 Nevada -DNP- 4/3 San Diego State -DNP-	2/23	North Texas					-DNP-								
2/25 Minnesota -DNP- 2/28 Texas Tech -DNP- 3/1 Pacific -DNP- 3/1 Montana -DNP- 3/2 Toledo -DNP- 3/2 Grand Canyon -DNP- 3/7 Cleveland State -DNP- 3/7 Cleveland State -DNP- 3/8 UConn -DNP- 3/8 UConn -DNP- 3/8 Hawai'i -DNP- 3/12 Texas Tech -DNP- 3/12 Texas Tech -DNP- 3/12 Texas Tech -DNP- 3/15 San José State -DNP- 3/15 San José State -DNP- 3/17 San José State -DNP- 3/19 UTEP -DNP- 3/20 UNLV -DNP- 3/23 UNLV -DNP- 3/26 New Mexico State -DNP- 3/28 Nevada -DNP- 3/29 Nevada -DNP- 4/3 San Diego State -DNP- <	2/24	Stephen F. Austin					-DNP-								
2/28 Texas Tech -DNP- 3/1 Pacific -DNP- 3/1 Montana -DNP- 3/2 Toledo -DNP- 3/2 Grand Canyon -DNP- 3/7 Cleveland State -DNP- 3/7 Hawai'i -DNP- 3/8 UConn -DNP- 3/8 Hawai'i -DNP- 3/12 Texas Tech -DNP- 3/12 Texas Tech -DNP- 3/12 Texas Tech -DNP- 3/12 Texas Tech -DNP- 3/15 San José State -DNP- 3/16 San José State -DNP- 3/17 San José State -DNP- 3/19 UTEP -DNP- 3/23 UNLV -DNP- 3/23 UNLV -DNP- 3/24 New Mexico State -DNP- 3/28 Nevada -DNP- 3/29 Nevada -DNP- 3/29 Nevada<		North Texas					-DNP-								
3/1 Pacific -DNP- 3/1 Montana -DNP- 3/2 Toledo -DNP- 3/2 Grand Canyon -DNP- 3/7 Cleveland State -DNP- 3/7 Hawai'i -DNP- 3/8 UConn -DNP- 3/8 Hawai'i -DNP- 3/12 Texas Tech -DNP- 3/12 Texas Tech -DNP- 3/12 Texas Tech -DNP- 3/16 San José State -DNP- 3/17 San José State -DNP- 3/19 UTEP -DNP- 3/22 UNLV -DNP- 3/23 UNLV -DNP- 3/23 UNLV -DNP- 3/26 New Mexico State -DNP- 3/28 Nevada -DNP- 3/28 Nevada -DNP- 3/29 Nevada -DNP- 4/3 San Diego State -DNP-							-DNP-								
3/1 Montana -DNP- 3/2 Toledo -DNP- 3/2 Grand Canyon -DNP- 3/7 Cleveland State -DNP- 3/7 Hawai'i -DNP- 3/8 UConn -DNP- 3/8 Hawai'i -DNP- 3/12 Texas Tech -DNP- 3/12 Texas Tech -DNP- 3/15 San José State -DNP- 3/16 San José State -DNP- 3/17 San José State -DNP- 3/19 UTEP -DNP- 3/22 UNLV -DNP- 3/23 UNLV -DNP- 3/23 UNLV -DNP- 3/26 New Mexico State -DNP- 3/28 Nevada -DNP- 3/28 Nevada -DNP- 3/29 Nevada -DNP- 4/3 San Diego State -DNP-															
3/2 Toledo -DNP- 3/2 Grand Canyon -DNP- 3/7 Cleveland State -DNP- 3/7 Hawai'i -DNP- 3/8 UConn -DNP- 3/8 Hawai'i -DNP- 3/12 Texas Tech -DNP- 3/12 Texas Tech -DNP- 3/15 San José State -DNP- 3/16 San José State -DNP- 3/17 San José State -DNP- 3/19 UTEP -DNP- 3/22 UNLV -DNP- 3/23 UNLV -DNP- 3/23 UNLV -DNP- 3/26 New Mexico State -DNP- 3/28 Nevada -DNP- 3/29 Nevada -DNP- 3/29 Nevada -DNP- 4/3 San Diego State -DNP-															
3/2 Grand Canyon -DNP- 3/7 Cleveland State -DNP- 3/7 Hawai'i -DNP- 3/8 UConn -DNP- 3/8 Hawai'i -DNP- 3/12 Texas Tech -DNP- 3/12 Texas Tech -DNP- 3/15 San José State -DNP- 3/16 San José State -DNP- 3/17 San José State -DNP- 3/19 UTEP -DNP- 3/20 UNLV -DNP- 3/22 UNLV -DNP- 3/23 UNLV -DNP- 3/24 New Mexico State -DNP- 3/26 New Mexico State -DNP- 3/28 Nevada -DNP- 3/29 Nevada -DNP- 3/29 Nevada -DNP- 4/3 San Diego State -DNP-															
3/7 Cleveland State -DNP- 3/7 Hawai'i -DNP- 3/8 UConn -DNP- 3/8 Hawai'i -DNP- 3/12 Texas Tech -DNP- 3/12 Texas Tech -DNP- 3/15 San José State -DNP- 3/16 San José State -DNP- 3/17 San José State -DNP- 3/19 UTEP -DNP- 3/22 UNLV -DNP- 3/23 UNLV -DNP- 3/23 UNLV -DNP- 3/26 New Mexico State -DNP- 3/28 Nevada -DNP- 3/28 Nevada -DNP- 3/29 Nevada -DNP- 4/3 San Diego State -DNP-															
3/7 Hawai'i -DNP- 3/8 UConn -DNP- 3/8 Hawai'i -DNP- 3/12 Texas Tech -DNP- 3/12 Texas Tech -DNP- 3/15 San José State -DNP- 3/16 San José State -DNP- 3/17 San José State -DNP- 3/19 UTEP -DNP- 3/22 UNLV -DNP- 3/23 UNLV -DNP- 3/23 UNLV -DNP- 3/26 New Mexico State -DNP- 3/28 Nevada -DNP- 3/28 Nevada -DNP- 3/29 Nevada -DNP- 4/3 San Diego State -DNP-															
3/8 UConn -DNP- 3/8 Hawai'i -DNP- 3/12 Texas Tech -DNP- 3/12 Texas Tech -DNP- 3/15 San José State -DNP- 3/16 San José State -DNP- 3/17 San José State -DNP- 3/19 UTEP -DNP- 3/22 UNLV -DNP- 3/23 UNLV -DNP- 3/23 UNLV -DNP- 3/26 New Mexico State -DNP- 3/26 New Mexico State -DNP- 3/28 Nevada -DNP- 3/29 Nevada -DNP- 3/29 Nevada -DNP- 4/3 San Diego State -DNP-															
3/8 Hawai'i -DNP- 3/12 Texas Tech -DNP- 3/12 Texas Tech -DNP- 3/15 San José State -DNP- 3/16 San José State -DNP- 3/17 San José State -DNP- 3/19 UTEP -DNP- 3/22 UNLV -DNP- 3/23 UNLV -DNP- 3/23 UNLV -DNP- 3/26 New Mexico State -DNP- 3/26 New Mexico State -DNP- 3/28 Nevada -DNP- 3/28 Nevada -DNP- 3/29 Nevada -DNP- 4/3 San Diego State -DNP-															
3/12 Texas Tech -DNP- 3/12 Texas Tech -DNP- 3/15 San José State -DNP- 3/16 San José State -DNP- 3/17 San José State -DNP- 3/19 UTEP -DNP- 3/22 UNLV -DNP- 3/23 UNLV -DNP- 3/23 UNLV -DNP- 3/26 New Mexico State -DNP- 3/26 New Mexico State -DNP- 3/28 Nevada -DNP- 3/28 Nevada -DNP- 3/29 Nevada -DNP- 4/3 San Diego State -DNP-															
3/12 Texas Tech -DNP- 3/15 San José State -DNP- 3/16 San José State -DNP- 3/17 San José State -DNP- 3/19 UTEP -DNP- 3/22 UNLV -DNP- 3/23 UNLV -DNP- 3/23 UNLV -DNP- 3/26 New Mexico State -DNP- 3/26 New Mexico State -DNP- 3/28 Nevada -DNP- 3/28 Nevada -DNP- 3/29 Nevada -DNP- 4/3 San Diego State -DNP-															
3/15 San José State -DNP- 3/16 San José State -DNP- 3/17 San José State -DNP- 3/19 UTEP -DNP- 3/22 UNLV -DNP- 3/23 UNLV -DNP- 3/26 New Mexico State -DNP- 3/26 New Mexico State -DNP- 3/28 Nevada -DNP- 3/28 Nevada -DNP- 3/29 Nevada -DNP- 3/29 Nevada -DNP- 4/3 San Diego State -DNP-															
3/16 San José State -DNP- 3/17 San José State -DNP- 3/19 UTEP -DNP- 3/22 UNLV -DNP- 3/23 UNLV -DNP- 3/26 New Mexico State -DNP- 3/26 New Mexico State -DNP- 3/28 Nevada -DNP- 3/28 Nevada -DNP- 3/29 Nevada -DNP- 4/3 San Diego State -DNP-															
3/17 San José State -DNP- 3/19 UTEP -DNP- 3/22 UNLV -DNP- 3/23 UNLV -DNP- 3/26 New Mexico State -DNP- 3/26 New Mexico State -DNP- 3/28 Nevada -DNP- 3/28 Nevada -DNP- 3/29 Nevada -DNP- 4/3 San Diego State -DNP-															
3/19 UTEP -DNP- 3/22 UNLV -DNP- 3/23 UNLV -DNP- 3/23 UNLV -DNP- 3/26 New Mexico State -DNP- 3/26 New Mexico State -DNP- 3/28 Nevada -DNP- 3/28 Nevada -DNP- 3/29 Nevada -DNP- 4/3 San Diego State -DNP-															
3/22 UNLV -DNP- 3/23 UNLV -DNP- 3/26 New Mexico State -DNP- 3/26 New Mexico State -DNP- 3/28 Nevada -DNP- 3/28 Nevada -DNP- 3/29 Nevada -DNP- 4/3 San Diego State -DNP-		UTEP					-DNP-								
3/23 UNLV -DNP- 3/26 New Mexico State -DNP- 3/28 Nevada -DNP- 3/28 Nevada -DNP- 3/28 Nevada -DNP- 3/29 Nevada -DNP- 4/3 San Diego State -DNP-		UNLV					-DNP-								
3/26 New Mexico State -DNP- 3/26 New Mexico State -DNP- 3/28 Nevada -DNP- 3/28 Nevada -DNP- 3/29 Nevada -DNP- 4/3 San Diego State -DNP-	3/23	UNLV					-DNP-								
3/26 New Mexico State -DNP- 3/28 Nevada -DNP- 3/28 Nevada -DNP- 3/29 Nevada -DNP- 4/3 San Diego State -DNP-		UNLV					-DNP-								
3/28 Nevada -DNP- 3/28 Nevada -DNP- 3/29 Nevada -DNP- 4/3 San Diego State -DNP-		New Mexico State					-DNP-								
3/28 Nevada -DNP- 3/29 Nevada -DNP- 4/3 San Diego State -DNP-															
3/29 Nevada -DNP- 4/3 San Diego State -DNP-															
4/3 San Diego State -DNP-															
4/3 San Diego State -DNP-															
A/C Colored a State															
4/6 Colorado State -DNP- 4/7 Colorado State -DNP-															
4/7 Colorado State -DNP- 4/16 New Mexico State -DNP-															
4/19 Utah State -DNP-															
4/20 Utah State -DNP-															
4/20 Utah State -DNP-															
4/26 Boise State -DNP-															
4/27 Boise State -DNP-															
4/28 Boise State -DNP-															
5/2 Fresno State															
5/3 Fresno State		Fresno State													
5/4 Fresno State	5/4	Fresno State													

CAREER STATS

<u>SEASON GP GS AVG. AB R H 2B 3B HR RBI TB SLG% BB SO HBP OB% SF SH SB-SA PO A E FLD% 2024</u>

TOTAL



FR • P • 5-6 • R/R Pattonville, Texas (Prairiland HS)

SEASON BESTS

IP (high)	8.0	UNLV, 3-23-24
H (low)	1	3x, last: Utah State, 4-20-24
R (low)	0	3x, last: Utah State, 4-20-24
ER (low)	0	4x, last: Utah State, 4-20-24
BB (low)	0	10x, last: Nevada, 3-28-24
SO (high)	9	UTEP, 2-14-24
BF (high)	36	UNLV, 3-23-24
NP (high)	148	UNLV, 3-23-24

CAREER BESTS

IP (high)	Same
H (low)	Same
R (low)	Same
ER (low)	Same
BB (low)	Same
SO (high)	Same
BF (high)	Same
NP (high)	Same

PITCHING SUPERLATIVES (MIN. 4.0 IP)

	Season	Career
5+ K	5	5
10+ K		
1 R or Less	5	5
Shutout		

2024 GAME-BY-GAME																
DATE	OPPONENT	W-L	ERA	CG	IP	Н	R	ER	BB	so	2B	3B	HR	BF	НВР	
2/9	Tennessee St.	1-0	0.00	0	4.0		0		0	<u> </u>	 1	()		16	()	
2/9	McNeese	. 0	0.00	•			-DNP-	-	•			Ü	Ü		Ü	
2/10	Chattanooga	0-1	0.00	0	2.0	4	1	0	2	2	0	0	0	13	0	
2/10	Cal			0	0.0	4	6	6	2	0	1	0	0	6	0	
2/11	Louisiana	0-1	14.00	0	2.0	4	4	4	1	1	0	0	1	12	1	
2/14	UTEP	O-1	3.65	1	7.2	9	4	4	2	9	0	0	2	33	0	
2/14	UTEP						-DNP-									
2/16	Marist	1-0	3.50	0	6.0	4	3	3	5	7	0	0	0	27	0	
2/16	Abilene Christian					_	-DNP-		_	_	_	_			_	
2/17	Houston Christian	O-1	3.50	1	6.0	5	3	3	2	3	2	0	0	25	1	
2/18	Marist		0.00	0	2.2	1	0	0	1	4	0	0	0	10	0	
2/18	Abilene Christian	0-1	6.46	1	4.1 7.0	8 5	8 3	4 2	0	1	2	0	O 1	26 29	3 0	
2/23	Stephen F. Austin North Texas	1-0	2.00	- 1	7.0	5	ى -DNP-		5	U	U	U	1	29	U	
2/23 2/24	Stephen F. Austin	0-1		0	0.0	3	-DNP-	4	0	0	0	0	0	4	1	
2/24	North Texas	0-1		O	0.0	J	-DNP-		O	O	O	O	O	4		
2/25	Minnesota	0-1	7.00	0	5.0	9	5	5	3	2	3	0	0	28	2	
2/28	Texas Tech	0-1		Ö	0.0	3	3	3	Ö	0	Ö	Ö	1	3	Ō	
3/1	Pacific		3.50	Ö	4.0	4	2	2	3	Ö	Ö	Ö	i	17	i i	
3/1	Montana						-DNP-									
3/2	Toledo	1-0	3.50	1	7.0	5	1	1	0	4	1	0	0	26	0	
3/2	Grand Canyon						-DNP-									
3/7	Cleveland State	O-1	2.33	1	6.0	4	3	2	1	5	2	0	0	25	1	
3/7	Hawai'i						-DNP-									
3/8	UConn	O-1	4.85	0	4.1	5	3	3	2	3	0	0	1	19	1	
3/8	Hawai'i	1-0	3.50	0	4.0	2	2	2	2	2	0	1	1	17	1	
3/12	Texas Tech	0.1	07.00	_		_	-DNP-		_	_		_				
3/12	Texas Tech	0-1	63.00	0	0.1	3	3	3	0	0	0	0	2	4	0	
3/15	San José State	1-0	1.91	0	3.2	1	1 3	1	1	2	0	1 1	0	14	0	
3/16 3/17	San José State San José State	0-1	2.33 6.00	0	6.0 2.1	5 6	3	2	1 0	0	0	0	0	24 14	0	
3/1/	UTEP	1-0	1.00	1	7.0	2	1	1	0	6	0	0	1	24	2	
3/22	UNLV	1-0	4.20	Ó	1.2	2	1	1	0	2	1	0	0	8	O	
3/23	UNLV	1-0	0.88	1	8.0	4	1	i	7	5	1	0	0	36	1	
3/23	UNLV	. 0	0.00		0.0		-DNP-		,	9		0	0	00		
3/26	New Mexico State	0-1	4.20	0	3.1	4	4	2	4	2	0	1	1	19	0	
3/26	New Mexico State	0-1	8.40	0	3.1	4	4	4	2	1	1	0	0	16	0	
3/28	Nevada	0-1	5.83	1	6.0	9	5	5	0	4	2	3	0	29	1	
3/28	Nevada		4.50	0	4.2	6	5	3	4	3	2	0	0	25	0	
3/29	Nevada	O-1	28.00	0	1.0	4	4	4	1	1	0	0	3	8	0	
4/3	San Diego State	O-1	4.67	0	6.0	7	4	4	4	2	2	0	0	29	0	
4/3	San Diego State	O-1	28.00	0	1.0	2	4	4	2	0	0	0	1	7	0	
4/6	Colorado State	O-1	14.00	0	4.0	7	8	8	2	3	3	1	3	23	2	
4/7	Colorado State		84.00	0	0.1	2	4	4	2	1	0	0	2	5	0	
4/16	New Mexico State						-DNP-									
4/19	Utah State						-DNP-		_			_	_		_	
4/20	Utah State	1-0	0.00	0	6.0	1	0	0	3	4	0	0	0	22	0	
4/21	Utah State	1-0	3.23	0	4.1	3	2	2	2	2	0	0	1	18	0	
4/26	Boise State		10.50	^	11	2	-DNP-		1	0	1	^	^	0	1	
4/27 4/28	Boise State Boise State		10.50	0	1.1 O.O	2	2 2	2	1 2	0	1 0	0	O 1	8	1 O	
4/28 5/2	Fresno State			U	0.0	- 1	_	_	_	U	U	U	1	3	U	
5/3	Fresno State															
5/4	Fresno State															
-, -		10-19	5.07	9	142.1	158	116	103	67	87	26	8	23	672	19	

CAREER STATS

SEASON	GS	APP	CG	W-L	EKA	SHO	SV	IP.	<u>H</u>	ĸ	EK	RR	SO	<u> 2B</u>	<u>3B</u>	HK	BF	NP-STK	WP	HRL	PO	Α_	<u> </u>	FLD%
2024	23	38	9	10-19	5.07	0	1	142.1	158	116	103	67	87	26	8	23	672	2396-1358	7	19	3	22	1	.962
TOTAL	23	38	9	10-19	5.07	0	1	142.1	158	116	103	67	87	26	8	23	672	2396-1358	7	19	3	22	1	.962

- Named MW Freshman of the Week on March 25
- Earned save against Marist on Feb. 18
- 3 appearances not allowing a run, 23 appearances with multiple strikeouts, 5 w/ 5+
- Named District 12-3A Newcomer of the Year, All-RRV Pitcher of the Year and the Prairiland HS Softball MVP in 2021
- TGCA all-state, District 12-3 MVP, Prairiland Co-MVP, All-RRV Co-MVP in 2022
- Involved in robotics in high school, and won the 2021 Prairiland Robotics Award. Her robotics team placed third at the Robotics state qualifier.



SR • OF • 5-3 • R/R Norwalk, Calif. (St. Paul HS)

SEASON BESTS

Hits		
Doubles		
Triples		
Home Runs		
RBI		
Runs		
Walks	1	NMSU, 4-16-24
Stolen Bases		

CAREER BESTS

Hits	2	Maine, 3-12-22
Doubles	1	2x, last: Utah State, 3-27-22
Triples	1	Maine, 3-12-22
Home Runs		
RBI	2	2x, last: Maine, 3-12-22
Runs	1	9x, last: at NMSU, 3-22-22
Walks	1	6x, last: NMSU, 4-16-24
Stolen Bases		

STREAKS

	Current	Career Best
Hitting		2
On-Base		3

MULTI-HIT GAMES

	2	3	4	5+	TOTAL
2021	-	-	-	-	-
2022	1	-	-	-	1
2023	-	-	-	-	-
2024					

MULTI-RBI GAMES

	2	3	4	5+	TOTAL	
2021	-	-	-	-	-	
2022	2	-	-	-	2	
2023	-	-	-	-	-	
2024						

			202	24 (SAM	1E	-BY-	GΑ	ME						
DATE	OPPONENT	POS	AB	R	н	тв	2B	3B	HR	RBI	вв	НВР	so	SB-ATT	E
2/9	Tennessee State						-DNP-								
2/9 2/10	McNeese Chattanooga						-DNP-								
2/10	Cal	ph	1	0	0	0	0	0	0	0	0	0	0	0-0	0
2/11	Louisiana	10					-DNP-								
2/14	UTEP						-DNP-								
2/14	UTEP						-DNP-								
2/16	Marist						-DNP-								
2/16 2/17	Abilene Christian Houston Christian						-DNP-								
2/17	Marist						-DNP-								
2/18	Abilene Christian						-DNP-								
2/23	Stephen F. Austin						-DNP-								
2/23	North Texas						-DNP-								
2/24	Stephen F. Austin						-DNP-								
2/24 2/25	North Texas Minnesota						-DNP-								
2/25 2/28	Texas Tech						-DNP-								
3/1	Pacific						-DNP-								
3/1	Montana						-DNP-								
3/2	Toledo						-DNP-								
3/2	Grand Canyon						-DNP-								
3/7	Cleveland State						-DNP-								
3/7 3/8	Hawai'i UConn						-DNP-								
3/8	Hawai'i						-DNP-								
3/12	Texas Tech						-DNP-								
3/12	Texas Tech	ph	1	0	0	0	0	0	0	0	0	0	0	0-0	0
3/15	San José State						-DNP-								
3/16	San José State			_	_	_	-DNP-	_	_	_	_				_
3/17 3/19	San José State	ph	1	0	0	0	0	0	0	0	0	0	0	0-0	0
3/19	UTEP UNLV						-DNP-								
3/23	UNLV						-DNP-								
3/23	UNLV						-DNP-								
3/26	New Mexico State						-DNP-								
3/26	New Mexico State	ph	1	0	0	0	0	0	0	0	0	0	1	0-0	0
3/28	Nevada						-DNP-								
3/28 3/29	Nevada Nevada						-DNP-								
3/29 4/3	San Diego State						-DNP-								
4/3	San Diego State						-DNP-								
4/6	Colorado State						-DNP-								
4/7	Colorado State						-DNP-								
4/16	New Mexico State	ph	0	0	0	0	0	0	0	0	1	0	0	0-0	0
4/19	Utah State			_	_	_	-DNP-	_	_	_	_				_
4/20 4/21	Utah State Utah State	ph	1	0	0	0	0 -DNP-	0	0	0	0	0	0	0-0	0
4/26	Boise State						-DNP-								
4/27	Boise State						-DNP-								
4/28	Boise State						-DNP-								
5/2	Fresno State														
5/3	Fresno State														
5/4	Fresno State		_	0	0			0	0	0	1		1	0.0	_
			5	0	0	0	0	0	0	0	1	0	1	0-0	0

	CAREER STATS																							
	SEASON	GP	GS	AVG.	AB	R	н	2B	3B	HR	RB	ТВ	SLG%	ВВ	so	НВР	OB% 5	SF S	Н	SB-SA	РО	Α	Е	FLD%
	2021	14	2	.125	16	3	2	0	0	0	1	2	.125	3	5	0	.263	0	0	0-0	0	0	0	.000
	2022	20	6	.231	26	4	6	2	1	0	4	10	.385	2	7	0	.286	0	0	0-0	0	0	0	.000
	2023	2	0	.000	2	0	0	0	0	0	0	0	.000	0	1	0	.000	0	0	0-0	0	0	0	.000
	2024 6 0 .000 5 0 0 0 0 0 0 .000 1 1 0 .200 0 0 0-0 0 0 .000													.000										
TOTAL 42 8 .163 49 7 8 2 1 0 5 12 .245 6 14 0 .255 0 0 0-0 0 0 0 .000													.000											
	HIGHLIGHTS																							

- Started 6 games all at DP in 2022
- Pinch hit in 2 games last season
- Recorded first collegiate hit against San José State on May 8, 2021, which resulted in a RBI



SO • C • 5-9 • R/R Ardmore, Okla. (Lone Grove HS)

SEASON BESTS

Hits	2	5x, last: NMSU, 3-26-24
Doubles	1	7x, last: Utah State, 4-21-24
Triples		
Home Runs	1	9x, last: Boise State, 4-28-24
RBI	3	3x, last: Boise State, 4-28-24
Runs	2	San Diego State, 4-3-24
Walks	1	7x, last: Boise State, 4-26-24
Stolen Bases		

CAREER BESTS

Hits	3	SJSU, 3-25-23
Doubles	2	SJSU, 3-25-23
Triples		
Home Runs	1	14x, last: Boise State, 4-28-24
RBI	4	2x, last: Nevada, 4-20-23
Runs	2	2x, last: San Diego State, 4-3-24
Walks	1	14x, last: Boise State., 4-26-24
Stolen Bases	1	NMSU, 2-25-23

STREAKS

	Current	Career Best	
Hitting	6	6	
On-Base	6	7	

MULTI-HIT GAMES

	2	3	4	5+	TOTAL
2023	8	1	-	-	9
2024	5				5

MULTI-RBI GAMES

	2	3	4	5+	TOTAL
2023	4	2	2	-	8
2024	4	3			7

			20	24 (GAI	ME-	·BY	-GA	ME						
DATE	OPPONENT	POS	AB	R	н	ТВ	2B	3B	HR	RBI	ВВ	НВР	so	SB-ATT	E
2/9	Tennessee State	*1b	3	1	2	5	0	0	1	3	1	0	0	0-0	0
2/9	McNeese	*1b	3	1	1	4	0	0	1	2	0	0	0	0-0	0
2/10	Chattanooga	*1b	4	Ó	1	1	Õ	Ō	Ó	0	Õ	Õ	ĩ	0-0	Ö
2/10	Cal	*1b	1	O	1	1	0	0	O	0	1	0	0	0-0	0
2/11	Louisiana	*1b	3	0	0	0	0	0	0	0	0	0	1	0-0	0
2/14	UTEP	*1b	4	0	1	2	1	0	0	1	0	0	1	0-0	0
2/14	UTEP	*1b	3	0	0	0	0	0	0	1	0	0	1	0-0	0
2/16	Marist	*1b	4	1	1	2	1	0	0	0	0	1	0	0-0	0
2/16	Abilene Christian	*1b	3	0	0	0	0	0	0	0	0	0	0	0-0	0
2/17	Houston Christian	*1b	3	0	1	1	0	0	0	1	0	0	1	0-0	0
2/18	Marist	*1b	3	1	1	1	0	0	0	1	1	0	0	0-0	0
2/18	Abilene Christian	*1b	2	0	0	0	0	0	0	0	0	0	0	0-0	0
2/23	Stephen F. Austin	*1b	4	0	0	0	0	0	0	0	0	0	1	0-0	0
2/23	North Texas	*1b	1	0	0	0	0	0	0	0	0	2	1	0-0	0
2/24	Stephen F. Austin	*1b/dp	1	0	1	1	0	0	0	0	0	0	0	0-0	1
2/24	North Texas	С	1	0	0	0	0	0	0	0	0	0	1	0-0	0
2/25	Minnesota	С	2	0	0	0	0	0	0	0	0	0	0	0-0	0
2/28	Texas Tech	*C	3	1	1	4	0	0	1	1	0	0	1	0-0	0
3/1	Pacific	*C	3	0	1	1	0	0	0	0	0	1	0	0-0	0
3/1	Montana	*C	4	0	1	1	0	0	0	1	0	0	1	0-0	0
3/2	Toledo	*C	3	0	1	2	1	0	0	2	0	0	0	0-0	0
3/2	Grand Canyon	*dp	4	0	1	2	1	0	0	1	0	0	1	0-0	0
3/7	Cleveland State	*C	3	0	0	0	0	0	0	0	1	0	0	0-0	0
3/7	Hawai'i	*C	3	0	1	2	1	0	0	1	0	0	0	0-0	0
3/8	UConn	*C	4	0	0	0	0	0	0	0	0	0	3	0-0	0
3/8	Hawai'i	*C	3	0	0	0	0	0	0	0	0	0	0	0-0	0
3/12	Texas Tech	*C	2	0	0	0	0	0	0	0	0	0	1	0-0	0
3/12	Texas Tech						-DNP	-							
3/15	San José State	*C	1	0	0	0	0	0	0	2	0	0	0	0-0	0
3/16	San José State	*C	3	0	1	1	0	0	0	0	0	0	1	0-0	1
3/17	San José State	*C	4	0	2	2	0	0	0	1	0	0	0	0-0	0
3/19	UTEP	*C	3	0	2	5	0	0	1	1	0	0	0	0-0	0
3/22	UNLV	*C	3	1	1	4	0	0	1	2	1	0	0	0-0	0
3/23	UNLV	*C	3	0	2	2	0	0	0	1	0	0	0	0-0	1
3/23	UNLV	*C	4	0	1	1	0	0	0	1	0	0	1	0-0	0
3/26	New Mexico State	*C	3	0	0	0	0	0	0	0	0	0	2	0-0	0
3/26	New Mexico State	*C	4	0	2	2	0	0	0	0	0	0	0	0-0	0
3/28	Nevada	*C	3	0	0	0	0	0	0	0	0	0	1	0-0	1
3/28	Nevada	*dp	2	0	0	0	0	0	0	0	0	0	2	0-0	0
3/29	Nevada	*C	2	0	0	0	0	0	0	0	0	0	0	0-0	0
4/3	San Diego State	*C	3	0	0	0	0	0	0	0	0	0	1	0-0	1
4/3	San Diego State	*C	3	2	1	2	1	0	0	0	0	0	1	0-0	0
4/6	Colorado State	*C	3	1	1	4	0	0	1	3	0	0	0	0-0	0
4/7	Colorado State	*C	2	0	1	1	0	0	0	0	0	0	0	0-0	0
4/16	New Mexico State	*C	3	0	0	0	0	0	0	0	0	0	1	0-0	0
4/19	Utah State	*C	2	1	1	4	0	0	1	1	0	0	1	0-0	0
4/20	Utah State	*C	3	0	1	1	0	0	0	0	0	0	1	0-0	0
4/21	Utah State	*C	2	0	1	2	1	0	0	0	1	0	0	0-0	0
4/26	Boise State	*C	2	0	1	1	0	0	0	1	1	0	0	0-0	0
4/27	Boise State	*C	2	1	1	4	0	0	1	1	0	1	0	0-0	0
4/28	Boise State	*C	4	1	1	4	0	0	1	3	0	0	1	0-0	0
5/2	Fresno State														
5/3	Fresno State														
5/4	Fresno State														
		48	141	13	36	70	7	0	9	32	7	5	28	0-0	5

CAREER STATS

SEASON	GP	GS	AVG.	AB	R	н	2B	3B	HR	RBI	ТВ	SLG%	ВВ	so	HBP	ОВ%	SF	SH	SB-SA	PO	Α	Е	FLD%
2023	48	42	.272	125	15	34	7	0	5	31	56	.448	7	19	1	.311	2	0	1-1	176	10	6	.969
2024	50	48	.255	141	13	36	7	0	9	32	70	.496	7	28	5	.310	2	2	0-0	158	14	5	.972
TOTAL	08	۵n	263	266	28	70	1/1	Λ	15	63	126	171	1/1	47	6	210	1	2	1_1	33/	2/	11	970

- First collegiate hit and RBI came against Nicholls in her first collegiate at-bat
- Started 31 games at catcher, 15 games at first and 2 as designated player this season
- Started 34 games at catcher, 7 as designated player and 1 at first last season
- Has thrown out 7 runners this season with 2 against UConn
- Threw out 5 runners last season with season-high 2 against San Diego State
- Signed with UNM on July 22, 2022
- Majoring in secondary education
- High school team won the 2021 Oklahoma 4A state championship in 2021 after finishing runner-up in 2020 and winning regionals in 2019 and 2018
- Named 2021 Oklahoma All-State Catcher, 2021 Conference Offensive Player of the Year and was a nominee for 2021 Gatorade Oklahoma Softball Player of the Year



FR • OF • 5-10 • L/R Scottsdale, Ariz. (Horizon HS)

SEASON BESTS

Hits	2	Minnesota, 2-25-24
Doubles	1	NMSU, 3-26-24
Triples		
Home Runs		
RBI	1	2x, last: SFA, 2-24-24
Runs	1	San José State, 3-17-24
Walks	2	2x, last: Hawai'i, 3-7-24
Stolen Races		

CAREER BESTS

Hits	Same
Doubles	Same
Triples	
Home Runs	
RBI	Same
Runs	Same
Walks	Same
Stolen Bases	

STREAKS

	Current	Career Best	
Hitting		1	
On-Base		4	

MULTI-HIT GAMES

	2	3	4	5+	TOTAL	
2024	1				1	

MULTI-RBI GAMES

	2	3	4	5+	TOTAL
2024					

			20	24 (GAI	ME	-BY-	GΑ	ME						
DATE	OPPONENT	POS	AB	R	н	ТВ	2B	3B	HR	RBI	ВВ	НВР	so	SB-ATT	E
2/9	Tennessee State						-DNP-								
2/9	McNeese						-DNP-								
2/10	Chattanooga			_		_	-DNP-	_	_		_				
2/10	Cal	ph	1	0	0	0	0	0	0	1	0	0	0	0-0	0
2/11 2/14	Louisiana UTEP						-DNP-								
2/14	UTEP						-DNP-								
2/14	Marist	dα	1	0	0	0	0	0	0	0	0	0	1	0-0	0
2/16	Abilene Christian	рп	'	0	0	O	-DNP-	0	0	0	0	0	,	0 0	O
2/17	Houston Christian						-DNP-								
2/18	Marist						-DNP-								
2/18	Abilene Christian						-DNP-								
2/23	Stephen F. Austin						-DNP-								
2/23	North Texas	ph	1	0	0	0	0	0	0	0	0	0	0	0-0	0
2/24	Stephen F. Austin	ph	1	0	0	0	0	0	0	1	0	0	0	0-0	0
2/24	North Texas	*dp	1	0	0	0	0	0	0	0	0	0	1	0-0	0
2/25	Minnesota	ph/dp	2	0	2	2	0	0	0	0	0	0	0	0-0	0
2/28	Texas Tech	ph/dp	0	0	0	0	0	0	0	0	1	0	0	0-0	0
3/1	Pacific Montana	*of/dp	1 2	0	0	0	0	0	0	0	2	0	1 O	0-0	0
3/1 3/2	Toledo	*dp *dp	3	0	0	0	0	0	0	0	0	0	1	0-0	0
3/2	Grand Canyon	ap ha	1	0	0	0	0	0	0	0	0	0	1	0-0	0
3/7	Cleveland State	рп	'	O	0	O	-DNP-	0	0	0	0	O	'	0 0	O
3/7	Hawai'i	*dp	1	0	0	0	0	0	0	0	2	0	0	0-0	0
3/8	UConn	*dp	3	Ö	1	1	Ö	Ö	Ö	Ö	Ō	Ö	2	0-0	Ö
3/8	Hawai'i	*dp	3	0	0	0	0	0	0	0	0	0	1	0-0	0
3/12	Texas Tech						-DNP-								
3/12	Texas Tech	ph	0	0	0	0	0	0	0	0	1	0	0	0-0	0
3/15	San José State	ph	1	0	0	0	0	0	0	0	0	0	0	0-0	0
3/16	San José State						-DNP-								
3/17	San José State	ph	1	1	0	0	0	0	0	0	0	0	0	0-0	0
3/19	UTEP		1	0	_	_	-DNP-	_	_	_	_	0	0	0.0	0
3/22	UNLV UNLV	ph	1	0	0	0	0 -DNP-	0	0	0	0	0	0	0-0	0
3/23 3/23	UNLV						-DNP-								
3/26	New Mexico State						-DNP-								
3/26	New Mexico State	*dp	3	0	1	2	1	0	0	0	1	0	0	0-0	0
3/28	Nevada	*of/dp	3	Ô	Ô	0	0	0	0	0	0	Ô	Ô	0-0	Ô
3/28	Nevada	ph	1	Ö	Ö	Ö	Ö	Ö	Ö	Ö	Ö	Ö	i i	0-0	Ö
3/29	Nevada	ph	1	0	O	0	O	O	0	0	0	0	0	0-0	0
4/3	San Diego State						-DNP-								
4/3	San Diego State						-DNP-								
4/6	Colorado State						-DNP-								
4/7	Colorado State	ph	1	0	0	0	0	0	0	0	0	0	0	0-0	0
4/16	New Mexico State						-DNP-								
4/19	Utah State						-DNP-								
4/20 4/21	Utah State						-DNP-								
4/26	Utah State Boise State						-DNP-								
4/27	Boise State						-DNP-								
4/28	Boise State	ph/dp	2	0	0	0	0	0	0	0	0	0	0	0-0	0
5/2	Fresno State	Pri/ ap	_	O	0	J	0	O	0	0		O	J	0 0	0
5/3	Fresno State														
5/4	Fresno State														
		9	35	1	4	5	1	0	0	2	8	0	9	0-0	0

CAREER STATS

SEASON	GP	GS	AVG.	AB	R	<u>H</u>	<u> 2B</u>	<u>3B</u>	HR	RBI	TB	SLG%	BB	SO	HBP	OB% SF	SH	SB-SA	PO	_A_	_E_	FLD%
2024	24	9	.114	35	1	4	1	0	0	2	5	.143	8	9	0	.279 0	0	0-0	1	0	0	1.000
TOTAL	24	9	.114	35	1	4	1	0	0	2	5	.143	8	9	0	.279 0	0	0-0	1	0	0	1.000

- Majoring in business administration
- Also played badminton in high school, where she was named to the first team all-district and all-region in 2022 and earned the 2022 Varsity Badminton Principle Award.
- Third generation in her family to wear #26



FR • UTIL • 5-5 • R/R

Thousand Oaks, Calif. (Louisville HS)

SEASON BESTS

Hits 1 3x, last: UTEP, 3-19-24

Doubles

Triples

Home Runs

RBI

Runs 2 SFA, 2-23-24

Walks 1 5x, last: Nevada, 3-28-24

Stolen Bases 1 Montana, 3-1-24

CAREER BESTS

Hits Same
Doubles
Triples
Home Runs
RBI
Runs Same
Walks Same
Stolen Bases Same

STREAKS

 Current
 Career Best

 Hitting
 2

 On-Base
 1
 4

MULTI-HIT GAMES

2 3 4 5+ TOTAL 2024

MULTI-RBI GAMES


2 3 4 5+ TOTAL 2024

			20	24 (GAI	ME	-BY-	GΑ	ME						
DATE	OPPONENT	POS	AB	R	н	ТВ	2B	3B	HR	RBI	ВВ	НВР	so	SB-ATT	E
2/9	Tennessee State	pr	0	0	0	0	0	0	0	0	0	0	0	0-0	0
2/9	McNeese	ph	1	0	0	0	0	0	0	0	0	0	1	0-0	0
2/10	Chattanooga						-DNP-								
2/10	Cal						-DNP-								
2/11	Louisiana						-DNP-								
2/14	UTEP	pr	0	0	0	0	0	0	0	0	0	0	0	0-0	0
2/14	UTEP						-DNP-								
2/16	Marist	pr	0	1	0	0	0	0	0	0	0	0	0	0-0	0
2/16	Abilene Christian						-DNP-								
2/17	Houston Christian						-DNP-								
2/18	Marist	71	0	0	_	_	-DNP-	_	_	_	_	0	_	0.0	0
2/18	Abilene Christian	3b	0	0	0	0	0	0	0	0	0	0	0	0-0	0
2/23	Stephen F. Austin	*of	2	2	0	0	0	0	0	0	1	0	1 1	0-0	0
2/23	North Texas Stephen F. Austin	*of ph/of	2 2	0	0	0	0	0	0	0	0	0	0	0-0	0
2/24 2/24	North Texas	*of	2	0	0	0	0	0	0	0	0	0	1	0-0	0
2/25	Minnesota	*of	1	0	0	0	0	0	0	0	0	0	1	0-0	0
2/28	Texas Tech	OI	1	O	O	O	-DNP-	O	O	O	O	O	1	0-0	O
3/1	Pacific						-DNP-								
3/1	Montana	*of/of	3	0	1	1	0	0	0	0	0	0	0	1-1	0
3/2	Toledo	*of	3	1	i	i	Ö	Ö	Ö	Ö	Ö	0	Ö	0-0	Ö
3/2	Grand Canyon	*of	2	Ó	Ö	Ö	Ö	Ö	Ö	Ö	1	Ö	1	0-0	Ö
3/7	Cleveland State	*of	2	Ô	0	0	Ô	0	0	0	1	Ô	1	0-0	0
3/7	Hawai'i	*of	1	Õ	0	Ô	Ô	Ô	0	0	0	Ô	Ô	0-0	Ô
3/8	UConn	*of	1	Ö	Õ	Õ	Õ	Õ	Õ	Õ	Õ	Ö	Ĩ.	0-0	Ö
3/8	Hawai'i	of	0	0	0	0	0	O	Ō	0	0	0	0	0-0	0
3/12	Texas Tech						-DNP-								
3/12	Texas Tech						-DNP-								
3/15	San José State	ph/of	1	0	0	0	0	0	0	0	1	0	0	0-0	0
3/16	San José State	*of	1	0	0	0	0	0	0	0	0	1	0	0-0	0
3/17	San José State	*of	2	0	0	0	0	0	0	0	0	0	0	0-0	0
3/19	UTEP	*of	2	1	1	1	0	0	0	0	0	0	0	0-0	0
3/22	UNLV	*of	2	0	0	0	0	0	0	0	0	0	1	0-0	0
3/23	UNLV						-DNP-								
3/23	UNLV						-DNP-								
3/26	New Mexico State						-DNP-								
3/26	New Mexico State	of	1	0	0	0	0	0	0	0	0	0	0	0-0	0
3/28	Nevada	of	1	0	0	0	0	0	0	0	0	0	0	0-0	0
3/28	Nevada	*of/dp	1	0	0	0	0	0	0	0	1	0	0	0-0	0
3/29	Nevada	, ,			_	_	-DNP-			_	_				
4/3	San Diego State	pr/of	0	1	0	0	0	0	0	0	0	0	0	0-0	0
4/3	San Diego State	c	0	0	_	_	-DNP-	_	_	_	_	0	_	0.0	0
4/6	Colorado State	of	0	0	0	0	0	0	0	0	0	0	0	0-0	0
4/7	Colorado State	10.15	0	0	^	_	-DNP-	0	0	0	0	0	0	0.0	0
4/16	New Mexico State Utah State	pr	0	0	0	0	0	0	0	0	0	0	0	0-0 0-0	0
4/19	Utah State	of	U	U	U	U	-DNP-	U	U	U	U	U	U	0-0	U
4/20 4/21	Utah State						-DNP-								
4/26	Boise State						-DNP-								
4/27	Boise State						-DNP-								
4/28	Boise State						-DNP-								
5/2	Fresno State						DINI								
5/3	Fresno State														
5/4	Fresno State														
<u> </u>	1 103110 31010	15	33	6	3	3	0	0	0	0	5	1	9	1-1	0
		10	00	0	_	J	0	0	0	~	_		9		0

CAREER STATS

SEASON	GP	GS	AVG.	AB	R	Н_	2B	3B	HR	RBI	TB	SLG%	BB	SO	HBP	OB%	<u>SF</u>	SH	SB-SA	PO	Α_	E	FLD%
2024	29	15	.091	33	6	3	0	0	0	0	3	.091	5	9	1	.231	0	1	1-1	24	0	0	1.000
TOTAL	29	15	.091	33	6	3	0	0	0	0	3	.091	5	9	1	.231	0	1	1-1	24	0	0	1.000

- Started 8 games in center, 1 in left, 6 in right
- Played both third and in the outfield in high school
- Ranked 68th in the country for the class of 2023 by Extra Innings Softball
- Played for Athletics Wellbaum and Firecrackers Rico
- Undecided on major



JR • P • 6-0 • R/R Harlan, Iowa (Odessa College)

SEASON BESTS

IP (high)	3.0	Hawai'i, 3-8-24
H (low)	0	2x, last: GCU, 3-2-24
R (low)	0	2x, last: GCU, 3-2-24
ER (low)	0	2x, last: GCU, 3-2-24
BB (low)	0	2x, last: GCU, 3-2-24
SO (high)	4	ACU, 2-16-24
BF (high)	16	Hawai'i. 3-8-24
NP (high)	63	Hawai'i, 3-8-24

CAREER BESTS (AT UNM)

IP (high)	Same
H (low)	Same
R (low)	Same
ER (low)	Same
BB (low)	Same
SO (high)	Same
BF (high)	Same
NP (high)	Same

PITCHING SUPERLATIVES (MIN. 4.0 IP)

	Season	Career
5+ K		
10+ K		
1 R or Less		
Shutout		

			20	24	GAI	ИE	-BY-	GA	ME						
DATE	OPPONENT	W-L	ERA	CG	IP	н	R	ER	ВВ	so	2B	3B	HR	BF	НВР
2/9	Tennessee St.						-DNP-								
2/9	McNeese						-DNP-								
2/10	Chattanooga						-DNP-								
2/10	Cal						-DNP-								
2/11	Louisiana						-DNP-								
2/14	UTEP						-DNP-								
2/14	UTEP						-DNP-								
2/16	Marist		7.50	0	20	1	-DNP-	1	7	4	1	_	_	10	0
2/16 2/17	Abilene Christian Houston Christian		3.50	0	2.0	1	1 -DNP-	1	3	4	1	0	0	10	0
2/17	Marist		9.00	0	2.1	4	3	3	1	1	2	0	0	13	1
2/18	Abilene Christian		9.00	O	۷.۱	4	-DNP-	3	,	'	_	O	O	13	1
2/23	Stephen F. Austin						-DNP-								
2/23	North Texas						-DNP-								
2/24	Stephen F. Austin		21.00	0	1.2	7	8	5	2	0	2	1	0	15	0
2/24	North Texas		200	•		,	-DNP-	•	_	Ü	_		Ü		Ü
2/25	Minnesota						-DNP-								
2/28	Texas Tech		0.00	0	1.0	0	0	0	0	1	0	0	0	3	0
3/1	Pacific						-DNP-								
3/1	Montana						-DNP-								
3/2	Toledo						-DNP-								
3/2	Grand Canyon		0.00	0	1.1	0	0	0	0	1	0	0	0	4	0
3/7	Cleveland State						-DNP-								
3/7	Hawai'i						-DNP-								
3/8	UConn						-DNP-								
3/8	Hawai'i		2.33	0	3.0	1	1	1	5	2	0	0	0	16	0
3/12	Texas Tech		10.00				-DNP-					_			
3/12	Texas Tech	O-1	16.80	0	1.2	4	4	4	1	0	1	0	2	10	0
3/15 3/16	San José State						-DNP-								
3/16	San José State San José State						-DNP-								
3/17	UTEP						-DNP-								
3/22	UNLV						-DNP-								
3/23	UNLV						-DNP-								
3/23	UNLV		12.60	0	1.2	2	3	3	1	0	0	0	1	8	0
3/26	New Mexico State		26.25	Ö	1.1	2	5	5	2	1	Ö	Ö	i	9	1
3/26	New Mexico State		20.20	•		_	-DNP-	•	_		•	Ü		Ü	•
3/28	Nevada						-DNP-								
3/28	Nevada						-DNP-								
3/29	Nevada						-DNP-								
4/3	San Diego State						-DNP-								
4/3	San Diego State			0	0.0	2	2	2	0	0	0	0	1	2	0
4/6	Colorado State						-DNP-								
4/7	Colorado State						-DNP-								
4/16	New Mexico State		3.00	0	2.1	1	1	1	2	0	0	0	0	9	0
4/19	Utah State						-DNP-								
4/20	Utah State						-DNP-								
4/21	Utah State						-DNP-								
4/26	Boise State						-DNP-								
4/27 4/28	Boise State						-DNP-								
4/28 5/2	Boise State Fresno State						-DINE-								
5/3	Fresno State														
5/4	Fresno State														
<u>-,</u>		0-1	9.55	0	18.1	24	28	25	17	10	6	1	5	99	2

CAREER STATS

SEASON	GS	APP	CG	W-L	ERA	SHO	SV	IP	Н	R	ER	ВВ	SO	2B	3B	HR	BF	NP-STK	WP	HBP	PO	Α	Ε	FLD%
2024	4	11	0	0-1	9.55	0	0	18.1	24	28	25	17	10	6	1	5	99	389-206	1	2	1	3	0	1.000
ΤΩΤΔΙ	4	11	Λ	0-1	9.55	Λ	Λ	18 1	24	28	25	17	10	6	1	5	gg	389-206	1	2	1	3	Λ	1 000

- Played at Iowa Western CC freshman season and at Odessa College sophomore season
- At Odessa, pitched 110.2 innings, appearing in 29 games with 22 starts and 10 complete games. Totaled 137 strikeouts (an average of 8.67 per game) while allowing 38 runs (30 earned) to finish with an 18-3 record and a 1.90 ERA.
- •Struck out 5 or more batters in 15 games with 2 games with 10-plus strikeouts last season
- •Threw a no-hitter against Western Texas College, striking out 12, and had her second no-hitter against Frank Phillips College, striking out 6 while also not allowing a walk last year
- Majoring in liberal arts



JR • C/INF • 5-6 • R/R Fort Worth, Texas (Stephen F. Austin)

SEASON BESTS

Hits	2	San Diego State, 4-3-24
Doubles	1	3x, last: Cleveland St., 3-7-24
Triples		
Home Runs		
RBI	2	2x, last: Toledo, 3-2-24
Runs	2	Marist, 2-16-24
Walks	2	2x, last: UNLV, 3-23-24
Stolen Bases	1	3x, last: ACU, 2-16-24

CAREER BESTS

Hits	3	Tarleton St., 2-26-22
Doubles	1	11x, last: Marist, 2-16-24
Triples	1	Missouri St., 2-20-22
Home Runs	1	4x, last: ACU, 4-22-23
RBI	4	Southern Utah, 4-1-23
Runs	2	3x, last: Marist, 2-16-24
Walks	2	4x, last: UNLV, 3-23-24
Stolen Bases	1	4x, last: ACU, 2-16-24

STREAKS (AT UNM)

	Current	Career Best
Hitting	1	3
On-Base	1	5

MULTI-HIT GAMES

	2	3	4	5+	TOTAL	
2022	7	1	-	-	8	
2023	6	-	-	-	6	
2024	1				1	

MULTI-RBI GAMES

	2	3	4	5+	TOTAL	
2022	3	-	-	-	3	
2023	1	-	1	-	2	
2024	2				2	

	2024 GAME-BY-GAME													
DATE	OPPONENT	POS	AB	R	н	ТВ	2B	3B	HR	RBI	ВВ	НВР	so	SB-ATT E
2/9	Tennessee State	*C	3	0	1	1	0	0	0	1	0	0	0	0-0 0
2/9	McNeese	*C	2	0	0	0	0	0	0	0	1	0	0	0-0 1
2/10	Chattanooga	*C	2	0	0	0	0	0	0	0	0	0	1	0-0 0
2/10	Cal	*C	2	1	0	0	0	0	0	0	0	0	0	0-0 0
2/11	Louisiana	*C	2	0	0	0	0	0	0	0	0	0	0	0-0 0
2/14	UTEP	*C	3	1	1	1	0	0	0	0	0	0	0	1-1 1
2/14	UTEP	*C	1	0	0	0	0	0	0	0	0	0	1	0-0 1
2/16	Marist	C *-	1	2 1	1 0	2	1 O	0	0	2	1	0	0	1-1 O 1-1 O
2/16 2/17	Abilene Christian Houston Christian	*C *C	2 2	0	0	0	0	0	0	0	0	1 O	1 0	1-1 O O-O O
2/17	Marist	*c	0	1	0	0	0	0	0	0	1	0	0	0-0 0
2/18	Abilene Christian	С	0	0	0	0	0	0	0	0	0	0	0	0-0 0
2/23	Stephen F. Austin	*c	2	Ö	Ö	Ö	0	Ö	Ö	Ö	1	Ö	1	0-0 0
2/23	North Texas	*C	2	0	1	1	Ö	Ö	Ö	Ö	Ó	Ö	Ö	0-0 0
2/24	Stephen F. Austin	*C	2	0	Ó	Ó	Ö	0	0	Ô	0	Õ	Ö	0-0 0
2/24	North Texas	Ü	_	Ü	•	-	DNP.	-	Ů	Ü	Ŭ	Ü	Ü	0 0 0
2/25	Minnesota	*C	1	0	0	0	0	0	0	0	0	0	1	0-0 0
2/28	Texas Tech	*3b	2	0	O	0	0	0	0	0	0	O	1	0-0 1
3/1	Pacific	*3b	3	0	1	1	0	0	0	0	0	0	0	0-0 0
3/1	Montana	*3b	1	1	0	0	0	0	0	0	1	0	0	0-0 0
3/2	Toledo	*3b	3	0	1	2	1	0	0	2	0	0	0	0-0 0
3/2	Grand Canyon	*3b	2	0	0	0	0	0	0	0	0	1	0	0-0 0
3/7	Cleveland State	*3b	3	0	1	2	1	0	0	0	0	0	0	0-0 1
3/7	Hawai'i	*3b	2	0	0	0	0	0	0	0	0	0	0	0-0 0
3/8	UConn	*3b	1	0	0	0	0	0	0	0	0	0	0	0-0 0
3/8	Hawai'i	*3b	1	1	0	0	0	0	0	0	2	0	1	0-1 0
3/12	Texas Tech	*3b	2	1	1	1	0	0	0	0	0	0	0	0-0 0
3/12	Texas Tech	*3b/c	1	0	1	1	0	0	0	0	0	0	0	0-0 0
3/15	San José State	*3b *3b	3 1	0	1 0	1 O	0	0	0	1 0	0	0	1 0	0-0 1 0-0 0
3/16 3/17	San José State San José State	*3b	3	0	0	0	0	0	0	0	0	0	1	0-0 0
3/17	UTFP	*3b	1	0	0	0	0	0	0	0	0	0	0	0-0 0
3/19	UNLV	*3b	2	0	0	0	0	0	0	0	1	0	0	0-0 0
3/23	UNLV	*3b	3	0	1	1	Ö	Ö	Ö	0	Ó	0	Ö	0-0 0
3/23	UNIV	*3b	0	0	Ó	Ó	Ö	Ö	Ö	Ö	2	1	0	0-0 0
3/26	New Mexico State	*3b	1	0	0	Ö	0	Ö	0	Ô	1	Ó	Ö	0-0 0
3/26	New Mexico State	*3b	3	Õ	1	1	0	0	0	1	0	Ô	Ô	0-0 1
3/28	Nevada	*3b	3	Ô	0	O	0	0	Õ	0	Õ	Ô	Ô	0-0 0
3/28	Nevada	*C	2	Ö	ĩ	ī	Õ	Õ	Õ	Õ	Õ	1	Ö	0-0 0
3/29	Nevada	*3b	1	0	0	0	0	0	0	0	0	0	1	0-0 0
4/3	San Diego State	*3b	3	1	2	2	0	0	0	0	0	0	0	0-0 0
4/3	San Diego State	*3b	4	0	0	0	0	0	0	0	0	0	0	0-0 0
4/6	Colorado State	*3b	2	0	0	0	0	0	0	0	0	0	1	0-0 0
4/7	Colorado State	*3b	1	0	0	0	0	0	0	0	0	0	1	0-0 1
4/16	New Mexico State	*3b	3	0	1	1	0	0	0	1	0	0	0	0-0 2
4/19	Utah State	*3b	3	0	0	0	0	0	0	0	0	0	1	0-0 1
4/20	Utah State	*3b	2	0	0	0	0	0	0	0	0	0	0	0-0 0
4/21	Utah State	*3b	2	0	0	0	0	0	0	0	0	0	0	0-0 0
4/26	Boise State	*3b	3	0	0	0	0	0	0	1	0	0	0	0-0 0
4/27	Boise State	*3b	1	0	0	0	0	0	0	0	0	0	0	0-0 0
4/28	Boise State	*3b	2	0	1	1	0	0	0	0	1	0	0	0-0 0
5/2	Fresno State													
5/3	Fresno State													
5/4	Fresno State	48	97	10	17	20	3	0	0	9	12	4	13	3-4 11
		40	97	10	17	20	3	U	U	IJ	IΖ	4	13	3-4 11

CAREER STATS

SEASON	GP	GS	AVG.	AB	R	Н	2B	3B	HR	RBI	TB	SLG%	BB	SO	HBP	OB%	SF	SH	SB-SA	PO	Α	E	FLD%
2022	55	52	.245	155	11	38	6	1	2	16	52	.335	8	33	1	.285	1	2	0-0	112	50	5	.970
2023	51	50	.212	118	19	25	4	0	2	13	35	.297	10	18	4	.293	1	2	1-2	112	80	10	.950
2024	50	48	.175	97	10	17	3	0	0	9	20	.206	12	13	4	.289	1	4	3-4	96	60	11	.934
TOTAL	156	150	216	270	40	90	12	1	1	20	107	200	20	C1	0	200	2	0	16	220	100	26	OE 1

- Played at SFA previous 2 seasons, graduated from Brewer High School in 2021
- Recorded a hit in 19 games with multiple hits in six games and at least one RBI in nine games last season
- Threw out 5 runners sophomore season
- Has thrown out 4 runners this season with 2 against Houston Christian
- Started 33 games at third, 15 games at catcher this season
- Posted a hit in 28 games with two five-game hitting streaks, eight multi-hit games and drove in a run in 13 games as a freshman
- Played for Coach Dickson her freshman season
- Majoring in liberal arts



SO • OF • 5-1 • L/L

Leander, Texas (Glen HS)

SEASON BESTS

Hits	3	3x, last: GCU, 3-2-24
Doubles	1	4x, last: San José State, 3-15-24
Triples	1	5x, last: Colorado State, 4-6-24
Home Runs	1	6x, last: Utah State, 4-19-24
RBI	4	Texas Tech, 3-12-24
Runs	3	Tennessee State, 2-9-24
Walks	2	Utah State, 4-20-24
Stolen Bases	3	Tennessee State, 2-9-24

CAREER BESTS

3-15-24
-24
-9-24

STREAKS

	Current	Career Best	
Hitting	2	7	
On-Base	9	16	

MULTI-HIT GAMES

	2	3	4	5+	TOTAL
2023	10	2	-	-	12
2024	10	3			13

MULTI-RBI GAMES

	2	3	4	5+	TOTAL
2023	4	-	1	-	5
2024	5		1		6

			20	24 (GAI	ME-	BY	-GA	ME						
DATE	OPPONENT	POS	AB	R	Н	ТВ	2B	3B	HR	RBI	ВВ	НВР	so	SB-ATT	E
2/9	Tennessee State	*of	4	3	3	3	0	0	0	0	0	0	0	3-3	0
2/9	McNeese	*of	3	O	2	2	0	0	0	0	0	0	0	0-0	1
2/10	Chattanooga	*of	2	Õ	Ō	Ō	Õ	Õ	Õ	Õ	Õ	ĩ	ĩ	0-0	Ó
2/10	Cal	*of	2	Ó	1	1	0	O	O	2	0	0	0	0-0	0
2/11	Louisiana	*of	3	O	0	0	0	0	0	0	0	0	0	0-0	0
2/14	UTEP	*of	4	O	0	0	0	Ō	0	0	0	0	O	0-0	0
2/14	UTEP	*of	3	0	0	0	0	0	0	0	0	0	0	0-0	0
2/16	Marist	*of	2	2	2	3	1	0	0	1	0	0	0	0-0	0
2/16	Abilene Christian	*of	3	0	2	4	0	1	0	0	0	0	0	0-0	0
2/17	Houston Christian	*of	2	0	1	1	0	0	0	0	1	0	0	0-0	0
2/18	Marist	*of	3	2	3	6	1	1	0	1	1	0	0	O-1	0
2/18	Abilene Christian	*of	1	0	1	1	0	0	0	0	0	0	0	0-0	0
2/23	Stephen F. Austin	*of	3	1	2	5	0	0	1	1	0	0	0	0-0	0
2/23	North Texas	*dp/of	2	0	1	1	0	0	0	0	0	0	1	0-0	0
2/24	Stephen F. Austin	*of/of	1	0	0	0	0	0	0	0	0	0	0	0-0	0
2/24	North Texas	dp	1	0	0	0	0	0	0	0	1	0	1	0-0	0
2/25	Minnesota	*dp/of	3	0	0	0	0	0	0	0	1	0	1	0-0	0
2/28	Texas Tech	*of	3	0	1	1	0	0	0	0	1	0	1	0-0	0
3/1	Pacific	*of	3	1	2	2	0	0	0	0	0	0	0	0-0	0
3/1	Montana	*of/of	4	1	1	4	0	0	1	2	0	0	1	0-0	0
3/2	Toledo	*of	2	1	0	0	0	0	0	0	1	0	1	0-0	1
3/2	Grand Canyon	*of	4	1	3	4	1	0	0	0	0	0	0	0-0	0
3/7	Cleveland State	*of	3	0	1	1	0	0	0	0	0	1	0	0-0	0
3/7	Hawai'i	*of	3	0	0	0	0	0	0	0	0	0	0	0-0	0
3/8	UConn	*of	3	0	0	0	0	0	0	0	1	0	0	0-0	0
3/8	Hawai'i	*of	3	0	1	1	0	0	0	1	0	0	0	0-0	0
3/12	Texas Tech	*of	1	0	0	0	0	0	0	1	1	0	0	0-0	0
3/12	Texas Tech	*of	2	1	1	4	0	0	1	4	0	0	0	0-0	0
3/15	San José State	*of	3	2	2	3	1	0	0	0	1	0	0	0-0	0
3/16	San José State	*of	3	0	0	0	0	0	0	0	0	0	1	0-0	0
3/17	San José State	*of	3	0	1	1	0	0	0	0	1	0	0	0-0	0
3/19	UTEP	*of	3	2	2	5	0	0	1	2	0	0	1	0-0	0
3/22	UNLV	*of	3	2	2	4	0	1	0	1	1	0	0	0-0	0
3/23	UNLV	*of	2	1	1	3	0	1	0	0	1	0	0	0-0	0
3/23	UNLV	*of	4	1	2	2	0	0	0	0	0	0	0	0-0	0
3/26	New Mexico State							-DNP-							
3/26	New Mexico State							-DNP-							
3/28 3/28	Nevada Nevada							-DNP-							
3/28	Nevada							-DNP-							
4/3	San Diego State	*of	3	0	0	0	0	0	0	0	0	0	0	0-0	0
4/3	San Diego State	*of	3	0	0	0	0	0	0	1	0	0	0	0-0	0
4/6	Colorado State	*of	1	2	1	3	0	1	0	1	1	1	0	0-0	0
4/7	Colorado State	*of	2	0	1	1	0	Ó	0	Ó	Ó	0	0	0-1	0
4/16	New Mexico State	*of	3	1	2	5	0	0	1	2	0	0	0	0-0	0
4/19	Utah State	*of	3	i	1	4	0	0	i	2	0	0	1	0-0	0
4/20	Utah State	*of	1	i	1	1	0	Ö	Ó	Ó	2	0	Ó	0-0	0
4/21	Utah State	*of	3	i	Ó	Ó	0	0	Ö	Ö	1	0	0	0-0	0
4/26	Boise State	*of	2	Ó	0	Ô	0	Ô	Ö	Ö	i	0	0	0-0	1
4/27	Boise State	*of	4	1	1	1	Ö	Ô	Ö	Ö	Ó	0	1	0-0	Ó
4/28	Boise State	*of	4	Ó	1	i	0	0	0	0	0	0	1	0-0	1
5/2	Fresno State	01		0			0	0	0	0	0	0		0 0	
5/3	Fresno State														
5/4	Fresno State														
<u> </u>		45	123	28	46	78	4	5	6	22	17	3	12	3-5	4
			120	20	10	, 0		_	0	~~	.,	0	12	0 0	

CAREER STATS

SEASON	GP	GS	AVG.	AB	R	Н	2B	3B	HR	RBI	TB	SLG%	BB	SO	HBP	OB%	SF	SH	SB-SA	PO	Α	Ε	FLD%
2023	50	50	.315	143	36	45	7	0	0	19	52	.364	19	18	4	.410	0	8	8-8	70	4	2	.974
2024	46	45	.374	123	28	46	4	5	6	22	78	.634	17	12	3	.455	2	5	3-5	81	2	4	.954
TOTAL	96	05	2/12	266	64	01	11	5	6	/11	120	180	36	30	7	/121	2	12	11_12	151	6	6	063

- Started 26 games in left, 17 games in center, 2 games at DP this season
- Named MW Freshman of the Week on Feb. 21
- First collegiate hit came against Nicholls in her first collegiate at-bat
- Played all 50 games in left last season
- Criminology major
- Mother (Cassandra) and cousin (Anthony Chavez) graduated from UNM. Mother played at UNM from 2002-06 and was a middle infielder
- Played for the Texas Bombers- Gold



RS-SO • INF • 5-11 • R/R El Paso, Texas (Montwood HS)

SEASON BESTS

Hits		
Doubles		
Triples		
Home Runs		
RBI	1	Tennessee State, 2-9-24
Runs		
Walks	1	2x, last: Chattanooga, 2-10-24
Stolen Bases		

CAREER BESTS

Hits	3	2x, last: UTEP, 3-1-23
Doubles	1	6x, last: SJSU, 3-26-23
Triples		
Home Runs	1	3x, last: UNLV, 5-5-23
RBI	4	Buffalo, 2-17-23
Runs	1	9x, last: UNLV, 5-6-23
Walks	3	UNLV, 5-6-23
Stolen Bases		

STREAKS

	Current	Career Best
Hitting		5
On-Base		8

MULTI-HIT GAMES

	2	3	4	5+	TOTAL	
2023	7	2	-	-	9	
2024						

MULTI-RBI GAMES


	2	3	4	5+	TOTAL	
2023	6	2	1	-	9	
2024						

2024 GAME-BY-GAME															
DATE	OPPONENT	POS	AB	R	н	ТВ	2B	3B	HR	RBI	ВВ	НВР	so	SB-ATT	F
2/9	Tennessee State McNeese	ph	0	0	0	0	0 -DNP-	0	0	1	1	0	0	0-0	Ō
2/9 2/10	Chattanooga	ph	0	0	0	0	0	0	0	0	1	0	0	0-0	0
2/10	Cal	*dp	2	0	0	0	0	0	0	0	0	0	0	0-0	0
2/10	Louisiana	uρ	_	O	O	-	-DNP-	-	O	U	O	O	O	0-0	O
2/14	UTEP	hq	1	0	0	0	0	0	0	0	0	0	0	0-0	0
2/14	UTEP	ρп	1	O	O		-DNP-	O	O	U	O	O	O	0-0	O
2/14	Marist						-DNP-								
2/16	Abilene Christian						-DNP-								
2/17	Houston Christian						-DNP-								
2/18	Marist						-DNP-								
2/18	Abilene Christian						-DNP-								
2/23	Stephen F. Austin						-DNP-								
2/23	North Texas						-DNP-								
2/24	Stephen F. Austin						-DNP-								
2/24	North Texas						-DNP-								
2/25	Minnesota						-DNP-								
2/28	Texas Tech						-DNP-								
3/1	Pacific						-DNP-								
3/1	Montana						-DNP-								
3/2	Toledo						-DNP-								
3/2	Grand Canyon						-DNP-								
3/7	Cleveland State						-DNP-								
3/7	Hawai'i						-DNP-								
3/8	UConn						-DNP-								
3/8	Hawai'i						-DNP-								
3/12	Texas Tech						-DNP-								
3/12	Texas Tech						-DNP-								
3/15	San José State						-DNP-								
3/16	San José State						-DNP-								
3/17	San José State						-DNP-								
3/19	UTEP						-DNP-								
3/22	UNLV						-DNP-								
3/23	UNLV						-DNP-								
3/23	UNLV						-DNP-								
3/26	New Mexico State						-DNP-								
3/26	New Mexico State						-DNP-								
3/28	Nevada						-DNP-								
3/28	Nevada						-DNP-								
3/29	Nevada						-DNP-								
4/3	San Diego State						-DNP-								
4/3	San Diego State						-DNP-								
4/6	Colorado State						-DNP-								
4/7	Colorado State						-DNP-								
4/16	New Mexico State						-DNP-								
4/19	Utah State						-DNP-								
4/20	Utah State						-DNP-								
4/21	Utah State						-DNP-								
4/26	Boise State						-DNP-								
4/27	Boise State						-DNP-								
4/28	Boise State						-DNP-								
5/2	Fresno State														
5/3	Fresno State														
5/4	Fresno State	1	7							- 1				0.0	_
		1	3	0	0	0	0	0	0	1	2	0	0	0-0	0

CAREER STATS

SEASON	GP	GS	AVG.	AB	R	Н	2B	3B	HR	RBI	TB	SLG%	BB	SO	HBP	OB%	SF	SH	SB-SA	PO	Α	E	FLD%
2023	44	34	.282	110	9	31	6	0	3	27	46	.418	12	13	3	.362	2	0	0-0	19	0	0	1.000
2024	4	1	.000	3	0	0	0	0	0	1	0	.000	2	0	0	.400	0	0	0-0	0	0	0	.000
TOTAL	48	35	.274	113	9	31	6	0	3	28	46	.407	14	13	3	.364	2	0	0-0	19	0	0	1.000

- Missed 2022 season due to injury
- Biology major
- Played in 44 games, starting in 34 last season. Started 30 games as DP, 4 games at first
- Led the team with 9 multi-RBI games last season
- Named El Paso County Softball Player of the Year her senior year and Max Preps All-American Second Team in 2021



FR • INF • 5-3 • R/R Katy, Texas (Cinco Ranch HS)

SEASON BESTS

Hits
Doubles
Triples
Home Runs
RBI
Runs
Walks
Stolen Bases

CAREER BESTS

Hits
Doubles
Triples
Home Runs
RBI
Runs
Walks
Stolen Bases

STREAKS

Current Career Best Hitting On-Base

MULTI-HIT GAMES

2 3 4 5+ TOTAL 2024

MULTI-RBI GAMES

2 3 4 5+ TOTAL 2024

			202	4 G	AME-	BY-	GΑ	ME						
DATE	OPPONENT	POS	AB	R I	н тв	2B	3B	HR	RBI	ВВ	НВР	so	SB-ATT E	
2/9	Tennessee State					DNP-								
2/9	McNeese					DNP-								
2/10 2/10	Chattanooga Cal					DNP-								
2/10	Louisiana					DNP-								
2/14	UTEP					DNP-								
2/14	UTEP					DNP-								
2/16	Marist					DNP-								
2/16	Abilene Christian				-	DNP-								
2/17	Houston Christian				-	DNP-								
2/18	Marist				-	DNP-								
2/18	Abilene Christian					DNP-								
2/23	Stephen F. Austin					DNP-								
2/23	North Texas					DNP-								
2/24	Stephen F. Austin					DNP-								
2/24	North Texas					DNP-								
2/25	Minnesota					DNP-								
2/28 3/1	Texas Tech Pacific					DNP-								
3/1	Montana					DNP-								
3/2	Toledo					DNP-								
3/2	Grand Canyon					DNP-								
3/7	Cleveland State					DNP-								
3/7	Hawai'i					DNP-								
3/8	UConn					DNP-								
3/8	Hawai'i					DNP-								
3/12	Texas Tech				-	DNP-								
3/12	Texas Tech				-	DNP-								
3/15	San José State				-	DNP-								
3/16	San José State				-	DNP-								
3/17	San José State					DNP-								
3/19	UTEP					DNP-								
3/22	UNLV					DNP-								
3/23	UNLV					DNP-								
3/23 3/26	UNLV New Mexico State					DNP-								
3/26	New Mexico State					DNP-								
3/28	Nevada					DNP-								
3/28	Nevada					DNP-								
3/29	Nevada					DNP-								
4/3	San Diego State					DNP-								
4/3	San Diego State				-	DNP-								
4/6	Colorado State				-	DNP-								
4/7	Colorado State				-	DNP-								
4/16	New Mexico State					DNP-								
4/19	Utah State					DNP-								
4/20	Utah State					DNP-								
4/21	Utah State					DNP-								
4/26	Boise State					DNP-								
4/27 4/28	Boise State Boise State					DNP-								
4/28 5/2	Fresno State				-	-אאוט								
5/3	Fresno State													
5/4	Fresno State													
9/ 1	cono otato													

CAREER STATS

<u>SEASON GP GS AVG. AB R H 2B 3B HR RBI TB SLG% BB SO HBP OB% SF SH SB-SA PO A E FLD% 2024</u>

TOTAL

- Majoring in elementary education and wants to be a first grade teacher
- Played for Texas Blaze Gold KTX Voss
- Named the District 19-6A Offensive Most Valuable Player in 2022