THE UNIVERSITY OF NEW MEXICO LOBO FOOTBALL

ATHLETIC COMMUNICATIONS

Frank Mercogliano, Assoc. A.D. for Communications Email: fmercog@unm.edu Cell Phone: 505-410-4844 Twitter: @fmmercogliano Allison Weiss, Director (Secondary Contact) Email: allisonweiss@unm.edu

Cell Phone: 661-313-5402 www.GoLobos.com

1939 Sun Bowl * 1944 Sun Bowl * 1946 Sun Bowl * 1947 Harbor Bowl * 1961 Aviation Bowl * 1997 Insight.com Bowl * 2002 Las Vegas Bowl * 2003 Las Vegas Bowl * 2004 Emerald Bowl * 2006 New Mexico Bowl * 2007 New Mexico Bowl * 2015 Gildan New Mexico Bowl * 2016 Gildan New Mexico Bowl

Game 1

Date	Saturday, August 31
Time 7:35 pm Si	te Time/8:35 Mountain Time
Location	Tucson, Ariz.
Venue	Arizona Stadium
Capacity	50,782
Television	ESPN
Series Record	Arizona leads 44-20-3
In Albuquerque	Arizona leads 22-9-2
In Tucson	Arizona leads 22-11-3
Current Streak	Arizona 1
Last Meeting in ABQ	Arizona, 45-37, 12/19/15*
Last Meeting in Tucson	UNM 29-27, 9/15/2007
	*Glldan New Mexico Bowl



New Mexico Lobos

Record: 0-1 **MW**: 0-0

Head Coach: Bronco Mendenhall UNM Record: 0-1 (1st Year) Career Record: 135-82 (18th Year)



No 21/21 Arizona Wildcats

Record: 0-0 Big XII: 0-0

Head Coach: Brent Brennan Arizona Record: 0-0 (1st season) Career Record: 34-48 (7th season)

Broadcast Info

(770 KKOB-AM flagship in Albuquerque)

Play-by-Play	Robert Portnoy
Analyst	DonTrell Moore
Sidelines	None

2024 Schedule

Date	Opp. (AP/Coaches Poll)	TV	Time (MT)/Res.	Series Standing	Quick Facts
Aug. 24	Montana State	FS1	L 31-35	MSU now leads 2-0-1	First FCS loss since Sam Houston State on 9/24/11 (48-45 OT) Ellis & Avinger score of fumble rec., first time with two in a game in at least 50 years Sanders 87 rushing
Aug. 31	at (21/21) Arizona	ESPN	8:30 pm	Arizona leads 44-20-3	First meeting since 2015 Gildan NM Bowl (UA 45-37) UNM has won last meeting in Tucson (29-27 in 2007) both teams were former WAC rivals (1962-77)
Sept. 14	at (RV/RV) Auburn	ESPN2/U	5:30 pm	First Meeting	Only first-time opponent on schedule 4th straight year at an SEC opponent (also play Oklahoma in 2026 & Texas A&M in 2027) Mendenhall 4-3 vs. current SEC.
Sept. 21	*Fresno State (HC)	TruTV/MAX	6:30 pm	Fresno State leads 16-5	Lobos won 25-17 for first win in Fresno since 1994 Fourth straight season FS plays a game at University Stadium (2 vs. UNM, 2 NM Bowls) 6 stra't wins in ABQ
Sept. 28	at New Mexico State	ESPN+	6 pm	New Mexico leads 73-35-5	UNM has more wins vs. NMSU than any other opponent 10th most played non-conference rivalry game in FBS UNM has won 40 of last 53 in series.
Oct. 12	*(/RV) Air Force	TruTV/MAX	5 pm	Air Force leads 26-14	UNM has lost last five in series in last UNM win Richard McQuarley rushed for school-record tying 5 TDs (56-38 win in 2017) Mendenhall 5-1 all-time vs. AFA.
Oct. 19	*at Utah State	TruTV/MAX	2 pm	Utah State 17-13	USU won in double OT 44-41 Mendenhall 3-1 all-time at Maverik Stadium earliest meeting since 2003 4 of last 5 meetings were Thanksgiving weekend
Oct. 26	*at Colorado State	MWN	3 pm	Colorado State leads 44-25	CSU has won 12 straight last UNM win was 29-27 on 11/21/09 last three UNM wins in series all on FGs with 0:00 (2009), 0:12 (2007) and 0:00 (2006)
Nov. 2	*Wyoming	TruTV/MAX	2 pm	Wyoming leads 40-36	Teams have split the last four Dampier first two collegiate TD passes came last year vs. WYO UNM's 36 wins is second-most vs. any opponent.
Nov. 8	*at San Diego State	FS1	8:30 pm	San Diego State leads 29-15	First visit to Snapdragon Stadium 3rd different stadium in last 3 trips to SD (Qualcomm, 2017, Dignity Health Sports Park, 2021) last win vs. SDSU 2008 (70-7).
Nov. 16	*Washington State	Fox Networks	ТВА	Washington State leads 2-0	Senior Day first visit to University Stadium by Wazzu since 9/3/2004 last non-con matchup since 11/24/2001 vs. NMSU (makeup of 9/11 week game).
Nov. 30	*at Hawai'i	Spectrum	10 pm	Hawai'i leads 16-11	First trip to Ching Sports Complex UNM won four of last five in Honolulu vs. Hawaii overall UNM has won eight of last 10.

What's Inside

<u>Must haves for the Media Section</u>	
Schedule/Staff/At a Glance1	
Media Schedule/Policies	
Roster 3-4	
Where They Come From5	
Two-Deep (Just kidding)6	
Section Where Broadcasters Wonder About the SID	
Notes	
Uniform Tracker	

Name Harres for the Name's Continu

Career Stats - 10 Ennance Talking About Lobos	
Quarterbacks	16
Running Backs	17-18
Receivers	19-21
Tight Ends	21
Defensive Backs	22-25
Edges	26-27
Linebackers/DL	28-29
Defensive Line	
Specialists	31
Stuff That Didn't Fit Under a Fun Title	

Section That Will Make Any Stats & Numbers Person	Нарру
Drive Charts	36-37
Results and Team Statistics	38-39
Starting Lineups	
Offensive Statistics	
Defensive Statistics	42
The Fox/TruTV Happy Announcer Section	
Game-by-Game Rushing/Receiving	43
Game-by Game Passing	44
UNM Game-by-Game Statistics	45
Opponent Game-by-Game Statistics	
Game-by-Game Comparison	47
Game-by-Game UNM Tackles	48
The Last Time it Happened	
Game Recaps	

2024 Opponent Schedules



Typical Game Week Media Policies & Procedures

MONDAY	TUESDAY	WEDNESDAY	THURSDAY	FRIDAY	SATURDAY	SUNDAY
<u>Practice</u> Walk-Thru/Meetings	Practice 3:30-5 pm	<u>Practice</u> 3:30-4:40 pm	<u>Practice</u> 3:30-4:45 pm	<u>Practice</u> Travel Day	Game at Arizona - 7:30 pm site time, 8:30 MT	Off Day
<u>Media</u>	<u>Media</u>	<u>Media</u>	<u>Media</u>	<u>Media</u>	,	No media
Press Conference	Open first 30	No open window	No media	No media	<u>Media</u>	availability or
(Noon)	minutes		availability or	availability or	Coach Mendenhall	interviews
	Interviews with	Interviews with	interviews	interviews	and Players after	
No Player Availability	players after prac-	players after practice			game in New Mexico	
	tice (QB group)				Mutual Champions	
Mendenhall with					Training Center	
the Opening Drive	Lobo Talk 6-7 pm at					
at 8 am	Sandia Resort					

Game Week Media Schedule

New Mexico Weekly Press Conference

The New Mexico Weekly Press Conference will take place on Mondays (which is a change from Tuesday) and Coach Bronco Mendenhall will meet with the media for about 30 minutes or so starting at noon. The press conference is on the third floor of the Tow Diehm Football Complex, and after the press conference, there will be lunch courtesy of Levy Restaurants (last year's Taco Bar was insanely good).

Mendenhall Interview Opportunities

During the week, Mendenhall will be available on Mondays at his press conference, and then after games. After home games he will meet the media in the New Mexico Mutual Champions Training Center, and for road games, Coach Mendenhall will be available via ZOOM (links will be sent to participating media).

New Mexico Player Interview Opportunities

All player interviews must be arranged through the UNM athletics communications office. For the season, players are available after practice on Monday and Tuesday. The starting quarterback will meet with the media on Tuesday after practice. Media outlets are asked to request no more than three players each day due to lifting and things of that nature.

Postgame: The UNM locker room is closed. Requested players will be brought to the New Mexico Mutual Champions Training Center and outside the locker room for road games. UNM communications will have coach Mendenhall and two players address the media, and other players that are needed for one-on-ones may be requested. The student-athletes will be available after the press conferences for one-on-one opportunities. For road games, we will have ZOOM press conferences. UNM media that aren't in the stadium, ZOOM links will be sent day of the game.

Wireless in the Press Box

The press box at University Stadium is fully equipped for wireless connections. Access is free, but those wanting access need their own internal or external wireless cards. Phone lines are available. The new wifi installed in 2019 has worked great and the password is located on the name cards in the press box. If you have been to the press box before, it's the same password because I have no clue how to change it, and never remember to ask Charley to change the password, which is why my home internet password never changes. Basically, I'm old and his youngest daughter Angie (a.k.a. Frank's personal tech support) and Charley just can't always rescue him.

www.collegepressbox.com

CollegePressBox.com gives the media one-stop access to updated contact information, media guides, game books, photos, quotes, links and more for each of the league's schools and the Mountain West office. Log-in information will be provided by the MW office to accredited media, or you can apply for a password by sending an e-mail to password@collegepressbox.com.

Live Stats

The University of New Mexico will utilize StatBroadcast in 2024. Media members for any game can go to www.golobos.com/fbstats

Ticket Information

- online at www.golobos.com/tickets
- by calling 925-5858 or toll-free at 800-955-HOWL.
- Albertson's stores in Albuquerque, Rio Rancho, Los Lunas and Santa Fe
- Lobo Ticket Office inside the Pit at the NW corner of University & Cesar Chavez boulevards from 8:30-5 Monday-Friday
- UNM Bookstore (Bookstore Ticket Office is closed on Mondays) For more information call the New Mexico Athletics Ticket Office at (505) 925-5626 or 1-800-955-HOWL (4695). Call (505) 925-5500 for group tickets and ask to speak to a customer service representative.

On Game Day, the northeast box office at University Stadium opens four hours prior to kickoff, and the Lobo Ticket Office at University Arena opens three hours before game time. The northwest University Stadium box office opens 90 minutes before kickoff.

Lobo Talk

In the fall, host Robert Portnoy and coach Bronco Mendenhall discuss UNM football at Lobo Talk on Tuesday evenings from 6-7 pm at Sandia Resort. Fans can call 866-350-4309 to ask coach Mendenhall a question.

Game Credentials

Regular UNM media will receive game credentials prior to the start of the season. Season credentials doubles as a parking pass for the Baseball East lot across from the stadium

Visiting team media should request single-game credentials through their team's media relations office. Media passes work as parking passes for the Baseball South lots.

Media members not associated directly with a team can email requests via our media request link, which is located near the top of the football page on GoLobos.com under "Credential Request Form". It's hard to miss (yet it happens...)


For media members picking up credentials at will call without parking passes, it is located in the Northeast corner of the stadium by Gate 7 or 8. With parking passes credentials will be located at the University Drive entrance to the Baseball South lot with the parking attendant. This should allow you to get your credential without having to wait in line or deal with parking on the north side of the stadium.

Parking

Media parking is located across and just south of the stadium off University Drive. Media members can park in the Baseball East lot which is located next to University Drive. The Baseball East lot entrance is off University Drive south directly across from the Stadium West lot entrance, and it's the driveway between Santa Ana Star Field and the Davalos Practice Center.

Visiting Radio

The visiting radio booth is located on the fourth level of the main press box, next to the main media area.



Ticket Office Phone	505-925-LOBO
0	
condiling Staff	
Head Coach	Bronco Mendenhall
Alma Mater, Year	Oregon State, 1988
Record at School (years)	U-1, 1st season
Career Record (years)	135-82, 18th season
Football Office Phone	
Best Time of Day to Reach Coach	
Assistant Coaches	
Jason Beck	Off. Coord./QB
Famika Anae	
Kirk Garner	
Matt Johns	
Micah Simon	WR
Koy Detmer	Offensive Analyst
Josh Clifford	
Tre'Vour Wallace-Simms	GA (OL)
Nick Howell	
Shane Hunter	
Jan Jorgensen	
Charles Mack	
Donte Wilkins	DL
Austin Gatewood	Defensive Analyst
De'Vante Cross	
Nick Grant	
Brett Arkelian	Special leams Analyst
Joe Spaziani	. Director of Operations
Pat Hickman Chief of Staff,	
Evan Butts	Director of Scouting
Summer Tujague Admin. Assi	
Patrick Martin	Director of leam Video
Zach DillardAsst.	
Aaron MarloweAsst.	Director of Team Video

Team Information ——	
2023 Overall Record	4-8
2023 Mountain West Record/Finish	

Nate Pototschnik Athletic Performance Richard Burney......Asst. Athletic Performance

Logan Ruiz-JonesAsst. Athletic Performance

David Flores Grad. Asst. Athletic Performance

Ben Hogg.....Athletic Performance Intern

HIERARIA	
First Year of Football	1892
Overall All-Time Record	
Number of Bowls/last	13/2016
Bowl Record	
NFL Draft Picks	66

Communications ———	
	FOF 02F F00F
Press Box Phone	
SID Mailing AddressNev	v Mexico Athletics
Colleen J. Maloof Admir	nistration Building
1 Universi	ity of New Mexico
	MSC04 2680
Albuquerque	, NM 87131-0001
Overnight AddressNev	
Colleen J. Maloof Admir	
1414 Unive	rsity Boulevard SE
Albuqu	erque, NM 87106







2024 Numerical Roster

No.	Name	Pos.	Ht.	Wt.	Cl-Exp.	Hometown (Last School)	Pronunciation
)	Bobby Arnold III	S	5-9	179	So-JC	Newark, Del. (Dodge City CC/Salem [NJ] HS)	
	Noah Avinger	CB	6-0	186	Jr-TR	Cerritos, Calif. (San Diego State/Servite HS)	
	Andrew Henry	RB	5-10	200	Sr&-1VL	Dallas, Texas (ULM/Fort Scott CC/Allen HS)	
	David Murphy	S	5-10	193	So-1VL-RS	Rio Rancho, N.M. (Cleveland HS)	
ļ	Devon Dampier	QB	5-10	198	So-1VL#	Saguaro, Ariz. (Saguaro HS)	You park a d*#% boat at the DAMN PIER
,	Trace Bruckler	TE	6-3	244	Sr-3VL-RS	Frisco, Texas (Lone Star HS)	
i	Eli Sanders	RB	5-11	194	Jr-TR	Oceanside, Calif. (Iowa State/Chandler [Ariz.] HS)	
7	Nic Trujillo	WR	6-1	176	Fr-RS	Rio Rancho, N.M. (Cleveland HS)	
7	Tyler Kiehne	DL	6-3	276	Jr-2VL	Los Lunas, N.M. (UCLA/Los Lunas HS)	KEY nay
8	Christian Ellis	S	6-0	202	Jr-2VL#	Jacksonville, Fla. (Edward H. White HS)	
9	Gabriel Lopez	OLB	6-2	236	Sr*-1VL	Las Vegas, Nev. (Washington State/Desert Pines HS)	
10	Aaron Rodriguez	Р	5-11	195	Sr&-3VL	Newhall, Calif. (Missouri/Hart HS)	
11	Mihalis Santorineos	LB	6-1	235	Jr-1VL#	Rohnert Park, Calif. (Sierra College/Rancho Cotate HS)	
12	Caleb Medford	WR	6-1	198	Jr-1VL	Henderson, Texas (TCU/Henderson HS)	
12	Pierre Kemeni, Jr.	CB	6-1	211	Sr*-JC	Milton, Ont., Can. (Garden City CC/Texas State/Ohio/Clarkston North HS)	
13	James Laubstein	QB	6-4	205	Jr-JC	Bethany, Conn. (Sussex County CC/New Haven/Hamden Hall HS)	lob STEEN
13	Bryson Taylor	CB	6-0	175	Jr-2VL#	Hoschton, Ga. (Mill Creek HS)	
14	Shawn Miller	WR	6-2	194	So-TR	Chandler, Ariz. (Illinois/IMG/Saguaro HS)	
15	Luke Wysong	WR	5-10	184	Jr-2VL-RS	Rio Rancho, N.M. (Cleveland HS)	WHY SONG
16	Isaiah Chavez	QB	6-0	208	Sr*-2SQ-1VL-RS	Rio Rancho, N.M. (Rio Rancho HS)	
16	Tavian Combs	S	6-2	192	Sr*-3VL-RS	Amarillo, Texas (Randall HS)	
17	Okiki Olorunfunmi	OLB	6-6	252	Sr&-TR	Clovis, Calif. (Weber State/Reedley JC/Clovis North HS)	oh KEY KEY oh lah run FOON me
18	Ryan Davis	WR	5-11	176	Sr&-1VL	Roswell, Ga. (UAB/Trinity Catholic HS)	
18	Cam Watts	CB	5-10	190	Sr*-TR	Tulsa, Okla. (Texas Tech/Union HS)	
19	Magnus Geers	TE	6-6	249	Sr*-1VL	Zurich, Switzerland (Temple LaSalle College HS [PA])	
20	Dereck Moore	S	6-3	205	So-1VL#	Irvine, Calif. (Woodbridge HS)	
21	Javen Jacobs	RB	5-9	190	So-TR	Chandler, Ariz. (Arizona State/Saguaro HS)	
22	Dimitri Johnson	LB	6-1	223	Sr-1VL#	Rohnert Park, Calif. (Santa Rosa JC/Rancho Cotate HS)	
23	Josh Perry	RB	5-11	202	Fr-HS#	Rio Rancho, N.M. (Cleveland HS)	
24	Jayden Wilson	LB	6-1	218	So-1VL	El Paso, Texas (Austin HS)	
25	Hyrum Hatch	LS	6-0	196	Fr-JC	Buffalo, Wyo. (Snow College/Buffalo HS)	
26	Luke Drzewiecki	K	6-0	181	Jr-2VL#	Shelby Township, Mich. (Utica Eisenhower HS)	driz WICK ee
27	Jaylen Morgan	RB	5-7	183	Sr&-1SQ-RS	Rio Rancho, N.M. (New Mexico Highlands/Rio Rancho HS)	
27	Jahvante Royal	CB	6-4	191	Sr*-TR	Miramar, Fla. (Pittsburgh/St. Thomas Aquinas HS)	
28	Naquari Rogers	RB	5-11	209	Jr-TR#	Virginia Beach, Va. (Campbell/Portsmouth Christian HS)	nah KWAAR ee
28	Nigel Williams	CB	5-11	196	Jr-TR	Richmond, Va. (Northwestern/Collegiate School)	
29	Aaron Smith	S	5-11	193	Sr-1VL#	Long Beach, Calif. (Mt. San Antonio/Long Beach Poly)	
30	Sol-Jay Maiava-Peters	RB	6-1	200	Sr*-TR	Hua'ula, Haw. (BYU/St. John's College HS)	SOUL jay MAY ah vah PEE terz
30	Brendan Durkin	LS	6-1	206	So-1VL	Goshen, N.Y. (Albany/Burke Catholic)	
31	Landon Williams	OLB	6-4	237	So-1VL-RS	Albuquerque, N.M. (Albuquerque HS)	
32	Skylar Cook	S	5-11	199	Fr-RS	El Centro, Calif. (Central Union HS)	
33	Randolph Kpai	LB	6-3	221	Jr-TR	Sioux Falls, S.D. (Nebraska/Washington HS)	kah PIE
34	Noa Pola-Gates	S	6-0	183	Sr&-1VL	Gilbert, Ariz. (Nebraska/Williams Field HS)	PAULA gates
35	Charles Steinkamp	K-P	6-5	205	So-1SQ-RS	Los Alamos, N.M. (Los Alamos HS)	
36	Hunter Wiggins	S	6-0	197	So-1VL	San Diego, Calif. (Lincoln HS)	
37	Lucas Lucero	LB	6-1	226	So-1SQ	Rio Rancho, N.M. (Western New Mexico/Rio Rancho HS)	
38	Isaiah Sillemon	TE	6-1	303	Jr-2VL-RS	Dallas, Texas (Lancaster HS)	sill IH MON
39	Dominick Tatum	S	6-3	201	Sr&-TR	Culver City, Calif. (Washington State/Utah State/Culver HS)	
41	Tirek Austin-Cave	LB	6-1	220	Sr*TR	Pennsauken, N.J. (West Virginia/Miami (FL)/Camden HS)	tah REEK
45	Kyler Drake	DL	6-3	285	Sr-3VL-RS#	San Bernardino, Calif. (Carter HS)	
51	Malik Aliane	OL	6-1	330	So-JC	Rouen, France (New Mexico Military Institute/LR Leopards de Rouen)	mah LEEK ah LAY ahn
52	Lajuan Owens	OL	6-5	335	Fr-TR	Keller, Texas (Tulane/Fossil Ridge HS)	
53	James Bailey	OL	6-3	315	So-TR	Katy, Texas (Texas A&M/Paetow)	
55	Antoineo Harris, Jr.	OLB	6-3	253	Sr*-TR	Chicago, III. (Indiana State/Iowa Central CC/Morton West HS)	
55	Jawaun Singletary	OL	6-1	310	Sr&-TR	Houston, Texas (Grambling State/Navarro College/Westfield HS)	
56	Baraka Beckett	OL	6-4	340	Sr&-TR	Pacific Palisades, Calif. (Campbell/UCLA/Palisades Charter HS)	ba ROCK ah
60	Jacob Webb	OL	6-4	304	Jr-2SQ-RS	Chino, Calif. (Diamond Ranch, Calif.)	
66	McKenzie Agnello	OL	6-4	314	Jr-TR	Copperas Cove, Texas (Cooperas Cove HS)	ag NEL oh
70	Elvin Harris	OL	6-7	314	Fr-TR	Miami, Fla. (Campbell/Chaminade Prep)	an TOE KNEE oh
72	Griffin Schureman	OL	6-2	275	Fr-HS#	Queen Creek, Ariz (Queen Creek HS)	SURE mihn
74	Matthew Toilolo	OL	6-2	312	Fr-RS	Long Beach, Calif. (Orem [UT])	
75	Tevin Shaw	OL	6-6	320	So-TR	Houston, Texas (Houston/Manvel HS)	
76	Wallace Unamba	OL	6-4	330	Jr-TR	Garland, Texas (FAU/Kilgore CC/Rowlett HS)	
77	Jermarques Bailey	OL	6-6	366	Sr*-2VL-1SQ-RS	Humble, Texas (Atascocita HS)	JER mar KEZ
77	Ishmael Az-Zahir	CB	6-2	190	Sr&-TR	Slidell, La. (TCU/Missouri/Slidell HS)	
78	Richard Pearce	OL	6-2	320	Jr-TR	Hueytown, Ala. (East Carolina/Hueytown HS)	
80	Evan Wysong	WR	5-10	167	Fr-RS	Rio Rancho, N.M. (Cleveland HS)	WHY SONG
81	Kader Diop	WR	6-0	184	Jr-JC	Minneapolis, Minn. (San Diego Mesa CC/Southwestern College/Concordia/N	
83	Everett Hunter	TE	6-3	237	Jr-1VL#	Modesto, Calif. (Modesto JC/Modesto Christian HS)	, , , , , , , , , , , , , , , , , , , ,
84	Michael Buckley	WR	6-0	180	Jr-2SQ-RS	Cabo San Lucas, Mexico (Santa Margarita [Calif.] HS)	
87	Justin Holaday	QB/ATH	6-3	208	Jr-1VL-RS	Lemoore, Calif. (Fresno City JC/Lemoore HS)	
	•	TE	6-2	280	Sr*-3SQ-RS	Chula Vista, Calif. (Naval Prep/Eastlake HS)	
88	Vincent Santos						
	Joe Ray Maez	DL	6-5	282	Jr-2VL#	Rio Rancho, N.M. (Cleveland HS)	
88			6-5 6-3	282 252	Jr-2VL# So-TR	Rio Rancho, N.M. (Cleveland HS) Aurora, Colo. (California/Regis Jesuit HS)	



2024 Numerical Roster

No.	Name	Pos.	Ht.	Wt.	Cl-Exp.	Hometown (Last School)	Pronunciation
96	Garrison Walker	DL	6-1	296	Sr&-TR	Toccoa, Ga. (Auburn/Reinhardt/Stephens County HS)	
97	Devin Brandt-Epps	DL	6-3	303	Sr&-TR	Muskogee, Okla. (Old Dominion/Hilldale HS)	
99	Emery Floyd	QB	6-2	194	Jr-JC#	Tampa, Fla. (College of the Canyons/Antelope Valley JC/Wharton HS)	
99	Bryce Santana	DL	6-2	301	Sr-3VL-RS#	Los Lunas, N.M. (Los Lunas HS)	
	De'Jon Benton	DL	6-2	260	Sr&-TR	Pittsburg, Calif. (USC/Pittsburg HS)	
	Niko Bohler	LB	6-2	210	Jr-JC#	Concord, Calif. (Diablo Valley CC/Clayton Valley Charter)	
	Colby Brewer	LB	6-4	233	Fr-HS#	Lynchburg, Va. (Brookville HS)	
	Elijah Brody	WR	6-3	191	Fr-HS#	Albuquerque, N.M. (West Mesa HS)	
	Mateo Contreras	WR	6-2	158	Fr-HS#	Las Vegas, N.M. (Robertson HS)	
	Ryan Cook	QB/ATH	6-0	176	Jr-TR	Albuquerque, N.M. (South Dakota School of Mines/La Cueva HS)	
	Devin Costello	CB	5-10	168	Fr-HS#	Kingston, N.Y. (IMG/Arch Bishop Stepinac)	
	Terrell Davis	WR	6-1	176	Fr-HS	Minneapolis, Minn. (Fridley HS)	
	Jackson Epes	TE	6-3	180	Sr-&TR	Garland, Texas (Valdosta State/Austin College/Bishop Lynch HS)	eh PESS
	Tavien Ford	OL	6-3	300	Sr-2VL	Charlotte, N.C. (Georgia Military College/Olympic HS)	
	Leonardo Gallegos	LB	5-9	192	Jr-1SQ-RS	Albuquerque, N.M. (Atrisco Heritage HS)	
	Travis Gray	OL	6-7	327	So-1SQ	Aurora, Colo. (Colorado/Cherokee Trail HS)	
	Melaki Gutierrez	CB	6-0	153	Fr-HS#	Los Alamos, N.M. (Los Alamos HS)	
	Hunter Haemker	LB	6-2	222	So-1VL-RS	Albuquerque, N.M. (La Cueva HS)	ham KER
	Rei Iwai	RB	5-5	169	So-1SQ-RS	Mitaka-City, Japan (Kosei-Gakuen HS)	Just say the letters E Y
	Max Lantzsch	OLB	6-5	250	FrRS-MHS	Dresden, Germany (East Carolina/Rabun Gap-Nocoochee HS)	LUNCH
	Matthew Lashley	S	6-0	169	Fr-HS#	Las Cruces, N.M. (Las Cruces HS)	
	Ja'Shon Lowery	OLB	6-3	217	Jr-1VL-1SQ-RS	Albuquerque, N.M. (La Cueva HS)	JAY shaun
	Javier Marquez	OL	6-5	280	Fr-HS#	Albuquerque, N.M. (West Mesa HS)	
	D'Sean Martinez	CB	5-11	180	So-HS	Hernandez, N.M. (Pojoaque Valley HS)	duh SHAWN
	D'Angelo Mayes	WR	6-2	172	Fr-HS#	Syracuse, Utah (Syracuse HS)	
	Hyrum McCarter	OLB	6-3	237	Fr-HS#	San Antonio, Texas (Pieper HS)	
	Adrian Melesio	K	5-10	200	Jr-JC	Patterson, Calif. (Delta JC/Modesto JC/Patterson HS)	muh leh SEE yo
	Keith Reddix	CB	6-1	174	Fr-HS	Colorado Springs, Colo. (Sand Creek HS)	
	Nico Rivera	OL	6-2	275	Fr-HS#	Long Beach, Calif. (St. Anthony HS)	
	John Sierra	OLB	6-2	221	Fr-HS#	Las Cruces, N.M. (Centennial HS)	
	Drew Speech	CB	6-3	189	Jr-JC	Hollister, Calif. (Monterrey Peninsula JC/San Benito HS)	
	Blake Tabaracci	LB	6-2	203	Fr-HS#	Park City, Utah (Park City HS)	
	Xavier Van	WR	5-11	175	So-1SQ	La Mesa, Calif. (San Diego/Helix HS)	ZAY vee yer
	Victor Villafuerte	S	6-3	201	Jr-JC#	Hollister, Calif. (Monterey Peninsula JC/Hollister HS)	·
	Sa'Kylee Woodard	OL	6-4	296	Fr-HS#	Tucson, Ariz. (Canyon Del Oro HS)	

#denotes has a redshirt year available (NOTE: some players could redshirt if they have redshirted the 2020 COVID season)

Coaching Staff

Head Coach: Bronco Mendenhall
Offensive Coordinator/QBs: Jason Beck
Defensive Coordinator: Nick Howell
Special Teams Coordinator/LBs: Shane Hunter

Offensive Line: Famika Anae Running Backs: Kirk Garner Tight Ends: Matt Johns Edges: Jan Jorgensen Cornerbacks: Charles Mack Wide Receivers: Micah Simon Defensive Line: Donte Wilkins

Analysts: Koy Detmer, Jr. (Offense), Austin Gatewood (Defense), Brett Arkelian (Special Teams)

Graduate Assistants: Josh Clifford (Offense), Tre'Vour Wallace-Simms (Offense), De'Vante Cross (Defense), Nick Grant (Defense)

Director of Operations: Joe Spaziani **Administrative Assistant:** Summer Tujague

Chief of Staff/Director of Player Personnel: Pat Hickman

Director of Scouting: Evan Butts

Director of Athletic Performance: Nate Pototschnik

Asst. Director of Athletic Performance: Logan Ruiz-Jones, Richard Burney

Athletic Performance Graduate Assistants: David Flores Assoc. A.D. for Health and Performance: Bob Waller Assoc. Athletic Trainer (Head Football): Geoff Zonn Asst. Football Trainers: Nolan Hardiman, Grant Smith

Equipment Director: Ashley Nowak **Video Coordinator:** Patrick Martin

Asst. Video Coordinator: Zach Dillard, Aaron Marlowe

Interim VP/Athletic Director: Dave Williams

Associate Athletics Director/Communications (Primary Contact): Frank Mercogliano

Director of Communications (Secondary Contact): Allison Weiss

Players with numbers 77, players without numbers 31

2024 Audio Pronunciation Guide

Just scan the QR Code or go to golobos.com/2024FBPronunciationGuide



^{*}denotes has a super senior year available due to the COVID 2020 season &denotes utilizing his super senior season due to the COVID 2020 season





Alabama (1) Richard Pierce	.Hueytowr
Arizona (6)	

Arizona (b)	
Javen Jacobs	Chandler
Shawn Miller	Chandler
Noa Pola-Gates	Gilbert
Griffin Schureman	Queen Creek
Devon Dampier	Seguaro
Sa'Kylee Woodard	Tucson

California (24)

California (24)	
Noah Avinger	Cerritos
Jacob Webb	Chino
Vincent Santos	
Okiki Olorunfunmi	Clovis
Niko Bohler	Concord
Dominick Tatum	Culver City
Skylar Cook	El Centro
Drew Speech	Hollister
Victor Villafuerte	Hollister
Dereck Moore	Irvine
Xavier Van	La Mesa
Justin Holaday	Lemoore
Aaron Smith	
Matthew Toilolo	Long Beach
Everett Hunter	Modesto
Aaron Rodriguez	Newhall
Eli Sanders	Oceanside
Avery Burt	
Baraka Beckett	Pacific Palisades
Adrian Melesio	Patterson
De'jon Benton	Pittsburg
Dimirti Johnson	Rohnert Park
Mihalis Santorineos	
Kyler Drake	San Bernardino
Hunter Wiggins	San Diego

Connecticut (1) James Laubstein Bethany

Colorado (3)	
Travis Gray	Aurora
Moso Tuitele	Aurora
Keith Reddix	Colorado Springs

Delav	vare (1)		
Bobby	/ Arnold	III	Newarl

Florida (4) Christian EllisJacksonville Elvin Harris Miami Jahvante Royal...... Miramar Emery Floyd......Tampa

Georgia (3)	
Bryson Taylor	Hoschton
Ryan Davis	Roswell
Garrison Walker	Toccoa

Illinois (2) Devon Costello Antoineo Harris, Jr	
Louisiana (1)	Ciddoll

isnmaei BurdineS	iaaeii
Michigan (1) Luke DrzewieckiShelby Tow	nship

Minnesota (2)	
Terrell Davis	Minneapolis
Kader Diop	Minneapolis

Nevada (1)	
Gabriel LopezLa	s Vegas

New Mexico (25)

INCW INICAICO (23)	
Elijah Brody	Albuquerque
Ryan Cook	Albuquerque
Leonardo Gallegos	Albuquerque
Hunter Haemker	Albuquerque
Ja'Shon Lowery	Albuquerque
Javier Marquez	Albuquerque
Landon Williams	Albuquerque
D'Sean Martinez	Hernandez
Mathew Lashley	Las Cruces
John Sierra	Las Cruces
Mateo Contreras	Las Vegas
Charles Steinkamp	Los Alamos
Melaki Gutierrez	Los Alamos

Tyler Kiehne	Los Lunas
Bryce Santana	Los Lunas
Isaiah Chavez	Rio Rancho
Lucas Lucero	Rio Rancho
Joe Ray Maez	Rio Rancho
Jaylen Morgan	Rio Rancho
David Murphy	Rio Rancho
Josh Perry	Rio Rancho
Nic Trujillo	Rio Rancho
Evan Wysong	Rio Rancho
Luke Wysong	Rio Rancho

New Jersey (1) Tirek Austin-Cave......Pennsauken

Brendan Durkin	Goshen
North Carolina (1) Tavien Ford	harlotte

Oklahoma (2)
Devin Brandt-EppsMuskogee
Cam Watts Tulsa

South Dakota (1)	
Randolph Kpai	Sioux Falls

Texas	(18)
T- '	C

New York (1)

Tavian Combs	Amarillo
MacKenzie Agnello	Copperas Cove
Max Elkman	Dallas
Jackson Epes	Dallas
Andrew Henry	Dallas
Isaiah Sillemon	Dallas
Jayden Wilson	El Paso
Trace Bruckler	
Wallace Unamba	Garland
Caleb Medford	Henderson
Tevin Shaw	Houston
Juwuan Singletary	Houston
Jer'Marques Bailey	Humble
James Bailey	Katy
Lajuan Owens	
Hyrum McCarter	San Antonio

Nico Rivera	San Antonio	

Utah (3)	
Dante Bond	Millville
Blake Tabaracci	Park City
D'Angelo Mayes	Syracuse

Nigel Williams.....Richmond Naquari RogersVirginia Beach

Wyoming (1)	
Hyrum Hatch	Buffalo

Canada (1) Pierre Kemeni, Jr.....Milton, Ontario France (1)

Malik Aliane	. Rouen
Germany (1)	

Max Lantzsch	Dresden
Japan (1)	

Rei Iwai	Mitaka-City
Mexico (1)	

Mexico (1)		
Michael Buckley	Cabo San	Lucas

Switzerland (1) Magnus Geers Zurich



2024 Primary Two-Deep

OFFENSE

#	Plaver	Ht.	Wt.	ClEx.
4	· ·	5-10	198	So-1VL#
16		6-0	208	Sr*-2SQ-1VL-RS
13	James Laubstein	6-4	205	Jr-JC
99	Emery Floyd	6-2	194	Jr-JC#
75	Tevin Shaw	6-6	320	So-TR
76	Wallace Unamba	6-4	330	Jr-TR
56	Baraka Beckett	6-4	340	Sr&-TR
52	Lajuan Owens	6-5	335	Fr-TR
66	McKenzie Agnello	6-4	314	Jr-TR
55	Jawaun Singletary	6-1	310	Sr&-TR
51	Malik Alaine	6-1	330	So-JC
78	Richard Pearce	6-2	320	Jr-TR
53	James Bailey	6-3	315	So-TR
76	Wallace Unamba	6-4	330	Jr-TR
70	Elvin Harris	6-7	314	Fr-TR
7	Nic Trujillo	6-1	176	Fr-RS
12	Caleb Medford	6-1	198	Jr-1VL
15	Luke Wysong	5-10	184	Jr-2VL-RS
21	Javen Jacobs	5-9	190	So-TR
18	Ryan Davis	5-11	176	Sr&-TR
14	Shawn Miller	6-2	194	So-TR
5	Trace Bruckler	6-3	244	Sr-3VL-RS
38	Isaiah Sillemon	6-1	303	Jr-2VL-RS
6	Eli Sanders	5-11	194	Jr-TR
28	Naquari Rogers	5-11	209	Jr-TR#
21	Javen Jacobs	5-9	190	So-TR
2	Andrew Henry	5-10	200	Sr&-1VL
	16 13 99 75 76 56 55 51 78 53 76 7 12 15 21 18 14 5 38 6 28 21	16 Isaiah Chavez 13 James Laubstein 99 Emery Floyd 75 Tevin Shaw 76 Wallace Unamba 56 Baraka Beckett 52 Lajuan Owens 66 McKenzie Agnello 55 Jawaun Singletary 51 Malik Alaine 78 Richard Pearce 53 James Bailey 76 Wallace Unamba 70 Elvin Harris 7 Nic Trujillo 12 Caleb Medford 15 Luke Wysong 21 Javen Jacobs 18 Ryan Davis 14 Shawn Miller 5 Trace Bruckler 38 Isaiah Sillemon 6 Eli Sanders 28 Naquari Rogers 21 Javen Jacobs	4 Devon Dampier 5-10 16 Isaiah Chavez 6-0 13 James Laubstein 6-4 99 Emery Floyd 6-2 75 Tevin Shaw 6-6 76 Wallace Unamba 6-4 56 Baraka Beckett 6-4 52 Lajuan Owens 6-5 66 McKenzie Agnello 6-4 55 Jawaun Singletary 6-1 51 Malik Alaine 6-1 78 Richard Pearce 6-2 53 James Bailey 6-3 76 Wallace Unamba 6-4 70 Elvin Harris 6-7 7 Nic Trujillo 6-1 12 Caleb Medford 6-1 15 Luke Wysong 5-10 21 Javen Jacobs 5-9 18 Ryan Davis 5-11 14 Shawn Miller 6-2 5 Trace Bruckler 6-3 38 Isaiah Sillemon 6-1 6 Eli Sanders 5-11 21 Javen Jacobs 5-9	4 Devon Dampier 5-10 198 16 Isaiah Chavez 6-0 208 13 James Laubstein 6-4 205 99 Emery Floyd 6-2 194 75 Tevin Shaw 6-6 320 76 Wallace Unamba 6-4 330 56 Baraka Beckett 6-4 340 52 Lajuan Owens 6-5 335 66 McKenzie Agnello 6-4 314 55 Jawaun Singletary 6-1 310 51 Malik Alaine 6-1 330 78 Richard Pearce 6-2 320 53 James Bailey 6-3 315 76 Wallace Unamba 6-4 330 70 Elvin Harris 6-7 314 7 Nic Trujillo 6-1 176 12 Caleb Medford 6-1 198 15 Luke Wysong 5-10 184 21 Javen Jacobs 5-9 190 18 Ryan Davis 5-11 176 14 Shawn Miller 6-2 194 5 Trace Bruckler <

SPECIAL TEAMS

Pos.	#	Player	Ht.	Wt.	ClEx.
PK	26	Luke Drzewiecki	6-0	181	Jr-2VL#
	35	Charles Steinkamp	6-5	205	So-1SQ-RS
КО	35	Charles Steinkamp	6-5	205	So-1SQ-RS
	26	Luke Drzewiecki	6-0	181	Jr-2VL#
P	10	Aaron Rodriguez	5-11	195	Sr&-3VL
	35	Charles Steinkamp	6-5	205	So-1SQ-RS
LS	25	Hyrum Hatch	6-0	196	Fr-JC
	30	Brendan Durkin	6-1	206	So-1VL
Н	87	Justin Holaday	6-3	208	Jr-1VL-RS
	10	Aaron Rodriguez	5-11	195	Sr&-3VL
KR	21	Javen Jacobs	5-9	190	So-TR
	6	Eli Sanders	5-11	194	Jr-TR
PR	15	Luke Wysong	5-10	184	Jr-2VL-RS
-OR-	21	Javen Jacobs	5-9	190	So-TR

DEFENSE

Pos.	#	Player	Ht.	Wt.	ClEx.
WILL	9	Gabe Lopez	6-2	236	Sr*-1VL
	89	Moso'oipala Tuitele	6-3	252	So-TR
DT	45	Kyler Drake	6-3	285	Sr-3VL-RS
	7	Tyler Kiehne	6-3	276	Jr-2VL
NT	99	Bryce Santana	6-2	301	Sr-3VL-RS
	97	Devin Brandt-Epps	6-3	303	Sr&-TR
-OR-	7	Tyler Kiehne	6-3	276	Jr-2VL
END	17	Okiki Olorunfunmi	6-6	252	Sr&-TR
	55	Antoineo Harris, Jr.	6-3	253	Sr*-TR
MIKE		Jayden Wilson	6-1	218	So-1VL
	41	Tirek Austin-Cave	6-1	220	Sr*-TR
BUCK		Dimitri Johnson	6-1	233	Sr-1VL#
	33	Randolph Kpai	6-3	221	Jr-TS
FCB		Cam Watts	5-10	190	Sr*-TR
	34	Noa Pola-Gates	6-0	183	Sr&-1VL
FS	8	Christian Ellis	6-0	202	Jr-2VL#
	39	Dominic Tatum	6-3	201	Sr&-TR
-OR-	20	Dereck Moore	6-3	205	So-1VL#
BS	1	Noah Avinger	6-0	186	Jr-TR
	3	David Murphy	5-10	193	So-1VL-RS
-OR-	20	Dereck Moore	6-3	205	So-1VL#
ВСВ	13	Bryson Taylor	6-0	175	Jr-2VL#
		Pierre Kemeni, Jr.	6-1	211	Sr*-JC
NICK	0	Bobby Arnold III	5-9	179	So-JC
	28	Nigel Williams	5-11	196	Jr-TR

BOLD denotes starter #denotes has redshirt available &denotes using super senior season

^{*}denotes has a super season year available



Roster Breakdown

LETTERWINNERS RETURNING (32)

Offense (11): QB (1) Devon Dampier* RB (1) Andrew Henry* WR (2) Ryan Davis*, Caleb Medford* TE (3) Trace Bruckler**, Magnus Geers*, Everett Hunter* OL (4) Jer'Marques Bailey**, Tavien Ford**, Travis Gray*, Isaiah Sillemon*

Defense (18): DL (4) Kyler Drake***, Tyler Kiehne*,* Joe Ray Maez**, Bryce Santana*** OLB (3) Gabe Lopez*, JaShon Lowery*, Landon Williams* LB (3) Dimitri Johnson*, Mihalis Santorineos*, Jayden Wilson* CB (1) Bryson Taylor* S (7) Tavian Combs***, Christian Ellis**, Dereck Moore*, David Murphy*, Nep Del Catas* Associates (1) Lives Wilson*, in 18 Noa Pola-Gates*, Aaron Smith*, Hunter Wiggins*

Specialists (3): K (1) Luke Drzewiecki*; LS (1) Brendan Durkin*; P (1) Aaron Rodriguez

STARTERS RETURNING (11)
Offense (2): WR Caleb Medford. TE Trace Bruckler

Defense (6): DL Tyler Kiehne, DL James Drake, DL Gabe Lopez, LB Dimitri Johnson S Dereck Moore, S Christian Ellis

Specialists (3): P Aaron Rodriguez, PK Luke Drzewiecki, LS Brendan Durkin

STARTERS LOST (14)
Offense (9): QB Dylan Hopkins, RB Jacory Croskey-Merritt, WR
Andrew Erickson, WR DJ Washington, OL JC Davis, OL Taurrian 'Teedo" Stafford, OL CJ James, OL Shancco "Ise" Matautia, OL

Defense (5): LB Syaire Riley, MLB Alec Marenco, CB Donte Martin, CB Zach Morris, S Jermarius Lewis

Specialists (0): None

REDSHIRTS/SQUAD MEMBERS RETURNING (19)

Offense (12): QB (2) Isaiah Chavez**, Justin Holaday* RB (2) Ray Iwai, Jaylen Morgan WR (5) Michael Buckley, Nic Trujillo, Xavier Van, Luke Wysong**, Evan Wysong TE (0) None OL (3) Vincent Santos, Matthew Toilolo, Jacob Webb

Defense (6): DL (0) None OLB (2) Max Elkman, Max Lantzsch LB (3) Leo Gallegos, *Hunter Haemker**, Lucas Lucero CB (0) None (1) Skylar Cook

Specialists (1): K-P (1) Charles Steinkamp

INCOMING FRESHMEN (17)

Offense (8): QB (0) None RB (1) Josh Perry WR (4) Elijah Brody, Mateo Contreras, Terrell Davis, D'Angelo Mayes TE (0) None OL (3) Javier Marquez, Nico Rivera, Sa'Kylee Woodard

Defense (9): DL (0) None ENDS (3) Colby Brewer, Hyrum Mc-Carter, John Sierra LB (1) Blake Tabaracci CB (4) Devin Costello, Melaki Gutierrez, D'Sean Martinez, Keith Reddix S (1) Matthew

Specialists (0): K (0) None

INCOMING TRANSFERS (42)

Offense (21): QB (3) Ryan Cook (South Dakota School of Mines), Emery Floyd (College of the Canyons), James Laubstein (Sussex County) RB (4) Javen Jacobs (Arizona State), Sol-Jay Maiava-Peters (BYU), Naquari Rodgers (Campbell), Eli Sanders (Iowa State)
WR (2) Kader Diop (San Diego Mesa), Shawn Miller (Illinois) TE
(1) Jackson Epes (Valdosta State) OL (11) McKenzie Agnello (Texas A&M-Commerce), Malik Alaine (NMMI), James Bailey (Texas A&M), Baraka Beckett (Campbell), Elvin Harris (Campbell), Lajuan Owens (Tulane), Richard Pearce (East Carolina), Griffin Schureman (Arizona State), Tevin Shaw (Houston), Jawaun Singletary (Grambling State), Wallace Unamba (FAU)

Defense (19): DL (3) De'jon Benton (USC), Devin Brandt-Epps (Old Dominion), Garrison Walker (Auburn) **ENDS (3)** Antoineo Harris, Jr. (Indiana State) Okiki Olorunfunmi (Weber State), Moso Tuitele (California) LB (3) Tirek Austin-Cave (West Virginia), Niko Bohler (Diablo Valley); Randolph Kpai (Nebraska) CB (7) Noah Avinger (San Diego State), Ishmael Az-Zahir (TCU), Pierre Kemeni, Jr. (Garden City), Jahvante Royal (Pittsburgh), Drew Speech (Monterrey Peninsula), Cam Watts (Texas Tech), Nigel Williams (Northwestern) **S (3)** Bobby Arnold III (Dodge City), Dominic Tatum (Washington State), Victor Villafuerte (Monterey Peninsula)

Specialists (2): LS (1) Hyrum Hatch (Snow College) K (1) Adrian Melesio (Delta JC)

*denotes number of letters won. italics denotes redshirt/squad member but has played in a game

The Opening List

The author of Game Notes is a fan of the media. When Christian Ellis opened the season with a fumble return for a touchdown, it certainly got the media excited enough in the press box to ask when was the last time UNM opened the season with a defensive touchdown, and we had that answer.

When Noah Avinger scooped up a fumble to open the second half with a touchdown, giving UNM two fumble returns for a touchdown, that got us scrambling for the inevitable question of "when was the last time UNM had two fumble returns for touchdowns in a game", and while I'm good, I'm not that good.

So we went to the record books ... and we went through (during the game mind you) every single box score from 1974-2023, which is what we have, and never in UNM history through that time period had UNM recorded two fumble returns for touchdowns in a game.

But has ANY team ever done it? Well, we know it's never happened in the NFL, but in the FBS? We were able to verify back through 1992, that no team has ever scored more than two, and we verified that the Lobos are the first team to score two touchdowns on fumble returns in the same game since Washington State did it last year against Colorado on November 17, 2023.

It's only happened 13 times in the past 33 seasons (unless folks haven't updated the NCAA on it, which is entirely possible, but every time this has happened since the 1992 season is the subject of a very rare Opening List

Date	Team	Opponent
8/24/2024	New Mexico	Montana State
11/17/2023	Washington St.	Colorado
11/6/2021	North Texas	Southern Mississippi
10/1/2011	Rice	Southern Mississippi
10/4/2007	South Carolina	Kentucky
11/13/2004	SMU	Nevada
11/22/2003	USC	UCLA
10/14/2000	Notre Dame	Navy
11/1/1997	Arizona State	Washington State
9/21/1996	Minnesota	Syracuse
8/31/1996	Florida	Louisiana
10/22/1994	Duke	Wake Forest
9/5/1992	Toledo	Arkansas State

Two In a Game is Rare, but so is Two in a Season

One thing that made that last note easy to figure out is in order to have two fumble return touchdowns in a game, you have to have at least two in a season. That cut out a bunch of seasons in the research. The last time that New Mexico had two fumble returns for touchdowns in an entire season, let alone a single game, was in 2015.

That season, Lee Crosby scored on a fumble return when he hit Larry Rose III in the end zone, forced a fumble and he fell on it for a touchdown and Nias Martin rumbled 77 yards with a fumble return against Nevada.

That season UNM actually had a third fumble recovery for a touchdown, but it came on offense when a ball was fumbled into the end zone and Reno

Henderson pounced on it to become the first Lobo offensive lineman to score a touchdown.

ı	NEW MEXICO STAT COMPARISO	ON
UNM	Category	UofA (2023)
31.0	Points Per Game For	34.6
35.0	Points Per Game Against	21.1
19	First Downs	301
28	Rushing Attempts	398
152	Rushing Yards	1816
5.4	Average Per Rush	4.6
152.0	Average Per Game	139.7
1	Rushing TDs	17
18-26-0	Passing (Comp-Att-Int)	332-464-11
69.2	Completion Pct	71.6
172	Passing Yards	4008
172.0	Average Per Game	308.3
1	TD Passes	36
324	Total Offense	5824
6.0	Avg. Per Play	6.8
324.0	Avg Per Game	448.0
1-1	Fumbles-Lost	7-3
+1.00	Turnover margin/game	0.39
4-37.3	Punts-Net Avg	39-35.3
1-8 (13%)	Third Down Conversion	79-163 (48%)
0/0 (%)	Fourth Down Conversion	10/15 (67%)
	Average time of possession	
3-14	Sacks-Yards	34-232

The Drawback to two defensive touchdowns...

And that's the number of drives you have on offense. Because of the two defensive touchdowns, the Bobcats of Montana State had 12 drives and UNM had 11, but it really nine as UNM had one drive that it ran one play to kill the final 45 seconds, and the other was the final drive that started with 10 seconds left.

Because of the disparity in drives (12-9), the Lobo defense had to play 25 more plays, as Montana State ran 79, and the Lobos ran 54. The fewest plays UNM ran last year was 55, and that was in an overtime game against Massachusetts. In 2022, the Lobos ran 55 players or fewer five times, and it was the fewest plays since running just 49 against San Diego State on 11/18/2022. The last time UNM had a 25-play disparity in a game was also in 2022, when Air Force ran 72 plays to UNM's 46 in a 35-3 Falcon win on November 12, 2022.

The answer to the ultimate question of life, the universe, and everything

If you've ever watched The Hitchhiker's Guide to the Galaxy (and yes. I'm one of those who would say read the book ... it's so much better, and you should read more ... it's good for you), you know that the answer to the ultimate question of life, the universe and everything is the number 42.

That bodes well for UNM then. Beside the fact that the No. 42 is retired for the great Bobby Santiago, 42 represents the number of



Lobos in the NCAA (2024)

	INGAA	(EULT)
Stat	Rank	Value
Total Offense	4	324.0
Rushing Offense	2	152.0
Passing Offense	4	172.0
Team Passing Efficiency	3	137.49
Scoring Offense	2	31.0
Total Defense	6	567.0
Rushing Defense	6	362.0
Passing Yards Allowed	5	205.0
Team Passing Efficiency Defense	5	140.06
Scoring Defense	6	35.0
Turnover Margin	T-1	1.00
3rd Down Conversion Pct	6	0.125
4th Down Conversion Pct	T-2	0.000
3rd Down Conversion Pct Defense	5	0.500
4th Down Conversion Pct Defense	T-1	0.000
Red Zone Offense	6	0.500
Red Zone Defense	T-1	1.000
Net Punting	5	31.75
Punt Returns	T-4	0.00
First Downs Offense	T-3	19
First Downs Defense	6	27
Fewest Penalties Per Game	3	4.00
Fewest Penalty Yards Per Game	2	30.00
Time of Possession	5	25:20
(6 teams ranked)		

Pre-Season Honors

Trace Bruckler - TE

Preseason All-Mountain West Athlon (4th team)

Tavian Combs - S

Preseason All-Mountain West Athlon (4th team)
Preseason All-Mountain West Phil Steele (4th team)

Kyler Drake - D

Preseason All-Mountain West Phil Steele (3rd team) Preseason All-Mountain West Athlon (4th team)

<u>Dimitri Johnson - LB</u>

Preseason All-Mountain West Athlon (4th team)

Andrew Henry - RB

Preseason All-Mountain West Athlon (4th team)

<u>Tyler Kiehne - NT</u>

Preseason All-Mountain West Phil Steele (4th team)

Caleb Medford - WR

Preseason All-Mountain West Athlon (4th team) Wuerffel Trophy Watch List Earl Campbell Tyler Rose Watch List

<u>Aaron Rodriguez - P</u>

Ray Guy Watch List

Isaiah Sillemon - OL

Preseason All-Mountain West Athlon (4th team)

Luke Wysong - WR/KR

Paul Hornung Watch List Comeback Player of the Year Watch List

The University of New Mexico

Turnover Table

transfers into the Lobo program this season as Bronco Mendenhall and company needed to replenish and fortify, and better the roster. The 42 is easily the most in Lobo history, bettering the 30 from last year. Where does the 42 stand for the school with the most transfers? We did the research, and for the second straight year, Colorado has the most transfers, this time with 44 but they are tied with Charlotte, and UNM is third with 42. When you couple the transfers with the 17 freshmen, UNM has 59 newcomers, and that total ranks 12th overall.

Most Total Transfers

1.	Colorado	44
	Charlotte	44
3.	New Mexico	42
4.	Utah State	38
5.	New Mexico State	36
	North Texas	36
7.	San Diego State	33
	Arizona State	33
	Middle Tennessee State	33
10.	Houston	32

Most Total Newcomers

1.	North Texas	77
2.	Army	74
3.	Charlotte	71
4.	Navy	69
5.	Arkansas State	64
6.	Colorado	63
7.	Michigan State	61
	Troy	61
9.	Nebraska	60
	Arizona State	60
	Middle Tennessee State	60
12.	New Mexico	59
	Houston	59

Power 4 Fun

Well generally, playing a Power 4 isn't associated with fun, but it will be for UNM as the team will play two Power 4 teams (and one former Power 4 in Washington State). UNM will take on Arizona and Auburn in back-to-back games (with a bye week between the two games). It marks the first time UNM will take on two Power 4 teams in the same season since 2015 when UNM lost to Arizona State in the regular season 34-10 and then to Arizona in the Gildan New Mexico Bowl 45-37. The last time UNM faced off with two such opponents in the regular season was in 2012 when UNM in

Lu		2U L	able	
at TAMU TTU NMSU at UMASS at WYO SJSU HAW @NEV UNLV @BSU @FS USU Total UNM Turnover M	Takeaways 0 2 0 0 0 0 4 0 0 1 1 8 Margin: -7	Pts. 0 14 0 0 0 0 14 0 0 0 0 0 0 0 28	Giveaways 1 2 1 0 2 1 0 3 2 1 2 1 1 0 1 5	Pts. 7 0 7 0 7 7 0 18* 14 3 0 0 63
UNM TO Scoring		UNM 4-c	of-7, Opp 10-of	-15)
2024 MSU @ARIZ @AUBURN FS @NMSU AF @USU @CSU WYO @SDSU WSU	Takeaways 2	Pts. 14**	Giveaways 1	Pts. 0
@HAW Total UNM Turnover N UNM TO Scoring *denotes Defens	Margin: +14 (14 UNM 2-0	1 of-2, Opp 0-of-	0

Bob Davie's first season when UNM lost to Texas (45-0 in a game that was 10-0 at the half) and Texas Tech (49-14) in back-to-back weeks.

Speaking of the Schedule...

The Mountain West schedule is just seven games this season instead of eight, since the league has a scheduling alliance with Oregon State and Washington State for the next two years and those games don't count as conference games. Oregon State and Washington State also aren't involved in postseason awards as well.

However, UNM will have three bye weeks for the first time in a season in school history. The Lobos also have just five home games for the first time since 2005, which was also the last time that UNM played an 11-game schedule. Also, yes, we remember that UNM famously became the first time in since 1914 (Clemson) to play at least a seven-game season without a home game and the first time in FBS history to play an entire season without a home game or a game within its own home state. Still can't forget that one.

UNM will play just three homes games over the first 10 weeks of the season. The last time UNM had five non-conference games scheduled in a season was in 2012 when UNM went 3-2, beating Southern, New Mexico State and Texas State but losing at Texas Tech and Texas.

Dampier Debut

Devon Dampier's first game as the Lobo starting quarterback (he did start a game last year against Boise State due to an illness to regular starter Dylan Hopkins) went well. Dampier led UNM on his nine drives that weren't truncated by the end of halves to a pair of touchdowns and three field goal attempts. Meaning 55.6% of all of his complete drives ended in a scoring chance.

Additionally, eight full drives that started in UNM territory, Dampier either scored, had a field goal attempt or crossed MSU territory in six of the eight, giving UNM a 77.8% success rate at a minimum, flipping the field.

Overall, Dampier's 18 completions were a career-best, and his 26 attempts tied him for his career best. His passing touchdown and rushing touchdown gives him 12 total touchdowns in 10 total games.

Rushing Stat

That's the yards per carry for UNM's offene in the

opening game of the season. Last year UNM's

offense averaged 5.3 yards per carry.



Associated Press Poll (Preseason)

<u>Pl. T</u>	eam (First-place votes)	Record	Pts	Prev.
1. 0	Georgia (46)	0-0	1532	13-1
2 0	Ohio State (15)	0-0	1490	11-2
3 C	Oregon (1)	0-0	1403	12-2
4 T	exas	0-0	1386	12-2
5 A	llabama	0-0	1260	12-2
6 C	Die Miss	0-0	1189	11-2
7 N	lotre Dame	0-0	1122	10-3
8 P	enn State	0-0	1060	10-3
9 N	Лichigan	0-0	995	15-0
10 F	lorida State	0-0	971	13-1
11 N	/lissouri	0-0	927	11-2
12 L	Jtah	0-0	887	8-5
13 L	SU	0-0	804	10-3
14 C	Clemson	0-0	689	9-4
15 T	ennessee	0-0	629	9-4
16 C)klahoma	0-0	566	10-3
17 C	Oklahoma State	0-0	538	10-4
18 K	ansas State	0-0	526	9-4
19 N	Ліаті (FL)	0-0	492	7-6
20 T	exas A&M	0-0	292	7-6
21 A	Arizona	0-0	237	10-3
22 K	ansas	0-0	231	9-4
23 S	outhern California	0-0	172	8-5
24 N	IC State	0-0	171	9-4
25 ld	owa	0-0	140	10-4

Others receiving votes: Louisville 111, Virginia Tech 77, Boise St. 47, SMU 33, Iowa St. 33, Liberty 32, Washington 23, West Virginia 17, Memphis 16, Nebraska 16, Wisconsin 15, UTSA 6, Tulane 5, Appalachian St. 4, Kentucky 3, Auburn 2, Colorado 1

AFCA Coaches Poll (Preseason)

Pl. Team	Record	Pts 1	st Pl	Prev	+/Hi/Lo
1. Georgia	0-0	.1364	46	NR	1/1
2 Ohio State	0-0	.1302	7	NR	2/2
3 Oregon	0-0	.1228	0	NR	3/3
4 Texas	0-0	.1223	1	NR	4/4
5 Alabama	0-0	.1077	0	NR	5/5
6 Ole Miss	0-0	.1019	0	NR	6/6
7 Notre Dame	0-0	969	0	NR	7/7
8 Michigan	0-0	944	1	NR	8/8
9 Penn State	0-0	889	0	NR	9/9
10 Florida State	0-0	867	0	NR	10/10
11 Missouri	0-0	808	0	NR	11/11
12 LSU	0-0	742	0	NR	12/12
13 Utah	0-0	665	0	NR	13/13
14 Clemson	0-0	657	0	NR	14/14
15 Tennessee	0-0	621	0	NR	15/15
16 Oklahoma	0-0	609	0	NR	16/16
17 Kansas State	0-0	416	0	NR	17/17
18 Oklahoma State	0-0	359	0	NR	18/18
19 Miami (FL)	0-0	292	0	NR	19/19
20 Texas A&M	0-0	273	0	NR	20/20
21 Arizona	0-0	230	0	NR	21/21
22 North Carolina St	ate0-0	216	0	NR	22/22
23 USC	0-0	199	0	NR	23/23
24 Kansas	0-0	186	0	NR	24/24
25 Iowa					

Others receiving votes: Washington 123; Louisville 95; Virginia Tech 64; SMU 47; Memphis 44; Boise State 30; Auburn 25; West Virginia 22; Wisconsin 17; Liberty 15; Iowa State 15; Kentucky 12; Florida 11; South Carolina 10; North Carolina 6; UNLV 5; Maryland 5; UCF 4; Texas Tech 4; UTSA 3; Tulane 2; Texas State 2; Nebraska 2; Colorado 2; Appalachian State 2; Troy 1; Syracuse 1; Miami (OH) 1; James Madison 1; Air Force 1.

There is No Rifle at Stake. Also Where is It?

So the Lobos and the Wildcats have a very long history. In fact, it's a series between the two programs that dates back to 1908, back when New Mexico and Arizona weren't even states, just territories (New Mexico became the 47th state on January 6, 1912, and Arizona the 48th state on February 14, 1912). The first meeting was November 26, 1908, with Arizona winning 10-6 in Albuquerque.

While UNM has a rivalry game in a few weeks with New Mexico State, there isn't a wild trophy or anything like that on the line. Even when the Rio Grande Rivalry had a cool trophy in the shape of the state of New Mexico, it was an all-sports thing and not a football thing. When it comes to UNM and Arizona, that's not the case

From 1938 through 1990, the two teams played for ownership of the Kit Carson Rifle. A Springfield 1866 model rifle that was rumored to have belonged to

frontier scout Kit Carson, the game scores from each game from 1938 through 1990 were carved into the stock of the rifle. Kit Carson lived on a ranch in Taos, New Mexico and was an important figure in the conquest of California during the Mexican-American War, and he captured the city of San Diego. He basically retired, making his fortune selling and flocking sheep for the California Gold Rush. However, when the Civil War commenced, he unretired and was responsible for some pretty horrific atrocities to the Navajo around the New Mexico-Arizona border in a project dubbed "The Long Walk", in which 8,500 Navajo were relocated, with over 200 died over the two-moth winter march.

So yeah, this isn't for that trophy anymore. If you want to see it, it sits in a display case in Tucson, since they won the last official "Battle for Kit Carson's Rifle"

Additionally, New Mexico and Arizona were members of the same conference, twice. Both were members of the Border Conference and the Western Athletic Conference.

They Were Just Keeping Up With the Head Coach

In the past coaching cycle, two different publications named Bronco Mendenhall either an A or A+ hire, or the best hire of the coaching cycle. 247 Sports graded all of the coaching hires (doing so twice, as it had looked settled until Nick Saban retired, kicking off a chain of coaching moves that necessitated some new grades). That didn't matter as the only coach in the complete hiring cycle to get an A+ grade was the hire of Mendenhall. CBS Sports also gave out one A+ and it was for Mendenhall's hire.

Overtime Stat

5-6

UNM's all-time record in overtime after beating UMass 34-31 in Week 4. UNM is 3-3 on the road, 2-3 at home, and 3-5 in single OT.

Athlon Sports ranked the hire of Mendenhall as the best of the cycle with an A+, well, the players had something to shoot for grade wise. Now, UNM's grade report history goes back to 1988 (obviously there were grades before 1988, but as for good record-keeping of those grades? Whoever had them doesn't work here anymore), so over the course of the previous 75 semesters, the best the Lobo Football had every done collectively was a 3.05 in the Spring of 2023. The team actually had a 3.10 in the pass\fail COVID semester of the Spring of 2020.

What did the team do in the first semester under Bronco Mendenhall? They destroyed the old record. The team, a team with over 30 newcomers and transfers last semester AND still had players on scholarship that were in the transfer portal, recorded a 3.22 GPA.

It marked the highest GPA in the history of the program, and it very quick tangible piece of evidence that it's a whole new era.

Well That was Fast...

When Bronco Mendenhall was hired, on that day (December 6, 2023), he was quite obviously 12th in terms of longevity among all Mountain West coaches at one day.

When the season starts, just 253 days later ... amazingly he is tied for seventh, and he would be fifth if the announcement was three days earlier. Seriously. The 2024 season will see eight new head coaches in the Mountain West, and that's easily the most new coaches since the 1999 season, when all nine coaches were new to the Mountain West ... because it was the first season of the league.

Mountain West Coaches By Longevity of December 5, 2023 Mountain West Coaches By Longevity on August 24,2024 Coach School Hired No. Coach School Hired Troy Calhoun 12/22/06 Troy Calhoun Air Force 12/22/06 Air Force 1. Craig Bohl 12/8/13 Jav Norvell Colorado State 12/6/21 2. Wyoming 2. Brent Brennan San Jose State 12/7/16 Timmy Chang Hawai'i 1/22/22 Brady Hoke San Diego State 1/8/20 4. Barry Odom UNLV 12/6/22 Blake Anderson Utah State 12/12/20 Spencer Danielson Boise State 12/3/23 5. 6. Jay Norvell Colorado State 12/6/21 Jeff Choate Nevada 12/4/23 7. Jeff Tedford Fresno State 12/8/21 7. **Bronco Mendenhal** New Mexico 12/6/23 1/22/22 12/6/23 8. Timmy Chang Hawai'i Sean Lewis San Diego State 9. Barry Odom UNLV 12/6/22 Jav Sawvel Wyoming 12/6/23 10 Spencer Danielson Ken Niumatalolo Boise State 12/3/23 10. San Jose State 1/21/24 11. Jeff Choate 12/4/23 Nate Drieling Utah State 7/2/24 Nevada 11. **Bronco Mendenhall New Mexico** 12/6/23 Tim Skipper Fresno State 7/15/24 12. 12.



Career Starts (UNM only)

	FENSE						
QB	s'19	<u>'20'21 .</u>	'22	'23	'24	.Total	
16	Isaiah Chavez	1	4	0	0		5
4	Devon Dampier				1	1	2
RBs	s	'19'20 .	'21	'22	'23	'24	Total
6	Eli Sanders						
5	Trace Bruckler	13 20 .	<u> 21</u>	<u> 22</u>	10	24	16
38	Isaiah Sillemon						
				. ,	. ,		
19	Magnus Geers						
	Rs						
15	Luke Wysong						
12	Caleb Medford						
87	Justin Holaday			3 (QB)	0		3
18	Ryan Davis				1	1	2
14	Shawn Miller					1	1
7	Nic Truiillo		_	_	-	1	1
ÓL							
<u> </u>	Tavien Ford						
76	Wallace Unamba						
	Beraka Beckett						
56							
55	Jawaun Singletary						
78	Richard Pearce						
66	McKenzie Agnello					1	1
DE	FENSE						
DL		'19'20 .	'21	'22	'23	24	Total
45	Kyler Drake		0	3	11	1	15
9	Gabriel Lopez				12	1	13
7	Tyler Kiehne			0	11		11
99	Brvce Santana						
17	Okiki Olorunfunmi						
88	Joe Maez						
22							
	Dimitri Johnson				11		
	Ja'Shon Lowery						2
11	Mihalis Santorineos.			2		2	
11 24	Mihalis Santorineos. Wilson			2	 	2 1	1
11 24	Mihalis Santorineos. Wilsons	 '19'20 .	 '21	2 '22	 '23	2 1 .'24 .	1
11 24	Mihalis Santorineos. Wilson	 '19'20 .	 '21	2 '22	 '23	2 1 .'24 .	1
11 24 <u>DB</u> :	Mihalis Santorineos. Wilsons		 '21	2 '22 3	 23.	2 1 '24 .	1 Total 25
11 24 <u>DB</u> :	Mihalis Santorineos. Wilsons Tavian Combs		 <mark>'21</mark> 11	2 3 0	 '23 5 10	2 1 '24 	1Total25
11 24 <u>DB</u> : 16 8	Mihalis Santorineos. Wilsons Tavian Combs Christian Ellis		 '21 11	2 '22 3 0	 '23 5 10	2 1 '24 1	12511
11 24 <u>DB</u> : 16 8 20	Mihalis Santorineos. Wilson Tavian Combs Christian Ellis Dereck Moore Noa Pola-Gates		 '21 11 	2 2 3 0	 /23 5 10 5	2 1 ² 24 1 1	125115
11 24 <u>DB</u> : 16 8 20 34 13	Mihalis Santorineos. Wilson		 '21 11 	2 3 0		2 1 1 1	1 25 11 5 4
11 24 DB: 16 8 20 34 13 29	Mihalis Santorineos. Wilson		11	230		2 '24 1 1 1 1	125115443
11 24 DB : 16 8 20 34 13 29 0	Mihalis Santorineos. Wilson		² 111	230	555	2 '24 1 1 1	125115444
11 24 DB: 16 8 20 34 13 29	Mihalis Santorineos. Wilson			2 2 3 0 2		21111111	1251154431

Lobos in the NFL

Jason Sanders Miami Dolphins Kicker
Sanders is entering his seventh season with Miami after getting drafted in
the seventh round by Miami. Over his first six seasons he was 233-for-240
on extra points in his career and 150-for-180 on field goals, with a long of
57. He has hit 360 of 486 kickoffs for touchbacks. He was named to the
PFWA 2018 All-Rookie Team and is Miami's all-time leader in field goal
accuracy. He has six game-winning field goals in the final two minutes and
in overtime, and he also has a touchdown reception in his career. He led
the NFL in field goals and points in 2020.

Corey Bojorquez Cleveland Browns Punte

Bojorquez is in his third season with Cleveland after one year with Green Bay and his first three with Buffalo. He spent the 2018 camp with New England after earning an invite to tryout camp and then getting signed to a free agent contract. He was snagged off waivers by Buffalo and started for three seasons. He hen signed a free agent contract with the L.A. Rams, but was traded to Green Bay right before the 2021 season. He has played in 90 career games with a 46.8 career average. In 2020 Bojorquez led the NFL with a 50.8-yard average, just the fourth 50.0-yard average in NFL history. In 2021, his 82-yard punt was the longest in the NFL.

Jerrick Reed II Seattle Seahawks Safet

Reed is in his second season with the Seahawks after being drafted by the team in the sixth round in 2023. In his first season, playing mostly on special teams, he recorded 11 tackles in 10 games before a season-ending injury

D'Angelo Ross Houston Texans Defensive Back

Ross is in his fifth season after signing a free agent contract with the Houston Texans. After two years on New England's practice squad, he was activated for New England's final game of the 2020 season and then played three games in 2021. In 2023 he saw action in 13 games. Overall he has played in 16 NFL games with one start, and has 11 tackles to his credit.

Things We Never Thought We Would Type

Bronco Mendenhall is currently seventh among all FBS coaches in total wins with 135. The 135 wins is the most for a coach hired by UNM at the time of his hiring. Mendenhall was actually eighth when he was hired, but then Nick Saban retired. We opted not to send him a card (we might be a Dolphin fan). Mendenhall has 135 wins, and he will need more retirements as in sixth place is Kyle Whittingham with 162 wins.

Mendenhall is also fifth in all-time MW wins with 39, a neat trick considering only six of his 11 seasons at BYU were as members of the Mountain West. He is also fifth in all-time winning percentage.

All of those lists, along with Mendenhall's record against all opponents and other fun statistical stuff like that is located on his pages starting on pages 31 and 32.

Eight is Enough? Is it?

Bronco Mendenhall has been a head coach for 17 previous seasons, so that's a lot of players that he has coached. Well, it would only stand to reason that at least one of them would eventually be on his staff for year 18.

But eight?

Among the 10 full-time assistant coaches on staff for Mendenhall, eight were coached by Mendenhall in college.

The great eight are Jason Beck (BYU), Famika Anae (BYU), Kirk Garner (Virginia), Matt Johns (Virginia), Nick Howell (BYU), Shane Hunter (BYU), Jan Jorgensen (BYU) and Charles Mack (Virginia). Only Micah Simon and Donte Wilkins were not coached in college at any point by Mendenhall.

It got us (and Bronco) wondering if that was the most in the country. It's not even close

The only school with even FOUR assistant coaches that played at one time for the head coach is lowa, as Kirk Ferentz has coached four of his players. Utah is close, but of their four players, two played under Kyle Whittingham when he was an assistant coach at Utah).

It should be noted that UNM's total doesn't include guys like Director of Operations Joe Spaziani or Director of Scouting Evan Butts or several of UNM's graduate

Interesting Stat

1

That's the number of times in the last 14 seasons that UNM started the same quarterback in the season opener in back-to-back seasons. That happened in 2013 and 2014, when Cole Gaustche started the season opener against UTSA (2013) and UTEP (2014) in back-to-back seasons.

He's Tied with the Dolphins' All-Time Leader...That's Good, Right?

When you have 59 new players, this was sort of bound to happen, but UNM's starting lineup was probably pretty excited to be playing in an FBS game, because last year that wasn't the case for most of them. Of the 22 starters in the game last year, here is what the 2023 season was for them:

Starters in 2023 (4): Johnson (LB), Drake (DL), Lopez (DL), Ellis (S)

Lettered but weren't starter in 2023 (9): Dampier (QB), Davis (WR), Miller (WR), Sanders (RB), Pearce (RG), Taylor (CB), Watts (CB), Wilson (LB), Santana (DL), Shaw (LT)

Redshirts in 2023 (4): Wysong (WR), Unamba (LT), Avinger (S), Olorunfunmi (DL)

Was in junior college in 2023 (1): Arnold III (CB)

Was in the FCS in 2023 (3): Beckett (RG), Agnello (C)

All New Line, Same Great Performance

The strength of the 2023 Lobo Football team was the offensive line. It's also why in this day and age, one guy graduated and the other four transferred to Power 4 schools. In their stead, Bronco Mendenhall has 16 new offensive lineman, and five of those were making their first FBS starts, and the Lobos did a little late switching.

Tevin Shaw started at left tackle, moving Wallace Unamba to right tackle, with McKenzie Agnello moving to center. The only other offensive lineman to get in was Malik Alaine for seven snaps at center. How'd the six newcomers do? Pass blocking-wise, they picked up right where the previous offensive line of the Lobos left off in 2023. The six Lobos allowed zero sacks, just three pressures and one hit on Devon Dampier all night, despite nearly 30 passing plays in total. Agnello and Beckett earned perfect 100% pass blocking efficiency ratings from PFF for the game. Agnello earned the top grade in run blocking as well with an 80.6 mark.

Amazingly, every single snap taken by an offensive lineman in the game did not play for UNM last season.

The Old Man Down the Road

In 1984, Credence Clearwater Revival frontman John Fogerty had his first solo top 10 hit after a 13-year solo career with "The Old Man Down the Road", hitting number ten on the Billboard charts. In 2024, four years later, the Lobos could potentially play that song for a freshman. Colby Brewer is a member of the squad, and he is the oldest position player in the FBS in 2024 checking in at 29 years of age. He is just ahead of Arkansas wide receiver Monte Harrison as Brewer a little over two months older.

Fun Stat

12-0

That's number of touchdowns responsible for by Devon Dampier to the number of turnovers responsible for in his career, which consists of 10 games so far.

While Harrison's excuse is a good one, having played baseball (including 50 games with the Marlins and Angels and heing one of four players traded for eventual Nation

with the Marlins and Angels and being one of four players traded for eventual National League MVP Christian Yelich), it's not as good as Brewer's. What's he been doing?



UNM vs. Ranked Teams

New Mexico is 6-60 all-time against ranked opponents dating back to the 1940 season. UNM is 4-26 at home vs. ranked opponents, 2-33 on the road and 0-1 on neutral fields. UNM's last win over a ranked opponent was on October 25, 2003 when the Lobos won at No. 23 Utah 47-35. UNM's last win over a top 10 program was also against Utah, a 23-21 win on November 5, 1994. UNM is 1-18 all-time against top-10 teams and 0-5 vs. top-five teams. UNM has lost 25 straight to ranked foes.

top-nive teams. Univi na			
Opponent (RK)	Res	Score	Date
Texas Tech (18)	W L	19-14 0-51	Nov. 30, 1940
at Army (1) Air Force (9)	L	7-45	Nov. 11, 1950 Nov. 22, 1958
Wyoming (7)	Ĺ	6-42	Nov. 11, 1967
at Kansas (8)	ī	7-68	Oct. 5, 1968
at Arizona State (9)	Ĺ	21-33	Nov. 21, 1968
Arizona State (14)	L	28-60	Oct. 23, 1971
at Arizona State (19)	L	7-60	Nov. 11, 1972
Arizona State (12)	L	24-67	Oct. 6, 1973
Arizona (15)	L	10-15	Sept. 28, 1974
at Arizona State (14)	L	7-41	Oct. 26, 1974
Arizona State (11)	L	10-16	Oct. 11, 1975
at Arizona (17)	W L	44-34 8-21	Oct. 25, 1975 Nov. 13, 1976
BYU (19) at BYU (14)	Ĺ	19-54	Sept. 30, 1977
at BYU (11)	Ĺ	7-59	Oct. 27, 1979
BYU (19)	w	25-21	Sept. 6, 1980
at Missouri (17)	L	16-47	Sept. 13, 1980
at BYU (19)	L	21-66	Oct. 15, 1983
BYU (4)	L	0-48	Oct. 25, 1984
Air Force (18)	L	12-49	Sept. 28, 1985
at Nebraska (13)	L	7-38	Oct. 5, 1985
BYU (9)	L	23-45	Oct. 19, 1985
at Tennessee (10)	L	21-35	Sept. 6, 1986
at BYU (9) BYU (19)	L	30-31 3-24	Sept. 13, 1986 Sept. 2, 1989
Fresno State (23)	W	45-22	Nov. 18, 1989
Arizona (20)	Ĺ	10-25	Sept. 15, 1990
at Wyoming (23)	Ĺ	22-25	Oct. 13, 1990
at BYU (7)	L	31-55	Oct. 29, 1990
BYU (19)	L	31-34	Sept. 4, 1993
Colorado State (21)	L	31-38	Oct. 1, 1994
Utah (8)	W	23-21	Nov. 5, 1994
Texas Tech (22)	L	7-34	Oct. 28, 1995
at BYU (25)	L	14-17	Sept. 21, 1996
vs. Colorado State (20)	L	13-41 7-31	Dec. 6, 1997 Oct. 16, 1999
BYU (20) BYU (17)	L	20-24	Oct. 13, 2001
at N.C. State (25)	Ĺ	14-34	Aug. 24, 2002
at Colorado State (20)	Ĺ	14-22	Nov. 23, 2002
at Utah (23)	W	47-35	Oct. 25, 2003
Utah (14)	L	7-28	Oct. 1, 2004
at BYU (23)	L	17-42	Nov. 18, 2006
at BYU (8)	L	3-21	Oct. 11, 2008
Utah (9)	L	10-13	Nov. 1, 2008
at Utah (14)	L	14-45	Nov. 7, 2009
BYU (22)	L	19-24 10-51	Nov. 14, 2009
at TCU (4) at Oregon (11)	L	0-72	Nov. 28, 2009 Sept. 4, 2010
Utah (14)	Ĺ	14-56	Sept. 18, 2010
TCU (3)	L	17-66	Nov. 27, 2010
at Arkansas (13)	L	3-52	Sept. 10, 2011
at Boise State (8)	L	0-45	Dec. 3, 2011
at Texas (17)	L	0-45	Sept. 8, 2012
Boise State (24)	L	29-32	Sept. 29, 2012
at Fresno State (15)	L	28-69	Nov. 23, 2013
Arizona State (17)	L	23-58	Sept. 6, 2014
at Colorado State (22)	L	20-58	Nov. 22, 2014
Boise State (19)	L L	21-49 14-45	Oct. 3, 2016
at Wisconsin (5) Boise State (23)	L	14-45 14-45	Sept. 8, 2018 Nov. 16, 2018
at Notre Dame (7)	L	14-45	Sept. 14, 2019
at Boise State (19)	L	9-42	Nov. 16, 2019
at Texas A&M (5)	Ĺ	0-34	Sept. 18, 2021
at San Diego St. (25)	L	7-31	Oct. 9, 2021
at Texas A&M (23)	L	10-52	Sept. 2, 2023

Dismantling bombs. Seriously. Brewer was in the United States Navy from 2015-2024, serving as in Navy Special Operations for nine years. His primary responsibility was disarming bombs and IED (improvised explosive device). Suddenly running down on special teams isn't a big scary thing. Brewer is the oldest position player, and overall he is the sixth-oldest player in the game.

Oldest Players in FBS	School	Hometown	Birthday	Age on 8/24/24
Luke Larsen (P)	East Carolina	Keilor Park, Australia	7/18/1992	32
Jordan Noyes (K)	Colorado State	Dartford, England	8/3/1992	32
Hugh Robertson (P)	Illinois	Melbourne, Australia	1/16/1993	31
Eric Goins (K)	Notre Dame	Herndon, Virginia	12/25/1993	30
Mark Crawford (P)	Minnesota	Perth, Western Australia	12/28/1993	30
*Colby Brewer (LB)	New Mexico	Lynchburg, Virginia	5/30/1995	29
*Monte Harrison (WR)	Arkansas	Lee's Summit, Missouri	8/10/1995	29
*Alex Raich (LB)	Kansas	Chur, Switzerland	11/17/1996	27
Mark Vassett (P)	Colorado	Melbourne, Australia	12/4/1996	27
Adam Jacklin (P)	UTEP	Melbourne, Australia	8/2/1997	27
*David Marshall (DL)	Baylor	Waxahachie, Texas	11/11/1997	26
*Cam McCormack (TE)	Miami	Bend, Oregon	4/2/1998	26
*Keenan Pili (LB)	Tennessee	Las Vegas, Nevada	5/29/1998	26
Wilson Berry (P)	Kentucky	Maribyrnong, Australia	6/8/1998	26
*Sylvian Yondjouen (DL)	Georgia Tech	Ruisbroek, Belgium	6/21/1998	26
*Syrus Dumas (CB)	UTSA	Birmingham, Alabama	10/16/1998	25
*Fa'Najae Gotay (LB)	Auburn	Fort Meyers, Florida	11/12/1998	25
*non-kicker				

"It's Like When Your Mother-In-Law Drives Over a Cliff in Your Cadillac ... You Got Mixed Feelings" -- Bob Green

I believe legally I have to state that the above title is a quote by the former football coach at Montana Tech Bob Green, who was a legendary quote machine. However, the mixed feeling thing could apply to UNM's defense, which arguably being on the field for 79 plays, including 41 of 62 in the second half was an issue.

Defensively, there was a ton of good. The most obvious is that through three quarters of the game, the Lobo defense had scored as many points (14) as the Montana State offense (14). Along with two touchdowns, UNM forced two fumbles, recovered two fumbles, had three sacks, had just two penalties, two pass breakups, six QB hurries and forced Montana State to go 0-for-3 on fourth down.

The mixed feelings part is the 362 yards rushing, 93 of which came on a singular run, and five scoring drives of 75 yards or more.

Still, for a defense that had 44.7% of all defensive players (880 snaps for the 11 slots on the field and the 80 plays, including penalties) that were run, it was a definite sign of good things ahead.

Yellow Submarine

If you ever go on one of those little submarines in Mexico, they will play Yellow Submarine by the Beatles as you check out marine-life about 100-feet underwater. It's a cute way to keep your mind off the fact that you know ... you are 100-feet underwater.

Last year the Lobos saw the color yellow ... all the time. After leading the FBS in penalties with 119, UNM committed just four on Saturday, and of those four, only one was a personal foul (and it was an subjective one at that). The others were an offsides penalty, a delay of game and an illegal forward pass penalty. All told UNM had just 30 yards in penalties. In its last game, the Lobos had 153 yards in penalties.

MOST PENALTIES IN A SEASON, UNM

	No.	Year
1.	120	1982
2.	119	2023
3.	101	2002
4.	100	1979
5.	99	1977
6.	97	1983
7.	96	1990
8.	95	1981
9.	94	1978
	94	1984

MOST PENALTY YARDS IN A SEASON, UNM

	No.	<u>Year</u>
1.	1,076	2023
2.	1,029	1978
3.	997	1977
4.	979	1982
5.	967	1979
6.	939	1971
7.	936	1990
8.	919	1980
9.	875	1981
10.	862	1984

Stat Frank Hates Updating

5,418

That's the number of days since UNM's last blocked punt (October 31, 2009 to August 24, 2024). The Lobos have the longest streak in the FBS. Overall, opponents have punted 847 consecutive times without a Lobo block. The next longest streak? Utah has the next longest streak at October 24, 2015.



Series History vs. Arizona

Opponent	Site	Score
12/19/2015**	Albuquerque, NM	L 37-45
9/13/2008	Albuquerque, NM	W 36-28
9/15/2007	Tucson, AZ	W 29-27
12/27/1997*	Tucson, AZ	L 14-20
9/15/1990	Albuquerque, NM	L 10-25
9/19/1987	Tucson, AZ	L 9-20
11/12/1977	Tucson, AZ	L 13-15
11/20/1976	Albuquerque, NM	W 21-15
10/25/1975	Tucson, AZ	W 44-34
9/28/1974	Albuquerque, NM	L 10-15
10/13/1973	Tucson, AZ	L 14-22
10/14/1972	Albuquerque, NM	L 15-27
10/30/1971	Tucson, AZ	W 34-28
11/7/1970	Albuquerque, NM	W 35-7
10/25/1969	Tucson, AZ	L 28-52
9/28/1968	Albuquerque, NM	L 8-19
11/4/1967	Tucson, AZ	L 13-48
10/8/1966	Albuquerque, NM	L 15-36
10/9/1965	Tucson, AZ	W 24-2
10/10/1964	Albuquerque, NM	W 10-7
12/7/1963	Tucson, AZ	W 22-15
9/29/1962	Albuquerque, NM	W 35-25
10/21/1961	Tucson, AZ	L 21-22
10/22/1960	Albuquerque, NM	L 14-26
10/17/1959	Tucson, AZ	W 28-7
10/18/1958	Albuquerque, NM	W 33-13
10/19/1957	Tucson, AZ	W 27-0
10/20/1956	Albuquerque, NM	L 12-26
11/19/1955	Tucson, AZ	L 6-27
10/23/1954	Albuquerque, NM	L 7-41
10/10/1953	Tucson, AZ	L 0-20
11/1/1952	Albuquerque, NM	L 7-13
11/3/1951	Tucson, AZ	L 20-32
11/4/1950	Albuquerque, NM	L 0-38
11/5/1949	Tucson, AZ	L 14-46
11/6/1948	Albuquerque, NM	L 6-14
10/25/1947	Tucson, AZ	L 12-22
11/16/1946	Albuquerque, NM	T 13-13
11/7/1942	Tucson, AZ	L 13-14
10/18/1941	Albuquerque, NM	L 6-31
11/23/1940	Tucson, AZ	W 13-12
11/25/1939	Albuquerque, NM	W 7-6
10/29/1938	Tucson, AZ	W 20-7
11/13/1937	Albuquerque, NM	L 0-23
11/7/1936	Tucson, AZ	L 0-28
11/23/1935	Albuquerque, NM	L 6-38
11/3/1934	Tucson, AZ	L 6-14
11/11/1933	Albuquerque, NM	W 7-0
11/11/1932	Tucson, AZ	L 6-13
11/14/1931	Albuquerque, NM	T 7-7
11/15/1930	Tucson, AZ	L 0-33
11/23/1929	Albuquerque, NM Tucson, AZ	L 0-6
11/3/1928	Albuquerque, NM	T 6-6
11/5/1927		W 7-6 L 0-21
11/6/1926 11/7/1925	Tucson, AZ Albuquerque, NM	L 0-21
11/11/1924	Tucson, AZ	W 3-0
11/3/1923	Albuquerque, NM	L 7-14
11/3/1923	Tucson, AZ	L 0-10
11/19/1921	Albuquerque, NM	L 0-10
11/20/1920	Tucson, AZ	L 7-28
11/21/1913	Albuquerque, NM	L 3-7
11/24/1912	Tucson, AZ	L 9-22
11/30/1911	Albuquerque, NM	L 0-6
11/24/1910	Tucson, AZ	UNM Forfeit 01
11/13/1909	Tucson, AZ	W 23-11
11/26/1908	Albuquerque, NM	L 6-10
	1 1: "/	
*INCICUTOON	4.0014//	

*INSIGHT.COM BOWL

Old Friend Alerts

The 2024 schedule is interesting in that UNM faces off with Washington State and Auburn, and that means that three players will at least know where the good restaurants are (Auburn) and what the meeting schedule is (probably, Washington State). Garrison Walker transfered to UNM from Auburn, playing there from 2021-23. When Washington State comes to town, two Lobos will say hi to old friends. Gabe Lopez played at Washington State from 2021-22, and Dominick Tatum will have double to fun.

Tatum played at Washington State last season. However, Tatum played from 2020-23 at another Lobo opponent as he was a member of the Utah State Aggies.

Symbolism

If you look at UNM's roster on previous pages, there's a lot of symbols, so much so that you might think professor Robert Langdon was needed or maybe did the roster himself. However, with COVID still being a thing we are all dealing with (it was only three years ago, which is baffling), here is what everything means.

In the experience column, returners either have a 1VL, 2VL or 3VL, meaning you lettered that many times (played more than four games or made a start) an SQ, which means you were on the team but didn't play enough, on an RS, which means they redshirted. If you redshirt, that RS stays with you for the duration of your career (provided you redshirted at UNM).

New players have either HS for high school last year, JC for junior college last year, or TR for a transfer that played at a four-year school last year.

As for the symbols, if you see a # sign, that just means a player has a redshirt year available. There are a few players (Kyler Drake for example) who have redshirted already, but still have a redshirt available, because their redshirt year was the 2020 COVID season. An * (Jahvante Royal) means that player has a potential super senior year available due to playing in the 2020 COVID season. An & (Aaron Rodridguez) means that player is utilizing his super senior year this season, so they are done after this.

Timing Stat

0:03

When Montana State scored with 10 seconds left, it was the latest in a game an opponent scored a touchdown to beat UNM (not counting overtime) since September 17, 1994 when SMU's Brian Berry caught a 7-yard pass from Ramon Flanigan with three seconds left for a 34-31 SMU win in Dallas. It marked only the third last minute touchdown by a visiting team to win a game in University Stadium in 41 years.

We wish more teams adopted this. Apparently we aren't alone. MW Wire praised Lobo Football and stated "@UNMLoboFB has done an exceptional job on their roster page clarifying this exact thing (COVID eligibility). Every team should do the same."

Reminder No One is Actually Born in Florida...

If it feels like the United Nations is interested in Lobo Football ... well they should be. Everyone should be, but the U.N. really should be. New Mexico is tied with Temple for the most countries represented on its football roster as both schools have seven players. Along with the United States, the Lobos have players from Japan (Ray Iwei), Germany (Max Lantzsch), Canada (Pierre Kemeni, Jr.), France (Malik Alaine), Mexico (Michael Buckley), and fittingly Switzerland (Magnus Geers) to keep things neutral between North America and the rest of the world.

Now, since the list is not where you are born, but where your hometown is listed, it's seven, but if it was where you are born, it would actually be nine for UNM as Randolph Kpai was born in Ghana and lived in Liberia before coming to the United States as in infant, and Mihalis Santorineos was born in Greece, but lists his hometown as Rohnert Park. While Rohnert Park is lovely, it's also not Thessaloniki Greece, home of Thermiac Gulf, the Heptapyrgion and the Arch of Galeius either.

School	No.	Countries Represented
New Mexico	7	(U.S., Canada, Mexico, Switzerland, Germany, France, Japan
Temple	7	(U.S., Australia, Canada, England, Germany, Sweden, Nigeria)
Boise State	6	(U.S. Australia, Egypt, The Bahamas, Ireland, Germany)
Hawai'i	6	(U.S., American Samoa*, Australia, Canada, Japan, Samoa)
Colorado State	5	(U.S., Canada, England, Australia, Japan)
Mississippi State	5	(U.S., Canada, England, Nigeria, Cuba)
FAU	5	(U.S., Australia, Canada, Germany, Puerto Rico*)

Ray Guy Candidate and Best Hair Candidate All Rolled Into One

Aaron Rodriguez, UNM's Ray Guy candidate, must have really enjoyed last season. After back-to-back years in 2021 and 2022 where he finished the regular season as the nation's leader in most punts, Rodriguez practically had a vacation in 2023, punting just 52 times. Rodriguez, who is entering his sixth and final year of college football in 2024 (we think, who really knows these days), but he has the chance to really cement his name into the UNM record books.

Rodriguez has punted 218 times in his Lobo career and he has amassed 9,414 yards overall, and he is third on the career average list at 43.2 yards per punt. The school record for most total punts is 276 by Tyler Gaus from 2002-05. That puts Aaron 58 punts away with a minimum of 11 games left.

Additionally, the record for most total yards is 11,096, putting Rodriguez 1,682 yards away. If Aaron punts 52 times, like he did last year, he would need to average just 35.4 yards per punt to become the all-time Lobo leader in total yards.

The neat thing is Rodriguez will become just the fourth Lobo punter to lead the team in punting four straight years, joining Ron Keller (1983-86), Gaus (2002-05), and the last to do it, Ben Skaer (2010-13).

Rodriguez started his career at Missouri in 2019 and 2020, where he was not only a teammate of transfer Ishmael Az-Zahir, but both other those guys were teammates of current graduate assistant coach Tre'Vour Wallace-Simms.

^{**}GILDAN NEW MEXICO BOWL





Birthday Chart

August Date	Player/Coach	Age
20	Garrison Walker	23
21	Coach Jan Jorgensen	40
22	Caleb Medford	23
23	Tavian Ford	22
28	Nic Trujillo	20
29	Okiki Olorunfunmi	23
30	Tavian Combs	22

September

	•	
Date	Player/Coach	Age
3	Josh Perry	20
5	Hyrum McCarter	18
8	Ja'Shon Lowery	22
9	Vincent Santos	24
10	Evan Wysong	20
13	James Laubstein	22
15	Tirek Austin-Cave	23
15	Niko Bohler	21
19	Trace Bruckler	22
19	Adrian Melesio	21
20	Pierre Kemeni, Jr.	23
21	Javen Jacobs	21
21	D'Sean Martinez	21
22	Emery Floyd	22
22	Sa'Kylee Wooard	19
25	Tre'Vour Wallace-Simms	27
25	Zach Benedict	22
25	Kader Diop	21
26	Ishmael Burdine	24
28	Noah Avinger	23
29	Noa Pola-Gates	24

October

Date	Player/Coach	Age
1	Edward Blacklock	20
4	Richard Pearce	22
4	Devon Dampier	20
6	Max Lantzsch	22
6	Luke Drzewiecki	21
8	Antoineo Harris, Jr.	23
9	Joe Ray Maez	21
10	Isaiah Chavez	23
10	Jayden Wilson	20
15	Lucas Lucero	21

November

Date	Player/Coacn	Age
2	Tyler Kiehne	22
5	Coach Shane Hunter	40
6	Bryce Santana	23
10	Dimitri Johnson	22
23	David Murphy	22
24	Coach Logan Ruiz-Jones	27
25	Coach Da'Vante Cross	27
25	Cam Watts	24
28	Devin Brandt-Epps	23
28	Blake Tabaracci	19

December

Date	Player/Coach	Age
6	Hunter Wiggins	20
12	Nigel Williams	23
12	Mihalis Santorineous	22
16	Charles Steinkamp	21
20	Jackson Epes	24
27	Christian Ellis	21
31	Laiuan Owens	20

Oldest Lobo: Colby Brewer (5/30/1995) Youngest Lobo: Hyrum McCarter (9/5/2006)

Note that both the youngest and oldest Lobos are freshmen.

SEASON PUNTING AVERAGE

		year	NO.	yaras	AVg.
1.	Corey Bojorquez	2017	67	3,170	47.3
2.	Tyson Dyer	2019	59	2,718	46.1
3.	Ben Skaer	2013	47	2,152	45.9
4.	A.L. Terpening	1954	41	1,869	45.6*
5.	Mike Nesbitt	1993	53	2,387	45.0
6.	Tyson Dyer	2018	74	3,278	44.3
7.	Steve Bauer	1973	61	2,699	44.2
8.	Aaron Rodriguez	2022	81	3,578	44.2
9.	Adam Miller	2009	64	2,819	44.0
10.	Ben Skaer	2012	54	2,368	43.9

CAREER PUNTING AVERAGE (100 punts)

vn	ANEER FORTING AVERAGE (100 pulls)											
		Years	No.	Yards	Avg.							
1.	Corey Bojorquez	2016-17	116	5,237	45.15							
2.	Tyson Dyer	2018-20	133	5,996	44.12							
3.	Aaron Rodriguez	2021-present	218	9,414	43.18							
3.	Mike Nesbitt	1992-93	103	4,418	42.89							
4.	Jason Bloom	1995-98	181	7,743	42.78							
5.	Ron Keller	1983-86	252	10,737	42.60							
6.	Steve Bauer	1973-74	131	5,556	42.41							
7.	Zack Rogers	2012-15	124	5,223	42.12							
8.	Adam Miller	2008-09	122	5,129	42.04							
9.	Ben Skaer	2010-13	259	10,858	41.93							

Educational Stat

24

That's the number of players that already have graduated on UNM's roster. Ishmael Az-Zahir, Tirek Austin-Cave, Jermarques Bailey, Baraka Beckett, De'Jon Benton, Tavian Combs, Ryan Davis, Jackson Epes, Tavien Ford, Andrew Henry, Sol-Jay Maiava-Peters, Caleb Medford, Jaylen Morgan, Okiki Olorunfunmi, Noa Pola-Gates, Aaron Rodriguez, Jahvante Royal, Bryce Santana, Vincent Santos, Jawaun Singletary, Dominic Tatum, Garrison Walker, Cam Watts, Nigel Williams have all graduated

OK ... Elephant in the Room Time

Former Lobo head coach, assistant coach, video coordinator and defensive/back punter Danny Gonzales is the Special Teams Coordinator and Linebackers coach with Arizona.

Former Lobo running back Jacory Croskey-Merritt is a running back with Arizona.

Former Lobo offensive guard Shancco Matautia is an offensive guard with Arizona.

Current Arizona offensive coordinator Dino Babers was the head coach last year at Syracuse. His defensive coordinator was Rocky Long who hired Bronco Mendenhall as defensive coordinator in 1998 when he was UNM's head coach. His offensive coordinator was Jason Beck, who left Syracuse to become offensive coordinator under head coach Bronco Mendenhall.

Arizona does list an executive chef (Daniel Perez) and an executive sous chef (Karl De La Ossa), but neither has ties to New Mexico (the school or the state).

Can You Buy the Schedule Maker a Fruit Basket? Is This Allowed?

With the additions of Washington State and Oregon State into the Mountain West for a scheduling alliance, the Mountain West dropped one conference game, meaning the league will be decided on a seven-game season. It also means that every team in the league will miss four conference opponents.

Somehow, UNM lucked on in a way. Last year, three teams tied for first place in the Mountain West at 6-2. Boise State and UNLV were the team teams to move onto the Mountain West title game, with San Jose State the odd man out. In 2024, every Mountain West team has to play at least one of those teams ... except UNM, who through sheer randomness, will miss all three of those teams.

UNM Adding to the Chart

Here is the top-10 list of teams UNM has defeated based on the number of Lobo wins:

Opponent	Wins	Game Date/Result
New Mexico State	73	Sept. 28
UTEP	43	Not on schedule
Wyoming	36	Nov. 2
Colorado State	25	Oct. 26
Northern Arizona	24	Not on schedule
Arizona	20	Aug. 31
Utah	17	Not on schedule
San Diego State	15	Nov. 8
BYU	14	Not on schedule
Albuquerque Indian School	ol 14	Not on schedule
Air Force	14	Oct. 12
Utah State	13	Oct. 19

Conference Realignment is Confusing Stat

2005

That is the last year that UNM defeated a Big XII team, defeating Missouri in Columbia 45-35 on September 10, 2005 behind a big day from Kole McKamey at quarterback.

But, there's been realignment, so that win will technically be an SEC win in two weeks when UNM faces Auburn. Due to realignment, the last Big XII team that UNM defeated was ... Arizona. UNM won back-to-back games over the Wildcats, winning 36-28 in Albuquerque on September 13, 2008 a year after winning 29-27 in Tucson on September 15, 2007.



On This Date

Game Day Coaching Location Chart

Head Coach - On the sidelines



Offense - In the press box





Jason Beck-OC/OB Trevour Wallace-Simms-GA

Offense - On the sidelines







Kirk Garner-RB



Koy Detmer, Jr.-OA Micah Simon-WR

Defense - In the press box







Nick Howell-DC/S Jan Jorgensen-EDGE Evan Butts - Pers.

Defense - On the sidelines







Shane Hunter-ST/LB Charles Mack-CB







Austin Gatewood-DA De'Vante Cross-GA

Special Teams - On the sidelines



Brett Arkelian-STA

Saturday August 31 is the 244th day of the year, and there are 122 days remaining in 2024. Use them wisely please. August 31 is National Trail Mix day, although Jeff Bowe and Brett Gleason prefer M&M's in the press box (so I am told). It's also National Eat Outside Day, say dinner at Arizona Stadium, and maybe help a friend find a date since it's National Matchmaker Day. It's also the final day of National Dog Month (YES), National Hair Loss Awareness Day (trust me I'm aware), National Eye Exam Month, National Breastfeeding Month, National Sandwich Month (YES) and National Immunization Awareness Month. The Lobos are 2-2 on August 31 all-time:

The University of New Mexico

W	8/31/2019	Sam Houston State	39-31	Albuquerque, NM
L	8/31/2013	UTSA	13-21	Albuquerque, NM
W	8/31/2002	Weber State	38-24	Albuquerque, NM
L	8/31/1991	UTEP	19-35	El Paso, TX

Many things have happened in the world on August 31. The famous painting by Munch, The Scream was discovered after being stolen over two years prior (2006), Princess Diana of Wales and her companion Dodi Fayed (along with their driver) are killed when their car crashed while trying to evade photographers (1997), Russia removed troops from Estonia (1994), Russia removed troops from Lithuania (1993), Kyrgyzstan declared its independence from Russia (1991, the start of a rough string for Russia), Trinidad and Tobago became a nation (1962), The Federation of Malaysia became a nation (1957), the U.S.S. Harmon, the first Navy ship to be named after a person of color, was commissioned (1943), Nazi Germany created what is now known as a false flag attack, giving them an excuse to invade Poland the next day, starting World War II (1939), the U.S. passed its first Neutrality Act (1935), the first radio news program was aired (1920), Thomas Edison patented the kinetoscope, the first movie projector (1897), the first navigational balloon was patented by Ferdinand von Zeppelin (1895), Mary Ann Nichols became the first victim of Jack the Ripper (1888), Union forces led by General Sherman attacked Atlanta during the Civil War (1864), King Henry VI takes over the English throne at nine months of age after his father dies of dysentery (1422) and on this date, Byzantine Empress Theodora died with no heirs, ending the Byzantine dynasty (1056).

Many famous people were born on August 31, including defensive back Sauce Gardner (New York Jets, 2000), basketball player Jalen Brunson (New York Knicks, 1996), Ondrej Pavelec (Winnipeg Jets, 1987), golfer Charl Schwartzel (1984), skier Ted Ligety (1984), Ryan Kesler (Vancouver Canucks, 1984), pitcher Clay Hansley (Florida Marlins, 1979), receiver Larry Fitzgerald (Arizona Cardinals, 1983), Scott Niedermeyer (New Jersey Devils, 1973), actor Chris Tucker (Rush Hour, 1971), Queen Rania of Jordan (1970), singer Debbie Gibson (Electric Youth, 1970), actor Jonathan LaPaglia (The District, 1969), pitcher Hideo Nomo (Los Angeles Dodgers, 1968), musician Glenn Tilbrook (Squeeze, 1957), drummer Gina Schock (The Go-Go's, 1957), hurdler Edwin Moses (1955), actress Julie Brown (not Downtown Julie Brown, the other one, 1954), actor Richard Gere (An Officer and a Gentleman and Pretty Woman, 1949), football coach Tom Coughlin (New York Giants, 1946), guitarist Bob Welch (Fleetwood Mac, 1945), singer Van Morrison (Brown Eyed Girl, 1945), violinist Itzhak Pearlman (played at several inaugurations, 1945), baseball player/manager Frank Robinson (1935), hockey player Jean Beliveau (Montreal Canadians, 1931), comedian Buddy Hackett (1921), basketball coach Pete Newell (1915) and Roman Emperors Commedus (161) and Caligula (12).

Sadly the world on this date lost Tom Seaver (Hall of Fame pitcher, New York Mets, 2020), Carol Vadnais (New York Rangers, 2014), former Master's Champion Gay Brewer (2007), Princess Diana and Dodi Fayed (1997), General William Pershing Benedict (1974), boxer Rocky Marciano (1969), King Henry V of England (1422) and Japanese Poet Otomo no Tabito (731).



8/24 Montana State

8/31 AT ARIZONA

9/14 AT AUBURN

9/21 FRESNO STATE



9/28 AT NEW MEXICO ST.

10/12 AIR FORCE

10/19 AT UTAH STATE

10/26 AT COLORADO STATE

11/2 WYOMING

11/8 AT SAN DIEGO STATE

11/16 WASHINGTON STATE

11/30 AT HAWAI'I



	التلالا	كلتكا	44	ம்		4:11i1	<u> </u>	йU	$1\!\!\!\!\perp\!\!\!\!\perp$
#4 - Dev	on Dampier								
2023	on Dampier								
Date	Opponent	C-A-I	Yds	TD	LG	Rush	Yds	TD	LG
Sept 2	at TAMU			Dio	d Not F	Play			
Sept 9	TTU	2-2-0	18	0	16	3	14	1	6
Sept 16	NMSU				l Not I				
Sept 23	at UMASS	4.6.0	41		d Not F	,	71	٥	27
Sept 30 Oct 14	at WYO SJSU	4-6-0 5-6-0	41 75	2	14 21	6 5	71 29	0	37 9
Oct 14	HAW	0-1-0	0	0	0	5	43	0	22
Oct 28	at NEV	3-6-0	46	0	28	4	15	1	7
Nov 4	UNLV	2-2-0	9	1	8	4	32	0	19
Nov 11	at BSU	17-26-0	200	0	59	13	48	0	19
Nov 18	at FS	2-3-0	59	1	33	11	40	0	11
Nov 24	USU	5-12-0	77	1	29	8	36	2	13
TOTAL		40-64-0	525	6	59	59	328	4	37
2024									
Date	Opponent	C-A-I	Yds	TD	LG	Rush	Yds	TD	LG
Aug 24	MSU	18-26-0	172	1	53	3	34	1	24
Aug 31	at AZ								
Sept 14	at AUB								
Sept 21	FS								
Sept 28	at NMSU								
Oct 12 Oct 19	AFA at USU								
Oct 26	at CSU								
Nov 2	WYO								
Nov 9	at SDSU								
Nov 16	WSU								
Nov 30	at HAW								
TOTAL		18-26-0	172	1	53	3	34	1	24
CAREER		58-90-0	697	7	59	62	362	5	37
#12 - lar	nes Laubsteir								
2024	iies Laubsteii								
Date	Opponent	C-A-I	Yds	TD	LG	Rush	Yds	TD	LG
Aug 24	MSU				d Not F				
Aug 31	at AZ								
Sept 14	at AUB								
Sept 21	FS								
Sept 28 Oct 12	at NMSU AFA								
Oct 12	at USU								
Oct 26	at CSU								
Nov 2	WYO								
Nov 9	at SDSU								
Nov 16	WSU								
Nov 30	at HAW		_	_	_			_	
TOTAL		0-0-0	0	0	0	0	0	0	0
#16 - Ica	iah Chavez								
2020	iaii Ciiavez								
Date	Opponent	C-A-I	Yds	TD	LG	Rush	Yds	TD	LG
Oct 24	at CSU				Conte				
Oct 31	SJSU			Dic	d Not F	Play			
Nov 7	at HAW				d Not F				
Nov 14	NEV				d Not F				
Nov 20 Nov 26	at AFA at USU				d Not F d Not F	,			
Dec 5	WYO	5-10-0	55	1	44	7 7	16	0	10
Dec 12	FS	14-18-0	196	1	49	15	95	1	54
TOTAL		19-28-0	251	2	49	22	111	1	54
2021									
Date	Opponent	C-A-I	Yds			Rush	Yds	TD	LG
Sept 2	HBU				d Not F				
Sept 11 Sept 18	NMSU at TAMU				d Not F d Not F				
Sept 25	at UTEP				d Not F				
Oct 2	AFA				d Not F				
Oct 9	at SDSU				d Not F				
Oct 16	CSU	1-1-0	5	0	5	2	-12	0	0
Oct 23	at WYO	10-11-0	112	1	43	16	49	0	19
Nov 6	UNLV	3-3-0	8	1	4	5	23	0	21
Nov 13	at FS	2-7-1	34	0	25	7 4	14	0	6
Nov 20 Nov 26	at BSU USU	1-2-0	2	0 Dic	2 d Not F		8	0	3
TOTAL	030	17-24-1	161	2	43	71ay 34	82	0	21
·		1	-01	-	-5	5-7	J-	•	

2022	_								
Date	Opponent	CAI	Yds	TD	ıc	Rush	Vdc	TD	LG
Sept 3	MAINE	C-A-I	ius		d Not		ius	עו	LU
Sept 9	BSU				d Not				
Sept 17	UTEP				d Not				
Sept 24	at LSU				d Not				
Sept 30	at UNLV				d Not				
Oct 8	WYO				d Not				
Oct 15	at NMSU				d Not	,			
Oct 22	FS				d Not				
Nov 5	at USU				d Not				
Nov 12	at AFA				d Not				
Nov 18	SDSU				d Not				
Nov 25	at CSU				d Not	,			
TOTAL		0-0-0	0	0	0	Ô	0	0	0
2023									
Date	Opponent	C-A-I	Yds	TD	LG	Rush	Yds	TD	LG
Sept 2	at TAMU				d Not				
Sept 9	TTU				d Not				
Sept 16	NMSU				d Not				
Sept 23	at UMASS				d Not				
Sept 30	at WYO				d Not				
Oct 14	SJSU				d Not				
Oct 21	HAW				d Not				
Oct 28	at NEV				d Not				
Nov 4	UNLV				d Not	,			
Nov 11	at BSU				l Not	,			
Nov 18	at FS				d Not				
Nov 24	USU				d Not	,	_	_	_
TOTAL		0-0-0	0	0	0	0	0	0	0
2024									
Date	Opponent	C-A-I	Yds	TD	LG	Rush	Yds	TD	LG
Aug 24	MSU			Dio	d Not	Play			
Aug 31	at AZ								
Sept 14	at AUB								
Sept 21	FS								
Sept 28	at NMSU								
Oct 12	AFA								
Oct 19	at USU								
Oct 26	at CSU								
Nov 2	WYO								
Nov 9	at SDSU								
Nov 16	WSU								
Nov 30	at HAW								
TOTAL		0-0-0	0	0	0	0	0	0	0
CAREER		36-52-1	412	4	49	56	193	1	54
	ery Floyd								
2024	0		V-I-			Durch	V-I-	TD	
Date	Opponent	C-A-I	Yds	TD	LG	Rush	Yas	TD	LG
Aug 24	MSU			DIC	d Not	Play			
Aug 31	at AZ								
Sept 14	at AUB								
Sept 21 Sept 28	FS at NMSU								
Oct 12	AFA								
Oct 12	at USU								
Oct 26	at CSU								
Nov 2	WYO								
Nov 9	at SDSU								
Nov 16	WSU								
Nov 30	at HAW								
TOTAL	uc 11/100	0-0-0	0	0	0	0	0	0	0
IOIAL		0-0-0	U	U	U	U	U	U	U

RUNNII		311	9/5	3	<u>q;</u>	{ = [B	G!	M e B	l'accioni	Œ							Ī	he l	Jniver	sity	/ O	f N	lev	v M	lex	ic	0
2 - Andrew Henry									2022 (lov		Durk	V-I-	TD	16	D	V-I-	TD		2024	0	Durch	V-I-	TD	16	n	V-I-	T D	
2021 (ULM) Date Opponent Sept 4 at UK Sept 18 JACKSON ST Sept 25 TROY Oct 2 at COASTAL Oct 9 GA ST Oct 16 LIBERTY Oct 30 at APP ST Nov 6 at TEXAS ST	Rush 8 9 19 6 9 15 18 15 23	9 52 108 15 19 80 88 26 82	TD 0 0 1 0 1 1 0 1 1	19 40 5 8 40 20 8	Rec 0 1 2 1 0 2 1 1 5	Yds 0 1 12 3 0 23 17 2 25	0 0 0 0 0 0 1 0 0	10 3 0 12 17 2	Sept 3 Sept 10 Sept 17 Sept 24 Oct 1 Oct 8 Oct 15 Oct 29 Nov 5 Nov 12	Opponent SEMO at IOWA OHIO BAY at KANSAS KSTATE at TEXAS OKLA WVU at OKSTATE	7 4 8 7 0 2	24 10 28 20 0	0 0 0 Did Did	10 7 5 10 d Not F 7 0 3 d Not F d Not F	1 1 0 Play	Yds 14 0 3 5 4 0	0 0 0 0 0	9 0 3 5 4 0	Aug 24 Aug 31 Sept 14 Sept 21 Sept 28 Oct 12 Oct 19 Oct 26 Nov 2	FS at NMSU AFA at USU at CSU WYO	2 2	<u>Yds</u> 5	TD 0	<u>LG</u> 4	1 1	<u>Yds</u> 6	TD 0	6
Nov 13 ARKST Nov 20 at LSU Nov 27 at ULL	5 4	11 -5		d Not F 5 1	-	0 5	0	0 5	Nov 19 Nov 26 TOTAL	TTU at TCU	12 7 47	24 91 197	0 0 0	9 43 43	2 0 7	25 0 51	0 0 0	15 0 15	Nov 9 Nov 16 Nov 30 TOTAL	at SDSU WSU at HAW	2	5	0	4	1	6	0	6
TOTAL	131	485	4	40	14	88	1	17	2023 (lov	wa State)									ASU CAI	REER (15 GMS) L CAREER	3	8 13	0	5	0	0	0	0
2022 (ULM) Date Opponent	Rush	Yds	TD	LG	Rec	Yds	TD	LG	<u>Date</u> Sept 2	Opponent UNI	Rush 5	Yds 13	TD 0	LG 6	Rec 0	Yds 0	TD 0	<u>LG</u> 0	#23 - Jos		-				-	·	•	·
Sept 3	10 5 3 11 5 9 4 5 5 6 3 9 75	17 25 3 123 13 41 15 17 12 14 3 39	0 1 0 1 0 0 0 1 0 1 0 4	7 12 2 75 7 12 6 10 4 8 2 13 75	0 0 0 0 1 1 0 1 3 1 3 1	0 0 0 0 0 3 0 4 37 7 18 23 92	0 0 0 0 0 0 0 0 0 0	0 0 0 0 0 3 0 4 29 7 7 7 23 29	Sept 9 Sept 16 Sept 23 Sept 30 Oct 7 Oct 14 Oct 28 Nov 4 Nov 11 Nov 18 Nov 25 Dec 29 TOTAL	IOWA at OHIO OKSTATE at OKLA TCU at CINCY at BAY KANSAS at BYU TEXAS at KSTATE vs. MEM	15 7 16 16 14 14 9 6	58 41 99 52 90 57 57 10	Dio 1 0 0 1 1 0 Dio	d Not F d Not F 15 13 29 13 27 10 15 6 d Not F d Not P	Play 2 1 0 0 1 0 1 Play	18 0 0 0 11 0 0 14	0 0 0 0 0 0	11 0 0 0 11 0 0 14	2024 <u>Date</u> Aug 24 Aug 31	Opponent MSU at AZ at AUB FS at NMSU AFA at USU at CSU WYO at SDSU	Rush	Yds		LG d Not F		Yds	TD	<u>LG</u>
2023	,,	322	•	,,		<i>J</i> 2	•	2,5	2024		102	4//	•	2,	,	73	•		Nov 16 Nov 30	WSU at HAW								
Date Opponent Sept 2 at TAMU Sept 9 TTU	Rush 3	Yds 34	0	LG d Not P 24	0	Yds 0	TD 0	LG 0	Date Aug 24 Aug 31	MSU at AZ	Rush 17	Yds 87	TD	LG 36	Rec 0	Yds 0	TD 0	LG 0		ylen Morgan ew Mexico High	(Jande	0	0	0	0	0	0	0
Sept 16 NMSU Sept 23 at UMASS Sept 30 at WYO	2	1	Did 0 0	d Not F 3 6	lay 0 0	0	0	0	Sept 21	at AUB FS at NMSU									Date Sept 7	Opponent FLC	Rush	Yds		d Not F		Yds	TD	LG
Oct 14 SJSU Oct 21 HAW Oct 28 at NEV Nov 4 UNLV Nov 11 at BSU	13 5 8 3	112 18 30 2	Did 1 0 1	33 17 10 5	1ay 3 0 0 1	27 0 0 5	0 0 0	11 0 0 5	Oct 12 Oct 19 Oct 26 Nov 2 Nov 9	AFA at USU at CSU WYO at SDSU									Sept 28 Oct 12 Oct 19	DIXIE ST at CO MINES CSU PUEBLO BHSU	8 3 0	25 1 0	0 0 Die 0	d Not F 8 1 d Not F 0	0 0 Play 0	0 0	0 0	0 0
Nov 18 at FS Nov 24 USU TOTAL	11 6 52	65 82 350	0 1 3	22 64 64	0 1 5	0 8 40	0	0 8 11	Nov 16 Nov 30	WSU at HAW									Oct 26 Nov 2 Nov 9	SD MINES CHADRON at WEST CO	1	0	Die 0 0	d Not F 0 0	Play 0 0	0	0	0
ULM CAREER (23 GMS)	206	807	8	75	25	180	2	29	TOTAL ISU CARE OVERALL	EER (21 GMS) L CAREER	17 158 175	87 703 790	0 4 4	36 43 43	0 15 15	0 135 135	0 1 1	0 39 39	Nov 16 Nov 23 TOTAL	at CO MESA WNMU	2 14	3 29	0 Dic 0	2 d Not F 8	0 Play 0	0 0	0 0	0
2024 Date Opponent Aug 24 MSU	Rush	Yds		LG d Not P	Rec lay	Yds	TD	<u>LG</u>		en Jacobs izona State)									2023 Data	Onnonant	Rush	Vels	TD	ıc	Rec	Vdc	TD	ıc
Aug 31 at AZ Sept 14 at AUB Sept 21 FS Sept 28 at NMSU Oct 12 AFA Oct 19 at USU									Date Sept 1 Sept 10 Sept 17 Sept 24	Opponent NAU OKST EMU UTAH	0 0 0 0 0	9 0 0 0 0 0 0 0 0 0 0 0 0 0 0 0 0 0 0 0	0	0 d Not P 0 0 0 0 0	Rec 0 Play 0 0 0	9 0 0 0 0 0 0 0 0 0 0 0 0 0 0 0 0 0 0 0	0 0 0 0	LG 0 0 0	Sept 23 Sept 30	at TAMU TTU NMSU at UMASS at WYO	0	0	Die O Die Die	d Not F O d Not F d Not F d Not F	Play 0 Play Play	0	0	
Oct 26 at CSU Nov 2 WYO Nov 9 at SDSU Nov 16 WSU									Oct 1 Oct 8 Oct 22 Oct 29 Nov 5	at USC WASH at STAN at CU UCLA	0 0 0 0	0 0 0	0 0 0	0 0 0 0	0 0 0 0	0 0 0 0	0 0 0 0	0 0 0 0	Oct 14 Oct 21 Oct 28 Nov 4 Nov 11	SJSU HAW at NEV UNLV at BSU	1	4	0 Die Die	d Not F 4 d Not F d Not F d Not F	0 Play Play	0	0	0
Nov 30 at HAW TOTAL ULM CAREER (23 GMS)	0 206	0 807	0	0 75	0 25	0 180	0 2	0 29	Nov 12 Nov 19 Nov 25	at WSU OSU at ARIZ	0 0 0	0 0 0	0 0 0	0 0 0	0 0 0	0 0 0	0 0 0	0 0 0	Nov 18 Nov 24	at FS USU	0	0	0 Die	0 d Not F	0 Play	0	0	
OVERALL CAREER		1157			30	220		29	TOTAL	de/iiii2	ŏ	Ö	Ö	Ö	Ö	Ŏ	Ŏ	Ö	TOTAL 2024		1	4	0	4	0	0	0	0
#6 - Eli Sanders 2021 (Iowa State) Date Opponent Sept 4 UNI Sept 18 at UNLV Sept 25 at BAY Oct 2 KANSAS Oct 16 at KSTATE Oct 30 OKSTATE Oct 30 at WVU Nov 6 TEXAS Nov 13 at TTU Nov 20 at OKLA Nov 26 TCU	2 3 0 4	Yds 2 4 0 23	Dice O O O Dice Dice Dice Dice Dice Dice	d Not F 5 3 0 11 d Not F	lay 3 0 0 0 lay lay lay lay lay	Yds 41 0 0 0	0 0 0 0	19 0 0 0	Date Aug 31 Sept 9 Sept 16 Sept 23		0 0 3 0 3	7ds 0 0 8 0 8	Did O Did Did O Did O Did	d Not P d Not P O d Not P d Not P	Play OPlay Play OPlay OPlay OPlay Play Play Play OPlay	7ds 0 0 0 0 0	0 0 0 0	0 0 0 0	Aug 24 Aug 31 Sept 14 Sept 21 Sept 28 Oct 12 Oct 19 Oct 26 Nov 2 Nov 9 Nov 16 Nov 30 TOTAL	at AUB FS at NMSU AFA at USU at CSU WYO at SDSU WSU	Rush 0 14	Vds 0 29		LG d Not F 0 8	Rec Play	Yds 0 0	TD 0 0 0	0 0
Dec 29 vs. CLEM TOTAL	9	29		11 Not F	lay 3	41	0	19											CAREER		15	33	0	8	0	0	0	0



		_	_						
#28 - Na 2022 (Ca	Quari Rogers mpbell)								
Date	Opponent	Rush	Yds	TD	LG	Rec	Yds	TD	LG
Sept 1	CIT			Dio	l Not F	Play			
Sept 10	at W&M	3	15	0	6	0	0	0	0
Sept 17	at ECU	13	35	0	13	3	27	0	22
Oct 1	at NCCENT	11	78	1	35	1	12	0	12
Oct 8	CHAR SO	12	54	0	11	0	0	0	0
Oct 15	RMU	10	33	0	10	3	12	0	6
Oct 22	at JSU	13	22	0	6	3	31	0	18
Oct 29	at NC A&T			Dio	Not F	Play			
Nov 5	at BRYANT	12	68	1	24	2	17	1	9
Nov 12	G-WEBB	4	-1	1	5	1	8	0	8
Nov 19	at DEL	8	47	1	35	0	0	0	0
TOTAL		86	351	4	35	13	107	1	22
2023 (Ca	mpbell)								
Date	Opponent	Rush	Yds	TD	LG	Rec	Yds	TD	LG
Aug 31	W&M	5	26	0	17	0	0	0	0
Sept 9	at CIT	7	42	0	12	0	0	0	0
Sept 16	at MONMOUTH	1 21	152	3	32	1	24	0	24
Sept 23	ELON	9	32	1	6	5	22	0	11
Sept 30	at NC CENT	14	57	1	17	1	2	0	2

ocpt 10	at morning	11 21	132	9	32	-	2-7	•	2-7
Sept 23	ELON	9	32	1	6	5	22	0	11
Sept 30	at NC CENT	14	57	1	17	1	2	0	2
Oct 7	at HAMP	29	90	1	25	3	52	0	33
Oct 21	MAINE	1	12	0	12	1	12	0	12
Oct 28	at RICH			Dio	d Not F	Play			
Nov 4	at UNC			Dio	d Not F	Play			
Nov 11	DEL			Dio	d Not F	Play			
Nov 18	at NC A&T	13	64	0	11	0	0	0	0
TOTAL		99	475	6	32	11	112	0	33
2024									
Date	Opponent	Rush	Yds	TD	LG	Rec	Yds	TD	LG
				_	_				^
Aug 24	MSU	6	26	0	8	0	0	0	0
Aug 24 Aug 31	MSU at AZ	6	26	0	8	0	0	0	U
•		6	26	0	8	0	0	0	U
Aug 31	at AZ	6	26	0	8	0	0	0	U
Aug 31 Sept 14	at AZ at AUB	6	26	0	8	0	0	0	U
Aug 31 Sept 14 Sept 21	at AZ at AUB FS	6	26	0	8	0	0	0	U
Aug 31 Sept 14 Sept 21 Sept 28	at AZ at AUB FS at NMSU	6	26	0	8	0	0	0	U
Aug 31 Sept 14 Sept 21 Sept 28 Oct 12	at AZ at AUB FS at NMSU AFA	6	26	0	8	0	0	0	U
Aug 31 Sept 14 Sept 21 Sept 28 Oct 12 Oct 19	at AZ at AUB FS at NMSU AFA at USU	6	26	0	8	0	0	0	U
Aug 31 Sept 14 Sept 21 Sept 28 Oct 12 Oct 19 Oct 26	at AZ at AUB FS at NMSU AFA at USU at CSU	6	26	0	8	0	0	0	U
Aug 31 Sept 14 Sept 21 Sept 28 Oct 12 Oct 19 Oct 26 Nov 2	at AZ at AUB FS at NMSU AFA at USU at CSU WYO	6	26	0	8	0	0	0	U
Aug 31 Sept 14 Sept 21 Sept 28 Oct 12 Oct 19 Oct 26 Nov 2 Nov 9	at AZ at AUB FS at NMSU AFA at USU at CSU WYO at SDSU	6	26	0	8	0	0	0	U

#30 - Sol	-Jay Maiava-Pe	ters							
2020 (BY	'U)								
Date	Opponent	Rush	Yds	TD	LG	Rec	Yds	TD	LG
Sept 7	at Navy	0	0	0	0	0	0	0	0
Sept 19	at Army			Dio	Not F	Play			
Sept 26	TROY			Dio	l Not F	Play			
Oct 2	LA TECH			Dio	l Not F	Play			
Oct 10	UTSA			Dio	Not F	Play			
Oct 16	at HOU			Dio	l Not F	Play			
Oct 24	TXST			Dio	l Not F	Play			
Oct 31	WKU			Dio	Not F	Play			
Nov 6	at BSU			Dio	l Not F	Play			
Nov 21	N ALA	0	0	0	0	0	0	0	0
Dec 5	at COASTAL			Dio	Not F	Play			
Dec 12	SDSU								
Dec 22	vs. UCF			Dio	l Not F	Play			
TOTAL		0	0	0	0	0	0	0	0

 Nov 30
 at HAW

 TOTAL
 6
 26
 0
 8
 0
 0
 0
 0

 CAMP CAREER (17 GMS)
 185
 826
 10
 35
 24
 219
 1
 33

 OVERALL CAREER
 191
 852
 10
 35
 24
 219
 1
 33

2022 (BY	ľU)									
Date	Opponent	Rush	Yds	TD	LG	Rec	Yds	TD	LG	
Sept 3	at USF			Di	d Not F	Play				
Sept 10	BAYLOR			Di	d Not F	Play				
Sept 17	at OREGON			Di	d Not F	Play				
Sept 24	WYO			Di	d Not F	Play				
Sept 29	USU	Did Not Play								
Oct 8	vs. UND	Did Not Play								
Oct 15	ARK			Di	d Not F	Play				
Oct 22	at LIB			Di	d Not F	Play				
Oct 28	ECU			Di	d Not F	Play				
Nov 5	at BSU			Di	d Not F	Play				
Nov 19	UT TECH			Di	d Not F	Play				
Nov 26	at STANFORD	Did Not Play								
Dec 17	vs. SMU	14	96	1	17	0	0	0	0	
TOTAL		14	96	1	17	0	0	0	0	

2024									
Date	Opponent	Rush	Yds	TD	LG	Rec	Yds	TD	LG
Aug 24	MSU			Die	d Not F	Play			
Aug 31	at AZ								
Sept 14	at AUB								
Sept 21	FS								
Sept 28	at NMSU								
Oct 12	AFA								
Oct 19	at USU								
Oct 26	at CSU								
Nov 2	WYO								
Nov 9	at SDSU								
Nov 16	WSU								
Nov 30	at HAW								
TOTAL		0	0	0	0	0	0	0	0
BYU CAR	REER (3 GMS)	14	96	1	17	0	0	0	0
CAREER		14	96	1	17	0	0	0	0

OF US																											_
	RECEIU		J = (TARE	GR	G!	ME	B	'HGNME								1	he	Univer	sity	/ 0	fl	Vev	N 1	1e)	cic	0
#7 Nic T									2024									2023									
2023	rujillo								Date Opponent	Rush	Yds	TD	LG	Rec	Yds	TD	LG	Date Date	Opponent	Rush	Yds	TD	LG	Rec	Yds	TD	LG
Date Sept 2	Opponent at TAMU	Rush	Yds	TD LG Did Not	Rec	Yds	TD	LG	Aug 24 MSU	0	0	0	0	1	7	0	7	Sept 2	at TAMU TTU	0	0	0	0	1 4	5 53	0 1	5 27
Sept 2	TTU	0	0	0 0	0	0	0	0	Aug 31 at AZ Sept 14 at AUB									Sept 9 Sept 16		0	0	0	0	1	41		41
Sept 16				Did Not					Sept 21 FS									Sept 23	at UMASS				Not Pl				
Sept 23 Sept 30	at UMASS at WYO			Did Not Did Not					Sept 28 at NMSU									Sept 30 Oct 14	at WYO SJSU	0	0		l Not Pl	ay 1	11	0	11
Oct 14	SJSU	0	0	0 0	0	0	0	0	Oct 12 AFA Oct 19 at USU									Oct 21	HAW	·	·		Not Pl			Ů	
Oct 21 Oct 28	HAW at NEV			Did Not Did Not					Oct 26 at CSU									Oct 28 Nov 4	at NEV UNLV				Not Pl	,			
Nov 4	UNLV			Did Not					Nov 2 WYO									Nov 4	at BSU				Not Pl				
Nov 11	at BSU	0	0	0 0	0	0	0	0	Nov 9 at SDSU Nov 16 WSU									Nov 18	at FS				Not Pl				
Nov 18 Nov 24	at FS USU	0	0	Did Not 0 0	Play 0	0	0	0	Nov 30 at HAW									Nov 24 TOTAL	USU	0	0	0	Not Pl	ау 7	110	1	41
TOTAL		Ō	0	0 0	0	0	0	0	TOTAL	0	0	0	0	1 0	7	0	7			-	-	-		-		_	
2024									TCU CAREER (5 gms) CAREER	0	0	0	0	30	0 551	0 2	0 59	2024 Date	Opponent	Rush	Yds	TD	LG	Rec	Yds	TD	ıc
Date	Opponent	Rush	Yds	TD LG	Rec	Yds	TD	LG										Aug 24	MSU	0	0	0	0	6	95		53
Aug 24	MSU	0	0	0 0	2	1	0	2	#14 - Shawn Miller 2023 (Illinois)									Aug 31	at AZ								
Aug 31 Sept 14	at AZ at AUB								Date Opponent	Rush	Yds	TD	LG	Rec	Yds	TD	LG	Sept 14 Sept 21	at AUB								
Sept 21									Sept 2 TOL				d Not F	,				Sept 28									
	at NMSU								Sept 8 at KAN Sept 16 PSU	0	0	0	d Not F 0	'iay O	0	0	0	Oct 12	AFA								
Oct 12 Oct 19	AFA at USU								Sept 23 FAU	0	0	0	0	0	0	0	0	Oct 19 Oct 26	at USU at CSU								
Oct 26	at CSU								Sept 30 at PUR Oct 6 NEB	0	0	0	0 d Not F	0 Val	0	0	0	Nov 2	WYO								
Nov 2	WYO								Oct 14 at MARY	0	0	0	0	0	0	0	0	Nov 9	at SDSU								
Nov 9 Nov 16	at SDSU WSU								Oct 21 WISC	0	0	0	0	0	0	0	0	Nov 16 Nov 30	WSU at HAW								
Nov 30	at HAW								Nov 4 at MINN Nov 11 IND	0	0	Di:	d Not F 0	lay 0	0	0	0	TOTAL	uc i ii iii	0	0	0	0	6	95	0	53
TOTAL		0	0	0 0	2	1	0	2	Nov 18 at IOWA		·		d Not F	-	ŭ	·	ŭ	CAREER		44	148	1	17	72	722	2	53
CAREER		U	U	0 0	U	0	0	U	Nov 25 NW	•	•		d Not F		•	•	•	#18 - Rv	an Davis								
	leb Medford								TOTAL	0	0	0	0	0	0	0	0	2019 (U									
2021 (TO	•	Duck	Vala	TD IC	Doo	Vala	TD	10	2024									<u>Date</u>	Opponent	Rush	Yds			Rec	Yds	TD	LG
Date Sept 4	Opponent DUQU	Rush 0	Yds 0	TD LG 0	Rec 0	Yds 0	TD 0	0	Date Opponent Aug 24 MSU	Rush 0	Yds 0	TD 0	LG 0	Rec 1	Yds 8	TD 0	<u>LG</u> 8	Aug 29 Sept 7	ALA ST at AKRON				Not Pl				
Sept 11				Did Not					Aug 31 at AZ	U	U	U	U	1	٥	U	٥	Sept 21		0	0	0	0	0	0	0	0
Sept 25	SMU TEX			Did Not					Sept 14 at AUB									Sept 28					Not Pl	,			
Oct 2 Oct 9	at TTU			Did Not Did Not					Sept 21 FS Sept 28 at NMSU									Oct 5 Oct 12	RICE at UTSA				Not Pl				
Oct 16	at OKLA			Did Not					Oct 12 AFA									Oct 19	ODU				Not Pl				
Oct 23	WVU at KSTATE	0	0	Did Not 0 0	Play 0	0	0	٥	Oct 19 at USU									Nov 2	at TENN				Not Pl				
Oct 30 Nov 6	BAY	0	0	0 0	0	0	0	0	Oct 26 at CSU Nov 2 WYO									Nov 9 Nov 16	at SOMISS UTEP				Not Pl				
Nov 13	at OKSTATE			Did Not					Nov 9 at SDSU									Nov 23	LATECH				Not Pl				
Nov 20 Nov 26	KAN at IOWA ST	0	0	0 0	0	0	0	0	Nov 16 WSU									Nov 30	at UNT	0	0		0	0	0	0	0
TOTAL	at IOWA 31	0	0	0 0	0	0	0	0	Nov 30 at HAW TOTAL	0	0	0	0	1	8	0	8	Dec 7 Dec 21	at FAU vs. APP ST				Not Pl	,			
									ILL CAREER (6 gms)	0	0	0	0	ō	0	0	0	TOTAL		0	0	0	0	0	0	0	0
2022 (TO Date	CU) Opponent	Rush	Yds	TD LG	Rec	Vdc	TD	ıG	CAREER	0	0	0	0	1	8	0	8	2020 (11	A D\								
Sept 2	at CU	Itusii	ius	Did Not		ius	10		WR - #15 Luke Wyson	σ								2020 (U. Date	Opponent	Rush	Yds	TD	LG	Rec	Yds	TD	LG
Sept 10		0	0	0 0	0	0	0	0	2021	ъ								Sep 3	UCA			Dic	Not Pl				_
Sept 24 Oct 1	at SMU OKLA			Did Not Did Not					Date Opponent	Rush	Yds		LG	Rec	Yds	TD		Sept 10		0	0	0	0	0 1	0	0	0 11
Oct 8	at KAN			Did Not	,				Sept.2 HBU Sept. 11 NMSU	0 4	0 19	0	0 11	7 3	46 24	0	22 14	Sept 24 Oct 3	at USA UTSA	0	0	0	0	0	11 0	0	0
Oct 15	OKST			Did Not					Sept. 18 at TAMU	6	20	0	6	1	4	0	4	Oct 17	WKU	0	0	0	0	0	0	0	0
Oct 22 Oct 29	KSTATE at WVU			Did Not Did Not					Sept. 25 at UTEP	1	9	0	9	3	27	0	28	Oct 23	ULL	0	0	0	0	2	34		28
Nov 5	TTU			Did Not					Oct. 2 AFA Oct. 9 at SDSU	0	0	0	0	3 4	70 51	0	37 26	Oct 31 Dec 12	at LATECH at RICE	0	0	0 Dic	0 l Not Pl	0 ay	0	0	0
Nov 12				Did Not					Oct. 16 CSU	0	0	0	0	0	0	0	0	Dec 18	at MARSH				Not Pl	ay			
Nov 19 Nov 26	at BAY IOWA ST			Did Not Did Not					Oct. 23 at WYO	8	46	0	9	2	1	0	4	TOTAL		0	0	0	0	3	45	0	28
Dec 3	vs. KSU			Did Not					Nov. 6 UNLV Nov. 13 at FS	4 1	26 -5	0	17 0	1	1 0	0	1 0	2021 (U	AB)								
Dec 31	vs. MICH			Did Not	,				Nov. 20 at BSU	1	-3	0	0	0	0	0	0	Date	Opponent	Rush	Yds		LG	Rec	Yds		LG
Jan 9 TOTAL	vs UGA	0	0	Did Not 0 0	Play 0	0	0	0	Nov. 26 USU	25	443		d Not F		224	•	27	Sep 1	JAX ST at UGA	0	0	0	0	3 2	51 14	0	30 8
			-			-	•	•	TOTAL	25	112	0	17	24	224	0	3/		at UNT	0	0	0	0	1	11		11
2023 Date	Onnonont	Duch	Vdc	TD LG	Rec	Yds	TD	ıc	2022										at TULANE	0	0	0	0	2	18	0	10
Date Sept 2	Opponent at TAMU	Rush 0	Yds 0	0 0	0	0	0	0	Date Opponent	Rush	Yds		LG	Rec	Yds	TD 1		Oct 2 Oct 9	LIBERTY FAU				Not Pl				
Sept 9	TTU	0	0	0 0	1	49	0	49	Sept. 3 MAINE Sept 9 BSU	6 5	43 6	1	13 3	3 4	51 16	1 0	25 9	Oct 16	at SOMISS				Not Pl	,			
Sept 16 Sept 23	NMSU at UMASS	0	0	0 0	1 3	11 82	0 1	11 55	Sept 17 UTEP	2	1	0	3	5	37	0	28	Oct 23	RICE	_	_		Not Pl	· -			•
Sept 30	at WYO	0	0	0 0	3	45	0	20	Sept 24 at LSU	2 1	-1 -14	0	1 0	2	0 12	0	0 7	Nov 6 Nov 13	LATECH at MARSH	0	0	0	0	0 2	0 17	0	0 9
Oct 14 Oct 21	SJSU HAW	0	0	0 0	3 2	41 13	0	19 7	Sept 30 at UNLV Oct 8 WYO	1	-14		U d Not F		12	U	/	Nov 20	at UTSA	0	0	0	0	0	0	0	0
Oct 28	at NEV	0	0	0 0	3	16	0	9	Oct 15 at NMSU	0	0	0	0	5	75	0	33	Nov 26	UTEP	0	0	0	0	0	0	0	0
Nov 4	UNLV	0	0	0 0	4	70	0	41	Oct 22 FS Nov 5 at USU	0 1	0	0	0	3	15 36	0	9 18	Dec 18 TOTAL	vs BYU	0 0	0 0	0 0	0 0	3 13	50 161		32 32
Nov 11 Nov 18	at BSU at FS	0	0	0 0	3 6	77 122	0 1	59 46	Nov 5 at USU Nov 12 at AFA	0	0	0	0	1	16	0	18 16			-	-	-	•			•	
Nov 24	USU	0	0	0 0	1	25	0	25	Nov 18 SDSU	0	0	0	0	5	24	0	7										
TOTAL		0	0	0 0	30	551	2	59	Nov 25 at CSU TOTAL	2 19	-2 36	0 1	3 13	2 35	11 293	0 1	6 33										
									JUINE	13	30	1	13	"	233	-	33										

	RECEN	ER	3 - (4 !	RE	ER			Ŀ	LE CO
2022 (UA	(P)									2021
Date	Opponent	Rush	Yds	TD	LG	Rec	Yds	TD	LG	Date
Sept 1	ALA A&M	0	0	0	0	0	0	0	0	Sept.2
Sept 10	at LIBERTY	0	0	0	0	3	19	0	8	Sept. 2
Sept 17	GASO	0	0	0	0	1	36	0	36	Sept. 3
Oct 1	at RICE	0	0	0	0	2	19	0	11	Sept. 2
Oct 8	MTSU	·	•		d Not			·		Oct. 2
Oct 15	CHARLOTTE				d Not					Oct. 9
Oct 21	at WKU				d Not					Oct. 1
Oct 29	at FAU				d Not					Oct. 2
Nov 5	UTSA				d Not					Nov. 6
Nov 12	UNT				d Not	,				Nov. 1
Nov 19	at LSU				d Not					Nov. 2
Nov 26	at LATECH				d Not					Nov. 2
Dec 16	vs. MIAMI (OH	1) 0	0	0	0	,	0	0	0	TOTAL
TOTAL	V3. IVIII (IVII (OI	., 0	Ö	0	Ö	6	74	0	36	10171
IOIAL		U	U	U	U	U	/4	U	30	2022
2023										Date
Date	Opponent	Rush	Yds	TD	LG	Rec	Yds	TD	LG	Sept. 3
Sept 2	at TAMU	0	0	0	0	0	0	0	0	Sept 9
Sept 9	TTU	0	0	0	0	1	5	0	5	Sept 1
Sept 16	NMSU	0	0	0	0	. 1	11	0	11	Sept 2
Sept 23	at UMASS				d Not					Sept 3
Sept 30	at WYO	0	0	0	0	4	59	0	20	Oct 8
Oct 14	SJSU	0	0	0	0	2 1	54	0	41	Oct 15
Oct 21	HAW at NEV	0	0	0	0	4	3 40	1	3 19	Oct 22
Oct 28 Nov 4	at NEV UNLV	0	0	0	0	1	10	0	10	Nov 5
Nov 4	at BSU	0	0	0	0	3	21	0	12	Nov 1
Nov 18	at FS	0	0	0	0	1	8	0	8	Nov 1
Nov 24	USU	0	0	0	0	3	44	0	21	Nov 2
TOTAL	030	Õ	Ö	0	0	21	255	1	41	TOTAL
2024	_					_				2023 Date
Date	Opponent	Rush	Yds	TD	LG	Rec	Yds	TD	LG	Sept 2
Aug 24	MSU	0	0	0	0	3	21	0	11	Sept 9
Aug 31	at AZ									Sept 1
Sept 14	at AUB									Sept 2
Sept 21	FS									Sept 3
Sept 28	at NMSU									Oct 1
Oct 12	AFA									Oct 2:
Oct 19	at USU									Oct 28
Oct 26	at CSU									Nov 4
Nov 2	WYO									Nov 1
Nov 9	at SDSU									Nov 1
Nov 16	WSU									Nov 2
Nov 30	at HAW									TOTAI
TOTAL	,	0	0	0	0	0	0	0	0	1
	EER (22 gms)	0	0	0	0	22	280	0 1	36 41	2024
CAREER		U	0	U	U	43	535	1	41	Date Aug 2
#81 - Kad	ler Dion									Aug 3
2024										Sept 1
Date	Opponent	Rush	Yds	TD	LG	Rec	Yds	TD	LG	Sept 2
Aug 24	MSU				d Not					Sept 2
Aug 31	at AZ			٥.		,				Oct 12
Sept 14	at AUB									Oct 19
Sept 21	FS									Oct 26
Sept 21	at NMSU									Nov 2
Oct 12	AFA									Nov 2
Oct 12	at USU									
Oct 26	at CSU									Nov 1
Nov 2										Nov 3
	WYO at CDCII									TOTAL
Nov 9	at SDSU									CARE
Nov 16	WSU									
Nov 30	at HAW	_	_		_	_	_		_	#87
TOTAL		0	0	0	0	0	0	0	0	2022
										Date
										Sept 3
										Sept 9
										Sept 1
										Sept 2

لبك			_	_	_	_		_		пе	JIIIVE		y U	44	-	ωц	1167	VI C	·U
2021										2023									
Date	Opponent	Duch	Vdc	TD	LG	Rec	Yds	TD	ıc	Date	Opponent	C-A-I	Vdc	TD	ıc	Rush	Yds	TD	LG
Sept.2	HBU	Rusii	Tus		d Not P		ius	עו	LU	Sept 2	at TAMU	C-A-I	ius		Not F		ius	עו	LU
Sept. 11					Not P	,				Sept 2	TTU	0-0-0	0	0	0	1ay 0	0	0	0
	at TAMU				Not P	,				Sept 16	NMSU	0-0-0	0	0	0	1	0	0	0
	at UTEP				Not P	,				Sept 23	at UMASS	000	U		l Not F		U	U	U
Oct. 2	AFA				Not P	,				Sept 30	at WYO				Not F	,			
Oct. 9	at SDSU				Not P	,				Oct 14	SJSU				Not F	,			
Oct. 16	CSU				Not P	,				Oct 21	HAW				Not F				
Oct. 23	at WYO				Not P	,				Oct 28	at NEV				Not F				
Nov. 6	UNLV				Not P	,				Nov 4	UNLV				Not F	,			
Nov. 13	at FS				Not P	. ,				Nov 11	at BSU				Not F	,			
Nov. 20	at BSU				Not P					Nov 18	at FS	0-0-0	0	0	0	0	0	0	0
Nov. 26	USU	0	0	0	0	0	0	0	0	Nov 24	USU	0-0-0	0	0	0	0	0	0	0
TOTAL	030	0	0	0	0	0	0	0	0	TOTAL	030	0-0-0	0	0	0	1	0	0	0
IOIAL		U	U	U	U	U	U	U	U	IOIAL		0-0-0	U	U	U	-	U	U	U
2022										2024									
Date	Opponent	Rush	Yds	TD	LG	Rec	Yds	TD	ıc	Date	Opponent	C-A-I	Yds	TD	ıc	Duch	Yds	TD	ıc
Sept. 3	MAINE	Nusii	ius		l Not P		ius	יוו	LU	Aug 24	MSU	C-A-I	ius		lder O		ius	יוו	10
Sept. 3	BSU				Not P	,				Aug 31	at AZ			110	iuei O	ıııy			
Sept 17	UTEP				Not P	,				Sept 14	at AUB								
Sept 24	at LSU				Not P	,				Sept 14 Sept 21	FS								
Sept 30	at UNLV				Not P	,				Sept 21	at NMSU								
Oct 8	WYO				Not P	,				Oct 12	AFA								
Oct 15	at NMSU				Not P	,				Oct 12	at USU								
Oct 22	FS				Not P	,				Oct 26	at CSU								
Nov 5	at USU				Not P	,				Nov 2	WYO								
Nov 12	at AFA					,				Nov 2 Nov 9	at SDSU								
	SDSU				Not P	,					WSU								
Nov 18					Not P	,				Nov 16									
Nov 25 TOTAL	at CSU	•	٥	0	Not P	,	•	^	0	Nov 30 TOTAL	at HAW	0.00	•	^		•	•	•	
IUIAL		0	0	U	0	0	0	0	U	CAREER		0-0-0	0	0	0	0	0	0 1	0 35
2023										CAREER		26-59-1	222	0	31	51	135	1	35
Date	Opponent	Rush	Yds	TD	LG	Rec	Yds	TD	ıc	Duan Car	-l.								
Sept 2	at TAMU	Rusii	Tus		l Not P		ius	עו	LU	Ryan Coo		haal af M							
Sept 9	TTU				Not P					2022 (30 Date	uth Dakota S	Rush		TD	10	Doo	Yds	TD	10
Sept 16	NMSU				Not P	,					Opponent ot MO COT	Kusn	tus		LG Not 1	Rec	tus	עו	LG
Sept 23	at UMASS				Not P	,				Sept 1	at MO S&T				Not F				
Sept 30	at WYO				Not P					Sept 10	TRUST				Not F	,			
Oct 14	SJSU				Not P	,				Sept 17	at COLO ME	SA			Not F	,			
Oct 21	HAW				l Not P	,				Sept 24	NMHU				Not F				
Oct 28	at NEV				l Not P	,				Oct 1	BSHU	_			Not F				
Nov 4	UNLV				Not P	,				Oct 8	at WEST CO	_0			Not F				
Nov 11	at BSU				d Not P					Oct 15	CO MINES	_			Not F	,	_	_	_
Nov 18	at FS				Not P	,				Oct 22	at FTLEW	0	0	0	0	0	0	0	0
Nov 24	USU				Not P	,				Oct 29	ADAMS ST				Not F	,			
TOTAL		0	0	0	0	0	0	0	0	Nov 5	at CSU PUE				Not F				
										Nov 12	CHADRON S				Not F	,			
2024										TOTAL		0	0	0	0	0	0	0	0
Date	Opponent	Rush	Yds	TD	LG	Rec	Yds	TD	LG										
Aug 24	MSU	0	0	0	0	0	0	0	0	2024	_					_			
Aug 31	at AZ									Date	Opponent	Rush	Yds	TD		Rec	Yds	TD	LG
Sept 14	at AUB									Aug 24	MSU			Dic	Not F	Play			
Sept 21	FS									Aug 31	at AZ								
Sept 28	at NMSU									Sept 14	at AUB								
Oct 12	AFA										FS								
Oct 19	at USU									Sept 28	at NMSU								
Oct 26	at CSU									Oct 12	AFA								
Nov 2	11010									Oct 19	at USU								
	WYO									1 Cot 2C									
Nov 9	at SDSU									Oct 26	at CSU								
Nov 9 Nov 16										Nov 2	WYO								
	at SDSU									Nov 2 Nov 9	WYO at SDSU								
Nov 16	at SDSU WSU	0	0	0	0	0	0	0	0	Nov 2 Nov 9 Nov 16	WYO at SDSU WSU								
Nov 16 Nov 30	at SDSU WSU	0	0	0	0	0	0	0	0	Nov 2 Nov 9 Nov 16 Nov 30	WYO at SDSU								
Nov 16 Nov 30 TOTAL	at SDSU WSU									Nov 2 Nov 9 Nov 16 Nov 30 TOTAL	WYO at SDSU WSU	0	0	0	0	0	0	0	0
Nov 16 Nov 30 TOTAL CAREER #87 - Jus	at SDSU WSU									Nov 2 Nov 9 Nov 16 Nov 30	WYO at SDSU WSU	0	0	0	0	0	0	0	0
Nov 16 Nov 30 TOTAL CAREER	at SDSU WSU at HAW									Nov 2 Nov 9 Nov 16 Nov 30 TOTAL CAREER	WYO at SDSU WSU at HAW								
Nov 16 Nov 30 TOTAL CAREER #87 - Jus	at SDSU WSU at HAW tin Holaday		0	0 TD	0 LG	0 Rush		0	0	Nov 2 Nov 9 Nov 16 Nov 30 TOTAL CAREER	WYO at SDSU WSU at HAW								
Nov 16 Nov 30 TOTAL CAREER #87 - Jus 2022	at SDSU WSU at HAW tin Holaday	0	0	0 TD	0 LG	0 Rush lay	0	0	0	Nov 2 Nov 9 Nov 16 Nov 30 TOTAL CAREER Xavier V: 2022 (Sa	WYO at SDSU WSU at HAW	0	0	0	0	0	0	0	0
Nov 16 Nov 30 TOTAL CAREER #87 - Jus 2022 Date	at SDSU WSU at HAW tin Holaday	0	0	0 TD	0 LG	0 Rush lay	0	0	0	Nov 2 Nov 9 Nov 16 Nov 30 TOTAL CAREER Xavier V 2022 (Sa Date	WYO at SDSU WSU at HAW an n Diego) Opponent	0 Rush	0 Yds	0 TD	0 LG	0 Rec	0 Yds	0 TD	0 LG
Nov 16 Nov 30 TOTAL CAREER #87 - Jus 2022 Date Sept 3	at SDSU WSU at HAW tin Holaday Opponent MAINE BSU	0	0	TD Dic	0 LG	Rush lay lay	0	0	0	Nov 2 Nov 9 Nov 16 Nov 30 TOTAL CAREER Xavier V: 2022 (Sa Date Sept 3	WYO at SDSU WSU at HAW an n Diego) Opponent LA VERNE	Rush 0	Yds 0	0 TD 0	0 LG 0	Rec 0	Yds 0	0 TD 0	0 LG 0
Nov 16 Nov 30 TOTAL CAREER #87 - Jus 2022 Date Sept 3 Sept 9	at SDSU WSU at HAW tin Holaday Opponent MAINE BSU UTEP	0	0	TD Dic	LG d Not P	Rush lay lay	0	0	0	Nov 2 Nov 9 Nov 16 Nov 30 TOTAL CAREER Xavier V: 2022 (Sa Date Sept 3 Sept 10	WYO at SDSU WSU at HAW an n Diego) Opponent LA VERNE at CAL POLY	0 Rush	0 Yds	0 TD 0 0	0 LG 0 0	0 Rec 0 0	0 Yds	0 TD	0 LG
Nov 16 Nov 30 TOTAL CAREER #87 - Jus 2022 Date Sept 3 Sept 9 Sept 17	at SDSU WSU at HAW tin Holaday Opponent MAINE BSU UTEP	0	0	TD Dice Dice Dice Dice Dice Dice Dice Dic	LG d Not P d Not P d Not P	Rush lay lay lay lay	0	0	0	Nov 2 Nov 9 Nov 16 Nov 30 TOTAL CAREER Xavier Vi 2022 (Sa Date Sept 3 Sept 10 Sept 17	WYO at SDSU WSU at HAW an n Diego) Opponent LA VERNE at CAL POLY at UC DAVIS	Rush 0	Yds 0	0 TD 0 0 Dic	0 LG 0 0 Not F	Rec 0 0	Yds 0	0 TD 0	0 LG 0
Nov 16 Nov 30 TOTAL CAREER #87 - Jus 2022 Date Sept 3 Sept 9 Sept 17 Sept 24	at SDSU WSU at HAW tin Holaday Opponent MAINE BSU UTEP at LSU	0	0	TD Dice Dice Dice Dice Dice Dice Dice Dic	LG d Not P d Not P d Not P d Not P	Rush lay lay lay lay	0	0	0	Nov 2 Nov 9 Nov 16 Nov 30 TOTAL CAREER Xavier Vi 2022 (Sa Date Sept 3 Sept 10 Sept 17 Sept 24	wyO at SDSU wSU at HAW an n Diego) Opponent LA VERNE at CAL POLY at UC DAVIS at VALPO	Rush 0	Yds 0	TD 0 0 Dic	LG 0 0 Not F	Rec 0 0	Yds 0	0 TD 0	0 LG 0
Nov 16 Nov 30 TOTAL CAREER #87 - Jus 2022 Date Sept 3 Sept 9 Sept 17 Sept 24 Sept 30	at SDSU WSU at HAW tin Holaday Opponent MAINE BSU UTEP at LSU at UNLV	C-A-I	Yds_	TD Did Did Did Did Did	LG d Not P d Not P d Not P d Not P d Not P	Rush lay lay lay lay	Yds_	0 TD	LG	Nov 2 Nov 9 Nov 16 Nov 30 TOTAL CAREER Xavier Vi 2022 (Sa Date Sept 3 Sept 10 Sept 17 Sept 24 Oct 1	WYO at SDSU WSU at HAW an n Diego) Opponent LA VERNE at CAL POLY at UC DAVIS at VALPO STETSON	Rush 0	Yds 0	TD 0 0 Dic	LG 0 0 Not F	Rec 0 0 Play	Yds 0	0 TD 0	0 LG 0
Nov 16 Nov 30 TOTAL CAREER #87 - Jus 2022 Date Sept 3 Sept 9 Sept 17 Sept 24 Sept 30 Oct 8	at SDSU WSU at HAW tin Holaday Opponent MAINE BSU UTEP at LSU at UNLV WYO	0 C-A-I	0 Yds 15	Dice Dice Dice Dice Dice Dice Dice Dice	LG d Not P d Not P d Not P d Not P d Not P	Rush lay lay lay lay lay	Vds 28	0 TD	0 LG	Nov 2 Nov 9 Nov 16 Nov 30 TOTAL CAREER Xavier V: 2022 (Sa Date Sept 3 Sept 10 Sept 17 Sept 24 Oct 1 Oct 8	WYO at SDSU WSU at HAW an n Diego) Opponent LA VERNE at CAL POLY at UC DAVIS at VALPO STETSON at DRAKE	Rush 0	Yds 0	TD 0 0 Dic Dic Dic	LG 0 0 Not F Not F	Rec 0 0 Play Play Play	Yds 0	0 TD 0	0 LG 0
Nov 16 Nov 30 TOTAL CAREER #87 - Jus 2022 Date Sept 3 Sept 9 Sept 17 Sept 24 Sept 30 Oct 8 Oct 15	at SDSU WSU at HAW tin Holaday Opponent MAINE BSU UTEP at LSU at UNIV WYO at NMSU	0 C-A-I 1-4-1 0-0-0	0 Yds 15 0	Dice Dice Dice O	LG d Not P d Not P d Not P d Not P d Not P d Not P	Rush lay lay lay lay lay 1	0 Yds	0 TD	0 LG	Nov 2 Nov 9 Nov 16 Nov 30 TOTAL CAREER Xavier Vi 2022 (Sa Date Sept 3 Sept 10 Sept 17 Sept 24 Oct 1 Oct 8 Oct 15	WYO at SDSU WSU at HAW an n Diego) Opponent LA VERNE at CAL POLY at UC DAVIS at VALPO STETSON at DRAKE PRES	0 Rush 0 0	Yds 0	TD 0 0 Dic Dic Dic	LG 0 0 Not F Not F	Rec 0 0 Play Play Play Play	Yds 0	0 TD 0	0 LG 0
Nov 16 Nov 30 TOTAL CAREER #87 - Jus 2022 Date Sept 3 Sept 9 Sept 17 Sept 24 Sept 30 Oct 8 Oct 15 Oct 22	at SDSU WSU at HAW tin Holaday Opponent MAINE BSU UTEP at LSU at UNLV WYO at NMSU FS	1-4-1 0-0-0 8-16-0	15 0 37	Dice Dice Dice O O O	LG H Not P H Not P H Not P H Not P H Not P H Not P 15 0 15	Rush lay lay lay lay lay 11	9 Yds 28 1 39	1 0 0	0 LG 15 1 35	Nov 2 Nov 9 Nov 16 Nov 30 TOTAL CAREER Xavier V: 2022 (Sa Date Sept 3 Sept 10 Sept 17 Sept 24 Oct 1 Oct 8 Oct 15 Oct 29	WYO at SDSU WSU at HAW an n Diego) Opponent LA VERNE at CAL POLY at UC DAVIS at VALPO STETSON at DRAKE PRES at ST THOM.	0 Rush 0 0	Yds 0	TD O Dic Dic Dic Dic Dic Dic Dic	LG 0 0 Not F Not F Not F Not F	Rec 0 0 Play Play Play Play	Yds 0	0 TD 0	0 LG 0
Nov 16 Nov 30 TOTAL CAREER #87 - Jus 2022 Date Sept 3 Sept 9 Sept 17 Sept 24 Sept 30 Oct 8 Oct 15 Oct 22 Nov 5	at SDSU WSU at HAW tin Holaday Opponent MAINE BSU UTEP at LSU at UNIV WYO at NMSU FS at USU	1-4-1 0-0-0 8-16-0 7-18-0	15 0 37 42	Dice Dice Dice Dice Dice Dice Dice Dice	LG d Not P d Not P d Not P d Not P d Not P 15 0 15 18	Rush lay lay lay lay lay 11 20 12	9 Yds 28 1 39 63	1 0 0 0	15 1 35 23	Nov 2 Nov 9 Nov 16 Nov 30 TOTAL CAREER Xavier V: 2022 (Sa Date Sept 3 Sept 10 Sept 17 Sept 24 Oct 1 Oct 29 Nov 5	WYO at SDSU WSU WSU at HAW n Diego) Opponent LA VERNE at CAL POLY at UC DAVIS at VALPO STETSON at DRAKE PRES at ST THOM BUTLER	0 Rush 0 0	Yds 0	TD O Dic Dic Dic Dic Dic Dic Dic	LG 0 0 Not F Not F Not F Not F	Rec 0 0 Play Play Play Play Play Play	Yds 0	0 TD 0	0 LG 0
Nov 16 Nov 30 TOTAL CAREER #87 - Jus Sept 2022 Date Sept 3 Sept 9 Sept 17 Sept 24 Sept 30 Oct 8 Oct 15 Oct 22 Nov 5 Nov 12	at SDSU WSU at HAW tin Holaday Opponent MAINE BSU UTEP at LSU at UNLV WYO at NMSU FS at USU	1-4-1 0-0-0 8-16-0 7-18-0	15 0 37 42	Dice Dice Dice Dice Dice Dice Dice Dice	LG IN NOT PIN	Rush lay lay lay lay lay 20 12	9 Yds 28 1 39 63	1 0 0 0	15 1 35 23	Nov 2 Nov 9 Nov 16 Nov 30 TOTAL CAREER Xavier Vi 2022 (Sa Date Sept 3 Sept 10 Sept 17 Sept 24 Oct 1 Oct 8 Oct 15 Oct 29 Nov 5 Nov 12	WYO at 5DSU WSU at HAW was an n Diego) Opponent LA VERNE at CAL POLY at VALPO STETSON at DRAKE PRES at ST THOM. BUTLER DAVIDSON	0 Rush 0 0	Yds 0	TD O Dic Dic Dic Dic Dic Dic Dic	0 0 0 1 Not F 1 Not F 1 Not F 1 Not F 1 Not F	Rec 0 0 Play Play Play Play Play Play Play	Yds 0	0 TD 0	0 LG 0
Nov 16 Nov 30 TOTAL CAREER #87 - Jus 2022 Date Sept 3 Sept 9 Sept 17 Sept 24 Sept 30 Oct 8 Oct 15 Oct 22 Nov 5 Nov 12 Nov 18	at SDSU WSU at HAW ttin Holaday Opponent MAINE BSU UTEP at LSU at LSU at NMSU FS at USU at AFA SDSU	1-4-1 0-0-0 8-16-0 7-18-0	15 0 37 42	Dice Dice Dice Dice Dice Dice Dice Dice	LG d Not P d Not P d Not P d Not P d Not P 15 0 15 18 31 d Not P	Rush lay lay lay lay lay 20 12	9 Yds 28 1 39 63	1 0 0 0	15 1 35 23	Nov 2 Nov 9 Nov 16 Nov 30 TOTAL CAREER Xavier V. 2022 (Sa Date Sept 3 Sept 10 Sept 17 Sept 24 Oct 1 Oct 8 Oct 15 Oct 29 Nov 5 Nov 12 Nov 19	WYO at SDSU WSU WSU at HAW n Diego) Opponent LA VERNE at CAL POLY at UC DAVIS at VALPO STETSON at DRAKE PRES at ST THOM BUTLER	0 Rush 0 0 0	Yds 0 0	O Dicc Dicc Dicc Dicc Dicc Dicc Dicc Dic	LG 0 0 Not F	Rec 0 0 Play Play Play Play Play Play Play Play	Yds 0 0	0 TD 0 0	0 LG 0 0
Nov 16 Nov 30 TOTAL CAREER #87 - Jus 2022 Date Sept 3 Sept 9 Sept 17 Sept 24 Sept 30 Oct 8 Oct 15 Oct 22 Nov 5 Nov 12 Nov 18 Nov 25	at SDSU WSU at HAW ttin Holaday Opponent MAINE BSU UTEP at LSU at LSU at NMSU FS at USU at AFA SDSU	1-4-1 0-0-0 8-16-0 7-18-0 10-21-0	15 0 37 42 128	Dice Dice Dice Dice Dice Dice Dice Dice	LG d Not P d Not P d Not P d Not P d Not P 15 0 15 18 31 d Not P	Rush lay lay lay lay lay 11 20 12 lay	28 1 39 63 4	1 0 0 0	15 1 35 23 17	Nov 2 Nov 9 Nov 16 Nov 30 TOTAL CAREER Xavier Vi 2022 (Sa Date Sept 3 Sept 10 Sept 17 Sept 24 Oct 1 Oct 8 Oct 15 Oct 29 Nov 5 Nov 12	WYO at 5DSU WSU at HAW was an n Diego) Opponent LA VERNE at CAL POLY at VALPO STETSON at DRAKE PRES at ST THOM. BUTLER DAVIDSON	0 Rush 0 0	Yds 0	TD O Dic Dic Dic Dic Dic Dic Dic	0 0 0 1 Not F 1 Not F 1 Not F 1 Not F 1 Not F	Rec 0 0 Play Play Play Play Play Play Play	Yds 0	0 TD 0	0 LG 0



2023									
Date	Opponent	Rush	Yds	TD	LG	Rec	Yds	TD	LG
Sept 2	at TAMU				l Not F				
Sept 9	TTU				Not F				
Sept 16	NMSU			Dic	l Not F	Play			
Sept 23	at UMASS			Dio	l Not F	Play			
Sept 30	at WYO				Not P	,			
Oct 14	SJSU				Not I				
Oct 21	HAW				Not I	. "			
Oct 28	at NEV				Not F	. '			
Nov 4	UNLV				Not F	. '			
Nov 11 Nov 18	at BSU at FS				l Not i l Not i				
Nov 24	USU				Not f				
TOTAL	030	0	0	0	0	0	0	0	0
		-	-	-	-		•	-	-
2024									
Date	Opponent	Rush	Yds	TD	LG	Rec	Yds	TD	LG
Aug 24	MSU			Dio	l Not F	Play			
Aug 31	at AZ								
Sept 14	at AUB								
Sept 21	FS								
Sept 28	at NMSU								
Oct 12	AFA								
Oct 19	at USU								
Oct 26	at CSU								
Nov 2	WYO								
Nov 9	at SDSU								
Nov 16	WSU								
Nov 30	at HAW	_	_	_	_	_	_	_	_
TOTAL	/- \	0	0	0	0	0	0	0	0
	EER (2 games)	0	0	0	0	0	0	0	0
CAREER		0	0	0	0	0	0	0	0
#F - Trace	e Bruckler								
2021	e bi uckiei								
Date	Opponent	Rush	Yds	TD	LG	Rec	Yds	TD	LG
Sept.2	HBU	0	0	0	0	2	12	1	8
Sept. 11	NMSU	0	0	0	0	2	52	0	30
Sept. 18	at TAMU	0	0	0	0	2	12	0	8
Sept. 25	at UTEP				l Not i				
Oct. 2	AFA	0	0	0	0	0	0	0	0
Oct. 9	at SDSU	0	0	0	0	0	0	0	0
Oct. 16	CSU	0	0	0	0	0	0	0	0
Oct. 23	at WYO	0	0	0	0	1	43	1	43
Nov. 6	UNLV	0	0	0	0	3	11	1	6
Nov. 13	at FS	0	0	0	0	1	25	0	25
Nov. 20	at BSU	0	0	0	0	1	16	0	16
Nov. 26	USU	0	0	0	0	4	23	0	15
TOTAL		0	0	0	0	16	194	3	43
_									
2022									
Date	Opponent	Rush	Yds	_TD_	<u>LG</u>	Rec	Yds	TD_	<u>LG</u>
Sept. 3	MAINE	0	0	0	0	0	0	0	0
Sept 9	BSU	0	0	0	0	0	0	0	0
Sept 17	UTEP	0	0	0	0	0	0	0	0
Sept 24 Sept 30	at LSU at UNLV	0	0	0	0 d Not F	0	0	0	0
Oct 8	WYO				l Not f				
Oct 15	at NMSU				l Not f	,			
Oct 22	FS				d Not F				
Nov 5	at USU				Not f	,			
Nov 12	at AFA				d Not F				
Nov 18	SDSU				Not F	,			
Nov 25	at CSU				l Not F				
TOTAL		0	0	0	0	0	0	0	0
2023									
Date	Opponent	Rush	Yds	TD	LG	Rec	Yds	TD	LG
Sept 2	at TAMU	0	0	0	0	0	0	0	0
Sept 9	TTU	0	0	0	0	0	0	0	0
Sept 16	NMSU	0	0	0	0	0	0	0	0
Sept 23	at UMASS	0 0	0	0	0	2	0	0	1 0
Sept 30 Oct 14	at WYO SJSU	0	0	0	0	1	12	0	12
Oct 14	HAW	0	0	0	0	0	0	0	0
Oct 28	at NEV	0	0	0	0	1	25	0	25
Nov 4	UNLV	0	0	0	0	0	0	0	0
Nov 11	at BSU	0	0	0	0	4	53	0	15
Nov 18	at FS	0	0	0	0	0	0	0	0
Nov 24	USU	0	0	0	0	1	1	0	1
TOTAL		0	Λ	Λ	Λ	٥	01	Λ	25

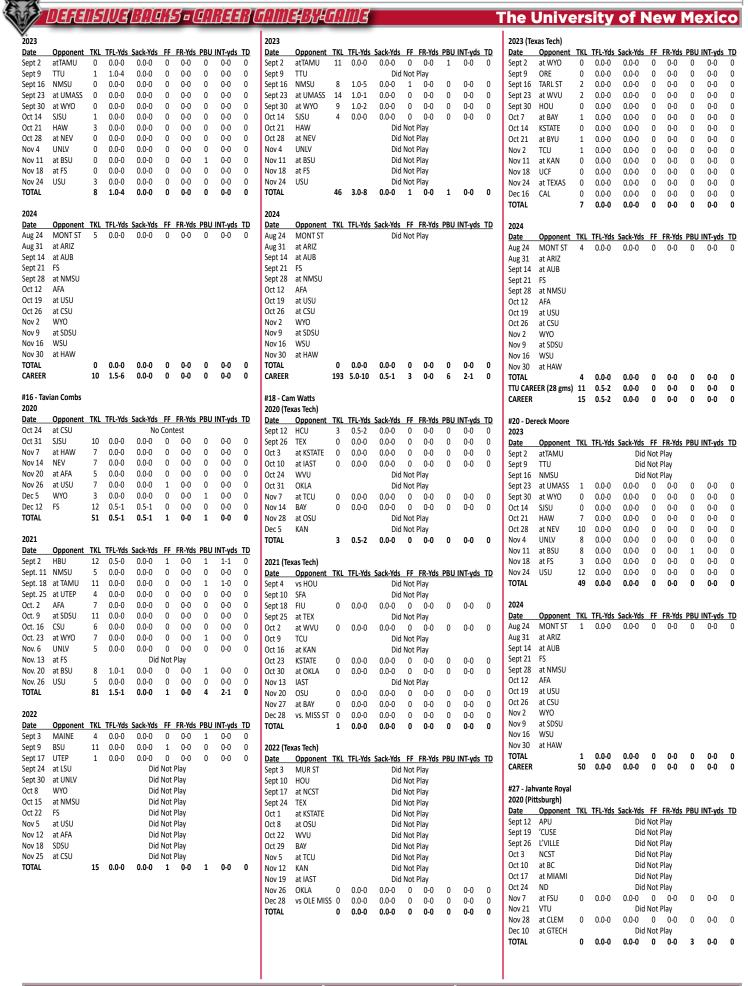
2024 Date	Opponent	Rush	Yds	TD	LG	Rec	Yds	TD	LG
Aug 24	MSU	0	0	0	0	4	34	1	12
Aug 31	at AZ								
Sept 14	at AUB								
Sept 21	FS								
Sept 28	at NMSU								
Oct 12	AFA								
Oct 19 Oct 26	at USU at CSU								
Nov 2	WYO								
Nov 9	at SDSU								
Nov 16	WSU								
Nov 30	at HAW								
TOTAL		0	0	0	0	4	34	1	12
CAREER		0	0	0	0	29	319	4	43
#19 - Ma	gnus Geers								
2021 (TE	-								
Date	Opponent	Rush	Yds	TD	LG	Rec	Yds	TD	LG
Sept 4	at RUTGERS			Dio	d Not F	lay			
Sept 11	at AKRON			Die	d Not F	lay			
Sept 18	at BC	_			l Not F	,		_	_
Sept 25	WAGNER	0	0	0	0	0	0	0	0
Oct 2	MEMPHIS at CINCY				Not F				
Oct 8 Oct 23	at USF				d Not F d Not F				
Oct 30	UCF				d Not F				
Nov 6	at ECU				Not F	,			
Nov 13	HOUSTON				d Not F	. *			
Nov 20	at TULSA			Dio	d Not F	Play			
Nov 27	NAVY			Die	d Not F	Play			
TOTAL		0	0	0	0	0	0	0	0
2022 (TE	MDIE)								
2022 (TE Date	Opponent	Rush	Yds	TD	LG	Rec	Yds	TD	LG
Sept 2	at DUKE	0	0	0	0	0	0	0	0
Sept 10	LAFAYETTE	0	0	0	0	0	0	0	0
Sept 17	RUTGERS	0	0	0	0	0	0	0	0
Sept 24	UMASS			Dio	d Not F	Play			
Oct 1	at MEMPHIS				Not F				
Oct 13	at UCF				d Not F				
Oct 21 Oct 29	TULSA at NAVY	0	0	0	d Not F 0	riay O	0	0	0
Nov 5	USF	0	0	0	0	0	0	0	0
Nov 12	at HOUSTON	·	Ü		d Not F		Ü	·	Ü
Nov 19	CINCY				d Not F				
Nov 26	ECU	0	0	0	0	0	0	0	0
TOTAL		0	0	0	0	0	0	0	0
2023									
Date	Opponent	Rush	Yds	TD	LG	Rec	Yds	TD	LG
Sept 2	at TAMU	0	0	0	0	0	0	0	0
Sept 9	TTU	0	0	0	0	0	0	0	0
Sept 16	NMSU	0	0	0	0	0	0	0	0
Sept 23	at UMASS				d Not F				
Sept 30 Oct 14	at WYO SJSU				d Not F d Not F	,			
Oct 14	HAW	0	0	0	0	0	0	0	0
Oct 28	at NEV	•	-		d Not F		-	•	•
Nov 4	UNLV			Die	d Not F	Play			
Nov 11	at BSU	0	0	0	0	. 0	0	0	0
Nov 18 Nov 24	at FS				d Not F				
TOTAL	USU	0	0	0	d Not F 0	1ay 0	0	0	0
		•	-	-	-	•	-	-	•
2024									
Date	Opponent	Rush	Yds	TD	LG	Rec		TD	<u>LG</u>
Aug 24	MSU	0	0	0	0	0	0	0	0
Aug 31 Sept 14	at AZ at AUB								
Sept 14	FS								
Sept 28	at NMSU								
Oct 12	AFA								
Oct 19	at USU								
Oct 26	at CSU								
Nov 2	WYO -+ CDCII								
Nov 9 Nov 16	at SDSU WSU								
Nov 16	WSU at HAW								
TOTAL	at HAVV	0	0	0	0	0	0	0	0
	CAREER (6 gam		0	0	0	Ō	0	0	0
CAREER		0	0	0	0	0	0	0	0

#83 Ever	rett Hunter								
Date	Opponent	Rush	Yds	TD	LG	Rec	Yds	TD	LG
Sept 2	at TAMU				d Not F				
Sept 9	TTU	0	0	0	0	2	18	0	16
Sept 16	NMSU			Dio	l Not F	Play			
Sept 23	at UMASS			Dio	d Not F	Play			
Sept 30	at WYO	0	0	0	0	0	0	0	0
Oct 14	SJSU	0	0	0	0	0	0	0	0
Oct 21	HAW	0	0	0	0	0	0	0	0
Oct 28	at NEV			Dio	l Not F	Play			
Nov 4	UNLV	0	0	0	0	0	0	0	0
Nov 11	at BSU	0	0	0	0	0	0	0	0
Nov 18	at FS	0	0	0	0	0	0	0	0
Nov 24	USU	0	0	0	0	0	0	0	0
TOTAL		0	0	0	0	2	18	0	16
2024									
Date	Opponent	Rush	Yds	TD	LG	Rec	Yds	TD	LG
Aug 24	MSU	0	0	0	0	0	0	0	0
Aug 31	at AZ								
Sept 14	at AUB								
Sept 21	FS								
Sept 28	at NMSU								
Oct 12	AFA								
Oct 19	at USU								
Oct 26	at CSU								
Nov 2	WYO								
Nov 9	at SDSU								
Nov 16	WSU								
Nov 30	at HAW								
TOTAL		0	0	0	0	0	0	0	0
CAREER		Ö	0	ō	Ō	2	18	0	16
		•	•	•	•	-		•	

TOTAL



	ודודורי		احكا	פויני		ים כי	1111	בבו	ш е		יייועי		ЦЭ		_		_			IIIC C	illve	19		OI IN	GI	ALM	C.		
#0 - Boh	by Arnold III									2023										#12 - Pie	rre Kemeni,	Jr.							
2024	~,									Date	Opponent	TKL	TFL-Yds	Sack-Yds	; FF	FR-Yds	PBU	INT-yd:	s TD	2020 (O		•							
Date	Opponent	TKL	TFL-Yds	Sack-Yds	FF	FR-Yds	PBU	INT-yds	TD	Sept 2	atTAMU				d Not					<u>Date</u>	Opponent	TKL	TFL-Yds	Sack-Yds	FF F	R-Yds F	BU IN	T-yds TD	
Aug 24	MONT ST	5	0.0-0	0.0-0	0	0-0	0	0-0	0	Sept 9	TTU	0	0.0-0	0.0-0	0	0-0	0	0-0	0	Nov 4	at CMU	0	0.0-0	0.0-0		0-0		0-0 0	
Aug 31	at ARIZ									Sept 16	NMSU	1	0.0-0	0.0-0	0	0-0	0	0-0	0	Nov 10	AKR	0	0.0-0	0.0-0		0-0		0-0 0	
Sept 14										Sept 23	at UMASS at WYO	1	0.0-0	0.0-0 0.0-0	0	0-0 0-0	0	0-0 0-0	0	Nov 28	at BG	0	0.0-0	0.0-0		0-0		0-0 0	
Sept 21 Sept 28	at NMSU									Sept 30 Oct 14	SJSU	0 1	0.0-0	0.0-0	0	0-0	0	0-0	0	TOTAL		0	0.0-0	0.0-0	0	0-0	0	0-0 0	
Oct 12	AFA									Oct 21	HAW	0	0.0-0	0.0-0	0	0-0	0	0-0	0	2021 (O	hio)								
Oct 19	at USU									Oct 28	at NEV	0	0.0-0	0.0-0	0	0-0	0	0-0	0	Date	Opponent	TKL	TFL-Yds	Sack-Yds	FF F	R-Yds F	BU IN	T-vds TD	
Oct 26	at CSU									Nov 4	UNLV	0	0.0-0	0.0-0	0	0-0	0	0-0	0	Sept 4	'CUSE	2	0.0-0	0.0-0		0-0		0-0 0	
Nov 2	WYO									Nov 11	at BSU	0	0.0-0	0.0-0	0	0-0	1	0-0	0	Sept 11	DUQ	1	0.0-0	0.0-0	0	0-0	1	0-0	
Nov 9	at SDSU									Nov 18	at FS	0	0.0-0	0.0-0	0	0-0	0	0-0	0	Sept 16	at L'SANA				Not Pla				
Nov 16 Nov 30	WSU at HAW									Nov 24 TOTAL	USU	0 2	0.0-0 0.0-0	0.0-0 0.0-0	0 0	0-0 0-0	0 0	0-0 0-0	0 0	Sept 25	at NW	2	0.0-0	0.0-0			0	0-0 0	
TOTAL	attiAvv	5	0.0-0	0.0-0	0	0-0	0	0-0	0	IOIAL		-	0.0-0	0.0-0	U	0-0	Ü	0-0	U	Oct 2 Oct 9	at AKRON	4	000		Not Pla	ay 0-0	0	0-0 0	
TOTAL		•	0.0 0	0.0 0	٠	• • •	٠	• •	٠	2024										Oct 16	CMU at BUFF	1	0.0-0 0.0-0	0.0-0 0.0-0		0-0	-	0-0 0	
#1 - Noa	h Avinger									<u>Date</u>	Opponent	TKL	TFL-Yds	Sack-Yds	FF	FR-Yds	PBU	INT-yd:	s TD	Oct 23	KENT ST	1	0.0-0	0.0-0		0-0		0-0 0	
2021 (Sa	n Diego State									Aug 24	MONT ST	3	0.0-0	0.0-0	0	0-0	0	0-0	0	Nov 2	MIA (OH)			Did	Not Pla	ay			
Date	Opponent									Aug 31	at ARIZ									Nov 9	at EMU	0	0.0-0	0.0-0	0	0-0	0	0-0 0	
Sept 4	NMSU at ABI7	5	0.0-0	0.0-0 0.0-0	0	0-0 0-0	0	0-0 0-0	0 0	Sept 14										Nov 16	TOL	0	0.0-0	0.0-0		0-0		0-0 0	
Sept 11 Sept 18	at ARIZ UTAH	1 2	0.0-0 0.0-0	0.0-0	0	0-0	0	0-0	0	Sept 21 Sept 28	FS at NMSU									Nov 26	at BGU	0	0.0-0	0.0-0		0-0		0-0 0	
Sept 25	TOWSON	3	0.5-1	0.0-0	0	0-0	1	1-(-2)	0	Oct 12	AFA									TOTAL		11	0.0-0	0.0-0	0	0-0	1	0-0 0	
Oct 9	UNM	1	0.0-0	0.0-0	0	0-0	0	0-0	0	Oct 19	at USU									2022 (Ta	xas State)								
Oct 15	at SJSU	0	0.0-0	0.0-0	0	0-0	0	0-0	0	Oct 26	at CSU									Date	Opponent	TKL	TFL-Yds	Sack-Yds	FF F	R-Yds F	BU IN	IT-yds TD	
Oct 23	at AFA	0	0.0-0	0.0-0	0	1-0	0	0-0	0	Nov 2	WYO									Sept 3	at NEV				Not Pla				
Oct 30	FS	0	0.0-0	0.0-0	0	0-0	0	0-0	0	Nov 9	at SDSU									Sept 10	FIU			Did	Not Pla	ay			
Nov 6 Nov 13	at HAW NEV	0	0.0-0	0.0-0 0.0-0	0	0-0 0-0	0	0-0 0-0	0	Nov 16 Nov 30	WSU at HAW									Sept 17	at BAY				Not Pla				
Nov 13	at UNLV	0 3	0.0-0	0.0-0	0	0-0	1	0-0	0	TOTAL	at HAVV	3	0.0-0	0.0-0	0	0-0	0	0-0	0	Sept 24	HCU				Not Pla				
Dec 4	USU	0	0.0-0	0.0-0	0	0-0	0	0-0	0	CAREER		5	0.0-0	0.0-0	0	0-0	0	0-0	Ö	Oct 1	at JMU				Not Pla				
TOTAL		15	0.5-1	0.0-0	0	1-0	2	0-0	Ö											Oct 8 Oct 15	APP ST at TROY				Not Pla				
											stian Ellis									Oct 22	SO MISS				Not Pla				
	n Diego State									2022		-	v.	6 1 1/1		50 V I				Nov 5	at ULM				Not Pla				
<u>Date</u>	Opponent					FR-Yds			_	Date Cont 2	Opponent	TKL	TFL-Yds				PBU	INT-yd:	s TD	Nov 12	at USA				Not Pla				
Sept 3 Sept 10	ARIZ IDST	8	0.0-0	0.0-0 0.0-0	0	0-0 0-0	1	0-0 0-0	0	Sept 3 Sept 9	MAINE BSU				d Not d Not					Nov 19	ARK ST				Not Pla				
Sept 10	at UTAH	1	0.0-0	0.0-0	0	0-0	0	0-0	0	Sept 17	UTEP				d Not					Nov 26	L'SIANA				Not Pla	•			
Sept 24	TOLEDO	1	0.0-0	0.0-0	0	0-0	0	0-0	0	Sept 24	at LSU				d Not					TOTAL		0	0.0-0	0.0-0	0	0-0	0	0-0 0	
Sept 30	at BSU	2	0.0-0	0.0-0	0	0-0	0	0-0	0	Sept 30	at UNLV			Die	d Not	Play				2024									
Oct 8	HAW	3	0.5-3	0.0-0	0	0-0	0	0-0	0	Oct 8	WYO	0	0.0-0	0.0-0	0	0-0	0	0-0	0	Date	Opponent	TKI	TFI -Vds	Sack-Vds	FF FI	R-Vds F	RII IN	IT-yds TD	
Oct 22	at NEV	4	1.0-2	0.0-0	0	0-0	1	0-0	0	Oct 15	at NMSU	0	0.0-0	0.0-0	0	0-0	0	0-0	0	Aug 24	MONT ST	0	0.0-0	0.0-0		0-0		0-0 0	
Oct 29	at FS	5	0.0-0	0.0-0	0	0-0	0	1-0	0	Oct 22 Nov 5	FS at USU	0 1	0.0-0	0.0-0 0.0-0	0	0-0 0-0	0	0-0 0-0	0	Aug 31	at ARIZ								
Nov 5	UNLV	2	0.0-0	0.0-0	1	0-0	1 0	0-0	0	Nov 12	at AFA	0	0.0-0	0.0-0	0	0-0	0	0-0	0	Sept 14	at AUB								
Nov 12 Nov 18	SJSU at UNM	1 5	0.0-0 0.0-0	0.0-0 0.0-0	0	0-0 0-0	0	0-0 0-0	0	Nov 18	SDSU	2	0.0-0	0.0-0	0	0-0	0	0-0	0	Sept 21	FS								
Nov 26	AFA	3	0.0-0	0.0-0	0	0-0	0	0-0	0	Nov 25	at CSU	0	0.0-0	0.0-0	0	0-0	0	0-0	0	Sept 28	at NMSU								
Dec 24	vs MTSU	1	0.0-0	0.0-0	0	0-0	0	0-0	0	TOTAL		3	0.0-0	0.0-0	0	0-0	0	0-0	0	Oct 12 Oct 19	AFA at USU								
TOTAL		36	1.5-5	0.0-0	1	0-0	3	1-0	0											Oct 26	at CSU								
										2023 Date	Opponent	TVI	TEI Vde	Sack-Yds		ED Vdc	DDII	INIT vd.	. TD	Nov 2	WYO								
2024	0	T 1/1	TF1 V-1-	CI. V-I-		ED V-I-	DD11	INITd.		Date Sept 2	atTAMU	2	0.0-0	0.0-0	0	0-0	0	0-0	0	Nov 9	at SDSU								
<u>Date</u> Aug 24	Opponent MONT ST					1-13		0-0	1 1 1 1 1 1 1 1 1 1 1 1 1 1 1 1 1 1 1	Sept 9	TTU	6	1.0-9	0.0-0	0	0-0	0	0-0	0	Nov 16	WSU								
	at ARIZ	17	0.0 0	0.0 0	U	1 13	2	0 0	1	Sept 16	NMSU	2	0.0-0	0.0-0	0	0-0	0	0-0	0		at HAW								
	at AUB									Sept 23	at UMASS	10	0.0-0	0.0-0	0	0-0	1	0-0	0	TOTAL	REER (12 gms)	0	0.0-0 0.0-0	0.0-0 0.0-0	-	0-0 0-0		0-0 0 0-0 0	
Sept 21	FS									Sept 30	at WYO	5	0.0-0	0.0-0	0	0-0	0	0-0	0		REER (O gms		0.0-0	0.0-0		0-0		0-0 0	
	at NMSU									Oct 14	SJSU	7	0.0-0	0.0-0	0	0-0	1	0-0	0	CAREER	INEEN (O SIII)	•	0.0-0	0.0-0				0-0 0	
Oct 12										Oct 21 Oct 28	HAW at NEV	6 5	0.0-0	0.0-0 0.0-0	0	0-0 0-0	0	0-0 0-0	0				•	•	,			. •	
Oct 19 Oct 26										Nov 4	UNLV	3	0.0-0	0.0-0	0	0-0	1	0-0	0		son Taylor								
Nov 2	WYO									Nov 11		5	0.0-0	0.0-0	0	0-0	1	0-0	0	2022		_							
Nov 2	at SDSU									Nov 18	at FS	1	0.0-0	0.0-0	0	0-0	0	0-0	0	Date Cont 2	Opponent								
Nov 16										Nov 24	USU	7	0.0-0	0.0-0	0	0-0	1	0-0	0	Sept 3 Sept 9	MAINE BSU	0	0.0-0	0.0-0 Did	0 Not Pla		0	0-0 0	
	at HAW									TOTAL		59	1.0-9	0.0-0	0	0-0	4	0-0	0	Sept 9					Not Pla				
TOTAL			0.0-0	0.0-0	0	1-13	2	0-0	1	2024										Sept 24		0	0.0-0	0.0-0		0-0	0	0-0 0	
	TAL (25 gms)			0.0-0	1	1-0	5	1-0	0	Date	Opponent	TKI	TFL-Vdc	Sack-Vde	FF	FR-Vdc	PRII	INT-vd	s TD	Sept 30	at UNLV				Not Pla				
CAREER		65	2.0-6	0.0-0	1	2-13	7	1-0	1		MONT ST		0.0-0	0.0-0		1-41	0	0-0		Oct 8	WYO	0	0.0-0	0.0-0		0-0		0-0 0	
#3 - Dav	id Murphy									Aug 31					-			-		Oct 15	at NMSU	1	0.0-0	0.0-0		0-0		0-0 0	
2022	iniai piny									Sept 14	at AUB									Oct 22 Nov 5	FS at USU	1	0.5-2 0.0-0	0.0-0 0.0-0		0-0 0-0		0-0 0 0-0 0	
Date	Opponent	TKL	TFL-Yds	Sack-Yds	FF	FR-Yds	PBU	INT-yds	TD	Sept 21										Nov 12	at AFA	0	0.0-0	0.0-0		0-0		0-0 0	
Sept 3			0.0-0	0.0-0			0				at NMSU									Nov 18	SDSU	0	0.0-0	0.0-0		0-0		0-0 0	
Sept 9					Not	,				Oct 12 Oct 19	AFA at USU									Nov 25	at CSU	0	0.0-0	0.0-0				0-0 0	
Sept 17					Not	,				Oct 26	at CSU									TOTAL		2	0.5-2	0.0-0	0	0-0	0	0-0 0	
Sept 24					Not	,				Nov 2	WYO																		
Oct 8	at UNLV WYO				d Not	,				Nov 9	at SDSU																		
	at NMSU				d Not	,				Nov 16																			
Oct 22	FS				Not	,					at HAW						_	_											
Nov 5	at USU				Not	,				TOTAL			0.0-0	0.0-0	0	1-41	0	0-0	1										
Nov 12					d Not	,				CAREER		/3	1.0-9	0.0-0	U	1-41	4	0-0	1										
Nov 18					Not	,																							
Nov 25	at CSU	_			d Not	,	_																						
TOTAL		0	0.0-0	0.0-0	0	0-0	0	0-0	0																				



	DEFE	íΕ		BAL	45-	G !	RE	1 3(rnm		T!	ME							آhe ا	Univ	ers	sity	of	Ne	W	Me	xic	:0
2021 (Pi	ttsburgh)									ron Smith										ebraska)								
Date	Opponent				FF FR-Yo				2023 Date	Opponent	TKL	TFL-Yds	Sack-Yds	. FF	FR-Yds	PBU	INT-vds	: TD	Aug 28	Opponent at ILL	0	0.0-0	0.0-0	0	0-0	0	0-0	0
Sept 4 Sept 11	UMASS at TENN	0	0.0-0	0.0-0 Dic	0 0-0 I Not Play	0	0-0	0	Sept 2	atTAMU	0	0.0-0	0.0-0	0	0-0	0	0-0	0	Sept 4 Sept 11	FORD BUFF	0	0.0-0	0.0-0 Dia	0 d Not I	0-0	0	0-0	0
Sept 18	WMU		000		Not Play	•		•	Sept 9 Sept 16	TTU NMSU	2	0.0-0 0.0-0	0.0-0 0.0-0	0	0-0 0-0	1 0	0-0 0-0	0	Sept 18	at OU				d Not I	,			
Sept 25 Oct 2	UNH at GTU	1	0.0-0	0.0-0 Dic	0 0-0 d Not Play	0	0-0	0	Sept 23	at UMASS	0	0.0-0	0.0-0	0	0-0	1	0-0	0	Sept 25	at MSU	1 0	0.0-0	0.0-0	0	0-0	0	0-0	0
Oct 16	at VTU			Dic	Not Play				Sept 30 Oct 14	at WYO SJSU	6 0	0.0-0 0.0-0	0.0-0 0.0-0	0	0-0 0-0	0	0-0 0-0	0	Oct 2 Oct 9	NW MICH	0	0.0-0	0.0-0 0.0-0	0	0-0 0-0	0	0-0 0-0	0
Oct 23 Oct 30	CLEM MIAMI				l Not Play l Not Play				Oct 21	HAW	0	0.0-0	0.0-0	0	0-0	0	0-0	0	Oct 16	at MINN	0	0.0-0	0.0-0	0	0-0	0	0-0	0
Nov 6	at DUKE	1	0.0-0	0.0-0	0 0-0	0	0-0	0	Oct 28 Nov 4	at NEV UNLV	0	0.0-0	Dic 0.0-0	d Not 0	Play 0-0	0	0-0	0	Oct 30 Nov 6	PUR OSU	0	0.0-0	0.0-0 0.0-0	0	0-0 0-0	0	0-0 0-0	0
Nov 11 Nov 20	UNC UVA				l Not Play l Not Play				Nov 11	at BSU	1	0.0-0	0.0-0	0	0-0	1	0-0	0	Nov 20	at WIS				d Not I				
Nov 27	at 'CUSE	1	0.0-0	0.0-0	0 0-0	0	0-0	0	Nov 18 Nov 24	at FS USU	1 2	0.0-0	0.0-0 0.0-0	0	0-0 0-0	0	0-0 0-0	0	Nov 26 TOTAL	IOWA	1	0.0-0	Did 0.0-0	d Not I 0	Play 0-0	0	0-0	0
Dec 4	vs WF	0	0.0-0	0.0-0	0 0-0 0 0-0	0	0-0 0-0	0	TOTAL	030	12	0.0-0	0.0-0	0	0-0	2	0-0	0	10174		•	0.0 0	0.0 0	·	•••	٠	• •	•
Dec 30 TOTAL	vs MSU	0 3	0.0-0 0.0-0	0.0-0 0.0-0	0 0-0 0 0-0	0 0	0-0 0-0	0	2024										2022 (N Date	ebraska) Opponent	TKI	TEI -Vdc	Sack-Vds	. FF	ER-Vdc	DRII	INT-vds	TD
2022 /n:	Makahl								Date Date	Opponent	TKL	TFL-Yds	Sack-Yds	FF.	FR-Yds	PBU	INT-yds	TD	Aug 27	vs. NW	INL	II L-IU3		d Not		100	iivi-yus	
2022 (Pi Date	Opponent	TKL	TFL-Yds	Sack-Yds	FF FR-Yo	ls PBU	INT-yd:	s TD	Aug 24	MONT ST at ARIZ			Dio	d Not	Play				Sept 3 Sept 10	NODAK GASO				d Not I				
Sept 1	WVU	0	0.0-0	0.0-0	0 0-0	0	0-0	0	Aug 31 Sept 14	at ANIZ									Sept 10	OU				d Not I				
Sept 10 Sept 17	TENN at WMU				Not Play Not Play				Sept 21 Sept 28	FS at NMSU									Oct 1 Oct 7	IND at RUT				d Not				
Sept 24	URI	1	0.0-0	0.0-0	0 0-0	0	0-0	0	Oct 12	AFA									Oct 15	at PUR				d Not I d Not I				
Oct 1 Oct 8	GTU VTU				Not Play Not Play				Oct 19	at USU									Oct 29	ILL	•	000		d Not I		•		•
Oct 22	at L'VILLE			Dic	Not Play				Oct 26 Nov 2	at CSU WYO									Nov 5 Nov 12	MINN at MICH	0	0.0-0 0.0-0	0.0-0 0.0-0	0	0-0 0-0	0	0-0 0-0	0
Oct 29 Nov 5	at UNC 'CUSE				l Not Play l Not Play				Nov 9	at SDSU									Nov 19	WISC				d Not				
Nov 12	at UVA				Not Play				Nov 16 Nov 30	WSU at HAW									Nov 25 TOTAL	at IOWA	0	0.0-0	Dic 0.0-0	d Not I 0	Play 0-0	0	0-0	0
Nov 19 Nov 26	DUKE at MIAMI	0	0.0-0	0.0-0 0.0-0	0 0-0 0 0-0		0-0 0-0	0	TOTAL		0	0.0-0	0.0-0	0	0-0	0	0-0	0										
Dec 30	vs UCLA	U	0.0-0		d Not Play	U	0-0	U	CAREER		12	0.0-0	0.0-0	0	0-0	0	0-0	0	2023 Date	Opponent	TKL	TFI-Yds	Sack-Yds	: FF	FR-Yds	PRU	INT-vds	. TD
TOTAL		1	0.0-0	0.0-0	0 0-0	0	0-0	0		ylar Cook									Sept 2	at TAMU	7	0.0-0	0.0-0	0	0-0	0	0-0	0
2023 (Pi	ttsburgh)								2024 Date	Opponent	TKI	TEL_Vdc	Sack-Yds	FF	FR-Vdc	DRII	INT-vds	: TD	Sept 9 Sept 16	TTU NMSU	3 1	0.0-0	0.0-0	0	0-0 0-0	0 1	0-0 0-0	0
Date	Opponent						INT-yd:		Aug 24	MONT ST	1	0.0-0	0.0-0	0	0-0	0	0-0	0	Sept 23	at UMASS	7	0.0-0	0.0-0	0	0-0	0	0-0	0
Sept 2 Sept 9	WOFF CINCY	0	0.0-0	0.0-0 0.0-0	0 0-0		0-0 0-0	0	Aug 31 Sept 14	at ARIZ at AUB									Sept 30 Oct 14	at WYO SJSU	1 5	0.0-0	0.0-0 0.0-0	0	0-0 0-0	0	0-0 0-0	0
Sept 16	at WVU	0	0.0-0	0.0-0	0 0-0		0-0	0	Sept 14	FS									Oct 21	HAW	0	0.0-0	0.0-0	0	0-0	1	0-0	0
Sept 23 Sept 30	UNC at VTU	0 1	0.0-0 0.0-0	0.0-0 0.0-0	0 0-0 0 0-0		0-0 0-0	0	Sept 28 Oct 12	at NMSU AFA									Oct 28 Nov 4	at NEV UNLV	1 0	0.0-0	0.0-0	0	0-0 0-0	0	0-0 0-0	0
Oct 14	L'VILLE	0	0.0-0	0.0-0	0 0-0	0	0-0	0	Oct 12	at USU									Nov 4 Nov 11	at BSU	1	0.0-0 0.0-0	0.0-0	0	0-0	1	0-0	0
Oct 21 Oct 28	at WFU at UND	0	0.0-0 0.0-0	0.0-0 0.0-0	0 0-0	-	0-0 0-0	0	Oct 26	at CSU WYO									Nov 18	at FS	0	0.0-0	0.0-0	0	0-0	0	0-0	0
Nov 4	FSU0	0	0.0-0	0.0-0	0 0-0		0-0	0	Nov 2 Nov 9	at SDSU									Nov 24 TOTAL	USU	1 27	0.0-0 0.0-0	0.0-0 0.0-0	0 0	0-0 0-0	0 2	0-0 0-0	0 0
Nov 11 Nov 16	vs. 'CUSE BC	0	0.0-0	Dic 0.0-0	l Not Play 0 0-0	0	0-0	0	Nov 16	WSU																		
Nov 25	at DUKE	0	0.0-0	0.0-0	0 0-0		0-0	0	Nov 30 TOTAL	at HAW	1	0.0-0	0.0-0	0	0-0	0	0-0	0	2024 Date	Opponent	TKL	TFL-Yds	Sack-Yds	s FF	FR-Yds	PBU	INT-vds	TD
TOTAL		1	0.0-0	0.0-0	0 0-0	0	0-0	0											Aug 24	MONT ST	0	0.0-0	0.0-0	0	0-0	0	0-0	0
2024									#34 - No 2019 (No	oa Pola-Gate ebraska)	!S								Aug 31 Sept 14	at ARIZ at AUB								
Date 2.4	Opponent	TKL	TFL-Yds			ls PBU	INT-yd:	s TD	<u>Date</u> `	Opponent	TKL	TFL-Yds				PBU	INT-yds	TD	Sept 21	FS								
Aug 24 Aug 31	MONT ST at ARIZ			Dic	d Not Play				Aug 31 Sept 7	USA at CU	0	0.0-0	Did 0.0-0	d Not 0	Play 0-0	1	0-0	0	Sept 28 Oct 12	at NMSU AFA								
Sept 14	at AUB								Sept 14	NIU	0	0.0-0	0.0-0	0	0-0	0	0-0	0	Oct 19	at USU								
Sept 21 Sept 28	at NMSU								Sept 21 Sept 28					d Not d Not	,				Oct 26 Nov 2	at CSU WYO								
Oct 12	AFA								Oct 5	NW				d Not					Nov 9	at SDSU								
Oct 19 Oct 26	at USU at CSU								Oct 12 Oct 26	at MINN IND				d Not d Not	,				Nov 16 Nov 30	WSU at HAW								
Nov 2	WYO								Nov 2	at PUR				d Not					TOTAL	attiAvv	0	0.0-0	0.0-0	0	0-0	0	0-0	0
Nov 9 Nov 16	at SDSU WSU								Nov 16	WISC				d Not						EER (20 gms)) 4 31	0.0-0	0.0-0	0	0-0	0 2	0-0	0
Nov 30	at HAW								Nov 23 Nov 30	at MARY IOWA				d Not d Not					CAREER		31	0.0-0	0.0-0	0	0-0	2	0-0	0
TOTAL PITT CARI	EER (23 gms)	0 5	0.0-0 0.0-0	0.0-0 0.0-0	0 0-0 0 0-0	0	0-0 0-0	0	TOTAL		0	0.0-0	0.0-0	0	0-0	0	0-0	0		ınter Wiggin	S							
CAREER	(8)	5	0.0-0	0.0-0	0 0-0		0-0	Ō	2020 (Ne	ebraska)									2023 Date	Opponent	TKL	TFL-Yds	Sack-Yds	FF	FR-Yds	PBU	INT-yds	TD
#28 - Nic	gel Williams								<u>Date</u>	Opponent									Sept 2	atTAMU	0	000		d Not I		0	0.0	٥
2024	ci williams								Oct 24 Oct 31	at OSU WISC	1	0.0-0	0.0-0 C	0 Cancel	0-0 ed	0	0-0	0	Sept 9 Sept 16	TTU NMSU	0	0.0-0	0.0-0 0.0-0	0	0-0 0-0	0	0-0 0-0	0
Date Aug 24	Opponent MONT ST	TKL 2	TFL-Yds 0.0-0	Sack-Yds 0.0-0	0 0-0		1NT-yd: 0-0	s TD 0	Nov 7	at NW	0	0.0-0	0.0-0	0	0-0	0	0-0	0	Sept 23		2	0.0-0	0.0-0	0	0-0	0	0-0	0
Aug 31	at ARIZ	2	0.0-0	0.0-0	0 0-0	U	0-0	U	Nov 14 Nov 21	PSU ILL	2	0.0-0 0.0-0	0.0-0 0.0-0	0	0-0 0-0	0	0-0 0-0	0	Sept 30 Oct 14	at WYO SJSU	0	0.0-0	0.0-0 0.0-0	0	0-0 0-0	0	0-0 0-0	0
Sept 14									Nov 27	at IOWA	0	0.0-0	0.0-0	0	0-0	0	0-0	0	Oct 21	HAW	0	0.0-0	0.0-0	0	0-0	0	0-0	0
Sept 21 Sept 28	at NMSU								Dec 5	at PUR	0	0.0-0	0.0-0	0	0-0	0	0-0	0	Oct 28 Nov 4	at NEV UNLV	1 0	0.0-0	0.0-0 0.0-0	0	0-0 0-0	0	0-0 0-0	0
Oct 12	AFA								Dec 12 Dec 18	MINN at RUT	0	0.0-0	0.0-0	0	0-0	0	0-0	U	Nov 11	at BSU	1	0.0-0	0.0-0	0	0-0	1	0-0	0
Oct 19 Oct 26	at USU at CSU								TOTAL		3	0.0-0	0.0-0	0	0-0	0	0-0	0	Nov 18 Nov 24	at FS USU	1 0	0.0-0	0.0-0 0.0-0	0	0-0 0-0	0	0-0 0-0	0
Nov 2	WYO																		TOTAL	030	5	0.0-0 0.0-0	0.0-0 0.0-0	0	0-0 0-0	0	0-0 0-0	0
Nov 9 Nov 16	at SDSU WSU																											
Nov 30	at HAW																											
TOTAL		2	0.0-0	0.0-0	0 0-0	0	0-0	0																				



EFENSIVE BACKS - CAREER GAMEBY GAME

The University of New Mexico

2024									
Date	Opponent	TKL	TFL-Yds	Sack-Yds	FF	FR-Yds	PBU	INT-yds	TD
Aug 24	MONT ST			Did	Not	Play			
Aug 31	at ARIZ								
Sept 14	at AUB								
Sept 21	FS								
Sept 28	at NMSU								
Oct 12	AFA								
Oct 19	at USU								
Oct 26	at CSU								
Nov 2	WYO								
Nov 9	at SDSU								
Nov 16	WSU								
Nov 30	at HAW								
TOTAL		0	0.0-0	0.0-0	0	0-0	0	0-0	(

#39 -	Dominic	Tatum
2019	(Utah Sta	ate)

Date	Opponent	TKL	TFL-Yds	Sack-Yds	FF	FR-Yds	PBU	INT-yds	TD
Aug 30	at WFU			Did	Not	Play			
Sept 7	STONY BK	2	0.0-0	0.0-0	0	0-0	0	0-0	0
Sept 21	at SDSU			Did	Not	Play			
Sept 28	CSU			Did	Not	Play			
Oct 5	at LSU			Did	Not	Play			
Oct 19	NEV	0	0.0-0	0.0-0	0	0-0	0	0-0	0
Oct 26	at AFA	1	0.0-0	0.0-0	0	0-0	0	0-0	0
Nov 2	BYU			Did	Not	Play			
Nov 9	at FS	0	0.0-0	0.0-0	0	0-0	0	0-0	0
Nov 16	WYO			Did	Not	Play			
Nov 23	BSU	0	0.0-0	0.0-0	0	0-0	0	0-0	0
Nov 30	at UNM			Did	Not	Play			
Dec 20	vs. KENT ST			Did	Not	Play			
TOTAL		3	0.0-0	0.0-0	0	0-0	0	0-0	0

2020 (Utah State)

Date	Opponent	INL	TFL-TUS	Sack-rus	<u>rr</u>	rk-tus	PDU	IIV I-yus	<u> 10</u>
Oct 24	at BSU	0	0.0-0	0.0-0	0	0-0	0	0-0	0
Oct 31	SDSU	0	0.0-0	0.0-0	0	0-0	0	0-0	0
Nov 5	at NEV	1	0.0-0	0.0-0	0	0-0	0	0-0	0
Nov 14	FS	8	0.5-2	0.0-0	0	0-0	0	0-0	0
Nov 26	UNM	5	0.0-0	0.0-0	0	0-0	0	0-0	0
Dec 3	AFA	5	0.0-0	0.0-0	0	0-0	0	0-0	0
TOTAL		19	0.5-2	0.0-0	0	0-0	3	0-0	0

2021 (Utah State)

(
Date	Opponent	TKL	TFL-Yds	Sack-Yds	FF	FR-Yds	PBU	INT-yds	TD			
Sept 4	at WAZZU	7	0.5-2	0.0-0	0	0-0	0	0-0	0			
Sept 10	UND	6	0.0-0	0.0-0	0	0-0	0	0-0	0			
Sept 18	at AFA	8	0.0-0	0.0-0	0	0-0	0	0-0	0			
Sept 25	BSU		Did Not Play									
Oct 1	BYU			Did	Not	Play						
Oct 16	at UNLV			Did	Not	Play						
Oct 22	CSU	Did Not Play										
Oct 30	HAW			Did	Not	Play						
Nov 6	at NMSU			Did	Not	Play						
Nov 13	at SJSU			Did	Not	Play						
Nov 20	WYO			Did	Not	Play						
Nov 26	at UNM			Did	Not	Play						
Dec 4	at SDSU	Did Not Play										
Dec 18	vs. ORST			Did	Not	Play						
TOTAL		21	0.5-2	0.0-0	0	0-0	0	0-0	0			

2022 (Utah State)

Date	Opponent	INL	IFL-IU3	Jack-Ius	FF	riv-ius	FDU	IIV I-yus	<u> 10</u>
Aug 27	UCONN	0	0.0-0	0.0-0	0	0-0	0	0-0	0
Sept 3	at BAMA	1	0.0-0	0.0-0	0	0-0	0	0-0	0
Sept 10	WEBER ST	1	0.0-0	0.0-0	0	0-0	0	0-0	0
Sept 24	UNLV	2	2.0-7	1.0-3	0	0-0	0	0-0	0
Sept 29	at BYU	0	0.0-0	0.0-0	0	0-0	0	0-0	0
Oct 8	AFA	4	0.0-0	0.0-0	0	0-0	0	0-0	0
Oct 15	at CSU	1	0.0-0	0.0-0	0	0-0	0	0-0	0
Oct 22	at WYO	0	0.0-0	0.0-0	0	0-0	0	0-0	0
Nov 5	UNM	6	0.0-0	0.0-0	0	0-0	0	0-0	0
Nov 12	at HAW	3	0.0-0	0.0-0	0	0-0	0	0-0	0
Nov 19	SJSU	1	0.0-0	0.0-0	0	0-0	0	0-0	0
Nov 25	at BSU	4	0.0-0	0.0-0	0	0-0	0	0-0	0
Dec 27	vs MEM	3	0.0-0	0.0-0	0	0-0	0	0-0	0
TOTAL		26	2.0-7	1.0-3	0	0-0	0	0-0	0

2023 (10	u)								
Date	Opponent	TKL	TFL-Yds	Sack-Yds	FF	FR-Yds	PBU	INT-yds	TD
Sept 2	at CSU	0	0.0-0	0.0-0	0	0-0	0	0-0	0
Sept 9	WISC	0	0.0-0	0.0-0	0	0-0	0	0-0	0
Sept 16	NO COLO			Did	Not	Play			
Sept 23	OSU			Did	Not	Play			
Oct 7	at UCLA			Did	Not	Play			
Oct 14	ARIZ			Did	Not	Play			
Oct 21	at OREGON			Did	Not	Play			
Oct 28	at ASU			Did	Not	Play			
Nov 4	STAN			Did	Not	Play			
Nov 11	at CAL			Did	Not	Play			
Nov 17	COLO	Did Not Play							
Nov 25	at WASH			Did	Not	Play			
TOTAL		0	0.0-0	0.0-0	0	0-0	0	0-0	0

2024									
Date	Opponent	TKL	TFL-Yds	Sack-Yds	FF	FR-Yds	PBU	INT-yds	TD
Aug 24	MONT ST	0	0.0-0	0.0-0	0	0-0	0	0-0	0
Aug 31	at ARIZ								
Sept 14	at AUB								
Sept 21	FS								
Sept 28	at NMSU								
Oct 12	AFA								
Oct 19	at USU								
Oct 26	at CSU								
Nov 2	WYO								
Nov 9	at SDSU								
Nov 16	WSU								
Nov 30	at HAW								
TOTAL		0	0.0-0	0.0-0	0	0-0	0	0-0	0
USU CARE	ER (27 gms)	69	3.0-11	1.0-3	0	0-0	0	0-0	0
WSU CA	REER (2 gms)	0	0.0-0	0.0-0	0	0-0	0	0-0	0
CAREER		69	3.0-11	1.0-3	0	0-0	0	0-0	0

#77 - Ishmael Burdine

2019 (Missouri)

<u>Date</u>	Opponent	TKL	TFL-Yds	Sack-Yds	<u>FF</u>	FR-Yds	<u>PBU</u>	INT-yds	<u>TD</u>
Aug 31	at WYO			Did	Not	Play			
Sept 7	WVU			Did	Not	Play			
Sept 14	SEMO			Did	Not	Play			
Sept 21	SOCAR			Did	Not	Play			
Oct 5	TROY			Did	Not	Play			
Oct 12	MISS			Did	Not	Play			
Oct 19	at VANDY			Did	Not	Play			
Oct 26	at KENT			Did	Not	Play			
Nov 9	at UGA			Did	Not	Play			
Nov 16	FLA			Did	Not	Play			
Nov 23	TENN			Did	Not	Play			
Nov 29	at ARK	1	0.0-0	0.0-0	0	0-0	0	0-0	0
TOTAL		1	0.0-0	0.0-0	0	0-0	0	0-0	0

Date	Opponent	TKL	TFL-Yds	Sack-Yds	FF	FR-Yds	PBU	INT-yds	TD
Sept 26	BAMA	0	0.0-0	0.0-0	0	0-0	0	0-0	0
Oct 3	at TENN	1	0.0-0	0.0-0	0	0-0	1	0-0	0
Oct 10	LSU	1	0.0-0	0.0-0	0	0-0	2	0-0	0
Oct 24	KENT	1	0.0-0	0.0-0	0	0-0	0	0-0	0
Oct 31	at FLA	1	0.0-0	0.0-0	0	0-0	0	0-0	0
Nov 21	at SOCAR			Did	Not	Play			
Nov 28	VANDY	1	0.0-0	0.0-0	0	0-0	0	0-0	0
Dec 5	at ARK	1	0.0-0	0.0-0	0	0-0	0	0-0	0
Dec 12	at UGA	3	0.0-0	0.0-0	0	0-0	0	0-0	0
Dec 19	at MISSST			Did	Not	Plav			

0.0-0

0-0

0.0-0

2021 (Missouri) Date Oppor

TOTAL

TOTAL

ı	Date	Opponent	IKL	I FL-Yas	Sack-Yas	<u> </u>	FK-Yas	PRO	IN I-yas	עו
	Sept 4	CMU	1	0.0-0	0.0-0	0	0-0	0	0-0	0
	Sept 11	at KENT	1	0.0-0	0.0-0	0	0-0	0	0-0	0
	Sept 18	SEMO	1	0.0-0	0.0-0	0	0-0	0	0-0	0
	Sept 25	at BC	1	0.0-0	0.0-0	0	0-0	0	0-0	0
	Oct 2	TENN			Did	Not	Play			
	Oct 9	UNT	3	0.0-0	0.0-0	0	0-0	0	0-0	0
	Oct 16	TAMU	Did Not Play							
	Oct 30	at VANDY			Did	Not	Play			
	Nov 6	at UGA			Did	Not	Play			
	Nov 13	SOCAR			Did	Not	Play			
	Nov 20	FLA			Did	Not	Play			
	Nov 26	at ARK			Did	Not	Play			
	Dec 22	vs ARMY			Did	Not	Play			

2022 (TCU)

Date	Opponent	TKL	TFL-Yds	Sack-Yds	_FF_	FR-Yds	<u>PBU</u>	INT-yds	<u>TD</u>		
Sept 2	at COLO	1	0.0-0	0.0-0	0	0-0	0	0-0	0		
Sept 10	TARLETON	2	0.0-0	0.0-0	0	0-0	0	0-0	0		
Sept 24	at SMU			Did	Not	Play					
Oct 1	OKLA		Did Not Play								
Oct 8	at KAN			Did	Not	Play					
Oct 15	OKSTATE			Did	Not	Play					
Oct 22	KSU			Did	Not	Play					
Oct 29	at WVU			Did	Not	Play					
Nov 5	TTU			Did	Not	Play					
Nov 12	at TEX			Did	Not	Play					
Nov 19	at BAY			Did	Not	Play					
Nov 26	IAST			Did	Not	Play					
Dec 3	vs KSTATE			Did	Not	Play					
Dec 31	vs MICH			Did	Not	Play					
Jan 9	vs. UGA			Did	Not	Play					
TOTAL		3	0.0-0	0.0-0	0	0-0	0	0-0	0		

2023 (TCU)

Date	Opponent	TKL	TFL-Yds	Sack-Yds	FF	FR-Yds	PBU	INT-yds	TD		
Sept 2	COLO			Did	Not	Play					
Sept 9	NICHOLLS			Did	Not	Play					
Sept 16	at HOU		Did Not Play								
Sept 23	SMU		Did Not Play								
Sept 30	WVU		Did Not Play								
Oct 7	at IAST	1	0.0-0	0.0-0	0	0-0	0	0-0	0		
Oct 14	BYU	3	0.0-0	0.0-0	0	0-0	1	0-0	0		
Oct 21	at KSU	2	0.0-0	0.0-0	0	0-0	0	0-0	0		
Nov 2	at TTU			Did	Not	Play					
Nov 11	TEX			Did	Not	Play					
Nov 18	BAY	Did Not Play									
Nov 24	at OKLA			Did	Not	Play					
TOTAL		6	0.0-0	0.0-0	0	0-0	1	0-0	0		

2024									
Date	Opponent	TKL	TFL-Yds	Sack-Yds	FF	FR-Yds	PBU	INT-yds	TD
Aug 24	MONT ST	1	0.0-0	0.0-0	0	0-0	0	0-0	0
Aug 31	at ARIZ								
Sept 14	at AUB								
Sept 21	FS								
Sept 28	at NMSU								
Oct 12	AFA								
Oct 19	at USU								
Oct 26	at CSU								
Nov 2	WYO								
Nov 9	at SDSU								
Nov 16	WSU								
Nov 30	at HAW								
TOTAL		1	0.0-0	0.0-0	0	0-0	0	0-0	0
MIZZOU C	AREER (14 gm	s)14	0.0-0	0.0-0	0	0-0	3	0-0	0

0 0-0

0-0 4 0-0

1 0-0 0

TCU CAREER (5 gms) 9 0.0-0 0.0-0

24 0.0-0

Office									
		пſ	ar.	33 21	T	m	7//8	Ų,	Mi
				י עבר	' '	шс	שה	<u> </u>	
#9 - Gab	riel Lopez								
2020 (W	ASHINGTON	STATE	:)						
Date	Opponent	TKL	TFL-Yds	Sack-Yds	FF	FR-Yds	PBU	INT-yds	TD
Nov 7	at OSU	0	0.0-0	0.0-0	0	0-0	0	0-0	0
Nov 14	OREGON	0	0.0-0	0.0-0	0	0-0	0	0-0	0
Nov 21	at STAN			Ca	nce	ed			
Nov 27	WASH			Ca	nce	ed			
Dec 6	at USC	0	0.0-0	0.0-0	0	0-0	0	0-0	0
Dec 12	CAL			Ca	nce	ed			
Dec 19	at UTAH	0	0.0-0	0.0-0	0	0-0	0	0-0	0
TOTAL		0	0.0-0	0.0-0	0	0-0	0	0-0	0
•	ASHINGTON		•	CI. V-I-		ED V-I-	DD11	INIT	
Date Count 4	Opponent	IKL	IFL-Yas				PBU	IIN I-yas	עו
Sept 4	USU					Play			
Sept 11	PORTST					Play			
Sept 18	USC					Play			
Sept 25	at UTAH					Play			
Oct 2	at CAL					Play			
Oct 9	OSU	_				Play	•		
Oct 16	STAN	0	0.0-0	0.0-0	0	0-0	0	0-0	0
Oct 23	BYU					Play			
Oct 30	at ASU	0	0.0-0	0.0-0	0	0-0	0	0-0	0
Nov 13	at UO	0	0.0-0	0.0-0	0	0-0	0	0-0	0
Nov 19	AZ	0	0.0-0	0.0-0	0	0-0	0	0-0	0
Nov 26	at WASH					Play			
Dec 31	vs. CMU	_				Play	_		_
TOTAL		0	0.0-0	0.0-0	0	0-0	0	0-0	0
2022 (W	ASHINGTON	STATE	:1						
Date	Opponent		•	Sack-Yds	FF	FR-Yds	PBU	INT-vds	TD
Sept 3	IDAHO					Play			
Sept 9	at WISC					Plav			
Sept 17	CSU	1	0.0-0	0.0-0	0	0-0	0	0-0	0
Sept 24	UO			Did	Not	Play			
Sept 30	CAL	0	0.0-0	0.0-0	0	0-0	0	0-0	0
Oct 8	at USC	·	0.0 0			Play	٠	• •	·
Oct 15	at OSU					Play			
Oct 22	UTAH					Play			
Nov 5	at STAN	0	0.0-0	0.0-0	0	0-0	0	0-0	0
Nov 12	ASU	٠	3.0 0			Play	Ü	0 0	v
Nov 19	at AZ					Play			
Nov 26	WASH					Play			
Dec 17	FC					Dlav			

TOTAL		0	0.0-0	0.0-0	0	0-0	0	0-0	0
2022 (W	ASHINGTON	STAT	E)						
Date	Opponent	TKL	TFL-Yds	Sack-Yds	FF	FR-Yds	PBU	INT-yds	TD
Sept 3	IDAHO			Did	Not	Play			
Sept 9	at WISC			Did	Not	Play			
Sept 17	CSU	1	0.0-0	0.0-0	0	0-0	0	0-0	0
Sept 24	UO			Did	Not	Play			
Sept 30	CAL	0	0.0-0	0.0-0	0	0-0	0	0-0	0
Oct 8	at USC			Did	Not	Play			
Oct 15	at OSU			Did	Not	Play			
Oct 22	UTAH			Did	Not	Play			
Nov 5	at STAN	0	0.0-0	0.0-0	0	0-0	0	0-0	0
Nov 12	ASU			Did	Not	Play			
Nov 19	at AZ			Did	Not	Play			
Nov 26	WASH			Did	Not	Play			
Dec 17	FS			Did	Not	Play			
TOTAL		1	0.0-0	0.0-0	0	0-0	0	0-0	0
Date	Opponent	TKL	TFL-Yds	Sack-Yds	FF	FR-Yds	PBU	INT-vds	: TD
Sept 2	atTAMU	1	0.0-0	0.0-0	0	0-0	0	0-0	0
Sept 9	TTU	2	0.0-0	0.0-0	0	1-0	0	0-0	0
Sept 16	NMSU	2	0.0-0	0.0-0	0	0-0	0	0-0	0
Sept 23	at UMASS	2	1.0-2	0.0-0	0	0-0	0	0-0	0
Sept 30	at WYO	0	0.0-0	0.0-0	0	0-0	0	0-0	0
Oct 14	SJSU	2	0.0-0	0.0-0	0	0-0	0	0-0	0
Oct 21	HAW	3	1.0-9	1.0-9	1	0-0	0	0-0	0
Oct 28	at NEV	3	0.5-0	0.0-0	0	0-0	0	0-0	0
Nov 4	UNLV	3	0.0-0	0.0-0	0	0-0	0	0-0	0
Nov 11	at BSU	3	0.5-1	0.0-0	0	0-0	1	0-0	0
Nov 18	at FS	0	0.0-0	0.0-0	0	0-0	1	0-0	0
Nov 24	USU	5	1.0-6	1.0-6	0	0-0	0	0-0	0
TOTAL		22	4.0-18	2.0-15	1	1-0	2	0-0	0
2024									
Date	Opponent	TKL	TFL-Yds	Sack-Yds	FF	FR-Yds	PBU	INT-yds	TD
Aug 24	MONT ST	4	2.0-4	1.0-3	1	0-0	0	0-0	0
Aug 31	at ARIZ								
Sept 14	at AUB								
Sept 21	FS								
Sept 28	at NMSU								
Oct 12	AFA								
Oct 19	at USU								
Oct 26	at CSU								
Nov 2	WYO								
Nov 9	at SDSU								
Nov 16	WSU								
Nov 30	at HAW								
TOTAL		4	0.0-0	0.0-0	1	0-0	0	0-0	0
WSU CAI	REER (11 gm	s) 1	0.0-0	0.0-0	0	0-0	0	0-0	0
CAREER		27	6.0-22	3.0-18	2	1-0	2	0-0	0

_						_		_		
Ĺ	E									T
Ī										ī
		ki Olorunfun	mi							
		eber State)								
		Opponent								
	Sept 2	at UTAH	1	0.0-0	0.0-0	0	0-0	0	0-0	0
	Sept 11		1	0.0-0	0.0-0	0	0-0 0-0	0	0-0 0-0	0
	Sept 18 Sept 25	JMU UCD	0	0.0-0	0.0-0 0.0-0	0	0-0	0	0-0	0
	Oct 2	at CP	1	0.5-3	0.5-3	0	0-0	0	0-0	0
	Oct 15	MONT ST	0	0.0-0	0.0-0	0	0-0	0	0-0	0
	Oct 23	at EWU	1	0.0-0	0.0-0	0	0-0	0	0-0	0
	Oct 30	at IDST	2	0.0-0	0.0-0	0	0-0	0	0-0	0
	Nov 6	PSU	1	0.0-0	0.0-0	0	0-0	0	0-0	0
	Nov 13	at SUU	1	0.5-3	0.5-3	0	0-0	1	0-0	0
	Nov 20	NO COLO	3	2.0-2	0.0-0	0	0-0	0	0-0	0
	TOTAL		11	3.0-8	1.0-6	0	0-0	1	0-0	0
	2022 (\)	eber State)								
	Date	Opponent	ткі	TFI -Vds	Sack-Vds	FF	FR-Vds	PRII	INT-vds	TD
	Sept 1	WOU		112 103			Play		iiti yus	
	Sept 10	at USU					Play			
	Sept 17	UTAH TECH			Did	Not	Play			
	Sept 24	at UCD			Did	Not	Play			
	Oct 8	EWU				Not	,			
	Oct 15	at PSU	_			Not	,			
	Oct 22	at MONT ST					Play			
	Oct 29 Nov 5	MONT SAC ST	2	0.0-0	0.0-0	NOT 0	Play 0-0	0	0-0	0
	Nov 12	IDST	2	0.0-0			Play	U	0-0	U
	Nov 19	at NAU	1	0.0-0	0.0-0	0	0-0	0	0-0	0
	Nov 26	NODAK	_				Play	-		-
	Dec 3	at MONT ST	2	1.0-9	1.0-9	0	0-0	0	0-0	0
	TOTAL		5	1.0-9	1.0-9	0	0-0	0	0-0	0
		eber State)	-	 : v:			50 V.I			
	Date Aug 21	Opponent							INT-yds	
	Aug 31 Sept 9	CWU at UNI	2	0.0-0 0.0-0	0.0-0 0.0-0	0	0-0 0-0	1	0-0 0-0	0
	Sept 16	at UTAH	1	0.0-0			Play	U	0-0	۰
	Sept 23						Play			
		IVIUNI 31								
	Sept 30	MONT ST at NO COLO)			Not				
)		Did	Not				
	Sept 30	at NO COLO)		Did Did	Not	Play Play			
	Sept 30 Oct 7 Oct 14 Oct 21	at NO COLO NAU UCD at EWU)		Did Did Did Did	Not Not Not Not	Play Play Play Play Play			
	Sept 30 Oct 7 Oct 14 Oct 21 Nov 4	at NO COLO NAU UCD at EWU at IDST)		Did Did Did Did Did	Not Not Not Not Not	Play Play Play Play Play Play			
	Sept 30 Oct 7 Oct 14 Oct 21 Nov 4 Nov 11	at NO COLO NAU UCD at EWU at IDST IDAHO)		Did Did Did Did Did	Not Not Not Not Not Not	Play Play Play Play Play Play			
	Sept 30 Oct 7 Oct 14 Oct 21 Nov 4 Nov 11 Nov 18	at NO COLO NAU UCD at EWU at IDST		0.00	Did Did Did Did Did Did	Not Not Not Not Not Not Not	Play Play Play Play Play Play Play	1	0.0	0
	Sept 30 Oct 7 Oct 14 Oct 21 Nov 4 Nov 11	at NO COLO NAU UCD at EWU at IDST IDAHO	3	0.0-0	Did Did Did Did Did	Not Not Not Not Not Not	Play Play Play Play Play Play	1	0-0	0
	Sept 30 Oct 7 Oct 14 Oct 21 Nov 4 Nov 11 Nov 18	at NO COLO NAU UCD at EWU at IDST IDAHO		0.0-0	Did Did Did Did Did Did	Not Not Not Not Not Not Not	Play Play Play Play Play Play Play	1	0-0	0
	Sept 30 Oct 7 Oct 14 Oct 21 Nov 4 Nov 11 Nov 18 TOTAL	at NO COLO NAU UCD at EWU at IDST IDAHO	3		Did Did Did Did Did Did O.O-O	Not Not Not Not Not Not O	Play Play Play Play Play Play Play Play			
	Sept 30 Oct 7 Oct 14 Oct 21 Nov 4 Nov 11 Nov 18 TOTAL	at NO COLO NAU UCD at EWU at IDST IDAHO at CP	3		Did Did Did Did Did Did O.O-O	Not Not Not Not Not Not O	Play Play Play Play Play Play Play Play			
	Sept 30 Oct 7 Oct 14 Oct 21 Nov 4 Nov 11 Nov 18 TOTAL 2024 Date Aug 24 Aug 31	at NO COLO NAU UCD at EWU at IDST IDAHO at CP Opponent MONT ST at ARIZ	3 TKL	TFL-Yds	Did Did Did Did Did Did O.O-O	Not Not Not Not Not Not O	Play Play Play Play Play Play Play Play	PBU	INT-yds	<u>TD</u>
	Sept 30 Oct 7 Oct 14 Oct 21 Nov 4 Nov 11 Nov 18 TOTAL 2024 Date Aug 24 Aug 31 Sept 14	at NO COLO NAU UCD at EWU at IDST IDAHO at CP Opponent MONT ST at ARIZ at AUB	3 TKL	TFL-Yds	Did Did Did Did Did Did O.O-O	Not Not Not Not Not Not O	Play Play Play Play Play Play Play Play	PBU	INT-yds	<u>TD</u>
	Sept 30 Oct 7 Oct 14 Oct 21 Nov 4 Nov 11 Nov 18 TOTAL 2024 Date Aug 24 Aug 31 Sept 14 Sept 21	at NO COLO NAU UCD at EWU at IDST IDAHO at CP Opponent MONT ST at ARIZ at AUB FS	3 TKL	TFL-Yds	Did Did Did Did Did Did O.O-O	Not Not Not Not Not Not O	Play Play Play Play Play Play Play Play	PBU	INT-yds	<u>TD</u>
	Sept 30 Oct 7 Oct 14 Oct 21 Nov 4 Nov 11 Nov 18 TOTAL 2024 Date Aug 24 Aug 31 Sept 14 Sept 21 Sept 28	at NO COLO NAU UCD at EWU at IDST IDAHO at CP Opponent MONT ST at ARIZ at AUB FS at NMSU	3 TKL	TFL-Yds	Did Did Did Did Did Did O.O-O	Not Not Not Not Not Not O	Play Play Play Play Play Play Play Play	PBU	INT-yds	<u>TD</u>
	Sept 30 Oct 7 Oct 14 Oct 21 Nov 4 Nov 11 Nov 18 TOTAL 2024 Date Aug 24 Aug 31 Sept 14 Sept 21 Sept 28 Oct 12	at NO COLO NAU UCD at EWU at IDST IDAHO at CP Opponent MONT ST at ARIZ at AUB FS at NMSU AFA	3 TKL	TFL-Yds	Did Did Did Did Did Did O.O-O	Not Not Not Not Not Not O	Play Play Play Play Play Play Play Play	PBU	INT-yds	<u>TD</u>
	Sept 30 Oct 7 Oct 14 Oct 21 Nov 4 Nov 11 Nov 18 TOTAL 2024 Date Aug 24 Aug 31 Sept 14 Sept 21 Sept 28 Oct 12 Oct 19	at NO COLO NAU UCD at EWU at IDST IDAHO at CP Opponent MONT ST at ARIZ at AUB FS at NMSU AFA at USU	3 TKL	TFL-Yds	Did Did Did Did Did Did O.O-O	Not Not Not Not Not Not O	Play Play Play Play Play Play Play Play	PBU	INT-yds	<u>TD</u>
	Sept 30 Oct 7 Oct 14 Oct 21 Nov 4 Nov 11 Nov 18 TOTAL 2024 Date Aug 24 Aug 31 Sept 14 Sept 21 Sept 28 Oct 12	at NO COLO NAU UCD at EWU at IDST IDAHO at CP Opponent MONT ST at ARIZ at AUB FS at NMSU AFA	3 TKL	TFL-Yds	Did Did Did Did Did Did O.O-O	Not Not Not Not Not Not O	Play Play Play Play Play Play Play Play	PBU	INT-yds	<u>TD</u>
	Sept 30 Oct 7 Oct 14 Oct 21 Nov 4 Nov 11 Nov 18 TOTAL 2024 Date Aug 24 Aug 31 Sept 14 Sept 21 Sept 22 Oct 12 Oct 12 Oct 19 Oct 26	at NO COLO NAU UCD at EWU at IDST IDAHO at CP Opponent MONTST at AUB FS at NMSU AFA at USU at USU at USU at USU at EWU at IDST IDAHO at CP	3 TKL	TFL-Yds	Did Did Did Did Did Did O.O-O	Not Not Not Not Not Not O	Play Play Play Play Play Play Play Play	PBU	INT-yds	<u>TD</u>
	Sept 30 Oct 7 Oct 14 Oct 21 Nov 4 Nov 11 Nov 18 TOTAL 2024 Date Aug 24 Aug 31 Sept 14 Sept 21 Sept 28 Oct 12 Oct 19 Oct 26 Nov 2 Nov 9 Nov 16	at NO COLO NAU UCD at EWU at IDST IDAHO at CP Opponent MONT ST at ARIZ at AUB FS at NMSU AFA at USU at CSU WYO at SDSU WSU	3 TKL	TFL-Yds	Did Did Did Did Did Did O.O-O	Not Not Not Not Not Not O	Play Play Play Play Play Play Play Play	PBU	INT-yds	<u>TD</u>
	Sept 30 Oct 7 Oct 14 Oct 21 Nov 4 Nov 11 Nov 18 TOTAL 2024 Date Aug 24 Aug 31 Sept 14 Sept 24 Sept 24 Oct 12 Oct 19 Oct 26 Nov 2 Nov 9 Nov 16 Nov 30	at NO COLO NAU UCD at EWU at IDST IDAHO at CP Opponent MONT ST at ARIZ at AUB FS at NMSU AFA at USU at CSU WYO at SDSU	3 TKL 3	TFL-Yds 0.0-0	Did Did Did Did Did Did O.0-0 Sack-Yds 0.0-0	Not Not Not Not Not O	Play Play Play Play Play Play O-O FR-Yds 0-O	PBU	<u>INT-yds</u> 0-0	<u>TD</u> 0
	Sept 30 Oct 7 Oct 14 Oct 21 Nov 4 Nov 11 Nov 18 TOTAL 2024 Date Aug 24 Aug 31 Sept 14 Sept 21 Sept 28 Oct 19 Oct 26 Nov 2 Nov 9 Nov 16 Nov 30 TOTAL	at NO COLO NAU UCD at IDST IDAHO at CP Opponent MONT ST at AUB FS at NMSU AFA at USU at USU wyO at SDSU WSU at HAW	3 TKL 3	TFL-Yds 0.0-0	Did Did Did Did Did Did Did Did Did Oid Oid Oid Oid Oid Oid Oid Oid Oid O	Not Not Not Not Not O FF 0	Play Play Play Play Play Play Play O-O	0	INT-yds 0-0	<u>TD</u> 0
	Sept 30 Oct 7 Oct 14 Oct 21 Nov 4 Nov 11 Nov 18 TOTAL 2024 Date Aug 24 Aug 31 Sept 14 Sept 21 Sept 28 Oct 12 Oct 12 Oct 26 Nov 2 Nov 9 Nov 16 Nov 30 TOTAL WSU TOTAL	at NO COLO NAU UCD at EWU at IDST IDAHO at CP Opponent MONT ST at ARIZ at AUB FS at NMSU AFA at USU at CSU WYO at SDSU WSU	3 TKL 3	0.0-0 0.0-0	Did Did Did Did Did Did Did Did On-0 Sack-Yds 0.0-0	Not Not Not Not Not O O O O	Play Play Play Play Play Play O-O FR-Yds O-O	0 0	0-0 0-0	TD 0
	Sept 30 Oct 7 Oct 14 Oct 21 Nov 4 Nov 11 Nov 18 TOTAL 2024 Date Aug 24 Aug 31 Sept 14 Sept 21 Sept 28 Oct 19 Oct 26 Nov 2 Nov 9 Nov 16 Nov 30 TOTAL	at NO COLO NAU UCD at IDST IDAHO at CP Opponent MONT ST at AUB FS at NMSU AFA at USU at USU wyO at SDSU WSU at HAW	3 TKL 3	TFL-Yds 0.0-0	Did Did Did Did Did Did Did Did Did Oid Oid Oid Oid Oid Oid Oid Oid Oid O	Not Not Not Not Not O FF 0	Play Play Play Play Play Play Play O-O	0	INT-yds 0-0	<u>TD</u> 0
	Sept 30 Oct 7 Oct 14 Oct 21 Nov 4 Nov 11 Nov 18 TOTAL 2024 Date Aug 24 Aug 31 Sept 14 Sept 28 Oct 12 Oct 19 Oct 26 Nov 2 Nov 9 Nov 16 Nov 30 TOTAL WSU TOT CAREER	at NO COLO NAU UCD at IDST IDAHO at CP Opponent MONT ST at AUB FS at NMSU AFA at USU at USU wyO at SDSU WSU at HAW	3 TKL 3	0.0-0 0.0-0	Did Did Did Did Did Did Did Did On-0 Sack-Yds 0.0-0	Not Not Not Not Not O O O O	Play Play Play Play Play Play O-O FR-Yds O-O	0 0	0-0 0-0	TD 0
	Sept 30 Oct 7 Oct 14 Oct 21 Nov 4 Nov 11 Nov 18 TOTAL 2024 Date Aug 24 Aug 31 Sept 14 Sept 28 Oct 12 Oct 19 Oct 26 Nov 2 Nov 9 Nov 16 Nov 30 TOTAL WSU TOT CAREER	at NO COLO NAU UCD at EWU DED at EWU IDAHO at IDST IDAHO at CP Opponent MONT ST at ARIZ at AUB FS at NMSU AFA at USU at CSU WYO WYO at SDSU WSU at HAW	3 TKL 3	0.0-0 0.0-0	Did Did Did Did Did Did Did Did On-0 Sack-Yds 0.0-0	Not Not Not Not Not O O O O	Play Play Play Play Play Play O-O FR-Yds O-O	0 0	0-0 0-0	TD 0
	Sept 30 Oct 7 Oct 14 Oct 21 Nov 4 Nov 11 Nov 18 TOTAL 2024 Date Aug 24 Aug 31 Sept 14 Sept 21 Sept 28 Oct 12 Oct 19 Oct 26 Nov 2 Nov 9 Nov 16 Nov 30 TOTAL WSU TOT CAREER #31 - Lan 2023 Date	at NO COLO NAU UCD at LOST IDAHO at LOST IDAHO at CP Opponent MONT ST at ARIZ	3 TKL 3 0) 19 19	0.0-0 0.0-0 0.0-0 4.0-17 4.0-17	Did Did Did Did Did Did Did Did Did On-0 Sack-Yds 0.0-0 0.0-0 2.0-15 2.0-15	Not Not Not Not Not Not O O O O FF	Play Play Play Play Play Play Play Play	0 2 2	0-0 0-0 0-0 0-0	0 0 0
	Sept 30 Oct 7 Oct 14 Oct 21 Nov 4 Nov 11 Nov 18 TOTAL 2024 Date Aug 24 Aug 31 Sept 28 Oct 12 Oct 19 Oct 26 Nov 2 Nov 9 Nov 16 Nov 30 TOTAL #31 - Lan 2023 Date Sept 2	at NO COLO NAU UCD at EWU at EWU at IDST IDAHO at CP Opponent MONT ST at ARIZ at ARIZ at ANMSU AFA at USU WYO at SDSU WYO at SDSU WSU at HAW CALS (16 gms don William Opponent at TAMU	3 TKL 3 0) 19 19	0.0-0 0.0-0 0.0-1 1.0-17 TFL-Yds	Did	Not Not Not Not Not Not O O O O FFF Not	Play Play Play Play Play Play Play O-0 FR-Yds O-0 FR-Yds Play	0 2 2	0-0 0-0 0-0 1NT-yds	0 0 0 TD
	Sept 30 Oct 7 Oct 14 Nov 4 Nov 11 Nov 18 TOTAL 2024 Date Aug 24 Aug 31 Sept 14 Sept 21 Sept 22 Oct 19 Oct 26 Nov 2 Nov 9 Nov 16 Nov 30 TOTAL WSU TOT CAREER #31 - Lan 2023 Date Sept 2 Sept 9	at NO COLO NAU UCD at EWU at IDST IDAHO at CP Opponent MONT ST at ARIZ at ARIZ at AUB FS at NMSU AFA at USU wyO at SDSU WYO at SDSU WSU at HAW CALS (16 gms don William Opponent atTAMU TTU	3 0 0)19 19 s TKL	0.0-0 4.0-17 4.0-17 TFL-Yds	Did	Not Not Not Not Not Not Not O O O O O O O O O O O O O O O O O O O	Play Play Play Play Play Play Play O-0 FR-Yds O-0 O-0 O-0 FR-Yds Play O-0 O-0 O-0 O-0 O-0 O-0 O-0 O-0	0 2 2 PBU	0-0 0-0 0-0 1NT-yds	0 0 0 0
	Sept 30 Oct 7 Oct 14 Oct 21 Nov 4 Nov 11 Nov 18 TOTAL 2024 Date Aug 24 Aug 31 Sept 14 Sept 21 Sept 28 Oct 19 Oct 26 Nov 2 Nov 9 Nov 16 Nov 30 TOTAL WSU TOI CAREER #31 - Lan 2023 Date Sept 2 Sept 9 Sept 16	at NO COLO NAU UCD at EWU at EWU at IDST IDAHO at CP Opponent MONT ST at ARIZ at ARIZ at ANMSU AFA at USU WYO at SDSU WYO at SDSU WSU at HAW CALS (16 gms don William Opponent at TAMU	3 TKL 3 0) 19 19	0.0-0 0.0-0 0.0-1 1.0-17 TFL-Yds	Did	Not Not Not Not Not Not Not O O FF Not O O O O O O O O O O O O O O O O O O O	Play Play Play Play Play Play Play Play	0 2 2	0-0 0-0 0-0 1NT-yds	0 0 0 TD
	Sept 30 Oct 7 Oct 14 Nov 14 Nov 11 Nov 18 TOTAL 2024 Date Aug 24 Aug 31 Sept 14 Sept 21 Sept 28 Oct 12 Oct 12 Oct 12 Nov 9 Nov 16 Nov 30 TOTAL WSU TOT CAREER #31 - Lan 2023 Date Sept 2 Sept 2 Sept 2 Sept 2 Sept 2 Sept 16 Sept 16 Sept 13	at NO COLO NAU UCD at LOST IDAHO at LOST IDAHO at CP Opponent MONT ST at ARIZ at AUB FS at NMSU AFA at USU at USU at USU at HAW ALS (16 gms don William TTU NMSU	3 0 0)19 19 5 TKL 0	0.0-0 0.0-0 4.0-17 TFL-Yds 0.0-0 0.0-0	Did Did Did Did Did Did Did Did On-0 Sack-Yds 0.0-0 Sack-Yds Did 0.0-0 Did Did 0.0-0 Did Did Did Did Did Did Did Did Did Di	Not Not Not Not Not O O O O O O Not	Play Play Play Play Play Play Play Play	0 2 2 2	0-0 0-0 0-0 0-0 0-0 0-0	0 0 0 0 TD 0 0 0
	Sept 30 Oct 7 Oct 14 Oct 21 Nov 4 Nov 11 Nov 18 TOTAL 2024 Date Aug 24 Aug 31 Sept 14 Sept 21 Sept 28 Oct 19 Oct 26 Nov 2 Nov 9 Nov 16 Nov 30 TOTAL WSU TOI CAREER #31 - Lan 2023 Date Sept 2 Sept 9 Sept 16	at NO COLO NAU UCD at EWU at IDST IDAHO at CP Opponent MONT ST at ARIZ at ARIZ at AUB FS at NMSU AFA at USU wyO at SDSU WYO at SDSU WSU at HAW CALS (16 gms don William Opponent atTAMU TTU	3 0 0)19 19 s TKL	0.0-0 4.0-17 4.0-17 TFL-Yds	Did	Not Not Not Not Not Not Not O O FF Not O O O O O O O O O O O O O O O O O O O	Play Play Play Play Play Play Play Play	0 2 2 PBU	0-0 0-0 0-0 1NT-yds	0 0 0 0

#31 - Lar	ndon William	IS							
2023									
Date	Opponent	TKL	TFL-Yds	Sack-Yds	FF	FR-Yds	PBU	INT-yds	TD
Sept 2	atTAMU			Did	Not	Play			
Sept 9	TTU	0	0.0-0	0.0-0	0	0-0	0	0-0	0
Sept 16	NMSU	0	0.0-0	0.0-0	0	0-0	0	0-0	0
Sept 23				Did	Not	Play			
Sept 30	at WYO	0	0.0-0	0.0-0	0	0-0	0	0-0	0
Oct 14	SJSU	0	0.0-0	0.0-0	0	0-0	0	0-0	0
Oct 21	HAW	0	0.0-0	0.0-0	0	0-0	0	0-0	0
Oct 28	at NEV	0	0.0-0	0.0-0	0	0-0	0	0-0	0
Nov 4	UNLV	0	0.0-0	0.0-0	0	0-0	0	0-0	0
Nov 11	at BSU	1	0.0-0	0.0-0	0	0-0	1	0-0	0
Nov 18	at FS	0	0.0-0	0.0-0	0	0-0	0	0-0	0
Nov 24	USU	0	0.0-0	0.0-0	0	0-0	0	0-0	0
ΤΟΤΔΙ		1	0.0-0	0.0-0	Λ	0-0	Λ	0-0	Λ

					- 6 D			V		
Ц	ne u	Jnive	14	SITY	1 10	AE.	W I	ΜE	XIC	:0
	2024									
	Date	Opponent	TKL	TFL-Yds				PBU	INT-yds	TD
	Aug 24	MONT ST			Did	Not	Play			
	Aug 31 Sept 14	at ARIZ at AUB								
	Sept 21	FS								
	Sept 28	at NMSU								
	Oct 12	AFA								
	Oct 19	at USU								
	Oct 26 Nov 2	at CSU WYO								
	Nov 9	at SDSU								
	Nov 16	WSU								
	Nov 30	at HAW								
	TOTAL		0	0.0-0	0.0-0	0	0-0	0	0-0	0
	CAREER		1	0.0-0	0.0-0	0	0-0	0	0-0	0
	#55 - Ant	toineo Harris	, Jr.							
	2022 (Ind	diana State)								
	Date	Opponent							INT-yds	
	Sept 1	NORTH ALA at PURDUE	3	0.0-0 0.0-0	0.0-0 0.0-0	0	0-0 0-0	1	0-0 0-0	0
	Sept 10 Sept 17	MONT	J	0.0-0			Play	U	U-U	U
	Oct 1	at UNI					Play			
	Oct 8	NDSU	0	0.0-0	0.0-0	0	0-0	0	0-0	0
	Oct 15	at YSU	0	0.0-0	0.0-0	0	0-0	0	0-0	0
	Oct 22	ILL ST	0	0.0-0	0.0-0	0	0-0	0	0-0	0
	Oct 29 Nov 5	at SDSU NODAK	0 2	0.0-0 0.0-0	0.0-0 0.0-0	0	0-0 0-0	0	0-0 0-0	0
	Nov 12	at WIU	0	0.0-0	0.0-0	0	0-0	1	0-0	0
	Nov 19	MOST	0	0.0-0	0.0-0	0	0-0	0	0-0	0
	TOTAL		5	0.0-0	0.0-0	0	0-0	2	0-0	0
	2022 (1									
	Date	diana State) Opponent	TKI	TEL-Vdc	Sack-Vds	EE	ER-Vdc	DRII	INT-yds	TD
	Aug 31	EIU	2	0.5-3	0.5-3	0	0-0	0	0-0	0
	Sept 8	at IND	2	0.0-0	0.0-0	0	0-0	0	0-0	0
	Sept 16	at BALL ST	4	2.0-14	1.0-6	0	0-0	0	0-0	0
	Sept 30	at MURRAY		1.0-11	0.0-0	0	0-0	0	0-0	0
	Oct 7	UNI	1	0.0-0	0.0-0	0	0-0	0	0-0	0
	Oct 14 Oct 21	at ILL ST SODAK	0	0.0-0 1.0-9	0.0-0 1.0-9	0	0-0 0-0	0	0-0 0-0	0
	Oct 28	at NODAK	0	0.0-0	0.0-0	0	0-0	2	0-0	0
	Nov 4	YSU	1	0.0-0	0.0-0	0	0-0	0	0-0	0
	Nov 11	WIU	0	0.0-0	0.0-0	0	0-0	1	0-0	0
	Nov 18	at SO ILL	2	1.0-9	1.0-9	0	0-0	0	0-0	0
	TOTAL		17	5.5-46	3.5-27	0	0-0	3	0-0	0
	2024									
	Date	Opponent	TKL	TFL-Yds				PBU	INT-yds	TD
	Aug 24	MONT ST			Did	Not	Play			
	Aug 31	at ARIZ								
	Sept 14 Sept 21	at AUB FS								
	Sept 28	at NMSU								
	Oct 12	AFA								
	Oct 19	at USU								
	Oct 26	at CSU								
	Nov 2 Nov 9	WYO at SDSU								
	Nov 16	WSU								
	Nov 30	at HAW								
	TOTAL		0	0.0-0	0.0-0	0	0-0	0		O ISU
	TOTALS (CAREER	20 gms)	22	5.5-46		0	0-0	5	0-0	0
	CAREER		22	5.5-46	3.5-27	0	0-0	5	0-0	0
		so'oipala Tuit	tele							
	2024 Data	0	T//	TEL VJ	Cool: VJ		בט איז	DD::	INIT	TD
	Date Aug 24	Opponent MONT ST	<u>TKL</u> 2	1.0-2	Sack-Yds 1.0-2	<u>FF</u> 0	FR-Yds 0-0	PBU 0	INT-yds 0-0	<u>TD</u> 0
	Aug 24 Aug 31	at ARIZ	4	1.0-2	1.0-2	U	0-0	U	0-0	U
	Sept 14									
	Sept 21	FS								
	Sept 28									
	Oct 12	AFA								
Į	Oct 19 Oct 26	at USU at CSU								
	Nov 2	WYO								
	Nov 9	at SDSU								
	Nov 16	WSU								
	Nov 30	at HAW								

Nov 30 at HAW

TOTAL

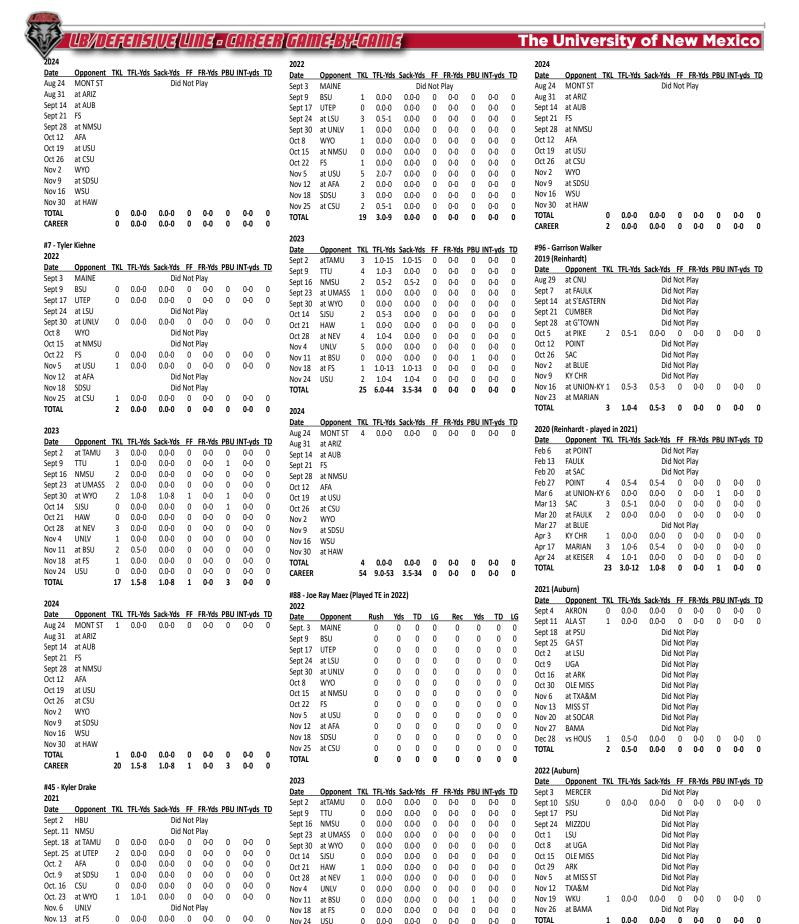
2 1.0-2 1.0-2 0 0-0 0 0-0 0



*	eu.		_						_
#90 Max	Elkman								
2023	0	T 1/1	TEL VII-	CI. V-I-		ED V-I-		INIT d .	TO
Date	Opponent	IKL	IFL-Yas				PBU	IIN I-yas	עו
Sept 2	at TAMU					Play			
Sept 9	TTU					Play			
Sept 16	NMSU					Play			
Sept 23	at UMASS					Play			
Sept 30	at WYO					Play			
Oct 14	SJSU					Play			
Oct 21	HAW			Did	Not	Play			
Oct 28	at NEV			Did	Not	Play			
Nov 4	UNLV			Did	Not	Play			
Nov 11	at BSU			Did	Not	Play			
Nov 18	at FS			Did	Not	Play			
Nov 24	USU					Play			
TOTAL		0	0.0-0	0.0-0	0	0-0	0	0-0	0
		•	0.0 0	0.00	٠	• •	٠	• •	•
2024									
Date	Opponent	TKI	TEL-Vdc	Sack-Vds	FE	FR-Vdc	DRII	INT-vdc	TD
Aug 24	MONT ST	IIIL	II L-IU3			Play	100	iivi-yus	10
-				Diu	NUL	riay			
Aug 31	at ARIZ								
Sept 14	at AUB								
Sept 21	FS								
Sept 28	at NMSU								
Oct 12	AFA								
Oct 19	at USU								
Oct 26	at CSU								
Nov 2	WYO								
Nov 9	at SDSU								
Nov 16	WSU								
Nov 30	at HAW								
TOTAL	attiAvv	0	0.0-0	0.0-0	0	0-0	0	0-0	0
IUIAL		U	0.0-0	0.0-0	U	0-0	U	0-0	U
la/Chan I									
Ja'Shon I	owery								
2022			v.	6 1 1/1		50 V I			
Date	Opponent			Sack-Yds					
Sept 3	MAINE	0	0.0-0	0.0-0	0	0-0	0	0-0	0
Sept 9	BSU			Did	Not	Play			
Sept 17	UTEP			Did	Not	Play			
Sept 24	at LSU			Did	Not	Play			
Sept 30	at UNLV			Did	Not	Play			
Oct 8	WYO			Did	Not	Play			
Oct 15	at NMSU			Did	Not	Play			
Oct 22	FS					Play			
Nov 5	at USU					Play			
Nov 12	at AFA					Play			
						. *			
Nov 18	SDSU					Play			
Nov 25	at CSU	_				Play	_		_
TOTAL		0	0.0-0	0.0-0	0	0-0	0	0-0	0
2023									
Date	Opponent								
Sept 2	atTAMU	0	0.0-0	0.0-0	0	0-0	0	0-0	0
Sept 9	TTU	0	0.0-0	0.0-0	0	0-0	0	0-0	0
Sept 16	NMSU			Did	Not	Play			
Sept 23	at UMASS			Did	Not	Play			
Sept 30	at WYO			Did	Not	Play			
Oct 14	SJSU					Play			
Oct 21	HAW	5	0.0-0	0.0-0	0	0-0	0	0-0	0
Oct 28	at NEV	2	2.0-5	0.0-0	0	0-0	0	0-0	0
Nov 4	UNLV	_				Play	-		-
Nov 11	at BSU					Play			
Nov 18	at FS					Play			
Nov 24	USU	,	205			Play	•	0.0	^
TOTAL		7	2.0-5	0.0-0	0	0-0	0	0-0	0
2024									
2024	O	T	TE:	C=.1 ***		FP 1/1	D		
Date	Opponent	iKL	IFL-Yds				PBU	ın T-yds	(D)
Aug 24	MONT ST			Did	Not	Play			
Aug 31	at ARIZ								
Sept 14	at AUB								
Sept 21	FS								
Sept 28	at NMSU								
Oct 12	AFA								
Oct 19	at USU								
Oct 26	at CSU								
Nov 2	WYO								
Nov 9	at SDSU								
Nov 16	WSU								
Nov 30	at HAW								
TOTAL	SC 11/144	0	0.0-0	0.0-0	0	በ-በ	0	0-0	n
		7		0.0-0		0-0		0-0	0
CAREER		,	2.0-5	0.0-0	0	0-0	0	0-0	0



V.	_																												
#11 - M	ihalis Santor	neos								2024										2022 (W	est Virginia)								
2023										<u>Date</u>	Opponent	TKL	TFL-Yds	Sack-Yds	FF	FR-Yds	PBU	INT-yds	TD	<u>Date</u>	Opponent	TKL	TFL-Yds	Sack-Yds	FF	FR-Yds	PBU	NT-yds	TD
Date	Opponent	TKL	TFL-Yds	Sack-Yds	FF	FR-Yds	PBU	INT-yds	TD	Aug 24	MONT ST	7	1.0-9	1.0-9	1	0-0	0	0-0	0	Sept 1	at PITT			Dic	Not F	Play			
Sept 2	at TAMU	0	0.0-0	0.0-0	0	0-0	0	0-0	0	Aug 31	at ARIZ									Sept 10	KANSAS			Dic	Not F	Play			
Sept 9	TTU	4	1.0-9	1.0-9	0	0-0	0	0-0	0	Sept 14	at AUB									Sept 17	TOWSON	0	0.0-0	0.0-0	0	0-0	0	0-0	0
Sept 16	NMSU	1	0.0-0	0.0-0	0	0-0	0	0-0	0	Sept 21	FS									Sept 22	at VA TECH	1	0.0-0	0.0-0	0	0-0	0	0-0	0
					Not	Play					at NMSU									Oct 1	at TEXAS	0	0.0-0	0.0-0	0	0-0	0	0-0	0
Sept 30		0	0.0-0	0.0-0	0	0-0	0	0-0	0	Oct 12	AFA									Oct 13	BAYLOR	0	0.0-0	0.0-0	0	0-0	0	0-0	0
Oct 14	SJSU	0	0.0-0	0.0-0	0	0-0	0	0-0	0	Oct 19	at USU									Oct 22	at TX TECH		0.0-0	0.0-0	0	0-0	0	0-0	0
Oct 21	HAW	4	0.0-0	0.0-0	0	0-0	0	0-0	0	Oct 26	at CSU									Oct 29	TCU	0	0.0-0	0.0-0	0	0-0	0	0-0	0
Oct 28	at NEV	3	1.5-5	0.5-3	0	0-0	0	0-0	0	Nov 2	WYO									Nov 5	at IOWA ST		0.0-0	0.0-0	0	0-0	0	0-0	0
Nov 4	UNLV	2	0.0-0	0.0-0	0	0-0	0	0-0	0	Nov 9	at SDSU									Nov 12	OKLA	0	0.0-0	0.0-0	0	0-0	0	0-0	0
Nov 11	at BSU	4	0.0-0	0.0-0	0	0-0	1	0-0	0	Nov 16	WSU									Nov 19	KSTATE at OK STATI	0	0.0-0	0.0-0	0	0-0	0	0-0	0
Nov 18 Nov 24	at FS USU	1	0.0-0 0.0-0	0.0-0 0.0-0	0	0-0 0-0	0	0-0 0-0	0 0	Nov 30 TOTAL	at HAW	7	1.0-9	1.0-9	1	0-0	0	0-0	0	Nov 26 TOTAL	at OK STATI	1	0.0-0	0.0-0	l Not F 0	0-0	0	0-0	0
TOTAL	030			1.5-12	0	0-0 0-0	0	0-0 0-0	0	CAREER		17	1.0-9	1.0-9	1	0-0	0	0-0	0	IOIAL		1	0.0-0	0.0-0	U	0-0	U	0-0	U
IOIAL		20	2.5-14	1.3-12	·	0-0	U	0-0	U	CARLLIN		1,	1.0-3	1.0-3	-	0-0	U	0-0	U	2022 (///	est Virginia)								
2024										#33 - Rai	ndolph Kpai									Date	Opponent	TKI	TEL-Vds	Sack-Vds	EE	ER-Vdc	DRII	NT-vdc	TD
Date	Opponent	TKI	TFI-Yds	Sack-Yds	FF	FR-Yds	PRU	INT-vds	: TD	2024	паогрії краї									Sept 2	at PENN ST		0.0-0	0.0-0	0	0-0	0	0-0	0
Aug 24	MONT ST	0	0.0-0	0.0-0	0	0-0	0	0-0	0	Date	Opponent	TKI	TFI-Yds	Sack-Yds	FF	FR-Yds	PRU	INT-vds	TD	Sept 9	DUQ'SNE	٠	0.0 0		l Not F		·	0 0	·
Aug 31		٠	0.0 0	0.0 0	٠	• •	·	0 0	ŭ	Aug 24	MONT ST	5	0.0-0	0.0-0	0	0-0	0	0-0	0		PITT				Not F				
Sept 14											at ARIZ										TX TECH				Not F	. *			
Sept 21										Sept 14										Sept 30					Not F	. *			
	at NMSU									Sept 21										Oct 12	at HOUSTO	N			Not F				
Oct 12	AFA									Sept 28	at NMSU									Oct 21	OK STATE			Dic	Not F	Play			
Oct 19	at USU									Oct 12	AFA									Oct 28	at UCF			Dic	Not F	Play			
Oct 26	at CSU									Oct 19	at USU									Nov 4	BYU				Not F				
Nov 2	WYO									Oct 26	at CSU									Nov 11	at OKLA	1	0.0-0	0.0-0	0	0-0	0	0-0	0
Nov 9	at SDSU									Nov 2	WYO									Nov 18	CINCY	2	0.5-1	0.0-0	0	0-0	0	0-0	0
Nov 16	WSU									Nov 9	at SDSU									Nov 25	at BAYLOR			Dio	Not F	Play			
Nov 30	at HAW									Nov 16	WSU									Dec 27	vs. UNC			Dic	Not F	Play			
TOTAL		0	0.0-0	0.0-0	0	0-0	0	0-0	0	Nov 30	at HAW									TOTAL		3	0.5-1	0.0-0	0	0-0	0	0-0	0
CAREER		20	2.5-14	1.5-12	0	0-0	0	0-0	0	TOTAL		5	0.0-0	0.0-0	0	0-0	0	0-0	0										
																				2024									
	mitri Johnsor	1									as Lucero									Date	Opponent	TKL	TFL-Yds	Sack-Yds	FF	FR-Yds	PBU	NT-yds	TD
2023										2024										Aug 24	MONT ST			Dic	Not F	Play			
Date	Opponent									<u>Date</u>	Opponent	TKL	TFL-Yds	Sack-Yds	FF	FR-Yds	PBU		TD	Aug 31	at ARIZ								
Sept 2	at TAMU	4	0.0-0	0.0-0	0	0-0	0	0-0	0	Aug 24	MONT ST	0	0.0-0	0.0-0	0	0-0	0	0-0	0		at AUB								
Sept 9	TTU	4	0.0-0	0.0-0	0	1-37	1	0-0	0		at ARIZ									Sept 21									
Sept 16	NMSU	2	0.0-0	0.0-0	0	0-0	0	0-0	0	Sept 14											at NMSU								
Sept 23		6	0.5-1	0.0-0	1	0-0	0	0-0	0	Sept 21										Oct 12	AFA								
Sept 30		1	0.0-0	0.0-0	0	0-0	0	0-0	0		at NMSU									Oct 19	at USU								
Oct 14	SJSU	1	0.0-0	0.0-0	0	0-0	0	0-0	0	Oct 12	AFA									Oct 26	at CSU								
Oct 21	HAW	6	0.0-0	0.0-0	0	1-0	1	0-0	0	Oct 19	at USU									Nov 2	WYO								
Oct 28	at NEV	5	1.5-6	0.5-3	0	0-0	0	0-0	0	Oct 26	at CSU									Nov 2 Nov 9	WYO at SDSU								
Oct 28 Nov 4	at NEV UNLV	5	1.5-6 0.0-0	0.5-3 0.0-0	0	0-0 0-0	0 1	0-0 0-0	0	Oct 26 Nov 2	at CSU WYO									Nov 2 Nov 9 Nov 16	WYO at SDSU WSU								
Oct 28 Nov 4 Nov 11	at NEV UNLV at BSU	5 5 4	1.5-6 0.0-0 0.0-0	0.5-3 0.0-0 0.0-0	0 0	0-0 0-0 0-0	0 1 1	0-0 0-0 0-0	0 0 0	Oct 26 Nov 2 Nov 9	at CSU WYO at SDSU									Nov 2 Nov 9 Nov 16 Nov 30	WYO at SDSU WSU at HAW	١.40		•••			•	••	
Oct 28 Nov 4 Nov 11 Nov 18	at NEV UNLV at BSU at FS	5 5 4 4	1.5-6 0.0-0 0.0-0 0.0-0	0.5-3 0.0-0 0.0-0 0.0-0	0 0 0	0-0 0-0 0-0 0-0	0 1 1 0	0-0 0-0 0-0 0-0	0 0 0 0	Oct 26 Nov 2 Nov 9 Nov 16	at CSU WYO at SDSU WSU									Nov 2 Nov 9 Nov 16 Nov 30 MIA. (FL)	WYO at SDSU WSU at HAW TOTAL (17 gms		0.0-0	0.0-0	0	0-0	0	0-0	0
Oct 28 Nov 4 Nov 11 Nov 18 Nov 24	at NEV UNLV at BSU	5 5 4 4 6	1.5-6 0.0-0 0.0-0 0.0-0 0.0-0	0.5-3 0.0-0 0.0-0 0.0-0 0.0-0	0 0 0 0	0-0 0-0 0-0 0-0 0-0	0 1 1 0 1	0-0 0-0 0-0 0-0 0-0	0 0 0 0	Oct 26 Nov 2 Nov 9 Nov 16 Nov 30	at CSU WYO at SDSU		•••							Nov 2 Nov 9 Nov 16 Nov 30 MIA. (FL) WVU TO	WYO at SDSU WSU at HAW TOTAL (17 gms TAL (12 gms)	4	0.5-1	0.0-0	0	0-0	0	0-0	0
Oct 28 Nov 4 Nov 11 Nov 18	at NEV UNLV at BSU at FS	5 5 4 4	1.5-6 0.0-0 0.0-0 0.0-0	0.5-3 0.0-0 0.0-0 0.0-0	0 0 0	0-0 0-0 0-0 0-0	0 1 1 0	0-0 0-0 0-0 0-0	0 0 0 0	Oct 26 Nov 2 Nov 9 Nov 16	at CSU WYO at SDSU WSU	0	0.0-0	0.0-0	0	0-0	0	0-0	0	Nov 2 Nov 9 Nov 16 Nov 30 MIA. (FL) WVU TO CAREER	WYO at SDSU WSU at HAW TOTAL (17 gms TAL (12 gms)	4 16	0.5-1 0.5-1	0.0-0 0.0-0	0	0-0 0-0	0	0-0 0-0	0
Oct 28 Nov 4 Nov 11 Nov 18 Nov 24 TOTAL	at NEV UNLV at BSU at FS	5 5 4 4 6	1.5-6 0.0-0 0.0-0 0.0-0 0.0-0	0.5-3 0.0-0 0.0-0 0.0-0 0.0-0	0 0 0 0	0-0 0-0 0-0 0-0 0-0	0 1 1 0 1	0-0 0-0 0-0 0-0 0-0	0 0 0 0	Oct 26 Nov 2 Nov 9 Nov 16 Nov 30 TOTAL	at CSU WYO at SDSU WSU at HAW	·	0.0-0	0.0-0	0	0-0	0	0-0	0	Nov 2 Nov 9 Nov 16 Nov 30 MIA. (FL) WVU TO	WYO at SDSU WSU at HAW TOTAL (17 gms TAL (12 gms)	4	0.5-1	0.0-0	0	0-0	0	0-0	0
Oct 28 Nov 4 Nov 11 Nov 18 Nov 24 TOTAL	at NEV UNLV at BSU at FS USU	5 5 4 4 6 47	1.5-6 0.0-0 0.0-0 0.0-0 0.0-0 2.0-7	0.5-3 0.0-0 0.0-0 0.0-0 0.0-0 0.5-3	0 0 0 0 0 0	0-0 0-0 0-0 0-0 0-0 2-37	0 1 1 0 1 4	0-0 0-0 0-0 0-0 0-0 0-0	0 0 0 0 0	Oct 26 Nov 2 Nov 9 Nov 16 Nov 30 TOTAL #41 - Tar	at CSU WYO at SDSU WSU at HAW	·	0.0-0	0.0-0	0	0-0	0	0-0	0	Nov 2 Nov 9 Nov 16 Nov 30 MIA. (FL)' WVU TO CAREER CAREER	WYO at SDSU WSU at HAW TOTAL (17 gms TAL (12 gms) (29 gms)	4 16	0.5-1 0.5-1	0.0-0 0.0-0	0	0-0 0-0	0	0-0 0-0	0
Oct 28 Nov 4 Nov 11 Nov 18 Nov 24 TOTAL 2024 Date	at NEV UNLV at BSU at FS USU Opponent	5 5 4 4 6 47	1.5-6 0.0-0 0.0-0 0.0-0 0.0-0 2.0-7	0.5-3 0.0-0 0.0-0 0.0-0 0.0-0 0.5-3	0 0 0 0 0 1	0-0 0-0 0-0 0-0 0-0 2-37	0 1 0 1 4	0-0 0-0 0-0 0-0 0-0 0-0	0 0 0 0 0 0	Oct 26 Nov 2 Nov 9 Nov 16 Nov 30 TOTAL #41 - Tar 2020 (M	at CSU WYO at SDSU WSU at HAW ik Austin Ca iami)	ve								Nov 2 Nov 9 Nov 16 Nov 30 MIA. (FL) WVU TO CAREER CAREER	WYO at SDSU WSU at HAW TOTAL (17 gms TAL (12 gms)	4 16	0.5-1 0.5-1	0.0-0 0.0-0	0	0-0 0-0	0	0-0 0-0	0
Oct 28 Nov 4 Nov 11 Nov 18 Nov 24 TOTAL 2024 Date Aug 24	at NEV UNLV at BSU at FS USU Opponent MONT ST	5 5 4 4 6 47	1.5-6 0.0-0 0.0-0 0.0-0 0.0-0 2.0-7	0.5-3 0.0-0 0.0-0 0.0-0 0.0-0 0.5-3	0 0 0 0 0 0	0-0 0-0 0-0 0-0 0-0 2-37	0 1 1 0 1 4	0-0 0-0 0-0 0-0 0-0 0-0	0 0 0 0 0	Oct 26 Nov 2 Nov 9 Nov 16 Nov 30 TOTAL #41 - Tar 2020 (M Date	at CSU WYO at SDSU WSU at HAW ik Austin Ca iami) Opponent	ve TKL	TFL-Yds	Sack-Yds	FF	FR-Yds	PBU	INT-yds	TD	Nov 2 Nov 9 Nov 16 Nov 30 MIA. (FL) WVU TO CAREER CAREER Hunter H	WYO at SDSU WSU at HAW TOTAL (17 gms) (29 gms)	4 16 0	0.5-1 0.5-1 0.0-0	0.0-0 0.0-0 0.0-0	0 0 0	0-0 0-0 0-0	0 0 0	0-0 0-0 0-0	0 0 0
Oct 28 Nov 4 Nov 11 Nov 18 Nov 24 TOTAL 2024 Date Aug 24 Aug 31	at NEV UNLV at BSU at FS USU Opponent MONT ST at ARIZ	5 5 4 4 6 47	1.5-6 0.0-0 0.0-0 0.0-0 0.0-0 2.0-7	0.5-3 0.0-0 0.0-0 0.0-0 0.0-0 0.5-3	0 0 0 0 0 1	0-0 0-0 0-0 0-0 0-0 2-37	0 1 0 1 4	0-0 0-0 0-0 0-0 0-0 0-0	0 0 0 0 0 0	Oct 26 Nov 2 Nov 9 Nov 16 Nov 30 TOTAL #41 - Tar 2020 (M Date Sept 10	at CSU WYO at SDSU WSU at HAW ik Austin Ca iami) Opponent AUB	ve <u>TKL</u> 0	TFL-Yds 0.0-0	<u>Sack-Yds</u> 0.0-0	FF 0	FR-Yds 0-0	PBU 0	INT-yds 0-0	1 TD	Nov 2 Nov 9 Nov 16 Nov 30 MIA. (FL) WVU TO CAREER CAREER Hunter H 2022 Date	WYO at SDSU WSU at HAW TOTAL (17 gms) (29 gms) Haemaker Opponent	4 16 0	0.5-1 0.5-1 0.0-0	0.0-0 0.0-0 0.0-0 Sack-Yds	0 0 0	0-0 0-0 0-0 FR-Yds	0 0 0	0-0 0-0 0-0	0 0 0
Oct 28 Nov 4 Nov 11 Nov 18 Nov 24 TOTAL 2024 Date Aug 24	at NEV UNLV at BSU at FS USU Opponent MONT ST at ARIZ at AUB	5 5 4 4 6 47	1.5-6 0.0-0 0.0-0 0.0-0 0.0-0 2.0-7	0.5-3 0.0-0 0.0-0 0.0-0 0.0-0 0.5-3	0 0 0 0 0 1	0-0 0-0 0-0 0-0 0-0 2-37	0 1 0 1 4	0-0 0-0 0-0 0-0 0-0 0-0	0 0 0 0 0 0	Oct 26 Nov 2 Nov 9 Nov 16 Nov 30 TOTAL #41 - Tar 2020 (M Date Sept 10 Sept 19	at CSU WYO at SDSU WSU at HAW ik Austin Ca iami) Opponent AUB at L'VILLE	ve TKL	TFL-Yds	Sack-Yds 0.0-0 0.0-0	FF 0 0	FR-Yds 0-0 0-0	PBU	INT-yds	TD	Nov 2 Nov 9 Nov 16 Nov 30 MIA. (FL) WVU TO CAREER CAREER Hunter H	WYO at SDSU WSU at HAW TOTAL (17 gms] (29 gms)	4 16 0	0.5-1 0.5-1 0.0-0	0.0-0 0.0-0 0.0-0 Sack-Yds	0 0 0	0-0 0-0 0-0 FR-Yds	0 0 0	0-0 0-0 0-0	0 0 0
Oct 28 Nov 4 Nov 11 Nov 18 Nov 24 TOTAL 2024 Date Aug 24 Aug 31 Sept 14 Sept 21	at NEV UNLV at BSU at FS USU Opponent MONT ST at ARIZ at AUB	5 5 4 4 6 47	1.5-6 0.0-0 0.0-0 0.0-0 0.0-0 2.0-7	0.5-3 0.0-0 0.0-0 0.0-0 0.0-0 0.5-3	0 0 0 0 0 1	0-0 0-0 0-0 0-0 0-0 2-37	0 1 0 1 4	0-0 0-0 0-0 0-0 0-0 0-0	0 0 0 0 0 0	Oct 26 Nov 2 Nov 9 Nov 16 Nov 30 TOTAL #41 - Tar 2020 (M Date Sept 10	at CSU WYO at SDSU WSU at HAW ik Austin Ca iami) Opponent AUB	* TKL 0 2	TFL-Yds 0.0-0	Sack-Yds 0.0-0 0.0-0	FF 0	FR-Yds 0-0 0-0	PBU 0	INT-yds 0-0	1 TD	Nov 2 Nov 9 Nov 16 Nov 30 MIA. (FL)' WVU TO CAREER CAREER Hunter I- 2022 Date Sept 3 Sept 9	WYO at SDSU WSU at HAW TOTAL (17 gms) TAL (12 gms) (29 gms) Haemaker Opponent MAINE	4 16 0	0.5-1 0.5-1 0.0-0	0.0-0 0.0-0 0.0-0 Sack-Yds	0 0 0	0-0 0-0 0-0 FR-Yds	0 0 0	0-0 0-0 0-0	0 0 0
Oct 28 Nov 4 Nov 11 Nov 18 Nov 24 TOTAL 2024 Date Aug 24 Aug 31 Sept 14 Sept 21	at NEV UNLV at BSU at FS USU Opponent MONT ST at ARIZ at AUB FS	5 5 4 4 6 47	1.5-6 0.0-0 0.0-0 0.0-0 0.0-0 2.0-7	0.5-3 0.0-0 0.0-0 0.0-0 0.0-0 0.5-3	0 0 0 0 0 1	0-0 0-0 0-0 0-0 0-0 2-37	0 1 0 1 4	0-0 0-0 0-0 0-0 0-0 0-0	0 0 0 0 0 0	Oct 26 Nov 2 Nov 9 Nov 16 Nov 30 TOTAL #41 - Tar 2020 (M Date Sept 10 Sept 19 Sept 26	at CSU WYO at SDSU WSU at HAW ik Austin Ca iami) Opponent AUB at L'VILLE FSU	* TKL 0 2	TFL-Yds 0.0-0 0.0-0	Sack-Yds 0.0-0 0.0-0 Did	FF 0 0 Not F	FR-Yds 0-0 0-0 Play	PBU 0 0	INT-yds 0-0 0-0	0 0	Nov 2 Nov 9 Nov 16 Nov 30 MIA. (FL) WVU TO CAREER CAREER Hunter F 2022 Date Sept 3 Sept 9 Sept 17	WYO at SDSU WSU at HAW TOTAL (17 gms) (29 gms) Haemaker Opponent MAINE BSU	4 16 0	0.5-1 0.5-1 0.0-0	0.0-0 0.0-0 0.0-0 Sack-Yds Dic	0 0 0	0-0 0-0 0-0 PR-Yds Play Play	0 0 0	0-0 0-0 0-0	0 0
Oct 28 Nov 4 Nov 11 Nov 18 Nov 24 TOTAL 2024 Date Aug 24 Aug 31 Sept 14 Sept 21 Sept 28	at NEV UNLV at BSU at FS USU Opponent MONT ST at ARIZ at AUB FS at NMSU	5 5 4 4 6 47	1.5-6 0.0-0 0.0-0 0.0-0 0.0-0 2.0-7	0.5-3 0.0-0 0.0-0 0.0-0 0.0-0 0.5-3	0 0 0 0 0 1	0-0 0-0 0-0 0-0 0-0 2-37	0 1 0 1 4	0-0 0-0 0-0 0-0 0-0 0-0	0 0 0 0 0 0	Oct 26 Nov 2 Nov 9 Nov 16 Nov 30 TOTAL #41 - Tar 2020 (M Date Sept 10 Sept 19 Sept 26 Oct 10	at CSU WYO at SDSU WSU at HAW ik Austin Ca iami) Opponent AUB at L'VILLE FSU at CLEMSC	**************************************	TFL-Yds 0.0-0 0.0-0	Sack-Yds 0.0-0 0.0-0 Did 0.0-0	9 0 0 Not F	FR-Yds 0-0 0-0 Play 0-0	PBU 0 0 0	INT-yds 0-0 0-0 0-0	0 0 0	Nov 2 Nov 9 Nov 16 Nov 30 MIA. (FL) WVU TO CAREER CAREER Hunter F 2022 Date Sept 3 Sept 9 Sept 17	WYO at SDSU WSU at HAW TOTAL (17 gms) (29 gms) Haemaker Opponent MAINE BSU UTEP	4 16 0	0.5-1 0.5-1 0.0-0	0.0-0 0.0-0 0.0-0 Sack-Yds Dic Dic Dic	O O O FF I Not F	0-0 0-0 0-0 FR-Yds Play Play Play	0 0 0	0-0 0-0 0-0	0 0 0
Oct 28 Nov 4 Nov 11 Nov 18 Nov 24 TOTAL 2024 Date Aug 24 Aug 31 Sept 14 Sept 21 Sept 28 Oct 12	at NEV UNLV at BSU at FS USU Opponent MONT ST at ARIZ at AUB FS at NMSU AFA	5 5 4 4 6 47	1.5-6 0.0-0 0.0-0 0.0-0 0.0-0 2.0-7	0.5-3 0.0-0 0.0-0 0.0-0 0.0-0 0.5-3	0 0 0 0 0 1	0-0 0-0 0-0 0-0 0-0 2-37	0 1 0 1 4	0-0 0-0 0-0 0-0 0-0 0-0	0 0 0 0 0 0	Oct 26 Nov 2 Nov 9 Nov 16 Nov 30 TOTAL #41 - Tar 2020 (M Date Sept 10 Sept 19 Sept 26 Oct 10 Oct 17	at CSU WYO at SDSU WSU at HAW ik Austin Ca iami) Opponent AUB at L'VILLE FSU at CLEMSC PITT	TKL 0 2 ON 0 1 0	TFL-Yds 0.0-0 0.0-0 0.0-0 0.0-0	Sack-Yds 0.0-0 0.0-0 Did 0.0-0 0.0-0	FF 0 0 Not F 0 0	FR-Yds 0-0 0-0 Play 0-0 0-0	PBU 0 0 0 0	0-0 0-0 0-0 0-0	0 0 0	Nov 2 Nov 9 Nov 16 Nov 30 MIA. (FL) WVU TO CAREER CAREER Hunter F 2022 Date Sept 3 Sept 9 Sept 17 Sept 24	WYO at SDSU WSU WSU TOTAL (17 gms) (29 gms) Haemaker Opponent MAINE BSU UTEP at LSU	4 16 0	0.5-1 0.5-1 0.0-0	0.0-0 0.0-0 0.0-0 Sack-Yds Dic Dic Dic	O O O FF I Not F I Not F I Not F	0-0 0-0 0-0 FR-Yds Play Play Play	0 0 0	0-0 0-0 0-0	0 0 0
Oct 28 Nov 4 Nov 11 Nov 18 Nov 24 TOTAL 2024 Date Aug 24 Aug 31 Sept 14 Sept 21 Sept 28 Oct 12 Oct 19	at NEV UNLV at BSU at FS USU Opponent MONT ST at ARIZ at AUB FS at NMSU AFA at USU	5 5 4 4 6 47	1.5-6 0.0-0 0.0-0 0.0-0 0.0-0 2.0-7	0.5-3 0.0-0 0.0-0 0.0-0 0.0-0 0.5-3	0 0 0 0 0 1	0-0 0-0 0-0 0-0 0-0 2-37	0 1 0 1 4	0-0 0-0 0-0 0-0 0-0 0-0	0 0 0 0 0 0	Oct 26 Nov 2 Nov 9 Nov 16 Nov 30 TOTAL #41 - Tar 2020 (M Date Sept 10 Sept 19 Sept 26 Oct 10 Oct 17 Oct 24	at CSU WYO at SDSU WSU at HAW ik Austin Ca iami) Opponent AUB at L'VILLE FSU at CLEMSC PITT UVA	0 2 ON 0 1 0 E 0	TFL-Yds 0.0-0 0.0-0 0.0-0 0.0-0 0.0-0	Sack-Yds 0.0-0 0.0-0 Did 0.0-0 0.0-0 0.0-0 0.0-0	FF 0 0 Not F 0 0 0 0 0	FR-Yds 0-0 0-0 Play 0-0 0-0 0-0	PBU 0 0 0 0 0	0-0 0-0 0-0 0-0 0-0 0-0	0 0 0	Nov 2 Nov 9 Nov 16 Nov 30 MIA. (FL) WVU TO CAREER CAREER Hunter I- 2022 Date Sept 3 Sept 3 Sept 24 Sept 30	WYO at SDSU WSU WSU WSU TOTAL (17 gms) (29 gms) Haemaker Opponent MAINE BSU UTEP at LSU at UNLV	4 16 0	0.5-1 0.5-1 0.0-0	O.0-0 O.0-0 O.0-0 Sack-Yds Dic Dic Dic Dic Dic Dic Dic Dic	O O O FF I Not F I Not F I Not F I Not F	0-0 0-0 0-0 FR-Yds Play Play Play Play	0 0 0	0-0 0-0 0-0 NT-yds	0 0 0
Oct 28 Nov 4 Nov 11 Nov 18 Nov 24 TOTAL 2024 Date Aug 24 Aug 31 Sept 14 Sept 21 Sept 22 Oct 12 Oct 19 Oct 26	at NEV UNLV at BSU at FS USU Opponent MONT ST at ARIZ at AUB FS at NMSU AFA at USU at CSU	5 5 4 4 6 47	1.5-6 0.0-0 0.0-0 0.0-0 0.0-0 2.0-7	0.5-3 0.0-0 0.0-0 0.0-0 0.0-0 0.5-3	0 0 0 0 0 1	0-0 0-0 0-0 0-0 0-0 2-37	0 1 0 1 4	0-0 0-0 0-0 0-0 0-0 0-0	0 0 0 0 0 0	Oct 26 Nov 2 Nov 9 Nov 16 Nov 30 TOTAL #41 - Tar 2020 (M Date Sept 10 Sept 19 Sept 26 Oct 10 Oct 17 Oct 24 Nov 6	at CSU WYO at SDSU WSU at HAW ik Austin Ca iami) Opponent AUB at L'VILLE FSU at CLEMSC PITT UVA at NC STAT	0 2 ON 0 1 0 E 0	TFL-Yds 0.0-0 0.0-0 0.0-0 0.0-0 0.0-0	Sack-Yds 0.0-0 0.0-0 Did 0.0-0 0.0-0 0.0-0 0.0-0	FF 0 0 Not F 0 0 0 0 0 0	FR-Yds 0-0 0-0 Play 0-0 0-0 0-0	PBU 0 0 0 0 0	0-0 0-0 0-0 0-0 0-0 0-0	0 0 0	Nov 2 Nov 9 Nov 16 Nov 30 MIA. (FL)' WVU TO CAREER CAREER Hunter F 2022 Date Sept 3 Sept 9 Sept 17 Sept 24 Sept 30 Oct 8	WYO at SDSU WSU at HAW TOTAL (17 gms; (29 gms) daemaker Opponent MAINE BSU UTEP at LSU at UNLV WYO	4 16 0	0.5-1 0.5-1 0.0-0 TFL-Yds	O.0-0 O.0-0 Sack-Yds Dic Dic Dic Dic Oic Oic Oic Oic Oic Oic Oic Oic Oic O	O O O O I Not F I Not F I Not F I Not F	O-O O-O O-O FR-Yds Play Play Play Play O-O	0 0 0 0	0-0 0-0 0-0 NT-yds	0 0 0 TD
Oct 28 Nov 4 Nov 11 Nov 18 Nov 24 TOTAL 2024 Date 24 Aug 31 Sept 14 Sept 21 Sept 28 Oct 12 Oct 19 Oct 26 Nov 2	at NEV UNLV at BSU at FS USU Opponent MONT ST at ARIZ at AUB FS at NMSU AFA at USU at CSU WYO	5 5 4 4 6 47	1.5-6 0.0-0 0.0-0 0.0-0 0.0-0 2.0-7	0.5-3 0.0-0 0.0-0 0.0-0 0.0-0 0.5-3	0 0 0 0 0 1	0-0 0-0 0-0 0-0 0-0 2-37	0 1 0 1 4	0-0 0-0 0-0 0-0 0-0 0-0	0 0 0 0 0 0	Oct 26 Nov 2 Nov 9 Nov 16 Nov 30 TOTAL #41 - Tar 2020 (M Date Sept 10 Sept 19 Sept 26 Oct 10 Oct 17 Oct 24 Nov 6 Nov 14	at CSU WYO at SDSU WSU at HAW ik Austin Ca iami) Opponent AUB at L'VILLE FSU at CLEMSC PITT UVA at NC STAT at VA TECH	0 2 ON 0 1 0 TE 0	0.0-0 0.0-0 0.0-0 0.0-0 0.0-0 0.0-0 0.0-0	Sack-Yds 0.0-0 0.0-0 Did 0.0-0 0.0-0 0.0-0 0.0-0	FF 0 0 0 Not F 0 0 0 Not F	FR-Yds 0-0 0-0 Play 0-0 0-0 0-0 0-0	PBU 0 0 0 0 0	0-0 0-0 0-0 0-0 0-0 0-0 0-0	0 0 0 0	Nov 2 Nov 9 Nov 16 Nov 30 MIA. (FL) WVU TO CAREER CAREER Hunter I- 2022 Date Sept 3 Sept 9 Sept 17 Sept 24 Sept 30 Oct 8 Oct 15	WYO at SDSU WSU WSU TOTAL (17 gms) (29 gms) Haemaker Opponent MAINE BSU UTEP at LSU at UNLV WYO at NMSU	4 16 0 TKL	0.5-1 0.5-1 0.0-0 TFL-Yds	0.0-0 0.0-0 0.0-0 Sack-Yds Dic Dic Dic 0.0-0 0.0-0 0.0-0	O O O O I Not F I Not F I Not F I Not F O O	Play Play 0-0 0-0 0-0 0-0 0-0 0-0 0-0	0 0 0 0	0-0 0-0 0-0 NT-yds	0 0 0 TD
Oct 28 Nov 4 Nov 11 Nov 18 Nov 24 TOTAL 2024 Date Aug 24 Aug 31 Sept 14 Sept 21 Sept 28 Oct 12 Oct 19 Oct 26 Nov 2 Nov 9	at NEV UNIV at BSU at FS USU Opponent MONT ST at ARIZ at AUB FS at NMSU AFA at USU at CSU WYO at SDSU	5 5 4 4 6 47	1.5-6 0.0-0 0.0-0 0.0-0 0.0-0 2.0-7	0.5-3 0.0-0 0.0-0 0.0-0 0.0-0 0.5-3	0 0 0 0 0 1	0-0 0-0 0-0 0-0 0-0 2-37	0 1 0 1 4	0-0 0-0 0-0 0-0 0-0 0-0	0 0 0 0 0 0	Oct 26 Nov 2 Nov 9 Nov 16 Nov 30 TOTAL #41 - Tar 2020 (M Date Sept 10 Sept 19 Sept 26 Oct 10 Oct 17 Oct 24 Nov 14 Dec 5	at CSU WYO at SDSU WSU at HAW ik Austin Ca iami) Opponent AUB at L'VILLE FSU at CLEMSC PITT UVA at NC STAT at VA TECH at DUKE	TKL 0 2 0 1 0 1 0 1 0 1 0 1 1 0 1 1 1 1 1 1 1 1	0.0-0 0.0-0 0.0-0 0.0-0 0.0-0 0.0-0 0.0-0	Sack-Yds 0.0-0 0.0-0 Did 0.0-0 0.0-0 0.0-0 0.0-0 Did 0.0-0	FF 0 0 0 Not F 0 0 0 Not F 0 0	FR-Yds 0-0 0-0 Play 0-0 0-0 0-0 0-0 Play 0-0	PBU 0 0 0 0 0 0	0-0 0-0 0-0 0-0 0-0 0-0 0-0	0 0 0 0 0	Nov 2 Nov 9 Nov 16 Nov 30 MIA. (FL) WVU TO CAREER CAREER Hunter F 2022 Date Sept 3 Sept 9 Sept 17 Sept 24 Sept 30 Oct 8 Oct 15 Oct 22	WYO at SDSU WSU WSU TOTAL (17 gms) (29 gms) Haemaker Opponent MAINE BSU UTEP at LSU at UNLV WYO at NMSU FS	4 16 0 TKL	0.5-1 0.0-0 TFL-Yds	0.0-0 0.0-0 0.0-0 Sack-Yds Dic Dic Dic Dic 0.0-0 0.0-0 0.0-0	O O O O O O O O O O O O O O O O O O O	Play Play 0-0 0-0 0-0 0-0 0-0 0-0 0-0	0 0 0 0	0-0 0-0 0-0 NT-yds	0 0 0 TD
Oct 28 Nov 4 Nov 11 Nov 18 Nov 24 TOTAL 2024 Date Aug 24 Aug 31 Sept 14 Sept 21 Sept 22 Oct 19 Oct 26 Nov 2 Nov 9 Nov 16	at NEV UNLV at BSU at FS USU SUSU SUSU SUSU SUSU SUSU SUSU S	5 5 4 4 6 47 TKL 4	1.5-6 0.0-0 0.0-0 0.0-0 0.0-0 2.0-7 TFL-Yds 0.0-0	0.5-3 0.0-0 0.0-0 0.0-0 0.0-0 0.5-3	0 0 0 0 0 1	0-0 0-0 0-0 0-0 0-0 2-37	0 1 0 1 4	0-0 0-0 0-0 0-0 0-0 0-0	0 0 0 0 0 0	Oct 26 Nov 2 Nov 9 Nov 16 Nov 30 TOTAL #41 - Tar 2020 (M Date Sept 10 Sept 19 Sept 26 Oct 10 Oct 17 Oct 24 Nov 6 Nov 14 Dec 5 Dec 12	at CSU WYO at SDSU WSU at HAW ilk Austin Ca iami) Opponent AUB at L'VILLE FSU at CLEMSC PITT UVA at NC STAT at VA TECH at DUKE UNC	TKL 0 2 0 1 0 1 0 1 0 1 1 0 1 1 1 1 1 1 1 1 1 1	TFL-Yds 0.0-0 0.0-0 0.0-0 0.0-0 0.0-0 0.0-0 0.0-0	Sack-Yds 0.0-0 0.0-0 Did 0.0-0 0.0-0 0.0-0 Did 0.0-0 0.0-0	FF 0 0 0 Not F 0 0 Not F 0 0 0 0 0 0 0 0 0 0 0 0 0 0 0 0 0 0	FR-Yds 0-0 0-0 Play 0-0 0-0 0-0 0-0 Play 0-0 0-0	PBU 0 0 0 0 0 0 0 0 0 0 0 0 0 0 0 0 0 0 0	0-0 0-0 0-0 0-0 0-0 0-0 0-0 0-0	0 0 0 0 0 0	Nov 2 Nov 9 Nov 16 Nov 30 MIA. (FL) WVU TO CAREER CAREER Hunter I- 2022 Date Sept 3 Sept 9 Sept 17 Sept 24 Sept 30 Oct 88 Oct 15 Oct 22 Nov 5	WYO at SDSU WSU WSU WSU TOTAL (17 gms) (29 gms) Haemaker Opponent MAINE BSU UTEP at LSU at UNLV WYO at NMSU FS at USU	4 16 0 0 TKL	0.5-1 0.5-1 0.0-0 TFL-Yds	0.0-0 0.0-0 0.0-0 Sack-Yds Dic Dic Dic 0.0-0 0.0-0 0.0-0	0 0 0 0 1 Not F 1 Not F 1 Not F 1 Not F 0 0 0	FR-Yds Play Play Play Play O-0 0-0 0-0 Play	0 0 0 0	0-0 0-0 0-0 NT-yds	0 0 0 0
Oct 28 Nov 4 Nov 11 Nov 18 Nov 24 TOTAL 2024 Date Aug 24 Aug 31 Sept 14 Sept 21 Sept 22 Oct 12 Oct 19 Oct 26 Nov 2 Nov 9 Nov 16 Nov 30	at NEV UNLV at BSU at FS USU Opponent MONT ST at ARIZ at AUB FS at NMSU AFA at USU at CSU WYO at SDSU WSU at HAW	5 5 4 4 6 47 TKL 4	1.5-6 0.0-0 0.0-0 0.0-0 0.0-0 2.0-7 TFL-Yds 0.0-0	0.5-3 0.0-0 0.0-0 0.0-0 0.0-0 0.5-3 Sack-Yds 0.0-0	0 0 0 0 0 1 1 FF	0-0 0-0 0-0 0-0 0-0 0-0 2-37 FR-Yds	0 1 1 0 1 4 4 5 PBU 0	0-0 0-0 0-0 0-0 0-0 0-0 0-0 INT-yds	0 0 0 0 0 0 0	Oct 26 Nov 2 Nov 9 Nov 16 Nov 30 TOTAL #41 - Tar 2020 (M Date Sept 10 Sept 19 Sept 26 Oct 10 Oct 17 Oct 24 Nov 6 Nov 14 Dec 5 Dec 12 Dec 19	at CSU WYO at SDSU WSU at HAW ilk Austin Ca iami) Opponent AUB at L'VILLE FSU at CLEMSC PITT UVA at NC STAT at VA TECH at DUKE UNC	0 2 DN 0 1 0 E 0 1 3 0 1	TFL-Yds 0.0-0 0.0-0 0.0-0 0.0-0 0.0-0 0.0-0 0.0-0 0.0-0	Sack-Yds 0.0-0 0.0-0 Did 0.0-0 0.0-0 0.0-0 0.0-0 0.0-0 0.0-0 0.0-0 0.0-0 0.0-0	FF 0 0 0 Not F 0 0 0 Not F 0 0 0 0 0 Not F 0 0 0 0 0 0 0 0 0 0 0 0 0 0 0 0 0 0	PR-Yds 0-0 0-0 0-0 0-0 0-0 0-0 0-0 Play 0-0 0-0 0-0	PBU 0 0 0 0 0 0 0 0 0 0 0 0 0 0 0 0 0 0 0	0-0 0-0 0-0 0-0 0-0 0-0 0-0 0-0	0 0 0 0 0 0	Nov 2 Nov 9 Nov 16 Nov 30 MIA. (FL) WVU TO CAREER CAREER Hunter H 2022 Date Sept 3 Sept 9 Sept 17 Sept 24 Sept 30 Oct 8 Oct 15 Oct 22 Nov 5 Nov 12 Nov 18 Nov 25	WYO at SDSU WSU WSU WSU TOTAL [17 gms] (29 gms) Haemaker Opponent MAINE BSU UTEP at LSU at UNLV WYO at NMSU FS at USU at AFA	4 16 0 0 TKL	0.5-1 0.5-1 0.0-0 TFL-Yds	0.0-0 0.0-0 0.0-0 0.0-0 Sack-Yds Dic Dic Dic Dic 0.0-0 0.0-0 0.0-0 0.0-0 0.0-0 0.0-0 0.0-0 0.0-0	0 0 0 1 Not F 1 Not F 1 Not F 1 Not F 0 0 0 1 Not F	0-0 0-0 0-0 0-0 PR-Yds Play Play Play 0-0 0-0 0-0 0-0 0-0 0-0	0 0 0 0	0-0 0-0 0-0 0-0 0-0 0-0 0-0 0-0 0-0 0-0	0 0 0 0 0
Oct 28 Nov 4 Nov 11 Nov 11 Nov 12 TOTAL 2024 Date Aug 24 Aug 31 Sept 14 Sept 21 Sept 28 Oct 12 Oct 19 Oct 26 Nov 9 Nov 16 Nov 30 TOTAL CAREER	at NEV UNILV at BSU at FS USU Opponent MONT ST at ARIZ at AUB FS at NMSU AFA at USU at CSU WYO at SDSU WSU at HAW	5 5 4 4 6 47 TKL 4	1.5-6 0.0-0 0.0-0 0.0-0 0.0-0 2.0-7 TFL-Yds 0.0-0	0.5-3 0.0-0 0.0-0 0.0-0 0.0-0 0.5-3 Sack-Yds 0.0-0	0 0 0 0 0 1 1 FF	0-0 0-0 0-0 0-0 0-0 0-0 2-37 FR-Yds 0-0	0 1 1 0 1 4 4 5 PBU 0	0-0 0-0 0-0 0-0 0-0 0-0 0-0	0 0 0 0 0 0 0 0	Oct 26 Nov 2 Nov 9 Nov 16 Nov 30 TOTAL #41 - Tar 2020 (M Date Sept 10 Sept 19 Sept 26 Oct 10 Oct 17 Oct 24 Nov 6 Nov 14 Dec 5 Dec 12 Dec 19	at CSU WYO at SDSU WSU at HAW ik Austin Ca iami) Opponent AUB at L'VILLE FSU at CLEMSC PITT UVA at NC STAT at VA TECH at DUKE UNC GA TECH	0 2 DN 0 1 0 E 0 1 3 0 1	TFL-Yds 0.0-0 0.0-0 0.0-0 0.0-0 0.0-0 0.0-0 0.0-0 0.0-0	Sack-Yds 0.0-0 0.0-0 Did 0.0-0 0.0-0 0.0-0 0.0-0 0.0-0 0.0-0 0.0-0 0.0-0 0.0-0	FF 0 0 0 Not F 0 0 0 Not F 0 0 0 0 0 Not F 0 0 0 0 0 0 0 0 0 0 0 0 0 0 0 0 0 0	PR-Yds 0-0 0-0 0-0 0-0 0-0 0-0 0-0 Play 0-0 0-0 0-0	PBU 0 0 0 0 0 0 0 0 0 0 0 0 0 0 0 0 0 0 0	0-0 0-0 0-0 0-0 0-0 0-0 0-0 0-0	0 0 0 0 0 0	Nov 2 Nov 9 Nov 16 Nov 30 MIA. (FL)' WVU TO CAREER CAREER Hunter F 2022 Date Sept 3 Sept 9 Sept 17 Sept 24 Sept 30 Oct 8 Oct 15 Oct 22 Nov 5 Nov 12 Nov 18	WYO at SDSU WSU WSU TOTAL (17 gms) (29 gms) Haemaker Opponent MAINE BSU UTEP at LSU ut UNIV WYO at NMSU FS at USU at JAFA SDSU	4 16 0 0 TKL	0.5-1 0.5-1 0.0-0 TFL-Yds 0.0-0 0.0-0 0.0-0 0.0-0 0.0-0	0.0-0 0.0-0 0.0-0 Sack-Yds Dic Dic Dic Dic 0.0-0 0.0-0 0.0-0 0.0-0 0.0-0 0.0-0	0 0 0 0 1 Not F 1 Not F 1 Not F 0 0 0 0 Not F	FR-Yds Play Play Play Po-O Po-O Po-O Po-O Po-O Po-O Po-O Po-O	0 0 0 0	0-0 0-0 0-0 0-0 NT-yds	0 0 0 0 0
Oct 28 Nov 4 Nov 11 Nov 18 Nov 24 TOTAL 2024 Date Aug 24 Aug 31 Sept 14 Sept 21 Sept 28 Oct 12 Oct 19 Oct 26 Nov 2 Nov 9 Nov 16 Nov 30 TOTAL CAREER	at NEV UNLV at BSU at FS USU Opponent MONT ST at ARIZ at AUB FS at NMSU AFA at USU at CSU WYO at SDSU WSU at HAW	5 5 4 4 6 47 TKL 4	1.5-6 0.0-0 0.0-0 0.0-0 0.0-0 2.0-7 TFL-Yds 0.0-0	0.5-3 0.0-0 0.0-0 0.0-0 0.0-0 0.5-3 Sack-Yds 0.0-0	0 0 0 0 0 1 1 FF	0-0 0-0 0-0 0-0 0-0 0-0 2-37 FR-Yds 0-0	0 1 1 0 1 4 4 5 PBU 0	0-0 0-0 0-0 0-0 0-0 0-0 0-0	0 0 0 0 0 0 0 0	Oct 26 Nov 2 Nov 9 Nov 16 Nov 30 TOTAL #41 - Tar 2020 (M Date Sept 10 Sept 19 Sept 26 Oct 17 Oct 24 Nov 6 Nov 14 Dec 5 Dec 19 TOTAL	at CSU WYO at SDSU WSU at HAW ik Austin Ca iami) Opponent AUB at L'VILLE FSU at CLEMSC PITT UVA at NC STAT at VA TECH at DUKE UNC GA TECH	DN 0 1 0 1 3 0 1 7	0.0-0 0.0-0 0.0-0 0.0-0 0.0-0 0.0-0 0.0-0 0.0-0 0.0-0	Sack-Yds 0.0-0 0.0-0 Did 0.0-0 0.0-0 0.0-0 0.0-0 0.0-0 0.0-0 0.0-0 0.0-0 0.0-0	FF 0 0 0 Not F 0 0 0 Not F 0 0 0 0 0 0 0 0 0 0 0 0 0 0 0 0 0 0	FR-Yds 0-0 0-0 0-0 0-0 0-0 0-0 0-0 0-0 0-0 0-	PBU 0 0 0 0 0 0 0 0 0 0 0 0 0 0 0 0 0 0 0	0-0 0-0 0-0 0-0 0-0 0-0 0-0 0-0 0-0 0-0	0 0 0 0 0 0 0 0 0	Nov 2 Nov 9 Nov 16 Nov 30 MIA. (FL) WVU TO CAREER CAREER Hunter F 2022 Date Sept 3 Sept 9 Sept 17 Sept 24 Sept 30 Oct 8 Oct 15 Oct 22 Nov 5 Nov 12 Nov 18 Nov 25 TOTAL	WYO at SDSU WSU WSU TOTAL (17 gms) (29 gms) Haemaker Opponent MAINE BSU UTEP at LSU ut UNIV WYO at NMSU FS at USU at JAFA SDSU	4 16 0 0 TKL	0.5-1 0.5-1 0.0-0 TFL-Yds	0.0-0 0.0-0 0.0-0 0.0-0 Sack-Yds Dic Dic Dic Dic 0.0-0 0.0-0 0.0-0 0.0-0 0.0-0 0.0-0 0.0-0 0.0-0	0 0 0 1 Not F 1 Not F 1 Not F 1 Not F 0 0 0 1 Not F	0-0 0-0 0-0 0-0 PR-Yds Play Play Play 0-0 0-0 0-0 0-0 0-0 0-0	0 0 0 0	0-0 0-0 0-0 0-0 0-0 0-0 0-0 0-0 0-0 0-0	0 0 0 0 0
Oct 28 Nov 4 Nov 11 Nov 18 Nov 24 TOTAL 2024 Date Aug 24 Aug 31 Sept 14 Sept 21 Sept 22 Sept 22 Nov 9 Nov 16 Nov 30 TOTAL CAREER #24 - Jar 2023	at NEV UNLV at BSU at FS USU Opponent MONT ST at ARIZ at AUB FS at NMSU AFA at USU at CSU WYO WYO at SDSU WYU at HAW	5 5 4 4 6 47 TKL 4	1.5-6 0.0-0 0.0-0 0.0-0 0.0-0 2.0-7 TFL-Yds 0.0-0 2.0-7	0.5-3 0.0-0 0.0-0 0.0-0 0.5-3 Sack-Yds 0.0-0	0 0 0 0 0 1 0 1 1	0-0 0-0 0-0 0-0 0-0 0-0 2-37 FR-Yds 0-0	0 1 1 0 1 4 3 9 PBU 0	0-0 0-0 0-0 0-0 0-0 0-0 0-0	0 0 0 0 0 0 0	Oct 26 Nov 2 Nov 9 Nov 16 Nov 30 TOTAL #41 - Tar 2020 (M Date Sept 10 Sept 19 Sept 26 Oct 10 Oct 17 Oct 24 Nov 6 Nov 14 Dec 5 Dec 12 Dec 19 TOTAL 2021 (M Date Sept 4	at CSU WYO at SDSU WSU at HAW ik Austin Ca iami) Opponent AUB at L'VILLE FSU at CLEMSC PITT UVA at NC STAT at VA TECH at DUKE UNC GA TECH vs. BAMA	DN 0 1 0 1 3 0 1 7	0.0-0 0.0-0 0.0-0 0.0-0 0.0-0 0.0-0 0.0-0 0.0-0 0.0-0	Sack-Yds 0.0-0 0.0-0 Did 0.0-0 0.0-0 0.0-0 0.0-0 0.0-0 0.0-0 0.0-0 0.0-0 Sack-Yds	FF 0 0 0 0 Not F 0 0 0 0 0 0 0 0 0 0 0 0 0 0 0 0 0 0	FR-Yds 0-0 0-0 0-0 0-0 0-0 0-0 0-0 0-0 0-0 0-	PBU 0 0 0 0 0 0 0 0 0 0 0 0 0 0 0 0 0 0 0	0-0 0-0 0-0 0-0 0-0 0-0 0-0 0-0 0-0 0-0	0 0 0 0 0 0 0 0 0	Nov 2 Nov 9 Nov 16 Nov 30 MIA. (FL)' WVU TO CAREER CAREER Hunter I- 2022 Date Sept 3 Sept 9 Sept 17 Sept 24 Sept 30 Oct 8 Oct 18 Nov 12 Nov 12 Nov 18 Nov 25 TOTAL	WYO at SDSU WSU WSU WSU WSU TOTAL (17 gms) (29 gms) Haemaker Opponent MAINE BSU UTEP at LSU at UNLV WYO at NMSU FS at USU at AFA SDSU at CSU	4 16 0 0 TKL	0.5-1 0.0-0 TFL-Yds	0.0-0 0.0-0 0.0-0 Sack-Yds Dic Dic Dic Dic O.0-0 0.0-0 0.0-0 0.0-0 0.0-0 0.0-0 0.0-0 0.0-0 0.0-0	0 0 0 1 Not F 1 Not F 1 Not F 1 Not F 0 0 0 0 0	0-0 0-0 0-0 0-0 PFR-Yds Play Play Play 0-0 0-0 0-0 0-0 0-0 0-0	0 0 0 0	0-0 0-0 0-0 NT-yds	0 0 0 0
Oct 28 Nov 4 Nov 11 Nov 18 Nov 24 TOTAL 2024 Date Aug 24 Aug 31 Sept 14 Sept 21 Sept 28 Oct 12 Oct 19 Oct 26 Nov 2 Nov 9 Nov 16 Nov 30 TOTAL CAREER #24 - Jai 2023 Date	at NEV UNLV at BSU at FS USU Opponent MONT ST at ARIZ at AUB FS at NMSU AFA at USU at CSU WYO at SDSU WSU at HAW	5 5 4 4 6 47 TKL 4 51	1.5-6 0.0-0 0.0-0 0.0-0 0.0-0 2.0-7 TFL-Yds 0.0-0	0.5-3 0.0-0 0.0-0 0.0-0 0.5-3 Sack-Yds 0.0-0	0 0 0 0 1 1 0 0 1 1 FF	0-0 0-0 0-0 0-0 0-0 2-37 FR-Yds 0-0 2-37	0 1 1 0 1 4 5 PBU 0	0-0 0-0 0-0 0-0 0-0 0-0 0-0 0-0	0 0 0 0 0 0 0 0	Oct 26 Nov 2 Nov 9 Nov 16 Nov 30 TOTAL #41 - Tar 2020 (M Date Sept 10 Sept 19 Sept 26 Oct 10 Oct 17 Oct 24 Nov 6 Nov 14 Dec 5 Dec 12 Dec 19 TOTAL 2021 (M Date Sept 4 Sept 11	at CSU WYO at SDSU WSU at HAW ik Austin Ca iami) Opponent AUB at L'VILLE FSU at CLEMSC PITT UVA at NC STAT at VA TECH at DUKE UNC GA TECH VS. BAMA APP ST	DN 0 1 0 1 3 0 1 7	0.0-0 0.0-0 0.0-0 0.0-0 0.0-0 0.0-0 0.0-0 0.0-0 0.0-0	Sack-Yds 0.0-0 0.0-0 0.0-0 0.0-0 0.0-0 0.0-0 0.0-0 0.0-0 0.0-0 0.0-0 0.0-0 0.0-0 0.0-0 0.0-0	FF 0 0 0 0 0 0 0 0 0 0 0 0 0 0 0 0 0 0	FR-Yds 0-0 0-0 0-0 0-0 0-0 0-0 0-0 0-0 0-0 0-	PBU 0 0 0 0 0 0 0 0 0 0 0 0 0 0 0 0 0 0 0	0-0 0-0 0-0 0-0 0-0 0-0 0-0 0-0 0-0 0-0	0 0 0 0 0 0 0 0 0	Nov 2 Nov 9 Nov 16 Nov 30 MIA. (FL) WVU TO CAREER CAREER Hunter I- 2022 Date Sept 3 Sept 9 Sept 17 Sept 24 Sept 30 Oct 8 Oct 15 Oct 22 Nov 5 Nov 12 Nov 18 Nov 25 TOTAL 2023 Date	WYO at SDSU WSU WSU TOTAL (17 gms) (29 gms) Haemaker Opponent MAINE BSU UTEP at LSU at UNLV WYO at NMSU FS at USU at AFA SDSU at CSU Opponent	4 16 0 0 TKL	0.5-1 0.0-0 TFL-Yds	0.0-0 0.0-0 0.0-0 Sack-Yds Dic Dic Dic Dic O.0-0 0.0-0 0.0-0 0.0-0 0.0-0 0.0-0 0.0-0 0.0-0 0.0-0 0.0-0	0 0 0 0 1 Not F 1 Not F 1 Not F 0 0 0 0 1 Not F 0 0	0-0 0-0 0-0 1-lay	0 0 0 0	0-0 0-0 0-0 NT-yds	0 0 0 0
Oct 28 Nov 4 Nov 11 Nov 18 Nov 24 TOTAL 2024 Date Aug 24 Aug 31 Sept 14 Sept 21 Sept 28 Oct 12 Oct 19 Oct 26 Nov 9 Nov 16 Nov 30 TOTAL CAREER #24 - Jar 2023 Date Sept 2	at NEV UNIV at BSU at FS USU Opponent MONT ST at ARIZ at AUB FS at NMSU AFA at USU at CSU WYO at SDSU WSU at HAW yden Wilson Opponent at TAMU	5 5 4 4 6 47 TKL 4 51	1.5-6 0.0-0 0.0-0 0.0-0 0.0-0 0.0-0 2.0-7 TFL-Yds 0.0-0 0.0-0 2.0-7	0.5-3 0.0-0 0.0-0 0.0-0 0.5-3 Sack-Yds 0.0-0 0.5-3	0 0 0 0 1 1 FFF 0	0-0 0-0 0-0 0-0 0-0 2-37 FR-Yds 0-0 2-37	0 1 1 0 1 4 3 8 PBU 0	0-0 0-0 0-0 0-0 0-0 0-0 0-0 0-0	0 0 0 0 0 0 0 0 0 0 0 0 0 0 0 0 0 0 0	Oct 26 Nov 2 Nov 9 Nov 16 Nov 30 TOTAL #41 - Tar 2020 (M Date Sept 10 Sept 19 Sept 26 Oct 10 Oct 17 Oct 24 Nov 6 Nov 14 Dec 5 Dec 12 Dec 19 TOTAL 2021 (M Date Sept 4 Sept 4 Sept 11 Sept 18	at CSU WYO at SDSU WSU at HAW ik Austin Ca iami) Opponent AUB at L'VILLE FSU at CLEMSC PITT UVA at NC STAT at VA TECH at DUKE UNC GA TECH Opponent vs. BAMA APP ST MICH ST	TKL 0 2 2 0 N 0 1 0 0 1 3 0 1 7 7	TFL-Yds 0.0-0 0.0-0 0.0-0 0.0-0 0.0-0 0.0-0 0.0-0 0.0-0 0.0-0 0.0-0 TFL-Yds	Sack-Yds 0.0-0 0.0-0 0.0-0 0.0-0 0.0-0 0.0-0 0.0-0 0.0-0 0.0-0 0.0-0 0.0-0 0.0-0 0.0-0	FF 0 0 0 0 0 0 0 0 0 0 0 0 0 0 0 0 0 0	FR-Yds 0-0 0-0 0-0 0-0 0-0 0-0 0-0 0-0 0-0 0-	PBU 0 0 0 0 0 0 0 0 0 0 0 0 0 0 0 0 0 0 0	0-0 0-0 0-0 0-0 0-0 0-0 0-0 0-0 0-0 0-0	0 0 0 0 0 0 0 0 0 0 0	Nov 2 Nov 9 Nov 16 Nov 30 MIA. (FL) WVU TO CAREER CAREER Hunter H 2022 Date Sept 3 Sept 9 Sept 17 Sept 24 Sept 30 Oct 8 Oct 15 Oct 22 Nov 5 Nov 12 Nov 18 Nov 25 TOTAL 2023 Date Sept 2	WYO at SDSU WSU WSU TOTAL (17 gms) (29 gms) Haemaker Opponent MAINE BSU UTEP at LSU at UNLV WYO at NMSU FS at USU at AFA SDSU at CSU Opponent atTAMU	16 0 0 0 0 0 0 0 0 TKL	0.5-1 0.0-0 TFL-Yds	0.0-0 0.0-0 0.0-0 Sack-Yds Dic Dic Dic Dic O.0-0 0.0-0 0.0-0 0.0-0 0.0-0 0.0-0 0.0-0 0.0-0 0.0-0	0 0 0 0 1 Not F 1 Not F 1 Not F 0 0 0 0 0 0 0	0-0 0-0 0-0 0-0 0-1 0-1 0-0 0-0 0-0 0-0	0 0 0 0	0-0 0-0 0-0 0-0 NT-yds	0 0 0 0 0 0 0 0 0 0 0
Oct 28 Nov 4 Nov 11 Nov 18 Nov 24 TOTAL 2024 Date Aug 24 Aug 31 Sept 14 Sept 21 Sept 28 Oct 12 Oct 19 Oct 26 Nov 9 Nov 16 Nov 30 TOTAL CAREER #24 - Ja 2023 Date Sept 2 Sept 9	at NEV UNIV at BSU at FS USU Opponent MONT ST at ARIZ at AUB FS at NMSU AFA at USU at CSU WYO at SDSU WSU at HAW yden Wilson Opponent at TAMU TTU	5 5 4 4 6 47 TKL 4 51	1.5-6 0.0-0 0.0-0 0.0-0 0.0-0 2.0-7 TFL-Yds 0.0-0 2.0-7	0.5-3 0.0-0 0.0-0 0.0-0 0.5-3 Sack-Yds 0.0-0 0.5-3	0 0 0 0 1 1 FFF 0 0 0	0-0 0-0 0-0 0-0 0-0 0-0 2-37 FR-Yds 0-0 0-2-37	0 1 1 0 1 4 3 8 PBU 0 0	0-0 0-0 0-0 0-0 0-0 0-0 INT-yds 0-0 0-0	0 0 0 0 0 0 0 0 0 0 0 0 0 0 0 0 0 0 0	Oct 26 Nov 2 Nov 9 Nov 16 Nov 30 TOTAL #41 - Tar 2020 (M Date Sept 10 Sept 19 Sept 26 Oct 10 Oct 17 Oct 24 Nov 6 Nov 14 Dec 5 Dec 12 Dec 19 TOTAL 2021 (M Date Sept 4 Sept 18 Sept 18 Sept 25	at CSU WYO at SDSU WSU at HAW ik Austin Ca iami) Opponent AUB at L'VILLE FSU at CLEMSC PITT UVA at NC STAT at VA TECH at DUKE UNC GA TECH Vs. BAMA APP ST MICH ST CCSU	0 1 0 1 0 1 7 7 TKL 2	TFL-Yds 0.0-0 0.0-0 0.0-0 0.0-0 0.0-0 0.0-0 0.0-0 0.0-0 0.0-0 0.0-0 TFL-Yds	Sack-Yds 0.0-0	FF	FR-Yds 0-0 0-0 0-0 0-0 0-0 0-0 0-0 0-0 0-0 0-	PBU 0 0 0 0 0 0 0 0 0 0 PBU	INT-yds 0-0 0-0 0-0 0-0 0-0 0-0 INT-yds	0 0 0 0 0 0 0 0 0 0 0 0 0 0 0 0 0 0 0	Nov 2 Nov 9 Nov 16 Nov 30 MIA. (FL) WVU TO CAREER CAREER Hunter H 2022 Date Sept 30 Sept 9 Sept 17 Sept 24 Sept 30 Oct 88 Oct 15 Oct 22 Nov 5 Nov 12 Nov 18 Nov 25 TOTAL 2023 Date Sept 2 Sept 9	WYO at SDSU WSU WSU WSU WSU TOTAL (17 gms) (29 gms) Haemaker Opponent MAINE BSU UTEP at LSU at UNLV WYO at NMSU FS at USU at AFA SDSU at CSU Opponent at TAMU TTU	4 16 0 0 TKL	0.5-1 0.0-0 TFL-Yds	0.0-0 0.0-0 0.0-0 Sack-Yds Dic Dic Dic Dic 0.0-0 0.0-0 0.0-0 0.0-0 0.0-0 0.0-0 0.0-0 0.0-0 0.0-0 0.0-0	0 0 0 0 1 Not F 1 Not F 0 0 0 0 0 0 0 0 0	0-0 0-0 0-0 0-0 0-1 0-1 0-0 0-0 0-0 0-0	0 0 0 0	0-0 0-0 0-0 NT-yds	0 0 0 0
Oct 28 Nov 4 Nov 11 Nov 18 Nov 24 TOTAL 2024 Date Aug 24 Aug 31 Sept 14 Sept 21 Sept 28 Oct 12 Oct 19 Oct 26 Nov 2 Nov 9 Nov 16 Nov 30 TOTAL CAREER #24 - Ja 2023 Date Sept 2 Sept 9 Sept 16	at NEV UNLV at BSU at FS USU Opponent MONT ST at ARIZ at AUB FS at NMSU AFA at USU at CSU WYO at HAW Opponent at TAMU TTU NMSU	5 5 4 4 6 47 TKL 4 51	1.5-6 0.0-0 0.0-0 0.0-0 0.0-0 2.0-7 TFL-Yds 0.0-0 2.0-7 TFL-Yds 0.0-0 0.0-0 0.0-0 0.0-0 0.0-0	0.5-3 0.0-0 0.0-0 0.0-0 0.5-3 Sack-Yds 0.0-0 0.5-3	0 0 0 0 1 1 FFF 0 0 0 0 0 0 0 0 0 0 0 0	0-0 0-0 0-0 0-0 0-0 2-37 FR-Yds 0-0 2-37	0 1 1 0 1 4 4 0 0 0 0 4	0-0 0-0 0-0 0-0 0-0 0-0 0-0 0-0 0-0 0-0	0 0 0 0 0 0 0 0 0 0 0 0 0 0 0 0 0 0 0	Oct 26 Nov 2 Nov 9 Nov 16 Nov 30 TOTAL #41 - Tar 2020 (M Date Sept 10 Sept 19 Sept 26 Oct 10 Oct 17 Oct 24 Nov 6 Nov 14 Dec 5 Dec 12 Dec 19 TOTAL 2021 (M Date Sept 4 Sept 11 Sept 18 Sept 25 Sept 30	at CSU WYO at SDSU WSU at HAW ilk Austin Ca iami) Opponent AUB at L'VILLE FSU at CEMSC PITT UVA at NC STAT at VA TECH at DUKE UNC GA TECH vs. BAMA APP ST MICH ST CCSU UVA	DN 0 1 0 1 3 0 1 7 7 TKL 2 0	TFL-Yds 0.0-0 0.0-0 0.0-0 0.0-0 0.0-0 0.0-0 0.0-0 0.0-0 0.0-0 0.0-0 TFL-Yds	Sack-Yds 0.0-0 0.0-0 Did 0.0-0	FF	FR-Yds 0-0 0-0 0-0 0-0 0-0 0-0 0-0 0-0 0-0 0-	PBU 0 0 0 0 0 0 0 0 0 0 0 0 0 0 0 0 0 0 0	INT-yds 0-0 0-0 0-0 0-0 0-0 0-0 INT-yds 0-0 0-0	0 0 0 0 0 0 0 0 0 0 0 0 0 0 0 0 0 0 0	Nov 2 Nov 9 Nov 16 Nov 30 MIA. (FL) WVU TO CAREER CAREER Hunter I- 2022 Date Sept 3 Sept 9 Sept 17 Sept 24 Sept 30 Oct 8 Oct 15 Oct 22 Nov 5 Nov 12 Nov 18 Nov 25 TOTAL 2023 Date Sept 9 Sept 16	WYO at SDSU WSU WSU WSU TOTAL (17 gms) (29 gms) Haemaker Opponent MAINE BSU UTEP at LSU at UNLV WYO at UNLV WYO at AFA SDSU at CSU Opponent Opponent TTU NMSU	0 0 0 0 0 0 0 0 0	0.5-1 0.5-1 0.0-0 TFL-Yds	0.0-0 0.0-0 0.0-0 Sack-Yds Dic Dic Dic Dic O.0-0 0.0-0 0.0-0 0.0-0 0.0-0 0.0-0 0.0-0 0.0-0 0.0-0 0.0-0 0.0-0 Dic O.0-0 0.0-0 0.0-0	0 0 0 1 Not F 1 Not F 1 Not F 1 Not F 0 0 0 0 1 Not F 0 0 0 0	0-0 0-0 0-0 0-0 0-0 PR-Yds Play 10-0 0-0 0-0 0-0 0-0 0-0 0-0 0-0	0 0 0 0 0 0 0 0 0 0 0	0-0 0-0 0-0 0-0 NT-yds	0 0 0 TD
Oct 28 Nov 4 Nov 11 Nov 11 Nov 18 Nov 24 TOTAL 2024 Date Aug 24 Aug 31 Sept 14 Sept 21 Sept 28 Oct 12 Oct 19 Oct 26 Nov 2 Nov 9 Nov 16 Nov 30 TOTAL CAREER #24 - Ja 2023 Date Sept 2 Sept 2 Sept 9 Sept 16 Sept 23	at NEV UNLV at BSU at FS USU Opponent MONT ST at ARIZ at AUB FS at NMSU AFA at USU at CSU WYO at SDSU WYO at HAW Opponent at TAMU TTU NMSU at UMASS	5 5 4 4 6 47 TKL 4 51	1.5-6 0.0-0 0.0-0 0.0-0 0.0-0 2.0-7 TFL-Yds 0.0-0 2.0-7 TFL-Yds 0.0-0 0.0-0 0.0-0 0.0-0 0.0-0	0.5-3 0.0-0 0.0-0 0.0-0 0.5-3 Sack-Yds 0.0-0 0.5-3	0 0 0 0 1 FFF 0 0 0 0 0 0 0	0-0 0-0 0-0 0-0 0-0 2-37 FR-Yds 0-0 2-37	0 1 1 0 1 4 4 0 0 0 4 5 PBU 0 0 0 0	0-0 0-0 0-0 0-0 0-0 0-0 0-0 0-0 0-0 0-0	0 0 0 0 0 0 0 0 0 0 0 0 0 0 0 0 0 0 0	Oct 26 Nov 2 Nov 9 Nov 16 Nov 30 TOTAL #41 - Tar 2020 (M Date Sept 10 Sept 19 Sept 26 Oct 10 Oct 17 Oct 24 Nov 6 Nov 14 Dec 5 Dec 12 Dec 19 TOTAL 2021 (M Date Sept 4 Sept 11 Sept 18 Sept 25 Sept 30 Oct 16	at CSU WYO at SDSU WSU at HAW ik Austin Ca iami) Opponent AUB at L'VILLE FSU at CLEMSC PITT UVA at NC STAT at VA TECH at DUKE UNC GA TECH vs. BAMA APP ST MICH ST CCSU UVA at UNC	TKL 0 2 2 0 0 1 3 0 1 7 7 TKL 2 0 0 0	TFL-Yds 0.0-0 0.0-0 0.0-0 0.0-0 0.0-0 0.0-0 0.0-0 0.0-0 0.0-0 0.0-0 0.0-0 0.0-0 0.0-0 0.0-0 0.0-0 0.0-0 0.0-0	Sack-Yds 0.0-0 0.0-0 Did 0.0-0 0.0-0 0.0-0 Did 0.0-0 0.0-0 0.0-0 0.0-0 0.0-0 0.0-0 0.0-0 0.0-0 0.0-0 0.0-0 0.0-0 0.0-0 0.0-0 0.0-0 0.0-0 0.0-0 0.0-0 0.0-0	FF 0 0 0 0 0 0 0 0 0 0 0 0 0 0 0 0 0 0	FR-Yds 0-0 0-0 0-0 0-0 0-0 0-0 0-0 0-0 0-0 0-	PBU 0 0 0 0 0 0 0 0 0 0 0 0 0 0 0 0 0 0 0	INT-yds 0-0 0-0 0-0 0-0 0-0 0-0 O-0 INT-yds 0-0 0-0 0-0	0 0 0 0 0 0 0 0 0 0 0 0 0 0 0 0 0 0 0	Nov 2 Nov 16 Nov 30 MIA. (FL) WVU TO CAREER CAREER Hunter I- 2022 Date Sept 3 Sept 9 Sept 17 Sept 24 Sept 30 Oct 8 Oct 15 Oct 22 Nov 5 Nov 12 Nov 18 Nov 25 TOTAL 2023 Date Sept 2 Sept 9 Sept 16 Sept 23	WYO at SDSU WSU WSU TOTAL (17 gms) (29 gms) Haemaker Opponent MAINE BSU UTEP at LSU ut LUNU WYO at NMSU FS at USU at CSU Opponent atTAMU TTU NMSU at UMASS	0 0 0 0 0 0 0 0 0	0.5-1 0.0-0 TFL-Yds 0.0-0 0.0-0 0.0-0 0.0-0 0.0-0 0.0-0 0.0-0 0.0-0 0.0-0	0.0-0 0.0-0 0.0-0 Sack-Yds Dic Dic Dic Dic O.0-0 0.0-0 0.0-0 0.0-0 0.0-0 0.0-0 0.0-0 0.0-0 0.0-0 0.0-0 0.0-0 0.0-0 0.0-0 0.0-0 0.0-0 0.0-0	0 0 0 0 1 Not F 1 Not F 1 Not F 0 0 0 0 0 0 0 0 FF 1 Not F	0-0 0-0 0-0 0-0 0-0 0-1 0-1 0-0 0-0 0-0	0 0 0 0 0 0 0 0 0 0 0 0	0-0 0-0 0-0 0-0 NT-yds	0 0 0 0 0 0 0 0 0 0 0 0
Oct 28 Nov 4 Nov 11 Nov 18 Nov 24 TOTAL 2024 Date Aug 24 Aug 31 Sept 14 Sept 21 Sept 28 Oct 12 Oct 19 Oct 26 Nov 9 Nov 16 Nov 30 TOTAL CAREER #24 - Ja 2023 Date Sept 2 Sept 9 Sept 16 Sept 23 Sept 30	at NEV UNIV at BSU at FS USU Opponent MONT ST at ARIZ at AUB FS at NMSU AFA at USU at CSU WYO at SDSU WSU at HAW opponent at TAMU TTU NMSU at UMASS at WYO	5 5 4 4 6 47 TKL 4 51	1.5-6 0.0-0 0.0-0 0.0-0 0.0-0 0.0-0 0.0-0 0.0-0 0.0-0 0.0-0 0.0-0 0.0-0 0.0-0 0.0-0 0.0-0 0.0-0	0.5-3 0.0-0 0.0-0 0.0-0 0.5-3 Sack-Yds 0.0-0 0.5-3	0 0 0 0 1 1 FFF 0 0 0 0 0 0 0 0 0 0 0 0	0-0 0-0 0-0 0-0 0-0 2-37 FR-Yds 0-0 2-37 FR-Yds 0-0 0-0 0-0 0-0	0 1 1 0 1 4 4 0 0 0 4 0 0 0 0 0 0 0 0 0	0-0 0-0 0-0 0-0 0-0 0-0 0-0 0-0 0-0 0-0	0 0 0 0 0 0 0 0 0 0 0 0 0 0 0 0 0 0 0	Oct 26 Nov 2 Nov 9 Nov 16 Nov 30 TOTAL #41 - Tar 2020 (M Date Sept 10 Sept 19 Sept 26 Oct 10 Oct 17 Oct 24 Nov 6 Nov 14 Dec 5 Dec 12 Dec 19 TOTAL 2021 (M Date Sept 4 Sept 11 Sept 18 Sept 25 Sept 30 Oct 16 Oct 23	at CSU WYO at SDSU WSU at HAW ik Austin Ca iami) Opponent AUB at L'VILLE FSU at CLEMSC PITT UVA at NC STAT at VA TECH at DUKE UNC GA TECH VS. BAMA APP ST MICH ST CCSU UVA at UNC NC STATE	TKL 0 2 2 0 0 1 7 7 TKL 2 0 0 0 0	TFL-Yds 0.0-0 0.0-0 0.0-0 0.0-0 0.0-0 0.0-0 0.0-0 0.0-0 0.0-0 0.0-0 0.0-0 0.0-0 0.0-0 0.0-0 0.0-0 0.0-0 0.0-0 0.0-0	Sack-Yds 0.0-0 0.0-0 Did 0.0-0	FF 0 0 0 0 0 0 0 0 0 0 0 0 0 0 0 0 0 0	FR-Yds 0-0 0-0 0-0 0-0 0-0 0-0 0-0 0-0 0-0 0-	PBU 0 0 0 0 0 0 0 0 0 0 0 0 0 0 0 0 0 0 0	INT-yds O-0 O-0 O-0 O-0 O-0 O-0 O-0 INT-yds O-0 O-	0 0 0 0 0 0 0 0 0 0 0 0 0 0 0 0 0 0 0	Nov 2 Nov 9 Nov 16 Nov 30 MIA. (FL) WVU TO CAREER CAREER Hunter I- 2022 Date Sept 3 Sept 9 Sept 17 Sept 24 Sept 30 Oct 8 Oct 15 Oct 22 Nov 5 Nov 12 Nov 18 Nov 25 TOTAL 2023 Date Sept 2 Sept 9 Sept 16 Sept 23 Sept 9 Sept 16 Sept 30	WYO at SDSU WSU WSU TOTAL (17 gms) (29 gms) Haemaker Opponent MAINE BSU UTEP at LSU at UNLV WYO at NMSU FS at USU at CSU Opponent at TAMU TTU NMSU at UMASS at UWO	0 0 0 0 0 0 0 0 0	0.5-1 0.5-1 0.0-0 TFL-Yds	0.0-0 0.0-0 0.0-0 0.0-0 Sack-Yds Dic Dic Dic Dic 0.0-0 0.0-0 0.0-0 0.0-0 0.0-0 0.0-0 0.0-0 0.0-0 0.0-0 0.0-0 0.0-0 0.0-0 0.0-0 0.0-0 0.0-0 0.0-0 0.0-0	0 0 0 0 1 Not F 1 Not F 1 Not F 0 0 0 0 0 0 0 1 Not F 0 0 0 0 0	0-0 0-0 0-0 0-0 0-0 0-1 0-1 0-0 0-0 0-0	0 0 0 0 0 0 0 0 0 0 0	0-0 0-0 0-0 0-0 NT-yds	0 0 0 TD
Oct 28 Nov 4 Nov 11 Nov 18 Nov 24 TOTAL 2024 Date Aug 24 Aug 31 Sept 14 Sept 21 Sept 28 Oct 12 Oct 19 Oct 26 Nov 9 Nov 16 Nov 30 TOTAL CAREER #24 - Jar 2023 Date Sept 2 Sept 9 Sept 16 Sept 23 Oct 14	at NEV UNILV at BSU at FS USU Opponent MONT ST at ARIZ at AUB FS at NMSU AFA at USU at CSU WYO at SDSU WSU at HAW opponent at TAMU TTU NMSU at UMASS at WAYO SISU	5 5 4 4 6 47 TKL 4 51	1.5-6 0.0-0 0.0-0 0.0-0 0.0-0 2.0-7 TFL-Yds 0.0-0 2.0-7 TFL-Yds 0.0-0 0.0-0 0.0-0 0.0-0 0.0-0 0.0-0 0.0-0 0.0-0 0.0-0	0.5-3 0.0-0 0.0-0 0.0-0 0.5-3 Sack-Yds 0.0-0 0.5-3 Sack-Yds 0.0-0 0.0-0 0.0-0	0 0 0 0 1 FFF 0 0 0 0 0 0 0 0 0 0 0 0 0	0-0 0-0 0-0 0-0 0-0 2-37 FR-Yds 0-0 2-37 FR-Yds 0-0 0-0 0-0 0-0 0-0	0 1 1 0 0 1 4 4 5 PBU 0 0 0 4	0-0 0-0 0-0 0-0 0-0 0-0 0-0 0-0 0-0 0-0	0 0 0 0 0 0 0 0 0 0 0 0 0 0 0 0 0 0 0	Oct 26 Nov 2 Nov 9 Nov 16 Nov 30 TOTAL #41 - Tar 2020 (M Date Sept 10 Sept 19 Sept 26 Oct 10 Oct 17 Oct 24 Nov 6 Nov 14 Dec 5 Dec 12 Dec 19 TOTAL 2021 (M Date Sept 4 Sept 14 Sept 18 Sept 25 Sept 30 Oct 16 Oct 23 Oct 30	at CSU WYO at SDSU WSU at HAW ik Austin Ca iami) Opponent AUB at L'VILLE FSU at CLEMSC PITT UVA at NC STAT at VA TECH at DUKE UNC GA TECH VS. BAMA APP ST MICH ST CCSU UVA at UNC CSTATE at UNC CSTATE at UNC CSTATE APP ST	TKL 0 2 2 2 2 2 2 2 2 2 2 2 2 2 2 2 2 2 2	TFL-Yds 0.0-0 0.0-0 0.0-0 0.0-0 0.0-0 0.0-0 0.0-0 0.0-0 0.0-0 0.0-0 0.0-0 0.0-0 0.0-0 0.0-0 0.0-0 0.0-0 0.0-0 0.0-0	Sack-Yds 0.0-0 0.0-0 Did 0.0-0 0.0-0 0.0-0 0.0-0 0.0-0 0.0-0 0.0-0 Did 0.0-0 Did 0.0-0 0.0-0 0.0-0 0.0-0 0.0-0 0.0-0 0.0-0 0.0-0 0.0-0 0.0-0 0.0-0 0.0-0 0.0-0 0.0-0 0.0-0	FF 0 0 0 0 0 0 0 0 0 0 FF Not F 0 0 0 0 0 0 0 0 0 0 0 0 0 0 0 0 0 0	FR-Yds 0-0 0-0 0-0 0-0 0-0 0-0 0-0 0-0 0-0 0-	PBU 0 0 0 0 0 0 0 0 0 0 0 0 0 0 0 0 0 0 0	INT-yds 0-0 0-0 0-0 0-0 0-0 0-0 0-0 0-0 0-0 0-	0 0 0 0 0 0 0 0 0 0 0 0 0 0 0 0 0 0 0	Nov 2 Nov 9 Nov 16 Nov 30 MIA. (FL) WVU TO CAREER CAREER Hunter F 2022 Date Sept 30 Oct 8 Oct 15 Oct 22 Nov 12 Nov 12 Nov 12 Nov 12 Nov 12 Sept 24 Sept 30 Oct 8 Oct 15 Oct 22 Nov 5 Nov 12 Sept 24 Sept 30 Oct 8 Oct 15 Oct 22 Nov 5 Nov 12 Sept 30 Oct 15 Oct 23 Oct 8 Oct 15 Oct 21 Oct 15 Oct 22 Nov 15 Oct 22 Nov 15 Oct 22 Nov 15 Oct 15 Oct 21 Oct 15 Oct 22 Nov 15 Oct 15 Oct 21 Oct 15 Oct 22 Nov 15 Oct 15 Oct 21 Nov 18 Oct 15 Oct 21 Oct 15 Oct 21 Oct 15 Oct 22 Nov 15 Oct 15 Oct 21 Oct 15 Oct 21 Oct 15 Oct 21 Oct 15 Oct 22 Nov 15 Oct 15 Oct 21 Oct 15 Oct 22 Nov 15 Oct 15 Oct 21 Oct 15 Oct 22 Nov 15 Oct 21 Oct	WYO at SDSU WSU WSU at HAW TOTAL (17 gms) (29 gms) daemaker Opponent MAINE BSU UTEP at LSU at UNLV WYO at NMSU FS at USU at AFA SDSU at CSU Opponent atTAMU TTU NMSU TSU SU S	0 0 0 0 0 0 0 0 0 0 0	0.5-1 0.0-0 0.0-0 0.0-0 0.0-0 0.0-0 0.0-0 0.0-0 0.0-0 0.0-0 0.0-0 0.0-0	0.0-0 0.0-0 0.0-0 0.0-0 Sack-Yds Dicc Dicc Dicc Dicc 0.0-0 0.0-0 0.0-0 0.0-0 0.0-0 0.0-0 0.0-0 0.0-0 Dicc 0.0-0 0.0-0 Dicc Dicc Dicc Dicc Dicc Dicc Dicc Dic	0 0 0 1 1 Not F 1 Not F 1 Not F 0 0 0 0 1 Not F 0 0 0 1 Not F 0 0 0 1 Not F	0-0 0-0 0-0 0-0 0-0 0-0 0-0 0-0 0-0 0-0	0 0 0 0 0 0 0 0 0 0 0 0	0-0 0-0 0-0 0-0 NT-yds	0 0 0 0 0 0 0 0 0 0 0 0 0
Oct 28 Nov 4 Nov 11 Nov 18 Nov 24 TOTAL 2024 Date Aug 24 Aug 31 Sept 14 Sept 21 Sept 28 Oct 12 Oct 19 Oct 26 Nov 2 Nov 9 Nov 16 Nov 30 TOTAL CAREER #24 - Ja' 2023 Date Sept 2 Sept 9 Sept 16 Sept 23 Sept 30 Oct 14 Oct 21	at NEV UNILV at BSU at FS USU Opponent MONT ST at ARIZ at AUB FS at NMSU AFA at USU at CSU WYO at HAW yden Wilson Opponent at TAMU TTU NMSU at UWASS at WYO SISU HAW	5 5 4 4 6 47 TKL 4 51	1.5-6 0.0-0 0.0-0 0.0-0 0.0-0 2.0-7 TFL-Yds 0.0-0 2.0-7 TFL-Yds 0.0-0 0.0-0 0.0-0 0.0-0 0.0-0 0.0-0 0.0-0 0.0-0 0.0-0	0.5-3 0.0-0 0.0-0 0.0-0 0.5-3 Sack-Yds 0.0-0 0.5-3	0 0 0 0 0 1 FFF 0 0 0 0 0 0 0 0 0 0 0 0	0-0 0-0 0-0 0-0 0-0 2-37 FR-Yds 0-0 0-2 2-37	0 1 1 0 1 4 4 5 PBU 0 0 4	0-0 0-0 0-0 0-0 0-0 0-0 0-0 0-0 0-0 0-0	0 0 0 0 0 0 0 0 0 0 0 0 0 0 0 0 0 0 0	Oct 26 Nov 2 Nov 9 Nov 16 Nov 30 TOTAL #41 - Tar 2020 (M Date Sept 10 Sept 19 Sept 26 Oct 10 Oct 17 Oct 24 Nov 6 Nov 14 Dec 5 Dec 12 Dec 19 TOTAL 2021 (M Date Sept 4 Sept 11 Sept 18 Sept 25 Sept 30 Oct 16 Oct 23 Nov 6	at CSU WYO at SDSU WSU at HAW ilk Austin Ca iami) Opponent AUB at L'VILLE FSU at CLEMSC PITT UVA at NC STATE at DUKE UNC GA TECH Vs. BAMA APP ST MICH ST CCSU UVA at UVA at UVA CSATECH CSU UVA CSATECH CSU CSU CSATECH CSCSU CSCSU CSCSC CSCS CSCSC CSCS CSCSC CSCSC CSCSC CSCS	DN 0 1 0 1 3 0 1 7 7 TKL 2 0 0 0 0 1 0	TFL-Yds 0.0-0	Sack-Yds 0.0-0 0.0-0 Did 0.0-0 0.0-0 0.0-0 Did 0.0-0 0.0-0 0.0-0 0.0-0 0.0-0 0.0-0 0.0-0 0.0-0 0.0-0 0.0-0 0.0-0 0.0-0 0.0-0 0.0-0 0.0-0 0.0-0 0.0-0 0.0-0	FF 0 0 0 0 0 0 0 0 0 0 0 0 0 0 0 0 0 0	FR-Yds 0-0 0-0 0-0 0-0 0-0 0-0 0-0 0-0 0-0 0-	PBU 0 0 0 0 0 0 0 0 0 0 0 0 0 0 0 0 0 0 0	INT-yds 0-0 0-0 0-0 0-0 0-0 0-0 0-0 0-0 0-0 0-	0 0 0 0 0 0 0 0 0 0 0 0 0 0 0 0 0 0 0	Nov 2 Nov 9 Nov 16 Nov 30 MIA. (FL) WVU TO CAREER CAREER Hunter F 2022 Date Sept 3 Sept 9 Sept 17 Sept 24 Sept 30 Oct 8 Oct 15 Oct 22 Nov 5 Nov 12 Nov 18 Nov 25 TOTAL 2023 Date Sept 9 Sept 16 Sept 23 Sept 30 Oct 14 Oct 21	WYO at SDSU WSU WSU WSU WSU TOTAL (17 gms) (29 gms) Haemaker Opponent MAINE BSU UTEP at LSU at UNLV WYO at UNLV WYO TOTAL (17 gms) Opponent ATAMSU TSU TSU TSU TSU TSU TSU TSU TSU TSU T	0 0 0 0 0 0 0 0 0	0.5-1 0.0-0 TFL-Yds 0.0-0 0.0-0 0.0-0 0.0-0 0.0-0 0.0-0 0.0-0 0.0-0 0.0-0	0.0-0 0.0-0 0.0-0 Sack-Yds Dic Dic Dic Dic O.0-0 0.0-0	0 0 0 0 0 FF 1 Not F 0 0 0 0 1 Not F 0 0 0 0 1 Not F 0 0 0 0 0 1 Not F 0 0 0 0 0 0 1 Not F 0 0 0 0 0 0 1 Not F 0 0 0 0 0 0 0 1 Not F 0 0 0 0 0 0 0 0 0 0 0 0 0 0 0 0 0 0	0-0 0-0 0-0 0-0 0-0 0-1 1ay 0-0 0-0 0-0 0-0 0-0 0-0 0-0 0-0 0-0 0-	0 0 0 0 0 0 0 0 0 0 0 0	0-0 0-0 0-0 0-0 NT-yds	0 0 0 0 0 0 0 0 0 0 0 0
Oct 28 Nov 4 Nov 11 Nov 18 Nov 24 TOTAL 2024 Date Aug 24 Aug 31 Sept 14 Sept 21 Sept 28 Oct 12 Oct 19 Oct 26 Nov 2 Nov 9 Nov 16 Nov 30 TOTAL CAREER #24 - Ja 2023 Date Sept 2 Sept 30 Oct 14 Oct 21 Oct 28	at NEV UNLV at BSU at FS USU USU USU USU USU USU USU USU USU	5 5 4 4 6 47 TKL 4 51 0 3 0 1 0 1 2 2	1.5-6 0.0-0 0.0-0 0.0-0 0.0-0 0.0-0 2.0-7 TFL-Yds 0.0-0 2.0-7 TFL-Yds 0.0-0 0.0-0 0.0-0 0.0-0 0.0-0 0.0-0 0.0-0 0.0-0 0.0-0 0.0-0 0.0-0 0.0-0	0.5-3 0.0-0 0.0-0 0.0-0 0.5-3 Sack-Yds 0.0-0 0.5-3 Sack-Yds 0.0-0 0.5-3	0 0 0 0 1 FFF 0 0 0 0 0 0 0 0 0 0 0 0 0	0-0 0-0 0-0 0-0 0-0 2-37 FR-Yds 0-0 2-37	0 1 1 0 0 1 4 4 3 9 PBU 0 0 4 0 0 0 0 0 0 0 0 0 0 0 0 0 0 0 0	0-0 0-0 0-0 0-0 0-0 0-0 0-0 0-0 0-0 0-0	0 0 0 0 0 0 0 0 0 0 0 0 0 0 0 0 0 0 0	Oct 26 Nov 2 Nov 9 Nov 16 Nov 30 TOTAL #41 - Tar 2020 (M Date Sept 10 Sept 19 Sept 26 Oct 10 Oct 17 Oct 24 Nov 6 Nov 14 Dec 5 Dec 12 Dec 19 TOTAL 2021 (M Date Sept 4 Sept 11 Sept 18 Sept 25 Sept 30 Oct 16 Oct 23 Oct 30 Nov 6 Nov 13	at CSU WYO at SDSU WSU at HAW ik Austin Ca iami) Opponent AUB at L'VILLE FSU at CLEMSC PITT UVA at NC STAT at VA TECH at DUKE UNC GA TECH Vs. BAMA APP ST MICH ST CCSU UVA at UNC NC STATE at PITT APP ST MICH ST CCSU UVA at UNC NC STATE at PITT CSTATE AFECH at FSU	ON 0 1 0 1 0 1 7 7 TKL 2 0 0 0 1 0 0 0 0 0	TFL-Yds 0.0-0	Sack-Yds 0.0-0 0.0-0 Did 0.0-0	FF 0 0 0 0 0 0 0 0 0 0 0 0 0 0 0 0 0 0	FR-Yds 0-0 0-0 0-0 0-0 0-0 0-0 0-0 0-0 0-0 0-	PBU 0 0 0 0 0 0 0 0 0 0 0 0 0 0 0 0 0 0 0	INT-yds 0-0 0-0 	0 0 0 0 0 0 0 0 0 0 0 0 0 0 0 0 0 0 0	Nov 2 Nov 9 Nov 16 Nov 30 MIA. (FL) WVU TO CAREER CAREER Hunter I- 2022 Date Sept 3 Sept 9 Sept 17 Sept 24 Sept 30 Oct 8 Oct 12 Nov 18 Nov 25 TOTAL 2023 Date Sept 9 Sept 16 Sept 23 Sept 30 Oct 14 Oct 21 Oct 28	WYO at SDSU WSU WSU WSU WSU TOTAL (17 gms) (29 gms) faemaker Opponent MAINE BSU UTEP at LSU at UNLV WYO at UNLV WYO at AFA SDSU at CSU Opponent TTU NMSU at UMASS at WYO SJSU HAW at NEV	0 0 0 0 0 0 0 0 0 0 0	0.5-1 0.0-0 0.0-0 0.0-0 0.0-0 0.0-0 0.0-0 0.0-0 0.0-0 0.0-0 0.0-0 0.0-0	0.0-0 0.0-0 0.0-0 Sack-Yds Dic Dic Dic Dic O.0-0 0.0-0 0.0-0 0.0-0 0.0-0 0.0-0 0.0-0 Dic O.0-0 0.0-0 Dic O.0-0 Dic	0 0 0 0 0 1 Not F 1 Not F 0 0 0 0 1 Not F 0 0 Not F 0 Not	0-0 0-0 0-0 0-0 0-0 0-1 0-1 0-0 0-0 0-0	0 0 0 0 0 0 0 0 0 0 0 0	0-0 0-0 0-0 0-0 NT-yds	0 0 0 0 0 0 0 0 0 0 0 0 0
Oct 28 Nov 4 Nov 11 Nov 18 Nov 24 TOTAL 2024 Date Aug 24 Aug 31 Sept 14 Sept 21 Sept 28 Oct 12 Oct 19 Oct 26 Nov 2 Nov 9 Nov 16 Nov 30 TOTAL CAREER #24 - Ja 2023 Date Sept 2 Sept 9 Sept 16 Sept 23 Sept 30 Oct 14 Oct 21 Oct 28 Nov 4	at NEV UNLV at BSU at FS USU Opponent MONT ST at ARIZ at AUB FS at NMSU AFA at USU at CSU WYO at SDSU WSU at HAW Opponent at TAMU TTU NMSU at UMASS at WYO SJSU HAW UNLV	5 5 4 4 6 47 TKL 4 51 0 1 0 1 0 1 2 2 0	1.5-6 0.0-0 0.0-0 0.0-0 0.0-0 2.0-7 TFL-Yds 0.0-0 2.0-7 TFL-Yds 0.0-0 0.0-0 0.0-0 0.0-0 0.0-0 0.0-0 0.0-0 0.0-0 0.0-0 0.0-0 0.0-0 0.0-0 0.0-0 0.0-0	0.5-3 0.0-0 0.0-0 0.0-0 0.5-3 Sack-Yds 0.0-0 0.5-3 Sack-Yds 0.0-0 0.0-0 0.0-0 0.0-0 0.0-0 0.0-0	0 0 0 0 1 FFF 0 0 0 0 0 0 0 0 0 0 0 0 0	0-0 0-0 0-0 0-0 0-0 2-37 FR-Yds 0-0 2-37 FR-Yds 0-0 0-0 0-0 0-0 0-0 0-0 0-0 0-0	0 1 1 0 0 1 4 4 3 5 PBU 0 0 0 0 0 0 0 0 0 0 0 0 0 0 0 0 0 0 0	0-0 0-0 0-0 0-0 0-0 0-0 0-0 0-0 0-0 0-0	0 0 0 0 0 0 0 0 0 0 0 0 0 0 0 0 0 0 0	Oct 26 Nov 2 Nov 9 Nov 16 Nov 30 TOTAL #41 - Tar 2020 (M Date Sept 10 Sept 19 Sept 26 Oct 10 Oct 17 Oct 24 Nov 6 Nov 14 Dec 5 Dec 12 Dec 19 TOTAL 2021 (M Date Sept 45 Sept 11 Sept 125 Sept 30 Oct 16 Oct 23 Oct 30 Nov 6 Nov 13 Nov 20	at CSU WYO at SDSU WSU at HAW ik Austin Ca iami) Opponent AUB at L'VILLE FSU at CLEMSC PITT UVA at NC STAT at VA TECH at DUKE UNC GA TECH vs. BAMA APP ST MICH ST CCSU UVA at UNC NC STATE at PITT GA TECH VS. GA TECH VS. GA TECH VS. GA TECH VS. BAMA APP ST MICH ST CCSU UVA AT UNC NC STATE AT PITT GA TECH VTU	DN 0 1 0 1 3 0 1 7 7 TKL 2 0 0 0 0 1 0	TFL-Yds 0.0-0	Sack-Yds 0.0-0 0.0-0 Did 0.0-0 0.0-0 0.0-0 Did 0.0-0 0.0-0 0.0-0 0.0-0 0.0-0 0.0-0 0.0-0 0.0-0 0.0-0 0.0-0 0.0-0 0.0-0 0.0-0 0.0-0 0.0-0 0.0-0 0.0-0 0.0-0	FF 0 0 0 0 0 0 0 0 0 0 0 0 0 0 0 0 0 0	FR-Yds 0-0 0-0 0-0 0-0 0-0 0-0 0-0 0-0 0-0 0-	PBU 0 0 0 0 0 0 0 0 0 0 0 0 0 0 0 0 0 0 0	INT-yds 0-0 0-0 0-0 0-0 0-0 0-0 0-0 0-0 0-0 0-	0 0 0 0 0 0 0 0 0 0 0 0 0 0 0 0 0 0 0	Nov 2 Nov 9 Nov 16 Nov 30 MIA. (FL) WVU TO CAREER CAREER Hunter I- 2022 Date Sept 3 Sept 9 Sept 17 Sept 24 Sept 30 Oct 15 Oct 22 Nov 5 Nov 12 Nov 18 Nov 25 TOTAL 2023 Date Sept 2 Sept 9 Sept 16 Sept 23 Sept 30 Oct 14 Oct 21 Oct 28 Nov 4	WYO at SDSU WSU WSU TOTAL (17 gms) (29 gms) Haemaker Opponent MAINE BSU UTEP at LSU at UNLV WYO at NMSU FS at USU at CSU Opponent atTAMU TTU NMSU at UMASS at WYO SISU HAW at NMSU UTEP ATTAMU ATTU UNLV UNLV	0 0 0 0 0 0 0 0 0 0 0	0.5-1 0.0-0 0.0-0 0.0-0 0.0-0 0.0-0 0.0-0 0.0-0 0.0-0 0.0-0 0.0-0 0.0-0	0.0-0 0.0-0 0.0-0 0.0-0 Sack-Yds Dic Dic Dic Dic 0.0-0 0.0-0 0.0-0 0.0-0 0.0-0 0.0-0 0.0-0 Dic 0.0-0 0.0-0 Dic 0.0-0	0 0 0 0 FF Not F Not F	0-0 0-0 0-0 0-0 0-0 0-0 0-0 0-0 0-0 0-0	0 0 0 0 0 0 0 0 0 0 0 0	0-0 0-0 0-0 0-0 NT-yds	0 0 0 0 0 0 0 0 0 0 0 0 0
Oct 28 Nov 4 Nov 11 Nov 18 Nov 24 TOTAL 2024 Date Aug 24 Aug 31 Sept 14 Sept 21 Sept 28 Oct 12 Oct 19 Oct 26 Nov 9 Nov 16 Nov 30 TOTAL 2023 Date Sept 2 Sept 9 Sept 16 Sept 23 Sept 30 Oct 14 Oct 21 Oct 21 Oct 21 Nov 4 Nov 11	at NEV UNIV at BSU at FS USU USU Opponent AT AMU TTU NMSU at TAMU TTU NMSU at UMASS at WYO SISU HAW at NEV UNIV at BSU UNIV at BSU	5 5 4 4 6 47 TKL 4 51 0 1 0 1 2 2 0 0	1.5-6 0.0-0	0.5-3 0.0-0 0.0-0 0.0-0 0.5-3 Sack-Yds 0.0-0 0.5-3 Sack-Yds 0.0-0 0.0-0 0.0-0 0.0-0 0.0-0 0.0-0 0.0-0 0.0-0 0.0-0 0.0-0 0.0-0	0 0 0 0 1 FFF 0 0 0 0 0 0 0 0 0 0 0 0 0	0-0 0-0 0-0 0-0 0-0 0-0 2-37 FR-Yds 0-0 2-37 0-0 0-0 0-0 0-0 0-0 0-0 0-0 0-0 0-0 0-	0 1 1 0 0 1 4 4 0 0 0 0 0 0 0 0 0 0 0 0	0-0 0-0 0-0 0-0 0-0 0-0 0-0 0-0 0-0 0-0	0 0 0 0 0 0 0 0 0 0 0 0 0 0 0 0 0 0 0	Oct 26 Nov 2 Nov 9 Nov 16 Nov 30 TOTAL #41 - Tar 2020 (M Date Sept 10 Sept 19 Sept 26 Oct 10 Oct 17 Oct 24 Nov 6 Nov 14 Dec 5 Dec 12 Dec 19 TOTAL 2021 (M Date Sept 4 Sept 11 Sept 18 Sept 25 Sept 30 Oct 16 Oct 23 Oct 30 Nov 6 Nov 13 Nov 20 Nov 27	at CSU WYO at SDSU WSU at HAW ik Austin Ca iami) Opponent AUB at L'VILLE FSU at CLEMSC PITT UVA at NC STAT at VA TECH at DUKE UNC GA TECH Vs. BAMA APP ST MICH ST CCSU UVA at UNC NC STATE at PITT APP ST MICH ST CCSU UVA at UNC NC STATE at PITT CSTATE AFECH at FSU	DN 0 1 0 1 0 1 7 7 7 TKL 2 0 0 0 1 0 0 2 2	TFL-Yds 0.0-0	Sack-Yds 0.0-0	FF	FR-Yds 0-0 0-0 0-0 0-0 0-0 0-0 0-0 0-0 0-0 0-	PBU 0 0 0 0 0 0 0 0 0 0 0 0 0 0 0 0 0 0 0	INT-yds 0-0 0-0 0-0 0-0 0-0 0-0 0-0 0-0 0-0 0-	0 0 0 0 0 0 0 0 0 0 0 0 0 0 0 0 0 0 0	Nov 2 Nov 9 Nov 16 Nov 30 MIA. (FL) WVU TO CAREER CAREER Hunter H 2022 Date Sept 3 Sept 9 Sept 17 Sept 24 Sept 30 Oct 8 Oct 15 Oct 22 Nov 5 Nov 12 Nov 18 Nov 25 TOTAL 2023 Date Sept 2 Sept 9 Sept 16 Sept 23 Sept 30 Oct 14 Oct 21 Oct 22 Nov 4 Nov 11	WYO at SDSU WSU WSU AT HAW TOTAL (17 gms) (29 gms) shaemaker Opponent MAINE BSU UTEP at LSU at UNLV WYO at NMSU at AFA SDSU at CSU Opponent at TAMU TTU NMSU at UMASS at WYO SJSU HAW UNILV at BSU UTIV WSU AT NMSU AT CSU	0 0 0 0 0 0 0 0 0 0 0	0.5-1 0.0-0 0.0-0 0.0-0 0.0-0 0.0-0 0.0-0 0.0-0 0.0-0 0.0-0 0.0-0 0.0-0	0.0-0 0.0-0	0 0 0 0	0-0 0-0 0-0 0-0 0-0 0-0 0-0 0-0 0-0 0-0	0 0 0 0 0 0 0 0 0 0 0 0	0-0 0-0 0-0 0-0 NT-yds	0 0 0 0 0 0 0 0 0 0 0 0 0
Oct 28 Nov 4 Nov 11 Nov 111 Nov 124 TOTAL 2024 Date Aug 24 Aug 31 Sept 14 Sept 21 Sept 28 Oct 12 Oct 19 Oct 26 Nov 9 Nov 16 Nov 30 TOTAL CAREER #24 - Jai 2023 Sept 9 Sept 16 Sept 23 Sept 30 Oct 14 Oct 21 Oct 28 Nov 11 Nov 18	at NEV UNILV at BSU at FS USU Opponent MONT ST at ARIZ at AUB FS at NMSU AFA at USU at CSU WYO at SDSU WSU at HAW Opponent at TAMU TTU NMSU at UMSU at UNILV at BSU at BSU at FS	5 5 4 4 6 47 TKL 4 51 0 1 0 1 2 2 0 0 0 1	1.5-6 0.0-0 0.0-0 0.0-0 0.0-0 2.0-7 TFL-Yds 0.0-0 2.0-7 TFL-Yds 0.0-0 0.0-0 0.0-0 0.0-0 0.0-0 0.0-0 0.0-0 0.0-0 0.0-0 0.0-0 0.0-0 0.0-0 0.0-0 0.0-0 0.0-0 0.0-0 0.0-0	0.5-3 0.0-0 0.0-0 0.0-0 0.5-3 Sack-Yds 0.0-0 0.5-3 Sack-Yds 0.0-0 0.0-0 0.0-0 0.0-0 0.0-0 0.0-0 0.0-0 0.0-0	0 0 0 0 0 1 FFF 0 0 0 0 0 0 0 0 0 0 0 0	0-0 0-0 0-0 0-0 0-0 0-0 2-37 FR-Yds 0-0 0-0 2-37 FR-Yds 0-0 0-0 0-0 0-0 0-0 0-0 0-0 0-0 0-0 0-	0 1 1 1 4 0 0 0 4 8 9 9 9 9 9 9 9 9 9 9 9 9 9 9 9 9 9 9	0-0 0-0 0-0 0-0 0-0 0-0 0-0 0-0 0-0 0-0	0 0 0 0 0 0 0 0 0 0 0 0 0 0 0 0 0 0 0	Oct 26 Nov 2 Nov 9 Nov 16 Nov 30 TOTAL #41 - Tar 2020 (M Date Sept 10 Sept 19 Sept 26 Oct 10 Oct 17 Oct 24 Nov 6 Nov 14 Dec 5 Dec 12 Dec 19 TOTAL 2021 (M Date Sept 45 Sept 11 Sept 125 Sept 30 Oct 16 Oct 23 Oct 30 Nov 6 Nov 13 Nov 20	at CSU WYO at SDSU WSU at HAW ik Austin Ca iami) Opponent AUB at L'VILLE FSU at CLEMSC PITT UVA at NC STAT at VA TECH at DUKE UNC GA TECH vs. BAMA APP ST MICH ST CCSU UVA at UNC NC STATE at PITT GA TECH VS. GA TECH VS. GA TECH VS. GA TECH VS. BAMA APP ST MICH ST CCSU UVA AT UNC NC STATE AT PITT GA TECH VTU	ON 0 1 0 1 0 1 7 7 TKL 2 0 0 0 1 0 0 0 0 0	TFL-Yds 0.0-0	Sack-Yds 0.0-0 0.0-0 Did 0.0-0	FF 0 0 0 0 0 0 0 0 0 0 0 0 0 0 0 0 0 0	FR-Yds 0-0 0-0 0-0 0-0 0-0 0-0 0-0 0-0 0-0 0-	PBU 0 0 0 0 0 0 0 0 0 0 0 0 0 0 0 0 0 0 0	INT-yds 0-0 0-0 	0 0 0 0 0 0 0 0 0 0 0 0 0 0 0 0 0 0 0	Nov 2 Nov 9 Nov 16 Nov 30 MIA. (FL) WVU TO CAREER CAREER Hunter F 2022 Date Sept 30 Oct 8 Oct 15 Oct 22 Nov 12 Nov 18 Nov 25 TOTAL 2023 Date Sept 2 Sept 9 Sept 17 Sept 24 Cot 21 Oct 28 Nov 14 Nov 11 Nov 18	WYO at SDSU WSU WSU WSU AT HAW TOTAL (17 gms; (29 gms) staemaker Opponent MAINE BSU UTEP at LSU at UNLV WYO at AFA SDSU at CSU SDSU at CSU WSU AT AFA SDSU AT CSU WSU AT AFA SDSU AT CSU WSU AT AFA SDSU AT TUNMSU AT WSU WSU AT AFA SDSU AT TUNMSU AT WSU WSU AT AFA SDSU AT TUNLY WSU AT AFA WSU	0 0 0 0 0 0 0 0 0 0 0	0.5-1 0.0-0 0.0-0 0.0-0 0.0-0 0.0-0 0.0-0 0.0-0 0.0-0 0.0-0 0.0-0 0.0-0	0.0-0 0.0-0	0 0 0 0 0 FF Not F Not F Not F O 0 0 0 0 0 0 0 0 0 0 0 0 0 0 0 0 0 0	0-0 0-0 0-0 0-0 0-0 0-0 0-0 0-0 0-0 0-0	0 0 0 0 0 0 0 0 0 0 0 0	0-0 0-0 0-0 0-0 NT-yds	0 0 0 0 0 0 0 0 0 0 0 0 0
Oct 28 Nov 4 Nov 11 Nov 18 Nov 24 TOTAL 2024 Date Aug 24 Aug 31 Sept 14 Sept 21 Sept 28 Oct 12 Oct 19 Oct 26 Nov 2 Nov 9 Nov 16 Nov 30 TOTAL CAREER #24 - Ja 2023 Date Sept 23 Sept 30 Oct 14 Oct 21 Oct 28 Nov 4 Nov 11 Nov 18 Nov 24	at NEV UNIV at BSU at FS USU USU Opponent AT AMU TTU NMSU at TAMU TTU NMSU at UMASS at WYO SISU HAW at NEV UNIV at BSU UNIV at BSU	5 5 4 4 6 47 TKL 4 51 0 1 0 1 2 2 0 0	1.5-6 0.0-0 0.0-0 0.0-0 0.0-0 2.0-7 TFL-Yds 0.0-0 2.0-7 TFL-Yds 0.0-0	0.5-3 0.0-0 0.0-0 0.0-0 0.5-3 Sack-Yds 0.0-0 0.5-3 Sack-Yds 0.0-0 0.5-3	0 0 0 0 1 FFF 0 0 0 0 0 0 0 0 0 0 0 0 0	0-0 0-0 0-0 0-0 0-0 2-37 FR-Yds 0-0 0-0 2-37	0 1 1 0 0 1 4 4 3 9 PBU 0 0 0 0 0 0 0 0 0 0 0 0 0 0 0 0 0 0 0	0-0 0-0 0-0 0-0 0-0 0-0 0-0 0-0 0-0 0-0	0 0 0 0 0 0 0 0 0 0 0 0 0 0 0 0 0 0 0	Oct 26 Nov 2 Nov 9 Nov 16 Nov 30 TOTAL #41 - Tar 2020 (M Date Sept 10 Sept 19 Sept 26 Oct 10 Oct 17 Oct 24 Nov 6 Nov 14 Dec 5 Dec 12 Dec 19 TOTAL 2021 (M Date Sept 4 Sept 11 Sept 18 Sept 25 Sept 30 Oct 16 Oct 23 Oct 30 Nov 6 Nov 13 Nov 20 Nov 27	at CSU WYO at SDSU WSU at HAW ik Austin Ca iami) Opponent AUB at L'VILLE FSU at CLEMSC PITT UVA at NC STAT at VA TECH at DUKE UNC GA TECH vs. BAMA APP ST MICH ST CCSU UVA at UNC NC STATE at PITT GA TECH VS. GA TECH VS. GA TECH VS. GA TECH VS. BAMA APP ST MICH ST CCSU UVA AT UNC NC STATE AT PITT GA TECH VTU	DN 0 1 0 1 0 1 7 7 7 TKL 2 0 0 0 1 0 0 2 2	TFL-Yds 0.0-0	Sack-Yds 0.0-0	FF	FR-Yds 0-0 0-0 0-0 0-0 0-0 0-0 0-0 0-0 0-0 0-	PBU 0 0 0 0 0 0 0 0 0 0 0 0 0 0 0 0 0 0 0	INT-yds 0-0 0-0 0-0 0-0 0-0 0-0 0-0 0-0 0-0 0-	0 0 0 0 0 0 0 0 0 0 0 0 0 0 0 0 0 0 0	Nov 2 Nov 9 Nov 16 Nov 30 MIA. (FL) WVU TO CAREER CAREER Hunter I- 2022 Date Sept 3 Sept 9 Sept 17 Sept 24 Sept 30 Oct 8 Oct 15 Oct 22 Nov 5 Nov 12 Nov 18 Nov 25 TOTAL 2023 Date Sept 20 Sept 10 Sept 20 Sept 20 Sept 30 Oct 14 Oct 21 Oct 28 Nov 4 Nov 11 Nov 18 Nov 24	WYO at SDSU WSU WSU AT HAW TOTAL (17 gms) (29 gms) shaemaker Opponent MAINE BSU UTEP at LSU at UNLV WYO at NMSU at AFA SDSU at CSU Opponent at TAMU TTU NMSU at UMASS at WYO SJSU HAW UNILV at BSU UTIV WSU AT NMSU AT CSU	0 0 0 0 0 0 0 0 0 0 0	0.5-1 0.0-0 0.0-0 0.0-0 0.0-0 0.0-0 0.0-0 0.0-0 0.0-0 0.0-0 0.0-0 0.0-0 0.0-0	0.0-0 0.0-0 0.0-0 0.0-0 Sack-Yds Dic Dic Dic Dic 0.0-0 0.0-0 0.0-0 0.0-0 0.0-0 0.0-0 0.0-0 Dic Dic Dic Dic Dic Dic	0 0 0 0 0 0 0 0 0 0 0 0 0 0 0 0 0 0 0	0-0 0-0 0-0 0-0 0-0 0-0 0-0 0-0 0-0 0-0	0 0 0 0 0 0 0 0 0 0 0 0 0 0	0-0 0-0 0-0 0-0 NT-yds	0 0 0 0 0 0 0 0 0 0 0 0 0 0 0 0
Oct 28 Nov 4 Nov 11 Nov 18 Nov 24 TOTAL 2024 Date Aug 24 Aug 31 Sept 14 Sept 21 Oct 19 Oct 26 Nov 9 Nov 16 Nov 30 TOTAL CAREER #24 - Jai 2023 Sept 2 Sept 9 Sept 16 Sept 23 Sept 30 Oct 14 Oct 21 Oct 28 Nov 11 Nov 18	at NEV UNILV at BSU at FS USU Opponent MONT ST at ARIZ at AUB FS at NMSU AFA at USU at CSU WYO at SDSU WSU at HAW Opponent at TAMU TTU NMSU at UMSU at UNILV at BSU at BSU at FS	5 5 4 4 6 477 TKL 4 51 0 1 2 2 0 0 0 1 0	1.5-6 0.0-0 0.0-0 0.0-0 0.0-0 2.0-7 TFL-Yds 0.0-0 2.0-7 TFL-Yds 0.0-0 0.0-0 0.0-0 0.0-0 0.0-0 0.0-0 0.0-0 0.0-0 0.0-0 0.0-0 0.0-0 0.0-0 0.0-0 0.0-0 0.0-0 0.0-0 0.0-0	0.5-3 0.0-0 0.0-0 0.0-0 0.5-3 Sack-Yds 0.0-0 0.5-3 Sack-Yds 0.0-0 0.0-0 0.0-0 0.0-0 0.0-0 0.0-0 0.0-0 0.0-0	0 0 0 0 0 1 FFF 0 0 0 0 0 0 0 0 0 0 0 0	0-0 0-0 0-0 0-0 0-0 0-0 2-37 FR-Yds 0-0 0-0 2-37 FR-Yds 0-0 0-0 0-0 0-0 0-0 0-0 0-0 0-0 0-0 0-	0 1 1 1 4 0 0 0 4 8 9 9 9 9 9 9 9 9 9 9 9 9 9 9 9 9 9 9	0-0 0-0 0-0 0-0 0-0 0-0 0-0 0-0 0-0 0-0	0 0 0 0 0 0 0 0 0 0 0 0 0 0 0 0 0 0 0	Oct 26 Nov 2 Nov 9 Nov 16 Nov 30 TOTAL #41 - Tar 2020 (M Date Sept 10 Sept 19 Sept 26 Oct 10 Oct 17 Oct 24 Nov 6 Nov 14 Dec 5 Dec 12 Dec 19 TOTAL 2021 (M Date Sept 4 Sept 11 Sept 18 Sept 25 Sept 30 Oct 16 Oct 23 Oct 30 Nov 6 Nov 13 Nov 20 Nov 27	at CSU WYO at SDSU WSU at HAW ik Austin Ca iami) Opponent AUB at L'VILLE FSU at CLEMSC PITT UVA at NC STAT at VA TECH at DUKE UNC GA TECH vs. BAMA APP ST MICH ST CCSU UVA at UNC NC STATE at PITT GA TECH VS. GA TECH VS. GA TECH VS. GA TECH VS. BAMA APP ST MICH ST CCSU UVA AT UNC NC STATE AT PITT GA TECH VTU	DN 0 1 0 1 0 1 7 7 7 TKL 2 0 0 0 1 0 0 2 2	TFL-Yds 0.0-0	Sack-Yds 0.0-0	FF	FR-Yds 0-0 0-0 0-0 0-0 0-0 0-0 0-0 0-0 0-0 0-	PBU 0 0 0 0 0 0 0 0 0 0 0 0 0 0 0 0 0 0 0	INT-yds 0-0 0-0 0-0 0-0 0-0 0-0 0-0 0-0 0-0 0-	0 0 0 0 0 0 0 0 0 0 0 0 0 0 0 0 0 0 0	Nov 2 Nov 9 Nov 16 Nov 30 MIA. (FL) WVU TO CAREER CAREER Hunter F 2022 Date Sept 30 Oct 8 Oct 15 Oct 22 Nov 12 Nov 18 Nov 25 TOTAL 2023 Date Sept 2 Sept 9 Sept 17 Sept 24 Cot 21 Oct 28 Nov 14 Nov 11 Nov 18	WYO at SDSU WSU WSU WSU AT HAW TOTAL (17 gms; (29 gms) staemaker Opponent MAINE BSU UTEP at LSU at UNLV WYO at AFA SDSU at CSU SDSU at CSU WSU AT AFA SDSU AT CSU WSU AT AFA SDSU AT CSU WSU AT AFA SDSU AT TUNMSU AT WSU WSU AT AFA SDSU AT TUNMSU AT WSU WSU AT AFA SDSU AT TUNLY WSU AT AFA WSU	0 0 0 0 0 0 0 0 0 0 0 0 0 0 0 0 0 0 0	0.5-1 0.0-0 0.0-0 0.0-0 0.0-0 0.0-0 0.0-0 0.0-0 0.0-0 0.0-0 0.0-0 0.0-0	0.0-0 0.0-0	0 0 0 0 0 0 0 0 0 0 0 0 0 0 0 0 0 0 0	0-0 0-0 0-0 0-0 0-0 0-0 0-0 0-0 0-0 0-0	0 0 0 0 0 0 0 0 0 0 0 0 0 0	0-0 0-0 0-0 0-0 NT-yds	0 0 0 0 0 0 0 0 0 0 0 0 0 0 0 0



0.0-0 0 0-0 0 0-0 0

0.0-0

TOTAL

0-0

0 0-0 0

Nov. 20

Nov. 26 USU

TOTAL

at BSU

0.0-0

0.0-0

0.0-0

0.0-0 0 0-0 0 0-0 0

0.0-0 0

0.0-0



		_										_																	
•	uburn)									2024	_									2024	_								
Date	Opponent									<u>Date</u>	Opponent									<u>Date</u>	Opponent								
Sept 2	UMASS	0	0.0-0	0.0-0		0-0	0	0-0	0	Aug 24	MONT ST	1	0.0-0	0.0-0	0	0-0	0	0-0	0	Aug 24	MONT ST	4	0.0-0	0.0-0	0	0-0	0	0-0	0
Sept 9	at CAL	•			Not Pla	,			•	Aug 31	at ARIZ									Aug 31	at ARIZ								
	SAMFORD	0	0.0-0	0.0-0	0		0	0-0	0	Sept 14										Sept 14									
Sept 23					Not Pla	,				Sept 21										Sept 21									
Sept 30 Oct 14	UGA at LSU				Not Pla	,				Sept 28	at NMSU									Sept 28	at NMSU AFA								
Oct 21	OLE MISS				Not Pla					Oct 12 Oct 19	AFA at USU									Oct 12 Oct 19	at USU								
Oct 28	MISS ST				Not Pla					Oct 26	at CSU									Oct 26	at CSU								
Nov 4	at VANDY	0	0.0-0	0.0-0	0		0	0-0	0	Nov 2	WYO									Nov 2	WYO								
Nov 11	at ARK			Did	Not Pla					Nov 9	at SDSU									Nov 9	at SDSU								
Nov 18	NMSU			Did	Not Pla	ay				Nov 16	WSU									Nov 16	WSU								
Nov 25	BAMA			Did	Not Pla	ay				Nov 30	at HAW									Nov 30	at HAW								
Dec 30	vs. M'LAND	0	0.0-0	0.0-0	0	0-0	0	0-0	0	TOTAL		1	0.0-0	0.0-0	0	0-0	0	0-0	0	TOTAL		4	0.0-0	0.0-0	0	0-0	0	0-0	0
TOTAL		0	0.0-0	0.0-0	0	0-0	0	0-0	0	ODU TO	TALS (31 gms	84 (10.5-28	3.0-15	0	0-0	4	0-0	0	CAREER		45	3.5-20	3.5-20	1	1-0	1	0-0	0
										CAREER		85	10.5-28	3.0-15	0	0-0	2	0-0	0										
2024																				De'Jon B	enton								
Date	Opponent			Sack-Yds				NT-yds			ce Santana									2019 (US	SC)								
Aug 24	MONT ST	0	0.0-0	0.0-0	0	0-0	0	0-0	0	2020										Date	Opponent	TKL	TFL-Yds	Sack-Yds	FF I	R-Yds	PBU I	INT-yds	TD
Aug 31	at ARIZ									Date	Opponent	TKL	TFL-Yds				PBU	INT-yds	TD	Aug 31	FS				Not P				
Sept 21	at AUB									Oct 24	at CSU				Cont					Sept 7	STAN				Not P				
	at NMSU									Oct 31	SJSU				Not F					Sept 14					Not P				
Oct 12	AFA									Nov 7	at HAW				Not F					Sept 20	UTAH				Not P				
Oct 19	at USU									Nov 14	NEV				Not F	. ,					at WASH				Not P				
Oct 26	at CSU									Nov 20	at AFA	2	000		l Not F		0	0.0	0	Oct 12	at UND	4	000		Not P		^	0.0	•
Nov 2	WYO									Nov 26 Dec 5	at USU WYO	2	0.0-0	0.0-0	0	0-0 0-0	0	0-0 0-0	0	Oct 19	ARIZ at CU	1	0.0-0	0.0-0	0	0-0	0	0-0	0
Nov 9	at SDSU									Dec 3	FS	0	0.0-0	0.0-0	0	0-0	0	0-0	0	Oct 25 Nov 2	at CU ORE	1	1.0-1	0.0-0	l Not P 0	0-0	0	0-0	0
Nov 16	WSU									TOTAL	13	2	0.0-0	0.0-0	0	0-0	0	0-0	0	Nov 9	at ASU	0	0.0-0	0.0-0	0	0-0	0	0-0	0
Nov 30	at HAW									IOIAL		-	0.0-0	0.0-0	·	0-0	٠	0-0	Ū	Nov 16	at CAL	U	0.0-0		d Not P		U	0-0	U
TOTAL		0	0.0-0	0.0-0	0	0-0	0	0-0	0	2021										Nov 23	UCLA				Not P	,			
RC TOTA	ALS (9 gms)	26	4.0-16	1.5-11	0	0-0	1	0-0	0	Date	Opponent	TKL	TFL-Yds	Sack-Yds	FF	FR-Yds	PBU	INT-vds	TD	Dec 27	vs. IOWA	1	0.0-0	0.0-0	0	0-0	0	0-0	0
	TALS (9 gms)	3	0.5-1	0.0-0	0	0-0	0	0-0	0	Sept 2	HBU	0	0.0-0	0.0-0	0	0-0	0	0-0	0	TOTAL	V3. 10 VV/	3	0.0-0	0.0-0	Ö	0-0	0	0-0	0
CAREER		29	4.5-17	1.0-8	0	0-0	0	0-0	0	Sept. 11					Not F							•	0.00	0.00	•	• •	•	• •	•
											at TAMU				Not F					2020 (US	SC)								
	/in Brandt-Epp									Sept. 25	at UTEP	2	0.0-0	0.0-0	0	0-0	0	0-0	0	Date	Opponent	TKL	TFL-Yds	Sack-Yds	FF I	R-Yds	PBU I	INT-yds	TD
	ld Dominion) Opponent		TEI Vde	Cack Vdc	CC C	D Vdc	DDIII	NT vdc	TD	Oct. 2	AFA	2	0.0-0	0.0-0	0	0-0	0	0-0	0	Nov 7	ASU			Dic	l Not P	lay			
<u>Date</u> Sept 3	at WF	0	0.0-0	0.0-0		0-0	0	0-0	0	Oct. 9	at SDSU			Dio	Not F	lay				Nov 14	at ARIZ			Dic	Not P	lay			
Sept 3			1.0-5	0.0-0	-	0-0	0	0-0	0	Oct. 16	CSU			Dio	Not F	lay				Nov 21	at Utah			Dic	Not P	lay			
Sept 18		2	1.0-1	0.0-0		0-0	0	0-0	0	Oct. 23	at WYO			Dio	Not F	lay				Dec 6	WAZZU	0	0.0-0	0.0-0	0	0-0	0	0-0	0
Sept 25		3	0.0-0	0.0-0		0-0	0	0-0	0	Nov. 6	UNLV			Dio	Not F	lay				Dec 12	at UCLA			Dic	l Not P	lay			
Oct 2	at UTEP	4	0.5-1	0.0-0		0-0	0	0-0	0	Nov. 13	at FS	0	0.0-0	0.0-0	0	0-0	0	0-0	0	Dec 18	ORE			Dic	Not P	lay			
Oct 9	at MARSH	2	0.5-0	0.0-0		0-0	0	0-0	0	Nov. 20	at BSU	0	0.0-0	0.0-0	0	0-0	0	0-0	0	TOTAL		0	0.0-0	0.0-0	0	0-0	0	0-0	0
									U																				
Oct 16	WKU	0	0.0-0	0.0-0		0-0	0	0-0	0	Nov. 26	USU	2	0.0-0	0.0-0	0	0-0	0	0-0	0										
	WKU LATECH	0 1	0.0-0 0.5-0		0						USU	2 4	0.0-0 0.0-0	0.0-0 0.0-0	0 0	0-0 0-0	0 0	0-0 0-0	0 0	2021 (US	•								
Oct 16				0.0-0	0	0-0	0	0-0	0	Nov. 26 TOTAL	USU									2021 (US Date	Opponent			Sack-Yds					
Oct 16 Oct 30	LATECH	1	0.5-0	0.0-0 0.0-0 0.0-0 0.0-0	0 0 0	0-0 0-0	0 0 0 1	0-0 0-0 0-0 0-0	0 0 0 0	Nov. 26 TOTAL 2022		4	0.0-0	0.0-0	0	0-0	0	0-0	0	2021 (US Date Sept 4	Opponent SJSU	0	0.0-0	0.0-0	0	0-0	0	0-0	0
Oct 16 Oct 30 Nov 6 Nov 13 Nov 20	LATECH at FIU FAU at MTSU	1 3 2 0	0.5-0 0.0-0 0.5-0 0.0-0	0.0-0 0.0-0 0.0-0 0.0-0 0.0-0	0 0 0 0	0-0 0-0 0-0 0-0 0-0	0 0 0 1	0-0 0-0 0-0 0-0 0-0	0 0 0 0	Nov. 26 TOTAL 2022 Date	Opponent	4 TKL	0.0-0	0.0-0 Sack-Yds	0 FF	0-0 FR-Yds	0 PBU	0-0	0 <u>TD</u>	2021 (US <u>Date</u> Sept 4 Sept 11	Opponent SJSU STAN	0	0.0-0 0.0-0	0.0-0 0.0-0	0	0-0 0-0	0	0-0 0-0	0
Oct 16 Oct 30 Nov 6 Nov 13 Nov 20 Nov 27	LATECH at FIU FAU at MTSU CHAR	1 3 2 0 4	0.5-0 0.0-0 0.5-0 0.0-0 1.0-3	0.0-0 0.0-0 0.0-0 0.0-0 0.0-0 0.0-0	0 0 0 0 0	0-0 0-0 0-0 0-0 0-0 0-0	0 0 0 1 0	0-0 0-0 0-0 0-0 0-0 0-0	0 0 0 0 0	Nov. 26 TOTAL 2022 Date Sept 3	Opponent MAINE	4 TKL 1	0.0-0 TFL-Yds 0.5-3	0.0-0 Sack-Yds 0.5-3	O FF 0	0-0 FR-Yds 0-0	0 PBU 0	0-0 INT-yds 0-0	0 TD 0	2021 (US Date Sept 4 Sept 11 Sept 18	Opponent SJSU STAN at WAZZU	0 0 2	0.0-0 0.0-0 0.0-0	0.0-0 0.0-0 0.0-0	0 0 0	0-0 0-0 0-0	0 0 0	0-0 0-0 0-0	0 0 0
Oct 16 Oct 30 Nov 6 Nov 13 Nov 20 Nov 27 Dec 20	LATECH at FIU FAU at MTSU	1 3 2 0 4 8	0.5-0 0.0-0 0.5-0 0.0-0 1.0-3 0.0-0	0.0-0 0.0-0 0.0-0 0.0-0 0.0-0 0.0-0 0.0-0	0 0 0 0 0 0	0-0 0-0 0-0 0-0 0-0 0-0 0-0	0 0 0 1 0 0	0-0 0-0 0-0 0-0 0-0 0-0	0 0 0 0 0	Nov. 26 TOTAL 2022 Date Sept 3 Sept 9	Opponent MAINE BSU	TKL 1 0	0.0-0 TFL-Yds 0.5-3 0.0-0	0.0-0 Sack-Yds 0.5-3 0.0-0	0 FF 0 0	0-0 FR-Yds 0-0 0-0	PBU 0 0	0-0 INT-yds 0-0 0-0	0 TD 0 0	2021 (US Date Sept 4 Sept 11 Sept 18 Sept 25	Opponent SJSU STAN at WAZZU OREST	0 0 2 0	0.0-0 0.0-0 0.0-0 0.0-0	0.0-0 0.0-0 0.0-0 0.0-0	0 0 0	0-0 0-0 0-0 0-0	0 0 0	0-0 0-0 0-0 0-0	0 0 0 0
Oct 16 Oct 30 Nov 6 Nov 13 Nov 20 Nov 27	LATECH at FIU FAU at MTSU CHAR	1 3 2 0 4 8	0.5-0 0.0-0 0.5-0 0.0-0 1.0-3	0.0-0 0.0-0 0.0-0 0.0-0 0.0-0 0.0-0	0 0 0 0 0 0	0-0 0-0 0-0 0-0 0-0 0-0	0 0 0 1 0	0-0 0-0 0-0 0-0 0-0 0-0	0 0 0 0 0	Nov. 26 TOTAL 2022 Date Sept 3 Sept 9 Sept 17	Opponent MAINE BSU UTEP	TKL 1 0 0	0.0-0 TFL-Yds 0.5-3 0.0-0 0.0-0	0.0-0 Sack-Yds 0.5-3 0.0-0 0.0-0	FF 0 0 0	0-0 FR-Yds 0-0 0-0 0-0	PBU 0 0 0 0	0-0 INT-yds 0-0 0-0 0-0	0 TD 0 0 0	2021 (US Date Sept 4 Sept 11 Sept 18 Sept 25 Oct 2	Opponent SJSU STAN at WAZZU OREST at CU	0 0 2 0 1	0.0-0 0.0-0 0.0-0 0.0-0 0.0-0	0.0-0 0.0-0 0.0-0 0.0-0 0.0-0	0 0 0 0	0-0 0-0 0-0 0-0 0-0	0 0 0 0	0-0 0-0 0-0 0-0 0-0	0 0 0 0
Oct 16 Oct 30 Nov 6 Nov 13 Nov 20 Nov 27 Dec 20 TOTAL	LATECH at FIU FAU at MTSU CHAR vs. TULSA	1 3 2 0 4 8 31	0.5-0 0.0-0 0.5-0 0.0-0 1.0-3 0.0-0	0.0-0 0.0-0 0.0-0 0.0-0 0.0-0 0.0-0 0.0-0	0 0 0 0 0 0	0-0 0-0 0-0 0-0 0-0 0-0 0-0	0 0 0 1 0 0	0-0 0-0 0-0 0-0 0-0 0-0	0 0 0 0 0	Nov. 26 TOTAL 2022 Date Sept 3 Sept 9 Sept 17 Sept 24	Opponent MAINE BSU UTEP at LSU	TKL 1 0 0 4	0.0-0 TFL-Yds 0.5-3 0.0-0 0.0-0 1.0-1	0.0-0 Sack-Yds 0.5-3 0.0-0 0.0-0 1.0-1	0 FF 0 0 0 1	0-0 FR-Yds 0-0 0-0 0-0 1-0	0 PBU 0 0 0 1	0-0 INT-yds 0-0 0-0 0-0 0-0	TD 0 0 0 0 0 0 0 0	2021 (US Date Sept 4 Sept 11 Sept 18 Sept 25 Oct 2 Oct 9	Opponent SJSU STAN at WAZZU OREST at CU UTAH	0 0 2 0 1	0.0-0 0.0-0 0.0-0 0.0-0 0.0-0 0.0-0	0.0-0 0.0-0 0.0-0 0.0-0 0.0-0 0.0-0	0 0 0 0 0	0-0 0-0 0-0 0-0 0-0 0-0	0 0 0 0 0	0-0 0-0 0-0 0-0 0-0 0-0	0 0 0 0 0
Oct 16 Oct 30 Nov 6 Nov 13 Nov 20 Nov 27 Dec 20 TOTAL	LATECH at FIU FAU at MTSU CHAR vs. TULSA	1 3 2 0 4 8 31	0.5-0 0.0-0 0.5-0 0.0-0 1.0-3 0.0-0 5.0-10	0.0-0 0.0-0 0.0-0 0.0-0 0.0-0 0.0-0 0.0-0	0 0 0 0 0 0	0-0 0-0 0-0 0-0 0-0 0-0 0-0 0-0	0 0 0 1 0 0 0 1	0-0 0-0 0-0 0-0 0-0 0-0 0-0 0-0	0 0 0 0 0 0 0	Nov. 26 TOTAL 2022 Date Sept 3 Sept 9 Sept 17 Sept 24 Sept 30	Opponent MAINE BSU UTEP at LSU at UNLV	TKL 1 0 4 1	0.0-0 TFL-Yds 0.5-3 0.0-0 0.0-0 1.0-1 0.0-0	0.0-0 Sack-Yds 0.5-3 0.0-0 0.0-0 1.0-1 0.0-0	0 FF 0 0 0 1	0-0 FR-Yds 0-0 0-0 0-0 1-0 0-0	0 PBU 0 0 0 1	0-0 INT-yds 0-0 0-0 0-0 0-0 0-0	0 TD 0 0 0 0	2021 (US Date Sept 4 Sept 11 Sept 18 Sept 25 Oct 2 Oct 9 Oct 23	Opponent SJSU STAN at WAZZU OREST at CU UTAH at UND	0 0 2 0 1 0	0.0-0 0.0-0 0.0-0 0.0-0 0.0-0 0.0-0	0.0-0 0.0-0 0.0-0 0.0-0 0.0-0 0.0-0	0 0 0 0 0	0-0 0-0 0-0 0-0 0-0 0-0 0-0	0 0 0 0 0	0-0 0-0 0-0 0-0 0-0 0-0	0 0 0 0 0 0
Oct 16 Oct 30 Nov 6 Nov 13 Nov 20 Nov 27 Dec 20 TOTAL	LATECH at FIU FAU at MTSU CHAR vs. TULSA Ild Dominion) Opponent	1 3 2 0 4 8 31	0.5-0 0.0-0 0.5-0 0.0-0 1.0-3 0.0-0 5.0-10	0.0-0 0.0-0 0.0-0 0.0-0 0.0-0 0.0-0 0.0-0 Sack-Yds	0 0 0 0 0 0 0 0	0-0 0-0 0-0 0-0 0-0 0-0 0-0 0-0	0 0 1 0 0 0 1	0-0 0-0 0-0 0-0 0-0 0-0 0-0 0-0	0 0 0 0 0 0 0 0	Nov. 26 TOTAL 2022 Date Sept 3 Sept 9 Sept 17 Sept 24 Sept 30 Oct 8	Opponent MAINE BSU UTEP at LSU at UNLV WYO	TKL 1 0 4 1 1 1	0.0-0 TFL-Yds 0.5-3 0.0-0 0.0-0 1.0-1 0.0-0 0.0-0	0.0-0 Sack-Yds 0.5-3 0.0-0 0.0-0 1.0-1 0.0-0 0.0-0	0 FF 0 0 0 1 0 0	0-0 FR-Yds 0-0 0-0 0-0 1-0 0-0 0-0	0 PBU 0 0 0 1 0 0	0-0 INT-yds 0-0 0-0 0-0 0-0 0-0 0-0	TD 0 0 0 0 0 0 0 0 0	2021 (US Date Sept 4 Sept 11 Sept 18 Sept 25 Oct 2 Oct 9 Oct 23 Oct 30	Opponent SJSU STAN at WAZZU OREST at CU UTAH at UND ARIZ	0 0 2 0 1	0.0-0 0.0-0 0.0-0 0.0-0 0.0-0 0.0-0	0.0-0 0.0-0 0.0-0 0.0-0 0.0-0 0.0-0 0.0-0	0 0 0 0 0 0	0-0 0-0 0-0 0-0 0-0 0-0 0-0	0 0 0 0 0	0-0 0-0 0-0 0-0 0-0 0-0	0 0 0 0 0
Oct 16 Oct 30 Nov 6 Nov 13 Nov 20 Nov 27 Dec 20 TOTAL 2022 (O Date Sept 2	LATECH at FIU FAU at MTSU CHAR vs. TULSA Ild Dominion) Opponent VTECH	1 3 2 0 4 8 31 TKL	0.5-0 0.0-0 0.5-0 0.0-0 1.0-3 0.0-0 5.0-10 TFL-Yds	0.0-0 0.0-0 0.0-0 0.0-0 0.0-0 0.0-0 0.0-0 Sack-Yds 0.0-0	0 0 0 0 0 0 0 o 0	0-0 0-0 0-0 0-0 0-0 0-0 0-0 0-0	0 0 0 1 0 0 0 1 PBU	0-0 0-0 0-0 0-0 0-0 0-0 0-0 0-0	0 0 0 0 0 0 0 0 0	Nov. 26 TOTAL 2022 Date Sept 3 Sept 9 Sept 17 Sept 24 Sept 30 Oct 8 Oct 15	Opponent MAINE BSU UTEP at LSU at UNLV WYO at NMSU	TKL 1 0 0 4 1 1 1	0.0-0 TFL-Yds 0.5-3 0.0-0 0.0-0 1.0-1 0.0-0 0.0-0 0.0-0	0.0-0 Sack-Yds 0.5-3 0.0-0 0.0-0 1.0-1 0.0-0 0.0-0 0.0-0	0 0 0 0 1 0 0 0	0-0 FR-Yds 0-0 0-0 0-0 1-0 0-0 0-0 0-0	0 PBU 0 0 0 1 0 0 0	0-0 INT-yds 0-0 0-0 0-0 0-0 0-0 0-0	TD 0 0 0 0 0 0 0 0 0 0 0 0 0 0 0 0 0 0 0	2021 (US Date Sept 4 Sept 11 Sept 18 Sept 25 Oct 2 Oct 9 Oct 23 Oct 30 Nov 6	Opponent SJSU STAN at WAZZU OREST at CU UTAH at UND ARIZ at ASU	0 0 2 0 1 0	0.0-0 0.0-0 0.0-0 0.0-0 0.0-0 0.0-0	0.0-0 0.0-0 0.0-0 0.0-0 0.0-0 0.0-0 0.0-0 Dic	0 0 0 0 0 0 0 0	0-0 0-0 0-0 0-0 0-0 0-0 0-0 0-0	0 0 0 0 0	0-0 0-0 0-0 0-0 0-0 0-0	0 0 0 0 0 0
Oct 16 Oct 30 Nov 6 Nov 13 Nov 20 Nov 27 Dec 20 TOTAL 2022 (0 Date Sept 2 Sept 10	LATECH at FIU FAU at MTSU CHAR vs. TULSA Id Dominion) Opponent VTECH at ECU	1 3 2 0 4 8 31 TKL 2 5	0.5-0 0.0-0 0.5-0 0.0-0 1.0-3 0.0-0 5.0-10 TFL-Yds 0.0-0 1.0-4	0.0-0 0.0-0 0.0-0 0.0-0 0.0-0 0.0-0 0.0-0 Sack-Yds 0.0-0 1.0-4	0 0 0 0 0 0 0 o 0	0-0 0-0 0-0 0-0 0-0 0-0 0-0 0-0 R-Yds 0-0	0 0 0 1 0 0 0 1 PBU	0-0 0-0 0-0 0-0 0-0 0-0 0-0 0-0 0-0	0 0 0 0 0 0 0 0 0 0	Nov. 26 TOTAL 2022 Date Sept 3 Sept 9 Sept 17 Sept 24 Sept 30 Oct 8 Oct 15 Oct 22	Opponent MAINE BSU UTEP at LSU at UNLV WYO at NMSU FS	1 0 0 4 1 1 1	0.0-0 TFL-Yds 0.5-3 0.0-0 0.0-0 1.0-1 0.0-0 0.0-0 0.0-0 0.0-0	0.0-0 Sack-Yds 0.5-3 0.0-0 0.0-0 1.0-1 0.0-0 0.0-0 0.0-0 0.0-0	0 0 0 0 0 1 0 0 0	0-0 FR-Yds 0-0 0-0 0-0 1-0 0-0 0-0 0-0 0-0	0 PBU 0 0 0 1 0 0 0	0-0 INT-yds 0-0 0-0 0-0 0-0 0-0 0-0 0-0	TD 0 0 0 0 0 0 0 0 0 0 0 0 0 0 0 0 0 0 0	2021 (US Date Sept 4 Sept 11 Sept 18 Sept 25 Oct 2 Oct 9 Oct 23 Oct 30 Nov 6 Nov 20	SJSU STAN at WAZZU OREST at CU UTAH at UND ARIZ at ASU UCLA	0 0 2 0 1 0	0.0-0 0.0-0 0.0-0 0.0-0 0.0-0 0.0-0	0.0-0 0.0-0 0.0-0 0.0-0 0.0-0 0.0-0 0.0-0 Dic	0 0 0 0 0 0 0 0 1 Not P	0-0 0-0 0-0 0-0 0-0 0-0 0-0 0-0 lay	0 0 0 0 0	0-0 0-0 0-0 0-0 0-0 0-0	0 0 0 0 0 0
Oct 16 Oct 30 Nov 6 Nov 13 Nov 20 Nov 27 Dec 20 TOTAL 2022 (0 Date Sept 2 Sept 10 Sept 17	LATECH at FIU FAU at MTSU CHAR vs. TULSA Id Dominion) Opponent VTECH at ECU at UVA	1 3 2 0 4 8 31 TKL 2 5 2	0.5-0 0.0-0 0.5-0 0.0-0 1.0-3 0.0-0 5.0-10 TFL-Yds 0.0-0 1.0-4 0.0-0	0.0-0 0.0-0 0.0-0 0.0-0 0.0-0 0.0-0 0.0-0 Sack-Yds 0.0-0 1.0-4	0 0 0 0 0 0 0 o 0 0	0-0 0-0 0-0 0-0 0-0 0-0 0-0 0-0 R-Yds 0-0 0-0	0 0 0 1 0 0 0 1 1 PBU	0-0 0-0 0-0 0-0 0-0 0-0 0-0 0-0 0-0	0 0 0 0 0 0 0 0 0	Nov. 26 TOTAL 2022 Date Sept 3 Sept 9 Sept 17 Sept 24 Sept 30 Oct 8 Oct 15 Oct 22 Nov 5	Opponent MAINE BSU UTEP at LSU at UNLV WYO at NMSU FS at USU	### TKL 1 0 0 4 1 1 1 6	TFL-Yds 0.5-3 0.0-0 1.0-1 0.0-0 0.0-0 0.0-0 0.0-0 1.0-1	0.0-0 Sack-Yds 0.5-3 0.0-0 0.0-0 1.0-1 0.0-0 0.0-0 0.0-0 0.0-0 1.0-1	0 FF 0 0 0 1 0 0 0 0	0-0 FR-Yds 0-0 0-0 1-0 0-0 0-0 0-0 0-0 0-0	0 PBU 0 0 0 1 0 0 0 0	0-0 INT-yds 0-0 0-0 0-0 0-0 0-0 0-0 0-0 0-	TD 0 0 0 0 0 0 0 0 0 0 0 0 0 0 0 0 0 0 0	2021 (US Date Sept 4 Sept 11 Sept 18 Sept 25 Oct 2 Oct 9 Oct 23 Oct 30 Nov 6 Nov 20 Nov 27	Opponent SJSU STAN at WAZZU OREST at CU UTAH at UND ARIZ at ASU UCLA BYU	0 0 2 0 1 0	0.0-0 0.0-0 0.0-0 0.0-0 0.0-0 0.0-0	0.0-0 0.0-0 0.0-0 0.0-0 0.0-0 0.0-0 0.0-0 Dic	0 0 0 0 0 0 0 0 1 Not P	0-0 0-0 0-0 0-0 0-0 0-0 0-0 0-0 lay	0 0 0 0 0	0-0 0-0 0-0 0-0 0-0 0-0	0 0 0 0 0 0
Oct 16 Oct 30 Nov 6 Nov 13 Nov 20 Nov 27 Dec 20 TOTAL 2022 (0 Date Sept 2 Sept 10 Sept 17 Sept 24	LATECH at FIU FAU at MTSU CHAR vs. TULSA Id Dominion) Opponent VTECH at ECU at UVA ARKST	1 3 2 0 4 8 31 TKL 2 5	0.5-0 0.0-0 0.5-0 0.0-0 1.0-3 0.0-0 5.0-10 TFL-Yds 0.0-0 1.0-4 0.0-0 2.0-10	0.0-0 0.0-0 0.0-0 0.0-0 0.0-0 0.0-0 0.0-0 Sack-Yds 0.0-0 1.0-4 0.0-0 1.5-9	0 0 0 0 0 0 0 0 0	0-0 0-0 0-0 0-0 0-0 0-0 0-0 0-0 R-Yds 0-0	0 0 0 1 0 0 0 1 PBU	0-0 0-0 0-0 0-0 0-0 0-0 0-0 0-0 0-0	0 0 0 0 0 0 0 0 0 0	Nov. 26 TOTAL 2022 Date Sept 3 Sept 9 Sept 17 Sept 24 Sept 30 Oct 8 Oct 15 Oct 22	Opponent MAINE BSU UTEP at LSU at UNLV WYO at NMSU FS	1 0 0 4 1 1 1	0.0-0 TFL-Yds 0.5-3 0.0-0 0.0-0 1.0-1 0.0-0 0.0-0 0.0-0 0.0-0	0.0-0 Sack-Yds 0.5-3 0.0-0 0.0-0 1.0-1 0.0-0 0.0-0 0.0-0 0.0-0	0 0 0 0 0 1 0 0 0	0-0 FR-Yds 0-0 0-0 0-0 1-0 0-0 0-0 0-0 0-0	0 PBU 0 0 0 1 0 0 0	0-0 INT-yds 0-0 0-0 0-0 0-0 0-0 0-0 0-0	0 0 0 0 0 0 0 0 0	2021 (US Date Sept 4 Sept 11 Sept 18 Sept 25 Oct 2 Oct 2 Oct 23 Oct 33 Nov 6 Nov 20 Nov 27 Dec 4	SJSU STAN at WAZZU OREST at CU UTAH at UND ARIZ at ASU UCLA	0 0 2 0 1 0 0	0.0-0 0.0-0 0.0-0 0.0-0 0.0-0 0.0-0 0.0-0 0.0-1	0.0-0 0.0-0 0.0-0 0.0-0 0.0-0 0.0-0 0.0-0 Dic Dic	0 0 0 0 0 0 0 1 Not P 1 Not P 1 Not P	0-0 0-0 0-0 0-0 0-0 0-0 0-0 0-0 lay lay	0 0 0 0 0 0	0-0 0-0 0-0 0-0 0-0 0-0 0-0	0 0 0 0 0 0
Oct 16 Oct 30 Nov 6 Nov 13 Nov 20 Nov 27 Dec 20 TOTAL 2022 (0 Date Sept 2 Sept 10 Sept 17	LATECH at FIU FAU at MTSU CHAR vs. TULSA Id Dominion) Opponent VTECH at ECU at UVA	1 3 2 0 4 8 31 TKL 2 5 2 5	0.5-0 0.0-0 0.5-0 0.0-0 1.0-3 0.0-0 5.0-10 TFL-Yds 0.0-0 1.0-4 0.0-0	0.0-0 0.0-0 0.0-0 0.0-0 0.0-0 0.0-0 0.0-0 Sack-Yds 0.0-0 1.0-4	0 0 0 0 0 0 0 0 0 0 0 0 0	0-0 0-0 0-0 0-0 0-0 0-0 0-0 0-0 0-0 0-0	0 0 0 1 0 0 0 1 1	0-0 0-0 0-0 0-0 0-0 0-0 0-0 INT-yds 0-0 0-0	0 0 0 0 0 0 0 0 0 0	Nov. 26 TOTAL 2022 Date Sept 3 Sept 9 Sept 17 Sept 24 Oct 8 Oct 15 Oct 22 Nov 5 Nov 12	Opponent MAINE BSU UTEP at LSU at UNIV WYO at NMSU FS at USU at AFA	TKL 1 0 0 4 1 1 1 6 2	0.0-0 TFL-Yds 0.5-3 0.0-0 1.0-1 0.0-0 0.0-0 0.0-0 0.0-0 1.0-6 0.0-0	0.0-0 Sack-Yds 0.5-3 0.0-0 1.0-1 0.0-0 0.0-0 0.0-0 1.0-6 0.0-0	0 FF 0 0 0 1 0 0 0 0 0 0	0-0 FR-Yds 0-0 0-0 0-0 1-0 0-0 0-0 0-0 0-0 0-0	0 PBU 0 0 0 1 0 0 0 0 0 0 0	0-0 INT-yds 0-0 0-0 0-0 0-0 0-0 0-0 0-0 0-0 0-0 0-	TD 0 0 0 0 0 0 0 0 0 0 0 0 0 0 0 0 0 0 0	2021 (US Date Sept 4 Sept 11 Sept 18 Sept 25 Oct 2 Oct 9 Oct 23 Oct 30 Nov 6 Nov 20 Nov 27	Opponent SJSU STAN at WAZZU OREST at CU UTAH at UND ARIZ at ASU UCLA BYU	0 0 2 0 1 0 0	0.0-0 0.0-0 0.0-0 0.0-0 0.0-0 0.0-0	0.0-0 0.0-0 0.0-0 0.0-0 0.0-0 0.0-0 0.0-0 Dic	0 0 0 0 0 0 0 1 Not P 1 Not P 1 Not P	0-0 0-0 0-0 0-0 0-0 0-0 0-0 0-0 lay lay	0 0 0 0 0	0-0 0-0 0-0 0-0 0-0 0-0	0 0 0 0 0 0
Oct 16 Oct 30 Nov 6 Nov 13 Nov 20 Nov 27 Dec 20 TOTAL 2022 (O Date Sept 10 Sept 17 Sept 24 Oct 1	LATECH at FIU FAU at MTSU CHAR vs. TULSA Id Dominion) Opponent VTECH at ECU at UVA ARKST LIB	1 3 2 0 4 8 31 TKL 2 5 2 5 5	0.5-0 0.0-0 0.5-0 0.0-0 1.0-3 0.0-0 5.0-10 TFL-Yds 0.0-0 1.0-4 0.0-0 2.0-10 0.0-0	0.0-0 0.0-0 0.0-0 0.0-0 0.0-0 0.0-0 0.0-0 Sack-Yds 0.0-0 1.0-4 0.0-0 1.5-9 0.0-0	0 0 0 0 0 0 0 0 0 0 0 0 0 0 0 0 0 0 0	0-0 0-0 0-0 0-0 0-0 0-0 0-0 0-0 0-0 0-0	0 0 0 1 0 0 0 0 1 1 0 0 0 0 0 0 0 0 0 0	0-0 0-0 0-0 0-0 0-0 0-0 0-0 INT-yds 0-0 0-0 0-0	0 0 0 0 0 0 0 0 0 0	Nov. 26 TOTAL 2022 Date Sept 3 Sept 9 Sept 17 Sept 24 Sept 30 Oct 8 Oct 15 Oct 22 Nov 5 Nov 12 Nov 18	Opponent MAINE BSU UTEP at LSU at UNIV WYO at NMSU FS at USU at AFA SDSU	TKL 1 0 0 4 1 1 1 6 2 3	0.0-0 TFL-Yds 0.5-3 0.0-0 1.0-1 0.0-0 0.0-0 0.0-0 1.0-6 0.0-0 0.0-0	0.0-0 Sack-Yds 0.5-3 0.0-0 1.0-1 0.0-0 0.0-0 0.0-0 1.0-6 0.0-0 0.0-0	0 FF 0 0 0 0 1 0 0 0 0 0 0 0 0	0-0 FR-Yds 0-0 0-0 1-0 0-0 0-0 0-0 0-0 0-0 0-0	PBU 0 0 0 1 0 0 0 0 0 0 0 0 0 0 0 0 0 0 0	0-0 INT-yds 0-0 0-0 0-0 0-0 0-0 0-0 0-0 0-0 0-0 0-	TD 0 0 0 0 0 0 0 0 0 0 0 0 0 0 0 0 0 0 0	2021 (US Date Sept 4 Sept 11 Sept 18 Sept 25 Oct 2 Oct 2 Oct 23 Oct 33 Nov 6 Nov 20 Nov 27 Dec 4	Opponent SISU STAN at WAZZU OREST at CU UTAH at UND ARIZ at ASU UCLA BYU at CAL	0 0 2 0 1 0 0	0.0-0 0.0-0 0.0-0 0.0-0 0.0-0 0.0-0 0.0-0 0.0-1	0.0-0 0.0-0 0.0-0 0.0-0 0.0-0 0.0-0 0.0-0 Dic Dic	0 0 0 0 0 0 0 1 Not P 1 Not P 1 Not P	0-0 0-0 0-0 0-0 0-0 0-0 0-0 0-0 lay lay	0 0 0 0 0 0	0-0 0-0 0-0 0-0 0-0 0-0 0-0	0 0 0 0 0 0
Oct 16 Oct 30 Nov 6 Nov 13 Nov 20 Nov 27 Dec 20 TOTAL 2022 (0 Date Sept 17 Sept 24 Oct 1 Oct 15	LATECH at FIU FAU at MTSU CHAR vs. TULSA Id Dominion) Opponent VTECH at ECU at UVA ARKST LIB at CCU	1 3 2 0 4 8 31 TKL 2 5 2 5 5 3	0.5-0 0.0-0 0.5-0 0.0-0 1.0-3 0.0-0 5.0-10 TFL-Yds 0.0-0 1.0-4 0.0-0 2.0-10 0.0-0 1.0-3	0.0-0 0.0-0 0.0-0 0.0-0 0.0-0 0.0-0 0.0-0 0.0-0 5ack-Yds 0.0-0 1.5-9 0.0-0 0.5-2	0 0 0 0 0 0 0 0 0 0 0 0 0 0 0 0 0 0 0	0-0 0-0 0-0 0-0 0-0 0-0 0-0 0-0 0-0 0-0	0 0 0 1 0 0 0 0 1 1 0 0 0 0 0 1 0 0 0 0	0-0 0-0 0-0 0-0 0-0 0-0 0-0 0-0 0-0 0-0	0 0 0 0 0 0 0 0 0 0 0 0	Nov. 26 TOTAL 2022 Date Sept 3 Sept 9 Sept 17 Sept 24 Sept 30 Oct 8 Oct 12 Nov 5 Nov 12 Nov 18 Nov 25	Opponent MAINE BSU UTEP at LSU at UNIV WYO at NMSU FS at USU at AFA SDSU	TKL 1 0 0 4 1 1 1 6 2 3 4	0.0-0 TFL-Yds 0.5-3 0.0-0 1.0-1 0.0-0 0.0-0 0.0-0 1.0-6 0.0-0 0.0-0 0.0-0	0.0-0 Sack-Yds 0.5-3 0.0-0 0.0-0 1.0-1 0.0-0 0.0-0 0.0-0 1.0-6 0.0-0 0.0-0 0.0-0	0 FF 0 0 0 0 0 0 0 0 0 0 0 0 0	0-0 FR-Yds 0-0 0-0 1-0 0-0 0-0 0-0 0-0 0-0 0-0 0-0	PBU 0 0 0 1 0 0 0 0 0 0 0 0 0 0 0 0 0 0 0	0-0 INT-yds 0-0 0-0 0-0 0-0 0-0 0-0 0-0 0-0 0-0 0	TD 0 0 0 0 0 0 0 0 0 0 0 0 0 0 0 0 0 0 0	2021 (US Date Sept 4 Sept 11 Sept 18 Sept 25 Oct 2 Oct 9 Oct 23 Oct 30 Nov 6 Nov 20 Nov 20 Nov 27 Dec 4 TOTAL	Opponent SISU STAN at WAZZU OREST at CU UTAH at UND ARIZ at ASU UCLA BYU at CAL	0 0 2 0 1 0 0 0	0.0-0 0.0-0 0.0-0 0.0-0 0.0-0 0.0-0 0.0-1	0.0-0 0.0-0 0.0-0 0.0-0 0.0-0 0.0-0 0.0-0 0.0-0 Dic Dic Dic O.0-0	0 0 0 0 0 0 0 1 Not P 1 Not P 1 Not P	0-0 0-0 0-0 0-0 0-0 0-0 0-0 lay lay lay	0 0 0 0 0 0 0	0-0 0-0 0-0 0-0 0-0 0-0 0-0 0-0	0 0 0 0 0 0 0
Oct 16 Oct 30 Nov 6 Nov 13 Nov 20 Nov 27 Dec 20 TOTAL 2022 (0 Date Sept 2 Sept 10 Sept 17 Sept 24 Oct 1 Oct 15 Oct 22	LATECH at FIU FAU at MTSU CHAR vs. TULSA Id Dominion) Opponent VTECH at ECU at UVA ARKST LIB at CCU GSU	1 3 2 0 4 8 31 TKL 2 5 2 5 5 3	0.5-0 0.0-0 0.5-0 0.0-0 1.0-3 0.0-0 5.0-10 TFL-Yds 0.0-0 1.0-4 0.0-0 2.0-10 0.0-0 1.0-3	0.0-0 0.0-0 0.0-0 0.0-0 0.0-0 0.0-0 0.0-0 0.0-0 5ack-Yds 0.0-0 1.5-9 0.0-0 0.5-2	0 0 0 0 0 0 0 0 0 0 0 0 0 0 0 0 0 0 0	0-0 0-0 0-0 0-0 0-0 0-0 0-0 0-0 0-0 0-0	0 0 0 1 0 0 0 0 1 1 0 0 0 0 0 1 0 0 0 0	0-0 0-0 0-0 0-0 0-0 0-0 0-0 0-0 0-0 0-0	0 0 0 0 0 0 0 0 0 0 0 0	Nov. 26 TOTAL 2022 Date Sept 3 Sept 9 Sept 17 Sept 24 Sept 30 Oct 8 Oct 12 Nov 5 Nov 12 Nov 18 Nov 25	Opponent MAINE BSU UTEP at LSU at UNIV WYO at NMSU FS at USU at AFA SDSU	TKL 1 0 0 4 1 1 1 6 2 3 4	0.0-0 TFL-Yds 0.5-3 0.0-0 1.0-1 0.0-0 0.0-0 0.0-0 1.0-6 0.0-0 0.0-0 0.0-0	0.0-0 Sack-Yds 0.5-3 0.0-0 0.0-0 1.0-1 0.0-0 0.0-0 0.0-0 1.0-6 0.0-0 0.0-0 0.0-0	0 FF 0 0 0 0 0 0 0 0 0 0 0 0 0	0-0 FR-Yds 0-0 0-0 1-0 0-0 0-0 0-0 0-0 0-0 0-0 0-0	PBU 0 0 0 1 0 0 0 0 0 0 0 0 0 0 0 0 0 0 0	0-0 INT-yds 0-0 0-0 0-0 0-0 0-0 0-0 0-0 0-0 0-0 0	TD 0 0 0 0 0 0 0 0 0 0 0 0 0 0 0 0 0 0 0	2021 (US Date Sept 4 Sept 11 Sept 18 Sept 25 Oct 2 Oct 9 Oct 23 Oct 30 Nov 6 Nov 20 Nov 27 Dec 4 TOTAL	Opponent SISU STAN at WAZZU OREST at CU UTAH at UND ARIZ at ASU UCLA BYU at CAL	0 0 2 0 1 0 0 0	0.0-0 0.0-0 0.0-0 0.0-0 0.0-0 0.0-0 0.0-1	0.0-0 0.0-0 0.0-0 0.0-0 0.0-0 0.0-0 0.0-0 0.0-0 Dic Dic Dic O.0-0	0 0 0 0 0 0 0 1 Not P 1 Not P 1 Not P	0-0 0-0 0-0 0-0 0-0 0-0 0-0 lay lay lay	0 0 0 0 0 0 0	0-0 0-0 0-0 0-0 0-0 0-0 0-0 0-0	0 0 0 0 0 0 0
Oct 16 Oct 30 Nov 6 Nov 13 Nov 20 Nov 27 Dec 20 TOTAL 2022 (O Date Sept 10 Sept 17 Sept 24 Oct 1 Oct 15 Oct 22 Oct 29	LATECH at FIU FAU AT MTSU CHAR vs. TULSA Id Dominion) Opponent VTECH at ECU at EUA ARKST LIB at CCU GSU at GAST MAR	1 3 2 0 4 8 31 TKL 2 5 2 5 5 3 3 2	0.5-0 0.0-0 0.5-0 0.0-0 1.0-3 0.0-0 5.0-10 TFL-Yds 0.0-0 1.0-4 0.0-0 2.0-10 0.0-0 1.0-3 0.0-0	0.0-0 0.0-0 0.0-0 0.0-0 0.0-0 0.0-0 0.0-0 0.0-0 1.0-4 0.0-0 1.5-9 0.0-0 0.5-2 0.0-0	0 0 0 0 0 0 0 0 0 0 0 0 0 0 0 0 0 0 0	0-0 0-0 0-0 0-0 0-0 0-0 0-0 0-0 0-0 0-0	0 0 0 1 0 0 0 0 1 1 PBU 1 0 0 0 0 0 1 0 0 0 0 0 0 0 0 0 0 0 0 0	0-0 0-0 0-0 0-0 0-0 0-0 0-0 0-0 0-0 0-0	0 0 0 0 0 0 0 0 0 0 0 0 0 0 0 0 0 0	Nov. 26 TOTAL 2022 Date Sept 3 Sept 9 Sept 17 Sept 24 Sept 30 Oct 8 Oct 15 Oct 22 Nov 5 Nov 12 Nov 18 Nov 25 TOTAL	Opponent MAINE BSU UTEP at LSU at UNIV WYO at NMSU FS at USU at AFA SDSU	TKL 1 0 0 4 1 1 1 6 2 3 4 24	0.0-0 TFL-Yds 0.5-3 0.0-0 1.0-1 0.0-0 0.0-0 0.0-0 1.0-6 0.0-0 0.0-0 0.0-0	0.0-0 Sack-Yds 0.5-3 0.0-0 0.0-0 1.0-1 0.0-0 0.0-0 0.0-0 0.0-0 1.0-6 0.0-0 0.0-0 0.5-4 3.0-14	FF 0 0 0 0 1 0 0 0 0 0 0 0 1 1	0-0 FR-Yds 0-0 0-0 0-0 1-0 0-0 0-0 0-0 0-0 0-0 0-0	PBU 0 0 0 1 0 0 0 0 0 0 0 1 1 1 1 1	0-0 INT-yds 0-0 0-0 0-0 0-0 0-0 0-0 0-0 0-0 0-0 0-	TD 0 0 0 0 0 0 0 0 0 0 0 0 0 0 0 0 0 0 0	2021 (US Date Sept 4 Sept 11 Sept 18 Sept 25 Oct 2 Oct 9 Oct 23 Oct 30 Nov 6 Nov 20 Nov 27 Dec 4 TOTAL 2022 (US Date	Opponent SISU STAN at WAZZU OREST at CU UTAH at UND ARIZ at ASU UCLA BYU at CAL GOPponent RICE	0 0 2 0 1 0 0 0	0.0-0 0.0-0 0.0-0 0.0-0 0.0-0 0.0-0 0.0-1	0.0-0 0.0-0 0.0-0 0.0-0 0.0-0 0.0-0 0.0-0 0.0-0 Dic Dic Dic Dic Sack-Yds	0 0 0 0 0 0 0 1 Not P 1 Not P 0	0-0 0-0 0-0 0-0 0-0 0-0 0-0 lay lay lay	0 0 0 0 0 0 0	0-0 0-0 0-0 0-0 0-0 0-0 0-0 0-0	0 0 0 0 0 0 0
Oct 16 Oct 30 Nov 6 Nov 13 Nov 20 Nov 27 Dec 20 TOTAL 2022 (O Date Sept 2 Sept 10 Sept 17 Sept 24 Oct 15 Oct 22 Oct 29 Nov 5 Nov 5 Nov 12 Nov 19	LATECH at FIU FAU at MTSU CHAR vs. TULSA Id Dominion) Opponent VTECH at ECU at UVA ARKST LIB at CCU GSU at GAST MAR JMU at APPST	1 3 2 0 4 8 31 TKL 2 5 2 5 5 3 2 8	0.5-0 0.0-0 0.5-0 0.0-0 1.0-3 0.0-0 5.0-10 TFL-Yds 0.0-0 1.0-4 0.0-0 2.0-10 0.0-0 1.0-3 0.0-0	0.0-0 0.0-0 0.0-0 0.0-0 0.0-0 0.0-0 0.0-0 0.0-0 1.0-4 0.0-0 1.5-9 0.0-0 0.5-2 0.0-0 Did 0.0-0	0 0 0 0 0 0 0 0 0 0 0 0 0 0 0 0 0 0 0	0-0 0-0 0-0 0-0 0-0 0-0 0-0 0-0 0-0 0-0	0 0 0 1 0 0 0 0 1 1 PBU 1 0 0 0 0 0 1 0 0 0 0 0 0 0 0 0 0 0 0 0	0-0 0-0 0-0 0-0 0-0 0-0 0-0 0-0 0-0 0-0	0 0 0 0 0 0 0 0 0 0 0 0 0 0 0 0 0 0 0	Nov. 26 TOTAL 2022 Date Sept 3 Sept 9 Sept 17 Sept 24 Sept 30 Oct 8 Oct 15 Oct 22 Nov 5 Nov 12 Nov 18 Nov 25 TOTAL	Opponent MAINE BSU UTEP at LSU at UNIV WYO at NMSU FS at USU at AFA SDSU at CSU	TKL 1 0 0 4 1 1 1 6 2 3 4 24	0.0-0 TFL-Yds 0.5-3 0.0-0 1.0-1 0.0-0 0.0-0 0.0-0 1.0-6 0.0-0 0.5-4 3.0-14	0.0-0 Sack-Yds 0.5-3 0.0-0 0.0-0 1.0-1 0.0-0 0.0-0 0.0-0 0.0-0 1.0-6 0.0-0 0.0-0 0.5-4 3.0-14	FF 0 0 0 0 1 0 0 0 0 0 0 0 1 1	0-0 FR-Yds 0-0 0-0 0-0 1-0 0-0 0-0 0-0 0-0 0-0 0-0	PBU 0 0 0 1 0 0 0 0 0 0 0 1 1 1 1 1	0-0 INT-yds 0-0 0-0 0-0 0-0 0-0 0-0 0-0 0-0 0-0 0-	TD 0 0 0 0 0 0 0 0 0 0 0 0 0 0 0 0 0 0 0	2021 (US Date Sept 4 Sept 11 Sept 18 Sept 25 Oct 2 Oct 30 Nov 6 Nov 20 Nov 27 Dec 4 TOTAL 2022 (US Date Sept 3 Sept 3 Sept 17	Opponent SISU STAN at WAZZU OREST at CU UTAH at UND ARIZ at ASU UCLA BYU at CAL GOPponent RICE	0 0 2 0 1 0 0 0 0	0.0-0 0.0-0 0.0-0 0.0-0 0.0-0 0.0-0 0.0-1 0.0-0	0.0-0 0.0-0 0.0-0 0.0-0 0.0-0 0.0-0 0.0-0 Dic Dic Dic D.0-0 Sack-Yds	0 0 0 0 0 0 0 0 0 0 0 0 0 0 0 0 0 0 0	0-0 0-0 0-0 0-0 0-0 0-0 0-0 lay lay lay 0-0	0 0 0 0 0 0 0	0-0 0-0 0-0 0-0 0-0 0-0 0-0 0-0	0 0 0 0 0 0 0 0 0
Oct 16 Oct 30 Nov 6 Nov 13 Nov 20 Nov 27 Dec 20 TOTAL 2022 (0 Date Sept 10 Sept 17 Sept 24 Oct 1 Oct 15 Oct 22 Oct 29 Nov 5 Nov 12 Nov 19 Nov 26	LATECH at FIU FAU at MTSU CHAR vs. TULSA Id Dominion) Opponent VTECH at ECU at UVA ARKST LIB at CCU GSU at GAST MAR JMU at APPST	1 3 2 0 4 8 31 TKL 2 5 2 5 5 3 2 8	0.5-0 0.0-0 0.5-0 0.0-0 1.0-3 0.0-0 5.0-10 TFL-Yds 0.0-0 1.0-4 0.0-0 2.0-10 0.0-0 1.0-3 0.0-0	0.0-0 0.0-0 0.0-0 0.0-0 0.0-0 0.0-0 0.0-0 0.0-0 1.0-4 0.0-0 1.5-9 0.0-0 0.5-2 0.0-0 Did 0.0-0	0 0 0 0 0 0 0 0 0 0 0 0 0 0 0 0 0 0 0	0-0 0-0 0-0 0-0 0-0 0-0 0-0 0-0 0-0 0-0	0 0 0 1 0 0 0 0 1 1 0 0 0 0 0 1 0 0 0 0	0-0 0-0 0-0 0-0 0-0 0-0 0-0 0-0 0-0 0-0	0 0 0 0 0 0 0 0 0 0 0 0 0 0 0 0 0 0 0	Nov. 26 TOTAL 2022 Date Sept 3 Sept 9 Sept 17 Sept 24 Sept 30 Oct 8 Oct 15 Oct 22 Nov 12 Nov 18 Nov 25 TOTAL 2023 Date	Opponent MAINE BSU UTEP at LSU at LSU at UNIV WYO at NMSU FS at USU at AFA SDSU at CSU Opponent	TKL 1 0 0 4 1 1 1 6 2 3 4 24 TKL 0 0 0	TFL-Yds 0.5-3 0.0-0 0.0-0 1.0-1 0.0-0 0.0-0 0.0-0 0.0-0 0.0-0 0.0-0 0.5-4 3.0-14 TFL-Yds 0.0-0 0.0-0	Sack-Yds 0.5-3 0.5-3 0.0-0 0.0-0 1.0-1 0.0-0 0.0-0 0.0-0 0.0-0 0.0-0 0.0-0 0.5-4 3.0-14	FF 0 0 0 0 1 0 0 0 0 0 0 1 FF	0-0 FR-Yds 0-0 0-0 0-0 1-0 0-0 0-0 0-0 0-0 0-0 0-0	PBU 0 0 0 1 0 0 0 0 0 0 0 0 1 1 PBU	0-0 INT-yds 0-0 0-0 0-0 0-0 0-0 0-0 0-0 0-0 0-0 0-	TD 0 0 0 0 0 0 0 0 0 0 0 0 0 0 0 TD	2021 (US Date Sept 4 Sept 11 Sept 18 Sept 25 Oct 2 Oct 30 Nov 6 Nov 20 Nov 27 Dec 4 TOTAL 2022 (US Date Sept 3 Sept 3 Sept 17	Opponent SISU STAN at WAZZU OREST at CU UTAH at UND ARIZ at ASU UCLA BYU at CAL GC) Opponent RICE FS	0 0 2 0 1 0 0 0 0	0.0-0 0.0-0 0.0-0 0.0-0 0.0-0 0.0-0 0.0-1 0.0-0	0.0-0 0.0-0 0.0-0 0.0-0 0.0-0 0.0-0 0.0-0 0.0-0 Dic Dic Dic O.0-0 Sack-Yds	0 0 0 0 0 0 0 0 0 0 0 0 0 0 0 0 0 0 0	0-0 0-0 0-0 0-0 0-0 0-0 0-0 0-0 lay lay 0-0	0 0 0 0 0 0 0 0	0-0 0-0 0-0 0-0 0-0 0-0 0-0 0-0 0-0	0 0 0 0 0 0 0 0 0
Oct 16 Oct 30 Nov 6 Nov 13 Nov 20 Nov 27 Dec 20 TOTAL 2022 (O Date Sept 2 Sept 10 Sept 17 Sept 24 Oct 15 Oct 22 Oct 29 Nov 5 Nov 5 Nov 12 Nov 19	LATECH at FIU FAU at MTSU CHAR vs. TULSA Id Dominion) Opponent VTECH at ECU at UVA ARKST LIB at CCU GSU at GAST MAR JMU at APPST	1 3 2 0 4 8 31 TKL 2 5 2 5 5 3 2 8	0.5-0 0.0-0 0.5-0 0.0-0 1.0-3 0.0-0 5.0-10 TFL-Yds 0.0-0 1.0-4 0.0-0 2.0-10 0.0-0 1.0-3 0.0-0	0.0-0 0.0-0 0.0-0 0.0-0 0.0-0 0.0-0 0.0-0 0.0-0 1.0-4 0.0-0 1.5-9 0.0-0 0.5-2 0.0-0 Did 0.0-0	0 0 0 0 0 0 0 0 0 0 0 0 0 0 0 0 0 0 0	0-0 0-0 0-0 0-0 0-0 0-0 0-0 0-0 0-0 0-0	0 0 0 1 0 0 0 0 1 0 0 0 0 0 0 0 0 0 0 0	0-0 0-0 0-0 0-0 0-0 0-0 0-0 0-0 0-0 0-0	0 0 0 0 0 0 0 0 0 0 0 0 0 0 0 0 0 0 0	Nov. 26 TOTAL 2022 Date Sept 3 Sept 9 Sept 17 Sept 24 Sept 30 Oct 8 Oct 15 Oct 22 Nov 18 Nov 25 TOTAL 2023 Date Sept 2 Sept 9 Sept 16	Opponent MAINE BSU UTEP at LSU at UNLV WYO at USU at USU at AFA SDSU at CSU Opponent TTU NMSU	TKL 1 0 0 4 1 1 1 6 2 3 4 24 TKL 0 0 0	TFL-Yds 0.0-0 0.0-0 1.0-1 0.0-0 0.0-0 0.0-0 0.0-0 0.0-0 0.0-0 0.0-0 0.0-0 0.5-4 3.0-14 TFL-Yds 0.0-0 0.0-0 0.0-0	Sack-Ydds 0.0-0	FF 0 0 0 0 0 0 0 0 0 1 FF 0 0 0 0 0 0 0	0-0 FR-Yds 0-0 0-0 0-0 1-0 0-0 0-0 0-0 0-0 0-0 0-0	PBU 0 0 0 0 0 1 1 0 0 0 0 0 0 0 0 0 0 0 0	0-0 INT-yds 0-0 0-0 0-0 0-0 0-0 0-0 0-0 0-0 0-0 0-	TD 0 0 0 0 0 0 0 0 0 0 0 0 0 0 0 0 0 0 0	2021 (US Date Sept 4 Sept 11 Sept 18 Sept 25 Oct 2 Oct 9 Oct 23 Oct 30 Nov 6 Nov 27 Dec 4 TOTAL 2022 (US Date Sept 3 Sept 17 Sept 24	Opponent SISU STAN STAN ANAZZU OREST at CU UTAH at UND ARIZ at ASU UCLA BYU at CAL GC) Opponent RICE FS at OREST	0 0 2 0 1 0 0 0 0	0.0-0 0.0-0 0.0-0 0.0-0 0.0-0 0.0-0 0.0-1 0.0-0 TFL-Yds 0.5-0 0.0-0	0.0-0 0.0-0 0.0-0 0.0-0 0.0-0 0.0-0 0.0-0 Dic Dic Dic O.0-0 0.0-0 Sack-Yds 0.0-0 0.0-0	0 0 0 0 0 0 0 0 0 0 0 0 0 0 0 0 0 0 0	0-0 0-0 0-0 0-0 0-0 0-0 0-0 0-0 lay lay lay 0-0	0 0 0 0 0 0 0 0	0-0 0-0 0-0 0-0 0-0 0-0 0-0 0-0 0-0	0 0 0 0 0 0 0 0 0 0
Oct 16 Oct 30 Nov 6 Nov 13 Nov 20 Nov 27 Dec 20 TOTAL 2022 (O Date Sept 2 Sept 10 Sept 17 Sept 24 Oct 1 Oct 15 Oct 22 Oct 29 Nov 5 Nov 12 Nov 19 Nov 26 TOTAL	LATECH at FIU FAU at MTSU CHAR vs. TULSA Id Dominion Opponent VTECH at ECU at UVA ARKST LIB at CCU GSU GSU MAR JMU at APPST at USA	1 3 2 0 4 8 31 TKL 2 5 5 5 3 2 8 8 2 34	0.5-0 0.0-0 0.5-0 0.0-0 1.0-3 0.0-0 5.0-10 TFL-Yds 0.0-0 1.0-4 0.0-0 2.0-10 0.0-0 1.0-3 0.0-0	0.0-0 0.0-0 0.0-0 0.0-0 0.0-0 0.0-0 0.0-0 0.0-0 1.0-4 0.0-0 1.5-9 0.0-0 0.5-2 0.0-0 Did 0.0-0	0 0 0 0 0 0 0 0 0 0 0 0 0 0 0 0 0 0 0	0-0 0-0 0-0 0-0 0-0 0-0 0-0 0-0 0-0 0-0	0 0 0 1 0 0 0 0 1 1 0 0 0 0 0 1 0 0 0 0	0-0 0-0 0-0 0-0 0-0 0-0 0-0 0-0 0-0 0-0	0 0 0 0 0 0 0 0 0 0 0 0 0 0 0 0 0 0 0	Nov. 26 TOTAL 2022 Date Sept 3 Sept 9 Sept 17 Sept 24 Sept 30 Oct 8 Oct 15 Oct 22 Nov 12 Nov 18 Nov 25 TOTAL 2023 Date Sept 2 Sept 9 Sept 16 Sept 23	Opponent MAINE BSU UTEP at LSU at LSU at NMSU FS at USU at AFA SDSU at CSU Opponent atTAMU TTU NMSU at UMASS	TKL 1 0 0 4 1 1 1 6 2 3 4 24 TKL 0 0 0 5	0.0-0 TFL-Yds 0.5-3 0.0-0 0.0-0 0.0-0 0.0-0 0.0-0 0.0-0 0.0-0 0.0-0 0.5-4 3.0-14 TFL-Yds 0.0-0 0.0-0 0.0-0 0.0-0 0.0-0	Sack-Yds 0.0-0 0.0-0 0.0-0 1.0-1 0.0-0 0.0-0 0.0-0 0.0-0 0.0-0 0.5-4 3.0-14	FF 0 0 0 0 0 0 0 0 1 FF 0 0 0 0 0 0 0 0	PR-Yds 0-0 0-0 0-0 0-0 0-0 0-0 0-0 0-0 0-0 0-	PBU 0 0 0 1 0 0 0 0 0 0 0 1 1 0 0 0 0 0 0	0-0 INT-yds 0-0 0-0 0-0 0-0 0-0 0-0 0-0 0-0 0-0 0-	TD 0 0 0 0 0 0 0 0 0 0 0 0 0 0 0 0 0 0 0	2021 (US Date Sept 4 Sept 11 Sept 18 Sept 25 Oct 2 Oct 9 Oct 23 Oct 30 Nov 6 Nov 27 Dec 4 TOTAL 2022 (US Date Sept 3 Sept 17 Sept 24 Oct 1 Oct 8 Oct 15	Opponent SISU STAN STAN TAN TAN TAN TAN TAN TAN TAN TAN TAN	0 0 2 0 1 0 0 0 0 3 TKL 5 2 0 2	0.0-0 0.0-0 0.0-0 0.0-0 0.0-0 0.0-0 0.0-1 0.0-0 TFL-Yds 0.5-0 0.0-0 0.0-0	0.0-0 0.0-0 0.0-0 0.0-0 0.0-0 0.0-0 0.0-0 0.0-0 0.0-0 Dic Dic Dic Dic O.0-0 Sack-Yds 0.0-0 0.0-0 0.0-0	0 0 0 0 0 0 0 0 0 0 0 0 0 0 0 0 0 0 0	0-0 0-0 0-0 0-0 0-0 0-0 0-0 0-0 lay lay lay 0-0	0 0 0 0 0 0 0 0 0	0-0 0-0 0-0 0-0 0-0 0-0 0-0 0-0 0-0 0-0	0 0 0 0 0 0 0 0 0
Oct 16 Oct 30 Nov 6 Nov 13 Nov 27 Dec 20 TOTAL 2022 (O Date Sept 2 Sept 10 Sept 17 Sept 24 Oct 1 Oct 15 Oct 22 Oct 29 Nov 5 Nov 12 Nov 19 Nov 26 TOTAL 2023 (O	LATECH at FIU FAU at MTSU CHAR vs. TULSA Id Dominion) Opponent VTECH at ECU at UVA ARKST LIB at CCU GSU at GAST MAR JMU at APPST at USA	1 3 2 0 4 8 31 TKLL 2 5 5 5 3 2 8 8 2 34	0.5-0 0.0-0 0.5-0 0.5-0 1.0-3 0.0-0 5.0-10 0.0-0 1.0-4 0.0-0 1.0-3 0.0-0 0.5-0 1.0-1 5.5-18	0.0-0 0.0-0 0.0-0 0.0-0 0.0-0 0.0-0 0.0-0 0.0-0 1.0-4 0.0-0 1.5-9 0.0-0 0.5-2 0.0-0 Did 0.0-0 Did 0.0-0 3.0-15	0 0 0 0 0 0 0 0 0 0 0 0 0 0 0 0 0 0 0	0-0 0-0 0-0 0-0 0-0 0-0 0-0 0-0 0-0 0-0	0 0 0 1 0 0 0 0 1 0 0 0 0 0 0 0 0 0 0 0	0-0 0-0 0-0 0-0 0-0 0-0 0-0 0-0 0-0 0-0	0 0 0 0 0 0 0 0 0 0 0 0 0 0 0 0 0 0 0	Nov. 26 TOTAL 2022 Date Sept 3 Sept 9 Sept 17 Sept 24 Sept 30 Oct 8 Oct 15 Oct 22 Nov 5 Nov 12 Nov 18 Nov 25 TOTAL 2023 Date Sept 2 Sept 9 Sept 16 Sept 23 Sept 30	Opponent MAINE BSU UTEP at LSU at UNIV WYO at NMSU FS at USU at AFA SDSU at CSU Opponent atTAMU TTU NMSU at UMASS at UMASS at UMASS at UMASS	TKL 1 0 0 4 1 1 1 6 2 3 4 24 TKL 0 0 0 5 3	TFLYds 0.0-0	Sack-Ydds 0.0-0	FF 0 0 0 0 0 0 0 0 0 0 0 0 0 0 0 0 0 0	0-0 FR-Yds 0-0 0-0 0-0 1-0 0-0 0-0 0-0 0-0 0-0 0-0	PBU 0 0 0 0 1 0 0 0 0 0 0 1 1 0 0 0 0 0 0	0-0 INT-yds 0-0 0-0 0-0 0-0 0-0 0-0 0-0 0-0 0-0 0-	TD 0 0 0 0 0 0 0 0 0 0 0 0 0 0 0 0 0 0 0	2021 (US Date Sept 4 Sept 11 Sept 18 Sept 25 Oct 2 Oct 9 Oct 23 Oct 30 Nov 6 Nov 20 Nov 27 Dec 4 TOTAL 2022 (US Date Sept 3 Sept 17 Sept 24 Oct 1 Oct 8 Oct 15 Oct 29	Opponent SISU STAN at WAZZU OREST at CU UTAH at UND ARIZ at ASU UCLA BYU at CAL GC) Opponent RICE FS at OREST ASU WAZZU at UTAH at ARIZ	0 0 2 0 1 0 0 0 0 3 3 TKL 5 2 0 2 1 0 0 2	0.0-0 0.0-0 0.0-0 0.0-0 0.0-0 0.0-0 0.0-0 0.0-1 TFL-Yds 0.0-0 0.0-0 0.0-0 0.0-0 0.0-0 0.0-0	0.0-0 0.0-0 0.0-0 0.0-0 0.0-0 0.0-0 0.0-0 0.0-0 Dic Dic Dic O.0-0 0.0-0 0.0-0 0.0-0 0.0-0 0.0-0 0.0-0 0.0-0	0 0 0 0 0 0 0 0 0 0 0 0 0 0 0 0 0 0 0	0-0 0-0 0-0 0-0 0-0 0-0 0-0 0-0 lay lay lay 0-0 0-0 0-0 0-0 0-0 0-0 0-0	0 0 0 0 0 0 0 0	0-0 0-0 0-0 0-0 0-0 0-0 0-0 0-0 0-0 0-0	0 0 0 0 0 0 0 0 0 0 0 0 0 0 0 0 0 0 0
Oct 16 Oct 30 Nov 6 Nov 13 Nov 20 Nov 27 Dec 20 TOTAL 2022 (0 Date Sept 10 Sept 17 Sept 24 Oct 1 Oct 15 Oct 22 Oct 29 Nov 5 Nov 12 Nov 19 Nov 26 TOTAL 2023 (0 Date	LATECH at FIU FAU at MTSU CHAR vs. TULSA Id Dominion) Opponent VTECH at ECU at UVA ARKST LIB at CCU GSU at GAST MAR JIMU at APPST at USA Id Dominion) Opponent	1 3 2 0 4 8 31 TKL 2 5 5 5 3 2 8 8 2 34	0.5-0 0.0-0 0.5-0 0.0-0 1.0-3 0.0-0 5.0-10 1.0-4 0.0-0 1.0-3 0.0-0 1.0-3 0.0-0 1.5-18	0.0-0 0.0-0 0.0-0 0.0-0 0.0-0 0.0-0 0.0-0 0.0-0 0.0-0 1.0-4 0.0-0 1.5-9 0.0-0 0.5-2 0.0-0 Did 0.0-0 Did 0.0-0 Sack-Yds Sack-Yds	0 0 0 0 0 0 0 0 0 0 0 0 0 0 0 0 0 0 0	0-0 0-0 0-0 0-0 0-0 0-0 0-0 0-0 0-0 0-0	0 0 0 1 0 0 0 1 1 PBU 1 0 0 0 0 0 0 0 0 0 0 0 0 0 0 0 0 0 0 0	0-0 0-0 0-0 0-0 0-0 0-0 0-0 0-0 0-0 0-0	0 0 0 0 0 0 0 0 0 0 0 0 0 0 0 0 0 0 0	Nov. 26 TOTAL 2022 Date Sept 3 Sept 9 Sept 17 Sept 24 Sept 24 Sept 30 Oct 8 Oct 15 Oct 22 Nov 5 Nov 12 Nov 12 Sept 20 Sept 16 Sept 20 Sept 16 Sept 2 Sept 16 Sept 23 Sept 13 Oct 14	Opponent MAINE BSU UTEP at LSU at UNIV WYO at NMSU FS at USU at AFA SDSU at CSU Opponent atTAMU TTU NMSU TNMSU SISU SISU SISU	TKL 1 0 0 4 1 1 1 6 2 3 4 24 TKL 0 0 0 5 3 1	TFL-Yds 0.0-0 1.0-1 0.0-0	Sack-Ydds 0.0-0	FF 0 0 0 0 0 0 0 0 0 0 0 0 0 0 0 0 0 0	FR-Yds 0-0 0-0 0-0 0-0 1-0 0-0 0-0 0-0 0-0 0-0	PBU 0 0 0 1 0 0 0 0 0 0 0 0 0 0 0 0 0 0 0	INT-yds	TD 0 0 0 0 0 0 0 0 0 0 0 0 0 0 0 0 0 0 0	2021 (US Date Sept 4 Sept 11 Sept 18 Sept 25 Oct 2 Oct 9 Oct 23 Oct 30 Nov 6 Nov 27 Dec 4 TOTAL 2022 (US Date Sept 3 Sept 17 Sept 24 Oct 1 Oct 8 Oct 15 Oct 29 Nov 5	Opponent SISU STAN STAN TAN TAN TAN TAN TAN TAN TAN TAN TAN	0 0 2 0 1 0 0 0 0 3 3 TKL 5 2 0 2 1 0 2 1	0.0-0 0.	0.0-0 0.0-0 0.0-0 0.0-0 0.0-0 0.0-0 0.0-0 0.0-0 Dic Dic Dic O.0-0 0.0-0 0.0-0 0.0-0 0.0-0 0.0-0 0.0-0 0.0-0	0 0 0 0 0 0 0 0 0 0 0 0 0 0 0 0 0 0 0	0-0 0-0 0-0 0-0 0-0 0-0 0-0 0-0 lay lay 0-0 0-0 0-0 0-0 0-0 0-0 0-0 0-0 0-0	0 0 0 0 0 0 0 0	0-0 0-0 0-0 0-0 0-0 0-0 0-0 0-0 0-0 0-0	0 0 0 0 0 0 0 0 0 0 0 0 0 0 0 0 0 0 0
Oct 16 Oct 30 Nov 6 Nov 13 Nov 20 Nov 27 Dec 20 TOTAL 2022 (O Date Sept 10 Sept 17 Sept 24 Oct 1 Oct 15 Oct 22 Oct 29 Nov 5 Nov 12 Nov 19 Nov 26 TOTAL 2023 (O Date Sept 2	LATECH at FIU FAU AT MISU CHAR vs. TULSA Id Dominion) Opponent VTECH at ECU ARKST LIB at CCU GSU at GAST MAR JMU at APPST at USA	1 3 2 0 4 8 8 31 TKL 2 5 5 5 3 2 2 8 TKL 3	0.5-0 0.0-0 0.5-0 0.0-0 1.0-3 0.0-0 5.0-10 TFL-Yds 0.0-0 1.0-4 0.0-0 2.0-10 0.0-0 1.0-3 0.0-0 1.0-5-0 1.0-1 5.5-18	0.0-0 0.0-0 0.0-0 0.0-0 0.0-0 0.0-0 0.0-0 0.0-0 Sack-Yds 0.0-0 1.5-9 0.0-0 Did 0.0-0 Did 0.0-0 3.0-15	0 0 0 0 0 0 0 0 0 0 0 0 0 0 0 0 0 0 0	0-0 0-0 0-0 0-0 0-0 0-0 0-0 0-0 0-0 0-0	0 0 0 1 0 0 0 0 1 0 0 0 0 0 0 0 0 0 0 0	0-0 0-0 0-0 0-0 0-0 0-0 0-0 0-0 0-0 0-0	0 0 0 0 0 0 0 0 0 0 0 0 0 0 0 0 0 0 0	Nov. 26 TOTAL 2022 Date Sept 3 Sept 9 Sept 17 Sept 24 Sept 30 Oct 8 Oct 15 Oct 22 Nov 12 Nov 18 Nov 25 TOTAL 2023 Date Sept 2 Sept 9 Sept 16 Sept 23 Sept 30 Oct 14 Oct 21	Opponent MAINE BSU UTEP at LSU at UNIV WYO at NMSU FS at USU at AFA SDSU at CSU Opponent atTAMU TTU NMSU at UMASS	TKL 1 0 0 4 1 1 1 1 6 2 3 4 24 TKL 0 0 0 5 3 1 0	TFL-Yds 0.0-0 1.0-1 0.0-0	Sack-Yds 0.5-3 0.0-0 0.0-0 1.0-1 0.0-0 0.0-0 0.0-0 0.0-0 0.5-4 3.0-14 Sack-Yds 0.0-0 0.	FF 0 0 0 0 0 0 0 0 0 0 0 0 0 0 0 0 0 0	FR-Yds 0-0 0-0 0-0 0-0 0-0 0-0 0-0 0-0 0-0 0-	PBU 0 0 0 1 0 0 0 0 0 0 0 0 0 0 0 0 0 0 0	0-0 INT-yds 0-0 0-0 0-0 0-0 0-0 0-0 0-0 0-0 0-0 0-	TD 0 0 0 0 0 0 0 0 0 0 0 0 0 0 0 0 0 0 0	2021 (US Date Sept 4 Sept 11 Sept 18 Sept 25 Oct 2 Oct 9 Oct 23 Oct 30 Nov 6 Nov 20 Nov 27 Dec 4 TOTAL 2022 (US Date Sept 3 Sept 17 Sept 24 Oct 1 Oct 8 Oct 15 Oct 29 Nov 5 Nov 11	Opponent SISU STAN STAN TAN TAN TAN TAN TAN TAN TAN TAN TAN	0 0 2 0 1 0 0 0 0 3 3 TKL 5 2 0 2 1 0 2 1	0.0-0 0.0-0 0.0-0 0.0-0 0.0-0 0.0-0 0.0-1 0.0-0 0.0-0 0.0-0 0.0-0 0.0-0 0.0-0 0.0-0 0.0-0 0.0-0 0.0-0	0.0-0 0.0-0 0.0-0 0.0-0 0.0-0 0.0-0 0.0-0 Dic Dic Dic O.0-0 0.0-0 0.0-0 0.0-0 0.0-0 0.0-0 0.0-0 0.0-0 0.0-0 0.0-0	0 0 0 0 0 0 0 0 0 0 0 0 0 0 0 0 0 0 0	0-0 0-0 0-0 0-0 0-0 0-0 0-0 0-0 lay lay 0-0 0-0 0-0 0-0 0-0 0-0 0-0 0-0 0-0 0-	0 0 0 0 0 0 0 0 0 0 0 0 0 0 0 0 0 0 0	0-0 0-0 0-0 0-0 0-0 0-0 0-0 0-0 0-0 0-0	0 0 0 0 0 0 0 0 0 0
Oct 16 Oct 30 Nov 6 Nov 13 Nov 20 Nov 27 Dec 20 TOTAL 2022 (O Date Sept 2 Sept 10 Sept 17 Sept 24 Oct 1 Oct 15 Oct 29 Nov 5 Nov 12 Nov 19 Nov 26 TOTAL	LATECH at FIU FAU AT MISU CHAR vs. TULSA Id Dominion) Opponent VTECH at ECU at EUA ARKST LIB at CCU GSU at GAST MAR JMU at APPST at USA Id Dominion) Opponent at VTECH LO'SANA	1 3 2 0 4 8 8 31 TKL 2 5 5 5 3 2 2 8 TKL 3 1	0.5-0 0.0-0 0.5-0 0.0-0 1.0-3 0.0-0 5.0-10 TFL-Yds 0.0-0 1.0-4 0.0-0 1.0-3 0.0-0 1.0-3 0.0-0 1.0-3 1.0-1 5.5-18	0.0-0 0.0-0 0.0-0 0.0-0 0.0-0 0.0-0 0.0-0 0.0-0 0.0-0 1.0-4 0.0-0 1.5-9 0.0-0 0.5-2 0.0-0 Did 0.0-0 Did 0.0-0 Sack-Yds 0.0-0 0.0-0 Sack-Yds 0.0-0 0.0-0 0.0-0 0.0-0 0.0-0 0.0-0 0.0-0 0.0-0	0 0 0 0 0 0 0 0 0 0 0 0 0 0 0 0 0 0 0	0-0 0-0 0-0 0-0 0-0 0-0 0-0 0-0 0-0 0-0	0 0 0 1 0 0 0 0 1 0 0 0 0 0 0 0 0 0 0 0	0-0 0-0 0-0 0-0 0-0 0-0 0-0 0-0 0-0 0-0	0 0 0 0 0 0 0 0 0 0 0 0 0 0 0 0 0 0 0	Nov. 26 TOTAL 2022 Date Sept 3 Sept 9 Sept 17 Sept 24 Sept 30 Oct 8 Oct 15 Oct 22 Nov 18 Nov 25 TOTAL 2023 Date Sept 2 Sept 2 Sept 9 Sept 16 Sept 23 Sept 30 Oct 14 Oct 21 Oct 28	Opponent MAINE BSU UTEP at LSU at UNIV WYO at NMSU FS at USU at AFA SDSU at CSU Opponent atTAMU TTU NMSU at UMASS at WYO SJSU HAW at NEV	TKL 1 0 0 4 1 1 1 6 2 3 4 24 TKL 0 0 0 5 3 1 0 0	0.0-0 TFL-Yds 0.5-3 0.0-0 0.0-0 0.0-0 0.0-0 0.0-0 0.0-0 0.0-0 0.0-0 0.5-4 3.0-14 TFL-Yds 0.0-0	Sack-Yds 0.0-0 0.0-0 0.0-0 0.0-0 0.0-0 0.0-0 0.0-0 0.0-0 0.0-0 0.5-4 3.0-14 Sack-Yds 0.0-0 0.	FF 0 0 0 0 0 0 0 0 0 0 0 0 0 0 0 0 0 0	FR-Yds 0-0 0-0 0-0 0-0 0-0 0-0 0-0 0-0 0-0 0-	PBU 0 0 0 0 0 0 0 0 0 0 0 0 0 0 0 0 0 0 0	0-0 INT-yds 0-0 0-0 0-0 0-0 0-0 0-0 0-0 0-0 0-0 0-	TD 0 0 0 0 0 0 0 0 0 0 0 0 0 0 0 0 0 0 0	2021 (US Date Sept 4 Sept 11 Sept 18 Sept 25 Oct 2 Oct 9 Oct 23 Oct 30 Nov 6 Nov 27 Dec 4 TOTAL 2022 (US Date Sept 3 Sept 17 Sept 24 Oct 19 Oct 29 Nov 5 Nov 11 Nov 19	Opponent SISU STAN at WAZZU OREST at CU UTAH at UND ARIZ at ASU UCLA BYU at CAL CC) Opponent RICE FS at OREST ASU WAZZU at UTAH at ARIZ CAL COL at UCLA	0 0 2 0 1 0 0 0 0 3 TKL 5 2 0 2 1 0 0 2 0 0 0 0	0.0-0 0.0-0 0.0-0 0.0-0 0.0-0 0.0-0 0.0-0 0.0-1 TFL-Yds 0.5-0 0.0-0 0.0-0 0.0-0 0.0-0 0.0-0 0.0-0 0.0-0 0.0-0 0.0-0	0.0-0 0.0-0 0.0-0 0.0-0 0.0-0 0.0-0 0.0-0 0.0-0 Dic Dic Dic Dic O.0-0 0.0-0 0.0-0 0.0-0 0.0-0 0.0-0 0.0-0 0.0-0 0.0-0 0.0-0 0.0-0 0.0-0 0.0-0 0.0-0	0 0 0 0 0 0 0 0 0 0 0 0 0 0 0 0 0 0 0	0-0 0-0 0-0 0-0 0-0 0-0 0-0 0-0 0-0 lay lay lay 0-0 0-0 0-0 0-0 0-0 0-0 0-0 0-0 0-0 0-	0 0 0 0 0 0 0 0 0 0 0 0 0 0 0 0 0 0 0	0-0 0-0 0-0 0-0 0-0 0-0 0-0 0-0 0-0 0-0	0 0 0 0 0 0 0 0 0 0 0 0 0 0 0 0 0 0 0
Oct 16 Oct 30 Nov 6 Nov 13 Nov 20 Nov 27 Dec 20 TOTAL 2022 (O Date Sept 2 Sept 10 Sept 17 Sept 27 Oct 15 Oct 22 Nov 19 Nov 26 TOTAL 2023 (O Date Sept 9 Sept 9 Sept 16	LATECH at FIU FAU AT MISU CHAR vs. TULSA Id Dominion Opponent VTECH at ECU at UVA ARKST LIB at CCU GSU at GAST MAR JMU at APPST at USA Id Dominion Opponent at VTECH ARKST A	1 3 2 0 4 8 8 31	0.5-0 0.0-0 0.5-0 0.5-0 1.0-3 0.0-0 5.0-10 TFL-Yds 0.0-0 1.0-4 0.0-0 0.5-0 1.0-1 5.5-18 TFL-Yds 0.0-0 0.5-0 0.0-0 0.5-0 0.5-0 0.0-0 0.5	0.0-0 0.0-0 0.0-0 0.0-0 0.0-0 0.0-0 0.0-0 0.0-0 0.0-0 1.0-4 0.0-0 0.5-2 0.0-0 Did 0.0-0 Did 0.0-0 3.0-15 Sack-Yds 0.0-0 0.0-0 0.0-0 0.0-0	0 0 0 0 0 0 0 0 0 0 0 0 0 0 0 0 0 0 0	0-0 0-0 0-0 0-0 0-0 0-0 0-0 0-0 0-0 0-0	0 0 0 1 0 0 0 0 0 0 0 0 0 0 0 0 0 0 0 0	0-0 0-0 0-0 0-0 0-0 0-0 0-0 0-0 0-0 0-0	0 0 0 0 0 0 0 0 0 0 0 0 0 0 0 0 0 0 0	Nov. 26 TOTAL 2022 Date Sept 3 Sept 9 Sept 17 Sept 24 Sept 30 Oct 8 Oct 15 Oct 22 Nov 12 Nov 18 Nov 25 TOTAL 2023 Date Sept 2 Sept 9 Sept 16 Sept 23 Sept 30 Oct 14 Oct 21 Nov 4	Opponent MAINE BSU UTEP at LSU at LSU at UNIV WYO at NMSU FS at USU at AFA SDSU at CSU Opponent atTAMU TTU NMSU at UMASS at WYO SISU HAW at NEV UNIV	TKL 1 0 0 4 1 1 1 6 2 3 4 24 TKL 0 0 0 1	TFL-Yds 0.0-0	Sack-Ydds 0.0-0	FF 0 0 0 0 0 0 0 0 0 0 0 0 0 0 0 0 0 0	FR-Yds 0-0 0-0 0-0 0-0 0-0 0-0 0-0 0-0 0-0 0-	PBU 0 0 0 1 0 0 0 0 0 1 1 0 0 0 0 0 0 0 0	0-0 INT-yds 0-0 0-0 0-0 0-0 0-0 0-0 0-0 0-0 0-0 0-	TD 0 0 0 0 0 0 0 0 0 0 0 0 0 0 0 0 0 0 0	2021 (US Date Sept 4 Sept 11 Sept 18 Sept 25 Oct 2 Oct 9 Oct 23 Oct 30 Nov 6 Nov 27 Dec 4 TOTAL 2022 (US Date Sept 3 Sept 17 Sept 24 Oct 1 Oct 8 Oct 15 Oct 29 Nov 5 Nov 11 Nov 19 Nov 26	Opponent SISU STAN at WAZZU OREST at CU UTAH at UND ARIZ at ASU UCLA BYU at CAL GC) Opponent RICE FS at OREST ASU WAZZU at UTAH at ARIZ CAL CAL COL at UCLA UND	0 0 2 0 1 0 0 0 0 3 TKL 5 2 2 1 0 0 2 1 0 0 0 0 0	0.0-0 0.0-0 0.0-0 0.0-0 0.0-0 0.0-0 0.0-0 0.0-0 0.0-0 0.0-0 0.0-0 0.0-0 0.0-0 0.0-0 0.0-0 0.0-0 0.0-0 0.0-0 0.0-0 0.0-0	0.0-0 0.0-0 0.0-0 0.0-0 0.0-0 0.0-0 0.0-0 0.0-0 Dic Dic Dic O.0-0 0.0-0 0.0-0 0.0-0 0.0-0 0.0-0 0.0-0 0.0-0 0.0-0 0.0-0 0.0-0 0.0-0 0.0-0 0.0-0 0.0-0 0.0-0 0.0-0	0 0 0 0 0 0 0 0 0 0 0 0 0 0 0 0 0 0 0	0-0 0-0 0-0 0-0 0-0 0-0 0-0 0-0 0-0 lay lay lay lay 0-0 0-0 0-0 0-0 0-0 0-0 0-0 0-0 0-0 0-	0 0 0 0 0 0 0 0 0 0 0 0 0 0 0 0 0 0 0	0-0 0-0 0-0 0-0 0-0 0-0 0-0 0-0 0-0 0-0	0 0 0 0 0 0 0 0 0 0 0 0 0 0 0 0 0 0 0
Oct 16 Oct 30 Nov 6 Nov 13 Nov 20 Nov 27 Dec 20 TOTAL 2022 (0 Date Sept 10 Sept 17 Sept 24 Oct 1 Oct 15 Oct 22 Oct 29 Nov 5 Nov 12 Nov 19 Nov 26 TOTAL 2023 (0 Date Sept 2 Sept 10 Sept 10 Sept 2 Sept 10 Sept 2 Sept 10 Sept 2 Sept 2 Sept 2 Sept 2 Sept 3 Sept 3 Sept 3 Sept 3 Sept 1 Sept 2 Sept 3 Sept 1 Sept 2	LATECH at FIU FAU at MTSU CHAR vs. TULSA Id Dominion) Opponent VTECH at ECU at UVA ARKST LIB at CCU GSU at GAST MAR JMU at APPST at USA Id Dominion) Opponent at VTECH LO'SANA WF TAM-COM	1 3 2 0 4 8 31 2 5 5 2 5 5 3 2 8 TKL 2 5 2 3 4 8 4 8 1 1 1 1 1 1 1 1 1 1 1 1 1 1 1 1	0.5-0 0.0-0 0.5-0 0.0-0 1.0-3 0.0-0 5.0-10 1.0-4 0.0-0 1.0-3 0.0-0 1.0-3 0.0-0 1.5-18 TFL-Yds 0.0-0 0.0-0 0.0-0 0.0-0	0.0-0 0.0-0 0.0-0 0.0-0 0.0-0 0.0-0 0.0-0 0.0-0 0.0-0 1.0-4 0.0-0 1.5-9 0.0-0 0.5-2 0.0-0 0.0-0 0.3.0-15 Sack-Yds 0.0-0 0.0-0 0.0-0 0.0-0 0.0-0	0 0 0 0 0 0 0 0 0 0 0 0 0 0 0 0 0 0 0	0-0 0-0 0-0 0-0 0-0 0-0 0-0 0-0 0-0 0-0	0 0 0 1 0 0 0 0 0 0 0 0 0 0 0 0 0 0 0 0	0-0 0-0 0-0 0-0 0-0 0-0 0-0 0-0 0-0 0-0	0 0 0 0 0 0 0 0 0 0 0 0 0 0 0 0 0 0 0	Nov. 26 TOTAL 2022 Date Sept 3 Sept 9 Sept 17 Sept 24 Sept 30 Oct 8 Oct 15 Oct 22 Nov 5 Nov 12 Nov 18 Nov 25 TOTAL 2023 Date Sept 2 Sept 9 Sept 16 Sept 23 Sept 30 Oct 14 Oct 21 Nov 4 Nov 11	Opponent MAINE BSU UTEP at LSU wyo at NMSU FS at USU at AFA SDSU at CSU Opponent atTAMU TTU NMSU at UWOSSISU HAW at NEV UNIV	TKL 1 0 0 4 1 1 1 6 2 3 4 24 TKL 0 0 0 5 3 1 0 0 1 0	TFLYds 0.0-0	Sack-Ydds 0.0-0	FF 0 0 0 0 0 0 0 0 0 0 0 0 0 0 0 0 0 0	FR-Yds 0-0 0-0 0-0 0-0 0-0 0-0 0-0 0-0 0-0 0-	PBU 0 0 0 0 0 0 0 0 0 0 0 0 0 0 0 0 0 0 0	0-0 INT-yds 0-0 0-0 0-0 0-0 0-0 0-0 0-0 0-0 0-0 0-	TD 0 0 0 0 0 0 0 0 0 0 0 0 0 0 0 0 0 0 0	2021 (US Date Sept 4 Sept 11 Sept 18 Sept 25 Oct 2 Oct 30 Nov 6 Nov 20 Nov 27 Dec 4 TOTAL 2022 (US Date Sept 3 Sept 17 Sept 24 Oct 1 Oct 8 Oct 29 Nov 5 Nov 11 Nov 19 Nov 26 Dec 2	Opponent SISU STAN STAN AT WAZZU OREST at CU UTAH at UND ARIZ at ASU UCLA BYU at CAL GC) Opponent RICE FS at OREST ASU WAZZU WAZZU CAL COL at UTAH at ARIZ CAL CU UTAH UTAH AT OPPONENT COL A	0 0 2 0 1 0 0 0 0 3 3 TKL 5 2 2 1 0 0 2 1 0 0 0 0 0 0 0 0 0 0 0 0 0	0.0-0 0.0-0	0.0-0 0.0-0 0.0-0 0.0-0 0.0-0 0.0-0 0.0-0 0.0-0 Dic Dic Dic O.0-0 0.0-0 0.0-0 0.0-0 0.0-0 0.0-0 0.0-0 0.0-0 0.0-0 0.0-0 0.0-0 0.0-0 0.0-0 0.0-0 0.0-0 0.0-0 0.0-0 0.0-0	0 0 0 0 0 0 0 0 0 0 0 0 0 0 0 0 0 0 0	0-0 0-0 0-0 0-0 0-0 0-0 0-0 0-0 0-0 lay lay lay 0-0 0-0 0-0 0-0 0-0 0-0 0-0 0-0 0-0 0-	0 0 0 0 0 0 0 0 0 0 0 0 0 0 0 0 0 0 0	0-0 0-0 0-0 0-0 0-0 0-0 0-0 0-0 0-0 0-0	0 0 0 0 0 0 0 0 0 0 0 0 0 0 0 0 0 0 0
Oct 16 Oct 30 Nov 6 Nov 13 Nov 20 Nov 27 Dec 20 TOTAL 2022 (O Date Sept 2 Sept 10 Sept 17 Sept 27 Oct 15 Oct 22 Nov 19 Nov 26 TOTAL 2023 (O Date Sept 9 Sept 9 Sept 16	LATECH at FIU FAU at MTSU CHAR vs. TULSA Id Dominion) Opponent VTECH at ECU at UVA ARKST LIB at CCU GSU at GAST MAR JMU at APPST at USA Id Dominion) Opponent at VTECH LO'SANA WF TAM-COM	1 3 2 0 4 8 31 2 5 5 5 3 2 8 8 TKL 3 1 1 2 4	0.5-0 0.0-0 0.5-0 0.5-0 1.0-3 0.0-0 5.0-10 TFL-Yds 0.0-0 1.0-4 0.0-0 0.5-0 1.0-1 5.5-18 TFL-Yds 0.0-0 0.5-0 0.0-0 0.5-0 0.5-0 0.0-0 0.5	0.0-0 0.0-0 0.0-0 0.0-0 0.0-0 0.0-0 0.0-0 0.0-0 0.0-0 1.0-4 0.0-0 0.5-2 0.0-0 Did 0.0-0 Did 0.0-0 3.0-15 Sack-Yds 0.0-0 0.0-0 0.0-0 0.0-0	0 0 0 0 0 0 0 0 0 0 0 0 0 0 0 0 0 0 0	0-0 0-0 0-0 0-0 0-0 0-0 0-0 0-0 0-0 0-0	0 0 0 1 0 0 0 0 0 0 0 0 0 0 0 0 0 0 0 0	0-0 0-0 0-0 0-0 0-0 0-0 0-0 0-0 0-0 0-0	0 0 0 0 0 0 0 0 0 0 0 0 0 0 0 0 0 0 0	Nov. 26 TOTAL 2022 Date Sept 3 Sept 9 Sept 17 Sept 24 Sept 30 Oct 8 Oct 15 Oct 22 Nov 5 Nov 12 Nov 18 Nov 25 TOTAL 2023 Date Sept 2 Sept 9 Sept 16 Sept 23 Oct 14 Oct 21 Oct 22 Nov 5 Nov 11 Nov 18	Opponent MAINE BSU UTEP at LSU at UNILV WYO at NMSU FS at USU at AFA at CSU Opponent atTAMU TTU NMSU TS AT USU at USU at USU at CSU Opponent atTAMU TTU NMSU TU UNLY at UNLY at UNLY at BSU at BSU at ES	TKL 1 0 0 4 1 1 1 1 6 2 3 4 24 TKL 0 0 0 5 3 1 0 0 1 0 1	TFL-Yds 0.0-0 1.0-1 0.0-0	Sack-Yds 0.0-0	FF 0 0 0 0 0 0 0 0 0 0 0 0 0 0 0 0 0 0	FR-Yds 0-0 0-0 0-0 0-0 0-0 0-0 0-0 0-0 0-0 0-	PBU 0 0 0 0 0 0 0 0 0 0 0 0 0 0 0 0 0 0 0	0-0 INT-yds 0-0 0-0 0-0 0-0 0-0 0-0 0-0 0-0 0-0 0-	TD 0 0 0 0 0 0 0 0 0 0 0 0 0 0 0 0 0 0 0	2021 (US Date Sept 4 Sept 11 Sept 18 Sept 25 Oct 2 Oct 9 Oct 23 Oct 30 Nov 6 Nov 27 Dec 4 TOTAL 2022 (US Date Sept 3 Sept 17 Sept 24 Oct 1 Oct 8 Oct 15 Oct 29 Nov 5 Nov 11 Nov 19 Nov 26 Dec 2 Jan 2	Opponent SISU STAN at WAZZU OREST at CU UTAH at UND ARIZ at ASU UCLA BYU at CAL GC) Opponent RICE FS at OREST ASU WAZZU at UTAH at ARIZ CAL CAL COL at UCLA UND	0 0 2 0 1 0 0 0 0 3 3 TKL 5 2 0 2 1 0 0 2 1 0 0 0 2 1 0 0 0 0 0 0 0	0.0-0 0.0-0 0.0-0 0.0-0 0.0-0 0.0-0 0.0-1 0.0-0 0.	0.0-0 0.0-0 0.0-0 0.0-0 0.0-0 0.0-0 0.0-0 0.0-0 Dic Dic Dic O.0-0 0.0-0	0 0 0 0 0 0 0 0 0 0 0 0 0 0 0 0 0 0 0	0-0 0-0 0-0 0-0 0-0 0-0 0-0 0-0 0-0 lay lay lay 0-0 0-0 0-0 0-0 0-0 0-0 0-0 0-0 0-0 0-	0 0 0 0 0 0 0 0 0 0 0 0 0 0 0 0 0 0 0	0-0 0-0 0-0 0-0 0-0 0-0 0-0 0-0 0-0 0-0	0 0 0 0 0 0 0 0 0 0 0 0 0 0 0 0 0 0 0
Oct 16 Oct 30 Nov 6 Nov 13 Nov 20 Nov 27 Dec 20 TOTAL 2022 (0 Date Sept 10 Sept 10 Sept 17 Sept 24 Oct 1 Oct 15 Oct 22 Oct 29 Nov 5 Nov 12 Nov 19 Nov 26 TOTAL 2023 (0 Date Sept 2 Sept 2 Sept 9 Sept 13	LATECH at FIU FAU AT MISS CHAR VS. TULSA Id Dominion) Opponent VTECH at ECU ARKST LIB at CCU GSU at GAST MAR JMU at APPST at USA Id Dominion) Opponent at VTECH LO'SANA WF TAM-COM at MARSH	1 3 2 0 4 8 31 2 5 5 5 3 2 8 8 TKL 3 1 1 2 4	0.5-0 0.0-0 0.5-0 1.0-3 0.0-0 5.0-10 TFL-Yds 0.0-0 1.0-4 0.0-0 1.0-3 0.0-0 1.0-3 0.0-0 1.0-5-18 TFL-Yds 0.0-0	0.0-0 0.0-0 0.0-0 0.0-0 0.0-0 0.0-0 0.0-0 0.0-0 1.0-4 0.0-0 1.5-9 0.0-0 Did 0.0-0 Did 0.0-0 3.0-15 Sack-Yds 0.0-0 0.0-0 0.0-0 0.0-0 0.0-0 0.0-0 0.0-0 0.0-0 0.0-0	0 0 0 0 0 0 0 0 0 0 0 0 0 0 0 0 0 0 0	0-0 0-0 0-0 0-0 0-0 0-0 0-0 0-0 0-0 0-0	0 0 0 1 0 0 0 0 0 0 0 0 0 0 0 0 1 0	0-0 0-0 0-0 0-0 0-0 0-0 0-0 0-0 0-0 0-0	0 0 0 0 0 0 0 0 0 0 0 0 0 0 0 0 0 0 0	Nov. 26 TOTAL 2022 Date Sept 3 Sept 9 Sept 17 Sept 24 Sept 30 Oct 8 Oct 15 Oct 22 Nov 18 Nov 25 TOTAL 2023 Date Sept 23 Sept 9 Sept 16 Sept 23 Sept 30 Oct 14 Oct 21 Oct 28 Nov 4 Nov 11 Nov 18 Nov 24	Opponent MAINE BSU UTEP at LSU wyo at NMSU FS at USU at AFA SDSU at CSU Opponent atTAMU TTU NMSU at UWOSSISU HAW at NEV UNIV	TKL 1 0 0 4 1 1 1 1 6 2 3 4 24 TKL 0 0 0 5 3 1 0 0 1 0 1 0	TFL-Yds 0.0-0 1.0-1 0.0-0	Sack-Ydds 0.5-3 0.0-0 0.0-0 1.0-1 0.0-0 0.0-0 0.0-0 0.0-0 0.0-0 0.5-4 3.0-14 Sack-Vdds 0.0-0	FF 0 0 0 0 0 0 0 0 0 0 0 0 0 0 0 0 0 0	FR-Yds 0-0 0-0 0-0 0-0 1-0 0-0 0-0 0-0 0-0 0-0	PBU 0 0 0 0 0 0 0 0 0 0 0 0 0 0 0 0 0 0 0	0-0 INT-yds 0-0 0-0 0-0 0-0 0-0 0-0 0-0 0-0 0-0 0-	TD 0 0 0 0 0 0 0 0 0 0 0 0 0 0 0 0 0 0 0	2021 (US Date Sept 4 Sept 11 Sept 18 Sept 25 Oct 2 Oct 30 Nov 6 Nov 20 Nov 27 Dec 4 TOTAL 2022 (US Date Sept 3 Sept 17 Sept 24 Oct 1 Oct 8 Oct 29 Nov 5 Nov 11 Nov 19 Nov 26 Dec 2	Opponent SISU STAN STAN AT WAZZU OREST at CU UTAH at UND ARIZ at ASU UCLA BYU at CAL GC) Opponent RICE FS at OREST ASU WAZZU WAZZU CAL COL at UTAH at ARIZ CAL CU UTAH UTAH AT OPPONENT COL A	0 0 2 0 1 0 0 0 0 3 3 TKL 5 2 2 1 0 0 2 1 0 0 0 0 0 0 0 0 0 0 0 0 0	0.0-0 0.0-0	0.0-0 0.0-0 0.0-0 0.0-0 0.0-0 0.0-0 0.0-0 0.0-0 Dic Dic Dic O.0-0 0.0-0 0.0-0 0.0-0 0.0-0 0.0-0 0.0-0 0.0-0 0.0-0 0.0-0 0.0-0 0.0-0 0.0-0 0.0-0 0.0-0 0.0-0 0.0-0 0.0-0	0 0 0 0 0 0 0 0 0 0 0 0 0 0 0 0 0 0 0	0-0 0-0 0-0 0-0 0-0 0-0 0-0 0-0 0-0 lay lay lay 0-0 0-0 0-0 0-0 0-0 0-0 0-0 0-0 0-0 0-	0 0 0 0 0 0 0 0 0 0 0 0 0 0 0 0 0 0 0	0-0 0-0 0-0 0-0 0-0 0-0 0-0 0-0 0-0 0-0	0 0 0 0 0 0 0 0 0 0 0 0 0 0 0 0 0 0 0
Oct 16 Oct 30 Nov 6 Nov 13 Nov 27 Dec 20 TOTAL 2022 (O Date Sept 2 Sept 10 Sept 17 Sept 24 Oct 1 Oct 15 Oct 22 Oct 29 Nov 5 Nov 12 Nov 19 Nov 26 TOTAL 2023 (O Date Sept 2 Sept 30 Oct 7	LATECH at FIU FAU AT MISU CHAR vs. TULSA Id Dominion Opponent VTECH at ECU at ECU at UVA ARKST LIB at CCU GSU at GAST MAR JMU at APPST at USA Id Dominion Opponent AT VTECH LO'SANA WF TAM-COM at MARSH at SOMISS	1 3 2 0 4 8 31 2 5 5 5 3 2 8 8 TKL 3 1 1 2 4	0.5-0 0.0-0 0.5-0 1.0-3 0.0-0 5.0-10 TFL-Yds 0.0-0 1.0-4 0.0-0 1.0-3 0.0-0 1.0-3 0.0-0 1.0-5-18 TFL-Yds 0.0-0	0.0-0 0.0-0 0.0-0 0.0-0 0.0-0 0.0-0 0.0-0 0.0-0 1.0-4 0.0-0 1.5-9 0.0-0 Did 0.0-0 Did 0.0-0 3.0-15 Sack-Yds 0.0-0 0.0-0 0.0-0 0.0-0 0.0-0 0.0-0 0.0-0 0.0-0 0.0-0	0 0 0 0 0 0 0 0 0 0 0 0 0 0 0 0 0 0 0	0-0 0-0 0-0 0-0 0-0 0-0 0-0 0-0 0-0 0-0	0 0 0 1 0 0 0 0 0 0 0 0 0 0 0 0 1 0	0-0 0-0 0-0 0-0 0-0 0-0 0-0 0-0 0-0 0-0	0 0 0 0 0 0 0 0 0 0 0 0 0 0 0 0 0 0 0	Nov. 26 TOTAL 2022 Date Sept 3 Sept 9 Sept 17 Sept 24 Sept 30 Oct 8 Oct 15 Oct 22 Nov 5 Nov 12 Nov 18 Nov 25 TOTAL 2023 Date Sept 2 Sept 9 Sept 16 Sept 23 Oct 14 Oct 21 Oct 22 Nov 5 Nov 11 Nov 18	Opponent MAINE BSU UTEP at LSU at UNILV WYO at NMSU FS at USU at AFA at CSU Opponent atTAMU TTU NMSU TS AT USU at USU at USU at CSU Opponent atTAMU TTU NMSU TU UNLY at UNLY at UNLY at BSU at BSU at ES	TKL 1 0 0 4 1 1 1 1 6 2 3 4 24 TKL 0 0 0 5 3 1 0 0 1 0 1	TFL-Yds 0.0-0 1.0-1 0.0-0	Sack-Yds 0.0-0	FF 0 0 0 0 0 0 0 0 0 0 0 0 0 0 0 0 0 0	FR-Yds 0-0 0-0 0-0 0-0 0-0 0-0 0-0 0-0 0-0 0-	PBU 0 0 0 0 0 0 0 0 0 0 0 0 0 0 0 0 0 0 0	0-0 INT-yds 0-0 0-0 0-0 0-0 0-0 0-0 0-0 0-0 0-0 0-	TD 0 0 0 0 0 0 0 0 0 0 0 0 0 0 0 0 0 0 0	2021 (US Date Sept 4 Sept 11 Sept 18 Sept 25 Oct 2 Oct 9 Oct 23 Oct 30 Nov 6 Nov 27 Dec 4 TOTAL 2022 (US Date Sept 3 Sept 17 Sept 24 Oct 1 Oct 8 Oct 15 Oct 29 Nov 5 Nov 11 Nov 19 Nov 26 Dec 2 Jan 2	Opponent SISU STAN STAN AT WAZZU OREST at CU UTAH at UND ARIZ at ASU UCLA BYU at CAL GC) Opponent RICE FS at OREST ASU WAZZU WAZZU CAL COL at UTAH at ARIZ CAL CU UTAH UTAH AT OPPONENT COL A	0 0 2 0 1 0 0 0 0 3 3 TKL 5 2 0 2 1 0 0 2 1 0 0 0 2 1 0 0 0 0 0 0 0	0.0-0 0.0-0 0.0-0 0.0-0 0.0-0 0.0-0 0.0-1 0.0-0 0.	0.0-0 0.0-0 0.0-0 0.0-0 0.0-0 0.0-0 0.0-0 0.0-0 Dic Dic Dic O.0-0 0.0-0	0 0 0 0 0 0 0 0 0 0 0 0 0 0 0 0 0 0 0	0-0 0-0 0-0 0-0 0-0 0-0 0-0 0-0 0-0 lay lay lay 0-0 0-0 0-0 0-0 0-0 0-0 0-0 0-0 0-0 0-	0 0 0 0 0 0 0 0 0 0 0 0 0 0 0 0 0 0 0	0-0 0-0 0-0 0-0 0-0 0-0 0-0 0-0 0-0 0-0	0 0 0 0 0 0 0 0 0 0 0 0 0 0 0 0 0 0 0
Oct 16 Oct 30 Nov 6 Nov 13 Nov 20 Nov 27 Dec 20 TOTAL 2022 (O Date Sept 2 Sept 10 Sept 17 Sept 24 Oct 1 Oct 15 Oct 22 Nov 12 Nov 19 Nov 26 TOTAL 2023 (O Date Sept 2 Sept 30 Cot 7 Oct 7 Oct 21	LATECH at FIU FAU AT MISU CHAR vs. TULSA Id Dominion) Opponent VTECH at ECU at UVA ARKST LIB at CCU GSU GSU AT APPST at USA Id Dominion) Opponent at ECU at GAST MAR JMU at APPST at USA Id Dominion) Opponent at VTECH LO'SANA WF TAM-COM at MARSH at SOMISS APPST	1 3 2 0 4 8 31 TKL 2 5 5 3 2 8 TKL 3 1 1 2 4 7	0.5-0 0.0-0 0.5-0 1.0-3 0.0-0 5.0-10 TFL-Yds 0.0-0 1.0-3 0.0-0 1.0-3 0.0-0 1.0-3 0.0-0 1.0-1 5.5-18 TFL-Yds 0.0-0 0.0-0 0.0-0 0.0-0 0.0-0 0.0-0 0.0-0 0.0-0	0.0-0 0.0-0 0.0-0 0.0-0 0.0-0 0.0-0 0.0-0 0.0-0 1.0-4 0.0-0 1.5-9 0.0-0 Did 0.0-0 Did 0.0-0 3.0-15 Sack-Yds 0.0-0 0.0-0 0.0-0 0.0-0 0.0-0 0.0-0 0.0-0 0.0-0 0.0-0 0.0-0 0.0-0 0.0-0 0.0-0 0.0-0 0.0-0 0.0-0	0 0 0 0 0 0 0 0 0 0 0 0 0 0 0 0 0 0 0	0-0 0-0 0-0 0-0 0-0 0-0 0-0 0-0 0-0 0-0	0 0 0 1 0 0 0 0 0 0 0 0 0 0 0 0 0 0 0 0	0-0 0-0 0-0 0-0 0-0 0-0 0-0 0-0 0-0 0-0	0 0 0 0 0 0 0 0 0 0 0 0 0 0 0 0 0 0 0	Nov. 26 TOTAL 2022 Date Sept 3 Sept 9 Sept 17 Sept 24 Sept 30 Oct 8 Oct 15 Oct 22 Nov 18 Nov 25 TOTAL 2023 Date Sept 23 Sept 9 Sept 16 Sept 23 Sept 30 Oct 14 Oct 21 Oct 28 Nov 4 Nov 11 Nov 18 Nov 24	Opponent MAINE BSU UTEP at LSU at UNILV WYO at NMSU FS at USU at AFA at CSU Opponent atTAMU TTU NMSU TS AT USU at USU at USU at CSU Opponent atTAMU TTU NMSU TU UNLY at UNLY at UNLY at BSU at BSU at ES	TKL 1 0 0 4 1 1 1 1 6 2 3 4 24 TKL 0 0 0 5 3 1 0 0 1 0 1 0	TFL-Yds 0.0-0 1.0-1 0.0-0	Sack-Ydds 0.5-3 0.0-0 0.0-0 1.0-1 0.0-0 0.0-0 0.0-0 0.0-0 0.0-0 0.5-4 3.0-14 Sack-Vdds 0.0-0	FF 0 0 0 0 0 0 0 0 0 0 0 0 0 0 0 0 0 0	FR-Yds 0-0 0-0 0-0 0-0 1-0 0-0 0-0 0-0 0-0 0-0	PBU 0 0 0 0 0 0 0 0 0 0 0 0 0 0 0 0 0 0 0	0-0 INT-yds 0-0 0-0 0-0 0-0 0-0 0-0 0-0 0-0 0-0 0-	TD 0 0 0 0 0 0 0 0 0 0 0 0 0 0 0 0 0 0 0	2021 (US Date Sept 4 Sept 11 Sept 18 Sept 25 Oct 2 Oct 9 Oct 23 Oct 30 Nov 6 Nov 27 Dec 4 TOTAL 2022 (US Date Sept 3 Sept 17 Sept 24 Oct 1 Oct 8 Oct 15 Oct 29 Nov 5 Nov 11 Nov 19 Nov 26 Dec 2 Jan 2	Opponent SISU STAN STAN AT WAZZU OREST at CU UTAH at UND ARIZ at ASU UCLA BYU at CAL GC) Opponent RICE FS at OREST ASU WAZZU WAZZU CAL COL at UTAH at ARIZ CAL CU UTAH UTAH AT OPPONENT COL A	0 0 2 0 1 0 0 0 0 3 3 TKL 5 2 0 2 1 0 0 2 1 0 0 0 2 1 0 0 0 0 0 0 0	0.0-0 0.0-0 0.0-0 0.0-0 0.0-0 0.0-0 0.0-1 0.0-0 0.	0.0-0 0.0-0 0.0-0 0.0-0 0.0-0 0.0-0 0.0-0 0.0-0 Dic Dic Dic O.0-0 0.0-0	0 0 0 0 0 0 0 0 0 0 0 0 0 0 0 0 0 0 0	0-0 0-0 0-0 0-0 0-0 0-0 0-0 0-0 0-0 lay lay lay 0-0 0-0 0-0 0-0 0-0 0-0 0-0 0-0 0-0 0-	0 0 0 0 0 0 0 0 0 0 0 0 0 0 0 0 0 0 0	0-0 0-0 0-0 0-0 0-0 0-0 0-0 0-0 0-0 0-0	0 0 0 0 0 0 0 0 0 0 0 0 0 0 0 0 0 0 0
Oct 16 Oct 30 Nov 6 Nov 13 Nov 20 Nov 27 Dec 20 TOTAL 2022 (O Date Sept 2 Sept 10 Sept 17 Sept 24 Oct 1 Oct 15 Oct 22 Oct 29 Nov 5 Nov 12 Nov 19 Nov 26 TOTAL 2023 (O Date Sept 2 Sept 3 Sept 3 Sept 3 Oct 7 Oct 21 Oct 22 Nov 4 Nov 11	LATECH at FIU FAU AT MISU CHAR vs. TULSA Id Dominion Opponent VTECH at ECU ARKST LIB at CCU GSU at GAST MAR JMU at APPST at USA Id Dominion Opponent at VTECH LO'SANA WF TAM-COM at MARSH at SOMISS APPST at JMU CCU at LIB	1 3 2 0 4 8 31 TKL 2 5 2 5 5 3 2 2 8 TKL 3 1 1 2 4 7 1	0.5-0 0.0-0 0.5-0 1.0-3 0.0-0 1.0-3 0.0-0 1.0-4 0.0-0 1.0-3 0.0-0 1.0-3 0.0-0 1.5-5-18 TFL-Yds 0.0-0 0.0-0 0.0-0 0.0-0 0.0-0 0.0-0 0.0-0 0.0-0 0.0-0	0.0-0 0.0-0 0.0-0 0.0-0 0.0-0 0.0-0 0.0-0 0.0-0 1.0-0 1.5-9 0.0-0 0.0-0 Did 0.0-0 3.0-15 Sack-Yds 0.0-0 0.0-0 0.0-0 0.0-0 0.0-0 0.0-0 0.0-0 0.0-0 0.0-0 0.0-0 0.0-0 0.0-0 0.0-0 0.0-0 0.0-0	0 0 0 0 0 0 0 0 0 0 0 0 0 0 0 0 0 0 0	0-0 0-0 0-0 0-0 0-0 0-0 0-0 0-0 0-0 0-0	0 0 0 1 0 0 0 0 1 0 0 0 0 0 0 0 0 0 0 0	0-0 0-0 0-0 0-0 0-0 0-0 0-0 0-0 0-0 0-0	0 0 0 0 0 0 0 0 0 0 0 0 0 0 0 0 0 0 0	Nov. 26 TOTAL 2022 Date Sept 3 Sept 9 Sept 17 Sept 24 Sept 30 Oct 8 Oct 15 Oct 22 Nov 18 Nov 25 TOTAL 2023 Date Sept 23 Sept 9 Sept 16 Sept 23 Sept 30 Oct 14 Oct 21 Oct 28 Nov 4 Nov 11 Nov 18 Nov 24	Opponent MAINE BSU UTEP at LSU at UNILV WYO at NMSU FS at USU at AFA at CSU Opponent atTAMU TTU NMSU TS AT USU at USU at USU at CSU Opponent atTAMU TTU NMSU TU UNLY at UNLY at UNLY at BSU at BSU at ES	TKL 1 0 0 4 1 1 1 1 6 2 3 4 24 TKL 0 0 0 5 3 1 0 0 1 0 1 0	TFL-Yds 0.0-0 1.0-1 0.0-0	Sack-Ydds 0.5-3 0.0-0 0.0-0 1.0-1 0.0-0 0.0-0 0.0-0 0.0-0 0.0-0 0.5-4 3.0-14 Sack-Vdds 0.0-0	FF 0 0 0 0 0 0 0 0 0 0 0 0 0 0 0 0 0 0	FR-Yds 0-0 0-0 0-0 0-0 1-0 0-0 0-0 0-0 0-0 0-0	PBU 0 0 0 0 0 0 0 0 0 0 0 0 0 0 0 0 0 0 0	0-0 INT-yds 0-0 0-0 0-0 0-0 0-0 0-0 0-0 0-0 0-0 0-	TD 0 0 0 0 0 0 0 0 0 0 0 0 0 0 0 0 0 0 0	2021 (US Date Sept 4 Sept 11 Sept 18 Sept 25 Oct 2 Oct 9 Oct 23 Oct 30 Nov 6 Nov 27 Dec 4 TOTAL 2022 (US Date Sept 3 Sept 17 Sept 24 Oct 1 Oct 8 Oct 15 Oct 29 Nov 5 Nov 11 Nov 19 Nov 26 Dec 2 Jan 2	Opponent SISU STAN STAN AT WAZZU OREST at CU UTAH at UND ARIZ at ASU UCLA BYU at CAL GC) Opponent RICE FS at OREST ASU WAZZU WAZZU CAL COL at UTAH at ARIZ CAL CU UTAH UTAH AT OPPONENT COL A	0 0 2 0 1 0 0 0 0 3 3 TKL 5 2 0 2 1 0 0 2 1 0 0 0 2 1 0 0 0 0 0 0 0	0.0-0 0.0-0 0.0-0 0.0-0 0.0-0 0.0-0 0.0-1 0.0-0 0.	0.0-0 0.0-0 0.0-0 0.0-0 0.0-0 0.0-0 0.0-0 0.0-0 Dic Dic Dic O.0-0 0.0-0	0 0 0 0 0 0 0 0 0 0 0 0 0 0 0 0 0 0 0	0-0 0-0 0-0 0-0 0-0 0-0 0-0 0-0 0-0 lay lay lay 0-0 0-0 0-0 0-0 0-0 0-0 0-0 0-0 0-0 0-	0 0 0 0 0 0 0 0 0 0 0 0 0 0 0 0 0 0 0	0-0 0-0 0-0 0-0 0-0 0-0 0-0 0-0 0-0 0-0	0 0 0 0 0 0 0 0 0 0 0 0 0 0 0 0 0 0 0
Oct 16 Oct 30 Nov 6 Nov 13 Nov 20 Nov 27 Dec 20 TOTAL 2022 (O Date Sept 2 Sept 10 Sept 17 Sept 24 Oct 1 Oct 15 Oct 22 Nov 12 Nov 19 Nov 26 TOTAL 2023 (O Date Sept 2 Sept 10 Cot 29 Nov 5 Nov 12 Nov 19 Nov 26 TOTAL	LATECH at FIU FAU AT MISU CHAR vs. TULSA Id Dominion) Opponent VTECH at ECU at EUA ARKST LIB at CCU GSU at GAST MAR JMU at APPST at USA Id Dominion) Opponent at YTECH LO'SANA WF TAM-COM at MARSH at SOMISS APPST at JMU CCU at LIB at GASO	1 3 2 0 4 8 31 2 5 5 5 5 3 2 8 8 TKL 2 5 2 34 4 7 1 1 1 2 4 7 7 1 1 1 1 1 1 1 1 1 1 1 1 1 1 1 1 1	0.5-0 0.0-0 0.5-0 1.0-3 0.0-0 5.0-10 TFL-Yds 0.0-0 1.0-4 0.0-0 2.0-10 0.0-0 1.0-3 0.0-0 1.0-3 0.0-0 1.0-3 0.0-0 0.5-0 1.0-1 5.5-18	0.0-0 0.0-0 0.0-0 0.0-0 0.0-0 0.0-0 0.0-0 0.0-0 0.0-0 1.0-4 0.0-0 1.5-9 0.0-0	0 0 0 0 0 0 0 0 0 0 0 0 0 0 0 0 0 0 0	0-0 0-0 0-0 0-0 0-0 0-0 0-0 0-0 0-0 0-0	0 0 0 1 1 0 0 0 0 1 1 0 0 0 0 1 1 0 0 0 0 1 1 0	0-0 0-0 0-0 0-0 0-0 0-0 0-0 0-0 0-0 0-0	0 0 0 0 0 0 0 0 0 0 0 0 0 0 0 0 0 0 0	Nov. 26 TOTAL 2022 Date Sept 3 Sept 9 Sept 17 Sept 24 Sept 30 Oct 8 Oct 15 Oct 22 Nov 18 Nov 25 TOTAL 2023 Date Sept 23 Sept 9 Sept 16 Sept 23 Sept 30 Oct 14 Oct 21 Oct 28 Nov 4 Nov 11 Nov 18 Nov 24	Opponent MAINE BSU UTEP at LSU at UNILV WYO at NMSU FS at USU at AFA at CSU Opponent atTAMU TTU NMSU TS AT USU at USU at USU at CSU Opponent atTAMU TTU NMSU TU UNLY at UNLY at UNLY at BSU at BSU at ES	TKL 1 0 0 4 1 1 1 1 6 2 3 4 24 TKL 0 0 0 5 3 1 0 0 1 0 1 0	TFL-Yds 0.0-0 1.0-1 0.0-0	Sack-Ydds 0.5-3 0.0-0 0.0-0 1.0-1 0.0-0 0.0-0 0.0-0 0.0-0 0.0-0 0.5-4 3.0-14 Sack-Vdds 0.0-0	FF 0 0 0 0 0 0 0 0 0 0 0 0 0 0 0 0 0 0	FR-Yds 0-0 0-0 0-0 0-0 1-0 0-0 0-0 0-0 0-0 0-0	PBU 0 0 0 0 0 0 0 0 0 0 0 0 0 0 0 0 0 0 0	0-0 INT-yds 0-0 0-0 0-0 0-0 0-0 0-0 0-0 0-0 0-0 0-	TD 0 0 0 0 0 0 0 0 0 0 0 0 0 0 0 0 0 0 0	2021 (US Date Sept 4 Sept 11 Sept 18 Sept 25 Oct 2 Oct 9 Oct 23 Oct 30 Nov 6 Nov 27 Dec 4 TOTAL 2022 (US Date Sept 3 Sept 17 Sept 24 Oct 1 Oct 8 Oct 15 Oct 29 Nov 5 Nov 11 Nov 19 Nov 26 Dec 2 Jan 2	Opponent SISU STAN STAN AT WAZZU OREST at CU UTAH at UND ARIZ at ASU UCLA BYU at CAL GC) Opponent RICE FS at OREST ASU WAZZU WAZZU CAL COL at UTAH at ARIZ CAL CU UTAH UTAH AT OPPONENT COL A	0 0 2 0 1 0 0 0 0 3 3 TKL 5 2 0 2 1 0 0 2 1 0 0 0 2 1 0 0 0 0 0 0 0	0.0-0 0.0-0 0.0-0 0.0-0 0.0-0 0.0-0 0.0-1 0.0-0 0.	0.0-0 0.0-0 0.0-0 0.0-0 0.0-0 0.0-0 0.0-0 0.0-0 Dic Dic Dic O.0-0 0.0-0	0 0 0 0 0 0 0 0 0 0 0 0 0 0 0 0 0 0 0	0-0 0-0 0-0 0-0 0-0 0-0 0-0 0-0 0-0 lay lay lay 0-0 0-0 0-0 0-0 0-0 0-0 0-0 0-0 0-0 0-	0 0 0 0 0 0 0 0 0 0 0 0 0 0 0 0 0 0 0	0-0 0-0 0-0 0-0 0-0 0-0 0-0 0-0 0-0 0-0	0 0 0 0 0 0 0 0 0 0 0 0 0 0 0 0 0 0 0
Oct 16 Oct 30 Nov 6 Nov 13 Nov 20 Nov 27 Dec 20 TOTAL 2022 (0 Date Sept 2 Sept 10 Sept 17 Sept 24 Oct 1 Oct 15 Oct 22 Oct 29 Nov 5 Nov 12 Nov 19 Nov 26 TOTAL 2023 (0 Date Sept 2 Sept 30 Oct 7 Oct 21 Oct 28 Nov 4 Nov 11 Nov 18 Nov 25	LATECH at FIU FAU AT MISU CHAR vs. TULSA Id Dominion Opponent VTECH at ECU at UVA ARKST LIB at CCU GSU at GAST MAR JMU at APPST at USA Id Dominion Opponent at VTECH at SA Id LIB at GAST MAR JMU at APPST at USA Id LIB at SA Id Dominion Opponent at VTECH LO'SANA WF TAM-COM at MASH AT SOMISS APPST at JMU CCU at LIB at GASO GAST	1 3 2 0 4 8 31 2 5 5 5 5 3 2 8 8 TKL 2 5 2 34 4 7 1 1 1 2 4 7 7 1 1 1 1 1 1 1 1 1 1 1 1 1 1 1 1 1	0.5-0 0.0-0 0.5-0 1.0-3 0.0-0 5.0-10 TFL-Yds 0.0-0 1.0-4 0.0-0 2.0-10 0.0-0 1.0-3 0.0-0 1.0-3 0.0-0 1.0-3 0.0-0 0.5-0 1.0-1 5.5-18	0.0-0 0.0-0 0.0-0 0.0-0 0.0-0 0.0-0 0.0-0 0.0-0 0.0-0 1.0-4 0.0-0 1.5-9 0.0-0 0.5-2 0.0-0 0.6-0 0.0-0 3.0-15 Sack-Yds 0.0-0	0 0 0 0 0 0 0 0 0 0 0 0 0 0 0 0 0 0 0	0-0 0-0 0-0 0-0 0-0 0-0 0-0 0-0 0-0 0-0	0 0 0 1 1 0 0 0 0 1 1 0 0 0 0 1 1 0 0 0 0 1 1 0	0-0 0-0 0-0 0-0 0-0 0-0 0-0 0-0 0-0 0-0	0 0 0 0 0 0 0 0 0 0 0 0 0 0 0 0 0 0 0	Nov. 26 TOTAL 2022 Date Sept 3 Sept 9 Sept 17 Sept 24 Sept 30 Oct 8 Oct 15 Oct 22 Nov 18 Nov 25 TOTAL 2023 Date Sept 23 Sept 9 Sept 16 Sept 23 Sept 30 Oct 14 Oct 21 Oct 28 Nov 4 Nov 11 Nov 18 Nov 24	Opponent MAINE BSU UTEP at LSU at UNILV WYO at NMSU FS at USU at AFA at CSU Opponent atTAMU TTU NMSU TS AT USU at USU at USU at CSU Opponent atTAMU TTU NMSU TU UNLY at UNLY at UNLY at BSU at BSU at ES	TKL 1 0 0 4 1 1 1 1 6 2 3 4 24 TKL 0 0 0 5 3 1 0 0 1 0 1 0	TFL-Yds 0.0-0 1.0-1 0.0-0	Sack-Ydds 0.5-3 0.0-0 0.0-0 1.0-1 0.0-0 0.0-0 0.0-0 0.0-0 0.0-0 0.5-4 3.0-14 Sack-Vdds 0.0-0	FF 0 0 0 0 0 0 0 0 0 0 0 0 0 0 0 0 0 0	FR-Yds 0-0 0-0 0-0 0-0 1-0 0-0 0-0 0-0 0-0 0-0	PBU 0 0 0 0 0 0 0 0 0 0 0 0 0 0 0 0 0 0 0	0-0 INT-yds 0-0 0-0 0-0 0-0 0-0 0-0 0-0 0-0 0-0 0-	TD 0 0 0 0 0 0 0 0 0 0 0 0 0 0 0 0 0 0 0	2021 (US Date Sept 4 Sept 11 Sept 18 Sept 25 Oct 2 Oct 9 Oct 23 Oct 30 Nov 6 Nov 27 Dec 4 TOTAL 2022 (US Date Sept 3 Sept 17 Sept 24 Oct 1 Oct 8 Oct 15 Oct 29 Nov 5 Nov 11 Nov 19 Nov 26 Dec 2 Jan 2	Opponent SISU STAN STAN AT WAZZU OREST at CU UTAH at UND ARIZ at ASU UCLA BYU at CAL GC) Opponent RICE FS at OREST ASU WAZZU WAZZU CAL COL at UTAH at ARIZ CAL CU UTAH UTAH AT OPPONENT COL A	0 0 2 0 1 0 0 0 0 3 3 TKL 5 2 0 2 1 0 0 2 1 0 0 0 2 1 0 0 0 0 0 0 0	0.0-0 0.0-0 0.0-0 0.0-0 0.0-0 0.0-0 0.0-1 0.0-0 0.	0.0-0 0.0-0 0.0-0 0.0-0 0.0-0 0.0-0 0.0-0 0.0-0 Dic Dic Dic O.0-0 0.0-0	0 0 0 0 0 0 0 0 0 0 0 0 0 0 0 0 0 0 0	0-0 0-0 0-0 0-0 0-0 0-0 0-0 0-0 0-0 lay lay lay 0-0 0-0 0-0 0-0 0-0 0-0 0-0 0-0 0-0 0-	0 0 0 0 0 0 0 0 0 0 0 0 0 0 0 0 0 0 0	0-0 0-0 0-0 0-0 0-0 0-0 0-0 0-0 0-0 0-0	0 0 0 0 0 0 0 0 0 0 0 0 0 0 0 0 0 0 0
Oct 16 Oct 30 Nov 6 Nov 13 Nov 20 Nov 27 Dec 20 TOTAL 2022 (O Date Sept 2 Sept 10 Sept 17 Sept 24 Oct 1 Oct 15 Oct 22 Nov 12 Nov 19 Nov 26 TOTAL 2023 (O Date Sept 2 Sept 10 Cot 29 Nov 5 Nov 12 Nov 19 Nov 26 TOTAL	LATECH at FIU FAU AT MISU CHAR vs. TULSA Id Dominion) Opponent VTECH at ECU at EUA ARKST LIB at CCU GSU at GAST MAR JMU at APPST at USA Id Dominion) Opponent at YTECH LO'SANA WF TAM-COM at MARSH at SOMISS APPST at JMU CCU at LIB at GASO	1 3 2 0 4 8 8 31 2 5 5 3 2 2 8 8 2 34 7 1 0 0 0	0.5-0 0.0-0 0.5-0 1.0-3 0.0-0 5.0-10 TFL-Yds 0.0-0 1.0-4 0.0-0 2.0-10 0.0-0 1.0-3 0.0-0 1.0-3 0.0-0 1.0-3 0.0-0 0.5-0 1.0-1 5.5-18	0.0-0 0.0-0 0.0-0 0.0-0 0.0-0 0.0-0 0.0-0 0.0-0 0.0-0 1.0-4 0.0-0 1.5-9 0.0-0 0.5-2 0.0-0 0.6-0 0.0-0 3.0-15 Sack-Yds 0.0-0	0 0 0 0 0 0 0 0 0 0 0 0 0 0 0 0 0 0 0	0-0 0-0 0-0 0-0 0-0 0-0 0-0 0-0 0-0 0-0	0 0 0 1 1 0 0 0 0 1 1 0 0 0 0 1 1 0 0 0 0 1 1 0	0-0 0-0 0-0 0-0 0-0 0-0 0-0 0-0 0-0 0-0	0 0 0 0 0 0 0 0 0 0 0 0 0 0 0 0 0 0 0	Nov. 26 TOTAL 2022 Date Sept 3 Sept 9 Sept 17 Sept 24 Sept 30 Oct 8 Oct 15 Oct 22 Nov 18 Nov 25 TOTAL 2023 Date Sept 23 Sept 9 Sept 16 Sept 23 Sept 30 Oct 14 Oct 21 Oct 28 Nov 4 Nov 11 Nov 18 Nov 24	Opponent MAINE BSU UTEP at LSU at UNILV WYO at NMSU FS at USU at AFA at CSU Opponent atTAMU TTU NMSU TS AT USU at USU at USU at CSU Opponent atTAMU TTU NMSU TU UNLY at UNLY at UNLY at BSU at BSU at ES	TKL 1 0 0 4 1 1 1 1 6 2 3 4 24 TKL 0 0 0 5 3 1 0 0 1 0 1 0	TFL-Yds 0.0-0 1.0-1 0.0-0	Sack-Ydds 0.5-3 0.0-0 0.0-0 1.0-1 0.0-0 0.0-0 0.0-0 0.0-0 0.0-0 0.5-4 3.0-14 Sack-Vdds 0.0-0	FF 0 0 0 0 0 0 0 0 0 0 0 0 0 0 0 0 0 0	FR-Yds 0-0 0-0 0-0 0-0 1-0 0-0 0-0 0-0 0-0 0-0	PBU 0 0 0 0 0 0 0 0 0 0 0 0 0 0 0 0 0 0 0	0-0 INT-yds 0-0 0-0 0-0 0-0 0-0 0-0 0-0 0-0 0-0 0-	TD 0 0 0 0 0 0 0 0 0 0 0 0 0 0 0 0 0 0 0	2021 (US Date Sept 4 Sept 11 Sept 18 Sept 25 Oct 2 Oct 9 Oct 23 Oct 30 Nov 6 Nov 27 Dec 4 TOTAL 2022 (US Date Sept 3 Sept 17 Sept 24 Oct 1 Oct 8 Oct 15 Oct 29 Nov 5 Nov 11 Nov 19 Nov 26 Dec 2 Jan 2	Opponent SISU STAN STAN AT WAZZU OREST at CU UTAH at UND ARIZ at ASU UCLA BYU at CAL GC) Opponent RICE FS at OREST ASU WAZZU WAZZU CAL COL at UTAH at ARIZ CAL CU UTAH UTAH AT OPPONENT COL A	0 0 2 0 1 0 0 0 0 3 3 TKL 5 2 0 2 1 0 0 2 1 0 0 0 2 1 0 0 0 0 0 0 0	0.0-0 0.0-0 0.0-0 0.0-0 0.0-0 0.0-0 0.0-1 0.0-0 0.	0.0-0 0.0-0 0.0-0 0.0-0 0.0-0 0.0-0 0.0-0 0.0-0 Dic Dic Dic O.0-0 0.0-0	0 0 0 0 0 0 0 0 0 0 0 0 0 0 0 0 0 0 0	0-0 0-0 0-0 0-0 0-0 0-0 0-0 0-0 0-0 lay lay lay 0-0 0-0 0-0 0-0 0-0 0-0 0-0 0-0 0-0 0-	0 0 0 0 0 0 0 0 0 0 0 0 0 0 0 0 0 0 0	0-0 0-0 0-0 0-0 0-0 0-0 0-0 0-0 0-0 0-0	0 0 0 0 0 0 0 0 0 0 0 0 0 0 0 0 0 0 0



V .	_		_	_	_	_	_																					
2023 (USC)								2024											2024									
Date Opponent	TKL	TFL-Yds	Sack-Yds	FF	FR-Yds	PBU I	NT-yds TD	Date	Opponent	No	Yds	A	vg L	g Blk	d TE	FC.	50)+ i20	Date	Opponent	FGM	FGA	LG)	(PM XP	A PTS	KO	YDS AV	G TBOB
Aug 26 SJSU			Did	l Not F	Play			Aug 24	MONT ST	4	166	41	5 5	4 0	1	0	1	1 1	Aug 24	MONT ST	0	0	0	0 0	0	6	369 61.	5 3 0
Sept 2 NEV	3	1.0-7	1.0-7	0	0-0	0	0-0 0	Aug 31	at ARIZ										Aug 31	at ARIZ								
Sept 9 STAN	1	0.0-0	0.0-0	0	0-0	0	0-0 0	Sept 14	at AUB										Sept 14	at AUB								
Sept 23 at ASU	0	0.0-0	0.0-0	0	0-0	0	0-0 0	Sept 21	FS										Sept 21	FS								
Sept 30 at COLO	3	1.5-7	1.0-5	0	0-0	0	0-0 0	Sept 28	at NMSU										Sept 28	at NMSU								
Oct 7 ARIZ	2	1.0-3	0.0-0	0	0-0	0	0-0 0	Oct 12	AFA										Oct 12	AFA								
Oct 14 at UND	0	0.0-0	0.0-0	0	0-0	0	0-0 0	Oct 19	at USU										Oct 19	at USU								
Oct 21 UTAH	1	1.0-2	0.0-0	0	0-0	0	0-0 0	Oct 26	at CSU										Oct 26	at CSU								
Oct 28 at CAL	2	0.5-1	0.0-0	0	0-0	0	0-0 0	Nov 2	WYO										Nov 2	WYO								
Nov 4 WASH	0	0.0-0	0.0-0	0	0-0	0	0-0 0	Nov 9	at SDSU										Nov 9	at SDSU								
Nov 11 at ORE				Not F				Nov 16	WSU										Nov 16	WSU								
Nov 18 UCLA				Not F				Nov 30	at HAW										Nov 30	at HAW								
Dec 27 vs LOUIS				Not F	. *			TOTAL		4	165	41	.5 5	4 0	1	0	1	1 1	TOTAL		0	0		0 0	0	6	369 61.	5 3 0
TOTAL	12	5.0-20				0	0-0 0	CAREER		218	942		3.2 6		15	86	5	0 58	CAREER		0	0		0 0	0		491 61.	
				-		-																						
2024								#26 - K I	uke Drzewie	cki																		
Date Opponent	TKL	TFL-Yds	Sack-Yds	FF	FR-Yds	PBU I	NT-vds TD	2022																				
Aug 24 MONT ST				Not F				Date	Opponent	FGM	FGA L	G XP	M XPA	PTS	KO 1	DS A	AVG	TB OB										
Aug 31 at ARIZ					.,			Sept 3	MAINE				Did No															
Sept 14 at AUB								Sept 9	BSU	0	0		2		0	0	0.0	0 0										
Sept 21 FS								Sept 17		1	3 3		. 2					0 0										
Sept 28 at NMSU								Sept 24					Did No															
Oct 12 AFA									at UNLV				Did No															
Oct 19 at USU								Oct 8	WYO				Did No															
Oct 26 at CSU								Oct 15	at NMSU	3	3 4	4 0		9	0	0	0.0	0 0										
Nov 2 WYO								Oct 22	FS	3		3 0		9	0			0 0										
								Nov 5	at USU	1		1 1		4	0		0.0	0 0										
Nov 9 at SDSU Nov 16 WSU								Nov 12	at AFA	1		9 0		3	0		0.0	0 0										
									SDSU	1		9 1		4	0		0.0	0 0										
Nov 30 at HAW								Nov 18 Nov 25	at CSU	0		0 0		0	0			0 0										
TOTAL	0	0.0-0	0.0-0	0	0-0	0	0-0 0	TOTAL	at Co		14 4				0			0 0										
USC TOTALS (35 gms)				0	0-0	0	0-0 0	IOIAL		10	14 4	4 0	0	30	U	U	0.0	0 0										
CAREER	36	6.5-21	1.5-12	0	0-0	0	0-0 0	2023																				
P - #10 Aaron Rodrigu	107							Date	Opponent	FGM	FGA I	G XP	Μ ΧΡΔ	PTS	KO V	ns i	ΔVG	TROR										
2021	ACZ.							Sept 2	at TAMU	1		7 1		4		136 4		0 0										
Date Opponent	No	Yds	Avg	Lg B	Blkd TE	3 FC	50+ i20	Sept 9	TTU	0	0							4 0										
Sept. 2 HBU	7	298			0 0		1 2	Sept 16	NMSU	1		5 2		5				2 0										
	3	121			0 0		1 1	Sept 23	at UMASS	0	0			4		264 5		0 0										
Sept. 11 NMSU					0 0		0 2	Sept 30	at WYO	2		9 2		8		303 6		3 0										
Cont 10 at TAMII	11															000 (0.0											
Sept. 18 at TAMU	11	441														ane e	51.2	2 0										
Sept. 25 at UTEP	7	370	52.6	61	0 1	0	5 1	Oct 14	SJSU	1	1 4	1 3	3	6	5 3		51.2											
Sept. 25 at UTEP Oct. 2 AFA	7 4	370 168	52.6 42.0	61 45	0 1 0 0	0	5 1 0 1	Oct 14 Oct 21	SJSU HAW	1 0	1 4	1 3	3	6 6	5 3	147 6	53.9	5 0										
Sept. 25 at UTEP Oct. 2 AFA Oct. 9 at SDSU	7 4 9	370 168 362	52.6 42.0 40.2	61 45 50	0 1 0 0 0 0	0 3 7	5 1 0 1 1 2	Oct 14 Oct 21 Oct 28	SJSU HAW at NEV	1 0 1	1 4 0 1 4	1 3 - 6 7 1	3 6 6	6 6 4	5 3 7 4 4 2	147 6 208 5	53.9 52.0	5 0 0 0										
Sept. 25 at UTEP Oct. 2 AFA Oct. 9 at SDSU Oct. 16 CSU	7 4 9 9	370 168 362 376	52.6 42.0 40.2 41.8	61 45 50 54	0 1 0 0 0 0 0 1	0 3 7 3	5 1 0 1 1 2 2 1	Oct 14 Oct 21 Oct 28 Nov 4	SJSU HAW at NEV UNLV	1 0 1 0	1 4 0 1 4	1 3 - 6 7 1 - 2	3 6 6 . 1 2 2	6 6 4 2	5 3 7 4 4 2 3 3	147 6 208 5 195 6	53.9 52.0 55.0	5 0 0 0 2 0										
Sept. 25 at UTEP Oct. 2 AFA Oct. 9 at SDSU Oct. 16 CSU Oct. 23 at WYO	7 4 9 9 5	370 168 362 376 228	52.6 42.0 40.2 41.8 45.6	61 45 50 54 49	0 1 0 0 0 0 0 1 0 2	0 3 7 3 1	5 1 0 1 1 2 2 1 0 2	Oct 14 Oct 21 Oct 28 Nov 4 Nov 11	SJSU HAW at NEV UNLV at BSU	1 0 1 0	1 4 0 1 4 1 1	1 3 - 6 7 1 - 2	3 6 6 1 2 2 2	6 6 4 2 2	5 3 7 4 4 2 3 3	147 6 208 5 195 6 169 5	53.9 52.0 55.0	5 0 0 0 2 0 0 0										
Sept. 25 at UTEP Oct. 2 AFA Oct. 9 at SDSU Oct. 16 CSU Oct. 23 at WYO Nov. 6 UNLV	7 4 9 9 5 5	370 168 362 376 228 228	52.6 42.0 40.2 41.8 45.6 45.6	61 45 50 54 49	0 1 0 0 0 0 0 1 0 2 0 0	0 3 7 3 1	5 1 0 1 1 2 2 1 0 2 0 0	Oct 14 Oct 21 Oct 28 Nov 4 Nov 11 Nov 18	SJSU HAW at NEV UNLV at BSU at FS	1 0 1 0 0 2	1 4 0 1 4 1 2 3	1 3 - 6 7 1 - 2 - 2	3 6 6 1 2 2 2 2 1	6 4 2 2 7	5 3 7 4 3 3 3 0	147 6 208 5 195 6 169 5	53.9 52.0 55.0 56.4	5 0 0 0 2 0 0 0 0 0										
Sept. 25 at UTEP Oct. 2 AFA Oct. 9 at SDSU Oct. 16 CSU Oct. 23 at WYO Nov. 6 UNLV Nov. 13 at FS	7 4 9 9 5 5 6	370 168 362 376 228 228 247	52.6 42.0 40.2 41.8 45.6 45.6 41.2	61 45 50 54 49 49	0 1 0 0 0 0 0 1 0 2 0 0 0 0	0 3 7 3 1 1 4	5 1 0 1 1 2 2 1 0 2 0 0 0 1	Oct 14 Oct 21 Oct 28 Nov 4 Nov 11 Nov 18 Nov 24	SJSU HAW at NEV UNLV at BSU	1 0 1 0 0 2 2	1 4 0 1 4 1 1 2 3 3 2	1 3 - 6 7 1 - 2 - 2 8 1 2 5	3 6 1 2 2 2 1 5	6 6 4 2 2 7 11	5 3 4 4 3 3 3 3 0 6 3 3	147 6 208 5 195 6 169 5 0	53.9 52.0 55.0 56.4 - 50.3	5 0 0 0 2 0 0 0 0 0 2 0										
Sept. 25 at UTEP Oct. 2 AFA Oct. 9 at SDSU Oct. 16 CSU Oct. 23 at WYO Nov. 6 UNLV Nov. 13 at FS Nov. 20 at BSU	7 4 9 9 5 5 6 7	370 168 362 376 228 228 247 298	52.6 42.0 40.2 41.8 45.6 45.6 41.2 42.6	61 45 50 54 49 49 49	0 1 0 0 0 0 0 1 0 2 0 0 0 0 2 1	0 3 7 3 1 1 4 4	5 1 0 1 1 2 2 1 0 2 0 0 0 1 0 2	Oct 14 Oct 21 Oct 28 Nov 4 Nov 11 Nov 18	SJSU HAW at NEV UNLV at BSU at FS	1 0 1 0 0 2 2	1 4 0 1 4 1 2 3	1 3 - 6 7 1 - 2 - 2 8 1 2 5	3 6 1 2 2 2 1 5	6 6 4 2 2 7 11	5 3 4 4 3 3 3 3 0 6 3 3	147 6 208 5 195 6 169 5 0	53.9 52.0 55.0 56.4 - 50.3	5 0 0 0 2 0 0 0 0 0 2 0										
Sept. 25 at UTEP Oct. 2 AFA Oct. 9 at SDSU Oct. 16 CSU Oct. 23 at WYO Nov. 6 UNLV Nov. 13 at FS Nov. 20 at BSU Nov. 26 at USU	7 4 9 9 5 5 6 7	370 168 362 376 228 228 247 298 295	52.6 42.0 40.2 41.8 45.6 45.6 41.2 42.6 42.1	61 45 50 54 49 49 49 46 58	0 1 0 0 0 0 0 1 0 2 0 0 0 0 2 1 0 1	0 3 7 3 1 1 4 4	5 1 0 1 1 2 2 1 0 2 0 0 0 1 0 2 2 1	Oct 14 Oct 21 Oct 28 Nov 4 Nov 11 Nov 18 Nov 24 TOTAL	SJSU HAW at NEV UNLV at BSU at FS	1 0 1 0 0 2 2	1 4 0 1 4 1 1 2 3 3 2	1 3 - 6 7 1 - 2 - 2 8 1 2 5	3 6 1 2 2 2 1 5	6 6 4 2 2 7 11	5 3 4 4 3 3 3 3 0 6 3 3	147 6 208 5 195 6 169 5 0	53.9 52.0 55.0 56.4 - 50.3	5 0 0 0 2 0 0 0 0 0 2 0										
Sept. 25 at UTEP Oct. 2 AFA Oct. 9 at SDSU Oct. 16 CSU Oct. 23 at WYO Nov. 6 UNLV Nov. 13 at FS Nov. 20 at BSU	7 4 9 9 5 5 6 7	370 168 362 376 228 228 247 298	52.6 42.0 40.2 41.8 45.6 45.6 41.2 42.6 42.1	61 45 50 54 49 49 49 46 58	0 1 0 0 0 0 0 1 0 2 0 0 0 0 2 1	0 3 7 3 1 1 4 4	5 1 0 1 1 2 2 1 0 2 0 0 0 1 0 2	Oct 14 Oct 21 Oct 28 Nov 4 Nov 11 Nov 18 Nov 24 TOTAL	SJSU HAW at NEV UNLV at BSU at FS USU	1 0 1 0 0 2 2 10	1 4 0 1 4 1 1 2 3 3 2 14 4	1 3 - 6 -7 1 - 2 - 2 -8 1 2 5 -7 3	3 6 1 2 2 2 1 5 5 7 38	6 4 2 2 7 11 67	5 3 4 4 3 3 3 0 6 3 52 3	147 6 208 5 195 6 169 5 0 802 5 037 5	53.9 52.0 55.0 56.4 - 50.3 58.4	5 0 0 0 2 0 0 0 0 0 2 0 20 0										
Sept. 25 at UTEP Oct. 2 AFA Oct. 9 at SDSU Oct. 16 CSU Oct. 23 at WYO Nov. 6 UNLV Nov. 13 at FS Nov. 20 at BSU Nov. 26 at USU TOTAL	7 4 9 9 5 5 6 7	370 168 362 376 228 228 247 298 295	52.6 42.0 40.2 41.8 45.6 45.6 41.2 42.6 42.1	61 45 50 54 49 49 49 46 58	0 1 0 0 0 0 0 1 0 2 0 0 0 0 2 1 0 1	0 3 7 3 1 1 4 4	5 1 0 1 1 2 2 1 0 2 0 0 0 1 0 2 2 1	Oct 14 Oct 21 Oct 28 Nov 4 Nov 11 Nov 18 Nov 24 TOTAL	SJSU HAW at NEV UNLV at BSU at FS USU	1 0 1 0 2 2 10	1 4 0 1 4 1 1 2 3 3 2 14 4 FGA L	1 3 - 6 7 1 - 2 - 2 8 1 2 5 7 3	3 6 1 2 2 2 1 5 7 38	6 4 2 2 7 11 67	5 3 4 4 3 3 3 3 3 0 6 3 52 3	147 6 208 5 195 6 169 5 0 302 5 037 5	53.9 52.0 55.0 56.4 - 50.3 58.4	5 0 0 0 2 0 0 0 0 0 2 0 20 0										
Sept. 25 at UTEP Oct. 2 AFA Oct. 9 at SDSU Oct. 16 CSU Oct. 23 at WYO Nov. 6 UNLV Nov. 13 at FS Nov. 20 at BSU Nov. 26 at USU TOTAL	7 4 9 5 5 6 7 7 81	370 168 362 376 228 247 298 295 3466	52.6 42.0 40.2 41.8 45.6 45.6 41.2 42.6 42.1 42.8	61 45 50 54 49 49 49 46 58 61	0 1 0 0 0 0 0 1 0 2 0 0 0 0 2 1 0 1 2 7	0 3 7 3 1 1 4 4 4 33	5 1 0 1 1 2 2 1 0 2 0 0 0 1 0 2 2 1 12 16	Oct 14 Oct 21 Oct 28 Nov 4 Nov 11 Nov 18 Nov 24 TOTAL 2024 Date Aug 24	SJSU HAW at NEV UNLV at BSU at FS USU Opponent MONT ST	1 0 1 0 2 2 10	1 4 0 1 4 1 1 2 3 3 2 14 4	1 3 - 6 7 1 - 2 - 2 8 1 2 5 7 3	3 6 1 2 2 2 1 5 7 38	6 4 2 2 7 11 67	5 3 4 4 3 3 3 3 3 0 6 3 52 3	147 6 208 5 195 6 169 5 0 302 5 037 5	53.9 52.0 55.0 56.4 - 50.3 58.4	5 0 0 0 2 0 0 0 0 0 2 0 20 0										
Sept. 25 at UTEP Oct. 2 AFA Oct. 9 at SDSU Oct. 16 CSU Oct. 23 at WYO Nov. 6 UNLV Nov. 13 at FS Nov. 20 at BSU Nov. 26 at USU TOTAL 2022 Date Opponent	7 4 9 5 5 6 7 7 81	370 168 362 376 228 247 298 295 3466	52.6 42.0 40.2 41.8 45.6 45.6 41.2 42.6 42.1 42.8	61 45 50 54 49 49 46 58 61	0 1 0 0 0 0 0 1 0 2 0 0 0 0 2 1 0 1 2 7	0 3 7 3 1 1 4 4 4 33	5 1 0 1 1 2 2 1 0 2 0 0 0 1 0 2 2 1 12 16	Oct 14 Oct 21 Oct 28 Nov 4 Nov 11 Nov 18 Nov 24 TOTAL 2024 Date Aug 24 Aug 31	SJSU HAW at NEV UNLV at BSU at FS USU Opponent MONT ST at ARIZ	1 0 1 0 2 2 10	1 4 0 1 4 1 1 2 3 3 2 14 4 FGA L	1 3 - 6 7 1 - 2 - 2 8 1 2 5 7 3	3 6 1 2 2 2 1 5 7 38	6 4 2 2 7 11 67	5 3 4 4 3 3 3 3 3 0 6 3 52 3	147 6 208 5 195 6 169 5 0 302 5 037 5	53.9 52.0 55.0 56.4 - 50.3 58.4	5 0 0 0 2 0 0 0 0 0 2 0 20 0										
Sept. 25 at UTEP Oct. 2 AFA Oct. 9 at SDSU Oct. 16 CSU Oct. 23 at WYO Nov. 6 UNLV Nov. 13 at FS Nov. 20 at BSU TOTAL 2022 Date Opponent Sept 3 MAINE	7 4 9 9 5 5 6 7 7 81 No 2	370 168 362 376 228 247 298 295 3466 Yds	52.6 42.0 40.2 41.8 45.6 45.6 41.2 42.6 42.1 42.8 Avg	61 45 50 54 49 49 46 58 61 Lg B	0 1 0 0 0 0 0 1 0 2 0 0 0 0 2 1 0 1 2 7	0 3 7 3 1 1 4 4 4 33	5 1 0 1 1 2 2 1 0 2 0 0 0 1 0 2 2 1 12 16	Oct 14 Oct 21 Oct 28 Nov 4 Nov 11 Nov 18 Nov 24 TOTAL 2024 Date Aug 24 Aug 31 Sept 14	SJSU HAW at NEV UNLV at BSU at FS USU Opponent MONT ST at ARIZ at AUB	1 0 1 0 2 2 10	1 4 0 1 4 1 1 2 3 3 2 14 4 FGA L	1 3 - 6 7 1 - 2 - 2 8 1 2 5 7 3	3 6 1 2 2 2 1 5 7 38	6 4 2 2 7 11 67	5 3 4 4 3 3 3 3 3 0 6 3 52 3	147 6 208 5 195 6 169 5 0 302 5 037 5	53.9 52.0 55.0 56.4 - 50.3 58.4	5 0 0 0 2 0 0 0 0 0 2 0 20 0										
Sept. 25 at UTEP Oct. 2 AFA Oct. 9 at SDSU Oct. 16 CSU Oct. 23 at WYO Nov. 6 UNLV Nov. 13 at F5 Nov. 20 at BSU Nov. 26 at USU TOTAL 2022 Date Opponent Sept 3 MAINE Sept 9 BSU	7 4 9 9 5 5 6 7 7 81 No	370 168 362 376 228 247 298 295 3466 Yds 80 509	52.6 42.0 40.2 41.8 45.6 45.6 41.2 42.6 42.1 42.8 Avg 40.0 50.9	61 45 50 54 49 49 46 58 61 Lg B 43 63	0 1 0 0 0 0 0 1 0 2 0 0 0 0 2 1 0 1 2 7	0 3 7 3 1 1 4 4 4 33	5 1 0 1 1 2 2 1 0 2 0 0 0 1 0 2 2 1 12 16 50+ i20 0 0 7 3	Oct 14 Oct 21 Oct 28 Nov 4 Nov 11 Nov 18 Nov 24 TOTAL 2024 Date Aug 24 Aug 31 Sept 14 Sept 21	SJSU HAW at NEV UNLV at BSU USU Opponent MONT ST at ARIZ at AUB FS	1 0 1 0 2 2 10	1 4 0 1 4 1 1 2 3 3 2 14 4 FGA L	1 3 - 6 7 1 - 2 - 2 8 1 2 5 7 3	3 6 1 2 2 2 1 5 7 38	6 4 2 2 7 11 67	5 3 4 4 3 3 3 3 3 0 6 3 52 3	147 6 208 5 195 6 169 5 0 302 5 037 5	53.9 52.0 55.0 56.4 - 50.3 58.4	5 0 0 0 2 0 0 0 0 0 2 0 20 0										
Sept. 25 at UTEP Oct. 2 AFA Oct. 9 at SDSU Oct. 16 CSU Oct. 23 at WYO Nov. 6 UNLV Nov. 13 at FS Nov. 20 at BSU Nov. 26 at USU TOTAL 2022 Date Opponent Sept 3 MAINE Sept 9 BSU Sept 17 UTEP	7 4 9 9 5 5 6 7 7 81 No 2 10 6	370 168 362 376 228 247 298 295 3466 Yds 80 509 264	52.6 42.0 40.2 41.8 45.6 45.6 41.2 42.6 42.1 42.8 40.0 50.9 44.0	61 45 50 54 49 49 49 46 58 61 Lg B 43 63 52	0 1 0 0 0 0 0 1 0 2 0 0 0 1 2 7 7 Sikd TE 0 1 1 0 0 1	0 3 7 3 1 1 4 4 4 4 33 FC	5 1 0 1 1 2 2 1 0 2 0 0 0 1 0 2 2 1 12 16 50+ i20 7 3 2 3	Oct 14 Oct 21 Oct 28 Nov 4 Nov 11 Nov 18 Nov 24 TOTAL 2024 Date Aug 24 Aug 31 Sept 14 Sept 21 Sept 28	SJSU HAW at NEV UNLV at BSU at FS USU Opponent MONT ST at ARIZ at AUB FS at NMSU	1 0 1 0 2 2 10	1 4 0 1 4 1 1 2 3 3 2 14 4 FGA L	1 3 - 6 7 1 - 2 - 2 8 1 2 5 7 3	3 6 1 2 2 2 1 5 7 38	6 4 2 2 7 11 67	5 3 4 4 3 3 3 3 3 0 6 3 52 3	147 6 208 5 195 6 169 5 0 302 5 037 5	53.9 52.0 55.0 56.4 - 50.3 58.4	5 0 0 0 2 0 0 0 0 0 2 0 20 0										
Sept. 25 at UTEP Oct. 2 AFA Oct. 9 at SDSU Oct. 16 CSU Oct. 23 at WYO Nov. 6 UNLV Nov. 13 at FS Nov. 20 at BSU Nov. 26 at USU TOTAL 2022 Date Opponent Sept 3 MAINE Sept 9 BSU Sept 17 UTEP Sept 24 at LSU	7 4 9 9 5 5 6 7 7 81 No 2 10 6 9	370 168 362 376 228 247 298 3466 Yds 80 509 264 389	52.6 42.0 40.2 41.8 45.6 45.6 41.2 42.6 42.1 42.8 Avg 40.0 50.9 44.0 43.2	61 45 50 54 49 49 49 46 58 61 Lg B 43 63 52 55	0 1 0 0 0 0 0 0 0 0 0 0 0 0 0 1 0 1 0 1	0 3 3 7 3 1 1 4 4 4 4 4 333 FC 1 1 2 2 2	5 1 0 1 1 2 2 1 0 0 2 0 0 0 0 1 0 2 2 1 12 16 50+ i20 7 3 2 3 1 2	Oct 14 Oct 21 Oct 28 Nov 4 Nov 11 Nov 18 Nov 24 TOTAL 2024 Date Aug 24 Aug 31 Sept 14 Sept 21 Sept 28 Oct 12	SJSU HAW at NEV UNLV UNLV at BSU at FS USU Opponent MONT ST at ARIZ at AUB FS at NMSU AFA	1 0 1 0 2 2 10	1 4 0 1 4 1 1 2 3 3 2 14 4 FGA L	1 3 - 6 7 1 - 2 - 2 8 1 2 5 7 3	3 6 1 2 2 2 1 5 7 38	6 4 2 2 7 11 67	5 3 4 4 3 3 3 3 3 0 6 3 52 3	147 6 208 5 195 6 169 5 0 302 5 037 5	53.9 52.0 55.0 56.4 - 50.3 58.4	5 0 0 0 2 0 0 0 0 0 2 0 20 0										
Sept. 25 at UTEP Oct. 2 AFA Oct. 9 at SDSU Oct. 16 CSU Oct. 23 at WYO Nov. 6 UNLV Nov. 13 at FS Nov. 20 at BSU Nov. 26 at USU TOTAL 2022 Date Opponent Sept 3 MAINE Sept 9 BSU Sept 17 UTEP Sept 24 at LSU Sept 30 at UNLV	7 4 9 9 5 5 6 7 7 81 No 6 9 5	370 168 362 376 228 247 298 295 3466 Yds 80 509 264 389 219	52.6 42.0 40.2 41.8 45.6 45.6 41.2 42.6 42.1 42.8 Avg 40.0 50.9 44.0 43.2 43.8	61 45 50 54 49 49 49 46 58 61 Lg B 43 63 52 55 51	0 1 0 0 0 0 0 1 0 2 0 0 0 0 2 1 0 1 2 7	0 3 3 7 3 1 1 4 4 4 4 4 33 33 FCC 1 1 2 2 2 4	5 1 0 1 1 2 2 1 0 0 0 0 0 1 0 2 2 1 12 16 50+ i20 0 0 7 3 2 3 1 2 1 1	Oct 14 Oct 21 Oct 28 Nov 4 Nov 11 Nov 18 Nov 24 TOTAL 2024 Date Aug 24 Aug 31 Sept 14 Sept 21 Sept 22 Oct 19	SJSU HAW at NEV UNLV UNLV at BSU at FS USU Opponent MONT ST at ARIZ at AUB FS at NMSU AFA at USU	1 0 1 0 2 2 10	1 4 0 1 4 1 1 2 3 3 2 14 4 FGA L	1 3 - 6 7 1 - 2 - 2 8 1 2 5 7 3	3 6 1 2 2 2 1 5 7 38	6 4 2 2 7 11 67	5 3 4 4 3 3 3 3 3 0 6 3 52 3	147 6 208 5 195 6 169 5 0 302 5 037 5	53.9 52.0 55.0 56.4 - 50.3 58.4	5 0 0 0 2 0 0 0 0 0 2 0 20 0										
Sept. 25	7 4 9 9 5 5 6 7 7 81 No 2 10 6 9 5 7	370 168 362 376 228 247 298 295 3466 Yds 80 509 264 389 219 298	52.6 42.0 40.2 41.8 45.6 45.6 41.2 42.6 42.1 42.8 40.0 50.9 44.0 43.2 43.8 42.6	61 45 50 54 49 49 49 46 58 61 Lg B 43 63 52 55 51 49	0 1 1 0 0 0 0 0 0 0 0 0 0 1 1 0 0 0 1 1 0 0 0 1 1 1 0 0 0 1 0	0 3 3 7 3 1 1 1 4 4 4 4 3 33 FC 1 1 2 2 2 4 6 6	5 1 0 1 1 2 2 2 1 0 0 0 0 0 1 0 2 2 1 1 12 16 50+ i20 7 3 2 3 1 2 1 1 0 2	Oct 14 Oct 21 Oct 28 Nov 4 Nov 11 Nov 18 Nov 24 TOTAL 2024 Date Aug 24 Aug 31 Sept 14 Sept 22 Sept 28 Oct 12 Oct 19 Oct 26	SJSU HAW at NEV UNLV at BSU at FS USU Opponent MONT ST at ARIZ at AUB FS at NMSU AFA at USU at CSU	1 0 1 0 2 2 10	1 4 0 1 4 1 1 2 3 3 2 14 4 FGA L	1 3 - 6 7 1 - 2 - 2 8 1 2 5 7 3	3 6 1 2 2 2 1 5 7 38	6 4 2 2 7 11 67	5 3 4 4 3 3 3 3 3 0 6 3 52 3	147 6 208 5 195 6 169 5 0 302 5 037 5	53.9 52.0 55.0 56.4 - 50.3 58.4	5 0 0 0 2 0 0 0 0 0 2 0 20 0										
Sept. 25 at UTEP Oct. 2 AFA Oct. 9 at SDSU Oct. 13 at WYO Nov. 6 UNLV Nov. 13 at F5 Nov. 20 at BSU TOTAL 2022 Date Opponent Sept 3 MAINE Sept 9 BSU Sept 17 UTEP Sept 24 at LSU Sept 30 at UNLV Oct 8 WYO Oct 15 at NMSU	7 4 9 9 5 5 6 7 7 81 No 2 10 6 9 5 7 6	370 168 362 376 228 247 298 295 3466 Yds 80 509 264 389 219 298 255	52.6 42.0 40.2 41.8 45.6 45.6 41.2 42.6 42.1 42.8 40.0 50.9 44.0 43.2 43.8 42.6 42.5	61 45 50 54 49 49 49 46 58 61 Lg B 43 63 52 55 51 49 56	0 1 0 0 0 0 0 1 1 0 2 0 0 0 2 1 0 1 2 7 2 7	0 3 3 7 3 1 1 1 4 4 4 4 3 33 FC 1 1 2 2 2 4 4 6 6 1 1	5 1 0 1 1 2 2 1 1 0 2 0 0 0 1 0 2 2 1 1 12 16 50+ i20 0 0 7 3 2 3 1 2 1 1 1 1 2 16	Oct 14 Oct 21 Oct 28 Nov 4 Nov 11 Nov 18 Nov 24 TOTAL 2024 Date Aug 24 Aug 31 Sept 14 Sept 21 Sept 28 Oct 19 Oct 26 Nov 2	SJSU HAW at NEV UNILV at BSU at FS USU Opponent MONT ST at ARIZ at AUB FS at NMSU AFA at USU WYO	1 0 1 0 2 2 10	1 4 0 1 4 1 1 2 3 3 2 14 4 FGA L	1 3 - 6 7 1 - 2 - 2 8 1 2 5 7 3	3 6 1 2 2 2 1 5 7 38	6 4 2 2 7 11 67	5 3 4 4 3 3 3 3 3 0 6 3 52 3	147 6 208 5 195 6 169 5 0 302 5 037 5	53.9 52.0 55.0 56.4 - 50.3 58.4	5 0 0 0 2 0 0 0 0 0 2 0 20 0										
Sept. 25	7 4 9 9 5 5 6 7 7 81 No 2 10 6 9 5 7 7	370 168 362 376 228 247 298 295 3466 80 509 264 389 219 298 255 358	52.6 42.0 40.2 41.8 45.6 41.2 42.6 42.1 42.8 40.0 50.9 44.0 43.2 43.8 42.6 42.5 51.1	61 45 50 54 49 49 46 58 61 Lg B 43 63 52 55 51 49 56 60	0 1 0 0 0 0 0 0 0 0 1 0 1 0 0 1 1 0 0 1 1 0 0 1 1 0 0 1 1 0	0 3 7 7 3 1 1 1 4 4 4 4 333 FCC 1 1 1 2 2 2 4 4 6 6 1 1 2	5 1 0 1 1 2 2 1 0 0 0 0 1 0 2 2 1 12 16 50+ i20 0 0 7 3 2 3 1 2 1 1 1 2 1 4 2 4 4 2	Oct 14 Oct 21 Oct 28 Nov 4 Nov 11 Nov 18 Nov 24 TOTAL 2024 Date Aug 24 Aug 31 Sept 14 Sept 21 Cot 19 Oct 26 Nov 2 Nov 9	SJSU HAW at NEV UNLV UNLV at BSU at FS USU Opponent MONT ST at ARIZ at AUB FS at NMSU AFA at USU at CSU WYO at SDSU	1 0 1 0 2 2 10	1 4 0 1 4 1 1 2 3 3 2 14 4 FGA L	1 3 - 6 7 1 - 2 - 2 8 1 2 5 7 3	3 6 1 2 2 2 1 5 7 38	6 4 2 2 7 11 67	5 3 4 4 3 3 3 3 3 0 6 3 52 3	147 6 208 5 195 6 169 5 0 302 5 037 5	53.9 52.0 55.0 56.4 - 50.3 58.4	5 0 0 0 2 0 0 0 0 0 2 0 20 0										
Sept. 25 at UTEP Oct. 2 AFA Oct. 9 at SDSU Oct. 16 CSU Oct. 23 at WYO Nov. 6 UNLV Nov. 13 at FS Nov. 20 at BSU Nov. 26 at USU TOTAL 2022 Date Opponent Sept 3 MAINE Sept 9 BSU Sept 17 UTEP Sept 24 at LSU Sept 30 at UNLV Oct 18 WYO Oct 15 at NMSU Oct 22 FS Nov 5 at USU	7 4 9 9 5 5 6 7 7 81 No 2 10 6 9 5 7 7 6	370 168 362 376 228 228 247 298 295 3466 80 509 264 389 219 298 295 358 228	52.6 42.0 40.2 41.8 45.6 45.6 41.2 42.6 42.1 Avg 40.0 50.9 44.0 43.2 43.8 42.6 42.5 51.1 31.6	61 45 50 54 49 49 49 46 58 61 Lg B 43 63 52 55 51 49 56 60 42	0 1 0 0 0 0 1 0 2 0 0 0 0 0 2 1 0 0 0 2 1 2 7 7 8 8 8 8 8 8 8 9 0 0 0 0 0 0 0 0 0 0 0 0 0 0 0 0 0 0 0	0 3 7 7 3 1 1 1 4 4 4 4 333 FCC 1 1 1 2 2 2 4 4 6 6 1 1 2 2 2	5 1 0 1 1 2 2 1 0 0 0 0 1 0 2 2 1 12 16 50+ i20 0 0 7 3 1 2 1 1 0 2 2 1 1 1 0 0 2 2 1 1 2 1 3 1 3 2 3 3 1 2 1 4 0 2 3 3 1 4 3 4 4 5 4 5 5 6 7 7 8 8 7 8 8 8 7 8 8 8 7 8 8 8 7 8 8 8 8	Oct 14 Oct 21 Oct 28 Nov 4 Nov 11 Nov 18 Nov 24 TOTAL 2024 Date Aug 24 Aug 31 Sept 14 Sept 21 Oct 19 Oct 26 Nov 2	SJSU HAW at NEV UNLV UNLV at BSU at FS USU Opponent MONT ST at ARIZ at AUB FS at NMSU AFA at USU at CSU WYO at SDSU WSU	1 0 1 0 2 2 10	1 4 0 1 4 1 1 2 3 3 2 14 4 FGA L	1 3 - 6 7 1 - 2 - 2 8 1 2 5 7 3	3 6 1 2 2 2 1 5 7 38	6 4 2 2 7 11 67	5 3 4 4 3 3 3 3 3 0 6 3 52 3	147 6 208 5 195 6 169 5 0 302 5 037 5	53.9 52.0 55.0 56.4 - 50.3 58.4	5 0 0 0 2 0 0 0 0 0 2 0 20 0										
Sept. 25	7 4 9 9 5 5 6 7 7 81 81 81 9 5 7 6 7 7 6	370 168 362 376 228 228 247 298 295 3466 Yds 80 509 264 389 219 298 255 358 321 270	52.6 42.0 40.2 41.8 45.6 45.6 45.6 42.6 42.1 42.8 40.0 50.9 44.0 43.2 43.8 42.6 42.5 51.1 31.6 45.0	61 45 50 54 49 49 49 46 61 Lg B 43 63 55 55 51 49 56 60 42 55	0 1 0 0 0 0 0 0 0 1 0 0 0 0 1 1 0 0 0 0	0 3 3 7 3 1 1 4 4 4 4 4 3 3 3 FCC 1 1 1 2 2 2 4 6 6 1 1 2 2 2 5 5	5 1 0 1 1 2 2 2 1 0 0 2 0 0 0 0 1 0 2 2 2 1 12 16 50+ i20 7 3 2 3 1 2 1 0 2 1 0 0 2 2 2 1 1 0 2 2 2 1 1 0 2 2 3 3 1 2 2 3 3 2 3 3 2 2 2 2 2 2 2 2 2 2 2 2 2	Oct 14 Oct 21 Oct 28 Nov 4 Nov 11 Nov 18 Nov 24 TOTAL 2024 Date Aug 24 Aug 31 Sept 14 Sept 22 Oct 19 Oct 26 Nov 2 Nov 9 Nov 16 Nov 30	SJSU HAW at NEV UNLV UNLV at BSU at FS USU Opponent MONT ST at ARIZ at AUB FS at NMSU AFA at USU at CSU WYO at SDSU	1 0 1 0 0 2 2 10	1 4 1 1 1 2 3 3 2 14 4 4 FGA L 3 4 4	.1 3 - 6 7 1 1 - 2 2 5 7 3 3 5 4	3 3 6 6 1 1 2 2 2 2 1 1 5 5 7 38 4 4	6 6 4 2 7 11 67 PTS 7	5 3 7 4 3 3 3 3 3 3 3 3 3 3 3 3 3 3 3 3 3	4447 6 208 5 109 5	53.9 52.0 55.0 66.4 - - 50.3 58.4 AVG	5 0 0 0 2 0 0 0 0 0 2 0 20 0 20 0										
Sept. 25 at UTEP Oct. 2 AFA Oct. 9 at SDSU Oct. 16 CSU Oct. 23 at WYO Nov. 6 UNLV Nov. 13 at F5 Nov. 20 at BSU TOTAL 2022 Date Opponent Sept 3 MAINE Sept 9 BSU Sept 17 UTEP Sept 24 at LSU Sept 30 at UNLV Oct 8 WYO Oct 15 at NMSU Oct 22 FS Nov 5 at USU Nov 12 at AFA Nov 18 SDSU	7 4 9 9 5 5 6 7 7 81 81 81 9 5 7 6 7 7 6 7 7	370 168 362 228 224 295 3466 Yds 80 509 264 389 219 298 255 358 221 270 270 276	52.6 42.0 40.2 41.8 45.6 45.6 41.2 42.1 42.1 42.3 40.0 50.9 44.0 43.2 43.2 42.5 51.1 31.6 45.0 39.4	61 45 50 54 49 49 49 46 58 61 Lg B 43 63 55 55 51 49 56 60 42 55 51	0 1 0 0 0 0 0 0 0 0 0 0 0 0 0 0 0 0 0 0	0 3 3 7 3 1 1 1 4 4 4 4 4 3 3 3 FCC 1 1 1 2 2 2 4 6 6 1 1 2 2 2 5 5 4	5 1 0 1 1 2 2 1 1 0 2 0 0 0 1 0 2 2 1 1 12 16 50+ i20 7 3 2 3 1 2 1 0 2 1 1 0 2 2 1 1 3 2 3 3 1 2 1 3 3 2 3 3 1 2 1 3 3 4 4 2 4 2 5 3 6 4 7 3 8 4 8 4 8 4 8 4 8 4 8 4 8 4 8 4 8 4 8 4	Oct 14 Oct 21 Oct 28 Nov 4 Nov 11 Nov 18 Nov 24 TOTAL 2024 Date Aug 24 Aug 31 Sept 14 Sept 21 Sept 28 Oct 19 Oct 26 Nov 2 Nov 9 Nov 16 Nov 30 TOTAL	SJSU HAW at NEV UNLV UNLV at BSU at FS USU Opponent MONT ST at ARIZ at AUB FS at NMSU AFA at USU at CSU WYO at SDSU WSU	1 0 1 0 0 2 2 10 FGM 1	1 4 1 1 1 2 3 3 2 14 4 4 FGA L 3 4 4	1 3 4 5 4 4 5 4 4 5 5 4 5 4 6 6 7 1 1 1 1 1 1 1 1 1 1 1 1 1 1 1 1 1	3 3 6 6 1 1 2 2 2 2 1 1 5 5 7 38 MXPA	6 6 4 2 7 11 67 PTS 7	5 3 4 4 3 3 6 3 6 5 2 3 3 KO Y	4447 6 208 5 1095 6 1699 5 0 0 0 0 0 0 0 0 0 0 0 0 0 0 0 0 0 0	53.9 52.0 55.0 66.4 - 50.3 58.4 AVG 0.0	5 0 0 0 0 2 0 0 0 0 2 0 2 0 20 0 TBOB 0 0										
Sept. 25 at UTEP Oct. 2 AFA Oct. 9 at SDSU Oct. 16 CSU Oct. 23 at WYO Nov. 6 UNLV Nov. 13 at F5 Nov. 20 at BSU TOTAL 2022 Date Opponent Sept 3 MAINE Sept 9 BSU Sept 17 UTEP Sept 24 at LSU Sept 30 at UNLV Oct 22 FS Nov 5 at UNSU Oct 22 FS Nov 5 at USU Nov 12 at AFA Nov 18 SDSU Nov 25 at CSU	7 4 9 9 5 5 6 7 7 81 No 2 10 6 9 5 7 7 6 7 7 7 6 7 7 7 9 9 9 7 7 6 7 7 7 7	370 168 362 228 247 298 3466 Yds 80 509 264 389 219 298 255 358 221 270 439	52.6 42.0 40.2 41.8 45.6 45.6 42.1 42.1 42.8 40.0 50.9 44.0 43.2 43.8 42.6 42.5 51.1 31.6 45.0 39.4 48.8	61 45 50 54 49 49 49 46 61 Lg B 43 63 52 55 51 49 60 42 55 51 58	0 1 0 0 0 0 0 0 0 0 0 0 0 0 0 0 0 0 0 0	0 3 3 7 3 1 1 4 4 4 4 333 FCC 1 1 1 2 2 4 6 6 1 1 2 2 2 5 5 4 4 4	5 1 0 1 1 2 2 1 0 0 0 0 0 1 0 2 2 1 112 16 50+ i20 0 0 7 3 2 3 1 2 1 1 1 1 0 2 2 1 1 0 0 2 2 1 1 2 1 3 2 3 3 4 2 1 0 2 3 3 4 2 4 2 5 3 3 4 2 5 4 2 6 4 2 7 3 3 4 2 8 4 6 8 4 6 8 6 8 6 8 6 8 6 8 8 6 8 6 8 6 8 6 8 6	Oct 14 Oct 21 Oct 28 Nov 4 Nov 11 Nov 18 Nov 24 TOTAL 2024 Date Aug 24 Aug 31 Sept 14 Sept 22 Oct 19 Oct 26 Nov 2 Nov 9 Nov 16 Nov 30	SJSU HAW at NEV UNLV UNLV at BSU at FS USU Opponent MONT ST at ARIZ at AUB FS at NMSU AFA at USU at CSU WYO at SDSU WSU	1 0 1 0 0 2 2 10 FGM 1	1 4 1 1 1 2 3 3 2 14 4 4 FGA L 3 4 4	1 3 4 5 4 4 5 4 4 5 5 4 5 4 6 6 7 1 1 1 1 1 1 1 1 1 1 1 1 1 1 1 1 1	3 3 6 6 1 1 2 2 2 2 1 1 5 5 7 38 MXPA	6 6 4 2 7 11 67 PTS 7	5 3 4 4 3 3 6 3 6 5 2 3 3 KO Y	4447 6 208 5 1095 6 1699 5 0 0 0 0 0 0 0 0 0 0 0 0 0 0 0 0 0 0	53.9 52.0 55.0 66.4 - 50.3 58.4 AVG 0.0	5 0 0 0 0 2 0 0 0 0 2 0 2 0 20 0 TBOB 0 0										
Sept. 25 at UTEP Oct. 2 AFA Oct. 9 at SDSU Oct. 16 CSU Oct. 23 at WYO Nov. 6 UNLV Nov. 13 at F5 Nov. 20 at BSU TOTAL 2022 Date Opponent Sept 3 MAINE Sept 9 BSU Sept 17 UTEP Sept 24 at LSU Sept 30 at UNLV Oct 8 WYO Oct 15 at NMSU Oct 22 FS Nov 5 at USU Nov 12 at AFA Nov 18 SDSU	7 4 9 9 5 5 6 7 7 81 81 81 9 5 7 6 7 7 6 7 7	370 168 362 228 224 295 3466 Yds 80 509 264 389 219 298 255 358 221 270 270 276	52.6 42.0 40.2 41.8 45.6 45.6 41.2 42.1 42.1 42.3 40.0 50.9 44.0 43.2 43.2 42.5 51.1 31.6 45.0 39.4	61 45 50 54 49 49 49 46 61 Lg B 43 63 52 55 51 49 60 42 55 51 58	0 1 0 0 0 0 0 0 0 0 0 0 0 0 0 0 0 0 0 0	0 3 3 7 3 1 1 4 4 4 4 333 FCC 1 1 1 2 2 4 6 6 1 1 2 2 2 5 5 4 4 4	5 1 0 1 1 2 2 1 1 0 2 0 0 0 1 0 2 2 1 1 12 16 50+ i20 7 3 2 3 1 2 1 0 2 1 1 0 2 2 1 1 3 2 3 3 1 2 1 3 3 2 3 3 1 2 1 3 3 4 4 2 4 2 5 3 6 4 7 3 8 4 8 4 8 4 8 4 8 4 8 4 8 4 8 4 8 4 8 4	Oct 14 Oct 21 Oct 28 Nov 4 Nov 11 Nov 18 Nov 24 TOTAL 2024 Date Aug 24 Aug 31 Sept 14 Sept 21 Oct 19 Oct 26 Nov 2 Nov 9 Nov 16 Nov 30 TOTAL CAREER	SISU HAW at NEV UNLV UNLV at BSU at FS USU Opponent MONT ST at ARIZ at AUB FS at NMSU AFA at USU at CSU WYO at SDSU WSU at HAW	1 0 1 0 0 2 2 10 FGM 1	1 4 4 4 4 4 4 4 4 4 4 4 4 4 4 4 4 4 4 4	1 3 4 5 4 4 5 4 4 5 5 4 5 4 6 6 7 1 1 1 1 1 1 1 1 1 1 1 1 1 1 1 1 1	3 3 6 6 1 1 2 2 2 2 1 1 5 5 7 38 MXPA	6 6 4 2 7 11 67 PTS 7	5 3 4 4 3 3 6 3 6 5 2 3 3 KO Y	4447 6 208 5 1095 6 1699 5 0 0 0 0 0 0 0 0 0 0 0 0 0 0 0 0 0 0	53.9 52.0 55.0 66.4 - 50.3 58.4 AVG 0.0	5 0 0 0 0 2 0 0 0 0 2 0 2 0 20 0 TBOB 0 0										
Sept. 25 at UTEP Oct. 2 AFA Oct. 9 at SDSU Oct. 16 CSU Oct. 23 at WYO Nov. 6 UNLV Nov. 13 at FS Nov. 20 at BSU TOTAL 2022 Date Opponent Sept 3 MAINE Sept 9 BSU Sept 17 UTEP Sept 24 at LSU Sept 30 at UNLV Oct 28 WYO Oct 15 at NMSU Oct 22 FS Nov 5 at USU Nov 12 at AFA Nov 18 SDSU Nov 25 at CSU TOTAL	7 4 9 9 5 5 6 7 7 81 No 2 10 6 9 5 7 7 6 7 7 7 6 7 7 7 9 9 9 7 7 6 7 7 7 7	370 168 362 228 247 298 3466 Yds 80 509 264 389 219 298 255 358 221 270 439	52.6 42.0 40.2 41.8 45.6 45.6 42.1 42.1 42.8 40.0 50.9 44.0 43.2 43.8 42.6 42.5 51.1 31.6 45.0 39.4 48.8	61 45 50 54 49 49 49 46 61 Lg B 43 63 52 55 51 49 60 42 55 51 58	0 1 0 0 0 0 0 0 0 0 0 0 0 0 0 0 0 0 0 0	0 3 3 7 3 1 1 4 4 4 4 333 FCC 1 1 1 2 2 4 6 6 1 1 2 2 2 5 5 4 4 4	5 1 0 1 1 2 2 1 0 0 0 0 0 1 0 2 2 1 112 16 50+ i20 0 0 7 3 2 3 1 2 1 1 1 1 0 2 2 1 1 0 0 2 2 1 1 2 1 3 2 3 3 4 2 1 0 2 3 3 4 2 4 2 5 3 3 4 2 5 4 2 6 4 2 7 3 3 4 2 8 4 6 8 4 6 8 6 8 6 8 6 8 6 8 8 6 8 6 8 6 8 6 8 6	Oct 14 Oct 21 Oct 28 Nov 4 Nov 11 Nov 18 Nov 24 TOTAL 2024 Date Aug 24 Aug 31 Sept 14 Sept 21 Oct 19 Oct 26 Nov 2 Nov 9 Nov 16 Nov 30 TOTAL CAREER	SJSU HAW at NEV UNLV UNLV at BSU at FS USU Opponent MONT ST at ARIZ at AUB FS at NMSU AFA at USU at CSU WYO at SDSU WSU	1 0 1 0 0 2 2 10 FGM 1	1 4 4 4 4 4 4 4 4 4 4 4 4 4 4 4 4 4 4 4	1 3 4 5 4 4 5 4 4 5 5 4 5 4 6 6 7 1 1 1 1 1 1 1 1 1 1 1 1 1 1 1 1 1	3 3 6 6 1 1 2 2 2 2 1 1 5 5 7 38 MXPA	6 6 4 2 7 11 67 PTS 7	5 3 4 4 3 3 6 3 6 5 2 3 3 KO Y	4447 6 208 5 1095 6 1699 5 0 0 0 0 0 0 0 0 0 0 0 0 0 0 0 0 0 0	53.9 52.0 55.0 66.4 - 50.3 58.4 AVG 0.0	5 0 0 0 0 2 0 0 0 0 2 0 2 0 20 0 TBOB 0 0										
Sept. 25 at UTEP Oct. 2 AFA Oct. 9 at SDSU Oct. 16 CSU Oct. 23 at WYO Nov. 6 UNLV Nov. 13 at FS Nov. 20 at BSU TOTAL 2022 Date Opponent Sept 3 MAINE Sept 9 BSU Sept 17 UTEP Sept 24 at LSU Sept 30 at UNLV Oct 8 WYO Oct 15 at NMSU Oct 22 FS Nov 5 at USU Nov 12 at AFA Nov 18 SDSU Nov 12 at AFA Nov 18 SDSU Nov 25 at CSU TOTAL	7 4 9 9 5 5 6 7 7 81 2 10 6 9 5 7 6 7 7 6 7 7 6 7 7 8 1 8 1 8 1 8 1 8 1 8 1 8 1 8 1 8 1	370 168 362 228 247 298 3466 80 509 264 389 299 255 358 221 270 276 439 3578	52.6 42.0 40.2 41.8 45.6 45.6 41.2 42.1 42.8 40.0 50.9 44.0 43.2 43.8 42.6 42.5 51.1 48.8 44.8 48.8 44.2	61 45 50 54 49 49 46 58 61 Lg B 43 63 55 55 51 49 56 60 42 55 51 58 63	0 1 0 0 0 0 0 0 0 0 0 0 0 0 0 0 0 0 0 0	0 3 7 3 1 1 4 4 4 333 S FC 1 1 2 2 4 6 6 1 2 2 5 5 4 4 4 34 34	5 1 0 1 1 2 2 1 1 0 2 0 0 0 1 0 2 2 1 1 12 16 50+ i20 7 3 2 3 1 2 1 0 2 1 1 0 2 2 1 1 3 2 3 3 1 2 1 0 2 2 3 3 1 2 1 0 2 3 3 4 2 4 2 5 3 6 4 2 6 4 2 7 3 8 4 2 8 4	Oct 14 Oct 21 Oct 28 Nov 4 Nov 11 Nov 18 Nov 24 TOTAL 2024 Date Aug 24 Aug 31 Sept 14 Sept 21 Sept 28 Oct 19 Oct 26 Nov 2 Nov 9 Nov 16 Nov 30 TOTAL CAREER	SISU HAW at NEV UNLV at BSU at FS USU Opponent MONT ST at ARIZ at ARIZ at AUB FS at NIMSU AFA at USU at CSU WYO at SDSU WSU at HAW	1 0 1 0 0 2 2 2 10 1 1	1 4 1 1 1 2 3 3 2 1 4 4 3 3 1 4 4 3 3 1 4 4	11 3 3 - 6 7 1 1 - 2 2 5 3 3 5 4 7 4 5	3 6 6 1 1 2 2 2 1 1 5 5 7 38 M XPA 4 4 4 4 4 4 4 4 4 4 4 4 4 4 4 4 4 4 4	6 6 4 2 7 11 67 PTS 7	5 3 4 4 3 3 3 3 6 6 5 2 3 8 KO 1 0 0 5 2 3 3	208 5 195 6 169 5 0 0 802 5 705 A	53.9 52.0 55.0 66.4 - 50.3 58.4 AVG 0.0	5 0 0 0 0 2 0 0 0 0 2 0 20 0 TBOB 0 0										
Sept. 25 at UTEP Oct. 2 AFA Oct. 9 at SDSU Oct. 16 CSU Oct. 23 at WYO Nov. 6 UNLV Nov. 13 at F5 Nov. 20 at BSU Nov. 26 at USU TOTAL 2022 Date Opponent Sept 3 MAINE Sept 9 BSU Sept 17 UTEP Sept 24 at LSU Sept 30 at UNLV Oct 8 WYO Oct 15 at NMSU Oct 22 FS Nov 5 at USU Nov 12 at AFA Nov 18 SDSU Nov 25 at CSU TOTAL 2023 Date Opponent	7 4 9 9 5 5 6 7 7 81 10 6 9 5 7 6 7 7 6 7 7 8 1 8 1 8 1 8 1 8 1 8 1 8 1 8 1 8 1	370 168 362 228 2247 298 3466 Yds 80 509 264 389 219 298 255 358 221 270 276 439 3578	52.6 42.0 40.2 41.8 45.6 45.6 41.2 42.1 42.1 42.8 42.1 42.8 40.0 50.9 44.0 43.2 43.8 42.6 42.5 51.1 31.6 45.0 42.5 42.6 42.5 42.6 43.8 42.6 43.8 42.6 43.8 42.6 43.8 42.6 43.8 42.6 43.8 44.6 45.6 45.6 45.6 45.6 45.6 45.6 45.6	61 45 50 54 49 49 49 46 58 61 Lg B 8 63 52 55 51 49 49 49 49 46 58 61 56 60 42 55 51 51 51 51 51 51 51 51 51 51 51 51	0 1 0 0 0 0 0 0 0 0 0 0 0 0 0 0 0 0 0 0	0 3 7 3 1 1 4 4 4 4 33	5 1 0 1 1 2 2 1 0 2 0 0 0 1 0 2 2 1 112 16 50+ i20 0 0 7 3 2 3 1 2 1 1 0 2 2 1 1 12 16	Oct 14 Oct 21 Oct 28 Nov 4 Nov 11 Nov 18 Nov 24 TOTAL 2024 Date Aug 24 Aug 31 Sept 14 Sept 21 Sept 28 Oct 19 Oct 26 Nov 2 Nov 9 Nov 16 Nov 30 TOTAL CAREER #35 K-P 2023 Date	SISU HAW at NEV UNLV at BSU at FS USU Opponent MONT ST at ARIZ at AUB FS at NMSU AFA at USU WYO at SSU WYO at SSU WYO AT STSU	1 0 1 0 0 2 2 2 10 1 1	1 4 1 1 1 2 3 3 2 1 4 4 3 3 1 4 4 3 3 1 4 4	1 3 4 5 4 5 4 5 4 5 5 4 5 4 5 6 XP	3 6 6 1 1 2 2 2 2 2 3 4 4 4 4 4 4 4 4 4 4 4 4 4 4	6 6 4 2 7 111 67 PTS 7	5 3 4 4 3 3 3 3 6 6 5 2 3 8 KO 1 0 0 5 2 3 3	208 5 195 6 169 5 0 0 802 5 705 A	53.9 52.0 55.0 66.4 - 50.3 58.4 AVG 0.0	5 0 0 0 0 2 0 0 0 0 2 0 20 0 TBOB 0 0										
Sept. 25	7 4 9 9 5 5 6 7 7 81 No 6 9 5 7 7 6 7 7 9 81 No 9 81	370 168 362 228 247 298 3466 Yds 80 509 264 389 219 298 255 358 221 270 439 3578	52.6 42.0 40.2 41.8 45.6 45.6 42.1 42.1 42.8 40.0 50.9 44.0 43.2 43.8 42.6 42.5 51.1 31.6 45.0 39.4 48.8 44.2	61 45 50 54 49 49 49 46 58 61 Lg B 43 63 55 55 51 49 56 60 42 55 55 51 58 63 60 60 60 60 60 60 60 60 60 60 60 60 60	0 1 0 0 0 0 0 0 0 0 1 1 0 0 0 0 0 0 0 0	0 3 7 7 3 1 1 1 4 4 4 4 4 3 3 3 FC 1 1 2 2 2 4 4 6 6 1 1 2 2 2 5 5 4 4 4 4 4 3 3 4 FC 2 2 5 5 4 5 6 6 7 6 7 6 7 6 7 6 7 6 7 6 7 6 7 6 7	5 1 0 1 1 2 2 1 0 2 0 0 0 1 0 2 2 1 112 16 50+ i20 0 0 7 3 2 3 1 2 1 1 0 2 2 1 1 0 2 3 1 2 1 2 1 2 1 3 2 3 2 3 2 1 3 3 4 2 2 2 1 3 3 4 2 2 3 3 4 2 2 1 3 3 4 2 3 5 3 6 3 7 3 8 4 2 8 4 8 4 8 6 8 6 8 6 8 6 8 6 8 6 8 6 8 6	Oct 14 Oct 21 Oct 28 Nov 4 Nov 11 Nov 18 Nov 24 TOTAL 2024 Date Aug 24 Aug 31 Sept 14 Sept 21 Sept 28 Oct 12 Oct 19 Oct 26 Nov 2 Nov 9 Nov 16 Nov 30 TOTAL CAREER #35 K-P 2023 Date Sept 2	SJSU HAW at NEV UNLV UNLV at BSU at FS USU Opponent MONT ST at ARIZ at AUB FS at NMSU AFA at USU WYO at SDSU WYO at HAW Charles Stein Opponent at TAMU	1 0 1 0 0 2 2 10 1 FGM 1 1 2 1 2 1 2 1 1 1 1 1 1 1 1 1 1 1 1	1 4 1 1 1 2 3 3 2 1 4 4 4 FFGA L	11 3 3 - 6 7 1 1 - 2 2 - 2 2 8 1 2 5 7 3 3 5 4 4 5 5 4 4 5 6	3 3 6 6 1 1 2 2 2 2 1 1 5 5 7 38 M XPA M XPA Did No	6 6 4 2 7 111 67 PTS 7 110	5 3 4 4 3 3 3 3 3 6 6 3 3 5 5 2 3 KO N	0 0 0 0 0 0 0 0 0 0 0 0 0 0 0 0 0 0 0	53.9 52.0 55.0 66.4 - 50.3 58.4 0.0	5 0 0 0 2 0 0 0 0 0 0 0 0 0 0 0 0 0 0 0										
Sept. 25	7 4 9 9 5 5 6 7 7 81 81 81 81 81 81 81 81 81 81 81 81 81	370 168 362 228 247 298 3466 Yds 80 209 264 389 219 298 225 358 221 270 276 439 3578	52.6 42.0 40.2 41.8 45.6 45.6 42.1 42.8 42.1 42.8 40.0 50.9 44.0 43.2 43.8 42.6 45.0 39.4 44.0 43.2 43.8 42.6 42.5 51.1 31.6 45.0 45.0 45.0 45.0 45.0 45.0 45.0 45.0	61 45 50 54 49 49 49 46 58 61 Lg B 43 63 55 55 55 55 55 55 55 55 55 55 55 55 55	0 1 0 0 0 0 0 0 0 0 1 0 0 0 0 0 0 0 0 0	0 3 7 7 3 1 1 1 4 4 4 4 4 4 3 3 3 FCC 2 2 4 4 6 6 1 2 2 2 5 5 4 4 4 4 4 3 3 3 FCC 2 2 1 1	5 1 0 1 1 2 2 1 0 0 0 0 0 1 0 2 2 1 112 16 50+ i20 0 0 7 3 2 3 1 2 1 1 0 2 1 1 2 0 3 2 2 3 1 4 2 2 2 3 4 2 2 3 3 4 2 2 3 4 1 1 1 1 1 1 1 1 1	Oct 14 Oct 21 Oct 28 Nov 4 Nov 11 Nov 18 Nov 24 TOTAL 2024 Date Aug 24 Aug 31 Sept 14 Sept 29 Oct 16 Nov 2 Nov 9 Nov 16 Nov 30 TOTAL CAREER #35 K-P 2023 Date Sept 2 Sept 9	SJSU HAW at NEV UNLV UNLV at BSU at FS USU Opponent MONT ST at ARIZ at AUB FS at NMSU AFA at USU at CSU WYO at SDSU WSU at HAW Charles Stein at TAMU TTU	1 0 1 0 0 2 2 10 1 FGM 1 1 2 1 2 1 2 1 1 1 1 1 1 1 1 1 1 1 1	1 4 1 1 1 2 3 3 2 1 4 4 3 3 1 4 4 3 3 1 4 4	11 3 - 6 7 1 - 2 8 1 2 5 7 3 5 4 5 4 5 4	3 3 6 6 1 1 2 2 2 2 1 1 5 5 7 38 MM XPA 4 4 4 4 4 4 4 4 4 4 4 4 4 4 4 4 4 4 4	6 6 4 2 2 7 11 67 PTS 7 7 110	5 3 4 4 3 3 3 3 3 6 6 3 3 5 5 2 3 KO N	0 0 0 0 0 0 0 0 0 0 0 0 0 0 0 0 0 0 0	53.9 52.0 55.0 66.4 - 50.3 58.4 0.0	5 0 0 0 2 0 0 0 0 0 0 0 0 0 0 0 0 0 0 0										
Sept. 25	7 4 9 9 5 5 6 7 7 81 81 81 6 9 9 5 7 6 7 7 6 7 7 81 81 81 81 81 81 81 81 81 81 81 81 81	370 168 362 228 247 298 3466 80 509 264 389 298 255 358 221 270 276 439 3578 Yds 225 225 221 221 222 223 234 247 298 295 295 205 205 205 205 205 205 205 205 205 20	52.6 42.0 40.2 41.8 45.6 45.6 41.2 42.1 42.8 40.0 50.9 44.0 43.2 43.2 42.5 51.1 645.0 39.4 48.8 42.6 42.5 42.5 42.5 42.6 42.5 42.6 42.5 42.6 42.6 42.6 42.6 42.6 42.6 42.6 42.6	61 45 50 54 49 49 49 46 66 66 66 66 66 66 66 66 66 66 66 66	0 1 0 0 0 0 0 0 0 0 0 0 0 0 0 0 0 0 0 0	0 3 3 7 3 3 1 1 1 4 4 4 4 4 4 3 3 3 3 FCC 2 2 5 5 4 4 4 4 4 3 3 4 FC 2 1 0 0	5 1 0 1 1 2 2 2 1 0 0 0 0 0 1 0 2 2 1 12 16 50+ i20 1 3 4 2 2 3 1 3 4 2 2 3 1 3 4 2 2 3 1 1 1 1 0 2 1 1 0 2 1 1 0 2 1 1 0 2 1 3 1 6 0 6 0 7 3 8 2 3 1 1 0 8 2 1 8	Oct 14 Oct 21 Oct 28 Nov 4 Nov 11 Nov 18 Nov 24 TOTAL 2024 Date Aug 24 Aug 31 Sept 14 Sept 21 Sept 28 Oct 12 Oct 19 Oct 26 Nov 2 Nov 9 Nov 16 Nov 30 TOTAL CAREER #35 K-P 2023 Date Sept 9 Sept 16	SJSU HAW at NEV UNLV at BSU at FS USU Opponent MONT ST at ARIZ at AUB FS at NMSU AFA at USU at CSU WYO at SDSU wSU at HAW Charles Stein TTU NMSU	1 0 1 0 0 2 2 10 1 FGM 1 1 2 1 2 1 2 1 1 1 1 1 1 1 1 1 1 1 1	1 4 1 1 1 2 3 2 3 14 4 4 FFGA L	1 1 3 3 - 6 7 1 1 - 2 2 5 8 1 1 2 2 5 7 3 3 5 4 5 5 4 5 7 4 5 6 XP	3 3 6 6 1 1 2 2 2 2 2 2 1 1 5 5 7 38 M XPA 4 4 4 4 4 4 4 4 4 4 4 4 4 4 4 4 4 4 4	6 6 4 2 7 11 67 PTS 7 110 PTS t Play 0 t Play	5 3 4 4 3 3 3 3 3 6 6 3 3 5 5 2 3 KO N	0 0 0 0 0 0 0 0 0 0 0 0 0 0 0 0 0 0 0	53.9 52.0 55.0 66.4 - 50.3 58.4 0.0	5 0 0 0 2 0 0 0 0 0 0 0 0 0 0 0 0 0 0 0										
Sept. 25	7 4 9 9 5 5 6 7 7 81 2 10 6 9 5 7 6 7 7 6 7 7 81 81 81 81 81 81 81 81 81 81 81 81 81	370 168 362 228 247 298 3466 Yds 509 264 389 298 255 358 221 270 276 439 3578 Yds 225 92 2128 225 247 270 276 276 276 276 276 277 278 278 278 278 278 278 278 278 278	52.6 42.0 40.2 41.8 45.6 45.6 41.2 42.1 42.1 42.1 42.3 40.0 50.9 44.0 43.2 43.2 42.5 51.1 31.6 45.0 39.4 48.8 44.2 45.0 39.4 48.8 44.2 45.0 37.5 46.0 37.5 46.0 37.5 46.0 37.5	61 45 50 54 49 49 46 58 61 Lg B 55 55 51 49 56 60 42 55 55 53 58 63 58 51	0 1 0 0 0 0 0 0 0 0 0 0 0 0 0 0 0 0 0 0	0 3 3 7 3 1 1 1 4 4 4 4 33 3 5 FC 1 1 2 2 2 4 4 6 6 1 2 2 2 5 5 4 4 4 4 34 34 FC 2 2 1 1 0 0 2 2	5 1 0 1 1 2 2 2 1 10 2 2 1 1 10 2 3 3 1 2 1 1 1 0 2 2 1 1 3 4 2 2 3 23 23 50+ i20 1 1 1 1 1 1 0 1 1 1 2	Oct 14 Oct 21 Oct 28 Nov 4 Nov 11 Nov 18 Nov 24 TOTAL 2024 Date Aug 24 Aug 31 Sept 14 Sept 21 Sept 28 Oct 19 Oct 26 Nov 2 Nov 16 Nov 30 TOTAL CAREER #35 K-P 2023 Date Sept 2 Sept 2 Sept 2 Sept 2	SISU HAW at NEV UNLV at BSU at FS USU Opponent MONT ST at ARIZ at AUB FS at NMSU AFA at USU wYO at SDSU WYO at SDSU WYO at HAW Charles Stein Opponent at TAMU TTU NMSU at UMASS	1 0 1 0 0 2 2 10 1 1 1 21 2 1 2 10 0 0 1 2 2 10 10 10 10 10 10 10 10 10 10 10 10 10	1 4 1 1 1 2 3 3 2 14 4 4 FFGA L 3 4 31 4 4	1 3 3 - 6 7 1 1 - 2 2 - 2 8 1 1 2 5 7 3 3 5 6 XP 6 XP 6 XP 6 XP 7 4 5 7 6 XP 7 4 7 7 6 XP 7 4 7 7 6 XP 7 4 7 7 6 XP 7 7 7 6 XP 7 7 7 7 7 7 7 7 7 7 7 7 7 7 7 7 7 7	3 3 6 6 1 1 2 2 2 1 1 5 5 7 38 M XPA M XPA M XPA Did No Did No Did No Did No Did No	6 6 4 2 2 7 111 67 7 7 7 110 PTS 7 1 110	5 3 4 4 2 3 3 6 6 3 5 2 3 3 KO Y 2 2 2 2 2 2 2 2 2 2 2 2 2 2 2 2 2 2	0 0 0 0 0 0 0 0 0 0 0 0 0 0 0 0 0 0 0	53.9 52.0 55.0 56.4 56.3 58.4 AVG 0.0 0.0 58.4	5 0 0 0 0 2 0 0 0 0 0 2 0 2 20 0 20 0 0 0										
Sept. 25	7 4 9 9 5 5 6 7 7 81 10 6 9 5 7 7 6 7 7 81 81 81 81 81 81 81 81 81 81 81 81 81	370 168 362 228 247 298 3466 Yds 509 264 389 219 298 255 358 221 270 276 439 3578 Yds 225 92 128	52.6 42.0 40.2 41.8 45.6 45.6 41.2 42.1 42.1 42.1 42.3 40.0 50.9 44.0 43.2 43.8 42.6 42.5 51.1 31.6 45.0 39.4 48.8 44.2 42.5 50.9 44.0 45.0 45.0 45.0 45.0 45.0 45.0 45.0	61 45 50 54 49 49 49 46 66	0 1 0 0 0 0 0 0 0 0 0 0 0 0 0 0 0 0 0 0	0 3 3 7 3 1 1 1 4 4 4 333 3 FCC 2 2 2 2 2 2 2 2 2 2 2 2 2 2 2 2 2 2	5 1 0 1 1 2 2 2 1 16 1 1 1 1 1 1 1 1 2 2 2 1	Oct 14 Oct 21 Oct 28 Nov 4 Nov 11 Nov 18 Nov 24 TOTAL 2024 Date Aug 24 Aug 31 Sept 14 Sept 21 Sept 28 Oct 19 Oct 26 Nov 2 Nov 9 Nov 16 Nov 30 TOTAL CAREER #35 K-P 2023 Date Sept 2 Sept 3	SJSU HAW at NEV UNLV at BSU at FS USU Opponent MONT ST at ARIZ at AUB FS at NMSU AFA at USU WYO at SDSU WYO at SDSU WYO at HAW Charles Stein Opponent at TAMU TTU NMSU at UMASS at WYO	1 0 1 0 0 2 2 10 1 FGM 1 1 2 1 2 1 2 1 1 1 1 1 1 1 1 1 1 1 1	1 4 1 1 1 2 3 2 3 14 4 4 FFGA L	1 3 4 5 6 7 1 1 1 2 2 5 7 3 3 5 6 XP 1 4 5 6 XP 1 1 1 1 1 1 1 1 1 1 1 1 1 1 1 1 1 1	3 3 6 6 1 1 2 2 2 2 2 1 5 5 7 38 M XPA M XPA M XPA Did No O Did No O O Did No O O O O O O O O O O O O O O O O O O O	6 6 4 2 2 7 111 67 PTS 7 110 PTS t Play 0 t Play 0 t Play 0	5 3 4 4 2 3 3 6 6 3 5 2 3 3 KO Y 2 2 2 2 2 2 2 2 2 2 2 2 2 2 2 2 2 2	0 0 0 0 0 0 0 0 0 0 0 0 0 0 0 0 0 0 0	53.9 52.0 55.0 56.4 56.3 58.4 AVG 0.0 0.0 58.4	5 0 0 0 2 0 0 0 0 0 0 0 0 0 0 0 0 0 0 0										
Sept. 25	7 4 9 9 5 5 6 6 7 7 81 10 6 9 5 7 6 6 7 7 9 81 81 No 6 2 3 5 4 6	370 168 362 228 247 298 3466 Yds 80 509 264 389 219 298 255 358 221 270 276 439 3578 Yds 225 92 128 225 225 221 270 276 276 276 277 278 278 278 278 278 278 278 278 278	52.6 42.0 40.2 41.8 45.6 45.6 42.1 42.8 42.1 42.8 42.8 44.0 43.2 43.8 44.0 42.5 51.1 31.6 45.0 45.0 45.0 47.0 48.8 44.2 48.8 44.2 48.8 48.8 44.2 48.8 48.6 48.6 48.6 48.6 48.6 48.6 48.6	61 45 50 54 49 49 49 46 65 8 66 1 Lg B 8 463 552 555 1 556 660 42 55 551 558 66 1 550 553 48 66 1 550 553 66 1 550 66 1	0 1 0 0 0 0 0 0 0 0 0 0 0 0 0 0 0 0 0 0	0 3 3 7 3 3 1 1 1 4 4 4 4 3 3 3 5 FC 2 2 2 2 2 2 2 2 2 2 2 2 2 2 2 2 2 2	5 1 0 1 1 2 2 1 1 0 2 0 0 0 0 1 10 2 2 1 1 12 16 50+ i20 0 0 7 3 2 3 1 2 1 1 1 0 2 2 1 1 0 3 2 2 1 1 1 1 0 2 2 1 1 1 1 0 2 3 1 1 2 1 0 1 0 1 0 1 0 1 0 1 0 1 0 1 0 1 0 1 0	Oct 14 Oct 21 Oct 28 Nov 4 Nov 11 Nov 18 Nov 24 TOTAL 2024 Date Aug 24 Aug 31 Sept 14 Sept 21 Sept 28 Oct 12 Oct 19 Oct 26 Nov 2 Nov 9 Nov 16 Nov 30 TOTAL CAREER #35 K-P 2023 Date Sept 23 Sept 30 Oct 14	SJSU HAW at NEV UNLV UNLV at BSU at FS USU Opponent MONT ST at ARIZ at AUB FS at NMSU AFA at USU WYO at SDSU WYO at HAW Charles Stein Opponent at TAMU TTU NMSU at UMASS at WYO SJSU	1 0 1 0 0 2 2 10 1 1 1 21 2 1 2 10 0 0 1 2 2 10 10 10 10 10 10 10 10 10 10 10 10 10	1 4 1 1 1 2 3 3 2 14 4 4 FFGA L 3 4 31 4 4	1 3 3 - 6 7 1 1 - 2 2 5 7 3 3 5 4 5 5 4 5 7 4 5 6 XP	3 3 6 6 1 1 2 2 2 2 2 2 1 5 5 7 38 M XPA M XPA I 4 4 4 7 48 M XPA Did No O Did No	6 6 4 2 2 7 111 67 PTS 7 110 PTS t Play 0 t Play 0 t Play t Play	5 3 4 4 2 3 3 6 6 3 5 2 3 3 KO Y 2 2 2 2 2 2 2 2 2 2 2 2 2 2 2 2 2 2	0 0 0 0 0 0 0 0 0 0 0 0 0 0 0 0 0 0 0	53.9 52.0 55.0 56.4 56.3 58.4 AVG 0.0 0.0 58.4	5 0 0 0 0 2 0 0 0 0 0 2 0 2 20 0 20 0 0 0										
Sept. 25	7 4 9 9 5 5 6 6 7 7 81 1 No 6 7 7 6 7 9 81	370 168 362 228 247 298 3466 80 509 264 439 298 255 358 221 270 276 439 3578 Yds 225 221 270 276 439 3578	52.6 42.0 40.2 41.8 45.6 45.6 42.1 42.8 40.0 50.9 44.0 43.2 43.8 42.6 42.5 51.1 31.6 45.0 94.0 42.5 51.1 31.6 45.0 45.0 94.0 40.0 50.9 44.0 42.5 51.1 31.6 45.6 45.0 45.0 45.0 45.0 45.0 45.0 45.0 45.0	61 45 50 54 49 49 49 46 65 66	0 1 0 0 0 0 0 0 0 0 0 0 0 0 0 0 0 0 0 0	0 3 3 7 3 1 1 1 4 4 4 4 33 3 3 5 FC 1 1 2 2 2 4 4 6 6 1 1 2 2 2 2 4 4 4 3 3 4 5 FC 2 2 1 0 0 2 0 3 3 1 1	5 1 0 1 1 2 2 2 1 10 0 2 1 10 0 2 1 10 0 2 1 10 0 2 1 10 0 1 10 2 1 10 0 1 1 1 1	Oct 14 Oct 21 Oct 28 Nov 4 Nov 11 Nov 18 Nov 24 TOTAL 2024 Date Aug 24 Aug 31 Sept 14 Sept 21 Oct 19 Oct 26 Nov 2 Nov 9 Nov 16 Nov 30 TOTAL CAREER #35 K-P 2023 Date Sept 28 Sept 30 Oct 14 Oct 21	SJSU HAW at NEV UNLV at BSU at FS USU UNLV at BSU at FS USU UNLV AT BSU AT ARIZ at AUB FS at NMSU AFA at USU at CSU WYO at SDSU at HAW Charles Stein TTU NMSU at UMASS at WYO SJSU HAW	1 0 1 0 0 2 2 10 FGM 1 1 21 nkamp 6 0 0 2 2 10 0	1 4 0 1 1 1 1 1 1 2 3 3 2 2 1 1 4 4 4 4 4 4 1 1 1 1 1 1 1 1 1 1	1 3 - 6 7 1 1 - 2 2 8 1 1 2 5 7 3 7 4 7 4 7 4 7 1 1 1 1 1 1 1 1 1 1 1 1 1	3 3 6 6 1 1 2 2 2 2 2 2 1 5 5 7 38 MM XPA 4 4 7 48 MM XPA 4 7 48 MM XPA 4 0 0 0 0 0 0 0 0 0 0 0 0 0 0 0 0 0 0	6 6 4 2 2 7 11 67 PTS 7 110 PTS 0 t Play 0 t Play t Play 0 t Play t Play 1 t Play 1	5 3 4 4 3 3 3 3 3 3 3 3 3 3 3 3 3 3 3 3	0 0 0 0 0 0 0 0 0 0 0 0 0 0 0 0 0 0 0	53.9 52.0 55.0 56.4 - 50.3 58.4 AVG 0.0 0.0 58.4	5 0 0 0 2 0 0 0 0 0 0 0 0 0 0 0 0 0 0 0										
Sept. 25	7 4 9 9 5 5 6 6 7 7 8 1 10 6 9 9 5 7 6 6 7 7 7 6 6 7 7 9 8 1 No 6 2 3 5 4 6 3 5 5 4 6 3 5 5	370 168 362 228 247 298 3466 80 509 264 39 219 298 255 358 221 270 276 439 3578 Yds 225 128 221 270 276 439 3578	52.6 42.0 40.2 41.8 45.6 45.6 41.2 42.1 42.1 42.1 42.3 42.1 42.3 42.6 42.5 51.1 48.8 42.6 42.5 51.1 48.8 44.2 48.8 44.2 48.8 44.2 48.8 48.8	61 45 50 54 49 49 49 46 58 61	00 1 1 0 0 0 1 1 1 0 0 0 0 0 0 0 0 0 0	0 3 3 7 3 1 1 1 4 4 4 4 33 3 3 FC 1 1 2 2 2 4 6 6 1 1 2 2 2 4 4 4 4 34 34 34 FC 2 2 1 1 0 0 2 2 0 0 3 3 1 1 2 2	5 1 0 1 1 2 2 2 0 0 0 0 1 0 2 2 1 1 12 16 16 17 18 17 19 17	Oct 14 Oct 21 Oct 28 Nov 4 Nov 11 Nov 18 Nov 24 TOTAL 2024 Date Aug 24 Aug 31 Sept 14 Sept 21 Sept 28 Oct 19 Oct 26 Nov 2 Nov 9 Nov 16 Nov 30 TOTAL CAREER #35 K-P 2023 Date Sept 2 Sept 2 Sept 3 Oct 14 Oct 21 Oct 24	SISU HAW at NEV UNLV at BSU at FS USU UNLV at BSU at FS USU UNLV AFA AT ARIZ at AUB FS at NMSU AFA at USU at CSU WYO at SDSU WSU at HAW Charles Stein TTU NMSU at UMASS at WYO SJSU HAW at NEV	1 0 1 0 0 2 2 10 1 1 1 21 2 1 2 10 0 0 1 2 2 10 10 10 10 10 10 10 10 10 10 10 10 10	1 4 1 1 1 2 3 3 2 14 4 4 FFGA L 3 4 31 4 4	1 3 - 6 7 1 1 - 2 2 8 1 1 2 5 7 3 7 4 1 1 1 1 1 1 1 1 1 1 1 1 1 1 1 1 1 1	3 3 6 6 1 1 1 1 1 1 1 1 1 1 1 1 1 1 1 1	6 6 4 2 2 7 11 67 7 7 110 V PTS t Play 0 t Play t Play 0 t Play t Play 0 t t Play 0 t t Play 0 0	5 3 4 4 3 3 3 3 3 3 3 3 3 3 3 3 3 3 3 3	0 0 0 0 0 0 0 0 0 0 0 0 0 0 0 0 0 0 0	53.9 52.0 55.0 56.4 - 50.3 58.4 AVG 0.0 0.0 58.4	5 0 0 0 0 2 0 0 0 0 0 2 0 2 20 0 20 0 0 0										
Sept. 25	7 4 9 9 5 5 6 6 7 7 7 81 10 6 9 5 7 6 6 7 7 9 81 No 6 2 3 5 4 4 6 3 5 5 6	370 168 362 228 228 247 298 3466 Yds 80 509 264 389 219 298 255 358 221 270 276 439 3578 Yds 225 92 225 221 225 226 227 270 276 276 276 276 276 276 276 276 276 276	52.6 42.0 40.2 41.8 45.6 45.6 41.2 42.1 42.1 42.1 42.3 40.0 50.9 44.0 43.2 42.5 51.1 31.6 45.0 39.4 48.8 44.2 45.0 39.4 46.0 39.4 46.0 39.4 46.0 39.4 46.0 39.4 46.0 46.0 39.4 46.0 46.0 39.4 46.0 46.0 46.0 46.0 46.0 46.0 46.0 46	61 45 50 54 49 49 49 46 58 61 Lg B 50 55 51 58 63 Lg B 50 53 53	0 1 0 0 0 0 0 0 0 0 0 0 0 0 0 0 0 0 0 0	0 3 3 7 7 3 1 1 1 4 4 4 4 333 33 FC 1 1 2 2 2 4 4 4 4 4 34 34 FC 2 2 0 0 3 3 1 1 1 2 2 2 2 2 2 2 2 2 2 2 2 2 2 2	5 1 0 1 1 2 2 2 1 1 12 16 50+ i20 0 0 0 1 1 0 2 2 1 1 12 16 50+ i20 0 0 3 2 2 1 1 1 1 0 2 2 1 3 3 4 2 2 2 3 23 50+ i20 1 1 1 1 1 2 2 1 1 3 3 3 2 2 2 1 1 2 3 3 3 2 2 2 3 1 1	Oct 14 Oct 21 Oct 28 Nov 4 Nov 11 Nov 18 Nov 24 TOTAL 2024 Date Aug 24 Aug 31 Sept 14 Sept 21 Sept 28 Oct 19 Oct 26 Nov 2 Nov 9 Nov 16 Nov 30 TOTAL CAREER #35 K-P 2023 Date Sept 28 Sept 30 Oct 14 Oct 21 Oct 24 Nov 4	SISU HAW at NEV UNLV AT BSU AT FS USU UNLV AT BSU AT FS USU UNLV AT AT ARIZ AT	1 0 1 0 0 2 2 10 FGM 1 1 21 nkamp 6 0 0 2 2 10 0	1 4 0 1 1 1 1 1 1 2 3 3 2 2 1 1 4 4 4 4 4 4 1 1 1 1 1 1 1 1 1 1	1 3 - 6 7 1 1 - 2 2 8 1 1 2 5 7 3 3 5 4 1 1 1 1 1 1 1 1 1 1 1 1 1 1 1 1 1 1	3 3 6 6 1 1 2 2 2 2 2 2 2 1 5 5 7 38 M XPA	6 6 4 2 2 7 111 67 7 7 110 PTS 7 110 PTS t Play 0 t Play t Play 0 t Play 0 t Play 0 t Play 0 t Play 0 t Play 1 t Play 1 1 t Play 1 t Play 1 1 t Play 1 t Play 1 1 t Play 1 t Play 1 1 t Play 1 t Play 1 1 t Play 1 t Play 1 1 t Play 1 t Play 1 1 t Play 1 t Play 1 1 t Play 1 t Play 1 1 t Play 1 t Play 1 t Play 1 t Play 1 t Play 1 t Play 1 t Play 1	5 3 4 4 3 3 3 3 3 3 3 3 3 3 3 3 3 3 3 3	0 0 0 0 0 0 0 0 0 0 0 0 0 0 0 0 0 0 0	53.9 52.0 55.0 56.4 - 50.3 58.4 AVG 0.0 0.0 58.4	5 0 0 0 2 0 0 0 0 0 0 0 0 0 0 0 0 0 0 0										
Sept. 25	7 4 9 9 5 5 6 6 7 7 81 No 6 9 5 7 6 7 7 6 7 9 81 No 6 2 3 5 4 6 6 3 5 6 4 6 4	370 168 362 228 247 298 3466 Yds 509 264 389 219 298 255 358 221 270 276 439 3578 Yds 225 92 128 221 270 276 439 127 270 276 439 128 277 278 278 278 278 278 278 278 278 2	52.6 42.0 40.2 41.8 45.6 45.6 41.2 42.1 42.1 42.1 42.3 43.8 44.0 43.2 43.8 42.6 42.5 51.1 31.6 45.0 39.4 48.8 44.2 42.5 50.3 46.0 42.7 37.5 46.0 42.7 42.7 42.7 42.7 42.7 42.7 42.7 42.7	61 45 50 54 49 49 49 46 66	0 1 0 0 0 0 0 0 0 0 0 0 0 0 0 0 0 0 0 0	0 3 3 7 3 1 1 1 4 4 4 3 3 3 FCC 1 1 2 2 2 2 2 2 2 2 2 2 2 2 2 2 2 2 2	5 1 0 1 1 2 2 2 0 0 0 0 1 1 12 16 15 16 17 18 19 19 19 19 19 19 19 19 19 19 19 19 19	Oct 14 Oct 21 Oct 28 Nov 4 Nov 11 Nov 18 Nov 24 TOTAL 2024 Date Aug 24 Aug 31 Sept 14 Sept 21 Sept 28 Oct 12 Oct 19 Oct 26 Nov 2 Nov 9 Nov 16 Nov 30 TOTAL CAREER #35 K-P 2023 Date Sept 28 Sept 30 Oct 14 Oct 21 Oct 21 Oct 21 Oct 28 Sept 30 Oct 14 Oct 21 Oct 28 Nov 4 Nov 11	SJSU HAW at NEV UNLV AT BSU AT FS USU Opponent MONT ST at ARIZ at AUB FS at NMSU AFA at USU WYO at SDSU WYO at HAW Charles Stein Opponent at TAMU TTU NMSU at UMASS at WYO SJSU HAW at NEV UNLV at BSU	1 0 1 0 0 2 2 10 FGM 1 1 21 nkamp 6 0 0 2 2 10 0	1 4 0 1 1 1 1 1 1 2 3 3 2 2 1 1 4 4 4 4 4 4 1 1 1 1 1 1 1 1 1 1	1 3 - 6 7 1 1 - 2 2 8 8 1 1 2 5 7 3 3 5 4 7 4 7 4 7 4 7 4 7 4 7 4 7 4 7 4 7 4	3 3 6 6 1 1 2 2 2 2 2 2 1 5 5 7 38 M XPA M	6 6 4 2 2 7 111 67 7 7 110 PTS 7 110 PTS t Play 0 t Play t Play 0 t Play t Play 0 t Play t t Play 0 t t Play 0 t t Play 1 t t t Play 1 t t Play 1 t t Play 1 t t Play 1 t t t Play 1 t t Play 1 t t t Play 1 t t Play 1 t t Play 1 t t Play 1 t t Play 1 t t t Play 1 t t Play 1 t t Play 1 t t Play 1 t t Play 1 t t Play 1 1 t t Play 1 t t Play 1	5 3 4 4 3 3 3 3 3 3 3 3 3 3 3 3 3 3 3 3	0 0 0 0 0 0 0 0 0 0 0 0 0 0 0 0 0 0 0	53.9 52.0 55.0 56.4 - 50.3 58.4 AVG 0.0 0.0 58.4	5 0 0 0 2 0 0 0 0 0 0 0 0 0 0 0 0 0 0 0										
Sept. 25	7 4 9 9 5 5 6 6 7 7 81 10 6 9 5 7 6 6 7 7 7 6 6 7 9 81 8 1	370 168 362 228 247 298 3466	52.6 42.0 40.2 41.8 45.6 45.6 42.1 42.8 42.1 42.8 42.8 44.0 43.2 43.8 44.0 42.5 51.1 31.6 45.0 45.0 39.4 44.2 48.8 44.2 48.8 44.2 48.8 44.2 48.8 48.6 49.0 49.0 49.0 49.0 49.0 49.0 49.0 49.0	61 45 50 54 49 49 49 46 58 61 Lg B 46 63 55 55 51 58 63 Lg B 50 50 53 46 40	0 1 0 0 0 0 0 0 0 0 0 0 0 0 0 0 0 0 0 0	0 3 3 7 3 1 1 1 4 4 4 4 4 3 3 3 FC 2 2 4 6 6 1 2 2 2 5 5 4 4 4 4 3 3 3 FC 2 1 1 0 0 2 2 0 3 3 1 1 2 2 2 3 3 1 1	5 1 0 1 1 2 2 2 1 16 16 17 17 18 17 19 17	Oct 14 Oct 21 Oct 28 Nov 4 Nov 11 Nov 18 Nov 24 TOTAL 2024 Date Aug 24 Aug 31 Sept 14 Sept 21 Sept 28 Oct 12 Oct 19 Oct 26 Nov 2 Nov 9 Nov 16 Nov 30 TOTAL CAREER #35 K-P 2023 Date Sept 23 Sept 30 Oct 14 Oct 21 Oct 28 Nov 4 Nov 11 Nov 18	SJSU HAW at NEV UNLV UNLV AT BSU SUSU Opponent MONT ST at ARIZ at AUB FS at NMSU AFA at USU WYO at SDSU WYO at SDSU WYO at HAW Charles Stein Opponent at TAMU TTU NMSU at UMASS at WYO SJSU HAW at NEV UNLV AT BSU at BSU at BSU at FS	1 0 1 0 0 2 2 10 FGM 1 1 21 nkamp 6 0 0 2 2 10 0	1 4 0 1 1 1 1 1 1 2 3 3 2 2 1 1 4 4 4 4 4 4 1 1 1 1 1 1 1 1 1 1	1 3 - 6 7 1 1 - 2 2 8 8 1 1 2 5 7 3 3 5 4 7 4 7 4 7 4 7 4 7 4 7 4 7 4 7 4 7 4	3 3 6 6 1 1 2 2 2 2 2 2 2 1 5 5 7 38 M XPA	6 6 4 2 2 7 111 67 7 7 110 PTS 7 110 PTS t Play 0 t Play t Play 0 t Play t Play 0 t Play t t Play 0 t t Play 0 t t Play 1 t t t Play 1 t t Play 1 t t Play 1 t t Play 1 t t t Play 1 t t Play 1 t t t Play 1 t t Play 1 t t Play 1 t t Play 1 t t Play 1 t t t Play 1 t t Play 1 t t Play 1 t t Play 1 t t Play 1 t t Play 1 1 t t Play 1 t t Play 1	5 3 4 4 3 3 3 3 3 3 3 3 3 3 3 3 3 3 3 3	0 0 0 0 0 0 0 0 0 0 0 0 0 0 0 0 0 0 0	53.9 52.0 55.0 56.4 - 50.3 58.4 AVG 0.0 0.0 58.4	5 0 0 0 2 0 0 0 0 0 0 0 0 0 0 0 0 0 0 0										
Sept. 25	7 4 9 9 5 5 6 6 7 7 7 81 10 6 9 9 5 7 6 6 7 7 7 6 6 7 7 9 81 81 8 5 6 6 4 3 5 5 6 6 4 3 5 5	370 168 362 228 247 298 3466 Yds 509 264 389 219 298 255 358 221 270 276 439 3578 Yds 225 92 128 221 270 276 439 127 270 276 439 128 277 278 278 278 278 278 278 278 278 2	52.6 42.0 40.2 41.8 45.6 45.6 42.1 42.8 42.1 42.8 42.8 44.0 43.2 43.8 44.0 42.5 51.1 31.6 45.0 45.0 39.4 44.2 48.8 44.2 48.8 44.2 48.8 44.2 48.8 48.6 49.0 49.0 49.0 49.0 49.0 49.0 49.0 49.0	61 45 50 54 49 49 49 46 58 61 Lg B 61 Lg B 8 50 50 50 50 50 50 50 50 50 50 50 50 50	00 1 1 0 0 0 0 0 0 0 0 0 0 0 0 0 0 0 0	0 3 3 7 3 1 1 1 4 4 4 4 333 3 FC 1 1 2 2 2 4 6 6 1 1 2 2 2 4 4 4 34 34 34 34 5 FC 2 2 1 0 0 2 2 0 0 3 3 1 1 2 2 2 3 3 1 1 2 2	5 1 0 1 1 2 2 2 0 0 0 0 1 1 12 16 15 16 17 18 19 19 19 19 19 19 19 19 19 19 19 19 19	Oct 14 Oct 21 Oct 28 Nov 4 Nov 11 Nov 18 Nov 24 TOTAL 2024 Date Aug 24 Aug 31 Sept 14 Sept 21 Sept 28 Oct 12 Oct 19 Oct 26 Nov 2 Nov 9 Nov 16 Nov 30 TOTAL CAREER #35 K-P 2023 Date Sept 28 Sept 30 Oct 14 Oct 21 Oct 21 Oct 21 Oct 28 Sept 30 Oct 14 Oct 21 Oct 28 Nov 4 Nov 11	SJSU HAW at NEV UNLV AT BSU AT FS USU Opponent MONT ST at ARIZ at AUB FS at NMSU AFA at USU WYO at SDSU WYO at SDSU WSU at HAW Charles Stein Opponent at TAMU TTU NMSU at UMASS at WYO SJSU HAW at NEV UNLV at BSU	1 0 1 0 0 2 2 10 10 FGM 1 1 21 nkamp FGM 0 0 0	1 4 0 1 1 1 1 1 1 2 3 3 2 2 1 1 4 4 4 4 4 4 1 1 1 1 1 1 1 1 1 1	1 3 - 6 7 1 1 - 2 2 8 8 1 1 2 5 7 3 7 4 5 4 5 4 5 4 5 6 XPP 1 - 0 0 1 1 1 1 1 1 1 1 1 1 1 1 1 1 1 1	3 3 6 6 1 1 2 2 2 2 2 2 1 5 5 7 38 M XPA M	6 6 6 4 2 2 7 11 67 7 7 110 PTS 7 110 1 Play 0 t Play t Play 1 t	5 3 7 4 4 3 3 3 3 3 3 3 3 3 3 3 3 3 3 3 3	0 0 0 0 0 0 0 0 0 0 0 0 0 0 0 0 0 0 0	53.9 52.0 55.0 55.0 56.4 - 50.3 58.4 AVG 0.0 - - - - - - - - - - - - -	5 0 0 0 0 2 0 0 0 0 0 0 0 0 0 0 0 0 0 0										

Aug	24 New Mexico	1
Aug	31 at Utah Tech	
Sept	t 7 Maine	
Sept	t 21 Mercyhurst	
Sept	t 28 *at Idaho State	
Oct .	5 *Northern Colorado	
Oct	12 *Idaho	
Oct	19 *at Portland State	
Nov	2 *at Eastern Washington	
Nov	9 *Sacramento State	
Nov	16 *at UC Davis	
Nov	23 *Montana	

Montana State (1-0, 0-0 BSC) New Mexico St. (0-0, 0-0 CUSA)

Aug 31 SE Missouri State
Sept 7 *Liberty
Sept 14 at Fresno State
Sept 21 *at Sam Houston State
Sept 28 New Mexico
Oct 9 *at Jacksonville State
Oct 15 *Louisiana Tech
Oct 29 *at FIU
Nov 9 *Western Kentucky
Nov 16 at Texas A&M
Nov 23 *at Middle Tennessee State
Nov 30 *UTEP

Wyoming (0-0, 0-0 MW)

Aug 31 at Arizona State
Sept 7 Idaho
Sept 14 BYU
Sept 21 at North Texas
Sept 28 *at Air Force
Oct 12 *San Diego State
Oct 19 *at San Jose State
Oct 26 *Utah State
Nov 2 *at New Mexico
Nov 15 *at Colorado State
Nov 23 *Boise State
Nov 30 at Washington State

Arizona (0-0, 0-0 Big XII)

Aug 31 New	Mexico
Sept 7 Nort	hern Arizona
Sept 13 at Ka	nsas State
Sept 28 *at U	Itah
Oct 5 *Texa	as Tech
Oct 12 *at B	YU
Oct 19 *Cold	orado
Oct 26 *Wes	st Virginia
	ICF
Nov 15 *Hou	ıston
	CU
Nov. 30 *Ariz	

Air Force (0-0, 0-0 MW)

Aug 31 Merrimack
Sept 7 *San Jose State
Sept 14 at Baylor
Sept 28 *at Wyoming
Oct 5 Navy
Oct 12 *at New Mexico
Oct 19 *Colorado State
Nov 2 at Army
Nov 9 *Fresno State
Nov 16 Oregon State
Nov 23 *at Nevada
Nov 30 *at San Diego State

San Diego State (0-0, 0-0 MW)

Aug 31 Texas A&M-Commerce
Sept 7 Oregon State
Sept 14 at California
Sept 28 at Central Michigan
Oct 5 *Hawai'i
Oct 12 *at Wyoming
Oct 26 Washington State
Nov 1 *at Boise State
Nov 8 *New Mexico
Nov 16 *at UNLV
Nov 23 *at Utah State
Nov 30 *Air Force

Auburn (0-0, 0-0 SEC)

Aug 31 Alabama A&M
Sept 7 California
Sept 14 New Mexico
Sept 21 *Arkansas
Sept 28 *Oklahoma
Oct 5 *at Georgia
Oct 19 *at Missouri
Oct 26 *at Kentucky
Nov 2 *Vanderbilt
Nov 16 ULM
Nov 23 *Texas A&M
Nov 30 *at Alabama

Utah State (0-0, 0-0 MW)

Aug 31 Robert Morris
Sept 7 at USC
Sept 14 Utah
Sept 21 at Temple
Oct 5 *at Boise State
Oct 11 *UNLV
Oct 19 *New Mexico
Oct 26 *at Wyoming
Nov 9 at Washington State
Nov 16 *Hawai'i
Nov 23 *San Diego State
Nov 29 *at Colorado State

Washington State (0-0)

Aug 31 Portland State
Sept 14 vs. Washington
Sept 20 San Jose State
Sept 28 at Boise State
Oct 19 Hawai'i
Oct 26 at San Diego State Nov 9 Utah State
Nov 16 at New Mexico
Nov 23 at Oregon State
Nov 30 Wyoming

Aug 31 at Michigan
Sept 7 Sacramento State
Sept 14 New Mexico State
Sept 21 *at New Mexico
Sept 28 *at UNLV
Oct 12 Washington State
Oct 18 *at Nevada
Oct 26 *San Jose State
Nov 2 *Hawai'i
Nov 9 *at Air Force
Nov 23 *Colorado State
Nov 30 at UCLA

Fresno State (0-0, 0-0 MW) Colorado State (0-0, 0-0 MW)

Aug 31 at Texas
Sept 7 Northern Colorado
Sept 14 Colorado
Sept 21 UTEP
Oct 5 at Oregon State
Oct 12 *San Jose State
Oct 19 *at Air Force
Oct 26 *New Mexico
Nov 2 *at Nevada
Nov 15 *Wyoming
Nov 23 *at Fresno State
Nov 29 *Utah State

Hawai'i (0-1, 0-0 MW)

i i dittai i (o i) o o i	
Aug 24 Delaware State	W 35-14
Aug 31 UCLA	
Sept 14 at Sam Houston State	
Sept 21 Northern Iowa	
Oct 5 *at San Diego State	
Oct 12 *Boise State	
Oct 19 at Washington State	
Oct 26 *Nevada	
Nov 2 *at Fresno State	
Nov 9 *UNLV	
Nov 16 *at Utah State	
Nov 30 *New Mexico	

Winningest Active FBS Head Coaches - Wins

Pl.	Coach	Current School	Wins
1.	Mack Brown	North Carolina	276
2.	Kirk Ferentz	lowa	196
3.	Dabo Swinney	Clemson	170
4.	Mike Gundy	Oklahoma State	166
	Brian Kelly	LSU	166
6.	Kyle Whittingham	Utah	162
7.	Bronco Mendenhall	New Mexico	135
8	Troy Calhoun	Air Force	130
9.	Rich Rodriguez	Jacksonville State	127
10.	Bret Bielema	Illinois	115

Winningest All-Time MW Head Coaches - Wins

(minimum one full season)

<u>Pl.</u>	Coach	Current School	Wins
1.	Rocky Long	UNM, SDSU 1999-08, 11-19	9 91
2.	Troy Calhoun	Air Force 2007-	77
3.	Gary Patterson	TCU 2005-11	48
4.	Bryan Harsin	Boise State 2014-20	45
5.	Bronco Mendenhall	BYU, UNM 2005-10, 24-	39
6.	Sonny Lubick	Colorado State 1999-07	37
	Craig Bohl	Wyoming 2014-23	37
8.	Kyle Whittingham	Utah 2005-10	35
9.	Matt Wells	Utah State 2013-18	30
10.	Jay Norvell	NEV, CSU 2017-21, 22-	29

All-Time Winningest MW Head Coaches - MW Win %

(minimum one full season)

Pl. Coach	Team(s)	Tenure N	/W W-L	.PCT
1. Urban Meyer	Utah	2003-04	13-1	.929
2. Gary Patterson	TCU	2005-11	48-7	.873
3. Bryan Harsin	Boise State	2014-20	45-8	.849
4. Chris Petersen	Boise State	2011-13	19-4	.826
5. Bronco Mendenhall	BYU, UNM	2005-10, 24	39-9	.813
6. Andy Avalos	Boise State	2021-23	17-5	.773
7. Kyle Whittingham	Utah	2005-10	35-13	.729
8 Jeff Tedford	Fresno State	2017-19, 22	- 27-13	.675
9. Kalen DeBoer	Fresno State	2020-21	9-5	.643
LaVell Edwards	BYU	1999-00	9-5	.643



Bronco Mendenhal Head Coach Oregon State, 1987 American Fork, Utah

Bronco Mendenhall, a 17-year veteran head coach who has twice turned around struggling programs, joined the Lobo Family on Dec. 6, 2023 when he was named the 33rd head football coach at The

University of New Mexico. The announcement was made by Vice President/Director of Athletics Eddie Nuñez. Mendenhall is no stranger to Albuquerque or The University of New Mexico, having served as defensive coordinator and associate head coach for the Lobos under Rocky Long from 1998-2002.

Mendenhall, 57, served as the head coach at former Mountain West rival BYU for 11 years and at Virginia for six, both times inheriting programs that were coming off a string of losing seasons and turning both into consistent winners.

After leaving UNM in 2002, Mendenhall spent two seasons as the defensive coordinator for BYU under Gary Crowton before being elevated to the head coaching position in 2005. In his first season at the helm of the Cougars, Mendenhall led BYU to a 6-6 record, returning BYU to a bowl game for the first time since 2001, losing 35-28 in the Las Vegas Bowl to California.

Mendenhall enamored himself to the Cougar fan base in that first season by returning the traditional "Y" to the team's helmets and more traditional uniforms. That opening season with BYU in 2005 would be his only non-winning season, as the Cougars reeled off double-digit wins four consecutive years from 2006-09, winning a pair of Mountain West titles as BYU would play in bowl games in all 11 of his seasons in Provo.

In 2006 and 2007, BYU went 11-2 each season and a perfect 8-0 in the Mountain West, finishing the 2006 season ranked No. 15 in the final AP Poll and No. 16 in the final Coaches Poll. In 2007, BYU finished 14th in both polls. The 2006 squad won its final 10 games including a 33-31 win over rival Utah to end a four-year winning streak for the Utes, a game in which BYU threw an 11-yard touchdown pass with no time left. Mendenhall was named Mountain West Coach of the Year as well as the Region 5 Coach of the Year by the AFCA.

In 2007, BYU again finished the season off with 10 consecutive wins, and by the time of season's end, it was the nation's longest winning streak. The Cougars again won the Las Vegas Bowl and this time they were able to exact some revenge with a 17-16 win over UCLA after the Bruins won the regular season matchup 27-17. The BYU defense finished 10th nationally, and overall BYU allowed 16 or fewer points in eight of the team's 13 games.

The 2008 Cougars again won double-digit games, going 10-3, and Mendenhall became the first Cougar coach to ever go unbeaten at home over three consecutive seasons. BYU opened the season 6-0 to run its winning streak to 16 straight, moving as high as No. 7 in the polls after a 21-3 win over New Mexico in Provo. BYU again played in the Las Vegas Bowl, and three Cougars earned Academic All-America honors, a program first.

The following season in 2009, BYU went 11-2, going 7-1 in the Mountain West and 3-1 against nationally-ranked foes. Included in that was a season-opening 14-13 neutral site win over No. 3 Oklahoma State in Arlington, Texas. Once again the Cougars excelled on the field and in the classroom. Two more Cougars earned Academic All-America honors while quarterback Max Hall threw for 3,560 yards. Running back Harvey Unga rushed for 1,087 yards and tight end Dennis Pitta earned All-America honors as he broke the NCAA record for most career receiving yards by a tight end.

In 2010, Mendenhall took over as defensive coordinator after a 2-5 start and BYU won five of its final six games. That season culminated in a 52-24 thrashing of UTEP in the Gildan New Mexico Bowl, making Mendenhall a perfect 4-0 inside University Stadium.

Mendenhall led the Cougars into the uncharted territory of football independence from 2011-15, starting with another double-digit win season in 2011 as BYU went 10-3, winning a third-straight bowl game. The Cougars finished 22nd nationally in points allowed per game at 20.4, and BYU won nine of its last 10 including a come-from-behind win over Tulsa 27-24 in the Armed Forces Bowl. The Cougars finished the season ranked No. 25 in the Coaches Poll, giving BYU five seasons under Mendenhall in the final rankings.

The Cougars reeled off three straight 8-5 seasons under challenging schedules that saw BYU face off, and beat, the likes of No. 15 Texas (40-21 and 41-7), Boise State (37-20), Georgia Tech (38-20 and 41-17), Cal (42-35) and Washington State (30-6). BYU made it 10 straight seasons of bowl games as BYU earned bids to the Poinsettia Bowl in 2012, beating former conference foe San Diego State 23-6. BYU also faced off with Washington in the 2013 Fight Hunger Bowl and with Memphis in the 2014 Miami Beach Bowl.

In 2015, his final season with the Cougars, Mendenhall led BYU to a 9-3 record that included wins over No. 20 Boise State 35-24 and a season-opening win at Nebraska 33-28. The Cougars also won seven of their final eight games to finish off the regular season before facing Utah in the Royal Purple Las Vegas Bowl.

After stepping down from BYU, Mendenhall took over the Virginia Cavaliers, who were suffering through four straight losing seasons. It took Mendenhall two seasons to get the Cavs back to a bowl game for the first time in six years as his 2017 team went 6-6 in the regular season, earning an invitation to the Military Bowl Presented by Northrop Grumman. He also continued to win games against ranked opponents, beating Boise State 42-23 in Boise, and he continued to win rivalry games, defeating North Carolina in "The South's Oldest Rivalry" for the first time in eight years.



His next two seasons saw Virginia go 8-5 in 2018 and 9-5 in 2019. The 2018 squad again won the "South's Oldest Rivalry" and Virginia picked up another ranked win, beating No. 16 Miami 16-13. Virginia was invited to the Belk Bowl, where Mendenhall's Cavs shut out South Carolina of the SFC 28-0.

In 2019, Virginia went 9-3 and won the ACC's Coastal Division with a 6-2 mark, playing Clemson for the ACC title. The Cavs went unbeaten at home and defeated Virginia Tech for the first time in 15 years, earning a New Year's Six Bowl appearance against Florida in the Capital One Orange Bowl. The Cavs finished the year ranked No. 25 in the final Coaches Poll, and defense was again a calling card as the Cavs had three players record double-digit TFLs.

Mendenhall navigated Virginia to a 5-5 mark over the abbreviated 2020 COVID season, passing up a bowl opportunity. The squad did pick up another ranked win with Virginia winning 44-41 over No. 13 North Carolina. In 2021, the Cavs went 6-6, finishing third nationally in total offense and 24th in scoring offense before Mendenhall stepped away from coaching. It marked the 16th time in 17

OVERALL

seasons as a head coach that his team was bowl eligible.

The Alpine, Utah native got his start in the coaching world at Oregon State as a graduate assistant after finishing a two-year playing career there as a defensive back in 1986 and 1987. His two years with Oregon State saw Mendenhall assist with the defensive line. He moved to the junior college ranks with the highly successful Snow College program, serving as the defensive coordinator and defensive backs coach in 1991 and 1992. He then spent two years at Northern Arizona (one as co-defensive coordinator) before returning to Oregon State in 1995 as a defensive line coach. In 1996, he served as the Beavers' defensive coordinator and defensive backs coach.

After a season at Louisiana Tech in 1997, he came to Albuquerque to serve as Rocky Long's first defensive coordinator, coaching five seasons from 1998-2002. UNM's defense excelled under Mendenhall, earning a quick reputation as a hardnosed, hard-hitting unit led by safety Brian Urlacher, whom Mendenhall served as position coach for two seasons.

In his first seasons as defensive coordina-

tor, the Lobos had six players earn first team All-Mountain West honors and Brandon Ratcliff was co- Mountain West Freshman of the Year. Under Mendenhall, Urlacher was twice an All-America and Nick Speegle earned Freshman All-America honors as well.

Over his time with UNM, the Lobos improved from just three wins in 1998 to seven wins and an invitation to the Las Vegas Bowl in 2002. In the Lobos' 27-13 loss against UCLA in the Las Vegas Bowl, the Mendenhall-led defense held the Bruins to a season-low 167 yards.

Under Mendenhall, the Lobos led the Mountain West in rushing defense for three straight seasons. In 2001, New Mexico gave up just 87.4 yards per game over the season. In his final season in Albuquerque, Mendenhall led the Lobos to a top ranking against league opponents in total defense, allowing just 316.4 yards per game. The Lobos also led the MWC in sacks in the 2000 and 2002 seasons, totaling 46 and 38, respectively.

Mendenhall and his wife, Holly, have three sons, Raeder, Breaker and Cutter.

OVERALL

Bronco Mendenhall vs. All Opponents Collegiate Coaching Record

NFIITRΔI

	OVERALL	HOME	. KUAD	NEUTRAL		OVERALL	HOIVIE	. KUAD	NEUTRAL
<u>Team</u>	W L	WL	W L	W L	<u>Team</u>	W L	W L	W L	W L
Abilene Christian	1 0	1 0	0 0	0 0	New Mexico	6 0	3 0	3 0	0 0
Air Force	5 1	3 0	2 1	0 0	New Mexico State	2 1	1 1	1 0	0 0
Arizona	1 2	1 0	0 1	0 1	North Carolina	4 2	2 1	2 1	0 0
Auburn	0 0	0 0	0 0	0 0	North Carolina State	0 1	0 0	0 1	0 0
Boise State	3 2	2 0	1 2	0 0	Northern Iowa	1 0	1 0	0 0	0 0
Boston College	1 3	1 2	0 1	0 0	Notre Dame	0 5	0 1	0 4	0 0
BYU	0 1	0 0	0 1	0 0	Ohio	1 0	1 0	0 0	0 0
California	1 1	0 0	1 0	0 1	Oklahoma	1 0	0 0	0 0	1 0
Central Michigan	1 0	1 0	0 0	0 0	Old Dominion	1 0	1 0	0 0	0 0
Cincinnati	1 0	1 0	0 0	0 0	Oregon	1 1	0 0	0 1	1 0
Clemson	0 2	0 0	0 1	0 1	Oregon State	2 1	0 1	1 0	1 0
Colorado State	6 0	3 0	3 0	0 0	Pittsburgh	1 4	0 2	1 2	0 0
Connecticut	3 1	2 0	1 1	0 0	Richmond	1 1	1 1	0 0	0 0
Duke	6 0	4 0	2 0	0 0	San Diego State	6 1	3 0	3 1	0 0
East Carolina	1 0	1 0	0 0	0 0	San Jose State	2 1	1 0	1 1	0 0
Eastern Illinois	1 0	1 0	0 0	0 0	Savannah State	1 0	1 0	0 0	0 0
Eastern Washington	1 0	1 0	0 0	0 0	South Carolina	1 0	0 0	0 0	1 0
Florida	0 1	0 0	0 0	0 1	TCU	2 5	1 2	1 2	0 1
Florida State	1 2	1 1	0 1	0 0	Texas	2 1	1 0	1 1	0 0
Fresno State	1 0	1 0	0 0	0 0	Tulane	1 0	0 0	1 0	0 0
Georgia Tech	5 2	4 0	1 2	0 0	Tulsa	2 1	1 0	0 1	1 0
Hawai'i	2 0	1 0	1 0	0 0	UCF	1 1	1 0	0 1	0 0
Houston	2 0	1 0	1 0	0 0	UCLA	2 2	1 0	0 2	1 0
Idaho	2 0	2 0	0 0	0 0	UNLV	7 0	4 0	3 0	0 0
Idaho State	2 0	2 0	0 0	0 0	Utah	3 7	2 3	1 3	0 1
Illinois	1 0	1 0	0 0	0 0	Utah State	7 2	4 1	3 1	0 0
Indiana	0 2	0 1	0 1	0 0	UTEP	1 0	0 0	0 0	1 0
Liberty	2 0	2 0	0 0	0 0	Virginia	1 1	1 0	0 1	0 0
Lousiville	3 3	2 1	1 2	0 0	Virginia Tech	1 5	1 2	0 3	0 0
Memphis	0 1	0 0	0 0	0 1	Wagner	1 0	1 0	0 0	0 0
Miami	2 4	1 1	1 3	0 0	Wake Forest	0 3	0 1	0 2	0 0
Michigan	0 1	0 0	0 1	0 0	Washington	2 1	1 0	1 0	0 1
Middle Tennessee State	2 0	1 0	1 0	0 0	Washington State	1 0	1 0	0 0	0 0
Mississippi	1 0	0 0	1 0	0 0	Weber State	1 0	1 0	0 0	0 0
Missouri	0 1	0 0	0 1	0 0	William & Mary	3 0	3 0	0 0	0 0
Montana State	0 1	0 1	0 0	0 0	Wisconsin	0 1	0 0	0 1	0 0
Navy	0 1	0 0	0 0	0 1	Wyoming	6 0	3 0	3 0	0 0
Nebraska	1 0	0 0	1 0	0 0	TOTAL	135 82	83 25	45 48	7 9
Nevada	1 2	0 2	1 0	0 0					



Bronco Mendenhall's All-Time Record When...

RECORD WHEN	205	'06	'07	'08	'09	'10	'11	'12	'13	'14	'15	'16	'17	'18	'19	'20	'21	'24	OVERALL
Leading after 1st quarter																			
Trailing after 1st quarter	1-3	0-0	1-2	1-3	2-2	1-4	3-2	1-4	2-4	1-3	3-3	1-5	0-4	0-1	1-3	2-3	1-4	0-0	21-50
Tied after 1st quarter	2-1	1-0	2-0	2-0	3-0	0-0	1-0	2-1	0-1	0-1	3-0	0-2	4-2	2-2	2-1	0-1	1-0	0-0	25-12
Leading at halftime																			
Trailing at halftime																			
Tied at halftime																			
Leading after 3rd quarter																			
Trailing after 3rd quarter																			
Tied after 3rd quarter																			
SCHEDULE BREAKDOWN																			
Overall																			
August																			
September																			
October																			
November																			
December																			
CONFERENCE GAMES																			
Home																			
Road																			
Neutral																			
NON-CONFERENCE GAMES																			
Home																			
Road																			
Neutral																			
MISCELLANEOUS																			
Games Decided by a TD or less (8 pts) Games Decided by a FG or less (3 pts)																			
Games Decided by a FG or less (3 pts) Games Played on Grass																			
Games Played on Grass																			
Day Games (start before 5 pm).																			
Night Games (start 5 pm or later)																			
vs. Ranked																			
Overtime																			
(Single OT)																			
(Double OT)																			
(Double OT)	0-0	0-1	0-0	0-0	0-0	0-0	0-0	∪-∪	0-0	0-1	0-0	0-0	0-0	0-0	0-0	0-0	0-0	0-0	0-2



New Mexico Offensive Drives

Montana	State

<u>Result</u>	<u>Time</u>	QB	Pl-Yds	Starting YL	Q. Time	Q.
Punt	1:42	Dampier	6-35	UNM 25	1st 15:00	1 st
Field Goal	3:13	Dampier	7-67	UNM 5	8:02	
Touchdown	3:23	Dampier	8-68	UNM 32	2:08	
Punt	1:16	Dampier	3-4	UNM 25	2nd 10:36	2n
Touchdown	3:04	Dampier	9-75	UNM 25	4:37	
Half	0:45	Dampier	1-4	UNM 9	0:45	
Missed FG	4:02	Dampier	7-57	UMM 25	3rd 8:11	3rd
Missed FG	4:06	Dampier	7-50	UNM 25	4th 13:39	4tl
Punt	1:03	Dampier	3-5	MSU 42	6:15	
Punt	2:36	Dampier	5-12	UNM 25	4:35	
Fumble	0:10	Dampier	1-(-6)	UNM 25	0:10	



Opponent Offensive Drives Montana State

Q.	Time	Starting YL	PI-Yds	QB	Time	Result
1st	13:18	MSU 20	6-21	Mellott	2:41	Fumble
	10:28	MSU 30	5-26	Mellott	2:26	Punt
	4:48	MSU 25	6-43	Mellott	2:40	Downs
2nd	13:45	MSU 25	6-75	Mellott	3:09	Touchdown
	9:20	MSU 24	10-76	Mellott	4:43	Touchdown
	1:33	MSU 25	5-14	Mellott	0:48	Punt
3rd	14:56	MSU 18	3-(-5)	Mellott	1:53	Fumble
	12:57	MSU 23	10-52	Mellott	4:46	Downs
	4:09	MSU 20	10-80	Mellott	5:30	Touchdown
4th	13:39	MSU 25	6-18	Mellott	3:18	Downs
	6:15	MSU 7	1-93	Mellott	0:37	Touchdown
	4:35	MSU 11	11-89	Mellott	1:49	Touchdown



Came-by-Came Results

	Date	Opponent		Score	Overall	Conf	Time	Attend
Ī	08/24/2024	Montana St.	L	31-35	0-1	0-0	3:22	17314

Team Statistics

	UNM	OPP
Scoring	31	35
Points per game	31.0	35.0
Points Off Turnovers	0	0
First Downs	19	27
Rushing	9	14
Passing	7	11
Penalty	3	2
Rushing Yardage	152	362
Yards gained rushing	159	377
Yards lost rushing	7	15
Rushing attempts	28	47
Average per rush	5.4	7.7
Average per game	152.0	362.0
TDs Rushing	1	3
Passing Yardage	172	205
Comp-Att-Int	18-26-0	21-32-0
Average per pass	6.6	6.4
Average per catch	9.6	9.8
Average per game	172.0	205.0
TDs Passing	1	2
Total offense	324	567
Total plays	54	79
Average per play	6.0	7.2
Average per game	324.0	567.0
Kick returns: #-Yards	0-0	3-50
Punt returns: #-Yards	0-0	2-19
Int returns: #-Yards	0-0	0-0
Kick return average	0.0	16.7
Punt return average	0.0	9.5
Int return average	0.0	0.0

1	ľ	M	k
8	ä	Ž	ä
8	à	ã	Ę
14	Ø	V.	4
,	v	"	Ξ

The University of New Mexico

Fumbles-Lost	1-1	2-2
Penalties-Yards	4-30	6-72
Average per game	30.0	72.0
Punts-Yards	4-166	2-91
Average per punt	41.5	45.5
Net punt average	37.3	45.5
Kickoffs-Yards	6-369	6-390
Average per kick	61.5	65.0
Net kick average	40.7	40.0
Time of possession / game	25:20	34:40
3rd-down conversion	1/8	6/12
3rd-down pct	13%	50%
4rd-down conversion	0/0	0/3
4rd-down pct	0%	0%
Sacks by-Yards	3-14	0-0
Misc Yards	0	0
Touchdowns scored	4	5
Field goals - attempts	1-3	0-0
On-Side kicks	0-0	0-0
Red-zone scores	(1-2) 50%	(4-4) 100%
Red-zone touchdowns	(1-2) 50%	(4-4) 100%
PAT-attempts	(4-4) 100%	(5-5) 100%
2-point conversion-attempts	(0-0) 0%	(0-0) 0%
Attendance	17314	0
Games / Avg per game	1/17314	0/0
Neutral site games	-	0/0

Score by Periods

Team	1st	2nd	3rd	4th	ОТ	TOT
New Mexico	10	14	7	0	0	31
Opponents	0	14	0	21	0	35

2024 STARTING LINEUPS

OFFENSE	aniina cine	-0. 5									
OPPONENT	QВ	WR	WR	WR	TE/#WR	RB	LT	LG	C	RG	RT
MSU	Dampier	Wysong	Davis	Trujillo	#Miller	Sanders	Shaw	Beckett	Agnello	Pearce	Unamba
at ARIZ											
at AUB											
FS at NMSU											
AFA											
at USU											
at CSU											
WYO											
at SDSU											
WAZZU											
at HAW Defense											
OPPONENT	END	DT	DT	END	MIKE	BUCK	FCB	F5	NICKEL	<i>B5</i>	BCB
MSU	Olorunfunmi	Santana	Drake	Lopez	Wilson	Johnson	Watts	Ellis	Arnold III	Avinger	Taylor
at ARIZ	0.0.0	Suntana	2.a.c	20002	***************************************	301113011		25	7	7.466.	14,101
at AUB											
FS											
at NMSU											
AFA											
at USU											
at CSU WYO											
at SDSU											
WAZZU											
at HAW											



Individual Statistics

Rushina

Player	gp	att	gain	loss	net	avg	td	lg	avg/g
Eli Sanders	1	17	93	6	87	5.1	0	36	87.0
Devon Dampier	1	3	35	1	34	11.3	1	24	34.0
NaQuari Rogers	1	6	26	0	26	4.3	0	8	26.0
Javen Jacobs	1	2	5	0	5	2.5	0	4	5.0
Total	1	28	159	7	152	5.4	1	36	152.0
Opponents	1	47	377	15	362	7.7	3	93	362.0

Punt Returns

Player	no.	yds	avg	td	lg
Total	0	0	0.0	0	0
Opponents	2	19	9.5	0	12

Interceptions

Player	no.	yds	avg	td	lg
Total	0	0	0.0	0	0
Opponents	0	0	0.0	0	0

Passing

Player	gp	effic	comp-att-int	pct	yds	td	lg	avg/g
Devon Dampier	1	137.5	18-26-0	69.2	172	1	53	172.0
Total	1	137.5	18-26-0	69.2	172	1	53	172.0
Opponents	1	140.1	21-32-0	65.6	205	2	37	205.0

Kick Returns

Player	no.	yds	avg	td	lg
Total	0	0	0.0	0	0
Opponents	3	50	16.7	0	20

Receiving

Player	gp	no.	yds	avg	td	lg	avg/g
Luke Wysong	1	6	95	15.8	0	53	95.0
Trace Bruckler	1	4	34	8.5	1	12	34.0
Ryan Davis	1	3	21	7.0	0	11	21.0
Nic Trujillo	1	2	1	0.5	0	2	1.0
Caleb Medford	1	1	7	7.0	0	7	7.0
Shawn Miller	1	1	8	8.0	0	8	8.0
Javen Jacobs	1	1	6	6.0	0	6	6.0
Total	1	18	172	9.6	1	53	172.0
Opponents	1	21	205	9.8	2	37	205.0

Fumble Returns

Player	no.	yds	avg	td	lg
Christian Ellis	1	41	41.0	1	41
Noah Avinger	1	13	13.0	1	13
Total	2	54	27.0	2	41
Opponents	1	0	0.0	0	0

Scoring

				PA	T				
Player	td	fg	kick	rush	rcv	pass	dxp	saf	pts
Luke Drzewiecki	-	1-3	4-4	-	-	-	-	-	7
Trace Bruckler	1	-	-	-	-	-	-	-	6
Noah Avinger	1	-	-	-	-	-	-	-	6
Christian Ellis	1	-	-	-	-	-	-	-	6
Devon Dampier	1	-	-	-	-	-	-	-	6
Total	4	1-3	4-4	0	0	0	0	0	31
Opponents	5	0-0	5-5	0	0	0	0	0	35

Total Offense

Player	g	plays	rush	pass	total	avg/g
Devon Dampier	1	29	34	172	206	206.0
Eli Sanders	1	17	87	0	87	87.0
NaQuari Rogers	1	6	26	0	26	26.0
Javen Jacobs	1	2	5	0	5	5.0
Total	1	54	152	172	324	324.0
Opponents	1	79	362	205	567	567.0

Field Goals

Player	fg	pct.	01-19	20-29	30-39	40-49	50-99	lg	blk
Luke Drzewiecki	1-3	33.3	0-0	0-0	0-1	1-2	0-0	45	0
Opponents	0-0	0.0	0-0	0-0	0-0	0-0	0-0	0	0

Punting

Player	no.	yds	avg	lg	tb	fc	i20	50+	blk
Aaron Rodriguez	4	166	41.5	54	1	0	1	1	0
Total	4	166	41.5	54	1	0	1	1	0
Opponents	2	91	45.5	52	0	2	2	1	0

FG Sequence

Team Name	New Mexico	Opponents
Montana St.	(45),35,42	

Numbers in (parentheses) indicate field goal was made

Kickoffs

Player	no.	yds	avg	tb	ob	retn	net	ydln
Charles Steinkamp	6	369	61.5	3	0			
Total	6	369	61.5	3	0	3	40.7	24
Opponents	6	390	65.0	6	0	0	40	25



Inclividual Statistics

All Purpose

Player	g	rush	rcv	pr	kr	ir	total	avg/g
Luke Wysong	1	0	95	0	0	0	95	95.0
Eli Sanders	1	87	0	0	0	0	87	87.0
Trace Bruckler	1	0	34	0	0	0	34	34.0
Devon Dampier	1	34	0	0	0	0	34	34.0
NaQuari Rogers	1	26	0	0	0	0	26	26.0
Ryan Davis	1	0	21	0	0	0	21	21.0
Javen Jacobs	1	5	6	0	0	0	11	11.0
Shawn Miller	1	0	8	0	0	0	8	8.0
Caleb Medford	1	0	7	0	0	0	7	7.0
Nic Trujillo	1	0	1	0	0	0	1	1.0
Total	1	152	172	0	0	0	324	324.0
Opponents	1	362	205	19	50	0	636	636.0



inclividual Defensive Statistics

Team Defense

				Ta	ckles	;	Sacks	Pass defense		Fumbles		blk	d	
##	Player	gp	ua	а	tot	tfl/yds	no-yds	int-yds	brup	qbh	fr-yds	ff	kick	saf
1	Noah Avinger	1	9	5	14				2		1-13			
8	Christian Ellis	1	5	6	11					1	1-41			
24	Jayden Wilson	1	3	4	7	1-9	1-9					1		
0	Bobby Arnold III	1	2	3	5									
13	Bryson Taylor	1	1	4	5									
33	Randolph Kpai	1	4	1	5					2				
22	Dimitri Johnson	1	2	2	4					1				
9	Gabriel Lopez	1	3	1	4	2-4	1-3					1		
18	Cameron Watts	1		4	4									
99	Bryce Santana	1	2	2	4									
45	Kyler Drake	1	2	2	4									
17	Okiki Olorunfunmi	1	2	1	3									
3	David Murphy	1	1	2	3									
89	Moso'oipala Tuitele	1	1	1	2	1-2	1-2			2				
28	Nigel Williams	1		2	2									
14	Shawn Miller	1		1	1									
97	Devin Brandt-Epps	1	1		1									
15	Luke Wysong	1		1	1		•							
20	Dereck Moore	1	•	1	1		•							
7	Tyler Kiehne	1		1	1									
77	Ishmael Az-Zahir	1	1		1									
32	Skylar Cook	1		1	1									
25	Hyrum Hatch	1		1	1									
	Totals	1	39	46	85	4-15	3-14	0-0	2	6	2-54	2	0	0
	Opponents	1	32	20	52	5-7	0-0	0-0	2	2	1-0	0	0	0



Game-By-Game Rushing/Receiving

Rushing

Player	No-Yds/TD	MSU
Eli Sanders	17-87/0	17-87/0
NaQuari Rogers	6-26/0	6-26/0
Devon Dampier	3-34/1	3-34/1
Javen Jacobs	2-5/0	2-5/0

Receiving

Player	No-Yds/TD	MSU
Luke Wysong	6-95/0	6-95/0
Trace Bruckler	4-34/1	4-34/1
Ryan Davis	3-21/0	3-21/0
Nic Trujillo	2-1/0	2-1/0
Shawn Miller	1-8/0	1-8/0
Caleb Medford	1-7/0	1-7/0
Javen Jacobs	1-6/0	1-6/0



Game-By-Game Passing

#4 Devon Dampier	Comp	Att	Int	Pct	Yards	TD	Long	Sacked	Effic.
Montana St.	18	26	0	69.2	172	1	53	0-0	137.5
Totals	18	26	0	69.2	172	1	53	0-0	137.5



New Mexteo Came-By-Came

			Rush	ing	J	R	eceiv	/in	g	Pass	sing		Kic	k Ret	urns	Pur	nt Retu	rns	tot
Date	Opponent	no.	yds	td	lg	no.	yds	td	lg	cmp-att-int	yds	td lo	no.	yds to	d Ig	no.	yds td	lg	off
08/24/2024	Montana St.	28	152	1	36	18	172	1	53	18-26-0	172	1 53	0	0 0	0	0	0 0	0	324
New Mexic	:o	28	152	1	36	18	172	1	53	18-26-0	172	1 53	0	0 0	0	0	0 0	0	324
Opponents	5	47	362	3	93	21	205	2	37	21-32-0	205	2 37	3	50 C	20	2	19 0	12	567

New Mexico Averages

Games	Avg/ rush	Avg/ catch	Pass effic	KR avg	PR avg	All purpose avg/game	Total offense avg/game
1	5.4	9.6	137.5	0.0	0.0	324.0	324.0

			Т	ackle	S	Sacks	Fı	umble	Pass I	Defe	nse	blkd		PAT temp	ts		off	
Date	Opponent	ua	a	total	tfl-yds	no-yds	ff	fr-yds	int-yds	qbh	brup	kick	kick	rush	rcv	saf	t/o	pts
08/24/2024	Montana St.	39	46	85	4.0-15	3-14	2	2-54	0-0	6	2	0	4-4	0	0	0	0	31
New Mexic	0	39	46	85	4.0-15	3-14	2	2-54	0-0	6	2	0	4-4	0	0	0	0	31
Opponents	;	32	20	52	5.0-7	0-0	0	1-0	0-0	2	2	0	5-5	0	0	0	0	35

					Punt	ing					Field	d Goa	ls		Kic	koffs		
Date	Opponent	no.	yds	avg	long	blkd	tb	fc	50+	i20	md-att	long	blkd	no.	yds	avg	tb	ob
08/24/2024	Montana St.	4	166	41.5	54	0	1	0	1	1	1-3	45	0	6	369	61.5	3	0
New Mexic	0	4	166	41.5	54	0	1	0	1	1	1-3	45	0	6	369	61.5	3	0
Opponents		2	91	45.5	52	0	0	2	1	2	0-0	0	0	6	390	65.0	6	0



Opponent Came-By-Came

			Rush	ing	J	R	eceiv	/in	g	Pass	ing		Kic	k Re	tur	ns	Pun	t Re	turn	s tot
Date	Opponent	no.	yds	td	lg	no.	yds	td	lg	cmp-att-int	yds	td lg	no.	yds	td	lg	no.	yds	td	g of
08/24/2024	Montana St.	47	362	3	93	21	205	2	37	21-32-0	205	2 37	3	50	0	20	2	19	0 1	2 56
Opponents	3	47	362	3	93	21	205	2	37	21-32-0	205	2 37	3	50	0	20	2	19	0 1	2 567
New Mexic	0	28	152	1	36	18	172	1	53	18-26-0	172	1 53	0	0	0	0	0	0	0	0 324

Opponents Averages

Games	Avg/ rush	Avg/ catch	Pass effic	KR avg	PR avg	All purpose avg/game	Total offense avg/game
1	7.7	9.8	140.1	16.7	9.5	636.0	567.0

			Т	ackle	S	Sacks	Fι	umble	Pass I	Defe	nse	blkd		PAT temp	ts		off	
Date	Opponent	ua	a	total	tfl-yds	no-yds	ff	fr-yds	int-yds	qbh	brup	kick	kick	rush	rcv	saf	t/o	pts
08/24/2024	Montana St.	32	20	52	5.0-7	0-0	0	1-0	0-0	2	2	0	5-5	0	0	0	0	35
Opponents	3	32	20	52	5.0-7	0-0	0	1-0	0-0	2	2	0	5-5	0	0	0	0	35
New Mexic	0	39	46	85	4.0-15	3-14	2	2-54	0-0	6	2	0	4-4	0	0	0	0	31

					Punt	ing					Field	d Goa	ls		Kic	koffs		
Date	Opponent	no.	yds	avg	long	blkd	tb	fc	50+	i20	md-att	long	blkd	no.	yds	avg	tb	ob
08/24/2024	Montana St.	2	91	45.5	52	0	0	2	1	2	0-0	0	0	6	390	65.0	6	0
Opponents		2	91	45.5	52	0	0	2	1	2	0-0	0	0	6	390	65.0	6	0
New Mexic	0	4	166	41.5	54	0	1	0	1	1	1-3	45	0	6	369	61.5	3	0



Came-By-Came Comparison

Date	Opponent		Score	Overall	Conf	Time	Attend
08/24/2024	Montana St.	L	31-35	0-1	0-0	3:22	17314

			First Do	owns		Rushing	Passing		Total Offense	Return	Turn-
Opponent	Score	Total	Rush	Pass	Pen	Number-Yards	Comp-AttInt	Yards	Plays-Yards	Yards	Overs
Montana St.	31-35	19 / 27	9 / 14	7 / 11	3/2	28-152 / 47-362	18-26-0 / 21-32-0	172 / 205	54-324 / 79-567	54 / 69	1/2
Totals	31-35	19 / 27	9 / 14	7 / 11	3/2	28-152 / 47-362	18-26-0 / 21-32-0	172 / 205	54-324 / 79-567	54 / 69	1/2



Came-By-Came Tackles

Total Tackles

Total Tackies			
Player	S-A	Total	MSU
Noah Avinger	9-5	14	9-5
Christian Ellis	5-6	11	5-6
Jayden Wilson	3-4	7	3-4
Randolph Kpai	4-1	5	4-1
Bobby Arnold III	2-3	5	2-3
Bryson Taylor	1-4	5	1-4
Gabriel Lopez	3-1	4	3-1
Dimitri Johnson	2-2	4	2-2
Kyler Drake	2-2	4	2-2
Bryce Santana	2-2	4	2-2
Cameron Watts	0-4	4	0-4
Okiki Olorunfunmi	2-1	3	2-1
David Murphy	1-2	3	1-2
Moso'oipala Tuitele	1-1	2	1-1
Nigel Williams	0-2	2	0-2
Ishmael Az-Zahir	1-0	1	1-0
Devin Brandt-Epps	1-0	1	1-0
Tyler Kiehne	0-1	1	0-1
Shawn Miller	0-1	1	0-1
Luke Wysong	0-1	1	0-1
Dereck Moore	0-1	1	0-1
Hyrum Hatch	0-1	1	0-1
Skylar Cook	0-1	1	0-1

NDIVIDUAL

50-YARD TOUCHDOWN RUN

New Mexico: 64, Andrew Henry vs. Utah State (11/24/2023) Opponent: 93, Adam Jones, Montana State (8/24/2024)

New Mexico: 75, Bobby Cole vs. UNLV (11/6/2021) Opponent: 93, Adam Jones, Montana State (8/24/2024)

70-YARD RECEPTION

New Mexico: 78, Duece Jones from Dylan Hopkins vs. Tennessee Tech (9/9/2023) Opponent: 74, Prince Strachan from Maddux Madsen, Boise State (11/11/2023) 30 RUSHING ATTEMPTS

New Mexico: 31, Jacory Croskey-Merritt vs. Utah State (11/24/2023) Opponent: 33, Xavien Valladay, Wyoming (10/19/2019)

150 YARDS RUSHING

New Mexico: 233, Jacory Croskey-Merritt vs Utah State (11/24/2023) Opponent: 167, Adam Jones, Montana State (8/24/2024)

200 YARDS RUSHING

New Mexico: 233, Jacory Croskey-Merritt vs Utah State (11/24/2023) Opponent: 253, Jonathan Taylor, Wisconsin (9/8/2018)

TWO PLAYERS, 100 + YARDS RUSHING

New Mexico: Tyrone Owens (164), Daryl Chestnut (145) & Lamar Jordan (116) vs. UNLV (11/17/2017)

Opponent: Adam Jones (167), Scottre Humphrey (140), Montana State (8/24/2024)

THREE PLAYERS, 100 + YARDS RUSHING

New Mexico: Tyrone Owens (164), Daryl Chestnut (145) & Lamar Jordan (116) vs. UNLV (11/17/2017)

Opponent: Marvin Kinsey (127), Izzy Matthews (107) & Dalyn Dawkins (102), Colorado State (11/19/2016)

30 PASS COMPLETIONS

New Mexico: 30, B.R. Holbrook vs. Texas Tech (9/11/2010) Opponent: 33, Brayden Schager, Hawai'i (10/21/2023)

50 PASS ATTEMPTS

New Mexico: 50, B.R. Holbrook vs. Texas Tech (9/11/2010) Opponent: 52, Bryaden Schager, Hawai'i (10/21/2023) 400 YARDS PASSING

New Mexico: 408, Casey Kelly vs. UNLV (11/1/2003) Opponent: 410, Chevan Cordeiro, Hawai'i (11/7/2020)

100 YARDS RUSHING & PASSING

New Mexico: Trae Hall (154 rushing, 107 passing) vs. Utah State (11/30/2019)

Opponent: Levi Williams (153 rushing, 198 passing), Utah State (11/24/2023)

500 YARDS TOTAL OFFENSE

New Mexico: 594, Jeremy Leach vs. Utah (11/11/1989) Opponent: 527, Derek Carr, Fresno State (11/23/2013) **10 PASS RECEPTIONS**

New Mexico: 11, Ty Kirk vs. New Mexico State (10/1/2011) Opponent: 10, Bailey Gaither, San José State (10/31/2020)

150 YARDS RECEIVING

New Mexico: 209, Deon Long vs. Sam Houston State (9/24/2011) Opponent: 165, Ricky White III, UNLV (11/4/2023)

2+ PLAYERS, 100 + YARDS RECEIVING

New Mexico: Deon Long (209) & Ty Kirk (127) vs. Sam Houston State (9/24/2011)

Opponent: Bailey Gaither (208) & Tre Walker (107), San José State (10/31/2020)

SCORED THREE TOUCHDOWNS

New Mexico: 3, Jacory Croskey-Merritt vs. Tennessee Tech (9/9/2023)

Opponent: 3, Levi Williams, Utah State (11/24/2023)

FOUR TOUCHDOWN PASSES

New Mexico: 4, Dylan Hopkins vs. Tennessee Tech (9/9/2023) Opponent: 5, Conner Weigman, Texas A&M (9/2/2023)

FOUR RUSHING TOUCHDOWNS

New Mexico: 4, Ahmari Davis at New Mexico State (9/15/2018)

Opponent: 4, Brad Roberts, Air Force (11/20/2020)

THREE TOUCHDOWN RECEPTIONS

New Mexico: 3, Deon Long vs. Sam Houston State (2011) Opponent: 3, Noah Davis, Texas A&M (9/2/2023)

FIVE FIELD GOALS

New Mexico: 5, James Aho vs. Arizona (2008)

Opponent: 5, Cayden Camper, Colorado State (10/16/2021)

50-YARD FIELD GOAL

New Mexico: 51, George Steinkamp vs. UTEP (9/17/2022) Opponent: 52, Brandon Talton, Nevada (10/28/2023)

TWO INTERCEPTIONS

New Mexico: 2, Jermarius Lewis vs. Hawai'i (10/21/2023) Opponent: 2, Tariq Thompson, San Diego State (11/24/2017)

TWO FUMBLE RECOVERIES

New Mexico: 2, Adebayo Soremekun vs. San Diego St. (11/3/2018) Opponent: 2, Sonatane Lui, Boise State, 11/16/2019

PUNT RETURN FOR TOUCHDOWN (no block)

New Mexico: 63 yards, Luke Wysong vs. Colorado St. (10/16/2021) Opponent: 44 yards, Tyson Thompson, Houston Baptist (9/2/2021)

TWO PUNT RETURNS FOR TOUCHDOWN (no block)

New Mexico: Has not occurred

Opponent: 64 yards, 61 yards Cliff Harris, Oregon (2010)

TWO BLOCKED PUNTS FOR TOUCHDOWN

New Mexico: Has not occurred

Opponent: Boise State (7 yards for Tyreque Jones; 6 yards for

Dylan Herberg, 11/20/2021) KICKOFF RETURN FOR A TOUCHDOWN

New Mexico: 100 yards, Christian Washington vs. Boise State (9/9/2022)

Opponent: 100 yards, Mike Edwards, Hawai'i (10/13/2012)

INTERCEPTION RETURN FOR TOUCHDOWN

New Mexico: 22 yards, Reco Hannah vs. UTEP (9/17/2022) Opponent: 43 yards, Richard Toney, Jr., Nevada (10/28/2023) BLOCKED PAT

New Mexico: Adebayo Soremekun at San José State (10/4/2019)

Opponent: DeVonne Harris, Wyoming (9/30/2023)

BLOCKED FIELD GOAL

New Mexico: Tavian Combs at Texas A&M (9/2/2023) Opponent: Michael Purcell, Air Force (11/20/2020) BLOCKED FIELD GOAL RETURN

New Mexico: 45 yards, Anthony Hooks vs. UTEP (2010)

Opponent: Has not occurred

BLOCKED PUNT

New Mexico: Victor James at San Diego State (10/31/2009) Opponent: Keynan Higgins, San Jose State (10/14/2023 - Recov-

ered by Justin Stearns, returned 7 yards for TD)

FUMBLE RETURN FOR A TOUCHDOWN

New Mexico: 13 yards, Noah Avinger vs. Montana State (8/24/2024) Opponent: 55 yards, Hunter Reynolds, Utah State (11/26/2022)

DEFENSIVE TWO-POINT CONVERSION

New Mexico: Jalin Burrell vs. New Mexico State (9/9/2017) Opponent: Jakorey Hawkins, Wyoming (9/30/2023)

TEAM

OVERTIME GAME

1 OT - W 34-31 at UMass (9/23/2023) 2 OT - L 41-44 Utah State (11/24/2023) 3 OT - W 39-36 Utah State (9/12/1998)

SHUTOUT

New Mexico: 41-0 vs Maine (9/3/2022); FBS: 24-0 vs. Wyoming (10/4/2008)

Opponent: 38-0, at LSU (9/24/2022)

50 POINTS

New Mexico: 56 vs. Tennessee Tech (9/9/2023)

Opponent: 56, UNLV (11/4/2023) **60 RUSHING ATTEMPTS** New Mexico: 60 at UNLV (10/6/2018)

Opponent: 70, Air Force (11/12/2022) **300 YARDS RUSHING**

New Mexico: 362, Montana State (8/24/2024) **Opponent:** 302, Utah State (11/24/2023)

400 YARDS RUSHING

New Mexico: 482, UNLV (11/17/2017) Opponent: 423, Air Force (11/12/2022)

FOUR RUSHING TDS

New Mexico: 4, Utah State (11/24/2023) **Opponent:** 4, Utah State (11/24/2023) **300 YARDS PASSING** New Mexico: 317 at Nevada (10/28/2023)

Opponent: 345, Hawai'i (10/21/2023)

400 YARDS PASSING

New Mexico: 434 vs. Sam Houston State (9/24/2011) Opponent: 414, LSU (9/24/2022)

The University of New Mexico

FOUR PASSING TDS

New Mexico: 4, Tennessee Tech (9/9/2023) Opponent: 6, Texas A&M (9/2/2023) **500 YARDS TOTAL OFFENSE**

New Mexico: 539, Utah State (11/24/2023) Opponent: 567, Montana State (8/24/2024)

30 FIRST DOWNS

New Mexico: 35, Utah State (11/24/2023) Opponent: 30, Utah State (11/24/2023) INTERCEPTED FIVE PASSES

New Mexico: 5 at New Mexico State (9/15/2018)
Opponent: 5, Wyoming (10/28/2017)

100 YARDS IN PENALTIES

New Mexico: 155, Utah State (11/24/2023) Opponent: 183, Utah State (11/24/2023)

NO PENALTIES

New Mexico: Air Force (11/10/2018) **Opponent**: Air Force (10/23/2008)

LOST FIVE FUMBLES

New Mexico: 5 vs. Brigham Young (10/25/1984)

Opponent: 5, Air Force (10/25/2007) **FAILED TO GAIN 100 YARDS RUSHING** New Mexico: 83, at Nevada (10/28/2023) Opponent: 34, Fresno State (11/18/2023) FAILED TO GAIN 100 YARDS PASSING New Mexico: 42, Utah State (11/5/2022)

Opponent: 96, Maine (9/3/2022) **FAILED TO GAIN 200 YARDS TOTAL OFFENSE** New Mexico: 172, Air Force (11/12/2022) **Opponent:** 118, Maine (9/3/2022)

RECORDED A SAFETY

 $\textbf{New Mexico:} \ Jermane \ Conyers tackled \ Utah \ State's \ Derrick \ Thompson$

in the end zone after a fumbled handoff (10/27/2018)

Opponent: Int. Grounding in end zone, New Mexico St. (9/11/2021)

NO PUNTS

New Mexico: vs. Colorado State (11/16/2013)

Opponent: UMass (9/23/2023)

SCORED TDS ON OFFENSE, DEFENSE AND SPECIAL TEAMS

New Mexico: vs. ULM (10/22/2016) Opponent: Utah (9/18/2010)

(Non-Traditional), Utah State (11/5/2022 - Fake FG for ST TD)

TOP MARKS BY UNM OPPONENTS US. LOBOS

INDIVIDUAL	TEAM	INDIVIDUAL	TEAM
First Downs	40, Boise State (11/14/2015)	INTs	3, Gerald Campbell, UTEP (1950)
Rushing Att.	47, Steve Bartalo, CSU (1985)		3, Gene Franz, BYU (1962)
	82, Air Force (1987)		3, Derwin Gray, BYU (1990)
Rushing Yards	325, Andre Davis, TCU (1994)		7, UTEP (1950)
	646, Air Force (1987)		7, West Texas (1950)
Long TD	94, Alvester Alexander, Wyoming (2010)		7, Arizona (1953)
Rushing TDs	6, Kapri Bibbs, Colorado State (2013)	Rec. Yards	281, Thomas Sperbeck, Boise State (11/14/2015)
	10, Air Force (1987)	Receptions	22, Jay Miller, BYU (1973)
Pass Att.	75, Brett Rypien, Boise State (11/14/2015)	TD Rec.	4, Kirk Pendleton, BYU (1983)
	75, Boise State (11/14/2015)		4, Roger Garidel, Utah (1971)
Pass Comp.	47, Chase Holbrook, New Mexico St. (2007)	INT Return	100, Larry Durham, UTEP (1962)
	47, New Mexico St. (2007)	Field Goals	5, Hawai'i (1981)
Passing Yards	585, Robbie Bosco, BYU (1985)		5, Washington St. (2003)
	585, BYU (1985)	Long FG	56, Owen Pochman, BYU (2000)
Long Pass	98, Jack Steptoe from Dan Hagemann, Utah (1976)	Punts	13, Lonnie Crittenden, UTEP (1962)
Total Plays	84, Brad Smith, Missouri (2005)		13, UTEP (1962)
	105, Missouri (2005)		13, UTEP (1983)
Total Off.	592, Robbie Bosco, BYU (1985)	Long Punt	89, Jeff Babcock, Colorado St. (2004)
	822, Fresno State (2013)	Punt Return	95, Morris Owens, Arizona St. (1972)
TD Passes	7, Derek Carr, Fresno State (2013)	KO Return	100, Cedric Johnson, UTEP (1996)
	7, Fresno State (2013)		100, Ivory McCann, Texas Tech (2001)
	7, UTEP (1967)		





35 Game 1: 8/24/2024 Albuquerque, N.M. Att: 17,314

ALBUQUERQUE, N.M. --- Montana State outscored New Mexico 21-0 in the final quarter as the No. 4 FCS Bobcats defeated the Lobos. The Bobcats got the winning score on a 4-yard Scottre Humphrey run with 10 seconds left in the game. That score gave MSU its first lead of the game.

Until that fourth quarter, it was a stellar performance by the Lobos, which got two touchdowns by the offense and two by the defense to take a 31-14 lead. The Lobos scored twice on fumble recoveries, the first time that has happened in at least 50 years.

The Lobos got into Montana State territory on the opening possession but had to punt, but the defense ended up scoring first. On second down from midfield, Jayden Wilson sacked Tommy Mellott, who fumbled, and the ball bounced right to Christian Ellis, who raced 41 yards for his first career touchdown. Luke Drzewiecki added a 45-yard field goal later in the quarter and UNM led 10-0 at the break.

It was 17-0 after Devon Dampier hit Trace Bruckler for a 12-yard touchdown and just 1:15 into the second quarter UNM led 17-0. After that, Montana State started to get its offense in gear, and they got on the board with a 5-yard pass from Mellott to Rylan Schlepp. That was the first of five 75-yard touchdown drives for the Bobcats.

Mellott threw a second TD, this to an open Ty McCullouch to make it 17-14, but UNM answered as Dampier scored untouched from 24 yards out on a drive in which UNM never faced a third down. That made it 24-14, and it staved that way into halftime.

UNM's only score in the second half came on the opening drive for Montana State when Gabe Lopez sacked Mellott and knocked the ball loose with Noah Avinger picking it up and scurrying 13 yards for a second defensive touchdown. That made it 31-14 and set up the fateful fourth quarter.

The Bobcats, after getting stopped by Ellis and Bobby Arnold III on the fourth-and-1 at the Lobo 25 in the third quarter, opened the fourth with a 15-yard run by Mellott.

UNM drove from its 25 to the Bobcat 23-yard line, but on third-and-5, Eli Sanders lost two yards and with the wind suddenly whipping to 40 miles per hour, Drzewiecki missed his second field goal of the game. In the end, UNM's defense got a stop as Ellis and Randolph Kpai got in Mellott's face and forced an incompletion from the Bobcat 42. UNM had the ball up 10 in MSU territory with just 6:15 to go.

However UNM couldn't kill much clock and on third down, Luke Wysong dropped an out-pattern that had the first down and a lot more, forcing UNM to punt. On the second play of the drive, Adam Jones went around the left end and raced 93 yards for the second-longest rushing touchdown in MSU history, and the second-longest one given up by UNM. That made it 31-28 with 4:35 left.

UNM again got the ball back, and picked up one first down, but another critical third-down drop, this by Caleb Medford, force a punt. A catch there would have forced MSU to use its final timeout with the two-minute warning and at worst-case gotten the ball back with under 30 seconds. Instead, a Rodriguez punt meant the Bobcats would start with 1:59 left at its 11.

Team	1st	2nd	3rd	4th	Total
(FCS 4) Montana State	0	14	0	21	35
New Mexico	10	1/1	7	Λ	31

SCORING SUMMARY

Team	Qtr	Time	Scoring Play	Plays-Yds, TOP	MSU-UNM
UNM	1	10:37	Christian Ellis 41 fumble return (Luke Drzewiecki kick)		0-7
UNM	1	4:49	Drzewiecki 45 FG	7-67, 3:13	0-10
UNM	2	13:45	Trace Bruckler 12 pass from Devon Dampier (Drzewiecki kick)	8-68, 3:23	0-17
MSU	2	10:36	Rylan Schlepp 5 pass from Tommy Mellott (Myles Sansted kick	6-75, 3:09	7-17
MSU	2	4:37	Ty McCollouch 17 pass from Mellott (Bond kick)	10-76, 4:43	14-17
UNM	2	1:33	Dampier 24 run (Drzewiecki kick)	9-75, 3:04	14-24
UNM	3	13:03	Noah Avinger 13 fumble return (Drzewiecki kick)		14-31
MSU	4	13:39	Mellott 15 run (Sansted kick)	10-80, 5:30	21-31
MSU	4	4:35	Adam Jones 93 run (Sansted kick)	1-93, 0:37	28-31
MSU	4	0:10	Scottre Humphrey 4 run (Sansted kick)	11-89, 1:49	35-31

TIME DETAILS

Kickoff time: 2:05 PM End of Game: 5:28 PM Total elapsed: 3:21

	Montana State	New Mexico
First Downs	27	19
Rushes-Yards	47-362	28-152
C-A-I-Yards	21-32-0	18-26-0
Plays-Total Offense	79-567	54-324
Fumbles-Lost	2-2	1-1
Penalties-Yards	6-72	4-30
Punts-Avg	2-45.5	4-41.5
Time of Possession	34:40	25:20
3rd Downs	6-12	1-8
4th Downs	0-3	0-0

Passing: MSU-Tommy Mellott 21-32-0-205; UNM-Devon Dampier 18-26-0-172

Rushing: MSU-Adam Jones 17-167, Scottre Humphrey 19-140, Tommy Mellott 9-30, Ty McCollouch 2-25; UNM-Eli Sanders 17-87, Devon Dampier 3-34, NaQuari Rogers 6-26, Javen Jacobs 2-5.

Receiving: MSU-Ty McCullouch 7-66, Lonyatta Alexander 5-58, Rohan Jones 3-25, Adam Jones 2-10, Hunter Provience 1-25, Ryan King 1-9, Taco Dowler 1-7, Rylan Schlepp 1-5; UNM-Luke Wysong 6-95, Trace Bruckler 4-34, Ryan Davis 3-21. Nic Truiillo 2-1. Shawn Miller 1-8. Caleb Medford 1-7. Javen Jacobs 1-6.