THE UNIVERSITY OF NEW MEXICO LOBO FOOTBALL

ATHLETIC COMMUNICATIONS

Frank Mercogliano, Assoc. A.D. for Communications Email: fmercog@unm.edu Cell Phone: 505-410-4844 Twitter: @fmmercogliano Allison Weiss, Director (Secondary Contact) Email: allisonweiss@unm.edu Cell Phone: 661-313-5402 www.GoLobos.com

1939 Sun Bowl * 1944 Sun Bowl * 1946 Sun Bowl * 1947 Harbor Bowl * 1961 Aviation Bowl * 1997 Insight.com Bowl * 2002 Las Vegas Bowl * 2003 Las Vegas Bowl * 2016 Gildan New Mexico Bowl *

Game 3

Saturday, September 14
ite Time/5:35 Mountain Time
Auburn, Ala.
Jordan-Hare Stadium
88,043
ESPN
First Meeting
Have Not Met
First Meeting
First Meeting
Have Not Met
First Meeting



New Mexico Lobos

Record: 0-2 MW: 0-0

Head Coach: Bronco Mendenhall UNM Record: 0-2 (1st Year) Career Record: 135-83 (18th Year)



Auburn Tigers

Record: 1-1 SEC: 0-0

Head Coach: Hugh Freeze Auburn Record: 7-8 (2nd season) Career Record: 81-55 (14th season)

Broadcast Info

RADIO: Lobo Radio Network (770 KKOB-AM flagship in Albuquerque)

Play-by-Play	Robert Portnoy
Analyst	DonTrell Moore
Sidelines	None

2024 Schedule

				2024 Sci	<u>neaule</u>
Date	Opp. (AP/Coaches Poll)	TV	Time (MT)/Res.	Series Standing	Quick Facts
Aug. 24	Montana State	FS1	L 31-35	MSU now leads 2-0-1	First FCS loss since Sam Houston State on 9/24/11 (48-45 OT) Ellis & Avinger score of fumble rec., first time with two in a game in at least 50 years Sanders 87 rushing
Aug. 31	at (21/21) Arizona	ESPN	L 39-61	Arizona now leads 45-20-3	Most points vs. team ranked 21 or better since 1975 Dampier 5 TDs (3 throwing, 2 rushing) Wysong CH 129 yards receiving Dampier 260 passing, 130 rushing
Sept. 14	at Auburn	ESPN2	5:30 pm	First Meeting	Only first-time opponent on schedule 4th straight year at an SEC opponent (also play Oklahoma in 2026 & Texas A&M in 2027) Mendenhall 4-3 vs. current SEC.
Sept. 21	*Fresno State (HC)	TruTV/MAX	6:30 pm	Fresno State leads 16-5	Lobos won 25-17 for first win in Fresno since 1994 Fourth straight season FS plays a game at University Stadium (2 vs. UNM, 2 NM Bowls) 6 stra't wins in ABQ
Sept. 28	at New Mexico State	ESPN+	6 pm	New Mexico leads 73-35-5	UNM has more wins vs. NMSU than any other opponent 10th most played non-conference rivalry game in FBS UNM has won 40 of last 53 in series.
Oct. 12	*(/RV) Air Force	TruTV/MAX	5 pm	Air Force leads 26-14	UNM has lost last five in series in last UNM win Richard McQuarley rushed for school-record tying 5 TDs (56-38 win in 2017) Mendenhall 5-1 all-time vs. AFA.
Oct. 19	*at Utah State	TruTV/MAX	2 pm	Utah State 17-13	USU won in double OT 44-41 Mendenhall 3-1 all-time at Maverik Stadium earliest meeting since 2003 4 of last 5 meetings were Thanksgiving weekend
Oct. 26	*at Colorado State	MWN	3 pm	Colorado State leads 44-25	CSU has won 12 straight last UNM win was 29-27 on 11/21/09 last three UNM wins in series all on FGs with 0:00 (2009), 0:12 (2007) and 0:00 (2006)
Nov. 2	*Wyoming	TruTV/MAX	2 pm	Wyoming leads 40-36	Teams have split the last four Dampier first two collegiate TD passes came last year vs. WYO UNM's 36 wins is second-most vs. any opponent.
Nov. 8	*at San Diego State	FS1	8:30 pm	San Diego State leads 29-15	First visit to Snapdragon Stadium 3rd different stadium in last 3 trips to SD (Qualcomm, 2017, Dignity Health Sports Park, 2021) last win vs. SDSU 2008 (70-7).
Nov. 16	*Washington State	Fox Networks	тва	Washington State leads 2-0	Senior Day first visit to University Stadium by Wazzu since 9/3/2004 last non-con matchup since 11/24/2001 vs. NMSU (makeup of 9/11 week game).
Nov. 30	*at Hawai'i	Spectrum	10 pm	Hawai'i leads 16-11	First trip to Ching Sports Complex UNM won four of last five in Honolulu vs. Hawaii overall UNM has won eight of last 10.

What's Inside

iviust haves for the iviedia section	
Schedule/Staff/At a Glance	1
Media Schedule/Policies	2
Roster	
Where They Come From	5
Two-Deep (Just kidding)	6
Section Where Broadcasters Wonder About	the SID
Notes	
Uniform Tracker	15

Name Harres for the Name's Continu

Career Stats - 10 Ennance Talking About Lo	BOS
Quarterbacks	16
Running Backs	17-18
Receivers	
Tight Ends	21
Defensive Backs	
Edges	26-27
Linebackers/DL	28-29
Defensive Line	
Specialists	31
Stuff That Didn't Fit Under a Fun Title	

Results and Team Statistics	38-3
Starting Lineups	
Offensive Statistics	
Defensive Statistics	
The Fox/TruTV Happy Announcer Section	
Game-by-Game Rushing/Receiving	43
Game-by Game Passing	44
UNM Game-by-Game Statistics	
Opponent Game-by-Game Statistics	
Game-by-Game Comparison	
Game-by-Game UNM Tackles	
The Last Time it Happened	
Game Recans	5

Section That Will Make Any Stats & Numbers Person Happy

2024 Opponent Schedules



Typical Game Week Media Policies & Procedures

MONDAY	TUESDAY	WEDNESDAY	THURSDAY	FRIDAY	SATURDAY	SUNDAY
<u>Practice</u> Walk-Thru/Meetings	<u>Practice</u> 3:30-5:15 pm	<u>Practice</u> 3:30-4:40 pm	<u>Practice</u> 3:30-4:45 pm	<u>Practice</u> Travel Day	Game at Auburn - 6:30 pm site time, 5:30 MT	Off Day
<u>Media</u>	<u>Media</u>	<u>Media</u>	<u>Media</u>	<u>Media</u>	,	No media
Press Conference	Open first 30	No open window	No media	No media	<u>Media</u>	availability or
(Noon)	minutes		availability or	availability or	Coach Mendenhall	interviews
	Interviews with	Interviews with	interviews	interviews	and Players after	
No Player Availability	players after	players after practice			game in New Mexico	
	practice (QB group)				Mutual Champions	
Mendenhall with					Training Center	
the Opening Drive	Lobo Talk 7-8 pm at					
at 9 am	Sandia Resort					

Game Week Media Schedule

New Mexico Weekly Press Conference

The New Mexico Weekly Press Conference will take place on Mondays (which is a change from Tuesday) and Coach Bronco Mendenhall will meet with the media for about 30 minutes or so starting at noon. The press conference is on the third floor of the Tow Diehm Football Complex, and after the press conference, there will be lunch courtesy of Levy Restaurants (last year's Taco Bar was insanely good).

Mendenhall Interview Opportunities

During the week, Mendenhall will be available on Mondays at his press conference, and then after games. After home games he will meet the media in the New Mexico Mutual Champions Training Center, and for road games, Coach Mendenhall will be available via ZOOM (links will be sent to participating media).

New Mexico Player Interview Opportunities

All player interviews must be arranged through the UNM athletics communications office. For the season, players are available after practice on Monday and Tuesday. The starting quarterback will meet with the media on Tuesday after practice. Media outlets are asked to request no more than three players each day due to lifting and things of that nature.

Postgame: The UNM locker room is closed. Requested players will be brought to the New Mexico Mutual Champions Training Center and outside the locker room for road games. UNM communications will have coach Mendenhall and two players address the media, and other players that are needed for one-on-one may be requested. The student-athletes will be available after the press conferences for one-on-one opportunities. For road games, we will have ZOOM press conferences. UNM media that aren't in the stadium, ZOOM links will be sent day of the game.

Wireless in the Press Box

The press box at University Stadium is fully equipped for wireless connections. Access is free, but those wanting access need their own internal or external wireless cards. Phone lines are available. The new wifi installed in 2019 has worked great and the password is located on the name cards in the press box. If you have been to the press box before, it's the same password because I have no clue how to change it, and never remember to ask Charley to change the password, which is why my home internet password never changes. Basically, I'm old and his youngest daughter Angie (a.k.a. Frank's personal tech support) and Charley just can't always rescue him.

www.collegepressbox.com

CollegePressBox.com gives the media one-stop access to updated contact information, media guides, game books, photos, quotes, links and more for each of the league's schools and the Mountain West office. Log-in information will be provided by the MW office to accredited media, or you can apply for a password by sending an e-mail to password@collegepressbox.com.

Live Stats

The University of New Mexico will utilize StatBroadcast in 2024. Media members for any game can go to www.golobos.com/fbstats

Ticket Information

- online at www.golobos.com/tickets
- by calling 925-5858 or toll-free at 800-955-HOWL.
- Albertson's stores in Albuquerque, Rio Rancho, Los Lunas and Santa Fe
- Lobo Ticket Office inside the Pit at the NW corner of University & Cesar Chavez boulevards from 8:30-5 Monday-Friday
- UNM Bookstore (Bookstore Ticket Office is closed on Mondays) For more information call the New Mexico Athletics Ticket Office at (505) 925-5626 or 1-800-955-HOWL (4695). Call (505) 925-5500 for group tickets and ask to speak to a customer service representative.

On Game Day, the northeast box office at University Stadium opens four hours prior to kickoff, and the Lobo Ticket Office at University Arena opens three hours before game time. The northwest University Stadium box office opens 90 minutes before kickoff.

Lobo Talk

In the fall, host Robert Portnoy and coach Bronco Mendenhall discuss UNM football at Lobo Talk on Tuesday evenings from 6-7 pm at Sandia Resort. Fans can call 866-350-4309 to ask coach Mendenhall a question.

Game Credential

Regular UNM media will receive game credentials prior to the start of the season. Season credentials doubles as a parking pass for the Baseball East lot across from the stadium

Visiting team media should request single-game credentials through their team's media relations office. Media passes work as parking passes for the Baseball South lots.

Media members not associated directly with a team can email requests via our media request link, which is located near the top of the football page on GoLobos.com under "Credential Request Form". It's hard to miss (yet it happens...)

For media members picking up credentials at will call without parking passes, it is located in the Northeast corner of the stadium by Gate 7 or 8. With parking passes credentials will be located at the University Drive entrance to the Baseball South lot with the parking attendant. This should allow you to get your credential without having to wait in line or deal with parking on the north side of the stadium.

Parking

Media parking is located across and just south of the stadium off University Drive. Media members can park in the Baseball East lot which is located next to University Drive. The Baseball East lot entrance is off University Drive south directly across from the Stadium West lot entrance, and it's the driveway between Santa Ana Star Field and the Davalos Practice Center.

Visiting Radio

The visiting radio booth is located on the fourth level of the main press box, next to the main media area.

General Informat	flon ———
	University of New Mexico
	Albuquerque, N.M. 87106
	1889 by Territorial Legislature
Enrollment	22,852
	Lobos
	Cherry and Silver
	University Stadium
Capacity	37,440
	Mountain West
	NCAA I
	Dr. Garnett Stokes
Interim VP/Athletic Directo	orDave Williams
Athletic Dept. Phone	505-925-5501
Ticket Office Phone	505-925-LOBO
0 00 00 00	
Coaching Staff -	

Ticket Office Phone505-925-LOB	ō
Concline Staff	
Head CoachBronco Mendenha	ш
Alma Mater Vear Oregon State 109	111
Alma Mater, Year Oregon State, 198	ō
Record at School (years)0-2, 1st seaso	n
Career Record (years)	n
Football Office Phone505-925-570	U
Best Time of Day to Reach CoachContact SI	D
Assistant Coaches	· <u>·</u>
Jason BeckOff. Coord./Q	В
Famika AnaeC	
Kirk GarnerR	
Matt Johns T	
Micah SimonW	R
Koy DetmerOffensive Analy	st
Josh CliffordGA (WI	۲)
Tre'Vour Wallace-Simms GA (O	L)
Nick Howell Def. Coord/	S
Shane HunterSTC/L	.B
Jan JorgensenEdg	e
Charles Mack	В
Donte Wilkins D)L
Austin GatewoodDefensive Analys	st
De'Vante Cross GA (Ď	L)
Nick Grant GA (D	Lĺ
Brett Arkelian Special Teams Analys	sť
Joe Spaziani Director of Operation	าร
Pat Hickman Chief of Staff/Dir. of Player Personn	el
Evan Butts Director of Scoutin	ıσ
Summer Tujague Admin. Asst. for Coach Mendenha	ıll
Patrick Martin Director of Team Vide	0
Zach DillardAsst. Director of Team Vide	0
Aaron MarloweAsst. Director of Team Vide	
Nate Pototschnik Athletic Performance	
Richard BurneyAsst. Athletic Performance	

Team Information ———	
2023 Overall Record	4-8
2023 Mountain West Record/Finish	2-6/T10th Mtn

Logan Ruiz-JonesAsst. Athletic Performance

David Flores Grad. Asst. Athletic Performance

Ben Hogg.....Athletic Performance Intern

HISTORY —	
PHE COLOR OF THE C	
First Year of Football	1892
Overall All-Time Record	499-641-31
Number of Bowls/last	13/2016
Bowl Record	
NFL Draft Picks	66

Communications ————
Press Box Phone505-925-5805
SID Mailing AddressNew Mexico Athletics
Colleen J. Maloof Administration Building
1 University of New Mexico
MSC04 2680
Albuquerque, NM 87131-0001
Overnight AddressNew Mexico Athletics
Colleen J. Maloof Administration Building
1414 University Boulevard SE
Albuquerque, NM 87106

Frank Mercogliano.......Assoc. A.D. for Communications Cell/Email505-410-4844/fmercog@unm.edu Allison Weiss.......Director Cell/Email61-313-5402/allsonweiss@unm.edu







2024 Numerical Roster

lo.	Name	Pos.	Ht.	Wt.	Cl-Exp.	Hometown (Last School)	Pronunciatio
	Bobby Arnold III	S	5-9	179	So-JC	Newark, Del. (Dodge City CC/Salem [NJ] HS)	
	Noah Avinger	CB	6-0	186	Jr-TR	Cerritos, Calif. (San Diego State/Servite HS)	
	Andrew Henry	RB	5-10	200	Sr&-1VL	Dallas, Texas (ULM/Fort Scott CC/Allen HS)	
	David Murphy	S	5-10	193	So-1VL-RS	Rio Rancho, N.M. (Cleveland HS)	
	Devon Dampier	QB	5-10	198	So-1VL#	Phoenix, Ariz. (Saguaro HS)	You park a d*#% boat at the DAMN PIE
	Trace Bruckler	TE	6-3	244	Sr-3VL-RS	Frisco, Texas (Lone Star HS)	
	Eli Sanders	RB	5-11	194	Jr-TR	Oceanside, Calif. (Iowa State/Chandler [Ariz.] HS)	
	Nic Trujillo	WR	6-1	176	Fr-RS	Rio Rancho, N.M. (Cleveland HS)	
	Tyler Kiehne	DL	6-3	276	Jr-2VL	Los Lunas, N.M. (UCLA/Los Lunas HS)	KEY na
	Christian Ellis	S	6-0	202	Jr-2VL#	Jacksonville, Fla. (Edward H. White HS)	
	Gabriel Lopez	OLB	6-2	236	Sr*-1VL	Las Vegas, Nev. (Washington State/Desert Pines HS)	
)	Aaron Rodriguez	Р	5-11	195	Sr&-3VL	Newhall, Calif. (Missouri/Hart HS)	
	Mihalis Santorineos	LB	6-1	235	Jr-1VL#	Rohnert Park, Calif. (Sierra College/Rancho Cotate HS)	
	Caleb Medford	WR	6-1	198	Jr-1VL	Henderson, Texas (TCU/Henderson HS)	
	Pierre Kemeni, Jr.	СВ	6-1	211	Sr*-JC	Milton, Ont., Can. (Garden City CC/Texas State/Ohio/Clarkston North HS)	
	James Laubstein	QB	6-4	205	Jr-JC	Bethany, Conn. (Sussex County CC/New Haven/Hamden Hall HS)	lob STEE
}	Bryson Taylor	СВ	6-0	175	Jr-2VL#	Hoschton, Ga. (Mill Creek HS)	
ļ	Shawn Miller	WR	6-2	194	So-TR	Chandler, Ariz. (Illinois/IMG/Saguaro HS)	
,	Luke Wysong	WR	5-10	184	Jr-2VL-RS	Rio Rancho, N.M. (Cleveland HS)	WHY SON
i	Isaiah Chavez	QB	6-0	208	Sr*-2SQ-1VL-RS	Rio Rancho, N.M. (Rio Rancho HS)	
i	Tavian Combs	S	6-2	192	Sr*-3VL-RS	Amarillo, Texas (Randall HS)	
'	Okiki Olorunfunmi	OLB	6-6	252	Sr&-TR	Clovis, Calif. (Weber State/Reedley JC/Clovis North HS)	oh KEY KEY oh lah run FOON m
	Ryan Davis	WR	5-11	176	Sr&-1VL	Roswell, Ga. (UAB/Trinity Catholic HS)	
	Cam Watts	CB	5-10	190	Sr*-TR	Tulsa, Okla. (Texas Tech/Union HS)	
	Magnus Geers	TE	6-6	249	Sr*-1VL	Zurich, Switzerland (Temple LaSalle College HS [PA])	
)	Dereck Moore	S	6-3	205	So-1VL#	Irvine, Calif. (Woodbridge HS)	
	Javen Jacobs	RB	5-9	190	So-TR	Chandler, Ariz. (Arizona State/Saguaro HS)	
	Dimitri Johnson	LB	6-1	223	Sr-1VL#	Rohnert Park, Calif. (Santa Rosa JC/Rancho Cotate HS)	
	Josh Perry	RB	5-11	202	Fr-HS#	Rio Rancho, N.M. (Cleveland HS)	
	Jayden Wilson	LB	6-1	218	So-1VL	El Paso, Texas (Austin HS)	
	Hyrum Hatch	LS	6-0	196	Fr-JC	Buffalo, Wyo. (Snow College/Buffalo HS)	
	D'Sean Martinez	CB	5-11	180	So-HS	Hernandez, N.M. (Pojoaque Valley HS)	duh SHAV
	Luke Drzewiecki	K	6-0	181	Jr-2VL#	Shelby Township, Mich. (Utica Eisenhower HS)	driz WICK
	Jaylen Morgan	RB	5-7	183	Sr&-1SQ-RS	Rio Rancho, N.M. (New Mexico Highlands/Rio Rancho HS)	
	Jahvante Royal	CB	6-4	191	Sr*-TR	Miramar, Fla. (Pittsburgh/St. Thomas Aquinas HS)	
	Naquari Rogers	RB	5-11	209	Jr-TR#	Virginia Beach, Va. (Campbell/Portsmouth Christian HS)	nah KWAAR
	Nigel Williams	CB	5-11	196	Jr-TR	Richmond, Va. (Northwestern/Collegiate School)	
	Aaron Smith	S	5-11	193	Sr-1VL#	Long Beach, Calif. (Mt. San Antonio/Long Beach Poly)	
	Sol-Jay Maiava-Peters	RB	6-1	200	Sr*-TR	Hua'ula, Haw. (BYU/St. John's College HS)	SOUL jay MAY ah vah PEE te
)	Brendan Durkin	LS	6-1	206	So-1VL	Goshen, N.Y. (Albany/Burke Catholic)	
	Landon Williams	OLB	6-4	237	So-1VL-RS	Albuquerque, N.M. (Albuquerque HS)	
2	Skylar Cook	S	5-11	199	Fr-RS	El Centro, Calif. (Central Union HS)	
}	Randolph Kpai	LB	6-3	221	Jr-TR	Sioux Falls, S.D. (Nebraska/Washington HS)	kah F
ļ	Noa Pola-Gates	S	6-0	183	Sr&-1VL	Gilbert, Ariz. (Nebraska/Williams Field HS)	PAULA gat
,	Charles Steinkamp	K-P	6-5	205	So-1SQ-RS	Los Alamos, N.M. (Los Alamos HS)	
	Hunter Wiggins	LB	6-0	197	So-1VL	San Diego, Calif. (Lincoln HS)	
,	Lucas Lucero	LB	6-1	226	So-1SQ	Rio Rancho, N.M. (Western New Mexico/Rio Rancho HS)	
}	Isaiah Sillemon	TE	6-1	303	Jr-2VL-RS	Dallas, Texas (Lancaster HS)	sill IH MC
)	Dominick Tatum	S	6-3	201	Sr&-TR	Culver City, Calif. (Washington State/Utah State/Culver HS)	
	Tirek Austin-Cave	LB	6-1	220	Sr*TR	Pennsauken, N.J. (West Virginia/Miami (FL)/Camden HS)	tah RE
	Kyler Drake	DL	6-3	285	Sr-3VL-RS#	San Bernardino, Calif. (Carter HS)	
	Malik Aliane	OL	6-1	330	So-JC	Rouen, France (New Mexico Military Institute/LR Leopards de Rouen)	mah LEEK ah LAY a
	Lajuan Owens	OL	6-5	335	Fr-TR	Keller, Texas (Tulane/Fossil Ridge HS)	
	James Bailey	OL	6-3	315	So-TR	Katy, Texas (Texas A&M/Paetow)	
,	Antoineo Harris, Jr.	OLB	6-3	253	Sr*-TR	Chicago, Ill. (Indiana State/Iowa Central CC/Morton West HS)	
	Jawaun Singletary	OL	6-1	310	Sr&-TR	Houston, Texas (Grambling State/Navarro College/Westfield HS)	
	Baraka Beckett	OL	6-4	340	Sr&-TR	Pacific Palisades, Calif. (Campbell/UCLA/Palisades Charter HS)	ba ROCK
	Jacob Webb	OL	6-4	304	Jr-2SQ-RS	Chino, Calif. (Diamond Ranch, Calif.)	22.7001
	Matthew Toilolo	OL	6-2	312	Fr-RS	Long Beach, Calif. (Orem [UT])	
;	McKenzie Agnello	OL	6-4	314	Jr-TR	Copperas Cove, Texas (Cooperas Cove HS)	ag NEL
)	Elvin Harris	OL	6-7	314	Fr-TR	Miami, Fla. (Campbell/Chaminade Prep)	an TOE KNEE
	Griffin Schureman	OL	6-2	275	Fr-HS#	Queen Creek, Ariz (Queen Creek HS)	SURE mi
	Tevin Shaw	OL	6-6	320	So-TR	Houston, Texas (Houston/Manvel HS)	55.12
	Wallace Unamba	OL	6-4	330	Jr-TR	Garland, Texas (FAU/Kilgore CC/Rowlett HS)	
	Jermarques Bailey	OL	6-6	366	Sr*-2VL-1SQ-RS	Humble, Texas (Atascocita HS)	JER mar k
	Ishmael Az-Zahir	CB	6-2	190	Sr&-TR	Slidell, La. (TCU/Missouri/Slidell HS)	JER Hair
	Richard Pearce	OL	6-2	320	Jr-TR	Hueytown, Ala. (East Carolina/Hueytown HS)	
· 	Evan Wysong	WR	5-10	167	Fr-RS	Rio Rancho, N.M. (Cleveland HS)	WHY SO
	Kader Diop	WR	6-0 5-10	184	Jr-JC	Minneapolis, Minn. (San Diego Mesa CC/Southwestern College/Concordia/Mi	
	•			237		Modesto, Calif. (Modesto JC/Modesto Christian HS)	imeapons south risj Kull DEEK JU
1	Everett Hunter Michael Buckley	TE W/D	6-3		Jr-1VL#		
		WR	6-0	180	Jr-2SQ-RS	Cabo San Lucas, Mexico (Santa Margarita [Calif.] HS) Lemoore, Calif. (Fresno City JC/Lemoore HS)	
	•	OD /ATI					
,	Justin Holaday	QB/ATH	6-3	208	Jr-1VL-RS		
3	•	QB/ATH TE DL	6-3 6-2 6-5	208 280 282	Sr*-3SQ-RS Jr-2VL#	Chula Vista, Calif. (Naval Prep/Eastlake HS) Rio Rancho, N.M. (Cleveland HS)	



2024 Numerical Roster

No.	Name	Pos.	Ht.	Wt.	Cl-Exp.	Hometown (Last School)	Pronunciation
90	Max Elkman	OLB	6-2	250	So-1SQ-RS	Dallas, Texas (Woodrow Wilson HS)	
96	Garrison Walker	DL	6-1	296	Sr&-TR	Toccoa, Ga. (Auburn/Reinhardt/Stephens County HS)	
97	Devin Brandt-Epps	DL	6-3	303	Sr&-TR	Muskogee, Okla. (Old Dominion/Hilldale HS)	
99	Emery Floyd	QB	6-2	194	Jr-JC#	Tampa, Fla. (College of the Canyons/Antelope Valley JC/Wharton HS)	
99	Bryce Santana	DL	6-2	301	Sr-3VL-RS#	Los Lunas, N.M. (Los Lunas HS)	
	De'Jon Benton	DL	6-2	260	Sr&-TR	Pittsburg, Calif. (USC/Pittsburg HS)	
	Niko Bohler	LB	6-2	210	Jr-JC#	Concord, Calif. (Diablo Valley CC/Clayton Valley Charter)	
	Colby Brewer	LB	6-4	233	Fr-HS#	Lynchburg, Va. (Brookville HS)	
	Elijah Brody	WR	6-3	191	Fr-HS#	Albuquerque, N.M. (West Mesa HS)	
	Mateo Contreras	WR	6-2	158	Fr-HS#	Las Vegas, N.M. (Robertson HS)	
	Ryan Cook	QB/ATH	6-0	176	Jr-TR	Albuquerque, N.M. (South Dakota School of Mines/La Cueva HS)	
	Devin Costello	CB	5-10	168	Fr-HS#	Kingston, N.Y. (IMG/Arch Bishop Stepinac)	
	Terrell Davis	WR	6-1	176	Fr-HS	Minneapolis, Minn. (Fridley HS)	
	Jackson Epes	TE	6-3	180	Sr-&TR	Garland, Texas (Valdosta State/Austin College/Bishop Lynch HS)	eh PESS
	Tavien Ford	OL	6-3	300	Sr-2VL	Charlotte, N.C. (Georgia Military College/Olympic HS)	
	Leonardo Gallegos	LB	5-9	192	Jr-1SQ-RS	Albuquerque, N.M. (Atrisco Heritage HS)	
	Travis Gray	OL	6-7	327	So-1SQ	Aurora, Colo. (Colorado/Cherokee Trail HS)	
	Melaki Gutierrez	CB	6-0	153	Fr-HS#	Los Alamos, N.M. (Los Alamos HS)	
	Hunter Haemker	LB	6-2	222	So-1VL-RS	Albuquerque, N.M. (La Cueva HS)	ham KER
	Rei Iwai	RB	5-5	169	So-1SQ-RS	Mitaka-City, Japan (Kosei-Gakuen HS)	Just say the letters E Y
	Max Lantzsch	OLB	6-5	250	FrRS-MHS	Dresden, Germany (East Carolina/Rabun Gap-Nocoochee HS)	LUNCH
	Matthew Lashley	S	6-0	169	Fr-HS#	Las Cruces, N.M. (Las Cruces HS)	
	Ja'Shon Lowery	OLB	6-3	217	Jr-1VL-1SQ-RS	Albuquerque, N.M. (La Cueva HS)	JAY shaun
	Javier Marquez	OL	6-5	280	Fr-HS#	Albuquerque, N.M. (West Mesa HS)	
	D'Angelo Mayes	WR	6-2	172	Fr-HS#	Syracuse, Utah (Syracuse HS)	
	Hyrum McCarter	OLB	6-3	237	Fr-HS#	San Antonio, Texas (Pieper HS)	
	Adrian Melesio	K	5-10	200	Jr-JC	Patterson, Calif. (Delta JC/Modesto JC/Patterson HS)	muh leh SEE yo
	Keith Reddix	CB	6-1	174	Fr-HS	Colorado Springs, Colo. (Sand Creek HS)	
	Nico Rivera	OL	6-2	275	Fr-HS#	Long Beach, Calif. (St. Anthony HS)	
	John Sierra	OLB	6-2	221	Fr-HS#	Las Cruces, N.M. (Centennial HS)	
	Drew Speech	CB	6-3	189	Jr-JC	Hollister, Calif. (Monterrey Peninsula JC/San Benito HS)	
	Blake Tabaracci	LB	6-2	203	Fr-HS#	Park City, Utah (Park City HS)	
	Xavier Van	WR	5-11	175	So-1SQ	La Mesa, Calif. (San Diego/Helix HS)	ZAY vee yer
	Victor Villafuerte	S	6-3	201	Jr-JC#	Hollister, Calif. (Monterey Peninsula JC/Hollister HS)	
	Sa'Kylee Woodard	OL	6-4	296	Fr-HS#	Tucson, Ariz. (Canyon Del Oro HS)	

#denotes has a redshirt year available (NOTE: some players could redshirt if they have redshirted the 2020 COVID season)

Coaching Staff

Head Coach: Bronco Mendenhall
Offensive Coordinator/QBs: Jason Beck
Defensive Coordinator: Nick Howell
Special Teams Coordinator/LBs: Shane Hunter

Offensive Line: Famika Anae Running Backs: Kirk Garner Tight Ends: Matt Johns Edges: Jan Jorgensen Cornerbacks: Charles Mack Wide Receivers: Micah Simon Defensive Line: Donte Wilkins

Analysts: Koy Detmer, Jr. (Offense), Austin Gatewood (Defense), Brett Arkelian (Special Teams)

Graduate Assistants: Josh Clifford (Offense), Tre'Vour Wallace-Simms (Offense), De'Vante Cross (Defense), Nick Grant (Defense)

Director of Operations: Joe Spaziani Administrative Assistant: Summer Tujague

Chief of Staff/Director of Player Personnel: Pat Hickman

Director of Scouting: Evan Butts

Director of Athletic Performance: Nate Pototschnik

Asst. Director of Athletic Performance: Logan Ruiz-Jones, Richard Burney

Athletic Performance Graduate Assistants: David Flores Assoc. A.D. for Health and Performance: Bob Waller Assoc. Athletic Trainer (Head Football): Geoff Zonn Asst. Football Trainers: Nolan Hardiman, Grant Smith

Equipment Director: Ashley Nowak **Video Coordinator:** Patrick Martin

Asst. Video Coordinator: Zach Dillard, Aaron Marlowe

Interim VP/Athletic Director: Dave Williams

Associate Athletics Director/Communications (Primary Contact): Frank Mercogliano

Director of Communications (Secondary Contact): Allison Weiss

Players with numbers 80, players without numbers 30

2024 Audio Pronunciation Guide

Just scan the QR Code or go to golobos.com/2024FBPronunciationGuide



^{*}denotes has a super senior year available due to the COVID 2020 season &denotes utilizing his super senior season due to the COVID 2020 season





Alabama (1)	
Richard Pierce	.Hueytown
Arizona (6)	

Arizona (6)	
Javen Jacobs	Chandler
Shawn Miller	Chandler
Noa Pola-Gates	Gilbert
Devon Dampier	Phoenix
Griffin Schureman	Queen Creek
Sa'Kylee Woodard	Tucson

California (24)

California (24)	
Noah Avinger	Cerritos
Jacob Webb	Chino
Vincent Santos	Chula Vista
Okiki Olorunfunmi	Clovis
Niko Bohler	Concord
Dominick Tatum	
Skylar Cook	El Centro
Drew Speech	Hollister
Victor Villafuerte	Hollister
Dereck Moore	
Xavier Van	La Mesa
Justin Holaday	Lemoore
Aaron Smith	Long Beach
Matthew Toilolo	Long Beach
Everett Hunter	Modesto
Aaron Rodriguez	Newhall
Eli Sanders	
Avery Burt	Oakland
Baraka Beckett	
Adrian Melesio	Patterson
De'jon Benton	Pittsburg
Dimirti Johnson	
Mihalis Santorineos	
Kyler Drake	
Hunter Wiggins	
38	

Connecticut (1) James Laubstein Bethany

Colorado (3)
Travis Gray Aurora
Moso Tuitele Aurora
Keith Reddix Colorado Springs

Delaware (1)		
Bobby Arnold	III	Newark

Georgia (3) Bryson Taylor Hoschton Rvan Davis Roswell

Illinois (2)	
Devon Costello	Braidwood
Antoineo Harris, Jr	Chicago

Garrison Walker...... Toccoa

Louisiana (1) Ishmael BurdineSiddell

Michigan (1) Luke Drzewiecki.....Shelby Township

Minnesota (2)	
Terrell Davis	Minneapolis
Kader Diop	Minneapolis

Nevada (1) Gabriel Lopez.....Las Vegas

New Mexico (25)

THE W THICKIED (23)	
Elijah Brody	Albuquerque
Ryan Cook	Albuquerque
Leonardo Gallegos	Albuquerque
Hunter Haemker	Albuquerque
Ja'Shon Lowery	Albuquerque
Javier Marquez	Albuquerque
Landon Williams	Albuquerque
D'Sean Martinez	Hernandez
Mathew Lashley	Las Cruces
John Sierra	Las Cruces
Mateo Contreras	Las Vegas
Charles Steinkamp	Los Alamos
Melaki Gutierrez	I os Alamos

Tyler Kiehne	Los Lunas
Bryce Santana	Los Lunas
Isaiah Chavez	Rio Rancho
Lucas Lucero	Rio Rancho
Joe Ray Maez	Rio Rancho
Jaylen Morgan	Rio Rancho
David Murphy	Rio Rancho
Josh Perry	Rio Rancho
Nic Trujillo	Rio Rancho
Evan Wysong	Rio Rancho
Luke Wysong	Rio Rancho

New Jersey (1) Tirek Austin-Cave.....Pennsauken

New York (1) Brendan Durkin	. Gosher
North Carolina (1)	

ravien Ford	 Charlotte
Oklahoma (2)	

Devin Brandt-Epps	Muskogee
Cam Watts	Tulsa
South Dakota (1)	

Randolph Kpai	Sioux Fall
Texas (18)	

favian Combs	Amarillo
MacKenzie Agnello	Copperas Cove
Max Elkman	Dallas
ackson Epes	Dallas
Andrew Henry	Dallas
saiah Sillemon	Dallas
layden Wilson	El Paso
Trace Bruckler	Frisco
Wallace Unamba	
Caleb Medford	
Tevin Shaw	Houston
luwuan Singletary	Houston
ler'Marques Bailey	Humble
lames Railey	Katy

Hyrum McCarter.....San Antonio

... Keller

Lajuan Owens

Nico Rivera	 San	Antonio

Utah (3)	
Dante Bond	Millville
Blake Tabaracci	Park City
D'Angelo Mayes	Syracuse

Virginia (3)	
Colby Brewer	Lynchburg
Nigel Williams	Richmond
Naquari Rogers	.Virginia Beach

Hyrum Hatch	Buffalo
Canada (1)	

Pierre Kemeni, Jr......Milton, Ontario France (1)

Malik Aliane	Rouen
Germany (1)	

Max Lantzsch	. Dresden
Japan (1)	

Rei Iwai	Mitaka-City
na - 1 - (a)	

Mexico (1)		
Michael Buckley	Cabo San	Lucas

Switzerland (1) Magnus Geers Zurich



2024 Primary Two-Deep

OFFENSE

Pos.	#	Player	Ht.	Wt.	ClEx.
QB	4	Devon Dampier	5-10	198	So-1VL#
	16	Isaiah Chavez	6-0	208	Sr*-2SQ-1VL-RS
-OR-	13	James Laubstein	6-4	205	Jr-JC
-OR-	99	Emery Floyd	6-2	194	Jr-JC#
LT	52	Lajuan Owens	6-5	335	Fr-TR
	70	Elvin Harris	6-7	314	Fr-TR
<u>LG</u>	56	Baraka Beckett	6-4	340	Sr&-TR
	65	Matthew Toilolo	6-2	312	Fr-RS
<u>C</u>	66	McKenzie Agnello	6-4	314	Jr-TR
	51	Malik Alaine	6-1	330	So-JC
RG	78	Richard Pearce	6-2	320	Jr-TR
	53	James Bailey	6-3	315	So-TR
RT	76	Wallace Unamba	6-4	330	Jr-TR
	70	Elvin Harris	6-7	314	Fr-TR
WR-X	7	Nic Trujillo	6-1	176	Fr-RS
	12	Caleb Medford	6-1	198	Jr-1VL
WR-Y	15	Luke Wysong	5-10	184	Jr-2VL-RS
	21	Javen Jacobs	5-9	190	So-TR
WR-Z	18	Ryan Davis	5-11	176	Sr&-TR
	14	Shawn Miller	6-2	194	So-TR
TE	5	Trace Bruckler	6-3	244	Sr-3VL-RS
	38	Isaiah Sillemon	6-1	303	Jr-2VL-RS
RB	6	Eli Sanders	5-11	194	Jr-TR
	28	Naquari Rogers	5-11	209	Jr-TR#
-OR-	21	Javen Jacobs	5-9	190	So-TR
<u>-OR-</u>	2	Andrew Henry	5-10	200	Sr&-1VL

SPECIAL TEAMS

Pos.	#	Player	Ht.	Wt.	ClEx.
PK	26	Luke Drzewiecki	6-0	181	Jr-2VL#
	35	Charles Steinkamp	6-5	205	So-1SQ-RS
КО	35	Charles Steinkamp	6-5	205	So-1SQ-RS
	26	Luke Drzewiecki	6-0	181	Jr-2VL#
P	10	Aaron Rodriguez	5-11	195	Sr&-3VL
	35	Charles Steinkamp	6-5	205	So-1SQ-RS
LS	25	Hyrum Hatch	6-0	196	Fr-JC
	30	Brendan Durkin	6-1	206	So-1VL
Н	87	Justin Holaday	6-3	208	Jr-1VL-RS
	10	Aaron Rodriguez	5-11	195	Sr&-3VL
KR	21	Javen Jacobs	5-9	190	So-TR
	6	Eli Sanders	5-11	194	Jr-TR
PR	21	Javen Jacobs	5-9	190	So-TR
	15	Luke Wysong	5-10	184	Jr-2VL-RS

DEFENSE

Doc	#	Dlaver	U+	Wt.	Cl Ev
Pos.		Player	<u>Ht.</u>		ClEx.
WILL	9	Gabe Lopez	6-2	236	Sr*-1VL
	89	Moso'oipala Tuitele	6-3	252	So-TR
DT	45	Kyler Drake	6-3	285	Sr-3VL-RS
	7	Tyler Kiehne	6-3	276	Jr-2VL
NT	99	Bryce Santana	6-2	301	Sr-3VL-RS
	97	Devin Brandt-Epps	6-3	303	Sr&-TR
END	17	Okiki Olorunfunmi	6-6	252	Sr&-TR
	55	Antoineo Harris, Jr.	6-3	253	Sr*-TR
MIKE	24	Jayden Wilson	6-1	218	So-1VL
	22	Dimitri Johnson	6-1	233	Sr-1VL#
BUCK		Randolph Kpai	6-3	221	Jr-TS
		Hunter Wiggins	6-0	197	So-1VL
FCB	34	Noa Pola-Gates	6-0	183	Sr&-1VL
	18	Cam Watts	5-10	190	Sr*-TR
FS	8	Christian Ellis	6-0	202	Jr-2VL#
	20	Dereck Moore	6-3	205	So-1VL#
BS	1	Noah Avinger	6-0	186	Jr-TR
	3	David Murphy	5-10	193	So-1VL-RS
-OR-	39	Dominic Tatum	6-3	201	Sr&-TR
ВСВ	13	Bryson Taylor	6-0	175	Jr-2VL#
	77	Ishmael Az-Zahir	6-2	190	Sr&-TR
NICK	0	Bobby Arnold III	5-9	179	So-JC
	28	Nigel Williams	5-11	196	Jr-TR

BOLD denotes starter

#denotes has redshirt available

&denotes using super senior season

^{*}denotes has a super season year available



Roster Breakdown

LETTERWINNERS RETURNING (32)

Offense (11): QB (1) Devon Dampier* RB (1) Andrew Henry* WR (2) Ryan Davis*, Caleb Medford* TE (3) Trace Bruckler**, Magnus Geers*, Everett Hunter* OL (4) Jer'Marques Bailey**, Tavien Ford**, Travis Gray*, Isaiah Sillemon*

Defense (18): DL (4) Kyler Drake***, Tyler Kiehne*,* Joe Ray Maez**, Bryce Santana*** OLB (3) Gabe Lopez*, JaShon Lowery*, Landon Williams* LB (3) Dimitri Johnson*, Mihalis Santorineos*, Jayden Wilson* CB (1) Bryson Taylor* S (7) Tavian Combs***, Christian Ellis**, Dereck Moore*, David Murphy*, Nep Del Catas* Associates (1) Lives Wilson*, in 18 Noa Pola-Gates*, Aaron Smith*, Hunter Wiggins*

Specialists (3): K (1) Luke Drzewiecki*; LS (1) Brendan Durkin*; P (1) Aaron Rodriguez

STARTERS RETURNING (11)
Offense (2): WR Caleb Medford. TE Trace Bruckler

Defense (6): DL Tyler Kiehne, DL James Drake, DL Gabe Lopez, LB Dimitri Johnson S Dereck Moore, S Christian Ellis

Specialists (3): P Aaron Rodriguez, PK Luke Drzewiecki, LS Brendan Durkin

STARTERS LOST (14)
Offense (9): QB Dylan Hopkins, RB Jacory Croskey-Merritt, WR
Andrew Erickson, WR DJ Washington, OL JC Davis, OL Taurrian 'Teedo" Stafford, OL CJ James, OL Shancco "Ise" Matautia, OL

Defense (5): LB Syaire Riley, MLB Alec Marenco, CB Donte Martin, CB Zach Morris, S Jermarius Lewis

Specialists (0): None

REDSHIRTS/SQUAD MEMBERS RETURNING (19)

Offense (12): QB (2) Isaiah Chavez**, Justin Holaday* RB (2) Ray Iwai, Jaylen Morgan WR (5) Michael Buckley, Nic Trujillo, Xavier Van, Luke Wysong**, Evan Wysong TE (0) None OL (3) Vincent Santos, Matthew Toilolo, Jacob Webb

Defense (6): DL (0) None **OLB (2)** Max Elkman, Max Lantzsch **LB (3)** Leo Gallegos, *Hunter Haemker**, Lucas Lucero **CB (0)** None **(1)** Skylar Cook

Specialists (1): K-P (1) Charles Steinkamp

INCOMING FRESHMEN (17)

Offense (8): QB (0) None RB (1) Josh Perry WR (4) Elijah Brody, Mateo Contreras, Terrell Davis, D'Angelo Mayes TE (0) None OL (3) Javier Marquez, Nico Rivera, Sa'Kylee Woodard

Defense (9): DL (0) None ENDS (3) Colby Brewer, Hyrum Mc-Carter, John Sierra LB (1) Blake Tabaracci CB (4) Devin Costello, Melaki Gutierrez, D'Sean Martinez, Keith Reddix S (1) Matthew

Specialists (0): K (0) None

INCOMING TRANSFERS (42)

Offense (21): QB (3) Ryan Cook (South Dakota School of Mines), Emery Floyd (College of the Canyons), James Laubstein (Sussex County) RB (4) Javen Jacobs (Arizona State), Sol-Jay Maiava-Peters (BYU), Naquari Rodgers (Campbell), Eli Sanders (Iowa State)
WR (2) Kader Diop (San Diego Mesa), Shawn Miller (Illinois) TE
(1) Jackson Epes (Valdosta State) OL (11) McKenzie Agnello (Texas A&M-Commerce), Malik Alaine (NMMI), James Bailey (Texas A&M), Baraka Beckett (Campbell), Elvin Harris (Campbell), Lajuan Owens (Tulane), Richard Pearce (East Carolina), Griffin Schureman (Arizona State), Tevin Shaw (Houston), Jawaun Singletary (Grambling State), Wallace Unamba (FAU)

Defense (19): DL (3) De'jon Benton (USC), Devin Brandt-Epps (Old Dominion), Garrison Walker (Auburn) **ENDS (3)** Antoineo Harris, Jr. (Indiana State) Okiki Olorunfunmi (Weber State), Moso Tuitele (California) LB (3) Tirek Austin-Cave (West Virginia), Niko Bohler (Diablo Valley); Randolph Kpai (Nebraska) CB (7) Noah Avinger (San Diego State), Ishmael Az-Zahir (TCU), Pierre Kemeni, Jr. (Garden City), Jahvante Royal (Pittsburgh), Drew Speech (Monterrey Peninsula), Cam Watts (Texas Tech), Nigel Williams (Northwestern) **S (3)** Bobby Arnold III (Dodge City), Dominic Tatum (Washington State), Victor Villafuerte (Monterey Peninsula)

Specialists (2): LS (1) Hyrum Hatch (Snow College) K (1) Adrian Melesio (Delta JC)

*denotes number of letters won. italics denotes redshirt/squad member but has played in a game

The Opening List

The Lobos after appearing on ESPN two weeks ago in taking on nationally-ranked Arizona, head east to take on Auburn, a team receiving votes in both polls, on ESPN2. That sound you heard is Lobo Nation actively breathing in and shaking a little bit, and honestly, so is this author here, as things didn't go swimmingly in the #UNMSU department.

Three times last week, ESPN confused New Mexico with the team three hours south. Once is a mistake, twice is disturbing, and three is a pattern, and oh it was a pattern. Now, we get it in a way ... New Mexico and New Mexico State is a very understated rivalry, but all the great rivalries in which no one confuses one team with the other are "Red/Blue" rivalries, where one team wears a form of red and one wears a form of blue. Yankees/Red Sox, Michigan/Ohio State, USC/UCLA, Alabama/Auburn, Florida/Florida State, Washington/Washington State, BYU/Utah, North Carolina/N.C. State, Ole Miss/Mississippi State, Edmonton Oilers/Calgary Flames ... they are all red/blue .. UNM and NMSU is red/red.

Now it doesn't help that other things are similar between the two schools. We added turquoise back as an official color in 2013, New Mexico State added it as an official color in 2020. We added a script alternate logo in 2017, New Mexico State added a script alternate logo in 2020. We added a branded hot air balloon in 2023. New Mexico State added a branded hot air balloon two weeks ago.

But last week, on College Game Day on ESPN, the graphic for the game later that night on that very network had New Mexico State's logo playing Arizona, not New Mexico. At halftime, ESPN played the New Mexico State institutional spot, not New Mexico's, and on Sunday on ESPN.com's Week 1 wrap-up by David M. Hale, he mentioned New Mexico State wearing it's home red uniforms against Arizona instead of New Mexico.

With that in mind, with this game on ESPN2, we are here to help with the differences in the two schools so that this doesn't happen again, in what we hope is a helpful, well-read, paste-it-on-your-fridge, when in doubt check with Frank opening list.

Category	UNM	NMSU
Main Color	Cherry (Red)	Crimson (Maroon)
Logo	A wolf	Guy with a mustache
Gun in logo?	No	Yes
Conference	Mountain We	st Conference USA
Nickname	Lobos	Aggies
Division I teams v	vith	
same nickname	0	5
Use black in unifo	orms? No	Yes
Does it say LOBO	S on	
the uniforms?	Yes	No

Dampier's Big Day

Where do you park the damn boat? At the damn pier, and that's how you pronounce the name of Phoenix native and Minneapolis-born Devon Dampier's name.

Devon went off against Arizona to the tune of five touchdowns responsible for, rushing for two and throwing for three. New Mexico's offense now has seven touchdowns this season, and Dampier has either run or thrown for all seven of them.

Last season starting quarterback Dylan Hopkins was responsible for 12 TDs (11 throwing and one rushing) and Dampier is nearly to his total from last year of 10 (six throwing, four rushing).

	NEW MEXICO STAT COMPARISON	i
UNM	Category	UA
35.0	Points Per Game For	43.5
48.0	Points Per Game Against	12.0
49	First Downs	33
66	Rushing Attempts	48
	Rushing Yards	
5.5	Average Per Rush	6.2
181.5	Average Per Game	149.0
	Rushing TDs	
42-68-2	Passing (Comp-Att-Int)	32-55-4
	Completion Pct	
432	Passing Yards	616
216.0	Average Per Game	308.0
4	TD Passes	7
795	Total Offense	914
5.9	Avg. Per Play	8.9
	Avg Per Game	
1-1	Fumbles-Lost	5-3
+0.50	Turnover margin/game	3.50
	Punts-Net Avg	
7/21 (33%)	Third Down Conversion	. 9/16 (56%)
2/2 (100%)	Fourth Down Conversion	0/1 (0%)
30:09	Average time of possession	19:05
3-14	Sacks-Yards	5-29

The bigger thing is her threw for 260 yards (a career-high) and rushed for 130 yards (also a career-high). It marked the 30th time in school history that a QB has had a 100/100 game (the last was Trae Hall against Air Force in 2019) and he is the 17th player to have a 100/100 game. Dampier's game was a 200/100 game, and there now have only been seven of those. It was the first since Kole McKamey threw for 218 yards and rushed for 103 yards, and oddly enough, Bronco Mendenhall was the head coach for that game as McKamey did it against BYU on 10/8/2005. A 200/100 game has only been done twice by two players in Lobo history, McKamey and Billy Rucker.

Why Song Was a Hit in 1992 As Well

Why? was the debut single for a solo Annie Lennox back in 1992 after departing from Eurythmics, and it's considered one of her best. It was a hit, climbing to 34 on the charts (and No. 6 on the Adult Contemporary charts). While that 1992 Why song was a hit, the 2024 Wysong is a bigger hit.

One week after setting a career-high with 95 receiving yards, Luke Wysong had a career-day with eight grabs for 129 yards. Both numbers were career bests but his apex was on UNM's first scoring drive, pulling in a third-and-20 pass somehow between two defenders and then grabbing a 15-yard scoring strike, absorbing a big hit in the process.

Wysong now has 224 yards on 15 catches through two games. As a true freshman in 2021, Luke led the Lobos in receptions with 24, and in receiving yards ... with 224.



obos in the NCAA (2024)

Stat	Rank	<u>Value</u>
Total Offense	69	397.0
Rushing Offense	54	181.0
Passing Offense	80	216.0
Team Passing Efficiency	82	128.66
Scoring Offense	T-45	35.0
Total Defense	133	597.0
Rushing Defense	131	283.5
Passing Yards Allowed	129	313.5
Team Passing Efficiency Defense	130	175.35
Scoring Defense	131	48.0
Turnover Margin	T-41	0.50
3rd Down Conversion Pct	T-95	0.333
4th Down Conversion Pct	T-1	1.000
3rd Down Conversion Pct Defense	130	0.583
4th Down Conversion Pct Defense	T-33	0.250
Red Zone Offense	T-56	0.875
Red Zone Defense	T-86	1.000
Net Punting	114	34.75
Punt Returns	T-103	2.00
First Downs Offense	29	49
First Downs Defense	T-124	49
Fewest Penalties Per Game	T-65	6.00
Fewest Penalty Yards Per Game	T-50	47.50
Time of Possession	64	30:09
(133 teams ranked)		

Pre-Season Honors

Trace Bruckler - TE

Preseason All-Mountain West Athlon (4th team)

Tavian Combs - S

Preseason All-Mountain West Athlon (4th team) Preseason All-Mountain West Phil Steele (4th team)

Preseason All-Mountain West Phil Steele (3rd team) Preseason All-Mountain West Athlon (4th team)

<u>Dimitri Johnson - LB</u>

Preseason All-Mountain West Athlon (4th team)

Andrew Henry - RB

Preseason All-Mountain West Athlon (4th team)

Tyler Kiehne - NT

Preseason All-Mountain West Phil Steele (4th team)

Caleb Medford - WR

Preseason All-Mountain West Athlon (4th team) Wuerffel Trophy Watch List Earl Campbell Tyler Rose Watch List

<u> Aaron Rodriguez - P</u>

Ray Guy Watch List

Isaiah Sillemon - OL

Preseason All-Mountain West Athlon (4th team)

Luke Wysong - WR/KR

Paul Hornung Watch List Comeback Player of the Year Watch List

Just Need One More...

When Christian Ellis picked off a pass in the second quarter and the offense went on to score a touchdown, it made UNM three-for-three on scoring touchdowns after turnovers this season. Amazingly, after just two games, UNM is ONE touchdown away from equaling the number of touchdowns scored off turnovers last year, when UNM scored 28 total points for the season.

The 21 points in the last two games is more than the combined total of the last 10 games of the 2023 season, when UNM scored 14 points (all of those against Hawai'i).

Additionally, the Lobos have four takeaways this year, and that's HALF of the number of takeaways from last year, when UNM had eight total.

When Four is Better than 12

Generally speaking, four is better than 12. If I have four donuts, and you have 12 donuts, while I most certainly don't need to eat 12 donuts, you also have more donuts.

Having 12 copies of the Butcher Cover of Yesterday and Today by the Beatles is way better, and way more lucrative than having only four. Also, I wish I had just one...

But after the Arizona game, it can certainly be said that in a certain instance, four was much better than 12. In the game with Arizona over four quarters, the Lobo offense posted 471 yards of offense and 39 points.

In the previous three games against Power Autonomous 4 schools, the Lobos over 12 quarters totaled 432 yards of offense and 10 points. Check out the rather stunning chart below.

<u>Year</u>	Opponent	Plays 1	st Downs	Yards	<u>Points</u>
2021	Texas A&M	59	9	122	0
2022	LSU	33	2	88	0
2023	Texas A&M	60	18	222	10
Total		152	29	432	10
vs. Ar	izona	80	30	472	39

Oh, This is Fun Too...

Going along with the last note, UNM scored 39 points against No. 21 Arizona. If you go back and add up all

the points scored against Power Autonomous 4 schools since 2018, that's five games, the Lobos total 38 points, scoring 10 (Texas A&M in 2023), 0 (LSU in 2022), 0 (Texas A&M in 2021), 14 (Notre Dame in 2019), and 14 (Wisconsin in 2018).

thing

If you've ever watched The Hitchhiker's Guide to the Galaxy (and yes, I'm one of those who would say read the book ... it's so much better, and you should read more ... it's good for you), you know that the answer to the ultimate question of life, the universe and everything is the number 42.

Charlotte, and UNM is third with 42. When you couple the transfers with the 17 freshmen, UNM has 59 newcomers, and that total ranks 12th overall.

Most Total Transfers

1.	Colorado	44
	Charlotte	44
3.	New Mexico	42
4.	Utah State	38
5.	New Mexico State	36
	North Texas	36
7.	San Diego State	33
	Arizona State	33
	Middle Tennessee State	33
10.	Houston	32

Most Total Newcomers

1.	North Texas 77
2.	Army74
3.	Charlotte 71
4.	Navy 69
5.	Arkansas State64
6.	Colorado63
7.	Michigan State61
	Troy 61
9.	Nebraska 60
	Arizona State 60
	Middle Tennessee State 60
12.	New Mexico59
	Houston59

Turnover Table

2023	Takeaways	Pts.	Giveaways	Pts.			
at TAMU	0	0	1	7			
TTU	2	14	2	0			
NMSU	0	0	1	7			
at UMASS	0	0	0	0			
at WYO	0	0	2	7			
SJSU	0	0	1	7			
HAW	4	14	0	0			
@NEV	0	0	3	18*			
UNLV	0	0	2	14			
@BSU	0	0	1	3			
@FS	1	0	2	0			
USU	1	0	0	0			
Total	8	28	15	63			
UNM Turnover Margin: -7							

UNM TO Scoring Margin: -35 (UNM 4-of-7, Opp 10-of-15)

2024	Takeaways	Pts.	Giveaways	Pts.
MSU	2	14**	1	0
@ARIZ	2	7	2	10
@AUBURN				
FS				
@NMSU				
AF				
@USU				
@CSU				
WYO				
@SDSU				
WSU				
@HAW				
Total	4	21	3	10
UNM Turnover I				
UNM TO Scoring	g Margin: +11	(UNM 3-0	of-4, Opp 2-of-	3)
*denotes Defen	sive TD			

That bodes well for UNM then. Beside the fact that the No. 42 is retired for the great Bobby Santiago, 42 represents the number of transfers into the Lobo program this season as Bronco Mendenhall and company needed to replenish and fortify, and better the roster. The 42 is easily the most in Lobo history, bettering the 30 from last year. Where does the 42 stand for the school with the most transfers? We did the research, and for the second straight year, Colorado has the most transfers, this time with 44 but they are tied with

Crazy Stat

That's the total receiving yards for the 2022 fresh-

man season of Luke Wysong, when he led UNM in receiving yards. It's also the total receiving yards for Wysong in 2024 through the first two games of

his junior season.



Associated Press Poll (Sept. 8, 2024)

Pl. Team (First-place votes)	Record	Pts	Prev.
1. Georgia (54)	1566	2-0	1
2 Texas (4)	1492	2-0	3
3 Ohio State (5)	1476	2-0	2
4 Alabama	1331	2-0	4
5 Ole Miss	1323	2-0	6
6 Missouri	1125	2-0	9
7 Tennessee	1107	2-0	14
8 Penn State	1090	2-0	8
9 Oregon	1077	2-0	7
10 Miami (FL)	1073	2-0	12
11 Southern Cal	1022	2-0	13
12 Utah	1010	2-0	11
13 Oklahoma State	734	2-0	16
14 Kansas State	702	2-0	17
15 Oklahoma	672	2-0	15
16 LSU	521	1-1	18
17 Michigan	503	1-1	10
18 Notre Dame	427	1-1	5
19 Louisville	383	2-0	22
20 Arizona	381	2-0	20
21 Iowa State	309	2-0	NR
22 Clemson	292	1-1	25
23 Nebraska	142	2-0	NR
24 Boston College	116	2-0	NR
25 Northern Illinois			

Others receiving votes: Illinois 101, Boise St. 77, Texas A&M 68, Syracuse 63, Memphis 38, Washington 27, Iowa 24, Kansas 22, Vanderbilt 18, South Carolina 10, Liberty 9, Wisconsin 9, UNLV 7, North Carolina 7, California 3, BYU 2, UCF 1, TCU 1.

AFCA Coaches Poll (Sept. 8, 2024)

Pl. Team	.Record	Pts1	st PlI	rev	. +/Hi/Lo
1 Georgia	2-0	1346	50	1.	1/1
2 Ohio State	2-0	1281	3	2 .	2/2
3 Texas	2-0	1259	1	3.	3/4
4 Alabama	2-0	1157	0	4.	4/5
5 Ole Miss	2-0	1136	0	5 .	5/6
6 Oregon	2-0	987	0	6.	3/6
7 Penn State	2-0	956	0	8	+1 7/9
8 Missouri	2-0	955	0	10.	+2 8/11
9 Tennessee	2-0	930	0	12 .	+3 9/15
10 Utah	2-0	871	0	11 .	+110/13
11 USC	2-0	803	0	14.	+3 11/23
12 Miami (FL)	2-0	798	0	15 .	+3 12/19
13 Oklahoma	2-0	700	0	13 .	13/16
14 Oklahoma State	2-0	588	0	17 .	+3 14/18
15 Kansas State	2-0	578	0	16 .	+1 15/17
16 Michigan	1-1	501	0	9.	7 8/16
17 LSU	1-1	410	0	19 .	+212/19
18 Arizona	2-0	399	0	18.	18/21
19 Notre Dame	1-1	388	0	7.	12 7/19
20 Clemson	1-1	326	0	22 .	+2 14/22
21 Louisville	2-0	288	0	24 .	+321/NR
22 Washington	2-0	176	0	25 .	+322/NR
23 Iowa State	2-0	157	0	NR .	+1123/NR
24 Nebraska	2-0	91	0	NR .	+1524/NR
25 Memphis	2-0	85	0	NR .	+325/NR
,					

Others receiving votes: Texas A&M 68; Boston College 36; Syracuse 33; Illinois 33; Northern Illinois 30; Wisconsin 28; South Carolina 25; Boise State 20; UNLV 19; Iowa 17; Kansas 14; UCF 12; North Carolina State 10; Texas State 8; TCU 6; North Carolina 5; California 5; Liberty 4; Pittsburgh 2; Michigan State 2; BYU 2; Arizona State 2; Tulane 1; James Madison 1; Indiana 1.

Power 4 Fun

Well generally, playing a Power 4 isn't associated with fun, but it will be for UNM as the team will play two Power 4 teams (and one former Power 4 in Washington State). UNM will take on Arizona and Auburn in back-to-back games (with a bye week between the two games). It marks the first time UNM will take on two Power 4 teams in the same season since 2015 when UNM lost to Arizona State in the regular season 34-10 and then to Arizona in the Gildan New Mexico Bowl 45-37. The last time UNM faced off with two such opponents in the regular season was in 2012 when UNM in Bob Davie's first season when UNM lost to Texas (45-0 in a game that was 10-0 at the half) and Texas Tech (49-14) in back-to-back weeks.

Speaking of the Schedule...

The Mountain West schedule is just seven games this season instead of eight, since the league has a scheduling alliance with Oregon State and Washington State for the next two years this year only and those games don't count as confer-

ence games. Oregon State and Washington State also aren't involved in postseason awards as well.

However, UNM will have three bye weeks for the first time in a season in school history. The Lobos also have just five home games for the first time since 2005, which was also the last time that UNM played an 11-game schedule. Also, yes, we remember that UNM famously became the first time in since 1914 (Clemson) to play at least a seven-game season without a home game and the first time in FBS history to play an entire season without a home game or a game within its own home state. Still can't forget that one.

UNM will play just three homes games over the first 10 weeks of the season. The last time UNM had five non-conference games scheduled in a season was in 2012 when UNM went 3-2, beating Southern, New Mexico State and Texas State but losing at Texas Tech and Texas.

Garrison Can Tell Us Where the Good Restaurants Are

The game on Saturday will be a Homecoming for Lobo backup defensive lineman Garrison Walker, who spent three seasons at Auburn. Garrison's brother Gary played at Auburn from 2016-19, and his father Gary also played Auburn from 1993-94 and then went on to an 11-yard career in the NFL with the Houston/Tennessee Oilers (1995–1998), the Jacksonville Jaguars (1999–2001) and the Houston Texans (2002–2005), earning NFL All-Pro honors in 2002. Overall he played 155 games in the NFL.

Overtime Stat

5-6

UNM's all-time record in overtime after beating UMass 34-31 in Week 4. UNM is 3-3 on the road, 2-3 at home, and 3-5 in single OT.

Well That was Fast...

When Bronco Mendenhall was hired, on that day (December 6, 2023), he was quite obviously 12th in terms of longevity among all Mountain West coaches at one day.

When the season starts, just 253 days later ... amazingly he is tied for seventh, and he would be fifth if the announcement was three days earlier. Seriously. The 2024 season will see eight new head coaches in the Mountain West, and that's easily the most new coaches since the 1999 season, when all nine coaches were new to the Mountain West ... because it was the first season of the league.

Mountain West Coaches By Longevity of December 5, 2023

No.	Coach	School	Hired
1.	Troy Calhoun	Air Force	12/22/06
2.	Craig Bohl	Wyoming	12/8/13
3.	Brent Brennan	San Jose State	12/7/16
4.	Brady Hoke	San Diego State	1/8/20
5.	Blake Anderson	Utah State	12/12/20
6.	Jay Norvell	Colorado State	12/6/21
7.	Jeff Tedford	Fresno State	12/8/21
8.	Timmy Chang	Hawai'i	1/22/22
9.	Barry Odom	UNLV	12/6/22
10.	Spencer Danielson	Boise State	12/3/23
11.	Jeff Choate	Nevada	12/4/23
12.	Bronco Mendenhall	New Mexico	12/6/23

Mountain West Coaches By Longevity on August 24,2024

No.	Coach	School	Hired
1.	Troy Calhoun	Air Force	12/22/06
2.	Jay Norvell	Colorado State	12/6/21
3.	Timmy Chang	Hawai'i	1/22/22
4.	Barry Odom	UNLV	12/6/22
5.	Spencer Danielson	Boise State	12/3/23
6.	Jeff Choate	Nevada	12/4/23
7.	Bronco Mendenhal	New Mexico	12/6/23
	Sean Lewis	San Diego State	12/6/23
	Jay Sawvel	Wyoming	12/6/23
10.	Ken Niumatalolo	San Jose State	1/21/24
11.	Nate Drieling	Utah State	7/2/24
12.	Tim Skipper	Fresno State	7/15/24

Things We Never Thought We Would Type

Bronco Mendenhall is currently seventh among all FBS coaches in total wins with 135. The 135 wins is the most for a coach hired by UNM at the time of his hiring. Mendenhall was actually eighth when he was hired, but then Nick Saban retired. We opted not to send him a card (we might be a Dolphin fan). Mendenhall has 135 wins, and he will need more retirements as in sixth place is Kyle Whittingham with 162 wins.

Mendenhall is also fifth in all-time MW wins with 39, a neat trick considering only six of his 11 seasons at BYU were as members of the Mountain West. He is also fifth in all-time winning percentage.

All of those lists, along with Mendenhall's record against all opponents and other fun statistical stuff like that is located on his pages starting on pages 31 and 32.



Career Starts (UNM only)

	FENSE							
	s'19							
16	Isaiah Chavez							
4	Devon Dampier							
RB	·							
6	Eli Sanders							
5	Trace Bruckler							
38	Isaiah Sillemon			0	2 (OL)	3 (OL)		5
19	Magnus Geers							
WF	ls	'19	'20	. '21.	'22	'23	. 24	Total
15	Luke Wysong			6	7	2	2	17
12	Caleb Medford							
87	Justin Holaday				3 (QB)	0		3
18	Ryan Davis					1	2	3
14	Shawn Miller						1	1
7	Nic Trujillo						2	2
OL								
	Tavien Ford							
76	Wallace Unamba	_	_	_	_	_	2	2
56	Beraka Beckett							
78	Richard Pearce							
66	McKenzie Agnello							
75	Tevin Shaw							
	FENSE						2	
DL		'19	'20	. '21.	'22	'23	.'24	Total
<u>DL</u> 45	Kyler Drake							
45	Kyler Drake			0	3	11	2	16
45 9	Kyler Drake Gabriel Lopez			0	3	11	2 2	16
45 9 7	Kyler Drake Gabriel Lopez Tyler Kiehne	 		0 	3 	11 12 11	2 2	16 14 11
45 9 7 99	Kyler Drake	 		0	3 0	11 12 11	2 2 	16 14 11
45 9 7 99 17	Kyler Drake			0	3 0 5	11 12 11 0	2 2 1	16 14 11 10
45 9 7 99 17 89	Kyler Drake			0	3 0 5	11 12 11 10 0	2 2 2 1	16 11 10 1
45 9 7 99 17 89 88	Kyler Drake				3 0 5 	1112110	2	161410111
45 9 7 99 17 89 88 LBs	Kyler Drake	 	 	0	3 05 1 (TE)	11 12110 0 0	2 2 2 1 1	16141011111
45 9 7 99 17 89 88 <u>LBs</u> 22	Kyler Drake			03	3 05 1 (TE)	11 12 11 0 	2 2 2 1 1 2 2	16141011111
45 9 7 99 17 89 88 LBs	Kyler Drake			03	3 05 1 (TE)	11 12 11 0 	2 2 2 1 1 2 2	
45 9 7 99 17 89 88 <u>LBs</u> 22 	Kyler Drake			03	3 05 1 (TE)	11 12 11 0 	2 2 1 1 24	
45 9 7 99 17 89 88 LBs 22 11 24	Kyler Drake	 		0 3 	3 05 1 (TE)	11121100	2 2 1 1 2 2 2	
45 9 7 99 17 89 88 <u>LBs</u> 22 11 24 <u>DB</u>	Kyler Drake			03	3 05	11 12 11 0 0 0 11 2 2 2	2 2 1 1 2 2 2 2 2	161110111
45 9 7 99 17 89 88 LBs 22 11 24 DB :	Kyler Drake	'19 s'19		033	3	1112110	2 2112	161110111
45 9 7 99 17 89 88 <u>LBs</u> 22 11 24 <u>DBs</u> 16 8	Kyler Drake	'19 '19	′20	033	3	11 12 110 0 	2	
45 9 7 99 17 89 88 LBs 22 11 24 DB: 16 8 20	Kyler Drake		'20	033	3	1112	2	
45 9 7 99 17 89 88 LBs 22 11 24 DB 16 8 20 34	Kyler Drake	'19	'20	03	3	11		
45 9 7 99 17 89 88 LBs 22 11 24 DB: 16 8 20	Kyler Drake		'20	03	3	11	2	
45 9 7 99 17 89 88 LBs 22 11 24 DB 16 8 20 34	Kyler Drake			03		11		
45 9 7 99 17 89 88 <u>LBS</u> 22 11 24 <u>DBS</u> 16 8 20 34 13	Kyler Drake			03		11		
45 9 7 99 17 89 88 <u>LBs</u> 22 11 24 <u>DBs</u> 16 8 20 34 13 29	Kyler Drake			033	3	11		
45 9 7 99 17 89 88 LBs 22 11 24 DBs 16 8 20 34 13 29 0	Kyler Drake		'20 '20	033	3	11		

Lobos in the NFL

Jason Sanders Miami Dolphins

Jason Sanders Miami Dolphins Kicker
Sanders is entering his seventh season with Miami after getting drafted in
the seventh round by Miami. Over his first six seasons he was 233-for-240
on extra points in his career and 150-for-180 on field goals, with a long of
57. He has hit 360 of 486 kickoffs for touchbacks. He was named to the
PFWA 2018 All-Rookie Team and is Miami's all-time leader in field goal
accuracy. He has six game-winning field goals in the final two minutes and
in overtime, and he also has a touchdown reception in his career. He led
the NFL in field goals and points in 2020.

Corey Bojorquez Cleveland Browns Punter

Bojorquez is in his third season with Cleveland after one year with Green Bay and his first three with Buffalo. He spent the 2018 camp with New England after earning an invite to tryout camp and then getting signed to a free agent contract. He was snagged off waivers by Buffalo and started for three seasons. He then signed a free agent contract with the L.A. Rams, but was traded to Green Bay right before the 2021 season. He has played in 90 career games with a 46.8 career average. In 2020 Bojorquez led the NFL with a 50.8-yard average, just the fourth 50.0-yard average in NFL history. In 2021, his 82-yard punt was the longest in the NFL.

Jerrick Reed II Seattle Seahawks Safety

Reed is in his second season with the Seahawks after being drafted by the team in the sixth round in 2023. In his first season, playing mostly on special teams, he recorded 11 tackles in 10 games before a season-ending injury.

D'Angelo Ross Houston Texans Defensive Back

Ross is in his fifth season after signing a free agent contract with the Houston Texans. After two years on New England's practice squad, he was activated for New England's final game of the 2020 season and then played three games in 2021. In 2023 he saw action in 13 games. Overall he has played in 16 NFL games with one start, and has 11 tackles to his credit.

They Were Just Keeping Up With the Head Coach

In the past coaching cycle, two different publications named Bronco Mendenhall either an A or A+ hire, or the best hire of the coaching cycle. 247 Sports graded all of the coaching hires (doing so twice, as it had looked settled until Nick Saban retired, kicking off a chain of coaching moves that necessitated some new grades). That didn't matter as the only coach in the complete hiring cycle to get an A+ grade was the hire of Mendenhall. CBS Sports also gave out one A+ and it was for Mendenhall's hire.

Athlon Sports ranked the hire of Mendenhall as the best of the cycle with an A+, well, the players had something to shoot for grade wise. Now, UNM's grade report history goes back to 1988 (obviously there were grades before 1988, but as for good record-keeping of those grades? Whoever had them doesn't work here anymore), so over the course of the previous 75 semesters, the best the Lobo Football had every done collectively was a 3.05 in the Spring of 2023. The team actually had a 3.10 in the pass\fail COVID semester of the Spring of 2020.

What did the team do in the first semester under Bronco Mendenhall? They destroyed the old record. The team, a team with over 30 newcomers and transfers last semester AND still had players on scholarship that were in the transfer portal, recorded a 3.22 GPA.

It marked the highest GPA in the history of the program, and it very quick tangible piece of evidence that it's a whole new era.

Eight is Enough? Is it?

Bronco Mendenhall has been a head coach for 17 previous seasons, so that's a lot of players that he has coached. Well, it would only stand to reason that at least one of them would eventually be on his staff for year 18.

But eight?

Among the 10 full-time assistant coaches on staff for Mendenhall, eight were coached by Mendenhall in college.

The great eight are Jason Beck (BYU), Famika Anae (BYU), Kirk Garner (Virginia), Matt Johns (Virginia), Nick Howell (BYU), Shane Hunter (BYU), Jan Jorgensen (BYU) and Charles Mack (Virginia). Only Micah Simon and Donte Wilkins were not coached in college at any point by Mendenhall.

It got us (and Bronco) wondering if that was the most in the country. It's not even close.

The only school with even FOUR assistant coaches that played at one time for the head coach is Iowa, as Kirk Ferentz has coached four of his players. Utah is close, but of their four players, two played under Kyle Whittingham when he was an assistant coach at Utah.

It should be noted that UNM's total doesn't include guys like Director of Operations Joe Spaziani or Director of Scouting Evan Butts or several of UNM's graduate assistants.

Crazy Eight

Christian Ellis not only stayed at UNM after the coaching switch, but he now sports a new number in 8. Well, Ellis is blossoming quickly into a star for the Lobos, and the country. Among all defensive players who have played 60 snaps on defense this season, Ellis has the highest PFF grade for coverage at 89.5, allowing just three completions and owning an interception.

All New Line, Same Great Performance

The strength of the 2023 Lobo Football team was the offensive line. It's also why in this day and age, one guy graduated and the other four transferred to Power 4 schools. In their stead, Bronco Mendenhall has 16 new offensive lineman, and five of those were making their first FBS starts.

Overall, eight Lobos have seen snaps on the offensive line this season, and after two games, Devon Dampier has hardly been touched. The Lobo offensive line hasn't allowed a sack yet this season, and according to PFF, Dampier was hit once against Montana State and once against Arizona.

Amazingly, every single snap taken by an offensive lineman this season did not take a snap for UNM last season and of the 718 snaps taken by offensive linemen this season, one (Matthew Toilolo) was taken by a play who was even on the roster last year, a paltry 0.1%

The Old Man Down the Road

In 1984, Credence Clearwater Revival frontman John Fogerty had his first solo top 10 hit after a 13-year solo career with "The Old Man Down the Road", hitting number ten on the Billboard charts. In 2024, forty years later, the Lobos could potentially play that song for a freshman. Colby Brewer is a member of the squad, and he is the oldest position player in the FBS in 2024 checking in at 29 years of age. He is just ahead of Arkansas wide receiver Monte Harrison as Brewer a little over two months older.

While Harrison's excuse is a good one, having played baseball (including 50 games with the Marlins and Angels and being one of four players traded for eventual National League MVP Christian Yelich), it's not as good as Brewer's. What's he been doing?

Dismantling bombs. Seriously.

Interesting Stat

That's the number of times in the last 14 seasons that UNM started the same quarterback in the season opener in back-to-back seasons. That happened in 2013 and 2014, when Cole Gaustche started the season opener against UTSA (2013) and UTEP (2014) in back-to-back seasons.

Scoring Stat

17

That's number of touchdowns responsible for by Devon Dampier in his 11-game career. In order to make the career list, he would need to get to 37 touchdowns responsible.



UNM vs. Ranked Teams

New Mexico is 6-61 all-time against ranked opponents dating back to the 1940 season. UNM is 4-26 at home vs. ranked opponents, 2-34 on the road and 0-1 on neutral fields. UNM's last win over a ranked opponent was on October 25, 2003 when the Lobos won at No. 23 Utah 47-35. UNM's last win over a top 10 program was also against Utah, a 23-21 win on November 5, 1994. UNM is 1-18 all-time against top-10 teams and 0-5 vs. top-five teams. UNM has lost 26 straight to ranked foes.

Opponent (RK)	Res	Score	Date
Texas Tech (18)	W	19-14	Nov. 30, 1940
at Army (1)	L	0-51	Nov. 11, 1950
Air Force (9)	L	7-45	Nov. 22, 1958
Wyoming (7)	L	6-42	Nov. 11, 1967
at Kansas (8)	L	7-68	Oct. 5, 1968
at Arizona State (9)	L	21-33	Nov. 21, 1968
Arizona State (14)	L	28-60	Oct. 23, 1971
at Arizona State (19)	L	7-60	Nov. 11, 1972
Arizona State (12)	L	24-67	Oct. 6, 1973
Arizona (15)	L	10-15	Sept. 28, 1974
at Arizona State (14)	L	7-41	Oct. 26, 1974
Arizona State (11)	L	10-16	Oct. 11, 1975
at Arizona (17)	w	44-34	Oct. 25, 1975
BYU (19)	L	8-21	Nov. 13, 1976
at BYU (14) at BYU (11)	L	19-54 7-59	Sept. 30, 1977
BYU (19)	w	25-21	Oct. 27, 1979 Sept. 6, 1980
at Missouri (17)	L	16-47	Sept. 13, 1980
at BYU (19)	Ĺ	21-66	Oct. 15, 1983
BYU (4)	L	0-48	Oct. 25, 1984
Air Force (18)	Ĺ	12-49	Sept. 28, 1985
at Nebraska (13)	L	7-38	Oct. 5, 1985
BYU (9)	L	23-45	Oct. 19, 1985
at Tennessee (10)	L	21-35	Sept. 6, 1986
at BYU (9)	L	30-31	Sept. 13, 1986
BYU (19)	L	3-24	Sept. 2, 1989
Fresno State (23)	W	45-22	Nov. 18, 1989
Arizona (20)	L	10-25	Sept. 15, 1990
at Wyoming (23)	L	22-25	Oct. 13, 1990
at BYU (7)	L	31-55	Oct. 29, 1990
BYU (19)	L	31-34	Sept. 4, 1993
Colorado State (21)	L	31-38	Oct. 1, 1994
Utah (8)	W	23-21	Nov. 5, 1994
Texas Tech (22)	L	7-34	Oct. 28, 1995
at BYU (25) vs. Colorado State (20)	L	14-17 13-41	Sept. 21, 1996 Dec. 6, 1997
BYU (20)	Ĺ	7-31	Oct. 16, 1999
BYU (17)	Ĺ	20-24	Oct. 10, 1993
at N.C. State (25)	Ĺ	14-34	Aug. 24, 2002
at Colorado State (20)	L	14-22	Nov. 23, 2002
at Utah (23)	W	47-35	Oct. 25, 2003
Utah (14)	L	7-28	Oct. 1, 2004
at BYU (23)	L	17-42	Nov. 18, 2006
at BYU (8)	L	3-21	Oct. 11, 2008
Utah (9)	L	10-13	Nov. 1, 2008
at Utah (14)	L	14-45	Nov. 7, 2009
BYU (22)	L	19-24	Nov. 14, 2009
at TCU (4)	L	10-51	Nov. 28, 2009
at Oregon (11)	L	0-72	Sept. 4, 2010
Utah (14)	L	14-56	Sept. 18, 2010
TCU (3)	L	17-66	Nov. 27, 2010
at Arkansas (13)	L	3-52	Sept. 10, 2011
at Boise State (8)	L	0-45	Dec. 3, 2011
at Texas (17)	L	0-45	Sept. 8, 2012
Boise State (24)	L L	29-32	Sept. 29, 2012
at Fresno State (15)	L	28-69	Nov. 23, 2013
Arizona State (17) at Colorado State (22)	L	23-58 20-58	Sept. 6, 2014 Nov. 22, 2014
Boise State (19)	L	21-49	Oct. 3, 2016
at Wisconsin (5)	Ĺ	14-45	Sept. 8, 2018
Boise State (23)	Ĺ	14-45	Nov. 16, 2018
at Notre Dame (7)	Ĺ	14-66	Sept. 14, 2019
at Boise State (19)	L	9-42	Nov. 16, 2019
at Texas A&M (5)	L	0-34	Sept. 18, 2021
at San Diego St. (25)	L	7-31	Oct. 9, 2021
at Texas A&M (23)	L	10-52	Sept. 2, 2023
at Arizona (21)	L	39-61	Aug. 31, 2024

Brewer was in the United States Navy from 2015-2024, serving as in Navy Special Operations for nine years. His primary responsibility was disarming bombs and IED (improvised explosive device). Suddenly running down on special teams isn't a big scary thing. Brewer is the oldest position player, and overall he is the sixth-oldest player in the game.

Oldest Players in FBS	School	Hometown	Birthday	Age on 8/24/24
Luke Larsen (P)	East Carolina	Keilor Park, Australia	7/18/1992	32
Jordan Noyes (K)	Colorado State	Dartford, England	8/3/1992	32
Hugh Robertson (P)	Illinois	Melbourne, Australia	1/16/1993	31
Eric Goins (K)	Notre Dame	Herndon, Virginia	12/25/1993	30
Mark Crawford (P)	Minnesota	Perth, Western Australia	12/28/1993	30
*Colby Brewer (LB)	New Mexico	Lynchburg, Virginia	5/30/1995	29
*Monte Harrison (WR)	Arkansas	Lee's Summit, Missouri	8/10/1995	29
*Alex Raich (LB)	Kansas	Chur, Switzerland	11/17/1996	27
Mark Vassett (P)	Colorado	Melbourne, Australia	12/4/1996	27
Adam Jacklin (P)	UTEP	Melbourne, Australia	8/2/1997	27
*David Marshall (DL)	Baylor	Waxahachie, Texas	11/11/1997	26
*Cam McCormack (TE)	Miami	Bend, Oregon	4/2/1998	26
*Keenan Pili (LB)	Tennessee	Las Vegas, Nevada	5/29/1998	26
Wilson Berry (P)	Kentucky	Maribyrnong, Australia	6/8/1998	26
*Sylvian Yondjouen (DL)	Georgia Tech	Ruisbroek, Belgium	6/21/1998	26
*Syrus Dumas (CB)	UTSA	Birmingham, Alabama	10/16/1998	25
*Fa'Najae Gotay (LB)	Auburn	Fort Meyers, Florida	11/12/1998	25
*non-kicker				

Symbolism

If you look at UNM's roster on previous pages, there's a lot of symbols, so much so that you might think professor Robert Langdon was needed or maybe did the roster himself. However, with COVID still being a thing we are all dealing with (it was only three years ago, which is baffling), here is what everything means.

In the experience column, returners either have a 1VL, 2VL or 3VL, meaning you lettered that many times (played more than four games or made a start) an SQ, which means you were on the team but didn't play enough, on an RS, which means they redshirted. If you redshirt, that RS stays with you for the duration of your career (provided you redshirted at UNM).

New players have either HS for high school last year, JC for junior college last year, or TR for a transfer that played at a four-year school last year.

As for the symbols, if you see a # sign, that just means a player has a redshirt year available. There are a few players (Kyler Drake for example) who have redshirted already, but still have a redshirt available, because their redshirt year was the 2020 COVID season. An * (Jahvante Royal) means that player has a potential super senior year available due to playing in the 2020 COVID season. An & (Aaron Rodridguez) means that player is utilizing his super senior year this season, so they are done after this.

We wish more teams adopted this. Apparently we aren't alone. MW Wire praised Lobo Football and stated "@UNMLoboFB has done an exceptional job on their roster page clarifying this exact thing (COVID eligibility). Every team should do the same."

What Will Ellis Do Next?

Christian Ellis has come a long way from taking his true freshman photo with a metal grill over his teeth. Ellis, who is a true junior, has two takeaways in the first two games of the season. He opened UNM's scoring for the season with a defensive touchdown on a 41-yard fumble return, and last week he picked off a deflected pass for his first career interception.

Stat Frank Hates Updating

5,432

That's the number of days since UNM's last blocked punt (October 31, 2009 to August 24, 2024). The Lobos have the longest streak in the FBS. Overall, opponents have punted 848 consecutive times without a Lobo block. The next longest streak? Utah has the next longest streak at October 24, 2015.

Ellis, who had never recorded a takeaway in either of his first two seasons, did retake his freshman photo after he had someone else's teeth photoshopped over the metal grill. It should be noted that Ellis, one of only three players that get to wear a black shirt to work out (along with McKenzie Agnello and Luke Wysong) had a pec injury when he got to UNM and instead of coasting over his true freshman season, outworked pretty much everyone to get back on the field and play over the final seven games of the season, almost exclusively on special teams. He become a starter as a sophomore and is now blossoming in his third season.

Ray Guy Candidate ... and Xerox Machine All Rolled Into One

Aaron Rodriguez, UNM's Ray Guy candidate, must have really enjoyed last season. After back-to-back years in 2021 and 2022 where he finished the regular season as the nation's leader in most punts, Rodriguez practically had a vacation in 2023, punting just 52 times. Rodriguez, who is entering his sixth and final year of college football in 2024 (we think, who really knows these days), but he has the chance to really cement his name into the UNM record books.

Through two games, Aaron Rodriguez has done something that has to be sort of statistically impoddible. Here are his stats for game one against Montana State:

4 punts, 166 yards, 41.5-yard average, 150-yard punt. Now, here are his stats for game two of the season, against Arizona.

4 punts, 166 yards, 41.5-yard average, 150-yard punt.



Series History vs. Auburn

This is the first meeting between New Mexico and Auburn. Last year Auburn played New Mexico State, and with this game being on ESPN2 or ESPNU, well, we know how confused they can get.

We are the Lobos. Our mascot is a furry animal, not a dude with a mustache and a gun. We are located in Albuquerque, one of the meccas of the modern film and TV industry. We have an Amazon plant and Netflix Studio. Home of a pretty large balloon thingy, and Triple A baseball.

Please double check the institutional spot before you run it. Not that we are jaded or anything.

Back to football, the Lobos are 1-20 against the current SEC schools, the lone win being Missouri where they weren't in the SEC but the Big XII.

SEC	1-20-0
Missouri	1-2-0
Texas A&M	0-6-0
Texas	0-3-0
Tennessee	0-2-0
Oklahoma	0-2-0
LSU	0-1-0
Florida	0-1-0
Arkansas	0-1-0

UNM still has SEC games in future years against Oklahoma (who wasn't in the SEC when we signed that contract, 2026) and Texas A&M (ditto, 2027)

Amazing.

Rodriguez' main difference was he had two punts pinned inside the 20-yard line against Arizona and only one against Montana State.

Overall, he has punted 222 times in his Lobo career and he has amassed 9,580 yards overall, and he is third on the career average list at 43.2 yards per punt. The school record for most total punts is 276 by Tyler Gaus from 2002-05. That puts Aaron 54 punts away with a minimum of 10 games left (we would prefer he NOT get the record)

Additionally, the record for most total yards is 11,096, putting Rodriguez 1,516 yards away. If Aaron punts 52 times, like he did last year, he would need to average just 35.4 yards per punt to become the all-time Lobo leader in total yards.

The neat thing is Rodriguez will become just the fourth Lobo punter to lead the team in punting four straight years, joining Ron Keller (1983-86), Gaus (2002-05), and the last to do it, Ben Skaer (2010-13).

Rodriguez started his career at Missouri in 2019 and 2020, where he was not only a teammate of transfer Ishmael Az-Zahir, but both other those guys were teammates of current graduate assistant coach Tre'Vour Wallace-Simms.

SEASON PUNTING AVERAGE

			Year	No.	Yards	Avg.
	1.	Corey Bojorquez	2017	67	3,170	47.3
	2.	Tyson Dyer	2019	59	2,718	46.1
	3.	Ben Skaer	2013	47	2,152	45.9
	4.	A.L. Terpening	1954	41	1,869	45.6*
	5.	Mike Nesbitt	1993	53	2,387	45.0
	6.	Tyson Dyer	2018	74	3,278	44.3
	7.	Steve Bauer	1973	61	2,699	44.2
	8.	Aaron Rodriguez	2022	81	3,578	44.2
	9.	Adam Miller	2009	64	2,819	44.0
ı	10.	Ben Skaer	2012	54	2,368	43.9

CAREER PUNTING AVERAGE (100 punts)

		Years	No.	Yards	Avg.
1.	Corey Bojorquez	2016-17	116	5,237	45.15
2.	Tyson Dyer	2018-20	133	5,996	44.12
3.	Aaron Rodriguez	2021-present	222	9,580	43.15
3.	Mike Nesbitt	1992-93	103	4,418	42.89
4.	Jason Bloom	1995-98	181	7,743	42.78
5.	Ron Keller	1983-86	252	10,737	42.60
6.	Steve Bauer	1973-74	131	5,556	42.41
7.	Zack Rogers	2012-15	124	5,223	42.12
8.	Adam Miller	2008-09	122	5,129	42.04
9.	Ben Skaer	2010-13	259	10,858	41.93

Global Stat

7

That's the number of countries represented on the 2024 roster for UNM with players from Japan (Ray Iwei), Germany (Max Lantzsch), Canada (Pierre Kemeni, Jr.), France (Malik Alaine), Mexico (Michael Buckley), Switzerland (Magnus Geers) and obviously the U.S. It's almost eight but Mihalis Santorineos, who was born in Greece, lists his hometown as Rohnert Park, California. Temple also has seven, and Boise State and Hawai'i are next with six countries.

Reminder No One is Actually Born in Florida...

If it feels like the United Nations is interested in Lobo Football ... well they should be. Everyone should be, but the U.N. really should be. New Mexico is tied with Temple for the most countries represented on its football roster as both schools have seven players. Along with the United States, the Lobos have players from Japan (Ray Iwei), Germany (Max Lantzsch), Canada (Pierre Kemeni, Jr.), France (Malik Alaine), Mexico (Michael Buckley), and fittingly Switzerland (Magnus Geers) to keep things neutral between North America and the rest of the world

Now, since the list is not where you are born, but where your hometown is listed, it's seven, but if it was where you are born, it would actually be nine for UNM as Randolph Kpai was born in Ghana and lived in Liberia before coming to the United States as in infant, and Mihalis Santorineos was born in Greece, but lists his hometown as Rohnert Park. While Rohnert Park is lovely, it's also not Thessaloniki Greece, home of Thermiac Gulf, the Heptapyrgion and the Arch of Galeius either.

School	No.	Countries Represented
New Mexico	7	(U.S., Canada, Mexico, Switzerland, Germany, France, Japan
Temple	7	(U.S., Australia, Canada, England, Germany, Sweden, Nigeria)
Boise State	6	(U.S. Australia, Egypt, The Bahamas, Ireland, Germany)
Hawai'i	6	(U.S., American Samoa*, Australia, Canada, Japan, Samoa)
Colorado State	5	(U.S., Canada, England, Australia, Japan)
Mississippi State	5	(U.S., Canada, England, Nigeria, Cuba)
FAU	5	(U.S., Australia, Canada, Germany, Puerto Rico*)

Can You Buy the Schedule Maker a Fruit Basket? Is This Allowed?

With the additions of Washington State and Oregon State into the Mountain West for a scheduling alliance, the Mountain West dropped one conference game, meaning the league will be decided on a seven-game season. It also means that every team in the league will miss four conference opponents.

Somehow, UNM lucked on in a way. Last year, three teams tied for first place in the Mountain West at 6-2. Boise State and UNLV were the team teams to move onto the Mountain West title game, with San Jose State the odd man out. In 2024, every Mountain West team has to play at least one of those teams ... except UNM, who through sheer randomness, will miss all three of those teams.

Dirty 30

The Lobos had 30 first downs against No. 21 Arizona, and it was the most ever in a Power Autonomous 4 game for UNM. It was the third-



Birthday Chart

August	Dlavay/Carak	A
Date 20	Player/Coach Garrison Walker	<u>Age</u> 23
20	Coach Jan Jorgensen	40
22	Caleb Medford	23
23	Tavian Ford	22
28	Nic Trujillo	20
29	Okiki Olorunfunmi	23
30	Tavian Combs	22
September		
Date	Player/Coach	Age
3	Josh Perry	20
5	Hyrum McCarter	18
8	Ja'Shon Lowery	22
9	Vincent Santos	24
10	Evan Wysong	20
13 15	James Laubstein Tirek Austin-Cave	22 23
15	Niko Bohler	23
19	Trace Bruckler	22
19	Adrian Melesio	21
20	Pierre Kemeni, Jr.	23
21	Javen Jacobs	23
21	D'Sean Martinez	21
22	Emery Floyd	22
22	Sa'Kylee Wooard	19
25	Tre'Vour Wallace-Simms	27
25	Zach Benedict	22
25	Kader Diop	21
26	Ishmael Burdine	24
28	Noah Avinger	23
29	Noa Pola-Gates	24
October		
Date	Player/Coach	Age_
1	Edward Blacklock	20
4	Richard Pearce	22
4	Devon Dampier	20
6	Max Lantzsch	22
6 8	Luke Drzewiecki	21 23
9	Antoineo Harris, Jr. Joe Ray Maez	23
10	Isaiah Chavez	23
10	Jayden Wilson	20
15	Lucas Lucero	21
November		
Date	Player/Coach	Age
2	Tyler Kiehne	22
5	Coach Shane Hunter	40
6	Bryce Santana	23
10	Dimitri Johnson	22
23	David Murphy	22
24	Coach Do'/Vanto Cross	27 27
25	Coach Da'Vante Cross	27
25 28	Cam Watts	24 23
28	Devin Brandt-Epps Blake Tabaracci	23 19
20	Diane labaracci	13
December		
Date	Player/Coach	Age
6	Hunter Wiggins	20
12	Nigel Williams	23
12	Mihalis Santorineous	22
16	Charles Steinkamp	21
20	Jackson Epes	24
27	Christian Ellis	21
31	Lajuan Owens	20
Oldoct	Colley Proves (F /20/1995)	
	: Colby Brewer (5/30/1995)	
roungest Lo	bo : Hyrum McCarter (9/5/2006)	
Note that ho	oth the youngest and oldest Lobos are freshm	ien.
. Tota that be	and foundest and oldest robos are freshift	

most number of first downs for UNM in the past 20 seasons

MOST FIRST DOWNS IN A GAME, UNM

l	No.	Opponent	Year
1.	37	San Diego State	9/27/1986
2.	35	Utah State	11/24/2023
3.	34	at San Diego State	11/4/1995
4.	33	at San Diego State	10/22/2005
5.	32	at Utah	11/6/1976
	32	New Mexico State	9/8/1984
	32	at Utah	11/11/1989
	32	at New Mexico State	9/25/1993
	32	TCU	9/10/1994
	32	Air Force	10/27/2001
	32	Incarnate Word	9/1/2018
12.	31	at UTEP	11/2/1985
	31	UTEP	10/6/1990
	31	Texas State	8/30/2003
15.	30	at Arizona	8/31/2024
	30	at Arizona	10/25/1975
	30	Hawai'i	10/26/1985
	30	at Utah	11/9/1985

Educational Stat

That's the number of players that already have graduated on UNM's roster. Ishmael Az-Zahir, Tirek Austin-Cave, Jermarques Bailey, Baraka Beckett, De'Jon Benton, Tavian Combs, Ryan Davis, Jackson Epes, Tavien Ford, Andrew Henry, Sol-Jay Maiava-Peters, Caleb Medford, Jaylen Morgan, Okiki Olorunfunmi, Noa Pola-Gates, Aaron Rodriguez, Jahvante Royal, Bryce Santana, Vincent Santos, Jawaun Singletary, Dominic Tatum, Garrison Walker, Cam Watts, Nigel Williams have all graduated

UNM Adding to the Chart

Here is the top-10 list of teams UNM has defeated based on the number of Lobo wins:

Opponent	Wins	Game Date/Result
New Mexico State	73	Sept. 28
UTEP	43	Not on schedule
Wyoming	36	Nov. 2
Colorado State	25	Oct. 26
Northern Arizona	24	Not on schedule
Arizona	20	L 39-61
Utah	17	Not on schedule
San Diego State	15	Nov. 8
BYU	14	Not on schedule
Albuquerque Indian Schoo	l 14	Not on schedule
Air Force	14	Oct. 12
Utah State	13	Oct. 19

What Will Ellis Do Next?

Christian Ellis has come a long way from taking his true freshman photo with a metal grill over his teeth. Ellis, who is a true junior, has two takeaways in the first two games of the season. He opened UNM's scoring for the season with a defensive touchdown on a 41-yard fumble return, and last week he picked off a deflected pass for his first career interception.

Ellis, who had never recorded a takeaway in either of his first two seasons, did

retake his freshman photo after he had someone else's teeth photoshopped over

the metal grill. It should be noted that Ellis, one of only three players that get to wear a black shirt to work out (along with McKenzie Agnello and Luke Wysong) had a pec injury when he got to UNM and instead of coasting over his true freshman season, outworked pretty much everyone to get back on the field and play over the final seven games of the season, almost exclusively on special teams. He become a starter as a sophomore and is now blossoming in his third season.

Sale of the Century

Sale of the Century wasn't a great game show, but Jim Perry was a solid host and it actually made for a fun home game from Pressman Games. That century was talking about 100 years, but a century mark in football is hitting 100, whether it's yards, or in this note's case, points. Thanks to a late two-point conversion to help make this possible, but UNM and Arizona combined for 100 points in the dizzying game on Saturday, August 31. The 100 combined points marked the eighth time in school history (and sixth time in modern history) that triple digits were hit (cue the Mike Locksley press conference comments):

MOST POINTS, BOTH TEAMS

	Margin	Score	Site	<u>Date</u>
1.	113	New Mexico State 110, New Mexico 3	Las Cruces	11/24/1917
2.	111	Fresno State 94, New Mexico 17	Fresno, Calif.	10/5/1991
3.	109	Boise State 60, New Mexico 49	Albuquerque	11/8/2014
4.	108	New Mexico 108, Northern Arizona 0	Albuquerque	11/11/1916
	108	Colorado State 66, New Mexico 42	Albuquerque	11/16/2013
6.	107	New Mexico 55, New Mexico State 52	Albuquerque	9/21/2019
	107	Utah 58, New Mexico 49	Salt Lake City, Utah	11/9/1985
8.	100	Arizona 61, New Mexico 39	Tucson, Ariz.	8/31/2024
9.	99	Air Force 73, New Mexico 26	Albuquerque	11/14/1987
10	. 98	UNLV 56, New Mexico 42	Albuquerque	9/28/2013

Conference Realignment is **Confusing Stat**

UNM technically has one win vs. an SEC team, defeating Missouri in Columbia 45-35 on September 10, 2005 behind a big day from Kole McKamey at quarterback.

But, there's been realignment. That win was actually a Big XII win. UNM is 1-20 against current SEC teams, but 0-8 against teams that were SEC teams at the time that UNM played them (0-3 vs. Texas A&M, 0-2 vs. Tennessee, 0-1 vs. Florida, 0-1 vs. Arkansas, and 0-1 vs. LSU).



Game Day Coaching Location Chart

Head Coach - On the sidelines



Offense - In the press box





Jason Beck-OC/OB Trevour Wallace-Simms-GA

Offense - On the sidelines







Kirk Garner-RB

Matt Johns-TE Josh Clifford-GA

Koy Detmer, Jr.-OA Micah Simon-WR

Defense - In the press box







Nick Howell-DC/S Jan Jorgensen-EDGE Evan Butts - Pers.

Defense - On the sidelines







Shane Hunter-ST/LB Charles Mack-CB



Austin Gatewood-DA De'Vante Cross-GA

Nick Grant-GA Special Teams - On the sidelines



Brett Arkelian-STA

On This Date

Saturday, September 14 is the 257th day of the year, and there are 109 days remaining in 2024. Use them wisely please. September 14 is a great day if you are just tired of children, as it's National Parents Day Off. Hopefully the tailgaters know it's National Sober Day and if you like food as it's National Cream Filled Donut Day and National Hoagie Day. Bronco Mendenhall probably thinks it's cool that it's National Virginia Day (actually most of the staff would find this cool). My wife Melissa will celebrate National Arts in Education Week, and my oldest daughter Jessi will celebrate National Beauty and Barber Week.

More seriously, it's National Suicide Prevention Week. As part of the campaign, health organizations conduct depression screenings including self-administrated and online tests. The national toll-free telephone numbers for suicide prevention are 1-800-273-8255 (TALK) or 1-800-784-2433 (SUICIDE).

The Lobos are 4-5 on September 14 all-time, having dropped three in a row. UNM is 0-4 on the road on this date.

L	9/14/2019	at Notre Dame	14-66	South Bend, Ind.
L	9/14/2017	Boise State	14-28	Boise, Idaho
L	9/14/2013	Pittsburgh	27-49	Pittsburgh, Pa.
W	9/14/2002	Baylor	23-0	Albuquerque, N.M.
W	9/14/1996	Central Florida	17-7	Albuquerque, N.M.
L	9/14/1991	Hawai'i	13-35	Honolulu, Ha.
W	9/14/1985	New Mexico State	34-27	Las Cruces, N.M.
W	9/14/1974	Colorado State	32-23	Albuquerque, N.M.
L	9/14/1968	Colorado State	13-21	Albuquerque, N.M.

Many things have happened in the world on September 14. Queen Elizabeth II had her coffin moved from Buckingham Palace to Westminster Abbey (2022), with Hurricane Dorian having just hit Carolina, Hurricane Florence hit Wrightsville Beach, North Carolina (2018), Estonia joined the European Union (2003), the largest vigil ever held on U.S. soil, the National Prayer Service at Washington National Cathedral was held for victims of the 9/11 attacks (2001), Kiribati, Nauru and Tonga joined the United Nations (1999), MCI Communications and WorldCom merge to form MCA WorldCom (1998), a player's strike cancels the rest of the MLB season and the playoff, denying the Montreal Expos a chance at a playoff run (1994), Joe Kittinger flew a gas balloon across the Atlantic Ocean, the first such solo flight (1984), Lebanonese president-elect Bachir Gemayel was assassinated (1982), Nur Muhammad, the president of Afghan, was assassinated on the orders of Hafizullah Amin, who then became the new president of Afghan (1979), the U.S. Selective Service chose September 14 as the first date of the draft lottery (1969), OPEC (the Organization of Petroleum Exporting Countries) is founded (1960), Luna 2, launched by the USSR, crashed into the moon, the first man-made object to reach it (1959), the Russian Republic officially replaced the Russian Empire (1917), William McKinley, the 25th President of the United States, succumbs to injuries suffered in an assassination attempt in Buffalo on September 6, paving the way for Teddy Roosevelt to ascend to the presidency (1901), the Ottoman Empire ends the Russo-Turkish War by signing the Treaty of Andrianople (1829), the poem Defence of Fort McHenry is written by Francis Scott Key, with the poem later used as the lyrics to the Star-Spangled Banner (1814), for the only time in history, September 14th followed September 2 as the British Empire switched to the Gregorian calendar, skipping the 11 days between September 2 and September 14 (1752), Handel's Messiah was completed (1741), and Emperor Heraclius made his triumphant return to Constantinople after defeating the Persian Empire (81).

Famous people born on September 14 include actress Emma Kenney (Shameless, 1999), football player Deshaun Watson (Cleveland Browns, 1995), actor Jesse James (Pearl Harbor, 1989), golfer Tony Finau (1989), receiver Michael Crabtree (Oakland Raiders, 1987), baseball player Delmon Young (Tampa Bay Rays, 1985), singer Amy Winehouse (Rehab, 1984), football player Frostee Rucker (Arizona Cardinals, 1983), pitcher Josh Outman (Colorado Rockies, 1983), chef/author and former Mrs. Billy Joel Katie Lee (1981), actor Andrew Lincoln (Rick Grimes on The Walking Dead, 1973), rapper Nas (1973), golfer Notah Begay III (1972), actress Kimberly Paisley-Williams (Father of the Bride, 1971), actress Michelle Stafford (The Young and the Restless, 1968), actress Faith Ford (Murphy Brown, 1964), Wendy Thomas (the logo for Wendy's, 1961), actress Melissa Leo (I'm Dying Up Here, 1960), singer Barry Cowsill (The Cowsills, 1954), singer Tommy Seebach (Apache, the greatest music video ever, 1949. Seriously, stop reading these notes, go to Youtube and look it up. You will not be disappointed), basketball coach Larry Brown (too many to list, 1940), actor Walter Koenig (Chekov on the original Star Trek, 1936), former San Diego Padres announcer and manager Jerry Coleman (1924), actor Clayton Moore (The Lone Ranger, 1914) and Maria, Queen of Aragon (1401).

Sadly on this day the world lost comedian/master story teller Norm Macdonald (2022), actor Patrick Swayze (Roadhouse, Dirty Dancing, 2009), Princess of Monaco and former actress Grace Kelly (1982), President William McKinley (1901), Aaron Burr, the third Vice President of the United States, who won a duel with Alexander Hamilton, shooting and killing him (1836), French monk Dom Pérignon (yes, the guy the champagne is named after, 1715), minister and philanthropist John Harvard, who on his deathbed bequeathed his estate to the Massachusetts Bay Colony, which would change it's name to Harvard University (1638) and Drusus Julius Caesar (23).



8/24 Montana State

8/31 AT ARIZONA

9/14 AT AUBURN

9/21 FRESNO STATE





9/28 AT NEW MEXICO ST.

10/12 AIR FORCE

10/19 AT UTAH STATE

10/26 AT COLORADO STATE

11/2 WYOMING

11/8 AT SAN DIEGO STATE

11/16 WASHINGTON STATE

11/30 AT HAWAI'I



	ועוויייי	لاللكا	בע	עע			77		
#4 - Devi	on Dampier								
Date	Opponent	C-A-I	Yds		LG	Rush	Yds	TD	<u>LG</u>
Sept 2	at TAMU TTU	2-2-0	18	Dio 0	l Not I 16	Play 3	14	1	6
Sept 9 Sept 16	NMSU	2-2-0	10		l Not I		14	1	U
Sept 23	at UMASS				Not I	,			
Sept 30	at WYO	4-6-0	41	2	14	6	71	0	37
Oct 14	SJSU	5-6-0	75	1	21	5	29	0	9
Oct 21	HAW	0-1-0	0	0	0	5	43	0	22
Oct 28 Nov 4	at NEV UNLV	3-6-0 2-2-0	46 9	0 1	28 8	4 4	15 32	1	7 19
Nov 11	at BSU	17-26-0	200	0	59	13	48	0	19
Nov 18	at FS	2-3-0	59	1	33	11	40	0	11
Nov 24	USU	5-12-0	77	1	29	8	36	2	13
TOTAL		40-64-0	525	6	59	59	328	4	37
2024							w.i		
Date	Opponent	10.26.0	Yds 172	TD 1	LG 53	Rush	Yds 34	<u>TD</u> 1	<u>LG</u> 24
Aug 24 Aug 31	MSU at AZ	18-26-0 24-42-2	172 260	1	31	3 15	130	2	26
Sept 14	at AUB		200	ŭ	-		200	-	
Sept 21	FS								
Sept 28	at NMSU								
Oct 12	AFA								
Oct 19 Oct 26	at USU at CSU								
Nov 2	WYO								
Nov 9	at SDSU								
Nov 16	WSU								
Nov 30	at HAW	42.50.2	400			40	454		•
TOTAL CAREER		42-68-2 82-132-2	432 957	4 10	53 59	18 77	164 492	3 7	26 37
		_							
#13 - Jan 2024	nes Laubsteir	1							
Date	Opponent	C-A-I	Yds	TD	LG	Rush	Yds	TD	LG
Aug 24	MSU				l Not I	Play			
Aug 31	at AZ			Dio	l Not I	Play			
Sept 14	at AUB								
Sept 21 Sept 28	FS at NMSU								
Oct 12	AFA								
Oct 19	at USU								
Oct 26	at CSU								
Nov 2	WYO								
Nov 9 Nov 16	at SDSU WSU								
Nov 30	at HAW								
TOTAL		0-0-0	0	0	0	0	0	0	0
#16 - Isa	iah Chavez								
2020									
Date	Opponent	C-A-I	Yds			Rush	Yds	TD	<u>LG</u>
Oct 24	at CSU				Conto				
Oct 31 Nov 7	SJSU at HAW				Not I	,			
Nov 14	NEV				Not I				
Nov 20	at AFA				l Not I				
Nov 26	at USU				l Not I				
Dec 5	WYO	5-10-0	55	1	44	7	16	0	10
Dec 12 TOTAL	FS	14-18-0 19-28-0	196 251	1 2	49 49	15 22	95 111	1 1	54 54
		13-20-0	231	-	43			٠	34
2021 Data	0	C 4 ·	V-J	TF	10	D1	V-I	TC	
Date Sept 2	Opponent HBU	C-A-I	Yds		l Not I	Rush	Yds	TD	LG
Sept 11	NMSU				Not I	,			
Sept 18	at TAMU				Not I				
Sept 25	at UTEP				l Not I				
Oct 2	AFA				Not I				
Oct 9 Oct 16	at SDSU CSU	1-1-0	5	0	l Not I 5	Play 2	-12	0	0
Oct 23	at WYO	10-11-0	112	1	43	16	49	0	19
Nov 6	UNLV	3-3-0	8	1	4	5	23	0	21
Nov 13	at FS	2-7-1	34	0	25	7	14	0	6
Nov 20	at BSU	1-2-0	2	0	2	4	8	0	3
Nov 26 TOTAL	USU	17-24-1	161	2	l Not I 43	Ріау 34	82	0	21

2022									
Date	Opponent	C-A-I	Yds	TD	LG	Rush	Yds	TD	LG
Sept 3	MAINE			Dio	d Not I	Play			
Sept 9	BSU			Dio	d Not I	Play			
Sept 17	UTEP			Dio	d Not I	Play			
Sept 24	at LSU			Dio	d Not I	Play			
Sept 30	at UNLV			Die	d Not I	Play			
Oct 8	WYO			Dio	d Not I	Play			
Oct 15	at NMSU			Dio	d Not I	Play			
Oct 22	FS			Dio	d Not I	Play			
Nov 5	at USU			Dio	d Not I	Play			
Nov 12	at AFA			Dio	d Not I	Play			
Nov 18	SDSU			Dio	d Not I	Play			
Nov 25	at CSU			Dio	d Not I	Play			
TOTAL		0-0-0	0	0	0	0	0	0	0
2023									
<u>Date</u>	Opponent	C-A-I	Yds			Rush	Yds	TD	LG
Sept 2	at TAMU				d Not I				
Sept 9	TTU				d Not I				
Sept 16	NMSU				l Not I				
Sept 23	at UMASS				d Not I				
Sept 30	at WYO				d Not I				
Oct 14	SJSU				d Not I				
Oct 21	HAW				d Not I	,			
Oct 28	at NEV				d Not I	,			
Nov 4	UNLV			Dio	d Not I	Play			
Nov 11	at BSU				d Not I				
Nov 18	at FS				d Not I	,			
Nov 24	USU				d Not I				
TOTAL		0-0-0	0	0	0	0	0	0	0
2024									
Date	Opponent	C-A-I	Yds	TD	LG	Rush	Yds	TD	LG
Aug 24	MSU				d Not I	. ,			
Aug 31	at AZ	0-0-0	0	0	0	1	1	0	1
Sept 14	at AUB								
Sept 21	FS								
Sept 28	at NMSU								
Oct 12	AFA								
Oct 19	at USU								
Oct 26	at CSU								
Nov 2	WYO								
Nov 9	at SDSU								
Nov 16	WSU								
Nov 30	at HAW								
TOTAL		0-0-0	0	0	0	1	1	0	1
CAREER		36-52-1	412	4	49	57	194	1	54
#99 - Em	ery Floyd								
2024									
<u>Date</u>	Opponent	C-A-I	Yds	TD	LG	Rush	Yds	TD	LG
Aug 24	MSU			Dio	d Not I	Play			
Aug 31	at AZ			Dio	d Not I	Play			
Sept 14	at AUB								
Sept 21	FS								
Sept 28	at NMSU								
Oct 12	AFA								
Oct 19	at USU								
Oct 26	at CSU								
Nov 2	WYO								
Nov 9	at SDSU								
Nov 16	WSU								
Nov 30	at HAW								
TOTAL		0-0-0	0	0	0	0	0	0	0
'									
l									
l									
l									
l									
ı									

السائلات الإ	ШL	344	<u> </u> 50	<u>U¦I</u>	ite	ШU	<u>П¦І</u>		Ŀ	_	_		_	_		ne L	Jniver:	SICY	/ O	ľN	ew	V M	ех	ζİÇ
2 - Andrew Henry 2021 (ULM)								2022 (Iowa State) Date Opponent	Rush	Yds	TD	LG Re	c Yds	TD	<u>LG</u>	2024 <u>Date</u>	Opponent	Rush	Yds	TD	LG	Rec	Yds	TD
Date Opponent Sept 4 at UK	Rush 8	Yds 9	TD LG 0 3	Rec 0	Yds 0	TD 0	<u>LG</u> 0	Sept 3 SEMO Sept 10 at IOWA	7 4	24 10	•	7 2 5 0		0	9 0	Aug 24 Aug 31	MSU at AZ	2 4	5 40	0	4 32	1 3	6 11	0
pt 18 JACKSON ST pt 25 TROY	9 19	52 108	0 19 1 40	1 2	1 12	0	1 10	Sept 17 OHIO Sept 24 BAY	8	28		10 1 Not Play	3	0	3	Sept 14	at AUB FS							
ct 2 at COASTAL	6	15	0 5	1	3	0	3	Oct 1 at KANSAS	7	20	0	7 1	5	0	5	Sept 21 Sept 28	at NMSU							
ct 9 GA ST ct 16 LIBERTY	9 15	19 80	0 8 1 40	0 2	0 23	0 1	0 12	Oct 8 KSTATE Oct 15 at TEXAS	0 2	0		0 1 3 0	4	0	4 0	Oct 12 Oct 19	AFA at USU							
ct 23 USA ct 30 at APP ST	18 15	88 26	1 20 0 8	1 1	17 2	0	17 2	Oct 29 OKLA Nov 5 WVU				lot Play lot Play				Oct 26	at CSU							
lov 6 at TEXAS ST	23	82	1 8	5	25	0	9	Nov 12 at OKSTATE	42	24	Did N	lot Play	25	•	45	Nov 2 Nov 9	WYO at SDSU							
lov 13 ARKST lov 20 at LSU	5	11	Did Not 0 5	Play 0	0	0	0	Nov 19 TTU Nov 26 at TCU	12 7	24 91		9 2 43 0	25 0	0	15 0	Nov 16 Nov 30	WSU at HAW							
Nov 27 at ULL T OTAL	4 131	-5 485	0 1 4 40	1 14	5 88	0 1	5 17	TOTAL	47	197	0	43 7	51	0	15	TOTAL		6	45	0	32	4	17	0
022 (ULM)						-		2023 (Iowa State) Date Opponent	Rush	Yds	TD	LG Re	c Yds	TD	ıe		REER (15 GMS) L CAREER	3 9	8 53	0	5 32	0 4	0 17	0
Date Opponent	Rush	Yds	TD LG 0 7	Rec 0	Yds 0	TD	<u>LG</u>	Sept 2 UNI	5	13	0	6 C		0	0	#23 - Jos	h Perry							
ept 3 at TEX ept 10 NICHOLLS	10 5	17 25	1 12	0	0	0	0	Sept 9 IOWA Sept 16 at OHIO			Did N	lot Play lot Play				2024 Date	Opponent	Rush	Yds	TD	LG	Rec	Yds	TC
ept 17 at ALA ept 24 ULL	3 11	3 123	0 2 1 75	0 0	0	0	0	Sept 23 OKSTATE Sept 30 at OKLA	15 7	58 41		15 2 13 1	18 0	0	11 0	Aug 24	MSU	0	0	Did 0	Not Pl	ay O	_	
ct 1 at ARKST	5 9	13 41	0 7 0 12	1	0	0	0	Oct 7 TCU Oct 14 at CINCY	16 16	99 52		29 C 13 C		0	0 0	Aug 31 Sept 14	at AZ at AUB	U	U	U	U	U	0	0
oct 15 at USA	4	15	0 6	0	0	0	0	Oct 28 at BAY	14	90	0	27 1	11	0	11	Sept 21 Sept 28	FS at NMSU							
Oct 22 at ARMY Nov 5 TEXAS ST	5 5	17 12	1 10 0 4	1	4 37	0	4 29	Nov 4 KANSAS Nov 11 at BYU	14 9	57 57		10 C 15 C		0	0 0	Oct 12	AFA							
Nov 12 at GA ST Nov 19 at TROY	6 3	14 3	1 8 0 2	1	7 18	0	7 7	Nov 18 TEXAS Nov 25 at KSTATE	6	10		6 1 Not Play	14	1	14	Oct 19 Oct 26	at USU at CSU							
lov 26 SOMISS	9	39	0 13	1	23	1	23	Dec 29 vs. MEM			Did N	lot Play				Nov 2 Nov 9	WYO at SDSU							
OTAL	75	322	4 75	11	92	1	29	TOTAL	102	477	4	29 5	43	1	14	Nov 16	WSU							
023 Date Opponent	Rush	Yds	TD LG	Rec	Yds	TD	LG	2024 Date Opponent	Rush	Yds	TD	LG Re	c Yds	TD	LG	Nov 30 TOTAL	at HAW	0	0	0	0	0	0	0
ept 2 at TAMU ept 9 TTU	3	34	Did Not	Play 0	0	0	0	Aug 24 MSU Aug 31 at AZ	17 16	87 30		36 C		0	0 31	#27 - Jay	len Morgan							
ept 16 NMSU			Did Not	Play				Sept 14 at AUB	10	30	U .	10 2	33	U	31	2021 (No Date	ew Mexico High Opponent	lands) Rush	Yds	TD	LG	Rec	Yds	TI
ept 23 at UMASS ept 30 at WYO	2 1	1 6	0 3 0 6	0	0	0	0	Sept 21 FS Sept 28 at NMSU								Sept 7	FLC			Did	Not Pl	ay		
Oct 14 SJSU Oct 21 HAW	13	112	Did Not	Play 3	27	0	11	Oct 12 AFA Oct 19 at USU								Sept 14 Sept 21	at ADAMS ST DIXIE ST	8	25	0	Not Pl	ау О	0	0
Oct 28 at NEV lov 4 UNLV	5	18 30	0 17 1 10	0	0 0	0	0	Oct 26 at CSU								Sept 28 Oct 12	at CO MINES CSU PUEBLO	3	1	0 Did	1 Not Pl	0 ay	0	0
Nov 11 at BSU	3	2	0 5	1	5	0	5	Nov 2 WYO Nov 9 at SDSU								Oct 19 Oct 26	BHSU SD MINES	0	0	0 Did	0 Not Pl	0 av	0	0
lov 18 at FS lov 24 USU	11 6	65 82	0 22 1 64	0 1	0 8	0	0 8	Nov 16 WSU Nov 30 at HAW								Nov 2 Nov 9	CHADRON	1 0	0	0	0	0	0	0
OTAL JLM CAREER (23 GMS)	52 206	350 807	3 64 8 75	5 25	40 180		11 29	TOTAL	33	117		36 2 43 1		0	31	Nov 16	at WEST CO at CO MESA	2	3	0	0 2	0	0	0
024								ISU CAREER (21 GMS) OVERALL CAREER	174 191	733 820		43 1° 43 1°			39 39	Nov 23 TOTAL	WNMU	14	29	Did 0	Not Pl	ау 0	0	0
ate Opponent	Rush	Yds	TD LG Did Not		Yds	TD	<u>LG</u>	#21 - Javen Jacobs								2023								
Aug 31 at AZ			Did Not	,				2022 (Arizona State) <u>Date</u> Opponent	Rush	Yds	TD	LG Re	c Yds	TD	<u>LG</u>	<u>Date</u> Sept 2	Opponent at TAMU	Rush	Yds		LG Not Pl		Yds	
ept 14 at AUB ept 21 FS								Sept 1 NAU Sept 10 OKST	0	0		0 C lot Play	0	0	0	Sept 9	TTU	0	0	0	0	0	0	0
ept 28 at NMSU ct 12 AFA								Sept 17 EMU	0	0	0	0 0	0	0	0	Sept 16 Sept 23	at UMASS			Did	Not Pl Not Pl	ay		
oct 19 at USU								Sept 24 UTAH Oct 1 at USC	0	0	0	0 0	0	0	0 0	Sept 30 Oct 14	at WYO SJSU				Not Pl			
Oct 26 at CSU lov 2 WYO								Oct 8 WASH Oct 22 at STAN	0	0	-	0 0		0	0 0	Oct 21 Oct 28	HAW at NEV	1	4	0	4 Not Pl	0	0	0
ov 9 at SDSU ov 16 WSU								Oct 29 at CU Nov 5 UCLA	0	0	-	0 0		0	0 0	Nov 4	UNLV			Did	Not Pl	ay		
lov 30 at HAW		_					_	Nov 12 at WSU	0	0	0	0 0	0	0	0	Nov 11 Nov 18	at BSU at FS	0	0	Did 0	Not Pl	ay O	0	0
OTAL JLM CAREER (23 GMS)	0 206	0 807	0 0 8 75	0 25	0 180		0 29	Nov 19 OSU Nov 25 at ARIZ	0 0	0		0 0		0	0 0	Nov 24 TOTAL	USU	1	4	Did 0	Not Pl	ау 0	0	0
VERALL CAREER	258	1157	11 75	30	220	2	29	TOTAL	0	0	0	0 0	0	0	0	2024								
6 - Eli Sanders 021 (Iowa State)								2023 (Arizona State) Date Opponent	Rush	Yds	TD I	LG Re	c Yrls	TD	LG	<u>Date</u>	Opponent	Rush	Yds		LG		Yds	TE
Date Opponent	Rush	Yds	TD LG		Yds	TD	<u>LG</u>	Aug 31 SO UTAH	·waii	143	Did N	lot Play	. 1u3			Aug 24 Aug 31	MSU at AZ				Not Pl			
ept 4 UNI ept 11 IOWA	2	2	Did Not 0 5	3	41		19	Sept 9 OKSTATE Sept 16 FS	0	0	0		0	0	0	Sept 14 Sept 21	at AUB FS							
ept 18 at UNLV ept 25 at BAY	3	4 0	0 3	0	0	0	0	Sept 23 USC Sept 30 at CAL				lot Play lot Play				Sept 28	at NMSU							
Oct 2 KANSAS	4	23	0 11	0	0	0	0	Oct 7 COLO	0	0	0	0 0	0	0	0	Oct 12 Oct 19	AFA at USU							
Oct 16 at KSTATE Oct 23 OKSTATE			Did Not Did Not	Play				Oct 21 at WASH Oct 28 WAZZU			Did N	lot Play lot Play				Oct 26 Nov 2	at CSU WYO							
Oct 30 at WVU Nov 6 TEXAS			Did Not Did Not					Nov 4 at UTAH Nov 11 at UCLA	3	8	0 Did N	5 C Not Play	0	0	0	Nov 9	at SDSU							
Nov 13 at TTU Nov 20 at OKLA			Did Not	Play				Nov 18 ORE Nov 25 ARIZ	0	0	Did N	lot Play	0	0	0	Nov 16 Nov 30	WSU at HAW							
Nov 26 TCU			Did Not	Play				TOTAL	3	8		5 0		0	0	TOTAL NMHU 1	OTAL (6 GMS)	0 14	0 29	0 0	0 8	0 0	0	0
Dec 29 vs. CLEM			Did Not	Play				I								CAREER	(0 01410)	15	33	0	8	0	0	0



nmeby-game

	RUNNIN		371	{{] = (q_{ij}	<i>EE</i>	Bl	7 !]
#29 No	Quari Rogers								
2022 (Ca									
Date	Opponent	Rush	Yds	TD	LG	Rec	Yds	TD	LG
Sept 1	CIT			Dio	l Not I	Play			
Sept 10	at W&M	3	15	0	6	0	0	0	0
Sept 17	at ECU	13	35	0	13	3	27	0	22
Oct 1	at NCCENT	11	78	1	35	1	12	0	12
Oct 8	CHAR SO	12	54	0	11	0	0	0	0
Oct 15	RMU	10	33	0	10	3	12	0	6
Oct 22	at JSU	13	22	0	6	3	31	0	18
Oct 29	at NC A&T			Dio	l Not I	Play			
Nov 5	at BRYANT	12	68	1	24	2	17	1	9
Nov 12	G-WEBB	4	-1	1	5	1	8	0	8
Nov 19	at DEL	8	47	1	35	0	0	0	0
TOTAL		86	351	4	35	13	107	1	22
2023 (Ca									
Date	Opponent	Rush	Yds	TD	LG	Rec	Yds	TD	LG
Aug 31	W&M	5	26	0	17	0	0	0	0
Sept 9	at CIT	7	42	0	12	0	0	0	0
Sept 16	at MONMOUTH		152	3	32	1	24	0	24
Sept 23	ELON	9	32	1	6	5	22	0	11
Sept 30	at NC CENT	14	57	1	17	1	2	0	2
Oct 7	at HAMP	29	90	1	25	3	52	0	33
Oct 21	MAINE	1	12	0	12	1	12	0	12
Oct 28	at RICH				l Not I	,			
Nov 4	at UNC				l Not I				
Nov 11	DEL				l Not I	. /			
Nov 18	at NC A&T	13	64	0	11	0	0	0	0
TOTAL		99	475	6	32	11	112	0	33

TOTAL		99	475	6	32	11	112	0	33
2024									
Date	Opponent	Rush	Yds	TD	LG	Rec	Yds	TD	LG
Aug 24	MSU	6	26	0	8	0	0	0	0
Aug 31	at AZ	2	10	0	11	1	6	1	6
Sept 14	at AUB								
Sept 21	FS								
Sept 28	at NMSU								
Oct 12	AFA								
Oct 19	at USU								
Oct 26	at CSU								
Nov 2	WYO								
Nov 9	at SDSU								
Nov 16	WSU								
Nov 30	at HAW								
TOTAL		8	36	0	11	1	6	1	6
CAMP C	AREER (17 GMS)	185	826	10	35	24	219	1	33
OVERALI	L CAREER	193	862	10	35	25	225	2	33

#30 - Sol-Jay Maiava-Peters
2020 (BYU)

Date	Opponent	Rush	Yds	TD	0 0 Did Not Play Did Not Play		Yds	TD	LG					
Sept 7	at Navy	Did Not Play				0	0	0	0					
Sept 19	at Army			Dio	Not F	Play								
Sept 26	TROY			Dio	Not F	Play								
Oct 2	LA TECH			Dio	l Not F	Play								
Oct 10	UTSA			Play										
Oct 16	at HOU			Play										
Oct 24	TXST			Play										
Oct 31	WKU			Play										
Nov 6	at BSU			Dic	Not F	Play								
Nov 21	N ALA	0	0	0	0	0	0	0	0					
Dec 5	at COASTAL			Dic	Not F	Play								
Dec 12	SDSU													
Dec 22	vs. UCF			Did Not Play										
TOTAL		0	0	0	0	0	0	0	0					

2022 (BYU)

o,	nt Rush Yds TD LG Rec Yds TD LG											
Opponent	Rush	Yds	TD	LG	Rec	Yds	TD	LG				
at USF			Dic	Not P	lay							
BAYLOR			Dic	Not P	lay							
at OREGON			Dic	Not P	lay							
WYO			Dic	Not P	lay							
USU			Dic	Not P	lay							
vs. UND			Dic	Not P	lay							
ARK			Dic	Not P	lay							
at LIB			Dic	Not P	lay							
ECU			Dic	Not P	lay							
at BSU			Dic	Not P	lay							
UT TECH			Dic	Not P	lay							
at STANFORD			Dic	Not P	lay							
vs. SMU	14	96	1	17	0	0	0	0				
	14	96	1	17	0	0	0	0				
	Opponent at USF BAYLOR at OREGON WYO USU vs. UND ARK at LIB ECU at BSU UT TECH at STANFORD	Opponent Rush at USF BAYLOR at OREGON WYO USU vs. UND ARK at LIB ECU at BSU UT TECH at STANFORD vs. SMU 14	Opponent Rush Yds at USF BAYLOR Hat STANFORD at OREGON WYO Hat STANFORD us. UND ARK Hat LIB ECU Hat STANFORD Hat STANFORD vs. SMU 14 96	Opponent Rush Yds TD at USF Dic Dic BAYLOR Dic Dic at OREGON Dic Dic WYO Dic Dic vs. UND Dic ARK at LIB Dic Dic ECU Dic Dic uttech Dic Dic uttech Dic Dic uttech Dic Dic vs. SMU 14 96 1	Opponent Rush Yds TD LG at USF Did Not P Did Not P BAYLOR Did Not P Did Not P at OREGON Did Not P Did Not P WYO Did Not P Did Not P vs. UND Did Not P Did Not P ARK Did Not P Did Not P ECU Did Not P Did Not P UT TECH Did Not P vs. SMU 14 96 1 17	Opponent Rush Yds TD LG Rec at USF Did Not Play Did Not Play BAYLOR Did Not Play Did Not Play WYO Did Not Play USU Did Not Play vs. UND Did Not Play ARK Did Not Play at LIB Did Not Play ECU Did Not Play at BSU Did Not Play UTTECH Did Not Play at STANFORD Did Not Play vs. SMU 14 96 1 17 0	Opponent Rush Yds TD LG Rec Yds at USF Did Not Play Did Not Play Add Not Play <td< td=""><td>Opponent Rush Yds TD LG Rec Yds TD at USF Did Not Play BAYLOR Did Not Play BAYLOR BAYLOR Did Not Play BAYLOR BAYLOR</td></td<>	Opponent Rush Yds TD LG Rec Yds TD at USF Did Not Play BAYLOR Did Not Play BAYLOR BAYLOR Did Not Play BAYLOR BAYLOR				

2024									
Date	Opponent	Rush	Yds	TD	LG	Rec	Yds	TD	LG
Aug 24	MSU			Dio	d Not F	Play			
Aug 31	at AZ	0	0	0	0	1	1	0	1
Sept 14	at AUB								
Sept 21	FS								
Sept 28	at NMSU								
Oct 12	AFA								
Oct 19	at USU								
Oct 26	at CSU								
Nov 2	WYO								
Nov 9	at SDSU								
Nov 16	WSU								
Nov 30	at HAW								
TOTAL		0	0	0	0	1	1	0	1
BYU CAR	EER (3 GMS)	14	96	1	17	0	0	0	0
CAREER		14	96	1	17	1	1	0	1

	REGELU		<u> </u>	<u>G</u> N	REE	R	G!	M	B	<u> </u>	ii l								_1	he l	Univer	sit	/	f N	le	<u> </u>	<u>1e)</u>	κic	0
#7 Nic Tr										2024										2023									
2023 <u>Date</u>	Opponent	Rush	Yds	TD	LG	Rec	Yds	TD	LG	Date Aug 24	Opponent MSU	Rush 0	Yds 0	TD 0	LG 0	Rec 1	<u>Yds</u> 7	TD 0	<u>LG</u> 7	Date Sept 2	Opponent at TAMU	Rush 0	Yds 0	TD 0	LG 0	Rec 1	Yds 5	TD 0	<u>LG</u> 5
Sept 2 Sept 9	at TAMU TTU	0	0		Not Pla 0	ay O	0	0	0	Aug 31 Sept 14	at AZ	0	0	0	0	1	9	1	9	Sept 9 Sept 16	TTU NMSU	0	0	0	0	4 1	53 41	1	27 41
Sept 16	NMSU			Did	Not Pla Not Pla					Sept 21	FS									Sept 23 Sept 30	at UMASS at WYO			Did	Not Pl Not Pl				
Sept 30	at WYO	•	•	Did	Not Pla	ay	•	•	•	Sept 28 Oct 12	at NMSU AFA									Oct 14	SJSU	0	0	0	0	1	11	0	11
Oct 14 Oct 21	SJSU HAW	0	0	0 Did	0 Not Pla	0 ay	0	0	0	Oct 19 Oct 26	at USU at CSU									Oct 21 Oct 28	HAW at NEV				Not Pl Not Pl				
Oct 28 Nov 4	at NEV UNLV				Not Pla Not Pla					Nov 2	WYO									Nov 4 Nov 11	UNLV at BSU				Not Pl Not Pl				
Nov 11 Nov 18	at BSU at FS	0	0	0	0 Not Pla	0	0	0	0	Nov 9 Nov 16	at SDSU WSU									Nov 18 Nov 24	at FS USU			Did	Not Pl Not Pl	ay			
Nov 24	USU	0	0	0	0	0	0	0	0	Nov 30 TOTAL	at HAW	0	0	0	0	2	16	0	7	TOTAL	030	0	0	0	0	7	110	1	41
TOTAL 2024		0	0	0	0	0	0	0	0	l .	EER (5 gms)	0	0	0	0	0 32	0 567	0	0 59	2024 Data	Onnonent	Duck	Vala	TD	10	Daa	Vala	TD	10
Date	Opponent	Rush	Yds		LG	Rec	Yds	TD			awn Miller									Date Aug 24	Opponent MSU	Rush 0	Yds 0	0	LG 0	Rec 6	Yds 95	TD 0	53
Aug 24 Aug 31	MSU at AZ	0	0	0	0	2	1 11	0	2 11	2023 (III	inois)	Donah	V-I-	TD		D	V-I-		10	Aug 31 Sept 14	at AZ at AUB	0	0	0	0	8	129	1	31
Sept 14 Sept 21										Date Sept 2	Opponent TOL	Rush	Yas	TD Dic	Not P	Rec lay	Yds	טו	LG	Sept 21 Sept 28									
Sept 28	at NMSU									Sept 8 Sept 16	at KAN PSU	0	0	Dic 0	Not P	lay 0	0	0	0	Oct 12	AFA								
Oct 12 Oct 19	AFA at USU									Sept 23 Sept 30	FAU at PUR	0	0	0	0	0	0	0	0	Oct 19 Oct 26	at USU at CSU								
Oct 26 Nov 2	at CSU WYO									Oct 6	NEB		ŭ	Dic	Not P	lay				Nov 2 Nov 9	WYO at SDSU								
Nov 9	at SDSU									Oct 14 Oct 21	at MARY WISC	0	0 0	0	0	0	0 0	0	0	Nov 16	WSU								
Nov 16 Nov 30	WSU at HAW									Nov 4 Nov 11	at MINN IND	0	0	Dic 0	Not P 0	lay 0	0	0	0	Nov 30 TOTAL	at HAW	0	0	0	0	14	224	1	53
TOTAL CAREER		0	0	0	0	3	12 12	0	11 11	Nov 18 Nov 25	at IOWA NW			Dic	l Not P					CAREER		44	148	1	17	80	851	3	53
#12 - Cal	eb Medford									TOTAL		0	0	0	0	0	0	0	0	#18 - Ry 2019 (U									
2021 (TC Date		Rush	Yds	TD	LG	Rec	Yds	TD	ıc	2024										Date	Opponent	Rush	Yds				Yds	TD	LG
Sept 4	DUQU	0	0	0	0	0	0	0	0	Date Aug 24	Opponent MSU	Rush 0	<u>Yds</u> 0	<u>TD</u> 0	<u>LG</u> 0	Rec 1	Yds 8	TD 0	<u>LG</u> 8	Aug 29 Sept 7	ALA ST at AKRON				Not Pl Not Pl				
Sept 11 Sept 25	CAL SMU				Not Pla Not Pla					Aug 31 Sept 14	at AZ	0	0	0	0	0	0	0	0	Sept 21 Sept 28		0	0	0 Did	0 Not Pl	0 av	0	0	0
Oct 2 Oct 9	TEX at TTU				Not Pla					Sept 21	FS									Oct 5	RICE			Did	Not Pl	ay			
Oct 16	at OKLA			Did	Not Pla	ay				Sept 28 Oct 12	at NMSU AFA									Oct 12 Oct 19	at UTSA ODU				Not Pl Not Pl				
Oct 23 Oct 30	WVU at KSTATE	0	0	Did 0	Not Pla 0	ay O	0	0	0	Oct 19 Oct 26	at USU at CSU									Nov 2 Nov 9	at TENN at SOMISS				Not Pl Not Pl				
Nov 6 Nov 13	BAY at OKSTATE	0	0		0 Not Pla	0 av	0	0	0	Nov 2	WYO									Nov 16 Nov 23	UTEP LATECH				Not Pl Not Pl	,			
Nov 20	KAN	0	0	0	0	0	0	0	0	Nov 9 Nov 16	at SDSU WSU									Nov 30	at UNT	0	0	0	0	0	0	0	0
Nov 26 TOTAL	at IOWA ST	0 0	0 0	0 0	0 0	0 0	0 0	0 0	0 0	Nov 30 TOTAL	at HAW	0	0	0	0	1	8	0	8	Dec 7 Dec 21	at FAU vs. APP ST				Not Pl Not Pl				
2022 (TC	CU)									ILL CARE	ER (6 gms)	0	0 0	0 0	0	0 1	0 8	0 0	0 8	TOTAL		0	0	0	0	0	0	0	0
<u>Date</u> Sept 2	Opponent at CU	Rush	Yds		LG Not Pla	Rec	Yds	TD	<u>LG</u>			·	Ů	Ů	Ü	•	Ů	٠	٠	2020 (U	•	Duch	Vdc	TD	ıc	Pos	Vdc	TD	ıc
Sept 10	TARLETON ST	0	0	0	0	0	0	0	0	WK - #1	Luke Wysong									Date Sep 3	Opponent UCA	Rush	Yds	Did	Not Pl				
Sept 24 Oct 1	at SMU OKLA				Not Pla Not Pla					Date Sept.2	Opponent HBU	Rush 0	Yds 0	TD 0	LG 0	Rec 7	Yds 46	TD 0	<u>LG</u> 22	Sept 10 Sept 24	at MIAMI (FL) at USA	0	0	0	0	0 1	0 11	0	0 11
Oct 8 Oct 15	at KAN OKST				Not Pla					Sept. 11	NMSU	4	19	0	11	3	24	0	14	Oct 3 Oct 17	UTSA WKU	0	0	0	0	0	0	0	0
Oct 22	KSTATE			Did	Not Pla	ay					at TAMU at UTEP	6 1	20 9	0 0	6 9	1 3	4 27	0 0	4 28	Oct 23	ULL	0	0	0	0	2	34	0	28
Oct 29 Nov 5	at WVU TTU				Not Pla Not Pla	,				Oct. 2 Oct. 9	AFA at SDSU	0	0	0	0	3 4	70 51	0	37 26	Oct 31 Dec 12	at LATECH at RICE	0	0	0 Did	0 Not Pl	0 ay	0	0	0
Nov 12 Nov 19	at TEX at BAY				Not Pla Not Pla					Oct. 16 Oct. 23	CSU at WYO	0	0 46	0	0 9	0 2	0 1	0	0 4	Dec 18 TOTAL	at MARSH	0	0	Did 0	Not Pl 0	ау 3	45	0	28
Nov 26 Dec 3	IOWA ST vs. KSU			Did	Not Pla	ay				Nov. 6	UNLV	4	26	0	17	1	1	0	1		an\	·	·	·	•	•		•	
Dec 31	vs. MICH			Did	Not Pla	ay				Nov. 13 Nov. 20	at FS at BSU	1 1	-5 -3	0	0	0	0	0	0	2021 (U. <u>Date</u>	Opponent	Rush	Yds	TD	LG	Rec	Yds	TD	LG
Jan 9 TOTAL	vs UGA	0	0		Not Pla 0	ау О	0	0	0	Nov. 26 TOTAL	USU	25	112		Not P 17	lay 24	224	0	37	Sep 1 Sept 11	JAX ST at UGA	0	0	0	0	3 2	51 14	0	30 8
2023										2022		_								Sept 18 Sept 25	at UNT at TULANE	0	0	0	0	1 2	11 18	0	11 10
Date Sept 2	Opponent at TAMU	Rush 0	Yds 0	TD	LG 0	Rec 0	Yds 0	TD	<u>LG</u> 0	Date Date	Opponent	Rush	Yds	TD	LG	Rec	Yds	TD		Oct 2	LIBERTY	Ü	Ü	Did	Not Pl	ay	10	Ü	10
Sept 9	TTU	0	0	0	0	1	49	0	49	Sept. 3 Sept 9	MAINE BSU	6 5	43 6	1	13 3	3 4	51 16	1 0	25 9	Oct 9 Oct 16	FAU at SOMISS				Not Pl Not Pl				
	at UMASS	0	0	0	0	3	11 82	0	11 55	Sept 17 Sept 24	UTEP at LSU	2	1 -1	0	3	5	37 0	0	28 0	Oct 23 Nov 6	RICE LATECH	0	0	Did 0	Not Pl 0	ay 0	0	0	0
Sept 30 Oct 14	at WYO SJSU	0 0	0	0 0	0	3	45 41	0	20 19	Sept 30	at UNLV	1	-14	0	0	2	12	0	7	Nov 13	at MARSH	0	0	0	0	2	17	0	9
Oct 21 Oct 28	HAW at NEV	0	0	0	0	2	13 16	0	7 9	Oct 8 Oct 15	WYO at NMSU	0	0	Dic 0	l Not P 0	lay 5	75	0	33	Nov 20 Nov 26	at UTSA UTEP	0	0	0	0	0	0	0	0
Nov 4 Nov 11	UNLV	0	0	0	0	4	70 77	0	41 59	Oct 22 Nov 5	FS at USU	0 1	0	0	0	3	15 36	0	9 18	Dec 18 TOTAL	vs BYU	0 0	0 0	0 0	0 0	3 13	50 161	0 0	32 32
Nov 18	at FS	0	0	0	0	6	122	1	46	Nov 12	at AFA	0	0	0	0	1	16	0	16										
Nov 24 TOTAL	USU	0 0	0 0	0 0	0 0	1 30	25 551	0 2	25 59	Nov 18 Nov 25	SDSU at CSU	0 2	0 -2	0	0 3	5 2	24 11	0 0	7 6										
										TOTAL		19	36	1	13	35	293	1	33										



	KEYEN		<i>-) -</i>	لنك	عس	đŊ	لنك	Ш	ŦĽ	עשייני	ځللا								
2022 (UA	\ P \									#84 - Mi	chael Buckley	,							
Date	Opponent	Rush	Yds	TD	LG	Rec	Yds	TD	LG	2021	inaei buckie	1							
Sept 1	ALA A&M	0	0	0	0	0	0	0	0	Date	Opponent	Rush	Vdc	TD	ıc	Rec	Vdc	TD	ıc
	at LIBERTY	0	0	0	0	3	19	0	8		HBU	Rusii	ius				Tus	עו	LU
Sept 10 Sept 17	GASO	0	0	0	0	1	36	0	36	Sept.2 Sept. 11					d Not I d Not I				
		0	0	0	0	2	19	0	11							,			
Oct 1	at RICE	U	U				19	U	11		at TAMU				d Not I	,			
Oct 8	MTSU				l Not F	,					at UTEP				d Not I	,			
Oct 15	CHARLOTTE				l Not F					Oct. 2	AFA				d Not I				
Oct 21	at WKU				d Not F					Oct. 9	at SDSU				d Not I	,			
Oct 29	at FAU				d Not F					Oct. 16	CSU				d Not I				
Nov 5	UTSA			Dio	d Not F	Play				Oct. 23	at WYO				d Not I				
Nov 12	UNT			Dio	d Not F	Play				Nov. 6	UNLV			Dio	d Not I	Play			
Nov 19	at LSU			Dio	d Not F	Play				Nov. 13	at FS			Dio	d Not I	Play			
Nov 26	at LATECH				d Not F					Nov. 20	at BSU			Dio	d Not I	Play			
Dec 16	vs. MIAMI (OF	H) 0	0	0	0	0	0	0	0	Nov. 26	USU	0	0	0	0	0	0	0	0
TOTAL		0	Ō	Ō	Ō	6	74	Ō	36	TOTAL		Ö	Ō	Ō	0	0	0	Ō	0
2023										2022									
Date	Opponent	Rush	Yds	TD	LG	Rec	Yds	TD	LG	Date	Opponent	Rush	Yds	TD	LG	Rec	Yds	TD	LG
Sept 2	at TAMU	0	0	0	0	0	0	0	0	Sept. 3	MAINE				d Not I	Plav			
Sept 9	TTU	0	0	0	0	1	5	0	5	Sept 9	BSU				d Not				
Sept 16	NMSU	0	0	0	0	1	11	0	11	Sept 17	UTEP				d Not				
Sept 23	at UMASS			Dio	d Not F	Plav									d Not I				
Sept 30	at WYO	0	0	0	0	4	59	0	20	Sept 24	at LSU					,			
Oct 14	SJSU	0	0	0	0	2	54	0	41	Sept 30	at UNLV				d Not I	,			
Oct 21	HAW	0	0	0	0	1	3	1	3	Oct 8	WYO				d Not I				
Oct 28	at NEV	0	0	0	0	4	40	0	19	Oct 15	at NMSU				d Not I	,			
Nov 4	UNLV	0	0	0	0	1	10	0	10	Oct 22	FS			Dio	d Not I	Play			
Nov 4	at BSU	0	0	0	0	3	21	0	12	Nov 5	at USU			Dio	d Not I	Play			
Nov 11	at FS	0	0	0	0	1	8	0	8	Nov 12	at AFA			Dio	d Not I	Play			
Nov 24	USU	0	0	0	0	3	44	0	21	Nov 18	SDSU			Dio	d Not I	Play			
TOTAL	030	0	0	0	0	21	255	1	41	Nov 25	at CSU				d Not I				
IUIAL		U	U	U	U	21	233	1	41	TOTAL		0	0	0	0	0	0	0	0
2024													-	-	-	-	-	-	-
Date	Opponent	Rush	Yds	TD	LG	Rec	Yds	TD	LG	2023									
Aug 24	MSU	0	0	0	0	3	21	0	11	Date	Opponent	Rush	Yds	TD	LG	Rec	Yds	TD	LG
	at AZ	0	0	0	0	3	31	0	15	Sept 2	at TAMU				d Not I	Play			
Aug 31		U	U	U	U	3	31	U	13	Sept 9	TTU			Dio	d Not I	Play			
Sept 14	at AUB									Sept 16	NMSU				d Not I				
Sept 21	FS									Sept 23	at UMASS				d Not I				
Sept 28	at NMSU									Sept 30	at WYO				d Not				
Oct 12	AFA									Oct 14	SJSU				d Not				
Oct 19	at USU									Oct 21	HAW				d Not				
Oct 26	at CSU									Oct 28	at NEV				d Not				
Nov 2	WYO									Nov 4	UNLV				d Not				
Nov 9	at SDSU									Nov 11	at BSU								
Nov 16	WSU									Nov 11	at FS				d Not I				
Nov 30	at HAW														d Not I				
TOTAL	attiAvv	•	0	0	0	,	52	0	15	Nov 24	USU				d Not I				
	DEED /22 ama\	0	0	0		6		0	15	TOTAL		0	0	0	0	0	0	0	0
CAREER	REER (22 gms)	0	0	0	0	22 49	280 587	1	36 41	2024									
CAREER		U	U	U	U	43	307	1	41	2024 Data	0	Duck	Vala	TD	10	Dan	Vala	TD	10
#01 Va	dar Dian									Date	Opponent	Rush	Yds 0	TD ∩	LG ^	Rec	Yds ∩	TD ∩	<u>LG</u>
#81 - Kad	der Diop									Aug 24	MSU	0	0	0	0	0	0	0	0
2024	0	Dle	V-I-	TD		D	V-I-	TD		Aug 31	at AZ	0	0	0	0	0	0	0	0
Date	Opponent	Rush	Yas	TD	LG	Rec	Yds	עו	LG	Sept 14	at AUB								
Aug 24					l Not F					Sept 21									
Aug 31				Dio	d Not F	Play				Sept 28	at NMSU								
Sept 14										Oct 12	AFA								
Sept 21	FS									Oct 19	at USU								
Sept 28	at NMSU									Oct 26	at CSU								
Oct 12	AFA									Nov 2	WYO								
Oct 19	at USU									Nov 9	at SDSU								
Oct 26	at CSU									Nov 16	WSU								
Nov 2	WYO																		
										Nov 30	at HAW	_					•	_	
Nov 9	at SDSU									TOTAL		0	0	0	0	0	0	0	0
Nov 16	WSU									CAREER		0	0	0	0	0	0	0	0
Nov 30	at HAW			_	_														
TOTAL		0	0	0	0	0	0	0	0		tin Holaday								
										2022	_			_				_	
										Date	Opponent	C-A-I	Yds			Rush	Yds	ΤD	LG
										Sept 3	MAINE			Dio	d Not I	Play			
										Sept 9	BSU			Dio	d Not I	Play			
										Sept 17	UTEP			Dio	d Not I	Play			
										Sept 24				Dio	d Not I	Play			
											at UNLV				d Not I				
										Oct 8	WYO	1-4-1	15	0	15	6	28	1	15
										Oct 15	at NMSU	0-0-0	0	0	0	1	1	0	1
										Oct 22	FS	8-16-0		0	15			0	35
													37			11	39		
										Nov 5	at USU	7-18-0	42	0	18	20	63	0	23
										Nov 12		10-21-0	128	0	31	12	4	0	17
										Nov 18	SDSU				d Not I				
										Nov 25	at CSU				d Not I	,			
										TOTAL		26-59-1	222	0	31	50	135	1	35
										1									

TD 10 D				2023							w.i		
TD LG Rec Did Not Play	Yds	TD	<u>LG</u>	Date Sept 2	Opponent at TAMU	C-A-I	Yds		LG Not F	Rush Plav	Yds	TD	<u>LG</u>
Did Not Play				Sept 9	TTU	0-0-0	0	0	0	0	0	0	0
Did Not Play				Sept 16	NMSU at UMASS	0-0-0	0	0	0	1	0	0	0
Did Not Play Did Not Play				Sept 23 Sept 30	at UNIASS at WYO				l Not f l Not f				
Did Not Play				Oct 14	SJSU				Not F				
Did Not Play				Oct 21	HAW				Not F				
Did Not Play Did Not Play				Oct 28 Nov 4	at NEV UNLV				Not F	,			
Did Not Play				Nov 4 Nov 11	at BSU				l Not F I Not F				
Did Not Play				Nov 18	at FS	0-0-0	0	0	0	0	0	0	0
0 0 0	0	0	0	Nov 24	USU	0-0-0	0	0	0	0	0	0	0
0 0 0	0	0	0	TOTAL		0-0-0	0	0	0	1	0	0	0
				2024									
TD LG Rec	Yds	TD	<u>LG</u>	Date	Opponent	C-A-I	Yds	TD		Rush	Yds	TD	LG
Did Not Play				Aug 24	MSU at AZ				lder O				
Did Not Play Did Not Play				Aug 31 Sept 14	at AUB			по	lder O	illy			
Did Not Play				Sept 21	FS								
Did Not Play				Sept 28	at NMSU								
Did Not Play				Oct 12 Oct 19	AFA at USU								
Did Not Play Did Not Play				Oct 26	at CSU								
Did Not Play				Nov 2	WYO								
Did Not Play				Nov 9	at SDSU								
Did Not Play Did Not Play				Nov 16 Nov 30	WSU at HAW								
0 0 0	0	0	0	TOTAL	at HAVV	0-0-0	0	0	0	0	0	0	0
				CAREER	2	6-59-1	222	0	31	51	135	1	35
TD 16 D	Yds	TD											
TD LG Rec Did Not Play	tus	TD	<u>lg</u>	Ryan Coo	ок uth Dakota Sch	ool of M	lines)						
Did Not Play				Date	Opponent	Rush	Yds	TD	LG	Rec	Yds	TD	LG
Did Not Play Did Not Play				Sept 1	at MO S&T				Not F				
Did Not Play				Sept 10 Sept 17	TRUST				l Not f l Not f				
Did Not Play				Sept 17	at COLO MESA NMHU	`			l Not F				
Did Not Play				Oct 1	BSHU				Not F				
Did Not Play Did Not Play				Oct 8	at WEST COLO)			Not F				
Did Not Play				Oct 15 Oct 22	CO MINES at FTLEW	0	0	Did 0	l Not f 0	Play 0	0	0	0
Did Not Play				Oct 29	ADAMS ST	U	U		l Not F		U	U	U
Did Not Play O O O	0	0	0	Nov 5	at CSU PUE				Not F				
	•	•	•	Nov 12	CHADRON ST		_		Not F	,	_		
TD 10 D				TOTAL		0	0	0	0	0	0	0	0
TD LG Rec 0 0 0	Yds 0	TD 0	<u>LG</u> 0	2024									
0 0 0	0	0	0		_								
		U	U	<u>Date</u>	Opponent	Rush	Yds	TD		Rec	Yds	TD	LG
		U	U	Aug 24	MSU	Rush	Yds	Dic	Not F	Play	Yds	TD	LG
		U	U	Aug 24 Aug 31	MSU at AZ	Rush	Yds	Dic		Play	Yds	TD	<u>LG</u>
		U	U	Aug 24	MSU	Rush	Yds	Dic	Not F	Play	Yds	TD	<u>LG</u>
		U	U	Aug 24 Aug 31 Sept 14 Sept 21 Sept 28	MSU at AZ at AUB FS at NMSU	Rush	Yds	Dic	Not F	Play	Yds	TD	<u>LG</u>
		U	U	Aug 24 Aug 31 Sept 14 Sept 21 Sept 28 Oct 12	MSU at AZ at AUB FS at NMSU AFA	Rush	Yds	Dic	Not F	Play	Yds	TD	<u>LG</u>
		U	U	Aug 24 Aug 31 Sept 14 Sept 21 Sept 28	MSU at AZ at AUB FS at NMSU	Rush	Yds	Dic	Not F	Play	Yds	TD	<u>LG</u>
		U	v	Aug 24 Aug 31 Sept 14 Sept 21 Sept 28 Oct 12 Oct 19 Oct 26 Nov 2	MSU at AZ at AUB FS at NMSU AFA at USU at CSU WYO	Rush	Yds	Dic	Not F	Play	Yds	TD	<u>LG</u>
		U	0	Aug 24 Aug 31 Sept 14 Sept 21 Sept 28 Oct 12 Oct 19 Oct 26 Nov 2 Nov 9	MSU at AZ at AUB FS at NMSU AFA at USU at CSU WYO at SDSU	Rush	Yds	Dic	Not F	Play	Yds	TD	<u>LG</u>
0 0 0	0	0	0	Aug 24 Aug 31 Sept 14 Sept 21 Sept 28 Oct 12 Oct 19 Oct 26 Nov 2 Nov 9 Nov 16	MSU at AZ at AUB FS at NMSU AFA at USU at CSU WYO at SDSU WSU	Rush	Yds	Dic	Not F	Play	Yds	TD	LG
0 0 0 0 0 0 0 0	0 0			Aug 24 Aug 31 Sept 14 Sept 21 Sept 28 Oct 12 Oct 19 Oct 26 Nov 2 Nov 9	MSU at AZ at AUB FS at NMSU AFA at USU at CSU WYO at SDSU	Rush	Yds 0	Dic	Not F	Play	Yds	<u>TD</u>	LG 0
		0	0	Aug 24 Aug 31 Sept 14 Sept 21 Sept 28 Oct 12 Oct 19 Oct 26 Nov 2 Nov 9 Nov 16 Nov 30	MSU at AZ at AUB FS at NMSU AFA at USU at CSU WYO at SDSU WSU			Did Did	l Not F	Play			
0 0 0	0	0 0	0	Aug 24 Aug 31 Sept 14 Sept 21 Sept 28 Oct 12 Oct 19 Oct 26 Nov 2 Nov 9 Nov 16 Nov 30 TOTAL CAREER	MSU at AZ at AUB FS at NMSU AFA at USU at CSU WYO at SDSU WSU at HAW	0	0	Did Did	Not F Not F	Play Play	0	0	0
0 0 0 TD LG Rush	0	0 0	0	Aug 24 Aug 31 Sept 14 Sept 21 Sept 28 Oct 12 Oct 19 Oct 26 Nov 2 Nov 9 Nov 16 Nov 30 TOTAL CAREER	MSU at AZ at AUB FS at NMSU AFA at USU at CSU WYO at SDSU WSU at HAW	0	0	Did Did	Not F Not F	Play Play	0	0	0
0 0 0	0	0 0	0	Aug 24 Aug 31 Sept 14 Sept 21 Sept 28 Oct 12 Oct 19 Oct 26 Nov 2 Nov 9 Nov 16 Nov 30 TOTAL CAREER Xavier Va 2022 (Sa Date	MSU at AZ at AUB FS at NMSU AFA at USU at CSU WYO at SDSU WSU at HAW	0	0 0	Did Did O O	O O	Play Play O O Rec	0	0	0 0
O O O TD LG Rush Did Not Play Did Not Play Did Not Play	0	0 0	0	Aug 24 Aug 31 Sept 14 Sept 21 Sept 28 Oct 12 Oct 19 Oct 26 Nov 2 Nov 9 Nov 16 Nov 30 TOTAL CAREER Xavier Va 2022 (Sa Date Sept 3	MSU at AZ at AUB FS at NMSU AFA at NMSU AFA at USU at CSU WYO at SDSU WSU at HAW AFA AT HAW AT	0 0 0 Rush	0 0 0	Did	0 0 0	Play Play 0 0 0	0 0 0	0 0 0	0 0
TD LG Rush Did Not Play	0	0 0	0	Aug 24 Aug 31 Sept 14 Sept 28 Oct 12 Oct 19 Oct 26 Nov 2 Nov 9 Nov 16 Nov 30 TOTAL CAREER Xavier V2 2022 (Sa Date Sept 3 Sept 10	MSU at AZ at AUB FS at NMSU AFA at USU at CSU WYO at SDSU WSU at HAW Diego) Opponent LA VERNE at CAL POLY	O O Rush	0 0	Did	0 0 0 0	O O O O O O O O O O O O O O O O O O O	O O	0 0	0 0
TD LG Rush Did Not Play	Yds	0 0	0 0	Aug 24 Aug 31 Sept 14 Sept 21 Sept 28 Oct 12 Oct 19 Oct 26 Nov 2 Nov 9 Nov 16 Nov 30 TOTAL CAREER Xavier Va 2022 (Sa Date Sept 3	MSU at AZ at AUB FS at NMSU AFA at NMSU AFA at USU at CSU WYO at SDSU WSU at HAW AFA AT HAW AT	0 0 0 Rush	0 0 0	0 0 0 0	0 0 0	O O O O O O O O O O O O O O O O O O O	0 0 0	0 0 0	0 0
TD LG Rush Did Not Play	0	0 0	0	Aug 24 Aug 31 Sept 14 Sept 21 Sept 28 Oct 12 Oct 19 Oct 26 Nov 2 Nov 9 Nov 16 Nov 30 TOTAL CAREER Xavier V: 2022 (Sa Date Sept 3 Sept 10 Sept 17 Sept 24 Oct 1	MSU at AZ at AUB FS at NMSU AFA at NMSU AFA at USU at CSU WYO at SDSU WSU at HAW AFA AT AUB AT AUB AT AUB AT AUB	0 0 0 Rush	0 0 0	O O O Did	O O O I NOT F	O O O O O O O O O O O O O O O O O O O	0 0 0	0 0 0	0 0
TD LG Rush Did Not Play O 15 6 0 0 1 0 15 11	9 Yds 28 1 39	0 0 0	0 0 15 1 35	Aug 24 Aug 31 Sept 14 Sept 28 Oct 12 Oct 19 Oct 26 Nov 2 Nov 9 Nov 16 Nov 30 TOTAL CAREER Xavier V: 2022 (Sa Date Sept 3 Sept 10 Sept 17 Sept 24 Oct 1 Oct 8	MSU at AZ at AUB FS at NMSU AFA at USU at CSU WYO at SDSU WSU at HAW Diego) Opponent LA VERNE at CAL POLY at UC DAVIS at VALPO STETSON at DRAKE	0 0 0 Rush	0 0 0	O O O Did	O O O I NOT F	O O O O O O O O O O O O O O O O O O O	0 0 0	0 0 0	0 0
TD LG Rush Did Not Play O 15 6 0 0 1 0 15 11 0 18 20	28 1 39 63	0 0 1 0 0 0	0 0 15 1 35 23	Aug 24 Aug 31 Sept 14 Sept 21 Sept 28 Oct 12 Oct 19 Oct 26 Nov 2 Nov 9 Nov 16 Nov 30 TOTAL CAREER Xavier V2 2022 (Sa Date Sept 3 Sept 10 Sept 17 Sept 24 Oct 1 Oct 8 Oct 15	MSU at AZ at AUB FS at NMSU AFA at USU at CSU WYO at SDSU WSU at HAW Doponent LA VERNE at CAL POLY at UC DAVIS at VALPO STETSON at DRAKE PRES	0 0 8 8 8 9 0	0 0 0	O O O Did	0 0 0 0 1 Not F	O O O O O O O O O O O O O O O O O O O	0 0 0	0 0 0	0 0
TD LG Rush Did Not Play 0 15 6 0 0 1 0 15 11 0 18 20 0 31 12	9 Yds 28 1 39	0 0 0	0 0 15 1 35	Aug 24 Aug 31 Sept 14 Sept 28 Oct 12 Oct 19 Oct 26 Nov 2 Nov 9 Nov 16 Nov 30 TOTAL CAREER Xavier V: 2022 (Sa Date Sept 3 Sept 10 Sept 17 Sept 24 Oct 1 Oct 8	MSU at AZ at AUB FS at NMSU AFA at USU at CSU WYO at SDSU WSU at HAW Diego) Opponent LA VERNE at CAL POLY at UC DAVIS at VALPO STETSON at DRAKE	0 0 8 8 8 9 0	0 0 0	Did	O O O I NOT F	O O O O O O O O O O O O O O O O O O O	0 0 0	0 0 0	0 0
TD LG Rush Did Not Play O 15 6 0 0 1 0 15 11 0 18 20	28 1 39 63	0 0 1 0 0 0	0 0 15 1 35 23	Aug 24 Aug 31 Sept 14 Sept 21 Sept 28 Oct 12 Oct 19 Oct 26 Nov 2 Nov 9 Nov 16 Nov 30 TOTAL CAREER Xavier V: 2022 (Sa Date Sept 3 Sept 10 Sept 17 Sept 24 Oct 1 Oct 8 Oct 15 Oct 29 Nov 5 Nov 12	MSU at AZ at AUB FS at NMSU AFA at NMSU AFA at USU at CSU WYO at SDSU WSU at HAW AFA AT AUB AT AUB	0 0 0 8	0 0 0	O O O Did	O O O O O O O O O O O O O O O O O O O	O O O O O O O O O O O O O O O O O O O	0 0 0	0 0 0	0 0
TD LG Rush Did Not Play 0 15 6 0 0 1 0 15 1 0 15 1 0 18 20 0 31 12 Did Not Play	28 1 39 63	0 0 1 0 0 0	0 0 15 1 35 23	Aug 24 Aug 31 Sept 14 Sept 28 Oct 12 Oct 19 Oct 26 Nov 2 Nov 9 Nov 16 Nov 30 TOTAL CAREER Xavier V: 2022 (Sa Date Sept 3 Sept 10 Sept 17 Sept 24 Oct 15 Oct 29 Nov 5 Nov 12 Nov 19	MSU at AZ at AUB FS at NMSU AFA at USU at CSU WYO at SDSU WSU at HAW an n Diego) Opponent LA VERNE at CAL POLY at UC DAVIS at VALPO STETSON at DRAKE PRES at ST THOMAS BUTLER	0 0 0 0 0 0 0 0 0 0 0 0 0 0 0 0 0 0 0	0 0 Yds 0	O O O Dick Dick Dick Dick Dick Dick Dick Dick	0 0 0 0 1 Not F 0 0 1 Not F 1 Not F 1 Not F 1 Not F 1 Not F 1 Not F 1 Not F	O O O O O O O O O O O O O O O O O O O	0 0 0	0 0 0	0 0 0
TD LG Rush Did Not Play Did Not Play Did Not Play Did Not Play Did Sot Play 0 15 6 0 0 1 0 15 11 0 18 20 0 31 12 Did Not Play Did Not Play	28 1 39 63 4	0 0 1 0 0 0 0	0 0 15 1 35 23 17	Aug 24 Aug 31 Sept 14 Sept 21 Sept 28 Oct 12 Oct 19 Oct 26 Nov 2 Nov 9 Nov 16 Nov 30 TOTAL CAREER Xavier V: 2022 (Sa Date Sept 3 Sept 10 Sept 17 Sept 24 Oct 1 Oct 8 Oct 15 Oct 29 Nov 5 Nov 12	MSU at AZ at AUB FS at NMSU AFA at NMSU AFA at USU at CSU WYO at SDSU WSU at HAW AFA AT AUB AT AUB	0 0 0 8	0 0 0	O O O Did	O O O O O O O O O O O O O O O O O O O	O O O O O O O O O O O O O O O O O O O	0 0 0	0 0 0	0 0



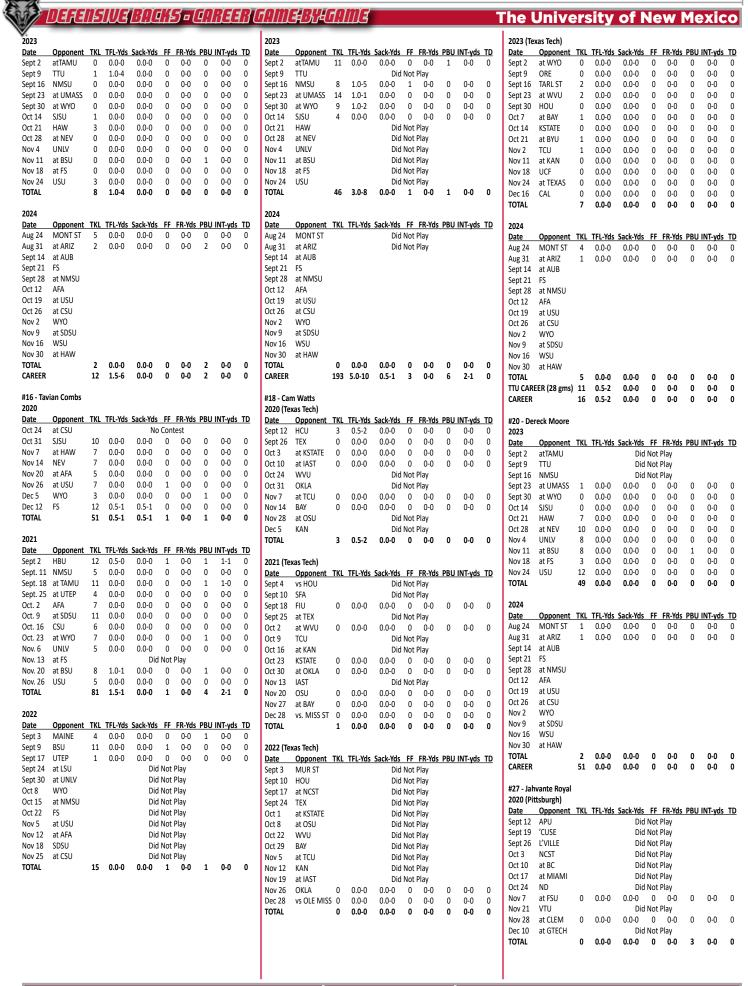
Α.									
2023									
Date	Opponent	Rush	Yds	TD	LG	Rec	Yds	TD	LG
Sept 2	at TAMU				d Not F				
Sept 9	TTU				d Not F				
Sept 16	NMSU				d Not F				
Sept 23	at UMASS			Dio	d Not F	Play			
Sept 30	at WYO			Dio	d Not F	Play			
Oct 14	SJSU			Dio	d Not F	Play			
Oct 21	HAW			Dio	d Not F	Play			
Oct 28	at NEV			Dio	d Not F	Play			
Nov 4	UNLV				d Not F				
Nov 11	at BSU				l Not I	,			
Nov 18	at FS				l Not I				
Nov 24	USU	_	_		d Not F	,	_	_	_
TOTAL		0	0	0	0	0	0	0	0
2024	0	Durch	V-I-	TD		D	V-I-		
Date	Opponent	Rush	Yds	TD	LG	Rec	Yds	TD	LG
Aug 24	MSU				d Not F				
Aug 31	at AZ			DIC	d Not I	riay			
Sept 14	at AUB								
Sept 21	FS								
Sept 28	at NMSU								
Oct 12	AFA								
Oct 19	at USU								
Oct 26	at CSU								
Nov 2	WYO at SDSU								
Nov 9	WSU								
Nov 16									
Nov 30	at HAW	•	^	•	•	•	•	•	
TOTAL	EED (2 cames)	0	0	0	0	0	0	0	0
CAREER	EER (2 games)	0	0	0	0	0	0	0	0
CAREER		U	U	U	U	U	U	U	U
#5 - Trace	e Bruckler								
2021	e Di deniei								
Date	Opponent	Rush	Yds	TD	LG	Rec	Yds	TD	LG
Sept.2	HBU	0	0	0	0	2	12	1	8
Sept. 11	NMSU	0	0	0	0	2	52	0	30
Sept. 18	at TAMU	0	0	0	0	2	12	0	8
Sept. 25	at UTEP	Ü	·		d Not i			Ü	·
Oct. 2	AFA	0	0	0	0	,	0	0	0
Oct. 9	at SDSU	0	0	0	0	0	0	0	0
Oct. 16	CSU	0	0	0	0	0	0	0	0
Oct. 23	at WYO	0	0	0	0	1	43	1	43
Nov. 6	UNLV	0	0	0	0	3	11	1	6
Nov. 13	at FS	0	0	0	0	1	25	0	25
Nov. 20	at BSU	0	0	0	0	1	16	0	16
Nov. 26	USU	0	0	0	0	4	23	0	15
TOTAL		0	0	0	0	16	194	3	43
2022									
Date	Opponent	Rush	Yds	TD	LG	Rec	Yds	TD	LG
Sept. 3	MAINE	0	0	0	0	0	0	0	0
Sept 9	BSU	0	0	0	0	0	0	0	0
Sept 17	UTEP	0	0	0	0	0	0	0	0
Sept 24	at LSU	0	0	0	0	0	0	0	0
Sept 30	at UNLV				d Not I				
Oct 8	WYO				d Not F				
Oct 15	at NMSU				d Not F				
Oct 22	FS				d Not F				
Nov 5	at USU				d Not F				
Nov 12	at AFA				d Not F				
Nov 18	SDSU				d Not F				
Nov 25	at CSU				d Not F	,	•		
TOTAL		0	0	0	0	0	0	0	0
2023									
Date	Opponent	Rush	Yds	TD	LG	Rec	Yds	TD	LG
Sept 2	at TAMU	0	0	0	0	0	0	0	0
Sept 9	TTU	0	0	0	0	0	0	0	0
Sept 16	NMSU	0	0	0	0	0	0	0	0
Sept 23	at UMASS	0	0	0	0	2	0	0	1
Sept 30	at WYO	0	0	0	0	0	0	0	0
Oct 14	SJSU	0	0	0	0	1	12	0	12
Oct 21	HAW	0	0	0	0	0	0	0	0
Oct 28	at NEV	0	0	0	0	1	25	0	25
Nov 4	UNLV	0	0	0	0	0	0	0	0
Nov 11	at BSU	0	0	0	0	4	53	0	15
		^	^			•		^	^
Nov 18	at FS	0	0	0	0	0	0	0	0
		0 0 0	0 0 0			0 1 9		0 0 0	0 1 25

2024 <u>Date</u>	Opponent	Rush	Yds	TD	LG	Rec	Yds	TD	LG
Aug 24	MSU	0	0	0	0	4	34	1	12
Aug 31	at AZ	0	0	0	0	4	23	0	8
Sept 14	at AUB								
Sept 21	FS								
Sept 28	at NMSU								
Oct 12	AFA								
Oct 19 Oct 26	at USU at CSU								
Nov 2	WYO								
Nov 9	at SDSU								
Nov 16	WSU								
Nov 30	at HAW								
TOTAL		0	0	0	0	8	57	1	12
CAREER		0	0	0	0	33	342	4	43
	gnus Geers								
2021 (TE	•								
Date Sept 4	Opponent at RUTGERS	Rush	Yds		l Not F	Rec	Yds	TD	LG
Sept 4	at AKRON				Not F				
Sept 18	at BC				Not F				
Sept 25	WAGNER	0	0	0	0	0	0	0	0
Oct 2	MEMPHIS			Dic	Not F	Play			
Oct 8	at CINCY			Dic	Not F	Play			
Oct 23	at USF				Not F	,			
Oct 30	UCF				Not F				
Nov 6	at ECU HOUSTON				Not F				
Nov 13 Nov 20	at TULSA				l Not F l Not F	,			
Nov 27	NAVY				Not F	,			
TOTAL		0	0	0	0	0	0	0	0
2022 (TE	•	Duck	Yds	TD	LG	Doo	Yds	TD	LG
Date Sept 2	Opponent at DUKE	Rush 0	0	0	0	Rec 0	0	0	0
Sept 10	LAFAYETTE	0	0	0	0	0	0	0	0
Sept 17	RUTGERS	0	0	0	0	0	0	0	0
Sept 24	UMASS			Dic	Not F	Play			
Oct 1	at MEMPHIS				Not F				
Oct 13	at UCF				Not F				
Oct 21	TULSA	0	•		l Not F		0	0	•
Oct 29 Nov 5	at NAVY USF	0	0	0	0	0	0	0	0
Nov 12	at HOUSTON	Ü	Ü		l Not F		Ü	Ü	Ü
Nov 19	CINCY				Not F	,			
Nov 26	ECU	0	0	0	0	0	0	0	0
TOTAL		0	0	0	0	0	0	0	0
2023									
Date	Opponent	Rush	Yds	TD	LG	Rec	Yds	TD	LG
Sept 2	at TAMU	0	0	0	0	0	0	0	0
Sept 9	TTU	0	0	0	0	0	0	0	0
Sept 16 Sept 23	NMSU at UMASS	0	0		0 d Not F	0 Plav	0	0	0
Sept 30	at WYO				Not f	,			
Oct 14	SJSU				Not F				
Oct 21	HAW	0	0	0	0	0	0	0	0
Oct 28	at NEV				Not F				
Nov 4 Nov 11	UNLV at BSU	0	0	Dic 0	l Not F 0	Play 0	0	0	0
Nov 11	at FS	U	U		l Not F		U	U	U
Nov 24	USU				Not F				
TOTAL		0	0	0	0	0	0	0	0
2024									
Date	Opponent	Rush	Yds	TD	LG	Rec	Yds	TD	LG
Aug 24	MSU	0	0	0	0	0	0	0	0
Aug 31	at AZ			Dio	Not F	Play			
Sept 14	at AUB								
Sept 21	FS at NMSH								
Sept 28 Oct 12	at NMSU AFA								
Oct 12	at USU								
Oct 26	at CSU								
Nov 2	WYO								
Nov 9	at SDSU								
Nov 16	WSU								
Nov 30	at HAW		_	_	•	_	_		_
TOTAL	CAREER (6 games	0 /2	0	0	0	0	0	0	0
CAREER	CHUFFU TO RAILIE:	0	0	0	0	0	0	0	0
		-	-	-	-	-	-	-	-

16 6	ШТЭ		V		191	LA LM	CV	110	_
#38 Isaia 2024	h Sillemon								
Date	Opponent	Rush	Yds	TD	LG	Rec	Yds	TD	LG
Aug 24	MSU	0	0	0	0	0	0	0	0
Aug 31	at AZ	0	0	0	0	0	0	0	0
Sept 14	at AUB								
Sept 21	FS								
Sept 28	at NMSU								
Oct 12	AFA								
Oct 19	at USU								
Oct 26	at CSU								
Nov 2	WYO								
Nov 9	at SDSU								
Nov 16	WSU								
Nov 30	at HAW								
TOTAL		0	0	0	0	0	0	0	0
CAREER		0	0	Ō	Ō	Ō	Ō	ō	0
		•	•	•	•	•	•	•	•
#83 Eve	rett Hunter								
Date	Opponent	Rush	Yds	TD	LG	Rec	Yds	TD	LG
Sept 2	at TAMU				l Not F				
Sept 9	TTU	0	0	0	0	2	18	0	16
Sept 16	NMSU				l Not F				
Sept 23	at UMASS				l Not F				
Sept 30	at WYO	0	0	0	0	0	0	0	0
Oct 14	SJSU	0	0	0	0	0	0	0	0
Oct 21	HAW	Ō	0	0	0	Ō	0	0	0
Oct 28	at NEV			Dio	d Not F	Play			
Nov 4	UNLV	0	0	0	0	0	0	0	0
Nov 11	at BSU	0	0	0	0	0	0	0	0
Nov 18	at FS	0	0	0	0	0	0	0	0
Nov 24	USU	0	0	0	0	0	0	0	0
TOTAL		0	0	0	0	2	18	0	16
2024									
Date	Opponent	Rush	Yds	TD	LG	Rec	Yds	TD	LG
Aug 24	MSU	0	0	0	0	0	0	0	0
Aug 31	at AZ	0	0	0	0	0	0	0	0
Sept 14	at AUB								
Sept 21	FS								
Sept 28	at NMSU								
Oct 12	AFA								
Oct 19	at USU								
Oct 26	at CSU								
Nov 2	WYO								
Nov 9	at SDSU								
Nov 16	WSU								
Nov 16	at HAW								
	at MAVV	0	۸	0	0	0	0	0	0
TOTAL		0	0	0	0	0			
CAREER		0	0	0	0	2	18	0	16



	سس		اکالا			<i>/</i> – C			ت لا		יייועי			_	_		_	_		110	JIIIVE	ш					<u> </u>	40	_
#0 - Bo	bby Arnold III									2023										#12 - Pie	erre Kemeni,	Jr.							
2024	oby Amola III									Date	Opponent	TKL	TFL-Yds	Sack-Yds	FF	FR-Yds	PBU	INT-yds	s TD	2020 (O		.							
Date	Opponent	TKL	TFL-Yds	Sack-Yds	FF	FR-Yds	PBU	INT-yds	TD	Sept 2	atTAMU				Not			•		Date	Opponent	TKL	TFL-Yds	Sack-Yds	FF F	R-Yds	PBU II	NT-yds	TD
Aug 24		5	0.0-0	0.0-0	0	0-0	0	0-0	0	Sept 9	TTU	0	0.0-0	0.0-0	0	0-0	0	0-0	0	Nov 4	at CMU	0	0.0-0	0.0-0	0	0-0	0	0-0	0
Aug 31		8	0.0-0	0.0-0	0	0-0	0	0-0	0	Sept 16	NMSU	1	0.0-0	0.0-0	0	0-0	0	0-0	0	Nov 10	AKR	0	0.0-0	0.0-0		0-0	0	0-0	0
Sept 14 Sept 21	at AUB									Sept 23 Sept 30	at UMASS at WYO	1	0.0-0	0.0-0 0.0-0	0	0-0 0-0	0	0-0 0-0	0	Nov 28	at BG	0 0	0.0-0	0.0-0		0-0	0	0-0	0
Sept 28										Oct 14	SJSU	1	0.0-0	0.0-0	0	0-0	0	0-0	0	TOTAL		U	0.0-0	0.0-0	0	0-0	0	0-0	0
Oct 12	AFA									Oct 21	HAW	0	0.0-0	0.0-0	0	0-0	0	0-0	0	2021 (0	hio)								
Oct 19	at USU									Oct 28	at NEV	0	0.0-0	0.0-0	0	0-0	0	0-0	0	Date	Opponent	TKL	TFL-Yds	Sack-Yds	FF F	R-Yds	PBU II	NT-vds	TD
Oct 26	at CSU									Nov 4	UNLV	0	0.0-0	0.0-0	0	0-0	0	0-0	0	Sept 4	'CUSE	2	0.0-0	0.0-0	0	0-0	0	0-0	0
Nov 2	WYO									Nov 11	at BSU	0	0.0-0	0.0-0	0	0-0	1	0-0	0	Sept 11	DUQ	1	0.0-0	0.0-0	0	0-0	1	0-0	0
Nov 9	at SDSU									Nov 18	at FS	0	0.0-0	0.0-0	0	0-0	0	0-0	0	Sept 16					Not Pl				
Nov 16 Nov 30										Nov 24 TOTAL	USU	0 2	0.0-0 0.0-0	0.0-0 0.0-0	0 0	0-0 0-0	0 0	0-0 0-0	0 0	Sept 25	at NW	2	0.0-0	0.0-0		0-0	0	0-0	0
TOTAL	dl NAW	13	0.0-0	0.0-0	0	0-0	0	0-0	0	IUIAL		2	0.0-0	0.0-0	U	0-0	U	0-0	U	Oct 2	at AKRON		000		Not Pl	,	•	0.0	•
IOIAL		13	0.0-0	0.0-0	٠	0-0	٠	0-0	٠	2024										Oct 9 Oct 16	CMU at BUFF	4 1	0.0-0 0.0-0	0.0-0 0.0-0		0-0 0-0	0	0-0 0-0	0
#1 - No	ah Avinger									Date	Opponent	TKL	TFL-Yds	Sack-Yds	FF	FR-Yds	PBU	INT-yds	s TD	Oct 23	KENT ST	1	0.0-0	0.0-0		0-0	0	0-0	0
2021 (9	an Diego State	e)								Aug 24	MONT ST	3	0.0-0	0.0-0	0	0-0	0	0-0	0	Nov 2	MIA (OH)				Not Pl				
Date	Opponent									Aug 31	at ARIZ	0	0.0-0	0.0-0	0	0-0	0	0-0	0	Nov 9	at EMU	0	0.0-0	0.0-0	0	0-0	0	0-0	0
Sept 4	NMSU	5	0.0-0	0.0-0	0	0-0	0	0-0	0	Sept 14	at AUB									Nov 16	TOL	0	0.0-0	0.0-0	0	0-0	0	0-0	0
Sept 11		1 2	0.0-0 0.0-0	0.0-0 0.0-0	0	0-0 0-0	0	0-0 0-0	0	Sept 21 Sept 28	FS at NMSU									Nov 26	at BGU	0	0.0-0	0.0-0		0-0	0	0-0	0
Sept 18 Sept 25		3	0.5-1	0.0-0	0	0-0	1	1-(-2)	0	Oct 12	AFA									TOTAL		11	0.0-0	0.0-0	0	0-0	1	0-0	0
Oct 9	UNM	1	0.0-0	0.0-0	0	0-0	0	0-0	0	Oct 19	at USU									2022 /Te	exas State)								
Oct 15	at SJSU	0	0.0-0	0.0-0	0	0-0	0	0-0	0	Oct 26	at CSU									Date	Opponent	TKI	TFI -Vds	Sack-Vds	FF F	R-Vds	PRIIII	NT-vds	TD
Oct 23	at AFA	0	0.0-0	0.0-0	0	1-0	0	0-0	0	Nov 2	WYO									Sept 3	at NEV		11 - 103		Not Pl			ii yus	-10
Oct 30	FS	0	0.0-0	0.0-0	0	0-0	0	0-0	0	Nov 9	at SDSU									Sept 10	FIU				Not Pl	,			
Nov 6	at HAW	0	0.0-0	0.0-0	0	0-0	0	0-0	0	Nov 16	WSU									Sept 17	at BAY			Did	Not Pl	lay			
Nov 13	NEV	0	0.0-0	0.0-0	0	0-0	1	0-0	0	Nov 30 TOTAL	at HAW	3	0.0-0	0.0-0	0	0.0	0	0.0	0	Sept 24	HCU			Did	Not Pl	lay			
Nov 19 Dec 4	at UNLV USU	3 0	0.0-0 0.0-0	0.0-0 0.0-0	0	0-0 0-0	0	0-0 0-0	0	CAREER		5	0.0-0	0.0-0	0	0-0 0-0	0	0-0 0-0	0	Oct 1	at JMU				Not Pl				
TOTAL	030	15	0.0-0 0.5-1	0.0-0	0	1-0	2	0-0	0	CARLLE		,	0.0-0	0.0-0	U	0-0	U	0-0	U	Oct 8	APP ST				Not Pl				
TOTAL			0.5 1	0.0 0	٠	- •	-	• •	٠	#8 - Chri:	stian Ellis									Oct 15	at TROY				Not Pl				
2022 (9	an Diego State	e)								2022										Oct 22 Nov 5	SO MISS at ULM				Not PI Not PI				
Date	Opponent	TKL	TFL-Yds	Sack-Yds	FF	FR-Yds	PBU	INT-yds	TD	Date	Opponent	TKL	TFL-Yds				PBU	INT-yds	s TD	Nov 12	at USA				Not Pl				
Sept 3	ARIZ	8	0.0-0	0.0-0	0	0-0	1	0-0	0	Sept 3	MAINE				Not					Nov 19	ARK ST				Not Pl				
Sept 10		0	0.0-0	0.0-0	0	0-0	0	0-0	0	Sept 9	BSU UTEP				Not					Nov 26	L'SIANA			Did	Not Pl	lay			
Sept 17		1	0.0-0	0.0-0	0	0-0	0	0-0	0	Sept 17 Sept 24	at LSU				Not Not					TOTAL		0	0.0-0	0.0-0	0	0-0	0	0-0	0
Sept 24 Sept 30		1 2	0.0-0 0.0-0	0.0-0 0.0-0	0	0-0 0-0	0	0-0 0-0	0	Sept 30	at UNLV				Not														
Oct 8	HAW	3	0.5-3	0.0-0	0	0-0	0	0-0	0	Oct 8	WYO	0	0.0-0	0.0-0	0	0-0	0	0-0	0	2024									
Oct 22	at NEV	4	1.0-2	0.0-0	0	0-0	1	0-0	0	Oct 15	at NMSU	0	0.0-0	0.0-0	0	0-0	0	0-0	0	Date Avan 2.4	Opponent			Sack-Yds				NT-yds	_
Oct 29	at FS	5	0.0-0	0.0-0	0	0-0	0	1-0	0	Oct 22	FS	0	0.0-0	0.0-0	0	0-0	0	0-0	0	Aug 24	MONT ST at ARIZ	0 2	0.0-0 0.0-0	0.0-0 0.0-0	0	0-0 0-0	0	0-0 0-0	0
Nov 5	UNLV	2	0.0-0	0.0-0	1	0-0	1	0-0	0	Nov 5	at USU	1	0.0-0	0.0-0	0	0-0	0	0-0	0	Aug 31 Sept 14		2	0.0-0	0.0-0	U	0-0	U	0-0	U
Nov 12		1	0.0-0	0.0-0	0	0-0	0	0-0	0	Nov 12	at AFA	0	0.0-0	0.0-0	0	0-0	0	0-0	0	Sept 21									
Nov 18		5	0.0-0	0.0-0	0	0-0	0	0-0	0	Nov 18	SDSU at CSU	2	0.0-0	0.0-0	0	0-0	0	0-0 0-0	0	Sept 28									
Nov 26		3	0.0-0	0.0-0	0	0-0	0	0-0	0	Nov 25 TOTAL	at CSU	3	0.0-0	0.0-0 0.0-0	0	0-0 0-0	0	0-0 0-0	0	Oct 12	AFA								
Dec 24	vs MTSU	1 36	0.0-0	0.0-0	0	0-0 0-0	0 3	0-0	0 0	IOIAL		,	0.0-0	0.0-0	٠	0-0	٠	0-0	٠	Oct 19	at USU								
TOTAL		30	1.5-5	0.0-0	1	0-0	3	1-0	U	2023										Oct 26	at CSU								
2024										<u>Date</u>	Opponent	TKL	TFL-Yds	Sack-Yds	FF	FR-Yds	PBU	INT-yds	s TD	Nov 2	WYO								
Date	Opponent	TKL	TFL-Yds	Sack-Yds	FF	FR-Yds	PBU	INT-yds	TD	Sept 2	atTAMU	2	0.0-0	0.0-0	0	0-0	0	0-0	0	Nov 9 Nov 16	at SDSU WSU								
Aug 24	MONT ST	14	0.0-0	0.0-0	0	1-13	2	0-0	1	Sept 9	TTU	6	1.0-9	0.0-0	0	0-0	0	0-0	0		at HAW								
	at ARIZ	6	0.0-0	0.0-0	0	0-0	0	0-0	0			2	0.0-0	0.0-0	0	0-0	0	0-0	0	TOTAL	attiAvv	2	0.0-0	0.0-0	0	0-0	0	0-0	0
	at AUB										at UMASS at WYO	10 5	0.0-0	0.0-0 0.0-0	0	0-0 0-0	1	0-0 0-0	0		REER (12 gms)		0.0-0	0.0-0	0	0-0	1	0-0	0
Sept 21										Sept 30 Oct 14	SJSU	5 7	0.0-0	0.0-0	0	0-0	0 1	0-0	0		REER (0 gms		0.0-0	0.0-0	0	0-0	0	0-0	0
Sept 28 Oct 12	at NMSU AFA									Oct 21	HAW	6	0.0-0	0.0-0	0	0-0	0	0-0	0	CAREER		13	0.0-0	0.0-0	0	0-0	1	0-0	0
Oct 12										Oct 28	at NEV	5	0.0-0	0.0-0	0	0-0	0	0-0	0										
	at CSU									Nov 4	UNLV	3	0.0-0	0.0-0	0	0-0	1	0-0	0		yson Taylor								
Nov 2										Nov 11		5	0.0-0	0.0-0	0	0-0	1	0-0	0	2022 Date	Onnonort	TVI	TEI VA	Sack Vda	FC -	.B_V4	יי וואס	NT-velo	TD
Nov 9	at SDSU									Nov 18	at FS	1	0.0-0	0.0-0	0	0-0	0	0-0	0	<u>Date</u> Sept 3	Opponent MAINE	0 0	0.0-0	0.0-0	0		0 0	0-0	0
	WSU									Nov 24	USU	7	0.0-0	0.0-0	0	0-0	1	0-0	0	Sept 9	BSU	U	0.0 0		Not Pl		·	5 5	Ü
	at HAW	•			_		_		_	TOTAL		59	1.0-9	0.0-0	0	0-0	4	0-0	0	Sept 17					Not Pl				
TOTAL	OTAL /25 '		0.0-0	0.0-0	0	1-13	2	0-0	1	2024										Sept 24		0	0.0-0	0.0-0	0	0-0	0	0-0	0
SDSU T	OTAL (25 gms)		2.0-6 2.0-6	0.0-0	1	1-0	5	1-0	0	Date	Opponent	TKL	TFL-Yds	Sack-Yds	FF	FR-Yds	PBU	INT-vd	s TD	Sept 30					Not Pl				
CAREEI	١.	11	2.0-0	0.0-0	1	2-13	7	1-0	1		MONT ST	11	0.0-0	0.0-0	0		0		1	Oct 8	WYO	0	0.0-0	0.0-0		0-0	0	0-0	0
#3 - Da	vid Murphy									Aug 31	at ARIZ	8	0.0-0	0.0-0	0	0-0	1	1-0	0	Oct 15	at NMSU FS	1 1	0.0-0 0.5-2	0.0-0 0.0-0		0-0 0-0	0	0-0 0-0	0
2022										Sept 14										Oct 22 Nov 5	at USU	0	0.5-2	0.0-0		0-0	0	0-0	0
Date	Opponent	TKL	TFL-Yds	Sack-Yds	FF	FR-Yds	PBU	INT-yds	TD	Sept 21										Nov 12	at AFA	0	0.0-0	0.0-0		0-0	0	0-0	0
	MAINE		0.0-0	0.0-0			0				at NMSU									Nov 18	SDSU	0	0.0-0	0.0-0		0-0	0	0-0	0
Sept 9					Not	,				Oct 12	AFA at USU									Nov 25	at CSU	0	0.0-0	0.0-0		0-0	0	0-0	0
	UTEP				Not	,				Oct 19 Oct 26	at USU at CSU									TOTAL		2	0.5-2	0.0-0	0	0-0	0	0-0	0
	at LSU				Not	,				Nov 2	WYO									l									
	at UNLV				Not	,				Nov 9	at SDSU									l									
Oct 8	WYO at NMSU				l Not l Not	,				Nov 16										l									
Oct 15					Not	,					at HAW									l									
Nov 5					Not	,				TOTAL		19	0.0-0	0.0-0		1-41	1	1-0	1	l									
	at AFA				Not	,				CAREER		81	1.0-9	0.0-0	0	1-41	5	1-0	1	l									
	SDSU				Not	,														l									
	at CSU				Not	,														l									
TOTAL		Λ	0.0-0	0.0-0	Λ	0.0	0	0-0	Λ.	ı										l .									



	DEFE	115	W.	BAL	4 / \$	5 =(qņ	il e	BU	i AM	# 314	T!	iiiz						1	he	Unive	ers	ity	of I	Ne	w	Me	xic	:0
2021 (Pit	Hshurgh)										ron Smith									,	ebraska)		TEL V	6 LVI		v I			
Date	Opponent	TKL	TFL-Yds	Sack-Yds	s FF	FR-Yds	PBU	INT-yds	TD	2023	0	T 1/1	TEL V-1-	CI-V-I-		ED V-I-	DDII	INIT l =	TD	Date Aug 28	Opponent at ILL	<u>TKL</u> 0	0.0-0	Sack-Yds 0.0-0		FR-Yds 0-0	PBU 0	INT-yds 0-0	<u>TD</u> 0
Sept 4	UMASS	0	0.0-0	0.0-0	0	0-0	0	0-0	0	Date Sept 2	Opponent atTAMU	<u>TKL</u> 0	0.0-0	Sack-Yds 0.0-0	0	FR-Yds 0-0	0	0-0	<u> 10</u>	Sept 4	FORD	0	0.0-0	0.0-0	0	0-0	0	0-0	0
Sept 11 Sept 18	at TENN WMU				d Not F d Not F	,				Sept 9	TTU	2	0.0-0	0.0-0	0	0-0	1	0-0	0	Sept 11	BUFF				Not F	- /			
Sept 15	UNH	1	0.0-0	0.0-0	0	0-0	0	0-0	0	Sept 16	NMSU	0	0.0-0	0.0-0	0	0-0	0	0-0	0	Sept 18	at OU	1	0.0.0		l Not l 0		0	0-0	0
Oct 2	at GTU			Dio	d Not F	Play				Sept 23 Sept 30	at UMASS at WYO	0 6	0.0-0	0.0-0 0.0-0	0	0-0 0-0	1	0-0 0-0	0	Sept 25 Oct 2	at MSU NW	1	0.0-0	0.0-0 0.0-0	0	0-0 0-0	0	0-0	0
Oct 16	at VTU				d Not F	. ,				Oct 14	SJSU	0	0.0-0	0.0-0	0	0-0	0	0-0	0	Oct 9	MICH	0	0.0-0	0.0-0	0	0-0	0	0-0	0
Oct 23 Oct 30	CLEM MIAMI				d Not F d Not F					Oct 21	HAW	0	0.0-0	0.0-0	0	0-0	0	0-0	0	Oct 16	at MINN	0	0.0-0	0.0-0	0	0-0	0	0-0	0
Nov 6	at DUKE	1	0.0-0	0.0-0	0	0-0	0	0-0	0	Oct 28	at NEV	^	000		Not	. ,	٥	0.0	0	Oct 30 Nov 6	PUR OSU	0	0.0-0 0.0-0	0.0-0 0.0-0	0	0-0 0-0	0	0-0 0-0	0
Nov 11	UNC				d Not F	,				Nov 4 Nov 11	UNLV at BSU	0 1	0.0-0 0.0-0	0.0-0 0.0-0	0	0-0 0-0	0 1	0-0 0-0	0	Nov 20	at WIS	U	0.0-0		l Not I		U	0-0	U
Nov 20	UVA		000		d Not F	,	•	0.0	•	Nov 18	at FS	1	0.0-0	0.0-0	0	0-0	0	0-0	0	Nov 26	IOWA			Dic	Not I	Play			
Nov 27 Dec 4	at 'CUSE vs WF	1 0	0.0-0	0.0-0 0.0-0	0	0-0 0-0	0	0-0 0-0	0	Nov 24	USU	2	0.0-0	0.0-0	0	0-0	0	0-0	0	TOTAL		1	0.0-0	0.0-0	0	0-0	0	0-0	0
Dec 30	vs MSU	0	0.0-0	0.0-0	0	0-0	0	0-0	0	TOTAL		12	0.0-0	0.0-0	0	0-0	2	0-0	0	2022 (N	ebraska)								
TOTAL		3	0.0-0	0.0-0	0	0-0	0	0-0	0	2024										Date	Opponent	TKL	TFL-Yds	Sack-Yds	FF	FR-Yds	PBU	INT-yds	TD
2022 (Pit	Hshurgh)									Date	Opponent	TKL	TFL-Yds				PBU	INT-yds	TD	Aug 27	vs. NW				Not I	,			
Date	Opponent	TKL	TFL-Yds	Sack-Yds	s FF	FR-Yds	PBU	INT-yds	TD	Aug 24 Aug 31	MONT ST at ARIZ				Not Not	,				Sept 3 Sept 10	NODAK GASO				l Not I I Not I	,			
Sept 1	WVU	0	0.0-0	0.0-0	0	0-0	0	0-0	0	Sept 14	at AUB			Dic	INUL	riay				Sept 17	OU				Not	,			
Sept 10 Sept 17	TENN at WMU				d Not F d Not F					Sept 21	FS									Oct 1	IND				Not I	,			
Sept 17	URI	1	0.0-0	0.0-0	0	0-0	0	0-0	0	Sept 28	at NMSU AFA									Oct 7 Oct 15	at RUT at PUR				Not	,			
Oct 1	GTU			Die	d Not F					Oct 12 Oct 19	at USU									Oct 29	ILL				l Not I I Not I	,			
Oct 8	VTU				d Not F	,				Oct 26	at CSU									Nov 5	MINN	0	0.0-0	0.0-0	0	0-0	0	0-0	0
Oct 22 Oct 29	at L'VILLE at UNC				d Not F d Not F					Nov 2	WYO -+ CDCII									Nov 12	at MICH	0	0.0-0	0.0-0	0	0-0	0	0-0	0
Nov 5	'CUSE				d Not F	. ,				Nov 9 Nov 16	at SDSU WSU									Nov 19 Nov 25	WISC at IOWA				l Not I I Not I	,			
Nov 12	at UVA				d Not F	,				Nov 30	at HAW									TOTAL	atiowa	0	0.0-0	0.0-0	0	0-0	0	0-0	0
Nov 19 Nov 26	DUKE at MIAMI	0	0.0-0	0.0-0 0.0-0	0	0-0 0-0	0	0-0 0-0	0	TOTAL		0	0.0-0	0.0-0	0	0-0	0	0-0	0										
Dec 30	vs UCLA	U	0.0-0		d Not F		U	0-0	U	CAREER		12	0.0-0	0.0-0	0	0-0	0	0-0	0	2023 Date	Opponent	TVI	TEL Vdc	Sack-Yds		FR-Yds	DDII	INIT vde	TD
TOTAL		1	0.0-0	0.0-0	0	0-0	0	0-0	0	#32 - Sky	lar Cook									Sept 2	at TAMU	7	0.0-0	0.0-0	0	0-0	0	0-0	0
2022 /09	u									2024										Sept 9	TTU	3	0.0-0	0.0-0	0	0-0	0	0-0	0
2023 (Pit Date	Opponent	TKL	TFL-Yds	Sack-Yds	s FF	FR-Yds	PBU	INT-vds	TD	Date Aug 24	Opponent MONT ST	<u>TKL</u> 1	TFL-Yds 0.0-0	Sack-Yds 0.0-0	• FF 0	FR-Yds 0-0	PBU 0	INT-yds 0-0	<u>TD</u> 0	Sept 16	NMSU	1 7	0.0-0	0.0-0 0.0-0	0	0-0	1	0-0 0-0	0
Sept 2	WOFF	0	0.0-0	0.0-0	0	0-0	0	0-0	0	Aug 31	at ARIZ	1	0.0-0	0.0-0	0	0-0	0	0-0	0	Sept 23 Sept 30	at UMASS at WYO	1	0.0-0 0.0-0	0.0-0	0	0-0 0-0	0	0-0	0
Sept 9	CINCY	0	0.0-0	0.0-0	0	0-0	0	0-0	0	Sept 14	at AUB									Oct 14	SJSU	5	0.0-0	0.0-0	0	0-0	0	0-0	0
Sept 16 Sept 23	at WVU UNC	0	0.0-0	0.0-0 0.0-0	0	0-0 0-0	0	0-0 0-0	0	Sept 21 Sept 28	FS at NMSU									Oct 21	HAW	0	0.0-0	0.0-0	0	0-0	1	0-0	0
Sept 30	at VTU	1	0.0-0	0.0-0	0	0-0	0	0-0	0	Oct 12	AFA									Oct 28 Nov 4	at NEV UNLV	1	0.0-0 0.0-0	0.0-0 0.0-0	0	0-0 0-0	0	0-0 0-0	0
Oct 14	L'VILLE	0	0.0-0	0.0-0	0	0-0	0	0-0	0	Oct 19	at USU									Nov 11	at BSU	1	0.0-0	0.0-0	0	0-0	1	0-0	0
Oct 21 Oct 28	at WFU at UND	0	0.0-0	0.0-0 0.0-0	0	0-0 0-0	0	0-0 0-0	0	Oct 26	at CSU									Nov 18	at FS	0	0.0-0	0.0-0	0	0-0	0	0-0	0
Nov 4	FSU0	0	0.0-0	0.0-0	0	0-0	0	0-0	0	Nov 2 Nov 9	WYO at SDSU									Nov 24 TOTAL	USU	1 27	0.0-0 0.0-0	0.0-0 0.0-0	0 0	0-0 0-0	0 2	0-0 0-0	0 0
Nov 11	vs. 'CUSE			Die	d Not F	Play				Nov 16	WSU									IOIAL		_,	0.0-0	0.0-0	Ü	0-0	-	0-0	Ü
Nov 16	BC	0	0.0-0	0.0-0	0	0-0	0	0-0	0	Nov 30	at HAW	_							_	2024									
Nov 25 TOTAL	at DUKE	0 1	0.0-0 0.0-0	0.0-0 0.0-0	0 0	0-0 0-0	0 0	0-0 0-0	0 0	TOTAL		2	0.0-0	0.0-0	0	0-0	0	0-0	0	Date Aug 24	Opponent MONT ST	TKL 0	TFL-Yds 0.0-0	Sack-Yds 0.0-0	FF 0	FR-Yds 0-0	PBU 0	INT-yds 0-0	<u>TD</u> 0
IOIAL		-	0.0 0	0.0 0	٠	• • •	٠	• •	•	#34 - No	a Pola-Gate	s								Aug 24 Aug 31		6	0.0-0	0.0-0	0	0-0	2	0-0	0
2024			 : v:			ED 1/ 1				2019 (Ne	•									Sept 14	at AUB								
<u>Date</u> Aug 24	Opponent MONT ST	TKL	TFL-Yds		s FF d Not F		PBU	INT-yds	<u>TD</u>	Date Aug 21	Opponent	TKL	TFL-Yds				PBU	INT-yds	TD	Sept 21									
Aug 31					d Not F					Aug 31 Sept 7	at CU	0	0.0-0	0.0-0	l Not l 0	0-0	1	0-0	0	Sept 28 Oct 12	at NMSU AFA								
Sept 14										Sept 14		0	0.0-0	0.0-0	0	0-0	0	0-0	0	Oct 19	at USU								
Sept 21	FS at NMSU									Sept 21					Not	,				Oct 26	at CSU								
Oct 12										Sept 28 Oct 5	OSU NW				Not Not	,				Nov 2 Nov 9	WYO at SDSU								
Oct 19	at USU									Oct 12	at MINN				Not	,				Nov 16	WSU								
Oct 26	at CSU WYO									Oct 26	IND				Not					Nov 30	at HAW	_							_
Nov 2 Nov 9	at SDSU									Nov 2 Nov 16	at PUR WISC				Not Not	,				TOTAL	EER (20 gms)	6 4	0.0-0 0.0-0	0.0-0 0.0-0	0	0-0 0-0	2	0-0 0-0	0
Nov 16	WSU									Nov 23	at MARY				Not					CAREER		37	0.0-0	0.0-0	0	0-0	4	0-0	0
Nov 30	at HAW									Nov 30	IOWA			Dic	Not	Play													
TOTAL PITT CARE	EER (23 gms)	0 5	0.0-0 0.0-0	0.0-0 0.0-0	0	0-0 0-0	0	0-0 0-0	0	TOTAL		0	0.0-0	0.0-0	0	0-0	0	0-0	0	#36 - Hu 2023	ınter Wiggins	6							
CAREER	(8)	5	0.0-0	0.0-0	0	0-0	0	0-0	0	2020 (Ne	hraska)									Date	Opponent	TKL	TFL-Yds	Sack-Yds	FF	FR-Yds	PBU	INT-yds	TD
										Date	Opponent	TKL	TFL-Yds	Sack-Yds	FF	FR-Yds	PBU	INT-yds	TD	Sept 2	atTAMU				Not F			-	
#28 - Nig 2024	gel Williams									Oct 24	at OSU	1	0.0-0	0.0-0	0	0-0	0	0-0	0	Sept 9	TTU NMSU	0	0.0-0 0.0-0	0.0-0 0.0-0	0	0-0 0-0	0	0-0 0-0	0
Date	Opponent	TKL	TFL-Yds	Sack-Yds	s FF	FR-Yds	PBU	INT-yds	TD	Oct 31 Nov 7	WISC at NW	0	0.0-0	0.0-0	ancel 0	ed 0-0	0	0-0	0	Sept 16 Sept 23	at UMASS	2	0.0-0	0.0-0	0	0-0	0	0-0	0
Aug 24	MONT ST	2	0.0-0	0.0-0	0	0-0	0	0-0	0	Nov 14	PSU	2	0.0-0	0.0-0	0	0-0	0	0-0	0	Sept 30	at WYO	0	0.0-0	0.0-0	0	0-0	0	0-0	0
Aug 31 Sept 14		1	0.0-0	0.0-0	0	0-0	0	0-0	0	Nov 21	ILL	0	0.0-0	0.0-0	0	0-0	0	0-0	0	Oct 14	SJSU	0	0.0-0	0.0-0	0	0-0	0	0-0	0
Sept 14										Nov 27	at IOWA	0	0.0-0	0.0-0	0	0-0	0	0-0	0	Oct 21 Oct 28	HAW at NEV	0 1	0.0-0 0.0-0	0.0-0 0.0-0	0	0-0 0-0	0	0-0 0-0	0
	at NMSU									Dec 5 Dec 12	at PUR MINN	0	0.0-0 0.0-0	0.0-0 0.0-0	0	0-0 0-0	0	0-0 0-0	0	Nov 4	UNLV	0	0.0-0	0.0-0	0	0-0	0	0-0	0
Oct 12	AFA									Dec 12	at RUT	J	5.0 0	5.0 0	J	5.5	Ü	5 5	J	Nov 11	at BSU	1	0.0-0	0.0-0	0	0-0	1	0-0	0
Oct 19 Oct 26	at USU at CSU									TOTAL		3	0.0-0	0.0-0	0	0-0	0	0-0	0	Nov 18	at FS	1	0.0-0	0.0-0	0	0-0	0	0-0	0
Nov 2	WYO																			Nov 24 TOTAL	USU	0 5	0.0-0 0.0-0	0.0-0 0.0-0	0 0	0-0 0-0	0 0	0-0 0-0	0 0
Nov 9	at SDSU																					-	0	0	-		•	. •	•
Nov 16 Nov 30	WSU at HAW																												
TOTAL	at ITAVV	3	0.0-0	0.0-0	0	0-0	0	0-0	0																				
					-	-		-																					



DEFENSIVE BACKS - CAREER CAMEBY CAME

The University of New Mexico

2024									
Date	Opponent	TKL	TFL-Yds	Sack-Yds	FF	FR-Yds	PBU	INT-yds	TD
Aug 24	MONT ST			Did	Not	Play			
Aug 31	at ARIZ	1	0.0-0	0.0-0	0	0-0	0	0-0	0
Sept 14	at AUB								
Sept 21	FS								
Sept 28	at NMSU								
Oct 12	AFA								
Oct 19	at USU								
Oct 26	at CSU								
Nov 2	WYO								
Nov 9	at SDSU								
Nov 16	WSU								
Nov 30	at HAW								
TOTAL		1	0.0-0	0.0-0	0	0-0	0	0-0	0

#39 -	Dominic Tatum
2010	(Litch State)

Date	Opponent	TKL	TFL-Yds	Sack-Yds	FF	FR-Yds	PBU	INT-yds	TD					
Aug 30	at WFU			Did	Not	Play								
Sept 7	STONY BK	2	0.0-0	0.0-0	0	0-0	0	0-0	0					
Sept 21	at SDSU			Did	Not	Play								
Sept 28	CSU			Did	Not	Play								
Oct 5	at LSU	Did Not Play												
Oct 19	NEV	0	0.0-0	0.0-0	0	0-0	0	0-0	0					
Oct 26	at AFA	1	0.0-0	0.0-0	0	0-0	0	0-0	0					
Nov 2	BYU			Did	Not	Play								
Nov 9	at FS	0	0.0-0	0.0-0	0	0-0	0	0-0	0					
Nov 16	WYO			Did	Not	Play								
Nov 23	BSU	0	0.0-0	0.0-0	0	0-0	0	0-0	0					
Nov 30	at UNM			Did	Not	Play								
Dec 20	vs. KENT ST			Did	Not	Play								
TOTAL		3	0.0-0	0.0-0	0	0-0	0	0-0	0					

2020 (Utah State)

Date	Opponent	INL	TFL-TUS	Sack-rus	<u> FF</u>	rk-tus	PDU	IIV I-yus	<u> 10</u>
Oct 24	at BSU	0	0.0-0	0.0-0	0	0-0	0	0-0	0
Oct 31	SDSU	0	0.0-0	0.0-0	0	0-0	0	0-0	0
Nov 5	at NEV	1	0.0-0	0.0-0	0	0-0	0	0-0	0
Nov 14	FS	8	0.5-2	0.0-0	0	0-0	0	0-0	0
Nov 26	UNM	5	0.0-0	0.0-0	0	0-0	0	0-0	0
Dec 3	AFA	5	0.0-0	0.0-0	0	0-0	0	0-0	0
TOTAL		19	0.5-2	0.0-0	0	0-0	3	0-0	0

2021 (Utah State)

(
Date	Opponent	TKL	TFL-Yds	Sack-Yds	FF	FR-Yds	PBU	INT-yds	TD
Sept 4	at WAZZU	7	0.5-2	0.0-0	0	0-0	0	0-0	0
Sept 10	UND	6	0.0-0	0.0-0	0	0-0	0	0-0	0
Sept 18	at AFA	8	0.0-0	0.0-0	0	0-0	0	0-0	0
Sept 25	BSU			Did	Not	Play			
Oct 1	BYU			Did	Not	Play			
Oct 16	at UNLV			Did	Not	Play			
Oct 22	CSU			Did	Not	Play			
Oct 30	HAW			Did	Not	Play			
Nov 6	at NMSU			Did	Not	Play			
Nov 13	at SJSU			Did	Not	Play			
Nov 20	WYO			Did	Not	Play			
Nov 26	at UNM			Did	Not	Play			
Dec 4	at SDSU			Did	Not	Play			
Dec 18	vs. ORST			Did	Not	Play			
TOTAL		21	0.5-2	0.0-0	0	0-0	0	0-0	0

2022 (Utah State)

Date	Opponent	IKL	TFL-Yas	Sack-Yas	FF	FR-Yas	PBU	IIN I-yas	<u> עו</u>
Aug 27	UCONN	0	0.0-0	0.0-0	0	0-0	0	0-0	0
Sept 3	at BAMA	1	0.0-0	0.0-0	0	0-0	0	0-0	0
Sept 10	WEBER ST	1	0.0-0	0.0-0	0	0-0	0	0-0	0
Sept 24	UNLV	2	2.0-7	1.0-3	0	0-0	0	0-0	0
Sept 29	at BYU	0	0.0-0	0.0-0	0	0-0	0	0-0	0
Oct 8	AFA	4	0.0-0	0.0-0	0	0-0	0	0-0	0
Oct 15	at CSU	1	0.0-0	0.0-0	0	0-0	0	0-0	0
Oct 22	at WYO	0	0.0-0	0.0-0	0	0-0	0	0-0	0
Nov 5	UNM	6	0.0-0	0.0-0	0	0-0	0	0-0	0
Nov 12	at HAW	3	0.0-0	0.0-0	0	0-0	0	0-0	0
Nov 19	SJSU	1	0.0-0	0.0-0	0	0-0	0	0-0	0
Nov 25	at BSU	4	0.0-0	0.0-0	0	0-0	0	0-0	0
Dec 27	vs MEM	3	0.0-0	0.0-0	0	0-0	0	0-0	0
TOTAL		26	2.0-7	1.0-3	0	0-0	0	0-0	0

Date	Opponent	TKL	TFL-Yds	Sack-Yds	FF	FR-Yds	PBU	INT-yds	TD		
Sept 2	at CSU	0	0.0-0	0.0-0	0	0-0	0	0-0	0		
Sept 9	WISC	0	0.0-0	0.0-0	0	0-0	0	0-0	0		
Sept 16	NO COLO		Did Not Play								
Sept 23	OSU		Did Not Play								
Oct 7	at UCLA		Did Not Play								
Oct 14	ARIZ		Did Not Play								
Oct 21	at OREGON			Did	Not	Play					
Oct 28	at ASU			Did	Not	Play					
Nov 4	STAN			Did	Not	Play					
Nov 11	at CAL			Did	Not	Play					
Nov 17	COLO		Did Not Play								
Nov 25	at WASH		Did Not Play								
TOTAL		0	0.0-0	0.0-0	0	0-0	0	0-0	0		

2024

2024									
Date	Opponent	TKL	TFL-Yds	Sack-Yds	FF	FR-Yds	PBU	INT-yds	TD
Aug 24	MONT ST	0	0.0-0	0.0-0	0	0-0	0	0-0	0
Aug 31	at ARIZ	1	0.0-0	0.0-0	0	0-0	0	0-0	0
Sept 14	at AUB								
Sept 21	FS								
Sept 28	at NMSU								
Oct 12	AFA								
Oct 19	at USU								
Oct 26	at CSU								
Nov 2	WYO								
Nov 9	at SDSU								
Nov 16	WSU								
Nov 30	at HAW								
TOTAL		1	0.0-0	0.0-0	0	0-0	0	0-0	0
USU CARE	USU CAREER (27 gms)		3.0-11	1.0-3	0	0-0	0	0-0	0
WSU CAF	WSU CAREER (2 gms)		0.0-0	0.0-0	0	0-0	0	0-0	0
CAREER	CAREER		3.0-11	1.0-3	0	0-0	0	0-0	0

#77 - Ishmael Burdine

2019 (Missouri)

Date	Opponent	TKL	TFL-Yds	Sack-Yds	FF	FR-Yds	PBU	INT-yds	T	
Aug 31	at WYO			Did	Not	Play				
Sept 7	WVU			Did	Not	Play				
Sept 14	SEMO			Did	Not	Play				
Sept 21	SOCAR			Did	Not	Play				
Oct 5	TROY		Did Not Play							
Oct 12	MISS		Did Not Play							
Oct 19	at VANDY			Did	Not	Play				
Oct 26	at KENT			Did	Not	Play				
Nov 9	at UGA			Did	Not	Play				
Nov 16	FLA			Did	Not	Play				
Nov 23	TENN			Did	Not	Play				
Nov 29	at ARK	1	0.0-0	0.0-0	0	0-0	0	0-0	(
TOTAL		1	0.0-0	0.0-0	0	0-0	0	0-0	(

2020 (Missouri

Date	Opponent	TKL	TFL-Yds	Sack-Yds	FF	FR-Yds	PBU	INT-yds	TD		
Sept 26	BAMA	0	0.0-0	0.0-0	0	0-0	0	0-0	0		
Oct 3	at TENN	1	0.0-0	0.0-0	0	0-0	1	0-0	0		
Oct 10	LSU	1	0.0-0	0.0-0	0	0-0	2	0-0	0		
Oct 24	KENT	1	0.0-0	0.0-0	0	0-0	0	0-0	0		
Oct 31	at FLA	1	0.0-0	0.0-0	0	0-0	0	0-0	0		
Nov 21	at SOCAR			Did	Not	Play					
Nov 28	VANDY	1	0.0-0	0.0-0	0	0-0	0	0-0	0		
Dec 5	at ARK	1	0.0-0	0.0-0	0	0-0	0	0-0	0		
Dec 12	at UGA	3	0.0-0	0.0-0	0	0-0	0	0-0	0		
Dec 19	at MISSST		Did Not Play								

9 0.0-0 0.0-0 0 0-0 3 0-0 0

2021 (Missouri)

TOTAL

TOTAL

Date	Opponent	IKL	I FL-Yas	Sack-Yas	<u> </u>	FK-Yas	PRO	IN I-yas	<u> 10</u>	
Sept 4	CMU	1	0.0-0	0.0-0	0	0-0	0	0-0	0	
Sept 11	at KENT	1	0.0-0	0.0-0	0	0-0	0	0-0	0	
Sept 18	SEMO	1	0.0-0	0.0-0	0	0-0	0	0-0	0	
Sept 25	at BC	1	0.0-0	0.0-0	0	0-0	0	0-0	0	
Oct 2	TENN	Did Not Play								
Oct 9	UNT	3	0.0-0	0.0-0	0	0-0	0	0-0	0	
Oct 16	TAMU	Did Not Play								
Oct 30	at VANDY			Did	Not	Play				
Nov 6	at UGA			Did	Not	Play				
Nov 13	SOCAR			Did	Not	Play				
Nov 20	FLA	Did Not Play								
Nov 26	at ARK	Did Not Play								
Dec 22	vs ARMY	Did Not Play								

2022 (TCU)

<u>Date</u>	Opponent	TKL	TFL-Yds	Sack-Yds	FF	FR-Yds	PBU	INT-yds	TD		
Sept 2	at COLO	1	0.0-0	0.0-0	0	0-0	0	0-0	0		
Sept 10	TARLETON	2	0.0-0	0.0-0	0	0-0	0	0-0	0		
Sept 24	at SMU		Did Not Play								
Oct 1	OKLA			Did	Not	Play					
Oct 8	at KAN		Did Not Play								
Oct 15	OKSTATE		Did Not Play								
Oct 22	KSU	Did Not Play									
Oct 29	at WVU	Did Not Play									
Nov 5	TTU			Did	Not	Play					
Nov 12	at TEX			Did	Not	Play					
Nov 19	at BAY			Did	Not	Play					
Nov 26	IAST			Did	Not	Play					
Dec 3	vs KSTATE			Did	Not	Play					
Dec 31	vs MICH	Did Not Play									
Jan 9	vs. UGA			Did	Not	Play					
TOTAL		3	0.0-0	0.0-0	0	0-0	0	0-0	0		

2023 (TCU)

Date	Opponent	TKL	TFL-Yds	Sack-Yds	FF	FR-Yds	PBU	INT-yds	TD		
Sept 2	COLO			Did	Not	Play					
Sept 9	NICHOLLS			Did	Not	Play					
Sept 16	at HOU			Did	Not	Play					
Sept 23	SMU		Did Not Play								
Sept 30	WVU		Did Not Play								
Oct 7	at IAST	1	0.0-0	0.0-0	0	0-0	0	0-0	0		
Oct 14	BYU	3	0.0-0	0.0-0	0	0-0	1	0-0	0		
Oct 21	at KSU	2	0.0-0	0.0-0	0	0-0	0	0-0	0		
Nov 2	at TTU			Did	Not	Play					
Nov 11	TEX			Did	Not	Play					
Nov 18	BAY		Did Not Play								
Nov 24	at OKLA		Did Not Play								
TOTAL		6	0.0-0	0.0-0	0	0-0	1	0-0	0		

2024

2024									
Date	Opponent	TKL	TFL-Yds	Sack-Yds	FF	FR-Yds	PBU	INT-yds	TD
Aug 24	MONT ST	1	0.0-0	0.0-0	0	0-0	0	0-0	0
Aug 31	at ARIZ		Did Not Play						
Sept 14	at AUB								
Sept 21	FS								
Sept 28	at NMSU								
Oct 12	AFA								
Oct 19	at USU								
Oct 26	at CSU								
Nov 2	WYO								
Nov 9	at SDSU								
Nov 16	WSU								
Nov 30	at HAW								
TOTAL		1	0.0-0	0.0-0	0	0-0	0	0-0	0
MIZZOU	MIZZOU CAREER (14 gms)14		0.0-0	0.0-0	0	0-0	3	0-0	0

24 0.0-0 0.0-0 0 0-0

1 0-0 0

TCU CAREER (5 gms) 9 0.0-0 0.0-0 0 0-0

Ì			<u>. (</u>	ARC		7	Ime	B	\\\	n		
١	#9 - Gabr	riel Lopez				_						
		ASHINGTON	STATI	E)								
	Date	Opponent	TKL	TFL-Yds	Sack-Yds	FF	FR-Yds	PBU	INT-yds	TD		
	Nov 7	at OSU	0	0.0-0	0.0-0	0	0-0	0	0-0	0		
	Nov 14	OREGON	0	0.0-0	0.0-0	0	0-0	0	0-0	0		
	Nov 21	at STAN	Canceled									
	Nov 27	WASH	Canceled									
	Dec 6	at USC	0	0.0-0	0.0-0	0	0-0	0	0-0	0		
	Dec 12	CAL			Ca	nce	led					
	Dec 19	at UTAH	0	0.0-0	0.0-0	0	0-0	0	0-0	0		
	TOTAL		0	0.0-0	0.0-0	0	0-0	0	0-0	0		
	2024 (14)	A CLUMICTON	CTAT	-1								
	•	ASHINGTON		•	CI. V-I-		ED V-I-	DD11	INIT d -			
	Date	Opponent	IKL	TFL-Yas				PBU	IIN I-yas	עו		
	Sept 4	USU					Play					
	Sept 11	PORTST					Play					
	Sept 18						Play					
	Sept 25	at UTAH					Play					
	Oct 2	at CAL					Play					
	Oct 9	OSU			Did	Not	Play					
	Oct 16	STAN	0	0.0-0	0.0-0	0	0-0	0	0-0	0		
	Oct 23	BYU			Did	Not	Play					
	Oct 30	at ASU	0	0.0-0	0.0-0	0	0-0	0	0-0	0		
	NI 43		_			^		^		^		

2022	(WASHINGTO	N STATI	≣)								
TOTA	L	0	0.0-0	0.0-0	0	0-0	0	0-0	0		
Dec 3	1 vs. CMU			Did	Not I	Play					
Nov 2	6 at WASH			Did	Not I	Play					
Nov 1	.9 AZ	0	0.0-0	0.0-0	0	0-0	0	0-0	0		
Nov 1	.3 at UO	0	0.0-0	0.0-0	0	0-0	0	0-0	0		
Oct 3	0 at ASU	0	0.0-0	0.0-0	0	0-0	0	0-0	0		
Oct 2	3 BYU		Did Not Play								
Oct 1	6 STAN	0	0.0-0	0.0-0	0	0-0	0	0-0	0		
Oct 9	OSU		Did Not Play								
Oct 2	at CAL		Did Not Play								
Sept :	25 at UTAH		Did Not Play								
Sept :	18 USC			Did	Not I	Play					
Sept :	11 PORTST			Did	Not I	Play					
Sept 4	4 USU	· · · · · · · · · · · · · · · · · · ·									

2022 (W	2022 (WASHINGTON STATE)									
Date	Opponent	TKL	TFL-Yds	Sack-Yds	FF	FR-Yds	PBU	INT-yds	TD	
Sept 3	IDAHO			Did	Not	Play				
Sept 9	at WISC			Did	Not	Play				
Sept 17	CSU	1	0.0-0	0.0-0	0	0-0	0	0-0	0	
Sept 24	UO			Did	Not	Play				
Sept 30	CAL	0	0.0-0	0.0-0	0	0-0	0	0-0	0	
Oct 8	at USC			Did	Not	Play				
Oct 15	at OSU			Did	Not	Play				
Oct 22	UTAH			Did	Not	Play				
Nov 5	at STAN	0	0.0-0	0.0-0	0	0-0	0	0-0	0	
Nov 12	ASU			Did	Not	Play				
Nov 19	at AZ			Did	Not	Play				
Nov 26	WASH			Did	Not	Play				
Dec 17	FS			Did	Not	Play				
TOTAL		1	0.0-0	0.0-0	0	0-0	0	0-0	0	

2023									
Date	Opponent	TKL	TFL-Yds	Sack-Yds	FF	FR-Yds	PBU	INT-yds	TD
Sept 2	atTAMU	1	0.0-0	0.0-0	0	0-0	0	0-0	0
Sept 9	TTU	2	0.0-0	0.0-0	0	1-0	0	0-0	0
Sept 16	NMSU	2	0.0-0	0.0-0	0	0-0	0	0-0	0
Sept 23	at UMASS	2	1.0-2	0.0-0	0	0-0	0	0-0	0
Sept 30	at WYO	0	0.0-0	0.0-0	0	0-0	0	0-0	0
Oct 14	SJSU	2	0.0-0	0.0-0	0	0-0	0	0-0	0
Oct 21	HAW	3	1.0-9	1.0-9	1	0-0	0	0-0	0
Oct 28	at NEV	3	0.5-0	0.0-0	0	0-0	0	0-0	0
Nov 4	UNLV	3	0.0-0	0.0-0	0	0-0	0	0-0	0
Nov 11	at BSU	3	0.5-1	0.0-0	0	0-0	1	0-0	0
Nov 18	at FS	0	0.0-0	0.0-0	0	0-0	1	0-0	0
Nov 24	USU	5	1.0-6	1.0-6	0	0-0	0	0-0	0
TOTAL		22	4.0-18	2.0-15	1	1-0	2	0-0	0

2024									
Date	Opponent	TKL	TFL-Yds	Sack-Yds	FF	FR-Yds	PBU	INT-yds	TD
Aug 24	MONT ST	4	2.0-4	1.0-3	1	0-0	0	0-0	0
Aug 31	at ARIZ	2	0.0-0	0.0-0	0	0-0	1	0-0	0
Sept 14	at AUB								
Sept 21	FS								
Sept 28	at NMSU								
Oct 12	AFA								
Oct 19	at USU								
Oct 26	at CSU								
Nov 2	WYO								
Nov 9	at SDSU								
Nov 16	WSU								
Nov 30	at HAW								
TOTAL		6	0.0-0	0.0-0	1	0-0	1	0-0	0
WSU CA	WSU CAREER (11 gms) 1			0.0-0	0	0-0	0	0-0	0
CAREER		29	6.0-22	3.0-18	2	1-0	3	0-0	0

#17 - Okiki Olorunfunmi
2021 (Weber State)

Date	Opponent	TKL	TFL-Yds	Sack-Yds	FF	FR-Yds	PBU	INT-yds	TD
Sept 2	at UTAH	1	0.0-0	0.0-0	0	0-0	0	0-0	0
Sept 11	at DIXIE ST	1	0.0-0	0.0-0	0	0-0	0	0-0	0
Sept 18	JMU	0	0.0-0	0.0-0	0	0-0	0	0-0	0
Sept 25	UCD	0	0.0-0	0.0-0	0	0-0	0	0-0	0
Oct 2	at CP	1	0.5-3	0.5-3	0	0-0	0	0-0	0
Oct 15	MONT ST	0	0.0-0	0.0-0	0	0-0	0	0-0	0
Oct 23	at EWU	1	0.0-0	0.0-0	0	0-0	0	0-0	0
Oct 30	at IDST	2	0.0-0	0.0-0	0	0-0	0	0-0	0
Nov 6	PSU	1	0.0-0	0.0-0	0	0-0	0	0-0	0
Nov 13	at SUU	1	0.5-3	0.5-3	0	0-0	1	0-0	0
Nov 20	NO COLO	3	2.0-2	0.0-0	0	0-0	0	0-0	0
TOTAL		11	3.0-8	1.0-6	0	0-0	1	0-0	0

2022 (Weber State)

<u>Date</u>	Opponent	<u>TKL</u>	TFL-Yds	Sack-Yds	FF	FR-Yds	<u>PBU</u>	INT-yds	TD	
Sept 1	WOU			Did	Not	Play				
Sept 10	at USU			Did	Not	Play				
Sept 17	UTAH TECH			Did	Not	Play				
Sept 24	at UCD			Did	Not	Play				
Oct 8	EWU			Did	Not	Play				
Oct 15	at PSU			Did	Not	Play				
Oct 22	at MONT ST	t MONT ST Did Not Play								
Oct 29	MONT			Did	Not	Play				
Nov 5	SAC ST	2	0.0-0	0.0-0	0	0-0	0	0-0	0	
Nov 12	IDST			Did	Not	Play				
Nov 19	at NAU	1	0.0-0	0.0-0	0	0-0	0	0-0	0	
Nov 26	NODAK			Did	Not	Play				
Dec 3	at MONT ST	2	1.0-9	1.0-9	0	0-0	0	0-0	0	

5 1.0-9 1.0-9 0 0-0 0 0-0 0

2023 (Weber State)

TOTAL

Date	Opponent	TKL	TFL-Yds	Sack-Yds	FF	FR-Yds	PBU	INT-yds	TD
Aug 31	CWU	2	0.0-0	0.0-0	0	0-0	1	0-0	0
Sept 9	at UNI	1	0.0-0	0.0-0	0	0-0	0	0-0	0
Sept 16	at UTAH			Did	Not	Play			
Sept 23	MONT ST			Did	Not	Play			
Sept 30	at NO COLO)		Did	Not	Play			
Oct 7	NAU			Did	Not	Play			
Oct 14	UCD			Did	Not	Play			
Oct 21	at EWU			Did	Not	Play			
Nov 4	at IDST			Did	Not	Play			
Nov 11	IDAHO	Did Not Play							
Nov 18	at CP	Did Not Play							
TOTAL		3	0.0-0	0.0-0	0	0-0	1	0-0	0

2024									
Date	Opponent	TKL	TFL-Yds	Sack-Yds	FF	FR-Yds	PBU	INT-yds	TD
Aug 24	MONT ST	3	0.0-0	0.0-0	0	0-0	0	0-0	0
Aug 31	at ARIZ	0	0.0-0	0.0-0	0	0-0	0	0-0	0
Sept 14	at AUB								
Sept 21	FS								
Sept 28	at NMSU								
Oct 12	AFA								
Oct 19	at USU								
Oct 26	at CSU								
Nov 2	WYO								
Nov 9	at SDSU								
Nov 16	WSU								
Nov 30	at HAW								
TOTAL		0	0.0-0	0.0-0	0	0-0	0	0-0	0
WSU TO	TALS (16 gms) 19	4.0-17	2.0-15	0	0-0	2	0-0	0

#31 - Landon Williams 2023

Date	Opponent	TKL	TFL-Yds	Sack-Yds	FF	FR-Yds	PBU	INT-yds	TD		
Sept 2	atTAMU			Did	Not	Play					
Sept 9	TTU	0	0.0-0	0.0-0	0	0-0	0	0-0	0		
Sept 16	NMSU	0	0.0-0	0.0-0	0	0-0	0	0-0	0		
Sept 23			Did Not Play								
Sept 30	at WYO	0	0.0-0	0.0-0	0	0-0	0	0-0	0		
Oct 14	SJSU	0	0.0-0	0.0-0	0	0-0	0	0-0	0		
Oct 21	HAW	0	0.0-0	0.0-0	0	0-0	0	0-0	0		

19 4.0-17 2.0-15 0 0-0 2 0-0 0

TOTAL		1	0.0-0	0.0-0	0	0-0	0	0-0	0
Nov 24	USU	0	0.0-0	0.0-0	0	0-0	0	0-0	0
Nov 18	at FS	0	0.0-0	0.0-0	0	0-0	0	0-0	0
Nov 11	at BSU	1	0.0-0	0.0-0	0	0-0	1	0-0	0
Nov 4	UNLV	0	0.0-0	0.0-0	0	0-0	0	0-0	0
Oct 28	at NEV	0	0.0-0	0.0-0	0	0-0	0	0-0	0
Oct 21	HAW	0	0.0-0	0.0-0	0	0-0	0	0-0	0
Oct 14	SJSU	0	0.0-0	0.0-0	0	0-0	0	0-0	0
Sept 30	at wyo	U	0.0-0	0.0-0	U	0-0	U	0-0	U

Date	Opponent	TKL	TFL-Yds	Sack-Yds	FF	FR-Yds	PBU	INT-yds	TD			
Aug 24	MONT ST		Did Not Play									
Aug 31	at ARIZ		Did Not Play									
Sept 14	at AUB											
Sept 21	FS											
Sept 28	at NMSU											
Oct 12	AFA											
Oct 19	at USU											
Oct 26	at CSU											
Nov 2	WYO											
Nov 9	at SDSU											
Nov 16	WSU											
Nov 30	at HAW											
TOTAL		0	0.0-0	0.0-0	0	0-0	0	0-0	0			

1 0.0-0 0.0-0 0 0-0 0 0-0

#55 - Antoineo Harris, Jr.

CAREER

2022 (Indiana State)										
Date	Opponent	TKL	TFL-Yds	Sack-Yds	FF	FR-Yds	PBU	INT-yds	TD	
Sept 1	NORTH ALA	0	0.0-0	0.0-0	0	0-0	1	0-0	0	

Sept 1	NORTH ALA	0	0.0-0	0.0-0	0	0-0	1	0-0	0
Sept 10	at PURDUE	3	0.0-0	0.0-0	0	0-0	0	0-0	0
Sept 17	MONT			Did	Not I	Play			
Oct 1	at UNI			Did	Not I	Play			
Oct 8	NDSU	0	0.0-0	0.0-0	0	0-0	0	0-0	0
Oct 15	at YSU	0	0.0-0	0.0-0	0	0-0	0	0-0	0
Oct 22	ILL ST	0	0.0-0	0.0-0	0	0-0	0	0-0	0
Oct 29	at SDSU	0	0.0-0	0.0-0	0	0-0	0	0-0	0
Nov 5	NODAK	2	0.0-0	0.0-0	0	0-0	0	0-0	0
Nov 12	at WIU	0	0.0-0	0.0-0	0	0-0	1	0-0	0
Nov 19	MOST	0	0.0-0	0.0-0	0	0-0	0	0-0	0
TOTAL		5	0.0-0	0.0-0	0	0-0	2	0-0	0

2023 (Indiana State)

Date	Opponent	TKL	TFL-Yds	Sack-Yds	FF	FR-Yds	PBU	INT-yds	TD
Aug 31	EIU	2	0.5-3	0.5-3	0	0-0	0	0-0	0
Sept 8	at IND	2	0.0-0	0.0-0	0	0-0	0	0-0	0
Sept 16	at BALL ST	4	2.0-14	1.0-6	0	0-0	0	0-0	0
Sept 30	at MURRAY	4	1.0-11	0.0-0	0	0-0	0	0-0	0
Oct 7	UNI	1	0.0-0	0.0-0	0	0-0	0	0-0	0
Oct 14	at ILL ST	0	0.0-0	0.0-0	0	0-0	0	0-0	0
Oct 21	SODAK	1	1.0-9	1.0-9	0	0-0	0	0-0	0
Oct 28	at NODAK	0	0.0-0	0.0-0	0	0-0	2	0-0	0
Nov 4	YSU	1	0.0-0	0.0-0	0	0-0	0	0-0	0
Nov 11	WIU	0	0.0-0	0.0-0	0	0-0	1	0-0	0
Nov 18	at SO ILL	2	1.0-9	1.0-9	0	0-0	0	0-0	0
TOTAL		17	5.5-46	3.5-27	0	0-0	3	0-0	0

2024

2024									
Date	Opponent	TKL	TFL-Yds	Sack-Yds	FF	FR-Yds	PBU	INT-yd	s TD
Aug 24	MONT ST			Did	Not	Play			
Aug 31	at ARIZ			Did	Not	Play			
Sept 14	at AUB								
Sept 21	FS								
Sept 28	at NMSU								
Oct 12	AFA								
Oct 19	at USU								
Oct 26	at CSU								
Nov 2	WYO								
Nov 9	at SDSU								
Nov 16	WSU								
Nov 30	at HAW								
TOTAL		0	0.0-0	0.0-0	0	0-0	0	0-0	0 ISU
TOTALS (20 gms)	22	5.5-46	3.5-27	0	0-0	5	0-0	0
CAREER		22	5.5-46	3.5-27	0	0-0	5	0-0	0

#89 -Moso'oipala Tuitele

ı	2024	ı

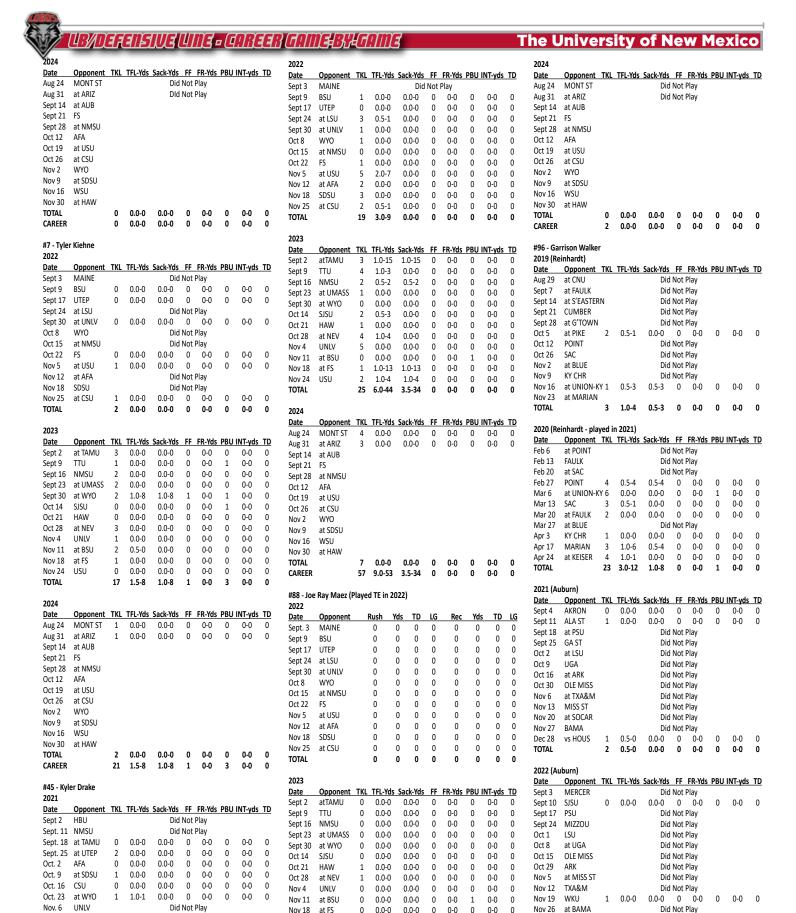
Date	Opponent	TKL	TFL-Yds	Sack-Yds	FF	FR-Yds	PBU	INT-yds	TD
Aug 24	MONT ST	2	1.0-2	1.0-2	0	0-0	0	0-0	0
Aug 31	at ARIZ	5	0.5-1	0.0-0	0	0-0	0	0-0	0
Sept 14	at AUB								
Sept 21	FS								
Sept 28	at NMSU								
Oct 12	AFA								
Oct 19	at USU								
Oct 26	at CSU								
Nov 2	WYO								
Nov 9	at SDSU								
Nov 16	WSU								
Nov 30	at HAW								
TOTAL		7	1.5-3	1.0-2	0	0-0	0	0-0	0



W			_		_				
#90 Max	Elkman								
2023	A	T 1/1	TEL VII-	CI. V-I-		ED V-I-	DD11	INIT d .	
Date Cont 2	Opponent	IKL	IFL-Yas				PBU	IIN I-yas	<u>עו :</u>
Sept 2	at TAMU					Play			
Sept 9	TTU					Play			
Sept 16	NMSU					Play			
Sept 23	at UMASS					Play			
Sept 30	at WYO			Did	Not	Play			
Oct 14	SJSU			Did	Not	Play			
Oct 21	HAW			Did	Not	Play			
Oct 28	at NEV			Did	Not	Play			
Nov 4	UNLV			Did	Not	Play			
Nov 11	at BSU			Did	Not	Play			
Nov 18	at FS					Play			
Nov 24	USU					Play			
TOTAL	030	0	0.0-0	0.0-0	0	0-0	•	0-0	0
IUIAL		U	0.0-0	0.0-0	U	0-0	0	0-0	U
2024									
2024			v.	6 1 1/1		50 W.I			
<u>Date</u>	Opponent	IKL	I FL-Yas				PBU	IN I-yas	<u>טו</u>
Aug 24	MONT ST					Play			
Aug 31	at ARIZ			Did	Not	Play			
Sept 14	at AUB								
Sept 21	FS								
Sept 28	at NMSU								
Oct 12	AFA								
Oct 19	at USU								
Oct 26	at CSU								
Nov 2	WYO								
Nov 9	at SDSU								
	WSU								
Nov 16									
Nov 30	at HAW	_			_		_		_
TOTAL		0	0.0-0	0.0-0	0	0-0	0	0-0	0
Ja'Shon	Lowery								
2022									
Date	Opponent	TKL	TFL-Yds	Sack-Yds	FF	FR-Yds	PBU	INT-yds	TD
Sept 3	MAINE	0	0.0-0	0.0-0	0	0-0	0	0-0	0
Sept 9	BSU			Did	Not	Play			
Sept 17	UTEP					Play			
Sept 24	at LSU					Play			
Sept 30	at UNLV					Play			
Oct 8	WYO					. *			
						Play			
Oct 15	at NMSU					Play			
Oct 22	FS					Play			
Nov 5	at USU			Did	Not	Play			
Nov 12	at AFA			Did	Not	Play			
Nov 18	SDSU			Did	Not	Play			
Nov 25	at CSU			Did	Not	Play			
TOTAL		0	0.0-0	0.0-0	0	0-0	0	0-0	0
2023									
Date	Opponent	TKL	TFL-Yds	Sack-Yds	FF	FR-Yds	PBU	INT-vds	TD
Sept 2	atTAMU	0	0.0-0	0.0-0	0	0-0	0	0-0	0
Sept 9	TTU	0	0.0-0	0.0-0	0	0-0	0	0-0	0
Sept 16	NMSU	U	0.0 0			Play	U	00	U
Sept 10	at UMASS								
						Play			
Sept 30	at WYO					Play			
Oct 14	SJSU	_				Play	_		_
Oct 21	HAW	5	0.0-0	0.0-0	0	0-0	0	0-0	0
Oct 28	at NEV	2	2.0-5	0.0-0	0	0-0	0	0-0	0
Nov 4	UNLV			Did	Not	Play			
Nov 11	at BSU			Did	Not	Play			
Nov 18	at FS			Did	Not	Play			
Nov 24	USU			Did	Not	Play			
TOTAL		7	2.0-5	0.0-0	0	0-0	0	0-0	0
2024									
Date	Opponent	TKI	TFI-Vdc	Sack-Vdc	FF	FR-Ydc	PRII	INT-vde	TD
Aug 24	MONT ST		/43			Play		yus	
-									
Aug 31	at ARIZ			טוע	INUL	Play			
Sept 14	at AUB								
Sept 21	FS NINACLI								
Sept 28	at NMSU								
Oct 12	AFA								
Oct 19	at USU								
Oct 26	at CSU								
Nov 2	WYO								
Nov 9	at SDSU								
Nov 16	WSU								
Nov 30	at HAW								
TOTAL		0	0.0-0	0.0-0	0	0-0	0	0-0	0
CAREER		7	2.0-5	0.0-0	ō	0-0	Ö	0-0	Ö
		•			-		-		-



#11 - M	ihalis Santori	neos								2024										2022 (W	est Virginia)								
2023										Date	Opponent	TKL	TFL-Yds	Sack-Yds	FF F	R-Yds	PBU	INT-vds	TD	Date	Opponent	TKL	TFL-Yds	Sack-Yds	s FF	FR-Yds	PBU	INT-vds	TD
Date	Opponent	TKL	TFL-Yds	Sack-Yds	FF	FR-Yds	PBU	INT-vds	TD :	Aug 24	MONT ST	7	1.0-9	1.0-9	1	0-0	0	0-0	0	Sept 1	at PITT				d Not F				
Sept 2	at TAMU	0	0.0-0	0.0-0	0	0-0	0	0-0	0		at ARIZ	1	0.0-0	0.0-0	0	0-0	0	0-0	0	Sept 10					d Not F				
Sept 9	TTU	4	1.0-9	1.0-9	0	0-0	0	0-0	0	Sept 14										Sept 17		0	0.0-0	0.0-0	0	0-0	0	0-0	0
Sept 16	NMSU	1	0.0-0	0.0-0	0	0-0	0	0-0	0	Sept 21											at VA TECH	1	0.0-0	0.0-0	0	0-0	0	0-0	0
Sept 23	at UMASS				d Not						at NMSU									Oct 1	at TEXAS	0	0.0-0	0.0-0	0	0-0	0	0-0	0
Sept 30	at WYO	0	0.0-0	0.0-0	0	0-0	0	0-0	0	Oct 12	AFA									Oct 13	BAYLOR	0	0.0-0	0.0-0	0	0-0	0	0-0	0
Oct 14	SJSU	0	0.0-0	0.0-0	0	0-0	0	0-0	0	Oct 19	at USU									Oct 22	at TX TECH		0.0-0	0.0-0	0	0-0	0	0-0	0
Oct 21	HAW	4	0.0-0	0.0-0	0	0-0	0	0-0	0	Oct 26	at CSU									Oct 29	TCU	0	0.0-0	0.0-0	0	0-0	0	0-0	0
Oct 28	at NEV	3	1.5-5	0.5-3	0	0-0	0	0-0	0	Nov 2	WYO									Nov 5	at IOWA ST		0.0-0	0.0-0	0	0-0	0	0-0	0
Nov 4	UNLV	2	0.0-0	0.0-0	0	0-0	0	0-0	0	Nov 9	at SDSU									Nov 12	OKLA	0	0.0-0	0.0-0	0	0-0	0	0-0	0
Nov 11	at BSU	4	0.0-0	0.0-0	0	0-0	1	0-0	0	Nov 16	WSU									Nov 19	KSTATE	0	0.0-0	0.0-0	0	0-0	0	0-0	0
Nov 18	at FS	1	0.0-0	0.0-0	0	0-0	0	0-0	0	Nov 30	at HAW									Nov 26	at OK STAT		0.0 0		d Not F		٠	0 0	•
Nov 24	USU	1	0.0-0	0.0-0	0	0-0	0	0-0	0	TOTAL	attiAvv	8	1.0-9	1.0-9	1	0-0	0	0-0	0	TOTAL	at OK SIAII	1	0.0-0	0.0-0	0	0-0	0	0-0	0
TOTAL	030		2.5-14	1.5-12	0	0-0	Ö	0-0	0	CAREER		18	1.0-9	1.0-9	1	0-0	0	0-0	Ö	IOIAL		-	0.0 0	0.0 0	٠	• •	٠	• •	٠
IOIAL		20	2.3-14	1.3-12	U	0-0	U	0-0	٠	CARLLIN		10	1.0-3	1.0-3	-	0-0	U	0-0	U	2022 (//	est Virginia)								
2024										#33 - Rai	ndolph Kpai									Date	Opponent	TKI	TEL-Vds	Sack-Vds	. FF	ER-Vdc	DRII	INT-vds	TD
Date	Opponent	TKI	TFI -Vds	Sack-Vds	FF	FR-Vds	PRII	INT-vds	: TD	2024	пастрії краї									Sept 2	at PENN ST		0.0-0	0.0-0	0		0	0-0	0
Aug 24	MONT ST	0	0.0-0	0.0-0	0	0-0	0	0-0	0	Date	Opponent	TKI	TEL-Vdc	Sack-Vds	FF	P-V4c	DRII	INT-vdc	TD	Sept 9	DUQ'SNE	U	0.0 0		d Not F		U	0 0	U
Aug 31	at ARIZ	1	0.0-0	0.0-0	0	0-0	0	0-0	0	Aug 24	MONT ST	5	0.0-0	0.0-0	0	0-0	0	0-0	0	Sept 16					d Not F	. *			
Sept 14	at AUB	-	0.0 0	0.0 0	U	0 0	U	0 0	U	Aug 31	at ARIZ	4	0.0-0	0.0-0		0-0	0	0-0	0	Sept 23					d Not F				
Sept 14										Sept 14		4	0.0-0	0.0-0	U	0-0	U	0-0	U	Sept 30					d Not F	. "			
																				'	at HOUSTO	NA.			d Not F				
	at NMSU									Sept 21										Oct 12		/IN							
Oct 12	AFA at USU										at NMSU									Oct 21	OK STATE				d Not F				
Oct 19	at USU									Oct 12	AFA at USU									Oct 28	at UCF				d Not F				
Oct 26	at CSU									Oct 19	at USU									Nov 4	BYU at OKLA		000		d Not F		^	0.0	0
Nov 2	WYO OYW									Oct 26	at CSU									Nov 11	at OKLA	1	0.0-0	0.0-0	0		0	0-0	0
Nov 9	at SDSU									Nov 2	WYO									Nov 18	CINCY	2	0.5-1	0.0-0	0		0	0-0	0
Nov 16	WSU									Nov 9	at SDSU									Nov 25	at BAYLOR				d Not F	. *			
Nov 30	at HAW				_		_			Nov 16	WSU									Dec 27	vs. UNC	_			d Not F		_		_
TOTAL		1	0.0-0	0.0-0	0	0-0	0	0-0	0	Nov 30	at HAW	_			_		_		_	TOTAL		3	0.5-1	0.0-0	0	0-0	0	0-0	0
CAREER		21	2.5-14	1.5-12	0	0-0	0	0-0	0	TOTAL		9	0.0-0	0.0-0	0	0-0	0	0-0	0										
																				2024									
	mitri Johnsor	1									as Lucero									<u>Date</u>	Opponent	TKL	TFL-Yds				PBU	INT-yds	TD
2023										2024										Aug 24	MONT ST				d Not F				
Date	Opponent									<u>Date</u>	Opponent									Aug 31	at ARIZ	0	0.0-0	0.0-0	0	0-0	0	0-0	0
Sept 2	at TAMU	4	0.0-0	0.0-0	0	0-0	0	0-0	0	Aug 24	MONT ST	0	0.0-0	0.0-0	0	0-0	0	0-0	0	Sept 14									
Sept 9	TTU	4	0.0-0	0.0-0	0	1-37	1	0-0	0	Ü	at ARIZ	0	0.0-0	0.0-0	0	0-0	0	0-0	0	Sept 21									
Sept 16	NMSU	2	0.0-0	0.0-0	0	0-0	0	0-0	0	Sept 14										Sept 28									
Sept 23	at UMASS	6	0.5-1	0.0-0	1	0-0	0	0-0	0	Sept 21										Oct 12	AFA								
Sept 30	at WYO	1	0.0-0	0.0-0	0	0-0	0	0-0	0	Sept 28	at NMSU									Oct 19	at USU								
Oct 14	SJSU	1	0.0-0	0.0-0	0	0-0	0	0-0	0	Oct 12	AFA									Oct 26	at CSU								
	HAW	6	0.0-0	0.0-0	0	1-0	1	0-0																					
Oct 21									0	Oct 19	at USU									Nov 2	WYO								
Oct 28	at NEV	5	1.5-6	0.5-3	0	0-0	0	0-0	0	Oct 26	at CSU									Nov 9	at SDSU								
	at NEV UNLV		1.5-6 0.0-0	0.5-3 0.0-0			0 1	0-0 0-0	0	Oct 26 Nov 2	at CSU WYO									Nov 9 Nov 16	at SDSU WSU								
Oct 28 Nov 4 Nov 11	at NEV	5 5 4	1.5-6 0.0-0 0.0-0	0.5-3 0.0-0 0.0-0	0 0 0	0-0 0-0 0-0	0 1 1	0-0 0-0 0-0	0 0 0	Oct 26	at CSU WYO at SDSU									Nov 9 Nov 16 Nov 30	at SDSU WSU at HAW								
Oct 28 Nov 4 Nov 11 Nov 18	at NEV UNLV at BSU at FS	5 5 4 4	1.5-6 0.0-0 0.0-0 0.0-0	0.5-3 0.0-0 0.0-0 0.0-0	0	0-0 0-0	0 1 1 0	0-0 0-0 0-0 0-0	0 0 0 0	Oct 26 Nov 2	at CSU WYO at SDSU WSU									Nov 9 Nov 16 Nov 30 MIA. (FL)	at SDSU WSU at HAW TOTAL (17 gm:		0.0-0	0.0-0	0	0-0	0	0-0	0
Oct 28 Nov 4 Nov 11 Nov 18 Nov 24	at NEV UNLV at BSU	5 5 4 4 6	1.5-6 0.0-0 0.0-0 0.0-0 0.0-0	0.5-3 0.0-0 0.0-0 0.0-0 0.0-0	0 0 0 0	0-0 0-0 0-0 0-0 0-0	0 1 1 0 1	0-0 0-0 0-0 0-0 0-0	0 0 0 0	Oct 26 Nov 2 Nov 9 Nov 16 Nov 30	at CSU WYO at SDSU									Nov 9 Nov 16 Nov 30 MIA. (FL) WVU TO	at SDSU WSU at HAW TOTAL (17 gms	4	0.5-1	0.0-0	0	0-0	0	0-0	0
Oct 28 Nov 4 Nov 11 Nov 18	at NEV UNLV at BSU at FS	5 5 4 4	1.5-6 0.0-0 0.0-0 0.0-0	0.5-3 0.0-0 0.0-0 0.0-0	0 0 0 0	0-0 0-0 0-0 0-0	0 1 1 0	0-0 0-0 0-0 0-0	0 0 0 0	Oct 26 Nov 2 Nov 9 Nov 16	at CSU WYO at SDSU WSU	0	0.0-0	0.0-0	0	0-0	0	0-0	0	Nov 9 Nov 16 Nov 30 MIA. (FL) WVU TO CAREER	at SDSU WSU at HAW TOTAL (17 gms) OTAL (12 gms) (29 gms)) 4 16	0.5-1 0.5-1	0.0-0 0.0-0	0	0-0 0-0	0	0-0 0-0	0
Oct 28 Nov 4 Nov 11 Nov 18 Nov 24 TOTAL	at NEV UNLV at BSU at FS	5 5 4 4 6	1.5-6 0.0-0 0.0-0 0.0-0 0.0-0	0.5-3 0.0-0 0.0-0 0.0-0 0.0-0	0 0 0 0	0-0 0-0 0-0 0-0 0-0	0 1 1 0 1	0-0 0-0 0-0 0-0 0-0	0 0 0 0	Oct 26 Nov 2 Nov 9 Nov 16 Nov 30 TOTAL	at CSU WYO at SDSU WSU at HAW		0.0-0	0.0-0	0	0-0	0	0-0	0	Nov 9 Nov 16 Nov 30 MIA. (FL) WVU TO	at SDSU WSU at HAW TOTAL (17 gms) OTAL (12 gms) (29 gms)	4	0.5-1	0.0-0	0	0-0	0	0-0	0
Oct 28 Nov 4 Nov 11 Nov 18 Nov 24 TOTAL	at NEV UNLV at BSU at FS USU	5 4 4 6 47	1.5-6 0.0-0 0.0-0 0.0-0 0.0-0 2.0-7	0.5-3 0.0-0 0.0-0 0.0-0 0.0-0 0.5-3	0 0 0 0 0 1	0-0 0-0 0-0 0-0 0-0 2-37	0 1 1 0 1 4	0-0 0-0 0-0 0-0 0-0 0-0	0 0 0 0 0 0	Oct 26 Nov 2 Nov 9 Nov 16 Nov 30 TOTAL #41 - Tar	at CSU WYO at SDSU WSU at HAW		0.0-0	0.0-0	0	0-0	0	0-0	0	Nov 9 Nov 16 Nov 30 MIA. (FL) WVU TC CAREER CAREER	at SDSU WSU at HAW TOTAL (17 gms) TAL (12 gms) (29 gms)) 4 16	0.5-1 0.5-1	0.0-0 0.0-0	0	0-0 0-0	0	0-0 0-0	0
Oct 28 Nov 4 Nov 11 Nov 18 Nov 24 TOTAL 2024 Date	at NEV UNLV at BSU at FS USU Opponent	5 5 4 4 6 47 TKL	1.5-6 0.0-0 0.0-0 0.0-0 0.0-0 2.0-7	0.5-3 0.0-0 0.0-0 0.0-0 0.0-0 0.5-3	0 0 0 0 0 1	0-0 0-0 0-0 0-0 0-0 2-37	0 1 0 1 4	0-0 0-0 0-0 0-0 0-0 0-0	0 0 0 0 0 0	Oct 26 Nov 2 Nov 9 Nov 16 Nov 30 TOTAL #41 - Tar 2020 (M	at CSU WYO at SDSU WSU at HAW ik Austin Ca iami)	ve								Nov 9 Nov 16 Nov 30 MIA. (FL) WVU TC CAREER CAREER	at SDSU WSU at HAW TOTAL (17 gms) OTAL (12 gms) (29 gms)) 4 16	0.5-1 0.5-1	0.0-0 0.0-0	0	0-0 0-0	0	0-0 0-0	0
Oct 28 Nov 4 Nov 11 Nov 18 Nov 24 TOTAL 2024 Date Aug 24	at NEV UNLV at BSU at FS USU Opponent MONT ST	5 4 4 6 47 TKL	1.5-6 0.0-0 0.0-0 0.0-0 0.0-0 2.0-7 TFL-Yds	0.5-3 0.0-0 0.0-0 0.0-0 0.5-3 Sack-Yds	0 0 0 0 0 1	0-0 0-0 0-0 0-0 0-0 2-37 FR-Yds	0 1 1 0 1 4 5 PBU	0-0 0-0 0-0 0-0 0-0 0-0 INT-yds	0 0 0 0 0 0 0	Oct 26 Nov 2 Nov 9 Nov 16 Nov 30 TOTAL #41 - Tar 2020 (M	at CSU WYO at SDSU WSU at HAW ik Austin Ca iami) Opponent	ve TKL	TFL-Yds	Sack-Yds	FF F	R-Yds	PBU	INT-yds	TD	Nov 9 Nov 16 Nov 30 MIA. (FL) WVU TO CAREER CAREER Hunter	at SDSU WSU at HAW TOTAL (17 gm: DTAL (12 gms) (29 gms)) 4 16 0	0.5-1 0.5-1 0.0-0	0.0-0 0.0-0 0.0-0	0 0	0-0 0-0 0-0	0 0	0-0 0-0 0-0	0 0
Oct 28 Nov 4 Nov 11 Nov 18 Nov 24 TOTAL 2024 Date Aug 24 Aug 31	at NEV UNLV at BSU at FS USU Opponent MONT ST at ARIZ	5 5 4 4 6 47 TKL	1.5-6 0.0-0 0.0-0 0.0-0 0.0-0 2.0-7 TFL-Yds	0.5-3 0.0-0 0.0-0 0.0-0 0.0-0 0.5-3	0 0 0 0 0 1	0-0 0-0 0-0 0-0 0-0 2-37	0 1 0 1 4	0-0 0-0 0-0 0-0 0-0 0-0	0 0 0 0 0 0	Oct 26 Nov 2 Nov 9 Nov 16 Nov 30 TOTAL #41 - Tar 2020 (M Date Sept 10	at CSU WYO at SDSU WSU at HAW ik Austin Ca iami) Opponent AUB	ve <u>TKL</u> 0	TFL-Yds 0.0-0	Sack-Yds 0.0-0	FF F	• R-Yds 0-0	PBU	<u>INT-yds</u> 0-0	0 TD	Nov 9 Nov 16 Nov 30 MIA. (FL) WVU TO CAREER CAREER Hunter 2022 Date	at SDSU WSU at HAW TOTAL (17 gms) TAL (12 gms) (29 gms) Haemaker) 4 16 0	0.5-1 0.5-1 0.0-0	0.0-0 0.0-0 0.0-0 Sack-Yds	0 0 0	0-0 0-0 0-0	0 0	0-0 0-0 0-0	0 0
Oct 28 Nov 4 Nov 11 Nov 18 Nov 24 TOTAL 2024 Date Aug 24 Aug 31 Sept 14	at NEV UNLV at BSU at FS USU Opponent MONT ST at ARIZ at AUB	5 4 4 6 47 TKL	1.5-6 0.0-0 0.0-0 0.0-0 0.0-0 2.0-7 TFL-Yds	0.5-3 0.0-0 0.0-0 0.0-0 0.5-3 Sack-Yds	0 0 0 0 0 1	0-0 0-0 0-0 0-0 0-0 2-37 FR-Yds	0 1 1 0 1 4 5 PBU	0-0 0-0 0-0 0-0 0-0 0-0 INT-yds	0 0 0 0 0 0 0	Oct 26 Nov 2 Nov 9 Nov 16 Nov 30 TOTAL #41 - Tar 2020 (M Date Sept 10 Sept 19	at CSU WYO at SDSU WSU at HAW ik Austin Ca iami) Opponent AUB at L'VILLE	ve TKL	TFL-Yds	Sack-Yds 0.0-0 0.0-0	FF F 0 0		PBU	INT-yds	TD	Nov 9 Nov 16 Nov 30 MIA. (FL) WVU TC CAREER CAREER Hunter 2022 Date Sept 3	at SDSU WSU at HAW TOTAL (17 gms) TAL (12 gms) (29 gms) Haemaker Opponent MAINE) 4 16 0	0.5-1 0.5-1 0.0-0	0.0-0 0.0-0 0.0-0 Sack-Yds	0 0 0 0	0-0 0-0 0-0 0-0	0 0	0-0 0-0 0-0	0 0
Oct 28 Nov 4 Nov 11 Nov 18 Nov 24 TOTAL 2024 Date Aug 24 Aug 31 Sept 14 Sept 21	at NEV UNLV at BSU at FS USU Opponent MONT ST at ARIZ at AUB FS	5 4 4 6 47 TKL	1.5-6 0.0-0 0.0-0 0.0-0 0.0-0 2.0-7 TFL-Yds	0.5-3 0.0-0 0.0-0 0.0-0 0.5-3 Sack-Yds	0 0 0 0 0 1	0-0 0-0 0-0 0-0 0-0 2-37 FR-Yds	0 1 1 0 1 4 5 PBU	0-0 0-0 0-0 0-0 0-0 0-0 INT-yds	0 0 0 0 0 0 0	Oct 26 Nov 2 Nov 9 Nov 16 Nov 30 TOTAL #41 - Tar 2020 (M Date Sept 10 Sept 19 Sept 26	at CSU WYO at SDSU WSU at HAW ik Austin Ca iami) Opponent AUB at L'VILLE FSU	TKL 0 2	TFL-Yds 0.0-0 0.0-0	Sack-Yds 0.0-0 0.0-0 Did	FF F 0 0 Not Pl	0-0 0-0 0-0	PBU 0 0	INT-yds 0-0 0-0	0 0	Nov 9 Nov 16 Nov 30 MIA. (FL) WVU TC CAREER CAREER Hunter 2022 Date Sept 3 Sept 9	at SDSU WSU at HAW TOTAL (17 gms) TAL (12 gms) (29 gms) Haemaker Opponent MAINE BSU) 4 16 0	0.5-1 0.5-1 0.0-0	0.0-0 0.0-0 0.0-0 Sack-Yds	0 0 0 0 s FF d Not F	0-0 0-0 0-0 0-0	0 0	0-0 0-0 0-0	0 0
Oct 28 Nov 4 Nov 11 Nov 18 Nov 24 TOTAL 2024 Date Aug 24 Aug 31 Sept 14 Sept 21 Sept 28	at NEV UNLV at BSU at FS USU Opponent MONT ST at ARIZ at AUB FS at NMSU	5 4 4 6 47 TKL	1.5-6 0.0-0 0.0-0 0.0-0 0.0-0 2.0-7 TFL-Yds	0.5-3 0.0-0 0.0-0 0.0-0 0.5-3 Sack-Yds	0 0 0 0 0 1	0-0 0-0 0-0 0-0 0-0 2-37 FR-Yds	0 1 1 0 1 4 5 PBU	0-0 0-0 0-0 0-0 0-0 0-0 INT-yds	0 0 0 0 0 0 0	Oct 26 Nov 2 Nov 9 Nov 16 Nov 30 TOTAL #41 - Tar 2020 (M Date Sept 10 Sept 19 Sept 26 Oct 10	at CSU WYO at SDSU WSU at HAW ik Austin Ca iami) Opponent AUB at L'VILLE FSU at CLEMSC	ve TKL 0 2	TFL-Yds 0.0-0 0.0-0 0.0-0	Sack-Yds 0.0-0 0.0-0 Did 0.0-0	FF F 0 0 0 Not Pl 0	0-0 0-0 0-0 lay 0-0	PBU 0 0 0	INT-yds 0-0 0-0 0-0	0 0 0	Nov 9 Nov 16 Nov 30 MIA. (FL) WVU TC CAREER CAREER Hunter 2022 Date Sept 3 Sept 9 Sept 17	at SDSU WSU at HAW TOTAL (17 gms) (29 gms) Haemaker Opponent MAINE BSU UTEP) 4 16 0	0.5-1 0.5-1 0.0-0	0.0-0 0.0-0 0.0-0 Sack-Yds Dic	0 0 0 0 s FF d Not F	0-0 0-0 0-0 0-0	0 0	0-0 0-0 0-0	0 0
Oct 28 Nov 4 Nov 11 Nov 18 Nov 24 TOTAL 2024 Date Aug 24 Aug 31 Sept 14 Sept 21 Sept 28 Oct 12	at NEV UNLV at BSU at FS USU Opponent MONT ST at ARIZ at AUB FS at NMSU AFA	5 4 4 6 47 TKL	1.5-6 0.0-0 0.0-0 0.0-0 0.0-0 2.0-7 TFL-Yds	0.5-3 0.0-0 0.0-0 0.0-0 0.5-3 Sack-Yds	0 0 0 0 0 1	0-0 0-0 0-0 0-0 0-0 2-37 FR-Yds	0 1 1 0 1 4 5 PBU	0-0 0-0 0-0 0-0 0-0 0-0 INT-yds	0 0 0 0 0 0 0	Oct 26 Nov 2 Nov 9 Nov 16 Nov 30 TOTAL #41 - Tar 2020 (M Date Sept 10 Sept 19 Sept 26 Oct 10 Oct 17	at CSU WYO at SDSU WSU at HAW ik Austin Ca iami) Opponent AUB at L'VILLE FSU at CLEMSO PITT	TKL 0 2 0N 0 1	TFL-Yds 0.0-0 0.0-0 0.0-0 0.0-0	Sack-Yds 0.0-0 0.0-0 Did 0.0-0 0.0-0	FF F 0 0 Not Pl 0 0	0-0 0-0 lay 0-0 0-0	PBU 0 0 0 0	0-0 0-0 0-0 0-0	0 0 0	Nov 9 Nov 16 Nov 30 MIA. (FL) WVU TC CAREER CAREER Hunter 2022 Date Sept 3 Sept 9 Sept 17 Sept 24	at SDSU WSU at HAW TOTAL (17 gms) TAL (12 gms) (29 gms) Haemaker Opponent MAINE BSU UTEP at LSU) 4 16 0	0.5-1 0.5-1 0.0-0	0.0-0 0.0-0 0.0-0 Sack-Yds Dic Dic Dic	0 0 0 0 s FF d Not F d Not F d Not F	0-0 0-0 0-0 0-0 Play Play Play	0 0	0-0 0-0 0-0	0 0
Oct 28 Nov 4 Nov 11 Nov 18 Nov 24 TOTAL 2024 Date Aug 24 Aug 31 Sept 14 Sept 21 Sept 28 Oct 12 Oct 19	at NEV UNILV at BSU at FS USU Opponent MONT ST at ARIZ at AUB FS at NMSU AFA at USU	5 4 4 6 47 TKL	1.5-6 0.0-0 0.0-0 0.0-0 0.0-0 2.0-7 TFL-Yds	0.5-3 0.0-0 0.0-0 0.0-0 0.5-3 Sack-Yds	0 0 0 0 0 1	0-0 0-0 0-0 0-0 0-0 2-37 FR-Yds	0 1 1 0 1 4 5 PBU	0-0 0-0 0-0 0-0 0-0 0-0 INT-yds	0 0 0 0 0 0 0	Oct 26 Nov 2 Nov 9 Nov 16 Nov 30 TOTAL #41 - Tar 2020 (M Date Sept 10 Sept 19 Sept 26 Oct 10 Oct 17 Oct 24	at CSU WYO at SDSU WSU at HAW ik Austin Ca iami) Opponent AUB at L'VILLE FSU at CLEMSO PITT UVA	ve TKL 0 2 0N 0 1 0	TFL-Yds 0.0-0 0.0-0 0.0-0 0.0-0 0.0-0	Sack-Yds 0.0-0 0.0-0 Did 0.0-0 0.0-0 0.0-0	FF F 0 0 Not Pl 0 0	0-0 0-0 day 0-0 0-0 0-0	PBU 0 0 0 0 0	0-0 0-0 0-0 0-0 0-0 0-0	0 0 0	Nov 9 Nov 16 Nov 30 MIA. (FL) WVU TC CAREER CAREER Hunter 1 2022 Date Sept 3 Sept 9 Sept 17 Sept 24 Sept 30	at SDSU WSU at HAW TOTAL (17 gms TOTAL (12 gms) (29 gms) Haemaker Opponent MAINE BSU UTEP at LSU at UNLV) 4 16 0	0.5-1 0.5-1 0.0-0	0.0-0 0.0-0 0.0-0 Sack-Yds Dic Dic Dic Dic Dic Dic	0 0 0 0 s FF d Not F d Not F d Not F d Not F	0-0 0-0 0-0 0-0 Play Play Play Play	0 0 0	0-0 0-0 0-0 0-0	0 0 0
Oct 28 Nov 4 Nov 11 Nov 18 Nov 24 TOTAL 2024 Date Aug 24 Aug 31 Sept 14 Sept 21 Sept 22 Oct 12 Oct 19 Oct 26	at NEV UNLV at BSU at FS USU Opponent MONT ST at ARIZ at AUB FS at NMSU AFA at USU at CSU	5 4 4 6 47 TKL	1.5-6 0.0-0 0.0-0 0.0-0 0.0-0 2.0-7 TFL-Yds	0.5-3 0.0-0 0.0-0 0.0-0 0.5-3 Sack-Yds	0 0 0 0 0 1	0-0 0-0 0-0 0-0 0-0 2-37 FR-Yds	0 1 1 0 1 4 5 PBU	0-0 0-0 0-0 0-0 0-0 0-0 INT-yds	0 0 0 0 0 0 0	Oct 26 Nov 2 Nov 9 Nov 16 Nov 30 TOTAL #41 - Tar 2020 (M Date Sept 10 Sept 19 Sept 26 Oct 10 Oct 17 Oct 24 Nov 6	at CSU WYO at SDSU WSU at HAW ik Austin Ca iami) Opponent AUB at L'VILLE FSU at CLEMSC PITT UVA at NC STAT	TKL 0 2 0 1 0 1 0 E 0	TFL-Yds 0.0-0 0.0-0 0.0-0 0.0-0	Sack-Yds 0.0-0 0.0-0 Did 0.0-0 0.0-0 0.0-0 0.0-0	FF F 0 0 Not Pl 0 0 0	0-0 0-0 day 0-0 0-0 0-0 0-0	PBU 0 0 0 0	0-0 0-0 0-0 0-0	0 0 0	Nov 9 Nov 16 Nov 30 MIA. (FL) WVU TC CAREER CAREER Hunter 2022 Date Sept 3 Sept 9 Sept 17 Sept 24 Sept 30 Oct 8	at SDSU WSU at HAW TOTAL (17 gms TOTAL (12 gms) (29 gms) Haemaker Opponent MAINE BSU UTEP at LSU at UNLV WYO) 4 16 0 TKL	0.5-1 0.5-1 0.0-0 TFL-Yds	Sack-Yds Dic Dic Dic Dic O.0-0	O O O O O O O O O O O O O O O O O O O	0-0 0-0 0-0 0-0 Play Play Play Play 0-0	0 0 0 0	0-0 0-0 0-0 0-0 INT-yds	0 0 0 0
Oct 28 Nov 4 Nov 11 Nov 18 Nov 24 TOTAL 2024 Date Aug 24 Aug 31 Sept 14 Sept 21 Sept 28 Oct 19 Oct 26 Nov 2	at NEV UNLV at BSU at FS USU SU S	5 4 4 6 47 TKL	1.5-6 0.0-0 0.0-0 0.0-0 0.0-0 2.0-7 TFL-Yds	0.5-3 0.0-0 0.0-0 0.0-0 0.5-3 Sack-Yds	0 0 0 0 0 1	0-0 0-0 0-0 0-0 0-0 2-37 FR-Yds	0 1 1 0 1 4 5 PBU	0-0 0-0 0-0 0-0 0-0 0-0 INT-yds	0 0 0 0 0 0 0	Oct 26 Nov 2 Nov 9 Nov 16 Nov 30 TOTAL #41 - Tar 2020 (M Date Sept 10 Sept 19 Sept 26 Oct 10 Oct 17 Oct 24 Nov 6 Nov 14	at CSU WYO at SDSU WSU at HAW ik Austin Ca iami) Opponent AUB at L'VILLE FSU at CLEMSC PITT UVA at NC STAT at VA TECH	VE TKL 0 2 2 0N 0 1 0 E 0	0.0-0 0.0-0 0.0-0 0.0-0 0.0-0 0.0-0 0.0-0	Sack-Yds 0.0-0 0.0-0 Did 0.0-0 0.0-0 0.0-0 0.0-0	FF F 0 0 Not Pl 0 0 0 0 Not Pl	0-0 0-0 lay 0-0 0-0 0-0 0-0 0-0	PBU 0 0 0 0 0	0-0 0-0 0-0 0-0 0-0 0-0 0-0	0 0 0 0	Nov 9 Nov 16 Nov 30 MIA. (FL) WVU TC CAREER CAREER Hunter 2022 Date Sept 3 Sept 9 Sept 17 Sept 24 Sept 30 Oct 8 Oct 15	at SDSU WSU at HAW TOTAL (17 gms, TTAL (12 gms, (29 gms) Haemaker Opponent MAINE BSU UTEP at LSU at UNLV WYO at NMSU) 4 16 0 TKL	0.5-1 0.5-1 0.0-0 TFL-Yds	0.0-0 0.0-0 0.0-0 Sack-Yds Dic Dic Dic Dic 0.0-0 0.0-0	O O O O O O O O O O O O O O O O O O O	O-O O-O O-O PR-Yds Play Play Play Play Play O-O O-O	0 0 0 0	0-0 0-0 0-0 0-0 INT-yds	0 0 0 0
Oct 28 Nov 4 Nov 11 Nov 18 Nov 24 TOTAL 2024 Date Aug 24 Sept 21 Sept 28 Oct 12 Oct 26 Nov 2 Nov 9	at NEV UNILV at BSU at FS USU Opponent MONT ST at ARIZ at AUB FS at NMSU AFA at USU at CSU WYO at SDSU	5 4 4 6 47 TKL	1.5-6 0.0-0 0.0-0 0.0-0 0.0-0 2.0-7 TFL-Yds	0.5-3 0.0-0 0.0-0 0.0-0 0.5-3 Sack-Yds	0 0 0 0 0 1	0-0 0-0 0-0 0-0 0-0 2-37 FR-Yds	0 1 1 0 1 4 5 PBU	0-0 0-0 0-0 0-0 0-0 0-0 INT-yds	0 0 0 0 0 0 0	Oct 26 Nov 2 Nov 9 Nov 16 Nov 30 TOTAL #41 - Tar 2020 (M Date Sept 10 Sept 19 Sept 26 Oct 10 Oct 17 Oct 24 Nov 14 Dec 5	at CSU WYO at SDSU WSU at HAW ik Austin Ca iami) Opponent AUB at L'VILLE FSU at CLEMSC PITT UVA at NC STAT at VA TECH at DUKE	Ve TKL 0 2 2 0N 0 1 0 E 0 H 3	0.0-0 0.0-0 0.0-0 0.0-0 0.0-0 0.0-0 0.0-0	Sack-Yds 0.0-0 0.0-0 Did 0.0-0 0.0-0 0.0-0 0.0-0 Did 0.0-0	FF F 0 0 Not Pl 0 0 0 0 Not Pl	0-0 0-0 lay 0-0 0-0 0-0 0-0 0-0	PBU 0 0 0 0 0 0 0 0 0 0 0	0-0 0-0 0-0 0-0 0-0 0-0 0-0	0 0 0 0 0	Nov 9 Nov 16 Nov 30 MIA. (FL) WVU TC CAREER CAREER 2022 Date Sept 3 Sept 9 Sept 17 Sept 24 Sept 30 Oct 8 Oct 15 Oct 22	at SDSU WSU at HAW TOTAL (17 gms TOTAL (12 gms) (29 gms) Haemaker Opponent MAINE BSU UTEP at LSU at UNILV WYO at NMSU FS) 4 16 0 TKL	0.5-1 0.5-1 0.0-0 TFL-Yds	0.0-0 0.0-0 0.0-0 Sack-Yds Dio Dio Dio Dio 0.0-0 0.0-0 0.0-0	O O O O O O O O O O O O O O O O O O O	Play Play O-0 0-0 0-0 0-0 0-0 0-0 0-0 0-0 0-0	0 0 0 0	0-0 0-0 0-0 0-0 INT-yds	0 0 0 0
Oct 28 Nov 4 Nov 11 Nov 18 Nov 24 TOTAL 2024 Date Aug 24 Aug 31 Sept 14 Sept 21 Sept 22 Oct 12 Oct 19 Oct 26 Nov 2 Nov 9 Nov 16	at NEV UNILV at BSU at FS USU USU Opponent MONT ST at ARIZ at AUB FS at NMSU AFA at USU at CSU WYO at SDSU WSU WSU	5 4 4 6 47 TKL	1.5-6 0.0-0 0.0-0 0.0-0 0.0-0 2.0-7 TFL-Yds	0.5-3 0.0-0 0.0-0 0.0-0 0.5-3 Sack-Yds	0 0 0 0 0 1	0-0 0-0 0-0 0-0 0-0 2-37 FR-Yds	0 1 1 0 1 4 5 PBU	0-0 0-0 0-0 0-0 0-0 0-0 INT-yds	0 0 0 0 0 0 0	Oct 26 Nov 2 Nov 9 Nov 16 Nov 30 TOTAL #41 - Tar 2020 (M Date Sept 10 Sept 19 Sept 26 Oct 10 Oct 17 Oct 24 Nov 6 Nov 14 Dec 5 Dec 12	at CSU WYO at SDSU WSU at HAW ilk Austin Ca iamii) Opponent AUB at L'VILLE FSU at CLEMSO PITT UVA at NC STAT at VA TECH at DUKE UNC	TKL 0 2 0 1 0 1 0 1 0 1 1 0 1 1 1 1 1 1 1 1 1 1	TFL-Yds 0.0-0 0.0-0 0.0-0 0.0-0 0.0-0 0.0-0 0.0-0	Sack-Yds 0.0-0 0.0-0 Did 0.0-0 0.0-0 0.0-0 0.0-0 Did 0.0-0 0.0-0 0.0-0 0.0-0	FF F 0 0 Not Pl 0 0 0 Not Pl 0	0-0 0-0 lay 0-0 0-0 0-0 0-0 0-0 lay 0-0 0-0	PBU 0 0 0 0 0 0 0 0 0 0 0 0 0 0 0 0 0 0 0	0-0 0-0 0-0 0-0 0-0 0-0 0-0 0-0	0 0 0 0 0 0	Nov 9 Nov 16 Nov 30 MIA. (F1) WVU TC CAREER CAREER Hunter 2022 Date Sept 3 Sept 9 Sept 17 Sept 24 Sept 30 Oct 8 Oct 18 Oct 12 Nov 5	at SDSU WSU at HAW TOTAL (17 gms TOTAL (12 gms) (29 gms) Haemaker Opponent MAINE BSU UTEP at LSU at UNLV WYO at NMSU FS at USU	0 TKL	0.5-1 0.5-1 0.0-0 TFL-Yds	0.0-0 0.0-0 0.0-0 Sack-Yds Dic Dic Dic 0.0-0 0.0-0 0.0-0	O O O O O O O O O O O O O O O O O O O	Play Play Play Play Play Play Play Play	0 0 0	0-0 0-0 0-0 0-0 INT-yds	0 0 0 0
Oct 28 Nov 4 Nov 11 Nov 18 Nov 24 TOTAL 2024 Date Aug 24 Aug 31 Sept 14 Sept 21 Sept 22 Oct 12 Oct 19 Oct 26 Nov 2 Nov 9 Nov 16 Nov 30	at NEV UNILV at BSU at FS USU Opponent MONT ST at ARIZ at AUB FS at NMSU AFA at USU at CSU WYO at SDSU	5 5 4 4 6 47 TKL 4 1	1.5-6 0.0-0 0.0-0 0.0-0 0.0-0 2.0-7 TFL-Yds 0.0-0 0.0-0	0.5-3 0.0-0 0.0-0 0.0-0 0.0-0 0.5-3 Sack-Yds 0.0-0 0.0-0	0 0 0 0 0 1 1 S FF 0 0	0-0 0-0 0-0 0-0 0-0 0-0 2-37 FR-Yds 0-0 0-0	0 1 1 0 1 4 4 5: PBU 0 0	0-0 0-0 0-0 0-0 0-0 0-0 INT-yds 0-0 0-0	0 0 0 0 0 0 0	Oct 26 Nov 2 Nov 9 Nov 16 Nov 30 TOTAL #41 - Tar 2020 (M Date Sept 10 Sept 19 Sept 26 Oct 10 Oct 17 Oct 24 Nov 6 Nov 14 Dec 5 Dec 12 Dec 19	at CSU WYO at SDSU WSU at HAW ik Austin Ca iami) Opponent AUB at L'VILLE FSU at CLEMSC PITT UVA at NC STAT at VA TECH at DUKE	TKL 0 2 0 0 1 0 0 1 0 0 1 0 0 1 0 0 1 0 0 1 0 0 1 0 0 1 0 0 1 0 0 1 0 0 1 0 0 1 0 0 1 0 0 1 0 0 1 0 0 1 0 0 1 0 0 1 0 0 1 0 0 0 1 0 0 0 1 0 0 0 1 0 0 0 1 0 0 0 1 0 0 0 1 0 0 0 1 0 0 0 1 0 0 0 0 1 0 0 0 0 1 0	TFL-Yds 0.0-0 0.0-0 0.0-0 0.0-0 0.0-0 0.0-0 0.0-0 0.0-0	Sack-Yds 0.0-0 0.0-0 Did 0.0-0 0.0-0 0.0-0 0.0-0 Did 0.0-0 0.0-0 0.0-0 0.0-0	FF F 0 0 Not PI 0 0 Not PI 0 0 0 0 Not PI 0 0	0-0 0-0 0-0 lay 0-0 0-0 0-0 0-0 ay 0-0 0-0 0-0	PBU 0 0 0 0 0 0 0 0 0 0 0 0 0 0 0 0 0 0 0	0-0 0-0 0-0 0-0 0-0 0-0 0-0 0-0	0 0 0 0 0 0	Nov 9 Nov 16 Nov 30 MIA. (19) WVU TC CAREER CAREER Hunter 2022 Date Sept 3 Sept 9 Sept 17 Sept 24 Sept 30 Oct 8 Oct 15 Oct 22 Nov 5 Nov 12	at SDSU WSU at HAW TOTAL (17 gms TOTAL (12 gms) (29 gms) Haemaker Opponent MAINE BSU UTEP at LSU at UNLV WYO at NMSU FS at USU	0 0 TKL	0.5-1 0.0-0 TFL-Yds	0.0-0 0.0-0 0.0-0 Sack-Yds Dic Dic Dic 0.0-0 0.0-0 0.0-0 0.0-0	0 0 0 0 0 5 FF 1 d Not F 0 0 0 d Not F 0 0 d Not F	0-0 0-0 0-0 0-0 Play Play Play 0-0 0-0 0-0 Play 0-0	0 0 0 0	0-0 0-0 0-0 1NT-yds	0 0 0 0
Oct 28 Nov 4 Nov 11 Nov 18 Nov 24 TOTAL 2024 Date Aug 24 Aug 31 Sept 14 Sept 21 Sept 28 Oct 12 Oct 19 Oct 26 Nov 2 Nov 9 Nov 16 Nov 30 TOTAL	at NEV UNILV at BSU at FS USU USU Opponent MONT ST at ARIZ at AUB FS at NMSU AFA at USU at CSU WYO at SDSU WSU WSU	5 5 4 4 6 47 TKL 4 1	1.5-6 0.0-0 0.0-0 0.0-0 0.0-0 2.0-7 TFL-Yds 0.0-0 0.0-0	0.5-3 0.0-0 0.0-0 0.0-0 0.5-3 Sack-Yds 0.0-0 0.0-0	0 0 0 0 0 1 1 5 FF 0 0	0-0 0-0 0-0 0-0 0-0 2-37 FR-Yds 0-0 0-0	0 1 1 0 1 4 4 5 PBU 0 0	0-0 0-0 0-0 0-0 0-0 0-0 0-0 0-0	0 0 0 0 0 0 0 0	Oct 26 Nov 2 Nov 9 Nov 16 Nov 30 TOTAL #41 - Tar 2020 (M Date Sept 10 Sept 19 Sept 26 Oct 10 Oct 17 Oct 24 Nov 6 Nov 14 Dec 5 Dec 12	at CSU WYO at SDSU WSU at HAW ilk Austin Ca iamii) Opponent AUB at L'VILLE FSU at CLEMSO PITT UVA at NC STAT at VA TECH at DUKE UNC	TKL 0 2 0 1 0 1 0 1 0 1 1 0 1 1 1 1 1 1 1 1 1 1	TFL-Yds 0.0-0 0.0-0 0.0-0 0.0-0 0.0-0 0.0-0 0.0-0	Sack-Yds 0.0-0 0.0-0 Did 0.0-0 0.0-0 0.0-0 0.0-0 Did 0.0-0 0.0-0 0.0-0 0.0-0	FF F 0 0 Not Pl 0 0 0 Not Pl 0	0-0 0-0 lay 0-0 0-0 0-0 0-0 0-0 lay 0-0 0-0	PBU 0 0 0 0 0 0 0 0 0 0 0 0 0 0 0 0 0 0 0	0-0 0-0 0-0 0-0 0-0 0-0 0-0 0-0	0 0 0 0 0 0	Nov 9 Nov 16 Nov 30 MIA. (FL) WVU TC CAREER CAREER Hunter 2022 Date Sept 3 Sept 9 Sept 17 Sept 24 Sept 30 Oct 8 Oct 15 Oct 25 Nov 5 Nov 12 Nov 18	at SDSU WSU at HAW TOTAL (17 gms, TOTAL (12 gms) (29 gms) Haemaker Opponent MAINE BSU UTEP at LSU at UNLV WYO at NMSU FS at USU at AFA SDSU	16 0 TKL	0.5-1 0.5-1 0.0-0 TFL-Yds 0.0-0 0.0-0 0.0-0 0.0-0 0.0-0	0.0-0 0.0-0 0.0-0 Sack-Yds Dic Dic Dic 0.0-0 0.0-0 0.0-0 0.0-0 0.0-0 0.0-0 0.0-0	0 0 0 0 0 5 FF 4 Not F 4 Not F 0 0 0 0 d Not F	FR-Yds Play Play O-0 0-0 0-0 0-0 0-0 0-0 0-0 0-0 0-0 0-0	0 0 0 0	0-0 0-0 0-0 0-0 0-0 0-0 0-0 0-0 0-0 0-0	0 0 0 0 0
Oct 28 Nov 4 Nov 11 Nov 18 Nov 24 TOTAL 2024 Date Aug 24 Aug 31 Sept 14 Sept 21 Sept 22 Oct 12 Oct 19 Oct 26 Nov 2 Nov 9 Nov 16 Nov 30	at NEV UNILV at BSU at FS USU USU Opponent MONT ST at ARIZ at AUB FS at NMSU AFA at USU at CSU WYO at SDSU WSU WSU	5 5 4 4 6 47 TKL 4 1	1.5-6 0.0-0 0.0-0 0.0-0 0.0-0 2.0-7 TFL-Yds 0.0-0 0.0-0	0.5-3 0.0-0 0.0-0 0.0-0 0.0-0 0.5-3 Sack-Yds 0.0-0 0.0-0	0 0 0 0 0 1 1 S FF 0 0	0-0 0-0 0-0 0-0 0-0 0-0 2-37 FR-Yds 0-0 0-0	0 1 1 0 1 4 4 5: PBU 0 0	0-0 0-0 0-0 0-0 0-0 0-0 INT-yds 0-0 0-0	0 0 0 0 0 0 0	Oct 26 Nov 2 Nov 9 Nov 16 Nov 30 TOTAL #41 - Tar 2020 (M Date Sept 10 Sept 19 Sept 26 Oct 17 Oct 24 Nov 6 Nov 14 Dec 5 Dec 19 TOTAL	at CSU WYO at SDSU WSU at HAW iik Austin Ca iami) Opponent AUB at L'VILLE FSU at CLEMSC PITT UVA at NC STAT at VA TECH at DUKE UNC GA TECH	TKL 0 2 0 0 1 0 0 1 0 0 1 0 0 1 0 0 1 0 0 1 0 0 1 0 0 1 0 0 1 0 0 1 0 0 1 0 0 1 0 0 1 0 0 1 0 0 1 0 0 1 0 0 1 0 0 1 0 0 1 0 0 0 1 0 0 0 1 0 0 0 1 0 0 0 1 0 0 0 1 0 0 0 1 0 0 0 1 0 0 0 1 0 0 0 0 1 0 0 0 0 1 0	TFL-Yds 0.0-0 0.0-0 0.0-0 0.0-0 0.0-0 0.0-0 0.0-0 0.0-0	Sack-Yds 0.0-0 0.0-0 Did 0.0-0 0.0-0 0.0-0 0.0-0 Did 0.0-0 0.0-0 0.0-0 0.0-0	FF F 0 0 Not PI 0 0 Not PI 0 0 0 0 Not PI 0 0	0-0 0-0 0-0 lay 0-0 0-0 0-0 0-0 ay 0-0 0-0 0-0	PBU 0 0 0 0 0 0 0 0 0 0 0 0 0 0 0 0 0 0 0	0-0 0-0 0-0 0-0 0-0 0-0 0-0 0-0	0 0 0 0 0 0	Nov 9 Nov 16 Nov 30 MIA. (FL) WVU TC CAREER CAREER Hunter 2022 Date Sept 3 Sept 9 Sept 17 Sept 24 Sept 30 Oct 8 Oct 15 Oct 22 Nov 5 Nov 12 Nov 18 Nov 25	at SDSU WSU at HAW TOTAL (17 gms TOTAL (12 gms) (29 gms) Haemaker Opponent MAINE BSU UTEP at LSU at UNLV WYO at NMSU FS at USU	0 0 TKL	0.5-1 0.5-1 0.0-0 TFL-Yds	0.0-0 0.0-0 0.0-0 0.0-0 Sack-Yds Dic Dic Dic 0.0-0 0.0-0 0.0-0 0.0-0 0.0-0 0.0-0 0.0-0 0.0-0 0.0-0	0 0 0 0 0 1 3 5 FF 4 Not F 0 0 0 0 0 0 0	0-0 0-0 0-0 0-0 0-0 0-1 0-0 0-0 0-0 0-0	0 0 0 0	0-0 0-0 0-0 0-0 0-0 0-0 0-0 0-0 0-0	0 0 0 0 0
Oct 28 Nov 4 Nov 11 Nov 18 Nov 24 TOTAL 2024 Date Aug 24 Aug 31 Sept 14 Sept 21 Sept 28 Oct 19 Oct 26 Nov 2 Nov 9 Nov 16 Nov 30 TOTAL	at NEV UNILV at BSU at FS USU Opponent MONT ST at ARIZ at AUB FS at NMSU AFA at USU at CSU WYO at SDSU WSU at HAW	5 5 4 4 6 47 TKL 4 1	1.5-6 0.0-0 0.0-0 0.0-0 0.0-0 2.0-7 TFL-Yds 0.0-0 0.0-0	0.5-3 0.0-0 0.0-0 0.0-0 0.5-3 Sack-Yds 0.0-0 0.0-0	0 0 0 0 0 1 1 5 FF 0 0	0-0 0-0 0-0 0-0 0-0 2-37 FR-Yds 0-0 0-0	0 1 1 0 1 4 4 5 PBU 0 0	0-0 0-0 0-0 0-0 0-0 0-0 0-0 0-0	0 0 0 0 0 0 0 0	Oct 26 Nov 2 Nov 9 Nov 16 Nov 30 TOTAL #41 - Tar 2020 (M Date Sept 10 Sept 19 Sept 26 Oct 10 Oct 17 Oct 24 Nov 6 Nov 14 Dec 5 Dec 12 Dec 19 TOTAL	at CSU WYO at SDSU WSU at HAW ik Austin Ca iami) Opponent AUB at L'VILLE FSU at CLEMSO PITT UVA at NC STAT at VA TECH at DUKE UNC GA TECH iami)	TKL 0 2 2 0N 0 1 0 1 0 0 1 3 0 1 7	0.0-0 0.0-0 0.0-0 0.0-0 0.0-0 0.0-0 0.0-0 0.0-0 0.0-0	Sack-Yds 0.0-0 0.0-0 Did 0.0-0 0.0-0 0.0-0 0.0-0 Did 0.0-0 0.0-0 0.0-0 0.0-0 0.0-0	FF F 0 0 0 Not Pl 0 0 0 Not Pl 0 0 0 0 0 0 0 0 0 0 0 0 0 0 0 0 0 0	R-Yds 0-0 0-0 0-0 0-0 0-0 0-0 0-0 0-0 0-0 0-	PBU 0 0 0 0 0 0 0 0 0 0 0 0 0 0 0 0 0 0 0	0-0 0-0 0-0 0-0 0-0 0-0 0-0 0-0 0-0 0-0	0 0 0 0 0 0 0 0	Nov 9 Nov 16 Nov 30 MIA. (FL) WVU TC CAREER CAREER Hunter 2022 Date Sept 3 Sept 9 Sept 17 Sept 24 Sept 30 Oct 8 Oct 15 Oct 25 Nov 5 Nov 12 Nov 18	at SDSU WSU at HAW TOTAL (17 gms, TOTAL (12 gms) (29 gms) Haemaker Opponent MAINE BSU UTEP at LSU at UNLV WYO at NMSU FS at USU at AFA SDSU	16 0 TKL	0.5-1 0.5-1 0.0-0 TFL-Yds 0.0-0 0.0-0 0.0-0 0.0-0 0.0-0	0.0-0 0.0-0 0.0-0 Sack-Yds Dic Dic Dic 0.0-0 0.0-0 0.0-0 0.0-0 0.0-0 0.0-0 0.0-0	0 0 0 0 0 5 FF 4 Not F 4 Not F 0 0 0 0 d Not F	FR-Yds Play Play O-0 0-0 0-0 0-0 0-0 0-0 0-0 0-0 0-0 0-0	0 0 0 0	0-0 0-0 0-0 0-0 0-0 0-0 0-0 0-0 0-0 0-0	0 0 0 0 0
Oct 28 Nov 4 Nov 11 Nov 18 Nov 24 TOTAL 2024 Date Aug 24 Aug 31 Sept 14 Sept 21 Sept 28 Oct 12 Oct 19 Oct 26 Nov 2 Nov 9 Nov 16 Nov 30 TOTAL CAREER	at NEV UNILV at BSU at FS USU USU Opponent MONT ST at ARIZ at AUB FS at NMSU AFA at USU at CSU WYO at SDSU WSU WSU	5 5 4 4 6 47 TKL 4 1	1.5-6 0.0-0 0.0-0 0.0-0 0.0-0 2.0-7 TFL-Yds 0.0-0 0.0-0	0.5-3 0.0-0 0.0-0 0.0-0 0.5-3 Sack-Yds 0.0-0 0.0-0	0 0 0 0 0 1 1 5 FF 0 0	0-0 0-0 0-0 0-0 0-0 2-37 FR-Yds 0-0 0-0	0 1 1 0 1 4 4 5 PBU 0 0	0-0 0-0 0-0 0-0 0-0 0-0 0-0 0-0	0 0 0 0 0 0 0 0	Oct 26 Nov 2 Nov 9 Nov 16 Nov 30 TOTAL #41 - Tar 2020 (M Date Sept 10 Sept 19 Sept 26 Oct 10 Oct 17 Oct 24 Nov 6 Nov 14 Dec 5 Dec 12 Dec 19 TOTAL 2021 (M Date	at CSU WYO at SDSU WSU at HAW ilk Austin Ca iamii) Opponent AUB at L'VILLE FSU at CLEMSO PITT UVA at NC STAT at VA TECH at DUKE UNC GA TECH iamii) Opponent	TKL 0 2 2 0N 0 1 0 1 0 0 1 3 0 1 7	0.0-0 0.0-0 0.0-0 0.0-0 0.0-0 0.0-0 0.0-0 0.0-0 0.0-0	Sack-Yds 0.0-0 0.0-0 Did 0.0-0 0.0-0 0.0-0 0.0-0 0.0-0 0.0-0 0.0-0 0.0-0 0.0-0 Sack-Yds	FF F	R-Yds 0-0 0-0 0-0 0-0 0-0 0-0 0-0 0-0 0-0 0-	PBU 0 0 0 0 0 0 0 0 0 0 0 0 0 0 0 0 0 0 0	0-0 0-0 0-0 0-0 0-0 0-0 0-0 0-0 0-0 0-0	0 0 0 0 0 0 0 0	Nov 9 Nov 16 Nov 30 MIA. (PL) WVU TC CAREER CAREER Hunter 2022 Date Sept 3 Sept 9 Sept 17 Sept 24 Sept 30 Oct 8 Oct 18 Oct 12 Nov 12 Nov 18 Nov 25 TOTAL	at SDSU WSU at HAW TOTAL (17 gms, TOTAL (12 gms) (29 gms) Haemaker Opponent MAINE BSU UTEP at LSU at UNLV WYO at NMSU FS at USU at AFA SDSU	0 0 TKL	0.5-1 0.5-1 0.0-0 TFL-Yds	0.0-0 0.0-0 0.0-0 0.0-0 Sack-Yds Dic Dic Dic 0.0-0 0.0-0 0.0-0 0.0-0 0.0-0 0.0-0 0.0-0 0.0-0 0.0-0	0 0 0 0 0 1 3 5 FF 4 Not F 0 0 0 0 0 0 0	0-0 0-0 0-0 0-0 0-0 0-1 0-0 0-0 0-0 0-0	0 0 0 0	0-0 0-0 0-0 0-0 0-0 0-0 0-0 0-0 0-0	0 0 0 0 0
Oct 28 Nov 4 Nov 11 Nov 18 Nov 24 TOTAL 2024 Date Aug 24 Aug 31 Sept 14 Sept 21 Sept 28 Oct 12 Oct 19 Oct 26 Nov 2 Nov 9 Nov 16 Nov 30 TOTAL CAREER #24 - Ja 2023	at NEV UNILV at BSU at FS USU USU Opponent MONT ST at ARIZ at AUB FS at NMSU AFA at USU at CSU WYO at SDSU WSU at HAW	5 5 4 4 6 47 TKL 4 1	1.5-6 0.0-0 0.0-0 0.0-0 0.0-0 2.0-7 TFL-Yds 0.0-0 0.0-0 0.0-0	0.5-3 0.0-0 0.0-0 0.0-0 0.5-3 Sack-Yds 0.0-0 0.0-0	0 0 0 0 0 1 1 S FFF 0 0 0 1	0-0 0-0 0-0 0-0 0-0 2-37 FR-Yds 0-0 0-0	0 1 1 0 1 4 3 9 PBU 0 0	0-0 0-0 0-0 0-0 0-0 0-0 0-0 0-0	0 0 0 0 0 0 0 0	Oct 26 Nov 2 Nov 9 Nov 16 Nov 30 TOTAL #41 - Tar 2020 (M Date Sept 10 Sept 19 Sept 26 Oct 10 Oct 17 Oct 24 Nov 6 Nov 14 Dec 5 Dec 12 Dec 19 TOTAL 2021 (M Date Sept 4	at CSU WYO at SDSU WSU at HAW ik Austin Ca iami) Opponent AUB at L'VILLE FSU at CLEMSC PITT UVA at NC STAT at VA TECH at DUKE UNC GA TECH vs. BAMA	TKL 0 2 2 0N 0 1 0 1 0 0 1 3 0 1 7	0.0-0 0.0-0 0.0-0 0.0-0 0.0-0 0.0-0 0.0-0 0.0-0 0.0-0	Sack-Yds 0.0-0 0.0-0 Did 0.0-0 0.0-0 0.0-0 0.0-0 0.0-0 0.0-0 0.0-0 0.0-0 0.0-0 0.0-0 0.0-0	FF F Not PI	0-0 0-0 0-0 0-0 0-0 0-0 0-0 0-0 0-0 0-0	PBU 0 0 0 0 0 0 0 0 0 0 0 0 0 0 0 0 0 0 0	0-0 0-0 0-0 0-0 0-0 0-0 0-0 0-0 0-0 0-0	0 0 0 0 0 0 0 0	Nov 9 Nov 16 Nov 30 MIA. (Pt) WVU TC CAREER CAREER Hunter 2022 Date Sept 3 Sept 9 Sept 17 Sept 24 Sept 30 Oct 8 Oct 15 Oct 22 Nov 5 Nov 12 Nov 18 Nov 25 TOTAL	at SDSU WSU at HAW TOTAL (17 gms) TOTAL (12 gms) (29 gms) Haemaker Opponent MAINE BSU UTEP at LSU at UNLV WYO at NMSU FS at USU at AFA SDSU at CSU	16 0 TKL	0.5-1 0.0-0 TFL-Yds	0.0-0 0.0-0 0.0-0 Sack-Yds Dic Dic Dic Dic O.0-0 0.0-0 0.0-0 0.0-0 0.0-0 0.0-0 0.0-0 0.0-0 0.0-0	0 0 0 0 1 d Not F 0 0 0 0 d Not F 0 0 0	0-0 0-0 0-0 0-0 0-0 Play 0-0 0-0 0-0 0-0 0-0 0-0 0-0	0 0 0 0	0-0 0-0 0-0 0-0 0-0 0-0 0-0 0-0 0-0	0 0 0 0
Oct 28 Nov 4 Nov 11 Nov 18 Nov 24 TOTAL 2024 Date Aug 24 Aug 31 Sept 14 Sept 21 Sept 28 Oct 12 Oct 19 Oct 26 Nov 2 Nov 9 Nov 16 Nov 30 TOTAL CAREER #24 - Ja 2023 Date	at NEV UNILV at BSU at FS USU Opponent MONT ST at ARIZ at AUB FS at NMSU AFA at USU at CSU WYO at SDSU WSU at HAW	5 5 4 4 6 47 TKL 4 1	1.5-6 0.0-0 0.0-0 0.0-0 0.0-0 2.0-7 TFL-Yds 0.0-0 2.0-7	0.5-3 0.0-0 0.0-0 0.0-0 0.5-3 Sack-Yds 0.0-0 0.0-0 0.5-3	0 0 0 0 1 1 S FF 0 0 0 1 1 S FF	0-0 0-0 0-0 0-0 0-0 2-37 FR-Yds 0-0 0-0 2-37	0 1 1 0 1 4 3 PBU 0 0	0-0 0-0 0-0 0-0 0-0 INT-yds 0-0 0-0	0 0 0 0 0 0 0 0	Oct 26 Nov 2 Nov 9 Nov 16 Nov 30 TOTAL #41 - Tar 2020 (M Date Sept 10 Sept 19 Sept 26 Oct 10 Oct 17 Oct 24 Nov 6 Nov 14 Dec 5 Dec 12 Dec 19 TOTAL 2021 (M Date Sept 4 Sept 11	at CSU WYO at SDSU WSU at HAW ik Austin Ca iami) Opponent AUB at L'VILLE FSU at CLEMSO PITT UVA at NC STAT at VA TECH at DUKE UNC GA TECH Opponent Vs. BAMA APP ST	TKL 0 2 2 0N 0 1 0 1 0 0 1 3 0 1 7	0.0-0 0.0-0 0.0-0 0.0-0 0.0-0 0.0-0 0.0-0 0.0-0 0.0-0	Sack-Yds 0.0-0 0.0-0 Did 0.0-0 0.0-0 0.0-0 0.0-0 Did 0.0-0 0.0-0 Did 0.0-0 0.0-0 0.0-0 0.0-0 Did 0.0-0	FF F Not PI Not	0-0 0-0 0-0 0-0 0-0 0-0 0-0 0-0 0-0 0-0	PBU 0 0 0 0 0 0 0 0 0 0 0 0 0 0 0 0 0 0 0	0-0 0-0 0-0 0-0 0-0 0-0 0-0 0-0 0-0 0-0	0 0 0 0 0 0 0 0	Nov 9 Nov 16 Nov 30 MIA. (FL) WVU TC CAREER CAREER Sept 3 Sept 9 Sept 17 Sept 24 Sept 30 Oct 8 Oct 15 Oct 22 Nov 5 Nov 12 Nov 18 Nov 25 TOTAL 2023 Date	at SDSU WSU at HAW TOTAL (17 gms, TOTAL (12 gms) (29 gms) Haemaker Opponent MAINE BSU UTEP at LSU at UNLV WYO at NMSU FS at USU at AFA SDSU at CSU Opponent	16 0 TKL	0.5-1 0.0-0 TFL-Yds	0.0-0 0.0-0 0.0-0 Sack-Yds Dic Dic Dic Dic 0.0-0 0.0-0 0.0-0 0.0-0 0.0-0 0.0-0 0.0-0 0.0-0 Sack-Yds	0 0 0 0 0 1 1 1 1 1 1 1 1 1 1 1 1 1 1 1	0-0 0-0 0-0 0-0 FR-Yds Play Play 0-0 0-0 0-0 0-0 0-0 0-0 0-0	0 0 0 0	0-0 0-0 0-0 0-0 0-0 0-0 0-0 0-0 0-0	0 0 0 0
Oct 28 Nov 4 Nov 11 Nov 18 Nov 24 TOTAL 2024 Date Aug 24 Aug 31 Sept 14 Sept 21 Sept 28 Oct 12 Oct 19 Oct 26 Nov 9 Nov 16 Nov 30 TOTAL CAREER #24 - Ja 2023 Date Sept 2	at NEV UNILV at BSU at FS USU USU Opponent MONT ST at ARIZ at AUB FS at NMSU AFA at USU at CSU WYO at SDSU WSU at HAW yden Wilson Opponent at TAMU	5 5 4 4 6 47 TKL 4 1 1 5 5 52	1.5-6 0.0-0 0.0-0 0.0-0 0.0-0 0.0-0 0.0-0 0.0-0 0.0-0 0.0-0 0.0-0 0.0-0	0.5-3 0.0-0 0.0-0 0.0-0 0.5-3 Sack-Yds 0.0-0 0.5-3 Sack-Yds 0.0-0	0 0 0 0 0 1 1 0 0 0 1 1 0 1 1 1 1 1 1 1	0-0 0-0 0-0 0-0 0-0 0-0 2-37 0-0 0-0 0-0 2-37	0 1 1 0 1 4 4 8 PBU 0 0 0	0-0 0-0 0-0 0-0 0-0 0-0 0-0 0-0 0-0	0 0 0 0 0 0 0 0 0 0 0 0 0 0 0 0 0 0 0	Oct 26 Nov 2 Nov 9 Nov 16 Nov 30 TOTAL #41 - Tar 2020 (M Date Sept 10 Sept 19 Sept 26 Oct 10 Oct 17 Oct 24 Nov 6 Nov 14 Dec 5 Dec 12 Dec 19 TOTAL 2021 (M Date Sept 4 Sept 4 Sept 11 Sept 18	at CSU WYO at SDSU WSU at HAW ik Austin Ca iami) Opponent AUB at L'VILLE FSU at CLEMSC PITT UVA at NC STAT at VA TECH at DUKE UNC GA TECH Opponent Opponent AMP ST MICH ST	TKL 0 2 2 0N 0 1 0 0 1 3 0 1 7 7 TKL	TFL-Yds 0.0-0 0.0-0 0.0-0 0.0-0 0.0-0 0.0-0 0.0-0 0.0-0 0.0-0 0.0-0 TFL-Yds	Sack-Yds 0.0-0 0.0-0 Did 0.0-0 0.0-0 0.0-0 Did 0.0-0 0.0-0 0.0-0 0.0-0 0.0-0 0.0-0 Sack-Yds Did Did Did	FF F F Not PI No	8-R-Yds 0-0 0-0 0-0 0-0 0-0 0-0 0-0 0-	PBU 0 0 0 0 0 0 0 0 0 0 0 0 0 0 0 0 0 0 0	0-0 0-0 0-0 0-0 0-0 0-0 0-0 0-0 0-0 0-0	0 0 0 0 0 0 0 0 0 0 0	Nov 9 Nov 16 Nov 30 MIA. (FL) WVU TC CAREER CAREER Hunter 2022 Date Sept 3 Sept 9 Sept 17 Sept 24 Sept 30 Oct 8 Oct 15 Oct 22 Nov 5 Nov 12 Nov 18 Nov 25 TOTAL 2023 Date Sept 2	at SDSU WSU at HAW TOTAL (17 gms TOTAL (12 gms) (29 gms) Haemaker Opponent MAINE BSU UTEP at LSU at UNLV WYO at NMSU FS at USU at AFA SDSU at CSU Opponent atTAMU	0 0 0 0 0 0 0 0 0	0.5-1 0.5-1 0.0-0 TFL-Yds	0.0-0 0.0-0 0.0-0 Sack-Yds Dic Dic Dic Dic O.0-0 0.0-0 0.0-0 0.0-0 0.0-0 0.0-0 0.0-0 0.0-0 0.0-0	0 0 0 0 0 0 0 0 0 0 0 0 0 0 0 0 0 0 0	0-0 0-0 0-0 0-0 Play Play 0-0 0-0 0-0 0-0 0-0 0-0	0 0 0 0 0 0 0 0 0 0	0-0 0-0 0-0 0-0 0-0 0-0 0-0 0-0 0-0 0-0	0 0 0 0
Oct 28 Nov 4 Nov 11 Nov 18 Nov 24 TOTAL 2024 Date Aug 24 Aug 31 Sept 14 Sept 21 Sept 28 Oct 12 Oct 19 Oct 26 Nov 2 Nov 9 Nov 16 Nov 30 TOTAL CAREER #24 - Ja 2023 Date Sept 2 Sept 9	at NEV UNILV at BSU at FS USU USU Opponent MONT ST at ARIZ at AUB FS at NMSU AFA at USU at CSU WYO at SDSU WSU at HAW opponent at TAMU TTU	5 5 4 4 6 47 TKL 4 1 1 5 5 5 2	1.5-6 0.0-0 0.0-0 0.0-0 0.0-0 2.0-7 TFL-Yds 0.0-0 0.0-0 2.0-7	0.5-3 0.0-0 0.0-0 0.0-0 0.5-3 Sack-Yds 0.0-0 0.5-3 Sack-Yds 0.0-0 0.5-3	0 0 0 0 0 1 1 5 FF 0 0 0 1 1 5 FF 0 0 0	0-0 0-0 0-0 0-0 0-0 0-0 2-37 FR-Yds 0-0 0-0 2-37	0 1 1 0 1 4 4 8 PBU 0 0 0	0-0 0-0 0-0 0-0 0-0 0-0 0-0 0-0 0-0	0 0 0 0 0 0 0 0 0 0 0 0 0 0 0 0 0 0 0	Oct 26 Nov 2 Nov 9 Nov 16 Nov 30 TOTAL #41 - Tar 2020 (M Date Sept 10 Sept 19 Sept 26 Oct 10 Oct 17 Oct 24 Nov 6 Nov 14 Dec 5 Dec 12 Dec 19 TOTAL 2021 (M Date Sept 4 Sept 18 Sept 18 Sept 25	at CSU WYO at SDSU WSU at HAW ik Austin Ca iami) Opponent AUB at L'VILLE FSU at CLEMSC PITT UVA at NC STAT at VA TECH at DUKE UNC GA TECH Vs. BAMA APP ST MICH ST CCSU	TKL 0 2 2 0N 0 1 0 1 3 0 1 7 TKL 2	TFL-Yds TFL-Yds TFL-Yds	Sack-Yds 0.0-0 0.0-0 Did 0.0-0 0.0-0 0.0-0 0.0-0 0.0-0 0.0-0 0.0-0 0.0-0 0.0-0 Sack-Yds Did Did Did Did O.0-0	FF F F F Not PI Not PI O	8. R-Yds 0-0 0-0 0-0 0-0 0-0 0-0 0-0 0-	PBU 0 0 0 0 0 0 0 0 0 0 0 0 0 0 0 0 0 0 0	0-0 0-0 0-0 0-0 0-0 0-0 0-0 0-0 0-0 0-0	0 0 0 0 0 0 0 0 0 0 0 0 0 0 0 0 0 0 0	Nov 9 Nov 16 Nov 30 MIA. (FL) WVU TC CAREER CAREER Hunter 2022 Date Sept 3 Sept 9 Sept 17 Sept 24 Sept 30 Oct 8 Oct 15 Oct 22 Nov 5 Nov 12 Nov 18 Nov 25 TOTAL 2023 Date Sept 9	at SDSU WSU at HAW TOTAL (17 gms TOTAL (12 gms) (29 gms) Haemaker Opponent MAINE BSU UTEP at LSU at UNLV WYO at UNLV WYO at USU at USU at AFA SDSU at CSU Opponent atTAMU TTU	16 0 TKL	0.5-1 0.0-0 TFL-Yds	0.0-0 0.0-0 0.0-0 Sack-Yds Dic Dic Dic Dic 0.0-0 0.0-0 0.0-0 0.0-0 0.0-0 0.0-0 0.0-0 Sack-Yds	0 0 0 0 0 0 0 0 0 0 0 0 0 0 0 0 0 0 0	0-0 0-0 0-0 0-0 0-1 0-1 0-0 0-0 0-0 0-0	0 0 0 0	0-0 0-0 0-0 0-0 0-0 0-0 0-0 0-0 0-0	0 0 0 0
Oct 28 Nov 4 Nov 11 Nov 18 Nov 24 TOTAL 2024 Date Aug 24 Aug 31 Sept 14 Sept 21 Sept 28 Oct 12 Oct 19 Oct 26 Nov 2 Nov 9 Nov 16 Nov 30 TOTAL CAREER #24 - Ja 2023 Date Sept 2 Sept 9 Sept 16	at NEV UNILV at BSU at FS USU USU Opponent MONT ST at ARIZ at AUB FS at NMSU AFA at USU at CSU WYO at HAW worden Wilson Opponent at TAMU TTU NMSU	5 5 4 4 6 47 TKL 4 1 5 5 5 2	1.5-6 0.0-0 0.0-0 0.0-0 0.0-0 2.0-7 TFL-Yds 0.0-0 0.0-0 2.0-7	0.5-3 0.0-0 0.0-0 0.0-0 0.5-3 Sack-Yds 0.0-0 0.5-3 Sack-Yds 0.0-0 0.5-3	0 0 0 0 0 1 1 5 FF 0 0 0 0 0 0 0 0 0 0 0 0 0 0 0 0 0	0-0 0-0 0-0 0-0 0-0 2-37 FR-Yds 0-0 0-0 2-37	0 1 1 0 1 4 4 0 0 0 0	0-0 0-0 0-0 0-0 0-0 0-0 0-0 0-0 0-0 0-0	0 0 0 0 0 0 0 0 0 0 0 0 0 0 0 0 0 0 0	Oct 26 Nov 2 Nov 9 Nov 16 Nov 30 TOTAL #41 - Tar 2020 (M Date Sept 10 Sept 19 Sept 26 Oct 10 Oct 17 Oct 24 Nov 6 Nov 14 Dec 5 Dec 12 Dec 19 TOTAL 2021 (M Date Sept 4 Sept 4 Sept 11 Sept 18	at CSU WYO at SDSU WSU at HAW ik Austin Ca iami) Opponent AUB at L'VILLE FSU at CLEMSC PITT UVA at NC STAT at VA TECH at DUKE UNC GA TECH Vs. BAMA APP ST MICH ST CCSU	TKL 0 2 2 0N 0 1 0 0 1 3 0 1 7 7 TKL	TFL-Yds 0.0-0 0.0-0 0.0-0 0.0-0 0.0-0 0.0-0 0.0-0 0.0-0 0.0-0 0.0-0 TFL-Yds	Sack-Yds 0.0-0 0.0-0 Did 0.0-0 0.0-0 0.0-0 Did 0.0-0 0.0-0 0.0-0 0.0-0 0.0-0 0.0-0 Sack-Yds Did Did Did	FF F F Not PI No	8-R-Yds 0-0 0-0 0-0 0-0 0-0 0-0 0-0 0-	PBU 0 0 0 0 0 0 0 0 0 0 0 0 0 0 0 0 0 0 0	0-0 0-0 0-0 0-0 0-0 0-0 0-0 0-0 0-0 0-0	0 0 0 0 0 0 0 0 0 0 0	Nov 9 Nov 16 Nov 30 MIA. (10) WVU TC CAREER CAREER Hunter 1 2022 Date Sept 3 Sept 9 Sept 17 Sept 24 Sept 30 Oct 8 Oct 12 Nov 12 Nov 18 Nov 25 TOTAL 2023 Date Sept 2 Sept 9 Sept 16	at SDSU WSU at HAW TOTAL (17 gms) TOTAL (12 gms) (29 gms) Haemaker Opponent MAINE BSU UTEP at LSU at UNLV WYO at NMSU FS at USU at AFA SDSU at CSU Opponent atTAMU TTU NMSU	0 0 0 0 0 0 0 0 TKL	0.5-1 0.5-1 0.0-0 TFL-Yds	0.0-0 0.0-0 0.0-0 Sack-Yds Dic Dic Dic Dic O.0-0 0.0-0 0.0-0 0.0-0 0.0-0 0.0-0 0.0-0 0.0-0 0.0-0 0.0-0 Dic O.0-0 0.0-0 Dic O.0-0 Dic O.0-0 Dic O.0-0 Dic	0 0 0 0 0 0 0 0 0 0 0 0 0 0 0 0 0 0 0	0-0 0-0 0-0 0-0 0-1 0-1 0-0 0-0 0-0 0-0	0 0 0 0 0 0 0 0 0 0 0	0-0 0-0 0-0 0-0 0-0 0-0 0-0 0-0 0-0 0-0	0 0 0 0 0 0 0 0 0 0 0 0 0
Nov 12 Nov 11 Nov 18 Nov 24 TOTAL 2024 Date Aug 24 Aug 31 Sept 14 Sept 21 Sept 28 Oct 12 Oct 19 Oct 26 Nov 2 Nov 9 Nov 16 Nov 30 TOTAL CAREER #24 - Ja 2023 Date Sept 2 Sept 9 Sept 16 Sept 23	at NEV UNILV at BSU at FS USU USU USU USU USU USU USU USU USU	5 5 4 4 6 47 TKL 4 1 5 5 52	1.5-6 0.0-0 0.0-0 0.0-0 0.0-0 2.0-7 TFL-Yds 0.0-0 0.0-0 2.0-7	0.5-3 0.0-0 0.0-0 0.0-0 0.5-3 Sack-Yds 0.0-0 0.5-3 Sack-Yds 0.0-0 0.0-0	0 0 0 0 0 1 1	0-0 0-0 0-0 0-0 0-0 2-37 FR-Yds 0-0 0-0 2-37	0 1 1 0 1 4 4 0 0 0 0	0-0 0-0 0-0 0-0 0-0 0-0 0-0 0-0 0-0 0-0	0 0 0 0 0 0 0 0 0 0 0 0 0 0 0 0 0 0 0	Oct 26 Nov 2 Nov 9 Nov 16 Nov 30 TOTAL #41 - Tar 2020 (M Date Sept 10 Sept 19 Sept 26 Oct 10 Oct 17 Oct 24 Nov 6 Nov 14 Dec 5 Dec 12 Dec 19 TOTAL 2021 (M Date Sept 4 Sept 18 Sept 18 Sept 25	at CSU WYO at SDSU WSU at HAW ik Austin Ca iami) Opponent AUB at L'VILLE FSU at NC STAT at VA TECH at DUKE UNC GA TECH vs. BAMA APP ST MICH ST CCSU UVA at UNC	TKL 0 2 0N 0 1 0 0 E 0 1 7 TKL 2 0 0 0	TFL-Yds 0.0-0 0.0-0 0.0-0 0.0-0 0.0-0 0.0-0 0.0-0 0.0-0 0.0-0 0.0-0 0.0-0 0.0-0 0.0-0 0.0-0 0.0-0 0.0-0	Sack-Yds 0.0-0 0.0-0 Did 0.0-0 0.0-0 0.0-0 0.0-0 0.0-0 0.0-0 0.0-0 0.0-0 0.0-0 Sack-Yds Did Did Did Did O.0-0	FF F F F Not PI Not PI O	8. R-Yds 0-0 0-0 0-0 0-0 0-0 0-0 0-0 0-	PBU 0 0 0 0 0 0 0 0 0 0 0 0 0 0 0 0 0 0 0	INT-yds	0 0 0 0 0 0 0 0 0 0 0 0 0 0 0 0 0 0 0	Nov 9 Nov 16 Nov 30 MIA. (PT) CAREER CAREER Hunter 2022 Date Sept 3 Sept 9 Sept 17 Sept 24 Sept 30 Oct 8 Oct 15 Oct 22 Nov 5 Nov 12 Nov 18 Nov 25 TOTAL 2023 Date Sept 2 Sept 2 Sept 2 Sept 2 Sept 3 Sept 1 Sept 16 Sept 2	at SDSU WSU at HAW TOTAL (17 gms) TOTAL (12 gms) (29 gms) Haemaker Opponent MAINE BSU UTEP at LSU at UNLV WYO at NMSU FS at USU at AFA SDSU at CSU Opponent atTAMU TTU NMSU at UMASS	0 0 0 0 0 0 0 0 0 0 0 0 0 0 0 0 0 0 0	0.5-1 0.0-0 0.0-0 0.0-0 0.0-0 0.0-0 0.0-0 0.0-0 0.0-0 0.0-0 0.0-0 0.0-0	0.0-0 0.0-0 0.0-0 Sack-Yds Dic Dic Dic Dic O.0-0 0.0-0 0.0-0 0.0-0 0.0-0 0.0-0 0.0-0 0.0-0 0.0-0 0.0-0 0.0-0 0.0-0 0.0-0 0.0-0 0.0-0	0 0 0 0 0 0 0 0 0 0 0 0 0 0 0 0 0 0 0	0-0 0-0 0-0 0-0 0-1 0-1 0-0 0-0 0-0 0-0	0 0 0 0 0 0 0 0 0 0 0 0	0-0 0-0 0-0 0-0 0-0 0-0 0-0 0-0 0-0 0-0	0 0 0 0 0 0 0 0 0 0 0 0 0
Oct 28 Nov 4 Nov 11 Nov 18 Nov 24 TOTAL 2024 Date Aug 24 Aug 31 Sept 14 Sept 21 Sept 28 Oct 12 Oct 19 Oct 26 Nov 9 Nov 16 Nov 30 TOTAL CAREER #24 - Ja 2023 Date Sept 2 Sept 9 Sept 16 Sept 23 Sept 30	at NEV UNILV at BSU at FS USU USU USU USU USU USU USU USU USU	5 5 4 4 6 47 TKL 4 1 5 5 5 2 TKL 0 3 0 1 0	1.5-6 0.0-0 0.0-0 0.0-0 0.0-0 0.0-0 0.0-0 0.0-0 0.0-0 0.0-0 0.0-0 0.0-0 0.0-0 0.0-0 0.0-0 0.0-0 0.0-0	0.5-3 0.0-0 0.0-0 0.0-0 0.5-3 Sack-Yds 0.0-0 0.5-3 Sack-Yds 0.0-0 0.0-0 0.0-0	0 0 0 0 0 1 1 S FF 0 0 0 0 0 0 0 0 0 0 0 0 0 0 0 0 0	0-0 0-0 0-0 0-0 0-0 0-0 2-37 FR-Yds 0-0 0-0 2-37	0 1 1 0 0 1 4 4 0 0 0 0	0-0 0-0 0-0 0-0 0-0 0-0 0-0 0-0 0-0 0-0	0 0 0 0 0 0 0 0 0 0 0 0 0 0 0 0 0 0 0	Oct 26 Nov 2 Nov 9 Nov 16 Nov 30 TOTAL #41 - Tar 2020 (M Date Sept 10 Sept 19 Sept 26 Oct 10 Oct 17 Oct 24 Nov 6 Nov 14 Dec 5 Dec 12 Dec 19 TOTAL 2021 (M Date Sept 4 Sept 11 Sept 18 Sept 25 Sept 30	at CSU WYO at SDSU WSU at HAW ilk Austin Ca iami) Opponent AUB at L'VILLE FSU at CLEMSO PITT UVA at NC STAT at VA TECH at DUKE UNC GA TECH iami) Opponent vs. BAMA APP ST MICH ST CCSU UVA	TKL 0 2 2 0 N 0 1 0 1 3 0 1 7 TKL 2 0	TFL-Yds 0.0-0 0.0-0 0.0-0 0.0-0 0.0-0 0.0-0 0.0-0 0.0-0 0.0-0 0.0-0 TFL-Yds	Sack-Yds 0.0-0 0.0-0 Did 0.0-0 0.0-0 0.0-0 Did 0.0-0 0.0-0 Did 0.0-0 0.0-0 0.0-0 0.0-0 Did 0.0-0 0.0-0 0.0-0	FF F F F F Not PI Not PI O O O O O O O O O O O O O O O O O O	R-Yds 0-0 0-0 0-0 0-0 0-0 0-0 0-0 0-0 0-0 0-	PBU 0 0 0 0 0 0 0 0 0 0 0 0 0 0 0 0 0 0 0	0-0 0-0 0-0 0-0 0-0 0-0 0-0 0-0 0-0 0-0	0 0 0 0 0 0 0 0 0 0 0 0 0 0 0 0 0 0 0	Nov 9 Nov 16 Nov 30 MIA. (FL) WVU TC CAREER CAREER Hunter 2022 Date Sept 3 Sept 9 Sept 17 Sept 24 Sept 30 Oct 8 Oct 15 Oct 22 Nov 5 Nov 12 Nov 18 Nov 25 TOTAL 2023 Date Sept 2 Sept 2 Sept 30 Sept 9 Sept 16 Sept 23 Sept 30	at SDSU WSU at HAW TOTAL (17 gms TTAL (12 gms) (29 gms) Haemaker Opponent MAINE BSU UTEP at LSU at UNILV WYO at NMSU FS at USU at AFA SDSU at CSU Opponent at TAMU TTU NMSU at UMASS at UMASS at WYO	0 0 0 0 0 0 0 0 TKL	0.5-1 0.5-1 0.0-0 TFL-Yds	0.0-0 0.0-0 0.0-0 0.0-0 Sack-Yds Dic Dic Dic 0.0-0 0.0-0 0.0-0 0.0-0 0.0-0 0.0-0 0.0-0 0.0-0 0.0-0 0.0-0 0.0-0 0.0-0 0.0-0 0.0-0 0.0-0 0.0-0 0.0-0 0.0-0	0 0 0 0 0 0 0 0 0 0 0 0 0 0 0 0 0 0 0	0-0 0-0 0-0 0-0 0-0 Play Play Play 0-0 0-0 0-0 0-0 0-0 0-0 0-0 0-0 0-0 0-	0 0 0 0 0 0 0 0 0 0 0	0-0 0-0 0-0 0-0 0-0 0-0 0-0 0-0 0-0 0-0	0 0 0 0 0 0 0 0 0 0 0 0 0
Oct 28 Nov 4 Nov 11 Nov 18 Nov 24 TOTAL 2024 Date Aug 24 Aug 31 Sept 14 Sept 21 Oct 19 Oct 26 Nov 2 Nov 9 Nov 16 Nov 30 TOTAL CAREER #24 - Ja 2023 Date Sept 2 Sept 9 Sept 16 Sept 23 Oct 14	at NEV UNILV at BSU at FS USU USU Opponent MONT ST at ARIZ at AUB FS at NMSU AFA at USU at CSU WYO at SDSU WSU at HAW opponent at TAMU TTU NMSU at UMASS at WYO SJSU	5 5 4 4 6 47 TKL 4 1 5 5 5 2 TKL 0 3 0 1 0 1	1.5-6 0.0-0 0.0-0 0.0-0 0.0-0 2.0-7 TFL-Yds 0.0-0 2.0-7 TFL-Yds 0.0-0 0.0-0 0.0-0 0.0-0 0.0-0 0.0-0 0.0-0	0.5-3 0.0-0 0.0-0 0.5-3 Sack-Yds 0.0-0 0.5-3 Sack-Yds 0.0-0 0.5-3	0 0 0 0 0 1 1 5 FF 0 0 0 0 0 0 0 0 0 0 0 0 0 0 0 0 0	0-0 0-0 0-0 0-0 0-0 0-0 2-37 FR-Yds 0-0 0-0 2-37	0 1 1 0 0 1 4 4 3 5 PBU 0 0 0	0-0 0-0 0-0 0-0 0-0 0-0 0-0 0-0 0-0 0-0	0 0 0 0 0 0 0 0 0 0 0 0 0 0 0 0 0 0 0	Oct 26 Nov 2 Nov 9 Nov 16 Nov 30 TOTAL #41 - Tar 2020 (M Date Sept 10 Sept 19 Sept 26 Oct 10 Oct 17 Oct 24 Nov 6 Nov 14 Dec 5 Dec 12 Dec 19 TOTAL 2021 (M Date Sept 4 Sept 11 Sept 18 Sept 25 Sept 30 Oct 16	at CSU WYO at SDSU WSU at HAW ik Austin Ca iami) Opponent AUB at L'VILLE FSU at NC STAT at VA TECH at DUKE UNC GA TECH vs. BAMA APP ST MICH ST CCSU UVA at UNC	TKL 0 2 0N 0 1 0 0 E 0 1 7 TKL 2 0 0 0	TFL-Yds 0.0-0 0.0-0 0.0-0 0.0-0 0.0-0 0.0-0 0.0-0 0.0-0 0.0-0 0.0-0 0.0-0 0.0-0 0.0-0 0.0-0 0.0-0 0.0-0	Sack-Yds 0.0-0 0.0-0 0.0-0 0.0-0 0.0-0 0.0-0 0.0-0 0.0-0 0.0-0 0.0-0 0.0-0 Sack-Yds Did Did Did O.0-0 0.0-0 0.0-0 0.0-0	FF F O O Not PI O O O O O O O O O O O O O O O O O O	R-Yds 0-0 0-0 0-0 0-0 0-0 0-0 0-0 0-0 0-0 0-	PBU 0 0 0 0 0 0 0 0 0 0 0 0 0 0 0 0 0 0 0	INT-yds	0 0 0 0 0 0 0 0 0 0 0 0 0 0 0 0 0 0 0	Nov 9 Nov 16 Nov 30 MIA. (FL) WVU TC CAREER CAREER Hunter' 2022 Date Sept 3 Sept 9 Sept 17 Sept 24 Sept 30 Oct 8 Oct 15 Oct 22 Nov 5 Nov 12 Nov 18 Nov 25 TOTAL 2023 Date Sept 9 Sept 16 Sept 23 Oct 14	at SDSU WSU at HAW TOTAL (17 gms TOTAL (12 gms) (29 gms) Haemaker Opponent MAINE BSU UTEP at LSU at UNLV WYO at UNLV WYO at NMSU FS at USU at AFA SDSU at CSU Opponent atTAMU TTU NMSU SISU SISU SISU SISU SISU SISU SISU S	16 0 TKL	0.5-1 0.5-1 0.0-0 TFL-Yds 0.0-0 0.0-0 0.0-0 0.0-0 0.0-0 0.0-0 0.0-0 0.0-0 0.0-0	0.0-0 0.0-0 0.0-0 0.0-0 Sack-Yds Dic Dic Dic Dic O.0-0 0.0-0 0.0-0 0.0-0 0.0-0 0.0-0 0.0-0 0.0-0 0.0-0 Dic	0 0 0 0 0 0 0 0 0 0 0 0 0 0 0 0 0 0 0	0-0 0-0 0-0 0-0 0-0 Play Play 0-0 0-0 0-0 0-0 0-0 0-0 0-0 0-0	0 0 0 0 0 0 0 0 0 0 0 0	0-0 0-0 0-0 0-0 0-0 0-0 0-0 0-0 0-0 0-0	0 0 0 0 0 0 0 0 0 0 0 0 0
Oct 28 Nov 4 Nov 11 Nov 18 Nov 24 TOTAL 2024 Date Aug 24 Aug 31 Sept 14 Sept 21 Sept 28 Oct 12 Oct 19 Oct 26 Nov 2 Nov 9 Nov 16 Nov 30 TOTAL CAREER #24 - Ja 2023 Date Sept 20 Sept 20 Sept 30 Sept 30 Oct 14 Oct 21	at NEV UNILV at BSU at FS USU USU Opponent MONT ST at ARIZ at AUB FS at NMSU AFA at USU at CSU WYO at SDSU WSU at HAW of MISON Opponent at TAMU TTU NMSU at UMASS at WYO SISU HAW	5 5 4 4 6 47 TKL 4 1 1 5 52 TKL 0 3 0 1 2	1.5-6 0.0-0 0.0-0 0.0-0 0.0-0 2.0-7 TFL-Yds 0.0-0 0.0-0 2.0-7	0.5-3 0.0-0 0.0-0 0.0-0 0.5-3 Sack-Yds 0.0-0 0.0-0 0.5-3	0 0 0 0 0 1 1 S FF 0 0 0 0 0 0 0 0 0 0 0 0 0 0 0 0 0	0-0 0-0 0-0 0-0 0-0 0-0 2-37 FR-Yds 0-0 0-0 0-0 0-0 0-0 0-0	0 1 1 0 0 1 4 4 0 0 0 0 0 4 5 PBU 0 0 0 0 0 0 0 0 0 0 0 0 0 0 0 0 0 0 0	0-0 0-0 0-0 0-0 0-0 0-0 0-0 0-0 0-0 0-0	0 0 0 0 0 0 0 0 0 0 0 0 0 0 0 0 0 0 0	Oct 26 Nov 2 Nov 9 Nov 16 Nov 30 TOTAL #41 - Tar 2020 (M Date Sept 10 Sept 19 Sept 26 Oct 10 Oct 17 Oct 24 Nov 6 Nov 14 Dec 5 Dec 12 Dec 19 TOTAL 2021 (M Date Sept 4 Sept 11 Sept 18 Sept 25 Sept 30 Oct 16 Oct 23	at CSU WYO at SDSU WSU at HAW ilk Austin Ca iamii) Opponent AUB at L'VILLE FSU at CEMSC PITT UVA at NC STAT at VA TECH at DUKE UNC GA TECH Vs. BAMA APP ST MICH ST CCSU UVA at UNC NC STATE CSU UVA at UNC NC STATE CSU UVA AT UNC NC STATE CSU UVA AT UNC NC STATE AT PITT GA TECH	TKL 0 2 0N 0 1 0 0E 0 0 1 7 TKL 2 0 0 0 0	17FL-Yds 0.0-0 0.0-0 0.0-0 0.0-0 0.0-0 0.0-0 0.0-0 0.0-0 0.0-0 0.0-0 0.0-0 0.0-0 0.0-0 0.0-0 0.0-0 0.0-0 0.0-0 0.0-0	Sack-Yds 0.0-0 0.0-0 0.0-0 0.0-0 0.0-0 0.0-0 0.0-0 0.0-0 0.0-0 0.0-0 0.0-0 Sack-Yds Did Did Did Did 0.0-0 0.0-0 0.0-0 0.0-0 0.0-0 0.0-0	FF F F P Not PI Not PI O O O O O O O O O O O O O O O O O O	R-Yds 0-0 0-0 0-0 0-0 0-0 0-0 0-0 0-0 0-0 0-	PBU 0 0 0 0 0 0 0 0 0 0 0 0 0 0 0 0 0 0 0	0-0 0-0 0-0 0-0 0-0 0-0 0-0 0-0 0-0 0-0	0 0 0 0 0 0 0 0 0 0 0 0 0 0 0 0 0 0 0	Nov 9 Nov 16 Nov 30 MIA. (FL) WVU TC CAREER CAREER Hunter 2022 Date Sept 3 Sept 9 Sept 17 Sept 24 Sept 30 Oct 8 Oct 18 Nov 25 Nov 12 Nov 18 Nov 25 TOTAL 2023 Date Sept 9 Sept 16 Sept 23 Sept 30 Oct 14 Oct 21	at SDSU WSU at HAW TOTAL (17 gms TOTAL (12 gms) (29 gms) Haemaker Opponent MAINE BSU UTEP at LSU at UNLV WYO at NMSU FS at USU at AFA SDSU at CSU Opponent atTAMU TTU NMSU at UMASS at WYO SJSU HAW	0 0 0 0 0 0 0 0 0 0 0 0 0 0 0 0 0 0 0	0.5-1 0.0-0 0.0-0 0.0-0 0.0-0 0.0-0 0.0-0 0.0-0 0.0-0 0.0-0 0.0-0 0.0-0	0.0-0 0.0-0 0.0-0 Sack-Yds Dict Dict Dict Dict O.0-0 0.0-0	0 0 0 0 0 0 0 0 0 0 0 0 0 0 0 0 0 0 0	0-0 0-0 0-0 0-0 0-0 0-1 0-0 0-0 0-0 0-0	0 0 0 0 0 0 0 0 0 0 0 0	0-0 0-0 0-0 0-0 0-0 0-0 0-0 0-0 0-0 0-0	0 0 0 0 0 0 0 0 0 0 0 0 0
Oct 28 Nov 4 Nov 11 Nov 18 Nov 24 TOTAL 2024 Date Aug 24 Aug 31 Sept 14 Sept 21 Sept 28 Oct 12 Oct 19 Oct 26 Nov 2 Nov 9 Nov 16 Nov 30 TOTAL CAREER #24 - Ja 2023 Date Sept 2 Sept 9 Sept 16 Sept 23 Sept 30 Oct 14 Oct 21 Oct 28	at NEV UNILV at BSU at FS USU USU USU USU USU USU USU USU USU	5 5 4 4 6 47 TKL 4 1 1 5 5 5 2 TKL 0 1 0 1 0 1 0 1 0 1 0 1 0 0 1 0 0 1 0 0 1 0 0 1 0 0 1 0 0 1 0 0 1 0 0 1 0 0 1 0 0 1 0 0 1 0 0 1 0 0 1 0 0 1 0 0 1 0 0 1 1 0 1 0 1 0 1 0 1 0 1 1 2 2 2 2	1.5-6 0.0-0 0.0-0 0.0-0 0.0-0 2.0-7 TFL-Yds 0.0-0 0.0-0 2.0-7	0.5-3 0.0-0 0.0-0 0.0-0 0.5-3 Sack-Yds 0.0-0 0.5-3 Sack-Yds 0.0-0 0.0-0 0.0-0 0.0-0	0 0 0 0 0 1 1 S FF 0 0 0 0 0 0 0 0 0 0 0 0 0 0 0 0 0	0-0 0-0 0-0 0-0 0-0 0-0 0-0 0-0 0-0 2-37 FR-Yds 0-0 0-0 0-0 0-0 0-0 0-0 0-0 0-0 0-0	0 1 1 1 0 1 4 4 5 PBU 0 0 0 0 0 0 0 0 0 0 0 0 0 0 0 0 0 0 0	0-0 0-0 0-0 0-0 0-0 0-0 0-0 0-0 0-0 0-0	0 0 0 0 0 0 0 0 0 0 0 0 0 0 0 0 0 0 0	Oct 26 Nov 2 Nov 9 Nov 16 Nov 30 TOTAL #41 - Tar 2020 (M Date Sept 10 Sept 19 Sept 26 Oct 10 Oct 17 Oct 24 Nov 6 Nov 14 Dec 5 Dec 12 Dec 19 TOTAL 2021 (M Date Sept 41 Sept 18 Sept 25 Sept 30 Oct 16 Oct 23 Oct 30	at CSU WYO at SDSU WSU at HAW ik Austin Ca iami) Opponent AUB at L'VILLE FSU at CLEMSO PITT UVA at NC STAT at VA TECH UNC GA TECH VS. BAMA APP ST MICH ST CCSU UVA at UNC NC STATE at UNC NC STATE at UNC	TKL 0 2 0N 0 1 0 E 0 1 7 TKL 2 0 0 0 1	TFL-Yds 0.0-0 0.0-0 0.0-0 0.0-0 0.0-0 0.0-0 0.0-0 0.0-0 0.0-0 0.0-0 0.0-0 0.0-0 0.0-0 0.0-0 0.0-0 0.0-0 0.0-0 0.0-0 0.0-0	Sack-Yds 0.0-0 0.0-0 Did 0.0-0 0.0-0 0.0-0 Did 0.0-0 0.0-0 0.0-0 0.0-0 0.0-0 Sack-Yds Did Did Did 0.0-0 0.0-0 0.0-0 0.0-0 0.0-0 0.0-0 0.0-0	FF F O O O O O O P O O O	R-Yds 0-0 0-0 0-0 0-0 0-0 0-0 0-0 0-0 0-0 0-	PBU 0 0 0 0 0 0 0 0 0 0 0 0 0 0 0 0 0 0 0	INT-yds 0-0 0-0 0-0 0-0 0-0 0-0 0-0 0-0 0-0 0-	0 0 0 0 0 0 0 0 0 0 0 0 0 0 0 0 0 0 0	Nov 9 Nov 16 Nov 30 MIA. (19) WVU TC CAREER CAREER Hunter 1 2022 Date Sept 3 Sept 9 Sept 17 Sept 24 Sept 30 Oct 8 Oct 12 Nov 12 Nov 18 Nov 25 TOTAL 2023 Date Sept 2 Sept 9 Sept 16 Sept 23 Sept 30 Oct 14 Oct 21 Oct 22	at SDSU WSU at HAW TOTAL (17 gms) TOTAL (12 gms) (29 gms) Haemaker Opponent MAINE BSU UTEP at LSU at UNLV WYO at NMSU FS at USU at AFA SDSU at CSU Opponent atTAMU TTU NMSU at UMASS at WYO SJSU HAW at NEV	16 0 TKL	0.5-1 0.5-1 0.0-0 TFL-Yds 0.0-0 0.0-0 0.0-0 0.0-0 0.0-0 0.0-0 0.0-0 0.0-0 0.0-0	0.0-0 0.0-0 0.0-0 Sack-Yds Dic Dic Dic Dic O.0-0 0.0-0 0.0-0 0.0-0 0.0-0 0.0-0 0.0-0 0.0-0 0.0-0 Dic 0.0-0 0.0-0 Dic	0 0 0 0 0 0 0 0 0 0 0 0 0 0 0 0 0 0 0	0-0 0-0 0-0 0-0 0-0 0-1 0-1 0-0 0-0 0-0	0 0 0 0 0 0 0 0 0 0 0 0	0-0 0-0 0-0 0-0 0-0 0-0 0-0 0-0 0-0 0-0	0 0 0 0 0 0 0 0 0 0 0 0 0
Oct 28 Nov 4 Nov 11 Nov 18 Nov 24 TOTAL 2024 Date Aug 24 Aug 31 Sept 14 Sept 21 Sept 28 Oct 12 Oct 19 Oct 26 Nov 2 Nov 9 Nov 16 Nov 30 TOTAL CAREER #24 - Ja 2023 Date Sept 2 Sept 9 Sept 16 Sept 23 Sept 30 Oct 14 Oct 21 Oct 28 Nov 4	at NEV UNILV at BSU at FS USU USU USU USU USU USU USU USU USU	5 5 4 4 6 47 TKL 4 1 1 5 5 5 2 0 1 0 1 0 1 2 0 0 1 0 1 0 0 1 0 0 1 0 0 1 0 0 1 0 0 1 0 0 1 0 0 1 0 0 1 0 0 1 0 0 1 0 0 1 0 0 0 0 0 1 0	1.5-6 0.0-0 0.0-0 0.0-0 0.0-0 2.0-7 TFL-Yds 0.0-0 0.0-0 0.0-0 0.0-0 0.0-0 0.0-0 0.0-0 0.0-0 0.0-0 0.0-0 0.0-0 0.0-0 0.0-0 0.0-0 0.0-0 0.0-0 0.0-0	0.5-3 0.0-0 0.0-0 0.0-0 0.5-3 Sack-Yds 0.0-0 0.5-3 Sack-Yds 0.0-0 0.0-0 0.0-0 0.0-0 0.0-0	0 0 0 0 0 1 1 5 FF 0 0 0 0 0 0 0 0 0 0 0 0 0 0 0 0 0	0-0 0-0 0-0 0-0 0-0 0-0 0-0 0-0 0-0 2-37 FR-Yds 0-0 0-0 0-0 0-0 0-0 0-0 0-0 0-0 0-0 0-	0 1 1 1 4 3 9 PBU 0 0 0 0 0 0 0 0 0 0 0 0 0 0 0 0 0 0 0	0-0 0-0 0-0 0-0 0-0 0-0 0-0 0-0 0-0 0-0	0 0 0 0 0 0 0 0 0 0 0 0 0 0 0 0 0 0 0	Oct 26 Nov 2 Nov 9 Nov 16 Nov 30 TOTAL #41 - Tar 2020 (M Date Sept 10 Sept 19 Sept 26 Oct 10 Oct 17 Oct 24 Nov 6 Nov 14 Dec 5 Dec 12 Dec 19 TOTAL 2021 (M Date Sept 4 Sept 11 Sept 18 Sept 25 Sept 30 Oct 16 Oct 23 Nov 6	at CSU WYO at SDSU WSU at HAW ilk Austin Ca iamii) Opponent AUB at L'VILLE FSU at CEMSC PITT UVA at NC STAT at VA TECH at DUKE UNC GA TECH Vs. BAMA APP ST MICH ST CCSU UVA at UNC NC STATE CSU UVA at UNC NC STATE CSU UVA AT UNC NC STATE CSU UVA AT UNC NC STATE AT PITT GA TECH	TKL 0 2 DN 0 1 0 E 0 1 7 TKL	TFL-Yds 0.0-0	Sack-Yds 0.0-0	FF F O O O O O O O O O O O O O O O O O	R-Yds 0-0 0-0 0-0 0-0 0-0 0-0 0-0 0-0 0-0 0-	PBU 0 0 0 0 0 0 0 0 0 0 0 0 0 0 0 0 0 0 0	INT-yds 0-0 0-0 0-0 0-0 0-0 0-0 0-0 0-0 0-0 0-	0 0 0 0 0 0 0 0 0 0 0 0 0 0 0 0 0 0 0	Nov 9 Nov 16 Nov 30 MIA. (PT) WVU TC CAREER CAREER Hunter 2022 Date Sept 3 Sept 9 Sept 17 Sept 24 Sept 30 Oct 8 Oct 15 Oct 22 Nov 5 Nov 12 Nov 18 Nov 25 TOTAL 2023 Date Sept 2 Sept 2 Sept 3 Oct 16 Oct 22 Sept 9 Sept 16 Sept 23 Sept 30 Oct 14 Oct 21 Oct 28 Nov 4	at SDSU WSU at HAW TOTAL (17 gms) TOTAL (12 gms) (29 gms) Haemaker Opponent MAINE BSU UTEP at LSU at UNLV WYO at NMSU FS at USU at AFA SDSU at AFA SDSU at AFA SDSU at CSU Opponent atTAMU TTU NMSU at UMASS at WYO SJSU HAW at NEV UNLV	16 0 TKL	0.5-1 0.5-1 0.0-0 TFL-Yds 0.0-0 0.0-0 0.0-0 0.0-0 0.0-0 0.0-0 0.0-0 0.0-0 0.0-0	0.0-0 0.0-0 0.0-0 0.0-0 Sack-Yds Dic Dic Dic 0.0-0	0 0 0 0 0 0 0 0 0 0 0 0 0 0 0 0 0 0 0	0-0 0-0 0-0 0-0 0-0 Play Play Play 0-0 0-0 0-0 0-0 0-0 0-0 0-0 0-0 0-0 0-	0 0 0 0 0 0 0 0 0 0 0 0	0-0 0-0 0-0 0-0 0-0 0-0 0-0 0-0 0-0 0-0	0 0 0 0 0 0 0 0 0 0 0 0 0
Oct 28 Nov 4 Nov 11 Nov 18 Nov 24 TOTAL 2024 Date Aug 24 Aug 31 Sept 14 Sept 21 Sept 28 Oct 12 Oct 19 Oct 26 Nov 9 Nov 16 Nov 30 TOTAL 2023 Date Sept 2 Sept 9 Sept 16 Sept 23 Sept 30 Oct 14 Oct 21 Oct 21 Oct 21 Nov 4 Nov 11	at NEV UNILV at BSU at FS USU USU USU USU USU USU USU USU USU	5 5 4 4 6 47 TKL 1 5 5 5 2 0 0 1 0 1 2 2 0 0	1.5-6 0.0-0	0.5-3 0.0-0 0.0-0 0.5-3 Sack-Yds 0.0-0 0.5-3 Sack-Yds 0.0-0 0.5-3	0 0 0 0 0 1 1 5 FF 0 0 0 0 0 0 0 0 0 0 0 0 0 0 0 0 0	0-0 0-0 0-0 0-0 0-0 0-0 0-0 0-0 0-0 0-0	0 1 1 1 0 1 4 4 5 PBU 0 0 0 0 0 0 0 0 0 0 0 0 0 1 1	0-0 0-0 0-0 0-0 0-0 0-0 0-0 0-0 0-0 0-0	0 0 0 0 0 0 0 0 0 0 0 0 0 0 0 0 0 0 0	Oct 26 Nov 2 Nov 9 Nov 16 Nov 30 TOTAL #41 - Tar 2020 (M Date Sept 10 Sept 19 Sept 26 Oct 10 Oct 17 Oct 24 Nov 6 Nov 14 Dec 5 Dec 12 Dec 19 TOTAL 2021 (M Date Sept 4 Sept 11 Sept 18 Sept 25 Sept 30 Oct 16 Oct 23 Oct 30 Nov 6 Nov 13	at CSU WYO at SDSU WSU at HAW ik Austin Ca iami) Opponent AUB at L'VILLE FSU at CEMSO PITT UVA at NC STAT at VA TECH at DUKE UNC GA TECH VS. BAMA APP ST MICH ST CCSU UVA at UNC NC STATE at PITT GA TECH at FSU	TKL 0 2 0N 0 1 0 E 0 1 7 TKL 2 0 0 0 0 1 0 0 0 0 0 0 0 0	TFL-Yds 0.0-0	Sack-Yds 0.0-0	FF F O O O O O O O O	R-Yds 0-0 0-0 0-0 0-0 0-0 0-0 0-0 0-0 0-0 0-	PBU 0 0 0 0 0 0 0 0 0 0 0 0 0 0 0 0 0 0 0	INT-yds INT-	0 0 0 0 0 0 0 0 0 0 0 0 0 0 0 0 0 0 0	Nov 9 Nov 16 Nov 30 MIA. (FL) WVU TC CAREER CAREER Hunter 2022 Date Sept 3 Sept 9 Sept 17 Sept 24 Sept 30 Oct 8 Nov 12 Nov 18 Nov 25 TOTAL 2023 Date Sept 2 Sept 9 Sept 16 Sept 23 Sept 30 Oct 14 Oct 21 Oct 28 Nov 4 Nov 11	at SDSU WSU at HAW TOTAL (17 gms TOTAL (12 gms) (29 gms) Haemaker Opponent MAINE BSU UTEP at LSU at UNLV WYO at NMSU FS at USU at AFA SDSU at CSU Opponent atTAMU TTU NMSU TTU NMSU SJSU HAW at NWO SJSU HAW at NWO SJSU HAW at BSU	16 0 TKL	0.5-1 0.5-1 0.0-0 TFL-Yds 0.0-0 0.0-0 0.0-0 0.0-0 0.0-0 0.0-0 0.0-0 0.0-0 0.0-0	0.0-0 0.0-0 0.0-0 0.0-0 Sack-Yds Dic Dic Dic Dic 0.0-0 0.0-0 0.0-0 0.0-0 0.0-0 0.0-0 0.0-0 0.0-0 0.0-0 0.0-0 0.0-0 Dic 0.0-0 0.0-0 Dic Dic Dic Dic Dic Dic	0 0 0 0 0 0 0 0 0 0 0 0 0 0 0 0 0 0 0	0-0 0-0 0-0 0-0 0-0 Play Play Play 0-0 0-0 0-0 0-0 0-0 0-0 0-0 0-0 0-0 0-	0 0 0 0 0 0 0 0 0 0 0 0	0-0 0-0 0-0 0-0 0-0 0-0 0-0 0-0 0-0 0-0	0 0 0 0 0 0 0 0 0 0 0 0 0
Oct 28 Nov 4 Nov 11 Nov 18 Nov 24 TOTAL 2024 Date Aug 24 Aug 31 Sept 14 Sept 21 Sept 28 Oct 12 Oct 19 Oct 26 Nov 2 Nov 9 Nov 16 Nov 30 TOTAL CAREER #24 - Ja 2023 Sept 2 Sept 9 Sept 16 Sept 23 Sept 30 Oct 14 Oct 21 Oct 28 Nov 11 Nov 18	at NEV UNILV at BSU at FS USU USU Opponent MONT ST at ARIZ at AUB FS at NMSU AFA at USU at CSU WYO at SDSU WSU at HAW Opponent at TAMU TTU NMSU at UMASS at WYO SJSU HAW at NEV UNILV at BSU at FS	5 5 4 4 6 47 TKL 1 5 5 52 TKL 0 3 0 1 2 2 2 0 0 0 1	1.5-6 0.0-0 0.0-0 0.0-0 0.0-0 2.0-7 TFL-Yds 0.0-0 0.0-0 2.0-7 TFL-Yds 0.0-0 0.0-0 0.0-0 0.0-0 0.0-0 0.0-0 0.0-0 0.0-0 0.0-0 0.0-0 0.0-0 0.0-0 0.0-0 0.0-0 0.0-0 0.0-0	0.5-3 0.0-0 0.0-0 0.0-0 0.5-3 Sack-Yds 0.0-0 0.5-3 Sack-Yds 0.0-0 0.0-0 0.0-0 0.0-0 0.0-0 0.0-0 0.0-0 0.0-0 0.0-0 0.0-0 0.0-0 0.0-0 0.0-0 0.0-0 0.0-0 0.0-0	0 0 0 0 0 0 1 1 5 FF 0 0 0 0 0 0 0 0 0 0 0 0 0 0 0 0 0	0-0 0-0 0-0 0-0 0-0 0-0 0-0 0-0 0-0 0-0	0 1 1 1 0 1 4 4 5 PBU 0 0 0 0 0 0 0 0 0 0 0 0 0 0 0 1 0	0-0 0-0 0-0 0-0 0-0 0-0 0-0 0-0 0-0 0-0	0 0 0 0 0 0 0 0 0 0 0 0 0 0 0 0 0 0 0	Oct 26 Nov 2 Nov 9 Nov 16 Nov 30 TOTAL #41 - Tar 2020 (M Date Sept 10 Sept 19 Sept 26 Oct 10 Oct 17 Oct 24 Nov 6 Nov 14 Dec 5 Dec 12 Dec 19 TOTAL 2021 (M Date Sept 4 Sept 11 Sept 18 Sept 25 Sept 30 Oct 16 Oct 23 Oct 30 Nov 6 Nov 13 Nov 20	at CSU WYO at SDSU WSU at HAW ik Austin Ca iamii) Opponent AUB at L'VILLE FSU at NC STATE at VA TECH at DUKE UNC GA TECH vs. BAMA APP ST MICH ST CCSU UVA at UNC NC STATE at PITT GA TECH VS. GA TECH VS. GA TECH VS. GA TECH VS. BAMA APP ST MICH ST CCSU UVA AT UNC NC STATE AT PITT GA TECH VTU	TKL 0 2 0N 0 1 0 E 0 1 7 TKL 2 0 0 0 0 1 0 0 0 0 0 0 0 0	TFL-Yds 0.0-0	Sack-Yds 0.0-0	FF F O O O O O O O O	R-Yds 0-0 0-0 0-0 0-0 0-0 0-0 0-0 0-0 0-0 0-	PBU 0 0 0 0 0 0 0 0 0 0 0 0 0 0 0 0 0 0 0	INT-yds INT-	0 0 0 0 0 0 0 0 0 0 0 0 0 0 0 0 0 0 0	Nov 9 Nov 16 Nov 30 MIA. (FL) WVU TC CAREER CAREER Hunter' 2022 Date Sept 3 Sept 9 Sept 17 Sept 24 Sept 30 Oct 8 Oct 15 Oct 22 Nov 5 Nov 12 Nov 18 Nov 25 TOTAL 2023 Date Sept 9 Sept 16 Sept 23 Sept 30 Oct 14 Oct 21 Oct 28 Nov 4 Nov 11 Nov 18	at SDSU WSU at HAW TOTAL (17 gms TOTAL (12 gms) (29 gms) Haemaker Opponent MAINE BSU UTEP at LSU at UNLV WYO at LSU at UNLV WYO at CSU Opponent atTAMU TTU NMSU at USU at UMSU at UMSU SDSU UTEP at LSU at UNLV WYO at USU at UNLV UNLV UNLV UNLV UNLV ut UNLV ut BSU at FS	16 0 TKL	0.5-1 0.5-1 0.0-0 TFL-Yds 0.0-0 0.0-0 0.0-0 0.0-0 0.0-0 0.0-0 0.0-0 0.0-0 0.0-0	0.0-0 0.0-0 0.0-0 0.0-0 Sack-Yds Dic Dic Dic Dic 0.0-0 0.0-0 0.0-0 0.0-0 0.0-0 0.0-0 Dic 0.0-0 Dic 0.0-0 Dic 0.0-0 Dic	0 0 0 0 0 0 0 0 0 0 0 0 0 0 0 0 0 0 0	0-0 0-0 0-0 0-0 0-0 0-1 0-0 0-0 0-0 0-0	0 0 0 0 0 0 0 0 0 0 0 0	0-0 0-0 0-0 0-0 0-0 0-0 0-0 0-0 0-0 0-0	0 0 0 0 0 0 0 0 0 0 0 0 0
Oct 28 Nov 4 Nov 11 Nov 18 Nov 24 TOTAL 2024 Date Aug 24 Aug 31 Sept 14 Sept 21 Sept 26 Nov 2 Nov 9 Nov 16 Nov 30 TOTAL CAREER #24 - Ja 2023 Date Sept 23 Sept 30 Oct 14 Oct 21 Oct 28 Nov 4 Nov 11 Nov 18 Nov 24	at NEV UNILV at BSU at FS USU USU USU USU USU USU USU USU USU	5 5 4 4 6 47 TKL 4 1 1 5 5 2 0 0 1 1 2 2 0 0 0 1 1 0 0 0 1 0 0 0 0	1.5-6 0.0-0 0.0-0 0.0-0 0.0-0 2.0-7 TFL-Yds 0.0-0	0.5-3 0.0-0 0.0-0 0.0-0 0.5-3 Sack-Yds 0.0-0 0.0-0 0.5-3 Sack-Yds 0.0-0 0.0-0 0.0-0 0.0-0 0.0-0 0.0-0 0.0-0 0.0-0 0.0-0 0.0-0 0.0-0 0.0-0 0.0-0 0.0-0 0.0-0 0.0-0	0 0 0 0 0 0 0 0 0 0 0 0 0 0 0 0 0 0 0	0-0 0-0 0-0 0-0 0-0 0-0 2-37 FR-Yds 0-0 0-0 0-0 0-0 0-0 0-0 0-0 0-0 0-0 0-	0 1 1 1 0 0 1 4 4 5 PBU 0 0 0 0 0 0 0 0 0 0 0 0 0 0 0 0 0 0 0	0-0 0-0 0-0 0-0 0-0 0-0 0-0 0-0 0-0 0-0	0 0 0 0 0 0 0 0 0 0 0 0 0 0 0 0 0 0 0	Oct 26 Nov 2 Nov 9 Nov 16 Nov 30 TOTAL #41 - Tar 2020 (M Date Sept 10 Sept 19 Sept 26 Oct 10 Oct 17 Oct 24 Nov 6 Nov 14 Dec 5 Dec 12 Dec 19 TOTAL 2021 (M Date Sept 4 Sept 11 Sept 18 Sept 25 Sept 30 Oct 16 Oct 23 Oct 30 Nov 6 Nov 13 Nov 20 Nov 27	at CSU WYO at SDSU WSU at HAW ik Austin Ca iamii) Opponent AUB at L'VILLE FSU at NC STATE at VA TECH at DUKE UNC GA TECH vs. BAMA APP ST MICH ST CCSU UVA at UNC NC STATE at PITT GA TECH VS. GA TECH VS. GA TECH VS. GA TECH VS. BAMA APP ST MICH ST CCSU UVA AT UNC NC STATE AT PITT GA TECH VTU	TKL 0 2 2 0 N 0 1 0 0 1 7 7 TKL 2 0 0 0 0 1 0 0 0 2 2 0 0 0 0 2 2 0 0 0 0	TFL-Yds 0.0-0	Sack-Yds 0.0-0 0.0-0 Did 0.0-0	FF F F Not Pl Not Pl O O O O O O O O O O O O O O O O O O	R-Yds 0-0 0-0 0-0 0-0 0-0 0-0 0-0 0-0 0-0 0-	PBU 0 0 0 0 0 0 0 0 0 0 0 0 0 0 0 0 0 0 0	0-0 0-0 0-0 0-0 0-0 0-0 0-0 0-0 0-0 0-0	0 0 0 0 0 0 0 0 0 0 0 0 0 0 0 0 0 0 0	Nov 9 Nov 16 Nov 30 MIA. (FI) WVU TC CAREER CAREER Hunter 2022 Date Sept 3 Sept 9 Sept 17 Sept 24 Sept 30 Oct 8 Oct 12 Nov 12 Nov 12 Nov 12 Sept 9 Sept 16 Sept 23 Sept 30 Oct 14 Oct 21 Oct 28 Nov 4 Nov 11 Nov 18 Nov 25	at SDSU WSU at HAW TOTAL (17 gms TOTAL (12 gms) (29 gms) Haemaker Opponent MAINE BSU UTEP at LSU at UNLV WYO at NMSU FS at USU at AFA SDSU at CSU Opponent atTAMU TTU NMSU TTU NMSU SJSU HAW at NWO SJSU HAW at NWO SJSU HAW at BSU	0 TKL 0 0 0 0 TKL 0 0 0 0 0 0 0 0 0 0 0 0 0 0 0 0 0 0 0	0.5-1 0.5-1 0.0-0 TFL-Yds	0.0-0 0.0-0 0.0-0 0.0-0 Sack-Yds Dict Dict Dict Dict O.0-0 0.0-0 0.0-0 0.0-0 0.0-0 0.0-0 0.0-0 0.0-0 Dict 0.0-0 0.0-0 Dict 0.0-0 Dict 0.0-0 Dict Dict Dict Dict Dict Dict Dict Dict	0 0 0 0 0 0 0 0 0 0 0 0 0 0 0 0 0 0 0	0-0 0-0 0-0 0-0 0-0 0-1 1 1 1 1 1 1 1 1	0 0 0 0 0 0 0 0 0 0 0 0 0	0-0 0-0 0-0 0-0 0-0 0-0 0-0 0-0 0-0 0-0	0 0 0 0 0 0 0 0 0 0 0 0 0 0 0
Oct 28 Nov 4 Nov 11 Nov 18 Nov 24 TOTAL 2024 Date Aug 24 Aug 31 Sept 14 Sept 21 Oct 19 Oct 26 Nov 2 Nov 9 Nov 16 Nov 30 TOTAL CAREER #24 - Ja 2023 Date Sept 2 Sept 9 Sept 16 Sept 23 Sept 30 Oct 14 Oct 21 Oct 28 Nov 11 Nov 18	at NEV UNILV at BSU at FS USU USU Opponent MONT ST at ARIZ at AUB FS at NMSU AFA at USU at CSU WYO at SDSU WSU at HAW Opponent at TAMU TTU NMSU at UMASS at WYO SJSU HAW at NEV UNILV at BSU at FS	5 5 4 4 6 47 TKL 1 5 5 52 TKL 0 3 0 1 2 2 2 0 0 0 1	1.5-6 0.0-0 0.0-0 0.0-0 0.0-0 2.0-7 TFL-Yds 0.0-0 0.0-0 2.0-7 TFL-Yds 0.0-0 0.0-0 0.0-0 0.0-0 0.0-0 0.0-0 0.0-0 0.0-0 0.0-0 0.0-0 0.0-0 0.0-0 0.0-0 0.0-0 0.0-0 0.0-0	0.5-3 0.0-0 0.0-0 0.0-0 0.5-3 Sack-Yds 0.0-0 0.5-3 Sack-Yds 0.0-0 0.0-0 0.0-0 0.0-0 0.0-0 0.0-0 0.0-0 0.0-0 0.0-0 0.0-0 0.0-0 0.0-0 0.0-0 0.0-0 0.0-0 0.0-0	0 0 0 0 0 0 1 1 5 FF 0 0 0 0 0 0 0 0 0 0 0 0 0 0 0 0 0	0-0 0-0 0-0 0-0 0-0 0-0 0-0 0-0 0-0 0-0	0 1 1 1 0 1 4 4 5 PBU 0 0 0 0 0 0 0 0 0 0 0 0 0 0 0 1 0	0-0 0-0 0-0 0-0 0-0 0-0 0-0 0-0 0-0 0-0	0 0 0 0 0 0 0 0 0 0 0 0 0 0 0 0 0 0 0	Oct 26 Nov 2 Nov 9 Nov 16 Nov 30 TOTAL #41 - Tar 2020 (M Date Sept 10 Sept 19 Sept 26 Oct 10 Oct 17 Oct 24 Nov 6 Nov 14 Dec 5 Dec 12 Dec 19 TOTAL 2021 (M Date Sept 4 Sept 11 Sept 18 Sept 25 Sept 30 Oct 16 Oct 23 Oct 30 Nov 6 Nov 13 Nov 20 Nov 27	at CSU WYO at SDSU WSU at HAW ik Austin Ca iamii) Opponent AUB at L'VILLE FSU at NC STATE at VA TECH at DUKE UNC GA TECH vs. BAMA APP ST MICH ST CCSU UVA at UNC NC STATE at PITT GA TECH VS. GA TECH VS. GA TECH VS. GA TECH VS. BAMA APP ST MICH ST CCSU UVA AT UNC NC STATE AT PITT GA TECH VTU	TKL 0 2 2 0 N 0 1 0 0 1 7 7 TKL 2 0 0 0 0 1 0 0 0 2 2 0 0 0 0 2 2 0 0 0 0	TFL-Yds 0.0-0	Sack-Yds 0.0-0 0.0-0 Did 0.0-0	FF F F Not Pl Not Pl O O O O O O O O O O O O O O O O O O	R-Yds 0-0 0-0 0-0 0-0 0-0 0-0 0-0 0-0 0-0 0-	PBU 0 0 0 0 0 0 0 0 0 0 0 0 0 0 0 0 0 0 0	0-0 0-0 0-0 0-0 0-0 0-0 0-0 0-0 0-0 0-0	0 0 0 0 0 0 0 0 0 0 0 0 0 0 0 0 0 0 0	Nov 9 Nov 16 Nov 30 MIA. (FL) WVU TC CAREER CAREER Hunter' 2022 Date Sept 3 Sept 9 Sept 17 Sept 24 Sept 30 Oct 8 Oct 15 Oct 22 Nov 5 Nov 12 Nov 18 Nov 25 TOTAL 2023 Date Sept 9 Sept 16 Sept 23 Sept 30 Oct 14 Oct 21 Oct 28 Nov 4 Nov 11 Nov 18	at SDSU WSU at HAW TOTAL (17 gms TOTAL (12 gms) (29 gms) Haemaker Opponent MAINE BSU UTEP at LSU at UNLV WYO at LSU at UNLV WYO at CSU Opponent atTAMU TTU NMSU at USU at UMSU at UMSU SDSU UTEP at LSU at UNLV WYO at USU at UNLV UNLV UNLV UNLV UNLV ut UNLV ut BSU at FS	16 0 TKL	0.5-1 0.5-1 0.0-0 TFL-Yds 0.0-0 0.0-0 0.0-0 0.0-0 0.0-0 0.0-0 0.0-0 0.0-0 0.0-0	0.0-0 0.0-0 0.0-0 0.0-0 Sack-Yds Dic Dic Dic Dic 0.0-0 0.0-0 0.0-0 0.0-0 0.0-0 0.0-0 Dic 0.0-0 Dic 0.0-0 Dic 0.0-0 Dic	0 0 0 0 0 0 0 0 0 0 0 0 0 0 0 0 0 0 0	0-0 0-0 0-0 0-0 0-0 0-1 0-0 0-0 0-0 0-0	0 0 0 0 0 0 0 0 0 0 0 0	0-0 0-0 0-0 0-0 0-0 0-0 0-0 0-0 0-0 0-0	0 0 0 0 0 0 0 0 0 0 0 0 0



Nov 24 USU

TOTAL

0 0.0-0

0.0-0

0.0-0 0 0-0 0 0-0 0

0.0-0 0 0-0 0 0-0 0 TOTAL

1 0.0-0

0.0-0

0 0-0

0 0-0

Nov. 13 at FS

Nov. 20

Nov. 26 USU

TOTAL

at BSU

0.0-0

0.0-0

0.0-0

0 0.0-0 0.0-0

0.0-0 0 0-0 0 0-0 0

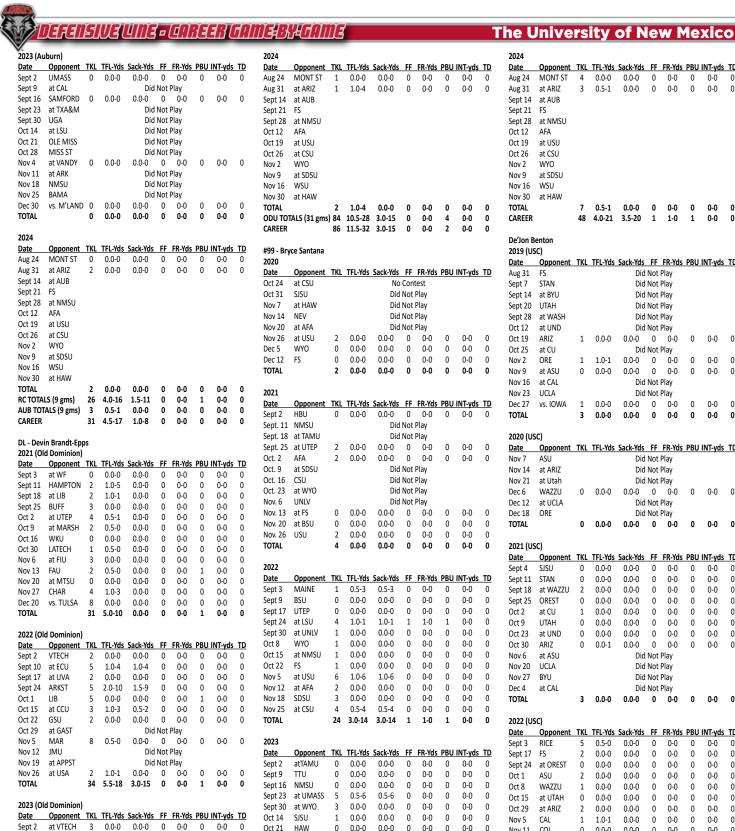
0.0-0 0

0.0-0 0 0-0

0 0-0

0 0-0 0

0-0



Oct 28 at NEV

Nov 11 at BSU

Nov 18 at FS

Nov 24 USU

UNLV

Nov 4

TOTAL

0 0.0-0

1 0.0-0

0 0.0-0

1

0 0.0-0

11

0.0-0

0.5-6

			TEL 1/1			ED 1/1			
Date Aug 24	Opponent	<u>TKL</u> 4	0.0-0	Sack-Yds 0.0-0	FF 0	0-0	0 PBU	INT-yds 0-0	<u>0 10</u>
Aug 24 Aug 31	MONT ST at ARIZ	3	0.5-1	0.0-0	0	0-0	0	0-0	0
Sept 14	at AUB	3	0.5-1	0.0-0	U	0-0	U	0-0	U
Sept 21	FS								
Sept 28	at NMSU								
Oct 12	AFA								
Oct 19	at USU								
Oct 26	at CSU								
Nov 2	WYO								
Nov 9	at SDSU								
Nov 16	WSU								
Nov 30	at HAW								
TOTAL		7	0.5-1	0.0-0	0	0-0	0	0-0	0
CAREER		48	4.0-21	3.5-20	1	1-0	1	0-0	0
De'Jon B	onton								
2019 (US									
Date	Opponent	TKL	TFL-Yds	Sack-Yds	FF	FR-Yds	PBU	INT-yds	TD
Aug 31	FS					Play			
Sept 7	STAN			Did	Not	Play			
Sept 14	at BYU			Did	Not	Play			
Sept 20	UTAH			Did	Not	Play			
Sept 28	at WASH			Did	Not	Play			
Oct 12	at UND			Did	Not	Play			
Oct 19	ARIZ	1	0.0-0	0.0-0	0	0-0	0	0-0	0
Oct 25	at CU					Play	_		_
Nov 2	ORE	1	1.0-1	0.0-0	0	0-0	0	0-0	0
Nov 9	at ASU	0	0.0-0	0.0-0	0	0-0	0	0-0	0
Nov 16	at CAL					Play			
Nov 23	UCLA					Play	_		_
Dec 27	vs. IOWA	1	0.0-0	0.0-0	0	0-0	0	0-0	0
TOTAL		3	0.0-0	0.0-0	0	0-0	0	0-0	0
2020 (US	iC)								
Date	Opponent	TKL	TFL-Yds	Sack-Yds	FF	FR-Yds	PBU	INT-yds	TD
Nov 7	ASU					Play			
Nov 14	at ARIZ			Did	Not	Play			
Nov 21	at Utah			Did	Not	Play			
						,			
Dec 6	WAZZU	0	0.0-0	0.0-0	0	0-0	0	0-0	0
Dec 6 Dec 12	WAZZU at UCLA	0	0.0-0	0.0-0	0		0	0-0	0
Dec 12 Dec 18				0.0-0 Did Did	0 Not Not	0-0 Play Play			
Dec 12	at UCLA	0 0	0.0-0	0.0-0 Did	0 Not	0-0 Play	0	0-0 0-0	0 0
Dec 12 Dec 18 TOTAL	at UCLA ORE			0.0-0 Did Did	0 Not Not	0-0 Play Play			
Dec 12 Dec 18	at UCLA ORE	0	0.0-0	0.0-0 Did Did	0 Not Not	0-0 Play Play 0-0	0		0
Dec 12 Dec 18 TOTAL 2021 (US	at UCLA ORE	0	0.0-0	0.0-0 Did Did 0.0-0	0 Not Not 0	0-0 Play Play 0-0	0	0-0	0
Dec 12 Dec 18 TOTAL 2021 (US	at UCLA ORE SC) Opponent	0 TKL	0.0-0 TFL-Yds	0.0-0 Did Did 0.0-0 Sack-Yds	0 Not Not 0	0-0 Play Play 0-0	0 PBU	0-0 INT-yds	0 : <u>TD</u>
Dec 12 Dec 18 TOTAL 2021 (US Date Sept 4	at UCLA ORE SC) Opponent SJSU	0 TKL 0 0 2	0.0-0 TFL-Yds 0.0-0	0.0-0 Did Did 0.0-0 Sack-Yds 0.0-0	0 Not Not 0 FF 0	0-0 Play Play 0-0 FR-Yds 0-0	0 PBU 0	0-0 <u>INT-yds</u> 0-0	0 5 <u>TD</u> 0
Dec 12 Dec 18 TOTAL 2021 (US Date Sept 4 Sept 11 Sept 18 Sept 25	at UCLA ORE GC) Opponent SJSU STAN at WAZZU OREST	0 TKL 0 0 2 0	0.0-0 TFL-Yds 0.0-0 0.0-0 0.0-0 0.0-0	0.0-0 Did Did 0.0-0 Sack-Yds 0.0-0 0.0-0 0.0-0 0.0-0	0 Not Not 0 FF 0 0 0 0	0-0 Play Play 0-0 FR-Yds 0-0 0-0 0-0 0-0	0 PBU 0 0 0	0-0 INT-yds 0-0 0-0 0-0 0-0	0 5 TD 0 0 0
Dec 12 Dec 18 TOTAL 2021 (US Date Sept 4 Sept 11 Sept 18 Sept 25 Oct 2	at UCLA ORE CC) Opponent SJSU STAN at WAZZU OREST at CU	0 TKL 0 0 2 0 1	0.0-0 TFL-Yds 0.0-0 0.0-0 0.0-0 0.0-0 0.0-0	0.0-0 Did 0.0-0 Sack-Yds 0.0-0 0.0-0 0.0-0 0.0-0	0 Not Not 0 0 0 0 0 0	0-0 Play Play 0-0 FR-Yds 0-0 0-0 0-0 0-0 0-0	0 PBU 0 0 0 0	0-0 INT-yds 0-0 0-0 0-0 0-0 0-0	0 5 TD 0 0 0 0
Dec 12 Dec 18 TOTAL 2021 (US Date Sept 4 Sept 11 Sept 18 Sept 25 Oct 2 Oct 9	at UCLA ORE CC) Opponent SJSU STAN at WAZZU OREST at CU UTAH	0 TKL 0 0 2 0 1 0	0.0-0 TFL-Yds 0.0-0 0.0-0 0.0-0 0.0-0 0.0-0 0.0-0	0.0-0 Did 0.0-0 0.0-0 0.0-0 0.0-0 0.0-0 0.0-0 0.0-0	0 Not Not 0 0 0 0 0 0 0	0-0 Play Play 0-0 FR-Yds 0-0 0-0 0-0 0-0 0-0	0 PBU 0 0 0 0 0	0-0 INT-yds 0-0 0-0 0-0 0-0 0-0 0-0	0 5 TD 0 0 0 0
Dec 12 Dec 18 TOTAL 2021 (US Date Sept 4 Sept 11 Sept 18 Sept 25 Oct 2 Oct 9 Oct 23	at UCLA ORE CO Opponent SJSU STAN at WAZZU OREST at CU UTAH at UND	0 TKL 0 0 2 0 1 0 0	0.0-0 TFL-Yds 0.0-0 0.0-0 0.0-0 0.0-0 0.0-0 0.0-0 0.0-0	0.0-0 Did Did 0.0-0 Sack-Yds 0.0-0 0.0-0 0.0-0 0.0-0 0.0-0 0.0-0 0.0-0 0.0-0	0 Not Not 0 FF 0 0 0 0 0 0 0	0-0 Play Play 0-0 FR-Yds 0-0 0-0 0-0 0-0 0-0 0-0 0-0	0 PBU 0 0 0 0 0	0-0 INT-yds 0-0 0-0 0-0 0-0 0-0 0-0	0 5 TD 0 0 0 0 0
Dec 12 Dec 18 TOTAL 2021 (US Date Sept 4 Sept 11 Sept 18 Sept 25 Oct 2 Oct 9 Oct 23 Oct 30	at UCLA ORE CC) Opponent SJSU STAN at WAZZU OREST at CU UTAH at UND ARIZ	0 TKL 0 0 2 0 1 0	0.0-0 TFL-Yds 0.0-0 0.0-0 0.0-0 0.0-0 0.0-0 0.0-0	0.0-0 Did Did 0.0-0 Sack-Yds 0.0-0 0.0-0 0.0-0 0.0-0 0.0-0 0.0-0 0.0-0 0.0-0 0.0-0	0 Not Not 0 FF 0 0 0 0 0 0 0	0-0 Play Play 0-0 0-0 0-0 0-0 0-0 0-0 0-0 0-0 0-0	0 PBU 0 0 0 0 0	0-0 INT-yds 0-0 0-0 0-0 0-0 0-0 0-0	0 5 TD 0 0 0 0
Dec 12 Dec 18 TOTAL 2021 (US Date Sept 4 Sept 11 Sept 18 Sept 25 Oct 2 Oct 9 Oct 23 Oct 30 Nov 6	at UCLA ORE Opponent SISU STAN at WAZZU OREST at CU UTAH at UND ARIZ at ASU	0 TKL 0 0 2 0 1 0 0	0.0-0 TFL-Yds 0.0-0 0.0-0 0.0-0 0.0-0 0.0-0 0.0-0 0.0-0	0.0-0 Did Did 0.0-0 Sack-Yds 0.0-0 0.0-0 0.0-0 0.0-0 0.0-0 0.0-0 0.0-0 0.0-0	0 Not Not 0 0 0 0 0 0 0 0 0 0 0 0 0 0 0	0-0 Play Play 0-0 0-0 0-0 0-0 0-0 0-0 0-0 0-0 0-0 0-	0 PBU 0 0 0 0 0	0-0 INT-yds 0-0 0-0 0-0 0-0 0-0 0-0	0 5 TD 0 0 0 0 0
Dec 12 Dec 18 TOTAL 2021 (US Date Sept 4 Sept 11 Sept 18 Sept 25 Oct 2 Oct 9 Oct 23 Oct 30 Nov 6 Nov 20	at UCLA ORE CC) Opponent SISU STAN at WAZZU OREST at CU UTAH at UND ARIZ at ASU UCLA	0 TKL 0 0 2 0 1 0 0	0.0-0 TFL-Yds 0.0-0 0.0-0 0.0-0 0.0-0 0.0-0 0.0-0 0.0-0	0.0-0 Did Did 0.0-0 Sack-Yds 0.0-0 0.0-0 0.0-0 0.0-0 0.0-0 0.0-0 0.0-0 0.0-0 0.0-0	0 Not Not 0 PFF 0 0 0 0 0 0 0 0 0 0 Not Not Not Not Not Not Not Not Not Not	0-0 Play Play 0-0 0-0 0-0 0-0 0-0 0-0 0-0 0-0 Play Play	0 PBU 0 0 0 0 0	0-0 INT-yds 0-0 0-0 0-0 0-0 0-0 0-0	0 5 TD 0 0 0 0 0
Dec 12 Dec 18 TOTAL 2021 (US Date Sept 4 Sept 11 Sept 18 Sept 25 Oct 2 Oct 9 Oct 23 Oct 30 Nov 6 Nov 20 Nov 27	at UCLA ORE CC) Opponent SISU STAN at WAZZU OREST at CU UTAH at UND ARIZ UCLA BYU	0 TKL 0 0 2 0 1 0 0	0.0-0 TFL-Yds 0.0-0 0.0-0 0.0-0 0.0-0 0.0-0 0.0-0 0.0-0	0.0-0 Did Did 0.0-0 Sack-Yds 0.0-0 0.0-0 0.0-0 0.0-0 0.0-0 0.0-0 0.0-0 0.0-0 Did Did	0 Not Not 0 FF 0 0 0 0 0 0 0 0 Not Not Not Not Not Not Not Not Not Not	0-0 Play Play 0-0 0-0 0-0 0-0 0-0 0-0 0-0 0-0 Play Play	0 PBU 0 0 0 0 0	0-0 INT-yds 0-0 0-0 0-0 0-0 0-0 0-0	0 5 TD 0 0 0 0 0
Dec 12 Dec 18 TOTAL 2021 (US Date Sept 4 Sept 11 Sept 18 Sept 25 Oct 2 Oct 9 Oct 23 Oct 30 Nov 6 Nov 20 Nov 27 Dec 4	at UCLA ORE CC) Opponent SISU STAN at WAZZU OREST at CU UTAH at UND ARIZ at ASU UCLA	0 TKL 0 0 2 0 1 0 0 0	0.0-0 TFL-Yds 0.0-0 0.0-0 0.0-0 0.0-0 0.0-0 0.0-0 0.0-1	0.0-0 Did Did O.0-0 Sack-Yds 0.0-0 0.0-0 0.0-0 0.0-0 0.0-0 0.0-0 0.0-0 Did Did Did	0 Not Not 0 0 0 0 0 0 0 0 Not Not Not Not	0-0 Play Play 0-0 0-0 0-0 0-0 0-0 0-0 0-0 0-0 Play Play Play	0 PBU 0 0 0 0 0 0 0	0-0 INT-yds 0-0 0-0 0-0 0-0 0-0 0-0 0-0	0 0 0 0 0 0 0
Dec 12 Dec 18 TOTAL 2021 (US Date Sept 4 Sept 11 Sept 18 Sept 25 Oct 2 Oct 9 Oct 23 Oct 30 Nov 6 Nov 20 Nov 27	at UCLA ORE CC) Opponent SISU STAN at WAZZU OREST at CU UTAH at UND ARIZ UCLA BYU	0 TKL 0 0 2 0 1 0 0	0.0-0 TFL-Yds 0.0-0 0.0-0 0.0-0 0.0-0 0.0-0 0.0-0 0.0-0	0.0-0 Did Did 0.0-0 Sack-Yds 0.0-0 0.0-0 0.0-0 0.0-0 0.0-0 0.0-0 0.0-0 0.0-0 Did Did	0 Not Not 0 FF 0 0 0 0 0 0 0 0 Not Not Not Not Not Not Not Not Not Not	0-0 Play Play 0-0 0-0 0-0 0-0 0-0 0-0 0-0 0-0 Play Play	0 PBU 0 0 0 0 0	0-0 INT-yds 0-0 0-0 0-0 0-0 0-0 0-0	0 5 TD 0 0 0 0 0
Dec 12 Dec 18 TOTAL 2021 (US Date Sept 4 Sept 11 Sept 18 Sept 25 Oct 2 Oct 9 Oct 23 Oct 30 Nov 6 Nov 20 Nov 27 Dec 4 TOTAL 2022 (US	at UCLA ORE CC) Opponent SISU STAN at WAZZU OREST at CU UTAH at UND ARIZ ARIZ AT ASU UCLA BYU at CAL	0 TKL 0 0 2 0 1 0 0 0	0.0-0 TFL-Yds 0.0-0 0.0-0 0.0-0 0.0-0 0.0-0 0.0-1	0.0-0 Did Did O.0-0 Sack-Yds 0.0-0 0.0-0 0.0-0 0.0-0 0.0-0 0.0-0 0.0-0 Did Did Did O.0-0	0 Not Not 0 0 0 0 0 0 0 0 0 Not Not Not Not	0-0 Play Play 0-0 0-0 0-0 0-0 0-0 0-0 Play Play Play 0-0 0-0 0-0 0-0 0-0 0-0 0-0 0-0 0-0 Play Play Play Play 0-0 0-0 0-0 0-0 0-0 0-0 0-0 0-0 0-0 0-	PBU 0 0 0 0 0 0 0 0 0 0 0 0 0 0 0	0-0 0-0 0-0 0-0 0-0 0-0 0-0 0-0 0-0 0-0	0 3: TD 0 0 0 0 0 0 0 0
Dec 12 Dec 18 TOTAL 2021 (US Date Sept 4 Sept 11 Sept 18 Sept 25 Oct 2 Oct 9 Oct 23 Oct 30 Oct 30 Nov 6 Nov 20 Nov 27 Dec 4 TOTAL 2022 (US Date	at UCLA ORE CO Opponent SISU STAN OREST at CU UTAH at UND ARIZ at ASU UCLA BYU at CAL	0 TKL 0 0 2 0 1 0 0 0 0	0.0-0 TFL-Yds 0.0-0 0.0-0 0.0-0 0.0-0 0.0-0 0.0-0 0.0-0 0.0-0 0.0-0 TFL-Yds	0.0-0 Did Did O.0-0 Sack-Yds 0.0-0 0.0-0 0.0-0 0.0-0 0.0-0 0.0-0 Did Did Did Did O.0-0 Sack-Yds	0 Not Not 0 0 0 0 0 0 0 0 0 Not Not Not Not Not O	0-0 Play Play 0-0 0-0 0-0 0-0 0-0 0-0 Play Play Play Play Play Play Play Play	PBU PBU	0-0 INT-yds 0-0 0-0 0-0 0-0 0-0 0-0 0-0 0-0 0-0 0-	0 3 TD 0 0 0 0 0 0 0 0
Dec 12 Dec 18 TOTAL 2021 (US Date Sept 4 Sept 11 Sept 18 Sept 25 Oct 20 Oct 20 Oct 20 Oct 20 Nov 6 Nov 27 Dec 4 TOTAL 2022 (US Date Sept 3	at UCLA ORE CO Opponent SJSU STAN at WAZZU OREST at CU UTAH at UND ARIZ at ASU UCLA BYU at CAL CO Opponent RICE	0 TKL 0 0 2 0 1 0 0 0 0 3	0.0-0 TFL-Yds 0.0-0 0.0-0 0.0-0 0.0-0 0.0-0 0.0-0 0.0-1 0.0-0 TFL-Yds 0.5-0	0.0-0 Did Did O.0-0 Sack-Yds 0.0-0 0.0-0 0.0-0 0.0-0 0.0-0 0.0-0 Did Did Did O.0-0 0.0-0 Sack-Yds 0.0-0	0 Not Not 0 0 0 0 0 0 0 0 0 Not Not Not Not O	0-0 Play Play 0-0 0-0 0-0 0-0 0-0 0-0 0-0 Play Play Play Play Play Play Play Play	0 PBU 0 0 0 0 0 0 0 0 0	0-0 INT-yds 0-0 0-0 0-0 0-0 0-0 0-0 0-0 0-0 0-0 0-	0 0 0 0 0 0 0 0 0 0 0 0 0 0 0 0 0 0 0
Dec 12 Dec 18 TOTAL 2021 (US Date Sept 14 Sept 11 Sept 18 Sept 25 Oct 2 Oct 2 Oct 2 Oct 30 Nov 6 Nov 27 Nov 20 Nov 27 TOTAL 2022 (US Sept 38 Sept 18 Sept 18 Sept 25 Sept 35 Sept 35 Sept 35 Sept 37	at UCLA ORE CC) Opponent SISU STAN at WAZZU OREST at CU UTAH at UND ARIZ at ASU UCLA BYU at CAL	0 TKL 0 0 2 0 1 0 0 0 0 3	0.0-0 TFL-Yds 0.0-0 0.0-0 0.0-0 0.0-0 0.0-0 0.0-0 0.0-0 0.0-1 TFL-Yds 0.5-0 0.0-0	0.0-0 Did Did O.0-0 Sack-Yds 0.0-0 0.0-0 0.0-0 0.0-0 0.0-0 0.0-0 0.0-0 Did Did Did O.0-0 Sack-Yds 0.0-0 0.0-0	0 Not Not 0 0 0 0 0 0 0 0 0 0 Not Not Not Not O	0-0 Play Play 0-0 0-0 0-0 0-0 0-0 0-0 0-0 Play Play Play Play 0-0 0-0 0-0 0-0 0-0 0-0 0-0 0-0 0-0 0-	• PBU 0 0 0 0 0 0 0 0 0 0 0 0 0 0 0 0 0 0	0-0 INT-yds 0-0 0-0 0-0 0-0 0-0 0-0 0-0 0-0 0-0 0-	0 0 0 0 0 0 0 0 0 0 0 0 0 0 0 0 0 0 0
Dec 12 Dec 18 TOTAL 2021 (US Date Sept 14 Sept 11 Sept 25 Oct 2 Oct 2 Oct 30 Nov 6 Nov 20 Nov 27 Dec 4 TOTAL	at UCLA ORE CC) Opponent SISU STAN at WAZZU OREST at CU UTAH at UND ARIZ at ASU UCLA BYU at CAL CC) Opponent RICE FS at OREST	0 TKL 0 0 2 0 1 0 0 0 0 3	0.0-0 TFL-Yds 0.0-0 0.0-0 0.0-0 0.0-0 0.0-0 0.0-0 0.0-1 TFL-Yds 0.0-0 0.0-0 0.0-0 0.0-0 0.0-0 0.0-0 0.0-0 0.0-0 0.0-0	0.0-0 Did Did O.0-0 Sack-Yds 0.0-0 0.0-0 0.0-0 0.0-0 0.0-0 Did Did Did 0.0-0 Sack-Yds 0.0-0 Sack-Yds 0.0-0 0.0-0	0 Not Not 0 0 0 0 0 0 0 0 0 0 0 Not Not Not Not O	0-0 Play Play 0-0 0-0 0-0 0-0 0-0 Play Play Play Play Play Play 0-0 0-0 0-0 0-0 0-0 0-0 0-0 0-0 0-0 0-	• PBU 0 0 0 0 0 0 0 0 0 0 0 0 0 0 0 0 0 0	0-0 INT-yds 0-0 0-0 0-0 0-0 0-0 0-0 0-0 0-0 0-0 0-	0 0 0 0 0 0 0 0 0 0 0 0 0
Dec 12 Dec 18 TOTAL 2021 (US Date Sept 4 Sept 18 Sept 25 Oct 2 Oct 9 Oct 23 Oct 30 Nov 6 Nov 20 Nov 27 Dec 4 TOTAL 2022 (US Date Sept 38 Sept 37 Sept 26 Oct 91 Oct 30 O	at UCLA ORE CC) Opponent SISU STAN at WAZZU OREST at CU UTAH at UND ARIZ at ASU UCLA BYU at CAL CC) Opponent RICE FS at OREST ASU	0 TKL 0 0 2 0 1 0 0 0 0 3 TKL 5 2 0 2	0.0-0 TFL-Yds 0.0-0	0.0-0 Did Did Did O.0-0 Sack-Yds 0.0-0 0.0-0 0.0-0 0.0-0 0.0-0 0.0-0 Did Did Did Did O.0-0 Sack-Yds 0.0-0 Sack-Yds 0.0-0 0.0-0 0.0-0 0.0-0 0.0-0	0 Not Not 0 0 0 0 0 0 0 0 0 0 0 Not Not Not Not O 0 0 0 0 0 0 0 0 0 0 0 0 0 0 0 0 0 0	0-0 Play Play 0-0 0-0 0-0 0-0 0-0 Play Play Play Play Play Play Play Play	• PBU 0 0 0 0 0 0 0 0 0 0 0 0 0 0 0 0 0 0 0	0-0 INT-yds 0-0 0-0 0-0 0-0 0-0 0-0 0-0 0-0 0-0 0-	0 0 0 0 0 0 0 0 0 0 0 0 0
Dec 12 Dec 18 TOTAL 2021 (US Date Sept 4 Sept 18 Sept 18 Sept 25 Oct 2 Oct 2 Oct 3 Okov 20 Nov 27 Dec 4 TOTAL 2022 (US Date Sept 3 Sept 18 Sept 3 Sept 18 Sept 3 Okov 6 Nov 20 Okov 20 Oko	at UCLA ORE CC) Opponent SISU STAN at WAZZU OREST at CU UTAH at UND ARIZ at ASU UCLA BYU at CAL CC) Opponent RICE FS at OREST ASU WAZZU WAZZU	0 TKL 0 0 2 0 1 0 0 0 0 3 TKL 5 2 0 2 1	0.0-0 TFL-Yds 0.0-0 0.0-0 0.0-0 0.0-0 0.0-0 0.0-0 0.0-1 TFL-Yds 0.5-0 0.0-0 0.0-0 0.0-0 0.0-0 0.0-0	0.0-0 Did Did Did O.0-0 Sack-Yds 0.0-0 0.0-0 0.0-0 0.0-0 0.0-0 Did Did Did Did O.0-0 Sack-Yds 0.0-0 0.0-0 0.0-0 0.0-0 0.0-0 0.0-0 0.0-0 0.0-0 0.0-0 0.0-0	0 Not Not 0 0 0 0 0 0 0 0 0 0 0 0 0 0 0 0 0 0 0	0-0 Play Play 0-0 0-0 0-0 0-0 Play Play Play Play Play Play Play Play	• PBU 0 0 0 0 0 0 0 0 0 0 0 0 0 0 0 0 0 0 0	0-0 INT-yds 0-0 0-0 0-0 0-0 0-0 0-0 0-0 0-0 0-0 INT-yds 0-0 0-0 0-0 0-0 0-0 0-0 0-0 0-0 0-0	0 0 0 0 0 0 0 0 0 0 0 0 0
Dec 12 Dec 18 TOTAL 2021 (US Date Sept 4 Sept 11 Sept 18 Oct 30 Oct 30 Oct 30 Nov 20 Nov 27 Dec 4 TOTAL 2022 (US Date Sept 3 Sept 17 Sept 28 Sept 3 Sept 17 Sept 28 Sept 3 Sept 17 Sept 28 Oct 30 Oc	at UCLA ORE CC) Opponent SJSU STAN at WAZZU OREST at CU UTAH at UND ARIZ at ASU UCLA BYU at CAL CC) Opponent RICE FS at OREST ASU WAZZU at UTAH	0 TKL 0 0 2 0 0 0 0 0 3 TKL 5 2 0 2 1 0 0 0 0	0.0-0 TFL-Yds 0.0-0 0.0-0 0.0-0 0.0-0 0.0-0 0.0-0 0.0-1 TFL-Yds 0.5-0 0.0-0 0.0-0 0.0-0 0.0-0 0.0-0 0.0-0 0.0-0 0.0-0 0.0-0 0.0-0 0.0-0 0.0-0	0.0-0 Did Did O.0-0 Sack-Yds 0.0-0 0.0-0 0.0-0 0.0-0 0.0-0 0.0-0 Did Did Did Did O.0-0 Sack-Yds 0.0-0 0.0-0 0.0-0 0.0-0 0.0-0 0.0-0 0.0-0 0.0-0 0.0-0 0.0-0 0.0-0	0 Not Not 0 0 0 0 0 0 0 0 0 0 0 0 0 0 0 0 0 0 0	0-0 Play Play 0-0 0-0 0-0 0-0 0-0 0-0 0-0 0-0 0-0 0-	• PBU • PBU • • PBU • • • • • • • • • • • • • • • • • • •	0-0 INT-yds 0-0 0-0 0-0 0-0 0-0 0-0 0-0 0-0 0-0 0-	0 5 TD 0 0 0 0 0 0 0 0 0 0 0 0 0 0 0 0 0 0 0
Dec 12 Dec 18 TOTAL 2021 (US Date Sept 14 Sept 11 Sept 18 Sept 25 Oct 2 Oct 9 Oct 30 Nov 6 Nov 27 Nov 20 Nov 27 TOTAL 2022 (US Date Sept 34 Cot 30	at UCLA ORE CC) Opponent SISU STAN at WAZZU OREST at CU UTAH at UND ARIZ at ASU UCLA BYU at CAL CC) Opponent RICE FS at OREST ASU WAZZU at UTAH at ARIZ	0 TKL 0 0 2 0 0 0 0 0 3 TKL 5 2 0 2 1 0 0 0 0 0 0 0	0.0-0 TFL-Yds 0.0-0 0.0-0 0.0-0 0.0-0 0.0-0 0.0-0 0.0-1 TFL-Yds 0.5-0 0.0-0 0.0-0 0.0-0 0.0-0 0.0-0 0.0-0 0.0-0 0.0-0 0.0-0 0.0-0 0.0-0 0.0-0 0.0-0 0.0-0	0.0-0 Did Did O.0-0 Sack-Yds 0.0-0 0.0-0 0.0-0 0.0-0 0.0-0 Did Did Did O.0-0 0.0-0 0.0-0 0.0-0 0.0-0 0.0-0 0.0-0 0.0-0 0.0-0 0.0-0 0.0-0 0.0-0 0.0-0 0.0-0 0.0-0 0.0-0 0.0-0	0 Not Not 0 0 0 0 0 0 0 0 0 0 0 0 0 0 0 0 0 0 0	0-0 Play Play 0-0 0-0 0-0 0-0 0-0 0-0 0-0 0-0 0-0 0-	• PBU 0 0 0 0 0 0 0 0 0 0 0 0 0 0 0 0 0 0	0-0 INT-yds 0-0 0-0 0-0 0-0 0-0 0-0 0-0 0-0 0-0 0-	0 5 TD 0 0 0 0 0 0 0 0 0 0 0 0 0 0 0 0 0 0 0
Dec 12 Dec 18 TOTAL 2021 (US Date Sept 41 Sept 13 Sept 25 Oct 2 Oct 30	at UCLA ORE CC) Opponent SISU STAN at WAZZU OREST at CU UTAH at UND ARIZ at ASU UCLA BYU at CAL CC) Opponent RICE FS at OREST ASU WAZZU WAZZU AT ASU WAZZU AT ASU CAL CO OPPONENT ASU CAL	0 TKL 0 0 2 0 1 0 0 0 0 3 TKL 5 2 0 2 1 0 0 0 0 1 0 0 0 0 0 1 1 1 1 1 1 1 1 1 1 1 1 1	0.0-0 TFL-Yds 0.0-0 0.0-0 0.0-0 0.0-0 0.0-0 0.0-0 0.0-1 TFL-Yds 0.0-0 0.0-0 0.0-0 0.0-0 0.0-0 0.0-0 0.0-0 0.0-0 0.0-0 0.0-0 0.0-0 0.0-0 0.0-0 0.0-0 0.0-0 0.0-0 1.0-1	0.0-0 Did Did O.0-0 Sack-Yds 0.0-0 0.0-0 0.0-0 0.0-0 Did Did Did O.0-0 Sack-Yds 0.0-0 0.0-0 0.0-0 0.0-0 0.0-0 0.0-0 0.0-0 0.0-0 0.0-0 0.0-0 0.0-0 0.0-0 0.0-0 0.0-0 0.0-0	0 Not Not 0 0 0 0 0 0 0 0 0 0 0 0 0 0 0 0 0 0 0	0-0 Play Play 0-0 0-0 0-0 0-0 0-0 0-0 0-0 0-0 0-0 0-	• PBU • PBU • • PBU • • • • • • • • • • • • • • • • • • •	0-0 INT-yds 0-0 0-0 0-0 0-0 0-0 0-0 0-0 0-0 0-0 0-	0 1 TD 0 0 0 0 0 0 0 0 0 0 0 0 0
Dec 12 Dec 18 TOTAL 2021 (US Date Sept 4 Sept 18 Sept 25 Oct 2 Oct 9 Oct 23 Nov 6 Nov 20 Nov 27 Dec 4 TOTAL 2022 (US Date Sept 37 Sept 37 Sept 24 Oct 10 Oct 8 Oct 15 Nov 5 Nov 11	at UCLA ORE CC) Opponent SISU STAN at WAZZU OREST at CU UTAH at UND ARIZ at ASU UCLA BYU at CAL CC) Opponent RICE FS at OREST ASU WAZZU at UTAH at URD ARIZ CAL COL	0 TKL 0 0 2 0 1 0 0 0 0 3 TKL 5 2 0 2 1 0 0 0 0 0 0 0 0 0 0 0 0 0	0.0-0 TFL-Yds 0.0-0 0.0	0.0-0 Did Did O.0-0 O.0-	0 Not Not 0 0 0 0 0 0 0 0 0 0 0 0 0 0 0 0 0 0 0	0-0 Play Play 0-0 0-0 0-0 0-0 0-0 0-0 0-0 0-0 0-0 0-	• PBU O O O O O O O O O O O O O	0-0 INT-yds 0-0 0-0 0-0 0-0 0-0 0-0 0-0 0-0 0-0 0-	0 1 TD 0 0 0 0 0 0 0 0 0 0 0 0 0
Dec 12 Dec 18 TOTAL 2021 (US Date Sept 4 Sept 18 Sept 18 Sept 25 Oct 2 Oct 9 Oct 30 Nov 6 Nov 20 Nov 27 Dec 4 TOTAL 2022 (US Date Sept 3 Sept 17 Sept 3 Sept 17 Oct 8 Oct 19 Oct 10 Oct 8 Oct 15 Oct 29 Oct 10 O	at UCLA ORE CO) Opponent SISU STAN at WAZZU OREST at CU UTAH at UND ARIZ at ASU UCLA BYU at CAL CO) Opponent RICE FS at OREST ASU WAZZU at UTAH at UTAH at UTAH at CAL COL at UTAH at ARIZ at ASU UCLA BYU at CAL COL at UCLA	0 TKL 0 0 2 0 1 0 0 0 3 TKL 5 2 0 2 1 0 0 2 0 0 0 0 0 0 0 0 0 0 0 0 0	0.0-0 TFL-Yds 0.0-0 0.0-0 0.0-0 0.0-0 0.0-0 0.0-0 0.0-1 TFL-Yds 0.5-0 0.0-0	0.0-0 Did Did O.0-0 Sack-Yds 0.0-0 0.0-0 0.0-0 0.0-0 0.0-0 Did Did Did O.0-0 0.0-0	0 Not Not 0 0 0 0 0 0 0 0 0 0 0 0 0 0 0 0 0 0 0	0-0 Play Play 0-0 0-0 0-0 0-0 0-0 0-0 0-0 0-0 0-0 0-	• PBU • • PBU • • • • • • • • • • • • • • • • • • •	0-0 INT-yds 0-0 0-0 0-0 0-0 0-0 0-0 0-0 0-0 0-0 0-	0 5 TD 0 0 0 0 0 0 0 0 0 0 0 0 0 0 0 0 0 0 0
Dec 12 Dec 18 TOTAL 2021 (US Date Sept 14 Sept 11 Sept 18 Sept 25 Oct 2 Oct 9 Oct 30 Nov 6 Nov 27 Nov 20 Date 2021 (US Date Sept 25 Oct 2 Oct 30 Oc	at UCLA ORE CC) Opponent SJSU STAN at WAZZU OREST at CU UTAH at UND ARIZ UCLA BYU at CAL CC) Opponent RICE FS at OREST ASU WAZZU at UTAH at ARIZ CAL CAL COL at UCLA UND	0 TKL 0 0 1 0 0 0 0 3 TKL 5 2 1 0 2 1 0 0 0 0 0 0 0 0 0 0 0 0 0	0.0-0 TFL-Yds 0.0-0 0.0-0 0.0-0 0.0-0 0.0-0 0.0-0 0.0-1 TFL-Yds 0.5-0 0.0-0	0.0-0 Did Did O.0-0 Sack-Yds 0.0-0 0.0-0 0.0-0 0.0-0 0.0-0 Did Did Did Did O.0-0 0.0-0	0 Not Not 0 0 0 0 0 0 0 0 0 0 0 0 0 0 0 0 0 0 0	0-0 Play Play 0-0 0-0 0-0 0-0 0-0 0-0 0-0 0-0 0-0 0-	• PBU O O O O O O O O O O O O O	0-0 INT-yds 0-0 0-0 0-0 0-0 0-0 0-0 0-0 0-0 0-0 0-	0 0 0 0 0 0 0 0 0 0 0 0 0 0 0 0 0 0 0
Dec 12 Dec 18 TOTAL 2021 (US Date Sept 14 Sept 11 Sept 18 Sept 25 Oct 2 Oct 9 Oct 30 Nov 6 Nov 27 TOTAL 2022 (US Date Sept 34 TOTAL 2022 (US Date Sept 36 Sept 37 Sept 36 Oct 15 Oct 30 Oct 30 Nov 27 Nov 27 Nov 21 Nov 27 Nov 21 Nov 20 Dec 4 Dec 2 Dec	at UCLA ORE CC) Opponent SISU STAN at WAZZU OREST at CU UTAH at UND ARIZ at ASU UCLA BYU at CAL CC) Opponent RICE FS at OREST ASU WAZZU WAZZU CAL COL ARIZ AT ASU UCLA BYU AT CAL COL UTAH AT ARIZ CAL UND UTAH AT ARIZ CAL UND UTAH	0 TKL 0 0 1 0 0 0 0 3 TKL 5 2 1 0 2 1 0 0 0 0 0 0 0 0 0 0 0 0 0	0.0-0 TFL-Yds 0.0-0 0.0-0 0.0-0 0.0-0 0.0-0 0.0-0 0.0-1 TFL-Yds 0.0-0	0.0-0 Did Did O.0-0 Sack-Yds 0.0-0 0.0-0 0.0-0 0.0-0 0.0-0 Did Did Did O.0-0 Sack-Yds 0.0-0	0 Not Not O 0 0 0 0 0 0 0 0 0 0 0 0 0 0 0 0 0 0	0-0 Play Play 0-0 0-0 0-0 0-0 0-0 0-0 0-0 0-0 0-0 0-	• PBU O O O O O O O O O O O O O	0-0 INT-yds 0-0 0-0 0-0 0-0 0-0 0-0 0-0 0-0 0-0 0-	0 3: TD 0 0 0 0 0 0 0 0 0 0 0 0 0
Dec 12 Dec 18 TOTAL 2021 (US Date Sept 41 Sept 13 Sept 25 Oct 2 Oct 9 Oct 30 Nov 6 Nov 20 Nov 27 Dec 4 TOTAL 2022 (US Date Sept 37 Sept 18 Sept 27 Oct 30 Nov 6 Nov 20 Nov 27 Nov 20 Nov 27 Nov 20 Date Nov 20 Date Sept 31 Sept 31 Sept 31 Sept 34 Sept 30	at UCLA ORE CC) Opponent SJSU STAN at WAZZU OREST at CU UTAH at UND ARIZ UCLA BYU at CAL CC) Opponent RICE FS at OREST ASU WAZZU at UTAH at ARIZ CAL CAL COL at UCLA UND	0 TKL 0 0 2 0 1 0 0 0 0 3 TKL 5 2 1 0 0 2 1 0 0 0 0 0 0 0 0 0 1 0 0 0 0 0 0 0 0 0 0 0 0 0	0.0-0 TFL-Yds 0.0-0	0.0-0 Did Did O.0-0 Sack-Yds 0.0-0 0.0-0 0.0-0 0.0-0 Did Did Did O.0-0 Sack-Yds 0.0-0	0 Not Not O 0 0 0 0 0 0 0 0 0 0 0 0 0 0 0 0 0 0	0-0 Play Play 0-0 0-0 0-0 0-0 0-0 0-0 0-0 0-0 0-0 0-	• PBU • O • O • O • O • O • O • O •	0-0 INT-yds 0-0 0-0 0-0 0-0 0-0 0-0 0-0 0-0 0-0 0-	0 3: TD 0 0 0 0 0 0 0 0 0 0 0 0 0
Dec 12 Dec 18 TOTAL 2021 (US Date Sept 14 Sept 11 Sept 18 Sept 25 Oct 2 Oct 9 Oct 30 Nov 6 Nov 27 TOTAL 2022 (US Date Sept 34 TOTAL 2022 (US Date Sept 36 Sept 37 Sept 36 Oct 15 Oct 30 Oct 30 Nov 27 Nov 27 Nov 21 Nov 27 Nov 21 Nov 20 Dec 4 Dec 2 Dec	at UCLA ORE CC) Opponent SISU STAN at WAZZU OREST at CU UTAH at UND ARIZ at ASU UCLA BYU at CAL CC) Opponent RICE FS at OREST ASU WAZZU WAZZU CAL COL ARIZ AT ASU UCLA BYU AT CAL COL UTAH AT ARIZ CAL UND UTAH AT ARIZ CAL UND UTAH	0 TKL 0 0 1 0 0 0 0 3 TKL 5 2 1 0 2 1 0 0 0 0 0 0 0 0 0 0 0 0 0	0.0-0 TFL-Yds 0.0-0 0.0-0 0.0-0 0.0-0 0.0-0 0.0-0 0.0-1 TFL-Yds 0.0-0	0.0-0 Did Did O.0-0 Sack-Yds 0.0-0 0.0-0 0.0-0 0.0-0 0.0-0 Did Did Did O.0-0 Sack-Yds 0.0-0	0 Not Not O 0 0 0 0 0 0 0 0 0 0 0 0 0 0 0 0 0 0	0-0 Play Play 0-0 0-0 0-0 0-0 0-0 0-0 0-0 0-0 0-0 0-	• PBU O O O O O O O O O O O O O	0-0 INT-yds 0-0 0-0 0-0 0-0 0-0 0-0 0-0 0-0 0-0 0-	0 3 TD 0 0 0 0 0 0 0 0 0 0 0 0 0

0.0-0

0.0-0

0.0-0

0.0-0

0.0-0 0

0.5-6

0-0 0 0-0

0-0 Λ 0-0 0

0-0

0-0 0

0-0

0

0 0-0

0

0-0 0

0-0 0

0-0

LO'SANA

Sept 23 TAM-COM 2

at SOMISS 7

1 0.0-0

0

Sept 30 at MARSH 4

APPST

at JMU

CCU

at GASO

vs. WKU

at LIB

GAST

Sept 9

Oct 7

Oct 21

Oct 28

Nov 4

Nov 11

Nov 18

Nov 25 Dec 18

TOTAL

Sept 16

0.0-0

0.0-0

0.0-0

0.0-0

0.0-0

0 0.0-0

0.0-0

0.0-0

0.0-0

0.0-0 0 0-0

0.0-0 0 0-0

0.0-0

0.0-0

0-0

0-0

0

Did Not Play

0 0-0

0 0-0

0.0-0 0 0-0 0

Did Not Play

Did Not Play

Did Not Play 19 0.0-0 0.0-0 0 0-0 2 0-0

0-0

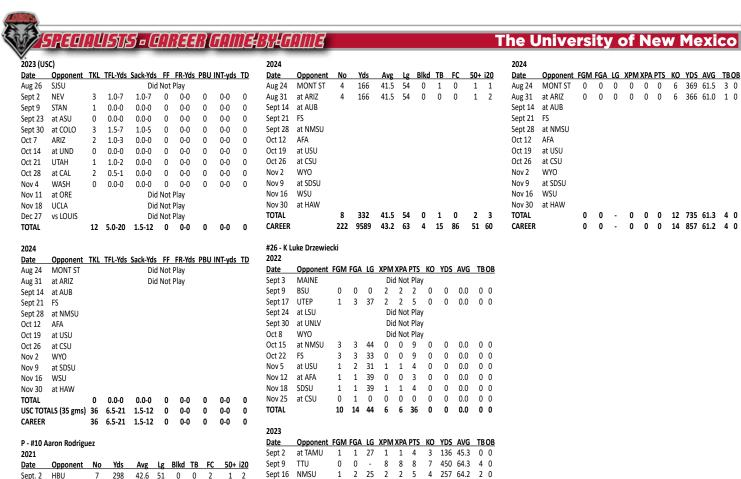
0-0

0-0

0-0

0 0-0

0 0-0 0



2021										
Date	Opponent	No	Yds	Avg	Lg	Blkd	TB	FC	50+	i20
Sept. 2	HBU	7	298	42.6	51	0	0	2	1	2
Sept. 11	NMSU	3	121	40.3	58	0	1	0	1	1
Sept. 18	at TAMU	11	441	40.1	49	0	0	4	0	2
Sept. 25	at UTEP	7	370	52.6	61	0	1	0	5	1
Oct. 2	AFA	4	168	42.0	45	0	0	3	0	1
Oct. 9	at SDSU	9	362	40.2	50	0	0	7	1	2
Oct. 16	CSU	9	376	41.8	54	0	1	3	2	1
Oct. 23	at WYO	5	228	45.6	49	0	2	1	0	2
Nov. 6	UNLV	5	228	45.6	49	0	0	1	0	0
Nov. 13	at FS	6	247	41.2	49	0	0	4	0	1
Nov. 20	at BSU	7	298	42.6	46	2	1	4	0	2
Nov. 26	at USU	7	295	42.1	58	0	1	4	2	1
TOTAL		81	3466	42.8	61	2	7	33	12	16

2022										
Date	Opponent	No	Yds	Avg	Lg	Blkd	TB	FC	50+	i20
Sept 3	MAINE	2	80	40.0	43	0	1	1	0	0
Sept 9	BSU	10	509	50.9	63	1	0	1	7	3
Sept 17	UTEP	6	264	44.0	52	0	1	2	2	3
Sept 24	at LSU	9	389	43.2	55	0	1	2	1	2
Sept 30	at UNLV	5	219	43.8	51	0	0	4	1	1
Oct 8	WYO	7	298	42.6	49	0	0	6	0	2
Oct 15	at NMSU	6	255	42.5	56	0	0	1	1	0
Oct 22	FS	7	358	51.1	60	0	1	2	4	2
Nov 5	at USU	7	221	31.6	42	0	0	2	0	3
Nov 12	at AFA	6	270	45.0	55	0	0	5	2	2
Nov 18	SDSU	7	276	39.4	51	0	0	4	1	3
Nov 25	at CSU	9	439	48.8	58	0	2	4	4	2
TOTAL		81	3578	44.2	63	1	6	34	23	23

2023										
Date	Opponent	No	Yds	Avg	Lg	Blkd	TB	FC	50+	i20
Sept 2	at TAMU	6	225	37.5	50	0	0	2	1	1
Sept 9	TTU	2	92	46.0	53	0	0	1	1	1
Sept 16	NMSU	3	128	42.7	48	0	0	0	0	1
Sept 23	at UMASS	5	188	37.6	51	0	0	2	1	2
Sept 30	at WYO	4	201	50.3	61	0	1	0	2	1
Oct 14	SJSU	6	278	46.3	59	1	0	3	3	3
Oct 21	HAW	3	161	53.7	60	0	0	1	2	2
Oct 28	at NEV	5	210	42.0	50	0	0	2	1	2
Nov 4	UNLV	6	270	45.0	53	0	0	2	3	1
Nov 11	at BSU	4	158	39.5	46	0	0	3	0	0
Nov 18	at FS	3	110	36.7	40	0	0	1	0	1
Nov 24	USU	5	183	36.6	46	0	0	2	0	3
TOTAL		52	2204	42.4	61	1	1	19	14	18

2023												
Date	Opponent	FGM	FGA	LG	XPM	XPA	PTS	КО	YDS	AVG	TB	OB
Sept 2	at TAMU	1	1	27	1	1	4	3	136	45.3	0	0
Sept 9	TTU	0	0	-	8	8	8	7	450	64.3	4	0
Sept 16	NMSU	1	2	25	2	2	5	4	257	64.2	2	0
Sept 23	at UMASS	0	0	-	4	4	4	5	264	52.8	0	0
Sept 30	at WYO	2	2	39	2	3	8	5	303	60.6	3	0
Oct 14	SJSU	1	1	41	3	3	6	5	306	61.2	2	0
Oct 21	HAW	0	0	-	6	6	6	7	447	63.9	5	0
Oct 28	at NEV	1	1	47	1	1	4	4	208	52.0	0	0
Nov 4	UNLV	0	1	-	2	2	2	3	195	65.0	2	0
Nov 11	at BSU	0	1	-	2	2	2	3	169	56.4	0	0
Nov 18	at FS	2	2	38	1	1	7	0	0	-	0	0
Nov 24	USU	2	3	22	5	5	11	6	302	50.3	2	0
TOTAL		10	14	47	37	38	67	52	3037	58.4	20	0

2024												
Date	Opponent	FGM	FGA	LG	XPM	XPA	PTS	KO	YDS	AVG	TBOE	3
Aug 24	MONT ST	1	3	45	4	4	7	0	0	0.0	0 0	
Aug 31	at ARIZ	1	1	20	4	4	7	0	0	0.0	0 0	
Sept 14	at AUB											
Sept 21	FS											
Sept 28	at NMSU											
Oct 12	AFA											
Oct 19	at USU											
Oct 26	at CSU											
Nov 2	WYO											
Nov 9	at SDSU											
Nov 16	WSU											
Nov 30	at HAW											
TOTAL		2	4	45	8	8	14	0	0	0.0	0 0	
CAREER		22	32	47	51	52	117	52	3037	58.4	20 0	

#35 K-P (Charles Steir	ıkamp)									
2023												
Date	Opponent	FGM	FGA	LG	XPM	XPA	PTS	KO	YDS	AVG	TB	OB
Sept 2	at TAMU				Die	d No	t Play	,				
Sept 9	TTU	0	0	-	0	0	0	2	122	61.0	1	0
Sept 16	NMSU				Die	d No	t Play	,				
Sept 23	at UMASS				Die	d No	t Play	,				
Sept 30	at WYO	0	0	-	0	0	0	0	0		0	0
Oct 14	SJSU				Die	d No	t Play	,				
Oct 21	HAW				Die	d No	t Play	,				
Oct 28	at NEV	0	0	-	0	0	0	0	0		0	0
Nov 4	UNLV				Die	d No	t Play	,				
Nov 11	at BSU				Die	d No	t Play	,				
Nov 18	at FS				Die	d No	t Play	i`				
Nov 24	USU											
TOTAL		0	0	-	0	0	0	2	122	61.0	1	0

#3 Montana St. (3-0, 0-0 BSC) New Mexico St. (1-1, 0-1 CUSA)

Aug 24 New Mexico	W 35-31
Aug 31 at Utah Tech	W 31-7
Sept 7 Maine	W 41-24
Sept 21 Mercyhurst	
Sept 28 *at Idaho State	
Oct 5 *Northern Colorac	do ob
Oct 12 *Idaho	
Oct 19 *at Portland State	
Nov 2 *at Eastern Washi	ngton
Nov 9 *Sacramento State	e
Nov 16 *at UC Davis	
Nov 23 *Montana	

Aug 31 SE Missouri State W 23-16
Sept 7 *LibertyL 24-30
Sept 14 at Fresno State
Sept 21 *at Sam Houston State
Sept 28 New Mexico
Oct 9 *at Jacksonville State
Oct 15 *Louisiana Tech
Oct 29 *at FIU
Nov 9 *Western Kentucky
Nov 16 at Texas A&M
Nov 23 *at Middle Tennessee State
Nov 30 *UTEP

Wyoming (0-2, 0-0 MW)

Aug 31 at Arizona State L 7	7-48
Sept 7 Idaho L 13	3-17
Sept 14 BYU	
Sept 21 at North Texas	
Sept 28 *at Air Force	
Oct 12 *San Diego State	
Oct 19 *at San Jose State	
Oct 26 *Utah State	
Nov 2 *at New Mexico	
Nov 15 *at Colorado State	
Nov 23 *Boise State	
Nov 30 at Washington State	

#18/20 Arizona (2-0, 0-0 Big XII)

Aug 31 New MexicoW	61-39
Sept 7 Northern ArizonaW	22-10
Sept 13 at Kansas State	
Sept 28 *at Utah	
Oct 5 *Texas Tech	
Oct 12 *at BYU	
Oct 19 *Colorado	
Oct 26 *West Virginia	
Nov 2 *at UCF	
Nov 15 *Houston	
Nov 23 *at TCU	
Nov. 30 *Arizona State	

Air Force (1-1, 0-1 MW)

Aug 31 Merrimack	W 21-6
Sept 7 *San Jose State	L 7-17
Sept 14 at Baylor	
Sept 28 *at Wyoming	
Oct 5 Navy	
Oct 12 *at New Mexico	
Oct 19 *Colorado State	
Nov 2 at Army	
Nov 9 *Fresno State	
Nov 16 Oregon State	
Nov 23 *at Nevada	
Nov 30 *at San Diego State	

San Diego State (1-1, 0-0 MW)

Aug 31 Texas A&M-Commerce	W 45-14
Sept 7 Oregon State	L 0-21
Sept 14 at California	
Sept 28 at Central Michigan	
Oct 5 *Hawai'i	
Oct 12 *at Wyoming	
Oct 26 Washington State	
Nov 1 *at Boise State	
Nov 8 *New Mexico	
Nov 16 *at UNLV	
Nov 23 *at Utah State	
Nov 30 *Air Force	

Auburn (2-0, 0-0 SEC)

Aug 31 Alabama A&M W 73-3
Sept 7 CaliforniaL 14-21
Sept 14 New Mexico
Sept 21 *Arkansas
Sept 28 *Oklahoma
Oct 5 *at Georgia
Oct 19 *at Missouri
Oct 26 *at Kentucky
Nov 2 *Vanderbilt
Nov 16 ULM
Nov 23 *Texas A&M
Nov 30 *at Alabama

Utah State (1-1, 0-0 MW)

Aug 31	Robert Morris	.W 36-14
Sept 7	at No. 13 USC	L 0-48
Sept 14	Utah	
Sept 21	at Temple	
Oct 5	*at Boise State	
Oct 11	*UNLV	
Oct 19	*New Mexico	
Oct 26	*at Wyoming	
Nov 9	at Washington State	
Nov 16	*Hawai'i	
Nov 23	*San Diego State	
Nov 29	*at Colorado State	

Washington State (2-0)

Aug 31 Portland State	W 70-30
Sept 7 Texas Tech	W 37-16
Sept 14 vs. Washington	
Sept 20 San Jose State	
Sept 28 at Boise State	
Oct 12 at Fresno State	
Oct 19 Hawai'i	
Oct 26 at San Diego State	
Nov 9 Utah State	
Nov 16 at New Mexico	
Nov 23 at Oregon State	
Nov 30 Wyoming	

Fresno State (1-1, 0-0 MW)

Aug 31 at No. 9 MichiganL	10-30
Sept 7 Sacramento State	46-30
Sept 14 New Mexico State	
Sept 21 *at New Mexico	
Sept 28 *at UNLV	
Oct 12 Washington State	
Oct 18 *at Nevada	
Oct 26 *San Jose State	
Nov 2 *Hawai'i	
Nov 9 *at Air Force	
Nov 23 *Colorado State	
Nov 30 at UCLA	

Colorado State (1-1, 0-0 MW)

Aug 31 at No. 4 Texas L C)-52
Sept 7 Northern ColoradoW 38	3-1
Sept 14 Colorado	
Sept 21 UTEP	
Oct 5 at Oregon State	
Oct 12 *San Jose State	
Oct 19 *at Air Force	
Oct 26 *New Mexico	
Nov 2 *at Nevada	
Nov 15 *Wyoming	
Nov 23 *at Fresno State	
Nov 29 *Utah State	

Hawai'i (1-1, 0-0 MW)

Aug 24 Delaware StateW 35-14
Aug 31 UCLA L 13-16
Sept 14 at Sam Houston State
Sept 21 Northern Iowa
Oct 5 *at San Diego State
Oct 12 *Boise State
Oct 19 at Washington State
Oct 26 *Nevada
Nov 2 *at Fresno State
Nov 9 *UNLV
Nov 16 *at Utah State
Nov 30 *New Mexico

Winningest Active FBS Head Coaches - Wins

Pl.	Coach	Current School	Wins						
1.	Mack Brown	North Carolina	277						
2.	Kirk Ferentz	lowa	197						
3.	Dabo Swinney	Clemson	171						
4.	Mike Gundy	Oklahoma State	168						
5.	Brian Kelly	LSU	167						
6.	Kyle Whittingham	Utah	164						
7.	Bronco Mendenhall	New Mexico	135						
8	Troy Calhoun	Air Force	131						
9.	Rich Rodriguez	Jacksonville State	127						
10.	Bret Bielema	Illinois	117						
As of 9/3/24									

Winningest All-Time MW Head Coaches - Wins

(minimum one full season)

(IIIIIIIIIIIIIIIIIIIIIIIIIIIIIIIIIIIII										
<u>Pl.</u>	Coach	Current School	Wins 1							
1.	Rocky Long	UNM, SDSU 1999-08, 11-19	9 91							
2.	Troy Calhoun	Air Force 2007-	77							
3.	Gary Patterson	TCU 2005-11	48							
4.	Bryan Harsin	Boise State 2014-20	45							
5.	Bronco Mendenhall	BYU, UNM 2005-10, 24-	39							
6.	Sonny Lubick	Colorado State 1999-07	37							
	Craig Bohl	Wyoming 2014-23	37							
8.	Kyle Whittingham	Utah 2005-10	35							
9.	Matt Wells	Utah State 2013-18	30							
10.	Jay Norvell	NEV, CSU 2017-21, 22-	29							
ita	lics denote active									

All-Time Winningest MW Head Coaches - MW Win %

(minimum one full season)

Pl.Coach	Team(s)	Tenure	MW W-L	.PCT
1. Urban Meyer	Utah	2003-04	13-1	.929
2. Gary Patterson	TCU	2005-11	48-7	.873
3. Bryan Harsin	Boise State	2014-20	45-8	.849
4. Chris Petersen	Boise State	2011-13	19-4	.826
5. Bronco Mendenhall	BYU, UNM	2005-10, 24	1- 39-9	.813
6. Andy Avalos	Boise State	2021-23	17-5	.773
7. Kyle Whittingham	Utah	2005-10	35-13	.729
8 Jeff Tedford	Fresno State	2017-19, 22	2- 27-13	.675
9. Kalen DeBoer	Fresno State	2020-21	9-5	.643
LaVell Edwards	BYU	1999-00	9-5	.643
italics denote active				



Bronco Mendenhal Head Coach Oregon State, 1987 American Fork, Utah

Bronco Mendenhall, a 17-year veteran head coach who has twice turned around struggling programs, joined the Lobo Family on Dec. 6, 2023 when he was named the 33rd head football coach at The

University of New Mexico. The announcement was made by Vice President/Director of Athletics Eddie Nuñez. Mendenhall is no stranger to Albuquerque or The University of New Mexico, having served as defensive coordinator and associate head coach for the Lobos under Rocky Long from 1998-2002.

Mendenhall, 57, served as the head coach at former Mountain West rival BYU for 11 years and at Virginia for six, both times inheriting programs that were coming off a string of losing seasons and turning both into consistent winners.

After leaving UNM in 2002, Mendenhall spent two seasons as the defensive coordinator for BYU under Gary Crowton before being elevated to the head coaching position in 2005. In his first season at the helm of the Cougars, Mendenhall led BYU to a 6-6 record, returning BYU to a bowl game for the first time since 2001, losing 35-28 in the Las Vegas Bowl to California.

Mendenhall enamored himself to the Cougar fan base in that first season by returning the traditional "Y" to the team's helmets and more traditional uniforms. That opening season with BYU in 2005 would be his only non-winning season, as the Cougars reeled off double-digit wins four consecutive years from 2006-09, winning a pair of Mountain West titles as BYU would play in bowl games in all 11 of his seasons in Provo.

In 2006 and 2007, BYU went 11-2 each season and a perfect 8-0 in the Mountain West, finishing the 2006 season ranked No. 15 in the final AP Poll and No. 16 in the final Coaches Poll. In 2007, BYU finished 14th in both polls. The 2006 squad won its final 10 games including a 33-31 win over rival Utah to end a four-year winning streak for the Utes, a game in which BYU threw an 11-yard touchdown pass with no time left. Mendenhall was named Mountain West Coach of the Year as well as the Region 5 Coach of the Year by the AFCA.

In 2007, BYU again finished the season off with 10 consecutive wins, and by the time of season's end, it was the nation's longest winning streak. The Cougars again won the Las Vegas Bowl and this time they were able to exact some revenge with a 17-16 win over UCLA after the Bruins won the regular season matchup 27-17. The BYU defense finished 10th nationally, and overall BYU allowed 16 or fewer points in eight of the team's 13 games.

The 2008 Cougars again won double-digit games, going 10-3, and Mendenhall became the first Cougar coach to ever go unbeaten at home over three consecutive seasons. BYU opened the season 6-0 to run its winning streak to 16 straight, moving as high as No. 7 in the polls after a 21-3 win over New Mexico in Provo. BYU again played in the Las Vegas Bowl, and three Cougars earned Academic All-America honors, a program first.

The following season in 2009, BYU went 11-2, going 7-1 in the Mountain West and 3-1 against nationally-ranked foes. Included in that was a season-opening 14-13 neutral site win over No. 3 Oklahoma State in Arlington, Texas. Once again the Cougars excelled on the field and in the classroom. Two more Cougars earned Academic All-America honors while quarterback Max Hall threw for 3,560 yards. Running back Harvey Unga rushed for 1,087 yards and tight end Dennis Pitta earned All-America honors as he broke the NCAA record for most career receiving yards by a tight end.

In 2010, Mendenhall took over as defensive coordinator after a 2-5 start and BYU won five of its final six games. That season culminated in a 52-24 thrashing of UTEP in the Gildan New Mexico Bowl, making Mendenhall a perfect 4-0 inside University Stadium.

Mendenhall led the Cougars into the uncharted territory of football independence from 2011-15, starting with another double-digit win season in 2011 as BYU went 10-3, winning a third-straight bowl game. The Cougars finished 22nd nationally in points allowed per game at 20.4, and BYU won nine of its last 10 including a come-from-behind win over Tulsa 27-24 in the Armed Forces Bowl. The Cougars finished the season ranked No. 25 in the Coaches Poll, giving BYU five seasons under Mendenhall in the final rankings.

The Cougars reeled off three straight 8-5 seasons under challenging schedules that saw BYU face off, and beat, the likes of No. 15 Texas (40-21 and 41-7), Boise State (37-20), Georgia Tech (38-20 and 41-17), Cal (42-35) and Washington State (30-6). BYU made it 10 straight seasons of bowl games as BYU earned bids to the Poinsettia Bowl in 2012, beating former conference foe San Diego State 23-6. BYU also faced off with Washington in the 2013 Fight Hunger Bowl and with Memphis in the 2014 Miami Beach Bowl.

In 2015, his final season with the Cougars, Mendenhall led BYU to a 9-3 record that included wins over No. 20 Boise State 35-24 and a season-opening win at Nebraska 33-28. The Cougars also won seven of their final eight games to finish off the regular season before facing Utah in the Royal Purple Las Vegas Bowl.

After stepping down from BYU, Mendenhall took over the Virginia Cavaliers, who were suffering through four straight losing seasons. It took Mendenhall two seasons to get the Cavs back to a bowl game for the first time in six years as his 2017 team went 6-6 in the regular season, earning an invitation to the Military Bowl Presented by Northrop Grumman. He also continued to win games against ranked opponents, beating Boise State 42-23 in Boise, and he continued to win rivalry games, defeating North Carolina in "The South's Oldest Rivalry" for the first time in eight years.



His next two seasons saw Virginia go 8-5 in 2018 and 9-5 in 2019. The 2018 squad again won the "South's Oldest Rivalry" and Virginia picked up another ranked win, beating No. 16 Miami 16-13. Virginia was invited to the Belk Bowl, where Mendenhall's Cavs shut out South Carolina of the SFC 28-0.

In 2019, Virginia went 9-3 and won the ACC's Coastal Division with a 6-2 mark, playing Clemson for the ACC title. The Cavs went unbeaten at home and defeated Virginia Tech for the first time in 15 years, earning a New Year's Six Bowl appearance against Florida in the Capital One Orange Bowl. The Cavs finished the year ranked No. 25 in the final Coaches Poll, and defense was again a calling card as the Cavs had three players record double-digit TFLs.

Mendenhall navigated Virginia to a 5-5 mark over the abbreviated 2020 COVID season, passing up a bowl opportunity. The squad did pick up another ranked win with Virginia winning 44-41 over No. 13 North Carolina. In 2021, the Cavs went 6-6, finishing third nationally in total offense and 24th in scoring offense before Mendenhall stepped away from coaching. It marked the 16th time in 17

seasons as a head coach that his team was bowl eligible.

The Alpine, Utah native got his start in the coaching world at Oregon State as a graduate assistant after finishing a two-year playing career there as a defensive back in 1986 and 1987. His two years with Oregon State saw Mendenhall assist with the defensive line. He moved to the junior college ranks with the highly successful Snow College program, serving as the defensive coordinator and defensive backs coach in 1991 and 1992. He then spent two years at Northern Arizona (one as co-defensive coordinator) before returning to Oregon State in 1995 as a defensive line coach. In 1996, he served as the Beavers' defensive coordinator and defensive backs coach.

After a season at Louisiana Tech in 1997, he came to Albuquerque to serve as Rocky Long's first defensive coordinator, coaching five seasons from 1998-2002. UNM's defense excelled under Mendenhall, earning a quick reputation as a hardnosed, hard-hitting unit led by safety Brian Urlacher, whom Mendenhall served as position coach for two seasons.

In his first seasons as defensive coordina-

tor, the Lobos had six players earn first team All-Mountain West honors and Brandon Ratcliff was co- Mountain West Freshman of the Year. Under Mendenhall, Urlacher was twice an All-America and Nick Speegle earned Freshman All-America honors as well.

Over his time with UNM, the Lobos improved from just three wins in 1998 to seven wins and an invitation to the Las Vegas Bowl in 2002. In the Lobos' 27-13 loss against UCLA in the Las Vegas Bowl, the Mendenhall-led defense held the Bruins to a season-low 167 yards.

Under Mendenhall, the Lobos led the Mountain West in rushing defense for three straight seasons. In 2001, New Mexico gave up just 87.4 yards per game over the season. In his final season in Albuquerque, Mendenhall led the Lobos to a top ranking against league opponents in total defense, allowing just 316.4 yards per game. The Lobos also led the MWC in sacks in the 2000 and 2002 seasons, totaling 46 and 38, respectively.

Mendenhall and his wife, Holly, have three sons, Raeder, Breaker and Cutter.

Bronco Mendenhall vs. All Opponents Collegiate Coaching Record

	OVERALL	HOME	ROAD	NEUTRAL	OVERALL		/ERALL HOME		NEUTRAL	
<u>Team</u>	W L	W L	W L	W L	<u>Team</u>	W L	W L	W L	W L	
Abilene Christian	1 0	1 0	0 0	0 0	New Mexico	6 0	3 0	3 0	0 0	
Air Force	5 1	3 0	2 1	0 0	New Mexico State	2 1	1 1	1 0	0 0	
Arizona	1 3	1 0	0 2	0 1	North Carolina	4 2	2 1	2 1	0 0	
Auburn	0 0	0 0	0 0	0 0	North Carolina State	0 1	0 0	0 1	0 0	
Boise State	3 2	2 0	1 2	0 0	Northern Iowa	1 0	1 0	0 0	0 0	
Boston College	1 3	1 2	0 1	0 0	Notre Dame	0 5	0 1	0 4	0 0	
BYU	0 1	0 0	0 1	0 0	Ohio	1 0	1 0	0 0	0 0	
California	1 1	0 0	1 0	0 1	Oklahoma	1 0	0 0	0 0	1 0	
Central Michigan	1 0	1 0	0 0	0 0	Old Dominion	1 0	1 0	0 0	0 0	
Cincinnati	1 0	1 0	0 0	0 0	Oregon	1 1	0 0	0 1	1 0	
Clemson	0 2	0 0	0 1	0 1	Oregon State	2 1	0 1	1 0	1 0	
Colorado State	6 0	3 0	3 0	0 0	Pittsburgh	1 4	0 2	1 2	0 0	
Connecticut	3 1	2 0	1 1	0 0	Richmond	1 1	1 1	0 0	0 0	
Duke	6 0	4 0	2 0	0 0	San Diego State	6 1	3 0	3 1	0 0	
East Carolina	1 0	1 0	0 0	0 0	San Jose State	2 1	1 0	1 1	0 0	
Eastern Illinois	1 0	1 0	0 0	0 0	Savannah State	1 0	1 0	0 0	0 0	
Eastern Washington	1 0	1 0	0 0	0 0	South Carolina	1 0	0 0	0 0	1 0	
Florida	0 1	0 0	0 0	0 1	TCU	2 5	1 2	1 2	0 1	
Florida State	1 2	1 1	0 1	0 0	Texas	2 1	1 0	1 1	0 0	
Fresno State	1 0	1 0	0 0	0 0	Tulane	1 0	0 0	1 0	0 0	
Georgia Tech	5 2	4 0	1 2	0 0	Tulsa	2 1	1 0	0 1	1 0	
Hawai'i	2 0	1 0	1 0	0 0	UCF	1 1	1 0	0 1	0 0	
Houston	2 0	1 0	1 0	0 0	UCLA	2 2	1 0	0 2	1 0	
Idaho	2 0	2 0	0 0	0 0	UNLV	7 0	4 0	3 0	0 0	
Idaho State	2 0	2 0	0 0	0 0	Utah	3 7	2 3	1 3	0 1	
Illinois	1 0	1 0	0 0	0 0	Utah State	7 2	4 1	3 1	0 0	
Indiana	0 2	0 1	0 1	0 0	UTEP	1 0	0 0	0 0	1 0	
Liberty	2 0	2 0	0 0	0 0	Virginia	1 1	1 0	0 1	0 0	
Lousiville	3 3	2 1	1 2	0 0	Virginia Tech	1 5	1 2	0 3	0 0	
Memphis	0 1	0 0	0 0	0 1	Wagner	1 0	1 0	0 0	0 0	
Miami	2 4	1 1	1 3	0 0	Wake Forest	0 3	0 1	0 2	0 0	
Michigan	0 1	0 0	0 1	0 0	Washington	2 1	1 0	1 0	0 1	
Middle Tennessee State	2 0	1 0	1 0	0 0	Washington State	1 0	1 0	0 0	0 0	
Mississippi	1 0	0 0	1 0	0 0	Weber State	1 0	1 0	0 0	0 0	
Missouri	0 1	0 0	0 1	0 0	William & Mary	3 0	3 0	0 0	0 0	
Montana State	0 1	0 1	0 0	0 0	Wisconsin	0 1	0 0	0 1	0 0	
Navy	0 1	0 0	0 0	0 1	Wyoming	6 0	3 0	3 0	0 0	
Nebraska	1 0	0 0	1 0	0 0	TOTAL	135 82	83 25	45 48	7 9	
Nevada	1 2	0 2	1 0	0 0						



Bronco Mendenhall's All-Time Record When...

RECORD WHEN	'05	'06	'07	'08	'09	'10	'11	'12	'13	'14	'15	'16	'17	'18	'19	'20	'21	'24	OVERALL
Leading after 1st quarter																			
Trailing after 1st quarter																			
Tied after 1st quarter																			
Leading at halftime																			
Trailing at halftime																			
Tied at halftime																			
Leading after 3rd quarter																			
Trailing after 3rd quarter																			
Tied after 3rd quarter																			
SCHEDULE BREAKDOWN																			
Overall																			
August																			
September																			
October																			
November																			
December																			
CONFERENCE GAMES																			
Home																			
Road																			
Neutral																			
NON-CONFERENCE GAMES																			
Home																			
Road																			
Neutral																			
MISCELLANEOUS																			
Games Decided by a TD or less (8 pts)																			
Games Decided by a FG or less (3 pts)																			
Games Played on Grass																			
Games Played on Turf																			
Day Games (start before 5 pm)																			
Night Games (start 5 pm or later)																			
vs. Ranked																			
Overtime																			
(Single OT)																			
(Double OT)	0-0	0-1	0-0	0-0	0-0	0-0	0-0	0-0	0-0	0-1	0-0	0-0	0-0	0-0	0-0	0-0	0-0	0-0	0-2



New Mexico Offensive Drives

Montana S	tate				
Q. Time	Starting YL	PI-Yds	QB	Time	Result
1st 15:00	UNM 25	6-35	Dampier	1:42	Punt
8:02	UNM 5	7-67	Dampier	3:13	Field Goal
2:08	UNM 32	8-68	Dampier	3:23	Touchdown
2nd 10:36	UNM 25	3-4	Dampier	1:16	Punt
4:37	UNM 25	9-75	Dampier	3:04	Touchdown
0:45	UNM 9	1-4	Dampier	0:45	Half
3rd 8:11	UMM 25	7-57	Dampier	4:02	Missed FG
4th 13:39	UNM 25	7-50	Dampier	4:06	Missed FG
6:15	MSU 42	3-5	Dampier	1:03	Punt
4:35	UNM 25	5-12	Dampier	2:36	Punt
0:10	UNM 25	1-(-6)	Dampier	0:10	Fumble
Arizona					
Q. Time	Starting YL	PI-Yds	QB	Time	Result
1st 15:00	UNM 25	5-19	Dampier	2:01	Punt
11:45	UNM 25	8-75	Dampier	4:22	Touchdown
5:06	UNM 25	8-75	Dampier	4:08	Touchdown
2nd 14:08	UNM 7	3-1	Dampier	0:52	Punt
12:16	UNM 25	9-72	Dampier	2:59	Field Goal
7:25	UNM 49	7-51	Dampier	2:34	Touchdown
4:21	UNM 25	2-1	Dampier	0:59	Interception
0:30	UNM 25	1-1	Dampier	0:30	Half
3rd 13:40	UNM 25	3-18	Dampier	1:05	Interception
12:26	UNM 25	10-75	Dampier	4:24	Touchdown
3:13	UNM 25	3-0	Dampier	1:13	Punt
2:00	UA 42	3-(-6)	Dampier	1:53	Punt
4th 10:18	UNM 25	13-75	Dampier	5:34	Touchdown
2:24	UNM 25	6-24	Dampier	2:24	Game



Opponent Offensive Drives

0:07 UA 14

4th 4:43 UNM 48

Montana S	tate			
	Starting YL	PI-Yds	QB	Time Result
1st 13:18	MSU 20	6-21	Mellott	2:41 Fumble
10:28	MSU 30	5-26	Mellott	2:26 Punt
4:48	MSU 25	6-43	Mellott	2:40 Downs
2nd 13:45	MSU 25	6-75	Mellott	3:09 Touchdown
9:20	MSU 24	10-76	Mellott	4:43 Touchdown
1:33	MSU 25	5-14	Mellott	0:48 Punt
3rd 14:56	MSU 18	3-(-5)	Mellott	1:53 Fumble
12:57	MSU 23	10-52	Mellott	4:46 Downs
4:09	MSU 20	10-80	Mellott	5:30 Touchdown
4th 13:39	MSU 25	6-18	Mellott	3:18 Downs
6:15	MSU 7	1-93	Mellott	0:37 Touchdown
4:35	MSU 11	11-89	Mellott	1:49 Touchdown
Arizona				
Q. Time	Starting YL		QB	Time Result
1st 12:59	UA 2	3-98	Fafita	1:14 Touchdown
7:23	UA 25	4-75	Fafita	2:17 Touchdown
0:52	UA 26	6-21	Fafita	1:44 Punt
2nd 13:16	UNM 38	4-2	Fafita	1:00 Field Goal
9:12	UA 23	4-15	Fafita	1:47 Interception
4:45	UA 22	3-78	Fafita	0:24 Touchdown
3:22	UNM 45	8-17	Fafita	2:52 Field Goal
3rd 15:00	UA 40	3-60	Fafita	1:11 Touchdown
12:35	UNM 40	1-40	Fafita	0:09 Touchdown
7:56	UA 23	8-77	Fafita	4:43 Touchdown

11-86 Fafita

4-48 Fafita

4:49 Touchdown

2:19 Touchdown



Came-by-Came Results

Date	Opponent		Score	Overall	Conf	Time	Attend
08/24/2024	Montana St.	L	31-35	0-1	0-0	3:22	17314
08/31/2024	at Arizona	L	39-61	0-2	0-0	3:59	44748

Team Statistics

	UNM	OPP
Scoring	70	96
Points per game	35.0	48.0
Points Off Turnovers	7	10
First Downs	49	49
Rushing	20	23
Passing	22	23
Penalty	7	3
Rushing Yardage	363	567
Yards gained rushing	375	589
Yards lost rushing	12	22
Rushing attempts	66	73
Average per rush	5.5	7.8
Average per game	181.5	283.5
TDs Rushing	3	7
Passing Yardage	432	627
Comp-Att-Int	42-68-2	40-63-1
Average per pass	6.4	10.0
Average per catch	10.3	15.7
Average per game	216.0	313.5
TDs Passing	4	6
Total offense	795	1194
Total plays	134	136
Average per play	5.9	8.8
Average per game	397.5	597.0
Kick returns: #-Yards	0-0	8-175
Punt returns: #-Yards	1-2	4-34
Int returns: #-Yards	1-0	2-12
Kick return average	0.0	21.9
Punt return average	2.0	8.5
Int return average	0.0	6.0

10	6Us
3	R
W	M
1	9 //-

The University of New Mexico

Fumbles-Lost	1-1	4-3
Penalties-Yards	12-95	15-172
Average per game	47.5	86.0
Punts-Yards	8-332	3-139
Average per punt	41.5	46.3
Net punt average	37.5	45.7
Kickoffs-Yards	12-735	17-1105
Average per kick	61.3	65.0
Net kick average	38.3	40.0
Time of possession / game	30:09	29:51
3rd-down conversion	7/21	14/24
3rd-down pct	33%	58%
4rd-down conversion	2/2	1/4
4rd-down pct	100%	25%
Sacks by-Yards	3-14	0-0
Misc Yards	0	0
Touchdowns scored	9	13
Field goals - attempts	2-4	2-2
On-Side kicks	0-1	0-0
Red-zone scores	(7-8) 88%	(6-6) 100%
Red-zone touchdowns	(6-8) 75%	(6-6) 100%
PAT-attempts	(8-8) 100%	(12-12) 100%
2-point conversion-attempts	(1-1) 100%	(0-1) 0%
Attendance	17314	44748
Games / Avg per game	1/17314	1/44748
Neutral site games	-	0/0

Score by Periods

Team	1st	2nd	3rd	4th	ОТ	TOT
New Mexico	24	24	14	8	0	70
Opponents	14	27	21	34	0	96

2024 STARTING LINEUPS

OFFENSE	HNIIIIU CIII	CUFJ									
OPPONENT	QВ	WR	WR	WR	TE/#WR	RB	LT	LG	E	RG	RT
MSU	Dampier	Wysong	Miller	Trujillo	#Davis	Sanders	Shaw	Beckett	Agnello	Pearce	Unamba
at ARIZ	Dampier	Wysong	Miller	Trujillo	Bruckler	Sanders	Shaw	Beckett	Agnello	Pearce	Unamba
at AUB											
FS											
at NMSU											
AFA at USU											
at CSU											
WYO											
at SDSU											
WAZZU											
at HAW											
DEFENSE											
OPPONENT	END	DT	DT	END	MIKE	BUCK	FCB	F5	NICKEL	B5	BCB
MSU	Olorunfunmi	Santana	Drake	Lopez	Wilson	Johnson	Watts	Ellis	Arnold III	Avinger	Taylor
at ARIZ at AUB	Tuitele	Santana	Drake	Lopez	Wilson	Johnson	Watts	Ellis	Arnold III	Avinger	Taylor
FS											
at NMSU											
AFA											
at USU											
at CSU											
WYO											
at SDSU											
WAZZU											
at HAW											



Inclividual Statistics

Rushina

Player	gp	att	gain	loss	net	avg	td	lg	avg/g
Devon Dampier	2	18	165	1	164	9.1	3	26	82.0
Eli Sanders	2	33	127	10	117	3.5	0	36	58.5
Javen Jacobs	2	6	45	0	45	7.5	0	32	22.5
NaQuari Rogers	2	8	37	1	36	4.5	0	11	18.0
Isaiah Chavez	1	1	1	0	1	1.0	0	1	1.0
Total	2	66	375	12	363	5.5	3	36	181.5
Opponents	2	73	589	22	567	7.8	7	93	283.5

Passing

Player	gp	effic	comp-att-int	pct	yds	td	lg	avg/g
Devon Dampier	2	128.7	42-68-2	61.8	432	4	53	216.0
Total	2	128.7	42-68-2	61.8	432	4	53	216.0
Opponents	2	175.3	40-63-1	63.5	627	6	78	313.5

Receiving

Player	gp	no.	yds	avg	td	lg	avg/g
Luke Wysong	2	14	224	16.0	1	53	112.0
Trace Bruckler	2	8	57	7.1	1	12	28.5
Ryan Davis	2	6	52	8.7	0	15	26.0
Javen Jacobs	2	4	17	4.3	0	6	8.5
Nic Trujillo	2	3	12	4.0	0	11	6.0
Caleb Medford	2	2	16	8.0	1	9	8.0
Eli Sanders	2	2	39	19.5	0	31	19.5
Sol-Jay Maiava-Peters	1	1	1	1.0	0	1	1.0
Shawn Miller	2	1	8	8.0	0	8	4.0
NaQuari Rogers	2	1	6	6.0	1	6	3.0
Total	2	42	432	10.3	4	53	216.0
Opponents	2	40	627	15.7	6	78	313.5

Punt Returns

Player	no.	yds	avg	td	lg
Javen Jacobs	1	2	2.0	0	2
Total	1	2	2.0	0	2
Opponents	4	34	8.5	0	12

Interceptions

Player	no.	yds	avg	td	lg
Christian Ellis	1	0	0.0	0	0
Total	1	0	0.0	0	0
Opponents	2	12	6.0	0	12

Kick Returns

Player	no.	yds	avg	td	lg
Total	0	0	0.0	0	0
Opponents	8	175	21.9	0	40

Fumble Returns

Player	no.	yds	avg	td	lg
Christian Ellis	1	41	41.0	1	41
Noah Avinger	1	13	13.0	1	13
Hyrum Hatch	1	0	0.0	0	0
Total	3	54	18.0	2	41
Opponents	1	o	0.0	0	0



Inclividual Statistics

Scoring

			PAT						
Player	td	fg	kick	rush	rcv	pass	dxp	saf	pts
Devon Dampier	3	-	-	-	-	1	-	-	18
Luke Drzewiecki	-	2-4	8-8	-	-	-	-	-	14
Caleb Medford	1	-	-	-	-	-	-	-	6
Luke Wysong	1	-	-	-	-	-	-	-	6
Trace Bruckler	1	-	-	-	-	-	-	-	6
Noah Avinger	1	-	-	-	-	-	-	-	6
Christian Ellis	1	-	-	-	-	-	-	-	6
NaQuari Rogers	1	-	-	-	-	-	-	-	6
Eli Sanders	-	-	-	-	1	-	-	-	2
Total	9	2-4	8-8	0	1	1	0	0	70
Opponents	13	2-2	12-12	0	0	0	0	0	96

Total Offense

Player	g	plays	rush	pass	total	avg/g
Devon Dampier	2	86	164	432	596	298.0
Eli Sanders	2	33	117	0	117	58.5
Javen Jacobs	2	6	45	0	45	22.5
NaQuari Rogers	2	8	36	0	36	18.0
Isaiah Chavez	1	1	1	0	1	1.0
Total	2	134	363	432	795	397.5
Opponents	2	136	567	627	1194	597.0

6 Punting

Player	no.	yds	avg	lg	tb	fc	i20	50+	blk
Aaron Rodriguez	8	332	41.5	54	1	0	3	2	0
Total	8	332	41.5	54	1	0	3	2	0
Opponents	3	139	46.3	52	0	2	3	1	0

Field Goals

Player	fg	pct.	01-19	20-29	30-39	40-49	50-99	lg b	λlk
Luke Drzewiecki	2-4	50.0	0-0	1-1	0-1	1-2	0-0	45	0
Opponents	2-2	100.0	0-0	0-0	0-0	1-1	1-1	54	0

Kickoffs

Player	no.	yds	avg	tb	ob	retn	net	ydln
Charles Steinkamp	12	735	61.3	4	0			
Total	12	735	61.3	4	0	8	38.3	26
Opponents	17	1105	65.0	17	0	0	40	25

FG Sequence

Team Name	New Mexico	Opponents
Arizona	(20)	(54),(46)
Montana St.	(45),35,42	

Numbers in (parentheses) indicate field goal was made

All Purpose

Player	g	rush	rcv	pr	kr	ir	total	avg/g
Luke Wysong	2	0	224	0	0	0	224	112.0
Devon Dampier	2	164	0	0	0	0	164	82.0
Eli Sanders	2	117	39	0	0	0	156	78.0
Javen Jacobs	2	45	17	2	0	0	64	32.0
Trace Bruckler	2	0	57	0	0	0	57	28.5
Ryan Davis	2	0	52	0	0	0	52	26.0
NaQuari Rogers	2	36	6	0	0	0	42	21.0
Caleb Medford	2	0	16	0	0	0	16	8.0
Nic Trujillo	2	0	12	0	0	0	12	6.0
Shawn Miller	2	0	8	0	0	0	8	4.0
Sol-Jay Maiava-Peters	1	0	1	0	0	0	1	1.0
Isaiah Chavez	1	1	0	0	0	0	1	1.0
Total	2	363	432	2	0	0	797	398.5
Opponents	2	567	627	34	175	12	1415	707.5



inclividual Defensive Statistics

Team Defense

				Ta	ackles		Sacks	Pass	defens	se	Fumble	es	blk	:d
##	Player	gp	ua	а	tot	tfl/yds	no-yds	int-yds	brup	qbh	fr-yds	ff	kick	saf
1	Noah Avinger	2	10	10	20				2		1-13			
8	Christian Ellis	2	8	11	19			1-0	1	1	1-41			
0	Bobby Arnold III	2	4	9	13									
33	Randolph Kpai	2	6	3	9					2				
24	Jayden Wilson	2	3	5	8	1-9	1-9					1		
45	Kyler Drake	2	3	4	7									
99	Bryce Santana	2	2	5	7	0.5-1								
13	Bryson Taylor	2	1	6	7				3					
9	Gabriel Lopez	2	4	2	6	2-4	1-3		1			1		
89	Moso'oipala Tuitele	2	1	5	6	1.5-3	1-2			2				
34	Noa Pola-Gates	1	4	2	6				2					
22	Dimitri Johnson	2	2	3	5					1				
18	Cameron Watts	2		5	5									
28	Nigel Williams	2		3	3									
3	David Murphy	2	1	2	3									
17	Okiki Olorunfunmi	2	2	1	3									
97	Devin Brandt-Epps	2	2		2	1-4								
20	Dereck Moore	2		2	2									
32	Skylar Cook	2		2	2									
7	Tyler Kiehne	2		2	2									
96	Garrison Walker	2		2	2									
12	Pierre Kemeni	2	1	1	2									
14	Shawn Miller	2		1	1									
6	Eli Sanders	2	1		1									
5	Trace Bruckler	2		1	1									
15	Luke Wysong	2		1	1									
36	Hunter Wiggins	1	1		1									
11	Mihalis Santorineos	2		1	1									
77	Ishmael Az-Zahir	1	1		1									
25	Hyrum Hatch	2		1	1						1-0			
39	Dominic Tatum	2	1		1									
	Totals	2	58	90	148	6-21	3-14	1-0	9	6	3-54	2	0	0
	Opponents	2	66	58	124	8-12	0-0	2-12	7	4	1-0	0	0	0



Game-By-Game Rushing/Receiving

Rushing

Player	No-Yds/TD	MSU	UA
Eli Sanders	33-117/0	17-87/0	16-30/0
Devon Dampier	18-164/3	3-34/1	15-130/2
NaQuari Rogers	8-36/0	6-26/0	2-10/0
Javen Jacobs	6-45/0	2-5/0	4-40/0
Isaiah Chavez	1-1/0	DNP	1-1/0

Receiving

Player	No-Yds/TD	MSU	UA
Luke Wysong	14-224/1	6-95/0	8-129/1
Trace Bruckler	8-57/1	4-34/1	4-23/0
Ryan Davis	6-52/0	3-21/0	3-31/0
Javen Jacobs	4-17/0	1-6/0	3-11/0
Nic Trujillo	3-12/0	2-1/0	1-11/0
Eli Sanders	2-39/0	-	2-39/0
Caleb Medford	2-16/1	1-7/0	1-9/1
Shawn Miller	1-8/0	1-8/0	-
NaQuari Rogers	1-6/1	-	1-6/1
Sol-Jay Maiava-Peters	1-1/0	DNP	1-1/0



Game-By-Game Passing

#4 Devon Dampier	Comp	Att	Int	Pct	Yards	TD	Long	Sacked	Effic.
Montana St.	18	26	0	69.2	172	1	53	0-0	137.5
Arizona	24	42	2	57.1	260	3	31	0-0	123.2
Totals	42	68	2	61.8	432	4	53	0-0	128.7



New Mexico Came-By-Came

		I	Rush	ing	ı	R	ecei	vin	g	Pass	sing			Kicl	k Retur	ns	Pur	nt Re	turn	5	tot
Date	Opponent	no.	yds	td	lg	no.	yds	td	lg	cmp-att-int	yds	td	lg n	0.	yds td	lg	no.	yds	td l	9	off
08/24/2024	Montana St.	28	152	1	36	18	172	1	53	18-26-0	172	1 5	3	0	0 0	0	0	0	0 ()	324
08/31/2024	at Arizona	38	211	2	32	24	260	3	31	24-42-2	260	3 3	1	0	0 0	0	1	2	0 2	2	471
New Mexic	0	66	363	3	36	42	432	4	53	42-68-2	432	4 5	3	0	0 0	0	1	2	0 2	2	795
Opponents		73	567	7	93	40	627	6	78	40-63-1	627	6 7	8	8	175 0	40	4	34	0 12	2 :	1194

New Mexico Averages

Games	Avg/ rush	Avg/ catch	Pass effic	KR avg	PR avg	All purpose avg/game	Total offense avg/game
2	5.5	10.3	128.7	0.0	2.0	398.5	397.5

			Т	ackle	5	Sacks	Fι	ımble	Pass	Defe	nse	blkd	PAT a	ttempts		off
Date	Opponent	ua	а	total	tfl-yds	no-yds	ff	fr-yds	int-yds	qbh	brup	kick	kick	rush rcv	saf	t/o pts
08/24/2024	Montana St.	39	46	85	4.0-15	3-14	2	2-54	0-0	6	2	0	4-4	0 0	0	0 31
08/31/2024	at Arizona	19	44	63	2.0-6	0-0	0	1-0	1-0	0	7	0	4-4	0 1	0	7 39
New Mexic	0	58	90	148	6.0-21	3-14	2	3-54	1-0	6	9	0	8-8	0 1	0	7 70
Opponents		66	58	124	8.0-12	0-0	0	1-0	2-12	4	7	0	12-12	0 0	0	10 96

					Punt	ing					Field	d Goa	ls		Kic	koffs		
Date	Opponent	no.	yds	avg	long	blkd	tb	fc	50+	i20	md-att	long	blkd	no.	yds	avg	tb	ob
08/24/2024	Montana St.	4	166	41.5	54	0	1	0	1	1	1-3	45	0	6	369	61.5	3	0
08/31/2024	at Arizona	4	166	41.5	54	0	0	0	1	2	1-1	20	0	6	366	61.0	1	0
New Mexic	0	8	332	41.5	54	0	1	0	2	3	2-4	45	0	12	735	61.3	4	0
Opponents		3	139	46.3	52	0	0	2	1	3	2-2	54	0	17	1105	65.0	17	0



Opponent Came-By-Came

		ı	Rush	ing		R	ecei	vin	g	Pass	ing		Ki	ck Re	turns	Pu	nt R	etu	rns	tot
Date	Opponent	no.	yds	td	lg	no.	yds	td	lg	cmp-att-int	yds	td lg	no.	yds	td lo	no	. yds	td	lg	off
08/24/2024	Montana St.	47	362	3	93	21	205	2	37	21-32-0	205	2 37	3	50	0 20	2	19	0	12	567
08/31/2024	at Arizona	26	205	4	51	19	422	4	78	19-31-1	422	4 78	5	125	0 40	2	15	0	8	627
Opponents	,	73	567	7	93	40	627	6	78	40-63-1	627	6 78	8	175	0 40	4	34	0	12	1194
New Mexic	0	66	363	3	36	42	432	4	53	42-68-2	432	4 53	0	0	0 0	1	2	0	2	795

Opponents Averages

Games	Avg/ rush	Avg/ catch	Pass effic	KR avg	PR avg	All purpose avg/game	Total offense avg/game
2	7.8	15.7	175.3	21.9	8.5	707.5	597.0

			7	ackle	s	Sacks	Fu	ımble	Pass	Defe	nse	blkd	PAT a	ttempts		off	
Date	Opponent	ua	а	total	tfl-yds	no-yds	ff	fr-yds	int-yds	qbh	brup	kick	kick	rush rcv	saf	t/o p	ots
08/24/2024	Montana St.	32	20	52	5.0-7	0-0	0	1-0	0-0	2	2	0	5-5	0 0	0	0	35
08/31/2024	at Arizona	34	38	72	3.0-5	0-0	0	0-0	2-12	2	5	0	7-7	0 0	0	10	61
Opponents	5	66	58	124	8.0-12	0-0	0	1-0	2-12	4	7	0	12-12	0 0	0	10 9	96
New Mexic	:0	58	90	148	6.0-21	3-14	2	3-54	1-0	6	9	0	8-8	0 1	0	7	70

					Punt	ing					Field	d Goa	ls		Kic	koffs		
Date	Opponent	no.	yds	avg	long	blkd	tb	fc	50+	i20	md-att	long	blkd	no.	yds	avg	tb	ob
08/24/2024	Montana St.	2	91	45.5	52	0	0	2	1	2	0-0	0	0	6	390	65.0	6	0
08/31/2024	at Arizona	1	48	48.0	48	0	0	0	0	1	2-2	54	0	11	715	65.0	11	0
Opponents		3	139	46.3	52	0	0	2	1	3	2-2	54	0	17	1105	65.0	17	0
New Mexic	0	8	332	41.5	54	0	1	0	2	3	2-4	45	0	12	735	61.3	4	0



Came-By-Came Comparison

Date	Opponent		Score	Overall	Conf	Time	Attend
08/24/2024	Montana St.	L	31-35	0-1	0-0	3:22	17314
08/31/2024	at Arizona	L	39-61	0-2	0-0	3:59	44748

			First D	owns		Rushing	Passing		Total Offense	Return	Turn-
Opponent	Score	Total	Rush	Pass	Pen	Number-Yards	Comp-AttInt	Yards	Plays-Yards	Yards	Overs
Montana St.	31-35	19 / 27	9/14	7 / 11	3/2	28-152 / 47-362	18-26-0 / 21-32-0	172 / 205	54-324 / 79-567	54 / 69	1/2
Arizona	39-61	30 / 22	11/9	15 / 12	4/1	38-211 / 26-205	24-42-2 / 19-31-1	260 / 422	80-471 / 57-627	2 / 152	2/2
Totals	70-96	49 / 49	20 / 23	22 / 23	7/3	66-363 / 73-567	42-68-2 / 40-63-1	432 / 627	134-795 / 136-1194	56 / 221	3 / 4



Game-By-Game Tackles

Total Tackles

TOTAL TACKIES		_		
Player	S-A	Total		
Noah Avinger	10-10	20	9-5	1-5
Christian Ellis	8-11	19	5-6	3-5
Bobby Arnold III	4-9	13	2-3	2-6
Randolph Kpai	6-3	9	4-1	2-2
Jayden Wilson	3-5	8	3-4	0-1
Kyler Drake	3-4	7	2-2	1-2
Bryce Santana	2-5	7	2-2	0-3
Bryson Taylor	1-6	7	1-4	0-2
Gabriel Lopez	4-2	6	3-1	1-1
Noa Pola-Gates	4-2	6	DNP	4-2
Moso'oipala Tuitele	1-5	6	1-1	0-4
Dimitri Johnson	2-3	5	2-2	0-1
Cameron Watts	0-5	5	0-4	0-1
Okiki Olorunfunmi	2-1	3	2-1	-
David Murphy	1-2	3	1-2	-
Nigel Williams	0-3	3	0-2	0-1
Devin Brandt-Epps	2-0	2	1-0	1-0
Pierre Kemeni	1-1	2	-	1-1
Tyler Kiehne	0-2	2	0-1	0-1
Dereck Moore	0-2	2	0-1	0-1
Skylar Cook	0-2	2	0-1	0-1
Garrison Walker	0-2	2	-	0-2
Eli Sanders	1-0	1	-	1-0
Hunter Wiggins	1-0	1	DNP	1-0
Dominic Tatum	1-0	1	-	1-0
Ishmael Az-Zahir	1-0	1	1-0	DNP
Trace Bruckler	0-1	1	-	0-1
Mihalis Santorineos	0-1	1	-	0-1
Shawn Miller	0-1	1	0-1	-
Luke Wysong	0-1	1	0-1	-
Hyrum Hatch	0-1	1	0-1	-

NDIVIDUAL

50-YARD TOUCHDOWN RUN

New Mexico: 64, Andrew Henry vs. Utah State (11/24/2023) Opponent: 51, Quali Conley, Arizona (8/31/2024)

New Mexico: 75, Bobby Cole vs. UNLV (11/6/2021) Opponent: 93, Adam Jones, Montana State (8/24/2024) 70-YARD RECEPTION

New Mexico: 78, Duece Jones from Dylan Hopkins vs. Tennessee Tech (9/9/2023) Opponent: 78, Terairoa McMillan from Noah Fafita, Arizona (8/31/2024) 30 RUSHING ATTEMPTS

New Mexico: 31, Jacory Croskey-Merritt vs. Utah State (11/24/2023) Opponent: 33, Xavien Valladay, Wyoming (10/19/2019)

150 YARDS RUSHING

New Mexico: 233, Jacory Croskey-Merritt vs Utah State (11/24/2023) Opponent: 167, Adam Jones, Montana State (8/24/2024) 200 YARDS RUSHING

New Mexico: 233, Jacory Croskey-Merritt vs Utah State (11/24/2023) Opponent: 253, Jonathan Taylor, Wisconsin (9/8/2018)

TWO PLAYERS, 100 + YARDS RUSHING

New Mexico: Tyrone Owens (164), Daryl Chestnut (145) & Lamar Jordan (116) vs. UNLV (11/17/2017)

Opponent: Adam Jones (167), Scottre Humphrey (140), Montana State (8/24/2024)

THREE PLAYERS, 100 + YARDS RUSHING

New Mexico: Tyrone Owens (164), Daryl Chestnut (145) & Lamar Jordan (116) vs. UNLV (11/17/2017)

Opponent: Marvin Kinsey (127), Izzy Matthews (107) & Dalyn Dawkins (102), Colorado State (11/19/2016)

30 PASS COMPLETIONS

New Mexico: 30, B.R. Holbrook vs. Texas Tech (9/11/2010) Opponent: 33, Brayden Schager, Hawai'i (10/21/2023) **50 PASS ATTEMPTS**

New Mexico: 50, B.R. Holbrook vs. Texas Tech (9/11/2010) Opponent: 52, Bryaden Schager, Hawai'i (10/21/2023) 400 YARDS PASSING

New Mexico: 408, Casey Kelly vs. UNLV (11/1/2003) Opponent: 422, Noah Fafita, Arizona (8/31/2024)

100 YARDS RUSHING & PASSING

New Mexico: Devon Dampier (130 rushing, 260 passing) at Arizona (8/31/2024)

Opponent: Levi Williams (153 rushing, 198 passing), Utah State (11/24/2023)

500 YARDS TOTAL OFFENSE

New Mexico: 594, Jeremy Leach vs. Utah (11/11/1989) Opponent: 527, Derek Carr, Fresno State (11/23/2013) **10 PASS RECEPTIONS**

New Mexico: 11, Ty Kirk vs. New Mexico State (10/1/2011) Opponent: 10, Terairoa McMillan, Arizona (8/31/2024)

150 YARDS RECEIVING New Mexico: 209, Deon Long vs. Sam Houston State (9/24/2011)

Opponent: 304, Terairoa McMillan, Arizona (8/31/2024) 2+ PLAYERS, 100 + YARDS RECEIVING

New Mexico: Deon Long (209) & Ty Kirk (127) vs. Sam Houston State (9/24/2011)

Opponent: Bailey Gaither (208) & Tre Walker (107), San José State (10/31/2020)

SCORED THREE TOUCHDOWNS

New Mexico: 3, Jacory Croskey-Merritt vs. Tennessee Tech (9/9/2023)

Opponent: 4, Terairoa McMillan, Arizona (8/31/2024) **FOUR TOUCHDOWN PASSES**

New Mexico: 4, Dylan Hopkins vs. Tennessee Tech (9/9/2023) Opponent: 5, Conner Weigman, Texas A&M (9/2/2023)

FOUR RUSHING TOUCHDOWNS

New Mexico: 4, Ahmari Davis at New Mexico State (9/15/2018)

Opponent: 4, Brad Roberts, Air Force (11/20/2020)

THREE TOUCHDOWN RECEPTIONS

New Mexico: 3, Deon Long vs. Sam Houston State (2011) Opponent: 4, Terairoa McMillan, Arizona (8/31/2024) **FIVE FIELD GOALS**

New Mexico: 5, James Aho vs. Arizona (2008)

Opponent: 5, Cayden Camper, Colorado State (10/16/2021)

50-YARD FIELD GOAL

New Mexico: 51, George Steinkamp vs. UTEP (9/17/2022)

Opponent: 54, Tyler Loop (8/31/2024)

TWO INTERCEPTIONS

New Mexico: 2, Jermarius Lewis vs. Hawai'i (10/21/2023) Opponent: 2, Tariq Thompson, San Diego State (11/24/2017)

TWO FUMBLE RECOVERIES

New Mexico: 2, Adebayo Soremekun vs. San Diego St. (11/3/2018) Opponent: 2, Sonatane Lui, Boise State, 11/16/2019

PUNT RETURN FOR TOUCHDOWN (no block)

New Mexico: 63 yards, Luke Wysong vs. Colorado St. (10/16/2021) Opponent: 44 yards, Tyson Thompson, Houston Baptist (9/2/2021)

TWO PUNT RETURNS FOR TOUCHDOWN (no block)

New Mexico: Has not occurred

Opponent: 64 yards, 61 yards Cliff Harris, Oregon (2010)

TWO BLOCKED PUNTS FOR TOUCHDOWN New Mexico: Has not occurred

Opponent: Boise State (7 yards for Tyreque Jones; 6 yards for

Dylan Herberg, 11/20/2021) KICKOFF RETURN FOR A TOUCHDOWN

New Mexico: 100 yards, Christian Washington vs. Boise State (9/9/2022)

Opponent: 100 yards, Mike Edwards, Hawai'i (10/13/2012)

INTERCEPTION RETURN FOR TOUCHDOWN New Mexico: 22 yards, Reco Hannah vs. UTEP (9/17/2022)

Opponent: 43 yards, Richard Toney, Jr., Nevada (10/28/2023) BLOCKED PAT

New Mexico: Adebayo Soremekun at San José State (10/4/2019)

Opponent: DeVonne Harris, Wyoming (9/30/2023) **BLOCKED FIELD GOAL**

New Mexico: Tavian Combs at Texas A&M (9/2/2023) Opponent: Michael Purcell, Air Force (11/20/2020)

BLOCKED FIELD GOAL RETURN

New Mexico: 45 yards, Anthony Hooks vs. UTEP (2010)

Opponent: Houston **BLOCKED PUNT**

New Mexico: Victor James at San Diego State (10/31/2009) Opponent: Keynan Higgins, San Jose State (10/14/2023 - Recov-

ered by Justin Stearns, returned 7 yards for TD)

FUMBLE RETURN FOR A TOUCHDOWN

New Mexico: 13 yards, Noah Avinger vs. Montana State (8/24/2024) Opponent: 55 yards, Hunter Reynolds, Utah State (11/26/2022)

DEFENSIVE TWO-POINT CONVERSION

New Mexico: Jalin Burrell vs. New Mexico State (9/9/2017) Opponent: Jakorey Hawkins, Wyoming (9/30/2023)

TEAM

OVERTIME GAME

1 OT - W 34-31 at UMass (9/23/2023) 2 OT - L 41-44 Utah State (11/24/2023) 3 OT - W 39-36 Utah State (9/12/1998)

SHUTOUT

New Mexico: 41-0 vs Maine (9/3/2022); FBS: 24-0 vs. Wyoming (10/4/2008)

Opponent: 38-0, at LSU (9/24/2022)

50 POINTS

New Mexico: 56 vs. Tennessee Tech (9/9/2023)

Opponent: 61, Arziona (8/31/2024) **60 RUSHING ATTEMPTS**

New Mexico: 60 at UNLV (10/6/2018) Opponent: 70, Air Force (11/12/2022) **300 YARDS RUSHING**

New Mexico: 362, Montana State (8/24/2024) **Opponent:** 302, Utah State (11/24/2023)

The University of New Mexico 400 YARDS RUSHING

New Mexico: 482, UNLV (11/17/2017) Opponent: 423, Air Force (11/12/2022)

FOUR RUSHING TDS

New Mexico: 4, Utah State (11/24/2023) **Opponent:** 4, Utah State (11/24/2023) 300 YARDS PASSING

New Mexico: 317 at Nevada (10/28/2023) Opponent: 422, Arizona (8/31/2024)

400 YARDS PASSING

New Mexico: 434 vs. Sam Houston State (9/24/2011)

Opponent: 422, Arizona (8/31/2024)

FOUR PASSING TDS

New Mexico: 4, Tennessee Tech (9/9/2023) Opponent: 4, Arizona (8/31/2024) **500 YARDS TOTAL OFFENSE**

New Mexico: 539, Utah State (11/24/2023) Opponent: 627, Arizona (8/31/2024)

30 FIRST DOWNS

New Mexico: 30, Arizona (8/31/2024) Opponent: 30, Utah State (11/24/2023) INTERCEPTED FIVE PASSES

New Mexico: 5 at New Mexico State (9/15/2018)

Opponent: 5, Wyoming (10/28/2017) 100 YARDS IN PENALTIES

New Mexico: 155, Utah State (11/24/2023) Opponent: 100, Arizona (8/31/2024)

NO PENALTIES

New Mexico: Air Force (11/10/2018) **Opponent**: Air Force (10/23/2008)

LOST FIVE FUMBLES

New Mexico: 5 vs. Brigham Young (10/25/1984)

Opponent: 5, Air Force (10/25/2007) **FAILED TO GAIN 100 YARDS RUSHING** New Mexico: 83, at Nevada (10/28/2023) Opponent: 34, Fresno State (11/18/2023) **FAILED TO GAIN 100 YARDS PASSING** New Mexico: 42, Utah State (11/5/2022) Opponent: 96, Maine (9/3/2022)

FAILED TO GAIN 200 YARDS TOTAL OFFENSE New Mexico: 172, Air Force (11/12/2022) Opponent: 118, Maine (9/3/2022)

RECORDED A SAFETY

New Mexico: Jermane Conyers tackled Utah State's Derrick Thompson

in the end zone after a fumbled handoff (10/27/2018)

Opponent: Int. Grounding in end zone, New Mexico St. (9/11/2021)

NO PUNTS

New Mexico: vs. Colorado State (11/16/2013)

Opponent: UMass (9/23/2023)

SCORED TDS ON OFFENSE, DEFENSE AND SPECIAL TEAMS

New Mexico: vs. ULM (10/22/2016) Opponent: Utah (9/18/2010)

(Non-Traditional), Utah State (11/5/2022 - Fake FG for ST TD)

100. Cedric Johnson, UTEP (1996)

100, Ivory McCann, Texas Tech (2001)

TOP MARKS BY UNM OPPONENTS US. LOBOS

INDIVIDUAL	TEAM	INDIVIDUAL	TEAM
First Downs	40, Boise State (11/14/2015)	INTs	3, Gerald Campbell, UTEP (1950)
Rushing Att.	47, Steve Bartalo, CSU (1985)		3, Gene Franz, BYU (1962)
_	82, Air Force (1987)		3, Derwin Gray, BYU (1990)
Rushing Yards	325, Andre Davis, TCU (1994)		7, UTEP (1950)
	646, Air Force (1987)		7, West Texas (1950)
Long TD	94, Alvester Alexander, Wyoming (2010)		7, Arizona (1953)
Rushing TDs	6, Kapri Bibbs, Colorado State (2013)	Rec. Yards	304, Terairoa McMillan, Arizona (8/31/2024)
	10, Air Force (1987)	Receptions	22, Jay Miller, BYU (1973)
Pass Att.	75, Brett Rypien, Boise State (11/14/2015)	TD Rec.	4, Terairoa McMillan (8/31/2024)
	75, Boise State (11/14/2015)		4, Kirk Pendleton, BYU (1983)
Pass Comp.	47, Chase Holbrook, New Mexico St. (2007)		4, Roger Garidel, Utah (1971)
	47, New Mexico St. (2007)	INT Return	100, Larry Durham, UTEP (1962)
Passing Yards	585, Robbie Bosco, BYU (1985)	Field Goals	5, Hawai'i (1981)
	585, BYU (1985)		5, Washington St. (2003)
Long Pass	98, Jack Steptoe from Dan Hagemann, Utah (1976)	Long FG	56, Owen Pochman, BYU (2000)
Total Plays	84, Brad Smith, Missouri (2005)	Punts	13, Lonnie Crittenden, UTEP (1962)
	105, Missouri (2005)		13, UTEP (1962)
Total Off.	592, Robbie Bosco, BYU (1985)		13, UTEP (1983)
	822, Fresno State (2013)	Long Punt	89, Jeff Babcock, Colorado St. (2004)
TD Passes	7, Derek Carr, Fresno State (2013)	Punt Return	95, Morris Owens, Arizona St. (1972)

KO Return

7, Fresno State (2013)

7. UTEP (1967)





35 Game 1: 8/24/2024 Albuquerque, N.M. 31 Att: 17,314

ALBUQUERQUE, N.M. --- Montana State outscored New Mexico 21-0 in the final quarter as the No. 4 FCS Bobcats defeated the Lobos. The Bobcats got the winning score on a 4-yard Scottre Humphrey run with 10 seconds left in the game. That score gave MSU its first lead of the game.

Until that fourth quarter, it was a stellar performance by the Lobos, which got two touchdowns by the offense and two by the defense to take a 31-14 lead. The Lobos scored twice on fumble recoveries, the first time that has happened in at least 50 years.

The Lobos got into Montana State territory on the opening possession but had to punt, but the defense ended up scoring first. On second down from midfield, Jayden Wilson sacked Tommy Mellott, who fumbled, and the ball bounced right to Christian Ellis, who raced 41 yards for his first career touchdown. Luke Drzewiecki added a 45-yard field goal later in the quarter and UNM led 10-0 at the break.

It was 17-0 after Devon Dampier hit Trace Bruckler for a 12-yard touchdown and just 1:15 into the second quarter UNM led 17-0. After that, Montana State started to get its offense in gear, and they got on the board with a 5-yard pass from Mellott to Rylan Schlepp. That was the first of five 75-yard touchdown drives for the Bobcats.

Mellott threw a second TD, this to an open Ty McCullouch to make it 17-14, but UNM answered as Dampier scored untouched from 24 yards out on a drive in which UNM never faced a third down. That made it 24-14, and it staved that way into halftime.

UNM's only score in the second half came on the opening drive for Montana State when Gabe Lopez sacked Mellott and knocked the ball loose with Noah Avinger picking it up and scurrying 13 yards for a second defensive touchdown. That made it 31-14 and set up the fateful fourth quarter.

The Bobcats, after getting stopped by Ellis and Bobby Arnold III on the fourth-and-1 at the Lobo 25 in the third quarter, opened the fourth with a 15-yard run by Mellott.

UNM drove from its 25 to the Bobcat 23-yard line, but on third-and-5, Eli Sanders lost two yards and with the wind suddenly whipping to 40 miles per hour, Drzewiecki missed his second field goal of the game. In the end, UNM's defense got a stop as Ellis and Randolph Kpai got in Mellott's face and forced an incompletion from the Bobcat 42. UNM had the ball up 10 in MSU territory with just 6:15 to go.

However UNM couldn't kill much clock and on third down, Luke Wysong dropped an out-pattern that had the first down and a lot more, forcing UNM to punt. On the second play of the drive, Adam Jones went around the left end and raced 93 yards for the second-longest rushing touchdown in MSU history, and the second-longest one given up by UNM. That made it 31-28 with 4:35 left.

UNM again got the ball back, and picked up one first down, but another critical third-down drop, this by Caleb Medford, force a punt. A catch there would have forced MSU to use its final timeout with the two-minute warning and at worst-case gotten the ball back with under 30 seconds. Instead, a Rodriguez punt meant the Bobcats would start with 1:59 left at its 11.

The key plays on the drive were a pair of third-down conversions. The first was a broken play that went for 37 yards and put the Bobcats in field goal territory. The second came on third-and -6 from the Lobo 16 and set up MSU at the 4, where they took the lead on the next play.

Team	1st	2nd	3rd	4th	<u>Total</u>
FCS No. 4 Montana State	0	14	0	21	35
New Mexico	10	14	7	0	31

SCORING SUMMARY

Team	Qtr	Time	Scoring Play	Plays-Yds, TOP	MSU-UNM
UNM	1	10:37	Christian Ellis 41 fumble return (Luke Drzewiecki kick)		0-7
UNM	1	4:49	Drzewiecki 45 FG	7-67, 3:13	0-10
UNM	2	13:45	Trace Bruckler 12 pass from Devon Dampier (Drzewiecki kick)	8-68, 3:23	0-17
MSU	2	10:36	Rylan Schlepp 5 pass from Tommy Mellott (Myles Sansted kick	6-75, 3:09	7-17
MSU	2	4:37	Ty McCollouch 17 pass from Mellott (Bond kick)	10-76, 4:43	14-17
UNM	2	1:33	Dampier 24 run (Drzewiecki kick)	9-75, 3:04	14-24
UNM	3	13:03	Noah Avinger 13 fumble return (Drzewiecki kick)		14-31
MSU	4	13:39	Mellott 15 run (Sansted kick)	10-80, 5:30	21-31
MSU	4	4:35	Adam Jones 93 run (Sansted kick)	1-93, 0:37	28-31
MSU	4	0:10	Scottre Humphrey 4 run (Sansted kick)	11-89, 1:49	35-31

TIME DETAILS

Kickoff time: 2:05 PM End of Game: 5:28 PM Total elapsed: 3:21

	Montana State	New Mexico
First Downs	27	19
Rushes-Yards	47-362	28-152
C-A-I-Yards	21-32-0	18-26-0
Plays-Total Offense	79-567	54-324
Fumbles-Lost	2-2	1-1
Penalties-Yards	6-72	4-30
Punts-Avg	2-45.5	4-41.5
Time of Possession	34:40	25:20
3rd Downs	6-12	1-8
4th Downs	0-3	0-0

Passing: MSU-Tommy Mellott 21-32-0-205; UNM-Devon Dampier 18-26-0-172

Rushing: MSU-Adam Jones 17-167, Scottre Humphrey 19-140, Tommy Mellott 9-30, Ty McCollouch 2-25; UNM-Eli Sanders 17-87, Devon Dampier 3-34, NaQuari Rogers 6-26, Javen Jacobs 2-5.

Receiving: MSU-Ty McCullouch 7-66, Lonyatta Alexander 5-58, Rohan Jones 3-25, Adam Jones 2-10, Hunter Provience 1-25, Ryan King 1-9, Taco Dowler 1-7, Rylan Schlepp 1-5; UNM-Luke Wysong 6-95, Trace Bruckler 4-34, Ryan Davis 3-21, Nic Trujillo 2-1, Shawn Miller 1-8, Caleb Medford 1-7, Javen Jacobs 1-6.



39 Game 2: 8/31/2024 Albuquerque, N.M. 61 Att: 44,748

TUCSON, Ariz. --- No. 21 Arizona scored two touchdowns in the opening 2:34 of the second half to give itself some breathing room and New Mexico couldn't ever quite close the gap as the Wildcats outlasted the Lobos 61-39 at Arizona Stadium. The loss dropped UNM to 0-2 on the year while Arizona started 1-0.

The loss spoiled a brilliant offensive day for UNM as Devon Dampier and Luke Wysong both had career days, but there was no stopping Terairoa McMillan, who had 10 catches for an Arizona record 304 yards and four touchdowns. The 304 yards were the most ever allowed by UNM, besting the 281 by Marshall Sperbeck of Boise State, who did that on 14 catches on November 14, 2015 in UNM's 31-24 win over the Broncos.

The Lobos went toe-to-toe with the Wildcats in the first half in what was a back-and-forth affair in the opening 30 minutes. Arizona scored on a 69-yard pass from Fafita to McMillan in what was the start of a career-day for him. However, UNM had an answer as Dampier led the Lobos right down the field, and two highlight reel catches by Luke Wysone, the last from 16 yards out tied the game at 7-7.

After Arizona responded with another Fifita to McMillan scoring strike, this from 17 yards, UNM again answered with Naquari Rogers scoring his first UNM touchdown on a short pass from Dampier. That made it 14-14 at the break. After the teams traded field goals at the start of the third, UNM got a stop when Noa Pola-Gates, who played terrific with two pass breakups, forced a tipped pass that Christian Ellis picked off. That led to a Dampier 13 yard touchdown run and a 24-17.

That lead was short-lived as Fifita had time and hit a crossing McMillan for his third touchdown of the half, this time going for a 78-yard catch and run for a 24-24 tie. A late 46-yard field goal by Tyler Loop gave the 'Cats a 27-24 lead at the break. The Wildcats opened the second half with the ball and on a third-and-1 from midfield, Quali Conley raced 51 yards for a touchdown and a 34-24 lead. The back-breaker came when a Dampier pass went off the hands of a Lobo receiver and into the waiting arms of Treydan Stukes. Arizona took that interception and turned it into six when McMillan caught his fourth TD on the next pass, this from 40 yards out for a 41-24 lead.

Dampier led UNM right back and got UNM within 10 with some nifty work. He hit Nic Trujillo to move the **sticks** on third down, and then eventually scored his second rushing touchdown when he faked a pitch and scored from seven yards out.

After another Conley TD made it 48-31, UNM was forced to punt, but Aaron Rodriguez' punt hit a Wildcat blocker and Hyrum Hatch, the long snapper, recovered for UNM. The Lobos couldn't capitalize on the short field and Conley eventually added his third TD to make it 55-31.

The Lobos stayed in the game with a 13-play, 75-yard touchdown drive with Dampier accounting for a fifth touchdown on the night, hitting Caleb Medford for a 9-yard score. UNM went for two and Dampier flipped the ball to Eli Sanders for a deuce and UNM was within two scores at 55-41. The Lobos didn't recover the onside kick and Arizona tacked on a late TD to account for the 61-39 final.

Team	1st	2nd	3rd	4th	Total
New Mexico	14	10	7	8	39
No. 21 Arizona	14	13	21	13	61

SCORING SUMMARY

Team	Qtr	Time	Scoring Play P	lays-Yds, TOP	UNM-UA
UA	1	11:45	Terairoa McMillan 69 pass from Noah Fafita (Tyler Loop kick)	3-98, 1:14	0-7
UNM	1	7:23	Luke Wysong 13 pass from Devon Dampier (Luke Drzewiecki kic	k) 8-75, 4:22	7-7
UA	1	5:06	McMillan 17 pass from Fafita (Loop kick)	4-75, 2:17	7-14
UNM	1	0:58	Naquari Rogers 6 pass from Dampier (Drzewiecki kick)	8-75, 4:08	14-14
UA	2	12:16	Loop 54 FG	4-2, 1:00	14-17
UNM	2	9:17	Drzewiecki 20 FG	9-72, 2:59	17-17
UNM	2	4:51	Dampier 13 run (Drzewiecki kick)	7-51, 2:34	24-17
UA	2	4:21	McMillan 78 pass from Fafita (Loop kick)	3-78, 0:24	24-24
UA	2	0:30	Loop 46 FG	8-17, 2:52	24-27
UA	3	13:40	Quali Conley 51 run (Loop kick)	3:60, 1:11	24-34
UA	3	12:26	McMillan 40 pass from Fafita (Loop kick)	1-40, 0:09	24-41
UNM	3	8:02	Dampier 7 run (Drzewiecki kick)	10-75, 4:24	31-41
UA	3	3:13	Conley 1 run (Loop kick)	8-77, 4:43	31-48
UA	4	10:18	Conley 23 run (Loop kick)	11-86, 4:49	31-55
UNM	4	4:44	Caleb Medford 9 pass from Dampier (Eli Sanders pass from Dampier)	13-75, 5:34	39-55
UA	4	2:24	Jacory Crosky-Merritt 36 run (pass failed)	4-48, 2:19	39-61

TIME DETAILS

Kickoff time: 7:35 PM End of Game: 11:34 PM Total elapsed: 3:59

	New Mexico	Arizona
First Downs	30	22
Rushes-Yards	38-211	26-205
C-A-I-Yards	24-42-2-260	19-31-1-422
Plays-Total Offense	80-471	57-627
Fumbles-Lost	0-0	2-1
Penalties-Yards	8-65	9-100
Punts-Avg	4-41.5	1-48.0
Time of Possession	34:58	25:02
3rd Downs	6-13	8-12
4th Downs	2-2	1-1

Passing: UNM-Devon Dampier 24-42-2-260; UA-Noah Fafita 19-31-1-422

Rushing: UNM-Davon Dampier 15-130, Javen Jacobs 4-40, Eli Sanders 16-30, NaQuari Rogers 2-10, Isaiah Chavez 1-1; UA-Jacory Croskey-Merritt 13-106, Quali Conley 10-90, Noah Fafita 1-10, Kedrick Reescano 1-0, Rayshon Luke 1-(-1).

Receiving: UNM-Luke Wysong 8-129, Trace Bruckler 4-23, Ryan Davis 3-31, Javen Jacobs 3-11, Eli Sanders 2-39, Nic Trujillo 1-11, Caleb Medford 1-9, NaQuari Rogers 1-6, Sol-Jay Maiava-Peters 1-3; UA-Terairoa McMillan 10-304, Qauali Conley 3-29, Keyan Burnett 1-27, Rayshon Luke 1-26, Chris Hunter 1-15, Jeremiah Peterson 1-8, Malachi Riley 1-7, Montana Lemonious-Craig 1-6.