THE UNIVERSITY OF NEW MEXICO LOBO FOOTBALL

ATHLETIC COMMUNICATIONS

www.GoLobos.com

Frank Mercogliano, Assoc. A.D. for Communications Email: fmercog@unm.edu Cell Phone: 505-410-4844 Twitter: @fmmercogliano Allison Weiss, Director (Secondary Contact) Email: allisonweiss@unm.edu Cell Phone: 661-313-5402

1939 Sun Bowl * 1944 Sun Bowl * 1946 Sun Bowl * 1947 Harbor Bowl * 1961 Aviation Bowl * 1997 Insight.com Bowl * 2002 Las Vegas Bowl * 2003 Las Vegas Bowl * 2004 Emerald Bowl * 2006 New Mexico Bowl * 2007 New Mexico Bowl * 2015 Gildan New Mexico Bowl * 2016 Gildan New Mexico Bowl

Game 5

Date	Saturday, September 28
Time	6 pm
Location	Las Cruces, N.M.
Venue	Aggie Memorial Stadium
Capacity	28,853
Television	ESPN+
Series Record	New Mexico leads 73-35-5
In Albuquerque	New Mexico leads 44-16-3
In Las Cruces	New Mexico leads 29-19-2
Current Streak	New Mexico State 2
Last Meeting in ABQ	NMSU 27-17, 9/16/23
Last Meeting in Las Cruces	NMSU 21-9, 10/15/22



New Mexico Lobos

Record: 0-4 MW: 0-0

Head Coach: Bronco Mendenhall UNM Record: 0-4 (1st Year) Career Record: 135-85 (18th Year)



New Mexico State Aggies

Record: 1-3 **CUSA**: 0-2

Head Coach: Tony Sanchez

New Mexico State Record: 1-3 (1st season) Career Record: 21-43 (6th season)

Broadcast Info

TV: ESPN+	
Play-by-Play	Adam Young
Analyst	Danny Knee
Sidelines	None
PADIO: Loho	Radio Network

(770 KKOB-AM flagship in Albuquerque)

Play-by-Play	Robert Portnoy
Analyst	DonTrell Moore
Sidelines	None

2024 Schedule

				2024 Sci	neaule
Date	Opp. (AP/Coaches Poll)	TV	Time (MT)/Res.	Series Standing	Quick Facts
Aug. 24	(4 FCS) Montana State	FS1	L 31-35	MSU now leads 2-0-1	First FCS loss since Sam Houston State on 9/24/11 (48-45 OT) Ellis & Avinger score of fumble rec., first time with two in a game in at least 50 years Sanders 87 rushing
Aug. 31	at (21/21) Arizona	ESPN	L 39-61	Arizona now leads 45-20-3	Most points vs. team ranked 21 or better since 1975 Dampier 5 TDs (3 throwing, 2 rushing) Wysong CH 129 yards receiving Dampier 260 passing, 130 rushing
Sept. 14	at Auburn	ESPN2	L 19-45	Auburn now leads 1-0	Dampier CH 291 yards Davis CH 6 rec, 100 yards UNM two takeaways Ellis involved in takeaway for third straight week Sanders 72 yards rushing Rogers 2nd TD.
Sept. 21	*Fresno State (HC)	TruTV/MAX	L 21-38	Fresno State now leads 17-5	Dampier CH 33 completions, 53 attempts, 338 yards Wysong CH 10 catches, 126 yards Drzewiecki 2-2 FGs no takeaways ending 5- gm streak Dampier 405 TotOff
Sept. 28	at New Mexico State	ESPN+	6 pm	New Mexico leads 73-35-5	UNM has more wins vs. NMSU than any other opponent 10th most played non-conference rivalry game in FBS UNM has won 40 of last 53 in series.
Oct. 12	*Air Force	TruTV/MAX	5 pm	Air Force leads 26-14	UNM has lost last five in series in last UNM win Richard McQuarley rushed for school-record tying 5 TDs (56-38 win in 2017) Mendenhall 5-1 all-time vs. AFA.
Oct. 19	*at Utah State	TruTV/MAX	2 pm	Utah State 17-13	USU won in double OT 44-41 Mendenhall 3-1 all-time at Maverik Stadium earliest meeting since 2003 4 of last 5 meetings were Thanksgiving weekend
Oct. 26	*at Colorado State	MWN	3 pm	Colorado State leads 44-25	CSU has won 12 straight last UNM win was 29-27 on 11/21/09 last three UNM wins in series all on FGs with 0:00 (2009), 0:12 (2007) and 0:00 (2006)
Nov. 2	*Wyoming	TruTV/MAX	2 pm	Wyoming leads 40-36	Teams have split the last four Dampier first two collegiate TD passes came last year vs. WYO UNM's 36 wins is second-most vs. any opponent.
Nov. 8	*at San Diego State	FS1	8:30 pm	San Diego State leads 29-15	First visit to Snapdragon Stadium 3rd different stadium in last 3 trips to SD (Qualcomm, 2017, Dignity Health Sports Park, 2021) last win vs. SDSU 2008 (70-7).
Nov. 16	(RV/RV) Washington St.	Fox Networks	s TBA	Washington State leads 2-0	Senior Day first visit to University Stadium by Wazzu since 9/3/2004 last non-con matchup since 11/24/2001 vs. NMSU (makeup of 9/11 week game).
Nov. 30	*at Hawai'i	Spectrum	10 pm	Hawai'i leads 16-11	First trip to Ching Sports Complex UNM won four of last five in Honolulu vs. Hawaii overall UNM has won eight of last 10.

What's Inside

Must Haves for the Media Section	
Schedule/Staff/At a Glance	1
Media Schedule/Policies	2
Roster	3-4
Where They Come From	5
Two-Deep (Just kidding)	6
Section Where Broadcasters Wonder About t	he SID
Notes	7-14
Uniform Tracker	15

Career Stats - 10 Ennance Talking About Lo	BOS
Quarterbacks	16
Running Backs	17-18
Receivers	
Tight Ends	21
Defensive Backs	
Edges	26-27
Linebackers/DL	28-29
Defensive Line	
Specialists	31
Stuff That Didn't Fit Under a Fun Title	

Section That Will Make Any Stats & Number Drive Charts	s Person Happy
Drive Charts	36-37
Results and Team Statistics	38-39
Starting Lineups	
Offensive Statistics	40-41
Defensive Statistics	
The Fox/TruTV Happy Announcer	Section
Game-by-Game Rushing/Receiving	43
Game-by Game Passing	44
UNM Game-by-Game Statistics	45
Opponent Game-by-Game Statistics	
Game-by-Game Comparison	47
Game-by-Game UNM Tackles	48
The Last Time it Happened	
Game Recaps	

2024 Opponent Schedules



Typical Game Week Media Policies & Procedures

Monday	TUESDAY	WEDNESDAY	THURSDAY	FRIDAY	SATURDAY	SUNDAY
Practice Walk-Thru/Meetings	Practice 3:30-5 pm	<u>Practice</u> 3:30-4:45 pm	<u>Practice</u> 3:30-4:45 pm	<u>Practice</u> Travel Day	<u>Game</u> at New Mexico State -	Off Day
<u>Media</u>	<u>Media</u>	<u>Media</u>	<u>Media</u>	<u>Media</u>	6 pm	No media
Press Conference	Open first 30	No open window	No media	No media		availability or
(Noon)	minutes		availability or	availability or	<u>Media</u>	interviews
	Interviews with	Interviews with	interviews	interviews	Coach Mendenhall	
No Player Availability	players after	players after practice			and Players after	
	practice (QB group)				game near locker	
Mendenhall with	Laba Talk 7.0 nm at				room	
the Opening Drive at 9 am	Lobo Talk 7-8 pm at Sandia Resort					

Game Week Media Schedule

New Mexico Weekly Press Conference

The New Mexico Weekly Press Conference will take place on Mondays (which is a change from Tuesday) and Coach Bronco Mendenhall will meet with the media for about 30 minutes or so starting at noon. The press conference is on the third floor of the Tow Diehm Football Complex, and after the press conference, there will be lunch courtesy of Levy Restaurants (last year's Taco Bar was insanely good).

Mendenhall Interview Opportunities

During the week, Mendenhall will be available on Mondays at his press conference, and then after games. After home games he will meet the media in the New Mexico Mutual Champions Training Center, and for road games, Coach Mendenhall will be available via ZOOM (links will be sent to participating media).

New Mexico Player Interview Opportunities

All player interviews must be arranged through the UNM athletics communications office. For the season, players are available after practice on Monday and Tuesday. The starting quarterback will meet with the media on Tuesday after practice. Media outlets are asked to request no more than three players each day due to lifting and things of that nature.

Postgame: The UNM locker room is closed. Requested players will be brought to the New Mexico Mutual Champions Training Center and outside the locker room for road games. UNM communications will have coach Mendenhall and two players address the media, and other players that are needed for one-on-ones may be requested. The student-athletes will be available after the press conferences for one-on-one opportunities. For road games, we will have ZOOM press conferences. UNM media that aren't in the stadium, ZOOM links will be sent day of the game.

Wireless in the Press Box

The press box at University Stadium is fully equipped for wireless connections. Access is free, but those wanting access need their own internal or external wireless cards. Phone lines are available. The new wifi installed in 2019 has worked great and the password is located on the name cards in the press box. If you have been to the press box before, it's the same password because I have no clue how to change it, and never remember to ask Charley to change the password, which is why my home internet password never changes. Basically, I'm old and his youngest daughter Angie (a.k.a. Frank's personal tech support) and Charley just can't always rescue him.

www.collegepressbox.com

CollegePressBox.com gives the media one-stop access to updated contact information, media guides, game books, photos, quotes, links and more for each of the league's schools and the Mountain West office. Log-in information will be provided by the MW office to accredited media, or you can apply for a password by sending an e-mail to password@collegepressbox.com.

Live Stats

The University of New Mexico will utilize StatBroadcast in 2024. Media members for any game can go to www.golobos.com/fbstats

Ticket Information

- online at www.golobos.com/tickets
- by calling 925-5858 or toll-free at 800-955-HOWL.
- Albertson's stores in Albuquerque, Rio Rancho, Los Lunas and Santa Fe
- Lobo Ticket Office inside the Pit at the NW corner of University & Cesar Chavez boulevards from 8:30-5 Monday-Friday
- UNM Bookstore (Bookstore Ticket Office is closed on Mondays) For more information call the New Mexico Athletics Ticket Office at (505) 925-5626 or 1-800-955-HOWL (4695). Call (505) 925-5500 for group tickets and ask to speak to a customer service representative.

On Game Day, the northeast box office at University Stadium opens four hours prior to kickoff, and the Lobo Ticket Office at University Arena opens three hours before game time. The northwest University Stadium box office opens 90 minutes before kickoff.

Lobo Talk

In the fall, host Robert Portnoy and coach Bronco Mendenhall discuss UNM football at Lobo Talk on Tuesday evenings from 6-7 pm at Sandia Resort. Fans can call 866-350-4309 to ask coach Mendenhall a question.

Game Credential

Regular UNM media will receive game credentials prior to the start of the season. Season credentials doubles as a parking pass for the Baseball East lot across from the stadium

Visiting team media should request single-game credentials through their team's media relations office. Media passes work as parking passes for the Baseball South lots.

Media members not associated directly with a team can email requests via our media request link, which is located near the top of the football page on GoLobos.com under "Credential Request Form". It's hard to miss (yet it happens...)

For media members picking up credentials at will call without parking passes, it is located in the Northeast corner of the stadium by Gate 7 or 8. With parking passes credentials will be located at the University Drive entrance to the Baseball South lot with the parking attendant. This should allow you to get your credential without having to wait in line or deal with parking on the north side of the stadium.

Parkin

Media parking is located across and just south of the stadium off University Drive. Media members can park in the Baseball East lot which is located next to University Drive. The Baseball East lot entrance is off University Drive south directly across from the Stadium West lot entrance, and it's the driveway between Santa Ana Star Field and the Davalos Practice Center.

Visiting Radio

The visiting radio booth is located on the fourth level of the main press box, next to the main media area.

//	
General Informat	flon
	University of New Mexico
	Albuquerque, N.M. 87106
Founded	1889 by Territorial Legislature
	Lobos
	Cherry and Silver
SCIIOOI COIOIS	Crierry and Silver
	University Stadium
Capacity	37,440
	Mountain West
	NCAA I
President	Dr. Garnett Stokes
Interim VP/Athletic Directo	orDave Williams
Athletic Dept. Phone	505-925-5501
Ticket Office Phone	505-925-LOBO
@oodhingStaff -	

Ticket Office Phone	505-925-LOBO
Concling Staff —	
Head Coach	Bronco Mendenhall
Alma Mater, Year	Oregon State, 1988
Record at School (years)	0-4, 1st season
Career Record (years)	
Football Office Phone	
Best Time of Day to Reach Co	achContact SID
Assistant Coaches	
Jason Beck	Off. Coord./QB
Famika Anae	OL
Kirk Garner	RB
Matt Johns	TE
Micah Simon	WR
Koy Detmer	Offensive Analyst
	GA (WR)
Tre'Vour Wallace-Simr	nsGA (OL)
	Def. Coord/Ś
Shane Hunter	STC/LB
	Edge
	ČB
Donte Wilkins	DL
Austin Gatewood	Defensive Analyst
	GA (ĎL)
	GA (DL)
Brett Arkelian	Special Teams Analyst
Joe Spaziani	Director of Operations
Pat Hickman Chief of S	Staff/Dir. of Player Personnel
Evan Butts	Director of Scouting
Summer Tujague Admin.	Asst. for Coach Mendenhall
Patrick Martin	Director of Team Video

Team Information ——	
2023 Overall Record	
2023 Mountain West Record/Finish	

Zach DillardAsst. Director of Team Video Aaron MarloweAsst. Director of Team Video

Nate Pototschnik Athletic Performance Richard Burney......Asst. Athletic Performance

Logan Ruiz-JonesAsst. Athletic Performance

David Flores Grad. Asst. Athletic Performance

Ben Hogg.....Athletic Performance Intern

Liletow —	
First Year of Football	1892
Overall All-Time Record	499-643-31
Number of Bowls/last	13/2016
Bowl Record	4-8-1
NFL Draft Picks	66

Communications -	
Press Box Phone	505-925-5805
SID Mailing Address	New Mexico Athletics
Colleen J. Ma	loof Administration Building
	1 University of New Mexico
	MSC04 2680
Al	buquerque, NM 87131-0001
Overnight Address	New Mexico Athletics
Colleen J. Ma	loof Administration Building
1	.414 University Boulevard SE
	Albuquerque, NM 87106



Communication (Ibra





2024 Numerical Roster

No.	Name	Pos.	Ht.	Wt.	Cl-Exp.	Hometown (Last School)	Pronunciation
) L	Bobby Arnold III	S	5-9	179	So-JC	Newark, Del. (Dodge City CC/Salem [NJ] HS)	
!	Noah Avinger Andrew Henry	CB RB	6-0 5-10	186 200	Jr-TR Sr&-1VL	Cerritos, Calif. (San Diego State/Servite HS) Dallas, Texas (ULM/Fort Scott CC/Allen HS)	
	David Murphy	S	5-10	193	So-1VL-RS	Rio Rancho, N.M. (Cleveland HS)	
	Devon Dampier	QB	5-10	198	So-1VL#	Phoenix, Ariz. (Saguaro HS)	You park a d*#% boat at the DAMN PIER
	Trace Bruckler	TE	6-3	244	Sr-3VL-RS	Frisco, Texas (Lone Star HS)	Tou park a a 1170 boat at the british Text
	Eli Sanders	RB	5-11	194	Jr-TR	Oceanside, Calif. (Iowa State/Chandler [Ariz.] HS)	
	Nic Trujillo	WR	6-1	176	Fr-RS	Rio Rancho, N.M. (Cleveland HS)	
	Tyler Kiehne	DL	6-3	276	Jr-2VL	Los Lunas, N.M. (UCLA/Los Lunas HS)	KEY nay
	Christian Ellis	S	6-0	202	Jr-2VL#	Jacksonville, Fla. (Edward H. White HS)	
	Gabriel Lopez	OLB	6-2	236	Sr*-1VL	Las Vegas, Nev. (Washington State/Desert Pines HS)	
)	Aaron Rodriguez	Р	5-11	195	Sr&-3VL	Newhall, Calif. (Missouri/Hart HS)	
1	Mihalis Santorineos	LB	6-1	235	Jr-1VL#	Rohnert Park, Calif. (Sierra College/Rancho Cotate HS)	
2	Caleb Medford	WR	6-1	198	Jr-1VL	Henderson, Texas (TCU/Henderson HS)	
	Pierre Kemeni, Jr.	СВ	6-1	211	Sr*-JC	Milton, Ont., Can. (Garden City CC/Texas State/Ohio/Clarkston North HS)	
3	James Laubstein	QB	6-4	205	Jr-JC	Bethany, Conn. (Sussex County CC/New Haven/Hamden Hall HS)	lob STEEN
;	Bryson Taylor	СВ	6-0	175	Jr-2VL#	Hoschton, Ga. (Mill Creek HS)	
	Shawn Miller	WR	6-2	194	So-TR	Chandler, Ariz. (Illinois/IMG/Saguaro HS)	
;	Luke Wysong	WR	5-10	184	Jr-2VL-RS	Rio Rancho, N.M. (Cleveland HS)	WHY SONG
6	Isaiah Chavez	QB	6-0	208	Sr*-2SQ-1VL-RS	Rio Rancho, N.M. (Rio Rancho HS)	
;	Tavian Combs	Š	6-2	192	Sr*-3VL-RS	Amarillo, Texas (Randall HS)	
,	Okiki Olorunfunmi	OLB	6-6	252	Sr&-TR	Clovis, Calif. (Weber State/Reedley JC/Clovis North HS)	oh KEY KEY oh lah run FOON me
	Ryan Davis	WR	5-11	176	Sr&-1VL	Roswell, Ga. (UAB/Trinity Catholic HS)	
	Cam Watts	СВ	5-10	190	Sr*-TR	Tulsa, Okla. (Texas Tech/Union HS)	
)	Magnus Geers	TE	6-6	249	Sr*-1VL	Zurich, Switzerland (Temple LaSalle College HS [PA])	
)	Dereck Moore	S	6-3	205	So-1VL#	Irvine, Calif. (Woodbridge HS)	
	Javen Jacobs	RB	5-9	190	So-TR	Chandler, Ariz. (Arizona State/Saguaro HS)	
	Dimitri Johnson	LB	6-1	223	Sr-1VL#	Rohnert Park, Calif. (Santa Rosa JC/Rancho Cotate HS)	
3	Josh Perry	RB	5-11	202	Fr-HS#	Rio Rancho, N.M. (Cleveland HS)	
ļ	Jayden Wilson	LB	6-1	218	So-1VL	El Paso, Texas (Austin HS)	
	Hyrum Hatch	LS	6-0	196	Fr-JC	Buffalo, Wyo. (Snow College/Buffalo HS)	
	D'Sean Martinez	CB	5-11	180	So-HS	Hernandez, N.M. (Pojoaque Valley HS)	duh SHAWN
	Luke Drzewiecki	K	6-0	181	Jr-2VL#	Shelby Township, Mich. (Utica Eisenhower HS)	driz WICK ee
	Jaylen Morgan	RB	5-7	183	Sr&-1SQ-RS	Rio Rancho, N.M. (New Mexico Highlands/Rio Rancho HS)	dil Wick C
	Jahvante Royal	CB	6-4	191	Sr*-TR	Miramar, Fla. (Pittsburgh/St. Thomas Aquinas HS)	
	Naguari Rogers	RB	5-11	209	Jr-TR#	Virginia Beach, Va. (Campbell/Portsmouth Christian HS)	nah KWAAR e
	Nigel Williams	CB	5-11	196	Jr-TR	Richmond, Va. (Northwestern/Collegiate School)	Hall KWAAK C
})	Aaron Smith	S	5-11	193	Sr-1VL#	Long Beach, Calif. (Mt. San Antonio/Long Beach Poly)	
1	Sol-Jay Maiava-Peters	RB	6-1	200	Sr*-TR	Hua'ula, Haw. (BYU/St. John's College HS)	SOUL jay MAY ah vah PEE ter
	Brendan Durkin	LS	6-1	206	So-1VL	Goshen, N.Y. (Albany/Burke Catholic)	2002jaj a ta 22 te
	Landon Williams	OLB	6-4	237	So-1VL-RS	Albuquerque, N.M. (Albuquerque HS)	
	Skylar Cook	S	5-11	199	Fr-RS	El Centro, Calif. (Central Union HS)	
}	Randolph Kpai	LB	6-3	221	Jr-TR	Sioux Falls, S.D. (Nebraska/Washington HS)	kah PIE
ļ	Noa Pola-Gates	S	6-0	183	Sr&-1VL	Gilbert, Ariz. (Nebraska/Williams Field HS)	PAULA gates
	Charles Steinkamp	K-P	6-5	205	So-1SQ-RS	Los Alamos, N.M. (Los Alamos HS)	The Brigates
	Victor Villafuerte	S	6-3	201	Jr-JC#	Hollister, Calif. (Monterey Peninsula JC/Hollister HS)	
	Hunter Wiggins	LB	6-0	197	So-1VL	San Diego, Calif. (Lincoln HS)	
) 7	Lucas Lucero	LB	6-1	226	So-1SQ	Rio Rancho, N.M. (Western New Mexico/Rio Rancho HS)	
}	Isaiah Sillemon	TE	6-1	303	Jr-2VL-RS	Dallas, Texas (Lancaster HS)	sill IH MON
	Devin Costello	CB	5-10	168	Fr-HS#	Kingston, N.Y. (IMG/Arch Bishop Stepinac)	3111 111 111011
	Dominick Tatum	S	6-3	201	Sr&-TR	Culver City, Calif. (Washington State/Utah State/Culver HS)	
) L	Tirek Austin-Cave	LB	6-1	220	Sr*TR	Pennsauken, N.J. (West Virginia/Miami (FL)/Camden HS)	tah REEK
	Kyler Drake	DL	6-3	285	Sr-3VL-RS#	San Bernardino, Calif. (Carter HS)	tanken
	Blake Tabaracci	LB	6-2	203	Fr-HS#	Park City, Utah (Park City HS)	
	John Sierra	OLB	6-2	221	Fr-HS#	Las Cruces, N.M. (Centennial HS)	
	Matthew Lashley	S	6-0	169	Fr-HS#	Las Cruces, N.M. (Centerman 115)	
	Malik Aliane	OL.	6-1	330	So-JC	Rouen, France (New Mexico Military Institute/LR Leopards de Rouen)	mah LEEK ah LAY ahi
	Lajuan Owens	OL	6-5	335	Fr-TR	Keller, Texas (Tulane/Fossil Ridge HS)	IIIdii LLLK dii LAI diii
	James Bailey	OL	6-3	315	So-TR	Katy, Texas (Texas A&M/Paetow)	
	Hunter Haemker	LB	6-2	222	So-1VL-RS	, , , , , , , , , , , , , , , , , , , ,	ham KEI
						Albuquerque, N.M. (La Cueva HS) Chicago, III. (Indiana State (Jour Control CC/Morton Most HS)	IIdili KE
	Antoineo Harris, Jr. Jawaun Singletary	OLB	6-3 6-1	253	Sr*-TR	Chicago, Ill. (Indiana State/Iowa Central CC/Morton West HS) Houston, Texas (Grambling State/Navarro College/Westfield HS)	
	0 ,	OL	6-1	310	Sr&-TR		ha POCK a
	Baraka Beckett	OL OL	6-4	340	Sr&-TR	Pacific Palisades, Calif. (Campbell/UCLA/Palisades Charter HS)	ba ROCK a
	Jacob Webb	OL	6-4	304	Jr-2SQ-RS	Chino, Calif. (Diamond Ranch, Calif.)	
	Matthew Toilolo	OL	6-2	312	Fr-RS	Long Beach, Calif. (Orem [UT])	an MEL al
	McKenzie Agnello	OL	6-4	314	Jr-TR	Copperas Cove, Texas (Cooperas Cove HS)	ag NEL o
	Drew Speech	СВ	6-3	189	Jr-JC	Hollister, Calif. (Monterrey Peninsula JC/San Benito HS)	TO 5 1/4 1/5 5
	Elvin Harris	OL	6-7	314	Fr-TR	Miami, Fla. (Campbell/Chaminade Prep)	an TOE KNEE o
	Travis Gray	OL	6-7	327	So-1SQ	Aurora, Colo. (Colorado/Cherokee Trail HS)	
	Griffin Schureman	OL	6-2	275	Fr-HS#	Queen Creek, Ariz (Queen Creek HS)	SURE mih
5	Tevin Shaw	OL	6-6	320	So-TR	Houston, Texas (Houston/Manvel HS)	
j	Wallace Unamba	OL	6-4	330	Jr-TR	Garland, Texas (FAU/Kilgore CC/Rowlett HS)	
	Jermarques Bailey	OL	6-6	366	Sr*-2VL-1SQ-RS	Humble, Texas (Atascocita HS)	JER mar KE
/	Ishmael Az-Zahir	CB	6-2	190	Sr&-TR	Slidell, La. (TCU/Missouri/Slidell HS)	
7 3	Richard Pearce	OL	6-2	320	Jr-TR	Hueytown, Ala. (East Carolina/Hueytown HS)	



2024 Numerical Roster

No.	Name	Pos.	Ht.	Wt.	Cl-Exp.	Hometown (Last School)	<u>Pronunciation</u>
80	Evan Wysong	WR	5-10	167	Fr-RS	Rio Rancho, N.M. (Cleveland HS)	WHY SONG
81	Kader Diop	WR	6-0	184	Jr-JC	Minneapolis, Minn. (San Diego Mesa CC/Southwestern College/Concordia/Minneapolis South HS)	kuh DEER JOPE
82	Xavier Van	WR	5-11	175	So-1SQ	La Mesa, Calif. (San Diego/Helix HS)	ZAY vee yer
83	Everett Hunter	TE	6-3	237	Jr-1VL#	Modesto, Calif. (Modesto JC/Modesto Christian HS)	
84	Michael Buckley	WR	6-0	180	Jr-2SQ-RS	Cabo San Lucas, Mexico (Santa Margarita [Calif.] HS)	
85	Elijah Brody	WR	6-3	191	Fr-HS#	Albuquerque, N.M. (West Mesa HS)	
86	D'Angelo Mayes	WR	6-2	172	Fr-HS#	Syracuse, Utah (Syracuse HS)	
86	De'Jon Benton	DL	6-2	260	Sr&-TR	Pittsburg, Calif. (USC/Pittsburg HS)	
87	Justin Holaday	QB/ATH	6-3	208	Jr-1VL-RS	Lemoore, Calif. (Fresno City JC/Lemoore HS)	
88	Vincent Santos	TE	6-2	280	Sr*-3SQ-RS	Chula Vista, Calif. (Naval Prep/Eastlake HS)	
88	Joe Ray Maez	DL	6-5	282	Jr-2VL#	Rio Rancho, N.M. (Cleveland HS)	
89	Moso'oipala Tuitele	OLB	6-3	252	So-TR	Aurora, Colo. (California/Regis Jesuit HS)	
90	Max Elkman	OLB	6-2	250	So-1SQ-RS	Dallas, Texas (Woodrow Wilson HS)	
91	Keith Reddix	CB	6-1	174	Fr-HS	Colorado Springs, Colo. (Sand Creek HS)	
93	Sa'Kylee Woodard	OL	6-4	296	Fr-HS#	Tucson, Ariz. (Canyon Del Oro HS)	
96	Garrison Walker	DL	6-1	296	Sr&-TR	Toccoa, Ga. (Auburn/Reinhardt/Stephens County HS)	
97	Devin Brandt-Epps	DL	6-3	303	Sr&-TR	Muskogee, Okla. (Old Dominion/Hilldale HS)	
99	Emery Floyd	QB	6-2	194	Jr-JC#	Tampa, Fla. (College of the Canyons/Antelope Valley JC/Wharton HS)	
99	Bryce Santana	DL	6-2	301	Sr-3VL-RS#	Los Lunas, N.M. (Los Lunas HS)	
	Niko Bohler	LB	6-2	210	Jr-JC#	Concord, Calif. (Diablo Valley CC/Clayton Valley Charter)	
	Colby Brewer	LB	6-4	233	Fr-HS#	Lynchburg, Va. (Brookville HS)	
	Mateo Contreras	WR	6-2	158	Fr-HS#	Las Vegas, N.M. (Robertson HS)	
	Ryan Cook	QB/ATH	6-0	176	Jr-TR	Albuquerque, N.M. (South Dakota School of Mines/La Cueva HS)	
	Terrell Davis	WR	6-1	176	Fr-HS	Minneapolis, Minn. (Fridley HS)	
	Jackson Epes	TE	6-3	180	Sr-&TR	Garland, Texas (Valdosta State/Austin College/Bishop Lynch HS)	eh PESS
	Tavien Ford	OL	6-3	300	Sr-2VL	Charlotte, N.C. (Georgia Military College/Olympic HS)	
	Leonardo Gallegos	LB	5-9	192	Jr-1SQ-RS	Albuquerque, N.M. (Atrisco Heritage HS)	
	Melaki Gutierrez	CB	6-0	153	Fr-HS#	Los Alamos, N.M. (Los Alamos HS)	
	Rei Iwai	RB	5-5	169	So-1SQ-RS	Mitaka-City, Japan (Kosei-Gakuen HS)	st say the letters E Y
	Max Lantzsch	OLB	6-5	250	FrRS-MHS	Dresden, Germany (East Carolina/Rabun Gap-Nocoochee HS)	LUNCH
	Ja'Shon Lowery	OLB	6-3	217	Jr-1VL-1SQ-RS	Albuquerque, N.M. (La Cueva HS)	JAY shaun
	Javier Marquez	OL	6-5	280	Fr-HS#	Albuquerque, N.M. (West Mesa HS)	
	Hyrum McCarter	OLB	6-3	237	Fr-HS#	San Antonio, Texas (Pieper HS)	
	Adrian Melesio	K	5-10	200	Jr-JC	Patterson, Calif. (Delta JC/Modesto JC/Patterson HS)	muh leh SEE yo
	Nico Rivera	OL	6-2	275	Fr-HS#	Long Beach, Calif. (St. Anthony HS)	

#denotes has a redshirt year available (NOTE: some players could redshirt if they have redshirted the 2020 COVID season)

Coaching Staff

Head Coach: Bronco Mendenhall
Offensive Coordinator/QBs: Jason Beck
Defensive Coordinator: Nick Howell
Special Teams Coordinator/LBs: Shane Hunter

Offensive Line: Famika Anae Running Backs: Kirk Garner Tight Ends: Matt Johns Edges: Jan Jorgensen Cornerbacks: Charles Mack Wide Receivers: Micah Simon Defensive Line: Donte Wilkins

Analysts: Koy Detmer, Jr. (Offense), Austin Gatewood (Defense), Brett Arkelian (Special Teams)

Graduate Assistants: Josh Clifford (Offense), Tre'Vour Wallace-Simms (Offense), De'Vante Cross (Defense), Nick Grant (Defense)

Director of Operations: Joe Spaziani **Administrative Assistant:** Summer Tujague

Chief of Staff/Director of Player Personnel: Pat Hickman

Director of Scouting: Evan Butts

Director of Athletic Performance: Nate Pototschnik

Asst. Director of Athletic Performance: Logan Ruiz-Jones, Richard Burney

Athletic Performance Graduate Assistants: David Flores Assoc. A.D. for Health and Performance: Bob Waller Assoc. Athletic Trainer (Head Football): Geoff Zonn Asst. Football Trainers: Nolan Hardiman, Grant Smith

Equipment Director: Ashley Nowak **Video Coordinator:** Patrick Martin

Asst. Video Coordinator: Zach Dillard, Aaron Marlowe

Interim VP/Athletic Director: Dave Williams

Associate Athletics Director/Communications (Primary Contact): Frank Mercogliano

Director of Communications (Secondary Contact): Allison Weiss

Players with numbers 94, players without numbers 16

2024 Audio Pronunciation Guide

golobos.com/2024FBPronunciationGuide

^{*}denotes has a super senior year available due to the COVID 2020 season &denotes utilizing his super senior season due to the COVID 2020 season





Alabama (1)	
Richard Pierce	.Hueytown
Arizona (6)	

Arizona (6)	
Javen Jacobs	Chandler
Shawn Miller	Chandler
Noa Pola-Gates	Gilbert
Devon Dampier	Phoenix
Griffin Schureman	Queen Creek
Sa'Kylee Woodard	Tucson

California (24)

California (24)	
Noah Avinger	Cerritos
Jacob Webb	Chino
Vincent Santos	Chula Vista
Okiki Olorunfunmi	Clovis
Niko Bohler	Concord
Dominick Tatum	
Skylar Cook	El Centro
Drew Speech	Hollister
Victor Villafuerte	Hollister
Dereck Moore	
Xavier Van	La Mesa
Justin Holaday	Lemoore
Aaron Smith	Long Beach
Matthew Toilolo	Long Beach
Everett Hunter	Modesto
Aaron Rodriguez	Newhall
Eli Sanders	
Avery Burt	Oakland
Baraka Beckett	
Adrian Melesio	Patterson
De'jon Benton	Pittsburg
Dimirti Johnson	
Mihalis Santorineos	
Kyler Drake	
Hunter Wiggins	
38	

Connecticut (1) James Laubstein Bethany

Colorado (3)
Travis Gray Aurora
Moso Tuitele Aurora
Keith Reddix Colorado Springs

Delaware (1)		
Bobby Arnold	III	Newark

Georgia (3) Bryson Taylor Hoschton Rvan Davis Roswell

Illinois (2)	
Devon Costello	Braidwood
Antoineo Harris, Jr	Chicago

Garrison Walker...... Toccoa

Louisiana (1) Ishmael BurdineSiddell

Michigan (1) Luke Drzewiecki.....Shelby Township

Minnesota (2)	
Terrell Davis	Minneapolis
Kader Diop	Minneapolis

Nevada (1) Gabriel Lopez.....Las Vegas

New Mexico (25)

THE W THICKIED (23)	
Elijah Brody	Albuquerque
Ryan Cook	Albuquerque
Leonardo Gallegos	Albuquerque
Hunter Haemker	Albuquerque
Ja'Shon Lowery	Albuquerque
Javier Marquez	Albuquerque
Landon Williams	Albuquerque
D'Sean Martinez	Hernandez
Mathew Lashley	Las Cruces
John Sierra	Las Cruces
Mateo Contreras	Las Vegas
Charles Steinkamp	Los Alamos
Melaki Gutierrez	I os Alamos

Tyler Kiehne	Los Lunas
Bryce Santana	Los Lunas
Isaiah Chavez	Rio Rancho
Lucas Lucero	Rio Rancho
Joe Ray Maez	Rio Rancho
Jaylen Morgan	Rio Rancho
David Murphy	Rio Rancho
Josh Perry	Rio Rancho
Nic Trujillo	Rio Rancho
Evan Wysong	Rio Rancho
Luke Wysong	Rio Rancho

New Jersey (1) Tirek Austin-Cave.....Pennsauken

New York (1) Brendan Durkin	. Gosher
North Carolina (1)	

ravien Ford	 Charlotte
Oklahoma (2)	

Devin Brandt-Epps	Muskogee
Cam Watts	Tulsa
South Dakota (1)	

Randolph Kpai	Sioux Fall
Texas (18)	

favian Combs	Amarillo
MacKenzie Agnello	Copperas Cove
Max Elkman	Dallas
ackson Epes	Dallas
Andrew Henry	Dallas
saiah Sillemon	Dallas
layden Wilson	El Paso
Trace Bruckler	Frisco
Wallace Unamba	
Caleb Medford	
Tevin Shaw	Houston
luwuan Singletary	Houston
ler'Marques Bailey	Humble
lames Railey	Katy

Hyrum McCarter.....San Antonio

... Keller

Lajuan Owens

Nico Rivera	 San	Antonio

Utah (3)	
Dante Bond	Millville
Blake Tabaracci	Park City
D'Angelo Mayes	Syracuse

Virginia (3)	
Colby Brewer	Lynchburg
Nigel Williams	Richmond
Naquari Rogers	.Virginia Beach

Hyrum Hatch	Buffalo
Canada (1)	

Pierre Kemeni, Jr......Milton, Ontario France (1)

Malik Aliane	Rouen
Germany (1)	

Max Lantzsch	. Dresden
Japan (1)	

Rei Iwai	Mitaka-City
na - 1 - (a)	

Mexico (1)		
Michael Buckley	Cabo San	Lucas

Switzerland (1) Magnus Geers Zurich



2024 Primary Two-Deep

OFFENSE

Pos.	#	Player	Ht.	Wt.	ClEx.
QB	4	Devon Dampier	5-10	198	So-1VL#
-	16	Isaiah Chavez	6-0	208	Sr*-2SQ-1VL-RS
-OR-	13	James Laubstein	6-4	205	Jr-JC
-OR-	99	Emery Floyd	6-2	194	Jr-JC#
<u>LT</u>		Lajuan Owens	6-5	335	Fr-TR
	70	Elvin Harris	6-7	314	Fr-TR
LG	56	Baraka Beckett	6-4	340	Sr&-TR
	65	Matthew Toilolo	6-2	312	Fr-RS
<u>C</u>	66	McKenzie Agnello	6-4	314	Jr-TR
	51	Malik Alaine	6-1	330	So-JC
RG	78	Richard Pearce	6-2	320	Jr-TR
	53	James Bailey	6-3	315	So-TR
RT	76	Wallace Unamba	6-4	330	Jr-TR
	70	Elvin Harris	6-7	314	Fr-TR
WR-X	12	Caleb Medford	6-1	198	Jr-1VL
	7	Nic Trujillo	6-1	176	Fr-RS
WR-Y	15	Luke Wysong	5-10	184	Jr-2VL-RS
	21	Javen Jacobs	5-9	190	So-TR
WR-Z	18	Ryan Davis	5-11	176	Sr&-TR
	14	Shawn Miller	6-2	194	So-TR
<u>TE</u>	5	Trace Bruckler	6-3	244	Sr-3VL-RS
	38	Isaiah Sillemon	6-1	303	Jr-2VL-RS
RB	6	Eli Sanders	5-11	194	Jr-TR
	21	Javen Jacobs	5-9	190	So-TR
-OR-	28	Naquari Rogers	5-11	209	Jr-TR#
-OR-	2	Andrew Henry	5-10	200	Sr&-1VL

SPECIAL TEAMS

Pos.	#	Player	Ht.	Wt.	ClEx.
PK	26	Luke Drzewiecki	6-0	181	Jr-2VL#
	35	Charles Steinkamp	6-5	205	So-1SQ-RS
КО	35	Charles Steinkamp	6-5	205	So-1SQ-RS
	26	Luke Drzewiecki	6-0	181	Jr-2VL#
Р	10	Aaron Rodriguez	5-11	195	Sr&-3VL
	35	Charles Steinkamp	6-5	205	So-1SQ-RS
LS	25	Hyrum Hatch	6-0	196	Fr-JC
	30	Brendan Durkin	6-1	206	So-1VL
Н	87	Justin Holaday	6-3	208	Jr-1VL-RS
	10	Aaron Rodriguez	5-11	195	Sr&-3VL
KR	15	Luke Wysong	5-10	184	Jr-2VL-RS
	21	Javen Jacobs	5-9	190	So-TR
	6	Eli Sanders	5-11	194	Jr-TR
PR	21	Javen Jacobs	5-9	190	So-TR
	15	Luke Wysong	5-10	184	Jr-2VL-RS

DEFENSE

Pos.	#	Player	Ht.	Wt.	ClEx.
WILL	9	Gabe Lopez	6-2	236	Sr*-1VL
	17	Okiki Olorunfunmi	6-6	252	Sr&-TR
DT	45	Kyler Drake	6-3	285	Sr-3VL-RS
	7	Tyler Kiehne	6-3	276	Jr-2VL
NT	97	Devin Brandt-Epps	6-3	303	Sr&-TR
	99	Bryce Santana	6-2	301	Sr-3VL-RS
END	89	Moso'oipala Tuitele	6-3	252	So-TR
	55	Antoineo Harris, Jr.	6-3	253	Sr*-TR
MIKE	24	Jayden Wilson	6-1	218	So-1VL
	22	Dimitri Johnson	6-1	233	Sr-1VL#
BUCK	33	Randolph Kpai	6-3	221	Jr-TS
	36	Hunter Wiggins	6-0	197	So-1VL
FCB	34	Noa Pola-Gates	6-0	183	Sr&-1VL
	18	Cam Watts	5-10	190	Sr*-TR
FS	8	Christian Ellis	6-0	202	Jr-2VL#
	20	Dereck Moore	6-3	205	So-1VL#
BS	1	Noah Avinger	6-0	186	Jr-TR
	3	David Murphy	5-10	193	So-1VL-RS
-OR-	39	Dominic Tatum	6-3	201	Sr&-TR
BCB	13	Bryson Taylor	6-0	175	Jr-2VL#
	77	Ishmael Az-Zahir	6-2	190	Sr&-TR
NICK	28	Nigel Williams	5-11	196	Jr-TR
	20	Dereck Moore	6-3	205	So-1VL#

BOLD denotes starter

#denotes has redshirt available

&denotes using super senior season

^{*}denotes has a super season year available



Roster Breakdown

LETTERWINNERS RETURNING (32)

Offense (11): QB (1) Devon Dampier* RB (1) Andrew Henry* WR (2) Ryan Davis*, Caleb Medford* TE (3) Trace Bruckler**, Magnus Geers*, Everett Hunter* OL (4) Jer'Marques Bailey**, Tavien Ford**, Travis Gray*, Isaiah Sillemon*

Defense (18): DL (4) Kyler Drake***, Tyler Kiehne*,* Joe Ray Maez**, Bryce Santana*** OLB (3) Gabe Lopez*, JaShon Lowery*, Landon Williams* LB (3) Dimitri Johnson*, Mihalis Santorineos*, Jayden Wilson* CB (1) Bryson Taylor* S (7) Tavian Combs***, Christian Ellis**, Dereck Moore*, David Murphy*, Nep Del Catas* Associates (1) Lives Wilson*, in 18 Noa Pola-Gates*, Aaron Smith*, Hunter Wiggins*

Specialists (3): K (1) Luke Drzewiecki*; LS (1) Brendan Durkin*; P (1) Aaron Rodriguez

STARTERS RETURNING (11)
Offense (2): WR Caleb Medford, TE Trace Bruckler

Defense (6): DL Tyler Kiehne, DL James Drake, DL Gabe Lopez, LB Dimitri Johnson S Dereck Moore, S Christian Ellis

Specialists (3): P Aaron Rodriguez, PK Luke Drzewiecki, LS Brendan Durkin

STARTERS LOST (14)
Offense (9): QB Dylan Hopkins, RB Jacory Croskey-Merritt, WR
Andrew Erickson, WR DJ Washington, OL JC Davis, OL Taurrian 'Teedo" Stafford, OL CJ James, OL Shancco "Ise" Matautia, OL

Defense (5): LB Syaire Riley, MLB Alec Marenco, CB Donte Martin, CB Zach Morris, S Jermarius Lewis

Specialists (0): None

REDSHIRTS/SQUAD MEMBERS RETURNING (19)

Offense (12): QB (2) Isaiah Chavez**, Justin Holaday* RB (2) Ray Iwai, Jaylen Morgan WR (5) Michael Buckley, Nic Trujillo, Xavier Van, Luke Wysong**, Evan Wysong TE (0) None OL (3) Vincent Santos, Matthew Toilolo, Jacob Webb

Defense (6): DL (0) None OLB (2) Max Elkman, Max Lantzsch LB (3) Leo Gallegos, *Hunter Haemker**, Lucas Lucero CB (0) None (1) Skylar Cook

Specialists (1): K-P (1) Charles Steinkamp

INCOMING FRESHMEN (17)

Offense (8): QB (0) None RB (1) Josh Perry WR (4) Elijah Brody, Mateo Contreras, Terrell Davis, D'Angelo Mayes TE (0) None OL (3) Javier Marquez, Nico Rivera, Sa'Kylee Woodard

Defense (9): DL (0) None ENDS (3) Colby Brewer, Hyrum Mc-Carter, John Sierra LB (1) Blake Tabaracci CB (4) Devin Costello, Melaki Gutierrez, D'Sean Martinez, Keith Reddix S (1) Matthew

Specialists (0): K (0) None

INCOMING TRANSFERS (42)

Offense (21): QB (3) Ryan Cook (South Dakota School of Mines), Emery Floyd (College of the Canyons), James Laubstein (Sussex County) RB (4) Javen Jacobs (Arizona State), Sol-Jay Maiava-Peters (BYU), Naquari Rodgers (Campbell), Eli Sanders (Iowa State)
WR (2) Kader Diop (San Diego Mesa), Shawn Miller (Illinois) TE
(1) Jackson Epes (Valdosta State) OL (11) McKenzie Agnello (Texas A&M-Commerce), Malik Alaine (NMMI), James Bailey (Texas A&M), Baraka Beckett (Campbell), Elvin Harris (Campbell), Lajuan Owens (Tulane), Richard Pearce (East Carolina), Griffin Schureman (Arizona State), Tevin Shaw (Houston), Jawaun Singletary (Grambling State), Wallace Unamba (FAU)

Defense (19): DL (3) De'jon Benton (USC), Devin Brandt-Epps (Old Dominion), Garrison Walker (Auburn) **ENDS (3)** Antoineo Harris, Jr. (Indiana State) Okiki Olorunfunmi (Weber State), Moso Tuitele (California) LB (3) Tirek Austin-Cave (West Virginia), Niko Bohler (Diablo Valley); Randolph Kpai (Nebraska) CB (7) Noah Avinger (San Diego State), Ishmael Az-Zahir (TCU), Pierre Kemeni, Avinger (3an Diego State), Similael Azzami (1co), Freite Keimler Jr. (Garden City), Jahvante Royal (Pittsburgh), Drew Speech (Mon-terrey Peninsula), Cam Watts (Texas Tech), Nigel Williams (North-western) **S (3)** Bobby Arnold III (Dodge City), Dominic Tatum (Washington State), Victor Villafuerte (Monterey Peninsula)

Specialists (2): LS (1) Hyrum Hatch (Snow College) K (1) Adrian Melesio (Delta JC)

*denotes number of letters won. italics denotes redshirt/squad member but has played in a game

The Opening List

New Mexico and New Mexico State played each other for 74 straight years under a little global pandemic screwed things up, but we've been back at it for the past three years. The good thing is we should have a week free of #UNMSU mix-ups (after a doozy by MAX Sports on Saturday)

The Lobos and the Aggies will meet for the 114th time on Saturday, and while that's a lot of games, UNM and New Mexico State could play four straight entire seasons against just each other and still not catch Lehigh and Lafayette, who have meet 159 times in a game dubbed simply "The Rivalry". Of course, this game has two names, depending on whom you are speaking with. UNM refers to it as the Rio Grande Rivalry, while NMSU calls it the Battle of I-25, which makes sense as their game with UTEP is the Battle of I-10. Of note, UNM has never referred to any game with Northern Arizona, Memphis or Tennessee as the Battle of I-40, so there you go.

Now it was New Mexico who won the very first meeting in Albuquerque back on January 1, 1894 by a score of 18-6, and that was hard to do as the scoring rules back then were five points for a field goal, four for a touchdown and four for a conversion, with a safety being one point. New Mexico itself didn't become a state until 1912. The population of the state in the 1890s was a robust 162,000. So the actual state of New Mexico didn't exist in the first meeting between New Mexico and New Mexico State (NMSU was actually Las Cruces College back then). Many other things didn't exist when these two teams first met on January 1, 1894 and those things make up a rivalry packed, don't screw up #UNMSU, everyone wears red with a little turquoise Opening List:

Bottles of Soda (Coca-Cola was sold in bottles for the first time on March 12, 1894)

(invented in 1894 by William C. Hooker) Mousetraps The Tower Bridge (It opened in London on June 30, 1894) Noble Gases (The first, Argon, was discovered in 1894) Radio (invented in 1895 by William Marconi)

X-Rays (discovered in 1895 by Wilhelm Konrad von Roentgen)

Going to the Movies (first public screening with an admission charged was in 1895 in Paris)

Scooping Ice Cream (the scoop was invented in 1897 by Alfred C. Cralle)

Cotton Candy (invented in 1897 by candy makers William Morrison and John C. Wharton)

Roller Coasters (invented in 1898 by Edwin Prescott) (invented in 1898 by George Renninger) Candy Corn The Player Piano (invented in 1898 by Wurlitzer) **Filing Cabinets** (invented in 1898 by Edwin G. Seibels) Paper Clips (invented in 1899 by Johann Vaaler) Riding a bicycle (invented in 1899 by I.R Johnson) Vacuum Cleaners (invented in 1899 by John S. Thurman) Thumb Tacks (invented in 1900 by Edwin Moore) (invented in 1900 by John Van Sant) Ducknin Bowling Fly Swatters (invented in 1900 by Robert R. Montgomery) The Assembly Line (invented in 1901 by the Ransome Eli Olds) (invented in 1902 by Morris Michtom) Teddy Bears

(invented in 1903 by Edwin Binney and Harold Smith) Crayons Incandescent Light Bulb (invented in 1910 by William David Coolidge) **Chocolate Chips** (invented in 1930 by Ruth Wakefield)

In addition the following U.S. Presidents were still alive at that time: Grover Cleveland (22nd and 24th President), Benjamin Harrison (23rd President), William McKinley (25th President). For context, in November (seriously ... it's not until November) we will elect the 47th President of the United States.

Ice The Arm

Devon Dampier threw a lot on Saturday, and for a lot of yards. It's still a little odd to see for those of us that were here in the option years.

First, to Saturday. Devon Dampier threw for 338 yards, going 33-for-53 with a touchdown and two interceptions, and all those numbers were career highs.

The 33 completions were tied for the second-most in school history, equaling the 33 completions that Billy Garrison got when UNM played San Diego State on September 27, 1986.

His 53 attempts tied for the eighth-most, and they were the most thrown by a Lobo since Donovan Porterie's 56 attempts in 2009.

Both numbers trailed the ridiculous game by Jeremy Leach, who was 41-for-68 against Utah on November 11, 1989 when he threw for 622 yards.

NEW MEXICO STAT COMPARISON

UNM	Category	NMSU
	Points Per Game For	
44.8	Points Per Game Against	31.3
96	First Downs	60
120	Rushing Attempts	153
666	Rushing Yards	482
5.6	Average Per Rush	3.2
166.5	Average Per Game	120.5
5	Rushing TDs	3
97-165-6	Passing (Comp-Att-Int)	41-103-6
58.8	Completion Pct	39.8
1061	Passing Yards	353
265.3	Average Per Game	88.3
6	TD Passes	3
1727	Total Offense	835
6.1	Avg. Per Play	3.3
431.8	Avg Per Game	208.8
5-2	Fumbles-Lost	5-2
-0.50	Turnover margin/game	1.25
13-36.2	Punts-Net Avg	30-39.4
16/48 (33%)	Third Down Conversion	20/63 (32%)
4/7 (57%)	Fourth Down Conversion	3/5 (60%)
30:15	Average time of possession	29:59
4-18	Sacks-Yards	4-33



Lobos in the NCAA (2024)

Lobos III tile	HOALA (
Stat	Rank	Value
Total Offense	43	431.8
Rushing Offense	66	166.5
Passing Offense	T-41	265.3
Team Passing Efficiency	113	117.53
Scoring Offense	T-82	27.5
Total Defense	130	510.5
Rushing Defense	128	232.0
Passing Yards Allowed	119	278.5
Team Passing Efficiency Defense	130	174.94
Scoring Defense	132	44.8
Turnover Margin	T-82	-0.25
3rd Down Conversion Pct	T-103	0.333
4th Down Conversion Pct	T-60	0.571
3rd Down Conversion Pct Defense	127	0.489
4th Down Conversion Pct Defense	T-76	0.571
Red Zone Offense	T-58	0.882
Red Zone Defense	107	0.941
Net Punting	105	36.23
Punt Returns	T-126	0.00
Kickoff Returns	T-72	19.00
First Downs Offense	T-12	96
First Downs Defense	T-129	98
Fewest Penalties Per Game	132	11.25
Fewest Penalty Yards Per Game	123	83.75
Time of Possession	65	30:15
(133 teams ranked)		

Pre-Season Honors

Trace Bruckler - TE

Preseason All-Mountain West Athlon (4th team)

Tavian Combs - S

Preseason All-Mountain West Athlon (4th team)
Preseason All-Mountain West Phil Steele (4th team)

Kyler Drake - D

Preseason All-Mountain West Phil Steele (3rd team) Preseason All-Mountain West Athlon (4th team)

<u>Dimitri Johnson - LB</u>

Preseason All-Mountain West Athlon (4th team)

Andrew Henry - RB

Preseason All-Mountain West Athlon (4th team)

<u>Tyler Kiehne - NT</u>

Preseason All-Mountain West Phil Steele (4th team)

Caleb Medford - WR

Preseason All-Mountain West Athlon (4th team) Wuerffel Trophy Watch List Earl Campbell Tyler Rose Watch List

<u>Aaron Rodriguez - P</u>

Ray Guy Watch List

Isaiah Sillemon - OL

Preseason All-Mountain West Athlon (4th team)

Luke Wysong - WR/KR

Paul Hornung Watch List Comeback Player of the Year Watch List But about that option. Yes, there was a time that UNM barely threw the ball. For the season through four games, Dampier is 97-for-165 passing. The 97 completions through four games is more completions than UNM had in 2012 (79), 2013 (90), 2014 (76), or 2016 (96), and it's more attempts than 2012 (154) or 2014 (149).

Search Your Feelings, You Know It Be True

That horrendous bit of English was actually said by Darth Vader to Luke Skywalker in just a wonderful father-son moment in the Empire Strikes Back, right after telling him he was in fact his father, right after in fact slicing off his hand with a light saber, which is a giant laser that can cut through ANYTHING except another light saber.

Makes sense.

What also makes sense is that UNM's Luke, Luke Wysong, is nothing like his father Adam, although both played for UNM. Adam can search his feelings all he wants, but he never had a receiving day like Luke just did.

Wysong had 10 receptions on Saturday against Fresno State, marking the first double-digit reception game for a Lobo since Ty Kirk had 11 against New Mexico State on October 1, 2011 in the first game for interim head coach George Barlow.

Wysong, who had never broken 100 yards receiving in his career in a single game, now has a 129 and a 126-yard receiving game in the last three to his credit.

Wysong through four games has 30 catches, meaning he is five away from his career high for a season. He also has 407 yards receiving, averaging 101.8 yards per game. Wysong's 407 yards is already a career-high for him.

If you are wondering how many Lobos have ever had a 1,000-yard season receiving, the answer is nine.

Wysong is one of 13 players that are averaging triple-digit receiving yards, and his 7.5 catches per game ranks 10th nationally.

Tu	 			
			. • .	1 -1
	 \smile	\sim		_

2023	Takeaways	Pts.	Giveaways	Pts.
at TAMU	0	0	1	7
TTU	2	14	2	0
NMSU	0	0	1	7
at UMASS	0	0	0	0
at WYO	0	0	2	7
SJSU	0	0	1	7
HAW	4	14	0	0
@NEV	0	0	3	18*
UNLV	0	0	2	14
@BSU	0	0	1	3
@FS	1	0	2	0
USU	1	0	0	0
Total	8	28	15	63
1 1818 A T				

UNM Turnover Margin: -7
UNM TO Scoring Margin: -35 (UNM 4-of-7, Opp 10-of-15)

2024	Takeaways	Pts.	Giveaways	Pts.		
MSU	2	14**	1	0		
@ARIZ	2	7	2	10		
@AUBURN	2	0	2	10		
FS	0	0	3	15		
@NMSU						
AF						
@USU						
@CSU						
WYO						
@SDSU						
WSU						
@HAW						
Total	6	21	8	35		
UNM Turnover I	Margin: -2					
UNM TO Scoring Margin: -14 (UNM 3-of-6, Opp 6-of-8)						

Bronco Mendenhall Does Not Have Cataracts, But He is Seeing Yellow

*denotes Defensive TD

During Mountain West media days, the league had Gabe Lopez and Luke Wysong do an imitation of head coach Bronco Mendenhall, and Wysong was quick to grab reading glasses as a prop. While Mendenhall uses reading glasses at times, he doesn't have cataracts, but a side-effect of cataracts is seeing yellow, and he is definitely doing that.

One week after UNM had 16 penalties, tying a school record for most penalties in a road game and tied for third-most in school history, UNM did one better worse, being called for 17 penalties in the game with Fresno State. Now, while several were questioned by the announcing crew to truTV including a hold that nullified a 58-yard touchdown pass and a curious offside call that nullified an onside kick recovery, 17 penalties are 17 penalties. The 33 penalties in back-to-back games by default are the most in school history.

Overall, UNM is being whistled for the second-most penalties in the FBS, behind San Diego State which is getting whistled a whopping 13.0 times per game. UNM's 45 total penalties on the season is tied for the most in the FBS, tying with a different Mountain West school, Nevada, which also has 45 penalties, although they have played in five games.

Maybe They have Been Talking with Colby Brewer

Later in the notes you can read about Colby Brewer of the Lobos, a former Navy Special Ops man who dismantled explosives. The Lobo defense through the first three games had allowed several explosive plays, and not little firecracker-type explosives but more like the M-80 keep them away from your hands type of explosives.

Entering the week, New Mexico had allowed six plays of 40 or more yards, and that tied for the most in the nation. Against Fresno State, the Lobo defense was solid, allowing just 345 yards. The longest play against UNM was a 29-yard pass. That effort moved UNM from 134th nationally to a tie for 116th. The irony is the team that has now allowed the most 40-yard scrimmage plays is this week's opponent, New Mexico State.

Additionally, UNM's 345 yards allowed marked the second straight game UNM lopped off 100 yards off its total defense. After allowing Arizona 627 yards, UNM chopped off 124 yards down to 503 against Auburn. After that, UNM allowed 158 fewer against Fresno State at 345



Associated Press Poll (Sept. 22, 2024)

Pl. Team (First-place	ce votes)Record	Pts	Prev.
1. Texas (44)	1527	4-0	1
2 Georgia (13)	1482	3-0	2
3 Ohio State (5)	1432	3-0	3
4 Alabama	1328	3-0	4
5 Tennessee	1283	4-0	6
6 Ole Miss	1269	4-0	5
7 Miami (FL)	1139	4-0	8
8 Oregon	1073	3-0	9
9 Penn State	1051	3-0	10
10 Utah	1037	4-0	12
11 Missouri	1009	4-0	7
12 Michigan	805	3-1	18
13 Southern Cal	690	2-1	11
14 LSU	637	3-1	16
15 Louisville	553	3-0	19
16 Notre Dame	546	3-1	17
17 Clemson	540	2-1	21
18 Iowa State	530	3-0	20
19 Illinois	458	4-0	24
20 Oklahoma State	388	3-1	14
21 Oklahoma	375	3-1	15
22 BYU	327	4-0	NR
23 Kansas State	168	3-1	13
24 Texas A&M	77	3-1	25
25 Boise State	69	2-1	NR

Others receiving votes: Washington St. 67, Indiana 63, Boston College 55, UNLV 53, Pittsburgh 37, Nebraska 25, Iowa 24, James Madison 11, South Carolina 7, Liberty 4, Arkansas 3, UCF 3, Arizona 2, SMU 2, Navy 1.

AFCA Coaches Poll (Sept. 22, 2024)

Pl. Team	Record	Pts 1	st PlF	rev	+/Hi/Lo
1 Georgia	4-0	.1350	35	1	1/1
2 Texas	4-0	.1324	18	2	2/4
3 Ohio State	3-0	.1279	2	3	2/3
4 Alabama	3-0	.1185	0	4	4/5
5 Ole Miss	4-0	.1145	0	5	5/6
6 Tennessee	4-0	.1094	0	7	.+16/15
7 Oregon	3-0	.1016	0	6	1 3/7
8 Penn State	3-0	967	0	8	7/9
9 Miami (FL)	4-0	912	0	11	.+2 9/19
10 Utah	4-0	904	0	10	10/13
11 Missouri	4-0	887	0	8	3 8/11
12 Michigan	3-1	692	0	17	.+5 8/17
13 LSU	3-1	632	0	16	.+312/19
14 Notre Dame	3-1	553	0	18	.+47/19
15 Clemson	2-1	542	0	19	.+414/22
16 USC	2-1	520	0	12	4 11/23
17 Louisville	3-0	509	0	20	.+317/NR
18 Oklahoma	3-1	404	0	13	5 13/18
19 Iowa State	3-0	386	0	21	.+219/NR
20 Oklahoma State	3-1	326	0	15	5 14/20
21 Illinois	4-0	307	0	NR	.+521/NR
22 BYU	4-0	167	0	. NR .	+2122/NR
23 UNLV	3-0	124	0	25	. +2 . 23/NR
24 Texas A&M	3-1	119	0	24	20/NR
25 Kansas State	3-1	116	0	14	-11 14/25

Others receiving votes: Washington State 94; Indiana 67; Pittsburgh 50; Boise State 42; UCF 35; Iowa 34; Arizona 16; Boston College 15; Duke 14; James Madison 13; Nebraska 7; Washington 6; Rutgers 5; Colorado 5; SMU 4; South Carolina 2; Navy 2; Liberty 2: Arkansas 2:

And Then There Were Five

The strength of the 2023 Lobo Football team was the offensive line. It's also why in this day and age, one guy graduated and the other four transferred to Power 4 schools. In their stead, Bronco Mendenhall has 16 new offensive lineman, and six of those have now made their first FBS starts.

Overall, 10 Lobos have seen snaps on the offensive line this season, and after four games, Devon Dampier has hardly been touched. The Lobo offensive line hasn't allowed a sack yet this season, and according to PFF, the line has allowed one hit on Dampier charged to them.

Amazingly, nearly single snap taken by an offensive lineman this season did not take a snap for UNM last season. Of the 1,565 snaps

taken by offensive linemen this season, two have been taken by a player who had ever played a down for the Lobos (Jermarques Bailey), a paltry 0.1%

Only five FBS schools to this point in the season have not allowed a sack, and of the five, two are option teams, and UNM has thrown the most passes of any of them.

PI.	Team	Att.	Sacks
1.	New Mexico	165	0
2.	Georgia Tech	150	0
3.	Northern Illinois	92	0
4.	Air Force	42	0
5.	Army	25	0

Super Annoying Stat

85.4%

That's UNM's opponents field goal kicking over the last three seasons,going 41-for-48 and that would probably win the Groza Award. In 2022, opponents were 15-for-18, and last year 20-for-24. In 2024, so far UNM's opponents are 6-for-6.

Taylor's Heater

Bryson Taylor over the first 21 games of his career, covering two seasons, had a grand total of one pass breakup. This year he has been on a little bit of a heater. Through four games, Taylor has seven pass breakups, and he is more than halfway to getting his name on the single-season charts. Taylor would need just four more over the last eight games of the regular season to get on the list, as 11 would actually tie him for ninth place. The last time a Lobo had 11 PBUs in a season was in 2022 when Jerrick Reed II (who is now on the Seattle Seahawks) had 11.

Taylor's seven PBUs is tied for the national FBS lead and it's a high enough total that he would have tied for the team lead in both 2015 and 2018. The player he is tied with, he just saw on the other sideline as his seven ties him with Al'Zillion Hamilton with seven.

The answer to the ultimate question of life, the universe, and everything

If you've ever watched *The Hitchhiker's Guide to the Galaxy* (and yes, I'm one of those who would say read the book ... it's so much better, and you should read more ... it's good for you), you know that the answer to the ultimate question of life, the universe and everything is the number 42.

That bodes well for UNM then. Beside the fact that the No. 42 is retired for the great Bobby Santiago, 42 represents the number of transfers into the Lobo program this season as Bronco Mendenhall and company needed to replenish and fortify, and better the roster.

The 42 is easily the most in Lobo history, bettering the 30 from last year. Where does the 42 stand for the school with the most transfers? We did the research, and for the second straight year, Colorado has the most transfers, this time with 44 but they are tied with Charlotte, and UNM is third with 42. When you couple the transfers with the 17 freshmen, UNM has 59 newcomers, and that total ranks 12th overall

Overtime Stat

5-6

UNM's all-time record in overtime after beating UMass 34-31 in Week 4. UNM is 3-3 on the road, 2-3 at home, and 3-5 in single OT.

Most Total Transfers

1.	Colorado	44
	Charlotte	44
3.	New Mexico	42
4.	Utah State	38
5.	New Mexico State	36
	North Texas	36
7.	San Diego State	33
	Arizona State	33
	Middle Tennessee State	33
10	. Houston	32

Most Total Newcomers

1.	North Texas 77
2.	Army74
3.	Charlotte 71
4.	Navy 69
5.	Arkansas State64
6.	Colorado63
7.	Michigan State 61
	Troy 61
9.	Nebraska 60
	Arizona State 60
	Middle Tennessee State 60
12.	New Mexico59
	Houston59

Power 4 Fun

Well generally, playing a Power 4 isn't associated with fun, but it will be for UNM as the team will play two Power 4 teams (and one former Power 4 in Washington State which counts as a Power 4 this year and next year but not in 2026 when the Pac-12, which is the Pac-2, becomes the Pac-6, but maybe the Pac-8, which is what it was 1978, because who doesn't want to go back to 1978?). UNM took on Arizona and Auburn in back-to-back games (with a bye week between the two games). It marked the first time UNM faced two Power 4 teams in the same season since 2015 when UNM lost to Arizona State in the regular season 34-10 and then to Arizona in the Gildan New Mexico Bowl 45-37. The last time UNM faced off with two such opponents in the regular season was in 2012 when UNM in Bob Davie's first season when UNM lost to Texas (45-0 in a game that was 10-0 at the half) and Texas Tech (49-14) in back-to-back weeks.



Career Starts (UNM only)

	Career	JLa	Ш	, ,	UN	ТМ	UI	Hy)
	FENSE							
QB	s							
4	Devon Dampier							
16	Isaiah Chavez							
	s							
6	Eli Sanders							
21	Javen Jacobs							
5	Trace Bruckler							
38	Isaiah Sillemon							
19	Magnus Geers							
15	Luke Wysong							
12	Caleb Medford							
18	Ryan Davis							
87	Justin Holaday							
14	Shawn Miller				,			
7	Nic Truiillo							
ÓL								
	Tavien Ford							
76	Wallace Unamba							
56	Beraka Beckett							
78	Richard Pearce							
66	McKenzie Agnello.							
52	Laiuan Owens							
75	Tevin Shaw							
					-			
DEI	FENSE						2	2
DEI DL	FENSE	'19						
			.'20	'21	'22	'23	'24	Total
DL			<u>.'20</u>	'21 0	'22 3	'23 11	'24 4	Total
<u>DL</u> 45	Kyler Drake Gabriel Lopez Tyler Kiehne	 	20 		'22 3 	'23 11 12	4 4	18 16
DL 45 9	Kyler Drake	 	<u>.'20</u> 		'22 3 0	'23 11 12 11	4 4 4 	Total181611
DL 45 9 7 99 89	Kyler Drake		20 	0 0 3	'22 3 0 5	11 12 11 0	4 4 4 3	Total18161111
DL 45 9 7 99 89 97	Kyler Drake			0 0 3		'23 11 12 11 0	'24 4 4 3 3 1	Total181611113
DL 45 9 7 99 89 97 17	Kyler Drake					'23 11 12 11 0	'24 4 4 3 3 1 1	Total181611
9 7 99 89 97 17 88	Kyler Drake				'22 3 0 5 1 (TE)	'23 1112110 0	'24 4 3 3 1	Total
DL 45 9 7 99 89 97 17 88 LBs	Kyler Drake		.'20	0 3 	'22 3 0 5 1 (TE) '22	'23 11 12 11 0 0 0	'24 44 33 111	Total18161131111
9 7 99 89 97 17 88 LBs 22	Kyler Drake		.'20	0 3 		'23 1112 110 	'24 44 33 1111	Total1816113111
DL 45 9 7 99 89 97 17 88 LBs 22	Kyler Drake	19	.'20		'22 3 0 5 5 1(TE) '22	'23 11 12 11 0 	'244433111	Total181611
DL 45 9 7 99 89 97 17 88 LBs 22 24 33	Kyler Drake		.'20		'22 3 0 5 1 (TE) '22	'23 1112110 0	'2443311122424	Total1816113111
DL 45 9 7 99 89 97 17 88 LBs 22 24 33 11	Kyler Drake Gabriel Lopez Gabriel Lopez Tyler Kiehne Bryce Santana Moso Tuitele Devin Brandt-Epps Okiki Olorunfunmi Joe Maez Dimitri Johnson Jayden Wilson Randolph Kpai Mihalis Santorineo	 	.'20		'22 3 0 5 	'23111200	'24433112242424	
DL 45 9 7 99 89 97 17 88 LBs 22 24 33 11	Kyler Drake Gabriel Lopez Tyler Kiehne Bryce Santana Moso Tuitele Devin Brandt-Epps Okiki Olorunfunmi Joe Maez Dimitri Johnson Jayden Wilson Randolph Kpai Mihalis Santorineo Ja'Shon Lowery		.'20		'22 3 0 5 (TE) '22 	'23	'24 4433111	Total 18 16 111 11
DL 45 9 7 99 89 97 17 88 LBs 22 24 33 11	Kyler Drake Gabriel Lopez Gabriel Lopez Tyler Kiehne Bryce Santana Moso Tuitele Devin Brandt-Epps Okiki Olorunfunmi Joe Maez Dimitri Johnson Jayden Wilson Randolph Kpai Mihalis Santorineo Ja'Shon Lowery		.'20	'21	'22 3	'23 11	'24 	Total
DL 45 9 7 99 89 97 17 88 LBs 22 24 33 11 DBs 16	Kyler Drake	'19	'20	'2133 '21 '21	'22 	'23 	'24 4 4 3 3 1 1 1 2 2 4 2 2	
DL 45 9 7 99 89 97 17 88 LBs 22 24 33 11 DBs 16 8	Kyler Drake Gabriel Lopez Gabriel Lopez Tyler Kiehne Bryce Santana Moso Tuitele Devin Brandt-Epps Okiki Olorunfunmi Joe Maez Jomitri Johnson Jayden Wilson Randolph Kpai Mihalis Santorineo Ja'Shon Lowery Tavian Combs Christian Ellis			'21333	'22 	'23 11	'24 4	Total
DL 45 9 7 99 89 97 17 88 LBs 22 24 33 11 DBs 16 8	Kyler Drake Gabriel Lopez Tyler Kiehne Bryce Santana Moso Tuitele Devin Brandt-Epps Okiki Olorunfunmi Joe Maez Dimitri Johnson Jayden Wilson Randolph Kpai Mihalis Santorineo Ja'Shon Lowery Tavian Combs Christian Ellis Bryson Taylor	'19 S'19		'21	'223	'23 11	'24 4 4	Total
DL 45 9 7 99 89 97 17 88 LBs 22 24 33 11 DB: 16 8 13 34	Kyler Drake	'19 S'19	.'20	'213321 '21	'22 3	'231112110	'24 4 4 4	Total
DL 45 9 7 99 89 97 17 88 LBs 22 24 33 11 DBs 16 8 13 34 20	Kyler Drake Gabriel Lopez Gabriel Lopez Gabriel Lopez Tyler Kiehne Bryce Santana Moso Tuitele Devin Brandt-Epps Okiki Olorunfunmi Joe Maez Dimitri Johnson Jayden Wilson Randolph Kpai Mihalis Santorineo Ja'Shon Lowery Tavian Combs Christian Ellis Bryson Taylor Noa Pola-Gates Dereck Moore	'19 'S'19	.'20 	'21	'22 	'2311	'24 4 4 3 3 1 1 2	
DL 45 9 7 99 89 97 17 88 LBs 22 24 33 11 DBs 16 8 13 34 20 1	Kyler Drake Gabriel Lopez Gabriel Lopez Gabriel Lopez Tyler Kiehne Bryce Santana. Moso Tuitele Devin Brandt-Epps Okiki Olorunfunmi Joe Maez i Dimitri Johnson Randolph Kpai Mihalis Santorineo Ja'Shon Lowery. s Tavian Combs Christian Ellis Bryson Taylor Noa Pola-Gates Noah Avinger.		.'20'20'20	'21	'22 3 5 5 1(TE)'22 3 .	'23	'24 4 4 1 2 2 4 4 2	Total
DL 45 9 7 99 89 97 17 88 LBs 22 24 33 11 DB 16 8 13 34 20 1 29	Kyler Drake Kyler Drake Gabriel Lopez Tyler Kiehne Bryce Santana Moso Tuitele Devin Brandt-Epps Okiki Olorunfunmi Joe Maez Dimitri Johnson Jayden Wilson Randolph Kpai Mihalis Santorineo Ja'Shon Lowery S Tavian Combs Christian Ellis Bryson Taylor Noa Pola-Gates Dereck Moore Noah Awinger Aaron Smith		.'20'20'20	'21 '3 '3 '21 '21 '11 '21 '21 '21	'22 	'23	'24 4 4 3 3 1 1 2 4 4 2	Total
DL 45 9 7 7 99 89 97 17 88 LBs 22 24 33 11 DB 16 8 13 34 20 1 29 28	Kyler Drake		.'20	'21333	'22 	'23	'24 4 4 3 3 1 1 2 4 4 2 4 4 4 4 2	Total
DL 45 9 7 99 89 97 17 88 LBs 22 24 33 11 DB 16 8 13 34 20 1 29	Kyler Drake Kyler Drake Gabriel Lopez Tyler Kiehne Bryce Santana Moso Tuitele Devin Brandt-Epps Okiki Olorunfunmi Joe Maez Dimitri Johnson Jayden Wilson Randolph Kpai Mihalis Santorineo Ja'Shon Lowery S Tavian Combs Christian Ellis Bryson Taylor Noa Pola-Gates Dereck Moore Noah Awinger Aaron Smith		.'20	'21 '3 '3 '21 '21 '11 '11 '21 '21	'22 	'23	'24 4 4	Total

Lobos in the NFL

Jason Sanders Miami Dolphins

Sanders is entering his seventh season with Miami after getting drafted in the seventh round by Miami. Over his first six seasons he was 233-for-240 on extra points in his career and 150-for-180 on field goals, with a long of 57. He has hit 360 of 486 kickoffs for touchbacks. He was named to the PFWA 2018 All-Rookie Team and is Miami's all-time leader in field goal accuracy. He has six game-winning field goals in the final two minutes and in overtime, and he also has a touchdown reception in his career. He led the NFL in field goals and points in 2020.

Corey Bojorquez Cleveland Browns Punter

Bojorquez is in his third season with Cleveland after one year with Green Bay and his first three with Buffalo. He spent the 2018 camp with New England after earning an invite to tryout camp and then getting signed to a free agent contract. He was snagged off waivers by Buffalo and started for three seasons. He then signed a free agent contract with the L.A. Rams, but was traded to Green Bay right before the 2021 season. He has played in 90 career games with a 46.8 career average. In 2020 Bojorquez led the NFL with a 50.8-yard average, just the fourth 50.0-yard average in NFL history. In 2021, his 82-yard punt was the longest in the NFL.

Jerrick Reed II Seattle Seahawks Safety

Reed is in his second season with the Seahawks after being drafted by the team in the sixth round in 2023. In his first season, playing mostly on special teams, he recorded 11 tackles in 10 games before a season-ending injury

D'Angelo Ross Houston Texans Defensive Back

Ross is in his fifth season after signing a free agent contract with the Houston Texans. After two years on New England's practice squad, he was activated for New England's final game of the 2020 season and then played three games in 2021. In 2023 he saw action in 13 games. Overall he has played in 16 NFL games with one start, and has 11 tackles to his credit.

Speaking of the Schedule...

The Mountain West schedule is just seven games this season instead of eight, since the league has a scheduling alliance with Oregon State and Washington State for the next two years this year only and those games don't count as conference games. Oregon State and Washington State also aren't involved in postseason awards as well.

However, UNM will have three bye weeks for the first time in a season in school history. The Lobos also have just five home games for the first time since 2005, which was also the last time that UNM played an 11-game schedule. Also, yes, we remember that UNM famously became the first time in since 1914 (Clemson) to play at least a seven-game season without a home game and the first time in FBS history to play an entire season without a home game or a game within its own home state. Still can't forget that one.

Consistency Stat

7

That's the number of points scored in every game this season by kicker Luke Drzewiecki, who has scored 28 points over his four games, putting in seven against Montana State, Arizona, Auburn and now Fresno State.

UNM will play just three homes games over the first 10 weeks of the season. The last time UNM had five non-conference games scheduled in a season was in 2012 when UNM went 3-2, beating Southern, New Mexico State and Texas State but losing at Texas Tech and Texas.

Well That was Fast...

When Bronco Mendenhall was hired, on that day (December 6, 2023), he was quite obviously 12th in terms of longevity among all Mountain West coaches at one day.

When the season starts, just 253 days later ... amazingly he is tied for seventh, and he would be fifth if the announcement was three days earlier. Seriously. The 2024 season will see eight new head coaches in the Mountain West, and that's easily the most new coaches since the 1999 season, when all nine coaches were new to the Mountain West ... because it was the first season of the league.

Mountain West Coaches By Longevity of December 5, 2023				Mountain West Coaches By Longevity on August 24,2024			
No.	Coach	School	Hired	No.	Coach	School	Hired
1.	Troy Calhoun	Air Force	12/22/06	1.	Troy Calhoun	Air Force	12/22/06
2.	Craig Bohl	Wyoming	12/8/13	2.	Jay Norvell	Colorado State	12/6/21
3.	Brent Brennan	San Jose State	12/7/16	3.	Timmy Chang	Hawai'i	1/22/22
4.	Brady Hoke	San Diego State	1/8/20	4.	Barry Odom	UNLV	12/6/22
5.	Blake Anderson	Utah State	12/12/20	5.	Spencer Danielson	Boise State	12/3/23
6.	Jay Norvell	Colorado State	12/6/21	6.	Jeff Choate	Nevada	12/4/23
7.	Jeff Tedford	Fresno State	12/8/21	7.	Bronco Mendenhal	New Mexico	12/6/23
8.	Timmy Chang	Hawai'i	1/22/22		Sean Lewis	San Diego State	12/6/23
9.	Barry Odom	UNLV	12/6/22		Jay Sawvel	Wyoming	12/6/23
10.	Spencer Danielson	Boise State	12/3/23	10.	Ken Niumatalolo	San Jose State	1/21/24
11.	Jeff Choate	Nevada	12/4/23	11.	Nate Drieling	Utah State	7/2/24
12.	Bronco Mendenhall	New Mexico	12/6/23	12.	Tim Skipper	Fresno State	7/15/24

Things We Never Thought We Would Type

Bronco Mendenhall is currently seventh among all FBS coaches in total wins with 135. The 135 wins is the most for a coach hired by UNM at the time of his hiring. Mendenhall was actually eighth when he was hired, but then Nick Saban retired. We opted not to send him a card (we might be a Dolphin fan). Mendenhall has 135 wins, and he will need more retirements as in sixth place is Kyle Whittingham with 162 wins.

Mendenhall is also fifth in all-time MW wins with 39, a neat trick considering only six of his 11 seasons at BYU were as members of the Mountain West. He is also fifth in all-time winning percentage. All of those lists, along with Mendenhall's record against all opponents and other fun statistical stuff like that is located on his pages starting on pages 31 and 32.

They Were Just Keeping Up With the Head Coach

In the past coaching cycle, two different publications named Bronco Mendenhall either an A or A+ hire, or the best hire of the coaching cycle. 247 Sports graded all the coaching hires (doing so twice, as it had looked settled until Nick Saban retired, kicking off a chain of

coaching moves that necessitated some new grades). That didn't matter as the only coach in the complete hiring cycle to get an A+ grade was the hire of Mendenhall. CBS Sports also gave out one A+ and it was for Mendenhall's hire.

Athlon Sports ranked the hire of Mendenhall as the best of the cycle with an A+, well, the players had something to shoot for grade wise. Now, UNM's grade report history goes back to 1988 (obviously there were grades before 1988, but as for good record-keeping of those grades? Whoever had them doesn't work here anymore), so over the course of the previous 75 semesters, the best the Lobo Football had every done collectively was a 3.05 in the Spring of 2023. The team had a 3.10 in the pass/fail COVID semester of the Spring of 2020.

What did the team do in the first semester under Bronco Mendenhall? They destroyed the old record. The team, a team with over 30 newcomers and transfers last semester AND still had players on scholarship that were in the transfer portal, recorded a 3.22 GPA.

Scoring Stat

19

That's number of touchdowns responsible for by Devon Dampier in his 13-game career. In order to make the career list, he would need to get to 37 touchdowns responsible.

It marked the highest GPA in the history of the program, and it very quick tangible piece of evidence that it's a whole new era.



UNM vs. Ranked Teams

New Mexico is 6-61 all-time against ranked opponents dating back to the 1940 season. UNM is 4-26 at home vs. ranked opponents, 2-34 on the road and 0-1 on neutral fields. UNM's last win over a ranked opponent was on October 25, 2003 when the Lobos won at No. 23 Utah 47-35. UNM's last win over a top 10 program was also against Utah, a 23-21 win on November 5, 1994. UNM is 1-18 all-time against top-10 teams and 0-5 vs. top-five teams. UNM has lost 26 straight to ranked foes.

top-live teams. Only no			
Opponent (RK)	Res	Score	Date
Texas Tech (18)	W	19-14	Nov. 30, 1940
at Army (1) Air Force (9)	L L	0-51 7-45	Nov. 11, 1950
Wyoming (7)	L	6-42	Nov. 22, 1958 Nov. 11, 1967
at Kansas (8)	Ĺ	7-68	Oct. 5, 1968
at Arizona State (9)	Ĺ	21-33	Nov. 21, 1968
Arizona State (14)	Ĺ	28-60	Oct. 23, 1971
at Arizona State (19)	Ĺ	7-60	Nov. 11, 1972
Arizona State (12)	Ĺ	24-67	Oct. 6, 1973
Arizona (15)	Ĺ	10-15	Sept. 28, 1974
at Arizona State (14)	L	7-41	Oct. 26, 1974
Arizona State (11)	L	10-16	Oct. 11, 1975
at Arizona (17)	W	44-34	Oct. 25, 1975
BYU (19)	L	8-21	Nov. 13, 1976
at BYU (14)	L	19-54	Sept. 30, 1977
at BYU (11)	L	7-59	Oct. 27, 1979
BYU (19)	W	25-21	Sept. 6, 1980
at Missouri (17)	L	16-47	Sept. 13, 1980
at BYU (19)	L	21-66	Oct. 15, 1983
BYU (4)	L	0-48	Oct. 25, 1984
Air Force (18)	L	12-49	Sept. 28, 1985
at Nebraska (13)	L	7-38	Oct. 5, 1985
BYU (9)	L	23-45	Oct. 19, 1985
at Tennessee (10)	L	21-35	Sept. 6, 1986
at BYU (9)	L	30-31	Sept. 13, 1986
BYU (19)	L	3-24	Sept. 2, 1989
Fresno State (23)	W	45-22	Nov. 18, 1989
Arizona (20)	L	10-25	Sept. 15, 1990
at Wyoming (23) at BYU (7)	L	22-25 31-55	Oct. 13, 1990 Oct. 29, 1990
BYU (19)	Ĺ	31-33	Sept. 4, 1993
Colorado State (21)	Ĺ	31-34	Oct. 1, 1994
Utah (8)	w	23-21	Nov. 5, 1994
Texas Tech (22)	L	7-34	Oct. 28, 1995
at BYU (25)	L	14-17	Sept. 21, 1996
vs. Colorado State (20)	L	13-41	Dec. 6, 1997
BYU (20)	L	7-31	Oct. 16, 1999
BYU (17)	L	20-24	Oct. 13, 2001
at N.C. State (25)	L	14-34	Aug. 24, 2002
at Colorado State (20)	L	14-22	Nov. 23, 2002
at Utah (23)	W	47-35	Oct. 25, 2003
Utah (14)	L	7-28	Oct. 1, 2004
at BYU (23)	L	17-42	Nov. 18, 2006
at BYU (8)	L	3-21	Oct. 11, 2008
Utah (9)	L	10-13	Nov. 1, 2008
at Utah (14)	L	14-45	Nov. 7, 2009
BYU (22)	L	19-24	Nov. 14, 2009
at TCU (4)	L	10-51	Nov. 28, 2009
at Oregon (11)	L	0-72	Sept. 4, 2010
Utah (14)	L	14-56	Sept. 18, 2010
TCU (3)	L	17-66	Nov. 27, 2010
at Arkansas (13)	L	3-52	Sept. 10, 2011
at Boise State (8)	L	0-45	Dec. 3, 2011
at Texas (17)	L	0-45	Sept. 8, 2012
Boise State (24)	L	29-32	Sept. 29, 2012
at Fresno State (15)	L	28-69	Nov. 23, 2013
Arizona State (17) at Colorado State (22)	L	23-58 20-58	Sept. 6, 2014 Nov. 22, 2014
Boise State (19)	L	21-49	Oct. 3, 2016
at Wisconsin (5)	Ĺ	14-45	Sept. 8, 2018
Boise State (23)	Ĺ	14-45	Nov. 16, 2018
at Notre Dame (7)	L	14-66	Sept. 14, 2019
at Boise State (19)	Ĺ	9-42	Nov. 16, 2019
at Texas A&M (5)	Ĺ	0-34	Sept. 18, 2021
at San Diego St. (25)	Ĺ	7-31	Oct. 9, 2021
at Texas A&M (23)	Ĺ	10-52	Sept. 2, 2023
at Arizona (21)	L	39-61	Aug. 31, 2024

Eight is Enough? Is it?

Bronco Mendenhall has been a head coach for 17 previous seasons, so that's a lot of players that he has coached. Well, it would only stand to reason that at least one of them would eventually be on his staff for year 18.

But eight?

Among the 10 full-time assistant coaches on staff for Mendenhall, eight were coached by Mendenhall in college.

The great eight are Jason Beck (BYU), Famika Anae (BYU), Kirk Garner (Virginia), Matt Johns (Virginia), Nick Howell (BYU), Shane Hunter (BYU), Jan Jorgensen (BYU) and Charles Mack (Virginia). Only Micah Simon and Donte Wilkins were not coached in college at any point by Mendenhall.

It got us (and Bronco) wondering if that was the most in the country. It's not even close.

The only school with even FOUR assistant coaches that played at one time for the head coach is lowa, as Kirk Ferentz has coached four of his players. Utah is close, but of their four players, two played under Kyle Whittingham when he was an assistant coach at Utah.

It should be noted that UNM's total doesn't include guys like Director of Operations Joe Spaziani or Director of Scouting Evan Butts or several of UNM's graduate assistants.

The Old Man Down the Road

In 1984, Credence Clearwater Revival front man John Fogerty had his first solo top 10 hit after a 13-year solo career with "The Old Man Down the Road", hitting number ten on the Billboard charts. In 2024, forty years later, the Lobos could potentially play that song for a freshman. Colby Brewer is a member of the squad, and he is the oldest position player in the FBS in 2024 checking in at 29 years of age. He is just ahead of Arkansas wide receiver Monte Harrison as Brewer a little over two months older.

While Harrison's excuse is a good one, having played baseball (including 50 games with the Marlins and Angels and being one of four players traded for eventual National League MVP Christian Yelich), it's not as good as Brewer's. What's he been doing?

Dismantling bombs. Seriously.

Brewer was in the United States Navy from 2015-2024, serving as in Navy Special Operations for nine years. His primary responsibility was disarming bombs and IED (improvised explosive device). Suddenly running down on special teams isn't a big scary thing. Brewer is the oldest position player, and overall he is the sixth-oldest player in the game.

Oldest Players in FBS	School	Hometown	Birthday
Luke Larsen (P)	East Carolina	Keilor Park, Australia	7/18/1992
Jordan Noyes (K)	Colorado State	Dartford, England	8/3/1992
Hugh Robertson (P)	Illinois	Melbourne, Australia	1/16/1993
Eric Goins (K)	Notre Dame	Herndon, Virginia	12/25/1993
Mark Crawford (P)	Minnesota	Perth, Western Australia	12/28/1993
*Colby Brewer (LB)	New Mexico	Lynchburg, Virginia	5/30/1995
*Monte Harrison (WR)	Arkansas	Lee's Summit, Missouri	8/10/1995
*Alex Raich (LB)	Kansas	Chur, Switzerland	11/17/1996
Mark Vassett (P)	Colorado	Melbourne, Australia	12/4/1996
Adam Jacklin (P)	UTEP	Melbourne, Australia	8/2/1997
*David Marshall (DL)	Baylor	Waxahachie, Texas	11/11/1997
*Cam McCormack (TE)	Miami	Bend, Oregon	4/2/1998
*Keenan Pili (LB)	Tennessee	Las Vegas, Nevada	5/29/1998
Wilson Berry (P)	Kentucky	Maribyrnong, Australia	6/8/1998
*Sylvian Yondjouen (DL)	Georgia Tech	Ruisbroek, Belgium	6/21/1998
*Syrus Dumas (CB)	UTSA	Birmingham, Alabama	
10/16/1998	25		Stat Fran
*Fa'Najae Gotay (LB)	Auburn	Fort Meyers, Florida	l le de

Symbolism

11/12/1998

*non-kicker

If you look at UNM's roster on previous pages, there's a lot of symbols, so much so that you might think Professor Robert Langdon was needed or maybe did the roster himself. However, with COVID still being a thing we are all dealing with (it was only three years ago, which is baffling), here is what everything means.

In the experience column, returners either have a 1VL, 2VL or 3VL, meaning you lettered that many times (played more than four games or made a start) an SQ, which means you were on the team but didn't play enough, on an RS, which means they redshirted. If you redshirt, that RS stays with you for the duration of your career (provided you redshirted at UNM).

New players have either HS for high school last year, JC for junior college last year, or TR for a transfer that played at a four-year school last year.

Stat Frank Hates Updating

5,446

That's the number of days since UNM's last blocked punt (October 31, 2009 to August 24, 2024). The Lobos have the longest streak in the FBS. Overall, opponents have punted 852 consecutive times without a Lobo block. The next longest streak? Utah has the next longest streak at October 24, 2015.

As for the symbols, if you see a # sign, that just means a player has a redshirt year available. There are a few players (Kyler Drake for

25



Series History vs. New Mexico State

Opponent
9/16/2023
10/15/2022
9/11/2021
9/16/2023
10/15/2023
10/15/2023
10/15/2023
10/15/2023
10/15/2023
10/15/2023
10/15/2018
9/12/2019
10/3/2015
10/3/2015
10/3/2015
10/3/2015
10/3/2015
10/3/2015
10/3/2015
10/3/2015
10/3/2015
10/3/2015
10/3/2015
10/3/2015
10/3/2015
10/3/2015
10/3/2015
10/2/1997
10/21/1997
10/21/1998
10/21/1998
10/21/1998
10/21/1998
10/21/1998
10/21/1998
10/21/1998
10/21/1998
10/21/1998
10/21/1998
10/21/1998
10/21/1998
10/21/1998
10/21/1998
10/21/1998
10/21/1998
10/21/1998
10/21/1998
10/21/1998
10/21/1998
10/21/1998
10/21/1998
10/21/1998
10/21/1998
10/21/1998
10/21/1998
10/21/1998
10/21/1998
10/21/1998
10/21/1998
10/21/1998
10/21/1998
10/21/1998
11/21/1998
11/21/1998
11/21/1998
11/21/1998
11/21/1998
11/21/1998
11/21/1998
11/21/1998
11/21/1998
11/21/1998
11/21/1998
11/21/1998
11/21/1998
11/21/1998
11/21/1998
11/21/1998
11/21/1998
11/21/1998
11/21/1998
11/21/1998
11/21/1998
11/21/1998
11/21/1998
11/21/1998
11/21/1998
11/21/1998
11/21/1998
11/21/1998
11/21/1998
11/21/1998
11/21/1998
11/21/1998
11/21/1998
11/21/1998
11/21/1998
11/21/1998
11/21/1998
11/21/1998
11/21/1998
11/21/1998
11/21/1998
11/21/1998
11/21/1998
11/21/1998
11/21/1998
11/21/1998
11/21/1998
11/21/1998
11/21/1998
11/21/1998
11/21/1998
11/21/1998
11/21/1998
11/21/1998
11/21/1998
11/21/1998
11/21/1998
11/21/1998
11/21/1998
11/21/1998
11/21/1998
11/21/1998
11/21/1998
11/21/1998
11/21/1998
11/21/1998
11/21/1998
11/21/1998
11/21/1998
11/21/1998
11/21/1998
11/21/1998
11/21/1998
11/21/1998
11/21/1998
11/21/1998
11/21/1998
11/21/1998
11/21/1998
11/21/1998
11/21/1998
11/21/1998
11/21/1998
11/21/1998
11/21/1998 Site Albuquerque, NM Las Cruces, NM Score L 17-27 L 17-27 L 9-21 W 34-25 W 55-52 W 42-25 L 28-30 Albuquerque, NM Albuquerque, NM Las Cruces, NM Albuquerque, NM Las Cruces, NM L 31-32 Albuquerque, NM Las Cruces, NM W 38-29 W 38-35 W 66-17 W 27-14 L 28-42 L 14-16 L 17-20 Albuquerque, NM Las Cruces, NM Albuquerque, NM Las Cruces, NM Albuquerque, NM W 35-24 W 44-34 W 34-28 W 38-21 Las Cruces, NM Albuquerque, N Las Cruces, NM Albuquerque, NM Las Cruces, NM Albuquerque, NM Las Cruces, NM W 38-3 W 24-17 L 13-24 Albuquerque, NM Las Cruces, NM W 53-0 W 16-13 L 28-35 L 27-28 W 61-24 Albuquerque, NM Las Cruces, NM Albuquerque, NM Las Cruces, NM W 28-7 W 36-24 Albuquerque, NM Las Cruces, NM W 56-31 Albuquerque, NM Las Cruces, NM W 42-7 L 39-42 W 17-10 W 29-12 Albuquerque, NM Las Cruces, NM Albuquerque, NM Las Cruces, NM Las Cruces, NM W 45-13 W 36-34 L 14-17 W 45-14 W 34-27 W 61-21 Las Cruces, NM Albuquerque, NM Las Cruces, NM W 31-10 Albuquerque, NM Las Cruces, NM Albuquerque, NM Las Cruces, NM W 66-14 W 17-13 W 52-19 W 30-16 Albuquerque, NM Las Cruces, NM W 35-20 W 35-13 Albuquerque, NM Las Cruces, NM L 7-16 W 52-28 W 26-24 W 48-6 Albuquerque, NM Albuquerque, NM W 55-20 T 35-35 W 24-17 W 24-21 Albuquerque, NM Albuquerque, NM Albuquerque, NM Las Cruces, NM Albuquerque, NM Albuquerque, NM L 6-33 I 7-54 Albuquerque, N Las Cruces, NM L 6-20 W 18-14 Albuquerque, NM Las Cruces, NM Albuquerque, NM Albuquerque, NM W 41-7 Albuquerque, NM Albuquerque, NM Las Cruces, NM W 16-7 W 25-7 Albuquerque, NM Las Cruces, NM W 14-6 W 14-7 W 39-27 Albuquerque, NM Albuquerque, NM Las Cruces, NM W 28-6 Albuquerque, NM Las Cruces, NM W 23-0 W 20-0 Albuquerque, NM Las Cruces, NM Albuquerque, NM W 26-13 W 14-13 W 61-0 W 20-0 W 7-6 W 32-0 W 28-0 W 39-6 Albuquerque, NM Las Cruces, NM Albuquerque, NM Las Cruces, NM Albuquerque, NM Las Cruces, NM W 9-6 W 6-2 L 0-5 L 6-7 L 0-32 W 12-6 W 14-7 T 0-0 L 6-13 L 6-14 Albuquerque, NM Las Cruces, NM Albuquerque, NM Las Cruces, NM Albuquerque, NM Las Cruces, NM Albuquerque NM Las Cruces, NM Albuquerque, NM Las Cruces, NM T 7-7 W 14-13 Albuquerque, NM Las Cruces, NM Las Cruces, NM W 26-9 T 6-6 W 20-9 Albuquerque, NM L 0-6 L 0-6 L 0-7 W 6-0 L 7-14 W 24-2 L 3-110 Las Cruces, NM Albuquerque, NM Las Cruces, NM Albuquerque NM Las Cruces, NM Albuquerque, NM Las Cruces, NM Albuquerque, NM Albuquerque, NM Albuquerque, NM Las Cruces, NM W 51-0 W 13-0 T 7-7 L 0-13 L 0-27 Albuquerque, NM Las Cruces, NM Albuquerque, NM 11/21/1908 Las Cruces NM W 10-6 11/29/1906 11/29/1906 11/30/1905 1/1/1894 Albuquerque, NM

example) who have redshirted already, but still have a redshirt available, because their redshirt year was the 2020 COVID season. An * (Jahvante Royal) means that player has a potential super senior year available due to playing in the 2020 COVID season. An & (Aaron Rodriguez) means that player is utilizing his super senior year this season, so they are done after this.

We wish more teams adopted this. Apparently we aren't alone. MW Wire praised Lobo Football and stated "@UNMLoboFB has done an exceptional job on their roster page clarifying this exact thing (COVID eligibility). Every team should do the same."

He Doesn't Have to Nurse His Leg Anymore

Aaron Rodriguez, UNM's Ray Guy candidate, must have really enjoyed last season. After back-to-back years in 2021 and 2022 where he finished the regular season as the nation's leader in most punts, Rodriguez practically had a vacation in 2023, punting just 52 times. Rodriguez, who is entering his sixth and final year of college football in 2024 (we think, who really knows these days), but he has the chance to really cement his name into the UNM record books.

Rodriguez punted just twice against Fresno State. Overall, he has punted 227 times in his Lobo career and he has amassed 9,775 yards overall, and he is third on the career average list at 43.1 yards per punt. The school record for most total punts is 276 by Tyler Gaus from 2002-05. That puts Aaron 49 punts away with a minimum of eight games left (we would prefer he NOT get the record)

Additionally, the record for most total yards is 11,096, putting Rodriguez 1,438 yards away. Aaron is quickly moving behind pace of catching that record, again a record he'd rather not have, and honestly a really good thing for UNM.

The neat thing is Rodriguez will become just the fourth Lobo punter to lead the team in punting four straight years, joining Ron Keller (1983-86), Gaus (2002-05), and the last to do it, Ben Skaer (2010-13).

Rodriguez started his career at Missouri in 2019 and 2020, where he was not only a teammate of transfer Ishmael Az-Zahir, but both other those guys were teammates of current graduate assistant coach Tre'Vour Wallace-Simms.

SEASON PUNTING AVERAGE

		year	No.	Yaras	AVg.
1.	Corey Bojorquez	2017	67	3,170	47.3
2.	Tyson Dyer	2019	59	2,718	46.1
3.	Ben Skaer	2013	47	2,152	45.9
4.	A.L. Terpening	1954	41	1,869	45.6*
5.	Mike Nesbitt	1993	53	2,387	45.0
6.	Tyson Dyer	2018	74	3,278	44.3
7.	Steve Bauer	1973	61	2,699	44.2
8.	Aaron Rodriguez	2022	81	3,578	44.2
9.	Adam Miller	2009	64	2,819	44.0
10.	Ben Skaer	2012	54	2,368	43.9

CAREER PUNTING AVERAGE (100 punts)

		Years	No.	Yards	Avg.
1.	Corey Bojorquez	2016-17	116	5,237	45.15
2.	Tyson Dyer	2018-20	133	5,996	44.12
3.	Aaron Rodriguez	2021-present	227	9,775	43.06
3.	Mike Nesbitt	1992-93	103	4,418	42.89
4.	Jason Bloom	1995-98	181	7,743	42.78
5.	Ron Keller	1983-86	252	10,737	42.60
6.	Steve Bauer	1973-74	131	5,556	42.41
7.	Zack Rogers	2012-15	124	5,223	42.12
8.	Adam Miller	2008-09	122	5,129	42.04
9.	Ben Skaer	2010-13	259	10,858	41.93

Global Stat

7

That's the number of countries represented on the 2024 roster for UNM with players from Japan (Ray Iwei), Germany (Max Lantzsch), Canada (Pierre Kemeni, Jr.), France (Malik Alaine), Mexico (Michael Buckley), Switzerland (Magnus Geers) and obviously the U.S. It's almost eight but Mihalis Santorineos, who was born in Greece, lists his hometown as Rohnert Park, California. Temple also has seven, and Boise State and Hawai'i are next with six countries.

Reminder No One is Actually Born in Florida...

If it feels like the United Nations is interested in Lobo Football ... well they should be. Everyone should be, but the U.N. really should be. New Mexico is tied with Temple for the most countries represented on its football roster as both schools have seven players. Along with the United States, the Lobos have players from Japan (Ray Iwei), Germany (Max Lantzsch), Canada (Pierre Kemeni, Jr.), France (Malik Alaine), Mexico (Michael Buckley), and fittingly Switzerland (Magnus Geers) to keep things neutral between North America and the rest of the world.

Now, since the list is not where you are born, but where your hometown is listed, it's seven, but if it was where you are born, it would actually be nine for UNM as Randolph Kpai was born in Ghana and lived in Liberia before coming to the United States as in infant, and Mihalis Santorineos was born in Greece, but lists his hometown as Rohnert Park. While Rohnert Park is lovely, it's also not Thessaloniki Greece, home of Thermiac Gulf, the Heptapyrgion and the Arch of Galeius either.

School	No.	Countries Represented
New Mexico	7	(U.S., Canada, Mexico, Switzerland, Germany, France, Japan
Temple	7	(U.S., Australia, Canada, England, Germany, Sweden, Nigeria)
Boise State	6	(U.S. Australia, Egypt, The Bahamas, Ireland, Germany)
Hawai'i	6	(U.S., American Samoa*, Australia, Canada, Japan, Samoa)
Colorado State	5	(U.S., Canada, England, Australia, Japan)
Mississippi State	5	(U.S., Canada, England, Nigeria, Cuba)
FAU	5	(U.S., Australia, Canada, Germany, Puerto Rico*)



Birthday Chart

August Date	Player/Coach	Age
20	Garrison Walker	23
21	Coach Jan Jorgensen	40
22	Caleb Medford	23
23	Tavian Ford	22
28	Nic Trujillo	20
29	Okiki Olorunfunmi	23
30	Tavian Combs	22
September		
<u>Date</u>	Player/Coach	Age
3	Josh Perry	20
5 8	Hyrum McCarter Ja'Shon Lowery	18
9	Vincent Santos	2/
10	Evan Wysong	20
13	James Laubstein	22
15	Tirek Austin-Cave	23
15	Niko Bohler	2:
19	Trace Bruckler	22
19	Adrian Melesio	2:
20	Pierre Kemeni, Jr.	23
21	Javen Jacobs	2:
21	D'Sean Martinez	23
22	Emery Floyd	22
22	Sa'Kylee Wooard	19
25	Tre'Vour Wallace-Simms	27
25	Zach Benedict	22
25	Kader Diop	2:
26	Ishmael Burdine	24
28 29	Noah Avinger Noa Pola-Gates	23 24
29	NOd Pold-Odles	22
October Date	Player/Coach	Age
4	Richard Pearce	22
4	Devon Dampier	20
6	Max Lantzsch	22
6	Luke Drzewiecki	2:
8	Antoineo Harris, Jr.	23
9	Joe Ray Maez	2:
10	Isaiah Chavez	23
10	Jayden Wilson	20
15	Lucas Lucero	2:
November		
<u>Date</u>	Player/Coach	Age
2	Tyler Kiehne	2:
5	Coach Shane Hunter	4(
6 10	Bryce Santana Dimitri Johnson	23 22
23	David Murphy	2.
23 24	Coach Logan Ruiz-Jones	2.
24 25	Coach Da'Vante Cross	27
25 25	Cam Watts	2/
23 28	Devin Brandt-Epps	2:
28	Blake Tabaracci	19
December		
Date	Player/Coach	Age
6	Hunter Wiggins	20
12	Nigel Williams	23
12	Mihalis Santorineous	22
16	Charles Steinkamp	2:
20	Jackson Epes	24
27	Christian Ellis	21 20
31	Lajuan Owens	

Can You Buy the Schedule Maker a Fruit Basket? Is This Allowed?

With the additions of Washington State and Oregon State into the Mountain West for a scheduling alliance, the Mountain West dropped one conference game, meaning the league will be decided on a seven-game season. It also means that every team in the league will miss four conference opponents.

Somehow, UNM lucked on in a way. Last year, three teams tied for first place in the Mountain West at 6-2. Boise State and UNLV were the team teams to move onto the Mountain West title game, with San Jose State the odd man out. In 2024, every Mountain West team has to play at least one of those teams ... except UNM, who through sheer randomness, will miss all three of those teams.

UNM Adding to the Chart

Here is the top-10 list of teams UNM has defeated based on the number of Lobo wins:

Opponent	Wins	Game Date/Result
New Mexico State	73	Sept. 28
UTEP	43	Not on schedule
Wyoming	36	Nov. 2
Colorado State	25	Oct. 26
Northern Arizona	24	Not on schedule
Arizona	20	L 39-61
Utah	17	Not on schedule
San Diego State	15	Nov. 8
BYU	14	Not on schedule
Albuquerque Indian Schoo	l 14	Not on schedule
Air Force	14	Oct. 12
Utah State	13	Oct. 19

Total Football

If you ever watched Ted Lasso (and if you haven't seriously ... borrow an Apple password and watch it) you know that in season three they switch AFC Richmond to "Total Football". While it's sort of not known what "Total Football" actually is, in football there is a thing called "Total Offense", which combines passing yards per game and rushing yards per game ... that's total offense.

Educational Stat

24

That's the number of players that already have graduated on UNM's roster. Ishmael Az-Zahir, Tirek Austin-Cave, Jermarques Bailey, Baraka Beckett, De'Jon Benton, Tavian Combs, Ryan Davis, Jackson Epes, Tavien Ford, Andrew Henry, Sol-Jay Maiava-Peters, Caleb Medford, Jaylen Morgan, Okiki Olorunfunmi, Noa Pola-Gates, Aaron Rodriguez, Jahvante Royal, Bryce Santana, Vincent Santos, Jawaun Singletary, Dominic Tatum, Garrison Walker, Cam Watts, Nigel Williams have all graduated

Fun Defensive Stat of the Week

45.5%

That's the percentage of times that UNM's defense has not allowed a touchdown when the opponent starts a possession in UNM territory.

Occuring all in the last three games, five times in 11 drives, UNM has either forced a field goal, a turnover or a punt.

Devon Dampier is the Mountain West leader in total offense as one of two players averaging over 300 yards a game. Dampier is averaging 330.8 yards per game of total offense, with 265.3 yards passing per game and 65.5 yards rushing per game.

Among Group of 6 Group of 6 players, Dampier is third overall behind only John Mateer of Washington State and Gio Lopez of South Alabama. Overall, Dampier is ninth nationally.

 $Dampier is on pace for 3,969 \ yards of total \ of fense, which would \ break Stoney \ Case's school record \ of 3,649 \ yards set exactly 30 \ years ago in 1994.$

Deuces Wild (Scoring Version)

UNM not only went over three years without scoring a two-point conversion, but UNM went over three years without even attempting one. Not the case under Bronco Mendenhall, as UNM is 2-for-3 on two-point conversions this season.

Devon Dampier hit Eli Sanders for a deuce against Arizona, and James Laubstein, in his first career snap, scored a deuce against Fresno State. Lobo opponents are 1-for-2 on two-pointers this season.

Deuces Wild (Forcing Version)

Jayden Wilson has two forced fumbles on the season, and he joins a litany of players in the FBS with two. Wilson is tied for the second-most forced fumbles in the nation, tied with 27 other players for second, trailing only Andrew Simpson of Boise State, who has three forced fumbles.

Timing Stat

18,019

UNM's attendance for the game with Fresno
State, representing the best attendance for a nonRio Grande Rivalry game since 18,804 came out
to watch UNM take on Liberty on September 29,
2018 on Homecoming.

The odd thing is Wilson has done it while only playing two full games, as he has twice been flagged for targeting in the first half, forcing him to miss most of two games. With two targeting penalties, if Wilson were to get a third, he would miss the remainder of that game, plus it would trigger an automatic one-game suspension.

The Most Penalized Man in America in 2023, All-Mountain West Candidate in 2024

Noa Pola-Gates does not shy away from the fact that he was whistled for nine pass interference penalties in 2023, and that tied for the most in the nation, and part of the reason he was tied was Noa didn't play a ton of snaps over the last six games in the defensive backfield.

But that was 2023. 2024 is a new year, with a new coaching staff, and a whole new Noa. Pola-Gates has teamed up with Bryson Taylor to give UNM two pretty solid corners, and Pola-Gates is currently playing at an all-conference level. Pola-Gates came in against Terairoa McMillan

Youngest Lobo: Hyrum McCarter (9/5/2006)

Note that both the youngest and oldest Lobos are freshmen.



Game Day Coaching Location Chart

Head Coach - On the sidelines



Offense - In the press box





Jason Beck-OC/OB Trevour Wallace-Simms-GA

Offense - On the sidelines







Matt Johns-TE







Koy Detmer, Jr.-OA Micah Simon-WR

Defense - In the press box







Nick Howell-DC/S Jan Jorgensen-EDGE Evan Butts - Pers.

Defense - On the sidelines







Shane Hunter-ST/LB

Charles Mack-CB

Donte Wilkins-DL





Austin Gatewood-DA De'Vante Cross-GA

Special Teams - On the sidelines



Brett Arkelian-STA

The University of New Mexico

of Arizona and after racking up nine catches for 293 yards, Pola-Gates held him to one 11-yard catch. For the season, opponents are completing just 40% of its passes in Pola-Gates' direction, going just 4-for-12 with Fresno State going 0-for-2. Last year opponents were 11-for-14 and then there were nine pass interference penalties. Last year those 11 catches went for 252 yards, 22.9 yards per catch. This year, opponents are 4-for-12 for 23 yards, less than six yards a catch (5.8 ypc).

On This Date

Saturday, September 28 is the 271st day of the year, and there are 95 days remaining in 2024. Use them wisely please. September 28 is a great day if you are a hunter, as it's National Hunting and Fishing Day. But, if you prefer to hunt for the spectral, it's also National Ghost Hunting Day. If you are hunting a dead rabbit, you are covered.

While UNM and NMSU are rivals (actually the folks at the two schools that work there get along swimmingly ... fans, not so much), there is an irony in that it's National Good Neighbor Day, and it's fitting to be playing a school whose fight song talks about getting drunk as it's National Drink Beer Day. It's also National Deaf Dog Awareness Week, which is nice to share as it's also International Deaf

The Lobos are 5-7 on September 28 all-time, and this is only the second road game on this date since in the last 67 years.

L	9/28/2019	at Liberty	10-17	Lynchburg, VA
L	9/28/2013	UNLV	42-56	Albuquerque, NM
W	9/28/1996	TCU	27-7	Albuquerque, NM
W	9/28/1991	New Mexico State	17-10	Albuquerque, NM
L	9/28/1985	Air Force	12-49	Albuquerque, NM
L	9/28/1974	Arizona	10-15	Albuquerque, NM
L	9/28/1968	Arizona	8-19	Albuquerque, NM
W	9/28/1963	UTEP	23-7	Albuquerque, NM
W	9/28/1957	at Colorado State	30-7	Fort Collins, CO
L	9/28/1946	at Utah	14-56	Salt Lake City, UT
L	9/28/1940	at Wyoming	3-7	Laramie, WY
W	9/28/1935	UTEP	20-0	Albuquerque, NM

Many things have happened in the world on September 28. A massive blackout lasting three days hit southern Australia (2016), Falcon 1 became the private rocket to be launched into orbit (2008), the MS Estonia, a cruise ship, sank in the Baltic sea, killing 852 people (1994), the first color televisions were made available to the general public (1951), Ted Williams went 6-for-8 in a doubleheader on the final day of the season, hitting for a .406 average (1941),

Conqueror landed in England to begin the Norman Conquest (1066).

Rio Grande Rivalry Coaching Stat

Consecutive UNM coaches to win their initial Rio Grande Rivalry games. Bob Davie won his 27-14 in Las Cruces in 2012, and Danny Gonzales won his 34-25 in 2021. Prior to that, five straight Lobo coaches lost their initial Rio Grande Rivalry games (in order, Mike Sheppard 1987, Dennis Franchione 1992, Rocky Long 1998, Mike Locksley 2009, George Barlow 2011). Before Davie won in 2012, the last time a Lobo coach won his Rio Grande Rivalry debut game with Joe Lee Dunn in 1983.

Famous people born on September 28 include basketball player Khem Birch (1992), twin basketball players Cody (Charlotte Hornets) and Caleb Martin (Philadelphia 76ers, 1995), baseball player Eddie Rosario (Minnesota Twins, 1991), singer Hilary Duff (Lizzie McGuire, 1987), baseball player Ryan Zimmerman (Washington Nationals, 1984), goalie Ray Emery (Ottawa Senators, 1982), stunt man Bam Margera (Jackass, 1979), actress Naomi Watts (The Ring, 1968), actress Moon Unit Zappa (National' Lampoon's European Vacation, 1967), actress Mira Sorvino (Mighty Aphrodite, 1967), goalie Grant Fuhr (Edmonton Oilers, 1962), singer Jennifer Rush (The Power of Love, 1960), Steve Largent (Seattle Seahawks, 1954), actor John Sayles (Eight Men Out, 1950), singer Ben E. King (Stand By Me, 1938), actress Bridgette Bardot (Helen of Troy, 1934), singer Johnny Mathis (Winter Wonderland, 1933), broadcaster Larry Munson (Georgia, 1922), illustrator Al Capp (1909), TV host Ed Sullivan (1901) and the most important of all, Thomas Crapper (the inventor of the toilet

Nazi Germany and the Soviet Union agree to divide Poland in a move that didn't work out well for anyone (1939), the U.S. Army completes the first circumnavigation of the globe (1924), Corporal Frank Scott of the U.S. Army became the first enlisted person to die

in an airplane crash (1912), Wyoming Seminary and Mansfield State Normal play the first night football game (1892), Toronto became the capital of Ontario (1867), The Congress of the Confederation voted to send the Constitution for approval (1787) and William the

Sadly on this day the world lost rapper Coolio (Gangsta's Paradise, 2022), Hollywood writer Agnes Nixon (creator of One Life to Live, 2016), golf and tennis star Althea Gibson (2003), former Canadian Prime Minister Pierre Trudeau (2000), trumpeter Miles Davis (1991), Pope John Paul I, who served just 33 days as Pope (the conspiracy of his 33-day reign is worth a read, 1978), Harpo Marx (1964), William Boeing (1956), astronomer Edwin Hubble (1953), chemist Louis Pasteur (1895), author Herman Melville (Moby Dick, 1891), old King Wenceslaus I (the guy from the song, 935) Roman general Pompey (46 B.C).



9/28 AT NEW MEXICO ST.

10/12 AIR FORCE

10/19 AT UTAH STATE

10/26 AT COLORADO STATE

11/2 WYOMING

11/8 AT SAN DIEGO STATE

11/16 WASHINGTON STATE

11/30 AT HAWAI'I



	اللبيث	بسا	~~			1111	77		LiL
#4 - Devo	on Dampier								
Date	Opponent	C-A-I	Yds		LG	Rush	Yds	TD	LG
Sept 2 Sept 9	at TAMU TTU	2-2-0	18	Did 0	d Not F 16	Play 3	14	1	6
Sept 16	NMSU	220	10		d Not F		14	-	U
Sept 23	at UMASS				d Not F				
Sept 30	at WYO	4-6-0	41	2	14	6	71	0	37
Oct 14	SJSU	5-6-0	75	1	21	5	29	0	9
Oct 21 Oct 28	HAW at NEV	0-1-0 3-6-0	0 46	0	0 28	5 4	43 15	0 1	22 7
Nov 4	UNLV	2-2-0	9	1	8	4	32	0	19
Nov 11	at BSU	17-26-0	200	0	59	13	48	0	19
Nov 18	at FS	2-3-0	59	1	33	11	40	0	11
Nov 24	USU	5-12-0	77	1	29	8	36	2	13
TOTAL		40-64-0	525	6	59	59	328	4	37
2024 Date	Opponent	C-A-I	Yds	TD	LG	Rush	Yds	TD	LG
Aug 24	MSU	18-26-0	172	1	53	3	34	1	24
Aug 31	at AZ	24-42-2	260	3	31	15	130	2	26
Sept 14	at AUB	22-44-2	291	1	55	6	31	0	15
Sept 21	FS	33-53-2	338	1	36	9	67	0	18
Sept 28 Oct 12	at NMSU AFA								
Oct 12	at USU								
Oct 26	at CSU								
Nov 2	WYO								
Nov 9	at SDSU								
Nov 16	WSU at HAW								
Nov 30 TOTAL	dl NAVV	97-165-6	1061	6	55	33	262	3	26
CAREER		137-229-6	1586	12	59	92	590	7	37
#13 - Jan	nes Laubsteii	n							
2024									
Date	Opponent	C-A-I	Yds	TD	LG	Rush	Yds	TD	LG
Aug 24	MSU				d Not F				
Aug 31 Sept 14	at AZ at AUB				d Not F d Not F				
Sept 21	FS	0-0-0	0	0	0	0	0	0	0
Sept 28	at NMSU								
Oct 12	AFA								
Oct 19	at USU								
Oct 26 Nov 2	at CSU WYO								
Nov 9	at SDSU								
Nov 16	WSU								
Nov 30	at HAW								
TOTAL		0-0-0	0	0	0	0	0	0	0
#16 - Isai 2020	ah Chavez								
Date	Opponent	C-A-I	Yds			Rush	Yds	TD	LG
Oct 24	at CSU				Conte				
Oct 31	SJSU				d Not F d Not F	,			
Nov 7 Nov 14	at HAW NEV				d Not F				
Nov 20	at AFA				d Not F				
Nov 26	at USU			Die	d Not F	Play			
Dec 5	WYO	5-10-0	55	1	44	7	16	0	10
Dec 12 TOTAL	FS	14-18-0 19-28-0	196 251	1 2	49 49	15 22	95 111	1 1	54 54
2021									
Date	Opponent	C-A-I	Yds	TD	LG	Rush	Yds	TD	LG
Sept 2	HBU				Not F				
Sept 11	NMSU at TAMU				d Not F d Not F				
Sept 18 Sept 25	at UTEP				d Not F	,			
Oct 2	AFA				d Not F				
Oct 9	at SDSU				l Not F				
Oct 16	CSU	1-1-0	5	0	5	2	-12	0	0
Oct 23	at WYO	10-11-0	112	1	43	16	49	0	19
Nov 6 Nov 13	UNLV at FS	3-3-0 2-7-1	8 34	1 0	4 25	5 7	23 14	0	21 6
Nov 20	at BSU	1-2-0	2	0	2	4	8	0	3
Nov 26	USU				d Not F				
TOTAL		17-24-1	161	2	43	34	82	0	21

2022			_	_	_			_	_
Date	Opponent	C-A-I	Yds	TD	LG	Rush	Yds	TD	LG
Sept 3	MAINE				Not				
Sept 9	BSU			Dic	l Not	Play			
Sept 17	UTEP			Dic	l Not	Play			
Sept 24	at LSU				Not				
Sept 30	at UNLV				Not	,			
Oct 8	WYO				Not	,			
Oct 15 Oct 22	at NMSU FS				l Not l Not	,			
Nov 5	at USU				Not				
Nov 12	at AFA				Not				
Nov 18	SDSU			Dic	l Not	Play			
Nov 25	at CSU				l Not				
TOTAL		0-0-0	0	0	0	0	0	0	0
2023									
Date	Opponent	C-A-I	Yds	TD	LG	Rush	Yds	TD	LG
Sept 2	at TAMU			Dic	l Not	Play			
Sept 9	TTU			Dio	l Not	Play			
Sept 16					Not				
Sept 23	at UMASS				Not				
Sept 30	at WYO				Not				
Oct 14 Oct 21	SJSU HAW				l Not l Not				
Oct 21	at NEV				Not				
Nov 4	UNLV				Not				
Nov 11	at BSU				Not				
Nov 18	at FS				l Not				
Nov 24	USU			Dic	l Not	Play			
TOTAL		0-0-0	0	0	0	0	0	0	0
2024									
Date	Opponent	C-A-I	Yds	TD	LG	Rush	Yds	TD	LG
Aug 24	MSU			Dic	l Not	Play			
Aug 31	at AZ	0-0-0	0	0	0	1	1	0	1
Sept 14	at AUB	0-0-0	0	0	0	1	-14	0	0
Sept 21	FS	0-0-0	0	0	0	0	0	0	0
Sept 28	at NMSU								
Oct 12 Oct 19	AFA at USU								
Oct 26	at CSU								
Nov 2	WYO								
Nov 9	at SDSU								
Nov 16	WSU								
Nov 30	at HAW								
TOTAL		0-0-0	0	0	0	2	-13	0	1
CAREER		36-52-1	412	4	49	58	180	1	54
#99 - Em	ery Floyd								
2024									
Date	Opponent	C-A-I	Yds		LG		Yds	TD	LG
Aug 24	MSU at AZ				Not				
Aug 31 Sept 14	at AUB				l Not l Not				
Sept 14	FS				Not				
Sept 28	at NMSU			5.0		,			
Oct 12	AFA								
Oct 19	at USU								
Oct 26	at CSU								
Nov 2	WYO								
Nov 9	at SDSU								
Nov 16	WSU at HAW								
Nov 30 TOTAL	at HAVV	0-0-0	0	0	0	0	0	0	0
IOIAL		0-0-0	U	U	U	U	U	U	U

- Andrew Henry								2022 (Iowa State)								2024								
021 (ULM)	Duck	Vala	TD IC	Daa	Vala	TD		Date Opponent	Rush	Yds 24	TD LC		Yds 14	TD	<u>LG</u>	Date Aug 24	Opponent	Rush 2	Yds 5	TD 0	LG 4	Rec	Yds	
Pate Opponent ept 4 at UK	Rush 8	<u>Yds</u> 9	TD LG 0 3	<u>Rec</u> 0	Yds 0		0	Sept 3 SEMO Sept 10 at IOWA	7 4	10	0 7	-	0	0	9	Aug 24 Aug 31	MSU at AZ	4	5 40	0	32	1 3	6 11	
ept 18 JACKSON ST	9	52	0 19	1	1	0	1	Sept 17 OHIO	8	28	0 10		3	0	3	Sept 14		4	23	0	19	4	60	
pt 25 TROY	19	108	1 40	2	12	-	10	Sept 24 BAY	_		Did No		_		_	Sept 21		7	41	1	19	6	17	
ct 2 at COASTAL ct 9 GA ST	6 9	15 19	0 5 0 8	0	3	0	3 0	Oct 1 at KANSAS Oct 8 KSTATE	7 0	20 0	0 7		5 4	0	5 4	Sept 28	at NMSU							
ct 16 LIBERTY	15	80	1 40	2	23		12	Oct 15 at TEXAS	2	0	0 3		0	0	0	Oct 12 Oct 19	AFA at USU							
ct 23 USA	18	88	1 20	1	17		17	Oct 29 OKLA			Did No					Oct 26	at CSU							
ct 30 at APP ST	15	26	0 8	1 5	2	0	2 9	Nov 5 WVU			Did No					Nov 2	WYO							
lov 6 at TEXAS ST lov 13 ARKST	23	82	1 8 Did Not Pla	-	25	0	9	Nov 12 at OKSTATE Nov 19 TTU	12	24	Did No		25	0	15	Nov 9	at SDSU							
lov 20 at LSU	5	11	0 5	0	0	0	0	Nov 26 at TCU	7	91	0 43		0	0	0	Nov 16 Nov 30	WSU at HAW							
lov 27 at ULL	4	-5	0 1	1	5	0	5	TOTAL	47	197	0 43	3 7	51	0	15	TOTAL	ac in the	17	109	0	32	14	94	
OTAL	131	485	4 40	14	88	1	17	2022 (Jawa Stata)									REER (15 GMS)	3	8	0	5	0	0	
022 (ULM)								2023 (Iowa State) Date Opponent	Rush	Yds	TD LO	G Rec	Yds	TD	LG	OVERAL	L CAREER	20	117	0	32	14	94	
ate Opponent	Rush	Yds	TD LG	Rec	Yds	TD	LG	Sept 2 UNI	5	13	0 6		0	0	0	#23 - Jos	h Perrv							
ept 3 at TEX	10	17	0 7	0	0	0	0	Sept 9 IOWA			Did No	,				2024	•							
ept 10 NICHOLLS ept 17 at ALA	5 3	25 3	1 12 0 2	0	0	0	0	Sept 16 at OHIO Sept 23 OKSTATE	15	58	Did No		18	0	11	Date	Opponent	Rush	Yds		LG	Rec	Yds	_
ept 24 ULL	11	123	1 75	0	0	0	0	Sept 30 at OKLA	7	41	0 13		0	0	0	Aug 24	MSU at A7	0	0	Die 0	d Not Pl 0	lay 0	0	
oct 1 at ARKST	5	13	0 7	1	0	0	0	Oct 7 TCU	16	99	1 29	0	0	0	0	Aug 31 Sept 14	at AZ at AUB	0	0	0	0	0	0	
oct 8 COASTAL	9	41	0 12	1	3	0	3	Oct 14 at CINCY	16	52	0 13		0	0	0	Sept 21		0	0	0	0	0	0	
oct 15 at USA oct 22 at ARMY	4 5	15 17	0 6 1 10	0 1	0 4	0	0 4	Oct 28 at BAY Nov 4 KANSAS	14 14	90 57	0 27		11 0	0	11 0	'	at NMSU							
lov 5 TEXAS ST	5	12	0 4	3	37	0	29	Nov 11 at BYU	9	57	1 15		0	0	0	Oct 12	AFA							
lov 12 at GA ST	6	14	1 8	1	7	0	7	Nov 18 TEXAS	6	10	0 6	1	14	1	14	Oct 19 Oct 26	at USU at CSU							
lov 19 at TROY	3	3	0 2	3	18	0	7	Nov 25 at KSTATE			Did No					Nov 2	WYO							
lov 26 SOMISS OTAL	9 75	39 322	0 13 4 75	1 11	23 92	1 1	23 29	Dec 29 vs. MEM TOTAL	102	477	Did No 4 29	,	43	1	14	Nov 9	at SDSU							
- ·· ·-	,,		. ,,		,_	-			172	***	. 2:	. ,	75	•		Nov 16	WSU							
023				_				2024								Nov 30 TOTAL	at HAW	0	0	0	0	0	0	
ate Opponent	Rush	Yds		Rec	Yds	TD	<u>LG</u>	Date Opponent	Rush 17	Yds 87	0 36		Yds 0	TD 0	<u>LG</u>	IOIAL		·	Ů	٠	٠	Ů	٠	
ept 2 at TAMU ept 9 TTU	3	34	Did Not Pla 0 24	ay O	0	0	0	Aug 24 MSU Aug 31 at AZ	16	30	0 10		39	0	0 31	#27 - Jay	len Morgan							
ept 16 NMSU	J	٥.	Did Not Pla		ŭ	·	·	Sept 14 at AUB	7	72	0 20		5	0	5		w Mexico High		V-I-			D	V-I-	
ept 23 at UMASS	2	1	0 3	0	0	0	0	Sept 21 FS	7	29	0 10) 2	4	0	8	Date Sept 7	Opponent FLC	Rush	Yas		LG d Not P		Yds	_
ept 30 at WYO Oct 14 SJSU	1	6	0 6 Did Not Pla	0	0	0	0	Sept 28 at NMSU									at ADAMS ST				d Not P			
oct 14 SJSU Oct 21 HAW	13	112	1 33	ay 3	27	0	11	Oct 12 AFA Oct 19 at USU								Sept 21	DIXIE ST	8	25	0	8	0	0	
oct 28 at NEV	5	18	0 17	0	0	0	0	Oct 26 at CSU								Sept 28	at CO MINES	3	1	0	1	0	0	
lov 4 UNLV	8	30	1 10	0	0	0	0	Nov 2 WYO								Oct 12 Oct 19	CSU PUEBLO BHSU	0	0	0	d Not Pl 0	iay O	0	
lov 11 at BSU lov 18 at FS	3 11	2 65	0 5 0 22	1 0	5 0	0	5 0	Nov 9 at SDSU								Oct 26	SD MINES	ŭ	ŭ		d Not P	-	Ü	
lov 24 USU	6	82	1 64	1	8	0	8	Nov 16 WSU Nov 30 at HAW								Nov 2	CHADRON	1	0	0	0	0	0	
OTAL	52	350	3 64	5	40	0	11	TOTAL	47	146	0 36	5 5	48	0	31	Nov 9 Nov 16	at WEST CO at CO MESA	0 2	0	0	0 2	0	0	
LM CAREER (23 GMS)	206	807	8 75	25	180	2	29	ISU CAREER (21 GMS)	165	732	4 43		139	1	39	Nov 23	WNMU	2	3		d Not P		U	
024								OVERALL CAREER	198	820	4 43	3 18	179	1	39	TOTAL		14	29	0	8	0	0	
ate Opponent	Rush	Yds	TD LG	Rec	Yds	TD	<u>LG</u>	#21 - Javen Jacobs								2023								
ug 24 MSU			Did Not Pla					2022 (Arizona State)								Date	Opponent	Rush	Yds	TD	LG	Rec	Yds	
ug 31 at AZ	0	0	Did Not Pla 0 0	ay O	0	0	٥	Date Opponent	Rush	Yds	TD LO			TD		Sept 2	at TAMU				d Not P			
ept 14 at AUB ept 21 FS	U	U	Did Not Pla		U	U	U	Sept 1 NAU Sept 10 OKST	0	0	0 0 Did No		0	0	0	Sept 9	TTU	0	0		0	0	0	
ept 28 at NMSU				-,				Sept 17 EMU	0	0	0 0		0	0	0	Sept 16	NMSU at UMASS				d Not P d Not P			
ct 12 AFA								Sept 24 UTAH	0	0	0 0		0	0	0	Sept 23	at WYO				d Not P			
ct 19 at USU								Oct 1 at USC	0	0	0 0	-	0	0	0	Oct 14	SJSU				d Not P			
ct 26 at CSU ov 2 WYO								Oct 8 WASH Oct 22 at STAN	0	0	0 0		0	0	0	Oct 21	HAW	1	4		4	. 0	0	
ov 9 at SDSU								Oct 29 at CU	0	0	0 0		0	0	0	Oct 28 Nov 4	at NEV UNLV				d Not P d Not P			
ov 16 WSU								Nov 5 UCLA	0	0	0 0		0	0	0	Nov 11	at BSU				d Not P			
ov 30 at HAW	•	•		•	•	•	^	Nov 12 at WSU	0	0	0 0	-	0	0	0	Nov 18	at FS	0	0	0		0	0	
OTAL LM CAREER (23 GMS)	0 206	0 807	0 0 8 75	0 25	0 180	0 2	0 29	Nov 19 OSU Nov 25 at ARIZ	0	0	0 0	-	0	0	0	Nov 24	USU				d Not P	,		
VERALL CAREER	258		11 75	30	220		29	TOTAL	Õ	Ö	0 0		Ö	Ö	Ö	TOTAL		1	4	0	4	0	0	
																2024								
6 - Eli Sanders 021 (Iowa State)								2023 (Arizona State) Date Opponent	Rush	Yds	TD LO	i Rec	Yds	TD	ıg	<u>Date</u>	Opponent	Rush	<u>Yds</u>		LG		Yds	_
ate Opponent	Rush	Yds	TD LG	Rec	Yds	TD	LG	Aug 31 SO UTAH	114311	143	Did No		143			Aug 24 Aug 31	MSU at AZ				d Not P d Not P			
ept 4 UNI	_	_	Did Not Pla			_		Sept 9 OKSTATE		_	Did No					Sept 14					d Not P			
ept 11 IOWA ept 18 at UNLV	2	2 4	0 5 0 3	3 0	41 0	0	19 0	Sept 16 FS Sept 23 USC	0	0	0 0 Did No		0	0	0	Sept 21	FS				d Not P			
ept 25 at BAY	0	0	0 0	0	0	0	0	Sept 30 at CAL			Did No						at NMSU							
oct 2 KANSAS	4	23	0 11	0	0	0	0	Oct 7 COLO	0	0	0 0		0	0	0	Oct 12 Oct 19	AFA at USU							
oct 16 at KSTATE			Did Not Pla					Oct 21 at WASH			Did No					Oct 26	at CSU							
oct 23 OKSTATE oct 30 at WVU			Did Not Pla Did Not Pla					Oct 28 WAZZU Nov 4 at UTAH	3	8	Did No		0	0	0	Nov 2	WYO							
lov 6 TEXAS			Did Not Pla					Nov 11 at UCLA	3	0	Did No		U	U	U	Nov 9	at SDSU							
lov 13 at TTU			Did Not Pla					Nov 18 ORE			Did No					Nov 16	WSU at HAM							
lov 20 at OKLA			Did Not Pla					Nov 25 ARIZ	0	0	0 0		0	0	0	Nov 30 TOTAL	at HAW	0	0	0	0	0	0	
lov 26 TCU lec 29 vs. CLEM			Did Not Pla Did Not Pla					TOTAL	3	8	0 5	0	0	0	0		OTAL (6 GMS)	14	29	Ö	8	0	Ö	
OTAL	9	29	0 11	ау 3	41	0	19									CAREER		15	33	0	8	0	0	
								I								1								



#28 - Na	Quari Rogers								
2022 (Ca	mpbell)								
Date	Opponent	Rush	Yds	TD	LG	Rec	Yds	TD	LG
Sept 1	CIT			Dio	d Not F	Play			
Sept 10	at W&M	3	15	0	6	0	0	0	0
Sept 17	at ECU	13	35	0	13	3	27	0	22
Oct 1	at NCCENT	11	78	1	35	1	12	0	12
Oct 8	CHAR SO	12	54	0	11	0	0	0	0
Oct 15	RMU	10	33	0	10	3	12	0	6
Oct 22	at JSU	13	22	0	6	3	31	0	18
Oct 29	at NC A&T			Dio	d Not F	Play			
Nov 5	at BRYANT	12	68	1	24	2	17	1	9
Nov 12	G-WEBB	4	-1	1	5	1	8	0	8
Nov 19	at DEL	8	47	1	35	0	0	0	0
TOTAL		86	351	4	35	13	107	1	22
2023 (Ca	mpbell)								
Data	Onnones	Durch	Vala	TD	10	Dag	Vda	TD	10

2023 (Ca	mpbell)								
Date	Opponent	Rush	Yds	TD	LG	Rec	Yds	TD	LG
Aug 31	W&M	5	26	0	17	0	0	0	0
Sept 9	at CIT	7	42	0	12	0	0	0	0
Sept 16	at MONMOUTH	1 21	152	3	32	1	24	0	24
Sept 23	ELON	9	32	1	6	5	22	0	11
Sept 30	at NC CENT	14	57	1	17	1	2	0	2
Oct 7	at HAMP	29	90	1	25	3	52	0	33
Oct 21	MAINE	1	12	0	12	1	12	0	12
Oct 28	at RICH			Dio	Not F	Play			
Nov 4	at UNC			Dio	l Not F	Play			
Nov 11	DEL			Dic	Not F	Play			
Nov 18	at NC A&T	13	64	0	11	0	0	0	0
TOTAL		99	475	6	32	11	112	0	33

2024									
Date	Opponent	Rush	Yds	TD	LG	Rec	Yds	TD	LG
Aug 24	MSU	6	26	0	8	0	0	0	0
Aug 31	at AZ	2	10	0	11	1	6	1	6
Sept 14	at AUB	5	11	1	4	0	0	0	0
Sept 21	FS	3	5	0	4	1	5	0	5
Sept 28	at NMSU								
Oct 12	AFA								
Oct 19	at USU								
Oct 26	at CSU								
Nov 2	WYO								
Nov 9	at SDSU								
Nov 16	WSU								
Nov 30	at HAW								
TOTAL		16	52	1	11	2	11	1	6
CAMP CA	AREER (17 GMS)	185	826	10	35	24	219	1	33
OVERALI	L CAREER	201	878	11	35	26	230	2	33

#30 - Sol-Jay Maiava-Peters	
2020 (BYU)	

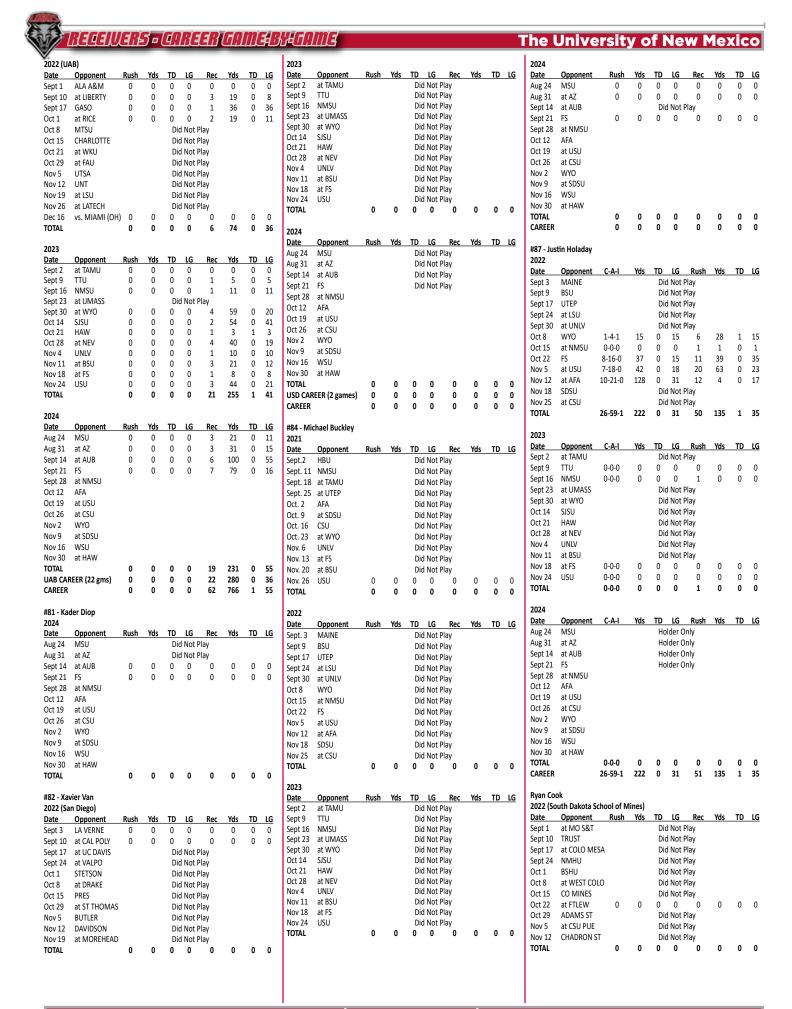
Date	Opponent	Rush	Yds	TD	LG	Rec	Yds	TD	LG
Sept 7	at Navy	0	0	0	0	0	0	0	0
Sept 19	at Army			Dio	l Not F	Play			
Sept 26	TROY			Dio	l Not F	Play			
Oct 2	LA TECH			Dio	Not F	Play			
Oct 10	UTSA			Dic	Not F	Play			
Oct 16	at HOU			Dio	l Not F	Play			
Oct 24	TXST			Dio	l Not F	Play			
Oct 31	WKU			Dio	l Not F	Play			
Nov 6	at BSU			Dio	l Not F	Play			
Nov 21	N ALA	0	0	0	0	0	0	0	0
Dec 5	at COASTAL			Dio	l Not F	Play			
Dec 12	SDSU								
Dec 22	vs. UCF			Dic	Not F	Play			
TOTAL		0	0	0	0	0	0	0	0

2022 (BYU)

2022 (BY	ľU)								
Date	Opponent	Rush	Yds	TD	LG	Rec	Yds	TD	LG
Sept 3	at USF			Dic	Not P	lay			
Sept 10	BAYLOR			Dic	Not P	lay			
Sept 17	at OREGON			Dic	Not P	lay			
Sept 24	WYO			Dic	Not P	lay			
Sept 29	USU			Dic	Not P	lay			
Oct 8	vs. UND			Dic	Not P	lay			
Oct 15	ARK			Dic	Not P	lay			
Oct 22	at LIB			Dic	l Not P	lay			
Oct 28	ECU			Dic	Not P	lay			
Nov 5	at BSU			Dic	Not P	lay			
Nov 19	UT TECH			Dic	l Not P	lay			
Nov 26	at STANFORD			Dic	Not P	lay			
Dec 17	vs. SMU	14	96	1	17	0	0	0	0
TOTAL		14	96	1	17	0	0	0	0

ı	2024									
ı	Date	Opponent	Rush	Yds	TD	LG	Rec	Yds	TD	LG
ı	Aug 24	MSU			Die	d Not F	Play			
ı	Aug 31	at AZ	0	0	0	0	1	1	0	1
ı	Sept 14	at AUB	1	12	0	12	0	0	0	0
ı	Sept 21	FS			Die	d Not F	Play			
ı	Sept 28	at NMSU								
ı	Oct 12	AFA								
ı	Oct 19	at USU								
ı	Oct 26	at CSU								
ı	Nov 2	WYO								
ı	Nov 9	at SDSU								
ı	Nov 16	WSU								
ı	Nov 30	at HAW								
ı	TOTAL		1	12	0	12	1	1	0	1
ı	BYU CAR	REER (3 GMS)	14	96	1	17	0	0	0	0
ı	CAREER		15	108	1	17	1	1	0	1
ĺ										
١										

												_				_						_				_	_
	KEGEN		J = (<u> </u>		<u>[[]]</u>		IJ	'\-G\\\\\\\\\\\\\\\\\\\\\\\\\\\\\\\\\\\									he	Univer	sity	/ 0	fl	Ve	<u> </u>	1e>	(ic	0
#7 Nic T									2024									2023									
2023 Date	Opponent	Rush	Yds	TD LG	Rec	Yds	TD	LG	Date Opponent Aug 24 MSU	Rush 0	Yds 0	TD 0	LG 0	Rec 1	Yds 7	TD 0	<u>LG</u> 7	Date Sept 2	Opponent at TAMU	Rush 0	Yds 0	TD 0	LG 0	Rec 1	Yds 5	TD 0	<u>LG</u> 5
Sept 2	at TAMU			Did Not F	Play				Aug 31 at AZ	0	0	0	0	1	9	1	9	Sept 9	TTU	0	0	0	0	4	53		27
Sept 9 Sept 16	TTU NMSU	0	0	0 0 Did Not F	0 Plav	0	0	0	Sept 14 at AUB Sept 21 FS	0	0	0	0	2	45 25	1	41 18	Sept 16 Sept 23	NMSU at UMASS	0	0	0 Did	0 d Not Pl	1 lav	41	0	41
Sept 23	at UMASS			Did Not F	Play				Sept 28 at NMSU	Ü	U	U	U	2	23	U	10	Sept 30	at WYO	_		Dio	d Not Pl	lay			
Sept 30 Oct 14	at WYO SJSU	0	0	Did Not F	Play 0	0	0	0	Oct 12 AFA									Oct 14 Oct 21	SJSU HAW	0	0		0 d Not Pl	1 lav	11	0	11
Oct 21	HAW			Did Not F	Play				Oct 19 at USU Oct 26 at CSU									Oct 28	at NEV			Dio	d Not Pl	lay			
Oct 28 Nov 4	at NEV UNLV			Did Not F Did Not F					Nov 2 WYO									Nov 4 Nov 11	UNLV at BSU				d Not Pl d Not Pl				
Nov 11	at BSU	0	0	0 0	0	0	0	0	Nov 9 at SDSU Nov 16 WSU									Nov 18	at FS			Dio	d Not Pl	lay			
Nov 18 Nov 24	at FS USU	0	0	Did Not F	Play 0	0	0	0	Nov 30 at HAW									Nov 24 TOTAL	USU	0	0	Dic 0	d Not Pl 0	ау 7	110	1	41
TOTAL		0	0	0 0	0	0	0	0	TOTAL	0	0	0	0	6 0	86 0	1	41 0				-	•	-	-		_	-
2024									TCU CAREER (5 gms) CAREER	0	0	0	0	36	637	3	59	2024 Date	Opponent	Rush	Yds	TD	LG	Rec	Yds	TD	IG
Date	Opponent	Rush	Yds	TD LG	Rec	Yds	TD		#14 - Shawn Miller									Aug 24	MSU	0	0	0	0	6	95	0	53
Aug 24 Aug 31	MSU at AZ	0	0	0 0	2 1	1 11	0	2 11	2023 (Illinois)									Aug 31 Sept 14	at AZ at AUB	0 3	0 22	0	0 8	8 6	129 57		31 21
Sept 14		0	0	0 0	1	12	0	12	Date Opponent	Rush	Yds	TD		Rec	Yds	TD	LG	Sept 14		2	5	0	4	10	126		27
Sept 21		0	0	0 0	4	77	0	36	Sept 2 TOL Sept 8 at KAN				d Not F d Not F	,				Sept 28	at NMSU								
Sept 28 Oct 12	at NMSU AFA								Sept 16 PSU	0	0	0	0	0	0	0	0	Oct 12 Oct 19	AFA at USU								
Oct 19	at USU								Sept 23 FAU Sept 30 at PUR	0 0	0	0	0	0	0	0	0	Oct 26	at CSU								
Oct 26 Nov 2	at CSU WYO								Oct 6 NEB	•	Ü	Dio	d Not F	Play	Ü	-		Nov 2 Nov 9	WYO at SDSU								
Nov 2	at SDSU								Oct 14 at MARY Oct 21 WISC	0	0	0	0	0	0	0	0	Nov 16	WSU								
Nov 16	WSU								Nov 4 at MINN	U	U		d Not F		U	U	U	Nov 30	at HAW								
Nov 30 TOTAL	at HAW	0	0	0 0	8	101	0	36	Nov 11 IND	0	0	0	0	0	0	0	0	TOTAL CAREER		5 49	27 175	0 1	8 17	30 96	407 1034		53 53
CAREER		0	0	0 0	8	101	0	36	Nov 18 at IOWA Nov 25 NW				d Not F d Not F									-				•	••
#12 - Ca	leb Medford								TOTAL	0	0	0	0	0	0	0	0	#18 - Ry 2019 (U	an Davis								
2021 (T									2024									Date	Opponent	Rush	Yds	TD	LG	Rec	Yds	TD	LG
Date Sept 4	Opponent DUQU	Rush 0	Yds 0	TD LG 0	Rec 0	Yds 0	TD 0	<u>LG</u> 0	Date Opponent	Rush	Yds	TD	LG	Rec	Yds		LG	Aug 29	ALA ST				d Not Pl				
Sept 4		U	U	Did Not F		U	U	U	Aug 24 MSU Aug 31 at AZ	0	0	0	0	1 0	8 0	0	8	Sept 7 Sept 21	at AKRON SAU	0	0	0	d Not Pl 0	iay O	0	0	0
Sept 25				Did Not F	,				Sept 14 at AUB	0	0	0	0	0	0	0	0	Sept 28	at WKU		-		d Not Pl	lay	-		-
Oct 2 Oct 9	TEX at TTU			Did Not F Did Not F	,				Sept 21 FS	0	0	0	0	0	0	0	0	Oct 5 Oct 12	RICE at UTSA				d Not Pl d Not Pl				
Oct 16	at OKLA			Did Not F					Sept 28 at NMSU Oct 12 AFA									Oct 12	ODU				d Not Pl				
Oct 23	WVU	0	•	Did Not F	,	0	0	•	Oct 19 at USU									Nov 2	at TENN				d Not Pl				
Oct 30 Nov 6	at KSTATE BAY	0	0	0 0	0	0	0	0	Oct 26 at CSU Nov 2 WYO									Nov 9 Nov 16	at SOMISS UTEP				d Not Pl d Not Pl				
Nov 13	at OKSTATE			Did Not F	,				Nov 9 at SDSU									Nov 23	LATECH				d Not Pl				
Nov 20 Nov 26	KAN at IOWA ST	0	0	0 0	0	0	0	0	Nov 16 WSU									Nov 30 Dec 7	at UNT at FAU	0	0		0 d Not Pl	0	0	0	0
TOTAL	at lowA 31	0	0	0 0	0	0	0	0	Nov 30 at HAW TOTAL	0	0	0	0	1	8	0	8	Dec 7	vs. APP ST				d Not Pl	. ,			
2022 (T	~!!\								ILL CAREER (6 gms)	0	0	0	0	0	0	0	0	TOTAL		0	0	0	0	0	0	0	0
2022 (To Date	Opponent	Rush	Yds	TD LG	Rec	Yds	TD	LG	CAREER	0	0	0	0	1	8	0	8	2020 (U	AB)								
Sept 2	at CU			Did Not F	,				WR - #15 Luke Wysor	ıg								Date	Opponent	Rush	Yds			Rec	Yds	TD	LG
Sept 10	TARLETON ST at SMU	0	0	0 0 Did Not F	0 Dlav	0	0	0	2021	٠				_				Sep 3	UCA at MIAMI (FL)	0	0	Did 0	d Not Pl 0	lay O	0	0	0
Oct 1	OKLA			Did Not i	,				Date Opponent Sept.2 HBU	Rush 0	Yds 0	TD 0	<u>LG</u> 0	<u>Rec</u> 7	Yds 46	TD 0	<u>LG</u> 22	Sept 10 Sept 24	at USA	0	0	0	0	1	11		11
Oct 8	at KAN			Did Not F	,				Sept. 11 NMSU	4	19	0	11	3	24	0	14	Oct 3	UTSA	0	0	0	0	0	0	0	0
Oct 15 Oct 22	OKST KSTATE			Did Not F Did Not F	,				Sept. 18 at TAMU Sept. 25 at UTEP	6 1	20 9	0	6 9	1	4 27	0	4 28	Oct 17 Oct 23	WKU ULL	0	0	0	0	0 2	0 34	0	0 28
Oct 29	at WVU			Did Not F	Play				Oct. 2 AFA	0	0	0	0	3	70	0	37	Oct 31	at LATECH	0	0	0	0	0	0	0	0
Nov 5 Nov 12	TTU at TEX			Did Not F Did Not F					Oct. 9 at SDSU	0	0	0	0	4	51	0	26	Dec 12	at RICE at MARSH				d Not Pl				
Nov 19	at BAY			Did Not i	,				Oct. 16 CSU Oct. 23 at WYO	0 8	0 46	0	0 9	0 2	0 1	0	0 4	Dec 18 TOTAL	at IVIANSH	0	0	0	d Not Pl 0	3 3	45	0	28
Nov 26	IOWA ST			Did Not F	,				Nov. 6 UNLV	4	26	0	17	1	1	0	1										
Dec 3 Dec 31	vs. KSU vs. MICH			Did Not F Did Not F	,				Nov. 13 at FS Nov. 20 at BSU	1 1	-5 -3	0	0	0	0	0	0	2021 (U. Date	AB) Opponent	Rush	Yds	TD	LG	Rec	Yds	TD	LG
Jan 9	vs UGA			Did Not F	Play				Nov. 26 USU	1	-5		d Not F		U	U	U	Sep 1	JAX ST	0	0	0	0	3	51		30
TOTAL		0	0	0 0	0	0	0	0	TOTAL	25	112	0	17	24	224	0	37		at UGA	0	0	0	0	2 1	14 11	0	8 11
2023									2022									Sept 18 Sept 25	at UNT at TULANE	0	0	0	0	2	18		10
Date Sept 2	Opponent at TAMU	Rush 0	Yds 0	TD LG 0 0	Rec 0	Yds 0	TD 0	<u>LG</u> 0	Date Opponent	Rush	Yds	TD	LG	Rec	Yds	TD	LG	Oct 2	LIBERTY				d Not Pl				
Sept 2	TTU	0	0	0 0	1	49	0	49	Sept. 3 MAINE	6 5	43	1	13	3 4	51 16	1	25 o	Oct 9 Oct 16	FAU at SOMISS				d Not Pl d Not Pl				
	USMN 22AMII te	0	0	0 0	1	11 82	0	11 55	Sept 9 BSU Sept 17 UTEP	2	6 1	0	3	5	16 37	0	9 28	Oct 23	RICE				d Not Pl				
	at UMASS at WYO	0	0	0 0	3	82 45	1 0	55 20	Sept 24 at LSU	2	-1	0	1	2	0	0	0	Nov 6	LATECH at MARSH	0	0	0	0	0	0	0	0
Oct 14	SJSU	0	0	0 0	3	41	0	19	Sept 30 at UNLV Oct 8 WYO	1	-14	0 Did	0 d Not F	2 Plav	12	0	7	Nov 13 Nov 20	at MARSH at UTSA	0	0	0 0	0	2 0	17 0	0 0	9 0
Oct 21 Oct 28	HAW at NEV	0	0	0 0	2	13 16	0	7 9	Oct 15 at NMSU	0	0	0	0	5 5	75	0	33	Nov 26	UTEP	0	0	0	0	0	0	0	0
Nov 4	UNLV	Ö	0	0 0	4	70	0	41	Oct 22 FS	0	0	0	0	3	15	0	9	Dec 18 TOTAL	vs BYU	0	0 0	0 0	0 0	3 13	50 161		32 32
Nov 11 Nov 18	at BSU at FS	0	0	0 0	3 6	77 122	0 1	59 46	Nov 5 at USU Nov 12 at AFA	1 0	3 0	0	3 0	3 1	36 16	0	18 16	IOIAL		U	U	U	U	13	101	J	J2
Nov 24	USU	0	0	0 0	1	25	0	25	Nov 18 SDSU	0	0	0	0	5	24	0	7										
TOTAL		0	0	0 0	30	551	2	59	Nov 25 at CSU TOTAL	2 19	-2 36	0 1	3 13	2 35	11 293	0 1	6 33										
									.0.7.2	13	30	-	13	33		-	-	l									





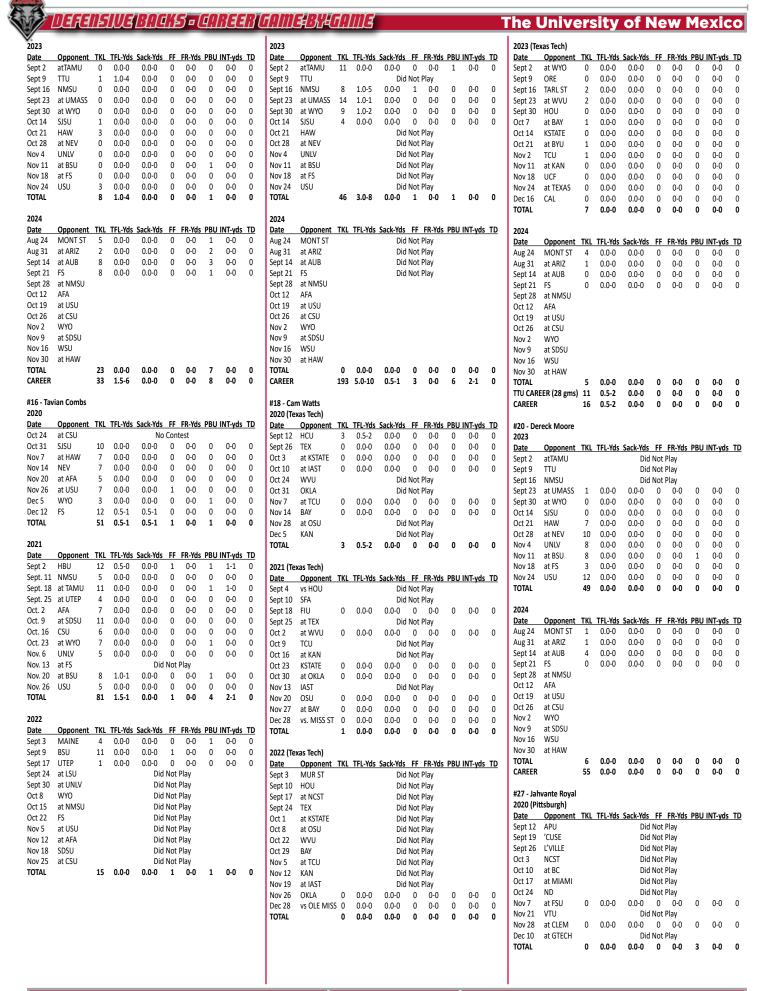
· .							_		
2024									
Date	Opponent	Ruch	Vdc	TD	ıG	Rec	Vdc	TD	ıG
		Nusii	ius				ius	עו	LO
Aug 24	MSU				d Not f				
Aug 31	at AZ				l Not F				
Sept 14	at AUB				d Not F				
Sept 21	FS			DIC	d Not F	riay			
Sept 28	at NMSU								
Oct 12	AFA								
Oct 19	at USU								
Oct 26	at CSU								
Nov 2	WYO								
Nov 9	at SDSU								
Nov 16	WSU								
Nov 30	at HAW								
TOTAL	at mil	0	0	0	0	0	0	0	0
CAREER		0	0	0	0	0	0	0	0
CAREER		U	U	U	U	U	U	U	U
#F T	- Davida								
	e Bruckler								
2021						_			
Date	Opponent	Rush	Yds	TD	LG	Rec	Yds	TD	<u>LG</u>
Sept.2	HBU	0	0	0	0	2	12	1	8
Sept. 11	NMSU	0	0	0	0	2	52	0	30
Sept. 18	at TAMU	0	0	0	0	2	12	0	8
Sept. 25	at UTEP			Dio	d Not F	Play			
Oct. 2	AFA	0	0	0	0	0	0	0	0
Oct. 9	at SDSU	0	0	0	0	0	0	0	0
Oct. 16	CSU	0	0	0	0	0	0	0	0
Oct. 23	at WYO	0	0	0	0	1	43	1	43
Nov. 6	UNLV	0	0	0	0	3	11	1	6
Nov. 13	at FS	0	0	0	0	1	25	0	25
Nov. 20	at BSU	0	0	0	0	1	16	0	16
Nov. 26	USU	0	0	0	0	4	23	0	15
TOTAL	030	0	0	0	0	16	194	3	43
IUIAL		U	U	U	U	10	134	3	43
2022									
2022						_			
<u>Date</u>	Opponent	Rush	Yds	_TD_	_LG_	Rec	<u>Yds</u>	_TD_	<u>LG</u>
Sept. 3	MAINE	0	0	0	0	0	0	0	0
Sept 9	BSU	0	0	0	0	0	0	0	0
Sept 17	UTEP	0	0	0	0	0	0	0	0
Sept 24	at LSU	0	0	0	0	0	0	0	0
Sept 30	at UNLV			Dio	d Not F	Play			
Oct 8	WYO			Dio	d Not F	Play			
Oct 15	at NMSU			Dio	d Not F	Play			
Oct 22	FS				d Not F				
Nov 5	at USU				d Not F				
Nov 12	at AFA				d Not F	,			
Nov 18	SDSU				l Not F				
Nov 25	at CSU				d Not F	- /			
TOTAL	at CSO	0	0	0	0	0	0	0	0
IOIAL		٠	Ü	٠	٠	٠	٠	٠	٠
2023									
Date	Onnonent								
Sept 2	Opponent	Duch	Vdc	TD	ıc	Por	Vdc	TD	ıc
	at TANALL	Rush	Yds ∩	TD	LG 0	Rec	Yds	TD	LG 0
	at TAMU	0	0	0	0	0	0	0	0
Sept 9	TTU	0	0 0	0	0 0	0	0 0	0	0
Sept 16	TTU NMSU	0 0 0	0 0 0	0 0 0	0 0 0	0 0 0	0 0 0	0 0 0	0 0 0
Sept 16 Sept 23	TTU NMSU at UMASS	0 0 0	0 0 0 0	0 0 0 0	0 0 0	0 0 0 2	0 0 0 0	0 0 0	0 0 0 1
Sept 16 Sept 23 Sept 30	TTU NMSU at UMASS at WYO	0 0 0 0	0 0 0 0	0 0 0 0	0 0 0 0	0 0 0 2 0	0 0 0 0	0 0 0 0	0 0 0 1
Sept 16 Sept 23 Sept 30 Oct 14	TTU NMSU at UMASS at WYO SJSU	0 0 0 0 0	0 0 0 0 0	0 0 0 0 0	0 0 0 0 0	0 0 0 2 0 1	0 0 0 0 0 0	0 0 0 0 0	0 0 0 1 0
Sept 16 Sept 23 Sept 30 Oct 14 Oct 21	TTU NMSU at UMASS at WYO SJSU HAW	0 0 0 0 0	0 0 0 0 0 0	0 0 0 0 0 0	0 0 0 0 0	0 0 0 2 0 1	0 0 0 0 0 12 0	0 0 0 0 0	0 0 0 1 0 12 0
Sept 16 Sept 23 Sept 30 Oct 14 Oct 21 Oct 28	TTU NMSU at UMASS at WYO SJSU HAW at NEV	0 0 0 0 0	0 0 0 0 0 0	0 0 0 0 0 0	0 0 0 0 0 0	0 0 0 2 0 1 0	0 0 0 0 0 12 0	0 0 0 0 0 0	0 0 0 1 0 12 0 25
Sept 16 Sept 23 Sept 30 Oct 14 Oct 21 Oct 28 Nov 4	TTU NMSU at UMASS at WYO SJSU HAW at NEV UNLV	0 0 0 0 0 0	0 0 0 0 0 0 0	0 0 0 0 0 0 0	0 0 0 0 0 0 0	0 0 0 2 0 1 0 1	0 0 0 0 0 12 0 25	0 0 0 0 0 0 0	0 0 0 1 0 12 0 25 0
Sept 16 Sept 23 Sept 30 Oct 14 Oct 21 Oct 28 Nov 4 Nov 11	TTU NMSU at UMASS at WYO SJSU HAW at NEV UNLV at BSU	0 0 0 0 0 0 0	0 0 0 0 0 0 0	0 0 0 0 0 0 0	0 0 0 0 0 0 0	0 0 0 2 0 1 0 1 0 4	0 0 0 0 0 12 0 25 0 53	0 0 0 0 0 0 0	0 0 0 1 0 12 0 25 0
Sept 16 Sept 23 Sept 30 Oct 14 Oct 21 Oct 28 Nov 4 Nov 11 Nov 18	TTU NMSU at UMASS at WYO SJSU HAW at NEV UNLV at BSU at FS	0 0 0 0 0 0 0 0	0 0 0 0 0 0 0 0 0	0 0 0 0 0 0 0 0	0 0 0 0 0 0 0 0 0	0 0 0 2 0 1 0 1 0 4	0 0 0 0 0 12 0 25 0 53	0 0 0 0 0 0 0	0 0 0 1 0 12 0 25 0 15
Sept 16 Sept 23 Sept 30 Oct 14 Oct 21 Oct 28 Nov 4 Nov 11 Nov 18 Nov 24	TTU NMSU at UMASS at WYO SJSU HAW at NEV UNLV at BSU	0 0 0 0 0 0 0 0 0 0	0 0 0 0 0 0 0 0 0	0 0 0 0 0 0 0 0	0 0 0 0 0 0 0 0 0	0 0 0 2 0 1 0 1 0 4 0	0 0 0 0 0 12 0 25 0 53 0	0 0 0 0 0 0 0	0 0 0 1 0 12 0 25 0 15 0
Sept 16 Sept 23 Sept 30 Oct 14 Oct 21 Oct 28 Nov 4 Nov 11 Nov 18	TTU NMSU at UMASS at WYO SJSU HAW at NEV UNLV at BSU at FS	0 0 0 0 0 0 0 0	0 0 0 0 0 0 0 0 0	0 0 0 0 0 0 0 0	0 0 0 0 0 0 0 0 0	0 0 0 2 0 1 0 1 0 4	0 0 0 0 0 12 0 25 0 53	0 0 0 0 0 0 0	0 0 0 1 0 12 0 25 0 15
Sept 16 Sept 23 Sept 30 Oct 14 Oct 21 Oct 28 Nov 4 Nov 11 Nov 18 Nov 24 TOTAL	TTU NMSU at UMASS at WYO SJSU HAW at NEV UNLV at BSU at FS	0 0 0 0 0 0 0 0 0 0	0 0 0 0 0 0 0 0 0	0 0 0 0 0 0 0 0	0 0 0 0 0 0 0 0 0	0 0 0 2 0 1 0 1 0 4 0	0 0 0 0 0 12 0 25 0 53 0	0 0 0 0 0 0 0	0 0 0 1 0 12 0 25 0 15 0
Sept 16 Sept 23 Sept 30 Oct 14 Oct 21 Oct 28 Nov 4 Nov 11 Nov 18 Nov 24 TOTAL	TTU NMSU at UMASS at WYO SJSU HAW at NEV UNLV at BSU at FS USU	0 0 0 0 0 0 0 0 0 0 0 1	0 0 0 0 0 0 0 0 0 0 2 0	0 0 0 0 0 0 0 0 0 0 0	0 0 0 0 0 0 0 0 0 0 2	0 0 0 2 0 1 0 1 0 4 0 1 9	0 0 0 0 0 12 0 25 0 53 0 1 91	0 0 0 0 0 0 0 0	0 0 0 1 0 12 0 25 0 15 0 1 25
Sept 16 Sept 23 Sept 30 Oct 14 Oct 21 Oct 28 Nov 4 Nov 11 Nov 18 Nov 24 TOTAL	TTU NMSU at UMASS at WYO SJSU HAW at NEV UNLV at BSU at FS USU	0 0 0 0 0 0 0 0 0 0 1 0 1	0 0 0 0 0 0 0 0 0 2 0 2	0 0 0 0 0 0 0 0 0 0 0 0 0	0 0 0 0 0 0 0 0 0 0 2 0 2	0 0 0 2 0 1 0 1 0 4 0 1 9	0 0 0 0 12 0 25 0 53 0 1 91	0 0 0 0 0 0 0 0 0 0 0 0	0 0 0 1 0 12 0 25 0 15 0 1 25
Sept 16 Sept 23 Sept 30 Oct 14 Oct 21 Oct 28 Nov 4 Nov 11 Nov 18 Nov 24 TOTAL	TTU NMSU at UMASS at WYO SJSU HAW at NEV UNLV at BSU at FS USU	0 0 0 0 0 0 0 0 0 0 1 1 0 1	0 0 0 0 0 0 0 0 0 0 0 2 0 2 2	0 0 0 0 0 0 0 0 0 0 0 0 0 0 0 0 0	0 0 0 0 0 0 0 0 0 0 0 2 0 2 2	0 0 0 2 0 1 0 1 0 4 0 1 9	0 0 0 0 12 0 25 0 53 0 1 91	0 0 0 0 0 0 0 0 0 0 0 0 0 0 0 0 0 0 0	0 0 0 1 1 0 12 0 25 0 15 0 1 1 25
Sept 16 Sept 23 Sept 30 Oct 14 Oct 21 Oct 28 Nov 4 Nov 11 Nov 18 Nov 24 TOTAL	TTU NMSU at UMASS at WYO SJSU HAW at NEV UNLV at BSU at FS USU	0 0 0 0 0 0 0 0 0 0 1 0 1	0 0 0 0 0 0 0 0 0 2 0 2	0 0 0 0 0 0 0 0 0 0 0 0 0	0 0 0 0 0 0 0 0 0 0 2 0 2	0 0 0 2 0 1 0 1 0 4 0 1 9	0 0 0 0 12 0 25 0 53 0 1 91	0 0 0 0 0 0 0 0 0 0 0 0	0 0 0 1 0 12 0 25 0 15 0 1 25
Sept 16 Sept 23 Sept 30 Oct 14 Oct 21 Oct 28 Nov 4 Nov 11 Nov 18 Nov 24 TOTAL	TTU NMSU at UMASS at WYO SJSU HAW at NEV UNLV OPPONENT MSU	0 0 0 0 0 0 0 0 0 0 1 1 0 1	0 0 0 0 0 0 0 0 0 0 0 2 0 2 2	0 0 0 0 0 0 0 0 0 0 0 0 0 0 0 0 0	0 0 0 0 0 0 0 0 0 0 0 2 0 2 2	0 0 0 2 0 1 0 1 0 4 0 1 9	0 0 0 0 12 0 25 0 53 0 1 91	0 0 0 0 0 0 0 0 0 0 0 0 0 0 0 0 0 0 0	0 0 0 1 1 0 12 0 25 0 15 0 1 1 25
Sept 16 Sept 23 Sept 30 Oct 14 Oct 21 Nov 11 Nov 18 Nov 24 TOTAL 2024 Date Aug 24 Aug 31	TTU NMSU at UMASS at WYO SJSU HAW at NEV UNILV at BSU at FS USU Opponent MSU at AZ	0 0 0 0 0 0 0 0 0 0 1 0 1	0 0 0 0 0 0 0 0 0 0 0 2 2 Yds	0 0 0 0 0 0 0 0 0 0 0 0 0 0 0	0 0 0 0 0 0 0 0 0 0 0 2 0 2 2 2	0 0 0 2 0 1 0 4 0 1 9	0 0 0 0 12 0 25 0 53 0 1 91 Yds	0 0 0 0 0 0 0 0 0 0 0 0 0 0 0 0	0 0 0 1 1 0 0 25 0 15 0 1 25 25
Sept 16 Sept 23 Sept 30 Oct 14 Oct 21 Oct 28 Nov 4 Nov 11 Nov 18 Nov 24 TOTAL 2024 Date Aug 24 Aug 31 Sept 14	TTU NMSU at UMASS at WYO SJSU HAW at NEV UNILV at BSU at FS USU Opponent MSU at AZ at AUB	0 0 0 0 0 0 0 0 0 1 0 1 1 Rush	0 0 0 0 0 0 0 0 0 0 0 2 2 Yds 0	0 0 0 0 0 0 0 0 0 0 0 0 0 0 0 0	0 0 0 0 0 0 0 0 0 0 0 2 2 2 LG	0 0 0 2 0 1 0 1 0 4 0 1 9 Rec	0 0 0 0 0 12 0 25 0 53 0 1 91 Yds 34 23 12	0 0 0 0 0 0 0 0 0 0 0 0 0 0 0 0	0 0 0 1 1 0 12 0 25 0 0 1 15 0 1 25 1 25
Sept 16 Sept 23 Sept 30 Oct 14 Oct 21 Oct 28 Nov 4 Nov 11 Nov 18 Nov 24 TOTAL 2024 Date Aug 24 Aug 31 Sept 14 Sept 21 Sept 28	TTU NMSU at UMASS at WYO SJSU HAW at NEV UNLV UNLV Opponent MSU at AZ at AUB FS at NMSU	0 0 0 0 0 0 0 0 0 1 0 1 1 Rush	0 0 0 0 0 0 0 0 0 0 0 2 2 Yds 0	0 0 0 0 0 0 0 0 0 0 0 0 0 0 0 0	0 0 0 0 0 0 0 0 0 0 0 2 2 2 LG	0 0 0 2 0 1 0 1 0 4 0 1 9 Rec	0 0 0 0 0 12 0 25 0 53 0 1 91 Yds	0 0 0 0 0 0 0 0 0 0 0 0 0 0 0 0	0 0 0 1 1 0 12 0 25 0 0 1 15 0 1 25 1 25
Sept 16 Sept 23 Sept 30 Oct 14 Oct 21 Oct 28 Nov 4 Nov 11 Nov 18 Nov 24 TOTAL 2024 Date Aug 24 Aug 31 Sept 14 Sept 21 Sept 28 Oct 12	TTU NMSU at UMASS at WYO SJSU HAW at NEV UNLV Opponent MSU at AZ at AUB FS at NMSU AFA	0 0 0 0 0 0 0 0 0 1 0 1 1 Rush	0 0 0 0 0 0 0 0 0 0 0 2 2 Yds 0	0 0 0 0 0 0 0 0 0 0 0 0 0 0 0 0	0 0 0 0 0 0 0 0 0 0 0 2 2 2 LG	0 0 0 2 0 1 0 1 0 4 0 1 9 Rec	0 0 0 0 0 12 0 25 0 53 0 1 91 Yds	0 0 0 0 0 0 0 0 0 0 0 0 0 0 0 0	0 0 0 1 1 0 12 0 25 0 0 1 15 0 1 25 1 25
Sept 16 Sept 23 Sept 30 Oct 14 Oct 21 Oct 28 Nov 4 Nov 11 Nov 18 Nov 24 TOTAL 2024 Date Aug 24 Aug 31 Sept 14 Sept 21 Sept 22 Oct 19	TTU NMSU at UMASS at WYO SJSU HAW at NEV UNLV Opponent MSU at AZ at AUB FS at NMSU AFA at USU	0 0 0 0 0 0 0 0 0 1 0 1 1 Rush	0 0 0 0 0 0 0 0 0 0 0 2 2 Yds 0	0 0 0 0 0 0 0 0 0 0 0 0 0 0 0 0	0 0 0 0 0 0 0 0 0 0 0 2 2 2 LG	0 0 0 2 0 1 0 1 0 4 0 1 9 Rec	0 0 0 0 0 12 0 25 0 53 0 1 91 Yds	0 0 0 0 0 0 0 0 0 0 0 0 0 0 0 0	0 0 0 1 1 0 12 0 25 0 0 1 15 0 1 25 1 25
Sept 16 Sept 23 Sept 30 Oct 14 Oct 21 Oct 28 Nov 4 TOTAL 2024 Date Aug 24 Aug 31 Sept 14 Sept 21 Sept 28 Oct 12 Oct 26	TTU NMSU at UMASS at WYO SJSU HAW at NEV UNILV at BSU at FS USU Opponent MSU at AZ at AUB FS at NMSU AFA at USU at CSU	0 0 0 0 0 0 0 0 0 1 0 1 1 Rush	0 0 0 0 0 0 0 0 0 0 0 2 2 Yds 0	0 0 0 0 0 0 0 0 0 0 0 0 0 0 0 0	0 0 0 0 0 0 0 0 0 0 0 2 2 2 LG	0 0 0 2 0 1 0 1 0 4 0 1 9 Rec	0 0 0 0 0 12 0 25 0 53 0 1 91 Yds	0 0 0 0 0 0 0 0 0 0 0 0 0 0 0 0	0 0 0 1 1 0 12 0 25 0 0 1 15 0 1 25 1 25
Sept 16 Sept 23 Sept 30 Oct 14 Oct 21 Oct 28 Nov 4 Nov 11 Nov 18 Nov 24 TOTAL 2024 Date Aug 24 Aug 31 Sept 14 Sept 21 Sept 28 Oct 12 Oct 12 Oct 26 Nov 2	TTU NMSU at UMASS at WYO SJSU HAW at NEV UNLV at BSU at FS USU Opponent MSU at AZ at AUB FS at NMSU AFA at USU wyo	0 0 0 0 0 0 0 0 0 1 0 1 1 Rush	0 0 0 0 0 0 0 0 0 0 0 2 2 Yds 0	0 0 0 0 0 0 0 0 0 0 0 0 0 0 0 0	0 0 0 0 0 0 0 0 0 0 0 2 2 2 LG	0 0 0 2 0 1 0 1 0 4 0 1 9 Rec	0 0 0 0 0 12 0 25 0 53 0 1 91 Yds	0 0 0 0 0 0 0 0 0 0 0 0 0 0 0 0	0 0 0 1 1 0 12 0 25 0 0 1 15 0 1 25 1 25
Sept 16 Sept 23 Sept 30 Oct 14 Oct 21 Oct 28 Nov 4 Nov 11 Nov 18 Nov 24 TOTAL 2024 Date Aug 21 Sept 14 Sept 21 Sept 22 Oct 12 Oct 19 Oct 26 Nov 2 Nov 2 Nov 3	TTU NMSU at UMASS at WYO SJSU HAW at NEV UNLV UNLV Opponent MSU at AZ at AUB FS at NMSU AFA at USU at CSU WYO at SDSU	0 0 0 0 0 0 0 0 0 1 0 1 1 Rush	0 0 0 0 0 0 0 0 0 0 0 2 2 Yds 0	0 0 0 0 0 0 0 0 0 0 0 0 0 0 0 0	0 0 0 0 0 0 0 0 0 0 0 2 2 2 LG	0 0 0 2 0 1 0 1 0 4 0 1 9 Rec	0 0 0 0 0 12 0 25 0 53 0 1 91 Yds	0 0 0 0 0 0 0 0 0 0 0 0 0 0 0 0	0 0 0 1 1 0 12 0 25 0 0 1 15 0 1 25 1 25
Sept 16 Sept 23 Sept 30 Oct 14 Oct 21 Oct 28 Nov 4 Nov 11 Nov 18 Nov 24 TOTAL 2024 Date Aug 24 Aug 31 Sept 14 Sept 21 Sept 28 Oct 12 Oct 19 Oct 26 Nov 2 Nov 2 Nov 3 Nov 4 Nov 10 Nov 10	TTU NMSU at UMASS at WYO SJSU HAW at NEV UNLV OPPONENT MSU at FS USU OPPONENT MSU at AZ at AUB FS at NMSU AFA at USU at CSU WYO at SDSU WSU	0 0 0 0 0 0 0 0 0 1 0 1 1 Rush	0 0 0 0 0 0 0 0 0 0 0 2 2 Yds 0	0 0 0 0 0 0 0 0 0 0 0 0 0 0 0 0	0 0 0 0 0 0 0 0 0 0 0 2 2 2 LG	0 0 0 2 0 1 0 1 0 4 0 1 9 Rec	0 0 0 0 0 12 0 25 0 53 0 1 91 Yds	0 0 0 0 0 0 0 0 0 0 0 0 0 0 0 0	0 0 0 1 1 0 12 0 25 0 0 1 15 0 1 25 1 25
Sept 16 Sept 23 Sept 30 Oct 14 Oct 21 Oct 28 Nov 4 Nov 11 Nov 18 Nov 24 TOTAL 2024 Date Aug 24 Aug 31 Sept 14 Sept 21 Oct 19 Oct 26 Nov 2 Nov 9 Nov 16 Nov 30	TTU NMSU at UMASS at WYO SJSU HAW at NEV UNLV UNLV Opponent MSU at AZ at AUB FS at NMSU AFA at USU at CSU WYO at SDSU	0 0 0 0 0 0 0 0 0 0 1 1 1 Rush	0 0 0 0 0 0 0 0 0 0 2 0 2 2 Yds 0 0	0 0 0 0 0 0 0 0 0 0 0 0 0 0 0 0 0 0 0	0 0 0 0 0 0 0 0 0 0 2 0 2 2 2 2	0 0 0 2 0 1 0 1 0 4 0 1 9 9 Rec 4 4 2 1	0 0 0 0 12 0 25 0 1 91 Yds 34 23 12 5	0 0 0 0 0 0 0 0 0 0 0 0 0 0 0 0 0 0 0	0 0 0 1 0 12 0 25 0 15 0 1 25 12 25 5 5
Sept 16 Sept 23 Sept 30 Oct 14 Oct 21 Oct 28 Nov 4 Nov 11 Nov 18 Nov 24 TOTAL 2024 Date Aug 24 Aug 31 Sept 14 Sept 21 Sept 28 Oct 12 Oct 26 Nov 2 Nov 9 Nov 16 Nov 30 TOTAL	TTU NMSU at UMASS at WYO SJSU HAW at NEV UNLV OPPONENT MSU at FS USU OPPONENT MSU at AZ at AUB FS at NMSU AFA at USU at CSU WYO at SDSU WSU	0 0 0 0 0 0 0 0 0 0 0 1 1 1 0 0 0 0 0 0	0 0 0 0 0 0 0 0 0 0 0 2 0 2 2 7 4 5 0 0 0 0 0 0 0 0 0 0 0 0 0 0 0 0 0 0	0 0 0 0 0 0 0 0 0 0 0 0 0 0 0 0 0 0 0	0 0 0 0 0 0 0 0 0 0 0 2 0 2 2 2 2	0 0 0 2 0 1 1 0 4 0 1 9 9 Rec	0 0 0 0 0 12 0 53 0 1 91 Yds 34 23 12 5	0 0 0 0 0 0 0 0 0 0 0 0 0 0 0 0 0 0 0	0 0 0 1 1 0 12 0 25 0 1 15 0 1 25 1 25 5 0 1 5 5 1 5 5 1 5 5 5 7 5 5 7 5 7 5 7 5 7
Sept 16 Sept 23 Sept 30 Oct 14 Oct 21 Oct 28 Nov 4 Nov 11 Nov 18 Nov 24 TOTAL 2024 Date Aug 24 Aug 31 Sept 14 Sept 21 Oct 19 Oct 26 Nov 2 Nov 9 Nov 16 Nov 30	TTU NMSU at UMASS at WYO SJSU HAW at NEV UNLV OPPONENT MSU at FS USU OPPONENT MSU at AZ at AUB FS at NMSU AFA at USU at CSU WYO at SDSU WSU	0 0 0 0 0 0 0 0 0 0 1 1 1 Rush	0 0 0 0 0 0 0 0 0 0 2 0 2 2 Yds 0 0	0 0 0 0 0 0 0 0 0 0 0 0 0 0 0 0 0 0 0	0 0 0 0 0 0 0 0 0 0 2 0 2 2 2 2	0 0 0 2 0 1 0 1 0 4 0 1 9 9 Rec 4 4 2 1	0 0 0 0 12 0 25 0 1 91 Yds 34 23 12 5	0 0 0 0 0 0 0 0 0 0 0 0 0 0 0 0 0 0 0	0 0 0 1 0 12 0 25 0 15 0 1 25 12 25 5 5

#19 - Ma 2021 (TE	ignus Geers MPI F)								
Date	Opponent	Rush	Yds	TD	LG	Rec	Yds	TD	LG
Sept 4	at RUTGERS				d Not F				
Sept 11	at AKRON				d Not F				
Sept 18	at BC			Dio	d Not F	Play			
Sept 25	WAGNER	0	0	0	0	0	0	0	0
Oct 2	MEMPHIS			Dio	d Not F	Play			
Oct 8	at CINCY			Dio	d Not F	Play			
Oct 23	at USF			Dio	d Not F	Play			
Oct 30	UCF			Dio	d Not F	Play			
Nov 6	at ECU			Dio	d Not F	Play			
Nov 13	HOUSTON				d Not F				
Nov 20	at TULSA			Dio	d Not F	Play			
Nov 27	NAVY			Dio	d Not F	Play			
TOTAL		0	0	0	0	0	0	0	0
2022 (TE	MDIE)								
2022 (TE Date	Opponent	Rush	Yds	TD	LG	Rec	Yds	TD	LG
Sept 2	at DUKE	0	0	0	0	0	0	0	0
Sept 10	LAFAYETTE	0	0	0	0	0	0	0	0
Sept 17	RUTGERS	0	0	0	0	0	0	0	0
Sept 24	UMASS	·	·		d Not F		·	·	Ü
Oct 1	at MEMPHIS				d Not F				
Oct 13	at UCF				d Not F	,			
Oct 21	TULSA				d Not F	,			
Oct 29	at NAVY	0	0	0	0	0	0	0	0
Nov 5	USF	0	0	0	0	0	0	0	0
Nov 12	at HOUSTON	·	•		d Not F		•	·	·
Nov 19	CINCY				d Not F				
Nov 26	ECU	0	0	0	0	0	0	0	0
TOTAL	200	Ö	Ö	0	Ö	Ö	Ö	Ö	Ö
2023									
Date	Opponent	Rush	Yds	_TD_	LG	Rec	<u>Yds</u>	<u>TD</u> _	LG ^
Sept 2	at TAMU TTU	0	0	0	0	0	0	0	0
Sept 9 Sept 16	NMSU	0	0	0	0	0	0	0	0
Sept 10	at UMASS	U	U		d Not F		U	U	U
Sept 30	at WYO				Not F				
Oct 14	SJSU				Not F				
Oct 21	HAW	0	0	0	0	0	0	0	0
Oct 28	at NEV			Die	d Not F				
Nov 4	UNLV				d Not F				
Nov 11	at BSU	0	0	0	0	0	0	0	0
Nov 18	at FS			Die	d Not F	Play			
Nov 24	USU			Die	d Not F	Play			
TOTAL		0	0	0	0	0	0	0	0
2024									
2024 Date	Opponent	Rush	Yds	TD	LG	Rec	Yds	TD	LG
Aug 24	MSU	0	0	0	0	0	0	0	0
Aug 31	at AZ	·	•		d Not F		•	·	·
Sept 14	at AUB	0	0	0	0	0	0	0	0
Sept 21		·	·		d Not F		Ü	·	Ü
Sept 28	at NMSU			5.,		,			
Oct 12	AFA								
Oct 19	at USU								
Oct 26	at CSU								
Nov 2	WYO								
Nov 9	at SDSU								
Nov 16	WSU								
Nov 30	at HAW								
TOTAL		0	0	0	0	0	0	0	0
TEMPLE	CAREER (6 game	es) 0	0	0	0	0	0	0	0
CAREER		0	0	0	0	0	0	0	0
	h Sillemon								
2024 Date	Onnonent	Rush	Yds	TD	LG	Rec	Yds	TD	LG
	Opponent	0	0	0	0	0	0	0	0
Aug 24	MSU at A7								
Aug 31 Sept 14	at AZ at AUB	0	0	0	0	0	0	0	0
Sept 14 Sept 21	FS	0	0	0	0	0	0	0	0
Sept 21		U	U	U	U	U	U	U	U
Oct 12	at NMSU AFA								
Oct 12	at USU								
Oct 26	at CSU								
Nov 2	WYO								
Nov 9	at SDSU								
Nov 16	WSU								
Nov 16									
	at HAW								
	at HAW	n	0	0	0	0	n	0	0
TOTAL	at HAW	0	0	0	0	0	0	0	0
	at HAW	0 0	0	0	0	0	0 0	0	0

	#83 Ever	rett Hunter								
	Date	Opponent	Rush	Yds	TD	LG	Rec	Yds	TD	LG
l	Sept 2	at TAMU				l Not F				
l	Sept 9	TTU	0	0	0	0	2	18	0	16
l	Sept 16	NMSU			Dio	Not F	Play			
l	Sept 23	at UMASS			Dio	l Not F	Play			
l	Sept 30	at WYO	0	0	0	0	0	0	0	0
l	Oct 14	SJSU	0	0	0	0	0	0	0	0
l	Oct 21	HAW	0	0	0	0	0	0	0	0
l	Oct 28	at NEV			Dio	l Not F	Play			
l	Nov 4	UNLV	0	0	0	0	0	0	0	0
l	Nov 11	at BSU	0	0	0	0	0	0	0	0
l	Nov 18	at FS	0	0	0	0	0	0	0	0
l	Nov 24	USU	0	0	0	0	0	0	0	0
l	TOTAL		0	0	0	0	2	18	0	16
l										
l	2024	_					_			
l	Date	Opponent	Rush	Yds	TD	LG	Rec	Yds	TD	LG
l	Aug 24	MSU	0	0	0	0	0	0	0	0
l	Aug 31	at AZ	0	0	0	0	0	0	0	0
l	Sept 14	at AUB	0	0	0	0	0	0	0	0
l	Sept 21	FS	0	0	0	0	0	0	0	0
l	Sept 28	at NMSU								
l	Oct 12	AFA								
l	Oct 19	at USU								
l	Oct 26	at CSU								
l	Nov 2	WYO								
l	Nov 9	at SDSU								
l	Nov 16	WSU								
l	Nov 30	at HAW								
I	TOTAL		0	0	0	0	0	0	0	0
l	CAREER		0	0	0	0	2	18	0	16
l										
r										



	шш					,- (<i></i>					_	_		_			110		10	U					AI C	
#0 - Bo	bby Arnold III									2023										#12 - Pie	erre Kemeni,	Jr.							
2024	,									Date	Opponent	TKL	TFL-Yds	Sack-Yds	s_FF	FR-Yds	<u>PB</u> U	INT-vd:	s TD	2020 (O									
Date	Opponent	TKL	TFL-Yds	Sack-Yds	FF	FR-Yds	PBU	INT-yds	TD	Sept 2	atTAMU				d Not					Date `	Opponent	TKL	TFL-Yds	Sack-Yds	FF F	FR-Yds	PBU I	NT-yds	TD
Aug 24	MONT ST	5	0.0-0	0.0-0	0	0-0	0	0-0	0	Sept 9	TTU	0	0.0-0	0.0-0	0	0-0	0	0-0	0	Nov 4	at CMU	0	0.0-0	0.0-0	0	0-0	0	0-0	0
Aug 31	at ARIZ	8	0.0-0	0.0-0	0	0-0	0	0-0	0	Sept 16	NMSU	1	0.0-0	0.0-0	0	0-0	0	0-0	0	Nov 10	AKR	0	0.0-0	0.0-0	0	0-0	0	0-0	0
Sept 14	at AUB	1	1.0-1	0.0-0	0	0-0	0	0-0	0	Sept 23	at UMASS	1	0.0-0	0.0-0	0	0-0	0	0-0	0	Nov 28	at BG	0	0.0-0	0.0-0	0	0-0	0	0-0	0
Sept 21	FS			Dio	d Not	Play				Sept 30	at WYO	0	0.0-0	0.0-0	0	0-0	0	0-0	0	TOTAL		0	0.0-0	0.0-0	0	0-0	0	0-0	0
Sept 28	at NMSU									Oct 14	SJSU	1	0.0-0	0.0-0	0	0-0	0	0-0	0										
Oct 12	AFA									Oct 21	HAW	0	0.0-0	0.0-0	0	0-0	0	0-0	0	2021 (0	hio)								
Oct 19	at USU									Oct 28	at NEV	0	0.0-0	0.0-0	0	0-0	0	0-0	0	Date	Opponent	TKL	TFL-Yds	Sack-Yds	FF F	FR-Yds	PBU I	NT-yds	TD
Oct 26	at CSU									Nov 4	UNLV	0	0.0-0	0.0-0	0	0-0	0	0-0	0	Sept 4	'CUSE	2	0.0-0	0.0-0	0	0-0	0	0-0	0
Nov 2	WYO									Nov 11	at BSU	0	0.0-0	0.0-0	0	0-0	1	0-0	0	Sept 11	DUQ	1	0.0-0	0.0-0	0	0-0	1	0-0	0
Nov 9	at SDSU									Nov 18	at FS	0	0.0-0	0.0-0	0	0-0	0	0-0	0	Sept 16		_			Not P	,			_
Nov 16 Nov 30										Nov 24 TOTAL	USU	0 2	0.0-0 0.0-0	0.0-0 0.0-0	0 0	0-0 0-0	0 0	0-0 0-0	0 0	Sept 25	at NW	2	0.0-0	0.0-0	0	0-0	0	0-0	0
TOTAL	at HAVV	14	1.0-1	0.0-0	0	0-0	0	0-0	0	IOIAL		2	0.0-0	0.0-0	U	0-0	U	0-0	U	Oct 2	at AKRON				Not P				
IOIAL		14	1.0-1	0.0-0	U	0-0	U	0-0	U	2024										Oct 9	CMU	4	0.0-0	0.0-0	0	0-0	0	0-0	0
#1 - No	ah Avinger									Date	Opponent	TKI	TEL-Vdc	Sack-Vde	c FF	FR-Vdc	DRII	INT-vd	c TD	Oct 16	at BUFF	1	0.0-0	0.0-0	0	0-0	0	0-0	0
	an Diego Stat	e)								Aug 24	MONT ST	3	0.0-0	0.0-0	0	0-0	0	0-0	0	Oct 23 Nov 2	KENT ST MIA (OH)	1	0.0-0	0.0-0	0 Not D	0-0	0	0-0	0
Date	Opponent	-	TFL-Yds	Sack-Yds	. FF	FR-Yds	PBU	INT-vds	TD.	Aug 31	at ARIZ	0	0.0-0	0.0-0	0	0-0	0	0-0	0	Nov 2 Nov 9	at EMU	0	0.0-0	0.0-0	Not P	0-0	0	0-0	0
Sept 4	NMSU	5	0.0-0	0.0-0	0	0-0	0	0-0	0	Sept 14	at AUB	0	0.0-0	0.0-0	0	0-0	0	0-0	0	Nov 16	TOL	0	0.0-0	0.0-0	0	0-0	0	0-0	0
Sept 11		1	0.0-0	0.0-0	0	0-0	0	0-0	0	Sept 21	FS	1	0.0-0	0.0-0	0	0-0	0	0-0	0	Nov 26	at BGU	0	0.0-0	0.0-0	0	0-0	0	0-0	0
Sept 18	UTAH	2	0.0-0	0.0-0	0	0-0	0	0-0	0	Sept 28	at NMSU									TOTAL	ut boo	11	0.0-0	0.0-0	Õ	0-0	1	0-0	0
Sept 25	TOWSON	3	0.5-1	0.0-0	0	0-0	1	1-(-2)	0	Oct 12	AFA									.0			0.00	0.00	•	• •	-	• •	•
Oct 9	UNM	1	0.0-0	0.0-0	0	0-0	0	0-0	0	Oct 19	at USU									2022 (Te	exas State)								
Oct 15	at SJSU	0	0.0-0	0.0-0	0	0-0	0	0-0	0	Oct 26	at CSU									Date	Opponent	TKL	TFL-Yds	Sack-Yds	FF F	FR-Yds	PBU I	NT-yds	TD
Oct 23	at AFA	0	0.0-0	0.0-0	0	1-0	0	0-0	0	Nov 2	WYO									Sept 3	at NEV			Did	Not P	lay			_
Oct 30	FS	0	0.0-0	0.0-0	0	0-0	0	0-0	0	Nov 9	at SDSU									Sept 10	FIU			Did	Not P	lay			
Nov 6	at HAW	0	0.0-0	0.0-0	0	0-0	0	0-0	0	Nov 16	WSU									Sept 17					Not P				
Nov 13	NEV	0	0.0-0	0.0-0	0	0-0	1	0-0	0	Nov 30	at HAW						_		_	Sept 24	HCU			Did	Not P	lay			
Nov 19	at UNLV	3	0.0-0	0.0-0	0	0-0	0	0-0	0	TOTAL		4	0.0-0	0.0-0	0	0-0	0	0-0	0	Oct 1	at JMU			Did	Not P	lay			
Dec 4	USU	0	0.0-0	0.0-0	0	0-0	0	0-0	0	CAREER		6	0.0-0	0.0-0	0	0-0	0	0-0	0	Oct 8	APP ST			Did	Not P	lay			
TOTAL		15	0.5-1	0.0-0	0	1-0	2	0-0	0	#0 Chri	stian Ellis									Oct 15	at TROY			Did	Not P	lay			
2022 (6	an Diago Stat	٠١								2022	Stidii EiliS									Oct 22	SO MISS			Did	Not P	lay			
Date	an Diego Stat Opponent	-	TEL Vdc	Sack Vds		FR-Yds	DRII	INT-vdc	· TD	Date	Opponent	TKI	TFI -Yds	Sack-Yds	s FF	FR-Yds	PRU	INT-vd	s TD	Nov 5	at ULM				Not P				
Sept 3	ARIZ	8	0.0-0	0.0-0	0	0-0	1	0-0	0	Sept 3	MAINE		112 103		d Not			,	<u> </u>	Nov 12	at USA				Not P	. *			
Sept 10		0	0.0-0	0.0-0	0	0-0	0	0-0	0	Sept 9	BSU				d Not	,				Nov 19	ARK ST				Not P	. *			
Sept 17		1	0.0-0	0.0-0	0	0-0	0	0-0	0	Sept 17	UTEP				d Not					Nov 26	L'SIANA	_			Not P		_		_
Sept 24		1	0.0-0	0.0-0	0	0-0	0	0-0	0	Sept 24	at LSU			Die	d Not	Play				TOTAL		0	0.0-0	0.0-0	0	0-0	0	0-0	0
Sept 30		2	0.0-0	0.0-0	0	0-0	0	0-0	0	Sept 30	at UNLV			Die	d Not	Play				2024									
Oct 8	HAW	3	0.5-3	0.0-0	0	0-0	0	0-0	0	Oct 8	WYO	0	0.0-0	0.0-0	0	0-0	0	0-0	0	2024 Date	Onnonont	TVI	TEL Vde	Sack Vdc	CC (ED Vdc	DDIII	NT vdc	TD
Oct 22	at NEV	4	1.0-2	0.0-0	0	0-0	1	0-0	0	Oct 15	at NMSU	0	0.0-0	0.0-0	0	0-0	0	0-0	0	Date Aug 24	Opponent MONT ST	<u>TKL</u> 0	0.0-0	Sack-Yds 0.0-0	FF F	FR-Yds 0-0	0 0	0-0	0
Oct 29	at FS	5	0.0-0	0.0-0	0	0-0	0	1-0	0	Oct 22	FS	0	0.0-0	0.0-0	0	0-0	0	0-0	0	Aug 24	at ARIZ	2	0.0-0	0.0-0	0	0-0	0	0-0	0
Nov 5	UNLV	2	0.0-0	0.0-0	1	0-0	1	0-0	0	Nov 5	at USU	1	0.0-0	0.0-0	0	0-0	0	0-0	0	Aug 31		0	0.0-0	0.0-0	0	0-0	0	0-0	0
Nov 12	SJSU	1	0.0-0	0.0-0	0	0-0	0	0-0	0	Nov 12	at AFA	0	0.0-0	0.0-0	0	0-0	0	0-0	0	Sept 14 Sept 21		0	0.0-0	0.0-0	0	0-0	0	0-0	0
Nov 18	at UNM	5	0.0-0	0.0-0	0	0-0	0	0-0	0	Nov 18	SDSU	2	0.0-0	0.0-0	0	0-0	0	0-0	0	Sept 21		U	0.0-0	0.0-0	U	0-0	U	0-0	U
Nov 26	AFA	3	0.0-0	0.0-0	0	0-0	0	0-0	0	Nov 25	at CSU	0	0.0-0	0.0-0	0	0-0	0	0-0	0	Oct 12	AFA								
Dec 24	vs MTSU	1	0.0-0	0.0-0	0	0-0	0	0-0	0	TOTAL		3	0.0-0	0.0-0	0	0-0	0	0-0	0	Oct 12	at USU								
TOTAL		36	1.5-5	0.0-0	1	0-0	3	1-0	0	2022										Oct 26	at CSU								
										2023 Data	0	TVI	TEL VA	Cool, Vd.		ED Vda	DDII	INITd.	- TD	Nov 2	WYO								
2024	_									Date Sept 2	Opponent atTAMU	2	0.0-0	Sack-Yds 0.0-0	<u>s FF</u>	0-0	0	0-0	0	Nov 9	at SDSU								
<u>Date</u>	Opponent									Sept 2	TTU	6	1.0-9	0.0-0	0	0-0	0	0-0	0	Nov 16	WSU								
Aug 24		14		0.0-0	0		2	0-0	1	Sept 3	NMSU	2	0.0-0	0.0-0	0	0-0	0	0-0	0	Nov 30	at HAW								
	at ARIZ	6	0.0-0	0.0-0	0	0-0	0	0-0	0	Sept 23		10	0.0-0	0.0-0	0	0-0	1	0-0	0	TOTAL		2	0.0-0	0.0-0	0	0-0	0	0-0	0
	at AUB	9	0.0-0	0.0-0	0	0-0	1	0-0	0	Sept 30	at WYO	5	0.0-0	0.0-0	0	0-0	0	0-0	0	OHIO CA	REER (12 gms)	11	0.0-0	0.0-0	0	0-0	1	0-0	0
Sept 21		3	0.0-0	0.0-0	0	0-0	0	0-0	0	Oct 14	SJSU	7	0.0-0	0.0-0	0	0-0	1	0-0	0		REER (0 gms		0.0-0	0.0-0	0	0-0	0	0-0	0
Oct 12	at NMSU									Oct 21	HAW	6	0.0-0	0.0-0	0	0-0	0	0-0	0	CAREER		13	0.0-0	0.0-0	0	0-0	1	0-0	0
Oct 12										Oct 28	at NEV	5	0.0-0	0.0-0	0	0-0	0	0-0	0										
Oct 19										Nov 4	UNLV	3	0.0-0	0.0-0	0	0-0	1	0-0	0		yson Taylor								
Nov 2	WYO									Nov 11	at BSU	5	0.0-0	0.0-0	0	0-0	1	0-0	0	2022	0		TE: 111	6- 1		-n	DD:	N.T .	
Nov 9	at SDSU									Nov 18	at FS	1	0.0-0	0.0-0	0	0-0	0	0-0	0	Date Cont 2	Opponent								
	WSU									Nov 24	USU	7	0.0-0	0.0-0	0	0-0	1	0-0	0	Sept 3	MAINE	0	0.0-0	0.0-0			0	0-0	0
	at HAW									TOTAL		59	1.0-9	0.0-0	0	0-0	4	0-0	0	Sept 9	BSU				Not P Not P				
TOTAL		32	0.0-0	0.0-0	0	1-13	3	0-0	1											Sept 17 Sept 24		0	0.0-0	0.0-0			0	0-0	0
	OTAL (25 gms			0.0-0	1	1-0	5	1-0	0	2024	_	_			_					Sept 24 Sept 30		U	U.U-U		Not P		U	0-0	U
CAREE	ł	83	2.0-6	0.0-0	1	2-13	8	1-0	1	Date	Opponent									Oct 8	WYO	0	0.0-0	0.0-0	0	0-0	0	0-0	0
										Aug 24	MONT ST	11	0.0-0	0.0-0	0	1-41	0	0-0	1	Oct 15	at NMSU	1	0.0-0	0.0-0	0	0-0	0	0-0	0
	vid Murphy										at ARIZ	8	0.0-0	0.0-0	0	0-0	1	1-0	0	Oct 22	FS	1	0.5-2	0.0-0	0	0-0	0	0-0	0
2022										1 1	at AUB	5 8	2.0-4	0.0-0	0	0-0	0	0-0 0-0	0	Nov 5	at USU	0	0.0-0	0.0-0	0	0-0	0	0-0	0
Date	Opponent									Sept 21	at NMSU	٥	0.0-0	0.0-0	0	0-0	0	0-0	U	Nov 12	at AFA	0	0.0-0	0.0-0	0	0-0	0	0-0	0
Sept 3		0	0.0-0	0.0-0		0-0	0	0-0	0	Oct 12	AFA									Nov 18	SDSU	0	0.0-0	0.0-0	0	0-0	0	0-0	0
Sept 9	BSU				d Not	,				Oct 12 Oct 19	at USU									Nov 25	at CSU	0	0.0-0	0.0-0	0	0-0	0	0-0	0
	UTEP				d Not	,				Oct 26	at CSU									TOTAL		2	0.5-2	0.0-0	0	0-0	0	0-0	0
	at LSU				d Not	,				Nov 2	WYO																		
	at UNLV				d Not	,				Nov 9	at SDSU																		
Oct 8	WYO				d Not	,					WSU																		
Oct 15					d Not	,					at HAW																		
Oct 22					d Not	,				TOTAL	••	32	2.0-4	0.0-0	0	1-41	1	1-0	1										
Nov 5	at USU				d Not	,				CAREER			3.0-13	0.0-0		1-41	5	1-0	1										
	at AFA				d Not	,				"																			
	SDSU				d Not	,																							
NOV 25	at CSU	0	0.0-0		d Not	Play 0-0	^	0.0	0																				
TOTAL					11	U-()	0	0-0	U	1										I .									



	DEFE	î S	IVE	BAL	4 /5	d	4 ;]	REC	13 (T AM		T !!	ME							he ا	Unive	ers	ity	of I	Ne	w	Μe	xic	:0
2021 (Pit	ttsburgh)										ron Smith									2021 (N	ebraska)								
Date	• .			Sack-Yds			PBU	INT-yds	TD	2023 Date	Opponent	TKL	TFL-Yds	Sack Vde		ED_Vdc	DRII	INT-vde	TD	Date Aug 28	Opponent at ILL		0.0-0	0.0-0	6 FF 0	FR-Yds 0-0	PBU 0	INT-yds 0-0	<u>TD</u> 0
Sept 4 Sept 11	UMASS at TENN	0	0.0-0	0.0-0 Dic	0 I Not Pla	0-0	0	0-0	0	Sept 2	atTAMU	0	0.0-0	0.0-0	0	0-0	0	0-0	0	Sept 4	FORD	0	0.0-0	0.0-0	0	0-0	0	0-0	0
Sept 11	WMU				Not Pla	,				Sept 9	TTU	2	0.0-0	0.0-0	0	0-0	1	0-0	0	Sept 11 Sept 18	BUFF at OU				l Not I l Not I	,			
Sept 25	UNH	1	0.0-0	0.0-0		0-0	0	0-0	0	Sept 16 Sept 23	NMSU at UMASS	0	0.0-0	0.0-0	0	0-0 0-0	0 1	0-0 0-0	0	Sept 25	at MSU	1	0.0-0	0.0-0	0	0-0	0	0-0	0
Oct 2 Oct 16	at GTU at VTU				l Not Pla l Not Pla	,				Sept 30	at WYO	6	0.0-0	0.0-0	0	0-0	0	0-0	0	Oct 2	NW	0	0.0-0	0.0-0	0	0-0	0	0-0	0
Oct 23	CLEM				Not Pla	,				Oct 14 Oct 21	SJSU HAW	0	0.0-0	0.0-0	0	0-0 0-0	0	0-0 0-0	0	Oct 9 Oct 16	MICH at MINN	0	0.0-0	0.0-0 0.0-0	0	0-0 0-0	0	0-0 0-0	0
Oct 30	MIAMI		000		Not Pla	,	•	0.0	0	Oct 28	at NEV	U	0.0-0		d Not		U	0-0	U	Oct 30	PUR	0	0.0-0	0.0-0	0	0-0	0	0-0	0
Nov 6 Nov 11	at DUKE UNC	1	0.0-0	0.0-0 Dic	0 I Not Pla	0-0 av	0	0-0	0	Nov 4	UNLV	0	0.0-0	0.0-0	0	0-0	0	0-0	0	Nov 6	OSU	0	0.0-0	0.0-0	0	0-0	0	0-0	0
Nov 20	UVA			Dic	Not Pla	ay				Nov 11 Nov 18	at BSU at FS	1 1	0.0-0 0.0-0	0.0-0	0	0-0 0-0	1 0	0-0 0-0	0	Nov 20 Nov 26	at WIS IOWA				d Not I d Not I	,			
Nov 27 Dec 4	at 'CUSE vs WF	1	0.0-0	0.0-0 0.0-0		0-0 0-0	0	0-0 0-0	0	Nov 24	USU	2	0.0-0	0.0-0	0	0-0	0	0-0	0	TOTAL		1	0.0-0	0.0-0	0	0-0	0	0-0	0
Dec 30	vs MSU	0	0.0-0	0.0-0	-	0-0	0	0-0	0	TOTAL		12	0.0-0	0.0-0	0	0-0	2	0-0	0	2022 (N	ehraska)								
TOTAL		3	0.0-0	0.0-0	0	0-0	0	0-0	0	2024										Date	Opponent	TKL	TFL-Yds	Sack-Yds	FF	FR-Yds	PBU	INT-yds	TD
2022 (Pit	ttsburgh)									Date	Opponent	TKL	TFL-Yds				PBU	INT-yds	TD	Aug 27	vs. NW				Not	,			
Date	Opponent	TKL		Sack-Yds				INT-yds	TD	Aug 24 Aug 31	MONT ST at ARIZ				d Not d Not	,				Sept 3 Sept 10	NODAK GASO				l Not I l Not I	,			
Sept 1	WVU TENN	0	0.0-0	0.0-0	0 I Not Pla	0-0	0	0-0	0	Sept 14	at AUB				d Not	. *				Sept 17	OU				l Not	,			
Sept 10 Sept 17	at WMU				Not Pla					Sept 21 Sept 28	FS at NMSU	0	0.0-0	0.0-0	0	0-0	0	0-0	0	Oct 1 Oct 7	IND at RUT				Not I				
Sept 24	URI	1	0.0-0	0.0-0		0-0	0	0-0	0	Oct 12	AFA									Oct 15	at PUR				Not I	,			
Oct 1 Oct 8	GTU VTU				l Not Pla l Not Pla	,				Oct 19	at USU									Oct 29	ILL				l Not I	,			
Oct 22	at L'VILLE				Not Pla	,				Oct 26 Nov 2	at CSU WYO									Nov 5 Nov 12	MINN at MICH	0	0.0-0	0.0-0 0.0-0	0	0-0 0-0	0	0-0 0-0	0
Oct 29	at UNC				Not Pla	,				Nov 9	at SDSU									Nov 19	WISC	Ů	0.0 0		l Not		ŭ		ŭ
Nov 5 Nov 12	'CUSE at UVA				l Not Pla l Not Pla					Nov 16 Nov 30	WSU at HAW									Nov 25 TOTAL	at IOWA	•	000		Not I	. ,	•		•
Nov 19	DUKE	0	0.0-0	0.0-0		0-0	0	0-0	0	TOTAL	at HAVV	0	0.0-0	0.0-0	0	0-0	0	0-0	0	IUIAL		0	0.0-0	0.0-0	0	0-0	0	0-0	0
Nov 26 Dec 30	at MIAMI vs UCLA	0	0.0-0	0.0-0	0 I Not Pla	0-0	0	0-0	0	CAREER		12	0.0-0	0.0-0	0	0-0	0	0-0	0	2023									
TOTAL	V3 OCLA	1	0.0-0	0.0-0		о _у 0-0	0	0-0	0	#32 - Sk	/lar Cook									Date Sept 2	Opponent at TAMU	<u>TKL</u> 7	TFL-Yds 0.0-0	Sack-Yds 0.0-0	. FF	FR-Yds 0-0	PBU 0	INT-yds 0-0	<u>TD</u> 0
										2024	iai cook									Sept 9	TTU	3	0.0-0	0.0-0	0	0-0	0	0-0	0
2023 (Pit Date	ttsburgh) Opponent	TKI	TFI -Vds	Sack-Vds	FF FI	R-Yds	PRII	INT-yds	: TD	Date Aug 24	Opponent		TFL-Yds							Sept 16	NMSU	1	0.0-0	0.0-0	0	0-0	1	0-0	0
Sept 2	WOFF	0	0.0-0	0.0-0		0-0	0	0-0	0	Aug 24 Aug 31	MONT ST at ARIZ	1	0.0-0	0.0-0	0	0-0 0-0	0	0-0 0-0	0	Sept 23 Sept 30	at UMASS at WYO	7 1	0.0-0	0.0-0 0.0-0	0	0-0 0-0	0	0-0 0-0	0
Sept 9	CINCY	0	0.0-0	0.0-0		0-0	0	0-0	0	Sept 14	at AUB				d Not	Play				Oct 14	SJSU	5	0.0-0	0.0-0	0	0-0	0	0-0	0
Sept 16 Sept 23	at WVU UNC	0	0.0-0	0.0-0 0.0-0		0-0 0-0	0	0-0 0-0	0	Sept 21 Sept 28	FS at NMSU			Di	d Not	Play				Oct 21 Oct 28	HAW at NEV	0 1	0.0-0	0.0-0 0.0-0	0	0-0 0-0	1	0-0 0-0	0
Sept 30	at VTU	1	0.0-0	0.0-0	0	0-0	0	0-0	0	Oct 12	AFA									Nov 4	UNLV	0	0.0-0	0.0-0	0	0-0	0	0-0	0
Oct 14 Oct 21	L'VILLE at WFU	0	0.0-0 0.0-0	0.0-0 0.0-0		0-0 0-0	0	0-0 0-0	0	Oct 19	at USU									Nov 11	at BSU	1	0.0-0	0.0-0	0	0-0	1	0-0	0
Oct 21	at UND	0	0.0-0	0.0-0	•	0-0	0	0-0	0	Oct 26 Nov 2	at CSU WYO									Nov 18 Nov 24	at FS USU	0 1	0.0-0	0.0-0 0.0-0	0	0-0 0-0	0	0-0 0-0	0
Nov 4	FSU0	0	0.0-0	0.0-0		0-0	0	0-0	0	Nov 9	at SDSU									TOTAL	000	27	0.0-0	0.0-0	Ö	0-0	2	0-0	Ö
Nov 11 Nov 16	vs. 'CUSE BC	0	0.0-0	0.0-0	l Not Pla O	ay 0-0	0	0-0	0	Nov 16 Nov 30	WSU at HAW									2024									
Nov 25	at DUKE	0	0.0-0	0.0-0		0-0	0	0-0	0	TOTAL	actiAvv	2	0.0-0	0.0-0	0	0-0	0	0-0	0	Date	Opponent	TKL	TFL-Yds	Sack-Yds	FF	FR-Yds	PBU	INT-yds	TD
TOTAL		1	0.0-0	0.0-0	0	0-0	0	0-0	0	#24 N	- D-I- C-4-	_								Aug 24	MONT ST	0	0.0-0	0.0-0	0	0-0	0	0-0	0
2024										#34 - No 2019 (Ne	oa Pola-Gate ebraska)	S								Aug 31 Sept 14	at ARIZ at AUB	6 2	0.0-0	0.0-0 0.0-0	0	0-0 0-0	0	0-0 0-0	0
Date	Opponent	TKL	TFL-Yds				PBU	INT-yds	TD	Date	Opponent	TKL	TFL-Yds	Sack-Yd:	s FF	FR-Yds	PBU	INT-yds	TD	Sept 21		6	0.0-0	0.0-0	0	0-0	1	0-0	0
Aug 24 Aug 31	MONT ST at ARIZ				l Not Pla l Not Pla					Aug 31 Sept 7	USA at CU	0	0.0-0	Di: 0.0-0	d Not 0	Play 0-0	1	0-0	0	Sept 28 Oct 12	at NMSU AFA								
Sept 14	at AUB			Dic	Not Pla	ay				Sept 14		0	0.0-0	0.0-0	0	0-0	0	0-0	0	Oct 12	at USU								
Sept 21	FS at NMSU			Dic	l Not Pla	ay				Sept 21					d Not					Oct 26	at CSU								
Oct 12	AFA									Sept 28 Oct 5	OSU NW				d Not d Not	,				Nov 2 Nov 9	WYO at SDSU								
Oct 19	at USU									Oct 12	at MINN				d Not	,				Nov 16	WSU								
Oct 26 Nov 2	at CSU WYO									Oct 26 Nov 2	IND at DUB				d Not					Nov 30 TOTAL	at HAW	14	0.0-0	0.0-0	0	0-0	3	0-0	0
Nov 9	at SDSU									Nov 16	at PUR WISC				d Not d Not	,					EER (20 gms)		0.0-0	0.0-0	0	0-0	0	0-0	0
Nov 16 Nov 30	WSU at HAW									Nov 23	at MARY				d Not					CAREER		45	0.0-0	0.0-0	0	0-0	5	0-0	0
TOTAL	atriAvv	0	0.0-0	0.0-0	0	0-0	0	0-0	0	Nov 30 TOTAL	IOWA	0	0.0-0	Di: 0.0-0	d Not 0	,	0	0-0	0	#36 - Hu	nter Wiggins	s							
	ER (23 gms)	5	0.0-0	0.0-0		0-0	0	0-0	0			·	0.00	0.00	·		٠		•	2023	•								
CAREER		5	0.0-0	0.0-0	0	0-0	0	0-0	0	2020 (Ne	ebraska) Opponent	TVI	TEL Velo	Cool, Val.		ED V4.	DDII	INITda	TD	Date Sept 2	Opponent atTAMU	TKL	TFL-Yds		FF Not I		PBU	INT-yds	TD
	gel Williams									Date Oct 24	at OSU	1	0.0-0	0.0-0	0	0-0	0	0-0	0	Sept 9	TTU	0	0.0-0	0.0-0	0	0-0	0	0-0	0
2024 Date	Opponent	TKI	TEL-Vdc	Sack-Vds	- FE E	R-Vdc	DRII	INT-vde	. TD	Oct 31	WISC				Cancel				_	Sept 16	NMSU	0	0.0-0	0.0-0	0	0-0	0	0-0	0
Aug 24	MONT ST	2	0.0-0	0.0-0		0-0	0	0-0	0	Nov 7 Nov 14	at NW PSU	0 2	0.0-0	0.0-0	0	0-0 0-0	0	0-0 0-0	0	Sept 23 Sept 30	at UMASS at WYO	2 0	0.0-0	0.0-0 0.0-0	0	0-0 0-0	0	0-0 0-0	0
Aug 31	at ARIZ	1	0.0-0	0.0-0		0-0	0	0-0	0	Nov 21	ILL	0	0.0-0	0.0-0	0	0-0	0	0-0	0	Oct 14	SJSU	0	0.0-0	0.0-0	0	0-0	0	0-0	0
Sept 14 Sept 21		2 5	0.0-0 0.0-0	0.0-0 0.0-0		0-0 0-0	0	0-0 0-0	0	Nov 27	at IOWA	0	0.0-0	0.0-0	0	0-0	0	0-0	0	Oct 21 Oct 28	HAW at NEV	0 1	0.0-0	0.0-0 0.0-0	0	0-0 0-0	0	0-0 0-0	0
	at NMSU	•	0.0 0	0.00	Ü		ŭ		ŭ	Dec 5 Dec 12	at PUR MINN	0	0.0-0 0.0-0	0.0-0	0	0-0 0-0	0	0-0 0-0	0	Nov 4	UNLV	0	0.0-0	0.0-0	0	0-0	0	0-0	0
Oct 12	AFA at USU									Dec 18	at RUT				•				-	Nov 11	at BSU	1	0.0-0	0.0-0	0	0-0	1	0-0	0
Oct 19 Oct 26	at USU at CSU									TOTAL		3	0.0-0	0.0-0	0	0-0	0	0-0	0	Nov 18 Nov 24	at FS USU	1	0.0-0	0.0-0 0.0-0	0	0-0 0-0	0	0-0 0-0	0
Nov 2	WYO																			TOTAL		5	0.0-0	0.0-0	0	0-0	0	0-0	0
Nov 9 Nov 16	at SDSU WSU																												
Nov 30	at HAW																												
TOTAL		10	0.0-0	0.0-0	1	0-0	0	0-0	0																				



Defensive Bagks - Gareer Gameiby Game

The University of New Mexico

2024									
Date	Opponent	TKL	TFL-Yds	Sack-Yds	FF	FR-Yds	PBU	INT-yds	TD
Aug 24	MONT ST			Did	Not	Play			
Aug 31	at ARIZ	1	0.0-0	0.0-0	0	0-0	0	0-0	0
Sept 14	at AUB	1	0.0-0	0.0-0	0	0-0	0	0-0	0
Sept 21	FS	0	0.0-0	0.0-0	0	0-0	0	0-0	0
Sept 28	at NMSU								
Oct 12	AFA								
Oct 19	at USU								
Oct 26	at CSU								
Nov 2	WYO								
Nov 9	at SDSU								
Nov 16	WSU								
Nov 30	at HAW								
TOTAL		2	0.0-0	0.0-0	0	0-0	0	0-0	

		_			-	
#39 - Do	minic Tatum					
2019 (U	tah State)					
Date	Onnonent	TKI	TFI-Yds	Sack-Yds	FF	FR-

Date	Opponent	TKL	TFL-Yds	Sack-Yds	FF	FR-Yds	PBU	INT-yds	TD
Aug 30	at WFU			Did	Not	Play			
Sept 7	STONY BK	2	0.0-0	0.0-0	0	0-0	0	0-0	0
Sept 21	at SDSU			Did	Not	Play			
Sept 28	CSU			Did	Not	Play			
Oct 5	at LSU			Did	Not	Play			
Oct 19	NEV	0	0.0-0	0.0-0	0	0-0	0	0-0	0
Oct 26	at AFA	1	0.0-0	0.0-0	0	0-0	0	0-0	0
Nov 2	BYU			Did	Not	Play			
Nov 9	at FS	0	0.0-0	0.0-0	0	0-0	0	0-0	0
Nov 16	WYO			Did	Not	Play			
Nov 23	BSU	0	0.0-0	0.0-0	0	0-0	0	0-0	0
Nov 30	at UNM			Did	Not	Play			
Dec 20	vs. KENT ST			Did	Not	Play			
TOTAL		3	0.0-0	0.0-0	0	0-0	0	0-0	0

2020 (Utah State)

Date	Opponent	IKL	TFL-Yas	Sack-Yas	<u> tt</u>	FK-Yas	PBU	IIN I-yas	<u> 10</u>
Oct 24	at BSU	0	0.0-0	0.0-0	0	0-0	0	0-0	0
Oct 31	SDSU	0	0.0-0	0.0-0	0	0-0	0	0-0	0
Nov 5	at NEV	1	0.0-0	0.0-0	0	0-0	0	0-0	0
Nov 14	FS	8	0.5-2	0.0-0	0	0-0	0	0-0	0
Nov 26	UNM	5	0.0-0	0.0-0	0	0-0	0	0-0	0
Dec 3	AFA	5	0.0-0	0.0-0	0	0-0	0	0-0	0
TOTAL		19	0.5-2	0.0-0	0	0-0	3	0-0	0

2021 (Utah State)

Date	Opponent	TKL	TFL-Yds	Sack-Yds	FF	FR-Yds	PBU	INT-yds	TD
Sept 4	at WAZZU	7	0.5-2	0.0-0	0	0-0	0	0-0	0
Sept 10	UND	6	0.0-0	0.0-0	0	0-0	0	0-0	0
Sept 18	at AFA	8	0.0-0	0.0-0	0	0-0	0	0-0	0
Sept 25	BSU			Did	Not	Play			
Oct 1	BYU			Did	Not	Play			
Oct 16	at UNLV			Did	Not	Play			
Oct 22	CSU			Did	Not	Play			
Oct 30	HAW			Did	Not	Play			
Nov 6	at NMSU			Did	Not	Play			
Nov 13	at SJSU			Did	Not	Play			
Nov 20	WYO			Did	Not	Play			
Nov 26	at UNM			Did	Not	Play			
Dec 4	at SDSU			Did	Not	Play			
Dec 18	vs. ORST			Did	Not	Play			
TOTAL		21	0.5-2	0.0-0	0	0-0	0	0-0	0

2022 (Utah State)

Date	Opponent	IKL	I FL-Yas	Sack-Yas	- PP	FK-Yas	PRO	IN I-yas	IL
Aug 27	UCONN	0	0.0-0	0.0-0	0	0-0	0	0-0	0
Sept 3	at BAMA	1	0.0-0	0.0-0	0	0-0	0	0-0	0
Sept 10	WEBER ST	1	0.0-0	0.0-0	0	0-0	0	0-0	0
Sept 24	UNLV	2	2.0-7	1.0-3	0	0-0	0	0-0	0
Sept 29	at BYU	0	0.0-0	0.0-0	0	0-0	0	0-0	0
Oct 8	AFA	4	0.0-0	0.0-0	0	0-0	0	0-0	0
Oct 15	at CSU	1	0.0-0	0.0-0	0	0-0	0	0-0	0
Oct 22	at WYO	0	0.0-0	0.0-0	0	0-0	0	0-0	0
Nov 5	UNM	6	0.0-0	0.0-0	0	0-0	0	0-0	0
Nov 12	at HAW	3	0.0-0	0.0-0	0	0-0	0	0-0	0
Nov 19	SJSU	1	0.0-0	0.0-0	0	0-0	0	0-0	0
Nov 25	at BSU	4	0.0-0	0.0-0	0	0-0	0	0-0	0
Dec 27	vs MEM	3	0.0-0	0.0-0	0	0-0	0	0-0	0
TOTAL		26	2.0-7	1.0-3	0	0-0	0	0-0	0

Ī	2023 (TC	U)								
	Date	Opponent	TKL	TFL-Yds	Sack-Yds	FF	FR-Yds	PBU	INT-yds	TD
	Sept 2	at CSU	0	0.0-0	0.0-0	0	0-0	0	0-0	0
	Sept 9	WISC	0	0.0-0	0.0-0	0	0-0	0	0-0	0
	Sept 16	NO COLO			Did	Not	Play			
	Sept 23	OSU			Did	Not	Play			
	Oct 7	at UCLA			Did	Not	Play			
	Oct 14	ARIZ			Did	Not	Play			
	Oct 21	at OREGON			Did	Not	Play			
	Oct 28	at ASU			Did	Not	Play			
	Nov 4	STAN			Did	Not	Play			
	Nov 11	at CAL			Did	Not	Play			
	Nov 17	COLO			Did	Not	Play			
	Nov 25	at WASH			Did	Not	Play			
	TOTAL		0	0.0-0	0.0-0	0	0-0	0	0-0	0

2024

Date	Opponent	TKL	TFL-Yds	Sack-Yds	FF	FR-Yds	PBU	INT-yds	TD
Aug 24	MONT ST	0	0.0-0	0.0-0	0	0-0	0	0-0	0
Aug 31	at ARIZ	1	0.0-0	0.0-0	0	0-0	0	0-0	0
Sept 14	at AUB			Did	Not	Play			
Sept 21	FS			Did	Not	Play			
Sept 28	at NMSU								
Oct 12	AFA								
Oct 19	at USU								
Oct 26	at CSU								
Nov 2	WYO								
Nov 9	at SDSU								
Nov 16	WSU								
Nov 30	at HAW								
TOTAL		1	0.0-0	0.0-0	0	0-0	0	0-0	0
USU CARE	ER (27 gms)	69	3.0-11	1.0-3	0	0-0	0	0-0	0
WSU CAF	REER (2 gms)	0	0.0-0	0.0-0	0	0-0	0	0-0	0
CAREER		70	3.0-11	1.0-3	0	0-0	0	0-0	0

#77 - Ishmael Burdine

2019	(Missouri)
------	------------

Date	Opponent	TKL	TFL-Yds	Sack-Yds	FF	FR-Yds	PBU	INT-yds	
Aug 31	at WYO			Did	Not	Play			
Sept 7	WVU			Did	Not	Play			
Sept 14	SEMO			Did	Not	Play			
Sept 21	SOCAR			Did	Not	Play			
Oct 5	TROY			Did	Not	Play			
Oct 12	MISS			Did	Not	Play			
Oct 19	at VANDY			Did	Not	Play			
Oct 26	at KENT			Did	Not	Play			
Nov 9	at UGA			Did	Not	Play			
Nov 16	FLA			Did	Not	Play			
Nov 23	TENN			Did	Not	Play			
Nov 29	at ARK	1	0.0-0	0.0-0	0	0-0	0	0-0	0
TOTAL		1	0.0-0	0.0-0	0	0-0	0	0-0	0

2020 (Missouri)

Date	Opponent	INL	IFL-IUS	Jack-Ius	<u> </u>	rn-ius	PDU	IIV I-yus	<u> 1</u>
Sept 26	BAMA	0	0.0-0	0.0-0	0	0-0	0	0-0	0
Oct 3	at TENN	1	0.0-0	0.0-0	0	0-0	1	0-0	0
Oct 10	LSU	1	0.0-0	0.0-0	0	0-0	2	0-0	0
Oct 24	KENT	1	0.0-0	0.0-0	0	0-0	0	0-0	0
Oct 31	at FLA	1	0.0-0	0.0-0	0	0-0	0	0-0	0
Nov 21	at SOCAR			Did	Not	Play			
Nov 28	VANDY	1	0.0-0	0.0-0	0	0-0	0	0-0	0
Dec 5	at ARK	1	0.0-0	0.0-0	0	0-0	0	0-0	0
Dec 12	at UGA	3	0.0-0	0.0-0	0	0-0	0	0-0	0
Dec 19	at MISSST			Did	Not	Plav			

2021 (Missouri)

TOTAL

TOTAL

Date	Opponent	TKL	TFL-Yds	Sack-Yds	FF	FR-Yds	<u>PBU</u>	INT-yds	<u>TD</u>
Sept 4	CMU	1	0.0-0	0.0-0	0	0-0	0	0-0	0
Sept 11	at KENT	1	0.0-0	0.0-0	0	0-0	0	0-0	0
Sept 18	SEMO	1	0.0-0	0.0-0	0	0-0	0	0-0	0
Sept 25	at BC	1	0.0-0	0.0-0	0	0-0	0	0-0	0
Oct 2	TENN			Did	Not	Play			
Oct 9	UNT	3	0.0-0	0.0-0	0	0-0	0	0-0	0
Oct 16	TAMU			Did	Not	Play			
Oct 30	at VANDY			Did	Not	Play			
Nov 6	at UGA			Did	Not	Play			
Nov 13	SOCAR			Did	Not	Play			
Nov 20	FLA			Did	Not	Play			
Nov 26	at ARK			Did	Not	Play			
Dec 22	vs ARMY			Did	Not	Play			

2022 (TCU)

Date	Opponent	TKL	TFL-Yds	Sack-Yds	FF	FR-Yds	PBU	INT-yds	TE
Sept 2	at COLO	1	0.0-0	0.0-0	0	0-0	0	0-0	0
Sept 10	TARLETON	2	0.0-0	0.0-0	0	0-0	0	0-0	0
Sept 24	at SMU			Did	Not	Play			
Oct 1	OKLA			Did	Not	Play			
Oct 8	at KAN			Did	Not	Play			
Oct 15	OKSTATE			Did	Not	Play			
Oct 22	KSU			Did	Not	Play			
Oct 29	at WVU			Did	Not	Play			
Nov 5	TTU			Did	Not	Play			
Nov 12	at TEX			Did	Not	Play			
Nov 19	at BAY			Did	Not	Play			
Nov 26	IAST			Did	Not	Play			
Dec 3	vs KSTATE			Did	Not	Play			
Dec 31	vs MICH			Did	Not	Play			
Jan 9	vs. UGA			Did	Not	Play			

2023 (TCU)

Date	Opponent	TKL	TFL-Yds	Sack-Yds	FF	FR-Yds	PBU	INT-yds	TD
Sept 2	COLO			Did	Not	Play			
Sept 9	NICHOLLS			Did	Not	Play			
Sept 16	at HOU			Did	Not	Play			
Sept 23	SMU			Did	Not	Play			
Sept 30	WVU			Did	Not	Play			
Oct 7	at IAST	1	0.0-0	0.0-0	0	0-0	0	0-0	0
Oct 14	BYU	3	0.0-0	0.0-0	0	0-0	1	0-0	0
Oct 21	at KSU	2	0.0-0	0.0-0	0	0-0	0	0-0	0
Nov 2	at TTU			Did	Not	Play			
Nov 11	TEX			Did	Not	Play			
Nov 18	BAY			Did	Not	Play			
Nov 24	at OKLA			Did	Not	Play			
TOTAL		6	0.0-0	0.0-0	0	0-0	1	0-0	0

2024

CAREER

ı	2024									
	Date	Opponent	TKL	TFL-Yds	Sack-Yds	FF	FR-Yds	PBU	INT-yds	TI
	Aug 24	MONT ST	1	0.0-0	0.0-0	0	0-0	0	0-0	0
	Aug 31	at ARIZ			Did	Not	Play			
	Sept 14	at AUB			Did	Not	Play			
	Sept 21	FS			Did	Not	Play			
	Sept 28	at NMSU								
	Oct 12	AFA								
	Oct 19	at USU								
	Oct 26	at CSU								
	Nov 2	WYO								
	Nov 9	at SDSU								
	Nov 16	WSU								
	Nov 30	at HAW								
	TOTAL		1	0.0-0	0.0-0	0	0-0	0	0-0	0
	MIZZOU C	ARFFR (14 gm	s)14	0.0-0	0.0-0	0	0-0	3	0-0	0

TCU CAREER (5 gms) 9 0.0-0 0.0-0 0 0-0 1 0-0 0

24 0.0-0 0.0-0 0 0-0 4

		_	ш.				ب د		ш
#9 - Gabi	riel Lopez				_				
	ASHINGTON	STATI	E)						
Date	Opponent	TKL	TFL-Yds	Sack-Yds	FF	FR-Yds	PBU	INT-yds	TD
Nov 7	at OSU	0	0.0-0	0.0-0	0	0-0	0	0-0	0
Nov 14	OREGON	0	0.0-0	0.0-0	0	0-0	0	0-0	0
Nov 21	at STAN			Ca	nce	ed			
Nov 27	WASH			Ca	nce	ed			
Dec 6	at USC	0	0.0-0	0.0-0	0	0-0	0	0-0	0
Dec 12	CAL			Ca	nce	ed			
Dec 19	at UTAH	0	0.0-0	0.0-0	0	0-0	0	0-0	0
TOTAL		0	0.0-0	0.0-0	0	0-0	0	0-0	0
2024 (144			-1						
•	ASHINGTON		•						
Date	Opponent	TKL	TFL-Yds	Sack-Yds	FF	FR-Yds	PBU	INT-yds	TD
Sept 4	USU			Did	Not	Play			
Sept 11	PORTST			Did	Not	Play			
Sept 18	USC			Did	Not	Play			
Sept 25	at UTAH			Did	Not	Play			

-0-1 (***	13111111111111111	J.A.	-,						
Date	Opponent	TKL	TFL-Yds	Sack-Yds	FF	FR-Yds	PBU	INT-yds	TD
Sept 4	USU			Did	Not	Play			
Sept 11	PORTST			Did	Not	Play			
Sept 18	USC			Did	Not	Play			
Sept 25	at UTAH			Did	Not	Play			
Oct 2	at CAL			Did	Not	Play			
Oct 9	OSU			Did	Not	Play			
Oct 16	STAN	0	0.0-0	0.0-0	0	0-0	0	0-0	0
Oct 23	BYU			Did	Not	Play			
Oct 30	at ASU	0	0.0-0	0.0-0	0	0-0	0	0-0	0
Nov 13	at UO	0	0.0-0	0.0-0	0	0-0	0	0-0	0
Nov 19	AZ	0	0.0-0	0.0-0	0	0-0	0	0-0	0
Nov 26	at WASH			Did	Not	Play			
Dec 31	vs. CMU			Did	Not	Play			
TOTAL		0	0.0-0	0.0-0	0	0-0	0	0-0	0

2022 (W	ASHINGTON	STATI	E)						
Date	Opponent	TKL	TFL-Yds	Sack-Yds	FF	FR-Yds	PBU	INT-yds	TD
Sept 3	IDAHO			Did	Not	Play			
Sept 9	at WISC			Did	Not	Play			
Sept 17	CSU	1	0.0-0	0.0-0	0	0-0	0	0-0	0
Sept 24	UO			Did	Not	Play			
Sept 30	CAL	0	0.0-0	0.0-0	0	0-0	0	0-0	0
Oct 8	at USC			Did	Not	Play			
Oct 15	at OSU			Did	Not	Play			
Oct 22	UTAH			Did	Not	Play			
Nov 5	at STAN	0	0.0-0	0.0-0	0	0-0	0	0-0	0
Nov 12	ASU			Did	Not	Play			
Nov 19	at AZ			Did	Not	Play			
Nov 26	WASH			Did	Not	Play			
Dec 17	FS			Did	Not	Play			
TOTAL		1	0.0-0	0.0-0	0	0-0	0	0-0	0

2023									
Date	Opponent	TKL	TFL-Yds	Sack-Yds	FF	FR-Yds	PBU	INT-yds	TD
Sept 2	atTAMU	1	0.0-0	0.0-0	0	0-0	0	0-0	0
Sept 9	TTU	2	0.0-0	0.0-0	0	1-0	0	0-0	0
Sept 16	NMSU	2	0.0-0	0.0-0	0	0-0	0	0-0	0
Sept 23	at UMASS	2	1.0-2	0.0-0	0	0-0	0	0-0	0
Sept 30	at WYO	0	0.0-0	0.0-0	0	0-0	0	0-0	0
Oct 14	SJSU	2	0.0-0	0.0-0	0	0-0	0	0-0	0
Oct 21	HAW	3	1.0-9	1.0-9	1	0-0	0	0-0	0
Oct 28	at NEV	3	0.5-0	0.0-0	0	0-0	0	0-0	0
Nov 4	UNLV	3	0.0-0	0.0-0	0	0-0	0	0-0	0
Nov 11	at BSU	3	0.5-1	0.0-0	0	0-0	1	0-0	0
Nov 18	at FS	0	0.0-0	0.0-0	0	0-0	1	0-0	0
Nov 24	USU	5	1.0-6	1.0-6	0	0-0	0	0-0	0
TOTAL		22	4.0-18	2.0-15	1	1-0	2	0-0	0

2024									
Date	Opponent	TKL	TFL-Yds	Sack-Yds	FF	FR-Yds	PBU	INT-yds	TD
Aug 24	MONT ST	4	2.0-4	1.0-3	1	0-0	0	0-0	0
Aug 31	at ARIZ	2	0.0-0	0.0-0	0	0-0	1	0-0	0
Sept 14	at AUB	1	0.0-0	0.0-0	0	1-0	0	0-0	0
Sept 21	FS	4	0.0-0	0.0-0	0	0-0	0	0-0	0
Sept 28	at NMSU								
Oct 12	AFA								
Oct 19	at USU								
Oct 26	at CSU								
Nov 2	WYO								
Nov 9	at SDSU								
Nov 16	WSU								
Nov 30	at HAW								
TOTAL		11	0.0-0	0.0-0	1	1-0	1	0-0	0
	REER (11 gm:	s) 1	0.0-0	0.0-0	0	0-0	0	0-0	0
CAREER		34	6.0-22	3.0-18	2	2-0	3	0-0	0

#17 - Okiki Oloruntunmi									
2021 (W	eber State)								
Date	Opponent	TKL	TFL-Yds	Sack-Yds	FF	FR-Yds	PBU	INT-yds	TD
Sept 2	at UTAH	1	0.0-0	0.0-0	0	0-0	0	0-0	0
Sept 11	at DIXIE ST	1	0.0-0	0.0-0	0	0-0	0	0-0	0
Sept 18	JMU	0	0.0-0	0.0-0	0	0-0	0	0-0	0
Sept 25	UCD	0	0.0-0	0.0-0	0	0-0	0	0-0	0
Oct 2	at CP	1	0.5-3	0.5-3	0	0-0	0	0-0	0
Oct 15	MONT ST	0	0.0-0	0.0-0	0	0-0	0	0-0	0
Oct 23	at EWU	1	0.0-0	0.0-0	0	0-0	0	0-0	0
Oct 30	at IDST	2	0.0-0	0.0-0	0	0-0	0	0-0	0
Nov 6	PSU	1	0.0-0	0.0-0	0	0-0	0	0-0	0

Nov 13 at SUU 1 0.5-3 0.5-3 0 0-0 1 0-0

0

CAREER

INON TO	at 200	1	0.5-3	0.5-5	U	0-0	1	0-0	U
Nov 20	NO COLO	3	2.0-2	0.0-0	0	0-0	0	0-0	0
TOTAL		11	3.0-8	1.0-6	0	0-0	1	0-0	0
2022 (W	eber State)								
Date	Opponent	TKL	TFL-Yds	Sack-Yds	FF	FR-Yds	PBU	INT-yds	TD
Sept 1	WOU			Did	Not	Play			
Sept 10	at USU			Did	Not	Play			
Sept 17	UTAH TECH			Did	Not	Play			
Sept 24	at UCD			Did	Not	Play			
Oct 8	EWU			Did	Not	Play			
Oct 15	at PSU			Did	Not	Play			
Oct 22	at MONT ST	Ī		Did	Not	Play			
Oct 29	MONT			Did	Not	Plav			

Dec 3 at MONT ST 2 1.0-9 1.0-9 0 0-0 0 0-0 0	- 1	Nov 26 Dec 3	NODAK at MONT ST	2	1.0-9		Not I	Play 0-0	0	0-0	0
	- 1	Dec 3 TOTAL	at MONT ST	2 5	1.0-9 1.0-9	1.0-9 1.0-9	0 0	0-0 0-0	0 0	0-0 0-0	0 0

2023 (W	eber State)								
Date	Opponent	TKL	TFL-Yds	Sack-Yds	FF	FR-Yds	PBU	INT-yds	TD
Aug 31	CWU	2	0.0-0	0.0-0	0	0-0	1	0-0	0
Sept 9	at UNI	1	0.0-0	0.0-0	0	0-0	0	0-0	0
Sept 16	at UTAH			Did	Not	Play			
Sept 23	MONT ST			Did	Not	Play			
Sept 30	at NO COLO)		Did	Not	Play			
Oct 7	NAU			Did	Not	Play			
Oct 14	UCD			Did	Not	Play			
Oct 21	at EWU			Did	Not	Play			
Nov 4	at IDST			Did	Not	Play			
Nov 11	IDAHO			Did	Not	Play			
Nov 18	at CP			Did	Not	Play			

3 0.0-0 0.0-0 0 0-0 1 0-0 0

TOTAL

2024									
Date	Opponent	TKL	TFL-Yds	Sack-Yds	FF	FR-Yds	PBU	INT-yds	TD
Aug 24	MONT ST	3	0.0-0	0.0-0	0	0-0	0	0-0	0
Aug 31	at ARIZ	0	0.0-0	0.0-0	0	0-0	0	0-0	0
Sept 14	at AUB	0	0.0-0	0.0-0	0	0-0	0	0-0	0
Sept 21	FS	1	0.0-0	0.0-0	0	0-0	0	0-0	0
Sept 28	at NMSU								
Oct 12	AFA								
Oct 19	at USU								
Oct 26	at CSU								
Nov 2	WYO								
Nov 9	at SDSU								
Nov 16	WSU								
Nov 30	at HAW								
TOTAL		4	0.0-0	0.0-0	0	0-0	0	0-0	0

Nov 30 at HAW						
TOTAL 4	0.0-0	0.0-0	0	0-0	0	0-0
WSU TOTALS (16 gms) 19	4.0-17	2.0-15	0	0-0	2	0-0
Nov 30 at HAW TOTAL 4 WSU TOTALS (16 gms) 19 CAREER 23	4.0-17	2.0-15	0	0-0	2	0-0
#31 - Landon Williams 2023						
2023						

Date	Opponent	TKL	TFL-Yds	Sack-Yds	FF	FR-Yds	PBU	INT-yds	TD
Sept 2	atTAMU			Did	Not	Play			
Sept 9	TTU	0	0.0-0	0.0-0	0	0-0	0	0-0	0
Sept 16	NMSU	0	0.0-0	0.0-0	0	0-0	0	0-0	0
Sept 23				Did	Not	Play			
Sept 30	at WYO	0	0.0-0	0.0-0	0	0-0	0	0-0	0
Oct 14	SJSU	0	0.0-0	0.0-0	0	0-0	0	0-0	0
Oct 21	HAW	0	0.0-0	0.0-0	0	0-0	0	0-0	0
Oct 28	at NEV	0	0.0-0	0.0-0	0	0-0	0	0-0	0
Nov 4	UNLV	0	0.0-0	0.0-0	0	0-0	0	0-0	0
Nov 11	at BSU	1	0.0-0	0.0-0	0	0-0	1	0-0	0
Nov 18	at FS	0	0.0-0	0.0-0	0	0-0	0	0-0	0
Nov 24	USU	0	0.0-0	0.0-0	0	0-0	0	0-0	0
TOTAL		1	0.0-0	0.0-0	0	0-0	0	0-0	0

2024									
Date	Opponent	TKL	TFL-Yds	Sack-Yds	FF	FR-Yds	PBU	INT-yds	TD
Aug 24	MONT ST			Did	Not	Play			
Aug 31	at ARIZ			Did	Not	Play			
Sept 14	at AUB			Did	Not	Play			
Sept 21	FS			Did	Not	Play			
Sept 28	at NMSU								
Oct 12	AFA								
Oct 19	at USU								
Oct 26	at CSU								
Nov 2	WYO								
Nov 9	at SDSU								
Nov 16	WSU								
Nov 30	at HAW								
TOTAL		0	0.0-0	0.0-0	0	0-0	0	0-0	0

1 0.0-0 0.0-0 0 0-0 0 0-0 0

	oineo Harris liana State)	, Jr.							
Date	Opponent	TKL	TFL-Yds	Sack-Yds	FF	FR-Yds	PBU	INT-yds	TD
Sept 1	NORTH ALA	0	0.0-0	0.0-0	0	0-0	1	0-0	0
Sept 10	at PURDUE	3	0.0-0	0.0-0	0	0-0	0	0-0	0
Sept 17	MONT			Did	Not	Play			
Oct 1	at UNI			Did	Not	Play			
Oct 8	NDSU	0	0.0-0	0.0-0	0	0-0	0	0-0	0
Oct 15	at YSU	0	0.0-0	0.0-0	0	0-0	0	0-0	0
Oct 22	ILL ST	0	0.0-0	0.0-0	0	0-0	0	0-0	0
Oct 29	at SDSU	0	0.0-0	0.0-0	0	0-0	0	0-0	0
Nov 5	NODAK	2	0.0-0	0.0-0	0	0-0	0	0-0	0
Nov 12	at WIU	0	0.0-0	0.0-0	0	0-0	1	0-0	0
Nov 19	MOST	0	0.0-0	0.0-0	0	0-0	0	0-0	0
TOTAL		5	0.0-0	0.0-0	0	0-0	2	0-0	0

2023 (Inc	liana State)								
Date	Opponent	TKL	TFL-Yds	Sack-Yds	FF	FR-Yds	PBU	INT-yds	TD
Aug 31	EIU	2	0.5-3	0.5-3	0	0-0	0	0-0	0
Sept 8	at IND	2	0.0-0	0.0-0	0	0-0	0	0-0	0
Sept 16	at BALL ST	4	2.0-14	1.0-6	0	0-0	0	0-0	0
Sept 30	at MURRAY	4	1.0-11	0.0-0	0	0-0	0	0-0	0
Oct 7	UNI	1	0.0-0	0.0-0	0	0-0	0	0-0	0
Oct 14	at ILL ST	0	0.0-0	0.0-0	0	0-0	0	0-0	0
Oct 21	SODAK	1	1.0-9	1.0-9	0	0-0	0	0-0	0
Oct 28	at NODAK	0	0.0-0	0.0-0	0	0-0	2	0-0	0
Nov 4	YSU	1	0.0-0	0.0-0	0	0-0	0	0-0	0
Nov 11	WIU	0	0.0-0	0.0-0	0	0-0	1	0-0	0
Nov 18	at SO ILL	2	1.0-9	1.0-9	0	0-0	0	0-0	0
TOTAL		17	5.5-46	3.5-27	0	0-0	3	0-0	0

2024									
Date	Opponent	TKL	TFL-Yds	Sack-Yds	FF	FR-Yds	PBU	INT-yds	TD
Aug 24	MONT ST			Did	Not	Play			
Aug 31	at ARIZ			Did	Not	Play			
Sept 14	at AUB	3	2.0-4	0.0-0	0	0-0	0	0-0	0
Sept 21	FS	2	0.0-0	0.0-0	0	0-0	0	0-0	0
Sept 28	at NMSU								
Oct 12	AFA								
Oct 19	at USU								
Oct 26	at CSU								
Nov 2	WYO								
Nov 9	at SDSU								
Nov 16	WSU								
Nov 30	at HAW								
TOTAL		5	2.0-4	0.0-0	0	0-0	0	0-0	0
ISU TOTA	LS (20 gms)	22	5.5-46	3.5-27	0	0-0	5	0-0	0
CAREER		27	7.5-50	3.5-27	0	0-0	5	0-0	0

#89 -Mos	so'oipala Tui	tele							
2024									
Date	Opponent	TKL	TFL-Yds	Sack-Yds	FF	FR-Yds	PBU	INT-yds	TD
Aug 24	MONT ST	2	1.0-2	1.0-2	0	0-0	0	0-0	0
Aug 31	at ARIZ	5	0.5-1	0.0-0	0	0-0	0	0-0	0
Sept 14	at AUB	1	0.0-0	0.0-0	0	0-0	0	0-0	0
Sept 21	FS	7	0.0-0	0.0-0	0	0-0	0	0-0	0
Sept 28	at NMSU								
Oct 12	AFA								
Oct 19	at USU								
Oct 26	at CSU								
Nov 2	WYO								
Nov 9	at SDSU								
Nov 16	WSU								
Nov 30	at HAW								
TOTAL		15	1.5-3	1.0-2	0	0-0	0	0-0	0

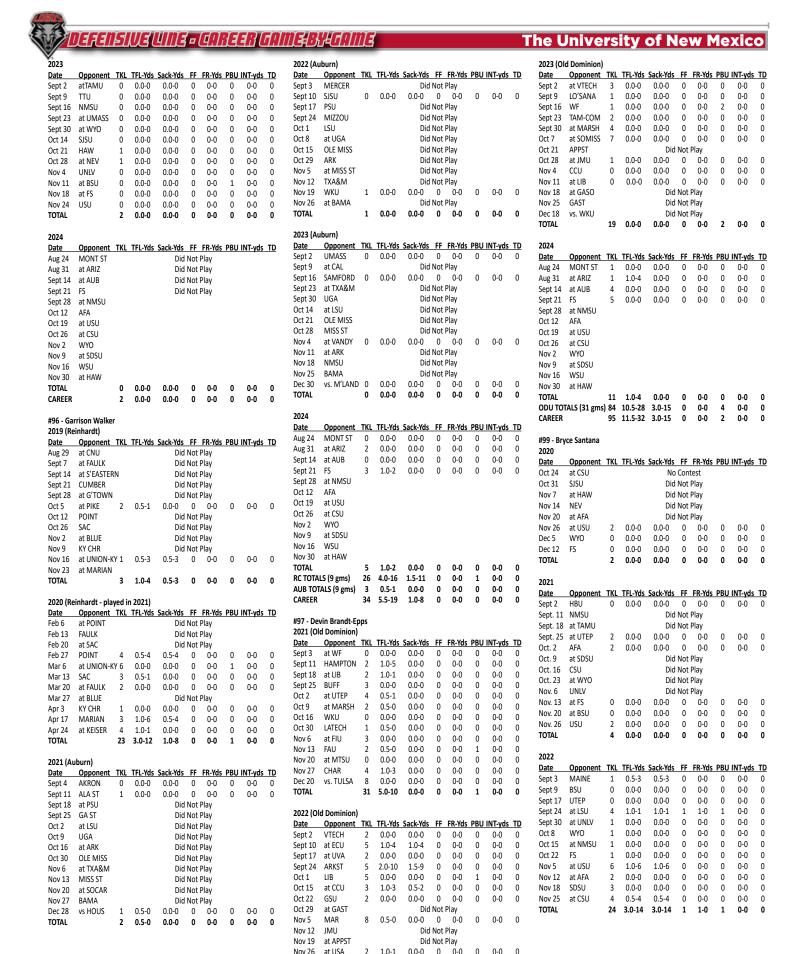


#00 Max									
#JU IVIA	Elkman								
2023									
Date	Opponent	TKL	TFL-Yds	Sack-Yds	FF	FR-Yds	PBU	INT-yds	TD
Sept 2	at TAMU					Play		-	
Sept 9	TTU					Play			
Sept 16	NMSU					Play			
Sept 23	at UMASS					Play			
Sept 30	at WYO					Play			
Oct 14	SJSU					Play			
Oct 21	HAW					Play			
						,			
Oct 28	at NEV					Play			
Nov 4	UNLV					Play			
Nov 11	at BSU					Play			
Nov 18	at FS					Play			
Nov 24	USU			Did	Not	Play			
TOTAL		0	0.0-0	0.0-0	0	0-0	0	0-0	0
2024									
Date	Opponent	TKL	TFL-Yds	Sack-Yds	FF	FR-Yds	PBU	INT-yds	TD
Aug 24	MONT ST					Play			
Aug 31	at ARIZ					Play			
Sept 14	at AUB					Play			
	FS					Play			
	at NMSU			Dia	1100	· luy			
Oct 12	AFA								
Oct 19	at USU								
Oct 26	at CSU								
Nov 2	WYO								
Nov 9	at SDSU								
Nov 16	WSU								
Nov 30	at HAW								
TOTAL		0	0.0-0	0.0-0	0	0-0	0	0-0	0
Ja'Shon	Lowerv								
2022	,								
Date	Opponent	TKI	TEL-Vdc	Sack-Vds	EE	FR-Vdc	DRII	INT-vds	TD
		0	0.0-0	0.0-0	0	0-0	0	0-0	0
Sept 3	MAINE	U	0.0-0				U	0-0	U
Sept 9	BSU					Play			
Sept 17	UTEP					Play			
Sept 24	at LSU					Play			
Sept 30	at UNLV			Did	Not	Play			
Oct 8	WYO			Did	Not	Play			
Oct 15	at NMSU			Did	Not	Play			
Oct 22	FS			Did	Not	Play			
Nov 5	at USU			Did	Not	Play			
Nov 12						,			
Nov 12 Nov 18	at AFA			Did	Not	Play			
Nov 18	at AFA SDSU			Did Did	Not Not	Play Play			
Nov 18 Nov 25	at AFA	0	0.0-0	Did Did Did	Not Not Not	Play Play Play	0	0-0	0
Nov 18	at AFA SDSU	0	0.0-0	Did Did	Not Not	Play Play	0	0-0	0
Nov 18 Nov 25 TOTAL	at AFA SDSU	0	0.0-0	Did Did Did	Not Not Not	Play Play Play	0	0-0	0
Nov 18 Nov 25 TOTAL 2023	at AFA SDSU at CSU			Did Did Did 0.0-0	Not Not Not 0	Play Play Play 0-0			
Nov 18 Nov 25 TOTAL 2023 Date	at AFA SDSU at CSU Opponent	TKL	TFL-Yds	Did Did Did 0.0-0 Sack-Yds	Not Not Not 0	Play Play Play O-O	PBU	INT-yds	TD
Nov 18 Nov 25 TOTAL 2023 Date Sept 2	at AFA SDSU at CSU Opponent atTAMU	TKL 0	TFL-Yds 0.0-0	Did Did Did 0.0-0 Sack-Yds 0.0-0	Not Not O FF	Play Play Play O-0 FR-Yds 0-0	PBU	INT-yds 0-0	5 TD 0
Nov 18 Nov 25 TOTAL 2023 Date Sept 2 Sept 9	at AFA SDSU at CSU Opponent atTAMU TTU	TKL	TFL-Yds	Did Did O.0-0 Sack-Yds 0.0-0 0.0-0	Not Not O FF 0 0	Play Play Play 0-0 FR-Yds 0-0 0-0	PBU	INT-yds	TD
Nov 18 Nov 25 TOTAL 2023 Date Sept 2 Sept 9 Sept 16	at AFA SDSU at CSU Opponent atTAMU TTU NMSU	TKL 0	TFL-Yds 0.0-0	Did Did O.0-0 Sack-Yds 0.0-0 0.0-0 Did	Not Not O FF 0 0 Not	Play Play Play 0-0 FR-Yds 0-0 0-0 Play	PBU	INT-yds 0-0	5 TD 0
Nov 18 Nov 25 TOTAL 2023 Date Sept 2 Sept 9 Sept 16 Sept 23	at AFA SDSU at CSU Opponent atTAMU TTU NMSU at UMASS	TKL 0	TFL-Yds 0.0-0	Did Did Did 0.0-0 Sack-Yds 0.0-0 0.0-0 Did Did	Not Not O FF 0 0 Not Not	Play Play Play 0-0 FR-Yds 0-0 0-0 Play Play	PBU	INT-yds 0-0	5 TD 0
Nov 18 Nov 25 TOTAL 2023 Date Sept 2 Sept 9 Sept 16 Sept 23 Sept 30	at AFA SDSU at CSU Opponent atTAMU TTU NMSU at UMASS at WYO	TKL 0	TFL-Yds 0.0-0	Did Did O.0-0 Sack-Yds 0.0-0 0.0-0 Did Did Did Did	Not Not O FF 0 0 Not Not Not	Play Play Play 0-0 FR-Yds 0-0 0-0 Play Play	PBU	INT-yds 0-0	5 TD 0
Nov 18 Nov 25 TOTAL 2023 Date Sept 2 Sept 9 Sept 16 Sept 23 Sept 30 Oct 14	at AFA SDSU at CSU Opponent atTAMU TTU NMSU at UMASS at WYO SJSU	TKL 0 0	TFL-Yds 0.0-0 0.0-0	Did Did Did O.0-0 Sack-Yds 0.0-0 0.0-0 Did Did Did Did Did Did	Not Not Not O O Not	Play Play Play 0-0 FR-Yds 0-0 0-0 Play Play Play	PBU 0 0	INT-yds 0-0 0-0	0 0
Nov 18 Nov 25 TOTAL 2023 Date Sept 2 Sept 9 Sept 16 Sept 23 Sept 30 Oct 14 Oct 21	at AFA SDSU at CSU Opponent atTAMU TTU NMSU at UMASS at WYO SJSU HAW	TKL 0 0	7FL-Yds 0.0-0 0.0-0	Did	Not Not O FF O O Not Not Not Not O	Play Play Play 0-0 Play 0-0 Play Play Play 0-0	0 0 0	0-0 0-0 0-0	0 0 0
Nov 18 Nov 25 TOTAL 2023 Date Sept 2 Sept 9 Sept 16 Sept 23 Sept 30 Oct 14	at AFA SDSU at CSU Opponent atTAMU TTU NMSU at UMASS at WYO SJSU	TKL 0 0	TFL-Yds 0.0-0 0.0-0	Did Did Did O.0-0 Sack-Yds 0.0-0 0.0-0 Did Did Did Did Did Did	Not Not O FF O O Not Not Not Not	Play Play Play 0-0 FR-Yds 0-0 0-0 Play Play Play	PBU 0 0	INT-yds 0-0 0-0	0 0
Nov 18 Nov 25 TOTAL 2023 Date Sept 2 Sept 9 Sept 16 Sept 23 Sept 30 Oct 14 Oct 21	at AFA SDSU at CSU Opponent atTAMU TTU NMSU at UMASS at WYO SJSU HAW	TKL 0 0	7FL-Yds 0.0-0 0.0-0	Did	Not Not O FF O O Not Not Not Not O	Play Play Play 0-0 Play 0-0 Play Play Play 0-0	0 0 0	0-0 0-0 0-0	0 0 0
Nov 18 Nov 25 TOTAL 2023 Date Sept 2 Sept 9 Sept 16 Sept 23 Sept 30 Oct 14 Oct 21 Oct 28	at AFA SDSU at CSU Opponent atTAMU TTU NMSU at UMASS at WYO SJSU HAW at NEV	TKL 0 0	7FL-Yds 0.0-0 0.0-0	Sack-Yds 0.0-0 Sack-Yds 0.0-0 0.0-0 Did Did Did 0.0-0 0.0-0 Did 0.0-0 0.0-0 Did	Not Not O FF O Not Not Not Not O O	Play Play Play O-O O-O O-O Play Play Play O-O O-O Play	0 0 0	0-0 0-0 0-0	0 0 0
Nov 18 Nov 25 TOTAL 2023 Date Sept 2 Sept 9 Sept 16 Sept 23 Sept 30 Oct 14 Oct 21 Oct 28 Nov 4	at AFA SDSU at CSU Opponent atTAMU TTU NMSU at UMASS at WYO SJSU HAW UNILV at NEV UNILV at BSU	TKL 0 0	7FL-Yds 0.0-0 0.0-0	Sack-Yds 0.0-0 Sack-Yds 0.0-0 0.0-0 Did Did Did O.0-0 0.0-0 Did Did Did O.0-0 Did Did Did Did Did	Not Not O FF 0 0 Not Not Not Not Not Not Not Not Not Not	Play Play Play O-O Play Play Play Play Play O-O O-O	0 0 0	0-0 0-0 0-0	0 0 0
Nov 18 Nov 25 TOTAL 2023 Date Sept 2 Sept 9 Sept 16 Sept 23 Sept 30 Oct 14 Oct 21 Nov 4 Nov 11 Nov 18	at AFA SDSU at CSU Opponent atTAMU TTU NMSU at UMASS at WYO SJSU HAW at NEV UNILV at BSU at FS	TKL 0 0	7FL-Yds 0.0-0 0.0-0	Did Did Did O.0-0 Sack-Yds 0.0-0 0.0-0 Did Did Did Did O.0-0 0.0-0 Did	Not Not Not O O Not	Play Play Play O-O O-O O-O Play Play Play O-O O-O Play Play Play Play Play Play Play Play	0 0 0	0-0 0-0 0-0	0 0 0
Nov 18 Nov 25 TOTAL 2023 Date Sept 2 Sept 9 Sept 16 Sept 23 Sept 30 Oct 14 Oct 21 Oct 22 Nov 4 Nov 11 Nov 18 Nov 24	at AFA SDSU at CSU Opponent atTAMU TTU NMSU at UMASS at WYO SJSU HAW UNILV at NEV UNILV at BSU	5 2	TFL-Yds 0.0-0 0.0-0 0.0-0 2.0-5	Sack-Yds 0.0-0 Sack-Yds 0.0-0 0.0-0 Did Did Did O.0-0 0.0-0 Did Did Did Did Did Did Did Did Did	Not Not Not O O Not	Play Play Play O-O O-O Play Play Play O-O Play Play Play Play Play Play Play Play	0 0 0	0-0 0-0 0-0	0 0 0
Nov 18 Nov 25 TOTAL 2023 Date Sept 2 Sept 9 Sept 16 Sept 23 Sept 30 Oct 14 Oct 21 Nov 4 Nov 11 Nov 18	at AFA SDSU at CSU Opponent atTAMU TTU NMSU at UMASS at WYO SJSU HAW at NEV UNILV at BSU at FS	TKL 0 0	7FL-Yds 0.0-0 0.0-0	Did Did Did O.0-0 Sack-Yds 0.0-0 0.0-0 Did Did Did Did O.0-0 0.0-0 Did	Not Not Not O O Not	Play Play Play O-O O-O O-O Play Play Play O-O O-O Play Play Play Play Play Play Play Play	0 0 0	0-0 0-0 0-0	0 0 0
Nov 18 Nov 25 TOTAL 2023 Date Sept 2 Sept 9 Sept 16 Sept 23 Sept 30 Oct 14 Oct 218 Nov 4 Nov 11 Nov 18 Nov 24 TOTAL	at AFA SDSU at CSU Opponent atTAMU TTU NMSU at UMASS at WYO SJSU HAW at NEV UNILV at BSU at FS	5 2	TFL-Yds 0.0-0 0.0-0 0.0-0 2.0-5	Sack-Yds 0.0-0 Sack-Yds 0.0-0 0.0-0 Did Did Did O.0-0 0.0-0 Did Did Did Did Did Did Did Did Did	Not Not Not O O Not	Play Play Play O-O O-O Play Play Play O-O Play Play Play Play Play Play Play Play	0 0 0	0-0 0-0 0-0	0 0 0
Nov 18 Nov 25 TOTAL 2023 Date Sept 2 Sept 9 Sept 16 Sept 23 Sept 30 Oct 14 Oct 21 Oct 28 Nov 4 Nov 11 Nov 18 Nov 24 TOTAL 2024	at AFA SDSU at CSU Opponent atTAMU TTU NMSU at UMASS at WYO SJSU HAW UNILV at BSU at FS USU	5 2	7FL-Yds 0.0-0 0.0-0 0.0-0 2.0-5	Did Did Did O.0-0 Sack-Yds 0.0-0 0.0-0 Did	Not Not O O Not	Play Play Play Play O-O FR-Yds 0-0 0-0 Play Play Play 0-0 0-0 Play Play Play Play Play Play Play Play	0 0 0	0-0 0-0 0-0 0-0 0-0	0 0 0
Nov 18 Nov 25 TOTAL 2023 Date Sept 2 Sept 9 Sept 16 Sept 23 Sept 30 Oct 14 Oct 21 Oct 28 Nov 4 Nov 11 Nov 18 Nov 24 TOTAL 2024 Date	at AFA SDSU at CSU Opponent atTAMU TTU NMSU at UMASS at WYO SJSU HAW at NEV UNILV at BFS USU Opponent	5 2	7FL-Yds 0.0-0 0.0-0 0.0-0 2.0-5	Did Did O.0-0 Sack-Yds O.0-0 Did Did Did Did O.0-0 Did	Not Not O O Not	Play Play Play O-O FR-Yds 0-O 0-O Play Play 0-O 0-O Play Play 0-O 0-O Play Play 0-O 0-O Play Play Play Play Play Play Play Play	0 0 0	0-0 0-0 0-0 0-0 0-0	0 0 0
Nov 18 Nov 25 TOTAL 2023 Date Sept 2 Sept 9 Sept 16 Sept 23 Sept 30 Oct 14 Oct 21 Nov 11 Nov 18 Nov 24 TOTAL 2024 Date Aug 24	at AFA SDSU at CSU Opponent atTAMU TTU NMSU at UMASS at WYO SJSU HAW at NEV UNILV at BSU USU Opponent MONT ST	5 2	7FL-Yds 0.0-0 0.0-0 0.0-0 2.0-5	Did Did Did O.0-0 Sack-Yds 0.0-0 0.0-0 Did Did Did O.0-0 Did Did Did O.0-0 O.0-0 Did	Not Not O O Not	Play Play Play Play O-0 FR-Yds O-0 O-0 Play Play Play O-0 O-0 Play Play Play Play Play Play Play Play	0 0 0	0-0 0-0 0-0 0-0 0-0	0 0 0
Nov 18 Nov 25 TOTAL 2023 Date Sept 2 Sept 9 Sept 16 Sept 23 Sept 30 Oct 14 Oct 218 Nov 4 Nov 11 Nov 18 Nov 24 TOTAL 2024 Date Aug 24 Aug 31	at AFA SDSU at CSU Opponent atTAMU TTU NMSU at UMASS at WYO SJSU HAW at NEV UNILV at BSU at FS USU Opponent MONT ST at ARIZ	5 2	7FL-Yds 0.0-0 0.0-0 0.0-0 2.0-5	Did Did O.0-0 Sack-Yds 0.0-0 0.0-0 Did Did Did O.0-0 0.0-0 Did	Not Not O O Not	Play Play Play O-O FR-Yds O-O Play Play Play O-O Play Play O-O Play Play O-O Play Play Play Play Play Play Play Play	0 0 0	0-0 0-0 0-0 0-0 0-0	0 0 0
Nov 18 Nov 25 TOTAL 2023 Date Sept 2 Sept 9 Sept 16 Sept 23 Sept 30 Oct 14 Oct 218 Nov 4 Nov 11 Nov 18 Nov 24 TOTAL 2024 Date Aug 24 Aug 31 Sept 14	at AFA SDSU at CSU Opponent atTAMU TTU NMSU at UMASS at WYO SJSU HAW at NEV UNILV at BSU at FS USU Opponent MONT ST at ARIZ at AUB	5 2	7FL-Yds 0.0-0 0.0-0 0.0-0 2.0-5	Did Did O.0-0 Sack-Yds 0.0-0 Did	Not Not O O Not	Play Play Play Play O-O FR-Yds 0-0 Play Play Play Play Play Play Play Play	0 0 0	0-0 0-0 0-0 0-0 0-0	0 0 0
Nov 18 Nov 25 TOTAL 2023 Date Sept 2 Sept 9 Sept 16 Sept 23 Sept 30 Oct 14 Oct 21 Oct 28 Nov 4 Nov 11 Nov 18 Nov 24 TOTAL 2024 Date Aug 24 Aug 31 Sept 14 Sept 21	at AFA SDSU at CSU Opponent atTAMU TTU NMSU at UMASS at WYO SJSU HAW UNLV at BSU at FS USU Opponent MONT ST at ARIZ at AUB FS	5 2	7FL-Yds 0.0-0 0.0-0 0.0-0 2.0-5	Did Did O.0-0 Sack-Yds 0.0-0 Did	Not Not O O Not	Play Play Play O-O FR-Yds O-O Play Play Play O-O Play Play O-O Play Play O-O Play Play Play Play Play Play Play Play	0 0 0	0-0 0-0 0-0 0-0 0-0	0 0 0
Nov 18 Nov 25 TOTAL 2023 Date Sept 2 Sept 9 Sept 16 Sept 23 Sept 30 Oct 14 Oct 21 Oct 28 Nov 4 Nov 11 Nov 18 Nov 24 TOTAL 2024 Date Aug 24 Aug 31 Sept 31 Sept 31 Sept 32 Sept 30 Oct 32 Oct 34 Oct	at AFA SDSU at CSU Opponent atTAMU TTU NMSU at UMASS at WYO SJSU HAW at NEV UNILV at BSU USU Opponent MONT ST at ARIZ at ANISU	5 2	7FL-Yds 0.0-0 0.0-0 0.0-0 2.0-5	Did Did O.0-0 Sack-Yds 0.0-0 Did	Not Not O O Not	Play Play Play Play O-O FR-Yds 0-0 Play Play Play Play Play Play Play Play	0 0 0	0-0 0-0 0-0 0-0 0-0	0 0 0
Nov 18 Nov 25 TOTAL 2023 Date Sept 2 Sept 9 Sept 16 Sept 23 Sept 30 Oct 14 Oct 21 Oct 28 Nov 4 Nov 11 Nov 18 Nov 24 TOTAL 2024 Date Aug 24 Aug 31 Sept 14 Sept 21 Sept 22 Oct 12	at AFA SDSU at CSU Opponent atTAMU TTU NMSU at UMASS at WYO SISU HAW at NEV UNILV at BSU at FS USU Opponent MONT ST at ARIZ at ANIB FS at NMSU AFA	5 2	7FL-Yds 0.0-0 0.0-0 0.0-0 2.0-5	Did Did O.0-0 Sack-Yds 0.0-0 Did	Not Not O O Not	Play Play Play Play O-O FR-Yds 0-0 Play Play Play Play Play Play Play Play	0 0 0	0-0 0-0 0-0 0-0 0-0	0 0 0
Nov 18 Nov 25 TOTAL 2023 Date Sept 2 Sept 9 Sept 16 Sept 23 Sept 30 Oct 14 Oct 21 Oct 28 Nov 4 Nov 11 Nov 18 Nov 24 TOTAL 2024 Date Aug 24 Aug 31 Sept 31 Sept 31 Sept 32 Sept 30 Oct 32 Oct 34 Oct	at AFA SDSU at CSU Opponent atTAMU TTU NMSU at UMASS at WYO SJSU HAW at NEV UNILV at BSU USU Opponent MONT ST at ARIZ at ANISU	5 2	7FL-Yds 0.0-0 0.0-0 0.0-0 2.0-5	Did Did O.0-0 Sack-Yds 0.0-0 Did	Not Not O O Not	Play Play Play Play O-O FR-Yds 0-0 Play Play Play Play Play Play Play Play	0 0 0	0-0 0-0 0-0 0-0 0-0	0 0 0
Nov 18 Nov 25 TOTAL 2023 Date Sept 2 Sept 9 Sept 16 Sept 23 Sept 30 Oct 14 Oct 21 Oct 28 Nov 4 Nov 11 Nov 18 Nov 24 TOTAL 2024 Date Aug 24 Aug 31 Sept 14 Sept 21 Sept 22 Oct 12	at AFA SDSU at CSU Opponent atTAMU TTU NMSU at UMASS at WYO SISU HAW at NEV UNILV at BSU at FS USU Opponent MONT ST at ARIZ at ANIB FS at NMSU AFA	5 2	7FL-Yds 0.0-0 0.0-0 0.0-0 2.0-5	Did Did O.0-0 Sack-Yds 0.0-0 Did	Not Not O O Not	Play Play Play Play O-O FR-Yds 0-0 Play Play Play Play Play Play Play Play	0 0 0	0-0 0-0 0-0 0-0 0-0	0 0 0
Nov 18 Nov 25 TOTAL 2023 Date Sept 2 Sept 9 Sept 16 Sept 23 Sept 30 Oct 14 Oct 218 Nov 4 Nov 11 Nov 18 Nov 24 TOTAL 2024 Date Aug 24 Aug 31 Sept 14 Sept 21 Sept 21 Sept 28 Oct 12 Oct 19	at AFA SDSU at CSU Opponent atTAMU TTU NMSU at UMASS at WYO SJSU HAW at NEV UNILV at BSU at FS USU Opponent MONT ST at ARIZ at AUB FS at NMSU AFA at USU	5 2	7FL-Yds 0.0-0 0.0-0 0.0-0 2.0-5	Did Did O.0-0 Sack-Yds 0.0-0 Did	Not Not O O Not	Play Play Play Play O-O FR-Yds 0-0 Play Play Play Play Play Play Play Play	0 0 0	0-0 0-0 0-0 0-0 0-0	0 0 0
Nov 18 Nov 25 TOTAL 2023 Date Sept 2 Sept 9 Sept 16 Sept 23 Sept 30 Oct 14 Oct 218 Nov 4 Nov 11 Nov 18 Nov 24 TOTAL 2024 Date Aug 24 Aug 31 Sept 14 Sept 21 Sept 28 Oct 19 Oct 26	at AFA SDSU at CSU Opponent atTAMU TTU NMSU at UMASS at WYO SJSU HAW at NEV UNILV at BSU at FS USU Opponent MONT ST at ARIZ at AUB FS at NMSU AFA AFA at USU at CSU	5 2	7FL-Yds 0.0-0 0.0-0 0.0-0 2.0-5	Did Did O.0-0 Sack-Yds 0.0-0 Did	Not Not O O Not	Play Play Play Play O-O FR-Yds 0-0 Play Play Play Play Play Play Play Play	0 0 0	0-0 0-0 0-0 0-0 0-0	0 0 0
Nov 18 Nov 25 TOTAL 2023 Date Sept 2 Sept 9 Sept 16 Sept 23 Sept 30 Oct 14 Oct 21 Oct 28 Nov 4 Nov 11 Nov 18 Nov 24 TOTAL 2024 Date Aug 24 Aug 31 Sept 14 Sept 21 Sept 28 Oct 12 Oct 12 Oct 12 Oct 26 Nov 2	at AFA SDSU at CSU Opponent atTAMU TTU NMSU at UMASS at WYO SJSU HAW at NEV UNLV at BSU at BSU at BSU at RS USU Opponent MONT ST at ARIZ at AUB FS at NMSU AFA at USU at USU WYO	5 2	7FL-Yds 0.0-0 0.0-0 0.0-0 2.0-5	Did Did O.0-0 Sack-Yds 0.0-0 Did	Not Not O O Not	Play Play Play Play O-0 FR-Yds 0-0 Play Play Play Play Play Play Play Play	0 0 0	0-0 0-0 0-0 0-0 0-0	0 0 0
Nov 18 Nov 25 TOTAL 2023 Date Sept 2 Sept 9 Sept 16 Sept 23 Sept 30 Oct 14 Oct 28 Nov 4 Nov 11 Nov 18 Nov 24 TOTAL 2024 Date Aug 24 Aug 31 Sept 14 Sept 21 Sept 22 Oct 19 Oct 26 Nov 9 Nov 16	at AFA SDSU at CSU Opponent atTAMU TTU NMSU at UMASS at WYO SJSU HAW at NEV UNILV at BSU USU Opponent MONT ST at ARIZ at AUB FS at NMSU AFA at USU at CSU WYO at SDSU	5 2	7FL-Yds 0.0-0 0.0-0 0.0-0 2.0-5	Did Did O.0-0 Sack-Yds 0.0-0 Did	Not Not O O Not	Play Play Play Play O-0 FR-Yds 0-0 Play Play Play Play Play Play Play Play	0 0 0	0-0 0-0 0-0 0-0 0-0	0 0 0
Nov 18 Nov 25 TOTAL 2023 Date Sept 2 Sept 9 Sept 16 Sept 23 Sept 30 Oct 14 Oct 218 Nov 4 Nov 11 Nov 18 Nov 24 TOTAL 2024 Date Aug 24 Aug 31 Sept 14 Sept 21 Sept 28 Oct 12 Oct 19 Oct 26 Nov 2 Nov 9 Nov 16 Nov 30	at AFA SDSU at CSU Opponent atTAMU TTU NMSU at UMASS at WYO SISU HAW at NEV UNILV at BSU at FS USU Opponent MONT ST at ARIZ at AUB FS at NMSU AFA at USU at CSU WYO WSU	TKL 0 0 0 5 2 TKL	TFL-Yds 0.0-0 0.0-0 0.0-0 2.0-5 TFL-Yds	Did Did O.0-0 Sack-Yds 0.0-0 Did Did Did O.0-0 Did	Not Not O O Not	Play Play Play Play O-O FR-Yds O-O Play Play Play Play Play Play Play Play	PBU 0 0 0	0-0 0-0 0-0 0-0 0-0	0 0 0 0
Nov 18 Nov 25 TOTAL 2023 Date Sept 2 Sept 9 Sept 16 Sept 23 Sept 30 Oct 14 Oct 28 Nov 4 Nov 11 Nov 18 Nov 24 TOTAL 2024 Date Aug 24 Aug 31 Sept 14 Sept 21 Sept 22 Oct 19 Oct 26 Nov 9 Nov 16	at AFA SDSU at CSU Opponent atTAMU TTU NMSU at UMASS at WYO SISU HAW at NEV UNILV at BSU at FS USU Opponent MONT ST at ARIZ at AUB FS at NMSU AFA at USU at CSU WYO WSU	5 2	7FL-Yds 0.0-0 0.0-0 0.0-0 2.0-5	Did Did O.0-0 Sack-Yds 0.0-0 Did	Not Not O O Not	Play Play Play Play O-0 FR-Yds 0-0 Play Play Play Play Play Play Play Play	0 0 0	0-0 0-0 0-0 0-0 0-0	0 0 0



#11 - Mihalis Santorineos	2024 2022 (West Virginia)	
2023	Date Opponent TKL TFL-Yds Sack-Yds FF FR-Yds PBU INT-yds TD Date Opponent TKL TFL-Yds Sack-Yds FF FR-Yds PBU INT-yds	TD
Date Opponent TKL TFL-Yds Sack-Yds FF FR-Yds PBU INT-yds TD	Aug 24 MONT ST 7 1.0-9 1.0-9 1 0-0 0 0-0 0 Sept 1 at PITT Did Not Play	
Sept 2 at TAMU 0 0.0-0 0.0-0 0 0-0 0 0-0 0	Aug 31 at ARIZ 1 0.0-0 0.0-0 0 0-0 0 0-0 0 Sept 10 KANSAS Did Not Play	_
Sept 9 TTU 4 1.0-9 1.0-9 0 0-0 0 0-0 0	'	0
Sept 16 NMSU 1 0.0-0 0.0-0 0 0-0 0 0-0 0	1 141-11 11 11 11 11 11 11 11 11 11 11 11 11	0
Sept 23 at UMASS Did Not Play Sept 30 at WYO 0 0.0-0 0.0-0 0 0-0 0 0-0 0		0
Oct 14 SISU 0 0.0-0 0.0-0 0 0-0 0 0-0 0		0
Oct 21 HAW 4 0.0-0 0.0-0 0 0-0 0 0-0 0		0
Oct 28 at NEV 3 1.5-5 0.5-3 0 0-0 0 0-0 0	Nov 2 WYO Nov 5 at IOWA ST 0 0.0-0 0.0-0 0 0-0 0 0-0	0
Nov 4 UNLV 2 0.0-0 0.0-0 0 0-0 0 0-0 0	Nov 9 at SDSU Nov 12 OKLA 0 0.0-0 0.0-0 0 0-0 0 0-0	0
Nov 11 at BSU 4 0.0-0 0.0-0 0 0-0 1 0-0 0	Nov 16 WSU Nov 19 KSTATE 0 0.0-0 0.0-0 0 0-0 0 0-0	0
Nov 18 at FS 1 0.0-0 0.0-0 0 0-0 0 0-0 0	Nov 30 at HAW Nov 26 at OK STATE Did Not Play	_
Nov 24 USU 1 0.0-0 0.0-0 0 0-0 0 0-0 0	1	0
TOTAL 20 2.5-14 1.5-12 0 0-0 0 0-0 0	CAREER 27 1.0-9 1.0-9 2 0-0 0 0-0 0	
2024	#33 - Randolph Kpai 2023 (West Virginia) #36 - Pandolph Kpai Date Opponent TKL TFL-Yds Sack-Yds FF FR-Yds PBU INT-yds	TD
Date Opponent TKL TFL-Yds Sack-Yds FF FR-Yds PBU INT-yds TD	· · · ·	0
Aug 24 MONT ST 0 0.0-0 0.0-0 0 0-0 0 0-0 0	Date Opponent TKL TFL-Yds Sack-Yds FF FR-Yds PBU INT-yds TD Sept 9 DUQ'SNE Did Not Play	U
Aug 31 at ARIZ 1 0.0-0 0.0-0 0 0-0 0 0-0 0	Aug 24 MONT ST 5 0.0-0 0.0-0 0 0-0 0 Sept 16 PITT Did Not Play	
Sept 14 at AUB Did Not Play	Aug 31 at ARIZ 4 0.0-0 0.0-0 0 0-0 0 Sept 23 TX TECH Did Not Play	
Sept 21 FS Did Not Play	Sept 14 at AUB 2 0.0-0 0.0-0 0 0-0 0 Sept 30 at TCU Did Not Play	
Sept 28 at NMSU	Sept 21 FS 6 0.0-0 0.0-0 0 0-0 0 Oct 12 at HOUSTON Did Not Play	
Oct 12 AFA	Sept 28 at NMSU Oct 21 OK STATE Did Not Play	
Oct 19 at USU	Oct 12 AFA Oct 28 at UCF Did Not Play	
Oct 26 at CSU	Oct 19 at USU Nov 4 BYU Did Not Play	^
Nov 2 WYO Nov 9 at SDSU		0
Nov 16 WSU	Nov 9 at SDSU Nov 25 at BAYLOR Did Not Play	U
Nov 30 at HAW	Nov 16 WSU Dec 27 vs. UNC Did Not Play	
TOTAL 1 0.0-0 0.0-0 0 0-0 0 0-0 0		0
CAREER 21 2.5-14 1.5-12 0 0-0 0 0-0 0	TOTAL 17 0.0-0 0.0-0 0 0-0 0	
	2024	
#22 - Dimitri Johnson	#37 - Lucas Lucero Date Opponent TKL TFL-Yds Sack-Yds FF FR-Yds PBU INT-yds	<u>TD</u>
2023 Date Opponent TKL TFL-Yds Sack-Yds FF FR-Yds PBU INT-yds TD	2024 Aug 24 MONT ST Did Not Play	0
Sept 2 at TAMU 4 0.0-0 0.0-0 0 0-0 0 0-0 0	Aug 24 MONT ST 0 0.0-0 0.0-0 0 0-0 0 0-0 0 Sept 14 at AUB Did Not Play	U
Sept 9 TTU 4 0.0-0 0.0-0 0 1-37 1 0-0 0	Aug 31 at ARIZ 0 0.0-0 0.0-0 0 0-0 0 0-0 0 Sept 21 FS Did Not Play	
Sept 16 NMSU 2 0.0-0 0.0-0 0 0-0 0 0-0 0	Sept 14 at AUB 0 0.0-0 0.0-0 0 0-0 0 Sept 28 at NMSU	
Sept 23 at UMASS 6 0.5-1 0.0-0 1 0-0 0 0-0 0	Sept 21 FS 0 0.0-0 0.0-0 0 0-0 0 Oct 12 AFA	
Sept 30 at WYO 1 0.0-0 0.0-0 0 0-0 0 0-0 0	Sept 28 at NMSU Oct 19 at USU	
Oct 14 SJSU 1 0.0-0 0.0-0 0 0-0 0 0-0 0	Oct 12 AFA Oct 26 at CSU	
Oct 21 HAW 6 0.0-0 0.0-0 0 1-0 1 0-0 0	Oct 19 at USU Nov 2 WYO	
Oct 21 HAW 6 0.0-0 0.0-0 0 1-0 1 0-0 0 Oct 28 at NEV 5 1.5-6 0.5-3 0 0-0 0 0 0-0 0	Oct 19 at USU Nov 2 WYO Oct 26 at CSU Nov 9 at SDSU	
Oct 21 HAW 6 0.0-0 0.0-0 0 1-0 1 0-0 0 Oct 28 at NEV 5 1.5-6 0.5-3 0 0-0 0 0-0 0 Nov 4 UNLV 5 0.0-0 0.0-0 0 0-0 1 0-0 0	Oct 19 at USU Nov 2 WYO Oct 26 at CSU Nov 9 at SDSU Nov 2 WYO Nov 16 WSU	
Oct 21 HAW 6 0.0-0 0.0-0 0 1-0 1 0-0 0 Oct 28 at NEV 5 1.5-6 0.5-3 0 0-0 0 0-0 0 0 0 Nov 4 UNLV 5 0.0-0 0.0-0 0 0-0 1 0-0 0	Oct 19 at USU Nov 2 WYO Oct 26 at CSU Nov 9 at SDSU Nov 2 WYO Nov 16 WSU Nov 9 at SDSU Nov 30 at HAW	0
Oct 21 HAW 6 0.0-0 0.0-0 0 1-0 1 0-0 0 Oct 28 at NEV 5 1.5-6 0.5-3 0 0-0 0 0 0 0 0 Nov 4 UNLV 5 0.0-0 0.0-0 0 0 0 0 0 0 0 0 Nov 0 Nov 1 0-0 0 0 Nov 0 <th>Oct 19 at USU Nov 2 WYO Oct 26 at CSU Nov 9 at SDSU Nov 2 WYO Nov 16 WSU Nov 9 at SDSU Nov 30 at HAW Nov 16 WSU MIA. (FL) TOTAL (17 gms) 12 0.0-0 0 0-0 0 0-0</th> <th>0</th>	Oct 19 at USU Nov 2 WYO Oct 26 at CSU Nov 9 at SDSU Nov 2 WYO Nov 16 WSU Nov 9 at SDSU Nov 30 at HAW Nov 16 WSU MIA. (FL) TOTAL (17 gms) 12 0.0-0 0 0-0 0 0-0	0
Oct 21 HAW 6 0.0-0 0.0-0 0 1-0 1 0-0 0 Oct 28 at NEV 5 1.5-6 0.5-3 0 0-0 0 0-0 0 Nov 4 UNLV 5 0.0-0 0.0-0 0 0-0 1 0-0 0 Nov 11 at FS 4 0.0-0 0.0-0 0 0-0 0 0-0 0 0-0 0	Oct 19 at USU Nov 2 WYO Not 2 at CSU Nov 9 at SDSU Nov 16 WSU Nov 16 WSU Nov 30 at HAW MIA. [FL] TOTAL [17 gms] 12 0.0-0 0.0-0 0 0-0 TOTAL 0 0.0-0 0.0-0 0 0-0 0 0-0 0 0-0	0
Oct 21 HAW 6 0.0-0 0.0-0 0 1-0 1 0-0 0 Oct 28 at NEV 5 1.5-6 0.5-3 0 0-0 0 0-0 0	Oct 19 at USU Oct 26 at CSU Nov 2 WYO Nov 9 at SDSU Nov 16 WSU Nov 16 WSU Nov 16 WSU Nov 16 WSU Nov 170TAL O 0.0-0 0.0-0 0.0-0 0 0-0 0 CAREER (29 gms) 16 0.5-1 0.0-0 0 0-0 0	0
Oct 21 HAW 6 0.0-0 0.0-0 0 1-0 1 0-0 0 Oct 28 at NEV 5 1.5-6 0.5-3 0 0-0 0 0 0 0 0 Nov 4 UNLV 5 0.0-0 0.0-0 0 0 0 0 0 0 0 0 Nov 0 Nov 1 0-0 0 0 Nov 0 <td>Oct 19 at USU Nov 2 WYO Not 2 at CSU Nov 9 at SDSU Nov 16 WSU Nov 16 WSU Nov 30 at HAW MIA. [FL] TOTAL [17 gms] 12 0.0-0 0.0-0 0 0-0 TOTAL 0 0.0-0 0.0-0 0 0-0 0 0-0 0 0-0</td> <td>0</td>	Oct 19 at USU Nov 2 WYO Not 2 at CSU Nov 9 at SDSU Nov 16 WSU Nov 16 WSU Nov 30 at HAW MIA. [FL] TOTAL [17 gms] 12 0.0-0 0.0-0 0 0-0 TOTAL 0 0.0-0 0.0-0 0 0-0 0 0-0 0 0-0	0
Oct 21 HAW 6 0.0-0 0.0-0 0 1-0 1 0-0 0 Oct 28 at NEV 5 1.5-6 0.5-3 0 0-0 0 0-0 0 Nov 4 UNLV 5 0.0-0 0.0-0 0 0-0 1 0-0 0 Nov 11 at BSU 4 0.0-0 0.0-0 0 0-0 1 0-0 0 Nov 28 USU 6 0.0-0 0.0-0 0 0-0 0 0-0 0 TOTAL 47 2.0-7 0.5-3 1 2-37 4 0-0 0	Oct 19 at USU Oct 26 at CSU Nov 2 WYO Nov 9 at SDSU Nov 16 WSU Nov 30 at HAW TOTAL O 0.0-0 0.0-0 0 0-0 0 0-0 0 #41 - Tarik Austin Cave 2020 (Miami) Date Opponent TKL TFL-Yds Sack-Yds FF FR-Yds PBU INT-yds TD Nov 2 WYO Nov 2 WYO Nov 9 at SDSU Nov 16 WSU Nov 30 at HAW Nov 16 WSU Nov 30 at HAW Nov 16 WSU Nov 30 at HAW NOV 170TAL (12 gms) 12 0.0-0 0.0-0 0 0-0	0 0 0
Oct 21 HAW 6 0.0-0 0.0-0 0 1-0 1 0-0 0 Oct 28 at NEV 5 1.5-6 0.5-3 0 0-0 0 0-0 0	Oct 19 at USU	0 0 0
Oct 21 HAW 6 0.0-0 0.0-0 0 1-0 1 0-0 0 Oct 28 at NEV 5 1.5-6 0.5-3 0 0-0 0 0-0 0	Oct 19	0 0 0
Oct 21 HAW 6 0.0-0 0.0-0 0 1-0 1 0-0 0 Oct 28 at NEV 5 1.5-6 0.5-3 0 0-0 0 0-0 0	Oct 19	0 0 0
Oct 21 HAW 6 0.0-0 0.0-0 0 1-0 1 0-0 0 Oct 28 at NEV 5 1.5-6 0.5-3 0 0-0 0 0-0 0	Oct 19	0 0 0
Oct 21 HAW 6 0.0-0 0.0-0 0 1-0 1 0-0 0 Oct 28 at NEV 5 1.5-6 0.5-3 0 0-0 0 0-0 0	Oct 19	0 0 0
Oct 21 HAW 6 0.0-0 0.0-0 0 1-0 1 0-0 0 Oct 28 at NEV 5 1.5-6 0.5-3 0 0-0 0 0-0 0	Oct 19	0 0 0
Oct 21 HAW 6 0.0-0 0.0-0 0 1-0 1 0-0 0 Oct 28 at NEV 5 1.5-6 0.5-3 0 0-0 0 0-0 0	Oct 19	0 0 0
Oct 21 HAW 6 0.0-0 0.0-0 0 1-0 1 0-0 0 Oct 28 at NEV 5 1.5-6 0.5-3 0 0-0 0 0-0 0	Oct 19	0 0 0 0
Oct 21 HAW 6 0.0-0 0.0-0 0 1-0 1 0-0 0 Oct 28 at NEV 5 1.5-6 0.5-3 0 0-0 0 0-0 0	Oct 19	0 0 0 0
Oct 21 HAW 6 0.0-0 0.0-0 0 1-0 1 0-0 0 Oct 28 at NEV 5 1.5-6 0.5-3 0 0-0 0 0-0 0	Oct 19	0 0 0 0 0
Oct 21 HAW 6 0.0-0 0.0-0 0 1-0 1 0-0 0 Oct 28 at NEV 5 1.5-6 0.5-3 0 0 0 0-0 0	Oct 19	0 0 0 0 0
Oct 21 HAW 6 0.0-0 0.0-0 0 1-0 1 0-0 0 Oct 28 at NEV 5 1.5-6 0.5-3 0 0-0 0 0-0 0	Oct 19	0 0 0 0 0 0 0 0 0 0 0
Oct 21 HAW 6 0.0-0 0.0-0 0 1-0 1 0-0 0 Oct 28 at NEV 5 1.5-6 0.5-3 0 0-0 0 0-0 0	Oct 19	0 0 0 0 0
Oct 21 HAW 6 0.0-0 0.0-0 0 1-0 1 0-0 0 Oct 28 at NEV 5 1.5-6 0.5-3 0 0 0 0-0 0	Oct 19	0 0 0 0 0 0 0 0 0 0
Oct 21 HAW 6 0.0-0 0.0-0 0 1-0 1 0-0 0 Oct 28 at NEV 5 1.5-6 0.5-3 0 0 0 0-0 0	Oct 19	0 0 0 0
Oct 21 HAW 6 0.0-0 0.0-0 0 1-0 1 0-0 0 Oct 28 at NEV 5 1.5-6 0.5-3 0 0-0 0 0-0 0	Oct 19 at USU	0 0 0 0 0 0 0 0 0 0 0
Oct 21 HAW 6 0.0-0 0.0-0 0 1-0 1 0-0 0 Oct 28 at NEV 5 1.5-6 0.5-3 0 0-0 0 0-0 0 Nov 4 UNLV 5 0.0-0 0.0-0 0 0-0 1 0-0 0 Nov 18 at FS 4 0.0-0 0.0-0 0 0-0 1 0-0 0 Nov 24 USU 6 0.0-0 0.0-0 0 0-0 1 0-0 0 TOTAL TOTAL TEL-Yds Sack-Yds FF FR-Yds PBU INT-yds TD Aug 24 MONT ST 4 0.0-0 0.0-0 0 0-0 0 0-0 0 Aug 31 at ARIZ 1 0.0-0 0.0-0 0 0-0 0 0-0 0 0 0 0 0 0 0 0 0 0 <t< td=""><td> Oct 19</td><td>0 0 0 0</td></t<>	Oct 19	0 0 0 0
Oct 21 HAW 6 0.0-0 0.0-0 0 1-0 1 0-0 0 Oct 28 at NEV 5 1.5-6 0.5-3 0 0-0 0 0-0 0 Nov 4 UNIV 5 0.0-0 0.0-0 0 0-0 1 0-0 0 Nov 18 at FS 4 0.0-0 0.0-0 0 0-0 1 0-0 0 Nov 24 USU 6 0.0-0 0.0-0 0 0-0 1 0-0 0 TOTAL 47 2.0-7 0.5-3 1 2-37 4 0-0 0 Aug 24 MONT ST 4 0.0-0 0.0-0 0 0-0 0 0-0 0 Aug 31 at ARIZ 1 0.0-0 0.0-0 0 0-0 0 0-0 0 0 0 0 0 0 0 0 0 0 0 0 0 <	Oct 19	0 0 0 0 0 0 0 0 0 0 0 0
Oct 21 HAW 6 0.0-0 0.0-0 0 1-0 1 0-0 0 Oct 28 at NEV 5 1.5-6 0.5-3 0	Oct 19	0 0 0 0 0 0 0 0 0 0 0 0
Oct 21 HAW 6 0.0-0 0.0-0 0 1-0 1 0-0 0 Oct 28 at NEV 5 1.5-6 0.5-3 0 0-0 0 0-0 0	Nov 2 WYO Nov 9 at SDSU Nov 16 WSU Nov 30 at HAW Nov 9 at SDSU Nov 16 WSU Nov 16 WSU Nov 16 WSU Nov 16 WSU Nov 30 at HAW Nov 30 at	0 0 0 0 0 0 0 0 0 0 0 0
Oct 21 HAW 6 0.0-0 0.0-0 0 1-0 1 0-0 0 Oct 28 at NEV 5 1.5-6 0.5-3 0 0-0 0 0-0 0	Oct 19	0 0 0 0 0 0 0 0 0 0 0 0
Oct 21 HAW 6 0.0-0 0.0-0 0 1-0 1 0-0 0 Oct 28 at NEV 5 1.5-6 0.5-3 0 0-0 0 0-0 0 Nov 4 UNLV 5 0.0-0 0.0-0 0 0-0 1 0-0 0 Nov 18 at FS 4 0.0-0 0.0-0 0 0-0 1 0-0 0 Nov 24 USU 6 0.0-0 0.0-0 0 0-0 1 0-0 0 TOTAL Date Opponent TKL TFL-Yds Sack-Yds FF FR-Yds PBU INT-yds TD Aug 24 MONTST 4 0.0-0 0.0-0 0 0-0 0 0-0 0 Aug 31 at ARIZ 1 0.0-0 0.0-0 0 0-0 0 0 0 0 0 0 0 0 0 0 0 <t< td=""><td> Not 19</td><td>0 0 0 0 0 0 0 0 0 0 0 0 0 0</td></t<>	Not 19	0 0 0 0 0 0 0 0 0 0 0 0 0 0
Oct 21 HAW 6 0.0-0 0.0-0 0 1-0 1 0-0 0 Oct 28 at NEV 5 1.5-6 0.5-3 0 0-0 0 0-0 0	Not 19	0 0 0 0 0 0 0 0 0 0 0 0 0 0
Oct 21 HAW 6 0.0-0 0.0-0 0 1-0 1 0-0 0 Oct 28 at NEV 5 1.5-6 0.5-3 0 0-0 0 0-0 0	Oct 19	0 0 0 0 0 0 0 0 0 0 0 0 0 0
Oct 21 HAW 6 0.0-0 0.0-0 0 1-0 1 0-0 0 Oct 28 at NEV 5 1.5-6 0.5-3 0 0-0 0	Oct 12	0 0 0 0 0 0 0 0 0 0 0 0 0 0
Oct 21 HAW 6 0.0-0 0.0-0 0 1-0 1 0-0 0 Oct 28 at NEV 5 1.5-6 0.5-3 0 0-0 0 0 0 Nov 4 UNLV 5 0.0-0 0.0-0 0 0-0 1 0-0 0 Nov 18 at FS 4 0.0-0 0.0-0 0 0-0 0	Oct 19	0 0 0 0 0 0 0 0 0 0 0 0 0 0
Oct 21 HAW 6 0.0-0 0.0-0 0 1-0 1 0-0 0 Oct 28 at NEV 5 1.5-6 0.5-3 0 0-0 0	Oct 19	0 0 0 0 0 0 0 0 0 0 0 0 0 0
Oct 21 HAW 6 0.0-0 0.0-0 0 1-0 1 0-0 0 Oct 28 at NEV 5 1.5-6 0.5-3 0 0-0 0 0 0 Nov 4 UNLV 5 0.0-0 0.0-0 0 0-0 1 0-0 0 Nov 18 at FS 4 0.0-0 0.0-0 0 0-0 0	Oct 19	0 0 0 0 0 0 0 0 0 0 0 0 0 0

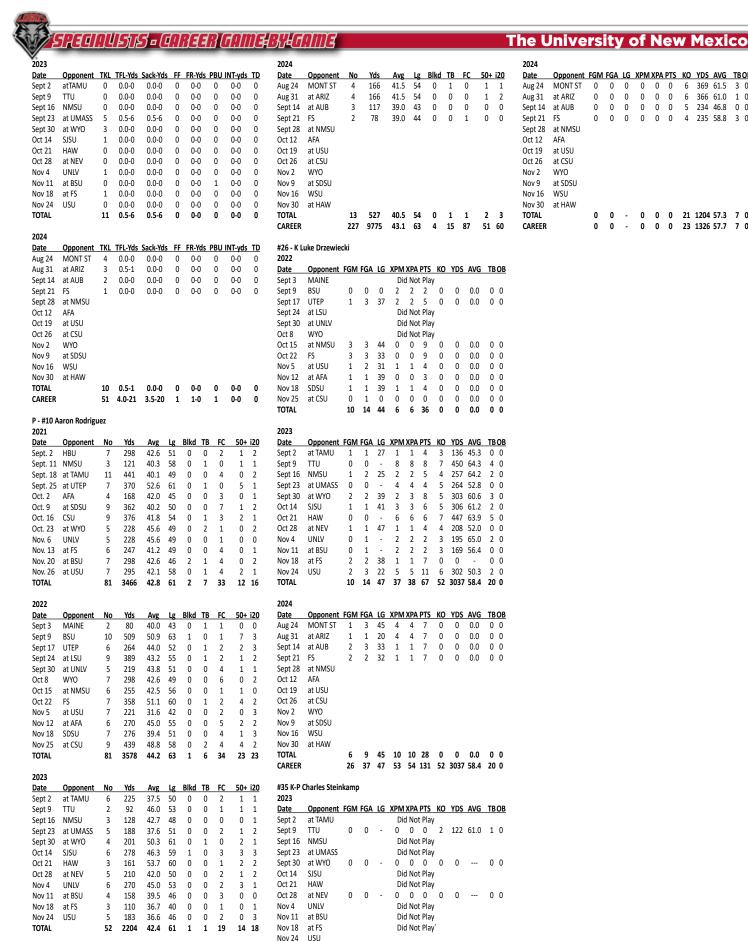
O EUS																				
		E F	Fiis	11115	Ш	ne		1R	FER		<i>TE¦B</i> Y	ИН	nm	3					1	The University of New Mexico
2024	الالالك							Ш		_					_		_			
Date	Opponent	TKL	TFL-Yds				PBU	INT-yds	<u>TD</u>	2022 <u>Date</u>	Opponent	TKL	TFL-Yds	Sack-Yds	FF	FR-Yds	PBU	INT-yds	TD.	2021 (USC) Date Opponent TKL TFL-Yds Sack-Yds FF FR-Yds PBU INT-yds TD
Aug 24 Aug 31	MONT ST at ARIZ				d Not d Not	,				Sept 3	MAINE BSU	1	0.0-0	Dic 0.0-0	Not 0	Play 0-0	0	0-0	0	Sept 4 SJSU 0 0.0-0 0.0-0 0 0-0 0 0-0 0 Sept 11 STAN 0 0.0-0 0.0-0 0 0-0 0 0-0 0
Sept 14	at AUB			Die	d Not	Play				Sept 9 Sept 17	UTEP	0	0.0-0	0.0-0	0	0-0	0	0-0	0	Sept 18 at WAZZU 2 0.0-0 0.0-0 0 0-0 0 0-0 0
Sept 21 Sept 28	at NMSU			Die	d Not	Play				Sept 24	at LSU at UNLV	3 1	0.5-1	0.0-0	0	0-0 0-0	0	0-0 0-0	0	Sept 25 OREST 0 0.0-0 0.0-0 0 0-0 0 0-0 0 Oct 2 at CU 1 0.0-0 0.0-0 0 0-0 0 0-0 0
Oct 12	AFA									Sept 30 Oct 8	WYO	1	0.0-0	0.0-0	0	0-0	0	0-0	0	Oct 9 UTAH 0 0.0-0 0.0-0 0 0-0 0 0-0 0
Oct 19 Oct 26	at USU at CSU									Oct 15	at NMSU	0	0.0-0	0.0-0	0	0-0	0	0-0	0	Oct 23 at UND 0 0.0-0 0.0-0 0 0-0 0 0-0 0
Nov 2	WYO									Oct 22 Nov 5	FS at USU	1 5	0.0-0 2.0-7	0.0-0 0.0-0	0	0-0 0-0	0	0-0 0-0	0	Oct 30 ARIZ 0 0.0-1 0.0-0 0 0-0 0 0-0 0 Nov 6 at ASU Did Not Play
Nov 9 Nov 16	at SDSU WSU									Nov 12	at AFA	2	0.0-0	0.0-0	0	0-0	0	0-0	0	Nov 20 UCLA Did Not Play
Nov 30	at HAW									Nov 18 Nov 25	SDSU at CSU	3 2	0.0-0 0.5-1	0.0-0	0	0-0 0-0	0	0-0 0-0	0	Nov 27 BYU Did Not Play Dec 4 at CAL Did Not Play
TOTAL CAREER		0	0.0-0 0.0-0	0.0-0 0.0-0	0	0-0 0-0	0	0-0 0-0	0	TOTAL		19	3.0-9	0.0-0	0	0-0	0	0-0	0	TOTAL 3 0.0-0 0.0-0 0 0-0 0 0-0 0
#7 - Tyle	r Kiehne									2023 Date	0	TVI	TC1 V4-	Sack-Yds		ED V4-	DDII	INT-yds	. TD	2022 (USC)
2022 Date	Opponent	TKL	TFL-Yds	Sack-Yds	s FF	FR-Yds	PBU	INT-vds	: TD	Sept 2	atTAMU	3	1.0-15	1.0-15	0	0-0	0	0-0	0	Date Opponent TKL TFL-Yds Sack-Yds FF FR-Yds PBU INT-yds TD Sept 3 RICE 5 0.5-0 0.0-0 0 0-0 0 0-0 0
Sept 3	MAINE			Die	d Not	Play				Sept 9 Sept 16	TTU NMSU	4 2	1.0-3 0.5-2	0.0-0 0.5-2	0	0-0 0-0	0	0-0 0-0	0	Sept 17 FS 2 0.0-0 0.0-0 0 0-0 0 0-0 0 Sept 24 at OREST 0 0.0-0 0.0-0 0 0-0 0 0-0 0 </td
Sept 9 Sept 17	BSU UTEP	0	0.0-0	0.0-0 0.0-0	0	0-0 0-0	0	0-0 0-0	0	Sept 23	at UMASS	1	0.0-0	0.0-0	0	0-0	0	0-0	0	Oct 1 ASU 2 0.0-0 0.0-0 0 0-0 0 0-0 0
Sept 24	at LSU			Die	d Not	Play				Sept 30 Oct 14	at WYO SJSU	0 2	0.0-0 0.5-3	0.0-0 0.0-0	0	0-0 0-0	0	0-0 0-0	0	Oct 8 WAZZU 1 0.0-0 0.0-0 0 0-0 0 0-0 0 Oct 15 at UTAH 0 0.0-0 0.0-0 0 0-0 0 0-0 0
Sept 30 Oct 8	at UNLV WYO	0	0.0-0	0.0-0 Die	0 d Not	0-0 Plav	0	0-0	0	Oct 21	HAW	1	0.0-0	0.0-0	0	0-0	0	0-0	0	Oct 29 at ARIZ 2 0.0-0 0.0-0 0 0-0 0 0-0 0
Oct 15	at NMSU			Die	d Not	Play				Oct 28 Nov 4	at NEV UNLV	4 5	1.0-4 0.0-0	0.0-0 0.0-0	0	0-0 0-0	0	0-0 0-0	0	Nov 5 CAL 1 1.0-1 0.0-0 0 0-0 0 0-0 0 Nov 11 COL 0 0.0-0 0.0-0 0 0-0 0 0-0 0
Oct 22 Nov 5	FS at USU	0 1	0.0-0	0.0-0	0	0-0 0-0	0	0-0 0-0	0	Nov 11	at BSU	0	0.0-0	0.0-0	0	0-0	1	0-0	0	Nov 19 at UCLA 0 0.0-0 0.0-0 0 0-0 0 0-0 0
Nov 12	at AFA	-	0.0 0		d Not		U	0 0	Ü	Nov 18 Nov 24	at FS USU	1 2	1.0-13 1.0-4	1.0-13 1.0-4	0	0-0 0-0	0	0-0 0-0	0	Nov 26 UND 0 0.0-0 0.0-0 0 0-0 0 0-0 0 Dec 2 UTAH 0 0.0-0 0.0-0 0 0-0 0 0-0 0
Nov 18 Nov 25	SDSU at CSU	1	0.0-0	Dio 0.0-0	d Not 0	Play 0-0	0	0-0	0	TOTAL		25	6.0-44	3.5-34	0	0-0	0	0-0	0	Jan 2 vs TUL 1 0.0-0 0.0-0 0 0-0 0 0-0 0
TOTAL	at C30	2	0.0-0	0.0-0	0	0-0	0	0-0	0	2024										TOTAL 14 1.5-1 0.0-0 0 0-0 0 0-0 0
2023										Date	Opponent			Sack-Yds				INT-yds		2023 (USC)
Date	Opponent	TKL	TFL-Yds	Sack-Yds	s FF	FR-Yds	PBU	INT-yds	TD	Aug 24 Aug 31	MONT ST at ARIZ	4 3	0.0-0	0.0-0 0.0-0	0	0-0 0-0	0	0-0 0-0	0	Date Opponent TKL TFL-Yds Sack-Yds FF FR-Yds PBU INT-yds TD Aug 26 SJSU Did Not Play
Sept 2 Sept 9	at TAMU TTU	3 1	0.0-0	0.0-0 0.0-0	0	0-0 0-0	0 1	0-0 0-0	0	Sept 14	at AUB	2	0.0-0	0.0-0	0	0-0	0	0-0	0	Sept 2 NEV 3 1.0-7 1.0-7 0 0-0 0 0-0 0
Sept 16	NMSU	2	0.0-0	0.0-0	0	0-0	0	0-0	0	Sept 21 Sept 28	FS at NMSU	2	0.0-0	0.0-0	0	0-0	0	0-0	U	Sept 9 STAN 1 0.0-0 0.0-0 0 0-0 0 0-0 0 Sept 23 at ASU 0 0.0-0 0.0-0 0 0-0 0 0-0 0
Sept 23	at UMASS	2	0.0-0	0.0-0 1.0-8	0	0-0	0	0-0 0-0	0	Oct 12	AFA									Sept 30 at COLO 3 1.5-7 1.0-5 0 0-0 0 0-0 0
Sept 30 Oct 14	at WYO SJSU	2 0	1.0-8 0.0-0	0.0-0	1 0	0-0 0-0	1	0-0	0	Oct 19 Oct 26	at USU at CSU									Oct 7 ARIZ 2 1.0-3 0.0-0 0 0-0 0 0-0 0 Oct 14 at UND 0 0.0-0 0.0-0 0 0-0 0 0-0 0
Oct 21	HAW	0	0.0-0	0.0-0	0	0-0	0	0-0	0	Nov 2	WYO									Oct 14 at UND 0 0.0-0 0.0-0 0 0-0 0 0-0 0 Oct 21 UTAH 1 1.0-2 0.0-0 0 0-0 0 0-0 0
Oct 28 Nov 4	at NEV UNLV	3 1	0.0-0	0.0-0 0.0-0	0	0-0 0-0	0	0-0 0-0	0	Nov 9 Nov 16	at SDSU WSU									Oct 28 at CAL 2 0.5-1 0.0-0 0 0-0 0 0-0 0
Nov 11	at BSU	2	0.5-0	0.0-0	0	0-0	0	0-0	0	Nov 30	at HAW									Nov 4 WASH 0 0.0-0 0.0-0 0 0-0 0 0-0 0 Nov 11 at ORE Did Not Play
Nov 18 Nov 24	at FS USU	1	0.0-0	0.0-0 0.0-0	0	0-0 0-0	0	0-0 0-0	0	TOTAL CAREER		11 61	0.0-0 9.0-53	0.0-0 3.5-34	0	0-0 0-0	0	0-0 0-0	0	Nov 18 UCLA Did Not Play
TOTAL		17	1.5-8	1.0-8	1	0-0	3	0-0	0											Dec 27 vs LOUIS Did Not Play TOTAL 12 5.0-20 1.5-12 0 0-0 0 0-0 0
2024			 : v:			50 V.I				2019 (US										2024
Date Aug 24	Opponent MONT ST	TKL 1	0.0-0	0.0-0	s FF 0	FR-Yds 0-0	0 0	0-0	0 0	Date Aug 31	Opponent	TKL	TFL-Yds		FF Not		PBU	INT-yds	<u>TD</u>	Date Opponent TKL TFL-Yds Sack-Yds FF FR-Yds PBU INT-yds TD
	at ARIZ	1	0.0-0	0.0-0	0	0-0	0	0-0	0	Sept 7					d Not					Aug 24 MONT ST Did Not Play Aug 31 at ARIZ Did Not Play
Sept 14 Sept 21		0	0.0-0	0.0-0 Die	0 d Not	0-0 Play	0	0-0	0	Sept 14 Sept 20					d Not d Not					Sept 14 at AUB Did Not Play
	at NMSU										at WASH				d Not					Sept 21 FS Did Not Play Sept 28 at NMSU
Oct 12 Oct 19	AFA at USU									Oct 12 Oct 19	at UND ARIZ	1	0.0-0	Did 0.0-0	d Not n	Play 0-0	0	0-0	0	Oct 12 AFA
Oct 26	at CSU									Oct 25	at CU	1	J.U-U		d Not		U	0-0	U	Oct 19 at USU Oct 26 at CSU
Nov 2 Nov 9	WYO at SDSU									Nov 2	ORE	1	1.0-1 0.0-0	0.0-0	0	0-0	0	0-0 0-0	0	Nov 2 WYO
Nov 16	WSU									Nov 9 Nov 16	at ASU at CAL	0	0.0-0		0 d Not	0-0 Play	U	0-0	0	Nov 9 at SDSU Nov 16 WSU
Nov 30 TOTAL	at HAW	2	0.0-0	0.0-0	0	0-0	0	0-0	0	Nov 23	UCLA		000		Not		^	0.0	•	Nov 30 at HAW
CAREER		21	1.5-8	1.0-8	1	0-0	3	0-0	0	Dec 27 TOTAL	vs. IOWA	1 3	0.0-0 0.0-0	0.0-0 0.0-0	0 0	0-0 0-0	0 0	0-0 0-0	0 0	TOTAL 0 0.0-0 0.0-0 0 0-0 0 0-0 0 USC TOTALS (35 gms) 36 6.5-21 1.5-12 0 0-0 0 0-0 0
	ler Drake									2020 (U	SC)									CAREER 36 6.5-21 1.5-12 0 0-0 0 0-0 0
2021 Date	Opponent	TKL	TFL-Yds	Sack-Yds	s FF	FR-Yds	PBU	INT-yds	TD	Date Nov 7	Opponent ASU	TKL	TFL-Yds		FF Not		PBU	INT-yds	<u>TD</u>	#88 - Joe Ray Maez (Played TE in 2022)
Sept 2					d Not					Nov 14	at ARIZ				d Not					2022 Date Opponent Rush Yds TD LG Rec Yds TD LG
Sept. 11 Sept. 18	at TAMU	0	0.0-0	0.0-0	d Not 0	0-0	0	0-0	0	Nov 21 Dec 6	at Utah WAZZU	0	0.0-0	Did 0.0-0	d Not n	Play 0-0	0	0-0	n	Sept. 3 MAINE 0 0 0 0 0 0 0 0 0 0 0 0 0 0 0 0 0 0 0
Sept. 25	at UTEP	2	0.0-0	0.0-0	0	0-0	0	0-0	0	Dec 6	at UCLA	U	J.U-U		d Not		U	0-0	U	Sept 9 BSU 0 0 0 0 0 0 0 0 Sept 17 UTEP 0 0 0 0 0 0 0 0
Oct. 2 Oct. 9	AFA at SDSU	0 1	0.0-0	0.0-0 0.0-0	0	0-0 0-0	0	0-0 0-0	0	Dec 18	ORE	•	000		d Not		0	0.0	^	Sept 24 at LSU 0 0 0 0 0 0 0 0
Oct. 16	CSU	0	0.0-0	0.0-0	0	0-0	0	0-0	0	TOTAL		0	0.0-0	0.0-0	U	0-0	0	0-0	U	Sept 30 at UNLV 0 0 0 0 0 0 0 0 0 0 0 0 0 0 0 0 0 0 0
Oct. 23 Nov. 6	at WYO UNLV	1	1.0-1	0.0-0 Di	0 d Not	0-0 Play	0	0-0	0											Oct 15 at NMSU 0 0 0 0 0 0 0 0
Nov. 13	at FS	0	0.0-0	0.0-0	0	0-0	0	0-0	0											Oct 22 FS 0 0 0 0 0 0 0 0 0 0 0 0 Nov 5 at USU 0 0 0 0 0 0 0 0 0 0
Nov. 20 Nov. 26		0 2	0.0-0	0.0-0 0.0-0	0	0-0 0-0	0	0-0 0-0	0											Nov 12 at AFA 0 0 0 0 0 0 0 0
TOTAL		6	0.0-0	0.0-0	0	0-0	0	0-0	0											Nov 18 SDSU 0 0 0 0 0 0 0 0 0 0 Nov 25 at CSU 0 0 0 0 0 0 0 0 0
																				TOTAL 0 0 0 0 0 0 0 0



3.0-15 0 0-0 1 0-0 0

5.5-18

TOTAL



TOTAL

0 0 - 0 0 0 2 122 61.0 1 0

Opponent FGM FGA LG XPM XPA PTS KO YDS AVG TBOB

0 0 0 0 0 6 369 61.5 3 0

0 0 0 0 0 6 366 61.0 1 0

0 0 0 0 0 0 5 234 46.8 0 0

0 0 0 0 0 0 4 235 58.8 3 0

0 0 - 0 0 0 21 1204 57.3 7 0

0 0 - 0 0 0 23 1326 57.7 7 0

0

0

at CSU

at SDSU

#3 Montana St. (4-0, 0-0 BSC) New Mexico St. (1-3, 0-2 CUSA)

Aug 31 SE Missouri State	W 23-16
Sept 7 *Liberty	L 24-30
Sept 14 at Fresno State	L 0-48
Sept 21 *at Sam Houston State	L 11-31
Sept 28 New Mexico	
Oct 9 *at Jacksonville State	
Oct 15 *Louisiana Tech	
Oct 29 *at FIU	
Nov 9 *Western Kentucky	
Nov 16 at Texas A&M	
Nov 23 *at Middle Tennessee State	
Nov 30 *UTEP	

Wyoming (0-4, 0-0 MW)

Aug 31 at Arizona State	L 7-48
Sept 7 Idaho	L 13-17
Sept 14 BYU	L 14-34
Sept 21 at North Texas	L 17-44
Sept 28 *at Air Force	
Oct 12 *San Diego State	
Oct 19 *at San Jose State	
Oct 26 *Utah State	
Nov 2 *at New Mexico	
Nov 15 *at Colorado State	
Nov 23 *Boise State	
Nov 30 at Washington State	

Arizona (2-1, 0-0 Big XII)

Nov 23 *Montana

Aug 31 New Mexico W 61-	39
Sept 7 Northern Arizona	10
Sept 13 at No. 14 Kansas State L 7-	31
Sept 28 *at Utah	
Oct 5 *Texas Tech	
Oct 12 *at BYU	
Oct 19 *Colorado	
Oct 26 *West Virginia	
Nov 2 *at UCF	
Nov 15 *Houston	
Nov 23 *at TCU	
Nov. 30 *Arizona State	

Air Force (1-2, 0-1 MW)

Aug 31 Merrimack W 21-6
Sept 7 *San Jose StateL 7-17
Sept 14 at BaylorL 3-31
Sept 28 *at Wyoming
Oct 5 Navy
Oct 12 *at New Mexico
Oct 19 *Colorado State
Nov 2 at Army
Nov 9 *Fresno State
Nov 16 Oregon State
Nov 23 *at Nevada
Nov 30 *at San Diego State

San Diego State (1-2, 0-0 MW)

Aug 31 Texas A&M-Commerce	W 45-14
Sept 7 Oregon State	L 0-21
Sept 14 at California	L 10-31
Sept 28 at Central Michigan	
Oct 5 *Hawai'i	
Oct 12 *at Wyoming	
Oct 26 Washington State	
Nov 1 *at Boise State	
Nov 8 *New Mexico	
Nov 16 *at UNLV	
Nov 23 *at Utah State	
Nov 30 *Air Force	

Auburn (2-2, 0-1 SEC)

Aug 31 Alabama A&M	W 73-3
Sept 7 California	L 14-21
Sept 14 New Mexico	W 45-19
Sept 21 *Arkansas	L 14-24
Sept 28 *Oklahoma	
Oct 5 *at Georgia	
Oct 19 *at Missouri	
Oct 26 *at Kentucky	
Nov 2 *Vanderbilt	
Nov 16 ULM	
Nov 23 *Texas A&M	
Nov 30 *at Alabama	

Utah State (1-3, 0-0 MW)

Aug 31 Robert Morris	W 36-14
Sept 7 at No. 13 USC	L 0-48
Sept 14 No. 12 Utah	L 21-38
Sept 21 at Temple	L 29-45
Oct 5 *at Boise State	
Oct 11 *UNLV	
Oct 19 *New Mexico	
Oct 26 *at Wyoming	
Nov 9 at Washington State	
Nov 16 *Hawai'i	
Nov 23 *San Diego State	
Nov 29 *at Colorado State	

Washington State (4-0, 0-0 Pac 12)

Aug 31 Portland StateW 70-30
Sept 7 Texas Tech
Sept 14 vs. Washington
Sept 20 San Jose State
Sept 28 at Boise State
Oct 12 at Fresno State
Oct 19 Hawai'i
Oct 26 at San Diego State
Nov 9 Utah State
Nov 16 at New Mexico
Nov 23 at Oregon State
Nov 30 Wyoming

Fresno State (3-1, 1-0 MW)

Aug 31 at No. 9 Michigan	L 10-30
Sept 7 Sacramento State	W 46-30
Sept 14 New Mexico State	W 48-0
Sept 21 *at New Mexico	W 38-21
Sept 28 *at UNLV	
Oct 12 Washington State	
Oct 18 *at Nevada	
Oct 26 *San Jose State	
Nov 2 *Hawai'i	
Nov 9 *at Air Force	
Nov 23 *Colorado State	
Nov 30 at UCLA	

Colorado State (2-2, 0-0 MW)

Aug 31 at No. 4 Texas	L 0-52
Sept 7 Northern Colorado	W 38-1
Sept 14 Colorado	L 9-28
Sept 21 UTEP	W 27-1
Oct 5 at Oregon State	
Oct 12 *San Jose State	
Oct 19 *at Air Force	
Oct 26 *New Mexico	
Nov 2 *at Nevada	
Nov 15 *Wyoming	
Nov 23 *at Fresno State	
Nov 29 *Utah State	

Hawai'i (2-2, 0-0 MW)

Aug 24 Delaware State	W 35-14
Aug 31 UCLA	L 13-16
Sept 14 at Sam Houston State	L 13-31
Sept 21 Northern Iowa	W 36-7
Oct 5 *at San Diego State	
Oct 12 *Boise State	
Oct 19 at Washington State	
Oct 26 *Nevada	
Nov 2 *at Fresno State	
Nov 9 *UNLV	
Nov 16 *at Utah State	
Nov 30 *New Mexico	

Winningest Active FBS Head Coaches - Wins

Pl.	Coach	Current School	Wins						
1.	Mack Brown	North Carolina	278						
2.	Kirk Ferentz	lowa	199						
3.	Dabo Swinney	Clemson	172						
4.	Mike Gundy	Oklahoma State	169						
	Brian Kelly	LSU	169						
6.	Kyle Whittingham	Utah	166						
7.	Bronco Mendenhall	New Mexico	135						
8	Troy Calhoun	Air Force	131						
9.	Rich Rodriguez	Jacksonville State	128						
10.	Bret Bielema	Illinois	119						
As c	As of 9/22/24								

Winningest All-Time MW Head Coaches - Wins

(minimum one full season)

	(IIIIIIIIIIIIIIIIIIIIIIIIIIIIIIIIIIIII									
<u>Pl.</u>	Coach	Current School	Wins							
1.	Rocky Long	UNM, SDSU 1999-08, 11-19	9 91							
2.	Troy Calhoun	Air Force 2007-	77							
3.	Gary Patterson	TCU 2005-11	48							
4.	Bryan Harsin	Boise State 2014-20	45							
5.	Bronco Mendenhall	BYU, UNM 2005-10, 24-	39							
6.	Sonny Lubick	Colorado State 1999-07	37							
	Craig Bohl	Wyoming 2014-23	37							
8.	Kyle Whittingham	Utah 2005-10	35							
9.	Matt Wells	Utah State 2013-18	30							
10.	Jay Norvell	NEV, CSU 2017-21, 22-	29							
ita	lics denote active									

All-Time Winningest MW Head Coaches - MW Win %

(minimum one full season)

Pl.Coach	Team(s)	Tenure 1	MW W-L	.PCT
1. Urban Meyer	Utah	2003-04	13-1	.929
2. Gary Patterson	TCU	2005-11	48-7	.873
3. Bryan Harsin	Boise State	2014-20	45-8	.849
4. Chris Petersen	Boise State	2011-13	19-4	.826
5. Bronco Mendenhall	BYU, UNM	2005-10, 24	- 39-10	.796
6. Andy Avalos	Boise State	2021-23	17-5	.773
7. Kyle Whittingham	Utah	2005-10	35-13	.729
8 Jeff Tedford	Fresno State	2017-19, 22	- 27-13	.675
9. Kalen DeBoer	Fresno State	2020-21	9-5	.643
LaVell Edwards	BYU	1999-00	9-5	.643
italics denote active				



Bronco Mendenhal Head Coach Oregon State, 1987 American Fork, Utah

Bronco Mendenhall, a 17-year veteran head coach who has twice turned around struggling programs, joined the Lobo Family on Dec. 6, 2023 when he was named the 33rd head football coach at The

University of New Mexico. The announcement was made by Vice President/Director of Athletics Eddie Nuñez. Mendenhall is no stranger to Albuquerque or The University of New Mexico, having served as defensive coordinator and associate head coach for the Lobos under Rocky Long from 1998-2002.

Mendenhall, 57, served as the head coach at former Mountain West rival BYU for 11 years and at Virginia for six, both times inheriting programs that were coming off a string of losing seasons and turning both into consistent winners.

After leaving UNM in 2002, Mendenhall spent two seasons as the defensive coordinator for BYU under Gary Crowton before being elevated to the head coaching position in 2005. In his first season at the helm of the Cougars, Mendenhall led BYU to a 6-6 record, returning BYU to a bowl game for the first time since 2001, losing 35-28 in the Las Vegas Bowl to California.

Mendenhall enamored himself to the Cougar fan base in that first season by returning the traditional "Y" to the team's helmets and more traditional uniforms. That opening season with BYU in 2005 would be his only non-winning season, as the Cougars reeled off double-digit wins four consecutive years from 2006-09, winning a pair of Mountain West titles as BYU would play in bowl games in all 11 of his seasons in Provo.

In 2006 and 2007, BYU went 11-2 each season and a perfect 8-0 in the Mountain West, finishing the 2006 season ranked No. 15 in the final AP Poll and No. 16 in the final Coaches Poll. In 2007, BYU finished 14th in both polls. The 2006 squad won its final 10 games including a 33-31 win over rival Utah to end a four-year winning streak for the Utes, a game in which BYU threw an 11-yard touchdown pass with no time left. Mendenhall was named Mountain West Coach of the Year as well as the Region 5 Coach of the Year by the AFCA.

In 2007, BYU again finished the season off with 10 consecutive wins, and by the time of season's end, it was the nation's longest winning streak. The Cougars again won the Las Vegas Bowl and this time they were able to exact some revenge with a 17-16 win over UCLA after the Bruins won the regular season matchup 27-17. The BYU defense finished 10th nationally, and overall BYU allowed 16 or fewer points in eight of the team's 13 games.

The 2008 Cougars again won double-digit games, going 10-3, and Mendenhall became the first Cougar coach to ever go unbeaten at home over three consecutive seasons. BYU opened the season 6-0 to run its winning streak to 16 straight, moving as high as No. 7 in the polls after a 21-3 win over New Mexico in Provo. BYU again played in the Las Vegas Bowl, and three Cougars earned Academic All-America honors, a program first.

The following season in 2009, BYU went 11-2, going 7-1 in the Mountain West and 3-1 against nationally-ranked foes. Included in that was a season-opening 14-13 neutral site win over No. 3 Oklahoma State in Arlington, Texas. Once again the Cougars excelled on the field and in the classroom. Two more Cougars earned Academic All-America honors while quarterback Max Hall threw for 3,560 yards. Running back Harvey Unga rushed for 1,087 yards and tight end Dennis Pitta earned All-America honors as he broke the NCAA record for most career receiving yards by a tight end.

In 2010, Mendenhall took over as defensive coordinator after a 2-5 start and BYU won five of its final six games. That season culminated in a 52-24 thrashing of UTEP in the Gildan New Mexico Bowl, making Mendenhall a perfect 4-0 inside University Stadium.

Mendenhall led the Cougars into the uncharted territory of football independence from 2011-15, starting with another double-digit win season in 2011 as BYU went 10-3, winning a third-straight bowl game. The Cougars finished 22nd nationally in points allowed per game at 20.4, and BYU won nine of its last 10 including a come-from-behind win over Tulsa 27-24 in the Armed Forces Bowl. The Cougars finished the season ranked No. 25 in the Coaches Poll, giving BYU five seasons under Mendenhall in the final rankings.

The Cougars reeled off three straight 8-5 seasons under challenging schedules that saw BYU face off, and beat, the likes of No. 15 Texas (40-21 and 41-7), Boise State (37-20), Georgia Tech (38-20 and 41-17), Cal (42-35) and Washington State (30-6). BYU made it 10 straight seasons of bowl games as BYU earned bids to the Poinsettia Bowl in 2012, beating former conference foe San Diego State 23-6. BYU also faced off with Washington in the 2013 Fight Hunger Bowl and with Memphis in the 2014 Miami Beach Bowl.

In 2015, his final season with the Cougars, Mendenhall led BYU to a 9-3 record that included wins over No. 20 Boise State 35-24 and a season-opening win at Nebraska 33-28. The Cougars also won seven of their final eight games to finish off the regular season before facing Utah in the Royal Purple Las Vegas Bowl.

After stepping down from BYU, Mendenhall took over the Virginia Cavaliers, who were suffering through four straight losing seasons. It took Mendenhall two seasons to get the Cavs back to a bowl game for the first time in six years as his 2017 team went 6-6 in the regular season, earning an invitation to the Military Bowl Presented by Northrop Grumman. He also continued to win games against ranked opponents, beating Boise State 42-23 in Boise, and he continued to win rivalry games, defeating North Carolina in "The South's Oldest Rivalry" for the first time in eight years.



His next two seasons saw Virginia go 8-5 in 2018 and 9-5 in 2019. The 2018 squad again won the "South's Oldest Rivalry" and Virginia picked up another ranked win, beating No. 16 Miami 16-13. Virginia was invited to the Belk Bowl, where Mendenhall's Cavs shut out South Carolina of the SFC 28-0.

In 2019, Virginia went 9-3 and won the ACC's Coastal Division with a 6-2 mark, playing Clemson for the ACC title. The Cavs went unbeaten at home and defeated Virginia Tech for the first time in 15 years, earning a New Year's Six Bowl appearance against Florida in the Capital One Orange Bowl. The Cavs finished the year ranked No. 25 in the final Coaches Poll, and defense was again a calling card as the Cavs had three players record double-digit TFLs.

Mendenhall navigated Virginia to a 5-5 mark over the abbreviated 2020 COVID season, passing up a bowl opportunity. The squad did pick up another ranked win with Virginia winning 44-41 over No. 13 North Carolina. In 2021, the Cavs went 6-6, finishing third nationally in total offense and 24th in scoring offense before Mendenhall stepped away from coaching. It marked the 16th time in 17

OVERALL

HOME

ROAD

seasons as a head coach that his team was bowl eligible.

The Alpine, Utah native got his start in the coaching world at Oregon State as a graduate assistant after finishing a two-year playing career there as a defensive back in 1986 and 1987. His two years with Oregon State saw Mendenhall assist with the defensive line. He moved to the junior college ranks with the highly successful Snow College program, serving as the defensive coordinator and defensive backs coach in 1991 and 1992. He then spent two years at Northern Arizona (one as co-defensive coordinator) before returning to Oregon State in 1995 as a defensive line coach. In 1996, he served as the Beavers' defensive coordinator and defensive backs coach.

After a season at Louisiana Tech in 1997, he came to Albuquerque to serve as Rocky Long's first defensive coordinator, coaching five seasons from 1998-2002. UNM's defense excelled under Mendenhall, earning a quick reputation as a hardnosed, hard-hitting unit led by safety Brian Urlacher, whom Mendenhall served as position coach for two seasons.

In his first seasons as defensive coordina-

tor, the Lobos had six players earn first team All-Mountain West honors and Brandon Ratcliff was co- Mountain West Freshman of the Year. Under Mendenhall, Urlacher was twice an All-America and Nick Speegle earned Freshman All-America honors as well.

Over his time with UNM, the Lobos improved from just three wins in 1998 to seven wins and an invitation to the Las Vegas Bowl in 2002. In the Lobos' 27-13 loss against UCLA in the Las Vegas Bowl, the Mendenhall-led defense held the Bruins to a season-low 167 yards.

Under Mendenhall, the Lobos led the Mountain West in rushing defense for three straight seasons. In 2001, New Mexico gave up just 87.4 yards per game over the season. In his final season in Albuquerque, Mendenhall led the Lobos to a top ranking against league opponents in total defense, allowing just 316.4 yards per game. The Lobos also led the MWC in sacks in the 2000 and 2002 seasons, totaling 46 and 38, respectively.

Mendenhall and his wife, Holly, have three sons, Raeder, Breaker and Cutter.

NEUTRAL

OVERALL

HOME

Bronco Mendenhall vs. All Opponents Collegiate Coaching Record

NEUTRAL

	OVERALL	HOIVIE	. KUAD	NEUIKAL	_	OVERALL	HOIVIE	. KUAD	NEUIKAL
<u>Team</u>	W L	WL	W L	W L	<u>Team</u>	W L	W L	W L	W L
Abilene Christian	1 0	1 0	0 0	0 0	New Mexico	6 0	3 0	3 0	0 0
Air Force	5 1	3 0	2 1	0 0	New Mexico State	2 1	1 1	1 0	0 0
Arizona	1 3	1 0	0 2	0 1	North Carolina	4 2	2 1	2 1	0 0
Auburn	0 1	0 0	0 1	0 0	North Carolina State	0 1	0 0	0 1	0 0
Boise State	3 2	2 0	1 2	0 0	Northern Iowa	1 0	1 0	0 0	0 0
Boston College	1 3	1 2	0 1	0 0	Notre Dame	0 5	0 1	0 4	0 0
BYU	0 1	0 0	0 1	0 0	Ohio	1 0	1 0	0 0	0 0
California	1 1	0 0	1 0	0 1	Oklahoma	1 0	0 0	0 0	1 0
Central Michigan	1 0	1 0	0 0	0 0	Old Dominion	1 0	1 0	0 0	0 0
Cincinnati	1 0	1 0	0 0	0 0	Oregon	1 1	0 0	0 1	1 0
Clemson	0 2	0 0	0 1	0 1	Oregon State	2 1	0 1	1 0	1 0
Colorado State	6 0	3 0	3 0	0 0	Pittsburgh	1 4	0 2	1 2	0 0
Connecticut	3 1	2 0	1 1	0 0	Richmond	1 1	1 1	0 0	0 0
Duke	6 0	4 0	2 0	0 0	San Diego State	6 1	3 0	3 1	0 0
East Carolina	1 0	1 0	0 0	0 0	San Jose State	2 1	1 0	1 1	0 0
Eastern Illinois	1 0	1 0	0 0	0 0	Savannah State	1 0	1 0	0 0	0 0
Eastern Washington	1 0	1 0	0 0	0 0	South Carolina	1 0	0 0	0 0	1 0
Florida	0 1	0 0	0 0	0 1	TCU	2 5	1 2	1 2	0 1
Florida State	1 2	1 1	0 1	0 0	Texas	2 1	1 0	1 1	0 0
Fresno State	1 1	1 1	0 0	0 0	Tulane	1 0	0 0	1 0	0 0
Georgia Tech	5 2	4 0	1 2	0 0	Tulsa	2 1	1 0	0 1	1 0
Hawai'i	2 0	1 0	1 0	0 0	UCF	1 1	1 0	0 1	0 0
Houston	2 0	1 0	1 0	0 0	UCLA	2 2	1 0	0 2	1 0
Idaho	2 0	2 0	0 0	0 0	UNLV	7 0	4 0	3 0	0 0
Idaho State	2 0	2 0	0 0	0 0	Utah	3 7	2 3	1 3	0 1
Illinois	1 0	1 0	0 0	0 0	Utah State	7 2	4 1	3 1	0 0
Indiana	0 2	0 1	0 1	0 0	UTEP	1 0	0 0	0 0	1 0
Liberty	2 0	2 0	0 0	0 0	Virginia	1 1	1 0	0 1	0 0
Lousiville	3 3	2 1	1 2	0 0	Virginia Tech	1 5	1 2	0 3	0 0
Memphis	0 1	0 0	0 0	0 1	Wagner	1 0	1 0	0 0	0 0
Miami	2 4	1 1	1 3	0 0	Wake Forest	0 3	0 1	0 2	0 0
Michigan	0 1	0 0	0 1	0 0	Washington	2 1	1 0	1 0	0 1
Middle Tennessee State	2 0	1 0	1 0	0 0	Washington State	1 0	1 0	0 0	0 0
Mississippi	1 0	0 0	1 0	0 0	Weber State	1 0	1 0	0 0	0 0
Missouri	0 1	0 0	0 1	0 0	William & Mary	3 0	3 0	0 0	0 0
Montana State	0 1	0 1	0 0	0 0	Wisconsin	0 1	0 0	0 1	0 0
Navy	0 1	0 0	0 0	0 1	Wyoming	6 0	3 0	3 0	0 0
Nebraska	1 0	0 0	1 0	0 0	TOTAL	135 82	83 25	45 48	7 9
Nevada	1 2	0 2	1 0	0 0					



Bronco Mendenhall's All-Time Record When...

RECORD WHEN	'05	'06	'07	'08	'09	'10	'11	'12	'13	'14	'15	'16	'17	'18	'19	'20	'21	'24	OVERALL
Leading after 1st quarter																			
Trailing after 1st quarter																			
Tied after 1st quarter	2-1	1-0	2-0	2-0	3-0	0-0	1-0	2-1	0-1	0-1	3-0	0-2	4-2	2-2	2-1	0-1	1-0 .	0-1	25-13
Leading at halftime																			
Trailing at halftime																			
Tied at halftime																			
Leading after 3rd quarter																			
Trailing after 3rd quarter																			
Tied after 3rd quarter																			
SCHEDULE BREAKDOWN																			
Overall																			
August																			
September																			
October																			
November																			
December																			
CONFERENCE GAMES																			
Home																			
Road																			
Neutral																			
non-conference games																			
Home																			
Road																			
Neutral																			
MISCELLANEOUS																			
Games Decided by a TD or less (8 pts)																			
Games Decided by a FG or less (3 pts)																			
Games Played on Grass																			
Games Played on Turf																			
Day Games (start before 5 pm)																			
Night Games (start 5 pm or later)																			
vs. Ranked																			
Overtime																			
(Single OT)																			
(Double OT)	0-0	0-1	0-0	0-0	0-0	0-0	0-0	0-0	0-0	0-1	0-0	0-0	0-0	0-0	0-0	0-0	0-0 .	0-0	0-2



New Mexico Offensive Drives

New Me Montana	exico Offens	ive Dri	ves	
Q. Time		PI-Yds	QB	Time Result
1st 15:00	UNM 25	6-35	Dampier	1:42 Punt
8:02	UNM 5	7-67	Dampier	3:13 Field Goal
2:08	UNM 32	8-68	Dampier	3:23 Touchdown
2nd 10:36	UNM 25	3-4	Dampier	1:16 Punt
4:37	UNM 25	9-75	Dampier	3:04 Touchdown
0:45	UNM 9	1-4	Dampier	0:45 Half
3rd 8:11	UMM 25	7-57	Dampier	4:02 Missed FG
4th 13:39	UNM 25	7-50	Dampier	4:06 Missed FG
6:15	MSU 42	3-5	Dampier	1:03 Punt
4:35	UNM 25	5-12	Dampier	2:36 Punt
0:10	UNM 25	1-(-6)	Dampier	0:10 Fumble
Arizona				
Q. Time	Starting YL	PI-Yds	QB	Time Result
1st 15:00	UNM 25	5-19	Dampier	2:01 Punt
11:45	UNM 25	8-75	Dampier	4:22 Touchdown
5:06	UNM 25	8-75	Dampier	4:08 Touchdown
2nd 14:08	UNM 7	3-1	Dampier	0:52 Punt
12:16	UNM 25	9-72	Dampier	2:59 Field Goal
7:25	UNM 49	7-51	Dampier	2:34 Touchdown
4:21	UNM 25	2-1	Dampier	0:59 Interception
0:30	UNM 25	1-1	Dampier	0:30 Half
3rd 13:40	UNM 25	3-18	Dampier	1:05 Interception
12:26	UNM 25	10-75	Dampier	4:24 Touchdown
3:13	UNM 25	3-0	Dampier	1:13 Punt
2:00	UA 42	3-(-6)	Dampier	1:53 Punt
4th 10:18	UNM 25	13-75	Dampier	5:34 Touchdown
2:24	UNM 25	6-24	Dampier	2:24 Game
Auburn				
Q. Time	Starting YL	PI-Yds	QB	Time Result
1st 15:00	UNM 25	9-60	Dampier	3:48 Field Goal
7:45	UNM 25	10-75	Dampier	3:31 Touchdown
1:12	UNM 25	2-11	Dampier	0:47 Interception
2nd 13:34	UNM 25	11-71	Dampier	3:33 Field Goal
8:35	UNM 8	7-72	Dampier	3:33 Missed FG
1:26	UNM 20	3-(-1)	Dampier	0:36 Punt
3rd 9:58	UNM 25	9-50	Dampier	4:25 Interception
4:44	UNM 26	12-74	Dampier	5:54 Touchdown
4th 12:08	UNM 25	3-8	Dampier	1:36 Punt
10:32	UA 32	4-2	Dampier	2:26 Down
5:51	UNM 25	3-(-8)	Dampier	2:11 Punt
Fresno Sta	ite			
Q. Time	Starting YL	PI-Yds	QB	Time Result
1st 14:08	UNM 26	3-13	Dampier	0:36 Fumble
8:29	UNM 24	14-73	Dampier	6:09 Field Goal
2nd 11:11	UNM 25	4-16	Dampier	1:43 Punt
5:03	UNM 25	6-27	Dampier	2:59 Interception
1:18	UNM 7	11-93	Dampier	1:12 Touchdown
3rd 15:00	UNM 25	6-12	Dampier	2:24 Punt
4:51	UNM 25	3-4	Dampier	0:47 Interception
2:46	UNM 20	11-65	Dampier	5:34 Field Goal
4th 10:23	UNM 3	4-9	Dampier	1:16 Downs
7:08	UNM 25	9-75	Dampier	3:23 Touchdown
1:51	UNM 31	12-43	Dampier	1:51 Downs



Opponent Offensive Drives

Opponent Offensive Drives								
Montana S								
Q. Time	Starting YL	PI-Yds	QB	Time Result				
1st 13:18	MSU 20	6-21	Mellott	2:41 Fumble				
10:28	MSU 30	5-26	Mellott	2:26 Punt				
4:48	MSU 25	6-43	Mellott	2:40 Downs				
2nd 13:45	MSU 25	6-75	Mellott	3:09 Touchdown				
9:20	MSU 24	10-76	Mellott	4:43 Touchdown				
1:33	MSU 25	5-14	Mellott	0:48 Punt				
3rd 14:56	MSU 18	3-(-5)	Mellott	1:53 Fumble				
12:57	MSU 23	10-52	Mellott	4:46 Downs				
4:09	MSU 20	10-80	Mellott	5:30 Touchdown				
4th 13:39	MSU 25	6-18	Mellott	3:18 Downs				
6:15	MSU 7	1-93	Mellott	0:37 Touchdown				
4:35	MSU 11	11-89	Mellott	1:49 Touchdown				
Arizona								
Q. Time	Starting YL	PI-Yds	QB	Time Result				
1st 12:59	UA 2	3-98	Fafita	1:14 Touchdown				
7:23	UA 25	4-75	Fafita	2:17 Touchdown				
0:52	UA 26	6-21	Fafita	1:44 Punt				
2nd 13:16	UNM 38	4-2	Fafita	1:00 Field Goal				
9:12	UA 23	4-15	Fafita	1:47 Interception				
4:45	UA 22	3-78	Fafita	0:24 Touchdown				
3:22	UNM 45	8-17	Fafita	2:52 Field Goal				
3rd 15:00	UA 40	3-60	Fafita	1:11 Touchdown				
12:35	UNM 40	1-40	Fafita	0:09 Touchdown				
7:56	UA 23	8-77	Fafita	4:43 Touchdown				
0:07	UA 14	11-86	Fafita	4:49 Touchdown				
4th 4:43	UNM 48		Fafita					
4th 4:43	UNIVI 48	4-48	railta	2:19 Touchdown				
Auburn	UNIVI 46	4-48	railla	2:19 loucndown				
Auburn			QB					
	Starting YL UNM 32	9-32						
Auburn Q. Time	Starting YL	Pl-Yds	QB	Time Result 3:18 Touchdown				
Auburn Q. Time 1st 11:03 4:14	Starting YL UNM 32 UA 25	PI-Yds 9-32 7-75	QB H. Brown H. Brown	Time Result 3:18 Touchdown 3:02 Touchdown				
Auburn Q. Time 1st 11:03 4:14 0:25	Starting YL UNM 32 UA 25 UNM 33	PI-Yds 9-32	QB H. Brown H. Brown H. Brown	Time Result 3:18 Touchdown 3:02 Touchdown 1:51 Field Goal				
Auburn Q. Time 1st 11:03 4:14 0:25 2nd 9:57	Starting YL UNM 32 UA 25 UNM 33 UA 38	PI-Yds 9-32 7-75 5-27 3-0	QB H. Brown H. Brown H. Brown H. Brown	Time Result 3:18 Touchdown 3:02 Touchdown 1:51 Field Goal 1:22 Punt				
Auburn Q. Time 1st 11:03	Starting YL UNM 32 UA 25 UNM 33 UA 38 UA 20	PI-Yds 9-32 7-75 5-27 3-0 9-60	QB H. Brown H. Brown H. Brown H. Brown H. Brown	Time Result 3:18 Touchdown 3:02 Touchdown 1:51 Field Goal 1:22 Punt 3:36 Fumble				
Auburn Q. Time 1st 11:03	Starting YL UNM 32 UA 25 UNM 33 UA 38 UA 20 UA 19	PI-Yds 9-32 7-75 5-27 3-0 9-60 6-42	QB H. Brown H. Brown H. Brown H. Brown H. Brown H. Brown	Time Result 3:18 Touchdown 3:02 Touchdown 1:51 Field Goal 1:22 Punt 3:36 Fumble 0:50 Half				
Auburn Q. Time 1st 11:03	Starting YL UNM 32 UA 25 UNM 33 UA 38 UA 20 UA 19 UA 25	PI-Yds 9-32 7-75 5-27 3-0 9-60 6-42 10-75	QB H. Brown	Time Result 3:18 Touchdown 3:02 Touchdown 1:51 Field Goal 1:22 Punt 3:36 Fumble 0:50 Half 5:02 Touchdown				
Auburn Q. Time 1st 11:03	Starting YL UNM 32 UA 25 UNM 33 UA 38 UA 20 UA 19 UA 25 UA 39	PI-Yds 9-32 7-75 5-27 3-0 9-60 6-42 10-75 2-51	QB H. Brown	Time Result 3:18 Touchdown 3:02 Touchdown 1:51 Field Goal 1:22 Punt 3:36 Fumble 0:50 Half 5:02 Touchdown 0:38 Touchdown				
Auburn Q. Time 1st 11:03	Starting YL UNM 32 UA 25 UNM 33 UA 38 UA 20 UA 19 UA 25 UA 39 UNM 43	9-32 7-75 5-27 3-0 9-60 6-42 10-75 2-51 4-43	QB H. Brown	Time Result 3:18 Touchdown 3:02 Touchdown 1:51 Field Goal 1:22 Punt 3:36 Fumble 0:50 Half 5:02 Touchdown 0:38 Touchdown 1:32 Touchdown				
Auburn Q. Time 1st 11:03	Starting YL UNM 32 UA 25 UNM 33 UA 38 UA 20 UA 19 UA 25 UA 39 UNM 43 UA 30	PI-Yds 9-32 7-75 5-27 3-0 9-60 6-42 10-75 2-51 4-43 6-70	QB H. Brown	Time Result 3:18 Touchdown 3:02 Touchdown 1:51 Field Goal 1:22 Punt 3:36 Fumble 0:50 Half 5:02 Touchdown 0:38 Touchdown 1:32 Touchdown 2:15 Touchdown				
Auburn Q. Time 1st 11:03	Starting YL UNM 32 UA 25 UNM 33 UA 38 UA 20 UA 19 UA 25 UA 39 UNM 43	9-32 7-75 5-27 3-0 9-60 6-42 10-75 2-51 4-43	QB H. Brown	Time Result 3:18 Touchdown 3:02 Touchdown 1:51 Field Goal 1:22 Punt 3:36 Fumble 0:50 Half 5:02 Touchdown 0:38 Touchdown 1:32 Touchdown				
Auburn Q. Time 1st 11:03	Starting YL UNM 32 UA 25 UNM 33 UA 38 UA 20 UA 19 UA 25 UA 39 UM 43 UA 30 UA 40	PI-Yds 9-32 7-75 5-27 3-0 9-60 6-42 10-75 2-51 4-43 6-70	QB H. Brown	Time Result 3:18 Touchdown 3:02 Touchdown 1:51 Field Goal 1:22 Punt 3:36 Fumble 0:50 Half 5:02 Touchdown 0:38 Touchdown 1:32 Touchdown 2:15 Touchdown				
Auburn Q. Time 1st 11:03	Starting YL UNM 32 UA 25 UNM 33 UA 38 UA 20 UA 19 UA 25 UA 39 UM 43 UA 30 UA 40	PI-Yds 9-32 7-75 5-27 3-0 9-60 6-42 10-75 2-51 4-43 6-70 6-28	QB H. Brown	Time Result 3:18 Touchdown 3:02 Touchdown 1:51 Field Goal 1:22 Punt 3:36 Fumble 0:50 Half 5:02 Touchdown 0:38 Touchdown 1:32 Touchdown 2:15 Touchdown				
Auburn Q. Time 1st 11:03	Starting YL UNM 32 UA 25 UNM 33 UA 38 UA 20 UA 19 UA 25 UA 39 UM 43 UA 30 UA 40	PI-Yds 9-32 7-75 5-27 3-0 9-60 6-42 10-75 2-51 4-43 6-70 6-28	QB H. Brown	Time Result 3:18 Touchdown 3:02 Touchdown 1:51 Field Goal 1:22 Punt 3:36 Fumble 0:50 Half 5:02 Touchdown 0:38 Touchdown 1:32 Touchdown 2:15 Touchdown 3:40 Game				
Auburn Q. Time 1st 11:03	Starting YL UNM 32 UA 25 UNM 33 UA 38 UA 20 UA 19 UA 25 UA 39 UM 43 UA 30 UA 40 Ee Starting YL	PI-Yds 9-32 7-75 5-27 3-0 9-60 6-42 10-75 2-51 4-43 6-70 6-28	QB H. Brown	Time Result 3:18 Touchdown 3:02 Touchdown 1:51 Field Goal 1:22 Punt 3:36 Fumble 0:50 Half 5:02 Touchdown 0:38 Touchdown 1:32 Touchdown 1:32 Touchdown 3:40 Game Time Result				
Auburn Q. Time 1st 11:03 4:14 0:25 2nd 9:57 5:02 0:50 3rd 15:00 5:33 4th 4:43 8:06 3:40 Fresno Stat Q. Time 1st 15:00	Starting YL UNM 32 UA 25 UNM 33 UA 38 UA 20 UA 19 UA 25 UA 39 UA 40 UA 40 Ee Starting YL FS 25	PI-Yds 9-32 7-75 5-27 3-0 9-60 6-42 10-75 2-51 4-43 6-70 6-28 PI-Yds 3-5	QB H. Brown	Time Result 3:18 Touchdown 3:02 Touchdown 1:51 Field Goal 1:22 Punt 3:36 Fumble 0:50 Half 5:02 Touchdown 0:38 Touchdown 1:32 Touchdown 2:15 Touchdown 3:40 Game Time Result 0:52 Punt				
Auburn Q. Time 1st 11:03 4:14 0:25 2nd 9:57 5:02 0:50 3rd 15:00 5:33 4th 4:43 8:06 3:40 Fresno Stat Q. Time 1st 15:00 13:32	Starting YL UNM 32 UA 25 UNM 33 UA 38 UA 20 UA 19 UA 25 UA 39 UNM 43 UA 30 UA 40 Ee Starting YL FS 25 UNM 39	Pl-Yds 9-32 7-75 5-27 3-0 9-60 6-42 10-75 2-51 4-43 6-70 6-28 Pl-Yds 3-5 10-39	QB H. Brown	Time Result 3:18 Touchdown 3:02 Touchdown 1:51 Field Goal 1:22 Punt 3:36 Fumble 0:50 Half 5:02 Touchdown 0:38 Touchdown 1:32 Touchdown 3:40 Game Time Result 0:52 Punt 4:55 Touchdown				
Auburn Q. Time 1st 11:03 4:14 0:25 2nd 9:57 5:02 0:50 3rd 15:00 5:33 4th 4:43 8:06 3:40 Fresno Stat Q. Time 1st 15:00 13:32 2:20	Starting YL UNM 32 UA 25 UNM 33 UA 38 UA 20 UA 19 UA 25 UA 39 UNM 43 UA 30 UA 40 Telescope Starting YL FS 25 UNM 39 FS 25	Pl-Yds 9-32 7-75 5-27 3-0 9-60 6-42 10-75 2-51 4-43 6-70 6-28 Pl-Yds 3-5 10-39 11-75	QB H. Brown	Time Result 3:18 Touchdown 3:02 Touchdown 1:51 Field Goal 1:22 Punt 3:36 Fumble 0:50 Half 5:02 Touchdown 0:38 Touchdown 1:32 Touchdown 2:15 Touchdown 3:40 Game Time Result 0:52 Punt 4:55 Touchdown 6:10 Touchdown				
Auburn Q. Time 1st 11:03 4:14 0:25 2nd 9:57 5:02 0:50 3rd 15:00 5:33 4th 4:43 8:06 3:40 Fresno Stat Q. Time 1st 15:00 13:32 2:20 2nd 9:28	Starting YL UNM 32 UA 25 UNM 33 UA 38 UA 20 UA 19 UA 25 UA 39 UNM 43 UA 30 UA 40 Telescope Starting YL FS 25 UNM 39 FS 25 FS 24	Pl-Yds 9-32 7-75 5-27 3-0 9-60 6-42 10-75 2-51 4-43 6-70 6-28 Pl-Yds 3-5 10-39 11-75 9-58	QB H. Brown	Time Result 3:18 Touchdown 3:02 Touchdown 1:51 Field Goal 1:22 Punt 3:36 Fumble 0:50 Half 5:02 Touchdown 0:38 Touchdown 1:32 Touchdown 3:40 Game Time Result 0:52 Punt 4:55 Touchdown 6:10 Touchdown 4:25 Field Goal				
Auburn Q. Time 1st 11:03	Starting YL UNM 32 UA 25 UNM 33 UA 38 UA 20 UA 19 UA 25 UA 39 UNM 43 UA 30 UA 40 Te Starting YL FS 25 UNM 39 FS 25 FS 24 FS 42	Pl-Yds 9-32 7-75 5-27 3-0 9-60 6-42 10-75 2-51 4-43 6-70 6-28 Pl-Yds 3-5 10-39 11-75 9-58 4-58	QB H. Brown	Time Result 3:18 Touchdown 3:02 Touchdown 1:51 Field Goal 1:22 Punt 3:36 Fumble 0:50 Half 5:02 Touchdown 0:38 Touchdown 2:15 Touchdown 3:40 Game Time Result 0:52 Punt 4:55 Touchdown 6:10 Touchdown 4:25 Field Goal 0:40 Touchdown 0:06 Half				
Auburn Q. Time 1st 11:03 4:14 0:25 2nd 9:57 5:02 0:50 3rd 15:00 5:33 4th 4:43 8:06 3:40 Fresno Stat Q. Time 1st 15:00 13:32 2:20 2nd 9:28 2:04 0:06 3rd 12:36	Starting YL UNM 32 UA 25 UNM 33 UA 38 UA 20 UA 19 UA 25 UA 39 UNM 43 UA 30 UA 40 E Starting YL FS 25 UNM 39 FS 25 FS 24 FS 42 FS 25 FS 20	Pl-Yds 9-32 7-75 5-27 3-0 9-60 6-42 10-75 2-51 4-43 6-70 6-28 Pl-Yds 3-5 10-39 11-75 9-58 4-58 1-(-1) 14-57	QB H. Brown	Time Result 3:18 Touchdown 3:02 Touchdown 1:51 Field Goal 1:22 Punt 3:36 Fumble 0:50 Half 5:02 Touchdown 0:38 Touchdown 2:15 Touchdown 3:40 Game Time Result 0:52 Punt 4:55 Touchdown 6:10 Touchdown 4:25 Field Goal 0:40 Touchdown 0:06 Half 7:45 Field Goal				
Auburn Q. Time 1st 11:03	Starting YL UNM 32 UA 25 UNM 33 UA 38 UA 20 UA 19 UA 25 UA 39 UNM 43 UA 30 UA 40 Te Starting YL FS 25 UNM 39 FS 25 FS 24 FS 42 FS 25 FS 20 UNM 44	Pl-Yds 9-32 7-75 5-27 3-0 9-60 6-42 10-75 2-51 4-43 6-70 6-28 Pl-Yds 3-5 10-39 11-75 9-58 4-58 1-(-1) 14-57 3-3	QB H. Brown	Time Result 3:18 Touchdown 3:02 Touchdown 1:51 Field Goal 1:22 Punt 3:36 Fumble 0:50 Half 5:02 Touchdown 0:38 Touchdown 2:15 Touchdown 3:40 Game Time Result 0:52 Punt 4:55 Touchdown 6:10 Touchdown 0:40 Touchdown 0:06 Half 7:45 Field Goal 1:18 Punt				
Auburn Q. Time 1st 11:03	Starting YL UNM 32 UA 25 UNM 33 UA 38 UA 20 UA 19 UA 25 UA 39 UNM 43 UA 30 UA 40 Te Starting YL FS 25 UNM 39 FS 25 FS 24 FS 42 FS 25 FS 20 UNM 44 FS 25	Pl-Yds 9-32 7-75 5-27 3-0 9-60 6-42 10-75 2-51 4-43 6-70 6-28 Pl-Yds 3-5 10-39 11-75 9-58 4-58 1-(-1) 14-57 3-3 4-28	QB H. Brown	Time Result 3:18 Touchdown 3:02 Touchdown 1:51 Field Goal 1:22 Punt 3:36 Fumble 0:50 Half 5:02 Touchdown 0:38 Touchdown 2:15 Touchdown 3:40 Game Time Result 0:52 Punt 4:55 Touchdown 6:10 Touchdown 0:40 Touchdown 0:06 Half 7:45 Field Goal 1:18 Punt 1:49 Punt				
Auburn Q. Time 1st 11:03	Starting YL UNM 32 UA 25 UNM 33 UA 38 UA 20 UA 19 UA 25 UA 39 UNM 43 UA 30 UA 40 Te Starting YL FS 25 UNM 39 FS 25 FS 24 FS 42 FS 25 FS 20 UNM 44	Pl-Yds 9-32 7-75 5-27 3-0 9-60 6-42 10-75 2-51 4-43 6-70 6-28 Pl-Yds 3-5 10-39 11-75 9-58 4-58 1-(-1) 14-57 3-3	QB H. Brown	Time Result 3:18 Touchdown 3:02 Touchdown 1:51 Field Goal 1:22 Punt 3:36 Fumble 0:50 Half 5:02 Touchdown 0:38 Touchdown 2:15 Touchdown 3:40 Game Time Result 0:52 Punt 4:55 Touchdown 6:10 Touchdown 0:40 Touchdown 0:06 Half 7:45 Field Goal 1:18 Punt				



Came-by-Came Results

	Date	Opponent		Score	Overall	Conf	Time	Attend
	08/24/2024	Montana St.	L	31-35	0-1	0-0	3:22	17314
	08/31/2024	at Arizona	L	39-61	0-2	0-0	3:59	44748
	09/14/2024	at Auburn	L	19-45	0-3	0-0	3:44	88043
*	09/21/2024	Fresno St.	L	21-38	0-4	0-1	3:32	18019

Team Statistics

	UNM	OPF
Scoring	110	179
Points per game	27.5	44.8
Points Off Turnovers	7	35
First Downs	96	98
Rushing	38	43
Passing	47	45
Penalty	11	10
Rushing Yardage	666	928
Yards gained rushing	696	973
Yards lost rushing	30	45
Rushing attempts	120	146
Average per rush	5.6	6.4
Average per game	166.5	232.0
TDs Rushing	5	11
Passing Yardage	1061	1114
Comp-Att-Int	97-165-6	84-123-1
Average per pass	6.4	9.1
Average per catch	10.9	13.3
Average per game	265.3	278.5
TDs Passing	6	12
Total offense	1727	2042
Total plays	285	269
Average per play	6.1	7.6
Average per game	431.8	510.5
Kick returns: #-Yards	4-76	11-286
Punt returns: #-Yards	3-0	5-36
Int returns: #-Yards	1-0	6-35
Kick return average	19.0	26.0
Punt return average	0.0	7.2
Int return average	0.0	5.8

10	6Ua
ā	1
1	Y/

The University of New Mexico

Fumbles-Lost	5-2	10-6
Penalties-Yards	45-335	28-305
Average per game	83.8	76.3
Punts-Yards	13-527	7-320
Average per punt	40.5	45.7
Net punt average	39.8	42.9
Kickoffs-Yards	22-1204	34-2132
Average per kick	54.7	62.7
Net kick average	33.3	39.1
Time of possession / game	30:15	29:45
3rd-down conversion	16/48	22/45
3rd-down pct	33%	49%
4rd-down conversion	4/7	4/7
4rd-down pct	57%	57%
Sacks by-Yards	4-18	0-0
Misc Yards	0	0
Touchdowns scored	13	23
Field goals - attempts	6-9	6-6
On-Side kicks	0-2	0-0
Red-zone scores	(15-17) 88%	(16-17) 94%
Red-zone touchdowns	(10-17) 59%	(13-17) 76%
PAT-attempts	(10-10) 100%	(21-21) 100%
2-point conversion-attempts	(2-3) 67%	(1-2) 50%
Attendance	35333	132791
Games / Avg per game	2/17667	2/66396
Neutral site games	-	0/0

Score by Periods

Team	1st	2nd	3rd	4th	ОТ	ТОТ
New Mexico	37	34	14	25	0	110
Opponents	36	47	38	58	0	179

2024 STARTING LINEUPS

2024 511 OFFENSE	HKIIIIG LIII	EUPS									
orrense OPPONENT	QB	WR	WR	WR	TE/#WR	RB	LT	LG	C	RG	RT
MSU	Dampier	Wysong	Miller	Trujillo	#Davis	Sanders	Shaw	Beckett	Agnello	Pearce	Unamba
at ARIZ	Dampier	Wysong	Miller	Trujillo	Bruckler	Sanders	Shaw	Beckett	Agnello	Pearce	Unamba
at AUB	Dampier	Wysong	Davis	Medford	Bruckler	Jacobs	Owens	Beckett	Agnello	Pearce	Unamba
FS	Dampier	Wysong	Davis	Medford	Bruckler	Jacobs	Owens	Beckett	Agnello	Pearce	Unamba
at NMSU											
AFA											
at USU											
at CSU											
WYO											
at SDSU											
WAZZU											
at HAW											
DEFENSE											
OPPONENT	END	DT	DT	END	MIKE	BUCK	FCB	F5	NICKEL	B5	BCB
MSU	Olorunfunmi	Santana	Drake	Lopez	Wilson	Johnson	Watts	Ellis	Arnold III	Avinger	Taylor
at ARIZ	Tuitele	Santana	Drake	Lopez	Wilson	Johnson	Watts	Ellis	Arnold III	Avinger	Taylor
at AUB	Tuitele	Santana	Drake	Lopez	Wilson	Kpai	Pola-Gates	Ellis	N. Williams	Avinger	Taylor
FS	Tuitele	Brandt-Epps	Drake	Lopez	Wilson	Kpai	Pola-Gates	Ellis	N. Williams	Avinger	Taylor
at NMSU											
AFA at USU											
at USU at CSU											
WYO											
at SDSU											
WAZZU											
at HAW											



Individual Statistics

Rushing

ivasiiiig									
Player	gp	att	gain	loss	net	avg	td	lg	avg/g
Devon Dampier	4	32	263	1	262	8.2	3	26	65.5
Eli Sanders	4	47	227	10	217	4.6	0	36	54.3
Javen Jacobs	4	17	113	4	109	6.4	1	32	27.3
NaQuari Rogers	4	16	53	1	52	3.3	1	11	13.0
Luke Wysong	4	5	27	0	27	5.4	0	8	6.8
Sol-Jay Maiava-Peters	3	1	12	0	12	12.0	0	12	4.0
Isaiah Chavez	3	2	1	14	-13	-6.5	0	1	-4.3
Total	4	120	696	30	666	5.6	5	36	166.5
Opponents	4	146	973	45	928	6.4	11	93	232.0

Punt Returns

Player	no.	yds	avg	td	lg
Javen Jacobs	3	0	0.0	0	3
Total	3	0	0.0	0	3
Opponents	5	36	7.2	0	12

Interceptions

Player	no.	yds	avg	td	lg
Christian Ellis	1	0	0.0	0	0
Total	1	0	0.0	0	0
Opponents	6	35	5.8	0	19

Passing

Player	gp	effic	comp-att-int	pct	yds	td	lg	avg/g
Devon Dampier	4	117.5	97-165-6	58.8	1061	6	55	265.3
Total	4	117.5	97-165-6	58.8	1061	6	55	265.3
Opponents	4	174.9	84-123-1	68.3	1114	12	78	278.5

Kick Returns

Player	no.	yds	avg	td	lg
Luke Wysong	3	45	15.0	0	16
Javen Jacobs	1	31	31.0	0	31
Total	4	76	19.0	0	31
Opponents	11	286	26.0	0	66

Receiving

Receiving							
Player	gp	no.	yds	avg	td	lg	avg/g
Luke Wysong	4	30	407	13.6	1	53	101.8
Ryan Davis	4	19	231	12.2	0	55	57.8
Javen Jacobs	4	14	94	6.7	0	33	23.5
Trace Bruckler	4	11	74	6.7	2	12	18.5
Nic Trujillo	4	8	101	12.6	0	36	25.3
Caleb Medford	4	6	86	14.3	2	41	21.5
Eli Sanders	4	5	48	9.6	0	31	12.0
NaQuari Rogers	4	2	11	5.5	1	6	2.8
Sol-Jay Maiava-Peters	3	1	1	1.0	0	1	0.3
Shawn Miller	4	1	8	8.0	0	8	2.0
Total	4	97	1061	10.9	6	55	265.3
Opponents	4	84	1114	13.3	12	78	278.5

Fumble Returns

Player	no.	yds	avg	td	lg
Christian Ellis	1	41	41.0	1	41
Noah Avinger	1	13	13.0	1	13
Isaiah Chavez	1	0	0.0	0	0
Gabriel Lopez	1	0	0.0	0	0
Luke Wysong	1	0	0.0	0	0
Hyrum Hatch	1	0	0.0	0	0
Total	6	54	9.0	2	41
Opponents	2	0	0.0	0	0



inclividual Statistics

Scoring

				PAT	•				
Player	td	fg	kick	rush	rcv	pass	dxp	saf	pts
Luke Drzewiecki	-	6-9	10-10	-	-	-	-	-	28
Devon Dampier	3	-	-	-	-	1	-	-	18
Caleb Medford	2	-	-	-	-	-	-	-	12
Trace Bruckler	2	-	-	-	-	-	-	-	12
NaQuari Rogers	2	-	-	-	-	-	-	-	12
Luke Wysong	1	-	-	-	-	-	-	-	6
Noah Avinger	1	-	-	-	-	-	-	-	6
Christian Ellis	1	-	-	-	-	-	-	-	6
Javen Jacobs	1	-	-	-	-	-	-	-	6
Eli Sanders	-	-	-	-	1	-	-	-	2
James Laubstein	-	-	-	1	-	-	-	-	2
Total	13	6-9	10-10	1	1	1	0	0	110
Opponents	23	6-6	21-21	0	1	1	0	0	179

Field Goals

Player	fg	pct.	01-19	20-29	30-39	40-49	50-99	lg	blk
Luke Drzewiecki	6-9	66.7	0-0	3-3	2-4	1-2	0-0	45	0
Opponents	6-6	100.0	0-0	1-1	2-2	2-2	1-1	54	0

FG Sequence

Team Name	New Mexico	Opponents
Auburn	(33),(21),37	(24)
Arizona	(20)	(54),(46)
Fresno St.	(20),(32)	(36),(42),(31)
Montana St.	(45),35,42	

Numbers in (parentheses) indicate field goal was made

All Purpose

Player	g	rush	rcv	pr	kr	ir	total	avg/g
Luke Wysong	4	27	407	0	45	0	479	119.8
Eli Sanders	4	217	48	0	0	0	265	66.3
Devon Dampier	4	262	0	0	0	0	262	65.5
Javen Jacobs	4	109	94	0	31	0	234	58.5
Ryan Davis	4	0	231	0	0	0	231	57.8
Nic Trujillo	4	0	101	0	0	0	101	25.3
Caleb Medford	4	0	86	0	0	0	86	21.5
Trace Bruckler	4	0	74	0	0	0	74	18.5
NaQuari Rogers	4	52	11	0	0	0	63	15.8
Sol-Jay Maiava-Peters	3	12	1	0	0	0	13	4.3
Shawn Miller	4	0	8	0	0	0	8	2.0
Isaiah Chavez	3	-13	0	0	0	0	-13	-4.3
Total	4	666	1061	0	76	0	1803	450.8
Opponents	4	928	1114	36	286	35	2399	599.8

Total Offense

Player	g	plays	rush	pass	total	avg/g
Devon Dampier	4	197	262	1061	1323	330.8
Eli Sanders	4	47	217	0	217	54.3
Javen Jacobs	4	17	109	0	109	27.3
NaQuari Rogers	4	16	52	0	52	13.0
Luke Wysong	4	5	27	0	27	6.8
Sol-Jay Maiava-Peters	3	1	12	0	12	4.0
Isaiah Chavez	3	2	-13	0	-13	-4.3
Total	4	285	666	1061	1727	431.8
Opponents	4	269	928	1114	2042	510.5

Punting

Player	no.	yds	avg	lg	tb	fc	i20	50+	blk
Aaron Rodriguez	13	527	40.5	54	1	1	3	2	0
Total	13	527	40.5	54	1	1	3	2	0
Opponents	7	320	45.7	52	1	3	5	1	0

Kickoffs

Player	no.	yds	avg	tb	ob	retn	net	ydln
Charles Steinkamp	21	1204	57.3	7	0			
Luke Drzewiecki	1	0	0.0	0	0			
Total	22	1204	54.7	7	0	11	33.3	31
Opponents	34	2132	62.7	29	0	4	39.1	25



Inclividual Defensive Statistics

Team Defense

				Tac	kles		Sacks	Pass	defen	se	Fumbl	es	blk	:d
##	Player	gp	ua	а	tot	tfl/yds	no-yds	int-yds	brup	qbh	fr-yds	ff	kick	saf
1	Noah Avinger	4	20	12	32				3		1-13			
8	Christian Ellis	4	13	17	30	1-2		1-0	1	1	1-41			
13	Bryson Taylor	4	12	11	23				7					
24	Jayden Wilson	4	8	9	17	2-11	1-9					2		
33	Randolph Kpai	4	10	7	17					2				
22	Dimitri Johnson	4	11	5	16	1-4	1-4			1				
34	Noa Pola-Gates	3	9	5	14				3					
0	Bobby Arnold III	3	5	9	14	1-1								
89	Moso'oipala Tuitele	4	3	10	13	1.5-3	1-2			2				
9	Gabriel Lopez	4	5	6	11	2-4	1-3		1		1-0	1		
97	Devin Brandt-Epps	4	6	5	11	1-4								
45	Kyler Drake	4	4	7	11									
99	Bryce Santana	4	3	7	10	0.5-1								
28	Nigel Williams	4	4	6	10							1		
20	Dereck Moore	4	1	5	6									
96	Garrison Walker	4	2	3	5	1-2								
18	Cameron Watts	4		5	5									
55	Antoineo Harris Jr.	2	4	1	5	2-4								
17	Okiki Olorunfunmi	4	2	2	4									
3	David Murphy	4	1	3	4									
7	Tyler Kiehne	3		2	2									
12	Pierre Kemeni	4	1	1	2									
32	Skylar Cook	2		2	2									
36	Hunter Wiggins	3	1	1	2									
25	Hyrum Hatch	4		1	1						1-0			
76	Wallace Unamba	4	1		1									
39	Dominic Tatum	2	1		1									
11	Mihalis Santorineos	2		1	1									
18	Ryan Davis	4	1		1									
77	Ishmael Az-Zahir	1	1		1									
12	Caleb Medford	4	1		1									
14	Shawn Miller	4		1	1									
6	Eli Sanders	4	1		1									
5	Trace Bruckler	4		1	1									
15	Luke Wysong	4		1	1						1-0			
16	Isaiah Chavez	3									1-0			
	Totals	4	131	146	277	13-36	4-18	1-0	15	6	6-54	4	0	0
	Opponents	4	143	102	245	13-25	0-0	6-35	17	25	2-0	1	0	0



Came-By-Came Rushing/Receiving

Rushing

Player	No-Yds/TD	MSU	UA	AU	Fresno
Eli Sanders	47-217/0	17-87/0	16-29/0	7-72/0	7-29/0
Devon Dampier	32-262/3	3-34/1	15-130/2	5-31/0	9-67/0
Javen Jacobs	17-109/1	2-5/0	4-40/0	4-23/0	7-41/1
NaQuari Rogers	16-52/1	6-26/0	2-10/0	5-11/1	3-5/0
Luke Wysong	5-27/0	-	-	3-22/0	2-5/0
Isaiah Chavez	213/0	DNP	1-1/0	114/0	-
Sol-Jay Maiava-Peters	1-12/0	DNP	-	1-12/0	-

Receiving

11000111119					
Player	No-Yds/TD	MSU	UA	AU	Fresno
Luke Wysong	30-407/1	6-95/0	8-129/1	6-57/0	10-126/0
Ryan Davis	19-231/0	3-21/0	3-31/0	6-100/0	7-79/0
Javen Jacobs	14-94/0	1-6/0	3-11/0	4-60/0	6-17/0
Trace Bruckler	11-74/2	4-34/1	4-23/0	2-12/0	1-5/1
Nic Trujillo	8-101/0	2-1/0	1-11/0	1-12/0	4-77/0
Caleb Medford	6-86/2	1-7/0	1-9/1	2-45/1	2-25/0
Eli Sanders	5-48/0	-	2-39/0	1-5/0	2-4/0
NaQuari Rogers	2-11/1	-	1-6/1	-	1-5/0
Shawn Miller	1-8/0	1-8/0	-	-	-
Sol-Jay Maiava-Peters	1-1/0	DNP	1-1/0	-	-



Game-By-Game Passing

#4 Devon Dampier	Comp	Att	Int	Pct	Yards	TD	Long	Sacked	Effic.
Montana St.	18	26	0	69.2	172	1	53	0-0	137.5
Arizona	24	42	2	57.1	260	3	31	0-0	123.2
Auburn	22	44	2	50.0	291	1	55	0-0	104.0
Fresno St.	33	53	2	62.3	338	1	36	0-0	114.5
Totals	97	165	6	58.8	1061	6	55	0-0	117.5



New Mexico Came-By-Came

			Rushi	ing			Receiv	ing		Pas	ssing		Kid	k Retui	'ns	Pui	nt Retu	ırns	tot
Date	Opponent	no.	yds	td	lg	no.	yds	td	lg	cmp-att-int	yds	td lg	no.	yds td	lg	no.	yds td	lg	off
08/24/2024	Montana St.	28	152	1	36	18	172	1	53	18-26-0	172	1 53	0	0 0	0	0	0 0	0	324
08/31/2024	at Arizona	38	210	2	32	24	260	3	31	24-42-2	260	3 31	0	0 0	0	1	2 0	2	470
09/14/2024	at Auburn	26	157	1	20	22	291	1	55	22-44-2	291	1 55	1	16 0	16	1	-5 0	0	448
09/21/2024	Fresno St.	28	147	1	19	33	338	1	36	33-53-2	338	1 36	3	60 0	31	1	3 0	3	485
New Mexic	0	120	666	5	36	97	1061	6	55	97-165-6	1061	6 55	4	76 0	31	3	0 0	3	1727
Opponents		146	928	11	93	84	1114	12	78	84-123-1	1114	12 78	11	286 0	66	5	36 0	12	2042

New Mexico Averages

Games	Avg/ rush	Avg/ catch	Pass effic	KR avg	PR avg	All purpose avg/game	Total offense avg/game
4	5.6	10.9	117.5	19.0	0.0	450.8	431.8

			Ta	ckles	5	Sacks	Fι	umble	Pass I	Defe	ıse	blkd	PAT a	ttem	pts		off	
Date	Opponent	ua	а	total	tfl-yds	no-yds	ff	fr-yds	int-yds	qbh	brup	kick	kick	rush	rcv	saf	t/o	pts
08/24/2024	Montana St.	39	46	85	4.0-15	3-14	2	2-54	0-0	6	2	0	4-4	0	0	0	0	31
08/31/2024	at Arizona	19	44	63	2.0-6	0-0	0	1-0	1-0	0	7	0	4-4	0	1	0	7	39
09/14/2024	at Auburn	43	12	55	5.0-9	0-0	2	2-0	0-0	0	4	0	1-1	0	0	0	0	19
09/21/2024	Fresno St.	30	44	74	2.0-6	1-4	0	1-0	0-0	0	2	0	1-1	1	0	0	0	21
New Mexico	D	131	146	277	13.0-36	4-18	4	6-54	1-0	6	15	0	10-10	1	1	0	7	110
Opponents		143	102	245	13.0-25	0-0	1	2-0	6-35	25	17	0	21-21	0	1	0	35	179

					Punt	ing					Field	d Goa	ls		Kic	koffs		
Date	Opponent	no.	yds	avg	long	blkd	tb	fc	50+	i20	md-att	long	blkd	no.	yds	avg	tb	ob
08/24/2024	Montana St.	4	166	41.5	54	0	1	0	1	1	1-3	45	0	6	369	61.5	3	0
08/31/2024	at Arizona	4	166	41.5	54	0	0	0	1	2	1-1	20	0	6	366	61.0	1	0
09/14/2024	at Auburn	3	117	39.0	43	0	0	0	0	0	2-3	33	0	5	234	46.8	0	0
09/21/2024	Fresno St.	2	78	39.0	43	0	0	1	0	0	2-2	32	0	5	235	47.0	3	0
New Mexico	0	13	527	40.5	54	0	1	1	2	3	6-9	45	0	22	1204	54.7	7	0
Opponents		7	320	45.7	52	0	1	3	1	5	6-6	54	0	34	2132	62.7	29	0



Opponent Came-By-Came

		ļ	Rushi	ing			Receiv	ing		Pas	ssing			Kic	k Re	tur	ns	Pur	nt Re	eturns	tot
Date	Opponent	no.	yds	td	lg	no.	yds	td	lg	cmp-att-int	yds	td	lg	no.	yds	td	lg	no.	yds	td l	off
08/24/2024	Montana St.	47	362	3	93	21	205	2	37	21-32-0	205	2	37	3	50	0	20	2	19	0 12	567
08/31/2024	at Arizona	26	205	4	51	19	422	4	78	19-31-1	422	4	78	5	125	0	40	2	15	0 8	627
09/14/2024	at Auburn	40	268	2	31	17	235	4	50	17-26-0	235	4	50	3	111	0	66	1	2	0 2	503
09/21/2024	Fresno St.	33	93	2	12	27	252	2	29	27-34-0	252	2	29	0	0	0	0	0	0	0 0	345
Opponents	j	146	928	11	93	84	1114	12	78	84-123-1	1114	12	78	11	286	0	66	5	36	0 12	2042
New Mexic	0	120	666	5	36	97	1061	6	55	97-165-6	1061	6	55	4	76	0	31	3	0	0 3	1727

Opponents Averages

	Games	Avg/ rush	Avg/ catch	Pass effic	KR avg	PR avg	All purpose avg/game	Total offense avg/game
ĺ	4	6.4	13.3	174.9	26.0	7.2	599.8	510.5

			Ta	ackles	5	Sacks	Fı	umble	Pass I	Defe	nse	blkd	PAT a	ttemp	ts		off	
Date	Opponent	ua	a	total	tfl-yds	no-yds	ff	fr-yds	int-yds	qbh	brup	kick	kick	rush	rcv	saf	t/o	pts
08/24/2024	Montana St.	32	20	52	5.0-7	0-0	0	1-0	0-0	2	2	0	5-5	0	0	0	0	35
08/31/2024	at Arizona	33	40	73	3.0-5	0-0	0	0-0	2-12	14	5	0	7-7	0	0	0	10	61
09/14/2024	at Auburn	34	14	48	1.0-3	0-0	0	0-0	2-19	6	5	0	6-6	0	0	0	10	45
09/21/2024	Fresno St.	44	28	72	4.0-10	0-0	1	1-0	2-4	3	5	0	3-3	0	1	0	15	38
Opponents	1	143	102	245	13.0-25	0-0	1	2-0	6-35	25	17	0	21-21	0	1	0	35	179
New Mexic	0	131	146	277	13.0-36	4-18	4	6-54	1-0	6	15	0	10-10	1	1	0	7	110

					Punt	ing					Field	d Goa	ls		Kic	koffs		
Date	Opponent	no.	yds	avg	long	blkd	tb	fc	50+	i20	md-att	long	blkd	no.	yds	avg	tb	ob
08/24/2024	Montana St.	2	91	45.5	52	0	0	2	1	2	0-0	0	0	6	390	65.0	6	0
08/31/2024	at Arizona	1	48	48.0	48	0	0	0	0	1	2-2	54	0	11	715	65.0	11	0
09/14/2024	at Auburn	1	49	49.0	49	0	0	0	0	1	1-1	24	0	9	515	57.2	7	0
09/21/2024	Fresno St.	3	132	44.0	47	0	1	1	0	1	3-3	42	0	8	512	64.0	5	0
Opponents		7	320	45.7	52	0	1	3	1	5	6-6	54	0	34	2132	62.7	29	0
New Mexico	0	13	527	40.5	54	0	1	1	2	3	6-9	45	0	22	1204	54.7	7	0



Came-By-Came Comparison

	Date	Opponent		Score	Overall	Conf	Time	Attend
	08/24/2024	Montana St.	L	31-35	0-1	0-0	3:22	17314
	08/31/2024	at Arizona	L	39-61	0-2	0-0	3:59	44748
	09/14/2024	at Auburn	L	19-45	0-3	0-0	3:44	88043
*	09/21/2024	Fresno St.	L	21-38	0-4	0-1	3:32	18019

			First I	Downs		Rushing	Passing		Total Offense	Return	Turn-
Opponent	Score	Total	Rush	Pass	Pen	Number-Yards	Comp-AttInt	Yards	Plays-Yards	Yards	Overs
Montana St.	31-35	19 / 27	9 / 14	7 / 11	3/2	28-152 / 47-362	18-26-0 / 21-32-0	172 / 205	54-324 / 79-567	54 / 69	1/2
Arizona	39-61	30 / 22	11/9	15 / 12	4/1	38-210 / 26-205	24-42-2 / 19-31-1	260 / 422	80-470 / 57-627	2 / 152	2/2
Auburn	19-45	22 / 27	9 / 15	10 / 10	3/2	26-157 / 40-268	22-44-2 / 17-26-0	291 / 235	70-448 / 66-503	11 / 132	2/2
Fresno St.	21-38	25 / 22	9/5	15 / 12	1/5	28-147 / 33-93	33-53-2 / 27-34-0	338 / 252	81-485 / 67-345	63 / 4	3/1
Totals	110-179	96 / 98	38 / 43	47 / 45	11 / 10	120-666 / 146-928	97-165-6 / 84-123-1	1061 / 1114	285-1727 / 269-2042	130 / 357	8 / 7



Came-By-Came Tackles

Total Tackles

			I			:_
Player	S-A	Total				Fresno
Noah Avinger	20-12	32	9-5	1-5	8-1	2-1
Christian Ellis	13-17	30	5-6	3-5	4-0	1-6
Bryson Taylor	12-11	23	1-4	0-2	7-1	4-4
Randolph Kpai	10-7	17	4-1	2-2	2-0	2-4
Jayden Wilson	8-9	17	3-4	0-1	4-1	1-3
Dimitri Johnson	11-5	16	2-2	0-1	2-1	7-1
Noa Pola-Gates	9-5	14	DNP	4-2	2-0	3-3
Bobby Arnold III	5-9	14	2-3	2-6	1-0	DNP
Moso'oipala Tuitele	3-10	13	1-1	0-4	1-0	1-5
Devin Brandt-Epps	6-5	11	1-0	1-0	3-1	1-4
Gabriel Lopez	5-6	11	3-1	1-1	0-1	1-3
Kyler Drake	4-7	11	2-2	1-2	1-1	0-2
Nigel Williams	4-6	10	0-2	0-1	2-0	2-3
Bryce Santana	3-7	10	2-2	0-3	1-1	0-1
Dereck Moore	1-5	6	0-1	0-1	1-3	-
Antoineo Harris Jr.	4-1	5	DNP	DNP	3-0	1-1
Garrison Walker	2-3	5	-	0-2	-	2-1
Cameron Watts	0-5	5	0-4	0-1	-	-
Okiki Olorunfunmi	2-2	4	2-1	-	-	0-1
David Murphy	1-3	4	1-2	-	-	0-1
Pierre Kemeni	1-1	2	-	1-1	-	-
Hunter Wiggins	1-1	2	DNP	1-0	0-1	-
Tyler Kiehne	0-2	2	0-1	0-1	-	DNP
Skylar Cook	0-2	2	0-1	0-1	DNP	DNP
Eli Sanders	1-0	1	-	1-0	-	-
Caleb Medford	1-0	1	-	-	-	1-0
Ryan Davis	1-0	1	-	-	-	1-0
Dominic Tatum	1-0	1	-	1-0	DNP	DNP
Wallace Unamba	1-0	1	-	-	1-0	-
Ishmael Az-Zahir	1-0	1	1-0	DNP	DNP	DNP
Trace Bruckler	0-1	1	-	0-1	-	-
Mihalis Santorineos	0-1	1	-	0-1	DNP	DNP
Shawn Miller	0-1	1	0-1	-	-	-
Luke Wysong	0-1	1	0-1	-	-	-
Hyrum Hatch	0-1	1	0-1	-	-	-

NDIVIDUAL

50-YARD TOUCHDOWN RUN

New Mexico: 64, Andrew Henry vs. Utah State (11/24/2023) Opponent: 51, Quali Conley, Arizona (8/31/2024)

70-YARD RUN

New Mexico: 75, Bobby Cole vs. UNLV (11/6/2021) Opponent: 93, Adam Jones, Montana State (8/24/2024)

70-YARD RECEPTION

New Mexico: 78, Duece Jones from Dylan Hopkins vs. Tennessee Tech (9/9/2023) Opponent: 78, Terairoa McMillan from Noah Fafita, Arizona (8/31/2024) **30 RUSHING ATTEMPTS**

New Mexico: 31, Jacory Croskey-Merritt vs. Utah State (11/24/2023) Opponent: 33, Xavien Valladay, Wyoming (10/19/2019)

150 YARDS RUSHING

New Mexico: 233, Jacory Croskey-Merritt vs Utah State (11/24/2023)

Opponent: 152, Jarquez Hunter, Auburn (9/14/2024) 200 YARDS RUSHING

New Mexico: 233, Jacory Croskey-Merritt vs Utah State (11/24/2023) Opponent: 253, Jonathan Taylor, Wisconsin (9/8/2018)

TWO PLAYERS, 100 + YARDS RUSHING

New Mexico: Tyrone Owens (164), Daryl Chestnut (145) & Lamar Jordan (116) vs. UNLV (11/17/2017)

Opponent: Adam Jones (167), Scottre Humphrey (140), Montana State (8/24/2024)

THREE PLAYERS, 100 + YARDS RUSHING

New Mexico: Tyrone Owens (164), Daryl Chestnut (145) & Lamar

Jordan (116) vs. UNLV (11/17/2017)

Opponent: Marvin Kinsey (127), Izzy Matthews (107) & Dalyn Dawkins (102), Colorado State (11/19/2016)

30 PASS COMPLETIONS

New Mexico: 33, Devon Dampier vs. Fresno State (9/21/2024) Opponent: 33, Brayden Schager, Hawai'i (10/21/2023)

50 PASS ATTEMPTS

New Mexico: 53, Devon Dampier vs. Fresno State (9/21/2024)

Opponent: 52, Bryaden Schager, Hawai'i (10/21/2023) 300 YARDS PASSING

New Mexico: 338, Devon Dampier vs. Fresno State (9/21/2024) Opponent: 422, Noah Fafita, Arizona (8/31/2024)

400 YARDS PASSING

New Mexico: 408, Casey Kelly vs. UNLV (11/1/2003) Opponent: 422, Noah Fafita, Arizona (8/31/2024)

100 YARDS RUSHING & PASSING

New Mexico: Devon Dampier (130 rushing, 260 passing) at Arizona

(8/31/2024)

Opponent: Levi Williams (153 rushing, 198 passing), Utah State (11/24/2023)

500 YARDS TOTAL OFFENSE

New Mexico: 594, Jeremy Leach vs. Utah (11/11/1989) Opponent: 527, Derek Carr, Fresno State (11/23/2013)

10 PASS RECEPTIONS

New Mexico: 10, Luke Wysong vs. Fresno State (9/21/2024) Opponent: 10, Terairoa McMillan, Arizona (8/31/2024)

150 YARDS RECEIVING

New Mexico: 209, Deon Long vs. Sam Houston State (9/24/2011) Opponent: 304, Terairoa McMillan, Arizona (8/31/2024)

2+ PLAYERS, 100 + YARDS RECEIVING

New Mexico: Deon Long (209) & Ty Kirk (127) vs. Sam Houston State (9/24/2011)

Opponent: Bailey Gaither (208) & Tre Walker (107), San José State (10/31/2020)

SCORED THREE TOUCHDOWNS

New Mexico: 3, Jacory Croskey-Merritt vs. Tennessee Tech (9/9/2023)
Opponent: 4, Terairoa McMillan, Arizona (8/31/2024)

FOUR TOUCHDOWN PASSES

New Mexico: 4, Dylan Hopkins vs. Tennessee Tech (9/9/2023) Opponent: 5, Conner Weigman, Texas A&M (9/2/2023)

FOUR RUSHING TOUCHDOWNS

New Mexico: 4, Ahmari Davis at New Mexico State (9/15/2018)

Opponent: 4, Brad Roberts, Air Force (11/20/2020)

THREE TOUCHDOWN RECEPTIONS

New Mexico: 3, Deon Long vs. Sam Houston State (2011) Opponent: 4, Terairoa McMillan, Arizona (8/31/2024)

FIVE FIELD GOALS

New Mexico: 5, James Aho vs. Arizona (2008) Opponent: 5, Cayden Camper, Colorado State (10/16/2021)

50-YARD FIELD GOAL

New Mexico: 51, George Steinkamp vs. UTEP (9/17/2022)

Opponent: 54, Tyler Loop (8/31/2024)

TWO INTERCEPTIONS

New Mexico: 2, Jermarius Lewis vs. Hawai'i (10/21/2023) Opponent: 2, Tariq Thompson, San Diego State (11/24/2017)

TWO FUMBLE RECOVERIES

Opponent: 2, Sonatane Lui, Boise State, 11/16/2019

New Mexico: 2, Adebayo Soremekun vs. San Diego St. (11/3/2018)

PUNT RETURN FOR TOUCHDOWN (no block)

New Mexico: 63 yards, Luke Wysong vs. Colorado St. (10/16/2021) Opponent: 44 yards, Tyson Thompson, Houston Baptist (9/2/2021)

TWO PUNT RETURNS FOR TOUCHDOWN (no block)

New Mexico: Has not occurred

Opponent: 64 yards, 61 yards Cliff Harris, Oregon (2010)

TWO BLOCKED PUNTS FOR TOUCHDOWN New Mexico: Has not occurred

Opponent: Boise State (7 yards for Tyreque Jones; 6 yards for

Dylan Herberg, 11/20/2021) KICKOFF RETURN FOR A TOUCHDOWN

New Mexico: 100 yards, Christian Washington vs. Boise State (9/9/2022)

Opponent: 100 yards, Mike Edwards, Hawai'i (10/13/2012) INTERCEPTION RETURN FOR TOUCHDOWN

New Mexico: 22 yards, Reco Hannah vs. UTEP (9/17/2022) Opponent: 43 yards, Richard Toney, Jr., Nevada (10/28/2023)

BLOCKED PAT

New Mexico: Adebayo Soremekun at San José State (10/4/2019)

Opponent: DeVonne Harris, Wyoming (9/30/2023)

BLOCKED FIELD GOAL

New Mexico: Tavian Combs at Texas A&M (9/2/2023) Opponent: Michael Purcell, Air Force (11/20/2020) **BLOCKED FIELD GOAL RETURN**

New Mexico: 45 yards, Anthony Hooks vs. UTEP (2010)

Opponent: Houston **BLOCKED PUNT**

New Mexico: Victor James at San Diego State (10/31/2009) Opponent: Keynan Higgins, San Jose State (10/14/2023 - Recov-

ered by Justin Stearns, returned 7 yards for TD) **FUMBLE RETURN FOR A TOUCHDOWN**

New Mexico: 13 yards, Noah Avinger vs. Montana State (8/24/2024) Opponent: 55 yards, Hunter Reynolds, Utah State (11/26/2022)

DEFENSIVE TWO-POINT CONVERSION

New Mexico: Jalin Burrell vs. New Mexico State (9/9/2017)

Opponent: Jakorey Hawkins, Wyoming (9/30/2023)

TĖÄM

OVERTIME GAME

1 OT - W 34-31 at UMass (9/23/2023) 2 OT - L 41-44 Utah State (11/24/2023) 3 OT - W 39-36 Utah State (9/12/1998)

New Mexico: 41-0vs Maine (9/3/2022); FBS: 24-0vs. Wyoming (10/4/2008)

Opponent: 38-0, at LSU (9/24/2022)

50 POINTS

New Mexico: 56 vs. Tennessee Tech (9/9/2023)

Opponent: 61, Arziona (8/31/2024) **60 RUSHING ATTEMPTS**

New Mexico: 60 at UNLV (10/6/2018)

Opponent: 70, Air Force (11/12/2022) **300 YARDS RUSHING**

New Mexico: 337, Utah State (11/24/24)

Opponent: 362, Montana State (8/24/2024)

The University of New Mexico **400 YARDS RUSHING**

New Mexico: 482, UNLV (11/17/2017) Opponent: 423, Air Force (11/12/2022)

FOUR RUSHING TDS

New Mexico: 4, Utah State (11/24/2023) **Opponent:** 4, Utah State (11/24/2023)

300 YARDS PASSING

New Mexico: 338 vs. Fresno State (9/21/2024)

Opponent: 422, Arizona (8/31/2024)

400 YARDS PASSING

New Mexico: 434 vs. Sam Houston State (9/24/2011)

Opponent: 422, Arizona (8/31/2024)

FOUR PASSING TDS

New Mexico: 4, Tennessee Tech (9/9/2023) Opponent: 4, Auburn (9/14/2024) **500 YARDS TOTAL OFFENSE**

New Mexico: 539, Utah State (11/24/2023) Opponent: 503, Auburn (9/14/2024)

30 FIRST DOWNS

New Mexico: 30, Arizona (8/31/2024) Opponent: 30. Utah State (11/24/2023)

INTERCEPTED FIVE PASSES

New Mexico: 5 at New Mexico State (9/15/2018)

Opponent: 5, Wyoming (10/28/2017) **100 YARDS IN PENALTIES**

New Mexico: 128, vs. Fresno State (9/21/2024)

Opponent: 100, Arizona (8/31/2024)

NO PENALTIES

New Mexico: Air Force (11/10/2018) **Opponent**: Air Force (10/23/2008)

LOST FIVE FUMBLES

New Mexico: 5 vs. Brigham Young (10/25/1984)

Opponent: 5, Air Force (10/25/2007) **FAILED TO GAIN 100 YARDS RUSHING** New Mexico: 83, at Nevada (10/28/2023) Opponent: 93, Fresno State (9/21/2023) FAILED TO GAIN 100 YARDS PASSING New Mexico: 42, Utah State (11/5/2022) Opponent: 96, Maine (9/3/2022)

FAILED TO GAIN 200 YARDS TOTAL OFFENSE New Mexico: 172, Air Force (11/12/2022)

Opponent: 118, Maine (9/3/2022) RECORDED A SAFETY

New Mexico: Jermane Conyers tackled Utah State's Derrick Thompson

in the end zone after a fumbled handoff (10/27/2018)

Opponent: Int. Grounding in end zone, New Mexico St. (9/11/2021)

NO PUNTS

New Mexico: vs. Colorado State (11/16/2013)

Opponent: UMass (9/23/2023)

SCORED TDS ON OFFENSE, DEFENSE AND SPECIAL TEAMS

New Mexico: vs. ULM (10/22/2016) Opponent: Utah (9/18/2010)

(Non-Traditional), Utah State (11/5/2022 - Fake FG for ST TD)

100. Cedric Johnson, UTEP (1996)

100, Ivory McCann, Texas Tech (2001)

<u>TOP MARKS BY UNM OPPONENTS VS. LOBOS</u>

INDIVIDITAL	TEANA	INDIVIDITAL	TEARA
INDIVIDUAL	<u>TEAM</u>	INDIVIDUAL	TEAM
First Downs	40, Boise State (11/14/2015)	INTs	3, Gerald Campbell, UTEP (1950)
Rushing Att.	47, Steve Bartalo, CSU (1985)		3, Gene Franz, BYU (1962)
	82, Air Force (1987)		3, Derwin Gray, BYU (1990)
Rushing Yards	325, Andre Davis, TCU (1994)		7, UTEP (1950)
	646, Air Force (1987)		7, West Texas (1950)
Long TD	94, Alvester Alexander, Wyoming (2010)		7, Arizona (1953)
Rushing TDs	6, Kapri Bibbs, Colorado State (2013)	Rec. Yards	304, Terairoa McMillan, Arizona (8/31/2024)
	10, Air Force (1987)	Receptions	22, Jay Miller, BYU (1973)
Pass Att.	75, Brett Rypien, Boise State (11/14/2015)	TD Rec.	4, Terairoa McMillan (8/31/2024)
	75, Boise State (11/14/2015)		4, Kirk Pendleton, BYU (1983)
Pass Comp.	47, Chase Holbrook, New Mexico St. (2007)		4, Roger Garidel, Utah (1971)
	47, New Mexico St. (2007)	INT Return	100, Larry Durham, UTEP (1962)
Passing Yards	585, Robbie Bosco, BYU (1985)	Field Goals	5, Hawai'i (1981)
	585, BYU (1985)		5, Washington St. (2003)
Long Pass	98, Jack Steptoe from Dan Hagemann, Utah (1976)	Long FG	56, Owen Pochman, BYU (2000)
Total Plays	84, Brad Smith, Missouri (2005)	Punts	13, Lonnie Crittenden, UTEP (1962)
	105, Missouri (2005)		13, UTEP (1962)
Total Off.	592, Robbie Bosco, BYU (1985)		13, UTEP (1983)
	822, Fresno State (2013)	Long Punt	89, Jeff Babcock, Colorado St. (2004)
TD Passes	7, Derek Carr, Fresno State (2013)	Punt Return	95, Morris Owens, Arizona St. (1972)

KO Return

7, Fresno State (2013)

7. UTEP (1967)





35 Game 1: 8/24/2024 Albuquerque, N.M. 31 Att: 17,314

ALBUQUERQUE, N.M. --- Montana State outscored New Mexico 21-0 in the final quarter as the No. 4 FCS Bobcats defeated the Lobos. The Bobcats got the winning score on a 4-yard Scottre Humphrey run with 10 seconds left in the game. That score gave MSU its first lead of the game.

Until that fourth quarter, it was a stellar performance by the Lobos, which got two touchdowns by the offense and two by the defense to take a 31-14 lead. The Lobos scored twice on fumble recoveries, the first time that has happened in at least 50 years.

The Lobos got into Montana State territory on the opening possession but had to punt, but the defense ended up scoring first. On second down from midfield, Jayden Wilson sacked Tommy Mellott, who fumbled, and the ball bounced right to Christian Ellis, who raced 41 yards for his first career touchdown. Luke Drzewiecki added a 45-yard field goal later in the quarter and UNM led 10-0 at the break.

It was 17-0 after Devon Dampier hit Trace Bruckler for a 12-yard touchdown and just 1:15 into the second quarter UNM led 17-0. After that, Montana State started to get its offense in gear, and they got on the board with a 5-yard pass from Mellott to Rylan Schlepp. That was the first of five 75-yard touchdown drives for the Bobcats.

Mellott threw a second TD, this to an open Ty McCullouch to make it 17-14, but UNM answered as Dampier scored untouched from 24 yards out on a drive in which UNM never faced a third down. That made it 24-14, and it staved that way into halftime.

UNM's only score in the second half came on the opening drive for Montana State when Gabe Lopez sacked Mellott and knocked the ball loose with Noah Avinger picking it up and scurrying 13 yards for a second defensive touchdown. That made it 31-14 and set up the fateful fourth quarter.

The Bobcats, after getting stopped by Ellis and Bobby Arnold III on the fourth-and-1 at the Lobo 25 in the third quarter, opened the fourth with a 15-yard run by Mellott.

UNM drove from its 25 to the Bobcat 23-yard line, but on third-and-5, Eli Sanders lost two yards and with the wind suddenly whipping to 40 miles per hour, Drzewiecki missed his second field goal of the game. In the end, UNM's defense got a stop as Ellis and Randolph Kpai got in Mellott's face and forced an incompletion from the Bobcat 42. UNM had the ball up 10 in MSU territory with just 6:15 to go.

However UNM couldn't kill much clock and on third down, Luke Wysong dropped an out-pattern that had the first down and a lot more, forcing UNM to punt. On the second play of the drive, Adam Jones went around the left end and raced 93 yards for the second-longest rushing touchdown in MSU history, and the second-longest one given up by UNM. That made it 31-28 with 4:35 left.

UNM again got the ball back, and picked up one first down, but another critical third-down drop, this by Caleb Medford, force a punt. A catch there would have forced MSU to use its final timeout with the two-minute warning and at worst-case gotten the ball back with under 30 seconds. Instead, a Rodriguez punt meant the Bobcats would start with 1:59 left at its 11.

The key plays on the drive were a pair of third-down conversions. The first was a broken play that went for 37 yards and put the Bobcats in field goal territory. The second came on third-and -6 from the Lobo 16 and set up MSU at the 4, where they took the lead on the next play.

Team	1st	2nd	3rd	4th	Total
FCS No. 4 Montana State	0	14	0	21	35
New Mexico	10	14	7	0	31

SCORING SUMMARY

Team	Qtr	Time	Scoring Play	Plays-Yds, TOP	MSU-UNM
UNM	1	10:37	Christian Ellis 41 fumble return (Luke Drzewiecki kick)		0-7
UNM	1	4:49	Drzewiecki 45 FG	7-67, 3:13	0-10
UNM	2	13:45	Trace Bruckler 12 pass from Devon Dampier (Drzewiecki kick)	8-68, 3:23	0-17
MSU	2	10:36	Rylan Schlepp 5 pass from Tommy Mellott (Myles Sansted kick	6-75, 3:09	7-17
MSU	2	4:37	Ty McCollouch 17 pass from Mellott (Bond kick)	10-76, 4:43	14-17
UNM	2	1:33	Dampier 24 run (Drzewiecki kick)	9-75, 3:04	14-24
UNM	3	13:03	Noah Avinger 13 fumble return (Drzewiecki kick)		14-31
MSU	4	13:39	Mellott 15 run (Sansted kick)	10-80, 5:30	21-31
MSU	4	4:35	Adam Jones 93 run (Sansted kick)	1-93, 0:37	28-31
MSU	4	0:10	Scottre Humphrey 4 run (Sansted kick)	11-89, 1:49	35-31

TIME DETAILS

Kickoff time: 2:05 PM End of Game: 5:28 PM Total elapsed: 3:21

	Montana State	New Mexico
First Downs	27	19
Rushes-Yards	47-362	28-152
C-A-I-Yards	21-32-0	18-26-0
Plays-Total Offense	79-567	54-324
Fumbles-Lost	2-2	1-1
Penalties-Yards	6-72	4-30
Punts-Avg	2-45.5	4-41.5
Time of Possession	34:40	25:20
3rd Downs	6-12	1-8
4th Downs	0-3	0-0

Passing: MSU-Tommy Mellott 21-32-0-205; UNM-Devon Dampier 18-26-0-172

Rushing: MSU-Adam Jones 17-167, Scottre Humphrey 19-140, Tommy Mellott 9-30, Ty McCollouch 2-25; UNM-Eli Sanders 17-87, Devon Dampier 3-34, NaQuari Rogers 6-26, Javen Jacobs 2-5.

Receiving: MSU-Ty McCullouch 7-66, Lonyatta Alexander 5-58, Rohan Jones 3-25, Adam Jones 2-10, Hunter Provience 1-25, Ryan King 1-9, Taco Dowler 1-7, Rylan Schlepp 1-5; UNM-Luke Wysong 6-95, Trace Bruckler 4-34, Ryan Davis 3-21, Nic Trujillo 2-1, Shawn Miller 1-8, Caleb Medford 1-7, Javen Jacobs 1-6.



39 61

Game 2: 8/31/2024 Tucson, Ariz. Att: 44,748

TUCSON, Ariz. --- No. 21 Arizona scored two touchdowns in the opening 2:34 of the second half to give itself some breathing room and New Mexico couldn't ever quite close the gap as the Wildcats outlasted the Lobos 61-39 at Arizona Stadium. The loss dropped UNM to 0-2 on the year while Arizona started 1-0.

The loss spoiled a brilliant offensive day for UNM as Devon Dampier and Luke Wysong both had career days, but there was no stopping Terairoa McMillan, who had 10 catches for an Arizona record 304 yards and four touchdowns. The 304 yards were the most ever allowed by UNM, besting the 281 by Marshall Sperbeck of Boise State, who did that on 14 catches on November 14, 2015 in UNM's 31-24 win over the Broncos.

The Lobos went toe-to-toe with the Wildcats in the first half in what was a back-and-forth affair in the opening 30 minutes. Arizona scored on a 69-yard pass from Fafita to McMillan in what was the start of a career-day for him. However, UNM had an answer as Dampier led the Lobos right down the field, and two highlight reel catches by Luke Wysong, the last from 16 yards out tied the game at 7-7.

After Arizona responded with another Fifita to McMillan scoring strike, this from 17 yards, UNM again answered with Naquari Rogers scoring his first UNM touchdown on a short pass from Dampier. That made it 14-14 at the break. After the teams traded field goals at the start of the third, UNM got a stop when Noa Pola-Gates, who played terrific with two pass breakups, forced a tipped pass that Christian Ellis picked off. That led to a Dampier 13 yard touchdown run and a 24-17.

That lead was short-lived as Fifita had time and hit a crossing McMillan for his third touchdown of the half, this time going for a 78-yard catch and run for a 24-24 tie. A late 46-yard field goal by Tyler Loop gave the 'Cats a 27-24 lead at the break. The Wildcats opened the second half with the ball and on a third-and-1 from midfield, Quali Conley raced 51 yards for a touchdown and a 34-24 lead. The back-breaker came when a Dampier pass went off the hands of a Lobo receiver and into the waiting arms of Treydan Stukes. Arizona took that interception and turned it into six when McMillan caught his fourth TD on the next pass, this from 40 yards out for a 41-24 lead.

Dampier led UNM right back and got UNM within 10 with some nifty work. He hit Nic Trujillo to move the **sticks** on third down, and then eventually scored his second rushing touchdown when he faked a pitch and scored from seven yards out.

After another Conley TD made it 48-31, UNM was forced to punt, but Aaron Rodriguez' punt hit a Wildcat blocker and Hyrum Hatch, the long snapper, recovered for UNM. The Lobos couldn't capitalize on the short field and Conley eventually added his third TD to make it 55-31.

The Lobos stayed in the game with a 13-play, 75-yard touchdown drive with Dampier accounting for a fifth touchdown on the night, hitting Caleb Medford for a 9-yard score. UNM went for two and Dampier flipped the ball to Eli Sanders for a deuce and UNM was within two scores at 55-41. The Lobos didn't recover the onside kick and Arizona tacked on a late TD to account for the 61-39 final.

Team	1st		3rd	4th	Total
New Mexico	14	10	7	8	39
No. 21 Arizona	14	13	21	13	61

SCORING SUMMARY

Team	Qtr	Time	Scoring Play	lays-Yds, TOP	UNM-UA
UA	1	11:45	Terairoa McMillan 69 pass from Noah Fafita (Tyler Loop kick)	3-98, 1:14	0-7
UNM	1	7:23	Luke Wysong 13 pass from Devon Dampier (Luke Drzewiecki kie	:k) 8-75, 4:22	7-7
UA	1	5:06	McMillan 17 pass from Fafita (Loop kick)	4-75, 2:17	7-14
UNM	1	0:58	Naquari Rogers 6 pass from Dampier (Drzewiecki kick)	8-75, 4:08	14-14
UA	2	12:16	Loop 54 FG	4-2, 1:00	14-17
UNM	2	9:17	Drzewiecki 20 FG	9-72, 2:59	17-17
UNM	2	4:51	Dampier 13 run (Drzewiecki kick)	7-51, 2:34	24-17
UA	2	4:21	McMillan 78 pass from Fafita (Loop kick)	3-78, 0:24	24-24
UA	2	0:30	Loop 46 FG	8-17, 2:52	24-27
UA	3	13:40	Quali Conley 51 run (Loop kick)	3:60, 1:11	24-34
UA	3	12:26	McMillan 40 pass from Fafita (Loop kick)	1-40, 0:09	24-41
UNM	3	8:02	Dampier 7 run (Drzewiecki kick)	10-75, 4:24	31-41
UA	3	3:13	Conley 1 run (Loop kick)	8-77, 4:43	31-48
UA	4	10:18	Conley 23 run (Loop kick)	11-86, 4:49	31-55
UNM	4	4:44	Caleb Medford 9 pass from Dampier (Eli Sanders pass from Dampier	13-75, 5:34	39-55
UA	4	2:24	Jacory Crosky-Merritt 36 run (pass failed)	4-48, 2:19	39-61

TIME DETAILS

Kickoff time: 7:35 PM End of Game: 11:34 PM Total elapsed: 3:59

	New Mexico	Arizona
First Downs	30	22
Rushes-Yards	38-211	26-205
C-A-I-Yards	24-42-2-260	19-31-1-422
Plays-Total Offense	80-471	57-627
Fumbles-Lost	0-0	2-1
Penalties-Yards	8-65	9-100
Punts-Avg	4-41.5	1-48.0
Time of Possession	34:58	25:02
3rd Downs	6-13	8-12
4th Downs	2-2	1-1

Passing: UNM-Devon Dampier 24-42-2-260; UA-Noah Fafita 19-31-1-422

Rushing: UNM-Devon Dampier 15-130, Javen Jacobs 4-40, Eli Sanders 16-30, NaQuari Rogers 2-10, Isaiah Chavez 1-1; UA-Jacory Croskey-Merritt 13-106, Quali Conley 10-90, Noah Fafita 1-10, Kedrick Reescano 1-0, Rayshon Luke 1-(-1).

Receiving: UNM-Luke Wysong 8-129, Trace Bruckler 4-23, Ryan Davis 3-31, Javen Jacobs 3-11, Eli Sanders 2-39, Nic Trujillo 1-11, Caleb Medford 1-9, NaQuari Rogers 1-6, Sol-Jay Maiava-Peters 1-3; UA-Terairoa McMillan 10-304, Qauali Conley 3-29, Keyan Burnett 1-27, Rayshon Luke 1-26, Chris Hunter 1-15, Jeremiah Peterson 1-8, Malachi Riley 1-7, Montana Lemonious-Craig 1-6.





Game 3: 9/14/2024 Auburn, Ala. Att: 88,043

AUBURN, Ala. --- New Mexico threw a critical interception in the third quarter on a fourth-and-5 and UNM couldn't capitalize in the red zone in the first half and Auburn was able to outlast the Lobos 45-19 in a game that was playing in the rain for most of the game. Auburn pulled away after halftime in a game that was just 17-13 Tigers at the break

UNM had four first half drives in the red zone but only got 13 points on a touchdown and two field goals. UNM opened the game with a 60-yard drive that led to a 33-yard Luke Drzewiecki field goal. UNM missed a shot at an early touchdown when Devon Dampier, who threw for a career-high 291 yards in the game, just missed a diving Luke Wysong in the end zone. It marked the second straight game in which Dampier threw for a career-high.

Auburn got a 66-yard kickoff return to the UNM 32, and the Tigers took nine plays to get into the end zone for a 7-3 lead. The Loibos answered right back with its lone touchdown drive of the opening half. A 3-yard Naquari Rogers touchdown was set up by a wild over-the-shoulder catch from Caleb Medford on a season-long 42-yard reception. The Lobos ran a version of the swinging gate and Justin Holaday ran the ball in for a two-point conversion, but a motion penalty negated that, so UNM was up 10-7.

Auburn eventually scored on its next two possessions for a 17-10 lead, sandwiched around a richochet interception for the Tigers. UNM went down and got a second Drzewiecki field goal to make it 17-13, but could have had six as a long pass from Dampier to Jacobs was a little behind the running back, and he adjusted to make the catch but got caught from behind.

After a three-and-out, UNM again drove into the red zone, but Drzewiecki missed a 37-yard field goal in a driving rain storm as the game got sloppy due to the conditions.

After the break at 17-13 Auburn, the Tigers took the second half kickoff and went 75 yards in 10 plays with Hunter Brown tossing a 3-yard touchdown pass to Micah Riley. UNM drove the field but on fourth-and-5 from the 25-yard line, Bronco Mendenhall passed on a field goal and went for it, but a pass to Ryan Davis had its timing thrown off when he was clipped by a defender, and the pass was intercepted, eventually leading to a touchdown and a 31-13 lead.

The Lobos got back in it early in the fourth when Caleb Medford hauled in a four-yard touchdown pass from Dampier to make it 31-19, missing on a two-point conversion. Auburn then gave itself breathing room with a third straight second half touchdown after a long kickoff return to the UNM 43 set up a short field, with a third Hank Brown touchdown pass making it 38-19, and a fourth quarter TD after a missed fourth down conversion made it the final of 45-19.

UNM gained 448 yards on offense and allowed 503 but were hampered by a 16 penalties, third-most in school history, although they went for just 112 total.

Game 4: 9/21/2024 Albuquerque, N.M. Att: 18,019

The University of New Mexico

ALBUQUERQUE, N.M. — Fresno State took an early lead and never let UNM into the game, despite a solid effort, as the Bulldogs moved to 3-1 on the season and 1-0 in the Mountain West with a 31-10 victory over UNM, the seventh straight win in Albuquerque over UNM for the Bulldogs. The Lobos dropped to 0-4 and 0-1 in the Mountain West.

The Lobos head on the road next week to take on rival New Mexico State in Las Cruces.

UNM's defense opened the game with a three-and-out, forcing an early punt by the Bulldogs, but UNM coughed the ball up. On third down. Eli Sanders went around the end for a first down but the ball was punched out and recovered at the Lobo 39-yard line. The defense held tough, but Fresno State eventually scored on the 10th play of the drive on a 5-yard toss from Mikey Keene to Josiah Freeman, and then Fresno State ran the swinging gate for a two-point

UNM then went right down the field, going 73 yards on 14 plays, but UNM couldn't punch it in on first-and-goal from the 10-yard line when on third down Devon Dampier's scramble only got to the three-yard line. Fresno State responded with a touchdown to go up 15-3, and eventually the Bulldogs went up 25-3 when a trick play halfback pass turned into a 26-yard touchdown with 1:24 to go in the half.

UNM started its next drive at the 7-yard line, but moved all the way down the field, scoring on a 5-yard Dampier to Trace Bruckler pass for a 25-10 deficit with six seconds left in the half. UNM then got the ball to start the third quarter, but couldn't move it. Eventually Fresno State kicked a field goal, and then UNM, down 28-10, got hurt with a pair of penalties.

First, a holding call nullified a 58-yard Dampier to Nic Trujillo score that would have made it 28-16 with the conversion pending in the third quarter. After that was marked off, UNM continued down the field and a Dampier scramble to the half-yard line was nullified by another holding penalty, and UNM had to settle for a second Luke Drzewiecki field goal.

After a stop, UNM in desperation mode down 28-13 went for a fourth-and-1 at its own 12-yard line and couldn't convert. Fresno State eventually punched that one in, somehow getting three first downs due to penalties, giving the Bulldogs a 35-13 lead.

After UNM got a 1-yard run by Javen Jacobs and then a two-point conversion run by backup quarterback James Laubstein, UNM looked to have recovered an onside kick, but Isaiah Chavez was called for being offside, although all replays showed otherwise. A second onside was almost recovered by UNM again, but Fresno State knocked it out of bounds, and Fresno State added a late field goal to close the scoring.

UNM outgained the Bulldogs 485 to 345, the 345 being the lowest output allowed by UNM this season.

Team	1st	2nd	3rd	4th	<u>Total</u>
New Mexico	10	3	0	6	19
Auburn	14	3	14	14	45

SCORI	NG SUN	<u>MARY</u>			
Team	Qtr	Time	Scoring Play	lays-Yds, TOP	UNM-UA
UNM	1	11:12	Luke Drzewiecki 33 FG	3-98, 1:14	3-7
UA	1	7:45	Camden Brown 10 pass from Hank Brown (Towns McGough kic	() 8-75, 4:22	3-7
UNM	1	4:14	Naquari Rogers 3 run (Drzewiecki kick)	4-75, 2:17	10-7
UA	1	1:12	Jarquez Hunter 2 run (McGough kick)	8-75, 4:08	10-14
UA	2	13:34	McGough 24 FG	4-2, 1:00	10-17
UNM	2	10:01	Drzewiecki 21 FG	9-72, 2:59	13-17
UA	3	9:58	Micah Riley 3 pass from H. Brown (McGough kick)	7-51, 2:34	13-17
LIA	2	4.00	L Huntar 14 pass from H. Brown (McCough kick)	2 70 0.24	12 24

UA	1	7:45	Camden Brown 10 pass from Hank Brown (Towns McGough kick)	8-75, 4:22	3-7
UNM	1	4:14	Naquari Rogers 3 run (Drzewiecki kick)	4-75, 2:17	10-7
UA	1	1:12	Jarquez Hunter 2 run (McGough kick)	8-75, 4:08	10-14
UA	2	13:34	McGough 24 FG	4-2, 1:00	10-17
UNM	2	10:01	Drzewiecki 21 FG	9-72, 2:59	13-17
UA	3	9:58	Micah Riley 3 pass from H. Brown (McGough kick)	7-51, 2:34	13-17
UA	3	4:55	J. Hunter 14 pass from H. Brown (McGough kick)	3-78, 0:24	13-24
UNM	4	13:50	Caleb Medford 4 pass from Devon Dampier (pass failed)	8-17, 2:52	19-31
UA	4	12:08	Rivaldo Fairweather 26 pass from H. Brown (McGough kick)	3:60, 1:11	19-38
UA	4	5:51	Damari Alston 22 run (McGough kick)	1-40, 0:09	19-45

TIME DETAILS	
Vickoff time: 6:2E	DIV

	New Mexico	Auburn
Kickoff time: 6:35 PM	End of Game: 10:19 PM	Total elapsed: 3:44

	New Mexico	Auburn
First Downs	22	27
Rushes-Yards	26-157	40-268
C-A-I-Yards	22-44-2	17-26-0
Plays-Total Offense	70-448	66-503
Fumbles-Lost	2-0	4-2
Penalties-Yards	16-112	8-88
Punts-Avg	3-39.0	1-49.0
Time of Possession	32:31	27:29
3rd Downs	4-13	4-9
4th Downs	1-2	1-1

Passing: UNM-Devon Dampier 22-44-2-291; UA-Hank Brown 17-25-0-235

Rushing: UNM-Eli Sanders 7-72, Javen Jacobs 4-23, Luke Wysong 3-22, Devon Dampier 6-17, Sol-Jay Maiava-Peters 1-12, NaQuari Rogers 5-11; UA-Jarquez Hunter 20-152, Damari Alston 10-80, Jeremiah Cobb 7-34, Holden Geriner 1-6, Hank Brown 1-(-2), TEAM 1-(-2).

Receiving: UNM-Ryan Davis 6-100, Luke Wysong 6-57, Javen Jacobs 4-60, Caleb Medford 2-45, Trace Bruckler 2-12, Nic Trujillo 1-12, Eli Sanders 1-5; UA-Camden Brown 4-33, Rivaldo Fairweather 3-37, KeAndre Lambert-Smith 2-72, Robert Lewis 2-11, Perry Thompson 1-32, Sam Jackson V 1-26, Jarquez Hunter 1-14, Malcolm Simmons 1-5, Micah Riley 1-3, Luke Deal 1-2.

Team	1st	2nd	3rd	4th	<u>Total</u>
Fresno State	8	17	3	10	38
New Mexico	3	7	0	11	21

Tear	n Qtr	Time	Scoring Play				Plays-Yds, TOP
<u>sco</u>	RING SUN	<u>MMARY</u>					
New	Mexico		3	7	0	11	21
1163	iio State		0	17	3	10	30

ieam	Ųtr	rime	Scoring Play	Plays-Yas, TOP	UNIVI-UA
FS	1	8:37	Josiah Freeman 5 pass from Mikey Keene (Brock Lium pass from Jayden Manda	l) 10-39, 4:55	8-0
UNM	1	2:20	Luke Drzewiecki 20 FG	14-73, 6:09	8-3
FS	2	7:45	Bryson Donelson 1 run (Lynch kick)	11-75, 6:10	15-3
FS	2	4:14	Lynch 36 FG	9-58, 4:25	18-3
FS	2	1:12	Kamron Beacham 26 pass from Raylen Sharpe (Lynch kick)	4-58, 0:40	25-3
UNM	2	13:34	Trace Bruckler 5 pass from Devon Dampier (Drzewiecki kick)	10-93, 1:24	25-10
FS	3	4:51	Lynch 42 FG	14-57, 7:45	28-10
UNM	4	9:58	Drzewiecki 32 FG	11-65, 5:34	28-13
FS	4	7:08	Elijah Gilliam 1 run (Lynch kick)	5-12, 1:59	35-13
UNM	4	3:45	Javen Jacobs 1 run (James Laubstein run)	9-75, 3:23	35-21
FS	4	1:46	Lynch 31 FG	6-28, 1:46	38-21

TIME DETAILS

Kickoff time: 6:35 PM	End of Game: 10:07 PM	Total elapsed: 3:32

	Fresno State	New Mexico
First Downs	22	25
Rushes-Yards	33-93	28-147
C-A-I-Yards	27-34-0	33-55-2
Plays-Total Offense	67-345	81-485
Fumbles-Lost	1-0	2-1
Penalties-Yards	5-45	17-128
Punts-Avg	3-44.0	2-39.0
Time of Possession	31:47	28:13
3rd Downs	4-12	5-14
4th Downs	2-2	1-3

Passing: FS-Mikey Keene 26-33-0-226, Raylen Sharpe 1-1-0-26; UNM-Devon Dampier 33-53-2-338

Rushing: FS-Elijah Gilliam 18-54, Bryson Donelson 8-32, Joshua Wood 3-16, Mac Delena 1-1, Team 1-(-1), Mikey Keene 2-(-9); UNM-Devon Dampier 9-67, Javen Jacobs 7-41, Eli Sanders 7-29, Luke Wysong 2-5, NaQuari Rogers 2-5

Receiving: FS-Raylen Sharpe 6-49, Josiah Freeman 5-46, Elijah Gilliam 4-15, Mac Delena 3-47, Jalen Moss 3-40, Kamron Beachem 2-31, Richie Anderson 1-7, Lyndon Ravare 1-6, Nathan Acevedo 1-6, Jake Boust 1-5; UNM-Luke Wysong 10-126, Ryan Davis 7-79, Javen Jacobs 6-17, Nic Trujillo 4-77, Caleb Medford 2-25, Eli Sanders 2-4, NaQuari Rogers 1-5. Trace Bruckler 1-5.