THE UNIVERSITY OF NEW MEXICO LOBO FOOTBALL

ATHLETIC COMMUNICATIONS

Frank Mercogliano, Assoc. A.D. for Communications Email: fmercog@unm.edu Cell Phone: 505-410-4844 Twitter: @fmmercogliano Allison Weiss, Director (Secondary Contact) Email: allisonweiss@unm.edu Cell Phone: 661-313-5402 www.GoLobos.com

1939 Sun Bowl * 1944 Sun Bowl * 1946 Sun Bowl * 1947 Harbor Bowl * 1961 Aviation Bowl * 1997 Insight.com Bowl * 2002 Las Vegas Bowl * 2003 Las Vegas Bowl * 2004 Emerald Bowl * 2006 New Mexico Bowl * 2007 New Mexico Bowl * 2015 Gildan New Mexico Bowl * 2016 Gildan New Mexico Bowl

Game 4

Saturday, September 23
6:30 pm
Albuquerque, N.M
University Stadium
37,440
Tru TV/Max
Fresno State leads 16-5
Fresno State leads 7-3
Fresno State leads 9-2
New Mexico leads 1-0
New Mexico 1
FS, 41-9, 10/22/22
UNM 25-17, 11/18/23
UNM 49-39, 12/12/20



New Mexico Lobos

Record: 0-3 MW: 0-0

Head Coach: Bronco Mendenhall UNM Record: 0-3 (1st Year) Career Record: 135-84 (18th Year)



Fresno State Bulldogs Record: 2-1 MW: 0-0

Head Coach: Tim Skipper
Fresno State Record: 3-1 (1st season)
Career Record: 3-1 (1st season)

Broadcast Info

RADIO: Lobo Radio Network (770 KKOB-AM flagship in Albuquerque)

Play-by-Play	Robert Portnoy
Analyst	DonTrell Moore
Sidelines	Ned James

2024 Schedule

	2024 Schedule				
Date	Opp. (AP/Coaches Poll)	TV	Time (MT)/Res.	Series Standing	Quick Facts
Aug. 24	(4 FCS) Montana State	FS1	L 31-35	MSU now leads 2-0-1	First FCS loss since Sam Houston State on 9/24/11 (48-45 OT) Ellis & Avinger score of
					fumble rec., first time with two in a game in at least 50 years Sanders 87 rushing
Aug. 31	at (21/21) Arizona	ESPN	L 39-61	Arizona now leads 45-20-3	Most points vs. team ranked 21 or better since 1975 Dampier 5 TDs (3 throwing, 2
					rushing) Wysong CH 129 yards receiving Dampier 260 passing, 130 rushing
Sept. 14	at Auburn	ESPN2	L 19-45	Auburn now leads 1-0	Dampier CH 291 yards Davis CH 6 rec, 100 yards UNM two takeaways Ellis in-
					volved in takeaway for third straight week Sanders 72 yards rushing Rogers 2nd TD.
Sept. 21	*Fresno State (HC)	TruTV/MAX	6:30 pm	Fresno State leads 16-5	Lobos won 25-17 for first win in Fresno since 1994 Fourth straight season FS plays a
					game at University Stadium (2 vs. UNM, 2 NM Bowls) 6 straight wins in ABQ for FS
Sept. 28	at New Mexico State	ESPN+	6 pm	New Mexico leads 73-35-5	UNM has more wins vs. NMSU than any other opponent 10th most played non-con-
					ference rivalry game in FBS UNM has won 40 of last 53 in series.
Oct. 12	*Air Force	TruTV/MAX	5 pm	Air Force leads 26-14	UNM has lost last five in series in last UNM win Richard McQuarley rushed for
					school-record tying 5 TDs (56-38 win in 2017) Mendenhall 5-1 all-time vs. AFA.
Oct. 19	*at Utah State	TruTV/MAX	2 pm	Utah State 17-13	USU won in double OT 44-41 Mendenhall 3-1 all-time at Maverik Stadium earliest
					meeting since 2003 4 of last 5 meetings were Thanksgiving weekend
Oct. 26	*at Colorado State	MWN	3 pm	Colorado State leads 44-25	CSU has won 12 straight last UNM win was 29-27 on 11/21/09 last three UNM wins
					in series all on FGs with 0:00 (2009), 0:12 (2007) and 0:00 (2006)
Nov. 2	*Wyoming	TruTV/MAX	2 pm	Wyoming leads 40-36	Teams have split the last four Dampier first two collegiate TD passes came last year
					vs. WYO UNM's 36 wins is second-most vs. any opponent.
Nov. 8	*at San Diego State	FS1	8:30 pm	San Diego State leads 29-15	First visit to Snapdragon Stadium 3rd different stadium in last 3 trips to SD (Qual-
					comm, 2017, Dignity Health Sports Park, 2021) last win vs. SDSU 2008 (70-7).
Nov. 16	*(/RV) Washington St.	Fox Networks	TBA	Washington State leads 2-0	Senior Day first visit to University Stadium by Wazzu since 9/3/2004 last non-con
					matchup since 11/24/2001 vs. NMSU (makeup of 9/11 week game).
Nov. 30	*at Hawai'i	Spectrum	10 pm	Hawai'i leads 16-11	First trip to Ching Sports Complex UNM won four of last five in Honolulu vs. Hawaii
					overall UNM has won eight of last 10.

What's Inside

Must Haves for the Media Section			
Schedule/Staff/At a Glance1			
Media Schedule/Policies			
Roster 3-4			
Where They Come From5			
Two-Deep (Just kidding)6			
Section Where Broadcasters Wonder About the SID			
Notes			
Jniform Tracker15			

2000	
16	
17-18	
19-21	
21	
22-25	
26-27	
28-29	
29-30	
31	
Stuff That Didn't Fit Under a Fun Title	

Section That Will Make Any Stats & Numbers Person	Нарру
Drive Charts	
Results and Team Statistics	
Starting Lineups	
Offensive Statistics	40-4
Defensive Statistics	4
The Fox/TruTV Happy Announcer Section	
Game-by-Game Rushing/Receiving	4
Game-by Game Passing	4
Game-by-Game Rusning/Receiving UNM Game-by-Game Statistics	4
Game-by Game Passing	4 4
Game-by Game PassingUNM Game-by-Game Statistics	4 4 4
Game-by Game PassingUNM Game-by-Game StatisticsOpponent Game-by-Game Statistics	4 4 4
Game-by Game Passing UNM Game-by-Game Statistics Opponent Game-by-Game Statistics Game-by-Game Comparison	4 4 4 4

2024 Opponent Schedules



Typical Game Week Media Policies & Procedures

	Monday	TUESDAY	WEDNESDAY	THURSDAY	FRIDAY	SATURDAY	SUNDAY
	<u>Practice</u> Walk-Thru/Meetings	<u>Practice</u> 3:30-5:20 pm	<u>Practice</u> 3:30-5:00 pm	<u>Practice</u> 3:30-4:45 pm	<u>Practice</u> Walk Through	Game Fresno State - 6:30 pm	Off Day
Ш	<u>Media</u>	<u>Media</u>	<u>Media</u>	<u>Media</u>	<u>Media</u>		No media
Ш	Press Conference	Open first 30	No open window	No media	No media	<u>Media</u>	availability or
Ш	(Noon)	minutes		availability or	availability or	Coach Mendenhall	interviews
Ш		Interviews with	Interviews with	interviews	interviews	and Players after	
Ш	No Player Availability	players after	players after practice			game in New Mexico	
Ш	Mendenhall with	practice (QB group)				Mutual Champions Training Center	
Ш	the Opening Drive	Lobo Talk 7-8 pm at				maining Center	
	at 9 am	Sandia Resort					

Game Week Media Schedule

New Mexico Weekly Press Conference

The New Mexico Weekly Press Conference will take place on Mondays (which is a change from Tuesday) and Coach Bronco Mendenhall will meet with the media for about 30 minutes or so starting at noon. The press conference is on the third floor of the Tow Diehm Football Complex, and after the press conference, there will be lunch courtesy of Levy Restaurants (last year's Taco Bar was insanely good).

Mendenhall Interview Opportunities

During the week, Mendenhall will be available on Mondays at his press conference, and then after games. After home games he will meet the media in the New Mexico Mutual Champions Training Center, and for road games, Coach Mendenhall will be available via ZOOM (links will be sent to participating media).

New Mexico Player Interview Opportunities

All player interviews must be arranged through the UNM athletics communications office. For the season, players are available after practice on Monday and Tuesday. The starting quarterback will meet with the media on Tuesday after practice. Media outlets are asked to request no more than three players each day due to lifting and things of that nature.

Postgame: The UNM locker room is closed. Requested players will be brought to the New Mexico Mutual Champions Training Center and outside the locker room for road games. UNM communications will have coach Mendenhall and two players address the media, and other players that are needed for one-on-ones may be requested. The student-athletes will be available after the press conferences for one-on-one opportunities. For road games, we will have ZOOM press conferences. UNM media that aren't in the stadium, ZOOM links will be sent day of the game.

Wireless in the Press Box

The press box at University Stadium is fully equipped for wireless connections. Access is free, but those wanting access need their own internal or external wireless cards. Phone lines are available. The new wifi installed in 2019 has worked great and the password is located on the name cards in the press box. If you have been to the press box before, it's the same password because I have no clue how to change it, and never remember to ask Charley to change the password, which is why my home internet password never changes. Basically, I'm old and his youngest daughter Angie (a.k.a. Frank's personal tech support) and Charley just can't always rescue him.

www.collegepressbox.com

CollegePressBox.com gives the media one-stop access to updated contact information, media guides, game books, photos, quotes, links and more for each of the league's schools and the Mountain West office. Log-in information will be provided by the MW office to accredited media, or you can apply for a password by sending an e-mail to password@collegepressbox.com.

Live Stats

The University of New Mexico will utilize StatBroadcast in 2024. Media members for any game can go to www.golobos.com/fbstats

Ticket Information

- online at www.golobos.com/tickets
- by calling 925-5858 or toll-free at 800-955-HOWL.
- Albertson's stores in Albuquerque, Rio Rancho, Los Lunas and Santa Fe
 Lobo Ticket Office inside the Bit at the NW corner of University & Cosar Ch
- Lobo Ticket Office inside the Pit at the NW corner of University & Cesar Chavez boulevards from 8:30-5 Monday-Friday
- UNM Bookstore (Bookstore Ticket Office is closed on Mondays) For more information call the New Mexico Athletics Ticket Office at (505) 925-5626 or 1-800-955-HOWL (4695). Call (505) 925-5500 for group tickets and ask to speak to a customer service representative.

On Game Day, the northeast box office at University Stadium opens four hours prior to kickoff, and the Lobo Ticket Office at University Arena opens three hours before game time. The northwest University Stadium box office opens 90 minutes before kickoff.

Lobo Talk

In the fall, host Robert Portnoy and coach Bronco Mendenhall discuss UNM football at Lobo Talk on Tuesday evenings from 6-7 pm at Sandia Resort. Fans can call 866-350-4309 to ask coach Mendenhall a question.

Game Credentials

Regular UNM media will receive game credentials prior to the start of the season. Season credentials doubles as a parking pass for the Baseball East lot across from the stadium.

Visiting team media should request single-game credentials through their team's media relations office. Media passes work as parking passes for the Baseball South lots.

Media members not associated directly with a team can email requests via our media request link, which is located near the top of the football page on GoLobos.com under "Credential Request Form". It's hard to miss (yet it happens...)

For media members picking up credentials at will call without parking passes, it is located in the Northeast corner of the stadium by Gate 7 or 8. With parking passes credentials will be located at the University Drive entrance to the Baseball South lot with the parking attendant. This should allow you to get your credential without having to wait in line or deal with parking on the north side of the stadium.

Parkin

Media parking is located across and just south of the stadium off University Drive. Media members can park in the Baseball East lot which is located next to University Drive. The Baseball East lot entrance is off University Drive south directly across from the Stadium West lot entrance, and it's the driveway between Santa Ana Star Field and the Davalos Practice Center.

Visiting Radio

The visiting radio booth is located on the fourth level of the main press box, next to the main media area.

General Informat	flon ———
	University of New Mexico
	Albuquerque, N.M. 87106
	1889 by Territorial Legislature
Enrollment	22,852
	Lobos
	Cherry and Silver
	University Stadium
Capacity	37,440
	Mountain West
	NCAA I
	Dr. Garnett Stokes
Interim VP/Athletic Directo	orDave Williams
Athletic Dept. Phone	505-925-5501
Ticket Office Phone	505-925-LOBO
0 00 00 00	
Coaching Staff -	

Ticket Office Phone	505-925-LOBO
Cooling Staff ——	
Head Coach	Bronco Mendenhall
Head CoachAlma Mater, Year	Oregon State, 1988
Record at School (years)	0-3. 1st season
Record at School (years)	135-84. 18th season
Football Office Phone	505-925-5700
Best Time of Day to Reach Coach	Contact SID
Assistant Coaches	
Jason Beck	Off. Coord./QB
Famika Anae	OL
Kirk Garner	
Matt Johns	
Micah Simon	WR
Koy Detmer	Offensive Analyst
Josh Clifford	
Tre'Vour Wallace-Simms Nick Howell	GA (UL)
NICK HOWEII	Der. Coora/S
Shane Hunter Jan Jorgensen	31C/LB
Charles Mack	CB
Donte Wilkins	
Austin Gatewood	Defensive Analyst
De'Vante Cross	GA (DI)
Nick Grant	GA (DL)
Brett Arkelian	Special Teams Analyst
Joe SpazianiChief of Staff/D	Director of Operations
Pat Hickman Chief of Staff/D	Dir. of Player Personnel
Evan ButtsSummer Tujague Admin. Asst.	Director of Scouting
Summer Tujague Admin. Asst.	for Coach Mendenhall
Patrick Martin D	Director of Team Video
Zach DillardAsst. D	
Aaron MarloweAsst. D	
Nate Pototschnik	Athletic Performance
Richard BurneyAsst.	Athletic Performance
Logan Ruiz-JonesAsst. David FloresGrad. Asst.	Athletic Performance
Ben HoggAthlet	
Den HoggAthlet	iic remormance intern

Team Information	
2023 Overall Record	
2023 Mountain West Record	

<u>Парати</u>	
History —	
First Year of Football	1892
Overall All-Time Record	499-642-31
Number of Bowls/last	13/2016
Bowl Record	
NFL Draft Picks	66

Communications ———	
	FOF 02F F00F
Press Box Phone	
SID Mailing AddressNev	v Mexico Athletics
Colleen J. Maloof Admir	nistration Building
1 Universi	ity of New Mexico
	MSC04 2680
Albuquerque	, NM 87131-0001
Overnight AddressNev	
Colleen J. Maloof Admir	
1414 Unive	rsity Boulevard SE
Albuqu	erque, NM 87106

Frank Mercogliano.......Assoc. A.D. for Communications Cell/Email505-410-4844/fmercog@unm.edu Allison Weiss.......Director Cell/Email61-313-5402/allsonweiss@unm.edu







2024 Numerical Roster

No. Name		Pos.	Ht.	Wt.	Cl-Exp.	Hometown (Last School)	Pronunciation
	y Arnold III	S CB	5-9	179	So-JC Jr-TR	Newark, Del. (Dodge City CC/Salem [NJ] HS) Cerritos, Calif. (San Diego State/Servite HS)	
	Avinger ew Henry	RB	6-0 5-10	186 200	Sr&-1VL	Dallas, Texas (ULM/Fort Scott CC/Allen HS)	
	Murphy	S	5-10	193	So-1VL-RS	Rio Rancho, N.M. (Cleveland HS)	
	n Dampier	QB	5-10	198	So-1VL#	Phoenix, Ariz. (Saguaro HS)	You park a d*#% boat at the DAMN PIER
	Bruckler	TE	6-3	244	Sr-3VL-RS	Frisco, Texas (Lone Star HS)	
Eli Sar	nders	RB	5-11	194	Jr-TR	Oceanside, Calif. (Iowa State/Chandler [Ariz.] HS)	
Nic Tr	ujillo	WR	6-1	176	Fr-RS	Rio Rancho, N.M. (Cleveland HS)	
Tyler I	Kiehne	DL	6-3	276	Jr-2VL	Los Lunas, N.M. (UCLA/Los Lunas HS)	KEY nay
Christ	tian Ellis	S	6-0	202	Jr-2VL#	Jacksonville, Fla. (Edward H. White HS)	
Gabrie	el Lopez	OLB	6-2	236	Sr*-1VL	Las Vegas, Nev. (Washington State/Desert Pines HS)	
0 Aaron	n Rodriguez	Р	5-11	195	Sr&-3VL	Newhall, Calif. (Missouri/Hart HS)	
1 Mihali	lis Santorineos	LB	6-1	235	Jr-1VL#	Rohnert Park, Calif. (Sierra College/Rancho Cotate HS)	
2 Caleb	Medford	WR	6-1	198	Jr-1VL	Henderson, Texas (TCU/Henderson HS)	
	e Kemeni, Jr.	CB	6-1	211	Sr*-JC	Milton, Ont., Can. (Garden City CC/Texas State/Ohio/Clarkston North HS)	
	s Laubstein	QB	6-4	205	Jr-JC	Bethany, Conn. (Sussex County CC/New Haven/Hamden Hall HS)	lob STEEN
	n Taylor	СВ	6-0	175	Jr-2VL#	Hoschton, Ga. (Mill Creek HS)	
	n Miller	WR	6-2	194	So-TR	Chandler, Ariz. (Illinois/IMG/Saguaro HS)	
	Wysong	WR	5-10	184	Jr-2VL-RS	Rio Rancho, N.M. (Cleveland HS)	WHY SONG
	Chavez	QB	6-0	208	Sr*-2SQ-1VL-RS	Rio Rancho, N.M. (Rio Rancho HS)	
	n Combs	S	6-2	192	Sr*-3VL-RS	Amarillo, Texas (Randall HS)	L MEN MEN LLL SOON
	Olorunfunmi	OLB	6-6	252	Sr&-TR	Clovis, Calif. (Weber State/Reedley JC/Clovis North HS)	oh KEY KEY oh lah run FOON me
B Ryan [WR	5-11	176	Sr&-1VL	Roswell, Ga. (UAB/Trinity Catholic HS)	
8 Cam V		CB	5-10	190	Sr*-TR	Tulsa, Okla. (Texas Tech/Union HS)	
•	us Geers	TE	6-6	249	Sr*-1VL	Zurich, Switzerland (Temple LaSalle College HS [PA])	
	ck Moore	S	6-3	205	So-1VL#	Irvine, Calif. (Woodbridge HS)	
	Jacobs	RB	5-9	190	So-TR	Chandler, Ariz. (Arizona State/Saguaro HS)	
	ri Johnson	LB	6-1	223	Sr-1VL#	Rohnert Park, Calif. (Santa Rosa JC/Rancho Cotate HS)	
3 Josh P	•	RB	5-11	202	Fr-HS#	Rio Rancho, N.M. (Cleveland HS)	
,	n Wilson	LB	6-1	218	So-1VL	El Paso, Texas (Austin HS)	
	n Hatch	LS	6-0	196	Fr-JC	Buffalo, Wyo. (Snow College/Buffalo HS)	Jb C110104
	n Martinez	CB	5-11	180	So-HS	Hernandez, N.M. (Pojoaque Valley HS)	duh SHAWI
	Drzewiecki	K	6-0	181	Jr-2VL#	Shelby Township, Mich. (Utica Eisenhower HS)	driz WICK e
	n Morgan	RB	5-7	183	Sr&-1SQ-RS Sr*-TR	Rio Rancho, N.M. (New Mexico Highlands/Rio Rancho HS)	
	nte Royal	CB RB	6-4 5-11	191 209	Jr-TR#	Miramar, Fla. (Pittsburgh/St. Thomas Aquinas HS) Virginia Beach, Va. (Campbell/Portsmouth Christian HS)	nah KWAAR e
	ari Rogers Williams	СВ	5-11	196	Jr-TR	Richmond, Va. (Northwestern/Collegiate School)	Hall KWAAK E
•	1 Smith	S	5-11	193	Sr-1VL#	Long Beach, Calif. (Mt. San Antonio/Long Beach Poly)	
	y Maiava-Peters	RB	6-1	200	Sr*-TR	Hua'ula, Haw. (BYU/St. John's College HS)	SOUL jay MAY ah vah PEE ter
	lan Durkin	LS	6-1	206	So-1VL	Goshen, N.Y. (Albany/Burke Catholic)	300L jay WAT all Vall FLL ter
	on Williams	OLB	6-4	237	So-1VL-RS	Albuquerque, N.M. (Albuquerque HS)	
	r Cook	S	5-11	199	Fr-RS	El Centro, Calif. (Central Union HS)	
	olph Kpai	LB	6-3	221	Jr-TR	Sioux Falls, S.D. (Nebraska/Washington HS)	kah PI
	Pola-Gates	S	6-0	183	Sr&-1VL	Gilbert, Ariz. (Nebraska/Williams Field HS)	PAULA gate:
	es Steinkamp	K-P	6-5	205	So-1SQ-RS	Los Alamos, N.M. (Los Alamos HS)	TAOLA gate.
	r Villafuerte	S	6-3	201	Jr-JC#	Hollister, Calif. (Monterey Peninsula JC/Hollister HS)	
	er Wiggins	LB	6-0	197	So-1VL	San Diego, Calif. (Lincoln HS)	
	Lucero	LB	6-1	226	So-1SQ	Rio Rancho, N.M. (Western New Mexico/Rio Rancho HS)	
	Sillemon	TE	6-1	303	Jr-2VL-RS	Dallas, Texas (Lancaster HS)	sill IH MOI
	Costello	CB	5-10	168	Fr-HS#	Kingston, N.Y. (IMG/Arch Bishop Stepinac)	Se.
	nick Tatum	S	6-3	201	Sr&-TR	Culver City, Calif. (Washington State/Utah State/Culver HS)	
	Austin-Cave	LB	6-1	220	Sr*TR	Pennsauken, N.J. (West Virginia/Miami (FL)/Camden HS)	tah REE
5 Kyler I		DL	6-3	285	Sr-3VL-RS#	San Bernardino, Calif. (Carter HS)	
	Tabaracci	LB	6-2	203	Fr-HS#	Park City, Utah (Park City HS)	
3 John S		OLB	6-2	221	Fr-HS#	Las Cruces, N.M. (Centennial HS)	
	Aliane	OL	6-1	330	So-JC	Rouen, France (New Mexico Military Institute/LR Leopards de Rouen)	mah LEEK ah LAY ah
	n Owens	OL	6-5	335	Fr-TR	Keller, Texas (Tulane/Fossil Ridge HS)	
	s Bailey	OL	6-3	315	So-TR	Katy, Texas (Texas A&M/Paetow)	
	er Haemker	LB	6-2	222	So-1VL-RS	Albuquerque, N.M. (La Cueva HS)	ham KE
	neo Harris, Jr.	OLB	6-3	253	Sr*-TR	Chicago, III. (Indiana State/Iowa Central CC/Morton West HS)	
	un Singletary	OL	6-1	310	Sr&-TR	Houston, Texas (Grambling State/Navarro College/Westfield HS)	
	a Beckett	OL	6-4	340	Sr&-TR	Pacific Palisades, Calif. (Campbell/UCLA/Palisades Charter HS)	ba ROCK a
	Webb	OL	6-4	304	Jr-2SQ-RS	Chino, Calif. (Diamond Ranch, Calif.)	
	new Toilolo	OL	6-2	312	Fr-RS	Long Beach, Calif. (Orem [UT])	
	nzie Agnello	OL	6-4	314	Jr-TR	Copperas Cove, Texas (Cooperas Cove HS)	ag NEL o
) Elvin I	•	OL	6-7	314	Fr-TR	Miami, Fla. (Campbell/Chaminade Prep)	an TOE KNEE o
	n Schureman	OL	6-2	275	Fr-HS#	Queen Creek, Ariz (Queen Creek HS)	SURE mih
Tevin		OL	6-6	320	So-TR	Houston, Texas (Houston/Manvel HS)	35E IIIII
	ce Unamba	OL	6-4	330	Jr-TR	Garland, Texas (FAU/Kilgore CC/Rowlett HS)	
	arques Bailey	OL	6-6	366	Sr*-2VL-1SQ-RS	Humble, Texas (Atascocita HS)	JER mar KE
7 Jerma	ael Az-Zahir	CB	6-2	190	Sr&-TR	Slidell, La. (TCU/Missouri/Slidell HS)	J. Hur Ke
			6-2	320	Jr-TR	Hueytown, Ala. (East Carolina/Hueytown HS)	
7 Ishma	rd Pearce	U				, ,	
7 Ishma 8 Richar	rd Pearce Wysong	OL WR				Rio Rancho, N.M. (Cleveland HS)	WHY SONI
7 Ishma 8 Richar	Wysong	WR WR	5-10 6-0	167 184	Fr-RS Jr-JC	Rio Rancho, N.M. (Cleveland HS) Minneapolis, Minn. (San Diego Mesa CC/Southwestern College/Concordia/N	WHY SONG Minneapolis South HS) kuh DEER JOP



2024 Numerical Roster

No.	Name	Pos.	Ht.	Wt.	Cl-Exp.	Hometown (Last School)	Pronunciation
83	Everett Hunter	TE	6-3	237	Jr-1VL#	Modesto, Calif. (Modesto JC/Modesto Christian HS)	
84	Michael Buckley	WR	6-0	180	Jr-2SQ-RS	Cabo San Lucas, Mexico (Santa Margarita [Calif.] HS)	
85	Elijah Brody	WR	6-3	191	Fr-HS#	Albuquerque, N.M. (West Mesa HS)	
86	D'Angelo Mayes	WR	6-2	172	Fr-HS#	Syracuse, Utah (Syracuse HS)	
87	Justin Holaday	QB/ATH	6-3	208	Jr-1VL-RS	Lemoore, Calif. (Fresno City JC/Lemoore HS)	
88	Vincent Santos	TE	6-2	280	Sr*-3SQ-RS	Chula Vista, Calif. (Naval Prep/Eastlake HS)	
88	Joe Ray Maez	DL	6-5	282	Jr-2VL#	Rio Rancho, N.M. (Cleveland HS)	
89	Moso'oipala Tuitele	OLB	6-3	252	So-TR	Aurora, Colo. (California/Regis Jesuit HS)	
90	Max Elkman	OLB	6-2	250	So-1SQ-RS	Dallas, Texas (Woodrow Wilson HS)	
91	Keith Reddix	CB	6-1	174	Fr-HS	Colorado Springs, Colo. (Sand Creek HS)	
93	Sa'Kylee Woodard	OL	6-4	296	Fr-HS#	Tucson, Ariz. (Canyon Del Oro HS)	
96	Garrison Walker	DL	6-1	296	Sr&-TR	Toccoa, Ga. (Auburn/Reinhardt/Stephens County HS)	
97	Devin Brandt-Epps	DL	6-3	303	Sr&-TR	Muskogee, Okla. (Old Dominion/Hilldale HS)	
99	Emery Floyd	QB	6-2	194	Jr-JC#	Tampa, Fla. (College of the Canyons/Antelope Valley JC/Wharton HS)	
99	Bryce Santana	DL	6-2	301	Sr-3VL-RS#	Los Lunas, N.M. (Los Lunas HS)	
	De'Jon Benton	DL	6-2	260	Sr&-TR	Pittsburg, Calif. (USC/Pittsburg HS)	
	Niko Bohler	LB	6-2	210	Jr-JC#	Concord, Calif. (Diablo Valley CC/Clayton Valley Charter)	
	Colby Brewer	LB	6-4	233	Fr-HS#	Lynchburg, Va. (Brookville HS)	
	Mateo Contreras	WR	6-2	158	Fr-HS#	Las Vegas, N.M. (Robertson HS)	
	Ryan Cook	QB/ATH	6-0	176	Jr-TR	Albuquerque, N.M. (South Dakota School of Mines/La Cueva HS)	
	Terrell Davis	WR	6-1	176	Fr-HS	Minneapolis, Minn. (Fridley HS)	
	Jackson Epes	TE	6-3	180	Sr-&TR	Garland, Texas (Valdosta State/Austin College/Bishop Lynch HS)	eh PESS
	Tavien Ford	OL	6-3	300	Sr-2VL	Charlotte, N.C. (Georgia Military College/Olympic HS)	
	Leonardo Gallegos	LB	5-9	192	Jr-1SQ-RS	Albuquerque, N.M. (Atrisco Heritage HS)	
	Travis Gray	OL	6-7	327	So-1SQ	Aurora, Colo. (Colorado/Cherokee Trail HS)	
	Melaki Gutierrez	CB	6-0	153	Fr-HS#	Los Alamos, N.M. (Los Alamos HS)	
	Rei Iwai	RB	5-5	169	So-1SQ-RS	Mitaka-City, Japan (Kosei-Gakuen HS)	Just say the letters E Y
	Max Lantzsch	OLB	6-5	250	FrRS-MHS	Dresden, Germany (East Carolina/Rabun Gap-Nocoochee HS)	LUNCH
	Matthew Lashley	S	6-0	169	Fr-HS#	Las Cruces, N.M. (Las Cruces HS)	
	Ja'Shon Lowery	OLB	6-3	217	Jr-1VL-1SQ-RS	Albuquerque, N.M. (La Cueva HS)	JAY shaun
	Javier Marquez	OL	6-5	280	Fr-HS#	Albuquerque, N.M. (West Mesa HS)	
	Hyrum McCarter	OLB	6-3	237	Fr-HS#	San Antonio, Texas (Pieper HS)	
	Adrian Melesio	K	5-10	200	Jr-JC	Patterson, Calif. (Delta JC/Modesto JC/Patterson HS)	muh leh SEE yo
	Nico Rivera	OL	6-2	275	Fr-HS#	Long Beach, Calif. (St. Anthony HS)	·
	Drew Speech	СВ	6-3	189	Jr-JC	Hollister, Calif. (Monterrey Peninsula JC/San Benito HS)	

#denotes has a redshirt year available (NOTE: some players could redshirt if they have redshirted the 2020 COVID season)

Coaching Staff

Head Coach: Bronco Mendenhall
Offensive Coordinator/QBs: Jason Beck
Defensive Coordinator: Nick Howell
Special Teams Coordinator/LBs: Shane Hunter

Offensive Line: Famika Anae Running Backs: Kirk Garner Tight Ends: Matt Johns Edges: Jan Jorgensen Cornerbacks: Charles Mack Wide Receivers: Micah Simon Defensive Line: Donte Wilkins

Analysts: Koy Detmer, Jr. (Offense), Austin Gatewood (Defense), Brett Arkelian (Special Teams)

Graduate Assistants: Josh Clifford (Offense), Tre'Vour Wallace-Simms (Offense), De'Vante Cross (Defense), Nick Grant (Defense)

Director of Operations: Joe Spaziani **Administrative Assistant:** Summer Tujague

Chief of Staff/Director of Player Personnel: Pat Hickman

Director of Scouting: Evan Butts

Director of Athletic Performance: Nate Pototschnik

Asst. Director of Athletic Performance: Logan Ruiz-Jones, Richard Burney

Athletic Performance Graduate Assistants: David Flores Assoc. A.D. for Health and Performance: Bob Waller Assoc. Athletic Trainer (Head Football): Geoff Zonn Asst. Football Trainers: Nolan Hardiman, Grant Smith

Equipment Director: Ashley Nowak **Video Coordinator:** Patrick Martin

Asst. Video Coordinator: Zach Dillard, Aaron Marlowe

Interim VP/Athletic Director: Dave Williams

Associate Athletics Director/Communications (Primary Contact): Frank Mercogliano

Director of Communications (Secondary Contact): Allison Weiss

Players with numbers 89, players without numbers 21

2024 Audio Pronunciation Guide

Just scan the QR Code or go to golobos.com/2024FBPronunciationGuide



^{*}denotes has a super senior year available due to the COVID 2020 season &denotes utilizing his super senior season due to the COVID 2020 season





Alabama (1)	
Richard Pierce	.Hueytown
Arizona (6)	

Arizona (6)	
Javen Jacobs	Chandler
Shawn Miller	Chandler
Noa Pola-Gates	Gilbert
Devon Dampier	Phoenix
Griffin Schureman	Queen Creek
Sa'Kylee Woodard	Tucson

California (24)

California (24)	
Noah Avinger	Cerritos
Jacob Webb	Chino
Vincent Santos	Chula Vista
Okiki Olorunfunmi	Clovis
Niko Bohler	Concord
Dominick Tatum	
Skylar Cook	El Centro
Drew Speech	Hollister
Victor Villafuerte	Hollister
Dereck Moore	
Xavier Van	La Mesa
Justin Holaday	Lemoore
Aaron Smith	Long Beach
Matthew Toilolo	Long Beach
Everett Hunter	Modesto
Aaron Rodriguez	Newhall
Eli Sanders	
Avery Burt	Oakland
Baraka Beckett	
Adrian Melesio	Patterson
De'jon Benton	Pittsburg
Dimirti Johnson	
Mihalis Santorineos	
Kyler Drake	
Hunter Wiggins	
38	

Connecticut (1) James Laubstein Bethany

Colorado (3)
Travis Gray Aurora
Moso Tuitele Aurora
Keith Reddix Colorado Springs

Delaware (1)		
Bobby Arnold	III	Newark

Georgia (3) Bryson Taylor Hoschton Rvan Davis Roswell

Illinois (2)	
Devon Costello	Braidwood
Antoineo Harris, Jr	Chicago

Garrison Walker...... Toccoa

Louisiana (1) Ishmael BurdineSiddell

Michigan (1) Luke Drzewiecki.....Shelby Township

Minnesota (2)	
Terrell Davis	Minneapolis
Kader Diop	Minneapolis

Nevada (1) Gabriel Lopez.....Las Vegas

New Mexico (25)

THE W THICKIED (23)	
Elijah Brody	Albuquerque
Ryan Cook	Albuquerque
Leonardo Gallegos	Albuquerque
Hunter Haemker	Albuquerque
Ja'Shon Lowery	Albuquerque
Javier Marquez	Albuquerque
Landon Williams	Albuquerque
D'Sean Martinez	Hernandez
Mathew Lashley	Las Cruces
John Sierra	Las Cruces
Mateo Contreras	Las Vegas
Charles Steinkamp	Los Alamos
Melaki Gutierrez	I os Alamos

Tyler Kiehne	Los Lunas
Bryce Santana	Los Lunas
Isaiah Chavez	Rio Rancho
Lucas Lucero	Rio Rancho
Joe Ray Maez	Rio Rancho
Jaylen Morgan	Rio Rancho
David Murphy	Rio Rancho
Josh Perry	Rio Rancho
Nic Trujillo	Rio Rancho
Evan Wysong	Rio Rancho
Luke Wysong	Rio Rancho

New Jersey (1) Tirek Austin-Cave.....Pennsauken

New York (1) Brendan Durkin	. Gosher
North Carolina (1)	

ravien Ford	 Charlotte
Oklahoma (2)	

Devin Brandt-Epps	Muskogee
Cam Watts	Tulsa
South Dakota (1)	

Randolph Kpai	Sioux Fall
Texas (18)	

favian Combs	Amarillo
MacKenzie Agnello	Copperas Cove
Max Elkman	Dallas
ackson Epes	Dallas
Andrew Henry	Dallas
saiah Sillemon	Dallas
layden Wilson	El Paso
Trace Bruckler	Frisco
Wallace Unamba	
Caleb Medford	
Tevin Shaw	Houston
luwuan Singletary	Houston
ler'Marques Bailey	Humble
lames Railey	Katy

Hyrum McCarter.....San Antonio

... Keller

Lajuan Owens

Nico Rivera	 San	Antonio

Utah (3)	
Dante Bond	Millville
Blake Tabaracci	Park City
D'Angelo Mayes	Syracuse

Virginia (3)	
Colby Brewer	Lynchburg
Nigel Williams	Richmond
Naquari Rogers	.Virginia Beach

Hyrum Hatch	Buffalo
Canada (1)	

Pierre Kemeni, Jr......Milton, Ontario France (1)

Malik Aliane	Rouen
Germany (1)	

Max Lantzsch	. Dresden
Japan (1)	

Rei Iwai	Mitaka-City
na - 1 - (a)	

Mexico (1)		
Michael Buckley	Cabo San	Lucas

Switzerland (1) Magnus Geers Zurich



2024 Primary Two-Deep

OFFENSE

Pos.	#	Player	Ht.	Wt.	ClEx.
QB	4	Devon Dampier	5-10	198	So-1VL#
-	16	Isaiah Chavez	6-0	208	Sr*-2SQ-1VL-RS
-OR-	13	James Laubstein	6-4	205	Jr-JC
-OR-	99	Emery Floyd	6-2	194	Jr-JC#
<u>LT</u>		Lajuan Owens	6-5	335	Fr-TR
	70	Elvin Harris	6-7	314	Fr-TR
LG	56	Baraka Beckett	6-4	340	Sr&-TR
	65	Matthew Toilolo	6-2	312	Fr-RS
<u>C</u>	66	McKenzie Agnello	6-4	314	Jr-TR
	51	Malik Alaine	6-1	330	So-JC
RG	78	Richard Pearce	6-2	320	Jr-TR
	53	James Bailey	6-3	315	So-TR
RT	76	Wallace Unamba	6-4	330	Jr-TR
	70	Elvin Harris	6-7	314	Fr-TR
WR-X	12	Caleb Medford	6-1	198	Jr-1VL
	7	Nic Trujillo	6-1	176	Fr-RS
WR-Y	15	Luke Wysong	5-10	184	Jr-2VL-RS
	21	Javen Jacobs	5-9	190	So-TR
WR-Z	18	Ryan Davis	5-11	176	Sr&-TR
	14	Shawn Miller	6-2	194	So-TR
<u>TE</u>	5	Trace Bruckler	6-3	244	Sr-3VL-RS
	38	Isaiah Sillemon	6-1	303	Jr-2VL-RS
RB	6	Eli Sanders	5-11	194	Jr-TR
	21	Javen Jacobs	5-9	190	So-TR
-OR-	28	Naquari Rogers	5-11	209	Jr-TR#
-OR-	2	Andrew Henry	5-10	200	Sr&-1VL

SPECIAL TEAMS

Pos.	#	Player	Ht.	Wt.	ClEx.
PK	26	Luke Drzewiecki	6-0	181	Jr-2VL#
	35	Charles Steinkamp	6-5	205	So-1SQ-RS
КО	35	Charles Steinkamp	6-5	205	So-1SQ-RS
	26	Luke Drzewiecki	6-0	181	Jr-2VL#
Р	10	Aaron Rodriguez	5-11	195	Sr&-3VL
	35	Charles Steinkamp	6-5	205	So-1SQ-RS
LS	25	Hyrum Hatch	6-0	196	Fr-JC
	30	Brendan Durkin	6-1	206	So-1VL
Н	87	Justin Holaday	6-3	208	Jr-1VL-RS
	10	Aaron Rodriguez	5-11	195	Sr&-3VL
KR	15	Luke Wysong	5-10	184	Jr-2VL-RS
	21	Javen Jacobs	5-9	190	So-TR
	6	Eli Sanders	5-11	194	Jr-TR
PR	21	Javen Jacobs	5-9	190	So-TR
	15	Luke Wysong	5-10	184	Jr-2VL-RS

DEFENSE

Pos.	#	Player	Ht.	Wt.	ClEx.
WILL	9	Gabe Lopez	6-2	236	Sr*-1VL
	17	Okiki Olorunfunmi	6-6	252	Sr&-TR
DT	45	Kyler Drake	6-3	285	Sr-3VL-RS
	7	Tyler Kiehne	6-3	276	Jr-2VL
NT	99	Bryce Santana	6-2	301	Sr-3VL-RS
	97	Devin Brandt-Epps	6-3	303	Sr&-TR
END	89	Moso'oipala Tuitele	6-3	252	So-TR
	55	Antoineo Harris, Jr.	6-3	253	Sr*-TR
MIKE	24	Jayden Wilson	6-1	218	So-1VL
	22	Dimitri Johnson	6-1	233	Sr-1VL#
BUCK	33	Randolph Kpai	6-3	221	Jr-TS
	36	Hunter Wiggins	6-0	197	So-1VL
FCB	34	Noa Pola-Gates	6-0	183	Sr&-1VL
	18	Cam Watts	5-10	190	Sr*-TR
FS	8	Christian Ellis	6-0	202	Jr-2VL#
	20	Dereck Moore	6-3	205	So-1VL#
BS	1	Noah Avinger	6-0	186	Jr-TR
	3	David Murphy	5-10	193	So-1VL-RS
-OR-	39	Dominic Tatum	6-3	201	Sr&-TR
BCB	13	Bryson Taylor	6-0	175	Jr-2VL#
	77	Ishmael Az-Zahir	6-2	190	Sr&-TR
NICK	28	Nigel Williams	5-11	196	Jr-TR
	0	Bobby Arnold III	5-9	179	So-JC

BOLD denotes starter

#denotes has redshirt available

&denotes using super senior season

^{*}denotes has a super season year available



Roster Breakdown

LETTERWINNERS RETURNING (32)

Offense (11): QB (1) Devon Dampier* RB (1) Andrew Henry* WR (2) Ryan Davis*, Caleb Medford* TE (3) Trace Bruckler**, Magnus Geers*, Everett Hunter* OL (4) Jer'Marques Bailey**, Tavien Ford**, Travis Gray*, Isaiah Sillemon*

Defense (18): DL (4) Kyler Drake***, Tyler Kiehne*,* Joe Ray Maez**, Bryce Santana*** OLB (3) Gabe Lopez*, JaShon Lowery*, Landon Williams* LB (3) Dimitri Johnson*, Mihalis Santorineos*, Jayden Wilson* CB (1) Bryson Taylor* S (7) Tavian Combs***, Christian Ellis**, Dereck Moore*, David Murphy*, Noa Pola-Gates*, Aaron Smith*, Hunter Wiggins*

Specialists (3): K (1) Luke Drzewiecki*; LS (1) Brendan Durkin*; P (1) Aaron Rodriguez

STARTERS RETURNING (11)
Offense (2): WR Caleb Medford, TE Trace Bruckler

Defense (6): DL Tyler Kiehne, DL James Drake, DL Gabe Lopez, LB Dimitri Johnson S Dereck Moore, S Christian Ellis

Specialists (3): P Aaron Rodriguez, PK Luke Drzewiecki, LS Brendan Durkin

STARTERS LOST (14)
Offense (9): QB Dylan Hopkins, RB Jacory Croskey-Merritt, WR
Andrew Erickson, WR DJ Washington, OL JC Davis, OL Taurrian Teedo" Stafford, OL CJ James, OL Shancco "Ise" Matautia, OL

Defense (5): LB Syaire Riley, MLB Alec Marenco, CB Donte Martin, CB Zach Morris, S Jermarius Lewis

Specialists (0): None

REDSHIRTS/SQUAD MEMBERS RETURNING (19) Offense (12): QB (2) Isaiah Chavez**, Justin Holaday* RB (2) Ray Iwai, Jaylen Morgan WR (5) Michael Buckley, Nic Trujillo, Xavier Van, Luke Wysong**, Evan Wysong TE (0) None OL (3) Vincent Santos, Matthew Toilolo, Jacob Webb

Defense (6): DL (0) None OLB (2) Max Elkman, Max Lantzsch LB (3) Leo Gallegos, *Hunter Haemker**, Lucas Lucero CB (0) None (1) Skylar Cook

Specialists (1): K-P (1) Charles Steinkamp

INCOMING FRESHMEN (17)

Offense (8): QB (0) None RB (1) Josh Perry WR (4) Elijah Brody, Mateo Contreras, Terrell Davis, D'Angelo Mayes TE (0) None OL (3) Javier Marquez, Nico Rivera, Sa'Kylee Woodard

Defense (9): DL (0) None ENDS (3) Colby Brewer, Hyrum Mc-Carter, John Sierra LB (1) Blake Tabaracci CB (4) Devin Costello, Melaki Gutierrez, D'Sean Martinez, Keith Reddix S (1) Matthew Lashlev

Specialists (0): K (0) None

INCOMING TRANSFERS (42)

Offense (21): QB (3) Ryan Cook (South Dakota School of Mines), Emery Floyd (College of the Canyons), James Laubstein (Sussex County) RB (4) Javen Jacobs (Arizona State), Sol-Jay Maiava-Peters (BYU), Naquari Rodgers (Campbell), Eli Sanders (Iowa State)
WR (2) Kader Diop (San Diego Mesa), Shawn Miller (Illinois) TE
(1) Jackson Epes (Valdosta State) OL (11) McKenzie Agnello (Texas A&M-Commerce), Malik Alaine (NMMI), James Bailey (Texas A&M), Baraka Beckett (Campbell), Elvin Harris (Campbell), Lajuan Owens (Tulane), Richard Pearce (East Carolina), Griffin Schureman (Arizona State), Tevin Shaw (Houston), Jawaun Singletary (Grambling State), Wallace Unamba (FAU)

Defense (19): DL (3) De'jon Benton (USC), Devin Brandt-Epps (Old Dominion), Garrison Walker (Auburn) **ENDS (3)** Antoineo Harris, Jr. (Indiana State) Okiki Olorunfunmi (Weber State), Moso Tuitele (California) LB (3) Tirek Austin-Cave (West Virginia), Niko Bohler (Diablo Valley); Randolph Kpai (Nebraska) CB (7) Noah Avinger (San Diego State), Ishmael Az-Zahir (TCU), Pierre Kemeni, Avinger (sail Dieg State), Similael Azzalii (Tos), Pielle Keinler Jr. (Garden City), Jahvante Royal (Pittsburgh), Drew Speech (Monterrey Peninsula), Cam Watts (Texas Tech), Nigel Williams (Northwestern) **S (3)** Bobby Arnold III (Dodge City), Dominic Tatum (Washington State), Victor Villafuerte (Monterey Peninsula)

Specialists (2): LS (1) Hyrum Hatch (Snow College) K (1) Adrian Melesio (Delta JC)

*denotes number of letters won. italics denotes redshirt/squad member but has played in a game

The Opening List

Certainly, there won't be any travel issues this week one would think, not with a home game. There also shouldn't be any rain in the forecast at this point, and even if there is, it's not going to be the deluge that UNM saw at Auburn last week in which most of the first half was played in the rain, including a long, heavy second quarter downpour. Seriously, there was a guy with two of each kind of animal in the parking lot, but we digress.

The rain didn't deter the fans from coming out for Auburn's Homecoming game. That attendance was a complete sellout of 88,043, and Jordan-Hare Stadium was stuffed to the gills with fans. The 88,043 in attendance was large enough that if you moved the entirely of the stadium at 6:35 pm Central Time into the state of New Mexico (work with me), that stadium would be the fifth most-populous city in New Mexico, behind Albuquerque (560,274), Santa Fe (114,892), Rio Rancho (110,660) and Santa Fe (89,167).

It also was the eight-largest crowd to ever watch a Lobo Football game, and among the top-10 most attended games, the 19 points was the second-most that UNM has scored behind 21 points against Tennessee. The 26-point final margin was also the second-closest one of these games. Obviously we are just that kind of draw, but the top-10 most attended games in Lobo history is the subject of a jam-packed, stadium-stuffing Opening List.

DATE	SITE	SCORE
Sept. 8, 2012	Austin, Texas	Texas 45, UNM 0
Sept. 24, 2022	Baton Rouge, La.	LSU 38, UNM 0
Nov. 11, 2017	College Station, Texas	Texas A&M 55, UNM 14
Sept. 18, 2021	College Station, Texas	Texas A&M 34, UNM 0
Sept. 2, 2023	College Station, Texas	Texas A&M 52, New Mexico 10
Sept. 6, 1986	Knoxville, Tenn.	Tennessee 35, UNM 21
Sept. 16, 1983	Knoxville, Tenn.	Tennessee 31, UNM 6
Sept. 14, 2024	Auburn, Ala.	Auburn 45, UNM 19
Sept. 14, 2019	South Bend, Ind.	Notre Dame 66, UNM 14
Sept. 8, 2018	Madison, Wisc.	Wisconsin 45, UNM 14
	Sept. 8, 2012 Sept. 24, 2022 Nov. 11, 2017 Sept. 18, 2021 Sept. 2, 2023 Sept. 6, 1986 Sept. 16, 1983 Sept. 14, 2024 Sept. 14, 2019	Sept. 8, 2012 Austin, Texas Sept. 24, 2022 Baton Rouge, La. Nov. 11, 2017 College Station, Texas Sept. 18, 2021 College Station, Texas Sept. 2, 2023 College Station, Texas Sept. 6, 1986 Knoxville, Tenn. Sept. 16, 1983 Knoxville, Tenn. Sept. 14, 2024 Auburn, Ala. Sept. 14, 2019 South Bend, Ind.

0-3, But Not Like Those

The Lobos are 0-3 for the second time in five seasons, as the 2020 squad started out 0-5 before winning the final two games of the season. That almost shouldn't count as that was the year UNM couldn't really practice in groups larger than five and became the first team to play a full schedule completely outside its home state (eating "home" meals the day before a game in an abandoned casino).

The last time UNM started at 0-3 was in each of Mike Locksley's seasons, 2009, 2010 and 2011. However, the 2024 Lobos should not, nor ever, be confused with those Lobos, especially on offense.

The Lobos in each of those seasons never scored 19 points in a game in any of the first three games of those seasons, and UNM has done that in all three games this season.

In fact, UNM is averaging 29.7 points per game, and over UNM's 125 previous seasons, only nine times has a team averaged at least 30.0 points per game.

Towel Anvone?

You would think for a team that plays half of its games in the desert, rain wouldn't be a thing in Lobo football games, but you know where this is going. Amazingly, a year and a half ago Game Notes researched and documented every game temperature and condition if it was in a box score, going back to 1959. Overall,

47.0.....Points Per Game Against......20.0 5.6.....Average Per Rush.......4.1 173.0......Average Per Game.......148.3 64-112-4......Passing (Comp-Att-Int)......60-96-4 723......Passing Yards......837 5...... TD Passes...... 5 1242.......1282 3-1Fumbles-Lost2-1 +0.33.....+0.67 11/34 (32%).....Third Down Conversion......14-41 (34%) 3/4 (75%)......Fourth Down Conversion......2-3 (67%) 3-14 Sacks-Yards 5-14

NEW MEXICO STAT COMPARISON

UNM Category...... FS

UNM is now 18-25 after playing the vast majority of the game at Auburn in the rain, including a second quarter that saw a hard-driving rain that left everyone like a wet sponge.

The rain actually should have been a good omen for UNM, as the loss ended a streak of five straight rain game wins for UNM. Ironically, the last win in a rain game was last year against Fresno State, when UNM won 25-17.

Sept. 14, 2024	at Auburn	L 19-45
Nov. 18, 2023	at Fresno State	W 25-17
Sept. 30, 2017	Air Force	W 56-38
Nov. 7, 2016	Nevada	W 35-26
Oct. 24, 2016	at Hawai'i	W 28-21
Sept. 5, 2015	Mississippi Valley State	W 66-0



Lobos in the NCAA (2024)

Stat	Rank	<u>Value</u>
Total Offense	58	414.0
Rushing Offense	53	173.0
Passing Offense	62	241.0
Team Passing Efficiency	109	118.96
Scoring Offense	73	29.7
Total Defense	132	565.7
Rushing Defense	132	278.3
Passing Yards Allowed	124	287.3
Team Passing Efficiency Defense	129	180.23
Scoring Defense	T-130	47.0
Turnover Margin	T-49	0.33
3rd Down Conversion Pct	105	0.324
4th Down Conversion Pct	T-23	0.750
3rd Down Conversion Pct Defense	T-130	0.545
4th Down Conversion Pct Defense	T-46	0.400
Red Zone Offense	69	0.846
Red Zone Defense	T-93	0.917
Net Punting	122	34.09
Punt Returns	130	-1.50
Kickoff Returns	T-101	16.00
First Downs Offense	T-21	71
First Downs Defense	128	76
Fewest Penalties Per Game	T-124	9.33
Fewest Penalty Yards Per Game	100	69.00
Time of Possession	51	30:56
(133 teams ranked)		

Pre-Season Honors

Trace Bruckler - TE

Preseason All-Mountain West Athlon (4th team)

Tavian Combs - S

Preseason All-Mountain West Athlon (4th team)
Preseason All-Mountain West Phil Steele (4th team)

Kyler Drake - D

Preseason All-Mountain West Phil Steele (3rd team) Preseason All-Mountain West Athlon (4th team)

<u>Dimitri Johnson - LB</u>

Preseason All-Mountain West Athlon (4th team)

Andrew Henry - RB

Preseason All-Mountain West Athlon (4th team)

<u>Tyler Kiehne - NT</u>

Preseason All-Mountain West Phil Steele (4th team)

Caleb Medford - WR

Preseason All-Mountain West Athlon (4th team) Wuerffel Trophy Watch List Earl Campbell Tyler Rose Watch List

<u>Aaron Rodriguez - P</u>

Ray Guy Watch List

Isaiah Sillemon - OL

Preseason All-Mountain West Athlon (4th team)

Luke Wysong - WR/KR

Paul Hornung Watch List Comeback Player of the Year Watch List

Dampier's Big Day

Where do you park the damn boat? At the damn pier, and that's how you pronounce the name of Phoenix native and Minneapolis-born Devon Dampier's name.

For a second straight week, Devon Dampier set a career-high in passing yards as he threw for 291 against Auburn. Had it not been for a few penalties that called back a few completions, he would have been the first Lobo quarterback to record a 300-yard passing game since the 2021 season when Terry Wilson threw for 381 in a 34-25 win over New Mexico State.

Dampier has now thrown for 723 yards, besting his 2023 season total of 525 yards passing. His five touchdown passes are one behind his season total from 2023.

Extrapolating that 723 yards over a full season, he is on pace for 2,892 yards passing, a total that would rank him fifth on the all-time UNM single-season passing chart.

Can We Bring Them All to ABQ This Weekend?

Ryan Davis is from Roswell, Georgia, which isn't all that far from Auburn, Alabama. He also spent four seasons at UAB in Birmingham, so Davis needed about 40 or so tickets for friends and family.

UNM would like all of those folks in University Stadium because obviously Davis turns up with the fam is around. Davis, who had a career-high of 59 yards receiving in a game last year at Wyoming obliterated that with a 100-yard receiving game, becoming the first Lobo since Jeremiah Hixon last year to top the century mark.

He's the first guy not named Luke Wysong to lead the team in receiving yards this season.

Turnover Note (Non-Apple Division)

Personally I'd never eat one, but the rumor is that

those little apple turnovers at McDonald's are quite good. They might be, but are they are good as the Lobo defense when it comes to turnovers? The guess here is no.

*denotes Defensive TD

New Mexico last year over the first 10 games of the season forced turnovers in just two games, and that thats it. But, in the last two games, UNM forced a turnover against Fresno State (ironically on offense after throwing an interception) and against Utah State. This season, UNM has force two turnovers in every game this season, giving UNM a forced turnover in five straight games.

If UNM can force one turnover against Fresno State, it would give UNM a turnover in six straight games, and going back to the 2022 season, UNM force a turnover in six games over a 17-game stretch going back to October 18, 2022.

Technically Correct, the Best Kind of Correct

Mr. Burns of the Simpsons is sort of famous for loving the fact that "technically correct" is the "best kind of correct". It's not just correct that the Lobo offensive line, which has had every snap this season played by a player who had never played a snap on the offensive line as a Lobo, has allowed no sacks. It's technically correct, the best kind of correct.

Devon Dampier has not been sacked this year, and it seemed like UNM did allow a sack (a technicality sack actually) as Dampier was called for intentionally grounding a pass. On the play, Dampier fumbled a lateral when he was split out wide, and he just picked up the ball and chucked it out of bounds beyond the line of scrimmage. As a quarterback, if you are out of the pocket and throw a ball beyond the line of scrimmage while outside the tackle box, it's perfectly fine. The issue was he wasn't the quarterback ... he was the wide receiver, so he can't do that.

Normally, intentional grounding is a sack, but since there was no player in the area in which to credit the sack to, the play went down as a penalty for zero yards and a -14 yard rush, meaning that it's not just correct that UNM hasn't allowed a sack this year, but it's technically correct, the best kind of correct.

Turnover Note (Christian Ellis is Running Out of Things Version)

Christian Ellis not only stayed at UNM after the coaching switch, but he now sports a new number in 8. In game one this year he recovered a fumble, his first of his career. Game two, he had his first career pick. In looked like in game three, he had his first career forced fumble, but after a stat change, that forced fumble is now credited with Jayden Wilson.

Tu	irnov	er 1	able	
2023	Takeaways	Pts.	Giveaways	Pts.
at TAMU	0	0	1	7
TTU	2	14	2	0
NMSU	0	0	1	7
at UMASS	0	0	0	0
at WYO	0	0	2	7
SJSU	0	0	1	7
HAW	4	14	0	0
@NEV	0	0	3	18*
UNLV	0	0	2	14
@BSU	0	0	1	3
@FS	1	0	2	0
USU	1	0	0	0
Total	8	28	15	63
UNM Turnover			of 7 One 10 of	: 45\
UNM TO Scorin	ig iviargin: -35 (UNIVI 4-0	ot-7, Opp 10-ot	-15)
2024	Takeaways	Pts.	Giveaways	Pts.
MSU	2	14**	1	0
@ARIZ	2	7	2	10
@AUBURN	2	0	2	10
FS				
@NMSU				
AF				
@USU				
@CSU				
WYO				
@SDSU				
WSU				
@HAW		24	_	20
Total	6	21	5	20
UNM Turnover	iviargin: +1			

UNM TO Scoring Margin: +1 (UNM 3-of-6, Opp 4-of-5)

Super Annoying Stat

That's UNM's opponents field goal kicking over

the last three seasons, going 38-for-45 and that

would probably win the Groza Award. In 2022. opponents were 15-18, and last year 20-24. In

2024, so far UNM's opponents are 3-3.



Associated Press Poll (Sept. 8, 2024)

Pl. Team (First-place votes)	Record	Pts	Prev.
1. Texas (35)	1540	3-0	2
2 Georgia (23)	1518	3-0	1
3 Ohio State (5)	1461	2-0	3
4 Alabama	1358	3-0	4
5 Ole Miss	1316	3-0	5
6 Tennessee	1188	3-0	7
7 Missouri	1127	3-0	6
8 Miami (FL)	1094	3-0	10
9 Oregon	1093	3-0	9
10 Penn State	1050	2-0	8
11 Southern Cal	1008	2-0	11
12 Utah	912	3-0	12
13 Kansas State	836	3-0	14
14 Oklahoma State	742	3-0	13
15 Oklahoma	649	3-0	15
16 LSU	537	2-1	16
17 Notre Dame	477	2-1	18
18 Michigan	447	2-1	17
19 Louisville	418	2-0	19
20 Iowa State	354	2-0	21
21 Clemson	291	1-1	22
22 Nebraska	266	3-0	23
23 Northern Illinois	151	2-0	25
24 Illinois	137	3-0	NR
25 Texas A&M	82	2-1	NR

Others receiving votes: Memphis 77, Boise St. 62, Syracuse 62, UNLV 54, Boston College 47, Washington St. 30, Arizona 15, Iowa 15, Indiana 13, California 11, Liberty 10, Toledo 9, UCF 6, South Carolina 3, North Carolina 3, Arizona St. 3, BYU 2, Pittsburgh 1

AFCA Coaches Poll (Sept. 15, 2024)

Pl. Team	Record	Pts:	1st PlF	rev	.+/Hi/Lo
1 Georgia	3-0	.1358	42	1.	1/1
2 Texas	3-0	.1301	10	3.	+1 2/4
3 Ohio State	2-0	.1293	3	2.	1 2/3
4 Alabama	3-0	.1193	0	4.	4/5
5 Ole Miss	3-0	.1153	0	5.	5/6
6 Oregon	3-0	.1019	0	6.	3/6
7 Tennessee	3-0	.1009	0	9.	+2 7/15
8 Penn State	2-0	968	0	7 .	1 7/9
8 Missouri	3-0	968	0	8	8/11
10 Utah	3-0	834	0	10 .	10/13
11 Miami (FL)	3-0	831	0	12 .	+111/19
12 USC					
13 Oklahoma	3-0	697	0	13 .	13/16
14 Kansas State	3-0	662	0	15 .	+1 14/17
15 Oklahoma State	3-0	642	0	14 .	1 14/18
16 LSU					
17 Michigan					
18 Notre Dame					•
19 Clemson					
20 Louisville					
21 Iowa State					•
22 Nebraska					•
23 Memphis					
24 Texas A&M					
25 UNLV					•
					2 20/1111

Others receiving votes: Illinois 75; Washington State 38; Arizona 37; Northern Illinois 34; Syracuse 32; UCF 27; Pittsburgh 17; Iowa 17; Boise State 17; Arizona State 15; North Carolina 14; North Carolina State 12; California 10; Indiana 7; Michigan State 6; Liberty 6; Boston College 6; BYU 3; Washington 2; Toledo 1; South Florida 1; San Jose State 1; James Madison 1;

Regardless, Ellis has come a long way from taking his true freshman photo with a metal grill over his teeth.

Ellis, who had never recorded a takeaway in either of his first two seasons, did retake his freshman photo after he had someone else's teeth photoshopped over the metal grill. It should be noted that Ellis, one of only three players that get to wear a black shirt to work out (along with McKenzie Agnello and Luke Wysong) had a pec injury when he got to UNM and instead of coasting over his true freshman season, outworked pretty much everyone to get back on the field and play over the final seven games of the season, almost exclusively on special teams. He become a starter as a sophomore and is now blossoming in his third season.

The answer to the ultimate question of life, the universe, and everything

If you've ever watched The Hitchhiker's Guide to the Galaxy (and yes, I'm one of those who would say read the book ... it's so much better, and you should read more ... it's good for you), you know that the answer to the ultimate question of life, the universe and everything is the number 42.

That bodes well for UNM then. Beside the fact that the No. 42 is retired for the great Bobby Santiago, 42 represents the number of transfers into the Lobo program this season as Bronco Mendenhall and company needed to replenish and fortify, and better the roster. The 42 is easily the most in Lobo history, bettering the 30 from last year. Where does the 42 stand for the school with the most transfers? We did the research, and for the second straight year, Colorado has the most transfers, this time with 44 but they are tied with Charlotte, and UNM is third with 42. When you couple the transfers with the 17 freshmen, UNM has 59 newcomers, and that total ranks 12th overall.

Most Total Transfers

1.	Colorado	44
	Charlotte	44
3.	New Mexico	42
4.	Utah State	38
5.	New Mexico State	36
	North Texas	36
7.	San Diego State	33
	Arizona State	33
	Middle Tennessee State	33
10	. Houston	32

Most Total Newcomers

1.	North Texas 77
2.	Army 74
3.	Charlotte 71
4.	Navy 69
5.	Arkansas State64
6.	Colorado
7.	Michigan State 61
	Troy 61
9.	Nebraska 60
	Arizona State60
	Middle Tennessee State 60
12.	New Mexico59
	Houston59

Power 4 Fun

Well generally, playing a Power 4 isn't associated with fun, but it will be for UNM as the team will play two Power 4 teams (and one former Power 4 in Washington State). UNM took on Arizona and Auburn in backto-back games (with a bye week between the two games). It marked the first time UNM faced two Power 4 teams in the same season since 2015 when UNM lost to Arizona State in the regular season 34-10 and then to Arizona in the Gildan New Mexico Bowl 45-37. The last time UNM faced off with two such opponents in the regular season was in 2012 when UNM in Bob Davie's first season when UNM lost to Texas (45-0 in a game that was 10-0 at the half) and Texas Tech (49-14) in back-to-back weeks.

Speaking of the Schedule...

The Mountain West schedule is just seven games this season instead of eight, since the league has a scheduling alliance with Oregon State and Washington

State for the next two years this year only and those games don't count as conference games. Oregon State and Washington State also aren't involved in postseason awards as well.

However, UNM will have three bye weeks for the first time in a season in school history. The Lobos also have just five home games for the first time since 2005, which was also the last time that UNM played an 11-game schedule. Also, yes, we remember that UNM famously became the first time in since 1914 (Clemson) to play at least a seven-game season without a home game and the first time in FBS history to play an entire season without a home game or a game within its own home state. Still can't forget that one.

UNM will play just three homes games over the first 10 weeks of the season. The last time UNM had five non-conference games scheduled in a season was in 2012 when UNM went 3-2, beating Southern, New Mexico State and Texas State but losing at Texas Tech and Texas.

Taylor's Heater

Bryson Taylor over the first 21 games of his career, covering two seasons, had a grand total of one pass breakup. This year he has been on a little bit of a heater. Through three games, Taylor has six pass breakups, and he is more than halfway to getting his name on the single-season charts. Taylor would need just five more over the last nine games of the regular season to get on the list, as 11 would actually tie him for ninth place. The last time a Lobo had 11 PBUs in a season was in 2022 when Jerrick Reed II (who is now on the Seattle Seahawks) had 11. Taylor's six PBUs is tied for the national FBS lead and it's a high enough total that he would have tied for the team lead in both 2015 and 2018.

UNM's all-time record in overtime after beating UMass 34-31 in Week 4. UNM is 3-3 on the road, 2-3 at home, and 3-5 in single OT.



Career Starts (UNM only)

	FENSE							
	s							
16	Isaiah Chavez							
4	Devon Dampier					1	3	4
RBs	·	'19	.'20 .	'21	'22	'23	'24	Total
6	Eli Sanders						2	2
21	Javen Jacobs				0	0	1	1
TEs		'19	. 20 .	'21	'22	'23	'24	Total
5	Trace Bruckler			3	2	10	2	18
38	Isaiah Sillemon	-	-	0	2 (01)	3 (01)	-	5
19	Magnus Geers							
	ls							
15	Luke Wysong							
12	Caleb Medford							
18	Rvan Davis							
87	Justin Holaday							
					- 1 1			
14	Shawn Miller							
7	Nic Trujillo							
<u>OL</u>								
	Tavien Ford							
76	Wallace Unamba							
56	Beraka Beckett							
78	Richard Pearce							
66	McKenzie Agnello						3	3
75	Tevin Shaw						2	2
52	Lajuan Owens						1	1
DEI	FENSE							
DL		'19	. 20 .	'21	'22	'23	'24	Total
	Kyler Drake							
45	Kyler Drake			0	3	11	3	17
45 9	Kyler Drake Gabriel Lopez	 	 	0	3 	11 12	3 3	17 15
45 9 7	Kyler Drake Gabriel Lopez Tyler Kiehne	 	 	0 	3 	11 12 11	3 3	17 15 11
45 9 7 99	Kyler Drake Gabriel Lopez Tyler Kiehne Bryce Santana	 	 	0 3	3 0	11 12 11	3 3 	17 15 11
45 9 7 99 89	Kyler Drake	= = =	 	0	3 0 5	11 12 11 0	3 3 2	17 15 11 11
45 9 7 99 89 17	Kyler Drake	= = = =	 	0 3 	3 0 5	11 12 11 0	3 3 3 2	17 15 11 2
45 9 7 99 89 17 88	Kyler Drake	 		0 3 	3 0 5 5 1 (TE)	11 12 11 0 	3333 21	17 15 11 2 2
45 9 7 99 89 17 88 LBs	Kyler Drake	 		0 3 	3 0 5 1(TE)	11 12 11 0 0	3 3 3 2 1 1	171511121111
45 9 7 99 89 17 88 <u>LBs</u> 22	Kyler Drake	 		0	3 0 5 1(TE) '22	11 12 11 0 0 23 11	3 3 21 2 22	
45 9 7 99 89 17 88 <u>LBs</u> 22 24	Kyler Drake			0 3 	3 0 5 1 (TE) 	11 12 11 0 0 11	3 3 3 2 1 2 24 2	
45 9 7 99 89 17 88 <u>LBs</u> 22 24 11	Kyler Drake		 	0 3 3 21	3 0 5 1 (TE) 22	11 12 11 0 0 0 0 11 2	3 3 3 2 1 24 2 3	17151112111
45 9 7 99 89 17 88 LBs 22 24 11	Kyler Drake	 		3	3 0 5 1 (TE)	11 12 11 0 0 0 0 0 11 222	3 3 2 1 24 2 3	17151112111
45 9 7 99 89 17 88 <u>LBs</u> 22 24 11 33	Kyler Drake			0	3 05 5 1 (TE)	11 12 11 0 0 0 0 0 11 22222	3 3 3 2 1 2 2 3 2 1 2 3	
45 9 7 99 89 17 88 <u>LBs</u> 22 24 11 33	Kyler Drake				3 0 5 1 (TE) 22 	1112110	3 3 2 1 2 2 3 1 2 3 1 2 1	1715111111
45 9 7 99 89 17 88 <u>LBs</u> 22 24 11 33	Kyler Drake				3 0 5 1 (TE) 22 	1112110	3 3 2 1 2 2 3 1 2 3 1 2 1	1715111111
45 9 7 99 89 17 88 LBs 22 24 11 33 DB	Kyler Drake				3 0 5 1(TE) 22 	110	33321	1715111111
45 9 7 99 89 17 88 <u>LBs</u> 22 24 11 33 <u>DBs</u>	Kyler Drake				3 0 5	11 12 11 0 0 0 11 2 2 2 2 2 2 2 2 2 	3 3 2 1 24 23 1 24 3	
45 9 7 99 89 17 88 LBs 22 24 11 33 DB 16 8	Kyler Drake				3 0	1112	33	
45 9 7 99 89 17 88 LBs 22 24 11 33 DB 16 8	Kyler Drake				3	1112	3 3 2	
45 9 7 99 89 17 88 LBs 22 24 11 33 DB : 16 8 13 34 20	Kyler Drake				3	1112110	3 3 2	
45 9 7 99 89 17 88 LBs 22 24 11 33 DB : 16 8 13 34 20 1	Kyler Drake Gabriel Lopez Tyler Kiehne Bryce Santana Moso Tuitele Okiki Olorunfunmi Joe Maez Dimitri Johnson Jayden Wilson Mihalis Santorineos Ja'Shon Lowery Randolph Kpai Tavian Combs Christian Ellis Bryson Taylor Noa Pola-Gates Noah Avinger				3	111211	333	
45 9 7 99 89 17 88 LBs 22 24 11 33 DBs 16 8 13 34 20 1	Kyler Drake	'19			3	111211	3333	
45 9 7 99 89 17 88 LBs 22 24 11 33 DB: 16 8 13 34 20 1 29 0	Kyler Drake		'20		3		333	
9 7 99 89 17 88 LBs 22 24 11 33 DB 16 8 13 34 20 1 29 0 18	Kyler Drake Gabriel Lopez Tyler Kiehne Bryce Santana Moso Tuitele Okiki Olorunfunmi Joe Maez Dimitri Johnson Jayden Wilson Mihalis Santorineos Ja'Shon Lowery Randolph Kpai Tavian Combs Christian Ellis Bryson Taylor Noa Pola-Gates Dereck Moore Noah Avinger Aaron Smith Bobby Arnold III Cam Watts				3	11	333	
45 9 7 99 89 17 88 LBs 22 24 11 33 DB: 16 8 13 34 20 1 29 0	Kyler Drake				3	11	333	

Lobos in the NFL

Sanders is entering his seventh season with Miami after getting drafted in the seventh round by Miami. Over his first six seasons he was 233-for-240 on extra points in his career and 150-for-180 on field goals, with a long of 57. He has hit 360 of 486 kickoffs for touchbacks. He was named to the PFWA 2018 All-Rookie Team and is Miami's all-time leader in field goal accuracy. He has six game-winning field goals in the final two minutes and in overtime, and he also has a touchdown reception in his career. He led the NFL in field goals and points in 2020.

Corey Bojorquez Cleveland Browns Punter

Bojorquez is in his third season with Cleveland after one year with Green Bay and his first three with Buffalo. He spent the 2018 camp with New England after earning an invite to tryout camp and then getting signed to a free agent contract. He was snagged off waivers by Buffalo and started for three seasons. He then signed a free agent contract with the L.A. Rams, but was traded to Green Bay right before the 2021 season. He has played in 90 career games with a 46.8 career average. In 2020 Bojorquez led the NFL with a 50.8-yard average, just the fourth 50.0-yard average in NFL history. In 2021, his 82-yard punt was the longest in the NFL.

Jerrick Reed II Seattle Seahawks Safety

Reed is in his second season with the Seahawks after being drafted by the team in the sixth round in 2023. In his first season, playing mostly on special teams, he recorded 11 tackles in 10 games before a season-ending injury

D'Angelo Ross Houston Texans Defensive Back

Ross is in his fifth season after signing a free agent contract with the Houston Texans. After two years on New England's practice squad, he was activated for New England's final game of the 2020 season and then played three games in 2021. In 2023 he saw action in 13 games. Overall he has played in 16 NFL games with one start, and has 11 tackles to his credit.

Well That was Fast...

When Bronco Mendenhall was hired, on that day (December 6, 2023), he was quite obviously 12th in terms of longevity among all Mountain West coaches at one day.

When the season starts, just 253 days later ... amazingly he is tied for seventh, and he would be fifth if the announcement was three days earlier. Seriously. The 2024 season will see eight new head coaches in the Mountain West, and that's easily the most new coaches since the 1999 season, when all nine coaches were new to the Mountain West ... because it was the first season of the league.

Mountain West Coaches By Longevity of December 5, 2023				Mountain West Coaches By Longevity on August 24,2024			
No.	Coach	School	Hired	No.	Coach	School	Hired
1.	Troy Calhoun	Air Force	12/22/06	1.	Troy Calhoun	Air Force	12/22/06
2.	Craig Bohl	Wyoming	12/8/13	2.	Jay Norvell	Colorado State	12/6/21
3.	Brent Brennan	San Jose State	12/7/16	3.	Timmy Chang	Hawai'i	1/22/22
4.	Brady Hoke	San Diego State	1/8/20	4.	Barry Odom	UNLV	12/6/22
5.	Blake Anderson	Utah State	12/12/20	5.	Spencer Danielson	Boise State	12/3/23
6.	Jay Norvell	Colorado State	12/6/21	6.	Jeff Choate	Nevada	12/4/23
7.	Jeff Tedford	Fresno State	12/8/21	7.	Bronco Mendenhal	New Mexico	12/6/23
8.	Timmy Chang	Hawai'i	1/22/22		Sean Lewis	San Diego State	12/6/23
9.	Barry Odom	UNLV	12/6/22		Jay Sawvel	Wyoming	12/6/23
10.	Spencer Danielson	Boise State	12/3/23	10.	Ken Niumatalolo	San Jose State	1/21/24
11.	Jeff Choate	Nevada	12/4/23	11.	Nate Drieling	Utah State	7/2/24
12.	Bronco Mendenhall	New Mexico	12/6/23	12.	Tim Skipper	Fresno State	7/15/24

Things We Never Thought We Would Type

Bronco Mendenhall is currently seventh among all FBS coaches in total wins with 135. The 135 wins is the most for a coach hired by UNM at the time of his hiring. Mendenhall was actually eighth when he was hired, but then Nick Saban retired. We opted not to send him a

card (we might be a Dolphin fan). Mendenhall has 135 wins, and he will need more retirements as in sixth place is Kyle Whittingham with 162 wins.

Mendenhall is also fifth in all-time MW wins with 39, a neat trick considering only six of his 11 seasons at BYU were as members of the Mountain West. He is also fifth in all-time winning percentage.

All of those lists, along with Mendenhall's record against all opponents and other fun statistical stuff like that is located on his pages starting on pages 31 and 32.

They Were Just Keeping Up With the Head Coach

In the past coaching cycle, two different publications named Bronco Mendenhall either an A or A+ hire, or the best hire of the coaching cycle. 247 Sports graded all of the coaching hires (doing so twice, as it had looked settled until Nick Saban

retired, kicking off a chain of coaching moves that necessitated some new grades). That didn't matter as the only coach in the complete hiring cycle to get an A+ grade was the hire of Mendenhall. CBS Sports also gave out one A+ and it was for Mendenhall's hire.

Athlon Sports ranked the hire of Mendenhall as the best of the cycle with an A+, well, the players had something to shoot for grade wise. Now, UNM's grade report history goes back to 1988 (obviously there were grades before 1988, but as for good record-keeping of those grades? Whoever had them doesn't work here anymore), so over the course of the previous 75 semesters, the best the Lobo Football had every done collectively was a 3.05 in the Spring of 2023. The team actually had a 3.10 in the pass/fail COVID semester of the Spring of

What did the team do in the first semester under Bronco Mendenhall? They destroyed the old record. The team, a team with over 30 newcomers and transfers last semester AND still had players on scholarship that were in the transfer portal, recorded a 3.22 GPA.

It marked the highest GPA in the history of the program, and it very quick tangible piece of evidence that it's a whole new era.

Eight is Enough? Is it?

Bronco Mendenhall has been a head coach for 17 previous seasons, so that's a lot of players that he has coached. Well, it would only

stand to reason that at least one of them would eventually be on his staff for year 18.

But eight?

Among the 10 full-time assistant coaches on staff for Mendenhall, eight were coached by Mendenhall in college.

The great eight are Jason Beck (BYU), Famika Anae (BYU), Kirk Garner (Virginia), Matt Johns (Virginia), Nick Howell (BYU), Shane Hunter (BYU), Jan Jorgensen (BYU) and Charles Mack (Virginia). Only Micah Simon and Donte Wilkins were not coached in college at any point by Mendenhall.

It got us (and Bronco) wondering if that was the most in the country. It's not even

Interesting Stat

That's the number of times in the last 14 seasons that UNM started the same quarterback in the season opener in back-to-back seasons. That happened in 2013 and 2014, when Cole Gaustche started the season opener against UTSA (2013) and UTEP (2014) in back-to-back seasons.

Scoring Stat

18

That's number of touchdowns responsible for by Devon Dampier in his 12-game career. In order to make the career list, he would need to get to 37 touchdowns responsible.



UNM vs. Ranked Teams

New Mexico is 6-61 all-time against ranked opponents dating back to the 1940 season. UNM is 4-26 at home vs. ranked opponents, 2-34 on the road and 0-1 on neutral fields. UNM's last win over a ranked opponent was on October 25, 2003 when the Lobos won at No. 23 Utah 47-35. UNM's last win over a top 10 program was also against Utah, a 23-21 win on November 5, 1994. UNM is 1-18 all-time against top-10 teams and 0-5 vs. top-five teams. UNM has lost 26 straight to ranked foes.

top-live tealis. Only has lost 20 straight to failked loes.			
Opponent (RK)	Res	Score	Date
Texas Tech (18)	W	19-14	Nov. 30, 1940
at Army (1) Air Force (9)	L L	0-51 7-45	Nov. 11, 1950
Wyoming (7)	L	6-42	Nov. 22, 1958 Nov. 11, 1967
at Kansas (8)	Ĺ	7-68	Oct. 5, 1968
at Arizona State (9)	Ĺ	21-33	Nov. 21, 1968
Arizona State (14)	Ĺ	28-60	Oct. 23, 1971
at Arizona State (19)	Ĺ	7-60	Nov. 11, 1972
Arizona State (12)	Ĺ	24-67	Oct. 6, 1973
Arizona (15)	Ĺ	10-15	Sept. 28, 1974
at Arizona State (14)	L	7-41	Oct. 26, 1974
Arizona State (11)	L	10-16	Oct. 11, 1975
at Arizona (17)	W	44-34	Oct. 25, 1975
BYU (19)	L	8-21	Nov. 13, 1976
at BYU (14)	L	19-54	Sept. 30, 1977
at BYU (11)	L	7-59	Oct. 27, 1979
BYU (19)	W	25-21	Sept. 6, 1980
at Missouri (17)	L	16-47	Sept. 13, 1980
at BYU (19)	L	21-66	Oct. 15, 1983
BYU (4)	L	0-48	Oct. 25, 1984
Air Force (18)	L	12-49	Sept. 28, 1985
at Nebraska (13)	L	7-38	Oct. 5, 1985
BYU (9)	L	23-45	Oct. 19, 1985
at Tennessee (10)	L	21-35	Sept. 6, 1986
at BYU (9)	L	30-31	Sept. 13, 1986
BYU (19)	L	3-24	Sept. 2, 1989
Fresno State (23)	W	45-22	Nov. 18, 1989
Arizona (20)	L	10-25	Sept. 15, 1990
at Wyoming (23) at BYU (7)	L	22-25 31-55	Oct. 13, 1990 Oct. 29, 1990
BYU (19)	Ĺ	31-33	Sept. 4, 1993
Colorado State (21)	Ĺ	31-34	Oct. 1, 1994
Utah (8)	w	23-21	Nov. 5, 1994
Texas Tech (22)	L	7-34	Oct. 28, 1995
at BYU (25)	L	14-17	Sept. 21, 1996
vs. Colorado State (20)	L	13-41	Dec. 6, 1997
BYU (20)	L	7-31	Oct. 16, 1999
BYU (17)	L	20-24	Oct. 13, 2001
at N.C. State (25)	L	14-34	Aug. 24, 2002
at Colorado State (20)	L	14-22	Nov. 23, 2002
at Utah (23)	W	47-35	Oct. 25, 2003
Utah (14)	L	7-28	Oct. 1, 2004
at BYU (23)	L	17-42	Nov. 18, 2006
at BYU (8)	L	3-21	Oct. 11, 2008
Utah (9)	L	10-13	Nov. 1, 2008
at Utah (14)	L	14-45	Nov. 7, 2009
BYU (22)	L	19-24	Nov. 14, 2009
at TCU (4)	L	10-51	Nov. 28, 2009
at Oregon (11)	L	0-72	Sept. 4, 2010
Utah (14)	L	14-56	Sept. 18, 2010
TCU (3)	L	17-66	Nov. 27, 2010
at Arkansas (13)	L	3-52	Sept. 10, 2011
at Boise State (8)	L	0-45	Dec. 3, 2011
at Texas (17)	L	0-45	Sept. 8, 2012
Boise State (24)	L	29-32	Sept. 29, 2012
at Fresno State (15)	L	28-69	Nov. 23, 2013
Arizona State (17) at Colorado State (22)	L	23-58 20-58	Sept. 6, 2014 Nov. 22, 2014
Boise State (19)	L	21-49	Oct. 3, 2016
at Wisconsin (5)	Ĺ	14-45	Sept. 8, 2018
Boise State (23)	Ĺ	14-45	Nov. 16, 2018
at Notre Dame (7)	L	14-66	Sept. 14, 2019
at Boise State (19)	Ĺ	9-42	Nov. 16, 2019
at Texas A&M (5)	Ĺ	0-34	Sept. 18, 2021
at San Diego St. (25)	Ĺ	7-31	Oct. 9, 2021
at Texas A&M (23)	Ĺ	10-52	Sept. 2, 2023
at Arizona (21)	L	39-61	Aug. 31, 2024

The only school with even FOUR assistant coaches that played at one time for the head coach is lowa, as Kirk Ferentz has coached four of his players. Utah is close, but of their four players, two played under Kyle Whittingham when he was an assistant coach at Utah.

It should be noted that UNM's total doesn't include guys like Director of Operations Joe Spaziani or Director of Scouting Evan Butts or several of UNM's graduate assistants.

All New Line, Same Great Performance

The strength of the 2023 Lobo Football team was the offensive line. It's also why in this day and age, one guy graduated and the other four transferred to Power 4 schools. In their stead, Bronco Mendenhall has 16 new offensive lineman, and six of those have now made their first FBS starts.

Overall, nine Lobos have seen snaps on the offensive line this season, and after three games, Devon Dampier has hardly been touched. The Lobo offensive line hasn't allowed a sack yet this season, and according to PFF, the line has allowed one hit on Dampier charged to them.

Amazingly, every single snap taken by an offensive lineman this season did not take a snap for UNM last season and of the 1112 snaps taken by offensive linemen this season, five (Matthew Toilolo) have been taken by a player who was even on the roster last year, a paltry

The Old Man Down the Road

In 1984, Credence Clearwater Revival frontman John Fogerty had his first solo top 10 hit after a 13-year solo career with "The Old Man Down the Road", hitting number ten on the Billboard charts. In 2024, forty years later, the Lobos could potentially play that song for a freshman. Colby Brewer is a member of the squad, and he is the oldest position player in the FBS in 2024 checking in at 29 years of age. He is just ahead of Arkansas wide receiver Monte Harrison as Brewer a little over two months older.

While Harrison's excuse is a good one, having played baseball (including 50 games with the Marlins and Angels and being one of four players traded for eventual National League MVP Christian Yelich), it's not as good as Brewer's. What's he been doing?

Dismantling bombs. Seriously.

Brewer was in the United States Navy from 2015-2024, serving as in Navy Special Operations for nine years. His primary responsibility was disarming bombs and IED (improvised explosive device). Suddenly running down on special teams isn't a big scary thing. Brewer is the oldest position player, and overall he is the sixth-oldest player in the game.

Oldest Players in FBS	School	Hometown	Birthday	Age on 8/24/24
Luke Larsen (P)	East Carolina	Keilor Park, Australia	7/18/1992	32
Jordan Noyes (K)	Colorado State	Dartford, England	8/3/1992	32
Hugh Robertson (P)	Illinois	Melbourne, Australia	1/16/1993	31
Eric Goins (K)	Notre Dame	Herndon, Virginia	12/25/1993	30
Mark Crawford (P)	Minnesota	Perth, Western Australia	12/28/1993	30
*Colby Brewer (LB)	New Mexico	Lynchburg, Virginia	5/30/1995	29
*Monte Harrison (WR)	Arkansas	Lee's Summit, Missouri	8/10/1995	29
*Alex Raich (LB)	Kansas	Chur, Switzerland	11/17/1996	27
Mark Vassett (P)	Colorado	Melbourne, Australia	12/4/1996	27
Adam Jacklin (P)	UTEP	Melbourne, Australia	8/2/1997	27
*David Marshall (DL)	Baylor	Waxahachie, Texas	11/11/1997	26
*Cam McCormack (TE)	Miami	Bend, Oregon	4/2/1998	26
*Keenan Pili (LB)	Tennessee	Las Vegas, Nevada	5/29/1998	26
Wilson Berry (P)	Kentucky	Maribyrnong, Australia	6/8/1998	26
*Sylvian Yondjouen (DL)	Georgia Tech	Ruisbroek, Belgium	6/21/1998	26
*Syrus Dumas (CB)	UTSA	Birmingham, Alabama	10/16/1998	25
*Fa'Najae Gotay (LB)	Auburn	Fort Meyers, Florida	11/12/1998	25
*non-kicker				

Symbolism

If you look at UNM's roster on previous pages, there's a lot of symbols, so much so that you might think professor Robert Langdon was needed or maybe did the roster himself. However, with COVID still being a thing we are all dealing with (it was only three years ago, which is baffling), here is what everything means.

In the experience column, returners either have a 1VL, 2VL or 3VL, meaning you lettered that many times (played more than four games or made a start) an SQ, which means you were on the team but didn't play enough, on an RS, which means they redshirted. If you redshirt, that RS stays with you for the duration of your career (provided you redshirted at UNM).

New players have either HS for high school last year, JC for junior college last year, or TR for a transfer that played at a four-year school last year.

As for the symbols, if you see a # sign, that just means a player has a redshirt year available. There are a few players (Kyler Drake for example) who have redshirted already, but still have a redshirt available, because their redshirt year was the

2020 COVID season. An * (Jahvante Royal) means that player has a potential super senior year available due to playing in the 2020 COVID season. An & (Aaron Rodridguez) means that player is utilizing his super senior year this season, so they are done after this.

Stat Frank Hates Updating

5,439

That's the number of days since UNM's last blocked punt (October 31, 2009 to August 24, 2024). The Lobos have the longest streak in the FBS. Overall, opponents have punted 849 consecutive times without a Lobo block. The next longest streak? Utah has the next longest streak at October 24, 2015.



Series History vs. Fresno State

Fresno State owns a 15-6 lead in the all-time series, a pecular one which featured a strange four-year stretch that featured a shocking diss, an even more shocking upset and then Fresno State's coach exacting some revenge on UNM.

It started, according to the Albuquerque Journal's Rick Wright in 1988, when Fresno State won 68-21 and Bulldog head coach Jim Sweeney apologized in the local paper, stating to not judge his team by that game as he thought Fresno State played bad, saying "We could have scored 100 on them". The next year UNM was 1-10 and Fresno State was 10-0, and UNM scored an improbable 45-22 win, leading to Lobo fans chanting "Sweeney is a Weenie".

Two years later, he took out his revenge, running up 94 points. It was 59-7 with seven seconds left in the half and Sweeney called time out to try and score, which Fresno State did to make it 66-7 at the break

In 2020, UNM ended a seven-game, 26-year losing skid to Fresno State, winning 49-39 in Las Vegas, knocking the Bulldogs out of a bowl game in the process. Last year UNM got a 25-17 win in Fresno, its first win there since 1994.

UNM hasn't defeated Fresno State in Albuquerque since 1989, losing six in a row in Albuquerque.

Sito	Score
	W 25-17
	L 9-41
	L 7-34
	W 49-39
	L 7-38
	L 0-38
	L 24-35
1 1 1	L 28-69
	L 32-49
	L 20-28
1 1 1	L 34-51
	W 49-32
'	L 24-41
1 1 1	L 28-31
'	L 17-94
'	L 17-24
'	W 45-22
	L 21-68
	W 29-0
	L 14-20
'	W 34-3
	Site Fresno, CA Albuquerque, NM Fresno, CA Las Vegas, NV Albuquerque, NM Fresno, CA Albuquerque, NM Fresno, CA Albuquerque, NM Albuquerque, NM Fresno, CA Fresno, CA Fresno, CA Albuquerque, NM Fresno, CA Albuquerque, NM Fresno, CA Fresno, CA Fresno, CA Fresno, CA Fresno, CA Fresno, CA Albuquerque, NM Albuquerque, NM Albuquerque, NM Albuquerque, NM Fresno, CA Albuquerque, NM Albuquerque, NM Fresno, CA Albuquerque, NM

The University of New Mexico

We wish more teams adopted this. Apparently we aren't alone. MW Wire praised Lobo Football and stated "@UNMLoboFB has done an exceptional job on their roster page clarifying this exact thing (COVID eligibility). Every team should do the same."

Ray Guy Candidate ... with a Rested Leg (Finally)

Aaron Rodriguez, UNM's Ray Guy candidate, must have really enjoyed last season. After back-to-back years in 2021 and 2022 where he finished the regular season as the nation's leader in most punts, Rodriguez practically had a vacation in 2023, punting just 52 times. Rodriguez, who is entering his sixth and final year of college football in 2024 (we think, who really knows these days), but he has the chance to really cement his name into the UNM record books.

Rodriguez punted three times against Auburn (reminder he used to punt three times a quarter in the past). Overall, he has punted 225 times in his Lobo career and he has amassed 9,697 yards overall, and he is third on the career average list at 43.1 yards per punt. The school record for most total punts is 276 by Tyler Gaus from 2002-05. That puts Aaron 51 punts away with a minimum of nine games left (we would prefer he NOT get the record)

Additionally, the record for most total yards is 11,096, putting Rodriguez 1,516 yards away. If Aaron punts 52 times, like he did last year, he would need to average just 35.4 yards per punt to become the all-time Lobo leader in total yards.

The neat thing is Rodriguez will become just the fourth Lobo punter to lead the team in punting four straight years, joining Ron Keller (1983-86), Gaus (2002-05), and the last to do it, Ben Skaer (2010-13).

Rodriguez started his career at Missouri in 2019 and 2020, where he was not only a teammate of transfer Ishmael Az-Zahir, but both other those guys were teammates of current graduate assistant coach Tre'Vour Wallace-Simms.

SEASON PUNTING AVERAGE

_		Year	No.	Yards	Avg.
1.	Corey Bojorquez	2017	67	3,170	47.3
2.	Tyson Dyer	2019	59	2,718	46.1
3.	Ben Skaer	2013	47	2,152	45.9
4.	A.L. Terpening	1954	41	1,869	45.6*
5.	Mike Nesbitt	1993	53	2,387	45.0
6.	Tyson Dyer	2018	74	3,278	44.3
7.	Steve Bauer	1973	61	2,699	44.2
8.	Aaron Rodriguez	2022	81	3,578	44.2
9.	Adam Miller	2009	64	2,819	44.0
10.	Ben Skaer	2012	54	2,368	43.9

CAREER PUNTING AVERAGE (100 punts)

		Years	No.	Yards	Avg.
1.	Corey Bojorquez	2016-17	116	5,237	45.15
2.	Tyson Dyer	2018-20	133	5,996	44.12
3.	Aaron Rodriguez	2021-present	225	9,697	43.09
3.	Mike Nesbitt	1992-93	103	4,418	42.89
4.	Jason Bloom	1995-98	181	7,743	42.78
5.	Ron Keller	1983-86	252	10,737	42.60
6.	Steve Bauer	1973-74	131	5,556	42.41
7.	Zack Rogers	2012-15	124	5,223	42.12
8.	Adam Miller	2008-09	122	5,129	42.04
9.	Ben Skaer	2010-13	259	10,858	41.93

Global Stat

7

That's the number of countries represented on the 2024 roster for UNM with players from Japan (Ray Iwei), Germany (Max Lantzsch), Canada (Pierre Kemeni, Jr.), France (Malik Alaine), Mexico (Michael Buckley), Switzerland (Magnus Geers) and obviously the U.S. It's almost eight but Mihalis Santorineos, who was born in Greece, lists his hometown as Rohnert Park, California. Temple also has seven, and Boise State and Hawai'i are next with six countries.

Reminder No One is Actually Born in Florida...

If it feels like the United Nations is interested in Lobo Football ... well they should be. Everyone should be, but the U.N. really should be. New Mexico is tied with Temple for the most countries represented on its football roster as both schools have seven players. Along with the United States, the Lobos have players from Japan (Ray Iwei), Germany (Max Lantzsch), Canada (Pierre Kemeni, Jr.), France (Malik Alaine), Mexico (Michael Buckley), and fittingly Switzerland (Magnus Geers) to keep things neutral between North America and the rest of the world.

Now, since the list is not where you are born, but where your hometown is listed, it's seven, but if it was where you are born, it would actually be nine for UNM as Randolph Kpai was born in Ghana and lived in Liberia before coming to the United States as in infant, and Mihalis Santorineos was born in Greece, but lists his hometown as Rohnert Park. While Rohnert Park is lovely, it's also not Thessaloniki Greece, home of Thermiac Gulf, the Heptapyrgion and the Arch of Galeius either.

School	No.	Countries Represented
New Mexico	7	(U.S., Canada, Mexico, Switzerland, Germany, France, Japan
Temple	7	(U.S., Australia, Canada, England, Germany, Sweden, Nigeria)
Boise State	6	(U.S. Australia, Egypt, The Bahamas, Ireland, Germany)
Hawai'i	6	(U.S., American Samoa*, Australia, Canada, Japan, Samoa)
Colorado State	5	(U.S., Canada, England, Australia, Japan)
Mississippi State	5	(U.S., Canada, England, Nigeria, Cuba)
FAU	5	(U.S., Australia, Canada, Germany, Puerto Rico*)



Birthday Chart

August Date	Player/Coach	Age
20	Garrison Walker	23
21	Coach Jan Jorgensen	40
22	Caleb Medford	23
23	Tavian Ford	22
28	Nic Trujillo	20
29	Okiki Olorunfunmi	23
30	Tavian Combs	22
September		
Date	Player/Coach	Age
3	Josh Perry	20
5	Hyrum McCarter	18

Jehreinn	CI	
Date	Player/Coach	Age
3	Josh Perry	20
5	Hyrum McCarter	18
8	Ja'Shon Lowery	22
9	Vincent Santos	24
10	Evan Wysong	20
13	James Laubstein	22
15	Tirek Austin-Cave	23
15	Niko Bohler	21
19	Trace Bruckler	22
19	Adrian Melesio	21
20	Pierre Kemeni, Jr.	23
21	Javen Jacobs	21
21	D'Sean Martinez	2:
22	Emery Floyd	22
22	Sa'Kylee Wooard	19
25	Tre'Vour Wallace-Simms	27
25	Zach Benedict	22
25	Kader Diop	21
26	Ishmael Burdine	24
28	Noah Avinger	23
29	Noa Pola-Gates	24

October

Date	Player/Coach	Age
4	Richard Pearce	22
4	Devon Dampier	20
6	Max Lantzsch	22
6	Luke Drzewiecki	21
8	Antoineo Harris, Jr.	23
9	Joe Ray Maez	21
10	Isaiah Chavez	23
10	Jayden Wilson	20
15	Lucas Lucero	21

November

Date	Player/Coach	Age
2	Tyler Kiehne	22
5	Coach Shane Hunter	40
6	Bryce Santana	23
10	Dimitri Johnson	22
23	David Murphy	22
24	Coach Logan Ruiz-Jones	27
25	Coach Da'Vante Cross	27
25	Cam Watts	24
28	Devin Brandt-Epps	23
28	Blake Tabaracci	19

December

Date	Player/Coach	Age
6	Hunter Wiggins	20
12	Nigel Williams	23
12	Mihalis Santorineous	22
16	Charles Steinkamp	21
20	Jackson Epes	24
27	Christian Ellis	21
31	Lajuan Owens	20

Oldest Lobo: Colby Brewer (5/30/1995) Youngest Lobo: Hyrum McCarter (9/5/2006)

Note that both the youngest and oldest Lobos are freshmen.

Can You Buy the Schedule Maker a Fruit Basket? Is This Allowed?

With the additions of Washington State and Oregon State into the Mountain West for a scheduling alliance, the Mountain West dropped one conference game, meaning the league will be decided on a seven-game season. It also means that every team in the league will miss four conference opponents.

Somehow, UNM lucked on in a way. Last year, three teams tied for first place in the Mountain West at 6-2. Boise State and UNLV were the team teams to move onto the Mountain West title game, with San Jose State the odd man out. In 2024, every Mountain West team has to play at least one of those teams ... except UNM, who through sheer randomness, will miss all three of those teams.

UNM Adding to the Chart

Here is the top-10 list of teams UNM has defeated based on the number of Lobo wins:

Opponent	Wins	Game Date/Result
New Mexico State	73	Sept. 28
UTEP	43	Not on schedule
Wyoming	36	Nov. 2
Colorado State	25	Oct. 26
Northern Arizona	24	Not on schedule
Arizona	20	L 39-61
Utah	17	Not on schedule
San Diego State	15	Nov. 8
BYU	14	Not on schedule
Albuquerque Indian School	l 14	Not on schedule
Air Force	14	Oct. 12
Utah State	13	Oct. 19

Totally Football

If you ever watched Ted Lasso (and if you haven't seriously ... borrow an Apple password and watch it) you know that in season three they switch AFC Richmond to "Total Football". While it's sort of not known what "Total Football" actually is, in football there is a thing called "Total Offense", which combines passing yards per game and rushing yards per game ... that's total offense.

Devon Dampier is the Mountain West leader in total offense as the only player averaging over 300 yards a game. Dampier is averaging 306.0 yards per game of total offense, with 241.0 yards passing per game and 65.0 yards rushing per game. These numbers reflect a stat change that took a -14 yard loss on a botched backwards lateral away from him.

Among Group of 5 Group of 6 players, Dampier is tied for second overall behind only John Mateer of Washington State and he is tied with Chandler Morris of North Texas. Overall, Dampier is tied for 15th nationally.

Dampier is on pace for 3,672 yards of total offense, which would just come in ahead of Stoney Case's school record of 3,649 yards set exactly 30 years ago in 1994.

The Most Penalized Man in America in 2023, All-Mountain West Candidate in 2024

Noa Pola-Gates does not shy away from the fact that he was whistled for nine pass interference penalties in 2023, and that tied for the most in the nation, and part of the reason he was tied was Noa didn't play a ton of snaps over the last six games in the defensive backfield.

But that was 2023. 2024 is a new year, with a new coaching staff, and a whole new Noa. Pola-Gates has teamed up with Bryson Taylor to give UNM two pretty solid corners, and Pola-Gates is currently playing at an all-conference level. Pola-Gates came in against Terairoa McMillan and after racking up nine catches for 293 yards, Pola-Gates held him to one 11-yard catch.

For the season, opponents are completing just 40% of its passes in Pola-Gates' direction, going just 4-for-10. Last year opponents were 11-for-14 and then there were nine pass interference penalties. Last year those 11 catches went for 252 yards, 22.9 yards per catch. This year, opponents are 4-for-10 for 23 yards, less than six yards a catch (5.8 ypc).

Educational Stat

24

That's the number of players that already have graduated on UNM's roster. Ishmael Az-Zahir, Tirek Austin-Cave, Jermarques Bailey, Baraka Beckett, De'Jon Benton, Tavian Combs, Ryan Davis, Jackson Epes, Tavien Ford, Andrew Henry, Sol-Jay Maiava-Peters, Caleb Medford, Jaylen Morgan, Okiki Olorunfunmi, Noa Pola-Gates, Aaron Rodriguez, Jahvante Royal, Bryce Santana, Vincent Santos, Jawaun Singletary, Dominic Tatum, Garrison Walker, Cam Watts, Nigel Williams have all graduated

Fun Defensive Stat of the Week

2

After a statistical change, that is the number of forced fumbles credited to linebacker Jayden Wilson, who forced a fumble that UNM recovered to give UNM its first red zone stop of the season.

Wilson's two forced fumbles tie him for second nationally with 13 others, and he trails Boise State's Andrew Simpson, who has three forced fumbles on the year.



Game Day Coaching Location Chart

Head Coach - On the sidelines



Offense - In the press box





Jason Beck-OC/OB Trevour Wallace-Simms-GA

Offense - On the sidelines







Kirk Garner-RB

Micah Simon-WR



Koy Detmer, Jr.-OA

Josh Clifford-GA

Defense - In the press box







Nick Howell-DC/S Jan Jorgensen-EDGE Evan Butts - Pers.

Defense - On the sidelines







Charles Mack-CB

Donte Wilkins-DL



Austin Gatewood-DA De'Vante Cross-GA

Nick Grant-GA Special Teams - On the sidelines



Brett Arkelian-STA

On This Date

Saturday, September 21 is the 264th day of the year, and there are 102 days remaining in 2024. Use them wisely please. September 21 is a very jam-packed day as it's National Chai Day, National Pecan Cookie Day, National New York Day (yea me), National Dance Day (let's boogie), National Gymnastics Day, Boys' and Girls' Club Day for Kids, Puppy Mill Awareness Day, Responsible Dog Ownership Day (which probably goes with Puppy Mill Awareness Day), National Singles Day, National Cleanup Day and of course, National Seat Check

In the category of "there is a national week for everything", it's also National Security Officer Appreciation Week, National Surgical Technologists Week, National Farm Animal Awareness Week, National Farm Safety Week (so if you keep the farm animals safe, you are good) and yes, it's National Eczema Week.

The Lobos are 4-4-1 on September 21 all-time, with UNM's wild 55-52 win over New Mexico State ending a 62-year winless streak on

W	9/21/2019	New Mexico State	55-52	Albuquerque, NM
L	9/21/2002	New Mexico State	13-24	Las Cruces, NM
L	9/21/1996	BYU	14-17	Provo, UT
L	9/21/1991	UNLV	22-23	Albuquerque, NM
T	9/21/1974	Texas Tech	21-21	Albuquerque, NM
L	9/21/1968	UTEP	15-44	El Paso, TX
W	9/21/1957	New Mexico State	25-7	Albuquerque, NM
W	9/21/1946	Northern Arizona	12-7	Albuquerque, NM
W	9/21/1935	Western New Mexico	46-0	Albuquerque, NM

Many things have happened in the world on September 21. The world said goodbye to the Galileo Space Probe, which was sent to its demise into the Jupiter atmosphere (2003), America: A Tribute to Heroes: was broadcast nationally, raising over \$200 million for victims of 9/11 (2001), The Defense of Marriage Act was passed by Congress (1996), Russian President Boris Yeltsin scrapped the Soviet Constitution, causing a national crisis (1993), Sandra Day O'Connor was named to the Supreme Court, the first woman to be placed there (1981), Bahrain, Bhutan and Qatar join the United Nations (1971), The People's Republic of China was proclaimed (1949), J.R.R. Tolkien's the Hobbit was published (1937), the French Monarchy was abolished, basically ending the French Revolution (1792) and part of New York City burned to the ground due to British Forces (1776).

Famous people born on September 21 include the first female member of The Wiggles, Emma Watkins (1989), Seattle Seahawk Doug Baldwin (1988), WNBA twins Ashley and Courtney Paris (1987), former Notre Dame quarterback Jimmy Claussen (1987), rapper Wale (1984), former Green Bay Packer Greg Jennings (1983), actress Maggie Grace (LOST, Taken, Fear The Walking Dead (1983), actor Scott Evans (One Life to Live, 1983), actress Autumn Reeser (Hawaii 5-0, 1980), former baseball player Doug Davis (1975), basketball coach Bryce Drew (1974), football player Jon Kitna (1972), singer Liam Gallagher (Oasis, 1972), actor Luke Wilson (Idiocracy, 1971), actor Alfonso Ribeiro(Silver Spoons, The Fresh Prince of Bel Air, 1971), actress and talk show host Rikki Lake (1968), singer Faith Hill (Where Are You Christmas? 1967), actress Cheryl Hines (Curb Your Enthusiasm, 1965), baseball player Cecil Fielder (1963), actor Rob Morrow (Northern Exposure, 1962), actress Nancy Travis (1961), actor and Alanis Morrisette target Dave Coulier (1959), director Ethan Coen (Fargo, 1957), former U.S. Soccer manager Bruce Arena (1951), living legend Bill Murray (1950), author Stephen King (1947), singer Don Felder (The Eagles, 1947), actress Fannie Flagg (The Match Game, 1944), producer Jerry Bruckheimer (Independence Day, 1943), NHL referee John D'Amico (1937), songwriter Leonard Cohen (1934), actor Larry Hagman (Dallas, 1931), animator Chuck Jones (1912), novelist H.G. Wells (War of the Worlds, 1866), Italian painter Cigoli (1559) and Pope Vitalian (580).

Sadly on this day the world lost actor Willie Garson (Sex In The City, 2021), sprinter Florence Griffith Joiner (1998), guitarist Bo Carter (1962), American Tribal Leader Chief Joseph (1904), Edward II of England (1327), Pope Conon (687) and the poet Virgil (19 BC).



8/24 Montana State

8/31 AT ARIZONA

9/14 AT AUBURN

9/21 FRESNO STATE







9/28 AT NEW MEXICO ST.

10/12 AIR FORCE

10/19 AT UTAH STATE

10/26 AT COLORADO STATE

11/2 WYOMING

11/8 AT SAN DIEGO STATE

11/16 WASHINGTON STATE

11/30 AT HAWAI'I



	النلالا	لتلتكا	<u> 114</u>	ம்		9;1;1	<u> </u>	<i>YU</i>	1!11
#4 - Dev	on Dampier								
2023	on Dampier								
Date	Opponent	C-A-I	Yds	TD	LG	Rush	Yds	TD	LG
Sept 2	at TAMU			Die	d Not F				
Sept 9	TTU	2-2-0	18	0	16	. 3	14	1	6
Sept 16	NMSU				d Not F	,			
Sept 23	at UMASS	4-6-0	41	2	d Not F 14		71	٥	27
Sept 30 Oct 14	at WYO SJSU	4-6-0 5-6-0	41 75	1	21	6 5	71 29	0	37 9
Oct 21	HAW	0-1-0	0	0	0	5	43	0	22
Oct 28	at NEV	3-6-0	46	0	28	4	15	1	7
Nov 4	UNLV	2-2-0	9	1	8	4	32	0	19
Nov 11	at BSU	17-26-0	200	0	59	13	48	0	19
Nov 18	at FS	2-3-0	59	1	33	11	40	0	11
Nov 24	USU	5-12-0	77	1	29	8	36	2	13
TOTAL		40-64-0	525	6	59	59	328	4	37
2024									
Date	Opponent	C-A-I	Yds	TD	LG	Rush	Yds	TD	LG
Aug 24	MSU	18-26-0	172	1	53	3	34	1	24
Aug 31	at AZ	24-42-2	260	3	31	15	130	2	26
Sept 14	at AUB	22-44-2	291	1	55	6	31	0	15
Sept 21	FS								
Sept 28 Oct 12	at NMSU AFA								
Oct 12	at USU								
Oct 26	at CSU								
Nov 2	WYO								
Nov 9	at SDSU								
Nov 16	WSU								
Nov 30	at HAW			_				_	
TOTAL		64-112-4	723	5	55	24	195 523	3 7	26
CAREER		104-176-4	1246	11	59	83	523	,	37
#13 - Jar	nes Laubsteii	1							
2024									
Date	Opponent	C-A-I	Yds	TD	LG	Rush	Yds	TD	LG
Aug 24	MSU				d Not F				
Aug 31	at AZ				d Not F				
Sept 14	at AUB FS			Di	d Not F	Play			
Sept 21 Sept 28	at NMSU								
Oct 12	AFA								
Oct 19	at USU								
Oct 26	at CSU								
Nov 2	WYO								
Nov 9	at SDSU								
Nov 16 Nov 30	WSU at HAW								
TOTAL	at HAVV	0-0-0	0	0	0	0	0	0	0
TOTAL			٠	·	٠	·	٠	٠	٠
#16 - Isa	iah Chavez								
2020									
Date	Opponent	C-A-I	Yds			Rush	Yds	TD	LG
Oct 24 Oct 31	at CSU SJSU				Conte				
Nov 7	at HAW				d Not F				
Nov 14	NEV				d Not F				
Nov 20	at AFA				d Not F				
Nov 26	at USU			Die	d Not F	Play			
Dec 5	WYO	5-10-0	55	1	44	7	16	0	10
Dec 12	FS	14-18-0	196	1	49	15	95	1	54
TOTAL		19-28-0	251	2	49	22	111	1	54
2021									
Date	Opponent	C-A-I	Yds	TD	LG	Rush	Yds	TD	LG
Sept 2	HBU				d Not F				
Sept 11	NMSU				d Not F				
Sept 18	at TAMU				d Not F				
Sept 25	at UTEP				l Not F				
Oct 2	AFA at CDCII				d Not F				
Oct 9	at SDSU	110	r		d Not F		12	٥	0
Oct 16 Oct 23	CSU at WYO	1-1-0 10-11-0	5 112	0 1	5 43	2 16	-12 49	0	0 19
Nov 6	UNLV	3-3-0	8	1	43	5	23	0	21
Nov 13	at FS	2-7-1	34	0	25	7	14	0	6
Nov 20	at BSU	1-2-0	2	0	2	4	8	0	3
Nov 26	USU				l Not F				
TOTAL		17-24-1	161	2	43	34	82	0	21

2022	_								
2022 Date	Opponent	C-A-I	Vdc	TD	ıc	Duch	Vdc	TD	ıc
Sept 3	MAINE	C-A-I	ius		d Not		ius	יוו	LU
Sept 9	BSU				Not I	,			
Sept 17	UTEP				l Not				
Sept 24	at LSU				d Not				
Sept 30	at UNLV			Dic	d Not	Play			
Oct 8	WYO			Dic	d Not	Play			
Oct 15	at NMSU			Dic	d Not	Play			
Oct 22	FS			Dio	d Not	Play			
Nov 5	at USU				d Not				
Nov 12	at AFA				l Not	,			
Nov 18	SDSU				Not				
Nov 25	at CSU				l Not	. ,			
TOTAL		0-0-0	0	0	0	0	0	0	0
2023									
Date	Opponent	C-A-I	Yds	TD	LG	Rush	Yds	TD	LG
Sept 2	at TAMU	• • • • • • • • • • • • • • • • • • • •			d Not				
Sept 9	TTU				l Not				
Sept 16	NMSU				d Not				
Sept 23	at UMASS				d Not				
Sept 30	at WYO			Dic	d Not	Play			
Oct 14	SJSU			Dio	d Not	Play			
Oct 21	HAW				d Not	,			
Oct 28	at NEV			Dio	d Not	Play			
Nov 4	UNLV				d Not	,			
Nov 11	at BSU				Not				
Nov 18	at FS				l Not				
Nov 24	USU	000	•		l Not	,	•	•	
TOTAL		0-0-0	0	0	0	0	0	0	0
2024									
Date	Opponent	C-A-I	Yds	TD	LG	Rush	Yds	TD	LG
Aug 24	MSU				d Not				
Aug 31	at AZ	0-0-0	0	0	0	1	1	0	1
Sept 14	at AUB	0-0-0	0	0	0	1	-14	0	0
Sept 21	FS								
Sept 28	at NMSU								
Oct 12	AFA								
Oct 19	at USU								
Oct 26	at CSU								
Nov 2	WYO								
Nov 9	at SDSU								
Nov 16	WSU								
Nov 30 TOTAL	at HAW	0-0-0	0	0	0	2	-13	0	1
CAREER		36-52-1	412	4	49	58	180	1	54
C/ 11.122.11				•		••		-	•
#99 - Em	ery Floyd								
2024									
<u>Date</u>	Opponent	C-A-I	Yds	TD	LG	Rush	Yds	TD	LG
Aug 24	MSU				d Not				
Aug 31	at AZ				l Not	. *			
Sept 14	at AUB			Dio	d Not	Play			
Sept 21	FS								
Sept 28 Oct 12	at NMSU AFA								
Oct 12	at USU								
Oct 26	at CSU								
Nov 2	WYO								
Nov 9	at SDSU								
Nov 16	WSU								
Nov 30	at HAW								
TOTAL		0-0-0	0	0	0	0	0	0	0

RUMMI	LU L	JHL	LIE.	ם ני		IEE	ШШ	111159	ענייייייייייייייייייייייייייייייייייייי	ا کا								ne c	Jniver	an,	<i>,</i> 0	ГП	еv	VÝ	(e)X	4
- Andrew Henry 2021 (ULM)								2022 (Date	lowa State) Opponent	Rush	Yds	TD	LG	Rec	Yds	TD	LG	2024 Date	Opponent	Rush	Yds	TD	LG	Rec	Yds	Т
Date Opponent	Rush	Yds		LG	Rec	Yds	TD LO	Sept 3	SEMO	7	24	0	7	2	14	0	9	Aug 24	MSU	2	5	0	4	1	6	
ept 4 at UK ept 18 JACKSON ST	8 9	9 52	0	3 19	0 1	0 1	0 0	Sept 1 Sept 1		4 8	10 28	0	5 10	0 1	0 3	0	0 3	Aug 31 Sept 14	at AZ at AUB	4	40 23	0	32 19	3 4	11 60	
pt 25 TROY	19	108	1	40	2	12	0 10			Ü			Not P		J	·	Ĭ	Sept 21	FS	7	23	Ů	13	-	00	
t 2 at COASTAL	6	15	0	5	1	3	0 3	Oct 1	at KANSAS	7	20	0	7	1	5	0	5	Sept 28	at NMSU							
ct 9 GA ST ct 16 LIBERTY	9 15	19 80	0 1	8 40	0 2	0 23	0 0	Oct 8 Oct 15	KSTATE at TEXAS	0 2	0	0	0 3	1	4 0	0	4 0	Oct 12 Oct 19	AFA at USU							
ct 23 USA	18	88	1	20	1	17	0 17	Oct 29	OKLA			Dic	Not P	ay				Oct 26	at CSU							
ct 30 at APP ST	15	26	0	8	1	2	0 2	Nov 5	WVU				Not P					Nov 2	WYO							
ov 6 at TEXAS ST ov 13 ARKST	23	82	1 Did	8 Not Pla	5 av	25	0 9	Nov 13 Nov 19		12	24	0	Not P	ay 2	25	0	15	Nov 9	at SDSU							
lov 20 at LSU	5	11	0	5	0	0	0 0	Nov 2		7	91	0	43	0	0	0	0	Nov 16 Nov 30	WSU at HAW							
lov 27 at ULL	4	-5	0	1	1	5	0 5	TOTAL		47	197	0	43	7	51	0	15	TOTAL		10	68	0	32	8	77	
OTAL	131	485	4	40	14	88	1 17	2023 (lowa State)										REER (15 GMS) L CAREER	3 13	8 76	0	5 32	0 8	0 77	
022 (ULM) ate Opponent	Rush	Yds	TD	LG	Rec	Yds	TD LO	<u>Date</u> Sept 2	Opponent UNI	Rush 5	<u>Yds</u> 13	TD 0	LG	Rec 0	Yds 0	TD 0	<u>LG</u> 0							Ū	••	
ept 3 at TEX	10	17	0	7	0	0	0 0	Sept 9	IOWA			Dic	Not P	ay	Ů	·	Ĭ	#23 - Jos 2024	n Perry							
ept 10 NICHOLLS ept 17 at ALA	5 3	25 3	1 0	12 2	0	0	0 0	Sept 1 Sept 2		15	58	Dic 1	Not P 15	ay 2	18	0	11	Date	Opponent	Rush	Yds	TD			Yds	1
ept 24 ULL	11	123	1	75	0	0	0 0	Sept 2		7	41	0	13	1	0	0	0	Aug 24 Aug 31	MSU at AZ	0	0	Dic 0	l Not Pl 0	lay O	0	
ct 1 at ARKST	5	13	0	7	1	0	0 0	Oct 7	TCU	16	99	1	29	0	0	0	0	Sept 14	at AUB	0	0	0	0	0	0	
ct 8 COASTAL ct 15 at USA	9 4	41 15	0	12 6	1	3 0	0 3	Oct 14 Oct 28		16 14	52 90	0	13 27	0 1	0 11	0	0 11	Sept 21	FS							
ct 22 at ARMY	5	17	1	10	1	4	0 4	Nov 4	KANSAS	14	57	1	10	0	0	0	0	Sept 28	at NMSU AFA							
ov 5 TEXAS ST	5	12	0	4	3	37	0 29	Nov 1		9	57	1	15	0	0	0	0	Oct 12 Oct 19	at USU							
ov 12 at GA ST ov 19 at TROY	6 3	14 3	1 0	8 2	1	7 18	0 7	Nov 18 Nov 25		6	10	0 Dic	6 Not P	1	14	1	14	Oct 26	at CSU							
ov 26 SOMISS	9	39		13	1	23	1 23	Dec 29					Not P					Nov 2	WYO							
DTAL	75	322	4	75	11	92	1 29	TOTAL		102	477	4	29	5	43	1	14	Nov 9 Nov 16	at SDSU WSU							
23								2024										Nov 30	at HAW							
ate Opponent	Rush	Yds	TD	LG	Rec	Yds	TD LO		Opponent	Rush	Yds	TD	LG	Rec	Yds	TD	<u>LG</u>	TOTAL		0	0	0	0	0	0	
ept 2 at TAMU	_	•		Not Pla	,	_		Aug 24		17	87	0	36	0	0	0	0	#27 - lav	len Morgan							
ept 9 TTU ept 16 NMSU	3	34		24 Not Pla	0 av	0	0 0	Aug 3:		16 7	30 72	0	10 20	2	39 5	0	31 5		ew Mexico High	lands)						
ept 23 at UMASS	2	1	0	3	0	0	0 0	Sept 1	4 at AUB 1 FS	/	12	U	2 U	1	Э	U	3	Date	Opponent	Rush	Yds	TD		Rec	Yds	1
ept 30 at WYO	1	6	0	6	0	0	0 0		8 at NMSU									Sept 7 Sept 14	FLC at ADAMS ST				l Not Pl l Not Pl	,		
ct 14 SJSU ct 21 HAW	13	112	Did 1	Not Pla	ay 3	27	0 11	Oct 12										Sept 21		8	25	0	8	0	0	
ct 28 at NEV	5	18		17	0	0	0 0	Oct 19 Oct 26										Sept 28	at CO MINES	3	1	0	1	0	0	
lov 4 UNLV	8	30	1	10	0	0	0 0	Nov 2	WYO									Oct 12 Oct 19	CSU PUEBLO BHSU	0	0	Did 0	l Not Pl 0	lay 0	0	(
lov 11 at BSU lov 18 at FS	3 11	2 65	0	5 22	1 0	5 0	0 5	Nov 9	at SDSU									Oct 26	SD MINES	Ü	Ü		l Not Pl		Ů	
ov 24 USU	6	82	1	64	1	8	0 8	Nov 10	WSU at HAW									Nov 2	CHADRON	1	0	0	0	0	0	
OTAL	52	350	3	64	5	40	0 11	TOTAL		40	117	0	36	3	44	0	31	Nov 9 Nov 16	at WEST CO at CO MESA	0 2	0	0	0 2	0	0	
JLM CAREER (23 GMS)	206	807	8	75	25	180	2 29		REER (21 GMS) ALL CAREER	158 198	703 820	4 4	43 43	15 18	135 179	1 1	39 39	Nov 23 TOTAL	WNMU		29		l Not Pl 8			
2024 Date Opponent	Rush	Yds	TD	LG	Rec	Yds	TD LO		aven Jacobs											14	23	U	0	U	0	
ug 24 MSU				Not Pla					Arizona State)									2023 <u>Date</u>	Opponent	Rush	Yds	TD	LG	Rec	Yds	
ug 31 at AZ ept 14 at AUB	0	0		Not Pla	9y 0	0	0 0	Date Cont 1		Rush	<u>Yds</u>	TD 0	<u>LG</u>	Rec 0	Yds 0	TD ∩		Sept 2	at TAMU			Dic	Not Pl	lay		
ept 21 FS	Ü	Ü	Ü	Ü	Ü	Ü	0 0	Sept 1 Sept 1	NAU 0 OKST	0	0		0 Not P		U	0	0	Sept 9	TTU	0	0	0		0	0	
ept 28 at NMSU									7 EMU	0	0	0	0	0	0	0	0	Sept 16 Sept 23	NMSU at UMASS				l Not Pl l Not Pl			
ct 12 AFA								Sept 2		0	0	0	0	0	0	0	0	Sept 30	at WYO				Not Pl			
ct 19 at USU ct 26 at CSU								Oct 1 Oct 8	at USC WASH	0	0	0	0	0	0	0	0	Oct 14	SJSU				Not Pl	lay		
ov 2 WYO								Oct 22		0	0	0	0	0	0	0	0	Oct 21 Oct 28	HAW at NEV	1	4		4 I Not Pl	U lav	0	
ov 9 at SDSU								Oct 29	at CU	0	0	0	0	0	0	0	0	Nov 4	UNLV				Not Pl	,		
ov 16 WSU ov 30 at HAW								Nov 5 Nov 12	UCLA 2 at WSU	0	0	0	0	0	0 0	0	0	Nov 11	at BSU	^	^		Not Pl		^	
DTAL	0	0	0	0	0	0	0 0	Nov 1		0	0	0	0	0	0	0	0	Nov 18 Nov 24	at FS USU	0	0		0 I Not Pl	0 lav	0	
LM CAREER (23 GMS) VERALL CAREER	206 258	807 1157		75 75	25 30	180 220	2 29			0 0	0 0	0 0	0 0	0 0	0 0	0 0	0 0	TOTAL		1	4	0	4	0	0	
5 - Eli Sanders									Arizona State)									2024 Date	Onnorset	Duak	۷-J-	TO	16	Doo	د د ۷	
021 (Iowa State)	Duck	۷d-	TD	ıe	Doc	٧٨٠	TD 14	Date	Opponent	Rush	Yds		LG Not D		Yds	TD	<u>LG</u>	Date Aug 24	Opponent MSU	Rush	ius	Dic	LG Not Pl	lay	rus_	_
ate Opponent ept 4 UNI	Rush	ras	TD Did	Not Pla	Rec ay	ras	TD LO	Sept 9	L SO UTAH OKSTATE				Not P					Aug 31	at AZ				Not Pl			
ept 11 IOWA	2	2	0	5	3	41	0 19	Sept 1	6 FS	0	0	0	0	0	0	0	0	Sept 14 Sept 21				טוט	l Not Pl	idy		
ept 18 at UNLV	3 0	4	0	3	0	0	0 0		3 USC				Not P					Sept 28	at NMSU							
ept 25 at BAY Oct 2 KANSAS	4	0 23	0	11	0	0	0 0	Oct 7	0 at CAL COLO	0	0	0	Not P	ay O	0	0	0	Oct 12	AFA							
oct 16 at KSTATE		-	Did	Not Pla		-	·	Oct 21	at WASH	•	-	Dic	Not P	ay	-	-		Oct 19 Oct 26	at USU at CSU							
ct 23 OKSTATE				Not Pla				Oct 28		3	0		Not P		0	0	٥	Nov 2	WYO							
oct 30 at WVU lov 6 TEXAS				Not Pla Not Pla				Nov 4 Nov 1:	at UTAH L at UCLA	3	8	0 Dic	5 I Not P	0 ay	U	0	0	Nov 9	at SDSU							
lov 13 at TTU			Did	Not Pla	зу			Nov 1	3 ORE			Dic	Not P					Nov 16 Nov 30	WSU at HAW							
lov 20 at OKLA				Not Pla				Nov 25		0 3	0 8	0	0 5	0 0	0 0	0	0	TOTAL	attiAVV	0	0	0	0	0	0	
lov 26 TCU Dec 29 vs. CLEM				Not Pla Not Pla				IOIAL		3	0	0	J	U	U	0	0		OTAL (6 GMS)	14	29	0	8	0	0	
OTAL	9	29	0		3	41	0 19											CAREER		15	33	0	8	0	0	
								1																		



RUNNING BACKS - CAREER GAMEBYEGAME

	יווווווייוו	ے ب	445	ШЕ	יין	7111	عی	Щ	'1,1
#28 - Na	Quari Rogers								
2022 (Ca									
Date	Opponent	Rush	Yds	TD	LG	Rec	Yds	TD	LG
Sept 1	CIT			Di	d Not F	Play			
Sept 10	at W&M	3	15	0	6	0	0	0	0
Sept 17	at ECU	13	35	0	13	3	27	0	22
Oct 1	at NCCENT	11	78	1	35	1	12	0	12
Oct 8	CHAR SO	12	54	0	11	0	0	0	0
Oct 15 Oct 22	RMU at JSU	10 13	33 22	0	10 6	3	12 31	0	6 18
Oct 22	at NC A&T	13	22		d Not F		31	U	10
Nov 5	at BRYANT	12	68	1	24	2	17	1	9
Nov 12	G-WEBB	4	-1	1	5	1	8	0	8
Nov 19	at DEL	8	47	1	35	0	0	0	0
TOTAL		86	351	4	35	13	107	1	22
2022 (0									
2023 (Ca		Duck	Vala	TD	10	Dan	Vala	TD	10
Date Aug 31	Opponent W&M	Rush 5	<u>Yds</u> 26	<u>TD</u> 0	<u>LG</u> 17	<u>Rec</u> 0	<u>Yds</u> 0		<u>LG</u> 0
Sept 9	at CIT	7	42	0	12	0	0	0	0
Sept 16	at MONMOUTI		152	3	32	1	24	0	24
Sept 23	ELON	9	32	1	6	5	22	0	11
Sept 30	at NC CENT	14	57	1	17	1	2	0	2
Oct 7	at HAMP	29	90	1	25	3	52	0	33
Oct 21	MAINE	1	12	0	12	1	12	0	12
Oct 28	at RICH			Di	d Not F	Play			
Nov 4	at UNC				d Not F				
Nov 11	DEL	42			d Not F	,	•		•
Nov 18	at NC A&T	13	64	0	11	0	0	0	0 33
TOTAL		99	475	6	32	11	112	0	33
2024									
Date	Opponent	Rush	Yds	TD	LG	Rec	Yds	TD	LG
Aug 24	MSU	6	26	0	8	0	0	0	0
Aug 31	at AZ	2	10	0	11	1	6	1	6
Sept 14	at AUB	5	11	1	4	0	0	0	0
Sept 21	FS								
Sept 28	at NMSU								
Oct 12	AFA								
Oct 19	at USU								
Oct 26	at CSU								
Nov 2 Nov 9	WYO at SDSU								
Nov 16	WSU								
Nov 30	at HAW								
TOTAL	ut iii w	13	47	1	11	1	6	1	6
	AREER (17 GMS)		826	10	35	24	219	1	33
OVERALI	L CAREER	198	873	11	35	25	225	2	33
#30 - Sol 2020 (BY	-Jay Maiava-Pet	ers							
Date	Opponent	Rush	Yds	TD	LG	Rec	Yds	TD	LG
Sept 7	at Navy	0	0	0	0	0	0	0	0
Sept 19	at Army			Di	d Not F	Play			
Sept 26	TROY			Di	d Not F	Play			
Oct 2	LA TECH			Di	d Not F	Play			
Oct 10	UTSA				d Not F				
Oct 16	at HOU				d Not F				
Oct 24	TXST				d Not F				
Oct 31	WKU at BSII				d Not F				
Nov 6 Nov 21	at BSU N ALA	0	0	0	d Not F 0	o O	0	0	0
Dec 5	at COASTAL	U	U		d Not F		U	U	U
Dec 12	SDSU			Di	u ivot i	luy			
Dec 22	vs. UCF			Di	d Not F	Play			
TOTAL		0	0	0	0	Ô	0	0	0
2022 (BY		DL	V-I-	TO	10	D	Vd-	TO	10
Date Sept 3	Opponent at USF	Kusn	ras		d Not F		YOS	עו	LG
Sept 3	BAYLOR				d Not F				
Sept 17	at OREGON				d Not F				
Sept 24	WYO				d Not F				
Sept 29	USU				d Not F				
Oct 8	vs. UND			Die	d Not F	Play			

Did Not Play

0 0 0 **0 0** 0

 Nov 26
 at STANFORD
 Did Not Play

 Dec 17
 vs. SMU
 14
 96
 1
 17
 0

 TOTAL
 14
 96
 1
 17
 0

2024									
Date	Opponent	Rush	Yds	TD	LG	Rec	Yds	TD	LG
Aug 24	MSU			Die	d Not F	Play			
Aug 31	at AZ	0	0	0	0	1	1	0	1
Sept 14	at AUB	1	12	0	12	0	0	0	0
Sept 21	FS								
Sept 28	at NMSU								
Oct 12	AFA								
Oct 19	at USU								
Oct 26	at CSU								
Nov 2	WYO								
Nov 9	at SDSU								
Nov 16	WSU								
Nov 30	at HAW								
TOTAL		1	12	0	12	1	1	0	1
BYU CAR	EER (3 GMS)	14	96	1	17	0	0	0	0
CAREER		15	108	1	17	1	1	0	1

Oct 8 vs. UND

Oct 15 ARK

Oct 22 at LIB

Oct 28 ECU Nov 5 at BSU

Nov 19 UT TECH

13	REGEIII		3	GAREER	FO.		IR.	יייני אורסאייני	T T								_	[ho	Univer	cit	7	f h	low	7 IM	lo V	i e	
W			ים ע		ابك	יווני	ועד	_		_	_	_	_	_	_	_			Univer	SIL	y O	<u> </u>	iew	M	(-).	(IC	<u></u>
#7 Nic Tr 2023	rujillo							2024 Date Or	pponent	Rush	Yds	TD	LG	Rec	Yds	TD	LG	2023 Date	Opponent	Rush	Yds	TD	LG F	Rec	Yds	TD	LG
Date Sept 2	Opponent at TAMU	Rush	Yds	TD LG Rec Did Not Play	Yds	TD	<u>LG</u>	Aug 24 M:		0	0	0	0	1	7	0	7	Sept 2 Sept 9	at TAMU TTU	0	0	0		1 4	5 53	0	5 27
Sept 2 Sept 9	TTU	0	0	0 0 0	0	0	0	Ü	AZ AUB	0	0	0	0	1 2	9 45	1 1	9 41	Sept 16		0	0	0		1	41	0	41
Sept 16 Sept 23	NMSU at UMASS			Did Not Play Did Not Play				Sept 21 FS										Sept 23 Sept 30	at UMASS at WYO				Not Play Not Play				
Sept 30	at WYO			Did Not Play				Sept 28 at Oct 12 AF	NMSU A									Oct 14	SJSU	0	0	0	0	1	11	0	11
Oct 14 Oct 21	SJSU HAW	0	0	0 0 0 Did Not Play	0	0	0	Oct 19 at	USU									Oct 21 Oct 28	HAW at NEV				Not Play Not Play				
Oct 28	at NEV			Did Not Play					CSU YO									Nov 4	UNLV				Not Play				
Nov 4	UNLV	0	0	Did Not Play 0 0 0	0	٥	0		SDSU									Nov 11	at BSU				Not Play				
Nov 11 Nov 18	at BSU at FS	0	U	0 0 0 Did Not Play	0	0	U	Nov 16 W										Nov 18 Nov 24	at FS USU				Not Play Not Play				
Nov 24	USU	0 0	0	0 0 0	0	0	0	Nov 30 at TOTAL	HAW	0	0	0	0	4	61	1	41	TOTAL		0	0	0	0	7	110	1	41
TOTAL		U	0	0 0 0	0	0	0	TCU CAREER	(5 gms)	0	0	0	0	0	0	0	0	2024									
2024	0	Durch	V-I-	TD 10 D	V.I.		10	CAREER		0	0	0	0	34	612	3	59	<u>Date</u>	Opponent	Rush	Yds			Rec	Yds		<u>LG</u>
<u>Date</u> Aug 24	Opponent MSU	Rush 0	<u>Yds</u> 0	TD LG Rec 0 0 2	Yds 1	TD 0	2	#14 - Shawn										Aug 24 Aug 31	MSU at AZ	0	0	0		6 8	95 129	0 1	53 31
Aug 31	at AZ	0	0	0 0 1	11	0	11	2023 (Illinois Date Or	s) pponent	Rush	Yds	TD	LG	Rec	Yds	TD	LG	Sept 14	at AUB	3	22	0	8	6	57	0	21
Sept 14 Sept 21		0	0	0 0 1	12	0	12	Sept 2 TO					Not P					Sept 21 Sept 28									
Sept 28								Sept 8 at Sept 16 PS	KAN	0	0	Did 0	l Not P 0	lay 0	0	0	0	Oct 12	AFA								
Oct 12 Oct 19	AFA at USU							Sept 23 FA		0	0	0	0	0	0	0	0	Oct 19	at USU								
Oct 26	at CSU								PUR	0	0	0	0	0	0	0	0	Oct 26 Nov 2	at CSU WYO								
Nov 2	WYO							Oct 6 NE Oct 14 at	MARY	0	0	0	l Not P 0	0 0	0	0	0	Nov 9	at SDSU								
Nov 9 Nov 16	at SDSU WSU								ISC	0	0	0	0	0	0	0	0	Nov 16 Nov 30	WSU at HAW								
Nov 30	at HAW							Nov 4 at Nov 11 IN	MINN D	0	0	Did 0	l Not P 0	lay 0	0	0	0	TOTAL	dt i i Avv	3	22	0	8 2	20	281	1	53
TOTAL CAREER		0	0	0 0 4	24 24	0	12 12	Nov 18 at	IOWA	-		Did	Not P	lay	-	-		CAREER		47	170	1	17	86	908	3	53
CAREER		U	U	0 0 4	24	U	12	Nov 25 N\ TOTAL	W	0	0	Did 0	l Not P 0	lay 0	0	0	0	#18 - Ry	an Davis								
	eb Medford							TOTAL		٠	٠	٠	٠	٠	٠	٠	٠	2019 (U	•					_			
2021 (TC Date	.u) Opponent	Rush	Yds	TD LG Rec	Yds	TD	LG	2024 Date Op	nonont	Duch	Yds	TD	LG	Rec	Yds	TD	ıc	Date Aug 29	Opponent ALA ST	Rush	Yds	TD Did	LG R Not Play		Yds	TD	LG
Sept 4	DUQU	0	0	0 0 0	0	0	0	Aug 24 M	oponent SU	Rush 0	0	0	0	1	8	0	8	Sept 7	at AKRON				Not Play				
Sept 11 Sept 25	CAL SMU			Did Not Play Did Not Play					AZ	0	0	0	0	0	0	0	0	Sept 21 Sept 28	SAU at WKU	0	0	0	0 Not Play	0	0	0	0
Oct 2	TEX			Did Not Play				Sept 14 at Sept 21 FS	AUB	0	0	0	0	0	0	0	0	Oct 5	RICE				Not Play				
Oct 9 Oct 16	at TTU			Did Not Play				Sept 28 at	NMSU									Oct 12	at UTSA				Not Play				
Oct 16	at OKLA WVU			Did Not Play Did Not Play				Oct 12 AF Oct 19 at	-A USU									Oct 19 Nov 2	ODU at TENN				Not Play Not Play				
Oct 30	at KSTATE	0	0	0 0 0	0	0	0		CSU									Nov 9	at SOMISS				Not Play				
Nov 6 Nov 13	BAY at OKSTATE	0	0	0 0 0 Did Not Play	0	0	0		YO									Nov 16 Nov 23	UTEP LATECH				Not Play Not Play				
Nov 20	KAN	0	0	0 0 0	0	0	0	Nov 9 at Nov 16 W	SDSU									Nov 30	at UNT	0	0		,	0	0	0	0
Nov 26	at IOWA ST	0 0	0	0 0 0 0 0 0	0 0	0	0 0		HAW									Dec 7	at FAU				Not Play				
TOTAL		U	U	0 0 0	U	0	U	TOTAL ILL CAREER ((6 ams)	0	0	0	0	1 0	8 0	0	8	Dec 21 TOTAL	vs. APP ST	0	0	0	Not Play 0	0	0	0	0
2022 (TC	•		V I	TD 10 D	V I			CAREER	o giiisj	0	0	0	0	1	8	0	8										
<u>Date</u> Sept 2	Opponent at CU	Rush	Yds	TD LG Rec Did Not Play	Yds	TD	LG	WD #151	lea Mheanna									2020 (U Date	AB) Opponent	Rush	Vdc	TD	IG B	Roc	Yds	TD	ıG
Sept 10	TARLETON ST	0	0	0 0 0	0	0	0	WR - #15 Lul 2021	ke wysong									Sep 3	UCA	Nusii	ius		Not Play		ius	יוו	10
Sept 24	at SMU			Did Not Play					pponent	Rush	Yds	TD	LG	Rec	Yds	TD			at MIAMI (FL)	0	0	0		0	0	0	0
Oct 1 Oct 8	OKLA at KAN			Did Not Play Did Not Play				Sept.2 HE Sept. 11 NA		0 4	0 19	0	0 11	7 3	46 24	0	22 14	Sept 24 Oct 3	at USA UTSA	0	0	0		1	11 0	0	11 0
Oct 15	OKST			Did Not Play				Sept. 18 at		6	20	0	6	1	4	0	4	Oct 17	WKU	0	0	0	0	0	0	0	0
Oct 22 Oct 29	KSTATE at WVU			Did Not Play Did Not Play				Sept. 25 at		1	9	0	9	3	27	0	28	Oct 23 Oct 31	ULL at LATECH	0	0	0		2	34 0	0	28 0
Nov 5	TTU			Did Not Play				Oct. 2 AF Oct. 9 at	SDSU	0	0	0	0	3 4	70 51	0	37 26	Dec 12	at RICE	U	U		Not Play	-	U	U	U
Nov 12	at TEX			Did Not Play				Oct. 16 CS	SU	0	0	0	0	0	0	0	0	Dec 18	at MARSH				Not Play				20
Nov 19 Nov 26	at BAY IOWA ST			Did Not Play Did Not Play					WYO NLV	8 4	46 26	0	9 17	2 1	1 1	0	4 1	TOTAL		0	0	0	0	3	45	0	28
Dec 3	vs. KSU			Did Not Play				Nov. 13 at		1	-5	0	0	0	0	0	0	2021 (U	AB)								
Dec 31 Jan 9	vs. MICH vs UGA			Did Not Play Did Not Play					BSU	1	-3	0	0	. 0	0	0	0	Date Sep 1	Opponent JAX ST	Rush 0	Yds 0	TD 0		Rec 3	Yds 51	TD 0	1G 30
TOTAL	V3 00 /1	0	0	0 0 0	0	0	0	Nov. 26 US TOTAL	50	25	112	0	l Not P 17	1ау 24	224	0	37		at UGA	0	0	0		2	14	0	8
2023																		Sept 18		0	0	0		1	11		11
Date	Opponent	Rush	Yds	TD LG Rec	Yds	TD	LG	2022 Data Or	nonont	Duch	Vdc	TD	ıc	Pos	Vdc	TD	ıc	Sept 25 Oct 2	at TULANE LIBERTY	0	0	0 Did	0 Not Play	2	18	0	10
Sept 2	at TAMU	0	0	0 0 0	0	0	0		oponent AINE	Rush 6	Yds 43	TD 1	13	Rec 3	Yds 51	TD 1	25	Oct 9	FAU				Not Play				
Sept 9 Sept 16	TTU NMSU	0	0	$\begin{array}{cccc} 0 & 0 & 1 \\ 0 & 0 & 1 \end{array}$	49 11	0	49 11	Sept 9 BS	SU	5	6	0	3	4	16	0	9	Oct 16	at SOMISS				Not Play				
Sept 23	at UMASS	0	0	0 0 3	82	1	55	Sept 17 UT Sept 24 at	TEP LSU	2 2	1 -1	0	3 1	5 2	37 0	0	28 0	Oct 23 Nov 6	RICE LATECH	0	0	DIa 0	Not Play 0	0	0	0	0
Sept 30 Oct 14	at WYO SJSU	0	0	0 0 3 0 3	45 41	0	20 19	Sept 30 at	UNLV	1	-14	0	0	2	12	0	7	Nov 13	at MARSH	0	0	0	0	2	17	0	9
Oct 21	HAW	0	0	0 0 2	13	0	7		YO NMSH	0	0	Did 0	Not P		75	0	33	Nov 20 Nov 26	at UTSA UTEP	0	0	0		0	0	0	0
Oct 28 Nov 4	at NEV UNLV	0	0	0 0 3 0 4	16 70	0	9 41	Oct 15 at Oct 22 FS	NMSU	0	0	0	0	5 3	75 15	0	9	Dec 18	vs BYU	0	0	0	0	3	50	0	32
Nov 11	at BSU	0	0	0 0 3	77	0	59	Nov 5 at	USU	1	3	0	3	3	36	0	18	TOTAL		0	0	0	0 :	13	161	0	32
Nov 18 Nov 24	at FS USU	0	0	0 0 6 0 0 1	122 25	1 0	46 25		AFA OSU	0	0	0	0	1 5	16 24	0	16 7										
TOTAL		Ö	Ö	0 0 30	551	2	59	Nov 25 at	CSU	2	-2	0	3	2	11	0	6										
								TOTAL		19	36	1	13	35	293	1	33										



J										
1	2022 (UA	R)								
	Date	Opponent	Rush	Yds	TD	LG	Rec	Yds	TD	LG
	Sept 1	ALA A&M	0	0	0	0	0	0	0	0
	Sept 10	at LIBERTY	0	0	0	0	3	19	0	8
	Sept 17	GASO	0	0	0	0	1	36	0	36
	Oct 1	at RICE	0	0	0	0	2	19	0	11
	Oct 8	MTSU			Dio	d Not F	Play			
	Oct 15	CHARLOTTE			Dic	d Not F	Play			
	Oct 21	at WKU			Dio	d Not F	Play			
	Oct 29	at FAU			Dic	d Not F	Play			
	Nov 5	UTSA				d Not F				
	Nov 12	UNT			Dio	d Not F	Play			
	Nov 19	at LSU				d Not F				
	Nov 26	at LATECH				d Not F	,			
	Dec 16	vs. MIAMI (OH)		0	0	0	0	0	0	0
	TOTAL		0	0	0	0	6	74	0	36
	2022									
	2023 Date	Onnonent	Rush	Yds	TD	LG	Rec	Yds	TD	LG
	Sept 2	Opponent at TAMU	0	0	0	0	0	0	0	0
	Sept 9	TTU	0	0	0	0	1	5	0	5
	Sept 16	NMSU	0	0	0	0	1	11	0	11
	Sept 23	at UMASS				d Not F				
	Sept 30	at WYO	0	0	0	0	4	59	0	20
	Oct 14	SJSU	0	0	0	0	2	54	0	41
	Oct 21	HAW	0	0	0	0	1	3	1	3
	Oct 28	at NEV	0	0	0	0	4	40	0	19
	Nov 4	UNLV	0	0	0	0	1	10	0	10
	Nov 11	at BSU	0	0	0	0	3	21	0	12
	Nov 18	at FS	0	0	0	0	1	8	0	8 21
	Nov 24 TOTAL	USU	0 0	0 0	0 0	0 0	21	44 255	0 1	41
	IOIAL		U	U	U	U	21	233	-	41
	2024									
	Date	Opponent	Rush	Yds	TD	LG	Rec	Yds	TD	LG
	Aug 24	MSU	0	0	0	0	3	21	0	11
	Aug 31	at AZ	0	0	0	0	3	31	0	15
	Sept 14	at AUB	0	0	0	0	6	100	0	55
	Sept 21	FS								
	Sept 28	at NMSU								
	Oct 12	AFA								
	Oct 19	at USU								
	Oct 26	at CSU								
	Nov 2	WYO								
	Nov 9	at SDSU								
	Nov 16	WSU								
	Nov 30	at HAW	_	_	_	_			_	
	TOTAL	FFD (22)	0	0	0	0	12	152	0	55
		EER (22 gms)	0	0	0	0	22	280	0	36 55
	CAREER		U	U	U	U	55	687	1	22
	#81 - Kad	ler Dion								
	2024	ісі Біор								
	Date	Opponent	Rush	Yds	TD	LG	Rec	Yds	TD	LG
	Aug 24	MSU			Dic	d Not F				
	Aug 31	at AZ				d Not F				
	Sept 14	at AUB	0	0	0	0	0	0	0	0
	Sept 21	FS								
	Sept 28	at NMSU								
	Oct 12	AFA								
	Oct 19	at USU								
	Oct 26	at CSU								
	Nov 2	WYO								
	Nov 9	at SDSU								
	Nov 16	WSU								
	Nov 30	at HAW								
	TOTAL		0	0	0	0	0	0	0	0

	chael Buckle	y							
2021 Data	Onnonont	Duch	Vdc	TD	ıc	Poc	Vdc	TD	ıc
Date Sept.2	Opponent HBU	Kusn	Yas		l Not		Yas	עו	LG
Sept. 11					Not	. ,			
Sept. 18					Not				
Sept. 25					Not				
Oct. 2	AFA			Dic	Not	Play			
Oct. 9	at SDSU			Dic	Not	Play			
Oct. 16	CSU				Not	,			
Oct. 23	at WYO				Not				
Nov. 6 Nov. 13	UNLV at FS				Not				
Nov. 20	at BSU				l Not l Not				
Nov. 26	USU	0	0	0	0	0	0	0	0
TOTAL		0	0	0	0	0	0	0	0
2022									
2022 Date	Opponent	Rush	Yds	TD	IG	Rec	Yds	TD	LG
Sept. 3	MAINE				Not				
Sept 9	BSU				Not				
Sept 17	UTEP			Dic	l Not	Play			
Sept 24	at LSU			Dic	l Not	Play			
Sept 30	at UNLV				Not				
Oct 8 Oct 15	WYO at NMSU				Not	,			
Oct 22	FS				l Not l Not				
Nov 5	at USU				l Not				
Nov 12	at AFA				Not	,			
Nov 18	SDSU				Not				
Nov 25	at CSU			Dic	Not	Play			
TOTAL		0	0	0	0	0	0	0	0
2023									
Date	Opponent	Rush	Yds	TD	LG	Rec	Yds	TD	LG
Sept 2	at TAMU				Not				
Sept 9	TTU				Not				
Sept 16 Sept 23	NMSU at UMASS				l Not l Not				
Sept 30	at WYO				Not				
Oct 14	SJSU				Not	,			
Oct 21	HAW			Dic	Not	Play			
Oct 28	at NEV				Not				
Nov 4	UNLV				Not				
Nov 11 Nov 18	at BSU			DIC	l Not	Play			
				Dic	Not	Plav			
Nov 24	at FS USU				l Not l Not				
		0	0				0	0	0
Nov 24 TOTAL		0	0	Dic	Not	Play	0	0	0
Nov 24			0 Yds	Dic	Not	Play	0 Yds	0 TD	0 <u>LG</u>
Nov 24 TOTAL 2024	USU			Dic 0	l Not 0	Play 0			
Nov 24 TOTAL 2024 Date Aug 24 Aug 31	Opponent MSU at AZ	Rush	Yds	Dic 0 0 0 0 0 0	0 LG 0 0	Play 0 Rec 0 0	Yds	TD	LG
Nov 24 TOTAL 2024 Date Aug 24 Aug 31 Sept 14	Opponent MSU at AZ at AUB	Rush 0	Yds 0	Dic 0 0 0 0 0 0	Not 0 LG 0	Play 0 Rec 0 0	Yds 0	TD 0	LG
Nov 24 TOTAL 2024 Date Aug 24 Aug 31 Sept 14 Sept 21	Opponent MSU at AZ at AUB FS	Rush 0	Yds 0	Dic 0 0 0 0 0 0	0 LG 0 0	Play 0 Rec 0 0	Yds 0	TD 0	LG
Nov 24 TOTAL 2024 Date Aug 24 Aug 31 Sept 14 Sept 21 Sept 28	Opponent MSU at AZ at AUB FS at NMSU	Rush 0	Yds 0	Dic 0 0 0 0 0 0	0 LG 0 0	Play 0 Rec 0 0	Yds 0	TD 0	LG
Nov 24 TOTAL 2024 Date Aug 24 Aug 31 Sept 14 Sept 21 Sept 28 Oct 12	Opponent MSU at AZ at AUB FS at NMSU AFA	Rush 0	Yds 0	Dic 0 0 0 0 0 0	0 LG 0 0	Play 0 Rec 0 0	Yds 0	TD 0	LG
Nov 24 TOTAL 2024 Date Aug 24 Aug 31 Sept 14 Sept 21 Sept 28	Opponent MSU at AZ at AUB FS at NMSU	Rush 0	Yds 0	Dic 0 0 0 0 0 0	0 LG 0 0	Play 0 Rec 0 0	Yds 0	TD 0	LG
Nov 24 TOTAL 2024 Date Aug 24 Aug 31 Sept 14 Sept 21 Sept 28 Oct 12 Oct 19 Oct 26 Nov 2	Opponent MSU at AZ at AUB FS at NMSU AFA at USU at CSU WYO	Rush 0	Yds 0	Dic 0 0 0 0 0 0	0 LG 0 0	Play 0 Rec 0 0	Yds 0	TD 0	LG
Nov 24 TOTAL 2024 Date Aug 24 Aug 31 Sept 14 Sept 21 Sept 22 Oct 12 Oct 19 Oct 26 Nov 2 Nov 9	Opponent MSU at AZ at AUB FS at NMSU AFA at USU at CSU WYO at SDSU	Rush 0	Yds 0	Dic 0 0 0 0 0 0	0 LG 0 0	Play 0 Rec 0 0	Yds 0	TD 0	LG
Nov 24 TOTAL 2024 Date Aug 24 Aug 31 Sept 14 Sept 21 Sept 28 Oct 12 Oct 19 Oct 26 Nov 2 Nov 9 Nov 16	Opponent MSU at AZ at AUB FS at NMSU AFA at USU at CSU WYO at SDSU WSU	Rush 0	Yds 0	Dic 0 0 0 0 0 0	0 LG 0 0	Play 0 Rec 0 0	Yds 0	TD 0	LG 0
Nov 24 TOTAL 2024 Date Aug 24 Aug 31 Sept 14 Sept 21 Sept 28 Oct 12 Oct 19 Oct 26 Nov 2 Nov 9 Nov 16 Nov 30	Opponent MSU at AZ at AUB FS at NMSU AFA at USU at CSU WYO at SDSU	Rush 0 0	Yds 0 0	Diction O	LG 0 0 0 0 1 Not	Play 0 Rec 0 0 Play	Yds 0 0	TD 0 0	LG 0 0
Nov 24 TOTAL 2024 Date Aug 24 Aug 31 Sept 14 Sept 21 Sept 28 Oct 12 Oct 19 Oct 26 Nov 2 Nov 9 Nov 16	Opponent MSU at AZ at AUB FS at NMSU AFA at USU at CSU WYO at SDSU WSU	Rush 0	Yds 0	Dic 0 0 0 0 0 0	0 LG 0 0	Play 0 Rec 0 0	Yds 0	TD 0	LG 0
Nov 24 TOTAL 2024 Date Aug 24 Aug 31 Sept 14 Sept 21 Sept 28 Oct 12 Oct 19 Oct 26 Nov 2 Nov 9 Nov 16 Nov 30 TOTAL CAREER	Opponent MSU at AZ at AUB FS at NMSU AFA at USU at CSU WYO at SDSU WSU at HAW	Rush 0 0 0	Yds 0 0	Dicc O	Not LG 0 0 1 Not	Play 0 Rec 0 0 Play	Yds 0 0	TD 0 0 0	LG 0 0
Nov 24 TOTAL 2024 Date Aug 24 Aug 31 Sept 14 Sept 21 Sept 28 Oct 12 Oct 19 Oct 26 Nov 2 Nov 9 Nov 16 Nov 30 TOTAL CAREER	Opponent MSU at AZ at AUB FS at NMSU AFA at USU at CSU WYO at SDSU WSU	Rush 0 0 0	Yds 0 0	Dicc O	Not LG 0 0 1 Not	Play 0 Rec 0 0 Play	Yds 0 0	TD 0 0 0	LG 0 0
Nov 24 TOTAL 2024 Date Aug 24 Aug 31 Sept 14 Sept 21 Sept 28 Oct 12 Oct 19 Oct 26 Nov 2 Nov 9 Nov 16 Nov 30 TOTAL CAREER #87 - Jus 2022	Opponent MSU at AZ at AUB FS at NMSU AFA at USU at CSU WYO at HAW	Rush 0 0 0	Yds 0 0 0 0	Dicc O	LG 0 0 1 Not	Play 0 Rec 0 0 Play	Yds 0 0 0 0	TD 0 0 0	LG 0 0
Nov 24 TOTAL 2024 Date Aug 24 Aug 31 Sept 14 Sept 21 Sept 28 Oct 12 Oct 19 Oct 26 Nov 2 Nov 9 Nov 16 Nov 30 TOTAL CAREER #87 - Jus 2022 Date	Opponent MSU at AZ at AUB FS at NMSU AFA at USU at CSU WYO at SDSU WSU at HAW	Rush 0 0 0	Yds 0 0 0 0	Dicc O	LG 0 0 0 1 Not	Play 0 Rec 0 0 Play 0 0 Rec 0 0 Rec 0 0 Rec 0 0 Rush	Yds 0 0 0 0	TD 0 0 0	LG 0 0
Nov 24 TOTAL 2024 Date Aug 24 Aug 31 Sept 14 Sept 21 Sept 28 Oct 12 Oct 19 Oct 26 Nov 2 Nov 9 Nov 16 Nov 30 TOTAL CAREER #87 - Jus 2022	Opponent MSU at AZ at AUB FS at NMSU AFA at USU at CSU WYO at HAW	Rush 0 0 0	Yds 0 0 0 0	Dicc O	LG 0 0 1 Not	Play 0 Rec 0 0 Play 0 Rush Play	Yds 0 0 0 0	TD 0 0 0	LG 0 0
Nov 24 TOTAL 2024 Date Aug 24 Aug 31 Sept 14 Sept 21 Sept 28 Oct 12 Oct 19 Oct 26 Nov 9 Nov 16 Nov 30 TOTAL CAREER #87 - Jus 2022 Date Sept 3 Sept 9 Sept 17	Opponent MSU at AZ at AUB FS at NMSU AFA at USU at CSU WYO at SDSU WSU at HAW Opponent MAINE BSU UTEP	Rush 0 0 0	Yds 0 0 0 0	Dicc O	Not O LG O O Not N	Play 0 Rec 0 0 Play 0 Rush Play Play Play	Yds 0 0 0 0	TD 0 0 0	LG 0 0
Nov 24 TOTAL 2024 Date Aug 24 Aug 31 Sept 14 Sept 21 Sept 28 Oct 12 Oct 19 Oct 26 Nov 2 Nov 9 Nov 16 Nov 30 TOTAL CAREER #87 - Jus 2022 Date Sept 3 Sept 9 Sept 17 Sept 24	Opponent MSU at AZ at AUB FS at NMSU AFA at USU at CSU WYO at HAW Opponent MAINE BSU UTTEP at LSU	Rush 0 0 0	Yds 0 0 0 0	Dicc O	Not O	Play 0 Rec 0 0 Play 0 Rush Play Play Play Play Play Play Play Play	Yds 0 0 0 0	TD 0 0 0	LG 0 0
Nov 24 TOTAL 2024 Date Aug 24 Aug 31 Sept 21 Sept 28 Oct 12 Oct 19 Oct 26 Nov 2 Nov 9 Nov 16 Nov 30 TOTAL CAREER #87 - Jus 2022 Date Sept 3 Sept 9 Sept 17 Sept 24 Sept 30	Opponent MSU at AZ at AUB FS at NMSU AFA at USU at CSU WYO at SDSU WSU at HAW Opponent MAINE BSU UTEP at LSU at UNLV	Rush 0 0 0 C-A-I	Vds 0 0 0 Vds	Dicc O	Not	Play 0 Rec 0 0 Play	Vds 0 0 0 Vds	TD 0 0 0 TD	0 0 0 0
Nov 24 TOTAL 2024 Date Aug 24 Aug 31 Sept 14 Sept 21 Sept 28 Oct 12 Oct 16 Nov 30 Nov 9 Nov 16 Nov 30 TOTAL CAREER #87 - Jus 2022 Date Sept 3 Sept 9 Sept 17 Sept 28 Oct 8	Opponent MSU at AZ at AUB FS at NMSU AFA at USU at CSU WYO at SDSU WSU at HAW Opponent MAINE BSU UTEP at LSU at USU at USU at USU WSU at HAW	Rush 0 0 0 C-A-I	Yds 0 0 0 0 Vds	Dicc O	Not	Play 0 Rec 0 0 Play Play Play Play Play Play Play Play	Yds 0 0 0 0 Vds	TD 0 0 0 TD	0 0 0 LG
Nov 24 TOTAL 2024 Date Aug 24 Aug 31 Sept 14 Sept 21 Sept 28 Oct 12 Oct 19 Oct 26 Nov 2 Nov 9 Nov 16 Nov 30 TOTAL CAREER #87 - Jus 2022 Date Sept 3 Sept 9 Sept 17 Sept 24 Sept 36 Oct 8 Oct 8 Oct 15	Opponent MSU at AZ at AUB FS at NMSU AFA at USU at CSU WYO at SDSU WSU at HAW Opponent MAINE BSU UTEP at UNIV WYO at UNIV WYO at UNIV WYO at UNIV	Rush 0 0 0 C-A-I	Yds 0 0 0 0 Vds	Dic O TD O Dic Dic Dic Dic Dic O O O O O O O O O O O O O	Not LG 0 0 1 Not 1 Not 1 Not 1 Not 1 Not 1 1 1 1 1 1 1 1 1	Play 0 Rec 0 0 Play O man dependence of the second of th	Yds 0 0 0 0 Vds 28 1	TD 0 0 0 TD 1 0	0 0 0 LG
Nov 24 TOTAL 2024 Date Aug 24 Aug 31 Sept 14 Sept 21 Sept 28 Oct 12 Oct 19 Oct 26 Nov 9 Nov 16 Nov 30 TOTAL CAREER #87 - Jus 2022 Date Sept 3 Sept 9 Sept 17 Sept 24 Sept 30 Oct 8 Oct 15 Oct 22	Opponent MSU at AZ at AUB FS at NMSU AFA at USU at CSU WYO at SDSU WSU at HAW Opponent MAINE BSU UTEP at UNIV WYO at NMSU FS	Rush 0 0 0 C-A-I	Yds 0 0 0 0 Vds 15 0 37	Dic O TD O Dic	0 0 0 I Not I Not I Not I Not I Not 15 0 15	Play 0 Rec 0 0 Play 0 Rush Play Play Play Play Play Play Play Play	Yds 0 0 0 0 Vds 28 1 39	TD 0 0 0 TD 1 0 0 0	0 0 0 LG
Nov 24 TOTAL 2024 Date Aug 24 Aug 31 Sept 14 Sept 21 Sept 28 Oct 12 Oct 19 Oct 26 Nov 2 Nov 9 Nov 16 Nov 30 TOTAL CAREER #87 - Jus 2022 Date Sept 3 Sept 9 Sept 17 Sept 24 Sept 36 Oct 8 Oct 8 Oct 15	Opponent MSU at AZ at AUB FS at NMSU AFA at USU at CSU WYO at SDSU WSU at HAW Opponent MAINE BSU UTEP at UNIV WYO at UNIV WYO at UNIV WYO at UNIV	Rush 0 0 0 C-A-I	Yds 0 0 0 0 Vds	Dic O TD O Dic Dic Dic Dic Dic O O O O O O O O O O O O O	Not LG 0 0 1 Not 1 Not 1 Not 1 Not 1 Not 1 1 1 1 1 1 1 1 1	Play 0 Rec 0 0 Play O man dependence of the second of th	Yds 0 0 0 0 Vds 28 1	TD 0 0 0 TD 1 0	0 0 0 LG
Nov 24 TOTAL 2024 Date Aug 24 Aug 31 Sept 14 Sept 21 Sept 28 Oct 12 Oct 19 Oct 26 Nov 2 Nov 16 Nov 30 TOTAL CAREER #87 - Jus 2022 Date Sept 3 Sept 9 Sept 17 Sept 24 Sept 30 Oct 8 Oct 12 Nov 5	Opponent MSU at AZ at AUB FS at NMSU AFA at USU at CSU WYO at ASSSU WSU at HAW Opponent MAINE BSU UTEP at LSU at UNLV WYO at NMSU FS at USU	Rush 0 0 0 C-A-I	Yds 0 0 0 0 Yds 15 0 37 42	Dicc O O O O O O O O O O O O O O O O O O	0 0 0 I Not	Play 0 Rec 0 0 Play Play Play Play Play Play Play Play	Yds 0 0 0 0 Vds 28 1 39 63	TD 0 0 0 TD 1 0 0 0 0 0	LG 0 0 0 LG 15 1 35 23
Nov 24 TOTAL 2024 Date Aug 24 Aug 31 Sept 14 Sept 21 Sept 28 Oct 12 Oct 19 Oct 26 Nov 2 Nov 9 Nov 16 Nov 30 TOTAL CAREER #87 - Jus 2022 Date Sept 3 Sept 9 Sept 17 Sept 24 Sept 30 Oct 8 Oct 15 Oct 22 Nov 5 Nov 18 Nov 25	Opponent MSU at AZ at AUB FS at NMSU AFA at USU at CSU WYO at SDSU WSU at HAW Opponent MAINE BSU UTEP at LSU at UNLV WYO at NMSU FS at UNLV WYO at NMSU FS at USU at HAW	Rush 0 0 0 C-A-I	Yds 0 0 0 0 0 Yds 15 0 37 42 128	Dicc O	Not LG 0 0 1 Not 1 Not 1 Not 1 1 1 1 1 1 1 1 1	Play 0 Rec 0 0 0 Play O 10 Rush Play Play Play Play Play Play Play Play	Yds 0 0 0 0 0 Yds 1 399 63 4	TD 0 0 0 TD 1 0 0 0 0 0 0	LG 0 0 0 LG 15 1 35 23 17
Nov 24 TOTAL 2024 Date Aug 24 Aug 31 Sept 14 Sept 21 Sept 28 Oct 12 Oct 19 Oct 26 Nov 2 Nov 9 Nov 16 Nov 30 TOTAL CAREER #87 - Jus 2022 Date Sept 3 Sept 9 Sept 17 Sept 24 Sept 30 Oct 8 Oct 15 Oct 22 Nov 5 Nov 12 Nov 18	Opponent MSU at AZ at AUB FS at NMSU AFA at USU at CSU WYO at SDSU WSU at HAW Opponent MAINE BSU UTEP at LSU at UNIV WYO at NMSU FS at UNIV WYO at USU at USU at UNIV SDSU	Rush 0 0 0 C-A-I	Yds 0 0 0 0 Yds 15 0 37 42	Dicc O O O O O O O O O O O O O O O O O O	0 0 0 I Not	Play 0 Rec 0 0 Play Play Play Play Play Play Play Play	Yds 0 0 0 0 Vds 28 1 39 63	TD 0 0 0 TD 1 0 0 0 0 0	LG 0 0 0 LG 15 1 35 23

2023 Date Sept 2									
	Opponent	C-A-I	Yds	TD	LG	Rush	Yds	TD	LG
	at TAMU				Not				
Sept 9	TTU	0-0-0	0	0	0	0	0	0	0
Sept 16	NMSU	0-0-0	0	0	0	1	0	0	0
Sept 23	at UMASS				Not	,			
Sept 30	at WYO				Not	,			
Oct 14	SJSU				Not	,			
Oct 21	HAW at NEV				Not	,			
Oct 28 Nov 4	at NEV UNLV				Not Not				
Nov 11	at BSU				Not	,			
Nov 18	at FS	0-0-0	0	0	0	0	0	0	0
Nov 24	USU	0-0-0	0	0	0	0	0	0	0
TOTAL		0-0-0	0	0	0	1	0	0	0
2024	0	C A I	Vala	TD	10	Duah	Vala	TD	LG
Date Aug 24	Opponent MSU	C-A-I	Yds		lder C	Rush Only	ius	TD	LU
Aug 31	at AZ				lder C				
Sept 14					lder C				
Sept 21	FS					,			
Sept 28	at NMSU								
Oct 12	AFA								
Oct 19	at USU								
Oct 26	at CSU								
Nov 2	WYO OYW								
Nov 9 Nov 16	at SDSU WSU								
Nov 30	at HAW								
TOTAL	attiAvv	0-0-0	0	0	0	0	0	0	0
CAREER		26-59-1	222	0	31	51	135	1	35
Ryan Coo		haal af N	linaal						
2022 (SO Date	uth Dakota Sci Opponent	nooi of iv Rush	Yds	TD	LG	Rec	Yds	TD	ıG
Sept 1	at MO S&T	itusii	103		Not		ius		
Sept 10	TRUST				Not	,			
Sept 17	at COLO MES	Α			Not				
Sept 24	NMHU			Dic	Not	Play			
Oct 1	BSHU				Not	,			
Oct 8	at WEST COL	0			Not	,			
Oct 15	CO MINES	0	0		Not		0	0	0
Oct 22 Oct 29	at FTLEW ADAMS ST	0	0	0	0 l Not	Dlav.	0	0	0
Nov 5	at CSU PUE				Not				
Nov 12	CHADRON ST				Not				
TOTAL		0	0	0	0	0	0	0	0
2024 Date	Opponent	Rush	Yds	TD	LG	Rec	Yds	TD	LG
Aug 24	MSU	Nusii	ius		Not		ius	יוו	
Aug 31	at AZ				Not	,			
Sept 14	at AUB				Not				
Sept 21	FS								
Sept 28	at NMSU								
Oct 12	AFA								
Oct 19	at USU								
Oct 19 Oct 26	at USU at CSU								
Oct 19 Oct 26 Nov 2	at USU at CSU WYO								
Oct 19 Oct 26 Nov 2 Nov 9	at USU at CSU WYO at SDSU								
Oct 19 Oct 26 Nov 2 Nov 9 Nov 16	at USU at CSU WYO at SDSU WSU								
Oct 19 Oct 26 Nov 2 Nov 9	at USU at CSU WYO at SDSU	0	0	0	0	0	0	0	0
Oct 19 Oct 26 Nov 2 Nov 9 Nov 16 Nov 30	at USU at CSU WYO at SDSU WSU	0	0 0	0 0	0 0	0	0 0	0	0
Oct 19 Oct 26 Nov 2 Nov 9 Nov 16 Nov 30 TOTAL CAREER	at USU at CSU WYO at SDSU WSU at HAW								
Oct 19 Oct 26 Nov 2 Nov 9 Nov 16 Nov 30 TOTAL CAREER	at USU at CSU WYO at SDSU WSU at HAW								
Oct 19 Oct 26 Nov 2 Nov 9 Nov 16 Nov 30 TOTAL CAREER Xavier Va 2022 (Sai	at USU at CSU WYO at SDSU WSU at HAW	0	0	0	0	0	0	0	0
Oct 19 Oct 26 Nov 2 Nov 9 Nov 16 Nov 30 TOTAL CAREER Xavier Va 2022 (Sal	at USU at CSU WYO at SDSU WSU at HAW an Diego) Opponent	0 Rush	0 Yds	0 TD	0 LG	0 Rec	0 Yds	0 TD	0 LG
Oct 19 Oct 26 Nov 2 Nov 9 Nov 16 Nov 30 TOTAL CAREER Xavier Va 2022 (Sai	at USU at CSU WYO at SDSU WSU at HAW an Diego) Opponent LA VERNE	0	0	0	0	0	0	0	0
Oct 19 Oct 26 Nov 2 Nov 9 Nov 16 Nov 30 TOTAL CAREER Xavier Va 2022 (Sai Date Sept 3	at USU at CSU WYO at SDSU WSU at HAW n Diego) Opponent LA VERNE at CAL POLY	0 Rush 0	Yds 0	0 TD 0 0	0 LG 0	0 Rec 0 0	0 Yds 0	0 TD 0	0 LG 0
Oct 19 Oct 26 Nov 2 Nov 9 Nov 16 Nov 30 TOTAL CAREER Xavier V2 2022 (Sai Date Sept 3 Sept 10 Sept 17 Sept 24	at USU at CSU WYO at SDSU WSU at HAW an Diego) Opponent LA VERNE at CAL POLY at UC DAVIS at VALPO	0 Rush 0	Yds 0	TD 0 0 Dic	LG 0 0 1 Not	Rec 0 0 Play	0 Yds 0	0 TD 0	0 LG 0
Oct 19 Oct 26 Nov 2 Nov 9 Nov 16 Nov 30 TOTAL CAREER Xavier Va 2022 (Sai Date Sept 3 Sept 10 Sept 17 Sept 24 Oct 1	at USU at CSU WYO at SDSU WSU at HAW In Diego) Opponent LA VERNE at CAL POLY at UC DAVIS at VALPO STETSON	0 Rush 0	Yds 0	TD 0 0 Dic	LG 0 0 1 Not 1 Not	Rec 0 0 Play Play	0 Yds 0	0 TD 0	0 LG 0
Oct 19 Oct 26 Nov 2 Nov 9 Nov 16 Nov 30 TOTAL CAREER Xavier Va 2022 (Sal Date Sept 3 Sept 10 Sept 17 Sept 24 Oct 1 Oct 8	at USU at CSU WYO at SDSU WSU at HAW In Diego) Opponent LA VERNE at UC DAVIS at VALPO STETSON at DRAKE	0 Rush 0	Yds 0	TD 0 0 Dic Dic	LG 0 0 1 Not 1 Not 1 Not	Rec 0 0 Play Play Play	0 Yds 0	0 TD 0	0 LG 0
Oct 19 Oct 26 Nov 2 Nov 9 Nov 16 Nov 30 TOTAL CAREER Xavier Va 2022 (Sai Date Sept 3 Sept 10 Sept 17 Sept 24 Oct 1 Oct 8 Oct 15	at USU at CSU WYO at SDSU WSU at HAW In Diego) Opponent LA VERNE at CAL POLY at VALPO STETSON at DRAKE PRES	0 Rush 0 0	Yds 0	O O O Dic Dic Dic	LG 0 0 1 Not 1 Not 1 Not 1 Not 1 Not	Rec 0 0 Play Play Play Play Play	0 Yds 0	0 TD 0	0 LG 0
Oct 19 Oct 26 Nov 2 Nov 9 Nov 16 Nov 30 TOTAL CAREER Xavier Va 2022 (Sai Date Sept 3 Sept 10 Sept 17 Sept 24 Oct 1 Oct 8 Oct 15 Oct 29	at USU at CSU WYO at SDSU WSU at HAW In Diego) Opponent LA VERNE at CAL POLY at UC DAVIS at VALPO STETSON at DRAKE PRES at ST THOMA	0 Rush 0 0	Yds 0	O O O Dic Dic Dic Dic	LG 0 0 1 Not 1 Not 1 Not 1 Not 1 Not 1 Not	Rec 0 0 Play Play Play Play Play	0 Yds 0	0 TD 0	0 LG 0
Oct 19 Oct 26 Nov 2 Nov 9 Nov 16 Nov 30 TOTAL CAREER Xavier Vi 2022 (Sai Date Sept 3 Sept 10 Sept 17 Sept 24 Oct 1 Oct 8 Oct 15 Oct 29 Nov 5	at USU at CSU WYO at SDSU WSU at HAW an Diego) Opponent LA VERNE at CAL POLY at UC DAVIS at VALPO STETSON at DRAKE PRES at ST THOMA BUTLER	0 Rush 0 0	Yds 0	TD O Dic Dic Dic Dic Dic Dic Dic	LG 0 0 0 1 Not 1 Not 1 Not 1 Not 1 Not 1 Not 1 Not 1 Not	Rec 0 0 Play Play Play Play Play Play Play	0 Yds 0	0 TD 0	0 LG 0
Oct 19 Oct 26 Nov 2 Nov 9 Nov 16 Nov 30 TOTAL CAREER Xavier Va 2022 (Sai Date Sept 3 Sept 10 Sept 17 Sept 24 Oct 1 Oct 8 Oct 15 Oct 29	at USU at CSU WYO at SDSU WSU at HAW In Diego) Opponent LA VERNE at CAL POLY at UC DAVIS at VALPO STETSON at DRAKE PRES at ST THOMA	Rush 0 0	Yds 0	TD O Dicc Dicc	LG 0 0 1 Not 1 Not 1 Not 1 Not 1 Not 1 Not	Rec 0 0 Play Play Play Play Play Play Play	0 Yds 0	0 TD 0	0 LG 0
Oct 19 Oct 26 Nov 2 Nov 9 Nov 16 Nov 30 TOTAL CAREER Xavier V: 2022 (Sai Date Sept 3 Sept 10 Sept 17 Sept 24 Oct 1 Oct 8 Oct 15 Oct 29 Nov 5 Nov 12	at USU at CSU WYO at SDSU WSU at HAW In Diego) Opponent LA VERNE at CAL POLY at UC DAVIS at VALPO STETSON at DRAKE PRES at ST THOMA BUTLER DAVIDSON	Rush 0 0	Yds 0	TD O Dicc Dicc	LG 0 0 0 I Not I Not I Not I Not I Not I Not I Not	Rec 0 0 Play Play Play Play Play Play Play	0 Yds 0	0 TD 0	0 LG 0
Oct 19 Oct 26 Nov 2 Nov 9 Nov 16 Nov 30 TOTAL CAREER Xavier Va 2022 (Sai Date Sept 3 Sept 10 Sept 17 Sept 24 Oct 1 Oct 8 Oct 15 Oct 29 Nov 5 Nov 12 Nov 19	at USU at CSU WYO at SDSU WSU at HAW In Diego) Opponent LA VERNE at CAL POLY at UC DAVIS at VALPO STETSON at DRAKE PRES at ST THOMA BUTLER DAVIDSON	0 Rush 0 0	Yds 0 0	TD O Dicc Dicc	O LG 0 0 1 Not 1 N	Rec 0 0 Play Play Play Play Play Play Play Play	Yds 0 0	TD 0 0	0 LG 0 0



₩.									
2023									
Date	Opponent	Rush	Yds	TD	LG	Rec	Yds	TD	LG
Sept 2	at TAMU			Did	Not P	Play			
Sept 9	TTU				Not F				
Sept 16	NMSU				Not F				
Sept 23	at UMASS at WYO				Not F	,			
Sept 30 Oct 14	SJSU				l Not F l Not F				
Oct 21	HAW				Not F	,			
Oct 28	at NEV				Not F				
Nov 4	UNLV				Not F				
Nov 11	at BSU			Did	Not P	Play			
Nov 18	at FS			Did	Not P	Play			
Nov 24	USU				Not P				
TOTAL		0	0	0	0	0	0	0	0
2024									
2024 Data	Onnonont	Rush	Yds	TD	LG	Rec	Yds	TD	LG
<u>Date</u> Aug 24	Opponent MSU	Nusii	ius		Not F		ius	יוו	
Aug 31	at AZ				Not F				
Sept 14	at AUB				Not F	,			
Sept 21	FS			Dio		iuy			
Sept 28	at NMSU								
Oct 12	AFA								
Oct 19	at USU								
Oct 26	at CSU								
Nov 2	WYO								
Nov 9	at SDSU								
Nov 16	WSU								
Nov 30	at HAW								
TOTAL		0	0	0	0	0	0	0	0
	EER (2 games)	0	0	0	0	0	0	0	0
CAREER		0	0	0	0	0	0	0	0
	e Bruckler								
2021	0	Duck	Vala	TD	10	Dan	Vala	TD	10
Date Cont 2	Opponent	Rush 0	Yds 0	<u>TD</u>	LG 0	Rec	Yds 12	<u>TD</u> 1	LG °
Sept.2 Sept. 11	HBU NMSU	0	0	0	0	2	52	0	8 30
Sept. 11	at TAMU	0	0	0	0	2	12	0	8
Sept. 25	at UTEP	U	U		l Not F		12	U	U
Oct. 2	AFA	0	0	0	0	0	0	0	0
Oct. 9	at SDSU	0	0	0	0	0	0	0	0
Oct. 16	CSU	0	0	0	0	0	0	0	0
Oct. 23	at WYO	0	0	0	0	1	43	1	43
Nov. 6	UNLV	0	0	0	0	3	11	1	6
Nov. 13	at FS	0	0	0	0	1	25	0	25
Nov. 20	at BSU	0	0	0	0	1	16	0	16
Nov. 26	USU	0	0	0	0	4	23	0	15
TOTAL		0	0	0	0	16	194	3	43
2022						_			
Date Court 2	Opponent	Rush	<u>Yds</u>	<u>TD</u>	LG_	Rec	<u>Yds</u>	TD_	<u>LG</u>
Sept. 3	MAINE	0	0	0	0	0	0	0	0
Sept 9	BSU	0	0	0	0	0	0	0	0
Sept 17 Sept 24	UTEP at LSU	0	0	0	0	0	0	0	0
Sept 24	at UNLV	U	U		l Not F		U	U	U
Oct 8	WYO				Not F				
Oct 15	at NMSU				Not F				
Oct 22	FS				Not F				
Nov 5	at USU				Not F	,			
Nov 12	at AFA				Not F				
Nov 18	SDSU				Not P				
Nov 25	at CSU			Dic	Not P	Play			
TOTAL		0	0	0	0	0	0	0	0
_									
2023	_					_			
Date Cont 2	Opponent	Rush	<u>Yds</u>	TD_	<u>LG</u>	Rec	<u>Yds</u>	<u>TD</u>	<u>LG</u>
Sept 2	at TAMU TTU	0	0	0	0	0	0	0	0
Sept 9 Sept 16	NMSU	0	0	0	0	0	0	0	0
Sept 16	at UMASS	0	0	0	0	2	0	0	1
Sept 30	at WYO	0	0	0	0	0	0	0	0
Oct 14	SJSU	0	0	0	0	1	12	0	12
Oct 21	HAW	0	0	0	0	0	0	0	0
Oct 28	at NEV	0	0	0	0	1	25	0	25
Nov 4	UNLV	0	0	0	0	0	0	0	0
Nov 11	at BSU	0	0	0	0	4	53	0	15
Nov 18	at FS	1	2	0	2	0	0	0	0
Nov 24	USU	0	0	0	0	1	1	0	1
TOTAL		1	2	0	2	9	91	0	25

2024									
Date	Opponent	Rush	Yds	TD	LG	Rec	Yds	TD	LG
Aug 24	MSU	0	0	0	0	4	34	1	12
Aug 31	at AZ	0	0	0	0	4	23	0	8
Sept 14	at AUB	0	0	0	0	2	12	0	7
Sept 21	FS								
Sept 28	at NMSU								
Oct 12	AFA								
Oct 19	at USU								
Oct 26	at CSU								
Nov 2	WYO								
Nov 9	at SDSU								
Nov 16	WSU								
Nov 30	at HAW			•	•	10			43
TOTAL CAREER		0	0	0	0	10 35	69 354	1 4	12 43
CANLLIN		U	U	U	U	33	334	-	43
#19 - Ma	ignus Geers								
2021 (TE	MPLE)								
Date	Opponent	Rush	Yds	TD	LG	Rec	Yds	TD	LG
Sept 4	at RUTGERS			Dio	d Not F	Play			
Sept 11	at AKRON			Dio	d Not F	Play			
Sept 18	at BC			Dio	d Not F	Play			
Sept 25	WAGNER	0	0	0	0	0	0	0	0
Oct 2	MEMPHIS			Dio	d Not F	Play			
Oct 8	at CINCY			Dio	d Not F	Play			
Oct 23	at USF			Dio	d Not F	Play			
Oct 30	UCF			Dio	d Not F	Play			
Nov 6	at ECU			Dio	d Not F	Play			
Nov 13	HOUSTON				d Not F				
Nov 20	at TULSA			Dio	d Not F	Play			
Nov 27	NAVY			Dio	d Not F	Play			
TOTAL		0	0	0	0	0	0	0	0
/									
2022 (TE									
Date	Opponent	Rush	Yds	TD	LG	Rec	Yds	TD	<u>LG</u>
Sept 2	at DUKE	0	0	0	0	0	0	0	0
Sept 10	LAFAYETTE	0	0	0	0	0	0	0	0
Sept 17	RUTGERS	0	0	0	0	0	0	0	0
Sept 24	UMASS				Not F				
Oct 1	at MEMPHIS				Not F				
Oct 13	at UCF				d Not F				
Oct 21	TULSA	٥	0		d Not F 0		0	0	٥
Oct 29 Nov 5	at NAVY USF	0	0	0	0	0	0	0	0
Nov 12	at HOUSTON	U	U				U	U	U
Nov 12 Nov 19	CINCY				d Not F d Not F				
Nov 26	ECU	0	0	0	0	0	0	0	0
TOTAL	LCO	0	0	0	0	0	0	0	0
IOIAL		٠	·	٠	٠	٠	Ů	٠	٠
2023									
Date	Opponent	Rush	Yds	TD	LG	Rec	Yds	TD	LG
Sept 2	at TAMU	0	0	0	0	0	0	0	0
Sept 9	TTU	0	0	0	0	0	0	0	0
Sept 16	NMSU	0	0	0	0	. 0	0	0	0
Sept 23	at UMASS				l Not F				
Sept 30	at WYO				d Not F				
Oct 14 Oct 21	SJSU HAW	0	0	0	d Not F 0	riay O	0	0	0
Oct 21	at NEV	U	U		d Not F		U	U	U
Nov 4	UNLV				d Not F				
Nov 11	at BSU	0	0	0	0	0	0	0	0
Nov 18	at FS	·	·		d Not F		·	Ü	٠
Nov 24	USU				d Not F				
TOTAL		0	0	0	0	0	0	0	0
2024	_			_				_	
<u>Date</u>	Opponent	Rush	Yds	TD	LG	Rec	Yds	TD	LG
Aug 24	MSU	0	0	0	0	. 0	0	0	0
Aug 31	at AZ		_		d Not F	,	_	_	
Sept 14	at AUB	0	0	0	0	0	0	0	0
Sept 21	FS								
Sept 28	at NMSU								
Oct 12	AFA								
Oct 19	at USU								
Oct 26	at CSU								
Nov 2	WYO at CDCII								
Nov 9	at SDSU								
Nov 16	WSU								
Nov 30	at HAW		•	^	c	^	^	^	•
TOTAL	CADEED IC	oc) 0	0	0	0	0	0	0	0
	CAREER (6 game	es) U O	0	0	0	0	0	0	0
CAREER		U	U	U	U	U	U	U	U

#38 202		h Sillemon								
Date	2	Opponent	Rush	Yds	TD	LG	Rec	Yds	TD	LG
Aug	24	MSU	0	0	0	0	0	0	0	0
Aug	31	at AZ	0	0	0	0	0	0	0	0
Sept	14	at AUB	0	0	0	0	0	0	0	0
Sept	21	FS								
Sept		at NMSU								
Oct		AFA								
Oct		at USU								
Oct		at CSU								
Nov		WYO								
Nov		at SDSU								
Nov		WSU								
Nov		at HAW								
TOT		ac i ii ii i	0	0	0	0	0	0	0	0
CAR			Ö	0	0	Ö	Ö	0	Ö	0
CAN	LLIN		U	U	U	U	U	U	U	U
#83 2023		ett Hunter								
Date		Opponent	Rush	Yds	TD	LG	Rec	Yds	TD	LG
Sept		at TAMU				l Not F				
Sept		TTU	0	0	0	0	2	18	0	16
Sept		NMSU			Dio	Not F	Play			
Sept	23	at UMASS			Dio	Not F	Play			
Sept	30	at WYO	0	0	0	0	0	0	0	0
Oct	14	SJSU	0	0	0	0	0	0	0	0
Oct :	21	HAW	0	0	0	0	0	0	0	0
Oct :	28	at NEV			Dio	d Not F	Play			
Nov	4	UNLV	0	0	0	0	0	0	0	0
Nov	11	at BSU	0	0	0	0	0	0	0	0
Nov	18	at FS	0	0	0	0	0	0	0	0
Nov	24	USU	0	0	0	0	0	0	0	0
TOT	AL		0	0	0	0	2	18	0	16
2024	4									
Date	2	Opponent	Rush	Yds	TD	LG	Rec	Yds	TD	LG
Aug	24	MSU	0	0	0	0	0	0	0	0
Aug	31	at AZ	0	0	0	0	0	0	0	0
Sept	14	at AUB	0	0	0	0	0	0	0	0
Sept	21	FS								
Sept	28	at NMSU								
Oct	12	AFA								
Oct	19	at USU								
Oct :	26	at CSU								
Nov	2	WYO								
Nov	9	at SDSU								
Nov	16	WSU								
Nov		at HAW								
TOT			0	0	0	0	0	0	0	0
CAR			Ō	0	Ō	Ō	2	18	Ō	16
			-	-	-		-		-	



The University of New Mexico

Sept 4										
Note Color			15	WE	<i>}}!]</i> q	/β] = [<u>M</u>	REE	í
Note Color	#0 Dale	L A I III								
Name		by Arnola III								
Aug 24 MONT ST 5 0.0-0 0.0-0 0 0-0 0				v.	6 1 1/1		ED 1/ 1			
Aug 31 at ARIZ 8 0.0-0 0.0-0 0 0-0 0 0-0 0 0-0 inpert 14 at AUB 1 1.0-1 0.0-0 0 0-0 0 0-0 0 0-0 inpert 28 at NMSU increase 19 at USU increase 28 at NMSU increase 28 at NMSU increase 28 at NMSU increase 28 at NMSU increase 29 at SDSU increase 2021 (San Diego State) increase 2022 increas										
Sept 14										
FS										
Sept 28			1	1.0-1	0.0-0	U	0-0	U	0-0	
Oct 12										
Oct 19										
Cot 26										
Nov 2 WYO Nov 9 at SDSU Nov 16 WSU Nov 30 at HAW **POTAL** **POT										
Nov 16										
Nov 10										
Nova Advinger Nova Nova Advinger Nova Nova Nova Advinger Nova N										
Noah Avinger Noah Avinger Noah Avinger Noah Avinger Noah Avinger Noah										
Noah Avinger Noah Avinger Noah Avinger Noah Avinger Noah Diego State Noah Die		at HAW	1.4	101	000	•	0.0	•	0.0	
	IUIAL		14	1.0-1	0.0-0	U	0-0	U	0-0	
Oate Opponent TKL TFL-Yds Sack-Yds FF FR-Yds PBU INT-yds Siept 4 NMSU 5 0.0-0 0.0-0 0 0 0-0 0 0-0 0 0-0 0 0 0-0 0 0 0 0 <td></td> <td>•</td> <td></td> <td></td> <td></td> <td></td> <td></td> <td></td> <td></td> <td></td>		•								
Sept 4	•	Ū	•							
A	Date	Opponent		TFL-Yds	Sack-Yds					_
Sept 18	Sept 4									
Dept 25 TOWSON 3 0.5-1 0.0-0 0 0-0 1 1-(-2)	Sept 11									
Nov 13	Sept 18									
Oct 15 at SJSU 0 0.0-0 0.0-0 0 0-0 0 0-0 0 0-0 0	Sept 25									
Oct 23	Oct 9									
Oct 30	Oct 15			0.0-0	0.0-0	0			0-0	
Nov 13 NEV 0 0.0-0 0.0-0 0 0-0 0 0-0 0 0-0 Nov 13 NEV 0 0.0-0 0.0-0 0 0.0-0 1 0-0 Nov 13 NEV 0 0.0-0 0.0-0 0 0.0-0 1 0-0 0 0-0	Oct 23									
Nov 13 NEV 0 0.0-0 0.0-0 0 0-0 1 0-0 Nov 19 at UNLV 3 0.0-0 0.0-0 0 0 0-0 0 0-0 0 <th< td=""><td>Oct 30</td><td></td><td></td><td></td><td></td><td>-</td><td></td><td></td><td></td><td></td></th<>	Oct 30					-				
Nov 19	Nov 6		-		0.0-0	-				
Dec 4	Nov 13							-		
15	Nov 19					-		-		
Nov 12 Side Color Co	Dec 4	USU								
Oate Opponent TKL TFLVds Sack-Vds FF FR-Vds PBU INT-vds siept 3 ARIZ 8 0.0-0 0.0-0 0 0-0 1 0-0 siept 10 IDST 0 0.0-0 0.0-0 0 0-0 0 0-0 siept 17 at UTAH 1 0.0-0 0.0-0 0 0-0 0 0-0 siept 24 TOLEDO 1 0.0-0 0.0-0 0 0-0 0 0-0 siept 30 at BSU 2 0.0-0 0.0-0 0 0-0 0 0-0 DCt 8 HAW 3 0.5-3 0.0-0 0 0-0 0 0-0 DCt 29 at FS 5 0.0-0 0.0-0 0 0-0 0 0-0 Nov 5 UNLV 2 0.0-0 0.0-0 0 0-0 0 0-0 Nov 12 SJSU 1 0.0-0 0.0-0 0	TOTAL		15	0.5-1	0.0-0	0	1-0	2	0-0	
sept 3 ARIZ 8 0.0-0 0.0-0 0 0-0 1 0-0 sept 10 IDST 0 0.0-0 0.0-0 0 0-0 0 0-0 sept 17 at UTAH 1 0.0-0 0.0-0 0 0-0 0 0-0 sept 24 TOLEDO 1 0.0-0 0.0-0 0 0-0 0 0-0 sept 30 at BSU 2 0.0-0 0.0-0 0 0-	2022 (Sa	n Diego Stat								
sept 10 IDST 0 0.0-0 0.0-0 0.0-0 0 0-0 0 0-0 sept 17 at UTAH 1 0.0-0 0.0-0 0 0 0-0 0 0-0 0 0-0 0 0 0-0 0 0 0 0 0 0 0 0 0 0 0 0 0 0 0	Date									_
Sept 17 at UTAH 1 0.0-0 0.0-0 0 0-0 0 0-0 siept 24 TOLEDO 1 0.0-0 0.0-0 0 0-0 0 0-0 siept 30 at BSU 2 0.0-0 0.0-0 0 0-0 0 0-0 Dct 8 HAW 3 0.5-3 0.0-0 0 0 0-0 0 0-0 0 0-0 0 0-0 0	Sept 3									
sept 24 TOLEDO 1 0.0-0 0.0-0 0 0-0 0 0-0 sept 30 at BSU 2 0.0-0 0.0-0 0 0-0 0 0-0 Dct 8 HAW 3 0.5-3 0.0-0 0 0-0 0 0-0 Dct 22 at NEV 4 1.0-2 0.0-0 0 0-0 1 0-0 Dct 29 at FS 5 0.0-0 0.0-0 0 0-0 0 1-0 1 0-0 Nov 5 UNLV 2 0.0-0 0.0-0 1 0-0 1 0-0 Nov 12 SISU 1 0.0-0 0.0-0 0 0-0 0 0-0 Nov 26 AFA 3 0.0-0 0.0-0 0 0-0 0 0-0	Sept 10									
sept 30 at BSU 2 0.0-0 0.0-0 0 0-0 0 0-0 Oct 8 HAW 3 0.5-3 0.0-0 0 0-0 0 0-0 Oct 22 at NEV 4 1.0-2 0.0-0 0 0-0 1 0-0 Oct 29 at FS 5 0.0-0 0.0-0 0 0-0 0 1-0 0										
Oct 8 HAW 3 0.5-3 0.0-0 0 0-0 0 0-0 Oct 22 at NEV 4 1.0-2 0.0-0 0 0-0 1 0-0 Oct 29 at FS 5 0.0-0 0.0-0 0 0-0 0 1-0 Nov 5 UNLV 2 0.0-0 0.0-0 1 0-0 1 0-0 Nov 12 SJSU 1 0.0-0 0.0-0 0 0-0 0 0-0 Nov 26 AFA 3 0.0-0 0.0-0 0 0-0 0 0-0	Sept 24		_			-		-		
Oct 22 at NEV 4 1.0-2 0.0-0 0 0-0 1 0-0 Oct 29 at FS 5 0.0-0 0.0-0 0 0-0 0 1-0 Nov 5 UNLV 2 0.0-0 0.0-0 1 0-0 1 0-0 Nov 12 SJSU 1 0.0-0 0.0-0 0 0-0 0 0-0 Nov 18 at UNIM 5 0.0-0 0.0-0 0 0-0 0 0-0 Nov 26 AFA 3 0.0-0 0.0-0 0 0-0 0 0-0	Sept 30									
Oct 29 at FS 5 0.0-0 0.0-0 0 0-0 0 1-0 Nov 5 UNLV 2 0.0-0 0.0-0 1 0-0 1 0-0 Nov 12 SJSU 1 0.0-0 0.0-0 0 0-0 0 0-0 Nov 18 at UNM 5 0.0-0 0.0-0 0 0-0 0 0-0 Nov 26 AFA 3 0.0-0 0.0-0 0 0-0 0 0-0	Oct 8									
Nov 5 UNILV 2 0.0-0 0.0-0 1 0-0 1 0-0 Nov 12 SJSU 1 0.0-0 0.0-0 0 0-0 0 0-0 Nov 18 at UNM 5 0.0-0 0.0-0 0 0-0 0 0-0 Nov 26 AFA 3 0.0-0 0.0-0 0 0-0 0 0-0	Oct 22		-							
Nov 12 SISU 1 0.0-0 0.0-0 0 0-0 0 0-0 Nov 18 at UNM 5 0.0-0 0.0-0 0 0-0 0 0-0 0 0-0 Nov 26 AFA 3 0.0-0 0.0-0 0 0-0 0 0-0 0 0-0	Oct 29									
Nov 18 at UNM 5 0.0-0 0.0-0 0 0-0 0 0-0 Nov 26 AFA 3 0.0-0 0.0-0 0 0-0 0 0-0	Nov 5							-		
Nov 26 AFA 3 0.0-0 0.0-0 0 0-0 0 0-0	Nov 12									
	Nov 18									
Dec 24 vs MTSII 1 0.0-0 0.0-0 0 0-0 0 0-0	Nov 26									
2002- 13 H1130 I 0.00 0.00 0 0.00 0 0.00	Dec 24	vs MTSU	1	0.0-0	0.0-0	0	0-0	0	0-0	

Sept 24	TOLEDO	1	0.0-0	0.0-0	0	0-0	0	0-0	0
Sept 30	at BSU	2	0.0-0	0.0-0	0	0-0	0	0-0	0
Oct 8	HAW	3	0.5-3	0.0-0	0	0-0	0	0-0	0
Oct 22	at NEV	4	1.0-2	0.0-0	0	0-0	1	0-0	0
Oct 29	at FS	5	0.0-0	0.0-0	0	0-0	0	1-0	0
Nov 5	UNLV	2	0.0-0	0.0-0	1	0-0	1	0-0	0
Nov 12	SJSU	1	0.0-0	0.0-0	0	0-0	0	0-0	0
Nov 18	at UNM	5	0.0-0	0.0-0	0	0-0	0	0-0	0
Nov 26	AFA	3	0.0-0	0.0-0	0	0-0	0	0-0	0
Dec 24	vs MTSU	1	0.0-0	0.0-0	0	0-0	0	0-0	0
TOTAL		36	1.5-5	0.0-0	1	0-0	3	1-0	0
2024									
Date	Opponent	TKL	TFL-Yds	Sack-Yds	FF	FR-Yds	PBU	INT-yds	TD
Aug 24	MONT ST	14	0.0-0	0.0-0	0	1-13	2	0-0	1
Aug 31	at ARIZ	6	0.0-0	0.0-0	0	0-0	0	0-0	0
Sept 14	at AUB	9	0.0-0	0.0-0	0	0-0	1	0-0	0
Sept 21	FS								
Sept 28	at NMSU								
Oct 12	AFA								
Oct 19	at USU								
Oct 26	at CSU								
Nov 2	WYO								
Nov 9	at SDSU								
Nov 16	WSU								
Nov 30	at HAW								
TOTAL		29	0.0-0	0.0-0	0	1-13	3	0-0	1
SDSU TO	TAL (25 gms)	51	2.0-6	0.0-0	1	1-0	5	1-0	0
CAREER		80	2.0-6	0.0-0	1	2-13	8	1-0	1
#3 - Davi	d Murphy								
2022									

2022											
Date	Opponent	TKL	TFL-Yds	Sack-Yds	FF	FR-Yds	PBU	INT-yds	T		
Sept 3	MAINE	0	0.0-0	0.0-0	0	0-0	0	0-0	(
Sept 9	BSU			Did	Not	Play					
Sept 17	UTEP			Did	Not	Play					
Sept 24	at LSU			Did	Not	Play					
Sept 30	at UNLV		Did Not Play								
Oct 8	WYO	Did Not Play									
Oct 15	at NMSU			Did	Not	Play					
Oct 22	FS			Did	Not	Play					
Nov 5	at USU			Did	Not	Play					
Nov 12	at AFA			Did	Not	Play					
Nov 18	SDSU	Did Not Play									
Nov 25	at CSU	Did Not Play									
TOTAL		0	0.0-0	0.0-0	0	0-0	0	0-0	(

2023									
Date	Opponent	TKL	TFL-Yds	Sack-Yds	FF	FR-Yds	PBU	INT-yds	TD
Sept 2	atTAMU			Did	Not	Play			
Sept 9	TTU	0	0.0-0	0.0-0	0	0-0	0	0-0	0
Sept 16	NMSU	1	0.0-0	0.0-0	0	0-0	0	0-0	0
Sept 23	at UMASS	1	0.0-0	0.0-0	0	0-0	0	0-0	0
Sept 30	at WYO	0	0.0-0	0.0-0	0	0-0	0	0-0	0
Oct 14	SJSU	1	0.0-0	0.0-0	0	0-0	0	0-0	0
Oct 21	HAW	0	0.0-0	0.0-0	0	0-0	0	0-0	0
Oct 28	at NEV	0	0.0-0	0.0-0	0	0-0	0	0-0	0
Nov 4	UNLV	0	0.0-0	0.0-0	0	0-0	0	0-0	0
Nov 11	at BSU	0	0.0-0	0.0-0	0	0-0	1	0-0	0
Nov 18	at FS	0	0.0-0	0.0-0	0	0-0	0	0-0	0
Nov 24	USU	0	0.0-0	0.0-0	0	0-0	0	0-0	0
TOTAL		2	0.0-0	0.0-0	0	0-0	0	0-0	0
2024									
Date	Onnonent	TKI	TEL-Vdc	Sack-Vdc	EE	ER-Vdc	DRII	INT-vdc	TD

2024									
Date	Opponent	TKL	TFL-Yds	Sack-Yds	FF	FR-Yds	PBU	INT-yds	TD
Aug 24	MONT ST	3	0.0-0	0.0-0	0	0-0	0	0-0	0
Aug 31	at ARIZ	0	0.0-0	0.0-0	0	0-0	0	0-0	0
Sept 14	at AUB	0	0.0-0	0.0-0	0	0-0	0	0-0	0
Sept 21	FS								
Sept 28	at NMSU								
Oct 12	AFA								
Oct 19	at USU								
Oct 26	at CSU								
Nov 2	WYO								
Nov 9	at SDSU								
Nov 16	WSU								
Nov 30	at HAW								
TOTAL		3	0.0-0	0.0-0	0	0-0	0	0-0	0
CAREER		5	0.0-0	0.0-0	0	0-0	0	0-0	0

#8 - Christian Ellis 2022

2022									
Date	Opponent	TKL	TFL-Yds	Sack-Yds	FF	FR-Yds	PBU	INT-yds	TD
Sept 3	MAINE			Did	Not	Play			
Sept 9	BSU			Did	Not	Play			
Sept 17	UTEP			Did	Not	Play			
Sept 24	at LSU			Did	Not	Play			
Sept 30	at UNLV			Did	Not	Play			
Oct 8	WYO	0	0.0-0	0.0-0	0	0-0	0	0-0	0
Oct 15	at NMSU	0	0.0-0	0.0-0	0	0-0	0	0-0	0
Oct 22	FS	0	0.0-0	0.0-0	0	0-0	0	0-0	0
Nov 5	at USU	1	0.0-0	0.0-0	0	0-0	0	0-0	0
Nov 12	at AFA	0	0.0-0	0.0-0	0	0-0	0	0-0	0
Nov 18	SDSU	2	0.0-0	0.0-0	0	0-0	0	0-0	0
Nov 25	at CSU	0	0.0-0	0.0-0	0	0-0	0	0-0	0
TOTAL		3	0.0-0	0.0-0	0	0-0	0	0-0	0

2023									
<u>Date</u>	Opponent	TKL	TFL-Yds	Sack-Yds	FF	FR-Yds	PBU	INT-yds	TD
Sept 2	atTAMU	2	0.0-0	0.0-0	0	0-0	0	0-0	0
Sept 9	TTU	6	1.0-9	0.0-0	0	0-0	0	0-0	0
Sept 16	NMSU	2	0.0-0	0.0-0	0	0-0	0	0-0	0
Sept 23	at UMASS	10	0.0-0	0.0-0	0	0-0	1	0-0	0
Sept 30	at WYO	5	0.0-0	0.0-0	0	0-0	0	0-0	0
Oct 14	SJSU	7	0.0-0	0.0-0	0	0-0	1	0-0	0
Oct 21	HAW	6	0.0-0	0.0-0	0	0-0	0	0-0	0
Oct 28	at NEV	5	0.0-0	0.0-0	0	0-0	0	0-0	0
Nov 4	UNLV	3	0.0-0	0.0-0	0	0-0	1	0-0	0
Nov 11	at BSU	5	0.0-0	0.0-0	0	0-0	1	0-0	0
Nov 18	at FS	1	0.0-0	0.0-0	0	0-0	0	0-0	0
Nov 24	USU	7	0.0-0	0.0-0	0	0-0	1	0-0	0
TOTAL		59	1.0-9	0.0-0	0	0-0	4	0-0	0
2024									

Date	Opponent	TKL	TFL-Yds	Sack-Yds	FF	FR-Yds	PBU	INT-yds	TD
Aug 24	MONT ST	11	0.0-0	0.0-0	0	1-41	0	0-0	1
Aug 31	at ARIZ	8	0.0-0	0.0-0	0	0-0	1	1-0	0
Sept 14	at AUB	5	2.0-4	0.0-0	0	0-0	0	0-0	0
Sept 21	FS								
Sept 28	at NMSU								
Oct 12	AFA								
Oct 19	at USU								
Oct 26	at CSU								
Nov 2	WYO								
Nov 9	at SDSU								
Nov 16	WSU								
Nov 30	at HAW								
TOTAL		24	2.0-4	0.0-0	0	1-41	1	1-0	1
CAREER		86	3.0-13	0.0-0	0	1-41	5	1-0	1

#12 - Pierre Kemeni, Jr.

2020 (0	hio)
---------	------

Date	Opponent	TKL	TFL-Yds	Sack-Yds	FF	FR-Yds	PBU	INT-yds	TD
Nov 4	at CMU	0	0.0-0	0.0-0	0	0-0	0	0-0	0
Nov 10	AKR	0	0.0-0	0.0-0	0	0-0	0	0-0	0
Nov 28	at BG	0	0.0-0	0.0-0	0	0-0	0	0-0	0
TOTAL		0	0.0-0	0.0-0	0	0-0	0	0-0	0

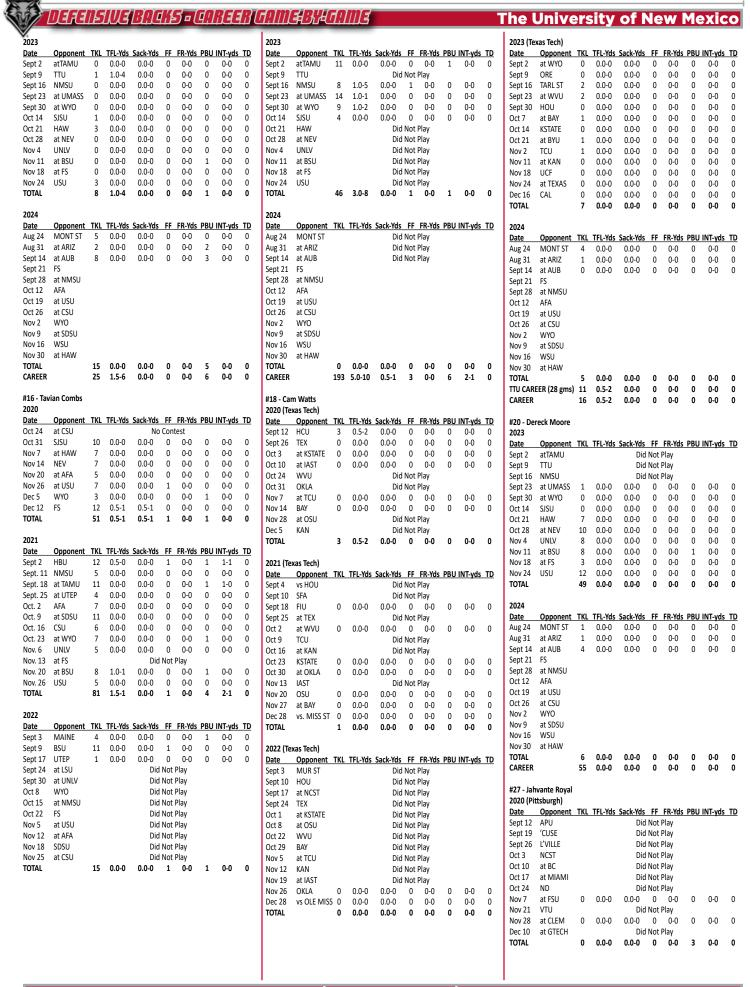
2021 (Ohio)

Date	Opponent	IKL	IFL-Yas	Sack-Yas	<u> </u>	FK-Yas	<u> PBU</u>	IN I-yas	<u> 1</u> 0
Sept 4	'CUSE	2	0.0-0	0.0-0	0	0-0	0	0-0	0
Sept 11	DUQ	1	0.0-0	0.0-0	0	0-0	1	0-0	0
Sept 16	at L'SANA			Did	Not	Play			
Sept 25	at NW	2	0.0-0	0.0-0	0	0-0	0	0-0	0
Oct 2	at AKRON			Did	Not	Play			
Oct 9	CMU	4	0.0-0	0.0-0	0	0-0	0	0-0	0
Oct 16	at BUFF	1	0.0-0	0.0-0	0	0-0	0	0-0	0
Oct 23	KENT ST	1	0.0-0	0.0-0	0	0-0	0	0-0	0
Nov 2	MIA (OH)			Did	Not	Play			
Nov 9	at EMU	0	0.0-0	0.0-0	0	0-0	0	0-0	0
Nov 16	TOL	0	0.0-0	0.0-0	0	0-0	0	0-0	0
Nov 26	at BGU	0	0.0-0	0.0-0	0	0-0	0	0-0	0
TOTAL		11	0.0-0	0.0-0	0	0-0	1	0-0	0

Date	Opponent	TKL	TFL-Yds	Sack-Yds	<u>FF</u>	FR-Yds	<u>PBU</u>	INT-yds	<u>TD</u>
Sept 3	at NEV			Did	Not	Play			
Sept 10	FIU			Did	Not	Play			
Sept 17	at BAY			Did	Not	Play			
Sept 24	HCU			Did	Not	Play			
Oct 1	at JMU			Did	Not	Play			
Oct 8	APP ST			Did	Not	Play			
Oct 15	at TROY			Did	Not	Play			
Oct 22	SO MISS			Did	Not	Play			
Nov 5	at ULM			Did	Not	Play			
Nov 12	at USA			Did	Not	Play			
Nov 19	ARK ST			Did	Not	Play			
Nov 26	L'SIANA			Did	Not	Play			
TOTAL		0	0.0-0	0.0-0	Λ	0-0	0	0-0	Λ

Date	Opponent	TKL	TFL-Yds	Sack-Yds	FF	FR-Yds	PBU	INT-yds	TD
Aug 24	MONT ST	0	0.0-0	0.0-0	0	0-0	0	0-0	0
Aug 31	at ARIZ	2	0.0-0	0.0-0	0	0-0	0	0-0	0
Sept 14	at AUB	0	0.0-0	0.0-0	0	0-0	0	0-0	0
Sept 21	FS								
Sept 28	at NMSU								
Oct 12	AFA								
Oct 19	at USU								
Oct 26	at CSU								
Nov 2	WYO								
Nov 9	at SDSU								
Nov 16	WSU								
Nov 30	at HAW								
TOTAL		2	0.0-0	0.0-0	0	0-0	0	0-0	0
OHIO CAR	EER (12 gms)	11	0.0-0	0.0-0	0	0-0	1	0-0	0
TXST CAP	REER (0 gms)	0	0.0-0	0.0-0	0	0-0	0	0-0	0
CAREER		13	0.0-0	0.0-0	0	0-0	1	0-0	0
#13 - Brv	son Taylor								

Date	Opponent	TKL	TFL-Yds	Sack-Yds	_FF_	FR-Yds	<u>PBU</u>	INT-yds	<u>TD</u>
Sept 3	MAINE	0	0.0-0	0.0-0	0	0-0	0	0-0	0
Sept 9	BSU			Did	Not	Play			
Sept 17	UTEP			Did	Not	Play			
Sept 24	at LSU	0	0.0-0	0.0-0	0	0-0	0	0-0	0
Sept 30	at UNLV			Did	Not	Play			
Oct 8	WYO	0	0.0-0	0.0-0	0	0-0	0	0-0	0
Oct 15	at NMSU	1	0.0-0	0.0-0	0	0-0	0	0-0	0
Oct 22	FS	1	0.5-2	0.0-0	0	0-0	0	0-0	0
Nov 5	at USU	0	0.0-0	0.0-0	0	0-0	0	0-0	0
Nov 12	at AFA	0	0.0-0	0.0-0	0	0-0	0	0-0	0
Nov 18	SDSU	0	0.0-0	0.0-0	0	0-0	0	0-0	0
Nov 25	at CSU	0	0.0-0	0.0-0	0	0-0	0	0-0	0
TOTAL		2	0.5-2	0.0-0	0	0-0	0	0-0	0



	DEFE	115	W.	BAG	4 / £	j = (qņ	REG	BU	i AM	# B!#	<i>T!!</i>	iiiz						1	he ا	Unive	ers	ity	of I	Ne	w	Me	xic	:0
2021 (Pit	ttsburgh)										ron Smith										ebraska)			6 LVI		v I			
Date	Opponent	TKL	TFL-Yds	Sack-Yds	FF	FR-Yds	PBU	INT-yds	TD	2023 Date	Opponent	TKL	TEL Vde	Sack-Yds		FR-Yds	DDII	INT vde	· TD	Date Aug 28	Opponent at ILL	1 KL	0.0-0	0.0-0	FF 0	0-0	0 PBO	0-0	0
Sept 4	UMASS	0	0.0-0	0.0-0	0	0-0	0	0-0	0	Sept 2	atTAMU	0	0.0-0	0.0-0	0	0-0	0	0-0	0	Sept 4	FORD	0	0.0-0	0.0-0	0	0-0	0	0-0	0
Sept 11 Sept 18	at TENN WMU				d Not P d Not P	,				Sept 9	TTU	2	0.0-0	0.0-0	0	0-0	1	0-0	0	Sept 11	BUFF				Not F	- /			
Sept 25	UNH	1	0.0-0	0.0-0	0	0-0	0	0-0	0	Sept 16	NMSU at UMASS	0	0.0-0	0.0-0 0.0-0	0	0-0 0-0	0	0-0 0-0	0	Sept 18 Sept 25	at OU at MSU	1	0.0-0	0.0-0	l Not l 0	Play 0-0	0	0-0	0
Oct 2	at GTU				d Not P	,				Sept 23 Sept 30	at WYO	6	0.0-0	0.0-0	0	0-0	0	0-0	0	Oct 2	NW	0	0.0-0	0.0-0	0	0-0	0	0-0	0
Oct 16 Oct 23	at VTU CLEM				d Not P d Not P	. ,				Oct 14	SJSU	0	0.0-0	0.0-0	0	0-0	0	0-0	0	Oct 9	MICH	0	0.0-0	0.0-0	0	0-0	0	0-0	0
Oct 23	MIAMI				d Not P					Oct 21	HAW	0	0.0-0	0.0-0	0	0-0	0	0-0	0	Oct 16 Oct 30	at MINN PUR	0	0.0-0 0.0-0	0.0-0 0.0-0	0	0-0 0-0	0	0-0 0-0	0
Nov 6	at DUKE	1	0.0-0	0.0-0	0	0-0	0	0-0	0	Oct 28 Nov 4	at NEV UNLV	0	0.0-0	0.0-0	d Not 0	0-0	0	0-0	0	Nov 6	OSU	0	0.0-0	0.0-0	0	0-0	0	0-0	0
Nov 11	UNC				Not P	,				Nov 11	at BSU	1	0.0-0	0.0-0	0	0-0	1	0-0	0	Nov 20	at WIS			Did	Not I	Play			
Nov 20 Nov 27	UVA at 'CUSE	1	0.0-0	0.0-0	d Not P 0	0-0	0	0-0	0	Nov 18	at FS	1	0.0-0	0.0-0	0	0-0	0	0-0	0	Nov 26	IOWA				Not I	. ,			
Dec 4	vs WF	0	0.0-0	0.0-0	0	0-0	0	0-0	0	Nov 24 TOTAL	USU	2 12	0.0-0 0.0-0	0.0-0 0.0-0	0 0	0-0 0-0	0 2	0-0 0-0	0 0	TOTAL		1	0.0-0	0.0-0	0	0-0	0	0-0	0
Dec 30	vs MSU	0	0.0-0	0.0-0	0	0-0	0	0-0	0	IOIAL			0.0 0	0.0 0	٠	• • •	-	• •	٠	2022 (N	ebraska)								
TOTAL		3	0.0-0	0.0-0	0	0-0	0	0-0	0	2024	_									Date	Opponent	TKL	TFL-Yds				PBU	INT-yds	TD
2022 (Pit	ttsburgh)									Date Aug 24	Opponent MONT ST	TKL	TFL-Yds		d Not		PBU	INT-yds	<u>TD</u>	Aug 27 Sept 3	vs. NW NODAK				l Not I I Not I	,			
Date	Opponent									Aug 31	at ARIZ				d Not	,				Sept 10	GASO				Not	,			
Sept 1 Sept 10	WVU TENN	0	0.0-0	0.0-0 Dic	0 d Not P	0-0	0	0-0	0	Sept 14	at AUB			Dio	d Not	Play				Sept 17	OU				Not I				
Sept 17	at WMU				d Not P					Sept 21 Sept 28	FS at NMSU									Oct 1 Oct 7	IND at RUT				l Not I I Not I	,			
Sept 24	URI	1	0.0-0	0.0-0	0	0-0	0	0-0	0	Oct 12	AFA									Oct 15	at PUR				Not	,			
Oct 1 Oct 8	GTU VTU				d Not P	. ,				Oct 19	at USU									Oct 29	ILL				Not I	,			
Oct 22	at L'VILLE				d Not P	,				Oct 26 Nov 2	at CSU WYO									Nov 5	MINN at MICH	0	0.0-0	0.0-0	0	0-0	0	0-0 0-0	0
Oct 29	at UNC			Dio	d Not P	Play				Nov 9	at SDSU									Nov 12 Nov 19	WISC	U	0.0-0	0.0-0 Did	0 I Not I	0-0 Plav	U	0-0	U
Nov 5	'CUSE				Not P	,				Nov 16	WSU									Nov 25	at IOWA				Not I	,			
Nov 12 Nov 19	at UVA DUKE	0	0.0-0	0.0-0	d Not P 0	1ay 0-0	0	0-0	0	Nov 30 TOTAL	at HAW	0	0.0-0	000	0		•		•	TOTAL		0	0.0-0	0.0-0	0	0-0	0	0-0	0
Nov 26	at MIAMI	0	0.0-0	0.0-0	0	0-0	0	0-0	0	CAREER		12	0.0-0	0.0-0 0.0-0	0	0-0 0-0	0	0-0 0-0	0	2023									
Dec 30	vs UCLA				Not P	,														Date	Opponent	TKL	TFL-Yds	Sack-Yds	FF	FR-Yds	PBU	INT-yds	TD
TOTAL		1	0.0-0	0.0-0	0	0-0	0	0-0	0	#32 - Sky 2024	/lar Cook									Sept 2	at TAMU TTU	7	0.0-0	0.0-0	0	0-0	0	0-0 0-0	0
2023 (Pit	ttsburgh)									Date	Opponent	TKL	TFL-Yds	Sack-Yds	FF	FR-Yds	PBU	INT-yds	TD	Sept 9 Sept 16	NMSU	1	0.0-0 0.0-0	0.0-0 0.0-0	0	0-0 0-0	1	0-0	0
Date Cont 2	Opponent WOFF	TKL 0	TFL-Yds 0.0-0	Sack-Yds 0.0-0	FF	FR-Yds 0-0	PBU 0	INT-yds 0-0	<u>TD</u> 0	Aug 24	MONT ST	1	0.0-0	0.0-0	0	0-0	0	0-0	0	Sept 23	at UMASS	7	0.0-0	0.0-0	0	0-0	0	0-0	0
Sept 2 Sept 9	CINCY	0	0.0-0	0.0-0	0	0-0	0	0-0	0	Aug 31 Sept 14	at ARIZ at AUB	1	0.0-0	0.0-0 Dic	0 d Not	0-0 Play	0	0-0	0	Sept 30 Oct 14	at WYO SJSU	1 5	0.0-0 0.0-0	0.0-0 0.0-0	0	0-0 0-0	0	0-0 0-0	0
Sept 16	at WVU	0	0.0-0	0.0-0	0	0-0	0	0-0	0	Sept 21	FS			Dit	u 140t	i idy				Oct 21	HAW	0	0.0-0	0.0-0	0	0-0	1	0-0	0
Sept 23	UNC	0	0.0-0	0.0-0	0	0-0	0	0-0	0	Sept 28	at NMSU									Oct 28	at NEV	1	0.0-0	0.0-0	0	0-0	0	0-0	0
Sept 30 Oct 14	at VTU L'VILLE	1 0	0.0-0	0.0-0 0.0-0	0	0-0 0-0	0	0-0 0-0	0	Oct 12 Oct 19	AFA at USU									Nov 4 Nov 11	UNLV at BSU	0 1	0.0-0 0.0-0	0.0-0 0.0-0	0	0-0 0-0	0 1	0-0 0-0	0
Oct 21	at WFU	0	0.0-0	0.0-0	0	0-0	0	0-0	0	Oct 26	at CSU									Nov 18	at FS	0	0.0-0	0.0-0	0	0-0	0	0-0	0
Oct 28	at UND	0	0.0-0	0.0-0	0	0-0	0	0-0	0	Nov 2	WYO									Nov 24	USU	1	0.0-0	0.0-0	0	0-0	0	0-0	0
Nov 4 Nov 11	FSU0 vs. 'CUSE	0	0.0-0	0.0-0 Dic	0 d Not P	0-0 Play	0	0-0	0	Nov 9 Nov 16	at SDSU WSU									TOTAL		27	0.0-0	0.0-0	0	0-0	2	0-0	0
Nov 16	BC	0	0.0-0	0.0-0	0	0-0	0	0-0	0	Nov 30	at HAW									2024									
Nov 25	at DUKE	0	0.0-0	0.0-0	0	0-0	0	0-0	0	TOTAL		2	0.0-0	0.0-0	0	0-0	0	0-0	0	Date	Opponent	TKL	TFL-Yds	Sack-Yds	FF	FR-Yds	PBU	INT-yds	TD
TOTAL		1	0.0-0	0.0-0	0	0-0	0	0-0	0	#34 - No	oa Pola-Gate	c								Aug 24 Aug 31	MONT ST at ARIZ	0 6	0.0-0 0.0-0	0.0-0 0.0-0	0	0-0 0-0	0 2	0-0 0-0	0
2024										2019 (Ne		•								Sept 14		2	0.0-0	0.0-0	0	0-0	0	0-0	0
<u>Date</u> Aug 24	Opponent MONT ST	TKL	TFL-Yds		FF Not P		PBU	INT-yds	TD	Date	Opponent	TKL	TFL-Yds				PBU	INT-yds	TD	Sept 21									
Aug 31					d Not P					Aug 31 Sept 7	at CU	0	0.0-0	0.0-0	d Not 0	0-0	1	0-0	0	Sept 28 Oct 12	at NMSU AFA								
Sept 14				Dio	d Not P	Play				Sept 14		0	0.0-0	0.0-0	0	0-0	0	0-0	0	Oct 19	at USU								
Sept 21	FS at NMSU									Sept 21					d Not					Oct 26	at CSU								
Oct 12	AFA									Sept 28 Oct 5	OSU NW				d Not d Not					Nov 2 Nov 9	WYO at SDSU								
Oct 19	at USU									Oct 12	at MINN				d Not					Nov 16	WSU								
Oct 26 Nov 2	at CSU WYO									Oct 26	IND				d Not					Nov 30	at HAW								
Nov 2	at SDSU									Nov 2 Nov 16	at PUR WISC				d Not d Not					TOTAL NU CAR	EER (20 gms)	8 4	0.0-0 0.0-0	0.0-0 0.0-0	0	0-0 0-0	2	0-0 0-0	0
Nov 16	WSU									Nov 23	at MARY				d Not					CAREER		39	0.0-0	0.0-0	Ō	0-0	4	0-0	0
Nov 30 TOTAL	at HAW	0	0.0-0	0.0-0	^	0-0	0	0-0	0	Nov 30	IOWA				d Not														
	EER (23 gms)	5	0.0-0	0.0-0	0	0-0	0	0-0	0	TOTAL		0	0.0-0	0.0-0	0	0-0	0	0-0	0	#36 - Hu 2023	ınter Wiggins	5							
CAREER		5	0.0-0	0.0-0	0	0-0	0	0-0	0	2020 (Ne	ebraska)									Date	Opponent	TKL	TFL-Yds	Sack-Yds	FF	FR-Yds	PBU	INT-yds	TD
#28 - Nie	gel Williams									Date	Opponent			Sack-Yds						Sept 2	atTAMU	0	0.0.0		l Not f		٥	0.0	0
2024	ci williams									Oct 24 Oct 31	at OSU WISC	1	0.0-0	0.0-0	0 Cancel	0-0 ed	0	0-0	0	Sept 9 Sept 16	TTU NMSU	0	0.0-0 0.0-0	0.0-0 0.0-0	0	0-0 0-0	0	0-0 0-0	0
Date	Opponent									Nov 7	at NW	0	0.0-0	0.0-0	0	0-0	0	0-0	0	Sept 23	at UMASS	2	0.0-0	0.0-0	0	0-0	0	0-0	0
Aug 24 Aug 31	MONT ST at ARIZ	2 1	0.0-0	0.0-0 0.0-0	0	0-0 0-0	0	0-0 0-0	0	Nov 14	PSU	2	0.0-0	0.0-0	0	0-0	0	0-0	0	Sept 30	at WYO	0	0.0-0	0.0-0	0	0-0	0	0-0	0
Sept 14		2	0.0-0	0.0-0	1	0-0	0	0-0	0	Nov 21 Nov 27	ILL at IOWA	0	0.0-0	0.0-0 0.0-0	0	0-0 0-0	0	0-0 0-0	0	Oct 14 Oct 21	SJSU HAW	0	0.0-0 0.0-0	0.0-0 0.0-0	0	0-0 0-0	0	0-0 0-0	0
Sept 21										Dec 5	at PUR	0	0.0-0	0.0-0	0	0-0	0	0-0	0	Oct 28	at NEV	1	0.0-0	0.0-0	0	0-0	0	0-0	0
Sept 28 Oct 12	at NMSU AFA									Dec 12	MINN	0	0.0-0	0.0-0	0	0-0	0	0-0	0	Nov 4	UNLV	0	0.0-0	0.0-0	0	0-0	0	0-0	0
Oct 12	at USU									Dec 18	at RUT	,	000	000	^	0.0	0	0.0	Λ	Nov 11 Nov 18	at BSU at FS	1 1	0.0-0 0.0-0	0.0-0 0.0-0	0	0-0 0-0	1 0	0-0 0-0	0
Oct 26	at CSU									TOTAL		3	0.0-0	0.0-0	0	0-0	0	0-0	0	Nov 24	USU	0	0.0-0	0.0-0	0	0-0	0	0-0	0
Nov 2	WYO at SDS11																			TOTAL		5	0.0-0	0.0-0	0	0-0	0	0-0	0
Nov 9 Nov 16	at SDSU WSU																												
Nov 30	at HAW																												
TOTAL		5	0.0-0	0.0-0	1	0-0	0	0-0	0																				
										l																			



DEFENSIVEIBAGKS-GAREERGAMEIBYLGAME

The University of New Mexico

2024									
Date	Opponent	TKL	TFL-Yds	Sack-Yds	FF	FR-Yds	PBU	INT-yds	TD
Aug 24	MONT ST			Did	Not	Play			
Aug 31	at ARIZ	1	0.0-0	0.0-0	0	0-0	0	0-0	0
Sept 14	at AUB	1	0.0-0	0.0-0	0	0-0	0	0-0	0
Sept 21	FS								
Sept 28	at NMSU								
Oct 12	AFA								
Oct 19	at USU								
Oct 26	at CSU								
Nov 2	WYO								
Nov 9	at SDSU								
Nov 16	WSU								
Nov 30	at HAW								
TOTAL		2	0.0-0	0.0-0	0	0-0	0	0-0	(

#39 -	Dominic	Tatum
2019	(Utah Sta	ate)

Date	Opponent	TKL	TFL-Yds	Sack-Yds	FF	FR-Yds	PBU	INT-yds	TD
Aug 30	at WFU			Did	Not	Play			
Sept 7	STONY BK	2	0.0-0	0.0-0	0	0-0	0	0-0	0
Sept 21	at SDSU			Did	Not	Play			
Sept 28	CSU			Did	Not	Play			
Oct 5	at LSU			Did	Not	Play			
Oct 19	NEV	0	0.0-0	0.0-0	0	0-0	0	0-0	0
Oct 26	at AFA	1	0.0-0	0.0-0	0	0-0	0	0-0	0
Nov 2	BYU			Did	Not	Play			
Nov 9	at FS	0	0.0-0	0.0-0	0	0-0	0	0-0	0
Nov 16	WYO			Did	Not	Play			
Nov 23	BSU	0	0.0-0	0.0-0	0	0-0	0	0-0	0
Nov 30	at UNM			Did	Not	Play			
Dec 20	vs. KENT ST			Did	Not	Play			
TOTAL		3	0.0-0	0.0-0	0	0-0	0	0-0	0

2020 (Utah State)

(
Date	Opponent	TKL	TFL-Yds	Sack-Yds	FF	FR-Yds	PBU	INT-yds	TD
Oct 24	at BSU	0	0.0-0	0.0-0	0	0-0	0	0-0	0
Oct 31	SDSU	0	0.0-0	0.0-0	0	0-0	0	0-0	0
Nov 5	at NEV	1	0.0-0	0.0-0	0	0-0	0	0-0	0
Nov 14	FS	8	0.5-2	0.0-0	0	0-0	0	0-0	0
Nov 26	UNM	5	0.0-0	0.0-0	0	0-0	0	0-0	0
Dec 3	AFA	5	0.0-0	0.0-0	0	0-0	0	0-0	0
TOTAL		19	0.5-2	0.0-0	0	0-0	3	0-0	0

2021 (Utah State)

Date	Opponent	TKL	TFL-Yds	Sack-Yds	FF	FR-Yds	PBU	INT-yds	TD
Sept 4	at WAZZU	7	0.5-2	0.0-0	0	0-0	0	0-0	0
Sept 10	UND	6	0.0-0	0.0-0	0	0-0	0	0-0	0
Sept 18	at AFA	8	0.0-0	0.0-0	0	0-0	0	0-0	0
Sept 25	BSU			Did	Not	Play			
Oct 1	BYU			Did	Not	Play			
Oct 16	at UNLV			Did	Not	Play			
Oct 22	CSU			Did	Not	Play			
Oct 30	HAW			Did	Not	Play			
Nov 6	at NMSU			Did	Not	Play			
Nov 13	at SJSU			Did	Not	Play			
Nov 20	WYO			Did	Not	Play			
Nov 26	at UNM			Did	Not	Play			
Dec 4	at SDSU			Did	Not	Play			
Dec 18	vs. ORST			Did	Not	Play			
TOTAL		21	0.5-2	0.0-0	0	0-0	0	0-0	0

2022 (Utah State)

2022 (Ut	2022 (Utan State)											
Date	Opponent	TKL	TFL-Yds	Sack-Yds	FF	FR-Yds	PBU	INT-yds	TD			
Aug 27	UCONN	0	0.0-0	0.0-0	0	0-0	0	0-0	0			
Sept 3	at BAMA	1	0.0-0	0.0-0	0	0-0	0	0-0	0			
Sept 10	WEBER ST	1	0.0-0	0.0-0	0	0-0	0	0-0	0			
Sept 24	UNLV	2	2.0-7	1.0-3	0	0-0	0	0-0	0			
Sept 29	at BYU	0	0.0-0	0.0-0	0	0-0	0	0-0	0			
Oct 8	AFA	4	0.0-0	0.0-0	0	0-0	0	0-0	0			
Oct 15	at CSU	1	0.0-0	0.0-0	0	0-0	0	0-0	0			
Oct 22	at WYO	0	0.0-0	0.0-0	0	0-0	0	0-0	0			
Nov 5	UNM	6	0.0-0	0.0-0	0	0-0	0	0-0	0			
Nov 12	at HAW	3	0.0-0	0.0-0	0	0-0	0	0-0	0			
Nov 19	SJSU	1	0.0-0	0.0-0	0	0-0	0	0-0	0			
Nov 25	at BSU	4	0.0-0	0.0-0	0	0-0	0	0-0	0			
Dec 27	vs MEM	3	0.0-0	0.0-0	0	0-0	0	0-0	0			
TOTAL		26	2.0-7	1.0-3	0	0-0	0	0-0	0			

2023 (IC	U)								
Date	Opponent	TKL	TFL-Yds	Sack-Yds	FF	FR-Yds	PBU	INT-yds	TD
Sept 2	at CSU	0	0.0-0	0.0-0	0	0-0	0	0-0	0
Sept 9	WISC	0	0.0-0	0.0-0	0	0-0	0	0-0	0
Sept 16	NO COLO			Did	Not	Play			
Sept 23	OSU			Did	Not	Play			
Oct 7	at UCLA			Did	Not	Play			
Oct 14	ARIZ			Did	Not	Play			
Oct 21	at OREGON			Did	Not	Play			
Oct 28	at ASU			Did	Not	Play			
Nov 4	STAN			Did	Not	Play			

Did Not Play

Did Not Play

Did Not Play

0 0.0-0 0.0-0 0 0-0 0 0-0 0

TOTAL

Nov 11 at CAL

Nov 17 COLO

Nov 25 at WASH

2024									
Date	Opponent	TKL	TFL-Yds	Sack-Yds	FF	FR-Yds	PBU	INT-yds	TD
Aug 24	MONT ST	0	0.0-0	0.0-0	0	0-0	0	0-0	0
Aug 31	at ARIZ	1	0.0-0	0.0-0	0	0-0	0	0-0	0
Sept 14	at AUB			Did	Not	Play			
Sept 21	FS								
Sept 28	at NMSU								
Oct 12	AFA								
Oct 19	at USU								
Oct 26	at CSU								
Nov 2	WYO								
Nov 9	at SDSU								
Nov 16	WSU								
Nov 30	at HAW								
TOTAL		1	0.0-0	0.0-0	0	0-0	0	0-0	0
USU CARE	ER (27 gms)	69	3.0-11	1.0-3	0	0-0	0	0-0	0
WSU CAF	REER (2 gms)	0	0.0-0	0.0-0	0	0-0	0	0-0	0
CAREER		70	3.0-11	1.0-3	0	0-0	0	0-0	0

#77 - Ishmael Burdine

2019 (Missouri)

<u>Date</u>	Opponent	TKL	TFL-Yds	Sack-Yds	<u>FF</u>	FR-Yds	<u>PBU</u>	INT-yds	<u>TD</u>
Aug 31	at WYO			Did	Not	Play			
Sept 7	WVU			Did	Not	Play			
Sept 14	SEMO			Did	Not	Play			
Sept 21	SOCAR			Did	Not	Play			
Oct 5	TROY			Did	Not	Play			
Oct 12	MISS			Did	Not	Play			
Oct 19	at VANDY			Did	Not	Play			
Oct 26	at KENT			Did	Not	Play			
Nov 9	at UGA			Did	Not	Play			
Nov 16	FLA			Did	Not	Play			
Nov 23	TENN			Did	Not	Play			
Nov 29	at ARK	1	0.0-0	0.0-0	0	0-0	0	0-0	0
TOTAL		1	0.0-0	0.0-0	0	0-0	0	0-0	0

2020 (Missouri

Date	Opponent	TKL	TFL-Yds	Sack-Yds	FF	FR-Yds	PBU	INT-yds	TD
Sept 26	BAMA	0	0.0-0	0.0-0	0	0-0	0	0-0	0
Oct 3	at TENN	1	0.0-0	0.0-0	0	0-0	1	0-0	0
Oct 10	LSU	1	0.0-0	0.0-0	0	0-0	2	0-0	0
Oct 24	KENT	1	0.0-0	0.0-0	0	0-0	0	0-0	0
Oct 31	at FLA	1	0.0-0	0.0-0	0	0-0	0	0-0	0
Nov 21	at SOCAR			Did	Not	Play			
Nov 28	VANDY	1	0.0-0	0.0-0	0	0-0	0	0-0	0
Dec 5	at ARK	1	0.0-0	0.0-0	0	0-0	0	0-0	0
Dec 12	at UGA	3	0.0-0	0.0-0	0	0-0	0	0-0	0
Dec 19	at MISSST			Did	Not	Plav			

0 0-0

9 0.0-0 0.0-0

2021 (Missouri)

TOTAL

Date	Opponent	TKL	TFL-Yds	Sack-Yds	FF	FR-Yds	PBU	INT-yds	TD
Sept 4	CMU	1	0.0-0	0.0-0	0	0-0	0	0-0	0
Sept 11	at KENT	1	0.0-0	0.0-0	0	0-0	0	0-0	0
Sept 18	SEMO	1	0.0-0	0.0-0	0	0-0	0	0-0	0
Sept 25	at BC	1	0.0-0	0.0-0	0	0-0	0	0-0	0
Oct 2	TENN			Did	Not	Play			
Oct 9	UNT	3	0.0-0	0.0-0	0	0-0	0	0-0	0
Oct 16	TAMU			Did	Not	Play			
Oct 30	at VANDY			Did	Not	Play			
Nov 6	at UGA			Did	Not	Play			
Nov 13	SOCAR			Did	Not	Play			
Nov 20	FLA			Did	Not	Play			
Nov 26	at ARK			Did	Not	Play			
Dec 22	vs ARMY			Did	Not	Play			
TOTAL		1	0.0-0	0.0-0	0	0-0	0	0-0	0

2022 (TCU)

<u>Date</u>	Opponent	TKL	TFL-Yds	Sack-Yds	FF	FR-Yds	PBU	INT-yds	TD
Sept 2	at COLO	1	0.0-0	0.0-0	0	0-0	0	0-0	0
Sept 10	TARLETON	2	0.0-0	0.0-0	0	0-0	0	0-0	0
Sept 24	at SMU			Did	Not	Play			
Oct 1	OKLA			Did	Not	Play			
Oct 8	at KAN			Did	Not	Play			
Oct 15	OKSTATE			Did	Not	Play			
Oct 22	KSU	Did Not Play							
Oct 29	at WVU	Did Not Play							
Nov 5	TTU			Did	Not	Play			
Nov 12	at TEX			Did	Not	Play			
Nov 19	at BAY			Did	Not	Play			
Nov 26	IAST			Did	Not	Play			
Dec 3	vs KSTATE			Did	Not	Play			
Dec 31	vs MICH	Did Not Play							
Jan 9	vs. UGA	Did Not Play							
TOTAL		3	0.0-0	0.0-0	0	0-0	0	0-0	0

2023 (TCU)

Date	Opponent	TKL	TFL-Yds	Sack-Yds	FF	FR-Yds	PBU	INT-yds	TD
Sept 2	COLO			Did	Not	Play			
Sept 9	NICHOLLS			Did	Not	Play			
Sept 16	at HOU			Did	Not	Play			
Sept 23	SMU			Did	Not	Play			
Sept 30	WVU			Did	Not	Play			
Oct 7	at IAST	1	0.0-0	0.0-0	0	0-0	0	0-0	0
Oct 14	BYU	3	0.0-0	0.0-0	0	0-0	1	0-0	0
Oct 21	at KSU	2	0.0-0	0.0-0	0	0-0	0	0-0	0
Nov 2	at TTU			Did	Not	Play			
Nov 11	TEX			Did	Not	Play			
Nov 18	BAY			Did	Not	Play			
Nov 24	at OKLA			Did	Not	Play			
TOTAL		6	0.0-0	0.0-0	0	0-0	1	0-0	0

2024

CAREER

2024									
Date	Opponent	TKL	TFL-Yds	Sack-Yds	FF	FR-Yds	PBU	INT-yds	TE
Aug 24	MONT ST	1	0.0-0	0.0-0	0	0-0	0	0-0	0
Aug 31	at ARIZ			Did	Not	Play			
Sept 14	at AUB			Did	Not	Play			
Sept 21	FS								
Sept 28	at NMSU								
Oct 12	AFA								
Oct 19	at USU								
Oct 26	at CSU								
Nov 2	WYO								
Nov 9	at SDSU								
Nov 16	WSU								
Nov 30	at HAW								
TOTAL		1	0.0-0	0.0-0	0	0-0	0	0-0	0
MIZZOU C	ARFFR (14 gm	s)14	0.0-0	0.0-0	0	0-0	3	0-0	0

TCU CAREER (5 gms) 9 0.0-0 0.0-0 0 0-0 1 0-0

24 0.0-0 0.0-0 0 0-0

0

	قىلاق	ם ע	<u> </u>	44 110	T_i	IIII	Æ	ИU	Ш
₩.					_	_	_	_	_
	riel Lopez								
•	ASHINGTON		•						
Date	Opponent	TKL	TFL-Yds	Sack-Yds	FF	FR-Yds	PBU	INT-yds	<u>TD</u>
Nov 7	at OSU	0	0.0-0	0.0-0	0	0-0	0	0-0	0
Nov 14	OREGON	0	0.0-0	0.0-0	0	0-0	0	0-0	0
Nov 21	at STAN			Ca	ncel	ed			
Nov 27	WASH			Ca	ncel	ed			
Dec 6	at USC	0	0.0-0	0.0-0	0	0-0	0	0-0	0
Dec 12	CAL			Ca	ncel	ed			
Dec 19	at UTAH	0	0.0-0	0.0-0	0	0-0	0	0-0	0
TOTAL		0	0.0-0	0.0-0	0	0-0	0	0-0	0
2021 (W	ASHINGTON	STATI	E)						
Date	Opponent	TKL	TFL-Yds	Sack-Yds	FF	FR-Yds	PBU	INT-yds	TD
Sept 4	USU			Did	Not	Play			
Sept 11	PORTST			Did	Not	Play			
Sept 18	USC			Did	Not	Play			
Sept 25	at UTAH			Did	Not	Play			
Oct 2	at CAL			Did	Not	Play			
Oct 9	OSU			Did	Not	Play			

TOTAL		0	0.0-0	0.0-0	0	0-0	0	0-0	0
Dec 31	vs. CMU			Did	Not	Play			
Nov 26	at WASH			Did	Not	Play			
Nov 19	AZ	0	0.0-0	0.0-0	0	0-0	0	0-0	0
Nov 13	at UO	0	0.0-0	0.0-0	0	0-0	0	0-0	0
Oct 30	at ASU	0	0.0-0	0.0-0	0	0-0	0	0-0	0
Oct 23	BYU	Did Not Play							
Oct 16	STAN	0	0.0-0	0.0-0	0	0-0	0	0-0	0
Oct 9	OSU			Did	Not	Play			
Oct 2	at CAL			Did	Not	Play			
Sept 25	at UTAH			Did	Not	Play			
Sept 18	USC			Did	Not	Play			
Sept 11	PORTST			Did	Not	Play			
Sept 4	USU			Did	Not	Play			

2022 (W	ASHINGTON	STATI	E)						
Date	Opponent	TKL	TFL-Yds	Sack-Yds	FF	FR-Yds	PBU	INT-yds	TD
Sept 3	IDAHO			Did	Not	Play			
Sept 9	at WISC			Did	Not	Play			
Sept 17	CSU	1	0.0-0	0.0-0	0	0-0	0	0-0	0
Sept 24	UO			Did	Not	Play			
Sept 30	CAL	0	0.0-0	0.0-0	0	0-0	0	0-0	0
Oct 8	at USC			Did	Not	Play			
Oct 15	at OSU			Did	Not	Play			
Oct 22	UTAH			Did	Not	Play			
Nov 5	at STAN	0	0.0-0	0.0-0	0	0-0	0	0-0	0
Nov 12	ASU			Did	Not	Play			
Nov 19	at AZ			Did	Not	Play			
Nov 26	WASH			Did	Not	Play			
Dec 17	FS			Did	Not	Play			
TOTAL		1	0.0-0	0.0-0	0	0-0	0	0-0	0

2023									
Date	Opponent	TKL	TFL-Yds	Sack-Yds	FF	FR-Yds	PBU	INT-yds	TD
Sept 2	atTAMU	1	0.0-0	0.0-0	0	0-0	0	0-0	0
Sept 9	TTU	2	0.0-0	0.0-0	0	1-0	0	0-0	0
Sept 16	NMSU	2	0.0-0	0.0-0	0	0-0	0	0-0	0
Sept 23	at UMASS	2	1.0-2	0.0-0	0	0-0	0	0-0	0
Sept 30	at WYO	0	0.0-0	0.0-0	0	0-0	0	0-0	0
Oct 14	SJSU	2	0.0-0	0.0-0	0	0-0	0	0-0	0
Oct 21	HAW	3	1.0-9	1.0-9	1	0-0	0	0-0	0
Oct 28	at NEV	3	0.5-0	0.0-0	0	0-0	0	0-0	0
Nov 4	UNLV	3	0.0-0	0.0-0	0	0-0	0	0-0	0
Nov 11	at BSU	3	0.5-1	0.0-0	0	0-0	1	0-0	0
Nov 18	at FS	0	0.0-0	0.0-0	0	0-0	1	0-0	0
Nov 24	USU	5	1.0-6	1.0-6	0	0-0	0	0-0	0
TOTAL		22	4.0-18	2.0-15	1	1-0	2	0-0	0
Nov 24		5	1.0-6	1.0-6	0	0-0	0	0-0	0

2024									
Date	Opponent	TKL	TFL-Yds	Sack-Yds	FF	FR-Yds	PBU	INT-yds	TD
Aug 24	MONT ST	4	2.0-4	1.0-3	1	0-0	0	0-0	0
Aug 31	at ARIZ	2	0.0-0	0.0-0	0	0-0	1	0-0	0
Sept 14	at AUB	1	0.0-0	0.0-0	0	1-0	0	0-0	0
Sept 21	FS								
Sept 28	at NMSU								
Oct 12	AFA								
Oct 19	at USU								
Oct 26	at CSU								
Nov 2	WYO								
Nov 9	at SDSU								
Nov 16	WSU								
Nov 30	at HAW								
TOTAL		7	0.0-0	0.0-0	1	1-0	1	0-0	0
WSU CAP	REER (11 gm	s) 1	0.0-0	0.0-0	0	0-0	0	0-0	0
CAREER		30	6.0-22	3.0-18	2	2-0	3	0-0	0

#17 - Okiki Olorunfunmi										
20	21 (W	eber State)								
<u>Da</u>	te	Opponent	TKL	TFL-Yds	Sack-Yds	FF	FR-Yds	PBU	INT-yds	TD
Se	ot 2	at UTAH	1	0.0-0	0.0-0	0	0-0	0	0-0	0
Se	ot 11	at DIXIE ST	1	0.0-0	0.0-0	0	0-0	0	0-0	0
Se	ot 18	JMU	0	0.0-0	0.0-0	0	0-0	0	0-0	0
Se	ot 25	UCD	0	0.0-0	0.0-0	0	0-0	0	0-0	0
Oc	t 2	at CP	1	0.5-3	0.5-3	0	0-0	0	0-0	0
Oc	t 15	MONT ST	0	0.0-0	0.0-0	0	0-0	0	0-0	0
Oc	t 23	at EWU	1	0.0-0	0.0-0	0	0-0	0	0-0	0
Oc	t 30	at IDST	2	0.0-0	0.0-0	0	0-0	0	0-0	0
No	v 6	PSU	1	0.0-0	0.0-0	0	0-0	0	0-0	0
Nο	v 13	at SUU	1	0.5-3	0.5-3	0	0-0	1	0-0	0

TOTAL		11	3.0-8	1.0-6	0	0-0	1	0-0	0
2022 (W	eber State)								
Date	Opponent	TKL	TFL-Yds	Sack-Yds	FF	FR-Yds	PBU	INT-yds	TD
Sept 1	WOU			Did	Not	Play			
Sept 10	at USU			Did	Not	Play			
Sept 17	UTAH TECH			Did	Not	Play			
Sept 24	at UCD			Did	Not	Play			
Oct 8	EWU			Did	Not	Play			
Oct 15	at PSU			Did	Not	Play			
Oct 22	at MONT ST			Did	Not	Play			
Oct 29	MONT			Did	Not	Play			
Nov 5	T2 DA2	2	0.0-0	0.0-0	Λ	ń.n	Λ	0-0	Λ

Nov 20 NO COLO 3 2.0-2 0.0-0 0 0-0 0 0-0 0

Nov 5	SAC ST	2	0.0-0	0.0-0	0	0-0	0	0-0	0
Nov 12	IDST			Did I	Not P	lay			
Nov 19	at NAU	1	0.0-0	0.0-0	0	0-0	0	0-0	0
Nov 26	NODAK			Did I	Not P	lay			
Dec 3	at MONT ST	2	1.0-9	1.0-9	0	0-0	0	0-0	0
TOTAL		5	1.0-9	1.0-9	0	0-0	0	0-0	0

٠,	eber State)								
Date	Opponent	TKL	TFL-Yds	Sack-Yds	FF	FR-Yds	PBU	INT-yds	TD
Aug 31	CWU	2	0.0-0	0.0-0	0	0-0	1	0-0	0
Sept 9	at UNI	1	0.0-0	0.0-0	0	0-0	0	0-0	0
Sept 16	at UTAH			Did	Not	Play			
Sept 23	MONT ST			Did	Not	Play			
Sept 30	at NO COLO	1		Did	Not	Play			
Oct 7	NAU			Did	Not	Play			
Oct 14	UCD			Did	Not	Play			
Oct 21	at EWU			Did	Not	Play			
Nov 4	at IDST			Did	Not	Play			
Nov 11	IDAHO			Did	Not	Play			
Nov 18	at CP			Did	Not	Play			
TOTAL		3	0.0-0	0.0-0	0	0-0	1	0-0	0

2024									
Date	Opponent	TKL	TFL-Yds	Sack-Yds	FF	FR-Yds	PBU	INT-yds	TD
Aug 24	MONT ST	3	0.0-0	0.0-0	0	0-0	0	0-0	0
Aug 31	at ARIZ	0	0.0-0	0.0-0	0	0-0	0	0-0	0
Sept 14	at AUB	0	0.0-0	0.0-0	0	0-0	0	0-0	0
Sept 21	FS								
Sept 28	at NMSU								
Oct 12	AFA								
Oct 19	at USU								
Oct 26	at CSU								
Nov 2	WYO								
Nov 9	at SDSU								
Nov 16	WSH								

Nov 16	WSU								
Nov 30	at HAW								
TOTAL		0	0.0-0	0.0-0	0	0-0	0	0-0	0
WSU TO	TALS (16 gms)	19	4.0-17	2.0-15	0	0-0	2	0-0	0
CAREER		19	4.0-17	2.0-15	0	0-0	2	0-0	0
#31 - Lar	ıdon Williams	;							

		-							
2023									
Date	Opponent	TKL	TFL-Yds	Sack-Yds	FF	FR-Yds	PBU	INT-yds	TD
Sept 2	atTAMU			Did	Not	Play			
Sept 9	TTU	0	0.0-0	0.0-0	0	0-0	0	0-0	0
Sept 16	NMSU	0	0.0-0	0.0-0	0	0-0	0	0-0	0
Sept 23				Did	Not	Play			
Sept 30	at WYO	0	0.0-0	0.0-0	0	0-0	0	0-0	0
Oct 14	SJSU	0	0.0-0	0.0-0	0	0-0	0	0-0	0
Oct 21	HAW	0	0.0-0	0.0-0	0	0-0	0	0-0	0
Oct 28	at NEV	0	0.0-0	0.0-0	0	0-0	0	0-0	0
Nov 4	UNLV	0	0.0-0	0.0-0	0	0-0	0	0-0	0
Nov 11	at BSU	1	0.0-0	0.0-0	0	0-0	1	0-0	0

Nov 18 at FS

Nov 24 USU TOTAL

2024									
Date	Opponent	TKL	TFL-Yds	Sack-Yds	FF	FR-Yds	PBU I	NT-yds	TD
Aug 24	MONT ST			Did	Not	Play			
Aug 31	at ARIZ			Did	Not	Play			
Sept 14	at AUB			Did	Not	Play			
Sept 21	FS								
Sept 28	at NMSU								
Oct 12	AFA								
Oct 19	at USU								
Oct 26	at CSU								
Nov 2	WYO								
Nov 9	at SDSU								
Nov 16	WSU								
Nov 30	at HAW								

0 0.0-0 0.0-0 0 0-0 0 0-0 0

1 0.0-0 0.0-0 0 0-0 0 0-0 0

TOTAL

CAREER

#55 - Ant	oineo Harris	, Jr.							
2022 (Inc	diana State)								
Date	Opponent	TKL	TFL-Yds	Sack-Yds	FF	FR-Yds	PBU	INT-yds	TD
Sept 1	NORTH ALA	. 0	0.0-0	0.0-0	0	0-0	1	0-0	0
Sept 10	at PURDUE	3	0.0-0	0.0-0	0	0-0	0	0-0	0
Sept 17	MONT			Did	Not	Play			
Oct 1	at UNI			Did	Not	Play			
Oct 8	NDSU	0	0.0-0	0.0-0	0	0-0	0	0-0	0
Oct 15	at YSU	0	0.0-0	0.0-0	0	0-0	0	0-0	0
Oct 22	ILL ST	0	0.0-0	0.0-0	0	0-0	0	0-0	0
Oct 29	at SDSU	0	0.0-0	0.0-0	0	0-0	0	0-0	0
Nov 5	NODAK	2	0.0-0	0.0-0	0	0-0	0	0-0	0
Nov 12	at WIU	0	0.0-0	0.0-0	0	0-0	1	0-0	0
Nov 19	MOST	0	0.0-0	0.0-0	0	0-0	0	0-0	0
TOTAL		5	0.0-0	0.0-0	0	0-0	2	0-0	0

2023 (Inc	liana State)								
Date	Opponent	TKL	TFL-Yds	Sack-Yds	FF	FR-Yds	PBU	INT-yds	TD
Aug 31	EIU	2	0.5-3	0.5-3	0	0-0	0	0-0	0
Sept 8	at IND	2	0.0-0	0.0-0	0	0-0	0	0-0	0
Sept 16	at BALL ST	4	2.0-14	1.0-6	0	0-0	0	0-0	0
Sept 30	at MURRAY	4	1.0-11	0.0-0	0	0-0	0	0-0	0
Oct 7	UNI	1	0.0-0	0.0-0	0	0-0	0	0-0	0
Oct 14	at ILL ST	0	0.0-0	0.0-0	0	0-0	0	0-0	0
Oct 21	SODAK	1	1.0-9	1.0-9	0	0-0	0	0-0	0
Oct 28	at NODAK	0	0.0-0	0.0-0	0	0-0	2	0-0	0
Nov 4	YSU	1	0.0-0	0.0-0	0	0-0	0	0-0	0
Nov 11	WIU	0	0.0-0	0.0-0	0	0-0	1	0-0	0
Nov 18	at SO ILL	2	1.0-9	1.0-9	0	0-0	0	0-0	0
TOTAL		17	5.5-46	3.5-27	0	0-0	3	0-0	0

2024									
Date	Opponent	TKL	TFL-Yds	Sack-Yds	FF	FR-Yds	PBU	INT-yds	TD
Aug 24	MONT ST			Did	Not	Play			
Aug 31	at ARIZ			Did	Not	Play			
Sept 14	at AUB	3	2.0-4	0.0-0	0	0-0	0	0-0	0
Sept 21	FS								
Sept 28	at NMSU								
Oct 12	AFA								
Oct 19	at USU								
Oct 26	at CSU								
Nov 2	WYO								
Nov 9	at SDSU								
Nov 16	WSU								
Nov 30	at HAW								
TOTAL		3	2.0-4	0.0-0	0	0-0	0	0-0	0
ISU TOTA	LS (20 gms)	22	5.5-46	3.5-27	0	0-0	5	0-0	0
CAREER		25	7.5-50	3.5-27	0	0-0	5	0-0	0

#89 -Moso'oipala Tuitele 2024									
Date	Opponent	TKL	TFL-Yds	Sack-Yds	FF	FR-Yds	PBU	INT-yds	TD
Aug 24	MONT ST	2	1.0-2	1.0-2	0	0-0	0	0-0	0
Aug 31	at ARIZ	5	0.5-1	0.0-0	0	0-0	0	0-0	0
Sept 14	at AUB	1	0.0-0	0.0-0	0	0-0	0	0-0	0
Sept 21	FS								
Sept 28	at NMSU								
Oct 12	AFA								
Oct 19	at USU								
Oct 26	at CSU								
Nov 2	WYO								
Nov 9	at SDSU								
Nov 16	WSU								
Nov 30	at HAW								
TOTAL		8	1.5-3	1.0-2	0	0-0	0	0-0	0

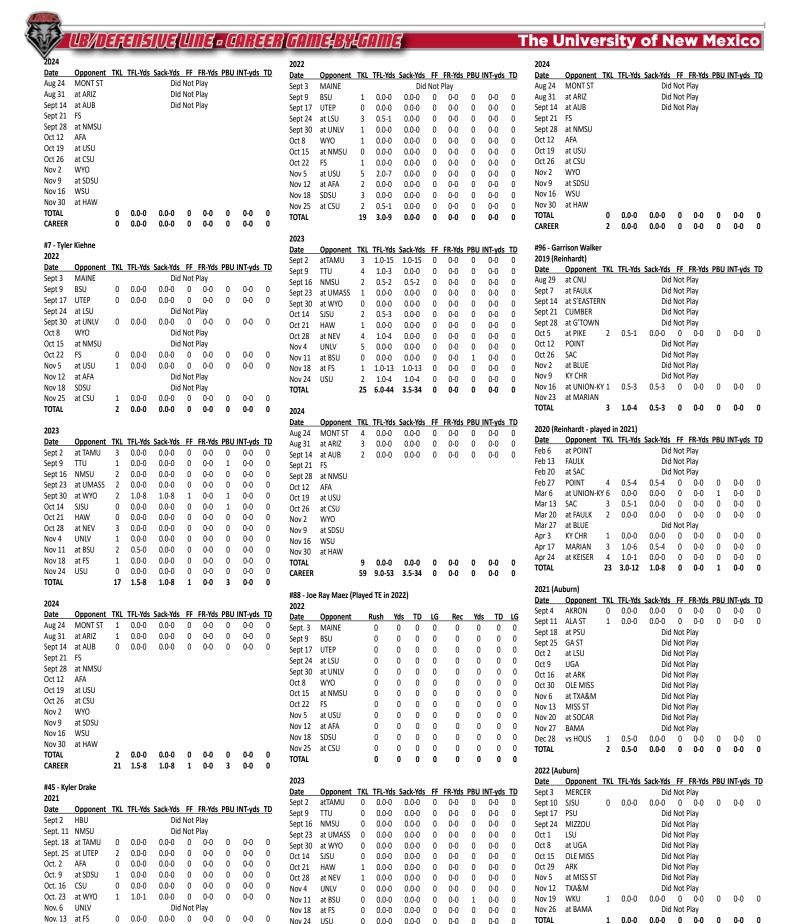
0 0.0-0 0.0-0 0 0-0 0 0-0 0 0 0.0-0 0.0-0 0 0-0 0 0-0 0 1 0.0-0 0.0-0 0 0-0 0 0-0 0



*			_		_				
#90 Max	Elkman								
2023	A	T 1/1	TEL VII.	CI. V-I-		ED V-I-		INIT d .	-
Date	Opponent	IKL	TFL-Yas				PBU	IIN I-yas	עו
Sept 2	at TAMU					Play			
Sept 9	TTU					Play			
Sept 16	NMSU					Play			
Sept 23	at UMASS					Play			
Sept 30	at WYO					Play			
Oct 14	SJSU					Play			
Oct 21	HAW					Play			
Oct 28	at NEV					Play			
Nov 4	UNLV					Play			
Nov 11	at BSU					Play			
Nov 18	at FS					Play			
Nov 24	USU					Play			
TOTAL		0	0.0-0	0.0-0	0	0-0	0	0-0	0
2024									
Date	Opponent	TKL	TFL-Yds				PBU	INT-yds	TD
Aug 24	MONT ST			Did	Not	Play			
Aug 31	at ARIZ			Did	Not	Play			
Sept 14	at AUB			Did	Not	Play			
Sept 21	FS								
Sept 28	at NMSU								
Oct 12	AFA								
Oct 19	at USU								
Oct 26	at CSU								
Nov 2	WYO								
Nov 9	at SDSU								
Nov 16	WSU								
Nov 30	at HAW								
TOTAL	attiAvv	0	0.0-0	0.0-0	0	0-0	0	0-0	0
IUIAL		U	0.0-0	0.0-0	U	0-0	U	0-0	U
la/Shon	Lowers								
Ja'Shon 2022	Lowery								
	A	T 1/1	TEL VII.	CI. V-I-		ED V-I-		INIT d .	TD
Date Caret 2	Opponent			Sack-Yds					
Sept 3	MAINE	0	0.0-0	0.0-0	0	0-0	0	0-0	0
Sept 9	BSU					Play			
Sept 17	UTEP					Play			
Sept 24	at LSU					Play			
Sept 30	at UNLV					Play			
Oct 8	WYO			Did	Not	Play			
Oct 15	at NMSU			Did	Not	Play			
Oct 22	FS			Did	Not	Play			
Nov 5	at USU			Did	Not	Play			
Nov 12	at AFA			Did	Not	Play			
Nov 18	SDSU			Did	Not	Play			
Nov 25	at CSU			Did	Not	Play			
TOTAL		0	0.0-0	0.0-0	0	0-0	0	0-0	0
2023									
Date	Opponent	TKL	TFL-Yds	Sack-Yds	FF	FR-Yds	PBU	INT-yds	TD
Sept 2	atTAMU	0	0.0-0	0.0-0	0	0-0	0	0-0	0
Sept 9	TTU	0	0.0-0	0.0-0	0	0-0	0	0-0	0
Sept 16	NMSU			Did	Not	Play			
Sept 23	at UMASS					Play			
Sept 30	at WYO					Play			
Oct 14	SJSU					Play			
Oct 21	HAW	5	0.0-0	0.0-0	0	0-0	0	0-0	0
Oct 28	at NEV	2	2.0-5	0.0-0	0	0-0	0	0-0	0
Nov 4	UNLV	_	2.0 3			Play	J	0 0	J
Nov 11	at BSU					Play			
Nov 18	at FS								
Nov 24	USU					Play Play			
TOTAL	550	7	2.0-5	0.0-0	0	0-0	0	0-0	0
IOIAL		,	2.0-3	0.0-0	U	0-0	U	0-0	J
2024									
	Onnorost	יעד	TEI VA.	Sack Vd.	er.	ED V7-	ייםם	INIT J -	TD
Date Aug 24	Opponent MONT ST	IKL	ir L-fuS				rDU	nv i-yus	עו
Aug 24	MONT ST					Play			
Aug 31	at ARIZ					Play			
Sept 14	at AUB			Did	NOt	Play			
Sept 21	FS								
Sept 28	at NMSU								
Oct 12	AFA								
Oct 19	at USU								
Oct 26	at CSU								
Nov 2	WYO								
Nov 9	at SDSU								
Nov 16	WSU								
Nov 30	at HAW								
TOTAL		0	0.0-0	0.0-0	0	0-0	0	0-0	0
CAREER		7	2.0-5	0.0-0	0	0-0	0	0-0	0



V.																				1									
#11 - M	ihalis Santori	neos								2024										2022 (We	est Virginia)								
2023										<u>Date</u>	Opponent	TKL	TFL-Yds	Sack-Yds	FF	FR-Yds	PBU	INT-yds	TD	Date	Opponent	TKL	TFL-Yds	Sack-Yds	FF	FR-Yds	PBU	INT-yds	TD
Date	Opponent	TKL	TFL-Yds	Sack-Yds	FF	FR-Yds	PBU	INT-yds	TD	Aug 24	MONT ST	7	1.0-9	1.0-9	1	0-0	0	0-0	0	Sept 1	at PITT			Dio	Not P	Play			
Sept 2	at TAMU	0	0.0-0	0.0-0	0	0-0	0	0-0	0	Aug 31	at ARIZ	1	0.0-0	0.0-0	0	0-0	0	0-0	0	Sept 10	KANSAS			Dio	Not P	Play			
Sept 9	TTU	4	1.0-9	1.0-9	0	0-0	0	0-0	0	Sept 14		5	0.0-0	0.0-0	1	0-0	0	0-0	0	Sept 17	TOWSON	0	0.0-0	0.0-0	0	0-0	0	0-0	0
Sept 16	NMSU	1	0.0-0	0.0-0	0	0-0	0	0-0	0	Sept 21										Sept 22	at VA TECH	1	0.0-0	0.0-0	0	0-0	0	0-0	0
Sept 23	at UMASS				l Not	Play				Sept 28	at NMSU									Oct 1	at TEXAS	0	0.0-0	0.0-0	0	0-0	0	0-0	0
Sept 30	at WYO	0	0.0-0	0.0-0	0	0-0	0	0-0	0	Oct 12	AFA									Oct 13	BAYLOR	0	0.0-0	0.0-0	0	0-0	0	0-0	0
Oct 14	SJSU	0	0.0-0	0.0-0	0	0-0	0	0-0	0	Oct 19	at USU									Oct 22	at TX TECH		0.0-0	0.0-0	0	0-0	0	0-0	0
Oct 21	HAW	4	0.0-0	0.0-0	0	0-0	0	0-0	0	Oct 26	at CSU									Oct 29	TCU	0	0.0-0	0.0-0	0	0-0	0	0-0	0
Oct 28	at NEV	3	1.5-5	0.5-3	0	0-0	0	0-0	0	Nov 2	WYO									Nov 5	at IOWA ST		0.0-0	0.0-0	0	0-0	0	0-0	0
Nov 4	UNLV	2	0.0-0	0.0-0	0	0-0	0	0-0	0	Nov 9	at SDSU									Nov 12	OKLA	0	0.0-0	0.0-0	0	0-0	0	0-0	0
Nov 11	at BSU	4	0.0-0	0.0-0	0	0-0	1	0-0	0	Nov 16	WSU									Nov 19	KSTATE	0	0.0-0	0.0-0	0	0-0	0	0-0	0
Nov 18 Nov 24	at FS USU	1	0.0-0 0.0-0	0.0-0 0.0-0	0	0-0 0-0	0	0-0 0-0	0 0	Nov 30 TOTAL	at HAW	13	1.0-9	1.0-9	2	0-0	0	0-0	0	Nov 26 TOTAL	at OK STATE	1	0.0-0	0.0-0	l Not P 0	0-0	0	0-0	0
TOTAL	030	20	2.5-14	1.5-12	0	0-0 0-0	0	0-0 0-0	0	CAREER		23	1.0-9	1.0-9	2	0-0	0	0-0	0	IOIAL		1	0.0-0	0.0-0	U	0-0	U	0-0	U
IOIAL		20	2.3-14	1.5-12	U	0-0	U	0-0	U	CARLLIN		23	1.0-3	1.0-3	-	0-0	U	0-0	U	2022 (14/	est Virginia)								
2024										#33 - Rai	ndolph Kpai	i								Date	Opponent	TKI	TFI -Vds	Sack-Vds	FF	FR-Vds	PRII	INT-vds	TD.
Date	Opponent	TKL	TFL-Yds	Sack-Yds	FF	FR-Yds	PBU	INT-vds	: TD	2024	паогри праг									Sept 2	at PENN ST		0.0-0	0.0-0	0	0-0	0	0-0	0
Aug 24	MONT ST	0	0.0-0	0.0-0	0	0-0	0	0-0	0	Date	Opponent	TKL	TFI-Yds	Sack-Yds	FF	FR-Yds	PRU	INT-vds	: TD	Sept 9	DUQ'SNE	٠	0.0 0		l Not P		Ü	0 0	Ü
Aug 31	at ARIZ	1	0.0-0	0.0-0	0	0-0	0	0-0	0	Aug 24	MONT ST	5	0.0-0	0.0-0	0	0-0	0	0-0	0		PITT				Not P				
Sept 14	at AUB	-	0.0 0		l Not		٠	0.0	ŭ	Aug 31	at ARIZ	4	0.0-0	0.0-0	0	0-0	0	0-0	0	Sept 23	TX TECH				Not P	. *			
Sept 21						.,				Sept 14		2	0.0-0	0.0-0	0	0-0	0	0-0	0		at TCU				Not P	. *			
	at NMSU									Sept 21										Oct 12	at HOUSTO	N			Not P	. *			
Oct 12	AFA									Sept 28										Oct 21	OK STATE				Not P	. *			
Oct 19	at USU									Oct 12	AFA									Oct 28	at UCF			Dio	Not P	Play			
Oct 26	at CSU									Oct 19	at USU									Nov 4	BYU			Dio	Not P	Play			
Nov 2	WYO									Oct 26	at CSU									Nov 11	at OKLA	1	0.0-0	0.0-0	0	0-0	0	0-0	0
Nov 9	at SDSU									Nov 2	WYO									Nov 18	CINCY	2	0.5-1	0.0-0	0	0-0	0	0-0	0
Nov 16	WSU									Nov 9	at SDSU									Nov 25	at BAYLOR			Dio	Not P	Play			
Nov 30	at HAW									Nov 16	WSU									Dec 27	vs. UNC			Dio	l Not P	Play			
TOTAL		1	0.0-0	0.0-0	0	0-0	0	0-0	0	Nov 30	at HAW									TOTAL		3	0.5-1	0.0-0	0	0-0	0	0-0	0
CAREER		21	2.5-14	1.5-12	0	0-0	0	0-0	0	TOTAL		11	0.0-0	0.0-0	0	0-0	0	0-0	0										
																				2024									
	nitri Johnson	l									as Lucero									Date	Opponent	TKL	TFL-Yds	Sack-Yds	FF	FR-Yds	PBU	INT-yds	TD
2023										2024										Aug 24	MONT ST			Dio	Not P				
Date	Opponent									<u>Date</u>	Opponent	TKL	TFL-Yds	Sack-Yds	FF	FR-Yds	PBU	INT-yds	<u>TD</u>	Aug 31	at ARIZ	0	0.0-0	0.0-0		0-0	0	0-0	0
Sept 2	at TAMU	4	0.0-0	0.0-0	0	0-0	0	0-0	0	Aug 24	MONT ST	0	0.0-0	0.0-0	0	0-0	0	0-0	0	Sept 14	at AUB			Dio	Not P	Play			
Sept 9	TTU	4	0.0-0	0.0-0	0	1-37	1	0-0	0	Aug 31	at ARIZ	0	0.0-0	0.0-0	0	0-0	0	0-0	0	Sept 21									
Sept 16	NMSU	2	0.0-0	0.0-0	0	0-0	0	0-0	0	Sept 14		0	0.0-0	0.0-0	0	0-0	0	0-0	0		at NMSU								
Sept 23	at UMASS	6	0.5-1	0.0-0	1	0-0	0	0-0	0	Sept 21										Oct 12	AFA								
Sept 30	at WYO	1	0.0-0	0.0-0	0	0-0	0	0-0	0	Sept 28	at NMSU									Oct 19	at USU								
Oct 14	SJSU	1	0.0-0	0.0-0	0	0-0	0	0-0	0	Oct 12	AFA										at CSU								
																				Oct 26									
Oct 21	HAW	6	0.0-0	0.0-0	0	1-0	1	0-0	0	Oct 19	at USU									Nov 2	WYO								
Oct 21 Oct 28	at NEV	5	1.5-6	0.5-3	0	0-0	0	0-0	0	Oct 26	at USU at CSU									Nov 2 Nov 9	WYO at SDSU								
Oct 21 Oct 28 Nov 4	at NEV UNLV	5	1.5-6 0.0-0	0.5-3 0.0-0	0	0-0 0-0	0 1	0-0 0-0	0	Oct 26 Nov 2	at USU at CSU WYO									Nov 2 Nov 9 Nov 16	WYO at SDSU WSU								
Oct 21 Oct 28 Nov 4 Nov 11	at NEV UNLV at BSU	5 5 4	1.5-6 0.0-0 0.0-0	0.5-3 0.0-0 0.0-0	0 0	0-0 0-0 0-0	0 1 1	0-0 0-0 0-0	0 0 0	Oct 26 Nov 2 Nov 9	at USU at CSU WYO at SDSU									Nov 2 Nov 9 Nov 16 Nov 30	WYO at SDSU WSU at HAW								
Oct 21 Oct 28 Nov 4 Nov 11 Nov 18	at NEV UNLV at BSU at FS	5 5 4 4	1.5-6 0.0-0 0.0-0 0.0-0	0.5-3 0.0-0 0.0-0 0.0-0	0 0 0	0-0 0-0 0-0 0-0	0 1 1 0	0-0 0-0 0-0 0-0	0 0 0 0	Oct 26 Nov 2 Nov 9 Nov 16	at USU at CSU WYO at SDSU WSU									Nov 2 Nov 9 Nov 16 Nov 30 MIA. (FL)	WYO at SDSU WSU at HAW FOTAL (17 gms		0.0-0	0.0-0	0	0-0	0	0-0	0
Oct 21 Oct 28 Nov 4 Nov 11 Nov 18 Nov 24	at NEV UNLV at BSU	5 5 4 4 6	1.5-6 0.0-0 0.0-0 0.0-0 0.0-0	0.5-3 0.0-0 0.0-0 0.0-0 0.0-0	0 0 0 0	0-0 0-0 0-0 0-0 0-0	0 1 1 0 1	0-0 0-0 0-0 0-0 0-0	0 0 0 0	Oct 26 Nov 2 Nov 9 Nov 16 Nov 30	at USU at CSU WYO at SDSU			•						Nov 2 Nov 9 Nov 16 Nov 30 MIA. (FL)	WYO at SDSU WSU at HAW OTAL (17 gms (AL (12 gms)	4	0.5-1	0.0-0	0	0-0	0	0-0	0
Oct 21 Oct 28 Nov 4 Nov 11 Nov 18	at NEV UNLV at BSU at FS	5 5 4 4	1.5-6 0.0-0 0.0-0 0.0-0	0.5-3 0.0-0 0.0-0 0.0-0	0 0 0	0-0 0-0 0-0 0-0	0 1 1 0	0-0 0-0 0-0 0-0	0 0 0 0	Oct 26 Nov 2 Nov 9 Nov 16	at USU at CSU WYO at SDSU WSU	0	0.0-0	0.0-0	0	0-0	0	0-0	0	Nov 2 Nov 9 Nov 16 Nov 30 MIA. (FL) WVU TO CAREER	WYO at SDSU WSU at HAW OTAL (17 gms (AL (12 gms)	4 16	0.5-1 0.5-1	0.0-0 0.0-0	0 0	0-0 0-0	0	0-0 0-0	0
Oct 21 Oct 28 Nov 4 Nov 11 Nov 18 Nov 24 TOTAL	at NEV UNLV at BSU at FS	5 5 4 4 6	1.5-6 0.0-0 0.0-0 0.0-0 0.0-0	0.5-3 0.0-0 0.0-0 0.0-0 0.0-0	0 0 0 0	0-0 0-0 0-0 0-0 0-0	0 1 1 0 1	0-0 0-0 0-0 0-0 0-0	0 0 0 0	Oct 26 Nov 2 Nov 9 Nov 16 Nov 30 TOTAL	at USU at CSU WYO at SDSU WSU at HAW	·	0.0-0	0.0-0	0	0-0	0	0-0	0	Nov 2 Nov 9 Nov 16 Nov 30 MIA. (FL)	WYO at SDSU WSU at HAW OTAL (17 gms (AL (12 gms)	4	0.5-1	0.0-0	0	0-0	0	0-0	0
Oct 21 Oct 28 Nov 4 Nov 11 Nov 18 Nov 24 TOTAL	at NEV UNLV at BSU at FS USU	5 5 4 4 6 47	1.5-6 0.0-0 0.0-0 0.0-0 0.0-0 2.0-7	0.5-3 0.0-0 0.0-0 0.0-0 0.0-0 0.5-3	0 0 0 0 0 0	0-0 0-0 0-0 0-0 0-0 2-37	0 1 1 0 1 4	0-0 0-0 0-0 0-0 0-0 0-0	0 0 0 0 0	Oct 26 Nov 2 Nov 9 Nov 16 Nov 30 TOTAL #41 - Tar	at USU at CSU WYO at SDSU WSU at HAW	·	0.0-0	0.0-0	0	0-0	0	0-0	0	Nov 2 Nov 9 Nov 16 Nov 30 MIA. (FL) WVU TO' CAREER CAREER	WYO at SDSU WSU at HAW FOTAL (17 gms FAL (12 gms) (29 gms)	4 16	0.5-1 0.5-1	0.0-0 0.0-0	0 0	0-0 0-0	0	0-0 0-0	0
Oct 21 Oct 28 Nov 4 Nov 11 Nov 18 Nov 24 TOTAL 2024 Date	at NEV UNLV at BSU at FS USU Opponent	5 5 4 4 6 47	1.5-6 0.0-0 0.0-0 0.0-0 0.0-0 2.0-7	0.5-3 0.0-0 0.0-0 0.0-0 0.0-0 0.5-3	0 0 0 0 0 1	0-0 0-0 0-0 0-0 0-0 2-37	0 1 0 1 4	0-0 0-0 0-0 0-0 0-0 0-0	0 0 0 0 0 0	Oct 26 Nov 2 Nov 9 Nov 16 Nov 30 TOTAL #41 - Tar 2020 (M	at USU at CSU WYO at SDSU WSU at HAW rik Austin Ca	ive								Nov 2 Nov 9 Nov 16 Nov 30 MIA. (FL) WVU TO' CAREER CAREER	WYO at SDSU WSU at HAW FOTAL (17 gms FAL (12 gms) (29 gms)	4 16	0.5-1 0.5-1	0.0-0 0.0-0	0 0	0-0 0-0	0	0-0 0-0	0
Oct 21 Oct 28 Nov 4 Nov 11 Nov 18 Nov 24 TOTAL 2024 Date Aug 24	at NEV UNLV at BSU at FS USU Opponent MONT ST	5 5 4 4 6 47 TKL	1.5-6 0.0-0 0.0-0 0.0-0 0.0-0 2.0-7 TFL-Yds 0.0-0	0.5-3 0.0-0 0.0-0 0.0-0 0.5-3 Sack-Yds	0 0 0 0 0 1	0-0 0-0 0-0 0-0 0-0 2-37 FR-Yds	0 1 0 1 4 • PBU	0-0 0-0 0-0 0-0 0-0 0-0	0 0 0 0 0 0 0	Oct 26 Nov 2 Nov 9 Nov 16 Nov 30 TOTAL #41 - Tar 2020 (M Date	at USU at CSU WYO at SDSU WSU at HAW rik Austin Ca iami) Opponent	ive : TKL	TFL-Yds	Sack-Yds	FF	FR-Yds	PBU	INT-yds	: TD	Nov 2 Nov 9 Nov 16 Nov 30 MIA. (FL) WVU TO CAREER CAREER Hunter H	WYO at SDSU WSU at HAW FOTAL (17 gms FAL (12 gms) (29 gms)	4 16 0	0.5-1 0.5-1 0.0-0	0.0-0 0.0-0 0.0-0	0 0 0	0-0 0-0 0-0	0 0 0	0-0 0-0 0-0	0 0 0
Oct 21 Oct 28 Nov 4 Nov 11 Nov 18 Nov 24 TOTAL 2024 Date Aug 24 Aug 31	at NEV UNLV at BSU at FS USU Opponent MONT ST at ARIZ	5 5 4 4 6 47 TKL 4 1	1.5-6 0.0-0 0.0-0 0.0-0 0.0-0 2.0-7 TFL-Yds 0.0-0 0.0-0	0.5-3 0.0-0 0.0-0 0.0-0 0.0-0 0.5-3 Sack-Yds 0.0-0	0 0 0 0 0 1 FF 0	0-0 0-0 0-0 0-0 0-0 2-37 FR-Yds 0-0 0-0	0 1 1 0 1 4 PBU 0	0-0 0-0 0-0 0-0 0-0 0-0 INT-yds 0-0 0-0	0 0 0 0 0 0 0	Oct 26 Nov 2 Nov 9 Nov 16 Nov 30 TOTAL #41 - Tar 2020 (M Date Sept 10	at USU at CSU WYO at SDSU WSU at HAW ik Austin Ca iami) Opponent AUB	ive : TKL 0	TFL-Yds 0.0-0	Sack-Yds 0.0-0	FF 0	FR-Yds 0-0	PBU 0	INT-yds 0-0	5 TD 0	Nov 2 Nov 9 Nov 16 Nov 30 MIA. (FL) WVU TO CAREER CAREER Hunter H 2022 Date	WYO at SDSU WSU at HAW FOTAL (17 gms FAL (12 gms) (29 gms) aemaker Opponent	4 16 0	0.5-1 0.5-1 0.0-0	0.0-0 0.0-0 0.0-0 Sack-Yds	0 0 0	0-0 0-0 0-0 FR-Yds	0 0 0	0-0 0-0 0-0	0 0 0
Oct 21 Oct 28 Nov 4 Nov 11 Nov 18 Nov 24 TOTAL 2024 Date Aug 24 Aug 31 Sept 14	at NEV UNLV at BSU at FS USU Opponent MONT ST at ARIZ at AUB	5 5 4 4 6 47 TKL	1.5-6 0.0-0 0.0-0 0.0-0 0.0-0 2.0-7 TFL-Yds 0.0-0	0.5-3 0.0-0 0.0-0 0.0-0 0.5-3 Sack-Yds	0 0 0 0 0 1	0-0 0-0 0-0 0-0 0-0 2-37 FR-Yds	0 1 0 1 4 • PBU	0-0 0-0 0-0 0-0 0-0 0-0	0 0 0 0 0 0 0	Oct 26 Nov 2 Nov 9 Nov 16 Nov 30 TOTAL #41 - Tar 2020 (M Date Sept 10 Sept 19	at USU at CSU WYO at SDSU WSU at HAW ik Austin Ca iami) Opponent AUB at L'VILLE	ive : TKL	TFL-Yds	Sack-Yds 0.0-0 0.0-0	FF 0 0	FR-Yds 0-0 0-0	PBU	INT-yds	: TD	Nov 2 Nov 9 Nov 16 Nov 30 MIA. (FL)' WVU TO' CAREER CAREER Hunter H 2022 Date Sept 3	WYO at SDSU WSU at HAW FOTAL (17 gms) FAL (12 gms) (29 gms) aemaker Opponent MAINE	4 16 0	0.5-1 0.5-1 0.0-0	0.0-0 0.0-0 0.0-0 Sack-Yds	0 0 0	0-0 0-0 0-0 FR-Yds	0 0 0	0-0 0-0 0-0	0 0 0
Oct 21 Oct 28 Nov 4 Nov 11 Nov 18 Nov 24 TOTAL 2024 Date Aug 24 Aug 31 Sept 14 Sept 21	at NEV UNLV at BSU at FS USU Opponent MONT ST at ARIZ at AUB	5 5 4 4 6 47 TKL 4 1	1.5-6 0.0-0 0.0-0 0.0-0 0.0-0 2.0-7 TFL-Yds 0.0-0 0.0-0	0.5-3 0.0-0 0.0-0 0.0-0 0.0-0 0.5-3 Sack-Yds 0.0-0	0 0 0 0 0 1 FF 0	0-0 0-0 0-0 0-0 0-0 2-37 FR-Yds 0-0 0-0	0 1 1 0 1 4 PBU 0	0-0 0-0 0-0 0-0 0-0 0-0 INT-yds 0-0 0-0	0 0 0 0 0 0 0	Oct 26 Nov 2 Nov 9 Nov 16 Nov 30 TOTAL #41 - Tar 2020 (M Date Sept 10 Sept 19 Sept 26	at USU at CSU WYO at SDSU WSU at HAW ik Austin Ca iami) Opponent AUB at L'VILLE FSU	: TKL 0 2	TFL-Yds 0.0-0 0.0-0	Sack-Yds 0.0-0 0.0-0	FF 0	FR-Yds 0-0 0-0 Play	PBU 0	INT-yds 0-0	5 TD 0	Nov 2 Nov 9 Nov 16 Nov 30 MIA. (FL)' WYU TO' CAREER I CAREER Hunter H 2022 Date Sept 3 Sept 9	WYO at SDSU WSU at HAW FOTAL (17 gms FAL (12 gms) (29 gms) aemaker Opponent	4 16 0	0.5-1 0.5-1 0.0-0	0.0-0 0.0-0 0.0-0 Sack-Yds	0 0 0	0-0 0-0 0-0 FR-Yds	0 0 0	0-0 0-0 0-0	0 0 0
Oct 21 Oct 28 Nov 4 Nov 11 Nov 18 Nov 24 TOTAL 2024 Date Aug 24 Aug 31 Sept 14 Sept 21	at NEV UNLV at BSU at FS USU Opponent MONT ST at ARIZ at AUB FS	5 5 4 4 6 47 TKL 4 1	1.5-6 0.0-0 0.0-0 0.0-0 0.0-0 2.0-7 TFL-Yds 0.0-0 0.0-0	0.5-3 0.0-0 0.0-0 0.0-0 0.0-0 0.5-3 Sack-Yds 0.0-0	0 0 0 0 0 1 FF 0	0-0 0-0 0-0 0-0 0-0 2-37 FR-Yds 0-0 0-0	0 1 1 0 1 4 PBU 0	0-0 0-0 0-0 0-0 0-0 0-0 INT-yds 0-0 0-0	0 0 0 0 0 0 0	Oct 26 Nov 2 Nov 9 Nov 16 Nov 30 TOTAL #41 - Tar 2020 (M Date Sept 10 Sept 19	at USU at CSU WYO at SDSU WSU at HAW ik Austin Ca iami) Opponent AUB at L'VILLE	: TKL 0 2	TFL-Yds 0.0-0	Sack-Yds 0.0-0 0.0-0 Did	FF 0 0 Not F	FR-Yds 0-0 0-0	PBU 0 0	INT-yds 0-0 0-0	0 0	Nov 2 Nov 9 Nov 16 Nov 30 MIA. (FL) WVU TO' CAREER CAREER Lunter H 2022 Date Sept 3 Sept 9 Sept 17	WYO at SDSU WSU at HAW OTAL (17 gms TAL (12 gms) 29 gms) aemaker Opponent MAINE BSU	4 16 0	0.5-1 0.5-1 0.0-0	0.0-0 0.0-0 0.0-0 Sack-Yds Dic	0 0 0 : FF d Not F	0-0 0-0 0-0 PR-Yds Play Play	0 0 0	0-0 0-0 0-0	0 0 0
Oct 21 Oct 28 Nov 4 Nov 11 Nov 18 Nov 24 TOTAL 2024 Date Aug 24 Aug 31 Sept 14 Sept 21 Sept 28	at NEV UNLV at BSU at FS USU Opponent MONT ST at ARIZ at AUB FS at NMSU	5 5 4 4 6 47 TKL 4 1	1.5-6 0.0-0 0.0-0 0.0-0 0.0-0 2.0-7 TFL-Yds 0.0-0 0.0-0	0.5-3 0.0-0 0.0-0 0.0-0 0.0-0 0.5-3 Sack-Yds 0.0-0	0 0 0 0 0 1 FF 0	0-0 0-0 0-0 0-0 0-0 2-37 FR-Yds 0-0 0-0	0 1 1 0 1 4 PBU 0	0-0 0-0 0-0 0-0 0-0 0-0 INT-yds 0-0 0-0	0 0 0 0 0 0 0	Oct 26 Nov 2 Nov 9 Nov 16 Nov 30 TOTAL #41 - Tar 2020 (M Date Sept 10 Sept 19 Sept 26 Oct 10	at USU at CSU WYO at SDSU WSU at HAW ik Austin Ca iami) Opponent AUB at L'VILLE FSU at CLEMSC	: TKL 0 2	TFL-Yds 0.0-0 0.0-0	Sack-Yds 0.0-0 0.0-0 Did 0.0-0	FF 0 0 Not F 0	FR-Yds 0-0 0-0 Play 0-0	PBU 0 0 0	INT-yds 0-0 0-0 0-0	5 TD 0 0 0	Nov 2 Nov 9 Nov 16 Nov 30 MIA. (FL) WVU TO' CAREER CAREER Lunter H 2022 Date Sept 3 Sept 9 Sept 17	WYO at SDSU WSU at HAW GOTAL (17 gms) GTAL (12 gms) 29 gms) aemaker Opponent MAINE BSU UTEP	4 16 0	0.5-1 0.5-1 0.0-0	0.0-0 0.0-0 0.0-0 Sack-Yds Dic Dic	0 0 0 i FF i Not P i Not P	0-0 0-0 0-0 FR-Yds Play Play Play	0 0 0	0-0 0-0 0-0	0 0 0
Oct 21 Oct 28 Nov 4 Nov 11 Nov 18 Nov 24 TOTAL 2024 Date Aug 24 Aug 31 Sept 14 Sept 21 Sept 28 Oct 12	at NEV UNILV at BSU at FS USU Opponent MONT ST at ARIZ at AUB FS at NMSU AFA	5 5 4 4 6 47 TKL 4 1	1.5-6 0.0-0 0.0-0 0.0-0 0.0-0 2.0-7 TFL-Yds 0.0-0 0.0-0	0.5-3 0.0-0 0.0-0 0.0-0 0.0-0 0.5-3 Sack-Yds 0.0-0	0 0 0 0 0 1 FF 0	0-0 0-0 0-0 0-0 0-0 2-37 FR-Yds 0-0 0-0	0 1 1 0 1 4 PBU 0	0-0 0-0 0-0 0-0 0-0 0-0 INT-yds 0-0 0-0	0 0 0 0 0 0 0	Oct 26 Nov 2 Nov 9 Nov 16 Nov 30 TOTAL #41 - Tar 2020 (M Date Sept 10 Sept 19 Sept 26 Oct 10 Oct 17	at USU at CSU WYO at SDSU WSU at HAW ik Austin Ca iami) Opponent AUB at L'VILLE FSU at CLEMSO PITT	: TKL 0 2 ON 0 1	0.0-0 0.0-0 0.0-0 0.0-0 0.0-0	Sack-Yds 0.0-0 0.0-0 Did 0.0-0 0.0-0	FF 0 0 Not F 0 0	FR-Yds 0-0 0-0 Play 0-0 0-0	PBU 0 0 0 0	0-0 0-0 0-0	0 0 0	Nov 2 Nov 9 Nov 16 Nov 30 MIA. (FL)' WVU TO' CAREER CAREER Hunter H 2022 Date Sept 3 Sept 9 Sept 17 Sept 24	WYO at SDSU WSU at HAW FOTAL (17 gms) FAL (12 gms) 29 gms) aemaker Opponent MAINE BSU UTEP at LSU	4 16 0	0.5-1 0.5-1 0.0-0	0.0-0 0.0-0 0.0-0 Sack-Yds Dic Dic	O O O S FF S Not P S Not P S Not P S Not P	0-0 0-0 0-0 FR-Yds Play Play Play	0 0 0	0-0 0-0 0-0	0 0 0
Oct 21 Oct 28 Nov 4 Nov 11 Nov 18 Nov 24 TOTAL 2024 Date Aug 24 Aug 31 Sept 14 Sept 21 Sept 28 Oct 12 Oct 19	at NEV UNLV at BSU at FS USU SU S	5 5 4 4 6 47 TKL 4 1	1.5-6 0.0-0 0.0-0 0.0-0 0.0-0 2.0-7 TFL-Yds 0.0-0 0.0-0	0.5-3 0.0-0 0.0-0 0.0-0 0.0-0 0.5-3 Sack-Yds 0.0-0	0 0 0 0 0 1 FF 0	0-0 0-0 0-0 0-0 0-0 2-37 FR-Yds 0-0 0-0	0 1 1 0 1 4 PBU 0	0-0 0-0 0-0 0-0 0-0 0-0 INT-yds 0-0 0-0	0 0 0 0 0 0 0	Oct 26 Nov 2 Nov 9 Nov 16 Nov 30 TOTAL #41 - Tar 2020 (M Date Sept 10 Sept 19 Sept 26 Oct 10 Oct 17 Oct 24	at USU at CSU WYO at SDSU WSU at HAW iik Austin Ca iami) Opponent AUB at L'VILLE FSU at CLEMSC PITT UVA	TKL 0 2 DN 0 1 0	0.0-0 0.0-0 0.0-0 0.0-0 0.0-0 0.0-0	Sack-Yds 0.0-0 0.0-0 Did 0.0-0 0.0-0 0.0-0 0.0-0	FF 0 0 Not F 0 0 0 0	Play 0-0 0-0 0-0 0-0 0-0 0-0 0-0 0-0	PBU 0 0 0 0 0	0-0 0-0 0-0 0-0 0-0 0-0	0 0 0	Nov 2 Nov 9 Nov 16 Nov 30 MIA. (FL)' WVU TO' CAREER Hunter H 2022 Date Sept 3 Sept 3 Sept 24 Sept 30	WYO at SDSU WSU WSU WSU AT HAW OTAL (17 gms) 29 gms) aemaker Opponent MAINE BSU UTEP at LSU at UNLV	4 16 0	0.5-1 0.5-1 0.0-0	0.0-0 0.0-0 0.0-0 Sack-Yds Dic Dic Dic	O O O S FF S Not P S Not P S Not P S Not P S Not P	0-0 0-0 0-0 FR-Yds Play Play Play Play	0 0 0	0-0 0-0 0-0 0-0	0 0 0
Oct 21 Oct 28 Nov 4 Nov 11 Nov 18 Nov 24 TOTAL 2024 Date Aug 24 Aug 31 Sept 14 Sept 21 Sept 22 Oct 12 Oct 19 Oct 26	at NEV UNLV at BSU at FS USU SU S	5 5 4 4 6 47 TKL 4 1	1.5-6 0.0-0 0.0-0 0.0-0 0.0-0 2.0-7 TFL-Yds 0.0-0 0.0-0	0.5-3 0.0-0 0.0-0 0.0-0 0.0-0 0.5-3 Sack-Yds 0.0-0	0 0 0 0 0 1 FF 0	0-0 0-0 0-0 0-0 0-0 2-37 FR-Yds 0-0 0-0	0 1 1 0 1 4 PBU 0	0-0 0-0 0-0 0-0 0-0 0-0 INT-yds 0-0 0-0	0 0 0 0 0 0 0	Oct 26 Nov 2 Nov 9 Nov 16 Nov 30 TOTAL #41 - Tar 2020 (M Date Sept 10 Sept 19 Sept 26 Oct 10 Oct 17 Oct 24 Nov 6	at USU at CSU WYO at SDSU WSU at HAW ik Austin Ca iami) Opponent AUB at L'VILLE FSU at CLEMSC PITT UVA at NC STAT	TKL 0 2 DN 0 1 0	0.0-0 0.0-0 0.0-0 0.0-0 0.0-0 0.0-0	Sack-Yds 0.0-0 0.0-0 Did 0.0-0 0.0-0 0.0-0 0.0-0	FF 0 0 Not 8 0 0 0 0 0	Play 0-0 0-0 0-0 0-0 0-0 0-0 0-0 0-0	PBU 0 0 0 0 0	0-0 0-0 0-0 0-0 0-0 0-0	0 0 0	Nov 2 Nov 9 Nov 16 Nov 30 MIA. (FL) WVU TO' CAREER LOREER Hunter H 2022 Date Sept 3 Sept 9 Sept 17 Sept 24 Sept 30 Oct 8	WYO at SDSU WSU WSU at HAW OOTAL (17 gms) Z9 gms) aemaker Opponent MAINE BSU UTEP at LSU at UNLV WYO	4 16 0	0.5-1 0.5-1 0.0-0 TFL-Yds	O.O-O O.O-O Sack-Yds Dic Dic Dic Dic Oic Oic Oic Oic Oic Oic Oic Oic Oic O	O O O O S FF S Not P S Not P S Not P S Not P O	O-O O-O O-O FR-Yds Play Play Play Play O-O	0 0 0 0	0-0 0-0 0-0 INT-yds	0 0 0 0
Oct 21 Oct 28 Nov 4 Nov 11 Nov 18 Nov 24 TOTAL 2024 Date Aug 24 Aug 31 Sept 14 Sept 21 Sept 28 Oct 12 Oct 19 Oct 26 Nov 2	at NEV UNILV at BSU at FS USU Opponent MONT ST at ARIZ at AUB FS at NMSU AFA at USU at CSU WYO	5 5 4 4 6 47 TKL 4 1	1.5-6 0.0-0 0.0-0 0.0-0 0.0-0 2.0-7 TFL-Yds 0.0-0 0.0-0	0.5-3 0.0-0 0.0-0 0.0-0 0.0-0 0.5-3 Sack-Yds 0.0-0	0 0 0 0 0 1 FF 0	0-0 0-0 0-0 0-0 0-0 2-37 FR-Yds 0-0 0-0	0 1 1 0 1 4 PBU 0	0-0 0-0 0-0 0-0 0-0 0-0 INT-yds 0-0 0-0	0 0 0 0 0 0 0	Oct 26 Nov 2 Nov 9 Nov 16 Nov 30 TOTAL #41 - Tar 2020 (M Date Sept 10 Sept 19 Sept 26 Oct 10 Oct 17 Oct 24 Nov 6 Nov 14	at USU at CSU WYO at SDSU WSU at HAW ik Austin Ca iami) Opponent AUB at L'VILLE FSU at CLEMSC PITT UVA at NC STAT at VA TECH	TKL 0 2 DN 0 1 0 TE 0	0.0-0 0.0-0 0.0-0 0.0-0 0.0-0 0.0-0 0.0-0	Sack-Yds 0.0-0 0.0-0 Did 0.0-0 0.0-0 0.0-0 0.0-0 Did	FF 0 0 Not F 0 0 0 0 Not F	FR-Yds 0-0 0-0 Play 0-0 0-0 0-0 0-0	PBU 0 0 0 0	0-0 0-0 0-0 0-0 0-0 0-0 0-0	0 0 0 0 0	Nov 2 Nov 9 Nov 16 Nov 30 MIA. (FL)' WVU TO' CAREER CAREER Hunter H 2022 Date Sept 3 Sept 9 Sept 17 Sept 24 Sept 30 Oct 8 Oct 15	WYO at SDSU WSU WSU at HAW OTAL (17 gms) Z9 gms) aemaker Opponent MAINE BSU UTEP at LSU at UNIV WYO at NMSU	4 16 0 TKL	0.5-1 0.0-0 TFL-Yds	0.0-0 0.0-0 0.0-0 Sack-Yds Dic Dic Dic Dic 0.0-0 0.0-0 0.0-0	O O O O Si FF Si Not P Si Not P Si Not P O O	Play Play 0-0 0-0 0-0 0-0 0-0 0-0 0-0	0 0 0 0	0-0 0-0 0-0 INT-yds	0 0 0 : TD
Oct 21 Oct 28 Nov 4 Nov 11 Nov 18 Nov 24 TOTAL 2024 Date Aug 24 Aug 31 Sept 14 Sept 21 Sept 28 Oct 12 Oct 19 Oct 26 Nov 2 Nov 9	at NEV UNILV at BSU at FS USU USU Opponent MONT ST at ARIZ at AUB FS at NMSU AFA at USU at CSU WYO at SDSU	5 5 4 4 6 47 TKL 4 1	1.5-6 0.0-0 0.0-0 0.0-0 0.0-0 2.0-7 TFL-Yds 0.0-0 0.0-0	0.5-3 0.0-0 0.0-0 0.0-0 0.0-0 0.5-3 Sack-Yds 0.0-0	0 0 0 0 0 1 FF 0	0-0 0-0 0-0 0-0 0-0 2-37 FR-Yds 0-0 0-0	0 1 1 0 1 4 PBU 0	0-0 0-0 0-0 0-0 0-0 0-0 INT-yds 0-0 0-0	0 0 0 0 0 0 0	Oct 26 Nov 2 Nov 9 Nov 16 Nov 30 TOTAL #41 - Tar 2020 (M Date Sept 10 Sept 19 Sept 26 Oct 10 Oct 17 Oct 24 Nov 6 Nov 14 Dec 5 Dec 12	at USU at CSU WYO at SDSU WSU at HAW ik Austin Ca iami) Opponent AUB at LYULLE FSU at CLEMSC PITT UVA at NC STAT at VA TECH at DUKE UNC	TKL 0 2 DN 0 1 0 TE 0 H 3	TFL-Yds 0.0-0 0.0-0 0.0-0 0.0-0 0.0-0 0.0-0	Sack-Yds 0.0-0 0.0-0 Did 0.0-0 0.0-0 0.0-0 0.0-0 Did 0.0-0 0.0-0 0.0-0	FF 0 0 Not F 0 N	FR-Yds 0-0 0-0 Play 0-0 0-0 0-0 0-0 Play 0-0	PBU 0 0 0 0 0	0-0 0-0 0-0 0-0 0-0 0-0 0-0	6 TD 0 0 0 0 0 0	Nov 2 Nov 9 Nov 16 Nov 30 MIA. (FL)' WVU TO' CAREER Hunter H 2022 Date Sept 3 Sept 9 Sept 17 Sept 24 Sept 30 Oct 8 Oct 15 Oct 22	WYO at SDSU WSU WSU WSU at HAW OTAL (17 gms) 29 gms) aemaker Opponent MAINE BSU UTEP at LSU at UNIV WYO at NMSU FS	4 16 0 TKL	0.5-1 0.0-0 TFL-Yds	0.0-0 0.0-0 0.0-0 Sack-Yds Dic Dic Dic Dic 0.0-0 0.0-0 0.0-0	O O O O I Not P I Not P I Not P I Not P O O	Play Play 0-0 0-0 0-0 0-0 0-0 0-0 0-0	0 0 0 0	0-0 0-0 0-0 INT-yds	0 0 0 : TD
Oct 21 Oct 28 Nov 4 Nov 11 Nov 18 Nov 24 TOTAL 2024 Date Aug 24 Aug 31 Sept 14 Sept 21 Sept 28 Oct 12 Oct 19 Oct 26 Nov 2 Nov 9 Nov 16	at NEV UNLV at BSU at FS USU USU OPponent MONT ST at ARIZ at AUB FS at NMSU AFA at USU at CSU WYO at SSU WSU WSU	5 5 4 4 6 47 TKL 4 1	1.5-6 0.0-0 0.0-0 0.0-0 0.0-0 2.0-7 TFL-Yds 0.0-0 0.0-0	0.5-3 0.0-0 0.0-0 0.0-0 0.0-0 0.5-3 Sack-Yds 0.0-0	0 0 0 0 0 1 FF 0	0-0 0-0 0-0 0-0 0-0 2-37 FR-Yds 0-0 0-0	0 1 1 0 1 4 PBU 0	0-0 0-0 0-0 0-0 0-0 0-0 INT-yds 0-0 0-0	0 0 0 0 0 0 0	Oct 26 Nov 2 Nov 9 Nov 16 Nov 30 TOTAL #41 - Tar 2020 (M Date Sept 10 Sept 19 Sept 26 Oct 10 Oct 17 Oct 24 Nov 14 Dec 5	at USU at CSU WYO at SDSU WSU at HAW ik Austin Ca iami) Opponent AUB at L'VILLE FSU at CLEMSC PITT UVA at NC STAT at VA TECH at DUKE	TKL 0 2 DN 0 1 0 TE 0 H 3 0	TFL-Yds 0.0-0 0.0-0 0.0-0 0.0-0 0.0-0 0.0-0	Sack-Yds 0.0-0 0.0-0 Did 0.0-0 0.0-0 0.0-0 0.0-0 Did 0.0-0	FF 0 0 Not F 0 0 0 Not F 0 0 0 0 Not F 0 0 0 0 Not F 0 0 0 0 0 0 Not F 0 0 0 0 0 0 0 0 0 0 0 0 0 0 0 0 0 0	FR-Yds 0-0 0-0 Play 0-0 0-0 0-0 0-0 Play 0-0 0-0	PBU 0 0 0 0 0 0 0 0 0 0 0 0 0 0 0 0 0 0 0	0-0 0-0 0-0 0-0 0-0 0-0 0-0 0-0	0 0 0 0 0 0	Nov 2 Nov 9 Nov 16 Nov 30 MIA. (FL)' WVU TO' CAREER Hunter H 2022 Date Sept 3 Sept 9 Sept 17 Sept 24 Sept 30 Oct 88 Oct 15 Oct 22 Nov 5	WYO at SDSU WSU WSU WSU AT HAW OTAL (17 gms) 29 gms) 29 gms) aemaker Opponent MAINE BSU UTEP at LSU at UNLV WYO at NMSU FS at USU	4 16 0 0 TKL	0.5-1 0.5-1 0.0-0 TFL-Yds	0.0-0 0.0-0 0.0-0 Sack-Yds Dic Dic Dic 0.0-0 0.0-0 0.0-0 Dic Dic 0.0-0 Dic 0.0-0	0 0 0 1 Not P 1 Not P 1 Not P 1 Not P 0 0 0	FR-Yds Play Play Play Play Play O-0 0-0 0-0 Play	0 0 0 0	0-0 0-0 0-0 0-0 INT-yds	0 0 0 : TD
Oct 21 Oct 28 Nov 4 Nov 11 Nov 18 Nov 24 TOTAL 2024 Date Aug 24 Aug 31 Sept 14 Sept 21 Sept 21 Oct 19 Oct 26 Nov 2 Nov 9 Nov 16 Nov 30	at NEV UNLV at BSU at FS USU USU OPponent MONT ST at ARIZ at AUB FS at NMSU AFA at USU at CSU WYO at SSU WSU WSU	5 5 4 4 6 47 TKL 4 1 3	1.5-6 0.0-0 0.0-0 0.0-0 0.0-0 2.0-7 TFL-Yds 0.0-0 0.0-0	0.5-3 0.0-0 0.0-0 0.0-0 0.5-3 Sack-Yds 0.0-0 0.0-0 0.0-0	0 0 0 0 0 1 1 FF 0 0 0	0-0 0-0 0-0 0-0 0-0 0-0 2-37 FR-Yds 0-0 0-0	0 1 1 0 1 4 4 5; PBU 0 0 0	0-0 0-0 0-0 0-0 0-0 0-0 INT-yds 0-0 0-0	0 0 0 0 0 0 0 0	Oct 26 Nov 2 Nov 9 Nov 16 Nov 30 TOTAL #41 - Tar 2020 (M Date Sept 10 Sept 19 Sept 26 Oct 10 Oct 17 Oct 24 Nov 6 Nov 14 Dec 5 Dec 12 Dec 19	at USU at CSU WYO at SDSU WSU at HAW ik Austin Ca iami) Opponent AUB at LYULLE FSU at CLEMSC PITT UVA at NC STAT at VA TECH at DUKE UNC	2 DN 0 1 0 TE 0 1	0.0-0 0.0-0 0.0-0 0.0-0 0.0-0 0.0-0 0.0-0 0.0-0 0.0-0	Sack-Yds 0.0-0 0.0-0 Did 0.0-0 0.0-0 0.0-0 0.0-0 Did 0.0-0 0.0-0 0.0-0 0.0-0 0.0-0	FF 0 0 0 Not F 0 0 0 0 0 0 0 0 0 0 0 0 0 0 0 0 0 0	Play 0-0 0-0 0-0 0-0 0-0 0-0 0-0 0-0 0-0 0-	PBU 0 0 0 0 0 0 0 0 0 0 0 0 0 0 0 0 0 0 0	0-0 0-0 0-0 0-0 0-0 0-0 0-0 0-0	5 TD 0 0 0 0 0 0 0 0	Nov 2 Nov 9 Nov 16 Nov 30 MIA. (FL)' WVU TO' CAREER Lunter H 2022 Date Sept 3 Sept 9 Sept 17 Sept 24 Sept 30 Oct 8 Oct 15 Oct 22 Nov 5 Nov 12 Nov 18 Nov 25	WYO at SDSU WSU WSU WSU AT HAW OTAL (17 gms) 29 gms) 29 gms) aemaker Opponent MAINE BSU UTEP at LSU at UNLV WYO at NMSU FS at USU at AFA	4 16 0 0 TKL	0.5-1 0.5-1 0.0-0 TFL-Yds	0.0-0 0.0-0 0.0-0 Sack-Yds Dic Dic Dic 0.0-0 0.0-0 0.0-0 0.0-0 0.0-0 0.0-0 0.0-0 0.0-0 0.0-0	0 0 0 0 0 0 0 0 0 0 0 0 0 0 0 0 0 0 0	0-0 0-0 0-0 0-0 PR-Yds Play Play Play 0-0 0-0 0-0 0-0 0-0 0-0	0 0 0 0 0	0-0 0-0 0-0 0-0 0-0 0-0 0-0 0-0 0-0	0 0 0 0 0 0
Oct 21 Oct 28 Nov 4 Nov 11 Nov 18 Nov 24 TOTAL 2024 Date Aug 24 Aug 31 Sept 14 Sept 21 Oct 19 Oct 26 Nov 2 Nov 9 Nov 16 Nov 30 TOTAL CAREER	at NEV UNILV at BSU at FS USU USU Opponent MONT ST at ARIZ at AUB FS at NMSU AFA at USU at CSU WYO at SDSU WSU at HAW	5 5 4 4 6 47 TKL 4 1 3	1.5-6 0.0-0 0.0-0 0.0-0 0.0-0 2.0-7 TFL-Yds 0.0-0 0.0-0 0.0-0	0.5-3 0.0-0 0.0-0 0.0-0 0.5-3 Sack-Yds 0.0-0 0.0-0	0 0 0 0 0 1 1 FF 0 0 0	0-0 0-0 0-0 0-0 0-0 2-37 FR-Yds 0-0 0-0 0-0	0 1 1 0 1 4 4 5; PBU 0 0 0	0-0 0-0 0-0 0-0 0-0 0-0 1INT-yds 0-0 0-0	0 0 0 0 0 0 0 0 0	Oct 26 Nov 2 Nov 9 Nov 16 Nov 30 TOTAL #41 - Tar 2020 (M Date Sept 10 Sept 19 Sept 26 Oct 10 Oct 17 Oct 24 Nov 6 Nov 14 Dec 5 Dec 12 Dec 19	at USU at CSU WYO at SDSU WSU at HAW ik Austin Ca iami) Opponent AUB at L'VILLE FSU at CLEMSC PITT UVA at NC STAT at VA TECH at DUKE UNC GA TECH	2 DN 0 1 0 TE 0 1	0.0-0 0.0-0 0.0-0 0.0-0 0.0-0 0.0-0 0.0-0 0.0-0 0.0-0	Sack-Yds 0.0-0 0.0-0 Did 0.0-0 0.0-0 0.0-0 0.0-0 Did 0.0-0 0.0-0 0.0-0 0.0-0 0.0-0	FF 0 0 0 Not F 0 0 0 0 0 0 0 0 0 0 0 0 0 0 0 0 0 0	Play 0-0 0-0 0-0 0-0 0-0 0-0 0-0 0-0 0-0 0-	PBU 0 0 0 0 0 0 0 0 0 0 0 0 0 0 0 0 0 0 0	0-0 0-0 0-0 0-0 0-0 0-0 0-0 0-0	5 TD 0 0 0 0 0 0 0 0	Nov 2 Nov 9 Nov 16 Nov 30 MIA. (FL)* WVU TO' CAREER Hunter H 2022 Date Sept 3 Sept 9 Sept 17 Sept 24 Sept 30 Oct 8 Oct 15 Oct 22 Nov 5 Nov 12 Nov 18	WYO at SDSU WSU WSU at HAW OTAL (17 gms) FAL (12 gms) aemaker Opponent MAINE BSU UTEP at LSU at UNIV WYO at NMSU FS at USU at AFA SDSU	4 16 0 0 TKL	0.5-1 0.5-1 0.0-0 TFL-Yds 0.0-0 0.0-0 0.0-0 0.0-0 0.0-0	0.0-0 0.0-0 0.0-0 Sack-Yds Dic Dic Dic 0.0-0 0.0-0 0.0-0 0.0-0 0.0-0 0.0-0 0.0-0	0 0 0 0 1 Not P 1 Not P 0 0 0 0 O	0-0 0-0 0-0 0-0 FR-Yds Play Play Play 0-0 0-0 0-0 0-0 0-0 0-0	0 0 0 0	0-0 0-0 0-0 0-0 0-0 0-0 0-0 0-0 0-0	0 0 0 0 0
Oct 21 Oct 28 Nov 4 Nov 11 Nov 18 Nov 24 TOTAL 2024 Date Aug 24 Aug 31 Sept 14 Sept 21 Sept 28 Oct 12 Oct 19 Oct 26 Nov 2 Nov 9 Nov 16 Nov 30 TOTAL CAREER	at NEV UNLV at BSU at FS USU USU OPponent MONT ST at ARIZ at AUB FS at NMSU AFA at USU at CSU WYO at SSU WSU WSU	5 5 4 4 6 47 TKL 4 1 3	1.5-6 0.0-0 0.0-0 0.0-0 0.0-0 2.0-7 TFL-Yds 0.0-0 0.0-0 0.0-0	0.5-3 0.0-0 0.0-0 0.0-0 0.5-3 Sack-Yds 0.0-0 0.0-0	0 0 0 0 0 1 1 FF 0 0 0	0-0 0-0 0-0 0-0 0-0 2-37 FR-Yds 0-0 0-0 0-0	0 1 1 0 1 4 4 5; PBU 0 0 0	0-0 0-0 0-0 0-0 0-0 0-0 1INT-yds 0-0 0-0	0 0 0 0 0 0 0 0 0	Oct 26 Nov 2 Nov 9 Nov 16 Nov 30 TOTAL #41 - Tar 2020 (M Date Sept 10 Sept 19 Sept 26 Oct 17 Oct 24 Nov 6 Nov 14 Dec 5 Dec 12 Dec 12 TOTAL	at USU at CSU WYO at SDSU WSU at HAW ik Austin Ca iami) Opponent AUB at L'VILLE FSU at CLEMSC PITT UVA at NC STAT at VA TECH at DUKE UNC GA TECH	E TKL 0 2 2 2 2 2 2 2 2 2 2 2 2 2 2 2 2 2 2	0.0-0 0.0-0 0.0-0 0.0-0 0.0-0 0.0-0 0.0-0 0.0-0 0.0-0	Sack-Yds 0.0-0 0.0-0 Did 0.0-0 0.0-0 0.0-0 0.0-0 Did 0.0-0 0.0-0 0.0-0 0.0-0 0.0-0	FF 0 0 0 Not F 0 0 0 0 0 0 0 0 0 0 0 0 0 0 0 0 0 0	FR-Yds 0-0 0-0 Play 0-0 0-0 0-0 0-0 0-0 0-0 0-0 0-0 0-0 0-	PBU 0 0 0 0 0 0 0 0 0 0 0 0 0 0 0 0 0 0 0	0-0 0-0 0-0 0-0 0-0 0-0 0-0 0-0 0-0 0-0	5 TD 0 0 0 0 0 0 0 0 0 0	Nov 2 Nov 9 Nov 16 Nov 30 MIA. (FL)' WVU TO' CAREER Hunter H 2022 Date Sept 3 Sept 9 Sept 17 Sept 24 Sept 30 Oct 8 Oct 15 Oct 22 Nov 5 Nov 12 Nov 18 Nov 25 TOTAL	WYO at SDSU WSU WSU at HAW OTAL (17 gms) FAL (12 gms) aemaker Opponent MAINE BSU UTEP at LSU at UNIV WYO at NMSU FS at USU at AFA SDSU	4 16 0 0 TKL	0.5-1 0.5-1 0.0-0 TFL-Yds	0.0-0 0.0-0 0.0-0 Sack-Yds Dic Dic Dic 0.0-0 0.0-0 0.0-0 0.0-0 0.0-0 0.0-0 0.0-0 0.0-0 0.0-0	0 0 0 0 0 0 0 0 0 0 0 0 0 0 0 0 0 0 0	0-0 0-0 0-0 0-0 PR-Yds Play Play Play 0-0 0-0 0-0 0-0 0-0 0-0	0 0 0 0 0	0-0 0-0 0-0 0-0 0-0 0-0 0-0 0-0 0-0	0 0 0 0 0 0
Oct 21 Oct 28 Nov 4 Nov 11 Nov 18 Nov 24 TOTAL 2024 Date Aug 24 Aug 31 Sept 14 Sept 28 Oct 12 Oct 19 Oct 26 Nov 2 Nov 9 Nov 16 Nov 30 TOTAL CAREER #24 - Ja 2023	at NEV UNLV at BSU at FS USU USU USU USU USU USU USU USU MONT ST at ARIZ at AUB FS at NMSU AFA at USU at CSU WYO USU USU USU USU WSU at HAW	5 5 4 4 6 47 TKL 4 1 3	1.5-6 0.0-0 0.0-0 0.0-0 0.0-0 2.0-7 TFL-Yds 0.0-0 0.0-0 0.0-0 0.0-0 2.0-7	0.5-3 0.0-0 0.0-0 0.0-0 0.5-3 Sack-Yds 0.0-0 0.0-0 0.0-0 0.0-0	0 0 0 0 0 0 1 1 5 FF 0 0 0 0	0-0 0-0 0-0 0-0 0-0 0-0 2-37 FR-Yds 0-0 0-0 0-0 0-0	0 1 1 0 1 4 4 0 0 0 0 0	0-0 0-0 0-0 0-0 0-0 0-0 0-0 0-0 0-0	0 0 0 0 0 0 0 0	Oct 26 Nov 2 Nov 9 Nov 16 Nov 30 TOTAL #41 - Tar 2020 (M Date Sept 10 Sept 19 Sept 26 Oct 10 Oct 17 Oct 24 Nov 6 Nov 14 Dec 5 Dec 12 Dec 19 TOTAL 2021 (M Date Sept 4	at USU at CSU WYO at SDSU WSU at HAW ik Austin Ca iami) Opponent AUB at CIEMSO PITT UVA at NC STAT at VA TECH at DUKC GA TECH vs. BAMA	E TKL 0 2 2 2 2 2 2 2 2 2 2 2 2 2 2 2 2 2 2	0.0-0 0.0-0 0.0-0 0.0-0 0.0-0 0.0-0 0.0-0 0.0-0 0.0-0	Sack-Yds 0.0-0 0.0-0 Did 0.0-0 0.0-0 0.0-0 0.0-0 Did 0.0-0 0.0-0 0.0-0 0.0-0 0.0-0 0.0-0 0.0-0	FF 0 0 0 Not F 0 0 0 0 0 0 0 0 0 0 0 0 0 0 0 0 0 0	FR-Yds 0-0 0-0 0-0 0-0 0-0 0-0 0-0 0-0 0-0 0-	PBU 0 0 0 0 0 0 0 0 0 0 0 0 0 0 0 0 0 0 0	0-0 0-0 0-0 0-0 0-0 0-0 0-0 0-0 0-0 0-0	5 TD 0 0 0 0 0 0 0 0 0 0	Nov 2 Nov 9 Nov 16 Nov 30 MIA. (FL)' WVU TO' CAREER Hunter H 2022 Date Sept 3 Sept 9 Sept 17 Sept 24 Sept 30 Oct 8 Oct 18 Nov 12 Nov 12 Nov 18 Nov 25 TOTAL	WYO at SDSU WSU WSU WSU AT HAW OTAL (17 gms) 29 gms) aemaker Opponent MAINE BSU UTEP at LSU at UNLV WYO at NMSU FS at USU at AFA SDSU at CSU	4 16 0 0 TKL	0.5-1 0.0-0 TFL-Yds 0.0-0 0.0-0 0.0-0 0.0-0 0.0-0 0.0-0 0.0-0	0.0-0 0.0-0 0.0-0 Sack-Yds Dic Dic Dic Dic O.0-0 0.0-0 0.0-0 0.0-0 0.0-0 0.0-0 0.0-0 0.0-0 0.0-0	0 0 0 0 1 Not F 1 Not F 1 Not F 0 0 0 0 0 0	0-0 0-0 0-0 0-0 PFR-Yds Play Play Play 0-0 0-0 0-0 0-0 0-0 0-0	0 0 0 0	0-0 0-0 0-0 0-0 0-0 0-0 0-0 0-0 0-0	0 0 0 0
Oct 21 Oct 28 Nov 4 Nov 11 Nov 18 Nov 24 TOTAL 2024 Date Aug 24 Aug 31 Sept 14 Sept 21 Sept 28 Oct 12 Oct 19 Oct 26 Nov 2 Nov 9 Nov 16 Nov 30 TOTAL CAREER #24 - Ja 2023 Date	at NEV UNLV at BSU at FS USU Opponent MONT ST at ARIZ at AUB FS at NMSU AFA at USU at CSU WYO at SDSU WSU at HAW	5 5 4 4 6 47 TKL 4 1 3 8 55	1.5-6 0.0-0 0.0-0 0.0-0 0.0-0 2.0-7 TFL-Yds 0.0-0 0.0-0 2.0-7	0.5-3 0.0-0 0.0-0 0.0-0 0.0-0 0.5-3 Sack-Yds Sack-Yds Sack-Yds	0 0 0 0 1 1	0-0 0-0 0-0 0-0 0-0 2-37 FR-Yds 0-0 0-0 0-0 2-37	0 1 1 0 1 4 3 9 9 9 9 0 0 0 0	0-0 0-0 0-0 0-0 0-0 INT-yds 0-0 0-0 0-0	0 0 0 0 0 0 0 0 0 0 0	Oct 26 Nov 2 Nov 9 Nov 16 Nov 30 TOTAL #41 - Tar 2020 (M Date Sept 10 Sept 19 Sept 26 Oct 10 Oct 17 Oct 24 Nov 6 Nov 14 Dec 5 Dec 12 Dec 19 TOTAL 2021 (M Date Sept 4 Sept 11	at USU at CSU WYO at CSU WYO at SDSU WSU at HAW ik Austin Ca iami) Opponent AUB at L'VILLE FSU at CLEMSC PITT UVA at NC STAT at VA TECH at DUKE UNC GA TECH Opponent Vs. BAMAA APP ST	E TKL 0 2 2 2 2 2 2 2 2 2 2 2 2 2 2 2 2 2 2	0.0-0 0.0-0 0.0-0 0.0-0 0.0-0 0.0-0 0.0-0 0.0-0 0.0-0	Sack-Yds 0.0-0 0.0-0 Did 0.0-0 0.0-0 0.0-0 0.0-0 0.0-0 0.0-0 0.0-0 0.0-0 0.0-0 0.0-0 0.0-0	FF 0 0 0 0 0 0 0 0 0 0 0 0 0 0 0 0 0 0	FR-Yds 0-0 0-0 0-0 0-0 0-0 0-0 0-0 0-0 0-0 0-	PBU 0 0 0 0 0 0 0 0 0 0 0 0 0 0 0 0 0 0 0	0-0 0-0 0-0 0-0 0-0 0-0 0-0 0-0 0-0 0-0	5 TD 0 0 0 0 0 0 0 0 0 0	Nov 2 Nov 9 Nov 16 Nov 30 MIA. (FL)' WVU TO' CAREER I CAREER Hunter H 2022 Date Sept 3 Sept 9 Sept 17 Sept 24 Sept 30 Oct 8 Oct 15 Oct 22 Nov 5 Nov 12 Nov 18 Nov 25 TOTAL 2023 Date	WYO at SDSU WSU WSU at HAW OTAL (17 gms) 29 gms) aemaker Opponent MAINE BSU UTEP at LSU at UNIV WYO at NMSU FS at USU at AFA SDSU at CSU Opponent	4 16 0 0 TKL	0.5-1 0.0-0 TFL-Yds 0.0-0 0.0-0 0.0-0 0.0-0 0.0-0 0.0-0 0.0-0	0.0-0 0.0-0 0.0-0 0.0-0 Sack-Yds Dici Dici Dici 0.0-0 0.0-0 0.0-0 0.0-0 0.0-0 0.0-0 0.0-0 0.0-0 0.0-0 0.0-0 0.0-0	0 0 0 1 Not P 1 Not P 1 Not P 0 0 0 0 0 0	0-0 0-0 0-0 1-lay	0 0 0 0	0-0 0-0 0-0 0-0 0-0 0-0 0-0 0-0 0-0	0 0 0 0
Oct 21 Oct 28 Nov 4 Nov 11 Nov 18 Nov 24 TOTAL 2024 Date Aug 24 Aug 31 Sept 14 Sept 21 Sept 28 Oct 12 Oct 19 Oct 26 Nov 9 Nov 16 Nov 30 TOTAL CAREER #24 - Ja 2023 Date Sept 2	at NEV UNILV at BSU at FS USU USU Opponent MONT ST at ARIZ at AUB FS at NMSU AFA at USU at CSU WYO at SDSU WSU at HAW yden Wilson Opponent at TAMU	5 5 4 4 6 47 TKL 4 1 3 8 55	1.5-6 0.0-0 0.0-0 0.0-0 0.0-0 0.0-0 0.0-0 0.0-0 0.0-0 0.0-0 0.0-0 0.0-0 TFL-Yds 0.0-0 0.0-0	0.5-3 0.0-0 0.0-0 0.0-0 0.5-3 Sack-Yds 0.0-0 0.5-3 Sack-Yds 0.0-0 0.5-3	0 0 0 0 0 1 1 0 0 0 0 1 1 1 1 1 1 1 1 1	0-0 0-0 0-0 0-0 0-0 0-0 2-37 FR-Yds 0-0 0-0 2-37	0 1 1 0 1 4 3 9 9 0 0 0 0 0	0-0 0-0 0-0 0-0 0-0 0-0 0-0 0-0 0-0 0-0	0 0 0 0 0 0 0 0 0 0 0 0 0 0 0 0 0 0 0	Oct 26 Nov 2 Nov 9 Nov 16 Nov 30 TOTAL #41 - Tar 2020 (M Date Sept 10 Sept 19 Sept 26 Oct 10 Oct 17 Oct 24 Nov 6 Nov 14 Dec 5 Dec 12 Dec 19 TOTAL 2021 (M Date Sept 4 Sept 4 Sept 11 Sept 18	at USU at CSU WYO at SDSU WSU at HAW ik Austin Ca iami) Opponent AUB at L'VILLE FSU at CLEMSC PITT UVA at NC STAT at VA TECH at DUKE UNC GA TECH vs. BAMA APP ST MICH ST	DN 0 1 0 1 3 0 1 7 7 : TKL	TFL-Yds 0.0-0 0.0-0 0.0-0 0.0-0 0.0-0 0.0-0 0.0-0 0.0-0 0.0-0 0.0-0 TFL-Yds	Sack-Yds 0.0-0 0.0-0 Did 0.0-0 0.0-0 0.0-0 0.0-0 0.0-0 0.0-0 0.0-0 0.0-0 0.0-0 0.0-0	FF 0 0 0 0 0 0 0 0 0 0 0 0 0 0 0 0 0 0	FR-Yds 0-0 0-0 0-0 0-0 0-0 0-0 0-0 0-0 0-0 0-	PBU 0 0 0 0 0 0 0 0 0 0 0 0 0 0 0 0 0 0 0	0-0 0-0 0-0 0-0 0-0 0-0 0-0 0-0 0-0 0-0	0 0 0 0 0 0 0 0 0 0 0 0 0 0 0 0 0 0 0	Nov 2 Nov 9 Nov 16 Nov 30 MIA. (FL)' WVU TO' CAREER CAREER Hunter H 2022 Date Sept 30 Oct 8 Oct 15 Oct 22 Nov 5 Nov 12 Nov 18 Nov 25 TOTAL 2023 Date Sept 2	WYO at SDSU WSU WSU WSU WSU AT HAW OTAL (17 gms) 29 gms) aemaker Opponent MAINE BSU UTEP at LSU at UNLV WYO at NMSU FS at USU at AFA SDSU at CSU Opponent at TAMU	16 0 0 0 0 0 0 0 0 TKL	0.5-1 0.0-0 TFL-Yds	0.0-0 0.0-0 0.0-0 0.0-0 0.0-0 0.0-0 0.0-0 0.0-0 0.0-0 0.0-0 0.0-0 0.0-0 0.0-0 0.0-0	0 0 0 1 Not P 1 Not P 0 0 0 0 0 0 0 0	0-0 0-0 0-0 0-0 0-1 0-1 0-0 0-0 0-0 0-0	0 0 0 0 0 0 0 0 0 0 0	0-0 0-0 0-0 0-0 0-0 0-0 0-0 0-0 0-0	0 0 0 0 :: TD
Oct 21 Oct 28 Nov 4 Nov 11 Nov 18 Nov 24 TOTAL 2024 Date Aug 24 Aug 31 Sept 14 Sept 28 Oct 12 Oct 19 Oct 26 Nov 2 Nov 9 Nov 16 Nov 30 TOTAL CAREER #24 - Jai 2023 Date Sept 2 Sept 9	at NEV UNLV at BSU at FS USU USU Opponent MONT ST at ARIZ at AUB FS at NMSU AFA at USU at CSU WYO at SDSU WSU at HAW opponent at TAMU TTU	5 5 4 4 6 47 TKL 4 1 3 8 55	1.5-6 0.0-0 0.0-0 0.0-0 0.0-0 2.0-7 TFL-Yds 0.0-0 2.0-7	0.5-3 0.0-0 0.0-0 0.0-0 0.5-3 Sack-Yds 0.0-0 0.0-0 0.5-3 Sack-Yds 0.0-0 0.0-0 0.5-3	0 0 0 0 0 1 1	0-0 0-0 0-0 0-0 0-0 0-0 2-37 FR-Yds 0-0 0-0 2-37	0 1 1 0 1 4 4 8 PBU 0 0 0 0	0-0 0-0 0-0 0-0 0-0 0-0 0-0 0-0 0-0 0-0	0 0 0 0 0 0 0 0 0 0 0 0 0 0 0 0 0 0 0	Oct 26 Nov 2 Nov 9 Nov 16 Nov 30 TOTAL #41 - Tai 2020 (M Date Sept 10 Sept 19 Sept 26 Oct 10 Oct 17 Oct 24 Nov 6 Nov 14 Dec 5 Dec 12 Dec 19 TOTAL 2021 (M Date Sept 4 Sept 18 Sept 18 Sept 25	at USU at CSU WYO at SDSU WSU at HAW ik Austin Ca iami) Opponent AUB at L'VILLE FSU at CLEMSC PITT UVA at NC STAT at VA TECH at DUKE UNC GA TECH Opponent Vs. BAMA APP ST MICH ST CCSU	DN 0 1 0 1 3 0 1 7 7 E TKL	TFL-Yds 0.0-0 0.0-0 0.0-0 0.0-0 0.0-0 0.0-0 0.0-0 0.0-0 0.0-0 0.0-0 TFL-Yds	Sack-Yds 0.0-0 0.0-0 Did 0.0-0 0.0-0 0.0-0 0.0-0 Did 0.0-0 0.0-0 Did 0.0-0 0.0-0 0.0-0 0.0-0 0.0-0 0.0-0 0.0-0	FF 0 0 0 0 0 0 0 0 0 0 0 0 0 0 0 0 0 0	FR-Yds 0-0 0-0 0-0 0-0 0-0 0-0 0-0 0-0 0-0 0-	PBU 0 0 0 0 0 0 0 0 0 0 0 0 0 0 0 0 0 0 0	INT-yds 0-0 0-0 0-0 0-0 0-0 0-0 INT-yds	0 0 0 0 0 0 0 0 0 0 0 0 0 0 0 0 0 0 0	Nov 2 Nov 9 Nov 16 Nov 30 MIA. (FL)' WVU TO' CAREER Lunter H 2022 Date Sept 3 Sept 9 Sept 17 Sept 24 Sept 30 Oct 88 Oct 15 Oct 22 Nov 5 Nov 12 Nov 18 Nov 25 TOTAL 2023 Date Sept 2 Sept 9	WYO at SDSU WSU WSU WSU WSU AT HAW OTAL (17 gms) 29 gms) American AMAINE BSU UTEP at LSU at UNLV WYO at NMSU FS at USU at AFA SDSU at CSU Opponent at TAMU TTU	4 16 0 0 TKL	0.5-1 0.0-0 TFL-Yds 0.0-0 0.0-0 0.0-0 0.0-0 0.0-0 0.0-0 0.0-0	0.0-0 0.0-0 0.0-0 0.0-0 Sack-Yds Dic Dic Dic Dic 0.0-0	0 0 0 1 1 Not P 1 Not P 1 Not P 1 Not P 0 0 0 0 0 0 0	0-0 0-0 0-0 0-0 0-1 0-1 0-0 0-0 0-0 0-0	0 0 0 0	0-0 0-0 0-0 0-0 0-0 0-0 0-0 0-0 0-0	0 0 0 0
Oct 21 Oct 28 Nov 4 Nov 11 Nov 18 Nov 24 TOTAL 2024 Date Aug 24 Aug 31 Sept 14 Sept 21 Oct 19 Oct 26 Nov 2 Nov 9 Nov 16 Nov 30 TOTAL CAREER #24 - Ja 2023 Date Sept 2 Sept 9 Sept 16	at NEV UNILV at BSU at FS USU USU USU USU USU USU USU USU USU	5 5 4 4 6 47 TKL 4 1 3 8 55 TKL 0 3 0	1.5-6 0.0-0 0.0-0 0.0-0 0.0-0 2.0-7 TFL-Yds 0.0-0 0.0-0 2.0-7	0.5-3 0.0-0 0.0-0 0.0-0 0.5-3 Sack-Yds 0.0-0 0.0-0 0.5-3 Sack-Yds 0.0-0 0.0-0 0.5-3	0 0 0 0 0 1 1	0-0 0-0 0-0 0-0 0-0 2-37 FR-Yds 0-0 0-0 2-37	0 1 1 0 1 4 0 0 0 0 0 0 0	0-0 0-0 0-0 0-0 0-0 0-0 0-0 0-0 0-0 0-0	0 0 0 0 0 0 0 0 0 0 0 0 0 0 0 0 0 0 0	Oct 26 Nov 2 Nov 9 Nov 16 Nov 30 TOTAL #41 - Tar 2020 (M Date Sept 10 Sept 19 Sept 26 Oct 10 Oct 17 Oct 24 Nov 6 Nov 14 Dec 5 Dec 12 Dec 19 TOTAL 2021 (M Date Sept 4 Sept 11 Sept 18 Sept 25 Sept 30	at USU at CSU WYO at SDSU WSU at HAW ik Austin Ca iami) Opponent AUB at L'VILLE FSU at CLEMSC PITT UVA at NC STAT at VA TECH at DUKE UNC GA TECH Vs. BAMA APP ST MICH ST CCSU UVA	2 DN 0 1 0 1 TKL 3 0 1 TKL 2 0	TFL-Yds 0.0-0 0.0-0 0.0-0 0.0-0 0.0-0 0.0-0 0.0-0 0.0-0 0.0-0 0.0-0 0.0-0 0.0-0 0.0-0 0.0-0 0.0-0 0.0-0	Sack-Yds 0.0-0 0.0-0 Did 0.0-0 0.0-0 0.0-0 Did 0.0-0 0.0-0 Did 0.0-0 0.0-0 0.0-0 0.0-0 0.0-0 0.0-0 0.0-0 0.0-0 0.0-0	FF 0 0 0 0 0 0 0 0 0 0 0 0 0 0 0 0 0 0	FR-Yds 0-0 0-0 0-0 0-0 0-0 0-0 0-0 0-0 0-0 0-	PBU 0 0 0 0 0 0 0 0 0 0 0 0 0 0 0 0 0 0 0	INT-yds 0-0 0-0 0-0 0-0 0-0 0-0 INT-yds 0-0 0-0	0 0 0 0 0 0 0 0 0 0 0 0 0 0 0 0 0 0 0	Nov 2 Nov 9 Nov 16 Nov 30 MIA. (FL)' WVU TO' CAREER CAREER Hunter H 2022 Date Sept 3 Sept 9 Sept 17 Sept 24 Sept 30 Oct 8 Oct 15 Oct 22 Nov 5 Nov 12 Nov 18 Nov 25 TOTAL 2023 Date Sept 9 Sept 16	WYO at SDSU WSU WSU WSU AT HAW OTAL (17 gms) 29 gms) aemaker Opponent MAINE BSU UTEP at LSU at UNIV WYO at NMSU FS at USU at AFA SDSU at CSU Opponent Opponent Opponent OTTU NMSU	0 0 0 0 0 0 0 0 0	0.5-1 0.0-0 TFL-Yds	0.0-0 0.0-0 0.0-0 Dici Dici Dici 0.0-0 0.0-0 0.0-0 0.0-0 0.0-0 0.0-0 0.0-0 0.0-0	0 0 0 0 is FF id Not P 0 0 0 0 0 0 0 0 0 0 0 0 0 0 0 0 0 0	0-0 0-0 0-0 0-0 0-0 PR-Yds Play 10-0 0-0 0-0 0-0 0-0 0-0 0-0 0-0	0 0 0 0 0 0 0 0 0 0 0	0-0 0-0 0-0 0-0 0-0 0-0 0-0 0-0 0-0 0-0	0 0 0 0 0 0 0 0 0 0 0 0
Oct 21 Oct 28 Nov 4 Nov 11 Nov 18 Nov 24 TOTAL 2024 Date Aug 24 Aug 31 Sept 14 Sept 21 Sept 28 Oct 12 Oct 19 Oct 26 Nov 2 Nov 9 Nov 16 Nov 30 TOTAL CAREER #24 - Jai 2023 Date Sept 2 Sept 2 Sept 9 Sept 16 Sept 23	at NEV UNILV at BSU at FS USU USU USU USU USU USU USU USU USU	5 5 4 4 6 47 TKL 4 1 3 8 55	1.5-6 0.0-0 0.0-0 0.0-0 0.0-0 2.0-7 TFL-Yds 0.0-0 0.0-0 2.0-7	0.5-3 0.0-0 0.0-0 0.0-0 0.5-3 Sack-Yds 0.0-0 0.5-3 Sack-Yds 0.0-0 0.0-0 0.0-0 0.0-0 0.0-0	0 0 0 0 0 1 1 FFF 0 0 0 0 0 0 0 0 0 0 0	0-0 0-0 0-0 0-0 0-0 2-37 FR-Yds 0-0 0-0 2-37 FR-Yds 0-0 0-0 0-0	0 1 1 0 1 4 0 0 0 0 0 0 0 4	0-0 0-0 0-0 0-0 0-0 0-0 0-0 0-0 0-0 0-0	0 0 0 0 0 0 0 0 0 0 0 0 0 0 0 0 0 0 0	Oct 26 Nov 2 Nov 9 Nov 16 Nov 30 TOTAL #41 - Tar 2020 (M Date Sept 10 Sept 19 Sept 26 Oct 10 Oct 17 Oct 24 Nov 6 Nov 14 Dec 5 Dec 12 Dec 19 TOTAL 2021 (M Date Sept 4 Sept 11 Sept 18 Sept 25 Sept 30 Oct 16	at USU at CSU WYO at SDSU at HAW ik Austin Ca iami) Opponent AUB at CIEMSO PITT UVA at NC STAT at VA TECH at DUNC GA TECH vs. BAMA APP ST MICH ST CCSU UVA at UNC	2 DN 0 1 0 1 TKL 3 0 1 7 TKL 2 0 0 0	TFL-Yds 0.0-0 0.0-0 0.0-0 0.0-0 0.0-0 0.0-0 0.0-0 0.0-0 0.0-0 0.0-0 0.0-0 0.0-0 0.0-0 0.0-0 0.0-0 0.0-0 0.0-0 0.0-0	Sack-Yds 0.0-0 0.0-0 0.0-0 0.0-0 0.0-0 0.0-0 0.0-0 0.0-0 0.0-0 0.0-0 0.0-0 0.0-0 0.0-0 0.0-0 0.0-0 0.0-0 0.0-0 0.0-0	FF 0 0 0 Not 1 0 0 0 0 0 FF Not 1 Not 1 0 0 0 0 0 0 0 0 0 0 0 0 0 0 0 0 0 0	FR-Yds 0-0 0-0 0-0 0-0 0-0 0-0 0-0 0-0 0-0 0-	PBU 0 0 0 0 0 0 0 0 0 0 0 0 0 0 0 0 0 0 0	INT-yds O-0 O-0 O-0 O-0 O-0 O-0 O-0 INT-yds O-0 O-	0 0 0 0 0 0 0 0 0 0 0 0 0 0 0 0 0 0 0	Nov 2 Nov 9 Nov 16 Nov 30 MIA. (FL)' WVU TO' CAREER I CAREER Hunter H 2022 Date Sept 3 Sept 9 Sept 17 Sept 24 Sept 30 Oct 8 Oct 15 Oct 22 Nov 5 Nov 12 Nov 18 Nov 25 TOTAL 2023 Date Sept 2 Sept 9 Sept 16 Sept 23	WYO at SDSU WSU WSU at HAW OTAL (17 gms) 7AL (12 gms) 29 gms) aemaker Opponent MAINE BSU UTEP at LSU at UNLV WYO at NMSU FS at USU at AFA SDSU at CSU Opponent atTAMU TTU NMSU at UMASS	0 0 0 0 0 0 0 0 0 0	0.5-1 0.0-0 TFL-Yds 0.0-0 0.0-0 0.0-0 0.0-0 0.0-0 0.0-0 0.0-0 0.0-0	0.0-0 0.0-0	0 0 0 0 i FF i Not P 0 0 0 0 0 0 0 0 0 0 0 0 0 0 0 0 0 0	0-0 0-0 0-0 0-0 0-0 0-1 0-1 0-0 0-0 0-0	0 0 0 0 0 0 0 0 0 0 0 0	0-0 0-0 0-0 0-0 0-0 0-0 0-0 0-0 0-0 0-0	0 0 0 0 0 0 0 0 0 0 0 0
Oct 21 Oct 28 Nov 4 Nov 11 Nov 18 Nov 24 TOTAL 2024 Date Aug 24 Aug 31 Sept 14 Sept 21 Sept 28 Oct 12 Oct 19 Oct 26 Nov 9 Nov 16 Nov 30 TOTAL CAREER #24 - Ja 2023 Date Sept 2 Sept 9 Sept 16 Sept 23 Sept 30	at NEV UNILV at BSU at FS USU USU Opponent MONT ST at ARIZ at AUB FS at NMSU AFA at USU at CSU WYO at SDSU WSU at HAW Opponent at TAMU TTU NMSU at UMASS at WYO at WYO at WSU at HAW	5 5 4 4 6 47 TKL 4 1 3 8 555	1.5-6 0.0-0 0.0-0 0.0-0 0.0-0 0.0-0 0.0-0 0.0-0 0.0-0 0.0-0 0.0-0 0.0-0 0.0-0 0.0-0 0.0-0 0.0-0 0.0-0 0.0-0 0.0-0 0.0-0	0.5-3 0.0-0 0.0-0 0.0-0 0.5-3 Sack-Yds 0.0-0 0.5-3 Sack-Yds 0.0-0 0.0-0 0.0-0 0.0-0 0.0-0 0.0-0 0.0-0 0.0-0	0 0 0 0 0 1 1 FF 0 0 0 0 0 0 0 0 0 0 0 0	0-0 0-0 0-0 0-0 0-0 0-0 0-0 0-0 0-0 2-37 FR-Yds 0-0 0-0 0-0 0-0	0 1 1 0 1 4 4 0 0 0 0 0 0 4	0-0 0-0 0-0 0-0 0-0 0-0 0-0 0-0 0-0 0-0	0 0 0 0 0 0 0 0 0 0 0 0 0 0 0 0 0 0 0	Oct 26 Nov 2 Nov 9 Nov 16 Nov 30 TOTAL #41 - Tar 2020 (M Date Sept 10 Sept 19 Sept 26 Oct 10 Oct 17 Oct 24 Nov 6 Nov 14 Dec 5 Dec 12 Dec 19 TOTAL 2021 (M Date Sept 4 Sept 11 Sept 18 Sept 25 Sept 30 Oct 16 Oct 23	at USU at CSU WYO at CSU WSU at HAW ik Austin Ca iami) Opponent AUB at L'VILLE FSU at CLEMSC PITT UVA at NC STAT at VA TECH at DUKE UNC GA TECH Opponent Vs. BAMA APP ST MICH ST CCSU UVA at UVA at UVA at UVA AUB AUB AUB AUB AUB AUB AUB AUB AUB AU	DN 0 1 0 1 7 7 1 TKL 2 0 0 0 0	TFL-Yds 0.0-0 0.0-0 0.0-0 0.0-0 0.0-0 0.0-0 0.0-0 0.0-0 0.0-0 0.0-0 0.0-0 0.0-0 0.0-0 0.0-0 0.0-0 0.0-0 0.0-0 0.0-0 0.0-0	Sack-Yds 0.0-0 0.0-0 Did 0.0-0 0.0-0 0.0-0 Did 0.0-0 0.0-0 0.0-0 0.0-0 0.0-0 Did 0.0-0 0.0-0 0.0-0 0.0-0 0.0-0 0.0-0 0.0-0 0.0-0 0.0-0	FF	FR-Yds 0-0 0-0 0-0 0-0 0-0 0-0 0-0 0-0 0-0 0-	PBU 0 0 0 0 0 0 0 0 0 0 0 0 0 0 0 0 0 0 0	INT-yds O-0 O-0 O-0 O-0 O-0 O-0 O-0 INT-yds O-0 O-	0 0 0 0 0 0 0 0 0 0 0 0 0 0 0 0 0 0 0	Nov 2 Nov 9 Nov 16 Nov 30 MIA. (FL)' WVU TO' CAREER CAREER Hunter H 2022 Date Sept 3 Sept 9 Sept 17 Sept 24 Sept 30 Oct 8 Oct 15 Oct 22 Nov 12 Nov 12 Nov 12 Nov 12 Sept 24 Sept 30 Sept 95 Sept 16 Sept 23 Sept 9	WYO at SDSU WSU WSU WSU at HAW OTAL (17 gms) 29 gms) aemaker Opponent MAINE BSU UTEP at LSU at UNIV WYO at NMSU FS at USU at SDSU at CSU Opponent atTAMU TTU NMSU at UMASS at UWO	0 0 0 0 0 0 0 0 0	0.5-1 0.0-0 TFL-Yds	0.0-0 0.0-0 0.0-0 0.0-0 0.0-0 0.0-0 0.0-0 0.0-0 0.0-0 0.0-0 0.0-0 0.0-0 0.0-0 0.0-0 0.0-0 0.0-0 0.0-0	0 0 0 0 0 0 0 0 0 0 0 0 0 0 0 0 0 0 0	0-0 0-0 0-0 0-0 0-0 0-1 0-1 0-0 0-0 0-0	0 0 0 0 0 0 0 0 0 0 0	0-0 0-0 0-0 0-0 0-0 0-0 0-0 0-0 0-0 0-0	0 0 0 0 0 0 0 0 0 0 0 0
Oct 21 Oct 28 Nov 4 Nov 11 Nov 18 Nov 24 TOTAL 2024 Date Aug 24 Aug 31 Sept 14 Sept 21 Sept 28 Oct 12 Oct 19 Oct 26 Nov 9 Nov 16 Nov 30 TOTAL 2023 Date Sept 24 Sept 29 Sept 16 Sept 20 Sept 30 Oct 14	at NEV UNILV at BSU at FS USU USU Opponent MONT ST at ARIZ at AUB FS at NMSU AFA at USU at CSU WYO at SDSU WSU at HAW opponent at TAMU TTU NMSU at UMASS at	5 5 4 4 6 47 TKL 4 1 3 8 55 TKL 0 3 0 1 0 1	1.5-6 0.0-0 0.0-0 0.0-0 0.0-0 0.0-0 0.0-0 0.0-0 0.0-0 0.0-0 0.0-0 0.0-0 0.0-0 0.0-0 0.0-0 0.0-0 0.0-0 0.0-0 0.0-0 0.0-0	0.5-3 0.0-0 0.0-0 0.0-0 0.5-3 Sack-Yds 0.0-0 0.0-0 0.0-0 0.5-3 Sack-Yds 0.0-0 0.0-0 0.0-0 0.0-0 0.0-0 0.0-0 0.0-0 0.0-0 0.0-0 0.0-0 0.0-0 0.0-0 0.0-0	0 0 0 0 0 1 FFF 0 0 0 0 0 0 0 0 0 0 0 0	0-0 0-0 0-0 0-0 0-0 0-0 0-0 0-0 0-0 0-0	0 1 1 0 1 4 4 0 0 0 0 0 0 0 0 0 0 0 0 0	0-0 0-0 0-0 0-0 0-0 0-0 0-0 0-0 0-0 0-0	0 0 0 0 0 0 0 0 0 0 0 0 0 0 0 0 0 0 0	Oct 26 Nov 2 Nov 9 Nov 16 Nov 30 TOTAL #41 - Tar 2020 (M Date Sept 10 Sept 19 Sept 26 Oct 10 Oct 17 Oct 24 Nov 6 Nov 14 Dec 5 Dec 12 Dec 19 TOTAL 2021 (M Date Sept 41 Sept 18 Sept 25 Sept 30 Oct 16 Oct 23 Oct 30	at USU at CSU WYO at SDSU WSU at HAW ik Austin Ca iami) Opponent AUB at L'VILLE FSU at CLEMSO PITT UVA at NC STAT at VA TECH to Dyponent vs. BAMA APP ST MICH ST CCSU UVA at UNC STATE at UNC CSTATE at UVA COPPONENT CSU COPPONENT CCSU UVA APP ST MICH ST CCSU UVA AT UNC CSTATE AT UNC CSTATE AT UNC CSTATE AT PITT	TKL	TFL-Yds 0.0-0	Sack-Yds 0.0-0 0.0-0 Did 0.0-0 0.0-0 0.0-0 0.0-0 0.0-0 0.0-0 0.0-0 0.0-0 0.0-0 0.0-0 0.0-0 0.0-0 0.0-0 0.0-0 0.0-0 0.0-0 0.0-0 0.0-0 0.0-0	FF 0 0 0 0 0 0 0 0 0 0 0 0 0 0 0 0 0 0	FR-Yds 0-0 0-0 0-0 0-0 0-0 0-0 0-0 0-0 0-0 0-	PBU 0 0 0 0 0 0 0 0 0 0 0 0 0 0 0 0 0 0 0	INT-yds 0-0 0-0 0-0 0-0 0-0 0-0 0-0 0-0 0-0 0-	; TD 0 0 0 0 0 0 0 0 0 0 0 0 0 0 0 0 0 0	Nov 2 Nov 9 Nov 16 Nov 30 MIA. (FL)' WVU TO' CAREER CAREER Hunter H 2022 Date Sept 30 Oct 8 Oct 15 Oct 22 Nov 12 Nov 12 Nov 12 Nov 12 Sept 30 Date Sept 24 Sept 30 Oct 8 Oct 15 Oct 22 Nov 5 Nov 12 Sept 24 Sept 30 Oct 8 Oct 15 Oct 22 Nov 15 Oct 22 Nov 15 Oct 22 Nov 15 Oct 22 Nov 16 Sept 23 Oct 16 Sept 23 Sept 30 Oct 14	WYO at SDSU WSU WSU WSU WSU AT HAW OTAL (17 gms) 29 gms) aemaker Opponent MAINE BSU UTEP at LSU at UNLV WYO at USU at AFA AT USU at AFA at USU at CSU Opponent at TAMU TTU NMSU TSU AT UMASS at UWO SJSU	0 0 0 0 0 0 0 0 0 0 0	0.5-1 0.0-0 TFL-Yds 0.0-0 0.0-0 0.0-0 0.0-0 0.0-0 0.0-0 0.0-0 0.0-0 0.0-0 0.0-0	0.0-0 0.0-0	0 0 0 0 1 Not P 1 Not P 0 0 0 0 1 Not P 0 0 0 0 1 Not P 0 0 0 0 1 Not P 0 0 0 0 0 1 Not P	0-0 0-0 0-0 0-0 0-0 0-0 0-0 0-0 0-0 0-0	0 0 0 0 0 0 0 0 0 0 0 0 0	0-0 0-0 0-0 0-0 0-0 0-0 0-0 0-0 0-0 0-0	0 0 0 0 :: TD
Oct 21 Oct 28 Nov 4 Nov 11 Nov 18 Nov 24 TOTAL 2024 Date Aug 24 Aug 31 Sept 14 Sept 21 Oct 19 Oct 26 Nov 2 Nov 9 Nov 16 Nov 30 TOTAL CAREER #24 - Ja 2023 Date Sept 23 Sept 30 Oct 14 Oct 21	at NEV UNILV at BSU at FS USU USU USU USU USU USU USU USU MONT ST at ARIZ at AUB FS at NMSU AFA at USU at CSU WYO at HAW WYO at THAW USU AT TU NMSU at UMASS at WYO SISU HAW	5 5 4 4 6 47 TKL 4 1 3 8 55 TKL 0 3 0 1 0 1 2	1.5-6 0.0-0 0.0-0 0.0-0 0.0-0 2.0-7 TFL-Yds 0.0-0 0.0-0 2.0-7 TFL-Yds 0.0-0 0.0-0 0.0-0 0.0-0 0.0-0 0.0-0 0.0-0 0.0-0 0.0-0 0.0-0 0.0-0 0.0-0 0.0-0	0.5-3 0.0-0 0.0-0 0.0-0 0.5-3 Sack-Yds 0.0-0 0.0-0 0.0-0 0.5-3 Sack-Yds 0.0-0 0.0-0 0.0-0 0.0-0 0.0-0 0.0-0 0.0-0 0.0-0 0.0-0 0.0-0 0.0-0 0.0-0 0.0-0	0 0 0 0 0 1 1 FFF 0 0 0 0 0 0 0 0 0 0 0	0-0 0-0 0-0 0-0 0-0 2-37 FR-Yds 0-0 0-0 2-37 FR-Yds 0-0 0-0 0-0 0-0 0-0	0 1 1 1 0 1 4 4 5 PBU 0 0 0 0 0 0 0 0 0 0 0 0 0 0 0 0 0 0 0	0-0 0-0 0-0 0-0 0-0 0-0 0-0 0-0 0-0 0-0	0 0 0 0 0 0 0 0 0 0 0 0 0 0 0 0 0 0 0	Oct 26 Nov 2 Nov 9 Nov 16 Nov 30 TOTAL #41 - Tai 2020 (M Date Sept 10 Sept 19 Sept 26 Oct 10 Oct 17 Oct 24 Nov 6 Nov 14 Dec 5 Dec 12 Dec 19 TOTAL 2021 (M Date Sept 4 Sept 11 Sept 18 Sept 25 Sept 30 Oct 16 Oct 23 Nov 6	at USU at CSU WYO at SDSU WSU at HAW ik Austin Ca iami) Opponent AUB at L'VILLE FSU at CLEMSC PITT UVA at NC STAT at VA TECH iami) Opponent Vs. BAMA APP ST MICH ST CCSU UVA at UNC NC STATE at PITT GA TECH	DN 0 1 0 1 0 1 7 7 1 TKL 2 0 0 0 0 1 0	TFL-Yds 0.0-0	Sack-Yds 0.0-0	FF 0 0 0 0 0 0 0 0 0 0 0 0 0 0 0 0 0 0	FR-Yds 0-0 0-0 0-0 0-0 0-0 0-0 0-0 0-0 0-0 0-	PBU 0 0 0 0 0 0 0 0 0 0 0 0 0 0 0 0 0 0 0	INT-yds 0-0 0-0 0-0 0-0 0-0 0-0 0-0 0-0 0-0 0-	0 0 0 0 0 0 0 0 0 0 0 0 0 0 0 0 0 0 0	Nov 2 Nov 9 Nov 16 Nov 30 MIA. (FL)' WVU TO' CAREER CAREER Hunter H 2022 Date Sept 3 Sept 9 Sept 17 Sept 24 Sept 30 Oct 8 Oct 15 Oct 22 Nov 5 Nov 12 Nov 18 Nov 25 TOTAL 2023 Date Sept 9 Sept 16 Sept 23 Sept 30 Oct 14 Oct 21	WYO at SDSU WSU WSU WSU WSU AT HAW OTAL (17 gms) 29 gms) American AMAINE BSU UTEP AT LSU AT UNIV WYO SDSU AT CSU WHAW AT UNIV WYO SJSU HAW	0 0 0 0 0 0 0 0 0 0	0.5-1 0.0-0 TFL-Yds 0.0-0 0.0-0 0.0-0 0.0-0 0.0-0 0.0-0 0.0-0 0.0-0	0.0-0 0.0-0	0 0 0 0 0 0 0 0 0 0 0 0 0 0 0 0 0 0 0	0-0 0-0 0-0 0-0 0-0 0-1 0-0 0-0 0-0 0-0	0 0 0 0 0 0 0 0 0 0 0 0	0-0 0-0 0-0 0-0 0-0 0-0 0-0 0-0 0-0 0-0	0 0 0 0 0 0 0 0 0 0 0 0
Oct 21 Oct 28 Nov 4 Nov 11 Nov 18 Nov 24 TOTAL 2024 Date Aug 24 Aug 31 Sept 14 Sept 21 Sept 28 Oct 12 Oct 19 Oct 26 Nov 2 Nov 9 Nov 16 Nov 30 TOTAL CAREER #24 - Ja 2023 Date Sept 23 Sept 30 Oct 14 Oct 21 Oct 28	at NEV UNILV at BSU at FS USU USU USU USU USU USU USU USU USU	5 5 4 4 6 47 TKL 4 1 3 8 55 TKL 0 3 0 1 0 1 2 2 2	1.5-6 0.0-0 0.0-0 0.0-0 0.0-0 2.0-7 TFL-Yds 0.0-0 0.0-0 2.0-7 TFL-Yds 0.0-0 0.0-0 0.0-0 0.0-0 0.0-0 0.0-0 0.0-0 0.0-0 0.0-0 0.0-0 0.0-0 0.0-0 0.0-0 0.0-0	0.5-3 0.0-0 0.0-0 0.0-0 0.5-3 Sack-Yds 0.0-0 0.5-3 Sack-Vds 0.0-0 0.0-0 0.0-0 0.0-0 0.0-0 0.0-0 0.0-0 0.0-0 0.0-0 0.0-0 0.0-0 0.0-0 0.0-0 0.0-0	0 0 0 0 0 1 FF 0 0 0 0 0 0 0 0 0 0 0 0 0	0-0 0-0 0-0 0-0 0-0 2-37 FR-Yds 0-0 0-0 0-0 0-0 0-0 0-0 0-0 0-0 0-0 0-	0 1 1 1 0 1 4 4 5 PBU 0 0 0 0 0 0 0 0 0 0 0 0 0 0 0 0 0 0 0	0-0 0-0 0-0 0-0 0-0 0-0 0-0 0-0 0-0 0-0	0 0 0 0 0 0 0 0 0 0 0 0 0 0 0 0 0 0 0	Oct 26 Nov 2 Nov 9 Nov 16 Nov 30 TOTAL #41 - Tar 2020 (M Date Sept 10 Sept 19 Sept 26 Oct 10 Oct 17 Oct 24 Nov 6 Nov 14 Dec 5 Dec 12 Dec 19 TOTAL 2021 (M Date Sept 4 Sept 11 Sept 18 Sept 25 Sept 30 Oct 16 Oct 23 Oct 30 Nov 6 Nov 13	at USU at CSU WYO at SDSU WSU at HAW ik Austin Ca iami) Opponent AUB at L'VILLE FSU at CLEMSC PITT UVA at NC STAT at VA TECH at DUKE UNC GA TECH Vs. BAMA APP ST MICH ST CCSU UVA at UNC NC STATE at PITT CCSU UVA at UNC ATECH	DN 0 1 0 1 0 1 TKL 7 7 TKL 2 0 0 0 1 0 0 0 0 0 0 0 0 0 0 0 0 0 0 0	TFL-Yds 0.0-0	Sack-Yds 0.0-0	FF 0 0 0 0 0 0 0 0 0 0 0 0 0 0 0 0 0 0	FR-Yds 0-0 0-0 0-0 0-0 0-0 0-0 0-0 0-0 0-0 0-	PBU 0 0 0 0 0 0 0 0 0 0 0 0 0 0 0 0 0 0 0	INT-yds 0-0 0-0 	0 0 0 0 0 0 0 0 0 0 0 0 0 0 0 0 0 0 0	Nov 2 Nov 9 Nov 16 Nov 30 MIA. (FL)' WVU TO' CAREER CAREER Hunter H 2022 Date Sept 3 Sept 9 Sept 17 Sept 24 Sept 30 Oct 8 Oct 15 Nov 12 Nov 18 Nov 25 TOTAL 2023 Date Sept 9 Sept 16 Sept 23 Sept 30 Oct 14 Oct 21 Oct 28	WYO at SDSU WSU WSU WSU WSU AT HAW OTAL (17 gms) 29 gms) aemaker Opponent MAINE BSU UTEP at LSU at UNIV WYO at NESU TSSU at AFA SDSU at CSU Opponent Opponent TTU NMSU at UMASS at WOO	0 0 0 0 0 0 0 0 0 0 0	0.5-1 0.0-0 TFL-Yds 0.0-0 0.0-0 0.0-0 0.0-0 0.0-0 0.0-0 0.0-0 0.0-0 0.0-0 0.0-0	0.0-0 0.0-0	0 0 0 0 0 0 0 0 0 0 0 0 0 0 0 0 0 0 0	0-0 0-0 0-0 0-0 0-0 0-1 0-1 0-0 0-0 0-0	0 0 0 0 0 0 0 0 0 0 0 0 0	0-0 0-0 0-0 0-0 0-0 0-0 0-0 0-0 0-0 0-0	0 0 0 0 :: TD
Oct 21 Oct 28 Nov 4 Nov 11 Nov 18 Nov 24 TOTAL 2024 Date Aug 24 Aug 31 Sept 14 Sept 21 Sept 28 Oct 12 Oct 19 Nov 16 Nov 30 TOTAL CAREER #24 - Ja 2023 Date Sept 2 Sept 3 Oct 14 Oct 21 Sept 23 Sept 30 Oct 14 Oct 28 Nov 4	at NEV UNILV at BSU at FS USU USU USU USU USU USU USU USU USU	5 5 4 4 6 47 TKL 4 1 3 8 55 TKL 0 3 0 1 0 1 2 2 0	1.5-6 0.0-0 0.0-0 0.0-0 0.0-0 2.0-7 TFL-Yds 0.0-0 0.0-0 2.0-7 TFL-Yds 0.0-0 0.0-0 0.0-0 0.0-0 0.0-0 0.0-0 0.0-0 0.0-0 0.0-0 0.0-0 0.0-0 0.0-0 0.0-0 0.0-0 0.0-0 0.0-0 0.0-0 0.0-0 0.0-0	0.5-3 0.0-0 0.0-0 0.0-0 0.5-3 Sack-Yds 0.0-0 0.5-3 Sack-Yds 0.0-0 0.0-0 0.0-0 0.0-0 0.0-0 0.0-0 0.0-0 0.0-0 0.0-0 0.0-0 0.0-0 0.0-0 0.0-0 0.0-0 0.0-0 0.0-0	0 0 0 0 0 1 FF 0 0 0 0 0 0 0 0 0 0 0 0 0	0-0 0-0 0-0 0-0 0-0 2-37 FR-Yds 0-0 0-0 2-37 FR-Yds 0-0 0-0 0-0 0-0 0-0 0-0 0-0	0 1 1 1 0 0 1 4 4 5 PBU 0 0 0 0 0 0 0 0 0 0 0 0 0 0 0 0 0 0 0	0-0 0-0 0-0 0-0 0-0 0-0 0-0 0-0 0-0 0-0	0 0 0 0 0 0 0 0 0 0 0 0 0 0 0 0 0 0 0	Oct 26 Nov 2 Nov 9 Nov 16 Nov 30 TOTAL #41 - Tar 2020 (M Date Sept 10 Sept 19 Sept 26 Oct 10 Oct 17 Oct 24 Nov 6 Nov 14 Dec 5 Dec 12 Dec 19 TOTAL 2021 (M Date Sept 4 Sept 11 Sept 18 Sept 25 Sept 30 Oct 16 Oct 23 Oct 30 Nov 6 Nov 13 Nov 20	at USU at CSU WYO at SSU WYO at SSU WSU at HAW WSU AT H	DN 0 1 0 1 0 1 7 7 1 TKL 2 0 0 0 0 1 0	TFL-Yds 0.0-0	Sack-Yds 0.0-0	FF 0 0 0 0 0 0 0 0 0 0 0 0 0 0 0 0 0 0	FR-Yds 0-0 0-0 0-0 0-0 0-0 0-0 0-0 0-0 0-0 0-	PBU 0 0 0 0 0 0 0 0 0 0 0 0 0 0 0 0 0 0 0	INT-yds 0-0 0-0 0-0 0-0 0-0 0-0 0-0 0-0 0-0 0-	0 0 0 0 0 0 0 0 0 0 0 0 0 0 0 0 0 0 0	Nov 2 Nov 16 Nov 30 MIA. (FL)' WVU TO' CAREER I CAREER Hunter H 2022 Date Sept 3 Sept 9 Sept 17 Sept 24 Sept 30 Oct 15 Oct 22 Nov 5 Nov 12 Nov 18 Nov 25 TOTAL 2023 Date Sept 2 Sept 9 Sept 16 Sept 23 Sept 30 Oct 14 Oct 21 Oct 28 Nov 4	WYO at SDSU WSU WSU at HAW OTAL (17 gms) 29 gms) aemaker Opponent MAINE BSU UTEP at LSU at UNIV WYO at NMSU FS at USU at AFA SDSU at CSU Opponent atTAMU TTU NMSU at UMASS at WYO SISU HAW AT NEV UNIV	0 0 0 0 0 0 0 0 0 0 0	0.5-1 0.0-0 TFL-Yds 0.0-0 0.0-0 0.0-0 0.0-0 0.0-0 0.0-0 0.0-0 0.0-0 0.0-0 0.0-0	0.0-0 0.0-0	0 0 0 0 0 0 0 0 0 0 0 0 0 0 0 0 0 0 0	0-0 0-0 0-0 0-0 0-0 0-0 0-0 0-0 0-0 0-0	0 0 0 0 0 0 0 0 0 0 0 0 0	0-0 0-0 0-0 0-0 0-0 0-0 0-0 0-0 0-0 0-0	0 0 0 0 :: TD
Oct 21 Oct 28 Nov 4 Nov 11 Nov 18 Nov 24 TOTAL 2024 Date Aug 24 Aug 31 Sept 14 Sept 28 Oct 12 Oct 19 Oct 26 Nov 9 Nov 16 Nov 30 TOTAL CAREER #24 - Ja 2023 Sept 29 Sept 16 Sept 25 Sept 2 Sept 2 Sept 2 Sept 3 Oct 14 Oct 21	at NEV UNILV at BSU at FS USU USU USU USU USU USU USU USU MONT ST at ARIZ at AUB FS at NMSU AFA at USU at CSU WYO at SDSU WSU at HAW WHO SISU USU AT THE ATT AND T	5 5 4 4 6 47 TKL 4 1 3 8 55 0 1 0 1 2 2 0 0 0	1.5-6 0.0-0	0.5-3 0.0-0 0.0-0 0.0-0 0.5-3 Sack-Yds 0.0-0 0.0-0 0.5-3 Sack-Yds 0.0-0	0 0 0 0 0 1 1 FF 0 0 0 0 0 0 0 0 0 0 0 0	0-0 0-0 0-0 0-0 0-0 0-0 0-0 0-0 0-0 0-0	0 1 1 1 0 0 1 4 4 6 PBU 0 0 0 0 0 0 0 0 0 0 0 0 0 0 1 1	0-0 0-0 0-0 0-0 0-0 0-0 0-0 0-0 0-0 0-0	0 0 0 0 0 0 0 0 0 0 0 0 0 0 0 0 0 0 0	Oct 26 Nov 2 Nov 9 Nov 16 Nov 30 TOTAL #41 - Tar 2020 (M Date Sept 10 Sept 19 Sept 26 Oct 10 Oct 17 Oct 24 Nov 6 Nov 14 Dec 5 Dec 12 Dec 19 TOTAL 2021 (M Date Sept 4 Sept 11 Sept 18 Sept 25 Sept 30 Oct 16 Oct 23 Oct 30 Nov 6 Nov 13 Nov 20 Nov 27	at USU at CSU WYO at SDSU WSU at HAW ik Austin Ca iami) Opponent AUB at L'VILLE FSU at CLEMSC PITT UVA at NC STAT at VA TECH at DUKE UNC GA TECH Vs. BAMA APP ST MICH ST CCSU UVA at UNC NC STATE at PITT CCSU UVA at UNC ATECH	DN 0 1 0 0 1 7 7 5 TKL 2 0 0 0 0 1 0 0 0 2 2	TFL-Yds 0.0-0	Sack-Yds 0.0-0 0.0-0 Did 0.0-0	FF	FR-Yds 0-0 0-0 0-0 0-0 0-0 0-0 0-0 0-0 0-0 0-	PBU 0 0 0 0 0 0 0 0 0 0 0 0 0 0 0 0 0 0 0	INT-yds 0-0 0-0 0-0 0-0 0-0 0-0 0-0 0-0 0-0 0-	TD 0 0 0 0 0 0 0 0 0	Nov 2 Nov 9 Nov 16 Nov 30 MIA. (FL)' WVU TO' CAREER I CAREER Hunter H 2022 Date Sept 3 Sept 9 Sept 17 Sept 24 Sept 30 Oct 8 Oct 15 Oct 22 Nov 5 Nov 12 Nov 18 Nov 25 TOTAL 2023 Date Sept 2 Sept 9 Sept 16 Sept 23 Sept 30 Oct 14 Oct 21 Oct 22 Nov 4 Nov 11	WYO at SDSU WSU WSU WSU WSU AT HAW	0 0 0 0 0 0 0 0 0 0 0	0.5-1 0.0-0 TFL-Yds 0.0-0 0.0-0 0.0-0 0.0-0 0.0-0 0.0-0 0.0-0 0.0-0 0.0-0 0.0-0	0.0-0 0.0-0	0 0 0 0 0 0 0 0 0 0 0 0 0 0 0 0 0 0 0	0-0 0-0 0-0 1-1 1-1 1-1 1-1 1-1 1-1 1-1	0 0 0 0 0 0 0 0 0 0 0 0 0	0-0 0-0 0-0 0-0 0-0 0-0 0-0 0-0 0-0 0-0	0 0 0 0 :: TD
Oct 21 Oct 28 Nov 4 Nov 11 Nov 18 Nov 24 TOTAL 2024 Date Aug 24 Aug 31 Sept 14 Sept 21 Sept 28 Oct 12 Oct 19 Oct 26 Nov 9 Nov 16 Nov 30 TOTAL 424 - Ja 2023 Date Sept 23 Sept 16 Sept 23 Oct 14 Oct 21 Oct 28 Nov 9 Nov 11 Nov 18	at NEV UNILV at BSU at FS USU USU USU USU USU USU USU USU USU	5 5 4 4 6 47 TKL 4 1 3 8 55 TKL 0 3 0 1 0 1 2 2 0 0 1	1.5-6 0.0-0	0.5-3 0.0-0 0.0-0 0.0-0 0.5-3 Sack-Yds 0.0-0 0.0-0 0.0-0 0.5-3 Sack-Vds 0.0-0	0 0 0 0 0 1 1 FF 0 0 0 0 0 0 0 0 0 0 0 0	0-0 0-0 0-0 0-0 0-0 0-0 0-0 0-0 0-0 0-0	0 1 1 1 0 0 1 4 4 5 PBU 0 0 0 0 0 0 0 0 0 0 0 0 0 0 0 0 0 1 0	0-0 0-0 0-0 0-0 0-0 0-0 0-0 0-0 0-0 0-0	0 0 0 0 0 0 0 0 0 0 0 0 0 0 0 0 0 0 0	Oct 26 Nov 2 Nov 9 Nov 16 Nov 30 TOTAL #41 - Tar 2020 (M Date Sept 10 Sept 19 Sept 26 Oct 10 Oct 17 Oct 24 Nov 6 Nov 14 Dec 5 Dec 12 Dec 19 TOTAL 2021 (M Date Sept 4 Sept 11 Sept 18 Sept 25 Sept 30 Oct 16 Oct 23 Oct 30 Nov 6 Nov 13 Nov 20	at USU at CSU WYO at SSU WYO at SSU WSU at HAW WSU AT H	DN 0 1 0 1 0 1 TKL 7 7 TKL 2 0 0 0 1 0 0 0 0 0 0 0 0 0 0 0 0 0 0 0	TFL-Yds 0.0-0	Sack-Yds 0.0-0	FF 0 0 0 0 0 0 0 0 0 0 0 0 0 0 0 0 0 0	FR-Yds 0-0 0-0 0-0 0-0 0-0 0-0 0-0 0-0 0-0 0-	PBU 0 0 0 0 0 0 0 0 0 0 0 0 0 0 0 0 0 0 0	INT-yds 0-0 0-0 	0 0 0 0 0 0 0 0 0 0 0 0 0 0 0 0 0 0 0	Nov 2 Nov 9 Nov 16 Nov 30 MIA. (FL)' WVU TO' CAREER CAREER Hunter H 2022 Date Sept 30 Oct 8 Oct 15 Oct 22 Nov 12 Nov 12 Nov 12 Nov 18 Nov 25 TOTAL 2023 Date Sept 2 Sept 9 Sept 16 Sept 23 Oct 8 Nov 12 Nov 14 Nov 11 Nov 18	WYO at SDSU WSU WSU WSU WSU AT HAW OTAL (17 gms) 29 gms) ABBEU AT HAW A	0 0 0 0 0 0 0 0 0 0 0	0.5-1 0.0-0 TFL-Yds 0.0-0 0.0-0 0.0-0 0.0-0 0.0-0 0.0-0 0.0-0 0.0-0 0.0-0 0.0-0	0.0-0 0.0-0	0 0 0 0 0 0 0 0 0 0 0 0 0 0 0 0 0 0 0	0-0 0-0 0-0 0-0 0-0 0-0 0-0 0-0 0-0 0-0	0 0 0 0 0 0 0 0 0 0 0 0 0	0-0 0-0 0-0 0-0 0-0 0-0 0-0 0-0 0-0 0-0	0 0 0 0 :: TD
Oct 21 Oct 28 Nov 4 Nov 11 Nov 18 Nov 24 TOTAL 2024 Date Aug 24 Aug 31 Sept 14 Sept 21 Oct 19 Oct 26 Nov 2 Nov 9 Nov 16 Nov 30 TOTAL CAREER #24 - Ja 2023 Date Sept 23 Sept 30 Oct 14 Oct 21 Oct 28 Nov 4 Nov 11 Nov 18 Nov 24	at NEV UNILV at BSU at FS USU USU USU USU USU USU USU USU MONT ST at ARIZ at AUB FS at NMSU AFA at USU at CSU WYO at SDSU WSU at HAW WHO SISU USU AT THE ATT AND T	5 5 4 4 6 47 TKL 4 1 1 3 8 55 TKL 0 1 0 0 1 2 0 0 0 0 0 0 0 0 0 0 0 0 0 0	1.5-6 0.0-0 0.0-0 0.0-0 0.0-0 2.0-7 TFL-Yds 0.0-0 0.0-0 2.0-7 TFL-Yds 0.0-0	0.5-3 0.0-0 0.0-0 0.0-0 0.5-3 Sack-Yds 0.0-0 0.5-3 Sack-Yds 0.0-0 0.5-3	0 0 0 0 0 1 1 FF 0 0 0 0 0 0 0 0 0 0 0 0	0-0 0-0 0-0 0-0 0-0 0-0 0-0 0-0 0-0 0-0	0 1 1 1 0 0 1 4 4 5 PBU 0 0 0 0 0 0 0 0 0 0 0 0 0 0 0 0 0 0 0	0-0 0-0 0-0 0-0 0-0 0-0 0-0 0-0 0-0 0-0	0 0 0 0 0 0 0 0 0 0 0 0 0 0 0 0 0 0 0	Oct 26 Nov 2 Nov 9 Nov 16 Nov 30 TOTAL #41 - Tar 2020 (M Date Sept 10 Sept 19 Sept 26 Oct 10 Oct 17 Oct 24 Nov 6 Nov 14 Dec 5 Dec 12 Dec 19 TOTAL 2021 (M Date Sept 4 Sept 11 Sept 18 Sept 25 Sept 30 Oct 16 Oct 23 Oct 30 Nov 6 Nov 13 Nov 20 Nov 27	at USU at CSU WYO at SSU WYO at SSU WSU at HAW WSU AT H	DN 0 1 0 0 1 7 7 5 TKL 2 0 0 0 0 1 0 0 0 2 2	TFL-Yds 0.0-0	Sack-Yds 0.0-0 0.0-0 Did 0.0-0	FF	FR-Yds 0-0 0-0 0-0 0-0 0-0 0-0 0-0 0-0 0-0 0-	PBU 0 0 0 0 0 0 0 0 0 0 0 0 0 0 0 0 0 0 0	INT-yds 0-0 0-0 0-0 0-0 0-0 0-0 0-0 0-0 0-0 0-	TD 0 0 0 0 0 0 0 0 0	Nov 2 Nov 9 Nov 16 Nov 30 MIA. (FL)' WVU TO' CAREER CAREER Hunter H 2022 Date Sept 3 Sept 9 Sept 17 Sept 24 Sept 30 Oct 8 Oct 15 Oct 22 Nov 5 Nov 12 Nov 18 Nov 25 TOTAL 2023 Date Sept 20 Sept 9 Sept 16 Sept 23 Sept 30 Oct 14 Oct 21 Oct 28 Nov 4 Nov 11 Nov 18 Nov 24	WYO at SDSU WSU WSU WSU WSU AT HAW	0 0 0 0 0 0 0 0 0 0 0	0.5-1 0.0-0 TFL-Yds 0.0-0 0.0-0 0.0-0 0.0-0 0.0-0 0.0-0 0.0-0 0.0-0 0.0-0 0.0-0 0.0-0	0.0-0 0.0-0	0 0 0 0 0 0 0 0 0 0 0 0 0 0 0 0 0 0 0	0-0 0-0 0-0 0-0 0-0 0-0 0-0 0-0 0-0 0-0	0 0 0 PBU	0-0 0-0 0-0 0-0 0-0 0-0 0-0 0-0 0-0 0-0	0 0 0 0 0 0 0 0 0 0 0 0 0 0 0
Oct 21 Oct 28 Nov 4 Nov 11 Nov 18 Nov 24 TOTAL 2024 Date Aug 24 Aug 31 Sept 14 Sept 21 Sept 28 Oct 12 Oct 19 Oct 26 Nov 9 Nov 16 Nov 30 TOTAL CAREER #24 - Jar 2023 Date Sept 2 Sept 9 Sept 16 Sept 23 Oct 14 Oct 21 Oct 28 Nov 9 Nov 15	at NEV UNILV at BSU at FS USU USU USU USU USU USU USU USU USU	5 5 4 4 6 47 TKL 4 1 3 8 55 TKL 0 3 0 1 0 1 2 2 0 0 1	1.5-6 0.0-0	0.5-3 0.0-0 0.0-0 0.0-0 0.5-3 Sack-Yds 0.0-0 0.0-0 0.0-0 0.5-3 Sack-Vds 0.0-0	0 0 0 0 0 0 0 0 0 0 0 0 0 0 0 0 0 0 0	0-0 0-0 0-0 0-0 0-0 0-0 0-0 0-0 0-0 0-0	0 1 1 1 0 0 1 4 4 5 PBU 0 0 0 0 0 0 0 0 0 0 0 0 0 0 0 0 0 1 0	0-0 0-0 0-0 0-0 0-0 0-0 0-0 0-0 0-0 0-0	0 0 0 0 0 0 0 0 0 0 0 0 0 0 0 0 0 0 0	Oct 26 Nov 2 Nov 9 Nov 16 Nov 30 TOTAL #41 - Tar 2020 (M Date Sept 10 Sept 19 Sept 26 Oct 10 Oct 17 Oct 24 Nov 6 Nov 14 Dec 5 Dec 12 Dec 19 TOTAL 2021 (M Date Sept 4 Sept 11 Sept 18 Sept 25 Sept 30 Oct 16 Oct 23 Oct 30 Nov 6 Nov 13 Nov 20 Nov 27	at USU at CSU WYO at SSU WYO at SSU WSU at HAW WSU AT H	DN 0 1 0 0 1 7 7 5 TKL 2 0 0 0 0 1 0 0 0 2 2	TFL-Yds 0.0-0	Sack-Yds 0.0-0 0.0-0 Did 0.0-0	FF	FR-Yds 0-0 0-0 0-0 0-0 0-0 0-0 0-0 0-0 0-0 0-	PBU 0 0 0 0 0 0 0 0 0 0 0 0 0 0 0 0 0 0 0	INT-yds 0-0 0-0 0-0 0-0 0-0 0-0 0-0 0-0 0-0 0-	TD 0 0 0 0 0 0 0 0 0	Nov 2 Nov 9 Nov 16 Nov 30 MIA. (FL)' WVU TO' CAREER CAREER Hunter H 2022 Date Sept 30 Oct 8 Oct 15 Oct 22 Nov 12 Nov 12 Nov 12 Nov 18 Nov 25 TOTAL 2023 Date Sept 2 Sept 9 Sept 16 Sept 23 Oct 8 Nov 12 Nov 14 Nov 11 Nov 18	WYO at SDSU WSU WSU WSU WSU AT HAW OTAL (17 gms) 29 gms) ABBEU AT HAW A	0 0 0 0 0 0 0 0 0 0 0 0 0 0 0 0 0 0 0	0.5-1 0.0-0 TFL-Yds 0.0-0 0.0-0 0.0-0 0.0-0 0.0-0 0.0-0 0.0-0 0.0-0 0.0-0 0.0-0	0.0-0 0.0-0	0 0 0 0 0 0 0 0 0 0 0 0 0 0 0 0 0 0 0	0-0 0-0 0-0 0-0 0-0 0-0 0-0 0-0 0-0 0-0	0 0 0 PBU	0-0 0-0 0-0 0-0 0-0 0-0 0-0 0-0 0-0 0-0	0 0 0 0 0 0 0 0 0 0 0 0 0 0 0



0.0-0 0 0-0 0 0-0 0

0.0-0

TOTAL

Nov. 20

Nov. 26 USU

TOTAL

at BSU

0 0.0-0

0.0-0

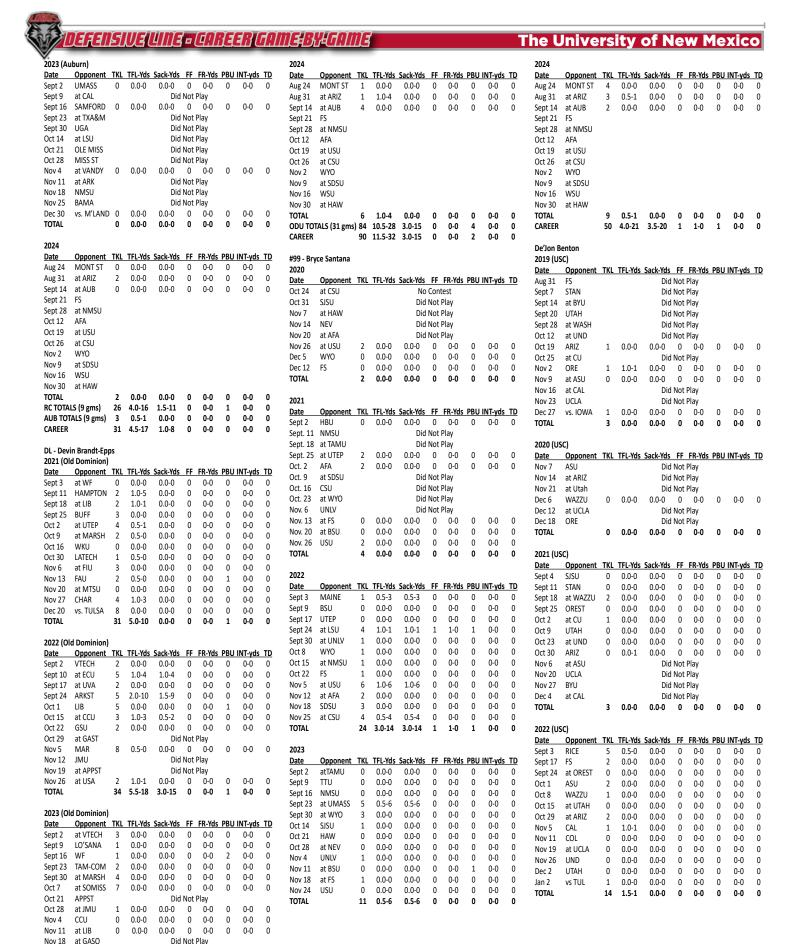
0.0-0

0.0-0 0 0-0 0 0-0 0

0.0-0 0

0.0-0 0 0 0-0 0

0 0-0 0



Nov 25 Dec 18

TOTAL

GAST

vs. WKU

Did Not Play

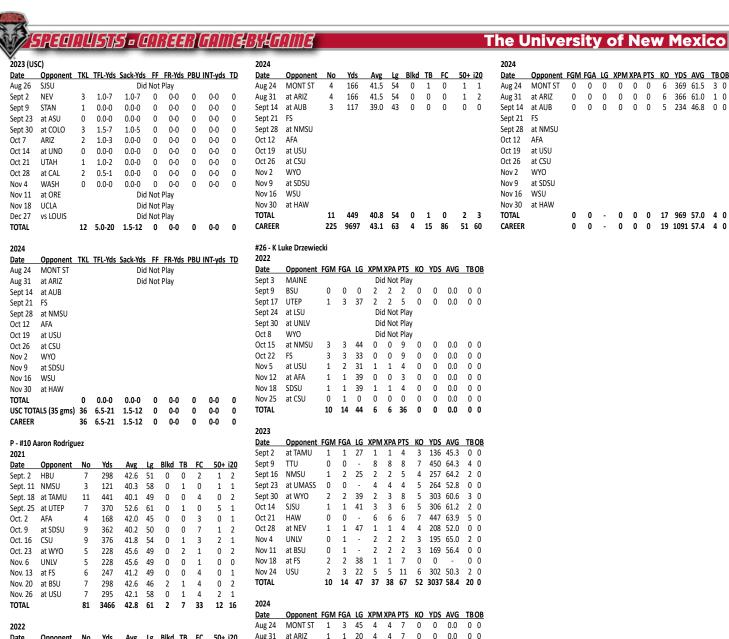
Did Not Play

0 0-0

2 0-0

0

19 0.0-0 0.0-0



1404. 13	atis	U	241	71.2	73	U	U	-	U	_		000	-	•		-	_		•	-00	50.5	-	-
Nov. 20	at BSU	7	298	42.6	46	2	1	4	0	2	TOTAL		10	14	47	37	38	67	52	3037	58.4	20)
Nov. 26	at USU	7	295	42.1	58	0	1	4	2	1													
TOTAL		81	3466	42.8	61	2	7	33	12	16	2024												
											Date	Opponent	FGM	FGA		XPM	XPA		KO		AVG	TBC	
2022											Aug 24	MONT ST	1	3	45	4	4	7	0	0	0.0	0 (
Date	Opponent	No	Yds	Avg	Lg	Blkd	TB	FC	50+	i20	Aug 31	at ARIZ	1	1	20	4	4	7	0	0	0.0	0 (-
Sept 3	MAINE	2	80	40.0	43	0	1	1	0	0	Sept 14	at AUB	2	3	33	1	1	7	0	0	0.0	0 (J
Sept 9	BSU	10	509	50.9	63	1	0	1	7	3	Sept 21	FS											
Sept 17	UTEP	6	264	44.0	52	0	1	2	2	3	Sept 28	at NMSU											
Sept 24	at LSU	9	389	43.2	55	0	1	2	1	2	Oct 12	AFA											
Sept 30	at UNLV	5	219	43.8	51	0	0	4	1	1	Oct 19	at USU											
Oct 8	WYO	7	298	42.6	49	0	0	6	0	2	Oct 26	at CSU											
Oct 15	at NMSU	6	255	42.5	56	0	0	1	1	0	Nov 2	WYO											
Oct 22	FS	7	358	51.1	60	0	1	2	4	2	Nov 9	at SDSU											
Nov 5	at USU	7	221	31.6	42	0	0	2	0	3	Nov 16	WSU											
Nov 12	at AFA	6	270	45.0	55	0	0	5	2	2	Nov 30	at HAW											
Nov 18	SDSU	7	276	39.4	51	0	0	4	1	3	TOTAL		4	7	45	9	9	21	0	0	0.0	0 (-
Nov 25	at CSU	9	439	48.8	58	0	2	4	4	2	CAREER		24	35	47	52	53	124	52	3037	58.4	20)
TOTAL		81	3578	44.2	63	1	6	34	23	23													
												Charles Steir	ıkamp)									
2023											2023												
Date	Opponent	No	Yds	Avg	Lg	Blkd	TB	FC	50+	i20	Date	Opponent	FGM	FGA	LG					YDS	AVG	TBC	B
Sept 2	at TAMU	6	225	37.5	50	0	0	2	1	1	Sept 2	at TAMU						t Play					
Sept 9	TTU	2	92	46.0	53	0	0	1	1	1	Sept 9	TTU	0	0	-	0	0	0	2	122	61.0	1 ()
Sept 16	NMSU	3	128	42.7	48	0	0	0	0	1	Sept 16	NMSU						t Play					
Sept 23	at UMASS	5	188	37.6	51	0	0	2	1	2	Sept 23	at UMASS						t Play					
Sept 30	at WYO	4	201	50.3	61	0	1	0	2	1	Sept 30	at WYO	0	0	-	0	0	0	0	0		0 (J
Oct 14	SJSU	6	278	46.3	59	1	0	3	3	3	Oct 14	SJSU				Di	d No	t Play					

Λ 0 1 2 2

Λ 0

0 0 3 0 0

0 0 2 0

42.4 61 1 1 19

1 2

3

3 1 Oct 21 HAW

Nov 11 at BSU

Nov 24 USU

Oct 28

Nov 4

Nov 18 at FS

TOTAL

at NEV

UNLV

Did Not Play

Did Not Play

Did Not Play

Did Not Play

0 0 - 0 0 0 0 0 --- 0 0

0 0 - 0 0 0 2 122 61.0 1 0

Nov 11 at BSU

at NEV

UNLV

at FS

Oct 21 HΔW/

Oct 28

Nov 4

Nov 18

Nov 24 USU

TOTAL

110 36.7 40 0 0 1 0 1

183

52 2204

3 161

5 210

6 270 45.0 53 Λ 0

4 158 53.7 60

42.0 50

39.5 46

36.6 46

#3 Montana St. (3-0, 0-0 BSC) New Mexico St. (1-2, 0-1 CUSA)

Aug 24 New Mexico	.W 35-31
Aug 31 at Utah Tech	W 31-7
Sept 7 Maine	.W 41-24
Sept 21 Mercyhurst	
Sept 28 *at Idaho State	
Oct 5 *Northern Colorado	
Oct 12 *Idaho	
Oct 19 *at Portland State	
Nov 2 *at Eastern Washington	
Nov 9 *Sacramento State	
Nov 16 *at UC Davis	
Nov 23 *Montana	

Aug 31 SE Missouri State W 23-16	
Sept 7 *LibertyL 24-30	
Sept 14 at Fresno StateL 0-48	
Sept 21 *at Sam Houston State	
Sept 28 New Mexico	
Oct 9 *at Jacksonville State	
Oct 15 *Louisiana Tech	
Oct 29 *at FIU	
Nov 9 *Western Kentucky	
Nov 16 at Texas A&M	
Nov 23 *at Middle Tennessee State	
Nov 30 *UTEP	

Wyoming (0-3, 0-0 MW)

Aug 31 at Arizona State L 7-48
Sept 7 L 13-17
Sept 14 BYU L 14-34
Sept 21 at North Texas
Sept 28 *at Air Force
Oct 12 *San Diego State
Oct 19 *at San Jose State
Oct 26 *Utah State
Nov 2 *at New Mexico
Nov 15 *at Colorado State
Nov 23 *Boise State
Nov 30 at Washington State

Arizona (2-1, 0-0 Big XII)

Aug 31 New Mexico W 61-39
Sept 7 Northern Arizona
Sept 13 at No. 14 Kansas State L 7-31
Sept 28 *at Utah
Oct 5 *Texas Tech
Oct 12 *at BYU
Oct 19 *Colorado
Oct 26 *West Virginia
Nov 2 *at UCF
Nov 15 *Houston
Nov 23 *at TCU
Nov. 30 *Arizona State

Air Force (1-2, 0-1 MW)

Aug 31 MerrimackW	21-6
Sept 7 *San Jose StateL	7-17
Sept 14 at BaylorL	3-31
Sept 28 *at Wyoming	
Oct 5 Navy	
Oct 12 *at New Mexico	
Oct 19 *Colorado State	
Nov 2 at Army	
Nov 9 *Fresno State	
Nov 16 Oregon State	
Nov 23 *at Nevada	
Nov 30 *at San Diego State	

San Diego State (1-2, 0-0 MW

Aug 31 Texas A&M-Commerce	W 45-14
Sept 7 Oregon State	L 0-21
Sept 14 at California	L 10-31
Sept 28 at Central Michigan	
Oct 5 *Hawai'i	
Oct 12 *at Wyoming	
Oct 26 Washington State	
Nov 1 *at Boise State	
Nov 8 *New Mexico	
Nov 16 *at UNLV	
Nov 23 *at Utah State	
Nov 30 *Air Force	

Auburn (2-1, 0-0 SEC)

Aug 31 Alabama A&M	W 73-3
Sept 7 California	L 14-21
Sept 14 New Mexico	W 45-19
Sept 21 *Arkansas	
Sept 28 *Oklahoma	
Oct 5 *at Georgia	
Oct 19 *at Missouri	
Oct 26 *at Kentucky	
Nov 2 *Vanderbilt	
Nov 16 ULM	
Nov 23 *Texas A&M	
Nov 30 *at Alabama	

Utah State (1-2, 0-0 MW)

Aug 31 Robert Morris
Sept 7 at No. 13 USC L 0-48
Sept 14 No. 12 Utah L 21-38
Sept 21 at Temple
Oct 5 *at Boise State
Oct 11 *UNLV
Oct 19 *New Mexico
Oct 26 *at Wyoming
Nov 9 at Washington State
Nov 16 *Hawai'i
Nov 23 *San Diego State
Nov 29 *at Colorado State

Washington State (2-0)

Aug 31 Portland State	.W 70-30
Sept 7 Texas Tech	.W 37-16
Sept 14 vs. Washington	.W 24-19
Sept 20 San Jose State	
Sept 28 at Boise State	
Oct 12 at Fresno State	
Oct 19 Hawai'i	
Oct 26 at San Diego State	
Nov 9 Utah State	
Nov 16 at New Mexico	
Nov 23 at Oregon State	
Nov 30 Wyoming	

Fresno State (2-1, 0-0 MW)

Aug 31 at No. 9	Michigan	L 10-30
Sept 7 Sacrame	nto State	W 46-30
Sept 14 New Me	xico State	W 48-0
Sept 21 *at New	Mexico	
Sept 28 *at UNL\	/	
Oct 12 Washing	ton State	
Oct 18 *at Neva	ıda	
Oct 26 *San Jos	e State	
Nov 2 *Hawai'i	i	
Nov 9 *at Air F	orce	
Nov 23 *Colorac	do State	
Nov 30 at UCLA		

Colorado State (1-2, 0-0 MW)

Aug 31 at No. 4 Texas	L 0-52
Sept 7 Northern Colorado	W 38-17
Sept 14 Colorado	L 9-28
Sept 21 UTEP	
Oct 5 at Oregon State	
Oct 12 *San Jose State	
Oct 19 *at Air Force	
Oct 26 *New Mexico	
Nov 2 *at Nevada	
Nov 15 *Wyoming	
Nov 23 *at Fresno State	
Nov 29 *Utah State	

Hawai'i (1-2, 0-0 MW)

.W 35-14
L 13-16
L 13-31

Winningest Active FBS Head Coaches - Wins

Pl.	Coach	Current School	Wins						
1.	Mack Brown	North Carolina	278						
2.	Kirk Ferentz	lowa	198						
3.	Dabo Swinney	Clemson	171						
4.	Mike Gundy	Oklahoma State	169						
5.	Brian Kelly	LSU	168						
6.	Kyle Whittingham	Utah	165						
7.	Bronco Mendenhall	New Mexico	135						
8	Troy Calhoun	Air Force	131						
9.	Rich Rodriguez	Jacksonville State	127						
10.	Bret Bielema	Illinois	118						
As of 9/15/24									

Winningest All-Time MW Head Coaches - Wins

(minimum one full season)

(IIIIIIIIIIIIIIIIIIIIIIIIIIIIIIIIIIIII										
Pl.	Coach	Current School	Wins							
1.	Rocky Long	UNM, SDSU 1999-08, 11-19	91							
2.	Troy Calhoun	Air Force 2007-	77							
3.	Gary Patterson	TCU 2005-11	48							
4.	Bryan Harsin	Boise State 2014-20	45							
5.	Bronco Mendenhall	BYU, UNM 2005-10, 24-	39							
6.	Sonny Lubick	Colorado State 1999-07	37							
	Craig Bohl	Wyoming 2014-23	37							
8.	Kyle Whittingham	Utah 2005-10	35							
9.	Matt Wells	Utah State 2013-18	30							
10.	Jay Norvell	NEV, CSU 2017-21, 22-	29							
ita	lics denote active									

All-Time Winningest MW Head Coaches - MW Win %

(minimum one full season)

	Pl. Coach	Team(s)	Tenure N	<u>/IW W-L</u>	.PCT
	1. Urban Meyer	Utah	2003-04	13-1	.929
	2. Gary Patterson	TCU	2005-11	48-7	.873
	3. Bryan Harsin	Boise State	2014-20	45-8	.849
	4. Chris Petersen	Boise State	2011-13	19-4	.826
	5. Bronco Mendenhall	BYU, UNM	2005-10, 24	39-9	.813
	6. Andy Avalos	Boise State	2021-23	17-5	.773
	7. Kyle Whittingham	Utah	2005-10	35-13	.729
	8 Jeff Tedford	Fresno State	2017-19, 22-	- 27-13	.675
	9. Kalen DeBoer	Fresno State	2020-21	9-5	.643
	LaVell Edwards	BYU	1999-00	9-5	.643
ı	italics denote active				



Bronco Mendenhal Head Coach Oregon State, 1987 American Fork, Utah

Bronco Mendenhall, a 17-year veteran head coach who has twice turned around struggling programs, joined the Lobo Family on Dec. 6, 2023 when he was named the 33rd head football coach at The

University of New Mexico. The announcement was made by Vice President/Director of Athletics Eddie Nuñez. Mendenhall is no stranger to Albuquerque or The University of New Mexico, having served as defensive coordinator and associate head coach for the Lobos under Rocky Long from 1998-2002.

Mendenhall, 57, served as the head coach at former Mountain West rival BYU for 11 years and at Virginia for six, both times inheriting programs that were coming off a string of losing seasons and turning both into consistent winners.

After leaving UNM in 2002, Mendenhall spent two seasons as the defensive coordinator for BYU under Gary Crowton before being elevated to the head coaching position in 2005. In his first season at the helm of the Cougars, Mendenhall led BYU to a 6-6 record, returning BYU to a bowl game for the first time since 2001, losing 35-28 in the Las Vegas Bowl to California.

Mendenhall enamored himself to the Cougar fan base in that first season by returning the traditional "Y" to the team's helmets and more traditional uniforms. That opening season with BYU in 2005 would be his only non-winning season, as the Cougars reeled off double-digit wins four consecutive years from 2006-09, winning a pair of Mountain West titles as BYU would play in bowl games in all 11 of his seasons in Provo.

In 2006 and 2007, BYU went 11-2 each season and a perfect 8-0 in the Mountain West, finishing the 2006 season ranked No. 15 in the final AP Poll and No. 16 in the final Coaches Poll. In 2007, BYU finished 14th in both polls. The 2006 squad won its final 10 games including a 33-31 win over rival Utah to end a four-year winning streak for the Utes, a game in which BYU threw an 11-yard touchdown pass with no time left. Mendenhall was named Mountain West Coach of the Year as well as the Region 5 Coach of the Year by the AFCA.

In 2007, BYU again finished the season off with 10 consecutive wins, and by the time of season's end, it was the nation's longest winning streak. The Cougars again won the Las Vegas Bowl and this time they were able to exact some revenge with a 17-16 win over UCLA after the Bruins won the regular season matchup 27-17. The BYU defense finished 10th nationally, and overall BYU allowed 16 or fewer points in eight of the team's 13 games.

The 2008 Cougars again won double-digit games, going 10-3, and Mendenhall became the first Cougar coach to ever go unbeaten at home over three consecutive seasons. BYU opened the season 6-0 to run its winning streak to 16 straight, moving as high as No. 7 in the polls after a 21-3 win over New Mexico in Provo. BYU again played in the Las Vegas Bowl, and three Cougars earned Academic All-America honors, a program first.

The following season in 2009, BYU went 11-2, going 7-1 in the Mountain West and 3-1 against nationally-ranked foes. Included in that was a season-opening 14-13 neutral site win over No. 3 Oklahoma State in Arlington, Texas. Once again the Cougars excelled on the field and in the classroom. Two more Cougars earned Academic All-America honors while quarterback Max Hall threw for 3,560 yards. Running back Harvey Unga rushed for 1,087 yards and tight end Dennis Pitta earned All-America honors as he broke the NCAA record for most career receiving yards by a tight end.

In 2010, Mendenhall took over as defensive coordinator after a 2-5 start and BYU won five of its final six games. That season culminated in a 52-24 thrashing of UTEP in the Gildan New Mexico Bowl, making Mendenhall a perfect 4-0 inside University Stadium.

Mendenhall led the Cougars into the uncharted territory of football independence from 2011-15, starting with another double-digit win season in 2011 as BYU went 10-3, winning a third-straight bowl game. The Cougars finished 22nd nationally in points allowed per game at 20.4, and BYU won nine of its last 10 including a come-from-behind win over Tulsa 27-24 in the Armed Forces Bowl. The Cougars finished the season ranked No. 25 in the Coaches Poll, giving BYU five seasons under Mendenhall in the final rankings.

The Cougars reeled off three straight 8-5 seasons under challenging schedules that saw BYU face off, and beat, the likes of No. 15 Texas (40-21 and 41-7), Boise State (37-20), Georgia Tech (38-20 and 41-17), Cal (42-35) and Washington State (30-6). BYU made it 10 straight seasons of bowl games as BYU earned bids to the Poinsettia Bowl in 2012, beating former conference foe San Diego State 23-6. BYU also faced off with Washington in the 2013 Fight Hunger Bowl and with Memphis in the 2014 Miami Beach Bowl.

In 2015, his final season with the Cougars, Mendenhall led BYU to a 9-3 record that included wins over No. 20 Boise State 35-24 and a season-opening win at Nebraska 33-28. The Cougars also won seven of their final eight games to finish off the regular season before facing Utah in the Royal Purple Las Vegas Bowl.

After stepping down from BYU, Mendenhall took over the Virginia Cavaliers, who were suffering through four straight losing seasons. It took Mendenhall two seasons to get the Cavs back to a bowl game for the first time in six years as his 2017 team went 6-6 in the regular season, earning an invitation to the Military Bowl Presented by Northrop Grumman. He also continued to win games against ranked opponents, beating Boise State 42-23 in Boise, and he continued to win rivalry games, defeating North Carolina in "The South's Oldest Rivalry" for the first time in eight years.

His next two seasons saw Virginia go 8-5 in 2018 and 9-5 in 2019. The 2018 squad again won the "South's Oldest Rivalry" and Virginia picked up another ranked win, beating No. 16 Miami 16-13. Virginia was invited to the Belk Bowl, where Mendenhall's Cavs shut out South Carolina of the SFC 28-0.

In 2019, Virginia went 9-3 and won the ACC's Coastal Division with a 6-2 mark, playing Clemson for the ACC title. The Cavs went unbeaten at home and defeated Virginia Tech for the first time in 15 years, earning a New Year's Six Bowl appearance against Florida in the Capital One Orange Bowl. The Cavs finished the year ranked No. 25 in the final Coaches Poll, and defense was again a calling card as the Cavs had three players record double-digit TFLs.

Mendenhall navigated Virginia to a 5-5 mark over the abbreviated 2020 COVID season, passing up a bowl opportunity. The squad did pick up another ranked win with Virginia winning 44-41 over No. 13 North Carolina. In 2021, the Cavs went 6-6, finishing third nationally in total offense and 24th in scoring offense before Mendenhall stepped away from coaching. It marked the 16th time in 17

OVERALL

seasons as a head coach that his team was bowl eligible.

The Alpine, Utah native got his start in the coaching world at Oregon State as a graduate assistant after finishing a two-year playing career there as a defensive back in 1986 and 1987. His two years with Oregon State saw Mendenhall assist with the defensive line. He moved to the junior college ranks with the highly successful Snow College program, serving as the defensive coordinator and defensive backs coach in 1991 and 1992. He then spent two years at Northern Arizona (one as co-defensive coordinator) before returning to Oregon State in 1995 as a defensive line coach. In 1996, he served as the Beavers' defensive coordinator and defensive backs coach.

After a season at Louisiana Tech in 1997, he came to Albuquerque to serve as Rocky Long's first defensive coordinator, coaching five seasons from 1998-2002. UNM's defense excelled under Mendenhall, earning a quick reputation as a hardnosed, hard-hitting unit led by safety Brian Urlacher, whom Mendenhall served as position coach for two seasons.

In his first seasons as defensive coordina-

tor, the Lobos had six players earn first team All-Mountain West honors and Brandon Ratcliff was co- Mountain West Freshman of the Year. Under Mendenhall, Urlacher was twice an All-America and Nick Speegle earned Freshman All-America honors as well.

Over his time with UNM, the Lobos improved from just three wins in 1998 to seven wins and an invitation to the Las Vegas Bowl in 2002. In the Lobos' 27-13 loss against UCLA in the Las Vegas Bowl, the Mendenhall-led defense held the Bruins to a season-low 167 yards.

Under Mendenhall, the Lobos led the Mountain West in rushing defense for three straight seasons. In 2001, New Mexico gave up just 87.4 yards per game over the season. In his final season in Albuquerque, Mendenhall led the Lobos to a top ranking against league opponents in total defense, allowing just 316.4 yards per game. The Lobos also led the MWC in sacks in the 2000 and 2002 seasons, totaling 46 and 38, respectively.

Mendenhall and his wife, Holly, have three sons, Raeder, Breaker and Cutter.

OVERALL

Bronco Mendenhall vs. All Opponents Collegiate Coaching Record

NFIITRΔI

	OVERALL	HOME	ROAD	NEUTRAL		OVERALL			NEUTRAL	
<u>Team</u>	W L	W L	W L	W L	<u>Team</u>	W L	W L	W L	W L	
Abilene Christian	1 0	1 0	0 0	0 0	New Mexico	6 0	3 0	3 0	0 0	
Air Force	5 1	3 0	2 1	0 0	New Mexico State	2 1	1 1	1 0	0 0	
Arizona	1 3	1 0	0 2	0 1	North Carolina	4 2	2 1	2 1	0 0	
Auburn	0 1	0 0	0 1	0 0	North Carolina State	0 1	0 0	0 1	0 0	
Boise State	3 2	2 0	1 2	0 0	Northern Iowa	1 0	1 0	0 0	0 0	
Boston College	1 3	1 2	0 1	0 0	Notre Dame	0 5	0 1	0 4	0 0	
BYU	0 1	0 0	0 1	0 0	Ohio	1 0	1 0	0 0	0 0	
California	1 1	0 0	1 0	0 1	Oklahoma	1 0	0 0	0 0	1 0	
Central Michigan	1 0	1 0	0 0	0 0	Old Dominion	1 0	1 0	0 0	0 0	
Cincinnati	1 0	1 0	0 0	0 0	Oregon	1 1	0 0	0 1	1 0	
Clemson	0 2	0 0	0 1	0 1	Oregon State	2 1	0 1	1 0	1 0	
Colorado State	6 0	3 0	3 0	0 0	Pittsburgh	1 4	0 2	1 2	0 0	
Connecticut	3 1	2 0	1 1	0 0	Richmond	1 1	1 1	0 0	0 0	
Duke	6 0	4 0	2 0	0 0	San Diego State	6 1	3 0	3 1	0 0	
East Carolina	1 0	1 0	0 0	0 0	San Jose State	2 1	1 0	1 1	0 0	
Eastern Illinois	1 0	1 0	0 0	0 0	Savannah State	1 0	1 0	0 0	0 0	
Eastern Washington	1 0	1 0	0 0	0 0	South Carolina	1 0	0 0	0 0	1 0	
Florida	0 1	0 0	0 0	0 1	TCU	2 5	1 2	1 2	0 1	
Florida State	1 2	1 1	0 1	0 0	Texas	2 1	1 0	1 1	0 0	
Fresno State	1 0	1 0	0 0	0 0	Tulane	1 0	0 0	1 0	0 0	
Georgia Tech	5 2	4 0	1 2	0 0	Tulsa	2 1	1 0	0 1	1 0	
Hawai'i	2 0	1 0	1 0	0 0	UCF	1 1	1 0	0 1	0 0	
Houston	2 0	1 0	1 0	0 0	UCLA	2 2	1 0	0 2	1 0	
Idaho	2 0	2 0	0 0	0 0	UNLV	7 0	4 0	3 0	0 0	
Idaho State	2 0	2 0	0 0	0 0	Utah	3 7	2 3	1 3	0 1	
Illinois	1 0	1 0	0 0	0 0	Utah State	7 2	4 1	3 1	0 0	
Indiana	0 2	0 1	0 1	0 0	UTEP	1 0	0 0	0 0	1 0	
Liberty	2 0	2 0	0 0	0 0	Virginia	1 1	1 0	0 1	0 0	
Lousiville	3 3	2 1	1 2	0 0	Virginia Tech	1 5	1 2	0 3	0 0	
Memphis	0 1	0 0	0 0	0 1	Wagner	1 0	1 0	0 0	0 0	
Miami	2 4	1 1	1 3	0 0	Wake Forest	0 3	0 1	0 2	0 0	
Michigan	0 1	0 0	0 1	0 0	Washington	2 1	1 0	1 0	0 1	
Middle Tennessee State	2 0	1 0	1 0	0 0	Washington State	1 0	1 0	0 0	0 0	
Mississippi	1 0	0 0	1 0	0 0	Weber State	1 0	1 0	0 0	0 0	
Missouri	0 1	0 0	0 1	0 0	William & Mary	3 0	3 0	0 0	0 0	
Montana State	0 1	0 1	0 0	0 0	Wisconsin	0 1	0 0	0 1	0 0	
Navy	0 1	0 0	0 0	0 1	Wyoming	6 0	3 0	3 0	0 0	
Nebraska	1 0	0 0	1 0	0 0	TOTAL	135 82	83 25	45 48	7 9	
Nevada	1 2	0 2	1 0	0 0						



Bronco Mendenhall's All-Time Record When...

RECORD WHEN	'05	'06	'07	'08	'09	'10	'11	'12	'13	'14	'15	'16	'17	'18	'19	'20	'21	'24	OVERALL
Leading after 1st quarter																			
Trailing after 1st quarter	1-3	0-0	1-2	1-3	2-2	1-4	3-2	1-4	2-4	1-3	3-3	1-5	0-4	0-1	1-3	2-3	1-4 .	0-1	21-51
Tied after 1st quarter																			
Leading at halftime																			
Trailing at halftime																			
Tied at halftime	0-0	0-0	0-0	3-0	0-0	0-0	1-0	0-2	0-0	1-0	1-0	0-0	1-0	0-0	1-0	0-1	0-0 .	0-0	8-3
Leading after 3rd quarter																			
Trailing after 3rd quarter																			
Tied after 3rd quarter																			
SCHEDULE BREAKDOWN																			
Overall																			
August																			
September																			
October																			
November																			
December																			
CONFERENCE GAMES																			
Home																			
Road																			
Neutral																			
NON-CONFERENCE GAMES																			
Home																			
Road																			
Neutral																			
MISCELLANEOUS																			
Games Decided by a TD or less (8 pts).																			
Games Decided by a FG or less (3 pts).																			
Games Played on Grass																			
Games Played on Turf																			
Day Games (start before 5 pm)																			
Night Games (start 5 pm or later)																			
vs. Ranked																			
Overtime																			
(Single OT)																			
(Double OT)	0-0	0-1	0-0	0-0	0-0	0-0	0-0	0-0	0-0	0-1	0-0	0-0	0-0	0-0	0-0	0-0	0-0 .	0-0	0-2



New Mexico Offensive Drives											
Montana S	tate										
Q. Time	Starting YL	PI-Yds	QB	Time Result							
1st 15:00	UNM 25	6-35	Dampier	1:42 Punt							
8:02	UNM 5	7-67	Dampier	3:13 Field Goal							
2:08	UNM 32	8-68	Dampier	3:23 Touchdown							
2nd 10:36	UNM 25	3-4	Dampier	1:16 Punt							
4:37	UNM 25	9-75	Dampier	3:04 Touchdown							
0:45	UNM 9	1-4	Dampier	0:45 Half							
3rd 8:11	UMM 25	7-57	Dampier	4:02 Missed FG							
4th 13:39	UNM 25	7-50	Dampier	4:06 Missed FG							
6:15	MSU 42	3-5	Dampier	1:03 Punt							
4:35	UNM 25	5-12	Dampier	2:36 Punt							
0:10	UNM 25	1-(-6)	Dampier	0:10 Fumble							
Arizona											
Q. Time	Starting YL	PI-Yds	QB	Time Result							
1st 15:00	UNM 25	5-19	Dampier	2:01 Punt							
11:45	UNM 25	8-75	Dampier	4:22 Touchdown							
5:06	UNM 25	8-75	Dampier	4:08 Touchdown							
2nd 14:08	UNM 7	3-1	Dampier	0:52 Punt							
12:16	UNM 25	9-72	Dampier	2:59 Field Goal							
7:25	UNM 49	7-51	Dampier	2:34 Touchdown							
4:21	UNM 25	2-1	Dampier	0:59 Interception							
0:30	UNM 25	1-1	Dampier	0:30 Half							
3rd 13:40	UNM 25	3-18	Dampier	1:05 Interception							
12:26	UNM 25	10-75	Dampier	4:24 Touchdown							
3:13	UNM 25	3-0	Dampier	1:13 Punt							
2:00	UA 42	3-(-6)	Dampier	1:53 Punt							
4th 10:18	UNM 25	13-75	Dampier	5:34 Touchdown							
2:24	UNM 25	6-24	Dampier	2:24 Game							
Auburn											
Q. Time	Starting YL	PI-Yds	QB	Time Result							
1st 15:00	UNM 25	9-60	Dampier	3:48 Field Goal							
7:45	UNM 25	10-75	Dampier .	3:31 Touchdown							
1:12	UNM 25	2-11	Dampier	0:47 Interception							
2nd 13:34	UNM 25	11-71	Dampier	3:33 Field Goal							
8:35	UNM 8	7-72	Dampier	3:33 Missed FG							
1:26	UNM 20	3-(-1)	Dampier	0:36 Punt							
3rd 9:58	UNM 25	9-50	Dampier	4:25 Interception							
4:44	UNM 26	12-74	Dampier	5:54 Touchdown							
4th 12:08	UNM 25	3-8	Dampier	1:36 Punt							
10:32	UA 32	4-2	Dampier	2:26 Down							
5:51	UNM 25	3-(-8)	Dampier	2:11 Punt							



Opponent Offensive Drives

	nt Offensive	e Drive	S		
Montana S	tate Starting YL	Pl-Yds	QB	Time	Result
1st 13:18	MSU 20	6-21	Mellott	2:41	Fumble
10:28	MSU 30	5-26	Mellott	2:26	Punt
4:48	MSU 25	6-43	Mellott	2:40	Downs
2nd 13:45	MSU 25	6-75	Mellott		ouchdown
9:20	MSU 24	10-76	Mellott		ouchdown
1:33	MSU 25	5-14		0:48	Punt
3rd 14:56	MSU 18	3-(-5)		1:53	Fumble
12:57		10-52		4:46	Downs
4:09	MSU 20	10-80			ouchdown
4th 13:39	MSU 25	6-18		3:18	Downs
6:15	MSU 7	1-93			ouchdown
4:35	MSU 11	11-89			ouchdown
Azizono					
Arizona	Starting YL	Pl-Yds	QB	Timo	Result
Q. Time 1st 12:59	UA 2	3-98	Fafita		ouchdown
7:23	UA 25	3-36 4-75	Fafita		ouchdown
0:52	UA 25 UA 26	6-21	Fafita	1:44	Punt
2nd 13:16	UNM 38	4-2	Fafita		Field Goal
9:12	UA 23	4-15	Fafita		terception
4:45	UA 23	3-78	Fafita		ouchdown
3:22	UNM 45	3-76 8-17	Fafita		Field Goa
3.22 3rd 15:00	UA 40	3-60	Fafita		ouchdown
12:35	UNM 40	1-40	Fafita		ouchdown
7:56	UN 23	1-40 8-77			ouchdown
	UA 23 UA 14				ouchdown
0:07 4th 4:43	UA 14 UNM 48	11-86 4-48	Fafita Fafita		ouchdown
4111 4.43	UIVIVI 40	4-40	railla	2.15	Juciiuowii
Auburn					
	Starting YL				Result
1st 11:03	UNM 32	9-32	H. Brown		ouchdown
4:14	UA 25	7-75	H. Brown		ouchdown
0:25	UNM 33	5-27	H. Brown		Field Goa
2nd 9:57	UA 38	3-0	H. Brown	1:22	Punt
5:02	UA 20		H. Brown	3:36	Fumble
0:50	UA 19	6-42		0:50	Half
3rd 15:00	UA 25	10-75			ouchdown
5:33	UA 39	2-51			ouchdown
4th 4:43	UNM 43	4-43			ouchdown
8:06	UA 30	6-70	H. Brown	2:15 To	ouchdown

6-28 H. Brown 3:40

Game

3:40 UA 40



Came-by-Came Results

	Date	Opponent		Score	Overall	Conf	Time	Attend
Г	08/24/2024	Montana St.	L	31-35	0-1	0-0	3:22	17314
	08/31/2024	at Arizona	L	39-61	0-2	0-0	3:59	44748
	09/14/2024	at Auburn	L	19-45	0-3	0-0	3:44	88043

Team Statistics

	UNM	OPP
Scoring	89	141
Points per game	29.7	47.0
Points Off Turnovers	7	20
First Downs	71	76
Rushing	29	38
Passing	32	33
Penalty	10	5
Rushing Yardage	519	835
Yards gained rushing	548	868
Yards lost rushing	29	33
Rushing attempts	92	113
Average per rush	5.6	7.4
Average per game	173.0	278.3
TDs Rushing	4	9
Passing Yardage	723	862
Comp-Att-Int	64-112-4	57-89-1
Average per pass	6.5	9.7
Average per catch	11.3	15.1
Average per game	241.0	287.3
TDs Passing	5	10
Total offense	1242	1697
Total plays	204	202
Average per play	6.1	8.4
Average per game	414.0	565.7
Kick returns: #-Yards	1-16	11-286
Punt returns: #-Yards	23	5-36
Int returns: #-Yards	1-0	4-31
Kick return average	16.0	26.0
Punt return average	-1.5	7.2
Int return average	0.0	7.8

10	HÜ	
A	1	ã
1	y	

The University of New Mexico

Fumbles-Lost	3-1	8-5
Penalties-Yards	28-207	23-260
Average per game	69.0	86.7
Punts-Yards	11-449	4-188
Average per punt	40.8	47.0
Net punt average	40.0	47.8
Kickoffs-Yards	17-969	26-1620
Average per kick	57.0	62.3
Net kick average	33.6	38.6
Time of possession / game	30:56	29:04
3rd-down conversion	11/34	18/33
3rd-down pct	32%	55%
4rd-down conversion	3/4	2/5
4rd-down pct	75%	40%
Sacks by-Yards	3-14	0-0
Misc Yards	0	0
Touchdowns scored	11	19
Field goals - attempts	4-7	3-3
On-Side kicks	0-1	0-0
Red-zone scores	(11-13) 85%	(11-12) 92%
Red-zone touchdowns	(8-13) 62%	(10-12) 83%
PAT-attempts	(9-9) 100%	(18-18) 100%
2-point conversion-attempts	(1-2) 50%	(0-1) 0%
Attendance	17314	132791
Games / Avg per game	1/17314	2/66396
Neutral site games	-	0/0

Score by Periods

Team	1st	2nd	3rd	4th	ОТ	TOT
New Mexico	34	27	14	14	0	89
Opponents	28	30	35	48	0	141

2024 STARTING LINEUPS

2024 51 OFFENSE	ARTING LIN	EUPS									
orrense OPPONENT	QВ	WR	WR	WR	TE/#WR	RB	LT	LG	E	RG	RT
MSU	Dampier	Wysong	Miller	Trujillo	#Davis	Sanders	Shaw	Beckett	Agnello	Pearce	Unamba
at ARIZ	Dampier	Wysong	Miller	Trujillo	Bruckler	Sanders	Shaw	Beckett	Agnello	Pearce	Unamba
at AUB	Dampier	Wysong	Davis	Medford	Bruckler	Jacobs	Owens	Beckett	Agnello	Pearce	Unamba
FS											
at NMSU											
AFA											
at USU											
at CSU											
WYO											
at SDSU											
WAZZU											
at HAW											
DEFENSE											
OPPONENT	END	DT	DT	END	MIKE	BUCK	FCB	F5	NICKEL	B5	BCB
MSU	Olorunfunmi	Santana	Drake	Lopez	Wilson	Johnson	Watts	Ellis	Arnold III	Avinger	Taylor
at ARIZ	Tuitele	Santana	Drake	Lopez	Wilson	Johnson	Watts	Ellis	Arnold III	Avinger	Taylor
at AUB	Tuitele	Santana	Drake	Lopez	Wilson	Kpai	Pola-Gates	Ellis	N. Williams	Avinger	Taylor
FS											
at NMSU											
AFA											
at USU											
at CSU											
WYO											
at SDSU											
WAZZU											
at HAW											



Individual Statistics

Rushing

Player	gp	att	gain	loss	net	avg	td	lg	avg/g
Devon Dampier	3	23	196	1	195	8.5	3	26	65.0
Eli Sanders	3	40	198	10	188	4.7	0	36	62.7
Javen Jacobs	3	10	71	3	68	6.8	0	32	22.7
NaQuari Rogers	3	13	48	1	47	3.6	1	11	15.7
Luke Wysong	3	3	22	0	22	7.3	0	8	7.3
Sol-Jay Maiava-Peters	2	1	12	0	12	12.0	0	12	6.0
Isaiah Chavez	2	2	1	14	-13	-6.5	0	1	-6.5
Total	3	92	548	29	519	5.6	4	36	173.0
Opponents	3	113	868	33	835	7.4	9	93	278.3

Punt Returns

Player	no.	yds	avg	td	lg
Javen Jacobs	2	-3	-1.5	0	2
Total	2	-3	-1.5	0	2
Opponents	5	36	7.2	0	12

Interceptions

Player	no.	yds	avg	td	lg
Christian Ellis	1	0	0.0	0	0
Total	1	0	0.0	0	0
Opponents	4	31	7.8	0	19

Passing

Player	gp	effic	comp-att-int	pct	yds	td	lg	avg/g
Devon Dampier	3	119.0	64-112-4	57.1	723	5	55	241.0
Total	3	119.0	64-112-4	57.1	723	5	55	241.0
Opponents	3	180.2	57-89-1	64.0	862	10	78	287.3

Kick Returns

Player	no.	yds	avg	td	lg
Luke Wysong	1	16	16.0	0	16
Total	1	16	16.0	0	16
Opponents	11	286	26.0	0	66

Receiving

Receiving							
Player	gp	no.	yds	avg	td	lg	avg/g
Luke Wysong	3	20	281	14.1	1	53	93.7
Ryan Davis	3	12	152	12.7	0	55	50.7
Trace Bruckler	3	10	69	6.9	1	12	23.0
Javen Jacobs	3	8	77	9.6	0	33	25.7
Caleb Medford	3	4	61	15.3	2	41	20.3
Nic Trujillo	3	4	24	6.0	0	12	8.0
Eli Sanders	3	3	44	14.7	0	31	14.7
Sol-Jay Maiava-Peters	2	1	1	1.0	0	1	0.5
Shawn Miller	3	1	8	8.0	0	8	2.7
NaQuari Rogers	3	1	6	6.0	1	6	2.0
Total	3	64	723	11.3	5	55	241.0
Opponents	3	57	862	15.1	10	78	287.3

Fumble Returns

Player	no.	yds	avg	td	lg
Christian Ellis	1	41	41.0	1	41
Noah Avinger	1	13	13.0	1	13
Gabriel Lopez	1	0	0.0	0	0
Luke Wysong	1	0	0.0	0	0
Hyrum Hatch	1	0	0.0	0	0
Total	5	54	10.8	2	41
Opponents	1	0	0.0	0	0



individual Statistics

Scoring

				PAT	•				
Player	td	fg	kick	rush	rcv	pass	dxp	saf	pts
Luke Drzewiecki	-	4-7	9-9	-	-	-	-	-	21
Devon Dampier	3	-	-	-	-	1	-	-	18
Caleb Medford	2	-	-	-	-	-	-	-	12
NaQuari Rogers	2	-	-	-	-	-	-	-	12
Luke Wysong	1	-	-	-	-	-	-	-	6
Trace Bruckler	1	-	-	-	-	-	-	-	6
Noah Avinger	1	-	-	-	-	-	-	-	6
Christian Ellis	1	-	-	-	-	-	-	-	6
Eli Sanders	-	-	-	-	1	-	-	-	2
Total	11	4-7	9-9	0	1	1	0	0	89
Opponents	19	3-3	18-18	0	0	0	0	0	141

Field Goals

Player	fg	pct.	01-19	20-29	30-39	40-49	50-99	lg blk
Luke Drzewiecki	4-7	57.1	0-0	2-2	1-3	1-2	0-0	45 0
Opponents	3-3	100.0	0-0	1-1	0-0	1-1	1-1	54 0

FG Sequence

Team Name	New Mexico	Opponents
Auburn	(33),(21),37	(24)
Arizona	(20)	(54),(46)
Montana St.	(45),35,42	

Numbers in (parentheses) indicate field goal was made

All Purpose

Player	g	rush	rcv	pr	kr	ir	total	avg/g
Luke Wysong	3	22	281	0	16	0	319	106.3
Eli Sanders	3	188	44	0	0	0	232	77.3
Devon Dampier	3	195	0	0	0	0	195	65.0
Ryan Davis	3	0	152	0	0	0	152	50.7
Javen Jacobs	3	68	77	-3	0	0	142	47.3
Trace Bruckler	3	0	69	0	0	0	69	23.0
Caleb Medford	3	0	61	0	0	0	61	20.3
NaQuari Rogers	3	47	6	0	0	0	53	17.7
Nic Trujillo	3	0	24	0	0	0	24	8.0
Sol-Jay Maiava-Peters	2	12	1	0	0	0	13	6.5
Shawn Miller	3	0	8	0	0	0	8	2.7
Isaiah Chavez	2	-13	0	0	0	0	-13	-6.5
Total	3	519	723	-3	16	0	1255	418.3
Opponents	3	835	862	36	286	31	2050	683.3

Total Offense

Player	g	plays	rush	pass	total	avg/g
Devon Dampier	3	135	195	723	918	306.0
Eli Sanders	3	40	188	0	188	62.7
Javen Jacobs	3	10	68	0	68	22.7
NaQuari Rogers	3	13	47	0	47	15.7
Luke Wysong	3	3	22	0	22	7.3
Sol-Jay Maiava-Peters	2	1	12	0	12	6.0
Isaiah Chavez	2	2	-13	0	-13	-6.5
Total	3	204	519	723	1242	414.0
Opponents	3	202	835	862	1697	565.7

Punting

Player	no.	yds	avg	lg	tb	fc	i20	50+	blk
Aaron Rodriguez	11	449	40.8	54	1	0	3	2	0
Total	11	449	40.8	54	1	0	3	2	0
Opponents	4	188	47.0	52	0	2	4	1	0

Kickoffs

KICKUIIS								
Player	no.	yds	avg	tb	ob	retn	net	ydln
Charles Steinkamp	17	969	57.0	4	0			
Total	17	969	57.0	4	0	11	33.6	31
Opponents	26	1620	62.3	24	0	2	38.6	26



Individual Defensive Statistics

Team Defense

				Tac	kles		Sacks	Pass	defen	se	Fumble	es	blk	(d
##	Player	gp	ua	а	tot	tfl/yds	no-yds	int-yds	brup	qbh	fr-yds	ff	kick	saf
1	Noah Avinger	3	18	11	29				3		1-13			
8	Christian Ellis	3	12	11	23	1-2		1-0	1	1	1-41			
13	Bryson Taylor	3	8	7	15				6					
0	Bobby Arnold III	3	5	9	14	1-1								
24	Jayden Wilson	3	7	6	13	2-11	1-9					2		
33	Randolph Kpai	3	8	3	11					2				
45	Kyler Drake	3	4	5	9									
99	Bryce Santana	3	3	6	9	0.5-1	•							
22	Dimitri Johnson	3	4	4	8					1				
34	Noa Pola-Gates	2	6	2	8				2					
89	Moso'oipala Tuitele	3	2	5	7	1.5-3	1-2			2				
9	Gabriel Lopez	3	4	3	7	2-4	1-3		1		1-0	1		
20	Dereck Moore	3	1	5	6									
97	Devin Brandt-Epps	3	5	1	6	1-4								
28	Nigel Williams	3	2	3	5							1		
18	Cameron Watts	3		5	5									
55	Antoineo Harris Jr.	1	3		3	2-4								
3	David Murphy	3	1	2	3									
17	Okiki Olorunfunmi	3	2	1	3									
7	Tyler Kiehne	3		2	2									
36	Hunter Wiggins	2	1	1	2									
12	Pierre Kemeni	3	1	1	2									
32	Skylar Cook	2		2	2									
96	Garrison Walker	3		2	2									
25	Hyrum Hatch	3		1	1						1-0			
76	Wallace Unamba	3	1		1									
6	Eli Sanders	3	1		1									
11	Mihalis Santorineos	2		1	1									
14	Shawn Miller	3		1	1									
5	Trace Bruckler	3		1	1									
15	Luke Wysong	3		1	1						1-0			
77	Ishmael Az-Zahir	1	1		1									
39	Dominic Tatum	2	1		1									
	Totals	3	101	102	203	11-30	3-14	1-0	13	6	5-54	4	0	0
	Opponents	3	99	74	173	9-15	0-0	4-31	12	22	1-0	0	0	0



Game-By-Game Rushing/Receiving

Rushing

Player	No-Yds/TD	MSU	UA	AU
Eli Sanders	40-188/0	17-87/0	16-29/0	7-72/0
Devon Dampier	23-195/3	3-34/1	15-130/2	5-31/0
NaQuari Rogers	13-47/1	6-26/0	2-10/0	5-11/1
Javen Jacobs	10-68/0	2-5/0	4-40/0	4-23/0
Luke Wysong	3-22/0	-	-	3-22/0
Isaiah Chavez	213/0	DNP	1-1/0	114/0
Sol-Jay Maiava-Peters	1-12/0	DNP	-	1-12/0

Receiving

receiving				
Player	No-Yds/TD	MSU	UA	AU
Luke Wysong	20-281/1	6-95/0	8-129/1	6-57/0
Ryan Davis	12-152/0	3-21/0	3-31/0	6-100/0
Trace Bruckler	10-69/1	4-34/1	4-23/0	2-12/0
Javen Jacobs	8-77/0	1-6/0	3-11/0	4-60/0
Caleb Medford	4-61/2	1-7/0	1-9/1	2-45/1
Nic Trujillo	4-24/0	2-1/0	1-11/0	1-12/0
Eli Sanders	3-44/0	-	2-39/0	1-5/0
Shawn Miller	1-8/0	1-8/0	-	-
NaQuari Rogers	1-6/1	-	1-6/1	-
Sol-Jay Maiava-Peters	1-1/0	DNP	1-1/0	-



Game-By-Game Passing

#4 Devon Dampier	Comp	Att	Int	Pct	Yards	TD	Long	Sacked	Effic.
Montana St.	18	26	0	69.2	172	1	53	0-0	137.5
Arizona	24	42	2	57.1	260	3	31	0-0	123.2
Auburn	22	44	2	50.0	291	1	55	0-0	104.0
Totals	64	112	4	57.1	723	5	55	0-0	119.0



New Mexico Came-By-Came

		R	tushi	ng		F	Receiv	ving	ı	Pas	sing		T	(ick	Retu	'ns	Pur	it Re	turns	tot
Date	Opponent	no.	yds	td	lg	no.	yds	td	lg	cmp-att-int	yds	td	lg n). y	yds td	lg	no.	yds t	d Ig	off
08/24/2024	Montana St.	28	152	1	36	18	172	1	53	18-26-0	172	1 5	3	0	0 0	0	0	0	0 0	324
08/31/2024	at Arizona	38	210	2	32	24	260	3	31	24-42-2	260	3 3	1	0	0 0	0	1	2	0 2	470
09/14/2024	at Auburn	26	157	1	20	22	291	1	55	22-44-2	291	1 5	5	1	16 0	16	1	-5	0 0	448
New Mexic	0	92	519	4	36	64	723	5	55	64-112-4	723	5 5	5	1	16 0	16	2	-3	0 2	1242
Opponents		113	835	9	93	57	862	10	78	57-89-1	862	10 7	8 1	1 2	86 0	66	5	36	0 12	1697

New Mexico Averages

Games	Avg/ rush	Avg/ catch	Pass effic	KR avg	PR avg	All purpose avg/game	Total offense avg/game
3	5.6	11.3	119.0	16.0	-1.5	418.3	414.0

			Ta	ackles	3	Sacks	Fι	ımble	Pass I	Defe	ıse	blkd	PAT a	ttem	ots		off	
Date	Opponent	ua	a	total	tfl-yds	no-yds	ff	fr-yds	int-yds	qbh	brup	kick	kick	rush	rcv	saf	t/o	pts
08/24/2024	Montana St.	39	46	85	4.0-15	3-14	2	2-54	0-0	6	2	0	4-4	0	0	0	0	31
08/31/2024	at Arizona	19	44	63	2.0-6	0-0	0	1-0	1-0	0	7	0	4-4	0	1	0	7	39
09/14/2024	at Auburn	43	12	55	5.0-9	0-0	2	2-0	0-0	0	4	0	1-1	0	0	0	0	19
New Mexic	0	101	102	203	11.0-30	3-14	4	5-54	1-0	6	13	0	9-9	0	1	0	7	89
Opponents		99	74	173	9.0-15	0-0	0	1-0	4-31	22	12	0	18-18	0	0	0	20	141

					Punt	ing					Field	d Goa	ls		Kid	koffs		
Date	Opponent	no.	yds	avg	long	blkd	tb	fc	50+	i20	md-att	long	blkd	no.	yds	avg	tb	ob
08/24/2024	Montana St.	4	166	41.5	54	0	1	0	1	1	1-3	45	0	6	369	61.5	3	0
08/31/2024	at Arizona	4	166	41.5	54	0	0	0	1	2	1-1	20	0	6	366	61.0	1	0
09/14/2024	at Auburn	3	117	39.0	43	0	0	0	0	0	2-3	33	0	5	234	46.8	0	0
New Mexico	0	11	449	40.8	54	0	1	0	2	3	4-7	45	0	17	969	57.0	4	0
Opponents		4	188	47.0	52	0	0	2	1	4	3-3	54	0	26	1620	62.3	24	0



Opponent Came-By-Came

		R	tushi	ng		F	Recei	ving		Pas	sing		Ki	ck Re	tur	ns	Pur	nt Re	turn	s	tot
Date	Opponent	no.	yds	td	lg	no.	yds	td	lg	cmp-att-int	yds	td I	gno	yds	td	lg	no.	yds	t d	g	off
08/24/2024	Montana St.	47	362	3	93	21	205	2	37	21-32-0	205	2 3	7 3	50	0	20	2	19	0 1	2	567
08/31/2024	at Arizona	26	205	4	51	19	422	4	78	19-31-1	422	4 7	3 5	125	0	40	2	15	0	8	627
09/14/2024	at Auburn	40	268	2	31	17	235	4	50	17-26-0	235	4 5	о з	111	0	66	1	2	0	2	503
Opponents		113	835	9	93	57	862	10	78	57-89-1	862	10 7	3 11	286	0	66	5	36	0 1	2	1697
New Mexic	0	92	519	4	36	64	723	5	55	64-112-4	723	5 5	5 1	16	0	16	2	-3	0	2	1242

Opponents Averages

Games	Avg/ rush	Avg/ catch	Pass effic	KR avg	PR avg	All purpose avg/game	Total offense avg/game
3	7.4	15.1	180.2	26.0	7.2	683.3	565.7

			Ta	ackles	5	Sacks	Fu	ımble	Pass I	Defe	nse	blkd	PAT a	ttempt	ts	off	
Date	Opponent	ua	a	total	tfl-yds	no-yds	ff	fr-yds	int-yds	qbh	brup	kick	kick	rush r	cv	saf t/o	pts
08/24/2024	Montana St.	32	20	52	5.0-7	0-0	0	1-0	0-0	2	2	0	5-5	0	0	0 0	35
08/31/2024	at Arizona	33	40	73	3.0-5	0-0	0	0-0	2-12	14	5	0	7-7	0	0	0 10	61
09/14/2024	at Auburn	34	14	48	1.0-3	0-0	0	0-0	2-19	6	5	0	6-6	0	0	0 10	45
Opponents		99	74	173	9.0-15	0-0	0	1-0	4-31	22	12	0	18-18	0	0	0 20	141
New Mexico	0	101	102	203	11.0-30	3-14	4	5-54	1-0	6	13	0	9-9	0	1	0 7	89

					Punt	ing					Field	d Goa	ls		Kic	koffs		
Date	Opponent	no.	yds	avg	long	blkd	tb	fc	50 +	i20	md-att	long	blkd	no.	yds	avg	tb	ob
08/24/2024	Montana St.	2	91	45.5	52	0	0	2	1	2	0-0	0	0	6	390	65.0	6	0
08/31/2024	at Arizona	1	48	48.0	48	0	0	0	0	1	2-2	54	0	11	715	65.0	11	0
09/14/2024	at Auburn	1	49	49.0	49	0	0	0	0	1	1-1	24	0	9	515	57.2	7	0
Opponents		4	188	47.0	52	0	0	2	1	4	3-3	54	0	26	1620	62.3	24	0
New Mexico	o	11	449	40.8	54	0	1	0	2	3	4-7	45	0	17	969	57.0	4	0



Came-By-Came Comparison

Date	Opponent		Score	Overall	Conf	Time	Attend
08/24/2024	Montana St.	L	31-35	0-1	0-0	3:22	17314
08/31/2024	at Arizona	L	39-61	0-2	0-0	3:59	44748
09/14/2024	at Auburn	L	19-45	0-3	0-0	3:44	88043

			First D	owns		Rushing	Passing		Total Offense	Return	Turn-
Opponent	Score	Total	Rush	Pass	Pen	Number-Yards	Comp-AttInt	Yards	Plays-Yards	Yards	Overs
Montana St.	31-35	19 / 27	9/14	7 / 11	3/2	28-152 / 47-362	18-26-0 / 21-32-0	172 / 205	54-324 / 79-567	54 / 69	1/2
Arizona	39-61	30 / 22	11/9	15 / 12	4/1	38-210 / 26-205	24-42-2 / 19-31-1	260 / 422	80-470 / 57-627	2 / 152	2/2
Auburn	19-45	22 / 27	9 / 15	10 / 10	3/2	26-157 / 40-268	22-44-2 / 17-26-0	291 / 235	70-448 / 66-503	11 / 132	2/2
Totals	89-141	71 / 76	29 / 38	32 / 33	10 / 5	92-519 / 113-835	64-112-4 / 57-89-1	723 / 862	204-1242 / 202-1697	67 / 353	5/6



Came-By-Came Tackles

Total Tackles

Dlavor	S-A	Total	MCII	UA	AU
Player					
Noah Avinger	18-11	29	9-5	1-5	8-1
Christian Ellis	12-11	23	5-6	3-5	4-0
Bryson Taylor	8-7	15	1-4	0-2	7-1
Bobby Arnold III	5-9	14	2-3	2-6	1-0
Jayden Wilson	7-6	13	3-4	0-1	4-1
Randolph Kpai	8-3	11	4-1	2-2	2-0
Kyler Drake	4-5	9	2-2	1-2	1-1
Bryce Santana	3-6	9	2-2	0-3	1-1
Noa Pola-Gates	6-2	8	DNP	4-2	2-0
Dimitri Johnson	4-4	8	2-2	0-1	2-1
Gabriel Lopez	4-3	7	3-1	1-1	0-1
Moso'oipala Tuitele	2-5	7	1-1	0-4	1-0
Devin Brandt-Epps	5-1	6	1-0	1-0	3-1
Dereck Moore	1-5	6	0-1	0-1	1-3
Nigel Williams	2-3	5	0-2	0-1	2-0
Cameron Watts	0-5	5	0-4	0-1	-
Antoineo Harris Jr.	3-0	3	DNP	DNP	3-0
Okiki Olorunfunmi	2-1	3	2-1	-	-
David Murphy	1-2	3	1-2	-	-
Pierre Kemeni	1-1	2	-	1-1	-
Hunter Wiggins	1-1	2	DNP	1-0	0-1
Tyler Kiehne	0-2	2	0-1	0-1	-
Skylar Cook	0-2	2	0-1	0-1	DNP
Garrison Walker	0-2	2	-	0-2	-
Eli Sanders	1-0	1	-	1-0	-
Dominic Tatum	1-0	1	-	1-0	DNP
Wallace Unamba	1-0	1	-	-	1-0
Ishmael Az-Zahir	1-0	1	1-0	DNP	DNP
Trace Bruckler	0-1	1	-	0-1	-
Mihalis Santorineos	0-1	1	-	0-1	DNP
Shawn Miller	0-1	1	0-1	-	-
Luke Wysong	0-1	1	0-1	-	-
Hyrum Hatch	0-1	1	0-1	-	-

NDIVIDUAL

50-YARD TOUCHDOWN RUN

New Mexico: 64, Andrew Henry vs. Utah State (11/24/2023) Opponent: 51, Quali Conley, Arizona (8/31/2024)

New Mexico: 75, Bobby Cole vs. UNLV (11/6/2021) Opponent: 93, Adam Jones, Montana State (8/24/2024)

70-YARD RECEPTION

New Mexico: 78, Duece Jones from Dylan Hopkins vs. Tennessee Tech (9/9/2023) Opponent: 78, Terairoa McMillan from Noah Fafita, Arizona (8/31/2024) **30 RUSHING ATTEMPTS**

New Mexico: 31, Jacory Croskey-Merritt vs. Utah State (11/24/2023) Opponent: 33, Xavien Valladay, Wyoming (10/19/2019)

150 YARDS RUSHING

New Mexico: 233, Jacory Croskey-Merritt vs Utah State (11/24/2023)

Opponent: 152, Jarquez Hunter, Auburn (9/14/2024) 200 YARDS RUSHING

New Mexico: 233, Jacory Croskey-Merritt vs Utah State (11/24/2023) Opponent: 253, Jonathan Taylor, Wisconsin (9/8/2018)

TWO PLAYERS, 100 + YARDS RUSHING

New Mexico: Tyrone Owens (164), Daryl Chestnut (145) & Lamar Jordan (116) vs. UNLV (11/17/2017)

Opponent: Adam Jones (167), Scottre Humphrey (140), Montana State (8/24/2024)

THREE PLAYERS, 100 + YARDS RUSHING

New Mexico: Tyrone Owens (164), Daryl Chestnut (145) & Lamar

Jordan (116) vs. UNLV (11/17/2017)

Opponent: Marvin Kinsey (127), Izzy Matthews (107) & Dalyn Dawkins (102), Colorado State (11/19/2016)

30 PASS COMPLETIONS

New Mexico: 30, B.R. Holbrook vs. Texas Tech (9/11/2010) Opponent: 33, Brayden Schager, Hawai'i (10/21/2023)

50 PASS ATTEMPTS

New Mexico: 50, B.R. Holbrook vs. Texas Tech (9/11/2010) Opponent: 52, Bryaden Schager, Hawai'i (10/21/2023)

300 YARDS PASSING

New Mexico: 381, Terry Wilson vs. New Mexico State (9/11/2021) Opponent: 422, Noah Fafita, Arizona (8/31/2024)

400 YARDS PASSING

New Mexico: 408, Casey Kelly vs. UNLV (11/1/2003) Opponent: 422, Noah Fafita, Arizona (8/31/2024)

100 YARDS RUSHING & PASSING

New Mexico: Devon Dampier (130 rushing, 260 passing) at Arizona

(8/31/2024)

Opponent: Levi Williams (153 rushing, 198 passing), Utah State (11/24/2023)

500 YARDS TOTAL OFFENSE

New Mexico: 594, Jeremy Leach vs. Utah (11/11/1989) Opponent: 527, Derek Carr, Fresno State (11/23/2013)

10 PASS RECEPTIONS

New Mexico: 11, Ty Kirk vs. New Mexico State (10/1/2011) Opponent: 10, Terairoa McMillan, Arizona (8/31/2024)

150 YARDS RECEIVING

New Mexico: 209, Deon Long vs. Sam Houston State (9/24/2011)

Opponent: 304, Terairoa McMillan, Arizona (8/31/2024)

2+ PLAYERS, 100 + YARDS RECEIVING

New Mexico: Deon Long (209) & Ty Kirk (127) vs. Sam Houston State (9/24/2011)

Opponent: Bailey Gaither (208) & Tre Walker (107), San José State (10/31/2020)

SCORED THREE TOUCHDOWNS

New Mexico: 3, Jacory Croskey-Merritt vs. Tennessee Tech (9/9/2023)
Opponent: 4, Terairoa McMillan, Arizona (8/31/2024)

FOUR TOUCHDOWN PASSES

New Mexico: 4, Dylan Hopkins vs. Tennessee Tech (9/9/2023)

Opponent: 5, Conner Weigman, Texas A&M (9/2/2023)

FOUR RUSHING TOUCHDOWNS

New Mexico: 4, Ahmari Davis at New Mexico State (9/15/2018) Opponent: 4, Brad Roberts, Air Force (11/20/2020)

THREE TOUCHDOWN RECEPTIONS

New Mexico: 3, Deon Long vs. Sam Houston State (2011) Opponent: 4, Terairoa McMillan, Arizona (8/31/2024)

FIVE FIELD GOALS

New Mexico: 5, James Aho vs. Arizona (2008) Opponent: 5, Cayden Camper, Colorado State (10/16/2021)

50-YARD FIELD GOAL

New Mexico: 51, George Steinkamp vs. UTEP (9/17/2022)

Opponent: 54, Tyler Loop (8/31/2024)

TWO INTERCEPTIONS

New Mexico: 2, Jermarius Lewis vs. Hawai'i (10/21/2023) **Opponent:** 2, Tariq Thompson, San Diego State (11/24/2017)

TWO FUMBLE RECOVERIES

New Mexico: 2, Adebayo Soremekun vs. San Diego St. (11/3/2018) Opponent: 2, Sonatane Lui, Boise State, 11/16/2019

PUNT RETURN FOR TOUCHDOWN (no block)

New Mexico: 63 yards, Luke Wysong vs. Colorado St. (10/16/2021) Opponent: 44 yards, Tyson Thompson, Houston Baptist (9/2/2021)

TWO PUNT RETURNS FOR TOUCHDOWN (no block)

New Mexico: Has not occurred

Opponent: 64 yards, 61 yards Cliff Harris, Oregon (2010)

TWO BLOCKED PUNTS FOR TOUCHDOWN

New Mexico: Has not occurred

Opponent: Boise State (7 yards for Tyreque Jones; 6 yards for

Dylan Herberg, 11/20/2021) KICKOFF RETURN FOR A TOUCHDOWN

New Mexico: 100 yards, Christian Washington vs. Boise State (9/9/2022)

Opponent: 100 yards, Mike Edwards, Hawai'i (10/13/2012)

INTERCEPTION RETURN FOR TOUCHDOWN New Mexico: 22 yards, Reco Hannah vs. UTEP (9/17/2022) Opponent: 43 yards, Richard Toney, Jr., Nevada (10/28/2023)

BLOCKED PAT

New Mexico: Adebayo Soremekun at San José State (10/4/2019)

Opponent: DeVonne Harris, Wyoming (9/30/2023)

BLOCKED FIELD GOAL

New Mexico: Tavian Combs at Texas A&M (9/2/2023) Opponent: Michael Purcell, Air Force (11/20/2020) **BLOCKED FIELD GOAL RETURN**

New Mexico: 45 yards, Anthony Hooks vs. UTEP (2010)

Opponent: Houston **BLOCKED PUNT**

New Mexico: Victor James at San Diego State (10/31/2009) Opponent: Keynan Higgins, San Jose State (10/14/2023 - Recov-

ered by Justin Stearns, returned 7 yards for TD)

FUMBLE RETURN FOR A TOUCHDOWN

New Mexico: 13 yards, Noah Avinger vs. Montana State (8/24/2024)

Opponent: 55 yards, Hunter Reynolds, Utah State (11/26/2022)

DEFENSIVE TWO-POINT CONVERSION

New Mexico: Jalin Burrell vs. New Mexico State (9/9/2017)

Opponent: Jakorey Hawkins, Wyoming (9/30/2023)

TĖAM

OVERTIME GAME

1 OT - W 34-31 at UMass (9/23/2023) 2 OT - L 41-44 Utah State (11/24/2023) 3 OT - W 39-36 Utah State (9/12/1998)

New Mexico: 41-0vs Maine (9/3/2022); FBS: 24-0vs. Wyoming (10/4/2008)

Opponent: 38-0, at LSU (9/24/2022)

50 POINTS

New Mexico: 56 vs. Tennessee Tech (9/9/2023)

Opponent: 61, Arziona (8/31/2024)

60 RUSHING ATTEMPTS

New Mexico: 60 at UNLV (10/6/2018) Opponent: 70, Air Force (11/12/2022)

300 YARDS RUSHING

New Mexico: 362, Montana State (8/24/2024) Opponent: 302, Utah State (11/24/2023)

The University of New Mexico **400 YARDS RUSHING**

New Mexico: 482, UNLV (11/17/2017) Opponent: 423, Air Force (11/12/2022)

FOUR RUSHING TDS

New Mexico: 4, Utah State (11/24/2023) **Opponent:** 4, Utah State (11/24/2023) 300 YARDS PASSING

New Mexico: 317 at Nevada (10/28/2023) Opponent: 422, Arizona (8/31/2024)

400 YARDS PASSING

New Mexico: 434 vs. Sam Houston State (9/24/2011)

Opponent: 422, Arizona (8/31/2024)

FOUR PASSING TDS

New Mexico: 4, Tennessee Tech (9/9/2023) Opponent: 4, Auburn (9/14/2024) **500 YARDS TOTAL OFFENSE**

New Mexico: 539, Utah State (11/24/2023) Opponent: 503, Auburn (9/14/2024)

30 FIRST DOWNS

New Mexico: 30, Arizona (8/31/2024) Opponent: 30. Utah State (11/24/2023)

INTERCEPTED FIVE PASSES

New Mexico: 5 at New Mexico State (9/15/2018)

Opponent: 5, Wyoming (10/28/2017)

100 YARDS IN PENALTIES New Mexico: 112, at Auburn (9/14/2024)

Opponent: 100, Arizona (8/31/2024) **NO PENALTIES**

New Mexico: Air Force (11/10/2018) **Opponent**: Air Force (10/23/2008)

LOST FIVE FUMBLES

New Mexico: 5 vs. Brigham Young (10/25/1984)

Opponent: 5, Air Force (10/25/2007) **FAILED TO GAIN 100 YARDS RUSHING** New Mexico: 83, at Nevada (10/28/2023) Opponent: 34, Fresno State (11/18/2023) FAILED TO GAIN 100 YARDS PASSING New Mexico: 42, Utah State (11/5/2022) Opponent: 96, Maine (9/3/2022)

FAILED TO GAIN 200 YARDS TOTAL OFFENSE New Mexico: 172, Air Force (11/12/2022)

Opponent: 118, Maine (9/3/2022) RECORDED A SAFETY

New Mexico: Jermane Conyers tackled Utah State's Derrick Thompson

in the end zone after a fumbled handoff (10/27/2018)

Opponent: Int. Grounding in end zone, New Mexico St. (9/11/2021)

NO PUNTS

New Mexico: vs. Colorado State (11/16/2013)

Opponent: UMass (9/23/2023) SCORED TDS ON OFFENSE, DEFENSE AND SPECIAL TEAMS

New Mexico: vs. ULM (10/22/2016)

Opponent: Utah (9/18/2010) (Non-Traditional), Utah State (11/5/2022 - Fake FG for ST TD)

100, Ivory McCann, Texas Tech (2001)

TOP MARKS BY UNM OPPONENTS US. LOBOS

INDIVIDUAL	TEAM	INDIVIDUAL	TEAM
First Downs	40, Boise State (11/14/2015)	INTs	3, Gerald Campbell, UTEP (1950)
Rushing Att.	47, Steve Bartalo, CSU (1985)		3, Gene Franz, BYU (1962)
	82, Air Force (1987)		3, Derwin Gray, BYU (1990)
Rushing Yards	325, Andre Davis, TCU (1994)		7, UTEP (1950)
	646, Air Force (1987)		7, West Texas (1950)
Long TD	94, Alvester Alexander, Wyoming (2010)		7, Arizona (1953)
Rushing TDs	6, Kapri Bibbs, Colorado State (2013)	Rec. Yards	304, Terairoa McMillan, Arizona (8/31/2024)
	10, Air Force (1987)	Receptions	22, Jay Miller, BYU (1973)
Pass Att.	75, Brett Rypien, Boise State (11/14/2015)	TD Rec.	4, Terairoa McMillan (8/31/2024)
	75, Boise State (11/14/2015)		4, Kirk Pendleton, BYU (1983)
Pass Comp.	47, Chase Holbrook, New Mexico St. (2007)		4, Roger Garidel, Utah (1971)
	47, New Mexico St. (2007)	INT Return	100, Larry Durham, UTEP (1962)
Passing Yards	585, Robbie Bosco, BYU (1985)	Field Goals	5, Hawai'i (1981)
	585, BYU (1985)		5, Washington St. (2003)
Long Pass	98, Jack Steptoe from Dan Hagemann, Utah (1976)	Long FG	56, Owen Pochman, BYU (2000)
Total Plays	84, Brad Smith, Missouri (2005)	Punts	13, Lonnie Crittenden, UTEP (1962)
	105, Missouri (2005)		13, UTEP (1962)
Total Off.	592, Robbie Bosco, BYU (1985)		13, UTEP (1983)
	822, Fresno State (2013)	Long Punt	89, Jeff Babcock, Colorado St. (2004)
TD Passes	7, Derek Carr, Fresno State (2013)	Punt Return	95, Morris Owens, Arizona St. (1972)
	7, Fresno State (2013)	KO Return	100, Cedric Johnson, UTEP (1996)

7, UTEP (1967)





35 Game 1: 8/24/2024 Albuquerque, N.M. 31 Att: 17,314

ALBUQUERQUE, N.M. --- Montana State outscored New Mexico 21-0 in the final quarter as the No. 4 FCS Bobcats defeated the Lobos. The Bobcats got the winning score on a 4-yard Scottre Humphrey run with 10 seconds left in the game. That score gave MSU its first lead of the game.

Until that fourth quarter, it was a stellar performance by the Lobos, which got two touchdowns by the offense and two by the defense to take a 31-14 lead. The Lobos scored twice on fumble recoveries, the first time that has happened in at least 50 years.

The Lobos got into Montana State territory on the opening possession but had to punt, but the defense ended up scoring first. On second down from midfield, Jayden Wilson sacked Tommy Mellott, who fumbled, and the ball bounced right to Christian Ellis, who raced 41 yards for his first career touchdown. Luke Drzewiecki added a 45-yard field goal later in the quarter and UNM led 10-0 at the break.

It was 17-0 after Devon Dampier hit Trace Bruckler for a 12-yard touchdown and just 1:15 into the second quarter UNM led 17-0. After that, Montana State started to get its offense in gear, and they got on the board with a 5-yard pass from Mellott to Rylan Schlepp. That was the first of five 75-yard touchdown drives for the Bobcats.

Mellott threw a second TD, this to an open Ty McCullouch to make it 17-14, but UNM answered as Dampier scored untouched from 24 yards out on a drive in which UNM never faced a third down. That made it 24-14, and it staved that way into halftime.

UNM's only score in the second half came on the opening drive for Montana State when Gabe Lopez sacked Mellott and knocked the ball loose with Noah Avinger picking it up and scurrying 13 yards for a second defensive touchdown. That made it 31-14 and set up the fateful fourth quarter.

The Bobcats, after getting stopped by Ellis and Bobby Arnold III on the fourth-and-1 at the Lobo 25 in the third quarter, opened the fourth with a 15-yard run by Mellott.

UNM drove from its 25 to the Bobcat 23-yard line, but on third-and-5, Eli Sanders lost two yards and with the wind suddenly whipping to 40 miles per hour, Drzewiecki missed his second field goal of the game. In the end, UNM's defense got a stop as Ellis and Randolph Kpai got in Mellott's face and forced an incompletion from the Bobcat 42. UNM had the ball up 10 in MSU territory with just 6:15 to go.

However UNM couldn't kill much clock and on third down, Luke Wysong dropped an out-pattern that had the first down and a lot more, forcing UNM to punt. On the second play of the drive, Adam Jones went around the left end and raced 93 yards for the second-longest rushing touchdown in MSU history, and the second-longest one given up by UNM. That made it 31-28 with 4:35 left.

UNM again got the ball back, and picked up one first down, but another critical third-down drop, this by Caleb Medford, force a punt. A catch there would have forced MSU to use its final timeout with the two-minute warning and at worst-case gotten the ball back with under 30 seconds. Instead, a Rodriguez punt meant the Bobcats would start with 1:59 left at its 11.

The key plays on the drive were a pair of third-down conversions. The first was a broken play that went for 37 yards and put the Bobcats in field goal territory. The second came on third-and -6 from the Lobo 16 and set up MSU at the 4, where they took the lead on the next play.

Team	1st	2nd	3rd	4th	Total
FCS No. 4 Montana State	0	14	0	21	35
New Mexico	10	14	7	0	31

SCORING SUMMARY

Team	Qtr	Time	Scoring Play	Plays-Yds, TOP	MSU-UNM
UNM	1	10:37	Christian Ellis 41 fumble return (Luke Drzewiecki kick)		0-7
UNM	1	4:49	Drzewiecki 45 FG	7-67, 3:13	0-10
UNM	2	13:45	Trace Bruckler 12 pass from Devon Dampier (Drzewiecki kick)	8-68, 3:23	0-17
MSU	2	10:36	Rylan Schlepp 5 pass from Tommy Mellott (Myles Sansted kick	6-75, 3:09	7-17
MSU	2	4:37	Ty McCollouch 17 pass from Mellott (Bond kick)	10-76, 4:43	14-17
UNM	2	1:33	Dampier 24 run (Drzewiecki kick)	9-75, 3:04	14-24
UNM	3	13:03	Noah Avinger 13 fumble return (Drzewiecki kick)		14-31
MSU	4	13:39	Mellott 15 run (Sansted kick)	10-80, 5:30	21-31
MSU	4	4:35	Adam Jones 93 run (Sansted kick)	1-93, 0:37	28-31
MSU	4	0:10	Scottre Humphrey 4 run (Sansted kick)	11-89, 1:49	35-31

TIME DETAILS

Kickoff time: 2:05 PM End of Game: 5:28 PM Total elapsed: 3:21

	Montana State	New Mexico
First Downs	27	19
Rushes-Yards	47-362	28-152
C-A-I-Yards	21-32-0	18-26-0
Plays-Total Offense	79-567	54-324
Fumbles-Lost	2-2	1-1
Penalties-Yards	6-72	4-30
Punts-Avg	2-45.5	4-41.5
Time of Possession	34:40	25:20
3rd Downs	6-12	1-8
4th Downs	0-3	0-0

Passing: MSU-Tommy Mellott 21-32-0-205; UNM-Devon Dampier 18-26-0-172

Rushing: MSU-Adam Jones 17-167, Scottre Humphrey 19-140, Tommy Mellott 9-30, Ty McCollouch 2-25; UNM-Eli Sanders 17-87, Devon Dampier 3-34, NaQuari Rogers 6-26, Javen Jacobs 2-5.

Receiving: MSU-Ty McCullouch 7-66, Lonyatta Alexander 5-58, Rohan Jones 3-25, Adam Jones 2-10, Hunter Provience 1-25, Ryan King 1-9, Taco Dowler 1-7, Rylan Schlepp 1-5; UNM-Luke Wysong 6-95, Trace Bruckler 4-34, Ryan Davis 3-21, Nic Trujillo 2-1, Shawn Miller 1-8, Caleb Medford 1-7, Javen Jacobs 1-6.



39 61

Game 2: 8/31/2024 Tucson, Ariz. Att: 44,748

TUCSON, Ariz. --- No. 21 Arizona scored two touchdowns in the opening 2:34 of the second half to give itself some breathing room and New Mexico couldn't ever quite close the gap as the Wildcats outlasted the Lobos 61-39 at Arizona Stadium. The loss dropped UNM to 0-2 on the year while Arizona started 1-0.

The loss spoiled a brilliant offensive day for UNM as Devon Dampier and Luke Wysong both had career days, but there was no stopping Terairoa McMillan, who had 10 catches for an Arizona record 304 yards and four touchdowns. The 304 yards were the most ever allowed by UNM, besting the 281 by Marshall Sperbeck of Boise State, who did that on 14 catches on November 14, 2015 in UNM's 31-24 win over the Broncos.

The Lobos went toe-to-toe with the Wildcats in the first half in what was a back-and-forth affair in the opening 30 minutes. Arizona scored on a 69-yard pass from Fafita to McMillan in what was the start of a career-day for him. However, UNM had an answer as Dampier led the Lobos right down the field, and two highlight reel catches by Luke Wysong, the last from 16 yards out tied the game at 7-7.

After Arizona responded with another Fifita to McMillan scoring strike, this from 17 yards, UNM again answered with Naquari Rogers scoring his first UNM touchdown on a short pass from Dampier. That made it 14-14 at the break. After the teams traded field goals at the start of the third, UNM got a stop when Noa Pola-Gates, who played terrific with two pass breakups, forced a tipped pass that Christian Ellis picked off. That led to a Dampier 13 yard touchdown run and a 24-17.

That lead was short-lived as Fifita had time and hit a crossing McMillan for his third touchdown of the half, this time going for a 78-yard catch and run for a 24-24 tie. A late 46-yard field goal by Tyler Loop gave the 'Cats a 27-24 lead at the break. The Wildcats opened the second half with the ball and on a third-and-1 from midfield, Quali Conley raced 51 yards for a touchdown and a 34-24 lead. The back-breaker came when a Dampier pass went off the hands of a Lobo receiver and into the waiting arms of Treydan Stukes. Arizona took that interception and turned it into six when McMillan caught his fourth TD on the next pass, this from 40 yards out for a 41-24 lead.

Dampier led UNM right back and got UNM within 10 with some nifty work. He hit Nic Trujillo to move the **sticks** on third down, and then eventually scored his second rushing touchdown when he faked a pitch and scored from seven yards out.

After another Conley TD made it 48-31, UNM was forced to punt, but Aaron Rodriguez' punt hit a Wildcat blocker and Hyrum Hatch, the long snapper, recovered for UNM. The Lobos couldn't capitalize on the short field and Conley eventually added his third TD to make it 55-31.

The Lobos stayed in the game with a 13-play, 75-yard touchdown drive with Dampier accounting for a fifth touchdown on the night, hitting Caleb Medford for a 9-yard score. UNM went for two and Dampier flipped the ball to Eli Sanders for a deuce and UNM was within two scores at 55-41. The Lobos didn't recover the onside kick and Arizona tacked on a late TD to account for the 61-39 final.

Team	1st	2nd	3rd	4th	Total
New Mexico	14	10	7	8	39
No. 21 Arizona	14	13	21	13	61

SCORING SUMMARY

Team	Qtr	Time	Scoring Play	lays-Yds, TOP	UNM-UA
UA	1	11:45	Terairoa McMillan 69 pass from Noah Fafita (Tyler Loop kick)	3-98, 1:14	0-7
UNM	1	7:23	Luke Wysong 13 pass from Devon Dampier (Luke Drzewiecki kie	:k) 8-75, 4:22	7-7
UA	1	5:06	McMillan 17 pass from Fafita (Loop kick)	4-75, 2:17	7-14
UNM	1	0:58	Naquari Rogers 6 pass from Dampier (Drzewiecki kick)	8-75, 4:08	14-14
UA	2	12:16	Loop 54 FG	4-2, 1:00	14-17
UNM	2	9:17	Drzewiecki 20 FG	9-72, 2:59	17-17
UNM	2	4:51	Dampier 13 run (Drzewiecki kick)	7-51, 2:34	24-17
UA	2	4:21	McMillan 78 pass from Fafita (Loop kick)	3-78, 0:24	24-24
UA	2	0:30	Loop 46 FG	8-17, 2:52	24-27
UA	3	13:40	Quali Conley 51 run (Loop kick)	3:60, 1:11	24-34
UA	3	12:26	McMillan 40 pass from Fafita (Loop kick)	1-40, 0:09	24-41
UNM	3	8:02	Dampier 7 run (Drzewiecki kick)	10-75, 4:24	31-41
UA	3	3:13	Conley 1 run (Loop kick)	8-77, 4:43	31-48
UA	4	10:18	Conley 23 run (Loop kick)	11-86, 4:49	31-55
UNM	4	4:44	Caleb Medford 9 pass from Dampier (Eli Sanders pass from Dampier	13-75, 5:34	39-55
UA	4	2:24	Jacory Crosky-Merritt 36 run (pass failed)	4-48, 2:19	39-61

TIME DETAILS

Kickoff time: 7:35 PM End of Game: 11:34 PM Total elapsed: 3:59

	New Mexico	Arizona
First Downs	30	22
Rushes-Yards	38-211	26-205
C-A-I-Yards	24-42-2-260	19-31-1-422
Plays-Total Offense	80-471	57-627
Fumbles-Lost	0-0	2-1
Penalties-Yards	8-65	9-100
Punts-Avg	4-41.5	1-48.0
Time of Possession	34:58	25:02
3rd Downs	6-13	8-12
4th Downs	2-2	1-1

Passing: UNM-Devon Dampier 24-42-2-260; UA-Noah Fafita 19-31-1-422

Rushing: UNM-Devon Dampier 15-130, Javen Jacobs 4-40, Eli Sanders 16-30, NaQuari Rogers 2-10, Isaiah Chavez 1-1; UA-Jacory Croskey-Merritt 13-106, Quali Conley 10-90, Noah Fafita 1-10, Kedrick Reescano 1-0, Rayshon Luke 1-(-1).

Receiving: UNM-Luke Wysong 8-129, Trace Bruckler 4-23, Ryan Davis 3-31, Javen Jacobs 3-11, Eli Sanders 2-39, Nic Trujillo 1-11, Caleb Medford 1-9, NaQuari Rogers 1-6, Sol-Jay Maiava-Peters 1-3; UA-Terairoa McMillan 10-304, Qauali Conley 3-29, Keyan Burnett 1-27, Rayshon Luke 1-26, Chris Hunter 1-15, Jeremiah Peterson 1-8, Malachi Riley 1-7, Montana Lemonious-Craig 1-6.





19 Game 3: 9/14/2024 Auburn, Ala. 45 Att: 88,043

AUBURN, Ala. --- New Mexico threw a critical interception in the third quarter on a fourth-and-5 and UNM couldn't capitalize in the red zone in the first half and Auburn was able to outlast the Lobos 45-19 in a game that was playing in the rain for most of the game. Auburn pulled away after halftime in a game that was just 17-13 Tigers at the break.

UNM had four first half drives in the red zone but only got 13 points on a touchdown and two field goals. UNM opened the game with a 60-yard drive that led to a 33-yard Luke Drzewiecki field goal. UNM missed a shot at an early touchdown when Devon Dampier, who threw for a career-high 291 yards in the game, just missed a diving Luke Wysong in the end zone. It marked the second straight game in which Dampier threw for a career-high.

Auburn got a 66-yard kickoff return to the UNM 32, and the Tigers took nine plays to get into the end zone for a 7-3 lead. The Loibos answered right back with its lone touchdown drive of the opening half. A 3-yard Naquari Rogers touchdown was set up by a wild over-the-shoulder catch from Caleb Medford on a season-long 42-yard reception. The Lobos ran a version of the swinging gate and Justin Holaday ran the ball in for a two-point conversion, but a motion penalty negated that, so UNM was up 10-7.

Auburn eventually scored on its next two possessions for a 17-10 lead, sandwiched around a richochet interception for the Tigers. UNIN went down and got a second Drzewiecki field goal to make it 17-13, but could have had six as a long pass from Dampier to Jacobs was a little behind the running back, and he adjusted to make the catch but got caught from behind.

After a three-and-out, UNM again drove into the red zone, but Drzewiecki missed a 37-yard field goal in a driving rain storm as the game got sloppy due to the conditions.

After the break at 17-13 Auburn, the Tigers took the second half kickoff and went 75 yards in 10 plays with Hunter Brown tossing a 3-yard touchdown pass to Micah Riley. UNM drove the field but on fourth-and-5 from the 25-yard line, Bronco Mendenhall passed on a field goal and went for it, but a pass to Ryan Davis had its timing thrown off when he was clipped by a defender, and the pass was intercepted, eventually leading to a touchdown and a 31-13 lead.

The Lobos got back in it early in the fourth when Caleb Medford hauled in a four-yard touchdown pass from Dampier to make it 31-19, missing on a two-point conversion. Auburn then gave itself breathing room with a third straight second half touchdown after a long kickoff return to the UNM 43 set up a short field, with a third Hank Brown touchdown pass making it 38-19, and a fourth quarter TD after a missed fourth down conversion made it the final of 45-19.

UNM gained 448 yards on offense and allowed 503 but were hampered by a 16 penalties, third-most in school history, although they went for just 112 total.

Team	1st	2nd	3rd	4th	Total
New Mexico	10	3	0	6	19
Auburn	14	3	14	14	45

SCORING SUMMARY

Qtr	Time	Scoring Play	Plays-Yds, TOP	UNM-UA
1	11:12	Luke Drzewiecki 33 FG	3-98, 1:14	3-7
1	7:45	Camden Brown 10 pass from Hank Brown (Towns McGough kid	:k) 8-75, 4:22	3-7
1	4:14	Naquari Rogers 3 run (Drzewiecki kick)	4-75, 2:17	10-7
1	1:12	Jarquez Hunter 2 run (McGough kick)	8-75, 4:08	10-14
2	13:34	McGough 24 FG	4-2, 1:00	10-17
2	10:01	Drzewiecki 21 FG	9-72, 2:59	13-17
3	9:58	Micah Riley 3 pass from H. Brown (McGough kick)	7-51, 2:34	13-17
3	4:55	J. Hunter 14 pass from H. Brown (McGough kick)	3-78, 0:24	13-24
4	13:50	Caleb Medford 4 pass from Devon Dampier (pass failed)	8-17, 2:52	19-31
4	12:08	Rivaldo Fairweather 26 pass from H. Brown (McGough kick)	3:60, 1:11	19-38
4	5:51	Damari Alston 22 run (McGough kick)	1-40, 0:09	19-45
	1 1 1 1 2 2 3 3 4 4	1 11:12 1 7:45 1 4:14 1 1:12 2 13:34 2 10:01 3 9:58 3 4:55 4 13:50 4 12:08	1 11:12 Luke Drzewiecki 33 FG 1 7:45 Camden Brown 10 pass from Hank Brown (Towns McGough kick) 1 4:14 Naquari Rogers 3 run (Drzewiecki kick) 1 1:12 Jarquez Hunter 2 run (McGough kick) 2 13:34 McGough 24 FG 2 10:01 Drzewiecki 21 FG 3 9:58 Micah Riley 3 pass from H. Brown (McGough kick) 3 4:55 J. Hunter 14 pass from H. Brown (McGough kick) 4 13:50 Caleb Medford 4 pass from Devon Dampier (pass failed) 4 12:08 Rivaldo Fairweather 26 pass from H. Brown (McGough kick)	1 11:12 Luke Drzewiecki 33 FG 3-98, 1:14 1 7:45 Camden Brown 10 pass from Hank Brown (Towns McGough kick) 8-75, 4:22 1 4:14 Naquari Rogers 3 run (Drzewiecki kick) 4-75, 2:17 1 1:12 Jarquez Hunter 2 run (McGough kick) 8-75, 4:08 2 13:34 McGough 24 FG 4-2, 1:00 2 10:01 Drzewiecki 21 FG 9-72, 2:59 3 9:58 Micah Riley 3 pass from H. Brown (McGough kick) 7-51, 2:34 3 4:55 J. Hunter 14 pass from H. Brown (McGough kick) 3-78, 0:24 4 13:50 Caleb Medford 4 pass from Devon Dampier (pass failed) 8-17, 2:52 4 12:08 Rivaldo Fairweather 26 pass from H. Brown (McGough kick) 3:60, 1:11

TIME DETAILS

Kickoff time: 6:35 PM End of Game: 10:19 PM Total elapsed: 3:44

	New Mexico	Auburn
First Downs	22	27
Rushes-Yards	26-157	40-268
C-A-I-Yards	22-44-2	17-26-0
Plays-Total Offense	70-448	66-503
Fumbles-Lost	2-0	4-2
Penalties-Yards	16-112	8-88
Punts-Avg	3-39.0	1-49.0
Time of Possession	32:31	27:29
3rd Downs	4-13	4-9
4th Downs	1-2	1-1

Passing: UNM-Devon Dampier 22-44-2-291; UA-Hank Brown 17-25-0-235

Rushing: UNM-Eli Sanders 7-72, Javen Jacobs 4-23, Luke Wysong 3-22, Devon Dampier 6-17, Sol-Jay Maiava-Peters 1-12, NaQuari Rogers 5-11; UA-Jarquez Hunter 20-152, Damari Alston 10-80, Jeremiah Cobb 7-34, Holden Geriner 1-6, Hank Brown 1-(-2), TEAM 1-(-2).

Receiving: UNM-Ryan Davis 6-100, Luke Wysong 6-57, Javen Jacobs 4-60, Caleb Medford 2-45, Trace Bruckler 2-12, Nic Trujillo 1-12, Eli Sanders 1-5; UA-Camden Brown 4-33, Rivaldo Fairweather 3-37, KeAndre Lambert-Smith 2-72, Robert Lewis 2-11, Perry Thompson 1-32, Sam Jackson V 1-26, Jarquez Hunter 1-14, Malcolm Simmons 1-5, Micah Riley 1-3, Luke Deal 1-2.