

ATHLETIC COMMUNICATIONS

Frank Mercogliano, Assoc. A.D. for Communications Email: fmercog@unm.edu Cell Phone: 505-410-4844 Twitter: @fmmercogliano Allison Weiss, Director (Secondary Contact) Email: allisonweiss@unm.edu Cell Phone: 661-313-5402 www.GoLobos.com

1939 Sun Bowl * 1944 Sun Bowl * 1946 Sun Bowl * 1947 Harbor Bowl * 1961 Aviation Bowl * 1997 Insight.com Bowl * 2002 Las Vegas Bowl * 2003 Las Vegas Bowl * 2004 Emerald Bowl * 2006 New Mexico Bowl * 2007 New Mexico Bowl * 2015 Gildan New Mexico Bowl * 2016 Gildan New Mexico Bowl

Game 8

Time 3:02 pm Location Fort Collins, Colo. Venue Canvas Stadium Capacity 41,000 Television MW Network Series Record Colorado State leads 44-25 In Logan Colorado State leads 20-11 In Albuquerque Colorado State leads 22-14 In Denver Colorado State leads 2-0 Current Streak Colorado State, 12 Last Meeting in Ft. Collins CSU 17-0, 11/25/24 Last Meeting in ABQ CSU 36-7, 10/16/21	Date	Saturday, October 26
VenueCanvas Stadium Capacity	Time	3:02 pm
Capacity	Location	Fort Collins, Colo.
TelevisionMW Network Series RecordColorado State leads 44-25 In LoganColorado State leads 20-11 In AlbuquerqueColorado State leads 22-14 In DenverColorado State leads 2-0 Current StreakColorado State, 12 Last Meeting in Ft. CollinsCSU 17-0, 11/25/24	Venue	Canvas Stadium
Series Record	Capacity	
In LoganColorado State leads 20-11 In AlbuquerqueColorado State leads 22-14 In DenverColorado State leads 2-0 Current StreakColorado State, 12 Last Meeting in Ft. CollinsCSU 17-0, 11/25/24	Television	MW Network
In Albuquerque Colorado State leads 22-14 In Denver Colorado State leads 2-0 Current Streak Colorado State, 12 Last Meeting in Ft. Collins	Series Record	. Colorado State leads 44-25
In DenverColorado State leads 2-0 Current StreakColorado State, 12 Last Meeting in Ft. CollinsCSU 17-0, 11/25/24	In Logan	. Colorado State leads 20-11
Current StreakColorado State, 12 Last Meeting in Ft. CollinsCSU 17-0, 11/25/24	In Albuquerque	. Colorado State leads 22-14
Last Meeting in Ft. CollinsCSU 17-0, 11/25/24	In Denver	Colorado State leads 2-0
-	Current Streak	Colorado State, 12
Last Meeting in ABQCSU 36-7, 10/16/21	Last Meeting in Ft. Collins	CSU 17-0, 11/25/24
-	Last Meeting in ABQ	CSU 36-7, 10/16/21



New Mexico Lobos Record: 3-4 MW: 2-1

Head Coach: Bronco Mendenhall UNM Record: 3-4 (1st Year) Career Record: 138-85 (18th Year)



Record: 4-3 MW: 2-0

Head Coach: Jay Norvell Colorado State Record: 12-19 (3rd season) Career Record: 45-45 (8th season)

Broadcast Info TV· MW Network

Play-by-Play	Brian Roth
Analyst	Mike Sanford
Sidelines	

RADIO: Lobo Radio Network

(770 KKOB-AM flagship in Albuquerque)			
Robert Portnoy			
DonTrell Moore			
None			

	2024 Schedule							
Date	Opp. (AP/Coaches Poll)	TV	Time (MT)/Res	Series Standing	Quick Facts			
Aug. 24	(4 FCS) Montana State	FS1	L 31-35	MSU now leads 2-0-1	First FCS loss since Sam Houston State on 9/24/11 (48-45 OT) Ellis & Avinger score of fumble rec., first time with two in a game in at least 50 years Sanders 87 rushing			
Aug. 31	at (21/21) Arizona	ESPN	L 39-61	Arizona now leads 45-20-3	Most points vs. team ranked 21 or better since 1975 Dampier 5 TDs (3 throwing, 2 rushing) Wysong CH 129 yards receiving Dampier 260 passing, 130 rushing			
Sept. 14	at Auburn	ESPN2	L 19-45	Auburn now leads 1-0	Dampier CH 291 yards Davis CH 6 rec, 100 yards UNM two takeaways Ellis in- volved in takeaway for third straight week Sanders 72 yards rushing Rogers 2nd TD.			
Sept. 21	*Fresno State (HC)	TruTV/MAX	L 21-38	Fresno State now leads 17-5	Dampier CH 33 completions, 53 attempts, 338 yards Wysong CH 10 catches, 126 yards Drzewiecki 2-2 FGs no takeaways ending 5- gm streakDampier 405 TotOff			
Sept. 28	at New Mexico State	ESPN+	W 50-40	New Mexico now leads 74-35-5	Lobos rushed for 7 TDs, 331 yards Dampier, Rogers career-high 3 rushing TDs each Lobos played down four starters on defense Medofrd averaged 45.5 per catch.			
Oct. 12	*Air Force	TruTV/MAX	W 52-37	Air Force now leads 26-15	First back-to-back 50-pt games in 108 years Trujillo CH 85 yards rec Wysong 79-yd PR TD UNM five rushing TDs, Sanders 80 yds on 5 carries Kpai CH 17 tackles.			
Oct. 19	*at Utah State	TruTV/MAX	W 50-45	Utah State now leads 17-14	Lobos outscored USU 27-7 over final 25 minutes Sanders winning TD with 1:13 left Dampier 272/105 passing/rushing, 4 TDs Wysong 10-156 rec Johnson INT with :59 left			
Oct. 26	*at Colorado State	MWN	3 pm	Colorado State leads 44-25	CSU has won 12 straight last UNM win was 29-27 on 11/21/09 last three UNM wins in series all on FGs with 0:00 (2009), 0:12 (2007) and 0:00 (2006)			
Nov. 2	*Wyoming	TruTV/MAX	2 pm	Wyoming leads 40-36	Teams have split the last four Dampier first two collegiate TD passes came last year vs. WYO UNM's 36 wins is second-most vs. any opponent.			
Nov. 8	*at San Diego State	FS1	8:30 pm	San Diego State leads 29-15	First visit to Snapdragon Stadium 3rd different stadium in last 3 trips to SD (Qual- comm, 2017, Dignity Health Sports Park, 2021) last win vs. SDSU 2008 (70-7).			
Nov. 16	(RV/RV) Washington St.	Fox Networks	5 TBA	Washington State leads 2-0	Senior Day first visit to University Stadium by Wazzu since 9/3/2004 last non-con matchup since 11/24/2001 vs. NMSU (makeup of 9/11 week game).			
Nov. 30	*at Hawai'i	Spectrum	10 pm	Hawai'i leads 16-11	First trip to Ching Sports Complex UNM won four of last five in Honolulu vs. Hawaii overall UNM has won eight of last 10.			

What's Inside

Career Stats - To Enhance Talking About Lobos

Running Backs 17-18

Defensive Backs......22-25

Must Haves for the Media Section				
Schedule/Staff/At a Glance				
Media Schedule/Policies	2			
Roster				
Where They Come From	5			
Two-Deep (Just kidding)	6			

Section Where Broadcasters Wonder About the SID -7_1/ Notor

10000	
Uniform Tracker1	5

Stuff That Didn't Fit Under a Fun Title

2024 Opponent Schedules 32

Section That Will Make Any Stats & Num	bers Person Happy
Drive Charts	
Results and Team Statistics	
Starting Lineups	
Offensive Statistics	
Defensive Statistics	

The Fox/TruTV Happy Announcer Section

Game-by-Game Rushing/Receiving	
Game-by Game Passing	
UNM Game-by-Game Statistics	45
Opponent Game-by-Game Statistics	
Game-by-Game Comparison	47
Game-bý-Game UNM Tackles	
The Last Time it Happened	
Game Recaps	

General Information ·

Name of School University of New Mexico

NicknameLobos School Colors.....Cherry and Silver Stadium University Stadium Affiliation NCAA I President Dr. Garnett Stokes Interim VP/Athletic Director Dave Williams Athletic Dept. Phone505-925-5501 coaching Staff -Head CoachBronco Mendenhall Alma Mater, Year Oregon State, 1988 Best Time of Day to Reach CoachContact SID Assistant Coaches.....Jason Beck.....Off. Coord./QB Famika Anae.....OL Kirk Garner......RB Matt Johns TE Micah SimonWR Koy DetmerOffensive Analyst Josh CliffordGA (WR) Jan Jorgensen.....Edge Charles Mack CB Donte Wilkins..... DL Nick Grant GA (DL) Brett Arkelian Special Teams Analyst Joe Spaziani...... Director of Operations Pat Hickman Chief of Staff/Dir. of Player Personnel Evan Butts Director of Scouting Summer Tujague .. Admin. Asst. for Coach Mendenhall Patrick Martin Director of Team Video Zach DillardAsst. Director of Team Video Aaron MarloweAsst. Director of Team Video Nate Pototschnik Athletic Performance Richard Burney...... Asst. Athletic Performance Logan Ruiz-JonesAsst. Athletic Performance David Flores Grad. Asst. Athletic Performance Ben Hogg.....Athletic Performance Intern

Team Information –

2023 Overall Record	
2023 Mountain West Record/Finish2-6/	T10th Mtn

HISON

First Year of Football	
Overall All-Time Record	
Number of Bowls/last	
Bowl Record	
NFL Draft Picks	

Communications -

Press Box Phone
SID Mailing AddressNew Mexico Athletics
Colleen J. Maloof Administration Building
1 University of New Mexico
MSC04 2680
Albuquerque, NM 87131-0001
Overnight Address New Mexico Athletics
Colleen J. Maloof Administration Building
1414 University Boulevard SE
Albuquerque, NM 87106

Frank Mercogliano......Assoc. A.D. for Communications Cell/Email 505-410-4844/fmercog@unm.edu Allison Weiss..... Director Cell/Email 661-313-5402/allsonweiss@unm.edu



The University of New Mexico Typical Game Week Media Policies & Procedures TUESDAY WEDNESDAY THURSDAY FRIDAY SATURDAY MONDAY SUNDAY Practice Practice **Practice** Practice Practice Game 3:30-5 pm 3:00-4:50 pm 3:15-4:45 pm 3:15-4:45 pm at Colorado State -Travel Dav Off Dav 3 pm <u>Media</u> Media Media Media Media No media Press Conference Open first 30 No open window No media No media <u>Media</u> availability or minutes availability or availability or Coach Mendenhall (Noon) interviews Interviews with and Players after Interviews with interviews interviews No Player Availability players after players after practice game via ZOOM practice (QB group) Mendenhall with Lobo Talk 7-8 pm at the Opening Drive

Game Week Media Schedule New Mexico Weekly Press Conference

The New Mexico Weekly Press Conference will take place on Mondays (which is a change from Tuesday) and Coach Bronco Mendenhall will meet with the media for about 30 minutes or so starting at noon. The press conference is on the third floor of the Tow Diehm Football Complex, and after the press conference, there will be lunch courtesy of Levy Restaurants (last year's Taco Bar was insanely good).

Mendenhall Interview Opportunities

at 9 am

During the week, Mendenhall will be available on Mondays at his press conference, and then after games. After home games he will meet the media in the New Mexico Mutual Champions Training Center, and for road games, Coach Mendenhall will be available via ZOOM (links will be sent to participating media).

New Mexico Player Interview Opportunities

Sandia Resort

All player interviews must be arranged through the UNM athletics communications office. For the season, players are available after practice on Monday and Tuesday. The starting guarterback will meet with the media on Tuesday after practice. Media outlets are asked to request no more than three players each day due to lifting and things of that nature.

Postgame: The UNM locker room is closed. Requested players will be brought to the New Mexico Mutual Champions Training Center and outside the locker room for road games. UNM communications will have coach Mendenhall and two players address the media, and other players that are needed for oneon-ones may be requested. The student-athletes will be available after the press conferences for one-on-one opportunities. For road games, we will have ZOOM press conferences. UNM media that aren't in the stadium, ZOOM links will be sent day of the game.

Wireless in the Press Box

The press box at University Stadium is fully equipped for wireless connections. Access is free, but those wanting access need their own internal or external wireless cards. Phone lines are available. The new wifi installed in 2019 has worked great and the password is located on the name cards in the press box. If you have been to the press box before, it's the same password because I have no clue how to change it, and never remember to ask Charley to change the password, which is why my home internet password never changes. Basically, I'm old and his youngest daughter Angie (a.k.a. Frank's personal tech support) and Charley just can't always rescue him.

www.collegepressbox.com

CollegePressBox.com gives the media one-stop access to updated contact information, media guides, game books, photos, quotes, links and more for each of the league's schools and the Mountain West office. Log-in information will be provided by the MW office to accredited media, or you can apply for a password by sending an e-mail to password@collegepressbox.com.

Live Stats

The University of New Mexico will utilize StatBroadcast in 2024. Media members for any game can go to www.golobos.com/fbstats

Ticket Information

- online at www.golobos.com/tickets
 by calling 925-5858 or toll-free at 800-955-HOWL.
- Albertson's stores in Albuquerque, Rio Rancho, Los Lunas and Santa Fe
- . Lobo Ticket Office inside the Pit at the NW corner of University & Cesar Chavez boulevards from 8:30-5 Monday-Friday

• UNM Bookstore (Bookstore Ticket Office is closed on Mondays) For more information call the New Mexico Athletics Ticket Office at (505) 925-5626 or 1-800-955-HOWL (4695). Call (505) 925-5500 for group tickets and

ask to speak to a customer service representative.

On Game Day, the northeast box office at University Stadium opens four hours prior to kickoff, and the Lobo Ticket Office at University Arena opens three hours before game time. The northwest University Stadium box office opens 90 minutes before kickoff.

in the fall, host Robert Portnoy and coach Bronco Mendenhall discuss UNM football at Lobo Talk on Tuesday evenings from 6-7 pm at Sandia Resort. Fans can call 866-350-4309 to ask coach Mendenhall a question.

Game Credentials

Regular UNM media will receive game credentials prior to the start of the season. Season credentials doubles as a parking pass for the Baseball East lot across from the stadium.

Visiting team media should request single-game credentials through their team's media relations office. Media passes work as parking passes for the Baseball South lots.

Media members not associated directly with a team can email requests via our media request link, which is located near the top of the football page on GoLobos.com under "Credential Request Form". It's hard to miss (yet it happens...)

For media members picking up credentials at will call without parking passes, it is located in the Northeast corner of the stadium by Gate 7 or 8. With parking passes credentials will be located at the University Drive entrance to the Baseball South lot with the parking attendant. This should allow you to get your credential without having to wait in line or deal with parking on the north side of the stadium.

Parking

Media parking is located across and just south of the stadium off University Drive. Media members can park in the Baseball East lot which is located next to University Drive. The Baseball East lot entrance is off University Drive south directly across from the Stadium West lot entrance, and it's the driveway between Santa Ana Star Field and the Davalos Practice Center.

Visiting Radio

The visiting radio booth is located on the fourth level of the main press box, next to the main media area.





2024 Numerical Roster

<u>No.</u>	Name	Pos.	Ht.	Wt.	CI-Exp.	Hometown (Last School)	Pronunciation
0	Bobby Arnold III	S	5-9	179	So-JC	Newark, Del. (Dodge City CC/Salem [NJ] HS)	
1 2	Noah Avinger	CB RB	6-0 5-10	186 200	Jr-TR Sr&-1VL	Cerritos, Calif. (San Diego State/Servite HS)	
2	Andrew Henry Noa Pola-Gates	S	6-0	200 183	Sr&-1VL Sr&-1VL	Dallas, Texas (ULM/Fort Scott CC/Allen HS) Gilbert, Ariz. (Nebraska/Williams Field HS)	PAULA gates
3	David Murphy	S	5-10	193	So-1VL-RS	Rio Rancho, N.M. (Cleveland HS)	TAOLA gales
4	Devon Dampier	QB	5-10	198	So-1VL#	Phoenix, Ariz. (Saguaro HS)	You park a d*#% boat at the DAMN PIER
5	Trace Bruckler	TE	6-3	244	Sr-3VL-RS	Frisco, Texas (Lone Star HS)	
6	Eli Sanders	RB	5-11	194	Jr-TR	Oceanside, Calif. (Iowa State/Chandler [Ariz.] HS)	
7	Nic Trujillo	WR	6-1	176	Fr-RS	Rio Rancho, N.M. (Cleveland HS)	
7	Tyler Kiehne	DL	6-3	276	Jr-2VL	Los Lunas, N.M. (UCLA/Los Lunas HS)	KEY nay
8	Christian Ellis	S	6-0	202	Jr-2VL#	Jacksonville, Fla. (Edward H. White HS)	
9	Gabriel Lopez	OLB	6-2	236	Sr*-1VL	Las Vegas, Nev. (Washington State/Desert Pines HS)	
10	Aaron Rodriguez Mihalis Santorineos	P LB	5-11 6-1	195 235	Sr&-3VL Jr-1VL#	Newhall, Calif. (Missouri/Hart HS)	
11 12	Caleb Medford	UB WR	6-1 6-1	235 198	Jr-1VL#	Rohnert Park, Calif. (Sierra College/Rancho Cotate HS) Henderson, Texas (TCU/Henderson HS)	
12	Pierre Kemeni, Jr.	CB	6-1	211	Sr*-JC	Milton, Ont., Can. (Garden City CC/Texas State/Ohio/Clarkston North HS)	
13	James Laubstein	QB	6-4	205	Jr-JC	Bethany, Conn. (Sussex County CC/New Haven/Hamden Hall HS)	lob STEEN
13	Bryson Taylor	СВ	6-0	175	Jr-2VL#	Hoschton, Ga. (Mill Creek HS)	
14	Shawn Miller	WR	6-2	194	So-TR	Chandler, Ariz. (Illinois/IMG/Saguaro HS)	
15	Luke Wysong	WR	5-10	184	Jr-2VL-RS	Rio Rancho, N.M. (Cleveland HS)	WHY SONG
16	Isaiah Chavez	QB	6-0	208	Sr*-2SQ-1VL-RS	Rio Rancho, N.M. (Rio Rancho HS)	
16	Tavian Combs	S	6-2	192	Sr*-3VL-RS	Amarillo, Texas (Randall HS)	
17	Okiki Olorunfunmi	OLB	6-6	252	Sr&-TR	Clovis, Calif. (Weber State/Reedley JC/Clovis North HS)	oh KEY KEY oh lah run FOON me
18	Ryan Davis Cam Watts	WR	5-11	176 190	Sr&-1VL Sr*-TR	Roswell, Ga. (UAB/Trinity Catholic HS)	
18 19	Magnus Geers	CB TE	5-10 6-6	249	Sr*-1R Sr*-1VL	Tulsa, Okla. (Texas Tech/Union HS) Zurich, Switzerland (Temple LaSalle College HS [PA])	
20	Dereck Moore	S	6-3	249	So-1VL#	Irvine, Calif. (Woodbridge HS)	
21	Javen Jacobs	RB	5-9	190	So-TR	Chandler, Ariz. (Arizona State/Saguaro HS)	
22	Dimitri Johnson	LB	6-1	223	Sr-1VL#	Rohnert Park, Calif. (Santa Rosa JC/Rancho Cotate HS)	
23	Josh Perry	RB	5-11	202	Fr-HS#	Rio Rancho, N.M. (Cleveland HS)	
23	Melaki Gutierrez	CB	6-0	153	Fr-HS#	Los Alamos, N.M. (Los Alamos HS)	
24	Ryan Cook	QB/ATH	6-0	176	Jr-TR	Albuquerque, N.M. (South Dakota School of Mines/La Cueva HS)	
24	Jayden Wilson	LB	6-1	218	So-1VL	El Paso, Texas (Austin HS)	
25	Hyrum Hatch	LS	6-0	196	Fr-JC	Buffalo, Wyo. (Snow College/Buffalo HS)	
25	D'Sean Martinez	CB	5-11	180	So-HS	Hernandez, N.M. (Pojoaque Valley HS) Mitaka City, Ispan (Kossi Calwan HS)	duh SHAWN
26 26	Rei Iwai Luke Drzewiecki	RB K	5-5 6-0	169 181	So-1SQ-RS Jr-2VL#	Mitaka-City, Japan (Kosei-Gakuen HS) Shelby Township, Mich. (Utica Eisenhower HS)	Just say the letters E Y driz WICK ee
20	Jaylen Morgan	RB	5-7	181	Sr&-1SQ-RS	Rio Rancho, N.M. (New Mexico Highlands/Rio Rancho HS)	
27	Jahvante Royal	CB	6-4	191	Sr*-TR	Miramar, Fla. (Pittsburgh/St. Thomas Aquinas HS)	
28	Na'Quari Rogers	RB	5-11	209	Jr-TR#	Virginia Beach, Va. (Campbell/Portsmouth Christian HS)	nah KWAAR ee
28	Nigel Williams	СВ	5-11	196	Jr-TR	Richmond, Va. (Northwestern/Collegiate School)	
29	Terrell Davis	WR	6-1	176	Fr-HS	Minneapolis, Minn. (Fridley HS)	
29	Aaron Smith	S	5-11	193	Sr-1VL#	Long Beach, Calif. (Mt. San Antonio/Long Beach Poly)	
30	Sol-Jay Maiava-Peters	RB	6-1	200	Sr*-TR	Hua'ula, Haw. (BYU/St. John's College HS)	SOUL jay MAY ah vah PEE terz
30	Brendan Durkin	LS	6-1	206	So-1VL	Goshen, N.Y. (Albany/Burke Catholic)	
31 32	Landon Williams Skylar Cook	OLB S	6-4 5-11	237 199	So-1VL-RS Fr-RS	Albuquerque, N.M. (Albuquerque HS) El Centro, Calif. (Central Union HS)	
33	Randolph Kpai	LB	6-3	221	Jr-TR	Sioux Falls, S.D. (Nebraska/Washington HS)	kah PIE
34	Niko Bohler	LB	6-2	210	Jr-JC#	Concord, Calif. (Diablo Valley CC/Clayton Valley Charter)	Kulttie
35	Charles Steinkamp	K-P	6-5	205	So-1SQ-RS	Los Alamos, N.M. (Los Alamos HS)	
35	Victor Villafuerte	S	6-3	201	Jr-JC#	Hollister, Calif. (Monterey Peninsula JC/Hollister HS)	
36	Hunter Wiggins	LB	6-0	197	So-1VL	San Diego, Calif. (Lincoln HS)	
37	Lucas Lucero	LB	6-1	226	So-1SQ	Rio Rancho, N.M. (Western New Mexico/Rio Rancho HS)	
38	Isaiah Sillemon	TE	6-1	303	Jr-2VL-RS	Dallas, Texas (Lancaster HS)	sill IH MON
38	Devin Costello	CB	5-10	168	Fr-HS#	Kingston, N.Y. (IMG/Arch Bishop Stepinac)	
39	Dominick Tatum	S	6-3	201	Sr&-TR	Culver City, Calif. (Washington State/Utah State/Culver HS)	
41 45	Tirek Austin-Cave Kyler Drake	LB DL	6-1 6-3	220 285	Sr*TR Sr-3VL-RS#	Pennsauken, N.J. (West Virginia/Miami (FL)/Camden HS) San Bernardino, Calif. (Carter HS)	tah REEK
45 46	Blake Tabaracci	LB	6-2	203	Fr-HS#	Park City, Utah (Park City HS)	
48	John Sierra	OLB	6-2	221	Fr-HS#	Las Cruces, N.M. (Centennial HS)	
49	Matthew Lashley	S	6-0	169	Fr-HS#	Las Cruces, N.M. (Las Cruces HS)	
51	, Malik Aliane	OL	6-1	330	So-JC	Rouen, France (New Mexico Military Institute/LR Leopards de Rouen)	mah LEEK ah LAY ahn
52	Lajuan Owens	OL	6-5	335	Fr-TR	Keller, Texas (Tulane/Fossil Ridge HS)	
53	James Bailey	OL	6-3	315	So-TR	Katy, Texas (Texas A&M/Paetow)	
54	Javier Marquez	OL	6-5	280	Fr-HS#	Albuquerque, N.M. (West Mesa HS)	
54	Hunter Haemker	LB	6-2	222	So-1VL-RS	Albuquerque, N.M. (La Cueva HS)	ham KER
55	Antoineo Harris, Jr.	OLB	6-3	253	Sr*-TR	Chicago, III. (Indiana State/Iowa Central CC/Morton West HS)	
55	Jawaun Singletary	OL	6-1	310	Sr&-TR	Houston, Texas (Grambling State/Navarro College/Westfield HS)	L- DOCK
56 60	Baraka Beckett Jacob Webb	OL OL	6-4 6-4	340 304	Sr&-TR Jr-2SQ-RS	Pacific Palisades, Calif. (Campbell/UCLA/Palisades Charter HS) Chino, Calif. (Diamond Ranch, Calif.)	ba ROCK ah
60 65	Matthew Toilolo	OL	6-4 6-2	304 312	Fr-RS	Long Beach, Calif. (Orem [UT])	
66	McKenzie Agnello	OL	6-4	312	Jr-TR	Copperas Cove, Texas (Cooperas Cove HS)	ag NEL oh
69	Drew Speech	CB	6-3	189	Jr-JC	Hollister, Calif. (Monterrey Peninsula JC/San Benito HS)	6 <u>5</u> 112 011
70	Elvin Harris	OL	6-7	314	Fr-TR	Miami, Fla. (Campbell/Chaminade Prep)	an TOE KNEE oh
71	Travis Gray	OL	6-7	327	So-1SQ	Aurora, Colo. (Colorado/Cherokee Trail HS)	



2024 Numerical Roster

No.	Name	Pos.	Ht.	Wt.	CI-Exp.	Hometown (Last School)	Pronunciation
72	Griffin Schureman	OL	6-2	275	Fr-HS#	Queen Creek, Ariz (Queen Creek HS)	SURE mihn
75	Tevin Shaw	OL	6-6	320	So-TR	Houston, Texas (Houston/Manvel HS)	
76	Wallace Unamba	OL	6-4	330	Jr-TR	Garland, Texas (FAU/Kilgore CC/Rowlett HS)	
77	Jermarques Bailey	OL	6-6	366	Sr*-2VL-1SQ-RS	Humble, Texas (Atascocita HS)	JER mar KEZ
77	Ishmael Az-Zahir	CB	6-2	190	Sr&-TR	Slidell, La. (TCU/Missouri/Slidell HS)	
78	Richard Pearce	OL	6-2	320	Jr-TR	Hueytown, Ala. (East Carolina/Hueytown HS)	
80	Evan Wysong	WR	5-10	167	Fr-RS	Rio Rancho, N.M. (Cleveland HS)	WHY SONG
81	Kader Diop	WR	6-0	184	Jr-JC	Minneapolis, Minn. (San Diego Mesa CC/Southwestern College/Concordia/Minneapolis South HS)	kuh DEER JOPE
82	Xavier Van	WR	5-11	175	So-1SQ	La Mesa, Calif. (San Diego/Helix HS)	ZAY vee yer
83	Everett Hunter	TE	6-3	237	Jr-1VL#	Modesto, Calif. (Modesto JC/Modesto Christian HS)	
84	Michael Buckley	WR	6-0	180	Jr-2SQ-RS	Cabo San Lucas, Mexico (Santa Margarita [Calif.] HS)	
85	Elijah Brody	WR	6-3	191	Fr-HS#	Albuquerque, N.M. (West Mesa HS)	
85	Jackson Epes	EDGE	6-3	180	Sr-&TR	Garland, Texas (Valdosta State/Austin College/Bishop Lynch HS)	eh PESS
86	D'Angelo Mayes	WR	6-2	172	Fr-HS#	Syracuse, Utah (Syracuse HS)	
86	De'Jon Benton	DL	6-2	260	Sr&-TR	Pittsburg, Calif. (USC/Pittsburg HS)	
87	Justin Holaday	QB/ATH	6-3	208	Jr-1VL-RS	Lemoore, Calif. (Fresno City JC/Lemoore HS)	
88	Vincent Santos	TE	6-2	280	Sr*-3SQ-RS	Chula Vista, Calif. (Naval Prep/Eastlake HS)	
88	Joe Ray Maez	DL	6-5	282	Jr-2VL#	Rio Rancho, N.M. (Cleveland HS)	
89	Moso'oipala Tuitele	OLB	6-3	252	So-TR	Aurora, Colo. (California/Regis Jesuit HS)	
90	Max Elkman	OLB	6-2	250	So-1SQ-RS	Dallas, Texas (Woodrow Wilson HS)	
91	Keith Reddix	CB	6-1	174	Fr-HS	Colorado Springs, Colo. (Sand Creek HS)	
92	Hyrum McCarter	OLB	6-3	237	Fr-HS#	San Antonio, Texas (Pieper HS)	
93	Sa'Kylee Woodard	OL	6-4	296	Fr-HS#	Tucson, Ariz. (Canyon Del Oro HS)	
95	Colby Brewer	EDGE	6-4	233	Fr-HS#	Lynchburg, Va. (Brookville HS)	
96	Garrison Walker	DL	6-1	296	Sr&-TR	Toccoa, Ga. (Auburn/Reinhardt/Stephens County HS)	
97	Devin Brandt-Epps	DL	6-3	303	Sr&-TR	Muskogee, Okla. (Old Dominion/Hilldale HS)	
98	Max Lantzsch	OLB	6-5	250	FrRS-MHS	Dresden, Germany (East Carolina/Rabun Gap-Nocoochee HS)	LUNCH
99	Emery Floyd	QB	6-2	194	Jr-JC#	Tampa, Fla. (College of the Canyons/Antelope Valley JC/Wharton HS)	
99	Bryce Santana	DL	6-2	301	Sr-3VL-RS#	Los Lunas, N.M. (Los Lunas HS)	
	, Mateo Contreras	WR	6-2	158	Fr-HS#	Las Vegas, N.M. (Robertson HS)	
	Tavien Ford	OL	6-3	300	Sr-2VL	Charlotte, N.C. (Georgia Military College/Olympic HS)	
	Leonardo Gallegos	LB	5-9	192	Jr-1SQ-RS	Albuquerque, N.M. (Atrisco Heritage HS)	
	Ja'Shon Lowery	OLB	6-3	217	Jr-1VL-1SQ-RS	Albuquerque, N.M. (La Cueva HS)	JAY shaun
	Adrian Melesio	К	5-10	200	Jr-JC	Patterson, Calif. (Delta JC/Modesto JC/Patterson HS)	muh leh SEE yo
	Nico Rivera	OL	6-2	275	Fr-HS#	Long Beach, Calif. (St. Anthony HS)	- /-

#denotes has a redshirt year available (NOTE: some players could redshirt if they have redshirted the 2020 COVID season) *denotes has a super senior year available due to the COVID 2020 season &denotes utilizing his super senior season due to the COVID 2020 season

Coaching Staff

Head Coach: Bronco Mendenhall Offensive Coordinator/QBs: Jason Beck Defensive Coordinator: Nick Howell Special Teams Coordinator/LBs: Shane Hunter Offensive Line: Famika Anae Running Backs: Kirk Garner Tight Ends: Matt Johns Edges: Jan Jorgensen Cornerbacks: Charles Mack Wide Receivers: Micah Simon Defensive Line: Donte Wilkins Analysts: Koy Detmer, Jr. (Offense), Austin Gatewood (Defense), Brett Arkelian (Special Teams) Graduate Assistants: Josh Clifford (Offense), Tre'Vour Wallace-Simms (Offense), De'Vante Cross (Defense), Nick Grant (Defense) Director of Operations: Joe Spaziani Administrative Assistant: Summer Tujague Chief of Staff/Director of Player Personnel: Pat Hickman Director of Scouting: Evan Butts Director of Athletic Performance: Nate Pototschnik Asst. Director of Athletic Performance: Logan Ruiz-Jones, Richard Burney Athletic Performance Graduate Assistants: David Flores Assoc. A.D. for Health and Performance: Bob Waller Assoc. Athletic Trainer (Head Football): Geoff Zonn Asst. Football Trainers: Nolan Hardiman, Grant Smith Equipment Director: Ashley Nowak Video Coordinator: Patrick Martin Asst. Video Coordinator: Zach Dillard, Aaron Marlowe Interim VP/Athletic Director: Dave Williams Associate Athletics Director/Communications (Primary Contact): Frank Mercogliano Director of Communications (Secondary Contact): Allison Weiss

Players with numbers 104, players without numbers 6

2024 Audio Pronunciation Guide

golobos.com/2024FBPronunciationGuide

or scan the code below



The University of New Mexico



Alabama (1)

Richard Pierce.....Hueytown

Arizona (6)

Javen Jacobs	Chandler
Shawn Miller	Chandler
Noa Pola-Gates	Gilbert
Devon Dampier	Phoenix
Griffin Schureman	Queen Creek
Sa'Kylee Woodard	Tucson

California (24)

Noah Avinger	
Jacob Webb	
Vincent Santos	
Okiki Olorunfunmi	
Niko Bohler	Concord
Dominick Tatum	
Skylar Cook	El Centro
Drew Speech	Hollister
Victor Villafuerte	Hollister
Dereck Moore	Irvine
Xavier Van	La Mesa
Justin Holaday	Lemoore
Aaron Smith	Long Beach
Matthew Toilolo	Long Beach
Everett Hunter	Modesto
Aaron Rodriguez	Newhall
Eli Sanders	Oceanside
Avery Burt	Oakland
Baraka Beckett	Pacific Palisades
Adrian Melesio	Patterson
De'jon Benton	Pittsburg
Dimirti Johnson	Rohnert Park
Mihalis Santorineos	Rohnert Park
Kyler Drake	San Bernardino
Hunter Wiggins	San Diego
Commont (1)	
Connecticut (1) James Laubstein	Dathan
James Laubstein	Bethany

Colorado (3)	
Travis Gray	Aurora
Moso Tuitele	Aurora
Keith Reddix	Colorado Springs

Delaware (1) Bobby Arnold III.....Newark

Florida (4) Christian EllisJacksonville Elvin HarrisMiami Jahvante RoyalMiramar Emery FloydTampa
Georgia (3) Bryson TaylorHoschton Ryan DavisRoswell Garrison WalkerToccoa
Illinois (2) Devon CostelloBraidwood Antoineo Harris, JrChicago
Louisiana (1) Ishmael BurdineSiddell
Michigan (1) Luke DrzewieckiShelby Township
Minnesota (2) Terrell Davis Minneapolis Kader Diop Minneapolis
Nevada (1) Gabriel Lopez Las Vegas
New Mexico (25) Elijah Brody Albuquerque Ryan Cook Albuquerque Leonardo Gallegos Albuquerque

Hunter Haemker Albuquerque

Ja'Shon Lowery..... Albuquerque

Javier Marquez Albuquerque

Landon Williams Albuquerque

D'Sean Martinez Hernandez

Mathew LashleyLas Cruces

John Sierra.....Las Cruces Mateo ContrerasLas Vegas

Charles Steinkamp..... Los Alamos

Melaki Gutierrez..... Los Alamos

Tyler Kiehne..... Los Lunas Bryce Santana.....Los Lunas Isaiah Chavez Rio Rancho Lucas Lucero Rio Rancho Joe Ray Maez..... Rio Rancho Jaylen Morgan Rio Rancho David Murphy...... Rio Rancho Josh Perry Rio Rancho Nic Trujillo..... Rio Rancho Evan Wysong Rio Rancho Luke Wysong..... Rio Rancho New Jersey (1) Tirek Austin-Cave..... Pennsauken New York (1) Brendan Durkin Goshen North Carolina (1) Tavien Ford Charlotte Oklahoma (2) Devin Brandt-Epps Muskogee Cam Watts Tulsa South Dakota (1) Randolph KpaiSioux Falls Texas (18) Tavian Combs.....Amarillo MacKenzie Agnello Copperas Cove Max Elkman......Dallas Jackson Epes.....Dallas Andrew HenryDallas Isaiah SillemonDallas Jayden Wilson..... El Paso Trace Bruckler..... Frisco Wallace UnambaGarland Caleb Medford..... Henderson Tevin Shaw Houston

Juwuan Singletary.....Houston Jer'Marques Bailey.....Humble

James Bailey Katy

Lajuan Owens Keller

Hyrum McCarter.....San Antonio

4
Nico RiveraSan Antonio
Utah (3) Dante BondMillville Blake Tabaracci
Virginia (3) Colby Brewer Lynchburg Nigel Williams Richmond Na'Quari RogersVirginia Beach
Wyoming (1) Hyrum HatchBuffalo
Canada (1) Pierre Kemeni, JrMilton, Ontario
France (1) Malik AlianeRouen
Germany (1) Max LantzschDresden
Japan (1) Rei IwaiMitaka-City
Mexico (1) Michael BuckleyCabo San Lucas
Switzerland (1) Magnus GeersZurich



2024 Primary Two-Deep

OFFENSE

Pos.	#	Player	Ht.	Wt.	ClEx.
QB	4	Devon Dampier	5-10	198	So-1VL#
	16	Isaiah Chavez	6-0	208	Sr*-2SQ-1VL-RS
<u>-0R-</u>	13	James Laubstein	6-4	205	Jr-JC
-OR-	99	Emery Floyd	6-2	194	Jr-JC#
LT	52	Lajuan Owens	6-5	335	Fr-TR
	70	Elvin Harris	6-7	314	Fr-TR
LG	56	Baraka Beckett	6-4	340	Sr&-TR
	65	Matthew Toilolo	6-2	312	Fr-RS
<u>C</u>	66	McKenzie Agnello	6-4	314	Jr-TR
	51	Malik Alaine	6-1	330	So-JC
RG	78	Richard Pearce	6-2	320	Jr-TR
	53	James Bailey	6-3	315	So-TR
RT	76	Wallace Unamba	6-4	330	Jr-TR
	70	Elvin Harris	6-7	314	Fr-TR
<u>WR-X -</u>	7	Nic Trujillo	6-1	176	Fr-RS
-OR-	12	Caleb Medford	6-1	198	Jr-1VL
<u>WR-Y</u>	15	Luke Wysong	5-10	184	Jr-2VL-RS
	21	Javen Jacobs	5-9	190	So-TR
<u>WR-Z</u>	18	Ryan Davis	5-11	176	Sr&-TR
	14	Shawn Miller	6-2	194	So-TR
TE	5	Trace Bruckler	6-3	244	Sr-3VL-RS
	38	Isaiah Sillemon	6-1	303	Jr-2VL-RS
RB	6	Eli Sanders	5-11	194	Jr-TR
-OR-	28	Na'Quari Rogers	5-11	209	Jr-TR#
-OR-	21	Javen Jacobs	5-9	190	So-TR
-OR-	30	Sol-Jay Maiava-Peters	6-1	200	Sr*-TR

DE	FEI	ISE

UEFE	115E				
Pos.	#	Player	Ht.	Wt.	ClEx.
WILL	9	Gabe Lopez	6-2	236	Sr*-1VL
-OR-	55	Antoineo Harris, Jr.	6-3	253	Sr*-TR
DT	45	Kyler Drake	6-3	285	Sr-3VL-RS
	7	Tyler Kiehne	6-3	276	Jr-2VL
NT	97	Devin Brandt-Epps	6-3	303	Sr&-TR
	99	Bryce Santana	6-2	301	Sr-3VL-RS
END	89	Moso'oipala Tuitele	6-3	252	So-TR
	17	Okiki Olorunfunmi	6-6	252	Sr&-TR
MIKE	22	Dimitri Johnson	6-1	233	Sr-1VL#
	24	Jayden Wilson	6-1	218	So-1VL
BUCK	33	Randolph Kpai	6-3	221	Jr-TS
	34	Niko Bohler	6-2	210	Jr-JC#
FCB	2	Noa Pola-Gates	6-0	183	Sr&-1VL
	18	Cam Watts	5-10	190	Sr*-TR
FS	8	Christian Ellis	6-0	202	Jr-2VL#
	20	Dereck Moore	6-3	205	So-1VL#
BS	1	Noah Avinger	6-0	186	Jr-TR
	3	David Murphy	5-10	193	So-1VL-RS
-OR-	39	Dominic Tatum	6-3	201	Sr&-TR
BCB	13	Bryson Taylor	6-0	175	Jr-2VL#
	27	Jahvante Royal	6-4	191	Sr*-TR
NICK	28	Nigel Williams	5-11	196	Jr-TR
-OR-	0	Bobby Arnold III	5-9	179	So-JC
	20	Dereck Moore	6-3	205	So-1VL#

BOLD denotes starter

#denotes has redshirt available &denotes using super senior season

*denotes has a super season year available

SPECIAL TEAMS

Pos.	#	Player	Ht.	Wt.	ClEx.
РК	26	Luke Drzewiecki	6-0	181	Jr-2VL#
	35	Charles Steinkamp	6-5	205	So-1SQ-RS
КО	26	Luke Drzewiecki	6-0	181	Jr-2VL#
-OR-	35	Charles Steinkamp	6-5	205	So-1SQ-RS
P	10	Aaron Rodriguez	5-11	195	Sr&-3VL
	35	Charles Steinkamp	6-5	205	So-1SQ-RS
LS	25	Hyrum Hatch	6-0	196	Fr-JC
	30	Brendan Durkin	6-1	206	So-1VL
H	87	Justin Holaday	6-3	208	Jr-1VL-RS
	10	Aaron Rodriguez	5-11	195	Sr&-3VL
KR	21	Javen Jacobs	5-9	190	So-TR
	15	Luke Wysong	5-10	184	Jr-2VL-RS
	6	Eli Sanders	5-11	194	Jr-TR
PR	15	Luke Wysong	5-10	184	Jr-2VL-RS
	21	Javen Jacobs	5-9	190	So-TR

Roster Breakdown

LETTERWINNERS RETURNING (32)

Offense (11): QB (1) Devon Dampier* RB (1) Andrew Henry* WR (2) Ryan Davis*, Caleb Medford* TE (3) Trace Bruckler**, Magnus Geers*, Everett Hunter* OL (4) Jer'Marques Bailey**, Tavien Ford**, Travis Gray*, Isaiah Sillemon*

Defense (18): DL (4) Kyler Drake***, Tyler Kiehne*,* Joe Ray Maez**, Bryce Santana*** OLB (3) Gabe Lopez*, JaShon Lowery*, Landon Williams* LB (3) Dimitri Johnson*, Mihalis Santorineos*, Jayden Wilson* CB (1) Bryson Taylor* S (7) Tavian Combs***, Christian Ellis**, Dereck Moore*, David Murphy*, Nap Dela Cetara* Agrae Sath* Noa Pola-Gates*, Aaron Smith*, Hunter Wiggins*

Specialists (3): K (1) Luke Drzewiecki*; LS (1) Brendan Durkin*; P (1) Aaron Rodriguez

STARTERS RETURNING (11) Offense (2): WR Caleb Medford. TE Trace Bruckler

Defense (6): DL Tyler Kiehne, DL James Drake, DL Gabe Lopez, LB Dimitri Johnson S Dereck Moore, S Christian Ellis

Specialists (3): P Aaron Rodriguez, PK Luke Drzewiecki, LS Brendan Durkin

<u>STARTERS LOST (14)</u> Offense (9): QB Dylan Hopkins, RB Jacory Croskey-Merritt, WR Andrew Erickson, WR DJ Washington, OL JC Davis, OL Taurrian 'Teedo" Stafford, OL CJ James, OL Shancco "Ise" Matautia, OL DJ Wingfield

Defense (5): LB Syaire Riley, MLB Alec Marenco, CB Donte Martin, CB Zach Morris, S Jermarius Lewis

Specialists (0): None

REDSHIRTS/SQUAD MEMBERS RETURNING (19) Offense (12): QB (2) Isaiah Chavez**, Justin Holaday* RB (2) Ray Iwai, Jaylen Morgan WR (5) Michael Buckley, Nic Trujillo, Xavier Van, Luke Wysong**, Evan Wysong TE (0) None OL (3) Vincent Santos, Matthew Toilolo, Jacob Webb

Defense (6): DL (0) None OLB (2) Max Elkman, Max Lantzsch LB (3) Leo Gallegos, Hunter Haemker*, Lucas Lucero CB (0) None (1) Skylar Cook

Specialists (1): K-P (1) Charles Steinkamp

INCOMING FRESHMEN (17)

Offense (8): QB (0) None RB (1) Josh Perry WR (4) Elijah Brody, Mateo Contreras, Terrell Davis, D'Angelo Mayes TE (0) None OL (3) Javier Marquez, Nico Rivera, Sa'Kylee Woodard

Defense (9): DL (0) None ENDS (3) Colby Brewer, Hyrum Mc-Carter, John Sierra LB (1) Blake Tabaracci CB (4) Devin Costello, Melaki Gutierrez, D'Sean Martinez, Keith Reddix S (1) Matthew Lashlev

Specialists (0): K (0) None

INCOMING TRANSFERS (42)

Offense (21): QB (3) Ryan Cook (South Dakota School of Mines), Emery Floyd (College of the Canyons), James Laubstein (Sussex County) RB (4) Javen Jacobs (Arizona State), Sol-Jay Maiava-Peters (BYU), Na'Quari Rodgers (Campbell), Eli Sanders (Iowa State) WR (2) Kade Gan Nobers (Campbell), En Sanders (Iowa State) WR (2) Kader Diop (San Diego Mesa), Shawn Miller (Illinois) TE (1) Jackson Epes (Valdosta State) OL (11) McKenzie Agnello (Tex-as A&M-Commerce), Malik Alaine (NMMI), James Bailey (Texas A&M), Baraka Beckett (Campbell), Elvin Harris (Campbell), Lajuan Owens (Tulane), Richard Pearce (East Carolina), Griffin Schureman (Arizona State), Tevin Shaw (Houston), Jawaun Singletary (Grambling State), Wallace Unamba (FAU)

Defense (19): DL (3) De'jon Benton (USC), Devin Brandt-Epps (Old Dominion), Garrison Walker (Auburn) ENDS (3) Antoineo Harris, Jr. (Indiana State) Okiki Olorunfunmi (Weber State), Moso Tuitele (California) LB (3) Tirek Austin-Cave (West Virginia), Niko Bohler (Diablo Valley); Randolph Kpai (Nebraska) CB (7) Noah Avinger (San Diego State), Ishmael Az-Zahir (TCU), Pierre Kemeni, Jr. (Garden City), Jahvante Royal (Pittsburgh), Drew Speech (Mon-terrey Peninsula), Cam Watts (Texas Tech), Nigel Williams (Northwestern) S (3) Bobby Arnold III (Dodge City), Dominic Tatum (Washington State), Victor Villafuerte (Monterey Peninsula)

Specialists (2): LS (1) Hyrum Hatch (Snow College) K (1) Adrian Melesio (Delta JC)

*denotes number of letters won.

italics denotes redshirt/squad member but has played in a game

The Opening List

In the long history of Lobo football, there have just not been that many games like what folks witnessed in Logan, Utah, as the Lobos led for all of 1:13 of the game, but it was the last 1:13, and that's really all that matters. UNM trailed by 17 points in the first half and by 16 in the second half, and overcame all of it, and that's where it's great to have this opening section. So let's go over all the fun comeback stuff (non J.Geils Band edition).

Let's start with the big one ... the 16-point deficit in the second half turned out to be the largest road deficit overcome in school history as UNM trailed 31-15 just 56 seconds into the second half. The previous largest second half comeback in school history was a 15-point comeback, and wouldn't you know it ... it was in Logan the last time UNM won there. In that game, UNM trailed 21-6 at the start of the second half before scoring twice and getting a two-point conversion to tie the game, and then winning it on a Jason Sanders field goal with just over a minute left.

The 17-point overall comeback (UNM trailed 17-0 at the 14:55 mark of the second quarter) tied for the sixth largest comeback in school history, and it was the largest since coming back from a 24-3 second quarter deficit to Utah on October 19, 2006 at University Stadium, a game UNM would win 34-31.

It was the largest road comeback since UNM came back from 21 down to UTEP in El Paso. In that one. UNM was down 21-0 on November 23, 1974, nearly 50 years ago, and ended up winning 37-21, rolling off 37 straight points. The 17-0 hole was tied for the second-largest shutout hole to start a game that UNM has overcome to win behind that UTEP game and equaling a 17-0 start against Wichita State, which should tell you how long ago that was as they don't have a team anymore. That was on Oct. 15, 1977 in Albuquerque, and UNM went on to win that one 22-17.

All of that, and more is readily available on page 137 of the Lobo Football Media Guide, meaning we are ready for just about anything, and all of those comebacks, and where this one stands, is the subject of a wild and crazy, and honestly heart-stopping Opening List:

Largest Comebacks in School History (since 1946)

Deficit	Opponent	Score	Qtr-Time	Final Score	Site (Date)
21	Utah	24-3	2nd-3:27	34-31	Albuquerque / Oct. 19, 2006
21	Texas-El Paso	21-0	2nd-14:29	37-21	El Paso / Nov. 23, 1974
18	Wyoming	21-3	2nd-:25	32-21	Laramie / Oct. 19, 1974
18	Utah	21-3	2nd-8:16	23-21	Albuquerque / Nov. 5, 1994
18	Utah	21-3	1st-2:22	34-28	Salt Lake City / Sept. 26, 1970
17	Wichita State	17-0	2nd-12:24	22-17	Albuquerque / Oct. 15, 1977
15	Utah State	21-6	3rd-12:35	24-21	Logan / Nov. 12, 2016
15	New Mexico State	29-14	3rd-11:40	38-29	Albuquerque / Oct. 3, 2015
15	Texas-El Paso	21-6	4th-13:29	25-21	Albuquerque / Nov. 19, 1994
15	Wyoming	15-0	3rd-:35	19-15	Laramie / Oct. 7, 1978
15	Colorado	15-0	2nd	17-15	Albuquerque / Nov. 12, 1949
14	Air Force	21-7	2nd	28-27	Denver / Nov. 21, 1959
14	Air Force	21-7	2nd-14:02	33-28	Albuquerque / Nov. 27, 1999
14	UNLV	28-14	2nd-10:48	39-36 (OT)	Las Vegas / Oct. 14, 2006
14	Utah	28-14	2nd-6:46	42-35 (2OT)	Albuquerque / Oct. 26, 2002
14	New Mexico State	14-0	1st-11:19	35-24	Las Cruces / Sept. 27, 2008
14	New Mexico State	14-0	1st-10:50	42-25	Las Cruces / Sept. 15, 2018

And He Can Salsa

Against Air Force, Devon Dampier salsa danced while Luke Wysong broke the rock. Fitting that against Utah State, it was Dampier breaking the rock while Wysong got to do a little salsa. And why not? For the second time this season, Wysong had double-digit receptions, grabbing 10 passes for a career-high 156 yards. Wysong now has a half-a-hundo (get used to that phrase by the way) with 50 receptions of the season, and a career-best 663 yards receiving.

Luke, who is actually the fourth Wysong in his family to play football for the Lobos (joining dad Adam, and uncles Ben and Daniel (who for some reason never gets mentioned by anyone in their family when we ask for his pictures, but he did play and we swear they let him eat at Thanksgiving. Not even at the kid's table) and he is having a season for the history books. Wysong's 50 catches is the most by a Lobo since Marcus Smith set the all-time record for receptions with 91 in 2007. While he is 114 yards from the top-15 on that single-season list, Wysong is going to start climbing the receptions chart, as he is currently 14th after just seven games.

The University of New Mexico

new mexico stat comparison



os in the NCAA (2024)

Stat	Rank	Value
Total Offense	11	470.3
Rushing Offense	12	218.9
Passing Offense	49	251.4
Team Passing Efficiency	98	125.75
Scoring Offense	T-20	37.4
Total Defense	131	499.0
Rushing Defense	131	240.1
Passing Yards Allowed	114	258.9
Team Passing Efficiency Defense	124	160.00
Scoring Defense	131	43.0
Turnover Margin	T-92	-0.43
3rd Down Conversion Pct	21	0.466
4th Down Conversion Pct	T-39	0.636
3rd Down Conversion Pct Defense	126	0.484
4th Down Conversion Pct Defense	T-77	0.563
Red Zone Offense	13	0.939
Red Zone Defense	131	0.967
Net Punting	102	37.24
Punt Returns	14	16.00
Kickoff Returns	62	20.44
First Downs Offense	10	173
First Downs Defense	128	169
Fewest Penalties Per Game	133	10.43
Fewest Penalty Yards Per Game	131	88.57
Time of Possession	72	29:58
View Complete Ranking Summary (1	133 teams ranked)	

Pre-Season Honors

Trace Bruckler - TE Preseason All-Mountain West Athlon (4th team)

Tavian Combs - S

Preseason All-Mountain West Athlon (4th team) Preseason All-Mountain West Phil Steele (4th team)

Kyler Drake - DL Preseason All-Mountain West Phil Steele (3rd team)

Preseason All-Mountain West Athlon (4th team) Dimitri Johnson - LB

Preseason All-Mountain West Athlon (4th team) Andrew Henry - RB Preseason All-Mountain West Athlon (4th team)

Tyler Kiehne - NT Preseason All-Mountain West Phil Steele (4th team)

Caleb Medford - WR

Preseason All-Mountain West Athlon (4th team) Wuerffel Trophy Watch List Earl Campbell Tyler Rose Watch List

Aaron Rodriguez - P

Ray Guy Watch List Mountain West Special Teams Player of the Week (September 30)

Isaiah Sillemon - OL Preseason All-Mountain West Athlon (4th team)

Luke Wysong - WR/KR Paul Hornung Watch List

Comeback Player of the Year Watch List

SEA	SEASON RECEPTIONS						
	Rec.	Player	Year				
1.	91	Marcus Smith	2007				
2.	88	Terance Mathis	1989				
3.	80	Eric Morgan	1990				
4.	76	Carl Winston	1991				
	76	Travis Brown	2007				
6.	73	Terance Mathis	1987				
7.	69	Pascal Volz	1997				
8.	67	Ace Hendricks	1967				
	67	Hank Baskett	2005				
10.	66	Shane Hall	1987				
11.	64	Travis Brown	2006				
12.	54	Hank Baskett	2004				
13.	53	Marcus Smith	2006				
14	50	Luke Wysong	2024				
15.	47	Ty Kirk	2011				
	47	Deon Long	2011				

Luke's also moving up the career chart...

CAREER RECEPTIONS

	Rec.	Player	Years
1.	263	Terance Mathis	1985-87, '89
2.	202	Carl Winston	1990-93
3.	182	Travis Brown	2004-07
4.	153	Marcus Smith	2004-07
5.	142	Preston Dennard	1974-77
6.	141	Mike Henderson	1987-90
7.	140	Hank Baskett	2002-05
8.	136	Eric Morgan	1989-90
9.	134	Ty Kirk	2009-12
10.	122	Dwight Counter	2000-03
11.	116	Luke Wysong	2021-24
12.	97	Keith McGee	1979-82
13.	94	Shane Hall	1985-87
14.	92	DonTrell Moore	2002-05
15.	91	Zack Wesley	1991-94
16.	85	Ace Hendricks	1966-68
	85	Bryant Williams	2008-10

The University of New Mexico

Turnover Table

ar						L
)7	2023	Takeaways	Pts.	Giveaways	Pts.	
39	at TAMU	0	0	1	7	
0	TTU	2	14	2	0	
91	NMSU	0	0	1	7	
)7	at UMASS	0	0	0	0	
37	at WYO	0	0	2	7	
97	SJSU	0	0	1	7	
57	HAW	4	14	0	0	
)5	@NEV	0	0	3	18*	
37 NG	UNLV	0	0	2	14	
)6)4	@BSU	0	0	1	3	
)4)6	@FS	1	0	2	0	
24	USU	1	0	0	0	
1	Total	8	28	15	63	
1	UNM Turnover	Margin: -7				
	LININA TO Cooning	- Manaine OF /	ININA A	47 One 10 of	(45)	

UNM TO Scoring Margin: -35 (UNM 4-of-7, Opp 10-of-15)

ways Pts.
. 0
. 10
10
15
0
0
14
2 49
p 8-of-12)
000122)

We Took Care of This Last Week But...

The Lobos have broken the 50-point mark three straight games, and as is well known because we plastered this all throughout the college football world, but UNM had not even done two straight games with 50 points since doing it three straight times in 1916 when the state of New Mexico was barely four years old.

The first game in that streak was UNM's highest scoring game ever, a 108-0 pasting of Northern Arizona. The second game was a 51-0 win over the Albuquerque Indian School. Yes, that was a real thing that happened. A lot. From 1893 to 1922, the Lobos played the Albuquerque Indian School 19 times, and after starting off 1-3-1 against them, New Mexico thankfully won 12 of the final 13 meetings.

Now if you are thinking "what was the Albuquerque Indian School", it was a Native American boarding school located off of 12th and Indian School road, and it was still in business as late as 1976, opening in 1882. One building still remains of the Albuquerque Indian School and that is the Employee's New Dormitory and Club and it is on the national register of historic places. Also some of the final scores of early games were 11-7, 11-0, 10-4, 4-0 and 0-0. So that's fun.

Also, things that didn't exist in 1916 were sliced bread (1922), the U.S. involvement in World War I (1917) and hamburger buns (1917). Apparently it took the world five years to figure out sliced bread AFTER figuring out a hamburger bun, but we can't help out the citizens of the early 1900s. Sorry but not sorry.

The third win in that streak was a 55-0 win over New Mexico State. Those three consecutive 50-point games are the only time before this week that UNM had ever put up half-a-hundo (or 50 burger if you prefer) in back-to-back games in school history.

The 50 points pushed UNM's total scoring average for the season to 37.43 points per game. The Lobos throughout their history have only averaged 30.0 points per game nine times in 125 seasons. The 37.43 would be the highest single-season scoring average in school history, topping the 2016 bowl team that averaged 36.69 point per game over a 13 game season.

New Mexico has joined unbeaten Miami (FL) as the only teams this year with a streak of three straight 50-point games.





That's the number of contested catches by Luke Wysong according to the folks at PFF, and that is the most in the nation. He is two ahead of San Jose State's Nick Nash and Minnesota's Daniel Jackson, who has 10 each.

Associated Press Poll (Oct. 20. 2024)

		,		
<u>Pl.</u>	Team (First-place votes)	Record	Pts	Prev.
1.	Oregon (59)	7-0	1523	2
2	Georgia (2)	6-1	1434	5
3	Penn State	6-0	1375	3
4	Ohio State	5-1	1353	4
5	Texas	6-1	1257	1
6	Miami (FL)	7-0	1242	6
7	Tennessee	6-1	1075	11
8	LSU	6-1	1049	8
9	Clemson	6-1	984	10
10	Iowa State	7-0	972	9
11	BYU	7-0	910	13
12	Notre Dame	6-1	891	12
13	Indiana	7-0	830	16
14	Texas A&M	6-1	748	14
15	Alabama	5-2	643	7
16	Kansas State	6-1	576	17
17	Boise State	5-1	573	15
18	Ole Miss	5-2	408	18
19	Pittsburgh	6-0	396	20
20	Illinois	6-1	392	22
21	Missouri	6-1	359	19
22	SMU	6-1	313	21
23	Army	7-0	193	23
24	Navy	6-0	166	25
25	Vanderbilt		92	NR

Others receiving votes: Washington State 46, Syracuse 15, UNLV 5, Duke 2, South Carolina 1, Nebraska 1, Liberty 1.

HIGHEST PER GAME AVERAGE (Season)

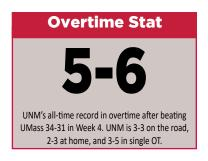
	Avg.	Games	Points	Year
1.	37.43	7	262	2024
2.	36.69	13	477	2016
3.	34.00	11	374	1982
4.	33.42	12	401	1994
5.	32.75	12	393	2013
6.	32.50	12	390	1997
7.	31.00	11	341	1971
8.	30.45	11	335	1993
9.	30.09	11	331	1996
10.	30.07	13	391	2003
11.	29.92	13	389	2015

But Who is Counting?

I mean I am, and that's where this comes from, but the Lobos have put up 1,131 yards of total offense in the last two road games. That goes a long way to pushing UNM up to 470.3 yards per game, which is the second-best total in school history right now.

Best Total Offense Teams (Based on Yards Per Game)

Pl.	Year	Games	Yards	Avg.
1.	1994	12	5,664	472.0
2.	2024	7	3,292	470.3
3.	1985	11	5,165	469.5
4.	1971	11	5,148	468.0
5.	2016	13	5,939	456.8
6.	1986	12	5,269	439.1
7.	1982	11	4,822	438.4
8.	1996	11	4,793	435.7
9.	2013	12	5,062	421.8
10.	1995	11	4,603	418.5
11.	1993	11	4,541	412.8



The University of New Mexico

Stat You Wouldn't

Think is a Stat Stat

That's the number of two-point conversions made by UNM (out of 7), a total that ties it with Oklahoma State for the most successful two-pointers

this year. The most two-pointers in a season over

the last nine years is six, done three times, last in 2022 by Central Michigan.

Here's how crazy the 1,131 yards in the last two road games are. In 2022, the Lobos for the entirety of the six road games that season had 1,212 yards.

Broke The Five, Broke the Seven, and Here Comes 12...

The Lobos are on a stretch where they are facing a few long losing skids to conference teams. The Lobos had lost five straight to Air Force before winning 52-37. Next came the Utah State Aggies, a team that had won seven straight in the series. The Lobos posted 50 in winning 50-45, breaking that streak.

If you add those two streaks, well 5+7=12, and now here comes Colorado State, a team that UNM has lost 12 straight games to in the series. The last win over Colorado State came in 2009 on a walk-off field goal. That was the last win a stretch of three out of four for UNM, with all three on late field goals (two walk-offs and one with 0:03 on the clock).

Isn't it Ironic?

The song Ironic was extremely popular in the 1990s for Alanis Morrisette, forgetting for the fact that saying that "It's like rain on your wedding day" isn't actually ironic but rather just coincidence.

Well, the last time New Mexico scored 50 points in a Mountain West road game was on October 6, 2018 when the Lobos won 50-14 at UNLV. After that game, the Lobos drove to the airport only to learn there was an issue with the plane, and the team ended up going back to the hotel in Las Vegas for about 2 1/2 hours before heading back to the airport to fly home, getting home later than normal after a 2 pm kickoff.

Well, after winning 50-45 at Utah State for the first 50-point road Mountain West game for UNM since that UNLV game, the Lobos drove to the airport only to learn there was an issue with the plane, and the team ended up going back to the hotel in Logan for about 2 1/2 hours before heading back to the airport to fly home, getting home later than normal after a 2 pm kickoff.

Note to Alanis ... that's ironic.

Please Bless Takeo Spikes and Victor Cruz ... and Lefko.

Happy to say all is good with the crew of TNT/truTV/MAX Sports after a minor kerfuffle, but everybody did the salsa, so we are good. The bonus is the fine folks at TNT/truTV/MAX Sports gave us this gem that is fun to keep up with: Dampier is in rather elite company as one of three current FBS quarterbacks with at least nine rushing and passing touchdowns.

Player	Team	Rush TDs	Passing TDs
Devon Dampier	New Mexico	10	9
Jalen Milroe	Alabama	11	13
Blake Horvath	Navy	10	10

AFCA Coaches Poll (Oct. 13, 2024)

Pl. Team		Record	Pts	1st Pl	.Prev.	. +/	Hi/Lo
1 Orego	n	7-0	1323.	51.	2	+1.	1/7
2 Georg	ia	6-1	1238.	2.	4	+2 .	1/5
3 Penn	State	6-0	1197.	0.	3		3/9
4 Ohio S	State	5-1	1107.	0.	5	+1.	2/5
5 Miam	i (FL)	7-0	1087.	0.	6	+1.	5/19
6 Texas		6-1	1082.	0.	1	5 .	1/6
7 LSU		6-1	946.	0.	8	+1.	7/19
8 Tenne	ssee	6-1	916.	0.	10	+2 .	4/15
9 Clems	on	6-1	907.	0.	9		9/22
10 Iowa S	State	7-0	829.	0.	12	+2 .	.10/NR
11 Notre	Dame	6-1	809.	0.	11		7/19
12 BYU		7-0	740.	0.	13	+1.	.12/NR
13 Indian	a	7-0	651.	0.	18	+5 .	.13/NR
14 Texas	A&M	6-1	641.	0.	14		.14/NR
15 Alaba	ma		554.	0.	7	8 .	2/15
16 Kansa	s State	6-1	488.	0.	17	+1.	. 14/25
17 Misso	uri	6-1	486.	0.	16	1 .	8/18
18 Ole M	iss		444.	0.	15	3 .	5/18
19 Boise	State	5-1	379.	0.	19		.19/NR
20 Pittsb	urgh	6-0	359.	0.	20		.20/NR
21 Illinois	- 5	6-1	347.	0.	21		.21/NR
22 SMU.		6-1	249.	0.	23	+1.	.22/NR
23 Army		7-0	185.	0.	24	+1.	.23/NR
24 Navy.		6-0	115.	0.	NR	+4 .	.24/NR
25 Vande	rbilt			0.	NR	+5 .	.25/NR

Others receiving votes: UNLV 28; Syracuse 27; Washington State 25; Duke 7; Memphis 6; Liberty 6; Wisconsin 3; Tulane 3; Cincinnati 2: Nebraska 1: Arizona State 1.



Career Starts (UNM only)

OFFENSE							
<u>QBs</u>							
4 Devon Dampier					1	/	8
16 Isaiah Chavez		1	4	0	0		5
RBs	′19 .	'20 .	<u>'21 .</u> .	'22	′23	<u> '24</u>	Total
6 Eli Sanders							
21 Javen Jacobs							
28 Na'Quari Rogers							2
<u>TEs</u>							
5 Trace Bruckler			3	2	10	6	22
38 Isaiah Sillemon							
19 Magnus Geers				[_]	1		1
WRs 15 Luke Wysong	'19 .	20 .	'21	'22	′23	<u> '24</u>	Total
12 Caleb Medford							
18 Ryan Davis							
7 Nic Trujillo							
87 Justin Holaday							
14 Shawn Miller							
<u>OL</u>							
Tavien Ford							
56 Beraka Beckett							
78 Richard Pearce							
66 McKenzie Agnello							
76 Wallace Unamba							
52 Lajuan Owens							
75 Tevin Shaw							
51 Malik Aliane						1	1
DEFENSE							
<u>DL</u>							
45 Kyler Drake			0	3	11	5	19
9 Gabriel Lopez 99 Bryce Santana					12	4	16
99 Bryce Santana			3	5	0	5	
7 Tyler Kiehne							
89 Moso Tuitele							
97 Devin Brandt-Epp							
55 Antoineo Harris, J	r					2	2
17 Okiki Olorunfunm							
88 Joe Maez				1 (TE)	0		1
96 Garrison Walker							
LBs	'19	'20 .	'21	'22	'23	'24	Total
22 Dimitri Johnson					11	5	
33 Randolph Kpai							
24 Jayden Wilson						4	4
11 Mihalis Santorine	os				2		2
Ja'Shon Lowery							
DBs	'19	'20 .	'21	'22	'23	'24	Total
16 Tavian Combs		6	11	3	5		25
8 Christian Ellis				0	10	7	
13 Bryson Taylor							
2 Noa Pola-Gates							
							7
1 Noan Avinger							
20 Dereck Moore							
20 Dereck Moore 29 Aaron Smith 28 Nigel Williams			····· ⁻ ····		3		
20 Dereck Moore 29 Aaron Smith 28 Nigel Williams			····· ⁻ ····		3		
 20 Dereck Moore 29 Aaron Smith 28 Nigel Williams 	 	 	 	 	3 	3 3	3 3 3

Lobos in the NFL

Miami Dolphins Jason Sanders Kicker Sanders is entering his seventh season with Miami after getting drafted in the seventh round by Miami. Over his first six seasons he was 233-for-240 on extra points in his career and 150-for-180 on field goals, with a long of 57. He has hit 360 of 486 kickoffs for touchbacks. He was named to the PFWA 2018 All-Rookie Team and is Miami's all-time leader in field goal accuracy. He has six game-winning field goals in the final two minutes and in overtime, and he also has a touchdown reception in his career. He led the NFL in field goals and points in 2020.

Cleveland Browns Corey Bojorquez Punter Bojorquez is in his third season with Cleveland after one year with Green Bay and his first three with Buffalo. He spent the 2018 camp with New England after earning an invite to tryout camp and then getting signed to a free agent contract. He was snagged off waivers by Buffalo and started for three seasons. He then signed a free agent contract with the L.A. Rams, but was traded to Green Bay right before the 2021 season. He has played in 90 career games with a 46.8 career average. In 2020 Bojorquez led the NFL with a 50.8-yard average, just the fourth 50.0-yard average in NFL history. In 2021, his 82-yard punt was the longest in the NFL.

Jerrick Reed II Seattle Seahawks Safety Reed is in his second season with the Seahawks after being drafted by the team in the sixth round in 2023. In his first season, playing mostly on special teams, he recorded 11 tackles in 10 games before a season-ending injury

D'Angelo Ross Houston Texans **Defensive Back** Ross is in his fifth season after signing a free agent contract with the Houston Texans. After two years on New England's practice squad, he was activated for New England's final game of the 2020 season and then played three games in 2021. In 2023 he saw action in 13 games. Overall he has played in 16 NFL games with one start, and has 11 tackles to his credit.

Who Says the Complete Game is Dead

If you have watched any of the MLB baseball playoffs, it has to be rather shocking that a pitcher went seven innings and he was lauded as a conquering hero. I mean the Yankees just made it to the World Series by beating Cleveland in five games in which their starting pitchers went 6, 4.1, 4.2, 4.0 and 4.2 innings. Jack Morris and his 10-inning complete game shutout in Game 7 of the 1991 World Series is laughing at the current state of pitching.

Who would ever think to see a complete game, you'd have to see it in college football, specifically with the Lobo defense, and even more specifically with cornerback Bryson Taylor. Taylor has amazingly played five straight complete games, not coming out on a single snap on defense, counting all of the plays with accepted penalties. Taylor, who nearly had this at six straight games, but the slacker took two plays off against Arizona.

In the last five games, Taylor has player 375 consecutive plays at corner. He played all of the plays against Auburn (67), Fresno State (76), New Mexico State (70), Air Force (77), and Utah State (85).

Taylor had three pass breakups on Saturday, ending a streak of two straight games without one, and those three give him 10 on the year. He is one of two players nationally with double-digit PBUs, behind only Michael Coates of Nevada, who has 12. He needs one more to get onto the Lobo single-season list.

PASSES BROKEN UP (SEASON)

	No.	Player	Year
1.	17	Brandon Payne	2004
2.	16	George Oakes	1972
3.	14	Eric Jack	1993
	14	Steve Bradshaw	1973
5.	13	Marcus McDavid	1998
6.	12	Glover Quin	2006
	12	Stephen Persley	2000
	12	Larry Dibbles	1971
9.	11	Jerrick Reed II	2022
	11	D'Angelo Ross	2017
	11	Nias Martin	2016
	11	Destry Berry	2012
	11	Glover Quin	2008
	11	Stephen Persley	2001
	11	Tim Westcott	1977
	10	Bryson Taylor	2024



The University of New Mexico



That's the number of points scored by tight end Trace Brucker by rushing the ball against Utah State. He rushed twice for two two-point conversions, making him the only player in the FBS this season to score exactly four points in a game this year.

The answer to the ultimate question of life, the universe, and everything

If you've ever watched The Hitchhiker's Guide to the Galaxy (and yes, I'm one of those who would say read the book ... it's so much better, and you should read more ... it's good for you), you know that the answer to the ultimate question of life, the universe and everything is the number 42.

That bodes well for UNM then. Beside the fact that the No. 42 is retired for the great Bobby Santiago, 42 represents the number of transfers into the Lobo program this season as Bronco Mendenhall and company needed to replenish and fortify, and better the roster. The 42 is easily the most in Lobo history, bettering the 30 from last year. Where does the 42 stand for the school with the most transfers? We did the research, and for the second straight year, Colorado has the most transfers, this time with 44 but they are tied with Charlotte, and UNM is third with 42. When you couple the transfers with the 17 freshmen, UNM has 59 newcomers, and that total ranks 12th overall.

Most Total Transfers

- 1. Colorado 44 Charlotte 44
- 3. New Mexico...... 42
- 36
- North Texas.....

- 10 Houston 32

Most Total Newcomers

IVIOS	a rotal newcomers	
1.	North Texas	77
2.	Army	74
3.	Charlotte	71
4.	Navy	69
5.	Arkansas State	64
6.	Colorado	63
7.	Michigan State	61
	Troy	61
9.	Nebraska	60
	Arizona State	60
	Middle Tennessee State	60
12.	New Mexico	.59
	Houston	59

Power 4 Fun

Well generally, playing a Power 4 isn't associated with fun, but it will be for UNM as the team will play two Power 4 teams (and one former Power 4 in Washington State which counts as a Power 4 this year and next year but not in 2026 when the Pac-12, which is the Pac-2, becomes the Pac-7, but maybe the Pac-8, which is what it was 1978, because who doesn't want to go back to 1978?). UNM took on Arizona and Auburn in back-to-back games (with a bye week between the two games). It marked the first time UNM faced two Power 4 teams in the same season since 2015 when UNM lost to Arizona State in the regular season 34-10 and then to Arizona in the Gildan New Mexico Bowl 45-37. The last time UNM faced off with two such opponents in the regular season was in 2012 when UNM in Bob Davie's first season when UNM lost to Texas (45-0 in a game that was 10-0 at the half) and Texas Tech (49-14) in back-to-back weeks.



UNM vs. Ranked Teams

New Mexico is 6-61 all-time against ranked opponents dating back to the 1940 season. UNM is 4-26 at home vs. ranked opponents, 2-34 on the road and 0-1 on neutral fields. UNM's last win over a ranked opponent was on October 25, 2003 when the Lobos won at No. 23 Utah 47-35. UNM's last win over a top 10 program was also against Utah, a 23-21 win on November 5, 1994. UNM is 1-18 all-time against top-10 teams and 0-5 vs. top-five teams. UNM has lost 26 straight to ranked foes.

Opponent (RK)	Res	Score	Date
Texas Tech (18)	W	19-14	Nov. 30, 1940
at Army (1)	L	0-51	Nov. 11, 1950
Air Force (9)	L	7-45	Nov. 22, 1958
Wyoming (7)	L	6-42	Nov. 11, 1967
at Kansas (8)	L	7-68	Oct. 5, 1968
at Arizona State (9)	L	21-33	Nov. 21, 1968
Arizona State (14) at Arizona State (19)	L	28-60 7-60	Oct. 23, 1971 Nov. 11, 1972
Arizona State (12)	L	24-67	Oct. 6, 1973
Arizona (15)	Ľ	10-15	Sept. 28, 1974
at Arizona State (14)	Ľ	7-41	Oct. 26, 1974
Arizona State (11)	L	10-16	Oct. 11, 1975
at Arizona (17)	W	44-34	Oct. 25, 1975
BYU (19)	L	8-21	Nov. 13, 1976
at BYU (14)	L	19-54	Sept. 30, 1977
at BYU (11)	L	7-59	Oct. 27, 1979
BYU (19)	W	25-21	Sept. 6, 1980
at Missouri (17)	L	16-47	Sept. 13, 1980
at BYU (19) BYU (4)	L	21-66 0-48	Oct. 15, 1983 Oct. 25, 1984
Air Force (18)	L	12-49	Sept. 28, 1984
at Nebraska (13)	Ľ	7-38	Oct. 5, 1985
BYU (9)	Ē	23-45	Oct. 19, 1985
at Tennessee (10)	L	21-35	Sept. 6, 1986
at BYU (9)	L	30-31	Sept. 13, 1986
BYU (19)	L	3-24	Sept. 2, 1989
Fresno State (23)	W	45-22	Nov. 18, 1989
Arizona (20)	L	10-25	Sept. 15, 1990
at Wyoming (23)	L	22-25	Oct. 13, 1990
at BYU (7)	L	31-55	Oct. 29, 1990
BYU (19) Colorado State (21)	L	31-34 31-38	Sept. 4, 1993 Oct. 1, 1994
Utah (8)	w	23-21	Nov. 5, 1994
Texas Tech (22)	L	7-34	Oct. 28, 1995
at BYU (25)	L	14-17	Sept. 21, 1996
vs. Colorado State (20)	L	13-41	Dec. 6, 1997
BYU (20)	L	7-31	Oct. 16, 1999
BYU (17)	L	20-24	Oct. 13, 2001
at N.C. State (25)	L	14-34	Aug. 24, 2002
at Colorado State (20)	L	14-22	Nov. 23, 2002
at Utah (23)	W L	47-35	Oct. 25, 2003 Oct. 1, 2004
Utah (14) at BYU (23)	L	7-28 17-42	Nov. 18, 2004
at BYU (8)	L	3-21	Oct. 11, 2008
Utah (9)	L	10-13	Nov. 1, 2008
at Utah (14)	L	14-45	Nov. 7, 2009
BYU (22)	L	19-24	Nov. 14, 2009
at TCU (4)	L	10-51	Nov. 28, 2009
at Oregon (11)	L	0-72	Sept. 4, 2010
Utah (14)	L	14-56	Sept. 18, 2010
TCU (3)	L	17-66	Nov. 27, 2010
at Arkansas (13)	L	3-52	Sept. 10, 2011
at Boise State (8) at Texas (17)	L	0-45 0-45	Dec. 3, 2011 Sept. 8, 2012
Boise State (24)	L	29-32	Sept. 29, 2012
at Fresno State (15)	L	28-69	Nov. 23, 2012
Arizona State (17)	L	23-58	Sept. 6, 2014
at Colorado State (22)	L	20-58	Nov. 22, 2014
Boise State (19)	L	21-49	Oct. 3, 2016
at Wisconsin (5)	L	14-45	Sept. 8, 2018
Boise State (23)	L	14-45	Nov. 16, 2018
at Notre Dame (7)	L	14-66	Sept. 14, 2019
at Boise State (19)	L	9-42	Nov. 16, 2019
at Texas A&M (5)	L	0-34	Sept. 18, 2021
at San Diego St. (25)	L	7-31 10-52	Oct. 9, 2021
at Texas A&M (23) at Arizona (21)	L	10-52 39-61	Sept. 2, 2023 Aug. 31, 2024
		55 01	, 106. 31, 2024

PFF Says He is the Best

I mean we say he is the best too, but Pro Football Focus are the professionals. According to PFF, Devon Dampier has an offensive rating of 89.1, and that rating has him as the 11th-best quarterback in the FBS, the second-best in the group of five and the best in the Mountain West.

His 82.6 passing grade ranks 21st overall, fifth in the group of five and the best in the Mountain West.

PFF also does a run rating for quarterbacks, and his 79.7 rating ranks eighth overall (up from 28th last week, which was silly), third in the group of five, and second in the Mountain West.

PFF also lists a thing called Big Time Throws (BTTs) which is "a pass with excellent ball location and timing, generally thrown further down the field and/or into a tighter window". Dampier has 18 of those which puts him tied for fifth in the FBS, and first in the Mountain West.

Speaking of the Schedule...

The Mountain West schedule is just seven games this season instead of eight, since the league has a scheduling alliance with Oregon State and Washington State for the next two years this year only and those games don't count as conference games. Oregon State and Washington State also aren't involved in postseason awards as well.

However, UNM will have three bye weeks for the first time in a season in school history. The Lobos also have just five home games for the first time since 2005, which was also the last time that UNM played an 11-game schedule. Also, yes, we remember that UNM famously became the first time in since 1914 (Clemson) to play at least a seven-game season without a home game and the first time in FBS history to play an entire season without a home game or a game within its own home state. Still can't forget that one.

UNM will play just three homes games over the first 10 weeks of the season. The last time UNM had five non-conference games scheduled in a season was in 2012 when UNM went 3-2, beating Southern, New Mexico State and Texas State but losing at Texas Tech and Texas.

A Nice Flip...

This year in UNM's first 12 trips into the red zone, the Lobos scored 10 times with seven touchdowns. In its last 21 trips into the red zone, the Lobos have scored all 21 times, with 17 touchdowns and four field goals.

BUT...defensively, UNM has allowed 20 scores in the last 20 opponent trips into the red zone, with 17 touchdowns and three fields.

Well That was Fast...

When Bronco Mendenhall was hired, on that day (December 6, 2023), he was quite obviously 12th in terms of longevity among all Mountain West coaches at one day.

When the season started, just 253 days later ... amazingly he was tied for seventh, and he would have been fifth if the announcement was three days earlier. Seriously. The 2024 season has eight new head coaches in the Mountain West, and that's easily the most new coaches since the 1999 season, when all nine coaches were new to the Mountain West ... because it was the first season of the league.

Mountain West Coaches By Longevity on August 24.2024

Mountain West Coaches By Longevity of December 5, 2023

	reality west couches by	congerity of Decering					
<u>No.</u>	Coach	School	Hired	No.	Coach	School	Hired
1.	Troy Calhoun	Air Force	12/22/06	1.	Troy Calhoun	Air Force	12/22/06
2.	Craig Bohl	Wyoming	12/8/13	2.	Jay Norvell	Colorado State	12/6/21
3.	Brent Brennan	San Jose State	12/7/16	3.	Timmy Chang	Hawai'i	1/22/22
4.	Brady Hoke	San Diego State	1/8/20	4.	Barry Odom	UNLV	12/6/22
5.	Blake Anderson	Utah State	12/12/20	5.	Spencer Danielson	Boise State	12/3/23
6.	Jay Norvell	Colorado State	12/6/21	6.	Jeff Choate	Nevada	12/4/23
7.	Jeff Tedford	Fresno State	12/8/21	7.	Bronco Mendenhal	New Mexico	12/6/23
8.	Timmy Chang	Hawai'i	1/22/22		Sean Lewis	San Diego State	12/6/23
9.	Barry Odom	UNLV	12/6/22		Jay Sawvel	Wyoming	12/6/23
10.	Spencer Danielson	Boise State	12/3/23	10.	Ken Niumatalolo	San Jose State	1/21/24
11.	Jeff Choate	Nevada	12/4/23	11.	Nate Drieling	Utah State	7/2/24
12.	Bronco Mendenhall	New Mexico	12/6/23	12.	Tim Skipper	Fresno State	7/15/24

They Were Just Keeping Up With the Head Coach

In the past coaching cycle, two different publications named Bronco Mendenhall either an A or A+ hire, or the best hire of the coaching cycle. 247 Sports graded all the coaching hires (doing so twice, as it had looked settled until Nick Saban retired, kicking off a chain of coaching moves that necessitated some new grades). That didn't matter as the only coach in the complete hiring cycle to get an A+ grade was the hire of Mendenhall. CBS Sports also gave out one A+ and it was for Mendenhall's hire.

Athlon Sports ranked the hire of Mendenhall as the best of the cycle with an A+, well, the players had something to shoot for grade wise. Now, UNM's grade report history goes back to 1988 (obviously there were grades before 1988, but as for good record-keeping of those grades? Whoever had them doesn't work here anymore), so over the course of the previous 75 semesters, the best the Lobo Football had every done collectively was a 3.05 in the Spring of 2023. The team had a 3.10 in the pass/fail COVID semester of the Spring of 2020.

The University of New Mexico

Stat Frank Hates Updating



That's the number of days since UNM's last blocked punt (October 31, 2009 to October 26, 2024). The Lobos have the longest streak in the FBS. Overall, opponents have punted 861 consecutive times without a Lobo block. The next longest streak? Utah has the next longest streak at October 24, 2015



Series History vs. **Colorado State**

Colorado State leads the all-time series 44-25, including wins in the last 12 and 30 of the last 37. Colorado State leads the series 20-11 in Fort Collins. Colorado State leads 22-14 in Albuquerque and Colorado State leads 2-0 at neutral sites.

Opponent	Site	Score
11/25/2022	Fort Collins, CO	L 0-17
10/16/2021	Albuqerque, NM	L 7-36
10/11/2019	Albuquerque, NM	L 21-35
10/13/2018	Fort Collins, CO	L 18-20
10/20/2017 11/19/2016	Albuquerque, NM Fort Collins, CO	L 24-27 L 31-49
11/21/2015	Albuquerque, NM	L 21-28
11/22/2014	Fort Collins, CO	L 20-58
11/16/2013	Albuquerque, NM	L 42-66
11/24/2012	Fort Collins, CO	L 20-24
9/3/2011	Albuquerque, NM	L 10-14
10/30/2010	Fort Collins, CO	L 14-38
11/21/2009	Albuquerque, NM	W 29-27
11/15/2008 11/10/2007	Fort Collins, CO	L 6-20 W 26-23
10/28/2006	Albuquerque, NM Fort Collins, CO	W 20-23 W 20-19
10/28/2005	Albuquerque, NM	L 25-35
10/30/2004	Fort Collins, CO	W 26-17
11/7/2003	Albuquerque, NM	W 37-34
11/23/2002	Fort Collins, CO	L 14-22
11/17/2001	Albuquerque, NM	L 17-24
10/7/2000	Fort Collins, CO	L 14-17
11/6/1999	Albuquerque, NM	L 22-36
12/6/1997 10/21/1995	Las Vegas, NV# Fort Collins, CO	L 13-41 W 22-14
10/21/1995	Albuquerque, NM	L 31-38
10/30/1993	Fort Collins, CO	L 20-21
11/21/1992	Albuquerque, NM	L 10-14
11/16/1991	Fort Collins, CO	W 38-36
10/20/1990	Fort Collins, CO	L 7-47
10/7/1989	Albuquerque, NM	L 20-34
11/12/1988	Albuquerque, NM	W 24-23
10/17/1987 11/15/1986	Fort Collins, CO Fort Collins, CO	L 13-35 L 27-32
10/12/1985	Albuquerque, NM	L 28-45
10/13/1984	Albuquerque, NM	L 10-16
10/29/1983	Fort Collins, CO	L 24-25
11/13/1982	Albuquerque, NM	W 29-24
11/14/1981	Fort Collins, CO	W 28-16
10/11/1980	Albuquerque, NM	L 26-31
11/10/1979 11/11/1978	Fort Collins, CO& Albuquerque, NM	W 24-9 L 15-26
10/22/1977	Fort Collins, CO	L 9-14
10/2/1976	Fort Collins, CO	W 33-20
9/27/1975	Albuquerque, NM	L 16-27
9/14/1974	Albuquerque, NM	W 32-23
11/24/1973	Fort Collins, CO	W 30-13
9/14/1968	Albuquerque, NM	L 13-21
11/5/1966	Albuquerque, NM	L 6-45
10/2/1965 11/14/1964	Fort Collins, CO Albuquerque, NM	L 22-27 W 42-0
11/2/1963	Fort Collins, CO	W 42-0 W 25-0
11/10/1962	Albuquerque, NM	W 21-8
11/18/1961	Fort Collins, CO	W 20-8
11/12/1960	Albuquerque, NM	W 24-6
9/26/1959	Fort Collins, CO	L 9-14
11/15/1958	Albuquerque, NM	W 17-12
9/28/1957 12/1/1956	Fort Collins, CO Albuquerque, NM	W 30-7 L 27-28
9/24/1955	Fort Collins, CO	L 0-25
11/13/1954	Albuquerque, NM	W 10-7
11/21/1953	Fort Collins, CO	L 3-9
11/15/1952	Albuquerque, NM	W 3-0
10/27/1951	Albuquerque, NM	L 15-20
10/26/1940	Denver, CO	L 6-7
11/30/1939	Albuquerque, NM	W 21-19
11/24/1938 10/3/1936	Albuquerque, NM Fort Collins, CO	W 27-7 L 7-9
10/3/1936	Albuquerque, NM	L 7-9 L 6-7
	ionship Game	

What did the team do in the first semester under Bronco Mendenhall? They destroyed the old record. The team, a team with over 30 newcomers and transfers last semester AND still had players on scholarship that were in the transfer portal, recorded a 3.22 GPA.

It marked the highest GPA in the history of the program, and it was a very quick tangible piece of evidence that it's a whole new era.

Eight is Enough? Is it?

Bronco Mendenhall has been a head coach for 17 previous seasons, so that's a lot of players that he has coached. Well, it would only stand to reason that at least one of them would eventually be on his staff for year 18.

But eight?

Among the 10 full-time assistant coaches on staff for Mendenhall, eight were coached by Mendenhall in college.

The great eight are Jason Beck (BYU), Famika Anae (BYU), Kirk Garner (Virginia), Matt Johns (Virginia), Nick Howell (BYU), Shane Hunter (BYU), Jan Jorgensen (BYU) and Charles Mack (Virginia). Only Micah Simon and Donte Wilkins were not coached in college at any point by Mendenhall.

It got us (and Bronco) wondering if that was the most in the country. It's not even close.

The only school with even FOUR assistant coaches that played at one time for the head coach is Iowa, as Kirk Ferentz has coached four of his players. Utah is close, but of their four players, two played under Kyle Whittingham when he was an assistant coach at Utah.

It should be noted that UNM's total doesn't include guys like Director of Operations Joe Spaziani or Director of Scouting Evan Butts or several of UNM's graduate assistants. Counting those guys, Mendenhall has coached 14 of his staff members.

We Have Put All Scoreboard Operators on a Workout Plan...

Yep ... there are an awful lot of points in Lobo football games in 2024. For the third time this year, a combined point total has ended up in the Top-20 among all Lobo games in terms of combined points. The games against Arizona (100 total points), Utah State (95 total points), and New Mexico State (90 total points) all fall into the top 20, of which 90 points is the bottom and 113 is at the top.

Global Stat

The University of New Mexico



That's the number of countries represented on the 2024 roster for UNM with players from Japan

(Ray Iwei), Germany (Max Lantzsch), Canada (Pierre Kemeni, Jr.), France (Malik Alaine), Mexico (Michael Buckley), Switzerland (Magnus Geers) and obviously the U.S. It's almost eight but Mihalis Santorineos, who was born in Greece, lists his hometown as Rohnert Park. California. Temple also has seven, and Boise State and Hawai'i are next with six countries.

Margin		Sec. 1	Cito	Data
			Site	Date
1.	113	New Mexico State 110, New Mexico 3	Las Cruces	11/24/1917
2.	111	Fresno State 94, New Mexico 17	Fresno, Calif.	10/5/1991
3.	109	Boise State 60, New Mexico 49	Albuquerque	11/8/2014
4.	108	New Mexico 108, Northern Arizona 0	Albuquerque	11/11/1916
	108	Colorado State 66, New Mexico 42	Albuquerque	11/16/2013
6.	107	New Mexico 55, New Mexico State 52	Albuquerque	9/21/2019
	107	Utah 58, New Mexico 49	Salt Lake City, Utah	11/9/1985
8.	100	Arizona 61, New Mexico 39	Tucson, Ariz.	8/31/2024
9.	99	Air Force 73, New Mexico 26	Albuquerque	11/14/1987
10.	98	UNLV 56, New Mexico 42	Albuquerque	9/28/2013
11.	96	BYU 49, New Mexico 47	Provo, Utah	9/24/1994
	96	New Mexico 57, Utah 39	Albuquerque	11/6/1971
13.	95	New Mexico 50, Utah State 45	Logan, Utah	10/19/2024
	95	Liberty 52, New Mexico 43	Albuquerque	9/29/2018
15.	94	New Mexico 56, Air Force 38	Albuquerque	9/30/2017
16.	92	New Mexico 62, Incarnate Word 30	Albuquerque	9/1/2018
17.	91	New Mexico 56, Wyoming 35	Albuquerque	11/26/2016
	91	Nevada-Las Vegas 49, New Mexico 42	Las Vegas, Nev.	9/12/1981
	91	Arizona State 63, New Mexico 28	Tempe, Ariz.	11/2/1968
20.	90	New Mexico 50, New Mexico State 40	Las Cruces, N.M.	9/28/2024

Rodriguez On Pace To Set a Record ... But Not That One...

Look, I have spent the last three years posting about how Aaron Rodriguez was on a ridiculous pace punting the ball, which let's face it he led the nation as a sophomore in 2021 with 81 punts in the regular season, and then did it again as a junior in 2022, again with 81 punts.

But the Lobos found an offense last year, and it was the nation's most improved in terms of yards per game, so Rodriguez didn't get quite the workout. This year ... I'm not even sure Ashley Nowak and her staff have washed his uniform. Against Utah State, for the second straight game, Rodriguez just watched the second half fro the sidelines, and for the second time this year (in 21 punts) he forced a fumble on a punt reception that UNM recovered.

This year, after leading the nation in 2021 and 2022 in punts, has punted a grand total of 21 times this year. He is on pace for 36 punts on the year. The school record for fewest punts as a team is 37, but that was in the seven-game, COVID shortened 2020 season. Outside of that season, the fewest punts in a season is 41 in a 10-game season in 1962.

Rodriguez started his career at Missouri in 2019 and 2020, where he was not only a teammate of transfer Ishmael Az-Zahir, but both other those guys were teammates of current graduate assistant coach Tre'Vour Wallace-Simms.



Birthday Chart

August	
Date	Player/Coach Garrison Walker
20 21	
21	Coach Jan Jorgensen Caleb Medford
22	Tavian Ford
23	
28 29	Nic Trujillo
	Okiki Olorunfunmi
30	Tavian Combs
September	
Date	Player/Coach
3	Josh Perry
5	Hyrum McCarter
8	Ja'Shon Lowery
9	Vincent Santos
10	Evan Wysong
13	James Laubstein
15	Tirek Austin-Cave
15	Niko Bohler
19	Trace Bruckler
19	Adrian Melesio
20	Pierre Kemeni, Jr.
21	Javen Jacobs
21	D'Sean Martinez
22	Emery Floyd
22	Sa'Kylee Wooard
25	Tre'Vour Wallace-Simms
25	Zach Benedict
25	Kader Diop
26	Ishmael Burdine
28	Noah Avinger
29	Noa Pola-Gates
October	
Date	Player/Coach
4	Richard Pearce
4	Douron Dominion

Date	Player/Coach
4	Richard Pearce
4	Devon Dampier
6	Max Lantzsch
6	Luke Drzewiecki
8	Antoineo Harris, Jr.
9	Joe Ray Maez
10	Isaiah Chavez
10	Jayden Wilson
15	Lucas Lucero

November

Date	Player/Coach
2	Tyler Kiehne
5	Coach Shane Hunter
6	Bryce Santana
10	Dimitri Johnson
23	David Murphy
24	Coach Logan Ruiz-Jones
25	Coach Da'Vante Cross
25	Cam Watts
28	Devin Brandt-Epps
28	Blake Tabaracci
December	
Date	Player/Coach
6	Hunter Wiggins
12	Nigel Williams
12	Mihalis Santorineous
16	Charlos Stoinkamp

12	Niger Williams	
12	Mihalis Santorineous	
16	Charles Steinkamp	
20	Jackson Epes	
27	Christian Ellis	
31	Lajuan Owens	

Oldest Lobo: Colby Brewer (5/30/1995) Youngest Lobo: Hyrum McCarter (9/5/2006)

Note that both the youngest and oldest Lobos are freshmen.

Aaron, who just went over the 10,000-yard mark, becoming the fourth Lobo to do that, is still third on the career punting list at UNM.

CAREER PUNTING AVERAGE (100 punts)

Age

Age

Age

CAREER POINTING AVE			ERAGE (100 pull	usj –		
			Years	No.	Yards	Avg.
	1.	Corey Bojorquez	2016-17	116	5,237	45.15
	2.	Tyson Dyer	2018-20	133	5,996	44.12
	3.	Aaron Rodriguez	2021-present	235	10,126	43.08
	3.	Mike Nesbitt	1992-93	103	4,418	42.89
	4.	Jason Bloom	1995-98	181	7,743	42.78
	5.	Ron Keller	1983-86	252	10,737	42.60
	6.	Steve Bauer	1973-74	131	5,556	42.41
	7.	Zack Rogers	2012-15	124	5,223	42.12
	8.	Adam Miller	2008-09	122	5,129	42.04
	9.	Ben Skaer	2010-13	259	10,858	41.93

Educational Stat

The University of New Mexico



Reminder No One is Actually Born in Florida...

If it feels like the United Nations is interested in Lobo Football ... well they should be. Everyone should be, but the U.N. really should be. New Mexico is tied with Temple for the most countries represented on its football roster as both schools

have seven players. Along with the United States, the Lobos have players from Japan (Ray Iwei), Germany (Max Lantzsch), Canada (Pierre Kemeni, Jr.), France (Malik Alaine), Mexico (Michael Buckley), and fittingly Switzerland (Magnus Geers) to keep things neutral between North America and the rest of the world.

Now, since the list is not where you are born, but where your hometown is listed, it's seven, but if it was where you are born, it would actually be nine for UNM as Randolph Kpai was born in Ghana and lived in Liberia before coming to the United States as in infant, and Mihalis Santorineos was born in Greece, but lists his hometown as Rohnert Park. While Rohnert Park is lovely, it's also not Thessaloniki Greece, home of Thermiac Gulf, the Heptapyrgion and the Arch of Galeius either.

School	No.	Countries Represented
New Mexico	7	(U.S., Canada, Mexico, Switzerland, Germany, France, Japan
Temple	7	(U.S., Australia, Canada, England, Germany, Sweden, Nigeria)
Boise State	6	(U.S. Australia, Egypt, The Bahamas, Ireland, Germany)
Hawai'i	6	(U.S., American Samoa*, Australia, Canada, Japan, Samoa)
Colorado State	5	(U.S., Canada, England, Australia, Japan)
Mississippi State	5	(U.S., Canada, England, Nigeria, Cuba)
FAU	5	(U.S., Australia, Canada, Germany, Puerto Rico*)

Can You Buy the Schedule Maker a Fruit Basket? Is This Allowed?

With the additions of Washington State and Oregon State into the Mountain West for a scheduling alliance, the Mountain West dropped one conference game, meaning the league will be decided on a seven-game season. It also means that every team in the league will miss four conference opponents.

Somehow, UNM lucked on in a way. Last year, three teams tied for first place in the Mountain West at 6-2. Boise State and UNLV were the team teams to move onto the Mountain West title game, with San Jose State the odd man out. In 2024, every Mountain West team has to play at least one of those teams... except UNM, who through sheer randomness, will miss all three of those teams.

UNM Adding to the Chart

Here is the top-10 list of teams UNM has defeated based on the number of Lobo wins:

Opponent N	Wins	Game Date/Result
New Mexico State	74	W 50-40
UTEP	43	Not on schedule
Wyoming	36	Nov. 2
Colorado State	25	Oct. 26
Northern Arizona	24	Not on schedule
Arizona	20	L 39-61
Utah	17	Not on schedule
Air Force	15	W 52-37
San Diego State	15	Nov. 8
Utah State	14	W 50-45
BYU	14	Not on schedule
Albuquerque Indian School	14	Not on schedule



Total Football

If you ever watched Ted Lasso (and if you haven't seriously ... borrow an Apple password and watch it) you know that in season three they switch AFC Richmond to "Total Football". While it's sort of not known what "Total Football" actually is, in football there is a thing called "Total Offense", which combines passing yards per game and rushing yards per game ... that's total offense.

Devon Dampier is the Mountain West leader in total offense as the only player averaging over 300 yards a game. Dampier is averaging 321.0 yards per game of total offense, with 251.4 yards passing per game and 69.6 yards rushing per game. Among Group of 5 Group of 6 Group of 5 players, Dampier is second overall behind only Chandler Morris of North Texas as he is ninth nationally.

www.GoLobos.com | @UNMLoboFB | Earned Not Given

Game Day Coaching **Location Chart** Head Coach - On the sidelines



Offense - In the press box



Jason Beck-OC/OB Trevour Wallace-Simms-GA

Offense - On the sidelines







Micah Simon-WR

Koy Detmer, Jr.-OA Defense - In the press box





Josh Clifford-GA

Nick Howell-DC/S Jan Jorgensen-EDGE Evan Butts - Pers. Defense - On the sidelines





Charles Mack-CB





Austin Gatewood-DA De'Vante Cross-GA Nick Grant-GA **Special Teams - On the sidelines**



Dampier is on pace for 3,852 yards of total offense, which would break Stoney Case's school record of 3,649 yards set exactly 30 years ago in 1994.

On This Date

Saturday, October 26 is the 299th day of the year, and there are 67 days remaining in 2024. Use them wisely please. October 26 is National Trick or Treat Day, which makes no sense, but hey, free candy, right? October 26 is also National Financial Crime Fighter Day, National Tennessee Day, National Mule Day, National Pumpkin Day, National Mincemeat Day, National Day of the Deployed, and National Make a Difference Day.

It's also National Chemistry Week, National Red Ribbon Week, and it's National Lead Poisoning Prevention Week. The Lobos are 3-10 all-time on October 26, including 0-1 against Colorado State.

L	10/26/2019	Hawai'i	31-45	Albuquerque, NM
W	10/26/2002	Utah	42-35	Albuquerque, NM
L	10/26/1996	SMU	31-52	Dallas, TX
L	10/26/1991	BYU	23-41	Albuquerque, NM
L	10/26/1985	Hawai'i	17-27	Albuquerque, NM
L	10/26/1974	Arizona State	7-41	Tempe, AZ
L	10/26/1968	Wyoming	6-35	Laramie, WY
W	10/26/1963	Montana	24-6	Albuquerque, NM
L	10/26/1957	Montana	6-21	Missoula, MT
L	10/26/1956	Denver	14-20	Denver, CO
L	10/26/1946	Colorado	13-14	Boulder, CO
L	10/26/1940	Colorado State	6-7	Denver, CO
W	10/26/1935	New Mexico Military Inst.	21-0	Roswell, NM

Many things have happened in the world on October 26. Microsoft released Windows 8 (2012), Grand Theft Auto: San Andreas was released on PlayStation 2, selling over 12 million copies (2004), The Cedar Fire, the third-largest California wildfire, hit near San Diego (2003), the United States passed "The Patriot Act" (2001), Jordan and Israel signed a peace treaty (1994), Ali Maow Maalin developed a rash in Somalia, and it was considered the last vestiges of smallpox, which was officially eradicated (1977), Muhammad Ali returned to the ring after three years of draft evasion (1970), Pan Am makes the first official commercial New York to Paris flight (1958), Austria declares it will never join a military

The He's Smarter **Than Us Stat**

Number of Lobos who were excused from a bus trip to NMSU on September 27 to attend a UNM Nursing School Pledge Ceremony. That would be punter Aaron Rodriguez, who stayed back in Albuquerque for his pledge ceremony, symbolizing his advancement into the professional nursing world. Rodriguez hopped on the cheerleader/administrative/booster bus on Saturday, he arrived at the team hotel 20 minutes before the team left for the game at New Mexico State. He went on to earn MW Special Teams Player of the Week.

alliance (1955), the Hoover Dam's first electric generator goes into operations, leading to the opportunity to ask your Dam questions (1936), The Chicago Theater opens (1921), King Oscar II recognized the dissolution of Norway and Sweden (1905), The Erie Canal opened (1825), the first Continental Congress adjourned (1774), The Treaty of Ripon was signed, establishing peace between Scotland and King Charles of England (1640), Charles V was crowned Holy Roman Emperor (1520) and the Byzantine War began (1341).

Famous people born on October 26 include figure skater Greg Zuerlein (no relation to the kicker, 1988), basketball player Monta Ellis (Dallas Mavericks, 1985), Olympic silver medal-winning skater Sasha Cohen (no relation to the actor, 1984), punter Dave Zastudil (Arizona Cardinals, 1978), wrestler CM Punk (1978), actor Jon Heder (Napoleon Dynamite, 1977), multi-talented Seth McFarlane (Family Guy, The Orville, 1973), actor Anthony Rapp (Star Trek Discovery, 1971), singer Keith Urban (You Look Good in My Shirt, 1967), journalist Jeannie Zalesko (1966), actor Tom Cavanaugh (Ed, 1964), actor Cary Elwes (The Princess Bride, 1962), actor Dylan McDermott (The Practice, 1961), football player Bob Golic (Cleveland Browns, 1957), actress Rita Wilson (Tom Hanks' wife, 1956), musician David Was (Was Not Was, 1952), singer Bootsy Collins (Parliment-Funkadelic, 1951), shortstop Toby Harrah (Texas Rangers, 1948), former First Lady Hilary Clinton (1947), Pat Sajak (Wheel of Fortune, 1946), actress Jaclyn Smith (Charlie's Angels, 1945), actor Bob Hoskins (Who Framed Roger Rabbit, 1942), broadcaster Hot Rod Hundley (Utah Jazz, 1934), Francois Mitterand (President of France, 1916), actor Jackie Coogan (Uncle Fester on The Addams Family, 1914), football coach Sid Gillman (1911), businessman Benjamin Guggenheim (1865), C.W. Post (founder of Post Cereals, 1854) and Zhengde, Emperor of China (1491).


Sadly on this day the world lost Oscar Tavares (St. Louis Cardinals, 2014), journalist Doug Ireland (2013), actor Hoyt Axton (Gremlins,

1999), Igor Sikorsky (invented the Sikorsky helicopter, 1972), Charles Comiskey (owner of the Chicago White Sox, 1931), John LaBatt (founder of LaBatt's brewing (1866) and Cuthbert (Archbishop of Canterbury, 760).

The Guiding Principles of Lobo Football

Family: First, Last, Always Everybody is Somebody Earned Not Given Will Before Skill Hard Things Together ADF Two Ways The Power of Choice Less Drama, More Work 400% Greater Than, Not Equal To Champions Do Extra It Pays to Be a Winner AND... Make It a Masterpiece





11/2 WYOMING

11/8 AT SAN DIEGO STATE

11/16 WASHINGTON STATE

11/30 AT HAWAI'I

OUARTERBACIIS = CAREER CAMEBYCAME

The University of New Mexico

V.			_	_		_	_		_
	on Dampier								
2023 Data	0	C A 1	Vala	тр	10	Duch	Yds	TD	10
Date Sept 2	Opponent at TAMU	C-A-I	Yds		LG d Not I	Rush	ras	עו	LG
Sept 2	TTU	2-2-0	18	0	16	3	14	1	6
Sept 16	NMSU	220	10		d Not I		14	1	0
Sept 10	at UMASS				d Not I	'			
Sept 30	at WYO	4-6-0	41	2	14	- iay 6	71	0	37
Oct 14	SJSU	4-0-0 5-6-0	75	1	21	5	29	0	9
Oct 21	HAW	0-1-0	0	0	0	5	43	0	22
			46	0	28	4	45 15	1	7
Oct 28 Nov 4	at NEV UNLV	3-6-0 2-2-0	46 9	1	28 8	4	32	0	, 19
Nov 11	at BSU	17-26-0	200	0	59	13	48	0	19
Nov 18	at FS	2-3-0	59	1	33	11	40	0	11
Nov 24	USU	5-12-0	77	1	29	8	36	2	13
TOTAL		40-64-0	525	6	59	59	328	4	37
2024 Data	0	C A 1	Vela	то	10	Duch	Yds	TD	10
Date	Opponent MCU		Yds	<u>TD</u>	LG 53	Rush	34	<u>TD</u>	
Aug 24	MSU	18-26-0	172	1		3			24
Aug 31	at AZ	24-42-2	260	3	31	15	130	2	26
Sept 14	at AUB	22-44-2	291	1	55	6	31	0	15
Sept 21	FS	33-53-2	338	1	36	9	67	0	18
Sept 28	at NMSU	13-28-0	248	0	47	8	70	3	24
Oct 12	AFA	14-19-0	179	1	30	11	50	2	10
Oct 19	at USU	17-27-3	272	2	43	15	105	2	33
Oct 26	at CSU								
Nov 2	WYO								
Nov 9	at SDSU								
Nov 16	WSU								
Nov 30	at HAW								
TOTAL		141-239-9	1760	9	55	67	487	10	33
CAREER		181-302-9	2285	15	59	126	815	14	37
#13 - Jan	nes Laubstei	n							
2024									
Date	Opponent	C-A-I	Yds	TD	LG	Rush	Yds	TD	LG
Aug 24	MSU			Dio	d Not I	Play			
Aug 31	at AZ			Dio	d Not I	Play			
Sept 14	at AUB			Dio	d Not I	Play			
Sept 21	FS	0-0-0	0	0	0	0	0	0	0
Sept 28	at NMSU			Dio	d Not I	Play			
Oct 12	AFA			Die	d Not I	Play			
Oct 19	at USU				d Not I				
Oct 26	at CSU					,			
Nov 2	WYO								
Nov 9	at SDSU								
Nov 16	WSU								
Nov 30	at HAW								
TOTAL	dl HAW	0-0-0	0	0	0	0	0	0	0
TUTAL		0-0-0	U	U	U	U	U	U	U
#16 - Isai	iah Chavez								
2020									
Date	Opponent	C-A-I	Yds	TD	LG	Rush	Yds	TD	LG
Oct 24	at CSU	•			Conte				
Oct 31	SJSU				d Not I				
Nov 7	at HAW				d Not I				
Nov 14	NEV				d Not I	'			
						'			
Nov 20	at AFA				d Not I				
Nov 26	at USU	E 40.0			d Not I			-	4.0
Dec 5	WYO	5-10-0	55	1	44	7	16	0	10
Dec 12	FS	14-18-0	196	1	49	15	95	1	54
TOTAL		19-28-0	251	2	49	22	111	1	54
2021									
Date	Onnonart	C-A-I	Yds	тп	LG	Rush	Yds	TD	LG
Sept 2	Opponent HBU	C-A-1	103		d Not I		103		10
•									
Sept 11	NMSU at TAMU				d Not I				
Sept 18	at TAMU				d Not I				
Sept 25	at UTEP				d Not I				
Oct 2	AFA				d Not I				
Oct 9	at SDSU			Die	d Not I	Play			
Oct 16	CSU	1-1-0	5	0	5	2	-12	0	0
Oct 23	at WYO	10-11-0	112	1	43	16	49	0	19
Nov 6	UNLV	3-3-0	8	1	4	5	23	0	21
Nov 13	at FS	2-7-1	34	Ō	25	7	14	Ő	6
Nov 20	at BSU	1-2-0	2	0	25	4	8	0	3
		120	2				5	0	2
	000	17.24.1	161				82	٥	21
IOTAL		17-24-1	101	4	40	34	02	U	41
Nov 26 FOTAL	USU	17-24-1	161	Dio 2	d Not I 43	Play 34	82	0	21

2022	_								
Date	Opponent	C-A-I	Vdc	то	16	Ruch	Vdc	то	LG
Sept 3	MAINE	CAN	Tus		l Not F		Tus		10
Sept 9	BSU				l Not F	'			
Sept 17	UTEP			Dio	l Not F	Play			
Sept 24	at LSU			Dio	l Not F	Play			
Sept 30	at UNLV			Dio	l Not F	Play			
Oct 8	WYO				Not F				
	at NMSU								
Oct 15					Not F				
Oct 22	FS				l Not F				
Nov 5	at USU			Dio	l Not F	Play			
Nov 12	at AFA			Dio	l Not F	Play			
Nov 18	SDSU				l Not F				
Nov 25	at CSU				l Not F	'			
	ai C30		•				•		•
TOTAL		0-0-0	0	0	0	0	0	0	0
2023									
Date	Opponent	C-A-I	Yds	TD	LG	Rush	Yds	TD	LG
Sept 2	at TAMU			Dio	l Not F	Plav			
Sept 9	TTU				Not F				
•									
Sept 16					Not F	'			
Sept 23	at UMASS				l Not F				
Sept 30	at WYO			Dio	l Not F	Play			
Oct 14	SJSU				l Not F				
Oct 21	HAW				l Not F				
Oct 28	at NEV				Not F	'			
Nov 4	UNLV			Dio	l Not F	Play			
Nov 11	at BSU			Dio	l Not F	Play			
Nov 18					Not F				
Nov 24	USU				l Not F				
	030	000	•			.,	^	•	^
TOTAL		0-0-0	0	0	0	0	0	0	0
2024									
Date	Opponent	C-A-I	Yds	TD	LG	Rush	Yds	TD	LG
Aug 24	MSU				l Not F				
Aug 31	at AZ	0-0-0	0	0	0	1	1	0	1
Sept 14		0-0-0	0	0	0	1	-14	0	0
Sept 21	FS	0-0-0	0	0	0	0	0	0	0
Sept 28	at NMSU	0-0-0	0	0	0	0	0	0	0
Oct 12	AFA	0-0-0	Ő	0	0	0	Ő	0	0
Oct 19	at USU	0-0-0	0	0	0	0	0	0	0
Oct 26	at CSU								
Nov 2	WYO								
Nov 9									
	at SDSU								
Nov 16	WSU								
Nov 30	at HAW								
TOTAL		0-0-0	0	0	0	2	-13	0	1
CAREER		36-52-1	412	4	49	58	180	1	54
				-				-	• •
#00 Em	ery Floyd								
	ery rioyu								
2024									
Date	Opponent	C-A-I	Yds	TD	LG	Rush	Yds	TD	LG
	MSU			Dio	l Not F	Play			
Aug 31	at AZ				Not F				
-									
Sept 14	at AUB				Not F				
Sept 21	FS				l Not F				
	at NMSU			Dio	l Not F	Play			
Sept 28	at INIVISU			Dio	l Not F	Play			
	AFA				Not F				
Sept 28 Oct 12	AFA			Dir					
Sept 28 Oct 12 Oct 19	AFA at USU			Dio	INULI	ay			
Sept 28 Oct 12 Oct 19 Oct 26	AFA at USU at CSU			Die	INULI	ay			
Sept 28 Oct 12 Oct 19 Oct 26 Nov 2	AFA at USU at CSU WYO			Dio		ay			
Sept 28 Oct 12 Oct 19 Oct 26	AFA at USU at CSU			Dio	I NUL I	lay			
Sept 28 Oct 12 Oct 19 Oct 26 Nov 2	AFA at USU at CSU WYO			Dio		ay			
Sept 28 Oct 12 Oct 19 Oct 26 Nov 2 Nov 9 Nov 16	AFA at USU at CSU WYO at SDSU WSU			Dio		ay			
Sept 28 Oct 12 Oct 19 Oct 26 Nov 2 Nov 9 Nov 16 Nov 30	AFA at USU at CSU WYO at SDSU	000	0			,	٥	0	•
Sept 28 Oct 12 Oct 19 Oct 26 Nov 2 Nov 9 Nov 16	AFA at USU at CSU WYO at SDSU WSU	0-0-0	0	Dio 0	0	0	0	0	0
Sept 28 Oct 12 Oct 19 Oct 26 Nov 2 Nov 9 Nov 16 Nov 30	AFA at USU at CSU WYO at SDSU WSU	0-0-0	0			,	0	0	0
Sept 28 Oct 12 Oct 19 Oct 26 Nov 2 Nov 9 Nov 16 Nov 30	AFA at USU at CSU WYO at SDSU WSU	0-0-0	0			,	0	0	0
Sept 28 Oct 12 Oct 19 Oct 26 Nov 2 Nov 9 Nov 16 Nov 30	AFA at USU at CSU WYO at SDSU WSU	0-0-0	0			,	0	0	0
Sept 28 Oct 12 Oct 19 Oct 26 Nov 2 Nov 9 Nov 16 Nov 30	AFA at USU at CSU WYO at SDSU WSU	0-0-0	0			,	0	0	0
Sept 28 Oct 12 Oct 19 Oct 26 Nov 2 Nov 9 Nov 16 Nov 30	AFA at USU at CSU WYO at SDSU WSU	0-0-0	0			,	0	0	0
Sept 28 Oct 12 Oct 19 Oct 26 Nov 2 Nov 9 Nov 16 Nov 30	AFA at USU at CSU WYO at SDSU WSU	0-0-0	0			,	0	0	0
Sept 28 Oct 12 Oct 19 Oct 26 Nov 2 Nov 9 Nov 16 Nov 30	AFA at USU at CSU WYO at SDSU WSU	0-0-0	0			,	0	0	0
Sept 28 Oct 12 Oct 19 Oct 26 Nov 2 Nov 9 Nov 16 Nov 30	AFA at USU at CSU WYO at SDSU WSU	0-0-0	0			,	0	0	0
Sept 28 Oct 12 Oct 19 Oct 26 Nov 2 Nov 9 Nov 16 Nov 30	AFA at USU at CSU WYO at SDSU WSU	0-0-0	0			,	0	0	0
Sept 28 Oct 12 Oct 19 Oct 26 Nov 2 Nov 9 Nov 16 Nov 30	AFA at USU at CSU WYO at SDSU WSU	0-0-0	0			,	0	0	0
Sept 28 Oct 12 Oct 19 Oct 26 Nov 2 Nov 9 Nov 16 Nov 30	AFA at USU at CSU WYO at SDSU WSU	0-0-0	0			,	0	0	0
Sept 28 Oct 12 Oct 19 Oct 26 Nov 2 Nov 9 Nov 16 Nov 30	AFA at USU at CSU WYO at SDSU WSU	0-0-0	0			,	0	0	0
Sept 28 Oct 12 Oct 19 Oct 26 Nov 2 Nov 9 Nov 16 Nov 30	AFA at USU at CSU WYO at SDSU WSU	0-0-0	0			,	0	0	0
Sept 28 Oct 12 Oct 19 Oct 26 Nov 2 Nov 9 Nov 16 Nov 30	AFA at USU at CSU WYO at SDSU WSU	0-0-0	0			,	0	0	0
Sept 28 Oct 12 Oct 19 Oct 26 Nov 2 Nov 9 Nov 16 Nov 30	AFA at USU at CSU WYO at SDSU WSU	0-0-0	0			,	0	0	0
Sept 28 Oct 12 Oct 19 Oct 26 Nov 2 Nov 9 Nov 16 Nov 30	AFA at USU at CSU WYO at SDSU WSU	0-0-0	0			,	0	0	0
Sept 28 Oct 12 Oct 19 Oct 26 Nov 2 Nov 9 Nov 16 Nov 30	AFA at USU at CSU WYO at SDSU WSU	0-0-0	0			,	0	0	0
Sept 28 Oct 12 Oct 19 Oct 26 Nov 2 Nov 9 Nov 16 Nov 30	AFA at USU at CSU WYO at SDSU WSU	0-0-0	0			,	0	0	0
Sept 28 Oct 12 Oct 19 Oct 26 Nov 2 Nov 9 Nov 16 Nov 30	AFA at USU at CSU WYO at SDSU WSU	0-0-0	0			,	0	0	0
Sept 28 Oct 12 Oct 19 Oct 26 Nov 2 Nov 9 Nov 16 Nov 30	AFA at USU at CSU WYO at SDSU WSU	0-0-0	0			,	0	0	0
Sept 28 Oct 12 Oct 19 Oct 26 Nov 2 Nov 9 Nov 16 Nov 30	AFA at USU at CSU WYO at SDSU WSU	0-0-0	0			,	0	0	0
Sept 28 Oct 12 Oct 19 Oct 26 Nov 2 Nov 9 Nov 16 Nov 30	AFA at USU at CSU WYO at SDSU WSU	0-0-0	0			,	0	0	0
Sept 28 Oct 12 Oct 19 Oct 26 Nov 2 Nov 9 Nov 16 Nov 30	AFA at USU at CSU WYO at SDSU WSU	0-0-0	0			,	0	0	0

RUNNING BACKS - CAREER GAME BY GAME

2 - Andrew Henry 2021 (ULM) Opponent Rush Yds TD LG Yds TD LG Date Rec Sept 4 at UK Sept 18 JACKSON ST Sept 25 TROY Oct 2 at COASTAL GA ST Oct 9 LIBERTY Oct 16 Oct 23 USA at APP ST Oct 30 Nov 6 at TEXAS ST Nov 13 ARKST Did Not Play Nov 20 at LSU 0 5 Nov 27 at ULL Δ -5 TOTAL 2022 (ULM) Date Opponent Rush Yds TD LG Yds TD LG Rec Sept 3 at TEX Sept 10 NICHOLLS Sept 17 at ALA Sept 24 ULL at ARKST Oct 1 Oct 8 COASTAL at USA Oct 15 Oct 22 at ARMY TEXAS ST Nov 5 Nov 12 at GA ST Nov 19 at TROY SOMISS Nov 26 TOTAL Rush Yds TD LG Rec Yds TD LG Date Opponent Did Not Play Sept 2 at TAMU Sept 9 TTU 0 24 Sept 16 NMSU Did Not Play at UMASS Sept 23 Sept 30 at WYO Did Not Play Oct 14 SISU Oct 21 HAW Oct 28 at NFV Nov 4 UNLV Nov 11 at BSU Nov 18 at FS Nov 24 USU τοται ULM CAREER (23 GMS) Date Opponent Rush Yds TD LG Rec Yds TD LG

Aug 24	MSU			Die	d Not P	lay			
Aug 31	at AZ			Die	d Not P	lay			
Sept 14	at AUB	0	0	0	0	0	0	0	0
Sept 21	FS			Dio	d Not P	lay			
Sept 28	at NMSU			Dio	d Not P	lay			
Oct 12	AFA			Dio	d Not P	lay			
Oct 19	at USU			Dio	d Not P	lay			
Oct 26	at CSU								
Nov 2	WYO								
Nov 9	at SDSU								
Nov 16	WSU								
Nov 30	at HAW								
TOTAL		0	0	0	0	0	0	0	0
ULM CA	REER (23 GMS)	206	807	8	75	25	180	2	29
OVERAL	CAREER	258	1157	11	75	30	220	2	29

#6 - Eli Sanders 2021 (Iowa State) Yds TD LG TD LG Rush Rec Yds Date Opponent Did Not Play Sept 4 UNI Sept 11 IOWA Sept 18 at UNLV Sept 25 at BAY Oct 2 KANSAS Did Not Play Oct 16 at KSTATE Oct 23 OKSTATE Did Not Play Oct 30 at WVU Did Not Play Nov 6 TEXAS Did Not Play Nov 13 at TTU Did Not Play Nov 20 at OKLA Did Not Play Nov 26 TCU Did Not Play Dec 29 vs. CLEM Did Not Play TOTAL 0 11 0 19

2022/10	wa State)	-							
Date	Opponent	Rush	Yds	TD	LG	Rec	Yds	TD	LG
Sept 3	SEMO	7	24	0	7	2	14	0	9
Sept 10	at IOWA	4	10	0	5	0	0	0	0
Sept 17	OHIO	8	28	0	10	1	3	0	3
Sept 24	BAY	-	20		d Not F		-	0	-
Oct 1 Oct 8	at KANSAS KSTATE	7 0	20 0	0 0	7 0	1 1	5 4	0 0	5 4
Oct 15	at TEXAS	2	0	0	3	0	4	0	4
Oct 15 Oct 29	OKLA	2	U		d Not F	-	U	0	0
Nov 5	WVU				d Not F				
Nov 12	at OKSTATE			Di	d Not F	Play			
Nov 19	TTU	12	24	0	9	2	25	0	15
Nov 26	at TCU	7	91	0	43	0	0	0	0
TOTAL		47	197	0	43	7	51	0	15
2023 (In	wa State)								
Date	Opponent	Rush	Yds	TD	LG	Rec	Yds	TD	LG
Sept 2	UNI	5	13	0	6	0	0	0	0
Sept 9	IOWA				d Not F				
Sept 16	at OHIO				d Not F				
Sept 23	OKSTATE	15	58	1	15	2	18	0	11
Sept 30	at OKLA TCU	7 16	41 99	0 1	13 29	1 0	0 0	0 0	0 0
Oct 7 Oct 14	at CINCY	16	59 52	0	13	0	0	0	0
Oct 28	at BAY	14	90	0	27	1	11	ŏ	11
Nov 4	KANSAS	14	57	1	10	0	0	0	0
Nov 11	at BYU	9	57	1	15	0	0	0	0
Nov 18	TEXAS	6	10	0	6	1	14	1	14
Nov 25	at KSTATE				d Not F				
Dec 29	vs. MEM	102	477		d Not F		42		
TOTAL		102	477	4	29	5	43	1	14
2024									
Date	Opponent	Rush	Yds	TD	LG	Rec	Yds	TD	LG
Aug 24	MSU	17	87	0	36	0	0	0	0
Aug 31	at AZ	16	30	0	10	2	39	0	31
Sept 14	at AUB	7	72	0	20	1	5	0	5
Sept 21	FS	7	29	0	10	2	4	0	8
Sept 28 Oct 12	at NMSU AFA	3 5	14 80	0 2	7 35	0 0	0 0	0 0	0 0
Oct 12 Oct 19	at USU	14	75	2	20	0	0	0	0
Oct 26	at CSU	14	75	2	20	Ū	0	Ŭ	Ŭ
Nov 2	WYO								
Nov 9	at SDSU								
Nov 16	WSU								
Nov 30	at HAW								
TOTAL		69	387	4	36	5	48	0	31
	EER (21 GMS) L CAREER	158 227	703 1090	4 8	43 43	15 20	135 183	1 1	39 39
OVENUE			1050	Ũ	-15	20	100	-	
	en Jacobs								
· ·	izona State)	Duch	Vala	TD	10	Dee	Vela	TD	LG
Date Sept 1	Opponent NAU	Rush 0	<u>Yds</u> 0	0	<u>LG</u> 0	<u>Rec</u> 0	<u>Yds</u> 0	0	0
Sept 10	OKST	Ū	Ŭ		d Not F		0	Ŭ	Ŭ
Sept 17	EMU	0	0	0	0	0	0	0	0
Sept 24	UTAH	0	0	0	0	0	0	0	0
Oct 1	at USC	0	0	0	0	0	0	0	0
Oct 8	WASH	0	0	0	0	0	0	0	0
Oct 22	at STAN	0 0	0 0	0 0	0 0	0 0	0 0	0 0	0 0
Oct 29 Nov 5	at CU UCLA	0	0	0	0	0	0	0	0
Nov 12	at WSU	0	0	0	0	0	0	0	0
Nov 19	OSU	Ő	Ő	0	Ő	Ő	Ő	Ő	Ő
Nov 25	at ARIZ	0	0	0	0	0	0	0	0
TOTAL		0	0	0	0	0	0	0	0
2022 / ٨.	rizona State)								
Date	Opponent	Rush	Yds	TD	LG	Rec	Yds	TD	LG
Aug 31	SO UTAH				d Not F			_	
Sept 9	OKSTATE				d Not F				
Sept 16	FS	0	0	0	0	0	0	0	0
Sept 23	USC at CAL				d Not F				
Sept 30 Oct 7	at CAL COLO	0	0	0	d Not F 0	'lay 0	0	0	0
Oct 21	at WASH	U	0		d Not F		0	0	0
Oct 28	WAZZU				d Not F				
Nov 4	at UTAH	3	8	0	5	0	0	0	0
Nov 11	at UCLA				d Not F				
Nov 18	ORE	-	~		d Not F		~	~	~
Nov 25 TOTAL	ARIZ	0 3	0 8	0 0	0 5	0 0	0 0	0 0	0 0
IOIAL		3	0	U	5	U	U	U	U

The University of New Mexico Yds TD LG TD LG Date Opponent Rush Rec Yds Aug 24 MSU Aug 31 at AZ Sept 14 at AUB Sept 21 FS Sept 28 at NMSU Oct 12 AFA Oct 19 at USU Oct 26 at CSU Nov 2 WYO Nov 9 at SDSU Nov 16 WSU Nov 30 at HAW 17 130 TOTAL 277 3 50 1 33 ASU CAREER (15 GMS) OVERALL CAREER 1 33 #23 - Josh Perry Date Opponent Rush Yds TD LG Rec Yds TD LG Aug 24 MSU Did Not Play Aug 31 at AZ Sept 14 at AUB Sept 21 FS Sept 28 at NMSU Did Not Play Oct 12 AFA Oct 19 at USU Oct 26 at CSU Nov 2 WYO Nov 9 at SDSU Nov 16 WSU Nov 30 at HAW 0 0 0 TOTAL 0 0 #27 - Jaylen Morgan 2021 (New Mexico Highlands) Rush Yds TD LG Rec Yds TD LG Date Opponent Sept 7 Did Not Play FLC Sept 14 at ADAMS ST Did Not Play Sept 21 DIXIE ST Sept 28 at CO MINES Oct 12 CSU PUEBLO Did Not Play BHSU Oct 19 Did Not Play SD MINES Oct 26 CHADRON Nov 2 Nov 9 at WEST CO Nov 16 at CO MESA Nov 23 WNMU Did Not Play TOTAL

Date	Opponent	Rush	Yds	TD	LG	Rec	Yds	TD	LG
Sept 2	at TAMU			Dic	l Not F	Play			
Sept 9	TTU	0	0	0	0	0	0	0	0
Sept 16	NMSU			Dic	l Not F	Play			
Sept 23	at UMASS			Dic	l Not F	Play			
Sept 30	at WYO			Dic	l Not F	Play			
Oct 14	SJSU								
Oct 21	HAW	1	4	0	4	0	0	0	0
Oct 28	at NEV			Dic	l Not F	Play			
Nov 4	UNLV			Dic	l Not F	Play			
Nov 11	at BSU			Dic	l Not F	Play			
Nov 18	at FS	0	0	0	0	0	0	0	0
Nov 24	USU			Dic	l Not F	Play			
TOTAL		1	4	0	4	0	0	0	0

2024									
Date	Opponent	Rush	Yds	TD	LG	Rec	Yds	TD	LG
Aug 24	MSU			Dio	d Not F	Play			
Aug 31	at AZ			Dio	d Not F	Play			
Sept 14	at AUB			Dio	d Not F	lay			
Sept 21	FS			Dio	d Not F	Play			
Sept 28	at NMSU			Dio	d Not F	Play			
Oct 12	AFA			Dio	d Not F	Play			
Oct 19	at USU			Dio	d Not F	Play			
Oct 26	at CSU								
Nov 2	WYO								
Nov 9	at SDSU								
Nov 16	WSU								
Nov 30	at HAW								
TOTAL		0	0	0	0	0	0	0	0
NMHU T	OTAL (6 GMS)	14	29	0	8	0	0	0	0
CAREER		15	33	0	8	0	0	0	0

RUNNING BACKS = CAREER GAME BY GAME

The University of New Mexico

430 No	Ouari Dagara								
#28 - Na 2022 (Ca	Quari Rogers								
Date	Opponent	Rush	Yds	TD	LG	Rec	Yds	TD	LG
Sept 1	CIT	Nusii	143		d Not I		103		
Sept 10	at W&M	3	15	0	6	0	0	0	0
Sept 17	at ECU	13	35	0	13	3	27	Ő	22
Oct 1	at NCCENT	11	78	1	35	1	12	Ő	12
Oct 8	CHAR SO	12	54	Ō	11	Ō	0	Ő	0
Oct 15	RMU	10	33	0	10	3	12	Ő	6
Oct 22	at JSU	13	22	0	6	3	31	0	18
Oct 29	at NC A&T			Die	d Not F	Play			
Nov 5	at BRYANT	12	68	1	24	2	17	1	9
Nov 12	G-WEBB	4	-1	1	5	1	8	0	8
Nov 19	at DEL	8	47	1	35	0	0	0	0
TOTAL		86	351	4	35	13	107	1	22
2023 (Ca	mpbell)								
Date	Opponent	Rush	Yds	TD	LG	Rec	Yds	TD	LG
Aug 31	W&M	5	26	0	17	0	0	0	0
Sept 9	at CIT	7	42	0	12	0	0	0	0
Sept 16	at MONMOUT	H 21	152	3	32	1	24	0	24
Sept 23	ELON	9	32	1	6	5	22	0	11
Sept 30	at NC CENT	14	57	1	17	1	2	0	2
Oct 7	at HAMP	29	90	1	25	3	52	0	33
Oct 21	MAINE	1	12	0	12	1	12	0	12
Oct 28	at RICH				d Not F				
Nov 4	at UNC				d Not F	'			
Nov 11	DEL	4.5	<i>.</i>		d Not F		~	~	6
Nov 18	at NC A&T	13	64	0	11	0	0	0	0
TOTAL		99	475	6	32	11	112	0	33
2024	0	Durah	v.1.	TD		D	Yds	TD	
Date	Opponent	Rush	Yds	TD	LG	Rec		TD	LG
Aug 24	MSU	6	26	0	8	0	0	0	0
Aug 31	at AZ	2	10	0	11	1	6	1	6
Sept 14	at AUB	5	11	1	4	0	0	0	0
Sept 21	FS	3	5	0	4	1	5	0	5
Sept 28	at NMSU	21	122	3	29	0	0	0	0
Oct 12	AFA	6	24	0	9	0	0	0	0
Oct 19	at USU	9	52	0	12	0	0	0	0
Oct 26	at CSU								
Nov 2	WYO								
Nov 9	at SDSU								
Nov 16	WSU								
Nov 16 Nov 30						_			
Nov 16 Nov 30 TOTAL	WSU at HAW	52	250	4	29	2	11	1	6
Nov 16 Nov 30 TOTAL CAMP CA	WSU at HAW AREER (17 GMS)	185	826	10	35	24	219	1	33
Nov 16 Nov 30 TOTAL CAMP CA	WSU at HAW								
Nov 16 Nov 30 TOTAL CAMP C/ OVERALI	WSU at HAW AREER (17 GMS) . CAREER	185 237	826	10	35	24	219	1	33
Nov 16 Nov 30 TOTAL CAMP CA OVERALI	WSU at HAW AREER (17 GMS) CAREER -Jay Maiava-Pet	185 237	826	10	35	24	219	1	33
Nov 16 Nov 30 TOTAL CAMP C/ OVERALL #30 - Sol 2020 (BY	WSU at HAW AREER (17 GMS) CAREER -Jay Maiava-Pet U)	185 237	826 1076	10	35	24	219	1	33 33
Nov 16 Nov 30 TOTAL CAMP CA OVERALI #30 - Sol 2020 (BY Date	WSU at HAW AREER (17 GMS) CAREER -Jay Maiava-Pet	185 237 ers	826	10 14	35 35	24 26	219 230	1 2	33
Nov 16 Nov 30 TOTAL CAMP CA OVERALL #30 - Sol 2020 (BY Date Sept 7	WSU at HAW AREER (17 GMS) CAREER -Jay Maiava-Pet U) Opponent	185 237 ers Rush	826 1076 Yds	10 14 TD 0	35 35 <u>LG</u> 0	24 26 <u>Rec</u> 0	219 230 Yds	1 2 TD	33 33 LG
Nov 16 Nov 30 TOTAL CAMP C/ OVERALI #30 - Sol 2020 (BY Date Sept 7 Sept 19	WSU at HAW AREER (17 GMS) CAREER Jay Maiava-Pet U) Opponent at Navy at Army	185 237 ers Rush	826 1076 Yds	10 14 TD 0 Die	35 35 LG 0 Not F	24 26 <u>Rec</u> 0 Play	219 230 Yds	1 2 TD	33 33 LG
Nov 16 Nov 30 TOTAL CAMP C/ OVERALI #30 - Sol 2020 (BY Date Sept 7 Sept 19 Sept 26	WSU at HAW AREER (17 GMS) CAREER -Jay Maiava-Pet U) Opponent at Navy at Army TROY	185 237 ers Rush	826 1076 Yds	10 14 TD 0 Did Did	35 35 LG 0 d Not F d Not F	24 26 <u>Rec</u> 0 Play	219 230 Yds	1 2 TD	33 33 LG
Nov 16 Nov 30 TOTAL CAMP C/ OVERALI #30 - Sol 2020 (BY Date Sept 7 Sept 19	WSU at HAW AREER (17 GMS) CAREER Jay Maiava-Pet U) Opponent at Navy at Army	185 237 ers Rush	826 1076 Yds	10 14 TD Dia Dia Dia	35 35 LG 0 Not F	24 26 <u>Rec</u> 0 Play Play Play	219 230 Yds	1 2 TD	33 33 LG
Nov 16 Nov 30 TOTAL CAMP C/ OVERALI #30 - Sol 2020 (BY <u>Date</u> Sept 7 Sept 19 Sept 26 Oct 2	WSU at HAW AREER (17 GMS) CAREER -Jay Maiava-Pet U) Opponent at Navy at Army TROY LA TECH	185 237 ers Rush	826 1076 Yds	10 14 TD Dia Dia Dia Dia	35 35 LG 0 d Not F d Not F d Not F	24 26 Rec 0 Play Play Play Play Play	219 230 Yds	1 2 TD	33 33 LG
Nov 16 Nov 30 TOTAL CAMP C/ OVERALI #30 - Sol 2020 (BY <u>Date</u> Sept 7 Sept 19 Sept 26 Oct 2 Oct 10	WSU at HAW AREER (17 GMS) CAREER -Jay Maiava-Pet U) Opponent at Navy at Army TROY LA TECH UTSA	185 237 ers Rush	826 1076 Yds	10 14 TD Dia Dia Dia Dia Dia	35 35 LG 0 d Not F d Not F d Not F d Not F	24 26 Rec 0 Play Play Play Play Play Play	219 230 Yds	1 2 TD	33 33 LG
Nov 16 Nov 30 TOTAL CAMP C/ OVERALI #30 - Sol 2020 (BY <u>Date</u> Sept 7 Sept 19 Sept 26 Oct 2 Oct 10 Oct 16	WSU at HAW AREER (17 GMS) CAREER -Jay Maiava-Pet U) Opponent at Navy at Army TROY LA TECH UTSA at HOU	185 237 ers Rush	826 1076 Yds	10 14 TD Dia Dia Dia Dia Dia Dia	35 35 LG 0 d Not F d Not F d Not F d Not F d Not F	24 26 Nec 0 Play Play Play Play Play Play Play Play	219 230 Yds	1 2 TD	33 33 LG
Nov 16 Nov 30 TOTAL CAMP C/ OVERALL #30 - Sol 2020 (BY Date Sept 7 Sept 19 Sept 26 Oct 2 Oct 2 Oct 10 Oct 16 Oct 24	WSU at HAW AREER (17 GMS) CAREER -Jay Maiava-Pet U) Opponent at Navy at Army TROY LA TECH UTSA at HOU TXST	185 237 ers Rush	826 1076 Yds	10 14 TD Dia Dia Dia Dia Dia Dia Dia Dia Dia Di	35 35 0 0 Not F 0 Not F 0 Not F 0 Not F 0 Not F 0 Not F 0 Not F	24 26 Network Play Play Play Play Play Play Play Play	219 230 Yds	1 2 TD	33 33 LG
Nov 16 Nov 30 TOTAL CAMP C/ OVERALL #30 - Sol 2020 (BY Date Sept 7 Sept 19 Sept 26 Oct 2 Oct 2 Oct 10 Oct 16 Oct 24 Oct 31	WSU at HAW AREER (17 GMS) CAREER Jay Maiava-Pet U) Opponent at Navy at Army TROY LA TECH UTSA at HOU TXST WKU	185 237 ers Rush	826 1076 Yds	10 14 TD Dia Dia Dia Dia Dia Dia Dia Dia Dia Di	35 35 0 0 Not F 0 Not F	24 26 Network Play Play Play Play Play Play Play Play	219 230 Yds	1 2 TD	33 33 LG
Nov 16 Nov 30 TOTAL CAMP C/ OVERALI #30 - Sol 2020 (BY Date Sept 7 Sept 19 Sept 26 Oct 2 Oct 10 Oct 16 Oct 24 Oct 31 Nov 6	WSU at HAW AREER (17 GMS) .CAREER Jay Maiava-Pet U) Opponent at Navy at Army TROY LA TECH UTSA at HOU TXST WKU at BSU	185 237 sers <u>Rush</u> 0	826 1076 Yds 0	10 14 TD Dia Dia Dia Dia Dia Dia Dia Dia Dia Di	35 35 0 0 1 Not F 1 Not F 1 Not F 1 Not F 1 Not F 1 Not F 1 Not F	24 26 0 Play Play Play Play Play Play Play Play	219 230 Yds 0	1 2 TD 0	33 33 <u>LG</u> 0
Nov 16 Nov 30 TOTAL CAMP C/ OVERALL #30 - Sol 2020 (BY) Date Sept 7 Sept 19 Sept 26 Oct 2 Oct 10 Oct 16 Oct 24 Oct 31 Nov 6 Nov 21	WSU at HAW AREER (17 GMS) CAREER -Jay Maiava-Pet U) Opponent at Navy at Army TROY LA TECH UTSA at HOU TXST WKU at BSU N ALA	185 237 sers <u>Rush</u> 0	826 1076 Yds 0	10 14 TD Dia Dia Dia Dia Dia Dia Dia Dia Dia Di	35 35 0 3 Not F 3 Not	24 26 0 Play Play Play Play Play Play Play Play	219 230 Yds 0	1 2 TD 0	33 33 <u>LG</u> 0
Nov 16 Nov 30 TOTAL CAMP C/ OVERALI #30 - Sol 2020 (BY Date Sept 7 Sept 19 Sept 26 Oct 2 Oct 10 Oct 10 Oct 16 Oct 24 Oct 31 Nov 6 Nov 21 Dec 5	WSU at HAW AREER (17 GMS) -CAREER -Jay Maiava-Pet U) Opponent at Navy at Army TROY LA TECH UTSA at HOU TXST WKU at BSU N ALA at COASTAL	185 237 sers <u>Rush</u> 0	826 1076 Yds 0	10 14 Dia Dia Dia Dia Dia Dia Dia Dia Dia Dia	35 35 0 3 Not F 3 Not	24 26 0 Play Play Play Play Play Play Play Play	219 230 Yds 0	1 2 TD 0	33 33 <u>LG</u> 0
Nov 16 Nov 30 TOTAL CAMP C/ OVERALL #30 - Sol 2020 (BY Date Sept 7 Sept 19 Sept 26 Oct 10 Oct 16 Oct 2 Oct 10 Oct 16 Oct 24 Oct 31 Nov 6 Nov 21 Dec 5 Dec 12	WSU at HAW AREER (17 GMS) CAREER Jay Maiava-Pet U) Opponent at Navy at Army TROY LA TECH UTSA at HOU TXST WKU at BSU N ALA at COASTAL SDSU	185 237 sers <u>Rush</u> 0	826 1076 Yds 0	10 14 Dia Dia Dia Dia Dia Dia Dia Dia Dia Dia	35 35 1 1 1 1 1 1 1 1 1 1	24 26 0 Play Play Play Play Play Play Play Play	219 230 Yds 0	1 2 TD 0	33 33 <u>LG</u> 0
Nov 16 Nov 30 TOTAL CAMP C/ OVERALI #30 - Sol 2020 (BY Date Sept 7 Sept 19 Sept 26 Oct 20 Oct 10 Oct 10 Oct 16 Oct 24 Oct 31 Nov 6 Nov 21 Dec 5 Dec 12 Dec 22 TOTAL	WSU at HAW AREER (17 GMS) -CAREER -Jay Maiava-Pet U) Opponent at Navy at Army TROY LA TECH UTSA at HOU TXST WKU at BSU N ALA at COASTAL SDSU vs. UCF	0 185 237 cers <u>Rush</u> 0	826 1076 <u>Yds</u> 0	10 14 TD 0 Dia Dia Dia Dia Dia Dia Dia Dia Dia Dia	35 35 35 35 0 1 Not F 3 Not F 3 Not F 3 Not F 3 Not F 3 Not F 0 0 1 Not F 3 Not F 3 Not F 3 Not F 3 Not F	24 26 0 1/ay 1/ay 1/ay 1/ay 1/ay 1/ay 1/ay 1/ay	219 230 <u>Yds</u> 0	1 2 TD 0	33 33 <u>LG</u> 0
Nov 16 Nov 30 TOTAL CAMP C/ OVERALI #30 - Sol 2020 (BY Date Sept 7 Sept 19 Sept 26 Oct 2 Oct 10 Oct 16 Oct 24 Oct 16 Oct 24 Oct 31 Nov 61 Dec 5 Dec 12 Dec 22 TOTAL 2022 (BY	WSU at HAW AREER (17 GMS) -CAREER -Jay Maiava-Pet U) Opponent at Navy at Army TROY LA TECH UTSA at HOU TXST WKU at BSU N ALA at COASTAL SDSU vs. UCF) 185 237 exers <u>Rush</u> 0	826 1076 <u>Yds</u> 0	10 14 0 Dia Dia Dia Dia Dia Dia Dia Dia Dia Dia	35 35 0 3 Not F 3 Not F 3 Not F 3 Not F 3 Not F 3 Not F 0 Not F	24 26 0 1ay 21ay 21ay 21ay 21ay 21ay 21ay 0 0 21ay 0 0 0	219 230	1 2 TD 0	33 33 <u>LG</u> 0
Nov 16 Nov 30 TOTAL CAMP C/ OVERALL #30 - Sol 2020 (BY Date Sept 7 Sept 19 Sept 26 Oct 10 Oct 16 Oct 2 Oct 10 Oct 10 Oct 16 Oct 24 Oct 31 Nov 6 Nov 21 Dec 5 Dec 12 Dec 22 TOTAL 2022 (BY Date	WSU at HAW AREER (17 GMS) CAREER Jay Maiava-Pet U) Opponent at Navy at Army TROY LA TECH UTSA at HOU TXST WKU at BSU N ALA at COASTAL SDSU vs. UCF U) Opponent	0 185 237 cers <u>Rush</u> 0	826 1076 <u>Yds</u> 0	10 14 0 0 0 0 0 0 0 0 0 0 0 0 0 0 0	35 35 0 3 Not F 3 Not F 3 Not F 3 Not F 3 Not F 0 3 Not F 0 3 Not F 0 0 4 Not F 0 0 4 Not F 0 0 4 Not F 0 0 4 Not F 0 1 Not F 0 1 Not F 0 1 Not F 1 Not F 0 1 Not F 1 Not F N Not F N Not F N Not F N Not F N Not F No	24 26 0 21ay 21ay 21ay 21ay 21ay 21ay 21ay 21ay	219 230	1 2 TD 0	33 33 <u>LG</u> 0
Nov 16 Nov 30 TOTAL CAMP CA OVERALL #30 - Sol 2020 (BY Date Sept 7 Sept 19 Sept 26 Oct 2 Oct 10 Oct 16 Oct 24 Oct 31 Oct 31 Dec 5 Dec 12 Dec 22 TOTAL 2022 (BY Date Sept 3	WSU at HAW AREER (17 GMS) CAREER -Jay Maiava-Pet U) Opponent at Navy at Army at Army TROY LA TECH UTSA at HOU TXST WKU at BSU N ALA at COASTAL SDSU vs. UCF U) Opponent at USF) 185 237 exers <u>Rush</u> 0	826 1076 <u>Yds</u> 0	10 14 0 Dia Dia Dia Dia Dia Dia Dia Dia Dia Dia	35 35 0 3 Not F 3 Not F 3 Not F 3 Not F 3 Not F 0 1 Not F 0 0 1 Not F 0 0 1 Not F 0 0 1 Not F 0 0	24 26 0 21ay 21ay 21ay 21ay 21ay 0 21ay 0 21ay 0 21ay 0 0 21ay 0 21ay 0 21ay	219 230	1 2 TD 0	33 33 <u>LG</u> 0
Nov 16 Nov 30 TOTAL CAMP C/ OVERALI #30 - Sol 2020 (BY Date Sept 7 Sept 19 Sept 26 Oct 2 Oct 10 Oct 16 Oct 24 Oct 10 Oct 16 Oct 24 Oct 31 Nov 6 Nov 21 Dec 5 Dec 12 Dec 22 TOTAL 2022 (BY Date Sept 3 Sept 10	WSU at HAW AREER (17 GMS) CAREER -Jay Maiava-Pet U) Opponent at Navy at Army TROY LA TECH UTSA at HOU TXST WKU at BSU N ALA at COASTAL SDSU vs. UCF U) Opponent at USF BAYLOR) 185 237 exers <u>Rush</u> 0	826 1076 <u>Yds</u> 0	10 14 0 Dia Dia Dia Dia Dia Dia Dia Dia Dia Dia	35 35 0 0 3 Not F 3 Not F 3 Not F 3 Not F 0 3 Not F 0 0 3 Not F 0 0 0 0 0 0 0 0 0 0 0 0 0 0 0 0 0 0 0	24 26 0 19ay 19ay 19ay 19ay 19ay 19ay 19ay 19ay	219 230	1 2 TD 0	33 33 <u>LG</u> 0
Nov 16 Nov 30 TOTAL CAMP C/ OVERALI #30 - Sol 2020 (BY Date Sept 7 Sept 19 Sept 26 Oct 20 Oct 10 Oct 10 Oct 10 Oct 10 Oct 10 Oct 24 Oct 31 Nov 6 Nov 21 Dec 5 Dec 12 Dec 22 TOTAL 2022 (BY Date Sept 3 Sept 3 Sept 17	WSU at HAW AREER (17 GMS) -CAREER -Jay Maiava-Pet U) Opponent at Navy at Army TROY LA TECH UTSA at HOU TXST WKU at BSU N ALA at COASTAL SDSU vs. UCF U) Opponent at USF BAYLOR at OREGON) 185 237 exers <u>Rush</u> 0	826 1076 <u>Yds</u> 0	10 14 0 0 0 0 0 0 0 0 0 0 0 0 0 0 0 0 0	35 35 0 0 3 Not F 3 Not F 3 Not F 3 Not F 3 Not F 0 3 Not F 0 0 4 Not F 0 0 4 Not F 0 0 5 Not F 0 0 0 1 Not F 3 Not F 1 Not F	24 26 0 21ay 21ay 21ay 21ay 21ay 21ay 0 21ay 21ay 0 21ay 0 0 21ay 0 21ay	219 230	1 2 TD 0	33 33 <u>LG</u> 0
Nov 16 Nov 30 TOTAL CAMP C/ OVERALL #30 - Sol 2020 (BY Date Sept 7 Sept 19 Sept 26 Oct 10 Oct 16 Oct 2 Oct 10 Oct 16 Oct 24 Oct 31 Nov 21 Dec 5 Dec 12 Dec 22 TOTAL 2022 (BY Date Sept 3 Sept 17 Sept 17 Sept 17 Sept 17 Sept 17	WSU at HAW AREER (17 GMS) CAREER Jay Maiava-Pet U) Opponent at Navy at Army TROY LA TECH UTSA at HOU TXST WKU at BCH UTSA at HOU TXST WKU at BSU N ALA at COASTAL SDSU vs. UCF U) Opponent at USF BAYLOR at OREGON WYO) 185 237 exers <u>Rush</u> 0	826 1076 <u>Yds</u> 0	10 14 0 Dia Dia Dia Dia Dia Dia Dia Dia Dia Dia	35 35 35 35 35 35 35 35 35 35 35 35 35 3	24 26 0 21ay 21ay 21ay 21ay 21ay 0 21ay 0 21ay 21ay 0 21ay 21ay 21ay	219 230	1 2 TD 0	33 33 <u>LG</u> 0
Nov 16 Nov 30 TOTAL CAMP CA OVERALL #30 - Sol 2020 (BY Date Sept 7 Sept 19 Sept 26 Oct 2 Oct 10 Oct 16 Oct 24 Oct 31 Oct 16 Oct 24 Oct 31 Dec 5 Dec 12 TOTAL 2022 (BY Date Sept 3 Sept 10 Sept 17 Sept 24 Sept 3 Sept 10 Sept 17 Sept 24 Sept 3 Sept 10 Sept 17 Sept 24 Sept 29	WSU at HAW AREER (17 GMS) CAREER -Jay Maiava-Pet U) Opponent at Navy at Army TROY LA TECH UTSA at HOU TXST WKU at BSU N ALA at BSU N ALA at COASTAL SDSU vs. UCF U) Opponent at USF BAYLOR at USF BAYLOR at OREGON WYO USU) 185 237 exers <u>Rush</u> 0	826 1076 <u>Yds</u> 0	10 14 0 Dia Dia Dia Dia Dia Dia Dia Dia Dia Dia	35 35 0 0 1 Not F 1 Not F 1 Not F 1 Not F 1 Not F 0 1 Not F 0 1 Not F 0 1 Not F 0 1 Not F 0 1 Not F 1 Not F	24 26 0 1/ay 1/ay 1/ay 1/ay 1/ay 1/ay 1/ay 0 1/ay 0 1/ay 0 1/ay 0 1/ay 0 1/ay 1/ay 1/ay 1/ay 1/ay 1/ay 1/ay 1/ay	219 230	1 2 TD 0	33 33 <u>LG</u> 0
Nov 16 Nov 30 TOTAL CAMP C/ OVERALI #30 - Sol 2020 (BY Date Sept 7 Sept 19 Sept 26 Oct 2 Oct 10 Oct 16 Oct 24 Oct 31 Nov 6 Nov 21 Dec 5 Dec 12 Dec 22 TOTAL 2022 (BY Date Sept 3 Sept 10 Sept 17 Sept 24 Sept 25 Sept 25 Sept 25 Sept 25 Sept 26 Sept 25 Sept 26 Sept 26 Sept 26 Sept 26 Sept 27 Sept 26 Sept 26 Sept 35 Sept 36 Sept	WSU at HAW AREER (17 GMS) CAREER -Jay Maiava-Pet U) Opponent at Navy at Army TROY LA TECH UTSA at HOU TXST WKU at BSU N ALA at COASTAL SDSU vs. UCF U) Opponent at USF BAYLOR at USF BAYLOR at USF BAYLOR at OSF BAYLOR at OSF BAYLOR) 185 237 exers <u>Rush</u> 0	826 1076 <u>Yds</u> 0	10 14 0 Dia Dia Dia Dia Dia Dia Dia Dia Dia Dia	35 35 0 0 1 Not F 1 Not F 1 Not F 1 Not F 0 1 Not F 1 Not F	24 26 0 1/ay 1/ay 1/ay 1/ay 1/ay 1/ay 2/lay 2/lay 2/lay 2/lay 2/lay 2/lay 2/lay 2/lay 2/lay	219 230	1 2 TD 0	33 33 <u>LG</u> 0
Nov 16 Nov 30 TOTAL CAMP C/ OVERALI #30 - Sol 2020 (BY Date Sept 7 Sept 19 Sept 26 Oct 2 Oct 10 Oct 16 Oct 24 Oct 31 Nov 6 Nov 21 Dec 5 Dec 12 Dec 22 TOTAL 2022 (BY Date Sept 3 Sept 10 Sept 20 Sept 10 Sept 20 Sept	WSU at HAW AREER (17 GMS) -CAREER -Jay Maiava-Pet U) Opponent at Navy at Army TROY LA TECH UTSA at HOU TXST WKU at BSU N ALA at COASTAL SDSU vs. UCF U) Opponent at USF BAYLOR at OREGON WYO USU vs. UND ARK) 185 237 exers <u>Rush</u> 0	826 1076 <u>Yds</u> 0	10 14 TD 0 Dia Dia Dia Dia Dia Dia Dia Dia Dia Dia	35 35 0 0 1 Not F 1 Not F 1 Not F 1 Not F 1 Not F 0 0 Not F 0 Not F 1	24 26 0 21ay 21ay 21ay 21ay 21ay 0 21ay 0 21ay 0 21ay 0 21ay 21ay 21ay 21ay 21ay 21ay 21ay 21ay	219 230	1 2 TD 0	33 33 <u>LG</u> 0
Nov 16 Nov 30 TOTAL CAMP C/ OVERALI #30 - Sol 2020 (BY Date Sept 7 Sept 19 Sept 26 Oct 2 Oct 10 Oct 16 Oct 24 Oct 16 Oct 24 Oct 10 Oct 16 Oct 24 Oct 10 Oct 16 Oct 24 Oct 10 Dec 5 Dec 12 Dec 22 TOTAL 2022 (BY Date Sept 3 Sept 10 Sept 17 Sept 24 Sept 24 Sept 29 Oct 82 Oct 15 Oct 22	WSU at HAW AREER (17 GMS) CAREER Jay Maiava-Pet U) Opponent at Navy at Army TROY LA TECH UTSA at HOU TXST WKU at BSU N ALA at COASTAL SDSU vs. UCF U) Opponent at USF BAYLOR at OREGON WYO USU vs. UND ARK at LIB) 185 237 exers <u>Rush</u> 0	826 1076 <u>Yds</u> 0	10 14 TD 0 0 0 0 0 0 0 0 0 0 0 0 0 0 0 0 0 0	35 35 0 0 1 Not F 1 Not F 1 Not F 1 Not F 1 Not F 0 0 1 Not F 0 0 1 Not F 0 0 1 Not F 1 Not F N Not F N Not F N Not F N Not F N Not F	24 26 0 1/ay 1/ay 1/ay 1/ay 1/ay 1/ay 1/ay 0 1/ay 0 1/ay 0 2/ay 0 2/ay 1/ay 1/ay 1/ay 1/ay 1/ay 1/ay 1/ay 1	219 230	1 2 TD 0	33 33 <u>LG</u> 0
Nov 16 Nov 30 TOTAL CAMP CA 90VERALL #30 - Sol 2020 (BY Date Sept 7 Sept 19 Sept 26 Oct 2 Oct 10 Oct 16 Oct 24 Oct 31 Nov 6 Nov 21 Dec 12 Dec 22 TOTAL 2022 (BY Date Sept 3 Sept 10 Sept 3 Sept 10 Sept 12 Sept 24 Oct 8 Dec 22 TOTAL 2022 (BY Date Sept 3 Sept 10 Sept 12 Sept 24 Sept 24 Sept 3 Sept 10 Sept 12 Sept 24 Sept 3 Sept 10 Sept 12 Sept 24 Sept 3 Sept 10 Sept 12 Sept 24 Sept 3 Sept 10 Sept 12 Sept 3 Sept 10 Sept 3 Sept 10 Sept 12 Sept 3 Sept 3 Sept 10 Sept 12 Sept 3 Sept 10 Sept 3 Sept 3 Sept 10 Sept 3 Sept 10 Sept 3 Sept 3 Sept 10 Sept 3 Sept 10 Sept 3 Sept 10 Sept 3 Sept 3 S	WSU at HAW AREER (17 GMS) CAREER -Jay Maiava-Pet U) Opponent at Navy at Army TROY LA TECH UTSA at HOU TXST WKU at BSU N ALA at BSU N ALA at BSU N ALA at COASTAL SDSU vs. UCF U) Opponent at USF BAYLOR at USF BAYLOR at OREGON WYO USU vs. UND ARK at LIB ECU) 185 237 exers <u>Rush</u> 0	826 1076 <u>Yds</u> 0	10 14 0 Dia Dia Dia Dia Dia Dia Dia Dia Dia Dia	35 35 0 0 1 Not F 1 Not F 1 Not F 1 Not F 1 Not F 0 1 Not F 0 1 Not F 1 Not F N Not F N Not F N Not F N Not F N Not F N Not F	24 26 0 1/ay 1/ay 1/ay 1/ay 1/ay 1/ay 1/ay 0 1/ay 0 Rec 1/ay 1/ay 1/ay 1/ay 1/ay 1/ay 1/ay	219 230	1 2 TD 0	33 33 <u>LG</u> 0
Nov 16 Nov 30 TOTAL CAMP C/ OVERALL #30 - Sol 2020 (BY Date Sept 7 Sept 19 Sept 26 Oct 20 Oct 10 Oct 16 Oct 24 Oct 31 Nov 6 Nov 21 Dec 5 Dec 12 TOTAL 2022 (BY Date Sept 3 Sept 10 Sept 17 Sept 24 Sept 3 Sept 10 Sept 17 Sept 24 Sept 24 Sept 24 Sept 24 Sept 25 Oct 8 Oct 8 Sept 10 Sept 17 Sept 20 Date Sept 3 Sept 10 Sept 10 Sept 12 Sept 20 Oct 8 Oct 10 Sept 12 Sept 3 Sept 10 Sept 12 Sept 20 Oct 8 Oct 10 Sept 12 Sept 20 Oct 8 Sept 20 Oct 8 Sept 20 Sept 20 Oct 8 Sept 20 Sept 3 Sept 3 Sept 10 Sept 10 Sept 10 Sept 3 Sept 3 Se	WSU at HAW AREER (17 GMS) CAREER -Jay Maiava-Pet U) Opponent at Navy at Army TROY LA TECH UTSA at HOU TXST WKU at HOU TXST WKU at BSU N ALA at COASTAL SDSU vs. UCF U) Opponent at USF BAYLOR at USF BAYLOR ARK at USF BAYLOR ARK at USF BAYLOR ARK at USF BAYLOR ARK AT USF BAYLOR ARK AT USF BAYLOR ARK AT USF BAYLOR ARK AT USF BAYLOR AT USF BAYLOR ARK AT USF AT) 185 237 exers <u>Rush</u> 0	826 1076 <u>Yds</u> 0	10 14 0 Dia Dia Dia Dia Dia Dia Dia Dia Dia Dia	35 35 0 0 1 Not F 1 No	24 26 0 1/ay 1/ay 1/ay 1/ay 1/ay 1/ay 1/ay 0 1/ay 1/ay 1/ay 1/ay 1/ay 1/ay 1/ay 1/ay	219 230	1 2 TD 0	33 33 <u>LG</u> 0
Nov 16 Nov 30 TOTAL CAMP C/ OVERALI #30 - Sol 2020 (BY Date Sept 7 Sept 19 Sept 26 Oct 2 Oct 10 Oct 16 Oct 24 Oct 10 Oct 16 Oct 24 Oct 31 Nov 6 Nov 21 Dec 5 Dec 12 Dec 22 TOTAL 2022 (BY Date Sept 3 Sept 10 Sept 3 Sept 10 Sept 3 Sept 10 Sept 24 Sept 29 Oct 8 Oct 8 Sept 20 Sept 29 Sept 20 Oct 8 Sept 3 Sept 10 Sept 3 Sept 3 Sept 3 Sept 10 Sept 3 Sept 10 Sept 3 Sept 10 Sept 3 Sept 10 Sept 3 Sept 3 Sept 10 Sept 3 Sept 10 Sept 3 Sept 10 Sept 3 Sept 3 Sept 10 Sept 3 Sept 3 Se	WSU at HAW AREER (17 GMS) CAREER Jay Maiava-Pet U) Opponent at Navy at Army TROY LA TECH UTSA at HOU TXST WKU AT ECH UTSA at BSU N ALA at COASTAL SDSU VS. UCF U) Opponent at USF BAYLOR at BSU UTFCH USU VS. UND ARK at BSU UT TECH) 185 237 exers <u>Rush</u> 0	826 1076 <u>Yds</u> 0	10 14 14 Dia Dia Dia Dia Dia Dia Dia Dia Dia Dia	35 35 0 0 1 Not F 1 Not F 1 Not F 1 Not F 1 Not F 0 1 Not F 1 Not F N	24 26 0 1/ay 1/ay 1/ay 1/ay 1/ay 2/ay 2/ay 2/ay 2/ay 2/ay 1/ay 1/ay 1/ay 2/ay 2/ay 2/ay 2/ay 2/ay 2/ay 2/ay 2	219 230	1 2 TD 0	33 33 <u>LG</u> 0
Nov 16 Nov 30 TOTAL CAMP C/ OVERALI #30 - Sol 2020 (BY Date Sept 7 Sept 19 Sept 26 Oct 2 Oct 10 Oct 16 Oct 24 Oct 16 Oct 24 Oct 31 Nov 6 Nov 21 Dec 5 Dec 12 Dec 22 TOTAL 2022 (BY Date Sept 3 Sept 3 Sept 10 Sept 17 Sept 24 Sept 3 Sept 10 Sept 17 Sept 24 Sept 29 Oct 8 Oct 22 Oct 20 Oct 12 Oct 12 Dec 5 Dec 5 D	WSU at HAW AREER (17 GMS) -CAREER Jay Maiava-Pet U) Opponent at Navy at Army TROY LA TECH UTSA at HOU TXST WKU at BSU N ALA at COASTAL SDSU vs. UCF U) Opponent at USF BAYLOR at OREGON WYO USU Vs. UND ARK at LIB ECU at BSU UT TECH at STANFORD	 185 237 Rush 0 0 0 Rush 	826 1076	10 14 0 Dia Dia Dia Dia Dia Dia Dia Dia Dia Dia	35 35 0 0 1 Not F 1 Not F 1 Not F 1 Not F 1 Not F 0 1 Not F 0 1 Not F 1	24 26 0 1/ay 1/ay 1/ay 1/ay 1/ay 1/ay 1/ay 1/ay	219 230 0 0 Yds	1 2 0 0	33 33 <u>LG</u> 0 0 <u>LG</u>
Nov 16 Nov 30 TOTAL CAMP C/ OVERALI #30 - Sol 2020 (BY Date Sept 7 Sept 19 Sept 26 Oct 2 Oct 10 Oct 16 Oct 24 Oct 10 Oct 16 Oct 24 Oct 31 Nov 6 Nov 21 Dec 5 Dec 12 Dec 22 TOTAL 2022 (BY Date Sept 3 Sept 10 Sept 3 Sept 10 Sept 3 Sept 10 Sept 24 Sept 29 Oct 8 Oct 8 Sept 20 Sept 29 Sept 20 Oct 8 Sept 3 Sept 10 Sept 3 Sept 3 Sept 3 Sept 10 Sept 3 Sept 10 Sept 3 Sept 10 Sept 3 Sept 10 Sept 3 Sept 3 Sept 10 Sept 3 Sept 10 Sept 3 Sept 10 Sept 3 Sept 3 Sept 10 Sept 3 Sept 3 Se	WSU at HAW AREER (17 GMS) CAREER Jay Maiava-Pet U) Opponent at Navy at Army TROY LA TECH UTSA at HOU TXST WKU AT ECH UTSA at BSU N ALA at COASTAL SDSU VS. UCF U) Opponent at USF BAYLOR at BSU UTFCH USU VS. UND ARK at BSU UT TECH) 185 237 exers <u>Rush</u> 0	826 1076 <u>Yds</u> 0	10 14 14 Dia Dia Dia Dia Dia Dia Dia Dia Dia Dia	35 35 0 0 1 Not F 1 Not F 1 Not F 1 Not F 1 Not F 0 1 Not F 1 Not F N	24 26 0 1/ay 1/ay 1/ay 1/ay 1/ay 2/ay 2/ay 2/ay 2/ay 2/ay 1/ay 1/ay 1/ay 2/ay 2/ay 2/ay 2/ay 2/ay 2/ay 2/ay 2	219 230	1 2 TD 0	33 33 <u>LG</u> 0

2024									
Date	Opponent	Rush	Yds	TD	LG	Rec	Yds	TD	LG
Aug 24	MSU			Dic	l Not P	lay			
Aug 31	at AZ	0	0	0	0	1	1	0	1
Sept 14	at AUB	1	12	0	12	0	0	0	0
Sept 21	FS			Dic	l Not P	lay			
Sept 28	at NMSU	4	23	0	11	1	6	0	6
Oct 12	AFA	9	63	1	20	1	6	0	6
Oct 19	at USU	2	5	0	3	0	0	0	0
Oct 26	at CSU								
Nov 2	WYO								
Nov 9	at SDSU								
Nov 16	WSU								
Nov 30	at HAW								
TOTAL		16	101	1	20	3	13	0	6
	EER (3 GMS)	14	96	1	17	0	0	0	0
CAREER		30	197	2	20	3	13	0	6

E

RECEIVERS - CAREER GAMEBY GAME

The University of New Mexico

#7 Nic Tr									
	ujilo								
2023 Date	Opponent	Rush	Yds	TD	LG	Rec	Yds	TD	LG
Sept 2	at TAMU	Rush	145		Not P		145		
Sept 9	TTU	0	0	0	0	0	0	0	0
Sept 16	NMSU			Dic	Not P	lav			
Sept 23	at UMASS				Not P	. 1			
Sept 30	at WYO				Not P	'			
Oct 14	SJSU	0	0	0	0	0	0	0	0
Oct 21	HAW			Dic	Not P	lav			
Oct 28	at NEV				Not P				
Nov 4	UNLV				Not P				
Nov 11	at BSU	0	0	0	0	0	0	0	0
Nov 18	at FS	Ū	v		l Not P		v	Ū	v
Nov 24	USU	0	0	0	0	0	0	0	0
TOTAL	000	Ő	ŏ	ŏ	Ő	Ő	ŏ	Ő	Ő
		•	•	•	•	•	•	•	•
2024									
Date	Opponent	Rush	Yds	TD	LG	Rec	Yds	TD	LG
	MSU	0	0	0	0	2	1	0	2
Aug 24									
Aug 31	at AZ	0	0	0	0	1	11	0	11
Sept 14	at AUB	0	0	0	0	1	12	0	12
Sept 21	FS	0	0	0	0	4	77	0	36
Sept 28	at NMSU	0	0	0	0	1	41	0	41
Oct 12	AFA	0	0	0	0	4	85	1	30
Oct 19	at USU	0	0	0	0	0	0	0	0
Oct 26	at CSU								
Nov 2	WYO								
Nov 9	at SDSU								
Nov 16	WSU								
Nov 30	at HAW								
	at HAW	•	•	•	•	12	227	1	41
TOTAL		0	0 0	0	0	13		1 1	41
CAREER		0	U	0	0	13	227	1	41
	eb Medford								
2021 (TC	-					_			
Date	Opponent	Rush	Yds	TD	LG	Rec	Yds	TD	LG
Sept 4	DUQU	0	0	0	0	0	0	0	0
Sept 11	CAL			Dic	l Not P	lay			
Sept 25	SMU			Dic	l Not P	lay			
Oct 2	TEX			Dic	l Not P	lay			
Oct 9	at TTU			Dic	l Not P	lav			
Oct 16	at OKLA			Dic	l Not P	lav			
Oct 23	WVU				Not P				
Oct 30	at KSTATE	0	0	0	0	0	0	0	0
Nov 6	BAY	0	0	Ő	Ő	0	0	0	0
Nov 13	at OKSTATE	0	0				0	0	0
		0	~		I Not P		•	•	~
Nov 20	KAN	0	0	0	0	0	0	0	0
Nov 26	at IOWA ST	0	0	0	0	0	0	0	0
TOTAL		0	0	0	0	0	0	0	0
2022 (TC	U)								
Date	Opponent	Rush							
		Nusii	Yds	TD	LG	Rec	Yds	TD	LG
Sept 2	at CU	Nusii	Yds				Yds	TD	LG
Sept 2 Sept 10	at CU	0	Yds 0		l Not P		<u>Yds</u>	<u>тр</u> 0	<u>LG</u> 0
Sept 10	at CU TARLETON ST			Dic 0	l Not P 0	'lay 0			
Sept 10 Sept 24	at CU TARLETON ST at SMU			Dic 0 Dic	l Not P 0 l Not P	'lay 0 'lay			
Sept 10 Sept 24 Oct 1	at CU TARLETON ST at SMU OKLA			Dic O Dic Dic	l Not P 0 l Not P l Not P	'lay 0 'lay 'lay			
Sept 10 Sept 24 Oct 1 Oct 8	at CU TARLETON ST at SMU OKLA at KAN			Dic O Dic Dic Dic	l Not P 0 I Not P I Not P I Not P	'lay O 'lay 'lay 'lay			
Sept 10 Sept 24 Oct 1 Oct 8 Oct 15	at CU TARLETON ST at SMU OKLA at KAN OKST			Dia O Dia Dia Dia Dia	l Not P O I Not P I Not P I Not P I Not P	'lay 0 'lay 'lay 'lay 'lay			
Sept 10 Sept 24 Oct 1 Oct 8 Oct 15 Oct 22	at CU TARLETON ST at SMU OKLA at KAN OKST KSTATE			Dic O Dic Dic Dic Dic Dic	I Not P 0 I Not P Not P Not P Not P Not P	'lay 0 'lay 'lay 'lay 'lay 'lay			
Sept 10 Sept 24 Oct 1 Oct 8 Oct 15 Oct 22 Oct 29	at CU TARLETON ST at SMU OKLA at KAN OKST KSTATE at WVU			Dic O Dic Dic Dic Dic Dic	I Not P 0 I Not P Not P Not P Not P Not P Not P	lay 0 lay lay lay lay lay			
Sept 10 Sept 24 Oct 1 Oct 8 Oct 15 Oct 22 Oct 29 Nov 5	at CU TARLETON ST at SMU OKLA at KAN OKST KSTATE at WVU TTU			Dic O Dic Dic Dic Dic Dic Dic	I Not P 0 Not P Not P Not P Not P Not P Not P	lay 0 lay lay lay lay lay lay			
Sept 10 Sept 24 Oct 1 Oct 8 Oct 15 Oct 22 Oct 29 Nov 5 Nov 12	at CU TARLETON ST at SMU OKLA at KAN OKST KSTATE at WVU TTU at TEX			Dic O Dic Dic Dic Dic Dic Dic Dic	i Not P 0 i Not P i Not P	lay 0 lay lay lay lay lay lay			
Sept 10 Sept 24 Oct 1 Oct 8 Oct 15 Oct 22 Oct 29 Nov 5 Nov 12 Nov 19	at CU TARLETON ST at SMU OKLA at KAN OKST KSTATE at WVU TTU at TEX at BAY			Dic O Dic Dic Dic Dic Dic Dic Dic	I Not P 0 Not P Not P Not P Not P Not P Not P	lay 0 lay lay lay lay lay lay			
Sept 10 Sept 24 Oct 1 Oct 8 Oct 15 Oct 22 Oct 29 Nov 5 Nov 12	at CU TARLETON ST at SMU OKLA at KAN OKST KSTATE at WVU TTU at TEX			Dic O Dic Dic Dic Dic Dic Dic Dic	i Not P 0 i Not P i Not P	lay 0 lay lay lay lay lay lay lay			
Sept 10 Sept 24 Oct 1 Oct 8 Oct 15 Oct 22 Oct 29 Nov 5 Nov 12 Nov 19	at CU TARLETON ST at SMU OKLA at KAN OKST KSTATE at WVU TTU at TEX at BAY			Dic O Dic Dic Dic Dic Dic Dic Dic Dic	i Not P 0 i Not P i Not P	lay 0 lay lay lay lay lay lay lay lay			
Sept 10 Sept 24 Oct 1 Oct 8 Oct 15 Oct 22 Oct 29 Nov 5 Nov 12 Nov 19 Nov 26	at CU TARLETON ST at SMU OKLA at KAN OKST KSTATE at WVU TTU at TEX at BAY IOWA ST			Dic O Dic Dic Dic Dic Dic Dic Dic Dic Dic	I Not P 0 I Not P Not P Not P Not P Not P Not P Not P Not P Not P	lay 0 Iay Iay Iay Iay Iay Iay Iay Iay Iay			
Sept 10 Sept 24 Oct 1 Oct 8 Oct 15 Oct 22 Oct 29 Nov 5 Nov 12 Nov 19 Nov 26 Dec 3	at CU TARLETON ST at SMU OKLA at KAN OKST KSTATE at WVU TTU at TEX at BAY IOWA ST vs. KSU			Dic O Dic Dic Dic Dic Dic Dic Dic Dic Dic Dic	I Not P 0 I Not P Not P Not P Not P Not P Not P Not P Not P Not P Not P	lay 0 Iay Iay Iay Iay Iay Iay Iay Iay Iay			
Sept 10 Sept 24 Oct 1 Oct 8 Oct 15 Oct 22 Oct 29 Nov 52 Nov 12 Nov 19 Nov 26 Dec 3 Dec 31 Jan 9	at CU TARLETON ST at SMU OKLA at KAN OKST KSTATE at WVU TTU at TEX at BAY IOWA ST vs. KSU vs. MICH	0	0	Dic O Dic Dic Dic Dic Dic Dic Dic Dic Dic Dic	I Not P 0 I Not P Not P	lay 0 lay lay lay lay lay lay lay lay lay lay	0	0	0
Sept 10 Sept 24 Oct 1 Oct 8 Oct 15 Oct 22 Oct 29 Nov 5 Nov 12 Nov 19 Nov 26 Dec 3 Dec 31	at CU TARLETON ST at SMU OKLA at KAN OKST KSTATE at WVU TTU at TEX at BAY IOWA ST vs. KSU vs. MICH			Dic O Dic Dic Dic Dic Dic Dic Dic Dic Dic Dic	I Not P 0 I Not P Not P Not P Not P Not P Not P Not P Not P Not P Not P	lay 0 Iay Iay Iay Iay Iay Iay Iay Iay Iay			
Sept 10 Sept 24 Oct 1 Oct 8 Oct 15 Oct 22 Nov 5 Nov 12 Nov 5 Nov 12 Nov 26 Dec 3 Dec 3 Dec 3 Jan 9 TOTAL	at CU TARLETON ST at SMU OKLA at KAN OKST KSTATE at WVU TTU at TEX at BAY IOWA ST vs. KSU vs. MICH	0	0	Dic O Dic Dic Dic Dic Dic Dic Dic Dic Dic Dic	I Not P 0 I Not P Not P	lay 0 lay lay lay lay lay lay lay lay lay lay	0	0	0
Sept 10 Sept 24 Oct 1 Oct 8 Oct 15 Oct 22 Nov 5 Nov 5 Nov 5 Nov 12 Nov 5 Nov 12 Nov 26 Dec 3 Dec 31 Jan 9 TOTAL 2023	at CU TARLETON ST at SMU OKLA at KAN OKST KSTATE at WVU TTU at TEX at BAY IOWA ST vs. KSU vs. MICH vs UGA	0	0	Dico O Dico Dico Dico Dico Dico Dico Dico Dico	I Not P 0 I Not P I Not P O	lay 0 lay lay lay lay lay lay lay lay ay 0	0	0	0
Sept 10 Sept 24 Oct 1 Oct 8 Oct 22 Oct 29 Nov 5 Nov 12 Nov 19 Nov 26 Dec 3 Dec 31 Jan 9 TOTAL 2023 Date	at CU TARLETON ST at SMU OKLA at KAN OKST KSTATE at WVU TTU at TEX at BAY IOWA ST vs. KSU vs. MICH vs UGA	0 0 Rush	0 O Yds	Dico O Dico Dico Dico Dico Dico Dico Dico Dico	i Not P 0 i Not P i No	lay 0 lay lay lay lay lay lay lay lay lay by Rec	0 0 Yds	0 0 TD	0 0 <u>LG</u>
Sept 10 Sept 24 Oct 1 Oct 8 Oct 15 Oct 22 Oct 29 Nov 12 Nov 19 Nov 26 Dec 3 Dec 3 De	at CU TARLETON ST at SMU OKLA at KAN OKST KSTATE at WVU TTU at TEX at BAY IOWA ST vs. KSU vs. MICH vs UGA Opponent at TAMU	0 0 <u>Rush</u>	0 0 <u>Yds</u> 0	Dic O Dic Dic Dic Dic Dic Dic Dic Dic Dic Dic	i Not P 0 i Not P i No	lay 0 lay lay lay lay lay lay lay lay bay 0 0	0 0 Yds 0	0 0 <u>TD</u> 0	0 0 <u>LG</u> 0
Sept 10 Sept 24 Oct 1 Oct 8 Oct 15 Oct 22 Oct 29 Nov 5 Nov 12 Nov 19 Nov 26 Dec 3 Dec 3 Dec 3 Dec 3 Dec 3 TOTAL 2023 Date Sept 2 Sept 2 Sept 9	at CU TARLETON ST at SMU OKLA at KAN OKST KSTATE at WVU TTU at TEX at BAY IOWA ST vs. KSU vs. MICH vs UGA Opponent at TAMU TTU	0 0 <u>Rush</u> 0	0 0 <u>Yds</u> 0	Dic O Dic Dic Dic Dic Dic Dic Dic Dic Dic Dic	i Not P 0 i Not P i Not P 0 0 0	lay lay lay lay lay lay lay lay lay lay	0 0 <u>Yds</u> 0 49	0 0 <u>TD</u> 0	0 0 <u>LG</u> 0 49
Sept 10 Sept 24 Oct 1 Oct 8 Oct 15 Oct 22 Oct 29 Nov 5 Nov 12 Nov 26 Dec 3 Dec 31 Jan 9 TOTAL 2023 <u>Date</u> Sept 2 Sept 16	at CU TARLETON ST at SMU OKLA at KAN OKST KSTATE at WVU TTU at TEX at BAY IOWA ST vs. KSU vs. MICH vs UGA Opponent at TAMU TTU NMSU	0 Rush 0 0 0	0 0 <u>Yds</u> 0 0	Dic O Dic Dic Dic Dic Dic Dic Dic Dic Dic Dic	i Not P 0 i Not P i Not P 0 0 0 0 0	lay 0 lay lay lay lay lay lay lay lay lay 0 0 1 1	0 0 <u>Yds</u> 0 49 11	0 0 TD 0 0	0 0 <u>LG</u> 0 49 11
Sept 10 Sept 24 Oct 1 Oct 8 Oct 22 Oct 29 Nov 5 Nov 12 Nov 26 Dec 3 Dec 31 Jan 9 TOTAL 2023 Date Sept 2 Sept 9 Sept 16 Sept 23	at CU TARLETON ST at SMU OKLA at KAN OKST KSTATE at WVU TTU at TEX at BAY IOWA ST vs. KSU vs. MICH vs. UGA Opponent at TAMU TTU AT TAMU TTU AT TAMU	0 Rush 0 0 0 0 0	0 0 <u>Yds</u> 0 0 0 0	Dic O Dic Dic Dic Dic Dic Dic Dic Dic Dic Dic	i Not P 0 i Not P i Not P 0 0 0 0 0 0	lay lay lay lay lay lay lay lay lay lay	0 0 <u>Yds</u> 0 49 11 82	0 0 TD 0 0 0 1	0 0 <u>LG</u> 0 49 11 55
Sept 10 Sept 24 Oct 1 Oct 8 Oct 15 Oct 22 Oct 29 Nov 52 Nov 19 Nov 26 Dec 3 Dec 3 Dec 3 Dec 3 Dec 3 Dec 3 Dec 3 Dec 2 Sept 2 Sept 2 Sept 2 Sept 10	at CU TARLETON ST at SMU OKLA at KAN OKST KSTATE at WVU TTU at TEX at BAY IOWA ST VS. KSU VS. MICH VS. UGA Opponent at TAMU TTU NMSU at UMASS at WYO	0 Rush 0 0 0 0 0 0 0 0	0 Yds 0 0 0 0 0 0 0 0 0 0 0 0 0	Dic Dic Dic Dic Dic Dic Dic Dic Dic Dic	i Not P 0 i Not P i No	lay 0 lay lay lay lay lay lay lay lay lay lay	0 0 <u>Yds</u> 0 49 11 82 45	0 0 TD 0 0 0 1 0	0 0 <u>LG</u> 0 49 111 55 20
Sept 10 Sept 24 Oct 1 Oct 8 Oct 15 Oct 22 Oct 29 Nov 5 Nov 12 Nov 19 Nov 26 Dec 3 Dec 3 Dec 3 Dec 3 Dec 3 Dec 3 Dec 3 Dec 19 TOTAL 2023 Date Sept 20 Sept 16 Sept 23 Sept 30 Oct 14	at CU TARLETON ST at SMU OKLA at KAN OKST KSTATE at WVU TTU at TEX at BAY IOWA ST vs. KSU vs. MICH vs UGA Opponent at TAMU TTU NMSU at UMASS at WYO SJSU	0 Rush 0 0 0 0 0 0 0 0 0 0 0 0 0	0 Y ds 0 0 0 0 0 0 0 0 0 0 0 0 0	Dic O Dic Dic Dic Dic Dic Dic Dic Dic Dic Dic	i Not P 0 i Not P i No	lay 0 lay lay lay lay lay lay lay lay lay lay	0 Vds 0 49 11 82 45 41	0 0 TD 0 0 0 1 0 0	0 LG 0 49 11 55 20 19
Sept 10 Sept 24 Oct 1 Oct 22 Oct 29 Nov 5 Nov 12 Nov 26 Dec 3 Dec 31 Jan 9 TOTAL 2023 Date Sept 2 Sept 9 Sept 16 Sept 23 Sept 30 Oct 14 Oct 12	at CU TARLETON ST at SMU OKLA at KAN OKST KSTATE at WVU TTU at TEX at BAY IOWA ST vs. KSU vs. MICH vs. UGA Opponent at TAMU TTU NMSU at UMASS at WYO SJSU HAW	0 Rush 0 0 0 0 0 0 0 0 0 0 0 0 0	0 Yds 0 0 0 0 0 0 0 0 0 0 0 0 0	Dic Dic Dic Dic Dic Dic Dic Dic Dic Dic	i Not P 0 i Not P i Not P 0 0 0 0 0 0 0 0 0 0 0 0	lay olay lay lay lay lay lay lay lay lay lay	0 0 Yds 0 49 11 82 45 41 13	0 TD 0 0 0 0 1 0 0 0 0 0	0 LG 0 49 11 55 20 19 7
Sept 10 Sept 24 Oct 1 Oct 22 Oct 29 Nov 5 Nov 12 Nov 26 Dec 3 Dec 31 Jan 9 TOTAL 2023 <u>Date</u> Sept 2 Sept 16 Sept 16 Sept 23 Sept 30 Oct 14 Oct 28	at CU TARLETON ST at SMU OKLA at KAN OKST KSTATE at WVU TTU at TEX at BAY IOWA ST vs. KSU vs. MICH vs. UGA Opponent at TAMU TTU TTU at TAMU TTU SJSU At WYO SJSU HAW at NEV	0 Rush 0 0 0 0 0 0 0 0 0 0 0 0 0	0 Yds 0 0 0 0 0 0 0 0 0 0 0 0 0	Dic Dic Dic Dic Dic Dic Dic Dic Dic Dic	i Not P 0 i Not P i No	lay lay lay lay lay lay lay lay lay lay	0 Yds 0 49 11 82 45 41 13 16	0 0 TD 0 0 0 1 0 0 0 0 0 0 0	0 0 <u>LG</u> 0 49 11 55 20 19 7 9
Sept 10 Sept 24 Oct 1 Oct 8 Oct 15 Oct 22 Oct 29 Nov 5 Nov 12 Nov 19 Nov 26 Dec 3 Dec 3 Dec 3 Dec 3 Dec 3 Dec 3 Dec 7 Sept 2 Sept 9 Sept 16 Sept 23 Sept 10 Sept 2 Sept 2 Sept 3 Sept 30 Oct 14 Oct 28 Nov 4	at CU TARLETON ST at SMU OKLA at KAN OKST KSTATE at WVU TTU at TEX at BAY IOWA ST vs. KSU vs. MICH vs UGA Opponent at TAMU TTU NMSU at UMASS at WYO SJSU HAW at NEV UNLV	0 Rush 0 0 0 0 0 0 0 0 0 0 0 0 0	0 Yds 0 0 0 0 0 0 0 0 0 0 0 0 0	Dic Dic Dic Dic Dic Dic Dic Dic Dic Dic	H Not P 0 H Not P H NOT P N	lay 0 lay lay lay lay lay lay lay lay lay lay	0 Yds 0 49 11 82 45 41 13 16 70	0 TD 0 0 0 0 0 0 0 0 0 0 0 0 0	0 0 <u>LG</u> 0 49 11 55 20 19 7 9 41
Sept 10 Sept 24 Oct 1 Oct 8 Oct 15 Oct 22 Oct 29 Nov 5 Nov 12 Nov 19 Nov 26 Dec 3 Dec 3 Dec 3 Dec 3 Dec 3 Dec 13 Dec 19 TOTAL 2023 Date Sept 20 Sept 10 Sept 23 Sept 23 Sept 30 Oct 14 Oct 22 Nov 4 Nov 4 Nov 4 Nov 4 Nov 14 Nov 4 Nov 4 Nov 10 Sept 2 Sept 10 Sept 10 Sept 2 Sept 10 Sept 10	at CU TARLETON ST at SMU OKLA at KAN OKST KSTATE at WVU TTU at TEX at BAY IOWA ST vs. KSU vs. MICH vs. UGA Opponent at TAMU TTU MMSU at UMASS at WYO SJSU HAW at NEV UNLV at BSU	0 Rush 0 0 0 0 0 0 0 0 0 0 0 0 0	0 Yds 0 0 0 0 0 0 0 0 0 0 0 0 0	Dic Dic Dic Dic Dic Dic Dic Dic Dic Dic	i Not P 0 i Not P i Not P 0 0 0 0 0 0 0 0 0 0 0 0 0 0 0 0 0 0 0	lay 0 lay lay lay lay lay lay lay lay lay lay	0 V Yds 0 49 11 82 45 41 13 16 70 77	0 TD 0 0 0 0 0 0 0 0 0 0 0 0 0	0 LG 0 49 11 55 20 9 41 59
Sept 10 Sept 24 Oct 1 Oct 22 Oct 29 Nov 5 Nov 12 Nov 26 Dec 3 Dec 31 Jan 9 TOTAL 2023 Date Sept 2 Sept 9 Sept 16 Sept 23 Sept 30 Oct 14 Oct 21 Oct 28 Nov 4 Nov 18	at CU TARLETON ST at SMU OKLA at KAN OKST KSTATE at WVU TTU at TEX at BAY IOWA ST vs. KSU vs. MICH vs. UGA Opponent at TAMU TTU NMSU at TAMU TTU NMSU at UMASS at WYO SJSU HAW at NEV UNLV at BSU at FS	0 Rush 0 0 0 0 0 0 0 0 0 0 0 0 0	0 Yds 0 0 0 0 0 0 0 0 0 0 0 0 0	Dic Dic Dic Dic Dic Dic Dic Dic Dic Dic	i Not P 0 i Not P i Not P 0 0 0 0 0 0 0 0 0 0 0 0 0 0 0 0 0 0 0	lay 0 lay lay lay lay lay lay lay lay lay lay	0 Yds 0 9 11 82 45 41 13 16 70 77 122	0 TD 0 0 0 0 0 0 0 0 0 0 0 0 1 0 0 0 1	0 LG 0 49 11 55 20 19 7 9 41 59 46
Sept 10 Sept 24 Oct 1 Oct 8 Oct 15 Oct 22 Oct 29 Nov 5 Nov 12 Nov 19 Nov 26 Dec 3 Dec 3 Dec 3 Dec 3 Dec 3 Dec 13 Dec 19 TOTAL 2023 Date Sept 20 Sept 10 Sept 23 Sept 23 Sept 30 Oct 14 Oct 22 Nov 4 Nov 4 Nov 4 Nov 4 Nov 14 Nov 4 Nov 4 Nov 10 Sept 2 Sept 10 Sept 10 Sept 2 Sept 10 Sept 10	at CU TARLETON ST at SMU OKLA at KAN OKST KSTATE at WVU TTU at TEX at BAY IOWA ST vs. KSU vs. MICH vs. UGA Opponent at TAMU TTU MMSU at UMASS at WYO SJSU HAW at NEV UNLV at BSU	0 Rush 0 0 0 0 0 0 0 0 0 0 0 0 0	0 Yds 0 0 0 0 0 0 0 0 0 0 0 0 0	Dic Dic Dic Dic Dic Dic Dic Dic Dic Dic	i Not P 0 i Not P i Not P 0 0 0 0 0 0 0 0 0 0 0 0 0 0 0 0 0 0 0	lay 0 lay lay lay lay lay lay lay lay lay lay	0 V Yds 0 49 11 82 45 41 13 16 70 77	0 TD 0 0 0 0 0 0 0 0 0 0 0 0 0	0 LG 0 49 11 55 20 9 41 59

2024									
2024 Date	Opponent	Rush	Yds	TD	LG	Rec	Yds	TD	LG
Aug 24	MSU	0	0	0	0	1	7	0	7
Aug 31	at AZ	0	0	0	0	1	9	1	9
Sept 14	at AUB	0	0	0	0	2	45	1	41
Sept 21	FS	0	0	0	0	2	25	0	18
Sept 28	at NMSU	0	0	0	0	2	91	0	47
Oct 12	AFA	0	0	0	0	2	23	0	15
Oct 19	at USU	0	0	0	0	0	0	0	0
Oct 26 Nov 2	at CSU WYO								
Nov 2 Nov 9	at SDSU								
Nov 16	WSU								
Nov 30	at HAW								
TOTAL		0	0	0	0	10	200	1	47
	EER (5 gms)	0	0	0	0	0	0	0	0
CAREER		0	0	0	0	40	751	3	59
#14 - Sha	wn Miller								
2023 (Illi									
Date	Opponent	Rush	Yds	TD	LG	Rec	Yds	TD	LG
Sept 2	TOL			Dic	d Not F	Play			
Sept 8	at KAN				d Not F	'			
Sept 16	PSU	0	0	0 0	0	0	0	0	0
Sept 23 Sept 30	FAU at PUR	0 0	0 0	0	0 0	0 0	0 0	0 0	0 0
Oct 6	NEB	U	v		d Not F		U	U	5
Oct 14	at MARY	0	0	0	0	0	0	0	0
Oct 21	WISC	0	0	0	0	0	0	0	0
Nov 4	at MINN	-	-		d Not F	'	-	-	
Nov 11	IND	0	0	0	0	0	0	0	0
Nov 18	at IOWA				d Not F				
Nov 25 TOTAL	NW	0	0	0	d Not F 0	7iay 0	0	0	0
101/12		Ū	Ŭ	Ũ	Ũ	Ū	Ū	Ů	Ū
2024									
Date	Opponent	Rush	Yds	TD	LG	Rec	Yds	TD	LG
Aug 24	MSU	0	0	0	0	1	8	0	8
Aug 31	at AZ	0	0	0	0	0	0	0	0
Sept 14	at AUB	0	0	0	0	0	0	0	0
Sept 21	FS	0	0 0	0 0	0 0	0 0	0 0	0	0
Sept 28 Oct 12	at NMSU AFA	0 0	0	0	0	0	0	0 0	0 0
Oct 12 Oct 19	at USU	0	0	0	0	0	0	0	0
Oct 26	at CSU	Ũ	•	Ũ	Ũ	Ũ	Ũ	Ŭ	Ũ
Nov 2	WYO								
Nov 9	at SDSU								
Nov 16	WSU								
Nov 30	at HAW			•			•		•
	ED (6 ame)	0 0	0 0	0 0	0 0	1 0	8 0	0 0	8 0
CAREER	ER (6 gms)	0	ō	0	0	1	8	0	8
0.00220		•	•	•	•	-	°,	•	U U
WR - #15	5 Luke Wysong								
2021	. .			-					
Date Sont 2	Opponent	Rush 0	Yds 0	<u>TD</u> 0	LG 0	Rec 7	<u>Yds</u> 46	TD	<u>LG</u> 22
Sept.2 Sept. 11	HBU NMSU	4	0 19	0	0 11	3	40 24	0 0	22 14
Sept. 11 Sept. 18	at TAMU	6	20	0	6	1	4	0	4
Sept. 25	at UTEP	1	9	0	9	3	27	0	28
Oct. 2	AFA	0	0	0	0	3	70	0	37
Oct. 9	at SDSU	0	0	0	0	4	51	0	26
Oct. 16	CSU	0	0	0	0	0	0	0	0
Oct. 23	at WYO	8	46	0	9	2	1	0	4
Nov. 6	UNLV	4 1	26 -5	0	17	1 0	1 0	0	1
Nov. 13 Nov. 20	at FS at BSU	1	-5 -3	0 0	0 0	0	0	0 0	0 0
Nov. 20	USU	-	J		d Not F		U	0	5
TOTAL		25	112	0	17	24	224	0	37
2022									
Date	Opponent	Rush	Yds	TD	LG	Rec	Yds	TD	LG
Sept. 3	MAINE	6	43	1	13	3	51 16	1	25
Sept 9 Sept 17	BSU UTEP	5 2	6 1	0 0	3 3	4 5	16 37	0 0	9 28
Sept 17 Sept 24	at LSU	2	-1	0	5 1	2	37 0	0	28 0
Sept 24 Sept 30	at UNLV	1	-14	0	0	2	12	0	7
Oct 8	WYO				d Not F		-		
Oct 15	at NMSU	0	0	0	0	5	75	0	33
Oct 22	FS	0	0	0	0	3	15	0	9
Nov 5	at USU	1	3	0	3	3	36	0	18
Nov 12	at AFA	0	0	0	0	1	16	0	16
Nov 18 Nov 25	SDSU at CSU	0 2	0 -2	0 0	0 3	5 2	24 11	0 0	7 6
TOTAL	at COU	2 19	-2 36	1	3 13	35	293	1	8 33
		1.5		-				•	

neu	Jniver	SIL	y O		ve	WI	1e)		\mathbf{O}
2023									
Date	Opponent	Rush	Yds	TD	LG	Rec	Yds	TD	LG
Sept 2	at TAMU	0	0	0	0	1	5	0	5
Sept 9	TTU	0	0	0	0	4	53	1	27
Sept 16	NMSU	0	0	0	0	1	41	0	41
Sept 23	at UMASS				d Not F				
Sept 30	at WYO	•	•		d Not F		11	•	4.4
Oct 14 Oct 21	SJSU HAW	0	0	0 Dir	0 Not F	1 Nav	11	0	11
Oct 21 Oct 28	at NEV				d Not F				
Nov 4	UNLV				d Not F				
Nov 11	at BSU				d Not F				
Nov 18	at FS			Dio	d Not F	Play			
Nov 24	USU				d Not F				
TOTAL		0	0	0	0	7	110	1	41
2024 Data	Onnonont	Duch	Velo	то	16	Por	Vela	тп	16
Date	Opponent MSU	Rush 0	<u>Yds</u> 0	<u>TD</u> 0	<u>LG</u> 0	<u>Rec</u> 6	<u>Yds</u> 95	<u>TD</u> 0	<u>LG</u> 53
Aug 24	at AZ	0	0	0	0	8	95 129	1	55 31
Aug 31 Sept 14	at AUB	3	22	0	8	6	57	0	21
Sept 14	FS	2	5	0	4	10	126	0	27
Sept 21	at NMSU	1	15	0	4 15	5	47	0	18
Oct 12	AFA	0	7	0	7	5	53	0	19
Oct 12 Oct 19	at USU	2	3	0	2	5 10	55 156	0	43
Oct 19	at CSU	4	J	U	4	10	10	J	чJ
Nov 2	WYO								
Nov 9	at SDSU								
Nov 16	WSU								
Nov 30	at HAW								
TOTAL		8	52	0	15	50	663	1	53
CAREER		52	200	1	17	116	1290	3	53
#18 - Rya	an Davis								
2019 (UA	\В)								
Date	Opponent	Rush	Yds	TD	LG	Rec	Yds	TD	LG
Aug 29	ALA ST			Dio	d Not F	Play			
Sept 7	at AKRON			Dio	d Not F	Play			
Sept 21	SAU	0	0	0	0	0	0	0	0
Sept 28	at WKU			Dio	d Not F	Play			
Oct 5	RICE			Dio	d Not F	Play			
Oct 12	at UTSA			Dio	d Not F	Play			
Oct 19	ODU			Dio	d Not F	Play			
Nov 2	at TENN				d Not F				
Nov 9	at SOMISS				d Not F				
Nov 16	UTEP				d Not F				
Nov 23	LATECH				d Not F	'			
Nov 30	at UNT	0	0	0	0	0	0	0	0
Dec 7	at FAU				l Not F	'			
Dec 21	vs. APP ST				d Not F		_		
TOTAL		0	0	0	0	0	0	0	0
2020 (UA	(D)								
•	Opponent	Rush	Yds	TD	LG	Rec	Yds	TD	LG
Sep 3	UCA	Nusii	103		d Not F		143	10	
Sept 10	at MIAMI (FL)	0	0	0	0	0	0	0	0
Sept 10	at USA	0	0	0	0	1	11	0	11
Oct 3	UTSA	0	0	0	0	0	0	0	0
Oct 17	WKU	0	0	0	0	0	0	0	0
Oct 23	ULL	0	0	0	0	2	34	0	28
Oct 31	at LATECH	0	0	0	0	0	0	0	0
Dec 12	at RICE	-	-		d Not F		-	-	-
Dec 18	at MARSH				d Not F				
TOTAL		0	0	0	0	3	45	0	28
2021 (UA									
Date	Opponent	Rush	Yds	TD	LG	Rec	Yds	TD	LG
Sep 1	JAX ST	0	0	0	0	3	51	0	30
Sept 11	at UGA	0	0	0	0	2	14	0	8
Sept 18	at UNT	0	0	0	0	1	11	0	11
Sept 25	at TULANE	0	0	0	0	2	18	0	10
Oct 2	LIBERTY				l Not F				
Oct 9	FAU				l Not F				
Oct 16	at SOMISS				l Not F				
Oct 23	RICE				d Not F				
Nov 6	LATECH	0	0	0	0	0	0	0	0
Nov 13	at MARSH	0	0	0	0	2	17	0	9
Nov 20	at UTSA	0	0	0	0	0	0	0	0
Nov 26	UTEP	0	0	0	0	0	0	0	0
Dec 18	vs BYU	0	0	0	0	3	50	0	32
TOTAL		0	0	0	0	13	161	0	32

RECEIVERS - CAREER GAME BY GAME

The University of New Mexico

		<u>, </u>	9,1	<u>444</u>	щс	'1,1.	ЩЗ	עא	ГСЦЦ	244								JNIVe		y U				ΠĘΖ	16	
2022 (UAB)									2023								2024									
Date Opponent	Rush	Yds	TD	LG	Rec	Yds	TD	LG	Date	Opponent	Rush	Yds		Yds	TD	LG	Date	Opponent	Rush	Yds	TD	LG	Rec	Yds	TD	LG
Sept 1 ALA A&M	0	0	0	0	0	0		0	Sept 2	at TAMU			Did Not Play				-	MSU	0	0	0	0	0	0	0	0
Sept 10 at LIBERTY	0	0	0	0	3	19		8	Sept 9	TTU			Did Not Play					at AZ	0	0	0	0	0	0	0	0
Sept 17 GASO	0 0	0 0	0 0	0	1 2	36		36	Sept 16 Sept 23	NMSU at UMASS			Did Not Play Did Not Play				1 · ·	at AUB FS	0	0	Dia I O	Not Pla 0	0 0	0	0	0
Oct 1 at RICE Oct 8 MTSU	U	U		0 I Not Pla		19	0.	11	Sept 30	at WYO			Did Not Play					at NMSU	0	0	0	0	0	0	0	0
Oct 15 CHARLOTTE				l Not Pla					Oct 14	SJSU			Did Not Play				1 · ·	AFA	0	0	0	0	0	0	0	0
Oct 21 at WKU				Not Pla					Oct 21	HAW			Did Not Play					at USU	0 0	0	0	0	0	Õ	Ő	0
Oct 29 at FAU				Not Pla					Oct 28	at NEV			Did Not Play					at CSU								
Nov 5 UTSA				l Not Pla					Nov 4	UNLV			Did Not Play				Nov 2	WYO								
Nov 12 UNT			Did	l Not Pla	y				Nov 11 Nov 18	at BSU at FS			Did Not Play Did Not Play					at SDSU								
Nov 19 at LSU				l Not Pla	,				Nov 24	USU			Did Not Play					WSU								
Nov 26 at LATECH				Not Pla			_		TOTAL		0	0	0 0 0	0	0	0		at HAW								
Dec 16 vs. MIAMI (OH		0	0	0	0	0		0									TOTAL		0	0	0 0	0	0	0	0	0 0
TOTAL	0	0	0	0	6	74	0 3	36	2024								CAREER		U	U	U	U	U	0	0	U
2023									Date	Opponent	Rush	Yds	TD LG Rec	Yds	TD	LG	#87 - Justi	in Holaday								
Date Opponent	Rush	Yds	TD	LG	Rec	Yds	TD I	LG	Aug 24	MSU			Did Not Play				2022	in noidddy								
Sept 2 at TAMU	0	0	0	0	0	0		0	Aug 31 Sept 14	at AZ			DId Not Play					Opponent	C-A-I	Yds	TD	LG F	Rush	Yds	TD	LG
Sept 9 TTU	0	0	0	0	1	5		5	Sept 14 Sept 21				Did Not Play Did Not Play					MAINE				Not Pla				
Sept 16 NMSU	0	0	0	0	1	11	0	11	Sept 28				Did Not Play				Sept 9	BSU			Did	Not Pla	ý			
Sept 23 at UMASS	0	0		Not Pla	,	50	<u> </u>	20	Oct 12	AFA			Did Not Play				Sept 17	UTEP			Did	Not Pla	y			
Sept 30 at WYO Oct 14 SJSU	0 0	0 0	0 0	0 0	4 2	59 54		20 41	Oct 19	at USU			Did Not Play					at LSU				Not Pla				
Oct 21 HAW	0	0	0	0	1	3		3	Oct 26	at CSU								at UNLV				Not Pla				
Oct 28 at NEV	Ő	0	Ő	0	4	40		19	Nov 2	WYO								WYO	1-4-1	15		15	6	28		15
Nov 4 UNLV	0	0	0	0	1	10	0	10	Nov 9	at SDSU								at NMSU	0-0-0	0	0	0	1	1	0	1
Nov 11 at BSU	0	0	0	0	3	21	0	12	Nov 16	WSU								FS at USU	8-16-0 7-18-0	37 42			11 20	39 63	0 0	35 23
Nov 18 at FS	0	0	0	0	1	8		8	Nov 30	at HAW								at AFA	10-21-0	42 128			12	4		23 17
Nov 24 USU	0	0	0	0	3	44		21	TOTAL		0	0	0 0 0	0	0	0		SDSU	10-21-0	120		Not Pla		4	U	17
TOTAL	0	0	0	0	21	255	1 4	41		REER (2 games)	0	0 0	0 0 0	0	0	0		at CSU				Not Pla				
2024									CAREER		U	U	0 0 0	0	0	0	TOTAL		26-59-1	222			, 50	135	1	35
Date Opponent	Rush	Yds	TD	LG	Rec	Yds	TD I	LG	#84 - Mi	chael Buckley																
Aug 24 MSU	0	0	0	0	3	21	0	11	2021								2023									
Aug 31 at AZ	0	0	0	0	3	31	0	15	Date	Opponent	Rush	Yds	TD LG Rec	Yds	TD	LG		Opponent	C-A-I	Yds			Rush	Yds	TD	LG
Sept 14 at AUB	0	0	0	0		100	0 !	55	Sept.2	HBU			Did Not Play					at TAMU	0.0.0	•	Did 0	Not Pla 0	·	•	•	•
Sept 21 FS	0	0	0	0	7	79		16	Sept. 11				Did Not Play					TTU	0-0-0 0-0-0	0 0	0	0	0 1	0 0	0 0	0 0
Sept 28 at NMSU	0	0	0	0	3	59		40		at TAMU			Did Not Play					NMSU at UMASS	0-0-0	U		Not Pla	-	U	U	U
Oct 12 AFA	0	0	0	0	0	0		0		at UTEP			Did Not Play					at WYO				Not Pla				
Oct 19 at USU	0	0	0	0	4	77	1 :	39	Oct. 2	AFA			Did Not Play				· ·	SJSU				Not Pla				
Oct 26 at CSU Nov 2 WYO									Oct. 9	at SDSU CSU			Did Not Play					HAW				Not Pla				
Nov 9 at SDSU									Oct. 16 Oct. 23	at WYO			Did Not Play Did Not Play					at NEV				Not Pla				
Nov 16 WSU									Nov. 6	UNLV			Did Not Play				Nov 4	UNLV			Did	Not Pla	y.			
Nov 30 at HAW									Nov. 13	at FS			Did Not Play				Nov 11	at BSU			Did	Not Pla	ý			
TOTAL	0	0	0	0	26	367	1 !	55	Nov. 20	at BSU			Did Not Play				Nov 18	at FS	0-0-0	0	0	0	0	0	0	0
UAB CAREER (22 gms)	0	0	0	0	22	280	0	36	Nov. 26	USU	0	0	0 0 0	0	0	0		USU	0-0-0	0	0	0	0	0	0	0
UNM CAREER	0	0	0	0		622		55	TOTAL		0	0	0 0 0	0	0	0	TOTAL		0-0-0	0	0	0	1	0	0	0
CAREER	0	0	0	0	69	902	2	55									2024									
#81 - Kader Diop									2022 Date	Opponent	Rush	Vds	TD LG Rec	Yds	тр	IG		Opponent	C-A-I	Yds	TD	LG F	Rush	Yds	TD	LG
2024									Sept. 3	MAINE	Nusii	103	Did Not Play	143			Aug 24	MSU			Hold	der Only	y			
Date Opponent	Rush	Yds	TD	LG	Rec	Yds	TD I	LG	Sept 9	BSU			Did Not Play				Aug 31					der Only				
Aug 24 MSU				l Not Pla					Sept 17				Did Not Play				Sont 1/	at AUB			Hold	der Only	y			
Aug 31 at AZ				l Not Pla	,				Sept 24				,											0	0	0
Sept 14 at AUB	0	0	0	0	0	0		0	Sept 30	at UNLV			Did Not Play				Sept 21		0-0-0	0	0	0	0			0
Sept 21 FS													Did Not Play Did Not Play				Sept 21 Sept 28	at NMSU	0-0-0 0-0-0	0 0	0 0	0 0	0 0	0	0	
	0	0	0	0	0	0		0	Oct 8	WYO			Did Not Play Did Not Play				Sept 21 Sept 28 Oct 12	at NMSU AFA	0-0-0	0	0 0 Hold	0 0 der Only	y	0		0
Sept 28 at NMSU	0	0	0	0	0	0	0	0	Oct 15	WYO at NMSU			Did Not Play Did Not Play Did Not Play				Sept 21 Sept 28 Oct 12 Oct 19	at NMSU AFA at USU			0 0	0 0	-		0	0
Sept 28 at NMSU Oct 12 AFA	0 0	0 0	0 0	0 0	0 0	0 0	0 0	0 0	Oct 15 Oct 22	WYO at NMSU FS			Did Not Play Did Not Play Did Not Play Did Not Play				Sept 21 Sept 28 Oct 12 Oct 19 Oct 26	at NMSU AFA at USU at CSU	0-0-0	0	0 0 Hold	0 0 der Only	y	0		0
Sept 28at NMSUOct 12AFAOct 19at USU	0	0	0	0	0	0	0 0	0	Oct 15 Oct 22 Nov 5	WYO at NMSU FS at USU			Did Not Play Did Not Play Did Not Play Did Not Play Did Not Play				Sept 21 Sept 28 Oct 12 Oct 19 Oct 26 Nov 2	at NMSU AFA at USU at CSU WYO	0-0-0	0	0 0 Hold	0 0 der Only	y	0		0
Sept 28 at NMSU Oct 12 AFA Oct 19 at USU Oct 26 at CSU	0 0	0 0	0 0	0 0	0 0	0 0	0 0	0 0	Oct 15 Oct 22 Nov 5 Nov 12	WYO at NMSU FS at USU at AFA			Did Not Play Did Not Play Did Not Play Did Not Play Did Not Play Did Not Play				Sept 21 Sept 28 Oct 12 Oct 19 Oct 26 Nov 2 Nov 9	at NMSU AFA at USU at CSU WYO at SDSU	0-0-0	0	0 0 Hold	0 0 der Only	y	0		0
Sept 28at NMSUOct 12AFAOct 19at USUOct 26at CSUNov 2WYO	0 0	0 0	0 0	0 0	0 0	0 0	0 0	0 0	Oct 15 Oct 22 Nov 5 Nov 12 Nov 18	WYO at NMSU FS at USU at AFA SDSU			Did Not Play Did Not Play Did Not Play Did Not Play Did Not Play Did Not Play Did Not Play				Sept 21 Sept 28 Oct 12 Oct 19 Oct 26 Nov 2 Nov 9 Nov 16	at NMSU AFA at USU at CSU WYO at SDSU WSU	0-0-0	0	0 0 Hold	0 0 der Only	y	0		0
Sept 28at NMSUOct 12AFAOct 19at USUOct 26at CSUNov 2WYONov 9at SDSU	0 0	0 0	0 0	0 0	0 0	0 0	0 0	0 0	Oct 15 Oct 22 Nov 5 Nov 12 Nov 18 Nov 25	WYO at NMSU FS at USU at AFA	0	0	Did Not Play Did Not Play	0	0	0	Sept 21 Sept 28 Oct 12 Oct 19 Oct 26 Nov 2 Nov 9 Nov 16	at NMSU AFA at USU at CSU WYO at SDSU	0-0-0	0	0 0 Hold	0 0 der Only	y	0		0
Sept 28 at NMSU Oct 12 AFA Oct 19 at USU Oct 26 at CSU Nov 2 WYO Nov 9 at SDSU Nov 16 WSU	0 0	0 0	0 0	0 0	0 0	0 0	0 0	0 0	Oct 15 Oct 22 Nov 5 Nov 12 Nov 18	WYO at NMSU FS at USU at AFA SDSU	0	0	Did Not Play Did Not Play Did Not Play Did Not Play Did Not Play Did Not Play Did Not Play	0	0	0	Sept 21 Sept 28 Oct 12 Oct 19 Oct 26 Nov 2 Nov 9 Nov 16 Nov 30	at NMSU AFA at USU at CSU WYO at SDSU WSU	0-0-0 0-0-0	0	0 0 Hold 0	0 0 der Only 0	y 0	0	0	0
Sept 28at NMSUOct 12AFAOct 19at USUOct 26at CSUNov 2WYONov 9at SDSU	0 0	0 0	0 0	0 0	0 0	0 0	0 0	0 0 0	Oct 15 Oct 22 Nov 5 Nov 12 Nov 18 Nov 25 TOTAL	WYO at NMSU FS at USU at AFA SDSU	0	0	Did Not Play Did Not Play	0	0	0	Sept 21 Sept 28 Oct 12 Oct 19 Oct 26 Nov 2 Nov 9 Nov 16 Nov 30 TOTAL	at NMSU AFA at USU at CSU WYO at SDSU WSU	0-0-0 0-0-0 0-0-0	0	0 0 Hold 0	0 0 der Only 0	y 0 0	0	0	0
Sept 28 at NMSU Oct 12 AFA Oct 19 at USU Oct 26 at CSU Nov 2 WYO Nov 9 at SDSU Nov 16 WSU Nov 30 at HAW	0 0 0	0 0	0 0 0	0 0 0	0 0	0 0 0	0 0 0	0 0 0	Oct 15 Oct 22 Nov 5 Nov 12 Nov 18 Nov 25	WYO at NMSU FS at USU at AFA SDSU	0 Rush	0 Yds	Did Not Play Did Not Play	0 Yds			Sept 21 Sept 28 Oct 12 Oct 19 Oct 26 Nov 2 Nov 9 Nov 16 Nov 30 TOTAL CAREER Ryan Cool	at NMSU AFA at USU at CSU WYO at SDSU WSU at HAW	0-0-0 0-0-0 0-0-0 26-59-1	0 0 0 222	0 0 Hold 0	0 0 der Only 0	y 0 0	0	0	0
Sept 28 at NMSU Oct 12 AFA Oct 19 at USU Oct 26 at CSU Nov 2 WYO Nov 9 at SDSU Nov 16 WSU Nov 30 at HAW TOTAL	0 0 0	0 0	0 0 0	0 0 0	0 0	0 0 0	0 0 0	0 0 0	Oct 15 Oct 22 Nov 5 Nov 12 Nov 18 Nov 25 TOTAL 2023 <u>Date</u> Sept 2	WYO at NMSU FS at USU at AFA SDSU at CSU Opponent at TAMU		-	Did Not Play Did Not Play				Sept 21 Sept 28 Oct 12 Oct 19 Oct 26 Nov 2 Nov 9 Nov 10 Nov 30 TOTAL CAREER Ryan Cool 2022 (Sou	at NMSU AFA at USU at CSU WYO at SDSU WSU at HAW k th Dakota S	0-0-0 0-0-0 0-0-0 26-59-1 chool of M	0 0 0 222 lines)	0 Hold 0 0	0 0 der Only 0 0 31	0 0 51	0 0 0 135	0 0 1	0 35
Sept 28 at NMSU Oct 12 AFA Oct 19 at USU Oct 26 at CSU Nov 2 WYO Nov 9 at DSU Nov 16 WSU Nov 30 at HAW TOTAL #82 - Xavier Van 2022 (San Diego) Hail Angel	0 0 0	0 0	0 0 0	0 0 0	0 0	0 0 0	0 0 0	0 0 0	Oct 15 Oct 22 Nov 5 Nov 12 Nov 18 Nov 25 TOTAL 2023 Date Sept 2 Sept 9	WYO at NMSU FS at USU at AFA SDSU at CSU Opponent at TAMU TTU		-	Did Not Play Did Not Play O O O TD LG Rec Did Not Play				Sept 21 Sept 28 Oct 12 Oct 19 Oct 26 Nov 2 Nov 9 Nov 16 Nov 30 TOTAL CAREER Ryan Cool 2022 (Sou Date	at NMSU AFA at USU at CSU WYO at SDSU WSU at HAW k th Dakota S Opponent	0-0-0 0-0-0 0-0-0 26-59-1 chool of M	0 0 0 222 lines)	0 Hold 0 0 0	0 0 der Only 0 31 LG	9 0 51 <u>Rec</u>	0 0 0 135	0 0 1	0 35
Sept 28 at NMSU Oct 12 AFA Oct 19 at USU Oct 26 at CSU Nov 2 WYO Nov 9 at SDSU Nov 16 WSU Nov 30 at HAW TOTAL #82 · Xavier Van 2022 (San Diego) Date	0 0 0 0 0 Rush	0 0 0 0 0 1	0 0 0 0	0 0 0 0	0 0 0 0 0	0 0 0 0 <u>Yds</u>	0 0 0 0	0 0 0 0	Oct 15 Oct 22 Nov 5 Nov 12 Nov 18 Nov 25 TOTAL 2023 Date Sept 2 Sept 9 Sept 16	WYO at NMSU FS at USU at AFA SDSU at CSU Opponent at TAMU TTU NMSU		-	Did Not Play Did Not Play				Sept 21 Sept 28 Oct 12 Oct 19 Oct 26 Nov 2 Nov 9 Nov 16 Nov 30 TOTAL CAREER Ryan Cool 2022 (Sou Date Sept 1	at NMSU AFA at USU at CSU WYO at SDSU WSU at HAW k th Dakota S <u>Opponent</u> at MO S&T	0-0-0 0-0-0 0-0-0 26-59-1 chool of M	0 0 0 222 lines)	0 Hold 0 0 0 TD	0 0 der Only 0 0 31 <u>LG</u> Not Pla	9 0 51 <u>Rec</u>	0 0 0 135	0 0 1	0 35
Sept 28 at NMSU Oct 12 AFA Oct 19 at USU Oct 26 at CSU Nov 2 WYO Nov 9 at SDSU Nov 46 WSU Nov 30 at HAW TOTAL #82 - Xavier Van 2022 (San Diego) Date Date Opponent Sept 3 LA VERNE	0 0 0 0 0 Rush 0	0 0 0 0 0 Yds 0	0 0 0 0 TD 0	0 0 0 0 0	0 0 0 0 0 <u>Rec</u> 0	0 0 0 0 <u>Yds</u> 0	0 0 0 0 0	0 0 0 0	Oct 15 Oct 22 Nov 5 Nov 12 Nov 18 Nov 25 TOTAL 2023 Date Sept 2 Sept 9 Sept 16 Sept 23	WYO at NMSU FS at USU at AFA SDSU at CSU Opponent at TAMU TTU NMSU at UMASS		-	Did Not Play Did Not Play				Sept 21 Sept 28 Oct 12 Oct 19 Oct 26 Nov 2 Nov 9 Nov 16 Nov 30 TOTAL CAREER Ryan Cool 2022 (Sou Date Sept 1 Sept 10	at NMSU AFA at USU at CSU WYO at SDSU WSU at HAW kth Dakota S <u>Opponent</u> at MO S&T TRUST	0-0-0 0-0-0 26-59-1 chool of M <u>Rush</u>	0 0 0 222 lines)	0 Hold 0 0 0 TD Did Did	0 0 der Only 0 0 31 <u>LG</u> Not Plar Not Plar	у 0 51 <u>Rec</u> уу	0 0 0 135	0 0 1	0 35
Sept 28 at NMSU Oct 12 AFA Oct 19 at USU Oct 26 at CSU Nov 2 WYO Nov 9 at SDSU Nov 16 WSU Nov 30 at HAW TOTAL #82 - Xavier Van 2022 (San Diego) Date Date Opponent Sept 10 at CAL POLY	0 0 0 0 0 Rush	0 0 0 0 0 1	0 0 0 0 TD 0 0	0 0 0 0 0 <u>LG</u> 0 0	0 0 0 0 0 0 0 0	0 0 0 0 <u>Yds</u>	0 0 0 0 0	0 0 0 0	Oct 15 Oct 22 Nov 5 Nov 12 Nov 18 Nov 25 TOTAL 2023 Date Sept 2 Sept 9 Sept 16 Sept 23 Sept 30	WYO at NMSU FS at USU at AFA SDSU at CSU Opponent at TAMU TTU NMSU at UMASS at WYO		-	Did Not Play Did Not Play				Sept 21 Sept 28 Oct 12 Oct 19 Oct 26 Nov 2 Nov 9 Nov 16 Nov 30 TOTAL CAREER Ryan Cool 2022 (Sou Date Sept 10 Sept 10 Sept 17	at NMSU AFA at USU at CSU WYO at SDSU WSU at HAW k th Dakota S <u>Opponent</u> at MO S&T TRUST at COLO ME	0-0-0 0-0-0 26-59-1 chool of M <u>Rush</u>	0 0 0 222 lines)	0 Hold 0 0 0 Did Did Did	0 0 der Only 0 0 31 <u>LG</u> Not Plar Not Plar Not Plar	у 0 51 <u>Rec</u> у у	0 0 0 135	0 0 1	0 35
Sept 28 at NMSU Oct 12 AFA Oct 19 at USU Oct 26 at CSU Nov 2 WYO Nov 9 at SDSU Nov 16 WSU Nov 30 at HAW TOTAL #82 - Xavier Van 2022 (San Diego) Date Date Opponent Sept 10 at CAL POLY Sept 17 at UC DAVIS	0 0 0 0 0 Rush 0	0 0 0 0 0 1 0	0 0 0 0 0 0 0 0 0 0	0 0 0 0 0 <u>LG</u> 0 0 1 Not Pla	0 0 0 0 0 0 0 y	0 0 0 0 <u>Yds</u> 0	0 0 0 0 0	0 0 0 0	Oct 15 Oct 22 Nov 5 Nov 12 Nov 18 Nov 25 TOTAL 2023 Date Sept 2 Sept 9 Sept 16 Sept 23 Sept 30 Oct 14	WYO at NMSU FS at USU at AFA SDSU at CSU Opponent at TAMU TTU NMSU at UMASS at WYO SJSU		-	Did Not Play Did Not Play				Sept 21 Sept 28 Oct 12 Oct 26 Nov 2 Nov 9 Nov 30 TOTAL CAREER Ryan Cool 2022 (Sou <u>Date</u> Sept 1 Sept 10 Sept 17 Sept 24	at NMSU AFA at USU at CSU WYO at SDSU WSU at HAW k th Dakota S Opponent at MO S&T TRUST at COLO ME NMHU	0-0-0 0-0-0 26-59-1 chool of M <u>Rush</u>	0 0 0 222 lines)	0 0 Holc 0 0 0 TD Did Did Did Did	0 0 der Only 0 0 31 LG Not Play Not Play Not Play	0 0 51 <u>Rec</u> y y y y	0 0 0 135	0 0 1	0 35
Sept 28 at NMSU Oct 12 AFA Oct 19 at USU Oct 26 at CSU Nov 2 WYO Nov 9 at SDSU Nov 16 WSU Nov 30 at HAW TOTAL TOTAL #82 - Xavier Van 2022 (San Diego) Date Opponent Sept 3 LA VERNE Sept 10 at CAL POLY Sept 17 at UC DAVIS Sept 24 at VALPO	0 0 0 0 0 Rush 0	0 0 0 0 0 1 0	0 0 0 0 0 0 0 0 0 0 0 0 0 0 0 0	0 0 0 0 <u>LG</u> 0 0 0 Not Pla Not Pla	0 0 0 0 0 0 9 9 9	0 0 0 0 <u>Yds</u> 0	0 0 0 0 0	0 0 0 0	Oct 15 Oct 22 Nov 5 Nov 12 Nov 18 Nov 25 TOTAL 2023 Date Sept 2 Sept 9 Sept 16 Sept 23 Sept 30	WYO at NMSU FS at USU at AFA SDSU at CSU Opponent at TAMU TTU NMSU at UMASS at WYO		-	Did Not Play Did Not Play				Sept 21 Sept 28 Oct 12 Oct 26 Nov 2 Nov 9 Nov 16 Nov 30 TOTAL CAREER Ryan Cool 2022 (Sou Date Sept 1 Sept 10 Sept 12 Sept 24 Oct 1	at NMSU AFA at USU at CSU WYO at SDSU WSU at HAW kth Dakota S <u>Opponent</u> at MO S&T TRUST at COLO ME NMHU BSHU	0-0-0 0-0-0 26-59-1 chool of M <u>Rush</u>	0 0 0 222 lines)	0 Holc 0 0 0 0 1 Did Did Did Did Did	0 0 der Only 0 0 31 Not Pla Not Pla Not Pla Not Pla Not Pla Not Pla Not Pla	0 51 <u>Rec</u> y y y y y y	0 0 0 135	0 0 1	0 35
Sept 28 at NMSU Oct 12 AFA Oct 19 at USU Oct 26 at CSU Nov 2 WYO Nov 9 at SDSU Nov 16 WSU Nov 30 at HAW TOTAL TOTAL #82 - Xavier Van 2022 (San Diego) Date Opponent Sept 10 at CAL POLY Sept 10 at CAL POLY Sept 10 at CAL POLY Sept 24 at VALPO Oct 1 STETSON	0 0 0 0 0 Rush 0	0 0 0 0 0 1 0	0 0 0 0 0 0 0 0 0 0 0 0 0 0 0 0 0 0 0	0 0 0 0 LG 0 0 1 Not Pla I Not Pla I Not Pla	0 0 0 0 0 0 0 9 9 9 9 9	0 0 0 0 <u>Yds</u> 0	0 0 0 0 0	0 0 0 0	Oct 15 Oct 22 Nov 5 Nov 12 Nov 18 Nov 25 TOTAL 2023 Date Sept 2 Sept 16 Sept 23 Sept 16 Sept 23 Sept 10 Oct 14 Oct 21	WYO at NMSU FS at USU at AFA SDSU at CSU Opponent at TAMU TTU NMSU at UMASS at WYO SJSU HAW		-	Did Not Play Did Not Play				Sept 21 Sept 28 Oct 12 Oct 26 Nov 2 Nov 9 Nov 16 Nov 30 TOTAL CAREER Ryan Cool 2022 (Sou Date Sept 1 Sept 10 Sept 17 Sept 24 Oct 1 Oct 8	at NMSU AFA at USU at CSU WYO at SDSU WSU at HAW k th Dakota S Opponent at MO S&T TRUST at COLO ME NMHU BSHU at WEST CO	0-0-0 0-0-0 26-59-1 chool of M <u>Rush</u>	0 0 0 222 lines)	0 Holc 0 0 0 0 1 Did Did Did Did Did Did	0 0 der Only 0 0 31 <u>LG</u> Not Pla Not Pla Not Pla Not Pla Not Pla Not Pla Not Pla	0 51 <u>Rec</u> y y y y y y y y y y	0 0 0 135	0 0 1	0 35
Sept 28 at NMSU Oct 12 AFA Oct 19 at USU Oct 26 at CSU Nov 2 WYO Nov 9 at SDSU Nov 16 WSU Nov 30 at HAW TOTAL TOTAL #82 - Xavier Van 2022 (San Diego) Date Opponent Sept 3 LA VERNE Sept 10 at CAL POLY Sept 17 at UC DAVIS Sept 24 at VALPO Oct 1 STETSON Oct 8 at DRAKE	0 0 0 0 0 Rush 0	0 0 0 0 0 Yds 0	0 0 0 0 0 0 Did Did Did Did	0 0 0 0 LG 0 0 I Not Pla I Not Pla I Not Pla I Not Pla	0 0 0 0 0 0 0 9 9 9 9 9 9 9 9 9 9	0 0 0 0 <u>Yds</u> 0	0 0 0 0 0	0 0 0 0	Oct 15 Oct 22 Nov 5 Nov 12 Nov 25 TOTAL 2023 Date Sept 2 Sept 9 Sept 16 Sept 23 Sept 30 Oct 14 Oct 21 Oct 28 Nov 4 Nov 11	WYO at NMSU FS at USU at AFA SDSU at CSU Opponent at TAMU TTU NMSU at TAMU TTU NMSU at WAO SJSU HAW at NK2 UNLV at BSU		-	Did Not Play Did Not Play				Sept 21 Sept 28 Oct 12 Oct 26 Nov 2 Nov 9 Nov 16 Nov 30 TOTAL CAREER Ryan Cool 2022 (Sou Date Sept 1 Sept 10 Sept 17 Sept 24 Oct 1 Oct 8 Oct 8 Oct 15	at NMSU AFA at USU at CSU WYO at SDSU WSU at HAW kth Dakota S <u>Opponent</u> at MO S&T TRUST at COLO ME NMHU BSHU	0-0-0 0-0-0 26-59-1 chool of M <u>Rush</u>	0 0 0 222 lines)	0 Holc 0 0 0 0 1 Did Did Did Did Did Did	0 0 der Only 0 0 31 Not Pla Not Pla Not Pla Not Pla Not Pla Not Pla Not Pla Not Pla	0 51 <u>Rec</u> y y y y y y y y y y	0 0 0 135	0 1 TD	0 35
Sept 28 at NMSU Oct 12 AFA Oct 19 at USU Oct 26 at CSU Nov 2 WYO Nov 9 at SDSU Nov 16 WSU Nov 30 at HAW TOTAL #82 - Xavier Van 2022 (San Diego) Date Date Opponent Sept 10 at CAL POLY Sept 10 at CAL POLY Sept 17 at UC DAVIS Sept 24 at VALPO Oct 1 STETSON Oct 15 PRES	0 0 0 0 0 0 0	0 0 0 0 0 Yds 0	0 0 0 0 0 0 Did Did Did Did Did Did	0 0 0 0 0 1 Not Pla 1 Not Pla 1 Not Pla 1 Not Pla 1 Not Pla	0 0 0 Rec 0 0 9 9 9 9 9 9 9 9 9	0 0 0 0 <u>Yds</u> 0	0 0 0 0 0	0 0 0 0	Oct 15 Oct 22 Nov 5 Nov 12 Nov 18 Nov 25 TOTAL 2023 Date Sept 2 Sept 9 Sept 16 Sept 23 Sept 30 Oct 14 Oct 21 Oct 28 Nov 4 Nov 11 Nov 18	WYO at NMSU FS at USU at AFA SDSU at CSU		-	Did Not Play Did Not Play				Sept 21 Sept 28 Oct 12 Oct 19 Oct 26 Nov 2 Nov 9 Nov 16 Nov 30 TOTAL CAREER Ryan Cool 2022 (Sou Date Sept 10 Sept 10 Sept 17 Sept 24 Oct 1 Oct 8 Oct 15 Oct 22	at NMSU AFA at USU at CSU WYO at SDSU WSU at HAW k th Dakota S <u>Opponent</u> at MO S&T TRUST at COLO ME NMHU BSHU at WEST CO CO MINES	0-0-0 0-0-0 26-59-1 chool of M <u>Rush</u> SA	0 0 222 Yds	0 Hold 0 0 0 1 Did Did Did Did Did Did Did 0 0 0	0 0 der Only 0 0 31 Not Pla Not Pla Not Pla Not Pla Not Pla Not Pla Not Pla Not Pla	0 51 <u>Rec</u> y y y y y y 0	0 0 135 Yds	0 1 TD	0 35 LG
Sept 28 at NMSU Oct 12 AFA Oct 19 at USU Oct 26 at CSU Nov 2 WYO Nov 9 at SDSU Nov 16 WSU Nov 30 at HAW TOTAL TOTAL #82 - Xavier Van 2022 (San Diego) Date Opponent Sept 3 LA VERNE Sept 10 at CAL POLY Sept 17 at UC DAVIS Sept 24 at VALPO Oct 1 STETSON Oct 8 at DRAKE	0 0 0 0 0 0 0	0 0 0 0 0 Yds 0	0 0 0 0 0 0 Did Did Did Did Did Did Did	0 0 0 0 LG 0 0 I Not Pla I Not Pla I Not Pla I Not Pla	0 0 0 Rec 0 0 9 9 9 9 9 9 9 9 9 9 9 9 9 9 9 9	0 0 0 0 <u>Yds</u> 0	0 0 0 0 0	0 0 0 0	Oct 15 Oct 22 Nov 5 Nov 12 Nov 18 Nov 25 TOTAL 2023 Date Sept 2 Sept 9 Sept 16 Sept 23 Sept 30 Oct 14 Oct 21 Oct 28 Nov 4 Nov 11 Nov 18 Nov 24	WYO at NMSU FS at USU at AFA SDSU at CSU Opponent at TAMU TTU NMSU at TAMU TTU NMSU at WYO SJSU HAW at NSV uNLV at BSU at FS	Rush	Yds	Did Not Play Did Not Play	Yds	TD	<u>LG</u>	Sept 21 Sept 28 Oct 12 Oct 26 Nov 2 Nov 9 Nov 16 Nov 30 TOTAL CAREER Ryan Cool 2022 (Sou Date Sept 1 Sept 10 Sept 10 Sept 12 Sept 24 Oct 1 Oct 8 Oct 22 Oct 29	at NMSU AFA at USU at CSU WYO at SDSU WSU at HAW k th Dakota S Opponent at MO S&T TRUST at COLO ME NMHU BSHU at WEST CO CO MINES at FTLEW	0-0-0 0-0-0 26-59-1 chool of M <u>Rush</u> SA	0 0 222 Yds	0 Hold 0 0 0 0 0 0 0 0 0 0 0 0 0 0 0 0 0 0 0	0 0 der Only 0 0 31 Not Pla Not Pla Not Pla Not Pla Not Pla Not Pla	0 0 51 <u>Rec</u> y y y y y y y y y y y y y y y y y	0 0 135 Yds	0 1 TD	0 35 LG
Sept 28 at NMSU Oct 12 AFA Oct 19 at USU Oct 26 at CSU Nov 2 WYO Nov 9 at SDSU Nov 16 WSU Nov 30 at HAW TOTAL #82 - Xavier Van 2022 (San Diego) Date Date Opponent Sept 3 LA VERNE Sept 10 at CAL POLY Sept 17 at UC DAVIS Sept 24 at VALPO Oct 1 STETSON Oct 8 at DRAKE Oct 129 at ST THOMAS	0 0 0 0 0 0 0	0 0 0 0 0 Yds 0	0 0 0 0 0 0 0 0 0 0 0 0 0 0 0 0 0 0 0	0 0 0 0 0 Not Pla Not Pla Not Pla Not Pla Not Pla Not Pla	0 0 0 0 0 0 9 9 9 9 9 9 9 9 9 9 9 9 9 9	0 0 0 0 <u>Yds</u> 0	0 0 0 0 0	0 0 0 0	Oct 15 Oct 22 Nov 5 Nov 12 Nov 18 Nov 25 TOTAL 2023 Date Sept 2 Sept 9 Sept 16 Sept 23 Sept 30 Oct 14 Oct 21 Oct 28 Nov 4 Nov 11 Nov 18	WYO at NMSU FS at USU at AFA SDSU at CSU		-	Did Not Play Did Not Play			<u>LG</u>	Sept 21 Sept 28 Oct 12 Oct 26 Nov 2 Nov 9 Nov 16 Nov 30 TOTAL CAREER Ryan Cool 2022 (Sout) Date Sept 1 Sept 10 Sept 17 Sept 24 Oct 1 Oct 8 Oct 15 Oct 29 Nov 5	at NMSU AFA at USU at CSU WYO at SDSU WSU at HAW k th Dakota S Opponent at MO S&T TRUST at COLO ME BSHU at WEST CO CO MINES at FTLEW ADAMS ST	0-0-0 0-0-0 26-59-1 chool of M <u>Rush</u> SA LO 0	0 0 222 Yds	0 Hold 0 0 0 0 0 0 0 0 0 0 0 0 0 0 0 0 0 0 0	0 0 der Only 0 0 31 Not Pla Not Pla Not Pla Not Pla 0 Not Pla	0 51 <u>Rec</u> y y y y y y y y y y y y y	0 0 135 Yds	0 1 TD	0 35 LG
Sept 28 at NMSU Oct 12 AFA Oct 19 at USU Oct 26 at CSU Nov 2 WYO Nov 9 at SDSU Nov 16 WSU Nov 30 at HAW TOTAL #82 - Xavier Van 2022 (San Diego) Date Opponent Sept 3 LA VERNE Sept 10 at CAL POLVIS Sept 24 at VALPO Oct 1 STETSON Oct 29 at ST THOMAS Nov 5 BUTLER	0 0 0 0 0 0	0 0 0 0 0 1 0	0 0 0 0 0 0 0 0 0 0 0 0 0 0 0 0 0 0 0	0 0 0 0 0 0 0 0 0 0 0 0 0 0 0 0 0 0 0	0 0 0 0 0 0 0 9 9 9 9 9 9 9 9 9 9 9 9 9	0 0 0 0 <u>Yds</u> 0	0 0 0 0 0	0 0 0 0	Oct 15 Oct 22 Nov 5 Nov 12 Nov 18 Nov 25 TOTAL 2023 Date Sept 2 Sept 9 Sept 16 Sept 23 Sept 30 Oct 14 Oct 21 Oct 28 Nov 4 Nov 11 Nov 18 Nov 24	WYO at NMSU FS at USU at AFA SDSU at CSU	Rush	Yds	Did Not Play Did Not Play	Yds	TD	<u>LG</u>	Sept 21 Sept 28 Oct 12 Oct 26 Nov 2 Nov 9 Nov 16 Nov 30 TOTAL CAREER Ryan Cool 2022 (Sout) Date Sept 1 Sept 10 Sept 17 Sept 24 Oct 1 Oct 8 Oct 15 Oct 29 Nov 5	at NMSU AFA at USU at CSU WYO at SDSU WSU at HAW k th Dakota S Opponent at MO S&T TRUST at COLO ME NMHU BSHU at WEST CO CO MINES at FTLEW ADAMS ST at CSU PUE	0-0-0 0-0-0 26-59-1 chool of M Rush SA LO	0 0 222 Yds	0 Hold 0 0 0 0 0 0 0 0 0 0 0 0 0 0 0 0 0 0 0	0 0 der Only 0 0 31 Not Pla Not Pla	0 51 <u>Rec</u> y y y y y y y y y y y y y	0 0 135 Yds	0 1 TD	0 35 LG
Sept 28 at NMSU Oct 12 AFA Oct 19 at USU Oct 26 at CSU Nov 2 WYO Nov 9 at SDSU Nov 16 WSU Nov 30 at HAW TOTAL #82 - Xavier Van 2022 (San Diego) Date Opponent Sept 3 LA VERNE Sept 10 at CAL POLY Sept 24 at VALPO Oct 1 STETSON Oct 8 at DRAKE Oct 15 PRES Oct 29 at ST THOMAS Nov 5 BUTLER Nov 12 DAVIDSON	0 0 0 0 0 0	0 0 0 0 0 1 0	0 0 0 0 0 0 0 0 0 0 0 0 0 0 0 0 0 0 0	0 0 0 0 0 0 Not Pla Not Pla Not Pla Not Pla Not Pla Not Pla Not Pla Not Pla	0 0 0 0 0 0 0 9 9 9 9 9 9 9 9 9 9 9 9 9	0 0 0 0 <u>Yds</u> 0	0 0 0 0 0	0 0 0 0	Oct 15 Oct 22 Nov 5 Nov 12 Nov 18 Nov 25 TOTAL 2023 Date Sept 2 Sept 9 Sept 16 Sept 23 Sept 30 Oct 14 Oct 21 Oct 28 Nov 4 Nov 11 Nov 18 Nov 24	WYO at NMSU FS at USU at AFA SDSU at CSU	Rush	Yds	Did Not Play Did Not Play	Yds	TD	<u>LG</u>	Sept 21 Sept 28 Oct 12 Oct 26 Nov 2 Nov 9 Nov 16 Nov 30 TOTAL CAREER Ryan Cool 2022 (Sou Date Sept 1 Sept 10 Sept 17 Sept 24 Oct 1 Oct 8 Oct 15 Oct 22 Oct 29 Nov 5 Nov 12	at NMSU AFA at USU at CSU WYO at SDSU WSU at HAW k th Dakota S Opponent at MO S&T TRUST at COLO ME NMHU BSHU at WEST CO CO MINES at FTLEW ADAMS ST at CSU PUE	0-0-0 0-0-0 26-59-1 chool of M <u>Rush</u> SA LO 0	0 0 2222 iines) Yds	0 Hold 0 0 0 0 0 0 0 0 0 0 0 0 0 0 0 0 0 0 0	0 0 der Only 0 0 31 Not Pla Not Pla	0 0 51 <u>Rec</u> y y y y y y y y y y y y y y y y y y y	0 0 135 Yds	0 1 TD 0	0 35 LG
Sept 28 at NMSU Oct 12 AFA Oct 19 at USU Oct 26 at CSU Nov 2 WYO Nov 9 at SDSU Nov 16 WSU Nov 30 at HAW TOTAL #82 - Xavier Van 2022 (San Diego) Date Opponent Sept 10 Sept 10 at CAL POLY Sept 11 at UC DAVIS Sept 24 at VALPO Oct 15 PRES Oct 29 at ST THOMAS Nov 5 BUTLER Nov 5 BUTLER Nov 12 AVIDSON Nov 19 at MOREHEAD	0 0 0 0 0 0	0 0 0 0 0 0	0 0 0 0 0 0 0 0 0 0 0 0 0 0 0 0 0 0 0	0 0 0 0 0 0 0 0 0 0 0 0 0 0 0 0 0 0 0	0 0 0 0 0 0 0 9 9 9 9 9 9 9 9 9 9 9 9 9	0 0 0 Yds 0 0	0 0 0 0 0	0 0 0 0 0 0	Oct 15 Oct 22 Nov 5 Nov 12 Nov 18 Nov 25 TOTAL 2023 Date Sept 2 Sept 9 Sept 16 Sept 23 Sept 30 Oct 14 Oct 21 Oct 28 Nov 4 Nov 11 Nov 18 Nov 24	WYO at NMSU FS at USU at AFA SDSU at CSU	Rush	Yds	Did Not Play Did Not Play	Yds	TD	<u>LG</u>	Sept 21 Sept 28 Oct 12 Oct 26 Nov 2 Nov 9 Nov 16 Nov 30 TOTAL CAREER Ryan Cool 2022 (Sou Date Sept 1 Sept 10 Sept 17 Sept 24 Oct 1 Oct 8 Oct 15 Oct 22 Oct 29 Nov 5 Nov 12	at NMSU AFA at USU at CSU WYO at SDSU WSU at HAW k th Dakota S Opponent at MO S&T TRUST at COLO ME NMHU BSHU at WEST CO CO MINES at FTLEW ADAMS ST at CSU PUE	0-0-0 0-0-0 26-59-1 chool of M <u>Rush</u> SA LO 0	0 0 2222 iines) Yds	0 Hold 0 0 0 0 0 0 0 0 0 0 0 0 0 0 0 0 0 0 0	0 0 der Only 0 0 31 Not Pla Not Pla	0 0 51 <u>Rec</u> y y y y y y y y y y y y y y y y y y y	0 0 135 Yds	0 1 TD 0	0 35 LG

eceivers//i(cht ends = career came by came

0 0

0 0

TD LG

0 0

TD LG

TD LG

1 12

0 10

0 30

0 8

The University of New Mexico

Opponent Rush Yds TD LG Rec Yds TD LG Date Aug 24 MSU Did Not Play Did Not Play Aug 31 at AZ Sept 14 at AUB Did Not Play Sept 21 FS Did Not Play Sept 28 at NMSU Did Not Play Oct 12 AFA Did Not Play Oct 19 at USU Did Not Play Oct 26 at CSU Nov 2 WYO Nov 9 at SDSU Nov 16 WSU Nov 30 at HAW TOTAL 0 0 0 CAREER 0 0 0 #5 - Trace Bruckler Rush Yds TD LG Rec Yds TD LG Date Opponent Sept.2 HBU Sept. 11 NMSU 0 0 Sept. 18 at TAMU Sept. 25 at UTEP Did Not Play Oct. 2 AFA at SDSU Oct. 9 Oct. 16 CSU Oct 23 at WYO Nov. 6 UNLV Nov. 13 at FS Nov. 20 at BSU Nov. 26 USU TOTAL Date Opponent Rush Yds TD LG Rec Yds Sept. 3 MAINE Sept 9 BSU Sept 17 UTEP Sept 24 at LSU Sept 30 at UNLV Did Not Play Did Not Play Oct 8 WYO at NMSU Did Not Play Oct 15 Oct 22 FS Did Not Play Nov 5 at USU Did Not Play Nov 12 at AFA Did Not Play Nov 18 SDSU Did Not Play Nov 25 at CSU Did Not Play TOTAL 0 0 0 0 Date Opponent Rush Yds TD LG Rec Yds Sept 2 at TAMU Sept 9 TTU Sept 16 NMSU Sept 23 at UMASS Sept 30 at WYO Oct 14 SISU Oct 21 HAW at NEV Oct 28 Nov 4 UNIV Nov 11 at BSU Nov 18 at FS Nov 24 USU TOTAL Date Opponent Rush Yds TD LG Rec Yds Aug 24 MSU Aug 31 at AZ Sept 14 at AUB Sept 21 FS Sept 28 at NMSU Oct 12 AFA at USU Oct 19 Oct 26 at CSU WYO Nov 2 at SDSU Nov 9 Nov 16 WSU Nov 30 at HAW TOTAL 0 0 0 14 93 2 12 CAREER

	gnus Geers								
2021 (TE	MPLE)					_			
Date Sont 4	Opponent at RUTGERS	Rush	Yds			Rec	Yds	TD	LG
Sept 4 Sept 11	at AKRON				i Not F i Not F				
Sept 18	at BC				l Not F				
Sept 25	WAGNER	0	0	0	0	0	0	0	0
Oct 2	MEMPHIS			Dic	l Not F	Play			
Oct 8	at CINCY			Dio	l Not F	Play			
Oct 23	at USF				l Not F				
Oct 30	UCF				Not F				
Nov 6 Nov 13	at ECU HOUSTON				i Not F i Not F	'			
Nov 13	at TULSA				d Not F				
Nov 27	NAVY				l Not F				
TOTAL		0	0	0	0	0	0	0	0
2022 (TE Date	MPLE) Opponent	Rush	Yds	TD	LG	Rec	Yds	TD	LG
Sept 2	at DUKE	0	0	0	0	0	0	0	0
Sept 10	LAFAYETTE	0	0	0	0	0	0	0	0
Sept 17	RUTGERS	0	0	0	0	0	0	0	0
Sept 24	UMASS			Dic	l Not F	Play			
Oct 1	at MEMPHIS			Dic	l Not F	Play			
Oct 13	at UCF				l Not F				
Oct 21	TULSA at NAVY	0	0		l Not F		0	0	^
Oct 29 Nov 5	at NAVY USF	0 0	0 0	0 0	0 0	0 0	0 0	0 0	0 0
Nov 5 Nov 12	at HOUSTON	U	U		u 1 Not F		U	U	U
Nov 12 Nov 19	CINCY				d Not F				
Nov 26	ECU	0	0	0	0	0	0	0	0
TOTAL		0	0	0	0	0	0	0	0
2023									
Date	Opponent	Rush	Yds	TD	LG	Rec	Yds	TD	LG
Sept 2	at TAMU	0	0	0	0	0	0	0	0
Sept 9	TTU	0	0	0	0	0	0	0	0
Sept 16	NMSU	0	0	0	0	0	0	0	0
Sept 23 Sept 30	at UMASS at WYO				d Not F d Not F				
Oct 14	SJSU				d Not F				
Oct 21	HAW	0	0	0	0	0	0	0	0
Oct 28	at NEV			Dio	l Not F	Play			
Nov 4	UNLV	_			l Not F	'	_		_
Nov 11	at BSU	0	0	0	0	0	0	0	0
Nov 18 Nov 24	at FS USU				d Not F d Not F				
TOTAL	030	0	0	0	0	0	0	0	0
2024 Date	Opponent	Rush				Rec			
			YOS	TD	16		Yds	TD	IG
Aug 24		0	Yds 0	<u>TD</u> 0	LG 0	0	<u>Yds</u> 0	TD 0	<u>LG</u> 0
Aug 24 Aug 31	MSU at AZ			0		0			
Aug 31 Sept 14	MSU at AZ at AUB			0	0	0			
Aug 31 Sept 14 Sept 21	MSU at AZ at AUB FS	0	0	0 Dio 0 Dio	0 d Not F 0 d Not F	0 Play 0 Play	0	0	0
Aug 31 Sept 14 Sept 21 Sept 28	MSU at AZ at AUB FS at NMSU	0	0	0 Dic 0 Dic Dic	0 d Not F 0 d Not F d Not F	0 Play 0 Play Play	0	0	0
Aug 31 Sept 14 Sept 21 Sept 28 Oct 12	MSU at AZ at AUB FS at NMSU AFA	0	0	0 Dio Dio Dio Dio	0 1 Not F 0 1 Not F 1 Not F 1 Not F	0 Play 0 Play Play Play	0	0	0
Aug 31 Sept 14 Sept 21 Sept 28 Oct 12 Oct 19	MSU at AZ at AUB FS at NMSU AFA at USU	0	0	0 Dio Dio Dio Dio	0 d Not F 0 d Not F d Not F	0 Play 0 Play Play Play	0	0	0
Aug 31 Sept 14 Sept 21 Sept 28 Oct 12 Oct 19 Oct 26	MSU at AZ at AUB FS at NMSU AFA at USU at CSU	0	0	0 Dio Dio Dio Dio	0 1 Not F 0 1 Not F 1 Not F 1 Not F	0 Play 0 Play Play Play	0	0	0
Aug 31 Sept 14 Sept 21 Sept 28 Oct 12 Oct 19 Oct 26 Nov 2	MSU at AZ at AUB FS at NMSU AFA at USU at CSU WYO	0	0	0 Dio Dio Dio Dio	0 1 Not F 0 1 Not F 1 Not F 1 Not F	0 Play 0 Play Play Play	0	0	0
Aug 31 Sept 14 Sept 21 Sept 28 Oct 12 Oct 19 Oct 26	MSU at AZ at AUB FS at NMSU AFA at USU at CSU	0	0	0 Dio Dio Dio Dio	0 1 Not F 0 1 Not F 1 Not F 1 Not F	0 Play 0 Play Play Play	0	0	0
Aug 31 Sept 14 Sept 21 Sept 28 Oct 12 Oct 19 Oct 26 Nov 2 Nov 9	MSU at AZ at AUB FS at NMSU AFA at USU at CSU WYO at SDSU	0	0	0 Dio Dio Dio Dio	0 1 Not F 0 1 Not F 1 Not F 1 Not F	0 Play 0 Play Play Play	0	0	0
Aug 31 Sept 14 Sept 21 Sept 28 Oct 12 Oct 19 Oct 26 Nov 2 Nov 9 Nov 16 Nov 30 TOTAL	MSU at AZ at AUB FS at NMSU AFA at USU at CSU WYO at SDSU WSU at HAW	0	0	0 Dia Dia Dia Dia	0 3 Not F 0 3 Not F 3 Not F 3 Not F 3 Not F	0 Play O Play Play Play 0	0	0	0
Aug 31 Sept 14 Sept 21 Sept 28 Oct 12 Oct 26 Nov 2 Nov 9 Nov 16 Nov 30 TOTAL TEMPLE	MSU at AZ at AUB FS at NMSU AFA at USU at CSU WYO at SDSU WSU	0 0 0 es) 0	0 0 0 0	0 Dia Dia Dia Dia Dia Dia 0	0 3 Not F 3 Not F 3 Not F 3 Not F 3 Not F 4 Not F 0 0	0 Play O Play Play Play Play 0 0	0 0 0 0	0 0 0 0	0 0 0
Aug 31 Sept 14 Sept 21 Sept 28 Oct 12 Oct 19 Oct 26 Nov 2 Nov 9 Nov 16 Nov 30 TOTAL	MSU at AZ at AUB FS at NMSU AFA at USU at CSU WYO at SDSU WSU at HAW	0	0	0 Dia Dia Dia Dia	0 3 Not F 0 3 Not F 3 Not F 3 Not F 3 Not F	0 Play O Play Play Play 0	0	0	0
Aug 31 Sept 14 Sept 21 Sept 28 Oct 12 Oct 19 Oct 26 Nov 2 Nov 9 Nov 16 Nov 30 TOTAL TEMPLE CAREER	MSU at AZ at AUB FS at NMSU AFA at USU at CSU WYO at SDSU WSU at HAW	0 0 0 es) 0	0 0 0 0	0 Dia Dia Dia Dia Dia Dia 0	0 3 Not F 3 Not F 3 Not F 3 Not F 3 Not F 4 Not F 0 0	0 Play O Play Play Play Play 0 0	0 0 0 0	0 0 0 0	0 0 0
Aug 31 Sept 14 Sept 21 Sept 28 Oct 12 Oct 12 Oct 26 Nov 2 Nov 9 Nov 16 Nov 30 TOTAL TEMPLE CAREER #38 Isaia	MSU at AZ at AUB FS at NMSU AFA at USU at CSU WYO at SDSU WSU at HAW CAREER (6 game	0 0 0 es) 0	0 0 0 0	0 Dia Dia Dia Dia Dia Dia 0	0 3 Not F 3 Not F 3 Not F 3 Not F 3 Not F 4 Not F 0 0	0 Play O Play Play Play Play 0 0	0 0 0 0	0 0 0 0	0 0 0
Aug 31 Sept 14 Sept 21 Sept 28 Oct 12 Oct 19 Oct 26 Nov 2 Nov 9 Nov 16 Nov 30 TOTAL TEMPLE CAREER #38 Isaia 2024	MSU at AZ at AUB FS at NMSU AFA at USU at CSU WYO at SDSU WSU at HAW CAREER (6 game	0 0 25) 0 0	0 0 0 0 0	0 Dia Dia Dia Dia Dia Dia 0 0	0 1 Not F 0 1 Not F 1 Not F 1 Not F 1 Not F 0 0	0 Play 0 Play Play Play Play 0 0	0 0 0 0 0	0 0 0 0 0	0 0 0 0 0
Aug 31 Sept 14 Sept 21 Sept 28 Oct 12 Oct 19 Oct 26 Nov 2 Nov 9 Nov 16 Nov 30 TOTAL TEMPLE CAREER #38 Isaia 2024 Date	MSU at AZ at AUB FS at NMSU AFA at USU at CSU WYO at SDSU WSU at HAW CAREER (6 game h Sillemon Opponent	0 0 es) 0 0 Rush	0 0 0 0 0 7ds	0 Dia Dia Dia Dia Dia Dia Dia Dia Dia Dia	0 3 Not F 0 3 Not F 3 Not F 1 Not F 1 Not F 0 0 0 0	0 21ay 21ay 21ay 21ay 21ay 0 0 0 0 0	0 0 0 0 0 7ds	0 0 0 0 0 0 TD	0 0 0 0 0 0
Aug 31 Sept 14 Sept 21 Sept 28 Oct 12 Oct 19 Oct 26 Nov 2 Nov 16 Nov 30 TOTAL TEMPLE CAREER #38 Isaia 2024 Date Aug 24 Aug 31 Sept 14	MSU at AZ at AUB FS at NMSU AFA at USU at CSU WYO at SDSU WSU at HAW CAREER (6 game h Sillemon Opponent MSU at AZ at AUB	0 0 225) 0 0 0 0 0 0 0	0 0 0 0 0 0 0 0 0 0 0 0 0 0	0 Dia Dia Dia Dia Dia Dia Dia Dia Dia Dia	0 i Not F 0 i Not F i Not F i Not F i Not F 0 0 0 0 0 0 0 0 0 0 0 0 0	0 1ay 0 2lay 2lay 2lay 2lay 0 0 0 0 0 0 0 0 0 0 0	0 0 0 0 0 0 7 4 5 0 0 0 0 0	0 0 0 0 0 0 0 0 0 0 0 0 0 0	0 0 0 0 0 0 0 0 0 0 0 0
Aug 31 Sept 14 Sept 21 Sept 28 Oct 12 Oct 19 Oct 26 Nov 2 Nov 9 Nov 16 Nov 30 TOTAL TEMPLE CAREER #38 Isaia 2024 Date Aug 24 Aug 31 Sept 14 Sept 21	MSU at AZ at AUB FS at NMSU AFA at USU at USU at CSU WYO at SDSU WSU at HAW CAREER (6 game h Sillemon MSU at AZ at AUB FS	0 0 225) 0 0 0 0 0 0 0 0	0 0 0 0 0 0 0 0 0 0 0 0 0 0 0 0	0 Dia Dia Dia Dia Dia Dia Dia Dia Dia Dia	0 d Not F 0 d Not F d Not F d Not F d Not F d Not F 0 0 0 0 0 0 0 0 0 0 0	0 lay 0 lay lay lay 0 0 0 0 0 0 0 0 0 0 0 0 0	0 0 0 0 0 0 0 0 0 0 0 0	0 0 0 0 0 0 0 0 0 0 0 0 0	0 0 0 0 0 0 0 0 0 0 0 0 0
Aug 31 Sept 14 Sept 21 Sept 28 Oct 12 Oct 19 Oct 26 Nov 2 Nov 9 Nov 16 Nov 30 TOTAL TEMPLE CAREER #38 Isaia 2024 Date Aug 24 Aug 24 Aug 21 Sept 12 Sept 21	MSU at AZ at AUB FS at NMSU AFA at USU at USU at CSU WYO at SDSU WSU at HAW CAREER (6 game h Sillemon MSU at AZ at AUB FS at NMSU	0 0 25) 0 0 0 0 0 0 0 0 0 0 0	0 0 0 0 0 0 0 0 0 0 0 0 0 0 0	0 Dia Dia Dia Dia Dia Dia Dia Dia Dia Dia	0 d Not F 0 d Not F d Not F d Not F d Not F d Not F 0 0 0 0 0 0 0 0 0 0 0 0 0 0 0 0 0 0 0	0 Play 0 Play Play Play 0 0 0 0 0 0 0 0 0 0 0 0 0	0 0 0 0 0 0 0 0 0 0 0 0 0 0 0	0 0 0 0 0 0 0 0 0 0 0 0 0 0 0	0 0 0 0 0 0 0 0 0 0 0 0 0 0
Aug 31 Sept 14 Sept 21 Sept 28 Oct 12 Oct 19 Oct 26 Nov 9 Nov 16 Nov 30 TOTAL TEMPLE CAREER #38 Isaia 2024 Aug 31 Sept 14 Sept 21 Sept 28 Oct 12	MSU at AZ at AUB FS at NMSU AFA at USU at USU at CSU WYO at SDSU WSU at HAW CAREER (6 game h Sillemon Opponent MSU at AZ at AUB FS at NMSU AFA	0 0 55) 0 0 0 0 0 0 0 0 0 0 0 0 0	0 0 0 0 0 0 0 0 0 0 0 0 0 0 0 0 0	0 Dia Dia Dia Dia Dia Dia Dia Dia Dia Dia	0 d Not F 0 d Not F d Not F d Not F d Not F d Not F 0 0 0 0 0 0 0 0 0 0 0 0 0 0 0 0 0 0 0	0 lay 0 lay lay lay 0 0 0 0 0 0 0 0 0 0 0 0 0	0 0 0 0 0 0 0 0 0 0 0 0 0 0 0 0 0	0 0 0 0 0 0 0 0 0 0 0 0 0 0 0 0	0 0 0 0 0 0 0 0 0 0 0 0 0 0 0 0
Aug 31 Sept 14 Sept 21 Sept 28 Oct 12 Oct 19 Oct 26 Nov 2 Nov 16 Nov 30 TOTAL TEMPLE CAREER #38 Isaia 2024 Date Aug 24 Aug 31 Sept 14 Sept 21 Sept 28 Oct 12 Oct 19 Oct 20 CAREER	MSU at AZ at AUB FS at NMSU AFA at USU at CSU WYO at SDSU WSU at DSU WSU at HAW CAREER (6 game h Sillemon Opponent MSU at AZ at AUB FS at NMSU AFA at USU	0 0 25) 0 0 0 0 0 0 0 0 0 0 0	0 0 0 0 0 0 0 0 0 0 0 0 0 0 0	0 Dia Dia Dia Dia Dia Dia Dia Dia Dia Dia	0 d Not F 0 d Not F d Not F d Not F d Not F d Not F 0 0 0 0 0 0 0 0 0 0 0 0 0 0 0 0 0 0 0	0 Play 0 Play Play Play 0 0 0 0 0 0 0 0 0 0 0 0 0	0 0 0 0 0 0 0 0 0 0 0 0 0 0 0	0 0 0 0 0 0 0 0 0 0 0 0 0 0 0	0 0 0 0 0 0 0 0 0 0 0 0 0 0
Aug 31 Sept 14 Sept 21 Sept 28 Oct 12 Oct 19 Oct 26 Nov 2 Nov 9 Nov 16 Nov 30 TOTAL TEMPLE CAREER Aug 24 Aug 31 Sept 14 Sept 28 Oct 12 Oct 19 Oct 26 Aug 24 Aug 31 Sept 28 Oct 12 Oct 19 Oct 26 Aug 24 Aug 31 Sept 28 Oct 12 Oct 19 Oct 26 Oct 19 Oct 26 Aug 24 Aug 31 Sept 28 Oct 12 Oct 19 Oct 26 Aug 24 Aug 31 Sept 28 Oct 12 Oct 19 Oct 26 Aug 24 Aug 31 Sept 28 Oct 12 Oct 19 Oct 26 Aug 24 Oct 19 Oct 26 Aug 24 Aug 31 Sept 28 Oct 12 Oct 19 Oct 26 Aug 24 Aug 31 Sept 28 Oct 12 Oct 19 Oct 26 Aug 24 Aug 31 Sept 28 Oct 12 Oct 19 Oct 26 Oct 19 Oct 26 Aug 24 Aug 31 Sept 28 Oct 12 Oct 19 Oct 26 Oct 26 Aug 24 Aug 31 Sept 28 Oct 20 Oct 26 Oct 19 Oct 26	MSU at AZ at AUB FS at NMSU AFA at USU at CSU WYO at SDSU WSU at SDSU WSU at HAW CAREER (6 game MSU at AZ at AUB FS at NMSU AFA at NSU AFA at USU at CSU	0 0 55) 0 0 0 0 0 0 0 0 0 0 0 0 0	0 0 0 0 0 0 0 0 0 0 0 0 0 0 0 0 0	0 Dia Dia Dia Dia Dia Dia Dia Dia Dia Dia	0 d Not F 0 d Not F d Not F d Not F d Not F d Not F 0 0 0 0 0 0 0 0 0 0 0 0 0 0 0 0 0 0 0	0 lay 0 lay lay lay 0 0 0 0 0 0 0 0 0 0 0 0 0	0 0 0 0 0 0 0 0 0 0 0 0 0 0 0 0 0	0 0 0 0 0 0 0 0 0 0 0 0 0 0 0 0	0 0 0 0 0 0 0 0 0 0 0 0 0 0 0 0
Aug 31 Sept 14 Sept 28 Oct 12 Oct 19 Oct 26 Nov 2 Nov 16 Nov 30 TOTAL TEMPLE CAREER #38 Isaia 2024 Date Aug 31 Sept 14 Sept 28 Oct 12 Oct 19 Oct 26 Nov 2 Nov 10 TOTAL TEMPLE CAREER	MSU at AZ at AUB FS at NMSU AFA at USU at CSU WYO at SDSU WSU at ASU WSU at HAW CCAREER (6 game h Sillemon Doponent MSU at AZ at AUB FS at NMSU AFA at USU at CSU WYO	0 0 55) 0 0 0 0 0 0 0 0 0 0 0 0 0	0 0 0 0 0 0 0 0 0 0 0 0 0 0 0 0 0	0 Dia Dia Dia Dia Dia Dia Dia Dia Dia Dia	0 d Not F 0 d Not F d Not F d Not F d Not F d Not F 0 0 0 0 0 0 0 0 0 0 0 0 0 0 0 0 0 0 0	0 lay 0 lay lay lay 0 0 0 0 0 0 0 0 0 0 0 0 0	0 0 0 0 0 0 0 0 0 0 0 0 0 0 0 0 0	0 0 0 0 0 0 0 0 0 0 0 0 0 0 0 0	0 0 0 0 0 0 0 0 0 0 0 0 0 0 0 0
Aug 31 Sept 14 Sept 21 Sept 28 Oct 12 Oct 19 Oct 26 Nov 9 Nov 16 Nov 30 TOTAL TEMPLE CAREER #38 Isaia 2024 Date Aug 24 Aug 31 Sept 14 Sept 28 Oct 12 Oct 19 Oct 26 Nov 9	MSU at AZ at AUB FS at NMSU AFA at USU at CSU WYO at SDSU WSU at HAW CAREER (6 game h Sillemon Opponent MSU at AZ at AUB FS at NMSU AFA at USU at CSU WYO at SDSU	0 0 55) 0 0 0 0 0 0 0 0 0 0 0 0 0	0 0 0 0 0 0 0 0 0 0 0 0 0 0 0 0 0	0 Dia Dia Dia Dia Dia Dia Dia Dia Dia Dia	0 d Not F 0 d Not F d Not F d Not F d Not F d Not F 0 0 0 0 0 0 0 0 0 0 0 0 0 0 0 0 0 0 0	0 lay 0 lay lay lay 0 0 0 0 0 0 0 0 0 0 0 0 0	0 0 0 0 0 0 0 0 0 0 0 0 0 0 0 0 0	0 0 0 0 0 0 0 0 0 0 0 0 0 0 0 0	0 0 0 0 0 0 0 0 0 0 0 0 0 0 0 0
Aug 31 Sept 14 Sept 28 Oct 12 Oct 19 Oct 26 Nov 2 Nov 16 Nov 30 TOTAL TEMPLE CAREER #38 Isaia 2024 Date Aug 31 Sept 14 Sept 28 Oct 12 Oct 19 Oct 26 Nov 2 Nov 10 TOTAL TEMPLE CAREER	MSU at AZ at AUB FS at NMSU AFA at USU at CSU WYO at SDSU WSU at ASU WSU at HAW CCAREER (6 game h Sillemon Doponent MSU at AZ at AUB FS at NMSU AFA at USU at CSU WYO	0 0 55) 0 0 0 0 0 0 0 0 0 0 0 0 0	0 0 0 0 0 0 0 0 0 0 0 0 0 0 0 0 0	0 Dia Dia Dia Dia Dia Dia Dia Dia Dia Dia	0 d Not F 0 d Not F d Not F d Not F d Not F d Not F 0 0 0 0 0 0 0 0 0 0 0 0 0 0 0 0 0 0 0	0 lay 0 lay lay lay 0 0 0 0 0 0 0 0 0 0 0 0 0	0 0 0 0 0 0 0 0 0 0 0 0 0 0 0 0 0	0 0 0 0 0 0 0 0 0 0 0 0 0 0 0 0	0 0 0 0 0 0 0 0 0 0 0 0 0 0 0 0
Aug 31 Sept 14 Sept 28 Oct 12 Oct 19 Oct 26 Nov 2 Nov 16 Nov 30 TOTAL TEMPLE CAREER #38 Isaia 2024 Aug 31 Sept 14 Sept 21 Sept 24 Aug 31 Sept 14 Sept 21 Sept 28 Oct 12 Oct 19 Oct 26 Nov 9 Nov 16 Nov 9 Nov 16	MSU at AZ at AUB FS at NMSU AFA at USU at CSU WYO at SDSU WSU at HAW CAREER (6 game h Sillemon Opponent MSU at AZ at AUB FS at NMSU AFA at USU at CSU WYO at SDSU WYO at SDSU WSU	0 0 55) 0 0 0 0 0 0 0 0 0 0 0 0 0	0 0 0 0 0 0 0 0 0 0 0 0 0 0 0 0 0	0 Dia Dia Dia Dia Dia Dia Dia Dia Dia Dia	0 1 Not F 0 1 Not F 1 Not F 1 Not F 1 Not F 0 0 0 0 0 0 0 0 0 0 0 0 0	0 lay 0 lay lay lay 0 0 0 0 0 0 0 0 0 0 0 0 0	0 0 0 0 0 0 0 0 0 0 0 0 0 0 0 0 0	0 0 0 0 0 0 0 0 0 0 0 0 0 0 0 0	0 0 0 0 0 0 0 0 0 0 0 0 0 0 0 0 0 0 0
Aug 31 Sept 14 Sept 21 Sept 28 Oct 12 Oct 19 Oct 26 Nov 2 Nov 9 Nov 16 Nov 30 TOTAL TEMPLE CAREER #38 Isaia 2024 Date Aug 24 Aug 31 Sept 14 Sept 21 Sept 28 Oct 12 Oct 19 Oct 26 Nov 2 Nov 9 Nov 2 Nov 9 Nov 16 Nov 30	MSU at AZ at AUB FS at NMSU AFA at USU at CSU WYO at SDSU WSU at HAW CAREER (6 game h Sillemon Opponent MSU at AZ at AUB FS at NMSU AFA at USU at CSU WYO at SDSU WYO at SDSU WSU	0 0 22) 0 0 0 0 0 0 0 0 0 0 0 0 0 0 0 0 0 0 0	0 0 0 0 0 0 0 0 0 0 0 0 0 0 0 0 0 0 0	0 Dia Dia Dia Dia Dia Dia Dia Dia Dia Dia	0 1 Not F 0 1 Not F 1 Not F 1 Not F 1 Not F 0 0 0 0 0 0 0 0 0 0 0 0 0	0 lay 0 lay lay lay 0 0 0 0 0 0 0 0 0 0 0 0 0	0 0 0 0 0 0 0 0 0 0 0 0 0 0 0 0 0 0 0	0 0 0 0 0 0 0 0 0 0 0 0 0 0 0 0 0	0 0 0 0 0 0 0 0 0 0 0 0 0 0 0 0 0

#83 Evei 2023	rett Hunter								
Date	Opponent	Rush	Yds	TD	LG	Rec	Yds	TD	LG
Sept 2	at TAMU			Die	d Not F	Play			
Sept 9	TTU	0	0	0	0	2	18	0	16
Sept 16	NMSU			Die	d Not F	Play			
Sept 23	at UMASS			Die	d Not F	Play			
Sept 30	at WYO	0	0	0	0	0	0	0	0
Oct 14	SJSU	0	0	0	0	0	0	0	0
Oct 21	HAW	0	0	0	0	0	0	0	0
Oct 28	at NEV			Die	d Not F	Play			
Nov 4	UNLV	0	0	0	0	0	0	0	0
Nov 11	at BSU	0	0	Ő	Õ	Ő	Ő	Ő	0
Nov 18	at FS	Ő	Ő	ŏ	ŏ	õ	Ő	ŏ	Ő
Nov 24	USU	Ő	0	õ	õ	Ő	0	õ	0
TOTAL	030	0	0	0	õ	2	18	0	16
IUIAL		U	U	U	U	2	10	U	10
2024									
Date	Opponent	Rush	Yds	TD	LG	Rec	Yds	TD	LG
Aug 24	MSU	0	0	0	0	0	0	0	0
Aug 31	at AZ	0	0	0	0	0	0	0	0
Sept 14	at AUB	0	0	0	0	0	0	0	0
Sept 21	FS	0	0	0	0	0	0	0	0
Sept 28	at NMSU				d Not F				
Oct 12	AFA				d Not F	'			
Oct 19	at USU			DI	d Not F	hay			
Oct 26	at CSU								
Nov 2	WYO								
Nov 9	at SDSU								
Nov 16	WSU								
Nov 30	at HAW								
TOTAL		0	0	0	0	0	0	0	0
CAREER		0	0	0	0	2	18	0	16

DEFENSIVE BACKS - CAREER CAME BY CAME

	तिप्ता	<u>اط</u>	ופעו	BHA	<u>ı</u> Þ)""	<u>Li L</u>	בביו	йU
#0 - Bobl	by Arnold III								
2024									
Date	Opponent			Sack-Yds	FF			INT-yds	
Aug 24	MONT ST	5	0.0-0	0.0-0	0	0-0	0	0-0	0
Aug 31 Sept 14	at ARIZ at AUB	8 1	0.0-0 1.0-1	0.0-0 0.0-0	0 0	0-0 0-0	0 0	0-0 0-0	0 0
Sept 21	FS	1	1.0 1			Play	0	00	0
Sept 28	at NMSU					Play			
Oct 12	AFA	7	1.5-3	0.0-0	0	0-0	0	0-0	0
Oct 19	at USU			Did	Not	Play			
Oct 26	at CSU								
Nov 2	WYO at SDSU								
Nov 9 Nov 16	WSU								
Nov 30	at HAW								
TOTAL		21	2.5-4	0.0-0	0	0-0	0	0-0	0
	h Avinger n Diego Stat	e)							
Date	Opponent	•	TFL-Yds	Sack-Yds	FF	FR-Yds	PBU	INT-yds	TD
Sept 4	NMSU	5	0.0-0	0.0-0	0	0-0	0	0-0	0
Sept 11	at ARIZ	1	0.0-0	0.0-0	0	0-0	0	0-0	0
Sept 18	UTAH	2	0.0-0	0.0-0	0	0-0	0	0-0	0
Sept 25	TOWSON	3	0.5-1	0.0-0	0	0-0	1	1-(-2)	0
Oct 9 Oct 15	UNM at SJSU	1 0	0.0-0	0.0-0	0 0	0-0 0-0	0 0	0-0 0-0	0 0
Oct 15 Oct 23	at SJSU at AFA	0	0.0-0 0.0-0	0.0-0 0.0-0	0	0-0 1-0	0	0-0	0
Oct 23	FS	0	0.0-0	0.0-0	0	0-0	0	0-0	0
Nov 6	at HAW	0	0.0-0	0.0-0	0	0-0	0	0-0	0
Nov 13	NEV	0	0.0-0	0.0-0	0	0-0	1	0-0	0
Nov 19	at UNLV	3	0.0-0	0.0-0	0	0-0	0	0-0	0
Dec 4	USU	0	0.0-0	0.0-0	0	0-0	0	0-0	0
TOTAL		15	0.5-1	0.0-0	0	1-0	2	0-0	0
2022 (5a	n Diego Stat	۵)							
Date	Opponent		TFL-Yds	Sack-Yds	FF	FR-Yds	PBU	INT-yds	TD
Sept 3	ARIZ	8	0.0-0	0.0-0	0	0-0	1	0-0	0
Sept 10	IDST	0	0.0-0	0.0-0	0	0-0	0	0-0	0
Sept 17	at UTAH	1	0.0-0	0.0-0	0	0-0	0	0-0	0
Sept 24	TOLEDO	1	0.0-0	0.0-0	0	0-0	0	0-0	0
Sept 30	at BSU	2	0.0-0	0.0-0	0	0-0	0	0-0	0
Oct 8	HAW	3 4	0.5-3	0.0-0	0 0	0-0	0	0-0	0
Oct 22 Oct 29	at NEV at FS	4 5	1.0-2 0.0-0	0.0-0 0.0-0	0	0-0 0-0	1 0	0-0 1-0	0 0
Nov 5	UNLV	2	0.0-0	0.0-0	1	0-0	1	0-0	0
Nov 12	SJSU	1	0.0-0	0.0-0	0	0-0	0	0-0	0
Nov 18	at UNM	5	0.0-0	0.0-0	0	0-0	0	0-0	0
Nov 26	AFA	3	0.0-0	0.0-0	0	0-0	0	0-0	0
Dec 24	vs MTSU	1	0.0-0	0.0-0	0	0-0	0	0-0	0
TOTAL		36	1.5-5	0.0-0	1	0-0	3	1-0	0
2024									
Date	Opponent				~				
Aug 24 Aug 31	MONT ST at ARIZ	14 6	0.0-0 0.0-0	0.0-0 0.0-0	0	1-13 0-0	2	0-0 0-0	1 0
Sept 14	at AUB	9	0.0-0	0.0-0	0	0-0	1	0-0	0
Sept 21	FS	3	0.0-0	0.0-0	0	0-0	0	0-0	0
Sept 28	at NMSU	5	0.0-0	0.0-0	0	0-0	1	0-0	0
Oct 12	AFA	8	0.0-0	0.0-0	0	0-0	0	0-0	0
Oct 19	at USU	8	0.0-0	0.0-0	0	0-0	0	0-0	0
Oct 26	at CSU								
Nov 2	WYO								
Nov 9	at SDSU								
Nov 16 Nov 30	WSU at HAW								
TOTAL		53	0.0-0	0.0-0	0	1-13	4	0-0	1
	TAL (25 gms		2.0-6	0.0-0	1	1-0	5	1-0	0
CAREER		104	2.0-6	0.0-0	1	2-13	9	1-0	1
#2 No.	Dala Catas								
#2 - Noa 2019 (Ne	Pola-Gates braska)								
Date	Opponent	TKL	TFL-Yds	Sack-Yds	FF	FR-Yds	PBU	INT-vds	TD
Aug 31	USA					Play		. ,	
Sept 7	at CU	0	0.0-0	0.0-0	0	0-0	1	0-0	0
Sept 14	NIU	0	0.0-0	0.0-0	0	0-0	0	0-0	0
Sept 21	at ILL					Play			
Sept 28	OSU					Play			
Oct 5	NW					Play			
Oct 12	at MINN					Play			
Oct 26 Nov 2	IND at PUR					Play Play			
	WISC					Play			

Did Not Play

Did Not Play

Did Not Play

0 0-0 0

0 0.0-0 0.0-0 0 0-0

Date	braska) Opponent	TKL	TFL-Yds	Sack-Yds	FF	FR-Yds	PBU		T
Oct 24	at OSU	1	0.0-0	0.0-0	0	0-0	0	0-0	0
Oct 31	WISC			Ca	incel	ed			
Nov 7	at NW	0	0.0-0	0.0-0	0	0-0	0	0-0	(
Nov 14	PSU	2	0.0-0	0.0-0	0	0-0	0	0-0	(
Nov 21	ILL	0	0.0-0	0.0-0	0	0-0	0	0-0	(
Nov 27	at IOWA	0	0.0-0	0.0-0	0	0-0	0	0-0	(
Dec 5	at PUR	0	0.0-0	0.0-0	0	0-0	0	0-0	(
Dec 12	MINN	0	0.0-0	0.0-0	0	0-0	0	0-0	(
Dec 18	at RUT								
TOTAL		3	0.0-0	0.0-0	0	0-0	0	0-0	(
2021 (Ne Date	oraska) Opponent	ткі	TFI-Yds	Sack-Yds	FF	FR-Yds	PBU	INT-vds	т
Aug 28	at ILL	0	0.0-0	0.0-0	0	0-0	0	0-0	. (
Sept 4	FORD	0	0.0-0	0.0-0	0	0-0	0	0-0	0
Sept 11	BUFF	0	0.0 0		Not		0	00	
Sept 11	at OU				Not				
		1	000		0		0	0.0	
Sept 25	at MSU		0.0-0	0.0-0		0-0	0	0-0	(
Oct 2	NW	0	0.0-0	0.0-0	0	0-0	0	0-0	(
Oct 9	MICH	0	0.0-0	0.0-0	0	0-0	0	0-0	(
Oct 16	at MINN	0	0.0-0	0.0-0	0	0-0	0	0-0	(
Oct 30	PUR	0	0.0-0	0.0-0	0	0-0	0	0-0	(
Nov 6	OSU	0	0.0-0	0.0-0	0	0-0	0	0-0	(
Nov 20	at WIS				Not	.,			
Nov 26	IOWA			Did	Not	Play			
TOTAL		1	0.0-0	0.0-0	0	0-0	0	0-0	(
2022 (Ne	braska)								
Date	Opponent	TKL	TFL-Yds	Sack-Yds	FF	FR-Yds	PBU	INT-yds	; T
Aug 27	vs. NW			Did	Not	Play			
Sept 3	NODAK			Did	Not	Play			
Sept 10	GASO			Did	Not	Play			
Sept 17	OU			Did	Not	Play			
Oct 1	IND				Not				
Oct 7	at RUT				Not				
Oct 15	at PUR				Not				
Oct 29	ILL				Not				
Nov 5	MINN	0	0.0-0	0.0-0	0	0-0	0	0-0	(
INON 2							0	0-0	(
Nov 12									
Nov 12	at MICH	0	0.0-0	0.0-0	0	0-0	U	0-0	``
Nov 19	WISC	0	0.0-0	Did	Not	Play	U	0-0	
Nov 19 Nov 25				Did Did	Not Not	Play Play			
Nov 19	WISC	0 0	0.0-0	Did	Not	Play	0 0	0-0	
Nov 19 Nov 25 TOTAL 2023	WISC at IOWA	0	0.0-0	Did Did 0.0-0	Not Not 0	Play Play 0-0	0	0-0	(
Nov 19 Nov 25 TOTAL 2023 Date	WISC at IOWA Opponent	0 TKL	0.0-0 TFL-Yds	Did Did 0.0-0 Sack-Yds	Not Not 0	Play Play 0-0 FR-Yds	0 PBU	0-0 INT-yds	(; T
Nov 19 Nov 25 TOTAL 2023 Date Sept 2	WISC at IOWA Opponent at TAMU	0 <u>TKL</u> 7	0.0-0 <u>TFL-Yds</u> 0.0-0	Did Did 0.0-0 <u>Sack-Yds</u> 0.0-0	Not 0 FF 0	Play Play 0-0 <u>FR-Yds</u> 0-0	0 PBU 0	0-0 <u>INT-yds</u> 0-0	(<u>; T</u>
Nov 19 Nov 25 TOTAL 2023 Date Sept 2 Sept 9	WISC at IOWA Opponent at TAMU TTU	0 <u>TKL</u> 7 3	0.0-0 TFL-Yds 0.0-0 0.0-0	Did Did 0.0-0 <u>Sack-Yds</u> 0.0-0 0.0-0	Not 0 FF 0 0	Play Play 0-0 <u>FR-Yds</u> 0-0 0-0	0 PBU 0 0	0-0 <u>INT-yds</u> 0-0 0-0) <u>; T</u> ((
Nov 19 Nov 25 TOTAL 2023 Date Sept 2 Sept 9 Sept 16	WISC at IOWA Opponent at TAMU TTU NMSU	0 TKL 7 3 1	0.0-0 TFL-Yds 0.0-0 0.0-0 0.0-0	Did Did 0.0-0 <u>Sack-Yds</u> 0.0-0 0.0-0 0.0-0	Not 0 FF 0 0 0	Play Play 0-0 <u>FR-Yds</u> 0-0 0-0 0-0	0 PBU 0 1	0-0 <u>INT-yds</u> 0-0 0-0 0-0) <u>; T</u> (((
Nov 19 Nov 25 TOTAL 2023 Date Sept 2 Sept 9	WISC at IOWA Opponent at TAMU TTU	0 TKL 7 3 1 7	0.0-0 TFL-Yds 0.0-0 0.0-0	Did Did 0.0-0 <u>Sack-Yds</u> 0.0-0 0.0-0	Not 0 FF 0 0	Play Play 0-0 <u>FR-Yds</u> 0-0 0-0	0 PBU 0 0	0-0 <u>INT-yds</u> 0-0 0-0) <u>; T</u> (((
Nov 19 Nov 25 TOTAL 2023 Date Sept 2 Sept 9 Sept 16	WISC at IOWA Opponent at TAMU TTU NMSU	0 TKL 7 3 1	0.0-0 TFL-Yds 0.0-0 0.0-0 0.0-0	Did Did 0.0-0 <u>Sack-Yds</u> 0.0-0 0.0-0 0.0-0	Not 0 FF 0 0 0	Play Play 0-0 <u>FR-Yds</u> 0-0 0-0 0-0	0 PBU 0 1	0-0 <u>INT-yds</u> 0-0 0-0 0-0	(<u>5 T</u> (((((
Nov 19 Nov 25 TOTAL 2023 Date Sept 2 Sept 2 Sept 16 Sept 23	WISC at IOWA Opponent at TAMU TTU NMSU at UMASS	0 TKL 7 3 1 7	0.0-0 TFL-Yds 0.0-0 0.0-0 0.0-0 0.0-0	Did Did 0.0-0 <u>Sack-Yds</u> 0.0-0 0.0-0 0.0-0 0.0-0	Not 0 FF 0 0 0 0	Play Play 0-0 <u>FR-Yds</u> 0-0 0-0 0-0 0-0	0 PBU 0 0 1 0	0-0 <u>INT-yds</u> 0-0 0-0 0-0 0-0	0 5 TT 0 0 0 0 0
Nov 19 Nov 25 TOTAL 2023 Date Sept 2 Sept 9 Sept 16 Sept 23 Sept 30	WISC at IOWA Opponent at TAMU TTU NMSU at UMASS at WYO	0 TKL 7 3 1 7 1 7	0.0-0 TFL-Yds 0.0-0 0.0-0 0.0-0 0.0-0 0.0-0	Did Did 0.0-0 <u>Sack-Yds</u> 0.0-0 0.0-0 0.0-0 0.0-0 0.0-0	Not 0 FF 0 0 0 0 0	Play Play 0-0 FR-Yds 0-0 0-0 0-0 0-0 0-0	0 PBU 0 0 1 0 0	0-0 <u>INT-yds</u> 0-0 0-0 0-0 0-0 0-0	(<u>;</u> () () () () () ()
Nov 19 Nov 25 TOTAL 2023 Date Sept 2 Sept 16 Sept 23 Sept 30 Oct 14	WISC at IOWA at TAMU TTU NMSU at UMASS at WYO SJSU	0 <u>TKL</u> 7 3 1 7 1 5	0.0-0 TFL-Yds 0.0-0 0.0-0 0.0-0 0.0-0 0.0-0 0.0-0	Did Did 0.0-0 0.0-0 0.0-0 0.0-0 0.0-0 0.0-0 0.0-0 0.0-0	Not Not 0 FF 0 0 0 0 0 0 0 0	Play Play 0-0 FR-Yds 0-0 0-0 0-0 0-0 0-0 0-0 0-0	0 PBU 0 1 0 0 0 0	INT-yds 0-0 0-0 0-0 0-0 0-0 0-0 0-0	(; T) (((((((((((()))))))))))))
Nov 19 Nov 25 TOTAL 2023 Date Sept 2 Sept 9 Sept 16 Sept 23 Sept 30 Oct 14 Oct 21	WISC at IOWA at TAMU TTU NMSU at UMASS at WYO SJSU HAW	0 TKL 7 3 1 7 1 5 0	0.0-0 TFL-Yds 0.0-0 0.0-0 0.0-0 0.0-0 0.0-0 0.0-0 0.0-0 0.0-0 0.0-0	Did Did 0.0-0 0.0-0 0.0-0 0.0-0 0.0-0 0.0-0 0.0-0 0.0-0 0.0-0 0.0-0	Not Not 0 FF 0 0 0 0 0 0 0 0 0 0	Play Play 0-0 0-0 0-0 0-0 0-0 0-0 0-0 0-0 0-0 0-	0 PBU 0 1 0 0 0 1 0 1 1	0-0 <u>INT-yds</u> 0-0 0-0 0-0 0-0 0-0 0-0 0-0 0-	0 5 TT 0 0 0 0 0 0 0 0
Nov 19 Nov 25 TOTAL 2023 Date Sept 2 Sept 2 Sept 16 Sept 23 Sept 30 Oct 14 Oct 21 Oct 28 Nov 4	WISC at IOWA Opponent at TAMU TTU NMSU at TAMU TTU NMSU at UMASS at WYO SJSU HAW at NEV UNLV	0 <u>TKL</u> 7 3 1 7 1 5 0 1 0	0.0-0 TFL-Yds 0.0-0 0.0-0 0.0-0 0.0-0 0.0-0 0.0-0 0.0-0 0.0-0 0.0-0 0.0-0	Did Did 0.0-0 0.0-0 0.0-0 0.0-0 0.0-0 0.0-0 0.0-0 0.0-0 0.0-0 0.0-0 0.0-0 0.0-0	Not Not FF 0 0 0 0 0 0 0 0 0 0	Play Play 0-0 0-0 0-0 0-0 0-0 0-0 0-0 0-0 0-0 0-	0 PBU 0 0 1 0 0 0 1 0 0 1 0	0-0 INT-yds 0-0 0-0 0-0 0-0 0-0 0-0 0-0 0-	0 5 T 0 0 0 0 0 0 0 0 0 0
Nov 19 Nov 25 TOTAL 2023 Date Sept 2 Sept 2 Sept 16 Sept 23 Sept 30 Oct 14 Oct 21 Oct 28 Nov 4 Nov 11	WISC at IOWA Dopponent at TAMU TTU NMSU at UMASS at UMASS at WYO SJSU HAW at NEV UNLV at BSU	0 <u>TKL</u> 7 3 1 7 1 5 0 1 0 1	0.0-0 TFL-Yds 0.0-0 0.0-0 0.0-0 0.0-0 0.0-0 0.0-0 0.0-0 0.0-0 0.0-0 0.0-0 0.0-0 0.0-0	Did Did 0.0-0 0.0-0 0.0-0 0.0-0 0.0-0 0.0-0 0.0-0 0.0-0 0.0-0 0.0-0 0.0-0 0.0-0 0.0-0	Not Not 0 FF 0 0 0 0 0 0 0 0 0 0 0 0 0 0 0 0 0	Play Play 0-0 0-0 0-0 0-0 0-0 0-0 0-0 0-0 0-0 0-	0 PBU 0 0 1 0 0 1 0 0 1 0 1 1	0-0 0-0 0-0 0-0 0-0 0-0 0-0 0-0 0-0 0-0	0 5 1 1 1 1 1 1 1 1 1 1 1 1 1 1 1 1 1 1
Nov 19 Nov 25 TOTAL 2023 Date Sept 2 Sept 2 Sept 23 Sept 30 Oct 14 Oct 21 Oct 28 Nov 4 Nov 11 Nov 18	WISC at IOWA Opponent at TAMU TTU NMSU at UMASS at UMASS at WYO SJSU HAW at NEV UNLV at BSU at FS	0 TKL 7 3 1 7 1 5 0 1 0 1 0 1 0	0.0-0 0.0-0 0.0-0 0.0-0 0.0-0 0.0-0 0.0-0 0.0-0 0.0-0 0.0-0 0.0-0 0.0-0 0.0-0 0.0-0 0.0-0	Did Did 0.0-0 0.0-0 0.0-0 0.0-0 0.0-0 0.0-0 0.0-0 0.0-0 0.0-0 0.0-0 0.0-0 0.0-0 0.0-0	Not Not FF 0 0 0 0 0 0 0 0 0 0 0 0 0 0 0 0 0 0	Play Play 0-0 0-0 0-0 0-0 0-0 0-0 0-0 0-0 0-0 0-	0 PBU 0 0 1 0 0 1 0 0 1 0 0 1 0 0 1 0 0 1 0 0 0 1 0 0 0 1 0 0 0 0 0 1 0 0 0 0 0 0 0 0 0 0 0 0 0	0-0 INT-yds 0-0 0-0 0-0 0-0 0-0 0-0 0-0 0-	(; T) (((((((((((((((((())))))
Nov 19 Nov 25 TOTAL 2023 Date Sept 2 Sept 2 Sept 16 Sept 23 Sept 30 Oct 14 Oct 21 Oct 28 Nov 4 Nov 11	WISC at IOWA Dopponent at TAMU TTU NMSU at UMASS at UMASS at WYO SJSU HAW at NEV UNLV at BSU	0 <u>TKL</u> 7 3 1 7 1 5 0 1 0 1	0.0-0 TFL-Yds 0.0-0 0.0-0 0.0-0 0.0-0 0.0-0 0.0-0 0.0-0 0.0-0 0.0-0 0.0-0 0.0-0 0.0-0	Did Did 0.0-0 0.0-0 0.0-0 0.0-0 0.0-0 0.0-0 0.0-0 0.0-0 0.0-0 0.0-0 0.0-0 0.0-0 0.0-0	Not Not 0 FF 0 0 0 0 0 0 0 0 0 0 0 0 0 0 0 0 0	Play Play 0-0 0-0 0-0 0-0 0-0 0-0 0-0 0-0 0-0 0-	0 PBU 0 0 1 0 0 1 0 0 1 0 1 1	0-0 0-0 0-0 0-0 0-0 0-0 0-0 0-0 0-0 0-0) ; T () () () () () () () () () ()
Nov 19 Nov 25 TOTAL 2023 Date Sept 2 Sept 2 Sept 2 Sept 23 Sept 30 Oct 14 Oct 21 Oct 21 Oct 28 Nov 4 Nov 11 Nov 18 Nov 24 TOTAL	WISC at IOWA Opponent at TAMU TTU NMSU at UMASS at UMASS at WYO SJSU HAW at NEV UNLV at BSU at FS	0 <u>TKL</u> 7 3 1 7 1 5 0 1 0 1 0 1 0 1	0.0-0 TFL-Yds 0.0-0 0.0-0 0.0-0 0.0-0 0.0-0 0.0-0 0.0-0 0.0-0 0.0-0 0.0-0 0.0-0 0.0-0 0.0-0 0.0-0 0.0-0	Did Did 0.0-0 0.0-0 0.0-0 0.0-0 0.0-0 0.0-0 0.0-0 0.0-0 0.0-0 0.0-0 0.0-0 0.0-0 0.0-0 0.0-0 0.0-0	Not Not 0 0 0 0 0 0 0 0 0 0 0 0 0 0 0 0 0 0 0	Play Play 0-0 0-0 0-0 0-0 0-0 0-0 0-0 0-0 0-0 0-	0 PBU 0 0 1 0 0 1 0 0 1 0 0 1 0 0 0 1 0 0 0 1 0 0 0 0 0 0 0 0 0 0 0 0 0	0-0 INT-yds 0-0 0-0 0-0 0-0 0-0 0-0 0-0 0-	0 5 TT 0 0 0 0 0 0 0 0 0 0 0 0 0 0 0 0 0 0
Nov 19 Nov 25 TOTAL 2023 Date Sept 2 Sept 2 Sept 23 Sept 30 Oct 14 Oct 21 Oct 28 Nov 4 Nov 11 Nov 18 Nov 24 TOTAL 2024	WISC at IOWA dt TAMU TTU NMSU at UMASS at WYO SISU HAW at NEV UNLV at NEV UNLV at BSU at FS USU	0 TKL 7 3 1 7 1 5 0 1 0 1 0 1 0 1 27	0.0-0 TFL-Yds 0.0-0 0.0-0 0.0-0 0.0-0 0.0-0 0.0-0 0.0-0 0.0-0 0.0-0 0.0-0 0.0-0 0.0-0 0.0-0 0.0-0	Did Did 0.0-0 0.0-0 0.0-0 0.0-0 0.0-0 0.0-0 0.0-0 0.0-0 0.0-0 0.0-0 0.0-0 0.0-0 0.0-0 0.0-0 0.0-0 0.0-0 0.0-0	Not Not 0 0 0 0 0 0 0 0 0 0 0 0 0 0 0 0 0 0 0	Play Play 0-0 0-0 0-0 0-0 0-0 0-0 0-0 0-0 0-0 0-	0 PBU 0 0 1 0 0 1 0 0 1 0 0 2	0-0 INT-yde 0-0 0-0 0-0 0-0 0-0 0-0 0-0 0-	0 3 3 3 3 3 3 3 3 3 3 3 3 3 3 3 3 3 3 3
Nov 19 Nov 25 TOTAL 2023 Date Sept 2 Sept 2 Sept 2 Sept 23 Sept 23 Oct 14 Oct 21 Oct 24 Nov 4 Nov 11 Nov 18 Nov 24 TOTAL 2024 Date	WISC at IOWA Opponent at TAMU TTU NMSU at UMASS at WYO SJSU HAW at NEV UNLV at BSU at FS USU Opponent	0 TKL 7 3 1 7 1 5 0 1 0 1 0 1 0 1 27 TKL	0.0-0 TFL-Yds 0.0-0	Did Did 0.0-0 0.0-0 0.0-0 0.0-0 0.0-0 0.0-0 0.0-0 0.0-0 0.0-0 0.0-0 0.0-0 0.0-0 0.0-0 0.0-0 0.0-0	Not Not 0 0 0 0 0 0 0 0 0 0 0 0 0 0 0 0 0 0 0	Play Play 0-0 0-0 0-0 0-0 0-0 0-0 0-0 0-0 0-0 0-	0 PBU 0 0 1 0 0 1 0 0 1 0 0 2 PBU	0-0 0-0 0-0 0-0 0-0 0-0 0-0 0-0 0-0 0-0	1 5 1 1 1 1 1 1 1 1 1 1 1 1 1
Nov 19 Nov 25 TOTAL 2023 Date Sept 2 Sept 30 Sept 30 Sept 30 Sept 30 Sept 30 Sept 30 Nov 4 Nov 11 Nov 18 Nov 18 Nov 18 Nov 12 TOTAL 2024 Date Aug 24	WISC at IOWA Opponent at TAMU TTU NMSU at UMASS at WYO SJSU HAW at NEV UNLV at BSU at FS USU Opponent MONT ST	0 TKL 7 3 1 7 1 5 0 1 0 1 0 1 27 TKL 0	0.0-0 TFL-Yds 0.0-0	Did Did O.O-O 0.0-0 0.00000000	Not Not 0 FF 0 0 0 0 0 0 0 0 0 0 0 0 0 0 0 0 0	Play Play 0-0 0-0 0-0 0-0 0-0 0-0 0-0 0-0 0-0 0-	0 0 1 0 0 0 1 0 0 1 0 0 1 0 0 1 0 0 2 PBU	0-0 INT-yde 0-0 0-0 0-0 0-0 0-0 0-0 0-0 0-	0 5 1 0 0 0 0 0 0 0 0 0 0 0 0 0 0 0 0 0
Nov 19 Nov 25 TOTAL 2023 Date Sept 2 Sept 30 Oct 14 Oct 28 Nov 41 Nov 12 TOTAL 2024 Date Aug 24 Aug 24	WISC at IOWA Opponent. at TAMU TTU MMSU at UMASS at UMASS at WYO SJSU HAW at NEV UNLV at NEV UNLV at NEV UNLV at NEV UNLV at SU at NEV UNLV at ABSU at ARIZ	0 <u>TKL</u> 7 3 1 7 1 5 0 1 0 1 0 1 27 <u>TKL</u> 0 6	0.0-0 TFL-Yds 0.0-0	Did Did O.O-O 0.O-O 0.O-O 0.O-O 0.O-O 0.O-O 0.O-O 0.O-O 0.O-O 0.O-O 0.O-O 0.O-O 0.O-O 0.O-O 0.O-O 0.O-O 0.O-O 0.O-O	Not Not 0 FF 0 0 0 0 0 0 0 0 0 0 0 0 0 0 0 0 0	Play Play 0-0 0-0 0-0 0-0 0-0 0-0 0-0 0-0 0-0 0-	0 PBU 0 0 1 0 0 1 0 0 1 0 0 1 0 0 2 PBU 0 2	0-0 INT-yds 0-0 0-0 0-0 0-0 0-0 0-0 0-0 0-	0 3 3 3 3 3 3 3 3 3 3 3 3 3 3 3 3 3 3 3
Nov 19 Nov 25 TOTAL 2023 Date Sept 2 Sept 2 Sept 30 Oct 14 Oct 28 Nov 4 Nov 11 Nov 18 Nov 24 TOTAL 2024 Date Aug 24 Aug 31 Sept 14	WISC at IOWA at IOWA at TAMU TTU At TAMU TTU At UMASS at UMASS at UMASS at UMASS at UMASS at WYO SJSU HAW at NEV UNIV at NEV UNIV at NEV UNIV at NEV UNIV at NEV UNIV at NEV UNIV at ARIZ at AUB	0 TKL 7 3 1 7 1 5 0 1 0 1 0 1 0 1 27 TKL 0 6 2	0.0-0 TFL-Yds 0.0-0 0.0-0 0.0-0 0.0-0 0.0-0 0.0-0 0.0-0 0.0-0 0.0-0 0.0-0 TFL-Yds 0.0-0 0.0-0	Did Did O.O-O 0.0-O	Not Not 0 FF 0 0 0 0 0 0 0 0 0 0 0 0 0 0 0 0 0	Play Play 0-0 0-0 0-0 0-0 0-0 0-0 0-0 0-0 0-0 0-	0 PBU 0 0 1 0 0 1 0 0 1 0 0 2 0 2 0	0-0 <u>INT-yds</u> 0-0 0-0 0-0 0-0 0-0 0-0 0-0 0-	1 1 1 1 1 1 1 1 1 1 1 1 1 1
Nov 19 Nov 25 TOTAL 2023 Date Sept 2 Sept 30 Oct 14 Oct 21 Oct 24 Nov 4 Nov 11 Nov 4 TOTAL 2024 Date Aug 24 Aug 31 Sept 21	WISC at IOWA at IOWA at IOWA at IOWA at TAMU TTU NMSU at UMASS at WYO SJSU HAW at NEV UNLV at NEV UNLV at BSU at FS USU Opponent MONT ST at ARIZ at ALUB FS	0 TKL 7 3 1 7 1 5 0 1 0 1 0 1 0 1 27 TKL 0 6 2 6	0.0-0 TFL-Yds 0.0-0 0.0-0 0.0-0 0.0-0 0.0-0 0.0-0 0.0-0 0.0-0 0.0-0 0.0-0 TFL-Yds 0.0-0 0.0-0 0.0-0 0.0-0	Did Did O.O-O 0.O-O	Not Not FF 0 0 0 0 0 0 0 0 0 0 0 0 0 0 0 0 0 0	Play Play 0-0 0-0 0-0 0-0 0-0 0-0 0-0 0-0 0-0 0-	0 PBU 0 0 1 0 0 1 0 0 1 0 0 2 PBU 0 2 0 1 1 0 0 1 0 0 1 0 0 1 0 0 0 1 0 0 0 1 0 0 0 1 0 0 0 0 1 0 0 0 0 0 0 0 0 0 0 0 0 0	0-0 INT-yds 0-0 0-0 0-0 0-0 0-0 0-0 0-0 0-	1 5 1 1 1 1 1 1 1 1 1 1 1 1 1
Nov 19 Nov 25 TOTAL 2023 Date Sept 2 Sept 9 Sept 30 Oct 14 Oct 21 Nov 4 Nov 11 Nov 24 TOTAL 2024 Date Aug 24 Aug 21 Sept 28 Sept 21 Sept 21	WISC at IOWA Opponent at TAMU TTU NMSU at UMASS at UMASS at WYO SJSU HAW at NEV UNLV at BSU at BSU at BSU at SSU WONT ST at AUB FS at NMSU	0 TKL 7 3 1 7 1 5 0 1 0 1 0 1 0 1 27 TKL 0 6 7 7	0.0-0 TFL-Yds 0.0-0	Did Did O.O-O 0.O-O	Not Not FF 0 0 0 0 0 0 0 0 0 0 0 0 0 0 0 0 0 0	Play Play 0-0 0-0 0-0 0-0 0-0 0-0 0-0 0-0 0-0 0-	0 PBU 0 0 1 0 0 1 0 0 1 0 0 2 PBU 0 2 0 1 0 0 1 0 0 1 0 0 0 1 0 0 0 1 0 0 0 1 0 0 0 0 1 0 0 0 0 0 0 0 0 0 0 0 0 0	0-0 0-0 0-0 0-0 0-0 0-0 0-0 0-0	0 0 0 0 0 0 0 0 0 0 0 0 0 0 0 0 0 0 0
Nov 19 Nov 25 TOTAL 2023 Sept 2 Sept 2 Sept 30 Oct 14 Oct 24 Oct 24 Oct 24 Nov 11 Nov 18 Nov 24 TOTAL 2024 Date Aug 24 Aug 31 Sept 12 Sept 23 Sept 23 Sept 30 Oct 24 Oct 24 O	WISC at IOWA at IOWA at TAMU TTU NMSU at UMASS at WYO SJSU HAW at NEV UNLV at NEV UNLV at RSU at FS USU Opponent MONT ST at ARIZ at ANB FS at NMSU AFA	0 TKL 7 3 1 7 1 5 0 1 0 1 0 1 0 1 27 TKL 0 6 7 5 5	0.0-0 TFL-Yds 0.0-0	Did Did O.O-O 0.O-O	Not Not 0 0 0 0 0 0 0 0 0 0 0 0 0 0 0 0 0 0 0	Play Play 0-0 FR-Yds 0-0 0-0 0-0 0-0 0-0 0-0 0-0 0-0 0-0 0-	0 PBU 0 0 1 0 0 1 0 0 1 0 0 2 PBU 2 0 1 0 0 2 0 1 0 0 0 0 0 0 0 0 0 0 0 0 0	0-0 INT-yds 0-0 0-0 0-0 0-0 0-0 0-0 0-0 0-	1 3 1 1 1 1 1 1 1 1 1 1 1 1 1
Nov 19 Nov 25 TOTAL 2023 Sept 2 Sept 2 Sept 30 Oct 14 Oct 21 Nov 14 Nov 14 Nov 12 Nov 14 Nov 24 TOTAL 2024 Aug 24 Aug 31 Sept 14 Sept 21 Sept 24 Sept 25 Sept 25 Sept 26 Sept 26 S	WISC at IOWA at IOWA at TAMU TTU At TAMU TTU At UMASS at UMASS at UMASS at WYO SISU HAW at NEV UNLV at NEV UNLV at NEV UNLV at RSU at FS USU Opponent MONT ST at ARIZ at AUB FS at NMSU AFA at USU	0 TKL 7 3 1 7 1 5 0 1 0 1 0 1 0 1 27 TKL 0 6 7 7	0.0-0 TFL-Yds 0.0-0	Did Did O.O-O 0.O-O	Not Not FF 0 0 0 0 0 0 0 0 0 0 0 0 0 0 0 0 0 0	Play Play 0-0 0-0 0-0 0-0 0-0 0-0 0-0 0-0 0-0 0-	0 PBU 0 0 1 0 0 1 0 0 1 0 0 2 PBU 0 2 0 1 0 0 1 0 0 1 0 0 0 1 0 0 0 1 0 0 0 1 0 0 0 0 1 0 0 0 0 0 0 0 0 0 0 0 0 0	0-0 0-0 0-0 0-0 0-0 0-0 0-0 0-0	1 3 1 1 1 1 1 1 1 1 1 1 1 1 1
Nov 19 Nov 25 TOTAL 2023 Date Sept 2 Sept 30 Oct 14 OC 21 Nov 4 Nov 11 Nov 4 TOTAL 2024 Date Aug 24 Aug 24 Sept 21 Sept 24 Sept 30 Oct 28 Nov 4 TOTAL 2024 Date Sept 21 Sept 21 Sept 24 Oct 12 Oct 28	WISC at IOWA at IOWA at IOWA at IOWA at TAMU TTU NMSU at UMASS at WYO SJSU HAW at NEV UNIV at NEV UNIV at NEV UNIV at RSU at SSU at SSU USU Opponent MONT ST at ARIZ at AUB FS at NMSU AFA at USU at CSU	0 TKL 7 3 1 7 1 5 0 1 0 1 0 1 0 1 27 TKL 0 6 7 5 5	0.0-0 TFL-Yds 0.0-0	Did Did O.O-O 0.O-O	Not Not 0 0 0 0 0 0 0 0 0 0 0 0 0 0 0 0 0 0 0	Play Play 0-0 FR-Yds 0-0 0-0 0-0 0-0 0-0 0-0 0-0 0-0 0-0 0-	0 PBU 0 0 1 0 0 1 0 0 1 0 0 2 PBU 2 0 1 0 0 2 0 1 0 0 0 0 0 0 0 0 0 0 0 0 0	0-0 INT-yds 0-0 0-0 0-0 0-0 0-0 0-0 0-0 0-	1 3 1 1 1 1 1 1 1 1 1 1 1 1 1
Nov 19 Nov 25 TOTAL 2023 Date Sept 2 Sept 2 Sept 30 Oct 14 Oct 21 Oct 28 Nov 4 Nov 11 Nov 18 Nov 24 TOTAL 2024 Date Aug 24 Aug 21 Sept 21 Sept 21 Sept 22 Sept 30 Oct 44 Nov 44 TOTAL 2024 Date Cot 28 Sept 30 Oct 44 Nov 44 TOTAL 2024 Date Oct 28 Sept 30 Oct 44 Nov 44 TOTAL 2024 Date Cot 28 Sept 30 Oct 44 Nov 44 Sept 21 Sept 30 Oct 44 Sept 21 Sept 30 Oct 44 Nov 44 Sept 30 Oct 28 Sept 30 Oct 44 Sept 30 Oct 44 Sept 30 Oct 28 Sept 30 Sept 30	WISC at IOWA at IOWA Dpponent at TAMU TTU NMSU at UMASS at WYO SJSU HAW at NEV UNLV at BSU at FS USU Dpponent MONT ST at ARIZ at ANISU FS at NMSU AFA at USU at CSU WYO	0 TKL 7 3 1 7 1 5 0 1 0 1 0 1 0 1 27 TKL 0 6 7 5 5	0.0-0 TFL-Yds 0.0-0	Did Did O.O-O 0.O-O	Not Not 0 0 0 0 0 0 0 0 0 0 0 0 0 0 0 0 0 0 0	Play Play 0-0 FR-Yds 0-0 0-0 0-0 0-0 0-0 0-0 0-0 0-0 0-0 0-	0 PBU 0 0 1 0 0 1 0 0 1 0 0 2 PBU 2 0 1 0 0 2 0 1 0 0 0 0 0 0 0 0 0 0 0 0 0	0-0 INT-yds 0-0 0-0 0-0 0-0 0-0 0-0 0-0 0-	1 3 1 1 1 1 1 1 1 1 1 1 1 1 1
Nov 19 Nov 25 TOTAL 2023 Sept 2 Sept 2 Sept 30 Oct 14 Oct 28 Nov 4 Nov 11 Nov 18 Nov 18 Nov 14 2024 2024 2024 2024 2024 2024 2024 2024 2024 2024 2024 2024 2024 2024 2024 2024 2024 2024 2024 2024 2024 2024 2024 2024 2024 2024 2024 2024 2024 2024 2024 2024 2025 2025 2025 2025 2025 2025 2025 2025 2025 2025 2025 2025 2025 2025 2025 2025 2025 2025 2025 2025 2025 2025 2025 2025 2025 2025 2025 2025 2025 2025 2025 2025 2025 2025 2025 2025 2025 2025 2025 2025 2025 2025 2025 2025 2025 2025 2025 2025 2025 2025 2025 2025 2025 2025 2025 2025 2025 2025 2025 2025 2025 2025 2025 2025 2025 2025 2025 2025 2025 2025 2025 2025 2025 2025 2025 2025 2025 2025 2025 2026 2026 2026 2026 2026 2026 2026 2026 2026 2026 2026 2026 2026 2026 2026 2026 2026 2026 2026 2026 2026 2026 2026 2026 2026 2026 2026 2026 2026 2026 2026 2026 2026 2026 2026 2026 2026 2026 2026 2026 2026 2026 2026 2026 2026 2026 2026 2026 2026 2026 2026 2026 2026 2026 2026 2026 2026 2026 2026 2026 2026 2026 2026 2026 2026 2026 2026 2026 2026 2026 2026 2026 2026 2026 2026 2026 2026 2026 2026 2026 2026 2026 2026 2026 2026 2026 2026 2026 2026 2026 2026 2026 2026 2026 2026 2026 2026 2026 2026 2026 2026 2026 2026 2026 2026 2026 2026 2026 2026 2026 2026 2026 2026 2026 2026 2026 2026 2026 2026 2026 2026 2026 2026 2026 2026 2026 2026 2026 2026 2026 2026 2026 2026 2026 2026 2026 2026 2026 2026 2026 2026 2026 2026 2026 2026 2026 2026 2026 2026 2026 2026 2026 2026 2026 2026 2026 2026 2026 2026 2026 2026 2026 2026 2026 2026 2026 2026 20	WISC at IOWA at IOWA at IOWA at IOWA at IOWA at UMASS at WYO SJSU HAW at NEV UNLV at BSU at NEV UNLV at BSU at NEV UNLV at BSU at NEV WONT ST at ARIZ at ARIZ at ARIZ at NBSU AFA at USSU AFA at USSU	0 TKL 7 3 1 7 1 5 0 1 0 1 0 1 0 1 27 TKL 0 6 7 5 5	0.0-0 TFL-Yds 0.0-0	Did Did O.O-O 0.O-O	Not Not 0 0 0 0 0 0 0 0 0 0 0 0 0 0 0 0 0 0 0	Play Play 0-0 FR-Yds 0-0 0-0 0-0 0-0 0-0 0-0 0-0 0-0 0-0 0-	0 PBU 0 0 1 0 0 1 0 0 1 0 0 2 PBU 2 0 1 0 0 2 0 1 0 0 0 0 0 0 0 0 0 0 0 0 0	0-0 INT-yds 0-0 0-0 0-0 0-0 0-0 0-0 0-0 0-	1 3 1 1 1 1 1 1 1 1 1 1 1 1 1
Nov 19 Nov 25 TOTAL 2023 Sept 2 Sept 2 Sept 30 Oct 14 Oct 21 Nov 18 Nov 14 Nov 14 Nov 14 Nov 14 Nov 24 TOTAL 2024 Qate 2024 Qate 2024 Sept 14 Sept 21 Sept 14 Sept 21 Oct 26 Sept 23 Sept 30 Oct 14 Qate 2024 Cot 20 Sept 9 Sept 9 Se	WISC at IOWA at IOWA at IOWA at IOWA at IOWA MINU at MUNASS at WYO SISU HAW at UNLV at NEV UNLV at NEV AT NEV UNLV AT NEV UNLV AT NEV AT NEV	0 TKL 7 3 1 7 1 5 0 1 0 1 0 1 0 1 27 TKL 0 6 7 5 5	0.0-0 TFL-Yds 0.0-0	Did Did O.O-O 0.O-O	Not Not 0 0 0 0 0 0 0 0 0 0 0 0 0 0 0 0 0 0 0	Play Play 0-0 FR-Yds 0-0 0-0 0-0 0-0 0-0 0-0 0-0 0-0 0-0 0-	0 PBU 0 0 1 0 0 1 0 0 1 0 0 2 PBU 2 0 1 0 0 2 0 1 0 0 0 0 0 0 0 0 0 0 0 0 0	0-0 INT-yds 0-0 0-0 0-0 0-0 0-0 0-0 0-0 0-	1 3 1 1 1 1 1 1 1 1 1 1 1 1 1
Nov 19 Nov 25 TOTAL 2023 Date Sept 2 Sept 2 Sept 30 Oct 14 Oct 21 Nov 13 Nov 14 Nov 11 Nov 18 Nov 24 TOTAL 2024 Date Aug 24 Aug 31 Sept 14 Sept 28 Sept 20 Cot 12 Sept 29 Cot 20 Cot 20	WISC at IOWA at IOWA at IOWA at IOWA at IOWA at UMASS at WYO SJSU HAW at NEV UNLV at BSU at NEV UNLV at BSU at NEV UNLV at BSU at NEV WONT ST at ARIZ at ARIZ at ARIZ at NBSU AFA at USSU AFA at USSU	0 TKL 7 3 1 7 1 5 0 1 0 1 0 1 0 1 27 TKL 0 6 2 6 7 5 4	0.0-0 TFL-Yds 0.0-0	Did Did O.O-O 0.O-O	Not Not 0 0 0 0 0 0 0 0 0 0 0 0 0 0 0 0 0 0 0	Play Play 0-0 FR-Yds 0-0 0-0 0-0 0-0 0-0 0-0 0-0 0-0 0-0 0-	0 PBU 0 0 1 0 0 1 0 0 1 0 0 2 0 1 0 0 2 0 1 0 0 0 1 0 0 0 1 0 0 0 1 0 0 0 0 1 0 0 0 0 1 0 0 0 0 0 0 0 0 0 0 0 0 0	0-0 INT-yda 0-0 0-0 0-0 0-0 0-0 0-0 0-0 0-	
Nov 19 Nov 25 TOTAL 2023 Sept 2 Sept 2 Sept 30 Oct 14 Oct 21 Nov 14 Nov 12 Nov 14 Nov 12 Nov 14 Nov 24 TOTAL 2024 Date Aug 31 Sept 14 Sept 21 Sept 21 Sept 22 Nov 9 Nov 16 Nov 2 Nov 9 Nov 16 Nov 2 Nov 9 Nov 16 Nov 30 TOTAL	WISC at IOWA at IOWA at IOWA at IOWA at IOWASS at UMASS at NEV USU	0 TKL 7 3 1 7 1 5 0 1 0 1 0 1 0 1 27 TKL 0 6 7 5 4 30 30	0.0-0 TFL-Yds 0.0-0 0.0-0 0.0-0 0.0-0 0.0-0 0.0-0 0.0-0 0.0-0 0.0-0 0.0-0 TFL-Yds 0.0-0	Did Did O.O-O (0.0-0) (0.0-0 (0.0-0) (0.0-0) (0.0-0 (0.0-0) (0	Not Not 0 0 0 0 0 0 0 0 0 0 0 0 0 0 0 0 0 0 0	Play Play 0-0 	0 PBU 0 0 1 0 0 1 0 0 1 0 0 2 0 1 0 0 2 0 1 0 0 3	0-0 INT-yda 0-0 0-0 0-0 0-0 0-0 0-0 0-0 0-	
Nov 19 Nov 25 TOTAL 2023 Sept 2 Sept 2 Sept 30 Oct 14 Oct 21 Nov 4 Nov 11 Nov 18 Nov 24 TOTAL 2024 Date Aug 24 Aug 31 Sept 14 Sept 21 Sept 21 Sept 20 Cot 12 Sept 20 Cot 12 Sept 20 Sept 30 Oct 14 Nov 4 Nov 12 Nov 4 Sept 21 Sept 20 Sept 30 Oct 14 Sept 20 Sept 30 Oct 14 Sept 20 Sept 30 Oct 14 Sept 20 Sept 30 Sept 40 Sept 30 Sept 40 Sept 30 Sept 40 Sept 40 Sep	WISC at IOWA at IOWA at IOWA at IOWA at IOWA MINU at MUNASS at WYO SISU HAW at UNLV at NEV UNLV at NEV AT NEV UNLV AT NEV UNLV AT NEV AT NEV	0 TKL 7 3 1 7 1 5 0 1 0 1 0 1 0 1 27 TKL 0 6 2 6 7 5 4	0.0-0 TFL-Yds 0.0-0	Did Did O.O-O 0.O-O	Not Not 0 0 0 0 0 0 0 0 0 0 0 0 0 0 0 0 0 0 0	Play Play 0-0 FR-Yds 0-0 0-0 0-0 0-0 0-0 0-0 0-0 0-0 0-0 0-	0 PBU 0 0 1 0 0 1 0 0 1 0 0 2 0 1 0 0 2 0 1 0 0 0 1 0 0 0 1 0 0 0 1 0 0 0 0 1 0 0 0 0 1 0 0 0 0 0 0 0 0 0 0 0 0 0	0-0 INT-yda 0-0 0-0 0-0 0-0 0-0 0-0 0-0 0-	
Nov 19 Nov 25 TOTAL 2023 Sept 2 Sept 2 Sept 30 Oct 14 Oct 21 Nov 4 Nov 11 Nov 18 Nov 24 TOTAL 2024 Date Aug 24 Aug 31 Sept 14 Sept 21 Sept 21 Sept 20 Cot 12 Sept 20 Cot 12 Sept 20 Sept 30 Oct 14 Nov 4 Nov 12 Nov 4 Sept 21 Sept 20 Sept 30 Oct 14 Sept 20 Sept 30 Oct 14 Sept 20 Sept 30 Oct 14 Sept 20 Sept 30 Sept 40 Sept 30 Sept 40 Sept 30 Sept 40 Sept 40 Sep	WISC at IOWA at IOWA Dpponent at TAMU TTU NMSU at UMASS at UMO SJSU HAW at NEV UNLV at BSU at FS USU Opponent MONT ST at ARIZ at ARIZ at ARIZ at ANSU FS at NMSU AFA at USU at CSU WYO at SDSU WSU at HAW ER (20 gms)	0 TKL 7 3 1 7 1 5 0 1 0 1 0 1 0 1 27 TKL 0 6 7 5 4 30 30	0.0-0 TFL-Yds 0.0-0 0.0-0 0.0-0 0.0-0 0.0-0 0.0-0 0.0-0 0.0-0 0.0-0 0.0-0 TFL-Yds 0.0-0	Did Did O.O-O (0.0-0) (0.0-0 (0.0-0) (0.0-0) (0.0-0 (0.0-0) (0	Not Not 0 0 0 0 0 0 0 0 0 0 0 0 0 0 0 0 0 0 0	Play Play 0-0 	0 PBU 0 0 1 0 0 1 0 0 1 0 0 2 0 1 0 0 2 0 1 0 0 3	0-0 INT-yda 0-0 0-0 0-0 0-0 0-0 0-0 0-0 0-	0 3 3 3 3 3 3 3 3 3 3 3 3 3 3 3 3 3 3 3

_										
ľ	1e L	Inive	rs	itv	of N	e	w N	/e	xic	•
								16	AIG	
	#3 - Davi	d Murphy								
	2022									
	Date	Opponent	TKL	TFL-Yds	Sack-Yds	FF	FR-Yds	PBU	INT-yds	TD
	Sept 3	MAINE	0	0.0-0	0.0-0	0	0-0	0	0-0	0
	Sept 9	BSU			Did	Not	Play			
	Sept 17	UTEP			Did	Not	Play			
	Sept 24	at LSU			Did	Not	Play			
	Sept 30	at UNLV			Did	Not	Play			
	Oct 8	WYO			Did	Not	Play			
	Oct 15	at NMSU			Did	Not	Play			
	Oct 22	FS			Did	Not	Play			
	Nov 5	at USU			Did	Not	Play			
	Nov 12	at AFA			Did	Not	Play			
	Nov 18	SDSU			Did	Not	Play			
	Nov 25	at CSU			Did	Not	Play			
	TOTAL		0	0.0-0	0.0-0	0	0-0	0	0-0	0

2023									
Date	Opponent	TKL	TFL-Yds	Sack-Yds	FF	FR-Yds	PBU	INT-yds	TD
Sept 2	atTAMU			Did	Not	Play			
Sept 9	TTU	0	0.0-0	0.0-0	0	0-0	0	0-0	0
Sept 16	NMSU	1	0.0-0	0.0-0	0	0-0	0	0-0	0
Sept 23	at UMASS	1	0.0-0	0.0-0	0	0-0	0	0-0	0
Sept 30	at WYO	0	0.0-0	0.0-0	0	0-0	0	0-0	0
Oct 14	SJSU	1	0.0-0	0.0-0	0	0-0	0	0-0	0
Oct 21	HAW	0	0.0-0	0.0-0	0	0-0	0	0-0	0
Oct 28	at NEV	0	0.0-0	0.0-0	0	0-0	0	0-0	0
Nov 4	UNLV	0	0.0-0	0.0-0	0	0-0	0	0-0	0
Nov 11	at BSU	0	0.0-0	0.0-0	0	0-0	1	0-0	0
Nov 18	at FS	0	0.0-0	0.0-0	0	0-0	0	0-0	0
Nov 24	USU	0	0.0-0	0.0-0	0	0-0	0	0-0	0
TOTAL		2	0.0-0	0.0-0	0	0-0	0	0-0	0
2024	. .								
Date	Opponent	TKL		Sack-Yds	FF			INT-yds	
Aug 24	MONT ST	3	0.0-0	0.0-0	0	0-0	0	0-0	0
Aug 31	at ARIZ	0	0.0-0	0.0-0	0	0-0	0	0-0	0
Sept 14	at AUB	0	0.0-0	0.0-0	0	0-0	0	0-0	0
Sept 21	FS	1	0.0-0	0.0-0	0	0-0	0	0-0	0
Sept 28	at NMSU	4	0.5-1	0.5-1	0	0-0	0	0-0	0
Oct 12	AFA	0	0.0-0	0.0-0	0	0-0	0	0-0	0
Oct 19	at USU	0	0.0-0	0.0-0	0	0-0	0	0-0	0
Oct 26	at CSU								
Nov 2	WYO								
Nov 9	at SDSU								
Nov 16	WSU								
Nov 30	at HAW								
TOTAL		8	0.5-1	0.5-1	0	0-0	0	0-0	0
CAREER		10	0.5-1	0.5-1	ō	0-0	ō	0-0	ō

#8 - Christian Ellis	
2022	

The

Date	Opponent	TKL	TFL-Yds	Sack-Yds	FF	FR-Yds	PBU	INT-yds	TD
Sept 3	MAINE			Did	Not	Play			
Sept 9	BSU			Did	Not	Play			
Sept 17	UTEP			Did	Not	Play			
Sept 24	at LSU			Did	Not	Play			
Sept 30	at UNLV			Did	Not	Play			
Oct 8	WYO	0	0.0-0	0.0-0	0	0-0	0	0-0	0
Oct 15	at NMSU	0	0.0-0	0.0-0	0	0-0	0	0-0	0
Oct 22	FS	0	0.0-0	0.0-0	0	0-0	0	0-0	0
Nov 5	at USU	1	0.0-0	0.0-0	0	0-0	0	0-0	0
Nov 12	at AFA	0	0.0-0	0.0-0	0	0-0	0	0-0	0
Nov 18	SDSU	2	0.0-0	0.0-0	0	0-0	0	0-0	0
Nov 25	at CSU	0	0.0-0	0.0-0	0	0-0	0	0-0	0
TOTAL		3	0.0-0	0.0-0	0	0-0	0	0-0	0

2023									
Date	Opponent	TKL	TFL-Yds	Sack-Yds	FF	FR-Yds	PBU	INT-yds	TD
Sept 2	atTAMU	2	0.0-0	0.0-0	0	0-0	0	0-0	0
Sept 9	TTU	6	1.0-9	0.0-0	0	0-0	0	0-0	0
Sept 16	NMSU	2	0.0-0	0.0-0	0	0-0	0	0-0	0
Sept 23	at UMASS	10	0.0-0	0.0-0	0	0-0	1	0-0	0
Sept 30	at WYO	5	0.0-0	0.0-0	0	0-0	0	0-0	0
Oct 14	SJSU	7	0.0-0	0.0-0	0	0-0	1	0-0	0
Oct 21	HAW	6	0.0-0	0.0-0	0	0-0	0	0-0	0
Oct 28	at NEV	5	0.0-0	0.0-0	0	0-0	0	0-0	0
Nov 4	UNLV	3	0.0-0	0.0-0	0	0-0	1	0-0	0
Nov 11	at BSU	5	0.0-0	0.0-0	0	0-0	1	0-0	0
Nov 18	at FS	1	0.0-0	0.0-0	0	0-0	0	0-0	0
Nov 24	USU	7	0.0-0	0.0-0	0	0-0	1	0-0	0
TOTAL		59	1.0-9	0.0-0	0	0-0	4	0-0	0

TOTAL

Nov 16 WISC

Nov 23 at MARY Nov 30

IOWA

ि DEFENSIVEBACKS=CAREERCAMEBLECAME

<u>y/ l</u>	्रमम्	ľ	ШĿ	عتناك		<u>י</u> יע	ЧiI	ПЕС	Ш
2024									
Date	Opponent	TKL	TFL-Yds	Sack-Yds	FF	FR-Yds	PBU	INT-yds	TD
Aug 24	MONT ST	11	0.0-0	0.0-0	0	1-41	0	0-0	1
Aug 31	at ARIZ	8	0.0-0	0.0-0	0	0-0	1	1-0	0
Sept 14	at AUB	5	2.0-4	0.0-0	0	0-0	0	0-0	0
Sept 21	FS	8	0.0-0	0.0-0	0	0-0	0	0-0	0
Sept 28	at NMSU	8	0.0-0	0.0-0	0	0-0	2	0-0	0
Oct 12	AFA	9	0.5-2	0.0-0	0	0-0	0	0-0	0
Oct 19	at USU	14	1.0-4	0.0-0	0	0-0	0	0-0	0
Oct 26	at CSU								
Nov 2	WYO								
Nov 9	at SDSU								
Nov 16	WSU								
Nov 30	at HAW								
TOTAL		63	3.5-10	0.0-0	0	1-41	3	1-0	1
CAREER		125	4.5-19	0.0-0	0	1-41	7	1-0	1
#12 - Pie	rre Kemeni, J	r.							
2020 (Oh	nio)								
Date	Opponent	TKL	TFL-Yds	Sack-Yds	FF	FR-Yds	PBU	INT-yds	TD
Nov 4	at CMU	0	0.0-0	0.0-0	0	0-0	0	0-0	0
Nov 10	AKR	0	0.0-0	0.0-0	0	0-0	0	0-0	0
Nov 28	at BG	0	0.0-0	0.0-0	0	0-0	0	0-0	0
TOTAL		Ő	0.0-0	0.0-0	Ő	0-0	Ő	0-0	Ő
		-			2		5		-
2021 (Oh	nio)								
Date	Opponent	TKL	TFL-Yds	Sack-Yds	FF	FR-Yds	PBU	INT-yds	TD
Sept 4	'CUSE	2	0.0-0	0.0-0	0	0-0	0	0-0	0
Sept 11	DUQ	1	0.0-0	0.0-0	0	0-0	1	0-0	Ő
Sept 16	at L'SANA	-				Play	-	- •	2
Sept 25	at NW	2	0.0-0	0.0-0	0	0-0	0	0-0	0
Oct 2	at AKRON	2	0.0 0			Play	U	00	5
Oct 9	CMU	4	0.0-0	0.0-0	0	0-0	0	0-0	0
		4			0	0-0	0	0-0	
Oct 16	at BUFF		0.0-0	0.0-0					0
Oct 23	KENT ST	1	0.0-0	0.0-0	0 Not	0-0	0	0-0	0
Nov 2	MIA (OH)	~				Play	~	• •	~
Nov 9	at EMU	0	0.0-0	0.0-0	0	0-0	0	0-0	0
Nov 16	TOL	0	0.0-0	0.0-0	0	0-0	0	0-0	0
Nov 26	at BGU	0	0.0-0	0.0-0	0	0-0	0	0-0	0
TOTAL		11	0.0-0	0.0-0	0	0-0	1	0-0	0
2022 (-									
•	xas State)	T 1/1	TEL 14	6l 11		FD 147			-
Date	Opponent	IKL	IFL-YOS				PBU	IN I-yds	ID
Sept 3	at NEV				Not				
Sept 10	FIU					Play			
Sept 17	at BAY				Not	. '			
Sept 24	HCU				Not				
Oct 1	at JMU			Did	Not	Play			
Oct 8	APP ST					Play			
Oct 15	at TROY			Did	Not	Play			
Oct 22	SO MISS					Play			
Nov 5	at ULM			Did	Not	Play			
Nov 12	at USA			Did	Not	Play			
Nov 19	ARK ST			Did	Not	Play			
Nov 26	L'SIANA			Did	Not	Play			
TOTAL		0	0.0-0	0.0-0	0	0-0	0	0-0	0
2024									
Date	Opponent	TKL			FF		PBU	INT-yds	TD
Aug 24	MONT ST	0	0.0-0	0.0-0	0	0-0	0	0-0	0
Aug 31	at ARIZ	2	0.0-0	0.0-0	0	0-0	0	0-0	0
Sept 14	at AUB	0	0.0-0	0.0-0	0	0-0	0	0-0	0
Sept 21	FS	0	0.0-0	0.0-0	0	0-0	0	0-0	0
Sept 28	at NMSU	0	0.0-0	0.0-0	0	0-0	0	0-0	0
Oct 12	AFA			Did	Not	Play			
Oct 19	at USU	0	0.0-0	0.0-0	0	0-0	0	0-0	0
Oct 26	at CSU								
Nov 2	WYO								
Nov 9	at SDSU								
Nov 16	WSU								
Nov 30	at HAW								
TOTAL		2	0.0-0	0.0-0	0	0-0	0	0-0	0
	EER (12 gms)	11	0.0-0	0.0-0	ō	0-0	1	0-0	ō
	REER (0 gms)		0.0-0	0.0-0	Ö	0-0	Ō	0-0	ō
CAREER	(0 81113)	13	0.0-0	0.0-0	0	0-0	1	0-0	0
CANCER		13	0.0-0	0.0-0	U	0-0	-	0-0	U

<u>1,1111</u>		'111	ща						
#13 - Bry 2022	son Taylor								
Date	Opponent	TKL	TFL-Yds	Sack-Yds	FF	FR-Yds	PBU	INT-yds	TD
Sept 3	MAINE	0	0.0-0	0.0-0	0	0-0	0	0-0	0
Sept 9	BSU			Did	Not	Play			
Sept 17	UTEP			Did	Not	Play			
Sept 24	at LSU	0	0.0-0	0.0-0	0	0-0	0	0-0	0
Sept 30	at UNLV			Did	Not	Play			
Oct 8	WYO	0	0.0-0	0.0-0	0	0-0	0	0-0	0
Oct 15	at NMSU	1	0.0-0	0.0-0	0	0-0	0	0-0	0
Oct 22	FS	1	0.5-2	0.0-0	0	0-0	0	0-0	0
Nov 5	at USU	0	0.0-0	0.0-0	0	0-0	0	0-0	0
Nov 12	at AFA	Ő	0.0-0	0.0-0	0	0-0	Ő	0-0	0
Nov 12	SDSU	0	0.0-0	0.0-0	0	0-0	0	0-0	0
Nov 18	at CSU	0	0.0-0	0.0-0	0	0-0	0	0-0	0
TOTAL	al CSU	2	0.0-0 0.5-2	0.0-0 0.0-0	0	0-0 0-0	0	0-0 0-0	0
IUIAL		2	0.5-2	0.0-0	U	0-0	U	0-0	U
2023 Date	Opponent	ткі	TFI -Yds	Sack-Yds	FF	FR-Yds	PBU	INT-yds	TD
Sept 2	atTAMU	0	0.0-0	0.0-0	0	0-0	0	0-0	0
	TTU	1	1.0-4	0.0-0	0	0-0	0	0-0	0
Sept 9	NMSU	0		0.0-0	0	0-0	0	0-0	0
Sept 16			0.0-0						
Sept 23	at UMASS	0	0.0-0	0.0-0	0	0-0	0	0-0	0
Sept 30	at WYO	0	0.0-0	0.0-0	0	0-0	0	0-0	0
Oct 14	SJSU	1	0.0-0	0.0-0	0	0-0	0	0-0	0
Oct 21	HAW	3	0.0-0	0.0-0	0	0-0	0	0-0	0
Oct 28	at NEV	0	0.0-0	0.0-0	0	0-0	0	0-0	0
Nov 4	UNLV	0	0.0-0	0.0-0	0	0-0	0	0-0	0
Nov 11	at BSU	0	0.0-0	0.0-0	0	0-0	1	0-0	0
Nov 18	at FS	0	0.0-0	0.0-0	0	0-0	0	0-0	0
Nov 24	USU	3	0.0-0	0.0-0	0	0-0	0	0-0	0
TOTAL		8	1.0-4	0.0-0	0	0-0	1	0-0	0
2024									
Date	Opponent	TKL	TFL-Yds	Sack-Yds	FF	FR-Yds	PBU	INT-yds	TD
Aug 24	MONT ST	5	0.0-0	0.0-0	0	0-0	1	0-0	0
Aug 31	at ARIZ	2	0.0-0	0.0-0	0	0-0	2	0-0	0
Sept 14	at AUB	8	0.0-0	0.0-0	0	0-0	3	0-0	0
Sept 21	FS	8	0.0-0	0.0-0	0	0-0	1	0-0	0
Sept 21	at NMSU	8	0.0-0		0	0-0	0	0-0	0
•		° 5		0.0-0					
Oct 12	AFA		0.0-0	0.0-0	0	0-0	0	0-0	0
Oct 19	at USU	5	1.0-3	0.0-0	0	0-0	3	0-0	0
Oct 26	at CSU								
Nov 2	WYO								
Nov 9	at SDSU								
Nov 16	WSU								
Nov 30	at HAW								
TOTAL		41	1.0-3	0.0-0	0	0-0	10	0-0	0
CAREER		51	2.5-9	0.0-0	0	0-0	11	0-0	0
	ian Combs								
2020 Date	Opponent	ткі	TEL-Vde	Sack-Vde	FF	FR.Vde	PRII	INT-ude	тр
Oct 24	at CSU	1112	112 103		Con		100	111 945	10
Oct 31	SJSU	10	0.0-0	0.0-0	0	0-0	0	0-0	0
Nov 7	at HAW	7	0.0-0	0.0-0	0	0-0	0	0-0	0
		7							
Nov 14	NEV		0.0-0	0.0-0	0	0-0	0	0-0	0
Nov 20	at AFA	5	0.0-0	0.0-0	0	0-0	0	0-0	0
Nov 26	at USU	7	0.0-0	0.0-0	1	0-0	0	0-0	0
Dec 5	WYO	3	0.0-0	0.0-0	0	0-0	1	0-0	0
Dec 12	FS	12	0.5-1	0.5-1	0	0-0	0	0-0	0
TOTAL		51	0.5-1	0.5-1	1	0-0	1	0-0	0
2021									
Date	Opponent	TKL	TFL-Yds	Sack-Yds	FF	FR-Yds	PBU	INT-yds	TD
Sept 2	HBU	12	0.5-0	0.0-0	1	0-0	1	1-1	0
Sept. 11	NMSU	5	0.0-0	0.0-0	0	0-0	0	0-0	0
Sept. 18	at TAMU	11	0.0-0	0.0-0	0	0-0	1	1-0	0
Sept. 10	at UTEP	4	0.0-0	0.0-0	0	0-0	0	0-0	0
•	AFA	7	0.0-0				0		
Oct. 2				0.0-0	0	0-0		0-0	0
Oct. 9	at SDSU	11	0.0-0	0.0-0	0	0-0	0	0-0	0
Oct. 16	CSU	6	0.0-0	0.0-0	0	0-0	0	0-0	0
Oct. 23	at WYO	7	0.0-0	0.0-0	0	0-0	1	0-0	0
Nov. 6	UNLV	5	0.0-0	0.0-0	0	0-0	0	0-0	0
Nov. 13	at FS			Did	Not	Play			
Nov. 20	at BSU	8	1.0-1	0.0-0	0	0-0	1	0-0	0
Nov. 26	USU	5	0.0-0	0.0-0	0	0-0	0	0-0	0
TOTAL		81	1.5-1	0.0-0	1	0-0	4	2-1	0

_						_				
	he l	Jnive	rs	sity	of	Ne	W	Me	Xic	:0
	2022									
TD	Date Sept 3	Opponent MAINE	<u>TKL</u> 4	TFL-Yds 0.0-0	Sack-Yds 0.0-0	<u>FF</u> 0	FR-Yds 0-0	1	<u>INT-yds</u> 0-0	<u>TD</u> 0
0	Sept 9	BSU	11	0.0-0	0.0-0	1	0-0	0	0-0	0
	Sept 17	UTEP	1	0.0-0	0.0-0	0	0-0	0	0-0	0
	Sept 24	at LSU			Did	Not	Play			
0	Sept 30	at UNLV				Not				
0	Oct 8	WYO at NMSU				Not				
0	Oct 15 Oct 22	FS				Not Not				
0	Nov 5	at USU				Not	'			
0	Nov 12	at AFA			Did	Not	Play			
0 0	Nov 18	SDSU					Play			
0	Nov 25 TOTAL	at CSU	15	0.0-0	Did 0.0-0	Not 1	Play 0-0	1	0-0	0
0	IUIAL		15	0.0-0	0.0-0	1	0-0	1	0-0	U
	2023									
TD	Date	Opponent								
0	Sept 2 Sept 9	atTAMU TTU	11	0.0-0	0.0-0 Did	0 Not	0-0 Play	1	0-0	0
0	Sept 3 Sept 16	NMSU	8	1.0-5	0.0-0	1	0-0	0	0-0	0
0	Sept 23	at UMASS	14	1.0-1	0.0-0	0	0-0	0	0-0	0
0 0	Sept 30	at WYO	9	1.0-2	0.0-0	0	0-0	0	0-0	0
0	Oct 14	SJSU	4	0.0-0	0.0-0	0	0-0	0	0-0	0
0	Oct 21 Oct 28	HAW at NEV					Play Play			
0	Nov 4	UNLV					Play			
0	Nov 11	at BSU					Play			
0 0	Nov 18	at FS					Play			
0	Nov 24	USU					Play		• •	•
0	TOTAL		46	3.0-8	0.0-0	1	0-0	1	0-0	0
	2024									
тп	Date	Opponent	TKL	TFL-Yds	Sack-Yds	FF	FR-Yds	PBU	INT-yds	TD
<u>TD</u> 0	Aug 24	MONT ST					Play			
0	Aug 31 Sept 14	at ARIZ at AUB					Play Play			
0	Sept 14 Sept 21	FS					Play			
0	Sept 28	at NMSU					Play			
0 0	Oct 12	AFA			Did	Not	Play			
0	Oct 19	at USU			Did	Not	Play			
-	Oct 26 Nov 2	at CSU WYO								
	Nov 9	at SDSU								
	Nov 16	WSU								
	Nov 30	at HAW								
0	TOTAL CAREER		0 193	0.0-0 5.0-10	0.0-0 0.5-1	0 3	0-0 0-0	0 6	0-0 2-1	0 0
0	CAREER		193	5.0-10	0.5-1	3	0-0	0	2-1	U
	#18 - Can									
	2020 (Tex		T 1/1		C I. V-I-				INT	-
TD	Date Sept 12	Opponent HCU	<u>1KL</u> 3	0.5-2	Sack-Yds 0.0-0	0	0-0	0	<u>INT-yds</u> 0-0	<u>TD</u> 0
	Sept 26	TEX	0	0.0-0	0.0-0	0	0-0	0	0-0	0
0 0	Oct 3	at KSTATE	0	0.0-0	0.0-0	0	0-0	0	0-0	0
0	Oct 10	at IAST	0	0.0-0	0.0-0	0	0-0	0	0-0	0
0	Oct 24	WVU					Play			
0	Oct 31 Nov 7	OKLA at TCU	0	0.0-0	Did 0.0-0	Not 0	Play 0-0	0	0-0	0
0	Nov 14	BAY	0	0.0-0	0.0-0	0	0-0	0	0-0	0
0	Nov 28	at OSU			Did	Not	Play	-	-	
0	Dec 5	KAN					Play	c		
	TOTAL		3	0.5-2	0.0-0	0	0-0	0	0-0	0
TD	2021 (Te	xas Tech)								
0 0	Date	Opponent	TKL	TFL-Yds				PBU	INT-yds	TD
0	Sept 4	vs HOU					Play			
0	Sept 10	SFA	0	000			Play	0	0.0	0
0	Sept 18 Sept 25	FIU at TEX	0	0.0-0	0.0-0 Did	0 Not	0-0 Play	0	0-0	0
0	Oct 2	at WVU	0	0.0-0	0.0-0	0	0-0	0	0-0	0
0 0	Oct 9	TCU		-	Did	Not	Play			
0	Oct 16	at KAN					Play			
ĩ	Oct 23	KSTATE	0	0.0-0	0.0-0	0	0-0	0	0-0	0
0	Oct 30 Nov 13	at OKLA IAST	0	0.0-0	0.0-0 Did	0 Not	0-0 Play	0	0-0	0
0	Nov 15	OSU	0	0.0-0	0.0-0	0	0-0	0	0-0	0
0	Nov 27	at BAY	0	0.0-0	0.0-0	0	0-0	0	0-0	0
	Dec 28	vs. MISS ST	0	0.0-0	0.0-0	0	0-0	0	0-0	0
	TOTAL		1	0.0-0	0.0-0	0	0-0	0	0-0	0

3	NEEE	ns.	IIIE	ROI	त/{	5-	60	REEP	GAM	F:RV:	FØ	me							'ho l	Jnive			of.	No	W/	Me	V.H	~
/_	בתבע		JUG	Ľų	9 <i>11</i> P	ש ע	9,1	//99/	_		'1,1	ЩЗ								el Williams	318	lly		ЛЕ	W	ME	2.11	9
•	xas Tech)	T 1/1		Carali Mala				NT	2020 (Pi	vante Royal ttsburgh)									2024	er williams								
Date Sept 3	Opponent MUR ST	TKL	TEL-YOS		d Not		PBU	INT-YOS TL	Date	Opponent	TKL	TFL-Yds	Sack-Yds	FF FF	-Yds I	PBU IN	T-yds	TD	Date	Opponent MONT ST	<u>TKL</u> 2	TFL-Yds 0.0-0	Sack-Yds 0.0-0	FF 0	FR-Yds 0-0	PBU 0	<u>INT-yd</u> 0-0	ds 1
Sept 10	HOU				d Not	'			Sept 12					Not Pla	,				Aug 24 Aug 31	at ARIZ	1	0.0-0	0.0-0	0	0-0	0	0-0	
ept 17	at NCST				d Not				Sept 19 Sept 26					Not Pla Not Pla					Sept 14		2	0.0-0	0.0-0	1	0-0	0	0-0	
ept 24	TEX				d Not				Oct 3	NCST				Not Pla						FS	5	0.0-0	0.0-0	0	0-0	0	0-0	
Oct 1 Oct 8	at KSTATE at OSU				d Not d Not				Oct 10	at BC				Not Pla						at NMSU	4	0.0-0	0.0-0	0	0-0	1	0-0	
)ct 22	WVU				d Not				Oct 17	at MIAMI				Not Pla					Oct 12 Oct 19	AFA at USU	3 6	0.0-0 0.0-0	0.0-0 0.0-0	0 0	0-0 0-0	0 1	0-0 0-0	
Oct 29	BAY			Dic	d Not	Play			Oct 24 Nov 7	ND at FSU	0	0.0-0	Did 0.0-0	Not Pla	,	0	0-0	0	Oct 26	at CSU	Ū	0.0 0	0.0 0	Ŭ	00	-	00	
Nov 5	at TCU				d Not				Nov 21	VTU	U	0.0-0		Not Pla		0	0-0	0	Nov 2	WYO								
Nov 12 Nov 19	KAN at IAST				d Not d Not				Nov 28	at CLEM	0	0.0-0	0.0-0		,)-0	0	0-0	0	Nov 9	at SDSU								
NOV 19	OKLA	0	0.0-0	0.0-0	0	0-0	0	0-0 0	Dec 10	at GTECH			Did	Not Pla	y				Nov 16 Nov 30	WSU at HAW								
Dec 28	vs OLE MISS		0.0-0	0.0-0	0	0-0	0	0-0 0	TOTAL		0	0.0-0	0.0-0	0 (0-0	3	0-0	0	TOTAL	dl HAVV	23	0.0-0	0.0-0	1	0-0	2	0-0	
OTAL		0	0.0-0	0.0-0	0	0-0	0	0-0 0	2021 (Bi	ttsburgh)														-		-		
077 /Ta	vaa Tash)								Date	Opponent	TKL	TFL-Yds	Sack-Yds	FF FR	-Yds I	PBU IN	T-yds	TD		on Smith								
Date	xas Tech) Opponent	ткі	TFI -Yds	Sack-Yds	FF	FR-Yds	PRU	INT-yds TE	Sept 4	UMASS	0	0.0-0	0.0-0		0-0			0	2023 Date	Opponent	ти		Sack-Yds		ED_Vdc	DRIL	INT-vd	- 1
ept 2	at WYO	0	0.0-0	0.0-0	0	0-0	0	0-0 0	Sept 11	at TENN				Not Pla					Sept 2	atTAMU	0	0.0-0	0.0-0	0	0-0	0	0-0	12 1
Sept 9	ORE	0	0.0-0	0.0-0	0	0-0	0	0-0 0	Cont 2E	WMU UNH	1	0.0-0	Did 0.0-0	Not Pla	y)-0	0	0-0	0	Sept 9	TTU	2	0.0-0	0.0-0	0	0-0	1	0-0	
Sept 16	TARL ST	2	0.0-0	0.0-0	0	0-0	0	0-0 0	Oct 2	at GTU	1	0.0-0		Not Pla		0	0-0	0		NMSU	0	0.0-0	0.0-0	0	0-0	0	0-0	
Sept 23 Sept 30	at WVU HOU	2 0	0.0-0 0.0-0	0.0-0 0.0-0	0 0	0-0 0-0	0 0	0-0 0 0-0 0	Oct 16	at VTU				Not Pla	,				Sept 23	at UMASS	0	0.0-0	0.0-0	0	0-0	1	0-0	
Dct 7	at BAY	1	0.0-0	0.0-0	0	0-0	0	0-0 0	Oct 23	CLEM			Did	Not Pla	y y				Sept 30 Oct 14	at WYO SJSU	6 0	0.0-0 0.0-0	0.0-0 0.0-0	0 0	0-0 0-0	0 0	0-0 0-0	
Oct 14	KSTATE	0	0.0-0	0.0-0	0	0-0	0	0-0 0		MIAMI		0.0.0		Not Pla		•			Oct 21	HAW	0	0.0-0	0.0-0	0	0-0	0	0-0	
Oct 21	at BYU	1	0.0-0	0.0-0	0	0-0	0	0-0 0	Nov 11	at DUKE UNC	1	0.0-0	0.0-0 Did	0 (Not Pla)-0 v	0	0-0	0	Oct 28	at NEV				l Not F	'			
lov 2 lov 11	TCU at KAN	1 0	0.0-0 0.0-0	0.0-0 0.0-0	0 0	0-0 0-0	0 0	0-0 0 0-0 0	Nov 20	UVA				Not Pla	<i>'</i>				Nov 4	UNLV	0	0.0-0	0.0-0	0 0	0-0	0 1	0-0	
lov 11	UCF	0	0.0-0	0.0-0	0	0-0	0	0-0 0	Nov 27	at 'CUSE	1	0.0-0	0.0-0	0 0)-0	0	0-0	0	Nov 11 Nov 18	at BSU at FS	1 1	0.0-0 0.0-0	0.0-0 0.0-0	0	0-0 0-0	0	0-0 0-0	
Nov 24	at TEXAS	0	0.0-0	0.0-0	0	0-0	0	0-0 0	Dec 4	vs WF	0	0.0-0	0.0-0		0-0			0	Nov 24	USU	2	0.0-0	0.0-0	0	0-0	Ő	0-0	
Dec 16	CAL	0	0.0-0	0.0-0	0	0-0	0	0-0 0		vs MSU	0 3	0.0-0	0.0-0)-0)-0			0 0	TOTAL		12	0.0-0	0.0-0	0	0-0	2	0-0	
otal		7	0.0-0	0.0-0	0	0-0	0	0-0 0	TOTAL		3	0.0-0	0.0-0	0 0	J-U	U	0-0	U										
2024									2022 (Pi	ttsburgh)									2024 Date	Opponent	ткі	TFI -Yds	Sack-Vds	FF	FR-Yds	PRII	INT-vd	ic 1
Date	Opponent	TKL	TFL-Yds	Sack-Yds	5 FF	FR-Yds	PBU	INT-yds TE		Opponent							-	_	Aug 24	MONT ST	INE	11 6-103		Not F		100	in i - yu	13 1
Aug 24	MONT ST	4	0.0-0	0.0-0	0	0-0	0	0-0 0		WVU	0	0.0-0	0.0-0		0-0	0	0-0	0	Aug 31	at ARIZ				Not F	'			
ug 31	at ARIZ	1	0.0-0	0.0-0	0	0-0	0	0-0 0	C 147	TENN at WMU				Not Pla Not Pla	,					at AUB				l Not F	'			
ept 14 ept 21	at AUB	0 0	0.0-0 0.0-0	0.0-0 0.0-0	0 0	0-0 0-0	0 0	0-0 0 0-0 0	c	URI	1	0.0-0	0.0-0	0 (0	0-0	0	Sept 21	FS at NMSU	0	0.0-0	0.0-0	0 I Not I	0-0	0	0-0	
ept 21	at NMSU	U	0.0-0		d Not		U	0-0 0	Oct 1	GTU				Not Pla					Sept 28 Oct 12	AFA	0	0.0-0	0.0-0	l Not F 0	0-0	0	0-0	(
Oct 12	AFA	4	1.0-1	0.0-0	0	0-0	0	0-0 0	Oct 8	VTU				Not Pla					Oct 19	at USU	0	0.0-0	0.0-0	0	0-0	Ő	0-0	(
Oct 19	at USU	3	0.0-0	0.0-0	0	0-0	1	0-0 0		at L'VILLE				Not Pla					Oct 26	at CSU								
Oct 26	at CSU WYO								Oct 29 Nov 5	at UNC 'CUSE				Not Pla Not Pla					Nov 2	WYO								
Nov 2 Nov 9	at SDSU								Nov 12	at UVA				Not Pla					Nov 9 Nov 16	at SDSU WSU								
Nov 16	WSU								Nov 19	DUKE	0	0.0-0	0.0-0	0 0)-0	0	0-0	0	Nov 30	at HAW								
Nov 30	at HAW								Nov 26	at MIAMI	0	0.0-0	0.0-0		0-0	0	0-0	0	TOTAL		0	0.0-0	0.0-0	0	0-0	0	0-0	
OTAL			1.0-1		0	0-0	1	0-0 0	Dec 30 TOTAL	vs UCLA	1	000	Did 0.0-0	Not Pla	'	•	0-0	0	CAREER		12	0.0-0	0.0-0	0	0-0	0	0-0	
TU CAR	EER (28 gms)		0.5-2 1.5-3	0.0-0 0.0-0	0	0-0 0-0	0 1	0-0 0 0-0 0			1	0.0-0	0.0-0	0 0	J-U	U	0-0	0	#32 - Sky	lar Cook								
		25	1.5-5	0.0-0	Ű	0-0	-	0-0 0		ttsburgh)									#32 - 3ky 2024									
‡20 - De	reck Moore								Date	Opponent									Date	Opponent	TKL	TFL-Yds	Sack-Yds	FF	FR-Yds	PBU	INT-yd	is T
2023									Sept 2	WOFF	0	0.0-0	0.0-0)-0			0	0	MONT ST	1	0.0-0	0.0-0	0	0-0	0	0-0	
Date Sept 2	Opponent atTAMU	IKL	iFL-Yds		s FF d Not		PBU	ini-yds TE		CINCY at WVU	0 0	0.0-0 0.0-0	0.0-0 0.0-0)-0)-0			0 0	Aug 31 Sept 14		1	0.0-0	0.0-0 Dic	0 I Not F	0-0	0	0-0	
ept 2 lept 9	TTU				d Not	'			Sept 10		0	0.0-0	0.0-0)-0			0	Sept 14 Sept 21					I NOT F				
	NMSU				d Not				Sept 30		1	0.0-0	0.0-0		0-0			0	Sept 28	at NMSU				Not F				
	at UMASS	1	0.0-0	0.0-0	0	0-0	0	0-0 0	Oct 14	L'VILLE	0	0.0-0	0.0-0		0-0			0		AFA		0 0 -		Not F		-	<u> </u>	
Sept 30 Oct 14	at WYO SJSU	0 0	0.0-0 0.0-0	0.0-0 0.0-0	0 0	0-0 0-0	0 0	0-0 0 0-0 0		at WFU at UND	0 0	0.0-0 0.0-0	0.0-0 0.0-0)-0)-0			0 0	Oct 19 Oct 26	at USU at CSU	0	0.0-0	0.0-0	0	0-0	0	0-0	
Oct 14 Oct 21	HAW	7	0.0-0	0.0-0	0	0-0	0	0-0 0		FSUO	0	0.0-0	0.0-0)-0)-0			0	Nov 2	WYO								
Oct 28	at NEV	10	0.0-0	0.0-0	0	0-0	0	0-0 0		vs. 'CUSE				Not Pla				-	Nov 9	at SDSU								
Nov 4	UNLV	8	0.0-0	0.0-0	0	0-0	0	0-0 0		BC	0	0.0-0	0.0-0	0 0)-0			0	Nov 16	WSU								
Nov 11	at BSU	8	0.0-0	0.0-0	0	0-0	1	0-0 0		at DUKE	0	0.0-0	0.0-0		0-0			0	Nov 30	at HAW	-	 -		-		-	<u>.</u>	
Nov 18 Nov 24	at FS USU	3 12	0.0-0 0.0-0	0.0-0 0.0-0	0 0	0-0 0-0	0 0	0-0 0 0-0 0			1	0.0-0	0.0-0	0 0	0-0	0	0-0	0	TOTAL		2	0.0-0	0.0-0	0	0-0	0	0-0	
OTAL	000	49	0.0-0 0.0-0	0.0-0 0.0-0	0	0-0 0-0	0	0-0 0 0-0 0											#36 - Hu	nter Wiggins	;							
									Date	Opponent	TKL	TFL-Yds	Sack-Yds	FF FF	-Yds I	PBU IN	T-yds	TD	2023									
2024									Aug 24	MONT ST				Not Pla	<i>'</i>				Date	Opponent	TKL	TFL-Yds				PBU	INT-yd	ls 1
Date	Opponent									at ARIZ				Not Pla					Sept 2	atTAMU	~			Not F	'	0		
Aug 24 Aug 31	MONT ST at ARIZ	1 1	0.0-0 0.0-0	0.0-0 0.0-0	0 0	0-0 0-0	0 0	0-0 0 0-0 0		at AUB FS				Not Pla Not Pla					Sept 9 Sept 16	TTU NMSU	0 0	0.0-0 0.0-0	0.0-0 0.0-0	0 0	0-0 0-0	0 0	0-0 0-0	
	at AUB	4	0.0-0	0.0-0	0	0-0	0	0-0 0		at NMSU				Not Pla						at UMASS	2	0.0-0	0.0-0	0	0-0	0	0-0	
Sept 21		0	0.0-0	0.0-0	0	0-0	0	0-0 0	Oct 12	AFA			Did	Not Pla	y				Sept 30		0	0.0-0	0.0-0	0	0-0	0	0-0	
Sept 28	at NMSU	2	0.0-0	0.0-0	0	0-0	0	0-0 0		at USU	1	0.0-0	0.0-0	0 0	0-0	0	0-0	0	Oct 14	SJSU	0	0.0-0	0.0-0	0	0-0	0	0-0	
	AFA	1	0.0-0	0.0-0	0	0-0	0	0-0 0		at CSU									Oct 21	HAW	0	0.0-0	0.0-0	0	0-0	0	0-0	
	at USU	5	0.0-0	0.0-0	0	0-0	0	0-0 0	Nov 2 Nov 9	WYO at SDSU									Oct 28 Nov 4	at NEV UNLV	1 0	0.0-0 0.0-0	0.0-0 0.0-0	0 0	0-0 0-0	0 0	0-0 0-0	
Oct 12 Oct 19 Oct 26										WSU										at BSU	1	0.0-0	0.0-0	0	0-0	0 1	0-0 0-0	
Oct 19 Oct 26	at CSU WYO									2 -											-	J.U U	J.U U	~	50	-	50	
Oct 19	at CSU WYO at SDSU								Nov 30	at HAW									Nov 18	at FS	1	0.0-0	0.0-0	0	0-0	0	0-0	
Oct 19 Oct 26 Nov 2 Nov 9 Nov 16	WYO at SDSU WSU								TOTAL		1	0.0-0	0.0-0		0-0			0	Nov 24	at FS USU	0	0.0-0	0.0-0	0	0-0	0	0-0	
Oct 19 Oct 26 Nov 2	WYO at SDSU	14	0.0-0	0.0-0	0	0-0	0	0-0 0	TOTAL PITT CAR	EER (23 gms)	1 5 6	0.0-0 0.0-0 0.0-0	0.0-0 0.0-0 0.0-0	0 0)-0)-0)-0	0	0-0	0 0 0										

INFEENSIVE ROCKS TO ORFER GOME RY GOME

57	Deee						a			-									_	
V/-	<u>للقال</u>	<u> 5</u>	IVE	BHL	<i>¶</i> /}	5-	<u>4</u> ;	lite	Ш	<u>יווו: ח</u>	EBH	<u>קי</u>	ШЗ	_						The University of New Mexico
2024	Onnonont	TVI		Coole Velo			DDU		TD	2023 (TC	- /	T 1/1		Cool: Vela			DDU	INIT usia	TD	2022 (TCU)
Date Aug 24	Opponent MONT ST	IKL	TFL-YOS		d Not		PBU	<u>IN I-yas</u>	U	Date Sept 2	Opponent at CSU	0	0.0-0	0.0-0	<u>0</u>	0-0	0	0-0	0	Date Opponent TKL TFL-Yds Sack-Yds FF FR-Yds PBU INT-yds TD Sept 2 at COLO 1 0.0-0 0.0-0 0 0-0 0 </td
Aug 31	at ARIZ	1	0.0-0	0.0-0	0	0-0	0	0-0	0	Sept 9	WISC	0	0.0-0	0.0-0	0	0-0	0	0-0	0	Sept 10 TARLETON 2 0.0-0 0.0-0 0 0-0 0 0-0 0
Sept 14		1	0.0-0	0.0-0	0	0-0	0	0-0	0	Sept 16	NO COLO				d Not	'				Sept 24 at SMU Did Not Play
	FS at NMSU	0 2	0.0-0	0.0-0	0 0	0-0 0-0	0 0	0-0 0-0	0	Sept 23	OSU				d Not					Oct 1 OKLA Did Not Play
Sept 28 Oct 12	AFA	2	0.0-0	0.0-0 Dic	d Not		U	0-0	U	Oct 7 Oct 14	at UCLA ARIZ				d Not d Not					Oct 8 at KAN Did Not Play Oct 15 OKSTATE Did Not Play
Oct 19	at USU				d Not					Oct 21	at OREGON	1			d Not					Oct 22 KSU Did Not Play
Oct 26	at CSU									Oct 28	at ASU				d Not					Oct 29 at WVU Did Not Play
Nov 2 Nov 9	WYO at SDSU									Nov 4	STAN				d Not					Nov 5 TTU Did Not Play
Nov 16	WSU									Nov 11 Nov 17	at CAL COLO				d Not d Not					Nov 12 at TEX Did Not Play Nov 19 at BAY Did Not Play
Nov 30	at HAW									Nov 25	at WASH				d Not					Nov 26 IAST Did Not Play
TOTAL		4	0.0-0	0.0-0	0	0-0	0	0-0	0	TOTAL		0	0.0-0	0.0-0	0	Ó-0	0	0-0	0	Dec 3 vs KSTATE Did Not Play
	minic Tatum									2024										Dec 31 vs MICH Did Not Play Jan 9 vs. UGA Did Not Play
2019 (Ut Date	tah State) Opponent	ткі	TFI -Yds	Sack-Yds	FF	FR-Yds	PBU	INT-vds	TD	Date Aug 24	Opponent MONT ST	<u>TKL</u> 0	TFL-Yds 0.0-0	Sack-Yds 0.0-0	6 FF	FR-Yds 0-0	PBU 0	INT-yds 0-0	<u>TD</u> 0	TOTAL 3 0.0-0 0.0-0 0 0-0 0 0-0 0
Aug 30	at WFU		112 103		d Not		100	intr yus		Aug 31	at ARIZ	1	0.0-0	0.0-0	0	0-0	0	0-0	0	2023 (TCU)
Sept 7	STONY BK	2	0.0-0	0.0-0		0-0	0	0-0	0	Sept 14	at AUB			Dio	d Not	Play				Date Opponent TKL TFL-Yds Sack-Yds FF FR-Yds PBU INT-yds TD
Sept 21	at SDSU				d Not	.,				Sept 21					d Not					Sept 2 COLO Did Not Play
Sept 28 Oct 5	CSU at LSU				d Not d Not					Sept 28 Oct 12	at NMSU AFA				d Not d Not					Sept 9 NICHOLLS Did Not Play Sept 16 at HOU Did Not Play
Oct 19	NEV	0	0.0-0	0.0-0	0	0-0	0	0-0	0	Oct 12 Oct 19	at USU	1	0.0-0	0.0-0	0	0-0	0	0-0	0	Sept 23 SMU Did Not Play
Oct 26	at AFA	1	0.0-0	0.0-0	0	0-0	0	0-0	0	Oct 26	at CSU									Sept 30 WVU Did Not Play
Nov 2	BYU	•			d Not	.,	~		•	Nov 2	WYO									Oct 7 at IAST 1 0.0-0 0.0-0 0 0-0 0 0-0 0
Nov 9 Nov 16	at FS WYO	0	0.0-0	0.0-0 Dic	0 Not	0-0 Play	0	0-0	0	Nov 9 Nov 16	at SDSU WSU									Oct 14 BYU 3 0.0-0 0.0-0 0 0-0 1 0-0 0 Oct 21 at KSU 2 0.0-0 0.0-0 0 0-0 0 0-0 0
Nov 23	BSU	0	0.0-0	0.0-0	0	0-0	0	0-0	0	Nov 30	at HAW									Oct 21 at KSU 2 0.0-0 0.0-0 0 0-0 0 0-0 0 Nov 2 at TTU Did Not Play
Nov 30	at UNM				d Not					TOTAL		2	0.0-0	0.0-0	0	0-0	0	0-0	0	Nov 11 TEX Did Not Play
Dec 20	vs. KENT ST				d Not		_				ER (27 gms)	69	3.0-11	1.0-3	0	0-0	0	0-0	0	Nov 18 BAY Did Not Play
TOTAL		3	0.0-0	0.0-0	0	0-0	0	0-0	0	CAREER	REER (2 gms)		0.0-0 3.0-11	0.0-0 1.0-3	0 0	0-0 0-0	0 0	0-0 0-0	0 0	Nov 24 at OKLA Did Not Play
2020 (Ut	tah State)									CANLEN		/1	3.0-11	1.0-5	U	0-0	U	0-0	U	TOTAL 6 0.0-0 0.0-0 0 0-0 1 0-0 0
Date	Opponent	TKL	TFL-Yds	Sack-Yds	FF	FR-Yds	PBU	INT-yds	TD		mael Burdin	е								2024
Oct 24	at BSU	0	0.0-0	0.0-0	0	0-0	0	0-0	0	2019 (M				e						Date Opponent TKL TFL-Yds Sack-Yds FF FR-Yds PBU INT-yds TD
Oct 31 Nov 5	SDSU at NEV	0 1	0.0-0 0.0-0	0.0-0 0.0-0	0 0	0-0 0-0	0 0	0-0 0-0	0 0	Date Aug 31	Opponent at WYO	IKL	IFL-YOS		d Not		PBU	IN I-yas		Aug 24 MONT ST 1 0.0-0 0.0-0 0 0-0 0 0-0 0 Aug 31 at ARIZ Did Not Play
Nov 14	FS	8	0.5-2	0.0-0	0	0-0	0	0-0	0	Sept 7	WVU				d Not					Aug 31 at ARIZ Did Not Play Sept 14 at AUB Did Not Play
Nov 26	UNM	5	0.0-0	0.0-0	0	0-0	0	0-0	0	Sept 14	SEMO				d Not					Sept 21 FS Did Not Play
Dec 3	AFA	5	0.0-0	0.0-0	0	0-0	0	0-0	0	Sept 21	SOCAR				d Not					Sept 28 at NMSU Did Not Play
TOTAL		19	0.5-2	0.0-0	0	0-0	3	0-0	0	Oct 5 Oct 12	TROY MISS				d Not d Not					Oct 12 AFA Did Not Play Oct 19 at USU Did Not Play
2021 (Ut	tah State)									Oct 12 Oct 19	at VANDY				d Not					Oct 26 at CSU
Date	Opponent	TKL	TFL-Yds	Sack-Yds	FF	FR-Yds	PBU	INT-yds	TD	Oct 26	at KENT				d Not					Nov 2 WYO
Sept 4	at WAZZU	7	0.5-2	0.0-0	0	0-0	0	0-0	0	Nov 9	at UGA				d Not					Nov 9 at SDSU
Sept 10	UND at AFA	6 8	0.0-0 0.0-0	0.0-0 0.0-0	0 0	0-0 0-0	0 0	0-0 0-0	0	Nov 16 Nov 23	FLA TENN				d Not d Not					Nov 16 WSU Nov 30 at HAW
Sept 18 Sept 25		0	0.0-0		d Not		0	0-0	0	Nov 29	at ARK	1	0.0-0	0.0-0	0	0-0	0	0-0	0	TOTAL 1 0.0-0 0.0-0 0 0-0 0 0-0 0
Oct 1	BYU			Dic	d Not	Play				TOTAL		1	0.0-0	0.0-0	0	0-0	0	0-0	0	MIZZOU CAREER (14 gms)14 0.0-0 0.0-0 0 0-0 3 0-0 0
Oct 16	at UNLV				d Not	'				2020 /2 -										TCU CAREER (5 gms) 9 0.0-0 0.0-0 0 0-0 1 0-0 0
Oct 22 Oct 30	CSU HAW				d Not d Not					2020 (M Date	issouri) Opponent	ткі	TEL-Vde	Sack-Vde	FF	FR-Vde	PRII	INT-vde	тр	CAREER 24 0.0-0 0.0-0 0 0-0 4 0-0 0
Nov 6	at NMSU				d Not					Sept 26		0	0.0-0	0.0-0	0	0-0	0	0-0	0	
Nov 13	at SJSU			Dic	d Not	Play				Oct 3	at TENN	1	0.0-0	0.0-0	0	0-0	1	0-0	0	
Nov 20	WYO				d Not	'				Oct 10	LSU	1	0.0-0	0.0-0	0	0-0	2	0-0	0	
Nov 26 Dec 4	at UNM at SDSU				d Not					Oct 24 Oct 31	KENT at FLA	1 1	0.0-0 0.0-0	0.0-0 0.0-0	0 0	0-0 0-0	0 0	0-0 0-0	0 0	
Dec 4 Dec 18					d Not d Not					Nov 21	at SOCAR	T	0.0-0		d Not		U	0-0	U	
TOTAL		21	0.5-2			0-0	0	0-0	0	Nov 28	VANDY	1	0.0-0	0.0-0	0	0-0	0	0-0	0	
										Dec 5	at ARK	1	0.0-0	0.0-0	0	0-0	0	0-0	0	
•	tah State)	T 1/1	TEL Vela	Coole Vela			ווחח		TD	Dec 12	at UGA	3	0.0-0	0.0-0	0 tote for	0-0	0	0-0	0	
Date Aug 27	Opponent UCONN	0	0.0-0	0.0-0	0	0-0	0	0-0	0	Dec 19 TOTAL	at MISSST	9	0.0-0	0.0-0	d Not 0	0-0	3	0-0	0	
Sept 3	at BAMA	1	0.0-0	0.0-0	0	0-0	0	0-0	0			-			-		-		-	
Sept 10	WEBER ST	1	0.0-0	0.0-0	0	0-0	0	0-0	0	2021 (M	•									
Sept 24		2	2.0-7	1.0-3	0	0-0	0	0-0	0	Date	Opponent									
Sept 29 Oct 8	at BYU AFA	0 4	0.0-0 0.0-0	0.0-0 0.0-0	0 0	0-0 0-0	0 0	0-0 0-0	0 0	Sept 4 Sept 11	CMU at KENT	1 1	0.0-0 0.0-0	0.0-0 0.0-0	0 0	0-0 0-0	0 0	0-0 0-0	0 0	
Oct 15	at CSU	1	0.0-0	0.0-0	0	0-0	0	0-0	0	Sept 18	SEMO	1	0.0-0	0.0-0	0	0-0	0	0-0	0	
Oct 22	at WYO	0	0.0-0	0.0-0	0	0-0	0	0-0	0		at BC	1	0.0-0	0.0-0	0	0-0	0	0-0	0	
Nov 5	UNM	6	0.0-0	0.0-0	0	0-0	0	0-0	0	Oct 2	TENN	2	0.0.0		d Not		0	0.0	0	
Nov 12 Nov 19	at HAW SJSU	3 1	0.0-0 0.0-0	0.0-0 0.0-0	0 0	0-0 0-0	0 0	0-0 0-0	0 0	Oct 9 Oct 16	UNT TAMU	3	0.0-0	0.0-0 Dic	0 d Not	0-0 Plav	0	0-0	0	
Nov 15		4	0.0-0	0.0-0	0	0-0	0	0-0	0	Oct 30	at VANDY				d Not					
Dec 27	vs MEM	3	0.0-0	0.0-0	0	0-0	0	0-0	0	Nov 6	at UGA				d Not					
TOTAL		26	2.0-7	1.0-3	0	0-0	0	0-0	0	Nov 13 Nov 20	SOCAR				d Not d Not					

Did Not Play

Did Not רוש, Did Not Play **0 0-**(

1 0.0-0 0.0-0 0 0-0 0 0-0 0

Nov 20 FLA

Nov 26 at ARK

Dec 22 vs ARMY TOTAL

EDGE - CAREER GAMEBY-GAME

#9 - Gabriel Lopez 2020 (WASHINGTON STATE) Date Opponent TKL TFL-Yds Sack-Yds FF FR-Yds PBU INT-yds TD Nov 7 at OSU 0 0.0-0 0.0-0 0 0-0 0 0-0 0 Nov 14 OREGON 0 0.0-0 0.0-0 0 0-0 Nov 21 at STAN Canceled Nov 27 WASH Canceled Dec 6 at USC 0 0.0-0 0.0-0 0 0-0 0 0-0 0 Dec 12 CAL Canceled Dec 19 at UTAH 0 0.0-0 0.0-0 0 0-0 0 0-0 0 TOTAL 0 0.0-0 0.0-0 0 0-0 0 0-0 0

2021 (WASHINGTON STATE)

Date	Opponent	TKL	TFL-Yds	Sack-Yds	FF	FR-Yds	PBU	INT-yds	TD	
Sept 4	USU			Did	Not	Play				
Sept 11	PORTST			Did	Not	Play				
Sept 18	USC			Did	Not	Play				
Sept 25	at UTAH			Did	Not	Play				
Oct 2	at CAL			Did	Not	Play				
Oct 9	OSU			Did	Not	Play				
Oct 16	STAN	0	0.0-0	0.0-0	0	0-0	0	0-0	0	
Oct 23	BYU			Did	Not	Play				
Oct 30	at ASU	0	0.0-0	0.0-0	0	0-0	0	0-0	0	
Nov 13	at UO	0	0.0-0	0.0-0	0	0-0	0	0-0	0	
Nov 19	AZ	0	0.0-0	0.0-0	0	0-0	0	0-0	0	
Nov 26	at WASH			Did	Not	Play				
Dec 31	vs. CMU			Did	Not	Play				
TOTAL		0	0.0-0	0.0-0	0	0-0	0	0-0	0	

2022 (WASHINGTON STATE)

Date	ASHINGTON Opponent		•	Sack-Yds	FF	FR-Yds	PBU	INT-yds	TD
Sept 3	IDAHO					Play			
Sept 9	at WISC					Play			
Sept 17	CSU	1	0.0-0	0.0-0	0	0-0	0	0-0	0
Sept 24	UO			Did	Not	Play			
Sept 30	CAL	0	0.0-0	0.0-0	0	0-0	0	0-0	0
Oct 8	at USC					Plav			
Oct 15	at OSU					Play			
Oct 22	UTAH					Play			
Nov 5	at STAN	0	0.0-0	0.0-0	0	0-0	0	0-0	0
Nov 12	ASU	Ũ	0.0 0			Play	Ũ		Ũ
Nov 19	at AZ					Play			
Nov 26	WASH					Play			
Dec 17	FS					Plav			
TOTAL	15	1	0.0-0	0.0-0	0	0-0	0	0-0	0
2023									
Date	Opponent	ткі	TFI -Yds	Sack-Yds	FF	FR-Yds	PRII	INT-yds	TD
Sept 2	atTAMU	1	0.0-0	0.0-0	0	0-0	0	0-0	0
Sept 9	TTU	2	0.0-0	0.0-0	0	1-0	0	0-0	0
Sept 16	NMSU	2	0.0-0	0.0-0	0	0-0	0	0-0	Ő
Sept 23	at UMASS	2	1.0-2	0.0-0	0	0-0	0	0-0	0
Sept 30	at WYO	0	0.0-0	0.0-0	0	0-0	0	0-0	0
Oct 14	SJSU	2	0.0-0	0.0-0	0	0-0	0	0-0	0
Oct 21	HAW	3	1.0-9	1.0-9	1	0-0	0	0-0	Ő
Oct 28	at NEV	3	0.5-0	0.0-0	0	0-0	0	0-0	0
Nov 4	UNLV	3	0.0-0	0.0-0	0	0-0	0	0-0	Ő
Nov 11	at BSU	3	0.5-1	0.0-0	0	0-0	1	0-0	0
Nov 18	at FS	0	0.0-0	0.0-0	0	0-0	1	0-0	0
Nov 24	USU	5	1.0-6	1.0-6	0	0-0	0	0-0	Ő
TOTAL	000	22	4.0-18	2.0-15	1	1-0	2	0-0	Ő
2024									
2024 Date	Opponent	TKL	TFL-Yds	Sack-Yds	FF	FR-Yds	PBU	INT-yds	TD
Aug 24	MONT ST	4	2.0-4	1.0-3	1	0-0	0	0-0	0
Aug 31	at ARIZ	2	0.0-0	0.0-0	0	0-0	1	0-0	0
Sept 14	at AUB	1	0.0-0	0.0-0	0	1-0	0	0-0	0
Sept 21	FS	4	0.0-0	0.0-0	0	0-0	0	0-0	0
Sept 28	at NMSU			Did	Not	Play			
Oct 12	AFA					Play			
Oct 19	at USU					Play			
Oct 26	at CSU					,			
Nov 2	WYO								
Nov 9	at SDSU								
Nov 16	WSU								
Nov 30	at HAW								
TOTAL		11	0.0-0	0.0-0	1	1-0	1	0-0	0
WSU CAR	REER (11 gm	s) 1	0.0-0	0.0-0	0	0-0	0	0-0	0
CAREER		34	6.0-22	3.0-18	2	2-0	3	0-0	0

									1
	iki Olorunfur	nmi							
	eber State)								!
Date	Opponent								
Sept 2	at UTAH	1	0.0-0	0.0-0	0	0-0	0	0-0	0
Sept 11	at DIXIE ST	1	0.0-0	0.0-0	0	0-0	0	0-0	0
Sept 18	JMU	0	0.0-0	0.0-0	0	0-0	0	0-0	0
Sept 25	UCD	0	0.0-0	0.0-0	0	0-0	0	0-0	0
Oct 2	at CP	1	0.5-3	0.5-3	0	0-0	0	0-0	0
Oct 15	MONT ST	0	0.0-0	0.0-0	0	0-0	0	0-0	0
Oct 23	at EWU	1	0.0-0	0.0-0	0	0-0	0	0-0	0
Oct 30	at IDST	2	0.0-0	0.0-0	0	0-0	0	0-0	0
Nov 6	PSU	1	0.0-0	0.0-0	0	0-0	0	0-0	0
Nov 13	at SUU	1	0.5-3	0.5-3	0	0-0	1	0-0	0
Nov 20	NO COLO	3	2.0-2	0.0-0	0	0-0	0	0-0	0
TOTAL		11	3.0-8	1.0-6	0	0-0	1	0-0	0
									· ·
2022 (W	eber State)								
Date	Opponent	TKL	TFL-Yds				PBU	INT-yds	
Sept 1	WOU					Play			
Sept 10	at USU			Did	Not	Play			
Sept 17	UTAH TECH			Did	Not	Play			
Sept 24	at UCD			Did	Not	Play			
Oct 8	EWU			Did	Not	Play			
Oct 15	at PSU			Did	Not	Play			
Oct 22	at MONT ST	Г		Did	Not	Play			
Oct 29	MONT			Did	Not	Play			
Nov 5	SAC ST	2	0.0-0	0.0-0	0	0-0	0	0-0	0
Nov 12	IDST					Play			
Nov 19	at NAU	1	0.0-0	0.0-0	0	0-0	0	0-0	0
Nov 26	NODAK	-	0.0 0			Play	Ũ	00	Ŭ
Dec 3	at MONT ST	т 2	1.0-9	1.0-9	0	0-0	0	0-0	0
TOTAL		5	1.0-9	1.0-9	0	0-0	Ő	0-0	ŏ .
IUIAL		5	1.0-5	1.0-5	U	0-0	U	0-0	۰ I
2023 (W	eber State)								
Date	Opponent	ти		Sack Vdc	55	ED_Vdc	DRII	INT_vdc	
Aug 31	CWU	2	0.0-0	0.0-0	0	0-0	1	0-0	0
Sept 9	at UNI	1	0.0-0	0.0-0	0	0-0	0	0-0	0
Sept 16	at UTAH	1	0.0 0			Play	0	00	Ŭ.
Sept 10	MONT ST					Play			
Sept 30	at NO COLC)				Play			
Oct 7	NAU					Play			
Oct 14	UCD					Play			
Oct 21	at EWU					Play			
Nov 4	at IDST					Play			
Nov 11	IDAHO					Play			
Nov 18	at CP			Did	Not	Play			
TOTAL		3	0.0-0	0.0-0	0	0-0	1	0-0	0
2024	_								_
Date	Opponent							INT-yds	
Aug 24	MONT ST	3	0.0-0	0.0-0	0	0-0	0	0-0	0
Aug 31	at ARIZ	0	0.0-0	0.0-0	0	0-0	0	0-0	0
Sept 14	at AUB	0	0.0-0	0.0-0	0	0-0	0	0-0	0
Sept 21	FS	1	0.0-0	0.0-0	0	0-0	0	0-0	0
Sept 28	at NMSU	2	0.0-0	0.0-0	0	0-0	1	0-0	0
Oct 12	AFA	2	0.0-0	0.0-0	0	0-0	0	0-0	0
Oct 19	at USU	1	0.0-0	0.0-0	0	0-0	0	0-0	0
Oct 26	at CSU								
Nov 2	WYO								
Nov 9	at SDSU								
Nov 16	WSU								
Nov 30	at HAW								
TOTAL		9	0.0-0	0.0-0	0	0-0	1	0-0	0
WSU TO	TALS (16 gms	i) 19	4.0-17	2.0-15	0	0-0	2	0-0	0
CAREER		28	4.0-17	2.0-15	0	0-0	3	0-0	0
#31 - Lar	don William	IS							
2023									
Date	Opponent	TKL	TFL-Yds	Sack-Yds	FF	FR-Yds	PBU	INT-yds	TD
Sept 2	atTAMU					Play			
Sept 9	TTU	0	0.0-0	0.0-0	0	0-0	0	0-0	0
Sept 16	NMSU	0	0.0-0	0.0-0	Ő	0-0	0	0-0	0
Sept 10 Sept 23		2				Play	Ũ	- •	Ŭ
Sept 30	at WYO	0	0.0-0	0.0-0	0	0-0	0	0-0	0
Oct 14	SJSU	0	0.0-0	0.0-0	0	0-0	0	0-0	0
Oct 21	HAW	0	0.0-0	0.0-0	0	0-0	0	0-0	0
Oct 21	at NEV	0	0.0-0	0.0-0	0	0-0	0	0-0	0

The University of New Mexico

2024									
Date	Opponent	TKL	TFL-Yds				PBU	INT-yds	TD
Aug 24	MONT ST			Did	Not	Play			
Aug 31	at ARIZ					Play			
Sept 14	at AUB			Did	Not	Play			
Sept 21	FS			Did	Not	Play			
Sept 28	at NMSU			Did	Not	Play			
Oct 12	AFA					Play			
Oct 19	at USU			Did	Not	Play			
Oct 26	at CSU								
Nov 2	WYO								
Nov 9	at SDSU								
Nov 16	WSU								
Nov 30	at HAW								
TOTAL		0	0.0-0	0.0-0	0	0-0	0	0-0	0
CAREER		1	0.0-0	0.0-0	0	0-0	0	0-0	0
	toineo Harris	, Jr.							
Date	diana State) Opponent	ти	TEL Vda	Sack Vdc		ED Vdc	ווסח	INT vdc	то
Sept 1	NORTH ALA		0.0-0	0.0-0	0	0-0	1	0-0	0
Sept 1 Sept 10	at PURDUE	3	0.0-0	0.0-0	0	0-0	0	0-0	0
Sept 10 Sept 17	MONT	э	0.0-0		-	Play	0	0-0	U
Oct 1	at UNI					Play			
Oct 8	NDSU	0	0.0-0	0.0-0	0	0-0	0	0-0	0
Oct 15	at YSU	0	0.0-0	0.0-0	0	0-0	0	0-0	0
Oct 15	ILL ST	0	0.0-0	0.0-0	0	0-0	0	0-0	0
Oct 22 Oct 29	at SDSU	0	0.0-0	0.0-0	0	0-0	0	0-0	0
Nov 5	NODAK	2	0.0-0	0.0-0	0	0-0	0	0-0	0
Nov 5 Nov 12	at WIU	2			0	0-0	1	0-0	0
Nov 12 Nov 19		0	0.0-0	0.0-0	-		0		-
NOV 19	MOST	0 5	0.0-0 0.0-0	0.0-0	0	0-0	2	0-0	0
IUIAL		5	0.0-0	0.0-0	0	0-0	2	0-0	0
2022 (Ind	diana State)								

Date	Opponent	TKL	TFL-Yds	Sack-Yds	FF	FR-Yds	PBU	INT-yds	TD
Aug 31	EIU	2	0.5-3	0.5-3	0	0-0	0	0-0	0
Sept 8	at IND	2	0.0-0	0.0-0	0	0-0	0	0-0	0
Sept 16	at BALL ST	4	2.0-14	1.0-6	0	0-0	0	0-0	0
Sept 30	at MURRAY	4	1.0-11	0.0-0	0	0-0	0	0-0	0
Oct 7	UNI	1	0.0-0	0.0-0	0	0-0	0	0-0	0
Oct 14	at ILL ST	0	0.0-0	0.0-0	0	0-0	0	0-0	0
Oct 21	SODAK	1	1.0-9	1.0-9	0	0-0	0	0-0	0
Oct 28	at NODAK	0	0.0-0	0.0-0	0	0-0	2	0-0	0
Nov 4	YSU	1	0.0-0	0.0-0	0	0-0	0	0-0	0
Nov 11	WIU	0	0.0-0	0.0-0	0	0-0	1	0-0	0
Nov 18	at SO ILL	2	1.0-9	1.0-9	0	0-0	0	0-0	0
TOTAL		17	5.5-46	3.5-27	0	0-0	3	0-0	0

2024									
Date	Opponent	TKL	TFL-Yds	Sack-Yds	FF	FR-Yds	PBU	INT-yds	TD
Aug 24	MONT ST			Did	Not	Play			
Aug 31	at ARIZ			Did	Not	Play			
Sept 14	at AUB	3	2.0-4	0.0-0	0	0-0	0	0-0	0
Sept 21	FS	2	0.0-0	0.0-0	0	0-0	0	0-0	0
Sept 28	at NMSU	3	0.5-1	0.5-1	0	0-0	0	0-0	0
Oct 12	AFA	4	0.0-0	0.0-0	0	0-0	0	0-0	0
Oct 19	at USU	3	0.0-0	0.0-0	0	0-0	0	0-0	0
Oct 26	at CSU								
Nov 2	WYO								
Nov 9	at SDSU								
Nov 16	WSU								
Nov 30	at HAW								
TOTAL		15	2.5-5	0.5-1	0	0-0	0	0-0	0
ISU TOTA	LS (20 gms)	22	5.5-46	3.5-27	0	0-0	5	0-0	0
CAREER		37	8.0-51	4.0-28	0	0-0	5	0-0	0

#89 -Moso'oipala Tuitele 2024

Date	Opponent	TKL	TFL-Yds	Sack-Yds	FF	FR-Yds	PBU	INT-yds	TD
Aug 24	MONT ST	2	1.0-2	1.0-2	0	0-0	0	0-0	0
Aug 31	at ARIZ	5	0.5-1	0.0-0	0	0-0	0	0-0	0
Sept 14	at AUB	1	0.0-0	0.0-0	0	0-0	0	0-0	0
Sept 21	FS	7	0.0-0	0.0-0	0	0-0	0	0-0	0
Sept 28	at NMSU	3	1.0-2	0.0-0	0	0-0	0	0-0	0
Oct 12	AFA	7	1.0-2	1.0-2	0	0-0	0	0-0	0
Oct 19	at USU	3	0.0-0	0.0-0	0	0-0	0	0-0	0
Oct 26	at CSU								
Nov 2	WYO								
Nov 9	at SDSU								
Nov 16	WSU								
Nov 30	at HAW								
TOTAL		28	3.5-7	2.0-4	0	0-0	0	0-0	0

0.0-0

0.0-0 0 0-0 0 0-0 0

0.0-0 0 0-0

0.0-0

0 0-0 0 0-0 0

0 0-0 0 0-0 0

0 0-0

0 0-0

1 0-0

0 0-0 0

0

0-0

0

0

Oct 28

Nov 4

TOTAL

at NEV

UNLV

Nov 11 at BSU

Nov 18 at FS

Nov 24 USU

0 0.0-0

0 0.0-0

0 0.0-0

0 0.0-0 0.0-0

1 0.0-0 0.0-0

1 0.0-0

🧭 व्यातः = व्यास्वदाः व्याणसंक्षभवत्राणद

The University of New Mexico

V/	<u>u</u>	<u> </u>			-				
#90 Max	Elkman								
	EIKIIIdii								
2023	. .								
Date	Opponent	TKL	TFL-Yds	Sack-Yds	FF	FR-Yds	PBU	INT-yds	TD
Sept 2	at TAMU			Did	Not	Play			
Sept 9	TTU			Did	Not	Play			
Sept 16	NMSU			Did	Not	Play			
Sept 23	at UMASS					Play			
Sept 30	at WYO					Play			
Oct 14	SJSU					Play			
Oct 21	HAW					Play			
Oct 28	at NEV			Did	Not	Play			
Nov 4	UNLV			Did	Not	Play			
Nov 11	at BSU			Did	Not	Play			
Nov 18	at FS					Play			
						'			
Nov 24	USU					Play			
TOTAL		0	0.0-0	0.0-0	0	0-0	0	0-0	0
2024									
Date	Opponent	TKL	TFL-Yds	Sack-Yds	FF	FR-Yds	PBU	INT-vds	TD
Aug 24	MONT ST					Play			
-									
Aug 31	at ARIZ					Play			
Sept 14	at AUB					Play			
Sept 21	FS			Did	Not	Play			
Sept 28	at NMSU			Did	Not	Play			
Oct 12	AFA			Did	Not	Play			
Oct 19	at USU					Play			
Oct 19 Oct 26	at CSU			Dia					
Nov 2	WYO								
Nov 9	at SDSU								
Nov 16	WSU								
Nov 30	at HAW								
TOTAL		0	0.0-0	0.0-0	0	0-0	0	0-0	0
101/12		v	0.0 0	0.0 0	v		Ů		Ů
1-/01									
Ja'Shon	Lowery								
2022									
Date	Opponent	TKL	TFL-Yds	Sack-Yds	FF	FR-Yds	PBU	INT-yds	TD
Sept 3	MAINE	0	0.0-0	0.0-0	0	0-0	0	0-0	0
Sept 9	BSU					Play			
						Play			
Sept 17	UTEP					'			
Sept 24	at LSU					Play			
Sept 30	at UNLV			Did	Not	Play			
Oct 8	WYO			Did	Not	Play			
Oct 15	at NMSU			Did	Not	Play			
Oct 22	FS					Play			
Nov 5	at USU					Play			
Nov 12	at AFA					Play			
Nov 18	SDSU			Did	Not	Play			
Nov 25	at CSU			Did	Not	Play			
TOTAL		0	0.0-0	0.0-0	0	0-0	0	0-0	0
2023									
	0	T 1/1	TEL V-I-	C I. V.I.				INIT	TD
Date	Opponent			Sack-Yds		FR-Yds			
Sept 2	atTAMU	0	0.0-0	0.0-0	0	0-0	0	0-0	0
Sept 9	TTU	0	0.0-0	0.0-0	0	0-0	0	0-0	0
Sept 16	NMSU			Did	Not	Play			
Sept 23	at UMASS					Play			
Sept 30	at WYO					Play			
Oct 14	SJSU	-	0.0 -			Play	~	<u> </u>	~
Oct 21	HAW	5	0.0-0	0.0-0	0	0-0	0	0-0	0
Oct 28	at NEV	2	2.0-5	0.0-0	0	0-0	0	0-0	0
Nov 4	UNLV			Did	Not	Play			
Nov 11	at BSU			Did	Not	Play			
Nov 18	at FS					Play			
Nov 24	USU					Play			
	030	-	205			'	•		~
TOTAL		7	2.0-5	0.0-0	0	0-0	0	0-0	0
2024									
Date	Opponent	TKL	TFL-Yds	Sack-Yds	FF	FR-Yds	PBU	INT-yds	TD
Aug 24	MONT ST			Did	Not	Play			
Aug 31	at ARIZ					Play			
Sept 14	at AUB					Play			
						,			
Sept 21	FS					Play			
Sept 28	at NMSU					Play			
Oct 12	AFA			Did	Not	Play			
Oct 19	at USU					Play			
Oct 26	at CSU					,			
Nov 2	WYO								
Nov 9	at SDSU								
Nov 16	WSU								
Nov 30	at HAW								
TOTAL		0	0.0-0	0.0-0	0	0-0	0	0-0	0
CAREER		7	2.0-5	0.0-0	0	0-0	0	0-0	0
					-	-		-	

UINABACKARS = CARAAR CAMABYACAMA

<u> // (</u>	41112	<u>311</u>	9/ 13	iD -	4	<u>lit</u>	Eli	301	
#11 - Mi	halis Santori	ineos			-				
2023	nans santon	incos							
Date	Opponent	TKL	TFL-Yds	Sack-Yds	FF	FR-Yds	PBU	INT-yds	TD
Sept 2	at TAMU	0	0.0-0	0.0-0	0	0-0	0	0-0	0
Sept 9	TTU	4	1.0-9	1.0-9	0	0-0	0	0-0	0
Sept 16 Sept 23	NMSU at UMASS	1	0.0-0	0.0-0 Did	0 Not	0-0 Play	0	0-0	0
Sept 30	at WYO	0	0.0-0	0.0-0	0	0-0	0	0-0	0
Oct 14	SJSU	0	0.0-0	0.0-0	0	0-0	0	0-0	0
Oct 21	HAW	4	0.0-0	0.0-0	0	0-0	0	0-0	0
Oct 28	at NEV	3	1.5-5	0.5-3	0	0-0	0	0-0	0
Nov 4 Nov 11	UNLV at BSU	2 4	0.0-0 0.0-0	0.0-0 0.0-0	0 0	0-0 0-0	0 1	0-0 0-0	0 0
Nov 11 Nov 18	at BSO at FS	4	0.0-0	0.0-0	0	0-0	0	0-0	0
Nov 24	USU	1	0.0-0	0.0-0	0	0-0	0	0-0	Õ
TOTAL		20	2.5-14	1.5-12	0	0-0	0	0-0	0
2024 Date	Oppopert	ти		Sack-Yds	FF	ED_Vdc	DRII	INT-yds	TD
Date Aug 24	Opponent MONT ST	0	0.0-0	0.0-0	0	0-0	0	0-0	0
Aug 31	at ARIZ	1	0.0-0	0.0-0	0	0-0	0	0-0	0
Sept 14	at AUB			Did	Not	Play			
Sept 21	FS			Did	Not	Play			
Sept 28	at NMSU				Not				
Oct 12	AFA at USU				Not				
Oct 19 Oct 26	at CSU			Dia	Not	Pidy			
Nov 2	WYO								
Nov 9	at SDSU								
Nov 16	WSU								
Nov 30	at HAW								
total Career		1 21	0.0-0 2.5-14	0.0-0 1.5-12	0 0	0-0 0-0	0 0	0-0 0-0	0 0
CANLEN		21	2.3-14	1.5-12	U	0-0	U	0-0	U
#22 - Din	nitri Johnson	ı							
2023									
Date	Opponent			Sack-Yds	FF			INT-yds	
Sept 2 Sept 9	at TAMU TTU	4 4	0.0-0 0.0-0	0.0-0 0.0-0	0 0	0-0 1-37	0 1	0-0 0-0	0 0
Sept 3	NMSU	2	0.0-0	0.0-0	0	0-0	0	0-0	0
Sept 23	at UMASS	6	0.5-1	0.0-0	1	0-0	0	0-0	Ő
Sept 30	at WYO	1	0.0-0	0.0-0	0	0-0	0	0-0	0
Oct 14	SJSU	1	0.0-0	0.0-0	0	0-0	0	0-0	0
Oct 21	HAW	6	0.0-0	0.0-0	0	1-0	1	0-0	0
Oct 28 Nov 4	at NEV UNLV	5 5	1.5-6 0.0-0	0.5-3 0.0-0	0 0	0-0 0-0	0 1	0-0 0-0	0 0
Nov 11	at BSU	4	0.0-0	0.0-0	0	0-0	1	0-0	0
Nov 18	at FS	4	0.0-0	0.0-0	0	0-0	0	0-0	0
Nov 24	USU	6	0.0-0	0.0-0	0	0-0	1	0-0	0
TOTAL		47	2.0-7	0.5-3	1	2-37	4	0-0	0
2024									
Date	Opponent	TKL	TFL-Yds	Sack-Yds	FF	FR-Yds	PBU	INT-vds	TD
Aug 24	MONT ST	4	0.0-0	0.0-0	0	0-0	0	0-0	0
Aug 31	at ARIZ	1	0.0-0	0.0-0	0	0-0	0	0-0	0
Sept 14	at AUB	3	0.0-0	0.0-0	0	0-0	0	0-0	0
Sept 21	FS	8 5	1.0-4	1.0-4	0	0-0 0-0	0	0-0	0
Sept 28 Oct 12	at NMSU AFA	4	0.0-0 1.5-6	0.0-0 1.0-5	0 0	1-0	0 0	0-0 0-0	0 0
Oct 12 Oct 19	at USU	10	0.0-0	0.0-0	0	0-0	1	1-3	Ő
Oct 26	at CSU								
Nov 2	WYO								
Nov 9	at SDSU								
Nov 16	WSU								
Nov 30 TOTAL	at HAW	35	2.5-10	2.0-9	0	1-0	1	1-3	0
CAREER		82	4.5-16	2.5-12	1	3-37	5	1-3	õ
	den Wilson								
2023 Data	Onnonont	TVI	TEL Velo	Sack Vdc		ED Vdc	ווסח	INT vela	тп
Date Sept 2	Opponent at TAMU	0	0.0-0	Sack-Yds 0.0-0	FF 0	0-0	0	INT-yds 0-0	<u>5 TD</u> 0
Sept 2 Sept 9	TTU	3	0.0-0	0.0-0	0	0-0	0	0-0	0
Sept 16	NMSU	0	0.0-0	0.0-0	0	0-0	0	0-0	0
Sept 23	at UMASS	1	0.0-0	0.0-0	0	0-0	0	0-0	0
Sept 30	at WYO	0	0.0-0	0.0-0	0	0-0	0	0-0	0
Oct 14	SJSU	1	0.0-0	0.0-0	0	0-0	0	0-0	0
Oct 21 Oct 28	HAW at NEV	2 2	0.0-0 0.0-0	0.0-0 0.0-0	0 0	0-0 0-0	0 0	0-0 0-0	0 0
Nov 4	UNLV	0	0.0-0	0.0-0	0	0-0	0	0-0	0
Nov 11	at BSU	0	0.0-0	0.0-0	0	0-0	1	0-0	0
Nov 18	at FS	1	0.0-0	0.0-0	0	0-0	0	0-0	0
Nov 24	USU	0	0.0-0	0.0-0	0	0-0	0	0-0	0

 0
 0.0-0
 0.0-0
 0
 0-0
 0
 0-0
 0

 10
 0.0-0
 0.0-0
 0
 0-0
 0
 0-0
 0

U UA	יווויפ	ł							
2024									
Date	Opponent	TKL	TFL-Yds	Sack-Yds	FF	FR-Yds	PBU	INT-yds	TD
Aug 24	MONT ST	7	1.0-9	1.0-9	1	0-0	0	0-0	0
Aug 31	at ARIZ	1	0.0-0	0.0-0	0	0-0	0	0-0	0
Sept 14	at AUB	5	0.0-0	0.0-0	1	0-0	0	0-0	0
Sept 21	FS	4	0.0-0	0.0-0	0	0-0	0	0-0	0
Sept 28	at NMSU	3	1.0-3	1.0-3	0	0-0	0	0-0	0
Oct 12	AFA	0	0.0-0	0.0-0	0	0-0	0	0-0	0
Oct 19	at USU	0	0.0-0	0.0-0	0	0-0	0	0-0	0
Oct 26	at CSU								
Nov 2	WYO								
Nov 9	at SDSU								
Nov 16	WSU								
Nov 30	at HAW								
TOTAL		20	2.0-12	2.0-12	2	0-0	0	0-0	0
CAREER		30	2.0-12	2.0-12	2	0-0	0	0-0	0
#33 - Rar	ndolph Kpai								
2024									
Date	Opponent	TKL	TFL-Yds	Sack-Yds	FF	FR-Yds	PBU	INT-yds	TD
Aug 24	MONT ST	5	0.0-0	0.0-0	0	0-0	0	0-0	0
Aug 31	at ARIZ	4	0.0-0	0.0-0	0	0-0	0	0-0	0
Sept 14	at AUB	2	0.0-0	0.0-0	0	0-0	0	0-0	0
Sept 21	FS	6	0.0-0	0.0-0	0	0-0	0	0-0	0
Sept 28	at NMSU	4	2.0-8	0.0-0	0	0-0	0	0-0	0
Oct 12	AFA	17	0.5-1	0.0-0	0	0-0	0	0-0	0
Oct 19	at USU	7	0.0-0	0.0-0	0	0-0	0	0-0	Ő
Oct 26	at CSU				2		2		-
Nov 2	WYO								
Nov 2	at SDSU								
Nov 16	WSU								
Nov 10	at HAW								
TOTAL		45	2.0-8	0.0-0	0	0-0	0	0-0	0
	as Lucero								
2024	0	T 1/1	TEL V-L-					INIT	TD
Date	Opponent MONT CT			Sack-Yds	FF			INT-yds	
Aug 24	MONT ST	0	0.0-0	0.0-0	0	0-0	0	0-0	0
Aug 31	at ARIZ	0	0.0-0	0.0-0	0	0-0	0	0-0	0
Sept 14	at AUB	0	0.0-0	0.0-0	0	0-0	0	0-0	0
Sept 21	FS	0	0.0-0	0.0-0	0	0-0	0	0-0	0
Sept 28	at NMSU	0	0.0-0	0.0-0	0	0-0	0	0-0	0
Oct 12	AFA	0	0.0-0	0.0-0	0	0-0	0	0-0	0
Oct 19	at USU	0	0.0-0	0.0-0	0	0-0	0	0-0	0
Oct 26	at CSU								
Nov 2	WYO								
Nov 9	at SDSU								
Nov 16	WSU								
Nov 30	at HAW						_		_
TOTAL		0	0.0-0	0.0-0	0	0-0	0	0-0	0
#41 - Tar	ik Austin Cav	e							
2020 (M									
Date	Opponent	TKL	TFL-Yds	Sack-Yds	FF	FR-Yds	PBU	INT-yds	TD
Sept 10	AUB	0	0.0-0	0.0-0	0	0-0	0	0-0	0
Sept 19	at L'VILLE	2	0.0-0	0.0-0	0	0-0	0	0-0	0
Sept 26	FSU				Not	,		-	
Oct 10	at CLEMSO		0.0-0	0.0-0	0	0-0	0	0-0	0
Oct 17	PITT	1	0.0-0	0.0-0	0	0-0	0	0-0	0
Oct 24	UVA	0	0.0-0	0.0-0	0	0-0	0	0-0	0
Nov 6	at NC STATE	0	0.0-0	0.0-0	0	0-0	0	0-0	0
Nov 14	at VA TECH			Did	Not	Play			
Dec 5	at DUKE	3	0.0-0	0.0-0	0	0-0	0	0-0	0
Dec 12	UNC	0	0.0-0	0.0-0	0	0-0	0	0-0	0
Dec 19	GA TECH	1	0.0-0	0.0-0	0	0-0	0	0-0	0
TOTAL		7	0.0-0	0.0-0	0	0-0	0	0-0	0
2021 (Mi	iami)								
Date	Opponent	TKL	TFL-Yds	Sack-Yds	FF	FR-Yds	PBU	INT-vds	TD
Sept 4	vs. BAMA				Not			. 140	
	APP ST				Not	,			
Sept 11					Not				
	MICH ST			0.0-0	0	0-0	0	0-0	0
Sept 11 Sept 18		2	0.0-0		-				
Sept 11 Sept 18 Sept 25	CCSU		0.0-0 0.0-0		Ω	0-0	0	()-()	0
Sept 11 Sept 18 Sept 25 Sept 30	CCSU UVA	0	0.0-0	0.0-0	0	0-0 0-0	0	0-0 0-0	0
Sept 11 Sept 18 Sept 25 Sept 30 Oct 16	CCSU UVA at UNC	0 0	0.0-0 0.0-0	0.0-0 0.0-0	0	0-0	0	0-0	0
Sept 11 Sept 18 Sept 25 Sept 30 Oct 16 Oct 23	CCSU UVA at UNC NC STATE	0 0 0	0.0-0 0.0-0 0.0-0	0.0-0 0.0-0 0.0-0	0 0	0-0 0-0	0 0	0-0 0-0	0 0
Sept 11 Sept 18 Sept 25 Sept 30 Oct 16 Oct 23 Oct 30	CCSU UVA at UNC NC STATE at PITT	0 0 0 1	0.0-0 0.0-0 0.0-0 0.0-0	0.0-0 0.0-0 0.0-0 0.0-0	0 0 0	0-0 0-0 0-0	0 0 0	0-0 0-0 0-0	0 0 0
Sept 11 Sept 18 Sept 25 Sept 30 Oct 16 Oct 23 Oct 30 Nov 6	CCSU UVA at UNC NC STATE at PITT GA TECH	0 0 1 0	0.0-0 0.0-0 0.0-0 0.0-0 0.0-0	0.0-0 0.0-0 0.0-0 0.0-0 0.0-0	0 0 0 0	0-0 0-0 0-0 0-0	0 0 0 0	0-0 0-0 0-0 0-0	0 0 0 0
Sept 11 Sept 18 Sept 25 Sept 30 Oct 16 Oct 23 Oct 30 Nov 6 Nov 13	CCSU UVA at UNC NC STATE at PITT GA TECH at FSU	0 0 1 0 0	0.0-0 0.0-0 0.0-0 0.0-0 0.0-0 0.0-0	0.0-0 0.0-0 0.0-0 0.0-0 0.0-0 0.0-0	0 0 0 0	0-0 0-0 0-0 0-0 0-0	0 0 0 0	0-0 0-0 0-0 0-0 0-0	0 0 0 0
Sept 11 Sept 18 Sept 25 Sept 30 Oct 16 Oct 23 Oct 30 Nov 6 Nov 13 Nov 20	CCSU UVA at UNC NC STATE at PITT GA TECH at FSU VTU	0 0 1 0	0.0-0 0.0-0 0.0-0 0.0-0 0.0-0	0.0-0 0.0-0 0.0-0 0.0-0 0.0-0	0 0 0 0	0-0 0-0 0-0 0-0	0 0 0 0	0-0 0-0 0-0 0-0	0 0 0 0
Sept 11 Sept 18 Sept 25 Sept 30 Oct 16 Oct 23 Oct 30 Nov 6 Nov 13 Nov 20 Nov 27	CCSU UVA at UNC NC STATE at PITT GA TECH at FSU	0 0 1 0 2	0.0-0 0.0-0 0.0-0 0.0-0 0.0-0 0.0-0 0.0-0	0.0-0 0.0-0 0.0-0 0.0-0 0.0-0 0.0-0 0.0-0	0 0 0 0 0	0-0 0-0 0-0 0-0 0-0 0-0	0 0 0 0 0	0-0 0-0 0-0 0-0 0-0 0-0	0 0 0 0 0
Sept 11 Sept 18 Sept 25 Sept 30 Oct 16 Oct 23 Oct 30 Nov 6 Nov 13 Nov 20	CCSU UVA at UNC NC STATE at PITT GA TECH at FSU VTU	0 0 1 0 0	0.0-0 0.0-0 0.0-0 0.0-0 0.0-0 0.0-0	0.0-0 0.0-0 0.0-0 0.0-0 0.0-0 0.0-0	0 0 0 0	0-0 0-0 0-0 0-0 0-0	0 0 0 0	0-0 0-0 0-0 0-0 0-0	0 0 0 0

The University of New Mexico

2022 (We	est Virginia)								
Date	Opponent	TKL	TFL-Yds	Sack-Yds	FF	FR-Yds	PBU	INT-yds	TD
Sept 1	at PITT					Play			
Sept 10	KANSAS					Play	•		~
Sept 17	TOWSON at VA TECH	0 1	0.0-0	0.0-0	0 0	0-0 0-0	0 0	0-0	0 0
Sept 22 Oct 1	at TEXAS	0	0.0-0 0.0-0	0.0-0 0.0-0	0	0-0	0	0-0 0-0	0
Oct 13	BAYLOR	0	0.0-0	0.0-0	0	0-0	0	0-0	0
Oct 22	at TX TECH	0	0.0-0	0.0-0	0	0-0	0	0-0	0
Oct 29	TCU	0	0.0-0	0.0-0	0	0-0	0	0-0	0
Nov 5	at IOWA ST	0	0.0-0	0.0-0	0	0-0	0	0-0	0
Nov 12	OKLA	0	0.0-0	0.0-0	0	0-0	0	0-0	0
Nov 19	KSTATE	0	0.0-0	0.0-0	0	0-0	0	0-0	0
Nov 26	at OK STATE					Play			
TOTAL		1	0.0-0	0.0-0	0	0-0	0	0-0	0
2023 (\\	est Virginia)								
Date	Opponent	TKL	TFL-Yds	Sack-Yds	FF	FR-Yds	PBU	INT-vds	TD
Sept 2	at PENN ST		0.0-0	0.0-0	0	0-0	0	0-0	0
Sept 9	DUQ'SNE					Play			
Sept 16	PITT			Did	Not	Play			
Sept 23	TX TECH			Did	Not	Play			
Sept 30	at TCU			Did	Not	Play			
Oct 12	at HOUSTO	N				Play			
Oct 21	OK STATE					Play			
Oct 28	at UCF					Play			
Nov 4	BYU at OKLA	1	000		Not 0	Play 0-0	0	0.0	0
Nov 11 Nov 18	at OKLA CINCY	1 2	0.0-0 0.5-1	0.0-0 0.0-0	0	0-0 0-0	0 0	0-0 0-0	0 0
Nov 18 Nov 25	at BAYLOR	2	0.3-1			0-0 Play	U	0-0	U
Dec 27	vs. UNC					Play			
TOTAL		3	0.5-1	0.0-0	0	0-0	0	0-0	0
2024									
Date	Opponent	TKL	TFL-Yds	Sack-Yds			PBU	INT-yds	TD
Aug 24	MONT ST					Play			
Aug 31	at ARIZ	0	0.0-0	0.0-0	0	0-0	0	0-0	0
Sept 14	at AUB					Play			
Sept 21	FS					Play			
Sept 28	at NMSU					Play			
Oct 12 Oct 19	AFA at USU					Play Play			
Oct 26	at CSU			Diu	NUL	ridy			
Nov 2	WYO								
Nov 9	at SDSU								
Nov 16	WSU								
Nov 30	at HAW								
MIA. (FL) 1	OTAL (17 gms) 12	0.0-0	0.0-0	0	0-0	0	0-0	0
WVU TOT	TAL (12 gms)	4	0.5-1	0.0-0	0	0-0	0	0-0	0
CAREER (29 gms)	16	0.5-1	0.0-0	0	0-0	0	0-0	0
CAREER		0	0.0-0	0.0-0	0	0-0	0	0-0	0
#5 <u>4 -</u> U	nter Haemak	er							
2022	iter naemak								
Date	Opponent	TKL	TFL-Yds	Sack-Yds	FF	FR-Yds	PBU	INT-yds	TD
Sept 3	MAINE			Did	Not	Play			
Sept 9	BSU			Did	Not	Play			
Sept 17	UTEP					Play			
Sept 24	at LSU					Play			
Sept 30	at UNLV	-	0.0 -			Play			~
Oct 8	WYO	0	0.0-0	0.0-0	0	0-0	0	0-0	0
Oct 15	at NMSU	0	0.0-0	0.0-0	0	0-0	0	0-0	0
Oct 22	FS	0	0.0-0	0.0-0 Did	0 Not	0-0 Play	0	0-0	0
Nov 5 Nov 12	at USU at AFA	0	0.0-0	Dia 0.0-0	NOT 0	Play 0-0	0	0-0	0
Nov 12 Nov 18	SDSU	0	0.0-0	0.0-0	0	0-0	0	0-0	0
Nov 18	at CSU	0	0.0-0	0.0-0	0	0-0	0	0-0	0
TOTAL		Ő	0.0-0	0.0-0	0	0-0	Ő	0-0	ŏ
2023									
Date	Opponent	TKL	TFL-Yds	Sack-Yds			PBU	INT-yds	TD
Sept 2	atTAMU	~				Play	~		~
Sept 9	TTU	0	0.0-0	0.0-0	0	0-0	0	0-0	0
Sept 16	NMSU	0	000			Play	0	0.0	^
Sept 23	at UMASS	0	0.0-0	0.0-0 0.0-0	0	0-0	0	0-0	0 0
Sept 30 Oct 14	at WYO SJSU	0	0.0-0		0 Not	0-0 Play	0	0-0	U
Oct 14 Oct 21	HAW	0	0.0-0	0.0-0	0	0-0	0	0-0	0
Oct 21	at NEV	5	0.0 0			Play	0	00	5
Nov 4						Play			
Nov 11	at BSU					Play			
Nov 18	at FS					Play			
Nov 24	USU					Play			
TOTAL		0	0.0-0	0.0-0	0	0-0	0	0-0	0

Nov 24 USU TOTAL

The University of New Mexico

		<u>1</u> 7	EI5	WE	41	، 11	• (L	<u>l'III</u>	1	3 (T I L
2024	_		_	_	-	_		_	_	2022
Date	Opponent	TKL	TFL-Yds				PBU	INT-yds	TD	Date
Aug 24	MONT ST				Not					Sept 3
Aug 31 Sept 14	at ARIZ at AUB				Not Not					Sept 9
Sept 14	FS				Not					Sept 17
Sept 28	at NMSU				Not	'				Sept 24 Sept 30
Oct 12	AFA				Not					Oct 8
Oct 19	at USU			Did	Not	Play				Oct 15
Oct 26 Nov 2	at CSU WYO									Oct 22
Nov 2 Nov 9	at SDSU									Nov 5
Nov 16	WSU									Nov 12 Nov 18
Nov 30	at HAW									Nov 18 Nov 25
TOTAL CAREER		0 0	0.0-0 0.0-0	0.0-0 0.0-0	0 0	0-0 0-0	0 0	0-0 0-0	0 0	TOTAL
#7 - Tyle	r Kiehne									2023
2022	Kienne									Date Sept 2
Date	Opponent	TKL	TFL-Yds	Sack-Yds	FF	FR-Yds	PBU	INT-yds	TD	Sept 2 Sept 9
Sept 3	MAINE				Not					Sept 16
Sept 9	BSU	0	0.0-0 0.0-0	0.0-0	0	0-0	0	0-0	0	Sept 23
Sept 17 Sept 24	UTEP at LSU	0	0.0-0	0.0-0 Did	0 Not	0-0 Play	0	0-0	0	Sept 30
Sept 24 Sept 30	at UNLV	0	0.0-0	0.0-0	0	0-0	0	0-0	0	Oct 14
Oct 8	WYO			Did	Not	Play				Oct 21 Oct 28
Oct 15	at NMSU			Did	Not	Play				Nov 4
Oct 22	FS	0	0.0-0	0.0-0	0	0-0	0	0-0	0	Nov 11
Nov 5	at USU	1	0.0-0	0.0-0	0	0-0	0	0-0	0	Nov 18
Nov 12 Nov 18	at AFA SDSU				Not Not					Nov 24
Nov 25	at CSU	1	0.0-0	0.0-0	0	0-0	0	0-0	0	TOTAL
TOTAL		2	0.0-0	0.0-0	0	0-0	0	0-0	0	2024
2023										Date Aug 24
Date	Opponent							INT-yds		Aug 31
Sept 2 Sept 9	at TAMU TTU	3 1	0.0-0 0.0-0	0.0-0 0.0-0	0 0	0-0 0-0	0 1	0-0 0-0	0 0	Sept 14
Sept 3	NMSU	2	0.0-0	0.0-0	0	0-0	0	0-0	0	Sept 21 Sept 28
Sept 23	at UMASS	2	0.0-0	0.0-0	0	0-0	0	0-0	0	Oct 12
Sept 30	at WYO	2	1.0-8	1.0-8	1	0-0	1	0-0	0	Oct 12 Oct 19
Oct 14	SJSU	0	0.0-0	0.0-0	0	0-0	1	0-0	0	Oct 26
Oct 21	HAW	0 3	0.0-0	0.0-0	0 0	0-0 0-0	0 0	0-0	0 0	Nov 2
Oct 28 Nov 4	at NEV UNLV	5 1	0.0-0 0.0-0	0.0-0 0.0-0	0	0-0	0	0-0 0-0	0	Nov 9
Nov 11	at BSU	2	0.5-0	0.0-0	0	0-0	0	0-0	0	Nov 16 Nov 30
Nov 18	at FS	1	0.0-0	0.0-0	0	0-0	0	0-0	0	TOTAL
Nov 24	USU	0	0.0-0	0.0-0	0	0-0	0	0-0	0	CAREER
TOTAL		17	1.5-8	1.0-8	1	0-0	3	0-0	0	#86 - De
2024	<u> </u>			6 I.VI						2019 (US
Date Aug 24	Opponent MONT ST	<u>TKL</u> 1	0.0-0	Sack-Yds 0.0-0	<u>FF</u> 0	0-0	0	INT-yds 0-0	<u>TD</u> 0	Date
Aug 24 Aug 31	at ARIZ	1	0.0-0	0.0-0	0	0-0	0	0-0	0	Aug 31 Sept 7
Sept 14	at AUB	0	0.0-0	0.0-0	0	0-0	0	0-0	0	Sept 7 Sept 14
Sept 21	FS			Did	Not	Play				Sept 14
Sept 28	at NMSU	4	0.5-1	0.0-0	0	0-0	0	0-0	0	Sept 28
Oct 12 Oct 19	AFA at USU	0	0.0-0	Did 0.0-0	Not 0	Play	1	0-0	0	Oct 12
Oct 19	at CSU	0	0.0-0	0.0-0	0	0-0	Ţ	0-0	U	Oct 19
Nov 2	WYO									Oct 25 Nov 2
Nov 9	at SDSU									Nov 9
Nov 16	WSU									Nov 16
Nov 30	at HAW	,				• •		0-0	•	Nov 23
total Career		6 25	0.5-1 2.0-9	0.0-0 1.0-8	0 1	0-0 0-0	1 4	0-0 0-0	0 0	Dec 27 TOTAL
#45 - Kyl	er Drake									
2021					_					2020 (US <u>Date</u>
Date	Opponent	TKL	TFL-Yds				PBU	INT-yds	TD	Nov 7
Sept 2 Sept. 11	HBU NMSU					Play Play				Nov 14
	at TAMU	0	0.0-0	0.0-0	0	0-0	0	0-0	0	Nov 21
Sept. 25		2	0.0-0	0.0-0	0	0-0	0	0-0	0	Dec 6 Dec 12
Oct. 2	AFA	0	0.0-0	0.0-0	0	0-0	0	0-0	0	Dec 12 Dec 18
Oct. 9	at SDSU	1	0.0-0	0.0-0	0	0-0	0	0-0	0	TOTAL
Oct. 16 Oct. 23	CSU at WYO	0 1	0.0-0 1.0-1	0.0-0 0.0-0	0 0	0-0 0-0	0 0	0-0 0-0	0 0	
Nov. 6	UNLV	Ŧ	1.0-1			Play	U	0-0	U	
Nov. 13	at FS	0	0.0-0	0.0-0	0	0-0	0	0-0	0	
Nov. 20	at BSU	0	0.0-0	0.0-0	0	0-0	0	0-0	0	
Nov. 26	USU	2	0.0-0	0.0-0	0	0-0	0	0-0	0	
TOTAL		6	0.0-0	0.0-0	0	0-0	0	0-0	0	

	_																		
2022										2021 (US	C)								
Date	Opponent	TKL	TFL-Yds	Sack-Yds	FF	FR-Yds	PBU	INT-yds	TD	Date	Opponent	TKL	TFL-Yds	Sack-Yds	FF	FR-Yds	PBU	INT-yds	5 TD
Sept 3	MAINE			Did	Not	Play				Sept 4	SJSU	0	0.0-0	0.0-0	0	0-0	0	0-0	0
Sept 9	BSU	1	0.0-0	0.0-0	0	0-0	0	0-0	0	Sept 11	STAN	0	0.0-0	0.0-0	0	0-0	0	0-0	0
Sept 17	UTEP	0	0.0-0	0.0-0	0	0-0	0	0-0	0	Sept 18	at WAZZU	2	0.0-0	0.0-0	0	0-0	0	0-0	0
Sept 24	at LSU	3	0.5-1	0.0-0	0	0-0	0	0-0	0	Sept 25	OREST	0	0.0-0	0.0-0	0	0-0	0	0-0	0
Sept 30	at UNLV	1	0.0-0	0.0-0	0	0-0	0	0-0	0	Oct 2	at CU	1	0.0-0	0.0-0	0	0-0	0	0-0	0
Oct 8	WYO	1	0.0-0	0.0-0	Ő	0-0	0	0-0	0	Oct 9	UTAH	0	0.0-0	0.0-0	0	0-0	Ő	0-0	0
Oct 15	at NMSU	0	0.0-0	0.0-0	0	0-0	0	0-0	0	Oct 23	at UND	0	0.0-0	0.0-0	0	0-0	0	0-0	0
Oct 22	FS	1	0.0-0	0.0-0	0	0-0	0	0-0	0	Oct 23 Oct 30	ARIZ	0	0.0-0	0.0-0	0	0-0	0	0-0	0
						0-0		0-0				0	0.0-1				U	0-0	U
Nov 5	at USU	5	2.0-7	0.0-0	0		0		0	Nov 6	at ASU				Not				
Nov 12	at AFA	2	0.0-0	0.0-0	0	0-0	0	0-0	0	Nov 20	UCLA				Not				
Nov 18	SDSU	3	0.0-0	0.0-0	0	0-0	0	0-0	0	Nov 27	BYU				Not				
Nov 25	at CSU	2	0.5-1	0.0-0	0	0-0	0	0-0	0	Dec 4	at CAL				Not				
TOTAL		19	3.0-9	0.0-0	0	0-0	0	0-0	0	TOTAL		3	0.0-0	0.0-0	0	0-0	0	0-0	0
2023										2022 (US	C)								
Date	Opponent	TKL	TFL-Yds	Sack-Yds	FF	FR-Yds	PBU	INT-yds	TD	Date	Opponent	TKL	TFL-Yds	Sack-Yds	FF	FR-Yds	PBU	INT-yds	5 TD
Sept 2	atTAMU	3	1.0-15	1.0-15	0	0-0	0	0-0	0	Sept 3	RICE	5	0.5-0	0.0-0	0	0-0	0	0-0	0
Sept 9	TTU	4	1.0-3	0.0-0	0	0-0	0	0-0	0	Sept 17	FS	2	0.0-0	0.0-0	0	0-0	0	0-0	0
Sept 16	NMSU	2	0.5-2	0.5-2	0	0-0	0	0-0	0	Sept 24	at OREST	0	0.0-0	0.0-0	0	0-0	0	0-0	0
Sept 23	at UMASS	1	0.0-0	0.0-0	0	0-0	0	0-0	0	Oct 1	ASU	2	0.0-0	0.0-0	0	0-0	0	0-0	0
Sept 30	at WYO	0	0.0-0	0.0-0	0	0-0	0	0-0	0	Oct 8	WAZZU	1	0.0-0	0.0-0	0	0-0	0	0-0	0
Oct 14	SJSU	2	0.5-3	0.0-0	0	0-0	0	0-0	0										
										Oct 15	at UTAH	0	0.0-0	0.0-0	0	0-0	0	0-0	0
Oct 21	HAW	1	0.0-0	0.0-0	0	0-0	0	0-0	0	Oct 29	at ARIZ	2	0.0-0	0.0-0	0	0-0	0	0-0	0
Oct 28	at NEV	4	1.0-4	0.0-0	0	0-0	0	0-0	0	Nov 5	CAL	1	1.0-1	0.0-0	0	0-0	0	0-0	0
Nov 4	UNLV	5	0.0-0	0.0-0	0	0-0	0	0-0	0	Nov 11	COL	0	0.0-0	0.0-0	0	0-0	0	0-0	0
Nov 11	at BSU	0	0.0-0	0.0-0	0	0-0	1	0-0	0	Nov 19	at UCLA	0	0.0-0	0.0-0	0	0-0	0	0-0	0
Nov 18	at FS	1	1.0-13	1.0-13	0	0-0	0	0-0	0	Nov 26	UND	0	0.0-0	0.0-0	0	0-0	0	0-0	0
Nov 24	USU	2	1.0-4	1.0-4	0	0-0	0	0-0	0	Dec 2	UTAH	0	0.0-0	0.0-0	0	0-0	0	0-0	0
TOTAL		25	6.0-44	3.5-34	0	0-0	Ō	0-0	Ō			1	0.0-0		0		0	0-0	0
					•	•••	•		•	Jan 2	vs TUL			0.0-0		0-0			
2024										TOTAL		14	1.5-1	0.0-0	0	0-0	0	0-0	0
Date	Opponent	TKL	TFI -Yds	Sack-Yds	FF	FR-Vds	PRII	INT-yds	TD	2022 (110	()								
Aug 24	MONT ST	4	0.0-0	0.0-0	0	0-0	0	0-0	0	2023 (US		T 1/1	TEL Vol-						
Aug 31	at ARIZ	3	0.0-0	0.0-0	0	0-0	Ő	0-0	Ő	Date	Opponent	IKL	TEL-YOS				PBU	lin i-yas	5 10
		2						0-0	0	Aug 26	SJSU				Not				
Sept 14	at AUB		0.0-0	0.0-0	0	0-0	0			Sept 2	NEV	3	1.0-7	1.0-7	0	0-0	0	0-0	0
Sept 21	FS	2	0.0-0	0.0-0	0	0-0	0	0-0	0	Sept 9	STAN	1	0.0-0	0.0-0	0	0-0	0	0-0	0
Sept 28	at NMSU	0	0.0-0	0.0-0	0	0-0	0	0-0	0	Sept 23	at ASU	0	0.0-0	0.0-0	0	0-0	0	0-0	0
Oct 12	AFA	3	1.0-3	0.0-0	0	0-0	0	0-0	0	Sept 30	at COLO	3	1.5-7	1.0-5	0	0-0	0	0-0	0
Oct 19	at USU			Did	Not	Play				Oct 7	ARIZ	2	1.0-3	0.0-0	0	0-0	0	0-0	0
Oct 26	at CSU									Oct 14	at UND	0	0.0-0	0.0-0	0	0-0	0	0-0	0
Nov 2	WYO																		
Nov 9	at SDSU									Oct 21	UTAH	1	1.0-2	0.0-0	0	0-0	0	0-0	0
Nov 16										Oct 28	at CAL	2	0.5-1	0.0-0	0	0-0	0	0-0	0
	WSU									Nov 4	WASH	0	0.0-0	0.0-0	0	0-0	0	0-0	0
Nov 30	at HAW																		
									•	Nov 11	at ORE			Dic	Not	Play			
TOTAL		14	1.0-3	0.0-0	0	0-0	0	0-0	0	Nov 11 Nov 18	at ORE UCLA				Not Not				
total Career	de la del		1.0-3 10.0-56		0 0	0-0 0-0	0 0	0-0 0-0	0 0					Dic		Play			
CAREER										Nov 18	UCLA	12	5.0-20	Dic	Not	Play	0	0-0	0
CAREER #86 - De	'Jon Benton									Nov 18 Dec 27	UCLA	12	5.0-20	Dic Dic	Not Not	Play Play	0	0-0	0
CAREER #86 - De 2019 (US	'Jon Benton SC)	64	10.0-56	3.5-34	0	0-0	0	0-0	0	Nov 18 Dec 27	UCLA	12	5.0-20	Dic Dic	Not Not	Play Play	0	0-0	0
CAREER #86 - De 2019 (US <u>Date</u>	'Jon Benton SC) Opponent	64	10.0-56	3.5-34 Sack-Yds	0 FF	0-0 FR-Yds	0	0-0	0	Nov 18 Dec 27 TOTAL	UCLA			Dic Dic 1.5-12	Not Not 0	Play Play 0-0			
CAREER #86 - De ¹ 2019 (US <u>Date</u> Aug 31	'Jon Benton SC) Opponent FS	64	10.0-56	3.5-34 Sack-Yds Did	0 FF Not	0-0 FR-Yds Play	0	0-0	0	Nov 18 Dec 27 TOTAL 2024	UCLA vs LOUIS			Dia Dia 1.5-12 Sack-Yds	Not Not 0	Play Play 0-0 FR-Yds			
CAREER #86 - De 2019 (US Date Aug 31 Sept 7	'Jon Benton SC) FS STAN	64	10.0-56	3.5-34 Sack-Yds Did Did	0 FF Not Not	0-0 FR-Yds Play Play	0	0-0	0	Nov 18 Dec 27 TOTAL 2024 Date Aug 24	UCLA vs LOUIS Opponent MONT ST			Dia Dia 1.5-12 Sack-Yds Dia	Not Not 0 FF	Play Play 0-0 <u>FR-Yds</u> Play			
CAREER #86 - De ¹ 2019 (US <u>Date</u> Aug 31	'Jon Benton SC) FS STAN	64	10.0-56	3.5-34 Sack-Yds Did Did	0 FF Not	0-0 FR-Yds Play Play	0	0-0	0	Nov 18 Dec 27 TOTAL 2024 <u>Date</u> Aug 24 Aug 31	UCLA vs LOUIS Opponent MONT ST at ARIZ			Dia Dia 1.5-12 Sack-Yds Dia Dia	Not 0 FF Not Not	Play Play 0-0 <u>FR-Yds</u> Play Play			
CAREER #86 - De 2019 (US Date Aug 31 Sept 7	'Jon Benton SC) FS STAN	64	10.0-56	3.5-34 Sack-Yds Did Did Did	0 FF Not Not	0-0 FR-Yds Play Play Play	0	0-0	0	Nov 18 Dec 27 TOTAL 2024 <u>Date</u> Aug 24 Aug 31 Sept 14	UCLA vs LOUIS Opponent MONT ST at ARIZ at AUB			Dia Dia 1.5-12 Sack-Yds Dia Dia Dia	Not 0 FF Not Not	Play Play 0-0 FR-Yds Play Play Play			
CAREER #86 - Def 2019 (US Date Aug 31 Sept 7 Sept 14 Sept 20	'Jon Benton SC) Opponent FS STAN at BYU	64	10.0-56	3.5-34 Sack-Yds Did Did Did Did	0 FF Not Not Not	0-0 FR-Yds Play Play Play Play Play	0	0-0	0	Nov 18 Dec 27 TOTAL 2024 <u>Date</u> Aug 24 Aug 31 Sept 14 Sept 21	UCLA vs LOUIS Opponent MONT ST at ARIZ at AUB FS			Dia Dia 1.5-12 Sack-Yds Dia Dia Dia Dia	Not 0 FF Not Not Not	Play Play 0-0 <u>FR-Yds</u> Play Play Play Play			
CAREER #86 - De 2019 (US Date Aug 31 Sept 7 Sept 14 Sept 20 Sept 28	'Jon Benton SC) FS STAN at BYU UTAH	64	10.0-56	3.5-34 Sack-Yds Did Did Did Did Did	0 FF Not Not Not	0-0 FR-Yds Play Play Play Play Play Play	0	0-0	0	Nov 18 Dec 27 TOTAL 2024 Date Aug 24 Aug 31 Sept 14 Sept 21 Sept 28	UCLA vs LOUIS Opponent MONT ST at ARIZ at AUB FS at NMSU			Dia Dia 1.5-12 Sack-Yds Dia Dia Dia Dia Dia Dia Dia Dia Dia	Not 0 FF Not Not Not Not	Play Play 0-0 Play Play Play Play Play Play			
CAREER #86 - De' 2019 (US Date Aug 31 Sept 7 Sept 14 Sept 20 Sept 28 Oct 12	'Jon Benton SC) FS STAN at BYU UTAH at WASH at UND	64 <u>TKL</u>	10.0-56 TFL-Yds	3.5-34 Sack-Yds Did Did Did Did Did Did Did	0 FF Not Not Not Not Not	0-0 FR-Yds Play Play Play Play Play Play	0 <u>PBU</u>	0-0 INT-yds	0 <u>TD</u>	Nov 18 Dec 27 TOTAL 2024 Date Aug 24 Aug 31 Sept 14 Sept 21 Sept 28 Oct 12	UCLA vs LOUIS Opponent MONT ST at ARIZ at AUB FS at NMSU AFA			Dia Dia 1.5-12 Sack-Yds Dia Dia Dia Dia Dia Dia Dia Dia Dia Dia	Not 0 FF Not Not Not Not Not	Play Play 0-0 Play Play Play Play Play Play Play			
CAREER #86 - Det 2019 (US Date Aug 31 Sept 7 Sept 14 Sept 20 Sept 28 Oct 12 Oct 19	^{'Jon Benton SC) FS STAN at BYU UTAH at WASH at UND ARIZ}	64	10.0-56	3.5-34 Sack-Yds Did Did Did Did Did Did Did Did	0 FF Not Not Not Not Not 0	0-0 FR-Yds Play Play Play Play Play Play 0-0	0	0-0	0	Nov 18 Dec 27 TOTAL 2024 Date Aug 24 Aug 31 Sept 14 Sept 21 Sept 28 Oct 12 Oct 19	UCLA vs LOUIS MONT ST at ARIZ at AUB FS at NMSU AFA at USU			Dia Dia 1.5-12 Sack-Yds Dia Dia Dia Dia Dia Dia Dia Dia Dia Dia	Not 0 FF Not Not Not Not	Play Play 0-0 Play Play Play Play Play Play Play			
CAREER #86 - Dei 2019 (US Date Aug 31 Sept 7 Sept 14 Sept 20 Sept 28 Oct 12 Oct 19 Oct 25	¹ Jon Benton SC) FS STAN at BYU UTAH at WASH at UND ARIZ at CU	64 <u>TKL</u>	10.0-56 <u>TFL-Yds</u> 0.0-0	3.5-34 Sack-Yds Did Did Did Did Did Did Did Did	0 FF Not Not Not Not Not Not	0-0 FR-Yds Play Play Play Play Play Play Play Play	0 <u>PBU</u> 0	0-0 <u>INT-yds</u> 0-0	0 <u>TD</u> 0	Nov 18 Dec 27 TOTAL 2024 <u>Date</u> Aug 24 Aug 31 Sept 14 Sept 21 Sept 28 Oct 12 Oct 19 Oct 26	UCLA vs LOUIS MONT ST at ARIZ at AUB FS at NMSU AFA at USU at CSU			Dia Dia 1.5-12 Sack-Yds Dia Dia Dia Dia Dia Dia Dia Dia Dia Dia	Not 0 FF Not Not Not Not Not	Play Play 0-0 Play Play Play Play Play Play Play			
CAREER #86 - De 2019 (US Date Aug 31 Sept 7 Sept 14 Sept 20 Sept 28 Oct 12 Oct 12 Oct 19 Oct 25 Nov 2	'Jon Benton SC) FS STAN at BYU UTAH at WASH at UND ARIZ at CU ORE	64 <u>TKL</u> 1	10.0-56 TFL-Yds 0.0-0 1.0-1	3.5-34 Sack-Yds Did Did Did Did Did Did Did Did	0 FF Not Not Not Not Not 0 Not 0	0-0 FR-Yds Play Play Play Play Play 0-0 Play 0-0	0 <u>PBU</u> 0 0	0-0 <u>INT-yds</u> 0-0 0-0	0 TD 0 0	Nov 18 Dec 27 TOTAL 2024 Date Aug 24 Aug 24 Aug 31 Sept 14 Sept 21 Sept 28 Oct 12 Oct 12 Oct 26 Nov 2	UCLA vs LOUIS MONT ST at ARIZ at AUB FS at NMSU AFA at USU at CSU WYO			Dia Dia 1.5-12 Sack-Yds Dia Dia Dia Dia Dia Dia Dia Dia Dia Dia	Not 0 FF Not Not Not Not Not	Play Play 0-0 Play Play Play Play Play Play Play			
CAREER #86 - De 2019 (US Date Aug 31 Sept 7 Sept 14 Sept 20 Sept 28 Oct 12 Oct 12 Oct 19 Oct 25 Nov 2 Nov 9	'Jon Benton SC) Opponent FS STAN at BYU UTAH at WASH at UND ARIZ at CU ORE at ASU	64 <u>TKL</u>	10.0-56 <u>TFL-Yds</u> 0.0-0	3.5-34 Sack-Yds Did Did Did Did Did Did 0.0-0 Did 0.0-0 0.0-0	0 FF Not Not Not Not Not 0 Not 0 0	0-0 FR-Yds Play Play Play Play 0-0 Play 0-0 0-0	0 <u>PBU</u> 0	0-0 <u>INT-yds</u> 0-0	0 <u>TD</u> 0	Nov 18 Dec 27 TOTAL 2024 Date Aug 24 Aug 31 Sept 14 Sept 21 Sept 28 Oct 19 Oct 26 Nov 2 Nov 9	UCLA vs LOUIS MONT ST at ARIZ at AUB FS at NMSU AFA at USU at SUSU at SDSU			Dia Dia 1.5-12 Sack-Yds Dia Dia Dia Dia Dia Dia Dia Dia Dia Dia	Not 0 FF Not Not Not Not Not	Play Play 0-0 Play Play Play Play Play Play Play			
CAREER #86 - De' 2019 (US Date Aug 31 Sept 7 Sept 14 Sept 20 Sept 28 Oct 12 Oct 19 Oct 25 Nov 2 Nov 9 Nov 16	'Jon Benton SC) PS STAN at BYU UTAH at WASH at UND ARIZ at CU ORE at ASU at CAL	64 <u>TKL</u> 1	10.0-56 TFL-Yds 0.0-0 1.0-1	3.5-34 <u>Sack-Yds</u> Did Did Did Did Did 0.0-0 Did 0.0-0 Did 0.0-0 Did 0.0-0 Did	0 FF Not Not Not Not Not 0 Not 0 Not	0-0 FR-Yds Play Play Play Play Play 0-0 Play 0-0 Play 0-0 Play 0-0 Play	0 <u>PBU</u> 0 0	0-0 <u>INT-yds</u> 0-0 0-0	0 TD 0 0	Nov 18 Dec 27 TOTAL 2024 Date Aug 24 Aug 24 Aug 31 Sept 14 Sept 21 Sept 28 Oct 12 Oct 12 Oct 26 Nov 2	UCLA vs LOUIS MONT ST at ARIZ at AUB FS at NMSU AFA at USU at CSU WYO			Dia Dia 1.5-12 Sack-Yds Dia Dia Dia Dia Dia Dia Dia Dia Dia Dia	Not 0 FF Not Not Not Not Not	Play Play 0-0 Play Play Play Play Play Play Play			
CAREER #86 - De 2019 (US Date Aug 31 Sept 7 Sept 14 Sept 20 Sept 28 Oct 12 Oct 12 Oct 19 Oct 25 Nov 2 Nov 9	'Jon Benton SC) Opponent FS STAN at BYU UTAH at WASH at UND ARIZ at CU ORE at ASU	64 <u>TKL</u> 1	10.0-56 TFL-Yds 0.0-0 1.0-1	3.5-34 <u>Sack-Yds</u> Did Did Did Did Did 0.0-0 Did 0.0-0 Did 0.0-0 Did 0.0-0 Did	0 FF Not Not Not Not Not 0 Not 0 0	0-0 FR-Yds Play Play Play Play Play 0-0 Play 0-0 Play 0-0 Play 0-0 Play	0 <u>PBU</u> 0 0	0-0 <u>INT-yds</u> 0-0 0-0	0 TD 0 0	Nov 18 Dec 27 TOTAL 2024 Date Aug 24 Aug 31 Sept 14 Sept 21 Sept 28 Oct 19 Oct 26 Nov 2 Nov 9	UCLA vs LOUIS MONT ST at ARIZ at AUB FS at NMSU AFA at USU at SUSU at SDSU			Dia Dia 1.5-12 Sack-Yds Dia Dia Dia Dia Dia Dia Dia Dia Dia Dia	Not 0 FF Not Not Not Not Not	Play Play 0-0 Play Play Play Play Play Play Play			
CAREER #86 - Det 2019 (US Date Aug 31 Sept 7 Sept 14 Sept 20 Sept 14 Sept 20 Sept 28 Oct 12 Oct 19 Oct 25 Nov 2 Nov 9 Nov 16 Nov 23 Dec 27	'Jon Benton SC) PS STAN at BYU UTAH at WASH at UND ARIZ at CU ORE at ASU at CAL	64 TKL 1 0	10.0-56 TFL-Yds 0.0-0 1.0-1 0.0-0 0.0-0	3.5-34 <u>Sack-Yds</u> Did Did Did Did Did Did 0.0-0 Did 0.0	0 FF Not Not Not Not Not Not Not Not O Not	0-0 FR-Yds Play Play Play Play Play 0-0 Play 0-0 Play Play 0-0 Play 0-0 0-0 Play 0-0	0 <u>PBU</u> 0 0 0 0	0-0 INT-yds 0-0 0-0 0-0 0-0	0 TD 0 0 0	Nov 18 Dec 27 TOTAL 2024 Date Aug 24 Aug 31 Sept 14 Sept 14 Sept 28 Oct 12 Oct 19 Oct 26 Nov 2 Nov 9 Nov 16	UCLA vs LOUIS MONT ST at ARIZ at ARIZ at AUB FS at NMSU AFA at USU at CSU WYO at SDSU WSU			Dia Dia 1.5-12 Sack-Yds Dia Dia Dia Dia Dia Dia Dia Dia Dia Dia	Not 0 FF Not Not Not Not Not	Play Play 0-0 Play Play Play Play Play Play Play			
CAREER #86 - De 2019 (US Date Aug 31 Sept 74 Sept 14 Sept 20 Sept 28 Oct 12 Oct 19 Oct 25 Nov 2 Nov 9 Nov 16 Nov 23	'Jon Benton SC) PS STAN at BYU UTAH at WASH at UND ARIZ at CU ORE at ASU at CAL UCLA	64 <u>ткі</u> 1 0	10.0-56 TFL-Yds 0.0-0 1.0-1 0.0-0	3.5-34 <u>Sack-Yds</u> Did Did Did Did Did 0.00 Did 0.0-0 Did 0.0-0 Did 0.0-0 Did 0.0-0 Did Did Did Did Did Did Did Did	0 FF Not Not Not Not O Not Not Not	0-0 FR-Yds Play Play Play Play Play 0-0 Play 0-0 Play	0 <u>PBU</u> 0 0 0	0-0 INT-yds 0-0 0-0 0-0	0 TD 0 0	Nov 18 Dec 27 TOTAL 2024 Date Aug 24 Aug 24 Aug 31 Sept 14 Sept 21 Sept 28 Oct 12 Oct 26 Nov 2 Nov 9 Nov 16 Nov 30 TOTAL	UCLA vs LOUIS MONT ST at ARIZ at ARIZ at AUB FS at NMSU AFA at USU at CSU WYO at SDSU WSU	<u>TKL</u>	<u>TFL-Yds</u> 0.0-0	Dic Dic 1.5-12 Sack-Yds Dic Dic Dic Dic Dic Dic Dic	Not Not O FF Not Not Not Not Not	Play Play 0-0 Play Play Play Play Play Play Play Play	PBU	INT-yds	<u>5 TD</u>
CAREER #86 - Det 2019 (US Date Aug 31 Sept 7 Sept 14 Sept 20 Sept 14 Sept 20 Sept 28 Oct 12 Oct 19 Oct 25 Nov 2 Nov 9 Nov 16 Nov 23 Dec 27	'Jon Benton SC) PS STAN at BYU UTAH at WASH at UND ARIZ at CU ORE at ASU at CAL UCLA	64 TKL 1 0	10.0-56 TFL-Yds 0.0-0 1.0-1 0.0-0 0.0-0	3.5-34 <u>Sack-Yds</u> Did Did Did Did Did Did 0.0-0 Did 0.0	0 FF Not Not Not Not Not Not Not Not O Not	0-0 FR-Yds Play Play Play Play Play 0-0 Play 0-0 Play Play 0-0 Play 0-0 0-0 Play 0-0	0 <u>PBU</u> 0 0 0 0	0-0 INT-yds 0-0 0-0 0-0 0-0	0 TD 0 0 0	Nov 18 Dec 27 TOTAL 2024 Date Aug 24 Aug 24 Aug 31 Sept 14 Sept 21 Sept 28 Oct 12 Oct 26 Nov 2 Nov 9 Nov 16 Nov 30 TOTAL	UCLA vs LOUIS MONT ST at ARIZ at ARIZ at AUB FS at NMSU AFA at USU at CSU WYO at SDSU WSU at HAW	<u>TKL</u>	0.0-0 6.5-21	Dic Dic 1.5-12 Sack-Yds Dic Dic Dic Dic Dic Dic Dic	FF Not Not Not Not Not Not Not Not	Play Play 0-0 Play Play Play Play Play Play Play Play	PBU	INT-yds	<u>5 TD</u>
CAREER #86 - Det 2019 (US Date Aug 31 Sept 7 Sept 14 Sept 20 Sept 14 Sept 20 Sept 28 Oct 12 Oct 19 Oct 25 Nov 2 Nov 9 Nov 16 Nov 23 Dec 27	'Jon Benton SC) Opponent FS STAN at BYU UTAH at WASH at UND ARIZ at CU ORE at ASU at CAL UCLA vs. IOWA	64 TKL 1 0	10.0-56 TFL-Yds 0.0-0 1.0-1 0.0-0 0.0-0	3.5-34 <u>Sack-Yds</u> Did Did Did Did Did Did 0.0-0 Did 0.0	0 FF Not Not Not Not Not Not Not Not O Not	0-0 FR-Yds Play Play Play Play Play 0-0 Play 0-0 Play Play 0-0 Play 0-0 0-0 Play 0-0	0 <u>PBU</u> 0 0 0 0	0-0 INT-yds 0-0 0-0 0-0 0-0	0 TD 0 0 0	Nov 18 Dec 27 TOTAL 2024 Date Aug 24 Aug 24 Aug 31 Sept 14 Sept 21 Sept 22 Oct 12 Oct 26 Nov 2 Nov 9 Nov 16 Nov 05 TOTAL USC TOTA	UCLA vs LOUIS MONT ST at ARIZ at ARIZ at AUB FS at NMSU AFA at USU at CSU WYO at SDSU WSU at HAW	<u>TKL</u> 0	0.0-0 6.5-21	Dic Dic 1.5-12 Sack-Yds Dic Dic Dic Dic Dic Dic Dic Dic Dic Dic	FF Not Not Not Not Not Not Not Not	Play Play 0-0 Play Play Play Play Play Play Play Play	<u>PBU</u> 0 0	<u>INT-yds</u> 0-0 0-0	0 0
CAREER #86 - De' 2019 (US Date Aug 31 Sept 7 Sept 14 Sept 20 Sept 28 Oct 12 Oct 12 Oct 12 Oct 25 Nov 2 Nov 9 Nov 16 Nov 23 Dec 27 TOTAL	'Jon Benton SC) Opponent FS STAN at BYU UTAH at WASH at UND ARIZ at CU ORE at ASU at CAL UCLA vs. IOWA	64 <u>TKL</u> 1 0 1 3	10.0-56 TFL-Yds 0.0-0 1.0-1 0.0-0 0.0-0 0.0-0	3.5-34 Did Did Did Did Did Did 0.0-0 Did 0.0-0 Did Did 0.0-0 O 0.0-0 O 0.0-0	0 FF Not Not Not Not Not Not Not Not 0 Not Not 0 0 Not	0-0 FR-Yds Play Play Play Play 0-0 0-0 Play 0-0 0-0 Play 0-0 0-0 0-0 0-0 0-0 0-0 0-0	0 PBU 0 0 0 0 0 0	0-0 INT-yds 0-0 0-0 0-0 0-0 0-0 0-0	0 TD 0 0 0 0 0	Nov 18 Dec 27 TOTAL 2024 Date Aug 24 Aug 31 Sept 14 Sept 14 Sept 28 Oct 12 Oct 19 Oct 26 Nov 2 Nov 9 Nov 16 Nov 30 TOTAL USC TOT. CAREER	UCLA vs LOUIS MONT ST at ARIZ at ARIZ at AUB FS at NMSU AFA at USU at CSU WYO at SDSU WSU at HAW	0 36 36	0.0-0 6.5-21 6.5-21	Dic Dic 1.5-12 Dic Dic Dic Dic Dic Dic Dic Dic Dic Dic	FF Not Not Not Not Not Not Not Not	Play Play 0-0 Play Play Play Play Play Play Play Play	<u>PBU</u> 0 0	<u>INT-yds</u> 0-0 0-0	5 TD 0 0
CAREER #86 - De' 2019 (US Date Aug 31 Sept 7 Sept 20 Sept 28 Oct 12 Oct 12 Oct 19 Oct 25 Nov 9 Nov 16 Nov 23 Dec 27 TOTAL 2020 (US	'Jon Benton SC) Opponent FS STAN at BYU UTAH at WASH at UND ARIZ at CAL UCLA vs. IOWA	64 <u>TKL</u> 1 0 1 3	10.0-56 TFL-Yds 0.0-0 1.0-1 0.0-0 0.0-0 0.0-0	3.5-34 Sack-Yds Did Did Did Did Did Did Did 0.0-0 Did 0.0-0 Did 0.0-0 Did 0.0-0 Sack-Yds	0 FF Not Not Not Not Not Not Not Not 0 Not Not 0 0 Not	0-0 FR-Yds Play Play Play Play Play 0-0 Play 0-0 Play 0-0 0-0 Play 0-0 0-0 FR-Yds	0 PBU 0 0 0 0 0 0	0-0 INT-yds 0-0 0-0 0-0 0-0 0-0 0-0	0 TD 0 0 0 0 0	Nov 18 Dec 27 TOTAL 2024 Date Aug 24 Aug 31 Sept 14 Sept 14 Sept 28 Oct 12 Oct 19 Oct 26 Nov 2 Nov 9 Nov 16 Nov 30 TOTAL USC TOT. CAREER	UCLA vs LOUIS MONT ST at ARIZ at AUB FS at NMSU AFA at USU at SUU WYO at SDSU WSU at SDSU WSU at SDSU WSU at SDSU WSU at SDSU	0 36 36	0.0-0 6.5-21 6.5-21	Dic Dic 1.5-12 Dic Dic Dic Dic Dic Dic Dic Dic Dic Dic	FF Not Not Not Not Not Not Not Not	Play Play 0-0 Play Play Play Play Play Play Play Play	<u>PBU</u> 0 0	<u>INT-yds</u> 0-0 0-0	5 TD 0 0
CAREER #86 - De' 2019 (US Date Aug 31 Sept 7 Sept 14 Sept 20 Sept 28 Oct 12 Oct 12 Oct 19 Oct 25 Nov 2 Nov 2 Nov 2 Nov 23 Dec 27 TOTAL 2020 (US Date	'Jon Benton SC) Opponent FS STAN at BYU UTAH at UND ARIZ at CAL UCLA vs. IOWA SC) Opponent	64 <u>TKL</u> 1 0 1 3	10.0-56 TFL-Yds 0.0-0 1.0-1 0.0-0 0.0-0 0.0-0	3.5-34 <u>Sack-Yds</u> Did Did Did Did 0.0-0 Did 0.0-0 Did 0.0-0 Did 0.0-0 Did 0.0-0 Did Did Did Did Did Did Did Did	0 FF Not Not Not Not 0 0 Not Not 0 0 Not FF	0-0 FR-Yds Play Play Play Play 0-0 0-0 Play 0-0 0-0 Play 0-0 0-0 Play	0 PBU 0 0 0 0 0 0	0-0 INT-yds 0-0 0-0 0-0 0-0 0-0 0-0	0 TD 0 0 0 0 0	Nov 18 Dec 27 TOTAL 2024 Date Aug 24 Aug 21 Sept 14 Sept 14 Sept 14 Sept 21 Sept 28 Oct 12 Oct 26 Nov 2 Nov 9 Nov 16 Nov 30 TOTAL USC TOT. CAREER #88 - Joe	UCLA vs LOUIS MONT ST at ARIZ at AVIB FS at NMSU AFA at USU at CSU WYO at SDSU WYO at SDSU WSU at HAW ALS (35 gms) Ray Maez (I	0 36 36 21ayee	0.0-0 6.5-21 d TE in 2	Dic Dic 1.5-12 Dic Dic Dic Dic Dic Dic Dic Dic Dic Dic	FF Not Not Not Not Not Not Not Not	Play Play 0-0 Play Play Play Play Play Play Play Play	<u>PBU</u> 0 0	0-0 0-0 0-0	0 0 0
CAREER #86 - De' 2019 (US Date Aug 31 Sept 7 Sept 14 Sept 20 Sept 28 Oct 12 Oct 19 Oct 25 Nov 2 Nov 9 Nov 16 Nov 23 Dec 27 TOTAL 2020 (US Date Nov 7	'Jon Benton SC) <u>Opponent</u> FS STAN at BYU UTAH at WASH at WASH at CU ORE at ASU at CU ORE at ASU at CU ORE at ASU SC) <u>Opponent</u> ASU	64 <u>TKL</u> 1 0 1 3	10.0-56 TFL-Yds 0.0-0 1.0-1 0.0-0 0.0-0 0.0-0	3.5-34 Sack-Yds Did Did Did Did Did Did Oid Did 0.0-0 Did 0.0-0 Did 0.0-0 0.0-0 Did Did Did Did Did Did Did Did	0 FF Not Not Not Not 0 Not 0 0 Not Not 0 0 FF Not	0-0 FR-Yds5 Play Play Play Play 0-0 0-0 Play 0-0 0-0 Play Play 0-0 0-0 Play	0 PBU 0 0 0 0 0 0	0-0 INT-yds 0-0 0-0 0-0 0-0 0-0 0-0	0 TD 0 0 0 0 0	Nov 18 Dec 27 TOTAL 2024 Date Aug 24 Aug 24 Aug 31 Sept 14 Sept 21 Sept 22 Oct 12 Oct 26 Nov 2 Nov 9 Nov 16 Nov 02 Nov 16 Nov 32 Nov 18 Nov 2 Nov 2 N	UCLA vs LOUIS MONT ST at ARIZ at AUB FS at NMSU AFA at USU at CSU WYO at SDSU WYO at SDSU WSU at HAW ALS (35 gms) Ray Maez (I Opponent	0 36 36 21ayee	0.0-0 6.5-21 6.5-21 J TE in 2	Dic Dic 1.5-12 Sack-Yds Dic Dic Dic Dic Dic Dic Dic Dic Dic Dic	FF FF Not Not Not Not Not Not Not LG	Play Play 0-0 Play Play Play Play Play Play Play Play	PBU 0 0 0 7ds	0-0 0-0 0-0 5 TD	0 0 0 0
CAREER #86 - Det 2019 (US Date Aug 31 Sept 7 Sept 14 Sept 20 Sept 28 Oct 12 Oct 12 Oct 19 Oct 25 Nov 2 Nov 9 Nov 16 Nov 23 Dec 27 TOTAL 2020 (US Date Nov 7 Nov 1 Nov 7 Nov 1 Nov 7 Nov 1 Nov 7 Nov 1 Nov 7 Nov 1 Nov 7 Nov 1 Nov 2 Nov 1 Nov 1 Nov 2 Nov 1 Nov 2 Nov 1 Nov 2 Nov 1 Nov 2 Nov 1 Nov 2 Nov 2	'Jon Benton SC) Opponent FS STAN at BYU UTAH at WASH at UND ARIZ at CU ORE at ASU at CAL UCLA vs. IOWA SC) Opponent ASU at ARIZ at Utah	64 <u>TKL</u> 1 1 0 1 3 <u>TKL</u>	10.0-56 TFL-Yds 0.0-0 1.0-1 0.0-0 0.0-0 TFL-Yds	3.5-34 Sack-Yds Did Did Did Did Did Did 0.0-0 Did 0.0-0 Did 0.0-0 0.0-0 Did Did Did Did Did Did Did Did	0 FF Not Not Not Not Not Not Not Not	0-0 FR-Ydss Play Play Play Play 0-0 Play 0-0 Play 0-0 0-0 Play 0-0 0-0 Play 0-0 0-0 Play Play Play Play Play Play Play Play Play Play 0-0 0-0 Play Play Play Play Play Play Play Play Play Play Play Play Play Play Play 0-0 0-0 Play 0-0 0-0 Play Play Play Play Play Play Play Play Play Play Play Play Play Play 0-0 0-0 Play Play 0-0 0-0 Play Play 0-0 0-0 Play Play 0-0 0-0 Play Play 0-0 0-0 Play	0 PBU 0 0 0 0 0 PBU	0-0 INT-yds 0-0 0-0 0-0 0-0 0-0 0-0 INT-yds	0 TD 0 0 0 0 0 0 0 0 0	Nov 18 Dec 27 TOTAL 2024 Date Aug 24 Aug 31 Sept 14 Sept 14 Sept 12 Sept 28 Oct 12 Oct 26 Nov 2 Nov 9 Nov 16 Nov 30 TOTAL USC TOT CAREER #88 - Joe 2022 Date Sept. 3	UCLA vs LOUIS MONT ST at ARIZ at AUB FS at NMSU AFA at USU at SUSU wSU at SDSU WSO at SDSU WSO at SDSU WSO at HAW ALS (35 gms) Ray Maez (I Opponent MAINE	0 36 36 21ayee	0.0-0 6.5-21 6.5-21 d TE in 2 0	Dic Dic 1.5-12 Dic Dic Dic Dic Dic Dic Dic Dic Dic Dic	FF FF Not Not Not Not Not Not Not LG 0	Play Play 0-0 Play Play Play Play Play Play Play Play	0 0 0 0 7 <u>4</u>	0-0 0-0 0-0 0-0 5 TD 0	0 0 0 0 0
CAREER #86 - De' 2019 (US Date Aug 31 Sept 7 Sept 14 Sept 20 Sept 28 Oct 12 Oct 12 Oct 12 Oct 12 Oct 12 Oct 25 Nov 9 Nov 16 Nov 9 Nov 16 Nov 23 Dec 27 TOTAL 2020 (US Date Nov 7 Nov 14 Nov 24	'Jon Benton SC) Opponent FS STAN at BYU UTAH at WASH at UND ARIZ at CAL UCLA vs. IOWA SC) Opponent ASU at ARIZ at URA WAZZU	64 <u>TKL</u> 1 0 1 3	10.0-56 TFL-Yds 0.0-0 1.0-1 0.0-0 0.0-0 0.0-0	3.5-34 Sack-Yds Did Did Did Did Did Did 0.0-0 Did 0.0-0 Did 0.0-0 Did Did Did Did Did Did Did Did	0 FF Not Not Not Not 0 Not Not 0 0 Not Not 0 0 FF Not Not 0 0 0 0 0 0 0 0 0 0 0 0 0	0-0 FR-Ydss Play Play Play Play 0-0 Play 0-0 Play Play 0-0 0-0 Play Play Play Play Play Play Play Play Play Play Play 0-0 0-0 0-0 Play Play 0-0 0-0 0-0 0-0 0-0 0-0 0-0 0-	0 PBU 0 0 0 0 0 0	0-0 INT-yds 0-0 0-0 0-0 0-0 0-0 0-0	0 TD 0 0 0 0 0	Nov 18 Dec 27 TOTAL 2024 Date Aug 24 Aug 31 Sept 14 Sept 21 Sept 28 Oct 12 Oct 19 Oct 26 Nov 2 Nov 9 Nov 16 Nov 30 TOTAL USC TOTAL USC TOTAL USC TOTAL USC TOTAL SEPT 3 Sept 3	UCLA vs LOUIS MONT ST at ARIZ at AUB FS at NMSU AFA at USU at CSU WYO at SDSU WSU at SDSU WSU ALS (35 gms) Ray Maez (I Opponent MAINE BSU	0 36 36 21ayee	0.0-0 6.5-21 6.5-21 1 TE in 2 0 0	Dic Dic 1.5-12 Dic Dic Dic Dic Dic Dic Dic Dic Dic Dic	Not Not PFF Not Not Not Not Not Not Not Not Not Not	Play Play 0-0 Play Play Play Play Play Play Play Play	PBU 0 0 0 0 0 0	0-0 0-0 0-0 0-0 5 TD 0 0	0 0 0 0 0 0
CAREER #86 - De' 2019 (US Date Aug 31 Sept 7 Sept 14 Sept 20 Sept 28 Oct 12 Oct 12 Oct 25 Nov 2 Nov 2 Nov 2 Nov 2 Nov 26 Nov 23 Dec 27 TOTAL 2020 (US Date Nov 7 Nov 14 Nov 21 Dec 6 Dec 12	'Jon Benton SC) Opponent FS STAN at BVU UTAH at UND ARIZ at CAL UCLA vs. IOWA SC) Opponent ASU at AIZ at ULA	64 <u>TKL</u> 1 1 0 1 3 <u>TKL</u>	10.0-56 TFL-Yds 0.0-0 1.0-1 0.0-0 0.0-0 TFL-Yds	3.5-34 Sack-Yds Did Did Did Did Did Did Did 0.0-0 Did 0.0-0 Did 0.0-0 Did Did Did Did Did Did Did Did	0 FF Not Not Not Not 0 Not Not 0 0 Not Not Not Not Not Not Not Not	0-0 FR-Yds Play Play Play Play Play 0-0 Play 0-0 0-0 Play Play 0-0 0-0 Play O-0 O-0 Play Play Play O-0 O-0 Play O-0 O-0 Play Play Play O-0 O-0 Play Play Play O-0 O-0 Play	0 PBU 0 0 0 0 0 PBU	0-0 INT-yds 0-0 0-0 0-0 0-0 0-0 0-0 INT-yds	0 TD 0 0 0 0 0 0 0 0 0	Nov 18 Dec 27 TOTAL 2024 Date Aug 24 Aug 24 Aug 31 Sept 14 Sept 21 Sept 28 Oct 12 Oct 26 Nov 2 Nov 9 Nov 16 Nov 30 TOTAL USC TOT CAREER #88 - Joe 2022 Date Sept 3 Sept 3 Sept 3 Sept 17	UCLA vs LOUIS Opponent. MONT ST at ARIZ at ARIZ at ARIZ at ARIZ at VSU at USU at USU at USU at USU at USU wYO at SDSU WSU at HAW ALS (35 gms) Ray Maez (I Opponent MAINE BSU UTEP	0 36 36 21ayee	0.0-0 6.5-21 6.5-21 d TE in 2 0 0 0	Dic Dic 1.5-12 Dic Dic Dic Dic Dic Dic Dic Dic Dic Dic	Not Not PF Not Not Not Not Not Not Not Not Not Not	Play Play 0-0 Play Play Play Play Play Play Play Play	PBU 0 0 0 0 0 0 0 0 0 0 0	<mark>0-0</mark> 0-0 0-0 0-0 0-0 0 0 0 0 0 0	0 0 0 0 0 0 0 0 0
CAREER #86 - De' 2019 (US Date Aug 31 Sept 7 Sept 14 Sept 20 Sept 28 Oct 12 Oct 19 Oct 25 Nov 2 Nov 9 Nov 16 Nov 23 Dec 27 TOTAL 2020 (US Date Nov 7 Nov 14 Nov 21 Dec 6 Dec 12 Dec 18	'Jon Benton SC) Opponent FS STAN at BYU UTAH at WASH at UND ARIZ at CAL UCLA vs. IOWA SC) Opponent ASU at ARIZ at URA WAZZU	64 TKL 1 1 0 1 3 TKL 0	10.0-56 TFL-Yds 0.0-0 1.0-1 0.0-0 0.0-0 TFL-Yds 0.0-0	3.5-34 <u>Sack-Yds</u> Did Did Did Did Did Did Did 0.0-0 Did 0.0-0 Did 0.0-0 Did Did Did Did Did Did Did Did	0 FF Not Not Not Not Not Not Not Not	0-0 FR-Yds Play Play Play Play 0-0 Play 0-0 Play 0-0 Play Play 0-0 Play Play Play 0-0 Play 0-0 Play 0-0 Play 0-0 Play 0-0 Play 0-0 Play 0-0 Play 0-0 Play 0-0 Play 0-0 Play Play 0-0 Play 0-0 Play 0-0 Play 0-0 Play 0-0 Play 0-0 Play 0-0 Play 0-0 0-0 Play Play 0-0 0-0 Play Play Play 0-0 0-0 Play Play 0-0 0-0 Play Play Play 0-0 0-0 Play Play Play 0-0 0-0 Play Play Play 0-0 0-0 Play Play 0-0 0-0 Play Play Play 0-0 0-0 Play Play Play 0-0 0-0 Play Play Play Play 0-0 0-0 Play Play Play 0-0 0-0 Play Play Play Play 0-0 0-0 Play	0 PBU 0 0 0 0 PBU 0	0-0 INT-yds 0-0 0-0 0-0 0-0 INT-yds	о тр 0 0 0 0 0 0 0 0 0 0 0 0 0 0 0 0 0 0	Nov 18 Dec 27 TOTAL 2024 Date Aug 24 Aug 24 Aug 31 Sept 14 Sept 21 Sept 28 Oct 19 Oct 26 Nov 2 Nov 9 Nov 16 Nov 30 TOTAL USC TOT. CAREER #88 - Joe 2022 Date Sept 3 Sept 9 Sept 17 Sept 24	UCLA vs LOUIS MONT ST at ARIZ at AVIB FS at NMSU AFA at USU at USU at CSU WYO at SDSU WYO at SDSU WSU at HAW Ray Maez (I Opponent MAINE BSU UTEP at LSU	0 36 36 21ayee	0.0-0 6.5-21 6.5-21 1 TE in 2 0 0 0 0	Dic Dic 1.5-12 Dic Dic Dic Dic Dic Dic Dic Dic Dic Dic	Not Not PF Not Not Not Not Not Not Not Not Not Not	Play Play 0-0 Play Play Play Play Play Play Play Play	PBU 0 0 0 1 1 1 1 1 1 1 1 1 1	0-0 0-0 0-0 0-0 0 0 0 0 0 0 0 0	0 0 0 0 0 0 0 0 0 0 0 0 0 0
CAREER #86 - De' 2019 (US Date Aug 31 Sept 7 Sept 14 Sept 20 Sept 28 Oct 12 Oct 12 Oct 25 Nov 2 Nov 2 Nov 2 Nov 2 Nov 26 Nov 23 Dec 27 TOTAL 2020 (US Date Nov 7 Nov 14 Nov 21 Dec 6 Dec 12	'Jon Benton SC) Opponent FS STAN at BVU UTAH at UND ARIZ at CAL UCLA vs. IOWA SC) Opponent ASU at AIZ at ULA	64 <u>TKL</u> 1 1 0 1 3 <u>TKL</u>	10.0-56 TFL-Yds 0.0-0 1.0-1 0.0-0 0.0-0 TFL-Yds	3.5-34 Sack-Yds Did Did Did Did Did Did Did 0.0-0 Did 0.0-0 Did 0.0-0 Did Did Did Did Did Did Did Did	0 FF Not Not Not Not 0 Not Not 0 0 Not Not Not Not Not Not Not Not	0-0 FR-Yds Play Play Play Play Play 0-0 Play 0-0 0-0 Play Play 0-0 0-0 Play O-0 O-0 Play Play Play O-0 O-0 Play O-0 O-0 Play Play Play O-0 O-0 Play Play Play O-0 O-0 Play	0 PBU 0 0 0 0 0 PBU	0-0 INT-yds 0-0 0-0 0-0 0-0 0-0 0-0 INT-yds	0 TD 0 0 0 0 0 0 0 0 0	Nov 18 Dec 27 TOTAL 2024 Date Aug 24 Aug 24 Aug 31 Sept 14 Sept 21 Sept 28 Oct 12 Oct 26 Nov 2 Nov 9 Nov 16 Nov 30 TOTAL USC TOT. CAREER #88 - Joe 2022 Date Sept 3 Sept 17 Sept 24 ASPT 20 Sept 20 Se	UCLA vs LOUIS MONT ST at ARIZ at AUB FS at NMSU AFA at USU at CSU WYO at SDSU WYO at SDSU WSU at CSU WSU at CSU AT	0 36 36 21ayee	0.0-0 6.5-21 6.5-21 d TE in 2 0 0 0 0 0 0	Dic Dic 1.5-12 Sack-Yds Dic Dic Dic Dic Dic Dic Dic Dic Dic Dic	Not Not FF Not Not Not Not Not Not Not LG 0 0 0 0 0 0 0 0	Play Play 0-0 Play Play Play Play Play Play Play Play	PBU 0 0 0 1 0 1 1 1 1 1 1 1 1 1 1	0-0 0-0 0-0 5 ТД 0 0 0 0 0 0 0 0 0	0 0 0 0 0 0 0 0 0 0
CAREER #86 - De' 2019 (US Date Aug 31 Sept 7 Sept 14 Sept 20 Sept 28 Oct 12 Oct 19 Oct 25 Nov 2 Nov 9 Nov 16 Nov 23 Dec 27 TOTAL 2020 (US Date Nov 7 Nov 14 Nov 21 Dec 6 Dec 12 Dec 18	'Jon Benton SC) Opponent FS STAN at BVU UTAH at UND ARIZ at CAL UCLA vs. IOWA SC) Opponent ASU at AIZ at ULA	64 TKL 1 1 0 1 3 TKL 0	10.0-56 TFL-Yds 0.0-0 1.0-1 0.0-0 0.0-0 TFL-Yds 0.0-0	3.5-34 <u>Sack-Yds</u> Did Did Did Did Did Did Did 0.0-0 Did 0.0-0 Did 0.0-0 Did Did Did Did Did Did Did Did	0 FF Not Not Not Not Not Not Not Not	0-0 FR-Yds Play Play Play Play 0-0 Play 0-0 Play 0-0 Play Play 0-0 Play Play Play 0-0 Play 0-0 Play 0-0 Play 0-0 Play 0-0 Play 0-0 Play 0-0 Play 0-0 Play 0-0 Play 0-0 Play Play 0-0 Play 0-0 Play 0-0 Play 0-0 Play 0-0 Play 0-0 Play 0-0 Play 0-0 0-0 Play Play 0-0 0-0 Play Play Play 0-0 0-0 Play Play 0-0 0-0 Play Play Play 0-0 0-0 Play Play Play 0-0 0-0 Play Play Play 0-0 0-0 Play Play 0-0 0-0 Play Play Play 0-0 0-0 Play Play Play 0-0 0-0 Play Play Play Play 0-0 0-0 Play Play Play 0-0 0-0 Play Play Play Play 0-0 0-0 Play	0 PBU 0 0 0 0 PBU 0	0-0 INT-yds 0-0 0-0 0-0 0-0 INT-yds	о тр 0 0 0 0 0 0 0 0 0 0 0 0 0 0 0 0 0 0	Nov 18 Dec 27 TOTAL 2024 Date Aug 24 Aug 24 Aug 31 Sept 14 Sept 21 Sept 28 Oct 19 Oct 26 Nov 2 Nov 9 Nov 16 Nov 30 TOTAL USC TOT. CAREER #88 - Joe 2022 Date Sept 3 Sept 9 Sept 17 Sept 24	UCLA vs LOUIS MONT ST at ARIZ at AVIB FS at NMSU AFA at USU at USU at CSU WYO at SDSU WYO at SDSU WSU at HAW Ray Maez (I Opponent MAINE BSU UTEP at LSU	0 36 36 21ayee	0.0-0 6.5-21 6.5-21 d TE in 2 0 0 0 0 0 0	Dic Dic 1.5-12 Dic Dic Dic Dic Dic Dic Dic Dic Dic Dic	Not Not PF Not Not Not Not Not Not Not Not Not Not	Play Play 0-0 Play Play Play Play Play Play Play Play	PBU 0 0 0 1 1 1 1 1 1 1 1 1 1	0-0 0-0 0-0 0-0 0 0 0 0 0 0 0 0	0 0 0 0 0 0 0 0 0 0 0 0 0 0 0
CAREER #86 - De' 2019 (US Date Aug 31 Sept 7 Sept 14 Sept 20 Sept 28 Oct 12 Oct 19 Oct 25 Nov 2 Nov 9 Nov 16 Nov 23 Dec 27 TOTAL 2020 (US Date Nov 7 Nov 14 Nov 21 Dec 6 Dec 12 Dec 18	'Jon Benton SC) Opponent FS STAN at BVU UTAH at UND ARIZ at CAL UCLA vs. IOWA SC) Opponent ASU at AIZ at ULA	64 TKL 1 1 0 1 3 TKL 0	10.0-56 TFL-Yds 0.0-0 1.0-1 0.0-0 0.0-0 TFL-Yds 0.0-0	3.5-34 <u>Sack-Yds</u> Did Did Did Did Did Did Did 0.0-0 Did 0.0-0 Did 0.0-0 Did Did Did Did Did Did Did Did	0 FF Not Not Not Not Not Not Not Not	0-0 FR-Yds Play Play Play Play 0-0 Play 0-0 Play 0-0 Play Play 0-0 Play Play Play 0-0 Play 0-0 Play 0-0 Play 0-0 Play 0-0 Play 0-0 Play 0-0 Play 0-0 Play 0-0 Play 0-0 Play 0-0 Play 0-0 Play 0-0 Play 0-0 Play 0-0 Play 0-0 0-0 Play 0-0 0-0 Play 0-0 0-0 Play Play 0-0 0-0 Play Play 0-0 0-0 Play Play Play 0-0 0-0 Play Play 0-0 0-0 Play Play Play Play 0-0 0-0 Play Play 0-0 0-0 Play Play Play 0-0 0-0 Play Play 0-0 0-0 Play Play Play 0-0 0-0 Play Play Play 0-0 0-0 Play Play 0-0 0-0 Play Play Play 0-0 0-0 Play Play Play Play Play Play 0-0 0-0 Play	0 PBU 0 0 0 0 PBU 0	0-0 INT-yds 0-0 0-0 0-0 0-0 INT-yds	о тр 0 0 0 0 0 0 0 0 0 0 0 0 0 0 0 0 0 0	Nov 18 Dec 27 TOTAL 2024 Date Aug 24 Aug 24 Aug 31 Sept 14 Sept 21 Sept 28 Oct 12 Oct 26 Nov 2 Nov 9 Nov 16 Nov 30 TOTAL USC TOT. CAREER #88 - Joe 2022 Date Sept 3 Sept 17 Sept 24 ASPT 20 Sept 20 Se	UCLA vs LOUIS MONT ST at ARIZ at AUB FS at NMSU AFA at USU at CSU WYO at SDSU WYO at SDSU WSU at CSU WSU at CSU AT	0 36 36 21ayee	0.0-0 6.5-21 d TE in 20 0 0 0 0 0 0 0 0 0 0	Dic Dic 1.5-12 Sack-Yds Dic Dic Dic Dic Dic Dic Dic Dic Dic Dic	Not Not FF Not Not Not Not Not Not Not LG 0 0 0 0 0 0 0 0	Play Play 0-0 Play Play Play Play Play Play Play Play	PBU 0 0 0 1 0 1 1 1 1 1 1 1 1 1 1	0-0 0-0 0-0 5 ТД 0 0 0 0 0 0 0 0 0	0 0 0 0 0 0 0 0 0 0 0 0 0 0 0 0
CAREER #86 - De' 2019 (US Date Aug 31 Sept 7 Sept 14 Sept 20 Sept 28 Oct 12 Oct 19 Oct 25 Nov 2 Nov 9 Nov 16 Nov 23 Dec 27 TOTAL 2020 (US Date Nov 7 Nov 14 Nov 21 Dec 6 Dec 12 Dec 18	'Jon Benton SC) Opponent FS STAN at BVU UTAH at UND ARIZ at CAL UCLA vs. IOWA SC) Opponent ASU at AIZ at ULA	64 TKL 1 1 0 1 3 TKL 0	10.0-56 TFL-Yds 0.0-0 1.0-1 0.0-0 0.0-0 TFL-Yds 0.0-0	3.5-34 <u>Sack-Yds</u> Did Did Did Did Did Did Did 0.0-0 Did 0.0-0 Did 0.0-0 Did Did Did Did Did Did Did Did	0 FF Not Not Not Not Not Not Not Not	0-0 FR-Yds Play Play Play Play 0-0 Play 0-0 Play 0-0 Play Play 0-0 Play Play Play 0-0 Play 0-0 Play 0-0 Play 0-0 Play 0-0 Play 0-0 Play 0-0 Play 0-0 Play 0-0 Play 0-0 Play 0-0 Play 0-0 Play 0-0 Play 0-0 Play 0-0 Play 0-0 0-0 Play 0-0 0-0 Play 0-0 0-0 Play Play 0-0 0-0 Play Play 0-0 0-0 Play Play Play 0-0 0-0 Play Play 0-0 0-0 Play Play Play Play 0-0 0-0 Play Play 0-0 0-0 Play Play Play 0-0 0-0 Play Play 0-0 0-0 Play Play Play 0-0 0-0 Play Play Play 0-0 0-0 Play Play 0-0 0-0 Play Play Play 0-0 0-0 Play Play Play Play Play Play 0-0 0-0 Play	0 PBU 0 0 0 0 PBU 0	0-0 INT-yds 0-0 0-0 0-0 0-0 INT-yds	о тр 0 0 0 0 0 0 0 0 0 0 0 0 0 0 0 0 0 0	Nov 18 Dec 27 TOTAL 2024 Date Aug 24 Aug 31 Sept 14 Sept 21 Sept 28 Oct 12 Oct 26 Nov 9 Nov 16 Nov 30 TOTAL USC TOT CAREER #88 - Joe 2022 Date Sept 3 Sept 9 Sept 17 Sept 24 Sept 30 Oct 8 Oct 15	UCLA vs LOUIS MONT ST at ARIZ at AUB FS at NMSU AFA at USU at SDSU WSU at SDSU WSU at SDSU WSU at HAW ALS (35 gms) Ray Maez (I Opponent MAINE BSU UTEP at LSU at UNILY	0 36 36 21ayee	0.0-0 6.5-21 d TE in 2/ 0 0 0 0 0 0 0 0 0 0 0	Dic Dic 1.5-12 Dic Dic Dic Dic Dic Dic Dic Dic Dic Dic	Not Not FF Not Not Not Not Not Not Not 0 0 0 0 0 0 0 0 0 0 0 0 0 0 0 0 0 0 0	Play Play 0-0 Play Play Play Play Play Play Play Play	PBU 0 0 0 0 0 0 0 0 0 0	0-0 0-0 0-0 0-0 0 0 0 0 0 0 0 0 0 0 0 0	0 0 0 0 0 0 0 0 0 0 0 0 0 0 0 0 0 0 0
CAREER #86 - De' 2019 (US Date Aug 31 Sept 7 Sept 14 Sept 20 Sept 28 Oct 12 Oct 19 Oct 25 Nov 2 Nov 9 Nov 16 Nov 23 Dec 27 TOTAL 2020 (US Date Nov 7 Nov 14 Nov 21 Dec 6 Dec 12 Dec 18	'Jon Benton SC) Opponent FS STAN at BVU UTAH at UND ARIZ at CAL UCLA vs. IOWA SC) Opponent ASU at AIZ at ULA	64 TKL 1 1 0 1 3 TKL 0	10.0-56 TFL-Yds 0.0-0 1.0-1 0.0-0 0.0-0 TFL-Yds 0.0-0	3.5-34 <u>Sack-Yds</u> Did Did Did Did Did Did Did 0.0-0 Did 0.0-0 Did 0.0-0 Did Did Did Did Did Did Did Did	0 FF Not Not Not Not Not Not Not Not	0-0 FR-Yds Play Play Play Play 0-0 Play 0-0 Play 0-0 Play Play 0-0 Play Play Play 0-0 Play 0-0 Play 0-0 Play 0-0 Play 0-0 Play 0-0 Play 0-0 Play 0-0 Play 0-0 Play 0-0 Play 0-0 Play 0-0 Play 0-0 Play 0-0 Play 0-0 Play 0-0 0-0 Play 0-0 0-0 Play 0-0 0-0 Play Play 0-0 0-0 Play Play 0-0 0-0 Play Play Play 0-0 0-0 Play Play 0-0 0-0 Play Play Play Play 0-0 0-0 Play Play 0-0 0-0 Play Play Play 0-0 0-0 Play Play 0-0 0-0 Play Play Play 0-0 0-0 Play Play Play 0-0 0-0 Play Play 0-0 0-0 Play Play Play 0-0 0-0 Play Play Play Play Play Play 0-0 0-0 Play	0 PBU 0 0 0 0 PBU 0	0-0 INT-yds 0-0 0-0 0-0 0-0 INT-yds	о тр 0 0 0 0 0 0 0 0 0 0 0 0 0 0 0 0 0 0	Nov 18 Dec 27 TOTAL 2024 Date Aug 24 Aug 24 Aug 31 Sept 14 Sept 21 Sept 28 Oct 12 Oct 26 Nov 2 Nov 9 Nov 16 Nov 30 TOTAL USC TOT CAREER #88 - Joe 2022 Date Sept 3 Sept 9 Sept 17 Sept 24 Sept 30 Oct 8 Oct 8 Oct 8 Oct 8 Oct 8 Oct 8	UCLA vs LOUIS	0 36 36 21ayee	0.0-0 6.5-21 6.5-21 d TE in 2 0 0 0 0 0 0 0 0 0 0 0 0 0 0 0 0 0 0 0	Dic Dic Dic Dic Dic Dic Dic Dic Dic Dic	Not Not FF Not Not Not Not Not Not Not Not Not Not	Play Play 0-0 Play Play Play Play Play Play Play Play	PBU 0 0 0 0 0 0 0 0 0 0 0 0 0 0 0 0 0 0 0	0-0 0-0 0-0 0 0 0 0 0 0 0 0 0 0 0 0 0 0	0 0 0 0 0 0 0 0 0 0 0 0 0 0 0 0 0 0 0
CAREER #86 - De' 2019 (US Date Aug 31 Sept 7 Sept 14 Sept 20 Sept 28 Oct 12 Oct 19 Oct 25 Nov 2 Nov 9 Nov 16 Nov 23 Dec 27 TOTAL 2020 (US Date Nov 7 Nov 14 Nov 21 Dec 6 Dec 12 Dec 18	'Jon Benton SC) Opponent FS STAN at BVU UTAH at UND ARIZ at CAL UCLA vs. IOWA SC) Opponent ASU at AIZ at ULA	64 TKL 1 1 0 1 3 TKL 0	10.0-56 TFL-Yds 0.0-0 1.0-1 0.0-0 0.0-0 TFL-Yds 0.0-0	3.5-34 <u>Sack-Yds</u> Did Did Did Did Did Did Did 0.0-0 Did 0.0-0 Did 0.0-0 Did Did Did Did Did Did Did Did	0 FF Not Not Not Not Not Not Not Not	0-0 FR-Yds Play Play Play Play 0-0 Play 0-0 Play 0-0 Play Play 0-0 Play Play Play 0-0 Play 0-0 Play 0-0 Play 0-0 Play 0-0 Play 0-0 Play 0-0 Play 0-0 Play 0-0 Play 0-0 Play 0-0 Play 0-0 Play 0-0 Play 0-0 Play 0-0 Play 0-0 0-0 Play 0-0 0-0 Play 0-0 0-0 Play Play 0-0 0-0 Play Play 0-0 0-0 Play Play Play 0-0 0-0 Play Play 0-0 0-0 Play Play Play Play 0-0 0-0 Play Play 0-0 0-0 Play Play Play 0-0 0-0 Play Play 0-0 0-0 Play Play Play 0-0 0-0 Play Play Play 0-0 0-0 Play Play 0-0 0-0 Play Play Play 0-0 0-0 Play Play Play Play Play Play 0-0 0-0 Play	0 PBU 0 0 0 0 PBU 0	0-0 INT-yds 0-0 0-0 0-0 0-0 INT-yds	о тр 0 0 0 0 0 0 0 0 0 0 0 0 0 0 0 0 0 0	Nov 18 Dec 27 TOTAL 2024 Date Aug 24 Aug 24 Aug 31 Sept 14 Sept 21 Sept 21 Sept 22 Oct 19 Oct 26 Nov 2 Nov 9 Nov 16 Nov 30 TOTAL USC TOT. CAREER #88 - Joe 2022 Date Sept 3 Sept 9 Sept 17 Sept 24 Sept 3 Sept 3 Sept 9 Sept 17 Sept 24 Sept 3 Sept 3 Sep	UCLA vs LOUIS MONT ST at ARIZ at AUB FS at NMSU AFA at USU at USU at USU at USU WYO at SDSU WYO at SDSU WSU at HAW Ray Maez (I Opponent MAINE BSU UTEP at LSU at NMSU FS at NMSU FS at NMSU SU UTEP at LSU at NMSU FS at NMSU	0 36 36 21ayee	0.0-0 6.5-21 6.5-21 1 TE in 2 0 0 0 0 0 0 0 0 0 0 0 0 0 0 0 0 0 0 0	Dic Dic Dic Dic Dic Dic Dic Dic Dic Dic	Not Not FF Not Not Not Not Not Not Not Not Not Not	Play Play 0-0 Play Play Play Play Play Play Play Play	PBU 0 0 0 0 0 0 0 0 0 0 0 0 0 0 0 0 0 0 0	0-0 0-0 0-0 0-0 0 0 0 0 0 0 0 0 0 0 0 0	0 0 0 0 0 0 0 0 0 0 0 0 0 0 0 0 0 0 0
CAREER #86 - De' 2019 (US Date Aug 31 Sept 7 Sept 14 Sept 20 Sept 28 Oct 12 Oct 19 Oct 25 Nov 2 Nov 9 Nov 16 Nov 23 Dec 27 TOTAL 2020 (US Date Nov 7 Nov 14 Nov 21 Dec 6 Dec 12 Dec 18	'Jon Benton SC) Opponent FS STAN at BVU UTAH at UND ARIZ at CAL UCLA vs. IOWA SC) Opponent ASU at AIZ at ULA	64 TKL 1 1 0 1 3 TKL 0	10.0-56 TFL-Yds 0.0-0 1.0-1 0.0-0 0.0-0 TFL-Yds 0.0-0	3.5-34 <u>Sack-Yds</u> Did Did Did Did Did Did Did 0.0-0 Did 0.0-0 Did 0.0-0 Did Did Did Did Did Did Did Did	0 FF Not Not Not Not Not Not Not Not	0-0 FR-Yds Play Play Play Play 0-0 Play 0-0 Play 0-0 Play Play 0-0 Play Play Play 0-0 Play 0-0 Play 0-0 Play 0-0 Play 0-0 Play 0-0 Play 0-0 Play 0-0 Play 0-0 Play 0-0 Play 0-0 Play 0-0 Play 0-0 Play 0-0 Play 0-0 Play 0-0 0-0 Play 0-0 0-0 Play 0-0 0-0 Play Play 0-0 0-0 Play Play 0-0 0-0 Play Play Play 0-0 0-0 Play Play 0-0 0-0 Play Play Play Play 0-0 0-0 Play Play 0-0 0-0 Play Play Play 0-0 0-0 Play Play 0-0 0-0 Play Play Play 0-0 0-0 Play Play Play 0-0 0-0 Play Play 0-0 0-0 Play Play Play 0-0 0-0 Play Play Play Play Play Play 0-0 0-0 Play	0 PBU 0 0 0 0 PBU 0	0-0 INT-yds 0-0 0-0 0-0 0-0 INT-yds	о тр 0 0 0 0 0 0 0 0 0 0 0 0 0 0 0 0 0 0	Nov 18 Dec 27 TOTAL 2024 Date Aug 24 Aug 24 Aug 31 Sept 14 Sept 21 Sept 24 Oct 19 Oct 26 Nov 2 Nov 9 Nov 16 Nov 30 TOTAL USC TOT. CAREER #88 - Joe 2022 Date Sept 3 Sept 17 Sept 24 Sept 30 Oct 8 Oct 15 Oct 22 Nov 2	UCLA vs LOUIS MONT ST at ARIZ at AUB FS at NMSU AFA at USU at CSU WYO at SDSU WSU at CSU WSU at CSU WYO at SDSU WSU at CSU WYO at CSU WYO ALS (35 gms) TEP at CSU WIC ALS (35 gms) ALS (35 gms	0 36 36 21ayee	0.0-0 6.5-21 6.5-21 d TE in 2 0 0 0 0 0 0 0 0 0 0 0 0 0 0 0 0 0 0 0	Dic Dic Dic Dic Dic Dic Dic Dic Dic Dic	Not Not FF Not Not Not Not Not Not Not Not Not Not	Play Play 0-0 Play Play Play Play Play Play Play Play	PBU 0 0 0 0 0 0 0 0 0 0 0 0 0 0 0 0 0 0 0	0-0 0-0 0-0 0-0 0 0 0 0 0 0 0 0 0 0 0 0	5 TD 0 0 0 0 0 0 0 0 0 0 0 0 0 0 0 0 0 0 0
CAREER #86 - De' 2019 (US Date Aug 31 Sept 7 Sept 14 Sept 20 Sept 28 Oct 12 Oct 19 Oct 25 Nov 2 Nov 9 Nov 16 Nov 23 Dec 27 TOTAL 2020 (US Date Nov 7 Nov 14 Nov 21 Dec 6 Dec 12 Dec 18	'Jon Benton SC) Opponent FS STAN at BVU UTAH at UND ARIZ at CAL UCLA vs. IOWA SC) Opponent ASU at AIZ at ULA	64 TKL 1 1 0 1 3 TKL 0	10.0-56 TFL-Yds 0.0-0 1.0-1 0.0-0 0.0-0 TFL-Yds 0.0-0	3.5-34 <u>Sack-Yds</u> Did Did Did Did Did Did Did 0.0-0 Did 0.0-0 Did 0.0-0 Did Did Did Did Did Did Did Did	0 FF Not Not Not Not Not Not Not Not	0-0 FR-Yds Play Play Play Play 0-0 Play 0-0 Play 0-0 Play Play 0-0 Play Play Play 0-0 Play 0-0 Play 0-0 Play 0-0 Play 0-0 Play 0-0 Play 0-0 Play 0-0 Play 0-0 Play 0-0 Play 0-0 Play 0-0 Play 0-0 Play 0-0 Play 0-0 Play 0-0 0-0 Play 0-0 0-0 Play 0-0 0-0 Play Play 0-0 0-0 Play Play 0-0 0-0 Play Play Play 0-0 0-0 Play Play 0-0 0-0 Play Play Play Play 0-0 0-0 Play Play 0-0 0-0 Play Play Play 0-0 0-0 Play Play 0-0 0-0 Play Play Play 0-0 0-0 Play Play Play 0-0 0-0 Play Play 0-0 0-0 Play Play Play 0-0 0-0 Play Play Play Play Play Play 0-0 0-0 Play	0 PBU 0 0 0 0 PBU 0	0-0 INT-yds 0-0 0-0 0-0 0-0 INT-yds	о тр 0 0 0 0 0 0 0 0 0 0 0 0 0 0 0 0 0 0	Nov 18 Dec 27 TOTAL 2024 Date Aug 24 Aug 31 Sept 14 Sept 21 Sept 28 Oct 12 Oct 26 Nov 2 Nov 9 Nov 16 Nov 20 TOTAL USC TOT CAREER #88 - Joe 2022 Date Sept 3 Sept 9 Sept 17 Sept 23 Sept 9 Sept 17 Sept 24 Sept 30 Oct 8 Oct 8 Oct 15 Oct 22 Nov 5 Nov 18	UCLA vs LOUIS MONT ST at ARIZ at AUB FS at NMSU AFA at USU at CSU WSU at CSU WSU at CSU WSU at CSU WSU at CSU WSU at CSU WSU at LSU at AUNE BSU UTEP at LSU at LSU at LSU at LSU at LSU at LSU at AUNE BSU UTEP ST SU UTEP COPPONENT	0 36 36 21ayee	0.0-0 6.5-21 6.5-21 d TE in 2 0 0 0 0 0 0 0 0 0 0 0 0 0 0 0 0 0 0 0	Dic Dic Dic Dic Dic Dic Dic Dic Dic Dic	Not Not 0 FF Not Not <tr< td=""><td>Play Play 0-0 Play Play Play Play Play Play Play Play</td><td>PBU 0 0 0 0 0 0 0 0 0 0 0 0 0 0 0 0 0 0 0</td><td>0-0 0-0 0-0 0-0 0 0 0 0 0 0 0 0 0 0 0 0</td><td>0 0 0 0 0 0 0 0 0 0 0 0 0 0 0 0 0 0 0</td></tr<>	Play Play 0-0 Play Play Play Play Play Play Play Play	PBU 0 0 0 0 0 0 0 0 0 0 0 0 0 0 0 0 0 0 0	0-0 0-0 0-0 0-0 0 0 0 0 0 0 0 0 0 0 0 0	0 0 0 0 0 0 0 0 0 0 0 0 0 0 0 0 0 0 0
CAREER #86 - De' 2019 (US Date Aug 31 Sept 7 Sept 14 Sept 20 Sept 28 Oct 12 Oct 19 Oct 25 Nov 2 Nov 9 Nov 16 Nov 23 Dec 27 TOTAL 2020 (US Date Nov 7 Nov 14 Nov 21 Dec 6 Dec 12 Dec 18	'Jon Benton SC) Opponent FS STAN at BVU UTAH at UND ARIZ at CAL UCLA vs. IOWA SC) Opponent ASU at AIZ at ULA	64 TKL 1 1 0 1 3 TKL 0	10.0-56 TFL-Yds 0.0-0 1.0-1 0.0-0 0.0-0 TFL-Yds 0.0-0	3.5-34 <u>Sack-Yds</u> Did Did Did Did Did Did Did 0.0-0 Did 0.0-0 Did 0.0-0 Did Did Did Did Did Did Did Did	0 FF Not Not Not Not Not Not Not Not	0-0 FR-Yds Play Play Play Play 0-0 Play 0-0 Play 0-0 Play Play 0-0 Play Play Play 0-0 Play 0-0 Play 0-0 Play 0-0 Play 0-0 Play 0-0 Play 0-0 Play 0-0 Play 0-0 Play 0-0 Play 0-0 Play 0-0 Play 0-0 Play 0-0 Play 0-0 Play 0-0 0-0 Play 0-0 0-0 Play 0-0 0-0 Play Play 0-0 0-0 Play Play 0-0 0-0 Play Play Play 0-0 0-0 Play Play 0-0 0-0 Play Play Play Play 0-0 0-0 Play Play 0-0 0-0 Play Play Play 0-0 0-0 Play Play 0-0 0-0 Play Play Play 0-0 0-0 Play Play Play 0-0 0-0 Play Play 0-0 0-0 Play Play Play 0-0 0-0 Play Play Play Play Play Play 0-0 0-0 Play	0 PBU 0 0 0 0 PBU 0	0-0 INT-yds 0-0 0-0 0-0 0-0 INT-yds	о тр 0 0 0 0 0 0 0 0 0 0 0 0 0 0 0 0 0 0	Nov 18 Dec 27 TOTAL 2024 Date Aug 24 Aug 24 Aug 31 Sept 14 Sept 21 Sept 28 Oct 12 Oct 26 Nov 2 Nov 9 Nov 10 Oct 26 Nov 30 TOTAL USC TOT CAREER #88 - Joe 2022 Date Sept 3 Sept 3	UCLA vs LOUIS MONT ST at ARIZ at AUB FS at NMSU AFA at USU at CSU WYO at SDSU WSU at CSU WSU at CSU WYO at SDSU WSU at CSU WYO at CSU WYO ALS (35 gms) TEP at CSU WIC ALS (35 gms) ALS (35 gms	0 36 36 21ayee	0.0-0 6.5-21 6.5-21 d TE in 2/ 0 0 0 0 0 0 0 0 0 0 0 0 0 0 0 0 0 0 0	Dic Dic Dic Dic Dic Dic Dic Dic Dic Dic	Not Not FF Not Not Not Not Not Not C O O O O O O O O O O	Play Play 0-0 Play Play Play Play Play Play Play Play	PBU 0 0 0 0 0 0 0 0 0 0	0-0 0-0 0-0 0-0 0 0 0 0 0 0 0 0 0 0 0 0	0 0 0 0 0 0 0 0 0 0 0 0 0 0 0 0 0 0 0
CAREER #86 - De' 2019 (US Date Aug 31 Sept 7 Sept 14 Sept 20 Sept 28 Oct 12 Oct 19 Oct 25 Nov 2 Nov 9 Nov 16 Nov 23 Dec 27 TOTAL 2020 (US Date Nov 7 Nov 14 Nov 21 Dec 6 Dec 12 Dec 18	'Jon Benton SC) Opponent FS STAN at BVU UTAH at UND ARIZ at CAL UCLA vs. IOWA SC) Opponent ASU at AIZ at ULA	64 TKL 1 1 0 1 3 TKL 0	10.0-56 TFL-Yds 0.0-0 1.0-1 0.0-0 0.0-0 TFL-Yds 0.0-0	3.5-34 <u>Sack-Yds</u> Did Did Did Did Did Did Did 0.0-0 Did 0.0-0 Did 0.0-0 Did Did Did Did Did Did Did Did	0 FF Not Not Not Not Not Not Not Not	0-0 FR-Yds Play Play Play Play 0-0 Play 0-0 Play 0-0 Play Play 0-0 Play Play Play 0-0 Play 0-0 Play 0-0 Play 0-0 Play 0-0 Play 0-0 Play 0-0 Play 0-0 Play 0-0 Play 0-0 Play Play 0-0 Play 0-0 Play 0-0 Play 0-0 Play 0-0 Play 0-0 0-0 Play Play 0-0 0-0 Play Play 0-0 0-0 Play Play Play 0-0 0-0 Play Play 0-0 0-0 Play Play Play 0-0 0-0 Play Play Play 0-0 0-0 Play Play Play 0-0 0-0 Play Play 0-0 0-0 Play Play Play 0-0 0-0 Play Play Play 0-0 0-0 Play Play Play Play 0-0 0-0 Play Play Play 0-0 0-0 Play Play Play Play 0-0 0-0 Play	0 PBU 0 0 0 0 PBU 0	0-0 INT-yds 0-0 0-0 0-0 0-0 INT-yds	о тр 0 0 0 0 0 0 0 0 0 0 0 0 0 0 0 0 0 0	Nov 18 Dec 27 TOTAL 2024 Date Aug 24 Aug 31 Sept 14 Sept 14 Sept 28 Oct 12 Oct 26 Nov 2 Nov 9 Nov 16 Nov 20 TOTAL USC TOT CAREER #88 - Joe 2022 Date Sept 3 Sept 9 Sept 17 Sept 28 Sept 30 Oct 8 Oct 8 Sept 30 Oct 8 Oct 15 Oct 22 Nov 5 Nov 18	UCLA vs LOUIS MONT ST at ARIZ at AUB FS at NMSU AFA at USU at CSU WSU at CSU WSU at CSU WSU at CSU WSU at CSU WSU at CSU WSU at LSU at AUNE BSU UTEP at LSU at LSU at LSU at LSU at LSU at LSU at AUNE BSU UTEP ST SU UTEP COPPONENT	0 36 36 21ayee	0.0-0 6.5-21 6.5-21 d TE in 2 0 0 0 0 0 0 0 0 0 0 0 0 0 0 0 0 0 0 0	Dic Dic Dic Dic Dic Dic Dic Dic Dic Dic	Not Not 0 FF Not Not <tr< td=""><td>Play Play 0-0 Play Play Play Play Play Play Play Play</td><td>PBU 0 0 0 0 0 0 0 0 0 0 0 0 0 0 0 0 0 0 0</td><td>0-0 0-0 0-0 0-0 0 0 0 0 0 0 0 0 0 0 0 0</td><td>0 0 0 0 0 0 0 0 0 0 0 0 0 0 0 0 0 0 0</td></tr<>	Play Play 0-0 Play Play Play Play Play Play Play Play	PBU 0 0 0 0 0 0 0 0 0 0 0 0 0 0 0 0 0 0 0	0-0 0-0 0-0 0-0 0 0 0 0 0 0 0 0 0 0 0 0	0 0 0 0 0 0 0 0 0 0 0 0 0 0 0 0 0 0 0

DEFENSIVELUNE GAREER GAME BY GAME

V.											
2023										2022 (Au	iburn)
Date	Opponent	TKL	TFL-Yds	Sack-Yds	FF	FR-Yds	PBU	INT-yds	TD	Date	Oppor
Sept 2	atTAMU	0	0.0-0	0.0-0	0	0-0	0	0-0	0	Sept 3	MERC
Sept 9	TTU	0	0.0-0	0.0-0	0	0-0	0	0-0	0	Sept 10	SJSU
Sept 16	NMSU	0	0.0-0	0.0-0	0	0-0	0	0-0	0	Sept 17	PSU
Sept 23	at UMASS	0	0.0-0	0.0-0	0	0-0	0	0-0	0	Sept 24	MIZZO
Sept 30	at WYO	0	0.0-0	0.0-0	0	0-0	0	0-0	0	Oct 1	LSU
Oct 14	SJSU	0	0.0-0	0.0-0	0	0-0	0	0-0	0	Oct 8	at UGA
Oct 21	HAW	1	0.0-0	0.0-0	0	0-0	0	0-0	0	Oct 15	OLE M
Oct 28	at NEV	1	0.0-0	0.0-0	0	0-0	0	0-0	0	Oct 29	ARK
Nov 4	UNLV	0	0.0-0	0.0-0	0	0-0	0	0-0	0	Nov 5	at MIS
Nov 11	at BSU	0	0.0-0	0.0-0	0	0-0	1	0-0	0	Nov 12	TXA&N
Nov 18	at FS	0	0.0-0	0.0-0	0	0-0	0	0-0	0	Nov 19	WKU
Nov 24	USU	0	0.0-0	0.0-0	0	0-0	0	0-0	0	Nov 26	at BAN
TOTAL		2	0.0-0	0.0-0	0	0-0	0	0-0	0	TOTAL	

2024									
Date	Opponent	TKL	TFL-Yds	Sack-Yds	FF	FR-Yds	PBU	INT-yds	TD
Aug 24	MONT ST			Did	Not	Play			
Aug 31	at ARIZ			Did	Not	Play			
Sept 14	at AUB			Did	Not	Play			
Sept 21	FS			Did	Not	Play			
Sept 28	at NMSU			Did	Not	Play			
Oct 12	AFA			Did	Not	Play			
Oct 19	at USU			Did	Not	Play			
Oct 26	at CSU								
Nov 2	WYO								
Nov 9	at SDSU								
Nov 16	WSU								
Nov 30	at HAW								
TOTAL		0	0.0-0	0.0-0	0	0-0	0	0-0	0
CAREER		2	0.0-0	0.0-0	0	0-0	0	0-0	0

#96 - Garrison Walker 2019 (Reinhardt)

2019 (Re	innarut)								
Date	Opponent	TKL	TFL-Yds	Sack-Yds	FF	FR-Yds	PBU	INT-yds	TD
Aug 29	at CNU			Did	Not	Play			
Sept 7	at FAULK			Did	Not	Play			
Sept 14	at S'EASTER	N		Did	Not	Play			
Sept 21	CUMBER			Did	Not	Play			
Sept 28	at G'TOWN			Did	Not	Play			
Oct 5	at PIKE	2	0.5-1	0.0-0	0	0-0	0	0-0	0
Oct 12	POINT			Did	Not	Play			
Oct 26	SAC			Did	Not	Play			
Nov 2	at BLUE			Did	Not	Play			
Nov 9	KY CHR			Did	Not	Play			
Nov 16	at UNION-K	Y 1	0.5-3	0.5-3	0	0-0	0	0-0	0
Nov 23	at MARIAN								
TOTAL		3	1.0-4	0.5-3	0	0-0	0	0-0	0

2020 (Reinhardt - played in 2021)

Date	Opponent	TKL	TFL-Yds	Sack-Yds	FF	FR-Yds	PBU	INT-yds	TD
Feb 6	at POINT			Did	Not	Play			
Feb 13	FAULK			Did	Not	Play			
Feb 20	at SAC			Did	Not	Play			
Feb 27	POINT	4	0.5-4	0.5-4	0	0-0	0	0-0	0
Mar 6	at UNION-K	Y 6	0.0-0	0.0-0	0	0-0	1	0-0	0
Mar 13	SAC	3	0.5-1	0.0-0	0	0-0	0	0-0	0
Mar 20	at FAULK	2	0.0-0	0.0-0	0	0-0	0	0-0	0
Mar 27	at BLUE			Did	Not	Play			
Apr 3	KY CHR	1	0.0-0	0.0-0	0	0-0	0	0-0	0
Apr 17	MARIAN	3	1.0-6	0.5-4	0	0-0	0	0-0	0
Apr 24	at KEISER	4	1.0-1	0.0-0	0	0-0	0	0-0	0
TOTAL		23	3.0-12	1.0-8	0	0-0	1	0-0	0

2021 (Auburn) Date Opponent TKL TFL-Yds Sack-Yds FF FR-Yds PBU INT-yds TD 0 0.0-0 0.0-0 0 0-0 0 0-0 0 1 0.0-0 0.0-0 0 0-0 0 0-0 0 Sept 4 AKRON Sept 11 ALA ST Did Not Play Sept 18 at PSU Did Not Play Sept 25 GA ST Did Not Play Oct 2 at LSU Oct 9 UGA Did Not Play Oct 16 at ARK Did Not Play Oct 30 OLE MISS Did Not Play Nov 6 at TXA&M Did Not Play Nov 13 MISS ST Did Not Play Nov 20 at SOCAR Did Not Play Nov 27 BAMA Did Not Play Dec 28 vs HOUS 1 0.5-0 0.0-0 0 0-0 0 0-0 0 TOTAL 2 0.5-0 0.0-0 0 0-0 0 0-0 0

	iburn)								
Date	Opponent MEDCED	TKL	TFL-Yds				PBU	INT-yds	TD
Sept 3 Sept 10	MERCER SJSU	0	0.0-0	0.0-0	0	Play 0-0	0	0-0	0
Sept 10	PSU	0	0.0 0			Play	0	00	0
Sept 24	MIZZOU					Play			
Oct 1	LSU					Play			
Oct 8	at UGA					Play			
Oct 15	OLE MISS					Play			
Oct 29	ARK					Play			
Nov 5	at MISS ST					Play			
Nov 12	TXA&M					Play			
Nov 19	WKU	1	0.0-0	0.0-0	0	0-0	0	0-0	0
Nov 26	at BAMA			Did	Not	Play			
TOTAL		1	0.0-0	0.0-0	0	0-0	0	0-0	0
2023 (Au	ıburn)								
Date	Opponent								TD
Sept 2	UMASS	0	0.0-0	0.0-0	0	0-0	0	0-0	0
Sept 9	at CAL					Play			
Sept 16	SAMFORD	0	0.0-0	0.0-0	0	0-0	0	0-0	0
Sept 23	at TXA&M					Play			
Sept 30	UGA					Play			
Oct 14	at LSU					Play			
Oct 21	OLE MISS					Play			
Oct 28	MISS ST	-	o o -			Play			-
Nov 4	at VANDY	0	0.0-0	0.0-0	0	0-0	0	0-0	0
Nov 11	at ARK					Play			
Nov 18	NMSU					Play			
Nov 25	BAMA	~				Play	~		~
Dec 30	vs. M'LAND	-	0.0-0	0.0-0	0	0-0	0	0-0	0
TOTAL		0	0.0-0	0.0-0	0	0-0	0	0-0	0
2024 Date	Opponent	ткі	TFI -Vdc	Sack-Yds	FF	FR-Vde	PRII	INT-yds	TD
Aug 24	MONT ST	0	0.0-0	0.0-0	0	0-0	0	0-0	0
Aug 24 Aug 31	at ARIZ	2	0.0-0	0.0-0	0	0-0	0	0-0	0
Sept 14	at AUB	0	0.0-0	0.0-0	0	0-0	0	0-0	0
Sept 14	FS	3	1.0-2	0.0-0	0	0-0	0	0-0	0
Sept 21	rs at NMSU	3 3	0.0-0	0.0-0	0	0-0	0	0-0	0
Oct 12	AFA	1	0.0-0	0.0-0	0	0-0	0	0-0	0
Oct 12 Oct 19	at USU	2	0.0-0	0.0-0	0	0-0	0	0-0	0
Oct 19 Oct 26	at USU at CSU	2	0.0-0	0.0-0	U	0-0	U	0-0	U
Nov 2	WYO								
Nov 2 Nov 9	at SDSU								
Nov 9 Nov 16	WSU								
NOV 16 Nov 30	wsu at HAW								
TOTAL	at 1/4V	11	1.0-2	0.0-0	0	0-0	0	0-0	0
	LS (9 gms)	26	4.0-16	1.5-11	0	0-0	1	0-0	0
	ALS (9 gms)	3	0.5-1	0.0-0	Ö	0-0	Ō	0-0	ō
CAREER	(- 0)	40	5.5-19	1.0-8	0	0-0	Ö	0-0	Ö
#97 - De									
	vin Brandt-Ep	ps							
2021 (Ol	d Dominion)		TFL-Yds	Sack-Yds	FF	FR-Yds	PBU	INT-vds	TD
2021 (Ol Date			TFL-Yds 0.0-0	Sack-Yds 0.0-0	FF 0	FR-Yds 0-0	PBU 0	<u>INT-yds</u> 0-0	<u>TD</u> 0
2021 (OI Date Sept 3	d Dominion) Opponent	TKL	0.0-0						
2021 (OI Date Sept 3 Sept 11	d Dominion) Opponent at WF	<u>TKL</u> 0		0.0-0	0	0-0	0	0-0	0
2021 (Ol Date Sept 3 Sept 11 Sept 18	d Dominion) Opponent at WF HAMPTON	<u>TKL</u> 0 2	0.0-0 1.0-5	0.0-0 0.0-0	0 0	0-0 0-0	0 0	0-0 0-0	0 0
2021 (Ol Date Gept 3 Gept 11 Gept 18 Gept 25	d Dominion) Opponent at WF HAMPTON at LIB	<u>TKL</u> 0 2 2	0.0-0 1.0-5 1.0-1	0.0-0 0.0-0 0.0-0	0 0 0	0-0 0-0 0-0	0 0 0	0-0 0-0 0-0	0 0 0
2021 (Ol Date Sept 3 Sept 11 Sept 18 Sept 25 Oct 2	d Dominion) Opponent at WF HAMPTON at LIB BUFF	TKL 0 2 2 3	0.0-0 1.0-5 1.0-1 0.0-0	0.0-0 0.0-0 0.0-0 0.0-0	0 0 0	0-0 0-0 0-0 0-0	0 0 0 0	0-0 0-0 0-0 0-0	0 0 0 0
2021 (Ol Date Sept 3 Sept 11 Sept 18 Sept 25 Oct 2 Oct 9	d Dominion) Opponent at WF HAMPTON at LIB BUFF at UTEP	- TKL 0 2 2 3 4	0.0-0 1.0-5 1.0-1 0.0-0 0.5-1	0.0-0 0.0-0 0.0-0 0.0-0 0.0-0	0 0 0 0	0-0 0-0 0-0 0-0 0-0	0 0 0 0	0-0 0-0 0-0 0-0 0-0	0 0 0 0
2021 (OI Date Sept 3 Sept 11 Sept 18 Sept 25 Dct 2 Dct 9 Dct 16	d Dominion) Opponent at WF HAMPTON at LIB BUFF at UTEP at MARSH	TKL 0 2 2 3 4 2	0.0-0 1.0-5 1.0-1 0.0-0 0.5-1 0.5-0	0.0-0 0.0-0 0.0-0 0.0-0 0.0-0 0.0-0	0 0 0 0 0	0-0 0-0 0-0 0-0 0-0 0-0	0 0 0 0 0	0-0 0-0 0-0 0-0 0-0 0-0 0-0	0 0 0 0 0
2021 (OI Date Sept 3 Sept 11 Sept 18 Sept 25 Oct 2 Oct 2 Oct 16 Oct 30	d Dominion) Opponent At WF HAMPTON at LIB BUFF at UTEP at MARSH WKU LATECH	TKL 0 2 2 3 4 2 0	0.0-0 1.0-5 1.0-1 0.0-0 0.5-1 0.5-0 0.0-0 0.5-0	0.0-0 0.0-0 0.0-0 0.0-0 0.0-0 0.0-0 0.0-0 0.0-0	0 0 0 0 0 0	0-0 0-0 0-0 0-0 0-0 0-0 0-0 0-0	0 0 0 0 0 0	0-0 0-0 0-0 0-0 0-0 0-0 0-0 0-0	0 0 0 0 0 0
2021 (OI Date Sept 3 Sept 11 Sept 18 Sept 25 Oct 2 Oct 2 Oct 9 Oct 16 Oct 30 Nov 6	d Dominion) Opponent At WF HAMPTON at LIB BUFF at UTEP at MARSH WKU	TKL 0 2 2 3 4 2 0 1	0.0-0 1.0-5 1.0-1 0.0-0 0.5-1 0.5-0 0.0-0 0.5-0 0.0-0	0.0-0 0.0-0 0.0-0 0.0-0 0.0-0 0.0-0 0.0-0 0.0-0 0.0-0	0 0 0 0 0 0 0	0-0 0-0 0-0 0-0 0-0 0-0 0-0 0-0 0-0	0 0 0 0 0 0 0	0-0 0-0 0-0 0-0 0-0 0-0 0-0 0-0 0-0	0 0 0 0 0 0 0
2021 (OI Date Sept 3 Sept 1 Sept 11 Sept 18 Sept 25 Oct 2 Oct 2 Oct 9 Oct 16 Oct 30 Nov 6 Nov 13	d Dominion) Opponent at WF HAMPTON at LIB BUFF at UTEP at MARSH WKU LATECH at FIU FAU	TKL 0 2 2 3 4 2 0 1 3	0.0-0 1.0-5 1.0-1 0.0-0 0.5-1 0.5-0 0.0-0 0.5-0 0.0-0 0.5-0	0.0-0 0.0-0 0.0-0 0.0-0 0.0-0 0.0-0 0.0-0 0.0-0	0 0 0 0 0 0 0 0	0-0 0-0 0-0 0-0 0-0 0-0 0-0 0-0	0 0 0 0 0 0 0 0	0-0 0-0 0-0 0-0 0-0 0-0 0-0 0-0 0-0 0-0	0 0 0 0 0 0 0 0 0
2021 (OI Date Sept 3 Sept 1 Sept 18 Sept 25 Dct 2 Dct 9 Dct 16 Dct 30 Nov 6 Nov 13 Nov 20	d Dominion) Opponent at WF HAMPTON at LIB BUFF at UTEP at MARSH WKU LATECH at FIU	TKL 0 2 2 3 4 2 0 1 3 2 3 4 2 0 1 3 2 3 4 2 0 1 3 2 3 4 3 2 3 4 3 2 3 4 3 2 3 4 3 3 2 3 4 3 3 2 3	0.0-0 1.0-5 1.0-1 0.0-0 0.5-1 0.5-0 0.0-0 0.5-0 0.0-0 0.5-0 0.0-0	0.0-0 0.0-0 0.0-0 0.0-0 0.0-0 0.0-0 0.0-0 0.0-0 0.0-0 0.0-0 0.0-0	0 0 0 0 0 0 0 0 0	0-0 0-0 0-0 0-0 0-0 0-0 0-0 0-0 0-0 0-0	0 0 0 0 0 0 0 0 0 1	0-0 0-0 0-0 0-0 0-0 0-0 0-0 0-0 0-0 0-0	0 0 0 0 0 0 0 0 0 0
2021 (Ol Date Gept 3 Gept 11 Gept 18 Gept 25 Oct 2 Oct 9 Oct 16 Oct 30 Nov 6 Nov 13 Nov 20 Nov 27	d Dominion) Opponent at WF HAMPTON at LIB BUFF at UTEP at MARSH WKU LATECH at FIU FAU at MTSU	TKL 0 2 3 4 2 1 3 2 0	0.0-0 1.0-5 1.0-1 0.0-0 0.5-1 0.5-0 0.0-0 0.5-0 0.0-0 0.5-0	0.0-0 0.0-0 0.0-0 0.0-0 0.0-0 0.0-0 0.0-0 0.0-0 0.0-0 0.0-0	0 0 0 0 0 0 0 0 0 0 0	0-0 0-0 0-0 0-0 0-0 0-0 0-0 0-0 0-0	0 0 0 0 0 0 0 0 1	0-0 0-0 0-0 0-0 0-0 0-0 0-0 0-0 0-0 0-0	0 0 0 0 0 0 0 0 0 0 0
2021 (Ol Date Gept 3 Gept 11 Gept 18 Gept 25 Oct 2 Oct 9 Oct 16 Oct 30 Nov 6 Nov 13 Nov 20 Nov 27 Occ 20	d Dominion) Opponent at WF HAMPTON at LIB BUFF at UTEP at MARSH WKU LATECH at FIU FAU at MTSU CHAR	TKL 0 2 3 4 2 1 3 2 0 1 3 2 0 1 3 2 0 4	0.0-0 1.0-5 1.0-1 0.5-0 0.5-0 0.0-0 0.5-0 0.0-0 0.5-0 0.0-0 1.0-3	0.0-0 0.0-0 0.0-0 0.0-0 0.0-0 0.0-0 0.0-0 0.0-0 0.0-0 0.0-0 0.0-0 0.0-0	0 0 0 0 0 0 0 0 0 0 0 0 0	0-0 0-0 0-0 0-0 0-0 0-0 0-0 0-0 0-0 0-0	0 0 0 0 0 0 0 0 0 1 0	0-0 0-0 0-0 0-0 0-0 0-0 0-0 0-0 0-0 0-0	0 0 0 0 0 0 0 0 0 0 0 0 0
2021 (Ol Date 5ept 3 5ept 11 5ept 18 5ept 25 Oct 2 Oct 9 Oct 16 Oct 30 Nov 6 Nov 13 Nov 20 Nov 27 Dec 20 TOTAL	d Dominion) Opponent at WF HAMPTON at LIB BUFF at UTEP at MARSH WKU LATECH at FIU FAU at MTSU CHAR	TKL 0 2 3 4 2 3 4 2 0 1 3 2 0 4 0 1 3 2 0 4 8	0.0-0 1.0-5 1.0-1 0.0-0 0.5-1 0.5-0 0.0-0 0.5-0 0.0-0 1.0-3 0.0-0	0.0-0 0.0-0 0.0-0 0.0-0 0.0-0 0.0-0 0.0-0 0.0-0 0.0-0 0.0-0 0.0-0 0.0-0 0.0-0	0 0 0 0 0 0 0 0 0 0 0 0 0 0	0-0 0-0 0-0 0-0 0-0 0-0 0-0 0-0 0-0 0-0	0 0 0 0 0 0 0 0 0 1 0 0	0-0 0-0 0-0 0-0 0-0 0-0 0-0 0-0 0-0 0-0	0 0 0 0 0 0 0 0 0 0 0 0 0 0
2021 (Ol Date Sept 3 Sept 11 Sept 18 Sept 25 Oct 2 Oct 9 Oct 16 Oct 30 Nov 6 Nov 13 Nov 20 Nov 27 Dec 20 FOTAL 2022 (Ol Date	d Dominion) Opponent at WF HAMPTON at LIB BUFF at UTEP at MARSH WKU LATECH at MARSH WKU LATECH at MTSU CHAR vs. TULSA d Dominion) Opponent	TKL 0 2 3 4 2 3 4 0 1 3 2 0 4 8 31	0.0-0 1.0-5 1.0-1 0.5-0 0.5-0 0.5-0 0.5-0 0.5-0 0.5-0 0.5-0 0.5-0 1.0-3 0.0-0 5.0-10 TFL-Yds	0.0-0 0.0-0 0.0-0 0.0-0 0.0-0 0.0-0 0.0-0 0.0-0 0.0-0 0.0-0 0.0-0 0.0-0 0.0-0 0.0-0 0.0-0 0.0-0 0.0-0 0.0-0	0 0 0 0 0 0 0 0 0 0 0 0 0 0 0 0 0 0 0	0-0 0-0 0-0 0-0 0-0 0-0 0-0 0-0 0-0 0-0	0 0 0 0 0 0 0 0 0 0 1 0 0 0 1 PBU	0-0 0-0 0-0 0-0 0-0 0-0 0-0 0-0 0-0 0-0	0 0 0 0 0 0 0 0 0 0 0 0 0 0 0 0 0 0 0
2021 (OI Date Sept 3 Sept 11 Sept 18 Sept 25 Oct 2 Oct 9 Oct 16 Oct 30 Nov 6 Nov 13 Nov 20 Nov 27 Dec 20 TOTAL 2022 (OI Date Sept 2	d Dominion) Opponent at WF HAMPTON at LIB BUFF at UTEP at MARSH WKU LATECH at FIU FAU at MTSU CHAR vs. TULSA d Dominion) Opponent VTECH	TKL 0 2 3 4 2 3 4 2 0 1 3 2 0 4 8 31 TKL 2	0.0-0 1.0-5 1.0-1 0.5-0 0.5-0 0.0-0 0.5-0 0.0-0 1.0-3 0.0-0 5.0-10 TFL-Yds 0.0-0	0.0-0 0.0-0 0.0-0 0.0-0 0.0-0 0.0-0 0.0-0 0.0-0 0.0-0 0.0-0 0.0-0 0.0-0 0.0-0 0.0-0 0.0-0 0.0-0 0.0-0	0 0 0 0 0 0 0 0 0 0 0 0 0 0 0 0 0 0 0	0-0 0-0 0-0 0-0 0-0 0-0 0-0 0-0 0-0 0-0	0 0 0 0 0 0 0 0 0 0 1 0 0 0 1 PBU 0	0-0 0-0 0-0 0-0 0-0 0-0 0-0 0-0 0-0 0-0	0 0 0 0 0 0 0 0 0 0 0 0 0 0 0 0 0 0 0
2021 (Ol Date Sept 3 Sept 3 Sept 11 Sept 18 Sept 25 Oct 2 Oct 2 Oct 2 Oct 4 Oct 30 Nov 6 Nov 6 Nov 6 Nov 6 Nov 73 Nov 20 Nov 20 Nov 20 Cot 9 Oct 16 Oct 2 Oct 2 Oct 9 Oct 16 Oct 2 Oct 9 Oct 16 Oct 2 Oct 9 Oct 10 Oct 9 Oct 20 Oct 10 Oct 9 Oct 20 Oct 10 Oct 20 Oct 10 Oct 20 Oct 10 Oct 20 Oct 10 Oct 20 Oct 10 Oct 20 Oct 10 Oct 20 Oct	d Dominion) Opponent at WF HAMPTON at LIB BUFF at UTEP at MASH WKU LATECH at MTSU CHAR vs. TULSA d Dominion) Opponent VTECH at ECU	TKL 0 2 3 4 0 1 3 2 0 4 8 31 TKL 2 5	0.0-0 1.0-5 1.0-1 0.5-0 0.0-0 0.5-0 0.0-0 0.5-0 0.0-0 1.0-3 0.0-0 5.0-10 TFL-Yds 0.0-0 1.0-4	0.0-0 0.0-0 0.0-0 0.0-0 0.0-0 0.0-0 0.0-0 0.0-0 0.0-0 0.0-0 0.0-0 0.0-0 0.0-0 0.0-0 0.0-0 0.0-0 0.0-0 0.0-0 0.0-0 0.0-0	0 0 0 0 0 0 0 0 0 0 0 0 0 0 0 0 0 0 0	0-0 0-0 0-0 0-0 0-0 0-0 0-0 0-0 0-0 0-0	0 0 0 0 0 0 0 0 0 1 0 0 0 1 PBU 0 0	0-0 0-0 0-0 0-0 0-0 0-0 0-0 0-0 0-0 0-0	0 0 0 0 0 0 0 0 0 0 0 0 0 0 0 0 0 0 0
2021 (Ol Date Sept 3 Sept 11 Sept 18 Sept 25 Oct 2 Oct 9 Oct 16 Oct 30 Nov 6 Nov 13 Nov 20 Nov 27 TOTAL 2022 (Ol Dete Sept 2 Sept 2 Sept 10 Sept 17	d Dominion) Opponent at WF HAMPTON at LIB BUFF at UTEP at MARSH WKU LATECH at MARSH WKU LATECH at MTSU CHAR vs. TULSA d Dominion) Opponent VTECH at ECU at EUU A	TKL 0 2 3 4 0 1 3 2 0 4 8 31 2 5 2	0.0-0 1.0-5 1.0-1 0.5-0 0.5-0 0.5-0 0.5-0 0.0-0 1.0-3 0.0-0 5.0-10 TFL-Yds 0.0-0 1.0-4 0.0-0	0.0-0 0.0-0	0 0 0 0 0 0 0 0 0 0 0 0 0 0 0 0 0 0 0	0-0 0-0 0-0 0-0 0-0 0-0 0-0 0-0 0-0 0-0	0 0 0 0 0 0 0 0 0 1 0 0 0 1 PBU 0 0 0 0	0-0 0-0 0-0 0-0 0-0 0-0 0-0 0-0 0-0 0-0	0 0 0 0 0 0 0 0 0 0 0 0 0 0 0 0 0 0 0
2021 (OI Date Sept 3 Sept 11 Sept 13 Sept 14 Sept 25 Oct 2 Oct 2 Oct 2 Oct 2 Oct 16 Oct 30 Nov 20 Nov 47 Nov 4 Nov 4 Nov 4 Nov 4 Nov 4 Nov 4 Nov 20 Nov 27 Dec 20 TOTAL 2022 (OI Date Sept 12 Sept 10 Sept 24	d Dominion) Opponent at WF HAMPTON at LIB BUFF at UTEP at MARSH WKU LATECH at MARSH WKU LATECH at MTSU CHAR vs. TULSA d Dominion) Opponent VTECH at EUWA ARKST	TKL 0 2 3 4 2 3 4 2 1 3 2 0 1 3 2 0 4 8 31 TKL 2 5 2 5 2 5 5	0.0-0 1.0-5 1.0-1 0.5-0 0.5-0 0.0-0 0.5-0 0.0-0 1.0-3 0.0-0 5.0-10 TFL-Yds 0.0-0 1.0-4 0.0-0 1.0-4 0.0-0 2.0-10	0.0-0 0.0-0 0.0-0 0.0-0 0.0-0 0.0-0 0.0-0 0.0-0 0.0-0 0.0-0 0.0-0 0.0-0 0.0-0 0.0-0 0.0-0 1.0-4 0.0-0 1.0-4	0 0 0 0 0 0 0 0 0 0 0 0 0 0 0 0 0 0 0	0-0 0-0 0-0 0-0 0-0 0-0 0-0 0-0 0-0 0-0	0 0 0 0 0 0 0 0 0 0 1 0 0 0 1 PBU 0 0 0 0 0 0 0 0 0 0 0	0.0 0.0 0.0 0.0 0.0 0.0 0.0 0.0 0.0 0.0	0 0 0 0 0 0 0 0 0 0 0 0 0 0 0 0 0 0 0
2021 (OI Date Sept 3 Sept 11 Sept 11 Sept 11 Sept 12 Oct 16 Oct 2 Oct 2 Oct 9 Oct 16 Oct 30 Nov 20 Nov 20 Nov 27 Oct 20 TOTAL 2022 (OI Date Sept 2 Sept 10 Sept 12 Sept 13 Sept 13 Sept 13 Sept 13 Sept 14 Sept 14 Sep	d Dominion) Opponent at WF HAMPTON at LIB BUFF at UTEP at MARSH WKU LATECH at MARSH WKU LATECH at MTSU CHAR vs. TULSA d Dominion) Opponent VTECH at UVA ARKST LIB	TKL 0 2 3 4 0 1 3 0 1 3 0 4 0 1 3 0 4 8 31 TKL 2 5 5 5	0.0-0 1.0-5 1.0-1 0.5-0 0.5-0 0.5-0 0.5-0 0.5-0 0.5-0 1.0-3 0.0-0 5.0-10 TFL-Yds 0.0-0 1.0-4 0.0-0 1.0-4 0.0-0 1.0-5 1.0-1 0.5-1 0.5-1 0.5-0 0.5-1 0.5-0 0.5-1 0.5-0 0.0-0 0.5-0 0.5-0 0.0-0 0.5-0 0.0-0 0.5-0 0.0-0 0.5-0 0.0-0 0.5-0 0.0-0 0.5-0 0.0-0 0.	0.0-0 0.0-0 0.0-0 0.0-0 0.0-0 0.0-0 0.0-0 0.0-0 0.0-0 0.0-0 0.0-0 0.0-0 0.0-0 5ack-Yds 0.0-0 1.0-4 0.0-0 1.5-9 0.0-0	0 0 0 0 0 0 0 0 0 0 0 0 0 0 0 0 0 0 0	0-0 0-0 0-0 0-0 0-0 0-0 0-0 0-0 0-0 0-0	0 0 0 0 0 0 0 0 0 0 0 1 0 0 0 1 0 0 0 1 0 0 0 1 1	0.0 0.0 0.0 0.0 0.0 0.0 0.0 0.0 0.0 0.0	0 0 0 0 0 0 0 0 0 0 0 0 0 0 0 0 0 0 0
2021 (OI Date Sept 3 Sept 3 Sept 3 Sept 25 Oct 9 Oct 9 Oct 9 Oct 9 Oct 16 Oct 30 Nov 20 Oct 16 Oct 30 Nov 20 TOTAL 2022 (OI Date Sept 2 Sept 2 Sept 10 Date Sept 2 Sept 2 Sept 10 Date Sept 2 Sept 2 Sept 2 Sept 2 Sept 10 Date Date Sept 2 Sept 2 Sept 10 Date Date Sept 2 Sept 2 Sept 10 Date Date Sept 2 Sept 10 Date Date Date Date Date Date Date Date	d Dominion) Opponent at WF HAMPTON at LIB BUFF at UTEP at MARSH WKU LATECH at MTSU CHAR vs. TULSA d Dominion) Opponent VTECH at ECU at ECU at CCU	TKL 0 2 3 4 0 1 3 0 4 8 31 TKL 2 5 5 5 3	0.0-0 1.0-5 1.0-1 0.5-0 0.5-0 0.5-0 0.5-0 0.0-0 1.0-3 0.0-0 5.0-10 TFLYds 0.0-0 1.0-4 0.0-0 1.0-4 0.0-0 1.0-4 0.0-0 1.0-4 0.0-0 1.0-4 0.0-0 1.0-4 0.0-0 1.0-4 0.0-0 1.0-4 0.0-0 1.0-4 0.0-0 1.0-4 0.0-0 1.0-4 0.0-0 1.0-4 0.0-0 1.0-5 0.0-0 0.0	0.0-0 0.0-0 0.0-0 0.0-0 0.0-0 0.0-0 0.0-0 0.0-0 0.0-0 0.0-0 0.0-0 0.0-0 0.0-0 0.0-0 0.0-0 0.0-0 0.0-0 0.0-0 1.0-4 0.0-0 1.0-4 0.0-0 1.0-4 0.0-0 1.0-4	0 0 0 0 0 0 0 0 0 0 0 0 0 0 0 0 0 0 0	0-0 0-0 0-0 0-0 0-0 0-0 0-0 0-0 0-0 0-0	0 0 0 0 0 0 0 0 0 0 0 0 1 0 0 0 1 0 0 0 1 0 0 0 1 0 0 0 1 0 0 0 1 0	0.0 0.0 0.0 0.0 0.0 0.0 0.0 0.0 0.0 0.0	0 0 0 0 0 0 0 0 0 0 0 0 0 0 0 0 0 0 0
2021 (OI Date Sept 3 Sept 3 Sept 31 Sept 18 Sept 25 Oct 9 Oct 1 Oct 1 Oct 1 Oct 1 Oct 1 Oct 1 Oct 1 Oct 1 Oct 1 Oct 22	d Dominion) Opponent at WF HAMPTON at LIB BUFF at UTEP at MARSH WKU LATECH at MARSH WKU LATECH at MTSU CHAR vs. TULSA d Dominion) Opponent VTECH at ECU at EUU ARKST LIB at CCU GSU	TKL 0 2 3 4 0 1 3 0 1 3 0 4 0 1 3 0 4 8 31 TKL 2 5 5 5	0.0-0 1.0-5 1.0-1 0.5-0 0.5-0 0.5-0 0.5-0 0.5-0 0.5-0 1.0-3 0.0-0 5.0-10 TFL-Yds 0.0-0 1.0-4 0.0-0 1.0-4 0.0-0 1.0-5 1.0-1 0.5-1 0.5-1 0.5-0 0.5-1 0.5-0 0.5-1 0.5-0 0.0-0 0.5-0 0.5-0 0.0-0 0.5-0 0.0-0 0.5-0 0.0-0 0.5-0 0.0-0 0.5-0 0.0-0 0.5-0 0.0-0 0.	0.0-0 0.1.5-9 0.0-0 0.5-2 0.0-0	0 0 0 0 0 0 0 0 0 0 0 0 0 0 0 0 0 0 0	0-0 0-0 0-0 0-0 0-0 0-0 0-0 0-0 0-0 0-0	0 0 0 0 0 0 0 0 0 0 0 1 0 0 0 1 0 0 0 1 0 0 0 1 1	0.0 0.0 0.0 0.0 0.0 0.0 0.0 0.0 0.0 0.0	0 0 0 0 0 0 0 0 0 0 0 0 0 0 0 0 0 0 0
2021 (Ol Date Sept 3 Sept 3 Sept 11 Sept 18 Sept 25 Oct 2 Oct 9 Oct 16 Oct 30 Oct 9 Oct 16 Oct 30 Nov 20 Nov 20 Nov 27 TOTAL 2022 (Ol Date Sept 2 Sept 3 Sept 3 Sep	d Dominion) Opponent at WF HAMPTON at LIB BUFF at UTEP at MARSH WKU LATECH at MARSH WKU LATECH at MTSU CHAR vs. TULSA d Dominion) Opponent VTECH at ECU at ECU at CUVA ARKST LIB at CCU GSU at GAST	TKL 0 2 3 4 2 3 4 2 0 1 3 2 0 4 8 31 TKL 2 5 3 2 5 3 2 5 3 2	0.0-0 1.0-5 1.0-1 0.5-0 0.5-0 0.5-0 0.5-0 0.5-0 0.0-0 1.0-3 0.0-0 TFL-Yds TFL-Yds 0.0-0 0.0-0 1.0-4 0.0-0 0.0-0 1.0-4 0.0-0 0.0-0 0.0-0 0.0-0 0.0-0 0.0-0 0.0-0 0.0-0 0.0-0 0.5-1 0.5-1 0.5-1 0.5-0 0.5-0 0.5-0 0.5-0 0.5-0 0.5-0 0.5-0 0.5-0 0.5-0 0.5-0 0.5-0 0.5-0 0.5-0 0.5-0 0.0-0 0.5-0 0.0-0 0.5-0 0.0-0 0.5-0 0.0-0 0	0.0-0 0.0-0 0.0-0 0.0-0 0.0-0 0.0-0 0.0-0 0.0-0 0.0-0 0.0-0 0.0-0 0.0-0 0.0-0 0.0-0 0.0-0 1.0-4 1.0-4 1.5-9 0.0-0 1.5-9 0.0-0 0.5-2 0.0-0 0.5-2 0.0-0 0.5-2 0.0-0 0.5-2 0.0-0	0 0 0 0 0 0 0 0 0 0 0 0 0 0 0 0 0 0 0	0-0 0-0 0-0 0-0 0-0 0-0 0-0 0-0 0-0 0-0	0 0 0 0 0 0 0 0 0 0 0 0 0 0 0 0 0 0 0	0.0 0.0 0.0 0.0 0.0 0.0 0.0 0.0 0.0 0.0	0 0 0 0 0 0 0 0 0 0 0 0 0 0 0 0 0 0 0
2021 (OI Date Sept 3 Sept 3 Sept 11 Sept 11 Sept 12 Sept 12 Dot 9 Oct 9 Oct 9 Oct 9 Oct 30 Nov 6 Nov 20 Nov 20 TOTAL 2022 (OI Date Sept 10 Sept 10 Sept 12 Sept 12 Sept 12 Sept 12 Sept 12 Sept 12 Sept 12 Sept 12 Sept 10 Oct 15 Sept 10 Oct 15 Sept 10 Oct 15 Sept 10 Sept 1	d Dominion) Opponent at WF HAMPTON at LIB BUFF at UTEP at MARSH WKU LATECH at MARSH WKU LATECH at MARSH WKU LATECH at MTSU CHAR vs. TULSA d Dominion) Opponent VTECH at ECU at UVA ARKST LIB at CCU GSU at GAST MAR	TKL 0 2 3 4 0 1 3 0 4 8 31 TKL 2 5 5 5 3	0.0-0 1.0-5 1.0-1 0.5-0 0.5-0 0.5-0 0.5-0 0.0-0 1.0-3 0.0-0 5.0-10 TFLYds 0.0-0 1.0-4 0.0-0 1.0-4 0.0-0 1.0-4 0.0-0 1.0-4 0.0-0 1.0-4 0.0-0 1.0-4 0.0-0 1.0-4 0.0-0 1.0-4 0.0-0 1.0-4 0.0-0 1.0-4 0.0-0 1.0-4 0.0-0 1.0-4 0.0-0 1.0-5 0.0-0 0.0	0.0-0 0.0-0 0.0-0 0.0-0 0.0-0 0.0-0 0.0-0 0.0-0 0.0-0 0.0-0 0.0-0 0.0-0 0.0-0 0.0-0 0.0-0 1.0-4 0.0-0 1.5-9 0.0-0 1.5-9 0.0-0 0.5-2 0.0-0 0.5-2 0.0-0 0.5-2 0.0-0 0.5-2 0.0-0 0.5-2	0 0 0 0 0 0 0 0 0 0 0 0 0 0 0 0 0 0 0	0-0 0-0 0-0 0-0 0-0 0-0 0-0 0-0 0-0 0-0	0 0 0 0 0 0 0 0 0 0 0 0 1 0 0 0 1 0 0 0 1 0 0 0 1 0 0 0 1 0 0 0 1 0	0.0 0.0 0.0 0.0 0.0 0.0 0.0 0.0 0.0 0.0	0 0 0 0 0 0 0 0 0 0 0 0 0 0 0 0 0 0 0
2021 (OI Date Sept 3 Sept 3 Sept 31 Sept 11 Sept 18 Sept 25 Oct 9 Oct 9	d Dominion) Opponent at WF HAMPTON at LIB BUFF at UTEP at MARSH WKU LATECH at MARSH WKU LATECH at MTSU CHAR vs. TULSA d Dominion) Opponent VTECH at ECU at UCA ARKST LIB at CCU GSU at GAST MAR JMU	TKL 0 2 3 4 2 3 4 2 0 1 3 2 0 4 8 31 TKL 2 5 3 2 5 3 2 5 3 2	0.0-0 1.0-5 1.0-1 0.5-0 0.5-0 0.5-0 0.5-0 0.5-0 0.0-0 1.0-3 0.0-0 TFL-Yds TFL-Yds 0.0-0 0.0-0 1.0-4 0.0-0 0.0-0 1.0-4 0.0-0 0.0-0 0.0-0 0.0-0 0.0-0 0.0-0 0.0-0 0.0-0 0.0-0 0.5-1 0.5-1 0.5-1 0.5-0 0.5-0 0.5-0 0.5-0 0.5-0 0.5-0 0.5-0 0.5-0 0.5-0 0.5-0 0.5-0 0.5-0 0.5-0 0.5-0 0.0-0 0.5-0 0.0-0 0.5-0 0.0-0 0.5-0 0.0-0 0	0.0-0 0.0-0 0.0-0 0.0-0 0.0-0 0.0-0 0.0-0 0.0-0 0.0-0 0.0-0 0.0-0 0.0-0 0.0-0 0.0-0 0.0-0 0.0-0 0.0-0 0.0-0 1.0-4 0.0-0 1.5-9 0.0-0 0.5-2 0.0-0 0.5-2 0.0-0 0.5-2 0.0-0 0.0-0 0.0-0 0.5-2 0.0-0 0.0-0 0.5-2 0.0-0 0.5-2 0.0-0 0.5-2 0.0-0 0.5-2 0.0-0 0.5-2 0.0-0 0.5-2 0.0-0 0.5-2 0.0-0 0.5-2 0.0-0 0.5-20	0 0 0 0 0 0 0 0 0 0 0 0 0 0 0 0 0 0 0	0-0 0-0 0-0 0-0 0-0 0-0 0-0 0-0 0-0 0-0	0 0 0 0 0 0 0 0 0 0 0 0 0 0 0 0 0 0 0	0.0 0.0 0.0 0.0 0.0 0.0 0.0 0.0 0.0 0.0	0 0 0 0 0 0 0 0 0 0 0 0 0 0 0 0 0 0 0
2021 (OI Date Sept 3 Sept 3 Sept 31 Sept 11 Sept 18 Sept 25 Oct 2 Oct 9 Oct 9 Oct 16 Oct 30 Nov 20 TOTAL 2022 (OI Date Sept 2 Sept 2 Sept 2 Sept 2 Sept 10 Sept 17 Sept 24 Sept 10 Sept 17 Oct 15 Oct 15 Oct 22 Oct 9 Nov 5 Nov 27 Sept 24 Sept 10 Sept 17 Sept 24 Sept 10 Sept 10 Sep	d Dominion) Opponent at WF HAMPTON at LIB BUFF at UTEP at MARSH WKU LATECH at MARSH WKU LATECH at MTSU CHAR vs. TULSA d Dominion) Opponent VTECH at ECU at CU GSU at CCU GSU at CCU GSU at APPST	TKL 0 2 3 4 0 1 3 2 0 4 0 4 0 4 5 2 5 3 2 8	0.0-0 1.0-5 1.0-1 0.5-0 0.5-0 0.5-0 0.0-0 0.5-0 0.0-0 1.0-3 0.0-0 5.0-10 TFL-Yds 7.0 7.0 7.0 7.0 7.0 7.0 7.0 7.0 7.0 7.0 7.0 7.0 7.0 7.0 7.0 7.0 7.0 7.0 7.0 7.0 7.0 7.0 7.0 7.0 7.0 7.0 7.0 7.0 7.0 7.0 7.0 7.0 7.0 7.0 7.0 7.0 7.0 7.0 7.0 7.0 7.0 7.0 7.0 7.0 7.0 7.0 7.0 7.0 7.0 7.0 7.0 7.0 7.0 7.0 7.0 7.0 7.0 7.0 7.0 7.0 7.0 7.0 7.0 7.0 7.0 7.0 7.0 7.0 7.0 7.0 7.0 7.0 7.0 7.0 7.0 7.0 7.0 7.0 7.0 7.0 7.0 7.0 7.0 7.0 7.0 7.0 7.0 7.0 7.0 7.0 7.0 7.0 7.0 7.0 7.0 7.0 7.0 7.0 7.0 7.0 7.0 7.0 7.0 7.0 7.0 7.0 7.0 7.0 7.0 7.0 7.0 7.0 7.0 7.0 7.0 7.0 7.0 7.0 7.0 7.0 7.0 7.0 7.0 7.0 7.0 7.0 7.0 7.0 7.0 7.0 7.0 7.0 7.0 7.0 7.0 7.0 7.0 7.0 7.0 7.0 7.0 7.0 7.0 7.0 7.0 7.0 7.0 7.0 7.0 7.0 7.0 7.0 7.0 7.0 7.0 7.0 7.0 7.0 7.0 7.0 7.0 7.0 7.0 7.0 7.0 7.0 7.0 7.0 7.0 7.0 7.0 7.0 7.0 7.0 7.0 7.0 7.0 7.0 7.0 7.0 7.0 7.0 7.0 7.0 7.0 7.0 7.0 7.0 7.0 7.0 7.0 7.0 7.0 7.0 7.0 7.0 7.0 7.0 7.0 7.0 7.0 7.0 7.0 7.0 7.0 7.0 7.0 7.0 7.0 7.0 7.0 7.0 7.0 7.0 7.0 7.0 7.0 7.0 7.0 7.0 7.0 7.0 7.0 7.0 7.0 7.0 7.0 7.0 7.0 7.0 7.0 7.0 7.0 7.0 7.0 7.0 7.0 7.0 7.0 7.0 7.0 7.0 7.0 7.0 7.0 7.0 7.0 7.0 7.0 7.0 7.0 7.0 7.0 7.0 7.0 7.0 7.0 7.0 7.0 7.0 7.0 7.0 7.0 7.0 7.0 7.0 7.0 7.0 7.0 7.0 7.0 7.0 7.0 7.0 7.0 7.0 7.0 7.0 7	0.0-0 0.00000000	0 0 0 0 0 0 0 0 0 0 0 0 0 0 0 0 0 0 0	0-0 0-0 0-0 0-0 0-0 0-0 0-0 0-0 0-0 0-0	0 0 0 0 0 0 0 0 0 0 0 0 1 0 0 0 0 1 0 0 0 0 1 0	0.0 0.0 0.0 0.0 0.0 0.0 0.0 0.0 0.0 0.0	0 0 0 0 0 0 0 0 0 0 0 0 0 0 0 0 0 0 0
2021 (OI Date Sept 3 Sept 3 Sept 3 Sept 25 Oct 9 Oct 9 Oct 9 Oct 9 Oct 9 Oct 30 Nov 6 Nov 6 Nov 6 Nov 7 Dec 20 TOTAL 2022 (OI Date Sept 2 Sept 2 Sept 2 Sept 2 Sept 2 Sept 2 Sept 2 Sept 10 Date Date Date Date Date Date Date Date	d Dominion) Opponent at WF HAMPTON at LIB BUFF at UTEP at MARSH WKU LATECH at MARSH WKU LATECH at MTSU CHAR vs. TULSA d Dominion) Opponent VTECH at ECU at UCA ARKST LIB at CCU GSU at GAST MAR JMU	TKL 0 2 3 4 2 3 4 2 0 1 3 2 0 4 8 31 TKL 2 5 3 2 5 3 2 5 3 2	0.0-0 1.0-5 1.0-1 0.5-0 0.5-0 0.5-0 0.5-0 0.5-0 0.0-0 1.0-3 0.0-0 TFL-Yds TFL-Yds 0.0-0 0.0-0 1.0-4 0.0-0 0.0-0 1.0-4 0.0-0 0.0-0 0.0-0 0.0-0 0.0-0 0.0-0 0.0-0 0.0-0 0.0-0 0.5-1 0.5-1 0.5-1 0.5-0 0.5-0 0.5-0 0.5-0 0.5-0 0.5-0 0.5-0 0.5-0 0.5-0 0.5-0 0.5-0 0.5-0 0.5-0 0.5-0 0.0-0 0.5-0 0.0-0 0.5-0 0.0-0 0.5-0 0.0-0 0	0.0-0 0.0-0 0.0-0 0.0-0 0.0-0 0.0-0 0.0-0 0.0-0 0.0-0 0.0-0 0.0-0 0.0-0 0.0-0 0.0-0 0.0-0 0.0-0 0.0-0 0.0-0 1.0-4 0.0-0 1.5-9 0.0-0 0.5-2 0.0-0 0.5-2 0.0-0 0.5-2 0.0-0 0.0-0 0.0-0 0.5-2 0.0-0 0.0-0 0.5-2 0.0-0 0.5-2 0.0-0 0.5-2 0.0-0 0.5-2 0.0-0 0.5-2 0.0-0 0.5-2 0.0-0 0.5-2 0.0-0 0.5-2 0.0-0 0.5-20	0 0 0 0 0 0 0 0 0 0 0 0 0 0 0 0 0 0 0	0-0 0-0 0-0 0-0 0-0 0-0 0-0 0-0 0-0 0-0	0 0 0 0 0 0 0 0 0 0 0 0 0 0 0 0 0 0 0	0.0 0.0 0.0 0.0 0.0 0.0 0.0 0.0 0.0 0.0	0 0 0 0 0 0 0 0 0 0 0 0 0 0 0 0 0 0 0

The University of New Mexico

	d D								
2023 (Old Date	d Dominion) Opponent	TKL	TFL-Yds	Sack-Yds	FF	FR-Yds	PBU	INT-yds	TD
Sept 2	at VTECH	3	0.0-0	0.0-0	0	0-0	0	0-0	0
Sept 9	LO'SANA	1	0.0-0	0.0-0	0	0-0	0	0-0	0
Sept 16	WF	1	0.0-0	0.0-0	0	0-0	2	0-0	0
Sept 23	TAM-COM	2	0.0-0	0.0-0	0	0-0	0	0-0	0
Sept 30	at MARSH	4	0.0-0	0.0-0	0	0-0	0	0-0	0
Oct 7	at SOMISS	7	0.0-0	0.0-0	0	0-0	0	0-0	0
Oct 21	APPST			Did	Not	Play			
Oct 28	at JMU	1	0.0-0	0.0-0	0	0-0	0	0-0	0
Nov 4	CCU	0	0.0-0	0.0-0	0	0-0	0	0-0	0
Nov 11	at LIB	0	0.0-0	0.0-0	0	0-0	0	0-0	0
Nov 18	at GASO			Did	Not	Play			
Nov 25	GAST			Did	Not	Play			
Dec 18	vs. WKU			Did	Not	Play			
TOTAL		19	0.0-0	0.0-0	0	0-0	2	0-0	0
2024									
Date	Opponent	TKL	TFL-Yds	Sack-Yds	FF	FR-Yds	PBU	INT-yds	TD
Aug 24	MONT ST	1	0.0-0	0.0-0	0	0-0	0	0-0	0
Aug 31	at ARIZ	1	1.0-4	0.0-0	0	0-0	0	0-0	0
Sept 14	at AUB	4	0.0-0	0.0-0	0	0-0	0	0-0	0
Sept 21	FS	5	0.0-0	0.0-0	0	0-0	0	0-0	0
Sept 28	at NMSU	2			Not		5		5
Oct 12	AFA	2	0.0-0	0.0-0	0	0-0	0	0-0	0
Oct 12	at USU	7	0.0-0	0.0-0	0	0-0	0	0-0	0
Oct 26	at CSU	'	0.0 0	0.00	5	50	5	55	5
Nov 2	WYO								
	at SDSU								
Nov 9 Nov 16									
Nov 16	WSU at HAW/								
Nov 30 TOTAL	at HAW	20	104	000	•		•		^
	AIC /21	20	1.0-4	0.0-0	0	0-0	0	0-0	0
CAREER	ALS (31 gms		10.5-28 11.5-32	3.0-15 3.0-15	0 0	0-0 0-0	4 2	0-0 0-0	0
SPINELIN		104	11,3-52	5.0-15	Ű	0-0	-	0-0	Ů
	x Lanztsch								
2024	0	T 1/1						INT	-
Date	Opponent	IKL	TFL-YOS				PBU	INT-yas	עו
Aug 24	MONT ST				Not				
Aug 31	at ARIZ				Not				
Sept 14	at AUB				Not				
Sept 21	FS				Not				
Sept 28	at NMSU				Not				
Oct 12	AFA	0	0.0-0	0.0-0	0	0-0	0	0-0	0
Oct 19	at USU	0	0.0-0	0.0-0	0	0-0	0	0-0	0
Oct 26	at CSU								
Nov 2	WYO								
Nov 9	at SDSU								
Nov 16	WSU								
Nov 30	at HAW								
TOTAL		0	0.0-0	0.0-0	0	0-0	0	0-0	0
#99 - Brv	ce Santana								
2020									
Date	Onnonont	T 1/1		C 1 1/1					
Oct 24	Opponent	IKL	TFL-Yds				PBU	INT-yds	TD
	at CSU	TKL	TFL-Yds	No	Con	test	PBU	INT-yds	TD
Oct 31	at CSU SJSU	IKL	TFL-Yds	No Did	Con Not	test Play	PBU	INT-yds	TD
Oct 31 Nov 7	at CSU SJSU at HAW	IKL	<u>TFL-Yds</u>	No Did Did	Con Not Not	test Play Play	PBU	INT-yds	TD
Oct 31 Nov 7 Nov 14	at CSU SJSU	IKL	<u>TFL-Yds</u>	No Did Did Did	Con Not Not Not	test Play Play Play	PBU	INT-yds	TD
Oct 31 Nov 7 Nov 14 Nov 20	at CSU SJSU at HAW	IKL	<u>TFL-Yds</u>	No Did Did Did	Con Not Not Not	test Play Play	<u>PBU</u>	<u>INT-yds</u>	TD
Oct 31 Nov 7 Nov 14	at CSU SJSU at HAW NEV	<u>1KL</u> 2	<u>TFL-Yds</u> 0.0-0	No Did Did Did	Con Not Not Not	test Play Play Play	<u>РВU</u> 0	INT-yds	<u>TD</u>
Oct 31 Nov 7 Nov 14 Nov 20	at CSU SJSU at HAW NEV at AFA			No Did Did Did Did	Con Not Not Not Not	test Play Play Play Play			
Oct 31 Nov 7 Nov 14 Nov 20 Nov 26	at CSU SJSU at HAW NEV at AFA at USU	2	0.0-0	No Did Did Did Did 0.0-0	Cont Not Not Not Not 0	test Play Play Play Play 0-0	0	0-0	0
Oct 31 Nov 7 Nov 14 Nov 20 Nov 26 Dec 5	at CSU SJSU at HAW NEV at AFA at USU WYO	2 0	0.0-0 0.0-0	No Did Did Did Did 0.0-0 0.0-0	Con Not Not Not 0 0	test Play Play Play Play 0-0 0-0	0	0-0 0-0	0
Oct 31 Nov 7 Nov 14 Nov 20 Nov 26 Dec 5 Dec 12 TOTAL	at CSU SJSU at HAW NEV at AFA at USU WYO	2 0 0	0.0-0 0.0-0 0.0-0	No Did Did Did 0.0-0 0.0-0 0.0-0	Cont Not Not Not 0 0 0	test Play Play Play Play 0-0 0-0 0-0	0 0 0	0-0 0-0 0-0	0 0 0
Oct 31 Nov 7 Nov 14 Nov 20 Nov 26 Dec 5 Dec 12 TOTAL 2021	at CSU SJSU at HAW NEV at AFA at USU WYO FS	2 0 0 2	0.0-0 0.0-0 0.0-0 0.0-0	No Did Did Did 0.0-0 0.0-0 0.0-0 0.0-0	Con Not Not Not 0 0 0 0 0	test Play Play Play Play 0-0 0-0 0-0 0-0	0 0 0 0	0-0 0-0 0-0 0-0	0 0 0 0
Oct 31 Nov 7 Nov 14 Nov 20 Nov 26 Dec 5 Dec 12 TOTAL 2021 Date	at CSU SJSU at HAW NEV at AFA at USU WYO FS Opponent	2 0 2 2 TKL	0.0-0 0.0-0 0.0-0 0.0-0 TFL-Yds	No Did Did Did 0.0-0 0.0-0 0.0-0 0.0-0 0.0-0 Sack-Yds	Con' Not Not Not 0 0 0 0 FF	test Play Play Play Play 0-0 0-0 0-0 0-0 0-0	0 0 0 0 PBU	0-0 0-0 0-0 0-0 INT-yds	0 0 0 0
Oct 31 Nov 7 Nov 14 Nov 20 Nov 26 Dec 5 Dec 12 TOTAL 2021 <u>Date</u> Sept 2	at CSU SJSU at HAW NEV at AFA at USU WYO FS Opponent HBU	2 0 0 2	0.0-0 0.0-0 0.0-0 0.0-0	No Did Did O.O-O 0.0-O 0.0-O 0.0-O 0.0-O <u>Sack-Yds</u> 0.0-O	Con Not Not Not 0 0 0 0 FF	test Play Play Play 0-0 0-0 0-0 0-0 0-0 FR-Yds 0-0	0 0 0 0	0-0 0-0 0-0 0-0	0 0 0 0 0
Oct 31 Nov 7 Nov 14 Nov 20 Nov 26 Dec 5 Dec 12 TOTAL 2021 <u>Date</u> Sept 2 Sept 11	at CSU SJSU at HAW NEV at AFA at USU WYO FS Opponent HBU NMSU	2 0 2 2 TKL	0.0-0 0.0-0 0.0-0 0.0-0 TFL-Yds	No Did Did Did 0.0-0 0.0-0 0.0-0 0.0-0 0.0-0 <u>5ack-Yds</u> 0.0-0 Did	Con Not Not Not 0 0 0 0 FF 0 Not	test Play Play Play 0-0 0-0 0-0 0-0 FR-Yds 0-0 Play	0 0 0 0 PBU	0-0 0-0 0-0 0-0 INT-yds	0 0 0 0 0
Oct 31 Nov 7 Nov 14 Nov 20 Nov 26 Dec 5 Dec 12 TOTAL 2021 <u>Date</u> Sept 2 Sept 11 Sept. 18	at CSU SISU at HAW NEV at AFA at USU WYO FS Opponent HBU NMSU at TAMU	2 0 2 <u>TKL</u> 0	0.0-0 0.0-0 0.0-0 0.0-0 TFL-Yds 0.0-0	No Did Did Did 0.0-0 0.0-0 0.0-0 0.0-0 0.0-0 <u>Sack-Yds</u> 0.0-0 Did Did	Con Not Not Not 0 0 0 0 0 0 FF 0 Not Not	test Play Play Play 0-0 0-0 0-0 0-0 0-0 FR-Yds 0-0 Play Play	0 0 0 0 PBU 0	0-0 0-0 0-0 0-0 <u>INT-yds</u> 0-0	0 0 0 0 TD 0
Oct 31 Nov 7 Nov 14 Nov 20 Nov 26 Dec 5 Dec 12 TOTAL 2021 Date Sept 2 Sept 11 Sept. 18 Sept. 25	at CSU SJSU at HAW NEV at AFA at USU WYO FS Opponent HBU NMSU at TAMU at UTEP	2 0 2 <u>TKL</u> 0	0.0-0 0.0-0 0.0-0 0.0-0 TFL-Yds 0.0-0	No Did Did Did O.0-0 0.0-0 0.0-0 0.0-0 0.0-0 <u>Sack-Yds</u> 0.0-0 Did Did 0.0-0	Con Not Not Not 0 0 0 0 0 FF 0 Not Not	test Play Play Play 0-0 0-0 0-0 0-0 0-0 Play Play 0-0	0 0 0 PBU 0	0-0 0-0 0-0 0-0 <u>INT-yds</u> 0-0	0 0 0 0 7 0 0
Oct 31 Nov 7 Nov 14 Nov 20 Nov 26 Dec 5 Dec 12 TOTAL 2021 Date Sept 2 Sept 2 Sept 11 Sept. 18 Sept. 25 Oct. 2	at CSU SISU at HAW NEV at AFA at USU WYO FS Opponent HBU NMSU at TAMU at TAMU at UTEP AFA	2 0 2 <u>TKL</u> 0	0.0-0 0.0-0 0.0-0 0.0-0 TFL-Yds 0.0-0	No Did Did Did O.O-0 0.0-0 0.0-0 0.0-0 Did Did 0.0-0 Did	Conv Not Not Not 0 0 0 0 0 0 FF 0 Not Not 0 0 0	test Play Play Play 0-0 0-0 0-0 0-0 FR-Yds 0-0 Play Play 0-0 0-0	0 0 0 0 PBU 0	0-0 0-0 0-0 0-0 <u>INT-yds</u> 0-0	0 0 0 0 TD 0
Oct 31 Nov 7 Nov 14 Nov 20 Dec 5 Dec 12 TOTAL 2021 Date Sept 2 Sept 11 Sept. 18 Sept. 18 Sept. 25 Oct. 2 Oct. 9	at CSU SISU at HAW NEV at AFA at USU WYO FS Opponent HBU NMSU at TAMU at UTEP AFA at SDSU	2 0 2 <u>TKL</u> 0	0.0-0 0.0-0 0.0-0 0.0-0 TFL-Yds 0.0-0	No Did Did Oid O.0-0 0.0-0 0.0-0 0.0-0 0.0-0 Did 0.0-0 Did 0.0-0 Did 0.0-0 Did	Com Not Not Not 0 0 0 0 0 0 0 FF 0 Not Not 0 0 Not	test Play Play Play 0-0 0-0 0-0 0-0 Play Play 0-0 0-0 Play Play 0-0 0-0 Play	0 0 0 PBU 0	0-0 0-0 0-0 0-0 <u>INT-yds</u> 0-0	0 0 0 0 7 0 0
Oct 31 Nov 7 Nov 14 Nov 20 Nov 26 Dec 5 Dec 12 TOTAL 2021 Date Sept 2 Sept 11 Sept 18 Sept 25 Oct. 2 Oct. 9 Oct. 9	at CSU SISU at HAW NEV at AFA at USU WYO FS	2 0 2 <u>TKL</u> 0	0.0-0 0.0-0 0.0-0 0.0-0 TFL-Yds 0.0-0	No Did Did Did Did O.0-0 0.0-0 0.0-0 0.0-0 Did 0.0-0 Did 0.0-0 Did Did Did	Con Not Not Not 0 0 0 0 0 0 FF 0 Not Not Not Not	test Play Play Play Play 0-0 0-0 0-0 0-0 Play Play 0-0 0-0 Play Play Play Play Play	0 0 0 PBU 0	0-0 0-0 0-0 0-0 <u>INT-yds</u> 0-0	0 0 0 0 7 0 0
Oct 31 Nov 7 Nov 14 Nov 20 Nov 26 Dec 5 Dec 12 TOTAL 2021 Date Sept 2 Sept 2 Sept 11 Sept. 18 Sept. 25 Oct. 2 Oct. 9 Oct. 16 Oct. 23	at CSU SISU at HAW NEV at AFA at USU WYO FS Opponent HBU MMSU at TAMU at UTEP AFA at SDSU CSU at WYO	2 0 2 <u>TKL</u> 0	0.0-0 0.0-0 0.0-0 0.0-0 TFL-Yds 0.0-0	No Did Did Oid O.0-0 0.0-0 0.0-0 0.0-0 Did Did 0.0-0 Did Did Did Did	Com Not Not Not O O O O O FF O Not Not Not Not	test Play Play Play Play 0-0 0-0 0-0 0-0 Play Play 0-0 0-0 Play Play Play Play	0 0 0 PBU 0	0-0 0-0 0-0 0-0 <u>INT-yds</u> 0-0	0 0 0 0 7 0 0
Oct 31 Nov 7 Nov 14 Nov 20 Nov 26 Dec 5 Dec 12 TOTAL 2021 Date Sept 2 Sept 11 Sept 18 Sept 25 Oct. 2 Oct. 9 Oct. 9	at CSU SISU at HAW NEV at AFA at USU WYO FS	2 0 2 <u>TKL</u> 0	0.0-0 0.0-0 0.0-0 0.0-0 TFL-Yds 0.0-0	No Did Did Oid O.0-0 0.0-0 0.0-0 0.0-0 Did Did 0.0-0 Did Did Did Did	Com Not Not Not O O O O O FF O Not Not Not Not	test Play Play Play Play 0-0 0-0 0-0 0-0 Play Play 0-0 0-0 Play Play Play Play Play	0 0 0 PBU 0	0-0 0-0 0-0 0-0 <u>INT-yds</u> 0-0	0 0 0 0 7 0 0
Oct 31 Nov 7 Nov 14 Nov 20 Nov 26 Dec 5 Dec 12 TOTAL 2021 Date Sept 2 Sept 2 Sept 11 Sept. 18 Sept. 25 Oct. 2 Oct. 9 Oct. 16 Oct. 23	at CSU SISU at HAW NEV at AFA at USU WYO FS Opponent HBU MMSU at TAMU at UTEP AFA at SDSU CSU at WYO	2 0 2 <u>TKL</u> 0	0.0-0 0.0-0 0.0-0 0.0-0 TFL-Yds 0.0-0	No Did Did Oid O.0-0 0.0-0 0.0-0 0.0-0 Did Did 0.0-0 Did Did Did Did	Com Not Not Not O O O O O FF O Not Not Not Not	test Play Play Play Play 0-0 0-0 0-0 0-0 Play Play 0-0 0-0 Play Play Play Play	0 0 0 PBU 0	0-0 0-0 0-0 0-0 <u>INT-yds</u> 0-0	0 0 0 0 7 0 0
Oct 31 Nov 7 Nov 14 Nov 20 Nov 26 Dec 5 Dec 12 TOTAL 2021 Date Sept 2 Sept 2 Sept 2 Sept .11 Sept. 18 Sept. 25 Oct. 2 Oct. 9 Oct. 16 Oct. 23 Nov. 6	at CSU SISU at HAW NEV at AFA at USU WYO FS	2 0 2 7 7 7 7 2 2	0.0-0 0.0-0 0.0-0 0.0-0 TFL-Yds 0.0-0 0.0-0	No Did Did Did O.0-0 0.0-0 0.0-0 0.0-0 <u>0.0-0</u> Did 0.0-0 Did Did Did Did Did	Com Not Not Not 0 0 0 0 0 0 FF 0 Not Not Not Not Not	test Play Play Play Play O-0 O-0 O-0 O-0 Play Play Play Play Play Play	0 0 0 0 0 0 0	0-0 0-0 0-0 0-0 <u>1NT-yds</u> 0-0 0-0	0 0 0 TD 0 0
Oct 31 Nov 7 Nov 14 Nov 20 Nov 26 Dec 5 Dec 12 TOTAL 2021 Date Sept 2 Sept 18 Sept. 25 Oct. 2 Oct. 2 Oct. 9 Oct. 20 Oct. 23 Nov. 6 Nov. 6 Nov. 13	at CSU SISU at HAW NEV at AFA at USU WYO FS Opponent HBU MMSU at TAMU at TAMU at TAMU at TAFA at SDSU CSU at WYO UNLV at FS	2 0 2 TKL 2 2 0	0.0-0 0.0-0 0.0-0 TFL-Yds 0.0-0 0.0-0 0.0-0 0.0-0	No Did Did Did 0.0-0 0.0-0 0.0-0 0.0-0 Did Did Did Did Did Did 0.0-0	Com Not Not Not 0 0 0 0 FF 0 Not Not Not Not Not Not 0 0	test Play Play Play Play O-0 O-0 O-0 O-0 Play Play Play Play Play Play O-0	0 0 0 0 0 0 0 0 0	0-0 0-0 0-0 0-0 INT-yds 0-0 0-0 0-0	0 0 0 0 0 0 0 0
Oct 31 Nov 7 Nov 14 Nov 20 Nov 26 Dec 5 Dec 12 TOTAL 2021 Date Sept 2 Sept 11 Sept .11 Sept .18 Sept .25 Oct .2 Oct .9 Oct . 20 Oct . 3 Nov. 6 Nov. 13 Nov. 20	at CSU SISU at HAW NEV at AFA at USU WYO FS	2 0 2 TKL 0 2 2 0 0	0.0-0 0.0-0 0.0-0 0.0-0 TFL-Yds 0.0-0 0.0-0 0.0-0 0.0-0	No Did Did Oid O.0-0 0.0-0 0.0-0 0.0-0 Did Did O.0-0 Did Did Did Did Did Did O.0-0 0.0-0	Com Not Not Not 0 0 0 0 FF 0 Not Not Not Not Not Not 0 0	test Play Play Play O-0 O-0 O-0 Play Play O-0 O-0 Play Play Play Play Play O-0 O-0 O-0	0 0 0 0 0 0 0 0 0	0-0 0-0 0-0 0-0 INT-yds 0-0 0-0 0-0	0 0 0 0 0 0 0 0 0
Oct 31 Nov 7 Nov 14 Nov 20 Nov 26 Dec 5 Dec 12 TOTAL 2021 Date Sept 2 Sept 11 Sept .18 Sept .25 Oct. 2 Oct. 9 Oct. 9 Oct. 23 Nov. 6 Nov. 13 Nov. 26	at CSU SISU at HAW NEV at AFA at USU WYO FS	2 0 2 7 7 2 2 2 0 0 2 2	0.0-0 0.0-0 0.0-0 0.0-0 TFL-Yds 0.0-0 0.0-0 0.0-0 0.0-0 0.0-0 0.0-0	No Did Did Did Did O.O-0 0.0-0 0.0-0 0.0-0 Did Did Did Did Did Did Did Did O.O-0 0.0-0 0.0-0 0.0-0 0.0-0	Com Not Not Not 0 0 0 0 0 0 0 0 0 0 0 Not Not Not Not Not Not 0 0 0 0 0 0 0 0 0 0 0 0 0 0 0 0 0 0 0	test Play Play Play O-0 O-0 O-0 Play Play O-0 O-0 Play Play Play Play O-0 O-0 O-0 O-0 O-0 O-0 O-0 O-0 O-0 O-0	0 0 0 0 0 0 0 0 0 0	0-0 0-0 0-0 0-0 0-0 0-0 0-0 0-0 0-0 0-0 0-0	0 0 0 0 0 0 0 0 0 0 0

34 5.5-18 3.0-15 0 0-0 1

0-0 0

TOTAL

SPECIALISTIS = (CAREER GAME BY LGAME

V	_	-	-	-	-	_	-	_	-	
2022	. .									2023
Date	Opponent	TKL	TFL-Yds	Sack-Yds	FF	FR-Yds	PBU	INT-yds	TD	Date
Sept 3	MAINE	1	0.5-3	0.5-3	0	0-0	0	0-0	0	Sept 2
Sept 9	BSU	0	0.0-0	0.0-0	0	0-0	0	0-0	0	Sept 9
Sept 17	UTEP	0	0.0-0	0.0-0	0	0-0	0	0-0	0	Sept 16
Sept 24	at LSU	4	1.0-1	1.0-1	1	1-0	1	0-0	0	Sept 23
Sept 30	at UNLV	1	0.0-0	0.0-0	0	0-0	0	0-0	0	Sept 30
Oct 8	WYO	1	0.0-0	0.0-0	0	0-0	0	0-0	0	Oct 14
Oct 15	at NMSU	1	0.0-0	0.0-0	0	0-0	0	0-0	0	Oct 21
Oct 22	FS	1	0.0-0	0.0-0	0	0-0	0	0-0	0	Oct 28
Nov 5	at USU	6	1.0-6	1.0-6	0	0-0	0	0-0	0	Nov 4
Nov 12	at AFA	2	0.0-0	0.0-0	0	0-0	0	0-0	0	Nov 11
Nov 18	SDSU	3	0.0-0	0.0-0	0	0-0	0	0-0	0	Nov 18
Nov 25	at CSU	4	0.5-4	0.5-4	0	0-0	0	0-0	0	Nov 24
TOTAL		24	3.0-14	3.0-14	1	1-0	1	0-0	0	TOTAL

2023									
Date	Opponent	TKL	TFL-Yds	Sack-Yds	FF	FR-Yds	PBU	INT-yds	TD
Sept 2	atTAMU	0	0.0-0	0.0-0	0	0-0	0	0-0	0
Sept 9	TTU	0	0.0-0	0.0-0	0	0-0	0	0-0	0
Sept 16	NMSU	0	0.0-0	0.0-0	0	0-0	0	0-0	0
Sept 23	at UMASS	5	0.5-6	0.5-6	0	0-0	0	0-0	0
Sept 30	at WYO	3	0.0-0	0.0-0	0	0-0	0	0-0	0
Oct 14	SJSU	1	0.0-0	0.0-0	0	0-0	0	0-0	0
Oct 21	HAW	0	0.0-0	0.0-0	0	0-0	0	0-0	0
Oct 28	at NEV	0	0.0-0	0.0-0	0	0-0	0	0-0	0
Nov 4	UNLV	1	0.0-0	0.0-0	0	0-0	0	0-0	0
Nov 11	at BSU	0	0.0-0	0.0-0	0	0-0	1	0-0	0
Nov 18	at FS	1	0.0-0	0.0-0	0	0-0	0	0-0	0
Nov 24	USU	0	0.0-0	0.0-0	0	0-0	0	0-0	0
TOTAL		11	0.5-6	0.5-6	0	0-0	0	0-0	0

2024									
Date	Opponent	TKL	TFL-Yds	Sack-Yds	FF	FR-Yds	PBU	INT-yds	TD
Aug 24	MONT ST	4	0.0-0	0.0-0	0	0-0	0	0-0	0
Aug 31	at ARIZ	3	0.5-1	0.0-0	0	0-0	0	0-0	0
Sept 14	at AUB	2	0.0-0	0.0-0	0	0-0	0	0-0	0
Sept 21	FS	1	0.0-0	0.0-0	0	0-0	0	0-0	0
Sept 28	at NMSU	2	0.5-0	0.0-0	0	0-0	0	0-0	0
Oct 12	AFA	3	0.0-0	0.0-0	0	0-0	0	0-0	0
Oct 19	at USU	9	0.0-0	0.0-0	0	0-0	0	0-0	0
Oct 26	at CSU								
Nov 2	WYO								
Nov 9	at SDSU								
Nov 16	WSU								
Nov 30	at HAW								
TOTAL		24	1.0-1	0.0-0	0	0-0	0	0-0	0
CAREER		65	4.5-21	3.5-20	1	1-0	1	0-0	0

P - #10 Aaron Rodriguez 2021

2023

2024

2021										
Date	Opponent	No	Yds	Avg	Lg	Blkd	ΤВ	FC	50+	i20
Sept. 2	HBU	7	298	42.6	51	0	0	2	1	2
Sept. 11	NMSU	3	121	40.3	58	0	1	0	1	1
Sept. 18	at TAMU	11	441	40.1	49	0	0	4	0	2
Sept. 25	at UTEP	7	370	52.6	61	0	1	0	5	1
Oct. 2	AFA	4	168	42.0	45	0	0	3	0	1
Oct. 9	at SDSU	9	362	40.2	50	0	0	7	1	2
Oct. 16	CSU	9	376	41.8	54	0	1	3	2	1
Oct. 23	at WYO	5	228	45.6	49	0	2	1	0	2
Nov. 6	UNLV	5	228	45.6	49	0	0	1	0	0
Nov. 13	at FS	6	247	41.2	49	0	0	4	0	1
Nov. 20	at BSU	7	298	42.6	46	2	1	4	0	2
Nov. 26	at USU	7	295	42.1	58	0	1	4	2	1
TOTAL		81	3466	42.8	61	2	7	33	12	16

2022										
Date	Opponent	No	Yds	Avg	Lg	Blkd	ΤВ	FC	50+	i20
Sept 3	MAINE	2	80	40.0	43	0	1	1	0	0
Sept 9	BSU	10	509	50.9	63	1	0	1	7	3
Sept 17	UTEP	6	264	44.0	52	0	1	2	2	3
Sept 24	at LSU	9	389	43.2	55	0	1	2	1	2
Sept 30	at UNLV	5	219	43.8	51	0	0	4	1	1
Oct 8	WYO	7	298	42.6	49	0	0	6	0	2
Oct 15	at NMSU	6	255	42.5	56	0	0	1	1	0
Oct 22	FS	7	358	51.1	60	0	1	2	4	2
Nov 5	at USU	7	221	31.6	42	0	0	2	0	3
Nov 12	at AFA	6	270	45.0	55	0	0	5	2	2
Nov 18	SDSU	7	276	39.4	51	0	0	4	1	3
Nov 25	at CSU	9	439	48.8	58	0	2	4	4	2
TOTAL		81	3578	44.2	63	1	6	34	23	23

Date	Opponent	No	Yds	Avg	Lg	Blkd	ΤВ	FC	50+	i20
Sept 2	at TAMU	6	225	37.5	50	0	0	2	1	1
Sept 9	TTU	2	92	46.0	53	0	0	1	1	1
Sept 16	NMSU	3	128	42.7	48	0	0	0	0	1
Sept 23	at UMASS	5	188	37.6	51	0	0	2	1	2
Sept 30	at WYO	4	201	50.3	61	0	1	0	2	1
Oct 14	SJSU	6	278	46.3	59	1	0	3	3	3
Oct 21	HAW	3	161	53.7	60	0	0	1	2	2
Oct 28	at NEV	5	210	42.0	50	0	0	2	1	2
Nov 4	UNLV	6	270	45.0	53	0	0	2	3	1
Nov 11	at BSU	4	158	39.5	46	0	0	3	0	0
Nov 18	at FS	3	110	36.7	40	0	0	1	0	1
Nov 24	USU	5	183	36.6	46	0	0	2	0	3
TOTAL		52	2204	42.4	61	1	1	19	14	18
2024										
Date	Opponent	No	Yds	Avg	Lg	Blkd	ΤВ	FC	50+	i20
			100	41.5	54	0	1	0	1	1
Aug 24	MONT ST	4	166	41.5	54	0	1	0	1	1
	MONT ST at ARIZ	4	166	41.5 41.5	54 54	0	0	0	1	2
Aug 31									-	
Aug 31 Sept 14	at ARIZ	4	166	41.5	54	0	0	0	1	2
Aug 31 Sept 14 Sept 21	at ARIZ at AUB	4 3	166 117	41.5 39.0	54 43	0 0	0 0	0 0	1 0	2 0
Aug 31 Sept 14 Sept 21 Sept 28	at ARIZ at AUB FS	4 3 2	166 117 78	41.5 39.0 39.0	54 43 44	0 0 0	0 0 0	0 0 1	1 0 0	2 0 0
Aug 31 Sept 14 Sept 21 Sept 28 Oct 12	at ARIZ at AUB FS at NMSU	4 3 2 4	166 117 78 183	41.5 39.0 39.0 45.8	54 43 44 56	0 0 0 0	0 0 0 0	0 0 1 0	1 0 0 1	2 0 0 2
Aug 31 Sept 14 Sept 21 Sept 28 Oct 12 Oct 19	at ARIZ at AUB FS at NMSU AFA	4 3 2 4 1	166 117 78 183 49	41.5 39.0 39.0 45.8 49.0	54 43 44 56 49	0 0 0 0 0	0 0 0 0	0 0 1 0 1	1 0 0 1 0	2 0 0 2 0
Aug 31 Sept 14 Sept 21 Sept 28 Oct 12 Oct 19 Oct 26	at ARIZ at AUB FS at NMSU AFA at USU	4 3 2 4 1	166 117 78 183 49	41.5 39.0 39.0 45.8 49.0	54 43 44 56 49	0 0 0 0 0	0 0 0 0	0 0 1 0 1	1 0 0 1 0	2 0 0 2 0
Aug 31 Sept 14 Sept 21 Sept 28 Oct 12 Oct 19 Oct 26 Nov 2	at ARIZ at AUB FS at NMSU AFA at USU at CSU	4 3 2 4 1	166 117 78 183 49	41.5 39.0 39.0 45.8 49.0	54 43 44 56 49	0 0 0 0 0	0 0 0 0	0 0 1 0 1	1 0 0 1 0	2 0 0 2 0
Aug 31 Sept 14 Sept 21 Sept 28 Oct 12 Oct 19 Oct 26 Nov 2 Nov 9	at ARIZ at AUB FS at NMSU AFA at USU at CSU WYO	4 3 2 4 1	166 117 78 183 49	41.5 39.0 39.0 45.8 49.0	54 43 44 56 49	0 0 0 0 0	0 0 0 0	0 0 1 0 1	1 0 0 1 0	2 0 0 2 0
Aug 31 Sept 14 Sept 21 Sept 28 Oct 12 Oct 19 Oct 26 Nov 2 Nov 9 Nov 16	at ARIZ at AUB FS at NMSU AFA at USU at CSU WYO at SDSU	4 3 2 4 1	166 117 78 183 49	41.5 39.0 39.0 45.8 49.0	54 43 44 56 49	0 0 0 0 0	0 0 0 0	0 0 1 0 1	1 0 0 1 0	2 0 0 2 0
Aug 24 Aug 31 Sept 14 Sept 21 Sept 28 Oct 12 Oct 19 Oct 26 Nov 2 Nov 9 Nov 16 Nov 30 TOTAL	at ARIZ at AUB FS at NMSU AFA at USU at CSU WYO at SDSU WSU	4 3 2 4 1	166 117 78 183 49	41.5 39.0 39.0 45.8 49.0	54 43 44 56 49	0 0 0 0 0	0 0 0 0	0 0 1 0 1	1 0 0 1 0	2 0 0 2 0

Opponent FGM FGA LG XPM XPA PTS KO YDS AVG TBOB Date Sept 3 MAINE Did Not Play 0 0 0 2 2 2 0 0 0.0 0 0 Sept 9 BSU Sept 17 UTEP 1 3 37 2 2 5 0 0 0.0 0 0 Sept 24 at LSU Did Not Play Sept 30 at UNLV Did Not Play Oct 8 WYO Did Not Play Oct 15 at NMSU 3 3 44 0 0 9 0 0 0.0 0 0 Oct 22 FS 3 3 33 0 0 9 0 0 0.0 0 0 Nov 5 at USU 1 2 31 1 1 4 0 0 0.0 0 0 Nov 12 at AFA 1 1 39 0 0 3 0 0 0.0 0 0 Nov 18 SDSU 1 1 39 1 1 4 0 0 0.0 0 0 0 1 0 0 0 0 0 0 0.0 0 0 Nov 25 at CSU 10 14 44 6 6 36 0 0 0.0 0 0 TOTAL

Date	Opponent	FGM	FGA	LG	XPM	XPA	PTS	ко	YDS	AVG	ΤВ	ОВ
Sept 2	at TAMU	1	1	27	1	1	4	3	136	45.3	0	0
Sept 9	TTU	0	0	-	8	8	8	7	450	64.3	4	0
Sept 16	NMSU	1	2	25	2	2	5	4	257	64.2	2	0
Sept 23	at UMASS	0	0	-	4	4	4	5	264	52.8	0	0
Sept 30	at WYO	2	2	39	2	3	8	5	303	60.6	3	0
Oct 14	SJSU	1	1	41	3	3	6	5	306	61.2	2	0
Oct 21	HAW	0	0	-	6	6	6	7	447	63.9	5	0
Oct 28	at NEV	1	1	47	1	1	4	4	208	52.0	0	0
Nov 4	UNLV	0	1	-	2	2	2	3	195	65.0	2	0
Nov 11	at BSU	0	1	-	2	2	2	3	169	56.4	0	0
Nov 18	at FS	2	2	38	1	1	7	0	0	-	0	0
Nov 24	USU	2	3	22	5	5	11	6	302	50.3	2	0
TOTAL		10	14	47	37	38	67	52	3037	58.4	20	0

2024

Date Opponent FGM FGA LG XPM XPA PTS KO YDS AVG TBOB Aug 24 MONT ST 1 3 45 4 4 7 0 0 0.0 0 0 Aug 31 at ARIZ 1 1 20 4 4 7 0 0 0.0 0 0 Sept 14 at AUB 2 3 33 1 1 7 0 0 0.0 0 0 Sept 21 FS 2 2 32 1 1 7 0 0 0.0 0 0 Sept 28 at NMSU 1 1 20 5 6 8 0 0 0.0 0 0 Oct 12 AFA 1 1 24 7 7 10 9 587 65.2 8 0 Oct 19 at USU 0 0 - 4 4 4 3 192 64.0 1 0 Oct 26 at CSU Nov 2 WYO Nov 9 at SDSU Nov 16 WSU

Nov 30 at HAW											
TOTAL	8	11	45	26	27	50	12	779	64.9	9	0
CAREER	28	39	47	69	71	153	64	3816	59.6	29	0

The University of New Mexico

#35 K-P Charles Steinkamp

2023	charles sten	ikanip	,									
Date	Opponent	FGM	FGA	LG	XPM	XPA	PTS	ко	YDS	AVG	ΤВ	<u>OB</u>
Sept 2	at TAMU				Die	d No	t Play	/				
Sept 9	TTU	0	0	-	0	0	0	2	122	61.0	1	0
Sept 16	NMSU				Die	d No	t Play	/				
Sept 23	at UMASS				Die	d No	t Play	/				
Sept 30	at WYO	0	0	-	0	0	0	0	0		0	0
Oct 14	SJSU				Die	d No	t Play	/				
Oct 21	HAW				Die	d No	t Play	/				
Oct 28	at NEV	0	0	-	0	0	0	0	0		0	0
Nov 4	UNLV				Die	d No	t Play	/				
Nov 11	at BSU				Die	d No	t Play	/				
Nov 18	at FS				Die	d No	t Play	Ì.				
Nov 24	USU											
TOTAL		0	0	-	0	0	0	2	122	61.0	1	0
2024												
2024 Date	Opponent	ECM	ECA	16	VDM		отс	ко	VDC	AVG	тв	~
Aug 24	MONT ST	0	0	0	0	0	0	6	369	61.5	3	0
Aug 24 Aug 31	at ARIZ	0	0	0	0	0	0	6	366	61.0	1	0
Sept 14	at AUB	0	0	0	0	0	0	5	234	46.8	0	0
Sept 14	FS	0	0	0	0	0	0	4	234	58.8	3	0
Sept 21	at NMSU	0	0	0	0	0	0	9	555	61.7	3	0
Oct 12	AFA	0	0	0	0	0	0	5		63.6	2	1
Oct 12 Oct 19	at USU	Ŭ	Ŭ	Ŭ	Ŭ	Ű	Ŭ	5	510	05.0	-	-
Oct 26	at CSU											
Nov 2	WYO											
Nov 9	at SDSU											
Nov 16	WSU											
Nov 30	at HAW											
TOTAL		0	0	-	0	0	0	35	2077	59.3	12	0
CAREER		ŏ	õ	-	ŏ	õ	õ	37	2199		13	-
		-			-		-					

20243072011411755411400445

#3 Montana St. (8-0, 4-0 BSC) New Mexico St. (2-5, 1-3 CUSA)

Aug 24 New Mexico	W 35-31
Aug 31 at Utah Tech	W 31-7
Sept 7 Maine	W 41-24
Sept 21 Mercyhurst	W 52-13
Sept 28 *at Idaho State	W 37-17
Oct 5 *Northern Colorado	W 55-17
Oct 12 *Idaho	W 38-7
Oct 19 *at Portland State	W 44-14
Nov 2 *at Eastern Washington	
Nov 9 *Sacramento State	
Nov 16 *at UC Davis	
Nov 23 *Montana	

Arizona (3-4, 1-3 Big XII)

Aug 31 New Mexico W 61-39
Sept 7 Northern Arizona W 22-10
Sept 13 at No. 14 Kansas State L 7-31
Sept 28 *at No. 10 Utah W 23-10
Oct 5 *Texas Tech L 22-28
Oct 12 *at No. 14 BYU L 19-41
Oct 19 *ColoradoL 7-34
Oct 26 *West Virginia
Nov 2 *at UCF
Nov 15 *Houston
Nov 23 *at TCU
Nov. 30 *Arizona State

Auburn (2-5, 0-4 SEC)

Aug 31 Alabama A&M W 73-3	
Sept 7 California L 14-21	
Sept 14 New Mexico W 45-19	
Sept 21 *ArkansasL 14-24	
Sept 28 *No. 21 OklahomaL 21-27	
Oct 5 *at No. 5 GeorgiaL 13-31	
Oct 19 *at No. 19 MissouriL 17-21	
Oct 26 *at Kentucky	
Nov 2 *Vanderbilt	
Nov 16 ULM	
Nov 23 *Texas A&M	
Nov 30 *at Alabama	

Aug 31 at No. 9 Michigan	L 10-30
Sept 7 Sacramento State	W 46-30
Sept 14 New Mexico State	W 48-0
Sept 21 *at New Mexico	W 38-21
Sept 28 *at No. 23 UNLV	L 14-59
Oct 12 Washington State	L 17-25
Oct 18 *at Nevada	W 24-21
Oct 26 *San Jose State	
Nov 2 *Hawai'i	
Nov 9 *at Air Force	
Nov 23 *Colorado State	
Nov 30 at UCLA	

Aug 31 SE Missouri State	. W 23-16
Sept 7 *Liberty	L 24-30
Sept 14 at Fresno State	L 0-48
Sept 21 *at Sam Houston State	L 11-31
Sept 28 New Mexico	L 40-50
Oct 9 *at Jacksonville State	L 13-54
Oct 15 *Louisiana TechW-2	OT 33-30
Oct 29 *at FIU	
Nov 9 *Western Kentucky	
Nov 16 at Texas A&M	
Nov 23 *at Middle Tennessee State	
Nov 30 *UTEP	

Air Force (1-6, 0-4 MW)

Aug 31 Merrimack	W 21-6
Sept 7 *San Jose State	L 7-17
Sept 14 at Baylor	L 3-31
Sept 28 *at Wyoming	L 19-31
Oct 5 Navy	L 7-34
Oct 12 *at New Mexico	L 37-52
Oct 19 *Colorado State	L 13-21
Nov 2 at Army	
Nov 9 *Fresno State	
Nov 16 Oregon State	
Nov 23 *at Nevada	
Nov 30 *at San Diego State	

Utah State (1-6, 0-3 MW)

Aug 31 Robert Morris	W 36-14
Sept 7 at No. 13 USC	L 0-48
Sept 14 No. 12 Utah	L 21-38
Sept 21 at Temple	L 29-45
Oct 5 *at No. 21 Boise State	L 30-62
Oct 11 *UNLV	L 34-50
Oct 19 *New Mexico	L 45-50
Oct 26 *at Wyoming	
Nov 9 at Washington State	
Nov 16 *Hawai'i	
Nov 23 *San Diego State	
Nov 29 *at Colorado State	

Fresno State (4-3, 2-1 MW) Colorado State (4-3, 2-0 MW)

Aug 31 at No. 4 Texas	L 0-52
Sept 7 Northern Colorado	W 38-17
Sept 14 Colorado	L 9-28
Sept 21 UTEP	W 27-17
Oct 5 at Oregon State	L (2OT) 31-39
Oct 12 *San Jose State	W 31-24
Oct 19 *at Air Force	W 21-13
Oct 26 *New Mexico	
Nov 2 *at Nevada	
Nov 15 *Wyoming	
Nov 23 *at Fresno State	
Nov 29 *Utah State	

The University of New Mexico

Wyoming (1-6, 1-2 MW)

Aug 31 at Arizona State L 7-4	8
Sept 7 Idaho L 13-1	7
Sept 14 BYU L 14-3	4
Sept 21 at North Texas L 17-4	4
Sept 28 *at Air ForceW 31-1	9
Oct 12 *San Diego State L 24-2	7
Oct 19 *at San Jose State L 14-2	4
Oct 26 *Utah State	
Nov 2 *at New Mexico	
Nov 15 *at Colorado State	
Nov 23 *Boise State	
Nov 30 at Washington State	

San Diego State (3-3, 2-0 MW)

Aug 31 Texas A&M-CommerceW 45-14
Sept 7 Oregon State L 0-21
Sept 14 at California L 10-31
Sept 28 at Central Michigan L 21-22
Oct 5 *Hawai'iW 27-24
Oct 12 *at WyomingW 27-24
Oct 26 Washington State
Nov 1 *at Boise State
Nov 8 *New Mexico
Nov 16 *at UNLV
Nov 23 *at Utah State
Nov 30 *Air Force

Washington State (6-1, 0-0 Pac 12)

Hawai'i (2-5, 0-3 MW)

Aug 24 Delaware State	W 35-14
Aug 31 UCLA	L 13-16
Sept 14 at Sam Houston State	L 13-31
Sept 21 Northern Iowa	W 36-7
Oct 5 *at San Diego State	L 24-27
Oct 12 *No. 17 Boise State	L 7-28
Oct 19 at Washington State	L 10-42
Oct 26 *Nevada	
Nov 2 *at Fresno State	
Nov 9 *UNLV	
Nov 16 *at Utah State	
Nov 30 *New Mexico	

HEAD COACH BRONCO MENDENHAUL



Winningest Active **FBS Head Coaches - Wins**

<u>Pl.</u>	Coach	Current School	Wins
1.	Mack Brown	North Carolina	279
2.	Kirk Ferentz	lowa	200
3.	Dabo Swinney	Clemson	176
4.	Brian Kelly	LSU	172
5.	Mike Gundy	Oklahoma State	169
6.	Kyle Whittingham	Utah	166
7.	Bronco Mendenhall	New Mexico	138
8	Troy Calhoun	Air Force	131
9.	Rich Rodriguez	Jacksonville State	130
10.	Bret Bielema	Illinois	121
As a	of 10/20/24		

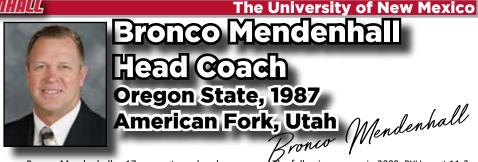
Winningest All-Time **MW Head Coaches - Wins**

(minimum one full season)

Pl. Coach	Current School	Wins
1. Rocky Long	UNM, SDSU 1999-08, 11-1	9 91
2. Troy Calhoun	Air Force 2007-	77
3. Gary Patterson	TCU 2005-11	48
4. Bryan Harsin	Boise State 2014-20	45
5. Bronco Mendenha	II BYU, UNM 2005-10, 24-	41
6. Sonny Lubick	Colorado State 1999-07	37
Craig Bohl	Wyoming 2014-23	37
8. Kyle Whittingham	Utah 2005-10	35
9. Jay Norvell	NEV, CSU 2017-21, 22-	31
Matt Wells	Utah State 2013-18	30
italics denote active		

All-Time Winningest MW Head Coaches - MW Win %

(minimum one full season) MW W-L .PCT Pl.Coach Team(s) Tenure 1. Urban Meyer 2003-04 13-1 .929 Utah 2. Gary Patterson 2005-11 48-7 .873 TCU 3. Bryan Harsin Boise State 2014-20 45-8 849 4. Chris Petersen Boise State 2011-13 19-4 .826 5. Bronco Mendenhall BYU, UNM 2005-10, 24- 41-10 .804 Boise State 2021-23 17-5 .773 6. Andv Avalos 7. Kyle Whittingham Utah 2005-10 35-13 .729 Fresno State 2017-19, 22- 27-13 .675 8 Jeff Tedford 9. Kalen DeBoer Fresno State 2020-21 9-5 .643 LaVell Edwards 9-5 .643 BYU 1999-00 italics denote active



Bronco Mendenhall, a 17-year veteran head coach who has twice turned around struggling programs, joined the Lobo Family on Dec. 6, 2023 when he was named the 33rd head football coach at The

University of New Mexico. The announcement was made by Vice President/Director of Athletics Eddie Nuñez. Mendenhall is no stranger to Albuquerque or The University of New Mexico, having served as defensive coordinator and associate head coach for the Lobos under Rocky Long from 1998-2002.

Mendenhall, 57, served as the head coach at former Mountain West rival BYU for 11 years and at Virginia for six, both times inheriting programs that were coming off a string of losing seasons and turning both into consistent winners.

After leaving UNM in 2002, Mendenhall spent two seasons as the defensive coordinator for BYU under Gary Crowton before being elevated to the head coaching position in 2005. In his first season at the helm of the Cougars, Mendenhall led BYU to a 6-6 record, returning BYU to a bowl game for the first time since 2001, losing 35-28 in the Las Vegas Bowl to California.

Mendenhall enamored himself to the Cougar fan base in that first season by returning the traditional "Y" to the team's helmets and more traditional uniforms. That opening season with BYU in 2005 would be his only non-winning season, as the Cougars reeled off double-digit wins four consecutive years from 2006-09, winning a pair of Mountain West titles as BYU would play in bowl games in all 11 of his seasons in Provo.

In 2006 and 2007, BYU went 11-2 each season and a perfect 8-0 in the Mountain West, finishing the 2006 season ranked No. 15 in the final AP Poll and No. 16 in the final Coaches Poll. In 2007, BYU finished 14th in both polls. The 2006 squad won its final 10 games including a 33-31 win over rival Utah to end a four-year winning streak for the Utes, a game in which BYU threw an 11-yard touchdown pass with no time left. Mendenhall was named Mountain West Coach of the Year as well as the Region 5 Coach of the Year by the AFCA.

In 2007, BYU again finished the season off with 10 consecutive wins, and by the time of season's end, it was the nation's longest winning streak. The Cougars again won the Las Vegas Bowl and this time they were able to exact some revenge with a 17-16 win over UCLA after the Bruins won the regular season matchup 27-17. The BYU defense finished 10th nationally, and overall BYU allowed 16 or fewer points in eight of the team's 13 games.

The 2008 Cougars again won double-digit games, going 10-3, and Mendenhall became the first Cougar coach to ever go unbeaten at home over three consecutive seasons. BYU opened the season 6-0 to run its winning streak to 16 straight, moving as high as No. 7 in the polls after a 21-3 win over New Mexico in Provo. BYU again played in the Las Vegas Bowl, and three Cougars earned Academic All-America honors, a program first.

The following season in 2009, BYU went 11-2, going 7-1 in the Mountain West and 3-1 against nationally-ranked foes. Included in that was a season-opening 14-13 neutral site win over No. 3 Oklahoma State in Arlington, Texas. Once again the Cougars excelled on the field and in the classroom. Two more Cougars earned Academic All-America honors while quarterback Max Hall threw for 3,560 yards. Running back Harvey Unga rushed for 1,087 yards and tight end Dennis Pitta earned All-America honors as he broke the NCAA record for most career receiving yards by a tight end.

In 2010, Mendenhall took over as defensive coordinator after a 2-5 start and BYU won five of its final six games. That season culminated in a 52-24 thrashing of UTEP in the Gildan New Mexico Bowl, making Mendenhall a perfect 4-0 inside University Stadium

Mendenhall led the Cougars into the uncharted territory of football independence from 2011-15, starting with another double-digit win season in 2011 as BYU went 10-3, winning a third-straight bowl game. The Cougars finished 22nd nationally in points allowed per game at 20.4, and BYU won nine of its last 10 including a come-from-behind win over Tulsa 27-24 in the Armed Forces Bowl. The Cougars finished the season ranked No. 25 in the Coaches Poll, giving BYU five seasons under Mendenhall in the final rankings.

The Cougars reeled off three straight 8-5 seasons under challenging schedules that saw BYU face off, and beat, the likes of No. 15 Texas (40-21 and 41-7), Boise State (37-20), Georgia Tech (38-20 and 41-17), Cal (42-35) and Washington State (30-6). BYU made it 10 straight seasons of bowl games as BYU earned bids to the Poinsettia Bowl in 2012, beating former conference foe San Diego State 23-6. BYU also faced off with Washington in the 2013 Fight Hunger Bowl and with Memphis in the 2014 Miami Beach Bowl.

In 2015, his final season with the Cougars, Mendenhall led BYU to a 9-3 record that included wins over No. 20 Boise State 35-24 and a seasonopening win at Nebraska 33-28. The Cougars also won seven of their final eight games to finish off the regular season before facing Utah in the Royal Purple Las Vegas Bowl.

After stepping down from BYU, Mendenhall took over the Virginia Cavaliers, who were suffering through four straight losing seasons. It took Mendenhall two seasons to get the Cavs back to a bowl game for the first time in six years as his 2017 team went 6-6 in the regular season, earning an invitation to the Military Bowl Presented by Northrop Grumman. He also continued to win games against ranked opponents, beating Boise State 42-23 in Boise, and he continued to win rivalry games, defeating North Carolina in "The South's Oldest Rivalry" for the first time in eight years.



His next two seasons saw Virginia go 8-5 in 2018 and 9-5 in 2019. The 2018 squad again won the "South's Oldest Rivalry" and Virginia picked up another ranked win, beating No. 16 Miami 16-13. Virginia was invited to the Belk Bowl, where Mendenhall's Cavs shut out South Carolina of the SEC 28-0.

In 2019, Virginia went 9-3 and won the ACC's Coastal Division with a 6-2 mark, playing Clemson for the ACC title. The Cavs went unbeaten at home and defeated Virginia Tech for the first time in 15 years, earning a New Year's Six Bowl appearance against Florida in the Capital One Orange Bowl. The Cavs finished the year ranked No. 25 in the final Coaches Poll, and defense was again a calling card as the Cavs had three players record double-digit TFLs.

Mendenhall navigated Virginia to a 5-5 mark over the abbreviated 2020 COVID season, passing up a bowl opportunity. The squad did pick up another ranked win with Virginia winning 44-41 over No. 13 North Carolina. In 2021, the Cavs went 6-6, finishing third nationally in total offense and 24th in scoring offense before Mendenhall stepped away from coaching. It marked the 16th time in 17 seasons as a head coach that his team was bowl eligible.

The Alpine, Utah native got his start in the coaching world at Oregon State as a graduate assistant after finishing a two-year playing career there as a defensive back in 1986 and 1987. His two years with Oregon State saw Mendenhall assist with the defensive line. He moved to the junior college ranks with the highly successful Snow College program, serving as the defensive coordinator and defensive backs coach in 1991 and 1992. He then spent two years at Northern Arizona (one as co-defensive coordinator) before returning to Oregon State in 1995 as a defensive line coach. In 1996, he served as the Beavers' defensive coordinator and defensive backs coach.

After a season at Louisiana Tech in 1997, he came to Albuquerque to serve as Rocky Long's first defensive coordinator, coaching five seasons from 1998-2002. UNM's defense excelled under Mendenhall, earning a quick reputation as a hardnosed, hard-hitting unit led by safety Brian Urlacher, whom Mendenhall served as position coach for two seasons.

In his first seasons as defensive coordina-

The University of New Mexico

tor, the Lobos had six players earn first team All-Mountain West honors and Brandon Ratcliff was co- Mountain West Freshman of the Year. Under Mendenhall, Urlacher was twice an All-American and Nick Speegle earned Freshman All-America honors as well.

Over his time with UNM, the Lobos improved from just three wins in 1998 to seven wins and an invitation to the Las Vegas Bowl in 2002. In the Lobos' 27-13 loss against UCLA in the Las Vegas Bowl, the Mendenhall-led defense held the Bruins to a season-low 167 yards.

Under Mendenhall, the Lobos led the Mountain West in rushing defense for three straight seasons. In 2001, New Mexico gave up just 87.4 yards per game over the season. In his final season in Albuquerque, Mendenhall led the Lobos to a top ranking against league opponents in total defense, allowing just 316.4 yards per game. The Lobos also led the MWC in sacks in the 2000 and 2002 seasons, totaling 46 and 38, respectively.

Mendenhall and his wife, Holly, have three sons, Raeder, Breaker and Cutter.

Bronco Mendenhall vs. All Opponents Collegiate Coaching Record

	OVERALL	HOME	ROAD	NEUTRAL		OVERALL	HOME	ROAD	NEUTRAL	
Team	W L	WL	WL	<u>WL</u>	Team	W L	WL	WL	WL	
Abilene Christian	1 0	1 0	0 0	0 0	New Mexico	60	30	3 0	0 0	
Air Force	6 1	4 0	2 1	0 0	New Mexico State	3 1	1 1	2 0	0 0	
Arizona	1 3	1 0	0 2	0 1	North Carolina	4 2	2 1	2 1	0 0	
Auburn	0 1	0 0	0 1	0 0	North Carolina State	0 1	0 0	0 1	0 0	
Boise State	3 2	2 0	1 2	0 0	Northern Iowa	1 0	1 0	0 0	0 0	
Boston College	1 3	1 2	0 1	0 0	Notre Dame	0 5	0 1	04	0 0	
BYU	0 1	0 0	0 1	0 0	Ohio	1 0	1 0	0 0	0 0	
California	1 1	0 0	1 0	0 1	Oklahoma	1 0	0 0	0 0	1 0	
Central Michigan	1 0	1 0	0 0	0 0	Old Dominion	1 0	1 0	0 0	0 0	
Cincinnati	1 0	1 0	0 0	0 0	Oregon	1 1	0 0	0 1	1 0	
Clemson	0 2	0 0	0 1	0 1	Oregon State	2 1	0 1	1 0	1 0	
Colorado State	60	3 0	3 0	0 0	Pittsburgh	1 4	02	1 2	0 0	
Connecticut	31	2 0	1 1	0 0	Richmond	1 1	1 1	0 0	0 0	
Duke	60	4 0	2 0	0 0	San Diego State	61	30	3 1	0 0	
East Carolina	1 0	1 0	0 0	0 0	San Jose State	2 1	1 0	1 1	0 0	
Eastern Illinois	1 0	1 0	0 0	0 0	Savannah State	1 0	1 0	0 0	0 0	
Eastern Washington	1 0	1 0	0 0	0 0	South Carolina	1 0	0 0	0 0	1 0	
Florida	0 1	0 0	0 0	0 1	TCU	25	12	1 2	0 1	
Florida State	1 2	1 1	0 1	0 0	Texas	2 1	1 0	1 1	0 0	
Fresno State	1 1	1 1	0 0	0 0	Tulane	1 0	0 0	1 0	0 0	
Georgia Tech	52	4 0	1 2	0 0	Tulsa	2 1	1 0	0 1	1 0	
Hawai'i	2 0	1 0	1 0	0 0	UCF	1 1	1 0	0 1	0 0	
Houston	2 0	1 0	1 0	0 0	UCLA	22	1 0	0 2	1 0	
Idaho	2 0	2 0	0 0	0 0	UNLV	70	4 0	3 0	0 0	
Idaho State	2 0	2 0	0 0	0 0	Utah	37	23	1 3	0 1	
Illinois	1 0	1 0	0 0	0 0	Utah State	82	4 1	4 1	0 0	
Indiana	0 2	0 1	0 1	0 0	UTEP	1 0	0 0	0 0	1 0	
Liberty	2 0	2 0	0 0	0 0	Virginia	1 1	1 0	0 1	0 0	
Lousiville	33	2 1	1 2	0 0	Virginia Tech	15	12	0 3	0 0	
Memphis	0 1	0 0	0 0	0 1	Wagner	1 0	1 0	0 0	0 0	
Miami	2 4	1 1	1 3	0 0	Wake Forest	03	0 1	0 2	0 0	
Michigan	0 1	0 0	0 1	0 0	Washington	2 1	1 0	1 0	0 1	
Middle Tennessee State	2 0	1 0	1 0	0 0	Washington State	1 0	1 0	0 0	0 0	
Mississippi	1 0	0 0	1 0	0 0	Weber State	1 0	1 0	0 0	0 0	
Missouri	0 1	0 0	0 1	0 0	William & Mary	3 0	3 0	0 0	0 0	
Montana State	0 1	0 1	0 0	0 0	Wisconsin	0 1	0 0	0 1	0 0	
Navy	0 1	0 0	0 0	0 1	Wyoming	6 0	3 0	3 0	0 0	
Nebraska	1 0	0 0	1 0	0 0	TOTAL	135 82	83 25	45 48	7 9	
Nevada	1 2	0 2	1 0	0 0						



Bronco Mendenhall's All-Time Record When...

RECORD WHEN	'05	'06	'07	'08	'09		'11	' 12	'13		'15	'16	'17	'18	'19	'20	'21	'24	OVERALL
Leading after 1st quarter																			
Trailing after 1st quarter																			
Tied after 1st quarter																			
Leading at halftime																			
Trailing at halftime																			
Tied at halftime																			
Leading after 3rd quarter																			
Trailing after 3rd quarter																			
Tied after 3rd quarter																			
SCHEDULE BREAKDOWN																			
Overall																			
August																			
September																			
October																			
November																			
December																			
CONFERENCE GAMES																			
Home																			
Road																			
Neutral																			
non-conference games																			
Home																			
Road																			
Neutral																			
miscellaneous																			
Games Decided by a TD or less (8 pts).																			
Games Decided by a FG or less (3 pts).																			
Games Played on Grass																			
Games Played on Turf																			
Day Games (start before 5 pm)																			
Night Games (start 5 pm or later)																			
vs. Ranked																			
Overtime																			
(Single OT)																			
(Double OT)	0-0	0-1	0-0	0-0	0-0	0-0	0-0	0-0	0-0	0-1	0-0	0-0	0-0	0-0	0-0	0-0	0-0	0-0	0-2

The Minime Standard USI and USI

	ГШ	عساسه	iil4	ענושע	ЦЦ	illille						
Ne	w Me	kico Offens	ive Driv	ves			New Mexic	o State				
	ntana S						Q. Time	Starting YL	PI-Yds	QB	Time	Result
Q.	Time	Starting YL	Pl-Yds	QB	Time	Result	1st 13:30	UNM 36	9-64	Dampier	3:48	Touchdown
	15:00	UNM 25	6-35	Dampier	1:42	Punt	9:25	UNM 25	7-24	Dampier	2:39	Punt
	8:02	UNM 5	7-67	Dampier	3:13	Field Goal	1:06	UNM 40	3-0	Dampier	0:23	Punt
	2:08	UNM 32	8-68	Dampier		Touchdown	2nd 13:02	UNM 13	3-1	Dampier	1:47	Punt
2nd	10:36	UNM 25	3-4	Dampier	1:16	Punt	9:51	UNM 5	7-95	Dampier	3:07	Touchdown
	4:37	UNM 25	9-75	Dampier	3:04	Touchdown	5:04	UNM 33	11-67	Dampier	4:42	Touchdown
	0:45	UNM 9	1-4	Dampier	0:45	Half	3rd 15:00	UNM 25	9-75	Dampier	3:01	Touchdown
3rd	8:11	UMM 25	7-57	Dampier	4:02	Missed FG	7:06	UNM 25	11-72	Dampier	5:39	Field Goal
4th	13:39	UNM 25	7-50	Dampier	4:06	Missed FG	4th 14:53	UNM 25	5-75	Dampier	2:40	Touchdown
	6:15	MSU 42	3-5	Dampier	1:03	Punt	11:30	UNM 10	5-17	Dampier	3:09	Punt
	4:35	UNM 25	5-12	Dampier	2:36	Punt	6:08	UNM 49	3-51	Dampier	0:54	Touchdown
	0:10	UNM 25	1-(-6)	Dampier	0:10	Fumble	2:33	NMSU 46	3-46	Dampier		Touchdown
							0:52	UNM 40	2-(-4)	Dampier	0:52	Game
Ariz	ona											
<u>Q</u> .	Time	Starting YL	Pl-Yds	QB	Time	Result	Air Force					
1st	15:00	UNM 25	5-19	Dampier	2:01	Punt	<u>Q. Time</u>	Starting YL	Pl-Yds	QB	Time	
	11:45	UNM 25	8-75	Dampier	4:22	Touchdown	1st 15:00	UNM 25	3-6	Dampier	0:43	Punt
	5:06	UNM 25	8-75	Dampier	4:08	Touchdown	4:49	UNM 25	11-75	Dampier		Touchdown
2nd	14:08	UNM 7	3-1	Dampier	0:52	Punt	2nd 7:36	UNM 28	6-72	Dampier		Touchdown
	12:16	UNM 25	9-72	Dampier	2:59	Field Goal	2:46	UNM 25	11-75	Dampier		Touchdown
	7:25	UNM 49	7-51	Dampier	2:34	Touchdown	3rd 13:19	AFA 32		Maiava-Peters		Touchdown
	4:21	UNM 25	2-1	Dampier	0:59	Interception	8:49	AFA 49	7-42	Dampier	3:39	Field Goal
	0:30	UNM 25	1-1	Dampier	0:30	Half	2:31	AFA 44	3-44	Dampier		Touchdown
3rd	13:40	UNM 25	3-18	Dampier	1:05	Interception	4th 12:31	AFA 43	4-43	Dampier		Touchdown
	12:26	UNM 25	10-75	Dampier	4:24	Touchdown	8:27	AFA 49	7-22	Dampier	4:09	Downs
	3:13	UNM 25	3-0	Dampier	1:13	Punt	2:18	AFA 43	5-13	Dampier	2:18	Game
	2:00	UA 42	3-(-6)	Dampier	1:53	Punt						
4th	10:18	UNM 25	13-75	Dampier	5:34	Touchdown	Utah State					
	2:24	UNM 25	6-24	Dampier	2:24	Game	Q. Time	Starting YL	PI-Yds	QB	Time	
							1st 15:00	UNM 25	4-9	Dampier		Interception
Aut	ourn						8:13	UNM 18	3-3	Dampier	2:07	Punt
<u>Q</u> .	Time	Starting YL	Pl-Yds	QB	Time	Result	3:02	UNM 25	4-14	Dampier	1:22	Punt
1st	15:00	UNM 25	9-60	Dampier	3:48	Field Goal	2nd 14:55	UNM 25	4-10	Dampier	1:55	Punt
	7:45	UNM 25	10-75	Dampier		Touchdown	13:00	USU 21	3-21	Dampier		Touchdown
	1:12	UNM 25	2-11	Dampier		Interception	9:30	UNM 10	10-90	Dampier		Touchdown
2nd	13:34	UNM 25	11-71	Dampier	3:33	Field Goal	0:26	UNM 22	5-28	Dampier		Interception
	8:35	UNM 8	7-72	Dampier	3:33	Missed FG	3rd 14:05	UNM 25	4-75	Dampier		Touchdown
	1:26	UNM 20	3-(-1)	Dampier	0:36	Punt	10:15	UNM 20	8-80	Dampier		Touchdown
3rd	9:58	UNM 25	9-50	Dampier		Interception	4:15	UNM 27	9-39	Dampier Dampier		Interception
	4:44	UNM 26	12-74	Dampier		Touchdown	4th 13:32	UNM 49	7-51	Dampier		Touchdown
4th	12:08	UNM 25	3-8	Dampier	1:36	Punt	7:43	UNM 25	11-75	Dampier		Touchdown
	10:32	UA 32	4-2	Dampier	2:26	Down	2:20	USU 34	3-34	Dampier		Touchdown
	5:51	UNM 25	3-(-8)	Dampier	2:11	Punt	0:59	USU 47	2-(-2)	Dampier	0:59	Game
Fre	no Stat	e										
-												

Time Result

6:09 Field Goal

1:43 Punt

2:59 Interception

1:12 Touchdown

5:34 Field Goal

1:16 Downs

3:23 Touchdown

2:24

0:36

Fumble

Punt 0:47 Interception

The University of New Mexico

Q. Time Starting YL PI-Yds QB

3-13 Dampier

14-73 Dampier

4-16 Dampier

6-27 Dampier

11-93 Dampier

6-12 Dampier

3-4 Dampier

11-65 Dampier

4-9 Dampier

12-43 Dampier 1:51 Downs

9-75 Dampier

1st 14:08 UNM 26

2nd 11:11 UNM 25

3rd 15:00 UNM 25

4th 10:23 UNM 3

8:29 UNM 24

5:03 UNM 25

1:18 UNM 7

4:51 UNM 25

2:46 UNM 20

7:08 UNM 25

1:51 UNM 31

DAPONENT DRIVE GHARNS

\vee									
Opponer	nt Offensive	e Drive	s		New Mexic	o State			
Montana S	tate				Q. Time	Starting YL	Pl-Yds	QB	Time Result
Q. Time	Starting YL	Pl-Yds	QB	Time Result	1st 15:00	NMSU 25	3-3	Marucci	1:30 Punt
1st 13:18	MSU 20	6-21	Mellott	2:41 Fumble	9:39	NMSU 16	1-84	Marucci	0:14 Touchdown
10:28	MSU 30	5-26	Mellott	2:26 Punt	6:46	NMSU 2	13-58	Marucci	5:40 Missed FG
4:48	MSU 25	6-43	Mellott	2:40 Downs	0:43	NMSU 4	5-42	Marucci	2:41 Punt
2nd 13:45	MSU 25	6-75	Mellott	3:09 Touchdown	2nd 11:15	NMSU 49	3-(-3)	Marucci	1:24 Punt
9:20	MSU 24	10-76	Mellott	4:43 Touchdown	6:36	NMSU 15	3-4	Marucci	1:32 Punt
1:33	MSU 25	5-14	Mellott	0:48 Punt	0:19	NMSU 35	3-35	Marucci	0:19 Field Goal
3rd 14:56	MSU 18	3-(-5)	Mellott	1:53 Fumble	3rd 11:53	NMSU 40	10-60	Marucci	4:47 Touchdown
12:57	MSU 23	10-52	Mellott	4:46 Downs	1:27	NMSU 25	5-63	Marucci	1:34 Field Goal
4:09	MSU 20	10-80	Mellott	5:30 Touchdown	4th 12:06	NMSU 32	3-17	Marucci	0:36 Punt
4th 13:39	MSU 25	6-18	Mellott	3:18 Downs	8:21	NMSU 49	4-51	Marucci	2:12 Touchdown
6:15	MSU 7	1-93	Mellott	0:37 Touchdown	5:07	NMSU 24	9-76	Marucci	2:33 Touchdown
4:35	MSU 11	11-89	Mellott	1:49 Touchdown	1:38	UNM 49	5-49	Marucci	0:46 Touchdown
Arizona					Air Force				
Q. Time	Starting YL	PI-Yds	QB	Time Result	Q. Time	Starting YL	PI-Yds	QB	Time Result
1st 12:59	UA 2	3-98	Fafita	1:14 Touchdown	1st 14:17	AFA 20	17-54	Hayes	9:28 Fleld Goal
7:23	UA 25	4-75	Fafita	2:17 Touchdown	0:14	AFA 25	3-(-3)	Hayes	1:42 Punt
0:52	UA 26	6-21	Fafita	1:44 Punt	2nd 13:32	AFA 25	11-75	Haves	5:48 Touchdown
2nd 13:16	UNM 38	4-2	Fafita	1:00 Field Goal	5:05	AFA 25	5-75	Hayes	2:19 Touchdown
9:12	UA 23	4-15	Fafita	1:47 Interception	0:11	AFA 25	1-(-2)	Hayes	0:11 Half
4:45	UA 22	3-78	Fafita	0:24 Touchdown	3rd 15:00	AFA 25	4-7	Hayes	1:41 Downs
3:22	UNM 45	8-17	Fafita	2:52 Field Goal	12:49	AFA 25	8-24	Hayes	4:00 Fumble
3rd 15:00	UA 40	3-60	Fafita	1:11 Touchdown	5:37	AFA 25	6-19	Hayes	3:06 Downs
12:35	UNM 40	1-40	Fafita	0:09 Touchdown	1:25	AFA 25	9-75	Hayes	3:54 Touchdown
7:56	UA 23	8-77	Fafita	4:43 Touchdown	4th 10:48	AFA 33	6-67	Johnson	2:21 Touchdown
0:07	UA 14	11-86	Fafita	4:49 Touchdown	3:41	AFA 27	5-73	Johnson	1:23 Touchdown
4th 4:43	UNM 48	4-48	Fafita	2:19 Touchdown					
					Utah State				
Auburn					Q. Time	Starting YL	Pl-Yds	QB	Time Result
Q. Time	Starting YL	Pl-Yds	QB	Time Result	1st 13:44	UNM 25	14-58	Petras	5:26 Touchdown
1st 11:03	UNM 32	9-32	H. Brown	3:18 Touchdown	6:06	UNM 18	7-58	Petras	3:04 Touchdown
4:14	UA 25	7-75	H. Brown	3:02 Touchdown	1:40	UNM 25	6-33	Petras	1:45 Field Goal
0:25	UNM 33	5-27	H. Brown	1:51 Field Goal	2nd 12:16	UNM 25	6-7	Petras	2:46 Punt
2nd 9:57	UA 38	3-0	H. Brown	1:22 Punt	5:05	USU 21	16-74	Petras	4:33 Touchdown
5:02	UA 20	9-60	H. Brown	3:36 Fumble	3rd 15:00	UNM 25	3-75	Petras	0:56 Touchdown
0:50	UA 19	6-42	H. Brown	0:50 Half	11:57	UNM 20	3-7	Petras	1:11 Punt
3rd 15:00	UA 25	10-75	H. Brown	5:02 Touchdown	10:46	UNM 27	3-19	Petras	0:26 Touchdown
5:33	UA 39	2-51	H. Brown	0:38 Touchdown	7:04	UNM 27	9-48	Petras	2:49 Missed FG
4th 4:43	UNM 43	4-43	H. Brown	1:32 Touchdown	0:02	UNM 27	4-6	Petras	1:30 Punt
8:06	UA 30	6-70	H. Brown	2:15 Touchdown	4th 10:18	UNM 49	6-75	Petras	2:35 Touchdown
3:40	UA 40	6-28	H. Brown	3:40 Game	3:53	UNM 25	4-9	Petras	1:33 Downs
					1:08	USU 34	2-0	Petras	0:09 Interception
Fresno Stat	e								
<u>Q. Time</u>	Starting YL	PI-Yds	QB	Time Result					
1st 15:00	FS 25	3-5	Keene	0:52 Punt					
13:32	UNM 39	10-39	Keene	4:55 Touchdown					
2:20	FS 25	11-75	Keene	6:10 Touchdown					
2	FC 34	0 50	Veene	A-DE Etable Cool					

<u>e kesult</u>	Time	QB	<u>. PI-Yas</u>	Starting YL	Q. Time
Punt	0:52	Keene	3-5	FS 25	1st 15:00
Touchdown	4:55	Keene	10-39	UNM 39	13:32
Touchdown	6:10	Keene	11-75	FS 25	2:20
Field Goal	4:25	Keene	9-58	FS 24	2nd 9:28
Touchdown	0:40	Keene	4-58	FS 42	2:04
Half	0:06	Keene	1-(-1)	FS 25	0:06
Field Goal	7:45	Keene	14-57	FS 20	3rd 12:36
Punt	1:18	Keene	3-3	UNM 44	4:04
Punt	1:49	Keene	4-28	FS 25	4th 12:12
Touchdown	1:59	Keene	5-12	UNM 12	9:07
Field Goal	1:46	Keene	6-28	UNM 41	3:43



Game-by-Game Results

	Date	Opponent		Score	Overall	Conf	Time	Attend
	08/24/2024	Montana St.	L	31-35	0-1	0-0	3:22	17314
	08/31/2024	at Arizona	L	39-61	0-2	0-0	3:59	44748
	09/14/2024	at Auburn	L	19-45	0-3	0-0	3:44	88043
*	09/21/2024	Fresno St.	L	21-38	0-4	0-1	3:32	18019
	09/28/2024	at New Mexico St.	W	50-40	1-4	0-1	3:35	21062
*	10/12/2024	Air Force	W	52-37	2-4	1-1	3:08	15561
*	10/19/2024	at Utah St.	W	50-45	3-4	2-1	3:39	14584

Team Statistics

	UNM	OPP
Scoring	262	301
Points per game	37.4	43.0
Points Off Turnovers	18	49
First Downs	173	170
Rushing	79	76
Passing	80	75
Penalty	14	19
Rushing Yardage	1532	1681
Yards gained rushing	1600	1771
Yards lost rushing	68	90
Rushing attempts	259	278
Average per rush	5.9	6.0
Average per game	218.9	240.1
TDs Rushing	22	23
Passing Yardage	1760	1812
Comp-Att-Int	141-239-9	135-210-2
Average per pass	7.4	8.6
Average per catch	12.5	13.4
Average per game	251.4	258.9
TDs Passing	9	16
Total offense	3292	3493
Total plays	498	488
Average per play	6.6	7.2
Average per game	470.3	499.0
Kick returns: #-Yards	9-184	21-497
Punt returns: #-Yards	5-80	10-76
Int returns: #-Yards	2-3	9-70
Kick return average	20.4	23.7
Punt return average	16.0	7.6
Int return average	1.5	7.8
8 www.GoLobos.com @UN	IMLoboFB Earned Not G	iven



F	The University of New Mexic					
Fumbles-Lost	8-3	13-7				
Penalties-Yards	73-620	47-463				
Average per game	88.6	66.1				
Punts-Yards	21-878	16-749				
Average per punt	41.8	46.8				
Net punt average	39.5	39.3				
Kickoffs-Yards	47-2856	53-3214				
Average per kick	60.8	60.6				
Net kick average	37.6	37.8				
Time of possession / game	29:58	30:02				
3rd-down conversion	41/88	44/91				
3rd-down pct	47%	48%				
4rd-down conversion	7/11	9/15				
4rd-down pct	64%	60%				
Sacks by-Yards	8-30	3-16				
Misc Yards	0	(
Touchdowns scored	34	39				
Field goals - attempts	8-11	10-12				
On-Side kicks	0-2	0-4				
Red-zone scores	(31-33) 94%	(29-30) 97%				
Red-zone touchdowns	(24-33) 73%	(25-30) 83%				
PAT-attempts	(26-27) 96%	(35-35) 100%				
2-point conversion-attempts	(4-7) 57%	(1-4) 25%				
Attendance	50894	168437				
Games / Avg per game	3/16965	4/42109				
Neutral site games	_	0/0				

Score by Periods

Team	1st	2nd	3rd	4th	ОТ	тот
New Mexico	51	84	54	73	0	262
Opponents	60	74	59	108	0	301

2024 STARTING LINEUPS

OFFENSE											
OPPONENT	QB	WR	WR	WR/#TE	TE/#WR	RB	LT	LG	Ľ	RG	RT
MSU	Dampier	Wysong	Miller	Trujillo	#Davis	Sanders	Shaw	Beckett	Agnello	Pearce	Unamba
at ARIZ	Dampier	Wysong	Miller	Trujillo	Bruckler	Sanders	Shaw	Beckett	Agnello	Pearce	Unamba
at AUB	Dampier	Wysong	Davis	Medford	Bruckler	Jacobs	Owens	Beckett	Agnello	Pearce	Unamba
FS	Dampier	Wysong	Davis	Medford	Bruckler	Sanders	Owens	Beckett	Agnello	Pearce	Unamba
at NMSU	Dampier	Wysong	Davis	Trujillo	Bruckler	Jacobs	Owens	Beckett	Aliane	Pearce	Agnello
AFA	Dampier	Wysong	Davis	Medford	Bruckler	Rogers	Owens	Beckett	Agnello	Pearce	Unamba
at USU	Dampier	Wysong	Davis	#Sillemon	Bruckler	Rogers	Owens	Beckett	Agnello	Pearce	Unamba
at CSU											
WYO											
at SDSU											
WAZZU											
at HAW											
DEFENSE											
OPPONENT	END	DT	DT	END/#LB	MIKE	BUCK	FCB	FS	NICKEL	BS	BCB
MSU	Olorunfunmi	Santana	Drake	Lopez	Wilson	Johnson	Watts	Ellis	Arnold III	Avinger	Taylor
at ARIZ	Tuitele	Santana	Drake	Lopez	Wilson	Johnson	Watts	Ellis	Arnold III	Avinger	Taylor
at AUB	Tuitele	Santana	Drake	Lopez	Wilson	Краі	Pola-Gates	Ellis	N. Williams	Avinger	Taylor
FS	Tuitele	Brandt-Epps	Drake	Lopez	Wilson	Kpai	Pola-Gates	Ellis	N. Williams	Avinger	Taylor
at NMSU	Tuitele	Santana	Garrison	Harris, Jr.	Johnson	Koai	Pola-Gates	Ellis	N. Williams	Avinger	Taylor
AFA	Tuitele	Brandt-Epps	Drake	Harris, Jr.	Johnson	Краі	Pola-Gates	Ellis	Arnold III	Avinger	Taylor
at USU	Tuitele	Brandt-Epps	Santana	Moore	Johnson	Kpai	Pola-Gates	Ellis	Watts	Avinger	Taylor
at CSU											
WYO											
at SDSU											
WAZZU											
-+ 11414/											

39

at HAW

Individual Statistics

Rushing									
Player	gp	att	gain	loss	net	avg	td	lg	avg/g
Devon Dampier	7	66	504	17	487	7.4	10	33	69.6
Eli Sanders	7	69	398	12	386	5.6	4	36	55.1
Javen Jacobs	7	40	285	8	277	6.9	3	50	39.6
NaQuari Rogers	7	52	251	1	250	4.8	4	29	35.7
Sol-Jay Maiava-Peters	6	16	109	6	103	6.4	1	20	17.2
Luke Wysong	7	8	52	0	52	6.5	0	15	7.4
Isaiah Chavez	6	2	1	14	-13	-6.5	0	1	-2.2
Team	7	6	0	10	-10	-1.7	0	0	-1.4
Total	7	259	1600	68	1532	5.9	22	50	218.9
Opponents	7	278	1771	90	1681	6.0	23	93	240.1

Punt Returns

Player	no.	yds	avg	td	lg
Luke Wysong	1	79	79.0	1	79
Javen Jacobs	3	0	0.0	0	3
Dereck Moore	1	1	1.0	0	1
Total	5	80	16.0	1	79
Opponents	10	76	7.6	0	22

Interceptions

Player	no.	yds	avg	td	lg
Christian Ellis	1	0	0.0	0	0
Dimitri Johnson	1	3	3.0	0	3
Total	2	3	1.5	0	3
Opponents	9	70	7.8	0	35

Passing

Player	gp	effic	comp-att-int	pct	yds	td	lg	avg/g
Devon Dampier	7	125.7	141-239-9	59.0	1760	9	55	251.4
Total	7	125.7	141-239-9	59.0	1760	9	55	251.4
Opponents	7	160.0	135-210-2	64.3	1812	16	78	258.9

Kick Returns

Player	no.	yds	avg	td	lg
Javen Jacobs	6	139	23.2	0	31
Luke Wysong	3	45	15.0	0	16
Total	9	184	20.4	0	31
Opponents	21	497	23.7	0	66

Fumble Returns

Player	no.	yds	avg	td	lg
Christian Ellis	1	41	41.0	1	41
Noah Avinger	1	13	13.0	1	13
Noa Pola-Gates	1	0	0.0	0	0
Gabriel Lopez	1	0	0.0	0	0
Luke Wysong	1	0	0.0	0	0
Dimitri Johnson	1	0	0.0	0	0
Hyrum Hatch	1	0	0.0	0	0
Total	7	54	7.7	2	41
Opponents	3	0	0.0	0	0

Receiving

Player	gp	no.	yds	avg	td	lg	avg/g
Luke Wysong	7	50	663	13.3	1	53	94.7
Ryan Davis	7	26	367	14.1	1	55	52.4
Javen Jacobs	7	17	130	7.6	1	33	18.6
Trace Bruckler	7	14	93	6.6	2	12	13.3
Nic Trujillo	7	13	227	17.5	1	41	32.4
Caleb Medford	7	10	200	20.0	2	47	28.6
Eli Sanders	7	5	48	9.6	0	31	6.9
Sol-Jay Maiava-Peters	6	3	13	4.3	0	6	2.2
NaQuari Rogers	7	2	11	5.5	1	6	1.6
Shawn Miller	7	1	8	8.0	0	8	1.1
Total	7	141	1760	12.5	9	55	251.4
Opponents	7	135	1812	13.4	16	78	258.9

nellyidual Statistics

Scoring	coring Total Offense											
				PAT	Г					Player		
Player	td	fg	kick	rush	rcv	pass	dxp	saf	pts	Devon Dampie		
Devon Dampier	10	-	-	-	-	1	-	-	60	Eli Sanders		
Luke Drzewiecki	-	8-11	26-27	-	-	-	-	-	50	Javen Jacobs		
NaQuari Rogers	5	-	-	-	-	-	-	-	30	NaQuari Rogers		
Eli Sanders	4	-	-	-	1	-	-	-	26	Sol-Jay Maiava-		
Javen Jacobs	4	-	-	-	-	-	-	-	24	Luke Wysong		
Trace Bruckler	2	-	-	2	-	-	-	-	16	Isaiah Chavez		
Caleb Medford	2	-	-	-	-	-	-	-	12	Team		
Luke Wysong	2	-	-	-	-	-	-	-	12	Total		
Ryan Davis	1	-	-	-	-	-	-	-	6	Opponents		
Sol-Jay Maiava-Peters	1	-	-	-	-	-	-	-	6			
Noah Avinger	1	-	-	-	-	-	-	-	6	Punting		
Christian Ellis	1	-	-	-	-	-	-	-	6	Player		
Nic Trujillo	1	-	-	-	-	-	-	-	6	Aaron Rodrigue		
James Laubstein	-	-	-	1	-	-	-	-	2	Total		
Total	34	8-11	26-27	3	1	1	0	0	262	Opponents		
Opponents	39	10-12	35-35	0	1	1	0	0	301	Kickoffs		

_							
	Player	g	plays	rush	pass	total	avg/g
s	Devon Dampier	7	305	487	1760	2247	321.0
0	Eli Sanders	7	69	386	0	386	55.1
) C	Javen Jacobs	7	40	277	0	277	39.6
b	NaQuari Rogers	7	52	250	0	250	35.7
6	Sol-Jay Maiava-Peters	6	16	103	0	103	17.2
4	Luke Wysong	7	8	52	0	52	7.4
6	Isaiah Chavez	6	2	-13	0	-13	-2.2
2	Team	7	0	-10	0	-10	-1.4
2	Total	7	498	1532	1760	3292	470.3
6	Opponents	7	488	1681	1812	3493	499.0
~							

The University of New Mexico

Punting

	no.	yds	avg	lg	tb	fc	i20	50+	blk
Aaron Rodriguez	21	878	41.8	56	1	2	5	3	0
Total	21	878	41.8	56	1	2	5	3	0
Opponents	16	749	46.8	61	2	6	8	4	0
	Aaron Rodriguez Total	Aaron Rodriguez21Total21	Aaron Rodriguez 21 878 Total 21 878	Aaron Rodriguez 21 878 41.8 Total 21 878 41.8	Aaron Rodriguez 21 878 41.8 56 Total 21 878 41.8 56	Aaron Rodriguez 21 878 41.8 56 1 Total 21 878 41.8 56 1	Aaron Rodriguez 21 878 41.8 56 1 2 Total 21 878 41.8 56 1 2	Aaron Rodriguez 21 878 41.8 56 1 2 5 Total 21 878 41.8 56 1 2 5	Aaron Rodriguez 21 878 41.8 56 1 2 5 3 Total 21 878 41.8 56 1 2 5 3

Field Goals

Player	fg	pct.	01-19	20-29	30-39	40-49	50-99	lg	blk
Luke Drzewiecki	8-11	72.7	0-0	5-5	2-4	1-2	0-0	45	0
Opponents	10-12	83.3	0-0	1-1	4-4	4-5	1-2	54	0

FG Sequence

Team Name	New Mexico	Opponents
Auburn	(33),(21),37	(24)
Arizona	(20)	(54),(46)
Air Force	(24)	(43)
Fresno St.	(20),(32)	(36),(42),(31)
Montana St.	(45),35,42	
New Mexico St.	(20)	57,(47),(30)
Utah St.		(38),45

Numbers in (parentheses) indicate field goal was made

Kickoffs

			yds					net	ydIn
	Charles Steinkamp	35	2077	59.3	12	1			
1	Luke Drzewiecki	12	779	64.9	9	0			
1	Total	47	2856	60.8	21	1	21	37.6	27
1	Opponents	53	3214	60.6	40	3	9	37.8	27

The University of New Mexico Inclividual Defensive Statistics

Team Defense

				Тас	kles		Sacks	Pass	defen	se	Fumble	blkd		
##	Player	gp	ua	а	tot	tfl/yds	no-yds	int-yds	brup	qbh	fr-yds	ff	kick	saf
8	Christian Ellis	7	21	40	61	2.5-8		1-0	3	1	1-41			
1	Noah Avinger	7	26	27	53	1-2			4		1-13			
33	Randolph Kpai	7	21	24	45	2.5-9				3				
13	Bryson Taylor	7	20	21	41	1-3			10					
22	Dimitri Johnson	7	13	22	35	2.5-10	2-9	1-3	1	2	1-0			
2	Noa Pola-Gates	6	20	10	30				3		1-0			
89	Moso'oipala Tuitele	7	7	19	26	3.5-7	2-4			2				
99	Bryce Santana	7	11	13	24	1-1				1				
28	Nigel Williams	7	10	13	23				2			1		
0	Bobby Arnold III	4	8	13	21	2.5-4								
24	Jayden Wilson	6	9	11	20	3-14	2-12					2		
97	Devin Brandt-Epps	6	9	11	20	1-4								
55	Antoineo Harris Jr.	5	6	9	15	2.5-5	0.5-1			1				
45	Kyler Drake	6	6	8	14	1-3								
20	Dereck Moore	7	3	11	14									
18	Cameron Watts	6	5	7	12	1-1			1					
9	Gabriel Lopez	4	5	6	11	2-4	1-3		1		1-0	1		
96	Garrison Walker	7	3	8	11	1-2								
17	Okiki Olorunfunmi	7	3	6	9				1					
3	David Murphy	7	3	5	8	0.5-1	0.5-1							
7	Tyler Kiehne	5	2	4	6	0.5-1			1					
36	Hunter Wiggins	4	3	1	4									
25	Hyrum Hatch	7	1	2	3						1-0			
32	Skylar Cook	3		2	2									
86	D' Angelo Mayes	3	2		2									
12	Pierre Kemeni	6	1	1	2									
39	Dominic Tatum	3	1	1	2									
14	Shawn Miller	7		1	1									
6	Eli Sanders	7	1		1									
5	Trace Bruckler	7		1	1									
15	Luke Wysong	7		1	1						1-0			
4	Devon Dampier	7	1		1									
16	Isaiah Chavez	6	1		1									
11	Mihalis Santorineos	2		1	1									
27	Jahvante Royal	1	1		1									
12	Caleb Medford	7	1		1									
76	Wallace Unamba	6	1		1									
77	Ishmael Az-Zahir	1	1		1									
85	Elijah Brody	2		1	1									
18	Ryan Davis	7	1		1									
	Totals	7	227	300	527	29-79	8-30	2-3	27	10	7-54	4	0	0
##	Player	gp	ua	a	tot	tfl/yds	no-yds	int-yds	brup	qbh	fr-yds		kick	saf
	Opponents	7	236	224	460	22-56	3-16	9-70	23	33	3-0	2	0	0

Game-By-Game Rushing/Receiving

Rushing

Player	No-Yds/TD	MSU	UA	AU	Fresno	NMSU	USAFA	USU
Eli Sanders	69-386/4	17-87/0	16-29/0	7-72/0	7-29/0	3-14/0	5-80/2	14-75/2
Devon Dampier	66-487/10	3-34/1	15-130/2	5-31/0	9-67/0	8-70/3	11-50/2	15-105/2
NaQuari Rogers	52-250/4	6-26/0	2-10/0	5-11/1	3-5/0	21-122/3	6-24/0	9-52/0
Javen Jacobs	40-277/3	2-5/0	4-40/0	4-23/0	7-41/1	10-91/1	6-35/0	7-42/1
Sol-Jay Maiava-Peters	16-103/1	DNP	-	1-12/0	-	4-23/0	9-63/1	2-5/0
Luke Wysong	8-52/0	-	-	3-22/0	2-5/0	1-15/0	-	2-3/0
Isaiah Chavez	213/0	DNP	1-1/0	114/0	-	-	-	-

Receiving

Player	No-Yds/TD	MSU	UA	AU	Fresno	NMSU	USAFA	USU
Luke Wysong	50-663/1	6-95/0	8-129/1	6-57/0	10-126/0	5-47/0	5-53/0	10-156/0
Ryan Davis	26-367/1	3-21/0	3-31/0	6-100/0	7-79/0	3-59/0	-	4-77/1
Javen Jacobs	17-130/1	1-6/0	3-11/0	4-60/0	6-17/0	-	1-7/0	2-29/1
Trace Bruckler	14-93/2	4-34/1	4-23/0	2-12/0	1-5/1	1-4/0	1-5/0	1-10/0
Nic Trujillo	13-227/1	2-1/0	1-11/0	1-12/0	4-77/0	1-41/0	4-85/1	-
Caleb Medford	10-200/2	1-7/0	1-9/1	2-45/1	2-25/0	2-91/0	2-23/0	-
Eli Sanders	5-48/0	-	2-39/0	1-5/0	2-4/0	-	-	-
Sol-Jay Maiava-Peters	3-13/0	DNP	1-1/0	-	-	1-6/0	1-6/0	-
NaQuari Rogers	2-11/1	-	1-6/1	-	1-5/0	-	-	-
Shawn Miller	1-8/0	1-8/0	-	-	-	-	-	-

Game-By-Game Passing

All Purpose

Player	g	rush	rcv	pr	kr	ir	total	avg/g
Luke Wysong	7	52	663	79	45	0	839	119.9
Javen Jacobs	7	277	130	0	139	0	546	78.0
Devon Dampier	7	487	0	0	0	0	487	69.6
Eli Sanders	7	386	48	0	0	0	434	62.0
Ryan Davis	7	0	367	0	0	0	367	52.4
NaQuari Rogers	7	250	11	0	0	0	261	37.3
Nic Trujillo	7	0	227	0	0	0	227	32.4
Caleb Medford	7	0	200	0	0	0	200	28.6
Sol-Jay Maiava-Peters	6	103	13	0	0	0	116	19.3
Trace Bruckler	7	0	93	0	0	0	93	13.3
Shawn Miller	7	0	8	0	0	0	8	1.1
Dimitri Johnson	7	0	0	0	0	3	3	0.4
Dereck Moore	7	0	0	1	0	0	1	0.1
Isaiah Chavez	6	-13	0	0	0	0	-13	-2.2
Team	7	-10	0	0	0	0	-10	-1.4
Total	7	1532	1760	80	184	3	3559	508.4
Opponents	7	1681	1812	76	497	70	4136	590.9



New Mexico Came-By-Came

			Rushi	۱g		I	Receiv	ing		Pas	ssing			Kic	k Re	tur	ns	Pur	nt Ret	urns	tot
Date	Opponent	no.	yds	td	lg	no.	yds	td	lg	cmp-att-int	yds	td	lg	no.	yds	td	lg	no.	yds t	d Ig	off
08/24/2024	Montana St.	28	152	1	36	18	172	1	53	18-26-0	172	1	53	0	0	0	0	0	0) O	324
08/31/2024	at Arizona	38	210	2	32	24	260	3	31	24-42-2	260	3	31	0	0	0	0	1	2) 2	470
09/14/2024	at Auburn	26	157	1	20	22	291	1	55	22-44-2	291	1	55	1	16	0	16	1	-5	0 0	448
09/21/2024	Fresno St.	28	147	1	19	33	338	1	36	33-53-2	338	1	36	3	60	0	31	1	3	3 3	485
09/28/2024	at New Mexico St.	49	331	7	50	13	248	0	47	13-28-0	248	0	47	1	24	0	24	0	0	0 0	579
10/12/2024	Air Force	39	255	5	35	14	179	1	30	14-19-0	179	1	30	1	27	0	27	1	79	1 79	434
10/19/2024	at Utah St.	51	280	5	33	17	272	2	43	17-27-3	272	2	43	3	57	0	20	1	1) 1	552
New Mexic	0	259	1532	22	50	141	1760	9	55	141-239-9	1760	9	55	9	184	0	31	5	80	L 79	3292
Opponents	;	278	1681	23	93	135	1812	16	78	135-210-2	1812	16	78	21	497	0	66	10	76) 22	3493

New Mexico Averages

Games	Avg/ rush	Avg/ catch	Pass effic	KR avg	PR avg	All purpose avg/game	Total offense avg/game
7	5.9	12.5	125.7	20.4	16.0	508.4	470.3

			Та	ackles	5	Sacks	Fι	umble	Pass I	Defe	nse	blkd	PAT a	ttempts		off	
Date	Opponent	ua	а	total	tfl-yds	no-yds	ff	fr-yds	int-yds	qbh	brup	kick	kick	rush rcv	saf	t/o	pts
08/24/2024	Montana St.	39	46	85	4.0-15	3-14	2	2-54	0-0	6	2	0	4-4	0 0	0	0	31
08/31/2024	at Arizona	19	44	63	2.0-6	0-0	0	1-0	1-0	0	7	0	4-4	0 1	0	7	39
09/14/2024	at Auburn	43	12	55	5.0-9	0-0	2	2-0	0-0	0	4	0	1-1	0 0	0	0	19
09/21/2024	Fresno St.	30	44	74	2.0-6	1-4	0	0-0	0-0	0	2	0	1-1	1 0	0	0	21
09/28/2024	at New Mexico St.	28	42	70	6.0-16	2-5	0	0-0	0-0	1	5	0	5-6	0 0	0	0	50
10/12/2024	Air Force	37	48	85	8.0-20	2-7	0	1-0	0-0	0	0	0	7-7	0 0	0	3	52
10/19/2024	at Utah St.	31	64	95	2.0-7	0-0	0	1-0	1-3	3	7	0	4-4	20	0	8	50
New Mexic	0	227	300	527	29.0-79	8-30	4	7-54	2-3	10	27	0	26-27	31	0	18	262
Opponents		236	224	460	22.0-56	3-16	2	3-0	9-70	33	23	0	35-35	01	0	49	301

					Punt	ing					Field	l Goa	ls		Kic	koffs		
Date	Opponent	no.	yds	avg	long	blkd	tb	fc	50+	i20	md-att	long	blkd	no.	yds	avg	tb	ob
08/24/2024	Montana St.	4	166	41.5	54	0	1	0	1	1	1-3	45	0	6	369	61.5	3	0
08/31/2024	at Arizona	4	166	41.5	54	0	0	0	1	2	1-1	20	0	6	366	61.0	1	0
09/14/2024	at Auburn	3	117	39.0	43	0	0	0	0	0	2-3	33	0	5	234	46.8	0	0
09/21/2024	Fresno St.	2	78	39.0	43	0	0	1	0	0	2-2	32	0	4	235	58.8	3	0
09/28/2024	at New Mexico St.	4	183	45.8	56	0	0	0	1	2	1-1	20	0	9	555	61.7	3	0
10/12/2024	Air Force	1	49	49.0	49	0	0	1	0	0	1-1	24	0	9	587	65.2	8	0
10/19/2024	at Utah St.	3	119	39.7	45	0	0	0	0	0	0-0	0	0	8	510	63.8	3	1
New Mexic	0	21	878	41.8	56	0	1	2	3	5	8-11	45	0	47	2856	60.8	21	1
Opponents		16	749	46.8	61	0	2	6	4	8	10-12	54	0	53	3214	60.6	40	3



Opponent Came-By-Came

			Rushi	ng		I	Receiv	ing		Pas	ssing			Kio	k Re	tur	ns	Pur	nt Re	etui	rns	tot
Date	Opponent	no.	yds	td	lg	no.	yds	td	lg	cmp-att-int	yds	td	lg	no.	yds	td	lg	no.	yds	td	lg	off
08/24/2024	Montana St.	47	362	3	93	21	205	2	37	21-32-0	205	2	37	3	50	0	20	2	19	0	12	567
08/31/2024	at Arizona	26	205	4	51	19	422	4	78	19-31-1	422	4	78	5	125	0	40	2	15	0	8	627
09/14/2024	at Auburn	40	268	2	31	17	235	4	50	17-26-0	235	4	50	3	111	0	66	1	2	0	2	503
09/21/2024	Fresno St.	33	93	2	12	27	252	2	29	27-34-0	252	2	29	0	0	0	0	0	0	0	0	345
09/28/2024	at New Mexico St.	35	285	4	84	13	189	1	50	13-29-0	189	1	50	6	123	0	33	2	17	0	12	474
10/12/2024	Air Force	63	325	4	42	6	149	1	43	6-11-0	149	1	43	1	20	0	20	0	0	0	0	474
10/19/2024	at Utah St.	34	143	4	43	32	360	2	59	32-47-1	360	2	59	3	68	0	26	3	23	0	22	503
Opponents	;	278	1681	23	93	135	1812	16	78	135-210-2	1812	16	78	21	497	0	66	10	76	0	22	3493
New Mexic	0	259	1532	22	50	141	1760	9	55	141-239-9	1760	9	55	9	184	0	31	5	80	1	79	3292

Opponents Averages

Games	Avg/ rush	Avg/ catch	Pass effic	KR avg	PR avg	All purpose avg/game	Total offense avg/game
7	6.0	13.4	160.0	23.7	7.6	590.9	499.0

			Ta	ackles	6	Sacks	Fu	umble	Pass I	Defe	nse	blkd	PAT a	ttempts		off	
Date	Opponent	ua	a	total	tfl-yds	no-yds	ff	fr-yds	int-yds	qbh	brup	kick	kick	rush rcv	saf	t/o	pts
08/24/2024	Montana St.	32	20	52	5.0-7	0-0	0	1-0	0-0	2	2	0	5-5	0 0	0	0	35
08/31/2024	at Arizona	33	40	73	3.0-5	0-0	0	0-0	2-12	14	5	0	7-7	0 0	0	10	61
09/14/2024	at Auburn	34	14	48	1.0-3	0-0	0	0-0	2-19	6	5	0	6-6	0 0	0	10	45
09/21/2024	Fresno St.	44	28	72	4.0-10	0-0	1	1-0	2-4	3	5	0	3-3	0 1	0	15	38
09/28/2024	at New Mexico St.	29	42	71	0.0-0	0-0	0	0-0	0-0	4	3	0	4-4	0 0	0	0	40
10/12/2024	Air Force	35	22	57	4.0-7	1-1	1	0-0	0-0	0	2	0	4-4	0 0	0	0	37
10/19/2024	at Utah St.	29	58	87	5.0-24	2-15	0	1-0	3-35	4	1	0	6-6	0 0	0	14	45
Opponents		236	224	460	22.0-56	3-16	2	3-0	9-70	33	23	0	35-35	0 1	0	49	301
New Mexic	0	227	300	527	29.0-79	8-30	4	7-54	2-3	10	27	0	26-27	31	0	18	262

					Punt	ing				Field	l Goa	ls		Kic	koffs		
Date	Opponent	no.	yds	avg	long	blkd tb	fc	50+	i20	md-att	long	blkd	no.	yds	avg	tb	ob
08/24/2024	Montana St.	2	91	45.5	52	0 0	2	1	2	0-0	0	0	6	390	65.0	6	0
08/31/2024	at Arizona	1	48	48.0	48	0 0	0	0	1	2-2	54	0	11	715	65.0	11	0
09/14/2024	at Auburn	1	49	49.0	49	0 0	0	0	1	1-1	24	0	9	515	57.2	7	0
09/21/2024	Fresno St.	3	132	44.0	47	0 1	1	0	1	3-3	42	0	8	512	64.0	5	0
09/28/2024	at New Mexico St.	5	235	47.0	61	0 1	1	1	2	2-3	47	0	5	274	54.8	3	1
10/12/2024	Air Force	1	57	57.0	57	0 0	0	1	0	1-1	43	0	6	291	48.5	3	2
10/19/2024	at Utah St.	3	137	45.7	53	0 0	2	1	1	1-2	38	0	8	517	64.6	5	0
Opponents		16	749	46.8	61	0 2	6	4	8	10-12	54	0	53	3214	60.6	40	3
New Mexic	0	21	878	41.8	56	0 1	2	3	5	8-11	45	0	47	2856	60.8	21	1

Third/Fourth Downs/TOP

3rd-Down Conversions

Date	Opponent		Score	Ove	rall	1st (Qtr	2nd	Qtr	3rd	Qtr	4th	Qtr	Over	time
08/24/2024	Montana St.	L	31-35	1-8	12.5	1-3	33.3	0-1	0.0	0-1	0.0	0-3	0.0	0-0	0.0
08/31/2024	at Arizona	L	39-61	6-13	46.2	2-3	66.7	1-3	33.3	1-3	33.3	2-4	50.0	0-0	0.0
09/14/2024	at Auburn	L	19-45	4-13	30.8	1-2	50.0	2-5	40.0	1-2	50.0	0-4	0.0	0-0	0.0
09/21/2024	Fresno St.	L	21-38	5-14	35.7	2-4	50.0	1-2	50.0	1-3	33.3	1-5	20.0	0-0	0.0
09/28/2024	at New Mexico St.	W	50-40	9-15	60.0	1-4	25.0	3-4	75.0	4-5	80.0	1-2	50.0	0-0	0.0
10/12/2024	Air Force	W	52-37	6-10	60.0	1-2	50.0	2-2	100.0	1-2	50.0	2-4	50.0	0-0	0.0
10/19/2024	at Utah St.	W	50-45	10-15	66.7	0-3	0.0	1-2	50.0	5-5	100.0	4-5	80.0	0-0	0.0
	New Mexico			41-88	46.6	8-21	38.1	10-19	52.6	13-21	61.9	10-27	37.0	0-0	0.0
	Opponents			44-91	48.4	13-24	54.2	13-28	46.4	9-20	45.0	9-19	47.4	0-0	0.0

4th-Down Conversions

Date	Opponent		Score	Ονο	erall	1s	t Qtr	2n	d Qtr	3rd	l Qtr	4th	Qtr	Over	time
08/24/2024	Montana St.	L	31-35	0-0	0.0	0-0	0.0	0-0	0.0	0-0	0.0	0-0	0.0	0-0	0.0
08/31/2024	at Arizona	L	39-61	2-2	100.0	0-0	0.0	0-0	0.0	0-0	0.0	2-2	100.0	0-0	0.0
09/14/2024	at Auburn	L	19-45	1-2	50.0	0-0	0.0	0-0	0.0	0-0	0.0	1-2	50.0	0-0	0.0
09/21/2024	Fresno St.	L	21-38	1-3	33.3	0-0	0.0	0-0	0.0	0-0	0.0	1-3	33.3	0-0	0.0
09/28/2024	at New Mexico St.	W	50-40	1-1	100.0	1-1	100.0	0-0	0.0	0-0	0.0	0-0	0.0	0-0	0.0
10/12/2024	Air Force	W	52-37	1-2	50.0	0-0	0.0	0-0	0.0	0-0	0.0	1-2	50.0	0-0	0.0
10/19/2024	at Utah St.	W	50-45	1-1	100.0	0-0	0.0	0-0	0.0	0-0	0.0	1-1	100.0	0-0	0.0
	New Mexico			7-11	63.6	1-1	100.0	0-0	0.0	0-0	0.0	6-10	60.0	0-0	0.0
	Opponents			9-15	60.0	3-4	75.0	1-1	100.0	2-5	40.0	3-5	60.0	0-0	0.0

Time of Possession

Date	Opponent		Score	Overall	1st Qtr	2nd Qtr	3rd Qtr	4th Qtr	Overtime
08/24/2024	Montana St.	L	31-35	25:20	04:55	08:28	04:02	07:55	00:00
08/31/2024	at Arizona	L	39-61	34:58	10:31	07:54	08:35	07:58	00:00
09/14/2024	at Auburn	L	19-45	32:31	08:06	07:42	04:36	12:07	00:00
09/21/2024	Fresno St.	L	21-38	28:13	06:53	05:59	03:11	12:10	00:00
09/28/2024	at New Mexico St.	W	50-40	33:36	06:50	09:36	08:46	08:24	00:00
10/12/2024	Air Force	W	52-37	24:01	05:18	05:14	04:48	08:41	00:00
10/19/2024	at Utah St.	W	50-45	31:06	04:50	07:29	09:37	09:10	00:00
	New Mexico		Total	209:45	47:23	52:22	43:35	66:25	00:00
			Avg.	29:58	06:46	07:29	06:14	09:29	00:00
	Opponents		Total	210:15	49:15	61:00	46:45	53:15	00:00
			Avg.	30:02	07:02	08:43	06:41	07:36	00:00

Came-By-Came Tackles

Total Tackles									
Player	S-A	Total	MSU	UA	AU	Fresno	NMSU	USAFA	USU
Christian Ellis	21-40	61	5-6	3-5	4-0	1-6	1-7	4-5	3-11
Noah Avinger	26-27	53	9-5	1-5	8-1	2-1	2-3	3-5	1-7
Randolph Kpai	21-24	45	4-1	2-2	2-0	2-4	2-2	8-9	1-6
Bryson Taylor	20-21	41	1-4	0-2	7-1	4-4	3-5	2-3	3-2
Dimitri Johnson	13-22	35	2-2	0-1	2-1	7-1	0-5	1-3	1-9
Noa Pola-Gates	20-10	30	DNP	4-2	2-0	3-3	5-2	3-2	3-1
Moso'oipala Tuitele	7-19	26	1-1	0-4	1-0	1-5	1-2	3-4	0-3
Bryce Santana	11-13	24	2-2	0-3	1-1	0-1	0-2	1-2	7-2
Nigel Williams	10-13	23	0-2	0-1	2-0	2-3	2-2	1-2	3-3
Bobby Arnold III	8-13	21	2-3	2-6	1-0	DNP	DNP	3-4	DNP
Jayden Wilson	9-11	20	3-4	0-1	4-1	1-3	1-2	-	DNP
Devin Brandt-Epps	9-11	20	1-0	1-0	3-1	1-4	DNP	1-1	2-5
Antoineo Harris Jr.	6-9	15	DNP	DNP	3-0	1-1	1-2	1-3	0-3
Kyler Drake	6-8	14	2-2	1-2	1-1	0-2	-	2-1	DNP
Dereck Moore	3-11	14	0-1	0-1	1-3	-	2-0	0-1	0-5
Cameron Watts	5-7	12	0-4	0-1	-	-	DNP	3-1	2-1
Gabriel Lopez	5-6	11	3-1	1-1	0-1	1-3	DNP	DNP	DNP
Garrison Walker	3-8	11	-	0-2	-	2-1	1-2	0-1	0-2
Okiki Olorunfunmi	3-6	9	2-1	-	-	0-1	0-2	1-1	0-1
David Murphy	3-5	8	1-2	-	-	0-1	2-2	-	-
Tyler Kiehne	2-4	6	0-1	0-1	-	DNP	2-2	DNP	-
Hunter Wiggins	3-1	4	DNP	1-0	0-1	-	2-0	DNP	DNP
Hyrum Hatch	1-2	3	0-1	-	-	-	-	-	1-1
D' Angelo Mayes	2-0	2	DNP	DNP	DNP	DNP	1-0	-	1-0
Pierre Kemeni	1-1	2	-	1-1	-	-	-	DNP	-
Dominic Tatum	1-1	2	-	1-0	DNP	DNP	DNP	DNP	0-1
Skylar Cook	0-2	2	0-1	0-1	DNP	DNP	DNP	DNP	-
Devon Dampier	1-0	1	-	-	-	-	-	-	1-0
Eli Sanders	1-0	1	-	1-0	-	-	-	-	-
Caleb Medford	1-0	1	-	-	-	1-0	-	-	-
Isaiah Chavez	1-0	1	DNP	-	-	-	-	-	1-0
Ryan Davis	1-0	1	-	-	-	1-0	-	-	-
Jahvante Royal	1-0	1	DNP	DNP	DNP	DNP	DNP	DNP	1-0
Wallace Unamba	1-0	1	-	-	1-0	-	DNP	-	-
Ishmael Az-Zahir	1-0	1	1-0	DNP	DNP	DNP	DNP	DNP	DNP
Trace Bruckler	0-1	1	-	0-1	-	-	-	-	-
Mihalis Santorineos	0-1	1	-	0-1	DNP	DNP	DNP	DNP	DNP
Shawn Miller	0-1	1	0-1	-	-	-	-	-	-
Luke Wysong	0-1	1	0-1	-	-	-	-	-	-
Elijah Brody	0-1	1	DNP	DNP	DNP	DNP	DNP	-	0-1

UAST TAME IT HAPPENED...

NDIVIDUAL

50-YARD TOUCHDOWN RUN

New Mexico: 50, Javen Jacobs, at New Mexico State (9/28/2024) Opponent: 84, Larenzo McMillan, New Mexico State (9/28/2024) 70-YARD RUN

New Mexico: 75, Bobby Cole vs. UNLV (11/6/2021)

Opponent: 84, Larenzo McMillan, New Mexico State (9/28/2024) 70-YARD RECEPTION

New Mexico: 78, Duece Jones from Dylan Hopkins vs. Tennessee Tech (9/9/2023) Opponent: 78, Terairoa McMillan from Noah Fafita, Arizona (8/31/2024) **30 RUSHING ATTEMPTS**

New Mexico: 31, Jacory Croskey-Merritt vs. Utah State (11/24/2023) Opponent: 33, Xavien Valladay, Wyoming (10/19/2019) **150 YARDS RUSHING**

New Mexico: 233, Jacory Croskey-Merritt vs Utah State (11/24/2023) Opponent: 152, Jarquez Hunter, Auburn (9/14/2024) 200 YARDS RUSHING

New Mexico: 233, Jacory Croskey-Merritt vs Utah State (11/24/2023) Opponent: 253, Jonathan Taylor, Wisconsin (9/8/2018) TWO PLAYERS, 100 + YARDS RUSHING

New Mexico: Tyrone Owens (164), Daryl Chestnut (145) & Lamar Jordan (116) vs. UNLV (11/17/2017)

Opponent: Adam Jones (167), Scottre Humphrey (140), Montana State (8/24/2024)

THREE PLAYERS, 100 + YARDS RUSHING New Mexico: Tyrone Owens (164), Daryl Chestnut (145) & Lamar Jordan (116) vs. UNLV (11/17/2017)

Opponent: Marvin Kinsey (127), Izzy Matthews (107) & Dalyn Dawkins (102), Colorado State (11/19/2016)

30 PASS COMPLETIONS

New Mexico: 33, Devon Dampier vs. Fresno State (9/21/2024) Opponent: 32, Spencer Petras, Utah State (10/19/24) **50 PASS ATTEMPTS**

New Mexico: 53, Devon Dampier vs. Fresno State (9/21/2024) Opponent: 52, Bryaden Schager, Hawai'i (10/21/2023) **300 YARDS PASSING**

New Mexico: 338, Devon Dampier vs. Fresno State (9/21/2024) Opponent: 360, Spencer Petras, Utah State (10/19/2024) 400 YARDS PASSING

New Mexico: 408, Casey Kelly vs. UNLV (11/1/2003) Opponent: 422, Noah Fafita, Arizona (8/31/2024)

100 YARDS RUSHING & PASSING

New Mexico: Devon Dampier (105 rushing, 272 passing) at Utah State (10/19/2024)

Opponent: Levi Williams (153 rushing, 198 passing), Utah State (11/24/2023)

500 YARDS TOTAL OFFENSE

New Mexico: 594, Jeremy Leach vs. Utah (11/11/1989) Opponent: 527, Derek Carr, Fresno State (11/23/2013) **10 PASS RECEPTIONS**

New Mexico: 10, Luke Wysong at Utah State (10/19/2024) Opponent: 11, Jalen Royals, Utah State (10/19/2024)

150 YARDS RECEIVING New Mexico: 209, Deon Long vs. Sam Houston State (9/24/2011) Opponent: 188, Jalen Royals, Utah State (10/19/2024)

2+ PLAYERS, 100 + YARDS RECEIVING New Mexico: Deon Long (209) & Ty Kirk (127) vs. Sam Houston State (9/24/2011)

INDIVIDUAL

Long TD

Pass Att.

Pass Comp.

Long Pass

Total Plays

Total Off.

TD Passes

Rushing TDs

First Downs 40, Boise State (11/14/2015)

Rushing Att. 47, Steve Bartalo, CSU (1985)

Rushing Yards 325, Andre Davis, TCU (1994)

Passing Yards 585, Robbie Bosco, BYU (1985)

94, Alvester Alexander, Wyoming (2010)

75, Brett Rypien, Boise State (11/14/2015)

47, Chase Holbrook, New Mexico St. (2007)

98, Jack Steptoe from Dan Hagemann, Utah (1976)

6, Kapri Bibbs, Colorado State (2013)

84, Brad Smith, Missouri (2005)

592, Robbie Bosco, BYU (1985)

7, Derek Carr, Fresno State (2013)

Opponent: Bailey Gaither (208) & Tre Walker (107), San José State (10/31/2020)

SCORED THREE TOUCHDOWNS New Mexico: 3, Na'Quari Rogers, at New Mexico State (9/28/2024)

Opponent: 4, Terairoa McMillan, Arizona (8/31/2024) FOUR TOUCHDOWN PASSES

New Mexico: 4, Dylan Hopkins vs. Tennessee Tech (9/9/2023) Opponent: 5, Conner Weigman, Texas A&M (9/2/2023) FOUR RUSHING TOUCHDOWNS

New Mexico: 4, Ahmari Davis at New Mexico State (9/15/2018) Opponent: 4, Brad Roberts, Air Force (11/20/2020)

THREE TOUCHDOWN RECEPTIONS New Mexico: 3, Deon Long vs. Sam Houston State (2011) Opponent: 4, Terairoa McMillan, Arizona (8/31/2024) **FIVE FIELD GOALS**

New Mexico: 5, James Aho vs. Arizona (2008) Opponent: 5, Cayden Camper, Colorado State (10/16/2021)

50 YARD FIELD GOAL New Mexico: 51, George Steinkamp vs. UTEP (9/17/2022) Opponent: 54, Tyler Loop (8/31/2024)

TWO INTERCEPTIONS

New Mexico: 2, Jermarius Lewis vs. Hawai'i (10/21/2023) Opponent: 2, Tariq Thompson, San Diego State (11/24/2017) TWO FUMBLE RECOVERIES

New Mexico: 2, Adebayo Soremekun vs. San Diego St. (11/3/2018) Opponent: 2, Sonatane Lui, Boise State, 11/16/2019

New Mexico: 79 yards, Luke Wysong vs. Air Force (10/12/2024) Opponent: 44 yards, Tyson Thompson, Houston Baptist (9/2/2021) TWO PUNT RETURNS FOR TOUCHDOWN (no block) New Mexico: Has not occurred Opponent: 64 yards, 61 yards Cliff Harris, Oregon (2010) TWO BLOCKED PUNTS FOR TOUCHDOWN New Mexico: Has not occurred Opponent: Boise State (7 yards for Tyreque Jones; 6 yards for Dylan Herberg, 11/20/2021) KICKOFF RETURN FOR A TOUCHDOWN New Mexico: 100 yards, Christian Washington vs. Boise State (9/9/2022) Opponent: 100 yards, Mike Edwards, Hawai'i (10/13/2012) INTERCEPTION RETURN FOR TOUCHDOWN New Mexico: 22 yards, Reco Hannah vs. UTEP (9/17/2022) Opponent: 43 yards, Richard Toney, Jr., Nevada (10/28/2023) BLOCKED PAT New Mexico: Adebayo Soremekun at San José State (10/4/2019) Opponent: DeVonne Harris, Wyoming (9/30/2023) BLOCKED FIELD GOAL New Mexico: Tavian Combs at Texas A&M (9/2/2023) Opponent: Michael Purcell, Air Force (11/20/2020) **BLOCKED FIELD GOAL RETURN** New Mexico: 45 yards, Anthony Hooks vs. UTEP (2010) **Opponent:** Houston BLOCKED PUNT New Mexico: Victor James at San Diego State (10/31/2009) Opponent: Keynan Higgins, San Jose State (10/14/2023 - Recovered by Justin Stearns, returned 7 yards for TD) FUMBLE RETURN FOR A TOUCHDOWN New Mexico: 13 yards, Noah Avinger vs. Montana State (8/24/2024) **Opponent:** 55 yards, Hunter Reynolds, Utah State (11/26/2022) DEFENSIVE TWO-POINT CONVERSION New Mexico: Jalin Burrell vs. New Mexico State (9/9/2017) Opponent: Jakorey Hawkins, Wyoming (9/30/2023) TÉAM OVERTIME GAME 1 OT - W 34-31 at UMass (9/23/2023) 2 OT - L 41-44 Utah State (11/24/2023) 3 OT - W 39-36 Utah State (9/12/1998) SHUTOUT New Mexico: 41-0 vs Maine (9/3/2022); FBS: 24-0 vs. Wyoming (10/4/2008) Opponent: 38-0, at LSU (9/24/2022) 50 POINTS New Mexico: 50, Utah State (10/19/2024) Opponent: 61, Arziona (8/31/2024) **60 RUSHING ATTEMPTS** New Mexico: 60 at UNLV (10/6/2018) Opponent: 63, Air Force (10/12/2024) **300 YARDS RUSHING** New Mexico: 331, at New Mexico State (9/28/24) Opponent: 325, Air Force (10/12/2024)

PUNT RETURN FOR TOUCHDOWN (no block)

The University of New Mexico

400 YARDS RUSHING New Mexico: 482, UNLV (11/17/2017) Opponent: 423, Air Force (11/12/2022) FOUR RUSHING TDS New Mexico: 5, at Utah State (10/19/2024) Opponent: 4, Utah State (10/19/2024) 300 YARDS PASSING New Mexico: 338 vs. Fresno State (9/21/2024) Opponent: 360, Utah State (10/19/2024) 400 YARDS PASSING New Mexico: 434 vs. Sam Houston State (9/24/2011) Opponent: 422, Arizona (8/31/2024) FOUR PASSING TDS New Mexico: 4, Tennessee Tech (9/9/2023) Opponent: 4, Auburn (9/14/2024) **500 YARDS TOTAL OFFENSE** New Mexico: 552, at Utah State (10/19/24) Opponent: 503, Utah State (10/19/2024) **30 FIRST DOWNS** New Mexico: 30, Arizona (8/31/2024) Opponent: 30. Utah State (11/24/2023) **INTERCEPTED FIVE PASSES** New Mexico: 5 at New Mexico State (9/15/2018) Opponent: 5, Wyoming (10/28/2017) **100 YARDS IN PENALTIES** New Mexico: 155, at New Mexico State (9/28/2024) Opponent: 100, Arizona (8/31/2024) NO PENALTIES New Mexico: Air Force (11/10/2018) Opponent: Air Force (10/23/2008) LOST FIVE FUMBLES New Mexico: 5 vs. Brigham Young (10/25/1984) Opponent: 5, Air Force (10/25/2007) FAILED TO GAIN 100 YARDS RUSHING New Mexico: 83, at Nevada (10/28/2023) Opponent: 93, Fresno State (9/21/2023) FAILED TO GAIN 100 YARDS PASSING New Mexico: 42, Utah State (11/5/2022) Opponent: 96, Maine (9/3/2022) FAILED TO GAIN 200 YARDS TOTAL OFFENSE New Mexico: 172, Air Force (11/12/2022) **Opponent:** 118, Maine (9/3/2022) **RECORDED A SAFETY** New Mexico: Jermane Conyers tackled Utah State's Derrick Thompson in the end zone after a fumbled handoff (10/27/2018) Opponent: Int. Grounding in end zone, New Mexico St. (9/11/2021) NO PUNTS New Mexico: vs. Colorado State (11/16/2013) Opponent: UMass (9/23/2023) SCORED TDS ON OFFENSE, DEFENSE AND SPECIAL TEAMS New Mexico: vs. ULM (10/22/2016) Opponent: Utah (9/18/2010)

TOP MARKS BY UNM OPPONENTS US. LOBOS

TEAM

82, Air Force (1987)

646, Air Force (1987)

10, Air Force (1987)

585, BYU (1985)

105. Missouri (2005)

822, Fresno State (2013)

7, Fresno State (2013)

7. UTEP (1967)

75. Boise State (11/14/2015)

47, New Mexico St. (2007)

1		
۱L		

INDIVIDUAL	ТЕАМ
INTs	3, Gerald Campbell, UTEP (1950)
	3, Gene Franz, BYU (1962)
	3, Derwin Gray, BYU (1990)
	7, UTEP (1950)
	7, West Texas (1950)
	7, Arizona (1953)
Rec. Yards	304, Terairoa McMillan, Arizona (8/31/2024)
Receptions	22, Jay Miller, BYU (1973)
TD Rec.	4, Terairoa McMillan (8/31/2024)
	4, Kirk Pendleton, BYU (1983)
	4, Roger Garidel, Utah (1971)
INT Return	100, Larry Durham, UTEP (1962)
Field Goals	5, Hawai'i (1981)
	5, Washington St. (2003)
Long FG	56, Owen Pochman, BYU (2000)
Punts	13, Lonnie Crittenden, UTEP (1962)
	13, UTEP (1962)
	13, UTEP (1983)
Long Punt	89, Jeff Babcock, Colorado St. (2004)
Punt Return	95, Morris Owens, Arizona St. (1972)
KO Return	100, Cedric Johnson, UTEP (1996)
	100, Ivory McCann, Texas Tech (2001)

(Non-Traditional), Utah State (11/5/2022 - Fake FG for ST TD)

www.GoLobos.com | @UNMLoboFB | Earned Not Given

SENSON BOX SCORES

The University of New Mexico



ALBUQUERQUE, N.M. --- Montana State outscored New Mexico 21-0 in the final quarter as the No. 4 FCS Bobcats defeated the Lobos. The Bobcats got the winning score on a 4-yard Scottre Humphrey run with 10 seconds left in the game. That score gave MSU its first lead of the game.

Until that fourth quarter, it was a stellar performance by the Lobos, which got two touchdowns by the offense and two by the defense to take a 31-14 lead. The Lobos scored twice on fumble recoveries, the first time that has happened in at least 50 years.

The Lobos got into Montana State territory on the opening possession but had to punt, but the defense ended up scoring first. On second down from midfield, Jayden Wilson sacked Tommy Mellott, who fumbled, and the ball bounced right to Christian Ellis, who raced 41 yards for his first career touchdown. Luke Drzewiecki added a 45-yard field goal later in the quarter and UNM led 10-0 at the break.

It was 17-0 after Devon Dampier hit Trace Bruckler for a 12-yard touchdown and just 1:15 into the second quarter UNM led 17-0. After that, Montana State started to get its offense in gear, and they got on the board with a 5-yard pass from Mellott to Rylan Schlepp. That was the first of five 75-yard touchdown drives for the Bobcats.

Mellott threw a second TD, this to an open Ty McCullouch to make it 17-14, but UNM answered as Dampier scored untouched from 24 yards out on a drive in which UNM never faced a third down. That made it 24-14, and it stayed that way into halftime.

UNM's only score in the second half came on the opening drive for Montana State when Gabe Lopez sacked Mellott and knocked the ball loose with Noah Avinger picking it up and scurrying 13 yards for a second defensive touchdown. That made it 31-14 and set up the fateful fourth quarter.

The Bobcats, after getting stopped by Ellis and Bobby Arnold III on the fourth-and-1 at the Lobo 25 in the third quarter, opened the fourth with a 15-yard run by Mellott.

UNM drove from its 25 to the Bobcat 23-yard line, but on third-and-5, Eli Sanders lost two yards and with the wind suddenly whipping to 40 miles per hour, Drzewiecki missed his second field goal of the game. In the end, UNM's defense got a stop as Ellis and Randolph Kpai got in Mellott's face and forced an incompletion from the Bobcat 42. UNM had the ball up 10 in MSU territory with just 6:15 to go.

However UNM couldn't kill much clock and on third down, Luke Wysong dropped an out-pattern that had the first down and a lot more, forcing UNM to punt. On the second play of the drive, Adam Jones went around the left end and raced 93 yards for the second-longest rushing touchdown in MSU history, and the second-longest one given up by UNM. That made it 31-28 with 4:35 left.

UNM again got the ball back, and picked up one first down, but another critical third-down drop, this by Caleb Medford, force a punt. A catch there would have forced MSU to use its final timeout with the two-minute warning and at worst-case gotten the ball back with under 30 seconds. Instead, a Rodriguez punt meant the Bobcats would start with 1:59 left at its 11.

The key plays on the drive were a pair of third-down conversions. The first was a broken play that went for 37 yards and put the Bobcats in field goal territory. The second came on third-and -6 from the Lobo 16 and set up MSU at the 4, where they took the lead on the next play.

0 21 35
7 0 31

5001111	10 3011		
Team	Otr	Time	Sc

Team	Qtr	Time	Scoring Play	Plays-Yds, TOP	MSU-UNM
UNM	1	10:37	Christian Ellis 41 fumble return (Luke Drzewiecki kick)		0-7
UNM	1	4:49	Drzewiecki 45 FG	7-67, 3:13	0-10
UNM	2	13:45	Trace Bruckler 12 pass from Devon Dampier (Drzewiecki kick)	8-68, 3:23	0-17
MSU	2	10:36	Rylan Schlepp 5 pass from Tommy Mellott (Myles Sansted kick) 6-75, 3:09	7-17
MSU	2	4:37	Ty McCollouch 17 pass from Mellott (Bond kick)	10-76, 4:43	14-17
UNM	2	1:33	Dampier 24 run (Drzewiecki kick)	9-75, 3:04	14-24
UNM	3	13:03	Noah Avinger 13 fumble return (Drzewiecki kick)		14-31
MSU	4	13:39	Mellott 15 run (Sansted kick)	10-80, 5:30	21-31
MSU	4	4:35	Adam Jones 93 run (Sansted kick)	1-93, 0:37	28-31
MSU	4	0:10	Scottre Humphrey 4 run (Sansted kick)	11-89, 1:49	35-31

TIME DETAILS

Kickoff time: 2:05 PM	End of Game: 5:28 PM	Total elapsed: 3:21	
	Montana State	New Mexico	
First Downs	27	19	
Rushes-Yards	47-362	28-152	
C-A-I-Yards	21-32-0	18-26-0	
Plays-Total Offense	79-567	54-324	
Fumbles-Lost	2-2	1-1	
Penalties-Yards	6-72	4-30	
Punts-Avg	2-45.5	4-41.5	
Time of Possession	34:40	25:20	
3rd Downs	6-12	1-8	
4th Downs	0-3	0-0	

Passing: MSU-Tommy Mellott 21-32-0-205; UNM-Devon Dampier 18-26-0-172

Rushing: MSU-Adam Jones 17-167, Scottre Humphrey 19-140, Tommy Mellott 9-30, Ty McCollouch 2-25; UNM-Eli Sanders 17-87, Devon Dampier 3-34, Na'Quari Rogers 6-26, Javen Jacobs 2-5.

Receiving: MSU-Ty McCullouch 7-66, Lonyatta Alexander 5-58, Rohan Jones 3-25, Adam Jones 2-10, Hunter Provience 1-25, Ryan King 1-9, Taco Dowler 1-7, Rylan Schlepp 1-5; UNM-Luke Wysong 6-95, Trace Bruckler 4-34, Ryan Davis 3-21, Nic Trujillo 2-1, Shawn Miller 1-8, Caleb Medford 1-7, Javen Jacobs 1-6.



TUCSON, Ariz. --- No. 21 Arizona scored two touchdowns in the opening 2:34 of the second half to give itself some breathing room and New Mexico couldn't ever quite close the gap as the Wildcats outlasted the Lobos 61-39 at Arizona Stadium. The loss dropped UNM to 0-2 on the year while Arizona started 1-0.

The loss spoiled a brilliant offensive day for UNM as Devon Dampier and Luke Wysong both had career days, but there was no stopping Terairoa McMillan, who had 10 catches for an Arizona record 304 yards and four touchdowns. The 304 yards were the most ever allowed by UNM, besting the 281 by Marshall Sperbeck of Boise State, who did that on 14 catches on November 14, 2015 in UNM's 31-24 win over the Broncos.

The Lobos went toe-to-toe with the Wildcats in the first half in what was a back-and-forth affair in the opening 30 minutes. Arizona scored on a 69-yard pass from Fafita to McMillan in what was the start of a career-day for him. However, UNM had an answer as Dampier led the Lobos right down the field, and two highlight reel catches by Luke Wysong, the last from 16 yards out tied the game at 7-7.

After Arizona responded with another Fifita to McMillan scoring strike, this from 17 yards, UNM again answered with Na'Quari Rogers scoring his first UNM touchdown on a short pass from Dampier. That made it 14-14 at the break. After the teams traded field goals at the start of the third, UNM got a stop when Noa Pola-Gates, who played terrific with two pass breakups, forced a tipped pass that Christian Ellis picked off. That led to a Dampier 13 yard touchdown run and a 24-17.

That lead was short-lived as Fifita had time and hit a crossing McMillan for his third touchdown of the half, this time going for a 78-yard catch and run for a 24-24 tie. A late 46-yard field goal by Tyler Loop gave the 'Cats a 27-24 lead at the break. The Wildcats opened the second half with the ball and on a third-and-1 from midfield, Quali Conley raced 51 yards for a touchdown and a 34-24 lead. The back-breaker came when a Dampier pass went off the hands of a Lobo receiver and into the waiting arms of Treydan Stukes. Arizona took that interception and turned it into six when McMillan caught his fourth TD on the next pass, this from 40 yards out for a 41-24 lead.

Dampier led UNM right back and got UNM within 10 with some nifty work. He hit Nic Trujillo to move the **sticks** on third down, and then eventually scored his second rushing touchdown when he faked a pitch and scored from seven yards out.

After another Conley TD made it 48-31, UNM was forced to punt, but Aaron Rodriguez' punt hit a Wildcat blocker and Hyrum Hatch, the long snapper, recovered for UNM. The Lobos couldn't capitalize on the short field and Conley eventually added his third TD to make it 55-31.

The Lobos stayed in the game with a 13-play, 75-yard touchdown drive with Dampier accounting for a fifth touchdown on the night, hitting Caleb Medford for a 9-yard score. UNM went for two and Dampier flipped the ball to Eli Sanders for a deuce and UNM was within two scores at 55-41. The Lobos didn't recover the onside kick and Arizona tacked on a late TD to account for the 61-39 final.

Team	1st	2nd	3rd	4th	Total
New Mexico	14	10	7	8	39
No. 21 Arizona	14	13	21	13	61

SCORING SUMMARY

Team	Qtr	Time	Scoring Play	Plays-Yds, TOP	UNM-UA	
UA	1	11:45	Terairoa McMillan 69 pass from Noah Fafita (Tyler Loop kick)	3-98, 1:14	0-7	
UNM	1	7:23	Luke Wysong 13 pass from Devon Dampier (Luke Drzewiecki kie	ck) 8-75, 4:22	7-7	
UA	1	5:06	McMillan 17 pass from Fafita (Loop kick)	4-75, 2:17	7-14	
UNM	1	0:58	Na'Quari Rogers 6 pass from Dampier (Drzewiecki kick)	8-75, 4:08	14-14	
UA	2	12:16	Loop 54 FG	4-2, 1:00	14-17	
UNM	2	9:17	Drzewiecki 20 FG	9-72, 2:59	17-17	
UNM	2	4:51	Dampier 13 run (Drzewiecki kick)	7-51, 2:34	24-17	
UA	2	4:21	McMillan 78 pass from Fafita (Loop kick)	3-78, 0:24	24-24	
UA	2	0:30	Loop 46 FG	8-17, 2:52	24-27	
UA	3	13:40	Quali Conley 51 run (Loop kick)	3:60, 1:11	24-34	
UA	3	12:26	McMillan 40 pass from Fafita (Loop kick)	1-40, 0:09	24-41	
UNM	3	8:02	Dampier 7 run (Drzewiecki kick)	10-75, 4:24	31-41	
UA	3	3:13	Conley 1 run (Loop kick)	8-77, 4:43	31-48	
UA	4	10:18	Conley 23 run (Loop kick)	11-86, 4:49	31-55	
UNM	4	4:44	Caleb Medford 9 pass from Dampier (Eli Sanders pass from Dampier	·) 13-75, 5:34	39-55	
UA	4	2:24	Jacory Crosky-Merritt 36 run (pass failed)	4-48, 2:19	39-61	

TIME DETAILS

l

Kickoff time: 7:35 PM End of Game: 11:34 PM Total elapsed: 3:59

	New Mexico	Arizona
First Downs	30	22
Rushes-Yards	38-211	26-205
C-A-I-Yards	24-42-2-260	19-31-1-422
Plays-Total Offense	80-471	57-627
Fumbles-Lost	0-0	2-1
Penalties-Yards	8-65	9-100
Punts-Avg	4-41.5	1-48.0
Time of Possession	34:58	25:02
3rd Downs	6-13	8-12
4th Downs	2-2	1-1

Passing: UNM-Devon Dampier 24-42-2-260; UA-Noah Fafita 19-31-1-422

Rushing: UNM-Devon Dampier 15-130, Javen Jacobs 4-40, Eli Sanders 16-30, Na'Quari Rogers 2-10, Isaiah Chavez 1-1; UA-Jacory Croskey-Merritt 13-106, Quali Conley 10-90, Noah Fafita 1-10, Kedrick Reescano 1-0, Rayshon Luke 1-(-1).

Receiving: UNM-Luke Wysong 8-129, Trace Bruckler 4-23, Ryan Davis 3-31, Javen Jacobs 3-11, Eli Sanders 2-39, Nic Trujillo 1-11, Caleb Medford 1-9, Na'Quari Rogers 1-6, Sol-Jay Maiava-Peters 1-3; UA-Terairoa McMillan 10-304, Qauali Conley 3-29, Keyan Burnett 1-27, Rayshon Luke 1-26, Chris Hunter 1-15, Jeremiah Peterson 1-8, Malachi Riley 1-7, Montana Lemonious-Craig 1-6.



AUBURN, Ala. --- New Mexico threw a critical interception in the third quarter on a fourth-and-5 and UNM couldn't capitalize in the red zone in the first half and Auburn was able to outlast the Lobos 45-19 in a game that was playing in the rain for most of the game. Auburn pulled away after halftime in a game that was just 17-13 Tigers at the break

UNM had four first half drives in the red zone but only got 13 points on a touchdown and two field goals. UNM opened the game with a 60-yard drive that led to a 33-yard Luke Drzewiecki field goal. UNM missed a shot at an early touchdown when Devon Dampier, who threw for a career-high 291 yards in the game, just missed a diving Luke Wysong in the end zone. It marked the second straight game in which Dampier threw for a career-high.

Auburn got a 66-yard kickoff return to the UNM 32, and the Tigers took nine plays to get into the end zone for a 7-3 lead. The Loibos answered right back with its lone touchdown drive of the opening half. A 3-yard Na'Quari Rogers touchdown was set up by a wild over-the-shoulder catch from Caleb Medford on a season-long 42-yard reception. The Lobos ran a version of the swinging gate and Justin Holaday ran the ball in for a two-point conversion, but a motion penalty negated that, so UNM was up 10-7.

Auburn eventually scored on its next two possessions for a 17-10 lead, sandwiched around a richochet interception for the Tigers. UNM went down and got a second Drzewiecki field goal to make it 17-13, but could have had six as a long pass from Dampier to Jacobs was a little behind the running back, and he adjusted to make the catch but got caught from behind.

After a three-and-out, UNM again drove into the red zone, but Drzewiecki missed a 37-yard field goal in a driving rain storm as the game got sloppy due to the conditions.

After the break at 17-13 Auburn, the Tigers took the second half kickoff and went 75 yards in 10 plays with Hunter Brown tossing a 3-yard touchdown pass to Micah Riley. UNM drove the field but on fourth-and-5 from the 25-yard line, Bronco Mendenhall passed on a field goal and went for it, but a pass to Ryan Davis had its timing thrown off when he was clipped by a defender, and the pass was intercepted, eventually leading to a touchdown and a 31-13 lead.

The Lobos got back in it early in the fourth when Caleb Medford hauled in a four-yard touchdown pass from Dampier to make it 31-19, missing on a two-point conversion. Auburn then gave itself breathing room with a third straight second half touchdown after a long kickoff return to the UNM 43 set up a short field, with a third Hank Brown touchdown pass making it 38-19, and a fourth quarter TD after a missed fourth down conversion made it the final of 45-19.

UNM gained 448 yards on offense and allowed 503 but were hampered by a 16 penalties, third-most in school history, although they went for just 112 total.

Team	1st	2nd	3rd	4th	Total
New Mexico	10	3	0	6	19
Auburn	14	3	14	14	45

SCORIN	NG SUN	<u>IMARY</u>			
Team	Qtr	Time	Scoring Play	Plays-Yds, TOP	UNM-UA
UNM	1	11:12	Luke Drzewiecki 33 FG	3-98, 1:14	3-7
UA	1	7:45	Camden Brown 10 pass from Hank Brown (Towns McGough kit	:k) 8-75, 4:22	3-7
UNM	1	4:14	Na'Quari Rogers 3 run (Drzewiecki kick)	4-75, 2:17	10-7
UA	1	1:12	Jarquez Hunter 2 run (McGough kick)	8-75, 4:08	10-14
UA	2	13:34	McGough 24 FG	4-2, 1:00	10-17
UNM	2	10:01	Drzewiecki 21 FG	9-72, 2:59	13-17
UA	3	9:58	Micah Riley 3 pass from H. Brown (McGough kick)	7-51, 2:34	13-17
UA	3	4:55	J. Hunter 14 pass from H. Brown (McGough kick)	3-78, 0:24	13-24
UNM	4	13:50	Caleb Medford 4 pass from Devon Dampier (pass failed)	8-17, 2:52	19-31
UA	4	12:08	Rivaldo Fairweather 26 pass from H. Brown (McGough kick)	3:60, 1:11	19-38
UA	4	5:51	Damari Alston 22 run (McGough kick)	1-40, 0:09	19-45

Total elapsed: 3:44

TIME DETAILS Kickoff time: 6:35 PM

	New Mexico	Auburn
First Downs	22	27
Rushes-Yards	26-157	40-268
C-A-I-Yards	22-44-2	17-26-0
Plays-Total Offense	70-448	66-503
Fumbles-Lost	2-0	4-2
Penalties-Yards	16-112	8-88
Punts-Avg	3-39.0	1-49.0
Time of Possession	32:31	27:29
3rd Downs	4-13	4-9
4th Downs	1-2	1-1

End of Game: 10:19 PM

Passing: UNM-Devon Dampier 22-44-2-291; UA-Hank Brown 17-25-0-235

Rushing: UNM-Eli Sanders 7-72, Javen Jacobs 4-23, Luke Wysong 3-22, Devon Dampier 6-17, Sol-Jay Maiava-Peters 1-12, Na'Quari Rogers 5-11; UA-Jarquez Hunter 20-152, Damari Alston 10-80, Jeremiah Cobb 7-34, Holden Geriner 1-6, Hank Brown 1-(-2), TEAM 1-(-2).

Receiving: UNM-Ryan Davis 6-100, Luke Wysong 6-57, Javen Jacobs 4-60, Caleb Medford 2-45, Trace Bruckler 2-12, Nic Trujillo 1-12, Eli Sanders 1-5; UA-Camden Brown 4-33, Rivaldo Fairweather 3-37, KeAndre Lambert-Smith 2-72, Robert Lewis 2-11, Perry Thompson 1-32, Sam Jackson V 1-26, Jarquez Hunter 1-14, Malcolm Simmons 1-5, Micah Riley 1-3, Luke Deal 1-2.



ALBUQUERQUE, N.M. - Fresno State took an early lead and never let UNM into the game, despite a solid effort, as the Bulldogs moved to 3-1 on the season and 1-0 in the Mountain West with a 31-10 victory over UNM, the seventh straight win in Albuquerque over UNM for the Bulldogs. The Lobos dropped to 0-4 and 0-1 in the Mountain West. The Lobos head on the road next week to take on rival New Mexico State in Las Cruces.

UNM's defense opened the game with a three-and-out, forcing an early punt by the Bulldogs, but UNM coughed the ball up. On third down. Eli Sanders went around the end for a first down but the ball was punched out and recovered at the Lobo 39-yard line. The defense held tough, but Fresno State eventually scored on the 10th play of the drive on a 5-yard toss from Mikey Keene to Josiah Freeman, and then Fresno State ran the swinging gate for a two-point conversion for an 8-0 lead.

UNM then went right down the field, going 73 yards on 14 plays, but UNM couldn't punch it in on first-and-goal from the 10-yard line when on third down Devon Dampier's scramble only got to the three-yard line. Fresno State responded with a touchdown to go up 15-3, and eventually the Bulldogs went up 25-3 when a trick play halfback pass turned into a 26-yard touchdown with 1:24 to go in the half.

UNM started its next drive at the 7-yard line, but moved all the way down the field, scoring on a 5-yard Dampier to Trace Bruckler pass for a 25-10 deficit with six seconds left in the half. UNM then got the ball to start the third quarter, but couldn't move it. Eventually Fresno State kicked a field goal, and then UNM, down 28-10, got hurt with a pair of penalties.

First, a holding call nullified a 58-yard Dampier to Nic Trujillo score that would have made it 28-16 with the conversion pending in the third quarter. After that was marked off, UNM continued down the field and a Dampier scramble to the half-yard line was nullified by another holding penalty, and UNM had to settle for a second Luke Drzewiecki field goal.

After a stop, UNM in desperation mode down 28-13 went for a fourth-and-1 at its own 12-yard line and couldn't convert. Fresno State eventually punched that one in, somehow getting three first downs due to penalties, giving the Bulldogs a 35-13 lead.

After UNM got a 1-yard run by Javen Jacobs and then a two-point conversion run by backup quarterback James Laubstein, UNM looked to have recovered an onside kick, but Isaiah Chavez was called for being offside, although all replays showed otherwise. A second onside was almost recovered by UNM again, but Fresno State knocked it out of bounds, and Fresno State added a late field goal to close the scoring.

UNM outgained the Bulldogs 485 to 345, the 345 being the lowest output allowed by UNM this season.

Team	1st	2nd	3rd	4th	Total
Fresno State	8	17	3	10	38
New Mexico	3	7	0	11	21

SCORING SUMMARY

Team	Qtr	Time	Scoring Play	Plays-Yds, TOP	UNM-UA
FS	1	8:37	Josiah Freeman 5 pass from Mikey Keene (Brock Lium pass from Jayden Manda	l) 10-39, 4:55	8-0
UNM	1	2:20	Luke Drzewiecki 20 FG	14-73, 6:09	8-3
FS	2	7:45	Bryson Donelson 1 run (Lynch kick)	11-75, 6:10	15-3
FS	2	4:14	Lynch 36 FG	9-58, 4:25	18-3
FS	2	1:12	Kamron Beacham 26 pass from Raylen Sharpe (Lynch kick)	4-58, 0:40	25-3
UNM	2	13:34	Trace Bruckler 5 pass from Devon Dampier (Drzewiecki kick)	10-93, 1:24	25-10
FS	3	4:51	Lynch 42 FG	14-57, 7:45	28-10
UNM	4	9:58	Drzewiecki 32 FG	11-65, 5:34	28-13
FS	4	7:08	Elijah Gilliam 1 run (Lynch kick)	5-12, 1:59	35-13
UNM	4	3:45	Javen Jacobs 1 run (James Laubstein run)	9-75, 3:23	35-21
FS	4	1:46	Lynch 31 FG	6-28, 1:46	38-21

TIME DETAILS

Kickoff time: 6:35 PM End of Game: 10:07 PM Total elapsed: 3:32

	Fresno State	New Mexico
First Downs	22	25
Rushes-Yards	33-93	28-147
C-A-I-Yards	27-34-0	33-55-2
Plays-Total Offense	67-345	81-485
Fumbles-Lost	1-0	2-1
Penalties-Yards	5-45	17-128
Punts-Avg	3-44.0	2-39.0
Time of Possession	31:47	28:13
3rd Downs	4-12	5-14
4th Downs	2-2	1-3

Passing: FS-Mikey Keene 26-33-0-226, Raylen Sharpe 1-1-0-26; UNM-Devon Dampier 33-53-2-338

Rushing: FS-Elijah Gilliam 18-54, Bryson Donelson 8-32, Joshua Wood 3-16, Mac Delena 1-1, Team 1-(-1), Mikey Keene 2-(-9); UNM-Devon Dampier 9-67, Javen Jacobs 7-41, Eli Sanders 7-29, Luke Wysong 2-5, Na'Quari Rogers 2-5

Receiving: FS-Raylen Sharpe 6-49, Josiah Freeman 5-46, Elijah Gilliam 4-15, Mac Delena 3-47, Jalen Moss 3-40, Kamron Beachem 2-31, Richie Anderson 1-7, Lyndon Ravare 1-6, Nathan Acevedo 1-6, Jake Boust 1-5; UNM-Luke Wysong 10-126, Ryan Davis 7-79, Javen Jacobs 6-17, Nic Trujillo 4-77, Caleb Medford 2-25, Eli Sanders 2-4, Na'Quari Rogers 1-5, Trace Bruckler 1-5.



LAS CRUCES, N.M. --- New Mexico rushed for seven touchdowns including a back-breaking 50-yard touchdown on an end-around by Javen Jacobs as the Lobos rolled to 579 yards of offense in taking the 114th meeting of the Rio Grande Rivalry, winning 50-40 over New Mexico State. The 50 points were the most by the Lobos in Aggie Memorial Stadium in 30 years.

The Lobos never trailed in the game, and were tied just once, at 7-7. UNM rushed for 331 yards in the game, it's most of the season, and never suffered an offensive play for a loss until Devon Dampier took two kneel-downs to end the game. The team's seven rushing touchdowns were rolled up by three players with three by Dampier, three by Na'Quari Rogers and one by Jacobs.

Rogers was the superstar with 122 yards rushing on just 21 carries with his career-best three touchdowns

Up 21-10, UNM opened the third quarter with a 75-yard drive that took just 3:01 with Dampier racing in from 24 yards out. UNM went for a two-point conversion and missed, keeping the game at 27-10. The Aggies answered with a touchdown to make it 27-17, but Luke Drzewiecki capped off a time-consuming driving with a short 20-yard field goal and UNM had a 30-17 lead at the end of three.

UNM then held on a first-and-goal, allowing just a short field goal to move the score to 30-20, but Na'Quari Rogers scored his second rushing touchdown of the day to make it 36-20. It stayed a two-score game when UNM missed the extra point. The Aggies scored but missed their own two-point conversion leaving it at 10 points, 36-26. After Nigel Williams recovered the onside kick, UNM faced a third-and-9 at midfield when Jacobs went around the end and outraced everyone for a clinching touchdown. The Aggies tacked on a touchdown on a quarterback scramble but Williams again recovered the onside kick, and again UNM ended up scoring as Rogers scored on the third play from 29 yards out with 1:46 to go, making it 50-33.

The Aggies ended the scoring with a 2-yard run on a drive that was aided by four penalties. UNM didn't need to recover the onside this time as it was kicked straight out of bounds, and Dampier knelt down twice for the win.

The Lobos took a 21-10 lead into the break when Dampier scored his second touchdown of the game with just 22 seconds left in the half. That capped a 67-yard drive, although UNM allowed a late long field goal by the Aggies to make it 21-10 at the break.

The Lobos pulled away in the second quarter when Dampier led UNM on a long 95-yard touchdown drive, capping that off with first of his three touchdowns. Dampier, who started the game just 6-for-15 passing, ended up 13-for-28 for 248 yards but his career-high three TDs led the way.

Rogers capped the opening touchdown drive, a drive that featured UNM converting on a fourth-and-1. On the first play after that touchdown, New Mexico State got an 84-yard run for a score, but until the field goal at the end of the half, that was its only points.

Team	1st	2nd	3rd	4th	Total
New Mexico	7	14	9	20	50
New Mexico State	7	3	7	23	40

SCORIN	IG SUN	/MARY			
Team	Qtr	Time	Scoring Play	Plays-Yds, TOP	UNM-NMSU
UNM	1	9:42	Na'Quari Rogers 3 run (Luke Drzewiecki kick)	9-64, 3:48	7-0
NMSU	1	9:25	Larenzo McMillan 84 run (Abraham Montano kick)	1-84, 0:14	7-7
UNM	2	6:44	Devon Dampier 11 run (Drzewiecki kick)	7-95, 3:07	14-7
UNM	2	0:22	Dampier 2 run (McGough kick)	11-67, 4:42	21-7
NMSU	2	0:00	Montano 47 FG	3-35, 0:19	21-10
UNM	3	11:53	Dampier 24 run (pass failed)	9-75, 3:01	27-10
NMSU	3	7:06	Mike Washington 25 pass from Santino Marucci (Montano kick) 10-60, 4:47	27-17
UNM	3	1:27	Drzewiecki 20 FG	11-72, 5:39	30-17
NMSU	4	14:53	Montano 30 FG	5-63, 1:34	30-20
UNM	4	12:13	Rogers 4 run (kick failed)	5-75, 2:40	36-20
NMSU	4	6:09	Washington 10 run (pass failed)	4-51, 2:12	36-26
UNM	4	5:14	Javen Jacobs 50 run (Drzewiecki kick)	3-51, 0:54	43-26
NMSU	4	2:34	Marucci 16 run (Montanao kick)	9-76, 2:33	43-33
UNM	4	1:46	Rogers 29 run (Drzewiecki kick)	3-46, 0:47	50-33
NMSU	4	0:52	Washington 2 run (Montano kick	5-49, 0:46	50-40

Total elapsed: 3:35

TIME DETAILS Kickoff time: 6:03 PM

	New Mexico	New Mexico State
First Downs	28	27
Rushes-Yards	49-331	35-285
C-A-I-Yards	13-28-0	13-29-0
Plays-Total Offense	77-579	64-474
Fumbles-Lost	1-0	1-0
Penalties-Yards	14-170	7-64
Punts-Avg	4-45.8	5-47.0
Time of Possession	33:36	26:24
3rd Downs	9-15	5-13
4th Downs	1-1	1-1

End of Game: 9:38 PM

Passing: UNM-Devon Dampier 13-28-0-248; NMSU-Santino Marucci 13-29-0-189

Rushing: UNM-Na'Quari Rogers 21-122, Javen Jacobs 10-91, Devon Dampier 8-70, Sol-Jay Maiava-Peters 4-23, Luke Wysong 1-15, Eli Sanders 3-14, TEAM 2-(-4); NMSU-Larenzo McMillan 1-84, Seth McGowan 10-74, Mike Washington 13-54, Santino Marucci 7-42, Monte Watkins 3-30, TJ Pride 1-1.

Receiving: UNM-Luke Wysong 5-47, Ryan Davis 3-59, Caleb Medford 2-91, Nic Trujillo 1-41, Sol-Jay Maiava-Peters 1-6, Trace Bruckler 1-4. NMSU-TJ Pride 3-63, Seth McGowan 3-38, Kordell David 3-33, PJ Johnson III 2-18, Mike Washington 1-25, Allen Ortiz 1-12.



ALBUQUERQUE, N.M. --- New Mexico's offense rolled with five more rushing touchdowns, Luke Wysong had his second career punt return touchdown and the Lobos rolled to a second straight win, taking down Air Force 52-37 in a game that marked the first conference win at New Mexico for Bronco Mendenhall.

The Lobos overall rushed for 255 yards with Eli Sanders scoring two touchdowns on the ground, Devon Dampier scoring two and Sol-Jay Maiava-Peters getting one. Sanders scored on a pair of long runs, of 35 and 31 yards as he had a team-best 80 yards on just five carries. The 50 points by UNM in back-to-back games marked the first time UNM had done that is 108 years.

UNM's only drive in which they didn't score was the opening drive of the game in which UNM went three-and-out. Air Force went down the field after a 49-yard punt by Aaron Rodriguez, but on a third-and-5 from the Lobo 22, Christian Ellis and Bobby Arnold III tackled Tylor Latham for a four-yard loss forcing a field goal.

From there, UNM's offense was basically unstoppable. Dampier led a 75-yard touchdown drive, finishing it off with a 7-yard touchdown run to make it 7-3 with 14 seconds left in the first quarter. On Air Force's next drive, Moso Tuitele sacked quarterback Quentin Hayes to force a punt, and Luke Freer outkicked his coverage with a 57-yard boot. Luke Wysong, returning his first punt of the season, took it at the Lobo 21, shook out of a tackle, got a great seal block from Max Lantzsch in his first game as a Lobo and he was off to the races for a 79-yard touchdown. That made it 14-3, and UNM really was never threatened after that.

The teams traded touchdowns for the rest of the second quarter, with Air Force scoring on a 5-yard Cade Harris run, but the Lobos quickly answered. After two Sol-Jay Maiava-Peters runs, Dampier hit Wysong for a 19-yard gain. Facing third down at the 18, Dampier hit Nic Trujillo for the freshman's first career touchdown, giving UNM a 21-10 lead. Air Force responded again on a short run set up by its first completion of the game, but UNM basically killed off the final 2:46 of the half, scoring a back-breaking touchdown with 11 seconds left.

On that drive, Dampier found Wysong twice, and then he combined with him on a lateral play for 16 yards. Eventually on first-and-goal with 14 seconds left, Dampier waltzed in from two yards out for his third touchdowns of the game, second rushing, and UNM had a 28-17 halftime lead.

On the first drive of the second half, Air Force went for it on fourth-and-1 from its 34 but Noah Avinger broke through for a tackle for loss, and UNM took over at the Falcon 32. Maiava-Peters entered at quarterback and rushed twice to cover the 32 yards for a 35-17 lead.

On its next drive, Air Force fumbled and Dimitri Johnson recovered, giving UNM the ball again in Air Force territory, and that led to a short Luke Drzewiecki field goal and a 38-17 lead. Eli Sanders then scored after another failed four down by Air Force for a 45-17 after three quarters.

The game was effectively over from there, although Air Force did put up 20 points in the final quarter. They got a little help when the only defensive penalty of the game continued a drive after a third-down stop. Overall, UNM seemingly solved its penalty issues, with just four on the day after a school record 17 in its last game.

Sanders completed the scoring for UNM with a second long touchdown run, giving UNM five rushing touchdowns one game after seven against New Mexico State.

Team	1st	2nd	3rd	4th	Total
Air Force	3	14	0	20	37
New Mexico	7	21	17	7	52

SCORI	NG SUN	<u>IMARY</u>			
Team	Qtr	Time	Scoring Play	Plays-Yds, TOP	AFA-UNM
AFA	1	4:49	Matthew Dapore 43 FG	17-54, 9:28	3-0
UNM	1	0:14	Devon Dampier 7 run (Luke Drzewiecki kick)	11-75, 4:35	3-7
UNM	2	13:32	Luke Wysong 79 punt return (Drzewiecki kick)		3-14
AFA	2	7:44	Cade Harris 5 run (Dapore kick)	11-75, 5:48	10-14
UNM	2	5:05	Nic Trujillo 18 pass from Dampier (Drzewiecki kick)	6-72, 2:31	10-21
AFA	2	2:46	Tylor Latham 4 run (Dapore kick)	5-75, 2:19	17-21
UNM	2	0:11	Dampier 2 run (Drzewiecki kick)	11-75, 2:35	17-28
UNM	3	12:49	Sol-Jay Maiava-Peters 15 run (Drzewiecki kick)	2-32, 0:30	17-35
UNM	3	5:37	Drzewiecki 24 FG	7-42, 3:12	17-38
UNM	3	1:25	Eli Sanders 31 run (Drzewiecki kick)	3-44, 1:06	17-45
AFA	4	12:31	Quentin Hayes 18 run (Dapore kick)	9-75, 3:54	24-45
UNM	4	10:54	Sanders 35 run (Drzewiecki kick)	4-43, 1:37	24-52
AFA	4	8:27	Kemper Hodges 11 run (Dapore kick)	6-67, 2:21	31-52
AFA	4	2:18	Quin Smith 39 pass from Josh Johnson (pass failed)	5-73, 1:23	37-52

TIME DETAILS Kickoff time: 5:10 PM

<u>S</u> T

Δ

End of Game: 8:18 PM Total elapsed: 3:08

	Air Force	New Mexico
First Downs	21	21
Rushes-Yards	63-325	39-255
C-A-I-Yards	6-11-0-149	14-19-0-179
Plays-Total Offense	74-474	58-434
Fumbles-Lost	2-1	1-0
Penalties-Yards	5-35	4-40
Punts-Avg	1-57.0	1-49.0
Time of Possession	35:59	24:01
3rd Downs	9-18	6-10
4th Downs	3-5	1-2

Passing: AFA-Quentin Hayes 4-7-0-79, Josh Johnson 2-4-0-70; UNM-Devon Dampier 14-19-0-179

Rushing: AFA-Quentin Hayes 18-103, Terrence Gist 13-54, John Johnson 4-49, Tylor Latham 8-36, Cade Harris 4-22, Dylan Carson 5-21, Kemper Hodges 2-16, Owen Allen 2-13, Kaden Cloud 2-7, Rocco Conti 4-6, TEAM 1-(-2); UNM-Eli Sanders 5-80, Sol-Jay Maiava-Peters, 9-63, Devon Dampier 11-50, Javen Jacobs 6-35, Na'Quari Rogers 6-24, Luke Wysong 0-7, Team 2-(-4).

Receiving: AFA-Quin Smith 3-82, Cade Harris 2-24, Bruin Fleischmann 1-43; UNM-Luke Wysong 5-53, Nic Trujillo 4-85, Caleb Medford 2-23, Javen Jacobs 1-7, Sol-Jay Maiava-Peters 1-6, Trace Bruckler 1-5.

www.GoLobos.com | @UNMLoboFB | Earned Not Given



LOGAN, Utah --- In a game in which both offenses combined for 1,055 and 95 points, it was the Lobo defense that came up with arguably the two biggest plays of the game, getting a fourth down stop with 2:18 to go leading to an Eli Sanders go ahead touchdown, and then Dimitri Johnson picked off Spencer Petras with 59 seconds left to give New Mexico a wild 50-45 victory in Logan. The win was UNM's third straight, its longest in-season winning streak in eight years, and it moved the Lobos to 3-4 overall and 2-1 in the Mountain West, good for fifth place in the 12-team league.

The Lobos overcame a 17-point first half deficit and a 16-point second half deficit. The 17-point comeback tied for the sixth-largest in school history, and it was the largest since a school-record 21-point comeback against UTEP on November 23, 1974. The 16-point second half deficit was the largest second half deficit overcome in school history.

It was keyed by a 21-point fourth quarter for New Mexico with the Lobos trailing 38-29. After forcing a three-andout that followed a Devon Dampier interception at the 1-yard line, UNM set up shop at their own 49-yard line. UNM kept the ball on the ground and Eli Sanders did yeoman's work on the drive, carrying on five of the seven plays on the drive. He went around the end to cover the final 20 yards to make it 38-36. Utah State answered right back with a Herschel Turrer 43-yard run for a score, and it was 45-36 with 7:43 left.

That's when UNM went to work again, twice converting long third downs and getting a fourth down conversion as well. The first was on third-and-10, a 14-yard gain to Luke Wysong. On fourth-and-6, Dampier went deep to Ryan Davis, and he somehow made the catch between two defenders for an incredible conversion. Dampier than hit Trace Bruckler for a 10-yard gain on third-and-9 from the 14 before Dampier finished it with a 5-yard run.

Up 45-43 with 3:53 to go, Utah State got three straight three yard gains to set up fourth-and-1 from its own 34yard line. Petras tried to keep it, but a host of Lobos including Devin Brandt-Epps and Garrison Walker made the stop for no gain giving UNM the ball.

The Lobos needed a first down to force Utah State to use all its timeouts, which it got on a 15-yard run by Dampier with a 1:40 to go. UNM then took the lead with 1:13 left when Eli Sanders was basically allowed to waltz into the end zone untouched. That gave UNM a 50-45 lead, and two plays later Johnson snagged a pass over the middle for a game-clinching interception.

Nothing went right for UNM in the opening quarter as the Lobos were outgained 169-31 in the first quarter as Utah State raced to a 14-0 lead after one. After an opening drive for UNM fizzled, the Lobos got a fourth down stop in Aggie territory, but a facemask penalty as they were riding the rusher out of bounds gave Utah State a fresh set of downs, and they made UNM pay.

Quarterback Spencer Petras rushed in from two yards out for a 7-0 lead, and after a three-and-out and short punt, the Aggies again went down the field, as Rahsul Faison scored from the 6-yard line. The Aggies then made it 17-0 on the first play of the second quarter on a 38-yard field goal by Tanner Cragun.

UNM finally got the break it needed when it punted and Aaron Rodriguez' 45-yard punt was fumbled and Noa Pola-Gates recovered at the Aggie 21-yard line. That led to a Devon Dampier to Javen Jacobs connection from the 21 and UNM trailed 17-6. The Lobos then run a trick play on the conversion to make it 17-8. After a long punt, UNM drove 90 yards in 10 plays with Dampier again finding the end zone, this time with Ryan Davis on the back-end of a 14-yard completion for a 17-15 deficit.

However, Utah State scored at the end of the half and on the opening drive of the second, to open up a 16-point lead in the third quarter.

Team	1st	2nd	3rd	4th	Total
New Mexico	0	15	14	21	50
Utah State	14	10	14	7	45

SCORI	NG SUN	IMARY			
Team	Qtr	Time	Scoring Play	Plays-Yds, TOP	UNM-USU
USU	1	8:18	Spencer Petras 2 run (Tanner Cragun kick)	14-58, 5:26	0-7
USU	1	3:02	Rahsul Faison 6 run (Cragun kick)	7-58, 3:04	0-14
USU	2	14:55	Cragun 38 FG	6-33, 1:45	0-17
UNM	2	12:16	Javen Jacobs 21 pass from Devon Dampier (Trace Bruckler rush	n) 3-21, 0:44	8-17
UNM	2	5:12	Ryan Davis 14 pass from Dampier (Luke Drewiecki kick)	10-90, 4:18	15-17
USU	2	0:32	Otto Tia 4 pass from Petras (Cragun kick)	16-74, 4:33	15-24
USU	3	14:04	Faison 9 run (Cragun kick)	3-75, 0:56	15-31
UNM	3	11:57	Dampier 33 run (Bruckler rush)	4-75, 2:08	23-31
USU	3	10:20	Jalen Royals 13 pass from Petras (Cragun kick)	3-19, 0:26	23-38
UNM	3	7:03	Jacobs 15 run (rush failed)	8-80, 3:12	29-38
UNM	4	10:18	Eli Sanders 20 run (Drzewiecki kick)	7-51, 3:14	36-38
USU	4	7:43	Hershel Turner 43 run (Cragun kick)	6-75, 2:35	36-45
UNM	4	3:53	Dampier 5 run (Drzewiecki kick)	11-75, 3:50	43-45
UNM	4	1:13	Sanders 12 run (Drzewiecki kick)	4-34, 1:07	50-43

TIME DETAILS	
Kickoff time: 2:05	PM

End of Game: 5:44 PM Total elapsed: 3:39

	New Mexico	Utah State
First Downs	28	23
Rushes-Yards	51-280	34-143
C-A-I-Yards	17-27-3-272	32-47-1-360
Plays-Total Offense	78-552	81-503
Fumbles-Lost	1-1	1-1
Penalties-Yards	10-75	7-59
Punts-Avg	3-39.7	1-45.7
Time of Possession	31:06	28:54
3rd Downs	10-15	8-16
4th Downs	1-1	1-3

Passing: UNM-Devon Dampier 17-27-3-272; USU-Petras-32-47-1-360.

Rushing: UNM-Devon Dampier 15-105, Eli Sanders 14-75, NaQuari Rogers 9-52, Javen Jacobs 7-42, Sol-Jay Maiava-Peters 2-5, Luke Wysong 2-3, TEAM 2-(-2); USU-Rahsul Faison 24-79, Herschel Turner 5-54, Spencer Patras 6-10.

Receiving: UNM-Luke Wysong 10-156, Ryan Davis 4-77, Javen Jacobs 2-29, Trace Bruckler 1-10; USU-Jalen Royals 11-188, Kyrses White 6-44, Broc Lane 4-51, Otto Tia 4-29, Rahsul Faison 3-16, Josh Sterzer 1-11, Herschel Turner 1-11, Grant Page 1-5, Will MOnney 1-5.