# THE UNIVERSITY OF NEW MEXICO LOBO FOOTBALL

## **ATHLETIC COMMUNICATIONS**

Frank Mercogliano, Assoc. A.D. for Communications Email: fmercog@unm.edu Cell Phone: 505-410-4844 Twitter: @fmmercogliano Allison Weiss, Director (Secondary Contact) Email: allisonweiss@unm.edu Cell Phone: 661-313-5402 www.GoLobos.com

1939 Sun Bowl \* 1944 Sun Bowl \* 1946 Sun Bowl \* 1947 Harbor Bowl \* 1961 Aviation Bowl \* 1997 Insight.com Bowl \* 2002 Las Vegas Bowl \* 2003 Las Vegas Bowl \* 2004 Emerald Bowl \* 2006 New Mexico Bowl \* 2007 New Mexico Bowl \* 2015 Gildan New Mexico Bowl \* 2016 Gildan New Mexico Bowl

## Game 7

Date	Saturday, October 19
Time	2:05 pm
Location	Logan, Utah
Venue	Maverik Stadium
Capacity	25,513
Television	truTV/MAX
Series Record	Utah State leads 17-13
In Logan	Utah State leads 9-4
In Albuquerque	New Mexico leads 9-8
Current Streak	Utah State, 7
Last Meeting in Logan	USU 27-10, 11/5/22
	USU 44-41 (2 OT), 11/14/23



# New Mexico Lobos

Record: 2-4 MW: 1-1

Head Coach: Bronco Mendenhall UNM Record: 2-4 (1st Year) Career Record: 137-85 (18th Year)



# **Utah State**

Aggies

**Record**: 1-5 MW: 0-2

Interim Head Coach: Nate Dreiling Utah State Record: 1-5 (1st season) Career Record: 1-5 (1st season)

## **Broadcast Info**

# 

#### RADIO: Lobo Radio Network (770 KKOB-AM flagship in Albuquerque)

Play-by-Play	Robert Portnoy
Analyst	DonTrell Moore
Sidelines	None

# 2024 Schedule

	2024 Schedule				
Date	Opp. (AP/Coaches Poll)	TV	Time (MT)/Res	. Series Standing	Quick Facts
Aug. 24	(4 FCS) Montana State	FS1	L 31-35	MSU now leads 2-0-1	First FCS loss since Sam Houston State on 9/24/11 (48-45 OT) Ellis & Avinger score of
					fumble rec., first time with two in a game in at least 50 years Sanders 87 rushing
Aug. 31	at (21/21) Arizona	ESPN	L 39-61	Arizona now leads 45-20-3	Most points vs. team ranked 21 or better since 1975 Dampier 5 TDs (3 throwing, 2
					rushing) Wysong CH 129 yards receiving Dampier 260 passing, 130 rushing
Sept. 14	at Auburn	ESPN2	L 19-45	Auburn now leads 1-0	Dampier CH 291 yards Davis CH 6 rec, 100 yards UNM two takeaways Ellis in-
C 24	*F Ctt. (110)	TT.//8483/	1 24 20	5 Chata landa 47.5	volved in takeaway for third straight week Sanders 72 yards rushing Rogers 2nd TD.
Sept. 21	*Fresno State (HC)	TruTV/MAX	L 21-38	Fresno State now leads 17-5	Dampier CH 33 completions, 53 attempts, 338 yards Wysong CH 10 catches, 126
Sant 28	at New Mexico State	ESPN+	W 50-40	New Mexico now leads 74-35-5	yards Drzewiecki 2-2 FGs no takeaways ending 5- gm streak Dampier 405 TotOff Lobos rushed for 7 TDs, 331 yards Dampier, Rogers career-high 3 rushing TDs each
3cpt. 20	at New Mexico State	LOFINI	VV 30-40	New Mexico flow leads 74-55-5	Lobos played down four starters on defense Medofrd averaged 45.5 per catch.
Oct. 12	*Air Force	TruTV/MAX	W 52-37	Air Force now leads 26-15	First back-to-back 50-pt games in 108 years Trujillo CH 85 yards rec Wysong 79-yd
	7 1 0.00				PR TD UNM five rushing TDs, Sanders 80 yds on 5 carries Kpai CH 17 tackles.
Oct. 19	*at Utah State	TruTV/MAX	2:05 pm	Utah State 17-13	USU won in double OT 44-41 Mendenhall 3-1 all-time at Maverik Stadium earliest
			·		meeting since 2003 4 of last 5 meetings were Thanksgiving weekend
Oct. 26	*at Colorado State	MWN	3 pm	Colorado State leads 44-25	CSU has won 12 straight last UNM win was 29-27 on 11/21/09 last three UNM wins
					in series all on FGs with 0:00 (2009), 0:12 (2007) and 0:00 (2006)
Nov. 2	*Wyoming	TruTV/MAX	2 pm	Wyoming leads 40-36	Teams have split the last four Dampier first two collegiate TD passes came last year
N O	*-+ C D' C+-+-	FC4	0.20	Can Diago Chata landa 20 45	vs. WYO UNM's 36 wins is second-most vs. any opponent.
Nov. 8	*at San Diego State	FS1	8:30 pm	San Diego State leads 29-15	First visit to Snapdragon Stadium 3rd different stadium in last 3 trips to SD (Qual-
Nov 16	(RV/RV) Washington St.	Fox Notworks	ТВА	Washington State leads 2-0	comm, 2017, Dignity Health Sports Park, 2021) last win vs. SDSU 2008 (70-7).  Senior Day first visit to University Stadium by Wazzu since 9/3/2004 last non-con
140A' TO	(IVA) IVA) ANASIIIIIRIOII St.	I OX INCLIMOTES	IDA	washington state leads 2-0	matchup since 11/24/2001 vs. NMSU (makeup of 9/11 week game).
Nov 30	*at Hawai'i	Spectrum	10 pm	Hawai'i leads 16-11	First trip to Ching Sports Complex UNM won four of last five in Honolulu vs. Hawaii
		opcoti aiii	10 p		overall UNM has won eight of last 10.

## What's Inside

Must Haves for the Media Section	
Schedule/Staff/At a Glance	1
Media Schedule/Policies	2
Roster	3-4
Where They Come From	
Two-Deep (Just kidding)	6
Section Where Broadcasters Wonder About t	the SID
Notes	
Uniform Tracker	15

Career Stats - 10 Ennance Talking About Lobos	
Quarterbacks	16
Running Backs	17-18
Receivers	19-21
Tight Ends	21
Defensive Backs	22-25
Edges	26-27
Linebackers/DL	28-29
Defensive Line	
Specialists	31
Stuff That Didn't Fit Under a Fun Title	

Results and Team Statistics	
Starting Lineups Offensive Statistics	
Defensive Statistics	
The Foy/TruTV Hanny Anno.	ıncar Caction
The Fox/TruTV Happy Annou	incer Section
Game-by-Game Rushing/Receiving	
Game-by Game Passing	4
UNM Game-by-Game Statistics	4
Opponent Game-by-Game Statistics	4
Game-by-Game Comparison	
Game-by-Game UNM Tackles	
The Last Time it Happened	4
Game Recans	50-5

Section That Will Make Any Stats & Numbers Person Happy

2024 Opponent Schedules .....



# Typical Game Week Media Policies & Procedures

MONDAY	TUESDAY	WEDNESDAY	THURSDAY	FRIDAY	SATURDAY	SUNDAY
<u>Practice</u> 3:30-5 pm	Practice 3:30-5 pm	<u>Practice</u> 3:30-4:45 pm	<u>Practice</u> 3:30-4:45 pm	<u>Practice</u> Travel Day	Game at Utah State - 2 pm	Off Day
Media Press Conference (Noon)	Media Open first 30 minutes Interviews with	Media No open window Interviews with	Media No media availability or interviews	Media No media availability or interviews	Media Coach Mendenhall and Players after	No media availability or interviews
No Player Availability  Mendenhall with	players after practice (QB group)	players after practice			game via ZOOM	
the Opening Drive at 9 am	Lobo Talk 7-8 pm at Sandia Resort					

# Game Week Media Schedule

#### New Mexico Weekly Press Conference

The New Mexico Weekly Press Conference will take place on Mondays (which is a change from Tuesday) and Coach Bronco Mendenhall will meet with the media for about 30 minutes or so starting at noon. The press conference is on the third floor of the Tow Diehm Football Complex, and after the press conference, there will be lunch courtesy of Levy Restaurants (last year's Taco Bar was insanely good).

#### Mendenhall Interview Opportunities

During the week, Mendenhall will be available on Mondays at his press conference, and then after games. After home games he will meet the media in the New Mexico Mutual Champions Training Center, and for road games, Coach Mendenhall will be available via ZOOM (links will be sent to participating media).

#### **New Mexico Player Interview Opportunities**

All player interviews must be arranged through the UNM athletics communications office. For the season, players are available after practice on Monday and Tuesday. The starting quarterback will meet with the media on Tuesday after practice. Media outlets are asked to request no more than three players each day due to lifting and things of that nature.

Postgame: The UNM locker room is closed. Requested players will be brought to the New Mexico Mutual Champions Training Center and outside the locker room for road games. UNM communications will have coach Mendenhall and two players address the media, and other players that are needed for one-on-ones may be requested. The student-athletes will be available after the press conferences for one-on-one opportunities. For road games, we will have ZOOM press conferences. UNM media that aren't in the stadium, ZOOM links will be sent day of the game.

#### Wireless in the Press Box

The press box at University Stadium is fully equipped for wireless connections. Access is free, but those wanting access need their own internal or external wireless cards. Phone lines are available. The new wifi installed in 2019 has worked great and the password is located on the name cards in the press box. If you have been to the press box before, it's the same password because I have no clue how to change it, and never remember to ask Charley to change the password, which is why my home internet password never changes. Basically, I'm old and his youngest daughter Angie (a.k.a. Frank's personal tech support) and Charley just can't always rescue him.

#### www.collegepressbox.com

CollegePressBox.com gives the media one-stop access to updated contact information, media guides, game books, photos, quotes, links and more for each of the league's schools and the Mountain West office. Log-in information will be provided by the MW office to accredited media, or you can apply for a password by sending an e-mail to password@collegepressbox.com.

#### Live Stats

The University of New Mexico will utilize StatBroadcast in 2024. Media members for any game can go to www.golobos.com/fbstats

## Ticket Information

- online at www.golobos.com/tickets
- by calling 925-5858 or toll-free at 800-955-HOWL.
- Álbertson's stores in Albuquerque, Rio Rancho, Los Lunas and Santa Fe
   Lobo Ticket Office inside the Pit at the NW corner of University & Cesar Chavez boulevards from 8:30-5 Monday-Friday
- UNM Bookstore (Bookstore Ticket Office is closed on Mondays) For more information call the New Mexico Athletics Ticket Office at (505) 925-5626 or 1-800-955-HOWL (4695). Call (505) 925-5500 for group tickets and

ask to speak to a customer service representative.

On Game Day, the northeast box office at University Stadium opens four hours prior to kickoff, and the Lobo Ticket Office at University Arena opens three hours before game time. The northwest University Stadium box office opens 90 minutes before kickoff.

#### Lobo Talk

In the fall, host Robert Portnoy and coach Bronco Mendenhall discuss UNM football at Lobo Talk on Tuesday evenings from 6-7 pm at Sandia Resort. Fans can call 866-350-4309 to ask coach Mendenhall a question.

#### **Game Credentia**

Regular UNM media will receive game credentials prior to the start of the season. Season credentials doubles as a parking pass for the Baseball East lot across from the stadium

Visiting team media should request single-game credentials through their team's media relations office. Media passes work as parking passes for the Baseball South lots.

Media members not associated directly with a team can email requests via our media request link, which is located near the top of the football page on GoLobos.com under "Credential Request Form". It's hard to miss (yet it happens...)

For media members picking up credentials at will call without parking passes, it is located in the Northeast corner of the stadium by Gate 7 or 8. With parking passes credentials will be located at the University Drive entrance to the Baseball South lot with the parking attendant. This should allow you to get your credential without having to wait in line or deal with parking on the north side of the stadium.

#### Parkin

Media parking is located across and just south of the stadium off University Drive. Media members can park in the Baseball East lot which is located next to University Drive. The Baseball East lot entrance is off University Drive south directly across from the Stadium West lot entrance, and it's the driveway between Santa Ana Star Field and the Davalos Practice Center.

#### Visiting Radio

The visiting radio booth is located on the fourth level of the main press box, next to the main media area.

/	
<b>General Informat</b>	flom
	University of New Mexico
City/Zip	Albuquerque, N.M. 87106
	1889 by Territorial Legislature
Enrollment	22,852
	Lobos
School Colors	Cherry and Silver
Stadium	University Stadium
Capacity	37,440
	Mountain West
	NCAA I
	Dr. Garnett Stokes
	orDave Williams
Athletic Dept. Phone	505-925-5501
Ticket Office Phone	505-925-LOBO
O	
coaching Staff -	

Ticket Office Phone	505-925-LOBO
o	
Coaching Staff	
Head Coach	Bronco Mendenhall
Alma Mater, Year	Oregon State, 1988
Record at School (years)	2-4, 1st season
Career Record (years)	
Football Office Phone	
Best Time of Day to Reach Coach	Contact SID
Assistant Coaches	
Jason Beck	Off. Coord./QB
Famika Anae	0L
Kirk Garner	RB
Matt Johns	TE
Micah Simon	WR
Koy Detmer	Offensive Analyst
Josh Clifford	GA (WR)
Tre'Vour Wallace-Simms	GA (OL)
Nick Howell	Def. Coord/Ś
Shane Hunter	STC/LB
Jan Jorgensen	
Charles Mack	
Donte Wilkins	DL
Austin Gatewood	Defensive Analyst
De'Vante Cross	GA (ĎL)
Nick Grant	GA (DL)
Brett Arkelian	Special Teams Analyst
Joe Spaziani D	Pirector of Operations
Pat Hickman Chief of Staff/Di	r. of Player Personnel
Evan Butts	

Team Information ——	
2023 Overall Record	4-8
2023 Mountain West Record/Finish	

Summer Tujague .. Admin. Asst. for Coach Mendenhall

Nate Pototschnik ...... Athletic Performance

Richard Burney.....Asst. Athletic Performance

Logan Ruiz-Jones ......Asst. Athletic Performance

David Flores ...... Grad. Asst. Athletic Performance

Ben Hogg.....Athletic Performance Intern

птелето	
First Year of Football	1892
Overall All-Time Record	501-643-31
Number of Bowls/last	13/2016
Bowl Record	4-8-1
NFL Draft Picks	66

Communications —	
	FOF 02F F00F
Press Box Phone	
SID Mailing AddressNev	v Mexico Athletics
Colleen J. Maloof Admir	nistration Building
1 Universi	ity of New Mexico
	MSC04 2680
Albuquerque	e, NM 87131-0001
Overnight AddressNev	
Colleen J. Maloof Admir	
1414 Unive	rsity Boulevard SE
Albuqu	erque, NM 87106







# 2024 Numerical Roster

	Name	Pos.	Ht.	Wt.	Cl-Exp.	Hometown (Last School)	Pronunciation
E	Bobby Arnold III	S	5-9	179	So-JC	Newark, Del. (Dodge City CC/Salem [NJ] HS)	
1	Noah Avinger	CB	6-0	186	Jr-TR	Cerritos, Calif. (San Diego State/Servite HS)	
A	Andrew Henry	RB	5-10	200	Sr&-1VL	Dallas, Texas (ULM/Fort Scott CC/Allen HS)	
	Noa Pola-Gates	S	6-0	183	Sr&-1VL	Gilbert, Ariz. (Nebraska/Williams Field HS)	PAULA gate:
	David Murphy	S	5-10	193	So-1VL-RS	Rio Rancho, N.M. (Cleveland HS)	
	Devon Dampier	QB	5-10	198	So-1VL#	Phoenix, Ariz. (Saguaro HS)	You park a d*#% boat at the DAMN PIE
	Trace Bruckler	TE	6-3	244	Sr-3VL-RS	Frisco, Texas (Lone Star HS)	
	Eli Sanders	RB	5-11	194	Jr-TR	Oceanside, Calif. (Iowa State/Chandler [Ariz.] HS)	
	Nic Trujillo	WR	6-1	176	Fr-RS	Rio Rancho, N.M. (Cleveland HS)	
	Tyler Kiehne	DL	6-3	276	Jr-2VL	Los Lunas, N.M. (UCLA/Los Lunas HS)	KEY na
	Christian Ellis	S	6-0	202	Jr-2VL#	Jacksonville, Fla. (Edward H. White HS)	
	Gabriel Lopez	OLB	6-2	236	Sr*-1VL	Las Vegas, Nev. (Washington State/Desert Pines HS)	
	Aaron Rodriguez	Р	5-11	195	Sr&-3VL	Newhall, Calif. (Missouri/Hart HS)	
	Mihalis Santorineos	LB	6-1	235	Jr-1VL#	Rohnert Park, Calif. (Sierra College/Rancho Cotate HS)	
	Caleb Medford	WR	6-1	198	Jr-1VL	Henderson, Texas (TCU/Henderson HS)	
	Pierre Kemeni, Jr.	СВ	6-1	211	Sr*-JC	Milton, Ont., Can. (Garden City CC/Texas State/Ohio/Clarkston North HS)	
	James Laubstein	QB	6-4	205	Jr-JC	Bethany, Conn. (Sussex County CC/New Haven/Hamden Hall HS)	lob STEEI
	Bryson Taylor	CB	6-0	175	Jr-2VL#	Hoschton, Ga. (Mill Creek HS)	
	Shawn Miller	WR	6-2	194	So-TR	Chandler, Ariz. (Illinois/IMG/Saguaro HS)	
	Luke Wysong	WR	5-10	184	Jr-2VL-RS	Rio Rancho, N.M. (Cleveland HS)	WHY SONG
	Isaiah Chavez	QB	6-0	208	Sr*-2SQ-1VL-RS	Rio Rancho, N.M. (Rio Rancho HS)	
	Tavian Combs	S	6-2	192	Sr*-3VL-RS	Amarillo, Texas (Randall HS)	- Lucy vey 111 - Foot
	Okiki Olorunfunmi	OLB	6-6	252	Sr&-TR	Clovis, Calif. (Weber State/Reedley JC/Clovis North HS)	oh KEY KEY oh lah run FOON m
	Ryan Davis	WR	5-11	176	Sr&-1VL	Roswell, Ga. (UAB/Trinity Catholic HS)	
	Cam Watts	CB	5-10	190	Sr*-TR	Tulsa, Okla. (Texas Tech/Union HS)	
	Magnus Geers	TE	6-6	249	Sr*-1VL	Zurich, Switzerland (Temple LaSalle College HS [PA])	
	Dereck Moore	S	6-3	205	So-1VL#	Irvine, Calif. (Woodbridge HS)	
	Javen Jacobs	RB	5-9	190	So-TR	Chandler, Ariz. (Arizona State/Saguaro HS)	
	Dimitri Johnson	LB	6-1	223	Sr-1VL#	Rohnert Park, Calif. (Santa Rosa JC/Rancho Cotate HS)	
	Josh Perry	RB	5-11	202	Fr-HS#	Rio Rancho, N.M. (Cleveland HS)	
	Melaki Gutierrez	CB	6-0	153	Fr-HS#	Los Alamos, N.M. (Los Alamos HS)	
	Ryan Cook	QB/ATH	6-0	176	Jr-TR	Albuquerque, N.M. (South Dakota School of Mines/La Cueva HS)	
	Jayden Wilson	LB	6-1	218	So-1VL	El Paso, Texas (Austin HS)	
	Hyrum Hatch	LS	6-0	196	Fr-JC	Buffalo, Wyo. (Snow College/Buffalo HS)	
	D'Sean Martinez	СВ	5-11	180	So-HS	Hernandez, N.M. (Pojoaque Valley HS)	duh SHAW
	Rei Iwai	RB	5-5	169	So-1SQ-RS	Mitaka-City, Japan (Kosei-Gakuen HS)	Just say the letters E
	Luke Drzewiecki	K	6-0	181	Jr-2VL#	Shelby Township, Mich. (Utica Eisenhower HS)	driz WICK e
	Jaylen Morgan	RB	5-7	183	Sr&-1SQ-RS	Rio Rancho, N.M. (New Mexico Highlands/Rio Rancho HS)	
	Jahvante Royal	СВ	6-4	191	Sr*-TR	Miramar, Fla. (Pittsburgh/St. Thomas Aquinas HS)	1 10111 10
	Na'Quari Rogers	RB	5-11	209	Jr-TR#	Virginia Beach, Va. (Campbell/Portsmouth Christian HS)	nah KWAAR e
	Nigel Williams	СВ	5-11	196	Jr-TR	Richmond, Va. (Northwestern/Collegiate School)	
	Terrell Davis	WR	6-1	176	Fr-HS	Minneapolis, Minn. (Fridley HS)	
	Aaron Smith	S	5-11	193	Sr-1VL#	Long Beach, Calif. (Mt. San Antonio/Long Beach Poly)	
	Sol-Jay Maiava-Peters	RB	6-1	200	Sr*-TR	Hua'ula, Haw. (BYU/St. John's College HS)	SOUL jay MAY ah vah PEE ter
	Brendan Durkin	LS	6-1	206	So-1VL	Goshen, N.Y. (Albany/Burke Catholic)	
	Landon Williams	OLB	6-4	237	So-1VL-RS	Albuquerque, N.M. (Albuquerque HS)	
	Skylar Cook	S	5-11	199	Fr-RS	El Centro, Calif. (Central Union HS)	Lab Bu
	Randolph Kpai	LB	6-3	221	Jr-TR	Sioux Falls, S.D. (Nebraska/Washington HS)	kah PI
	Niko Bohler	LB	6-2	210	Jr-JC#	Concord, Calif. (Diablo Valley CC/Clayton Valley Charter)	
	Charles Steinkamp	K-P	6-5	205	So-1SQ-RS	Los Alamos, N.M. (Los Alamos HS)	
	Victor Villafuerte	S	6-3	201	Jr-JC#	Hollister, Calif. (Monterey Peninsula JC/Hollister HS)	
	Hunter Wiggins	LB	6-0	197	So-1VL	San Diego, Calif. (Lincoln HS)	
	Lucas Lucero	LB	6-1	226	So-1SQ	Rio Rancho, N.M. (Western New Mexico/Rio Rancho HS)	
	Isaiah Sillemon	TE	6-1	303	Jr-2VL-RS	Dallas, Texas (Lancaster HS)	sill IH MO
	Devin Costello	СВ	5-10	168	Fr-HS#	Kingston, N.Y. (IMG/Arch Bishop Stepinac)	
	Dominick Tatum	S	6-3	201	Sr&-TR	Culver City, Calif. (Washington State/Utah State/Culver HS)	
	Tirek Austin-Cave	LB	6-1	220	Sr*TR	Pennsauken, N.J. (West Virginia/Miami (FL)/Camden HS)	tah REE
	Kyler Drake	DL	6-3	285	Sr-3VL-RS#	San Bernardino, Calif. (Carter HS)	
	Blake Tabaracci	LB	6-2	203	Fr-HS#	Park City, Utah (Park City HS)	
	John Sierra	OLB	6-2	221	Fr-HS#	Las Cruces, N.M. (Centennial HS)	
	Matthew Lashley	S	6-0	169	Fr-HS#	Las Cruces, N.M. (Las Cruces HS)	
	Malik Aliane	OL	6-1	330	So-JC	Rouen, France (New Mexico Military Institute/LR Leopards de Rouen)	mah LEEK ah LAY ah
	Lajuan Owens	OL.	6-5	335	Fr-TR	Keller, Texas (Tulane/Fossil Ridge HS)	
	James Bailey	OL	6-3	315	So-TR	Katy, Texas (Texas A&M/Paetow)	
	Hunter Haemker	LB	6-2	222	So-1VL-RS	Albuquerque, N.M. (La Cueva HS)	ham KE
	Antoineo Harris, Jr.	OLB	6-3	253	Sr*-TR	Chicago, Ill. (Indiana State/Iowa Central CC/Morton West HS)	
	Jawaun Singletary	OL	6-1	310	Sr&-TR	Houston, Texas (Grambling State/Navarro College/Westfield HS)	
	Baraka Beckett	OL	6-4	340	Sr&-TR	Pacific Palisades, Calif. (Campbell/UCLA/Palisades Charter HS)	ba ROCK a
) J	Jacob Webb	OL	6-4	304	Jr-2SQ-RS	Chino, Calif. (Diamond Ranch, Calif.)	
1	Matthew Toilolo	OL	6-2	312	Fr-RS	Long Beach, Calif. (Orem [UT])	
6 1	McKenzie Agnello	OL	6-4	314	Jr-TR	Copperas Cove, Texas (Cooperas Cove HS)	ag NEL o
) [	Drew Speech	CB	6-3	189	Jr-JC	Hollister, Calif. (Monterrey Peninsula JC/San Benito HS)	
) E	Elvin Harris	OL	6-7	314	Fr-TR	Miami, Fla. (Campbell/Chaminade Prep)	an TOE KNEE o
L 1	Travis Gray	OL	6-7	327	So-1SQ	Aurora, Colo. (Colorado/Cherokee Trail HS)	
2 (	Griffin Schureman	OL	6-2	275	Fr-HS#	Queen Creek, Ariz (Queen Creek HS)	SURE mih



# **2024 Numerical Roster**

75         Evain Shaw         OL         6-6         320         So-TR         Houston, Picas (Houston/Mannel HS)           76         Walker Unamba         OL         6-6         360         Sr**-2VL-1SQ-RS         Houston, Picas (Houston/Mannel HS)         JER mar KEZ           77         Jermarques Bailey         OL         6-6         360         Sr**-2VL-1SQ-RS         Humble, Texas (Atascocita HS)         JER mar KEZ           78         Richard Pearce         OL         6-2         190         Sr**-1R         Sildell, La, (TCU/Missour/ISIdel HJS)         WHY SODG           80         Evan Wysong         WR         5-10         167         Fr-RS         Rio Ranch, N.M. (Cleveland HS)         WHY SODG         WHY SODG         WHY SODG           81         Kader Diop         WR         5-11         157         So-15Q         La Mesa, Calif. (San Diego/Heit HS)         WHY SODG         Aku DECR JONE         2AV vee yer           82         Avaiver Van         WR         6-3         191         Fr-HS#         Albuquerugu, N.M. (West Mesa HS)         HS         Jackson Epes         EDEG E-63         191         Fr-HS#         Albuquerugu, N.M. (West Mesa HS)           84         Michael Buckley         WR         6-2         172         Fr-HS#	No.	Name	Pos.	Ht.	Wt.	Cl-Exp.	Hometown (Last School)	<u>Pronunciation</u>
77         Jermarques Bailey         OL         6-6         366         5**-2VI-1SC/RS         Humble Texas (Asascocia HS)         JER mar KEZ           77         Ishmael Az-Zahir         CB         6-2         190         Sr*-TR         Sidiell, La. (TCU/Missour/Sidel HS)           78         Richard Pearce         OL         6-2         320         JF-TR         Hueytown, Ala. (East Carolina/Hueytown HS)         WHY 50NG           80         Evan Wysong         WR         5-10         167         Fr-RS         Rio Rancho, N.M. (Cleveland HS)         WHY 50NG           81         Kader Diop         WR         6-1         184         JF-JC         Minnespolis, Minn. (San Diego, Melox LTS)         WHY 50NG           82         Evert Hunter         TE         6-3         327         JF-1VLH         Modesto, Calif. (Modesto IC/Modesto Christian HS)         WHY 50NG           84         Michael Buckley         WR         6-3         191         Fr-HSH         Albuquerque, N.M. (West Mesa HS)           85         Jackson Épes         EDGE         6-3         180         Ser-ATR         Albuquerque, N.M. (West Mesa HS)           86         Dángelo Mayes         WR         6-2         260         Sér-BTR         Albuquerque, N.M. (West Mesa HS)	75	Tevin Shaw	OL	6-6	320	So-TR	Houston, Texas (Houston/Manvel HS)	
1	76	Wallace Unamba	OL	6-4	330	Jr-TR	Garland, Texas (FAU/Kilgore CC/Rowlett HS)	
78         Richard Pearce         OL         6-2         32 O         J.T.R         Hueytown, Ala. (East Carolina/Hueytown HS)         WHY SONG         WHY SONG           80         Evan Wysong         WR         5-10         167         Fr-RS         Rio Rancho, N.M. (Cleveland HS)         WHY SONG         WHY SONG           18         Kade Polop         WR         6-0         184         Jr-JC         Minneapolis, Minn. (San Diego Mesa CC/Southwestern College/Concordia/Minneapolis South HS)         kuln DEER JOPE           82         Xavier Van         WR         6-1         125         So-15Q         La Mesa, Calif. (San Diego Mesa CC/Southwestern College/Concordia/Minneapolis South HS)         Auth DEER JOPE           84         Michael Buckley         WR         6-0         180         Jr-2SQ-RS         Cabo San Lucas, Mexico (Santa Margarita (Calif.) HS)           85         Jackson Epes         EDGE         6-3         180         Jr-2SQ-RS         Albuquerque, N.M. (West Mesa HS)           86         DrAngelo Mayes         WR         6-2         172         Fr-H5#         Albuquerque, N.M. (West Mesa HS)           87         Justin Holday         Q8/ATH 6.         20         Jr-1VL-RS         Albuquerque, N.M. (West Mesa HS)           88         Vincent Santos         TE         6-2	77	Jermarques Bailey	OL	6-6	366	Sr*-2VL-1SQ-RS	Humble, Texas (Atascocita HS)	JER mar KEZ
80         Evan Wysong         WR         5-10         167         Fr-RS         Rio Rancho, N.M. (Cleveland HS)         Were Manch         WHY SONG           81         Kader Diop         WR         6-10         184         Jr-JC         Minneapolis, Minn. (San Diego Mesa CC/Southwestern College/Concordia/Minneapolis South HS)         kub DEER IOPE           82         Zwier Vran         WR         6-11         175         So-1SQ         La Mesa, Calif. (Ran Diego/Heik HS)         Tax Yee Yer           83         Everett Hunter         TE         6-3         237         Jr-1V-U#         Modesto, Calif. (Modesto IC/Modesto Christian HS)           84         Michael Buckley         WR         6-3         191         Jr-2SQ-RS         Cabo San Lucas, Mexico (Santa Margarita [Calif.) HS)           85         Jackson Epes         EDGE         6-3         180         Jr-2SQ-RS         Albuquerque, N.M. (West Mesa HS)           85         Jackson Epes         EDGE         6-3         180         Sr-8TR         Albuquerque, N.M. (West Mesa HS)           86         De'On Benton         DL         6-2         200         Sr'&-TR         Syracuse, Utah (Syracuse HS)           87         Justin Holaday         QBJATI         6-3         208         Jr-1V-HS         Lemoore, Calif. (F	77	Ishmael Az-Zahir	CB	6-2	190	Sr&-TR	Slidell, La. (TCU/Missouri/Slidell HS)	
81         Kader Diop         WR         6-0         184         Jr-IC         Minneapolis, Minn. (San Diego Mesa CC/Southwestern College/Concordia/Minneapolis South HS)         kuh DEER JOPE           82         Xavier Van         WR         5-11         175         So-1SQ         La Mesa, Calif. (San Diego/Helix HS)         ZAY vee yer           84         Michael Buckley         WR         6-0         180         Jr-1VL#         Modesto, Calif. (Modesto Christian HS)           85         Izlijah Brody         WR         6-0         180         Jr-1SQ-RS         Cabo San Lucas, Mexico (Santa Margarita [Calif.] HS)           86         Izlijah Brody         WR         6-0         180         Sr-&TR         Garland, Texas (Valdosta State/Austin College/Bishop Lynch HS)         eh PESS           86         DrAngelo Mayes         WR         6-2         172         Fr-HS#         Syracuse, Utah (Syracuse HS)           87         Justin Holaday         QB/ATH         6-3         280         Jr-1VL-RS         Lemoore, Calif. (IrcsProbate HS)           88         Vincent Santos         TE         6-2         280         Sr-3SQ-RS         Chula Vista, Calif. (Insval Prep/Eastake HS)           88         Jos Ay Maez         DL         6-5         282         Jr-2VL#         Ric Ranchon, N.	78	Richard Pearce	OL	6-2	320	Jr-TR	Hueytown, Ala. (East Carolina/Hueytown HS)	
82         Xavier Van         WR         5-11         175         So-1SQ         La Mesa, Calif. (San Diego/Helix HS)         ZAY vee yee           83         Everett Hunter         TE         6-3         237         Jr-1VL#         Modesto, Calif. (Modesto Jc/Modesto Christian HS)         Tested Hunter         TE         6-3         237         Jr-1VL#         Modesto, Calif. (Modesto Jc/Modesto Lr/Mosta Margarita [Calif.] HS)           85         Elijah Brody         WR         6-3         191         Fr-HS#         Albuquerque, N.M. (West Mesa HS)           85         Jackson Epes         EDGE         6-3         180         Sr-&TR         Garland, Texas (Valdosta State/Austin College/Bishop Lynch HS)         eh PESS           86         D'Angello Mayes         WR         6-2         172         Fr-HS#         Syracuse, Uths (Syracuse) Lth (Syracuse)         Syracuse, Uths (Syracuse)         Syracu	80	Evan Wysong	WR	5-10	167	Fr-RS	Rio Rancho, N.M. (Cleveland HS)	WHY SONG
83         Everett Hunter         TE         6-3         237         Jr-1VL#         Modesto, Calif. (Modesto JC/Modesto Christian HS)           84         Michael Buckley         WR         6-0         180         Jr-2SQ-RS         Cabo San Lucas, Mexico (Santa Margarita [Calif.] HS)           85         Elijah Brody         WR         6-3         191         Fr-HS#         Albuquerque, N.M. (West Mesa HS)           85         DAngelo Mayes         EDGE         6-3         180         Sr-&TR         Garland, Texas (Valdosta State/Austin College/Bishop Lynch HS)         eh PESS           86         D'Angelo Mayes         WR         6-2         172         Fr-HS#         Syracuse, Utah (Syracuse HS)           87         Justin Holaday         QB/ATH         6-3         208         Jr-1VL-RS         Lemoore, Calif. (Fresno City JC/Lemoore HS)           88         Vincent Santos         TE         6-5         282         Jr-2VL#         Hemoore, Calif. (Fresno City JC/Lemoore HS)           89         Moso Oipala Tuitele         OLB         6-3         282         Jr-2VL#         Rein Ancho, N.M. (Cleveland HS)           90         Max Elkman         OLB         6-3         287         Fr-HS#         San Antonio, Texas (Woodrow Wilson HS)           91         Keith Red	81	Kader Diop	WR	6-0	184	Jr-JC	Minneapolis, Minn. (San Diego Mesa CC/Southwestern College/Concordia/Minneapolis South HS)	kuh DEER JOPE
44 Michael Buckley         WR         6-0         180 JF-2SC-RS         Cabo San Lucas, Mexico (Santa Margarita [Calif.] HS)           85 Izlijah Brody         WR         6-3         191         Fr-HS#         Albuquerque, N.M. (West Mesa HS)         eh PESS           86 Darone Desson         EDGE         6-3         191         Fr-HS#         Albuquerque, N.M. (West Mesa HS)         eh PESS           86 Darone Benton         DL         6-2         272         Fr-HS#         Syracuse, Utah (Syracuse HS)           87 Justin Holdady         QB/ATH         6-3         280         Jr-1VL-RS         Lemone (Calif. (Renon City I/C.Lemoore HS)           88 Vincent Santos         TE         6-3         282         Jr-1VL-RS         Lemone (Calif. (Renon City I/C.Lemoore HS)           88 Joe Ray Maez         DL         6-5         282         Jr-1VL-RS         Rio Rancho, N.M. (Cleveland HS)           90 Max Elkman         OLB         6-3         252         So-TR         Auora, Colo. (California/Regis Jesuit HS)           91 Keith Reddix         CB         6-1         174         Fr-HS#         Calorado Springs, Colo. (Sand Creek HS)           95 Colby Brewer         EDGE         6-4         296         Fr-HS#         Antonio, Texas (Pieper HS)           95 Colby Brewer         DL </td <td>82</td> <td>Xavier Van</td> <td>WR</td> <td>5-11</td> <td>175</td> <td>So-1SQ</td> <td>La Mesa, Calif. (San Diego/Helix HS)</td> <td>ZAY vee yer</td>	82	Xavier Van	WR	5-11	175	So-1SQ	La Mesa, Calif. (San Diego/Helix HS)	ZAY vee yer
85         Elijah Brody         WR         6-3         191         Fr-HS#         Albuquerque, N.M. (West Mesa HS)           85         Jackson Epes         EDGE         6-3         180         Sr-&TR         Garland, Texas (Valdosts State)-Austin College/Bishop Lynch HS)         eh PESS           86         D'Angelo Mayes         WR         6-2         172         Fr-HS#         Syracuse, Utah (Syracuse HS)           86         D'Eon Benton         DL         6-2         260         Sr&-TR         Pittsburg, Calif. (Isc)/Pittsburg HS)           87         Justin Holaday         QB/ATH         6-3         208         Jr-1VL-RS         Lemoore, Calif. (Fresno City JC/Lemoore HS)           88         Vincent Santos         TE         6-2         280         Sr'-3SQ-RS         Chula Vista, Calif. (Nava Prep/Eastlake HS)           89         Moso'oipala Tuitele         OLB         6-3         252         Jo-TR         Aurora, Colo. (California/Regis Jesuit HS)           90         Max Elkman         OLB         6-3         252         So-TR         Aurora, Colo. (California/Regis Jesuit HS)           91         Keith Reddix         CB         6-1         174         Fr-HS#         Colorado Springs, Colo. (Sand Creek HS)           92         Hyrum McCarter	83	Everett Hunter	TE	6-3	237	Jr-1VL#	Modesto, Calif. (Modesto JC/Modesto Christian HS)	
85         Jackson Epe's         EDGE         6-3         180         Sr-&TR         Garland, Texas (Valdosta State/Austin College/Bishop Lynch HS)         eh PESS           86         D'Angelo Mayes         WR         6-2         172         Fr-HS#         Syracuse, Utah (Syracuse HS)           87         Justin Holaday         QB/ATH         6-3         208         Jr-1VL-RS         Lemoore, Calif. (IFceno City JC/Lemoore HS)           88         Vincent Santos         TE         6-2         280         Sr*-3SQ-RS         Chula Vista, Calif. (Naval Prep/Eastlake HS)           88         Joe Ray Maez         DL         6-5         282         Jr-2VL#         Rio Rancho, N.M. (Cleveland HS)           90         Moso'oipala Tuitele         OLB         6-3         252         So-TR         Aurora, Colo. (California/Regis) Lesuit HS)           91         Keith Reddix         CB         6-1         174         Fr-HS         Colorado Springs, Colo. (Sand Creek HS)           92         Hyrum McCarter         OLB         6-3         237         Fr-HS#         Colorado Springs, Colo. (Sand Creek HS)           95         Colby Brewer         EDGE         6-4         296         Fr-HS#         Lynchburg, Va. (Brookville HS)           96         Garrison Walker         <	84	Michael Buckley	WR	6-0	180	Jr-2SQ-RS		
86         D'Angelo Mayes         WR         6-2         172         Fr-HS#         Syracuse, Utah (Syracuse HS)           86         De'Jon Benton         DL         6-2         260         Sr8-TR         Pittsburg, Calif. (JuSC/Pittsburg HS)           87         Justin Holaday         QB/ATH         6-3         208         Jr-1VL-RS         Lemoore, Calif. (Fresno City JC/Lemoore HS)           88         Vincent Santos         TE         6-2         280         Sr*-3SQ-RS         Chula Vista, Calif. (Naval Prep/Eastlake HS)           89         Moso'oipala Tuitele         OLB         6-3         252         So-TR         Aurora, Colo. (California/Regis Jesuit HS)           90         Max Elkman         OLB         6-3         252         So-TR         Aurora, Colo. (California/Regis Jesuit HS)           91         Keith Reddix         CB         6-1         174         Fr-HS         Colorado Springs, Colo. (Sand Creek HS)           92         Hyrum McCarter         OLB         6-3         237         Fr-HS#         Tucson, Ariz. (Canyon Del Oro HS)           95         Colby Brewer         EDGE         6-4         233         Fr-HS#         Lynchburg, vo. (Brockwille HS)           96         Garrison Walker         DL         6-1         296 <td>85</td> <td>Elijah Brody</td> <td>WR</td> <td>6-3</td> <td>191</td> <td>Fr-HS#</td> <td>Albuquerque, N.M. (West Mesa HS)</td> <td></td>	85	Elijah Brody	WR	6-3	191	Fr-HS#	Albuquerque, N.M. (West Mesa HS)	
86         De'Jon Benton         DL         6-2         260         Sr&-TR         Pittsburg, Calif. (USC/Pittsburg HS)           87         Justin Holaday         QB/ATH         6-3         208         Jr-1VL-RS         Lemoore, Calif. (Fresno City JC/Lemoore HS)           88         Vincent Santos         TE         6-2         280         Sr*-3SQ-RS         Chula Vista, Calif. (Naval Prep/Eastlake HS)           89         Moso'oipala Tuitele         OLB         6-3         252         So-TR         Aurora, Colo. (California/Regis Jesuit HS)           90         Max Elkman         OLB         6-2         250         So-1SQ-RS         Dallas, Texas (Woodrow Wilson HS)           91         Keith Reddix         CB         6-1         174         Fr-HS         Colorado Springs, Colo. (Sand Creek HS)           92         Hyrum McCarter         OLB         6-3         237         Fr-HS#         Tucson, Ariz. (Canyon Del Oro HS)           95         Colby Brewer         EDGE         6-4         233         Fr-HS#         Lynchburg, Va. (Brookville HS)           96         Garrison Walker         DL         6-3         303         Sr&-TR         Muskagee, Okla. (Old Dominion/Hilldale HS)           99         Emery Floyd         QB         6-2         19	85	Jackson Epes	EDGE	6-3	180	Sr-&TR	Garland, Texas (Valdosta State/Austin College/Bishop Lynch HS)	eh PESS
87         Justin Holaday         QB/ATH         6-3         208         Jr-IVL-RS         Lemoore, Calif. (Fresno City JC/Lemoore HS)           88         Vincent Santos         TE         6-2         280         Sr*-3SQ-RS         Chula Vista, Calif. (Naval Prep/Eastlake HS)           88         Joe Ray Maez         DL         6-5         282         Jr-IVL-H         Rio Rancho, N.M. (Cleveland HS)           89         Moso'oipala Tuitele         OLB         6-3         252         So-TR         Aurora, Colo. (California/Regis Jesuit HS)           90         Max Elkman         OLB         6-2         250         So-1SQ-RS         Dallas, Texas (Woodrow Wilson HS)           91         Keith Reddix         CB         6-1         174         Fr-HS         Colorado Springs, Colo. (Sand Creek HS)           92         Hyrum McCarter         OLB         6-3         237         Fr-HS#         Tucson, Ariz. (Canyon Del Oro HS)           95         Colby Brewer         EDGE         6-4         233         Fr-HS#         Tucson, Ariz. (Canyon Del Oro HS)           95         Colby Brewer         EDGE         6-4         233         Fr-HS#         Tuccoa, Ga. (Auburn/Reinhardt/Stephens County HS)         Tucson Hanch Stephens County HS           96         Garrison Walker <td>86</td> <td>D'Angelo Mayes</td> <td>WR</td> <td>6-2</td> <td>172</td> <td>Fr-HS#</td> <td>Syracuse, Utah (Syracuse HS)</td> <td></td>	86	D'Angelo Mayes	WR	6-2	172	Fr-HS#	Syracuse, Utah (Syracuse HS)	
88         Vincent Santos         TE         6-2         280         Sr*-3SQ-RS         Chula Vista, Calif. (Naval Prep/Eastlake HS)           88         Joe Ray Maez         DL         6-5         282         Jr-2VL#         Rio Rancho, N.M. (Cleveland HS)           89         Moso'oipala Tuitele         OLB         6-3         252         So-TR         Aurora, Colo. (California/Regis Jesuit HS)           90         Max Elkman         OLB         6-2         250         So-1SQ-RS         Dallas, Texas (Woodrow Wilson HS)           91         Keith Reddix         CB         6-1         174         Fr-HS#         Colorado Springs, Colo. (Sand Creek HS)           92         Hyrum McCarter         OLB         6-3         237         Fr-HS#         Tucson, Ariz. (Canyon Del Oro HS)           93         Sa'Kylee Woodard         OL         6-4         296         Fr-HS#         Tucson, Ariz. (Canyon Del Oro HS)           95         Colby Brewer         EDGE         6-4         233         Fr-HS#         Tucson, Ariz. (Canyon Del Oro HS)           95         Garrison Walker         DL         6-3         303         Sr-8-TR         Muskogee, Okla. (Old Dominion/Hilldale HS)           94         Max Lantzsch         OLB         6-5         250	86	De'Jon Benton	DL	6-2	260	Sr&-TR	Pittsburg, Calif. (USC/Pittsburg HS)	
88         Joe Ray Maez         DL         6-5         282         Jr-2VL#         Rio Rancho, N.M. (Cleveland HS)           89         Moso'oipala Tuitele         OLB         6-3         252         So-TR         Aurora, Colo. (California/Regis Jesuit HS)           90         Max Elkman         OLB         6-2         250         So-15Q-RS         Dallas, Texas (Woodrow Wilson HS)           91         Keith Reddix         CB         6-1         174         Fr-HS         Colorado Springs, Colo. (Sand Creek HS)           92         Hyrum McCarter         OLB         6-3         237         Fr-HS#         Colorado Springs, Colo. (Sand Creek HS)           93         Saf Kylee Woodard         OL         6-4         296         Fr-HS#         Tucson, Ariz. (Canyon Del Oro HS)           95         Colby Brewer         EDGE         6-4         296         Fr-HS#         Tucson, Ariz. (Canyon Del Oro HS)           96         Garrison Walker         DL         6-1         296         Sr&-TR         Muskogee, Olka. (Dld Dominion/Hilldale HS)           97         Devin Brandt-Epps         DL         6-3         303         Sr&-TR         Muskogee, Olka. (Old Dominion/Hilldale HS)           98         Max Lantzsch         OLB         6-5         250	87	Justin Holaday	QB/ATH	6-3	208	Jr-1VL-RS	Lemoore, Calif. (Fresno City JC/Lemoore HS)	
89         Moso'oipala Tuitele         OLB         6-3         252         So-TR         Aurora, Colo. (California/Regis Jesuit HS)           90         Max Elkman         OLB         6-2         250         So-1SQ-RS         Dallas, Texas (Woodrow Wilson HS)           91         Keith Reddix         CB         6-1         174         Fr-HS         Colorado Springs, Colo. (Sand Creek HS)           92         Hyrum McCarter         OLB         6-3         237         Fr-HS#         San Antonio, Texas (Pieper HS)           93         Sa'Kylee Woodard         OL         6-4         296         Fr-HS#         San Antonio, Texas (Pieper HS)           95         Colby Brewer         EDGE         6-4         293         Fr-HS#         Lynchburg, Va. (Brookville HS)           96         Garrison Walker         DL         6-1         296         Sr&-TR         Muskogee, Okla. (Old Dominion/Hilldale HS)           97         Devin Brandt-Epps         DL         6-3         303         Sr-R-TR         Muskogee, Okla. (Old Dominion/Hilldale HS)           98         Max Lantzsch         OLB         6-5         250         Fr-RS-MHS         Dresden, Germany (East Carolina/Rabun Gap-Nocoochee HS)         LUNCH           99         Bryce Santana         DL <th< td=""><td>88</td><td>Vincent Santos</td><td>TE</td><td>6-2</td><td>280</td><td>Sr*-3SQ-RS</td><td>Chula Vista, Calif. (Naval Prep/Eastlake HS)</td><td></td></th<>	88	Vincent Santos	TE	6-2	280	Sr*-3SQ-RS	Chula Vista, Calif. (Naval Prep/Eastlake HS)	
90         Max Elkman         OLB         6-2         250         So-1SQ-RS         Dallas, Texas (Woodrow Wilson HS)           91         Keith Reddix         CB         6-1         174         Fr-HS         Colorado Springs, Colo. (Sand Creek HS)           92         Hyrum McCarter         OLB         6-3         237         Fr-HS#         San Antonio, Texas (Pieper HS)           93         Sa'Kylee Woodard         OL         6-4         296         Fr-HS#         Tucson, Ariz. (Canyon Del Oro HS)           95         Colby Brewer         EDGE         6-4         233         Fr-HS#         Lynchburg, Va. (Brookville HS)           96         Garrison Walker         DL         6-3         303         Fr-HS#         Lynchburg, Va. (Brookville HS)           97         Devin Brandt-Epps         DL         6-3         303         Sr&-TR         Toccoa, Ga. (Auburn/Reinhardt/Stephens County HS)           98         Max Lantzsch         OLB         6-5         250         Fr-RS-MHS         Dresden, Germany (East Carolina/Rabun Gap-Nocoochee HS)         LUNCH           99         Bryce Santana         DL         6-2         301         Sr-3VL-RS#         Los Lunas, N.M. (Los Lunas HS)           Mateo Contreras         WR         6-2         158	88	Joe Ray Maez	DL	6-5	282	Jr-2VL#	Rio Rancho, N.M. (Cleveland HS)	
91         Keith Reddix         CB         6-1         174         Fr-HS         Colorado Springs, Colo. (Sand Creek HS)           92         Hyrum McCarter         OLB         6-3         237         Fr-HS#         San Antonio, Texas (Pieper HS)           93         Sa'Kylee Woodard         OL         6-4         296         Fr-HS#         Tucson, Ariz. (Canyon Del Oro HS)           95         Colby Brewer         EDGE         6-4         233         Fr-HS#         Lynchburg, Va. (Brookville HS)           96         Garrison Walker         DL         6-1         296         Sr-R-TR         Toccoa, Ga. (Auburn/Reinhardt/Stephens County HS)           97         Devin Brandt-Epps         DL         6-3         303         Sr-R-TR         Muskogee, Okla. (Old Dominion/Hilldale HS)           98         Max Lantzsch         OLB         6-5         250         Fr-RS-MHS         Dresden, Germany (East Carolina/Rabun Gap-Nocoochee HS)         LUNCH           99         Emery Floyd         QB         6-2         194         Jr-JC#         Tampa, Fla. (College of the Canyons/Antelope Valley JC/Wharton HS)           99         Bryce Santana         DL         6-2         301         Sr-3VL-RS#         Los Lunas, N.M. (Los Lunas HS)           Mateo Contreras         WR	89	Moso'oipala Tuitele	OLB	6-3	252	So-TR	Aurora, Colo. (California/Regis Jesuit HS)	
92         Hyrum McCarter         OLB         6-3         237         Fr-HS#         San Antonio, Texas (Pieper HS)           93         Sa'Kylee Woodard         OL         6-4         296         Fr-HS#         Tucson, Ariz. (Canyon Del Oro HS)           95         Colby Brewer         EDGE         6-4         233         Fr-HS#         Lynchburg, Va. (Brookville HS)           96         Garrison Walker         DL         6-1         296         Sr&-TR         Toccoa, Ga. (Auburn/Reinhardt/Stephens County HS)           97         Devin Brandt-Epps         DL         6-3         303         Sr&-TR         Muskogee, Okla. (Old Dominion/Hilldale HS)           98         Max Lantzsch         OLB         6-5         250         FrRS-MHS         Dresden, Germany (East Carolina/Rabun Gap-Nocoochee HS)         LUNCH           99         Emery Floyd         QB         6-2         194         Jr-JC#         Tampa, Fla. (College of the Canyons/Antelope Valley JC/Wharton HS)         LUNCH           99         Bryce Santana         DL         6-2         301         Sr-3VL-RS#         Los Lunas, N.M. (Los Lunas HS)           Mateo Contreras         WR         6-2         158         Fr-HS#         Las Vegas, N.M. (Robertson HS)           Leonardo Gallegos         LB	90	Max Elkman	OLB	6-2	250	So-1SQ-RS	Dallas, Texas (Woodrow Wilson HS)	
93         Sa'Kylee Woodard         OL         6-4         296         Fr-HS#         Tucson, Ariz. (Canyon Del Oro HS)           95         Colby Brewer         EDGE         6-4         233         Fr-HS#         Lynchburg, Va. (Brookville HS)           96         Garrison Walker         DL         6-1         296         Sr&-TR         Toccoa, Ga. (Auburn/Reinhardt/Stephens County HS)           97         Devin Brandt-Epps         DL         6-3         303         Sr&-TR         Muskogee, Okla. (Old Dominion/Hilldale HS)           98         Max Lantzsch         OLB         6-5         250         FrRS-MHS         Dresden, Germany (East Carolina/Rabun Gap-Nocoochee HS)         LUNCH           99         Emery Floyd         QB         6-2         194         Jr-JC#         Tampa, Fla. (College of the Canyons/Antelope Valley JC/Wharton HS)         LUNCH           99         Bryce Santana         DL         6-2         301         Sr-3VL-RS#         Los Lunas, N.M. (Los Lunas HS)           Mateo Contreras         WR         6-2         158         Fr-HS#         Las Vegas, N.M. (Robertson HS)           Leonardo Gallegos         LB         5-9         192         Jr-1SQ-RS         Albuquerque, N.M. (Atrisco Heritage HS)           Javier Marquez         OL	91	Keith Reddix	CB	6-1	174	Fr-HS	Colorado Springs, Colo. (Sand Creek HS)	
95         Colby Brewer         EDGE         6-4         233         Fr-HS#         Lynchburg, va. (Brookville HS)           96         Garrison Walker         DL         6-1         296         Sr8-TR         Toccoa, Ga. (Auburn/Reinhardt/Stephens County HS)           97         Devin Brandt-Epps         DL         6-3         303         Sr8-TR         Muskogee, Okla. (Old Dominion/Hilldale HS)           98         Max Lantzsch         OLB         6-5         250         FrRS-MHS         Dresden, Germany (East Carolina/Rabun Gap-Nocoochee HS)         LUNCH           99         Emery Floyd         QB         6-2         194         JrJC#         Tampa, Fla. (College of the Canyons/Antelope Valley JC/Wharton HS)         LUNCH           99         Bryce Santana         DL         6-2         301         Sr-3VL-RS#         Los Lunas, N.M. (Los Lunas HS)           Mateo Contreras         WR         6-2         158         FrHS#         Las Vegas, N.M. (Robertson HS)           Leonardo Gallegos         LB         5-9         192         Jr1SQ-RS         Albuquerque, N.M. (Atrisco Heritage HS)           Javier Marquez         OL         6-5         280         FrHS#         Albuquerque, N.M. (West Mesa HS)           Adrian Melesio         K         5-10 <t< td=""><td>92</td><td>Hyrum McCarter</td><td>OLB</td><td>6-3</td><td>237</td><td>Fr-HS#</td><td>San Antonio, Texas (Pieper HS)</td><td></td></t<>	92	Hyrum McCarter	OLB	6-3	237	Fr-HS#	San Antonio, Texas (Pieper HS)	
96         Garrison Walker         DL         6-1         296         Sr & TR         Toccoa, Ga. (Auburn/Reinhardt/Stephens County HS)           97         Devin Brandt-Epps         DL         6-3         303         Sr & TR         Muskogee, Okla. (Old Dominion/Hilldale HS)           98         Max Lantzsch         OLB         6-5         250         FrRS-MHS         Dresden, Germany (East Carolina/Rabun Gap-Nocoochee HS)         LUNCH           99         Emery Floyd         QB         6-2         194         JrJC#         Tampa, Fla. (College of the Canyons/Antelope Valley JC/Wharton HS)           99         Bryce Santana         DL         6-2         301         Sr-3VL-RS#         Los Lunas, N.M. (Los Lunas HS)           Mateo Contreras         WR         6-2         158         FrHS#         Las Vegas, N.M. (Robertson HS)           Tavien Ford         OL         6-3         300         Sr-2VL         Charlotte, N.C. (Georgia Military College/Olympic HS)           Leonardo Gallegos         LB         6-3         217         Jr1SQ-RS         Albuquerque, N.M. (Atrisco Heritage HS)           Javier Marquez         OL         6-5         280         FrHS#         Albuquerque, N.M. (West Mesa HS)           Adrian Melesio         K         5-10         200 <t< td=""><td>93</td><td>Sa'Kylee Woodard</td><td>OL</td><td>6-4</td><td>296</td><td>Fr-HS#</td><td>Tucson, Ariz. (Canyon Del Oro HS)</td><td></td></t<>	93	Sa'Kylee Woodard	OL	6-4	296	Fr-HS#	Tucson, Ariz. (Canyon Del Oro HS)	
97         Devin Brandt-Epps         DL         6-3         303         Sr&-TR         Muskagee, Okla. (Old Dominion/Hilldale HS)           98         Max Lantzsch         OLB         6-5         250         FrRS-MHS         Dresden, Germany (East Carolina/Rabun Gap-Nocoochee HS)         LUNCH           99         Emery Floyd         QB         6-2         194         Jr-JC#         Tampa, Fla. (College of the Canyons/Antelope Valley JC/Wharton HS)         LUNCH           99         Bryce Santana         DL         6-2         301         Sr-3VL-R5#         Los Lunas, N.M. (Los Lunas HS)           Mateo Contreras         WR         6-2         158         Fr-H5#         Las Vegas, N.M. (Robertson HS)           Tavien Ford         OL         6-3         300         Sr-2VL         Charlotte, N.C. (Georgia Military College/Olympic HS)           Leonardo Gallegos         LB         5-9         192         Jr-1SQ-RS         Albuquerque, N.M. (Atrisco Heritage HS)           Javier Marquez         OL         6-5         280         Fr-HS#         Albuquerque, N.M. (West Mesa HS)           Adrian Melesio         K         5-10         200         Jr-JC         Patterson, Calif. (Delta JC/Modesto JC/Patterson HS)         muh leh SEE yo	95	Colby Brewer	EDGE	6-4	233	Fr-HS#	Lynchburg, Va. (Brookville HS)	
98         Max Lantzsch         OLB         6-5         250         FrRS-MHS         Dresden, Germany (East Carolina/Rabun Gap-Nocoochee HS)         LUNCH           99         Emery Floyd         QB         6-2         194         JrJC#         Tampa, Fla. (College of the Canyons/Antelope Valley JC/Wharton HS)           99         Bryce Santana         DL         6-2         301         Sr3VL-RS#         Los Lunas, N.M. (Los Lunas HS)           Mateo Contreras         WR         6-2         158         FrHS#         Las Vegas, N.M. (Robertson HS)           Tavien Ford         OL         6-3         300         Sr2VL         Charlotte, N.C. (Georgia Military College/Olympic HS)           Leonardo Gallegos         LB         5-9         192         Jr1SQ-RS         Albuquerque, N.M. (Atrisco Heritage HS)           Javier Marquez         OL         6-3         217         Jr1VL-1SQ-RS         Albuquerque, N.M. (West Mesa HS)           Adrian Melesio         K         5-10         200         JrJVC         Patterson, Calif. (Delta JC/Modesto JC/Patterson HS)         muh leh SEE yo	96	Garrison Walker	DL	6-1	296	Sr&-TR	Toccoa, Ga. (Auburn/Reinhardt/Stephens County HS)	
99         Emery Floyd         QB         6-2         194         Jr-JC#         Tampa, Fla. (College of the Canyons/Antelope Valley JC/Wharton HS)           99         Bryce Santana         DL         6-2         301         Sr-3VL-RS#         Los Lunas, N.M. (Los Lunas HS)           Mateo Contreras         WR         6-2         158         Fr-HS#         Las Vegas, N.M. (Robertson HS)           Tavien Ford         OL         6-3         300         Sr-2VL         Charlotte, N.C. (Georgia Military College/Olympic HS)           Leonardo Gallegos         LB         5-9         192         Jr-1SQ-RS         Albuquerque, N.M. (Atrisco Heritage HS)           Ja'Shon Lowery         OLB         6-3         217         Jr-1VL-1SQ-RS         Albuquerque, N.M. (La Cueva HS)         JAY shaun           Javier Marquez         OL         6-5         280         Fr-HS#         Albuquerque, N.M. (West Mesa HS)           Adrian Melesio         K         5-10         200         Jr-JC         Patterson, Calif. (Delta JC/Modesto JC/Patterson HS)         muh leh SEE yo	97	Devin Brandt-Epps	DL	6-3	303	Sr&-TR	Muskogee, Okla. (Old Dominion/Hilldale HS)	
99         Bryce Santana         DL         6-2         301         Sr-3VL-RS#         Los Lunas, N.M. (Los Lunas HS)           Mateo Contreras         WR         6-2         158         Fr-HS#         Las Vegas, N.M. (Robertson HS)           Tavien Ford         OL         6-3         300         Sr-2VL         Charlotte, N.C. (Georgia Military College/Olympic HS)           Leonardo Gallegos         LB         5-9         192         Jr-1SQ-RS         Albuquerque, N.M. (Atrisco Heritage HS)           Ja'Shon Lowery         OLB         6-3         217         Jr-1VL-1SQ-RS         Albuquerque, N.M. (La Cueva HS)         JAY shaun           Javier Marquez         OL         6-5         280         Fr-HS#         Albuquerque, N.M. (West Mesa HS)           Adrian Melesio         K         5-10         200         Jr-JC         Patterson, Calif. (Delta JC/Modesto JC/Patterson HS)         muh leh SEE yo	98	Max Lantzsch	OLB	6-5	250	FrRS-MHS	Dresden, Germany (East Carolina/Rabun Gap-Nocoochee HS)	LUNCH
Mateo Contreras         WR         6-2         158         Fr-HS#         Las Vegas, N.M. (Robertson HS)           Tavien Ford         OL         6-3         300         Sr-2VL         Charlotte, N.C. (Georgia Military College/Olympic HS)           Leonardo Gallegos         LB         5-9         192         Jr-1SQ-RS         Albuquerque, N.M. (Atrisco Heritage HS)           Ja'Shon Lowery         OLB         6-3         217         Jr-1VL-1SQ-RS         Albuquerque, N.M. (La Cueva HS)         JAY shaun           Javier Marquez         OL         6-5         280         Fr-HS#         Albuquerque, N.M. (West Mesa HS)           Adrian Melesio         K         5-10         200         Jr-JC         Patterson, Calif. (Delta JC/Modesto JC/Patterson HS)         muh leh SEE yo	99	Emery Floyd	QB	6-2	194	Jr-JC#	Tampa, Fla. (College of the Canyons/Antelope Valley JC/Wharton HS)	
Tavien Ford OL 6-3 300 Sr-2VL Charlotte, N.C. (Georgia Military College/Olympic HS) Leonardo Gallegos LB 5-9 192 Jr-1SQ-RS Albuquerque, N.M. (Atrisco Heritage HS) Ja'Shon Lowery OLB 6-3 217 Jr-1VL-1SQ-RS Albuquerque, N.M. (La Cueva HS) JAY shaun Javier Marquez OL 6-5 280 Fr-HS# Albuquerque, N.M. (West Mesa HS) Adrian Melesio K 5-10 200 Jr-JC Patterson, Calif. (Delta JC/Modesto JC/Patterson HS) muh leh SEE yo	99	Bryce Santana	DL	6-2	301	Sr-3VL-RS#	Los Lunas, N.M. (Los Lunas HS)	
Leonardo Gallegos LB 5-9 192 Jr-1SQ-RS Albuquerque, N.M. (Atrisco Heritage HS)  Ja'Shon Lowery OLB 6-3 217 Jr-1VL-1SQ-RS Albuquerque, N.M. (La Cueva HS) JAY shaun  Javier Marquez OL 6-5 280 Fr-HS# Albuquerque, N.M. (West Mesa HS)  Adrian Melesio K 5-10 200 Jr-JC Patterson, Calif. (Delta JC/Modesto JC/Patterson HS) muh leh SEE yo		Mateo Contreras	WR	6-2	158	Fr-HS#	Las Vegas, N.M. (Robertson HS)	
Ja'Shon Lowery         OLB         6-3         217         Jr-1VL-1SQ-RS         Albuquerque, N.M. (La Cueva HS)         JAY shaun           Javier Marquez         OL         6-5         280         Fr-HS#         Albuquerque, N.M. (West Mesa HS)         Adrian Melesio         K         5-10         200         Jr-JC         Patterson, Calif. (Delta JC/Modesto JC/Patterson HS)         muh leh SEE yo		Tavien Ford	OL	6-3	300	Sr-2VL	Charlotte, N.C. (Georgia Military College/Olympic HS)	
Javier Marquez     OL     6-5     280     Fr-HS#     Albuquerque, N.M. (West Mesa HS)       Adrian Melesio     K     5-10     200     Jr-JC     Patterson, Calif. (Delta JC/Modesto JC/Patterson HS)     muh leh SEE yo		Leonardo Gallegos	LB	5-9	192	Jr-1SQ-RS	Albuquerque, N.M. (Atrisco Heritage HS)	
Adrian Melesio K 5-10 200 Jr-JC Patterson, Calif. (Delta JC/Modesto JC/Patterson HS) muh leh SEE yo		Ja'Shon Lowery	OLB	6-3	217	Jr-1VL-1SQ-RS	Albuquerque, N.M. (La Cueva HS)	JAY shaun
		Javier Marquez	OL	6-5	280	Fr-HS#	Albuquerque, N.M. (West Mesa HS)	
Nico Rivera OL 6-2 275 Fr-HS# Long Beach, Calif. (St. Anthony HS)		Adrian Melesio	K	5-10	200	Jr-JC	Patterson, Calif. (Delta JC/Modesto JC/Patterson HS)	muh leh SEE yo
		Nico Rivera	OL	6-2	275	Fr-HS#	Long Beach, Calif. (St. Anthony HS)	

#denotes has a redshirt year available (NOTE: some players could redshirt if they have redshirted the 2020 COVID season)

**Coaching Staff** 

Head Coach: Bronco Mendenhall
Offensive Coordinator/QBs: Jason Beck
Defensive Coordinator: Nick Howell
Special Teams Coordinator/LBs: Shane Hunter

Offensive Line: Famika Anae Running Backs: Kirk Garner Tight Ends: Matt Johns Edges: Jan Jorgensen Cornerbacks: Charles Mack Wide Receivers: Micah Simon Defensive Line: Donte Wilkins

Analysts: Koy Detmer, Jr. (Offense), Austin Gatewood (Defense), Brett Arkelian (Special Teams)

Graduate Assistants: Josh Clifford (Offense), Tre'Vour Wallace-Simms (Offense), De'Vante Cross (Defense), Nick Grant (Defense)

**Director of Operations:** Joe Spaziani **Administrative Assistant:** Summer Tujague

**Chief of Staff/Director of Player Personnel:** Pat Hickman

Director of Scouting: Evan Butts

Director of Athletic Performance: Nate Pototschnik

Asst. Director of Athletic Performance: Logan Ruiz-Jones, Richard Burney

Athletic Performance Graduate Assistants: David Flores Assoc. A.D. for Health and Performance: Bob Waller Assoc. Athletic Trainer (Head Football): Geoff Zonn Asst. Football Trainers: Nolan Hardiman, Grant Smith

**Equipment Director:** Ashley Nowak **Video Coordinator:** Patrick Martin

Asst. Video Coordinator: Zach Dillard, Aaron Marlowe

Interim VP/Athletic Director: Dave Williams

Associate Athletics Director/Communications (Primary Contact): Frank Mercogliano

Director of Communications (Secondary Contact): Allison Weiss

Players with numbers 103, players without numbers 7

# **2024 Audio Pronunciation Guide**

golobos.com/2024FBPronunciationGuide

or scan the code below



<sup>\*</sup>denotes has a super senior year available due to the COVID 2020 season &denotes utilizing his super senior season due to the COVID 2020 season





Alabama (1)	
Richard Pierce	Hueytowr

Arizona (6)	
Javen Jacobs	Chandler
Shawn Miller	Chandler
Noa Pola-Gates	Gilbert
Devon Dampier	Phoenix
Griffin Schureman	Queen Creek
Sa'Kylee Woodard	Tucson

#### California (24)

California (24)	
Noah Avinger	Cerritos
Jacob Webb	Chino
Vincent Santos	
Okiki Olorunfunmi	Clovis
Niko Bohler	Concord
Dominick Tatum	Culver City
Skylar Cook	El Centro
Drew Speech	Hollister
Victor Villafuerte	Hollister
Dereck Moore	Irvine
Xavier Van	La Mesa
Justin Holaday	
Aaron Smith	
Matthew Toilolo	Long Beach
Everett Hunter	Modesto
Aaron Rodriguez	Newhall
Eli Sanders	Oceanside
Avery Burt	
Baraka Beckett	Pacific Palisades
Adrian Melesio	
De'jon Benton	Pittsburg
Dimirti Johnson	Rohnert Park
Mihalis Santorineos	
Kyler Drake	San Bernardino
Hunter Wiggins	San Diego

#### Connecticut (1) James Laubstein ...... Bethany

Colorado (3)	
Travis Gray	Aurora
Moso Tuitele	Aurora
Keith Reddix	Colorado Springs

Delaw	are (1)		
Bobby	Arnold	III	Newark

# Florida (4)

Christian Ellis	Jacksonville
Elvin Harris	Miami
Jahvante Royal	Miramar
Emery Floyd	Tampa

#### Georgia (3) Bryson Taylor..

Illinois (2)	
Devon Costello	Braidwood
Antoineo Harris, Jr	Chicago

Garrison Walker...... Toccoa

Louisiana (1)	
Ishmael Burdine	Siddel

# Michigan (1)

Luke Drzewiecki	Shelby Township
Minnesota (2)	

# Terrell Davis

Terrell Davis	Minneapolis
Kader Diop	Minneapolis

#### Nevada (1) Gabriel Lopez. ...... Las Vegas

## New Mexico (25)

Elijali brouy	Albuquerque
Ryan Cook	Albuquerque
Leonardo Gallegos	Albuquerque
Hunter Haemker	Albuquerque
Ja'Shon Lowery	Albuquerque
Javier Marquez	Albuquerque
Landon Williams	Albuquerque
D'Sean Martinez	Hernandez
Mathew Lashley	Las Cruces
John Sierra	Las Cruces
Mateo Contreras	Las Vegas
Charles Steinkamp	Los Alamos
Melaki Gutierrez	Los Alamos

Tyler Kiehne	Los Lunas
Bryce Santana	Los Lunas
Isaiah Chavez	Rio Rancho
Lucas Lucero	Rio Rancho
Joe Ray Maez	Rio Rancho
Jaylen Morgan	Rio Rancho
David Murphy	Rio Rancho
Josh Perry	Rio Rancho
Nic Trujillo	Rio Rancho
Evan Wysong	Rio Rancho
Luke Wysong	Rio Rancho

#### New Jersey (1)

Tirek Austin-Cave	. Pennsau	ken

#### New York (1) Brendan Durkin ...... Goshen

North Carolina (1)	
Taylor Ford	Charlotte

## Oklahoma (2)

Devin Brandt-Eppsivius	kogee
Cam Watts	Tulsa

# South Dakota (1)

Randolph Kpai	Sioux Falls

#### Texas (18) Tavian Combs.

Tavian Combs	Amarillo
MacKenzie Agnello	Copperas Cove
Max Elkman	Dallas
Jackson Epes	Dallas
Andrew Henry	Dallas
Isaiah Sillemon	Dallas
Jayden Wilson	El Paso
Trace Bruckler	Frisco
Wallace Unamba	Garland
Caleb Medford	Henderson
Tevin Shaw	Houston
Juwuan Singletary	Houston
Jer'Marques Bailey	
James Bailey	
Laiuan Owens	Kallar

Hyrum McCarter.....San Antonio

Nico RiveraSan Antonic	)
------------------------	---

## Utah (3)

Dante Bond	Millville
Blake Tabaracci	Park City
D'Angelo Mayes	Syracuse

# Virginia (3)

Colby brewer	LYIICIIDUI E
Nigel Williams	Richmond
Na'Quari Rogers	.Virginia Beach

#### Wyoming (1) Hyrum Hatch

Hyrum		Buffalo

#### Canada (1) Pierre Kemeni, Jr.....Milton, Ontario

#### France (1) Malik Aliane

	•	 	
Germany (2	1)		

.....Dresden

## Max Lantzsch.

#### Japan (1) ..... Mitaka-City Rei Iwai...

# Mexico (1)

#### Michael Buckley ......Cabo San Lucas

#### Switzerland (1)

Magnus Geers	Zurich

Albuquorquo



# **2024 Primary Two-Deep**

# **OFFENSE**

Pos.	# Player	Ht.	Wt.	ClEx.
QB	4 Devon Dampier	5-10	198	So-1VL#
	16 Isaiah Chavez	6-0	208	Sr*-2SQ-1VL-RS
-OR-	13 James Laubstein	6-4	205	Jr-JC
-OR-	99 Emery Floyd	6-2	194	Jr-JC#
LT	52 Lajuan Owens	6-5	335	Fr-TR
	70 Elvin Harris	6-7	314	Fr-TR
<u>LG</u>	56 Baraka Beckett	6-4	340	Sr&-TR
	65 Matthew Toilolo	6-2	312	Fr-RS
C	66 McKenzie Agnello	6-4	314	Jr-TR
	51 Malik Alaine	6-1	330	So-JC
RG	78 Richard Pearce	6-2	320	Jr-TR
	53 James Bailey	6-3	315	So-TR
RT	76 Wallace Unamba	6-4	330	Jr-TR
	70 Elvin Harris	6-7	314	Fr-TR
WR-X	12 Caleb Medford	6-1	198	Jr-1VL
<u>-OR-</u>	7 Nic Trujillo	6-1	176	Fr-RS
WR-Y	15 Luke Wysong	5-10	184	Jr-2VL-RS
	21 Javen Jacobs	5-9	190	So-TR
WR-Z	18 Ryan Davis	5-11	176	Sr&-TR
	14 Shawn Miller	6-2	194	So-TR
TE	5 Trace Bruckler	6-3	244	Sr-3VL-RS
	38 Isaiah Sillemon	6-1	303	Jr-2VL-RS
RB	6 Eli Sanders	5-11	194	Jr-TR
-OR-	28 Na'Quari Rogers	5-11	209	Jr-TR#
-OR-	21 Javen Jacobs	5-9	190	So-TR

# SPECIAL TEAMS

Pos.	#	Player	Ht.	Wt.	ClEx.
PK	26	Luke Drzewiecki	6-0	181	Jr-2VL#
	35	Charles Steinkamp	6-5	205	So-1SQ-RS
КО	26	Luke Drzewiecki	6-0	181	Jr-2VL#
	35	Charles Steinkamp	6-5	205	So-1SQ-RS
P	10	Aaron Rodriguez	5-11	195	Sr&-3VL
	35	Charles Steinkamp	6-5	205	So-1SQ-RS
LS	25	Hyrum Hatch	6-0	196	Fr-JC
	30	Brendan Durkin	6-1	206	So-1VL
Н	87	Justin Holaday	6-3	208	Jr-1VL-RS
	10	Aaron Rodriguez	5-11	195	Sr&-3VL
KR	15	Luke Wysong	5-10	184	Jr-2VL-RS
	21	Javen Jacobs	5-9	190	So-TR
	6	Eli Sanders	5-11	194	Jr-TR
PR	21	Javen Jacobs	5-9	190	So-TR
	15	Luke Wysong	5-10	184	Jr-2VL-RS

# **DEFENSE**

Pos.	#	Player	Ht.	Wt.	ClEx.
WILL	9	Gabe Lopez	6-2	236	Sr*-1VL
-OR-	55	Antoineo Harris, Jr.	6-3	253	Sr*-TR
DT	45	Kyler Drake	6-3	285	Sr-3VL-RS
	7	Tyler Kiehne	6-3	276	Jr-2VL
NT	97	Devin Brandt-Epps	6-3	303	Sr&-TR
	99	Bryce Santana	6-2	301	Sr-3VL-RS
END	89	Moso'oipala Tuitele	6-3	252	So-TR
	17	Okiki Olorunfunmi	6-6	252	Sr&-TR
MIKE	22	Dimitri Johnson	6-1	233	Sr-1VL#
-OR-	24	Jayden Wilson	6-1	218	So-1VL
BUCK	33	Randolph Kpai	6-3	221	Jr-TS
	36	Hunter Wiggins	6-0	197	So-1VL
FCB	2	Noa Pola-Gates	6-0	183	Sr&-1VL
	18	Cam Watts	5-10	190	Sr*-TR
FS	8	Christian Ellis	6-0	202	Jr-2VL#
	20	Dereck Moore	6-3	205	So-1VL#
BS	1	Noah Avinger	6-0	186	Jr-TR
	3	David Murphy	5-10	193	So-1VL-RS
-OR-	39	Dominic Tatum	6-3	201	Sr&-TR
BCB	13	Bryson Taylor	6-0	175	Jr-2VL#
	77	Ishmael Az-Zahir	6-2	190	Sr&-TR
NICK	28	Nigel Williams	5-11	196	Jr-TR
-OR-	0	Bobby Arnold III	5-9	179	So-JC
	20	Dereck Moore	6-3	205	So-1VL#

**BOLD** denotes starter

#denotes has redshirt available

&denotes using super senior season

<sup>\*</sup>denotes has a super season year available



## **Roster Breakdown**

#### **LETTERWINNERS RETURNING (32)**

Offense (11): QB (1) Devon Dampier\* RB (1) Andrew Henry\* WR (2) Ryan Davis\*, Caleb Medford\* TE (3) Trace Bruckler\*\*, Magnus Geers\*, Everett Hunter\* OL (4) Jer'Marques Bailey\*\*, Tavien Ford\*\*, Travis Gray\*, Isaiah Sillemon\*

Defense (18): DL (4) Kyler Drake\*\*\*, Tyler Kiehne\*,\* Joe Ray Maez\*\*, Bryce Santana\*\*\* OLB (3) Gabe Lopez\*, JaShon Lowery\*, Landon Williams\* LB (3) Dimitri Johnson\*, Mihalis Santorineos\*, Jayden Wilson\* CB (1) Bryson Taylor\* S (7) Tavian Combs\*\*\*, Christian Ellis\*\*, Dereck Moore\*, David Murphy\*, Nep Del Catas\* Associates (1) Lives Wilson\*, in 18 Noa Pola-Gates\*, Aaron Smith\*, Hunter Wiggins\*

Specialists (3): K (1) Luke Drzewiecki\*; LS (1) Brendan Durkin\*; P (1) Aaron Rodriguez

STARTERS RETURNING (11)
Offense (2): WR Caleb Medford. TE Trace Bruckler

Defense (6): DL Tyler Kiehne, DL James Drake, DL Gabe Lopez, LB Dimitri Johnson S Dereck Moore, S Christian Ellis

Specialists (3): P Aaron Rodriguez, PK Luke Drzewiecki, LS Brendan Durkin

STARTERS LOST (14)
Offense (9): QB Dylan Hopkins, RB Jacory Croskey-Merritt, WR
Andrew Erickson, WR DJ Washington, OL JC Davis, OL Taurrian 'Teedo" Stafford, OL CJ James, OL Shancco "Ise" Matautia, OL

Defense (5): LB Syaire Riley, MLB Alec Marenco, CB Donte Martin, CB Zach Morris, S Jermarius Lewis

Specialists (0): None

REDSHIRTS/SQUAD MEMBERS RETURNING (19)

Offense (12): QB (2) Isaiah Chavez\*\*, Justin Holaday\* RB (2) Ray Iwai, Jaylen Morgan WR (5) Michael Buckley, Nic Trujillo, Xavier Van, Luke Wysong\*\*, Evan Wysong TE (0) None OL (3) Vincent Santos, Matthew Toilolo, Jacob Webb

Defense (6): DL (0) None OLB (2) Max Elkman, Max Lantzsch LB (3) Leo Gallegos, *Hunter Haemker\**, Lucas Lucero CB (0) None (1) Skylar Cook

Specialists (1): K-P (1) Charles Steinkamp

#### **INCOMING FRESHMEN (17)**

Offense (8): QB (0) None RB (1) Josh Perry WR (4) Elijah Brody, Mateo Contreras, Terrell Davis, D'Angelo Mayes TE (0) None OL (3) Javier Marquez, Nico Rivera, Sa'Kylee Woodard

Defense (9): DL (0) None ENDS (3) Colby Brewer, Hyrum Mc-Carter, John Sierra LB (1) Blake Tabaracci CB (4) Devin Costello, Melaki Gutierrez, D'Sean Martinez, Keith Reddix S (1) Matthew

Specialists (0): K (0) None

#### **INCOMING TRANSFERS (42)**

Offense (21): QB (3) Ryan Cook (South Dakota School of Mines), Emery Floyd (College of the Canyons), James Laubstein (Sussex County) RB (4) Javen Jacobs (Arizona State), Sol-Jay Maiava-Peters (BYU), Na'Quari Rodgers (Campbell), Eli Sanders (Iowa State) WR (2) Kader Diop (San Diego Mesa), Shawn Miller (Illinois) TE (1) Jackson Epes (Valdosta State) OL (11) McKenzie Agnello (Texas A&M-Commerce), Malik Alaine (NMMI), James Bailey (Texas A&M), Baraka Beckett (Campbell), Elvin Harris (Campbell), Lajuan Owens (Tulane), Richard Pearce (East Carolina), Griffin Schureman (Arizona State), Tevin Shaw (Houston), Jawaun Singletary (Grambling State), Wallace Unamba (FAU)

**Defense (19): DL (3)** De'jon Benton (USC), Devin Brandt-Epps (Old Dominion), Garrison Walker (Auburn) **ENDS (3)** Antoineo Harris, Jr. (Indiana State) Okiki Olorunfunmi (Weber State), Moso Tuitele (California) LB (3) Tirek Austin-Cave (West Virginia), Niko Bohler (Diablo Valley); Randolph Kpai (Nebraska) CB (7) Noah Avinger (San Diego State), Ishmael Az-Zahir (TCU), Pierre Kemeni, Avinger (sail Dieg State), Similael Azzalii (Tos), Pielle Keinler Jr. (Garden City), Jahvante Royal (Pittsburgh), Drew Speech (Monterrey Peninsula), Cam Watts (Texas Tech), Nigel Williams (Northwestern) **S (3)** Bobby Arnold III (Dodge City), Dominic Tatum (Washington State), Victor Villafuerte (Monterey Peninsula)

Specialists (2): LS (1) Hyrum Hatch (Snow College) K (1) Adrian Melesio (Delta JC)

\*denotes number of letters won. italics denotes redshirt/squad member but has played in a game

## **The Opening List**

Look, 1916 and 1960 sound alike, so when Steve Kirkland mentioned on Saturday at the start of the fourth quarter that with one more touchdown UNM would have its first back-to-back 50-point games since 1916, well, you can understand how that got misheard, but lo and behold ... 1916 it was. Yes, back when the state of New Mexico wasn't old enough to go to kindergarten yet (the state became a state in 1912), the Lobos three times in a row broke the 50-point mark.

The first game in that streak was UNM's highest scoring game ever, a 108-0 pasting of Northern Arizona. The second game was a 51-0 win over the Albuquerque Indian School. Yes, that was a real thing that happened. A lot. From 1893 to 1922, the Lobos played the Albuquerque Indian School 19 times, and after starting off 1-3-1 against them, New Mexico thankfully won 12 of the final 13 meetings.

Now if you are thinking "what was the Albuquerque Indian School", it was a Native American boarding school located off of 12th and Indian School road, and it was still in business as late as 1976, opening in 1882. One building still remains of the Albuquerque Indian School and that is the Employee's New Dormitory and Club and it is on the national register of historic places. Also some of the final scores of early games were 11-7, 11-0, 10-4, 4-0 and 0-0. So that's fun.

Also, things that didn't exist in 1916 were sliced bread (1922), the U.S. involvement in World War I (1917) and hamburger buns (1917), which makes the fact that Saturday's post game meal of hamburgers is really ironic.

The third win in that streak was a 55-0 win over New Mexico State. Those three consecutive 50-point games are the only time before this week that UNM had ever put up half-a-hundo (or 50 burger if you prefer) in back-to-back games in school history.

The 52 points pushed UNM's total scoring average for the season to 35.33 points per game. The Lobos throughout their history have only averaged 30.0 points per game nine times in 125 seasons. The 35.33 right now would be second all-time in school history, behind only the 2016 bowl-winning team that went 9-4 and averaged 36.69 points per game (but never did score 50 in back-to-back games).

UNM's high-flying, high-scoring offense, and where this year's version stacks in the grand scheme of Lobo Football history, is the subject of an Opening List that keeps the scoreboard operators on high alert.

#### HIGHEST PER GAME AVERAGE (Season)

Avg.	Games	Points	Year
36.69	13	477	2016
35.33	6	212	2024
34.00	11	374	1982
33.42	12	401	1994
32.75	12	393	2013
32.50	12	390	1997
31.00	11	341	1971
30.45	11	335	1993
30.09	11	331	1996
30.07	13	391	2003
29.92	13	389	2015
	36.69 35.33 34.00 33.42 32.75 32.50 31.00 30.45 30.09 30.07	36.69 13 35.33 6 34.00 11 33.42 12 32.75 12 32.50 12 31.00 11 30.45 11 30.09 11 30.07 13	36.69     13     477       35.33     6     212       34.00     11     374       33.42     12     401       32.75     12     393       32.50     12     390       31.00     11     341       30.45     11     335       30.09     11     331       30.07     13     391

#### **Downright Offensive**

So a 17-play drive for Air Force, a punt return touchdown for the Lobos ... little things like that meant that UNM ran just 58 offensive plays (two of which were kneel downs).

So, when UNM gained "just" 434 yards (UNM's second-lowest total of the year), it was pretty easily explained as UNM two lowest totals came in games with just nine possessions and just 10 possessions.

That said, something amazing happened in the game

with Air Force that frankly, I don't know has ever happened. In the game, in the second half there

were 12 total possessions, six for Air Force, and six for New Mexico. Every single possession, all six for Air Force and all six for UNM, started in Air Force territory

It's true. Air Force started at the 25 four times after touchbacks, once at the 33 after a kickoff and once at the 27 after UNM turned the ball over on downs. The Lobos started its six drives in Air Force territory on a turnover on downs (AF 33), a fumble (AF 49), another turnover on downs (AF 44), and then three times after failed onside kicks (AF 43, 49 and 43).

Despite all of that, UNM's 434 yards was enough that the Lobos only saw it's average for the year drop less than four yards, down to 456.7 yards per game. That total right now would be fifth all-time at UNM, just 0.1 yards per game behind the 2016 team.

While four of the top 11 offenses in UNM history happened in consecutive seasons (1993, 1994, 1995 and 1996), what makes UNM's offense all the more impressive (a word I loathe but I'm dealing with it) is it's being done with all new running backs (Eli Sanders, Javen Jacobs, Na'Quari Rogers and Sol-Jay Maiava-Peters), two receivers that played four games and redshirted in 2023 (Nic Trujillo and Luke Wysong) and a quarterback with all of one career start in Devon Dampier.

	NEW MEXICO STAT COMPARISON
UNM	USU
35.3	Points Per Game For25.0
42.7	Points Per Game Against
145	First Downs
208	Rushing Attempts190
1252	
6.0	Average Per Rush5.1
208.7	Average Per Game162.3
17	Rushing TDs7
124-212-6	Passing (Comp-Att-Int)151-242-10
58.4	
1488	Passing Yards1817
248.0	Average Per Game302.8
7	TD Passes
2740	
6.5	Avg. Per Play
456.7	
7-2	Fumbles-Lost7-2
0.00	Turnover margin/game1.33
18-38.1	Punts-Net Avg30-39.3
31/73 (42%	6)Third Down Conversion33-91 (36%)
6/10 (60%)	Fourth Down Conversion8-16 (50%)
	Average time of possession26:30
8-30	





# **Lobos in the NCAA (2024)**

Stat	Rank	<u>Value</u>
Total Offense	26	456.7
Rushing Offense	22	208.7
Passing Offense	48	248.0
Team Passing Efficiency	106	122.68
Scoring Offense	25	35.3
Total Defense	131	498.3
Rushing Defense	131	256.3
Passing Yards Allowed	99	242.0
Team Passing Efficiency Defense	128	165.13
Scoring Defense	130	42.7
Turnover Margin	T-68	0.00
3rd Down Conversion Pct	T-51	0.425
4th Down Conversion Pct	T-52	0.600
3rd Down Conversion Pct Defense	127	0.480
4th Down Conversion Pct Defense	T-98	0.615
Red Zone Offense	23	0.926
Red Zone Defense	124	0.960
Net Punting	88	38.11
Punt Returns	4	19.75
Kickoff Returns	T-50	21.17
First Downs Offense	17	145
First Downs Defense	128	146
Fewest Penalties Per Game	133	10.50
Fewest Penalty Yards Per Game	132	90.83
Time of Possession	74	29:47
View Complete Ranking Summary (	133 teams ranked)	

## **Pre-Season Honors**

#### Trace Bruckler - TE

Preseason All-Mountain West Athlon (4th team)

#### Tavian Combs - S

Preseason All-Mountain West Athlon (4th team)
Preseason All-Mountain West Phil Steele (4th team)

#### Kyler Drake - DL

Preseason All-Mountain West Phil Steele (3rd team) Preseason All-Mountain West Athlon (4th team)

#### <u>Dimitri Johnson - LB</u>

Preseason All-Mountain West Athlon (4th team)

#### Andrew Henry - RB

Preseason All-Mountain West Athlon (4th team)

#### <u>Tyler Kiehne - NT</u>

Preseason All-Mountain West Phil Steele (4th team)

#### Caleb Medford - WR

Preseason All-Mountain West Athlon (4th team) Wuerffel Trophy Watch List Earl Campbell Tyler Rose Watch List

#### <u>Aaron Rodriguez - P</u>

Ray Guy Watch List

Mountain West Special Teams Player of the Week (September 30)

#### Isaiah Sillemon - OL

Preseason All-Mountain West Athlon (4th team)

#### Luke Wysong - WR/KR

Paul Hornung Watch List

Comeback Player of the Year Watch List

Best Total Offense Teams (Based on Yards Per Game)						
Pl.	Year	Games	Yards	Avg.		
1.	1994	12	5,664	472.0		
2.	1985	11	5,165	469.5		
3.	1971	11	5,148	468.0		
4.	2016	13	5,939	456.8		
5.	2024	5	2,306	456.7		
6.	1986	12	5,269	439.1		
7.	1982	11	4,822	438.4		
8.	1996	11	4,793	435.7		
9.	2013	12	5,062	421.8		
10.	1995	11	4,603	418.5		
11.	1993	11	4,541	412.8		

# The Gospel According to

For big time music fans, The Gospel According to Luke is a must-read autobiography by Steve Lukather, considered one of the greatest guitarists to have ever live. Lukather, a founding member of the band Toto, can be heard on hit songs from Boz Skaggs to just about every song on Michael Jackson's Thriller album along with songs and albums by Elton John, Aretha Franklin, Paul McCartney, Stevie Nicks, Don Henley and Bruce Springsteen.

For Lobo fans, The Gospel According to Luke is pretty much the Lobo offensive playbook because of receiver Luke Wysong.

For the six straight game, Wysong was UNM's leading receiver in terms of receptions, catching a team-high five passes for 53 yards.

Here's where we are with Mr. Wysong. He now has 40 catches for 507 yards and a touchdown (and he's added 49 yards rushing, 45 yards on kickoff returns and 79 on punt returns).

i di liovei i able						
2023	Takeaways	Pts.	Giveaways	Pts.		
at TAMU	0	0	1	7		
TTU	2	14	2	0		
NMSU	0	0	1	7		
at UMASS	0	0	0	0		
at WYO	0	0	2	7		
SJSU	0	0	1	7		
HAW	4	14	0	0		
@NEV	0	0	3	18*		
UNLV	0	0	2	14		
@BSU	0	0	1	3		
@FS	1	0	2	0		
USU	1	0	0	0		
Total	8	28	15	63		

Turnover Table

UNM Turnover Margin: -7

UNM TO Scoring Margin: -35 (UNM 4-of-7, Opp 10-of-15)

2024	Takeaways	Pts.	Giveaways	Pts.			
MSU	2	14**	1	0			
@ARIZ	2	7	2	10			
@AUBURN	2	0	2	10			
FS	1	0	3	15			
@NMSU	0	0	0	0			
AF	1	3	0	0			
@USU							
@CSU							
WYO							
@SDSU							
WSU							
@HAW							
Total	8	24	8	35			
UNM Turnover Margin: E							
UNM TO Scorin	UNM TO Scoring Margin: -11 (UNM 4-of-7, Opp 6-of-8)						
*denotes Defensive TD							

The 40 receptions is a career-high for him for a season,

as is the 507 yards. He is on pace for 1,014 yards. In 2022, Wysong caught 35 passes over 11 games for 293 yards.

But let's talk about his punt return. Last year, the Lobos returned only four punts on the year, and three were by Luke, for five total yards (fun fact they went for -1, 0 and 6 yards, but there was a penalty, so the 6-yard return became a -4). He got hurt, missed the rest of the year and UNM returned one punt over the final nine games, for 0 yards.

This year, UNM had three punt returns, against for 0 yards. Against Air Force, on his first punt return of the season, he housed it from 79 yards out. It moved UNM from 131st in the nation in punt return average (0.0 ypr) to fourth (19.8 ypr).

Additionally, Wysong in one of seven players in the FBS with multiple career punt return touchdowns, joining Tory Horton of Colorado State, Courtney Jackson of Arkansas State, Alijah Huzzie of North Carolina, Mekhi Mews of Houston, Roderick Daniels, Jr. of SMU and Jaylin Lane of Virginia Tech.

Wysong was a preseason Comeback Player of the Year Watch List member. How good has his 2024 been? Wysong was highlighted at the end of September as one of the CSC College Football Player of the Week Award's September 8 Players of the Month.

## **Speaking of Wysong**

In the Jeopardy! category of "Things We'd Never Thought We'd Type", Luke Wysong currently ranks tied for 17th in the FBS in total catches with his 40.

He also ranks 35th in receiving yards per game with 84.5 per game, and his receptions per game ranks tied for 16th at 6.7 per game.

#### Why You Hatin' Lefkoe?

Adam Lefkoe is a wonderful studio host, and a pretty good podcaster (according to my son-in-law). However, you call out the author of Game Notes on national television ... let's just say we can have a dance-off and Victor Cruz can judge.

All of this came about because of the exploits of Devon Dampier, who opened his game against Air Force 1-for-4 passing and then proceeded to connect on 13 straight passes from UNM's second drive to it's next to last drive. He threw for 179 yards and was responsible for three touchdowns, one throwing and two passing.

# Stat to Shake Your Head at

3

That's how many more yards the Lobos have on offense this season through six games (2,740) than the Lobos had over the entire 12 game season in 2022 (2,737) when UNM finished last in the nation in total offense for a second straight year.



# **Associated Press Poll** (Oct. 13, 2024)

Pl. Team (First-place vote	s)Record.	Pts	Prev.
1. Texas (56)	6-0.	1544	1
2 Oregon (6)	6-0.	1493	3
3 Penn State	6-0.	1380	4
4 Ohio State	5-1.	1357	2
5 Georgia	5-1.	1300	5
6 Miami (FL)	6-0.	1232	6
7 Alabama	5-1.	1127	7
8 LSU	5-1.	994	13
9 Iowa State	6-0.	982	11
10 Clemson	5-1.	980	10
11 Tennessee	5-1.	959	8
12 Notre Dame	5-1.	914	11
13 BYU	6-0.	889	14
14 Texas A&M	5-1.	744	15
15 Boise State	5-1.	597	17
16 Indiana	6-0.	580	18
17 Kansas State	5-1.	567	18
18 Ole Miss	5-2.	511	9
19 Missouri	5-1.	409	21
20 Pittsburgh	6-0.	397	22
21 SMU	5-1.	260	25
22 Illinois	5-1.	249	23
23 Army	6-0.	137	NR
24 Michigan	4-2.	133	24
25 Navy			

Others receiving votes: Vanderbilt 68, Nebraska 62, Arizona State 39, Oklahoma 36, Washington State 32, Iowa 29, Texas Tech 18, Syracuse 13, Arkansas 13, Utah 7, Louisville 6, Southern California5, Liberty 2, UNLV 1

# **AFCA Coaches Poll** (Oct. 13, 2024)

Pl. Team	.Record P	ts1st Pl	.Prev +/-	Hi/Lo
1 Texas	6-013	73 53.	1	1/4
2 Oregon	6-013	22 2.	3+1	2/7
3 Penn State	6-012	20 0.	5+2	3/9
4 Georgia	5-111	89 0.	4	1/5
5 Ohio State	5-111	410.	23	2/5
6 Miami (FL)	6-011	050.	6	6/19
7 Alabama	5-110	10 0	7	2/7
8 LSU	5-19	14 0	10+2	8/19
9 Clemson	5-19	04 0	11+2	9/22
10 Tennessee	5-18	910	91	4/15
11 Notre Dame	5-18	38 0	12+1	7/19
12 Iowa State	8-08	23 0	13+1	12/NR
13 BYU	6-06	860	15+2	13/NR
14 Texas A&M	5-16	36 0	14	14/NR
15 Ole Miss				
16 Missouri				
17 Kansas State				
18 Indiana	4	620	20+2	18/NR
19 Boise State	5-13	730.	22+3	. 19/NR
20 Pittsburgh	6-03	40 0	24+4	20/NR
21 Illinois	5-12	310	23+2	21/NR
22 Michigan	2	23 0	211	8/22
23 SMU	5-11	83 0	25+2	23/NR
24 Army	6-01	040.	NR+4	24/NR
25 Nebraska				
				•

Others receiving votes: Oklahoma 81; Arizona State 49; Navy 37; Utah 31; Vanderbilt 26; Syracuse 13; UNLV 12; Iowa 12; Texas Tech 9; Liberty 9; Washington State 8; Memphis 4; Louisville 4; James Madison 3; Tulane 2

# **The University of New Mexico**

**Super Annoying Stat** 

That's UNM's opponents field goal kicking over

the last three seasons, going 44-for-52 and that

would probably win the Groza Award. In 2022,

opponents were 15-for-18, and last year 20-for-

24. In 2024, so far UNM's opponents are 9-for-10, the only miss from 57 yards.

He was good enough to do the truTV/MAX postgame studio interview with Lefkoe, Cruz, Champ Bailey and Takeo Spikes, which at the end they ask the guest to do the salsa, the signature move for former Giants receiver Victor Cruz. The issue was the head coach Bronco Mendenhall wanted Dampier in the locker room. I know where my paycheck comes from, so yes, I hustled him out. Hopefully we get another opportunity and I can make arrangements that work for all, but Lefkoe, on national TV, said to me, "don't be a hater just because Devon got the salsa, we gotta go, we gotta go." I might have gotten a few messages about that.

However, the fine folks at truTV followed up my national TV diss with this gem: Dampier's passing touchdown and his two rushing touchdowns gave him seven passing touchdowns for the season and eight rushing. That puts him in rather elite company as one of three current FBS quarterbacks with seven rushing and passing touchdowns.

Player	Team	Rush TDs	Passing TDs
Devon Dampier	New Mexico	7	8
Jalen Milroe	Alabama	11	12
Blake Horvath	Navv	10	7

## Maybe They have Been Talking with Colby Brewer

Later in the notes you can read about Colby Brewer of the Lobos, a former Navy Special Ops man who dismantled explosives. The Lobo offense through the first four games had not gotten a lot of explosive plays, but its becoming the norm for UNM.

New Mexico had a couple of more plays of 30 yards (two by Eli Sanders and one by Nic Trujillo, giving UNM 17 scrimmage plays of 30 yards or more. That total ranks tied for 19th nationally, and third in the Mountain West, behind only UNLV (23) and Boise State (20).

#### The Weakest First Sack Ever

Well, it took six games, but UNM finally has allowed a sack, being the last team in the nation to do so. The fact that UNM was the last team standing is honestly a little shocking as after a season in which UNM's offensive line was a team strength and most transferred out with the change in coaches, Bronco Mendenhall brought in 16 new offensive lineman, and the squad has done it through a bunch of shuffling.

UNM's original offensive line was supposed to be McKenzie Agnello at left tackle, Baraka Beckett at left guard, Juwaun Singletary at center, Richard Pearce at right guard and Wallace Unamba at right tackles. Of those five, only Pearce had ever started an FBS game (playing in 23 and starting three), and Unamba had played in just one. Of course, that lineup never saw the field.

The week of the opening game, Singletary was declared out for the season with an undisclosed injury. So, UNM moved Agnello, who had not only never played in an FBS game but had never played center before ... to center and Tevin Shaw started at left tackle. Shaw had played one game in the FBS at offensive line (and nine others on the field goal unit). Shaw's 2024 lasted about six quarters before he was injured for the season. Enter Lajuan Owens. Owens had never before taken a snap in the FBS, and he has now started four straight games at left tackle.

Against New Mexico State, Wallace Unamba missed the game, so Agnello moved to right tackle and Malik Aliane became the seventh starter along the line.

Through all of that, plus some snaps for Jermarques Bailey, Matthew Toilolo, Elvin Harris and James Bailey, 11 Lobos have seen snaps on the offensive line this season, and after five games, Devon Dampier has hardly been touched. The Lobo offensive line hasn't allowed a sack yet this season, and according to PFF, the line has allowed one hit on Dampier charged to them.

Yes, it's true, the offensive line hasn't allowed a sack ... because the one sack was on a run-pass option where Dampier opted to just step out of bounds just a yard shy of the original line of scrimmage. They did their job.

# Overtime Stat

UNM's all-time record in overtime after beating UMass 34-31 in Week 4. UNM is 3-3 on the road, 2-3 at home, and 3-5 in single OT.

Amazingly, nearly single snap taken by an offensive lineman this season did not take a snap for UNM last season. Of the 2,265 snaps taken by offensive linemen this season, three have been taken by a player who had ever played a down for the Lobos prior to this year (Jermarques Bailey), a paltry 0.01%

New Mexico, Army and Georgia Tech have all allowed just one sack.

#### PFF Says He is the Best

I mean we say he is the best too, but Pro Football Focus are the professionals. According to PFF, Devon Dampier has an offensive rating of 89.8, and that rating has him as the ninth-best quarterback in the FBS, the third-best in the group of five and the best in the Mountain

His 87.1 passing grade ranks 13th overall, fourth in the group of five and the best in the Mountain West.

PFF also does a run rating for quarterbacks ... and somehow he ranks only 28th.

PFF also lists a thing called Big Time Throws (BTTs) which is "a pass with excellent ball location and timing, generally thrown further down the field and/or into a tighter window". Dampier has 15 of those which puts him seventh in the FBS, and second in the Mountain West, one behind San Jose State's Emmett Brown.





# Career Starts (UNM only)

	ENSE							
QB	s	'19	'20	. '21	'22	'23	. 24	Total
4	Devon Dampier					1	6	7
16	Isaiah Chavez		1	4	0	0	· · · · · · · · · · · · · · · · · · ·	5
6	Eli Sanders							
21	Javen Jacobs							
28	Na'Quari Rogers		/20				⊥	I
	T D II	19	20	<u>. ZI</u>	<u> ZZ</u>	Z3	<u>. 24</u>	ıotaı
5	Trace Bruckler			3	2	10	5	21
38	Isaiah Sillemon			0	2 (OL)	3 (OL).		5
19	Magnus Geers					1		1
WR	S	<u>'19</u>	<u>'20</u>	<u>. '21</u>	'22	'23	<u>. '24</u>	Total
15	Luke Wysong			6	7	2	6	21
12	Caleb Medford							
18	Ryan Davis					1	6	7
7	Nic Truiillo						3	3
87	Justin Holaday				3 (OB)	0	<del>-</del>	3
14	Shawn Miller							
ŌĹ								
<u> </u>	Tavien Ford							
56	Beraka Beckett							
78	Richard Pearce							
66	McKenzie Agnello							
76	Wallace Unamba							
52	Lajuan Owens							
75	Tevin Shaw							
51	Malik Aliane						1	1
DE	ENSE							
DL								
<u>DL</u> 45	Kyler Drake							
	Kyler Drake Gabriel Lopez			0	3	11	5	19
45	Kyler Drake Gabriel Lopez			0	3	11	5	19
45 9 99	Kyler Drake Gabriel Lopez Bryce Santana	 		0	3 	11 12	5 4	19 16
45 9 99 7	Kyler Drake	  		0	3 5	11 12 0	5 4 4	19 16 12
45 9 99 7 89	Kyler Drake	  		0 3	3 5 0	11 12 0 11	5 4 4 5	19 16 12 11
45 9 99 7 89 97	Kyler Drake	= = = =		0 3	3 5 0	11 0 11	54455	19 16 12 11 5
45 9 99 7 89 97 55	Kyler Drake			0 3	3 5 0	11011	5 4 5 2	19 16 12 11 5 5
45 9 99 7 89 97 55 17	Kyler Drake				3 5 0 	11011	5 4 5 5 2 2	
45 9 99 7 89 97 55 17 88	Kyler Drake			0	3 5 0    1 (TE)	11011	54 4 5222	
45 9 99 7 89 97 55 17 88 96	Kyler Drake			0	3 5 0    1 (TE)	11011	5455	19 16 12 11 11 5 2 2 2 1 11 11
45 9 99 7 89 97 55 17 88 96 <b>LBs</b>	Kyler Drake			3	3 5 0  1 (TE)	11 12 0 11 11 0 0 0 0 0	5 44 5221	
45 9 99 7 89 97 55 17 88 96 <b>LBs</b> 22	Kyler Drake			0	3 5 0   1 (TE)	11 12 011 	545522111	
45 9 99 7 89 97 55 17 88 96 <b>LBs</b>	Kyler Drake Gabriel Lopez Gabriel Lopez Bryce Santana Tyler Kiehne Moso Tuitele Devin Brandt-Epps Antoineo Harris, Jr. Okiki Olorunfunmi Joe Maez Garrison Walker Dimitri Johnson Jayden Wilson.				350	11	5 4 5 2 2 1 1	19161215221111
45 9 99 7 89 97 55 17 88 96 <b>LBs</b> 22	Kyler Drake				350	11	5 4 5 2 2 1 1	19161215221111
45 9 99 7 89 97 55 17 88 96 <b>LBs</b> 22 24	Kyler Drake Gabriel Lopez Gabriel Lopez Bryce Santana Tyler Kiehne Moso Tuitele Devin Brandt-Epps Antoineo Harris, Jr. Okiki Olorunfunmi Joe Maez Garrison Walker Dimitri Johnson Jayden Wilson.				350	11	5 4 5 2 2 1 1 4 4	
45 9 99 7 89 97 55 17 88 96 <b>LBs</b> 22 24 33	Kyler Drake			3	350	11	5 4 5 2 2 1 1 4 4	
45 9 99 7 89 97 55 17 88 96 <b>LBs</b> 22 24 33 11	Kyler Drake Gabriel Lopez. Gabriel Lopez. Bryce Santana. Tyler Kiehne Moso Tuitele. Devin Brandt-Epps. Antoineo Harris, Jr. Okiki Olorunfunmi. Joe Maez Garrison Walker  Dimitri Johnson Jayden Wilson Randolph Kpai Mihalis Santorineos Ja'Shon Lowery.				350	11 12 0 11 	5 	19 16 12 11 11 11 11 11 11 11 11 11 11 11 11
45 9 99 7 89 97 55 17 88 96 <b>LBs</b> 22 24 33 11	Kyler Drake				35	11	5 	
45 9 99 7 89 97 55 17 88 96 <b>LBs</b> 22 24 33 11  <b>DB</b>	Kyler Drake				35	11	5 4 5 2 2 1 	
45 9 99 7 89 97 55 17 88 96 <b>LBs</b> 22 24 33 11  <b>DB</b> :	Kyler Drake Gabriel Lopez. Gabriel Lopez. Bryce Santana. Tyler Kiehne Moso Tuitele. Devin Brandt-Epps. Antoineo Harris, Jr. Okiki Olorunfunmi. Joe Maez. Garrison Walker Dimitri Johnson Jayden Wilson Randolph Kpai Mihalis Santorineos Ja'Shon Lowery Tavian Combs. Christian Ellis	′19			35			
45 9 99 7 89 97 55 17 88 96 <b>LBs</b> 22 24 33 11  <b>DB</b> : 16 8	Kyler Drake						5	19 16 16 12 12 12 11 11 15 11 11 11 11 11 11 11 11 11 11
45 9 99 7 89 97 55 17 88 96 <b>LBs</b> 22 24 33 11  <b>DBs</b> 16 8 13 34	Kyler Drake		'20		35		5 4 	
45 9 99 7 89 97 55 17 88 96 <b>LBs</b> 22 24 33 11  <b>DBs</b> 16 8 13 34 20	Kyler Drake Gabriel Lopez.  Bryce Santana.  Tyler Kiehne  Moso Tuitele  Devin Brandt-Epps.  Antoineo Harris, Jr.  Okiki Olorunfunmi.  Jie Maez  Garrison Walker  Dimitri Johnson  Jayden Wilson  Randolph Kpai.  Mihalis Santorineos  Ja'Shon Lowery  Tavian Combs.  Christian Ellis  Bryson Taylor.  Noa Pola-Gates  Dereck Moore		'20		3		.5	19 16 16 17 17 18 19 19 19 19 19 19 19 19 19 19 19 19 19
45 9 99 7 89 97 55 17 88 96 <b>LBs</b> 22 24 33 11  <b>DB</b> : 8 13 34 20 1	Kyler Drake		'20		35		5 4 5 	
45 9 99 7 89 97 55 17 88 96 <b>LBs</b> 22 24 33 11 <b>DB</b> 8 13 34 20 1 29	Kyler Drake		'20		3		5 4 4 5 2 2 2 1 1 4 4 	
45 9 999 7 899 97 55 17 88 96 <b>LBs</b> 22 24 33 11  <b>DB</b> 16 8 13 34 20 1 29 28	Kyler Drake Gabriel Lopez.  Bryce Santana.  Tyler Kiehne	'19			35		5	19 16 16 17 17 18 19 19 19 19 19 19 19 19 19 19 19 19 19
45 9 99 7 89 97 55 17 88 96 <b>LBs</b> 22 24 33 11  <b>DB</b> 16 8 13 34 20 1 29 28 0	Kyler Drake		'20		35		5 4 5 2 2 2 1 1 4 4 	
45 9 999 7 899 97 55 17 88 96 <b>LBs</b> 22 24 33 11  <b>DB</b> 16 8 13 34 20 1 29 28	Kyler Drake Gabriel Lopez.  Bryce Santana.  Tyler Kiehne		'20		35		5 4 5 2 2 2 1 1 4 4 	

## Lobos in the NFL

ason Sanders	Miami Dolphins	

Sanders is entering his seventh season with Miami after getting drafted in the seventh round by Miami. Over his first six seasons he was 233-for-240 on extra points in his career and 150-for-180 on field goals, with a long of 57. He has hit 360 of 486 kickoffs for touchbacks. He was named to the PFWA 2018 All-Rookie Team and is Miami's all-time leader in field goal accuracy. He has six game-winning field goals in the final two minutes and in overtime, and he also has a touchdown reception in his career. He led the NFL in field goals and points in 2020.

#### Corey Bojorquez Cleveland Browns Punter

Bojorquez is in his third season with Cleveland after one year with Green Bay and his first three with Buffalo. He spent the 2018 camp with New England after earning an invite to tryout camp and then getting signed to a free agent contract. He was snagged off waivers by Buffalo and started for three seasons. He then signed a free agent contract with the L.A. Rams, but was traded to Green Bay right before the 2021 season. He has played in 90 career games with a 46.8 career average. In 2020 Bojorquez led the NFL with a 50.8-yard average, just the fourth 50.0-yard average in NFL history. In 2021, his 82-yard punt was the longest in the NFL.

#### Jerrick Reed II Seattle Seahawks Safety

Reed is in his second season with the Seahawks after being drafted by the team in the sixth round in 2023. In his first season, playing mostly on special teams, he recorded 11 tackles in 10 games before a season-ending injury

#### D'Angelo Ross Houston Texans Defensive Back

Ross is in his fifth season after signing a free agent contract with the Houston Texans. After two years on New England's practice squad, he was activated for New England's final game of the 2020 season and then played three games in 2021. In 2023 he saw action in 13 games. Overall he has played in 16 NFL games with one start, and has 11 tackles to his credit.

## The answer to the ultimate question of life, the universe, and everything

If you've ever watched *The Hitchhiker's Guide to the Galaxy* (and yes, I'm one of those who would say read the book ... it's so much better, and you should read more ... it's good for you), you know that the answer to the ultimate question of life, the universe and everything is the number 42.

That bodes well for UNM then. Beside the fact that the No. 42 is retired for the great Bobby Santiago, 42 represents the number of transfers into the Lobo program this season as Bronco Mendenhall and company needed to replenish and fortify, and better the roster. The 42 is easily the most in Lobo history, bettering the 30 from last year. Where does the 42 stand for the school with the most transfers? We did the research, and for the second straight year, Colorado has the most transfers, this time with 44 but they are tied with Charlotte, and UNM is third with 42. When you couple the transfers with the 17 freshmen, UNM has 59 newcomers, and that total ranks 12th overall.

#### Most Total Transfers

1.	Colorado	. 44
	Charlotte	. 44
3.	New Mexico	42
4.	Utah State	. 38
5.	New Mexico State	. 36
	North Texas	. 36
7.	San Diego State	. 33
	Arizona State	. 33
	Middle Tennessee State	. 33
10.	Houston	. 32

#### Most Total Newcomers

1.	North Texas	77
2.	Army	74
3.	Charlotte	71
4.	Navy	69
5.	Arkansas State	64
6.	Colorado	63
7.	Michigan State	61
	Troy	61
9.	Nebraska	60
	Arizona State	60
	Middle Tennessee State	60
12.	New Mexico	59
	Houston	59

#### **Power 4 Fun**

Well generally, playing a Power 4 isn't associated with fun, but it will be for UNM as the team will play two Power 4 teams (and one former Power 4 in Washington State which counts as a Power 4 this year and next year but not in 2026 when the Pac-12, which is the Pac-2, becomes the Pac-7, but maybe the Pac-8, which is what it was 1978, because who doesn't want to go back to 1978?). UNM took on Arizona and Auburn in back-to-back games (with a bye week between the two games). It marked the first time UNM faced two Power 4 teams in the same season since 2015 when UNM lost to Arizona State in the regular season 34-10 and then to Arizona in the Gildan New Mexico Bowl 45-37. The last time UNM faced off with two such opponents in the regular season was in 2012 when UNM in Bob Davie's first season when UNM lost to Texas (45-0 in a game that was 10-0 at the half) and Texas Tech (49-14) in back-to-back weeks.

## **Crazy Stat**

17

That's the number of tackles for loss allowed by UNM, and that number is fourth nationally, behind only Navy and Army, which both run the option and its one behind Ohio State.

#### Speaking of the Schedule...

The Mountain West schedule is just seven games this season instead of eight,

since the league has a scheduling alliance with Oregon State and Washington State for the next two years this year only and those games don't count as conference games. Oregon State and Washington State also aren't involved in postseason awards as well.

However, UNM will have three bye weeks for the first time in a season in school history. The Lobos also have just five home games for the first time since 2005, which was also the last time that UNM played an 11-game schedule. Also, yes, we remember that UNM famously became the first time in since 1914 (Clemson) to play at least a seven-game season without a home game and the first time in FBS history to play an entire season without a home game or a game within its own home state. Still can't forget that one.

UNM will play just three homes games over the first 10 weeks of the season. The last time UNM had five non-conference games scheduled in a season was in 2012 when UNM went 3-2, beating Southern, New Mexico State and Texas State but losing at Texas Tech and Texas.

#### A Nice Flip...

This year in UNM's first 12 trips into the red zone, the Lobos scored 10 times with seven touchdowns. In its last 15 trips into the red zone, the Lobos have scored all 15 times, with 11 touchdowns and four field goals.

BUT...defensively, UNM has allowed 15 scores in the last 15 opponent trips into the red zone, with 12 touchdowns and three fields.

#### 3+3=3

Listen, common core math is just stupid, but 3+3=3 isn't common core math, it's Lobo rushing touchdown math. Against New Mexico State, Devon Dampier and Na'Quari Rogers both scored on three rushing touchdowns. That marked the third time in Mountain West history that a set of teammates scored three rushing touchdowns in a game, joining Utah State's Gerold Bright & Darwin Thompson (Nov. 11, 2018 vs. Hawai'i) & BYU's Brian McDonald-Ashford & Luke Staley (Oct. 27, 2001 vs. San Diego State).



## **UNM vs. Ranked Teams**

New Mexico is 6-61 all-time against ranked opponents dating back to the 1940 season. UNM is 4-26 at home vs. ranked opponents, 2-34 on the road and 0-1 on neutral fields. UNM's last win over a ranked opponent was on October 25, 2003 when the Lobos won at No. 23 Utah 47-35. UNM's last win over a top 10 program was also against Utah, a 23-21 win on November 5, 1994. UNM is 1-18 all-time against top-10 teams and 0-5 vs. top-five teams. UNM has lost 26 straight to ranked foes.

Texas Tech (18) W 19-14 Nov. 30, 1940 at Army (1) L 0-51 Nov. 11, 1950 Air Force (9) L 7-45 Nov. 22, 1958 Wyoming (7) L 6-42 Nov. 11, 1967 at Kansas (8) L 7-68 Oct. 5, 1968 at Arizona State (14) L 28-60 Oct. 23, 1971 at Arizona State (19) L 7-60 Nov. 11, 1972 Arizona State (12) L 24-67 Oct. 6, 1973 Arizona (15) L 10-15 Sept. 28, 1974 at Arizona State (11) L 10-16 Oct. 11, 1975 at Arizona State (11) L 10-15 Sept. 28, 1974 at Arizona State (11) L 10-16 Oct. 11, 1975 at Arizona State (11) L 10-16 Oct. 11, 1975 at BYU (19) L 8-21 Nov. 13, 1976 at BYU (14) L 19-54 Sept. 30, 1977 at BYU (19) L 7-59 Oct. 27, 1979 BYU (19) L 7-38 Oct. 19, 1985 at Nebraska (13) L 7-38 Oct. 19, 1985 at Nebraska (13) L 7-38 Oct. 19, 1985 at Tennessee (10) L 21-35 Sept. 6, 1986 at BYU (9) L 30-31 Sept. 13, 1986 BYU (19) L 3-24 Sept. 2, 1989 Arizona (20) L 10-25 Sept. 15, 1990 at Wyoming (23) L 22-25 Oct. 13, 1990 at BYU (7) L 31-55 Oct. 29, 1990 at BYU (19) L 31-34 Sept. 4, 1993 Colorado State (21) L 31-38 Oct. 1, 1994 Wyoming (23) L 7-34 Oct. 28, 1995 at BYU (25) L 14-17 Sept. 21, 1994 BYU (17) L 31-35 Oct. 29, 1990 at Wyoming (23) L 7-34 Oct. 28, 1995 at BYU (25) L 14-17 Sept. 21, 1990 at Wyoming (23) L 7-34 Oct. 28, 1995 at BYU (25) L 14-17 Sept. 21, 1994 BYU (17) L 31-35 Oct. 29, 1990 at Wyoming (23) L 31-34 Oct. 1, 1994 BYU (25) L 14-47 Sept. 21, 1994 BYU (27) L 31-54 Sept. 21, 1995 at BYU (28) L 17-42 Nov. 28, 2002 at Utah (23) L 17-42 Nov. 28, 2002 at Utah (24) L 10-51 Nov. 28, 2002 at Oct. 20, 2012 at Evas State (19) L 14-45 Sept. 8, 2012 Boise State (19) L 14-	Onnered (DV)			
at Army (1)	Opponent (RK)	Res	Score	Date Nov 20 1040
Air Force (9)  Wyoming (7)  at Kansas (8)  at Kansas (8)  Airizona State (14)  at Arizona State (14)  at Arizona State (19)  Arizona State (19)  Arizona State (12)  Arizona State (12)  Arizona State (11)  Arizona State (12)  Arizona State (11)  at Arizona State (11)  Arizona State (11)  at Arizona State (11)  by Arizona State (11)  cot. 10-15  cot. 26, 1974  Arizona State (11)  cot. 10-15  cot. 26, 1974  Arizona State (11)  cot. 10-16  cot. 11, 1975  at Arizona State (11)  cot. 26, 1974  Arizona State (11)  cot. 27, 1979  BYU (19)  cot. 27, 1979  BYU (19)  cot. 27, 1979  cot. 27, 1979  Arizona State (23)  Arizona State (23)  Arizona State (23)  Arizona State (23)  Arizona State (24)  cot. 3, 1976  Arizona State (25)  cot. 13, 1990  cot. 5, 1985  BYU (19)  colorado State (21)  cot. 11, 2074  cot. 12, 1985  Arizona State (12)  cot. 13, 1900  cot. 12, 1935  cot. 13, 1930  cot. 19, 1985  Arizona State (12)  cot. 13, 1900  cot. 19, 1985  Arizona State (12)  cot. 13, 1900  cot. 19, 1985  cot. 13, 1900  cot. 19, 1985  cot. 13, 1900  cot. 19, 1985  cot.	1 1			
Wyoming (7)				
at Kansas (8)				
at Arizona State (9) L 21-33 Nov. 21, 1968 Arizona State (14) L 28-60 Oct. 23, 1971 at Arizona State (12) L 7-60 Nov. 11, 1972 Arizona (15) L 10-15 Sept. 28, 1974 at Arizona State (11) L 7-41 Oct. 26, 1974 Arizona State (11) L 10-16 Oct. 11, 1975 at Arizona State (11) L 10-16 Oct. 11, 1975 at Arizona State (11) L 10-16 Oct. 11, 1975 at Arizona State (11) L 10-16 Oct. 11, 1975 at Arizona (17) W 44-34 Oct. 25, 1975 BYU (19) L 8-21 Nov. 13, 1976 at BYU (14) L 19-54 Sept. 30, 1977 at BYU (19) W 25-21 Sept. 6, 1980 at Missouri (17) L 16-47 Sept. 13, 1980 at Missouri (17) L 16-47 Sept. 13, 1980 at Nebraska (13) L 7-38 Oct. 5, 1985 BYU (9) L 21-66 Oct. 15, 1983 BYU (9) L 23-45 Oct. 19, 1985 at Nebraska (13) L 7-38 Oct. 5, 1985 BYU (19) L 23-45 Oct. 19, 1985 at BYU (19) L 30-31 Sept. 6, 1980 BYU (19) L 30-31 Sept. 13, 1980 BYU (19) L 30-31 Sept. 13, 1980 BYU (19) L 30-31 Sept. 13, 1986 BYU (19) L 30-31 Sept. 14, 1989 Arizona (20) L 30-35 Sept. 6, 1986 BYU (19) L 31-35 Oct. 29, 1990 BYU (19) L 31-34 Sept. 4, 1993 at Wyoming (23) at 22-25 Oct. 13, 1999 BYU (19) L 31-34 Sept. 4, 1993 Colorado State (21) L 31-38 Oct. 1, 1994 BYU (25) L 14-17 Sept. 21, 1996 BYU (25) L 7-34 Oct. 28, 1995 BYU (20) L 31-34 Oct. 16, 1999 BYU (20) L 31-34 Oct. 16, 1999 BYU (20) L 31-34 Oct. 16, 1999 BYU (20) L 31-34 Oct. 13, 2001 at N.C. State (25) L 7-34 Oct. 28, 1995 at Utah (14) L 7-28 Oct. 13, 2001 at Oct. 14, 2009 at Oregon (11) L 0-72 Sept. 4, 2010 at Oct. 14, 2009 at Oregon (11) L 0-72 Sept. 4, 2010 at Trexas R&te (15) L 3-45 Nov. 28, 2009 at Oregon (11) L 0-72 Sept. 4, 2010 at How (20) L 17-66 Nov. 27, 2010 at Rose State (19) L 14-45 Nov. 28, 2009 at Oregon (11) L 0-72 Sept. 4, 2010 at Rose State (19) L 14-45 Sept. 18, 2010 at Rose State (19)				
Arizona State (14) at Arizona State (19) by Arizona State (19) control of the first				
at Arizona State (19)	1.1			
Arizona State (12) L 24-67 Oct. 6, 1973 Arizona (15) L 10-15 Sept. 28, 1974 at Arizona State (14) L 7-41 Oct. 26, 1974 Arizona State (11) L 10-16 Oct. 11, 1975 at Arizona (17) W 44-34 Oct. 25, 1975 BYU (19) L 8-21 Nov. 13, 1976 at BYU (11) L 7-59 Oct. 27, 1979 BYU (19) W 25-21 Sept. 6, 1980 at Missouri (17) L 16-47 Sept. 13, 1980 at Missouri (17) L 16-47 Sept. 13, 1980 at Missouri (17) L 16-47 Sept. 13, 1980 at Nebraska (13) L 7-38 Oct. 25, 1984 Air Force (18) L 12-49 Sept. 28, 1985 at Nebraska (13) L 7-38 Oct. 5, 1985 BYU (9) L 23-45 Oct. 19, 1985 at BYU (9) L 21-35 Sept. 6, 1986 at BYU (9) L 30-31 Sept. 13, 1986 at BYU (19) L 3-24 Sept. 2, 1989 Fresno State (23) W 45-22 Nov. 18, 1989 Fresno State (23) W 45-22 Nov. 18, 1999 BYU (17) L 31-35 Oct. 29, 1990 BYU (19) L 31-34 Sept. 4, 1993 Colorado State (21) L 31-38 Oct. 1, 1994 BYU (25) L 14-17 Sept. 21, 1996 vs. Colorado State (20) L 13-41 Dec. 6, 1997 BYU (20) L 7-31 Oct. 16, 1999 BYU (17) L 20-24 Oct. 13, 2001 at N.C. State (25) L 14-34 Aug. 24, 2002 at Utah (23) W 47-35 Oct. 29, 290  utah (14) L 7-28 Oct. 23, 2002 at Utah (23) W 47-35 Oct. 25, 2003 Utah (14) L 14-45 Nov. 18, 2004 at BYU (23) L 17-42 Nov. 18, 2004 at BYU (23) L 17-42 Nov. 18, 2004 at BYU (23) L 17-42 Nov. 18, 2004 at Colorado State (20) L 14-22 Nov. 23, 2002 at Utah (14) L 14-56 Sept. 18, 2010 Utah (14) L 10-51 Nov. 28, 2009 at Utah (14) L 10-51 Nov. 28, 2009 at Utah (14) L 10-51 Nov. 28, 2009 at Oct. 20, 2010 at Arkansas (13) L 17-66 Nov. 27, 2010 at Arkansas (13) L 17-66 Nov. 27, 2010 at Arkansas (13) L 17-66 Sept. 18, 2011 at Rose State (19) L 21-49 Nov. 16, 2019 at Rose State (19) L 21-49 Oct. 3, 2016 at Rose State (19) L 21-49 Oct. 3, 2016 at Rose State (19) L 21-49 Oct. 3, 2016 at Rose State (19) L 21-49 Oct. 3, 2016 at Rose State (19) L 21-49 Oct. 3, 2016 at Rose State (19) L 21-49 Oct. 3, 2016 at Rose State (19) L 21-49 Oct. 3, 2016		L		
at Arizona State (14) Arizona State (11)	1 1	L	24-67	
Arizona State (11)  at Arizona (17)  BYU (19)  at RYU (14)  at BYU (11)  by U (19)  cat BYU (19)  dat Missouri (17)  by U (19)  cat BYU (20)  cat BYU (25)  cat BYU (25)  cat BYU (20)  cat Colorado State (20)  cat Utah (14)  cat BYU (23)  cat Utah (14)  cat BYU (23)  cat Utah (14)  cat BYU (23)  cat Colorado State (20)  cat Co	Arizona (15)	L	10-15	Sept. 28, 1974
at Arizona (17) BYU (19)	at Arizona State (14)	L	7-41	Oct. 26, 1974
BYU (19)	Arizona State (11)	L	10-16	Oct. 11, 1975
at BYU (14) at BYU (11) by U(19) by U(19) ct BYU (19) by U(19) ct BYU (19) ct BYU (19 ct BYU (19) ct BYU (19 ct BY	• •		44-34	
at BYU (11)				
BYU (19)  at Missouri (17)  at BYU (19)  by U(4)  ctriangle (18)  by U(4)  ctriangle (17)  ctriangle (18)  by U(4)  ctriangle (18)  ctriangle (18)  ctriangle (17)  ctriangle (18)  ctriangle (17)  ctriangle (18)  by U(9)  ctriangle (19)  ctriangle (19)  ctriangle (19)  ctriangle (17)  c	1 1			
at Missouri (17)	1 1			
at BYU (19)				-
BYU (4)				
Air Force (18)	1 1			
at Nebraska (13) L 7-38 Oct. 5, 1985 BYU (9) L 23-45 Oct. 19, 1985 at Tennessee (10) L 21-35 Sept. 6, 1986 at BYU (9) L 30-31 Sept. 13, 1986 BYU (19) L 3-24 Sept. 2, 1989 Arizona (20) L 10-25 Sept. 15, 1990 at Wyoming (23) L 22-25 Oct. 13, 1990 at BYU (7) L 31-55 Oct. 29, 1990 BYU (19) L 31-34 Sept. 4, 1993 Colorado State (21) L 31-38 Oct. 2, 1994 Utah (8) W 23-21 Nov. 5, 1994 Utah (8) W 23-21 Nov. 5, 1994 Texas Tech (22) L 7-34 Oct. 28, 1995 vs. Colorado State (20) L 13-41 Dec. 6, 1997 BYU (20) L 7-31 Oct. 16, 1999 BYU (17) L 20-24 Oct. 13, 2001 at Utah (23) W 47-35 Oct. 29, 2002 at Utah (23) W 47-35 Oct. 25, 2003 Utah (14) L 7-28 Oct. 12, 2002 at Utah (23) W 47-35 Oct. 25, 2003 at BYU (23) L 17-42 Nov. 18, 2006 at BYU (23) L 17-42 Nov. 18, 2006 at BYU (23) L 17-42 Nov. 18, 2006 at BYU (24) L 10-13 Nov. 1, 2008 at Utah (14) L 14-45 Nov. 7, 2009 BYU (20) L 10-13 Nov. 1, 2008 at Utah (14) L 14-45 Nov. 7, 2009 at Utah (14) L 14-45 Nov. 7, 2009 at Oct. 25, 2003 at Utah (14) L 14-45 Nov. 7, 2009 at Oct. 11 (14) L 14-56 Sept. 18, 2010 at Oregon (11) L 0-72 Sept. 4, 2010 utah (14) L 14-56 Sept. 18, 2010 at Arkansas (13) L 17-66 Nov. 27, 2010 at Arkansas (15) L 28-69 Nov. 23, 2011 at Exas (17) L 29-32 Sept. 29, 2012 at Fresno State (15) L 28-69 Nov. 23, 2013 Arizona State (17) L 23-58 Sept. 6, 2014 at Colorado State (22) L 20-58 Nov. 22, 2014 Boise State (19) L 21-49 Oct. 3, 2016 at Notre Dame (7) L 14-66 Sept. 14, 2019 at Texas A&M (5) L 14-45 Nov. 16, 2018 at Arkansa Diego St. (25) L 7-31 Oct. 9, 2021 at Exas A&M (23) L 10-52 Sept. 29, 2012 at Exas A&M (23) L 10-52 Sept. 29, 2012 at Exas A&M (23) L 10-52 Sept. 29, 2013 at Arizona (21) L 39-61 Aug. 31, 2024				
BYU (9)				
at Tennessee (10) L 21-35 Sept. 6, 1986 at BYU (9) L 30-31 Sept. 13, 1986 BYU (19) L 3-24 Sept. 2, 1989 Freson State (23) W 45-22 Nov. 18, 1989 Arizona (20) L 10-25 Sept. 15, 1990 at Wyoming (23) L 22-25 Oct. 13, 1990 at BYU (7) L 31-55 Oct. 29, 1990 BYU (19) L 31-34 Sept. 4, 1993 Colorado State (21) L 31-38 Oct. 1, 1994 Utah (8) W 23-21 Nov. 5, 1994 Texas Tech (22) L 7-34 Oct. 28, 1995 vs. Colorado State (20) L 13-41 Dec. 6, 1997 BYU (20) L 7-31 Oct. 16, 1999 BYU (20) L 7-31 Oct. 16, 1999 BYU (217) L 20-24 Oct. 13, 2001 at N.C. State (25) L 14-34 Aug. 24, 2002 at Utah (23) W 47-35 Oct. 25, 2003 Utah (14) L 7-28 Oct. 1, 2004 at BYU (23) L 17-42 Nov. 18, 2006 at BYU (28) L 17-42 Nov. 18, 2006 at BYU (28) L 3-21 Oct. 11, 2008 at BYU (28) L 3-21 Oct. 11, 2008 at Utah (19) L 10-13 Nov. 1, 2008 at Utah (19) L 10-13 Nov. 1, 2008 at Utah (14) L 14-45 Nov. 7, 2009 BYU (22) L 19-24 Nov. 14, 2009 at Utah (14) L 14-45 Nov. 7, 2009 BYU (22) L 19-24 Nov. 14, 2009 at Oregon (11) L 0-72 Sept. 4, 2010 Utah (14) L 14-56 Sept. 18, 2010 TCU (3) L 17-66 Nov. 27, 2010 at Arkansas (13) L 3-52 Sept. 10, 2011 at Boise State (8) L 0-45 Sept. 8, 2012 Boise State (24) L 29-32 Sept. 29, 2012 at Fresno State (15) L 28-69 Nov. 23, 2013 at Rivas (17) L 23-58 Sept. 6, 2014 at Colorado State (22) L 20-58 Nov. 22, 2014 Arizona State (15) L 28-69 Nov. 23, 2013 at Notre Dame (7) L 14-66 Sept. 14, 2019 at San Diego St. (25) L 7-31 Oct. 9, 2021 at Fress A&M (5) L 0-44 Sept. 8, 2021 at Fress A&M (5) L 0-44 Sept. 8, 2021 at Fress A&M (5) L 0-44 Sept. 8, 2021 at Fress A&M (5) L 0-45 Sept. 8, 2012 at Fress A&M (5) L 0-45 Sept. 18, 2021 at Fress A&M (5) L 0-45 Sept. 18, 2021 at Fress A&M (5) L 0-45 Sept. 19, 2021 at Fress A&M (5) L 0-45 Sept. 19, 2021 at Fress A&M (5) L 0-45 Sept. 19, 2021 at Fress A&M (5) L 0-45 Sept. 19, 2021 at Fress A&M (5) L 0-45 Sept. 19, 2021 at Fress A&M (5) L 0-45 Sept. 19, 2021 at Fress A&M (5) L 0-45 Sept. 19, 2021 at Fress A&M (5) L 0-45 Sept. 19, 2021 at Fress A&M (23) L 10-52 Sept. 2, 2023 at Arizona (21) L 0-52 Sept. 2, 2				
at BYU (9) L 30-31 Sept. 13, 1986 BYU (19) L 3-24 Sept. 2, 1989 Fresno State (23) W 45-22 Nov. 18, 1989 Arizona (20) L 10-25 Sept. 15, 1990 at Wyoming (23) L 22-25 Oct. 13, 1990 BYU (19) L 31-35 Oct. 29, 1990 BYU (19) L 31-34 Sept. 4, 1993 Colorado State (21) L 31-38 Oct. 1, 1994 Utah (8) W 23-21 Nov. 5, 1994 Texas Tech (22) L 7-34 Oct. 28, 1995 at BYU (25) L 14-17 Sept. 21, 1996 vs. Colorado State (20) L 13-41 Dec. 6, 1997 BYU (20) L 7-31 Oct. 16, 1999 BYU (20) L 7-31 Oct. 16, 1999 BYU (17) L 20-24 Oct. 13, 2001 at N.C. State (25) L 14-34 Aug. 24, 2002 at Utah (23) W 47-35 Oct. 25, 2003 Utah (14) L 7-28 Oct. 1, 2004 at BYU (23) L 17-42 Nov. 18, 2006 at BYU (8) L 3-21 Oct. 11, 2008 at BYU (8) L 3-21 Oct. 11, 2008 at Utah (14) L 10-13 Nov. 1, 2008 at Utah (14) L 10-13 Nov. 1, 2008 at Utah (14) L 10-51 Nov. 28, 2009 at Oregon (11) L 0-72 Sept. 4, 2010 Utah (14) L 14-45 Nov. 7, 2009 BYU (22) L 19-24 Nov. 14, 2009 at Oregon (11) L 0-72 Sept. 4, 2010 Utah (14) L 14-56 Sept. 18, 2010 TCU (3) L 17-66 Nov. 27, 2010 at Arkansas (13) L 3-52 Sept. 10, 2011 at Boise State (8) L 0-45 Sept. 8, 2012 Boise State (15) L 28-69 Nov. 23, 2013 at Fresno State (15) L 28-69 Nov. 23, 2013 at Notre Dame (7) L 14-45 Sept. 8, 2014 Boise State (19) L 21-49 Oct. 3, 2016 at Notre Dame (7) L 14-66 Sept. 14, 2019 at San Diego St. (25) L 7-31 Oct. 9, 2021 at Texas A&M (5) L 0-34 Sept. 18, 2021 at Texas A&M (5) L 0-34 Sept. 18, 2021 at Texas A&M (5) L 0-34 Sept. 18, 2021 at Texas A&M (5) L 0-34 Sept. 18, 2021 at Texas A&M (5) L 0-34 Sept. 18, 2021 at Texas A&M (5) L 0-34 Sept. 18, 2021 at Texas A&M (5) L 0-34 Sept. 18, 2021 at Texas A&M (5) L 0-34 Sept. 18, 2021 at Texas A&M (5) L 0-34 Sept. 18, 2021 at Texas A&M (5) L 0-34 Sept. 18, 2021 at Texas A&M (5) L 0-34 Sept. 18, 2021 at Texas A&M (5) L 0-34 Sept. 18, 2021 at Texas A&M (5) L 0-34 Sept. 18, 2021 at Texas A&M (5) L 0-34 Sept. 18, 2021 at Texas A&M (23) L 10-52 Sept. 2, 2023 at Arizona (21) L 0-52 Sept. 2, 2023 at Arizona (21) L 0-54 Sept. 2, 2023 at Arizona (21) L 0-54 Sept. 2, 2023 at A	1 1			
BYU (19)				•
Fresno State (23) W 45-22 Nov. 18, 1989 Arizona (20) L 10-25 Sept. 15, 1990 at Wyoming (23) L 22-25 Oct. 13, 1990 BYU (17) L 31-35 Oct. 29, 1990 BYU (19) L 31-34 Sept. 4, 1993 Colorado State (21) L 31-38 Oct. 1, 1994 Utah (8) W 23-21 Nov. 5, 1994 Texas Tech (22) L 7-34 Oct. 28, 1995 at BYU (25) L 14-17 Sept. 21, 1996 Vs. Colorado State (20) L 13-41 Dec. 6, 1997 BYU (20) L 7-31 Oct. 16, 1999 BYU (17) L 20-24 Oct. 13, 2001 at Nc. State (25) L 14-34 Aug. 24, 2002 at Colorado State (20) L 14-22 Nov. 23, 2002 at Ottah (23) W 47-35 Oct. 25, 2003 Utah (14) L 7-28 Oct. 1, 2004 at BYU (23) L 17-42 Nov. 18, 2006 at BYU (8) L 3-21 Oct. 11, 2008 at BYU (8) L 3-21 Oct. 11, 2008 at Utah (14) L 14-45 Nov. 7, 2009 at TCU (4) L 10-51 Nov. 28, 2009 at TCU (4) L 10-51 Nov. 28, 2009 at Oregon (11) L 0-72 Sept. 4, 2010 Utah (14) L 14-56 Sept. 18, 2010 TCU (3) L 17-66 Nov. 27, 2010 at Arkansas (13) L 17-66 Nov. 27, 2010 at Arkansas (13) L 17-66 Nov. 27, 2010 at Arkansas (13) L 17-66 Nov. 27, 2010 at Arkansas (17) L 0-45 Sept. 18, 2011 At Boise State (8) L 0-45 Dec. 3, 2011 at Boise State (17) L 29-32 Sept. 29, 2012 at Fresno State (15) L 28-69 Nov. 23, 2013 Arizona State (17) L 23-58 Sept. 6, 2014 Boise State (19) L 21-49 Oct. 3, 2016 at Wisconsin (5) L 14-45 Sept. 8, 2018 Boise State (19) L 21-49 Oct. 3, 2016 at Notre Dame (7) L 14-66 Sept. 14, 2019 at Texas A&M (5) L 0-34 Sept. 18, 2021 at Texas A&M (5) L 0-34 Sept. 18, 2021 at Texas A&M (5) L 0-34 Sept. 18, 2021 at Texas A&M (5) L 0-34 Sept. 18, 2021 at Texas A&M (23) L 10-52 Sept. 2, 2023 at Arizona (21) L 39-61 Aug. 31, 2024	1 1 1 1			
Arizona (20) L 10-25 Sept. 15, 1990 at Wyoming (23) L 22-25 Oct. 13, 1990 at BYU (7) L 31-55 Oct. 29, 1990 BYU (19) L 31-34 Sept. 4, 1993 Colorado State (21) L 31-38 Oct. 1, 1994 Utah (8) W 23-21 Nov. 5, 1994 Texas Tech (22) L 7-34 Oct. 28, 1995 at BYU (25) L 14-17 Sept. 21, 1996 vs. Colorado State (20) L 13-41 Dec. 6, 1997 BYU (20) L 7-31 Oct. 16, 1999 BYU (17) L 20-24 Oct. 13, 2001 at N.C. State (25) L 14-34 Aug. 24, 2002 at Colorado State (20) L 14-22 Nov. 23, 2002 at Utah (23) W 47-35 Oct. 25, 2003 Utah (14) L 7-28 Oct. 2, 2004 at BYU (23) L 17-42 Nov. 18, 2006 at BYU (8) L 3-21 Oct. 11, 2008 at BYU (8) L 3-21 Oct. 11, 2008 at Utah (14) L 14-45 Nov. 7, 2009 at TCU (4) L 10-51 Nov. 28, 2009 at TCU (4) L 10-51 Nov. 28, 2009 at Ordenon (11) L 0-72 Sept. 4, 2010 Utah (14) L 14-56 Sept. 18, 2010 TCU (3) L 17-66 Nov. 27, 2010 at Arkansas (13) L 17-66 Nov. 27, 2010 at Arkansas (17) L 0-45 Sept. 18, 2011 Arizona State (17) L 29-32 Sept. 29, 2012 at Fresno State (24) L 29-32 Sept. 29, 2012 at Fresno State (17) L 23-58 Sept. 6, 2014 Arizona State (17) L 23-58 Nov. 23, 2013 at Notre Dame (7) L 14-66 Sept. 14, 2019 at San Diego St. (25) L 7-31 Oct. 9, 2021 at Texas A&M (5) L 0-34 Sept. 18, 2021 at Texas A&M (5) L 0-34 Sept. 18, 2021 at Texas A&M (5) L 0-34 Sept. 18, 2021 at Texas A&M (23) L 10-52 Sept. 2, 2022 at Arizona (21) L 0-55 Sept. 2, 2023 at Arizona (2				•
at Wyoming (23) at BYU (7) by (19) colorado State (21) colorado State (22) colorado State (22) colorado State (20) colorado Colorado State (20) colorado Colorado State (20) colorado Stat		L		
BYU (19) L 31-34 Sept. 4, 1993 Colorado State (21) L 31-38 Oct. 1, 1994 Utah (8) W 23-21 Nov. 5, 1994 Texas Tech (22) L 7-34 Oct. 28, 1995 st. Colorado State (20) L 13-41 Dec. 6, 1997 BYU (20) L 7-31 Oct. 16, 1999 BYU (17) L 20-24 Oct. 13, 2001 at N.C. State (25) L 14-34 Aug. 24, 2002 at Colorado State (20) L 14-22 Nov. 23, 2002 at Utah (23) W 47-35 Oct. 25, 2003 Utah (14) L 7-28 Oct. 1, 2004 at BYU (23) L 17-42 Nov. 18, 2006 at BYU (8) L 3-21 Oct. 11, 2008 at Utah (14) L 14-45 Nov. 18, 2006 at Utah (14) L 14-45 Nov. 7, 2009 BYU (22) L 19-24 Nov. 14, 2009 at Utah (14) L 10-51 Nov. 28, 2009 at TCU (4) L 10-51 Nov. 28, 2009 at TCU (4) L 10-51 Nov. 28, 2009 at Orcegon (11) L 0-72 Sept. 4, 2010 Utah (14) L 14-56 Sept. 18, 2010 TCU (3) L 17-66 Nov. 27, 2010 at Arkansas (13) L 3-52 Sept. 10, 2011 at Boise State (8) L 0-45 Dec. 3, 2011 at Texas (17) L 0-45 Sept. 8, 2012 Boise State (24) L 29-32 Sept. 29, 2012 at Fresno State (15) L 28-69 Nov. 23, 2013 at Colorado State (22) L 20-58 Nov. 22, 2014 Boise State (19) L 21-49 Oct. 3, 2016 at Wisconsin (5) L 14-45 Sept. 8, 2018 Boise State (19) L 21-49 Oct. 3, 2016 at Notre Dame (7) L 14-66 Sept. 14, 2019 at Texas A&M (5) L 0-34 Sept. 18, 2021 at Texas A&M (5) L 0-34 Sept. 18, 2021 at Texas A&M (5) L 0-34 Sept. 18, 2021 at Texas A&M (5) L 0-34 Sept. 18, 2021 at Texas A&M (23) L 10-52 Sept. 2, 2021 at Texas A&M (5) L 0-34 Sept. 18, 2021 at Texas A&M (5) L 0-34 Sept. 18, 2021 at Texas A&M (23) L 10-52 Sept. 2, 2021 at Texas A&M (23) L 10-52 Sept. 2, 2021 at Texas A&M (23) L 10-52 Sept. 2, 2021 at Texas A&M (23) L 10-52 Sept. 2, 2021 at Arizona (21) L 39-61 Aug. 31, 2024		L	22-25	
Colorado State (21) L 31-38 Oct. 1, 1994  Utah (8) W 23-21 Nov. 5, 1994  Texas Tech (22) L 7-34 Oct. 28, 1995  at BYU (25) L 14-17 Sept. 21, 1996  vs. Colorado State (20) L 13-41 Dec. 6, 1997  BYU (20) L 7-31 Oct. 16, 1999  BYU (17) L 20-24 Oct. 13, 2001  at N.C. State (25) L 14-34 Aug. 24, 2002  at Colorado State (20) L 14-22 Nov. 23, 2002  at Utah (23) W 47-35 Oct. 25, 2003  Utah (14) L 7-28 Oct. 1, 2004  at BYU (23) L 17-42 Nov. 18, 2006  at BYU (8) L 3-21 Oct. 11, 2008  at Utah (19) L 10-13 Nov. 1, 2008  at Utah (14) L 14-45 Nov. 7, 2009  at Utah (14) L 14-45 Nov. 7, 2009  BYU (22) L 19-24 Nov. 14, 2009  at TCU (4) L 10-51 Nov. 28, 2009  at TCU (4) L 10-51 Nov. 28, 2009  at Orderon (11) L 0-72 Sept. 4, 2010  Utah (14) L 14-56 Sept. 18, 2010  TCU (3) L 17-66 Nov. 27, 2010  at Arkansas (13) L 3-52 Sept. 10, 2011  at Boise State (8) L 0-45 Dec. 3, 2011  at Texas (17) L 0-45 Sept. 8, 2012  Boise State (24) L 29-32 Sept. 29, 2012  at Fresno State (15) L 28-69 Nov. 23, 2013  at Colorado State (22) L 20-58 Nov. 22, 2014  Boise State (19) L 21-49 Oct. 3, 2016  at Wisconsin (5) L 14-45 Sept. 8, 2018  Boise State (19) L 21-49 Oct. 3, 2016  at Notre Dame (7) L 14-66 Sept. 14, 2019  at Texas A&M (5) L 0-34 Sept. 18, 2021  at Texas A&M (5) L 0-34 Sept. 18, 2021  at Texas A&M (5) L 0-34 Sept. 18, 2021  at Texas A&M (5) L 0-34 Sept. 18, 2021  at Texas A&M (5) L 0-34 Sept. 18, 2021  at Texas A&M (5) L 0-34 Sept. 18, 2021  at Texas A&M (5) L 0-34 Sept. 18, 2021  at Texas A&M (5) L 0-34 Sept. 18, 2021  at Texas A&M (23) L 10-52 Sept. 2, 2023  at Arizona (21) L 39-61 Aug. 31, 2024	at BYU (7)	L	31-55	Oct. 29, 1990
Utah (8)         W         23-21         Nov. 5, 1994           Texas Tech (22)         L         7-34         Oct. 28, 1995           at BYU (25)         L         14-17         Sept. 21, 1996           vs. Colorado State (20)         L         13-41         Dec. 6, 1997           BYU (20)         L         7-31         Oct. 16, 1999           BYU (17)         L         20-24         Oct. 13, 2001           at N.C. State (25)         L         14-34         Aug. 24, 2002           at Colorado State (20)         L         14-22         Nov. 23, 2002           at Utah (23)         W         47-35         Oct. 25, 2003           Utah (14)         L         7-28         Oct. 1, 2004           at BYU (23)         L         17-42         Nov. 18, 2006           at BYU (8)         L         3-21         Oct. 11, 2008           Utah (19)         L         10-13         Nov. 1, 2008           BYU (22)         L         19-24         Nov. 14, 2009           at TCu (4)         L         10-51         Nov. 28, 2009           at TCU (4)         L         10-51         Nov. 28, 2009           at Col (4)         L         17-66         Nov. 27,	BYU (19)	L	31-34	Sept. 4, 1993
Texas Tech (22)	Colorado State (21)		31-38	Oct. 1, 1994
at BYU (25) L 14-17 Sept. 21, 1996 vs. Colorado State (20) L 13-41 Dec. 6, 1997 BYU (20) L 7-31 Oct. 16, 1999 BYU (17) L 20-24 Oct. 13, 2001 at N.C. State (25) L 14-34 Aug. 24, 2002 at Colorado State (20) L 14-22 Nov. 23, 2002 at Utah (23) W 47-35 Oct. 25, 2003 Utah (14) L 7-28 Oct. 1, 2004 at BYU (23) L 17-42 Nov. 18, 2006 at BYU (8) L 3-21 Oct. 11, 2008 at BYU (8) L 3-21 Oct. 11, 2008 at Utah (14) L 14-45 Nov. 7, 2009 at TCU (4) L 10-51 Nov. 28, 2009 at TCU (4) L 10-51 Nov. 28, 2009 at Oregon (11) L 0-72 Sept. 4, 2010 Utah (14) L 14-45 Sept. 18, 2010 TCU (3) L 17-66 Nov. 27, 2010 at Arkansas (13) L 17-66 Nov. 27, 2010 at Arkansas (13) L 17-66 Nov. 27, 2010 at Arkansas (13) L 17-66 Nov. 27, 2010 at Arkansas (17) L 0-45 Sept. 18, 2011 at Boise State (8) L 0-45 Dec. 3, 2011 at Fresno State (15) L 28-69 Nov. 23, 2013 Arizona State (17) L 23-58 Sept. 29, 2012 at Fresno State (17) L 23-58 Sept. 2012 Boise State (19) L 21-49 Oct. 3, 2016 at Wisconsin (5) L 14-45 Sept. 8, 2018 Boise State (19) L 21-49 Oct. 3, 2016 at Notre Dame (7) L 14-66 Sept. 14, 2019 at Boise State (19) L 9-42 Nov. 16, 2018 at Notre Dame (7) L 14-66 Sept. 14, 2019 at Texas A&M (5) L 0-34 Sept. 18, 2021 at Texas A&M (5) L 0-34 Sept. 18, 2021 at Texas A&M (23) L 10-52 Sept. 2, 2022 at Arizona (21) L 39-61 Aug. 31, 2024	Utah (8)		23-21	
vs. Colorado State (20) L 13-41 Dec. 6, 1997 BYU (20) L 7-31 Oct. 16, 1999 BYU (17) L 20-24 Oct. 13, 2001 at N.C. State (25) L 14-34 Aug. 24, 2002 at Colorado State (20) L 14-22 Nov. 23, 2002 at Utah (23) W 47-35 Oct. 25, 2003 Utah (14) L 7-28 Oct. 1, 2004 at BYU (23) L 17-42 Nov. 18, 2006 at BYU (8) L 3-21 Oct. 11, 2008 at Utah (14) L 10-13 Nov. 1, 2008 at Utah (14) L 14-45 Nov. 7, 2009 BYU (22) L 19-24 Nov. 14, 2009 at TCU (4) L 10-51 Nov. 28, 2009 at Oregon (11) L 0-72 Sept. 4, 2010 Utah (14) L 14-45 Sept. 18, 2010 TCU (3) L 17-66 Nov. 27, 2010 at Arkansas (13) L 17-66 Nov. 27, 2010 at Arkansas (13) L 17-66 Nov. 27, 2010 at Arkansas (13) L 17-66 Nov. 27, 2010 at Arkansas (17) L 0-45 Sept. 18, 2011 At Texas (17) L 0-45 Sept. 8, 2012 Boise State (24) L 29-32 Sept. 29, 2012 at Fresno State (15) L 28-69 Nov. 23, 2013 Arizona State (17) L 23-58 Sept. 6, 2014 at Colorado State (22) L 20-58 Nov. 22, 2014 Boise State (19) L 21-49 Oct. 3, 2016 at Notre Dame (7) L 14-65 Sept. 14, 2019 at Boise State (19) L 21-49 Oct. 3, 2016 at Notre Dame (7) L 14-65 Sept. 14, 2019 at Boise State (19) L 9-42 Nov. 16, 2018 at Notre Dame (7) L 14-65 Sept. 14, 2019 at Texas A&M (5) L 0-34 Sept. 18, 2021 at Texas A&M (5) L 0-34 Sept. 18, 2021 at Texas A&M (23) L 10-52 Sept. 2, 2023 at Arizona (21) L 39-61 Aug. 31, 2024	1 1			
BYU (20) L 7-31 Oct. 16, 1999 BYU (17) L 20-24 Oct. 13, 2001 at N.C. State (25) L 14-34 Aug. 24, 2002 at Colorado State (20) L 14-22 Nov. 23, 2002 at Utah (23) W 47-35 Oct. 25, 2003 Utah (14) L 7-28 Oct. 11, 2004 at BYU (23) L 17-42 Nov. 18, 2006 at BYU (8) L 3-21 Oct. 11, 2008 at Utah (9) L 10-13 Nov. 1, 2008 at Utah (14) L 14-45 Nov. 7, 2009 BYU (22) L 19-24 Nov. 14, 2009 at Oct. 11, 2008 at Oct. 11, 2008 at Utah (14) L 10-51 Nov. 28, 2009 at Oct. 11, 2008 at Oct. 11, 2008 by U (22) L 19-24 Nov. 14, 2009 at Oct. 11, 2008 at Oct. 11, 2008 at Utah (14) L 10-51 Nov. 28, 2009 at Oct. 11, 2008 at Oct. 11, 2008 by U (22) L 19-24 Nov. 14, 2009 at Oct. 11, 2008 at Utah (14) L 10-51 Nov. 28, 2009 at Oct. 11, 2008 at Oct. 11, 2008 by U (22) L 19-24 Nov. 14, 2009 at Oct. 12, 2009 at Oct. 11, 2008 at Utah (14) L 10-51 Nov. 28, 2009 at Oct. 20, 2010 at Arkansas (13) L 17-66 Nov. 27, 2010 at Arkansas (13) L 17-66 Nov. 27, 2010 at Arkansas (13) L 3-52 Sept. 10, 2011 at Boise State (8) L 0-45 Dec. 3, 2011 at Texas (17) L 0-45 Sept. 8, 2012 Boise State (24) L 29-32 Sept. 29, 2012 at Fresno State (15) L 28-69 Nov. 23, 2013 Arizona State (17) L 23-58 Sept. 6, 2014 at Colorado State (22) L 20-58 Nov. 22, 2014 Boise State (19) L 21-49 Oct. 3, 2016 at Wisconsin (5) L 14-45 Sept. 8, 2018 Boise State (19) L 21-49 Oct. 3, 2016 at Notre Dame (7) L 14-66 Sept. 14, 2019 at Texas A&M (5) L 0-34 Sept. 18, 2021 at Texas A&M (5) L 0-34 Sept. 18, 2021 at Texas A&M (23) L 10-52 Sept. 2, 2023 at Arizona (21) L 39-61 Aug. 31, 2024				
BYU (17) L 20-24 Oct. 13, 2001 at N.C. State (25) L 14-34 Aug. 24, 2002 at Utah (23) W 47-35 Oct. 25, 2003 Utah (14) L 7-28 Oct. 1, 2004 at BYU (23) L 17-42 Nov. 18, 2006 at BYU (8) L 3-21 Oct. 11, 2008 Utah (9) L 10-13 Nov. 1, 2008 at Utah (14) L 14-45 Nov. 7, 2009 BYU (22) L 19-24 Nov. 14, 2009 at TCU (4) L 10-51 Nov. 28, 2009 at TCU (4) L 10-51 Nov. 28, 2009 at Orgen (11) L 0-72 Sept. 4, 2010 Utah (14) L 14-56 Sept. 18, 2010 TCU (3) L 17-66 Nov. 27, 2010 at Arkansas (13) L 17-66 Nov. 27, 2010 at Arkansas (13) L 17-66 Nov. 27, 2010 at Arkansas (13) L 29-32 Sept. 10, 2011 at Boise State (8) L 0-45 Dec. 3, 2011 at Texas (17) L 29-32 Sept. 29, 2012 at Fresno State (15) L 28-69 Nov. 23, 2013 Arizona State (17) L 23-58 Sept. 6, 2014 Arkonsin (5) L 14-45 Sept. 8, 2018 Boise State (19) L 21-49 Oct. 3, 2016 at Wisconsin (5) L 14-45 Sept. 8, 2018 Boise State (23) L 14-45 Nov. 16, 2018 at Notre Dame (7) L 14-66 Sept. 14, 2019 at Texas A&M (5) L 0-34 Sept. 18, 2021 at Texas A&M (5) L 0-34 Sept. 18, 2021 at Texas A&M (5) L 0-34 Sept. 18, 2021 at Texas A&M (5) L 0-34 Sept. 18, 2021 at Texas A&M (5) L 0-34 Sept. 18, 2021 at Texas A&M (23) L 10-52 Sept. 2, 2021 at Texas A&M (23) L 10-52 Sept. 2, 2021 at Texas A&M (23) L 10-52 Sept. 2, 2021 at Texas A&M (23) L 10-52 Sept. 2, 2023 at Arizona (21) L 39-61 Aug. 31, 2024				
at N.C. State (25) L 14-34 Aug. 24, 2002 at Colorado State (20) L 14-22 Nov. 23, 2002 at Utah (23) W 47-35 Oct. 25, 2003 Utah (14) L 7-28 Oct. 1, 2004 at BYU (23) L 17-42 Nov. 18, 2006 at BYU (8) L 3-21 Oct. 11, 2008 utah (19) L 10-13 Nov. 1, 2008 at Utah (19) L 10-13 Nov. 7, 2009 BYU (22) L 19-24 Nov. 14, 2009 at TCU (4) L 10-51 Nov. 28, 2009 at Oregon (11) L 0-72 Sept. 4, 2010 Utah (14) L 14-56 Sept. 18, 2010 TCU (3) L 17-66 Nov. 27, 2010 at Arkansas (13) L 3-52 Sept. 10, 2011 at Boise State (8) L 0-45 Sept. 8, 2012 Boise State (24) L 29-32 Sept. 29, 2012 at Fresno State (15) L 28-69 Nov. 23, 2013 Arizona State (17) L 23-58 Sept. 6, 2014 At Oregon (19) L 21-49 Oct. 3, 2016 at Wisconsin (5) L 14-45 Sept. 8, 2018 Boise State (23) L 14-45 Sept. 8, 2018 Boise State (19) L 21-49 Oct. 3, 2016 at Wisconsin (5) L 14-45 Sept. 8, 2018 Boise State (19) L 21-49 Oct. 3, 2016 at Notre Dame (7) L 14-66 Sept. 14, 2019 at Texas A&M (5) L 0-34 Sept. 18, 2021 at San Diego St. (25) L 7-31 Oct. 9, 2021 at Texas A&M (23) L 10-52 Sept. 29, 2021 at Texas A&M (23) L 10-52 Sept. 2, 2023 at Arizona (21) L 39-61 Aug. 31, 2024				
at Colorado State (20)  at Utah (23)  Utah (14)  at BYU (23)  Utah (19)  at Utah (19)  L  10-13  BYU (8)  L  10-14-45  BYU (20)  At Utah (14)  L  10-13  BYU (20)  At Utah (14)  L  10-13  BYU (20)  At Utah (14)  BYU (20)  At Utah (14)  BYU (20)  At Coregon (11)  Coregon (12)  Coregon (13)  Coregon (14)  Coregon (15)  Coregon (16)  Coregon (17)  Coregon (17)  Coregon (18)  Coregon (19)  Coregon (19)  Coregon (19)  Coregon (19)  Coregon (11)  Coregon (17)  Coregon (17)  Coregon (17)  Coregon (17)  Coregon (17)  Coregon (19)  Corego				
at Utah (23) W 47-35 Oct. 25, 2003 Utah (14) L 7-28 Oct. 1, 2004 at BYU (23) L 17-42 Nov. 18, 2006 at BYU (8) L 3-21 Oct. 11, 2008 Utah (19) L 10-13 Nov. 1, 2008 at Utah (14) L 14-45 Nov. 7, 2009 BYU (22) L 19-24 Nov. 14, 2009 at TCU (4) L 10-51 Nov. 28, 2009 at Oregon (11) L 0-72 Sept. 4, 2010 Utah (14) L 14-56 Sept. 18, 2010 TCU (3) L 17-66 Nov. 27, 2010 at Arkansas (13) L 3-52 Sept. 10, 2011 at Boise State (8) L 0-45 Dec. 3, 2011 at Texas (17) L 0-45 Sept. 8, 2012 bise State (24) L 29-32 Sept. 29, 2012 at Fresno State (15) L 28-69 Nov. 23, 2013 Arizona State (17) L 23-58 Sept. 6, 2014 at Colorado State (22) L 20-58 Nov. 22, 2014 Boise State (24) L 21-49 Oct. 3, 2016 at Wisconsin (5) L 14-45 Sept. 8, 2018 Boise State (23) L 14-45 Nov. 16, 2018 at Notre Dame (7) L 14-66 Sept. 14, 2019 at Boise State (19) L 9-42 Nov. 16, 2018 at Notre Dame (7) L 14-66 Sept. 14, 2019 at Texas A&M (5) L 0-34 Sept. 18, 2021 at Texas A&M (5) L 0-34 Sept. 18, 2021 at Texas A&M (5) L 0-34 Sept. 18, 2021 at Texas A&M (23) L 10-52 Sept. 2, 2023 at Arizona (21) L 39-61 Aug. 31, 2024	1 1			
Utah (14)         L         7-28         Oct. 1, 2004           at BYU (23)         L         17-42         Nov. 18, 2006           at BYU (8)         L         3-21         Oct. 11, 2008           Utah (19)         L         10-13         Nov. 1, 2008           at Utah (14)         L         14-45         Nov. 7, 2009           BYU (22)         L         19-24         Nov. 14, 2009           at Cru (4)         L         10-51         Nov. 28, 2009           at Oregon (11)         L         0-72         Sept. 4, 2010           Utah (14)         L         14-56         Sept. 18, 2010           TCU (3)         L         17-66         Nov. 27, 2010           at Arkansas (13)         L         3-52         Sept. 10, 2011           at Boise State (8)         L         0-45         Dec. 3, 2011           at Texas (17)         L         0-45         Sept. 29, 2012           at Fresno State (15)         L         28-69         Nov. 23, 2013           Arizona State (17)         L         23-58         Sept. 5, 2014           at Colorado State (22)         L         20-58         Nov. 22, 2014           Boise State (19)         L         21-49	1 1			
at BYU (23) at BYU (8) L 3-21 Oct. 11, 2008 At BYU (8) L 10-13 Nov. 1, 2008 At Utah (14) L 14-45 Nov. 7, 2009 BYU (22) L 19-24 Nov. 14, 2009 At TCU (4) L 10-51 Nov. 28, 2009 At Oregon (11) L 0-72 Sept. 4, 2010 Utah (14) L 14-56 Sept. 18, 2010 TCU (3) L 17-66 Nov. 27, 2010 At Arkansas (13) L 3-52 Sept. 10, 2011 At Boise State (8) L 0-45 Dec. 3, 2011 At Texas (17) L 0-45 Sept. 8, 2012 Boise State (24) L 29-32 Sept. 29, 2012 At Fresno State (17) L 28-69 Nov. 23, 2013 Arizona State (17) L 28-69 Nov. 23, 2013 Arizona State (17) L 20-58 Nov. 22, 2014 Boise State (21) L 20-58 Nov. 22, 2014 Boise State (23) L 34 Wisconsin (5) L 34 Wisconsin (5) L 35 Sept. 6, 2014 At Wisconsin (5) L 36 Sept. 14, 2019 At Nov. 16, 2018 At Notre Dame (7) L 37 Sept. 19, 2014 At Texas A&M (5) L 39-61 Aug. 31, 2024	· ·			
at BYU (8) L 3-21 Oct. 11, 2008 Utah (9) L 10-13 Nov. 1, 2008 at Utah (14) L 14-45 Nov. 7, 2009 BYU (22) L 19-24 Nov. 14, 2009 at TCU (4) L 10-51 Nov. 28, 2009 at Oregon (11) L 0-72 Sept. 4, 2010 Utah (14) L 14-56 Sept. 18, 2010 TCU (3) L 17-66 Nov. 27, 2010 at Arkansas (13) L 3-52 Sept. 10, 2011 at Boise State (8) L 0-45 Dec. 3, 2011 at Texas (17) L 0-45 Sept. 8, 2012 Boise State (24) L 29-32 Sept. 29, 2012 at Fresno State (17) L 28-69 Nov. 23, 2013 Arizona State (17) L 23-58 Sept. 29, 2012 at Colorado State (22) L 20-58 Nov. 22, 2014 Boise State (19) L 21-49 Oct. 3, 2016 at Wisconsin (5) L 14-45 Sept. 8, 2018 Boise State (23) L 14-45 Sept. 8, 2018 Boise State (19) L 21-49 Oct. 3, 2016 at Notre Dame (7) L 14-66 Sept. 14, 2019 at Boise State (19) L 9-42 Nov. 16, 2018 at Notre Dame (7) L 14-66 Sept. 14, 2019 at Texas A&M (5) L 0-34 Sept. 18, 2021 at Texas A&M (5) L 0-34 Sept. 18, 2021 at Texas A&M (23) L 10-52 Sept. 2, 2023 at Arizona (21) L 39-61 Aug. 31, 2024	, ,			
Utah (9) L 10-13 Nov. 1, 2008 at Utah (14) L 14-45 Nov. 7, 2009 BYU (22) L 19-24 Nov. 14, 2009 at TCU (4) L 10-51 Nov. 28, 2009 at Oregon (11) L 0-72 Sept. 4, 2010 Utah (14) L 14-56 Sept. 18, 2010 TCU (3) L 17-66 Nov. 27, 2010 at Arkansas (13) L 17-66 Nov. 27, 2010 at Arkansas (13) L 3-52 Sept. 10, 2011 at Boise State (8) L 0-45 Dec. 3, 2011 at Texas (17) L 0-45 Sept. 8, 2012 Boise State (24) L 29-32 Sept. 29, 2012 at Fresno State (15) L 28-69 Nov. 23, 2013 Arizona State (17) L 23-58 Sept. 6, 2014 at Colorado State (22) L 20-58 Nov. 22, 2014 Boise State (19) L 21-49 Oct. 3, 2016 at Wisconsin (5) L 14-45 Sept. 8, 2018 Boise State (23) L 14-45 Nov. 16, 2018 at Notre Dame (7) L 14-66 Sept. 14, 2019 at Texas A&M (5) L 0-34 Sept. 18, 2021 at Texas A&M (5) L 0-34 Sept. 18, 2021 at Texas A&M (23) L 10-52 Sept. 2, 2023 at Arizona (21) L 39-61 Aug. 31, 2024	1 1			
at Utah (14) L 14-45 Nov. 7, 2009 BYU (22) L 19-24 Nov. 14, 2009 at TCU (4) L 10-51 Nov. 28, 2009 at Oregon (11) L 0-72 Sept. 4, 2010 Utah (14) L 14-56 Sept. 18, 2010 TCU (3) L 17-66 Nov. 27, 2010 at Arkansas (13) L 3-52 Sept. 10, 2011 at Boise State (8) L 0-45 Dec. 3, 2011 at Texas (17) L 29-32 Sept. 29, 2012 at Fresno State (15) L 28-69 Nov. 23, 2013 Arizona State (17) L 23-58 Sept. 29, 2012 at Fresno State (15) L 28-69 Nov. 23, 2013 Arizona State (17) L 23-58 Sept. 6, 2014 Boise State (19) L 21-49 Oct. 3, 2016 at Wisconsin (5) L 14-45 Sept. 8, 2018 Boise State (23) L 14-45 Nov. 16, 2018 at Notre Dame (7) L 14-66 Sept. 14, 2019 at Texas A&M (5) L 0-34 Sept. 18, 2021 at Texas A&M (5) L 0-34 Sept. 18, 2021 at Texas A&M (23) L 10-52 Sept. 2, 2023 at Arizona (21) L 39-61 Aug. 31, 2024	1. 1	L		
at TCU (4) L 10-51 Nov. 28, 2009 at Oregon (11) L 0-72 Sept. 4, 2010 Utah (14) L 14-56 Sept. 18, 2010 TCU (3) L 17-66 Nov. 27, 2010 at Arkansas (13) L 3-52 Sept. 10, 2011 at Boise State (8) L 0-45 Dec. 3, 2011 at Texas (17) L 0-45 Sept. 8, 2012 Boise State (24) L 29-32 Sept. 29, 2012 at Fresno State (15) L 28-69 Nov. 23, 2013 Arizona State (17) L 23-58 Sept. 6, 2014 at Colorado State (22) L 20-58 Nov. 22, 2014 Boise State (19) L 21-49 Oct. 3, 2016 at Wisconsin (5) L 14-45 Sept. 8, 2018 Boise State (23) L 14-45 Nov. 16, 2018 at Notre Dame (7) L 14-66 Sept. 14, 2019 at Boise State (19) L 9-42 Nov. 16, 2014 at Texas A&M (5) L 0-34 Sept. 18, 2021 at Texas A&M (5) L 0-34 Sept. 18, 2021 at Texas A&M (23) L 10-52 Sept. 2, 2023 at Arizona (21) L 39-61 Aug. 31, 2024	1. 1	L	14-45	
at Oregon (11) L 0-72 Sept. 4, 2010 Utah (14) L 14-56 Sept. 18, 2010 TCU (3) L 17-66 Nov. 27, 2010 at Arkansas (13) L 3-52 Sept. 10, 2011 at Boise State (8) L 0-45 Dec. 3, 2011 at Texas (17) L 0-45 Sept. 8, 2012 at Fresno State (15) L 28-69 Nov. 23, 2013 Arizona State (17) L 23-58 Sept. 29, 2012 at Colorado State (22) L 20-58 Nov. 22, 2014 at Colorado State (22) L 20-58 Nov. 22, 2014 Boise State (19) L 21-49 Oct. 3, 2016 at Wisconsin (5) L 14-45 Sept. 8, 2018 Boise State (23) L 14-45 Nov. 16, 2018 at Notre Dame (7) L 14-66 Sept. 14, 2019 at Texas A&M (5) L 0-34 Sept. 18, 2021 at Texas A&M (5) L 0-34 Sept. 18, 2021 at Texas A&M (23) L 10-52 Sept. 2, 2023 at Arizona (21) L 39-61 Aug. 31, 2024	BYU (22)	L	19-24	
Utah (14) L 14-56 Sept. 18, 2010 TCU (3) L 17-66 Nov. 27, 2010 at Arkansas (13) L 3-52 Sept. 10, 2011 at Boise State (8) L 0-45 Dec. 3, 2011 at Texas (17) L 0-45 Sept. 8, 2012 Arizona State (15) L 28-69 Nov. 23, 2013 Arizona State (17) L 23-58 Sept. 6, 2014 at Colorado State (22) L 20-58 Nov. 23, 2013 Arizona State (17) L 23-58 Sept. 6, 2014 at Colorado State (22) L 20-58 Nov. 22, 2014 Boise State (19) L 21-49 Oct. 3, 2016 at Wisconsin (5) L 14-45 Sept. 8, 2018 Boise State (23) L 14-45 Nov. 16, 2018 at Notre Dame (7) L 14-66 Sept. 14, 2019 at Boise State (19) L 9-42 Nov. 16, 2019 at Texas A&M (5) L 0-34 Sept. 18, 2021 at Texas A&M (23) L 10-52 Sept. 2, 2023 at Arizona (21) L 39-61 Aug. 31, 2024	at TCU (4)	L	10-51	
TCU (3) L 17-66 Nov. 27, 2010 at Arkansas (13) L 3-52 Sept. 10, 2011 at Boise State (8) L 0-45 Dec. 3, 2011 at Texas (17) L 0-45 Sept. 8, 2012 Boise State (24) L 29-32 Sept. 29, 2012 Arizona State (15) L 28-69 Nov. 23, 2013 Arizona State (17) L 23-58 Sept. 6, 2014 at Colorado State (22) L 20-58 Nov. 22, 2014 Boise State (19) L 21-49 Oct. 3, 2016 at Wisconsin (5) L 14-45 Sept. 8, 2018 Boise State (23) L 14-45 Nov. 16, 2018 at Notre Dame (7) L 14-66 Sept. 14, 2019 at Boise State (19) L 9-42 Nov. 16, 2019 at Texas A&M (5) L 0-34 Sept. 18, 2021 at Texas A&M (23) L 10-52 Sept. 2, 2023 at Arizona (21) L 39-61 Aug. 31, 2024				
at Arkansas (13) L 3-52 Sept. 10, 2011 at Boise State (8) L 0-45 Dec. 3, 2011 at Texas (17) L 0-45 Sept. 8, 2012 Boise State (24) L 29-32 Sept. 29, 2012 at Fresno State (15) L 28-69 Nov. 23, 2013 Arizona State (17) L 23-58 Sept. 6, 2014 at Colorado State (22) L 20-58 Nov. 22, 2014 Boise State (19) L 21-49 Oct. 3, 2016 at Wisconsin (5) L 14-45 Sept. 8, 2018 Boise State (23) L 14-45 Nov. 16, 2018 at Notre Dame (7) L 14-66 Sept. 14, 2019 at Boise State (19) L 9-42 Nov. 16, 2019 at Texas A&M (5) L 0-34 Sept. 18, 2021 at San Diego St. (25) L 7-31 Oct. 9, 2021 at Texas A&M (23) L 10-52 Sept. 2, 2023 at Arizona (21) L 39-61 Aug. 31, 2024				
at Boise State (8) L 0-45 Dec. 3, 2011 at Texas (17) L 0-45 Sept. 8, 2012 Boise State (24) L 29-32 Sept. 29, 2012 at Fresno State (15) L 28-69 Nov. 23, 2013 Arizona State (17) L 23-58 Sept. 6, 2014 Colorado State (22) L 20-58 Nov. 22, 2014 Boise State (19) L 21-49 Oct. 3, 2016 at Wisconsin (5) L 14-45 Sept. 8, 2018 Boise State (23) L 14-45 Nov. 16, 2018 at Notre Dame (7) L 14-66 Sept. 14, 2019 at Boise State (19) L 9-42 Nov. 16, 2019 at Texas A&M (5) L 0-34 Sept. 18, 2021 at San Diego St. (25) L 7-31 Oct. 9, 2021 at Texas A&M (23) L 10-52 Sept. 2, 2023 at Arizona (21) L 39-61 Aug. 31, 2024				
at Texas (17) L 0-45 Sept. 8, 2012 Boise State (24) L 29-32 Sept. 29, 2012 at Fresno State (15) L 28-69 Nov. 23, 2013 Arizona State (17) L 23-58 Sept. 6, 2014 at Colorado State (22) L 20-58 Nov. 22, 2014 Boise State (19) L 21-49 Oct. 3, 2016 at Wisconsin (5) L 14-45 Sept. 8, 2018 Boise State (23) L 14-45 Nov. 16, 2018 at Notre Dame (7) L 14-66 Sept. 14, 2019 at Boise State (19) L 9-42 Nov. 16, 2019 at Texas A&M (5) L 0-34 Sept. 18, 2021 at San Diego St. (25) L 7-31 Oct. 9, 2021 at Texas A&M (23) L 10-52 Sept. 2, 2023 at Arizona (21) L 39-61 Aug. 31, 2024				
Boise State (24) L 29-32 Sept. 29, 2012 at Fresno State (15) L 28-69 Nov. 23, 2013 Arizona State (17) L 23-58 Sept. 6, 2014 at Colorado State (22) L 20-58 Nov. 22, 2014 Boise State (19) L 21-49 Oct. 3, 2016 at Wisconsin (5) L 14-45 Sept. 8, 2018 Boise State (23) L 14-45 Nov. 16, 2018 at Notre Dame (7) L 14-66 Sept. 14, 2019 at Texas A&M (5) L 9-42 Nov. 16, 2019 at Texas A&M (5) L 0-34 Sept. 18, 2021 at San Diego St. (25) L 7-31 Oct. 9, 2021 at Texas A&M (23) L 10-52 Sept. 2, 2023 at Arizona (21) L 39-61 Aug. 31, 2024				
at Fresno State (15) L 28-69 Nov. 23, 2013 Arizona State (17) L 23-58 Sept. 6, 2014 at Colorado State (22) L 20-58 Nov. 22, 2014 Boise State (19) L 21-49 Oct. 3, 2016 at Wisconsin (5) L 14-45 Sept. 8, 2018 Boise State (23) L 14-45 Nov. 16, 2018 at Notre Dame (7) L 14-66 Sept. 14, 2019 at Boise State (19) L 9-42 Nov. 16, 2019 at Texas A&M (5) L 0-34 Sept. 18, 2021 at San Diego St. (25) L 7-31 Oct. 9, 2021 at Texas A&M (23) L 10-52 Sept. 2, 2023 at Arizona (21) L 39-61 Aug. 31, 2024				
Arizona State (17) L 23-58 Sept. 6, 2014 at Colorado State (22) L 20-58 Nov. 22, 2014 Boise State (19) L 21-49 Oct. 3, 2016 at Wisconsin (5) L 14-45 Sept. 8, 2018 Boise State (23) L 14-45 Nov. 16, 2018 at Notre Dame (7) L 14-66 Sept. 14, 2019 at Boise State (19) L 9-42 Nov. 16, 2019 at Texas A&M (5) L 0-34 Sept. 18, 2021 at San Diego St. (25) L 7-31 Oct. 9, 2021 at Texas A&M (23) L 10-52 Sept. 2, 2023 at Arizona (21) L 39-61 Aug. 31, 2024				
at Colorado State (22) L 20-58 Nov. 22, 2014 Boise State (19) L 21-49 Oct. 3, 2016 at Wisconsin (5) L 14-45 Sept. 8, 2018 Boise State (23) L 14-45 Nov. 16, 2018 at Notre Dame (7) L 14-66 Sept. 14, 2019 at Boise State (19) L 9-42 Nov. 16, 2019 at Texas A&M (5) L 0-34 Sept. 18, 2021 at San Diego St. (25) L 7-31 Oct. 9, 2021 at Texas A&M (23) L 10-52 Sept. 2, 2023 at Arizona (21) L 39-61 Aug. 31, 2024				
Boise State (19) L 21-49 Oct. 3, 2016 at Wisconsin (5) L 14-45 Sept. 8, 2018 Boise State (23) L 14-45 Nov. 16, 2018 at Notre Dame (7) L 14-66 Sept. 14, 2019 at Boise State (19) L 9-42 Nov. 16, 2019 at Texas A&M (5) L 0-34 Sept. 18, 2021 at San Diego St. (25) L 7-31 Oct. 9, 2021 at Texas A&M (23) L 10-52 Sept. 2, 2023 at Arizona (21) L 39-61 Aug. 31, 2024				
at Wisconsin (5) L 14-45 Sept. 8, 2018 Boise State (23) L 14-45 Nov. 16, 2018 at Notre Dame (7) L 14-66 Sept. 14, 2019 at Boise State (19) L 9-42 Nov. 16, 2019 at Texas A&M (5) L 0-34 Sept. 18, 2021 at San Diego St. (25) L 7-31 Oct. 9, 2021 at Texas A&M (23) L 10-52 Sept. 2, 2023 at Arizona (21) L 39-61 Aug. 31, 2024				
Boise State (23) L 14-45 Nov. 16, 2018 at Notre Dame (7) L 14-66 Sept. 14, 2019 at Boise State (19) L 9-42 Nov. 16, 2019 at Texas A&M (5) L 0-34 Sept. 18, 2021 at San Diego St. (25) L 7-31 Oct. 9, 2021 at Texas A&M (23) L 10-52 Sept. 2, 2023 at Arizona (21) L 39-61 Aug. 31, 2024				
at Notre Dame (7) L 14-66 Sept. 14, 2019 at Boise State (19) L 9-42 Nov. 16, 2019 at Texas A&M (5) L 0-34 Sept. 18, 2021 at San Diego St. (25) L 7-31 Oct. 9, 2021 at Texas A&M (23) L 10-52 Sept. 2, 2023 at Arizona (21) L 39-61 Aug. 31, 2024				
at Boise State (19) L 9-42 Nov. 16, 2019 at Texas A&M (5) L 0-34 Sept. 18, 2021 at San Diego St. (25) L 7-31 Oct. 9, 2021 at Texas A&M (23) L 10-52 Sept. 2, 2023 at Arizona (21) L 39-61 Aug. 31, 2024				
at Texas A&M (5) L 0-34 Sept. 18, 2021 at San Diego St. (25) L 7-31 Oct. 9, 2021 at Texas A&M (23) L 10-52 Sept. 2, 2023 at Arizona (21) L 39-61 Aug. 31, 2024				
at San Diego St. (25) L 7-31 Oct. 9, 2021 at Texas A&M (23) L 10-52 Sept. 2, 2023 at Arizona (21) L 39-61 Aug. 31, 2024				
at Texas A&M (23) L 10-52 Sept. 2, 2023 at Arizona (21) L 39-61 Aug. 31, 2024				
at Arizona (21) L 39-61 Aug. 31, 2024		L		
	at Arizona (21)	L	39-61	

#### Well That was Fast...

When Bronco Mendenhall was hired, on that day (December 6, 2023), he was quite obviously 12th in terms of longevity among all Mountain West coaches at one day.

When the season started, just 253 days later ... amazingly he was tied for seventh, and he would have been fifth if the announcement was three days earlier. Seriously. The 2024 season has eight new head coaches in the Mountain West, and that's easily the most new coaches since the 1999 season, when all nine coaches were new to the Mountain West ... because it was the first season of the league.

Mountain West Coaches By Longevity of December 5, 2023			Mour	Mountain West Coaches By Longevity on August 24,2024			
No.	Coach	School	Hired	No.	Coach	School	Hired
1.	Troy Calhoun	Air Force	12/22/06	1.	Troy Calhoun	Air Force	12/22/06
2.	Craig Bohl	Wyoming	12/8/13	2.	Jay Norvell	Colorado State	12/6/21
3.	Brent Brennan	San Jose State	12/7/16	3.	Timmy Chang	Hawai'i	1/22/22
4.	Brady Hoke	San Diego State	1/8/20	4.	Barry Odom	UNLV	12/6/22
5.	Blake Anderson	Utah State	12/12/20	5.	Spencer Danielson	Boise State	12/3/23
6.	Jay Norvell	Colorado State	12/6/21	6.	Jeff Choate	Nevada	12/4/23
7.	Jeff Tedford	Fresno State	12/8/21	7.	Bronco Mendenhal	New Mexico	12/6/23
8.	Timmy Chang	Hawai'i	1/22/22		Sean Lewis	San Diego State	12/6/23
9.	Barry Odom	UNLV	12/6/22		Jay Sawvel	Wyoming	12/6/23
10.	Spencer Danielson	Boise State	12/3/23	10.	Ken Niumatalolo	San Jose State	1/21/24
11.	Jeff Choate	Nevada	12/4/23	11.	Nate Drieling	Utah State	7/2/24
12.	Bronco Mendenhall	New Mexico	12/6/23	12.	Tim Skipper	Fresno State	7/15/24

#### They Were Just Keeping Up With the Head Coach

In the past coaching cycle, two different publications named Bronco Mendenhall either an A or A+ hire, or the best hire of the coaching cycle. 247 Sports graded all the coaching hires (doing so twice, as it had looked settled until Nick Saban retired, kicking off a chain of

coaching moves that necessitated some new grades). That didn't matter as the only coach in the complete hiring cycle to get an A+ grade was the hire of Mendenhall. CBS Sports also gave out one A+ and it was for Mendenhall's hire.

Athlon Sports ranked the hire of Mendenhall as the best of the cycle with an A+, well, the players had something to shoot for grade wise. Now, UNM's grade report history goes back to 1988 (obviously there were grades before 1988, but as for good record-keeping of those grades? Whoever had them doesn't work here anymore), so over the course of the previous 75 semesters, the best the Lobo Football had every done collectively was a 3.05 in the Spring of 2023. The team had a 3.10 in the pass/fail COVID semester of the Spring of 2020.

What did the team do in the first semester under Bronco Mendenhall? They destroyed the old record. The team, a team with over 30 newcomers and transfers last semester AND still had players on scholarship that were in the transfer portal, recorded a 3.22 GPA.

# Stat Frank Hates Updating

5,467

That's the number of days since UNM's last blocked punt (October 31, 2009 to October 19, 2024). The Lobos have the longest streak in the FBS. Overall, opponents have punted 858 consecutive times without a Lobo block. The next longest streak? Utah has the next longest streak at October 24, 2015.

It marked the highest GPA in the history of the program, and it was a very quick tangible piece of evidence that it's a whole new era.

#### Eight is Enough? Is it?

Bronco Mendenhall has been a head coach for 17 previous seasons, so that's a lot of players that he has coached. Well, it would only stand to reason that at least one of them would eventually be on his staff for year 18.

But eight?

Among the 10 full-time assistant coaches on staff for Mendenhall, eight were coached by Mendenhall in college.

The great eight are Jason Beck (BYU), Famika Anae (BYU), Kirk Garner (Virginia), Matt Johns (Virginia), Nick Howell (BYU), Shane Hunter (BYU), Jan Jorgensen (BYU) and Charles Mack (Virginia). Only Micah Simon and Donte Wilkins were not coached in college at any point by Mendenhall.

It got us (and Bronco) wondering if that was the most in the country. It's not even close.

The only school with even FOUR assistant coaches that played at one time for the head coach is lowa, as Kirk Ferentz has coached four of his players. Utah is close, but of their four players, two played under Kyle Whittingham when he was an assistant coach at Utah.

It should be noted that UNM's total doesn't include guys like Director of Operations Joe Spaziani or Director of Scouting Evan Butts or several of UNM's graduate assistants. Counting those guys, Mendenhall has coached 14 of his staff members.

#### The Old Man Down the Road

In 1984, Credence Clearwater Revival front man John Fogerty had his first solo top 10 hit after a 13-year solo career with "The Old Man Down the Road", hitting number ten on the Billboard charts. In 2024, forty years later, the Lobos could potentially play that song for a freshman. Colby Brewer is a member of the squad, and he is the oldest position player in the FBS in 2024 checking in at 29 years of age. He is just ahead of Arkansas wide receiver Monte Harrison as Brewer a little over two months older.

While Harrison's excuse is a good one, having played baseball (including 50 games with the Marlins and Angels and being one of four players traded for eventual National League MVP Christian Yelich), it's not as good as Brewer's. What's he been doing?



# Series History vs. Utah State

A seven-game winning streak for Utah State has given the Aggies a 17-13 lead in the series. New Mexico leads the series 9-8 in Albuquerque, and Utah State leads 9-4 in Logan.

Three of UNM's 11 overtime games have come against the Aggies, including last year.

Opponent	Site	Score
11/23/2023	Albuquerque, NM	L-20T 41-44
11/5/2022	Logan, UT	L 10-27
11/26/2021	Albuquerque, NM	L 10-35
11/26/2020	Logan, UT	L 27-41
11/30/2019	Albuquerque, NM	L 38-25
10/27/2018	Logan, UT	L 19-61
11/4/2017	Albuquerque, NM	L 10-24
11/12/2016	Logan, UT	W 24-21
11/7/2015	Albuquerque, NM	W 14-13
11/15/2014	Logan, UT	L 21-28
10/19/2013	Albuquerque, NM	L 10-45
10/4/2003	Albuquerque, NM	W 34-7
10/19/2002	Logan, UT	L-OT 44-45
9/12/1998	Albuquerque, NM	W-OT 39-36
9/20/1997	Logan, UT	W 25-22
9/17/1966	Albuquerque, NM	W 17-8
10/17/1964	Albuquerque, NM	L 3-14
10/12/1963	Logan, UT	L 14-47
10/13/1962	Albuquerque, NM	W 14-13
10/14/1961	Logan, UT	L 7-41
10/15/1960	Albuquerque, NM	L 7-46
10/10/1959	Logan, UT	W 28-6
10/11/1958	Albuquerque, NM	W 34-14
10/12/1957	Logan, UT	W 14-10
9/29/1956	Albuquerque, NM	W 27-19
10/8/1955	Logan, UT	L 0-18
10/2/1954	Albuquerque, NM	L 0-6
9/26/1953	Logan, UT	L 0-6
12/6/1952	Albuquerque, NM	W 28-0
12/1/1951	Albuquerque, NM	W 17-13

Dismantling bombs. Seriously.

Brewer was in the United States Navy from 2015-2024, serving as in Navy Special Operations for nine years. His primary responsibility was disarming bombs and IED (improvised explosive device). Suddenly running down on special teams isn't a big scary thing. Brewer is the oldest position player, and overall he is the sixth-oldest player in the game.

Oldest Players in FBS	School	Hometown	Birthday	Age on 8/24/24
Luke Larsen (P)	East Carolina	Keilor Park, Australia	7/18/1992	32
Jordan Noyes (K)	Colorado State	Dartford, England	8/3/1992	32
Hugh Robertson (P)	Illinois	Melbourne, Australia	1/16/1993	31
Eric Goins (K)	Notre Dame	Herndon, Virginia	12/25/1993	30
Mark Crawford (P)	Minnesota	Perth, Western Australia	12/28/1993	30
*Colby Brewer (LB)	New Mexico	Lynchburg, Virginia	5/30/1995	29
*Monte Harrison (WR)	Arkansas	Lee's Summit, Missouri	8/10/1995	29
*Alex Raich (LB)	Kansas	Chur, Switzerland	11/17/1996	27
Mark Vassett (P)	Colorado	Melbourne, Australia	12/4/1996	27
Adam Jacklin (P)	UTEP	Melbourne, Australia	8/2/1997	27
*David Marshall (DL)	Baylor	Waxahachie, Texas	11/11/1997	26
*Cam McCormack (TE)	Miami	Bend, Oregon	4/2/1998	26
*Keenan Pili (LB)	Tennessee	Las Vegas, Nevada	5/29/1998	26
Wilson Berry (P)	Kentucky	Maribyrnong, Australia	6/8/1998	26
*Sylvian Yondjouen (DL)	Georgia Tech	Ruisbroek, Belgium	6/21/1998	26
*Syrus Dumas (CB)	UTSA	Birmingham, Alabama	10/16/1998	25
*Fa'Najae Gotay (LB)	Auburn	Fort Meyers, Florida	11/12/1998	25
*non-kicker				

#### **Symbolism**

If you look at UNM's roster on previous pages, there's a lot of symbols, so much so that you might think Professor Robert Langdon was needed or maybe did the roster himself. However, with COVID still being a thing we are all dealing with (it was only three years ago, which is baffling), here is what everything means.

In the experience column, returners either have a 1VL, 2VL or 3VL, meaning you lettered that many times (played more than four games or made a start) an SQ, which means you were on the team but didn't play enough, on an RS, which means they redshirted. If you redshirt, that RS stays with you for the duration of your career (provided you redshirted at UNM).

New players have either HS for high school last year, JC for junior college last year, or TR for a transfer that played at a four-year school last year.

As for the symbols, if you see a # sign, that just means a player has a redshirt year available. There are a few players (Kyler Drake for example) who have redshirted already, but still have a redshirt available, because their redshirt year was the 2020 COVID season. An \* (Jahvante Royal) means that player has a potential super senior year available due to playing in the 2020 COVID season. An & (Aaron Rodriguez) means that player is utilizing his super senior year this season, so they are done after this.

We wish more teams adopted this. Apparently we aren't alone. MW Wire praised Lobo Football and stated "@UNMLoboFB has done an exceptional job on their roster page clarifying this exact thing (COVID eligibility). Every team should do the same."

# Rodriguez On Pace To Set a Record ... But Not That One...

Look, I have spent the last three years posting about how Aaron Rodriguez was on a ridiculous pace punting the ball, which let's face it he led the nation as a sophomore in 2021 with 81 punts in the regular season, and then did it again as a junior in 2022, again with 81 punts.

But the Lobos found an offense last year, and it was the nation's most improved in terms of yards per game, so Rodriguez didn't get quite the workout. This year ... I'm not even sure Ashley Nowak and her staff have washed his uniform. In the last game Rodriguez stepped on the field 46 seconds into the game and bombed a 49 yard punt. Then he didn't do anything else the rest of the game because UNM scored on seven straight drives, tried a fourth down and missed and then took

This year, after leading the nation in 2021 and 2022 in punts, has punted a grand total of 18 times this year. Since UNM has played half the season, he is on pace for 36 punts on the year. The school record for fewest punts as a team is 37, but that was in the seven-game, COVID shortened 2020 season. Outside of that season, the fewest punts in a season is 41 in a 10-game season in 1962.

Rodriguez started his career at Missouri in 2019 and 2020, where he was not only a teammate of transfer Ishmael Az-Zahir, but both other those guys were teammates of current graduate assistant coach Tre'Vour Wallace-Simms.

Aaron, who just went over the 10,000-yard mark, becoming the fourth Lobo to do that, is still third on the career punting list at UNM.

#### **Global Stat**

7

That's the number of countries represented on the 2024 roster for UNM with players from Japan (Ray Iwei), Germany (Max Lantzsch), Canada (Pierre Kemeni, Jr.), France (Malik Alaine), Mexico (Michael Buckley), Switzerland (Magnus Geers) and obviously the U.S. It's almost eight but Mihalis Santorineos, who was born in Greece, lists his hometown as Rohnert Park, California. Temple also has seven, and Boise State and Hawai'i are next with six countries.

Educational Stat

That's the number of players that already have

graduated on UNM's roster. Ishmael Az-Zahir,

Tirek Austin-Cave, Jermarques Bailey, Baraka

Beckett, De'Jon Benton, Tavian Combs, Ryan

Davis, Jackson Epes, Tavien Ford, Andrew Henry, Sol-Jay Maiava-Peters, Caleb Medford, Jaylen

Morgan, Okiki Olorunfunmi, Noa Pola-Gates,

Aaron Rodriguez, Jahvante Royal, Bryce Santana, Vincent Santos, Jawaun Singletary, Dominic

Tatum, Garrison Walker, Cam Watts, Nigel

Williams have all graduated



# **Birthday Chart**

August		
Date	Player/Coach	Age_
20	Garrison Walker	23
21	Coach Jan Jorgensen	40
22	Caleb Medford	23
23	Tavian Ford	22
28	Nic Trujillo	20
29	Okiki Olorunfunmi	23
30	Tavian Combs	22

#### September

Date	Player/Coach	Age
3	Josh Perry	20
5	Hyrum McCarter	18
8	Ja'Shon Lowery	22
9	Vincent Santos	24
10	Evan Wysong	20
13	James Laubstein	22
15	Tirek Austin-Cave	23
15	Niko Bohler	21
19	Trace Bruckler	22
19	Adrian Melesio	21
20	Pierre Kemeni, Jr.	23
21	Javen Jacobs	2:
21	D'Sean Martinez	2:
22	Emery Floyd	22
22	Sa'Kylee Wooard	19
25	Tre'Vour Wallace-Simms	27
25	Zach Benedict	22
25	Kader Diop	2:
26	Ishmael Burdine	24
28	Noah Avinger	23
29	Noa Pola-Gates	24

#### October

Date	Player/Coach	Age
4	Richard Pearce	22
4	Devon Dampier	20
6	Max Lantzsch	22
6	Luke Drzewiecki	21
8	Antoineo Harris, Jr.	23
9	Joe Ray Maez	21
10	Isaiah Chavez	23
10	Jayden Wilson	20
15	Lucas Lucero	21

#### November

Date	Player/Coacn	Age
2	Tyler Kiehne	22
5	Coach Shane Hunter	40
6	Bryce Santana	23
10	Dimitri Johnson	22
23	David Murphy	22
24	Coach Logan Ruiz-Jones	27
25	Coach Da'Vante Cross	27
25	Cam Watts	24
28	Devin Brandt-Epps	23
28	Blake Tabaracci	19

#### December

Date	Player/Coach	Age
6	Hunter Wiggins	20
12	Nigel Williams	23
12	Mihalis Santorineous	22
16	Charles Steinkamp	21
20	Jackson Epes	24
27	Christian Ellis	21
31	Lajuan Owens	20

Oldest Lobo: Colby Brewer (5/30/1995) Youngest Lobo: Hyrum McCarter (9/5/2006)

Note that both the youngest and oldest Lobos are freshmen.

CA	CAREER PUNTING AVERAGE (100 punts)											
		Years	No.	Yards								
1.	Corey Bojorquez	2016-17	116	5,237								
2.	Tyson Dyer	2018-20	133	5,996								
2	Aaron Rodriguez	2021_procent	222	10 007								

2.	Tyson Dyer	2018-20	133	5,996	44.12
3.	Aaron Rodriguez	2021-present	232	10,007	43.13
3.	Mike Nesbitt	1992-93	103	4,418	42.89
4.	Jason Bloom	1995-98	181	7,743	42.78
5.	Ron Keller	1983-86	252	10,737	42.60
6.	Steve Bauer	1973-74	131	5,556	42.41
7.	Zack Rogers	2012-15	124	5,223	42.12
8.	Adam Miller	2008-09	122	5,129	42.04
9.	Ben Skaer	2010-13	259	10.858	41.93

# Reminder No One is Actually Born in Florida...

If it feels like the United Nations is interested in Lobo Football ... well they should be. Everyone should be, but the U.N. really should be. New Mexico is tied with Temple for the most countries represented on its football roster as both schools have seven players. Along with the United States, the Lobos have players from

Japan (Ray Iwei), Germany (Max Lantzsch), Canada (Pierre Kemeni, Jr.), France (Malik Alaine), Mexico (Michael Buckley), and fittingly Switzerland (Magnus Geers) to keep things neutral between North America and the rest of the world.

Avg.

45.15

Now, since the list is not where you are born, but where your hometown is listed, it's seven, but if it was where you are born, it would actually be nine for UNM as Randolph Kpai was born in Ghana and lived in Liberia before coming to the United States as in infant, and Mihalis Santorineos was born in Greece, but lists his hometown as Rohnert Park. While Rohnert Park is lovely, it's also not Thessaloniki Greece, home of Thermiac Gulf, the Heptapyrgion and the Arch of Galeius either.

School	No.	Countries Represented
New Mexico	7	(U.S., Canada, Mexico, Switzerland, Germany, France, Japan
Temple	7	(U.S., Australia, Canada, England, Germany, Sweden, Nigeria)
Boise State	6	(U.S. Australia, Egypt, The Bahamas, Ireland, Germany)
Hawai'i	6	(U.S., American Samoa*, Australia, Canada, Japan, Samoa)
Colorado State	5	(U.S., Canada, England, Australia, Japan)
Mississippi State	5	(U.S., Canada, England, Nigeria, Cuba)
FAU	5	(U.S., Australia, Canada, Germany, Puerto Rico*)

#### Can You Buy the Schedule Maker a Fruit Basket? Is This Allowed?

With the additions of Washington State and Oregon State into the Mountain West for a scheduling alliance, the Mountain West dropped one conference game, meaning the league will be decided on a seven-game season. It also means that every team in the league will miss four conference opponents.

Somehow, UNM lucked on in a way. Last year, three teams tied for first place in the Mountain West at 6-2. Boise State and UNLV were the team teams to move onto the Mountain West title game, with San Jose State the odd man out. In 2024, every Mountain West team has to play at least one of those teams ... except UNM, who through sheer randomness, will miss all three of those teams.

#### **UNM Adding to the Chart**

Here is the top-10 list of teams UNM has defeated based on the number of Lobo wins:

Opponent	Wins	Game Date/Result
New Mexico State	74	W 50-40
UTEP	43	Not on schedule
Wyoming	36	Nov. 2
Colorado State	25	Oct. 26
Northern Arizona	24	Not on schedule
Arizona	20	L 39-61
Utah	17	Not on schedule
Air Force	15	W 52-37
San Diego State	15	Nov. 8
BYU	14	Not on schedule
Albuquerque Indian School	l 14	Not on schedule
Utah State	13	Oct. 19

# Fun Offensive Stat of the Week

90.3

That's the pass blocking grade for guard Baraka Beckett according to Pro Football Focus. That is the best pass blocking grade among all guards in the Mountain West, and its third overall among guards in the entire FBS behind only Davion Carter of Texas Tech and Dylan Fairchild of Georgia.

## **Total Football**

If you ever watched Ted Lasso (and if you haven't seriously ... borrow an Apple password and watch it) you know that in season three they switch AFC Richmond to "Total Football". While it's sort of not known what "Total Football" actually is, in football there is a thing called "Total Offense", which combines passing yards per game and rushing yards per game ... that's total offense.

Devon Dampier is the Mountain West leader in total offense as the only player averaging over 300 yards a game. Dampier is averaging 311.7 yards per game of total offense, with 248.0 yards passing per game and 63.7 yards rushing per game. Among Group of 5 Group of 6 players, Dampier is fifth overall behind John Mateer of Washington State, Chandler Morris of North Texas, Jordan McCloud of Texas State and Gio Lopez of South Alabama. Overall, Dampier is 14th nationally.

Dampier is on pace for 3,740 yards of total offense, which would break Stoney Case's school record of 3,649 yards set exactly 30 years ago in 1994.



# **Game Day Coaching Location Chart**

**Head Coach - On the sidelines** 



# Offense - In the press box





Jason Beck-OC/OB Trevour Wallace-Simms-GA

#### Offense - On the sidelines







Matt Johns-TE

Kirk Garner-RB





Koy Detmer, Jr.-OA Micah Simon-WR

Josh Clifford-GA

Defense - In the press box







Nick Grant-GA

Nick Howell-DC/S Jan Jorgensen-EDGE Evan Butts - Pers.

Defense - On the sidelines







Charles Mack-CB







Austin Gatewood-DA De'Vante Cross-GA

Special Teams - On the sidelines



Brett Arkelian-STA

#### **On This Date**

Saturday, October 19 is the 292nd day of the year, and there are 74 days remaining in 2019. Use them wisely please. October 19 is delicious as its both National Whole Hog Barbecue Day and National Seafood Bisque Day. It's also National Kentucky Day and National LGBTQ Center Awareness Day. It's also National Sweetest Day, when people are encouraged to be kind to each other, but Twitter (or X) will still exist on October 19, so we shall see how that all works out.

It's also National Food Bank Week (Roadrunner Food Bank would love to hear from you and you can volunteer here: https://www.rrfb. org/give/give-time/), it's National Healthcare Quality Week and its National Forest Products Week. It's also National Teen Driver Safety Week, and so with that, is it a surprise that it's also National School Bus Safety Week? No. No it is not.

The Lobos are 5-10 all-time on October 19, and UNM is 0-2 against Utah State on this date.

L	10/19/2019	Wyoming	10-23	Laramie, WY
L	10/19/2013	Utah State	10-45	Albuquerque, NM
W	10/19/2006	Utah	34-31	Albuquerque, NM
L	10/19/2002	Utah State	(OT) 44-45	Logan, UT
L	10/19/1996	San Diego State	42-48	Albuquerque, NM
L	10/19/1991	Wyoming	19-39	Albuquerque, NM
L	10/19/1985	BYU	23-45	Albuquerque, NM
W	10/19/1974	Wyoming	32-21	Laramie, WY
L	10/19/1968	San Jose State	24-55	Albuquerque, NM
L	10/19/1963	New Mexico State	12-13	Las Cruces, NM
W	10/19/1957	Arizona	27-0	Tucson, AZ
L	10/19/1940	UTEP	7-9	El Paso, TX
W	10/19/1935	Northern Arizona	20-0	Albuquerque, NM
L	10/19/1929	New Mexico Military In	st. 20-28	Socorro, NM
W	10/19/1904	Albuquerque Menaul H	S 11-0	Albuquerque, NM

in Buenos Aries killed 105 people (2013), Hurricane Wilma was certified as the most intense Atlantic Hurricane of all-time (at the time, 2005), unrelated but Saddam Hussein went on trial in Baghdad (2005), Mother Teresa received beatification from Pope John Paul II (2003), The Dow Jones fell 22%, becoming known as Black Monday (1987), President Nixon refused to turn over the

Many things have happened in the world on October 19. A massive train crash

The He's Smarter **Than Us Stat** 

Number of Lobos who were excused from a bus trip to NMSU on September 27 to attend a UNM Nursing School Pledge Ceremony. That would be punter Aaron Rodriguez, who stayed back in Albuquerque for his pledge ceremony, symbolizing his advancement into the professional nursing world. Rodriguez hopped on the cheerleader/administrative/booster bus on Saturday, he arrived at the team hotel 20 minutes before the team left for the game at New Mexico State. He went on to earn MW Special Teams Player of the Week.

Barca at the Battle of Zama (202 BC). Famous people born on October 19 include Aussie tennis player Sam Groth (1987), Swedish actress Rebecca Ferguson (Mission Impossible - Rogue Nation, 2015), golfer Louis Oosthuizen (1982), baseball player and member of the Major League Baseball scoring appeals committee Rajai Davis (don't ask me how I know that, but let's say we are close, Cleveland Indians, 1980), baseball player Jose Bautista (Toronto Blue Jays, 1980), director Jason Reitman (Up in the Air, 1977), baseball player Michael Young (Texas Rangers, 1976), rapper Praz (Fugees, 1972), baseball player Keith Foulke (Boston Red Sox, 1972), comedian Chris Kattan (SNL, 1970), actor/animator Trey Parker (South Park/The Book of Mormon/Base-ketball, 1969), psychic John Edward (who didn't know this was going in New Mexico's game notes, 1969), comedian Rodney Carrington (1968), activist and former First Daughter Amy Carter (1967), director Jon Favreau (Name

Watergate Tapes despite a court order (1973), the U.S. trade embargo on Cuba went into effect, crippling relations (1960), the Soviet Union and Japan sign a peace treaty ending an 11-year war (1956), the U.S. landed forces in the Philippines (1944), Planck's Law of Black-Body Radiation was discovered by Max Planck (1900), this is tricky but the Treaty of Vienna was put into practice, and it worked

like a baseball trade. Austria traded Veneto and Mantua to France, and France sent them to Italy, with Italy giving Savoy and Nice to

France. Austria had earlier received Lombardy, making all those other cities the veritable "cities to be named later" (1866), the last

Confederate threat on Washington D.C. was repelled at the Battle of Cedar Creek (1864), Napoleon retreated from Moscow (1812), John Jay was sworn in as the first Chief Justice of the United States (1789), Martin Luther earned his doctorate in theology (1512), Ferdinand II of Aragon married Isabella I of Castille, merging the two countries of Aragon and Castille into one, named Spain (1469), The University of Heidelberg held its first lecture, making it the first university in Germany (1386) and the Romans defeated Hannibal

any Marvel movie, 1966), basketball player Brad Daugherty (North Carolina, 1965), carpenter Ty Pennington (Extreme Makeover: Home Edition, 1964), boxer Evander Holyfield (1962), singer Jennifer Holliday (Dreamgirls, 1960), basketball coach Bruce Weber (Illinois/Kansas State, 1956), basketball player Joe Bryant (Kobe's dad, 1954), singer Annie Golden (Hang Up The Phone from the movie Sixteen Candles, 1961), football player Lynn Dickey (Green Bay Packers, 1949), actor John Lithgow (The Manhattan Project/Trial & Error, 1945), actor Divine (Hairspray, 1945), actor Michael Gambon (Dumbledore in the Harry Potter movie series, 1940), actor Robert Reed (Mike Brady on the Brady Bunch, 1932), pitcher Mordecai "Three Fingers Brown" (Cleveland, 1876) and Yingtian, empress of the Khitan Liao Dynasty in China (879

Sadly on this day the world lost Phil Chess (co-founder of Chess Records, 2016), Tom Bosley (Mr. Cunningham on Happy Days, 2010), wrestler Road Warrior Hawk (2003), comedian and denture wearer Martha Raye (1994), sheriff Virgil Earp (Wyatt Earp's brother, 1905), satirist Jonathan Swift (1745) and John, King of England (1216).

# The Guiding Principles of Lobo Football

Family: First, Last, Always Everybody is Somebody Earned Not Given Will Before Skill Hard Things Together ADF Two Ways The Power of Choice Less Drama, More Work 400% Greater Than, Not Equal To Champions Do Extra It Pays to Be a Winner AND... Make It a Masterpiece







9/14 AT AUBURN

9/21 FRESNO STATE









9/28 AT NEW MEXICO ST.

*10/12 AIR FORCE* 

*10/19 AT UTAH STATE* 

10/26 AT COLORADO STATE





11/2 WYOMING

11/16 Washington State

11/30 AT HAWAI'I



	ווווויייי	ייובו	47			1111	44	יי ני	<u> Li L</u>
#4 - Devo	on Dampier								
Date	Opponent	C-A-I	Yds	TD	LG	Rush	Yds	TD	LG
Sept 2 Sept 9	at TAMU TTU	2-2-0	18	Did 0	d Not F 16	Play 3	14	1	6
Sept 16	NMSU	220	10		d Not F		14	1	U
Sept 23	at UMASS				d Not F	,			
Sept 30	at WYO	4-6-0	41	2	14	6	71	0	37
Oct 14	SJSU	5-6-0	75	1	21	5	29	0	9
Oct 21 Oct 28	HAW at NEV	0-1-0 3-6-0	0 46	0	0 28	5 4	43 15	0 1	22 7
Nov 4	UNLV	2-2-0	9	1	8	4	32	0	19
Nov 11	at BSU	17-26-0	200	0	59	13	48	0	19
Nov 18	at FS	2-3-0	59	1	33	11	40	0	11
Nov 24	USU	5-12-0	77	1	29	8	36	2	13
TOTAL		40-64-0	525	6	59	59	328	4	37
2024 Date	Opponent	C-A-I	Yds	TD	LG	Rush	Yds	TD	LG
Aug 24	MSU	18-26-0	172	1	53	3	34	1	24
Aug 31	at AZ	24-42-2	260	3	31	15	130	2	26
Sept 14	at AUB	22-44-2	291	1	55	6	31	0	15
Sept 21	FS	33-53-2	338	1	36	9	67	0	18
Sept 28 Oct 12	at NMSU AFA	13-28-0 14-19-0	248 179	0 1	47 30	8 11	70 50	3	24 10
Oct 12	at USU	14-19-0	1/9	1	30	11	30	2	10
Oct 26	at CSU								
Nov 2	WYO								
Nov 9	at SDSU								
Nov 16 Nov 30	WSU at HAW								
TOTAL	dl MAVV	124-212-6	1488	7	55	52	382	8	26
CAREER		164-276-6		13	59	111	710	12	37
#13 - lam	nes Laubstei	n							
2024	ics Laubstei								
Date	Opponent	C-A-I	Yds	TD	LG	Rush	Yds	TD	LG
Aug 24	MSU				d Not F				
Aug 31 Sept 14	at AZ at AUB				d Not F d Not F				
Sept 14 Sept 21	FS	0-0-0	0	0	0	0 O	0	0	0
Sept 28	at NMSU			Dio	d Not F	Play			
Oct 12	AFA			Dio	d Not F	Play			
Oct 19	at USU								
Oct 26 Nov 2	at CSU WYO								
Nov 9	at SDSU								
Nov 16	WSU								
Nov 30	at HAW								
TOTAL		0-0-0	0	0	0	0	0	0	0
#16 - Isai 2020	iah Chavez								
Date	Opponent	C-A-I	Yds	TD	LG	Rush	Yds	TD	LG
Oct 24	at CSU				Conte				
Oct 31	SJSU				l Not F				
Nov 7	at HAW				d Not F				
Nov 14 Nov 20	NEV at AFA				d Not F d Not F				
Nov 26	at USU				d Not F				
Dec 5	WYO	5-10-0	55	1	44	7	16	0	10
Dec 12	FS	14-18-0	196	1	49	15	95	1	54
TOTAL		19-28-0	251	2	49	22	111	1	54
2021 Date	Opponent	C-A-I	Yds	TD	ıe	Rush	Yds	TD	LG
Sept 2	HBU	C-A-I	ius		d Not F		ius	עו	
Sept 11	NMSU				d Not F				
Sept 18	at TAMU				Not F	,			
Sept 25	at UTEP				d Not F				
Oct 2 Oct 9	AFA at SDSU				d Not F d Not F				
Oct 16	CSU	1-1-0	5	0	5	2	-12	0	0
Oct 23	at WYO	10-11-0	112	1	43	16	49	0	19
Nov 6	UNLV	3-3-0	8	1	4	5	23	0	21
Nov 13	at FS	2-7-1	34	0	25	7	14	0	6
Nov 20 Nov 26	at BSU USU	1-2-0	2	0 Dia	2 d Not F	4 Plav	8	0	3
TOTAL	555	17-24-1	161	2	43	34	82	0	21

1									
Date	Opponent	C-A-I	Yds	TD	LG	Rush	Yds	TD	LG
Sept 3	MAINE				d Not F				
Sept 9	BSU				d Not F	,			
Sept 17	UTEP				d Not F				
Sept 24	at LSU				l Not F				
Sept 30	at UNLV				Not F				
Oct 8	WYO				Not F				
Oct 15	at NMSU				Not F	,			
Oct 22 Nov 5	FS				Not F				
Nov 12	at USU at AFA				d Not F d Not F				
Nov 12	SDSU				d Not F	,			
Nov 25	at CSU				d Not F	,			
TOTAL	at coo	0-0-0	0	0	0	0	0	0	0
2023	0		V-1-	TD		Doorle	V-I-	TD	
Date Sont 2	Opponent at TAMU	C-A-I	Yds		LG d Not F	Rush	Yas	TD	LG
Sept 2 Sept 9	TTU				d Not F				
Sept 3	NMSU				d Not F				
Sept 10	at UMASS				d Not F				
Sept 30	at WYO				d Not F				
Oct 14	SJSU				d Not F				
Oct 21	HAW				d Not F	,			
Oct 28	at NEV				Not F	,			
Nov 4	UNLV				Not F				
Nov 11	at BSU				d Not F				
Nov 18	at FS				Not F	. ,			
Nov 24	USU				d Not F				
TOTAL		0-0-0	0	0	0	0	0	0	0
2024 Data	0	C A I	Vala	TD	10	Duck	Vala	TD	
Date Aug 24	Opponent	C-A-I	Yds	TD		Rush	Yas	TD	LG
Aug 24 Aug 31	MSU at AZ	0-0-0	0	0	d Not F 0	riay 1	1	0	1
Sept 14	at AUB	0-0-0	0	0	0	1	-14	0	0
Sept 14 Sept 21	FS	0-0-0	0	0	0	0	0	0	0
Sept 21	at NMSU	0-0-0	0	0	0	0	0	0	0
Oct 12	AFA	0-0-0	0	0	0	0	0	0	0
Oct 12	at USU	0-0-0	U	U	U	U	U	U	U
Oct 19	at CSU								
Nov 2	WYO								
Nov 9	at SDSU								
Nov 16	WSU								
Nov 30	at HAW								
TOTAL	ac in w	0-0-0	0	0	0	2	-13	0	1
CAREER		36-52-1	412	4	49	58	180	1	54
								1	
#00 - Em								•	
	ery Floyd							1	
2024		C-A-I	Yds	TD	ıG	Rush	Yds		ıG
2024 <u>Date</u>	Opponent	C-A-I	Yds	<b>TD</b>		Rush	Yds	TD	LG
<b>2024 Date</b> Aug 24	<b>Opponent</b> MSU	C-A-I	Yds	Dio	l Not F	Play	Yds		LG
2024 <u>Date</u> Aug 24 Aug 31	Opponent MSU at AZ	C-A-I	Yds	Dio Dio	Not F	Play Play	Yds		LG
<b>2024 Date</b> Aug 24	Opponent MSU at AZ	C-A-I	Yds	Dio Dio Dio	d Not F d Not F d Not F	Play Play Play	Yds		LG
2024 <u>Date</u> Aug 24 Aug 31 Sept 14 Sept 21	Opponent MSU at AZ at AUB	C-A-I	Yds	Did Did Did	Not F	Play Play Play Play	Yds		LG
2024 <u>Date</u> Aug 24 Aug 31 Sept 14	Opponent MSU at AZ at AUB FS	C-A-I	Yds	Did Did Did Did	d Not F d Not F d Not F d Not F	Play Play Play Play Play	Yds		LG
2024 <u>Date</u> Aug 24 Aug 31 Sept 14 Sept 21 Sept 28	Opponent MSU at AZ at AUB FS at NMSU	C-A-I	Yds	Did Did Did Did	d Not F d Not F d Not F d Not F d Not F	Play Play Play Play Play	Yds		LG
2024 <u>Date</u> Aug 24 Aug 31 Sept 14 Sept 21 Sept 28 Oct 12	Opponent MSU at AZ at AUB FS at NMSU AFA	C-A-I	Yds	Did Did Did Did	d Not F d Not F d Not F d Not F d Not F	Play Play Play Play Play	Yds		LG
2024 Date Aug 24 Aug 31 Sept 14 Sept 21 Sept 28 Oct 12 Oct 19	MSU at AZ at AUB FS at NMSU AFA at USU	C-A-I	Yds	Did Did Did Did	d Not F d Not F d Not F d Not F d Not F	Play Play Play Play Play	Yds		LG
2024 Date Aug 24 Aug 31 Sept 14 Sept 21 Sept 28 Oct 12 Oct 19 Oct 26	MSU at AZ at AUB FS at NMSU AFA at USU at CSU	C-A-I	Yds	Did Did Did Did	d Not F d Not F d Not F d Not F d Not F	Play Play Play Play Play	Yds		LG
2024 Date Aug 24 Aug 31 Sept 14 Sept 21 Sept 28 Oct 12 Oct 19 Oct 26 Nov 2	Opponent MSU at AZ at AUB FS at NMSU AFA at USU at CSU WYO	C-A-I	Yds	Did Did Did Did	d Not F d Not F d Not F d Not F d Not F	Play Play Play Play Play	Yds		LG
2024 Date Aug 24 Aug 31 Sept 14 Sept 21 Sept 28 Oct 12 Oct 19 Oct 26 Nov 2 Nov 9	Opponent MSU at AZ at AUB FS at NMSU AFA at USU at CSU WYO at SDSU	C-A-I	Yds	Did Did Did Did	d Not F d Not F d Not F d Not F d Not F	Play Play Play Play Play	Yds		LG
2024 Date Aug 24 Aug 31 Sept 14 Sept 21 Sept 28 Oct 12 Oct 19 Oct 26 Nov 2 Nov 9 Nov 16	Opponent MSU at AZ at AUB FS at NMSU AFA at USU at CSU WYO at SDSU WSU	C-A-I	Yds 0	Did Did Did Did	d Not F d Not F d Not F d Not F d Not F	Play Play Play Play Play	Yds 0		<u>LG</u>
2024 Date Aug 24 Aug 31 Sept 14 Sept 21 Sept 28 Oct 12 Oct 19 Oct 26 Nov 2 Nov 9 Nov 16 Nov 30	Opponent MSU at AZ at AUB FS at NMSU AFA at USU at CSU WYO at SDSU WSU			Did Did Did Did Did	d Not F d Not F d Not F d Not F d Not F d Not F	Play Play Play Play Play		TD	
2024 Date Aug 24 Aug 31 Sept 14 Sept 21 Sept 28 Oct 12 Oct 19 Oct 26 Nov 2 Nov 9 Nov 16 Nov 30	Opponent MSU at AZ at AUB FS at NMSU AFA at USU at CSU WYO at SDSU WSU			Did Did Did Did Did	d Not F d Not F d Not F d Not F d Not F d Not F	Play Play Play Play Play		TD	
2024 Date Aug 24 Aug 31 Sept 14 Sept 21 Sept 28 Oct 12 Oct 19 Oct 26 Nov 2 Nov 9 Nov 16 Nov 30	Opponent MSU at AZ at AUB FS at NMSU AFA at USU at CSU WYO at SDSU WSU			Did Did Did Did Did	d Not F d Not F d Not F d Not F d Not F d Not F	Play Play Play Play Play		TD	
2024 Date Aug 24 Aug 31 Sept 14 Sept 21 Sept 28 Oct 12 Oct 19 Oct 26 Nov 2 Nov 9 Nov 16 Nov 30	Opponent MSU at AZ at AUB FS at NMSU AFA at USU at CSU WYO at SDSU WSU			Did Did Did Did Did	d Not F d Not F d Not F d Not F d Not F d Not F	Play Play Play Play Play		TD	
2024 Date Aug 24 Aug 31 Sept 14 Sept 21 Sept 28 Oct 12 Oct 19 Oct 26 Nov 2 Nov 9 Nov 16 Nov 30	Opponent MSU at AZ at AUB FS at NMSU AFA at USU at CSU WYO at SDSU WSU			Did Did Did Did Did	d Not F d Not F d Not F d Not F d Not F d Not F	Play Play Play Play Play		TD	
2024 Date Aug 24 Aug 31 Sept 14 Sept 21 Sept 28 Oct 12 Oct 19 Oct 26 Nov 2 Nov 9 Nov 16 Nov 30	Opponent MSU at AZ at AUB FS at NMSU AFA at USU at CSU WYO at SDSU WSU			Did Did Did Did Did	d Not F d Not F d Not F d Not F d Not F d Not F	Play Play Play Play Play		TD	
2024 Date Aug 24 Aug 31 Sept 14 Sept 21 Sept 28 Oct 12 Oct 19 Oct 26 Nov 2 Nov 9 Nov 16 Nov 30	Opponent MSU at AZ at AUB FS at NMSU AFA at USU at CSU WYO at SDSU WSU			Did Did Did Did Did	d Not F d Not F d Not F d Not F d Not F d Not F	Play Play Play Play Play		TD	
2024 Date Aug 24 Aug 31 Sept 14 Sept 21 Sept 28 Oct 12 Oct 19 Oct 26 Nov 2 Nov 9 Nov 16 Nov 30	Opponent MSU at AZ at AUB FS at NMSU AFA at USU at CSU WYO at SDSU WSU			Did Did Did Did Did	d Not F d Not F d Not F d Not F d Not F d Not F	Play Play Play Play Play		TD	
2024 Date Aug 24 Aug 31 Sept 14 Sept 21 Sept 28 Oct 12 Oct 19 Oct 26 Nov 2 Nov 9 Nov 16 Nov 30	Opponent MSU at AZ at AUB FS at NMSU AFA at USU at CSU WYO at SDSU WSU			Did Did Did Did Did	d Not F d Not F d Not F d Not F d Not F d Not F	Play Play Play Play Play		TD	
2024 Date Aug 24 Aug 31 Sept 14 Sept 21 Sept 28 Oct 12 Oct 19 Oct 26 Nov 2 Nov 9 Nov 16 Nov 30	Opponent MSU at AZ at AUB FS at NMSU AFA at USU at CSU WYO at SDSU WSU			Did Did Did Did Did	d Not F d Not F d Not F d Not F d Not F d Not F	Play Play Play Play Play		TD	
2024 Date Aug 24 Aug 31 Sept 14 Sept 21 Sept 28 Oct 12 Oct 19 Oct 26 Nov 2 Nov 9 Nov 16 Nov 30	Opponent MSU at AZ at AUB FS at NMSU AFA at USU at CSU WYO at SDSU WSU			Did Did Did Did Did	d Not F d Not F d Not F d Not F d Not F d Not F	Play Play Play Play Play		TD	
2024 Date Aug 24 Aug 31 Sept 14 Sept 21 Sept 28 Oct 12 Oct 19 Oct 26 Nov 2 Nov 9 Nov 16 Nov 30	Opponent MSU at AZ at AUB FS at NMSU AFA at USU at CSU WYO at SDSU WSU			Did Did Did Did Did	d Not F d Not F d Not F d Not F d Not F d Not F	Play Play Play Play Play		TD	

- Andrew Henry							2022 (Iowa State)								2024								
021 (ULM)	Dl.	V-1-	TD IC	D	,,, , , , , , , , , , , , , , , , , ,	D 16	Date Opponent	Rush	Yds	<b>TD LG</b>		Yds		<u>LG</u>	Date	Opponent	Rush 2	Yds	TD_	LG	Rec	Yds	T
Date Opponent Sept 4 at UK	Rush 8	<b>Yds</b> 9	<b>TD LG</b> 0 3	<b>Rec</b> 0		<b>D LG</b>	Sept 3 SEMO Sept 10 at IOWA	7 4	24 10	0 7 0 5	2	14 0	0	9	Aug 24 Aug 31	MSU at AZ	4	5 40	0	4 32	1	6 11	,
ept 18 JACKSON ST	9	52	0 19	1	1	0 1	Sept 17 OHIO	8	28	0 10	1	3		3		at AUB	4	23	0	19	4	60	(
ept 25 TROY	19	108	1 40			0 10	Sept 24 BAY	_		Did No		_			Sept 21		7	41	1	19	6	17	(
ct 2 at COASTAL ct 9 GA ST	6 9	15 19	0 5 0 8	0		0 3 0 0	Oct 1 at KANSAS Oct 8 KSTATE	7 0	20 0	0 7	1	5 4		5 4	Sept 28	at NMSU	10 6	91	1	50	0	0 7	(
oct 16 LIBERTY	15	80	1 40	-	-	1 12	Oct 15 at TEXAS	2	0	0 3	0	0	0	0	Oct 12 Oct 19	AFA at USU	0	35	0	11	1	,	,
oct 23 USA	18	88	1 20			17	Oct 29 OKLA			Did No	,				Oct 26	at CSU							
oct 30 at APP ST	15	26	0 8	1		) 2	Nov 5 WVU			Did No					Nov 2	WYO							
lov 6 at TEXAS ST lov 13 ARKST	23	82	1 8 Did Not Pla	-	25	9	Nov 12 at OKSTATE Nov 19 TTU	12	24	Did No 0 9	t Play 2	25	0	15	Nov 9	at SDSU WSU							
lov 20 at LSU	5	11	0 5	0	0	0 0	Nov 26 at TCU	7	91	0 43		0		0	Nov 16 Nov 30	at HAW							
lov 27 at ULL	4	-5	0 1	1		5	TOTAL	47	197	0 43	7	51	0	15	TOTAL		33	235	2	50	15	101	
OTAL	131	485	4 40	14	88	1 17	2023 (Iowa State)									REER (15 GMS)	3	8	0	5	0	0	
022 (ULM)							Date Opponent	Rush	Yds	TD LG	Rec	Yds	TD	<u>LG</u>	OVERAL	L CAREER	36	243	2	50	15	101	
ate Opponent	Rush	Yds				D LG	Sept 2 UNI	5	13	0 6	0	0	0	0	#23 - Jos	h Perry							
ept 3 at TEX ept 10 NICHOLLS	10 5	17 25	0 7 1 12	0		0 0	Sept 9 IOWA Sept 16 at OHIO			Did No Did No	,				2024	_					_		
ept 17 at ALA	3	3	0 2	0		0	Sept 23 OKSTATE	15	58	1 15		18	0	11	Date	Opponent	Rush	Yds		LG d Not D	Rec	Yds	1
ept 24 ULL	11	123	1 75	0		0 0	Sept 30 at OKLA	7	41	0 13		0		0	Aug 24 Aug 31	MSU at AZ	0	0	0	d Not Pl 0	o O	0	
oct 1 at ARKST	5	13	0 7	1		0 0	Oct 7 TCU	16	99	1 29		0	0	0		at AUB	0	0	0	0	0	0	
Oct 8 COASTAL Oct 15 at USA	9 4	41 15	0 12 0 6	0		0 3	Oct 14 at CINCY Oct 28 at BAY	16 14	52 90	0 13 0 27		0 11		0 11	Sept 21	FS	0	0	0	0	0	0	
oct 22 at ARMY	5	17	1 10	1	-	) 4	Nov 4 KANSAS	14	57	1 10		0		0		at NMSU	0	0		d Not P	,	•	
lov 5 TEXAS ST	5	12	0 4	3	37	29	Nov 11 at BYU	9	57	1 15	0	0	0	0	Oct 12 Oct 19	AFA at USU	0	0	0	0	0	0	
lov 12 at GA ST	6	14	1 8	1		7	Nov 18 TEXAS	6	10	0 6	1	14	1	14	Oct 26	at CSU							
lov 19 at TROY lov 26 SOMISS	3 9	3 39	0 2 0 13	-		7 1 23	Nov 25 at KSTATE Dec 29 vs. MEM			Did No Did No					Nov 2	WYO							
OTAL	75	322	4 75			1 29	TOTAL	102	477	4 29	,	43	1	14	Nov 9	at SDSU							
															Nov 16 Nov 30	WSU at HAW							
023 ate Opponent	Rush	Yds	TD LG	Rec	Yds 1	D LG	2024 Date Opponent	Rush	Yds	TD LG	Rec	Yds	TD	LG	TOTAL	acini	0	0	0	0	0	0	
ept 2 at TAMU	Nusii	ius	Did Not Pla		ius i	<u> </u>	Aug 24 MSU	17	87	0 36		0		0									
ept 9 TTU	3	34	0 24	0	0	0 0	Aug 31 at AZ	16	30	0 10		39		31		len Morgan	11-1						
ept 16 NMSU	_		Did Not Pla	,	_		Sept 14 at AUB	7	72	0 20		5		5	Date Date	ew Mexico High Opponent	Rush	Yds	TD	LG	Rec	Yds	1
ept 23 at UMASS ept 30 at WYO	2 1	1 6	0 3	0		0 0	Sept 21 FS	7	29	0 10		4		8	Sept 7	FLC				d Not P			
Oct 14 SJSU	1	U	Did Not Pla	-	U	, ,	Sept 28 at NMSU Oct 12 AFA	3 5	14 80	0 7 2 35	0	0	0	0		at ADAMS ST				d Not P	,		
Oct 21 HAW	13	112	1 33	3	27	11	Oct 19 at USU	3	00	2 33	Ū	Ü	Ü	Ĭ		DIXIE ST	8	25 1	0	8 1	0	0	
Oct 28 at NEV	5	18	0 17	0		0 0	Oct 26 at CSU								Sept 28 Oct 12	at CO MINES CSU PUEBLO	3	1		d Not P	0 lav	U	
lov 4 UNLV lov 11 at BSU	8	30 2	1 10 0 5	0	-	0 0	Nov 2 WYO								Oct 19	BHSU	0	0	0	0	0	0	
lov 18 at FS	11	65	0 22	0		0 0	Nov 9 at SDSU Nov 16 WSU								Oct 26	SD MINES		_		d Not P	. ,	_	
lov 24 USU	6	82	1 64	1		8 0	Nov 30 at HAW								Nov 2 Nov 9	CHADRON at WEST CO	1 0	0	0	0	0	0	
OTAL	52 206	350 807	3 64 8 75			0 11 2 29	TOTAL	55	312	2 36		48	0	31	Nov 16	at CO MESA	2	3	0	2	0	0	
LM CAREER (23 GMS)	200	807	0 /3	25	LOU	2 23	ISU CAREER (21 GMS) OVERALL CAREER	158 213	703 1015	4 43 6 43		135 183		39 39	Nov 23	WNMU				d Not P	. ,		
024							OVERALE CARLER	213	1013	0 43	20	103	•	33	TOTAL		14	29	0	8	0	0	
	Rush	Yds		Rec	Yds 1	D LG	#21 - Javen Jacobs								2023								
ug 24 MSU ug 31 at AZ			Did Not Pla Did Not Pla				2022 (Arizona State)	Donah	V-I-	TD 10		V-I-	TD		Date	Opponent	Rush	Yds		LG		Yds	_ •
ept 14 at AUB	0	0	0 0	0	0	0 0	Date Opponent Sept 1 NAU	Rush 0	Yds 0	<b>TD LG</b> 0 0	Rec 0	<b>Yds</b> 0	<b>TD</b> 0	0	Sept 2	at TAMU	•			d Not P	,	•	
ept 21 FS			Did Not Pla	у			Sept 10 OKST	Ü	Ů	Did No	-	Ü	Ü	Ĭ	Sept 9 Sept 16	TTU NMSU	0	0		0 d Not Pl	0 lav	0	
ept 28 at NMSU			Did Not Pla				Sept 17 EMU	0	0	0 0	0	0		0		at UMASS				d Not P			
ct 12 AFA ct 19 at USU			Did Not Pla	у			Sept 24 UTAH	0 0	0	0 0	0	0		0		at WYO				d Not P	,		
ct 26 at CSU							Oct 1 at USC Oct 8 WASH	0	0	0 0	0	0		0	Oct 14	SJSU				d Not P		•	
ov 2 WYO							Oct 22 at STAN	0	0	0 0	0	0		0	Oct 21 Oct 28	HAW at NEV	1	4		4 d Not Pl	0 lav	0	
ov 9 at SDSU							Oct 29 at CU	0	0	0 0	0	0		0	Nov 4	UNLV				d Not P	,		
ov 16 WSU ov 30 at HAW							Nov 5 UCLA Nov 12 at WSU	0 0	0	0 0	0	0		0	Nov 11	at BSU				d Not P			
OTAL	0	0	0 0	0	0	0 0	Nov 19 OSU	0	0	0 0	0	0		0	Nov 18 Nov 24	at FS USU	0	0	0 Di	0 d Not Pl	0 lav	0	
ILM CAREER (23 GMS)	206	807	8 75			2 29	Nov 25 at ARIZ	0	0	0 0	0	0		0	TOTAL	030	1	4	0	4	0	0	
VERALL CAREER	258	1157	11 75	30	220	2 29	TOTAL	0	0	0 0	0	0	0	0									
6 - Eli Sanders							2023 (Arizona State)								2024 Date	Opponent	Rush	Yds	TD	LG	Rec	Yds	
021 (Iowa State)	D!	V-I	TD 10	Da- '	- دار	D 10	Date Opponent	Rush	Yds	TD LG		Yds	TD	<u>LG</u>	Aug 24	MSU		,40		d Not P		.43	
ate Opponent ept 4 UNI	Rush	ras	TD LG Did Not Pla		Yds 1	ט נט	Aug 31 SO UTAH Sept 9 OKSTATE			Did No Did No					Aug 31	at AZ				d Not P			
ept 11 IOWA	2	2	0 5		41	19	Sept 16 FS	0	0	0 0		0	0	0	Sept 14 Sept 21					d Not P d Not P			
ept 18 at UNLV	3	4	0 3	0		0 0	Sept 23 USC			Did No						at NMSU				d Not P			
ept 25 at BAY Oct 2 KANSAS	0 4	0 23	0 0 0 11	0		0 0	Sept 30 at CAL Oct 7 COLO	0	0	Did No 0 0		0	0	0	Oct 12	AFA				d Not P			
oct 16 at KSTATE	4	23	Did Not Pla	-	U	, ,	Oct 21 at WASH	U	U	Did No		U	U	۰	Oct 19	at USU							
Oct 23 OKSTATE			Did Not Pla				Oct 28 WAZZU			Did No					Oct 26 Nov 2	at CSU WYO							
oct 30 at WVU			Did Not Pla				Nov 4 at UTAH	3	8	0 5		0	0	0	Nov 2 Nov 9	at SDSU							
lov 6 TEXAS lov 13 at TTU			Did Not Pla Did Not Pla	•			Nov 11 at UCLA Nov 18 ORE			Did No Did No					Nov 16	WSU							
lov 20 at OKLA			Did Not Pla				Nov 25 ARIZ	0	0	0 0	C Play	0	0	0	Nov 30	at HAW	_	_	_	_	_		
lov 26 TCU			Did Not Pla	у			TOTAL	3	8	0 5	0	0	0	0	TOTAL NMHU T	OTAL (6 GMS)	0 14	0 29	0	0 8	0	0	
ec 29 vs. CLEM			Did Not Pla 0 11		41	0 19	1								CAREER	CIPE (O GIVIS)	15	33	0	8	0	0	
OTAL	9	29																					



# तिपाताति । अत्यक्षिण्यक्षिणः । विश्वति ।

<b>V</b> /		_	_	_	_	_	_		
	'Quari Rogers								
2022 (Ca									
Date	Opponent	Rush	Yds	TD	LG	Rec	Yds	TD	LG
Sept 1	CIT			Dic	l Not F	Play			
Sept 10	at W&M	3	15	0	6	0	0	0	0
Sept 17	at ECU	13	35	0	13	3	27	0	22
Oct 1	at NCCENT	11	78	1	35	1	12	0	12
Oct 8	CHAR SO	12	54	0	11	0	0	0	0
Oct 15	RMU	10	33	0	10	3	12	0	6
Oct 22	at JSU	13	22	0	6	3	31	0	18
Oct 29	at NC A&T			Dio	Not F				
Nov 5	at BRYANT	12	68	1	24	2	17	1	9
Nov 12	G-WEBB	4	-1	1	5	1	8	0	8
Nov 19	at DEL	8	47	1	35	0	0	0	0
TOTAL		86	351	4	35	13	107	1	22
2023 (Ca	mpbell)								
Date	Opponent	Rush	Yds	TD	LG	Rec	Yds	TD	LG
Aug 31	W&M	5	26	0	17	0	0	0	0
Sept 9	at CIT	7	42	0	12	0	0	0	0
		FII 24	450	•	22		24	•	24

2023 (Ca	mpbell)								
Date	Opponent	Rush	Yds	TD	LG	Rec	Yds	TD	LG
Aug 31	W&M	5	26	0	17	0	0	0	0
Sept 9	at CIT	7	42	0	12	0	0	0	0
Sept 16	at MONMOUT	H 21	152	3	32	1	24	0	24
Sept 23	ELON	9	32	1	6	5	22	0	11
Sept 30	at NC CENT	14	57	1	17	1	2	0	2
Oct 7	at HAMP	29	90	1	25	3	52	0	33
Oct 21	MAINE	1	12	0	12	1	12	0	12
Oct 28	at RICH			Dio	d Not F	Play			
Nov 4	at UNC			Dio	d Not F	Play			
Nov 11	DEL			Dio	d Not F	Play			
Nov 18	at NC A&T	13	64	0	11	0	0	0	0
TOTAL		99	475	6	32	11	112	0	33

2024									
Date	Opponent	Rush	Yds	TD	LG	Rec	Yds	TD	LG
Aug 24	MSU	6	26	0	8	0	0	0	0
Aug 31	at AZ	2	10	0	11	1	6	1	6
Sept 14	at AUB	5	11	1	4	0	0	0	0
Sept 21	FS	3	5	0	4	1	5	0	5
Sept 28	at NMSU	21	122	3	29	0	0	0	0
Oct 12	AFA	6	24	0	9	0	0	0	0
Oct 19	at USU								
Oct 26	at CSU								
Nov 2	WYO								
Nov 9	at SDSU								
Nov 16	WSU								
Nov 30	at HAW								
	AREER (17 GMS) . CAREER	43 185 228	198 826 1024	4 10 14	29 35 35	2 24 26	11 219 230	1 1 2	6 33 33

## #30 - Sol-Jay Maiava-Peters

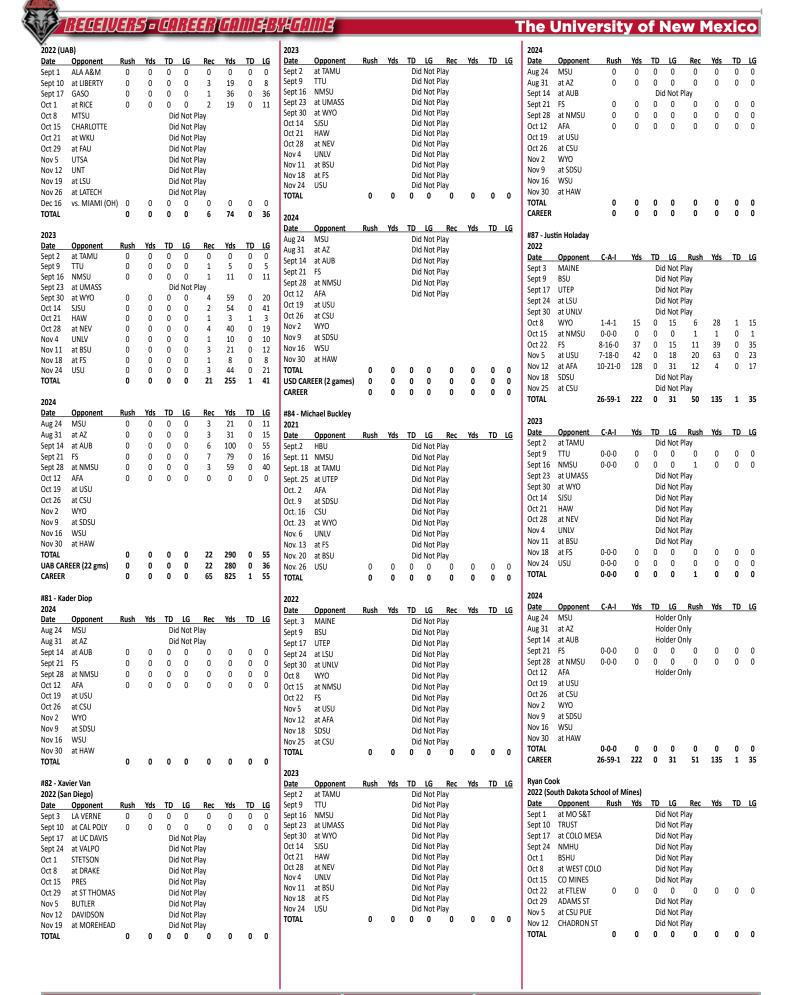
Date	Opponent	Rush	Yds	<u>TD</u>	LG	Rec	Yds	<u>TD</u>	<u>LG</u>
Sept 7	at Navy	0	0	0	0	0	0	0	0
Sept 19	at Army			Dio	d Not F	Play			
Sept 26	TROY			Dic	d Not F	Play			
Oct 2	LA TECH			Dio	d Not F	Play			
Oct 10	UTSA			Dio	d Not F	Play			
Oct 16	at HOU			Dio	d Not F	Play			
Oct 24	TXST			Dio	d Not F	Play			
Oct 31	WKU			Dio	d Not F	Play			
Nov 6	at BSU			Dio	d Not F	Play			
Nov 21	N ALA	0	0	0	0	0	0	0	0
Dec 5	at COASTAL			Dio	d Not F	Play			
Dec 12	SDSU								
Dec 22	vs. UCF			Dio	d Not F	Play			
TOTAL		0	0	0	0	0	0	0	0

#### 2022 (BYU)

o,								
Opponent	Rush	Yds	TD	LG	Rec	Yds	TD	LG
at USF			Dic	Not P	lay			
BAYLOR			Dic	Not P	lay			
at OREGON			Dic	Not P	lay			
WYO			Dic	Not P	lay			
USU			Dic	Not P	lay			
vs. UND			Dic	Not P	lay			
ARK			Dic	Not P	lay			
at LIB			Dic	Not P	lay			
ECU			Dic	Not P	lay			
at BSU			Dic	Not P	lay			
UT TECH			Dic	Not P	lay			
at STANFORD			Dic	Not P	lay			
vs. SMU	14	96	1	17	0	0	0	0
	14	96	1	17	0	0	0	0
	Opponent at USF BAYLOR at OREGON WYO USU vs. UND ARK at LIB ECU at BSU UT TECH at STANFORD	Opponent Rush at USF BAYLOR at OREGON WYO USU vs. UND ARK at LIB ECU at BSU UT TECH at STANFORD vs. SMU 14	Opponent         Rush         Yds           at USF         BAYLOR         Hat STANFORD           at OREGON         WYO         Hat STANFORD           us. UND         ARK         Hat LIB           ECU         Hat STANFORD         Hat STANFORD           vs. SMU         14         96	Opponent         Rush         Yds         TD           at USF         Dic         Dic           BAYLOR         Dic         Dic           at OREGON         Dic         Dic           WYO         Dic         Dic           vs. UND         Dic         ARK           at LIB         Dic         Dic           ECU         Dic         Dic           uttech         Dic         Dic           uttech         Dic         Dic           uttech         Dic         Dic           vs. SMU         14         96         1	Opponent         Rush         Yds         TD         LG           at USF         Did Not P         Did Not P           BAYLOR         Did Not P         Did Not P           at OREGON         Did Not P         USU           USU         Did Not P         Not P           vs. UND         Did Not P         Not Not Not P           at LIB         Did Not P         Not P           ECU         Did Not P         Not P           UT TECH         Did Not P         Not P           vs. SMU         14         96         1         17	Opponent         Rush         Yds         TD         LG         Rec           at USF         Did Not Play         Did Not Play           BAYLOR         Did Not Play         Did Not Play           WYO         Did Not Play           USU         Did Not Play           vs. UND         Did Not Play           ARK         Did Not Play           at LIB         Did Not Play           ECU         Did Not Play           at BSU         Did Not Play           UTTECH         Did Not Play           at STANFORD         Did Not Play           vs. SMU         14         96         1         17         0	Opponent         Rush         Yds         TD         LG         Rec         Yds           at USF         Did Not Play         Did Not Play         Add Not Play <td< td=""><td>Opponent         Rush         Yds         TD         LG         Rec         Yds         TD           at USF         Did Not Play         BAYLOR         Did Not Play         BAYLOR         BAYLOR         Did Not Play         BAYLOR         BAYLOR</td></td<>	Opponent         Rush         Yds         TD         LG         Rec         Yds         TD           at USF         Did Not Play         BAYLOR         Did Not Play         BAYLOR         BAYLOR         Did Not Play         BAYLOR         BAYLOR

2024									
Date	Opponent	Rush	Yds	TD	LG	Rec	Yds	TD	LG
Aug 24	MSU			Die	d Not F	Play			
Aug 31	at AZ	0	0	0	0	1	1	0	1
Sept 14	at AUB	1	12	0	12	0	0	0	0
Sept 21	FS			Die	d Not F	Play			
Sept 28	at NMSU	4	23	0	11	1	6	0	6
Oct 12	AFA	9	63	1	20	1	6	0	6
Oct 19	at USU								
Oct 26	at CSU								
Nov 2	WYO								
Nov 9	at SDSU								
Nov 16	WSU								
Nov 30	at HAW								
TOTAL		14	98	1	20	3	13	0	6
BYU CAR	REER (3 GMS)	14	96	1	17	0	0	0	0
CAREER		28	194	2	20	3	13	0	6

	RECEIV		<b>5</b> = (	GAREER	GA	ME	B	'# <b>T</b> !!!! <b>!</b>								1	he Uni	vers	sity	/ O	f N	ew	Me	кiс	0
#7 Nic Ti								2024									2023								_
2023	rujillo							Date Oppone	nt Rus	n Yds	TD	LG	Rec	Yds	TD	LG	Date Oppo	nent	Rush	Yds		.G Rec		TD	
<u>Date</u> Sept 2	Opponent at TAMU	Rush	Yds	TD LG Rec Did Not Play	Yds	TD	LG	Aug 24 MSU Aug 31 at AZ	0	0	0	0	1 1	7 9	0 1	7 9	Sept 2 at TAN Sept 9 TTU	ИU	0	0		0 1	5 53	0 1	5 27
Sept 9	TTU	0	0	0 0 0	0	0	0	Sept 14 at AUB	0	0	0	0	2	45	1	41	Sept 16 NMSU		0	0		0 1	41	0	41
Sept 16 Sept 23				Did Not Play Did Not Play				Sept 21 FS	0	0	0	0	2	25	0	18	Sept 23 at UN Sept 30 at WY					ot Play ot Play			
Sept 30				Did Not Play				Sept 28 at NMSI Oct 12 AFA	) 0 0	0	0	0	2	91 23	0	47 15	Oct 14 SJSU	U	0	0		0 1	11	0	11
Oct 14	SJSU	0	0	0 0 0	0	0	0	Oct 19 at USU	Ü	Ů	·	Ü	-	23	Ü	13	Oct 21 HAW	,				ot Play			
Oct 21 Oct 28	HAW at NEV			Did Not Play Did Not Play				Oct 26 at CSU									Oct 28 at NE  Nov 4 UNLV	/				ot Play ot Play			
Nov 4	UNLV	_		Did Not Play				Nov 2 WYO Nov 9 at SDSU									Nov 11 at BSI	J			Did N	ot Play			
Nov 11 Nov 18	at BSU at FS	0	0	0 0 0 Did Not Play	0	0	0	Nov 16 WSU									Nov 18 at FS Nov 24 USU					ot Play ot Play			
Nov 24	USU	0	0	0 0 0	0	0	0	Nov 30 at HAW TOTAL	0	0	0	0	10	200	1	47	TOTAL		0	0		0 7	110	1	41
TOTAL		0	0	0 0 0	0	0	0	TCU CAREER (5 gn		0	0		0	0	1 0	0	2024								
2024								CAREER	0	0	0	0	40	751	3	59	Date Oppo	nent	Rush	Yds	TD L	.G Rec	Yds	TD	LG
Date	Opponent	Rush	Yds	TD LG Rec	Yds	TD		#14 - Shawn Mille									Aug 24 MSU		0	0		0 6	95	0	53
Aug 24 Aug 31	MSU at AZ	0	0	0 0 2 0 1	1 11	0	2 11	2023 (Illinois)									Aug 31 at AZ Sept 14 at AU	3	0 3	0 22		0 8 8 6	129 57	1 0	31 21
Sept 14		0	0	0 0 1	12	0	12	Date Oppone Sept 2 TOL	nt Rus	n Yds		) <u>LG</u> )id Not	Rec	Yds	TD	LG	Sept 21 FS	-	2	5		4 10	126	0	27
Sept 21 Sept 28		0	0	0 0 4 0 0 1	77 41	0	36 41	Sept 8 at KAN				oid Not					Sept 28 at NM	SU	1	15 7		15 5 7 5	47 53	0	18
Oct 12	AFA	0	0	0 0 4	85	1	30	Sept 16 PSU	0	0	0	0	0	0	0	0	Oct 12 AFA Oct 19 at USI	J	0	/	U	/ 5	53	0	19
Oct 19	at USU							Sept 23 FAU Sept 30 at PUR	0	0	0		0	0	0	0	Oct 26 at CSU								
Oct 26 Nov 2	at CSU WYO							Oct 6 NEB	Ü	Ů		id Not	-	Ü	Ü	Ü	Nov 2 WYO Nov 9 at SDS	11							
Nov 9	at SDSU							Oct 14 at MAR\ Oct 21 WISC	0	0	0		0	0	0	0	Nov 16 WSU	10							
Nov 16	WSU							Nov 4 at MINN	U	U		o Did Not		U	U	U	Nov 30 at HA	N							
Nov 30 TOTAL	at HAW	0	0	0 0 13	227	1	41	Nov 11 IND	0	0	0		. 0	0	0	0	TOTAL CAREER		6 50	49 197		.5 40 .7 106	507 1134	1 3	53 53
CAREER		Ö	0	0 0 13	227	1	41	Nov 18 at IOWA Nov 25 NW				oid Not Oid Not					CARLER		30	137		., 100	1134	,	33
#12 Ca	lah Madfard							TOTAL	0	0	0		0	0	0	0	#18 - Ryan Davi	5							
#12 - Ca 2021 (TC	leb Medford CU)							2024									2019 (UAB) Date Oppo	nent	Rush	Yds	TD L	.G Rec	Yds	TD	LG
Date	Opponent	Rush	Yds	TD LG Rec	Yds	TD		Date Oppone	nt Rus	1 Yds	TD	LG	Rec	Yds	TD	LG	Aug 29 ALA S					ot Play			
Sept 4 Sept 11	DUQU CAL	0	0	0 0 0 Did Not Play	0	0	0	Aug 24 MSU	0	0	0		1	8	0	8	Sept 7 at AKI	RON	0	0		ot Play	0	0	0
Sept 11				Did Not Play				Aug 31 at AZ Sept 14 at AUB	0	0	0	0	0	0	0	0	Sept 21 SAU Sept 28 at WK	U	0	U		0 0 lot Play	0	0	0
Oct 2	TEX			Did Not Play				Sept 21 FS	0	0	0		0	0	0	0	Oct 5 RICE				Did N	ot Play			
Oct 9 Oct 16	at TTU at OKLA			Did Not Play Did Not Play				Sept 28 at NMSI		0	0		0	0	0	0	Oct 12 at UTS Oct 19 ODU	iΑ				ot Play ot Play			
Oct 23	WVU			Did Not Play				Oct 12 AFA Oct 19 at USU	0	0	0	U	0	U	U	0	Nov 2 at TEN	IN				ot Play			
Oct 30	at KSTATE	0	0	0 0 0	0	0	0	Oct 26 at CSU									Nov 9 at SOI	VISS				ot Play			
Nov 6 Nov 13	BAY at OKSTATE	U	U	0 0 0 Did Not Play	0	0	U	Nov 2 WYO Nov 9 at SDSU									Nov 16 UTEP Nov 23 LATEC	н				ot Play ot Play			
Nov 20	KAN	0	0	0 0 0	0	0	0	Nov 16 WSU									Nov 30 at UN		0	0		0 0	0	0	0
Nov 26 TOTAL	at IOWA ST	0	0 <b>0</b>	0 0 0	0	0 <b>0</b>	0 <b>0</b>	Nov 30 at HAW	_		_			_		_	Dec 7 at FAL Dec 21 vs. AP					ot Play ot Play			
		•	·		·	·	•	TOTAL ILL CAREER (6 gms	0 ) 0	0	0	0	1 0	8 0	0	8 0	TOTAL VS. AF	r Ji	0	0		0 0	0	0	0
2022 (TO	CU) Opponent	Rush	Yds	TD LG Rec	Yds	TD	ıc	CAREER	0	0	0		1	8	0	8	2020 (1140)								
<u>Date</u> Sept 2	at CU	Nusii	ius	TD LG Rec Did Not Play	ius	עו	LG	WR - #15 Luke Wy	song								2020 (UAB) Date Oppo	nent	Rush	Yds	TD L	.G Rec	Yds	TD	LG
Sept 10		0	0	0 0 0	0	0	0	2021	30116								Sep 3 UCA				Did N	ot Play			
Sept 24 Oct 1	at SMU OKLA			Did Not Play Did Not Play				Date Oppone					Rec	Yds	TD			AMI (FL)	0	0		0 0	0	0	0
Oct 8	at KAN			Did Not Play				Sept.2 HBU Sept. 11 NMSU	0	0 19	0		7 3	46 24	0	22 14	Sept 24 at US/ Oct 3 UTSA	`	0	0		0 0	11 0	0	11 0
Oct 15	OKST			Did Not Play				Sept. 18 at TAML		20	0	6	1	4	0	4	Oct 17 WKU		0	0		0 0	0	0	0
Oct 22 Oct 29	KSTATE at WVU			Did Not Play Did Not Play				Sept. 25 at UTEP	1	9	0		3	27	0	28	Oct 23 ULL Oct 31 at LAT	ECH	0	0		0 2	34 0	0	28 0
Nov 5	TTU			Did Not Play				Oct. 2 AFA Oct. 9 at SDSU	0	0	0	0	3 4	70 51	0	37 26	Dec 12 at RIC		U	U		ot Play	U	U	U
Nov 12				Did Not Play				Oct. 16 CSU	0	0	0	0	0	0	0	0	Dec 18 at MA	RSH				ot Play			
Nov 19 Nov 26	at BAY IOWA ST			Did Not Play Did Not Play				Oct. 23 at WYO Nov. 6 UNLV	8	46			2 1	1 1	0	4 1	TOTAL		0	0	0	0 3	45	0	28
Dec 3	vs. KSU			Did Not Play				Nov. 13 at FS	1	26 -5	0		0	0	0	0	2021 (UAB)								
Dec 31 Jan 9	vs. MICH vs UGA			Did Not Play				Nov. 20 at BSU	1	-3	0		0	0	0	0	Date Oppo		Rush	Yds		.G Rec		TD	
TOTAL	VS UGA	0	0	Did Not Play  O O O	0	0	0	Nov. 26 USU TOTAL	25	112		id Not <b>17</b>	Play <b>24</b>	224	0	37	Sep 1 JAX ST Sept 11 at UG		0	0		0 3	51 14	0	30 8
2022								TOTAL							٠	<b>5</b> ,	Sept 18 at UN	Γ	0	0	0	0 1	11	0	11
2023 Date	Opponent	Rush	Yds	TD LG Rec	Yds	TD	LG	2022					_				Sept 25 at TUI Oct 2 LIBER		0	0		0 2 lot Play	18	0	10
Sept 2	at TAMU	0	0	0 0 0	0	0	0	Date Oppone Sept. 3 MAINE	nt Rus 6	<u>1 Yds</u> 43	1 TD		Rec 3	<b>Yds</b> 51	<b>TD</b> 1	25	Oct 9 FAU	11				ot Play			
Sept 9 Sept 16	TTU NMSU	0	0	0 0 1 0 1	49 11	0	49 11	Sept 9 BSU	5	6	0	3	4	16	0	9	Oct 16 at SOI	VISS			Did N	ot Play			
Sept 23	at UMASS	0	0	0 0 3	82	1	55	Sept 17 UTEP	2	1	0		5 2	37 0	0	28 0	Oct 23 RICE Nov 6 LATEC	н	0	0		ot Play 0 0	0	0	0
Sept 30 Oct 14	at WYO SJSU	0	0	0 0 3 0 3	45 41	0	20 19	Sept 24 at LSU Sept 30 at UNLV	1	-1 -14			2	12	0	7	Nov 13 at MA		0	0		0 2	17	0	9
Oct 21	HAW	0	0	0 0 3	13	0	7	Oct 8 WYO			0	oid Not	Play				Nov 20 at UTS	SΑ	0	0		0 0	0	0	0
Oct 28	at NEV	0	0	0 0 3 0 0 4	16 70	0	9 41	Oct 15 at NMSI Oct 22 FS	) 0 0	0	0		5 3	75 15	0	33 9	Nov 26 UTEP Dec 18 vs BYU	J	0	0		0 0	0 50	0	0 32
Nov 4 Nov 11	UNLV at BSU	0	0	0 0 4	70 77	0	59	Nov 5 at USU	1	3	0	3	3	36	0	18	TOTAL		0	0		0 13	161	0	32
Nov 18		0	0	0 0 6	122	1	46	Nov 12 at AFA	0	0	0	0	1 5	16 24	0	16 7									
Nov 24 TOTAL	USU	0 <b>0</b>	0 <b>0</b>	0 0 1 <b>0 0 30</b>	25 <b>551</b>	0 <b>2</b>	25 <b>59</b>	Nov 18 SDSU Nov 25 at CSU	2	-2	0		2	11	0	6									
								TOTAL	19	36			35	293	1	33									





	אינבבבנ	<i>JIE</i>	און או	بن	ш	ш	ישי		HM
2024									
Date	Opponent	Rush	Yds	TD	IG	Rec	Yds	TD	IG
Aug 24	MSU				d Not I				
Aug 31	at AZ				d Not I				
Sept 14	at AUB			Dio	d Not I	Play			
Sept 21	FS			Dic	d Not I	Play			
Sept 28	at NMSU				d Not I				
Oct 12	AFA			Dio	d Not I	Play			
Oct 19	at USU								
Oct 26	at CSU								
Nov 2	WYO								
Nov 9	at SDSU								
Nov 16 Nov 30	WSU at HAW								
TOTAL	attiAvv	0	0	0	0	0	0	0	0
CAREER		0	0	0	0	0	0	0	0
		•	•	•	٠	•	٠	•	٠
#5 - Trace	e Bruckler								
2021									
Date	Opponent	Rush	Yds	TD	LG	Rec	Yds	TD	LG
Sept.2	HBU	0	0	0	0	2	12	1	8
Sept. 11	NMSU	0	0	0	0	2	52	0	30
Sept. 18	at TAMU	0	0	0	0	2	12	0	8
Sept. 25	at UTEP	•	•		d Not I		•	•	•
Oct. 2	AFA	0	0	0	0	0	0	0	0
Oct. 9	at SDSU	0	0	0	0	0	0	0	0
Oct. 16	CSU at WYO	0	0	0	0	0 1	0	0	0 43
Oct. 23 Nov. 6	UNLV	0	0	0	0	3	43 11	1 1	43 6
Nov. 13	at FS	0	0	0	0	1	25	0	25
Nov. 20	at BSU	0	0	0	0	1	16	0	16
Nov. 26	USU	0	0	0	0	4	23	0	15
TOTAL	030	0	0	0	Ö	16	194	3	43
		-	-	-	-			-	
2022									
Date	Opponent	Rush	Yds	TD	LG	Rec	Yds	TD	LG
Sept. 3	MAINE	0	0	0	0	0	0	0	0
Sept 9	BSU	0	0	0	0	0	0	0	0
Sept 17	UTEP	0	0	0	0	0	0	0	0
Sept 24	at LSU	0	0	0	0	0	0	0	0
Sept 30	at UNLV			Dio	d Not I	Play			
Oct 8	WYO			Dio	d Not I	Play			
Oct 15	at NMSU				d Not I				
Oct 22	FS				d Not I				
Nov 5	at USU				d Not I				
Nov 12	at AFA				d Not I				
Nov 18	SDSU				d Not I				
Nov 25 TOTAL	at CSU	0	0	<b>0</b>	d Not I <b>0</b>	Play <b>0</b>	0	0	0
IUIAL		U	U	U	U	U	U	U	U
2023									
Date	Opponent	Rush	Yds	TD	LG	Rec	Yds	TD	LG
Sept 2	at TAMU	0	0	0	0	0	0	0	0
Sept 9	TTU	0	0	0	0	0	0	0	0
Sept 16	NMSU	0	0	0	0	0	0	0	0
Sept 23	at UMASS	0	0	0	0	2	0	0	1
Sept 30	at WYO	0	0	0	0	0	0	0	0
Oct 14 Oct 21	SJSU HAW	0	0	0	0	1 0	12 0	0	12 0
Oct 21	at NEV	0	0	0	0	1	25	0	25
Nov 4	UNLV	0	0	0	0	0	0	0	0
Nov 11	at BSU	0	0	0	0	4	53	0	15
Nov 18	at FS	1	2	0	2	0	0	0	0
Nov 24	USU	0	0	0	0	1	1	0	1
TOTAL		1	2	0	2	9	91	0	25
2024 Data	Onnonent	Rush	Yds	TD	LG	Rec	Yds	TD	LG
Date Aug 24	Opponent MSU	0	0	0	0	4	34	1	12
Aug 24 Aug 31	at AZ	0	0	0	0	4	23	0	8
Sept 14	at AUB	0	0	0	0	2	12	0	7
Sept 14	FS	0	0	0	0	1	5	1	5
Sept 28	at NMSU	0	0	0	0	1	4	0	4
Oct 12	AFA	0	0	0	0	1	5	0	5
Oct 12	at USU	-	-	-	-	-	-	-	-
Oct 26	at CSU								
Nov 2	WYO								
Nov 9	at SDSU								
Nov 16	WSU								
Nov 30	at HAW								
TOTAL		0	0	0	0	13	83	2	12
CAREER		0	0	0	0	38	368	5	43

#19 - Ma	gnus Geers								
2021 (TE									
Date Caret 4	Opponent	Rush	Yds		LG	Rec	Yds	TD	LG
Sept 4	at RUTGERS at AKRON				l Not F l Not F				
Sept 11 Sept 18	at BC				Not F				
Sept 25	WAGNER	0	0	0	0	0	0	0	0
Oct 2	MEMPHIS				l Not F				
Oct 8	at CINCY			Dic	Not F	lay			
Oct 23	at USF			Dic	Not F	Play			
Oct 30	UCF				Not F				
Nov 6	at ECU				Not F	,			
Nov 13	HOUSTON				Not F				
Nov 20	at TULSA				l Not F l Not F				
Nov 27 TOTAL	NAVY	0	0	0	1 NOL F	1ay 0	0	0	0
2022 (TE						_			
Date Sont 2	Opponent	Rush	Yds 0	<b>TD</b> 0	<b>LG</b> 0	Rec 0	Yds 0	<b>TD</b> 0	<u>LG</u>
Sept 2 Sept 10	at DUKE LAFAYETTE	0	0	0	0	0	0	0	0
Sept 10	RUTGERS	0	0	0	0	0	0	0	0
Sept 24	UMASS	U	U		l Not F		U	U	U
Oct 1	at MEMPHIS				Not F				
Oct 13	at UCF				Not F				
Oct 21	TULSA				Not F	,			
Oct 29	at NAVY	0	0	0	0	0	0	0	0
Nov 5	USF	0	0	0	0	0	0	0	0
Nov 12	at HOUSTON				Not F				
Nov 19	CINCY	_	_		Not F		_	_	_
Nov 26	ECU	0	0	0	0	0	0	0	0
TOTAL		0	0	0	0	0	0	0	0
2023									
Date	Opponent	Rush	Yds	TD	LG	Rec	Yds	TD	LG
Sept 2	at TAMU	0	0	0	0	0	0	0	0
Sept 9	TTU	0	0	0	0	0	0	0	0
Sept 16 Sept 23	NMSU at UMASS	U	U	0 Dic	0 I Not F		U	U	U
Sept 30	at WYO				Not F				
Oct 14	SJSU				Not F				
Oct 21	HAW	0	0	0	0	0	0	0	0
Oct 28	at NEV				Not F				
Nov 4	UNLV	_			Not F	,			
Nov 11	at BSU	0	0	0	0	0	0	0	0
Nov 18 Nov 24	at FS USU				Not F				
TOTAL	030	0	0	0	0	0	0	0	0
2024 Date	Opponent	Rush	Yds	TD	LG	Rec	Yds	TD	LG
Aug 24	MSU	0	0	0	0	0	0	0	0
Aug 31	at AZ	·	ŭ		l Not F		·	·	ŭ
Sept 14	at AUB	0	0	0	0	0	0	0	0
Sept 21	FS			Dio	Not F	Play			
Sept 28	at NMSU				Not F				
Oct 12	AFA			Dio	l Not F	Play			
Oct 19	at USU								
Oct 26	at CSU								
Nov 2	WYO OYW								
Nov 9 Nov 16	at SDSU WSU								
Nov 30	at HAW								
TOTAL		0	0	0	0	0	0	0	0
	CAREER (6 game		0	0	0	0	0	0	0
CAREER	-	0	0	0	0	0	0	0	0
#38 Icoin	h Sillemon								
#38 ISala	Jinemoli								
Date	Opponent	Rush	Yds	TD	LG	Rec	Yds	TD	LG
Aug 24	MSU	0	0	0	0	0	0	0	0
Aug 31	at AZ	0	0	0	0	0	0	0	0
Sept 14	at AUB	0	0	0	0	0	0	0	0
Sept 21	FS	0	0	0	0	0	0	0	0
Sept 28	at NMSU	0	0	0	0	0	0	0	0
Oct 12	AFA at USU	0	0	0	0	0	0	0	0
Oct 19	at USU								
Oct 26 Nov 2	at CSU WYO								
Nov 2 Nov 9	at SDSU								
Nov 9 Nov 16	WSU								
Nov 30	at HAW								
TOTAL		0	0	0	0	0	0	0	0
CAREER		Ō	0	0	0	0	0	0	0

rett Hunter								
Opponent	Rush	Yds	TD	IG	Rec	Yds	TD	LG
at TAMU								
TTU	0	0	0	0	2	18	0	16
NMSU			Dic	l Not I	Play			
at UMASS			Dic	l Not I	Play			
at WYO	0	0	0	0	0	0	0	0
SJSU	0	0	0	0	0	0	0	0
HAW	0	0	0	0	0	0	0	0
at NEV					,			
UNLV	0	0	0	0	0	0	0	0
	-					-		0
	-					-		0
USU	-	-	-	-	-	-	-	0
	0	0	0	0	2	18	0	16
Opponent	Rush	Yds	TD	LG	Rec	Yds	TD	LG
MSU	0	0	0	0	0	0	0	0
at AZ	0	0	0	0	0	0	0	0
at AUB	0	0	0	0	0	0	0	0
FS	0	0	0	0	0	0	0	0
at NMSU			Dic	d Not I	Play			
AFA			Dic	d Not I	Play			
at USU								
at CSU								
WYO								
at SDSU								
WSU								
at HAW								
	0	0	0	0	0	0	0	0
	0	0	0	0	2	18	0	16
	Opponent at TAMU TTU NMSU at UMASS at WYO SJSU HAW at NEV UNLV at BSU at FS USU  Opponent MSU at AZ at AUB FS at NMSU AFA at USU at USU AFA at USU at SDSU WYO at SDSU WSU	Opponent         Rush           at TAMU         TTU           TTU         0           NMSU         at UMASS           at WYO         0           SJSU         0           HAW         0           at NEV         UNLV           USU         0           Ob         0           Opponent         Rush           MSU         0           at AZ         0           at AUB         0           FS         0           at NMSU         AFA           at USU         at CSU           WYO         at SDSU           WSU         at HAW	Opponent         Rush         Yds           at TAMU TTU         0         0           nt UMASS         0         0           at WYO         0         0           SJSU         0         0           HAW         0         0           at NEV         UNILV         0         0           USU         0         0         0           USU         0         0         0           Opponent         Rush         Yds           MSU         0         0           at AZ         0         0           at AJB         0         0           FS         0         0           at NMSU         AFA         4           at USU         at CSU         WYO           at SDSU         WSU         4           at HAW         0         0         0	Opponent         Rush         Yds         TD           at TAMU         0         0         Did           TTU         0         0         0         Did           at UMASS         -         -         Did         Did           at WYO         0         0         0         O         O           SJSU         0         0         0         O </td <td>Opponent         Rush         Yds         TD         LG           at TAMU         0         0         0         0         0           TTU         0         0         0         0         0         Not I         Not I&lt;</td> <td>  Name</td> <td>  No</td> <td>  Name</td>	Opponent         Rush         Yds         TD         LG           at TAMU         0         0         0         0         0           TTU         0         0         0         0         0         Not I         Not I<	Name	No	Name



/			اکلا	<u> </u>				IEE	
#0 - Bobl 2024	y Arnold III								
Date	Opponent	TKL	TFL-Yds	Sack-Yds	FF	FR-Yds	PBU	INT-yds	TD
Aug 24	MONT ST	5	0.0-0	0.0-0	0	0-0	0	0-0	0
Aug 31	at ARIZ	8	0.0-0	0.0-0	0	0-0	0	0-0	0
Sept 14	at AUB	1	1.0-1	0.0-0	0	0-0	0	0-0	0
Sept 21	FS			Did	Not	Play			
Sept 28	at NMSU					Play			
Oct 12	AFA	7	1.5-3	0.0-0	0	0-0	0	0-0	0
Oct 19	at USU	-			-		-		-
Oct 26	at CSU								
Nov 2	WYO								
Nov 9	at SDSU								
Nov 16	WSU								
Nov 30 TOTAL	at HAW	21	2.5-4	0.0-0	0	0-0	0	0-0	0
			2.5 4	0.0 0	·	•••	·	• • •	·
	n Avinger n Diego Stat	e)							
Date	Opponent		TFL-Yds	Sack-Yds	FF	FR-Yds	PBU	INT-yds	TD
Sept 4	NMSU	5	0.0-0	0.0-0	0	0-0	0	0-0	0
Sept 11	at ARIZ	1	0.0-0	0.0-0	0	0-0	0	0-0	0
Sept 18	UTAH	2	0.0-0	0.0-0	0	0-0	0	0-0	0
Sept 25	TOWSON	3	0.5-1	0.0-0	0	0-0	1	1-(-2)	0
Oct 9	UNM	1	0.0-0	0.0-0	0	0-0	0	0-0	0
Oct 15	at SJSU	0	0.0-0	0.0-0	0	0-0	0	0-0	0
Oct 23	at AFA	0	0.0-0	0.0-0	0	1-0	0	0-0	0
Oct 30	FS	0	0.0-0	0.0-0	0	0-0	0	0-0	0
Nov 6	at HAW	0	0.0-0	0.0-0	0	0-0	0	0-0	0
Nov 13	NEV	0	0.0-0	0.0-0	0	0-0	1	0-0	0
Nov 19	at UNLV	3	0.0-0	0.0-0	0	0-0	0	0-0	0
Dec 4	USU	0	0.0-0	0.0-0	0	0-0	0	0-0	0
TOTAL	000	15	0.5-1	0.0-0	Ö	1-0	2	0-0	Ö
2022 (Sa <u>Date</u>	n Diego State Opponent		TEL-Vdc	Sack Vds		FR-Yds	DRII	INT-vde	тг
Sept 3	ARIZ	8	0.0-0	0.0-0	0	0-0	1	0-0	0
		0							
Sept 10	IDST		0.0-0	0.0-0	0	0-0	0	0-0	0
Sept 17	at UTAH	1	0.0-0	0.0-0	0	0-0	0	0-0	0
Sept 24	TOLEDO	1	0.0-0	0.0-0	0	0-0	0	0-0	0
Sept 30	at BSU	2	0.0-0	0.0-0	0	0-0	0	0-0	0
Oct 8	HAW	3	0.5-3	0.0-0	0	0-0	0	0-0	0
Oct 22	at NEV	4	1.0-2	0.0-0	0	0-0	1	0-0	0
Oct 29	at FS	5	0.0-0	0.0-0	0	0-0	0	1-0	0
Nov 5	UNLV	2	0.0-0	0.0-0	1	0-0	1	0-0	0
Nov 12	SJSU	1	0.0-0	0.0-0	0	0-0	0	0-0	0
Nov 18	at UNM	5	0.0-0	0.0-0	0	0-0	0	0-0	0
Nov 26	AFA	3	0.0-0	0.0-0	0	0-0	0	0-0	0
	vs MTSU								
Dec 24 TOTAL	42 IAI 12A	1 <b>36</b>	0.0-0 <b>1.5-5</b>	0.0-0 <b>0.0-0</b>	0 1	0-0 <b>0-0</b>	0 <b>3</b>	0-0 <b>1-0</b>	0 <b>0</b>
		30	1.5-5	5,0-0	•	0-0	,	1-0	U
2024 Date	Opponent	TKI	TFL-Yds	Sack-Yds	FF	FR-Yds	PRU	INT-vd	TO
	MONT ST								
Aug 31	at ARIZ	6	0.0-0	0.0-0	0	0-0	0	0-0	0
Sept 14	at AUB	9	0.0-0	0.0-0	0	0-0	1	0-0	0
Sept 21	FS	3			0	0-0	0	0-0	0
			0.0-0	0.0-0					
Sept 28	at NMSU	5	0.0-0	0.0-0	0	0-0	1	0-0	0
Oct 12	AFA	8	0.0-0	0.0-0	0	0-0	0	0-0	0
Oct 19	at USU								
Oct 26	at CSU								
Nov 2	WYO								
Nov 9	at SDSU								
Nov 16	WSU								
Nov 30	at HAW								
	at HAVV	10	000	000	٥	1-13	/	0-0	1
TOTAL	TAL /35 '	45	0.0-0	0.0-0	0		4		1
	TAL (25 gms)		2.0-6	0.0-0	1	1-0	5	1-0	0
CAREER		96	2.0-6	0.0-0	1	2-13	9	1-0	1
	Pola-Gates								
2019 (Ne <u>Date</u>	braska) Opponent	TKI	TEL-Vde	Sack-Vd-	FE	FR-Vd-	PRII	INT-vda	Tr
		IVE	II L-TUS				רטט	iiv i-yus	16
Aug 31	USA at CU	^	000			Play	4	0.0	^
Sept 7	at CU	0	0.0-0	0.0-0	0	0-0	1	0-0	0
Sept 14	NIU	0	0.0-0	0.0-0	0	0-0	0	0-0	0
Sept 21	at ILL			Did	Not	Play			
Sept 28	OSU			Did	Not	Play			
Oct 5	NW					Play			
						Play			

2020 (Ne	braska)								
Date	Opponent			Sack-Yds					
Oct 24	at OSU	1	0.0-0	0.0-0	0	0-0	0	0-0	0
Oct 31 Nov 7	WISC at NW	0	0.0-0	0.0-0	incel 0	ea 0-0	0	0-0	0
Nov 14	PSU	2	0.0-0	0.0-0	0	0-0	0	0-0	0
Nov 21	ILL	0	0.0-0	0.0-0	0	0-0	0	0-0	0
Nov 27	at IOWA	0	0.0-0	0.0-0	0	0-0	0	0-0	0
Dec 5 Dec 12	at PUR MINN	0	0.0-0	0.0-0 0.0-0	0	0-0 0-0	0	0-0 0-0	0
Dec 12	at RUT	U	0.0 0	0.0 0	U	0 0	U	0 0	U
TOTAL		3	0.0-0	0.0-0	0	0-0	0	0-0	0
2021 (Ne	hracka)								
Date	Opponent	TKL	TFL-Yds	Sack-Yds	FF	FR-Yds	PBU	INT-yds	TD
Aug 28	at ILL	0	0.0-0	0.0-0	0	0-0	0	0-0	0
Sept 4	FORD	0	0.0-0	0.0-0	0	0-0	0	0-0	0
Sept 11 Sept 18	BUFF at OU				Not Not	,			
Sept 25	at MSU	1	0.0-0	0.0-0	0	0-0	0	0-0	0
Oct 2	NW	0	0.0-0	0.0-0	0	0-0	0	0-0	0
Oct 9	MICH	0	0.0-0	0.0-0	0	0-0	0	0-0	0
Oct 16 Oct 30	at MINN PUR	0	0.0-0	0.0-0 0.0-0	0	0-0 0-0	0	0-0 0-0	0
Nov 6	OSU	0	0.0-0	0.0-0	0	0-0	0	0-0	0
Nov 20	at WIS			Did	Not	Play			
Nov 26	IOWA				Not	,			
TOTAL		1	0.0-0	0.0-0	0	0-0	0	0-0	0
2022 (Ne	braska)								
<u>Date</u>	Opponent	TKL	TFL-Yds	Sack-Yds	FF	FR-Yds	PBU	INT-yds	TD
Aug 27	vs. NW				Not	,			
Sept 3	NODAK GASO				Not	,			
Sept 10 Sept 17	OU				Not Not	,			
Oct 1	IND				Not	,			
Oct 7	at RUT				Not	,			
Oct 15	at PUR				Not				
Oct 29	ILL				Not	,			
Nov 5 Nov 12	MINN at MICH	0	0.0-0 0.0-0	0.0-0 0.0-0	0	0-0 0-0	0	0-0 0-0	0
Nov 12	WISC	U	0.0-0		Not		U	0-0	U
Nov 25	at IOWA				Not				
TOTAL		0	0.0-0	0.0-0	0	0-0	0	0-0	0
2023									
Date	Opponent	TKL	TFL-Yds	Sack-Yds	FF	FR-Yds	PBU	INT-yds	TD
Sept 2	at TAMU	7	0.0-0	0.0-0	0	0-0	0	0-0	0
Sept 9 Sept 16	TTU NMSU	3 1	0.0-0	0.0-0 0.0-0	0	0-0 0-0	0 1	0-0 0-0	0
Sept 10	at UMASS	7	0.0-0	0.0-0	0	0-0	0	0-0	0
Sept 30	at WYO	1	0.0-0	0.0-0	0	0-0	0	0-0	0
Oct 14	SJSU	5	0.0-0	0.0-0	0	0-0	0	0-0	0
Oct 21	HAW	0	0.0-0	0.0-0	0	0-0	1	0-0	0
Oct 28 Nov 4	at NEV UNLV	1 0	0.0-0 0.0-0	0.0-0 0.0-0	0	0-0 0-0	0	0-0 0-0	0
Nov 11	at BSU	1	0.0-0	0.0-0	0	0-0	1	0-0	0
Nov 18	at FS	0	0.0-0	0.0-0	0	0-0	0	0-0	0
Nov 24	USU	1	0.0-0	0.0-0	0	0-0	0	0-0	0
TOTAL		27	0.0-0	0.0-0	0	0-0	2	0-0	0
2024									
Date	Opponent					FR-Yds			
Aug 24	MONT ST	0	0.0-0	0.0-0	0	0-0	0	0-0	0
Aug 31 Sept 14	at ARIZ at AUB	6 2	0.0-0	0.0-0 0.0-0	0	0-0 0-0	2 0	0-0 0-0	0
Sept 21	FS	6	0.0-0	0.0-0	0	0-0	1	0-0	0
Sept 28	at NMSU	7	0.0-0	0.0-0	0	0-0	0	0-0	0
Oct 12	AFA	5	0.0-0	0.0-0	0	0-0	0	0-0	0
Oct 19 Oct 26	at USU at CSU								
Nov 2	WYO								
Nov 9	at SDSU								
Nov 16	WSU								
Nov 30 TOTAL	at HAW	26	0.0-0	0.0-0	0	0-0	3	0-0	0
	ER (20 gms)	26 4	0.0-0	0.0-0 0.0-0	0	0-0	0	0-0	0
CAREER	( 61113)	57	0.0-0	0.0-0	0	0-0	5	0-0	0

#3 - David Murphy 2022  Date Opponent Sept 3 MAINE Sept 9 BSU Sept 17 UTEP Sept 24 at LSU Sept 30 at UNILV Oct 8 WYO Oct 15 at NMSU Oct 22 FS NOV 25 at CSU TOTAL  2023  Date Opponent Sept 2 at AFA Now 18 SDSU NMSU Sept 30 at UNILV Oct 24 AFA Oct 19 AFA Sept 20 AFA Oct 14 SJSU Oct 14 SJSU Oct 14 SJSU Oct 14 SJSU Oct 14 AW Oct 28 at NEV NOV 4 UNILV NOV 11 at BSU NOV 11 at BSU NOV 12 AFA AUR 31 at ARIZ Sept 30 AFS NOV 24 USU TOTAL  2024  Date Opponent Sept 2 AFA AUR 31 AFS NOV 24 USU TOTAL  2024  Date Opponent Sept 3 ARIS Sept 30 AFS NOV 12 AFA Oct 19 AFA Oct 19 AFA Oct 19 AFA Oct 10 AFA CREER  #8 - Christian Ellis 2022  Date Opponent Sept 3 MAINE Sept 3 MAINE Sept 3 AFA CCT 19 AT USU Oct 26 AT CSU NOV 9 AT SDSU NOV 16 WSU NOV 10 AFA CREER  #8 - Christian Ellis 2022  Date Opponent Sept 3 MAINE Sept 9 BSU Sept 17 UTEP Sept 24 AT LSU Sept 30 AT UNILV Oct 25 FS NOV 5 AT USU Oct 26 FS NOV 5 AT USU Oct 27 FS Sept 28 AT USU Oct 29 FS NOV 5 AT USU Oct 21 FS Sept 3 AT UNILV Oct 8 WYO Oct 9 AT SDSU NOV 16 WSU NOV 10 AT ST AFA Oct 19 AFA Oct 22 FS Sept 24 AT LSU Sept 30 AT UNILV Oct 8 WYO Oct 25 FS NOV 5 AT USU Oct 26 AT CSU Oct 27 AT CSU Oc	0 TKL 0 1 1 0 0 0 0 0 0 0 0 0 2	0.0-0  TFL-Yds  0.0-0 0.0-0 0.0-0 0.0-0 0.0-0 0.0-0 0.0-0 0.0-0 0.0-0 0.0-0 0.0-0 0.0-0 0.0-0 0.0-0	0.0-0 Did	O Not	0-0 Play Play Play Play Play Play Play Play	0 <b>PBU</b> 0 0 0 0 0 0 0 0 0 0 0 0 0 0 0 0 0 0	0-0	0 0 0 0 0 0 0 0 0 0 0 0 0 0 0 0 0 0 0
Sept 3         MAINE           Sept 9         BSU           Sept 17         UTEP           Sept 24         at LSU           Sept 30         at UNLV           Oct 15         at NMSU           Oct 22         FS           Nov 12         at AFA           Nov 18         SDSU           Nov 24         at CSU           TOTAL         TOTAL           2023         Date         Opponent           Sept 2         at TAMU           Sept 2         at UMASS           Sept 30         at WYO           Oct 14         SJSU           Oct 21         HAW           Oct 22         HAW           Oct 23         at NEV           Nov 4         UNILV           Nov 18         at FS           Nov 24         USU           TOTAL         USU           2024         Date         Opponent           Aug 31         at ARIZ           Sept 24         at ARIZ           Sept 21         at ARIZ           Sept 22         at CSU           Nov 2         WYO           Nov 3         at ARIZ	0 TKL 0 1 1 0 0 0 0 0 0 2 TKL 3 0 0 0 1 4	0.0-0  TFL-Yds  0.0-0	0.0-0 Did	0 Not Not Not Not Not Not O O O O O O O O O O O O O O O O O O O	0-0 Play Play Play Play Play Play Play Play	0 PBU 0 0 0 0 0 0 0 0 0 0 0 0 0 0 0 0 0 0 0	0-0 INT-yds 0-0 0-0 0-0 0-0 0-0 0-0 0-0 0-0 0-0 0-	0 0 0 0 0 0 0 0 0 0 0 0 0 0 0 0 0 0 0
Sept 9         BSU           Sept 17         UTEP           Sept 24         at UNLV           Oct 8         WYO           Oct 15         at NMSU           Oct 22         FS           Nov 15         at USU           Nov 12         at AFA           Nov 18         SDSU           Nov 25         at CSU           TOTAL         TOTAL           2023         Date         Opponent           Sept 2         at TAMU           Sept 3         at UMASS           Sept 30         at WYO           Oct 14         SISU           Oct 21         HAW           Oct 22         at NEV           Nov 41         AISSU           Nov 12         USU           TOTAL         USU           2024         USU           Dot 21         HAW           Oct 22         at NEV           Nov 18         at FS           Nov 24         USU           TOTAL         USU           2024         Opponent           Aug 21         At ARIZ           Sept 12         at ARIZ           Sept 21         A	TKL  0 1 1 0 0 0 0 0 0 2  TKL  3 0 0 1 4	0.0-0  TFL-Yds  0.0-0	Did	Not   Not	Play Play Play Play Play Play Play Play	PBU  0 0 0 0 0 0 0 0 0 0 0 0 0 0 0 0 0 0	0-0 0-0 0-0 0-0 0-0 0-0 0-0 0-0 0-0 0-0	0 0 0 0 0 0 0 0 0 0 0 0 0 0 0 0 0 0 0
Sept 17         UTEP           Sept 24         at LSU           Sept 30         at UNILV           Oct 8         WYO           Oct 15         at NMSU           Oct 22         FS           Nov 12         at CSU           Nov 18         SDSU           Nov 25         at CSU           TOTAL         2023           Date         Opponent           Sept 19         TTU           Sept 19         at UMASS           Sept 23         at WYO           Oct 14         SISU           Oct 21         HAW           Nov 4         UNLV           Nov 18         at FS           Nov 24         USU           TOTAL         2024           Date         Opponent           Aug 24         MONT 5T           Aug 24         MONT 5T           Aug 31         at ARIZ           Sept 28         at NMSU           Oct 12         AFA           Nov 2         WYO           Nov 16         WSU           Nov 17         WSU           Nov 2         WYO           Nov 30         at HAW	TKL  0 1 1 0 0 0 0 0 0 2  TKL  3 0 0 1 4	TFL-Yds  0.0-0	Did	Not   Not	Play Play Play Play Play Play Play Play	PBU  0 0 0 0 0 0 0 0 0 0 0 0 0 0 0 0 0 0	0-0 0-0 0-0 0-0 0-0 0-0 0-0 0-0 0-0 0-0	0 0 0 0 0 0 0 0 0 0 0 0 0 0 0 0 0 0 0
Sept 24         at LSU           Sept 30         at UNLV           Oct 8         WYO           Oct 15         at NMSU           Oct 22         FS           Nov 5         at USU           Nov 12         at AFA           Nov 18         SDSU           Nov 25         at CSU           TOTAL         2023           Date         Opponent           Sept 2         at TAMU           Sept 30         at WYO           Oct 14         SISU           Oct 21         HAW           Oct 23         at NEV           Nov 4         UNLV           Nov 18         at FS           Nov 24         USU           TOTAL         2024           Date         Opponent           Aug 31         at ARI           Sept 23         at NMSU           Oct 12         AFA           Oct 12         AFA           Oct 12         AFA           Oct 12         AFA           Oct 13         AT ARIS           Nov 2         WYO           Nov 36         AT SSU           Nov 16         WSU <t< td=""><td>TKL  0 1 1 0 0 0 0 0 0 2  TKL  3 0 0 1 4</td><td>TFL-Yds  0.0-0</td><td>Did Did Did Did Did Did Did Did Did Did</td><td>  Not   Not</td><td>Play Play Play Play Play Play Play Play</td><td>PBU  0 0 0 0 0 0 0 0 0 0 0 0 0 0 0 0 0 0</td><td>0-0 0-0 0-0 0-0 0-0 0-0 0-0 0-0 0-0 0-0</td><td>0 0 0 0 0 0 0 0 0 0 0 0 0 0 0 0 0 0 0</td></t<>	TKL  0 1 1 0 0 0 0 0 0 2  TKL  3 0 0 1 4	TFL-Yds  0.0-0	Did	Not   Not	Play Play Play Play Play Play Play Play	PBU  0 0 0 0 0 0 0 0 0 0 0 0 0 0 0 0 0 0	0-0 0-0 0-0 0-0 0-0 0-0 0-0 0-0 0-0 0-0	0 0 0 0 0 0 0 0 0 0 0 0 0 0 0 0 0 0 0
Sept 30         at UNILV           Oct 82         FS           Nov 12         at AFA           Nov 12         at AFA           Nov 18         SDSU           Nov 25         at CSU           TOTAL         TOTAL           2023         Date         Opponent           Sept 2         atTAMU           Sept 3         at UMASS           Sept 30         at WYO           Oct 21         HAW           Oct 24         UNLV           Nov 41         UNLV           Nov 13         at FS           Nov 24         USU           TOTAL         USU           2024         Date         Opponent           Sept 30         at WYO           Nov 11         at BSU           Nov 24         USU           TOTAL         USU           2024         Date         Opponent           Sept 31         at ARIZ           Sept 42         at CSU           Nov 24         USU           TOTAL         TS           Sept 34         at NSU           Oct 15         at CSU           Nov 20         WYO <td>TKL  0 1 1 0 0 0 0 0 0 2  TKL  3 0 0 1 4</td> <td>TFL-Yds  0.0-0</td> <td>Did Did Did Did Did Did Did Did Did Did</td> <td>  Not   Not</td> <td>Play Play Play Play Play Play Play Play</td> <td>PBU  0 0 0 0 0 0 0 0 0 0 0 0 0 0 0 0 0 0</td> <td>0-0 0-0 0-0 0-0 0-0 0-0 0-0 0-0 0-0 0-0</td> <td>0 0 0 0 0 0 0 0 0 0 0 0 0 0 0 0 0 0 0</td>	TKL  0 1 1 0 0 0 0 0 0 2  TKL  3 0 0 1 4	TFL-Yds  0.0-0	Did	Not   Not	Play Play Play Play Play Play Play Play	PBU  0 0 0 0 0 0 0 0 0 0 0 0 0 0 0 0 0 0	0-0 0-0 0-0 0-0 0-0 0-0 0-0 0-0 0-0 0-0	0 0 0 0 0 0 0 0 0 0 0 0 0 0 0 0 0 0 0
Oct 8         WYO           Oct 15         at NMSU           Oct 22         FS           Nov 5         at USU           Nov 12         at AFA           Nov 18         SDSU           Nov 25         at CSU           TOTAL         TOTAL           2023         Date         Opponent           Sept 2         at TAMU           Sept 3         at UMASS           Sept 30         at WYO           Oct 41         SJSU           Oct 21         HAW           Oct 28         at NEV           Nov 14         USU           TOTAL         USU           2024         Date         Opponent           Aug 24         MONT ST         Aug 31           Aug 24         MONT ST         Aug 31           Aug 31         at ARIZ         Sept 21           Sept 21         at CSU         Nov 20           Nov 12         AFA         Oct 12           AFA         Oct 12         AFA           Oct 12         AFA         Ox 10           Nov 30         at HAW           TOTAL         WSU           Nov 30         at HAW <td>TKL  0 1 1 0 0 0 0 0 0 2  TKL  3 0 0 1 4</td> <td>TFL-Yds  0.0-0</td> <td>Did Did Did Did Did Did Did Did Did Did</td> <td>  Not   Not</td> <td>Play Play Play Play Play Play Play Play</td> <td>PBU  0 0 0 0 0 0 0 0 0 0 0 0 0 0 0 0 0 0</td> <td>0-0 0-0 0-0 0-0 0-0 0-0 0-0 0-0 0-0 0-0</td> <td>0 0 0 0 0 0 0 0 0 0 0 0 0 0 0 0 0 0 0</td>	TKL  0 1 1 0 0 0 0 0 0 2  TKL  3 0 0 1 4	TFL-Yds  0.0-0	Did	Not   Not	Play Play Play Play Play Play Play Play	PBU  0 0 0 0 0 0 0 0 0 0 0 0 0 0 0 0 0 0	0-0 0-0 0-0 0-0 0-0 0-0 0-0 0-0 0-0 0-0	0 0 0 0 0 0 0 0 0 0 0 0 0 0 0 0 0 0 0
Oct 15	TKL  0 1 1 0 0 0 0 0 0 2  TKL  3 0 0 1 4	TFL-Yds  0.0-0	Did	Not   Not	Play Play Play Play Play Play Play Play	PBU  0 0 0 0 0 0 0 0 0 0 0 0 0 0 0 0 0 0	0-0 0-0 0-0 0-0 0-0 0-0 0-0 0-0 0-0 0-0	0 0 0 0 0 0 0 0 0 0 0 0 0 0 0 0 0 0 0
Oct 22 FS Nov 5 at USU Nov 12 at AFA Nov 18 SDSU Nov 125 at CSU TOTAL  2023  Date Opponent Sept 2 atTAMU Sept 9 TTU Sept 16 NMSU Sept 30 at WYO Oct 14 SJSU Oct 21 HAW Oct 28 at NEV Nov 4 UNLV Nov 11 at BSU Nov 24 USU TOTAL  2024 Date Opponent Aug 21 At AUS Sept 23 at WYO Oct 14 SJSU Oct 21 HAW Oct 21 HAW Oct 22 AT NEV Nov 14 UNLV Nov 15 AT SSU Nov 24 USU TOTAL  2024 Date Opponent Aug 21 At AUS Sept 23 at NMSU Oct 26 at CSU Nov 2 WYO Nov 16 AT SI Sept 26 at CSU Nov 2 WYO Nov 16 WSU Nov 17 Nov 30 at HAW TOTAL CAREER  #8 - Christian Ellis 2022 Date Opponent Sept 3 MAINE Sept 9 BSU Sept 19 UTEP Sept 24 at LSU Sept 30 at UNLV Oct 25 ES Nov 5 at USU	TKL  0 1 1 0 0 0 0 0 0 2  TKL  3 0 0 1 4	TFL-Yds  0.0-0	Did	Not   Not	Play Play Play Play Play Play Play Play	PBU  0 0 0 0 0 0 0 0 0 0 0 0 0 0 0 0 0 0	0-0 0-0 0-0 0-0 0-0 0-0 0-0 0-0 0-0 0-0	0 0 0 0 0 0 0 0 0 0 0 0 0 0 0 0 0 0 0
Nov 15	TKL  0 1 1 0 0 0 0 0 0 2  TKL  3 0 0 1 4	TFL-Yds  0.0-0	Did	Not   Not	Play Play Play Play Play Play Play O-O PRAY O-O	PBU  0 0 0 0 0 0 0 0 0 0 0 0 0 0 0 0 0 0	0-0 0-0 0-0 0-0 0-0 0-0 0-0 0-0 0-0 0-0	0 0 0 0 0 0 0 0 0 0 0 0 0 0 0 0 0 0 0
Nov 12	TKL  0 1 1 0 0 0 0 0 0 2  TKL  3 0 0 1 4	TFL-Yds  0.0-0	Did   Did	Not   Not	Play Play Play Play Play Play Play Play	PBU  0 0 0 0 0 0 0 0 0 0 0 0 0 0 0 0 0 0	0-0 0-0 0-0 0-0 0-0 0-0 0-0 0-0 0-0 0-0	0 0 0 0 0 0 0 0 0 0 0 0 0 0 0 0 0 0 0
Nov 18   SDSU	TKL  0 1 1 0 0 0 0 0 0 2  TKL  3 0 0 1 4	TFL-Yds  0.0-0	Did	Not   Not   O	Play Play Play 0-0 0-0 0-0 0-0 0-0 0-0 0-0 0-0 0-0 0-	PBU  0 0 0 0 0 0 0 0 0 0 0 0 0 0 0 0 0 0	0-0 0-0 0-0 0-0 0-0 0-0 0-0 0-0 0-0 0-0	0 0 0 0 0 0 0 0 0 0 0 0 0 0 0 0 0 0 0
Nov 25	TKL  0 1 1 0 0 0 0 0 0 2  TKL  3 0 0 1 4	TFL-Yds  0.0-0	Did 0.0-0  Sack-Yds Did 0.0-0	Not   O	FR-Yds Play 0-0 0-0 0-0 0-0 0-0 0-0 0-0 0-0 0-0 0-	PBU  0 0 0 0 0 0 0 0 0 0 0 0 0 0 0 0 0 0	0-0 0-0 0-0 0-0 0-0 0-0 0-0 0-0 0-0 0-0	0 0 0 0 0 0 0 0 0 0 0 0 0 0 0 0 0 0 0
TOTAL	TKL  0 1 1 0 0 0 0 0 0 2  TKL  3 0 0 1 4	TFL-Yds  0.0-0	Sack-Yds Did 0.0-0	FF 0 0 0 0 0 0 0 0 0 0 0 0 0 0 0 0 0 0	FR-Yds Play 0-0 0-0 0-0 0-0 0-0 0-0 0-0 0-0 0-0 0-	PBU  0 0 0 0 0 0 0 0 0 0 0 0 0 0 0 0 0 0	0-0 0-0 0-0 0-0 0-0 0-0 0-0 0-0 0-0 0-0	0 0 0 0 0 0 0 0 0 0 0 0 0 0 0 0 0 0 0
Date	TKL  0 1 1 0 0 0 0 0 0 2  TKL  3 0 0 1 4	TFL-Yds  0.0-0	Sack-Yds Did 0.0-0	FF Not 0 0 0 0 0 0 0 0 0 0 0 0 0 0 0 0 0 0 0	FR-Yds 0-0 0-0 0-0 0-0 0-0 0-0 0-0 0-0 0-0 0-	PBU  0 0 0 0 0 0 0 0 0 0 0 0 0 0 0 0 0 0	0-0 0-0 0-0 0-0 0-0 0-0 0-0 0-0 0-0 0-0	0 0 0 0 0 0 0 0 0 0 0 0 0 0 0 0 0 0 0
Date         Opponent           Sept 2         atTAMU           Sept 3         at UMASS           Sept 16         NMSU           Sept 23         at UMASS           Sept 30         at WYO           Oct 21         HAW           Oct 221         HAW           Nov 4         UNLV           Nov 18         at FS           Nov 24         USU           TOTAL         USU           2024         Deponent           Aug 24         MONTST           Aug 31         at ARIZ           Sept 14         at AUB           Sept 21         FS           Sept 28         at NMSU           Oct 19         at USU           Oct 26         at CSU           Nov 2         WYO           Nov 16         WSU           Nov 16         WSU           Nov 17         WSU           Nov 30         at HAW           TOTAL         CAREER           #8 - Christian Ellis         2022           Date         Opponent           Sept 3         MAINE           Sept 9         BSU           Sept 17         UTEP	0 1 1 0 0 0 0 0 0 0 2 TKL 3 0 0 1 4	0.0-0 0.0-0 0.0-0 0.0-0 0.0-0 0.0-0 0.0-0 0.0-0 0.0-0 <b>TFL-Yds</b> 0.0-0 0.0-0 0.0-0	Did 0.0-0 0.0-0 0.0-0 0.0-0 0.0-0 0.0-0 0.0-0 0.0-0 0.0-0 0.0-0 0.0-0 0.0-0 0.0-0 0.0-0 0.0-0 0.0-0 0.0-0 0.0-0 0.0-0	Not   0	Play 0-0 0-0 0-0 0-0 0-0 0-0 0-0 0-0 0-0 0-	0 0 0 0 0 0 0 0 0 0 0 0 0 0	0-0 0-0 0-0 0-0 0-0 0-0 0-0 0-0 0-0 0-0	0 0 0 0 0 0 0 0 0 0 0 0
Sept 2         atTAMU           Sept 3         atTAMU           Sept 16         NMSU           Sept 30         at WYO           Oct 14         SJSU           Oct 21         HAW           Nov 4         UNLV           Nov 18         at FS           Nov 24         USU           TOTAL         TOTAL           2024         Opponent           Aug 24         MONT ST           Aug 31         at ARIZ           Sept 14         at AUB           Sept 28         at NMSU           Oct 19         at USU           Nov 2         WYO           Nov 16         WSU           Nov 2         WYO           Nov 16         WSU           Nov 17         WSU           Nov 30         at HAW           TOTAL         WSU           Nov 2         WYO           Oct 19         at USU           TOTAL         WSU           Nov 3         at HAW           TOTAL         WSU           Nov 3         at HAW           TOTAL         WSU           Sept 3         MAINE	0 1 1 0 0 0 0 0 0 0 2 TKL 3 0 0 1 4	0.0-0 0.0-0 0.0-0 0.0-0 0.0-0 0.0-0 0.0-0 0.0-0 0.0-0 <b>TFL-Yds</b> 0.0-0 0.0-0 0.0-0	Did 0.0-0 0.0-0 0.0-0 0.0-0 0.0-0 0.0-0 0.0-0 0.0-0 0.0-0 0.0-0 0.0-0 0.0-0 0.0-0 0.0-0 0.0-0 0.0-0 0.0-0 0.0-0 0.0-0	Not   0	Play 0-0 0-0 0-0 0-0 0-0 0-0 0-0 0-0 0-0 0-	0 0 0 0 0 0 0 0 0 0 0 0 0 0	0-0 0-0 0-0 0-0 0-0 0-0 0-0 0-0 0-0 0-0	0 0 0 0 0 0 0 0 0 0 0 0
Sept 9         TTU           Sept 16         NMSU           Sept 23         at UMASS           Sept 30         at WYO           Oct 21         HAW           Oct 21         HAW           Nov 4         UNLV           Nov 18         at FS           Nov 24         USU           TOTAL         USU           2024         Date         Opponent           Aug 24         MONT ST           Aug 31         at ARIS           Sept 14         at AUB           Sept 21         FS           Sept 28         at NMSU           Oct 19         at CSU           Nov 2         WYO           Nov 16         WSU           Nov 16         WSU           Nov 30         at HAW           TOTAL         WSU           Nov 16         WSU           Nov 20         WYO           Nov 30         at HAW           TOTAL         CAREER           #8 - Christian Ellis         2022           Date         Opponent           Sept 3         at UNLV           Oct 8         WYO           Sept 3	1 0 0 0 0 0 0 0 0 0 2 TKL 3 0 0 1 4	0.0-0 0.0-0 0.0-0 0.0-0 0.0-0 0.0-0 0.0-0 0.0-0 0.0-0 0.0-0 0.0-0 0.0-0 0.0-0 0.0-0 0.0-0 0.0-0 0.0-0	0.0-0 0.0-0 0.0-0 0.0-0 0.0-0 0.0-0 0.0-0 0.0-0 0.0-0 0.0-0 0.0-0 0.0-0 0.0-0 0.0-0 0.0-0 0.0-0 0.0-0 0.0-0 0.0-0	0 0 0 0 0 0 0 0 0 0 0 0 0 0 0 0 0 0 0	0-0 0-0 0-0 0-0 0-0 0-0 0-0 0-0 0-0 0-0	0 0 0 0 0 0 0 0 0 0 0 0 0 0 0 0 0 0 0	0-0 0-0 0-0 0-0 0-0 0-0 0-0 0-0 0-0 0-0	0 0 0 0 0 0 0 0 0 0 0
Sept 16	1 0 0 0 0 0 0 0 0 0 2 TKL 3 0 0 1 4	0.0-0 0.0-0 0.0-0 0.0-0 0.0-0 0.0-0 0.0-0 0.0-0 0.0-0 0.0-0 0.0-0 0.0-0 0.0-0 0.0-0 0.0-0 0.0-0 0.0-0	0.0-0 0.0-0 0.0-0 0.0-0 0.0-0 0.0-0 0.0-0 0.0-0 0.0-0 0.0-0 0.0-0 0.0-0 0.0-0 0.0-0 0.0-0 0.0-0 0.0-0	0 0 0 0 0 0 0 0 0 0 0 0 0 0 0 0 0 0 0	0-0 0-0 0-0 0-0 0-0 0-0 0-0 0-0 0-0 0-0	0 0 0 0 0 0 0 0 0 0 0 0 0 0 0 0 0 0 0	0-0 0-0 0-0 0-0 0-0 0-0 0-0 0-0 0-0 0-0	0 0 0 0 0 0 0 0 0 0 0
Sept 23	1 0 0 0 0 0 0 0 0 0 2 TKL 3 0 0 1 4	0.0-0 0.0-0 0.0-0 0.0-0 0.0-0 0.0-0 0.0-0 0.0-0 0.0-0 0.0-0 0.0-0 0.0-0 0.0-0 0.0-0 0.0-0 0.0-0	0.0-0 0.0-0 0.0-0 0.0-0 0.0-0 0.0-0 0.0-0 0.0-0 0.0-0 0.0-0 0.0-0 0.0-0 0.0-0 0.0-0 0.0-0 0.0-0 0.0-0	0 0 0 0 0 0 0 0 0 0 0 0	0-0 0-0 0-0 0-0 0-0 0-0 0-0 0-0 <b>FR-Yds</b> 0-0 0-0 0-0	0 0 0 0 0 0 0 0 0 0 0 0 0	0-0 0-0 0-0 0-0 0-0 0-0 0-0 0-0 0-0 0-0	0 0 0 0 0 0 0 0 0 0
Sept 30 at WYO Oct 14 SJSU Oct 21 HAW Oct 24 AT NEV Nov 11 at BSU Nov 14 USU TOTAL  2024 Date Opponent Aug 24 MONT ST Aug 31 at ARIZ Sept 14 at AUB Sept 21 FS Sept 21 FS Sept 22 AFA Oct 19 at USU TOTAL  WYO Nov 16 WSU Nov 2 WYO Nov 9 at SDSU Nov 16 WSU Nov 16 WSU TOTAL  ## - Christian Ellis 2022 Date Opponent Sept 3 MAINE Sept 17 UTEP Sept 24 at LSU Sept 30 at UNLV Oct 8 WYO Oct 15 at NMSU Oct 12 FS Nov 5 at USU	0 1 0 0 0 0 0 0 0 2 <b>TKL</b> 3 0 0	0.0-0 0.0-0 0.0-0 0.0-0 0.0-0 0.0-0 0.0-0 <b>TFL-Yds</b> 0.0-0 0.0-0 0.0-0	0.0-0 0.0-0 0.0-0 0.0-0 0.0-0 0.0-0 0.0-0 0.0-0 0.0-0 0.0-0 0.0-0 0.0-0 0.0-0 0.0-0 0.0-0 0.0-0	0 0 0 0 0 0 0 0 0 0 0	0-0 0-0 0-0 0-0 0-0 0-0 0-0 <b>0-0</b> <b>FR-Yds</b> 0-0 0-0 0-0	0 0 0 0 0 1 0 0 0 0 0 0	0-0 0-0 0-0 0-0 0-0 0-0 0-0 0-0 0-0 0-0	0 0 0 0 0 0 0 0 0
Oct 14 SJSU Oct 24 HAW Oct 28 at NEV Nov 4 UNIV Nov 18 at FS Nov 24 USU TOTAL  2024 Date Opponent Aug 24 MONT ST Aug 31 at ARIZ Sept 14 at AUB Sept 21 FS Sept 28 at NMSU Oct 19 at USU TOTAL  WYO Nov 10 at USU TOTAL  2024 Date Opponent Aug 21 AFA Nov 2 WYO Nov 9 at SDSU Nov 16 WSU Nov 17 CAREER  #8 - Christian Ellis 2022 Date Opponent Sept 3 MAINE Sept 17 UTEP Sept 24 at LSU Sept 30 at UNLV Oct 8 WYO Oct 15 at NMSU Oct 12 FS Nov 5 at USU	1 0 0 0 0 0 0 0 0 2 <b>TKL</b> 3 0 0 1 4	0.0-0 0.0-0 0.0-0 0.0-0 0.0-0 0.0-0 0.0-0 <b>TFL-Yds</b> 0.0-0 0.0-0 0.0-0 0.0-0	0.0-0 0.0-0 0.0-0 0.0-0 0.0-0 0.0-0 0.0-0 0.0-0 0.0-0 0.0-0 0.0-0 0.0-0 0.0-0	0 0 0 0 0 0 0 0 0 0	0-0 0-0 0-0 0-0 0-0 0-0 0-0 0-0 0-0 0-0	0 0 0 0 1 0 0 0 0 0	0-0 0-0 0-0 0-0 0-0 0-0 0-0 0-0 0-0 0-0	0 0 0 0 0 0 0 0 0
Oct 21 HAW Oct 28 at NEV Nov 4 UNLV Nov 18 at FS Nov 24 USU TOTAL  2024 Date Opponent Aug 24 MONT ST Aug 31 at ARIS Sept 14 at AUB Sept 21 FS Sept 28 at NMSU Oct 12 AFA Oct 12 AFA Oct 12 AFA Oct 19 at USU Nov 2 WYO Nov 9 at SDSU Nov 16 WSU Nov 16 WSU Nov 16 WSU Nov 16 WSU Nov 17 TOTAL CAREER  #8 - Christian Ellis 2022 Date Opponent Sept 3 MAINE Sept 9 BSU Sept 17 UTEP Sept 24 at LSU Sept 30 at UNLV Oct 8 WYO Oct 15 at NMSU Oct 21 FS Nov 5 at USU	0 0 0 0 0 0 2 TKL 3 0 0 1 4	0.0-0 0.0-0 0.0-0 0.0-0 0.0-0 0.0-0 <b>TFL-Yds</b> 0.0-0 0.0-0 0.0-0 0.0-0	0.0-0 0.0-0 0.0-0 0.0-0 0.0-0 0.0-0 0.0-0 0.0-0 0.0-0 0.0-0 0.0-0 0.0-0	0 0 0 0 0 0 0 0 0	0-0 0-0 0-0 0-0 0-0 0-0 <b>FR-Yds</b> 0-0 0-0 0-0	0 0 0 1 0 0 0 0 0	0-0 0-0 0-0 0-0 0-0 0-0 <b>INT-yds</b> 0-0 0-0 0-0	0 0 0 0 0 0 0 0
Oct 28 at NEV Nov 4 UNLV Nov 11 at BSU Nov 18 at FS Nov 24 USU TOTAL  2024 Date Opponent Aug 24 MONT ST Aug 31 at ARI2 Sept 14 at AUB Sept 21 FS Sept 28 at NMSU Oct 12 AFA Oct 19 at USU Nov 2 WYO Nov 9 at SDSU Nov 16 WSU Nov 16 WSU Nov 10 AT HAW TOTAL CAREER  #8 - Christian Ellis 2022 Date Opponent Sept 3 MAINE Sept 9 BSU Sept 17 UTEP Sept 24 at LSU Sept 30 at UNLV Oct 18 WYO Oct 15 at NMSU Oct 22 FS Nov 5 at USU	0 0 0 0 0 0 2 TKL 3 0 0 1 4	0.0-0 0.0-0 0.0-0 0.0-0 0.0-0 <b>TFL-Yds</b> 0.0-0 0.0-0 0.0-0 0.0-0	0.0-0 0.0-0 0.0-0 0.0-0 0.0-0 <b>0.0-0</b> <b>Sack-Yds</b> 0.0-0 0.0-0 0.0-0 0.0-0	0 0 0 0 0 0 0 0	0-0 0-0 0-0 0-0 0-0 0-0 <b>FR-Yds</b> 0-0 0-0 0-0 0-0	0 0 1 0 0 0 0 0	0-0 0-0 0-0 0-0 0-0 0-0 0-0 0-0 0-0 0-0	0 0 0 0 0 0 0
Nov 4 UNLV Nov 11 at BSU Nov 18 at FS Nov 24 USU TOTAL  2024  Date	0 0 0 0 2 TKL 3 0 0 1 4	0.0-0 0.0-0 0.0-0 0.0-0 <b>0.0-0</b> <b>TFL-Yds</b> 0.0-0 0.0-0 0.0-0 0.0-0	0.0-0 0.0-0 0.0-0 0.0-0 <b>0.0-0</b> <b>Sack-Yds</b> 0.0-0 0.0-0 0.0-0 0.0-0	0 0 0 0 0 0 0	0-0 0-0 0-0 0-0 <b>0-0</b> <b>FR-Yds</b> 0-0 0-0 0-0 0-0	0 1 0 0 0 0 0 0 0	0-0 0-0 0-0 0-0 <b>0-0</b> <b>INT-yds</b> 0-0 0-0 0-0 0-0	0 0 0 0 0 0
Nov 11 at BSU Nov 18 at FS Nov 24 USU TOTAL  2024 Date	0 0 0 2 TKL 3 0 0 1 4	0.0-0 0.0-0 0.0-0 <b>0.0-0</b> <b>TFL-Yds</b> 0.0-0 0.0-0 0.0-0 0.0-0	0.0-0 0.0-0 0.0-0 0.0-0 0.0-0 0.0-0 0.0-0 0.0-0 0.5-1	0 0 0 0 0 0 0 0 0	0-0 0-0 0-0 <b>0-0</b> <b>FR-Yds</b> 0-0 0-0 0-0 0-0	1 0 0 0 0 0 0 0 0	0-0 0-0 0-0 <b>0-0</b> <b>INT-yds</b> 0-0 0-0 0-0 0-0	0 0 0 0 0 0 0 0
Nov 18	0 0 2 TKL 3 0 0 1 4	0.0-0 0.0-0 0.0-0 TFL-Yds 0.0-0 0.0-0 0.0-0 0.0-0 0.5-1	0.0-0 0.0-0 0.0-0 Sack-Yds 0.0-0 0.0-0 0.0-0 0.0-0 0.5-1	0 0 0 0 FF 0 0 0 0	0-0 0-0 0-0 0-0 FR-Yds 0-0 0-0 0-0 0-0 0-0	0 0 0 PBU 0 0 0 0	0-0 0-0 0-0 INT-yds 0-0 0-0 0-0 0-0	0 0 0 0 0 0 0 0
Nov 24 TOTAL  2024 Date	0 2 TKL 3 0 0 1 4	0.0-0 0.0-0 TFL-Yds 0.0-0 0.0-0 0.0-0 0.0-0 0.5-1	0.0-0 0.0-0 Sack-Yds 0.0-0 0.0-0 0.0-0 0.0-0 0.5-1	0 0 0 0 0 0 0	0-0 0-0 FR-Yds 0-0 0-0 0-0 0-0 0-0	0 0 0 0 0 0 0 0	0-0 0-0 INT-yds 0-0 0-0 0-0 0-0 0-0	0 0 5 TE 0 0 0
TOTAL	3 0 0 1 4	0.0-0 0.0-0 TFL-Yds 0.0-0 0.0-0 0.0-0 0.0-0 0.5-1	0.0-0 0.0-0 Sack-Yds 0.0-0 0.0-0 0.0-0 0.0-0 0.5-1	0 FF 0 0 0 0	0-0 FR-Yds 0-0 0-0 0-0 0-0 0-0	0 PBU 0 0 0 0	0-0 0-0 INT-yds 0-0 0-0 0-0 0-0 0-0	0 0 0 0 0
TOTAL	3 0 0 1 4	0.0-0 TFL-Yds 0.0-0 0.0-0 0.0-0 0.0-0 0.5-1	0.0-0 Sack-Yds 0.0-0 0.0-0 0.0-0 0.0-0 0.5-1	FF 0 0 0 0 0 0 0	0-0 0-0 0-0 0-0 0-0 0-0	<b>PBU</b> 0 0 0 0 0	0-0 INT-yds 0-0 0-0 0-0 0-0 0-0	0 0 0 0
Date         Opponent           Aug 24         MONT ST           Aug 31         at ARIZ           Sept 14         at AUB           Sept 21         FS           Sept 28         at NMSU           Oct 12         AFA           Oct 26         at CSU           Nov 2         WYO           Nov 16         WSU           Nov 30         at HAW           TOTAL         CAREER           #8 - Christian Ellis         2022           Date         Opponent           Sept 3         MAINE           Sept 4         at LSU           Sept 30         at UNLV           Oct 8         WYO           Oct 15         at NMSU           Oct 22         FS           Nov 5         at USU	3 0 0 1 4	0.0-0 0.0-0 0.0-0 0.0-0 0.5-1	0.0-0 0.0-0 0.0-0 0.0-0 0.5-1	0 0 0 0	0-0 0-0 0-0 0-0 0-0	0 0 0 0	0-0 0-0 0-0 0-0 0-0	0 0 0
Aug 24 MONT ST Aug 31 at ARIZ Sept 14 at AUB Sept 21 FS Sept 28 at NMSU Oct 12 AFA Oct 19 at USU Oct 26 at CSU Nov 2 WYO Nov 9 at SDSU Nov 16 WSU Nov 16 WSU Nov 30 at HAW TOTAL CAREER  #8 - Christian Ellis 2022 Date Opponent Sept 3 MAINE Sept 9 BSU Sept 30 at UNLV Oct 8 WYO Oct 15 at NMSU Oct 12 FS Nov 5 at USU	3 0 0 1 4	0.0-0 0.0-0 0.0-0 0.0-0 0.5-1	0.0-0 0.0-0 0.0-0 0.0-0 0.5-1	0 0 0 0	0-0 0-0 0-0 0-0 0-0	0 0 0 0	0-0 0-0 0-0 0-0 0-0	0 0 0
Aug 31 at ARIZ Sept 14 at AUB Sept 21 FS Sept 28 at NMSU Oct 12 AFA Oct 19 at USU Oct 26 at CSU Nov 2 WYO Nov 9 at SDSU Nov 16 WSU Nov 30 at HAW TOTAL CAREER #8 - Christian Ellis 2022 Date Opponent Sept 3 MAINE Sept 39 BSU Sept 17 UTEP Sept 24 at LSU Sept 30 at UNLV Oct 8 WYO Oct 15 at NMSU Oct 12 FS Nov 5 at USU	0 0 1 4	0.0-0 0.0-0 0.0-0 0.5-1	0.0-0 0.0-0 0.0-0 0.5-1	0 0 0	0-0 0-0 0-0 0-0	0 0 0	0-0 0-0 0-0 0-0	0
Sept 14	0 1 4	0.0-0 0.0-0 0.5-1	0.0-0 0.0-0 0.5-1	0 0 0	0-0 0-0 0-0	0 0	0-0 0-0 0-0	0
Sept 21	1 4	0.0-0 0.5-1	0.0-0 0.5-1	0	0-0 0-0	0	0-0 0-0	0
Sept 28	4	0.5-1	0.5-1	0	0-0	0	0-0	
Sept 28		0.5-1	0.5-1				0-0	0
Oct 12 AFA Oct 19 at USU Oct 26 at CSU Nov 2 WYO Nov 9 at SDSU Nov 16 WSU Nov 30 at HAW TOTAL CAREER  #8 - Christian Ellis 2022 Date Opponent Sept 3 MAINE Sept 39 BSU Sept 17 UTEP Sept 24 at LSU Sept 30 at UNLV Oct 8 WYO Oct 15 at NMSU Oct 22 FS Nov 5 at USU								-
Oct 19 at USU Oct 26 at CSU Nov 2 WYO Nov 9 at SDSU Nov 16 WSU Nov 30 at HAW TOTAL CAREER  #8 - Christian Ellis 2022 Date Opponent Sept 3 MAINE Sept 3 MAINE Sept 17 UTEP Sept 24 at LSU Sept 30 at UNLV Oct 8 WYO Oct 15 at NMSU Oct 22 FS Nov 5 at USU	Ü	0.0 0	0.0 0	٠	0 0	٠		0
Oct 26 at CSU Nov 2 WYO Nov 9 at SDSU Nov 16 WSU Nov 30 at HAW TOTAL CAREER  #8 - Christian Ellis 2022 Date Opponent Sept 3 MAINE Sept 39 BSU Sept 17 UTEP Sept 24 at LSU Sept 30 at UNLV Oct 8 WYO Oct 15 at NMSU Oct 22 FS Nov 5 at USU								·
Nov 2         WYO           Nov 90         at SDSU           Nov 16         WSU           Nov 30         at HAW           TOTAL         CAREER           #8 - Christian Ellis         2022           Date         Opponent           Sept 3         MAINE           Sept 17         UTEP           Sept 24         at LSU           Sept 30         at UNLV           Oct 8         WYO           Oct 15         at NMSU           Oct 22         FS           Nov 5         at USU								
Nov 9								
Nov 16 WSU Nov 30 at HAW TOTAL  CAREER  #8 - Christian Ellis 2022  Date Opponent Sept 9 BSU Sept 17 UTEP Sept 24 at LSU Sept 30 at UNLV Oct 8 WYO Oct 15 at NMSU Oct 22 FS Nov 5 at USU								
Nov 30 at HAW TOTAL CAREER  #8 - Christian Ellis 2022 Date Opponent Sept 3 MAINE Sept 17 UTEP Sept 24 at LSU Sept 30 at UNLV Oct 8 WYO Oct 15 at NMSU Oct 22 FS Nov 5 at USU								
#8 - Christian Ellis 2022 Date Opponent Sept 3 MAINE Sept 17 UTEP Sept 24 at LSU Sept 30 at UNLV Oct 8 WYO Oct 15 at NMSU Oct 22 FS Nov 5 at USU								
#8 - Christian Ellis 2022 Date Opponent Sept 3 MAINE Sept 9 BSU Sept 17 UTEP Sept 24 at LSU Sept 30 at UNLV Oct 8 WYO Oct 15 at NMSU Oct 22 FS Nov 5 at USU		0.5.4	0.5.4	•				
2022 Date Opponent Sept 3 MAINE Sept 9 BSU Sept 17 UTEP Sept 24 at LSU Sept 30 at UNLV Oct 8 WYO Oct 15 at NMSU Oct 22 FS Nov 5 at USU	8 10	0.5-1 0.5-1	0.5-1 0.5-1	0	0-0 0-0	0	0-0 0-0	0
2022 Date Opponent Sept 3 MAINE Sept 9 BSU Sept 17 UTEP Sept 24 at LSU Sept 30 at UNLV Oct 8 WYO Oct 15 at NMSU Oct 22 FS Nov 5 at USU								
Sept 3         MAINE           Sept 9         BSU           Sept 17         UTEP           Sept 24         at LSU           Sept 30         at UNLV           Oct 8         WYO           Oct 15         at NMSU           Oct 22         FS           Nov 5         at USU								
Sept 9         BSU           Sept 17         UTEP           Sept 24         at LSU           Sept 30         at UNLV           Oct 8         WYO           Oct 15         at NMSU           Oct 22         FS           Nov 5         at USU	TKL	TFL-Yds				PBU	INT-yds	TD
Sept 17         UTEP           Sept 24         at LSU           Sept 30         at UNLV           Oct 8         WYO           Oct 15         at NMSU           Oct 22         FS           Nov 5         at USU				Not				
Sept 24 at LSU Sept 30 at UNLV Oct 8 WYO Oct 15 at NMSU Oct 22 FS Nov 5 at USU				Not				
Sept 30         at UNLV           Oct 8         WYO           Oct 15         at NMSU           Oct 22         FS           Nov 5         at USU				Not				
Oct 8 WYO Oct 15 at NMSU Oct 22 FS Nov 5 at USU				Not				
Oct 15 at NMSU Oct 22 FS Nov 5 at USU			Did	Not	Play			
Oct 22 FS Nov 5 at USU	0	0.0-0	0.0-0	0	0-0	0	0-0	0
Nov 5 at USU	0	0.0-0	0.0-0	0	0-0	0	0-0	0
	0	0.0-0	0.0-0	0	0-0	0	0-0	0
	1	0.0-0	0.0-0	0	0-0	0	0-0	0
Nov 12 at AFA	0	0.0-0	0.0-0	0	0-0	0	0-0	0
Nov 18 SDSU	2	0.0-0	0.0-0	0	0-0	0	0-0	0
Nov 25 at CSU	0	0.0-0	0.0-0	0	0-0	0	0-0	0
TOTAL	3	0.0-0	0.0-0	0	0-0	Ö	0-0	0
2023								
Date Opponent	TKL	TFL-Yds	Sack-Yds	FF	FR-Yds	PBU	INT-yds	TD
Sept 2 atTAMU	2	0.0-0	0.0-0	0	0-0	0	0-0	0
Sept 9 TTU	6	1.0-9	0.0-0	0	0-0	0	0-0	0
Sept 16 NMSU	2	0.0-0	0.0-0	0	0-0	0	0-0	0
Sept 23 at UMASS	10	0.0-0	0.0-0	0	0-0	1	0-0	0
Sept 30 at WYO	-	0.0-0	0.0-0	0	0-0	0	0-0	0
Oct 14 SJSU	5	0.0-0	0.0-0	0	0-0	1	0-0	0
Oct 21 HAW	7		0.0-0	0	0-0	0	0-0	0
Oct 28 at NEV	7 6	0.0-0		^	0-0	0	0-0	0
Nov 4 UNLV	7 6 5	0.0-0	0.0-0	0				
Nov 11 at BSU	7 6		0.0-0 0.0-0	0	0-0	1	0-0	0
Nov 18 at FS	7 6 5	0.0-0					0-0 0-0	
Nov 24 USU	7 6 5 3	0.0-0 0.0-0	0.0-0	0	0-0	1		0
	7 6 5 3 5	0.0-0 0.0-0 0.0-0	0.0-0 0.0-0	0	0-0 0-0	1 1	0-0	0
	7 6 5 3 5	0.0-0 0.0-0 0.0-0	0.0-0 0.0-0	0	0-0 0-0	1 1	0-0	0

TOTAL

Oct 12 at MINN

Oct 26 IND at PUR

Nov 16 WISC

Nov 23 at MARY Nov 30 IOWA

Nov 2

Did Not Play Did Not Play

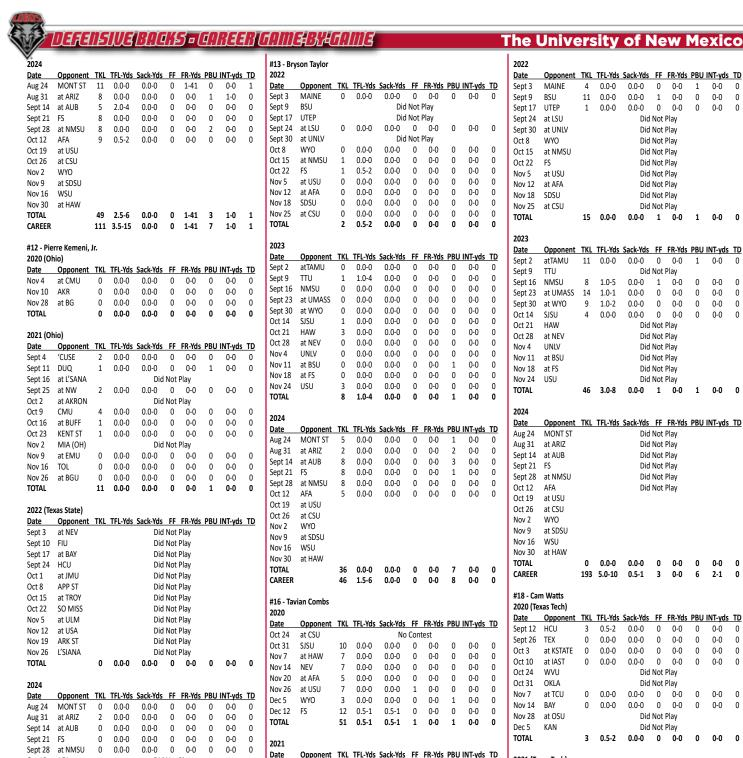
Did Not Play

Did Not Play

Did Not Play

Did Not Play

0 0.0-0 0.0-0 0 0-0 0 0-0 0



ı										
ı	#18 - Car	n Watts								
ı	2020 (Te	xas Tech)								
ı	Date	Opponent	TKL	TFL-Yds	Sack-Yds	FF	FR-Yds	PBU	INT-yds	TD
ı	Sept 12	HCU	3	0.5-2	0.0-0	0	0-0	0	0-0	0
ı	Sept 26	TEX	0	0.0-0	0.0-0	0	0-0	0	0-0	0
ı	Oct 3	at KSTATE	0	0.0-0	0.0-0	0	0-0	0	0-0	0
ı	Oct 10	at IAST	0	0.0-0	0.0-0	0	0-0	0	0-0	0
ı	Oct 24	WVU			Did	Not	Play			
ı	Oct 31	OKLA			Did	Not	Play			
ı	Nov 7	at TCU	0	0.0-0	0.0-0	0	0-0	0	0-0	0
ı	Nov 14	BAY	0	0.0-0	0.0-0	0	0-0	0	0-0	0
ı	Nov 28	at OSU			Did	Not	Play			
ı	Dec 5	KAN			Did	Not	Play			
ı	TOTAL		3	0.5-2	0.0-0	0	0-0	0	0-0	0
ı										
ı	2021 (Te	xas Tech)								
ı	Date	Opponent	TKL	TFL-Yds	Sack-Yds	FF	FR-Yds	PBU	INT-yds	TD
ı	Sept 4	vs HOU					Play			
ı	Sept 10	SFA			Did	Not	Play			
ı	Sept 18	FIU	0	0.0-0	0.0-0	0	0-0	0	0-0	0
ı	Sept 25	at TEX			Did	Not	Play			

0.0-0

0.0-0

0 0.0-0

0 0.0-0

0 0.0-0

1 0.0-0 1 0-0 0

0 0-0 0

0 0-0 0

1 0-0

0 0-0 0

0 0-0

1 0-0

0-0 0

0-0

2-1

0 0-0 0

0 0-0 0

0

0.0-0 0 0-0

Did Not Play

Did Not Play

0

Did Not Play

0

0 0-0

0-0

0-0 0 0-0 0

0.0-0

0.0-0

0.0-0 0 0-0

0.0-0 0 0-0 0 0-0 0

0.0-0 0 0-0 0 0-0 0

0.0-0

0 0-0 0 0-0 0

0

0

12 0.5-0

0.0-0

0.0-0

5 0.0-0

11 0.0-0

4 0.0-0

11 0.0-0

6 0.0-0

7 0.0-0

5

8 1 0-1

5 0.0-0

81 1.5-1

0.0-0 1 0-0 1 1-1 0

0.0-0 Λ 0-0 Λ 0-0 n

0.0-0 0 0-0 1 1-0 0

0.0-0 0 0-0 0 0-0 0

0.0-0

0.0-0 0 0-0 0

0.0-0 0 0-0 0 0-0 0

0.0-0

0.0-0 0 0-0 0 0-0 0

0.0-0 0 0-0 1 0-0 0

0.0-0 0 0-0 0 0-0 0

0.0-0 1

www.GoLobos.com @UNMLoboFB | Earned Not Given

0-0 0 0-0 0

0-0 1 0-0 0

4 0-0

0

Did Not Play

Oct 2

Oct 9

Oct 16

Oct 23

Oct 30

Nov 13

Nov 20

Nov 27

Dec 28

TOTAL

at WVU

TCU

at KAN

KSTATE

at OKLA

IAST

OSU

at BAY

vs. MISS ST 0 0.0-0

Date

Sept 2 HBU

Oct. 2 AFA

Oct. 16 CSU

Nov. 6

Nov. 26 USU

TOTAL

0-0

0

Sept. 11 NMSU

Sept. 18 at TAMU

Sept. 25 at UTEP

Oct. 23 at WYO

Nov 13 at FS

Nov 20 at BSU

at SDSU

UNLV

Did Not Play

0

Oct 12 AFA

Oct 19

Oct 26

Nov 2

Nov 9

Nov 16

Nov 30

TOTAL

at USU

at CSU

WYO

WSU

at HAW

TXST CAREER (0 gms) 0

OHIO CAREER (12 gms) 11 0.0-0

2 0.0-0

13 0.0-0

0.0-0

0.0-0 0 0-0 0 0-0 0

0.0-0 0 0-0 1 0-0 0

0.0-0 0 0-0 0 0-0 0

0.0-0

at SDSU

	DEFE	ne	1111-	וחמו	d / 4	<b>7</b>	co.	n Fr	-D1	-nm	CiDUi(	FN	mc					_					- A	VE.				
	בובע		كاللا	لنك	4,1	ם ע	4;1	וופי	ШС	_		'1;1	ШЗ		_	_	_			University of the University of University of the University of the University of Univer	ers	SITY	01	ме	W	ЙΘ	XIC	:0
2022 (Te Date	exas Tech) Opponent	TVI	TEL-Vde	Sack Vds		ED VA	DRII	INT.vdc	TD	#27 - Jah 2020 (Pit	vante Royal tsburgh)								2024									
Sept 3	MUR ST	IKL	IFL-IU3		d Not		FDU	iiv i-yus	10	Date Cont 12		TKL	TFL-Yds	Sack-Yds FF F		PBU II	NT-yds	TD	Date Aug 24	Opponent MONT ST	<u>TKL</u> 2	0.0-0	Sack-Yds 0.0-0	5 <b>FF</b> 0	FR-Yds 0-0	<b>PBU</b> 0	1 <b>NT-yds</b> 0-0	5 <u>TD</u> 0
Sept 10	HOU at NCST				d Not	. *				Sept 12 Sept 19	APU 'CUSE			Did Not Pl					Aug 31	at ARIZ	1	0.0-0	0.0-0	0	0-0	0	0-0	0
Sept 17 Sept 24	at NCST TEX				d Not d Not	,				Sept 26	L'VILLE			Did Not Pl	•				Sept 14 Sept 21	at AUB FS	2 5	0.0-0	0.0-0 0.0-0	1 0	0-0 0-0	0	0-0 0-0	0
Oct 1	at KSTATE			Die	d Not	Play				Oct 3 Oct 10	NCST at BC			Did Not Pland Not Pland	,				Sept 28	at NMSU	4	0.0-0	0.0-0	0	0-0	1	0-0	0
Oct 8 Oct 22	at OSU WVU				d Not	. *				Oct 17	at MIAMI			Did Not Pl	•				Oct 12 Oct 19	AFA at USU	3	0.0-0	0.0-0	0	0-0	0	0-0	0
Oct 29	BAY				d Not					Oct 24 Nov 7	ND at FSU	0	0.0-0	Did Not Pla 0.0-0 0	ay 0-0	0	0-0	0	Oct 26	at CSU								
Nov 5 Nov 12	at TCU KAN				d Not d Not					Nov 21	VTU	U	0.0-0	Did Not Pl		U	0-0	U	Nov 2	WYO								
Nov 19	at IAST				d Not	. *				Nov 28	at CLEM	0	0.0-0		0-0	0	0-0	0	Nov 9 Nov 16	at SDSU WSU								
Nov 26 Dec 28	OKLA vs OLE MISS	0	0.0-0	0.0-0	0	0-0 0-0	0	0-0 0-0	0	Dec 10 TOTAL	at GTECH	0	0.0-0	Did Not Pla <b>0.0-0 0</b>	ау <b>0-0</b>	3	0-0	0	Nov 30	at HAW	4-							
TOTAL	V3 OLL IVIIS.	0	0.0-0	0.0-0	0	0-0	0	0-0	0										TOTAL		17	0.0-0	0.0-0	1	0-0	1	0-0	0
2023 (Ta	exas Tech)																		#20 A-	C!al-								
Date	Opponent			Sack-Yds				INT-yds	_	2021 (Pit	• .	TVI	TEL Vde	Sack-Yds FF F	D Vdc I	DDII IN	NT vdc	TD	#29 - Aa 2023	ron Smith								
Sept 2 Sept 9	at WYO ORE	0	0.0-0	0.0-0	0	0-0 0-0	0	0-0 0-0	0	Date Sept 4	Opponent UMASS	0	0.0-0		0-0		0-0	0	Date	Opponent			Sack-Yds					
Sept 16		2	0.0-0	0.0-0	0	0-0	0	0-0	0	Sept 11	at TENN			Did Not Pl	,				Sept 2 Sept 9	atTAMU TTU	0 2	0.0-0 0.0-0	0.0-0 0.0-0	0	0-0 0-0	0 1	0-0 0-0	0
Sept 23	at WVU	2	0.0-0	0.0-0	0	0-0 0-0	0	0-0 0-0	0	Sept 18 Sept 25	WMU UNH	1	0.0-0	Did Not Pla 0.0-0 0	ay 0-0	0	0-0	0	Sept 16	NMSU	0	0.0-0	0.0-0	0	0-0	0	0-0	0
Sept 30 Oct 7	HOU at BAY	1	0.0-0	0.0-0	0	0-0	0	0-0	0	Oct 2	at GTU			Did Not Pl	,				Sept 23 Sept 30	at UMASS at WYO	0 6	0.0-0 0.0-0	0.0-0 0.0-0	0	0-0 0-0	1 0	0-0 0-0	0
Oct 14	KSTATE	0	0.0-0	0.0-0	0	0-0	0	0-0	0	Oct 16 Oct 23	at VTU CLEM			Did Not Pl					Oct 14	SJSU	0	0.0-0	0.0-0	0	0-0	0	0-0	0
Oct 21 Nov 2	at BYU TCU	1	0.0-0	0.0-0	0	0-0 0-0	0	0-0 0-0	0	Oct 30	MIAMI			Did Not Pl					Oct 21 Oct 28	HAW at NEV	0	0.0-0	0.0-0 Dia	0 d Not I	0-0 Play	0	0-0	0
Nov 11	at KAN	0	0.0-0	0.0-0	0	0-0	0	0-0	0	Nov 6 Nov 11	at DUKE UNC	1	0.0-0	0.0-0 0 Did Not Pl	0-0 av	0	0-0	0	Nov 4	UNLV	0	0.0-0	0.0-0	0	0-0	0	0-0	0
Nov 18 Nov 24	UCF at TEXAS	0	0.0-0	0.0-0	0	0-0 0-0	0	0-0 0-0	0	Nov 20	UVA			Did Not Pl	•				Nov 11 Nov 18	at BSU at FS	1 1	0.0-0	0.0-0	0	0-0 0-0	1 0	0-0 0-0	0
Dec 16	CAL	0	0.0-0	0.0-0	0	0-0	0	0-0	0	Nov 27	at 'CUSE vs WF	1	0.0-0		0-0 0-0	0	0-0 0-0	0	Nov 24	USU	2	0.0-0	0.0-0	0	0-0	0	0-0	0
TOTAL		7	0.0-0	0.0-0	0	0-0	0	0-0	0	Dec 4 Dec 30	vs MSU	0	0.0-0		0-0	0	0-0	0	TOTAL		12	0.0-0	0.0-0	0	0-0	2	0-0	0
2024										TOTAL		3	0.0-0	0.0-0 0	0-0	0	0-0	0	2024									
<u>Date</u> Aug 24	Opponent MONT ST	TKL 4	TFL-Yds 0.0-0	Sack-Yds 0.0-0	6 <b>FF</b>	<b>FR-Yds</b> 0-0	• <b>PBU</b> 0	INT-yds 0-0	<u>TD</u> 0	2022 (Pit	tsburgh)								Date Aug 24	Opponent MONT ST	TKL	TFL-Yds		FF d Not I		PBU	NT-yds	TD
Aug 31	at ARIZ	1	0.0-0	0.0-0	0	0-0	0	0-0	0	Date				Sack-Yds FF F					Aug 31	at ARIZ				d Not I	. *			
Sept 14 Sept 21		0	0.0-0	0.0-0	0	0-0 0-0	0	0-0 0-0	0	Sept 1 Sept 10	WVU TENN	0	0.0-0	0.0-0 0 Did Not Pl	0-0 av	0	0-0	0	Sept 14 Sept 21	at AUB FS	0	0.0-0	Dio 0.0-0	d Not I 0	Play 0-0	0	0-0	0
Sept 28	at NMSU	Ü	0.0 0		d Not		Ů	0 0	Ü	Sept 17	at WMU			Did Not Pl	,	_			Sept 28	at NMSU	U	0.0-0		d Not I		U	0-0	U
Oct 12 Oct 19	AFA at USU	4	1.0-1	0.0-0	0	0-0	0	0-0	0	Sept 24 Oct 1	URI GTU	1	0.0-0	0.0-0 0 Did Not Pl	0-0 av	0	0-0	0	Oct 12 Oct 19	AFA at USU	0	0.0-0	0.0-0	0	0-0	0	0-0	0
Oct 26	at CSU									Oct 8	VTU			Did Not Pl	ay				Oct 26	at CSU								
Nov 2	WYO at SDSU									Oct 22 Oct 29	at L'VILLE at UNC			Did Not Pl					Nov 2	WYO								
Nov 9 Nov 16	WSU									Nov 5	'CUSE			Did Not Pl	,				Nov 9 Nov 16	at SDSU WSU								
Nov 30 TOTAL	at HAW	9	1.0-1	0.0-0	0	0-0	0	0-0	0	Nov 12 Nov 19	at UVA DUKE	0	0.0-0	Did Not Pl 0.0-0 0	ay 0-0	0	0-0	0	Nov 30	at HAW	•			•		•		•
	EER (28 gms)	-	0.5-2	0.0-0	0	0-0	0	0-0	0	Nov 26	at MIAMI	0	0.0-0			0	0-0	0	TOTAL CAREER		0 12	0.0-0 0.0-0	0.0-0 0.0-0	0	0-0 0-0	0	0-0 0-0	0
CAREER		20	1.5-3	0.0-0	0	0-0	0	0-0	0	Dec 30 TOTAL	vs UCLA	1	0.0-0	Did Not Pl	•	0	0-0	0	#22 Cla	ylar Cook								
	reck Moore																		2024									
2023 Date	Opponent	TKL	TFL-Yds	Sack-Yds	s FF	FR-Yds	PBU	INT-yds	TD	2023 (Pit Date	• .	TKL	TFL-Yds	Sack-Yds FF F	R-Yds I	PBU II	NT-yds	TD	Date Aug 24	Opponent MONT ST	<u>TKL</u> 1	0.0-0	Sack-Yds 0.0-0	5 <b>FF</b> 0	<b>FR-Yds</b> 0-0	<b>PBU</b> 0	1 <b>NT-yds</b> 0-0	5 <u>TD</u> 0
Sept 2	atTAMU			Die	d Not	Play				Sept 2	WOFF	0	0.0-0		0-0	0	0-0	0	Aug 31	at ARIZ		0.0-0	0.0-0	0	0-0	0	0-0	0
Sept 9 Sept 16	TTU NMSU				d Not d Not					Sept 9 Sept 16	CINCY at WVU	0	0.0-0		0-0 0-0	0	0-0 0-0	0	Sept 14 Sept 21					d Not F d Not F				
Sept 23	at UMASS	1	0.0-0	0.0-0	0	0-0	0	0-0	0	Sept 23	UNC	0	0.0-0		0-0	0	0-0	0	Sept 28	at NMSU			Die	d Not F	Play			
Sept 30 Oct 14	at WYO SJSU	0	0.0-0	0.0-0	0	0-0 0-0	0	0-0 0-0	0	Sept 30 Oct 14	at VTU L'VILLE	1 0	0.0-0		0-0 0-0	0	0-0 0-0	0	Oct 12 Oct 19	AFA at USU			Die	d Not F	Play			
Oct 21	HAW	7	0.0-0	0.0-0	0	0-0	0	0-0	0	Oct 21	at WFU	0	0.0-0	0.0-0 0	0-0	0	0-0	0	Oct 26	at CSU								
Oct 28 Nov 4	at NEV UNLV	10 8	0.0-0	0.0-0	0	0-0 0-0	0	0-0 0-0	0	Oct 28 Nov 4	at UND FSU0	0	0.0-0		0-0 0-0	0	0-0 0-0	0	Nov 2 Nov 9	WYO at SDSU								
Nov 11		8	0.0-0	0.0-0	0	0-0	1	0-0	0	Nov 11	vs. 'CUSE			Did Not Pl	ay				Nov 16	WSU								
Nov 18 Nov 24	at FS USU	3 12	0.0-0	0.0-0 0.0-0	0	0-0 0-0	0	0-0 0-0	0	Nov 16 Nov 25	BC at DUKE	0	0.0-0		0-0 0-0	0	0-0 0-0	0	Nov 30 TOTAL	at HAW	2	0.0-0	0.0-0	0	0-0	0	0-0	0
TOTAL	030	49	0.0-0	0.0-0	0	0-0	0	0-0	0	TOTAL	at DOKE	1	0.0-0		0-0	0	0-0	0	IOIAL		2	0.0-0	0.0-0	Ü	0-0	Ü	0-0	U
2024										2024									#36 - Hu 2023	nter Wiggin	S							
Date	Opponent									Date		TKL	TFL-Yds	Sack-Yds FF F		PBU II	NT-yds	TD	Date	Opponent	TKL	TFL-Yds				PBU	NT-yds	TD
Aug 24 Aug 31		1 1	0.0-0	0.0-0 0.0-0	0	0-0 0-0	0	0-0 0-0	0	Aug 24 Aug 31	MONT ST at ARIZ			Did Not Pl	•				Sept 2 Sept 9	atTAMU TTU	0	0.0-0	Dic 0.0-0	l Not l 0	Play 0-0	0	0-0	0
Sept 14		4	0.0-0	0.0-0	0	0-0	0	0-0	0	Sept 14				Did Not Pl	•				Sept 16		0	0.0-0	0.0-0	0	0-0	0	0-0	0
Sept 21 Sept 28		0 2	0.0-0	0.0-0	0	0-0 0-0	0	0-0 0-0	0	Sept 21	FS at NMSU			Did Not Pl	•					at UMASS	2	0.0-0	0.0-0	0	0-0 0-0	0	0-0 0-0	0
Oct 12	AFA	1	0.0-0	0.0-0	0	0-0	0	0-0	0	Oct 12	AFA			Did Not Pl					Oct 14	at WYO SJSU	0	0.0-0	0.0-0	0	0-0	0	0-0	0
Oct 19	at USU									Oct 19	at USU								Oct 21	HAW	0	0.0-0	0.0-0	0	0-0	0	0-0	0
Oct 26 Nov 2	at CSU WYO									Oct 26 Nov 2	at CSU WYO								Oct 28 Nov 4	at NEV UNLV	1	0.0-0 0.0-0	0.0-0 0.0-0	0	0-0 0-0	0	0-0 0-0	0
Nov 9	at SDSU									Nov 9	at SDSU								Nov 11	at BSU	1	0.0-0	0.0-0	0	0-0	1	0-0	0
Nov 16 Nov 30										Nov 16 Nov 30	WSU at HAW								Nov 18 Nov 24	at FS USU	1 0	0.0-0 0.0-0	0.0-0 0.0-0	0	0-0 0-0	0	0-0 0-0	0
TOTAL CAREER		9 58	0.0-0 0.0-0	0.0-0 0.0-0	0	0-0 0-0	0	0-0 0-0	0	TOTAL PITT CARE	ER (23 gms)	0 5	0.0-0 0.0-0		0-0 0-0	0	0-0 0-0	0	TOTAL		5	0.0-0	0.0-0	0	0-0	0	0-0	0
CANLER		50	0.070	3.0-0	J	3-0	J	3-0	•	CAREER	( 51113)	5	0.0-0		0-0	0	0-0	0										
																			l .									



# DEFENSIVE BACKS - CAREER CAMEBY CAME

# The University of New Mexico

2024									
Date	Opponent	TKL	TFL-Yds	Sack-Yds	FF	FR-Yds	PBU	INT-yds	TD
Aug 24	MONT ST			Did	Not	Play			
Aug 31	at ARIZ	1	0.0-0	0.0-0	0	0-0	0	0-0	0
Sept 14	at AUB	1	0.0-0	0.0-0	0	0-0	0	0-0	0
Sept 21	FS	0	0.0-0	0.0-0	0	0-0	0	0-0	0
Sept 28	at NMSU	2	0.0-0	0.0-0	0	0-0	0	0-0	0
Oct 12	AFA			Did	Not	Play			
Oct 19	at USU								
Oct 26	at CSU								
Nov 2	WYO								
Nov 9	at SDSU								
Nov 16	WSU								
Nov 30	at HAW								
TOTAL		4	0.0-0	0.0-0	0	0-0	0	0-0	0

#39 -	Dominic Tatum
2010	(Litab State)

Date	Opponent	TKL	TFL-Yds	Sack-Yds	FF	FR-Yds	PBU	INT-yds	TD
Aug 30	at WFU			Did	Not	Play			
Sept 7	STONY BK	2	0.0-0	0.0-0	0	0-0	0	0-0	0
Sept 21	at SDSU			Did	Not	Play			
Sept 28	CSU			Did	Not	Play			
Oct 5	at LSU			Did	Not	Play			
Oct 19	NEV	0	0.0-0	0.0-0	0	0-0	0	0-0	0
Oct 26	at AFA	1	0.0-0	0.0-0	0	0-0	0	0-0	0
Nov 2	BYU			Did	Not	Play			
Nov 9	at FS	0	0.0-0	0.0-0	0	0-0	0	0-0	0
Nov 16	WYO			Did	Not	Play			
Nov 23	BSU	0	0.0-0	0.0-0	0	0-0	0	0-0	0
Nov 30	at UNM			Did	Not	Play			
Dec 20	vs. KENT ST			Did	Not	Play			
TOTAL		3	0.0-0	0.0-0	0	0-0	0	0-0	0

#### 2020 (Utah State)

Date	Opponent	INL	IFL-TUS	Jack-Tus	гг	rn-ius	PDU	IIV I-yus	<u> 10</u>	
Oct 24	at BSU	0	0.0-0	0.0-0	0	0-0	0	0-0	0	
Oct 31	SDSU	0	0.0-0	0.0-0	0	0-0	0	0-0	0	
Nov 5	at NEV	1	0.0-0	0.0-0	0	0-0	0	0-0	0	
Nov 14	FS	8	0.5-2	0.0-0	0	0-0	0	0-0	0	
Nov 26	UNM	5	0.0-0	0.0-0	0	0-0	0	0-0	0	
Dec 3	AFA	5	0.0-0	0.0-0	0	0-0	0	0-0	0	
TOTAL		19	0.5-2	0.0-0	0	0-0	3	0-0	0	

## 2021 (Utah State)

-0-1	un state,								
Date	Opponent	TKL	TFL-Yds	Sack-Yds	FF	FR-Yds	PBU	INT-yds	TD
Sept 4	at WAZZU	7	0.5-2	0.0-0	0	0-0	0	0-0	0
Sept 10	UND	6	0.0-0	0.0-0	0	0-0	0	0-0	0
Sept 18	at AFA	8	0.0-0	0.0-0	0	0-0	0	0-0	0
Sept 25	BSU			Did	Not	Play			
Oct 1	BYU			Did	Not	Play			
Oct 16	at UNLV			Did	Not	Play			
Oct 22	CSU			Did	Not	Play			
Oct 30	HAW			Did	Not	Play			
Nov 6	at NMSU			Did	Not	Play			
Nov 13	at SJSU			Did	Not	Play			
Nov 20	WYO			Did	Not	Play			
Nov 26	at UNM			Did	Not	Play			
Dec 4	at SDSU			Did	Not	Play			
Dec 18	vs. ORST			Did	Not	Play			
TOTAL		21	0.5-2	0.0-0	0	0-0	0	0-0	0

#### 2022 (Utah State)

Date	Opponent	IKL	TFL-Yas	Sack-Yas	FF	FR-Yas	PBU	IIV I-yas	11
Aug 27	UCONN	0	0.0-0	0.0-0	0	0-0	0	0-0	0
Sept 3	at BAMA	1	0.0-0	0.0-0	0	0-0	0	0-0	0
Sept 10	WEBER ST	1	0.0-0	0.0-0	0	0-0	0	0-0	0
Sept 24	UNLV	2	2.0-7	1.0-3	0	0-0	0	0-0	0
Sept 29	at BYU	0	0.0-0	0.0-0	0	0-0	0	0-0	0
Oct 8	AFA	4	0.0-0	0.0-0	0	0-0	0	0-0	0
Oct 15	at CSU	1	0.0-0	0.0-0	0	0-0	0	0-0	0
Oct 22	at WYO	0	0.0-0	0.0-0	0	0-0	0	0-0	0
Nov 5	UNM	6	0.0-0	0.0-0	0	0-0	0	0-0	0
Nov 12	at HAW	3	0.0-0	0.0-0	0	0-0	0	0-0	0
Nov 19	SJSU	1	0.0-0	0.0-0	0	0-0	0	0-0	0
Nov 25	at BSU	4	0.0-0	0.0-0	0	0-0	0	0-0	0
Dec 27	vs MEM	3	0.0-0	0.0-0	0	0-0	0	0-0	0
TOTAL		26	2.0-7	1.0-3	0	0-0	0	0-0	0

(	-,								
Date	Opponent	TKL	TFL-Yds	Sack-Yds	FF	FR-Yds	PBU	INT-yds	TD
Sept 2	at CSU	0	0.0-0	0.0-0	0	0-0	0	0-0	0
Sept 9	WISC	0	0.0-0	0.0-0	0	0-0	0	0-0	0
Sept 16	NO COLO			Did	Not	Play			
Sept 23	OSU			Did	Not	Play			
Oct 7	at UCLA			Did	Not	Play			
Oct 14	ARIZ			Did	Not	Play			
Oct 21	at OREGON			Did	Not	Play			
Oct 28	at ASU			Did	Not	Play			
Nov 4	STAN			Did	Not	Play			
Nov 11	at CAL			Did	Not	Play			
Nov 17	COLO			Did	Not	Play			
Nov 25	at WASH			Did	Not	Play			
TOTAL		0	0.0-0	0.0-0	0	0-0	0	0-0	0

#### 2024

Date	Opponent	TKL	TFL-Yds	Sack-Yds	FF	FR-Yds	PBU	INT-yds	TD
Aug 24	MONT ST	0	0.0-0	0.0-0	0	0-0	0	0-0	0
Aug 31	at ARIZ	1	0.0-0	0.0-0	0	0-0	0	0-0	0
Sept 14	at AUB			Did	Not	Play			
Sept 21	FS			Did	Not	Play			
Sept 28	at NMSU			Did	Not	Play			
Oct 12	AFA			Did	Not	Play			
Oct 19	at USU								
Oct 26	at CSU								
Nov 2	WYO								
Nov 9	at SDSU								
Nov 16	WSU								
Nov 30	at HAW								
TOTAL		1	0.0-0	0.0-0	0	0-0	0	0-0	0
USU CARE	ER (27 gms)	69	3.0-11	1.0-3	0	0-0	0	0-0	0
WSU CAI	REER (2 gms)	0	0.0-0	0.0-0	0	0-0	0	0-0	0
CAREER		70	3.0-11	1.0-3	0	0-0	0	0-0	0

#### #77 - Ishmael Burdine

## 2019 (Missouri)

Date	Opponent	TKL	TFL-Yds	Sack-Yds	FF	FR-Yds	PBU	INT-yds	TD
Aug 31	at WYO			Did	Not	Play			
Sept 7	WVU			Did	Not	Play			
Sept 14	SEMO			Did	Not	Play			
Sept 21	SOCAR			Did	Not	Play			
Oct 5	TROY			Did	Not	Play			
Oct 12	MISS			Did	Not	Play			
Oct 19	at VANDY			Did	Not	Play			
Oct 26	at KENT			Did	Not	Play			
Nov 9	at UGA			Did	Not	Play			
Nov 16	FLA			Did	Not	Play			
Nov 23	TENN			Did	Not	Play			
Nov 29	at ARK	1	0.0-0	0.0-0	0	0-0	0	0-0	0
TOTAL		1	0.0-0	0.0-0	0	0-0	0	0-0	0

#### 2020 (Missouri

Date	Opponent	TKL	TFL-Yds	Sack-Yds	FF	FR-Yds	PBU	INT-yds	TD
Sept 26	BAMA	0	0.0-0	0.0-0	0	0-0	0	0-0	0
Oct 3	at TENN	1	0.0-0	0.0-0	0	0-0	1	0-0	0
Oct 10	LSU	1	0.0-0	0.0-0	0	0-0	2	0-0	0
Oct 24	KENT	1	0.0-0	0.0-0	0	0-0	0	0-0	0
Oct 31	at FLA	1	0.0-0	0.0-0	0	0-0	0	0-0	0
Nov 21	at SOCAR			Did	Not	Play			
Nov 28	VANDY	1	0.0-0	0.0-0	0	0-0	0	0-0	0
Dec 5	at ARK	1	0.0-0	0.0-0	0	0-0	0	0-0	0
Dec 12	at UGA	3	0.0-0	0.0-0	0	0-0	0	0-0	0
Dec 19	at MISSST			Did	Not	Plav			

0.0-0 0.0-0

0-0

#### 2021 (Missouri) Date Oppon

TOTAL

TOTAL

Date	Opponent	IKL	IFL-Yas	Sack-Yas	<u> </u>	FK-Yas	<b>PRO</b>	IN I-yas	עו
Sept 4	CMU	1	0.0-0	0.0-0	0	0-0	0	0-0	0
Sept 11	at KENT	1	0.0-0	0.0-0	0	0-0	0	0-0	0
Sept 18	SEMO	1	0.0-0	0.0-0	0	0-0	0	0-0	0
Sept 25	at BC	1	0.0-0	0.0-0	0	0-0	0	0-0	0
Oct 2	TENN			Did	Not	Play			
Oct 9	UNT	3	0.0-0	0.0-0	0	0-0	0	0-0	0
Oct 16	TAMU			Did	Not	Play			
Oct 30	at VANDY			Did	Not	Play			
Nov 6	at UGA			Did	Not	Play			
Nov 13	SOCAR			Did	Not	Play			
Nov 20	FLA			Did	Not	Play			
Nov 26	at ARK			Did	Not	Play			
Dec 22	vs ARMY			Did	Not	Play			

# 2022 (TCU)

<u>Date</u>	Opponent	TKL	TFL-Yds	Sack-Yds	FF	FR-Yds	PBU	INT-yds	TD
Sept 2	at COLO	1	0.0-0	0.0-0	0	0-0	0	0-0	0
Sept 10	TARLETON	2	0.0-0	0.0-0	0	0-0	0	0-0	0
Sept 24	at SMU			Did	Not	Play			
Oct 1	OKLA			Did	Not	Play			
Oct 8	at KAN			Did	Not	Play			
Oct 15	OKSTATE			Did	Not	Play			
Oct 22	KSU	Did Not Play							
Oct 29	at WVU	Did Not Play							
Nov 5	TTU			Did	Not	Play			
Nov 12	at TEX			Did	Not	Play			
Nov 19	at BAY			Did	Not	Play			
Nov 26	IAST			Did	Not	Play			
Dec 3	vs KSTATE			Did	Not	Play			
Dec 31	vs MICH			Did	Not	Play			
Jan 9	vs. UGA	Did Not Play							
TOTAL		3	0.0-0	0.0-0	0	0-0	0	0-0	0

#### 2023 (TCU)

Date	Opponent	TKL	TFL-Yds	Sack-Yds	FF	FR-Yds	PBU	INT-yds	TD
Sept 2	COLO			Did	Not	Play			
Sept 9	NICHOLLS			Did	Not	Play			
Sept 16	at HOU			Did	Not	Play			
Sept 23	SMU			Did	Not	Play			
Sept 30	WVU			Did	Not	Play			
Oct 7	at IAST	1	0.0-0	0.0-0	0	0-0	0	0-0	0
Oct 14	BYU	3	0.0-0	0.0-0	0	0-0	1	0-0	0
Oct 21	at KSU	2	0.0-0	0.0-0	0	0-0	0	0-0	0
Nov 2	at TTU			Did	Not	Play			
Nov 11	TEX			Did	Not	Play			
Nov 18	BAY			Did	Not	Play			
Nov 24	at OKLA			Did	Not	Play			
TOTAL		6	0.0-0	0.0-0	0	0-0	1	0-0	0

#### 2024

CAREER

ı	2024									
	Date	Opponent	TKL	TFL-Yds	Sack-Yds	FF	FR-Yds	PBU	INT-yds	TI
	Aug 24	MONT ST	1	0.0-0	0.0-0	0	0-0	0	0-0	0
	Aug 31	at ARIZ			Did	Not	Play			
	Sept 14	at AUB			Did	Not	Play			
	Sept 21	FS			Did	Not	Play			
	Sept 28	at NMSU			Did	Not	Play			
	Oct 12	AFA			Did	Not	Play			
	Oct 19	at USU								
	Oct 26	at CSU								
	Nov 2	WYO								
	Nov 9	at SDSU								
	Nov 16	WSU								
	Nov 30	at HAW								
	TOTAL		1	0.0-0	0.0-0	0	0-0	0	0-0	0
ı	MIZZOLLC	ΔRFFR /14 σm	c)14	0.0-0	0.0-0	n	0-0	3	0-0	0

0.0-0

0-0

0-0 0

TCU CAREER (5 gms) 9 0.0-0 0.0-0 0 0-0

24 0.0-0

	41/13	<u> </u>	HH	<b>44</b> 31	<u>1</u>	IiiI	ظا	ĽŁŪ	!][
#O Cab	riel Lopez				_				
	ASHINGTON	ςτΔτι	F)						
Date	Opponent		•	Sack-Yds	FF	FR-Yds	PBU	INT-yds	TD
Nov 7	at OSU	0	0.0-0	0.0-0	0	0-0	0	0-0	0
Nov 14	OREGON	0	0.0-0	0.0-0	0	0-0	0	0-0	0
Nov 21	at STAN			Ca	nce	ed			
Nov 27	WASH			Ca	nce	ed			
Dec 6	at USC	0	0.0-0	0.0-0	0	0-0	0	0-0	0
Dec 12	CAL			Ca	nce	ed			
Dec 19	at UTAH	0	0.0-0	0.0-0	0	0-0	0	0-0	0
TOTAL		0	0.0-0	0.0-0	0	0-0	0	0-0	0
•	ASHINGTON		•						
Date	Opponent	TKL	TFL-Yds				PBU	INT-yds	TD
Sept 4	USU					Play			
Sept 11	PORTST			Did	Not	Play			
Sept 18	USC			Did	Not	Play			
Sept 25	at UTAH			Did	Not	Play			
Oct 2	at CAL			Did	Not	Play			
Oct 9	OSU			Did	Not	Play			
Oct 16	STAN	0	0.0-0	0.0-0	0	0-0	0	0-0	0

Date	Орропсии	IIVE	II L-IU3	Juck-103		III-IU3	100	ii v i-yus	10
Sept 4	USU			Did	Not I	Play			
Sept 11	PORTST			Did	Not I	Play			
Sept 18	USC			Did	Not I	Play			
Sept 25	at UTAH			Did	Not I	Play			
Oct 2	at CAL			Did	Not I	Play			
Oct 9	OSU			Did	Not I	Play			
Oct 16	STAN	0	0.0-0	0.0-0	0	0-0	0	0-0	0
Oct 23	BYU			Did	Not I	Play			
Oct 30	at ASU	0	0.0-0	0.0-0	0	0-0	0	0-0	0
Nov 13	at UO	0	0.0-0	0.0-0	0	0-0	0	0-0	0
Nov 19	AZ	0	0.0-0	0.0-0	0	0-0	0	0-0	0
Nov 26	at WASH			Did	Not I	Play			
Dec 31	vs. CMU			Did	Not I	Play			
TOTAL		0	0.0-0	0.0-0	0	0-0	0	0-0	0
2022 (W	ASHINGTON	STATE	=)						

Date	Opponent	TKL	TFL-Yds	Sack-Yds	FF	FR-Yds	PBU	INT-yds	TD
Sept 3	IDAHO			Did	Not	Play			
Sept 9	at WISC			Did	Not	Play			
Sept 17	CSU	1	0.0-0	0.0-0	0	0-0	0	0-0	0
Sept 24	UO			Did	Not	Play			
Sept 30	CAL	0	0.0-0	0.0-0	0	0-0	0	0-0	0
Oct 8	at USC			Did	Not	Play			
Oct 15	at OSU			Did	Not	Play			
Oct 22	UTAH			Did	Not	Play			
Nov 5	at STAN	0	0.0-0	0.0-0	0	0-0	0	0-0	0
Nov 12	ASU			Did	Not	Play			
Nov 19	at AZ			Did	Not	Play			
Nov 26	WASH			Did	Not	Play			
Dec 17	FS			Did	Not	Play			
TOTAL		1	0.0-0	0.0-0	0	0-0	0	0-0	0

2023									
Date	Opponent	TKL	TFL-Yds	Sack-Yds	FF	FR-Yds	PBU	INT-yds	TD
Sept 2	atTAMU	1	0.0-0	0.0-0	0	0-0	0	0-0	0
Sept 9	TTU	2	0.0-0	0.0-0	0	1-0	0	0-0	0
Sept 16	NMSU	2	0.0-0	0.0-0	0	0-0	0	0-0	0
Sept 23	at UMASS	2	1.0-2	0.0-0	0	0-0	0	0-0	0
Sept 30	at WYO	0	0.0-0	0.0-0	0	0-0	0	0-0	0
Oct 14	SJSU	2	0.0-0	0.0-0	0	0-0	0	0-0	0
Oct 21	HAW	3	1.0-9	1.0-9	1	0-0	0	0-0	0
Oct 28	at NEV	3	0.5-0	0.0-0	0	0-0	0	0-0	0
Nov 4	UNLV	3	0.0-0	0.0-0	0	0-0	0	0-0	0
Nov 11	at BSU	3	0.5-1	0.0-0	0	0-0	1	0-0	0
Nov 18	at FS	0	0.0-0	0.0-0	0	0-0	1	0-0	0
Nov 24	USU	5	1.0-6	1.0-6	0	0-0	0	0-0	0
TOTAL		22	4.0-18	2.0-15	1	1-0	2	0-0	0

2024									
Date	Opponent	TKL	TFL-Yds	Sack-Yds	FF	FR-Yds	PBU	INT-yds	TD
Aug 24	MONT ST	4	2.0-4	1.0-3	1	0-0	0	0-0	0
Aug 31	at ARIZ	2	0.0-0	0.0-0	0	0-0	1	0-0	0
Sept 14	at AUB	1	0.0-0	0.0-0	0	1-0	0	0-0	0
Sept 21	FS	4	0.0-0	0.0-0	0	0-0	0	0-0	0
Sept 28	at NMSU			Did	Not	Play			
Oct 12	AFA			Did	Not	Play			
Oct 19	at USU								
Oct 26	at CSU								
Nov 2	WYO								
Nov 9	at SDSU								
Nov 16	WSU								
Nov 30	at HAW								
TOTAL		11	0.0-0	0.0-0	1	1-0	1	0-0	0
WSU CA	REER (11 gm	s) 1	0.0-0	0.0-0	0	0-0	0	0-0	0
CAREER		34	6.0-22	3.0-18	2	2-0	3	0-0	0

#17 - Okiki Olorunfunmi									
2021 (We	eber State)								
Date	Opponent	TKL	TFL-Yds	Sack-Yds	FF	FR-Yds	PBU	INT-yds	TD
Sept 2	at UTAH	1	0.0-0	0.0-0	0	0-0	0	0-0	0
Sept 11	at DIXIE ST	1	0.0-0	0.0-0	0	0-0	0	0-0	0
Sept 18	JMU	0	0.0-0	0.0-0	0	0-0	0	0-0	0
Sept 25	UCD	0	0.0-0	0.0-0	0	0-0	0	0-0	0
Oct 2	at CP	1	0.5-3	0.5-3	0	0-0	0	0-0	0
Oct 15	MONT ST	0	0.0-0	0.0-0	0	0-0	0	0-0	0
Oct 23	at EWU	1	0.0-0	0.0-0	0	0-0	0	0-0	0
Oct 30	at IDST	2	0.0-0	0.0-0	0	0-0	0	0-0	0
Nov 6	PSU	1	0.0-0	0.0-0	0	0-0	0	0-0	0
Nov 13	at SUU	1	0.5-3	0.5-3	0	0-0	1	0-0	0
Nov 20	NO COLO	3	2.0-2	0.0-0	0	0-0	0	0-0	0
TOTAL		11	3.0-8	1.0-6	0	0-0	1	0-0	0

IUIAL		11	3.0-8	1.0-6	U	0-0	1	0-0	U
2022 (W	eber State)								
Date	Opponent	TKL	TFL-Yds	Sack-Yds	FF	FR-Yds	PBU	INT-yds	TD
Sept 1	WOU			Did	Not	Play			
Sept 10	at USU			Did	Not	Play			
Sept 17	UTAH TECH			Did	Not	Play			
Sept 24	at UCD			Did	Not	Play			
Oct 8	EWU			Did	Not	Play			
Oct 15	at PSU			Did	Not	Play			
Oct 22	at MONT ST			Did	Not	Play			
Oct 29	MONT			Did	Not	Play			
Nov 5	SAC ST	2	0.0-0	0.0-0	0	0-0	0	0-0	0
Nov 12	IDST			Did	Not	Plav			

	INON TO	at NAU	1	0.0-0	0.0-0	0	0-0	0	0-0	0
l	Nov 26	at NAU NODAK at MONT ST			Did	Not I	Play			
l	Dec 3	at MONT ST	2	1.0-9	1.0-9	0	0-0	0	0-0	0
l	TOTAL		5	1.0-9	1.0-9	0	0-0	0	0-0	0

ı										
	2023 (We	eber State)								
	Date	Opponent	TKL	TFL-Yds	Sack-Yds	FF	FR-Yds	PBU	INT-yds	TD
	Aug 31	CWU	2	0.0-0	0.0-0	0	0-0	1	0-0	0
	Sept 9	at UNI	1	0.0-0	0.0-0	0	0-0	0	0-0	0
	Sept 16	at UTAH			Did	Not	Play			
	Sept 23	MONT ST			Did	Not	Play			
	Sept 30	at NO COLO	1		Did	Not	Play			
	Oct 7	NAU			Did	Not	Play			
	Oct 14	UCD			Did	Not	Play			
	Oct 21	at EWU			Did	Not	Play			
	Nov 4	at IDST			Did	Not	Play			
	Nov 11	IDAHO			Did	Not	Play			
	Nov 18	at CP			Did	Not	Play			
	TOTAL		3	0.0-0	0.0-0	0	0-0	1	0-0	0

Opponent	TKL	TFL-Yds	Sack-Yds	FF	FR-Yds	PBU	INT-yds	TD
MONT ST	3	0.0-0	0.0-0	0	0-0	0	0-0	0
at ARIZ	0	0.0-0	0.0-0	0	0-0	0	0-0	0
at AUB	0	0.0-0	0.0-0	0	0-0	0	0-0	0
FS	1	0.0-0	0.0-0	0	0-0	0	0-0	0
at NMSU	2	0.0-0	0.0-0	0	0-0	1	0-0	0
AFA	2	0.0-0	0.0-0	0	0-0	0	0-0	0
at USU								
at CSU								
WYO								
at SDSU								
WSU								
at HAW								
	8	0.0-0	0.0-0	0	0-0	1	0-0	0
	MONT ST at ARIZ at AUB FS at NMSU AFA at USU at CSU WYO at SDSU WSU	MONT ST 3 at ARIZ 0 at AUB 0 FS 1 at NMSU 2 AFA 2 at USU at CSU WYO WYO at HAW	MONT ST 3 0.0-0 at ARIZ 0 0.0-0 at AUB 0 0.0-0 FS 1 0.0-0 at NMSU 2 0.0-0 AFA 2 0.0-0 at USU at CSU WYO at SUSU at SUSU at HAW	MONT ST 3 0.0-0 0.0-0 at ARIZ 0 0.0-0 0.0-0 at ARIZ 0 0.0-0 0.0-0 FS 1 0.0-0 0.0-0 AFA 2 0.0-0 0.0-0 at USU at CSU WYO at SDU WSU at HAW 1 0.0-0 0.0-0 at HAW 1 0.0-0 0.0-0 at USU at CSU WYO at AFA 2 0.0-0 0.0-0 at USU at CSU WSU at HAW	MONT ST 3 0.0-0 0.0-0 0 at ARIZ 0 0.0-0 0.0-0 0 0.0-0 at AUB 0 0.0-0 0.0-0 0.0-0 0.0-0 0.0-0 0.0-0 0.0-0 0.0-0	MONT ST         3         0.0-0         0.0-0         0         0-0           at ARIZ         0         0.0-0         0.0-0         0         0-0           at AUB         0         0.0-0         0.0-0         0         0-0           FS         1         0.0-0         0.0-0         0         0-0           at NMSU         2         0.0-0         0.0-0         0         0-0           AFA         2         0.0-0         0.0-0         0         0-0           at USU         at CSU         WYO	MONT ST         3         0.0-0         0.0-0         0         0-0         0	MONT ST 3 0.0-0 0.0-0 0 0-0 0 0-0 at ARIZ 0 0.0-0 0.0-0 0 0-0 0 0-0 at ARIZ 0 0.0-0 0.0-0 0 0-0 0 0-0 0 0-0 at ARIZ 0 0.0-0 0.0-0 0 0-0 0

Nov 30	at HAW								
TOTAL		8	0.0-0	0.0-0	0	0-0	1	0-0	0
WSU TO	TALS (16 gms) 1	19	4.0-17	2.0-15	0	0-0	2	0-0	0
CAREER	2	27	4.0-17	2.0-15	0	0-0	3	0-0	0
#31 - Lan	don Williams								

2023									
Date	Opponent	TKL	TFL-Yds	Sack-Yds	FF	FR-Yds	PBU	INT-yds	TD
Sept 2	atTAMU			Did	Not	Play			
Sept 9	TTU	0	0.0-0	0.0-0	0	0-0	0	0-0	0
Sept 16	NMSU	0	0.0-0	0.0-0	0	0-0	0	0-0	0
Sept 23				Did	Not	Play			
Sept 30	at WYO	0	0.0-0	0.0-0	0	0-0	0	0-0	0
Oct 14	SJSU	0	0.0-0	0.0-0	0	0-0	0	0-0	0
Oct 21	HAW	0	0.0-0	0.0-0	0	0-0	0	0-0	0
Oct 28	at NEV	0	0.0-0	0.0-0	0	0-0	0	0-0	0
Nov 4	UNLV	0	0.0-0	0.0-0	0	0-0	0	0-0	0
Nov 11	at BSU	1	0.0-0	0.0-0	0	0-0	1	0-0	0
Nov 18	at FS	0	0.0-0	0.0-0	0	0-0	0	0-0	0
Nov 24	USU	0	0.0-0	0.0-0	0	0-0	0	0-0	0
TOTAL		1	0.0-0	0.0-0	0	0-0	0	0-0	0

2024									
Date	Opponent	TKL	TFL-Yds	Sack-Yds	FF	FR-Yds	PBU	INT-yds	TD
Aug 24	MONT ST			Did	Not	Play			
Aug 31	at ARIZ			Did	Not	Play			
Sept 14	at AUB			Did	Not	Play			
Sept 21	FS			Did	Not	Play			
Sept 28	at NMSU			Did	Not	Play			
Oct 12	AFA			Did	Not	Play			
Oct 19	at USU								
Oct 26	at CSU								
Nov 2	WYO								
Nov 9	at SDSU								
Nov 16	WSU								
Nov 30	at HAW								
TOTAL		0	0.0-0	0.0-0	0	0-0	0	0-0	0

1 0.0-0 0.0-0 0 0-0 0 0-0 0

	oineo Harris, diana State)	, Jr.							
Date	Opponent	TKL	TFL-Yds	Sack-Yds	FF	FR-Yds	PBU	INT-yds	TD
Sept 1	NORTH ALA	0	0.0-0	0.0-0	0	0-0	1	0-0	0
Sept 10	at PURDUE	3	0.0-0	0.0-0	0	0-0	0	0-0	0
Sept 17	MONT			Did	Not	Play			
Oct 1	at UNI			Did	Not	Play			
Oct 8	NDSU	0	0.0-0	0.0-0	0	0-0	0	0-0	0
Oct 15	at YSU	0	0.0-0	0.0-0	0	0-0	0	0-0	0
Oct 22	ILL ST	0	0.0-0	0.0-0	0	0-0	0	0-0	0
Oct 29	at SDSU	0	0.0-0	0.0-0	0	0-0	0	0-0	0
Nov 5	NODAK	2	0.0-0	0.0-0	0	0-0	0	0-0	0
Nov 12	at WIU	0	0.0-0	0.0-0	0	0-0	1	0-0	0
Nov 19	MOST	0	0.0-0	0.0-0	0	0-0	0	0-0	0
TOTAL		5	0.0-0	0.0-0	0	0-0	2	0-0	0

CAREER

2023 (Inc	diana State)								
<u>Date</u>	Opponent	TKL	TFL-Yds	Sack-Yds	FF	FR-Yds	PBU	INT-yds	TD
Aug 31	EIU	2	0.5-3	0.5-3	0	0-0	0	0-0	0
Sept 8	at IND	2	0.0-0	0.0-0	0	0-0	0	0-0	0
Sept 16	at BALL ST	4	2.0-14	1.0-6	0	0-0	0	0-0	0
Sept 30	at MURRAY	4	1.0-11	0.0-0	0	0-0	0	0-0	0
Oct 7	UNI	1	0.0-0	0.0-0	0	0-0	0	0-0	0
Oct 14	at ILL ST	0	0.0-0	0.0-0	0	0-0	0	0-0	0
Oct 21	SODAK	1	1.0-9	1.0-9	0	0-0	0	0-0	0
Oct 28	at NODAK	0	0.0-0	0.0-0	0	0-0	2	0-0	0
Nov 4	YSU	1	0.0-0	0.0-0	0	0-0	0	0-0	0
Nov 11	WIU	0	0.0-0	0.0-0	0	0-0	1	0-0	0
Nov 18	at SO ILL	2	1.0-9	1.0-9	0	0-0	0	0-0	0
TOTAL		17	5.5-46	3.5-27	0	0-0	3	0-0	0

2024									
Date	Opponent	TKL	TFL-Yds	Sack-Yds	FF	FR-Yds	PBU	INT-yds	TD
Aug 24	MONT ST			Did	Not	Play			
Aug 31	at ARIZ			Did	Not	Play			
Sept 14	at AUB	3	2.0-4	0.0-0	0	0-0	0	0-0	0
Sept 21	FS	2	0.0-0	0.0-0	0	0-0	0	0-0	0
Sept 28	at NMSU	3	0.5-1	0.5-1	0	0-0	0	0-0	0
Oct 12	AFA	4	0.0-0	0.0-0	0	0-0	0	0-0	0
Oct 19	at USU								
Oct 26	at CSU								
Nov 2	WYO								
Nov 9	at SDSU								
Nov 16	WSU								
Nov 30	at HAW								
TOTAL		12	2.5-5	0.5-1	0	0-0	0	0-0	0
ISU TOTA	LS (20 gms)	22	5.5-46	3.5-27	0	0-0	5	0-0	0
CAREER		34	8.0-51	4.0-28	0	0-0	5	0-0	0
400 14	-/-:I- T.:								

	ISU TOTA	LS (20 gms)	22 34	5.5-46 8.0-51	3.5-27 4.0-28	0	0-0 0-0	5 5	0-0 0-0	0
	CAREER		34	0.0-31	4.0-20	U	0-0	3	0-0	U
		so'oipala Tui	tele							
	2024									
ı	Date	Opponent	TKL	TFL-Yds	Sack-Yds	FF	FR-Yds	PBU	INT-yds	TD
	Aug 24	MONT ST	2	1.0-2	1.0-2	0	0-0	0	0-0	0
	Aug 31	at ARIZ	5	0.5-1	0.0-0	0	0-0	0	0-0	0
	Sept 14	at AUB	1	0.0-0	0.0-0	0	0-0	0	0-0	0
	Sept 21	FS	7	0.0-0	0.0-0	0	0-0	0	0-0	0
	Sept 28	at NMSU	3	1.0-2	0.0-0	0	0-0	0	0-0	0
	Oct 12	AFA	7	1.0-2	1.0-2	0	0-0	0	0-0	0
	Oct 19	at USU								
	Oct 26	at CSU								
	Nov 2	WYO								
	Nov 9	at SDSU								
	Nov 16	WSU								
	Nov 30	at HAW								
ı	TOTAL		25	3.5-7	2.0-4	0	0-0	0	0-0	0

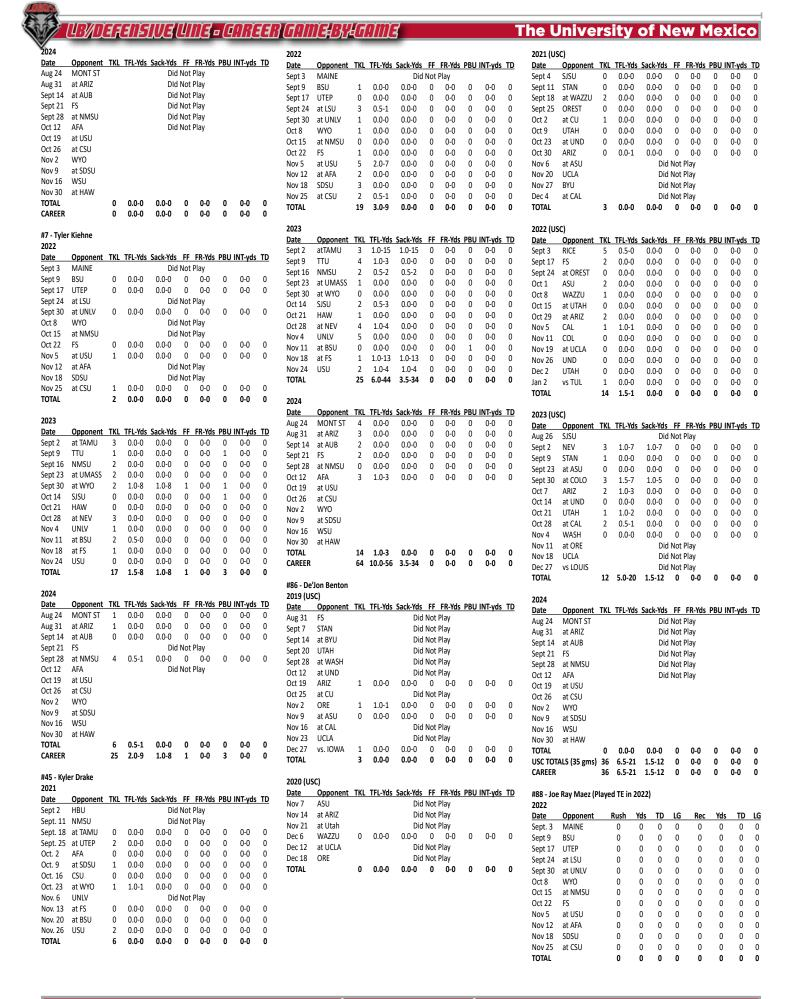


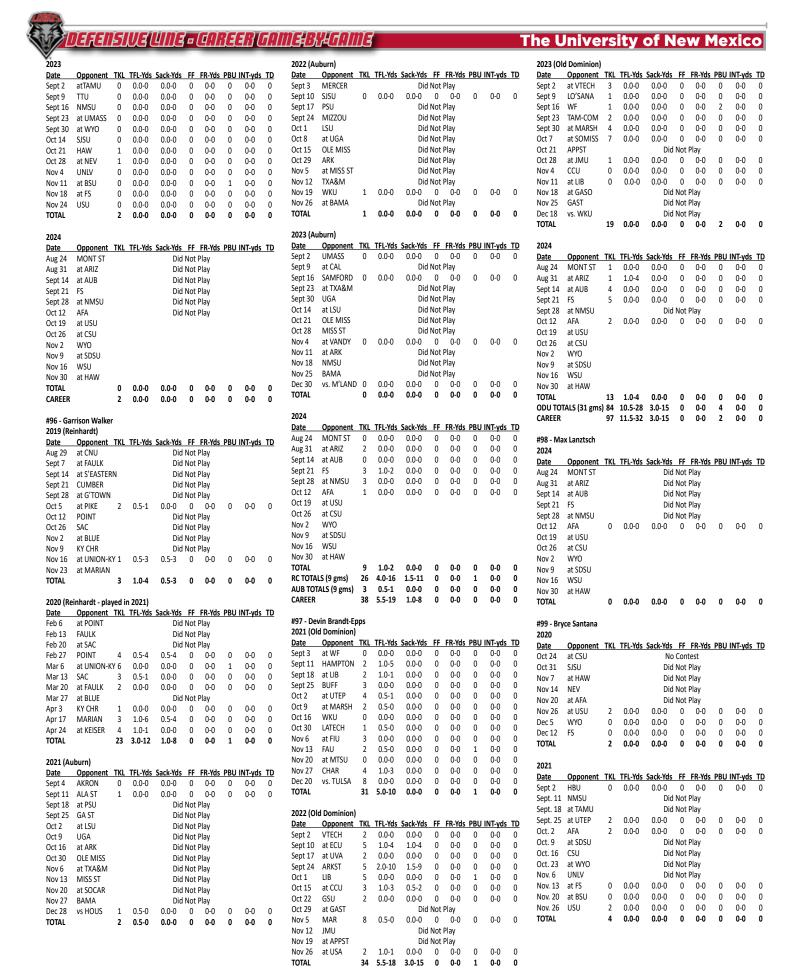
# व्यवदः वास्त्रवस्य वर्गाः वस्य स्वरंगाः

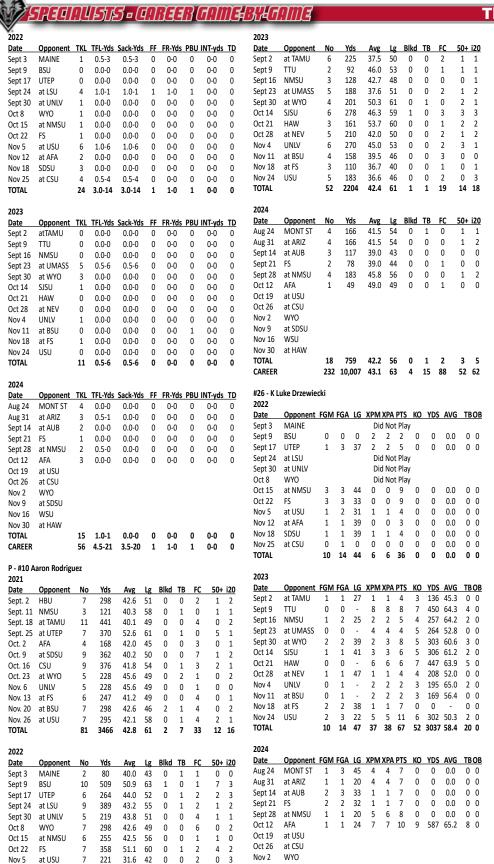
#90 Max	Elkman								
#90 IVIAX	EIKIIIdii								
Date	Opponent	TKI	TFI -Vds	Sack-Vds	FF	FR-Vds	PRII	INT-vds	TD
Sept 2	at TAMU		112 103			Play		iiii yas	
Sept 9	TTU				Not	,			
Sept 16	NMSU				Not	,			
Sept 23	at UMASS			Did	Not	Play			
Sept 30	at WYO			Did	Not	Play			
Oct 14	SJSU			Did	Not	Play			
Oct 21	HAW					Play			
Oct 28	at NEV				Not	,			
Nov 4	UNLV				Not	,			
Nov 11	at BSU					Play			
Nov 18	at FS					Play			
Nov 24	USU					Play			•
TOTAL		0	0.0-0	0.0-0	0	0-0	0	0-0	0
2024									
Date	Opponent	TKI	TEL-Vdc	Sack-Vds	EE	FR-Vdc	DRII	INT-vds	TD
Aug 24	MONT ST	INL	II L-IU3			Play	100	iivi-yus	10
Aug 31	at ARIZ				Not	,			
Sept 14	at AUB				Not	,			
Sept 21	FS					Play			
Sept 28	at NMSU					Plav			
Oct 12	AFA					Play			
Oct 19	at USU			5.0		,			
Oct 26	at CSU								
Nov 2	WYO								
Nov 9	at SDSU								
Nov 16	WSU								
Nov 30	at HAW								
TOTAL	uc	0	0.0-0	0.0-0	0	0-0	0	0-0	0
		•			-		-		-
Ja'Shon I	Lowery								
2022	•								
Date	Opponent	TKL	TFL-Yds	Sack-Yds	FF	FR-Yds	PBU	INT-yds	TD
Sept 3	MAINE	0	0.0-0	0.0-0	0	0-0	0	0-0	0
Sept 9	BSU			Did	Not	Play			
Sept 17	UTEP			Did	Not	Play			
Sept 24	at LSU			Did	Not	Play			
Sept 30	at UNLV			Did	Not	Play			
Oct 8	WYO			Did	Not	Play			
Oct 15	at NMSU			Did	Not	Play			
Oct 22	FS			Did	Not	Play			
Nov 5	at USU			Did	Not	Play			
Nov 12	at AFA			Did	Not	Play			
Nov 18	SDSU			Did	Not	Play			
Nov 25	at CSU			Did	Not	Play			
TOTAL		0	0.0-0	0.0-0	0	0-0	0	0-0	0
2023									
Date	Opponent								
Sept 2	atTAMU	0	0.0-0	0.0-0	0	0-0	0	0-0	0
Sept 9	TTU	0	0.0-0	0.0-0	.0	0-0	0	0-0	0
Sept 16	NMSU					Play			
Sept 23	at UMASS				Not				
Sept 30	at WYO					Play			
Oct 14	SJSU	-	000			Play		0.0	
Oct 21	HAW at NEV	5 2	0.0-0	0.0-0	0	0-0	0	0-0	0
Oct 28	at NEV	2	2.0-5	0.0-0	0	0-0	0	0-0	0
Nov 4	UNLV					Play			
Nov 11	at BSU					Play			
Nov 18	at FS					Play Play			
Nov 24 TOTAL	USU	7	2.0-5			0-0	^	0-0	0
IOIAL		,	2.0-3	0.0-0	0	0-0	0	0-0	J
2024									
Date	Opponent	TKL	TFL-Yds	Sack-Yds	FF	FR-Yds	PBU	INT-vds	TD
Aug 24	MONT ST					Play			
Aug 31	at ARIZ					Play			
Sept 14	at AUB					Play			
Sept 21	FS					Play			
Sept 28	at NMSU					Play			
Oct 12	AFA					Play			
Oct 19	at USU								
Oct 26	at CSU								
Nov 2	WYO								
Nov 9	at SDSU								
Nov 16	WSU								
Nov 30	at HAW								
TOTAL		0	0.0-0	0.0-0	0	0-0	0	0-0	0
CAREER		7	2.0-5	0.0-0	0	0-0	0	0-0	0



W.	_	_	_	_	_	_	_	_		_	_	_																	
#11 - M	ihalis Santor	ineos								2024										2022 (W	est Virginia)								
2023										Date	Opponent	TKL	TFL-Yds	Sack-Yds	FF	FR-Yds	PBU	INT-yds	TD	Date	Opponent	TKL	TFL-Yds	Sack-Yds	FF F	R-Yds	PBU II	NT-yds	TD
Date	Opponent	TKL	TFL-Yds	Sack-Yds	FF	FR-Yds	PBU	INT-yds	<u>TD</u>	Aug 24	MONT ST	7	1.0-9	1.0-9	1	0-0	0	0-0	0	Sept 1	at PITT				Not Pl				
Sept 2	at TAMU	0	0.0-0	0.0-0	0	0-0	0	0-0	0	Aug 31	at ARIZ	1	0.0-0	0.0-0	0	0-0	0	0-0	0	Sept 10	KANSAS			Did	Not Pl	ay			
Sept 9	TTU	4	1.0-9	1.0-9	0	0-0	0	0-0	0	Sept 14	at AUB	5	0.0-0	0.0-0	1	0-0	0	0-0	0	Sept 17	TOWSON	0	0.0-0	0.0-0	0	0-0	0	0-0	0
Sept 16		1	0.0-0	0.0-0	0	0-0	0	0-0	0	Sept 21	FS	4	0.0-0	0.0-0	0	0-0	0	0-0	0	Sept 22	at VA TECH	1	0.0-0	0.0-0	0	0-0	0	0-0	0
Sept 23	at UMASS				d Not					Sept 28	at NMSU	3	1.0-3	1.0-3	0	0-0	0	0-0	0	Oct 1	at TEXAS	0	0.0-0	0.0-0	0	0-0	0	0-0	0
Sept 30	at WYO	0	0.0-0	0.0-0	0	0-0	0	0-0	0	Oct 12	AFA									Oct 13	BAYLOR	0	0.0-0	0.0-0	0	0-0	0	0-0	0
Oct 14	SJSU	0	0.0-0	0.0-0	0	0-0	0	0-0	0	Oct 19	at USU									Oct 22	at TX TECH		0.0-0	0.0-0	0	0-0	0	0-0	0
Oct 21	HAW	4	0.0-0	0.0-0	0	0-0	0	0-0	0	Oct 26	at CSU									Oct 29	TCU	. 0	0.0-0	0.0-0	0	0-0	0	0-0	0
Oct 28	at NEV	3	1.5-5	0.5-3	0	0-0	0	0-0	0	Nov 2	WYO									Nov 5	at IOWA ST		0.0-0	0.0-0	0	0-0	0	0-0	0
Nov 4	UNLV	2	0.0-0 0.0-0	0.0-0 0.0-0	0	0-0	0	0-0 0-0	0 0	Nov 9	at SDSU WSU									Nov 12 Nov 19	OKLA KSTATE	0	0.0-0	0.0-0 0.0-0	0	0-0 0-0	0	0-0 0-0	0
Nov 11 Nov 18	at BSU at FS	4	0.0-0	0.0-0	0	0-0 0-0	1 0	0-0	0	Nov 16 Nov 30	at HAW									Nov 26	at OK STATE		0.0-0		l Not Pl		U	0-0	U
Nov 24	USU	1	0.0-0	0.0-0	0	0-0	0	0-0	0	TOTAL	dt HAVV	20	2 0-12	2.0-12	2	0-0	0	0-0	0	TOTAL	at OK STATE	1	0.0-0	0.0-0	0	0-0	0	0-0	0
TOTAL	030	20	2.5-14	1.5-12	0	0-0	0	0-0	0	CAREER		30		2.0-12	2	0-0	0	0-0	0	IOIAL		-	0.0-0	0.0-0	U	0-0	U	0-0	U
IOIAL		20	2.3-14	1.3-12	U	0-0	U	0-0	۰	CARLLR		30	2.0-12	2.0-12	-	0-0	U	0-0	U	2023 (14	est Virginia)								
2024										#33 - Ra	ndolph Kpai									Date	Opponent	TKI	TFI-Yds	Sack-Yds	FF F	R-Yds	PRU II	NT-vds	TD
Date	Opponent	TKL	TFL-Yds	Sack-Yds	. FF	FR-Yds	PBU	INT-vds	TD	2024										Sept 2	at PENN ST		0.0-0	0.0-0	0	0-0	0	0-0	0
Aug 24	MONT ST	0	0.0-0	0.0-0	0	0-0	0	0-0	0	Date	Opponent	TKL	TFL-Yds	Sack-Yds	FF	FR-Yds	PBU	INT-yds	TD	Sept 9	DUQ'SNE	·	0.0 0		Not Pl		•		ŭ
Aug 31	at ARIZ	1	0.0-0	0.0-0	0	0-0	0	0-0	0	Aug 24	MONT ST	5	0.0-0	0.0-0	0	0-0	0	0-0	0	Sept 16	PITT				Not Pl				
Sept 14				Dio	d Not	Play				Aug 31	at ARIZ	4	0.0-0	0.0-0	0	0-0	0	0-0	0	Sept 23	TX TECH				Not Pl				
Sept 21	FS			Dio	d Not	Play				Sept 14	at AUB	2	0.0-0	0.0-0	0	0-0	0	0-0	0	Sept 30	at TCU			Did	Not Pl	ay			
Sept 28	at NMSU			Dio	d Not	Play				Sept 21	FS	6	0.0-0	0.0-0	0	0-0	0	0-0	0	Oct 12	at HOUSTO	N		Did	Not Pl	ay			
Oct 12	AFA			Die	d Not	Play				Sept 28	at NMSU	4	2.0-8	0.0-0	0	0-0	0	0-0	0	Oct 21	OK STATE			Did	Not Pl	ay			
Oct 19	at USU									Oct 12	AFA	17	0.5-1	0.0-0	0	0-0	0	0-0	0	Oct 28	at UCF			Did	Not Pl	ay			
Oct 26	at CSU									Oct 19	at USU									Nov 4	BYU			Did	Not Pl	ay			
Nov 2	WYO									Oct 26	at CSU									Nov 11	at OKLA	1	0.0-0	0.0-0	0	0-0	0	0-0	0
Nov 9	at SDSU									Nov 2	WYO									Nov 18	CINCY	2	0.5-1	0.0-0		0-0	0	0-0	0
Nov 16	WSU									Nov 9	at SDSU									Nov 25	at BAYLOR				Not Pl				
Nov 30	at HAW									Nov 16	WSU									Dec 27	vs. UNC				Not P	,			
TOTAL		1	0.0-0	0.0-0	0	0-0	0	0-0	0	Nov 30	at HAW				_		_		_	TOTAL		3	0.5-1	0.0-0	0	0-0	0	0-0	0
CAREER		21	2.5-14	1.5-12	0	0-0	0	0-0	0	TOTAL		38	2.0-8	0.0-0	0	0-0	0	0-0	0	2024									
#22 D:		_								#27 1										2024	0	TVI	TEL V4.	Cool, Valo		ים עלים	DDIII	NIT da	TD
	mitri Johnsoi	1									as Lucero									Date Aug 24	Opponent	IKL	IFL-Yas				PBU I	N I-yas	עו
2023 Data	0	TVI	TEL V4-	Cool, Val		ED V4-	DDII	INIT uda	TD	2024 Data	0	TVI	TEL V4-	Cook Vdo		ED Vda	DDII	INIT d a	TD	Aug 24	MONT ST	0	000		Not Pl	,	0	0.0	0
Date Sont 2	Opponent at TAMU	4	0.0-0	0.0-0	0	0-0	0	INT-yds 0-0	0	Date Aug 24	Opponent		0.0-0	Sack-Yds	0	0-0	0	0-0	0	Aug 31 Sept 14	at ARIZ at AUB	0	0.0-0	0.0-0	0 I Not Pl		0	0-0	0
Sept 2	TTU	4	0.0-0	0.0-0	0	1-37	1	0-0	0	Aug 24 Aug 31	MONT ST at ARIZ	0	0.0-0	0.0-0 0.0-0	0	0-0	0	0-0	0	Sept 14	FS								
Sept 9		2	0.0-0	0.0-0	0	0-0	0	0-0	0		at AUB	0	0.0-0	0.0-0	0	0-0	0	0-0	0	Sept 21	at NMSU				l Not Pl l Not Pl				
Sept 16 Sept 23	at UMASS	6	0.5-1	0.0-0	1	0-0	0	0-0	0	Sept 14 Sept 21	FS	0	0.0-0	0.0-0	0	0-0	0	0-0	0	Oct 12	AFA				Not P				
Sept 30		1	0.0-0	0.0-0	0	0-0	0	0-0	0	Sept 21	at NMSU	0	0.0-0	0.0-0	0	0-0	0	0-0	0	Oct 12	at USU			Diu	INOLF	ау			
Oct 14	SJSU	1	0.0-0	0.0-0	0	0-0	0	0-0	0	Oct 12	AFA	0	0.0-0	0.0-0	0	0-0	0	0-0	0	Oct 26	at CSU								
	HAW	6	0.0-0	0.0-0	0	1-0	1	0-0	0	Oct 12		U	0.0 0	0.0 0	U	0 0	U	0 0	U										
()ct 21																					WYO.								
Oct 21 Oct 28								0-0	0		at USU at CSU									Nov 2	WYO at SDSU								
Oct 28	at NEV	5	1.5-6	0.5-3	0	0-0	0	0-0 0-0	0	Oct 26	at CSU									Nov 2 Nov 9	at SDSU								
Oct 28 Nov 4	at NEV UNLV	5 5	1.5-6 0.0-0	0.5-3 0.0-0	0	0-0 0-0	0 1	0-0	-	Oct 26 Nov 2	at CSU WYO									Nov 2 Nov 9 Nov 16									
Oct 28	at NEV	5	1.5-6	0.5-3	0	0-0	0		0	Oct 26 Nov 2 Nov 9	at CSU WYO at SDSU									Nov 2 Nov 9 Nov 16 Nov 30	at SDSU WSU	s) 12	0.0-0	0.0-0	0	0-0	0	0-0	0
Oct 28 Nov 4 Nov 11	at NEV UNLV at BSU	5 5 4	1.5-6 0.0-0 0.0-0	0.5-3 0.0-0 0.0-0	0 0 0	0-0 0-0 0-0	0 1 1	0-0 0-0	0	Oct 26 Nov 2	at CSU WYO									Nov 2 Nov 9 Nov 16 Nov 30 MIA. (FL)	at SDSU WSU at HAW TOTAL (17 gms	•		0.0-0 0.0-0	0	0-0 0-0	0	0-0 0-0	0
Oct 28 Nov 4 Nov 11 Nov 18	at NEV UNLV at BSU at FS	5 5 4 4	1.5-6 0.0-0 0.0-0 0.0-0	0.5-3 0.0-0 0.0-0 0.0-0	0 0 0 0	0-0 0-0 0-0 0-0	0 1 1 0	0-0 0-0 0-0	0 0 0	Oct 26 Nov 2 Nov 9 Nov 16	at CSU WYO at SDSU WSU	0	0.0-0	0.0-0	0	0-0	0	0-0	0	Nov 2 Nov 9 Nov 16 Nov 30 MIA. (FL) WVU TC	at SDSU WSU at HAW	•	0.0-0 0.5-1 0.5-1		-		•		-
Oct 28 Nov 4 Nov 11 Nov 18 Nov 24	at NEV UNLV at BSU at FS	5 5 4 4 6	1.5-6 0.0-0 0.0-0 0.0-0 0.0-0	0.5-3 0.0-0 0.0-0 0.0-0 0.0-0	0 0 0 0	0-0 0-0 0-0 0-0 0-0	0 1 1 0 1	0-0 0-0 0-0 0-0	0 0 0 0	Oct 26 Nov 2 Nov 9 Nov 16 Nov 30	at CSU WYO at SDSU WSU	0	0.0-0	0.0-0	0	0-0	0	0-0	0	Nov 2 Nov 9 Nov 16 Nov 30 MIA. (FL) WVU TC	at SDSU WSU at HAW TOTAL (17 gms)	4	0.5-1	0.0-0	0	0-0	0	0-0	0
Oct 28 Nov 4 Nov 11 Nov 18 Nov 24	at NEV UNLV at BSU at FS	5 5 4 4 6	1.5-6 0.0-0 0.0-0 0.0-0 0.0-0	0.5-3 0.0-0 0.0-0 0.0-0 0.0-0	0 0 0 0	0-0 0-0 0-0 0-0 0-0	0 1 1 0 1	0-0 0-0 0-0 0-0	0 0 0 0	Oct 26 Nov 2 Nov 9 Nov 16 Nov 30 TOTAL	at CSU WYO at SDSU WSU		0.0-0	0.0-0	0	0-0	0	0-0	0	Nov 2 Nov 9 Nov 16 Nov 30 MIA. (FL) WVU TC CAREER	at SDSU WSU at HAW TOTAL (17 gms)	) 4 16	0.5-1 0.5-1	0.0-0 0.0-0	0	0-0 0-0	0	0-0 0-0	0
Oct 28 Nov 4 Nov 11 Nov 18 Nov 24 TOTAL	at NEV UNLV at BSU at FS	5 4 4 6 <b>47</b>	1.5-6 0.0-0 0.0-0 0.0-0 0.0-0 2.0-7	0.5-3 0.0-0 0.0-0 0.0-0 0.0-0 <b>0.5-3</b>	0 0 0 0 0 1	0-0 0-0 0-0 0-0 0-0 2-37	0 1 1 0 1 <b>4</b>	0-0 0-0 0-0 0-0 <b>0-0</b>	0 0 0 0 0	Oct 26 Nov 2 Nov 9 Nov 16 Nov 30 TOTAL	at CSU WYO at SDSU WSU at HAW		0.0-0	0.0-0	0	0-0	0	0-0	0	Nov 2 Nov 9 Nov 16 Nov 30 MIA. (FL) WVU TO CAREER CAREER	at SDSU WSU at HAW TOTAL (17 gms)	) 4 16 0	0.5-1 0.5-1	0.0-0 0.0-0	0	0-0 0-0	0	0-0 0-0	0
Oct 28 Nov 4 Nov 11 Nov 18 Nov 24 TOTAL	at NEV UNLV at BSU at FS USU	5 4 4 6 <b>47</b>	1.5-6 0.0-0 0.0-0 0.0-0 0.0-0 2.0-7	0.5-3 0.0-0 0.0-0 0.0-0 0.0-0 <b>0.5-3</b>	0 0 0 0 0 1	0-0 0-0 0-0 0-0 0-0 2-37	0 1 1 0 1 <b>4</b>	0-0 0-0 0-0 0-0 <b>0-0</b>	0 0 0 0 0	Oct 26 Nov 2 Nov 9 Nov 16 Nov 30 TOTAL #41 - Tai	at CSU WYO at SDSU WSU at HAW	ve								Nov 2 Nov 9 Nov 16 Nov 30 MIA. (FL) WVU TO CAREER CAREER	at SDSU WSU at HAW TOTAL (17 gms) ITAL (12 gms) (29 gms)	) 4 16 0	0.5-1 0.5-1	0.0-0 0.0-0	0	0-0 0-0	0	0-0 0-0	0
Oct 28 Nov 4 Nov 11 Nov 18 Nov 24 TOTAL 2024 Date	at NEV UNLV at BSU at FS USU Opponent	5 5 4 4 6 47	1.5-6 0.0-0 0.0-0 0.0-0 0.0-0 2.0-7	0.5-3 0.0-0 0.0-0 0.0-0 0.0-0 <b>0.5-3</b>	0 0 0 0 0 1	0-0 0-0 0-0 0-0 0-0 2-37	0 1 1 0 1 4	0-0 0-0 0-0 0-0 <b>0-0</b>	0 0 0 0 <b>0</b>	Oct 26 Nov 2 Nov 9 Nov 16 Nov 30 TOTAL #41 - Tai 2020 (M	at CSU WYO at SDSU WSU at HAW rik Austin Ca iami) Opponent	ve								Nov 2 Nov 9 Nov 16 Nov 30 MIA. (FL) WVU TC CAREER CAREER	at SDSU WSU at HAW TOTAL (17 gms) ITAL (12 gms) (29 gms)	) 4 16 0 ker	0.5-1 0.5-1 0.0-0	0.0-0 0.0-0 0.0-0	0 0	0-0 0-0 0-0	0 0 0	0-0 0-0 0-0	0 0 0
Oct 28 Nov 4 Nov 11 Nov 18 Nov 24 TOTAL 2024 Date Aug 24 Aug 31	at NEV UNLV at BSU at FS USU  Opponent MONT ST	5 4 4 6 <b>47</b> <b>TKL</b>	1.5-6 0.0-0 0.0-0 0.0-0 0.0-0 2.0-7 TFL-Yds	0.5-3 0.0-0 0.0-0 0.0-0 0.0-0 0.5-3 Sack-Yds	0 0 0 0 0 1	0-0 0-0 0-0 0-0 0-0 2-37 FR-Yds	0 1 1 0 1 4	0-0 0-0 0-0 0-0 <b>0-0</b> INT-yds 0-0	0 0 0 0 0 <b>0</b> <b>TD</b>	Oct 26 Nov 2 Nov 9 Nov 16 Nov 30 TOTAL #41 - Tai 2020 (M Date Sept 10	at CSU WYO at SDSU WSU at HAW ik Austin Ca iami) Opponent AUB	ve TKL	TFL-Yds	Sack-Yds	FF	FR-Yds	PBU	INT-yds	<u>s TD</u>	Nov 2 Nov 9 Nov 16 Nov 30 MIA. (FL) WVU TC CAREER CAREER #54 - Hu 2022	at SDSU WSU at HAW TOTAL (17 gms) ITAL (12 gms) (29 gms)	) 4 16 0 ker	0.5-1 0.5-1 0.0-0	0.0-0 0.0-0 0.0-0 Sack-Yds	0 0	0-0 0-0 0-0	0 0 0	0-0 0-0 0-0	0 0 0
Oct 28 Nov 4 Nov 11 Nov 18 Nov 24 TOTAL 2024 Date Aug 24 Aug 31 Sept 14 Sept 21	at NEV UNLV at BSU at FS USU  Opponent MONT ST at ARIZ at AUB FS	5 4 4 6 <b>47</b> <b>TKL</b> 4 1 3 8	1.5-6 0.0-0 0.0-0 0.0-0 0.0-0 2.0-7 TFL-Yds 0.0-0 0.0-0 0.0-0	0.5-3 0.0-0 0.0-0 0.0-0 0.0-0 <b>0.5-3</b> Sack-Yds 0.0-0 0.0-0 0.0-0	0 0 0 0 0 1 1 5 FF 0 0 0	0-0 0-0 0-0 0-0 0-0 <b>2-37</b> FR-Yds 0-0 0-0 0-0	0 1 1 0 1 4 ** ** ** ** ** ** ** ** ** ** ** ** **	0-0 0-0 0-0 0-0 <b>0-0</b> <b>INT-yds</b> 0-0 0-0 0-0	0 0 0 0 0 0	Oct 26 Nov 2 Nov 9 Nov 16 Nov 30 TOTAL #41 - Tai 2020 (M Date Sept 10	at CSU WYO at SDSU WSU at HAW ik Austin Ca iami) Opponent AUB	ve TKL 0	<b>TFL-Yds</b> 0.0-0	Sack-Yds 0.0-0 0.0-0	<b>FF</b> 0	FR-Yds 0-0 0-0	<b>PBU</b> 0	INT-yds 0-0	5 <b>TD</b> 0	Nov 2 Nov 9 Nov 16 Nov 30 MIA. (FL) WVU TC CAREER CAREER #54 - Hu 2022 Date Sept 3 Sept 9	at SDSU WSU at HAW TOTAL (17 gms) ITAL (12 gms) (29 gms) INTER Haemak Opponent MAINE BSU	) 4 16 0 ker	0.5-1 0.5-1 0.0-0	0.0-0 0.0-0 0.0-0 Sack-Yds Did	O O O	0-0 0-0 0-0 0-0	0 0 0	0-0 0-0 0-0	0 0 0
Oct 28 Nov 4 Nov 11 Nov 18 Nov 24 TOTAL 2024 Date Aug 24 Aug 31 Sept 14 Sept 21 Sept 28	at NEV UNLV at BSU at FS USU  Opponent MONT ST at ARIZ at AUB FS at NMSU	5 5 4 4 6 47 TKL 4 1 3 8 5	1.5-6 0.0-0 0.0-0 0.0-0 0.0-0 2.0-7 TFL-Yds 0.0-0 0.0-0 1.0-4 0.0-0	0.5-3 0.0-0 0.0-0 0.0-0 0.0-0 <b>0.5-3</b> Sack-Yds 0.0-0 0.0-0 0.0-0 1.0-4 0.0-0	0 0 0 0 0 1 1 5 FF 0 0 0 0	0-0 0-0 0-0 0-0 0-0 <b>2-37</b> FR-Yds 0-0 0-0 0-0 0-0	0 1 1 0 1 4 <b>PBU</b> 0 0 0 0	0-0 0-0 0-0 0-0 <b>0-0</b> <b>INT-yds</b> 0-0 0-0 0-0 0-0	0 0 0 0 0 0 0	Oct 26 Nov 2 Nov 9 Nov 16 Nov 30 <b>TOTAL</b> <b>#41 - Tai</b> <b>2020 (M</b> <b>Date</b> Sept 10 Sept 19 Sept 26 Oct 10	at CSU WYO at SDSU WSU at HAW  ik Austin Ca iami)  Opponent AUB at L'VILLE FSU at CLEMSC	ve TKL 0 2	7FL-Yds 0.0-0 0.0-0 0.0-0	Sack-Yds 0.0-0 0.0-0 Dic 0.0-0	0 0 1 Not 0	FR-Yds 0-0 0-0 Play 0-0	<b>PBU</b> 0 0 0	INT-yds 0-0 0-0 0-0	5 <b>TD</b> 0 0	Nov 2 Nov 9 Nov 16 Nov 30 MIA. (FL) WVU TC CAREER CAREER #54 - Hu 2022 Date Sept 3 Sept 9 Sept 17	at SDSU WSU at HAW TOTAL (17 gms) (29 gms)  Inter Haemak Opponent MAINE BSU UTEP	) 4 16 0 ker	0.5-1 0.5-1 0.0-0	0.0-0 0.0-0 0.0-0 Sack-Yds Did Did	O O O FF F	0-0 0-0 0-0	0 0 0	0-0 0-0 0-0	0 0 0
Oct 28 Nov 4 Nov 11 Nov 18 Nov 24 <b>TOTAL</b> 2024  Date  Aug 24  Aug 31  Sept 12  Sept 21  Sept 22  Oct 12	at NEV UNLV at BSU at FS USU  Opponent MONT ST at ARIZ at AUB FS at NMSU AFA	5 4 4 6 <b>47</b> <b>TKL</b> 4 1 3 8	1.5-6 0.0-0 0.0-0 0.0-0 0.0-0 2.0-7 TFL-Yds 0.0-0 0.0-0 0.0-0	0.5-3 0.0-0 0.0-0 0.0-0 0.0-0 <b>0.5-3</b> Sack-Yds 0.0-0 0.0-0 0.0-0	0 0 0 0 0 1 1 5 FF 0 0 0	0-0 0-0 0-0 0-0 0-0 <b>2-37</b> FR-Yds 0-0 0-0 0-0	0 1 1 0 1 4 ** ** ** ** ** ** ** ** ** ** ** ** **	0-0 0-0 0-0 0-0 <b>0-0</b> <b>INT-yds</b> 0-0 0-0 0-0	0 0 0 0 0 0	Oct 26 Nov 2 Nov 9 Nov 16 Nov 30 TOTAL #41 - Tal 2020 (M Date Sept 10 Sept 19 Sept 26 Oct 10 Oct 17	at CSU WYO at SDSU WSU at HAW  ik Austin Ca iami) Opponent AUB at L'VILLE FSU at CLEMSC PITT	ve TKL 0 2 0 0 0 1	0.0-0 0.0-0 0.0-0 0.0-0 0.0-0	Sack-Yds 0.0-0 0.0-0 Dic 0.0-0 0.0-0	0 0 1 Not 0	FR-Yds 0-0 0-0 Play 0-0 0-0	<b>PBU</b> 0 0 0 0	0-0 0-0 0-0 0-0	5 TD 0 0 0	Nov 2 Nov 9 Nov 16 Nov 30 MIA. (FL) WVU TC CAREER CAREER #54 - Hu 2022 Date Sept 3 Sept 9 Sept 17 Sept 24	at SDSU WSU at HAW TOTAL (17 gms) TAL (12 gms) (29 gms)  onter Haemak Opponent MAINE BSU UTEP at LSU	) 4 16 0 ker	0.5-1 0.5-1 0.0-0	0.0-0 0.0-0 0.0-0 Sack-Yds Did Did Did	O O O FF F	0-0 0-0 0-0 8R-Yds ay ay ay	0 0 0	0-0 0-0 0-0	0 0 0
Oct 28 Nov 4 Nov 11 Nov 18 Nov 24 TOTAL 2024 Date Aug 24 Aug 31 Sept 14 Sept 21 Sept 22 Oct 12 Oct 19	at NEV UNLV at BSU at FS USU Opponent MONT ST at ARIZ at AUB FS at NMSU AFA at USU	5 5 4 4 6 47 TKL 4 1 3 8 5	1.5-6 0.0-0 0.0-0 0.0-0 0.0-0 2.0-7 TFL-Yds 0.0-0 0.0-0 1.0-4 0.0-0	0.5-3 0.0-0 0.0-0 0.0-0 0.0-0 <b>0.5-3</b> Sack-Yds 0.0-0 0.0-0 0.0-0 1.0-4 0.0-0	0 0 0 0 0 1 1 5 FF 0 0 0 0	0-0 0-0 0-0 0-0 0-0 <b>2-37</b> FR-Yds 0-0 0-0 0-0 0-0	0 1 1 0 1 4 <b>PBU</b> 0 0 0 0	0-0 0-0 0-0 0-0 <b>0-0</b> <b>INT-yds</b> 0-0 0-0 0-0 0-0	0 0 0 0 0 0 0	Oct 26 Nov 2 Nov 9 Nov 16 Nov 30 TOTAL #41 - Tal 2020 (M Date Sept 10 Sept 19 Sept 26 Oct 10 Oct 17 Oct 24	at CSU WYO at SDSU WSU at HAW  ik Austin Ca iami) Opponent AUB at L'VILLE FSU at CLEMSC PITT UVA	TKL 0 2 0N 0 1	0.0-0 0.0-0 0.0-0 0.0-0 0.0-0 0.0-0	Sack-Yds 0.0-0 0.0-0 Dic 0.0-0 0.0-0 0.0-0	0 0 1 Not 0 0	Play 0-0 0-0 0-0 0-0 0-0 0-0 0-0 0-0	PBU 0 0 0	0-0 0-0 0-0 0-0 0-0 0-0	5 TD 0 0 0	Nov 2 Nov 9 Nov 16 Nov 30 MIA. (FL) WVU TC CAREER CAREER #54 - Hu 2022 Date Sept 3 Sept 9 Sept 17 Sept 24 Sept 30	at SDSU WSU at HAW TOTAL (17 gms) TTAL (12 gms) (29 gms)  INTER Haemak  Opponent MAINE BSU UTEP at LSU at UNLV	) 4 16 0 ker TKL	0.5-1 0.5-1 0.0-0	0.0-0 0.0-0 0.0-0 Sack-Yds Did Did Did Did	O O O O FF F Not P Not P Not P Not P	0-0 0-0 0-0 0-0	0 0 0	0-0 0-0 0-0 NT-yds	0 0 0
Oct 28 Nov 4 Nov 11 Nov 18 Nov 24 TOTAL  2024 Date Aug 24 Aug 31 Sept 14 Sept 21 Cot 19 Oct 26	at NEV UNLV at BSU at FS USU Opponent MONT ST at ARIZ at AUB FS at NMSU AFA at USU at CSU	5 5 4 4 6 47 TKL 4 1 3 8 5	1.5-6 0.0-0 0.0-0 0.0-0 0.0-0 2.0-7 TFL-Yds 0.0-0 0.0-0 1.0-4 0.0-0	0.5-3 0.0-0 0.0-0 0.0-0 0.0-0 <b>0.5-3</b> Sack-Yds 0.0-0 0.0-0 0.0-0 1.0-4 0.0-0	0 0 0 0 0 1 1 5 FF 0 0 0 0	0-0 0-0 0-0 0-0 0-0 <b>2-37</b> FR-Yds 0-0 0-0 0-0 0-0	0 1 1 0 1 4 <b>PBU</b> 0 0 0 0	0-0 0-0 0-0 0-0 <b>0-0</b> <b>INT-yds</b> 0-0 0-0 0-0 0-0	0 0 0 0 0 0 0	Oct 26 Nov 2 Nov 9 Nov 16 Nov 30 <b>TOTAL</b> #41 - Tal <b>2020 (M</b> <b>Date</b> Sept 10 Sept 19 Sept 26 Oct 10 Oct 17 Oct 24 Nov 6	at CSU WYO at SDSU WSU at HAW  ik Austin Ca iami) Opponent AUB at L'VILLE FSU at CLEMSC PITT UVA at NC STAT	TKL 0 2 0N 0 1 0 E 0	0.0-0 0.0-0 0.0-0 0.0-0 0.0-0	Sack-Yds 0.0-0 0.0-0 Dio 0.0-0 0.0-0 0.0-0 0.0-0	0 0 1 Not 0 0 0	FR-Yds 0-0 0-0 Play 0-0 0-0 0-0	<b>PBU</b> 0 0 0 0	0-0 0-0 0-0 0-0	5 TD 0 0 0	Nov 2 Nov 9 Nov 16 Nov 30 MIA. (FL) WVU TC CAREER CAREER #54 - Hu 2022 Date Sept 3 Sept 9 Sept 17 Sept 24 Sept 30 Oct 8	at SDSU WSU at HAW TOTAL (12 gms) (29 gms)  INTER Haemak Opponent MAINE BSU UTEP at LSU at UNLV WYO	) 4 16 0 Ker TKL	0.5-1 0.5-1 0.0-0 TFL-Yds	O.0-0 O.0-0 O.0-0 Sack-Yds Did Did Did Did O.0-0	FF F F Not P	O-O O-O O-O SR-Yds ay ay ay ay ay ay ay o-O	0 0 0 0	0-0 0-0 0-0 NT-yds	0 0 0 TD
Oct 28 Nov 4 Nov 11 Nov 18 Nov 24 TOTAL  2024 Date Aug 24 Aug 31 Sept 14 Sept 21 Sept 28 Oct 12 Oct 19 Oct 26 Nov 2	at NEV UNLV at BSU at FS USU  Opponent MONTST at ARIZ at AUB FS at NMSU AFA at USU at CSU WYO	5 5 4 4 6 47 TKL 4 1 3 8 5	1.5-6 0.0-0 0.0-0 0.0-0 0.0-0 2.0-7 TFL-Yds 0.0-0 0.0-0 1.0-4 0.0-0	0.5-3 0.0-0 0.0-0 0.0-0 0.0-0 <b>0.5-3</b> Sack-Yds 0.0-0 0.0-0 0.0-0 1.0-4 0.0-0	0 0 0 0 0 1 1 5 FF 0 0 0 0	0-0 0-0 0-0 0-0 0-0 <b>2-37</b> FR-Yds 0-0 0-0 0-0 0-0	0 1 1 0 1 4 <b>PBU</b> 0 0 0 0	0-0 0-0 0-0 0-0 <b>0-0</b> <b>INT-yds</b> 0-0 0-0 0-0 0-0	0 0 0 0 0 0 0	Oct 26 Nov 2 Nov 9 Nov 16 Nov 30 TOTAL #41 - Tal 2020 (M Date Sept 10 Sept 19 Sept 26 Oct 10 Oct 17 Oct 24 Nov 6 Nov 14	at CSU WYO at SDSU WSU at HAW  ik Austin Ca iami) Opponent AUB at L'VILLE FSU at CLEMSC PITT UVA at NC STAT at VA TECH	Ve TKL 0 2 0 1 0 1 0 E 0	0.0-0 0.0-0 0.0-0 0.0-0 0.0-0 0.0-0 0.0-0	Sack-Yds 0.0-0 0.0-0 Dic 0.0-0 0.0-0 0.0-0 0.0-0	0 0 1 Not 0 0 0	FR-Yds 0-0 0-0 Play 0-0 0-0 0-0 0-0	PBU 0 0 0 0 0	0-0 0-0 0-0 0-0 0-0 0-0 0-0	0 0 0 0 0	Nov 2 Nov 9 Nov 16 Nov 30 MIA. (FL) WVU TC CAREER CAREER #54 - Hu 2022 Date Sept 3 Sept 9 Sept 17 Sept 24 Sept 30 Oct 8 Oct 15	at SDSU WSU at HAW TOTAL (17 gms) (29 gms)  nter Haemak  Opponent MAINE BSU UTEP at LSU at UNLV WYO at NMSU	0 0 0 0 0 0 0 0	0.5-1 0.0-0 TFL-Yds	0.0-0 0.0-0 0.0-0 Sack-Yds Did Did Did Did 0.0-0 0.0-0	FF F F Not P	O-O O-O O-O O-O R-Yds ay ay ay ay ay o-O O-O	0 0 0 0	0-0 0-0 0-0 NT-yds	0 0 0 TD
Oct 28 Nov 4 Nov 11 Nov 18 Nov 24 TOTAL 2024 Date Aug 24 Aug 31 Sept 14 Sept 21 Sept 22 Oct 19 Oct 26 Nov 2 Nov 9	at NEV UNLV at BSU at FS USU Opponent MONT ST at ARIZ at AUB FS at NMSU AFA at USU at CSU WYO at SDSU	5 5 4 4 6 47 TKL 4 1 3 8 5	1.5-6 0.0-0 0.0-0 0.0-0 0.0-0 2.0-7 TFL-Yds 0.0-0 0.0-0 1.0-4 0.0-0	0.5-3 0.0-0 0.0-0 0.0-0 0.0-0 <b>0.5-3</b> Sack-Yds 0.0-0 0.0-0 0.0-0 1.0-4 0.0-0	0 0 0 0 0 1 1 5 FF 0 0 0 0	0-0 0-0 0-0 0-0 0-0 <b>2-37</b> FR-Yds 0-0 0-0 0-0 0-0	0 1 1 0 1 4 <b>PBU</b> 0 0 0 0	0-0 0-0 0-0 0-0 <b>0-0</b> <b>INT-yds</b> 0-0 0-0 0-0 0-0	0 0 0 0 0 0 0	Oct 26 Nov 2 Nov 9 Nov 16 Nov 30 TOTAL #41 - Tal 2020 (M Date Sept 10 Sept 19 Sept 26 Oct 10 Oct 17 Oct 24 Nov 14 Dec 5	at CSU WYO at SDSU WSU at HAW  ik Austin Ca iami) Opponent AUB at L'VILLE FSU at CLEMSC PITT UVA at NC STAT at VA TECH- at DUKE	Ve TKL 0 2 2 0 N 0 1 0 E 0 I 3	0.0-0 0.0-0 0.0-0 0.0-0 0.0-0 0.0-0 0.0-0	Sack-Yds 0.0-0 0.0-0 Dic 0.0-0 0.0-0 0.0-0 0.0-0 Dic 0.0-0	0 0 1 Not 0 0 0 0 1 Not	FR-Yds 0-0 0-0 Play 0-0 0-0 0-0 0-0 Play 0-0	PBU 0 0 0 0 0 0	0-0 0-0 0-0 0-0 0-0 0-0 0-0	5 TD 0 0 0 0 0 0 0 0	Nov 2 Nov 9 Nov 16 Nov 30 MIA. (FL) WVU TC CAREER CAREER #54 - Hu 2022 Date Sept 3 Sept 17 Sept 24 Sept 30 Oct 8 Oct 15 Oct 22	at SDSU WSU at HAW TOTAL (17 gms) (29 gms)  INTER Haemak  Opponent MAINE BSU UTEP at LSU at UNLV WYO FS	) 4 16 0 Ker TKL	0.5-1 0.5-1 0.0-0 TFL-Yds	0.0-0 0.0-0 0.0-0 0.0-0 Sack-Yds Did Did Did Did 0.0-0 0.0-0 0.0-0	0 0 0 0   Not Pi   Not Pi   Not Pi   Not Pi   Not Pi   O 0	0-0 0-0 0-0 0-0 0-0 ay ay ay 0-0 0-0 0-0	0 0 0 0	0-0 0-0 0-0 NT-yds	0 0 0 TD
Oct 28 Nov 4 Nov 11 Nov 18 Nov 24 TOTAL 2024 Date Aug 24 Aug 31 Sept 14 Sept 21 Sept 28 Oct 12 Oct 19 Oct 26 Nov 9 Nov 16	at NEV UNLV at BSU at FS USU  Opponent MONT ST at ARIZ at AUB FS at NMSU AFA at USU at CSU WYO WSU WSU	5 5 4 4 6 47 TKL 4 1 3 8 5	1.5-6 0.0-0 0.0-0 0.0-0 0.0-0 2.0-7 TFL-Yds 0.0-0 0.0-0 1.0-4 0.0-0	0.5-3 0.0-0 0.0-0 0.0-0 0.0-0 <b>0.5-3</b> Sack-Yds 0.0-0 0.0-0 0.0-0 1.0-4 0.0-0	0 0 0 0 0 1 1 5 FF 0 0 0 0	0-0 0-0 0-0 0-0 0-0 <b>2-37</b> FR-Yds 0-0 0-0 0-0 0-0	0 1 1 0 1 4 <b>PBU</b> 0 0 0 0	0-0 0-0 0-0 0-0 <b>0-0</b> <b>INT-yds</b> 0-0 0-0 0-0 0-0	0 0 0 0 0 0 0	Oct 26 Nov 2 Nov 9 Nov 16 Nov 30 TOTAL #41 - Tal 2020 (M Date Sept 10 Sept 19 Sept 26 Oct 10 Oct 17 Oct 24 Nov 6 Nov 14 Dec 5 Dec 12	at CSU WYO at SDSU WSU at HAW  ik Austin Ca iami) Opponent AUB at LYILLE FSU at CLEMSC PITT UVA at NC STAT at VA TECH at DUKE UNC	Ve TKL 0 2 0 1 0 1 0 1 0 1 1 0 1 1 0 1 1 0 1 1 0 1	TFL-Yds 0.0-0 0.0-0 0.0-0 0.0-0 0.0-0 0.0-0	Sack-Yds 0.0-0 0.0-0 0.0-0 0.0-0 0.0-0 0.0-0 0.0-0 0.0-0	0 0 0 0 0 0 0 0 0 0 0 0 0 0 0 0 0 0 0	0-0 0-0 Play 0-0 0-0 0-0 0-0 Play 0-0 0-0	PBU 0 0 0 0 0 0 0 0 0 0 0 0 0 0 0 0 0 0 0	0-0 0-0 0-0 0-0 0-0 0-0 0-0 0-0	5 TD 0 0 0 0 0 0 0 0	Nov 2 Nov 9 Nov 16 Nov 30 MIA. (FL) WVU TC CAREER CAREER #54 - Hu 2022 Date Sept 3 Sept 3 Sept 24 Sept 30 Oct 8 Oct 18 Oct 22 Nov 5	at SDSU WSU at HAW TOTAL (12 gms) (29 gms)  INTER Haemak  Opponent MAINE BSU UTEP at LSU at UNLV WYO at NMSU FS at USU	0 0 0 0 0 0 0 0 0 0 0 0 0 0 0 0 0 0 0	0.5-1 0.5-1 0.0-0 TFL-Yds	0.0-0 0.0-0 0.0-0 0.0-0 Sack-Yds Did Did Did Did 0.0-0 0.0-0 0.0-0 0.0-0	0 0 0 0 1 Not Pl Not Pl Not Pl Not Pl Not Pl 0 0 0	0-0 0-0 0-0 0-0 0-0 ay ay ay ay 0-0 0-0 0-0 ay	0 0 0 0	0-0 0-0 0-0 NT-yds	0 0 0
Oct 28 Nov 4 Nov 11 Nov 18 Nov 24 TOTAL  2024 Date Aug 24 Aug 31 Sept 14 Sept 21 Sept 20 Ct 19 Oct 26 Nov 2 Nov 9 Nov 16 Nov 30	at NEV UNLV at BSU at FS USU Opponent MONT ST at ARIZ at AUB FS at NMSU AFA at USU at CSU WYO at SDSU	5 5 4 4 6 47 TKL 4 1 3 8 5 4	1.5-6 0.0-0 0.0-0 0.0-0 2.0-7 TFL-Yds 0.0-0 0.0-0 0.0-0 1.0-4 0.0-0 1.5-6	0.5-3 0.0-0 0.0-0 0.0-0 0.5-3 Sack-Yds 0.0-0 0.0-0 0.0-0 1.0-4 0.0-0 1.0-5	0 0 0 0 0 1 1 5 FF 0 0 0 0 0 0 0 0 0	0-0 0-0 0-0 0-0 0-0 0-0 <b>2-37</b> FR-Yds 0-0 0-0 0-0 0-0 0-0	0 1 1 0 1 4 4 0 0 0 0 0 0 0 0 0 0 0 0 0	0-0 0-0 0-0 0-0 0-0 0-0 0-0 0-0 0-0 0-0	0 0 0 0 0 0 0	Oct 26 Nov 2 Nov 9 Nov 16 Nov 30 TOTAL #41 - Tal 2020 (M Date Sept 10 Sept 19 Sept 26 Oct 10 Oct 17 Oct 24 Nov 6 Nov 14 Dec 5 Dec 12 Dec 19	at CSU WYO at SDSU WSU at HAW  ik Austin Ca iami) Opponent AUB at L'VILLE FSU at CLEMSC PITT UVA at NC STAT at VA TECH- at DUKE	TKL 0 2 0 0 1 0 0 1 0 0 1 0 0 1 0 0 1 0 0 1 0 0 1 0 0 1 0 0 1 0 0 0 1 0 0 0 1 0 0 0 1 0 0 0 1 0 0 0 0 1 0 0 0 0 0 1 0	0.0-0 0.0-0 0.0-0 0.0-0 0.0-0 0.0-0 0.0-0 0.0-0	Sack-Yds 0.0-0 0.0-0 Dic 0.0-0 0.0-0 0.0-0 0.0-0 0.0-0 0.0-0 0.0-0 0.0-0 0.0-0 0.0-0	0 0 0 0 0 0 0 0 0 0 0 0 0 0 0 0 0 0 0	0-0 0-0 Play 0-0 0-0 0-0 0-0 Play 0-0 0-0 0-0	PBU 0 0 0 0 0 0 0 0 0 0 0 0 0 0 0 0 0 0 0	0-0 0-0 0-0 0-0 0-0 0-0 0-0 0-0	5 TD 0 0 0 0 0 0 0 0 0 0	Nov 2 Nov 9 Nov 16 Nov 30 MIA. (FL) WVU TC CAREER CAREER #54 - Hu 2022 Date Sept 3 Sept 9 Sept 17 Sept 24 Sept 30 Oct 8 Oct 15 Oct 25 Nov 5 Nov 12	at SDSU WSU at HAW TOTAL (17 gms) TOTAL (12 gms) (29 gms)  INTER Haemak Opponent MAINE BSU UTEP at LSU at UNLV WYO at NMSU FS at USU	0 0 0 0 0 0 0 0	0.5-1 0.5-1 0.0-0 TFL-Yds	0.0-0 0.0-0 0.0-0 0.0-0 Sack-Yds Did Did Did 0.0-0 0.0-0 0.0-0 0.0-0 0.0-0	0 0 0 0 0 0 0 0 0 0 0 0 0 0 0 0 0 0 0	R-Yds ay	0 0 0 0	0-0 0-0 0-0 NT-yds	0 0 0 0
Oct 28 Nov 4 Nov 11 Nov 18 Nov 24 TOTAL  2024 Date Aug 24 Aug 31 Sept 14 Sept 21 Cot 19 Oct 26 Nov 2 Nov 9 Nov 16 Nov 30 TOTAL	at NEV UNLV at BSU at FS USU  Opponent MONT ST at ARIZ at AUB FS at NMSU AFA at USU at CSU WYO WSU WSU	5 5 4 4 6 <b>47</b> TKL 4 1 3 8 5 4	1.5-6 0.0-0 0.0-0 0.0-0 0.0-0 2.0-7 TFL-Yds 0.0-0 0.0-0 1.0-4 0.0-0 1.5-6	0.5-3 0.0-0 0.0-0 0.0-0 0.5-3 Sack-Yds 0.0-0 0.0-0 1.0-4 0.0-0 1.0-5	0 0 0 0 0 1 1 S FF 0 0 0 0 0 0 0 0 0 0 0 0 0 0 0 0 0	0-0 0-0 0-0 0-0 0-0 0-0 2-37 FR-Yds 0-0 0-0 0-0 0-0 1-0	0 1 1 0 1 4 4 0 0 0 0 0 0 0 0	0-0 0-0 0-0 0-0 0-0 0-0 0-0 0-0 0-0 0-0	0 0 0 0 0 0 0 0	Oct 26 Nov 2 Nov 9 Nov 16 Nov 30 TOTAL #41 - Tal 2020 (M Date Sept 10 Sept 19 Sept 26 Oct 10 Oct 17 Oct 24 Nov 6 Nov 14 Dec 5 Dec 12	at CSU WYO at SDSU WSU at HAW  ik Austin Ca iami) Opponent AUB at LYILLE FSU at CLEMSC PITT UVA at NC STAT at VA TECH at DUKE UNC	Ve TKL 0 2 0 1 0 1 0 1 0 1 1 0 1 1 0 1 1 0 1 1 0 1	TFL-Yds 0.0-0 0.0-0 0.0-0 0.0-0 0.0-0 0.0-0	Sack-Yds 0.0-0 0.0-0 0.0-0 0.0-0 0.0-0 0.0-0 0.0-0 0.0-0	0 0 0 0 0 0 0 0 0 0 0 0 0 0 0 0 0 0 0	0-0 0-0 Play 0-0 0-0 0-0 0-0 Play 0-0 0-0	PBU 0 0 0 0 0 0 0 0 0 0 0 0 0 0 0 0 0 0 0	0-0 0-0 0-0 0-0 0-0 0-0 0-0 0-0	5 TD 0 0 0 0 0 0 0 0	Nov 2 Nov 9 Nov 16 Nov 30 MIA. (FL) WVU TC CAREER CAREER #54 - Hu 2022 Date Sept 3 Sept 17 Sept 24 Sept 30 Oct 8 Oct 15 Oct 25 Nov 12 Nov 18	at SDSU WSU at HAW TOTAL (12 gms) (29 gms)  INTER Haemak Opponent MAINE BSU UTEP at LSU at UNLV WYO at NMSU FS at USU at USU at USU at USU at USU SSSU SSSU	0 0 0 0 0 0 0 0 0 0 0	0.5-1 0.5-1 0.0-0 TFL-Yds	0.0-0 0.0-0 0.0-0 0.0-0 Did Did Did Did 0.0-0 0.0-0 0.0-0 0.0-0 0.0-0	0 0 0 0 0 0 0 0 0 0 0 0 0 0 0 0 0 0 0	0-0 0-0 0-0 0-0 0-0 0-0 0-0 0-0 0-0 0-0	0 0 0 0	0-0 0-0 0-0 0-0 0-0 0-0 0-0 0-0 0-0	0 0 0 0
Oct 28 Nov 4 Nov 11 Nov 18 Nov 24 TOTAL  2024 Date Aug 24 Aug 31 Sept 14 Sept 21 Cot 19 Oct 26 Nov 2 Nov 9 Nov 16 Nov 30	at NEV UNLV at BSU at FS USU  Opponent MONT ST at ARIZ at AUB FS at NMSU AFA at USU at CSU WYO WSU WSU	5 5 4 4 6 <b>47</b> TKL 4 1 3 8 5 4	1.5-6 0.0-0 0.0-0 0.0-0 2.0-7 TFL-Yds 0.0-0 0.0-0 0.0-0 1.0-4 0.0-0 1.5-6	0.5-3 0.0-0 0.0-0 0.0-0 0.5-3 Sack-Yds 0.0-0 0.0-0 0.0-0 1.0-4 0.0-0 1.0-5	0 0 0 0 0 1 1 S FF 0 0 0 0 0 0 0 0 0 0 0 0 0 0 0 0 0	0-0 0-0 0-0 0-0 0-0 0-0 <b>2-37</b> FR-Yds 0-0 0-0 0-0 0-0 0-0	0 1 1 0 1 4 4 0 0 0 0 0 0 0 0 0 0 0 0 0	0-0 0-0 0-0 0-0 0-0 0-0 0-0 0-0 0-0 0-0	0 0 0 0 0 0 0	Oct 26 Nov 2 Nov 9 Nov 16 Nov 30 <b>TOTAL</b> #41 - Tal 2020 (M Date Sept 10 Sept 19 Sept 26 Oct 17 Oct 24 Nov 6 Nov 14 Dec 5 Dec 12 Dec 12 TOTAL	at CSU WYO at SDSU WSU at HAW  ik Austin Ca iami) Opponent AUB at L'VILLE FSU at CLEMSC PITT UVA at NC STAT at VA TECH at DUKE UNC GA TECH	TKL 0 2 0 0 1 0 0 1 0 0 1 0 0 1 0 0 1 0 0 1 0 0 1 0 0 1 0 0 1 0 0 0 1 0 0 0 1 0 0 0 1 0 0 0 1 0 0 0 0 1 0 0 0 0 0 1 0	0.0-0 0.0-0 0.0-0 0.0-0 0.0-0 0.0-0 0.0-0 0.0-0	Sack-Yds 0.0-0 0.0-0 Dic 0.0-0 0.0-0 0.0-0 0.0-0 0.0-0 0.0-0 0.0-0 0.0-0 0.0-0 0.0-0	0 0 0 0 0 0 0 0 0 0 0 0 0 0 0 0 0 0 0	0-0 0-0 Play 0-0 0-0 0-0 0-0 Play 0-0 0-0 0-0	PBU 0 0 0 0 0 0 0 0 0 0 0 0 0 0 0 0 0 0 0	0-0 0-0 0-0 0-0 0-0 0-0 0-0 0-0	5 TD 0 0 0 0 0 0 0 0 0 0	Nov 2 Nov 9 Nov 16 Nov 30 MIA. (FL) WVU TC CAREER #54 - Hu 2022 Date Sept 3 Sept 9 Sept 17 Sept 24 Sept 30 Oct 8 Oct 15 Oct 22 Nov 5 Nov 12 Nov 12 Nov 12 Nov 12 Nov 12 Nov 12 Nov 12 Nov 12 Nov 13 Nov 15 Nov 15 Nov 15 Nov 16 Nov 16 No	at SDSU WSU at HAW TOTAL (17 gms) TOTAL (12 gms) (29 gms)  INTER Haemak Opponent MAINE BSU UTEP at LSU at UNLV WYO at NMSU FS at USU	0 0 0 0 0 0 0 0 0 0 0	0.5-1 0.5-1 0.0-0 TFL-Yds	0.0-0 0.0-0 0.0-0 0.0-0 Did Did Did Did 0.0-0 0.0-0 0.0-0 0.0-0 0.0-0 0.0-0	0 0 0 0 0 0 0 0 0 0 0 0 0 0 0 0 0 0 0	0-0 0-0 0-0 0-0 0-0 0-0 1 1 1 1 1 1 1 1	0 0 0 0	0-0 0-0 0-0 0-0 0-0 0-0 0-0 0-0 0-0 0-0	0 0 0 0 0
Oct 28 Nov 4 Nov 11 Nov 18 Nov 24 TOTAL  2024 Date Aug 24 Aug 31 Sept 14 Sept 21 Oct 19 Oct 26 Nov 2 Nov 9 Nov 16 Nov 30 TOTAL  CAREER	at NEV UNLV at BSU at FS USU  Opponent MONT ST at ARIZ at AUB FS at NMSU AFA at USU at CSU WYO at SDSU WSU at HAW	5 5 4 4 6 47 TKL 4 1 3 8 5 4	1.5-6 0.0-0 0.0-0 0.0-0 0.0-0 2.0-7 TFL-Yds 0.0-0 0.0-0 1.0-4 0.0-0 1.5-6	0.5-3 0.0-0 0.0-0 0.0-0 0.5-3 Sack-Yds 0.0-0 0.0-0 1.0-4 0.0-0 1.0-5	0 0 0 0 0 1 1 S FF 0 0 0 0 0 0 0 0 0 0 0 0 0 0 0 0 0	0-0 0-0 0-0 0-0 0-0 0-0 2-37 FR-Yds 0-0 0-0 0-0 0-0 1-0	0 1 1 0 1 4 4 0 0 0 0 0 0 0 0	0-0 0-0 0-0 0-0 0-0 0-0 0-0 0-0 0-0 0-0	0 0 0 0 0 0 0 0	Oct 26 Nov 2 Nov 9 Nov 16 Nov 30 TOTAL #41 - Tai 2020 (M Date Sept 10 Sept 19 Sept 26 Oct 10 Oct 17 Oct 24 Nov 6 Nov 14 Dec 5 Dec 12 Dec 19 TOTAL	at CSU WYO at SDSU WSU at HAW  ik Austin Ca iami) Opponent AUB at L'VILLE FSU at CLEMSC PITT UVA at NC STAT at VA TECH at DUKE UNC GA TECH iami)	TKL 0 2 2 0 N 0 1 0 0 E 0 1 3 0 1 7	0.0-0 0.0-0 0.0-0 0.0-0 0.0-0 0.0-0 0.0-0 0.0-0 0.0-0	Sack-Yds 0.0-0 0.0-0 Dic 0.0-0 0.0-0 0.0-0 0.0-0 0.0-0 0.0-0 0.0-0 0.0-0 0.0-0	0 0 0 0 0 0 0 0 0 0 0 0 0 0 0 0 0 0 0	FR-Yds 0-0 0-0 Play 0-0 0-0 0-0 0-0 Play 0-0 0-0 0-0 0-0 0-0	PBU 0 0 0 0 0 0 0 0 0 0 0 0 0 0 0 0 0 0 0	0-0 0-0 0-0 0-0 0-0 0-0 0-0 0-0 0-0 0-0	5 TD 0 0 0 0 0 0 0 0 0 0	Nov 2 Nov 9 Nov 16 Nov 30 MIA. (FL) WVU TC CAREER CAREER #54 - Hu 2022 Date Sept 3 Sept 17 Sept 24 Sept 30 Oct 8 Oct 15 Oct 25 Nov 12 Nov 18	at SDSU WSU at HAW TOTAL (12 gms) (29 gms)  INTER Haemak Opponent MAINE BSU UTEP at LSU at UNLV WYO at NMSU FS at USU at USU at USU at USU at USU SSSU SSSU	0 0 0 0 0 0 0 0 0 0 0	0.5-1 0.5-1 0.0-0 TFL-Yds	0.0-0 0.0-0 0.0-0 0.0-0 Did Did Did Did 0.0-0 0.0-0 0.0-0 0.0-0 0.0-0	0 0 0 0 0 0 0 0 0 0 0 0 0 0 0 0 0 0 0	0-0 0-0 0-0 0-0 0-0 0-0 0-0 0-0 0-0 0-0	0 0 0 0	0-0 0-0 0-0 0-0 0-0 0-0 0-0 0-0 0-0	0 0 0 0
Oct 28 Nov 4 Nov 11 Nov 18 Nov 24 TOTAL  2024 Date Aug 24 Aug 31 Sept 14 Sept 21 Oct 19 Oct 26 Nov 2 Nov 9 Nov 16 Nov 30 TOTAL  CAREER	at NEV UNLV at BSU at FS USU  Opponent MONT ST at ARIZ at AUB FS at NMSU AFA at USU at CSU WYO WSU WSU	5 5 4 4 6 47 TKL 4 1 3 8 5 4	1.5-6 0.0-0 0.0-0 0.0-0 0.0-0 2.0-7 TFL-Yds 0.0-0 0.0-0 1.0-4 0.0-0 1.5-6	0.5-3 0.0-0 0.0-0 0.0-0 0.5-3 Sack-Yds 0.0-0 0.0-0 1.0-4 0.0-0 1.0-5	0 0 0 0 0 1 1 S FF 0 0 0 0 0 0 0 0 0 0 0 0 0 0 0 0 0	0-0 0-0 0-0 0-0 0-0 0-0 2-37 FR-Yds 0-0 0-0 0-0 0-0 1-0	0 1 1 0 1 4 4 0 0 0 0 0 0 0 0	0-0 0-0 0-0 0-0 0-0 0-0 0-0 0-0 0-0 0-0	0 0 0 0 0 0 0 0	Oct 26 Nov 2 Nov 9 Nov 16 Nov 30 TOTAL #41 - Tal 2020 (M Date Sept 10 Sept 19 Sept 26 Oct 10 Oct 17 Oct 24 Nov 6 Nov 14 Dec 5 Dec 12 Dec 19 TOTAL	at CSU WYO at SDSU WSU at HAW  ik Austin Ca iami) Opponent AUB at L'VILLE FSU at CLEMSC PITT UVA at NC STAT at VA TECH at DUKE UNC GA TECH iami) Opponent	TKL 0 2 2 0 N 0 1 0 0 E 0 1 3 0 1 7	0.0-0 0.0-0 0.0-0 0.0-0 0.0-0 0.0-0 0.0-0 0.0-0 0.0-0	Sack-Yds 0.0-0 0.0-0 Dic 0.0-0 0.0-0 0.0-0 0.0-0 0.0-0 0.0-0 0.0-0 0.0-0 Sack-Yds	FF 0 0 0 0 1 Not 0 0 0 0 0 0 0 0 0 0 0 0 0 0 0 0 0 0 0	FR-Yds 0-0 0-0 0-0 0-0 0-0 0-0 0-0 0-0 0-0 0-	PBU 0 0 0 0 0 0 0 0 0 0 0 0 0 0 0 0 0 0 0	0-0 0-0 0-0 0-0 0-0 0-0 0-0 0-0 0-0 0-0	5 TD 0 0 0 0 0 0 0 0 0 0	Nov 2 Nov 9 Nov 16 Nov 30 MIA. (FL) WVU TC CAREER #54 - Hu 2022 Date Sept 3 Sept 9 Sept 17 Sept 24 Sept 30 Oct 8 Oct 15 Oct 22 Nov 5 Nov 12 Nov 12 Nov 12 Nov 12 Nov 12 Nov 12 Nov 12 Nov 12 Nov 13 Nov 15 Nov 15 Nov 15 Nov 16 Nov 16 No	at SDSU WSU at HAW TOTAL (12 gms) (29 gms)  INTER Haemak Opponent MAINE BSU UTEP at LSU at UNLV WYO at NMSU FS at USU at USU at USU at USU at USU SSSU SSSU	0 0 0 0 0 0 0 0 0 0 0	0.5-1 0.5-1 0.0-0 TFL-Yds	0.0-0 0.0-0 0.0-0 0.0-0 Did Did Did Did 0.0-0 0.0-0 0.0-0 0.0-0 0.0-0 0.0-0	0 0 0 0 0 0 0 0 0 0 0 0 0 0 0 0 0 0 0	0-0 0-0 0-0 0-0 0-0 0-0 1 1 1 1 1 1 1 1	0 0 0 0	0-0 0-0 0-0 0-0 0-0 0-0 0-0 0-0 0-0 0-0	0 0 0 0 0
Oct 28 Nov 4 Nov 11 Nov 18 Nov 24 TOTAL  2024 Date Aug 24 Aug 31 Sept 14 Sept 21 Sept 20 Ct 19 Oct 26 Nov 2 Nov 9 Nov 16 Nov 30 TOTAL CAREER	at NEV UNLV at BSU at FS USU  Opponent MONT ST at ARIZ at AUB FS at NMSU AFA at USU at CSU WYO at SDSU WSU at HAW	5 5 4 4 6 47 TKL 4 1 3 8 5 4	1.5-6 0.0-0 0.0-0 0.0-0 0.0-0 2.0-7 TFL-Yds 0.0-0 0.0-0 1.0-4 0.0-0 1.5-6	0.5-3 0.0-0 0.0-0 0.0-0 0.5-3 Sack-Yds 0.0-0 0.0-0 0.0-0 1.0-4 0.0-0 1.0-5	0 0 0 0 0 1 5 FF 0 0 0 0 0 0	0-0 0-0 0-0 0-0 0-0 0-0 0-0 0-0 0-0 0-0	0 1 1 0 1 4 1 4 8: PBU 0 0 0 0 0 0 0 0	0-0 0-0 0-0 0-0 0-0 0-0 0-0 0-0 0-0 0-0	0 0 0 0 0 0 0 0 0 0	Oct 26 Nov 2 Nov 9 Nov 16 Nov 30 TOTAL #41 - Tal 2020 (M Date Sept 10 Sept 26 Oct 10 Oct 17 Oct 24 Nov 6 Nov 14 Dec 5 Dec 12 Dec 19 TOTAL	at CSU WYO at SDSU WSU at HAW  ik Austin Ca iami) Opponent AUB at L'VILLE FSU at CLEMSC PITT UVA at NC STAT at VA TECH at DUKE UNC GA TECH  vs. BAMA	TKL 0 2 2 0 N 0 1 0 0 E 0 1 3 0 1 7	0.0-0 0.0-0 0.0-0 0.0-0 0.0-0 0.0-0 0.0-0 0.0-0 0.0-0	Sack-Yds 0.0-0 0.0-0 0.0-0 0.0-0 0.0-0 0.0-0 0.0-0 0.0-0 0.0-0 0.0-0 0.0-0 0.0-0 0.0-0	FF 0 0 0 0 11 Not 0 0 0 0 0 0 0 0 0 0 0 0 0 0 0 0 0 0 0	FR-Yds 0-0 0-0 0-0 0-0 0-0 0-0 0-0 0-0 0-0 0-	PBU 0 0 0 0 0 0 0 0 0 0 0 0 0 0 0 0 0 0 0	0-0 0-0 0-0 0-0 0-0 0-0 0-0 0-0 0-0 0-0	5 TD 0 0 0 0 0 0 0 0 0 0	Nov 2 Nov 9 Nov 16 Nov 30 MIA. (FL) WVU TC CAREER CAREER #54 - Hu 2022 Date Sept 3 Sept 9 Sept 17 Sept 24 Sept 30 Oct 8 Oct 18 Oct 12 Nov 12 Nov 12 Nov 12 Nov 25 TOTAL	at SDSU WSU at HAW TOTAL (12 gms) (29 gms)  INTER Haemak Opponent MAINE BSU UTEP at LSU at UNLV WYO at NMSU FS at USU at USU at USU at USU at USU SSSU SSSU	0 0 0 0 0 0 0 0 0 0 0 0 0 0 0 0 0 0 0	0.5-1 0.0-0 TFL-Yds	0.0-0 0.0-0 0.0-0 0.0-0 Did Did Did Did Did Did 0.0-0 0.0-0 0.0-0 0.0-0 0.0-0 0.0-0	Not P	0-0 0-0 0-0 0-0 0-0 0-0 0-0 0-0 0-0 0-0	0 0 0 0	0-0 0-0 0-0 0-0 0-0 0-0 0-0 0-0 0-0 0-0	0 0 0 0
Oct 28 Nov 4 Nov 11 Nov 18 Nov 24 TOTAL  2024 Date Aug 24 Aug 31 Sept 14 Sept 21 Sept 26 Nov 2 Nov 9 Nov 16 Nov 30 TOTAL CAREER	at NEV UNLV at BSU at FS USU  Opponent MONT ST at ARIZ at AUB FS at NMSU AFA at USU at CSU WYO at SDSU WSU at HAW	5 5 4 4 6 47 TKL 4 1 3 8 5 4	1.5-6 0.0-0 0.0-0 0.0-0 0.0-0 2.0-7 TFL-Yds 0.0-0 0.0-0 1.0-4 0.0-0 1.5-6	0.5-3 0.0-0 0.0-0 0.0-0 0.5-3 Sack-Yds 0.0-0 0.0-0 0.0-0 1.0-4 0.0-0 1.0-5	0 0 0 0 0 1 5 FF 0 0 0 0 0 0	0-0 0-0 0-0 0-0 0-0 0-0 0-0 0-0 0-0 0-0	0 1 1 0 1 4 1 4 8: PBU 0 0 0 0 0 0 0 0	0-0 0-0 0-0 0-0 0-0 0-0 0-0 0-0 0-0 0-0	0 0 0 0 0 0 0 0 0 0	Oct 26 Nov 2 Nov 9 Nov 16 Nov 30 TOTAL  #41 - Tat 2020 (M Date Sept 10 Sept 19 Sept 26 Oct 10 Oct 17 Oct 24 Nov 6 Nov 14 Dec 5 Dec 12 Dec 19 TOTAL  2021 (M Date Sept 4 Sept 11	at CSU WYO at SDSU WSU at HAW  ik Austin Ca iami) Opponent AUB at L'VILLE FSU at CLEMSC PITT UVA at NC STAT at VA TECH at DUKE UNC GA TECH  VS. BAMA APP ST	TKL 0 2 2 0 N 0 1 0 0 E 0 1 3 0 1 7	0.0-0 0.0-0 0.0-0 0.0-0 0.0-0 0.0-0 0.0-0 0.0-0 0.0-0	Sack-Yds 0.0-0 0.0-0 0.0-0 0.0-0 0.0-0 0.0-0 0.0-0 0.0-0 0.0-0 0.0-0 0.0-0 0.0-0 0.0-0 0.0-0	FF 0 0 0 1 Not 0 0 0 0 1 Not 0 0 0 0 0 1 Not 0 0 0 0 0 1 Not	FR-Yds 0-0 0-0 0-0 0-0 0-0 0-0 0-0 0-0 0-0 0-	PBU 0 0 0 0 0 0 0 0 0 0 0 0 0 0 0 0 0 0 0	0-0 0-0 0-0 0-0 0-0 0-0 0-0 0-0 0-0 0-0	5 TD 0 0 0 0 0 0 0 0 0 0	Nov 2 Nov 9 Nov 16 Nov 30 MIA. (FL) WVU TC CAREER #54 - Hu 2022 Date Sept 3 Sept 9 Sept 17 Sept 24 Sept 30 Oct 8 Oct 15 Oct 22 Nov 12 Nov 18 Nov 25 TOTAL	at SDSU WSU at HAW TOTAL (17 gms) TOTAL (12 gms) (29 gms)  INTER Haemak Opponent MAINE BSU UTEP at LSU at UNLV WYO at NMSU FS at USU at AFA SDSU at CSU	0 0 0 0 0 0 0 0 0 0 0 0 0 0 0 0 0 0 0	0.5-1 0.0-0 TFL-Yds	0.0-0 0.0-0 0.0-0 Sack-Yds Did Did Did Did 0.0-0 0.0-0 0.0-0 0.0-0 0.0-0 0.0-0 0.0-0 0.0-0 Sack-Yds	Not P	0-0 0-0 0-0 0-0 0-0 3ay 3ay 3ay 3ay 3ay 3ay 3ay 3ay 3ay 3ay	0 0 0 0	0-0 0-0 0-0 0-0 0-0 0-0 0-0 0-0 0-0 0-0	0 0 0 0
Oct 28 Nov 4 Nov 11 Nov 18 Nov 24 TOTAL  2024 Date Aug 24 Aug 31 Sept 14 Sept 21 Oct 19 Oct 26 Nov 2 Nov 9 Nov 16 Nov 30 TOTAL  CAREER  #24 - Ja 2023 Date	at NEV UNLV at BSU at FS USU  Opponent MONT ST at ARIZ at AUB FS at NMSU AFA at USU at CSU WYO at SDSU WSU at HAW	5 5 4 4 6 47 TKL 4 1 3 8 5 4 25 72	1.5-6 0.0-0 0.0-0 0.0-0 0.0-0 2.0-7 TFL-Yds 0.0-0 0.0-0 1.0-4 0.0-0 1.5-6	0.5-3 0.0-0 0.0-0 0.0-0 0.0-0 0.5-3 Sack-Yde 0.0-0 0.0-0 1.0-4 0.0-0 1.0-5 2.0-9 2.5-12	0 0 0 0 0 1 1 0 0 0 0 0 1 1 5 FF	0-0 0-0 0-0 0-0 0-0 0-0 0-0 0-0 0-0 0-0	0 1 1 0 1 4 4 0 0 0 0 0 0 0 0 0 0 0 0 4	0-0 0-0 0-0 0-0 0-0 0-0 0-0 0-0 0-0 0-0	0 0 0 0 0 0 0 0 0 0 0	Oct 26 Nov 2 Nov 9 Nov 16 Nov 30 TOTAL  #41 - Tai 2020 (M Date Sept 10 Sept 19 Sept 26 Oct 10 Oct 17 Oct 24 Nov 6 Nov 14 Dec 5 Dec 12 Dec 19 TOTAL  2021 (M Date Sept 4 Sept 4 Sept 11 Sept 18	at CSU WYO at SDSU WSU wSU wik Austin Ca iami) Opponent AUB at L'VILLE FSU at CLEMSC PITT UVA at NC STAT at VA TECH at DUKE UNC GA TECH iami) Opponent Opponent APP ST MICH ST	TKL 0 2 2 0N 0 1 0 0 1 3 0 1 7 7 TKL	TFL-Yds  0.0-0 0.0-0 0.0-0 0.0-0 0.0-0 0.0-0 0.0-0 0.0-0 0.0-0 0.0-0 TFL-Yds	Sack-Yds 0.0-0 0.0-0 0.0-0 0.0-0 0.0-0 0.0-0 0.0-0 0.0-0 0.0-0 0.0-0 0.0-0 0.0-0 0.0-0	FF   0   0   0   1   Not   0   0   0   0   0   0   0   0   0	FR-Yds 0-0 0-0 0-0 0-0 0-0 0-0 0-0 0-0 0-0 0-	PBU 0 0 0 0 0 0 0 0 0 0 0 0 0 0 0 0 0 0 0	0-0 0-0 0-0 0-0 0-0 0-0 0-0 0-0 0-0 0-0	0 0 0 0 0 0 0 0 0 0 0 0 0 0 0 0 0 0 0	Nov 2 Nov 9 Nov 16 Nov 30 MIA. (FL) WVU TC CAREER CAREER #54 - Hu 2022 Date Sept 3 Sept 9 Sept 17 Sept 24 Sept 30 Oct 8 Oct 15 Oct 22 Nov 5 Nov 12 Nov 12 Nov 18 Nov 25 TOTAL	at SDSU WSU at HAW TOTAL (12 gms) (29 gms)  INTER Haemak Opponent MAINE BSU UTEP at LSU at UNLV WYO at NMSU FS at USU at AFA SDSU at CSU Opponent	0 0 0 0 0 0 0 0 0 0 0 0 0 0 0 0 0 0 0	0.5-1 0.0-0 TFL-Yds	0.0-0 0.0-0 0.0-0 Sack-Yds Did Did Did Did 0.0-0 0.0-0 0.0-0 0.0-0 0.0-0 0.0-0 0.0-0 0.0-0 Sack-Yds	Not P	0-0 0-0 0-0 0-0 0-0 0-0 0-0 0-0 0-0 0-0	0 0 0 0	0-0 0-0 0-0 0-0 0-0 0-0 0-0 0-0 0-0 0-0	0 0 0 0
Oct 28 Nov 4 Nov 11 Nov 18 Nov 24 TOTAL  2024 Date Aug 24 Aug 31 Sept 14 Sept 21 Sept 21 Sept 28 Oct 12 Oct 19 Oct 26 Nov 2 Nov 9 Nov 16 Nov 30 TOTAL  CAREER  #24 - Ja 2023 Date Sept 2	at NEV UNLV at BSU at FS USU  Opponent MONT ST at ARIZ at AUB FS at NMSU AFA at USU at CSU WYO at SDSU WSU at HAW  opponent at TAMU TTU	5 5 4 4 6 47 TKL 4 1 3 8 5 4	1.5-6 0.0-0 0.0-0 0.0-0 0.0-0 0.0-0 0.0-0 0.0-0 0.0-0 1.5-6  TFL-Yds 0.0-0 4.5-16  TFL-Yds 0.0-0	0.5-3 0.0-0 0.0-0 0.0-0 0.0-0 0.0-0 0.0-0 0.0-0 1.0-5 2.0-9 2.5-12	0 0 0 0 0 1 1 0 0 0 0 0 0 0 0 1 1 0 1	0-0 0-0 0-0 0-0 0-0 2-37 FR-Yds 0-0 0-0 0-0 0-0 1-0 3-37	0 1 1 0 1 4 4 0 0 0 0 0 0 0 0 0 0 0 0 0	0-0 0-0 0-0 0-0 0-0 0-0 0-0 0-0 0-0 0-0	TD 0 0 0 0 0 0 0 0 0 0 0 0 0 0 0 0 0 0 0	Oct 26 Nov 2 Nov 9 Nov 16 Nov 30 TOTAL  #41 - Tai 2020 (M Date Sept 10 Sept 19 Sept 26 Oct 10 Oct 17 Oct 24 Nov 6 Nov 14 Dec 5 Dec 12 Dec 19 TOTAL  2021 (M Date Sept 4 Sept 18 Sept 18 Sept 25	at CSU WYO at SDSU WSU at HAW  ik Austin Ca iami) Opponent AUB at L'VILLE FSU at CLEMSC PITT UVA at NC STAT at VA TECH at DUKE UNC GA TECH  Vs. BAMA APP ST MICH ST CCSU	TKL 0 2 2 0N 0 1 0 1 3 0 1 7 TKL 2	TFL-Yds 0.0-0 0.0-0 0.0-0 0.0-0 0.0-0 0.0-0 0.0-0 0.0-0 0.0-0 TFL-Yds	Sack-Yds 0.0-0	FF   0   0   0   1   Not   0   0   0   1   Not   0   0   0   0   0   1   Not   0   0   0   0   0   0   0   0   0	FR-Yds 0-0 0-0 0-0 0-0 0-0 0-0 0-0 0-0 0-0 0-	PBU 0 0 0 0 0 0 0 0 0 0 0 0 0 0 0 0 0 0 0	0-0 0-0 0-0 0-0 0-0 0-0 0-0 0-0 0-0 0-0	0 0 0 0 0 0 0 0 0 0 0 0 0 0 0 0 0 0 0	Nov 2 Nov 9 Nov 16 Nov 30 MIA. (FL) WVU TC CAREER CAREER #54 - Hu 2022 Date Sept 3 Sept 17 Sept 24 Sept 30 Oct 8 Oct 15 Oct 22 Nov 5 Nov 12 Nov 18 Nov 25 TOTAL 2023 Date Sept 2	at SDSU WSU at HAW TOTAL (12 gms) (29 gms)  INTER Haemak  Opponent MAINE BSU UTEP at LSU at UNIV WYO AT NMSU FS at USU at AFA SDSU at CSU  Opponent atTAMU TTU	0 0 0 0 0 0 TKL	0.5-1 0.5-1 0.0-0 TFL-Yds	0.0-0 0.0-0 0.0-0  Sack-Yds Did Did Did Did O.0-0 0.0-0 0.0-0 0.0-0 0.0-0 0.0-0 0.0-0 0.0-0 0.0-0 0.0-0	0 0 0 0 0 0 0 0 0 0 0 0 0 0 0 0 0 0 0	0-0 0-0 0-0 0-0 0-0 0-0 0-0 0-0 0-0 0-0	0 0 0 0 0 0 0 0 0 0	0-0 0-0 0-0 0-0 0-0 0-0 0-0 0-0 0-0 0-0	0 0 0 0 0 0 0 0 0 0 0
Oct 28 Nov 4 Nov 11 Nov 18 Nov 24 TOTAL  2024 Date Aug 24 Aug 31 Sept 14 Sept 21 Sept 28 Oct 12 Oct 19 Oct 26 Nov 9 Nov 16 Nov 30 TOTAL CAREER #24 - Ja 2023 Date Sept 2 Sept 9	at NEV UNLV at BSU at FS USU  Opponent MONT ST at ARIZ at AUB FS at NMSU AFA at USU at CSU WYO at HAW  Opponent at TAMU TTU NMSU	5 5 4 4 6 47 TKL 4 1 3 8 5 4 25 72 TKL 0 3	1.5-6 0.0-0 0.0-0 0.0-0 0.0-0 2.0-7  TFL-Yds 0.0-0 0.0-0 1.0-4 4.5-16  TFL-Yds 0.0-0 0.0-0 0.0-0 0.0-0 0.0-0 0.0-0 0.0-0 0.0-0 0.0-0 0.0-0 0.0-0 0.0-0 0.0-0 0.0-0 0.0-0	0.5-3 0.0-0 0.0-0 0.0-0 0.0-0 0.5-3  Sack-Ydy 0.0-0 0.0-0 1.0-5  2.0-9 2.5-12  Sack-Ydy 0.0-0 0.0-0	0 0 0 0 0 1 1 0 0 0 0 0 0 0 0 1 1 0	0-0 0-0 0-0 0-0 0-0 0-0 0-0 0-0 0-0 0-0	0 1 1 0 1 4 4 0 0 0 0 0 0 0 0 0 0 0 0 0	0-0 0-0 0-0 0-0 0-0 0-0 0-0 0-0 0-0 0-0	TD 0 0 0 0 0 0 0 0 0 0 0 0 0 0 0 0 0 0 0	Oct 26 Nov 2 Nov 9 Nov 16 Nov 30 TOTAL  #41 - Tai 2020 (M Date Sept 10 Sept 19 Sept 26 Oct 10 Oct 17 Oct 24 Nov 6 Nov 14 Dec 5 Dec 12 Dec 19 TOTAL  2021 (M Date Sept 4 Sept 11 Sept 18 Sept 25 Sept 30	at CSU WYO at SDSU WSU at HAW  ik Austin Ca iami) Opponent AUB at L'VILLE FSU at CEMSO PITT UVA at NC STAT at VA TECH at DUKE UNC GA TECH  vs. BAMA APP ST MICH ST CCSU UVA	TKL 0 2 2 0 N 0 1 0 1 3 0 1 7 TKL 2 0	TFL-Yds 0.0-0 0.0-0 0.0-0 0.0-0 0.0-0 0.0-0 0.0-0 0.0-0 0.0-0 0.0-0 TFL-Yds	Sack-Yds 0.0-0 0.0-0 Dic 0.0-0	FF 0 0 0 0 0 0 0 0 0 0 0 0 0 0 0 0 0 0	FR-Yds 0-0 0-0 0-0 0-0 0-0 0-0 0-0 0-0 0-0 0-	PBU 0 0 0 0 0 0 0 0 0 0 0 0 0 0 0 0 0 0 0	INT-yds   0-0   0-0   0-0   0-0   0-0   0-0   INT-yds   0-0   0-0	0 0 0 0 0 0 0 0 0 0 0 0 0 0 0 0 0 0 0	Nov 2 Nov 9 Nov 16 Nov 30 MIA. (FL) WVU TC CAREER CAREER #54 - Hu 2022 Date Sept 3 Sept 17 Sept 24 Sept 30 Oct 8 Oct 15 Oct 22 Nov 5 Nov 12 Nov 12 Nov 12 Sept 30 Sept 17 Sept 24 Sept 30 Oct 8 Sept 30 Oct 8 Sept 30 Oct 8 Sept 30 Oct 8 Sept 30 Oct 8 Sept 30 Oct 8 Sept 30 Oct 22 Nov 5 Nov 12 Nov 12 Sept 30 Sept	at SDSU WSU at HAW TOTAL (12 gms) (29 gms)  INTER Haemak  Opponent MAINE BSU UTEP at LSU at UNIV WYO AT NMSU FS at USU at AFA SDSU at CSU  Opponent atTAMU TTU	0 0 0 0 0 0 TKL	0.5-1 0.5-1 0.0-0 TFL-Yds	0.0-0 0.0-0 0.0-0  Sack-Yds Did Did Did Did O.0-0 0.0-0 0.0-0 0.0-0 0.0-0 0.0-0 0.0-0 0.0-0 0.0-0	0 0 0 0 0 0 0 0 0 0 0 0 0 0 0 0 0 0 0	0-0 0-0 0-0 0-0 0-0 0-0 0-0 0-0 0-0 0-0	0 0 0 0 0 0 0 0 0 0	0-0 0-0 0-0 0-0 0-0 0-0 0-0 0-0 0-0 0-0	0 0 0 0 0 0 0 0 0 0 0
Oct 28 Nov 4 Nov 11 Nov 18 Nov 24 TOTAL  2024 Date Aug 24 Aug 31 Sept 14 Sept 21 Sept 28 Oct 12 Oct 19 Oct 26 Nov 2 Nov 9 Nov 16 Nov 30 TOTAL CAREER  #24 - Ja 2023 Date Sept 2 Sept 9 Sept 16	at NEV UNLV at BSU at FS USU  Opponent MONT ST at ARIZ at AUB FS at NMSU AFA at USU at CSU WYO at SDSU WYO at HAW  Opponent at TAMU TTU NMSU at UMASS	5 5 4 4 6 47 1 3 8 5 4 25 72 TKL 0 3 0	1.5-6 0.0-0 0.0-0 0.0-0 0.0-0 2.0-7  TFL-Vds 0.0-0 1.5-6  TFL-Yds 0.0-0 0.0-0 0.0-0 0.0-0 0.0-0 0.0-0 0.0-0 0.0-0 0.0-0 0.0-0 0.0-0 0.0-0	0.5-3 0.0-0 0.0-0 0.0-0 0.0-0 0.5-3  Sack-Yds 0.0-0 1.0-5  2.0-9 2.5-12  Sack-Vds 0.0-0 0.0-0 0.0-0	0 0 0 0 0 1 1 S FF 0 0 0 0 1 1 S FF 0 0 0 0 0 0 0 0 0 0 0 0 0 0 0 0 0	0-0 0-0 0-0 0-0 0-0 0-0 0-0 0-0 0-0 0-0	0 1 1 0 1 4 4 0 0 0 0 0 0 0 0 0 0 0 0 0	0-0 0-0 0-0 0-0 0-0 0-0 0-0 0-0 0-0 0-0	TD 0 0 0 0 0 0 0 0 0 0 0 0 0 0 0 0 0 0 0	Oct 26 Nov 2 Nov 9 Nov 16 Nov 30 TOTAL  #41 - Tai 2020 (M Date Sept 10 Sept 19 Sept 26 Oct 10 Oct 17 Oct 24 Nov 6 Nov 14 Dec 5 Dec 12 Dec 19 TOTAL  2021 (M Date Sept 4 Sept 11 Sept 18 Sept 25 Sept 30 Oct 16	at CSU WYO at SDSU WSU at HAW  ik Austin Ca iami) Opponent AUB at L'VILLE FSU at NC STAT at VA TECH at DUKE UNC GA TECH  vs. BAMA APP ST MICH ST CCSU UVA at UNC	TKL  0 2  0 1 0 1 0 1 0 1 7  TKL	TFL-Yds 0.0-0 0.0-0 0.0-0 0.0-0 0.0-0 0.0-0 0.0-0 0.0-0 0.0-0 0.0-0 0.0-0 0.0-0 0.0-0 0.0-0 0.0-0 0.0-0 0.0-0	Sack-Yds 0.0-0	FF 0 0 0 0 0 0 0 0 0 0 0 0 0 0 0 0 0 0	FR-Yds 0-0 0-0 Play 0-0 0-0 0-0 0-0 0-0 0-0 0-0 0-0 0-0 0-	PBU 0 0 0 0 0 0 0 0 0 0 0 0 0 0 0 0 0 0 0	INT-yds 0-0 0-0 0-0 0-0 0-0 0-0 0-0 0-0 0-0 0-	0 0 0 0 0 0 0 0 0 0 0 0 0 0 0 0 0 0 0	Nov 2 Nov 9 Nov 16 Nov 30 MIA. (FL) WVU TC CAREER CAREER #54 - Hu 2022 Date Sept 3 Sept 9 Sept 17 Sept 24 Sept 30 Oct 8 Oct 18 Oct 12 Nov 12 Nov 12 Nov 12 Nov 25 TOTAL Sept 2 Sept 2 Sept 3 Sept 4 Sept 3 Sept 3 Se	at SDSU WSU at HAW TOTAL (12 gms) (29 gms)  INTER Haemak Opponent MAINE BSU UTEP at LSU at UNLV WYO at NMSU FS at USU	0 0 0 0 0 0 0 0 TKL	0.5-1 0.5-1 0.0-0 TFL-Yds	0.0-0 0.0-0 0.0-0  Sack-Yds Did Did Did Did O.0-0 0.0-0 0.0-0 0.0-0 0.0-0 0.0-0 0.0-0 0.0-0 0.0-0 0.0-0 0.0-0 0.0-0	0 0 0 0 0 0 0 0 0 0 0 0 0 0 0 0 0 0 0	0-0 0-0 0-0 0-0 0-0 0-0 0-0 0-0 0-0 0-0	0 0 0 0	0-0 0-0 0-0 0-0 0-0 0-0 0-0 0-0 0-0 0-0	0 0 0 0 0 0 0 0 0 0 0 0
Oct 28 Nov 4 Nov 11 Nov 18 Nov 24 TOTAL  2024 Date Aug 24 Aug 31 Sept 14 Sept 21 Oct 19 Oct 26 Nov 2 Nov 9 Nov 16 Nov 30 TOTAL CAREER  #24 - Ja 2023 Date Sept 2 Sept 2 Sept 2 Sept 16 Sept 23	at NEV UNLV at BSU at FS USU  Opponent MONT ST at ARIZ at AUB FS at NMSU AFA at USU at CSU WYO at SDSU wSU at HAW  Opponent at TAMU TTU NMSU at UMASS	5 5 4 4 6 47 1 3 8 5 4 25 72 TKL 0 3 0 1	1.5-6 0.0-0 0.0-0 0.0-0 0.0-0 2.0-7  TFL-Yds 0.0-0 0.0-0 1.5-6  TFL-Yds 0.0-0 0.0-0 0.0-0 0.0-0 0.0-0 0.0-0 0.0-0	0.5-3 0.0-0 0.0-0 0.0-0 0.0-0 0.5-3  Sack-Yds 0.0-0 0.0-0 1.0-4 0.0-0 1.0-5  2.0-9 2.5-12  Sack-Yds 0.0-0 0.0-0 0.0-0 0.0-0 0.0-0 0.0-0 0.0-0 0.0-0	0 0 0 0 0 1 1 S FF 0 0 0 0 1 1 S FF 0 0 0 0 0 0 0 0 0 0 0 0 0 0 0 0 0	0-0 0-0 0-0 0-0 0-0 2-37 FR-Yds 0-0 0-0 0-0 1-0 1-0 FR-Yds 0-0 0-0 0-0 0-0 0-0 0-0 0-0 0-0 0-0 0-	0 1 1 0 1 4 4 0 0 0 0 0 0 0 0 0 0 0 0 0	0-0 0-0 0-0 0-0 0-0 0-0 0-0 0-0 0-0 0-0	TD 0 0 0 0 0 0 0 0 0 0 0 0 0 0 0 0 0 0 0	Oct 26 Nov 2 Nov 9 Nov 16 Nov 30 TOTAL  #41 - Tai 2020 (M Date Sept 10 Sept 19 Sept 26 Oct 10 Oct 17 Oct 24 Nov 6 Nov 14 Dec 5 Dec 12 Dec 19 TOTAL  2021 (M Date Sept 4 Sept 11 Sept 18 Sept 25 Sept 30 Oct 16 Oct 23	at CSU WYO at SDSU WSU at HAW  ik Austin Ca iami) Opponent AUB at L'VILLE FSU at CLEMSC PITT UVA at NC STAT at VA TECH at DUKE GA TECH  VS. BAMA APP ST MICH ST CCSU UVA at UNC NC STATE	TKL  0 2  0 1 0 1 0 1 3 0 1 7  TKL	TFL-Yds  0.0-0 0.0-0 0.0-0 0.0-0 0.0-0 0.0-0 0.0-0 0.0-0 0.0-0 0.0-0 0.0-0 0.0-0 0.0-0 0.0-0 0.0-0 0.0-0 0.0-0 0.0-0	Sack-Yds 0.0-0	FF 0 0 0 0 1 Not 0 0 0 0 0 0 1 Not 0 0 0 0 0 0 0 0 0 0 0 0 0 0 0 0 0 0 0	FR-Yds 0-0 0-0 0-0 0-0 0-0 0-0 0-0 0-0 0-0 0-	PBU 0 0 0 0 0 0 0 0 0 0 0 0 0 0 0 0 0 0 0	0-0 0-0 0-0 0-0 0-0 0-0 0-0 0-0 0-0 0-0	5 TD 0 0 0 0 0 0 0 0 0 0 0 0 0 0 0 0 0 0 0	Nov 2 Nov 9 Nov 16 Nov 30 MIA. (FL) WVU TC CAREER CAREER #54 - Hu 2022 Date Sept 3 Sept 9 Sept 17 Sept 24 Sept 30 Oct 8 Oct 15 Oct 22 Nov 5 Nov 12 Nov 18 Nov 25 TOTAL 2023 Date Sept 2 Sept 2 Sept 2 Sept 3 Sept 3 Sept 9 Sept 16 Sept 23	at SDSU WSU at HAW TOTAL (17 gms) TOTAL (12 gms) (29 gms)  INTER Haemak Opponent MAINE BSU UTEP at LSU at UNLV WYO at NMSU FS at USU at AFA SDSU at CSU  Opponent atTAMU TTU NMSU at UMASS	0 0 0 0 0 0 0 0 0 0 0 0 0 0 0 0 0 0 0	0.5-1 0.0-0 0.0-0 0.0-0 0.0-0 0.0-0 0.0-0 0.0-0 0.0-0 0.0-0 0.0-0 0.0-0	0.0-0 0.0-0 0.0-0 0.0-0  Sack-Yds Did Did Did O.0-0 0.0-0 0.0-0 0.0-0 0.0-0 0.0-0 0.0-0 0.0-0 0.0-0 0.0-0 0.0-0 0.0-0 0.0-0 0.0-0 0.0-0 0.0-0 0.0-0 0.0-0	0 0 0 0 0 0 0 0 0 0 0 0 0 0 0 0 0 0 0	0-0 0-0 0-0 0-0 0-0 0-0 0-0 0-0 0-0 0-0	0 0 0 0 0 0 0 0 0 0 0 0	0-0 0-0 0-0 0-0 NT-yds	0 0 0 0 0 0 0 0 0 0 0 0
Oct 28 Nov 4 Nov 11 Nov 18 Nov 24 TOTAL  2024 Date Aug 24 Aug 31 Sept 14 Sept 21 Sept 28 Oct 12 Oct 19 Oct 26 Nov 2 Nov 9 Nov 16 Nov 30 TOTAL  CAREER  #24 - Ja 2023 Date Sept 2 Sept 9 Sept 16 Sept 23 Sept 30	at NEV UNLV at BSU at FS USU  Opponent MONT ST at ARIZ at AUB FS at NMSU AFA at USU at CSU WYO at SDSU WSU at HAW  Opponent at TAMU TTU NMSU at UMASS at WYO	5 5 4 4 6 47 1 3 8 5 4 25 72 TKL 0 3 0 0 1 0 0 1	1.5-6 0.0-0 0.0-0 0.0-0 0.0-0 0.0-0 0.0-0 0.0-0 1.0-4 0.0-0 1.5-6  TFL-Yds 0.0-0 0.0-0 0.0-0 0.0-0 0.0-0 0.0-0 0.0-0 0.0-0 0.0-0	0.5-3 0.0-0 0.0-0 0.0-0 0.0-0 0.5-3  Sack-Ydd 0.0-0 1.0-5  2.0-9 2.5-12  Sack-Ydd 0.0-0 0.0-0 0.0-0 0.0-0 0.0-0 0.0-0 0.0-0 0.0-0 0.0-0 0.0-0 0.0-0 0.0-0	0 0 0 0 0 1 1 5 FF 0 0 0 0 1 1 5 FF 0 0 0 0 0 0 0 0 0 0 0 0 0 0 0 0 0	0-0 0-0 0-0 0-0 0-0 0-0 0-0 0-0 0-0 0-0	0 1 1 0 1 4 4 0 0 0 0 0 0 0 0 0 0 0 0 0	0-0 0-0 0-0 0-0 0-0 0-0 0-0 0-0 0-0 0-0	0 0 0 0 0 0 0 0 0 0 0 0 0 0 0 0 0 0 0	Oct 26 Nov 2 Nov 9 Nov 16 Nov 30 TOTAL  #41 - Tai 2020 (M Date Sept 10 Sept 19 Sept 26 Oct 10 Oct 17 Oct 24 Nov 6 Nov 14 Dec 5 Dec 12 Dec 19 TOTAL  2021 (M Date Sept 4 Sept 11 Sept 18 Sept 25 Sept 30 Oct 16	at CSU WYO at SDSU WSU at HAW  ik Austin Ca iami) Opponent AUB at L'VILLE FSU at NC STAT at VA TECH at DUKE UNC GA TECH  vs. BAMA APP ST MICH ST CCSU UVA at UNC	TKL  0 2  0 1 0 1 0 1 0 1 7  TKL	TFL-Yds 0.0-0 0.0-0 0.0-0 0.0-0 0.0-0 0.0-0 0.0-0 0.0-0 0.0-0 0.0-0 0.0-0 0.0-0 0.0-0 0.0-0 0.0-0 0.0-0 0.0-0 0.0-0	Sack-Yds 0.0-0	FF 0 0 0 0 0 0 0 0 0 0 0 0 0 0 0 0 0 0	FR-Yds 0-0 0-0 Play 0-0 0-0 0-0 0-0 0-0 0-0 0-0 0-0 0-0 0-	PBU 0 0 0 0 0 0 0 0 0 0 0 0 0 0 0 0 0 0 0	INT-yds 0-0 0-0 0-0 0-0 0-0 0-0 0-0 0-0 0-0 0-	0 0 0 0 0 0 0 0 0 0 0 0 0 0 0 0 0 0 0	Nov 2 Nov 9 Nov 16 Nov 30 MIA. (FL) WVU TC CAREER CAREER #54 - Hu 2022 Date Sept 3 Sept 9 Sept 17 Sept 24 Sept 30 Oct 8 Oct 15 Oct 22 Nov 5 Nov 12 Nov 18 Nov 12 Sept 30 Date Sept 23 Sept 30 Oct 8 Oct 15 Oct 22 Nov 5 Nov 12 Sept 30 Oct 8 Oct 15 Oct 22 Sept 30 Oct 14 Oct 21	at SDSU WSU at HAW TOTAL (12 gms) (29 gms)  INTER Haemak Opponent MAINE BSU UTEP at LSU at UNLV WYO at NMSU FS at USU at AFA SDSU at CSU  Opponent atTAMU TTU NMSU at UMASS at WYO SJSU HAW	0 0 0 0 0 0 0 0 0 0 0 0 0 0 0 0 0 0 0	0.5-1 0.0-0 0.0-0 0.0-0 0.0-0 0.0-0 0.0-0 0.0-0 0.0-0 0.0-0 0.0-0 0.0-0	0.0-0 0.0-0 0.0-0  Sack-Yds  Did Did Did Did O.0-0 0.0-0 0.0-0 0.0-0 0.0-0 0.0-0 0.0-0 0.0-0 0.0-0 0.0-0 0.0-0 0.0-0 0.0-0 0.0-0 0.0-0 0.0-0 0.0-0 0.0-0 0.0-0 0.0-0	Not Pi	0-0 0-0 0-0 0-0 0-0 0-0 0-0 0-0 0-0 0-0	0 0 0 0 0 0 0 0 0 0 0 0	0-0 0-0 0-0 0-0 NT-yds	0 0 0 0 0 0 0 0 0 0 0 0
Oct 28 Nov 4 Nov 11 Nov 18 Nov 24 TOTAL  2024 Date Aug 24 Aug 31 Sept 14 Sept 21 Sept 28 Oct 12 Oct 19 Oct 26 Nov 2 Nov 9 Nov 16 Nov 30 TOTAL CAREER  #24 - Ja 2023 Date Sept 23 Sept 30 Oct 14 Oct 21 Oct 21 Oct 22	at NEV UNLV at BSU at FS USU  Opponent MONT ST at ARIZ at AUB FS at ARIZ at AUB AFA at USU at CSU WYO at HAW  Opponent at TAMU TTU NMSU at UMASS at WYO SJSU HAW at NEV	5 5 4 4 6 47 TKL 4 1 3 8 5 4 25 72 TKL 0 3 0 1 0 0 1 0 1 0 0 1 0 1 0 0 1 0 0 1 0 1 0 0 1 2 1 0 1 0	1.5-6 0.0-0 0.0-0 0.0-0 0.0-0 2.0-7  TFL-Vds 0.0-0 1.5-6  TFL-Yds 0.0-0 0.0-0 0.0-0 0.0-0 0.0-0 0.0-0 0.0-0 0.0-0 0.0-0 0.0-0 0.0-0 0.0-0 0.0-0 0.0-0	0.5-3 0.0-0 0.0-0 0.0-0 0.0-0 0.5-3  Sack-Yds 0.0-0 1.0-5  2.0-9 2.5-12  Sack-Vds 0.0-0 0.0-0 0.0-0 0.0-0 0.0-0 0.0-0 0.0-0 0.0-0 0.0-0 0.0-0 0.0-0 0.0-0 0.0-0 0.0-0 0.0-0	0 0 0 0 0 1 1 5 FF 0 0 0 0 0 0 0 0 0 0 0 0 0 0 0 0 0	0-0 0-0 0-0 0-0 0-0 0-0 0-0 0-0 0-0 0-0	0 1 1 1 0 0 1 4 4 8 9 9 9 0 0 0 0 0 0 0 0 0 0 0 0 0 0 0 0	0-0 0-0 0-0 0-0 0-0 0-0 0-0 0-0 0-0 0-0	TD 0 0 0 0 0 0 0 0 0 0 0 0 0 0 0 0 0 0 0	Oct 26 Nov 2 Nov 9 Nov 16 Nov 30 TOTAL  #41 - Tai 2020 (M Date Sept 10 Sept 19 Sept 26 Oct 10 Oct 17 Oct 24 Nov 6 Nov 14 Dec 5 Dec 12 Dec 19 TOTAL  2021 (M Date Sept 41 Sept 11 Sept 18 Sept 25 Sept 30 Oct 16 Oct 23 Oct 30	at CSU WYO at SDSU WSU at HAW  ik Austin Ca iami) Opponent AUB at L'VILLE FSU at CLEMSC PITT UVA at NC STAT at VA TECH at DUKE UNC GA TECH  VS. BAMA APP ST MICH ST CCSU UVA at UNC CSTATE at UNC CSTATE at UNC OPPONENT	TKL  0 2  0N 0 1 0 E 0 1 7  TKL  2 0 0 0 1 1 1 1 1 1 1 1 1 1 1 1 1 1 1	TFL-Yds  0.0-0 0.0-0 0.0-0 0.0-0 0.0-0 0.0-0 0.0-0 0.0-0 0.0-0 0.0-0 0.0-0 0.0-0 0.0-0 0.0-0 0.0-0 0.0-0 0.0-0 0.0-0	Sack-Yds 0.0-0	FF 0 0 0 0 1 Not 0 0 0 0 0 0 1 Not 0 0 0 0 0 0 0 0 0 0 0 0 0 0 0 0 0 0 0	FR-Yds 0-0 0-0 0-0 0-0 0-0 0-0 0-0 0-0 0-0 0-	PBU 0 0 0 0 0 0 0 0 0 0 0 0 0 0 0 0 0 0 0	INT-yds 0-0 0-0 0-0 0-0 0-0 0-0 0-0 0-0 0-0 0-	; TD 0 0 0 0 0 0 0 0 0 0 0 0 0 0 0 0 0 0	Nov 2 Nov 9 Nov 16 Nov 30 MIA. (FL) WVU TC CAREER CAREER #54 - Hu 2022 Date Sept 3 Sept 9 Sept 17 Sept 24 Sept 30 Oct 8 Oct 18 Nov 12 Nov 18 Nov 25 TOTAL 2023 Date Sept 2 Sept 9 Sept 16 Sept 23 Sept 30 Oct 14 Oct 21 Oct 28	at SDSU WSU at HAW TOTAL (17 gms) TOTAL (12 gms) (29 gms)  INTER Haemak Opponent MAINE BSU UTEP at LSU at UNLV WYO at NMSU FS at USU	0 0 0 0 0 0 TKL 0 0 0 0 0 0 0 0 0 0 0 0 0 0 0 0 0 0 0	0.5-1 0.5-1 0.0-0 0.0-0 0.0-0 0.0-0 0.0-0 0.0-0 0.0-0 0.0-0 0.0-0 0.0-0 0.0-0	0.0-0 0.0-0 0.0-0  Sack-Yds Did Did Did Did O.0-0 0.0-0 0.0-0 0.0-0 0.0-0 0.0-0 0.0-0 0.0-0 0.0-0 0.0-0 Did	0 0 0 0 0 0 0 0 0 0 0 0 0 0 0 0 0 0 0	0-0 0-0 0-0 0-0 0-0 0-0 0-0 0-0 0-0 0-0	0 0 0 0 0 0 0 0 0 0 0 0	0-0 0-0 0-0 0-0 0-0 0-0 0-0 0-0 0-0 0-0	0 0 0 0 0 0 0 0 0 0 0 0
Oct 28 Nov 4 Nov 11 Nov 18 Nov 24 TOTAL  2024 Aug 24 Aug 31 Sept 14 Sept 21 Oct 19 Oct 26 Nov 2 Nov 9 Nov 16 Nov 30 TOTAL  CAREER  #24 - Ja 2023 Date Sept 2 Sept 2 Sept 30 Oct 14 Oct 21 Oct 14 Oct 21 Nov 4	at NEV UNLV at BSU at FS USU  Opponent MONT ST at ARIZ at AUB FS at NMSU AFA at USU at CSU WYO at SDSU WYO at HAW  Opponent at TAMU TTU NMSU at UMASS at WYO SJSU HAW UNLV	5 5 4 4 6 6 47 7 1 3 8 5 4 2 5 7 2 7 2 7 2 0 1 0 1 0 1 0 1 0 1 0 1 0 1 0 1 0 1 0	1.5-6 0.0-0 0.0-0 0.0-0 0.0-0 2.0-7  TFL-Yds 0.0-0 0.0-0 1.5-6  TFL-Yds 0.0-0 0.0-0 0.0-0 0.0-0 0.0-0 0.0-0 0.0-0 0.0-0 0.0-0 0.0-0 0.0-0 0.0-0 0.0-0 0.0-0 0.0-0 0.0-0 0.0-0 0.0-0 0.0-0	0.5-3 0.0-0 0.0-0 0.0-0 0.0-0 0.5-3  Sack-Yds 0.0-0 1.0-5  Sack-Yds 0.0-0	0 0 0 0 0 1 1 5 FF 0 0 0 0 0 0 0 0 0 0 0 0 0 0 0 0 0	0-0 0-0 0-0 0-0 0-0 0-0 0-0 0-0 0-0 0-0	0 1 1 0 0 1 4 4 0 0 0 0 0 0 0 0 0 0 0 0	0-0 0-0 0-0 0-0 0-0 0-0 0-0 0-0 0-0 0-0	TD 0 0 0 0 0 0 0 0 0 0 0 0 0 0 0 0 0 0 0	Oct 26 Nov 2 Nov 9 Nov 16 Nov 30 TOTAL  #41 - Tai 2020 (M Date Sept 10 Sept 19 Sept 26 Oct 10 Oct 17 Oct 24 Nov 6 Nov 14 Dec 5 Dec 12 Dec 19 TOTAL  2021 (M Date Sept 4 Sept 11 Sept 18 Sept 25 Sept 30 Oct 16 Oct 23 Nov 6	at CSU WYO at SDSU WSU at HAW  ilk Austin Ca iami) Opponent AUB at L'VILLE FSU at CLEMSC PITT UVA at NC STATE UNC GA TECH  iami) Opponent Vs. BAMA APP ST CCSU UVA at UNC NC STATE CAT PITT GA TECH	TKL  0 2  0N 0 1 0 E 0 1 7  TKL	TFL-Yds 0.0-0	Sack-Yds 0.0-0	FF 0 0 0 0 0 0 0 0 0 0 0 0 0 0 0 0 0 0	FR-Yds Play 0-0 0-0 0-0 0-0 0-0 0-0 0-0 0-0 0-0 0-	PBU 0 0 0 0 0 0 0 0 0 0 0 0 0 0 0 0 0 0 0	INT-yds 0-0 0-0 0-0 0-0 0-0 0-0 0-0 0-0 0-0 0-	; TD 0 0 0 0 0 0 0 0 0 0 0 0 0 0 0 0 0 0	Nov 2 Nov 9 Nov 16 Nov 30 MIA. (FL) WVU TC CAREER CAREER #54 - Hu 2022 Date Sept 3 Sept 9 Sept 17 Sept 24 Sept 30 Oct 8 Oct 15 Oct 22 Nov 5 Nov 12 Nov 18 Nov 25 TOTAL  2023 Date Sept 2 Sept 3 Sept 3 Oct 14 Oct 21 Oct 28 Nov 4	at SDSU WSU at HAW TOTAL (17 gms) TOTAL (12 gms) (29 gms)  INTER Haemak Opponent MAINE BSU UTEP at LSU at UNLV WYO at NMSU FS at USU at AFA SDSU at CSU  Opponent atTAMU TTU NMSU at UMASS at WYO SJSU HAW at NEV UNLV	0 0 0 0 0 0 TKL 0 0 0 0 0 0 0 0 0 0 0 0 0 0 0 0 0 0 0	0.5-1 0.5-1 0.0-0 0.0-0 0.0-0 0.0-0 0.0-0 0.0-0 0.0-0 0.0-0 0.0-0 0.0-0 0.0-0	0.0-0 0.0-0 0.0-0 0.0-0  Sack-Yds Did Did Did O.0-0 0.0-0 0.0-0 0.0-0 0.0-0 0.0-0 0.0-0 0.0-0 Did Did	Not P	0-0 0-0 0-0 0-0 0-0 0-0 0-0 0-0 0-0 0-0	0 0 0 0 0 0 0 0 0 0 0 0	0-0 0-0 0-0 0-0 0-0 0-0 0-0 0-0 0-0 0-0	0 0 0 0 0 0 0 0 0 0 0 0
Oct 28 Nov 4 Nov 11 Nov 18 Nov 24 TOTAL  2024 Date Aug 24 Aug 31 Sept 14 Sept 21 Oct 19 Oct 26 Nov 2 Nov 9 Nov 16 Nov 30 TOTAL  #24 - Jar 2023 Date Sept 28 Sept 9 Sept 16 Sept 23 Sept 30 Oct 14 Oct 21 Oct 24 Nov 4 Nov 11	at NEV UNLV at BSU at FS USU  Opponent MONT ST at ARIZ at AUB FS at NMSU AFA at USU at CSU WYO at SDSU WSU at HAW  Opponent at TAMU TTU NMSU AT UMASS at WYO SJSU HAW at NEV UNLV at BSU	5 5 4 4 6 47 1 3 8 5 4 25 72 TKL 0 3 0 1 0 1 2 2 0 0 0 0 0 0	1.5-6 0.0-0 0.0-0 0.0-0 0.0-0 0.0-0 0.0-0 0.0-0 1.0-4 1.5-6  TFL-Yds 0.0-0	0.5-3 0.0-0 0.0-0 0.0-0 0.0-0 0.5-3  Sack-Ydd 0.0-0 0.0-0 1.0-5  2.0-9 2.5-12  Sack-Ydd 0.0-0	0 0 0 0 0 1 1 5 FF 0 0 0 0 0 0 0 0 0 0 0 0 0 0 0 0 0	0-0 0-0 0-0 0-0 0-0 0-0 0-0 0-0 0-0 0-0	0 1 1 1 0 1 4 4 SEPBU 0 0 0 0 0 0 0 0 0 0 0 0 0 0 0 0 0 0 0	0-0 0-0 0-0 0-0 0-0 0-0 0-0 0-0 0-0 0-0	0 0 0 0 0 0 0 0 0 0 0 0 0 0 0 0 0 0 0	Oct 26 Nov 2 Nov 9 Nov 16 Nov 30 TOTAL  #41 - Tai 2020 (M Date Sept 10 Sept 19 Sept 26 Oct 10 Oct 17 Oct 24 Nov 6 Nov 14 Dec 5 Dec 12 Dec 19 TOTAL  2021 (M Date Sept 4 Sept 11 Sept 18 Sept 25 Sept 30 Oct 16 Oct 23 Oct 30 Nov 6 Nov 13	at CSU WYO at SDSU WSU at HAW  ik Austin Ca iami) Opponent AUB at L'VILLE FSU at CEMSC PITT UVA at NC STAT at VA TECH at DUKE UNC GA TECH Vs. BAMA APP ST MICH ST CCSU UVA at UNC NC STATE at PITT GA TECH at FSU	TKL 0 2 0N 0 1 0 E 0 1 7 TKL 2 0 0 0 1 0 0 0 0 1	TFL-Yds 0.0-0	Sack-Yds 0.0-0 0.0-0 Dic 0.0-0	FF 0 0 0 1 Not 0 0 0 0 0 0 0 0 0 0 0 0 0 0 0 0 0 0 0	FR-Yds 0-0 0-0 0-0 0-0 0-0 0-0 0-0 0-0 0-0 0-	PBU 0 0 0 0 0 0 0 0 0 0 0 0 0 0 0 0 0 0 0	INT-yds   0-0   0-0 	\$\frac{1}{0}\$ \tag{0}\$ 0 0 0 0 0 0 0 0 0 0 0 0 0 0 0 0 0 0	Nov 2 Nov 9 Nov 16 Nov 30 MIA. (FL) WVU TC CAREER CAREER #54 - Hu 2022 Date Sept 3 Sept 9 Sept 17 Sept 24 Sept 30 Oct 8 Oct 15 Oct 22 Nov 12 Nov 12 Nov 18 Nov 25 TOTAL  2023 Date Sept 2 Sept 9 Sept 16 Sept 2 Sept 3 Oct 14 Oct 21 Oct 21 Oct 22 Nov 4 Nov 11	at SDSU WSU at HAW TOTAL (12 gms) (29 gms)  INTER Haemak  Opponent MAINE BSU UTEP at LSU at UNLV WYO at LSU at LSU at AFA SDSU at CSU  Opponent at TAMU TTU NMSU at UMASS at WYO SJSU HAW at NEV UNLV at BSU	0 0 0 0 0 0 TKL 0 0 0 0 0 0 0 0 0 0 0 0 0 0 0 0 0 0 0	0.5-1 0.5-1 0.0-0 0.0-0 0.0-0 0.0-0 0.0-0 0.0-0 0.0-0 0.0-0 0.0-0 0.0-0 0.0-0	0.0-0 0.0-0	0 0 0 0 0 0 0 0 0 0 0 0 0 0 0 0 0 0 0	0-0 0-0 0-0 0-0 0-0 0-0 0-0 0-0 0-0 0-0	0 0 0 0 0 0 0 0 0 0 0 0	0-0 0-0 0-0 0-0 0-0 0-0 0-0 0-0 0-0 0-0	0 0 0 0 0 0 0 0 0 0 0 0
Oct 28 Nov 4 Nov 11 Nov 18 Nov 24 TOTAL  2024 Date Aug 24 Aug 31 Sept 14 Sept 21 Sept 21 Oct 19 Oct 26 Nov 9 Nov 16 Nov 30 TOTAL CAREER #24 - Ja 2023 Date Sept 2 Sept 9 Sept 16 Sept 23 Sept 30 Oct 14 Oct 21 Oct 28 Nov 8	at NEV UNLV at BSU at FS USU  Opponent MONT ST at ARIZ at AUB FS at NMSU AFA at USU at CSU WYO at SDSU WSU at HAW  Opponent at TAMU TTU NMSU at UMACS at WYO SISU HAW at NEV UNLV at BSU at FS	5 5 4 4 6 47 1 3 8 5 4 25 72 0 3 0 0 1 2 2 0 0 0 1 1 2 0 0 0 1 1 0 0 0 1 1 0 0 0 1 0 0 0 1 0 0 0 1 0 0 0 0 1 0 0 0 0 0 1 0	1.5-6 0.0-0 0.0-0 0.0-0 0.0-0 0.0-0 0.0-0 0.0-0 1.0-4 4.5-16  TFL-Vds 0.0-0	0.5-3 0.0-0 0.0-0 0.0-0 0.0-0 0.5-3  Sack-Ydy 0.0-0 0.0-0 1.0-5  2.0-9 2.5-12  Sack-Ydy 0.0-0	0 0 0 0 0 1 1 5 FF 0 0 0 0 0 0 0 0 0 0 0 0 0 0 0 0 0	0-0 0-0 0-0 0-0 0-0 0-0 0-0 0-0 0-0 1-0 1	0 1 1 1 0 0 1 4 4 SEPBU 0 0 0 0 0 0 0 0 0 0 0 0 0 0 0 0 0 0 0	0-0 0-0 0-0 0-0 0-0 0-0 0-0 0-0 0-0 0-0	0 0 0 0 0 TD 0 0 0 0 0 0 0 0 0 0 0 0 0 0	Oct 26 Nov 2 Nov 9 Nov 16 Nov 30 TOTAL  #41 - Tai 2020 (M Date Sept 10 Sept 19 Sept 26 Oct 10 Oct 17 Oct 24 Nov 6 Nov 14 Dec 5 Dec 12 Dec 19 TOTAL  2021 (M Date Sept 4 Sept 11 Sept 18 Sept 26 Oct 30 Nov 6 Nov 14 Nov 15 Nov 15 Nov 16 Nov 17 Nov 17 Nov 18 Nov 20	at CSU WYO at SDSU WSU at HAW  ik Austin Ca iami) Opponent AUB at L'VILLE FSU at CLEMSC PITT UVA at NC STAT at VA TECH at DUKE UNC GA TECH  vs. BAMA APP ST MICH ST CCSU UVA at UNC NC STATE at PITT GA TECH VS. BAMA CAPP ST MICH ST CCSU UVA AT UNC NC STATE AT PITT GA TECH VTU	TKL 0 2 0N 0 1 0 E 0 1 7 TKL 2 0 0 0 1 0 0 0 0 1	TFL-Yds 0.0-0	Sack-Yds 0.0-0 0.0-0 Dic 0.0-0	FF 0 0 0 1 Not 0 0 0 0 0 0 0 0 0 0 0 0 0 0 0 0 0 0 0	FR-Yds 0-0 0-0 0-0 0-0 0-0 0-0 0-0 0-0 0-0 0-	PBU 0 0 0 0 0 0 0 0 0 0 0 0 0 0 0 0 0 0 0	INT-yds   0-0   0-0 	\$\frac{1}{0}\$ \tag{0}\$ 0 0 0 0 0 0 0 0 0 0 0 0 0 0 0 0 0 0	Nov 2 Nov 9 Nov 16 Nov 30 MIA. (FL) WVU TC CAREER CAREER #54 - Hu 2022 Date Sept 3 Sept 9 Sept 17 Sept 24 Sept 30 Oct 8 Nov 12 Nov 18 Nov 25 TOTAL  2023 Date Sept 2 Sept 9 Sept 16 Sept 23 Oct 14 Oct 21 Oct 28 Nov 14 Nov 11 Nov 18	at SDSU WSU at HAW TOTAL (12 gms) (29 gms)  INTER Haemak  Opponent MAINE BSU UTTEP at LSU at UNLV WYO AT NMSU FS at USU at AFA SDSU TTU NMSU at CSU  Opponent atTAMU TTU NMSU at UMANS	0 0 0 0 0 0 TKL 0 0 0 0 0 0 0 0 0 0 0 0 0 0 0 0 0 0 0	0.5-1 0.5-1 0.0-0 0.0-0 0.0-0 0.0-0 0.0-0 0.0-0 0.0-0 0.0-0 0.0-0 0.0-0 0.0-0	0.0-0 0.0-0	Not P	0-0 0-0 0-0 0-0 0-0 0-0 0-0 0-0 0-0 0-0	0 0 0 0 0 0 0 0 0 0 0 0	0-0 0-0 0-0 0-0 0-0 0-0 0-0 0-0 0-0 0-0	0 0 0 0 0 0 0 0 0 0 0 0
Oct 28 Nov 4 Nov 11 Nov 18 Nov 24 TOTAL  2024 Date Aug 24 Aug 31 Sept 14 Sept 21 Sept 28 Nov 9 Nov 16 Nov 30 TOTAL CAREER  #24 - Ja 2023 Date Sept 23 Sept 30 Oct 14 Oct 21 Oct 28 Nov 4 Nov 11 Nov 18 Nov 24	at NEV UNLV at BSU at FS USU  Opponent MONT ST at ARIZ at AUB FS at NMSU AFA at USU at CSU WYO at SDSU WSU at HAW  Opponent at TAMU TTU NMSU at UMACS at WYO SISU HAW at NEV UNLV at BSU at FS	5 5 4 4 6 6 47 TKL 4 1 3 8 5 5 4 4 5 5 72 TKL 0 3 0 0 1 2 2 0 0 0 0 1 0 0 0 1 0 0 0 1 0 0 0 1 0 0 0 1 0 0 0 0 1 0 0 0 0 1 0 0 0 0 1 0	1.5-6 0.0-0 0.0-0 0.0-0 0.0-0 0.0-0 0.0-0 0.0-0 1.0-4 0.0-0 1.5-6  2.5-10  TFL-Yds 0.0-0	0.5-3 0.0-0 0.0-0 0.0-0 0.0-0 0.5-3  Sack-Yds 0.0-0 1.0-5  2.0-9 2.5-12  Sack-Yds 0.0-0	0 0 0 0 0 0 0 0 0 0 0 0 0 0 0 0 0 0 0	0-0 0-0 0-0 0-0 0-0 0-0 0-0 0-0 0-0 1-0 1	0 1 1 1 0 1 4 4 4 4 4 4 4 4 4 4 4 4 4 4	0-0 0-0 0-0 0-0 0-0 0-0 0-0 0-0 0-0 0-0	0 0 0 0 0 0 0 0 0 0 0 0 0 0 0 0 0 0 0	Oct 26 Nov 2 Nov 9 Nov 16 Nov 30 TOTAL  #41 - Tal 2020 (M Date Sept 10 Sept 19 Sept 26 Oct 10 Oct 17 Oct 24 Nov 6 Nov 14 Dec 5 Dec 12 Dec 19 TOTAL  2021 (M Date Sept 4 Sept 11 Sept 18 Sept 25 Sept 30 Oct 16 Oct 23 Oct 30 Nov 6 Nov 13 Nov 20 Nov 27	at CSU WYO at SDSU WSU at HAW  ik Austin Ca iami) Opponent AUB at L'VILLE FSU at CLEMSC PITT UVA at NC STAT at VA TECH at DUKE UNC GA TECH  vs. BAMA APP ST MICH ST CCSU UVA at UNC NC STATE at PITT GA TECH VS. BAMA CAPP ST MICH ST CCSU UVA AT UNC NC STATE AT PITT GA TECH VTU	TKL  0 2 0N 0 1 0 E 0 1 3 0 1 7 TKL	TFL-Yds  0.0-0	Sack-Yds 0.0-0	FF 0 0 0 0 1 Not 0 0 0 0 0 0 0 0 0 0 0 0 0 0 0 0 0 0 0	FR-Yds 0-0 0-0 0-0 0-0 0-0 0-0 0-0 0-0 0-0 0-	PBU 0 0 0 0 0 0 0 0 0 0 0 0 0 0 0 0 0 0 0	INT-yds 0-0 0-0 0-0 0-0 0-0 0-0 0-0 0-0 0-0 0-	TD   0   0   0   0   0   0   0   0   0	Nov 2 Nov 9 Nov 16 Nov 30 MIA. (FL) WVU TC CAREER CAREER #54 - Hu 2022 Date Sept 3 Sept 9 Sept 17 Sept 24 Sept 30 Oct 8 Oct 15 Oct 22 Nov 5 Nov 12 Nov 18 Nov 25 TOTAL  2023 Date Sept 9 Sept 16 Sept 23 Sept 30 Oct 14 Oct 21 Oct 28 Nov 4 Nov 11 Nov 18 Nov 24	at SDSU WSU at HAW TOTAL (12 gms) (29 gms)  INTER Haemak  Opponent MAINE BSU UTEP at LSU at UNLV WYO at LSU at LSU at AFA SDSU at CSU  Opponent at TAMU TTU NMSU at UMASS at WYO SJSU HAW at NEV UNLV at BSU	0 0 0 0 0 0 0 0 0 0 0 0 0 0 0 0 0 0 0	0.5-1 0.5-1 0.0-0 0.0-0 0.0-0 0.0-0 0.0-0 0.0-0 0.0-0 0.0-0 0.0-0 0.0-0 0.0-0	0.0-0 0.0-0	Not P  O	0-0 0-0 0-0 0-0 0-0 0-0 0-0 0-0 0-0 0-0	0 0 0 0 0 0 0 0 0 0 0 0 0 0	0-0 0-0 0-0 0-0 NT-yds 0-0 0-0 0-0 0-0 0-0 0-0 0-0 0-0	0 0 0 0 0 0 0 0 0 0 0 0 0 0
Oct 28 Nov 4 Nov 11 Nov 18 Nov 24 TOTAL  2024 Date Aug 24 Aug 31 Sept 14 Sept 21 Sept 21 Oct 19 Oct 26 Nov 9 Nov 16 Nov 30 TOTAL CAREER #24 - Ja 2023 Date Sept 2 Sept 9 Sept 16 Sept 23 Sept 30 Oct 14 Oct 21 Oct 28 Nov 8	at NEV UNLV at BSU at FS USU  Opponent MONT ST at ARIZ at AUB FS at NMSU AFA at USU at CSU WYO at SDSU WSU at HAW  Opponent at TAMU TTU NMSU at UMACS at WYO SISU HAW at NEV UNLV at BSU at FS	5 5 4 4 6 47 1 3 8 5 4 25 72 0 3 0 0 1 2 2 0 0 0 1 1 2 0 0 0 1 1 0 0 0 1 1 0 0 0 1 0 0 0 1 0 0 0 1 0 0 0 0 1 0 0 0 0 0 1 0	1.5-6 0.0-0 0.0-0 0.0-0 0.0-0 0.0-0 0.0-0 0.0-0 1.0-4 4.5-16  TFL-Vds 0.0-0	0.5-3 0.0-0 0.0-0 0.0-0 0.0-0 0.5-3  Sack-Ydy 0.0-0 0.0-0 1.0-5  2.0-9 2.5-12  Sack-Ydy 0.0-0	0 0 0 0 0 1 1 5 FF 0 0 0 0 0 0 0 0 0 0 0 0 0 0 0 0 0	0-0 0-0 0-0 0-0 0-0 0-0 0-0 0-0 0-0 1-0 1	0 1 1 1 0 0 1 4 4 SEPBU 0 0 0 0 0 0 0 0 0 0 0 0 0 0 0 0 0 0 0	0-0 0-0 0-0 0-0 0-0 0-0 0-0 0-0 0-0 0-0	0 0 0 0 0 TD 0 0 0 0 0 0 0 0 0 0 0 0 0 0	Oct 26 Nov 2 Nov 9 Nov 16 Nov 30 TOTAL  #41 - Tal 2020 (M Date Sept 10 Sept 19 Sept 26 Oct 10 Oct 17 Oct 24 Nov 6 Nov 14 Dec 5 Dec 12 Dec 19 TOTAL  2021 (M Date Sept 4 Sept 11 Sept 18 Sept 25 Sept 30 Oct 16 Oct 23 Oct 30 Nov 6 Nov 13 Nov 20 Nov 27	at CSU WYO at SDSU WSU at HAW  ik Austin Ca iami) Opponent AUB at L'VILLE FSU at CLEMSC PITT UVA at NC STAT at VA TECH at DUKE UNC GA TECH  vs. BAMA APP ST MICH ST CCSU UVA at UNC NC STATE at PITT GA TECH VS. BAMA CAPP ST MICH ST CCSU UVA AT UNC NC STATE AT PITT GA TECH VTU	TKL  0 2 0N 0 1 0 E 0 1 3 0 1 7 TKL	TFL-Yds  0.0-0	Sack-Yds 0.0-0	FF 0 0 0 0 1 Not 0 0 0 0 0 0 0 0 0 0 0 0 0 0 0 0 0 0 0	FR-Yds 0-0 0-0 0-0 0-0 0-0 0-0 0-0 0-0 0-0 0-	PBU 0 0 0 0 0 0 0 0 0 0 0 0 0 0 0 0 0 0 0	INT-yds 0-0 0-0 0-0 0-0 0-0 0-0 0-0 0-0 0-0 0-	TD   0   0   0   0   0   0   0   0   0	Nov 2 Nov 9 Nov 16 Nov 30 MIA. (FL) WVU TC CAREER CAREER #54 - Hu 2022 Date Sept 3 Sept 9 Sept 17 Sept 24 Sept 30 Oct 8 Nov 12 Nov 18 Nov 25 TOTAL  2023 Date Sept 2 Sept 9 Sept 16 Sept 23 Oct 14 Oct 21 Oct 28 Nov 14 Nov 11 Nov 18	at SDSU WSU at HAW TOTAL (12 gms) (29 gms)  INTER Haemak  Opponent MAINE BSU UTTEP at LSU at UNLV WYO AT NMSU FS at USU at AFA SDSU TTU NMSU at CSU  Opponent atTAMU TTU NMSU at UMANS	0 0 0 0 0 0 TKL 0 0 0 0 0 0 0 0 0 0 0 0 0 0 0 0 0 0 0	0.5-1 0.5-1 0.0-0 0.0-0 0.0-0 0.0-0 0.0-0 0.0-0 0.0-0 0.0-0 0.0-0 0.0-0 0.0-0	0.0-0 0.0-0	Not P	0-0 0-0 0-0 0-0 0-0 0-0 0-0 0-0 0-0 0-0	0 0 0 0 0 0 0 0 0 0 0 0	0-0 0-0 0-0 0-0 0-0 0-0 0-0 0-0 0-0 0-0	0 0 0 0 0 0 0 0 0 0 0 0
Oct 28 Nov 4 Nov 11 Nov 18 Nov 24 TOTAL  2024 Date Aug 24 Aug 31 Sept 14 Sept 21 Sept 28 Nov 9 Nov 16 Nov 30 TOTAL CAREER  #24 - Ja 2023 Date Sept 23 Sept 30 Oct 14 Oct 21 Oct 28 Nov 4 Nov 11 Nov 18 Nov 24	at NEV UNLV at BSU at FS USU  Opponent MONT ST at ARIZ at AUB FS at NMSU AFA at USU at CSU WYO at SDSU WSU at HAW  Opponent at TAMU TTU NMSU at UMACS at WYO SISU HAW at NEV UNLV at BSU at FS	5 5 4 4 6 6 47 TKL 4 1 3 8 5 5 4 4 5 5 72 TKL 0 3 0 0 1 2 2 0 0 0 0 1 0 0 0 1 0 0 0 1 0 0 0 1 0 0 0 1 0 0 0 0 1 0 0 0 0 1 0 0 0 0 1 0	1.5-6 0.0-0 0.0-0 0.0-0 0.0-0 0.0-0 0.0-0 0.0-0 1.0-4 0.0-0 1.5-6  2.5-10  TFL-Yds 0.0-0	0.5-3 0.0-0 0.0-0 0.0-0 0.0-0 0.5-3  Sack-Yds 0.0-0 1.0-5  2.0-9 2.5-12  Sack-Yds 0.0-0	0 0 0 0 0 0 0 0 0 0 0 0 0 0 0 0 0 0 0	0-0 0-0 0-0 0-0 0-0 0-0 0-0 0-0 0-0 1-0 1	0 1 1 1 0 1 4 4 4 4 4 4 4 4 4 4 4 4 4 4	0-0 0-0 0-0 0-0 0-0 0-0 0-0 0-0 0-0 0-0	0 0 0 0 0 0 0 0 0 0 0 0 0 0 0 0 0 0 0	Oct 26 Nov 2 Nov 9 Nov 16 Nov 30 TOTAL  #41 - Tal 2020 (M Date Sept 10 Sept 19 Sept 26 Oct 10 Oct 17 Oct 24 Nov 6 Nov 14 Dec 5 Dec 12 Dec 19 TOTAL  2021 (M Date Sept 4 Sept 11 Sept 18 Sept 25 Sept 30 Oct 16 Oct 23 Oct 30 Nov 6 Nov 13 Nov 20 Nov 27	at CSU WYO at SDSU WSU at HAW  ik Austin Ca iami) Opponent AUB at L'VILLE FSU at CLEMSC PITT UVA at NC STAT at VA TECH at DUKE UNC GA TECH  vs. BAMA APP ST MICH ST CCSU UVA at UNC NC STATE at PITT GA TECH VS. BAMA CAPP ST MICH ST CCSU UVA AT UNC NC STATE AT PITT GA TECH VTU	TKL  0 2 0N 0 1 0 E 0 1 3 0 1 7 TKL	TFL-Yds  0.0-0	Sack-Yds 0.0-0	FF 0 0 0 0 1 Not 0 0 0 0 0 0 0 0 0 0 0 0 0 0 0 0 0 0 0	FR-Yds 0-0 0-0 0-0 0-0 0-0 0-0 0-0 0-0 0-0 0-	PBU 0 0 0 0 0 0 0 0 0 0 0 0 0 0 0 0 0 0 0	INT-yds 0-0 0-0 0-0 0-0 0-0 0-0 0-0 0-0 0-0 0-	TD   0   0   0   0   0   0   0   0   0	Nov 2 Nov 9 Nov 16 Nov 30 MIA. (FL) WVU TC CAREER CAREER #54 - Hu 2022 Date Sept 3 Sept 9 Sept 17 Sept 24 Sept 30 Oct 8 Oct 15 Oct 22 Nov 5 Nov 12 Nov 18 Nov 25 TOTAL  2023 Date Sept 9 Sept 16 Sept 23 Sept 30 Oct 14 Oct 21 Oct 28 Nov 4 Nov 11 Nov 18 Nov 24	at SDSU WSU at HAW TOTAL (12 gms) (29 gms)  INTER Haemak  Opponent MAINE BSU UTTEP at LSU at UNLV WYO AT NMSU FS at USU at AFA SDSU TTU NMSU at CSU  Opponent atTAMU TTU NMSU at UMANS	0 0 0 0 0 0 0 0 0 0 0 0 0 0 0 0 0 0 0	0.5-1 0.5-1 0.0-0 0.0-0 0.0-0 0.0-0 0.0-0 0.0-0 0.0-0 0.0-0 0.0-0 0.0-0 0.0-0	0.0-0 0.0-0	Not P  O	0-0 0-0 0-0 0-0 0-0 0-0 0-0 0-0 0-0 0-0	0 0 0 0 0 0 0 0 0 0 0 0 0 0	0-0 0-0 0-0 0-0 NT-yds 0-0 0-0 0-0 0-0 0-0 0-0 0-0 0-0	0 0 0 0 0 0 0 0 0 0 0 0 0 0







Nov 9

TOTAL

CARFFR

Nov 16 WSU

Nov 30 at HAW

2

at SDSU

#35 K-P ( 2023	Charles Steir	kamp	1									
Date	Opponent	FGM	FGA	LG					YDS	AVG	ТВ	01
Sept 2	at TAMU	^	0	_	Did 0		Play	2	122	C1 0		^
Sept 9 Sept 16	TTU NMSU	0	0	-		0 Not	0 Play	2	122	61.0	1	0
Sept 23	at UMASS						Play					
Sept 30	at WYO	0	0	_	0	0	0	0	0		0	0
Oct 14	SJSU				Did	Not	Play					
Oct 21	HAW				Did	Not	Play					
Oct 28	at NEV	0	0	-	0	0	0	0	0		0	0
Nov 4	UNLV						Play					
Nov 11 Nov 18	at BSU at FS						Play Play					
Nov 24	USU				Diu	IVUL	riay					
TOTAL	030	0	0	-	0	0	0	2	122	61.0	1	0
2024 Date	Opponent	FGM	FGΔ	ıG	XPM :	ΚΡΔ	PTS	ко	VDS	AVG	ТВ	OF
Aug 24	MONT ST	0	0	0	0	0	0	6		61.5	3	0
Aug 31	at ARIZ	0	0	0	0	0	0	6	366		1	0
Sept 14	at AUB	0	0	0	0	0	0	5	234	46.8	0	0
Sept 21	FS	0	0	0	0	0	0	4	235	58.8	3	0
Sept 28	at NMSU AFA	0	0	0	0	0	0	9	555	61.7	3	0
Oct 12 Oct 19	at USU											
Oct 26	at CSU											
Nov 2	WYO											
Nov 9	at SDSU											
Nov 16	WSU											
Nov 30	at HAW	^	•		c	٨	^	20	1750	E0 ¢	10	•
TOTAL CAREER		0	0		0	0	0		1759 1881		10 10	
CANCER		U	J	•	J	U	U	34	1001	20.0	10	U

8 11 45 22 23 46 9 587 0.0 8 0

28 39 47 65 67 149 61 3624 59.4 28 0

Nov 12 at AFA

Nov 18 SDSU

Nov 25

TOTAL

at CSU

6 270 45.0 55 0 0

276 39.4 51 0 0 4 1 3

439

81 3578

48.8 58

0 2

44.2 63 1 6 34 23 23

# #3 Montana St. (7-0, 3-0 BSC) New Mexico St. (1-5, 0-3 CUSA)

Aug 24 New Mexico	W 35-31
Aug 31 at Utah Tech	W 31-7
Sept 7 Maine	W 41-24
Sept 21 Mercyhurst	W 52-13
Sept 28 *at Idaho State	W 37-17
Oct 5 *Northern Colorado	W 55-17
Oct 12 *Idaho	W 38-7
Oct 19 *at Portland State	
Nov 2 *at Eastern Washington	
Nov 9 *Sacramento State	
Nov 16 *at UC Davis	
Nov 22 *Montana	

Aug 31 SE Missouri State	W 23-16
Sept 7 *Liberty	L 24-30
Sept 14 at Fresno State	L 0-48
Sept 21 *at Sam Houston State	L 11-31
Sept 28 New Mexico	L 40-50
Oct 9 *at Jacksonville State	L 13-54
Oct 15 *Louisiana Tech	
Oct 29 *at FIU	
Nov 9 *Western Kentucky	
Nov 16 at Texas A&M	
Nov 23 *at Middle Tennessee State	
Nov 30 *UTEP	

# **Wyoming (1-5, 1-1 MW)**

Aug 31 at Arizona State	L 7-48
Sept 7 Idaho	L 13-17
Sept 14 BYU	L 14-34
Sept 21 at North Texas	L 17-44
Sept 28 *at Air Force	W 31-19
Oct 12 *San Diego State	L 24-27
Oct 19 *at San Jose State	
Oct 26 *Utah State	
Nov 2 *at New Mexico	
Nov 15 *at Colorado State	
Nov 23 *Boise State	
Nov 30 at Washington State	
	Sept 7       Idaho

# Arizona (3-3, 1-2 Big XII)

Aug 31 New Mexico	W 61-39
Sept 7 Northern Arizona	a W 22-10
Sept 13 at No. 14 Kansas	State L 7-31
Sept 28 *at No. 10 Utah	W 23-10
Oct 5 *Texas Tech	L 22-28
Oct 12 *at No. 14 BYU	L 19-41
Oct 19 *Colorado	
Oct 26 *West Virginia	
Nov 2 *at UCF	
Nov 15 *Houston	
Nov 23 *at TCU	
Nov. 30 *Arizona State	

# Air Force (1-5, 0-3 MW)

Aug 31 Merrimack	W 21-6
Sept 7 *San Jose State	L 7-17
Sept 14 at Baylor	L 3-31
Sept 28 *at Wyoming	L 19-31
Oct 5 Navy	L 7-34
Oct 12 *at New Mexico	L 37-52
Oct 19 *Colorado State	
Nov 2 at Army	
Nov 9 *Fresno State	
Nov 16 Oregon State	
Nov 23 *at Nevada	
Nov 30 *at San Diego State	

# San Diego State (3-3, 2-0 MW)

Aug 31 Texas A&M-Commerce	W 45-14
Sept 7 Oregon State	L 0-21
Sept 14 at California	L 10-31
Sept 28 at Central Michigan	L 21-22
Oct 5 *Hawai'i	W 27-24
Oct 12 *at Wyoming	W 27-24
Oct 26 Washington State	
Nov 1 *at Boise State	
Nov 8 *New Mexico	
Nov 16 *at UNLV	
Nov 23 *at Utah State	
Nov 30 *Air Force	

# **Auburn (2-4, 0-3 SEC)**

Aug 31 Alabama A&M W 73-3
Sept 7 CaliforniaL 14-21
Sept 14 New Mexico W 45-19
Sept 21 *ArkansasL 14-24
Sept 28 *No. 21 OklahomaL 21-27
Oct 5 *at No. 5 GeorgiaL 13-31
Oct 19 *at Missouri
Oct 26 *at Kentucky
Nov 2 *Vanderbilt
Nov 16 ULM
Nov 23 *Texas A&M
Nov 30 *at Alabama

# **Utah State (1-5, 0-2 MW)**

Aug 31 Robert Morris	W 36-14
Sept 7 at No. 13 USC	L 0-48
Sept 14 No. 12 Utah	L 21-38
Sept 21 at Temple	L 29-45
Oct 5 *at No. 21 Boise State	L 30-62
Oct 11 *UNLV	L 34-50
Oct 19 *New Mexico	
Oct 26 *at Wyoming	
Nov 9 at Washington State	
Nov 16 *Hawai'i	
Nov 23 *San Diego State	
Nov 29 *at Colorado State	

# Washington State (5-1, 0-0 Pac 12)

Aug 31 Portland State	W 70-30
Sept 7 Texas Tech	W 37-16
Sept 14 vs. Washington	W 24-19
Sept 20 San Jose State	W (2OT) 54-52
Sept 28 at No. 25 Boise State	L 24-45
Oct 12 at Fresno State	W 25-17
Oct 19 Hawai'i	
Oct 26 at San Diego State	
Nov 9 Utah State	
Nov 16 at New Mexico	
Nov 23 *at Oregon State	
Nov 30 Wyoming	

# Fresno State (3-3, 1-1 MW)

Aug 31 at No. 9 Michigan	L 10-30
Sept 7 Sacramento State	W 46-30
Sept 14 New Mexico State	W 48-0
Sept 21 *at New Mexico	W 38-21
Sept 28 *at No. 23 UNLV	L 14-59
Oct 12 Washington State	L 17-25
Oct 18 *at Nevada	
Oct 26 *San Jose State	
Nov 2 *Hawai'i	
Nov 9 *at Air Force	
Nov 23 *Colorado State	
Nov 30 at UCLA	

# Colorado State (3-3, 1-0 MW)

Aug 31 at No. 4 Texas	L 0-52
Sept 7 Northern Colorado	W 38-17
Sept 14 Colorado	L 9-28
Sept 21 UTEP	W 27-17
Oct 5 at Oregon State	L (2OT) 31-39
Oct 12 *San Jose State	W 31-24
Oct 19 *at Air Force	
Oct 26 *New Mexico	
Nov 2 *at Nevada	
Nov 15 *Wyoming	
Nov 23 *at Fresno State	
Nov 29 *Utah State	

## Hawai'i (2-4, 0-2 MW)

Aug 24 Delaware State	W 35-14
Aug 31 UCLA	L 13-16
Sept 14 at Sam Houston State	L 13-31
Sept 21 Northern Iowa	W 36-7
Oct 5 *at San Diego State	L 24-27
Oct 12 *No. 17 Boise State	L 7-28
Oct 19 at Washington State	
Oct 26 *Nevada	
Nov 2 *at Fresno State	
Nov 9 *UNLV	
Nov 16 *at Utah State	
Nov 30 *New Mexico	

# Winningest Active FBS Head Coaches - Wins

Pl.	Coach	Current School	Wins
1.	Mack Brown	North Carolina	279
2.	Kirk Ferentz	lowa	200
3.	Dabo Swinney	Clemson	175
4.	Brian Kelly	LSU	171
5.	Mike Gundy	Oklahoma State	169
6.	Kyle Whittingham	Utah	166
7.	Bronco Mendenhall	New Mexico	137
8	Troy Calhoun	Air Force	131
9.	Rich Rodriguez	Jacksonville State	130
10.	Bret Bielema	Illinois	120
As c	of 10/13/24		

# Winningest All-Time MW Head Coaches - Wins

#### (minimum one full season)

	(IIIIIIIIIIIIIIIIIIIIIIIIIIIIIIIIIIIII										
<u>Pl.</u>	Coach	Current School V	Vins								
1.	Rocky Long	UNM, SDSU 1999-08, 11-19	91								
2.	Troy Calhoun	Air Force 2007-	77								
3.	Gary Patterson	TCU 2005-11	48								
4.	Bryan Harsin	Boise State 2014-20	45								
5.	<b>Bronco Mendenhall</b>	BYU, UNM 2005-10, 24-	40								
6.	Sonny Lubick	Colorado State 1999-07	37								
	Craig Bohl	Wyoming 2014-23	37								
8.	Kyle Whittingham	Utah 2005-10	35								
9.	Jay Norvell	NEV, CSU 2017-21, 22-	30								
	Matt Wells	Utah State 2013-18	30								
ita	lics denote active										

# All-Time Winningest MW Head Coaches - MW Win %

#### (minimum one full season)

Pl.Coach	Team(s)	Tenure 1	MW W-L	.PCT
1. Urban Meyer	Utah	2003-04	13-1	.929
2. Gary Patterson	TCU	2005-11	48-7	.873
3. Bryan Harsin	Boise State	2014-20	45-8	.849
4. Chris Petersen	Boise State	2011-13	19-4	.826
5. Bronco Mendenhall	BYU, UNM	2005-10, 24	- 40-10	.800
6. Andy Avalos	Boise State	2021-23	17-5	.773
7. Kyle Whittingham	Utah	2005-10	35-13	.729
8 Jeff Tedford	Fresno State	2017-19, 22	- 27-13	.675
9. Kalen DeBoer	Fresno State	2020-21	9-5	.643
LaVell Edwards	BYU	1999-00	9-5	.643
italics denote active				



# Bronco Mendenhall Head Coach Oregon State, 1987 American Fork, Utah Pronco Mendenhall

Bronco Mendenhall, a 17-year veteran head coach who has twice turned around struggling programs, joined the Lobo Family on Dec. 6, 2023 when he was named the 33rd head football coach at The

University of New Mexico. The announcement was made by Vice President/Director of Athletics Eddie Nuñez. Mendenhall is no stranger to Albuquerque or The University of New Mexico, having served as defensive coordinator and associate head coach for the Lobos under Rocky Long from 1998-2002.

Mendenhall, 57, served as the head coach at former Mountain West rival BYU for 11 years and at Virginia for six, both times inheriting programs that were coming off a string of losing seasons and turning both into consistent winners.

After leaving UNM in 2002, Mendenhall spent two seasons as the defensive coordinator for BYU under Gary Crowton before being elevated to the head coaching position in 2005. In his first season at the helm of the Cougars, Mendenhall led BYU to a 6-6 record, returning BYU to a bowl game for the first time since 2001, losing 35-28 in the Las Vegas Bowl to California.

Mendenhall enamored himself to the Cougar fan base in that first season by returning the traditional "Y" to the team's helmets and more traditional uniforms. That opening season with BYU in 2005 would be his only non-winning season, as the Cougars reeled off double-digit wins four consecutive years from 2006-09, winning a pair of Mountain West titles as BYU would play in bowl games in all 11 of his seasons in Provo.

In 2006 and 2007, BYU went 11-2 each season and a perfect 8-0 in the Mountain West, finishing the 2006 season ranked No. 15 in the final AP Poll and No. 16 in the final Coaches Poll. In 2007, BYU finished 14th in both polls. The 2006 squad won its final 10 games including a 33-31 win over rival Utah to end a four-year winning streak for the Utes, a game in which BYU threw an 11-yard touchdown pass with no time left. Mendenhall was named Mountain West Coach of the Year as well as the Region 5 Coach of the Year by the AFCA.

In 2007, BYU again finished the season off with 10 consecutive wins, and by the time of season's end, it was the nation's longest winning streak. The Cougars again won the Las Vegas Bowl and this time they were able to exact some revenge with a 17-16 win over UCLA after the Bruins won the regular season matchup 27-17. The BYU defense finished 10th nationally, and overall BYU allowed 16 or fewer points in eight of the team's 13 games.

The 2008 Cougars again won double-digit games, going 10-3, and Mendenhall became the first Cougar coach to ever go unbeaten at home over three consecutive seasons. BYU opened the season 6-0 to run its winning streak to 16 straight, moving as high as No. 7 in the polls after a 21-3 win over New Mexico in Provo. BYU again played in the Las Vegas Bowl, and three Cougars earned Academic All-America honors, a program first.

The following season in 2009, BYU went 11-2, going 7-1 in the Mountain West and 3-1 against nationally-ranked foes. Included in that was a season-opening 14-13 neutral site win over No. 3 Oklahoma State in Arlington, Texas. Once again the Cougars excelled on the field and in the classroom. Two more Cougars earned Academic All-America honors while quarterback Max Hall threw for 3,560 yards. Running back Harvey Unga rushed for 1,087 yards and tight end Dennis Pitta earned All-America honors as he broke the NCAA record for most career receiving yards by a tight end.

In 2010, Mendenhall took over as defensive coordinator after a 2-5 start and BYU won five of its final six games. That season culminated in a 52-24 thrashing of UTEP in the Gildan New Mexico Bowl, making Mendenhall a perfect 4-0 inside University Stadium.

Mendenhall led the Cougars into the uncharted territory of football independence from 2011-15, starting with another double-digit win season in 2011 as BYU went 10-3, winning a third-straight bowl game. The Cougars finished 22nd nationally in points allowed per game at 20.4, and BYU won nine of its last 10 including a come-from-behind win over Tulsa 27-24 in the Armed Forces Bowl. The Cougars finished the season ranked No. 25 in the Coaches Poll, giving BYU five seasons under Mendenhall in the final rankings.

The Cougars reeled off three straight 8-5 seasons under challenging schedules that saw BYU face off, and beat, the likes of No. 15 Texas (40-21 and 41-7), Boise State (37-20), Georgia Tech (38-20 and 41-17), Cal (42-35) and Washington State (30-6). BYU made it 10 straight seasons of bowl games as BYU earned bids to the Poinsettia Bowl in 2012, beating former conference foe San Diego State 23-6. BYU also faced off with Washington in the 2013 Fight Hunger Bowl and with Memphis in the 2014 Miami Beach Bowl.

In 2015, his final season with the Cougars, Mendenhall led BYU to a 9-3 record that included wins over No. 20 Boise State 35-24 and a season-opening win at Nebraska 33-28. The Cougars also won seven of their final eight games to finish off the regular season before facing Utah in the Royal Purple Las Vegas Bowl.

After stepping down from BYU, Mendenhall took over the Virginia Cavaliers, who were suffering through four straight losing seasons. It took Mendenhall two seasons to get the Cavs back to a bowl game for the first time in six years as his 2017 team went 6-6 in the regular season, earning an invitation to the Military Bowl Presented by Northrop Grumman. He also continued to win games against ranked opponents, beating Boise State 42-23 in Boise, and he continued to win rivalry games, defeating North Carolina in "The South's Oldest Rivalry" for the first time in eight years.



His next two seasons saw Virginia go 8-5 in 2018 and 9-5 in 2019. The 2018 squad again won the "South's Oldest Rivalry" and Virginia picked up another ranked win, beating No. 16 Miami 16-13. Virginia was invited to the Belk Bowl, where Mendenhall's Cavs shut out South Carolina of the SFC 28-0.

In 2019, Virginia went 9-3 and won the ACC's Coastal Division with a 6-2 mark, playing Clemson for the ACC title. The Cavs went unbeaten at home and defeated Virginia Tech for the first time in 15 years, earning a New Year's Six Bowl appearance against Florida in the Capital One Orange Bowl. The Cavs finished the year ranked No. 25 in the final Coaches Poll, and defense was again a calling card as the Cavs had three players record double-digit TFLs.

Mendenhall navigated Virginia to a 5-5 mark over the abbreviated 2020 COVID season, passing up a bowl opportunity. The squad did pick up another ranked win with Virginia winning 44-41 over No. 13 North Carolina. In 2021, the Cavs went 6-6, finishing third nationally in total offense and 24th in scoring offense before Mendenhall stepped away from coaching. It marked the 16th time in 17

OVERALL

seasons as a head coach that his team was bowl eligible.

The Alpine, Utah native got his start in the coaching world at Oregon State as a graduate assistant after finishing a two-year playing career there as a defensive back in 1986 and 1987. His two years with Oregon State saw Mendenhall assist with the defensive line. He moved to the junior college ranks with the highly successful Snow College program, serving as the defensive coordinator and defensive backs coach in 1991 and 1992. He then spent two years at Northern Arizona (one as co-defensive coordinator) before returning to Oregon State in 1995 as a defensive line coach. In 1996, he served as the Beavers' defensive coordinator and defensive backs coach.

After a season at Louisiana Tech in 1997, he came to Albuquerque to serve as Rocky Long's first defensive coordinator, coaching five seasons from 1998-2002. UNM's defense excelled under Mendenhall, earning a quick reputation as a hardnosed, hard-hitting unit led by safety Brian Urlacher, whom Mendenhall served as position coach for two seasons.

In his first seasons as defensive coordina-

tor, the Lobos had six players earn first team All-Mountain West honors and Brandon Ratcliff was co- Mountain West Freshman of the Year. Under Mendenhall, Urlacher was twice an All-America and Nick Speegle earned Freshman All-America honors as well.

Over his time with UNM, the Lobos improved from just three wins in 1998 to seven wins and an invitation to the Las Vegas Bowl in 2002. In the Lobos' 27-13 loss against UCLA in the Las Vegas Bowl, the Mendenhall-led defense held the Bruins to a season-low 167 yards.

Under Mendenhall, the Lobos led the Mountain West in rushing defense for three straight seasons. In 2001, New Mexico gave up just 87.4 yards per game over the season. In his final season in Albuquerque, Mendenhall led the Lobos to a top ranking against league opponents in total defense, allowing just 316.4 yards per game. The Lobos also led the MWC in sacks in the 2000 and 2002 seasons, totaling 46 and 38, respectively.

Mendenhall and his wife, Holly, have three sons, Raeder, Breaker and Cutter.

OVERALL

# **Bronco Mendenhall vs. All Opponents Collegiate Coaching Record**

NFIITRΔI

Abliene Christian		OVERALL	HOIVIE	ROAD	NEUTRAL		OVERALL	HOIVIE	. KOAD	NEUTRAL
Air Force 6 1 4 0 0 2 1 0 0 0 North Carolina 4 2 2 1 0 0 0 Arizona 1 3 1 0 0 0 2 0 1 0 0 North Carolina 5tate 0 1 0 0 0 0 1 0 0 0 0 0 0 0 0 0 0 0 0	<u>Team</u>	W L	W L	W L	W L	<u>Team</u>	W L	W L	W L	W L
Arizona Auburn O 1	Abilene Christian	1 0	1 0	0 0	0 0	New Mexico	6 0	3 0	3 0	0 0
Auburn	Air Force	6 1	4 0	2 1	0 0	New Mexico State	3 1	1 1	2 0	0 0
Boise State	Arizona	1 3	1 0	0 2	0 1	North Carolina	4 2	2 1	2 1	0 0
Boston College	Auburn	0 1	0 0	0 1	0 0	North Carolina State	0 1	0 0	0 1	0 0
BYU	Boise State	3 2	2 0	1 2	0 0	Northern Iowa	1 0	1 0	0 0	0 0
California 1 1 1 0 0 0 1 0 0 0 0 0 0 0 0 0 0 0 0	Boston College	1 3	1 2	0 1	0 0	Notre Dame	0 5	0 1	0 4	0 0
Central Michigan	BYU	0 1	0 0	0 1	0 0	Ohio	1 0	1 0	0 0	0 0
Cincinnati  1 0 1 0 0 0 0 1 0 0 0 0 0 0 0 0 0 0 0	California	1 1	0 0	1 0	0 1	Oklahoma	1 0	0 0	0 0	1 0
Clemson	Central Michigan	1 0	1 0	0 0	0 0	Old Dominion	1 0	1 0	0 0	0 0
Clemson	Cincinnati	1 0	1 0	0 0	0 0	Oregon	1 1	0 0	0 1	1 0
Connecticut	Clemson	0 2	0 0	0 1	0 1	Oregon State	2 1	0 1	1 0	1 0
Duke	Colorado State	6 0	3 0	3 0	0 0	Pittsburgh	1 4	0 2	1 2	0 0
East Carolina	Connecticut	3 1	2 0	1 1	0 0	Richmond	1 1	1 1	0 0	0 0
Eastern   Illinois	Duke	6 0	4 0	2 0	0 0	San Diego State	6 1	3 0	3 1	0 0
Eastern Washington	East Carolina	1 0	1 0	0 0	0 0	San Jose State	2 1	1 0	1 1	0 0
Florida	Eastern Illinois	1 0	1 0	0 0	0 0	Savannah State	1 0	1 0	0 0	0 0
Florida State	Eastern Washington	1 0	1 0	0 0	0 0	South Carolina	1 0	0 0	0 0	1 0
Fresno State 1 1 1 1 1 0 0 0 Tulane 1 0 0 0 0 1 0 0 0 0 0 0 0 0 0 0 0 0 0		0 1	0 0	0 0	0 1	TCU	2 5	1 2	1 2	0 1
Georgia Tech	Florida State	1 2	1 1	0 1	0 0	Texas	2 1	1 0	1 1	0 0
Hawai'i 2 0 1 0 1 0 0 0 UCF 1 1 1 1 0 0 1 0 0 0 UGF 1 1 1 1 0 0 0 1 0 0 0 UGA 2 1 1 0 UGA 2 2 2 1 0 0 0 0 0 UGA 2 1 1 0 UGA 2 2 2 1 0 0 0 2 1 1 0 UGA 2 2 2 1 0 0 0 0 0 UGA 3 0 0 1 UGA 3 0 0 0 UGA 3 0 0 1 UGA 3 0 0 0 0 UGA 3 0 0 0 0 0 UGA 3 0 0 0 0 UGA 3 0 0 0 0 0 UGA 3 0 0 0 0 UGA 3 0 0 0	Fresno State	1 1	1 1	0 0	0 0	Tulane	1 0	0 0	1 0	0 0
Houston	Georgia Tech	5 2	4 0	1 2	0 0	Tulsa	2 1	1 0	0 1	1 0
Idaho	Hawai'i	2 0	1 0	1 0	0 0	UCF	1 1	1 0	0 1	0 0
Idaho State	Houston	2 0	1 0	1 0	0 0	UCLA	2 2	1 0	0 2	1 0
Illinois	Idaho	2 0	2 0	0 0	0 0	UNLV	7 0	4 0	3 0	0 0
Indiana	Idaho State	2 0	2 0	0 0	0 0	Utah	3 7	2 3	1 3	0 1
Indiana	Illinois	1 0	1 0	0 0	0 0	Utah State	7 2	4 1	3 1	0 0
Liberty         2         0         2         0         0         0         0         Virginia         1         1         1         0         0         1         0         0           Lousiville         3         3         2         1         1         2         0         0         0         Virginia         1         1         1         0 <td< td=""><td>Indiana</td><td>0 2</td><td>0 1</td><td>0 1</td><td>0 0</td><td>UTEP</td><td>1 0</td><td>0 0</td><td>0 0</td><td></td></td<>	Indiana	0 2	0 1	0 1	0 0	UTEP	1 0	0 0	0 0	
Lousiville         3         3         2         1         1         2         0         0         Virginia Tech         1         5         1         2         0         3         0         0           Memphis         0         1         0         0         0         0         1         0	Liberty	2 0	2 0	0 0		Virginia	1 1	1 0	0 1	
Memphis         0         1         0         0         0         0         1         Wagner         1         0 <t< td=""><td>,</td><td>3 3</td><td>2 1</td><td>1 2</td><td></td><td></td><td>1 5</td><td>1 2</td><td>0 3</td><td>0 0</td></t<>	,	3 3	2 1	1 2			1 5	1 2	0 3	0 0
Miami         2         4         1         1         3         0         0         Wake Forest         0         3         0         1         0         2         0         0           Michigan         0         1         0         0         1         0         0         1         0         0         1         0         0         1         0         0         1         0	Memphis	0 1	0 0	0 0			1 0	1 0	0 0	0 0
Middle Tennessee State         2         0         1         0         1         0         0         0         Washington State         1         0         1         0		2 4	1 1	1 3	0 0		0 3	0 1	0 2	0 0
Middle Tennessee State         2         0         1         0         1         0         0         0         Washington State         1         0         1         0	Michigan	0 1	0 0	0 1	0 0	Washington	2 1	1 0	1 0	0 1
Mississippi         1         0         0         0         1         0 <th< td=""><td></td><td>2 0</td><td>1 0</td><td>1 0</td><td></td><td>ı</td><td>1 0</td><td>1 0</td><td>0 0</td><td>0 0</td></th<>		2 0	1 0	1 0		ı	1 0	1 0	0 0	0 0
Missouri         0         1         0         0         1         0         0         William & Mary         3         0         3         0         0         0         0         0           Montana State         0         1         0         1         0		1 0	0 0	1 0			1 0	1 0	0 0	
Montana State         0         1         0         1         0         0         0         Wisconsin         0         1         0         0         1         0         0           Navy         0         1         0         0         0         1         Wyoming         6         0         3         0         3         0         0         0           Nebraska         1         0         0         1         0         0         0         TOTAL         135         82         83         25         45         48         7         9		0 1	0 0	0 1	0 0	William & Marv	3 0	3 0	0 0	0 0
Navy         0         1         0         0         0         0         1         Wyoming         6         0         3         0         3         0         0           Nebraska         1         0         0         1         0         0         TOTAL         135         82         83         25         45         48         7         9				-						
Nebraska 1 0 0 0 1 0 0 0 TOTAL 135 82 83 25 45 48 7 9			-				6 0			
	,				-					
	Nevada	1 2	0 2	1 0	0 0					



# **Bronco Mendenhall's All-Time Record When...**

RECORD WHEN	'05	'06	'07	'08	'09	'10	'11	'12	'13	'14	'15	'16	'17	'18	'19	'20	'21	'24	OVERALL
Leading after 1st quarter																			
Trailing after 1st quarter																			
Tied after 1st quarter																			
Leading at halftime																			
Trailing at halftime																			
Tied at halftime																			
Leading after 3rd quarter																			
Trailing after 3rd quarter																			
Tied after 3rd quarter																			
SCHEDULE BREAKDOWN																			
Overall																			
August																			
September																			
October																			
November																			
December																			
CONFERENCE GAMES																			
Home																			
Road																			
Neutral																			
NON-CONFERENCE GAMES																			
Home																			
Road																			
Neutral																			
MISCELLANEOUS																			
Games Decided by a TD or less (8 pts)																			
Games Decided by a FG or less (3 pts)																			
Games Played on Grass																			
Games Played on Turf																			
Day Games (start before 5 pm)																			
Night Games (start 5 pm or later)																			
vs. Ranked																			
Overtime																			
(Single OT)																			
(Double OT)	0-0	0-1	0-0	0-0	0-0	0-0	0-0	0-0	0-0	0-1	0-0	0-0	0-0	0-0	0-0	0-0	0-0	0-0	0-2



## New Mexico Offensive Drives

Мо	Montana State								
Q.	Time	Starting YL	PI-Yds	QB	Time	Result			
1st	15:00	UNM 25	6-35	Dampier	1:42	Punt			
	8:02	UNM 5	7-67	Dampier	3:13	Field Goal			
	2:08	<b>UNM 32</b>	8-68	Dampier	3:23	Touchdown			
2nc	10:36	UNM 25	3-4	Dampier	1:16	Punt			
	4:37	UNM 25	9-75	Dampier	3:04	Touchdown			
	0:45	UNM 9	1-4	Dampier	0:45	Half			
3rd	8:11	UMM 25	7-57	Dampier	4:02	Missed FG			
4th	13:39	UNM 25	7-50	Dampier	4:06	Missed FG			
	6:15	MSU 42	3-5	Dampier	1:03	Punt			
	4:35	UNM 25	5-12	Dampier	2:36	Punt			
	0:10	UNM 25	1-(-6)	Dampier	0:10	Fumble			
Ariz	zona								
Q.	Time	Starting YL	PI-Yds	QB	Time	Result			
1st	15:00	UNM 25	5-19	Dampier	2:01	Punt			
				_ `.					

AII	ZUIIA					
Q.	Time	Starting YL	PI-Yds	QB	Time	Result
1st	15:00	UNM 25	5-19	Dampier	2:01	Punt
	11:45	UNM 25	8-75	Dampier	4:22 Tou	chdown
	5:06	UNM 25	8-75	Dampier	4:08 Tou	chdown
2nd	14:08	UNM 7	3-1	Dampier	0:52	Punt
	12:16	UNM 25	9-72	Dampier	2:59 Fi	eld Goal
	7:25	UNM 49	7-51	Dampier	2:34 Tou	chdown
	4:21	UNM 25	2-1	Dampier	0:59 Inte	rception
	0:30	UNM 25	1-1	Dampier	0:30	Half
3rd	13:40	UNM 25	3-18	Dampier	1:05 Inte	rception
	12:26	UNM 25	10-75	Dampier	4:24 Tou	chdown
	3:13	UNM 25	3-0	Dampier	1:13	Punt
	2:00	UA 42	3-(-6)	Dampier	1:53	Punt
4th	10:18	UNM 25	13-75	Dampier	5:34 Tou	chdown
	2:24	UNM 25	6-24	Dampier	2:24	Game

#### Auburn

Q.	Time	Starting YL	PI-Yds	QB	Time	Result
1st	15:00	UNM 25	9-60	Dampier	3:48	Field Goal
	7:45	UNM 25	10-75	Dampier	3:31 T	ouchdown
	1:12	UNM 25	2-11	Dampier	0:47 Ir	terception
2nd	13:34	UNM 25	11-71	Dampier	3:33	Field Goal
	8:35	UNM 8	7-72	Dampier	3:33	Missed FG
	1:26	UNM 20	3-(-1)	Dampier	0:36	Punt
3rd	9:58	UNM 25	9-50	Dampier	4:25 lr	terception
	4:44	<b>UNM 26</b>	12-74	Dampier	5:54 T	ouchdown
4th	12:08	UNM 25	3-8	Dampier	1:36	Punt
:	10:32	UA 32	4-2	Dampier	2:26	Down
	5:51	UNM 25	3-(-8)	Dampier	2:11	Punt

# Fresno State

Q.	Time	Starting YL	PI-Yds	QB	Time	Result
1st	14:08	UNM 26	3-13	Dampier	0:36	Fumble
	8:29	<b>UNM 24</b>	14-73	Dampier	6:09	Field Goal
2nd	11:11	UNM 25	4-16	Dampier	1:43	Punt
	5:03	UNM 25	6-27	Dampier	2:59	Interception
	1:18	UNM 7	11-93	Dampier	1:12	Touchdown
3rd	15:00	UNM 25	6-12	Dampier	2:24	Punt
	4:51	UNM 25	3-4	Dampier	0:47	Interception
	2:46	UNM 20	11-65	Dampier	5:34	Field Goal
4th	10:23	UNM 3	4-9	Dampier	1:16	Downs
	7:08	UNM 25	9-75	Dampier	3:23	Touchdown
	1:51	UNM 31	12-43	Dampier	1:51	Downs

vev	v iviexic	o State
Ω.	Time	Starting
~+	12.20	LININA 3

Q.	Time	Starting YL	PI-Yds	QB	Time	Result
1st	13:30	UNM 36	9-64	Dampier	3:48	Touchdowr
	9:25	UNM 25	7-24	Dampier	2:39	Punt
	1:06	UNM 40	3-0	Dampier	0:23	Punt
2nd	13:02	UNM 13	3-1	Dampier	1:47	Punt
	9:51	UNM 5	7-95	Dampier	3:07	Touchdown
	5:04	UNM 33	11-67	Dampier	4:42	Touchdowr
3rd	15:00	UNM 25	9-75	Dampier	3:01	Touchdown
	7:06	UNM 25	11-72	Dampier	5:39	Field Goa
4th	14:53	UNM 25	5-75	Dampier	2:40	Touchdowr
	11:30	UNM 10	5-17	Dampier	3:09	Punt
	6:08	UNM 49	3-51	Dampier	0:54	Touchdowr
	2:33	NMSU 46	3-46	Dampier	0:47	Touchdowr
	0:52	UNM 40	2-(-4)	Dampier	0:52	Game

#### Air Force

Q.	Time	Starting YL	PI-Yds	QB	Time	Result
1st	15:00	UNM 25	3-6	Dampier	0:43	Punt
	4:49	UNM 25	11-75	Dampier	4:39 T	ouchdown
2nd	7:36	<b>UNM 28</b>	6-72	Dampier	2:47 T	ouchdown
	2:46	UNM 25	11-75	Dampier	2:07 T	ouchdown
3rd	13:19	AFA 32	2-32	Maiava-Peters	0:01 T	ouchdown
	8:49	AFA 49	7-42	Dampier	3:39	Field Goal
	2:31	AFA 44	3-44	Dampier	1:52 T	ouchdown
4th	12:31	AFA 43	4-43	Dampier	1:40 T	ouchdown
	8:27	AFA 49	7-22	Dampier	4:09	Downs
	2:18	AFA 43	5-13	Dampier	2:18	Game



₩		_		
Opponer	nt Offensiv	e Drive	S	
Montana S	tate			
Q. Time	Starting YL	PI-Yds	QB	Time Result
1st 13:18	MSU 20	6-21	Mellott	2:41 Fumble
10:28	MSU 30	5-26	Mellott	2:26 Punt
4:48	MSU 25	6-43	Mellott	2:40 Downs
2nd 13:45	MSU 25	6-75	Mellott	3:09 Touchdown
9:20	MSU 24	10-76	Mellott	4:43 Touchdown
1:33	MSU 25	5-14	Mellott	0:48 Punt
3rd 14:56	MSU 18	3-(-5)	Mellott	1:53 Fumble
12:57	MSU 23	, ,		
		10-52	Mellott	4:46 Downs
4:09	MSU 20	10-80	Mellott	5:30 Touchdown
4th 13:39	MSU 25	6-18	Mellott	3:18 Downs
6:15	MSU 7	1-93	Mellott	0:37 Touchdown
4:35	MSU 11	11-89	Mellott	1:49 Touchdown
Arizona				
Q. Time	Starting YL	PI-Yds	QB	Time Result
1st 12:59	UA 2	3-98	Fafita	1:14 Touchdown
7:23	UA 25	4-75	Fafita	2:17 Touchdown
0:52	UA 26	6-21	Fafita	1:44 Punt
2nd 13:16	<b>UNM 38</b>	4-2	Fafita	1:00 Field Goal
9:12	UA 23	4-15	Fafita	1:47 Interception
4:45	UA 22	3-78	Fafita	0:24 Touchdown
3:22	UNM 45	8-17	Fafita	2:52 Field Goal
3rd 15:00	UA 40	3-60	Fafita	1:11 Touchdown
12:35	UNM 40	1-40	Fafita	0:09 Touchdown
7:56	UA 23	8-77	Fafita	4:43 Touchdown
0:07	UA 14	11-86	Fafita	4:49 Touchdown
4th 4:43	UNM 48	4-48	Fafita	2:19 Touchdown
	• • • • • • • • • • • • • • • • • • • •			
Auburn				
Q. Time	Starting YL	Pl-Yds	QB	Time Result
1st 11:03	UNM 32	9-32	H. Brown	3:18 Touchdown
4:14	UA 25	7-75	H. Brown	3:02 Touchdown
0:25	UNM 33	5-27	H. Brown	1:51 Field Goal
		3-27		
<b>2nd</b> 9:57 5:02	UA 38 UA 20	9-60	H. Brown H. Brown	1:22 Punt 3:36 Fumble
0:50	UA 19	6-42	H. Brown	0:50 Half
3rd 15:00	UA 25	10-75	H. Brown	5:02 Touchdown
5:33	UA 39	2-51	H. Brown	0:38 Touchdown
4th 4:43	UNM 43	4-43	H. Brown	1:32 Touchdown
8:06	UA 30	6-70	H. Brown	2:15 Touchdown
3:40	UA 40	6-28	H. Brown	3:40 Game
Fresno Stat	e			
Q. Time	Starting YL	PI-Yds	QB	Time Result
<b>1st</b> 15:00	FS 25	3-5	Keene	0:52 Punt
13:32	UNM 39	10-39	Keene	4:55 Touchdown
2:20	FS 25	11-75	Keene	6:10 Touchdown
2nd 9:28	FS 24	9-58	Keene	4:25 Field Goal
2:04	FS 42	4-58	Keene	0:40 Touchdown
0:06	FS 25	1-(-1)	Keene	0:06 Half
3rd 12:36	FS 20	14-57	Keene	7:45 Field Goal
4:04	UNM 44	3-3	Keene	1:18 Punt
4th 12:12	FS 25	4-28	Keene	1:49 Punt
9:07	UNM 12	5-12	Keene	1:59 Touchdown
3.43	LINIM 41	6-28	Kaana	1:46 Field Goal

New Mexic	o State			
Q. Time	Starting YL	PI-Yds	QB	Time Result
<b>1st</b> 15:00	NMSU 25	3-3	Marucci	1:30 Punt
9:39	NMSU 16	1-84	Marucci	0:14 Touchdown
6:46	NMSU 2	13-58	Marucci	5:40 Missed FG
0:43	NMSU 4	5-42	Marucci	2:41 Punt
<b>2nd</b> 11:15	NMSU 49	3-(-3)	Marucci	1:24 Punt
6:36	NMSU 15	3-4	Marucci	1:32 Punt
0:19	NMSU 35	3-35	Marucci	0:19 Field Goal
3rd 11:53	NMSU 40	10-60	Marucci	4:47 Touchdown
1:27	NMSU 25	5-63	Marucci	1:34 Field Goal
4th 12:06	NMSU 32	3-17	Marucci	0:36 Punt
8:21	NMSU 49	4-51	Marucci	2:12 Touchdown
5:07	NMSU 24	9-76	Marucci	2:33 Touchdown
1:38	UNM 49	5-49	Marucci	0:46 Touchdown
Air Force				
Air Force Q. Time	Starting YL	Pl-Yds	QB	Time Result
	Starting YL AFA 20	Pl-Yds 17-54	QB Hayes	Time Result 9:28 Fleld Goal
Q. Time				
Q. Time 1st 14:17	AFA 20	17-54	Hayes	9:28 Field Goal
Q. Time 1st 14:17 0:14	<b>AFA 20</b> AFA 25	<b>17-54</b> 3-(-3)	Hayes Hayes	9:28 Field Goal 1:42 Punt
Q. Time 1st 14:17 0:14 2nd 13:32	AFA 20 AFA 25 AFA 25	17-54 3-(-3) 11-75	Hayes Hayes Hayes	9:28 Field Goal 1:42 Punt 5:48 Touchdown
Q. Time 1st 14:17 0:14 2nd 13:32 5:05	AFA 20 AFA 25 AFA 25 AFA 25	17-54 3-(-3) 11-75 5-75	Hayes Hayes Hayes Hayes	9:28 Fleld Goal 1:42 Punt 5:48 Touchdown 2:19 Touchdown
Q. Time 1st 14:17 0:14 2nd 13:32 5:05 0:11	AFA 20 AFA 25 AFA 25 AFA 25 AFA 25	17-54 3-(-3) 11-75 5-75 1-(-2)	Hayes Hayes Hayes Hayes Hayes	9:28 Field Goal 1:42 Punt 5:48 Touchdown 2:19 Touchdown 0:11 Half
Q. Time 1st 14:17 0:14 2nd 13:32 5:05 0:11 3rd 15:00	AFA 20 AFA 25 AFA 25 AFA 25 AFA 25 AFA 25	17-54 3-(-3) 11-75 5-75 1-(-2) 4-7	Hayes Hayes Hayes Hayes Hayes Hayes	9:28 Field Goal 1:42 Punt 5:48 Touchdown 2:19 Touchdown 0:11 Half 1:41 Downs
Q. Time 1st 14:17 0:14 2nd 13:32 5:05 0:11 3rd 15:00 12:49	AFA 20 AFA 25 AFA 25 AFA 25 AFA 25 AFA 25 AFA 25	17-54 3-(-3) 11-75 5-75 1-(-2) 4-7 8-24	Hayes Hayes Hayes Hayes Hayes Hayes Hayes Hayes	9:28 Field Goal 1:42 Punt 5:48 Touchdown 2:19 Touchdown 0:11 Half 1:41 Downs 4:00 Fumble
Q. Time 1st 14:17 0:14 2nd 13:32 5:05 0:11 3rd 15:00 12:49 5:37	AFA 20 AFA 25 AFA 25 AFA 25 AFA 25 AFA 25 AFA 25 AFA 25 AFA 25	17-54 3-(-3) 11-75 5-75 1-(-2) 4-7 8-24 6-19	Hayes Hayes Hayes Hayes Hayes Hayes Hayes Hayes Hayes	9:28 Field Goal 1:42 Punt 5:48 Touchdown 2:19 Touchdown 0:11 Half 1:41 Downs 4:00 Fumble 3:06 Downs
Q. Time 1st 14:17 0:14 2nd 13:32 5:05 0:11 3rd 15:00 12:49 5:37 1:25	AFA 20 AFA 25 AFA 25 AFA 25 AFA 25 AFA 25 AFA 25 AFA 25 AFA 25	17-54 3-(-3) 11-75 5-75 1-(-2) 4-7 8-24 6-19 9-75	Hayes	9:28 Field Goal 1:42 Punt 5:48 Touchdown 2:19 Touchdown 0:11 Half 1:41 Downs 4:00 Fumble 3:06 Downs 3:54 Touchdown

3:43 UNM 41

6-28 Keene 1:46 Field Goal



# Came-by-Came Results

	Date	Opponent		Score	Overall	Conf	Time	Attend
	08/24/2024	Montana St.	L	31-35	0-1	0-0	3:22	17314
	08/31/2024	at Arizona	L	39-61	0-2	0-0	3:59	44748
	09/14/2024	at Auburn	L	19-45	0-3	0-0	3:44	88043
*	09/21/2024	Fresno St.	L	21-38	0-4	0-1	3:32	18019
	09/28/2024	at New Mexico St.	W	50-40	1-4	0-1	3:35	21062
*	10/12/2024	Air Force	W	52-37	2-4	1-1	3:08	15561

# Team Statistics

	UNM	OPF
Scoring	212	256
Points per game	35.3	42.7
Points Off Turnovers	10	35
First Downs	145	146
Rushing	65	70
Passing	66	59
Penalty	14	17
Rushing Yardage	1252	1538
Yards gained rushing	1297	1621
Yards lost rushing	45	83
Rushing attempts	208	244
Average per rush	6.0	6.3
Average per game	208.7	256.3
TDs Rushing	17	19
Passing Yardage	1488	1452
Comp-Att-Int	124-212-6	103-163-1
Average per pass	7.0	8.9
Average per catch	12.0	14.1
Average per game	248.0	242.0
TDs Passing	7	14
Total offense	2740	2990
Total plays	420	407
Average per play	6.5	7.3
Average per game	456.7	498.3
Kick returns: #-Yards	6-127	18-429
Punt returns: #-Yards	4-79	7-53
Int returns: #-Yards	1-0	6-35
Kick return average	21.2	23.8
Punt return average	19.8	7.6
Int return average	0.0	5.8



# The University of New Mexico

Fumbles-Lost	7-2	13-7
Penalties-Yards	63-545	40-404
Average per game	90.8	67.3
Punts-Yards	18-759	13-612
Average per punt	42.2	47.1
Net punt average	40.7	37.9
Kickoffs-Yards	40-2346	45-2697
Average per kick	58.7	59.9
Net kick average	36.4	37.1
Time of possession / game	29:47	30:14
3rd-down conversion	31/73	36/75
3rd-down pct	42%	48%
4rd-down conversion	6/10	8/13
4rd-down pct	60%	62%
Sacks by-Yards	8-30	1-1
Misc Yards	0	0
Touchdowns scored	27	33
Field goals - attempts	8-11	9-10
On-Side kicks	0-2	0-4
Red-zone scores	(25-27) 93%	(24-25) 96%
Red-zone touchdowns	(18-27) 67%	(20-25) 80%
PAT-attempts	(22-23) 96%	(29-29) 100%
2-point conversion-attempts	(2-4) 50%	(1-4) 25%
Attendance	50894	153853
Games / Avg per game	3/16965	3/51284
Neutral site games	-	0/0

## **Score by Periods**

Team	1st	2nd	3rd	4th	ОТ	тот
New Mexico	51	69	40	52	0	212
Opponents	46	64	45	101	0	256

## 2024 STARTING LINEUPS

2024 31 OFFENSE	HRIIIU LIII	EUPS									
OPPONENT	QB	WR	WR	WR	TE/#WR	RB	LT	LG	<b>C</b>	RG	RT
MSU	Dampier	Wysong	Miller	Trujillo	#Davis	Sanders	Shaw	Beckett	Agnello	Pearce	Unamba
at ARIZ	Dampier	Wysong	Miller	Trujillo	Bruckler	Sanders	Shaw	Beckett	Agnello	Pearce	Unamba
at AUB	Dampier	Wysong	Davis	Medford	Bruckler	Jacobs	Owens	Beckett	Agnello	Pearce	Unamba
FS	Dampier	Wysong	Davis	Medford	Bruckler	Sanders	Owens	Beckett	Agnello	Pearce	Unamba
at NMSU	Dampier	Wysong	Davis	Trujillo	Bruckler	Jacobs	Owens	Beckett	Aliane	Pearce	Agnello
AFA	Dampier	Wysong	Davis	Medford	Bruckler	Rogers	Owens	Beckett	Agnello	Pearce	Unamba
at USU	•	, ,				· ·			· ·		
at CSU											
WYO											
at SDSU											
WAZZU											
at HAW											
DEFENSE											
OPPONENT	END	DT	DT	END	MIKE	BUCK	FCB	F5	NICKEL	B5	BCB
MSU	Olorunfunmi	Santana	Drake	Lopez	Wilson	Johnson	Watts	Ellis	Arnold III	Avinger	Taylor
at ARIZ	Tuitele	Santana	Drake	Lopez	Wilson	Johnson	Watts	Ellis	Arnold III	Avinger	Taylor
at AUB	Tuitele	Santana	Drake	Lopez	Wilson	Kpai	Pola-Gates	Ellis	N. Williams	Avinger	Taylor
FS	Tuitele	Brandt-Epps	Drake	Lopez	Wilson	Kpai	Pola-Gates	Ellis	N. Williams	Avinger	Taylor
at NMSU	Tuitele	Santana	Garrison	Harris, Jr.	Johnson	Koai	Pola-Gates	Ellis	N. Williams	Avinger	Taylor
AFA	Tuitele	Brandt-Epps	Drake	Harris, Jr.	Johnson	Kpai	Pola-Gates	Ellis	Arnold III	Avinger	Taylor
at USU											
at CSU											
WYO											
at SDSU											
WAZZU											
at HAW											



# Inclividual Statistics

### Rushing

Player	gp	att	gain	loss	net	avg	td	lg	avg/g
Devon Dampier	6	51	384	2	382	7.5	8	26	63.7
Eli Sanders	6	55	321	10	311	5.7	2	36	51.8
Javen Jacobs	6	33	239	4	235	7.1	2	50	39.2
NaQuari Rogers	6	43	199	1	198	4.6	4	29	33.0
Sol-Jay Maiava-Peters	5	14	104	6	98	7.0	1	20	19.6
Luke Wysong	6	6	49	0	49	8.2	0	15	8.2
Isaiah Chavez	5	2	1	14	-13	-6.5	0	1	-2.6
Team	6	4	0	8	-8	-2.0	0	0	-1.3
Total	6	208	1297	45	1252	6.0	17	50	208.7
Opponents	6	244	1621	83	1538	6.3	19	93	256.3

### **Punt Returns**

Player	no.	yds	avg	td	lg
Luke Wysong	1	79	79.0	1	79
Javen Jacobs	3	0	0.0	0	3
Total	4	79	19.8	1	79
Opponents	7	53	7.6	0	12

## Interceptions

Player	no.	yds	avg	td	lg
Christian Ellis	1	0	0.0	0	0
Total	1	0	0.0	0	0
Opponents	6	35	5.8	0	19

### **Passing**

Player	gp	effic	comp-att-int	pct	yds	td	lg	avg/g
Devon Dampier	6	122.7	124-212-6	58.5	1488	7	55	248.0
Total	6	122.7	124-212-6	58.5	1488	7	55	248.0
Opponents	6	165.1	103-163-1	63.2	1452	14	78	242.0

### **Kick Returns**

Player	no.	yds	avg	td	lg
Luke Wysong	3	45	15.0	0	16
Javen Jacobs	3	82	27.3	0	31
Total	6	127	21.2	0	31
Opponents	18	429	23.8	0	66

### Receiving

	_						
Player	gp	no.	yds	avg	td	lg	avg/g
Luke Wysong	6	40	507	12.7	1	53	84.5
Ryan Davis	6	22	290	13.2	0	55	48.3
Javen Jacobs	6	15	101	6.7	0	33	16.8
Trace Bruckler	6	13	83	6.4	2	12	13.8
Nic Trujillo	6	13	227	17.5	1	41	37.8
Caleb Medford	6	10	200	20.0	2	47	33.3
Eli Sanders	6	5	48	9.6	0	31	8.0
Sol-Jay Maiava-Peters	5	3	13	4.3	0	6	2.6
NaQuari Rogers	6	2	11	5.5	1	6	1.8
Shawn Miller	6	1	8	8.0	0	8	1.3
Total	6	124	1488	12.0	7	55	248.0
Opponents	6	103	1452	14.1	14	78	242.0

### **Fumble Returns**

Player	no.	yds	avg	td	lg
Christian Ellis	1	41	41.0	1	41
Noah Avinger	1	13	13.0	1	13
Isaiah Chavez	1	0	0.0	0	0
Gabriel Lopez	1	0	0.0	0	0
Luke Wysong	1	0	0.0	0	0
Dimitri Johnson	1	0	0.0	0	0
Hyrum Hatch	1	0	0.0	0	0
Total	7	54	7.7	2	41
Opponents	2	0	0.0	0	0



# Inclividual Statistics

#### **Scoring**

				PAT	-				
Player	td	fg	kick	rush	rcv	pass	dxp	saf	pts
Devon Dampier	8	-	-	-	-	1	-	-	48
Luke Drzewiecki	-	8-11	22-23	-	-	-	-	-	46
NaQuari Rogers	5	-	-	-	-	-	-	-	30
Eli Sanders	2	-	-	-	1	-	-	-	14
Caleb Medford	2	-	-	-	-	-	-	-	12
Luke Wysong	2	-	-	-	-	-	-	-	12
Trace Bruckler	2	-	-	-	-	-	-	-	12
Javen Jacobs	2	-	-	-	-	-	-	-	12
Sol-Jay Maiava-Peters	1	-	-	-	-	-	-	-	6
Noah Avinger	1	-	-	-	-	-	-	-	6
Christian Ellis	1	-	-	-	-	-	-	-	6
Nic Trujillo	1	-	-	-	-	-	-	-	6
James Laubstein	-	-	-	1	-	-	-	-	2
Total	27	8-11	22-23	1	1	1	0	0	212
Opponents	33	9-10	29-29	0	1	1	0	0	256

### **Field Goals**

Player	fg	pct.	01-19	20-29	30-39	40-49	50-99	lg	blk
Luke Drzewiecki	8-11	72.7	0-0	5-5	2-4	1-2	0-0	45	0
Opponents	9-10	90.0	0-0	1-1	3-3	4-4	1-2	54	0

#### **FG Sequence**

Team Name	New Mexico	Opponents
Auburn	(33),(21),37	(24)
Arizona	(20)	(54),(46)
Air Force	(24)	(43)
Fresno St.	(20),(32)	(36),(42),(31)
Montana St.	(45),35,42	
New Mexico St.	(20)	57,(47),(30)

Numbers in (parentheses) indicate field goal was made

## **All Purpose**

Player	g	rush	rcv	pr	kr	ir	total	avg/g
Luke Wysong	6	49	507	79	45	0	680	113.3
Javen Jacobs	6	235	101	0	82	0	418	69.7
Devon Dampier	6	382	0	0	0	0	382	63.7
Eli Sanders	6	311	48	0	0	0	359	59.8
Ryan Davis	6	0	290	0	0	0	290	48.3
Nic Trujillo	6	0	227	0	0	0	227	37.8
NaQuari Rogers	6	198	11	0	0	0	209	34.8
Caleb Medford	6	0	200	0	0	0	200	33.3
Sol-Jay Maiava-Peters	5	98	13	0	0	0	111	22.2
Trace Bruckler	6	0	83	0	0	0	83	13.8
Shawn Miller	6	0	8	0	0	0	8	1.3
Isaiah Chavez	5	-13	0	0	0	0	-13	-2.6
Team	6	-8	0	0	0	0	-8	-1.3
Total	6	1252	1488	79	127	0	2946	491.0
Opponents	6	1538	1452	53	429	35	3507	584.5

### **Total Offense**

Player	g	plays	rush	pass	total	avg/g
Devon Dampier	6	263	382	1488	1870	311.7
Eli Sanders	6	55	311	0	311	51.8
Javen Jacobs	6	33	235	0	235	39.2
NaQuari Rogers	6	43	198	0	198	33.0
Sol-Jay Maiava-Peters	5	14	98	0	98	19.6
Luke Wysong	6	6	49	0	49	8.2
Isaiah Chavez	5	2	-13	0	-13	-2.6
Team	6	0	-8	0	-8	-1.3
Total	6	420	1252	1488	2740	456.7
Opponents	6	407	1538	1452	2990	498.3

### **Punting**

Player	no.	yds	avg	lg	tb	fc	i20	50+	blk
Aaron Rodriguez	18	759	42.2	56	1	2	5	3	0
Total	18	759	42.2	56	1	2	5	3	0
Opponents	13	612	47.1	61	2	4	7	3	0

#### **Kickoffs**

Player	no.	yds	avg	tb	ob	retn	net	ydln
Charles Steinkamp	30	1759	58.6	10	0			
Luke Drzewiecki	10	587	58.7	8	0			
Total	40	2346	58.7	18	0	18	36.4	28
Opponents	45	2697	59.9	35	3	6	37.1	27



# Individual Defensive Statistics

### **Team Defense**

				Tac	kles		Sacks	Pass	defens	se	Fumble	es	blk	(d
##	Player	gp	ua	а	tot	tfl/yds	no-yds	int-yds	brup	qbh	fr-yds	ff	kick	saf
8	Christian Ellis	6	18	29	47	1.5-4		1-0	3	1	1-41			
1	Noah Avinger	6	25	20	45	1-2			4		1-13			
33	Randolph Kpai	6	20	18	38	2.5-9				3				
13	Bryson Taylor	6	17	19	36				7					
2	Noa Pola-Gates	5	17	9	26				3					
22	Dimitri Johnson	6	12	13	25	2.5-10	2-9			1	1-0			
89	Moso'oipala Tuitele	6	7	16	23	3.5-7	2-4			2				
0	Bobby Arnold III	4	8	13	21	2.5-4								
24	Jayden Wilson	6	9	11	20	3-14	2-12					2		
28	Nigel Williams	6	7	10	17				1			1		
99	Bryce Santana	6	4	11	15	1-1								
45	Kyler Drake	6	6	8	14	1-3								
97	Devin Brandt-Epps	5	7	6	13	1-4								
55	Antoineo Harris Jr.	4	6	6	12	2.5-5	0.5-1							
9	Gabriel Lopez	4	5	6	11	2-4	1-3		1		1-0	1		
96	Garrison Walker	6	3	6	9	1-2								
18	Cameron Watts	5	3	6	9	1-1								
20	Dereck Moore	6	3	6	9									
17	Okiki Olorunfunmi	6	3	5	8				1					
3	David Murphy	6	3	5	8	0.5-1	0.5-1							
7	Tyler Kiehne	4	2	4	6	0.5-1								
36	Hunter Wiggins	4	3	1	4									
12	Pierre Kemeni	5	1	1	2									
32	Skylar Cook	2		2	2									
86	D' Angelo Mayes	2	1		1									
39	Dominic Tatum	2	1		1									
25	Hyrum Hatch	6		1	1						1-0			
76	Wallace Unamba	5	1		1									
11	Mihalis Santorineos	2		1	1									
77	Ishmael Az-Zahir	1	1		1									
12	Caleb Medford	6	1		1									
14	Shawn Miller	6		1	1									
6	Eli Sanders	6	1		1									
18	Ryan Davis	6	1		1									
5	Trace Bruckler	6		1	1	<u> </u>								
15	Luke Wysong	6		1	1						1-0			
16	Isaiah Chavez	5									1-0			
	Totals	6	196	236	432	27-72	8-30	1-0	20	7	7-54	4	0	0
	Opponents	6	207	166	373	17-32	1-1	6-35	22	29	2-0	2	0	0



# Came-By-Came Rushing/Receiving

## **Rushing**

Player	No-Yds/TD	MSU	UA	AU	Fresno	NMSU	USAFA
Eli Sanders	55-311/2	17-87/0	16-29/0	7-72/0	7-29/0	3-14/0	5-80/2
Devon Dampier	51-382/8	3-34/1	15-130/2	5-31/0	9-67/0	8-70/3	11-50/2
NaQuari Rogers	43-198/4	6-26/0	2-10/0	5-11/1	3-5/0	21-122/3	6-24/0
Javen Jacobs	33-235/2	2-5/0	4-40/0	4-23/0	7-41/1	10-91/1	6-35/0
Sol-Jay Maiava-Peters	14-98/1	DNP	-	1-12/0	-	4-23/0	9-63/1
Luke Wysong	6-49/0	-	-	3-22/0	2-5/0	1-15/0	-
Isaiah Chavez	213/0	DNP	1-1/0	114/0	-	-	-

### Receiving

Receiving							
Player	No-Yds/TD	MSU	UA	AU	Fresno	NMSU	USAFA
Luke Wysong	40-507/1	6-95/0	8-129/1	6-57/0	10-126/0	5-47/0	5-53/0
Ryan Davis	22-290/0	3-21/0	3-31/0	6-100/0	7-79/0	3-59/0	-
Javen Jacobs	15-101/0	1-6/0	3-11/0	4-60/0	6-17/0	-	1-7/0
Nic Trujillo	13-227/1	2-1/0	1-11/0	1-12/0	4-77/0	1-41/0	4-85/1
Trace Bruckler	13-83/2	4-34/1	4-23/0	2-12/0	1-5/1	1-4/0	1-5/0
Caleb Medford	10-200/2	1-7/0	1-9/1	2-45/1	2-25/0	2-91/0	2-23/0
Eli Sanders	5-48/0	-	2-39/0	1-5/0	2-4/0	-	-
Sol-Jay Maiava-Peters	3-13/0	DNP	1-1/0	-	-	1-6/0	1-6/0
NaQuari Rogers	2-11/1	-	1-6/1	-	1-5/0	-	-
Shawn Miller	1-8/0	1-8/0	-	-	-	-	-



# Game-By-Game Passing

#4 Devon Dampier	Comp	Att	Int	Pct	Yards	TD	Long	Sacked	Effic.
Montana St.	18	26	0	69.2	172	1	53	0-0	137.5
Arizona	24	42	2	57.1	260	3	31	0-0	123.2
Auburn	22	44	2	50.0	291	1	55	0-0	104.0
Fresno St.	33	53	2	62.3	338	1	36	0-0	114.5
New Mexico St.	13	28	0	46.4	248	0	47	0-0	120.8
Air Force	14	19	0	73.7	179	1	30	1-1	170.2
Totals	124	212	6	58.5	1488	7	55	1-1	122.7



# New Mexico Came-By-Came

			Rushii	ng		ı	Receiv	ing		Pas	ssing			Kic	k Re	turr	ıs F	2un	t Re	tur	ns	tot
Date	Opponent	no.	yds	td	lg	no.	yds	td	lg	cmp-att-int	yds	td	lg	no.	yds	td	lg n	10.	yds t	td	lg	off
08/24/2024	Montana St.	28	152	1	36	18	172	1	53	18-26-0	172	1	53	0	0	0	0	0	0	0	0	324
08/31/2024	at Arizona	38	210	2	32	24	260	3	31	24-42-2	260	3	31	0	0	0	0	1	2	0	2	470
09/14/2024	at Auburn	26	157	1	20	22	291	1	55	22-44-2	291	1	55	1	16	0	16	1	-5	0	0	448
09/21/2024	Fresno St.	28	147	1	19	33	338	1	36	33-53-2	338	1	36	3	60	0	31	1	3	0	3	485
09/28/2024	at New Mexico St.	49	331	7	50	13	248	0	47	13-28-0	248	0	47	1	24	0	24	0	0	0	0	579
10/12/2024	Air Force	39	255	5	35	14	179	1	30	14-19-0	179	1	30	1	27	0	27	1	79	1	79	434
New Mexic	0	208	1252	17	50	124	1488	7	55	124-212-6	1488	7	55	6	127	0 :	31	4	79	1	79	2740
Opponents		244	1538	19	93	103	1452	14	78	103-163-1	1452	14	78	18	429	0 (	66	7	53	0	12	2990

### **New Mexico Averages**

Games	Avg/ rush	Avg/ catch	Pass effic	KR avg	PR avg	All purpose avg/game	Total offense avg/game
6	6.0	12.0	122.7	21.2	19.8	491.0	456.7

			Ta	ackles	5	Sacks	F	umble	Pass	Defe	nse	blkd	PAT a	ttemp	ts		off	
Date	Opponent	ua	a	total	tfl-yds	no-yds	ff	fr-yds	int-yds	qbh	brup	kick	kick	rush r	rcv	saf	t/o	pts
08/24/2024	Montana St.	39	46	85	4.0-15	3-14	2	2-54	0-0	6	2	0	4-4	0	0	0	0	31
08/31/2024	at Arizona	19	44	63	2.0-6	0-0	0	1-0	1-0	0	7	0	4-4	0	1	0	7	39
09/14/2024	at Auburn	43	12	55	5.0-9	0-0	2	2-0	0-0	0	4	0	1-1	0	0	0	0	19
09/21/2024	Fresno St.	30	44	74	2.0-6	1-4	0	1-0	0-0	0	2	0	1-1	1	0	0	0	21
09/28/2024	at New Mexico St.	28	42	70	6.0-16	2-5	0	0-0	0-0	1	5	0	5-6	0	0	0	0	50
10/12/2024	Air Force	37	48	85	8.0-20	2-7	0	1-0	0-0	0	0	0	7-7	0	0	0	3	52
New Mexic	0	196	236	432	27.0-72	8-30	4	7-54	1-0	7	20	0	22-23	1	1	0	10	212
Opponents		207	166	373	17.0-32	1-1	2	2-0	6-35	29	22	0	29-29	0	1	0	35	256

_					Punt	ing					Field	d Goa	ls		Kic	koffs		
Date Oppo	onent l	no.	yds	avg	long	blkd	tb	fc	50+	i20	md-att	long	blkd	no.	yds	avg	tb	ob
08/24/2024 Mont	tana St.	4	166	41.5	54	0	1	0	1	1	1-3	45	0	6	369	61.5	3	0
08/31/2024 at Ar	rizona	4	166	41.5	54	0	0	0	1	2	1-1	20	0	6	366	61.0	1	0
09/14/2024 at Au	uburn	3	117	39.0	43	0	0	0	0	0	2-3	33	0	5	234	46.8	0	0
09/21/2024 Fresi	no St.	2	78	39.0	43	0	0	1	0	0	2-2	32	0	5	235	47.0	3	0
09/28/2024 at Ne	ew Mexico St.	4	183	45.8	56	0	0	0	1	2	1-1	20	0	9	555	61.7	3	0
10/12/2024 Air F	orce	1	49	49.0	49	0	0	1	0	0	1-1	24	0	9	587	65.2	8	0
New Mexico		18	759	42.2	56	0	1	2	3	5	8-11	45	0	40	2346	58.7	18	0
Opponents		13	612	47.1	61	0	2	4	3	7	9-10	54	0	45	2697	59.9	35	3



# Opponent Came-By-Came

			Rushi	ng		F	Receiv	ing		Pas	ssing			Kid	k Re	tur	ns	Pur	ıt Re	turn	s tot
Date	Opponent	no.	yds	td	lg	no.	yds	td	lg	cmp-att-int	yds	td	lg	no.	yds	td	lg	no.	yds	td I	g off
08/24/2024	Montana St.	47	362	3	93	21	205	2	37	21-32-0	205	2	37	3	50	0	20	2	19	0 1	2 567
08/31/2024	at Arizona	26	205	4	51	19	422	4	78	19-31-1	422	4	78	5	125	0	40	2	15	0	627
09/14/2024	at Auburn	40	268	2	31	17	235	4	50	17-26-0	235	4	50	3	111	0	66	1	2	0	2 503
09/21/2024	Fresno St.	33	93	2	12	27	252	2	29	27-34-0	252	2	29	0	0	0	0	0	0	0	345
09/28/2024	at New Mexico St.	35	285	4	84	13	189	1	50	13-29-0	189	1	50	6	123	0	33	2	17	0 1	2 474
10/12/2024	Air Force	63	325	4	42	6	149	1	43	6-11-0	149	1	43	1	20	0	20	0	0	0	474
Opponents	}	244	1538	19	93	103	1452	14	78	103-163-1	1452	14	78	18	429	0	66	7	53	0 1	2 2990
New Mexic	0	208	1252	17	50	124	1488	7	55	124-212-6	1488	7	55	6	127	0	31	4	79	1 7	2740

### **Opponents Averages**

Games	Avg/ rush	Avg/ catch	Pass effic	KR avg	PR avg	All purpose avg/game	Total offense avg/game
6	6.3	14.1	165.1	23.8	7.6	584.5	498.3

		Ta	ackles	5	Sacks	F	umble	Pass	Defe	nse	blkd	PAT a	ttempts		off	
Date Opponent	ua	a	total	tfl-yds	no-yds	ff	fr-yds	int-yds	qbh	brup	kick	kick	rush rcv	saf	t/o	pts
08/24/2024 Montana St.	32	20	52	5.0-7	0-0	0	1-0	0-0	2	2	0	5-5	0 0	0	0	35
08/31/2024 at Arizona	33	40	73	3.0-5	0-0	0	0-0	2-12	14	5	0	7-7	0 0	0	10	61
09/14/2024 at Auburn	34	14	48	1.0-3	0-0	0	0-0	2-19	6	5	0	6-6	0 0	0	10	45
09/21/2024 Fresno St.	44	28	72	4.0-10	0-0	1	1-0	2-4	3	5	0	3-3	0 1	0	15	38
09/28/2024 at New Mexico St	. 29	42	71	0.0-0	0-0	0	0-0	0-0	4	3	0	4-4	0 0	0	0	40
10/12/2024 Air Force	35	22	57	4.0-7	1-1	1	0-0	0-0	0	2	0	4-4	0 0	0	0	37
Opponents	207	166	373	17.0-32	1-1	2	2-0	6-35	29	22	0	29-29	0 1	0	35	256
New Mexico	196	236	432	27.0-72	8-30	4	7-54	1-0	7	20	0	22-23	1 1	0	10	212

					Punt	ing					Field	d Goa	ıls		Kic	koffs		
Date	Opponent	no.	yds	avg	long	blkd	tb	fc	50+	i20	md-att	long	blkd	no.	yds	avg	tb	ob
08/24/2024	Montana St.	2	91	45.5	52	0	0	2	1	2	0-0	0	0	6	390	65.0	6	0
08/31/2024	at Arizona	1	48	48.0	48	0	0	0	0	1	2-2	54	0	11	715	65.0	11	0
09/14/2024	at Auburn	1	49	49.0	49	0	0	0	0	1	1-1	24	0	9	515	57.2	7	0
09/21/2024	Fresno St.	3	132	44.0	47	0	1	1	0	1	3-3	42	0	8	512	64.0	5	0
09/28/2024	at New Mexico St.	5	235	47.0	61	0	1	1	1	2	2-3	47	0	5	274	54.8	3	1
10/12/2024	Air Force	1	57	57.0	57	0	0	0	1	0	1-1	43	0	6	291	48.5	3	2
Opponents		13	612	47.1	61	0	2	4	3	7	9-10	54	0	45	2697	59.9	35	3
<b>New Mexico</b>	0	18	759	42.2	56	0	1	2	3	5	8-11	45	0	40	2346	58.7	18	0



# Came-By-Came Comparison

	Date	Opponent		Score	Overall	Conf	Time	Attend
	08/24/2024	Montana St.	L	31-35	0-1	0-0	3:22	17314
	08/31/2024	at Arizona	L	39-61	0-2	0-0	3:59	44748
	09/14/2024	at Auburn	L	19-45	0-3	0-0	3:44	88043
*	09/21/2024	Fresno St.	L	21-38	0-4	0-1	3:32	18019
	09/28/2024	at New Mexico St.	W	50-40	1-4	0-1	3:35	21062
*	10/12/2024	Air Force	W	52-37	2-4	1-1	3:08	15561

			First D	owns		Rushing	Passing		Total Offense	Return	Turn-
Opponent	Score	Total	Rush	Pass	Pen	Number-Yards	Comp-AttInt	Yards	Plays-Yards	Yards	Overs
Montana St.	31-35	19 / 27	9 / 14	7 / 11	3/2	28-152 / 47-362	18-26-0 / 21-32-0	172 / 205	54-324 / 79-567	54 / 69	1/2
Arizona	39-61	30 / 22	11/9	15 / 12	4/1	38-210 / 26-205	24-42-2 / 19-31-1	260 / 422	80-470 / 57-627	2 / 152	2/2
Auburn	19-45	22 / 27	9 / 15	10 / 10	3/2	26-157 / 40-268	22-44-2 / 17-26-0	291 / 235	70-448 / 66-503	11 / 132	2/2
Fresno St.	21-38	25 / 22	9/5	15 / 12	1/5	28-147 / 33-93	33-53-2 / 27-34-0	338 / 252	81-485 / 67-345	63 / 4	3/1
New Mexico St.	50-40	28 / 27	15 / 11	10 / 10	3/6	49-331 / 35-285	13-28-0 / 13-29-0	248 / 189	77-579 / 64-474	24 / 140	0/0
Air Force	52-37	21 / 21	12 / 16	9/4	0/1	39-255 / 63-325	14-19-0 / 6-11-0	179 / 149	58-434 / 74-474	106 / 20	0/1
Totals	212-256	145 / 146	65 / 70	66 / 59	14 / 17	208-1252 / 244-1538	124-212-6 / 103-163-1	1488 / 1452	420-2740 / 407-2990	260 / 517	8 / 8



# Game-By-Game Tackles

## **Total Tackles**

Player	S-A	Total	MSU	UΔ	AU	Fresno	NMSII	USAFA
Christian Ellis	18-29	47	5-6	3-5	4-0	1-6	1-7	4-5
Noah Avinger	25-20	45	9-5	1-5	8-1	2-1	2-3	3-5
Randolph Kpai	20-18	38	4-1	2-2	2-0	2-4	2-2	8-9
Bryson Taylor	17-19	36	1-4	0-2	7-1	4-4	3-5	2-3
Noa Pola-Gates	17-9	26	DNP	4-2	2-0	3-3	5-2	3-2
Dimitri Johnson	12-13	25	2-2	0-1	2-1	7-1	0-5	1-3
Moso'oipala Tuitele	:	23	1-1	0-4	1-0	1-5	1-2	3-4
Bobby Arnold III	8-13	21	2-3	2-6	1-0	DNP	DNP	3-4
Jayden Wilson	9-11	20	3-4	0-1	4-1	1-3	1-2	-
Nigel Williams	7-10	17	0-2	0-1	2-0	2-3	2-2	1-2
Bryce Santana	4-11	15	2-2	0-3	1-1	0-1	0-2	1-2
Kyler Drake	6-8	14	2-2	1-2	1-1	0-2	-	2-1
Devin Brandt-Epps	7-6	13	1-0	1-0	3-1	1-4	DNP	1-1
Antoineo Harris Jr.	6-6	12	DNP		3-0	1-1	1-2	1-3
Gabriel Lopez	5-6	11	3-1	1-1	0-1	1-3	DNP	DNP
Cameron Watts	3-6	9	0-4	0-1	_	-	DNP	3-1
Dereck Moore	3-6	9	0-1	0-1	1-3	-	2-0	0-1
Garrison Walker	3-6	9	-	0-2	-	2-1	1-2	0-1
David Murphy	3-5	8	1-2	-	-	0-1	2-2	-
Okiki Olorunfunmi	3-5	8	2-1	-	-	0-1	0-2	1-1
Tyler Kiehne	2-4	6	0-1	0-1	-	DNP	2-2	DNP
Hunter Wiggins	3-1	4	DNP	1-0	0-1	-	2-0	DNP
Pierre Kemeni	1-1	2	-	1-1	-	-	-	DNP
Skylar Cook	0-2	2	0-1	0-1	DNP	DNP	DNP	DNP
Eli Sanders	1-0	1	-	1-0	-	-	-	-
Caleb Medford	1-0	1	-	-	-	1-0	-	-
Ryan Davis	1-0	1	-	-	-	1-0	-	-
Dominic Tatum	1-0	1	-	1-0	DNP	DNP	DNP	DNP
Wallace Unamba	1-0	1	-	-	1-0	-	DNP	-
Ishmael Az-Zahir	1-0	1	1-0	DNP	DNP	DNP	DNP	DNP
D' Angelo Mayes	1-0	1	DNP	DNP	DNP	DNP	1-0	-
Trace Bruckler	0-1	1	-	0-1	-	-	-	-
Mihalis Santorineos	0-1	1	-	0-1	DNP	DNP	DNP	DNP
Shawn Miller	0-1	1	0-1	-	-	-	-	-
Luke Wysong	0-1	1	0-1	-	-	-	-	-
Hyrum Hatch	0-1	1	0-1	-	-	-	-	-

#### NDIVIDUAL

50-YARD TOUCHDOWN RUN

New Mexico: 50, Javen Jacobs, at New Mexico State (9/28/2024) Opponent: 84, Larenzo McMillan, New Mexico State (9/28/2024)

New Mexico: 75, Bobby Cole vs. UNLV (11/6/2021)

Opponent: 84, Larenzo McMillan, New Mexico State (9/28/2024) 70-YARD RECEPTION

New Mexico: 78, Duece Jones from Dylan Hopkins vs. Tennessee Tech (9/9/2023) Opponent: 78, Terairoa McMillan from Noah Fafita, Arizona (8/31/2024) **30 RUSHING ATTEMPTS** 

New Mexico: 31, Jacory Croskey-Merritt vs. Utah State (11/24/2023) Opponent: 33, Xavien Valladay, Wyoming (10/19/2019)

150 YARDS RUSHING

New Mexico: 233, Jacory Croskey-Merritt vs Utah State (11/24/2023) Opponent: 152, Jarquez Hunter, Auburn (9/14/2024)

200 YARDS RUSHING

New Mexico: 233, Jacory Croskey-Merritt vs Utah State (11/24/2023) Opponent: 253, Jonathan Taylor, Wisconsin (9/8/2018)

TWO PLAYERS, 100 + YARDS RUSHING

New Mexico: Tyrone Owens (164), Daryl Chestnut (145) & Lamar Jordan (116) vs. UNLV (11/17/2017)

Opponent: Adam Jones (167), Scottre Humphrey (140), Montana State (8/24/2024)

THREE PLAYERS, 100 + YARDS RUSHING

New Mexico: Tyrone Owens (164), Daryl Chestnut (145) & Lamar

Jordan (116) vs. UNLV (11/17/2017)

Opponent: Marvin Kinsey (127), Izzy Matthews (107) & Dalyn Dawkins (102), Colorado State (11/19/2016)

30 PASS COMPLETIONS

New Mexico: 33, Devon Dampier vs. Fresno State (9/21/2024) Opponent: 33, Brayden Schager, Hawai'i (10/21/2023)

**50 PASS ATTEMPTS** 

New Mexico: 53, Devon Dampier vs. Fresno State (9/21/2024)

Opponent: 52, Bryaden Schager, Hawai'i (10/21/2023) **300 YARDS PASSING** 

New Mexico: 338, Devon Dampier vs. Fresno State (9/21/2024) Opponent: 422, Noah Fafita, Arizona (8/31/2024)

**400 YARDS PASSING** 

New Mexico: 408, Casey Kelly vs. UNLV (11/1/2003) Opponent: 422, Noah Fafita, Arizona (8/31/2024)

**100 YARDS RUSHING & PASSING** 

New Mexico: Devon Dampier (130 rushing, 260 passing) at Arizona (8/31/2024)

Opponent: Levi Williams (153 rushing, 198 passing), Utah State (11/24/2023)

**500 YARDS TOTAL OFFENSE** 

New Mexico: 594, Jeremy Leach vs. Utah (11/11/1989) Opponent: 527, Derek Carr, Fresno State (11/23/2013)

10 PASS RECEPTIONS

New Mexico: 10, Luke Wysong vs. Fresno State (9/21/2024) Opponent: 10, Terairoa McMillan, Arizona (8/31/2024)

150 YARDS RECEIVING New Mexico: 209, Deon Long vs. Sam Houston State (9/24/2011)

Opponent: 304, Terairoa McMillan, Arizona (8/31/2024)

2+ PLAYERS, 100 + YARDS RECEIVING New Mexico: Deon Long (209) & Ty Kirk (127) vs. Sam Houston State (9/24/2011)

Opponent: Bailey Gaither (208) & Tre Walker (107), San José State (10/31/2020)

SCORED THREE TOUCHDOWNS

New Mexico: 3, Na'Quari Rogers, at New Mexico State (9/28/2024) Opponent: 4, Terairoa McMillan, Arizona (8/31/2024)

**FOUR TOUCHDOWN PASSES** 

New Mexico: 4, Dylan Hopkins vs. Tennessee Tech (9/9/2023) Opponent: 5, Conner Weigman, Texas A&M (9/2/2023)

**FOUR RUSHING TOUCHDOWNS** 

New Mexico: 4, Ahmari Davis at New Mexico State (9/15/2018) Opponent: 4, Brad Roberts, Air Force (11/20/2020)

THREE TOUCHDOWN RECEPTIONS

New Mexico: 3, Deon Long vs. Sam Houston State (2011) Opponent: 4, Terairoa McMillan, Arizona (8/31/2024) **FIVE FIELD GOALS** 

New Mexico: 5, James Aho vs. Arizona (2008)

Opponent: 5, Cayden Camper, Colorado State (10/16/2021)

50-YARD FIELD GOAL

New Mexico: 51, George Steinkamp vs. UTEP (9/17/2022)

Opponent: 54, Tyler Loop (8/31/2024)

TWO INTERCEPTIONS

New Mexico: 2, Jermarius Lewis vs. Hawai'i (10/21/2023) **Opponent:** 2, Tariq Thompson, San Diego State (11/24/2017)

TWO FUMBLE RECOVERIES

New Mexico: 2, Adebayo Soremekun vs. San Diego St. (11/3/2018) Opponent: 2, Sonatane Lui, Boise State, 11/16/2019

PUNT RETURN FOR TOUCHDOWN (no block)

New Mexico: 79 yards, Luke Wysong vs. Air Force (10/12/2024) Opponent: 44 yards, Tyson Thompson, Houston Baptist (9/2/2021)

TWO PUNT RETURNS FOR TOUCHDOWN (no block)

New Mexico: Has not occurred

Opponent: 64 yards, 61 yards Cliff Harris, Oregon (2010)

TWO BLOCKED PUNTS FOR TOUCHDOWN New Mexico: Has not occurred

Opponent: Boise State (7 yards for Tyreque Jones; 6 yards for

Dylan Herberg, 11/20/2021) KICKOFF RETURN FOR A TOUCHDOWN

New Mexico: 100 yards, Christian Washington vs. Boise State (9/9/2022)

Opponent: 100 yards, Mike Edwards, Hawai'i (10/13/2012) INTERCEPTION RETURN FOR TOUCHDOWN

New Mexico: 22 yards, Reco Hannah vs. UTEP (9/17/2022) Opponent: 43 yards, Richard Toney, Jr., Nevada (10/28/2023) BLOCKED PAT

New Mexico: Adebayo Soremekun at San José State (10/4/2019)

Opponent: DeVonne Harris, Wyoming (9/30/2023)

**BLOCKED FIELD GOAL** 

New Mexico: Tavian Combs at Texas A&M (9/2/2023) Opponent: Michael Purcell, Air Force (11/20/2020) **BLOCKED FIELD GOAL RETURN** 

New Mexico: 45 yards, Anthony Hooks vs. UTEP (2010)

**Opponent:** Houston **BLOCKED PUNT** 

New Mexico: Victor James at San Diego State (10/31/2009) Opponent: Keynan Higgins, San Jose State (10/14/2023 - Recov-

ered by Justin Stearns, returned 7 yards for TD)

**FUMBLE RETURN FOR A TOUCHDOWN** New Mexico: 13 yards, Noah Avinger vs. Montana State (8/24/2024)

Opponent: 55 yards, Hunter Reynolds, Utah State (11/26/2022)

DEFENSIVE TWO-POINT CONVERSION

New Mexico: Jalin Burrell vs. New Mexico State (9/9/2017) Opponent: Jakorey Hawkins, Wyoming (9/30/2023)

TĖÄM

OVERTIME GAME

1 OT - W 34-31 at UMass (9/23/2023) 2 OT - L 41-44 Utah State (11/24/2023) 3 OT - W 39-36 Utah State (9/12/1998)

New Mexico: 41-0vs Maine (9/3/2022); FBS: 24-0vs. Wyoming (10/4/2008)

**Opponent:** 38-0, at LSU (9/24/2022) 50 POINTS

New Mexico: 52 Air Force (10/12/2024)

Opponent: 61, Arziona (8/31/2024) **60 RUSHING ATTEMPTS** New Mexico: 60 at UNLV (10/6/2018)

Opponent: 63, Air Force (10/12/2024) **300 YARDS RUSHING** 

New Mexico: 331, at New Mexico State (9/28/24)

Opponent: 325, Air Force (10/12/2024)

**The University of New Mexico 400 YARDS RUSHING** 

New Mexico: 482, UNLV (11/17/2017) Opponent: 423, Air Force (11/12/2022)

FOUR RUSHING TDS

New Mexico: 5, Air Force (10/12/2024) Opponent: 4, Air Force (10/12/2024)

300 YARDS PASSING

New Mexico: 338 vs. Fresno State (9/21/2024)

Opponent: 422, Arizona (8/31/2024)

400 YARDS PASSING New Mexico: 434 vs. Sam Houston State (9/24/2011)

Opponent: 422, Arizona (8/31/2024)

**FOUR PASSING TDS** 

New Mexico: 4, Tennessee Tech (9/9/2023) Opponent: 4, Auburn (9/14/2024) **500 YARDS TOTAL OFFENSE** 

New Mexico: 579, at New Mexico State (9/28/24)

Opponent: 503, Auburn (9/14/2024)

**30 FIRST DOWNS** 

New Mexico: 30, Arizona (8/31/2024) Opponent: 30. Utah State (11/24/2023)

INTERCEPTED FIVE PASSES

New Mexico: 5 at New Mexico State (9/15/2018)

Opponent: 5, Wyoming (10/28/2017) **100 YARDS IN PENALTIES** 

New Mexico: 155, at New Mexico State (9/28/2024)

Opponent: 100, Arizona (8/31/2024)

**NO PENALTIES** 

New Mexico: Air Force (11/10/2018) **Opponent**: Air Force (10/23/2008)

LOST FIVE FUMBLES

New Mexico: 5 vs. Brigham Young (10/25/1984) Opponent: 5, Air Force (10/25/2007) **FAILED TO GAIN 100 YARDS RUSHING** New Mexico: 83, at Nevada (10/28/2023) Opponent: 93, Fresno State (9/21/2023) FAILED TO GAIN 100 YARDS PASSING

New Mexico: 42, Utah State (11/5/2022) Opponent: 96, Maine (9/3/2022) **FAILED TO GAIN 200 YARDS TOTAL OFFENSE** New Mexico: 172, Air Force (11/12/2022)

**Opponent:** 118, Maine (9/3/2022) **RECORDED A SAFETY** 

New Mexico: Jermane Conyers tackled Utah State's Derrick Thompson

in the end zone after a fumbled handoff (10/27/2018)

Opponent: Int. Grounding in end zone, New Mexico St. (9/11/2021)

NO PUNTS New Mexico: vs. Colorado State (11/16/2013)

Opponent: UMass (9/23/2023)

SCORED TDS ON OFFENSE, DEFENSE AND SPECIAL TEAMS

New Mexico: vs. ULM (10/22/2016) Opponent: Utah (9/18/2010)

(Non-Traditional), Utah State (11/5/2022 - Fake FG for ST TD)

# TOP MARKS BY UNM OPPONENTS US. LOBOS

INDIVIDUAL	TEAM	INDIVIDUAL	TEAM
First Downs	40, Boise State (11/14/2015)	INTs	3, Gerald Campbell, UTEP (1950)
Rushing Att.	47, Steve Bartalo, CSU (1985)		3, Gene Franz, BYU (1962)
	82, Air Force (1987)		3, Derwin Gray, BYU (1990)
Rushing Yards	325, Andre Davis, TCU (1994)		7, UTEP (1950)
	646, Air Force (1987)		7, West Texas (1950)
Long TD	94, Alvester Alexander, Wyoming (2010)		7, Arizona (1953)
Rushing TDs	6, Kapri Bibbs, Colorado State (2013)	Rec. Yards	304, Terairoa McMillan, Arizona (8/31/2024)
	10, Air Force (1987)	Receptions	22, Jay Miller, BYU (1973)
Pass Att.	75, Brett Rypien, Boise State (11/14/2015)	TD Rec.	4, Terairoa McMillan (8/31/2024)
	75, Boise State (11/14/2015)		4, Kirk Pendleton, BYU (1983)
Pass Comp.	47, Chase Holbrook, New Mexico St. (2007)		4, Roger Garidel, Utah (1971)
	47, New Mexico St. (2007)	INT Return	100, Larry Durham, UTEP (1962)
Passing Yards	585, Robbie Bosco, BYU (1985)	Field Goals	5, Hawai'i (1981)
	585, BYU (1985)		5, Washington St. (2003)
Long Pass	98, Jack Steptoe from Dan Hagemann, Utah (1976)	Long FG	56, Owen Pochman, BYU (2000)
Total Plays	84, Brad Smith, Missouri (2005)	Punts	13, Lonnie Crittenden, UTEP (1962)
	105, Missouri (2005)		13, UTEP (1962)
Total Off.	592, Robbie Bosco, BYU (1985)		13, UTEP (1983)
	822, Fresno State (2013)	Long Punt	89, Jeff Babcock, Colorado St. (2004)
TD Passes	7, Derek Carr, Fresno State (2013)	Punt Return	95, Morris Owens, Arizona St. (1972)
	7, Fresno State (2013)	KO Return	100, Cedric Johnson, UTEP (1996)
	7, UTEP (1967)		100, Ivory McCann, Texas Tech (2001)





# 35 Game 1: 8/24/2024 Albuquerque, N.M. 31 Att: 17,314

**ALBUQUERQUE, N.M.** --- Montana State outscored New Mexico 21-0 in the final quarter as the No. 4 FCS Bobcats defeated the Lobos. The Bobcats got the winning score on a 4-yard Scottre Humphrey run with 10 seconds left in the game. That score gave MSU its first lead of the game.

Until that fourth quarter, it was a stellar performance by the Lobos, which got two touchdowns by the offense and two by the defense to take a 31-14 lead. The Lobos scored twice on fumble recoveries, the first time that has happened in at least 50 years.

The Lobos got into Montana State territory on the opening possession but had to punt, but the defense ended up scoring first. On second down from midfield, Jayden Wilson sacked Tommy Mellott, who fumbled, and the ball bounced right to Christian Ellis, who raced 41 yards for his first career touchdown. Luke Drzewiecki added a 45-yard field goal later in the quarter and UNM led 10-0 at the break.

It was 17-0 after Devon Dampier hit Trace Bruckler for a 12-yard touchdown and just 1:15 into the second quarter UNM led 17-0. After that, Montana State started to get its offense in gear, and they got on the board with a 5-yard pass from Mellott to Rylan Schlepp. That was the first of five 75-yard touchdown drives for the Bobcats.

Mellott threw a second TD, this to an open Ty McCullouch to make it 17-14, but UNM answered as Dampier scored untouched from 24 yards out on a drive in which UNM never faced a third down. That made it 24-14, and it staved that way into halftime.

UNM's only score in the second half came on the opening drive for Montana State when Gabe Lopez sacked Mellott and knocked the ball loose with Noah Avinger picking it up and scurrying 13 yards for a second defensive touchdown. That made it 31-14 and set up the fateful fourth quarter.

The Bobcats, after getting stopped by Ellis and Bobby Arnold III on the fourth-and-1 at the Lobo 25 in the third quarter, opened the fourth with a 15-yard run by Mellott.

UNM drove from its 25 to the Bobcat 23-yard line, but on third-and-5, Eli Sanders lost two yards and with the wind suddenly whipping to 40 miles per hour, Drzewiecki missed his second field goal of the game. In the end, UNM's defense got a stop as Ellis and Randolph Kpai got in Mellott's face and forced an incompletion from the Bobcat 42. UNM had the ball up 10 in MSU territory with just 6:15 to go.

However UNM couldn't kill much clock and on third down, Luke Wysong dropped an out-pattern that had the first down and a lot more, forcing UNM to punt. On the second play of the drive, Adam Jones went around the left end and raced 93 yards for the second-longest rushing touchdown in MSU history, and the second-longest one given up by UNM. That made it 31-28 with 4:35 left.

UNM again got the ball back, and picked up one first down, but another critical third-down drop, this by Caleb Medford, force a punt. A catch there would have forced MSU to use its final timeout with the two-minute warning and at worst-case gotten the ball back with under 30 seconds. Instead, a Rodriguez punt meant the Bobcats would start with 1:59 left at its 11.

The key plays on the drive were a pair of third-down conversions. The first was a broken play that went for 37 yards and put the Bobcats in field goal territory. The second came on third-and -6 from the Lobo 16 and set up MSU at the 4, where they took the lead on the next play.

Team	1st	2nd	3rd	4th	<u>Total</u>
FCS No. 4 Montana State	0	14	0	21	35
New Mexico	10	14	7	0	31

#### SCORING SUMMARY

Team	Qtr	Time	Scoring Play	Plays-Yds, TOP	MSU-UNM
UNM	1	10:37	Christian Ellis 41 fumble return (Luke Drzewiecki kick)		0-7
UNM	1	4:49	Drzewiecki 45 FG	7-67, 3:13	0-10
UNM	2	13:45	Trace Bruckler 12 pass from Devon Dampier (Drzewiecki kick)	8-68, 3:23	0-17
MSU	2	10:36	Rylan Schlepp 5 pass from Tommy Mellott (Myles Sansted kick	6-75, 3:09	7-17
MSU	2	4:37	Ty McCollouch 17 pass from Mellott (Bond kick)	10-76, 4:43	14-17
UNM	2	1:33	Dampier 24 run (Drzewiecki kick)	9-75, 3:04	14-24
UNM	3	13:03	Noah Avinger 13 fumble return (Drzewiecki kick)		14-31
MSU	4	13:39	Mellott 15 run (Sansted kick)	10-80, 5:30	21-31
MSU	4	4:35	Adam Jones 93 run (Sansted kick)	1-93, 0:37	28-31
MSU	4	0:10	Scottre Humphrey 4 run (Sansted kick)	11-89, 1:49	35-31

#### TIME DETAILS

Kickoff time: 2:05 PM End of Game: 5:28 PM Total elapsed: 3:21

	Montana State	New Mexico
First Downs	27	19
Rushes-Yards	47-362	28-152
C-A-I-Yards	21-32-0	18-26-0
Plays-Total Offense	79-567	54-324
Fumbles-Lost	2-2	1-1
Penalties-Yards	6-72	4-30
Punts-Avg	2-45.5	4-41.5
Time of Possession	34:40	25:20
3rd Downs	6-12	1-8
4th Downs	0-3	0-0

Passing: MSU-Tommy Mellott 21-32-0-205; UNM-Devon Dampier 18-26-0-172

Rushing: MSU-Adam Jones 17-167, Scottre Humphrey 19-140, Tommy Mellott 9-30, Ty McCollouch 2-25; UNM-Eli Sanders 17-87, Devon Dampier 3-34, Na'Quari Rogers 6-26, Javen Jacobs 2-5.

Receiving: MSU-Ty McCullouch 7-66, Lonyatta Alexander 5-58, Rohan Jones 3-25, Adam Jones 2-10, Hunter Provience 1-25, Ryan King 1-9, Taco Dowler 1-7, Rylan Schlepp 1-5; UNM-Luke Wysong 6-95, Trace Bruckler 4-34, Ryan Davis 3-21, Nic Trujillo 2-1, Shawn Miller 1-8, Caleb Medford 1-7, Javen Jacobs 1-6.



**39 61** 

## Game 2: 8/31/2024 Tucson, Ariz. Att: 44,748

**TUCSON, Ariz.** --- No. 21 Arizona scored two touchdowns in the opening 2:34 of the second half to give itself some breathing room and New Mexico couldn't ever quite close the gap as the Wildcats outlasted the Lobos 61-39 at Arizona Stadium. The loss dropped UNM to 0-2 on the year while Arizona started 1-0.

The loss spoiled a brilliant offensive day for UNM as Devon Dampier and Luke Wysong both had career days, but there was no stopping Terairoa McMillan, who had 10 catches for an Arizona record 304 yards and four touchdowns. The 304 yards were the most ever allowed by UNM, besting the 281 by Marshall Sperbeck of Boise State, who did that on 14 catches on November 14, 2015 in UNM's 31-24 win over the Broncos.

The Lobos went toe-to-toe with the Wildcats in the first half in what was a back-and-forth affair in the opening 30 minutes. Arizona scored on a 69-yard pass from Fafita to McMillan in what was the start of a career-day for him. However, UNM had an answer as Dampier led the Lobos right down the field, and two highlight reel catches by Luke Wysong, the last from 16 yards out tied the game at 7-7.

After Arizona responded with another Fifita to McMillan scoring strike, this from 17 yards, UNM again answered with Na'Quari Rogers scoring his first UNM touchdown on a short pass from Dampier. That made it 14-14 at the break. After the teams traded field goals at the start of the third, UNM got a stop when Noa Pola-Gates, who played terrific with two pass breakups, forced a tipped pass that Christian Ellis picked off. That led to a Dampier 13 yard touchdown run and a 24-17.

That lead was short-lived as Fifita had time and hit a crossing McMillan for his third touchdown of the half, this time going for a 78-yard catch and run for a 24-24 tie. A late 46-yard field goal by Tyler Loop gave the 'Cats a 27-24 lead at the break. The Wildcats opened the second half with the ball and on a third-and-1 from midfield, Quali Conley raced 51 yards for a touchdown and a 34-24 lead. The back-breaker came when a Dampier pass went off the hands of a Lobo receiver and into the waiting arms of Treydan Stukes. Arizona took that interception and turned it into six when McMillan caught his fourth TD on the next pass, this from 40 yards out for a 41-24 lead.

Dampier led UNM right back and got UNM within 10 with some nifty work. He hit Nic Trujillo to move the **sticks** on third down, and then eventually scored his second rushing touchdown when he faked a pitch and scored from seven yards out.

After another Conley TD made it 48-31, UNM was forced to punt, but Aaron Rodriguez' punt hit a Wildcat blocker and Hyrum Hatch, the long snapper, recovered for UNM. The Lobos couldn't capitalize on the short field and Conley eventually added his third TD to make it 55-31.

The Lobos stayed in the game with a 13-play, 75-yard touchdown drive with Dampier accounting for a fifth touchdown on the night, hitting Caleb Medford for a 9-yard score. UNM went for two and Dampier flipped the ball to Eli Sanders for a deuce and UNM was within two scores at 55-41. The Lobos didn't recover the onside kick and Arizona tacked on a late TD to account for the 61-39 final.

Team	1st	2nd	3rd	4th	Total
New Mexico	14	10	7	8	39
No. 21 Arizona	14	13	21	13	61

#### SCORING SUMMARY

Team	Qtr	Time	Scoring Play	Plays-Yds, TOP	UNM-UA
UA	1	11:45	Terairoa McMillan 69 pass from Noah Fafita (Tyler Loop kick)	3-98, 1:14	0-7
UNM	1	7:23	Luke Wysong 13 pass from Devon Dampier (Luke Drzewiecki ki	ck) 8-75, 4:22	7-7
UA	1	5:06	McMillan 17 pass from Fafita (Loop kick)	4-75, 2:17	7-14
UNM	1	0:58	Na'Quari Rogers 6 pass from Dampier (Drzewiecki kick)	8-75, 4:08	14-14
UA	2	12:16	Loop 54 FG	4-2, 1:00	14-17
UNM	2	9:17	Drzewiecki 20 FG	9-72, 2:59	17-17
UNM	2	4:51	Dampier 13 run (Drzewiecki kick)	7-51, 2:34	24-17
UA	2	4:21	McMillan 78 pass from Fafita (Loop kick)	3-78, 0:24	24-24
UA	2	0:30	Loop 46 FG	8-17, 2:52	24-27
UA	3	13:40	Quali Conley 51 run (Loop kick)	3:60, 1:11	24-34
UA	3	12:26	McMillan 40 pass from Fafita (Loop kick)	1-40, 0:09	24-41
UNM	3	8:02	Dampier 7 run (Drzewiecki kick)	10-75, 4:24	31-41
UA	3	3:13	Conley 1 run (Loop kick)	8-77, 4:43	31-48
UA	4	10:18	Conley 23 run (Loop kick)	11-86, 4:49	31-55
UNM	4	4:44	Caleb Medford 9 pass from Dampier (Eli Sanders pass from Dampier	r) 13-75, 5:34	39-55
UA	4	2:24	Jacory Crosky-Merritt 36 run (pass failed)	4-48, 2:19	39-61

#### TIME DETAILS

Kickoff time: 7:35 PM End of Game: 11:34 PM Total elapsed: 3:59

	New Mexico	Arizona
First Downs	30	22
Rushes-Yards	38-211	26-205
C-A-I-Yards	24-42-2-260	19-31-1-422
Plays-Total Offense	80-471	57-627
Fumbles-Lost	0-0	2-1
Penalties-Yards	8-65	9-100
Punts-Avg	4-41.5	1-48.0
Time of Possession	34:58	25:02
3rd Downs	6-13	8-12
4th Downs	2-2	1-1

Passing: UNM-Devon Dampier 24-42-2-260; UA-Noah Fafita 19-31-1-422

Rushing: UNM-Devon Dampier 15-130, Javen Jacobs 4-40, Eli Sanders 16-30, Na'Quari Rogers 2-10, Isaiah Chavez 1-1; UA-Jacory Croskey-Merritt 13-106, Quali Conley 10-90, Noah Fafita 1-10, Kedrick Reescano 1-0, Rayshon Luke 1-(-1).

Receiving: UNM-Luke Wysong 8-129, Trace Bruckler 4-23, Ryan Davis 3-31, Javen Jacobs 3-11, Eli Sanders 2-39, Nic Trujillo 1-11, Caleb Medford 1-9, Na'Quari Rogers 1-6, Sol-Jay Maiava-Peters 1-3; UA-Terairoa McMillan 10-304, Qauali Conley 3-29, Keyan Burnett 1-27, Rayshon Luke 1-26, Chris Hunter 1-15, Jeremiah Peterson 1-8, Malachi Riley 1-7, Montana Lemonious-Craig 1-6.





# 19 Game 3: 9/14/2024 Auburn, Ala. 45 Att: 88,043

**AUBURN, Ala. ---** New Mexico threw a critical interception in the third quarter on a fourth-and-5 and UNM couldn't capitalize in the red zone in the first half and Auburn was able to outlast the Lobos 45-19 in a game that was playing in the rain for most of the game. Auburn pulled away after halftime in a game that was just 17-13 Tigers at the break.

UNM had four first half drives in the red zone but only got 13 points on a touchdown and two field goals. UNM opened the game with a 60-yard drive that led to a 33-yard Luke Drzewiecki field goal. UNM missed a shot at an early touchdown when Devon Dampier, who threw for a career-high 291 yards in the game, just missed a diving Luke Wysong in the end zone. It marked the second straight game in which Dampier threw for a career-high.

Auburn got a 66-yard kickoff return to the UNM 32, and the Tigers took nine plays to get into the end zone for a 7-3 lead. The Loibos answered right back with its lone touchdown drive of the opening half. A 3-yard Na'Quari Rogers touchdown was set up by a wild over-the-shoulder catch from Caleb Medford on a season-long 42-yard reception. The Lobos ran a version of the swinging gate and Justin Holaday ran the ball in for a two-point conversion, but a motion penalty negated that, so UNM was up 10-7.

Auburn eventually scored on its next two possessions for a 17-10 lead, sandwiched around a richochet interception for the Tigers. UNM went down and got a second Drzewiecki field goal to make it 17-13, but could have had six as a long pass from Dampier to Jacobs was a little behind the running back, and he adjusted to make the catch but got caught from behind.

After a three-and-out, UNM again drove into the red zone, but Drzewiecki missed a 37-yard field goal in a driving rain storm as the game got sloppy due to the conditions.

After the break at 17-13 Auburn, the Tigers took the second half kickoff and went 75 yards in 10 plays with Hunter Brown tossing a 3-yard touchdown pass to Micah Riley. UNM drove the field but on fourth-and-5 from the 25-yard line, Bronco Mendenhall passed on a field goal and went for it, but a pass to Ryan Davis had its timing thrown off when he was clipped by a defender, and the pass was intercepted, eventually leading to a touchdown and a 31-13 lead.

The Lobos got back in it early in the fourth when Caleb Medford hauled in a four-yard touchdown pass from Dampier to make it 31-19, missing on a two-point conversion. Auburn then gave itself breathing room with a third straight second half touchdown after a long kickoff return to the UNM 43 set up a short field, with a third Hank Brown touchdown pass making it 38-19, and a fourth quarter TD after a missed fourth down conversion made it the final of 45-19.

down pass making it 38-19, and a fourth quarter ID after a missed fourth down conversion made it the final of 45-19.

UNM gained 448 yards on offense and allowed 503 but were hampered by a 16 penalties, third-most in school history, although they went for just 112 total.

38	Game 4: 9/21/2024 Albuquerque, N.M.
21	Att: 18,019

The University of New Mexico

**ALBUQUERQUE, N.M.** — Fresno State took an early lead and never let UNM into the game, despite a solid effort, as the Bulldogs moved to 3-1 on the season and 1-0 in the Mountain West with a 31-10 victory over UNM, the seventh straight win in Albuquerque over UNM for the Bulldogs. The Lobos dropped to 0-4 and 0-1 in the Mountain West.

The Lobos head on the road next week to take on rival New Mexico State in Las Cruces.

UNM's defense opened the game with a three-and-out, forcing an early punt by the Bulldogs, but UNM coughed the ball up. On third down, Eli Sanders went around the end for a first down but the ball was punched out and recovered at the Lobo 39-yard line. The defense held tough, but Fresno State eventually scored on the 10th play of the drive on a 5-yard toss from Mikey Keene to Josiah Freeman, and then Fresno State ran the swinging gate for a two-point conversion for an 8-0 lead

UNM then went right down the field, going 73 yards on 14 plays, but UNM couldn't punch it in on first-and-goal from the 10-yard line when on third down Devon Dampier's scramble only got to the three-yard line. Fresno State responded with a touchdown to go up 15-3, and eventually the Bulldogs went up 25-3 when a trick play halfback pass turned into a 26-yard touchdown with 1:24 to go in the half.

UNM started its next drive at the 7-yard line, but moved all the way down the field, scoring on a 5-yard Dampier to Trace Bruckler pass for a 25-10 deficit with six seconds left in the half. UNM then got the ball to start the third quarter, but couldn't move it. Eventually Fresno State kicked a field goal, and then UNM, down 28-10, got hurt with a pair of penalties.

First, a holding call nullified a 58-yard Dampier to Nic Trujillo score that would have made it 28-16 with the conversion pending in the third quarter. After that was marked off, UNM continued down the field and a Dampier scramble to the half-yard line was nullified by another holding penalty, and UNM had to settle for a second Luke Drzewiecki field goal.

After a stop, UNM in desperation mode down 28-13 went for a fourth-and-1 at its own 12-yard line and couldn't convert. Fresno State eventually punched that one in, somehow getting three first downs due to penalties, giving the Bulldogs a 35-13 lead.

After UNM got a 1-yard run by Javen Jacobs and then a two-point conversion run by backup quarterback James Laubstein, UNM looked to have recovered an onside kick, but Isaiah Chavez was called for being offside, although all replays showed otherwise. A second onside was almost recovered by UNM again, but Fresno State knocked it out of bounds, and Fresno State added a late field goal to close the scoring.

UNM outgained the Bulldogs 485 to 345, the 345 being the lowest output allowed by UNM this season.

Team	1st	2nd	3rd	4th	Total
New Mexico	10	3	0	6	19
Auburn	14	3	14	14	45

SCORING	SUMN	/ARY

Team	Qtr	Time	Scoring Play P	lays-Yds, TOP	UNM-UA
UNM	1	11:12	Luke Drzewiecki 33 FG	3-98, 1:14	3-7
UA	1	7:45	Camden Brown 10 pass from Hank Brown (Towns McGough kick	() 8-75, 4:22	3-7
UNM	1	4:14	Na'Quari Rogers 3 run (Drzewiecki kick)	4-75, 2:17	10-7
UA	1	1:12	Jarquez Hunter 2 run (McGough kick)	8-75, 4:08	10-14
UA	2	13:34	McGough 24 FG	4-2, 1:00	10-17
UNM	2	10:01	Drzewiecki 21 FG	9-72, 2:59	13-17
UA	3	9:58	Micah Riley 3 pass from H. Brown (McGough kick)	7-51, 2:34	13-17
UA	3	4:55	J. Hunter 14 pass from H. Brown (McGough kick)	3-78, 0:24	13-24
UNM	4	13:50	Caleb Medford 4 pass from Devon Dampier (pass failed)	8-17, 2:52	19-31
UA	4	12:08	Rivaldo Fairweather 26 pass from H. Brown (McGough kick)	3:60, 1:11	19-38
UA	4	5:51	Damari Alston 22 run (McGough kick)	1-40, 0:09	19-45

#### TIME DETAILS

Kickoff time: 6:35 PM	End of Game: 10:19 PM	Total elapsed: 3:44

	New Mexico	Auburn
First Downs	22	27
Rushes-Yards	26-157	40-268
C-A-I-Yards	22-44-2	17-26-0
Plays-Total Offense	70-448	66-503
Fumbles-Lost	2-0	4-2
Penalties-Yards	16-112	8-88
Punts-Avg	3-39.0	1-49.0
Time of Possession	32:31	27:29
3rd Downs	4-13	4-9
4th Downs	1-2	1-1

Passing: UNM-Devon Dampier 22-44-2-291; UA-Hank Brown 17-25-0-235

Rushing: UNM-Eli Sanders 7-72, Javen Jacobs 4-23, Luke Wysong 3-22, Devon Dampier 6-17, Sol-Jay Maiava-Peters 1-12, Na'Quari Rogers 5-11; UA-Jarquez Hunter 20-152, Damari Alston 10-80, Jeremiah Cobb 7-34, Holden Geriner 1-6, Hank Brown 1-(-2), TEAM 1-(-2).

Receiving: UNM-Ryan Davis 6-100, Luke Wysong 6-57, Javen Jacobs 4-60, Caleb Medford 2-45, Trace Bruckler 2-12, Nic Trujillo 1-12, Eli Sanders 1-5; UA-Camden Brown 4-33, Rivaldo Fairweather 3-37, KeAndre Lambert-Smith 2-72, Robert Lewis 2-11, Perry Thompson 1-32, Sam Jackson V 1-26, Jarquez Hunter 1-14, Malcolm Simmons 1-5, Micah Riley 1-3, Luke Deal 1-2.

Team	1st	2nd	3rd	4th	Total
Fresno State	8	17	3	10	38
New Mexico	3	7	0	11	21

#### SCORING SUMMARY

Team	Qtr	Time	Scoring Play	Plays-Yds, TOP	UNM-UA
FS	1	8:37	Josiah Freeman 5 pass from Mikey Keene (Brock Lium pass from Jayden Manda	10-39, 4:55	8-0
UNM	1	2:20	Luke Drzewiecki 20 FG	14-73, 6:09	8-3
FS	2	7:45	Bryson Donelson 1 run (Lynch kick)	11-75, 6:10	15-3
FS	2	4:14	Lynch 36 FG	9-58, 4:25	18-3
FS	2	1:12	Kamron Beacham 26 pass from Raylen Sharpe (Lynch kick)	4-58, 0:40	25-3
UNM	2	13:34	Trace Bruckler 5 pass from Devon Dampier (Drzewiecki kick)	10-93, 1:24	25-10
FS	3	4:51	Lynch 42 FG	14-57, 7:45	28-10
UNM	4	9:58	Drzewiecki 32 FG	11-65, 5:34	28-13
FS	4	7:08	Elijah Gilliam 1 run (Lynch kick)	5-12, 1:59	35-13
UNM	4	3:45	Javen Jacobs 1 run (James Laubstein run)	9-75, 3:23	35-21
FS	4	1:46	Lynch 31 FG	6-28, 1:46	38-21

#### TIME DETAILS

Kickoff time: 6:35 PM End of Game: 10:07 PM Total elapsed: 3:32

Fresno State	New Mexico
22	25
33-93	28-147
27-34-0	33-55-2
67-345	81-485
1-0	2-1
5-45	17-128
3-44.0	2-39.0
31:47	28:13
4-12	5-14
2-2	1-3
	22 33-93 27-34-0 67-345 1-0 5-45 3-44.0 31:47 4-12

Passing: FS-Mikey Keene 26-33-0-226, Raylen Sharpe 1-1-0-26; UNM-Devon Dampier 33-53-2-338

Rushing: FS-Elijah Gilliam 18-54, Bryson Donelson 8-32, Joshua Wood 3-16, Mac Delena 1-1, Team 1-(-1), Mikey Keene 2-(-9); UNM-Devon Dampier 9-67, Javen Jacobs 7-41, Eli Sanders 7-29, Luke Wysong 2-5, Na'Quari Rogers 2-5

Receiving: FS-Raylen Sharpe 6-49, Josiah Freeman 5-46, Elijah Gilliam 4-15, Mac Delena 3-47, Jalen Moss 3-40, Kamron Beachem 2-31, Richie Anderson 1-7, Lyndon Ravare 1-6, Nathan Acevedo 1-6, Jake Boust 1-5; UNM-Luke Wysong 10-126, Ryan Davis 7-79, Javen Jacobs 6-17, Nic Trujillo 4-77, Caleb Medford 2-25, Eli Sanders 2-4, Na'Quari Rogers 1-5, Trace Bruckler 1-5.







## 50 Game 5: 9/28/2024 Las Cruces, N.M. 40 Att: 21,062

LAS CRUCES, N.M. --- New Mexico rushed for seven touchdowns including a back-breaking 50-yard touchdown on an end-around by Javen Jacobs as the Lobos rolled to 579 yards of offense in taking the 114th meeting of the Rio Grande Rivalry, winning 50-40 over New Mexico State. The 50 points were the most by the Lobos in Aggie Memorial Stadium in 30 years.

The Lobos never trailed in the game, and were tied just once, at 7-7. UNM rushed for 331 yards in the game, it's most of the season, and never suffered an offensive play for a loss until Devon Dampier took two kneel-downs to end the game. The team's seven rushing touchdowns were rolled up by three players with three by Dampier, three by Na'Quari Rogers and one by Jacobs.

Rogers was the superstar with 122 yards rushing on just 21 carries with his career-best three touchdowns.

Up 21-10, UNM opened the third quarter with a 75-yard drive that took just 3:01 with Dampier racing in from 24 yards out. UNM went for a two-point conversion and missed, keeping the game at 27-10. The Aggies answered with a touchdown to make it 27-17, but Luke Drzewiecki capped off a time-consuming driving with a short 20-yard field goal and UNM had a 30-17 lead at the end of three.

UNM then held on a first-and-goal, allowing just a short field goal to move the score to 30-20, but Na'Quari Rogers scored his second rushing touchdown of the day to make it 36-20. It stayed a two-score game when UNM missed the extra point. The Aggies scored but missed their own two-point conversion leaving it at 10 points, 36-26. After Nigel Williams recovered the onside kick, UNM faced a third-and-9 at midfield when Jacobs went around the end and outraced everyone for a clinching touchdown. The Aggies tacked on a touchdown on a quarterback scramble but Williams again recovered the onside kick, and again UNM ended up scoring as Rogers scored on the third play from 29 yards out with 1:46 to go, making it 50-33.

The Aggies ended the scoring with a 2-yard run on a drive that was aided by four penalties. UNM didn't need to recover the onside this time as it was kicked straight out of bounds, and Dampier knelt down twice for the win.

The Lobos took a 21-10 lead into the break when Dampier scored his second touchdown of the game with just 22 seconds left in the half. That capped a 67-yard drive, although UNM allowed a late long field goal by the Aggies to make it 21-10 at the break.

The Lobos pulled away in the second quarter when Dampier led UNM on a long 95-yard touchdown drive, capping that off with first of his three touchdowns. Dampier, who started the game just 6-for-15 passing, ended up 13-for-28 for 248 yards but his career-high three TDs led the way.

Rogers capped the opening touchdown drive, a drive that featured UNM converting on a fourth-and-1. On the first play after that touchdown, New Mexico State got an 84-yard run for a score, but until the field goal at the end of the half, that was its only points.

Team	1st	2nd	3rd	4th	Total
New Mexico	7	14	9	20	50
New Mexico State	7	2	7	22	40

#### SCORING SUMMARY

Team	Qtr	Time	Scoring Play	Plays-Yds, TOP	UNM-NMSU
UNM	1	9:42	Na'Quari Rogers 3 run (Luke Drzewiecki kick)	9-64, 3:48	7-0
NMSU	1	9:25	Larenzo McMillan 84 run (Abraham Montano kick)	1-84, 0:14	7-7
UNM	2	6:44	Devon Dampier 11 run (Drzewiecki kick)	7-95, 3:07	14-7
UNM	2	0:22	Dampier 2 run (McGough kick)	11-67, 4:42	21-7
NMSU	2	0:00	Montano 47 FG	3-35, 0:19	21-10
UNM	3	11:53	Dampier 24 run (pass failed)	9-75, 3:01	27-10
NMSU	3	7:06	Mike Washington 25 pass from Santino Marucci (Montano kick	) 10-60, 4:47	27-17
UNM	3	1:27	Drzewiecki 20 FG	11-72, 5:39	30-17
NMSU	4	14:53	Montano 30 FG	5-63, 1:34	30-20
UNM	4	12:13	Rogers 4 run (kick failed)	5-75, 2:40	36-20
NMSU	4	6:09	Washington 10 run (pass failed)	4-51, 2:12	36-26
UNM	4	5:14	Javen Jacobs 50 run (Drzewiecki kick)	3-51, 0:54	43-26
NMSU	4	2:34	Marucci 16 run (Montanao kick)	9-76, 2:33	43-33
UNM	4	1:46	Rogers 29 run (Drzewiecki kick)	3-46, 0:47	50-33
NMSU	4	0:52	Washington 2 run (Montano kick	5-49, 0:46	50-40

#### TIME DETAILS

Kickoff time: 6:03 PM	End of Game: 9:38 PM	Total elapsed: 3:35
-----------------------	----------------------	---------------------

	New Mexico	New Mexico State
First Downs	28	27
Rushes-Yards	49-331	35-285
C-A-I-Yards	13-28-0	13-29-0
Plays-Total Offense	77-579	64-474
Fumbles-Lost	1-0	1-0
Penalties-Yards	14-170	7-64
Punts-Avg	4-45.8	5-47.0
Time of Possession	33:36	26:24
3rd Downs	9-15	5-13
4th Downs	1-1	1-1

Passing: UNM-Devon Dampier 13-28-0-248; NMSU-Santino Marucci 13-29-0-189

Rushing: UNM-Na'Quari Rogers 21-122, Javen Jacobs 10-91, Devon Dampier 8-70, Sol-Jay Maiava-Peters 4-23, Luke Wysong 1-15, Eli Sanders 3-14, TEAM 2-(-4); NMSU-Larenzo McMillan 1-84, Seth McGowan 10-74, Mike Washington 13-54, Santino Marucci 7-42, Monte Watkins 3-30, TJ Pride 1-1.

Receiving: UNM-Luke Wysong 5-47, Ryan Davis 3-59, Caleb Medford 2-91, Nic Trujillo 1-41, Sol-Jay Maiava-Peters 1-6, Trace Bruckler 1-4. NMSU-TJ Pride 3-63, Seth McGowan 3-38, Kordell David 3-33, PJ Johnson III 2-18, Mike Washington 1-25, Allen Ortiz 1-12.



# **37** Game 6: 10/12/2024 Albuquerque, N.M. **52** Att: 15,561

**ALBUQUERQUE, N.M.** --- New Mexico's offense rolled with five more rushing touchdowns, Luke Wysong had his second career punt return touchdown and the Lobos rolled to a second straight win, taking down Air Force 52-37 in a game that marked the first conference win at New Mexico for Bronco Mendenhall.

The Lobos overall rushed for 255 yards with Eli Sanders scoring two touchdowns on the ground, Devon Dampier scoring two and Sol-Jay Maiava-Peters getting one. Sanders scored on a pair of long runs, of 35 and 31 yards as he had a team-best 80 yards on just five carries. The 50 points by UNM in back-to-back games marked the first time UNM had done that is 108 years.

UNM's only drive in which they didn't score was the opening drive of the game in which UNM went three-and-out. Air Force went down the field after a 49-yard punt by Aaron Rodriguez, but on a third-and-5 from the Lobo 22, Christian Ellis and Bobby Arnold III tackled Tylor Latham for a four-yard loss forcing a field goal.

From there, UNM's offense was basically unstoppable. Dampier led a 75-yard touchdown drive, finishing it off with a 7-yard touchdown run to make it 7-3 with 14 seconds left in the first quarter. On Air Force's next drive, Moso Tuitele sacked quarterback Quentin Hayes to force a punt, and Luke Freer outkicked his coverage with a 57-yard boot. Luke Wysong, returning his first punt of the season, took it at the Lobo 21, shook out of a tackle, got a great seal block from Max Lantzsch in his first game as a Lobo and he was off to the races for a 79-yard touchdown. That made it 14-3, and UNM really was never threatened after that.

The teams traded touchdowns for the rest of the second quarter, with Air Force scoring on a 5-yard Cade Harris run, but the Lobos quickly answered. After two Sol-Jay Maiava-Peters runs, Dampier hit Wysong for a 19-yard gain. Facing third down at the 18, Dampier hit Nic Trujillo for the freshman's first career touchdown, giving UNM a 21-10 lead. Air Force responded again on a short run set up by its first completion of the game, but UNM basically killed off the final 2:46 of the half, scoring a back-breaking touchdown with 11 seconds left.

On that drive, Dampier found Wysong twice, and then he combined with him on a lateral play for 16 yards. Eventually on first-and-goal with 14 seconds left, Dampier waltzed in from two yards out for his third touchdowns of the game, second rushing, and UNM had a 28-17 halftime lead.

On the first drive of the second half, Air Force went for it on fourth-and-1 from its 34 but Noah Avinger broke through for a tackle for loss, and UNM took over at the Falcon 32. Maiava-Peters entered at quarterback and rushed twice to cover the 32 yards for a 35-17 lead.

On its next drive, Air Force fumbled and Dimitri Johnson recovered, giving UNM the ball again in Air Force territory, and that led to a short Luke Drzewiecki field goal and a 38-17 lead. Eli Sanders then scored after another failed four down by Air Force for a 45-17 after three quarters.

The game was effectively over from there, although Air Force did put up 20 points in the final quarter. They got a little help when the only defensive penalty of the game continued a drive after a third-down stop. Overall, UNM seemingly solved its penalty issues, with just four on the day after a school record 17 in its last game.

Sanders completed the scoring for UNM with a second long touchdown run, giving UNM five rushing touchdowns one game after seven against New Mexico State.

Team	1st	2nd	3rd	4th	<u>Total</u>
Air Force	3	14	0	20	37
New Mexico	7	21	17	7	52

#### SCORING SUMMARY

Team	Qtr	Time	Scoring Play	Plays-Yds, TOP	AFA-UNM
AFA	1	4:49	Matthew Dapore 43 FG	17-54, 9:28	3-0
UNM	1	0:14	Devon Dampier 7 run (Luke Drzewiecki kick)	11-75, 4:35	3-7
UNM	2	13:32	Luke Wysong 79 punt return (Drzewiecki kick)		3-14
AFA	2	7:44	Cade Harris 5 run (Dapore kick)	11-75, 5:48	10-14
UNM	2	5:05	Nic Trujillo 18 pass from Dampier (Drzewiecki kick)	6-72, 2:31	10-21
AFA	2	2:46	Tylor Latham 4 run (Dapore kick)	5-75, 2:19	17-21
UNM	2	0:11	Dampier 2 run (Drzewiecki kick)	11-75, 2:35	17-28
UNM	3	12:49	Sol-Jay Maiava-Peters 15 run (Drzewiecki kick)	2-32, 0:30	17-35
UNM	3	5:37	Drzewiecki 24 FG	7-42, 3:12	17-38
UNM	3	1:25	Eli Sanders 31 run (Drzewiecki kick)	3-44, 1:06	17-45
AFA	4	12:31	Quentin Hayes 18 run (Dapore kick)	9-75, 3:54	24-45
UNM	4	10:54	Sanders 35 run (Drzewiecki kick)	4-43, 1:37	24-52
AFA	4	8:27	Kemper Hodges 11 run (Dapore kick)	6-67, 2:21	31-52
AFA	4	2:18	Quin Smith 39 pass from Josh Johnson (pass failed)	5-73, 1:23	37-52

#### TIME DETAILS

Kickoff time: 5:10 PM End of Game: 8:18 PM Total elapsed: 3:08

	Air Force	New Mexico
First Downs	21	21
Rushes-Yards	63-325	39-255
C-A-I-Yards	6-11-0-149	14-19-0-179
Plays-Total Offense	74-474	58-434
Fumbles-Lost	2-1	1-0
Penalties-Yards	5-35	4-40
Punts-Avg	1-57.0	1-49.0
Time of Possession	35:59	24:01
3rd Downs	9-18	6-10
4th Downs	3-5	1-2

Passing: AFA-Quentin Hayes 4-7-0-79, Josh Johnson 2-4-0-70; UNM-Devon Dampier 14-19-0-179

Rushing: AFA-Quentin Hayes 18-103, Terrence Gist 13-54, John Johnson 4-49, Tylor Latham 8-36, Cade Harris 4-22, Dylan Carson 5-21, Kemper Hodges 2-16, Owen Allen 2-13, Kaden Cloud 2-7, Rocco Conti 4-6, TEAM 1-(-2); UNM-Eli Sanders 5-80, Sol-Jay Maiava-Peters, 9-63, Devon Dampier 11-50, Javen Jacobs 6-35, Na'Quari Rogers 6-24, Luke Wysong 0-7, Team 2-(-4).

Receiving: AFA-Quin Smith 3-82, Cade Harris 2-24, Bruin Fleischmann 1-43; UNM-Luke Wysong 5-53, Nic Trujillo 4-85, Caleb Medford 2-23, Javen Jacobs 1-7, Sol-Jay Maiava-Peters 1-6, Trace Bruckler 1-5.