THE UNIVERSITY OF NEW MEXICO

ATHLETIC COMMUNICATIONS

www.GoLobos.com

Frank Mercogliano, Assoc. A.D. for Communications Frank Mercogiano, Assoc. A.D. for Communi Email: fmercog@unm.edu Cell Phone: 505-410-4844 Twitter: @fmmercogliano Allison Weiss, Director (Secondary Contact) Email: allisonweiss@unm.edu Cell Phone: 661-313-5402

1939 Sun Bowl * 1944 Sun Bowl * 1946 Sun Bowl * 1947 Harbor Bowl * 1961 Aviation Bowl * 1997 Insight.com Bowl * 2002 Las Vegas Bowl * 2003 Las Vegas Bowl * 2004 Emerald Bowl * 2006 New Mexico Bowl * 2007 New Mexico Bowl * 2015 Gildan New Mexico Bowl * 2016 Gildan New Mexico Bowl

Game 5

Date	Saturday, October 12
Time	5:05 pm
Location	Albuquerque, N.M
Venue	University Stadium
Capacity	37,440
Television	truTV/MA
Series Record	Air Force leads 26-14
In Albuquerque	Air Force leads 11-10
In Colorado Springs	Air Force leads 14-2
In Denver	Series tied 1-1
In Dallas	. New Mexico leads 1-0
Current Streak	Air Force, 5
Last Meeting in ABQ	AFA 38-10, 10/2/22
Last Meeting in Colorado Springs.	AFA 35-3, 11/12/22



New Mexico Lobos

Record: 1-4 MW: 0-1

Head Coach: Bronco Mendenhall UNM Record: 1-4 (1st Year) Career Record: 136-85 (18th Year)



Air Force **Falcons**

Record: 1-4 MW: 0-2

Head Coach: Troy Calhoun Air Force Record: 131-86 (18th season) Career Record: 131-86 (18th season)

Broadcast Info

TV: truTV/MAX Play-by-Play J.B. Long

RADIO: Lobo Radio Network (770 KKOB-AM flagship in Albuquerque)

Play-by-Play	Robert Portnoy
Analyst	DonTrell Moore
Sidelines	Ned James

2024 Schadula

				2024 Sti	leaule
Date	Opp. (AP/Coaches Poll)	TV	Time (MT)/Res	s. Series Standing	Quick Facts
Aug. 24	(4 FCS) Montana State	FS1	L 31-35	MSU now leads 2-0-1	First FCS loss since Sam Houston State on 9/24/11 (48-45 OT) Ellis & Avinger score of
					fumble rec., first time with two in a game in at least 50 years Sanders 87 rushing
Aug. 31	at (21/21) Arizona	ESPN	L 39-61	Arizona now leads 45-20-3	Most points vs. team ranked 21 or better since 1975 Dampier 5 TDs (3 throwing, 2
					rushing) Wysong CH 129 yards receiving Dampier 260 passing, 130 rushing
Sept. 14	at Auburn	ESPN2	L 19-45	Auburn now leads 1-0	Dampier CH 291 yards Davis CH 6 rec, 100 yards UNM two takeaways Ellis in-
	d= 4				volved in takeaway for third straight week Sanders 72 yards rushing Rogers 2nd TD.
Sept. 21	*Fresno State (HC)	TruTV/MAX	L 21-38	Fresno State now leads 17-5	Dampier CH 33 completions, 53 attempts, 338 yards Wysong CH 10 catches, 126
			=0.40		yards Drzewiecki 2-2 FGs no takeaways ending 5- gm streak Dampier 405 TotOff
Sept. 28	at New Mexico State	ESPN+	W 50-40	New Mexico now leads 74-35-5	Lobos rushed for 7 TDs, 331 yards Dampier, Rogers career-high 3 rushing TDs each
					Lobos played down four starters on defense Medofrd averaged 45.5 per catch.
Oct. 12	*Air Force	TruTV/MAX	5 pm	Air Force leads 26-14	UNM has lost last five in series in last UNM win Richard McQuarley rushed for
					school-record tying 5 TDs (56-38 win in 2017) Mendenhall 5-1 all-time vs. AFA.
Oct. 19	*at Utah State	TruTV/MAX	2 pm	Utah State 17-13	USU won in double OT 44-41 Mendenhall 3-1 all-time at Maverik Stadium earliest
					meeting since 2003 4 of last 5 meetings were Thanksgiving weekend
Oct. 26	*at Colorado State	MWN	3 pm	Colorado State leads 44-25	CSU has won 12 straight last UNM win was 29-27 on 11/21/09 last three UNM wins
					in series all on FGs with 0:00 (2009), 0:12 (2007) and 0:00 (2006)
Nov. 2	*Wyoming	TruTV/MAX	2 pm	Wyoming leads 40-36	Teams have split the last four Dampier first two collegiate TD passes came last year
					vs. WYO UNM's 36 wins is second-most vs. any opponent.
Nov. 8	*at San Diego State	FS1	8:30 pm	San Diego State leads 29-15	First visit to Snapdragon Stadium 3rd different stadium in last 3 trips to SD (Qual-
					comm, 2017, Dignity Health Sports Park, 2021) last win vs. SDSU 2008 (70-7).
Nov. 16	(RV/RV) Washington St.	Fox Networks	TBA	Washington State leads 2-0	Senior Day first visit to University Stadium by Wazzu since 9/3/2004 last non-con
					matchup since 11/24/2001 vs. NMSU (makeup of 9/11 week game).
Nov. 30	*at Hawai'i	Spectrum	10 pm	Hawai'i leads 16-11	First trip to Ching Sports Complex UNM won four of last five in Honolulu vs. Hawaii
					overall UNM has won eight of last 10.

Must Haves for the Media Section
Schedule/Staff/At a Glance1
Media Schedule/Policies 2
Roster 3-4
Where They Come From5
Two-Deep (Just kidding)6
Section Where Broadcasters Wonder About the SID
Notes
Uniform Tracker15

Career Stats - 10 Ennance Talking About Lo	BOS
Quarterbacks	16
Running Backs	17-18
Receivers	
Tight Ends	21
Defensive Backs	
Edges	26-27
Linebackers/DL	28-29
Defensive Line	
Specialists	31
Stuff That Didn't Fit Under a Fun Title	

Results and Team Statistics	
Starting Lineups	
Offensive Statistics	40-42
Defensive Statistics	42
The Fox/TruTV Happy Anno	uncer Section
Game-by-Game Rushing/Receiving	43
Game-by Game Passing	44
UNM Game-by-Game Statistics	4!
Opponent Game-by-Game Statistics	4
Game-by-Game Comparison	4 ⁷
Game-by-Game UNM Tackles	
The Last Time it Happened	
Game Recaps	

Section That Will Make Any Stats & Numbers Person Happy

About Head Coach Bronco Mendenhall33-35 www.GoLobos.com @UNMLoboFB | Earned Not Given

2024 Opponent Schedules



Typical Game Week Media Policies & Procedures

MONDAY	TUESDAY	WEDNESDAY	THURSDAY	FRIDAY	SATURDAY	SUNDAY
<u>Practice</u> 3:30-5 pm	Practice 3:30-5 pm	<u>Practice</u> 3:30-4:45 pm	<u>Practice</u> 3:30-4:45 pm	<u>Practice</u> Walk Through	Game Air Force - 5 pm	Off Day
<u>Media</u>	<u>Media</u>	<u>Media</u>	<u>Media</u>	<u>Media</u>		No media
Press Conference	Open first 30	No open window	No media	No media	<u>Media</u>	availability or
(Noon)	minutes		availability or	availability or	Coach Mendenhall	interviews
	Interviews with	Interviews with	interviews	interviews	and Players after	
No Player Availability	players after	players after practice			game in New Mexico	
	practice (QB group)				Mutual Champions	
Mendenhall with					Training Center	
the Opening Drive	Lobo Talk 7-8 pm at					
at 9 am	Sandia Resort					

Game Week Media Schedule

New Mexico Weekly Press Conference

The New Mexico Weekly Press Conference will take place on Mondays (which is a change from Tuesday) and Coach Bronco Mendenhall will meet with the media for about 30 minutes or so starting at noon. The press conference is on the third floor of the Tow Diehm Football Complex, and after the press conference, there will be lunch courtesy of Levy Restaurants (last year's Taco Bar was insanely good).

Mendenhall Interview Opportunities

During the week, Mendenhall will be available on Mondays at his press conference, and then after games. After home games he will meet the media in the New Mexico Mutual Champions Training Center, and for road games, Coach Mendenhall will be available via ZOOM (links will be sent to participating media).

New Mexico Player Interview Opportunities

All player interviews must be arranged through the UNM athletics communications office. For the season, players are available after practice on Monday and Tuesday. The starting quarterback will meet with the media on Tuesday after practice. Media outlets are asked to request no more than three players each day due to lifting and things of that nature.

Postgame: The UNM locker room is closed. Requested players will be brought to the New Mexico Mutual Champions Training Center and outside the locker room for road games. UNM communications will have coach Mendenhall and two players address the media, and other players that are needed for one-on-ones may be requested. The student-athletes will be available after the press conferences for one-on-one opportunities. For road games, we will have ZOOM press conferences. UNM media that aren't in the stadium, ZOOM links will be sent day of the game.

Wireless in the Press Box

The press box at University Stadium is fully equipped for wireless connections. Access is free, but those wanting access need their own internal or external wireless cards. Phone lines are available. The new wifi installed in 2019 has worked great and the password is located on the name cards in the press box. If you have been to the press box before, it's the same password because I have no clue how to change it, and never remember to ask Charley to change the password, which is why my home internet password never changes. Basically, I'm old and his youngest daughter Angie (a.k.a. Frank's personal tech support) and Charley just can't always rescue him.

www.collegepressbox.com

CollegePressBox.com gives the media one-stop access to updated contact information, media guides, game books, photos, quotes, links and more for each of the league's schools and the Mountain West office. Log-in information will be provided by the MW office to accredited media, or you can apply for a password by sending an e-mail to password@collegepressbox.com.

Live Stats

The University of New Mexico will utilize StatBroadcast in 2024. Media members for any game can go to www.golobos.com/fbstats

Ticket Information

- online at www.golobos.com/tickets
- by calling 925-5858 or toll-free at 800-955-HOWL.
- Albertson's stores in Albuquerque, Rio Rancho, Los Lunas and Santa Fe
- Lobo Ticket Office inside the Pit at the NW corner of University & Cesar Chavez boulevards from 8:30-5 Monday-Friday
- UNM Bookstore (Bookstore Ticket Office is closed on Mondays) For more information call the New Mexico Athletics Ticket Office at (505) 925-5626 or 1-800-955-HOWL (4695). Call (505) 925-5500 for group tickets and ask to speak to a customer service representative.

On Game Day, the northeast box office at University Stadium opens four hours prior to kickoff, and the Lobo Ticket Office at University Arena opens three hours before game time. The northwest University Stadium box office opens 90 minutes before kickoff.

Lobo Talk

In the fall, host Robert Portnoy and coach Bronco Mendenhall discuss UNM football at Lobo Talk on Tuesday evenings from 6-7 pm at Sandia Resort. Fans can call 866-350-4309 to ask coach Mendenhall a question.

Game Credentials

Regular UNM media will receive game credentials prior to the start of the season. Season credentials doubles as a parking pass for the Baseball East lot across from the stadium

Visiting team media should request single-game credentials through their team's media relations office. Media passes work as parking passes for the Baseball South lots.

Media members not associated directly with a team can email requests via our media request link, which is located near the top of the football page on GoLobos.com under "Credential Request Form". It's hard to miss (yet it happens...)

For media members picking up credentials at will call without parking passes, it is located in the Northeast corner of the stadium by Gate 7 or 8. With parking passes credentials will be located at the University Drive entrance to the Baseball South lot with the parking attendant. This should allow you to get your credential without having to wait in line or deal with parking on the north side of the stadium.

Parkin

Media parking is located across and just south of the stadium off University Drive. Media members can park in the Baseball East lot which is located next to University Drive. The Baseball East lot entrance is off University Drive south directly across from the Stadium West lot entrance, and it's the driveway between Santa Ana Star Field and the Davalos Practice Center.

Visiting Radio

The visiting radio booth is located on the fourth level of the main press box, next to the main media area.

V/	
General Informat	ilon ———
	University of New Mexico
	Albuquerque, N.M. 87106
Founded	1889 by Territorial Legislature
	Lobos
	Cherry and Silver
Canforman	37,440 Mountain West
Contende	IVIOUIILAIII WESL
Amilation	NCAA I
	Dr. Garnett Stokes
	orDave Williams
	505-925-5501
Ticket Office Phone	505-925-LOBO
Coaching Staff -	

Ticket Office Filorie
Goodhing Girdi ———————————————————————————————————
Coaching Staff Branco Mandanhall
Head CoachBronco Mendenhall Alma Mater, YearOregon State, 1988
Record at School (years)1-4, 1st season
Carpor Bosond (veges) 126 OF 10th cases
Career Record (years)
Football Office Phone505-925-5700
Best Time of Day to Reach CoachContact SID
Assistant Coaches
Jason BeckOff. Coord./QB
Famika AnaeOL
Kirk GarnerRB
Matt Johns TE
Micah SimonWR
Koy DetmerOffensive Analyst
Josh CliffordGA (WR)
Tre'Vour Wallace-SimmsGA`(OL)
Nick Howell Def. Coord/S
Shane HunterSTC/LB
Jan JorgensenEdge
Charles MackČB
Donte WilkinsDL
Austin Gatewood Defensive Analyst
De'Vante CrossGA (DL)
Nick Grant GA (DL)
Brett Arkelian
Joe Spaziani Director of Operations Pat Hickman Chief of Staff/Dir. of Player Personnel
Pat Hickman Chief of Staff/Dir. of Player Personnel
Evan Butts
Summer Tujague Admin. Asst. for Coach Mendenhall
Patrick Martin Director of Team Video
Zach DillardAsst. Director of Team Video
Aaron MarloweAsst. Director of Team Video
Nate Pototschnik Athletic Performance
Richard BurneyAsst. Athletic Performance
Logan Ruiz-JonesAsst. Athletic Performance
David Flores Grad. Asst. Athletic Performance
Ben HoggAthletic Performance Intern

Team Information ——	
2023 Overall Record	
2023 Mountain West Record/Finish	

III ETTERNATO)	
First Year of Football	1892
Overall All-Time Record	500-643-31
Number of Bowls/last	13/2016
Bowl Record	4-8-1
NFL Draft Picks	66

Communications ————
Press Box Phone505-925-5805
SID Mailing AddressNew Mexico Athletics
Colleen J. Maloof Administration Building
1 University of New Mexico
MSC04 2680
Albuquerque, NM 87131-0001
Overnight AddressNew Mexico Athletics
Colleen J. Maloof Administration Building
1414 University Boulevard SE
Albuquerque, NM 87106





@UNMLoboFB



2024 Numerical Roster

No.	Name	Pos.	Ht.	Wt.	Cl-Exp.	Hometown (Last School)	Pronunciation
	Bobby Arnold III	S	5-9	179	So-JC	Newark, Del. (Dodge City CC/Salem [NJ] HS)	
	Noah Avinger	CB	6-0	186	Jr-TR	Cerritos, Calif. (San Diego State/Servite HS)	
	Andrew Henry	RB	5-10	200	Sr&-1VL	Dallas, Texas (ULM/Fort Scott CC/Allen HS)	
	Noa Pola-Gates	S	6-0	183	Sr&-1VL	Gilbert, Ariz. (Nebraska/Williams Field HS)	PAULA gates
	David Murphy	S	5-10	193	So-1VL-RS	Rio Rancho, N.M. (Cleveland HS)	
	Devon Dampier	QB	5-10	198	So-1VL#	Phoenix, Ariz. (Saguaro HS)	You park a d*#% boat at the DAMN PIER
	Trace Bruckler	TE	6-3	244	Sr-3VL-RS	Frisco, Texas (Lone Star HS)	
	Eli Sanders	RB	5-11	194	Jr-TR	Oceanside, Calif. (Iowa State/Chandler [Ariz.] HS)	
	Nic Trujillo	WR	6-1	176	Fr-RS	Rio Rancho, N.M. (Cleveland HS)	
	Tyler Kiehne	DL	6-3	276	Jr-2VL	Los Lunas, N.M. (UCLA/Los Lunas HS)	KEY nay
	Christian Ellis	S	6-0	202	Jr-2VL#	Jacksonville, Fla. (Edward H. White HS)	
	Gabriel Lopez	OLB	6-2	236	Sr*-1VL	Las Vegas, Nev. (Washington State/Desert Pines HS)	
	Aaron Rodriguez	Р	5-11	195	Sr&-3VL	Newhall, Calif. (Missouri/Hart HS)	
	Mihalis Santorineos	LB	6-1	235	Jr-1VL#	Rohnert Park, Calif. (Sierra College/Rancho Cotate HS)	
	Caleb Medford	WR	6-1	198	Jr-1VL	Henderson, Texas (TCU/Henderson HS)	
	Pierre Kemeni, Jr.	CB	6-1	211	Sr*-JC	Milton, Ont., Can. (Garden City CC/Texas State/Ohio/Clarkston North HS)	
	James Laubstein	QB	6-4	205	Jr-JC	Bethany, Conn. (Sussex County CC/New Haven/Hamden Hall HS)	lob STEEN
	Bryson Taylor	CB	6-0	175	Jr-2VL#	Hoschton, Ga. (Mill Creek HS)	
	Shawn Miller	WR	6-2	194	So-TR	Chandler, Ariz. (Illinois/IMG/Saguaro HS)	
	Luke Wysong	WR	5-10	184	Jr-2VL-RS	Rio Rancho, N.M. (Cleveland HS)	WHY SONG
	Isaiah Chavez	QB	6-0	208	Sr*-2SQ-1VL-RS	Rio Rancho, N.M. (Rio Rancho HS)	
	Tavian Combs	S	6-2	192	Sr*-3VL-RS	Amarillo, Texas (Randall HS)	
	Okiki Olorunfunmi	OLB	6-6	252	Sr&-TR	Clovis, Calif. (Weber State/Reedley JC/Clovis North HS)	oh KEY KEY oh lah run FOON me
	Ryan Davis	WR	5-11	176	Sr&-1VL	Roswell, Ga. (UAB/Trinity Catholic HS)	
	Cam Watts	CB	5-10	190	Sr*-TR	Tulsa, Okla. (Texas Tech/Union HS)	
	Magnus Geers	TE	6-6	249	Sr*-1VL	Zurich, Switzerland (Temple LaSalle College HS [PA])	
	Dereck Moore	S	6-3	205	So-1VL#	Irvine, Calif. (Woodbridge HS)	
	Javen Jacobs	RB	5-9	190	So-TR	Chandler, Ariz. (Arizona State/Saguaro HS)	
	Dimitri Johnson	LB	6-1	223	Sr-1VL#	Rohnert Park, Calif. (Santa Rosa JC/Rancho Cotate HS)	
	Josh Perry	RB	5-11	202	Fr-HS#	Rio Rancho, N.M. (Cleveland HS)	
	Melaki Gutierrez	CB	6-0	153	Fr-HS#	Los Alamos, N.M. (Los Alamos HS)	
	Ryan Cook	QB/ATH	6-0	176	Jr-TR	Albuquerque, N.M. (South Dakota School of Mines/La Cueva HS)	
	Jayden Wilson	LB	6-1	218	So-1VL	El Paso, Texas (Austin HS)	
	Hyrum Hatch	LS	6-0	196	Fr-JC	Buffalo, Wyo. (Snow College/Buffalo HS)	
	D'Sean Martinez	CB	5-11	180	So-HS	Hernandez, N.M. (Pojoaque Valley HS)	duh SHAWI
	Rei Iwai	RB	5-5	169	So-1SQ-RS	Mitaka-City, Japan (Kosei-Gakuen HS)	Just say the letters E '
	Luke Drzewiecki	K	6-0	181	Jr-2VL#	Shelby Township, Mich. (Utica Eisenhower HS)	driz WICK e
	Jaylen Morgan	RB	5-7	183	Sr&-1SQ-RS	Rio Rancho, N.M. (New Mexico Highlands/Rio Rancho HS)	
	Jahvante Royal	CB	6-4	191	Sr*-TR	Miramar, Fla. (Pittsburgh/St. Thomas Aquinas HS)	
	Na'Quari Rogers	RB	5-11	209	Jr-TR#	Virginia Beach, Va. (Campbell/Portsmouth Christian HS)	nah KWAAR e
	Nigel Williams	CB	5-11	196	Jr-TR	Richmond, Va. (Northwestern/Collegiate School)	
	Aaron Smith	S	5-11	193	Sr-1VL#	Long Beach, Calif. (Mt. San Antonio/Long Beach Poly)	
	Sol-Jay Maiava-Peters	RB	6-1	200	Sr*-TR	Hua'ula, Haw. (BYU/St. John's College HS)	SOUL jay MAY ah vah PEE ter
	Brendan Durkin	LS	6-1	206	So-1VL	Goshen, N.Y. (Albany/Burke Catholic)	
	Landon Williams	OLB	6-4	237	So-1VL-RS	Albuquerque, N.M. (Albuquerque HS)	
	Skylar Cook	S	5-11	199	Fr-RS	El Centro, Calif. (Central Union HS)	
	Randolph Kpai	LB	6-3	221	Jr-TR	Sioux Falls, S.D. (Nebraska/Washington HS)	kah PIE
	Charles Steinkamp	K-P	6-5	205	So-1SQ-RS	Los Alamos, N.M. (Los Alamos HS)	
	Victor Villafuerte	S	6-3	201	Jr-JC#	Hollister, Calif. (Monterey Peninsula JC/Hollister HS)	
	Hunter Wiggins	LB	6-0	197	So-1VL	San Diego, Calif. (Lincoln HS)	
	Lucas Lucero	LB	6-1	226	So-1SQ	Rio Rancho, N.M. (Western New Mexico/Rio Rancho HS)	
	Isaiah Sillemon	TE	6-1	303	Jr-2VL-RS	Dallas, Texas (Lancaster HS)	sill IH MO
	Devin Costello	СВ	5-10	168	Fr-HS#	Kingston, N.Y. (IMG/Arch Bishop Stepinac)	
	Dominick Tatum	S	6-3	201	Sr&-TR	Culver City, Calif. (Washington State/Utah State/Culver HS)	
	Tirek Austin-Cave	LB	6-1	220	Sr*TR	Pennsauken, N.J. (West Virginia/Miami (FL)/Camden HS)	tah REE
	Kyler Drake	DL	6-3	285	Sr-3VL-RS#	San Bernardino, Calif. (Carter HS)	
	Blake Tabaracci	LB	6-2	203	Fr-HS#	Park City, Utah (Park City HS)	
	John Sierra	OLB	6-2	221	Fr-HS#	Las Cruces, N.M. (Centennial HS)	
	Matthew Lashley	S	6-0	169	Fr-HS#	Las Cruces, N.M. (Las Cruces HS)	
	Malik Aliane	OL	6-1	330	So-JC	Rouen, France (New Mexico Military Institute/LR Leopards de Rouen)	mah LEEK ah LAY ah
	Lajuan Owens	OL	6-5	335	Fr-TR	Keller, Texas (Tulane/Fossil Ridge HS)	
	James Bailey	OL	6-3	315	So-TR	Katy, Texas (Texas A&M/Paetow)	
	Hunter Haemker	LB	6-2	222	So-1VL-RS	Albuguergue, N.M. (La Cueva HS)	ham KE
	Antoineo Harris, Jr.	OLB	6-3	253	Sr*-TR	Chicago, Ill. (Indiana State/Iowa Central CC/Morton West HS)	nom KE
	Jawaun Singletary	OL	6-1	310	Sr&-TR	Houston, Texas (Grambling State/Navarro College/Westfield HS)	
	Baraka Beckett	OL	6-4	340	Sr&-TR	Pacific Palisades, Calif. (Campbell/UCLA/Palisades Charter HS)	ba ROCK a
	Jacob Webb	OL	6-4	304	Jr-2SQ-RS	Chino, Calif. (Diamond Ranch, Calif.)	ba NOCK a
	Matthew Toilolo	OL OL	6-4 6-2	312	JI-25Q-KS Fr-RS	Long Beach, Calif. (Orem [UT])	
		OL OL	6-2 6-4			Copperas Cove, Texas (Cooperas Cove HS)	32 MFL
	McKenzie Agnello			314	Jr-TR	•• • • • •	ag NEL o
	Drew Speech	CB	6-3	189	Jr-JC	Hollister, Calif. (Monterrey Peninsula JC/San Benito HS)	an TOE WHEE -
	Elvin Harris	OL OL	6-7	314	Fr-TR	Miami, Fla. (Campbell/Chaminade Prep)	an TOE KNEE o
	Travis Gray	OL	6-7	327	So-1SQ	Aurora, Colo. (Colorado/Cherokee Trail HS)	011D= 11
	Griffin Schureman	OL	6-2	275	Fr-HS#	Queen Creek, Ariz (Queen Creek HS)	SURE mih
	Tevin Shaw	OL	6-6	320	So-TR	Houston, Texas (Houston/Manvel HS)	
;	Wallace Unamba	OL	6-4	330	Jr-TR	Garland, Texas (FAU/Kilgore CC/Rowlett HS)	



2024 Numerical Roster

No.	Name	Pos.	Ht.	Wt.	CI-Exp.	Hometown (Last School)	Pronunciation
77	Jermarques Bailey	OL	6-6	366	Sr*-2VL-1SQ-RS	Humble, Texas (Atascocita HS)	JER mar KEZ
77	Ishmael Az-Zahir	CB	6-2	190	Sr&-TR	Slidell, La. (TCU/Missouri/Slidell HS)	
78	Richard Pearce	OL	6-2	320	Jr-TR	Hueytown, Ala. (East Carolina/Hueytown HS)	
80	Evan Wysong	WR	5-10	167	Fr-RS	Rio Rancho, N.M. (Cleveland HS)	WHY SONG
81	Kader Diop	WR	6-0	184	Jr-JC	Minneapolis, Minn. (San Diego Mesa CC/Southwestern College/Concordia/Minneapolis South HS)	kuh DEER JOPE
82	Xavier Van	WR	5-11	175	So-1SQ	La Mesa, Calif. (San Diego/Helix HS)	ZAY vee yer
83	Everett Hunter	TE	6-3	237	Jr-1VL#	Modesto, Calif. (Modesto JC/Modesto Christian HS)	
84	Michael Buckley	WR	6-0	180	Jr-2SQ-RS	Cabo San Lucas, Mexico (Santa Margarita [Calif.] HS)	
85	Elijah Brody	WR	6-3	191	Fr-HS#	Albuquerque, N.M. (West Mesa HS)	
86	D'Angelo Mayes	WR	6-2	172	Fr-HS#	Syracuse, Utah (Syracuse HS)	
86	De'Jon Benton	DL	6-2	260	Sr&-TR	Pittsburg, Calif. (USC/Pittsburg HS)	
87	Justin Holaday	QB/ATH	6-3	208	Jr-1VL-RS	Lemoore, Calif. (Fresno City JC/Lemoore HS)	
88	Vincent Santos	TE	6-2	280	Sr*-3SQ-RS	Chula Vista, Calif. (Naval Prep/Eastlake HS)	
88	Joe Ray Maez	DL	6-5	282	Jr-2VL#	Rio Rancho, N.M. (Cleveland HS)	
89	Moso'oipala Tuitele	OLB	6-3	252	So-TR	Aurora, Colo. (California/Regis Jesuit HS)	
90	Max Elkman	OLB	6-2	250	So-1SQ-RS	Dallas, Texas (Woodrow Wilson HS)	
91	Keith Reddix	CB	6-1	174	Fr-HS	Colorado Springs, Colo. (Sand Creek HS)	
92	Hyrum McCarter	OLB	6-3	237	Fr-HS#	San Antonio, Texas (Pieper HS)	
93	Sa'Kylee Woodard	OL	6-4	296	Fr-HS#	Tucson, Ariz. (Canyon Del Oro HS)	
95	Colby Brewer	EDGE	6-4	233	Fr-HS#	Lynchburg, Va. (Brookville HS)	
96	Garrison Walker	DL	6-1	296	Sr&-TR	Toccoa, Ga. (Auburn/Reinhardt/Stephens County HS)	
97	Devin Brandt-Epps	DL	6-3	303	Sr&-TR	Muskogee, Okla. (Old Dominion/Hilldale HS)	
98	Max Lantzsch	OLB	6-5	250	FrRS-MHS	Dresden, Germany (East Carolina/Rabun Gap-Nocoochee HS)	LUNCH
99	Emery Floyd	QB	6-2	194	Jr-JC#	Tampa, Fla. (College of the Canyons/Antelope Valley JC/Wharton HS)	
99	Bryce Santana	DL	6-2	301	Sr-3VL-RS#	Los Lunas, N.M. (Los Lunas HS)	
	Niko Bohler	LB	6-2	210	Jr-JC#	Concord, Calif. (Diablo Valley CC/Clayton Valley Charter)	
	Mateo Contreras	WR	6-2	158	Fr-HS#	Las Vegas, N.M. (Robertson HS)	
	Terrell Davis	WR	6-1	176	Fr-HS	Minneapolis, Minn. (Fridley HS)	
	Jackson Epes	TE	6-3	180	Sr-&TR	Garland, Texas (Valdosta State/Austin College/Bishop Lynch HS)	eh PESS
	Tavien Ford	OL	6-3	300	Sr-2VL	Charlotte, N.C. (Georgia Military College/Olympic HS)	
	Leonardo Gallegos	LB	5-9	192	Jr-1SQ-RS	Albuquerque, N.M. (Atrisco Heritage HS)	
	Ja'Shon Lowery	OLB	6-3	217	Jr-1VL-1SQ-RS	Albuquerque, N.M. (La Cueva HS)	JAY shaun
	Javier Marquez	OL	6-5	280	Fr-HS#	Albuquerque, N.M. (West Mesa HS)	
	Adrian Melesio	K	5-10	200	Jr-JC	Patterson, Calif. (Delta JC/Modesto JC/Patterson HS)	muh leh SEE yo
	Nico Rivera	OL	6-2	275	Fr-HS#	Long Beach, Calif. (St. Anthony HS)	•

#denotes has a redshirt year available (NOTE: some players could redshirt if they have redshirted the 2020 COVID season)

Coaching Staff

Head Coach: Bronco Mendenhall
Offensive Coordinator/QBs: Jason Beck
Defensive Coordinator: Nick Howell
Special Teams Coordinator/LBs: Shane Hunter

Offensive Line: Famika Anae Running Backs: Kirk Garner Tight Ends: Matt Johns Edges: Jan Jorgensen Cornerbacks: Charles Mack Wide Receivers: Micah Simon Defensive Line: Donte Wilkins

Analysts: Koy Detmer, Jr. (Offense), Austin Gatewood (Defense), Brett Arkelian (Special Teams)

Graduate Assistants: Josh Clifford (Offense), Tre'Vour Wallace-Simms (Offense), De'Vante Cross (Defense), Nick Grant (Defense)

Director of Operations: Joe Spaziani **Administrative Assistant:** Summer Tujague

Chief of Staff/Director of Player Personnel: Pat Hickman

Director of Scouting: Evan Butts

Director of Athletic Performance: Nate Pototschnik

Asst. Director of Athletic Performance: Logan Ruiz-Jones, Richard Burney

Athletic Performance Graduate Assistants: David Flores Assoc. A.D. for Health and Performance: Bob Waller Assoc. Athletic Trainer (Head Football): Geoff Zonn Asst. Football Trainers: Nolan Hardiman, Grant Smith

Equipment Director: Ashley Nowak **Video Coordinator:** Patrick Martin

Asst. Video Coordinator: Zach Dillard, Aaron Marlowe

Interim VP/Athletic Director: Dave Williams

Associate Athletics Director/Communications (Primary Contact): Frank Mercogliano

Director of Communications (Secondary Contact): Allison Weiss

Players with numbers 100, players without numbers 10

2024 Audio Pronunciation Guide

golobos.com/2024FBPronunciationGuide

or scan the code below



^{*}denotes has a super senior year available due to the COVID 2020 season &denotes utilizing his super senior season due to the COVID 2020 season





Alabama (1)	
Richard Pierce	Hueytowr

Arizona (6)	
Javen Jacobs	Chandler
Shawn Miller	Chandler
Noa Pola-Gates	Gilbert
Devon Dampier	Phoenix
Griffin Schureman	Queen Creek
Sa'Kylee Woodard	Tucson

California (24)

California (24)	
Noah Avinger	Cerritos
Jacob Webb	Chino
Vincent Santos	
Okiki Olorunfunmi	Clovis
Niko Bohler	Concord
Dominick Tatum	Culver City
Skylar Cook	El Centro
Drew Speech	Hollister
Victor Villafuerte	Hollister
Dereck Moore	Irvine
Xavier Van	La Mesa
Justin Holaday	
Aaron Smith	
Matthew Toilolo	Long Beach
Everett Hunter	Modesto
Aaron Rodriguez	Newhall
Eli Sanders	Oceanside
Avery Burt	
Baraka Beckett	Pacific Palisades
Adrian Melesio	
De'jon Benton	Pittsburg
Dimirti Johnson	Rohnert Park
Mihalis Santorineos	
Kyler Drake	San Bernardino
Hunter Wiggins	San Diego

Connecticut (1) James Laubstein Bethany

Colorado (3)	
Travis Gray	Aurora
Moso Tuitele	Aurora
Keith Reddix	Colorado Springs

Delawa	re (1)		
Bobby A	Arnold	III	Newarl

Florida (4)

Christian Ellis	Jacksonville
Elvin Harris	Miami
Jahvante Royal	Miramar
Emery Floyd	Tampa

Georgia (3) Bryson Taylor..

Illinois (2)	
Devon Costello	Braidwood
Antoineo Harris, Jr	Chicago

Garrison Walker...... Toccoa

Louisiana (1)	
Ishmael Burdine	Siddel

Michigan (1)

Luke Drzewiecki	Shelby Township
Minnesota (2)	

Terrell Davis

Terrell Davis	Minneapolis
Kader Diop	Minneapolis

Nevada (1) Gabriel Lopez. Las Vegas

New Mexico (25)

Elijali brouy	Albuquerque
Ryan Cook	Albuquerque
Leonardo Gallegos	Albuquerque
Hunter Haemker	Albuquerque
Ja'Shon Lowery	Albuquerque
Javier Marquez	Albuquerque
Landon Williams	Albuquerque
D'Sean Martinez	Hernandez
Mathew Lashley	Las Cruces
John Sierra	Las Cruces
Mateo Contreras	Las Vegas
Charles Steinkamp	Los Alamos
Melaki Gutierrez	I os Alamos

Tyler Kiehne	Los Lunas
Bryce Santana	Los Lunas
Isaiah Chavez	Rio Rancho
Lucas Lucero	Rio Rancho
Joe Ray Maez	Rio Rancho
Jaylen Morgan	Rio Rancho
David Murphy	Rio Rancho
Josh Perry	Rio Rancho
Nic Trujillo	Rio Rancho
Evan Wysong	Rio Rancho
Luke Wysong	Rio Rancho

New Jersey (1)

Tirek Austin-Cave	. Pennsau	ken

New York (1) Brendan Durkin Goshen

North Carolina (1)	
Taylor Ford	Charlotte

Oklahoma (2)

Devin Brandt-Eppsiviusk	ogee
Cam Watts	Tulsa

South Dakota (1)

Randolph Kpai	Sioux Falls

Texas (18) Tavian Combs.

Tavian Combs	Amarillo
MacKenzie Agnello	Copperas Cove
Max Elkman	Dallas
Jackson Epes	Dallas
Andrew Henry	Dallas
Isaiah Sillemon	Dallas
Jayden Wilson	El Paso
Trace Bruckler	Frisco
Wallace Unamba	Garland
Caleb Medford	Henderson
Tevin Shaw	Houston
Juwuan Singletary	Houston
Jer'Marques Bailey	
James Bailey	
Laiuan Owens	Kallar

Hyrum McCarter.....San Antonio

Nico RiveraSan Antonic)
------------------------	---

Utah (3)

Dante Bond	Millville
Blake Tabaracci	Park City
D'Angelo Mayes	Syracuse

Virginia (3)

Colby brewer	LYIICIIDUI E
Nigel Williams	Richmond
Na'Quari Rogers	Virginia Beach

Wyoming (1) Hyrum Hatch

Hyrum		Buffalo

Canada (1) Pierre Kemeni, Jr.....Milton, Ontario

France (1) Malik Aliane

	•	 	
Germany (2	1)		

.....Dresden

Max Lantzsch.

Japan (1) Mitaka-City Rei Iwai...

Mexico (1)

Michael BuckleyCabo San Lucas

Switzerland (1)

Magnus Geers	Zurich

Albuquorquo



2024 Primary Two-Deep

OFFENSE

Pos.	#	Player	Ht.	Wt.	ClEx.
QB	4	Devon Dampier	5-10	198	So-1VL#
	16	Isaiah Chavez	6-0	208	Sr*-2SQ-1VL-RS
-OR-	13	James Laubstein	6-4	205	Jr-JC
-OR-	99	Emery Floyd	6-2	194	Jr-JC#
LT	52	Lajuan Owens	6-5	335	Fr-TR
	70	Elvin Harris	6-7	314	Fr-TR
LG	56	Baraka Beckett	6-4	340	Sr&-TR
	65	Matthew Toilolo	6-2	312	Fr-RS
<u>C</u>	66	McKenzie Agnello	6-4	314	Jr-TR
	51	Malik Alaine	6-1	330	So-JC
RG	78	Richard Pearce	6-2	320	Jr-TR
	53	James Bailey	6-3	315	So-TR
RT	76	Wallace Unamba	6-4	330	Jr-TR
	70	Elvin Harris	6-7	314	Fr-TR
WR-X	12	Caleb Medford	6-1	198	Jr-1VL
<u>-OR-</u>	7	Nic Trujillo	6-1	176	Fr-RS
WR-Y	15	Luke Wysong	5-10	184	Jr-2VL-RS
	21	Javen Jacobs	5-9	190	So-TR
WR-Z	18	Ryan Davis	5-11	176	Sr&-TR
	14	Shawn Miller	6-2	194	So-TR
<u>TE</u>	5	Trace Bruckler	6-3	244	Sr-3VL-RS
	38	Isaiah Sillemon	6-1	303	Jr-2VL-RS
RB	6	Eli Sanders	5-11	194	Jr-TR
<u>-OR-</u>	28	Na'Quari Rogers	5-11	209	Jr-TR#
-OR-	21	Javen Jacobs	5-9	190	So-TR

SPECIAL TEAMS

Pos.	#	Player	Ht.	Wt.	ClEx.
PK	26	Luke Drzewiecki	6-0	181	Jr-2VL#
	35	Charles Steinkamp	6-5	205	So-1SQ-RS
КО	35	Charles Steinkamp	6-5	205	So-1SQ-RS
	26	Luke Drzewiecki	6-0	181	Jr-2VL#
Р	10	Aaron Rodriguez	5-11	195	Sr&-3VL
	35	Charles Steinkamp	6-5	205	So-1SQ-RS
LS	25	Hyrum Hatch	6-0	196	Fr-JC
	30	Brendan Durkin	6-1	206	So-1VL
Н	87	Justin Holaday	6-3	208	Jr-1VL-RS
	10	Aaron Rodriguez	5-11	195	Sr&-3VL
KR	15	Luke Wysong	5-10	184	Jr-2VL-RS
	21	Javen Jacobs	5-9	190	So-TR
	6	Eli Sanders	5-11	194	Jr-TR
PR	21	Javen Jacobs	5-9	190	So-TR
	15	Luke Wysong	5-10	184	Jr-2VL-RS

DEFENSE

Pos.	#	Player	Ht.	Wt.	ClEx.
WILL	9	Gabe Lopez	6-2	236	Sr*-1VL
	17	Okiki Olorunfunmi	6-6	252	Sr&-TR
DT	45	Kyler Drake	6-3	285	Sr-3VL-RS
	7	Tyler Kiehne	6-3	276	Jr-2VL
NT	97	Devin Brandt-Epps	6-3	303	Sr&-TR
	99	Bryce Santana	6-2	301	Sr-3VL-RS
END	89	Moso'oipala Tuitele	6-3	252	So-TR
	55	Antoineo Harris, Jr.	6-3	253	Sr*-TR
MIKE	24	Jayden Wilson	6-1	218	So-1VL
	22	Dimitri Johnson	6-1	233	Sr-1VL#
BUCK	33	Randolph Kpai	6-3	221	Jr-TS
	36	Hunter Wiggins	6-0	197	So-1VL
FCB	34	Noa Pola-Gates	6-0	183	Sr&-1VL
	18	Cam Watts	5-10	190	Sr*-TR
FS	8	Christian Ellis	6-0	202	Jr-2VL#
	20	Dereck Moore	6-3	205	So-1VL#
BS	1	Noah Avinger	6-0	186	Jr-TR
	3	David Murphy	5-10	193	So-1VL-RS
-OR-	39	Dominic Tatum	6-3	201	Sr&-TR
BCB	13	Bryson Taylor	6-0	175	Jr-2VL#
	77	Ishmael Az-Zahir	6-2	190	Sr&-TR
NICK	28	Nigel Williams	5-11	196	Jr-TR
-OR-	0	Bobby Arnold III	5-9	179	So-JC
	20	Dereck Moore	6-3	205	So-1VL#

BOLD denotes starter

#denotes has redshirt available

&denotes using super senior season

^{*}denotes has a super season year available



Roster Breakdown

LETTERWINNERS RETURNING (32)

Offense (11): QB (1) Devon Dampier* RB (1) Andrew Henry* WR (2) Ryan Davis*, Caleb Medford* TE (3) Trace Bruckler**, Magnus Geers*, Everett Hunter* OL (4) Jer'Marques Bailey**, Tavien Ford**, Travis Gray*, Isaiah Sillemon*

Defense (18): DL (4) Kyler Drake***, Tyler Kiehne*,* Joe Ray Maez**, Bryce Santana*** OLB (3) Gabe Lopez*, JaShon Lowery*, Landon Williams* LB (3) Dimitri Johnson*, Mihalis Santorineos*, Jayden Wilson* CB (1) Bryson Taylor* S (7) Tavian Combs***, Christian Ellis**, Dereck Moore*, David Murphy*, Nep Del Catas* Associates (1) Lives Wilson*, in 18 Noa Pola-Gates*, Aaron Smith*, Hunter Wiggins*

Specialists (3): K (1) Luke Drzewiecki*; LS (1) Brendan Durkin*; P (1) Aaron Rodriguez

STARTERS RETURNING (11)
Offense (2): WR Caleb Medford. TE Trace Bruckler

Defense (6): DL Tyler Kiehne, DL James Drake, DL Gabe Lopez, LB Dimitri Johnson S Dereck Moore, S Christian Ellis

Specialists (3): P Aaron Rodriguez, PK Luke Drzewiecki, LS Brendan Durkin

STARTERS LOST (14)
Offense (9): QB Dylan Hopkins, RB Jacory Croskey-Merritt, WR
Andrew Erickson, WR DJ Washington, OL JC Davis, OL Taurrian 'Teedo" Stafford, OL CJ James, OL Shancco "Ise" Matautia, OL

Defense (5): LB Syaire Riley, MLB Alec Marenco, CB Donte Martin, CB Zach Morris, S Jermarius Lewis

Specialists (0): None

REDSHIRTS/SQUAD MEMBERS RETURNING (19)

Offense (12): QB (2) Isaiah Chavez**, Justin Holaday* RB (2) Ray Iwai, Jaylen Morgan WR (5) Michael Buckley, Nic Trujillo, Xavier Van, Luke Wysong**, Evan Wysong TE (0) None OL (3) Vincent Santos, Matthew Toilolo, Jacob Webb

Defense (6): DL (0) None OLB (2) Max Elkman, Max Lantzsch LB (3) Leo Gallegos, *Hunter Haemker**, Lucas Lucero CB (0) None (1) Skylar Cook

Specialists (1): K-P (1) Charles Steinkamp

INCOMING FRESHMEN (17)

Offense (8): QB (0) None RB (1) Josh Perry WR (4) Elijah Brody, Mateo Contreras, Terrell Davis, D'Angelo Mayes TE (0) None OL (3) Javier Marquez, Nico Rivera, Sa'Kylee Woodard

Defense (9): DL (0) None ENDS (3) Colby Brewer, Hyrum Mc-Carter, John Sierra LB (1) Blake Tabaracci CB (4) Devin Costello, Melaki Gutierrez, D'Sean Martinez, Keith Reddix S (1) Matthew

Specialists (0): K (0) None

INCOMING TRANSFERS (42)

Offense (21): QB (3) Ryan Cook (South Dakota School of Mines), Emery Floyd (College of the Canyons), James Laubstein (Sussex County) RB (4) Javen Jacobs (Arizona State), Sol-Jay Maiava-Peters (BYU), Na'Quari Rodgers (Campbell), Eli Sanders (Iowa State) WR (2) Kader Diop (San Diego Mesa), Shawn Miller (Illinois) TE (1) Jackson Epes (Valdosta State) OL (11) McKenzie Agnello (Texas A&M-Commerce), Malik Alaine (NMMI), James Bailey (Texas A&M), Baraka Beckett (Campbell), Elvin Harris (Campbell), Lajuan Owens (Tulane), Richard Pearce (East Carolina), Griffin Schureman (Arizona State), Tevin Shaw (Houston), Jawaun Singletary (Grambling State), Wallace Unamba (FAU)

Defense (19): DL (3) De'jon Benton (USC), Devin Brandt-Epps (Old Dominion), Garrison Walker (Auburn) **ENDS (3)** Antoineo Harris, Jr. (Indiana State) Okiki Olorunfunmi (Weber State), Moso Tuitele (California) LB (3) Tirek Austin-Cave (West Virginia), Niko Bohler (Diablo Valley); Randolph Kpai (Nebraska) CB (7) Noah Avinger (San Diego State), Ishmael Az-Zahir (TCU), Pierre Kemeni, Jr. (Garden City), Jahvante Royal (Pittsburgh), Drew Speech (Monterrey Peninsula), Cam Watts (Texas Tech), Nigel Williams (Northwestern) S (3) Bobby Arnold III (Dodge City), Dominic Tatum (Washington State), Victor Villafuerte (Monterey Peninsula)

Specialists (2): LS (1) Hyrum Hatch (Snow College) K (1) Adrian Melesio (Delta JC)

*denotes number of letters won. italics denotes redshirt/squad member but has played in a game

The Opening List

Entering the 2024 season, there were quite a few unknowns for the Lobos on offense. It was obvious that UNM was going to start a new quarterback in Devon Dampier, the true sophomore who inherited the offense. UNM knew it had the Mountain West's returning leader in yards per catch in Caleb Medford, the sure-handed Ryan Davis and a tight end that was talented if not slightly underused as a pass catcher in Trace Bruckler, but everything else was a question mark.

Could Luke Wysong rebound from his injury redshirt season?

Could Nic Trujillo be a guy to be counted on as a receiver?

Who would run the ball as UNM? In the end UNM lost nine of its top 11 rushers from 2023 (the only non-quarterback rushing years that returned were six ... four for Jaylen Morgan and two from tight end Trace Bruckler, and yes you read that right).

The other question is what would Bronco Mendenhall and Offensive Coordinator Jason Beck do and run? Mendenhall gave a hint at his initial press conference, when he was asked what type of offense the team would run. He said it's undefinable, because it's based on the personnel and what fits the personnel best, and that could change from year-to-year, and even week-to-week.

Why did anyone doubt the guy with 16 bowl eligible seasons out of 17?

All UNM has done this year is average 461.2 yards per game on offense (and remember UNM has played an SEC team, Arizona, the No. 3 team in the FCS and Fresno State one of the better defensive teams in the nation). Overall, the Lobos in five games have totaled 2,306 over five games. How good is that 461.2 yards per game average? Two years ago, UNM averaged 228.1 yards per game, so the current 2024 squad is DOUBLING the average from two years ago.

And since the offense is doubling that season total, we thought we would double to amount of Opening Lists for this game. UNM's last 12 seasons of offense, and where UNM has ranked in the FBS, and where the 461.2 stands in school history are the subject of a very offensive, double-shot Opening List:

Year	Yards per game	Ranking
2024	461.2	23 (134)
2023	410.6	45 (133)
2022	228.1	131 (131)
2021	234.2	130 (130)
2020	393.7	64 (127)
2019	400.3	69 (130)
2018	330.0	121 (130)
2017	359.5	99 (130)
2016	456.8	33 (128)
2015	388.2	70 (127)
2014	399.5	64 (125)
2013	421.8	53 (123)
2012	370.2	87 (120)

Best	Total Of	fense Teams	(Based on Yard	s Per Game
Pl.	Year	Games	Yards	Avg.
1.	1994	12	5,664	472.0
2.	1985	11	5,165	469.5
3.	1971	11	5,148	468.0
4.	2024	5	2,306	461.2
5.	2016	13	5,939	456.8
6.	1986	12	5,269	439.1
7.	1982	11	4,822	438.4
8.	1996	11	4,793	435.7
9.	2013	12	5,062	421.8
10.	1995	11	4,603	418.5
11.	1993	11	4,541	412.8

27)	199.4
25)	12
23)	110-193-6.
20)	
	57.0
me)	1309
lvg.	261.8
2.0	6
9.5	2306
0.8	
1.2	6.4
6.8	461.2
9.1	6-2
8.4	-0.40
5.7	17-37.5
1.8	
.8.5	25/63 (40%
2.8	5/8 (63%)
	20·E6

Beating NMSU Was Quite the Rush

It had been a hot minute since New Mexico put up

half a hundo against New Mexico State in Aggie Memorial Stadium, as the Lobos won 50-40. The last time UNM had scored 50 or more at Aggie Memorial Stadium was all the way back in 1994 on October 22 when UNM won 56-31. The only other time UNM has ever scored at least 50 in Las Cruces was on November 22, 1975 when UNM won 52-28.

The Lobos put up those 50 points with seven touchdowns, and all of them were rushing touchdowns. The seven rushing touchdowns tied for the sixth-most in school history as UNM has five times previously scored eight rushing touchdowns in a game, with one of those against New Mexico State (back in 1982). The seven rushing touchdowns tied for the second-most ever in a road game, behind the eight UNM scored at UTEP in 1972.

Opponent	Final Score	Date
vs. Mississippi Valley State	66-0	9/5/2015
vs. San Diego State	70-7	10/18/2008
vs. New Mexico State	66-14	10/23/1982
at UTEP	56-7	10/21/1972
vs. Utah	57-39	11/6/1971
	vs. Mississippi Valley State vs. San Diego State vs. New Mexico State at UTEP	vs. Mississippi Valley State 66-0 vs. San Diego State 70-7 vs. New Mexico State 66-14 at UTEP 56-7

	NEW MEXICO STAT COMPARISON
UNM	AFA
	Points Per Game For11.4
	Points Per Game Against
	First Downs
169	Rushing Attempts
997	Rushing Yards
5.9	Average Per Rush
	Average Per Game173.0
12	Rushing TDs6
110-193-6.	Passing (Comp-Att-Int)26-64-4
57.0	
1309	Passing Yards380
261.8	Average Per Game76.0
6	1 Passes
2306	1245
6.4	
461.2	
6-2	Fumbles-Lost8-2
-0.40	+0.20
17-37.5	Punts-Net Avg28-39.6
25/63 (40%)Third Down Conversion 23/74 (31%)
5/8 (63%)	Fourth Down Conversion 7/16 (44%)
30:56	Average time of possession30:34
6-23	Sacks-Yards4-30





bos in the NCAA (2024)

Stat	Rank	<u>Value</u>
Total Offense	23	461.2
Rushing Offense	30	199.4
Passing Offense	40	261.8
Team Passing Efficiency	115	118.01
Scoring Offense	T-47	32.0
Total Defense	131	503.2
Rushing Defense	132	242.6
Passing Yards Allowed	115	260.6
Team Passing Efficiency Defense	128	162.73
Scoring Defense	131	43.8
Turnover Margin	T-81	-0.20
3rd Down Conversion Pct	72	0.397
4th Down Conversion Pct	T-41	0.625
3rd Down Conversion Pct Defense	119	0.466
4th Down Conversion Pct Defense	T-97	0.625
Red Zone Offense	T-36	0.909
Red Zone Defense	T-118	0.952
Net Punting	98	37.47
Punt Returns	T-130	0.00
Kickoff Returns	T-60	20.00
First Downs Offense	28	124
First Downs Defense	124	125
Fewest Penalties Per Game	133	11.80
Fewest Penalty Yards Per Game	133	101.00
Time of Possession	54	30:56
View Complete Ranking Summary (1	133 teams ranked)	

Pre-Season Honors

Trace Bruckler - TE

Preseason All-Mountain West Athlon (4th team)

Tavian Combs - S

Preseason All-Mountain West Athlon (4th team) Preseason All-Mountain West Phil Steele (4th team)

Preseason All-Mountain West Phil Steele (3rd team) Preseason All-Mountain West Athlon (4th team)

<u>Dimitri Johnson - LB</u>

Preseason All-Mountain West Athlon (4th team)

Andrew Henry - RB

Preseason All-Mountain West Athlon (4th team)

Tyler Kiehne - NT

Preseason All-Mountain West Phil Steele (4th team)

Caleb Medford - WR

Preseason All-Mountain West Athlon (4th team) Wuerffel Trophy Watch List Earl Campbell Tyler Rose Watch List

<u>Aaron Rodriguez - P</u>

Ray Guy Watch List

Mountain West Special Teams Player of the Week (September 30)

Preseason All-Mountain West Athlon (4th team)

Luke Wysong - WR/KR

Paul Hornung Watch List

Comeback Player of the Year Watch List

The Gospel According to Luke

For big time music fans, The Gospel According to Luke is a must-read autobiography by Steve Lukather, considered one of the greatest guitarists to have ever live. Lukather, a founding member of the band Toto, can be hard on hit songs from Boz Skaggs to just about every

Total

song on Michael Jackson's Thriller album along with songs and albums by Elton John, Aretha Franklin, Paul McCartney, Stevie Nicks, Don Henley and Bruce Springsteen.

For Lobo fans, The Gospel According to Luke is pretty much the Lobo offensive playbook because of receiver Luke Wysong

For the fifth straight game, Wysong was UNM's leading receiver in terms of receptions, catching a team-high five passes for 47 yards, which was actually his lost total in either category this season.

Yet, here's where we are with Mr. Wysong. He now has 35 catches for 454 vards and a touchdown (and he's added 42 yards rushing and 45 yards on kickoff returns).

The 35 receptions through five games equals his career-high for an entire season. In 2022, Wysong caught 35 passes over 11 games, and his 454 yards receiving easily has topped his previous season-best of 293 yards, also in 2022.

Wysong, who last year played four games before an injury (ironically against New Mexico State) sidelined him for the rest of the season, was a preseason Comeback Player of the Year Watch List member. How good has his 2024 been? Wysong was highlighted at the end of September as one of the CSC College Football Player of the Week Award's September 8 Players of the Month.

Speaking of Wysong

In the Jeopardy! category of "Things We'd Never Thought We'd Type", Luke Wysong currently ranks 20th in the FBS in total catches with his 35.

He also ranks 20th in receiving yards per game with 90.8 per game, and his receptions per game ranks 12th at 7.0 per game.

2023 at TAMU	Takeaways	Pts.	Giveaways	Pts.
TTU	2	14	2	'n
NMSU	0	U 14	1	7
at UMASS	0	0	0	'n
at WYO	0	0	2	7
SJSU	0	0	1	7
HAW	4	14	Ô	Ó
@NEV	Ō	0	3	18*
UNLV	0	0	2	14
@BSU	Ö	0	1	3
@FS	1	0	2	0
LICLI	1	0	^	^

28

15

63

Turnover Table

8 UNM Turnover Margin: -7 UNM TO Scoring Margin: -35 (UNM 4-of-7, Opp 10-of-15)

2024	Takeaways	Pts.	Giveaways	Pts.	
MSU	2	14**	1	0	
@ARIZ	2	7	2	10	
@AUBURN	2	0	2	10	
FS	0	0	3	15	
@NMSU	0	0	0	0	
AF					
@USU					
@CSU					
WYO					
@SDSU					
WSU					
@HAW					
Total	6	21	8	35	
UNM Turnover Margin: -2					
UNM TO Scoring Margin: -14 (UNM 3-of-6, Opp 6-of-8)					

Setting Records is Cool. Setting THESE Records? So Not Cool

Look records are great ... it gives me plenty of things to write about for these notes, which gives you plenty of things to read and to figure out what tangent these notes will go off to. Sometimes setting records aren't great, but we are sort of forced to mention them. This is

*denotes Defensive TD

For the third straight game, the Lobos have set a penalty record, and since it wasn't "Fewest penalties in a game", it sort of sucks, but again, here we are.

9/14 at Auburn: UNM ties school record for most penalties in a road game with 16. 9/21 Fresno State: UNM ties school record for most penalties in a game with 17. 9/28 at New Mexico State: UNM sets a school record for most penalty yards with 170.

The previous record for most penalty yards in a game was 163 against San Diego State set on October 3, 1981. It was also the most penalty yards in a Rio Grande Rivalry game since UNM recorded 159 at New Mexico State on September 19, 1998, which was the previous most for the Lobos in a road game.

What's odd about the 170 yards ... was it started so innocently. At the half, UNM had a grand total of 15 yards, 10 on a hold in the first quarter, and then five on an illegal formation in the second quarter.

In the third quarter, UNM only had four penalties, but all four were personal fouls (two unsportsmanlike conducts, one offensive pass interference and one face mask).

The fourth quarter featured eight Lobo penalties for 95 yards with six of those personal fouls, and five of those penalties were on the final drive of the game giving NMSU 40 yards of 64 (including 15 at the end of the kickoff return).

New Mexico ranks last in the FBS in total penalties with 59 (fellow MW teams Nevada [53] and San Diego State [52] are closest), last in penalties per game at 11.8 (San Diego State is next at 10.4), last in penalty yards per game at 101.0 (San Diego State again is next at 97.8). UNM is next to last in total penalty yards at 505 (fitting, right?), 14 yards behind Nevada, which has be tagged for 519 yards.

Super Annoying Stat

That's UNM's opponents field goal kicking over

the last three seasons, going 43-for-51 and that

would probably win the Groza Award. In 2022,

opponents were 15-for-18, and last year 20-for-24. In 2024, so far UNM's opponents are 8-for-9,

the only miss from 57 yards.



Associated Press Poll (Oct. 6, 2024)

1. Texas (52) 5-0 1516 2 2 Ohio State (9) 5-0 1473 3 3 Oregon 5-0 1348 6 4 Penn State 5-0 1305 7 5 Georgia 4-1 1299 5 6 Miami (FL) 6-0 1187 8 7 Alabama 4-1 1182 1 8 Tennessee 4-1 1001 4 9 Ole Miss 5-1 978 12 10 Clemson 4-1 861 15 11 Iowa State 5-0 853 16 Notre Dame 4-1 853 14 13 LSU 4-1 827 13 14 BYU 5-0 753 17 15 Texas A&M 5-1 702 25 16 Utah 4-1 473 18 17 Boise State 4-1 463 21 18 Kansas State 4-1 459 20 Indiana 6-0 459 23 Oklahoma 4-1 459 19 21 Missouri 4-1 352 9 22 Pittsburgh 5-0 196 NR 23 Illinois 4-1 182 2	Pl. Team (First-p	lace votes)	Record	Pts	Prev.
3 Oregon 5-0 1348 6 4 Penn State 5-0 1305 7 5 Georgia 4-1 1299 5 6 Miami (FL) 6-0 1187 8 7 Alabama 4-1 1182 1 8 Tennessee 4-1 1001 4 9 Ole Miss 5-1 978 12 10 Clemson 4-1 861 15 11 Iowa State 5-0 853 16 Notre Dame 4-1 853 14 13 LSU 4-1 827 13 14 BYU 5-0 753 17 15 Texas A&M 5-1 702 25 16 Utah 4-1 473 18 17 Boise State 4-1 463 21 18 Kansas State 4-1 459 20 Indiana 6-0 459 23 Oklahoma 4-1 459 19 21 Missouri 4-1 352 9 22 Pittsburgh 5-0 196 NR 23 Illinois </td <td>1. Texas (52)</td> <td></td> <td>5-0</td> <td>1516</td> <td>2</td>	1. Texas (52)		5-0	1516	2
4 Penn State 5-0 1305 .7 5 Georgia 4-1 1299 .5 6 Miami (FL) 6-0 1187 .8 7 Alabama 4-1 1182 .1 8 Tennessee 4-1 1001 .4 9 Ole Miss 5-1 .978 .12 10 Clemson 4-1 .861 .15 11 Iowa State 5-0 .853 .16 Notre Dame 4-1 .827 .13 13 LSU 4-1 .827 .13 14 BYU 5-0 .753 .17 15 Texas A&M 5-1 .702 .25 16 Utah 4-1 .473 .18 17 Boise State 4-1 .463 .21 18 Kansas State 4-1 .459 .20 Indiana .6-0 .459 .23 Oklahoma 4-1 .459 .19 21 Missouri 4-1 .352 .9 22 Pittsburgh 5-0 .196 NR 23 Illinois 4-1 .182	2 Ohio State (9)	5-0	1473	3
5 Georgia 4-1 1299 5 6 Miami (FL) 6-0 1187 8 7 Alabama 4-1 1182 1 8 Tennessee 4-1 1001 4 9 Ole Miss 5-1 978 12 10 Clemson 4-1 861 15 11 Iowa State 5-0 853 16 Notre Dame 4-1 853 14 13 ISU 4-1 827 13 14 BYU 5-0 753 17 15 Texas A&M 5-1 702 25 16 Utah 4-1 473 18 17 Boise State 4-1 463 21 18 Kansas State 4-1 459 20 Indiana 6-0 459 23 Oklahoma 4-1 459 19 21 Missouri 4-1	3 Oregon	·····	5-0	1348	6
6 Miami (FL) 6-0 1187 8 7 Alabama 4-1 1182 1 8 Tennessee 4-1 1001 4 9 Ole Miss 5-1 978 12 10 Clemson 4-1 861 15 11 Iowa State 5-0 853 16 Notre Dame 4-1 853 14 13 LSU 4-1 827 13 14 BYU 5-0 753 17 15 Texas A&M 5-1 702 25 16 Utah 4-1 473 18 17 Boise State 4-1 463 21 18 Kansas State 4-1 459 20 Indiana 6-0 459 23 Oklahoma 4-1 459 19 21 Missouri 4-1 352 9 22 Pittsburgh 5-0 196 NR 23 Illinois 4-1 182 23 24 Michigan 4-2 170 10	4 Penn State		5-0	1305	7
7 Alabama 4-1 1182 1 8 Tennessee 4-1 1001 4 9 Ole Miss 5-1 978 12 10 Clemson 4-1 861 15 11 Iowa State 5-0 853 16 Notre Dame 4-1 853 14 13 LSU 4-1 827 13 14 BYU 5-0 753 17 15 Texas A&M. 5-1 702 25 16 Utah 4-1 473 18 17 Boise State 4-1 463 21 18 Kansas State 4-1 459 20 Indiana 6-0 459 23 Oklahoma 4-1 459 19 21 Missouri 4-1 352 9 22 Pittsburgh 5-0 196 NR 23 Illinois 4-1 182 23 24 Michigan 4-2 170 10 <td>5 Georgia</td> <td></td> <td>4-1</td> <td>1299</td> <td>5</td>	5 Georgia		4-1	1299	5
8 Tennessee	6 Miami (FL)		6-0	1187	8
9 Ole Miss 5-1 978 12 10 Clemson 4-1 861 15 11 Iowa State 5-0 853 16 Notre Dame 4-1 853 14 13 LSU 4-1 827 13 14 BYU 5-0 753 17 15 Texas A&M. 5-1 702 25 16 Utah 4-1 473 18 17 Boise State 4-1 463 21 18 Kansas State 4-1 459 20 Indiana 6-0 459 23 Oklahoma 4-1 459 19 21 Missouri. 4-1 352 9 22 Pittsburgh 5-0 196 NR 23 Illinois 4-1 182 23 24 Michigan 4-2 170 10	7 Alabama		4-1	1182	1
10 Clemson 4-1 861 15 11 Iowa State 5-0 853 16 Notre Dame 4-1 853 14 13 LSU 4-1 827 13 14 BYU 5-0 753 17 15 Texas A&M 5-1 702 25 16 Utah 4-1 473 18 17 Boise State 4-1 463 21 18 Kansas State 4-1 459 20 Indiana 6-0 459 23 Oklahoma 4-1 459 19 21 Missouri 4-1 352 9 22 Pittsburgh 5-0 196 NR 23 Illinois 4-1 182 23 24 Michigan 4-2 170 10	8 Tennessee		4-1	1001	4
11 Iowa State 5-0 853 16 Notre Dame 4-1 853 14 13 LSU 4-1 827 13 14 BYU 5-0 753 17 15 Texas A&M 5-1 702 25 16 Utah 4-1 473 18 17 Boise State 4-1 463 21 18 Kansas State 4-1 459 20 Indiana 6-0 459 23 Oklahoma 4-1 459 19 21 Missouri 4-1 352 9 22 Pittsburgh 5-0 196 NR 23 Illinois 4-1 182 23 24 Michigan 4-2 170 10	9 Ole Miss		5-1	978	12
Notre Dame 4-1 853 14 13 LSU 4-1 827 13 14 BYU 5-0 753 17 15 Texas A&M 5-1 702 25 16 Utah 4-1 473 18 17 Boise State 4-1 463 21 18 Kansas State 4-1 459 20 Indiana 6-0 459 23 Oklahoma 4-1 459 19 21 Missouri 4-1 352 9 22 Pittsburgh 5-0 196 NR 23 Illinois 4-1 182 23 24 Michigan 4-2 170 10	10 Clemson		4-1	861	15
13 LSU 4-1 827 13 14 BYU 5-0 753 17 15 Texas A&M 5-1 702 25 16 Utah 4-1 473 18 17 Boise State 4-1 463 21 18 Kansas State 4-1 459 20 Indiana 6-0 459 23 Oklahoma 4-1 459 19 21 Missouri 4-1 352 9 22 Pittsburgh 5-0 196 NR 23 Illinois 4-1 182 23 24 Michigan 4-2 170 10	11 Iowa State		5-0	853	16
14 BYU 5-0 .753 .17 15 Texas A&M .5-1 .702 .25 16 Utah .4-1 .473 .18 17 Boise State .4-1 .463 .21 18 Kansas State .4-1 .459 .20 Indiana .6-0 .459 .23 Oklahoma .4-1 .459 .19 21 Missouri .4-1 .352 .9 22 Pittsburgh .5-0 .196 NR 23 Illinois .4-1 .182 .23 24 Michigan .4-2 .170 .10	Notre Dame.		4-1	853	14
15 Texas A&M. 5-1 702 25 16 Utah 4-1 473 18 17 Boise State 4-1 463 21 18 Kansas State 4-1 459 20 Indiana 6-0 459 23 Oklahoma 4-1 459 19 21 Missouri 4-1 352 9 22 Pittsburgh 5-0 196 NR 23 Illinois 4-1 182 23 24 Michigan 4-2 170 10	13 LSU		4-1	827	13
16 Utah 4-1 473 18 17 Boise State 4-1 463 21 18 Kansas State 4-1 459 20 Indiana 6-0 459 23 Oklahoma 4-1 459 19 21 Missouri 4-1 352 9 22 Pittsburgh 5-0 196 NR 23 Illinois 4-1 182 23 24 Michigan 4-2 170 10	14 BYU		5-0	753	17
17 Boise State 4-1 463 21 18 Kansas State 4-1 459 20 Indiana 6-0 459 23 Oklahoma 4-1 459 19 21 Missouri 4-1 352 9 22 Pittsburgh 5-0 196 NR 23 Illinois 4-1 182 23 24 Michigan 4-2 170 10	15 Texas A&M		5-1	702	25
18 Kansas State 4-1 459 20 Indiana 6-0 459 23 Oklahoma 4-1 459 19 21 Missouri 4-1 352 9 22 Pittsburgh 5-0 196 NR 23 Illinois 4-1 182 23 24 Michigan 4-2 170 10	16 Utah		4-1	473	18
Indiana 6-0 459 23 Oklahoma 4-1 459 19 21 Missouri 4-1 352 9 22 Pittsburgh 5-0 196 NR 23 Illinois 4-1 182 23 24 Michigan 4-2 170 10	17 Boise State		4-1	463	21
Oklahoma 4-1 459 19 21 Missouri 4-1 352 9 22 Pittsburgh 5-0 196 NR 23 Illinois 4-1 182 23 24 Michigan 4-2 170 10	18 Kansas State		4-1	459	20
21 Missouri 4-1 352 9 22 Pittsburgh 5-0 196 NR 23 Illinois 4-1 182 23 24 Michigan 4-2 170 10	Indiana		6-0	459	23
22 Pittsburgh 5-0 196 NR 23 Illinois 4-1 182 23 24 Michigan 4-2 170 10	Oklahoma		4-1	459	19
23 Illinois 4-1 182 23 24 Michigan 4-2 170 10	21 Missouri		4-1	352	9
24 Michigan17010	22 Pittsburgh		5-0	196	NR
_	23 Illinois		4-1	182	23
25 SMU5-1165NR	24 Michigan		4-2	170	10
	25 SMU		5-1	165	NR

Others receiving votes: USC 98, Nebraska 51, Navy 43, Army 33, Vanderbilt 26, Arkansas 17, Washington State 8, Iowa 8, Texas Tech 7, Syracuse 6, Washington 4, Louisville 4, Colorado 3, Kentucky 1.

AFCA Coaches Poll (Oct. 6, 2024)

Pl. Team					
1 Texas	5-0	1364	44	1.	1/4
2 Ohio State					
3 Oregon	5-0	1215	0	6.	+3 3/7
4 Georgia	4-1	1174	0	5 .	+11/5
5 Penn State	5-0	1163	0	7 .	+2 5/9
6 Miami (FL)	6-0	1085	0	8.	+2 6/19
7 Alabama	4-1	1035	0	2 .	5 2/7
8 Ole Miss	5-1	935	0	11.	+3 5/11
9 Tennessee	4-1	856	0	4.	5 4/15
10 LSU	4-1	839	0	12.	+210/19
11 Clemson					
12 Notre Dame					
13 Iowa State					
14 Texas A&M	5-1	564	0	21.	+714/NR
15 BYU	5-0	549	0	19.	+415/NR
16 Oklahoma					
17 Utah	4-1	479	0	18 .	+1 10/18
18 Missouri	4-1	473	0	9.	9 8/18
19 Kansas State	4-1	360	0	20.	+1 14/25
20 Indiana					
21 Michigan	4-2	224	0	10.	11 8/21
22 Boise State					
23 Illinois	4-1	179	0	25 .	+221/NR
24 Pittsburgh	5-0	170	0	.NR.	+324/NR
25 SMU					

Others receiving votes: USC 102; Nebraska 68; Army West Point 36; Navy 26; Colorado 16; Kentucky 12; Arizona 12; UNLV 11; Texas Tech 8; Virginia 7; Washington 5; Liberty 5; Vanderbilt 4; Rutgers 3; Arkansas 3; Tulane 2; Louisville 2; Iowa 2; Syracuse 1; Arizona State 1;

Maybe They have Been Talking with Colby Brewer

Later in the notes you can read about Colby Brewer of the Lobos, a former Navy Special Ops man who dismantled explosives. The Lobo defense through the first three games had allowed several explosive plays, and not little firecracker-type explosives but more like the M-80 keep them away from your hands type of explosives.

Entering the week, the Rio Grande Rivalry game, New Mexico had allowed six plays of 40 or more yards, and that tied for the most in the nation. However, while UNM did allow a long touchdown run in the game, UNM moved from last in the nation in most 40-yard plays allowed to 115th.

Conversely, New Mexico has also had eight offensive scrimmage plays this year of 40 yards or more (four just on Saturday against NMSU) and that number moved UNM into the top 20 nationally, tying for 18th.

And Then There Was One

And then there was one is a phrase that has been utilized quite a bit in Hollywood and in popular culture, from an award winning Lifetime Movie (there's a sentence that almost never gets typed) starring Amy Madigan about a Hollywood Couple that visits a fertility clinic only to conceive a child and then learn that they all have contracted HIV, to a book where triplets go to see three different movies in the same movie theater but two of them get kidnapped.

For Lobo Football, the phrase "And Then There Was One" is a source of pride, be-

cause when it comes to teams allowing sacks, the Lobos are the last offensive line standing. The fact that UNM is the last team standing is honestly a little shocking as after a season in which UNM's offensive line was a team strength and most transferred out with the change in coaches, Bronco Mendenhall brought in 16 new offensive lineman, and the squad has done it through a bunch of shuffling.

UNM's original offensive line was supposed to be McKenzie Agnello at left tackle, Baraka Beckett at left guard, Juwaun Singletary at center, Richard Pearce at right guard and Wallace Unamba at right tackles. Of those five, one Pearce had ever started an FBS game (playing in 23 and starting three), and Unamba had played in just one. Of course, that lineup never saw the field.

The week of the opening game, Singletary was declared out for the season with an undisclosed injury. So, UNM moved Agnello, who had not only never played in an FBS game but had never played center before ... to center and Tevin Shaw started at left tackle. Shaw had played one game in the FBS at offensive line)and nine others on the field goal unit). Shaw's season lasted about six quarters before he was injured for the season. Enter Lajuan Owens. Owens had never before taken a snap in the FBS, and he has now started three straight games at left tackle.

Against New Mexico State, Wallace Unamba missed the game, so Agnello moved to right tackle and Malik Aliane became the seventh starter along the line.

Through all of that, plus some snaps for Jermarques Bailey, ,Matthew Toilolo, Elvin Harris and James Bailey, 11 Lobos have seen snaps on

the offensive line this season, and after five games, Devon Dampier has hardly been touched. The Lobo offensive line hasn't allowed a sack yet this season, and according to PFF, the line has allowed one hit on Dampier charged to them. UNM became the last team to allow a sack when Army got sacked on last Saturday.

Amazingly, nearly single snap taken by an offensive lineman this season did not take a snap for UNM last season. Of the 1,970 snaps taken by offensive linemen this season, three have been taken by a player who had ever played a down for the Lobos prior to this year (Jermarques Bailey), a paltry 0.05%

Overtime Stat



UNM's all-time record in overtime after beating UMass 34-31 in Week 4. UNM is 3-3 on the road, 2-3 at home, and 3-5 in single OT.

Taylor's Heater

Bryson Taylor over the first 21 games of his career, covering two seasons, had a grand total of one pass breakup. This year he has been on a little bit of a heater. Through four games, Taylor has seven pass breakups, and he is more than halfway to getting his name on the single-season charts. Taylor would need just four more over the last eight games of the regular season to get on the list, as 11 would actually tie him for ninth place. The last time a Lobo had 11 PBUs in a season was in 2022 when Jerrick Reed II (who is now on the Seattle Seahawks) had 11.

Taylor's seven PBUs is tied for second in the FBS lead and it's a high enough total that he would have tied for the team lead in both 2015 and 2018. He trails only Will Lee III of Texas A&M, who has eight PBUs in six games.

The answer to the ultimate question of life, the universe, and everything

If you've ever watched *The Hitchhiker's Guide* to the Galaxy (and yes, I'm one of those who would say read the book ... it's so much better, and you should read more ... it's good for you), you know that the answer to the ultimate question of life, the universe and everything is the number 42.

That bodes well for UNM then. Beside the fact that the No. 42 is retired for the great Bobby Santiago, 42 represents the number of transfers into the Lobo program this season as Bronco Mendenhall and company needed to replenish and fortify, and better the roster. The 42 is easily the most in Lobo history, bettering the 30 from last year. Where does the 42 stand for the school with the most transfers? We did the research, and for the second straight year, Colorado has the most transfers, this time with 44 but they are tied with Charlotte, and UNM is third with 42. When you couple the transfers with the 17 freshmen, UNM has 59 newcomers, and that total ranks 12th overall.



	Career	Sta	rts	V	UN	М	on	ly)
OF	FENSE							
QB	s	'19	.'20 '	21	22	'23…	24	Total
4	Devon Dampier							
16	Isaiah Chavez		1	4	0	0		5
RBs	·	'19	.'20 '	21	22	.'23	24	Total
6	Eli Sanders							
21	Javen Jacobs							
TEs		'19	.'20 '	21	22	.'23	24	Total
5	Trace Bruckler							
38	Isaiah Sillemon							
19	Magnus Geers					1		1
<u>W</u> F	ls	′19	<u>.′20 ′</u>	<u> 21</u>	<u>'22</u>	.′23	24	Total
15	Luke Wysong							
12	Caleb Medford							
18	Ryan Davis							
7	Nic Trujillo							
87	Justin Holaday							
14	Shawn Miller						1	1
<u>OL</u>	Tavien Ford	19	.′20′	21	<u>22</u>	<u>· 23</u>	24	<u>IOTAI</u>
56	Beraka Beckett							
78	Richard Pearce							
66	McKenzie Agnello							
76	Wallace Unamba .							
52	Lajuan Owens							
75	Tevin Shaw							
51	Malik Aliane							
	FENSE						1	1
DL		'19	.'20 '	21	'22	.'23	24	Total
<u>DL</u> 45	Kyler Drake			0	3	.11	4	18
	Kyler Drake Gabriel Lopez	 		0	3	.11 .12	4	18
45	Kyler Drake Gabriel Lopez Bryce Santana	 	 	0 3	3 5	.11 .12 0	4 4 4	18 16 12
45 9	Kyler Drake Gabriel Lopez	 	 	0 3	3 5	.11 .12 0	4 4 4	18 16 12
45 9 99	Kyler Drake Gabriel Lopez Bryce Santana	 	 	0 3	3 5	.11 .12 0	4 44 4	18 16 12
45 9 99 7	Kyler Drake Gabriel Lopez Bryce Santana Tyler Kiehne		 	0 3 	3 5 0	.11 .12 0 .11	4 4 4 	18 16 12 11
45 9 99 7 89	Kyler Drake			0 3 	3 5 0	.11 .12 0 .11 	4 4 4 4 1	18 16 12 11 4 1
45 9 99 7 89 97	Kyler Drake			0 3 	3 5 0 .1 (TE)	.11 .12 0 .11 	4 44 111	181612111
45 9 99 7 89 97 17	Kyler Drake			0 3 	3 5 0 .1 (TE)	.11 .12 0 .11 	4 44 111	
45 9 99 7 89 97 17 88	Kyler Drake			0 3 	3 5 0 1 (TE)	.1112	4 4 4 1 1 1	
45 9 99 7 89 97 17 88 96 55 LBs	Kyler Drake		 	0 3 	3 5 0 1 (TE)	.11 .12 0 .11 0 0	4 4 4 1 1 1 1	18161211111
45 9 99 7 89 97 17 88 96 55 LBs	Kyler Drake		 	0 3 21	3	.11 .12 0 .11 0 	4 4 4 1 1 1 1 1 1	18161211111
45 9 99 7 89 97 17 88 96 55 LBs 22 24	Kyler Drake Gabriel Lopez Bryce Santana Tyler Kiehne Moso Tuitele Devin Brandt-Epps Okiki Olorunfunmi Joe Maez Garrison Walker Antoineo Harris, Ji Dimitri Johnson Jayden Wilson		 	0 3 21		.11 .12 .0 .11 0 	4 4 	
45 9 99 7 89 97 17 88 96 55 LBs 22 24 33	Kyler Drake Gabriel Lopez Bryce Santana Tyler Kiehne Moso Tuitele Devin Brandt-Epps Okiki Olorunfunmi Joe Maez Garrison Walker Antoineo Harris, Ji Dimitri Johnson Jayden Wilson Randolph Kpai			0 3 21 	3 5 0 1 (TE)	.11 .12 .0 .11 .0 	4 4 	
45 9 99 7 89 97 17 88 96 55 LBs 22 24 33 11	Kyler Drake			0 3 21 	35	.11	4 4 	
45 9 99 7 89 97 17 88 96 55 LBs 22 24 33 11	Kyler Drake Gabriel Lopez Gabriel Lopez Bryce Santana Tyler Kiehne Moso Tuitele Devin Brandt-Epps Okiki Olorunfunmi Joe Maez Garrison Walker Antoineo Harris, Ju Dimitri Johnson Jayden Wilson Randolph Kpai Mihalis Santorined Ja'Shon Lowery			0 3 	35	.11	444	
999 7 899 97 17 888 96 55 LBs 22 24 33 11 DB	Kyler Drake Gabriel Lopez Gabriel Lopez Bryce Santana Tyler Kiehne Moso Tuitele Devin Brandt-Epps Okiki Olorunfunmi Joe Maez Garrison Walker Antoineo Harris, Ji Dimitri Johnson Jayden Wilson Randolph Kpai Mihalis Santorined Ja'Shon Lowery		 20 '	0 3 	35	.11	4 4 	
999 7 899 97 17 888 96 55 LBs 22 24 33 11 DBB 16	Kyler Drake			0 3 	35	.11	4	
9997889971788896555 <u>LBs</u> 2224433311 DB 81688	Kyler Drake			0 3 	35	.11	4 4 	1816
9997889971788896555 LBs 2224433311 DB 8168813	Kyler Drake Gabriel Lopez Gabriel Lopez Bryce Santana Tyler Kiehne Moso Tuitele Devin Brandt-Epps Okiki Olorunfunmi Joe Maez Garrison Walker Antoineo Harris, Ji Dimitri Johnson Bayden Wilson Randolph Kpai Mihalis Santorinee Ja'Shon Lowery Tavian Combs Christian Ellis Bryson Taylor	'19		0 3 	35	.11	4	
999 7 889 97 17 888 96 55 LBs 22 24 33 11 DB 16 8 13 34	Kyler Drake Gabriel Lopez Bryce Santana Tyler Kiehne Moso Tuitele Devin Brandt-Epps Okiki Olorunfunmi Joe Maez Garrison Walker Antoineo Harris, Ji Dimitri Johnson Jayden Wilson Randolph Kpai Mihalis Santorineo Ja'Shon Lowery Tavian Combs Christian Ellis Bryson Taylor Noa Pola-Gates		.'20'	0 3 	3	.11	4 4 4 1 1 	18 16 16 12 12 11 11 11 11 11 11 11 11 11 11 11
999 7 89 97 17 88 96 55 LBs 22 24 33 11 DB 16 8 13 34 20	Kyler Drake		, , , , , , , , , , , , , , , , , , ,	0 3 21 21 	3	.11		
999 7 899 97 17 888 966 555 LBs 22 24 33 11 DB 16 8 13 344 20 1	Kyler Drake Gabriel Lopez Gabriel Lopez Bryce Santana Tyler Kiehne Moso Tuitele Devin Brandt-Epps Okiki Olorunfunmi Joe Maez Garrison Walker Antoineo Harris, Ji Dimitri Johnson Dayden Wilson Randolph Kpai Mihalis Santorinee Ja'Shon Lowery Tavian Combs Travian Combs Bryson Taylor Noa Pola-Gates Dereck Moore Dereck Moore Noah Avinger		'20'	0 3 21 21 	3	.11		18 16 16 16 12 12 11 11 11 11 11 11 11 11 11 11 11
999 7 899 97 177 888 966 555 <u>LBs</u> 22 24 33 11 <u>DB</u> 16 8 13 34 20 1 29	Kyler Drake Gabriel Lopez. Bryce Santana Tyler Kiehne Moso Tuitele Devin Brandt-Epps Okiki Olorunfunmi Joe Maez Garrison Walker Antoineo Harris, Ji Jayden Wilson Randolph Kpai Mihalis Santorineo Ja'Shon Lowery Tavian Combs Christian Ellis Bryson Taylor Noa Pola-Gates Dereck Moore Noah Avinger Aaron Smith		, 20 , .	0 3 	35	.11		18 16 16 12 12 11 11 11 11 11 11 11 11 11 11 11
999 7 899 97 177 888 966 555 LBs 22 24 33 11 DB 166 8 13 344 20 1 29 28	Kyler Drake			0 3 3 	35	.11		
999 7 899 97 177 888 966 555 <u>LBs</u> 22 24 33 11 <u>DB</u> 16 8 13 34 20 1 29	Kyler Drake Gabriel Lopez. Bryce Santana Tyler Kiehne Moso Tuitele Devin Brandt-Epps Okiki Olorunfunmi Joe Maez Garrison Walker Antoineo Harris, Ji Jayden Wilson Randolph Kpai Mihalis Santorineo Ja'Shon Lowery Tavian Combs Christian Ellis Bryson Taylor Noa Pola-Gates Dereck Moore Noah Avinger Aaron Smith			0	35	.11		18 16 16 16 17 17 18 18 18 18 18 18 18 18 18 18 18 18 18

Lobos in the NFL

Jason Sanders

Miami Dolphins Sanders is entering his seventh season with Miami after getting drafted in the seventh round by Miami. Over his first six seasons he was 233-for-240 on extra points in his career and 150-for-180 on field goals, with a long of 57 He has hit 360 of 486 kickoffs for touchbacks. He was named to the PFWA 2018 All-Rookie Team and is Miami's all-time leader in field goal accuracy. He has six game-winning field goals in the final two minutes and in overtime, and he also has a touchdown reception in his career. He led the NFL in field goals and points in 2020.

Corey Bojorquez	Cleveland Browns	Pι	ınter
Bojorquez is in his third	season with Clevelar	nd after one year with G	reen
Bay and his first three w	vith Buffalo. He spen	t the 2018 camp with N	ew En-
gland after earning an i	nvite to tryout camp	and then getting signed	to a
free agent contract. He	was snagged off wai	vers by Buffalo and star	ted for
three seasons. He then	signed a free agent of	ontract with the L.A. Ra	ms,
but was traded to Gree	n Bay right before the	2021 season. He has p	layed
in 90 career games with	n a 46.8 career averag	ge. In 2020 Bojorquez le	ed the
NFL with a 50.8-yard av	erage, just the fourth	50.0-yard average in N	FL
history. In 2021, his 82-	-yard punt was the lo	ngest in the NFL.	

Jerrick Reed II	Seattle Seahawks		Safety
Reed is in his second se	ason with the Seah	awks after being draft	ed by
the team in the sixth ro	und in 2023. In his	first season, playing m	ostly on
special teams, he record	ded 11 tackles in 10	games before a seaso	n-ending

D Angelo Ross	Houston lexans	Delensive back
Ross is in his fifth:	season after signing a free ager	nt contract with the
Houston Texans. /	After two years on New England	d's practice squad, he
was activated for	New England's final game of the	e 2020 season and then
played three game	es in 2021. In 2023 he saw actio	on in 13 games. Overall he
has played in 16 N	FL games with one start, and h	as 11 tackles to his credit

Most Total Transfers

1.	Colorado	44
	Charlotte	44
3.	New Mexico	42
4.	Utah State	38
5.	New Mexico State	36
	North Texas	36
7.	San Diego State	33
	Arizona State	33
	Middle Tennessee State	33
10.	. Houston	32

The University of New Mexico Most Total Newcomers

1.	North Texas	77
2.	Army	74
3.	Charlotte	71
4.	Navy	69
5.	Arkansas State	64
6.	Colorado	63
7.	Michigan State	61
	Troy	61
9.	Nebraska	60
	Arizona State	60
	Middle Tennessee State	60
12.	New Mexico	59
	Houston	59

Power 4 Fun

Well generally, playing a Power 4 isn't associated with fun, but it will be for UNM as the team will play two Power 4 teams (and one former Power 4 in Washington State which counts as a Power 4 this year and next year but not in 2026 when the Pac-12, which is the

Pac-2, becomes the Pac-7, but maybe the Pac-8, which is what it was 1978, because who doesn't want to go back to 1978?). UNM took on Arizona and Auburn in back-to-back games (with a bye week between the two games). It marked the first time UNM faced two Power 4 teams in the same season since 2015 when UNM lost to Arizona State in the regular season 34-10 and then to Arizona in the Gildan New Mexico Bowl 45-37. The last time UNM faced off with two such opponents in the regular season was in 2012 when UNM in Bob Davie's first season when UNM lost to Texas (45-0 in a game that was 10-0 at the half) and Texas Tech (49-14) in back-to-back weeks.

Speaking of the Schedule...

The Mountain West schedule is just seven games this season instead of eight, since the league has a scheduling alliance with Oregon State and Washington State for the next two years this year only and those games don't count as conference games. Oregon State and Washington State also aren't involved in postseason awards as well.

That's the number of tackles for loss allowed by UNM, and that number is third nationally, behind only Navy and Army, which both run the option. The Lobos are tied for third nationally with Ohio State.

However, UNM will have three bye weeks for the first time in a season in school history. The Lobos also have just five home games for the first time since 2005, which was also the last time that UNM played an 11-game schedule. Also, yes, we remember that UNM famously became the first time in since 1914 (Clemson) to play at least a seven-game season without a home game and the first time in FBS history to play an entire season without a home game or a game within its own home state. Still can't forget that one.

UNM will play just three homes games over the first 10 weeks of the season. The last time UNM had five non-conference games scheduled in a season was in 2012 when UNM went 3-2, beating Southern, New Mexico State and Texas State but losing at Texas Tech and Texas.

Well That was Fast...

When Bronco Mendenhall was hired, on that day (December 6, 2023), he was quite obviously 12th in terms of longevity among all Mountain West coaches at one day.

When the season starts, just 253 days later ... amazingly he is tied for seventh, and he would be fifth if the announcement was three days earlier. Seriously. The 2024 season will see eight new head coaches in the Mountain West, and that's easily the most new coaches since the 1999 season, when all nine coaches were new to the Mountain West ... because it was the first season of the league.

Coach

Coach School Hired Troy Calhoun Air Force 12/22/06 1. 2. Craig Bohl Wyoming 12/8/13 Brent Brennan 12/7/16 3. San Jose State 4. Brady Hoke San Diego State 1/8/20 5. Blake Anderson **Utah State** 12/12/20 6. Jav Norvell Colorado State 12/6/21 7. Jeff Tedford Fresno State 12/8/21 8. Timmy Chang Hawai'i 1/22/22

UNLV

Boise State

New Mexico

Nevada

Mountain West Coaches By Longevity of December 5, 2023

1.	Troy Calhoun	Air Force	12/22/06
2.	Jay Norvell	Colorado State	12/6/21
3.	Timmy Chang	Hawai'i	1/22/22
4.	Barry Odom	UNLV	12/6/22
5.	Spencer Danielson	Boise State	12/3/23
6.	Jeff Choate	Nevada	12/4/23
7.	Bronco Mendenhal	New Mexico	12/6/23
7.	Bronco Mendenhal Sean Lewis	New Mexico San Diego State	12/6/23 12/6/23
7.			
7. 10.	Sean Lewis	San Diego State	12/6/23
	Sean Lewis Jay Sawvel	San Diego State Wyoming	12/6/23 12/6/23

Mountain West Coaches By Longevity on August 24,2024

School

Hired

3+3=3

Barry Odom

leff Choate

Spencer Danielson

Bronco Mendenhall

9.

10.

11.

Listen, common core math is just stupid, but 3+3=3 isn't common core math, it's Lobo rushing touchdown math. Against New Mexico State, Davon Dampier and Na'Quari Rogers both scored on three rushing touchdowns. That marked the third time in Mountain West history that a set of teammates scored three rushing touchdowns in a game, joining Utah State's Gerold Bright & Darwin Thompson (Nov. 11, 2018 vs. Hawai'i) & BYU's Brian McDonald-Ashford & Luke Staley (Oct. 27, 2001 vs. San Diego State).

12/6/22

12/3/23

12/4/23

12/6/23



UNM vs. Ranked Teams

New Mexico is 6-61 all-time against ranked opponents dating back to the 1940 season. UNM is 4-26 at home vs. ranked opponents, 2-34 on the road and 0-1 on neutral fields. UNM's last win over a ranked opponent was on October 25, 2003 when the Lobos won at No. 23 Utah 47-35. UNM's last win over a top 10 program was also against Utah, a 23-21 win on November 5, 1994. UNM is 1-18 all-time against top-10 teams and 0-5 vs. top-five teams. UNM has lost 26 straight to ranked foes.

Opponent (RK)	Res	Score	Date
Texas Tech (18)	W	19-14	Nov. 30, 1940
at Army (1)	L	0-51	Nov. 11, 1950
Air Force (9)	Ĺ	7-45	Nov. 22, 1958
Wyoming (7)	Ĺ	6-42	Nov. 11, 1967
at Kansas (8)	Ĺ	7-68	Oct. 5, 1968
at Arizona State (9)	Ĺ	21-33	Nov. 21, 1968
Arizona State (14)	Ĺ	28-60	Oct. 23, 1971
at Arizona State (19)	Ĺ	7-60	Nov. 11, 1972
Arizona State (12)	L	24-67	Oct. 6, 1973
Arizona (15)	L	10-15	Sept. 28, 1974
at Arizona State (14)	L	7-41	Oct. 26, 1974
Arizona State (11)	L	10-16	Oct. 11, 1975
at Arizona (17)	W	44-34	Oct. 25, 1975
BYU (19)	L	8-21	Nov. 13, 1976
at BYU (14)	L	19-54	Sept. 30, 1977
at BYU (11)	L	7-59	Oct. 27, 1979
BYU (19)	W	25-21	Sept. 6, 1980
at Missouri (17)	L	16-47	Sept. 13, 1980
at BYU (19)	L	21-66	Oct. 15, 1983
BYU (4)	L	0-48	Oct. 25, 1984
Air Force (18)	L	12-49	Sept. 28, 1985
at Nebraska (13)	L	7-38	Oct. 5, 1985
BYU (9)	L	23-45	Oct. 19, 1985
at Tennessee (10)	L	21-35	Sept. 6, 1986
at BYU (9)	L	30-31	Sept. 13, 1986
BYU (19)	L W	3-24	Sept. 2, 1989
Fresno State (23)	L	45-22 10-25	Nov. 18, 1989
Arizona (20) at Wyoming (23)	L	22-25	Sept. 15, 1990 Oct. 13, 1990
at BYU (7)	Ĺ	31-55	Oct. 13, 1990 Oct. 29, 1990
BYU (19)	Ĺ	31-33	Sept. 4, 1993
Colorado State (21)	Ĺ	31-38	Oct. 1, 1994
Utah (8)	w	23-21	Nov. 5, 1994
Texas Tech (22)	L	7-34	Oct. 28, 1995
at BYU (25)	L	14-17	Sept. 21, 1996
vs. Colorado State (20)	L	13-41	Dec. 6, 1997
BYU (20)	L	7-31	Oct. 16, 1999
BYU (17)	L	20-24	Oct. 13, 2001
at N.C. State (25)	L	14-34	Aug. 24, 2002
at Colorado State (20)	L	14-22	Nov. 23, 2002
at Utah (23)	W	47-35	Oct. 25, 2003
Utah (14)	L	7-28	Oct. 1, 2004
at BYU (23)	L	17-42	Nov. 18, 2006
at BYU (8)	L	3-21	Oct. 11, 2008
Utah (9)	L	10-13	Nov. 1, 2008
at Utah (14)	L	14-45	Nov. 7, 2009
BYU (22)	L	19-24	Nov. 14, 2009
at TCU (4)	L	10-51	Nov. 28, 2009
at Oregon (11)	L	0-72	Sept. 4, 2010
Utah (14)	L	14-56	Sept. 18, 2010
TCU (3)	L	17-66	Nov. 27, 2010
at Arkansas (13)	L	3-52	Sept. 10, 2011
at Boise State (8)	L	0-45 0-45	Dec. 3, 2011 Sept. 8, 2012
at Texas (17) Boise State (24)	L	29-32	Sept. 8, 2012 Sept. 29, 2012
at Fresno State (15)	L	28-69	Nov. 23, 2013
Arizona State (17)	Ĺ	23-58	Sept. 6, 2014
at Colorado State (22)	Ĺ	20-58	Nov. 22, 2014
Boise State (19)	Ĺ	21-49	Oct. 3, 2016
at Wisconsin (5)	Ĺ	14-45	Sept. 8, 2018
Boise State (23)	Ĺ	14-45	Nov. 16, 2018
at Notre Dame (7)	Ĺ	14-66	Sept. 14, 2019
at Boise State (19)	Ĺ	9-42	Nov. 16, 2019
at Texas A&M (5)	Ĺ	0-34	Sept. 18, 2021
at San Diego St. (25)	L	7-31	Oct. 9, 2021
at Texas A&M (23)	L	10-52	Sept. 2, 2023
at Arizona (21)	L	39-61	Aug. 31, 2024

They Were Just Keeping Up With the Head Coach

In the past coaching cycle, two different publications named Bronco Mendenhall either an A or A+ hire, or the best hire of the coaching cycle. 247 Sports graded all the coaching hires (doing so twice, as it had looked settled until Nick Saban retired, kicking off a chain of coaching moves that necessitated some new grades). That didn't matter as the only coach in the complete hiring cycle to get an A+ grade was the hire of Mendenhall. CBS Sports also gave out one A+ and it was for Mendenhall's hire.

Athlon Sports ranked the hire of Mendenhall as the best of the cycle with an A+, well, the players had something to shoot for grade wise. Now, UNM's grade report history goes back to 1988 (obviously there were grades before 1988, but as for good record-keeping of those grades? Whoever had them doesn't work here anymore), so over the course of the previous 75 semesters, the best the Lobo Football had every done collectively was a 3.05 in the Spring of 2023. The team had a 3.10 in the pass/fail COVID semester of the Spring of 2020.

What did the team do in the first semester under Bronco Mendenhall? They destroyed the old record. The team, a team with over 30 newcomers and transfers last semester AND still had players on scholarship that were in the transfer portal, recorded a 3.22 GPA.

It marked the highest GPA in the history of the program, and it very quick tangible piece of evidence that it's a whole new era.

Eight is Enough? Is it?

Bronco Mendenhall has been a head coach for 17 previous seasons, so that's a lot of players that he has coached. Well, it would only

stand to reason that at least one of them would eventually be on his staff for year 18

But eight?

Among the 10 full-time assistant coaches on staff for Mendenhall, eight were coached by Mendenhall in college.

The great eight are Jason Beck (BYU), Famika Anae (BYU), Kirk Garner (Virginia), Matt Johns (Virginia), Nick Howell (BYU), Shane Hunter (BYU), Jan Jorgensen (BYU) and Charles Mack (Virginia). Only Micah Simon and Donte Wilkins were not coached in college at any point by Mendenhall.

It got us (and Bronco) wondering if that was the most in the country. It's not even close.

The only school with even FOUR assistant coaches that played at one time for the head coach is Iowa, as Kirk Ferentz has coached four of his players. Utah is close, but of their four players, two played under Kyle Whittingham when he was an assistant coach at Utah.

It should be noted that UNM's total doesn't include guys like Director of Operations Joe Spaziani or Director of Scouting Evan Butts or several of UNM's graduate assistants.

The Old Man Down the Road

In 1984, Credence Clearwater Revival front man John Fogerty had his first solo top 10 hit after a 13-year solo career with "The Old Man Down the Road", hitting number ten on the Billboard charts. In 2024, forty years later, the Lobos could potentially play that song for a freshman. Colby Brewer is a member of the squad, and he is the oldest position player in the FBS in 2024 checking in at 29 years of age. He is just ahead of Arkansas wide receiver Monte Harrison as Brewer a little over two months older.

While Harrison's excuse is a good one, having played baseball (including 50 games with the Marlins and Angels and being one of four players traded for eventual National League MVP Christian Yelich), it's not as good as Brewer's. What's he been doing?

Dismantling bombs. Seriously.

Brewer was in the United States Navy from 2015-2024, serving as in Navy Special Operations for nine years. His primary responsibility was disarming bombs and IED (improvised explosive device). Suddenly running down on special teams isn't a big scary thing. Brewer is the oldest position player, and overall he is the sixth-oldest player in the game.

Oldest Players in FBS	School	Hometown	Birthday	Age on 8/24/24
Luke Larsen (P)	East Carolina	Keilor Park, Australia	7/18/1992	32
Jordan Noyes (K)	Colorado State	Dartford, England	8/3/1992	32
Hugh Robertson (P)	Illinois	Melbourne, Australia	1/16/1993	31
Eric Goins (K)	Notre Dame	Herndon, Virginia	12/25/1993	30
Mark Crawford (P)	Minnesota	Perth, Western Australia	12/28/1993	30
*Colby Brewer (LB)	New Mexico	Lynchburg, Virginia	5/30/1995	29
*Monte Harrison (WR)	Arkansas	Lee's Summit, Missouri	8/10/1995	29
*Alex Raich (LB)	Kansas	Chur, Switzerland	11/17/1996	27
Mark Vassett (P)	Colorado	Melbourne, Australia	12/4/1996	27
Adam Jacklin (P)	UTEP	Melbourne, Australia	8/2/1997	27
*David Marshall (DL)	Baylor	Waxahachie, Texas	11/11/1997	26
*Cam McCormack (TE)	Miami	Bend, Oregon	4/2/1998	26
*Keenan Pili (LB)	Tennessee	Las Vegas, Nevada	5/29/1998	26
Wilson Berry (P)	Kentucky	Maribyrnong, Australia	6/8/1998	26
*Sylvian Yondjouen (DL)	Georgia Tech	Ruisbroek, Belgium	6/21/1998	26
*Syrus Dumas (CB)	UTSA	Birmingham, Alabama	10/16/1998	25
*Fa'Najae Gotay (LB)	Auburn	Fort Meyers, Florida	11/12/1998	25
*non-kicker				

Stat Frank Hates Updating

5,460

That's the number of days since UNM's last blocked punt (October 31, 2009 to October 12, 2024). The Lobos have the longest streak in the FBS. Overall, opponents have punted 857 consecutive times without a Lobo block. The next longest streak? Utah has the next longest streak at October 24, 2015.



Series History vs. Air Force

The Air Force Falcons lead the all-time series 26-14. Air Force has won the last five after UNM had taken four of five. There have been three neutral games including one in 2016 playing at the Cotton Bowl as a part of the Texas State Fair.

Opponent	Site	Score
11/12/2022	Colorado Springs, CO	L 3-35
10/2/2021	Albuquerque, NM	L 10-38
11/20/2020	Colorado Springs, CO	L 0-28
11/23/2019	Albuquerque, NM	L 22-44
11/10/2018	Colorado Springs, CO	L 24-42
9/30/2017	Albuquerque, NM	W 56-38
10/15/2016	Dallas, TX	W 45-40
11/28/2015	Albuquerque, NM	W 47-35
10/18/2014	Colorado Springs, CO	L 31-35
11/8/2013	Albuquerque, NM	W 45-37
10/20/2012	Colorado Springs, CO	L 23-28
10/29/2011	Albuquerque, NM	L 0-42
11/13/2010	Colorado Springs, CO	L 23-48
9/19/2009	Albuquerque, NM	L 13-37
10/23/2008	Colorado Springs, CO	L 10-23
10/25/2007	Albuquerque, NM	W 34-31
9/30/2006	Colorado Springs, CO	L 7-24
11/19/2005	Albuquerque, NM	L 24-42
10/9/2004	Colorado Springs, CO	L 23-28
11/15/2003	Albuquerque, NM	W 24-12
9/7/2002	Colorado Springs, CO	L 31-38
10/27/2001	Albuquerque, NM	W 52-33
10/21/2000	Colorado Springs, CO	W 29-23
11/27/1999	Albuquerque, NM	W 33-28
10/3/1998	Colorado Springs, CO	L 14-56
9/30/1995	Albuquerque, NM	L 24-27
9/26/1992	Colorado Springs, CO	L 32-33
11/2/1991	Albuquerque, NM	W 34-32
10/1/1988	Colorado Springs, CO	L 14-63
11/14/1987	Albuquerque, NM	L 26-73
9/28/1985	Albuquerque, NM	L 12-49
11/10/1984	Albuquerque, NM	L 9-23
10/2/1982	Colorado Springs, CO	W 49-37
9/26/1981	Albuquerque, NM	W 27-10
9/29/1973	Colorado Springs, CO	L 6-10
11/16/1963	Albuquerque, NM	L 8-30
10/28/1961	Albuquerque, NM	W 21-6
11/21/1959	Denver, CO	W 28-27
11/22/1958	Albuquerque, NM	L 7-45
11/23/1957	Denver, CO	L 0-31

Symbolism

If you look at UNM's roster on previous pages, there's a lot of symbols, so much so that you might think Professor Robert Langdon was needed or maybe did the roster himself. However, with COVID still being a thing we are all dealing with (it was only three years ago, which is baffling), here is what everything means.

In the experience column, returners either have a 1VL, 2VL or 3VL, meaning you lettered that many times (played more than four games or made a start) an SQ, which means you were on the team but didn't play enough, on an RS, which means they redshirted. If you redshirt, that RS stays with you for the duration of your career (provided you redshirted at UNM).

New players have either HS for high school last year, JC for junior college last year, or TR for a transfer that played at a four-year school last year.

As for the symbols, if you see a # sign, that just means a player has a redshirt year available. There are a few players (Kyler Drake for example) who have redshirted already, but still have a redshirt available, because their redshirt year was the 2020 COVID season. An * (Jahvante Royal) means that player has a potential super senior year available due to playing in the 2020 COVID season. An & (Aaron Rodriguez) means that player is utilizing his super senior year this season, so they are done after this.

We wish more teams adopted this. Apparently we aren't alone. MW Wire praised Lobo Football and stated "@UNMLoboFB has done an exceptional job on their roster page clarifying this exact thing (COVID eligibility). Every team should do the same."

He Doesn't Have to Nurse His Leg Anymore

Aaron Rodriguez, UNM's Ray Guy candidate, must have really enjoyed last season. After back-to-back years in 2021 and 2022 where he finished the regular season as the nation's leader in most punts, Rodriguez practically had a vacation in 2023, punting just 52 times. Rodriguez, who is entering his sixth and final year of college football in 2024 (we think, who really knows these days), but he has the chance to really cement his name into the UNM record books.

Rodriguez punted just twice against Fresno State. Overall, he has punted 231 times in his Lobo career and he has amassed 9,958 yards overall, and he is third on the career average list at 43.1 yards per punt. The school record for most total punts is 276 by Tyler Gaus from 2002-05. That puts Aaron 45 punts away with a minimum of seven games left (we are happy he's not getting that record.)

Additionally, the record for most total yards is 11,096, putting Rodriguez 1,138 yards away. Aaron is quickly moving behind pace of catching that record, again a record he'd rather not have, and honestly a really good thing for UNM.

The neat thing is Rodriguez will become just the fourth Lobo punter to lead the team in punting four straight years, joining Ron Keller (1983-86), Gaus (2002-05), and the last to do it, Ben Skaer (2010-13).

Rodriguez started his career at Missouri in 2019 and 2020, where he was not only a teammate of transfer Ishmael Az-Zahir, but both other those guys were teammates of current graduate assistant coach Tre'Vour Wallace-Simms.

CAREER PUNTING AVERAGE (100 punts)

	Years	No.	Yards	Avg.
Corey Bojorquez	2016-17	116	5,237	45.15
Tyson Dyer	2018-20	133	5,996	44.12
Aaron Rodriguez	2021-present	231	9,958	43.11
Mike Nesbitt	1992-93	103	4,418	42.89
Jason Bloom	1995-98	181	7,743	42.78
Ron Keller	1983-86	252	10,737	42.60
Steve Bauer	1973-74	131	5,556	42.41
Zack Rogers	2012-15	124	5,223	42.12
Adam Miller	2008-09	122	5,129	42.04
Ben Skaer	2010-13	259	10,858	41.93
	Tyson Dyer Aaron Rodriguez Mike Nesbitt Jason Bloom Ron Keller Steve Bauer Zack Rogers Adam Miller	Corey Bojorquez 2016-17 Tyson Dyer 2018-20 Aaron Rodriguez 2021-present Mike Nesbitt 1992-93 Jason Bloom 1995-98 Ron Keller 1983-86 Steve Bauer 1973-74 Zack Rogers 2012-15 Adam Miller 2008-09	Corey Bojorquez 2016-17 116 Tyson Dyer 2018-20 133 Aaron Rodriguez 2021-present 231 Mike Nesbitt 1992-93 103 Jason Bloom 1995-98 181 Ron Keller 1983-86 252 Steve Bauer 1973-74 131 Zack Rogers 2012-15 124 Adam Miller 2008-09 122	Corey Bojorquez 2016-17 116 5,237 Tyson Dyer 2018-20 133 5,996 Aaron Rodriguez 2021-present 231 9,958 Mike Nesbitt 1992-93 103 4,418 Jason Bloom 1995-98 181 7,743 Ron Keller 1983-86 252 10,737 Steve Bauer 1973-74 131 5,556 Zack Rogers 2012-15 124 5,223 Adam Miller 2008-09 122 5,129

Reminder No One is Actually Born in Florida...

If it feels like the United Nations is interested in Lobo Football ... well they should be. Everyone should be, but the U.N. really should be. New Mexico is tied with Temple for the most countries represented on its football roster as both schools have seven players. Along with the United States, the Lobos have players from

Japan (Ray Iwei), Germany (Max Lantzsch), Canada (Pierre Kemeni, Jr.), France (Malik Alaine), Mexico (Michael Buckley), and fittingly Switzerland (Magnus Geers) to keep things neutral between North America and the rest of the world.

Now, since the list is not where you are born, but where your hometown is listed, it's seven, but if it was where you are born, it would actually be nine for UNM as Randolph Kpai was born in Ghana and lived in Liberia before coming to the United States as in infant, and Mihalis Santorineos was born in Greece, but lists his hometown as Rohnert Park. While Rohnert Park is lovely, it's also not Thessaloniki Greece, home of Thermiac Gulf, the Heptapyrgion and the Arch of Galeius either.

School	No.	Countries Represented
New Mexico	7	(U.S., Canada, Mexico, Switzerland, Germany, France, Japan
Temple	7	(U.S., Australia, Canada, England, Germany, Sweden, Nigeria)
Boise State	6	(U.S. Australia, Egypt, The Bahamas, Ireland, Germany)
Hawai'i	6	(U.S., American Samoa*, Australia, Canada, Japan, Samoa)
Colorado State	5	(U.S., Canada, England, Australia, Japan)
Mississippi State	5	(U.S., Canada, England, Nigeria, Cuba)
FAU	5	(U.S., Australia, Canada, Germany, Puerto Rico*)

Global Stat

7

That's the number of countries represented on the 2024 roster for UNM with players from Japan (Ray Iwei), Germany (Max Lantzsch), Canada (Pierre Kemeni, Jr.), France (Malik Alaine), Mexico (Michael Buckley), Switzerland (Magnus Geers) and obviously the U.S. It's almost eight but Mihalis Santorineos, who was born in Greece, lists his hometown as Rohnert Park, California. Temple also has seven, and Boise State and Hawai'i are next with six countries.



Birthday Chart

	Direitady Chare	
A		
August	Dlaver/Casch	A
<u>Date</u>	Player/Coach Garrison Walker	Age
20 21		23 40
21	Coach Jan Jorgensen	23
22	Caleb Medford Tavian Ford	
23 28		22 20
-	Nic Trujillo	
29	Okiki Olorunfunmi	23
30	Tavian Combs	22
September		
Date	Player/Coach	Age
3	Josh Perry	20
5	Hyrum McCarter	18
8	Ja'Shon Lowery	22
9	Vincent Santos	24
10	Evan Wysong	20
13	James Laubstein	22
15	Tirek Austin-Cave	23
15	Niko Bohler	23
19	Trace Bruckler	22
19	Adrian Melesio	21
20	Pierre Kemeni, Jr.	23
20	Javen Jacobs	23
21	D'Sean Martinez	21
22	Emery Floyd	22
22	Sa'Kylee Wooard	19
25	Tre'Vour Wallace-Simms	27
25	Zach Benedict	27
25	Kader Diop	22
26		21
28	Ishmael Burdine	
28 29	Noah Avinger Noa Pola-Gates	23 24
29	Nod Pold-Gates	24
October		
Date	Player/Coach	Age
4	Richard Pearce	22
4	Devon Dampier	20
6	Max Lantzsch	22
6	Luke Drzewiecki	21
8	Antoineo Harris, Jr.	23
9	Joe Ray Maez	21
10	Isaiah Chavez	23
10	Jayden Wilson	20
15	Lucas Lucero	21
November		
Date	Player/Coach	Age
2	Tyler Kiehne	22
5	Coach Shane Hunter	40
6	Bryce Santana	23
10	Dimitri Johnson	22
23	David Murphy	22
24	Coach Logan Ruiz-Jones	27
25	Coach Da'Vante Cross	27
25	Cam Watts	24
28	Devin Brandt-Epps	23
28	Blake Tabaracci	19

Dasamban

December		
Date	Player/Coach	Age
6	Hunter Wiggins	20
12	Nigel Williams	23
12	Mihalis Santorineous	22
16	Charles Steinkamp	2:
20	Jackson Epes	24
27	Christian Ellis	2:
31	Lajuan Owens	20

Oldest Lobo: Colby Brewer (5/30/1995) Youngest Lobo: Hyrum McCarter (9/5/2006)

Note that both the youngest and oldest Lobos are freshmen.

Can You Buy the Schedule Maker a Fruit Basket? Is This Allowed?

With the additions of Washington State and Oregon State into the Mountain West for a scheduling alliance, the Mountain West dropped one conference game, meaning the league will be decided on a seven-game season. It also means that every team in the league will miss four conference opponents.

Somehow, UNM lucked on in a way. Last year, three teams tied for first place in the Mountain West at 6-2. Boise State and UNLV were the team teams to move onto the Mountain West title game, with San Jose State the odd man out. In 2024, every Mountain West team has to play at least one of those teams ... except UNM, who through sheer randomness, will miss all three of those teams.

UNM Adding to the Chart

Here is the top-10 list of teams UNM has defeated based on the number of Lobo wins:

Opponent	Wins	Game Date/Result
New Mexico State	74	W 50-40
UTEP	43	Not on schedule
Wyoming	36	Nov. 2
Colorado State	25	Oct. 26
Northern Arizona	24	Not on schedule
Arizona	20	L 39-61
Utah	17	Not on schedule
San Diego State	15	Nov. 8
BYU	14	Not on schedule
Albuquerque Indian School	l 14	Not on schedule
Air Force	14	Oct. 12
Utah State	13	Oct. 19

Total Football

If you ever watched Ted Lasso (and if you haven't seriously ... borrow an Apple password and watch it) you know that in season three they switch AFC Richmond to "Total Football". While it's sort of not known what "Total Football" actually is, in football there is a thing called "Total Offense", which combines passing yards per game and rushing yards per game ... that's total offense.

Devon Dampier is the Mountain West leader in total offense as the only player averaging over 300 yards a game. Dampier is averaging 328.2 yards per game of total offense, with 261.8 yards passing per game and 66.4 yards rushing per game.

Among Group of 5 Group of 6 players, Dampier is third overall behind only John Mateer of Washington State and Chandler Morris of North Texas. Overall, Dampier is 10th nationally.

Dampier is on pace for 3,938 yards of total offense, which would break Stoney Case's school record of 3,649 yards set exactly 30 years ago in 1994.

It's a Pledge Ceremony, Not a White Coat Ceremony

Listen, did I predict the amazing week Aaron Rodriguez was going to have when I had a punter meet with all the media on Tuesday of Rio Grande Rivalry Week? I'm just saying prove that I didn't.

Prove it.

Rodriguez was one of four players selected to meet with the media because he was taking part in a unique weekend. On Friday, when the Lobos loaded our four busses to make the three hour drive to Las Cruces, missing was starting punter Aaron Rodriguez. While the team was enjoying the ride to Las Cruces (aka, sleeping with noise-canceling head phone on), Rodriguez stayed behind to participate in the UNM School of Nursing Pledge Ceremony.

Formerly called a White Coat Ceremony, the UNM graduating nursing students wear their scrubs and are officially presented their coats, signifying the students' transition into the professional nursing world.

So how did Rodriguez get to Las Cruces? He hoped on the department staff/cheer/booster bus. While we don't know if he was asleep for the three-hour drive listening to noise-canceling headphones, we do know that he arrived at the team hotel about 30 minutes before the team left for the stadium, just in time to get a bit of a pregame meal.

Maybe he should show up just beforehand every game. Rodriguez helped UNM win the early field position battle with a 49-yard punt that went out of bounds at the 2-yard line and then he followed that up with a 56-yard punt that went out of bound at the 4-yard line.

Overall he averaged 45.8 yards per punt and was named the Mountain West Special Teams Player of the Week, and he became the first Lobo punter to earn Mountain West Special Teams Player of the Week since Aussie Tyson Dyer got named after his effort against Air Force in 2018. He is just the fourth Lobo punter to win Mountain West Player of the Week since 2005, joining Dyer, Corey Bojorquez and Zach Rogers.

Educational Stat

24

That's the number of players that already have graduated on UNM's roster. Ishmael Az-Zahir, Tirek Austin-Cave, Jermarques Bailey, Baraka Beckett, De'Jon Benton, Tavian Combs, Ryan Davis, Jackson Epes, Tavien Ford, Andrew Henry, Sol-Jay Maiava-Peters, Caleb Medford, Jaylen Morgan, Okiki Olorunfunmi, Noa Pola-Gates, Aaron Rodriguez, Jahvante Royal, Bryce Santana, Vincent Santos, Jawaun Singletary, Dominic Tatum, Garrison Walker, Cam Watts, Nigel Williams have all graduated

Fun Offensive Stat of the Week

90.0

That's the pass blocking grade for guard Baraka Beckett according to Pro Football Focus. That is the best pass blocking grade among all guards in the Mountain West, it's the second-best among Group of 5 guards, and it's fifth overall among guards in the entire FBS.



Game Day Coaching Location Chart

Head Coach - On the sidelines



Offense - In the press box





Jason Beck-OC/QB Trevour Wallace-Simms-GA

Offense - On the sidelines







Kirk Garner-RB





Koy Detmer, Jr.-OA Micah Simon-WR

Defense - In the press box







Nick Howell-DC/S Jan Jorgensen-EDGE Evan Butts - Pers.

Defense - On the sidelines







Charles Mack-CB



Austin Gatewood-DA De'Vante Cross-GA

Special Teams - On the sidelines



Brett Arkelian-STA

On This Date

Saturday, October 12 is the 271st day of the year, and there are 81 days remaining in 2024. Use them wisely please. October 12 is a day to be one with the land as it's National Farmers Day. It's also National Gumbo Day (yum) and I suppose since we have to get ready for Halloween (if you have kids anyways) it's National Costume Swap Day. Apparently it's National Yarn Day (the stringy stuff, not a day for really long silly stories). If you are a coordinator, it's a great day to get all analytical as it's National Free Thought Day, and I have already decided I'm not going to let our statistician Jacob Trasen have any fun with me, so I'm not participating in National Chess Day.

In a very anti-football stat thing, this week is National Metric Week (enjoy your two liter soda), it's National School Lunch Week (enjoy your sketchy slice of Elio's Pizza) and more importantly it's National Fire Prevention Week.

The Lobos are 5-6 on October 12 all-time, and this is the first home game on this date in 39 years.

L	10/12/2013	Wyoming	31-38	Laramie, WY
W	10/12/2002	UNLV	25-16	Las Vegas, NV
L	10/12/1991	San Diego State	24-38	San Diego, CA
L	10/12/1985	Colorado State	28-45	Albuquerque, NM
L	10/12/1974	San Jose State	11-13	Albuquerque, NM
L	10/12/1968	Utah	7-30	Salt Lake City, UT
L	10/12/1963	Utah State	14-47	Logan, UT
W	10/12/1957	Utah State	14-10	Logan, UT
W	10/12/1946	New Mexico State	7-6	Las Cruces, NM
W	10/12/1935	Colorado College	13-0	Colorado Springs, CO
W	10/12/1903	ABQ Indian School	11-0	Albuquerque, NM

Many things have happened in the world on October 12. The Hard Rock Hotel in New Orleans, which was still under construction, collapsed, killing 20 (2019), Great Britain's Princess Eugenie married Jack Brooksbank at Windsor Castle (2018), the U.S. under the directive of President Donald Trump withdrew from the United National Educational, Scientific and Cultural Organization (2017), the European Union was presented the Nobel Prize (2012), the USS Cole was damaged by two al-Qaeda suicide bombers (2000), the Magellan spacecraft made it into the atmosphere of Venus, where is burned up entering the atmosphere (1994), Typhoon Tip became the largest tropical cyclone ever recorded (1979), President Richard Nixon nominated Gerald Ford to replace Spiro Agnew as Vice President, which starts the chain of events that leads to Ford become the first person to become President despite never running for a national election (1973), the Persian Empire's ,2,500th year celebration began (1971), Equatorial Guinea separated from Spain (1968), Soviet Premier Nikita Khrushchev famously pounds his shoe on a desk at the U.N., a situation that sadly is not available as a meme on my iPhone

(1960), an Iron Lung, a gigantic assisted breathing apparatus, was used for the first time (1928), President Theodore Roosevelt official changes the president's residence from the Executive Mansion to the White House (1901), the Pledge of Allegiance was recited by school children in schools for the first time (1892), in an appropriate anniversary for this week during the 51st Albuquerque International Balloon Fiesta, Jeanne Genevieve Labrosse became the first woman to jump from a balloon with a parachute (why this was done is beyond me, 1799), the cornerstone brick of Old East, the oldest state university building in the U.S., was laid at the University of North Carolina (1793), Columbus Day (remember that?) was celebrated for the first time in New York City (1792), the Salem Witch Trails ended (1692), the first expedition of Christopher Columbus made landfall at San Salvador Island (1492), and the Babylonian Empire ended when Cyrus the Great of Persia overtook Babylon (539 B.C.)

Famous people born on October 12 include ventriloquist and Darci Lynn (America's Got Talent, 2004), actress Iris Apatow (The Bubble, 2002), baseball player Ketel Marte (Arizona Diamondbacks, 1993), actor Josh Hutcherson (The Hunger Games, 1992), actor Tyler Blackburn (Roswell, 1986), skier Bode Miller (1977), track and field champion Marion Jones (1975), pitcher Tony Fiore (Tampa Bay Devil Rays, 1971), former Heisman Trophy Winner Charlie Ward (Florida State, 1970), pitcher Tanyon Sturtze (Tampa Bay Devil Rays), goalie Dwayne Roloson (Tampa Bay Lightning, 1969), baseball player Jose Valentin (New York Mets, 1969), actor Adam Rich (Eight is Enough (1968), football player and Miami

Rio Grande Rivalry Coaching Stat

Consecutive UNM coaches to win their initial Rio Grande Rivalry games as Bronco Mendenhall added his name to the list. Bob Davie won his 27-14 in Las Cruces in 2012, and Danny Gonzales won his 34-25 in 2021 to give UNM three in a row. Prior to that, five straight Lobo coaches lost their initial Rio Grande Rivalry games (in order, Mike Sheppard 1987, Dennis Franchione 1992, Rocky Long 1998, Mike Locksley 2009, George Barlow 2011). Before Davie won in 2012, the last time a Lobo coach won his Rio Grande Rivalry debut game with Joe Lee Dunn in 1983.

Dolphin 1993 Thanksgiving Leon Lett (Dallas Cowboys, 1968), actor/singer/stud Hugh Jackman (Australia, 1968), hockey player J.J. Daigneault (The Mighty Ducks of Anaheim, 1965), baseball player Luis Polonia (Detroit Tigers, 1963), actress Deborah Foreman (Valley Girl, 1962), trumpeter Chris Botti (Ave Maria, 1961), journalist Chris Wallace (60 Minutes, 1947), wrestler Dusty Rhodes (The American Dream, 1945), tenor Luciano Pavarotti (1935), baseball player/sportscaster Tony Kubek (New York Yankees, 1935), race car driver Ned Jerrett (1932), comedian Dick Gregory (1932), hockey player/photographer Denis Brodeur (Montreal Canadiens, 1930), baseball manager Joe Cronin (Boston Red Sox, 1906), Chinese educator Ding Ling (1904), British magician Aleister Crowley, cited by many as being a Satanist, although he was just a pretty good magician (1875), and King Edward VI of England (1537)

Sadly on this day the world lost actress Conchata Ferrell (Berta on Two and Half Men, 2020), computer scientist and inventor of the C programming language Dennis Ritchie (2011), jockey Bill Shoemaker (2002), wife of McDonald's owner Joan Kroc (2003), band lander Ray Conniff (2002), basketball player Wilt Chamberlain (Philadelphia 76ers, 1999), singer/actor John Denver (Oh God!/Rocky Mountain High, 1997), tennis player Rene LaCoste (the guy who founded Izod apparel, 1996), game show announcer Johnny Olson (The Price is Right, 1985), musician Gene Vincent (Be-Bop-A-Lulu, 1971), skates Sonje Henie (1969), silent film star Tom Mix (1940), confederate general Robert E. Lee (1870), Holy Roman Emperor Maximilian II (1576) and Athenian statesman Demosthenes (322 BC).



8/24 Montana State

8/31 AT ARIZONA

9/14 AT AUBURN

9/21 FRESNO STATE









9/28 AT NEW MEXICO ST.

10/12 AIR FORCE

10/19 AT UTAH STATE

10/26 AT COLORADO STATE



11/2 WYOMING

11/8 AT SAN DIEGO STATE

11/16 WASHINGTON STATE

11/30 AT HAWAI'I



	ווווויייי	بسا	47			1111	22.	יי ני	<u> Li L</u>
#4 - Devo	on Dampier								
Date	Opponent	C-A-I	Yds	TD	LG	Rush	Yds	TD	<u>LG</u>
Sept 2 Sept 9	at TAMU TTU	2-2-0	18	Did 0	d Not F 16	Play 3	14	1	6
Sept 16	NMSU	220	10		d Not F		14	1	U
Sept 23	at UMASS				d Not F				
Sept 30	at WYO	4-6-0	41	2	14	6	71	0	37
Oct 14	SJSU	5-6-0	75	1	21	5	29	0	9
Oct 21 Oct 28	HAW at NEV	0-1-0 3-6-0	0 46	0	0 28	5 4	43 15	0 1	22 7
Nov 4	UNLV	2-2-0	9	1	8	4	32	0	19
Nov 11	at BSU	17-26-0	200	0	59	13	48	0	19
Nov 18	at FS	2-3-0	59	1	33	11	40	0	11
Nov 24	USU	5-12-0	77	1	29	8	36	2	13
TOTAL		40-64-0	525	6	59	59	328	4	37
2024 Date	Onnonent	C-A-I	Yds	TD	LG	Rush	Yds	TD	LG
Date Aug 24	Opponent MSU	C-A-I 18-26-0	172	1	53	3	34	1	24
Aug 31	at AZ	24-42-2	260	3	31	15	130	2	26
Sept 14	at AUB	22-44-2	291	1	55	6	31	0	15
Sept 21	FS	33-53-2	338	1	36	9	67	0	18
Sept 28	at NMSU	13-28-0	248	0	47	8	70	3	24
Oct 12 Oct 19	AFA at USU								
Oct 26	at CSU								
Nov 2	WYO								
Nov 9	at SDSU								
Nov 16	WSU								
Nov 30 TOTAL	at HAW	110-193-6	1309	6	55	41	332	6	26
CAREER		150-257-6	1834	12	59	100	660	10	37
#12 lan	anc Laubetni								
#15 - Jan 2024	nes Laubstei	1							
Date	Opponent	C-A-I	Yds	TD	LG	Rush	Yds	TD	LG
Aug 24	MSU				d Not F				
Aug 31 Sept 14	at AZ at AUB				d Not F d Not F				
Sept 14 Sept 21	FS	0-0-0	0	0	0	0 0	0	0	0
Sept 28	at NMSU			Dio	d Not F	Play			
Oct 12	AFA								
Oct 19	at USU								
Oct 26 Nov 2	at CSU WYO								
Nov 9	at SDSU								
Nov 16	WSU								
Nov 30	at HAW								
TOTAL		0-0-0	0	0	0	0	0	0	0
#16 - Isai 2020	iah Chavez								
Date	Opponent	C-A-I	Yds	TD	LG	Rush	Yds	TD	LG
Oct 24	at CSU				Conte				
Oct 31	SJSU				d Not F	,			
Nov 7	at HAW				d Not F				
Nov 14 Nov 20	NEV at AFA				d Not F d Not F				
Nov 26	at USU				d Not F				
Dec 5	WYO	5-10-0	55	1	44	7	16	0	10
Dec 12	FS	14-18-0	196	1	49	15	95	1	54
TOTAL		19-28-0	251	2	49	22	111	1	54
2021 Date	Opponent	C-A-I	Yds	TD	ıG	Rush	Yds	TD	LG
Sept 2	HBU	CAI	103		d Not F		ius		
Sept 11	NMSU			Die	d Not F	Play			
Sept 18	at TAMU				d Not F	,			
Sept 25	at UTEP				d Not f				
Oct 2 Oct 9	AFA at SDSU				d Not F d Not F				
Oct 16	CSU	1-1-0	5	0	5	2	-12	0	0
Oct 23	at WYO	10-11-0	112	1	43	16	49	0	19
Nov 6	UNLV	3-3-0	8	1	4	5	23	0	21
Nov 13 Nov 20	at FS at BSU	2-7-1 1-2-0	34 2	0	25 2	7 4	14 8	0	6 3
Nov 26	USU	1-2-0	2		d Not F		o	U	3
TOTAL	-	17-24-1	161	2	43	34	82	0	21

п	2022									
	Date	Opponent	C-A-I	Yds	TD	LG	Rush	Yds	TD	LG
	Sept 3	MAINE				Not F				
	Sept 9	BSU				Not F				
	Sept 17	UTEP				Not F	,			
	Sept 24	at LSU				Not F	,			
	Sept 30	at UNLV				Not F				
	Oct 8	WYO				Not F	,			
	Oct 15	at NMSU				Not F				
							,			
	Oct 22	FS				Not F	,			
	Nov 5	at USU				Not F	,			
	Nov 12	at AFA				Not F				
	Nov 18	SDSU				Not F				
	Nov 25	at CSU				Not F	Play			
	TOTAL		0-0-0	0	0	0	0	0	0	0
	2023									
	Date	Opponent	C-A-I	Yds	TD	LG	Rush	Yds	TD	LG
	Sept 2	at TAMU			Did	Not F	Play			
	Sept 9	TTU			Did	Not F	Play			
	Sept 16	NMSU				Not F				
	Sept 23	at UMASS				Not F				
	Sept 30	at WYO				Not F	,			
	Oct 14	SJSU				Not F				
	Oct 21	HAW				Not F				
		at NEV								
	Oct 28					Not F	,			
	Nov 4	UNLV				Not F				
	Nov 11	at BSU				Not F				
	Nov 18	at FS				Not F	,			
	Nov 24	USU			Did	Not F	Play			
	TOTAL		0-0-0	0	0	0	0	0	0	0
	2024									
	Date	Opponent	C-A-I	Yds	TD	LG	Rush	Yds	TD	LG
	Aug 24	MSU				Not F				
	Aug 31	at AZ	0-0-0	0	0	0	1	1	0	1
	Sept 14	at AUB	0-0-0	0	0	0	1	-14	0	0
	Sept 21	FS	0-0-0	0	0	0	0	0	0	0
		at NMSU	0-0-0	0	0	0	0	0	0	0
	Sept 28		0-0-0	U	U	U	U	U	U	U
	Oct 12	AFA								
	Oct 19	at USU								
	Oct 26	at CSU								
	Nov 2	WYO								
	Nov 9	at SDSU								
	Nov 16	WSU								
	Nov 30	at HAW								
	TOTAL		0-0-0	0	0	0	2	-13	0	1
	CAREER		36-52-1	412	4	49	58	180	1	54
					4					
					4				-	
	#99 - Em	erv Flovd			•				•	
		ery Floyd			•				•	
	2024		C-A-I	Yds		ıg	Rush	Yds		ıG
	2024 <u>Date</u>	Opponent	C-A-I	Yds	TD		Rush	Yds	TD	LG
	2024 Date Aug 24	Opponent MSU	C-A-I	Yds	TD	Not F	Play	Yds		LG
	2024 <u>Date</u> Aug 24 Aug 31	Opponent MSU at AZ	C-A-I	Yds	TD Did Did	Not F	Play Play	Yds		LG
	2024 <u>Date</u> Aug 24 Aug 31 Sept 14	Opponent MSU at AZ at AUB	C-A-I	Yds	TD Did Did	Not F Not F Not F	Play Play Play	Yds		LG
	2024 <u>Date</u> Aug 24 Aug 31 Sept 14 Sept 21	Opponent MSU at AZ at AUB FS	C-A-I	Yds	TD Did Did Did	Not F Not F Not F Not F	Play Play Play Play	Yds		LG
	2024 Date Aug 24 Aug 31 Sept 14 Sept 21 Sept 28	Opponent MSU at AZ at AUB FS at NMSU	C-A-I	Yds	TD Did Did Did	Not F Not F Not F	Play Play Play Play	Yds		LG
	2024 Date Aug 24 Aug 31 Sept 14 Sept 21 Sept 28 Oct 12	Opponent MSU at AZ at AUB FS at NMSU AFA	C-A-I	Yds	TD Did Did Did	Not F Not F Not F Not F	Play Play Play Play	Yds		LG
	2024 Date Aug 24 Aug 31 Sept 14 Sept 21 Sept 28	Opponent MSU at AZ at AUB FS at NMSU AFA at USU	C-A-I	Yds	TD Did Did Did	Not F Not F Not F Not F	Play Play Play Play	Yds		<u>LG</u>
	2024 Date Aug 24 Aug 31 Sept 14 Sept 21 Sept 28 Oct 12	Opponent MSU at AZ at AUB FS at NMSU AFA	C-A-I	Yds	TD Did Did Did	Not F Not F Not F Not F	Play Play Play Play	Yds		<u>LG</u>
	2024 Date Aug 24 Aug 31 Sept 14 Sept 21 Sept 28 Oct 12 Oct 19	Opponent MSU at AZ at AUB FS at NMSU AFA at USU	C-A-I	Yds	TD Did Did Did	Not F Not F Not F Not F	Play Play Play Play	Yds		<u>LG</u>
	2024 Date Aug 24 Aug 31 Sept 14 Sept 21 Sept 28 Oct 12 Oct 19 Oct 26	Opponent MSU at AZ at AUB FS at NMSU AFA at USU at CSU	C-A-I	Yds	TD Did Did Did	Not F Not F Not F Not F	Play Play Play Play	Yds		<u>LG</u>
	Date Aug 24 Aug 31 Sept 14 Sept 21 Sept 28 Oct 12 Oct 19 Oct 26 Nov 2	Opponent MSU at AZ at AUB FS at NMSU AFA at USU at CSU WYO at SDSU	C-A-I	Yds	TD Did Did Did	Not F Not F Not F Not F	Play Play Play Play	Yds		<u>LG</u>
	Date Aug 24 Aug 31 Sept 14 Sept 21 Sept 28 Oct 12 Oct 19 Oct 26 Nov 2 Nov 9	Opponent MSU at AZ at AUB FS at NMSU AFA at USU at CSU WYO	C-A-I	Yds	TD Did Did Did	Not F Not F Not F Not F	Play Play Play Play	Yds		<u>LG</u>
	2024 Date Aug 24 Aug 31 Sept 14 Sept 21 Sept 28 Oct 12 Oct 19 Oct 26 Nov 2 Nov 9 Nov 16 Nov 30	Opponent MSU at AZ at AUB FS at NMSU AFA at USU at CSU WYO at SDSU WSU			TD Did Did Did Did	Not F Not F Not F Not F	Play Play Play Play		TD	
	Date Aug 24 Aug 31 Sept 14 Sept 21 Sept 28 Oct 12 Oct 19 Oct 26 Nov 2 Nov 9 Nov 16	Opponent MSU at AZ at AUB FS at NMSU AFA at USU at CSU WYO at SDSU WSU	C-A-I	Yds 0	TD Did Did Did	Not F Not F Not F Not F	Play Play Play Play	Yds 0		<u>LG</u>
	2024 Date Aug 24 Aug 31 Sept 14 Sept 21 Sept 28 Oct 12 Oct 19 Oct 26 Nov 2 Nov 9 Nov 16 Nov 30	Opponent MSU at AZ at AUB FS at NMSU AFA at USU at CSU WYO at SDSU WSU			TD Did Did Did Did	Not F Not F Not F Not F	Play Play Play Play		TD	
	2024 Date Aug 24 Aug 31 Sept 14 Sept 21 Sept 28 Oct 12 Oct 19 Oct 26 Nov 2 Nov 9 Nov 16 Nov 30	Opponent MSU at AZ at AUB FS at NMSU AFA at USU at CSU WYO at SDSU WSU			TD Did Did Did Did	Not F Not F Not F Not F	Play Play Play Play		TD	
	2024 Date Aug 24 Aug 31 Sept 14 Sept 21 Sept 28 Oct 12 Oct 19 Oct 26 Nov 2 Nov 9 Nov 16 Nov 30	Opponent MSU at AZ at AUB FS at NMSU AFA at USU at CSU WYO at SDSU WSU			TD Did Did Did Did	Not F Not F Not F Not F	Play Play Play Play		TD	
	2024 Date Aug 24 Aug 31 Sept 14 Sept 21 Sept 28 Oct 12 Oct 19 Oct 26 Nov 2 Nov 9 Nov 16 Nov 30	Opponent MSU at AZ at AUB FS at NMSU AFA at USU at CSU WYO at SDSU WSU			TD Did Did Did Did	Not F Not F Not F Not F	Play Play Play Play		TD	
	2024 Date Aug 24 Aug 31 Sept 14 Sept 21 Sept 28 Oct 12 Oct 19 Oct 26 Nov 2 Nov 9 Nov 16 Nov 30	Opponent MSU at AZ at AUB FS at NMSU AFA at USU at CSU WYO at SDSU WSU			TD Did Did Did Did	Not F Not F Not F Not F	Play Play Play Play		TD	
	2024 Date Aug 24 Aug 31 Sept 14 Sept 21 Sept 28 Oct 12 Oct 19 Oct 26 Nov 2 Nov 9 Nov 16 Nov 30	Opponent MSU at AZ at AUB FS at NMSU AFA at USU at CSU WYO at SDSU WSU			TD Did Did Did Did	Not F Not F Not F Not F	Play Play Play Play		TD	
	2024 Date Aug 24 Aug 31 Sept 14 Sept 21 Sept 28 Oct 12 Oct 19 Oct 26 Nov 2 Nov 9 Nov 16 Nov 30	Opponent MSU at AZ at AUB FS at NMSU AFA at USU at CSU WYO at SDSU WSU			TD Did Did Did Did	Not F Not F Not F Not F	Play Play Play Play		TD	
	2024 Date Aug 24 Aug 31 Sept 14 Sept 21 Sept 28 Oct 12 Oct 19 Oct 26 Nov 2 Nov 9 Nov 16 Nov 30	Opponent MSU at AZ at AUB FS at NMSU AFA at USU at CSU WYO at SDSU WSU			TD Did Did Did Did	Not F Not F Not F Not F	Play Play Play Play		TD	
	2024 Date Aug 24 Aug 31 Sept 14 Sept 21 Sept 28 Oct 12 Oct 19 Oct 26 Nov 2 Nov 9 Nov 16 Nov 30	Opponent MSU at AZ at AUB FS at NMSU AFA at USU at CSU WYO at SDSU WSU			TD Did Did Did Did	Not F Not F Not F Not F	Play Play Play Play		TD	
	2024 Date Aug 24 Aug 31 Sept 14 Sept 21 Sept 28 Oct 12 Oct 19 Oct 26 Nov 2 Nov 9 Nov 16 Nov 30	Opponent MSU at AZ at AUB FS at NMSU AFA at USU at CSU WYO at SDSU WSU			TD Did Did Did Did	Not F Not F Not F Not F	Play Play Play Play		TD	
	2024 Date Aug 24 Aug 31 Sept 14 Sept 21 Sept 28 Oct 12 Oct 19 Oct 26 Nov 2 Nov 9 Nov 16 Nov 30	Opponent MSU at AZ at AUB FS at NMSU AFA at USU at CSU WYO at SDSU WSU			TD Did Did Did Did	Not F Not F Not F Not F	Play Play Play Play		TD	
	2024 Date Aug 24 Aug 31 Sept 14 Sept 21 Sept 28 Oct 12 Oct 19 Oct 26 Nov 2 Nov 9 Nov 16 Nov 30	Opponent MSU at AZ at AUB FS at NMSU AFA at USU at CSU WYO at SDSU WSU			TD Did Did Did Did	Not F Not F Not F Not F	Play Play Play Play		TD	
	2024 Date Aug 24 Aug 31 Sept 14 Sept 21 Sept 28 Oct 12 Oct 19 Oct 26 Nov 2 Nov 9 Nov 16 Nov 30	Opponent MSU at AZ at AUB FS at NMSU AFA at USU at CSU WYO at SDSU WSU			TD Did Did Did Did	Not F Not F Not F Not F	Play Play Play Play		TD	
	2024 Date Aug 24 Aug 31 Sept 14 Sept 21 Sept 28 Oct 12 Oct 19 Oct 26 Nov 2 Nov 9 Nov 16 Nov 30	Opponent MSU at AZ at AUB FS at NMSU AFA at USU at CSU WYO at SDSU WSU			TD Did Did Did Did	Not F Not F Not F Not F	Play Play Play Play		TD	

- Andrew Henry							2022 (Iowa State)								2024								
2021 (ULM)	Duck	۷.4.	TD IC	Doc '	/da 1	D 10	Date Opponent	Rush	Yds 24	TD LG	Rec 2	Yds 14	TD 0	<u>LG</u>	Date Aug 24	Opponent	Rush 2	Yds 5	TD 0	LG 4	Rec	Yds	T
Date Opponent Sept 4 at UK	Rush 8	Yds 9	TD LG 0 3	Rec 0		D LG	Sept 3 SEMO Sept 10 at IOWA	7 4	10	0 7 0 5	0	0	0	9	Aug 24 Aug 31	MSU at AZ	4	5 40	0	32	1	6 11	
ept 18 JACKSON ST	9	52	0 19	1	1	0 1	Sept 17 OHIO	8	28	0 10	1	3	0	3	Sept 14		4	23	0	19	4	60	(
ept 25 TROY	19	108	1 40			0 10	Sept 24 BAY			Did No		_			Sept 21		7	41	1	19	6	17	(
ct 2 at COASTAL ct 9 GA ST	6 9	15 19	0 5 0 8	1 0		0 3 0 0	Oct 1 at KANSAS Oct 8 KSTATE	7 0	20 0	0 7	1	5 4	0	5 4	Sept 28	at NMSU	10	91	1	50	0	0	(
ct 16 LIBERTY	15	80	1 40	-	-	1 12	Oct 15 at TEXAS	2	0	0 3	0	0	0	0	Oct 12 Oct 19	AFA at USU							
ct 23 USA	18	88	1 20			17	Oct 29 OKLA			Did No	,				Oct 26	at CSU							
oct 30 at APP ST	15	26	0 8	1 5		0 2	Nov 5 WVU			Did No					Nov 2	WYO							
lov 6 at TEXAS ST lov 13 ARKST	23	82	1 8 Did Not Pla	-	25	9	Nov 12 at OKSTATE Nov 19 TTU	12	24	Did No	L Play	25	0	15	Nov 9	at SDSU WSU							
lov 20 at LSU	5	11	0 5	0	0	0 0	Nov 26 at TCU	7	91	0 43		0	0	0	Nov 16 Nov 30	at HAW							
lov 27 at ULL	4	-5	0 1	1		5	TOTAL	47	197	0 43	7	51	0	15	TOTAL		27	200	2	50	14	94	
OTAL	131	485	4 40	14	88	1 17	2023 (Iowa State)									REER (15 GMS)	3	8	0	5	0	0	
022 (ULM)							Date Opponent	Rush	Yds	TD LG	Rec	Yds	TD	<u>LG</u>	OVERAL	L CAREER	30	208	2	50	14	94	
ate Opponent	Rush	Yds				D LG	Sept 2 UNI	5	13	0 6	0	0	0	0	#23 - Jos	h Perry							
ept 3 at TEX	10	17	0 7	0		0 0	Sept 9 IOWA			Did No	,				2024								
ept 10 NICHOLLS ept 17 at ALA	5 3	25 3	1 12 0 2	0		0 0	Sept 16 at OHIO Sept 23 OKSTATE	15	58	Did No	Play 2	18	0	11	Date	Opponent	Rush	Yds		LG	Rec	Yds	
ept 24 ULL	11	123	1 75	0	-	0	Sept 30 at OKLA	7	41	0 13	1	0	0	0	Aug 24 Aug 31	MSU at AZ	0	0	0	d Not Pl 0	lay 0	0	
Oct 1 at ARKST	5	13	0 7	1		0 0	Oct 7 TCU	16	99	1 29	0	0	0	0		at AUB	0	0	0	0	0	0	
Oct 8 COASTAL Oct 15 at USA	9 4	41 15	0 12 0 6	1 0		0 3	Oct 14 at CINCY Oct 28 at BAY	16 14	52 90	0 13 0 27	0 1	0 11	0	0 11	Sept 21		0	0	0	0	0	0	
oct 22 at ARMY	5	17	1 10	1	-) 4	Nov 4 KANSAS	14	57	1 10	0	0	0	0	'	at NMSU			Die	d Not Pl	lay		
lov 5 TEXAS ST	5	12	0 4		37	29	Nov 11 at BYU	9	57	1 15	0	0	0	0	Oct 12 Oct 19	AFA at USU							
lov 12 at GA ST	6	14	1 8	1		7	Nov 18 TEXAS	6	10	0 6	1	14	1	14	Oct 19	at CSU							
lov 19 at TROY lov 26 SOMISS	3 9	3 39	0 2 0 13			7 1 23	Nov 25 at KSTATE Dec 29 vs. MEM			Did No					Nov 2	WYO							
OTAL	75	322	4 75			1 29	TOTAL	102	477	4 29	,	43	1	14	Nov 9	at SDSU							
															Nov 16 Nov 30	WSU at HAW							
023	Duch	Vdc	TD IC	Poc.	/de 1	D IC	2024	Duch	Vdc	TD LG	Pos	Vdc	TD	ıc	TOTAL	attiAvv	0	0	0	0	0	0	
ept 2 at TAMU	Rush	Yds	TD LG Did Not Pla		/ds 1	D LG	Date Opponent Aug 24 MSU	Rush 17	<u>Yds</u> 87	0 36	Rec 0	Yds 0		<u>LG</u> 0									
ept 9 TTU	3	34	0 24	0	0	0 0	Aug 31 at AZ	16	30	0 10	2	39		31		len Morgan							
ept 16 NMSU			Did Not Pla	У			Sept 14 at AUB	7	72	0 20	1	5	0	5	2021 (Ne Date	ew Mexico High Opponent	lands) Rush	Vdc	TD	LG	Rec	Yds	-
ept 23 at UMASS	2	1 6	0 3	0		0 0	Sept 21 FS	7	29	0 10	2	4	0	8	Sept 7	FLC	Itusii	ius		d Not Pl		lus	
ept 30 at WYO Oct 14 SJSU	1	0	0 6 Did Not Pla	-	U	J 0	Sept 28 at NMSU Oct 12 AFA	3	14	0 7	0	0	0	0		at ADAMS ST				d Not Pl			
Oct 21 HAW	13	112	1 33	,	27	11	Oct 19 at USU									DIXIE ST	8	25	0	8	0	0	
Oct 28 at NEV	5	18	0 17	0		0 0	Oct 26 at CSU								Sept 28 Oct 12	at CO MINES CSU PUEBLO	3	1	0 Dia	1 d Not Pl	0 lav	0	
lov 4 UNLV lov 11 at BSU	8	30 2	1 10 0 5	0	-	0 0	Nov 2 WYO								Oct 12	BHSU	0	0	0	0	0	0	
Vov 11 at BSU Vov 18 at FS	11	65	0 22	0		0 0	Nov 9 at SDSU Nov 16 WSU								Oct 26	SD MINES				d Not Pl	- /		
lov 24 USU	6	82	1 64	1	8	8 (Nov 30 at HAW								Nov 2 Nov 9	CHADRON at WEST CO	1 0	0	0	0	0	0	
OTAL	52	350	3 64			11	TOTAL	50	232	0 36	5	48	0	31	Nov 16	at CO MESA	2	3	0	2	0	0	
ILM CAREER (23 GMS)	206	807	8 75	25	180	2 29	ISU CAREER (21 GMS)	158	703	4 43	15	135		39 39	Nov 23	WNMU				d Not Pl			
024							OVERALL CAREER	208	935	4 43	20	183	1	37	TOTAL		14	29	0	8	0	0	
ate Opponent	Rush	Yds			/ds 1	D LG	#21 - Javen Jacobs								2023								
ug 24 MSU ug 31 at AZ			Did Not Pla Did Not Pla				2022 (Arizona State)				_				Date	Opponent	Rush	Yds	TD	LG	Rec	Yds	
ept 14 at AUB	0	0	0 0	0	0	0 0	Date Opponent Sept 1 NAU	Rush 0	Yds 0	TD LG 0 0	Rec 0	Yds 0	TD 0	<u>LG</u> 0	Sept 2	at TAMU				d Not Pl			
ept 21 FS			Did Not Pla	у			Sept 10 OKST	U	U	Did No	-	U	U	۰	Sept 9 Sept 16	TTU NMSU	0	0		0 d Not Pl	0 lav	0	
ept 28 at NMSU			Did Not Pla	У			Sept 17 EMU	0	0	0 0	0	0	0	0		at UMASS				d Not Pl			
ct 12 AFA ct 19 at USU							Sept 24 UTAH	0 0	0	0 0	0	0	0	0	Sept 30	at WYO			Die	d Not Pl	lay		
ct 26 at CSU							Oct 1 at USC Oct 8 WASH	0	0	0 0	0	0	0	0	Oct 14	SJSU				d Not Pl		0	
ov 2 WYO							Oct 22 at STAN	0	0	0 0	0	0	0	0	Oct 21 Oct 28	HAW at NEV	1	4		4 d Not Pl	0 lav	0	
ov 9 at SDSU							Oct 29 at CU	0	0	0 0	0	0	0	0	Nov 4	UNLV				d Not Pl			
ov 16 WSU ov 30 at HAW							Nov 5 UCLA Nov 12 at WSU	0	0	0 0	0	0	0	0	Nov 11	at BSU				d Not Pl			
OTAL	0	0	0 0	0	0	0 0	Nov 19 OSU	0	0	0 0	0	0	0	0	Nov 18 Nov 24	at FS USU	0	0	0	0 d Not Pl	0	0	
ILM CAREER (23 GMS)	206	807	8 75			2 29	Nov 25 at ARIZ	0	0	0 0	0	0	0	0	TOTAL	030	1	4	0	4	0 0	0	
VERALL CAREER	258	1157	11 75	30	220	2 29	TOTAL	0	0	0 0	0	0	0	0									
6 - Eli Sanders							2023 (Arizona State)								2024 Date	Opponent	Rush	Vdc	TD	LG	Rec	Vylc	
021 (Iowa State)	D	v :	TD 16	n-	,ı	D 10	Date Opponent	Rush	Yds	TD LG		Yds	TD	<u>lg</u>	Aug 24	MSU		143		d Not Pl		_,,,,,	_
ate Opponent ept 4 UNI	Rush	ras	TD LG Did Not Pla		ras	D LG	Aug 31 SO UTAH Sept 9 OKSTATE			Did No					Aug 31	at AZ				d Not Pl			
ept 11 IOWA	2	2	0 5		41	19	Sept 16 FS	0	0	0 0	0	0	0	0	Sept 14					d Not Pl			
ept 18 at UNLV	3	4	0 3	0	0	0 0	Sept 23 USC			Did No					Sept 21 Sept 28	at NMSU				d Not Pl d Not Pl			
ept 25 at BAY	0 4	0 23	0 0 0 11	0		0 0	Sept 30 at CAL	٥	0	Did No	t Play 0	0	0	^	Oct 12	AFA					,		
ct 2 KANSAS ct 16 at KSTATE	4	23	0 11 Did Not Pla	-	U	J 0	Oct 7 COLO Oct 21 at WASH	0	0	0 0 Did No		U	0	0	Oct 19	at USU							
oct 23 OKSTATE			Did Not Pla				Oct 28 WAZZU			Did No					Oct 26	at CSU							
oct 30 at WVU			Did Not Pla				Nov 4 at UTAH	3	8	0 5	0	0	0	0	Nov 2 Nov 9	WYO at SDSU							
lov 6 TEXAS			Did Not Pla				Nov 11 at UCLA Nov 18 ORE			Did No					Nov 16	WSU							
Nov 13 at TTU Nov 20 at OKLA			Did Not Pla Did Not Pla				Nov 25 ARIZ	0	0	Did No	t Play 0	0	0	0		at HAW							
lov 26 TCU			Did Not Pla	y			TOTAL	3	8	0 5	0	0	0	0	TOTAL	OTAL (6 GMS)	0 14	0 29	0	0 8	0	0	
ec 29 vs. CLEM			Did Not Pla 0 11		41	0 19	1								CAREER	O IAL (0 GIVIS)	15	33	0	8	0	0	
OTAL	9	29																					



तिपाताति । अपनि । विशेष वि

⋖⁄						_			
#28 - Na	'Quari Rogers								
2022 (Ca	ımpbell)								
Date	Opponent	Rush	Yds	TD	LG	Rec	Yds	TD	LG
Sept 1	CIT			Dio	Not F	Play			
Sept 10	at W&M	3	15	0	6	0	0	0	0
Sept 17	at ECU	13	35	0	13	3	27	0	22
Oct 1	at NCCENT	11	78	1	35	1	12	0	12
Oct 8	CHAR SO	12	54	0	11	0	0	0	0
Oct 15	RMU	10	33	0	10	3	12	0	6
Oct 22	at JSU	13	22	0	6	3	31	0	18
Oct 29	at NC A&T			Dio	Not F	Play			
Nov 5	at BRYANT	12	68	1	24	2	17	1	9
Nov 12	G-WEBB	4	-1	1	5	1	8	0	8
Nov 19	at DEL	8	47	1	35	0	0	0	0
TOTAL		86	351	4	35	13	107	1	22
2023 (Ca	mpbell)								
Date	Opponent	Rush	Yds	TD	LG	Rec	Yds	TD	LG
Aug 31	W&M	5	26	0	17	0	0	0	0
Sept 9	at CIT	7	42	0	12	0	0	0	0

2023 (Ca	mpbell)								
Date	Opponent	Rush	Yds	TD	LG	Rec	Yds	TD	LG
Aug 31	W&M	5	26	0	17	0	0	0	0
Sept 9	at CIT	7	42	0	12	0	0	0	0
Sept 16	at MONMOUT	H 21	152	3	32	1	24	0	24
Sept 23	ELON	9	32	1	6	5	22	0	11
Sept 30	at NC CENT	14	57	1	17	1	2	0	2
Oct 7	at HAMP	29	90	1	25	3	52	0	33
Oct 21	MAINE	1	12	0	12	1	12	0	12
Oct 28	at RICH			Dio	Not F	Play			
Nov 4	at UNC			Dic	Not F	Play			
Nov 11	DEL			Dio	Not F	Play			
Nov 18	at NC A&T	13	64	0	11	0	0	0	0
TOTAL		99	475	6	32	11	112	0	33

2024									
Date	Opponent	Rush	Yds	TD	LG	Rec	Yds	TD	LG
Aug 24	MSU	6	26	0	8	0	0	0	0
Aug 31	at AZ	2	10	0	11	1	6	1	6
Sept 14	at AUB	5	11	1	4	0	0	0	0
Sept 21	FS	3	5	0	4	1	5	0	5
Sept 28	at NMSU	21	122	3	29	0	0	0	0
Oct 12	AFA								
Oct 19	at USU								
Oct 26	at CSU								
Nov 2	WYO								
Nov 9	at SDSU								
Nov 16	WSU								
Nov 30	at HAW								
TOTAL CAMP CA	AREER (17 GMS)	37 185	174 826	4 10	29 35	2 24	11 219	1 1	6 33
OVERALI	CAREER	222	1000	14	35	26	230	2	33

#30 - Sol-Jay Maiava-Peters	
2020 (BYU)	

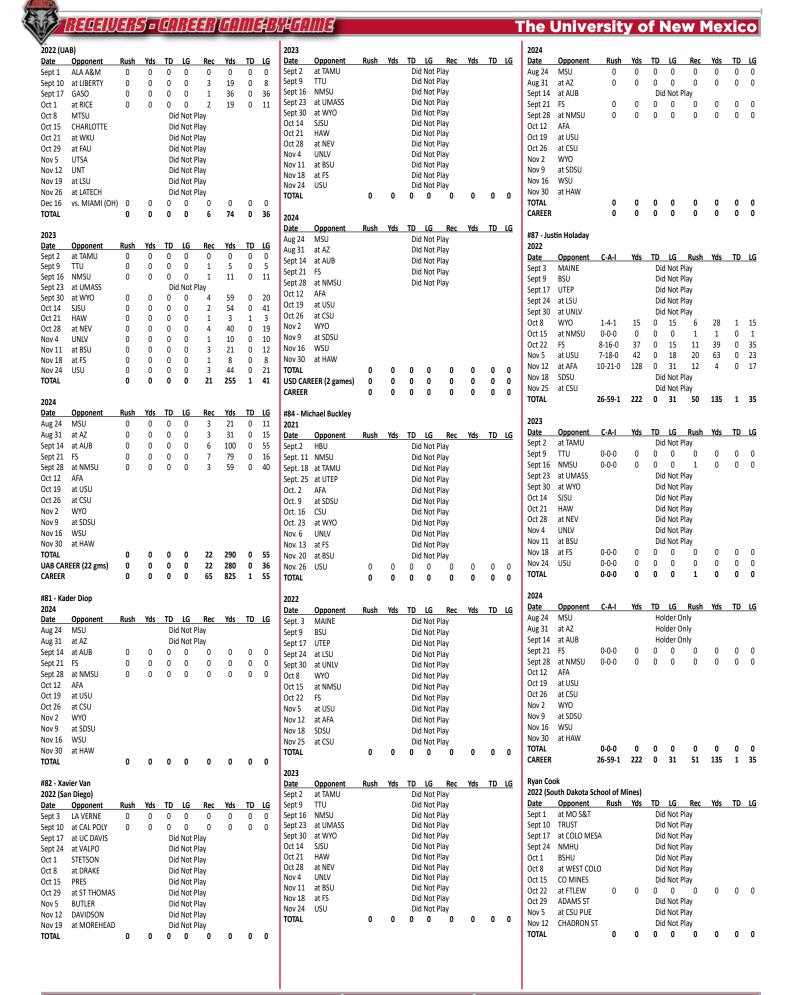
٠,								
Opponent	Rush	Yds	TD	LG	Rec	Yds	TD	LG
at Navy	0	0	0	0	0	0	0	0
at Army			Dio	d Not F	Play			
TROY			Dic	d Not F	Play			
LA TECH			Dio	d Not F	Play			
UTSA			Dic	d Not F	Play			
at HOU			Dio	d Not F	Play			
TXST			Dio	d Not F	Play			
WKU			Dio	d Not F	Play			
at BSU			Dio	d Not F	Play			
N ALA	0	0	0	0	0	0	0	0
at COASTAL			Dio	d Not F	Play			
SDSU								
vs. UCF			Dio	d Not F	Play			
	0	0	0	0	0	0	0	0
	opponent at Navy at Army TROY LA TECH UTSA at HOU TXST WKU at BSU N ALA at COASTAL SDSU	Öpponent Rush at Navy 0 at Army TROY LA TECH UTSA at HOU TXST WKU at BSU N ALA SDSU vs. UCF	Opponent Rush Yds at Navy 0 0 at Army TROY 0 TROY 1 0 LA TECH 1 0 UTSA 1 0 at HOU TXST WKU wKU 1 0 at BSU 0 0 N ALA 0 0 at COASTAL SDSU vs. UCF	Opponent Rush Yds TD at Navy 0 0 0 at Army 0 0 0 at Army 0 0 0 TROY 0 0 0 LA TECH 0 0 0 UTSA 0 0 0 at HOU 0 0 0 TXST 0 0 0 wKU 0 0 0 at BSU 0 0 0 N ALA 0 0 0 At COASTAL 0 0 SDSU vs. UCF 0 0	Opponent Rush Yds TD LG at Navy 0 0 0 0 at Army 0 0 0 0 TROY Did Not F Did Not F LA TECH Did Not F Did Not F UTSA Did Not F Did Not F TXST Did Not F Did Not F WKU Did Not F Did Not F N ALA 0 0 0 A COASTAL Did Not F SDSU vs. UCF Did Not F Did Not F	Opponent Rush Yds TD LG Rec at Navy 0 0 0 0 0 0 10 0 0 0 0 0 0 0 0 0 0 0 0 0 0 0 10 Not Play Play 10 Not Play Not Play	Opponent Rush Yds TD LG Rec Vds at Navy 0 </td <td>Opponent Rush Yds TD LG Rec Yds TD at Navy 0<!--</td--></td>	Opponent Rush Yds TD LG Rec Yds TD at Navy 0 </td

2022 (BYU)

2022 (01	Ο,								
Date	Opponent	Rush	Yds	TD	LG	Rec	Yds	TD	LG
Sept 3	at USF			Dio	l Not P	lay			
Sept 10	BAYLOR			Dio	l Not P	lay			
Sept 17	at OREGON			Dio	l Not P	lay			
Sept 24	WYO			Dio	l Not P	lay			
Sept 29	USU			Dio	l Not P	lay			
Oct 8	vs. UND			Dio	l Not P	lay			
Oct 15	ARK			Dio	l Not P	lay			
Oct 22	at LIB			Dio	l Not P	lay			
Oct 28	ECU			Dio	l Not P	lay			
Nov 5	at BSU			Dio	l Not P	lay			
Nov 19	UT TECH			Dio	l Not P	lay			
Nov 26	at STANFORD			Dio	l Not P	lay			
Dec 17	vs. SMU	14	96	1	17	0	0	0	0
TOTAL		14	96	1	17	0	0	0	0

2024									
Date	Opponent	Rush	Yds	TD	LG	Rec	Yds	TD	LG
Aug 24	MSU			Die	d Not F	Play			
Aug 31	at AZ	0	0	0	0	1	1	0	1
Sept 14	at AUB	1	12	0	12	0	0	0	0
Sept 21	FS			Die	d Not F	Play			
Sept 28	at NMSU	4	23	0	11	1	6	0	6
Oct 12	AFA								
Oct 19	at USU								
Oct 26	at CSU								
Nov 2	WYO								
Nov 9	at SDSU								
Nov 16	WSU								
Nov 30	at HAW								
TOTAL		5	35	0	12	2	7	0	6
BYU CAF	REER (3 GMS)	14	96	1	17	0	0	0	0
CAREER		19	131	1	17	2	7	0	6

	RECEIU		5 - (CARE	ER	G!	m	4 3	'Ed!	M Z									The I	Univer	sit	7 O	f N	lev	v N	1e)	(ic	0
V .																			2023									
2023	ujillo								Date	Opponent	Rush	Yds	TD	LG	Rec	Yds	TD	LG	Date	Opponent	Rush	Yds		LG	Rec	Yds	TD	LG
Date Sont 2	Opponent at TAMU	Rush	Yds	TD LG Did Not F	Rec	Yds	TD	LG	Aug 24	MSU	0	0	0	0	1	7	0	7	Sept 2	at TAMU TTU	0	0	0	0	1 4	5 53	0 1	5 27
Sept 2 Sept 9	TTU	0	0	0 0	o O	0	0	0	Aug 31 Sept 14	at AZ at AUB	0	0	0	0	1 2	9 45	1 1	9 41	Sept 9 Sept 16	NMSU	0	0	0	0	1	41	0	41
Sept 16				Did Not F	,				Sept 21	FS	0	0	0	0	2	25	0	18	Sept 23	at UMASS				Not Pla				
Sept 23 Sept 30	at UMASS at WYO			Did Not F Did Not F					Sept 28	at NMSU	0	0	0	0	2	91	0	47	Sept 30 Oct 14	at WYO SJSU	0	0	Did 0	Not Pla	ау 1	11	0	11
Oct 14	SJSU	0	0	0 0	0	0	0	0	Oct 12 Oct 19	AFA at USU									Oct 21	HAW	U	U		Not Pla	-		U	
Oct 21	HAW			Did Not F					Oct 26	at CSU									Oct 28	at NEV				Not Pla				
Oct 28 Nov 4	at NEV UNLV			Did Not F Did Not F					Nov 2	WYO									Nov 4 Nov 11	UNLV at BSU				Not Pla	,			
Nov 11	at BSU	0	0	0 0	0	0	0	0	Nov 9 Nov 16	at SDSU WSU									Nov 18	at FS				Not Pla				
Nov 18 Nov 24	at FS USU	0	0	Did Not F 0 0	Play 0	0	0	0	Nov 30	at HAW									Nov 24 TOTAL	USU	0	0	Did 0	Not Pla	ау 7	110	1	41
TOTAL	030	0	0	0 0	0	0	0	0	TOTAL		0	0	0	0	8	177	1	47	IUIAL		U	U	U	U	′	110	1	41
									TCU CAF	REER (5 gms)	0	0	0	0	0 38	0 728	0 3	0 59	2024									
2024 Date	Opponent	Rush	Yds	TD LG	Rec	Yds	TD	LG	CAREER		U	U	U	U	30	/28	3	23	Date	Opponent MSU	Rush O	Yds 0	TD 0	LG 0	Rec 6	Yds 95	TD 0	<u>LG</u> 53
Aug 24	MSU	0	0	0 0	2	1	0	2		awn Miller									Aug 24 Aug 31	at AZ	0	0	0	0	8	129	1	31
Aug 31	at AZ	0	0	0 0	1	11	0	11	2023 (III Date	inois) Opponent	Rush	Vdc	TD	ıc	Rec	Yds	TD	ıc	Sept 14	at AUB	3	22	0	8	6	57	0	21
Sept 14		0	0	0 0	1	12 77	0	12 36	Sept 2	TOL	Nusii	ius		d Not F		ius	עו	10	Sept 21		2	5	0	4	10	126	0	27
Sept 21 Sept 28	at NMSU	0	0	0 0	1	41	0	30 41	Sept 8	at KAN			Dio	d Not F	,				Sept 28 Oct 12	at NMSU AFA	1	15	0	15	5	47	0	18
Oct 12	AFA								Sept 16	PSU FAU	0	0	0	0	0	0	0	0	Oct 19	at USU								
Oct 19	at USU								Sept 23 Sept 30	at PUR	0	0	0	0	0	0	0	0	Oct 26	at CSU								
Oct 26 Nov 2	at CSU WYO								Oct 6	NEB				d Not F	. ,				Nov 2 Nov 9	WYO at SDSU								
Nov 9	at SDSU								Oct 14 Oct 21	at MARY WISC	0	0	0	0	0	0	0	0	Nov 16	WSU								
Nov 16	WSU								Nov 4	at MINN	U	U		d Not F	-	U	U	U	Nov 30	at HAW								
Nov 30 TOTAL	at HAW	0	0	0 0	9	142	•	41	Nov 11	IND	0	0	0	0	0	0	0	0	TOTAL		6	42		15	35	454	1	53
CAREER		0	0	0 0	9	142 142	0	41 41	Nov 18 Nov 25	at IOWA NW				d Not F					CAREER		50	190	1	17	101	1081	3	53
									TOTAL	INVV	0	0	0	d Not F 0	1ay 0	0	0	0	#18 - Ry	an Davis								
	eb Medford																		2019 (U	•					_			
2021 (TC Date	Opponent	Rush	Yds	TD LG	Rec	Yds	TD	LG	2024	0	Durah	Vala	TD	10	Das	Vala	TD	10	Date Aug 29	Opponent ALA ST	Rush	Yds		Not Pla	Rec	Yds	TD	LG
Sept 4	DUQU	0	0	0 0	0	0	0	0	Date Aug 24	Opponent MSU	Rush 0	<u>Yds</u> 0	<u>TD</u> 0	<u>LG</u> 0	Rec 1	<u>Yds</u> 8	<u>TD</u> 0	<u>LG</u> 8	Sept 7	at AKRON				Not Pla	•			
Sept 11				Did Not F					Aug 31	at AZ	0	0	0	0	0	0	0	0	Sept 21	SAU	0	0	0	0	0	0	0	0
Sept 25 Oct 2	SMU TEX			Did Not F					Sept 14	at AUB	0	0	0	0	0	0	0	0	Sept 28	at WKU				Not Pla				
Oct 9	at TTU			Did Not F Did Not F					Sept 21	FS at NIMSII	0	0	0	0	0	0	0	0	Oct 5 Oct 12	RICE at UTSA				Not Pla				
Oct 16	at OKLA			Did Not F					Sept 28 Oct 12	at NMSU AFA	U	U	U	U	U	U	0	U	Oct 12	ODU				Not Pla				
Oct 23	WVU			Did Not F					Oct 19	at USU									Nov 2	at TENN			Did	Not Pla	ay			
Oct 30	at KSTATE BAY	0	0	0 0	0	0	0	0	Oct 26	at CSU									Nov 9	at SOMISS				Not Pla				
Nov 6 Nov 13	at OKSTATE	U	U	Did Not F		U	U	U	Nov 2 Nov 9	WYO at SDSU									Nov 16 Nov 23	UTEP LATECH				Not Pla	,			
Nov 20	KAN	0	0	0 0	0	0	0	0	Nov 16	WSU									Nov 30	at UNT	0	0		0	0	0	0	0
Nov 26	at IOWA ST	0	0	0 0	0	0	0	0	Nov 30	at HAW									Dec 7	at FAU				Not Pla				
TOTAL		0	0	0 0	0	0	0	0	TOTAL		0	0	0	0	1	8	0	8	Dec 21 TOTAL	vs. APP ST	0	0	Did 0	Not Pla	ау О	0	0	0
2022 (TC	:U)								CAREER	ER (6 gms)	0	0	0	0	0 1	0 8	0	0 8	IUIAL		U	U	U	U	U	U	U	U
Date	Opponent	Rush	Yds	TD LG	Rec	Yds	TD	LG	CANLLIN		·	٠	٠	٠	•	Ů	Ů	٠	2020 (U	AB)								
Sept 2	at CU	0	0	Did Not F 0 0	Play 0	0	0	0		5 Luke Wysong									<u>Date</u>	Opponent	Rush	Yds	TD			Yds	TD	LG
Sept 10 Sept 24	TARLETON ST at SMU	U	U	Did Not F	-	U	U	U	2021 Data	0	Duck	Vala	TD	10	Das	Vala	TD	10	Sep 3 Sept 10	UCA at MIAMI (FL)	0	0	DIa 0	Not Pla	ау О	0	0	0
Oct 1	OKLA			Did Not F					Date Sept.2	Opponent HBU	Rush 0	Yds 0	TD 0	LG 0	<u>Rec</u> 7	Yds 46	TD 0	<u>LG</u> 22	Sept 24	at USA	0	0	0	0	1	11	0	11
Oct 8	at KAN			Did Not F					Sept. 11		4	19	0	11	3	24	0	14	Oct 3	UTSA	0	0	0	0	0	0	0	0
Oct 15	OKST			Did Not F	,					at TAMU	6	20	0	6	1	4	0	4	Oct 17	WKU	0	0	0	0	0	0	0	0
Oct 22 Oct 29	KSTATE at WVU			Did Not F Did Not F					1	at UTEP	1	9	0	9	3	27	0	28	Oct 23 Oct 31	ULL at LATECH	0	0	0	0	0	34 0	0	28 0
Nov 5	TTU			Did Not F					Oct. 2 Oct. 9	AFA at SDSU	0	0	0	0	3 4	70 51	0	37 26	Dec 12	at RICE	U	U		Not Pla	-	U	U	U
Nov 12	at TEX			Did Not F	Play				Oct. 16	CSU	0	0	0	0	0	0	0	0	Dec 18	at MARSH				Not Pla				
Nov 19	at BAY			Did Not F					Oct. 23	at WYO	8	46	0	9	2	1	0	4	TOTAL		0	0	0	0	3	45	0	28
Nov 26 Dec 3	IOWA ST vs. KSU			Did Not F Did Not F					Nov. 6	UNLV	4	26	0	17	1	1	0	1	2021 (11	1 D)								
Dec 31	vs. MICH			Did Not F					Nov. 13 Nov. 20	at FS at BSU	1 1	-5 -3	0	0	0	0	0	0	2021 (U/ Date	Opponent	Rush	Yds	TD	LG	Rec	Yds	TD	LG
Jan 9	vs UGA			Did Not F	Play				Nov. 26	USU	-	,		d Not F		U	U	U	Sep 1	JAX ST	0	0	0	0	3	51	0	30
TOTAL		0	0	0 0	0	0	0	0	TOTAL		25	112	0	17	24	224	0	37		at UGA	0	0	0	0	2	14	0	8
2023									l										Sept 18		0	0	0	0	1 2	11 18	0	11 10
Date	Opponent	Rush	Yds	TD LG	Rec	Yds	TD	LG	2022 Date	Onnonont	Rush	Yds	TD	LG	Rec	Yds	TD	ıc	Oct 2	at TULANE LIBERTY	U	U		Not Pla		10	U	10
Sept 2	at TAMU	0	0	0 0	0	0	0	0	Sept. 3	Opponent MAINE	6	43	1	13	3	51	1	25	Oct 9	FAU				Not Pla				
Sept 9 Sept 16	TTU	0	0	0 0	1 1	49 11	0	49 11	Sept. 9	BSU	5	6	0	3	4	16	0	9	Oct 16	at SOMISS			Did	Not Pla	ay			
Sept 16		0	0	0 0	3	82	1	55	Sept 17	UTEP	2	1	0	3	5	37	0	28	Oct 23	RICE	0	٥		Not Pla		0	0	0
Sept 30	at WYO	0	0	0 0	3	45	0	20	Sept 24 Sept 30	at LSU at UNLV	2 1	-1 -14	0	1 0	2	0 12	0	0 7	Nov 6 Nov 13	LATECH at MARSH	0	0	0	0	0 2	0 17	0	0 9
Oct 14	SJSU	0	0	0 0 0 0	3	41	0	19 7	Oct 8	WYO	1	-14		u d Not F		12	U	1	Nov 20	at UTSA	0	0	0	0	0	0	0	0
Oct 21 Oct 28	HAW at NEV	0	0	0 0	2	13 16	0	9	Oct 15	at NMSU	0	0	0	0	5	75	0	33	Nov 26	UTEP	0	0	0	0	0	0	0	0
Nov 4	UNLV	0	0	0 0	4	70	0	41	Oct 22	FS	0	0	0	0	3	15	0	9	Dec 18	vs BYU	0	0	0	0	3	50	0	32
Nov 11		0	0	0 0	3 6	77 122	0	59 46	Nov 5 Nov 12	at USU at AFA	1 0	3 0	0	3 0	3 1	36 16	0	18 16	TOTAL		0	0	0	0	13	161	0	32
Nov 18 Nov 24	at FS USU	0	0	0 0	1	122 25	1 0	46 25	Nov 12	SDSU	0	0	0	0	5	24	0	7										
TOTAL		Ö	Ö	0 0	30	551	2	59	Nov 25	at CSU	2	-2	0	3	2	11	0	6										
									TOTAL		19	36	1	13	35	293	1	33										





	אודבבו	<u> </u>	אט או	Щ	Ш	الك	י עשי	ט י	HM
2024									
2024 Date	Onnonont	Duch	Vdc	TD	ıc	Rec	Yds	TD	ıc
	Opponent	Nusii	ius		d Not F		ius	יוו	
Aug 24	MSU at AZ				d Not F				
Aug 31 Sept 14	at AUB				d Not F				
Sept 21	FS				d Not F	,			
Sept 28	at NMSU				d Not F				
Oct 12	AFA			Dit	J INOL F	lay			
Oct 12	at USU								
Oct 26	at CSU								
Nov 2	WYO								
Nov 2 Nov 9	at SDSU								
Nov 16	WSU								
Nov 30	at HAW								
	at HAVV	0	•	^	•	•		•	^
TOTAL CAREER		0	0	0	0	0	0	0	0
CAREER		U	U	U	U	U	U	U	U
#5 - Trace	e Bruckler								
2021	e bi uckiei								
Date	Opponent	Rush	Yds	TD	LG	Rec	Yds	TD	LG
Sept.2	HBU	0	0	0	0	2	12	1	8
Sept. 11	NMSU	0	0	0	0	2	52	0	30
Sept. 18	at TAMU	0	0	0	0	2	12	0	8
Sept. 18	at UTEP	U	U		d Not F		12	U	0
Oct. 2	AFA	0	0	0	0	0	0	0	0
Oct. 9	at SDSU	0	0	0	0	0	0	0	0
Oct. 16	CSU	0	0	0	0	0	0	0	0
Oct. 23	at WYO	0	0	0	0	1	43	1	43
Nov. 6	UNLV	0	0	0	0	3	11	1	6
Nov. 13	at FS	0	0	0	0	1	25	0	25
Nov. 20	at BSU	0	0	0	0	1	16	0	16
Nov. 26	USU	0	0	0	0	4	23	0	15
TOTAL	030	0	0	0	Ö	16	194	3	43
IOIAL		·	U	٠	٠	10	134	,	73
2022									
Date	Opponent	Rush	Yds	TD	LG	Rec	Yds	TD	LG
Sept. 3	MAINE	0	0	0	0	0	0	0	0
Sept 9	BSU	0	0	0	0	0	0	0	0
Sept 17	UTEP	0	0	0	0	0	0	0	0
Sept 24	at LSU	0	0	0	0	0	0	0	0
Sept 30	at UNLV	U	U		d Not F		U	U	U
Oct 8	WYO				d Not F				
Oct 15	at NMSU				d Not F				
Oct 22	FS				d Not F				
Nov 5	at USU				d Not F				
Nov 12	at AFA				d Not F				
Nov 18	SDSU				d Not F				
Nov 25	at CSU				d Not F				
TOTAL		0	0	0	0	0	0	0	0
2023									
Date	Opponent	Rush	Yds	TD	LG	Rec	Yds	TD	LG
Sept 2	at TAMU	0	0	0	0	0	0	0	0
Sept 9	TTU	0	0	0	0	0	0	0	0
Sept 16	NMSU	0	0	0	0	0	0	0	0
Sept 23	at UMASS	0	0	0	0	2	0	0	1
Sept 30	at WYO	0	0	0	0	0	0	0	0
Oct 14	SJSU	0	0	0	0	1	12	0	12
Oct 21	HAW	0	0	0	0	0	0	0	0
Oct 28	at NEV	0	0	0	0	1	25	0	25
Nov 4	UNLV	0	0	0	0	0	0	0	0
Nov 11	at BSU	0	0	0	0	4	53	0	15
Nov 18	at FS	1	2	0	2	0	0	0	0
Nov 24	USU	0	0	0	0	1	1	0	1
TOTAL		1	2	0	2	9	91	0	25
2024									
2024	0	Dl.	V-I-			n	V-I-	TD	
Date Aug 24	Opponent	Rush	Yds_	TD ∩	LG_	Rec 4	Yds	TD 1	<u>LG</u> 12
Aug 24	MSU at A7	0	0	0	0		34	1	
Aug 31	at AZ	0	0	0	0	4	23	0	8
Sept 14	at AUB	0	0	0	0	2	12	0	7
Sept 21	FS at NIMCII	0	0	0	0	1	5 4	1	5 4
Sept 28	at NMSU	0	0	0	0	1	4	0	4
Oct 12	AFA								
Oct 19	at USU								
Oct 26	at CSU								
Nov 2	WYO at CDCII								
Nov 9	at SDSU								
Nov 16	WSU								
Nov 30	at HAW	_	_		_	40	70		42
TOTAL		0	0	0	0	12	78	2	12
CAREER		0	0	0	0	37	363	5	43
6 7 2 2									

#10 14-	C											
#19 - Magnus Geers 2021 (TEMPLE)												
Date	Opponent	Rush	Yds	TD	LG	Rec	Yds	TD	<u>LG</u>			
Sept 4	at RUTGERS			Dic	Not P	lay						
Sept 11	at AKRON				Not P							
Sept 18	at BC	^	^		Not P	,	^	_	_			
Sept 25	WAGNER MEMPHIS	0	0	0 Dic	0 1 Not 0	0	0	0	0			
Oct 2 Oct 8	at CINCY				d Not P d Not P							
Oct 23	at USF				Not P							
Oct 30	UCF				Not P							
Nov 6	at ECU				Not P	. *						
Nov 13	HOUSTON			Dic	Not P	lay						
Nov 20	at TULSA			Dic	l Not P	lay						
Nov 27	NAVY				Not P	lay						
TOTAL		0	0	0	0	0	0	0	0			
2022 (TE	MPLE)											
Date	Opponent	Rush	Yds	TD	LG	Rec	Yds	TD	LG			
Sept 2	at DUKE	0	0	0	0	0	0	0	0			
Sept 10	LAFAYETTE	0	0	0	0	0	0	0	0			
Sept 17	RUTGERS	0	0	0	0	0	0	0	0			
Sept 24	UMASS				Not P							
Oct 1	at MEMPHIS				Not P	,						
Oct 13 Oct 21	at UCF TULSA				l Not P l Not P	,						
Oct 21	at NAVY	0	0	0	1 NOL P	nay O	0	0	0			
Nov 5	USF	0	0	0	0	0	0	0	0			
Nov 12	at HOUSTON	-	-		l Not P		-	-	•			
Nov 19	CINCY				Not P							
Nov 26	ECU	0	0	0	0	0	0	0	0			
TOTAL		0	0	0	0	0	0	0	0			
2023												
Date	Opponent	Rush	Yds	TD	LG	Rec	Yds	TD	LG			
Sept 2	at TAMU	0	0	0	0	0	0	0	0			
Sept 9	TTU	0	0	0	0	0	0	0	0			
Sept 16	NMSU	0	0	0	0 1 Not 1	0	0	0	0			
Sept 23 Sept 30	at UMASS at WYO				l Not P							
Sept 30 Oct 14	SJSU				l Not P							
Oct 21	HAW	0	0	0	0	0	0	0	0			
Oct 28	at NEV	-	-		l Not P		-					
Nov 4	UNLV				l Not P	,						
Nov 11	at BSU	0	0	0	0	0	0	0	0			
Nov 18	at FS				Not P							
Nov 24 TOTAL	USU	0	0	0	1 Not P 0	'lay 0	0	0	0			
IOIAL		J	J	J	J	U	J	U	٠			
2024	_							_				
Date Aug 24	Opponent	Rush	Yds 0	TD ∩	LG	Rec	Yds	TD O	LG			
Aug 24	MSU at A7	0	0	0	0 1 Not 0	0	0	0	0			
Aug 31 Sept 14	at AZ at AUB	0	0	0	Not P	'iay O	0	0	0			
Sept 14 Sept 21	FS	U	U		U I Not P		U	U	J			
Sept 28	at NMSU				Not P							
Oct 12	AFA					-1						
Oct 19	at USU											
Oct 26	at CSU											
Nov 2	WYO											
Nov 9	at SDSU											
Nov 16	WSU											
Nov 30	at HAW		^	^	^	•	•					
TOTAL TEMPLE	CAREED IS some	0 0 (24	0	0	0	0	0	0	0			
CAREER	CAREER (6 gam	es) U O	0	0	0	0	0	0	0			
- HILLIN		٠	٠	٠	٠	v	٠	•	•			
	h Sillemon											
2024 Date	Opponent	Rush	Yds	TD	LG	Rec	Yds	TD	LG			
Aug 24	MSU	0	0	0	0	0	0	0	0			
Aug 31	at AZ	0	0	0	0	0	0	0	0			
Sept 14	at AUB	0	0	0	0	0	0	0	0			
Sept 21	FS	0	0	0	0	0	0	0	0			
Sept 28	at NMSU	0	0	0	0	0	0	0	0			
Oct 12	AFA											
Oct 19	at USU											
Oct 26	at CSU											
Nov 2	WYO OYW											
Nov 9	at SDSU											
Nov 16	WSU at HAW											
Nov 30 TOTAL	at HAW	0	0	0	0	0	0	0	0			
CAREER		0	0	0	0	0	0	0	0			

#83 Eve	rett Hunter								
Date	Opponent	Rush	Yds	TD	LG	Rec	Yds	TD	LG
Sept 2	at TAMU	- Itusii	143		l Not F		103		
Sept 9	TTU	0	0	0	0	2	18	0	16
Sept 16	NMSU			Dio	Not F	Play			
Sept 23	at UMASS			Dio	l Not F	Play			
Sept 30	at WYO	0	0	0	0	0	0	0	0
Oct 14	SJSU	0	0	0	0	0	0	0	0
Oct 21	HAW	0	0	0	0	0	0	0	0
Oct 28	at NEV			Dio	d Not F	Play			
Nov 4	UNLV	0	0	0	0	0	0	0	0
Nov 11	at BSU	0	0	0	0	0	0	0	0
Nov 18	at FS	0	0	0	0	0	0	0	0
Nov 24	USU	0	0	0	0	0	0	0	0
TOTAL		0	0	0	0	2	18	0	16
2024									
Date	Opponent	Rush	Yds	TD	LG	Rec	Yds	TD	LG
Aug 24	MSU	0	0	0	0	0	0	0	0
Aug 31	at AZ	0	0	0	0	0	0	0	0
Sept 14	at AUB	0	0	0	0	0	0	0	0
Sept 21	FS	0	0	0	0	0	0	0	0
Sept 28	at NMSU			Dio	d Not F	Play			
Oct 12	AFA								
Oct 19	at USU								
Oct 26	at CSU								
Nov 2	WYO								
Nov 9	at SDSU								
Nov 16	WSU								
Nov 30	at HAW								
TOTAL		0	0	0	0	0	0	0	0
CAREER		Ō	0	Ō	Ō	2	18	Ō	16



The University of New Mexico

III A									
		15	W3 L	B!!¶	<i></i>] = [<u>n</u>	<i>:[</i> =[=	ß
#0 - Bob	by Arnold III				_				_
2024									
Date	Opponent	TKL	TFL-Yds	Sack-Yds	FF	FR-Yds	PBU	INT-yds	Т
Aug 24	MONT ST	5	0.0-0	0.0-0	0	0-0	0	0-0	(
Aug 31	at ARIZ	8	0.0-0	0.0-0	0	0-0	0	0-0	(
Sept 14	at AUB	1	1.0-1	0.0-0	0	0-0	0	0-0	(
Sept 21	FS					Play			
Sept 28	at NMSU			Did	Not	Play			
Oct 12	AFA								
Oct 19	at USU								
Oct 26	at CSU								
Nov 2	WYO								
Nov 9	at SDSU								
Nov 16	WSU								
Nov 30	at HAW				_		_		
TOTAL		14	1.0-1	0.0-0	0	0-0	0	0-0	(
	h Avinger n Diego Stat	اه							
Date	Opponent		TEL-Vdc	Sack-Yds	FF	ER-Vdc	DRII	INT-yds	Т
Sept 4	NMSU	5	0.0-0	0.0-0	0	0-0	0	0-0	(
Sept 11	at ARIZ	1	0.0-0	0.0-0	0	0-0	0	0-0	(
Sept 18	UTAH	2	0.0-0	0.0-0	0	0-0	0	0-0	
Sept 25	TOWSON	3	0.5-1	0.0-0	0	0-0	1	1-(-2)	(
Oct 9	UNM	1	0.0-0	0.0-0	0	0-0	0	0-0	
Oct 15	at SJSU	0	0.0-0	0.0-0	0	0-0	0	0-0	(
Oct 23	at AFA	0	0.0-0	0.0-0	0	1-0	0	0-0	(
Oct 30	FS	0	0.0-0	0.0-0	0	0-0	0	0-0	(
Nov 6	at HAW	0	0.0-0	0.0-0	0	0-0	0	0-0	
Nov 13	NEV	0	0.0-0	0.0-0	0	0-0	1	0-0	
Nov 19	at UNLV	3	0.0-0	0.0-0	0	0-0	0	0-0	-
Dec 4	USU	0	0.0-0	0.0-0	0	0-0	0	0-0	-
TOTAL		15	0.5-1	0.0-0	0	1-0	2	0-0	
2022 (Sa	n Diego Stat								
Date	Opponent			Sack-Yds	FF			INT-yds	
Sept 3	ARIZ	8	0.0-0	0.0-0	0	0-0	1	0-0	-
Sept 10	IDST	0	0.0-0	0.0-0	0	0-0	0	0-0	
Sept 17	at UTAH	1	0.0-0	0.0-0	0	0-0	0	0-0	
Sept 24	TOLEDO	1	0.0-0	0.0-0	0	0-0	0	0-0	
Sept 30	at BSU HAW	2	0.0-0	0.0-0	0	0-0 0-0	0	0-0 0-0	
Oct 8	at NEV	3 4	0.5-3	0.0-0				0-0	
Oct 22 Oct 29	at NEV	5	1.0-2 0.0-0	0.0-0 0.0-0	0	0-0 0-0	1	0-0 1-0	
Nov 5	UNLV	2	0.0-0	0.0-0	1	0-0	1	0-0	
Nov 12	SJSU	1	0.0-0	0.0-0	0	0-0	0	0-0	(
Nov 12	at UNM	5	0.0-0	0.0-0	0	0-0	0	0-0	Ì
Nov 26	AFA	3	0.0-0	0.0-0	0	0-0	0	0-0	(
Dec 24	vs MTSU	1	0.0-0	0.0-0	0	0-0	0	0-0	(
TOTAL	15111100	36	1.5-5	0.0-0	1	0-0	3	1-0	(
2024									
Date	Opponent	TKL	TFL-Yds	Sack-Yds	FF	FR-Yds	PBU	INT-yds	T
Aug 24	MONT ST	14	0.0-0	0.0-0	0	1-13	2	0-0	:
Aug 31	at ARIZ	6	0.0-0	0.0-0	0	0-0	0	0-0	(
Sept 14	at AUB	9	0.0-0	0.0-0	0	0-0	1	0-0	-
Sent 21	FS	3	0.0-0	0.0-0	Λ	0-0	Λ	0-0	

1404 3	UIVLV	~	0.0 0	0.0 0	_	0 0	_	0 0	U
Nov 12	SJSU	1	0.0-0	0.0-0	0	0-0	0	0-0	0
Nov 18	at UNM	5	0.0-0	0.0-0	0	0-0	0	0-0	0
Nov 26	AFA	3	0.0-0	0.0-0	0	0-0	0	0-0	0
Dec 24	vs MTSU	1	0.0-0	0.0-0	0	0-0	0	0-0	0
TOTAL		36	1.5-5	0.0-0	1	0-0	3	1-0	0
2024									
Date	Opponent	TKL	TFL-Yds	Sack-Yds	FF	FR-Yds	PBU	INT-yds	TD
Aug 24	MONT ST	14	0.0-0	0.0-0	0	1-13	2	0-0	1
Aug 31	at ARIZ	6	0.0-0	0.0-0	0	0-0	0	0-0	0
Sept 14	at AUB	9	0.0-0	0.0-0	0	0-0	1	0-0	0
Sept 21	FS	3	0.0-0	0.0-0	0	0-0	0	0-0	0
Sept 28	at NMSU								
Oct 12	AFA								
Oct 19	at USU								
Oct 26	at CSU								
Nov 2	WYO								
Nov 9	at SDSU								
Nov 16	WSU								
Nov 30	at HAW								
TOTAL		32	0.0-0	0.0-0	0	1-13	3	0-0	1
SDSU TO	TAL (25 gms)	51	2.0-6	0.0-0	1	1-0	5	1-0	0
CAREER		83	2.0-6	0.0-0	1	2-13	8	1-0	1
#3 - David	Murnhy								

#3 -	David	Mur	phy

2022												
Date	Opponent	TKL	TFL-Yds	Sack-Yds	FF	FR-Yds	PBU	INT-yds	TI			
Sept 3	MAINE	0	0.0-0	0.0-0	0	0-0	0	0-0	0			
Sept 9	BSU			Did	Not	Play						
Sept 17	UTEP			Did	Not	Play						
Sept 24	at LSU			Did	Not	Play						
Sept 30	at UNLV	Did Not Play										
Oct 8	WYO			Did	Not	Play						
Oct 15	at NMSU			Did	Not	Play						
Oct 22	FS			Did	Not	Play						
Nov 5	at USU			Did	Not	Play						
Nov 12	at AFA			Did	Not	Play						
Nov 18	SDSU	Did Not Play										
Nov 25	at CSU			Did	Not	Play						
TOTAL		0	0.0-0	0.0-0	0	0-0	0	0-0	0			

2023									
Date	Opponent	TKL	TFL-Yds	Sack-Yds	FF	FR-Yds	PBU	INT-yds	TE
Sept 2	atTAMU			Did	Not	Play			
Sept 9	TTU	0	0.0-0	0.0-0	0	0-0	0	0-0	0
Sept 16	NMSU	1	0.0-0	0.0-0	0	0-0	0	0-0	0
Sept 23	at UMASS	1	0.0-0	0.0-0	0	0-0	0	0-0	0
Sept 30	at WYO	0	0.0-0	0.0-0	0	0-0	0	0-0	0
Oct 14	SJSU	1	0.0-0	0.0-0	0	0-0	0	0-0	0
Oct 21	HAW	0	0.0-0	0.0-0	0	0-0	0	0-0	0
Oct 28	at NEV	0	0.0-0	0.0-0	0	0-0	0	0-0	0
Nov 4	UNLV	0	0.0-0	0.0-0	0	0-0	0	0-0	0
Nov 11	at BSU	0	0.0-0	0.0-0	0	0-0	1	0-0	0
Nov 18	at FS	0	0.0-0	0.0-0	0	0-0	0	0-0	0
Nov 24	USU	0	0.0-0	0.0-0	0	0-0	0	0-0	0
TOTAL		2	0.0-0	0.0-0	0	0-0	0	0-0	0
2024									
Date	Opponent	TKL	TFL-Yds	Sack-Yds	FF	FR-Yds	PBU	INT-yds	TE

2024									
Date	Opponent	TKL	TFL-Yds	Sack-Yds	FF	FR-Yds	PBU	INT-yds	TD
Aug 24	MONT ST	3	0.0-0	0.0-0	0	0-0	0	0-0	0
Aug 31	at ARIZ	0	0.0-0	0.0-0	0	0-0	0	0-0	0
Sept 14	at AUB	0	0.0-0	0.0-0	0	0-0	0	0-0	0
Sept 21	FS	1	0.0-0	0.0-0	0	0-0	0	0-0	0
Sept 28	at NMSU	4	0.5-1	0.5-1	0	0-0	0	0-0	0
Oct 12	AFA								
Oct 19	at USU								
Oct 26	at CSU								
Nov 2	WYO								
Nov 9	at SDSU								
Nov 16	WSU								
Nov 30	at HAW								
TOTAL		8	0.5-1	0.5-1	0	0-0	0	0-0	0
CAREER		10	0.5-1	0.5-1	0	0-0	0	0-0	0

#8 - Christian Ellis 2022

2022														
Date	Opponent	TKL	TFL-Yds	Sack-Yds	FF	FR-Yds	PBU	INT-yds	TD					
Sept 3	MAINE			Did	Not	Play								
Sept 9	BSU			Did	Not	Play								
Sept 17	UTEP			Did	Not	Play								
Sept 24	at LSU			Did	Not	Play								
Sept 30	at UNLV	Did Not Play												
Oct 8	WYO	0	0.0-0	0.0-0	0	0-0	0	0-0	0					
Oct 15	at NMSU	0	0.0-0	0.0-0	0	0-0	0	0-0	0					
Oct 22	FS	0	0.0-0	0.0-0	0	0-0	0	0-0	0					
Nov 5	at USU	1	0.0-0	0.0-0	0	0-0	0	0-0	0					
Nov 12	at AFA	0	0.0-0	0.0-0	0	0-0	0	0-0	0					
Nov 18	SDSU	2	0.0-0	0.0-0	0	0-0	0	0-0	0					
Nov 25	at CSU	0	0.0-0	0.0-0	0	0-0	0	0-0	0					
TOTAL		3	0.0-0	0.0-0	0	0-0	0	0-0	0					

2023									
<u>Date</u>	Opponent	TKL	TFL-Yds	Sack-Yds	FF	FR-Yds	PBU	INT-yds	TD
Sept 2	atTAMU	2	0.0-0	0.0-0	0	0-0	0	0-0	0
Sept 9	TTU	6	1.0-9	0.0-0	0	0-0	0	0-0	0
Sept 16	NMSU	2	0.0-0	0.0-0	0	0-0	0	0-0	0
Sept 23	at UMASS	10	0.0-0	0.0-0	0	0-0	1	0-0	0
Sept 30	at WYO	5	0.0-0	0.0-0	0	0-0	0	0-0	0
Oct 14	SJSU	7	0.0-0	0.0-0	0	0-0	1	0-0	0
Oct 21	HAW	6	0.0-0	0.0-0	0	0-0	0	0-0	0
Oct 28	at NEV	5	0.0-0	0.0-0	0	0-0	0	0-0	0
Nov 4	UNLV	3	0.0-0	0.0-0	0	0-0	1	0-0	0
Nov 11	at BSU	5	0.0-0	0.0-0	0	0-0	1	0-0	0
Nov 18	at FS	1	0.0-0	0.0-0	0	0-0	0	0-0	0
Nov 24	USU	7	0.0-0	0.0-0	0	0-0	1	0-0	0
TOTAL		59	1.0-9	0.0-0	0	0-0	4	0-0	0
2024									

2024									
Date	Opponent	TKL	TFL-Yds	Sack-Yds	FF	FR-Yds	PBU	INT-yds	TD
Aug 24	MONT ST	11	0.0-0	0.0-0	0	1-41	0	0-0	1
Aug 31	at ARIZ	8	0.0-0	0.0-0	0	0-0	1	1-0	0
Sept 14	at AUB	5	2.0-4	0.0-0	0	0-0	0	0-0	0
Sept 21	FS	8	0.0-0	0.0-0	0	0-0	0	0-0	0
Sept 28	at NMSU	8	0.0-0	0.0-0	0	0-0	2	0-0	0
Oct 12	AFA								
Oct 19	at USU								
Oct 26	at CSU								
Nov 2	WYO								
Nov 9	at SDSU								
Nov 16	WSU								
Nov 30	at HAW								
TOTAL		40	2.0-4	0.0-0	0	1-41	3	1-0	1
CAREER		102	3.0-13	0.0-0	0	1-41	7	1-0	1

#12 - Pierre Kemeni, Jr.

2020 (0)	110)								
Date	Opponent	TKL	TFL-Yds	Sack-Yds	FF	FR-Yds	PBU	INT-yds	•
	at CMU								
		_			_		_		

0 0 Nov 10 AKR 0.0-0 0-0 0.0-0 0-0 0 Nov 28 at BG 0 0.0-0 0.0-0 0 0-0 0 0-0 0 TOTAL 0.0-0 0.0-0 0 0-0 0-0 0

2021 (Ohio)

Date Opponent TKL TFL-Yds Sack-Yds FF FR-Yds PBU INT-yds TD													
Date	Opponent	TKL	TFL-Yds	Sack-Yds	FF	FR-Yds	PBU	INT-yds	TD				
Sept 4	'CUSE	2	0.0-0	0.0-0	0	0-0	0	0-0	0				
Sept 11	DUQ	1	0.0-0	0.0-0	0	0-0	1	0-0	0				
Sept 16	at L'SANA			Did	Not	Play							
Sept 25	at NW	2	0.0-0	0.0-0	0	0-0	0	0-0	0				
Oct 2	at AKRON												
Oct 9	CMU	4	0.0-0	0.0-0	0	0-0	0	0-0	0				
Oct 16	at BUFF	1	0.0-0	0.0-0	0	0-0	0	0-0	0				
Oct 23	KENT ST	1	0.0-0	0.0-0	0	0-0	0	0-0	0				
Nov 2	MIA (OH)			Did	Not	Play							
Nov 9	at EMU	0	0.0-0	0.0-0	0	0-0	0	0-0	0				
Nov 16	TOL	0	0.0-0	0.0-0	0	0-0	0	0-0	0				
Nov 26	at BGU	0	0.0-0	0.0-0	0	0-0	0	0-0	0				
TOTAL		11 0.0-0 0.0-0 0 0-0 1 0-0 0											

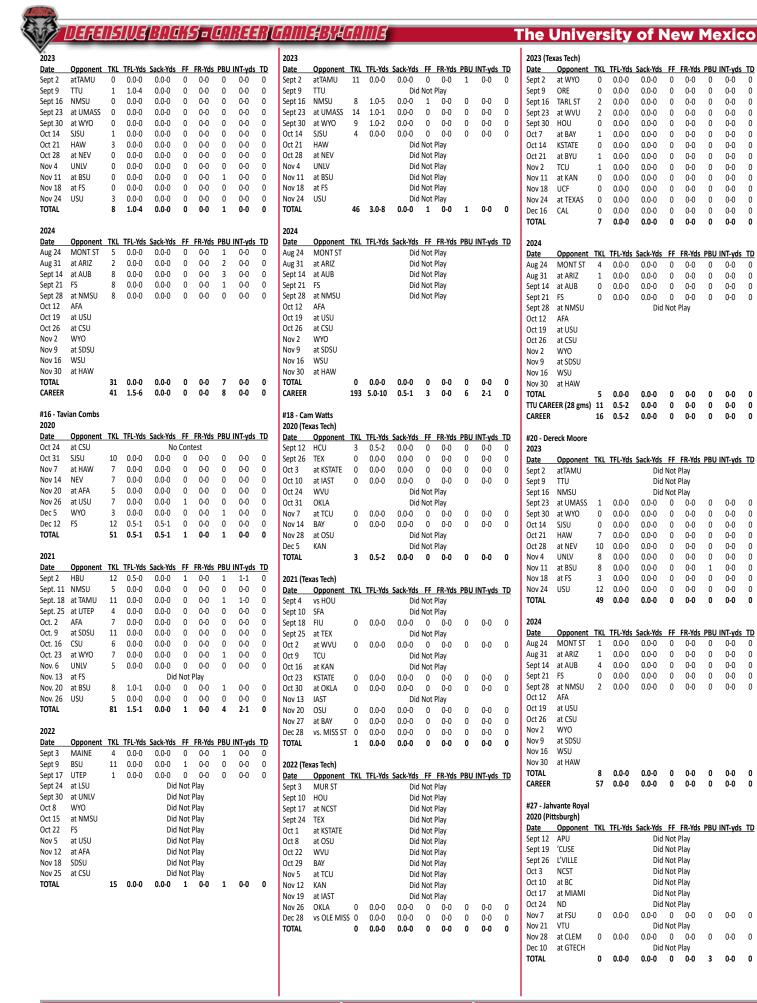
<u>Date</u>	Opponent	TKL	TFL-Yds	Sack-Yds	<u>FF</u>	FR-Yds	PBU	INT-yds	TD
Sept 3	at NEV			Did	Not	Play			
Sept 10	FIU			Did	Not	Play			
Sept 17	at BAY			Did	Not	Play			
Sept 24	HCU			Did	Not	Play			
Oct 1	at JMU			Did	Not	Play			
Oct 8	APP ST			Did	Not	Play			
Oct 15	at TROY			Did	Not	Play			
Oct 22	SO MISS			Did	Not	Play			
Nov 5	at ULM			Did	Not	Play			
Nov 12	at USA			Did	Not	Play			
Nov 19	ARK ST			Did	Not	Play			
Nov 26	L'SIANA			Did	Not	Play			
TOTAL		0	0.0-0	0.0-0	0	0-0	0	0-0	0

2024

Date	Opponent	TKL	TFL-Yds	Sack-Yds	FF	FR-Yds	PBU	INT-yds	TD
Aug 24	MONT ST	0	0.0-0	0.0-0	0	0-0	0	0-0	0
Aug 31	at ARIZ	2	0.0-0	0.0-0	0	0-0	0	0-0	0
Sept 14	at AUB	0	0.0-0	0.0-0	0	0-0	0	0-0	0
Sept 21	FS	0	0.0-0	0.0-0	0	0-0	0	0-0	0
Sept 28	at NMSU	0	0.0-0	0.0-0	0	0-0	0	0-0	0
Oct 12	AFA								
Oct 19	at USU								
Oct 26	at CSU								
Nov 2	WYO								
Nov 9	at SDSU								
Nov 16	WSU								
Nov 30	at HAW								
TOTAL		2	0.0-0	0.0-0	0	0-0	0	0-0	0
OHIO CAR	EER (12 gms)	11	0.0-0	0.0-0	0	0-0	1	0-0	0
TXST CAF	REER (0 gms)	0	0.0-0	0.0-0	0	0-0	0	0-0	0
CAREER		13	0.0-0	0.0-0	0	0-0	1	0-0	0
#12 Dru	con Taylor								

2022

LULL									
Date	Opponent	TKL	TFL-Yds	Sack-Yds	FF	FR-Yds	PBU	INT-yds	TD
Sept 3	MAINE	0	0.0-0	0.0-0	0	0-0	0	0-0	0
Sept 9	BSU			Did	Not	Play			
Sept 17	UTEP			Did	Not	Play			
Sept 24	at LSU	0	0.0-0	0.0-0	0	0-0	0	0-0	0
Sept 30	at UNLV			Play					
Oct 8	WYO	0	0.0-0	0.0-0	0	0-0	0	0-0	0
Oct 15	at NMSU	1	0.0-0	0.0-0	0	0-0	0	0-0	0
Oct 22	FS	1	0.5-2	0.0-0	0	0-0	0	0-0	0
Nov 5	at USU	0	0.0-0	0.0-0	0	0-0	0	0-0	0
Nov 12	at AFA	0	0.0-0	0.0-0	0	0-0	0	0-0	0
Nov 18	SDSU	0	0.0-0	0.0-0	0	0-0	0	0-0	0
Nov 25	at CSU	0	0.0-0	0	0-0	0			
TOTAL		2	0.5-2	0.0-0	0	0-0	0	0-0	0



	DEFE	115	IVE	BAC	4 /4	5 <u>-</u> (G ;)	REC	1 30	T AM	EB Y	T!	ME						1	The l	Unive	ers	ity	of I	Ne	w	Me	xic	:0
2021 (Pit	Hshurgh)										ron Smith									,	ebraska)		v l	6 1 11		50 V.I			
Date	Opponent	TKL	TFL-Yds	Sack-Yds	s FF	FR-Yds	PBU	INT-yds	TD	2023	0	T 1/1	TEL V-1-	CI-V-I		ED V-l-		INIT da	TD	Date Aug 28	Opponent at ILL	TKL 0	0.0-0	Sack-Yds 0.0-0		FR-Yds 0-0	PBU 0	INT-yds 0-0	<u>TD</u> 0
Sept 4	UMASS	0	0.0-0	0.0-0	0	0-0	0	0-0	0	Date Sept 2	Opponent atTAMU	<u>TKL</u> 0	TFL-Yds 0.0-0	0.0-0	<u>s FF</u>	FR-Yds 0-0	0	0-0	<u>0 10</u>	Sept 4	FORD	0	0.0-0	0.0-0	0	0-0	0	0-0	0
Sept 11 Sept 18	at TENN WMU				d Not I d Not I	,				Sept 9	TTU	2	0.0-0	0.0-0	0	0-0	1	0-0	0	Sept 11	BUFF				Not F	,			
Sept 15	UNH	1	0.0-0	0.0-0	0	0-0	0	0-0	0	Sept 16	NMSU	0	0.0-0	0.0-0	0	0-0	0	0-0	0	Sept 18	at OU	1	0.0.0		l Not l 0		0	0-0	0
Oct 2	at GTU			Dio	d Not I	Play				Sept 23 Sept 30	at UMASS at WYO	0 6	0.0-0	0.0-0	0	0-0 0-0	1	0-0 0-0	0	Sept 25 Oct 2	at MSU NW	1	0.0-0	0.0-0 0.0-0	0	0-0 0-0	0	0-0	0
Oct 16	at VTU				d Not I	,				Oct 14	SJSU	0	0.0-0	0.0-0	0	0-0	0	0-0	0	Oct 9	MICH	0	0.0-0	0.0-0	0	0-0	0	0-0	0
Oct 23 Oct 30	CLEM MIAMI				d Not I d Not I	,				Oct 21	HAW	0	0.0-0	0.0-0	0	0-0	0	0-0	0	Oct 16	at MINN	0	0.0-0	0.0-0	0	0-0	0	0-0	0
Nov 6	at DUKE	1	0.0-0	0.0-0	0	0-0	0	0-0	0	Oct 28	at NEV	•	000		id Not	,	•	0.0	0	Oct 30 Nov 6	PUR OSU	0	0.0-0 0.0-0	0.0-0 0.0-0	0	0-0 0-0	0	0-0 0-0	0
Nov 11	UNC			Dio	d Not I	Play				Nov 4 Nov 11	UNLV at BSU	0	0.0-0	0.0-0	0	0-0 0-0	0 1	0-0 0-0	0	Nov 20	at WIS	U	0.0-0		l Not i		U	0-0	U
Nov 20	UVA		000		d Not I	,	•	0.0	0	Nov 18	at FS	1	0.0-0	0.0-0	0	0-0	0	0-0	0	Nov 26	IOWA				Not I	,			
Nov 27 Dec 4	at 'CUSE vs WF	1 0	0.0-0	0.0-0 0.0-0	0	0-0 0-0	0	0-0 0-0	0	Nov 24	USU	2	0.0-0	0.0-0	0	0-0	0	0-0	0	TOTAL		1	0.0-0	0.0-0	0	0-0	0	0-0	0
Dec 30	vs MSU	0	0.0-0	0.0-0	0	0-0	0	0-0	0	TOTAL		12	0.0-0	0.0-0	0	0-0	2	0-0	0	2022 (N	ebraska)								
TOTAL		3	0.0-0	0.0-0	0	0-0	0	0-0	0	2024										Date	Opponent	TKL	TFL-Yds	Sack-Yds	FF	FR-Yds	PBU	INT-yds	TD
2022 (Pit	Hehurah)									Date	Opponent	TKL	TFL-Yds	Sack-Yd	s FF	FR-Yds	PBU	INT-yds	s TD	Aug 27	vs. NW				Not I	,			
Date	Opponent	TKL	TFL-Yds	Sack-Yds	s FF	FR-Yds	PBU	INT-yds	TD	Aug 24	MONT ST				id Not	,				Sept 3 Sept 10	NODAK GASO				l Not I I Not I	,			
Sept 1	WVU	0	0.0-0	0.0-0	0	0-0	0	0-0	0	Aug 31 Sept 14	at ARIZ at AUB				id Not id Not	,				Sept 10	OU				l Not l	,			
Sept 10	TENN				d Not I	.,				Sept 21	FS	0	0.0-0	0.0-0	0	0-0	0	0-0	0	Oct 1	IND				Not I	,			
Sept 17 Sept 24	at WMU URI	1	0.0-0	0.0-0	d Not I 0	0-0	0	0-0	0	Sept 28	at NMSU			Di	id Not	Play				Oct 7	at RUT				Not I	,			
Oct 1	GTU	-	0.0 0		d Not I		Ü	00	Ü	Oct 12 Oct 19	AFA at USU									Oct 15 Oct 29	at PUR ILL				l Not I I Not I	,			
Oct 8	VTU				d Not I	.,				Oct 26	at CSU									Nov 5	MINN	0	0.0-0	0.0-0	0	0-0	0	0-0	0
Oct 22 Oct 29	at L'VILLE at UNC				d Not I d Not I	,				Nov 2	WYO									Nov 12	at MICH	0	0.0-0	0.0-0	0	0-0	0	0-0	0
Nov 5	'CUSE				d Not I	,				Nov 9 Nov 16	at SDSU WSU									Nov 19	WISC				Not	,			
Nov 12	at UVA				d Not	,				Nov 16	at HAW									Nov 25 TOTAL	at IOWA	0	0.0-0	0.0-0	Not I 0	Play 0-0	0	0-0	0
Nov 19	DUKE	0	0.0-0	0.0-0	0	0-0	0	0-0	0	TOTAL		0	0.0-0	0.0-0	0	0-0	0	0-0	0	IOIAL		٠	0.0 0	0.0 0	٠	• •	٠	• •	·
Nov 26 Dec 30	at MIAMI vs UCLA	0	0.0-0	0.0-0	0 d Not I	0-0	0	0-0	0	CAREER		12	0.0-0	0.0-0	0	0-0	0	0-0	0	2023									
TOTAL	V3 OCLA	1	0.0-0	0.0-0	0	0-0	0	0-0	0	#32 - Sh	ylar Cook									Date Sept 2	Opponent at TAMU	<u>TKL</u> 7	0.0-0	Sack-Yds 0.0-0	FF 0	FR-Yds 0-0	PBU 0	INT-yds 0-0	<u>TD</u>
										2024	ylai Cook									Sept 2	TTU	3	0.0-0	0.0-0	0	0-0	0	0-0	0
2023 (Pit		TVI	TF1 V4.	Cook Vda		ED V4a	DDII	INIT d		Date	Opponent		TFL-Yds			FR-Yds				Sept 16	NMSU	1	0.0-0	0.0-0	0	0-0	1	0-0	0
<u>Date</u> Sept 2	Opponent WOFF	0	0.0-0	Sack-Yds 0.0-0	5 FF 0	FR-Yds 0-0	0	0-0	0 0	Aug 24	MONT ST at ARIZ	1	0.0-0 0.0-0	0.0-0	0	0-0 0-0	0	0-0 0-0	0	Sept 23	at UMASS at WYO	7	0.0-0 0.0-0	0.0-0 0.0-0	0	0-0 0-0	0	0-0 0-0	0
Sept 9	CINCY	0	0.0-0	0.0-0	0	0-0	0	0-0	0	Aug 31 Sept 14	at ANIZ	1	0.0-0		id Not		U	0-0	U	Sept 30 Oct 14	SJSU	1 5	0.0-0	0.0-0	0	0-0	0	0-0	0
Sept 16	at WVU	0	0.0-0	0.0-0	0	0-0	0	0-0	0	Sept 21					id Not					Oct 21	HAW	0	0.0-0	0.0-0	0	0-0	1	0-0	0
Sept 23 Sept 30	UNC at VTU	0 1	0.0-0 0.0-0	0.0-0 0.0-0	0	0-0 0-0	0	0-0 0-0	0	Sept 28	at NMSU			Di	id Not	Play				Oct 28	at NEV	1	0.0-0	0.0-0	0	0-0	0	0-0	0
Oct 14	L'VILLE	0	0.0-0	0.0-0	0	0-0	0	0-0	0	Oct 12 Oct 19	AFA at USU									Nov 4 Nov 11	UNLV at BSU	0 1	0.0-0 0.0-0	0.0-0 0.0-0	0	0-0 0-0	0 1	0-0 0-0	0
Oct 21	at WFU	0	0.0-0	0.0-0	0	0-0	0	0-0	0	Oct 26	at CSU									Nov 18	at FS	0	0.0-0	0.0-0	0	0-0	0	0-0	0
Oct 28	at UND	0	0.0-0	0.0-0	0	0-0	0	0-0	0	Nov 2	WYO									Nov 24	USU	1	0.0-0	0.0-0	0	0-0	0	0-0	0
Nov 4 Nov 11	FSU0 vs. 'CUSE	0	0.0-0	0.0-0 Dic	0 d Not I	0-0 Play	0	0-0	0	Nov 9 Nov 16	at SDSU WSU									TOTAL		27	0.0-0	0.0-0	0	0-0	2	0-0	0
Nov 16	BC	0	0.0-0	0.0-0	0	0-0	0	0-0	0	Nov 30	at HAW									2024									
Nov 25	at DUKE	0	0.0-0	0.0-0	0	0-0	0	0-0	0	TOTAL		2	0.0-0	0.0-0	0	0-0	0	0-0	0	Date	Opponent	TKL	TFL-Yds	Sack-Yds	FF	FR-Yds	PBU	INT-yds	TD
TOTAL		1	0.0-0	0.0-0	0	0-0	0	0-0	0											Aug 24	MONT ST	0	0.0-0	0.0-0	0	0-0	0	0-0	0
2024										#34 - No 2019 (No	oa Pola-Gate ehraska)	!S								Aug 31 Sept 14	at ARIZ at AUB	6 2	0.0-0 0.0-0	0.0-0 0.0-0	0	0-0 0-0	2	0-0 0-0	0
Date	Opponent	TKL	TFL-Yds	Sack-Yds	s FF	FR-Yds	PBU	INT-yds	TD	Date	Opponent	TKL	TFL-Yds	Sack-Yd	s FF	FR-Yds	PBU	INT-yds	TD	Sept 21		6	0.0-0	0.0-0	0	0-0	1	0-0	0
Aug 24	MONT ST				d Not I	,				Aug 31					id Not	,		-		Sept 28		7	0.0-0	0.0-0	0	0-0	0	0-0	0
Aug 31 Sept 14					d Not I d Not I	,				Sept 7 Sept 14	at CU	0	0.0-0 0.0-0	0.0-0	0	0-0 0-0	1 0	0-0 0-0	0	Oct 12 Oct 19	AFA at USU								
Sept 21					d Not	,				Sept 14		U	0.0-0		id Not		U	0-0	U	Oct 26	at CSU								
	at NMSU			Dio	d Not I	Play				Sept 28	OSU				id Not	,				Nov 2	WYO								
Oct 12 Oct 19	AFA at USU									Oct 5	NW				id Not	,				Nov 9	at SDSU								
Oct 19	at CSU									Oct 12 Oct 26	at MINN IND				id Not id Not	,				Nov 16 Nov 30	WSU at HAW								
Nov 2	WYO									Nov 2	at PUR				id Not					TOTAL		21	0.0-0	0.0-0	0	0-0	3	0-0	0
Nov 9	at SDSU WSU									Nov 16	WISC				id Not	,					EER (20 gms)		0.0-0	0.0-0	0	0-0	0	0-0	0
Nov 16 Nov 30	at HAW									Nov 23	at MARY				d Not	,				CAREER		52	0.0-0	0.0-0	0	0-0	5	0-0	0
TOTAL		0	0.0-0	0.0-0	0	0-0	0	0-0	0	Nov 30 TOTAL	IOWA	0	0.0-0	0.0-0	id Not 0	0-0	0	0-0	0	#36 - Hu	ınter Wiggins	6							
	EER (23 gms)	5	0.0-0	0.0-0	0	0-0	0	0-0	0											2023	00								
CAREER		5	0.0-0	0.0-0	0	0-0	0	0-0	0	2020 (Ne										Date	Opponent	TKL	TFL-Yds				PBU	INT-yds	TD
#28 - Nig	gel Williams									Date Oct 24	Opponent at OSU	1 TKL	TFL-Yds 0.0-0	0.0-0	s FF 0	0-0	<u>РВU</u> 0	INT-yds 0-0	<u>s TD</u> 0	Sept 2 Sept 9	atTAMU TTU	0	0.0-0	0.0-0	l Not f 0	0-0	0	0-0	0
2024										Oct 31	WISC	-	0.0 0		Cance		·		·	Sept 16	NMSU	0	0.0-0	0.0-0	0	0-0	0	0-0	0
Date Aug 24	Opponent MONT ST	<u>TKL</u> 2	0.0-0	Sack-Yds 0.0-0	s FF 0	FR-Yds 0-0	PBU 0	<u>INT-yds</u> 0-0	5 <u>TD</u> 0	Nov 7	at NW	0	0.0-0	0.0-0	0	0-0	0	0-0	0	Sept 23	at UMASS	2	0.0-0	0.0-0	0	0-0	0	0-0	0
Aug 24 Aug 31	at ARIZ	1	0.0-0	0.0-0	0	0-0	0	0-0	0	Nov 14	PSU	2	0.0-0	0.0-0	0	0-0	0	0-0	0	Sept 30 Oct 14	at WYO SJSU	0	0.0-0 0.0-0	0.0-0 0.0-0	0	0-0 0-0	0	0-0 0-0	0
Sept 14	at AUB	2	0.0-0	0.0-0	1	0-0	0	0-0	0	Nov 21 Nov 27	ILL at IOWA	0	0.0-0 0.0-0	0.0-0	0	0-0 0-0	0	0-0 0-0	0	Oct 21	HAW	0	0.0-0	0.0-0	0	0-0	0	0-0	0
Sept 21		5	0.0-0	0.0-0	0	0-0	0	0-0	0	Dec 5	at PUR	0	0.0-0	0.0-0	0	0-0	0	0-0	0	Oct 28	at NEV	1	0.0-0	0.0-0	0	0-0	0	0-0	0
	at NMSU	4	0.0-0	0.0-0	0	0-0	1	0-0	0	Dec 12	MINN	0	0.0-0	0.0-0	0	0-0	0	0-0	0	Nov 4	UNLV	0	0.0-0	0.0-0	0	0-0	0	0-0	0
Oct 12 Oct 19	AFA at USU									Dec 18	at RUT	_			_					Nov 11 Nov 18	at BSU at FS	1 1	0.0-0 0.0-0	0.0-0 0.0-0	0	0-0 0-0	1 0	0-0 0-0	0
Oct 26	at CSU									TOTAL		3	0.0-0	0.0-0	0	0-0	0	0-0	0	Nov 24	USU	0	0.0-0	0.0-0	0	0-0	0	0-0	0
Nov 2	WYO																			TOTAL		5	0.0-0	0.0-0	0	0-0	0	0-0	0
Nov 9 Nov 16	at SDSU WSU																												
Nov 30	at HAW																												
TOTAL		14	0.0-0	0.0-0	1	0-0	1	0-0	0																				
																				l									



DEFENSIVEIBAGKS-GAREERGAMEIBYLGAME

The University of New Mexico

2024									
Date	Opponent	TKL	TFL-Yds	Sack-Yds	FF	FR-Yds	PBU	INT-yds	TD
Aug 24	MONT ST			Did	Not	Play			
Aug 31	at ARIZ	1	0.0-0	0.0-0	0	0-0	0	0-0	0
Sept 14	at AUB	1	0.0-0	0.0-0	0	0-0	0	0-0	0
Sept 21	FS	0	0.0-0	0.0-0	0	0-0	0	0-0	0
Sept 28	at NMSU	2	0.0-0	0.0-0	0	0-0	0	0-0	0
Oct 12									
Oct 19	at USU								
Oct 26	at CSU								
Nov 2	WYO								
Nov 9	at SDSU								
Nov 16	WSU								
Nov 30	at HAW								
TOTAL		4	0.0-0	0.0-0	0	0-0	0	0-0	0
1120 D									

#39 -	Dominic Tatum
2010	(Litch State)

Date	Opponent	TKL	TFL-Yds	Sack-Yds	FF	FR-Yds	PBU	INT-yds	TD
Aug 30	at WFU			Did	Not	Play			
Sept 7	STONY BK	2	0.0-0	0.0-0	0	0-0	0	0-0	0
Sept 21	at SDSU			Did	Not	Play			
Sept 28	CSU			Did	Not	Play			
Oct 5	at LSU			Did	Not	Play			
Oct 19	NEV	0	0.0-0	0.0-0	0	0-0	0	0-0	0
Oct 26	at AFA	1	0.0-0	0.0-0	0	0-0	0	0-0	0
Nov 2	BYU		Did Not Play						
Nov 9	at FS	0	0.0-0	0.0-0	0	0-0	0	0-0	0
Nov 16	WYO			Did	Not	Play			
Nov 23	BSU	0	0.0-0	0.0-0	0	0-0	0	0-0	0
Nov 30	at UNM	Did Not Play							
Dec 20	vs. KENT ST	Γ Did Not Play							
TOTAL		3	0.0-0	0.0-0	0	0-0	0	0-0	0

2020 (Utah State)

Date	Opponent	INL	TFL-TUS	Sack-rus	<u> FF</u>	rk-tus	PDU	IIV I-yus	<u> 10</u>	
Oct 24	at BSU	0	0.0-0	0.0-0	0	0-0	0	0-0	0	
Oct 31	SDSU	0	0.0-0	0.0-0	0	0-0	0	0-0	0	
Nov 5	at NEV	1	0.0-0	0.0-0	0	0-0	0	0-0	0	
Nov 14	FS	8	0.5-2	0.0-0	0	0-0	0	0-0	0	
Nov 26	UNM	5	0.0-0	0.0-0	0	0-0	0	0-0	0	
Dec 3	AFA	5	0.0-0	0.0-0	0	0-0	0	0-0	0	
TOTAL		19	0.5-2	0.0-0	0	0-0	3	0-0	0	

2021 (Utah State)

Date	Opponent	TKL	TFL-Yds	Sack-Yds	FF	FR-Yds	PBU	INT-yds	TI
Sept 4	at WAZZU	7	0.5-2	0.0-0	0	0-0	0	0-0	0
Sept 10	UND	6	0.0-0	0.0-0	0	0-0	0	0-0	0
Sept 18	at AFA	8	0.0-0	0.0-0	0	0-0	0	0-0	0
Sept 25	BSU			Did	Not	Play			
Oct 1	BYU	Did Not Play							
Oct 16	at UNLV			Did	Not	Play			
Oct 22	CSU	Did Not Play							
Oct 30	HAW			Did	Not	Play			
Nov 6	at NMSU			Did	Not	Play			
Nov 13	at SJSU			Did	Not	Play			
Nov 20	WYO			Did	Not	Play			
Nov 26	at UNM			Did	Not	Play			
Dec 4	at SDSU	Did Not Play							
Dec 18	vs. ORST			Did	Not	Play			
TOTAL		21	0.5-2	0.0-0	0	0-0	0	0-0	0

2022 (Utah State)

Date	Opponent	INL	TFL-TUS	Sack-tus	rr	rk-tus	PDU	IIV I-yus	IL
Aug 27	UCONN	0	0.0-0	0.0-0	0	0-0	0	0-0	0
Sept 3	at BAMA	1	0.0-0	0.0-0	0	0-0	0	0-0	0
Sept 10	WEBER ST	1	0.0-0	0.0-0	0	0-0	0	0-0	0
Sept 24	UNLV	2	2.0-7	1.0-3	0	0-0	0	0-0	0
Sept 29	at BYU	0	0.0-0	0.0-0	0	0-0	0	0-0	0
Oct 8	AFA	4	0.0-0	0.0-0	0	0-0	0	0-0	0
Oct 15	at CSU	1	0.0-0	0.0-0	0	0-0	0	0-0	0
Oct 22	at WYO	0	0.0-0	0.0-0	0	0-0	0	0-0	0
Nov 5	UNM	6	0.0-0	0.0-0	0	0-0	0	0-0	0
Nov 12	at HAW	3	0.0-0	0.0-0	0	0-0	0	0-0	0
Nov 19	SJSU	1	0.0-0	0.0-0	0	0-0	0	0-0	0
Nov 25	at BSU	4	0.0-0	0.0-0	0	0-0	0	0-0	0
Dec 27	vs MEM	3	0.0-0	0.0-0	0	0-0	0	0-0	0
TOTAL		26	2.0-7	1.0-3	0	0-0	0	0-0	0

2023	(TCU)

Date	Opponent	TKL	TFL-Yds	Sack-Yds	FF	FR-Yds	PBU	INT-yds	TD
Sept 2	at CSU	0	0.0-0	0.0-0	0	0-0	0	0-0	0
Sept 9	WISC	0	0.0-0	0.0-0	0	0-0	0	0-0	0
Sept 16	NO COLO		Did Not Play						
Sept 23	OSU	Did Not Play							
Oct 7	at UCLA	Did Not Play							
Oct 14	ARIZ	Did Not Play							
Oct 21	at OREGON			Did	Not	Play			
Oct 28	at ASU			Did	Not	Play			
Nov 4	STAN			Did	Not	Play			
Nov 11	at CAL			Did	Not	Play			
Nov 17	COLO		Did Not Play						
Nov 25	at WASH			Did	Not	Play			
TOTAL		0	0.0-0	0.0-0	0	0-0	0	0-0	0

2024

Date	Opponent	TKL	TFL-Yds	Sack-Yds	FF	FR-Yds	PBU	INT-yds	TD
Aug 24	MONT ST	0	0.0-0	0.0-0	0	0-0	0	0-0	0
Aug 31	at ARIZ	1	0.0-0	0.0-0	0	0-0	0	0-0	0
Sept 14	at AUB			Did	Not	Play			
Sept 21	FS			Did	Not	Play			
Sept 28	at NMSU	t NMSU Did Not Play							
Oct 12	AFA								
Oct 19	at USU								
Oct 26	at CSU								
Nov 2	WYO								
Nov 9	at SDSU								
Nov 16	WSU								
Nov 30	at HAW								
TOTAL		1	0.0-0	0.0-0	0	0-0	0	0-0	0
USU CARE	ER (27 gms)	69	3.0-11	1.0-3	0	0-0	0	0-0	0
WSU CAF	REER (2 gms)	0	0.0-0	0.0-0	0	0-0	0	0-0	0
CARFFR		70	3 0-11	1 0-3	Λ	0-0	Λ	0-0	٥

#77 - Ishmael Burdine

2019 (Missouri)

Date	Opponent	TKL	TFL-Yds	Sack-Yds	FF	FR-Yds	<u>PBU</u>	INT-yds	TD
Aug 31	at WYO			Did	Not	Play			
Sept 7	WVU			Did	Not	Play			
Sept 14	SEMO			Did	Not	Play			
Sept 21	SOCAR			Did	Not	Play			
Oct 5	TROY			Did	Not	Play			
Oct 12	MISS			Did	Not	Play			
Oct 19	at VANDY			Did	Not	Play			
Oct 26	at KENT			Did	Not	Play			
Nov 9	at UGA			Did	Not	Play			
Nov 16	FLA			Did	Not	Play			
Nov 23	TENN			Did	Not	Play			
Nov 29	at ARK	1	0.0-0	0.0-0	0	0-0	0	0-0	0
TOTAL		1	0.0-0	0.0-0	0	0-0	0	0-0	0

2020 (Missouri

Date	Opponent	TKL	TFL-Yds	Sack-Yds	FF	FR-Yds	PBU	INT-yds	TD
Sept 26	BAMA	0	0.0-0	0.0-0	0	0-0	0	0-0	0
Oct 3	at TENN	1	0.0-0	0.0-0	0	0-0	1	0-0	0
Oct 10	LSU	1	0.0-0	0.0-0	0	0-0	2	0-0	0
Oct 24	KENT	1	0.0-0	0.0-0	0	0-0	0	0-0	0
Oct 31	at FLA	1	0.0-0	0.0-0	0	0-0	0	0-0	0
Nov 21	at SOCAR			Did	Not	Play			
Nov 28	VANDY	1	0.0-0	0.0-0	0	0-0	0	0-0	0
Dec 5	at ARK	1	0.0-0	0.0-0	0	0-0	0	0-0	0
Dec 12	at UGA	3	0.0-0	0.0-0	0	0-0	0	0-0	0
Dec 19	at MISSST		Did Not Play						

0.0-0

9 0.0-0

2021 (Missouri)

TOTAL

<u>Date</u>	Opponent	TKL	TFL-Yds	Sack-Yds	FF	FR-Yds	PBU	INT-yds	TD
Sept 4	CMU	1	0.0-0	0.0-0	0	0-0	0	0-0	0
Sept 11	at KENT	1	0.0-0	0.0-0	0	0-0	0	0-0	0
Sept 18	SEMO	1	0.0-0	0.0-0	0	0-0	0	0-0	0
Sept 25	at BC	1	0.0-0	0.0-0	0	0-0	0	0-0	0
Oct 2	TENN	Did Not Play							
Oct 9	UNT	3	0.0-0	0.0-0	0	0-0	0	0-0	0
Oct 16	TAMU	Did Not Play							
Oct 30	at VANDY			Did	Not	Play			
Nov 6	at UGA			Did	Not	Play			
Nov 13	SOCAR			Did	Not	Play			
Nov 20	FLA			Did	Not	Play			
Nov 26	at ARK	Did Not Play							
Dec 22	vs ARMY	Did Not Play							
TOTAL		1	0.0-0	0.0-0	0	0-0	0	0-0	0

2022 (TCU)

Date	Opponent	<u>TKL</u>	TFL-Yds	Sack-Yds	<u>FF</u>	FR-Yds	<u>PBU</u>	INT-yds	TD
Sept 2	at COLO	1	0.0-0	0.0-0	0	0-0	0	0-0	0
Sept 10	TARLETON	2	0.0-0	0.0-0	0	0-0	0	0-0	0
Sept 24	at SMU								
Oct 1	OKLA		Did Not Play						
Oct 8	at KAN	Did Not Play							
Oct 15	OKSTATE			Did	Not	Play			
Oct 22	KSU			Did	Not	Play			
Oct 29	at WVU	Did Not Play							
Nov 5	TTU			Did	Not	Play			
Nov 12	at TEX			Did	Not	Play			
Nov 19	at BAY			Did	Not	Play			
Nov 26	IAST			Did	Not	Play			
Dec 3	vs KSTATE	E Did Not Play							
Dec 31	vs MICH	Did Not Play							
Jan 9	vs. UGA	A Did Not Play							
TOTAL		3	0.0-0	0.0-0	0	0-0	0	0-0	0

2023 (TCU)

Date	Opponent	TKL	TFL-Yds	Sack-Yds	FF	FR-Yds	PBU	INT-yds	TD	
Sept 2	COLO			Did	Not	Play				
Sept 9	NICHOLLS			Did	Not	Play				
Sept 16	at HOU			Did	Not	Play				
Sept 23	SMU			Did	Not	Play				
Sept 30	WVU			Did	Not	Play				
Oct 7	at IAST	1	0.0-0	0.0-0	0	0-0	0	0-0	0	
Oct 14	BYU	3	0.0-0	0.0-0	0	0-0	1	0-0	0	
Oct 21	at KSU	2	0.0-0	0.0-0	0	0-0	0	0-0	0	
Nov 2	at TTU			Did	Not	Play				
Nov 11	TEX			Did	Not	Play				
Nov 18	BAY		Did Not Play							
Nov 24	at OKLA			Did	Not	Play				
TOTAL		6	0.0-0	0.0-0	0	0-0	1	0-0	0	

2024

LULT									
Date	Opponent	TKL	TFL-Yds	Sack-Yds	FF	FR-Yds	PBU	INT-yds	TD
Aug 24	MONT ST	1	0.0-0	0.0-0	0	0-0	0	0-0	0
Aug 31	at ARIZ			Did	Not	Play			
Sept 14	at AUB			Did	Not	Play			
Sept 21	FS			Did	Not	Play			
Sept 28	at NMSU			Did	Not	Play			
Oct 12	AFA								
Oct 19	at USU								
Oct 26	at CSU								
Nov 2	WYO								
Nov 9	at SDSU								
Nov 16	WSU								
Nov 30	at HAW								
TOTAL		1	0.0-0	0.0-0	0	0-0	0	0-0	0
MIZZOLLO	ΔRFFR (14 gm	c)14	0.0-0	0.0-0	Λ	0-0	3	0-0	Λ

0.0-0

0 0-0

0-0

1 0-0 0

TCU CAREER (5 gms) 9 0.0-0 0.0-0

24 0.0-0

133	EDGE		an Di	4401	H	m	11.	TILE	\mathbf{n}_i
	فسا	ם ני	ШЦ	HID ('I;	Ш	£	עפע	Ш
#0 Cabi	riel Lopez								
	ASHINGTON	СТЛТІ	=1						
Date	Opponent		•	Sack Vds	FF	ED-Vdc	DRII	INT-yds	TD
Nov 7	at OSU	0	0.0-0	0.0-0	0	0-0	0	0-0	0
Nov 14	OREGON	0	0.0-0	0.0-0	0	0-0	0	0-0	0
Nov 21	at STAN	U	0.0-0		ncel		U	0-0	U
Nov 21	WASH				ncel				
Dec 6	at USC	0	0.0-0	0.0-0	0	0-0	0	0-0	0
Dec 0	CAL	U	0.0-0		u ncel	0 0	U	0-0	U
			000					0.0	
Dec 19	at UTAH	0	0.0-0	0.0-0	0	0-0	0	0-0	0
TOTAL		0	0.0-0	0.0-0	0	0-0	0	0-0	0
2021 /W	ASHINGTON	СТАТІ	E \						
Date			•	Cook Vdo		ED Vda	DDII	INIT unda	TD
	Opponent USU	IKL	TFL-TUS			Play	PBU	IIV I-yus	עו
Sept 4	PORTST					,			
Sept 11						Play			
Sept 18	USC					Play			
Sept 25	at UTAH					Play			
Oct 2	at CAL					Play			
Oct 9	OSU	_				Play	_		_
Oct 16	STAN	0	0.0-0	0.0-0	0	0-0	0	0-0	0
Oct 23	BYU			Did	Not	Play			
Oct 30	at ASU	0	0.0-0	0.0-0	0	0-0	0	0-0	0

	Opponent	1111		Juck 143	<u></u>	iii ius				
Sept 4	USU			Did	Not I	Play				
Sept 11	PORTST			Did	Not I	Play				
Sept 18	USC			Did	Not I	Play				
Sept 25	at UTAH			Did	Not I	Play				
Oct 2	at CAL			Did	Not I	Play				
Oct 9	OSU			Did	Not I	Play				
Oct 16	STAN	0	0.0-0	0.0-0	0	0-0	0	0-0	0	
Oct 23	BYU	Did Not Play								
Oct 30	at ASU	0	0.0-0	0.0-0	0	0-0	0	0-0	0	
Nov 13	at UO	0	0.0-0	0.0-0	0	0-0	0	0-0	0	
Nov 19	AZ	0	0.0-0	0.0-0	0	0-0	0	0-0	0	
Nov 26	at WASH			Did	Not I	Play				
Dec 31	vs. CMU			Did	Not I	Play				
TOTAL		0	0.0-0	0.0-0	0	0-0	0	0-0	0	

2022 (W	ASHINGTON	STAT	E)								
Date	Opponent	TKL	TFL-Yds	Sack-Yds	FF	FR-Yds	PBU	INT-yds	TD		
Sept 3	IDAHO			Did	Not	Play					
Sept 9	at WISC			Did	Not	Play					
Sept 17	CSU	1	0.0-0	0.0-0	0	0-0	0	0-0	0		
Sept 24	UO			Did	Not	Play					
Sept 30	CAL	0	0.0-0	0.0-0	0	0-0	0	0-0	0		
Oct 8	at USC			Did	Not	Play					
Oct 15	at OSU		Did Not Play								
Oct 22	UTAH			Did	Not	Play					
Nov 5	at STAN	0	0.0-0	0.0-0	0	0-0	0	0-0	0		
Nov 12	ASU			Did	Not	Play					
Nov 19	at AZ			Did	Not	Play					
Nov 26	WASH			Did	Not	Play					
Dec 17	FS	Did Not Play									
TOTAL		1	0.0-0	0.0-0	0	0-0	0	0-0	0		

2023									
Date	Opponent	TKL	TFL-Yds	Sack-Yds	FF	FR-Yds	PBU	INT-yds	TD
Sept 2	atTAMU	1	0.0-0	0.0-0	0	0-0	0	0-0	0
Sept 9	TTU	2	0.0-0	0.0-0	0	1-0	0	0-0	0
Sept 16	NMSU	2	0.0-0	0.0-0	0	0-0	0	0-0	0
Sept 23	at UMASS	2	1.0-2	0.0-0	0	0-0	0	0-0	0
Sept 30	at WYO	0	0.0-0	0.0-0	0	0-0	0	0-0	0
Oct 14	SJSU	2	0.0-0	0.0-0	0	0-0	0	0-0	0
Oct 21	HAW	3	1.0-9	1.0-9	1	0-0	0	0-0	0
Oct 28	at NEV	3	0.5-0	0.0-0	0	0-0	0	0-0	0
Nov 4	UNLV	3	0.0-0	0.0-0	0	0-0	0	0-0	0
Nov 11	at BSU	3	0.5-1	0.0-0	0	0-0	1	0-0	0
Nov 18	at FS	0	0.0-0	0.0-0	0	0-0	1	0-0	0
Nov 24	USU	5	1.0-6	1.0-6	0	0-0	0	0-0	0
TOTAL		22	4.0-18	2.0-15	1	1-0	2	0-0	0

2024									
Date	Opponent	TKL	TFL-Yds	Sack-Yds	FF	FR-Yds	PBU	INT-yds	TD
Aug 24	MONT ST	4	2.0-4	1.0-3	1	0-0	0	0-0	0
Aug 31	at ARIZ	2	0.0-0	0.0-0	0	0-0	1	0-0	0
Sept 14	at AUB	1	0.0-0	0.0-0	0	1-0	0	0-0	0
Sept 21	FS	4	0.0-0	0.0-0	0	0-0	0	0-0	0
Sept 28	at NMSU			Did	Not	Play			
Oct 12	AFA								
Oct 19	at USU								
Oct 26	at CSU								
Nov 2	WYO								
Nov 9	at SDSU								
Nov 16	WSU								
Nov 30	at HAW								
TOTAL		11	0.0-0	0.0-0	1	1-0	1	0-0	0
WSU CAF	REER (11 gm:	s) 1	0.0-0	0.0-0	0	0-0	0	0-0	0
CADEED		2/	6 0-22	2 0.19	2	2-0	2	0-0	Λ

	#17 - Okiki Olorunfunmi 2021 (Weber State)									
Date	Opponent	TKL	TFL-Yds	Sack-Yds	FF	FR-Yds	PBU	INT-yds	TD	
Sept 2	at UTAH	1	0.0-0	0.0-0	0	0-0	0	0-0	0	
Sept 11	at DIXIE ST	1	0.0-0	0.0-0	0	0-0	0	0-0	0	
Sept 18	JMU	0	0.0-0	0.0-0	0	0-0	0	0-0	0	
Sept 25	UCD	0	0.0-0	0.0-0	0	0-0	0	0-0	0	
Oct 2	at CP	1	0.5-3	0.5-3	0	0-0	0	0-0	0	
Oct 15	MONT ST	0	0.0-0	0.0-0	0	0-0	0	0-0	0	
Oct 23	at FWU	1	0.0-0	0.0-0	0	0-0	0	0-0	0	

2chr 10	JIVIO	U	0.0-0	0.0-0	U	0-0	U	0-0	
Sept 25	UCD	0	0.0-0	0.0-0	0	0-0	0	0-0	(
Oct 2	at CP	1	0.5-3	0.5-3	0	0-0	0	0-0	(
Oct 15	MONT ST	0	0.0-0	0.0-0	0	0-0	0	0-0	(
Oct 23	at EWU	1	0.0-0	0.0-0	0	0-0	0	0-0	(
Oct 30	at IDST	2	0.0-0	0.0-0	0	0-0	0	0-0	(
Nov 6	PSU	1	0.0-0	0.0-0	0	0-0	0	0-0	(
Nov 13	at SUU	1	0.5-3	0.5-3	0	0-0	1	0-0	(
Nov 20	NO COLO	3	2.0-2	0.0-0	0	0-0	0	0-0	(
TOTAL		11	3.0-8	1.0-6	0	0-0	1	0-0	(

2022 (W	2022 (Weber State) Date Opponent TKL TFL-Yds Sack-Yds FF FR-Yds PBU INT-yds Ti										
Date	Opponent	TKL	TFL-Yds	Sack-Yds	FF	FR-Yds	PBU	INT-yds	Т		
Sept 1	WOU			Did	Not	Play					
Sept 10	at USU			Did	Not	Play					
Sept 17	UTAH TECH			Did	Not	Play					
Sont 24	at LICD			Did	Not	Dlav					

TOTAL		5	1.0-9	1.0-9	0	0-0	0	0-0	0
Dec 3	at MONT ST	2	1.0-9	1.0-9	0	0-0	0	0-0	0
Nov 26	NODAK			Did	Not F	Play			
Nov 19	at NAU	1	0.0-0	0.0-0	0	0-0	0	0-0	0
Nov 12	IDST			Did	Not F	Play			
Nov 5	SAC ST	2	0.0-0	0.0-0	0	0-0	0	0-0	0
Oct 29	MONT			Did	Not F	Play			
Oct 22	at MONT ST			Did	Not F	Play			
Oct 15	at PSU			Did	Not F	Play			
Oct 8	EWU			Did	Not F	Play			
Sept 24	at UCD			Did	Not F	Play			
Sept 17	UTAH TECH			Did	Not F	Play			

2023 (Weber State)	
--------------------	--

Date	Opponent	TKL	TFL-Yds	Sack-Yds	FF	FR-Yds	PBU	INT-yds	TD
Aug 31	CWU	2	0.0-0	0.0-0	0	0-0	1	0-0	0
Sept 9	at UNI	1	0.0-0	0.0-0	0	0-0	0	0-0	0
Sept 16	at UTAH			Did	Not	Play			
Sept 23	MONT ST			Did	Not	Play			
Sept 30	at NO COLO)		Did	Not	Play			
Oct 7	NAU			Did	Not	Play			
Oct 14	UCD			Did	Not	Play			
Oct 21	at EWU			Did	Not	Play			
Nov 4	at IDST			Did	Not	Play			
Nov 11	IDAHO			Did	Not	Play			
Nov 18	at CP			Did	Not	Play			
TOTAL		3	0.0-0	0.0-0	0	0-0	1	0-0	0

2024
2027

Date	Opponent	TKL	TFL-Yds	Sack-Yds	_FF	FR-Yds	<u>PBU</u>	INT-yds	TD
Aug 24	MONT ST	3	0.0-0	0.0-0	0	0-0	0	0-0	0
Aug 31	at ARIZ	0	0.0-0	0.0-0	0	0-0	0	0-0	0
Sept 14	at AUB	0	0.0-0	0.0-0	0	0-0	0	0-0	0
Sept 21	FS	1	0.0-0	0.0-0	0	0-0	0	0-0	0
Sept 28	at NMSU	2	0.0-0	0.0-0	0	0-0	1	0-0	0
Oct 12	AFA								
Oct 19	at USU								
Oct 26	at CSU								
Nov 2	WYO								
Nov 9	at SDSU								
Nov 16	WSU								
Nov 30	at HAW								
TOTAL		6	0.0-0	0.0-0	0	0-0	1	0-0	0
WSU TO	TALS (16 gms) 19	4.0-17	2.0-15	0	0-0	2	0-0	0
CAREER		25	4.0-17	2.0-15	0	0-0	3	0-0	0

#31 - Landon Williams

2023	
Date	0

ı	Date	Opponent	TKL	TFL-Yds	Sack-Yds	FF	FR-Yds	PBU	INT-yds	TD
ı	Sept 2	atTAMU			Did	Not	Play			
ı	Sept 9	TTU	0	0.0-0	0.0-0	0	0-0	0	0-0	0
ı	Sept 16	NMSU	0	0.0-0	0.0-0	0	0-0	0	0-0	0
ı	Sept 23				Did	Not	Play			
ı	Sept 30	at WYO	0	0.0-0	0.0-0	0	0-0	0	0-0	0
ı	Oct 14	SJSU	0	0.0-0	0.0-0	0	0-0	0	0-0	0
ı	Oct 21	HAW	0	0.0-0	0.0-0	0	0-0	0	0-0	0
ı	Oct 28	at NEV	0	0.0-0	0.0-0	0	0-0	0	0-0	0
ı	Nov 4	UNLV	0	0.0-0	0.0-0	0	0-0	0	0-0	0
ı	Nov 11	at BSU	1	0.0-0	0.0-0	0	0-0	1	0-0	0
ı	Nov 18	at FS	0	0.0-0	0.0-0	0	0-0	0	0-0	0
ı	Nov 24	USU	0	0.0-0	0.0-0	0	0-0	0	0-0	0
ı	TOTAL		1	0.0-0	0.0-0	0	0-0	0	0-0	0

		ne l	Jni	vers	ity	of	New	M	lex	CO
--	--	------	-----	------	-----	----	-----	---	-----	----

2024									
Date	Opponent	TKL	TFL-Yds	Sack-Yds	FF	FR-Yds	PBU	INT-yds	TD
Aug 24	MONT ST			Did	Not	Play			
Aug 31	at ARIZ			Did	Not	Play			
Sept 14	at AUB			Did	Not	Play			
Sept 21	FS			Did	Not	Play			
Sept 28	at NMSU			Did	Not	Play			
Oct 12	AFA								
Oct 19	at USU								
Oct 26	at CSU								
Nov 2	WYO								
Nov 9	at SDSU								
Nov 16	WSU								
Nov 30	at HAW								
TOTAL		0	0.0-0	0.0-0	0	0-0	0	0-0	0
CAREER		1	0.0-0	0.0-0	0	0-0	0	0-0	0
#FF Ami	haimaa Hawsia								

TD #55 - Antoineo Harris, Jr.

2022 ((Indiana State)
--------	-----------------

<u>Date</u> `	Opponent	TKL	TFL-Yds	Sack-Yds	FF	FR-Yds	PBU	INT-yds	TD
Sept 1	NORTH ALA	0	0.0-0	0.0-0	0	0-0	1	0-0	0
Sept 10	at PURDUE	3	0.0-0	0.0-0	0	0-0	0	0-0	0
Sept 17	MONT			Did	Not	Play			
Oct 1	at UNI			Did	Not	Play			
Oct 8	NDSU	0	0.0-0	0.0-0	0	0-0	0	0-0	0
Oct 15	at YSU	0	0.0-0	0.0-0	0	0-0	0	0-0	0
Oct 22	ILL ST	0	0.0-0	0.0-0	0	0-0	0	0-0	0
Oct 29	at SDSU	0	0.0-0	0.0-0	0	0-0	0	0-0	0
Nov 5	NODAK	2	0.0-0	0.0-0	0	0-0	0	0-0	0
Nov 12	at WIU	0	0.0-0	0.0-0	0	0-0	1	0-0	0
Nov 19	MOST	0	0.0-0	0.0-0	0	0-0	0	0-0	0
TOTAL		5	0.0-0	0.0-0	0	0-0	2	0-0	0

2023 (Indiana State)

<u>Date</u>	Opponent	TKL	TFL-Yds	Sack-Yds	FF	FR-Yds	PBU	INT-yds	TD
Aug 31	EIU	2	0.5-3	0.5-3	0	0-0	0	0-0	0
Sept 8	at IND	2	0.0-0	0.0-0	0	0-0	0	0-0	0
Sept 16	at BALL ST	4	2.0-14	1.0-6	0	0-0	0	0-0	0
Sept 30	at MURRAY	4	1.0-11	0.0-0	0	0-0	0	0-0	0
Oct 7	UNI	1	0.0-0	0.0-0	0	0-0	0	0-0	0
Oct 14	at ILL ST	0	0.0-0	0.0-0	0	0-0	0	0-0	0
Oct 21	SODAK	1	1.0-9	1.0-9	0	0-0	0	0-0	0
Oct 28	at NODAK	0	0.0-0	0.0-0	0	0-0	2	0-0	0
Nov 4	YSU	1	0.0-0	0.0-0	0	0-0	0	0-0	0
Nov 11	WIU	0	0.0-0	0.0-0	0	0-0	1	0-0	0
Nov 18	at SO ILL	2	1.0-9	1.0-9	0	0-0	0	0-0	0
TOTAL		17	5.5-46	3.5-27	0	0-0	3	0-0	0

2024									
Date	Opponent	TKL	TFL-Yds	Sack-Yds	FF	FR-Yds	PBU	INT-yds	TD
Aug 24	MONT ST			Did	Not	Play			
Aug 31	at ARIZ			Did	Not	Play			
Sept 14	at AUB	3	2.0-4	0.0-0	0	0-0	0	0-0	0
Sept 21	FS	2	0.0-0	0.0-0	0	0-0	0	0-0	0
Sept 28	at NMSU	3	0.5-1	0.5-1	0	0-0	0	0-0	0
Oct 12	AFA								
Oct 19	at USU								
Oct 26	at CSU								
Nov 2	WYO								
Nov 9	at SDSU								
Nov 16	WSU								
Nov 30	at HAW								
TOTAL		8	2.5-5	0.5-1	0	0-0	0	0-0	0
ISU TOTA	LS (20 gms)	22	5.5-46	3.5-27	0	0-0	5	0-0	0
CAREER		30	8.0-51	4.0-28	0	0-0	5	0-0	0

#89 -Moso'oipala Tuitele

2024									
Date	Opponent	TKL	TFL-Yds	Sack-Yds	FF	FR-Yds	PBU	INT-yds	TD
Aug 24	MONT ST	2	1.0-2	1.0-2	0	0-0	0	0-0	0
Aug 31	at ARIZ	5	0.5-1	0.0-0	0	0-0	0	0-0	0
Sept 14	at AUB	1	0.0-0	0.0-0	0	0-0	0	0-0	0
Sept 21	FS	7	0.0-0	0.0-0	0	0-0	0	0-0	0
Sept 28	at NMSU	3	1.0-2	0.0-0	0	0-0	0	0-0	0
Oct 12	AFA								
Oct 19	at USU								
Oct 26	at CSU								
Nov 2	WYO								
Nov 9	at SDSU								
Nov 16	WSU								
Nov 30	at HAW								
ΤΟΤΔΙ		18	2 5-5	1 0-2	0	0-0	0	0-0	n

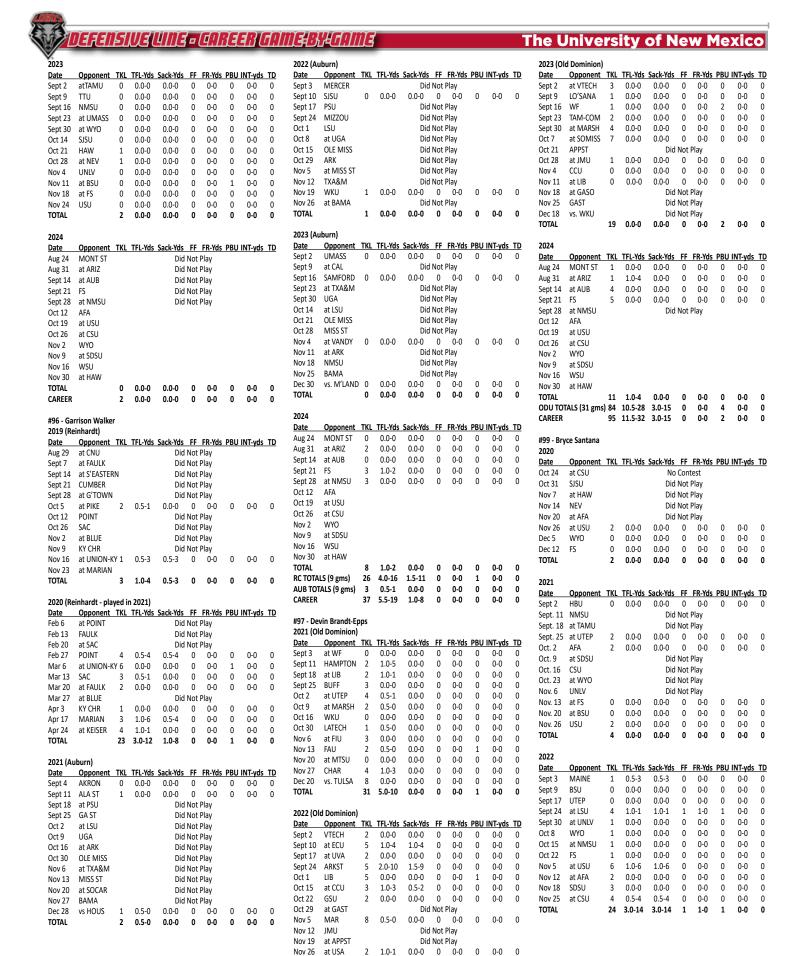


#100 M	- FII		_						_
#90 Max 2023	Elkman								
Date	Opponent	TKI	TEL_Vdc	Sack-Vds	EE	FR-Vdc	DRII	INT-vds	TD
Sept 2	at TAMU	IIVE	II L-IU3			Play	100	iivi-yus	10
Sept 9	TTU					Play			
Sept 16	NMSU					Play			
Sept 23	at UMASS					Play			
Sept 30	at WYO					Play			
Oct 14	SJSU					Play			
Oct 21	HAW					Play			
Oct 28	at NEV					Play			
Nov 4	UNLV					Play			
Nov 11	at BSU					Play			
Nov 18	at FS					Play			
Nov 24	USU					Play			
TOTAL		0	0.0-0	0.0-0	0	0-0	0	0-0	0
2024									
Date	Opponent	TKL	TFL-Yds	Sack-Yds	FF	FR-Yds	PBU	INT-yds	TD
Aug 24	MONT ST			Did	Not	Play			
Aug 31	at ARIZ			Did	Not	Play			
Sept 14	at AUB			Did	Not	Play			
Sept 21	FS			Did	Not	Play			
Sept 28	at NMSU			Did	Not	Play			
Oct 12	AFA								
Oct 19	at USU								
Oct 26	at CSU								
Nov 2	WYO								
Nov 9	at SDSU								
Nov 16	WSU								
Nov 30	at HAW								
TOTAL		0	0.0-0	0.0-0	0	0-0	0	0-0	0
Ja'Shon	Lowery								
2022									
Date	Opponent			Sack-Yds					
Sept 3	MAINE	0	0.0-0	0.0-0	0	0-0	0	0-0	0
Sept 9	BSU			Did	Not	Play			
Sept 17	UTEP			Did	Not	Play			
Sept 24	at LSU			Did	Not	Play			
Sept 30	at UNLV			Did	Not	Play			
Oct 8	WYO			Did	Not	Play			
Oct 15	at NMSU			Did	Not	Play			
Oct 22	FS			Did	Not	Play			
Nov 5	at USU					Play			
Nov 12	at AFA			Did	Not	Play			
Nov 18	SDSU			Did	Not	Play			
Nov 25	at CSU			Did	Not	Play			
TOTAL		0	0.0-0	0.0-0	0	0-0	0	0-0	0
2023	0	T 1/1	TEL V-1-	CI-V-I-		ED V-I-	DD11	INIT l -	TD
Date Court 2	Opponent								_
Sept 2	atTAMU	0	0.0-0	0.0-0	0	0-0	0	0-0	0
Sept 9	TTU	0	0.0-0	0.0-0	.0	0-0	0	0-0	0
Sept 16	NMSU					Play			
Sept 23	at UMASS					Play			
Sept 30	at WYO					Play			
Oct 14	SJSU	-				Play	•		•
Oct 21	HAW	5	0.0-0	0.0-0	0	0-0	0	0-0	0
Oct 28	at NEV	2	2.0-5	0.0-0	0	0-0	0	0-0	0
Nov 4	UNLV					Play			
Nov 11	at BSU					Play			
Nov 18	at FS					Play			
Nov 24	USU	-	205			Play	•		
TOTAL		7	2.0-5	0.0-0	0	0-0	0	0-0	0
2024									
Date	Opponent	TKL	TFL-Yds	Sack-Yds	FF	FR-Yds	PBU	INT-vds	TD
Aug 24	MONT ST		= 143			Play		jus	
Aug 31	at ARIZ					Play			
Sept 14	at AUB					Play			
Sept 21	FS					Play			
Sept 28	at NMSU					Play			
Oct 12	AFA			Diu		,			
Oct 12	at USU								
Oct 26	at CSU								
Nov 2	WYO								
Nov 9									
	at SDSU								
Nov 16									
Nov 16 Nov 30	at SDSU WSU	0	0.0-0	0.0-0	0	0-0	0	0-0	0
Nov 16	at SDSU WSU	0 7	0.0-0 2.0-5	0.0-0 0.0-0	0	0-0 0-0	0	0-0 0-0	0



	_	_	_	_	_	_	_	_	_	_	_	_																	
#11 - Mi	halis Santori	ineos								2024										2022 (W	est Virginia)								
	iiaiis Jaiitui	illeus								-	Onnonont	TVI	TEL Vdc	Cack Vdc	cc	ED Vdc	DDII	INT vda	TD		Opponent	TVI	TEL Vdc	Cack Vdc	CC 0	ED V4c	DDIII	NT vdc	TD
2023 Date	Opponent	TVI	TEI VA	Sach Vd.		EB.Vd-	DRII	INTards	TD	Date Aug 24	Opponent MONT ST	7	1.0-9	1.0-9	1	0-0	0	0-0	0	Date Sept 1	at PITT	INL	irt-ius		Not P		ו טטיו	141-yuS	עו
Sept 2	at TAMU	0	0.0-0	0.0-0	0	0-0	0	0-0	0	Aug 31	at ARIZ	1	0.0-0	0.0-0	0	0-0	0	0-0	0	Sept 10	KANSAS				Not P				
Sept 2	TTU	4	1.0-9	1.0-9	0	0-0	0	0-0	0	Sept 14	at AUB	5	0.0-0	0.0-0	1	0-0	0	0-0	0	Sept 10	TOWSON	0	0.0-0	0.0-0	0	0-0	0	0-0	0
Sept 16	NMSU	1	0.0-0	0.0-0	0	0-0	0	0-0	0	Sept 21		4	0.0-0	0.0-0	0	0-0	0	0-0	0	Sept 22	at VA TECH		0.0-0	0.0-0	0	0-0	0	0-0	0
Sept 23	at UMASS	1	0.0 0		d Not		U	0 0	Ü	Sept 28	at NMSU	3	1.0-3	1.0-3	0	0-0	0	0-0	0	Oct 1	at TEXAS	0	0.0-0	0.0-0	0	0-0	0	0-0	0
Sept 23	at WYO	0	0.0-0	0.0-0	0	0-0	0	0-0	0	Oct 12	AFA	3	1.0-3	1.0-3	U	0-0	U	0-0	U	Oct 13	BAYLOR	0	0.0-0	0.0-0	0	0-0	0	0-0	0
Oct 14	SJSU	0	0.0-0	0.0-0	0	0-0	0	0-0	0	Oct 19	at USU									Oct 22	at TX TECH		0.0-0	0.0-0	0	0-0	0	0-0	0
Oct 21	HAW	4	0.0-0	0.0-0	0	0-0	0	0-0	0	Oct 26	at CSU									Oct 29	TCU	0	0.0-0	0.0-0	0	0-0	0	0-0	0
Oct 28	at NEV	3	1.5-5	0.5-3	0	0-0	0	0-0	0	Nov 2	WYO									Nov 5	at IOWA ST		0.0-0	0.0-0	0	0-0	0	0-0	0
Nov 4	UNLV	2	0.0-0	0.0-0	0	0-0	0	0-0	0	Nov 9	at SDSU									Nov 12	OKLA	0	0.0-0	0.0-0	0	0-0	0	0-0	0
Nov 11	at BSU	4	0.0-0	0.0-0	0	0-0	1	0-0	0	Nov 16	WSU									Nov 19	KSTATE	0	0.0-0	0.0-0	0	0-0	0	0-0	0
Nov 18	at FS	1	0.0-0	0.0-0	0	0-0	0	0-0	0	Nov 30	at HAW									Nov 26	at OK STATI		0.0 0		l Not P		Ü	0 0	·
Nov 24	USU	1	0.0-0	0.0-0	0	0-0	0	0-0	0	TOTAL	ac in ter	20	2.0-12	2 0-12	2	0-0	0	0-0	0	TOTAL	ut OK 317 III	1	0.0-0	0.0-0	0	0-0	0	0-0	0
TOTAL	030		2,5-14			0-0	0	0-0	Õ	CAREER			2.0-12		2	0-0	Ö	0-0	0	IOIAL		-	0.0 0	0.0 0	٠	• •	٠	• •	٠
IOIAL		20	2.5-14	1.5-12	٠	0-0	Ū	0-0	٠	CARLLIN		30	2.0-12	2.0-12	-	0-0	Ü	0-0	U	2023 (W	est Virginia)								
2024										#33 - Ra	ndolph Kpai									Date	Opponent	TKI	TFI -Vds	Sack-Vds	FF F	FR-Vds	PRIII	NT-vds	TD
Date	Opponent	TKI	TFI-Yds	Sack-Yds	: FF	FR-Yds	PRU	INT-vds	TD	2024	пастрії прат									Sept 2	at PENN ST		0.0-0	0.0-0		0-0	0	0-0	0
Aug 24	MONT ST	0	0.0-0	0.0-0	0	0-0	0	0-0	0	Date	Opponent	TKL	TFI-Yds	Sack-Yds	FF	FR-Yds	PRU	INT-vds	: TD	Sept 9	DUQ'SNE	٠	0.0 0		Not P		•		•
Aug 31	at ARIZ	1	0.0-0	0.0-0	0	0-0	0	0-0	0	Aug 24	MONT ST	5	0.0-0	0.0-0	0	0-0	0	0-0	0	Sept 16	PITT				Not P	. *			
Sept 14		-	0.0 0		d Not		·	0 0	Ů	Aug 31	at ARIZ	4	0.0-0	0.0-0	0	0-0	0	0-0	0	Sept 23	TX TECH				Not P				
Sept 21					d Not					Sept 14		2	0.0-0	0.0-0	0	0-0	0	0-0	0	Sept 30	at TCU				Not P	. *			
	at NMSU				d Not	. *				Sept 21	FS	6	0.0-0	0.0-0	0	0-0	0	0-0	0	Oct 12	at HOUSTO	N			Not P	. *			
Oct 12	AFA			D.1.	u 140t	· iuy				Sept 28	at NMSU	4	2.0-8	0.0-0	0	0-0	0	0-0	0	Oct 21	OK STATE				Not P				
Oct 19	at USU									Oct 12	AFA		2.0 0	0.0 0	·	• •	•		٠	Oct 28	at UCF				Not P	,			
Oct 26	at CSU									Oct 19	at USU									Nov 4	BYU				Not P				
Nov 2	WYO									Oct 15	at CSU									Nov 11	at OKLA	1	0.0-0	0.0-0		0-0	0	0-0	0
Nov 9	at SDSU									Nov 2	WYO									Nov 11	CINCY	2	0.5-1	0.0-0		0-0	0	0-0	0
Nov 16	WSU									Nov 9	at SDSU									Nov 25	at BAYLOR	-	J.J 1		l Not P		J	- 0	v
Nov 30	at HAW									Nov 16	WSU									Dec 27	vs. UNC				Not P	. *			
TOTAL	attiAvv	1	0.0-0	0.0-0	0	0-0	0	0-0	0	Nov 30	at HAW									TOTAL	V3. 01VC	3	0.5-1	0.0-0		0-0	0	0-0	0
CAREER		_		1.5-12		0-0	0	0-0	Ö	TOTAL	attiAvv	21	2.0-8	0.0-0	0	0-0	0	0-0	0	IOIAL		,	0.5-1	0.0-0	٠	0-0	٠	0-0	·
CARLER			2.5 14	1.5 12	٠	• • •	٠	• •	٠	TOTAL			2.00	0.0 0	٠	• •	٠	• •	٠	2024									
#22 - Din	nitri Johnsor	1								#37 - Luc	as Lucero									Date	Opponent	TKI	TFI-Yds	Sack-Yds	FF F	FR-Yds	PRU I	NT-vds	TD
2023		•								2024										Aug 24	MONT ST				Not P			,	
Date	Opponent	TKI	TFI -Vds	Sack-Vds	: FF	FR-Vds	PRII	INT-yds	TD	Date	Opponent	TKI	TFI -Vds	Sack-Yds	FF	FR-Vds	PRII	INT-vds	: TD	Aug 31	at ARIZ	0	0.0-0	0.0-0		0-0	0	0-0	0
Sept 2	at TAMU	4	0.0-0	0.0-0	0	0-0	0	0-0	0	Aug 24	MONT ST	0	0.0-0	0.0-0	0	0-0	0	0-0	0	Sept 14	at AUB	Ü	0.0 0		Not P		Ü	0 0	·
Sept 9	TTU	4	0.0-0	0.0-0	0	1-37	1	0-0	0	Aug 31	at ARIZ	0	0.0-0	0.0-0	0	0-0	0	0-0	0	Sept 21	FS				Not P				
Sept 16	NMSU	2	0.0-0	0.0-0	0	0-0	0	0-0	0	Sept 14	at AUB	0	0.0-0	0.0-0	0	0-0	0	0-0	0	Sept 28	at NMSU				Not P	. *			
Sept 23	at UMASS	6	0.5-1	0.0-0	1	0-0	0	0-0	0	Sept 21	FS	0	0.0-0	0.0-0	0	0-0	0	0-0	0	Oct 12	AFA			5.0		,			
Sept 30	at WYO	1	0.0-0	0.0-0	0	0-0	0	0-0	0	Sept 28	at NMSU	0	0.0-0	0.0-0	0	0-0	0	0-0	0	Oct 19	at USU								
Oct 14	SJSU	1	0.0-0	0.0-0	0	0-0	0	0-0	0	Oct 12	AFA	U	0.0 0	0.0 0	U	0 0	U	0 0	U	Oct 26	at CSU								
	HAW	6	0.0-0	0.0-0	0	1-0	1	0-0	0	Oct 19	at USU									Nov 2	WYO								
		•	0.0 0	0.0 0					-																				
Oct 21	at NEV	5	1 5-6	0.5-3	Λ	O-U	(1	n-n	n	Oct 26	at CSII									Nov 9	at SDSH								
Oct 28	at NEV	5	1.5-6	0.5-3	0	0-0	0	0-0	0	Oct 26	at CSU									Nov 9	at SDSU WSH								
Oct 28 Nov 4	UNLV	5	0.0-0	0.0-0	0	0-0	1	0-0	0	Nov 2	WYO									Nov 16	WSU								
Oct 28 Nov 4 Nov 11	UNLV at BSU	5 4	0.0-0 0.0-0	0.0-0 0.0-0	0	0-0 0-0	1	0-0 0-0	0	Nov 2 Nov 9	WYO at SDSU									Nov 16 Nov 30	WSU at HAW	:\ 12	0.0-0	0.0-0	0	0-0	0	0-0	0
Oct 28 Nov 4 Nov 11 Nov 18	UNLV at BSU at FS	5 4 4	0.0-0 0.0-0 0.0-0	0.0-0 0.0-0 0.0-0	0 0	0-0 0-0 0-0	1 1 0	0-0 0-0 0-0	0 0	Nov 2 Nov 9 Nov 16	WYO at SDSU WSU									Nov 16 Nov 30 MIA. (FL)	WSU at HAW TOTAL (17 gms	•	0.0-0	0.0-0	0	0-0	0	0-0	0
Oct 28 Nov 4 Nov 11 Nov 18 Nov 24	UNLV at BSU	5 4 4 6	0.0-0 0.0-0 0.0-0 0.0-0	0.0-0 0.0-0 0.0-0 0.0-0	0 0 0 0	0-0 0-0 0-0 0-0	1 1 0 1	0-0 0-0 0-0 0-0	0 0 0 0	Nov 2 Nov 9 Nov 16 Nov 30	WYO at SDSU	0	0.0.0	0.0.0	0	0.0	0	0.0	0	Nov 16 Nov 30 MIA. (FL) WVU TO	WSU at HAW TOTAL (17 gms TAL (12 gms)	4	0.5-1	0.0-0	0	0-0	0	0-0	0
Oct 28 Nov 4 Nov 11 Nov 18	UNLV at BSU at FS	5 4 4	0.0-0 0.0-0 0.0-0	0.0-0 0.0-0 0.0-0	0 0	0-0 0-0 0-0	1 1 0	0-0 0-0 0-0	0 0	Nov 2 Nov 9 Nov 16	WYO at SDSU WSU	0	0.0-0	0.0-0	0	0-0	0	0-0	0	Nov 16 Nov 30 MIA. (FL) WVU TO CAREER	WSU at HAW TOTAL (17 gms	4 16	0.5-1 0.5-1	0.0-0 0.0-0	0	0-0 0-0	0	0-0 0-0	0
Oct 28 Nov 4 Nov 11 Nov 18 Nov 24 TOTAL	UNLV at BSU at FS	5 4 4 6	0.0-0 0.0-0 0.0-0 0.0-0	0.0-0 0.0-0 0.0-0 0.0-0	0 0 0 0	0-0 0-0 0-0 0-0	1 1 0 1	0-0 0-0 0-0 0-0	0 0 0 0	Nov 2 Nov 9 Nov 16 Nov 30 TOTAL	WYO at SDSU WSU at HAW		0.0-0	0.0-0	0	0-0	0	0-0	0	Nov 16 Nov 30 MIA. (FL) WVU TO	WSU at HAW TOTAL (17 gms TAL (12 gms)	4	0.5-1	0.0-0	0	0-0	0	0-0	0
Oct 28 Nov 4 Nov 11 Nov 18 Nov 24 TOTAL	UNLV at BSU at FS USU	5 4 4 6 47	0.0-0 0.0-0 0.0-0 0.0-0 2.0-7	0.0-0 0.0-0 0.0-0 0.0-0 0.5-3	0 0 0 0 0 1	0-0 0-0 0-0 0-0 2-37	1 1 0 1 4	0-0 0-0 0-0 0-0 0-0	0 0 0 0 0	Nov 2 Nov 9 Nov 16 Nov 30 TOTAL #41 - Tai	WYO at SDSU WSU at HAW		0.0-0	0.0-0	0	0-0	0	0-0	0	Nov 16 Nov 30 MIA. (FL) WVU TO CAREER CAREER	WSU at HAW TOTAL (17 gms) TAL (12 gms) (29 gms)	16 0	0.5-1 0.5-1	0.0-0 0.0-0	0	0-0 0-0	0	0-0 0-0	0
Oct 28 Nov 4 Nov 11 Nov 18 Nov 24 TOTAL 2024 Date	UNLV at BSU at FS USU Opponent	5 4 4 6 47	0.0-0 0.0-0 0.0-0 0.0-0 2.0-7	0.0-0 0.0-0 0.0-0 0.0-0 0.5-3	0 0 0 0 0 1	0-0 0-0 0-0 0-0 2-37	1 1 0 1 4	0-0 0-0 0-0 0-0 0-0	0 0 0 0 0	Nov 2 Nov 9 Nov 16 Nov 30 TOTAL #41 - Tai 2020 (M	WYO at SDSU WSU at HAW ik Austin Car iami)	ve								Nov 16 Nov 30 MIA. (FL) WVU TO CAREER CAREER	WSU at HAW TOTAL (17 gms TAL (12 gms)	16 0	0.5-1 0.5-1	0.0-0 0.0-0	0	0-0 0-0	0	0-0 0-0	0
Oct 28 Nov 4 Nov 11 Nov 18 Nov 24 TOTAL 2024 Date Aug 24	UNLV at BSU at FS USU Opponent MONT ST	5 4 6 47 TKL	0.0-0 0.0-0 0.0-0 0.0-0 2.0-7 TFL-Yds 0.0-0	0.0-0 0.0-0 0.0-0 0.0-0 0.5-3 Sack-Yds	0 0 0 0 1 1	0-0 0-0 0-0 0-0 2-37 FR-Yds	1 1 0 1 4	0-0 0-0 0-0 0-0 0-0 INT-yds 0-0	0 0 0 0 0 TD	Nov 2 Nov 9 Nov 16 Nov 30 TOTAL #41 - Tai 2020 (M Date	WYO at SDSU WSU at HAW rik Austin Car iami) Opponent	ve TKL	TFL-Yds	Sack-Yds	FF	FR-Yds	PBU	INT-yds	s TD	Nov 16 Nov 30 MIA. (FL) WVU TO CAREER CAREER #54 - Hu 2022	WSU at HAW TOTAL (17 gms) TAL (12 gms) (29 gms) nter Haemal	16 0 xer	0.5-1 0.5-1 0.0-0	0.0-0 0.0-0 0.0-0	0 0	0-0 0-0 0-0	0 0 0	0-0 0-0 0-0	0 0
Oct 28 Nov 4 Nov 11 Nov 18 Nov 24 TOTAL 2024 Date Aug 24 Aug 31	UNLV at BSU at FS USU Opponent MONT ST at ARIZ	5 4 4 6 47 TKL	0.0-0 0.0-0 0.0-0 0.0-0 2.0-7 TFL-Yds 0.0-0 0.0-0	0.0-0 0.0-0 0.0-0 0.5-3 Sack-Yds 0.0-0 0.0-0	0 0 0 0 1	0-0 0-0 0-0 0-0 2-37	1 1 0 1 4 • PBU	0-0 0-0 0-0 0-0 0-0 INT-yds 0-0 0-0	0 0 0 0 0	Nov 2 Nov 9 Nov 16 Nov 30 TOTAL #41 - Tai 2020 (M Date Sept 10	WYO at SDSU WSU at HAW rik Austin Car iami) Opponent AUB	ve TKL 0	TFL-Yds 0.0-0	Sack-Yds 0.0-0	FF 0	FR-Yds 0-0	PBU 0	INT-yds 0-0		Nov 16 Nov 30 MIA. (FL) WVU TO CAREER CAREER #54 - Hu 2022 Date	WSU at HAW TOTAL (17 gms) TAL (12 gms) (29 gms) nter Haemal	16 0 xer	0.5-1 0.5-1 0.0-0	0.0-0 0.0-0 0.0-0 Sack-Yds	0 0 0	0-0 0-0 0-0	0 0 0	0-0 0-0 0-0	0 0
Oct 28 Nov 4 Nov 11 Nov 18 Nov 24 TOTAL 2024 Date Aug 24 Aug 31 Sept 14	UNLV at BSU at FS USU Opponent MONT ST at ARIZ at AUB	5 4 6 47 TKL 4 1	0.0-0 0.0-0 0.0-0 2.0-7 TFL-Yds 0.0-0 0.0-0 0.0-0	0.0-0 0.0-0 0.0-0 0.0-0 0.5-3 Sack-Yds 0.0-0 0.0-0	0 0 0 0 1 1 s FF 0 0	0-0 0-0 0-0 0-0 2-37 FR-Yds 0-0 0-0	1 1 0 1 4 • PBU	0-0 0-0 0-0 0-0 0-0 INT-yds 0-0 0-0	0 0 0 0 0 TD 0	Nov 2 Nov 9 Nov 16 Nov 30 TOTAL #41 - Tai 2020 (M Date Sept 10 Sept 19	WYO at SDSU WSU at HAW ik Austin Ca iami) Opponent AUB at L'VILLE	ve TKL	TFL-Yds	Sack-Yds 0.0-0 0.0-0	FF 0 0	FR-Yds 0-0 0-0	PBU	INT-yds	5 TD 0	Nov 16 Nov 30 MIA. (FL) WVU TO CAREER CAREER #54 - Hu 2022 Date Sept 3	WSU at HAW TOTAL (17 gms) TAL (12 gms) (29 gms) nter Haemal Opponent MAINE	16 0 xer	0.5-1 0.5-1 0.0-0	0.0-0 0.0-0 0.0-0 Sack-Yds	0 0	0-0 0-0 0-0 FR-Yds	0 0 0	0-0 0-0 0-0	0 0
Oct 28 Nov 4 Nov 11 Nov 18 Nov 24 TOTAL 2024 Date Aug 24 Aug 31 Sept 14 Sept 21	UNLV at BSU at FS USU Opponent MONT ST at ARIZ at AUB FS	5 4 6 47 TKL 4 1 3	0.0-0 0.0-0 0.0-0 2.0-7 TFL-Yds 0.0-0 0.0-0 0.0-0	0.0-0 0.0-0 0.0-0 0.5-3 Sack-Yds 0.0-0 0.0-0	0 0 0 0 1 1 5 FF 0 0 0	0-0 0-0 0-0 0-0 2-37 FR-Yds 0-0 0-0	1 1 0 1 4 • PBU 0 0 0	0-0 0-0 0-0 0-0 0-0 INT-yds 0-0 0-0	0 0 0 0 0 TD 0	Nov 2 Nov 9 Nov 16 Nov 30 TOTAL #41 - Tal 2020 (M Date Sept 10 Sept 19 Sept 26	WYO at SDSU WSU at HAW ik Austin Cai iami) Opponent AUB at L'VILLE FSU	ve <u>TKL</u> 0 2	TFL-Yds 0.0-0 0.0-0	Sack-Yds 0.0-0 0.0-0 Did	FF 0 0 Not F	0-0 0-0 0-0 Play	PBU 0 0	INT-yds 0-0 0-0	0 0	Nov 16 Nov 30 MIA. (FL) WVU TO CAREER CAREER #54 - Hu 2022 Date Sept 3 Sept 9	WSU at HAW TOTAL (17 gms) TAL (12 gms) (29 gms) nter Haemal Opponent MAINE BSU	16 0 xer	0.5-1 0.5-1 0.0-0	0.0-0 0.0-0 0.0-0 Sack-Yds	O O O FF I Not P	0-0 0-0 0-0 FR-Yds	0 0 0	0-0 0-0 0-0	0 0
Oct 28 Nov 4 Nov 11 Nov 18 Nov 24 TOTAL 2024 Date Aug 24 Aug 31 Sept 14 Sept 21 Sept 28	UNLV at BSU at FS USU Opponent MONT ST at ARIZ at AUB FS at NMSU	5 4 4 6 47 TKL 4 1 3 8	0.0-0 0.0-0 0.0-0 2.0-7 TFL-Yds 0.0-0 0.0-0 0.0-0	0.0-0 0.0-0 0.0-0 0.0-0 0.5-3 * Sack-Yds 0.0-0 0.0-0 0.0-0	0 0 0 0 1 1 5 FF 0 0	0-0 0-0 0-0 0-0 2-37 FR-Yds 0-0 0-0 0-0	1 1 0 1 4 5 PBU 0 0 0 0	0-0 0-0 0-0 0-0 0-0 INT-yds 0-0 0-0 0-0	0 0 0 0 0 TD 0	Nov 2 Nov 9 Nov 16 Nov 30 TOTAL #41 - Tal 2020 (M Date Sept 10 Sept 19 Sept 26 Oct 10	WYO at SDSU WSU at HAW ik Austin Ca iami) Opponent AUB at L'VILLE FSU at CLEMSO	ve TKL 0 2	TFL-Yds 0.0-0 0.0-0 0.0-0	Sack-Yds 0.0-0 0.0-0 Did 0.0-0	FF 0 0 Not 8 0	FR-Yds 0-0 0-0 Play 0-0	PBU 0 0 0	INT-yds 0-0 0-0 0-0	5 TD 0 0	Nov 16 Nov 30 MIA. (FL) WVU TO CAREER CAREER #54 - Hu 2022 Date Sept 3 Sept 9 Sept 17	WSU at HAW TOTAL (17 gms TAL (12 gms) (29 gms) nter Haemak Opponent MAINE BSU UTEP	16 0 xer	0.5-1 0.5-1 0.0-0	0.0-0 0.0-0 0.0-0 Sack-Yds Did Did	O O O FF I Not P	0-0 0-0 0-0 FR-Yds lay	0 0 0	0-0 0-0 0-0	0 0
Oct 28 Nov 4 Nov 11 Nov 18 Nov 24 TOTAL 2024 Date Aug 24 Aug 31 Sept 14 Sept 21	UNLV at BSU at FS USU Opponent MONT ST at ARIZ at AUB FS	5 4 4 6 47 TKL 4 1 3 8	0.0-0 0.0-0 0.0-0 2.0-7 TFL-Yds 0.0-0 0.0-0 0.0-0	0.0-0 0.0-0 0.0-0 0.0-0 0.5-3 * Sack-Yds 0.0-0 0.0-0 0.0-0	0 0 0 0 1 1 5 FF 0 0 0	0-0 0-0 0-0 0-0 2-37 FR-Yds 0-0 0-0 0-0	1 1 0 1 4 5 PBU 0 0 0 0	0-0 0-0 0-0 0-0 0-0 INT-yds 0-0 0-0 0-0	0 0 0 0 0 TD 0	Nov 2 Nov 9 Nov 16 Nov 30 TOTAL #41 - Tal 2020 (M Date Sept 10 Sept 19 Sept 26	WYO at SDSU WSU at HAW ik Austin Cai iami) Opponent AUB at L'VILLE FSU	ve <u>TKL</u> 0 2	TFL-Yds 0.0-0 0.0-0	Sack-Yds 0.0-0 0.0-0 Did	FF 0 0 Not F	0-0 0-0 0-0 Play	PBU 0 0	INT-yds 0-0 0-0	0 0	Nov 16 Nov 30 MIA. (FL) WVU TO CAREER CAREER #54 - Hu 2022 Date Sept 3 Sept 9	WSU at HAW TOTAL (17 gms) TAL (12 gms) (29 gms) nter Haemal Opponent MAINE BSU	16 0 xer	0.5-1 0.5-1 0.0-0	0.0-0 0.0-0 0.0-0 Sack-Yds Did Did Did	O O O FF I Not P	0-0 0-0 0-0 0-0 FR-Yds lay lay lay	0 0 0	0-0 0-0 0-0	0 0
Oct 28 Nov 4 Nov 11 Nov 18 Nov 24 TOTAL 2024 Date Aug 24 Aug 31 Sept 14 Sept 21 Sept 25 Oct 12	UNLV at BSU at FS USU Opponent MONT ST at ARIZ at AUB FS at NMSU AFA	5 4 4 6 47 TKL 4 1 3 8	0.0-0 0.0-0 0.0-0 2.0-7 TFL-Yds 0.0-0 0.0-0 0.0-0	0.0-0 0.0-0 0.0-0 0.0-0 0.5-3 * Sack-Yds 0.0-0 0.0-0 0.0-0	0 0 0 0 1 1 5 FF 0 0 0	0-0 0-0 0-0 0-0 2-37 FR-Yds 0-0 0-0 0-0	1 1 0 1 4 5 PBU 0 0 0 0	0-0 0-0 0-0 0-0 0-0 INT-yds 0-0 0-0 0-0	0 0 0 0 0 TD 0	Nov 2 Nov 9 Nov 16 Nov 30 TOTAL #41 - Tal 2020 (M Date Sept 10 Sept 19 Sept 26 Oct 10 Oct 17	WYO at SDSU WSU at HAW ik Austin Ca iami) Opponent AUB at L'VILLE FSU at CLEMSO PITT	ve TKL 0 2	7FL-Yds 0.0-0 0.0-0 0.0-0 0.0-0	Sack-Yds 0.0-0 0.0-0 Did 0.0-0 0.0-0	FF 0 0 Not F 0 0	FR-Yds 0-0 0-0 Play 0-0 0-0	PBU 0 0 0 0	0-0 0-0 0-0 0-0	0 0 0	Nov 16 Nov 30 MIA. (FL) WVU TO CAREER CAREER #54 - Hu 2022 Date Sept 3 Sept 9 Sept 17 Sept 24	WSU at HAW TOTAL (17 gms) (29 gms) nter Haemal Opponent MAINE BSU UTEP at LSU	16 0 xer	0.5-1 0.5-1 0.0-0	0.0-0 0.0-0 0.0-0 Sack-Yds Did Did Did	O O O O P I Not P I Not P I Not P	0-0 0-0 0-0 0-0 FR-Yds lay lay lay	0 0 0	0-0 0-0 0-0	0 0
Oct 28 Nov 4 Nov 11 Nov 18 Nov 24 TOTAL 2024 Date Aug 24 Aug 31 Sept 14 Sept 21 Sept 28 Oct 12 Oct 19	UNLV at BSU at FS USU Opponent MONT ST at ARIZ at AUB FS at NMSU AFA at USU	5 4 4 6 47 TKL 4 1 3 8	0.0-0 0.0-0 0.0-0 2.0-7 TFL-Yds 0.0-0 0.0-0 0.0-0	0.0-0 0.0-0 0.0-0 0.0-0 0.5-3 * Sack-Yds 0.0-0 0.0-0 0.0-0	0 0 0 0 1 1 5 FF 0 0 0	0-0 0-0 0-0 0-0 2-37 FR-Yds 0-0 0-0 0-0	1 1 0 1 4 5 PBU 0 0 0 0	0-0 0-0 0-0 0-0 0-0 INT-yds 0-0 0-0 0-0	0 0 0 0 0 TD 0	Nov 2 Nov 9 Nov 16 Nov 30 TOTAL #41 - Tal 2020 (M Date Sept 10 Sept 19 Sept 26 Oct 10 Oct 17 Oct 24	WYO at SDSU WSU at HAW ik Austin Ca iami) Opponent AUB at L'VILLE FSU at CLEMSO PITT UVA	ve TKL 0 2 N 0 1 0 E 0	0.0-0 0.0-0 0.0-0 0.0-0 0.0-0 0.0-0	Sack-Yds 0.0-0 0.0-0 Did 0.0-0 0.0-0 0.0-0 0.0-0	FF 0 0 Not 1 0 0 0 0	FR-Yds 0-0 0-0 Play 0-0 0-0 0-0 0-0	PBU 0 0 0 0 0	0-0 0-0 0-0 0-0 0-0 0-0	0 0 0	Nov 16 Nov 30 MIA. (FL) WVU TO CAREER CAREER #54 - Hu 2022 Date Sept 3 Sept 9 Sept 17 Sept 24 Sept 30	WSU at HAW TOTAL (17 gms) (29 gms) nter Haemal Opponent MAINE BSU UTEP at LSU at UNLV	4 16 0 ker	0.5-1 0.5-1 0.0-0	0.0-0 0.0-0 0.0-0 Sack-Yds Did Did Did Did	O O O O O O O O O O O O O O O O O O O	0-0 0-0 0-0 1ay lay lay lay	0 0 0	0-0 0-0 0-0 NT-yds	0 0 0
Oct 28 Nov 4 Nov 11 Nov 18 Nov 24 TOTAL 2024 Date Aug 24 Aug 31 Sept 14 Sept 21 Sept 20 Oct 12 Oct 19 Oct 26	UNLV at BSU at FS USU Opponent MONT ST at ARIZ at AUB FS at NMSU AFA at USU at CSU	5 4 4 6 47 TKL 4 1 3 8	0.0-0 0.0-0 0.0-0 2.0-7 TFL-Yds 0.0-0 0.0-0 0.0-0	0.0-0 0.0-0 0.0-0 0.0-0 0.5-3 * Sack-Yds 0.0-0 0.0-0 0.0-0	0 0 0 0 1 1 5 FF 0 0 0	0-0 0-0 0-0 0-0 2-37 FR-Yds 0-0 0-0 0-0	1 1 0 1 4 5 PBU 0 0 0 0	0-0 0-0 0-0 0-0 0-0 INT-yds 0-0 0-0 0-0	0 0 0 0 0 TD 0	Nov 2 Nov 9 Nov 16 Nov 30 TOTAL #41 - Tal 2020 (M Date Sept 10 Sept 19 Sept 26 Oct 10 Oct 17 Oct 24 Nov 6 Nov 14	WYO at SDSU WSU at HAW ik Austin Ca iami) Opponent AUB at L'VILLE FSU at CLEMSO PITT UVA at NC STAT at VA TECH	ve TKL 0 2 1 1 0 1 0 1 0 E 0	0.0-0 0.0-0 0.0-0 0.0-0 0.0-0 0.0-0 0.0-0	Sack-Yds 0.0-0 0.0-0 Did 0.0-0 0.0-0 0.0-0 0.0-0 Did	FF 0 0 0 Not 1 0 0 0 0 Not 1 0 0 0 0 Not 1 0 0 0 0 0 0 0 0 0 0 0 0 0 0 0 0 0 0	FR-Yds 0-0 0-0 Play 0-0 0-0 0-0 0-0	PBU 0 0 0 0 0	0-0 0-0 0-0 0-0 0-0 0-0 0-0	0 0 0	Nov 16 Nov 30 MIA. (FL) WVU TO CAREER CAREER #54 - Hu 2022 Date Sept 3 Sept 9 Sept 17 Sept 24 Sept 30 Oct 8	WSU at HAW TOTAL (17 gms) (29 gms) THE HAEMAN Opponent MAINE BSU UTEP at LSU at UNIV WYO	4 16 0 ker TKL	0.5-1 0.5-1 0.0-0 TFL-Yds	O.0-0 O.0-0 O.0-0 Sack-Yds Did Did Did Did O.0-0	O O O O O O O O O O O O O O O O O O O	O-O O-O O-O FR-Yds lay lay lay lay lay	0 0 0 0	0-0 0-0 0-0 NT-yds	0 0 0 0
Oct 28 Nov 4 Nov 11 Nov 18 Nov 24 TOTAL 2024 Date Aug 24 Aug 31 Sept 14 Sept 21 Sept 28 Oct 12 Oct 19 Oct 26 Nov 2	UNLV at BSU at FS USU Opponent MONT ST at ARIZ at AUB FS at NMSU AFA at USU at CSU WYO	5 4 4 6 47 TKL 4 1 3 8	0.0-0 0.0-0 0.0-0 2.0-7 TFL-Yds 0.0-0 0.0-0 0.0-0	0.0-0 0.0-0 0.0-0 0.0-0 0.5-3 * Sack-Yds 0.0-0 0.0-0 0.0-0	0 0 0 0 1 1 5 FF 0 0 0	0-0 0-0 0-0 0-0 2-37 FR-Yds 0-0 0-0 0-0	1 1 0 1 4 5 PBU 0 0 0 0	0-0 0-0 0-0 0-0 0-0 INT-yds 0-0 0-0 0-0	0 0 0 0 0 TD 0	Nov 2 Nov 9 Nov 16 Nov 30 TOTAL #41 - Tar 2020 (M Date Sept 10 Sept 26 Oct 10 Oct 17 Oct 24 Nov 6	WYO at SDSU WSU at HAW ik Austin Ca iami) Opponent AUB at L'VILLE FSU att CLEMSO PITT UVA at NC STAT	ve TKL 0 2 N 0 1 0 E 0	0.0-0 0.0-0 0.0-0 0.0-0 0.0-0 0.0-0	Sack-Yds 0.0-0 0.0-0 Did 0.0-0 0.0-0 0.0-0 0.0-0 Did 0.0-0	FF 0 0 Not 8 0 0 0 0 0	FR-Yds 0-0 0-0 Play 0-0 0-0 0-0 0-0	PBU 0 0 0 0 0	0-0 0-0 0-0 0-0 0-0 0-0	0 0 0 0	Nov 16 Nov 30 MIA. (FL) WVU TO CAREER CAREER #54 - Hu 2022 Date Sept 3 Sept 9 Sept 17 Sept 24 Sept 30 Oct 8 Oct 15	WSU at HAW TOTAL (17 gms; TAL (12 gms) (29 gms) THE HAEMAL Opponent MAINE BSU UTEP at LSU ut UNLV WYO at NMSU	0 0 0 0 0 0 0	0.5-1 0.5-1 0.0-0 TFL-Yds	0.0-0 0.0-0 0.0-0 Sack-Yds Did Did Did 0.0-0 0.0-0 0.0-0	O O O O O O O O O O O O O O O O O O O	O-O O-O O-O FR-Yds lay lay lay lay 0-O 0-O	0 0 0 0	0-0 0-0 0-0 NT-yds	0 0 0 1 TD
Oct 28 Nov 4 Nov 11 Nov 18 Nov 24 TOTAL 2024 Date Aug 24 Aug 31 Sept 14 Sept 21 Sept 28 Oct 12 Oct 19 Oct 26 Nov 9	UNILV at BSU at FS USU Opponent MONT ST at ARIZ at AUB FS at NMSU AFA at USU at CSU WYO at SDSU	5 4 4 6 47 TKL 4 1 3 8	0.0-0 0.0-0 0.0-0 2.0-7 TFL-Yds 0.0-0 0.0-0 0.0-0	0.0-0 0.0-0 0.0-0 0.0-0 0.5-3 * Sack-Yds 0.0-0 0.0-0 0.0-0	0 0 0 0 1 1 5 FF 0 0 0	0-0 0-0 0-0 0-0 2-37 FR-Yds 0-0 0-0 0-0	1 1 0 1 4 5 PBU 0 0 0 0	0-0 0-0 0-0 0-0 0-0 INT-yds 0-0 0-0 0-0	0 0 0 0 0 TD 0	Nov 2 Nov 9 Nov 16 Nov 30 TOTAL #41 - Tal 2020 (M Date Sept 10 Sept 26 Oct 10 Oct 17 Oct 24 Nov 6 Nov 14 Dec 5 Dec 12	WYO at SDSU WSU wst HAW with Austin Ca iami) Opponent AUB at L'VILLE FSU at CLEMSO PITT UVA at NC STAT at VA TECH at DUKE UNC	TKL 0 2 2 NN 0 1 0 E 0 1 3 0	TFL-Yds 0.0-0 0.0-0 0.0-0 0.0-0 0.0-0 0.0-0 0.0-0	Sack-Yds 0.0-0 0.0-0 Did 0.0-0 0.0-0 0.0-0 0.0-0 Did 0.0-0 0.0-0	FF 0 0 0 Not 1 0 0 0 0 Not 1 0 0 0 0 0 0 0 0 0 0 0 0 0 0 0 0 0 0	PR-Yds 0-0 0-0 0-0 0-0 0-0 0-0 0-0 0-	PBU 0 0 0 0 0 0 0 0 0 0 0 0 0 0 0 0 0 0 0	0-0 0-0 0-0 0-0 0-0 0-0 0-0	6 TD 0 0 0 0 0 0	Nov 16 Nov 30 MIA. (FL) WVU TO CAREER #54 - Hu 2022 Date Sept 3 Sept 9 Sept 17 Sept 24 Sept 30 Oct 8 Oct 15 Oct 22	WSU at HAW TOTAL (17 gms) (29 gms) nter Haemal Opponent MAINE BSU UTEP at LSU at UNLV WYO at NMSU FS	0 0 0 0 0 0 0	0.5-1 0.5-1 0.0-0 TFL-Yds	0.0-0 0.0-0 0.0-0 Sack-Yds Did Did Did Did 0.0-0 0.0-0 0.0-0	FF F Not P Not P Not P Not P 0 0	O-O O-O O-O FR-Yds lay lay lay lay 0-O 0-O	0 0 0 0	0-0 0-0 0-0 NT-yds	0 0 0 1 TD
Oct 28 Nov 4 Nov 11 Nov 18 Nov 24 TOTAL 2024 Date Aug 24 Aug 31 Sept 14 Sept 21 Sept 28 Oct 12 Oct 19 Oct 26 Nov 9 Nov 16	UNLV at BSU at FS USU Opponent MONT ST at ARIZ at AUB FS at NMSU AFA at USU at CSU WYO WSU	5 4 4 6 47 TKL 4 1 3 8 5	0.0-0 0.0-0 0.0-0 2.0-7 TFL-Yds 0.0-0 0.0-0 0.0-0	0.0-0 0.0-0 0.0-0 0.0-0 0.5-3 * Sack-Yds 0.0-0 0.0-0 0.0-0	0 0 0 0 1 1 5 FF 0 0 0	0-0 0-0 0-0 0-0 2-37 FR-Yds 0-0 0-0 0-0	1 1 0 1 4 5 PBU 0 0 0 0	0-0 0-0 0-0 0-0 0-0 INT-yds 0-0 0-0 0-0	0 0 0 0 0 TD 0	Nov 2 Nov 9 Nov 16 Nov 30 TOTAL #41 - Tal 2020 (M Date Sept 10 Sept 26 Oct 10 Oct 17 Oct 24 Nov 6 Nov 14 Dec 5	WYO at SDSU WSU at HAW ik Austin Ca iami) Opponent AUB at L'VILLE FSU at CLEMSO PITT UVA at NC STAT at VA TECH at DUKE	TKL 0 2 0 1 0 1 0 E 0	TFL-Yds 0.0-0 0.0-0 0.0-0 0.0-0 0.0-0 0.0-0	Sack-Yds 0.0-0 0.0-0 Did 0.0-0 0.0-0 0.0-0 0.0-0 Did 0.0-0	FF 0 0 0 0 0 0 0 0 0 0 0 0 0 0 0 0 0 0	FR-Yds 0-0 0-0 Play 0-0 0-0 0-0 0-0 Play 0-0	PBU 0 0 0 0 0 0 0 0 0 0 0	0-0 0-0 0-0 0-0 0-0 0-0 0-0	0 0 0 0 0 0	Nov 16 Nov 30 MIA. (FL) WVU TO CAREER #54 - Hu 2022 Date Sept 3 Sept 9 Sept 17 Sept 24 Sept 30 Oct 8 Oct 15 Oct 22 Nov 5	WSU at HAW TOTAL (17 gms) (29 gms) (29 gms) nter Haemal Opponent MAINE BSU UTEP at LSU at UNLV WYO at NMSU FS at USU	0 0 TKL	0.5-1 0.5-1 0.0-0 TFL-Yds	0.0-0 0.0-0 0.0-0 0.0-0 Sack-Yds Did Did Did 0.0-0 0.0-0 0.0-0 0.0-0	O O O O O O O O O O O O O O O O O O O	O-O O-O O-O FR-Yds lay lay lay lay 0-O 0-O 0-O	0 0 0 0	0-0 0-0 0-0 NT-yds	0 0 0 0
Oct 28 Nov 4 Nov 11 Nov 111 Nov 18 Nov 24 TOTAL 2024 Date Aug 24 Aug 31 Sept 14 Sept 21 Sept 28 Oct 12 Oct 19 Oct 26 Nov 2 Nov 9 Nov 16 Nov 30	UNLV at BSU at FS USU Opponent MONT ST at ARIZ at AUB FS at NMSU AFA at USU at CSU WYO WSU	5 4 4 6 47 TKL 4 1 3 8 5	0.0-0 0.0-0 0.0-0 0.0-0 2.0-7 TFL-Yds 0.0-0 0.0-0 1.0-4 0.0-0	0.0-0 0.0-0 0.0-0 0.0-0 0.5-3 • Sack-Yds 0.0-0 0.0-0 1.0-4 0.0-0	0 0 0 0 1 1 5 FF 0 0 0 0	0-0 0-0 0-0 0-0 0-0 2-37 FR-Yds 0-0 0-0 0-0 0-0	1 1 0 1 4 4 3 9 9 9 9 0 0 0 0 0 0	0-0 0-0 0-0 0-0 0-0 INT-yds 0-0 0-0 0-0 0-0	0 0 0 0 0 0	Nov 2 Nov 9 Nov 16 Nov 30 TOTAL #41 - Tal 2020 (M Date Sept 10 Sept 19 Sept 26 Oct 10 Oct 17 Oct 24 Nov 6 Nov 14 Dec 5 Dec 12 Dec 19	WYO at SDSU WSU wst HAW with Austin Ca iami) Opponent AUB at L'VILLE FSU at CLEMSO PITT UVA at NC STAT at VA TECH at DUKE UNC	TKL 0 2 N 0 1 0 E 0 1 3 0 1 1	0.0-0 0.0-0 0.0-0 0.0-0 0.0-0 0.0-0 0.0-0 0.0-0 0.0-0	Sack-Yds 0.0-0 0.0-0 Did 0.0-0 0.0-0 0.0-0 Did 0.0-0 0.0-0 0.0-0 0.0-0	FF 0 0 0 Not 1 0 0 0 0 Not 1 0 0 0 0 0 0 0 0 0 0 0 0 0 0 0 0 0 0	FR-Yds 0-0 0-0 Play 0-0 0-0 0-0 0-0 0-0 0-0 0-0 0-0 0-0 0-	PBU 0 0 0 0 0 0 0 0 0 0 0 0 0 0 0 0 0 0 0	0-0 0-0 0-0 0-0 0-0 0-0 0-0 0-0	0 0 0 0 0 0 0 0 0 0 0 0 0 0 0 0 0 0 0	Nov 16 Nov 30 MIA. (FL) WVU TO CAREER CAREER #54 - Hu 2022 Date Sept 3 Sept 9 Sept 17 Sept 24 Sept 30 Oct 8 Oct 15 Oct 22 Nov 5 Nov 12	WSU at HAW TOTAL (17 gms) (29 gms) TAL (12 gms) (29 gms) THE HAEMAINE BSU UTEP at LSU at UNLV WYO at NMSU FS at USU at AFA	0 0 0 0 0 0 0	0.5-1 0.0-0 TFL-Yds	0.0-0 0.0-0 0.0-0 0.0-0 Sack-Yds Did Did Did 0.0-0 0.0-0 0.0-0 0.0-0	0 0 0 0 1 Not P Not P Not P 0 0 0 0 Not P	0-0 0-0 0-0 0-0 lay lay lay lay 0-0 0-0 0-0 0-0 lay	0 0 0 0	0-0 0-0 0-0 0-0 NT-yds	0 0 0 0
Oct 28 Nov 4 Nov 11 Nov 18 Nov 24 TOTAL 2024 Date Aug 24 Aug 31 Sept 14 Sept 21 Sept 28 Oct 12 Oct 19 Oct 26 Nov 2 Nov 9 Nov 16 Nov 30 TOTAL	UNLV at BSU at FS USU Opponent MONT ST at ARIZ at AUB FS at NMSU AFA at USU at CSU WYO WSU	5 4 4 6 47 TKL 4 1 3 8 5	0.0-0 0.0-0 0.0-0 0.0-0 2.0-7 TFL-Yds 0.0-0 0.0-0 1.0-4 0.0-0	0.0-0 0.0-0 0.0-0 0.0-0 0.5-3 • Sack-Yds 0.0-0 0.0-0 1.0-4 0.0-0	0 0 0 0 1 1 5 FF 0 0 0 0 0	0-0 0-0 0-0 0-0 0-0 2-37 FR-Yds 0-0 0-0 0-0 0-0 0-0	1 1 0 1 4 4 3; PBU 0 0 0 0 0 0	0-0 0-0 0-0 0-0 0-0 0-0 0-0 0-0 0-0 0-0	0 0 0 0 0 0 0	Nov 2 Nov 9 Nov 16 Nov 30 TOTAL #41 - Tal 2020 (M Date Sept 10 Sept 19 Sept 26 Oct 10 Oct 17 Oct 24 Nov 6 Nov 14 Dec 5 Dec 12 Dec 19 TOTAL	WYO at SDSU WSU at HAW with Austin Caiami) Opponent AUB at L'VILLE FSU at CLEMSO PITT UVVA at NC STAT at VA TECH at DUKE UNC GA TECH	TKL 0 2 N 0 1 0 E 0 1 3 0 1 1	0.0-0 0.0-0 0.0-0 0.0-0 0.0-0 0.0-0 0.0-0 0.0-0 0.0-0	Sack-Yds 0.0-0 0.0-0 Did 0.0-0 0.0-0 0.0-0 Did 0.0-0 0.0-0 0.0-0 0.0-0	FF 0 0 0 0 0 0 0 0 0 0 0 0 0 0 0 0 0 0	FR-Yds 0-0 0-0 Play 0-0 0-0 0-0 0-0 0-0 0-0 0-0 0-0 0-0 0-	PBU 0 0 0 0 0 0 0 0 0 0 0 0 0 0 0 0 0 0 0	0-0 0-0 0-0 0-0 0-0 0-0 0-0 0-0	0 0 0 0 0 0 0 0 0 0 0 0 0 0 0 0 0 0 0	Nov 16 Nov 30 MIA. (FL) WVU TO WVU TO EARER CAREER #54 - Hu 2022 Date Sept 3 Sept 9 Sept 17 Sept 24 Sept 30 Oct 8 Oct 15 Oct 22 Nov 5 Nov 12 Nov 18	WSU at HAW TOTAL (17 gms; TAL (12 gms) (29 gms) THE HAEMAN Opponent MAINE BSU UTEP at LSU at UNILV WYO at NMSU FS at USU at USU at USU at USU at USU SSSSSSSSSSSSSSSSSSSSSSSSSSSSSSSSSS	0 0 0 0 0 0 0 0 0	0.5-1 0.5-1 0.0-0 TFL-Yds 0.0-0 0.0-0 0.0-0 0.0-0	0.0-0 0.0-0 0.0-0 0.0-0 Did Did Did 0.0-0 0.0-0 0.0-0 0.0-0 0.0-0 0.0-0	0 0 0 0 0 Not P Not P 0 0 0 Not P 0 0 0 0 Not P 0 0 0 0 0 0 0 0 0 0 0 0 0 0 0 0 0 0	0-0 0-0 0-0 0-0 lay lay lay lay 0-0 0-0 0-0 0-0 0-0	0 0 0 0	0-0 0-0 0-0 NT-yds	0 0 0 0 0
Oct 28 Nov 4 Nov 11 Nov 18 Nov 24 TOTAL 2024 Date Aug 24 Aug 31 Sept 14 Sept 21 Oct 19 Oct 26 Nov 9 Nov 16 Nov 30 TOTAL CAREER	UNLV at BSU at FS USU Opponent MONT ST at ARIZ at AUB FS at NMSU AFA at USU at CSU WYO WSU	5 4 4 6 47 TKL 4 1 3 8 5	0.0-0 0.0-0 0.0-0 0.0-0 2.0-7 TFL-Yds 0.0-0 0.0-0 1.0-4 0.0-0	0.0-0 0.0-0 0.0-0 0.0-0 0.5-3 • Sack-Yds 0.0-0 0.0-0 1.0-4 0.0-0	0 0 0 0 1 1 5 FF 0 0 0 0 0	0-0 0-0 0-0 0-0 0-0 2-37 FR-Yds 0-0 0-0 0-0 0-0 0-0	1 1 0 1 4 4 3; PBU 0 0 0 0 0 0	0-0 0-0 0-0 0-0 0-0 0-0 0-0 0-0 0-0 0-0	0 0 0 0 0 0 0	Nov 2 Nov 9 Nov 16 Nov 30 TOTAL #41 - Tal 2020 (M Date Sept 10 Sept 19 Sept 26 Oct 10 Oct 17 Oct 24 Nov 6 Nov 14 Dec 5 Dec 12 Dec 19	WYO at SDSU WSU at HAW with Austin Caiami) Opponent AUB at L'VILLE FSU at CLEMSO PITT UVVA at NC STAT at VA TECH at DUKE UNC GA TECH	TKL 0 2 2 NN 0 1 0 0 E 0 1 7	0.0-0 0.0-0 0.0-0 0.0-0 0.0-0 0.0-0 0.0-0 0.0-0 0.0-0 0.0-0	Sack-Yds 0.0-0 0.0-0 Did 0.0-0 0.0-0 0.0-0 Did 0.0-0 0.0-0 0.0-0 0.0-0 0.0-0	FF 0 0 0 0 0 0 0 0 0 0 0 0 0 0 0 0 0 0	FR-Yds 0-0 0-0 0-0 0-0 0-0 0-0 0-0 0-0 0-0 0-	PBU 0 0 0 0 0 0 0 0 0 0 0 0 0 0 0 0 0 0 0	0-0 0-0 0-0 0-0 0-0 0-0 0-0 0-0 0-0 0-0	5 TD 0 0 0 0 0 0 0 0 0 0	Nov 16 Nov 30 MIA. (FL) WVU TO WVU TO WVU TO WVU TO Sept 3 Sept 9 Sept 17 Sept 24 Sept 30 Oct 8 Oct 15 Oct 22 Nov 5 Nov 12 Nov 18 Nov 25	WSU at HAW TOTAL (17 gms; TAL (12 gms) (29 gms) THE HAEMAN Opponent MAINE BSU UTEP at LSU at UNILV WYO at NMSU FS at USU at USU at USU at USU at USU SSSSSSSSSSSSSSSSSSSSSSSSSSSSSSSSSS	0 0 0 0 0 0 0 0 0	0.5-1 0.5-1 0.0-0 TFL-Yds 0.0-0 0.0-0 0.0-0 0.0-0 0.0-0 0.0-0	0.0-0 0.0-0 0.0-0 0.0-0 Did Did Did 0.0-0 0.0-0 0.0-0 0.0-0 0.0-0 0.0-0	0 0 0 0 0 Not P Not P 0 0 0 0 Not P 0 0 0 0 0 0 0 0 0 0 0 0 0 0 0 0 0 0	0-0 0-0 0-0 0-0 0-0 lay lay lay lay lay 0-0 0-0 0-0 0-0 0-0	0 0 0 0	0-0 0-0 0-0 0-0 0-0 0-0 0-0 0-0 0-0 0-0	0 0 0 0 0
Oct 28 Nov 4 Nov 11 Nov 18 Nov 24 TOTAL 2024 Date Aug 24 Aug 31 Sept 14 Sept 21 Oct 19 Oct 26 Nov 2 Nov 9 Nov 16 Nov 30 TOTAL CAREER	UNLV at BSU at FS USU Opponent MONT ST at ARIZ at AUB FS at NMSU AFA at USU at CSU WYO at SDSU WSU at HAW	5 4 4 6 47 TKL 4 1 3 8 5	0.0-0 0.0-0 0.0-0 0.0-0 2.0-7 TFL-Yds 0.0-0 0.0-0 1.0-4 0.0-0	0.0-0 0.0-0 0.0-0 0.0-0 0.5-3 • Sack-Yds 0.0-0 0.0-0 1.0-4 0.0-0	0 0 0 0 1 1 5 FF 0 0 0 0 0	0-0 0-0 0-0 0-0 0-0 2-37 FR-Yds 0-0 0-0 0-0 0-0 0-0	1 1 0 1 4 4 3; PBU 0 0 0 0 0 0	0-0 0-0 0-0 0-0 0-0 0-0 0-0 0-0 0-0 0-0	0 0 0 0 0 0 0	Nov 2 Nov 9 Nov 16 Nov 30 TOTAL #41 - Tal 2020 (M Date Sept 10 Sept 26 Oct 10 Oct 17 Oct 24 Nov 6 Nov 14 Dec 5 Dec 12 Dec 19 TOTAL	WYO at SDSU WSU at HAW ik Austin Ca iami) Opponent AUB at L'VILLE FSU at CLEMSO PITT UVA at NC STAT at VA TECH at DUKE UNC GA TECH iami)	TKL 0 2 2 NN 0 1 0 0 E 0 1 7	0.0-0 0.0-0 0.0-0 0.0-0 0.0-0 0.0-0 0.0-0 0.0-0 0.0-0 0.0-0	Sack-Yds 0.0-0 0.0-0 Did 0.0-0 0.0-0 0.0-0 0.0-0 0.0-0 0.0-0 0.0-0 0.0-0 Sack-Yds	FF 0 0 0 0 0 0 0 0 0 0 0 0 0 0 0 0 0 0	FR-Yds 0-0 0-0 0-0 0-0 0-0 0-0 0-0 0-0 0-0 0-	PBU 0 0 0 0 0 0 0 0 0 0 0 0 0 0 0 0 0 0 0	0-0 0-0 0-0 0-0 0-0 0-0 0-0 0-0 0-0 0-0	5 TD 0 0 0 0 0 0 0 0 0 0	Nov 16 Nov 30 MIA. (FL) WVU TO WVU TO WVU TO WVU TO Sept 3 Sept 9 Sept 17 Sept 24 Sept 30 Oct 8 Oct 15 Oct 22 Nov 5 Nov 12 Nov 18 Nov 25	WSU at HAW TOTAL (17 gms; TAL (12 gms) (29 gms) THE HAEMAN Opponent MAINE BSU UTEP at LSU at UNILV WYO at NMSU FS at USU at USU at USU at USU at USU SSSSSSSSSSSSSSSSSSSSSSSSSSSSSSSSSS	0 0 0 0 0 0 0 0 0	0.5-1 0.5-1 0.0-0 TFL-Yds 0.0-0 0.0-0 0.0-0 0.0-0 0.0-0 0.0-0	0.0-0 0.0-0 0.0-0 0.0-0 Did Did Did 0.0-0 0.0-0 0.0-0 0.0-0 0.0-0 0.0-0	0 0 0 0 0 Not P Not P 0 0 0 0 Not P 0 0 0 0 0 0 0 0 0 0 0 0 0 0 0 0 0 0	0-0 0-0 0-0 0-0 0-0 lay lay lay lay lay 0-0 0-0 0-0 0-0 0-0	0 0 0 0	0-0 0-0 0-0 0-0 0-0 0-0 0-0 0-0 0-0 0-0	0 0 0 0 0
Oct 28 Nov 4 Nov 11 Nov 18 Nov 24 TOTAL 2024 Date Aug 24 Aug 31 Sept 14 Sept 21 Sept 28 Oct 12 Oct 19 Oct 26 Nov 2 Nov 16 Nov 30 TOTAL CAREER	UNLV at BSU at FS USU Opponent MONT ST at ARIZ at AUB FS at NMSU AFA at USU at CSU WYO at SDSU WSU at HAW	5 4 4 6 47 TKL 4 1 3 8 5	0.0-0 0.0-0 0.0-0 0.0-0 2.0-7 TFL-Yds 0.0-0 0.0-0 0.0-0 1.0-4 0.0-0	0.0-0 0.0-0 0.0-0 0.5-3 5 Sack-Yds 0.0-0 0.0-0 1.0-4 0.0-0	0 0 0 0 1 1 5 FF 0 0 0 0 0 0	0-0 0-0 0-0 0-0 2-37 FR-Yds 0-0 0-0 0-0 0-0 0-0 0-0	1 1 0 1 4 4 0 0 0 0 0 0 0 0 0	0-0 0-0 0-0 0-0 0-0 0-0 0-0 0-0 0-0 0-0	TD 0 0 0 0 0 0 0 0 0 0 0 0 0 0 0 0 0 0 0	Nov 2 Nov 9 Nov 16 Nov 30 TOTAL #41 - Tal 2020 (M Date Sept 10 Sept 19 Sept 26 Oct 10 Oct 17 Oct 24 Nov 6 Nov 14 Dec 5 Dec 12 Dec 19 TOTAL	WYO at SDSU WSU at HAW ik Austin Ca iami) Opponent AUB at L'VILLE FSU at CLEMSO PITT UVA at NC STAT at VA TECH at DUKE UNC GA TECH iami) Opponent	TKL 0 2 2 NN 0 1 0 0 E 0 1 7	0.0-0 0.0-0 0.0-0 0.0-0 0.0-0 0.0-0 0.0-0 0.0-0 0.0-0 0.0-0	Sack-Yds 0.0-0 0.0-0 Did 0.0-0 0.0-0 0.0-0 0.0-0 Did 0.0-0 0.0-0 0.0-0 0.0-0 0.0-0 Sack-Yds	FF 0 0 0 0 0 0 0 0 0 0 0 0 0 0 0 0 0 0	FR-Yds 0-0 0-0 0-0 0-0 0-0 0-0 0-0 0-0 0-0 0-	PBU 0 0 0 0 0 0 0 0 0 0 0 0 0 0 0 0 0 0 0	0-0 0-0 0-0 0-0 0-0 0-0 0-0 0-0 0-0 0-0	5 TD 0 0 0 0 0 0 0 0 0 0	Nov 16 Nov 30 MIA. (FL) WVU TO CAREER CAREER #54 - Hu 2022 Date Sept 3 Sept 9 Sept 17 Sept 24 Sept 30 Oct 8 Oct 18 Oct 12 Nov 5 Nov 12 Nov 18 Nov 25 TOTAL	WSU at HAW TOTAL (17 gms; TAL (12 gms) (29 gms) THE HAEMAN Opponent MAINE BSU UTEP at LSU at UNILV WYO at NMSU FS at USU at USU at USU at USU at USU SSSSSSSSSSSSSSSSSSSSSSSSSSSSSSSSSS	0 0 0 0 0 0 0 0 0 0 0 0 0 0 0 0 0 0 0	0.5-1 0.5-1 0.0-0 TFL-Yds	0.0-0 0.0-0 0.0-0 Sack-Yds Did Did Did Did Did O.0-0 0.0-0 0.0-0 0.0-0 0.0-0 0.0-0 0.0-0 0.0-0 0.0-0	0 0 0 0 0 0 0 0 0 0 0 0 0 0 0 0 0 0 0	0-0 0-0 0-0 0-0 0-0 lay 1ay 1ay 1ay 0-0 0-0 0-0 0-0 0-0 0-0 0-0	0 0 0 0	0-0 0-0 0-0 0-0 NT-yds	0 0 0 0
Oct 28 Nov 4 Nov 11 Nov 18 Nov 24 TOTAL 2024 Date Aug 24 Aug 31 Sept 14 Sept 21 Sept 28 Oct 12 Oct 19 Oct 26 Nov 2 Nov 9 Nov 16 Nov 30 TOTAL CAREER #24 - Jay 2023	UNLV at BSU at FS USU Opponent MONT ST at ARIZ at AUB FS at NMSU AFA at USU at CSU WYO at SSU WYO at HAW	5 4 4 6 47 TKL 4 1 3 8 5	0.0-0 0.0-0 0.0-0 0.0-0 2.0-7 TFL-Yds 0.0-0 0.0-0 0.0-0 1.0-4 0.0-0	0.0-0 0.0-0 0.0-0 0.5-3 5 Sack-Yds 0.0-0 0.0-0 1.0-4 0.0-0	0 0 0 0 1 1 5 FF 0 0 0 0 0 0	0-0 0-0 0-0 0-0 2-37 FR-Yds 0-0 0-0 0-0 0-0 0-0 0-0	1 1 0 1 4 4 0 0 0 0 0 0 0 0 0	0-0 0-0 0-0 0-0 0-0 0-0 0-0 0-0 0-0 0-0	TD 0 0 0 0 0 0 0 0 0 0 0 0 0 0 0 0 0 0 0	Nov 2 Nov 9 Nov 16 Nov 30 TOTAL #41 - Tal 2020 (M Date Sept 10 Sept 19 Sept 26 Oct 10 Oct 17 Oct 24 Nov 6 Nov 14 Dec 5 Dec 12 Dec 19 TOTAL 2021 (M Date Sept 4 Sept 11	WYO at SDSU WSU at HAW with Austin Ca iami) Opponent AUB at L'VILLE FSU at CLEMSO PITT UVA at NC STAT at VA TECH at DUKE UNC GA TECH iami) Opponent vs. BAMA	TKL 0 2 2 NN 0 1 0 0 E 0 1 7	0.0-0 0.0-0 0.0-0 0.0-0 0.0-0 0.0-0 0.0-0 0.0-0 0.0-0 0.0-0	Sack-Yds 0.0-0 0.0-0 Did 0.0-0 0.0-0 0.0-0 0.0-0 Did 0.0-0 0.0-0 0.0-0 0.0-0 0.0-0 0.0-0 Did 0.0-0 Did 0.0-0 Did 0.0-0 Did 0.0-0	FF 0 0 0 0 0 0 0 0 0	FR-Yds 0-0 0-0 0-0 0-0 0-0 0-0 0-0 0-0 0-0 0-	PBU 0 0 0 0 0 0 0 0 0 0 0 0 0 0 0 0 0 0 0	0-0 0-0 0-0 0-0 0-0 0-0 0-0 0-0 0-0 0-0	5 TD 0 0 0 0 0 0 0 0 0 0	Nov 16 Nov 30 MIA. (FL) WVU TO CAREER CAREER #54 - Hu 2022 Date Sept 3 Sept 9 Sept 17 Sept 24 Sept 30 Oct 8 Oct 15 Oct 22 Nov 5 Nov 12 Nov 18 Nov 25 TOTAL	WSU at HAW TOTAL (17 gms; (29 gms) TAL (12 gms) (29 gms) THE HAEMAL Opponent MAINE BSU UTEP at LSU UTEP at LSU WYO at NMSU FS at UNLV WYO at NMSU FS at USU at AFA SDSU at CSU Opponent atTAMU	0 0 0 0 0 0 0 0 0 0 0 0 0 0 0 0 0 0 0	0.5-1 0.5-1 0.0-0 TFL-Yds	0.0-0 0.0-0 0.0-0 Sack-Yds Didd Did Did Did O.0-0 0.0-0 0.0-0 0.0-0 0.0-0 0.0-0 0.0-0 0.0-0 0.0-0 Sack-Yds	0 0 0 0 0 0 0 0 0 0 0 0 0 0 0 0 0 0 0	0-0 0-0 0-0 0-0 1ay 1ay 0-0 0-0 0-0 0-0 0-0 0-0	0 0 0 0	0-0 0-0 0-0 0-0 0-0 0-0 0-0 0-0 0-0 0-0	0 0 0 0
Oct 28 Nov 4 Nov 11 Nov 18 Nov 24 TOTAL 2024 Date Aug 24 Aug 31 Sept 14 Sept 21 Oct 19 Oct 26 Nov 2 Nov 9 Nov 16 Nov 30 TOTAL CAREER #24 - Jay 2023 Date	UNLV at BSU at FS USU Opponent MONT ST at ARIZ at AUB FS at NMSU AFA at USU at CSU WYO at SDSU WSU at HAW	5 4 4 6 47 TKL 4 1 3 8 5	0.0-0 0.0-0 0.0-0 0.0-0 2.0-7 TFL-Yds 0.0-0 0.0-0 0.0-0 1.0-4 0.0-0	0.0-0 0.0-0 0.0-0 0.0-0 0.5-3 • Sack-Yds 0.0-0 0.0-0 1.0-4 0.0-0	0 0 0 0 1 1 0 0 0 0 0 1 1 0 5 FF	0-0 0-0 0-0 0-0 2-37 FR-Yds 0-0 0-0 0-0 0-0 0-0 0-0 7-0 7-7 FR-Yds	1 1 0 1 4 3 9 9 0 0 0 0 0 0 0 0 0	0-0 0-0 0-0 0-0 0-0 0-0 0-0 0-0 0-0 0-0	0 0 0 0 0 0 0 0 0 0 0 0 0	Nov 2 Nov 9 Nov 16 Nov 30 TOTAL #41 - Tal 2020 (M Date Sept 10 Sept 19 Sept 26 Oct 10 Oct 17 Oct 24 Nov 6 Nov 14 Dec 5 Dec 12 Dec 19 TOTAL 2021 (M Date Sept 4 Sept 11 Sept 18	WYO at SDSU WSU at HAW WSU at HAW AUB at HAW Opponent AUB at L'VILLE FSU at CLEMSO PITT UVA at NC STAT at VA TECH at DUKE UNC GA TECH Opponent Vs. BAMA APP ST MICH ST	TKL 0 2 1 1 0 1 1 0 1 1 1 1 1 1 1 1 1 1 1 1	TFL-Yds 0.0-0 0.0-0 0.0-0 0.0-0 0.0-0 0.0-0 0.0-0 0.0-0 TFL-Yds	Sack-Yds 0.0-0 0.0-0 Did 0.0-0 0.0-0 0.0-0 0.0-0 Did 0.0-0 0.0-0 0.0-0 0.0-0 0.0-0 0.0-0 Did 0.0-0 Did 0.0-0 Did 0.0-0 Did 0.0-0	FF	FR-Yds 0-0 0-0 0-0 0-0 0-0 0-0 0-0 0-0 0-0 0-	PBU 0 0 0 0 0 0 0 0 0 0 0 0 0 0 0 0 0 0 0	0-0 0-0 0-0 0-0 0-0 0-0 0-0 0-0 0-0 0-0	5 TD 0 0 0 0 0 0 0 0 0 0	Nov 16 Nov 30 MIA. (FL) WVU TO WVU TO WVU TO Sept 30 Sept 9 Sept 17 Sept 24 Sept 30 Oct 8 Oct 15 Oct 22 Nov 5 Nov 12 Nov 18 Nov 25 TOTAL 2023 Date	WSU at HAW TOTAL (17 gms; TAL (12 gms) (29 gms) THE HAEMAN Opponent MAINE BSU UTEP at LSU at UNLV WYO at NMSU FS at USU at USU at USU at AFA SDSU at CSU Opponent	0 0 0 0 0 0 0 0 0 0 0 0 0 0 0 0 0 0 0	0.5-1 0.5-1 0.0-0 TFL-Yds	0.0-0 0.0-0 0.0-0 Sack-Yds Did Did Did Did O.0-0 0.0-0 0.0-0 0.0-0 0.0-0 0.0-0 0.0-0 0.0-0 Sack-Yds	0 0 0 0 0 0 0 0 0 0 0 0 0 0 0 0 0 0 0	0-0 0-0 0-0 0-0 lay lay lay lay 0-0 0-0 0-0 0-0 0-0 0-0	0 0 0 0	0-0 0-0 0-0 0-0 NT-yds	0 0 0 0
Oct 28 Nov 4 Nov 11 Nov 18 Nov 24 TOTAL 2024 Date Aug 24 Aug 31 Sept 14 Sept 21 Sept 28 Oct 12 Oct 19 Oct 26 Nov 9 Nov 16 Nov 30 TOTAL CAREER #24 - Jay 2023 Date Sept 2	UNLV at BSU at FS USU Opponent MONT ST at ARIZ at AUB FS at NMSU AFA at USU at CSU WYO at SDSU WSU at HAW Opponent at TAMU TTU	5 4 4 6 47 TKL 4 1 3 8 5 21 68	0.0-0 0.0-0 0.0-0 0.0-0 2.0-7 TFL-Yds 0.0-0 0.0-0 0.0-0 1.0-4 0.0-0 1.0-4 3.0-11	0.0-0 0.0-0 0.0-0 0.5-3 : Sack-Yds 0.0-0 0.0-0 1.0-4 0.0-0	0 0 0 0 1 1 0 0 0 0 0 1 1 0 5 FF 0 0	0-0 0-0 0-0 0-0 0-0 2-37 FR-Yds 0-0 0-0 0-0 0-0 0-0 0-0 0-0	1 1 0 1 4 8 PBU 0 0 0 0 0 0 0 0 0 4	0-0 0-0 0-0 0-0 0-0 0-0 0-0 0-0 0-0 0-0	0 0 0 0 0 0 0 0 0 0 0 0 0	Nov 2 Nov 9 Nov 16 Nov 30 TOTAL #41 - Tal 2020 (M Date Sept 10 Sept 19 Sept 26 Oct 10 Oct 17 Oct 24 Nov 14 Dec 5 Dec 12 Dec 19 TOTAL 2021 (M Date Sept 41 Sept 41 Sept 41 Sept 18 Sept 18 Sept 25	WYO at SDSU WSU at HAW ik Austin Ca iami) Opponent AUB at L'VILLE FSU at CLEMSO PITT UVA at NC STAT at VA TECH at DUKE UNC GA TECH vs. BAMA APP ST MICH ST CCSU	TKL 0 2 2 NN 0 1 0 0 E 0 1 7	0.0-0 0.0-0 0.0-0 0.0-0 0.0-0 0.0-0 0.0-0 0.0-0 0.0-0 0.0-0	Sack-Yds 0.0-0 0.0-0 0.0-0 0.0-0 0.0-0 0.0-0 0.0-0 0.0-0 0.0-0 0.0-0 0.0-0 0.0-0 0.0-0	FF	FR-Yds 0-0 0-0 0-0 0-0 0-0 0-0 0-0 0-0 0-0 0-	PBU 0 0 0 0 0 0 0 0 0 0 0 0 0 0 0 0 0 0 0	0-0 0-0 0-0 0-0 0-0 0-0 0-0 0-0 0-0 0-0	0 0 0 0 0 0 0 0 0 0 0 0 0 0 0 0 0 0 0	Nov 16 Nov 30 MIA. (FL) WVU TO WVU TO WVU TO Sept 3 Sept 9 Sept 17 Sept 24 Sept 30 Oct 8 Oct 15 Oct 22 Nov 5 Nov 12 Nov 18 Nov 25 TOTAL 2023 Date Sept 2	WSU at HAW TOTAL (17 gms; (29 gms) TAL (12 gms) (29 gms) THE HAEMAL Opponent MAINE BSU UTEP at LSU UTEP at LSU WYO at NMSU FS at UNLV WYO at NMSU FS at USU at AFA SDSU at CSU Opponent atTAMU	0 0 0 0 0 0 0 0 0	0.5-1 0.5-1 0.0-0 0.0-0 0.0-0 0.0-0 0.0-0 0.0-0 0.0-0 0.0-0 0.0-0 0.0-0	0.0-0 0.0-0 0.0-0 Sack-Yds Did Did Did Did O.0-0 0.0-0 0.0-0 0.0-0 0.0-0 0.0-0 0.0-0 0.0-0 0.0-0 0.0-0 0.0-0	0 0 0 0 0 FF ! Not P Not P Not P O 0 0 0 Not P O 0 0 0 Not P	0-0 0-0 0-0 0-0 0-0 lay lay lay lay lay 0-0 0-0 0-0 0-0 0-0 0-0 0-0 0-0	0 0 0 0 0 0 0 0 0 0 0	0-0 0-0 0-0 0-0 0-0 0-0 0-0 0-0 0-0 0-0	0 0 0 0
Oct 28 Nov 4 Nov 11 Nov 18 Nov 24 TOTAL 2024 Date Aug 24 Aug 31 Sept 14 Sept 28 Oct 12 Oct 19 Oct 26 Nov 9 Nov 16 Nov 30 TOTAL CAREER #24 - Jay 2023 Date Sept 2 Sept 9	UNLV at BSU at FS USU Opponent MONT ST at ARIZ at AUB FS at NMSU AFA at USU at CSU WYO at SDSU WSU at HAW Opponent at TAMU TTU	5 4 4 6 47 TKL 4 1 3 8 5 21 68 TKL 0 3	0.0-0 0.0-0 0.0-0 0.0-0 2.0-7 TFL-Yds 0.0-0 0.0-0 1.0-4 0.0-0 1.0-4 3.0-11	0.0-0 0.0-0 0.0-0 0.5-3 • Sack-Yds 0.0-0 0.0-0 1.0-4 0.0-0 1.0-4 1.5-7	0 0 0 0 1 1 S FF 0 0 0 0 1 1 S FF 0 0 0 0 0 0 0 0 0 0 0 0 0 0 0 0 0	0-0 0-0 0-0 0-0 2-37 FR-Yds 0-0 0-0 0-0 0-0 2-37 FR-Yds	1 1 0 1 4 8 PBU 0 0 0 0 0 0 0 0 0 0 0 0	0-0 0-0 0-0 0-0 0-0 0-0 0-0 0-0 0-0 0-0	0 0 0 0 0 0 0 0 0 0 0 0	Nov 2 Nov 9 Nov 16 Nov 30 TOTAL #41 - Tal 2020 (M Date Sept 10 Sept 26 Oct 10 Oct 17 Oct 24 Nov 6 Nov 14 Dec 5 Dec 12 Dec 19 TOTAL 2021 (M Date Sept 4 Sept 11 Sept 13 Sept 12 Sept 13	WYO at SDSU WSU at HAW ik Austin Ca iami) Opponent AUB at L'VILLE FSU at CLEMSO PITT UVA at NC STAT at VA TECH at DUKE UNC GA TECH Vs. BAMA APP ST MICH ST CCSU UVA	TKL 0 2 1 N 0 1 0 0 1 0 0 1 7 TKL 2	TFL-Yds 0.0-0 0.0-0 0.0-0 0.0-0 0.0-0 0.0-0 0.0-0 0.0-0 0.0-0 0.0-0 0.0-0 0.0-0 0.0-0 0.0-0 0.0-0 0.0-0	Sack-Yds 0.0-0 0.0-0 Did 0.0-0 0.0-0 0.0-0 0.0-0 0.0-0 0.0-0 0.0-0 0.0-0 Sack-Yds Did 0.0-0 0.0-0 0.0-0	FF	FR-Yds 0-0 0-0 0-0 0-0 0-0 0-0 0-0 0-0 0-0 0-	PBU 0 0 0 0 0 0 0 0 0 0 0 0 0 0 0 0 0 0 0	0-0 0-0 0-0 0-0 0-0 0-0 0-0 0-0 0-0 0-0	0 0 0 0 0 0 0 0 0 0 0 0 0 0 0 0 0 0 0	Nov 16 Nov 30 MIA. (FL) WVU TO CAREER CAREER #54 - Hu 2022 Date Sept 3 Sept 9 Sept 17 Sept 24 Sept 30 Oct 8 Oct 12 Nov 5 Nov 12 Nov 18 Nov 25 TOTAL 2023 Date Sept 2 Sept 9	WSU at HAW TOTAL (17 gms) (29 gms) (29 gms) (29 gms) (29 gms) nter Haemal Opponent MAINE BSU UTEP at LSU at UNLV WYO at NMSU FS at USU at AFA SDSU at CSU Opponent atTAMU TTU	0 0 0 0 0 0 0 0 0	0.5-1 0.5-1 0.0-0 TFL-Yds	0.0-0 0.0-0 0.0-0 Sack-Yds Did Did Did Did 0.0-0 0.0-0 0.0-0 0.0-0 0.0-0 0.0-0 0.0-0 0.0-0 0.0-0	0 0 0 0 0 0 0 0 0 0 0 0 0 0 0 0 0 0 0	0-0 0-0 0-0 0-0 0-0 lay lay lay lay lay 0-0 0-0 0-0 0-0 0-0 0-0 0-0 0-0	0 0 0 0 0 0 0 0 0 0 0	0-0 0-0 0-0 0-0 0-0 0-0 0-0 0-0 0-0 0-0	0 0 0 0
Oct 28 Nov 4 Nov 11 Nov 18 Nov 24 TOTAL 2024 Date Aug 24 Aug 31 Sept 14 Sept 21 Sept 28 Oct 12 Oct 19 Oct 26 Nov 2 Nov 9 Nov 16 Nov 30 TOTAL CAREER #24 - Jay 2023 Date Sept 2 Sept 9 Sept 16	UNLV at BSU at FS USU Opponent MONT ST at ARIZ at AUB FS at NMSU AFA at USU at CSU WYO at HAW vden Wilson Opponent at TAMU TTU NMSU	5 4 4 6 47 TKL 1 3 8 5 21 68 TKL 0 3 0	0.0-0 0.0-0 0.0-0 0.0-0 2.0-7 TFL-Yds 0.0-0 0.0-0 0.0-0 1.0-4 0.0-0 1.0-4 3.0-11	0.0-0 0.0-0 0.0-0 0.5-3 Sack-Yds 0.0-0 0.0-0 1.0-4 0.0-0 1.5-7	0 0 0 0 1 1 S FF 0 0 0 0 1 1 S FF 0 0 0 0 0 0 0 0 0 0 0 0 0 0 0 0 0	0-0 0-0 0-0 0-0 2-37 FR-Yds 0-0 0-0 0-0 0-0 0-0 2-37	1 1 0 1 4 0 0 0 0 0 0 0 0 0 0 0 0	0-0 0-0 0-0 0-0 0-0 0-0 0-0 0-0 0-0 0-0	0 0 0 0 0 0 0 0 0 0 0 0 0 0	Nov 2 Nov 9 Nov 16 Nov 30 TOTAL #41 - Tal 2020 (M Date Sept 10 Sept 19 Sept 26 Oct 10 Oct 17 Oct 24 Nov 6 Nov 14 Dec 5 Dec 12 Dec 19 TOTAL 2021 (M Date Sept 4 Sept 11 Sept 18 Sept 25 Sept 30 Oct 16	WYO at SDSU WSU at HAW ik Austin Ca iami) Opponent AUB at L'VILLE FSU at CLEMSO PITT UVA at NC STAT at VA TECH at DUKE UNC GA TECH VS. BAMA APP ST MICH ST CCSU UVA at UNC	TKL 0 2 2 8N 0 1 0 1 0 1 7 TKL 2 0 0 0	TFL-Yds 0.0-0 0.0-0 0.0-0 0.0-0 0.0-0 0.0-0 0.0-0 0.0-0 0.0-0 0.0-0 0.0-0 0.0-0 0.0-0 0.0-0 0.0-0 0.0-0 0.0-0	Sack-Yds 0.0-0 0.0-0 0.0-0 0.0-0 0.0-0 0.0-0 0.0-0 0.0-0 0.0-0 0.0-0 0.0-0 Sack-Yds Did Did Did O.0-0 0.0-0 0.0-0	FF	FR-Yds 0-0 0-0 0-0 0-0 0-0 0-0 0-0 0-0 0-0 0-	PBU 0 0 0 0 0 0 0 0 0 0 0 0 0 0 0 0 0 0 0	0-0 0-0 0-0 0-0 0-0 0-0 0-0 0-0 0-0 0-0	0 0 0 0 0 0 0 0 0 0 0 0 0 0 0 0 0 0 0	Nov 16 Nov 30 MIA. (FL) WVU TO CAREER CAREER #54 - Hu 2022 Date Sept 3 Sept 9 Sept 17 Sept 24 Sept 30 Oct 8 Oct 12 Nov 12 Nov 12 Nov 18 Nov 25 TOTAL 2023 Date Sept 2 Sept 9 Sept 16	WSU at HAW TOTAL (17 gms) (29 gms) TAL (12 gms) (29 gms) INTER HAEMAINE BSU UTEP at LSU at UNLV WYO at NMSU FS at USU at AFA SDSU at CSU Opponent at CSU Opponent TTU NMSU	0 0 0 0 0 0 0 TKL	0.5-1 0.5-1 0.0-0 0.0-0 0.0-0 0.0-0 0.0-0 0.0-0 0.0-0 0.0-0 0.0-0 0.0-0	0.0-0 0.0-0 0.0-0 Sack-Yds Did Did Did Did O.0-0 0.0-0 0.0-0 0.0-0 0.0-0 0.0-0 0.0-0 0.0-0 0.0-0 0.0-0 0.0-0	0 0 0 0 0 0 0 0 0 0 0 0 0 0 0 0 0 0 0	0-0 0-0 0-0 0-0 0-0 lay 0-0 0-0 0-0 0-0 0-0 0-0 0-0 0-0	0 0 0 0 0 0 0 0 0 0 0 0	0-0 0-0 0-0 0-0 0-0 0-0 0-0 0-0 0-0 0-0	0 0 0 0 0 0 0 0 0 0 0 0 0
Oct 28 Nov 4 Nov 11 Nov 18 Nov 24 TOTAL 2024 Date Aug 24 Aug 31 Sept 14 Sept 21 Sept 28 Oct 12 Oct 19 Oct 26 Nov 2 Nov 9 Nov 16 Nov 30 TOTAL CAREER #24 - Jay 2023 Date Sept 2 Sept 9 Sept 16 Sept 23	Opponent MONT ST at ARIZ at AUB FS at NMSU AFA at USU at SSSU WYO at SSSU WSU at HAW den Wilson Opponent at TAMU TTU NMSU at UMASS	5 4 4 6 47 1 3 8 5 21 68 TKL 0 3 0 1	0.0-0 0.0-0 0.0-0 0.0-0 2.0-7 TFL-Yds 0.0-0 0.0-0 1.0-4 3.0-11 TFL-Yds 0.0-0 0.0-0 0.0-0	0.0-0 0.0-0 0.0-0 0.5-3 • Sack-Yds 0.0-0 0.0-0 1.0-4 1.5-7	0 0 0 0 1 1 S FF 0 0 0 0 1 1 S FF 0 0 0 0 0 0 0 0 0 0 0 0 0 0 0 0 0	0-0 0-0 0-0 0-0 2-37 FR-Yds 0-0 0-0 0-0 0-0 2-37 FR-Yds 0-0 0-0 0-0	1 1 0 1 4 4 5 PBU 0 0 0 0 4 4 5 PBU 0 0 0 0 0 0 0 0 0 0 0 0 0 0 0 0 0 0 0	0-0 0-0 0-0 0-0 0-0 0-0 0-0 0-0 0-0 0-0	0 0 0 0 0 0 0 0 0 0 0 0	Nov 2 Nov 9 Nov 16 Nov 30 TOTAL #41 - Tal 2020 (M Date Sept 10 Sept 19 Sept 26 Oct 10 Oct 17 Oct 24 Nov 6 Nov 14 Dec 5 Dec 12 Dec 19 TOTAL 2021 (M Date Sept 4 Sept 11 Sept 18 Sept 25 Sept 30 Oct 16 Oct 23	WYO at SDSU WSU at HAW ik Austin Ca iami) Opponent AUB at L'VILLE FSU at CLEMSO PITT UVA at NC STAT at VA TECH at DUKE UNC GA TECH Opponent Vs. BAMA APP ST MICH ST CCSU UVA at UNC NC STATE	TKL 0 2 1N 0 1 0 E 0 1 7 TKL 2 0 0 0 0	TFL-Yds 0.0-0 0.0-0 0.0-0 0.0-0 0.0-0 0.0-0 0.0-0 0.0-0 0.0-0 0.0-0 0.0-0 0.0-0 0.0-0 0.0-0 0.0-0 0.0-0 0.0-0 0.0-0 0.0-0	Sack-Yds 0.0-0 0.0-0 0.0-0 0.0-0 0.0-0 0.0-0 0.0-0 0.0-0 0.0-0 0.0-0 Sack-Yds Did Did Did 0.0-0 0.0-0 0.0-0 0.0-0	FF 0 0 0 0 0 0 0 0 0 0 0 0 0 0 0 0 0 0	FR-Yds 0-0 0-0 0-0 0-0 0-0 0-0 0-0 0-0 0-0 0-	PBU 0 0 0 0 0 0 0 0 0 0 0 0 0 0 0 0 0 0 0	0-0 0-0 0-0 0-0 0-0 0-0 0-0 0-0 0-0 0-0	0 0 0 0 0 0 0 0 0 0 0 0 0 0 0 0 0 0 0	Nov 16 Nov 30 MIA. (FL) WVU TO CAREER CAREER #54 - Hu 2022 Date Sept 3 Sept 9 Sept 17 Sept 24 Sept 30 Oct 8 Oct 15 Oct 22 Nov 5 Nov 12 Nov 18 Nov 25 TOTAL 2023 Date Sept 2 Sept 2 Sept 2 Sept 9 Sept 16 Sept 23	WSU at HAW TOTAL (17 gms) TOTAL (12 gms) (29 gms) THE HAEMAI Opponent MAINE BSU UTEP at LSU at UNLV WYO at NMSU FS at USU at AFA SDSU at CSU Opponent atTAMU TTU NMSU at UMASS	0 0 0 0 0 0 0 TKL 0 0 0	0.5-1 0.5-1 0.0-0 0.0-0 0.0-0 0.0-0 0.0-0 0.0-0 0.0-0 0.0-0 0.0-0 0.0-0 0.0-0	0.0-0 0.0-0 0.0-0 0.0-0 Sack-Yds Did Did Did Did 0.0-0 0.0-0 0.0-0 0.0-0 0.0-0 0.0-0 0.0-0 0.0-0 0.0-0 0.0-0 0.0-0 0.0-0 0.0-0 0.0-0 0.0-0 0.0-0 0.0-0	0 0 0 0 0 0 0 0 0 0 0 0 0 0 0 0 0 0 0	0-0 0-0 0-0 0-0 0-0 lay 0-0 0-0 0-0 0-0 0-0 0-0 0-0 0-0 0-0	0 0 0 0 0 0 0 0 0 0 0 0	0-0 0-0 0-0 0-0 NT-yds	0 0 0 0 0 0 0 0 0 0 0 0 0
Oct 28 Nov 4 Nov 11 Nov 18 Nov 24 TOTAL 2024 Date Aug 24 Aug 31 Sept 14 Sept 21 Sept 28 Oct 12 Oct 19 Oct 26 Nov 9 Nov 16 Nov 30 TOTAL CAREER #24 - Jay 2023 Date Sept 2 Sept 9 Sept 16 Sept 23 Sept 30	UNILV at BSU at FS USU Opponent MONT ST at ARIZ at AUB FS at NMSU AFA at USU at CSU WYO at SDSU WSU at HAW Opponent at TAMU TTU NMSU at UMASS at UMASS at WYO	5 4 4 6 47 4 1 3 8 5 21 68 TKL 0 3 0 0 1 0	0.0-0 0.0-0 0.0-0 0.0-0 2.0-7 TFL-Yds 0.0-0 0.0-0 1.0-4 3.0-11 TFL-Yds 0.0-0 0.0-0 0.0-0 0.0-0	0.0-0 0.0-0 0.0-0 0.0-0 0.5-3 • Sack-Yds 0.0-0 0.0-0 1.0-4 0.0-0 1.5-7	0 0 0 0 0 1 1 S FF 0 0 0 0 1 1 S FF 0 0 0 0 0 0 0 0 0 0 0 0 0 0 0 0 0	0-0 0-0 0-0 0-0 0-0 2-37 FR-Yds 0-0 0-0 0-0 0-0 0-0 0-0 0-0 0-0 0-0 0-	1 1 0 1 4 0 0 0 0 0 0 0 0 0 0 0 0 0 0 0	0-0 0-0 0-0 0-0 0-0 0-0 0-0 0-0 0-0 0-0	0 0 0 0 0 0 0 0 0 0 0 0 0 0 0 0 0 0 0	Nov 2 Nov 9 Nov 16 Nov 30 TOTAL #41 - Tal 2020 (M Date Sept 10 Sept 19 Sept 26 Oct 10 Oct 17 Oct 24 Nov 6 Nov 14 Dec 5 Dec 12 Dec 19 TOTAL 2021 (M Date Sept 4 Sept 11 Sept 18 Sept 25 Sept 30 Oct 16	WYO at SDSU WSU at HAW WSU at HAW AUB at HAW Opponent AUB at L'VILLE FSU at CLEMSO PITT UVA at NC STAT at VA TECH at DUKE UNC GA TECH Iami) Opponent Vs. BAMA APP ST MICH ST CCSU UVA at UNC NC STATE at PITT	TKL 0 2 2 8N 0 1 0 1 0 1 7 TKL 2 0 0 0	TFL-Yds 0.0-0 0.0-0 0.0-0 0.0-0 0.0-0 0.0-0 0.0-0 0.0-0 0.0-0 0.0-0 0.0-0 0.0-0 0.0-0 0.0-0 0.0-0 0.0-0 0.0-0	Sack-Yds 0.0-0 0.0-0 Did 0.0-0 0.0-0 0.0-0 0.0-0 0.0-0 0.0-0 0.0-0 0.0-0 0.0-0 0.0-0 0.0-0 0.0-0 0.0-0 0.0-0 0.0-0 0.0-0 0.0-0 0.0-0 0.0-0	FF	FR-Yds 0-0 0-0 0-0 0-0 0-0 0-0 0-0 0-0 0-0 0-	PBU 0 0 0 0 0 0 0 0 0 0 0 0 0 0 0 0 0 0 0	0-0 0-0 0-0 0-0 0-0 0-0 0-0 0-0 0-0 0-0	0 0 0 0 0 0 0 0 0 0 0 0 0 0 0 0 0 0 0	Nov 16 Nov 30 MIA. (FL) WVU TO WVU TO WVU TO VI 2022 Date Sept 3 Sept 9 Sept 17 Sept 24 Sept 30 Oct 8 Oct 15 Oct 22 Nov 5 Nov 12 Nov 18 Nov 25 TOTAL 2023 Date Sept 2 Sept 2 Sept 30 Sept 16 Sept 23 Sept 30	WSU at HAW TOTAL (17 gms) (29 gms) nter Haemal (29 gms) nter Haemal (29 gms) nter Haemal (29 gms) MAINE BSU UTEP at LSU at UNLV WYO at NMSU FS at USU at AFA SDSU at CSU Opponent atTAMU TTU NMSU at UMASS at WYO SISU HAW	0 0 0 0 0 0 0 TKL 0 0 0	0.5-1 0.5-1 0.0-0 0.0-0 0.0-0 0.0-0 0.0-0 0.0-0 0.0-0 0.0-0 0.0-0 0.0-0 0.0-0	0.0-0 0.0-0 0.0-0 0.0-0 Sack-Yds Did Did Did Did 0.0-0 0.0-0 0.0-0 0.0-0 0.0-0 0.0-0 0.0-0 0.0-0 0.0-0 0.0-0 0.0-0 0.0-0 0.0-0 0.0-0 0.0-0 0.0-0 0.0-0	0 0 0 0 0 Not P 0 0 0 0 0 FF 1 Not P 0 0 0 0 0 Not P 0 0 0 0 0 0 0 0 0 0 0 0 0 0 0 0 0 0	0-0 0-0 0-0 0-0 0-0 lay 0-0 0-0 0-0 0-0 0-0 0-0 0-0 0-0 0-0 0-	0 0 0 0 0 0 0 0 0 0 0 0	0-0 0-0 0-0 0-0 NT-yds	0 0 0 0 0 0 0 0 0 0 0 0 0
Oct 28 Nov 4 Nov 11 Nov 18 Nov 24 TOTAL 2024 Date Aug 24 Aug 31 Sept 14 Sept 21 Sept 28 Oct 12 Oct 19 Oct 26 Nov 9 Nov 16 Nov 30 TOTAL #24 - Jay 2023 Date Sept 2 Sept 9 Sept 16 Sept 23 Oct 14	UNLV at BSU at FS USU Opponent MONT ST at ARIZ at AUB FS at NMSU AFA at USU at CSU WYO at SDSU WSU at HAW Opponent at TAMU TTU NMSU at UMASS at UMYO SISU	5 4 4 6 47 4 1 3 8 5 5 21 68 TKL 0 3 0 1 0 1	0.0-0 0.0-0 0.0-0 0.0-0 2.0-7 TFL-Yds 0.0-0 0.0-0 1.0-4 0.0-0 0.0-0 1.0-4 0.0-0 0.0-	0.0-0 0.0-0 0.0-0 0.5-3 Sack-Yds 0.0-0 0.0-0 1.0-4 0.0-0 1.5-7 Sack-Yds 0.0-0 0.0-0 0.0-0 0.0-0 0.0-0	0 0 0 0 0 1 1 S FF 0 0 0 0 0 0 0 0 0 0 0 0 0 0 0 0 0	0-0 0-0 0-0 0-0 0-0 0-0 0-0 0-0 0-0 0-0	1 1 0 1 4 0 0 0 0 0 0 0 0 0 0 0 0 0 0 0	0-0 0-0 0-0 0-0 0-0 0-0 0-0 0-0 0-0 0-0	0 0 0 0 0 0 0 0 0 0 0 0	Nov 2 Nov 9 Nov 16 Nov 30 TOTAL #41 - Tar 2020 (M Date Sept 10 Sept 19 Sept 26 Oct 10 Oct 17 Oct 24 Nov 6 Nov 14 Dec 5 Dec 12 Dec 19 TOTAL 2021 (M Date Sept 4 Sept 11 Sept 18 Sept 25 Sept 30 Oct 16 Oct 23 Nov 6	WYO at SDSU WSU at HAW ik Austin Ca iami) Opponent AUB at L'VILLE FSU at CLEMSO PITT UVA at NC STAT at VA TECH at DUKE UNC GA TECH Vs. BAMA APP ST MICH ST CCSU UVA at UNC NC STATE CSU UVA at UNC NC STATE CSU UVA at UNC NC STATE CSU UVA at PITT GA TECH	TKL 0 2 N 0 1 0 E 0 1 7 TKL 2 0 0 0 1 0	TFL-Yds 0.0-0	Sack-Yds 0.0-0	FF 0 0 0 0 0 0 0 0 0 0 0 0 0 0 0 0 0 0	FR-Yds 0-0 0-0 0-0 0-0 0-0 0-0 0-0 0-0 0-0 0-	PBU 0 0 0 0 0 0 0 0 0 0 0 0 0 0 0 0 0 0 0	0-0 0-0 0-0 0-0 0-0 0-0 0-0 0-0 0-0 0-0	; TD 0 0 0 0 0 0 0 0 0 0 0 0 0 0 0 0 0 0	Nov 16 Nov 30 MIA. (FL) WVU TO CAREER CAREER #54 - Hu 2022 Date Sept 3 Sept 9 Sept 17 Sept 24 Sept 30 Oct 8 Oct 12 Nov 12 Nov 12 Nov 12 Nov 12 Sept 29 Sept 17 Sept 29 Sept 16 Sept 20 Sept 20 Sept 20 Sept 30 Oct 14	WSU at HAW TOTAL (17 gms) (29 gms) INTER Haemal Opponent MAINE BSU UTEP at LSU at UNLV WYO at UNLV WYO at AT MMSU FS at USU at AFA SDSU at CSU Opponent atTAMU TTU NMSU SJSU SJSU	0 0 0 0 0 TKL 0 0 0 0 0 0 0 0 0 0 0 0 0 0 0 0 0 0 0	0.5-1 0.5-1 0.0-0 0.0-0 0.0-0 0.0-0 0.0-0 0.0-0 0.0-0 0.0-0 0.0-0 0.0-0 0.0-0	0.0-0 0.0-0 0.0-0 Sack-Yds Did Did Did Did 0.0-0 0.0-0 0.0-0 0.0-0 0.0-0 0.0-0 0.0-0 0.0-0 0.0-0 0.0-0 0.0-0 0.0-0 0.0-0 0.0-0 0.0-0 0.0-0 0.0-0 0.0-0 0.0-0	0 0 0 0	0-0 0-0 0-0 0-0 0-0 lay lay lay lay lay 0-0 0-0 0-0 0-0 0-0 0-0 0-0 0-0 0-0 0-	0 0 0 0 0 0 0 0 0 0 0 0 0	0-0 0-0 0-0 NT-yds 0-0 0-0 0-0 0-0 0-0 0-0 0-0	0 0 0 0 0 0 0 0 0 0 0 0 0
Oct 28 Nov 4 Nov 11 Nov 18 Nov 24 TOTAL 2024 Date Aug 24 Aug 31 Sept 14 Sept 21 Oct 19 Oct 26 Nov 9 Nov 16 Nov 30 TOTAL CAREER #24 - Jay 2023 Date Sept 20 Sept 16 Sept 23 Sept 30 Oct 14 Oct 21	UNLV at BSU at FS USU Opponent MONT ST at ARIZ at AUB FS at NMSU AFA at USU at CSU WYO WYO at HAW Opponent at TAMU TTU NMSU at UWASS at UWO SISU HAW	5 4 4 6 47 1 3 8 5 21 68 TKL 0 3 0 1 0 1 2	0.0-0 0.0-0 0.0-0 0.0-0 2.0-7 TFL-Yds 0.0-0 0.0-0 1.0-4 0.0-0 1.0-4 3.0-11 TFL-Yds 0.0-0 0 0.0-0 0.0-0 0.0-0 0.0-0 0.0-0 0 0.0	0.0-0 0.0-0 0.0-0 0.5-3 : Sack-Yds 0.0-0 0.0-0 1.0-4 0.0-0 1.5-7 : Sack-Yds 0.0-0 0.0-0 0.0-0 0.0-0 0.0-0 0.0-0	0 0 0 0 0 1 1 S FF 0 0 0 0 0 0 0 0 0 0 0 0 0 0 0 0 0	0-0 0-0 0-0 0-0 2-37 FR-Yds 0-0 0-0 0-0 0-0 0-0 0-0 0-0 0-0 0-0 0-	1 1 0 1 4 0 0 0 0 0 0 0 0 0 0 0 0 0 0 0	0-0 0-0 0-0 0-0 0-0 0-0 0-0 0-0 0-0 0-0	0 0 0 0 0 0 0 0 0 0 0 0 0 0 0 0 0 0 0	Nov 2 Nov 9 Nov 16 Nov 30 TOTAL #41 - Tal 2020 (M Date Sept 10 Sept 19 Sept 26 Oct 10 Oct 17 Oct 24 Nov 6 Nov 14 Dec 5 Dec 12 Dec 19 TOTAL 2021 (M Date Sept 4 Sept 11 Sept 18 Sept 25 Sept 30 Oct 16 Oct 23 Oct 30 Nov 6 Nov 13	WYO at SDSU WSU at HAW with Austin Catainain) Opponent AUB at L'VILLE FSU at CLEMSO PITT UVA at NC STAT at VA TECH at DUKE UNC GA TECH vs. BAMA APP ST MICH ST CCSU UVA at UNC NC STATE at PITT at PIT	TKL 0 2 N 0 1 0 0 1 7 TKL 2 0 0 0 0 1 0 0 0 0	TFL-Yds 0.0-0	Sack-Yds 0.0-0	FF 0 0 0 0 0 0 0 0 0 0 0 0 0 0 0 0 0 0	FR-Yds 0-0 0-0 0-0 0-0 0-0 0-0 0-0 0-0 0-0 0-	PBU 0 0 0 0 0 0 0 0 0 0 0 0 0 0 0 0 0 0 0	0-0 0-0 0-0 0-0 0-0 0-0 0-0 0-0 0-0 0-0	3 TD 0 0 0 0 0 0 0 0 0 0 0 0 0 0 0 0 0 0	Nov 16 Nov 30 MIA. (FL) WVU TO CAREER CAREER #54 - Hu 2022 Date Sept 3 Sept 9 Sept 17 Sept 24 Sept 30 Oct 8 Oct 12 Nov 5 Nov 12 Nov 18 Nov 25 TOTAL 2023 Date Sept 9 Sept 16 Sept 23 Sept 30 Oct 14 Oct 21	WSU at HAW TOTAL (17 gms) (29 gms) nter Haemal (29 gms) nter Haemal (29 gms) nter Haemal (29 gms) MAINE BSU UTEP at LSU at UNLV WYO at NMSU FS at USU at AFA SDSU at CSU Opponent atTAMU TTU NMSU at UMASS at WYO SISU HAW	0 0 0 0 0 TKL 0 0 0 0 0 0 0 0 0 0 0 0 0 0 0 0 0 0 0	0.5-1 0.5-1 0.0-0 0.0-0 0.0-0 0.0-0 0.0-0 0.0-0 0.0-0 0.0-0 0.0-0 0.0-0 0.0-0	0.0-0 0.0-0 0.0-0 Sack-Yds Did Did Did Did O.0-0 0.0-0 0.0-0 0.0-0 0.0-0 0.0-0 0.0-0 0.0-0 Did 0.0-0 0.0-0 Did	0 0 0 0	0-0 0-0 0-0 0-0 0-0 lay 0-0 0-0 0-0 0-0 0-0 0-0 0-0 0-0 0-0 0-	0 0 0 0 0 0 0 0 0 0 0 0 0	0-0 0-0 0-0 NT-yds 0-0 0-0 0-0 0-0 0-0 0-0 0-0	0 0 0 0 0 0 0 0 0 0 0 0 0
Oct 28 Nov 4 Nov 11 Nov 18 Nov 24 TOTAL 2024 Date Aug 24 Aug 31 Sept 14 Sept 21 Sept 26 Nov 2 Nov 9 Nov 16 Nov 30 TOTAL CAREER #24 - Jay 2023 Date Sept 25 Sept 16 Sept 23 Sept 30 Oct 11 Oct 21 Oct 21 Oct 21	Opponent MONT ST at ARIZ at AUB FS at NMSU AFA at USU at SSSU WYO at SSSU WYO at HAW rden Wilson Opponent at TAMU TTU NMSU at UMASS at WYO SJSU HAW UNILV	5 4 4 6 47 1 3 8 5 21 68 TKL 0 3 0 1 0 1 0 1 2 2 2 2	0.0-0 0.0-0 0.0-0 0.0-0 2.0-7 TFL-Yds 0.0-0 0.0-0 1.0-4 0.0-0 1.0-4 3.0-11 TFL-Yds 0.0-0 0	0.0-0 0.0-0 0.0-0 0.5-3	0 0 0 0 0 1 1 5 FF 0 0 0 0 0 0 0 0 0 0 0 0 0 0 0 0 0	0-0 0-0 0-0 0-0 2-37 0-0 0-0 0-0 0-0 0-0 2-37 FR-Yds 0-0 0-0 0-0 0-0 0-0 0-0 0-0	1 1 0 0 1 4 4 5 PBU 0 0 0 0 0 0 0 0 0 0 0 0 0 0 0 0 0 0 0	0-0 0-0 0-0 0-0 0-0 0-0 0-0 0-0 0-0 0-0	0 0 0 0 0 0 0 0 0 0 0 0 0 0 0 0 0 0 0	Nov 2 Nov 9 Nov 16 Nov 30 TOTAL #41 - Tal 2020 (M Date Sept 10 Sept 19 Sept 26 Oct 10 Oct 17 Oct 24 Nov 6 Nov 14 Dec 5 Dec 12 Dec 19 TOTAL 2021 (M Date Sept 4 Sept 11 Sept 125 Sept 30 Oct 16 Oct 23 Oct 30 Nov 6 Nov 13 Nov 20	WYO at SDSU WSU at HAW ik Austin Ca iami) Opponent AUB at L'VILLE FSU at CLEMSO PITT UVA at NC STAT at VA TECH at DUKE UNC GA TECH VS. BAMA APP ST MICH ST CCSU UVA at UNC NC STATE at PITT CCSU UVA AT UNC NC STATE AT FSU VTU	TKL 0 2 N 0 1 0 E 0 1 7 TKL 2 0 0 0 1 0	TFL-Yds 0.0-0	Sack-Yds 0.0-0	FF 0 0 0 0 0 0 0 0 0 0 0 0 0 0 0 0 0 0	FR-Yds 0-0 0-0 0-0 0-0 0-0 0-0 0-0 0-0 0-0 0-	PBU 0 0 0 0 0 0 0 0 0 0 0 0 0 0 0 0 0 0 0	0-0 0-0 0-0 0-0 0-0 0-0 0-0 0-0 0-0 0-0	0 0 0 0 0 0 0 0 0 0 0 0 0 0 0 0 0 0 0	Nov 16 Nov 30 MIA. (FL) WVU TO CAREER CAREER #54 - Hu 2022 Date Sept 3 Sept 9 Sept 17 Sept 24 Sept 30 Oct 8 Oct 15 Oct 22 Nov 5 Nov 12 Nov 18 Nov 25 TOTAL 2023 Date Sept 20 Sept 16 Sept 23 Sept 30 Oct 14 Oct 21 Oct 28	WSU at HAW TOTAL (17 gms) (29 gms) TOTAL (12 gms) (29 gms) TAL (12 gms) (29 gms) Opponent MAINE BSU UTEP at LSU at UNLV WYO at NMSU FS at USU at AFA SDSU at CSU Opponent atTAMU TTU NMSU at UMASS at WYO SJSU HAW at NEV	0 0 0 0 0 TKL 0 0 0 0 0 0 0 0 0 0 0 0 0 0 0 0 0 0 0	0.5-1 0.5-1 0.0-0 0.0-0 0.0-0 0.0-0 0.0-0 0.0-0 0.0-0 0.0-0 0.0-0 0.0-0 0.0-0	0.0-0 0.0-0 0.0-0 0.0-0 Sack-Yds Did Did Did 0.0-0	Not P	0-0 0-0 0-0 lay 0-0 0-0 lay 0-0 0-0 lay 0-0 0-0 lay lay lay	0 0 0 0 0 0 0 0 0 0 0 0 0	0-0 0-0 0-0 NT-yds 0-0 0-0 0-0 0-0 0-0 0-0 0-0	0 0 0 0 0 0 0 0 0 0 0 0 0
Oct 28 Nov 4 Nov 11 Nov 111 Nov 18 Nov 24 TOTAL 2024 Date Aug 24 Aug 31 Sept 14 Sept 21 Sept 28 Oct 12 Oct 19 Oct 26 Nov 2 Nov 9 Nov 16 Nov 30 TOTAL CAREER #24 - Jay 2023 Date Sept 2 Sept 9 Sept 16 Sept 23 Sept 30 Oct 14 Oct 21 Oct 28 Nov 4	Opponent MONT ST at ARIZ at AUB FS at NMSU AFA at USU at SSSU WYO at SSSU WYO at HAW rden Wilson Opponent at TAMU TTU NMSU at UMASS at WYO SJSU HAW UNILV	5 4 4 6 47 TKL 4 1 3 8 5 5 21 68 TKL 0 3 0 1 0 1 0 1 0 1 0 1 0 1 0 1 0 1 0 1	0.0-0 0.0-0 0.0-0 0.0-0 0.0-0 0.0-0 0.0-0 1.0-4 0.0-0 0 0.0-0 0.0-0 0.0-0 0.0-0 0.0-0 0.0-0 0.0-0 0.0-0 0.0-0 0.0-0 0.0	0.0-0 0.0-0 0.0-0 0.5-3 • Sack-Yds 0.0-0 0.0-0 1.0-4 0.0-0 1.5-7 • Sack-Yds 0.0-0 0.0-0 0.0-0 0.0-0 0.0-0 0.0-0 0.0-0	0 0 0 0 0 1 1 S FF 0 0 0 0 0 0 0 0 0 0 0 0 0 0 0 0 0	0-0 0-0 0-0 0-0 2-37 0-0 0-0 0-0 0-0 0-0 0-0 0-0 0-0 0-0 0-	1 1 1 0 0 1 4 4 5 PBU 0 0 0 0 0 0 0 0 0 0 0 0 0 0 0 0 0 0 0	0-0 0-0 0-0 0-0 0-0 0-0 0-0 0-0 0-0 0-0	0 0 0 0 0 0 0 0 0 0 0 0 0 0 0 0 0 0 0	Nov 2 Nov 9 Nov 16 Nov 30 TOTAL #41 - Tal 2020 (M Date Sept 10 Sept 19 Sept 26 Oct 10 Oct 17 Oct 24 Nov 6 Nov 14 Dec 5 Dec 12 Dec 19 TOTAL 2021 (M Date Sept 40 Sept 11 Sept 18 Sept 25 Sept 30 Oct 16 Oct 23 Oct 30 Nov 6 Nov 13 Nov 20 Nov 27	WYO at SDSU WSU at HAW with Austin Catainain) Opponent AUB at L'VILLE FSU at CLEMSO PITT UVA at NC STAT at VA TECH at DUKE UNC GA TECH vs. BAMA APP ST MICH ST CCSU UVA at UNC NC STATE at PITT at PIT	TKL 0 2 0 N 0 1 0 0 1 0 0 1 7 TKL 2 0 0 0 0 1 0 0 0 2	TFL-Yds 0.0-0	Sack-Yds 0.0-0	FF	FR-Yds 0-0 0-0 0-0 0-0 0-0 0-0 0-0 0-0 0-0 0-	PBU 0 0 0 0 0 0 0 0 0 0 0 0 0 0 0 0 0 0 0	0-0 0-0 0-0 0-0 0-0 0-0 0-0 0-0 0-0 0-0	; TD 0 0 0 0 0 0 0 0 0 0 0 0 0 0 0 0 0 0	Nov 16 Nov 30 MIA. (FL) WVU TO CAREER CAREER #54 - Hu 2022 Date Sept 3 Sept 9 Sept 17 Sept 24 Sept 30 Oct 8 Oct 15 Oct 22 Nov 5 Nov 12 Nov 18 Nov 25 TOTAL 2023 Date Sept 2 Sept 9 Sept 16 Sept 23 Sept 30 Oct 14 Oct 21 Oct 28 Nov 4	WSU at HAW TOTAL (17 gms) TOTAL (17 gms) (29 gms) TAL (12 gms) Opponent MAINE BSU UTEP at LSU at UNLV WYO at NMSU FS at USU at AFA SDSU at CSU Opponent atTAMU TTU NMSU at UMASS at WYO SJSU HAW at NEV UNLV	0 0 0 0 0 TKL 0 0 0 0 0 0 0 0 0 0 0 0 0 0 0 0 0 0 0	0.5-1 0.5-1 0.0-0 0.0-0 0.0-0 0.0-0 0.0-0 0.0-0 0.0-0 0.0-0 0.0-0 0.0-0 0.0-0	0.0-0 0.0-0 0.0-0 0.0-0 Sack-Yds Didd Did Did Did O.0-0 0.0-0 0.0-0 0.0-0 0.0-0 0.0-0 0.0-0 0.0-0 Did Did Did	Not P	0-0 0-0 0-0 lay lay 0-1 lay lay lay	0 0 0 0 0 0 0 0 0 0 0 0 0	0-0 0-0 0-0 NT-yds 0-0 0-0 0-0 0-0 0-0 0-0 0-0	0 0 0 0 0 0 0 0 0 0 0 0 0
Oct 28 Nov 4 Nov 11 Nov 18 Nov 24 TOTAL 2024 Date Aug 24 Aug 31 Sept 14 Sept 21 Sept 28 Oct 12 Oct 19 Oct 26 Nov 9 Nov 16 Nov 30 TOTAL CAREER #24 - Jay 2023 Sept 30 Oct 14 Oct 21 Oct 21 Oct 21 Oct 22 Nov 4 Nov 11	UNILV at BSU at FS USU Opponent MONT ST at ARIZ at AUB FS at NMSU AFA at USU at CSU WYO at HAW Opponent at TAMU TTU NMSU at UMASS at UMASS at WYO SISU HAW at NEV UNILV at BSU at FS	5 4 4 6 47 TKL 4 1 3 8 5 5 21 68 TKL 0 3 0 0 1 2 2 0 0 0 0 0 0 0 0 0 0 0 0 0 0 0	0.0-0 0.0-0 0.0-0 0.0-0 2.0-7 TFL-Yds 0.0-0 0.0-0 1.0-4 3.0-11 TFL-Yds 0.0-0 0.0 0.	0.0-0 0.0-0 0.0-0 0.0-0 0.5-3 • Sack-Yds 0.0-0 0.0-0 1.0-4 0.0-0 1.0-4 1.5-7	0 0 0 0 1 1 5 FF 0 0 0 0 0 0 0 0 0 0 0 0 0 0 0 0 0	0-0 0-0 0-0 0-0 0-0 0-0 0-0 0-0 0-0 0-0	1 1 1 0 0 1 4 4 5 PBU 0 0 0 0 0 0 0 0 0 0 0 0 0 0 0 0 0 0 0	0-0 0-0 0-0 0-0 0-0 0-0 0-0 0-0 0-0 0-0	0 0 0 0 0 0 0 0 0 0 0 0 0 0 0 0 0 0 0	Nov 2 Nov 9 Nov 16 Nov 30 TOTAL #41 - Tal 2020 (M Date Sept 10 Sept 19 Sept 26 Oct 10 Oct 17 Oct 24 Nov 6 Nov 14 Dec 5 Dec 12 Dec 19 TOTAL 2021 (M Date Sept 4 Sept 11 Sept 125 Sept 30 Oct 16 Oct 23 Oct 30 Nov 6 Nov 13 Nov 20	WYO at SDSU WSU at HAW ik Austin Ca iami) Opponent AUB at L'VILLE FSU at CLEMSO PITT UVA at NC STAT at VA TECH at DUKE UNC GA TECH VS. BAMA APP ST MICH ST CCSU UVA at UNC NC STATE at PITT CCSU UVA AT UNC NC STATE AT FSU VTU	TKL 0 2 N 0 1 0 0 1 7 TKL 2 0 0 0 0 1 0 0 0 0	TFL-Yds 0.0-0	Sack-Yds 0.0-0	FF 0 0 0 0 0 0 0 0 0 0 0 0 0 0 0 0 0 0	FR-Yds 0-0 0-0 0-0 0-0 0-0 0-0 0-0 0-0 0-0 0-	PBU 0 0 0 0 0 0 0 0 0 0 0 0 0 0 0 0 0 0 0	0-0 0-0 0-0 0-0 0-0 0-0 0-0 0-0 0-0 0-0	0 0 0 0 0 0 0 0 0 0 0 0 0 0 0 0 0 0 0	Nov 16 Nov 30 MIA. (FL) WVU TO WVU TO WVU TO Sept 30 Sept 9 Sept 17 Sept 24 Sept 30 Oct 8 Oct 15 Oct 22 Nov 5 Nov 12 Nov 18 Nov 25 TOTAL 2023 Date Sept 9 Sept 19 Sept 10 Sept 23 Sept 30 Oct 14 Oct 21 Oct 22 Nov 4 Nov 11	WSU at HAW TOTAL (17 gms; (29 gms) nter Haemal Opponent MAINE BSU UTEP at LSU at UNLV WYO at NMSU FS at USU at AFA SDSU at CSU Opponent atTAMU TTU NMSU at UMASS at WYO SISU HAW UNLV UNLV at NSU at CSU	0 0 0 0 0 TKL 0 0 0 0 0 0 0 0 0 0 0 0 0 0 0 0 0 0 0	0.5-1 0.5-1 0.0-0 0.0-0 0.0-0 0.0-0 0.0-0 0.0-0 0.0-0 0.0-0 0.0-0 0.0-0 0.0-0	0.0-0 0.0-0	Not P	0-0 0-0 0-0 lay 0-0 lay 0-0 lay 0-0 lay lay 0-0 lay lay 0-0 lay lay 0-0 lay lay lay 0-0 lay lay lay lay lay	0 0 0 0 0 0 0 0 0 0 0 0 0	0-0 0-0 0-0 NT-yds 0-0 0-0 0-0 0-0 0-0 0-0 0-0	0 0 0 0 0 0 0 0 0 0 0 0 0
Oct 28 Nov 4 Nov 11 Nov 18 Nov 24 TOTAL 2024 Date Aug 24 Aug 31 Sept 14 Sept 21 Sept 28 Oct 12 Oct 19 Oct 26 Nov 9 Nov 16 Nov 30 TOTAL CAREER #24 - Jay 2023 Sept 9 Sept 16 Sept 23 Sept 30 Oct 14 Oct 21 Oct 28 Nov 11 Nov 18	UNILV at BSU at FS USU Opponent MONT ST at ARIZ at AUB FS at NMSU AFA at USU at CSU WYO at HAW Opponent at TAMU TTU NMSU at UMASS at UMASS at WYO SISU HAW at NEV UNILV at BSU at FS	5 4 4 6 47 TKL 4 1 3 8 5 5 21 68 0 1 0 0 1 2 2 0 0 0 1	0.0-0 0.0-0 0.0-0 0.0-0 2.0-7 TFL-Yds 0.0-0 0.0-0 1.0-4 0.0-0 0.0	0.0-0 0.0-0 0.0-0 0.0-0 0.5-3 • Sack-Yds 0.0-0 0.0-0 1.0-4 0.0-0 1.0-4 1.5-7 • Sack-Yds 0.0-0	0 0 0 0 0 1 1 5 FF 0 0 0 0 0 0 0 0 0 0 0 0 0 0 0 0 0	0-0 0-0 0-0 0-0 2-37 FR-Yds 0-0 0-0 0-0 0-0 0-0 0-0 0-0 0-0 0-0 0-	1 1 1 0 1 4 4 5 PBU 0 0 0 0 0 0 0 0 0 0 0 0 0 0 0 0 0 0 0	0-0 0-0 0-0 0-0 0-0 0-0 0-0 0-0 0-0 0-0	0 0 0 0 0 0 0 0 0 0 0 0 0 0 0 0 0 0 0	Nov 2 Nov 9 Nov 16 Nov 30 TOTAL #41 - Tal 2020 (M Date Sept 10 Sept 19 Sept 26 Oct 10 Oct 17 Oct 24 Nov 6 Nov 14 Dec 5 Dec 12 Dec 19 TOTAL 2021 (M Date Sept 40 Sept 11 Sept 18 Sept 25 Sept 30 Oct 16 Oct 23 Oct 30 Nov 6 Nov 13 Nov 20 Nov 27	WYO at SDSU WSU at HAW ik Austin Ca iami) Opponent AUB at L'VILLE FSU at CLEMSO PITT UVA at NC STAT at VA TECH at DUKE UNC GA TECH VS. BAMA APP ST MICH ST CCSU UVA at UNC NC STATE at PITT CCSU UVA AT UNC NC STATE AT FSU VTU	TKL 0 2 0 N 0 1 0 0 1 0 0 1 7 TKL 2 0 0 0 0 1 0 0 0 2	TFL-Yds 0.0-0	Sack-Yds 0.0-0	FF	FR-Yds 0-0 0-0 0-0 0-0 0-0 0-0 0-0 0-0 0-0 0-	PBU 0 0 0 0 0 0 0 0 0 0 0 0 0 0 0 0 0 0 0	0-0 0-0 0-0 0-0 0-0 0-0 0-0 0-0 0-0 0-0	; TD 0 0 0 0 0 0 0 0 0 0 0 0 0 0 0 0 0 0	Nov 16 Nov 30 MIA. (FL) WVU TO CAREER CAREER *54 - Hu 2022 Date Sept 3 Sept 9 Sept 17 Sept 24 Sept 30 Oct 8 Oct 12 Nov 12 Nov 12 Nov 18 Nov 25 TOTAL 2023 Date Sept 9 Sept 16 Sept 23 Sept 9 Sept 16 Sept 23 Nov 14 Oct 21 Oct 28 Nov 11 Nov 18 Nov 11 Nov 18	WSU at HAW TOTAL (17 gms) (29 gms) nter Haemal (29 gms) nter Haemal (29 gms) opponent MAINE BSU UTEP at LSU at UNLV WYO at NMSU FS at USU at AFA SDSU at CSU opponent atTAMU TTU NMSU at UMASS at UMASS at UMASS at WYO SISU HAW at NEV UNLV UNLV at BSU at FS	0 0 0 0 0 TKL 0 0 0 0 0 0 0 0 0 0 0 0 0 0 0 0 0 0 0	0.5-1 0.5-1 0.0-0 0.0-0 0.0-0 0.0-0 0.0-0 0.0-0 0.0-0 0.0-0 0.0-0 0.0-0 0.0-0	0.0-0 0.0-0	Not P	0-0 0-0 0-0 0-0 0-0 lay lay lay lay 0-0 0-0 0-0 0-0 0-0 0-0 lay 0-0 0-0 1ay 0-0 1ay 0-0 1ay 0-0 1ay 1ay 1ay 1ay 1ay 1ay 1ay 1ay 1ay 1ay	0 0 0 0 0 0 0 0 0 0 0 0 0	0-0 0-0 0-0 NT-yds 0-0 0-0 0-0 0-0 0-0 0-0 0-0	0 0 0 0 0 0 0 0 0 0 0 0 0
Oct 28 Nov 4 Nov 11 Nov 18 Nov 24 TOTAL 2024 Date Aug 24 Aug 31 Sept 14 Sept 21 Sept 28 Oct 12 Oct 19 Oct 26 Nov 2 Nov 9 Nov 16 Nov 30 TOTAL CAREER #24 - Jay 2023 Date Sept 2 Sept 2 Sept 2 Sept 2 Sept 16 Sept 23 Sept 30 Oct 14 Oct 21 Oct 28 Nov 4 Nov 11 Nov 18 Nov 24	UNILV at BSU at FS USU Opponent MONT ST at ARIZ at AUB FS at NMSU AFA at USU at CSU WYO at HAW Opponent at TAMU TTU NMSU at UMASS at UMASS at WYO SISU HAW at NEV UNILV at BSU at FS	5 4 4 4 6 6 47 TKL 4 1 3 8 8 5 5 TKL 0 3 0 0 1 1 0 0 0 1 0 0 0 1 0 0 0 1 0 0 0 0 1 0	0.0-0 0.0-0 0.0-0 0.0-0 2.0-7 TFL-Yds 0.0-0 0.0-0 1.0-4 0.0-0 0.0	0.0-0 0.0-0 0.0-0 0.5-3	0 0 0 0 1 1 S FF 0 0 0 0 0 0 0 0 0 0 0 0 0 0 0 0 0	0-0 0-0 0-0 0-0 0-0 0-0 0-0 0-0 0-0 0-0	1 1 1 0 1 4 4 5 PBU 0 0 0 0 0 0 0 0 0 0 0 0 0 0 0 0 0 0 0	0-0 0-0 0-0 0-0 0-0 0-0 0-0 0-0 0-0 0-0	0 0 0 0 0 0 0 0 0 0 0 0 0 0 0 0 0 0 0	Nov 2 Nov 9 Nov 16 Nov 30 TOTAL #41 - Tal 2020 (M Date Sept 10 Sept 19 Sept 26 Oct 10 Oct 17 Oct 24 Nov 6 Nov 14 Dec 5 Dec 12 Dec 19 TOTAL 2021 (M Date Sept 40 Sept 11 Sept 18 Sept 25 Sept 30 Oct 16 Oct 23 Oct 30 Nov 6 Nov 13 Nov 20 Nov 27	WYO at SDSU WSU at HAW ik Austin Ca iami) Opponent AUB at L'VILLE FSU at CLEMSO PITT UVA at NC STAT at VA TECH at DUKE UNC GA TECH VS. BAMA APP ST MICH ST CCSU UVA at UNC NC STATE at PITT CCSU UVA AT UNC NC STATE AT FSU VTU	TKL 0 2 0 N 0 1 0 0 1 0 0 1 7 TKL 2 0 0 0 0 1 0 0 0 2	TFL-Yds 0.0-0	Sack-Yds 0.0-0	FF	FR-Yds 0-0 0-0 0-0 0-0 0-0 0-0 0-0 0-0 0-0 0-	PBU 0 0 0 0 0 0 0 0 0 0 0 0 0 0 0 0 0 0 0	0-0 0-0 0-0 0-0 0-0 0-0 0-0 0-0 0-0 0-0	; TD 0 0 0 0 0 0 0 0 0 0 0 0 0 0 0 0 0 0	Nov 16 Nov 30 MIA. (FL) WVU TO CAREER CAREER *54 - Hu 2022 Date Sept 3 Sept 9 Sept 17 Sept 24 Sept 30 Oct 8 Oct 12 Nov 12 Nov 18 Nov 25 TOTAL 2023 Date Sept 9 Sept 16 Sept 23 Sept 30 Oct 14 Oct 21 Oct 28 Nov 4 Nov 11 Nov 18 Nov 24	WSU at HAW TOTAL (17 gms) (29 gms) nter Haemal (29 gms) nter Haemal (29 gms) opponent MAINE BSU UTEP at LSU at UNLV WYO at NMSU FS at USU at AFA SDSU at CSU opponent atTAMU TTU NMSU at UMASS at UMASS at UMASS at WYO SISU HAW at NEV UNLV UNLV at BSU at FS	0 0 0 0 0 0 0 0 0 0 0 0 0 0 0 0 0 0 0	0.5-1 0.5-1 0.0-0 0.0-0 0.0-0 0.0-0 0.0-0 0.0-0 0.0-0 0.0-0 0.0-0 0.0-0 0.0-0 0.0-0	0.0-0 0.0-0 0.0-0 Sack-Yds Did Did Did Did O.0-0 0.0-0 0.0-0 0.0-0 0.0-0 0.0-0 0.0-0 0.0-0 Did 0.0-0 0.0-0 Did Did Did Did Did	Not P	0-0 0-0 0-0 0-0 0-0 lay lay lay lay 0-0 0-0 0-0 0-0 0-0 0-0 lay 0-0 0-0 1ay 0-0 1ay 0-0 1ay 0-0 1ay 1ay 1ay 1ay 1ay 1ay 1ay 1ay 1ay 1ay	0 0 0 0 0 0 0 0 0 0 0 0 0 0	0-0 0-0 0-0 0-0 NT-yds	0 0 0 0 0 0 0 0 0 0 0 0 0 0 0 0
Oct 28 Nov 4 Nov 11 Nov 18 Nov 24 TOTAL 2024 Date Aug 24 Aug 31 Sept 14 Sept 28 Oct 12 Oct 19 Oct 26 Nov 2 Nov 9 Nov 16 Nov 30 TOTAL CAREER #24 - Jay 2023 Date Sept 25 Sept 16 Sept 23 Sept 30 Oct 14 Oct 21 Oct 28 Nov 4 Nov 11 Nov 18 Nov 24	UNILV at BSU at FS USU Opponent MONT ST at ARIZ at AUB FS at NMSU AFA at USU at CSU WYO at HAW Opponent at TAMU TTU NMSU at UMASS at UMASS at WYO SISU HAW at NEV UNILV at BSU at FS	5 4 4 4 6 6 47 TKL 4 1 3 8 8 5 5 TKL 0 3 0 0 1 1 0 0 0 1 0 0 0 1 0 0 0 1 0 0 0 0 1 0	0.0-0 0.0-0 0.0-0 0.0-0 2.0-7 TFL-Yds 0.0-0 0.0-0 1.0-4 0.0-0 0.0	0.0-0 0.0-0 0.0-0 0.5-3	0 0 0 0 1 1 S FF 0 0 0 0 0 0 0 0 0 0 0 0 0 0 0 0 0	0-0 0-0 0-0 0-0 0-0 0-0 0-0 0-0 0-0 0-0	1 1 1 0 1 4 4 5 PBU 0 0 0 0 0 0 0 0 0 0 0 0 0 0 0 0 0 0 0	0-0 0-0 0-0 0-0 0-0 0-0 0-0 0-0 0-0 0-0	0 0 0 0 0 0 0 0 0 0 0 0 0 0 0 0 0 0 0	Nov 2 Nov 9 Nov 16 Nov 30 TOTAL #41 - Tal 2020 (M Date Sept 10 Sept 19 Sept 26 Oct 10 Oct 17 Oct 24 Nov 6 Nov 14 Dec 5 Dec 12 Dec 19 TOTAL 2021 (M Date Sept 40 Sept 11 Sept 18 Sept 25 Sept 30 Oct 16 Oct 23 Oct 30 Nov 6 Nov 13 Nov 20 Nov 27	WYO at SDSU WSU at HAW ik Austin Ca iami) Opponent AUB at L'VILLE FSU at CLEMSO PITT UVA at NC STAT at VA TECH at DUKE UNC GA TECH VS. BAMA APP ST MICH ST CCSU UVA at UNC NC STATE at PITT CCSU UVA AT UNC NC STATE AT FSU VTU	TKL 0 2 0 N 0 1 0 0 1 0 0 1 7 TKL 2 0 0 0 0 1 0 0 0 2	TFL-Yds 0.0-0	Sack-Yds 0.0-0	FF	FR-Yds 0-0 0-0 0-0 0-0 0-0 0-0 0-0 0-0 0-0 0-	PBU 0 0 0 0 0 0 0 0 0 0 0 0 0 0 0 0 0 0 0	0-0 0-0 0-0 0-0 0-0 0-0 0-0 0-0 0-0 0-0	; TD 0 0 0 0 0 0 0 0 0 0 0 0 0 0 0 0 0 0	Nov 16 Nov 30 MIA. (FL) WVU TO CAREER CAREER *54 - Hu 2022 Date Sept 3 Sept 9 Sept 17 Sept 24 Sept 30 Oct 8 Oct 12 Nov 12 Nov 18 Nov 25 TOTAL 2023 Date Sept 9 Sept 16 Sept 23 Sept 30 Oct 14 Oct 21 Oct 28 Nov 4 Nov 11 Nov 18 Nov 24	WSU at HAW TOTAL (17 gms) (29 gms) nter Haemal (29 gms) nter Haemal (29 gms) opponent MAINE BSU UTEP at LSU at UNLV WYO at NMSU FS at USU at AFA SDSU at CSU opponent atTAMU TTU NMSU at UMASS at UMASS at UMASS at WYO SISU HAW at NEV UNLV UNLV at BSU at FS	0 0 0 0 0 0 0 0 0 0 0 0 0 0 0 0 0 0 0	0.5-1 0.5-1 0.0-0 0.0-0 0.0-0 0.0-0 0.0-0 0.0-0 0.0-0 0.0-0 0.0-0 0.0-0 0.0-0 0.0-0	0.0-0 0.0-0 0.0-0 Sack-Yds Did Did Did Did O.0-0 0.0-0 0.0-0 0.0-0 0.0-0 0.0-0 0.0-0 0.0-0 Did 0.0-0 0.0-0 Did Did Did Did Did	Not P	0-0 0-0 0-0 0-0 0-0 lay lay lay lay 0-0 0-0 0-0 0-0 0-0 0-0 lay 0-0 0-0 1ay 0-0 1ay 0-0 1ay 0-0 1ay 1ay 1ay 1ay 1ay 1ay 1ay 1ay 1ay 1ay	0 0 0 0 0 0 0 0 0 0 0 0 0 0	0-0 0-0 0-0 0-0 NT-yds	0 0 0 0 0 0 0 0 0 0 0 0 0 0 0 0

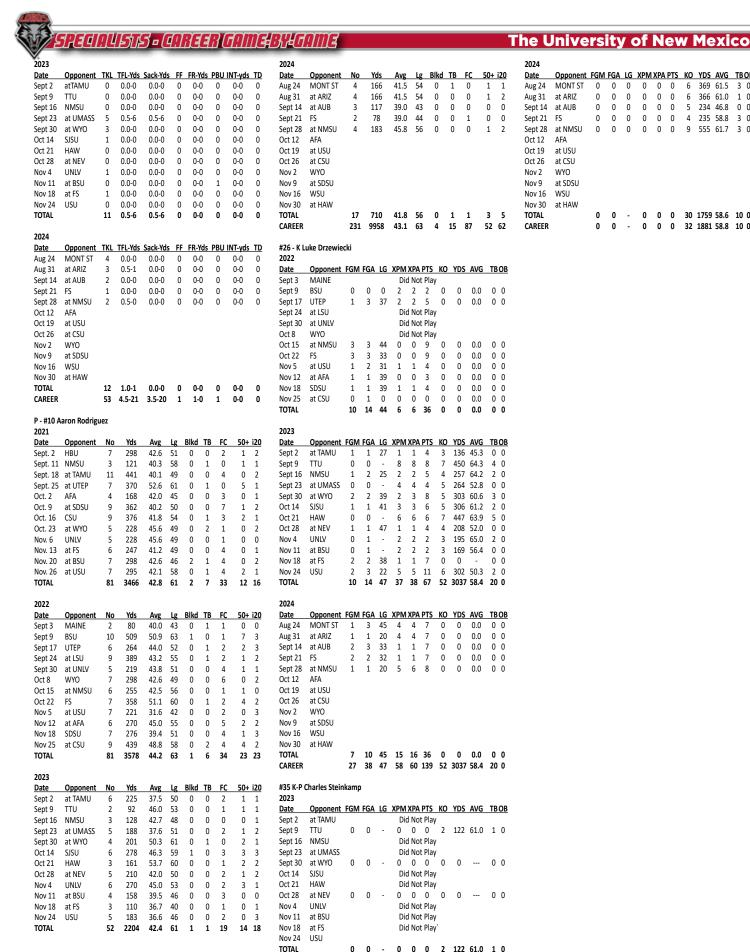
OEUS.																													
	43/1	EF	Ens	WE	<u>'</u>	NE.	- <u>[</u>	ARC	EER	GAI	i E BY	E	AM)	3					T	he l	Jnive	rs	ity	of I	le	w I	Иe	xic	:0
2024		_				_			_	2022		-								2021 (U	SC)								
Date Aug 24	Opponent MONT ST	TKL	TFL-Yds		s FF id Not		PBU	INT-yds	TD	<u>Date</u>	Opponent	TKL	TFL-Yds				PBU	INT-yds	TD	Date	Opponent			Sack-Yd		FR-Yds			
Aug 31	at ARIZ				ld Not					Sept 3 Sept 9	MAINE BSU	1	0.0-0	0.0-0	d Not 0	Play 0-0	0	0-0	0	Sept 4 Sept 11	SJSU STAN	0	0.0-0	0.0-0	0	0-0 0-0	0	0-0 0-0	0
Sept 14					d Not					Sept 17	UTEP	0	0.0-0	0.0-0	0	0-0	0	0-0	0	Sept 18		2	0.0-0	0.0-0	0	0-0	0	0-0	0
Sept 21 Sept 28	FS at NMSU				id Not id Not					Sept 24	at LSU	3	0.5-1	0.0-0	0	0-0	0	0-0	0	Sept 25		0	0.0-0	0.0-0	0	0-0	0	0-0	0
Oct 12	AFA			01	iu ivot	1 luy				Sept 30 Oct 8	at UNLV WYO	1	0.0-0	0.0-0	0	0-0 0-0	0	0-0 0-0	0	Oct 2 Oct 9	at CU UTAH	1	0.0-0	0.0-0	0	0-0 0-0	0	0-0 0-0	0
Oct 19	at USU									Oct 15	at NMSU	0	0.0-0	0.0-0	0	0-0	0	0-0	0	Oct 23	at UND	0	0.0-0	0.0-0	0	0-0	0	0-0	0
Oct 26 Nov 2	at CSU WYO									Oct 22	FS	1	0.0-0	0.0-0	0	0-0	0	0-0	0	Oct 30	ARIZ	0	0.0-1	0.0-0	0	0-0	0	0-0	0
Nov 9	at SDSU									Nov 5 Nov 12	at USU at AFA	5 2	2.0-7 0.0-0	0.0-0 0.0-0	0	0-0 0-0	0	0-0 0-0	0	Nov 6 Nov 20	at ASU UCLA				d Not d Not	- /			
Nov 16	WSU									Nov 18	SDSU	3	0.0-0	0.0-0	0	0-0	0	0-0	0	Nov 27	BYU				d Not				
Nov 30 TOTAL	at HAW	0	0.0-0	0.0-0	0	0-0	0	0-0	0	Nov 25	at CSU	2	0.5-1	0.0-0	0	0-0	0	0-0	0	Dec 4	at CAL				d Not	,			
CAREER		Ö	0.0-0	0.0-0	Ö	0-0	0	0-0	0	TOTAL		19	3.0-9	0.0-0	0	0-0	0	0-0	0	TOTAL		3	0.0-0	0.0-0	0	0-0	0	0-0	0
#7 - Tyle	r Kiehne									2023 Date	Opponent	TKL	TFL-Yds	Sack-Yd:	s FF	FR-Yds	PBU	INT-yds	TD	2022 (U <u>Date</u>	SC) Opponent	TKL	TFL-Yds	Sack-Yd	s FF	FR-Yds	PBU	INT-yd	s TD
2022 Date	Opponent	TKL	TFL-Yds	Sack-Yd	s FF	FR-Yds	PBU	INT-vds	TD	Sept 2	atTAMU	3	1.0-15	1.0-15	0	0-0	0	0-0	0	Sept 3	RICE	5	0.5-0	0.0-0	0	0-0	0	0-0	0
Sept 3	MAINE				id Not			,		Sept 9 Sept 16	TTU NMSU	4 2	1.0-3 0.5-2	0.0-0 0.5-2	0	0-0 0-0	0	0-0 0-0	0	Sept 17 Sept 24	FS at OREST	2	0.0-0	0.0-0	0	0-0 0-0	0	0-0 0-0	0
Sept 9	BSU	0	0.0-0	0.0-0	0	0-0	0	0-0	0	Sept 23	at UMASS	1	0.0-0	0.0-0	0	0-0	0	0-0	0	Oct 1	ASU	2	0.0-0	0.0-0	0	0-0	0	0-0	0
Sept 17 Sept 24	UTEP at LSU	0	0.0-0	0.0-0 Di	0 id Not	0-0 Plav	0	0-0	U	Sept 30	at WYO	0	0.0-0 0.5-3	0.0-0	0	0-0	0	0-0 0-0	0	Oct 8	WAZZU	1	0.0-0	0.0-0	0	0-0	0	0-0	0
Sept 30	at UNLV	0	0.0-0	0.0-0	0	0-0	0	0-0	0	Oct 14 Oct 21	SJSU HAW	1	0.5-3	0.0-0	0	0-0 0-0	0	0-0	0	Oct 15 Oct 29	at UTAH at ARIZ	0 2	0.0-0	0.0-0	0	0-0 0-0	0	0-0 0-0	0
Oct 8	OYW at NIMSLI				id Not	. ,				Oct 28	at NEV	4	1.0-4	0.0-0	0	0-0	0	0-0	0	Nov 5	CAL	1	1.0-1	0.0-0	0	0-0	0	0-0	0
Oct 15 Oct 22	at NMSU FS	0	0.0-0	0.0-0	id Not 0	O-0	0	0-0	0	Nov 4 Nov 11	UNLV at BSU	5 0	0.0-0	0.0-0 0.0-0	0	0-0 0-0	0	0-0 0-0	0	Nov 11	COL	0	0.0-0	0.0-0	0	0-0	0	0-0	0
Nov 5	at USU	1	0.0-0	0.0-0	0	0-0	0	0-0	0	Nov 18	at FS	1	1.0-13	1.0-13		0-0	0	0-0	0	Nov 19 Nov 26	at UCLA UND	0	0.0-0	0.0-0	0	0-0 0-0	0	0-0 0-0	0
Nov 12 Nov 18	at AFA SDSU				id Not id Not					Nov 24	USU	2	1.0-4	1.0-4	0	0-0	0	0-0	0	Dec 2	UTAH	0	0.0-0	0.0-0	0	0-0	0	0-0	0
Nov 25	at CSU	1	0.0-0	0.0-0	0	0-0	0	0-0	0	TOTAL		25	6.0-44	3.5-34	0	0-0	0	0-0	0	Jan 2 TOTAL	vs TUL	1	0.0-0	0.0-0 0.0-0	0 0	0-0 0-0	0 0	0-0 0-0	0 0
TOTAL		2	0.0-0	0.0-0	0	0-0	0	0-0	0	2024										IUIAL		14	1.5-1	0.0-0	U	0-0	U	0-0	U
2023										Date Aug 24	Opponent MONT ST	TKL 4	TFL-Yd s 0.0-0	Sack-Yd: 0.0-0	s FF 0	FR-Yds 0-0	PBU 0	INT-yds 0-0	<u>TD</u> 0	2023 (U	•								
Date	Opponent	TKL	TFL-Yds	Sack-Yd	s FF	FR-Yds	PBU	INT-yds	TD	Aug 24 Aug 31	at ARIZ	3	0.0-0	0.0-0	0	0-0	0	0-0	0	Date Aug 26	Opponent SJSU	TKL	TFL-Yds		s FF d Not	-	PBU	INT-yd	s TD
Sept 2	at TAMU	3	0.0-0	0.0-0	0	0-0	0	0-0	0	Sept 14	at AUB	2	0.0-0	0.0-0	0	0-0	0	0-0	0	Sept 2	NEV	3	1.0-7	1.0-7	0	0-0	0	0-0	0
Sept 9 Sept 16	TTU NMSU	1 2	0.0-0	0.0-0	0	0-0 0-0	1	0-0 0-0	0	Sept 21 Sept 28	FS at NMSU	2	0.0-0	0.0-0	0	0-0 0-0	0	0-0 0-0	0	Sept 9	STAN	1	0.0-0	0.0-0	0	0-0	0	0-0	0
Sept 23	at UMASS	2	0.0-0	0.0-0	0	0-0	0	0-0	0	Oct 12	AFA	U	0.0-0	0.0-0	U	0-0	U	0-0	U	Sept 23 Sept 30		0 3	0.0-0 1.5-7	0.0-0 1.0-5	0	0-0 0-0	0	0-0 0-0	0
Sept 30 Oct 14	at WYO SJSU	2	1.0-8 0.0-0	1.0-8 0.0-0	1	0-0 0-0	1	0-0 0-0	0	Oct 19	at USU									Oct 7	ARIZ	2	1.0-3	0.0-0	0	0-0	0	0-0	0
Oct 21	HAW	0	0.0-0	0.0-0	0	0-0	0	0-0	0	Oct 26 Nov 2	at CSU WYO									Oct 14	at UND	0	0.0-0	0.0-0	0	0-0	0	0-0	0
Oct 28	at NEV	3	0.0-0	0.0-0	0	0-0	0	0-0	0	Nov 9	at SDSU									Oct 21 Oct 28	UTAH at CAL	1	1.0-2 0.5-1	0.0-0	0	0-0 0-0	0	0-0 0-0	0
Nov 4 Nov 11	UNLV at BSU	1 2	0.0-0 0.5-0	0.0-0	0	0-0 0-0	0	0-0 0-0	0	Nov 16	WSU									Nov 4	WASH	0	0.0-0	0.0-0	0	0-0	0	0-0	0
Nov 18	at FS	1	0.0-0	0.0-0	0	0-0	0	0-0	0	Nov 30 TOTAL	at HAW	11	0.0-0	0.0-0	0	0-0	0	0-0	0	Nov 11	at ORE				d Not	. "			
Nov 24	USU	0	0.0-0	0.0-0	0	0-0	0	0-0	0	CAREER		61	9.0-53	3.5-34		0-0	0	0-0	0	Nov 18 Dec 27	UCLA vs LOUIS				d Not d Not				
TOTAL		17	1.5-8	1.0-8	1	0-0	3	0-0	0	#86 - Da	'Jon Benton									TOTAL		12	5.0-20	1.5-12		0-0	0	0-0	0
2024	_									2019 (US										2024									
Date Aug 24	Opponent MONT ST	TKL 1	0.0-0	Sack-Yd 0.0-0	s FF 0	FR-Yds 0-0	• PBU 0	INT-yds 0-0	1 TD	Date	Opponent	TKL	TFL-Yds				PBU	INT-yds	TD	Date	Opponent	TKL	TFL-Yds	Sack-Yd	s FF	FR-Yds	PBU	INT-yd	s TD
	at ARIZ	1	0.0-0	0.0-0	0	0-0	0	0-0	0	Aug 31 Sept 7					d Not d Not	,				Aug 24	MONT ST				d Not d Not				
	at AUB	0	0.0-0	0.0-0	0	0-0	0	0-0	0	Sept 14					d Not						at ARIZ at AUB				a Not d Not	,			
Sept 21 Sept 28	at NMSU	4	0.5-1	0.0-0	id Not 0	Play 0-0	0	0-0	0	Sept 20					d Not					Sept 21	FS				d Not				
Oct 12	AFA	•	0.0 1	0.0 0	Ů		·		Ü	Oct 12	at WASH at UND				d Not d Not	,				Sept 28 Oct 12	at NMSU AFA			Di	d Not	Play			
Oct 19	at USU									Oct 19	ARIZ	1	0.0-0	0.0-0		0-0	0	0-0	0	Oct 12	at USU								
Oct 26 Nov 2	at CSU WYO									Oct 25 Nov 2	at CU ORE	1	1.0-1	Di 0.0-0	d Not 0	Play 0-0	0	0-0	0	Oct 26	at CSU								
Nov 9	at SDSU									Nov 2 Nov 9	at ASU	1 0	0.0-0	0.0-0	0	0-0	0	0-0	0	Nov 2 Nov 9	WYO at SDSU								
Nov 16										Nov 16	at CAL			Di	d Not					Nov 16	WSU								
TOTAL	at HAW	6	0.5-1	0.0-0	0	0-0	0	0-0	0	Nov 23 Dec 27	UCLA vs. IOWA	1	0.0-0	Di 0.0-0	d Not 0	Play 0-0	0	0-0	0	Nov 30	at HAW								
CAREER		25	2.0-9	1.0-8	1	0-0	3	0-0	0	TOTAL	VS. IUWA	1 3	0.0-0	0.0-0	0	0-0	0	0-0	0	TOTAL USC TO	TALS (35 gms	0) 36	0.0-0 6.5-21		0	0-0 0-0	0	0-0 0-0	0
	er Drake									2020 (US	SC)									CAREER		36	6.5-21	1.5-12	0	0-0	0	0-0	0
2021 Date	Opponent	TKI	TFI -Vdc	Sack-Vd	s FF	FR-Vde	PRII	INT-vdc	TD	Date	Opponent	TKL	TFL-Yds				PBU	INT-yds	TD		e Ray Maez (Playe	d TE in 2	(022)					
Sept 2			143		id Not			jus		Nov 7 Nov 14	ASU at ARIZ				d Not d Not					2022 Date	Onnoner		Duch	Vdc TD	10	D	. Va		
Sept. 11		_			id Not		_		•	Nov 14 Nov 21	at Utah				d Not					Date Sept. 3	Opponent MAINE		Rush 0	Yds TD 0 0	<u>LG</u> 0	Rec 0	: Yd 0	s TD 0	
	at TAMU at UTEP	0 2	0.0-0	0.0-0	0	0-0 0-0	0	0-0 0-0	0	Dec 6	WAZZU	0	0.0-0	0.0-0	0	0-0	0	0-0	0	Sept 9	BSU		0	0 0	0	0	0	0	0
Oct. 2	AFA	0	0.0-0	0.0-0	0	0-0	0	0-0	0	Dec 12 Dec 18	at UCLA ORE				d Not d Not					Sept 17			0	0 0	0	0	0	0	-
Oct. 9	at SDSU	1	0.0-0	0.0-0	0	0-0	0	0-0	0	TOTAL	ONL	0	0.0-0	0.0-0	0 NOL	0-0	0	0-0	0	Sept 24 Sept 30			0	0 0	0	0	0	0	
Oct. 16 Oct. 23		0 1	0.0-0 1.0-1	0.0-0	0	0-0 0-0	0	0-0 0-0	0											Oct 8	WYO		0	0 0	0	0	0	0	0
Nov. 6	UNLV	-	1		id Not		·	, ,	-											Oct 15 Oct 22	at NMSU FS		0	0 0	0	0	0	0	-
Nov. 13		0	0.0-0	0.0-0	0	0-0	0	0-0	0											Nov 5	at USU		0	0 0	0	0	0	0	•
Nov. 20 Nov. 26		0 2	0.0-0	0.0-0	0	0-0 0-0	0	0-0 0-0	0											Nov 12	at AFA		0	0 0	0	0	0	0	0
TOTAL		6	0.0-0	0.0-0	0	0-0	0	0-0	0											Nov 18 Nov 25	SDSU at CSU		0	0 0	0	0	0	0	-
																				TOTAL	at Coo		0	0 0	0	0	0		



3.0-15 0 0-0 1 0-0 0

5.5-18

TOTAL



Opponent FGM FGA LG XPM XPA PTS KO YDS AVG TB OB

0 0 0

0 0 0

0 0 0 0 0 0 4 235 58 8 3 0

0 0 0 0 0 0 9 555 617 3 0

0 0 - 0 0 0 30 1759 58.6 10 0

0 0 - 0 0 0 32 1881 58.8 10 0

6 369 61.5 3 0

6 366 61.0 1 0

0 0 0 5 234 46.8 0 0

0 0 0

0 0 0

0 0 0

at CSU

WYO

at SDSU

#3 Montana St. (6-0, 2-0 BSC) New Mexico St. (1-4, 0-2 CUSA)

Aug 24 New Mexico	W 35-31
Aug 31 at Utah Tech	W 31-7
Sept 7 Maine	W 41-24
Sept 21 Mercyhurst	W 52-13
Sept 28 *at Idaho State	W 37-17
Oct 5 *Northern Colorado	W 55-17
Oct 12 *Idaho	
Oct 19 *at Portland State	
Nov 2 *at Eastern Washington	
Nov 9 *Sacramento State	
Nov 16 *at UC Davis	

Aug 31 SE Missouri State	W 23-16
Sept 7 *Liberty	L 24-30
Sept 14 at Fresno State	L 0-48
Sept 21 *at Sam Houston State	L 11-31
Sept 28 New Mexico	L 40-50
Oct 9 *at Jacksonville State	
Oct 15 *Louisiana Tech	
Oct 29 *at FIU	
Nov 9 *Western Kentucky	
Nov 16 at Texas A&M	
Nov 23 *at Middle Tennessee State	
Nov 30 *UTEP	

Wyoming (1-4, 1-0 MW)

Aug 31 at Arizona State	L 7-48
Sept 7 Idaho	L 13-17
Sept 14 BYU	L 14-34
Sept 21 at North Texas	L 17-44
Sept 28 *at Air Force	W 31-19
Oct 12 *San Diego State	
Oct 19 *at San Jose State	
Oct 26 *Utah State	
Nov 2 *at New Mexico	
Nov 15 *at Colorado State	
Nov 23 *Boise State	
Nov 30 at Washington State	

Arizona (3-2, 1-1 Big XII)

Nov 23 *Montana

Aug 31 New Mexico	. W 61-39
Sept 7 Northern Arizona	. W 22-10
Sept 13 at No. 14 Kansas State	L 7-31
Sept 28 *at No. 10 Utah	. W 23-10
Oct 5 *Texas Tech	L 22-28
Oct 12 *at BYU	
Oct 19 *Colorado	
Oct 26 *West Virginia	
Nov 2 *at UCF	
Nov 15 *Houston	
Nov 23 *at TCU	
Nov. 30 *Arizona State	

Air Force (1-3, 0-2 MW)

Aug 31 Merrimack	. W 21-6
Sept 7 *San Jose State	L 7-17
Sept 14 at Baylor	L 3-31
Sept 28 *at Wyoming	. L 19-31
Oct 5 Navy	
Oct 12 *at New Mexico	
Oct 19 *Colorado State	
Nov 2 at Army	
Nov 9 *Fresno State	
Nov 16 Oregon State	
Nov 23 *at Nevada	
Nov 30 *at San Diego State	

San Diego State (2-3, 1-0 MW)

Aug 31 Texas A&M-Commerce	W 45-14
Sept 7 Oregon State	L 0-21
Sept 14 at California	L 10-31
Sept 28 at Central Michigan	L 21-22
Oct 5 *Hawai'i	W 27-24
Oct 12 *at Wyoming	
Oct 26 Washington State	
Nov 1 *at Boise State	
Nov 8 *New Mexico	
Nov 16 *at UNLV	
Nov 23 *at Utah State	
Nov 30 *Air Force	

Auburn (2-4, 0-3 SEC)

Aug 31 Alabama A&M	W 73-3
Sept 7 California	L 14-21
Sept 14 New Mexico	W 45-19
Sept 21 *Arkansas	L 14-24
Sept 28 *No. 21 Oklahoma	L 21-27
Oct 5 *at No. 5 Georgia	L 13-31
Oct 19 *at Missouri	
Oct 26 *at Kentucky	
Nov 2 *Vanderbilt	
Nov 16 ULM	
Nov 23 *Texas A&M	
Nov 30 *at Alabama	

Utah State (1-4, 0-1 MW)

Aug 31 Robert Morris	W 36-14
Sept 7 at No. 13 USC	L 0-48
Sept 14 No. 12 Utah	L 21-38
Sept 21 at Temple	L 29-45
Oct 5 *at No. 21 Boise State	L 30-62
Oct 11 *UNLV	
Oct 19 *New Mexico	
Oct 26 *at Wyoming	
Nov 9 at Washington State	
Nov 16 *Hawai'i	
Nov 23 *San Diego State	
Nov 29 *at Colorado State	

Washington State (4-1, 0-0 Pac 12)

Aug 31 Portland StateW 70-30
Sept 7 Texas TechW 37-16
Sept 14 vs. Washington
Sept 20 San Jose State
Sept 28 at No. 25 Boise State L 24-45
Oct 12 at Fresno State
Oct 19 Hawai'i
Oct 26 at San Diego State
Nov 9 Utah State
Nov 16 at New Mexico
Nov 23 *at Oregon State
Nov 30 Wyoming

Fresno State (3-2, 1-1 MW)

Aug 31 at No. 9 Michigan	L 10-30
Sept 7 Sacramento State	W 46-30
Sept 14 New Mexico State	W 48-0
Sept 21 *at New Mexico	W 38-21
Sept 28 *at No. 23 UNLV	L 14-59
Oct 12 Washington State	
Oct 18 *at Nevada	
Oct 26 *San Jose State	
Nov 2 *Hawai'i	
Nov 9 *at Air Force	
Nov 23 *Colorado State	
Nov 30 at UCLA	

Colorado State (2-3, 0-0 MW)

Aug 31 at No. 4 Texas	L 0-52
Sept 7 Northern Colorado	W 38-17
Sept 14 Colorado	L 9-28
Sept 21 UTEP	W 27-17
Oct 5 at Oregon State	L (2OT) 31-39
Oct 12 *San Jose State	
Oct 19 *at Air Force	
Oct 26 *New Mexico	
Nov 2 *at Nevada	
Nov 15 *Wyoming	
Nov 23 *at Fresno State	
Nov 29 *Utah State	

Hawai'i (2-3, 0-1 MW)

Aug 24 Delaware State	W 35-14
Aug 31 UCLA	L 13-16
Sept 14 at Sam Houston State	L 13-31
Sept 21 Northern Iowa	W 36-7
Oct 5 *at San Diego State	L 24-27
Oct 12 *Boise State	
Oct 19 at Washington State	
Oct 26 *Nevada	
Nov 2 *at Fresno State	
Nov 9 *UNLV	
Nov 16 *at Utah State	
Nov 30 *New Mexico	

Winningest Active FBS Head Coaches - Wins

Pl.	Coach	Current School	Wins						
1.	Mack Brown	North Carolina	279						
2.	Kirk Ferentz	lowa	199						
3.	Dabo Swinney	Clemson	174						
4.	Brian Kelly	LSU	170						
5.	Mike Gundy	Oklahoma State	169						
6.	Kyle Whittingham	Utah	166						
7.	Bronco Mendenhall	New Mexico	136						
8	Troy Calhoun	Air Force	131						
9.	Rich Rodriguez	Jacksonville State	129						
10.	Bret Bielema	Illinois	119						
Asc	As of 10/6/24								

Winningest All-Time MW Head Coaches - Wins

(minimum one full season)

	(IIIIIIIIIIIIIIIIIIIIIIIIIIIIIIIIIIIII									
<u>Pl.</u>	Coach	Current School	<u>Wins</u>							
1.	Rocky Long	UNM, SDSU 1999-08, 11-19	91							
2.	Troy Calhoun	Air Force 2007-	77							
3.	Gary Patterson	TCU 2005-11	48							
4.	Bryan Harsin	Boise State 2014-20	45							
5.	Bronco Mendenhall	BYU, UNM 2005-10, 24-	39							
6.	Sonny Lubick	Colorado State 1999-07	37							
	Craig Bohl	Wyoming 2014-23	37							
8.	Kyle Whittingham	Utah 2005-10	35							
9.	Matt Wells	Utah State 2013-18	30							
10.	Jay Norvell	NEV, CSU 2017-21, 22-	29							
ita	lics denote active									

All-Time Winningest MW Head Coaches - MW Win %

(minimum one full season)

Pl.Coach	Team(s)	Tenure 1	MW W-L	.PCT
1. Urban Meyer	Utah	2003-04	13-1	.929
2. Gary Patterson	TCU	2005-11	48-7	.873
3. Bryan Harsin	Boise State	2014-20	45-8	.849
4. Chris Petersen	Boise State	2011-13	19-4	.826
5. Bronco Mendenhall	BYU, UNM	2005-10, 24	- 39-10	.796
6. Andy Avalos	Boise State	2021-23	17-5	.773
7. Kyle Whittingham	Utah	2005-10	35-13	.729
8 Jeff Tedford	Fresno State	2017-19, 22	- 27-13	.675
9. Kalen DeBoer	Fresno State	2020-21	9-5	.643
LaVell Edwards	BYU	1999-00	9-5	.643
italics denote active				



Bronco Mendenhall Head Coach Oregon State, 1987 American Fork, Utah Pronco Mendenhall

Bronco Mendenhall, a 17-year veteran head coach who has twice turned around struggling programs, joined the Lobo Family on Dec. 6, 2023 when he was named the 33rd head football coach at The

University of New Mexico. The announcement was made by Vice President/Director of Athletics Eddie Nuñez. Mendenhall is no stranger to Albuquerque or The University of New Mexico, having served as defensive coordinator and associate head coach for the Lobos under Rocky Long from 1998-2002.

Mendenhall, 57, served as the head coach at former Mountain West rival BYU for 11 years and at Virginia for six, both times inheriting programs that were coming off a string of losing seasons and turning both into consistent winners.

After leaving UNM in 2002, Mendenhall spent two seasons as the defensive coordinator for BYU under Gary Crowton before being elevated to the head coaching position in 2005. In his first season at the helm of the Cougars, Mendenhall led BYU to a 6-6 record, returning BYU to a bowl game for the first time since 2001, losing 35-28 in the Las Vegas Bowl to California.

Mendenhall enamored himself to the Cougar fan base in that first season by returning the traditional "Y" to the team's helmets and more traditional uniforms. That opening season with BYU in 2005 would be his only non-winning season, as the Cougars reeled off double-digit wins four consecutive years from 2006-09, winning a pair of Mountain West titles as BYU would play in bowl games in all 11 of his seasons in Provo.

In 2006 and 2007, BYU went 11-2 each season and a perfect 8-0 in the Mountain West, finishing the 2006 season ranked No. 15 in the final AP Poll and No. 16 in the final Coaches Poll. In 2007, BYU finished 14th in both polls. The 2006 squad won its final 10 games including a 33-31 win over rival Utah to end a four-year winning streak for the Utes, a game in which BYU threw an 11-yard touchdown pass with no time left. Mendenhall was named Mountain West Coach of the Year as well as the Region 5 Coach of the Year by the AFCA.

In 2007, BYU again finished the season off with 10 consecutive wins, and by the time of season's end, it was the nation's longest winning streak. The Cougars again won the Las Vegas Bowl and this time they were able to exact some revenge with a 17-16 win over UCLA after the Bruins won the regular season matchup 27-17. The BYU defense finished 10th nationally, and overall BYU allowed 16 or fewer points in eight of the team's 13 games.

The 2008 Cougars again won double-digit games, going 10-3, and Mendenhall became the first Cougar coach to ever go unbeaten at home over three consecutive seasons. BYU opened the season 6-0 to run its winning streak to 16 straight, moving as high as No. 7 in the polls after a 21-3 win over New Mexico in Provo. BYU again played in the Las Vegas Bowl, and three Cougars earned Academic All-America honors, a program first.

The following season in 2009, BYU went 11-2, going 7-1 in the Mountain West and 3-1 against nationally-ranked foes. Included in that was a season-opening 14-13 neutral site win over No. 3 Oklahoma State in Arlington, Texas. Once again the Cougars excelled on the field and in the classroom. Two more Cougars earned Academic All-America honors while quarterback Max Hall threw for 3,560 yards. Running back Harvey Unga rushed for 1,087 yards and tight end Dennis Pitta earned All-America honors as he broke the NCAA record for most career receiving yards by a tight end.

In 2010, Mendenhall took over as defensive coordinator after a 2-5 start and BYU won five of its final six games. That season culminated in a 52-24 thrashing of UTEP in the Gildan New Mexico Bowl, making Mendenhall a perfect 4-0 inside University Stadium.

Mendenhall led the Cougars into the uncharted territory of football independence from 2011-15, starting with another double-digit win season in 2011 as BYU went 10-3, winning a third-straight bowl game. The Cougars finished 22nd nationally in points allowed per game at 20.4, and BYU won nine of its last 10 including a come-from-behind win over Tulsa 27-24 in the Armed Forces Bowl. The Cougars finished the season ranked No. 25 in the Coaches Poll, giving BYU five seasons under Mendenhall in the final rankings.

The Cougars reeled off three straight 8-5 seasons under challenging schedules that saw BYU face off, and beat, the likes of No. 15 Texas (40-21 and 41-7), Boise State (37-20), Georgia Tech (38-20 and 41-17), Cal (42-35) and Washington State (30-6). BYU made it 10 straight seasons of bowl games as BYU earned bids to the Poinsettia Bowl in 2012, beating former conference foe San Diego State 23-6. BYU also faced off with Washington in the 2013 Fight Hunger Bowl and with Memphis in the 2014 Miami Beach Bowl.

In 2015, his final season with the Cougars, Mendenhall led BYU to a 9-3 record that included wins over No. 20 Boise State 35-24 and a season-opening win at Nebraska 33-28. The Cougars also won seven of their final eight games to finish off the regular season before facing Utah in the Royal Purple Las Vegas Bowl.

After stepping down from BYU, Mendenhall took over the Virginia Cavaliers, who were suffering through four straight losing seasons. It took Mendenhall two seasons to get the Cavs back to a bowl game for the first time in six years as his 2017 team went 6-6 in the regular season, earning an invitation to the Military Bowl Presented by Northrop Grumman. He also continued to win games against ranked opponents, beating Boise State 42-23 in Boise, and he continued to win rivalry games, defeating North Carolina in "The South's Oldest Rivalry" for the first time in eight years.

His next two seasons saw Virginia go 8-5 in 2018 and 9-5 in 2019. The 2018 squad again won the "South's Oldest Rivalry" and Virginia picked up another ranked win, beating No. 16 Miami 16-13. Virginia was invited to the Belk Bowl, where Mendenhall's Cavs shut out South Carolina of the SFC 28-0.

In 2019, Virginia went 9-3 and won the ACC's Coastal Division with a 6-2 mark, playing Clemson for the ACC title. The Cavs went unbeaten at home and defeated Virginia Tech for the first time in 15 years, earning a New Year's Six Bowl appearance against Florida in the Capital One Orange Bowl. The Cavs finished the year ranked No. 25 in the final Coaches Poll, and defense was again a calling card as the Cavs had three players record double-digit TFLs.

Mendenhall navigated Virginia to a 5-5 mark over the abbreviated 2020 COVID season, passing up a bowl opportunity. The squad did pick up another ranked win with Virginia winning 44-41 over No. 13 North Carolina. In 2021, the Cavs went 6-6, finishing third nationally in total offense and 24th in scoring offense before Mendenhall stepped away from coaching. It marked the 16th time in 17

OVERALL

seasons as a head coach that his team was bowl eligible.

The Alpine, Utah native got his start in the coaching world at Oregon State as a graduate assistant after finishing a two-year playing career there as a defensive back in 1986 and 1987. His two years with Oregon State saw Mendenhall assist with the defensive line. He moved to the junior college ranks with the highly successful Snow College program, serving as the defensive coordinator and defensive backs coach in 1991 and 1992. He then spent two years at Northern Arizona (one as co-defensive coordinator) before returning to Oregon State in 1995 as a defensive line coach. In 1996, he served as the Beavers' defensive coordinator and defensive backs coach.

After a season at Louisiana Tech in 1997, he came to Albuquerque to serve as Rocky Long's first defensive coordinator, coaching five seasons from 1998-2002. UNM's defense excelled under Mendenhall, earning a quick reputation as a hardnosed, hard-hitting unit led by safety Brian Urlacher, whom Mendenhall served as position coach for two seasons.

In his first seasons as defensive coordina-

tor, the Lobos had six players earn first team All-Mountain West honors and Brandon Ratcliff was co- Mountain West Freshman of the Year. Under Mendenhall, Urlacher was twice an All-America and Nick Speegle earned Freshman All-America honors as well.

Over his time with UNM, the Lobos improved from just three wins in 1998 to seven wins and an invitation to the Las Vegas Bowl in 2002. In the Lobos' 27-13 loss against UCLA in the Las Vegas Bowl, the Mendenhall-led defense held the Bruins to a season-low 167 yards.

Under Mendenhall, the Lobos led the Mountain West in rushing defense for three straight seasons. In 2001, New Mexico gave up just 87.4 yards per game over the season. In his final season in Albuquerque, Mendenhall led the Lobos to a top ranking against league opponents in total defense, allowing just 316.4 yards per game. The Lobos also led the MWC in sacks in the 2000 and 2002 seasons, totaling 46 and 38, respectively.

Mendenhall and his wife, Holly, have three sons, Raeder, Breaker and Cutter.

OVERALL

Bronco Mendenhall vs. All Opponents Collegiate Coaching Record

NFIITRΔI

	OVERALL	HOIVE	. KUAD	NEUTKAL		OVERALL	HOIVIE	. KUAD	NEUTRAL
<u>Team</u>	W L	W L	W L	W L	<u>Team</u>	W L	W L	W L	W L
Abilene Christian	1 0	1 0	0 0	0 0	New Mexico	6 0	3 0	3 0	0 0
Air Force	5 1	3 0	2 1	0 0	New Mexico State	3 1	1 1	2 0	0 0
Arizona	1 3	1 0	0 2	0 1	North Carolina	4 2	2 1	2 1	0 0
Auburn	0 1	0 0	0 1	0 0	North Carolina State	0 1	0 0	0 1	0 0
Boise State	3 2	2 0	1 2	0 0	Northern Iowa	1 0	1 0	0 0	0 0
Boston College	1 3	1 2	0 1	0 0	Notre Dame	0 5	0 1	0 4	0 0
BYU	0 1	0 0	0 1	0 0	Ohio	1 0	1 0	0 0	0 0
California	1 1	0 0	1 0	0 1	Oklahoma	1 0	0 0	0 0	1 0
Central Michigan	1 0	1 0	0 0	0 0	Old Dominion	1 0	1 0	0 0	0 0
Cincinnati	1 0	1 0	0 0	0 0	Oregon	1 1	0 0	0 1	1 0
Clemson	0 2	0 0	0 1	0 1	Oregon State	2 1	0 1	1 0	1 0
Colorado State	6 0	3 0	3 0	0 0	Pittsburgh	1 4	0 2	1 2	0 0
Connecticut	3 1	2 0	1 1	0 0	Richmond	1 1	1 1	0 0	0 0
Duke	6 0	4 0	2 0	0 0	San Diego State	6 1	3 0	3 1	0 0
East Carolina	1 0	1 0	0 0	0 0	San Jose State	2 1	1 0	1 1	0 0
Eastern Illinois	1 0	1 0	0 0	0 0	Savannah State	1 0	1 0	0 0	0 0
Eastern Washington	1 0	1 0	0 0	0 0	South Carolina	1 0	0 0	0 0	1 0
Florida	0 1	0 0	0 0	0 1	TCU	2 5	1 2	1 2	0 1
Florida State	1 2	1 1	0 1	0 0	Texas	2 1	1 0	1 1	0 0
Fresno State	1 1	1 1	0 0	0 0	Tulane	1 0	0 0	1 0	0 0
Georgia Tech	5 2	4 0	1 2	0 0	Tulsa	2 1	1 0	0 1	1 0
Hawai'i	2 0	1 0	1 0	0 0	UCF	1 1	1 0	0 1	0 0
Houston	2 0	1 0	1 0	0 0	UCLA	2 2	1 0	0 2	1 0
Idaho	2 0	2 0	0 0	0 0	UNLV	7 0	4 0	3 0	0 0
Idaho State	2 0	2 0	0 0	0 0	Utah	3 7	2 3	1 3	0 1
Illinois	1 0	1 0	0 0	0 0	Utah State	7 2	4 1	3 1	0 0
Indiana	0 2	0 1	0 1	0 0	UTEP	1 0	0 0	0 0	1 0
Liberty	2 0	2 0	0 0	0 0	Virginia	1 1	1 0	0 1	0 0
Lousiville	3 3	2 1	1 2	0 0	Virginia Tech	1 5	1 2	0 3	0 0
Memphis	0 1	0 0	0 0	0 1	Wagner	1 0	1 0	0 0	0 0
Miami	2 4	1 1	1 3	0 0	Wake Forest	0 3	0 1	0 2	0 0
Michigan	0 1	0 0	0 1	0 0	Washington	2 1	1 0	1 0	0 1
Middle Tennessee State	2 0	1 0	1 0	0 0	Washington State	1 0	1 0	0 0	0 0
Mississippi	1 0	0 0	1 0	0 0	Weber State	1 0	1 0	0 0	0 0
Missouri	0 1	0 0	0 1	0 0	William & Mary	3 0	3 0	0 0	0 0
Montana State	0 1	0 1	0 0	0 0	Wisconsin	0 1	0 0	0 1	0 0
Navy	0 1	0 0	0 0	0 1	Wyoming	6 0	3 0	3 0	0 0
Nebraska	1 0	0 0	1 0	0 0	TOTAL	135 82	83 25	45 48	7 9
Nevada	1 2	0 2	1 0	0 0					



Bronco Mendenhall's All-Time Record When...

RECORD WHEN	'05	'06	'07	'08	'09	'10	'11	'12	'13	'14	'15	'16	'17	'18	'19	'20	'21	'24	OVERALL
Leading after 1st quarter																			
Trailing after 1st quarter																			
Tied after 1st quarter	2-1	1-0	2-0	2-0	3-0	0-0	1-0	2-1	0-1	0-1	3-0	0-2	4-2	2-2	2-1	0-1	1-0	1-1	26-13
Leading at halftime																			
Trailing at halftime																			
Tied at halftime																			
Leading after 3rd quarter																			
Trailing after 3rd quarter																			
Tied after 3rd quarter																			
SCHEDULE BREAKDOWN																			
Overall																			
August																			
September																			
October																			
November																			
December																			
CONFERENCE GAMES																			
Home																			
Road																			
Neutral																			
NON-CONFERENCE GAMES																			
Home																			
Road																			
Neutral																			
MISCELLANEOUS																			
Games Decided by a TD or less (8 pts)																			
Games Decided by a FG or less (3 pts)																			
Games Played on Grass																			
Games Played on Turf																			
Day Games (start before 5 pm)																			
Night Games (start 5 pm or later)																			
vs. Ranked																			
Overtime																			
(Single OT)																			
(Double OT)	0-0	0-1	0-0	0-0	0-0	0-0	0-0	0-0	0-0	0-1	0-0	0-0	0-0	0-0	0-0	0-0	0-0	0-0	0-2



New Mexico Offensive Drives

Montana State											
Q.	Time	Starting YL	PI-Yds	QB	Time	Result					
1st	15:00	UNM 25	6-35	Dampier	1:42	Punt					
	8:02	UNM 5	7-67	Dampier	3:13	Field Goal					
	2:08	UNM 32	8-68	Dampier	3:23 T	ouchdown					
2nd	10:36	UNM 25	3-4	Dampier	1:16	Punt					
	4:37	UNM 25	9-75	Dampier	3:04 T	ouchdown					
	0:45	UNM 9	1-4	Dampier	0:45	Half					
3rd	8:11	UMM 25	7-57	Dampier	4:02	Missed FG					
4th	13:39	UNM 25	7-50	Dampier	4:06	Missed FG					
	6:15	MSU 42	3-5	Dampier	1:03	Punt					
	4:35	UNM 25	5-12	Dampier	2:36	Punt					
	0:10	UNM 25	1-(-6)	Dampier	0:10	Fumble					

New Mexico State Q. Time Starting YL PI-Yds QB Time Result 1st 13:30 UNM 36 9-64 Dampier 3:48 Touchdown 9:25 UNM 25 7-24 Dampier 2:39 Punt 1:06 UNM 40 3-0 Dampier 0:23 Punt 2nd 13:02 UNM 13 3-1 Dampier 1:47 Punt 9:51 UNM 5 7-95 Dampier 3:07 Touchdown 5:04 UNM 33 11-67 Dampier 4:42 Touchdown 3rd 15:00 UNM 25 9-75 Dampier 3:01 Touchdown 7:06 UNM 25 11-72 Dampier 5:39 Field Goal 4th 14:53 UNM 25 5-75 Dampier 2:40 Touchdown 11:30 UNM 10 5-17 Dampier 3:09 Punt 6:08 UNM 49 3-51 Dampier 0:54 Touchdown

3-46 Dampier

2-(-4) Dampier

0:47 Touchdown

0:52

2:33 NMSU 46

0:52 UNM 40

Arizona

Q.	Time	Starting YL	PI-Yds	QB	Time	Result
1st	15:00	UNM 25	5-19	Dampier	2:01	Punt
	11:45	UNM 25	8-75	Dampier	4:22	Touchdown
	5:06	UNM 25	8-75	Dampier	4:08	Touchdown
2nc	14:08	UNM 7	3-1	Dampier	0:52	Punt
	12:16	UNM 25	9-72	Dampier	2:59	Field Goal
	7:25	UNM 49	7-51	Dampier	2:34	Touchdown
	4:21	UNM 25	2-1	Dampier	0:59	Interception
	0:30	UNM 25	1-1	Dampier	0:30	Half
3rd	13:40	UNM 25	3-18	Dampier	1:05	Interception
	12:26	UNM 25	10-75	Dampier	4:24	Touchdown
	3:13	UNM 25	3-0	Dampier	1:13	Punt
	2:00	UA 42	3-(-6)	Dampier	1:53	Punt
4th	10:18	UNM 25	13-75	Dampier	5:34	Touchdown
	2:24	UNM 25	6-24	Dampier	2:24	Game

Auburn

Q.	Time	Starting YL	PI-Yds	QB	Time	Result
1st	15:00	UNM 25	9-60	Dampier	3:48	Field Goal
	7:45	UNM 25	10-75	Dampier	3:31 7	Touchdown
	1:12	UNM 25	2-11	Dampier	0:47 lı	nterception
2nd	13:34	UNM 25	11-71	Dampier	3:33	Field Goal
	8:35	UNM 8	7-72	Dampier	3:33	Missed FG
	1:26	UNM 20	3-(-1)	Dampier	0:36	Punt
3rd	9:58	UNM 25	9-50	Dampier	4:25 lı	nterception
	4:44	UNM 26	12-74	Dampier	5:54 1	Touchdown
4th	12:08	UNM 25	3-8	Dampier	1:36	Punt
	10:32	UA 32	4-2	Dampier	2:26	Down
	5:51	UNM 25	3-(-8)	Dampier	2:11	Punt

Fresno State

Q. Tim	e Startin	g YL PI-Yds	QB	Time	e Result
1st 14:0	8 UNM 2	6 3-13	Dampier	0:36	Fumble
8:2	9 UNM 2	4 14-73	Dampier	6:09	Field Goal
2nd 11:1	1 UNM 2	5 4-16	Dampier	1:43	Punt
5:0	3 UNM 2	5 6-27	Dampier	2:59	Interception
1:1	8 UNM 7	11-93	Dampier	1:12	Touchdown
3rd 15:0	0 UNM 2	5 6-12	Dampier	2:24	Punt
4:5	1 UNM 2	5 3-4	Dampier	0:47	Interception
2:4	6 UNM 2	0 11-65	Dampier	5:34	Field Goal
4th 10:2	3 UNM 3	4-9	Dampier	1:16	Downs
7:0	8 UNM 2	5 9-75	Dampier	3:23	Touchdown
1:5	1 UNM 3	1 12-43	Dampier	1:51	Downs



Opponent Offensive Drives

IVIO	ntana 5	late				
Q.	Time	Starting YL	PI-Yds	QB	Time	Result
1st	13:18	MSU 20	6-21	Mellott	2:41	Fumble
	10:28	MSU 30	5-26	Mellott	2:26	Punt
	4:48	MSU 25	6-43	Mellott	2:40	Downs
2nc	13:45	MSU 25	6-75	Mellott	3:09 1	Touchdown
	9:20	MSU 24	10-76	Mellott	4:43	Touchdown
	1:33	MSU 25	5-14	Mellott	0:48	Punt
3rd	14:56	MSU 18	3-(-5)	Mellott	1:53	Fumble
	12:57	MSU 23	10-52	Mellott	4:46	Downs
	4:09	MSU 20	10-80	Mellott	5:30 1	Touchdown
4th	13:39	MSU 25	6-18	Mellott	3:18	Downs
	6:15	MSU 7	1-93	Mellott	0:37	Touchdown
	4:35	MSU 11	11-89	Mellott	1:49	Touchdown
Ari	zona					
_						

New Mexic	o State				
Q. Time	Starting YL	PI-Yds	QB	Time	Result
1st 15:00	NMSU 25	3-3	Marucci	1:30	Punt
9:39	NMSU 16	1-84	Marucci	0:14	Touchdown
6:46	NMSU 2	13-58	Marucci	5:40	Missed FG
0:43	NMSU 4	5-42	Marucci	2:41	Punt
2nd 11:15	NMSU 49	3-(-3)	Marucci	1:24	Punt
6:36	NMSU 15	3-4	Marucci	1:32	Punt
0:19	NMSU 35	3-35	Marucci	0:19	Field Goal
3rd 11:53	NMSU 40	10-60	Marucci	4:47	Touchdown
1:27	NMSU 25	5-63	Marucci	1:34	Field Goal
4th 12:06	NMSU 32	3-17	Marucci	0:36	Punt
8:21	NMSU 49	4-51	Marucci	2:12	Touchdown
5:07	NMSU 24	9-76	Marucci	2:33	Touchdown
1:38	UNM 49	5-49	Marucci	0:46	Touchdown

Q.	Time	Starting YL	Pl-Yds	QB	Time Result
1st	12:59	UA 2	3-98	Fafita	1:14 Touchdown
	7:23	UA 25	4-75	Fafita	2:17 Touchdown
	0:52	UA 26	6-21	Fafita	1:44 Punt
2nd	13:16	UNM 38	4-2	Fafita	1:00 Field Goal
	9:12	UA 23	4-15	Fafita	1:47 Interception
	4:45	UA 22	3-78	Fafita	0:24 Touchdown
	3:22	UNM 45	8-17	Fafita	2:52 Field Goal
3rd	15:00	UA 40	3-60	Fafita	1:11 Touchdown
	12:35	UNM 40	1-40	Fafita	0:09 Touchdown
	7:56	UA 23	8-77	Fafita	4:43 Touchdown
	0:07	UA 14	11-86	Fafita	4:49 Touchdown
4th	4:43	UNM 48	4-48	Fafita	2:19 Touchdown

Auburn

<u>Result</u>	Time	QB	PI-Yds	Starting YL	Time	Q.
Touchdown	3:18	H. Brown	9-32	UNM 32	11:03	1st
Touchdown	3:02	H. Brown	7-75	UA 25	4:14	
Field Goal	1:51	H. Brown	5-27	UNM 33	0:25	
Punt	1:22	H. Brown	3-0	UA 38	9:57	2nd
Fumble	3:36	H. Brown	9-60	UA 20	5:02	
Half	0:50	H. Brown	6-42	UA 19	0:50	
Touchdown	5:02	H. Brown	10-75	UA 25	15:00	3rd
Touchdown	0:38	H. Brown	2-51	UA 39	5:33	
Touchdown	1:32	H. Brown	4-43	UNM 43	4:43	4th
Touchdown	2:15	H. Brown	6-70	UA 30	8:06	
Game	3:40	H. Brown	6-28	UA 40	3:40	

Fresno State

116	ono otat					
Q.	Time	Starting YL	PI-Yds	QB	Time	Result
1st	15:00	FS 25	3-5	Keene	0:52	Punt
	13:32	UNM 39	10-39	Keene	4:55	Touchdown
	2:20	FS 25	11-75	Keene	6:10	Touchdown
2nc	9:28	FS 24	9-58	Keene	4:25	Field Goal
	2:04	FS 42	4-58	Keene	0:40	Touchdown
	0:06	FS 25	1-(-1)	Keene	0:06	Half
3rd	12:36	FS 20	14-57	Keene	7:45	Field Goal
	4:04	UNM 44	3-3	Keene	1:18	Punt
4th	12:12	FS 25	4-28	Keene	1:49	Punt
	9:07	UNM 12	5-12	Keene	1:59	Touchdown
	3:43	UNM 41	6-28	Keene	1:46	Field Goal



Came-by-Came Results

	Date	Opponent		Score	Overall	Conf	Time	Attend
	08/24/2024	Montana St.	L	31-35	0-1	0-0	3:22	17314
	08/31/2024	at Arizona	L	39-61	0-2	0-0	3:59	44748
	09/14/2024	at Auburn	L	19-45	0-3	0-0	3:44	88043
*	09/21/2024	Fresno St.	L	21-38	0-4	0-1	3:32	18019
	09/28/2024	at New Mexico St.	W	50-40	1-4	0-1	3:35	21062

Team Statistics

	UNM	OPP
Scoring	160	219
Points per game	32.0	43.8
Points Off Turnovers	7	35
First Downs	124	125
Rushing	53	54
Passing	57	55
Penalty	14	16
Rushing Yardage	997	1213
Yards gained rushing	1031	1274
Yards lost rushing	34	61
Rushing attempts	169	181
Average per rush	5.9	6.7
Average per game	199.4	242.6
TDs Rushing	12	15
Passing Yardage	1309	1303
Comp-Att-Int	110-193-6	97-152-1
Average per pass	6.8	8.6
Average per catch	11.9	13.4
Average per game	261.8	260.6
TDs Passing	6	13
Total offense	2306	2516
Total plays	362	333
Average per play	6.4	7.6
Average per game	461.2	503.2
Kick returns: #-Yards	5-100	17-409
Punt returns: #-Yards	3-0	7-53
Int returns: #-Yards	1-0	6-35
Kick return average	20.0	24.1
Punt return average	0.0	7.6
Int return average	0.0	5.8

100	E DE
A	A
1	Wir.
14	

The University of New Mexico

Fumbles-Lost	6-2	11-6
Penalties-Yards	59-505	35-369
Average per game	101.0	73.8
Punts-Yards	17-710	12-555
Average per punt	41.8	46.3
Net punt average	40.2	42.9
Kickoffs-Yards	31-1759	39-2406
Average per kick	56.7	61.7
Net kick average	35.1	38.2
Time of possession / game	30:56	29:04
3rd-down conversion	25/63	27/58
3rd-down pct	40%	47%
4rd-down conversion	5/8	5/8
4rd-down pct	63%	63%
Sacks by-Yards	6-23	0-0
Misc Yards	0	0
Touchdowns scored	20	28
Field goals - attempts	7-10	8-9
On-Side kicks	0-2	0-3
Red-zone scores	(20-22) 91%	(20-21) 95%
Red-zone touchdowns	(14-22) 64%	(16-21) 76%
PAT-attempts	(15-16) 94%	(25-25) 100%
2-point conversion-attempts	(2-4) 50%	(1-3) 33%
Attendance	35333	153853
Games / Avg per game	2/17667	3/51284
Neutral site games	-	0/0

Score by Periods

Team	1st	2nd	3rd	4th	ОТ	тот
New Mexico	44	48	23	45	0	160
Opponents	43	50	45	81	0	219

	ARTING LIN	EUPS									
offense opponent MSU	QB Dampier	WR Wysong	WR Miller	WR Trujillo	TE/#WR #Davis	RB Sanders	LT Shaw	LG Beckett	£ Agnello	RG Pearce	RT Unamba
at ARIZ	Dampier	Wysong	Miller	Trujillo	Bruckler	Sanders	Shaw	Beckett	Agnello	Pearce	Unamba
at AUB	Dampier	Wysong	Davis	Medford	Bruckler	Jacobs	Owens	Beckett	Agnello	Pearce	Unamba
FS	Dampier	Wysong	Davis	Medford	Bruckler	Sanders	Owens	Beckett	Agnello	Pearce	Unamba
at NMSU AFA at USU at CSU WYO at SDSU WAZZU at HAW DEFENSE	Dampier	Wysong	Davis	Trujillo	Bruckler	Jacobs	Owens	Beckett	Aliane	Pearce	Agnello
OPPONENT	END	DT	DT	END	MIKE	BUCK	FCB	F5	NICKEL	B5	BCB
MSU	Olorunfunmi	Santana	Drake	Lopez	Wilson	Johnson	Watts	Ellis	Arnold III	Avinger	Taylor
at ARIZ	Tuitele	Santana	Drake	Lopez	Wilson	Johnson	Watts	Ellis	Arnold III	Avinger	Taylor
at AUB	Tuitele	Santana	Drake	Lopez	Wilson	Kpai	Pola-Gates	Ellis	N. Williams	Avinger	Taylor
FS	Tuitele	Brandt-Epps	Drake	Lopez	Wilson	Kpai	Pola-Gates	Ellis	N. Williams	Avinger	Taylor
at NMSU AFA at USU	Tuitele	Santana	Garrison	Harris, Jr.	Johnson	Koai	Pola-Gates	Ellis	N. Williams	Avinger	Taylor
at CSU											
WYO											
at SDSU											
WAZZU											
at HAW											



Inclividual Statistics

Rushing

Player	gp	att	gain	loss	net	avg	td	lg	avg/g
Devon Dampier	5	40	333	1	332	8.3	6	26	66.4
Eli Sanders	5	50	241	10	231	4.6	0	36	46.2
Javen Jacobs	5	27	204	4	200	7.4	2	50	40.0
NaQuari Rogers	5	37	175	1	174	4.7	4	29	34.8
Luke Wysong	5	6	42	0	42	7.0	0	15	8.4
Sol-Jay Maiava-Peters	4	5	35	0	35	7.0	0	12	8.8
Isaiah Chavez	4	2	1	14	-13	-6.5	0	1	-3.3
Team	5	2	0	4	-4	-2.0	0	0	-0.8
Total	5	169	1031	34	997	5.9	12	50	199.4
Opponents	5	181	1274	61	1213	6.7	15	93	242.6

Passing

Player	gp	effic	comp-att-int	pct	yds	td	lg	avg/g
Devon Dampier	5	118.0	110-193-6	57.0	1309	6	55	261.8
Total	5	118.0	110-193-6	57.0	1309	6	55	261.8
Opponents	5	162.7	97-152-1	63.8	1303	13	78	260.6

Receiving

Player	gp	no.	yds	avg	td	lg	avg/g
Luke Wysong	5	35	454	13.0	1	53	90.8
Ryan Davis	5	22	290	13.2	0	55	58.0
Javen Jacobs	5	14	94	6.7	0	33	18.8
Trace Bruckler	5	12	78	6.5	2	12	15.6
Nic Trujillo	5	9	142	15.8	0	41	28.4
Caleb Medford	5	8	177	22.1	2	47	35.4
Eli Sanders	5	5	48	9.6	0	31	9.6
Sol-Jay Maiava-Peters	4	2	7	3.5	0	6	1.8
NaQuari Rogers	5	2	11	5.5	1	6	2.2
Shawn Miller	5	1	8	8.0	0	8	1.6
Total	5	110	1309	11.9	6	55	261.8
Opponents	5	97	1303	13.4	13	78	260.6

Punt Returns

Player	no.	yds	avg	td	lg
Javen Jacobs	3	0	0.0	0	3
Total	3	0	0.0	0	3
Opponents	7	53	7.6	0	12

Interceptions

Player	no.	yds	avg	td	lg
Christian Ellis	1	0	0.0	0	0
Total	1	0	0.0	0	0
Opponents	6	35	5.8	0	19

Kick Returns

Player	no.	yds	avg	td	lg
Luke Wysong	3	45	15.0	0	16
Javen Jacobs	2	55	27.5	0	31
Total	5	100	20.0	0	31
Opponents	17	409	24.1	0	66

Fumble Returns

Player	no.	yds	avg	td	lg
Christian Ellis	1	41	41.0	1	41
Noah Avinger	1	13	13.0	1	13
Isaiah Chavez	1	0	0.0	0	0
Gabriel Lopez	1	0	0.0	0	0
Luke Wysong	1	0	0.0	0	0
Hyrum Hatch	1	0	0.0	0	0
Total	6	54	9.0	2	41
Opponents	2	0	0.0	0	0



mellyletral Statistics

Scoring

				PAT	•				
Player	td	fg	kick	rush	rcv	pass	dxp	saf	pts
Luke Drzewiecki	-	7-10	15-16	-	-	-	-	-	36
Devon Dampier	6	-	-	-	-	1	-	-	36
NaQuari Rogers	5	-	-	-	-	-	-	-	30
Caleb Medford	2	-	-	-	-	-	-	-	12
Trace Bruckler	2	-	-	-	-	-	-	-	12
Javen Jacobs	2	-	-	-	-	-	-	-	12
Luke Wysong	1	-	-	-	-	-	-	-	6
Noah Avinger	1	-	-	-	-	-	-	-	6
Christian Ellis	1	-	-	-	-	-	-	-	6
Eli Sanders	-	-	-	-	1	-	-	-	2
James Laubstein	-	-	-	1	-	-	-	-	2
Total	20	7-10	15-16	1	1	1	0	0	160
Opponents	28	8-9	25-25	0	1	1	0	0	219

Field Goals

Player	fg	pct.	01-19	20-29	30-39	40-49	50-99	lg	blk
Luke Drzewiecki	7-10	70.0	0-0	4-4	2-4	1-2	0-0	45	0
Opponents	8-9	88.9	0-0	1-1	3-3	3-3	1-2	54	0

FG Sequence

Team Name	New Mexico	Opponents
Auburn	(33),(21),37	(24)
Arizona	(20)	(54),(46)
Fresno St.	(20),(32)	(36),(42),(31)
Montana St.	(45),35,42	
New Mexico St.	(20)	57,(47),(30)

Numbers in (parentheses) indicate field goal was made

All Purpose

Player	g	rush	rcv	pr	kr	ir	total	avg/g
Luke Wysong	5	42	454	0	45	0	541	108.2
Javen Jacobs	5	200	94	0	55	0	349	69.8
Devon Dampier	5	332	0	0	0	0	332	66.4
Ryan Davis	5	0	290	0	0	0	290	58.0
Eli Sanders	5	231	48	0	0	0	279	55.8
NaQuari Rogers	5	174	11	0	0	0	185	37.0
Caleb Medford	5	0	177	0	0	0	177	35.4
Nic Trujillo	5	0	142	0	0	0	142	28.4
Trace Bruckler	5	0	78	0	0	0	78	15.6
Sol-Jay Maiava-Peters	4	35	7	0	0	0	42	10.5
Shawn Miller	5	0	8	0	0	0	8	1.6
Isaiah Chavez	4	-13	0	0	0	0	-13	-3.3
Team	5	-4	0	0	0	0	-4	-0.8
Total	5	997	1309	0	100	0	2406	481.2
Opponents	5	1213	1303	53	409	35	3013	602.6

Total Offense

Player	g	plays	rush	pass	total	avg/g
Devon Dampier	5	233	332	1309	1641	328.2
Eli Sanders	5	50	231	0	231	46.2
Javen Jacobs	5	27	200	0	200	40.0
NaQuari Rogers	5	37	174	0	174	34.8
Luke Wysong	5	6	42	0	42	8.4
Sol-Jay Maiava-Peters	4	5	35	0	35	8.8
Isaiah Chavez	4	2	-13	0	-13	-3.3
Team	5	0	-4	0	-4	-0.8
Total	5	362	997	1309	2306	461.2
Opponents	5	333	1213	1303	2516	503.2

Punting

Player	no.	yds	avg	lg	tb	fc	i20	50+	blk
Aaron Rodriguez	17	710	41.8	56	1	1	5	3	0
Total	17	710	41.8	56	1	1	5	3	0
Opponents	12	555	46.3	61	2	4	7	2	0

Kickoffs

Player	no.	yds	avg	tb	ob	retn	net	ydln
Charles Steinkamp	30	1759	58.6	10	0			
Luke Drzewiecki	1	0	0.0	0	0			
Total	31	1759	56.7	10	0	17	35.1	29
Opponents	39	2406	61.7	32	1	5	38.2	26



inclividual Defensive Statistics

Team Defense

				Tac	kles		Sacks	Pass	defen	se	Fumbl	es	blk	d
##	Player	gp	ua	а	tot	tfl/yds	no-yds	int-yds	brup	qbh	fr-yds	ff	kick	saf
8	Christian Ellis	5	14	24	38	1-2		1-0	3	1	1-41			
1	Noah Avinger	5	22	15	37				4		1-13			
13	Bryson Taylor	5	14	16	30				7					
2	Noa Pola-Gates	4	14	7	21				3					
22	Dimitri Johnson	5	11	10	21	1-4	1-4			1				
33	Randolph Kpai	5	12	9	21	2-8				3				
24	Jayden Wilson	5	9	11	20	3-14	2-12					2		
89	Moso'oipala Tuitele	5	4	12	16	2.5-5	1-2			2				
28	Nigel Williams	5	6	8	14				1			1		
0	Bobby Arnold III	3	5	9	14	1-1								
99	Bryce Santana	5	3	9	12	1-1								
45	Kyler Drake	5	4	7	11									
9	Gabriel Lopez	4	5	6	11	2-4	1-3		1		1-0	1		
97	Devin Brandt-Epps	4	6	5	11	1-4								
3	David Murphy	5	3	5	8	0.5-1	0.5-1							
96	Garrison Walker	5	3	5	8	1-2								
55	Antoineo Harris Jr.	3	5	3	8	2.5-5	0.5-1							
20	Dereck Moore	5	3	5	8									
7	Tyler Kiehne	4	2	4	6	0.5-1								
17	Okiki Olorunfunmi	5	2	4	6				1					
18	Cameron Watts	5		5	5									
36	Hunter Wiggins	4	3	1	4									
32	Skylar Cook	2		2	2									
12	Pierre Kemeni	5	1	1	2									
86	D' Angelo Mayes	1	1		1									
18	Ryan Davis	5	1		1									
11	Mihalis Santorineos	2		1	1									
25	D' Sean Martinez	1	1		1									
76	Wallace Unamba	4	1		1									
25	Hyrum Hatch	5		1	1						1-0			
14	Shawn Miller	5		1	1									
6	Eli Sanders	5	1		1									
5	Trace Bruckler	5		1	1									
15	Luke Wysong	5		1	1						1-0			
12	Caleb Medford	5	1		1									
77	Ishmael Az-Zahir	1	1		1									
39	Dominic Tatum	2	1		1									
16	Isaiah Chavez	4									1-0			
	Totals	5	159	188	347	19-52	6-23	1-0	20	7	6-54		0	0
	Opponents	5	172	144	316	13-25	0-0	6-35			2-0		0	



Came-By-Came Rushing/Receiving

Rushing

Player	No-Yds/TD	MSU	UA	AU	Fresno	NMSU
Eli Sanders	50-231/0	17-87/0	16-29/0	7-72/0	7-29/0	3-14/0
Devon Dampier	40-332/6	3-34/1	15-130/2	5-31/0	9-67/0	8-70/3
NaQuari Rogers	37-174/4	6-26/0	2-10/0	5-11/1	3-5/0	21-122/3
Javen Jacobs	27-200/2	2-5/0	4-40/0	4-23/0	7-41/1	10-91/1
Luke Wysong	6-42/0	-	-	3-22/0	2-5/0	1-15/0
Sol-Jay Maiava-Peters	5-35/0	DNP	-	1-12/0	-	4-23/0
Isaiah Chavez	213/0	DNP	1-1/0	114/0	-	-

Receiving

receiving						
Player	No-Yds/TD	MSU	UA	AU	Fresno	NMSU
Luke Wysong	35-454/1	6-95/0	8-129/1	6-57/0	10-126/0	5-47/0
Ryan Davis	22-290/0	3-21/0	3-31/0	6-100/0	7-79/0	3-59/0
Javen Jacobs	14-94/0	1-6/0	3-11/0	4-60/0	6-17/0	-
Trace Bruckler	12-78/2	4-34/1	4-23/0	2-12/0	1-5/1	1-4/0
Nic Trujillo	9-142/0	2-1/0	1-11/0	1-12/0	4-77/0	1-41/0
Caleb Medford	8-177/2	1-7/0	1-9/1	2-45/1	2-25/0	2-91/0
Eli Sanders	5-48/0	-	2-39/0	1-5/0	2-4/0	-
NaQuari Rogers	2-11/1	-	1-6/1	-	1-5/0	-
Sol-Jay Maiava-Peters	2-7/0	DNP	1-1/0	-	-	1-6/0
Shawn Miller	1-8/0	1-8/0	-	-	-	-



Game-By-Game Passing

#4 Devon Dampier	Comp	Att	Int	Pct	Yards	TD	Long	Sacked	Effic.
Montana St.	18	26	0	69.2	172	1	53	0-0	137.5
Arizona	24	42	2	57.1	260	3	31	0-0	123.2
Auburn	22	44	2	50.0	291	1	55	0-0	104.0
Fresno St.	33	53	2	62.3	338	1	36	0-0	114.5
New Mexico St.	13	28	0	46.4	248	0	47	0-0	120.8
Totals	110	193	6	57.0	1309	6	55	0-0	118.0



New Mexico Came-By-Came

			Rushi	ng		F	Receiv	ing		Pas	ssing			Kic	k Re	tur	ns	Pui	nt Re	turns	tot
Date	Opponent	no.	yds	td	lg	no.	yds	td	lg	cmp-att-int	yds	td	lg	no.	yds	td	lg	no.	yds t	d lo	off
08/24/2024	Montana St.	28	152	1	36	18	172	1	53	18-26-0	172	1	53	0	0	0	0	0	0	0 C	324
08/31/2024	at Arizona	38	210	2	32	24	260	3	31	24-42-2	260	3	31	0	0	0	0	1	2	0 2	470
09/14/2024	at Auburn	26	157	1	20	22	291	1	55	22-44-2	291	1	55	1	16	0	16	1	-5	0 0	448
09/21/2024	Fresno St.	28	147	1	19	33	338	1	36	33-53-2	338	1	36	3	60	0	31	1	3	0 3	485
09/28/2024	at New Mexico St.	49	331	7	50	13	248	0	47	13-28-0	248	0	47	1	24	0	24	0	0	0 0	579
New Mexic	0	169	997	12	50	110	1309	6	55	110-193-6	1309	6	55	5	100	0	31	3	0	0 3	2306
Opponents	1	181	1213	15	93	97	1303	13	78	97-152-1	1303	13	78	17	409	0	66	7	53	0 12	2516

New Mexico Averages

Games	Avg/ rush	Avg/ catch	Pass effic	KR avg	PR avg	All purpose avg/game	Total offense avg/game
5	5.9	11.9	118.0	20.0	0.0	481.2	461.2

			Ta	ckles	5	Sacks	Fι	ımble	Pass	Defe	nse	blkd	PAT a	ttempt	ts		off	
Date	Opponent	ua	a	total	tfl-yds	no-yds	ff	fr-yds	int-yds	qbh	brup	kick	kick	rush r	cv	saf	t/o	pts
08/24/2024	Montana St.	39	46	85	4.0-15	3-14	2	2-54	0-0	6	2	0	4-4	0	0	0	0	31
08/31/2024	at Arizona	19	44	63	2.0-6	0-0	0	1-0	1-0	0	7	0	4-4	0	1	0	7	39
09/14/2024	at Auburn	43	12	55	5.0-9	0-0	2	2-0	0-0	0	4	0	1-1	0	0	0	0	19
09/21/2024	Fresno St.	30	44	74	2.0-6	1-4	0	1-0	0-0	0	2	0	1-1	1	0	0	0	21
09/28/2024	at New Mexico St.	28	42	70	6.0-16	2-5	0	0-0	0-0	1	5	0	5-6	0	0	0	0	50
New Mexico	0	159	188	347	19.0-52	6-23	4	6-54	1-0	7	20	0	15-16	1	1	0	7	160
Opponents		172	144	316	13.0-25	0-0	1	2-0	6-35	29	20	0	25-25	0	1	0	35	219

					Punt	ing					Field	d Goa	ıls		Kic	koffs		
Date	Opponent	no.	yds	avg	long	blkd	tb	fc	50+	i20	md-att	long	blkd	no.	yds	avg	tb	ob
08/24/2024	Montana St.	4	166	41.5	54	0	1	0	1	1	1-3	45	0	6	369	61.5	3	0
08/31/2024	at Arizona	4	166	41.5	54	0	0	0	1	2	1-1	20	0	6	366	61.0	1	0
09/14/2024	at Auburn	3	117	39.0	43	0	0	0	0	0	2-3	33	0	5	234	46.8	0	0
09/21/2024	Fresno St.	2	78	39.0	43	0	0	1	0	0	2-2	32	0	5	235	47.0	3	0
09/28/2024	at New Mexico St.	4	183	45.8	56	0	0	0	1	2	1-1	20	0	9	555	61.7	3	0
New Mexico)	17	710	41.8	56	0	1	1	3	5	7-10	45	0	31	1759	56.7	10	0
Opponents		12	555	46.3	61	0	2	4	2	7	8-9	54	0	39	2406	61.7	32	1



Opponent Came-By-Came

			Rushii	ng		ı	Receiv	ing		Pas	ssing			Kid	k Re	tur	ns	Pur	nt Re	etur	ns	tot
Date	Opponent	no.	yds	td	lg	no.	yds	td	lg	cmp-att-int	yds	td	lg	no.	yds	td	lg	no.	yds	td	lg	off
08/24/2024	Montana St.	47	362	3	93	21	205	2	37	21-32-0	205	2	37	3	50	0	20	2	19	0	12	567
08/31/2024	at Arizona	26	205	4	51	19	422	4	78	19-31-1	422	4	78	5	125	0	40	2	15	0	8	627
09/14/2024	at Auburn	40	268	2	31	17	235	4	50	17-26-0	235	4	50	3	111	0	66	1	2	0	2	503
09/21/2024	Fresno St.	33	93	2	12	27	252	2	29	27-34-0	252	2	29	0	0	0	0	0	0	0	0	345
09/28/2024	at New Mexico St.	35	285	4	84	13	189	1	50	13-29-0	189	1	50	6	123	0	33	2	17	0	12	474
Opponents		181	1213	15	93	97	1303	13	78	97-152-1	1303	13	78	17	409	0	66	7	53	0 :	12	2516
New Mexic	0	169	997	12	50	110	1309	6	55	110-193-6	1309	6	55	5	100	0	31	3	0	0	3	2306

Opponents Averages

	Games	Avg/ rush	Avg/ catch	Pass effic	KR avg	PR avg	All purpose avg/game	Total offense avg/game
ĺ	5	6.7	13.4	162.7	24.1	7.6	602.6	503.2

			Ta	ckles	i	Sacks	Fu	ımble	Pass	Defe	nse	blkd	PAT a	ttempts		off	
Date	Opponent	ua	a	total	tfl-yds	no-yds	ff	fr-yds	int-yds	qbh	brup	kick	kick	rush rcv	saf	t/o	pts
08/24/2024	Montana St.	32	20	52	5.0-7	0-0	0	1-0	0-0	2	2	0	5-5	0 0	0	0	35
08/31/2024	at Arizona	33	40	73	3.0-5	0-0	0	0-0	2-12	14	5	0	7-7	0 0	0	10	61
09/14/2024	at Auburn	34	14	48	1.0-3	0-0	0	0-0	2-19	6	5	0	6-6	0 0	0	10	45
09/21/2024	Fresno St.	44	28	72	4.0-10	0-0	1	1-0	2-4	3	5	0	3-3	0 1	0	15	38
09/28/2024	at New Mexico St.	29	42	71	0.0-0	0-0	0	0-0	0-0	4	3	0	4-4	0 0	0	0	40
Opponents		172	144	316	13.0-25	0-0	1	2-0	6-35	29	20	0	25-25	0 1	0	35	219
New Mexico)	159	188	347	19.0-52	6-23	4	6-54	1-0	7	20	0	15-16	1 1	0	7	160

			Punting				Field Goals			Kickoffs								
Date	Opponent	no.	yds	avg	long	blkd	tb	fc	50+	i20	md-att	long	blkd	no.	yds	avg	tb	ob
08/24/2024	Montana St.	2	91	45.5	52	0	0	2	1	2	0-0	0	0	6	390	65.0	6	0
08/31/2024	at Arizona	1	48	48.0	48	0	0	0	0	1	2-2	54	0	11	715	65.0	11	0
09/14/2024	at Auburn	1	49	49.0	49	0	0	0	0	1	1-1	24	0	9	515	57.2	7	0
09/21/2024	Fresno St.	3	132	44.0	47	0	1	1	0	1	3-3	42	0	8	512	64.0	5	0
09/28/2024	at New Mexico St.	5	235	47.0	61	0	1	1	1	2	2-3	47	0	5	274	54.8	3	1
Opponents		12	555	46.3	61	0	2	4	2	7	8-9	54	0	39	2406	61.7	32	1
New Mexic	0	17	710	41.8	56	0	1	1	3	5	7-10	45	0	31	1759	56.7	10	0



Came-By-Came Comparison

	Date	Opponent		Score	Overall	Conf	Time	Attend
	08/24/2024	Montana St.	L	31-35	0-1	0-0	3:22	17314
	08/31/2024	at Arizona	L	39-61	0-2	0-0	3:59	44748
	09/14/2024	at Auburn	L	19-45	0-3	0-0	3:44	88043
*	09/21/2024	Fresno St.	L	21-38	0-4	0-1	3:32	18019
	09/28/2024	at New Mexico St.	W	50-40	1-4	0-1	3:35	21062

			First D	owns		Rushing	Passing		Total Offense	Return	Turn-
Opponent	Score	Total	Rush	Pass	Pen	Number-Yards	Comp-AttInt	Yards	Plays-Yards	Yards	Overs
Montana St.	31-35	19 / 27	9 / 14	7 / 11	3/2	28-152 / 47-362	18-26-0 / 21-32-0	172 / 205	54-324 / 79-567	54 / 69	1/2
Arizona	39-61	30 / 22	11/9	15 / 12	4/1	38-210 / 26-205	24-42-2 / 19-31-1	260 / 422	80-470 / 57-627	2 / 152	2/2
Auburn	19-45	22 / 27	9 / 15	10 / 10	3/2	26-157 / 40-268	22-44-2 / 17-26-0	291 / 235	70-448 / 66-503	11 / 132	2/2
Fresno St.	21-38	25 / 22	9/5	15 / 12	1/5	28-147 / 33-93	33-53-2 / 27-34-0	338 / 252	81-485 / 67-345	63 / 4	3/1
New Mexico St.	50-40	28 / 27	15 / 11	10 / 10	3/6	49-331 / 35-285	13-28-0 / 13-29-0	248 / 189	77-579 / 64-474	24 / 140	0/0
Totals	160-219	124 / 125	53 / 54	57 / 55	14 / 16	169-997 / 181-1213	110-193-6 / 97-152-1	1309 / 1303	362-2306 / 333-2516	154 / 497	8/7



Game-By-Game Tackles

Total Tackles

Player	S-A	Total	MSII	HΛ	ΛII	Fresno	NMCII
	14-24		5-6				
Christian Ellis		38		3-5		1-6	1-7
Noah Avinger	22-15	37	9-5	1-5	8-1	2-1	2-3
Bryson Taylor	14-16	30	1-4	0-2	7-1	4-4	2-5
Noa Pola-Gates	14-7	21	DNP			3-3	5-2
Randolph Kpai	12-9	21	4-1	2-2	2-0	2-4	2-2
Dimitri Johnson	11-10	21	2-2	0-1	2-1	7-1	0-5
Jayden Wilson	9-11	20	3-4		4-1	1-3	1-2
Moso'oipala Tuitele	4-12	16	1-1	0-4	1-0	1-5	1-2
Nigel Williams	6-8	14	0-2	0-1	2-0	2-3	2-2
Bobby Arnold III	5-9	14	2-3			DNP	DNP
Bryce Santana	3-9	12	2-2	0-3	1-1	0-1	0-2
Devin Brandt-Epps	6-5	11	1-0	1-0	3-1	1-4	DNP
Gabriel Lopez	5-6	11	3-1	1-1	0-1	1-3	DNP
Kyler Drake	4-7	11	2-2	1-2	1-1	0-2	-
Antoineo Harris Jr.	5-3	8	DNP	DNP	3-0	1-1	1-2
David Murphy	3-5	8	1-2	-	-	0-1	2-2
Dereck Moore	3-5	8	0-1	0-1	1-3	-	2-0
Garrison Walker	3-5	8	-	0-2	-	2-1	1-2
Tyler Kiehne	2-4	6	0-1	0-1	-	DNP	2-2
Okiki Olorunfunmi	2-4	6	2-1	-	-	0-1	0-2
Cameron Watts	0-5	5	0-4	0-1	-	-	-
Hunter Wiggins	3-1	4	DNP	1-0	0-1	-	2-0
Pierre Kemeni	1-1	2	-	1-1	-	-	-
Skylar Cook	0-2	2	0-1	0-1	DNP	DNP	DNP
Eli Sanders	1-0	1	-	1-0	-	-	-
Caleb Medford	1-0	1	-	-	-	1-0	-
Ryan Davis	1-0	1	-	-	-	1-0	-
D' Sean Martinez	1-0	1	DNP	DNP	DNP	DNP	1-0
Dominic Tatum	1-0	1	-	1-0	DNP	DNP	DNP
Wallace Unamba	1-0	1	-	-	1-0	-	DNP
Ishmael Az-Zahir	1-0	1	1-0	DNP	DNP	DNP	DNP
D' Angelo Mayes	1-0	1	DNP	DNP	DNP	DNP	1-0
Trace Bruckler	0-1	1	-	0-1	-	-	-
Mihalis Santorineos	0-1	1	-	0-1	DNP	DNP	DNP
Shawn Miller	0-1	1	0-1	-	-	-	-
Luke Wysong	0-1	1	0-1	-	-	-	-
Hyrum Hatch	0-1	1	0-1	-	-	-	-

NDIVIDUAL

50-YARD TOUCHDOWN RUN

New Mexico: 50, Javen Jacobs, at New Mexico State (9/28/2024) Opponent: 84, Larenzo McMillan, New Mexico State (9/28/2024)

New Mexico: 75, Bobby Cole vs. UNLV (11/6/2021)

Opponent: 84, Larenzo McMillan, New Mexico State (9/28/2024)

70-YARD RECEPTION

New Mexico: 78, Duece Jones from Dylan Hopkins vs. Tennessee Tech (9/9/2023) Opponent: 78, Terairoa McMillan from Noah Fafita, Arizona (8/31/2024) **30 RUSHING ATTEMPTS**

New Mexico: 31, Jacory Croskey-Merritt vs. Utah State (11/24/2023) Opponent: 33, Xavien Valladay, Wyoming (10/19/2019)

150 YARDS RUSHING

New Mexico: 233, Jacory Croskey-Merritt vs Utah State (11/24/2023)

Opponent: 152, Jarquez Hunter, Auburn (9/14/2024) 200 YARDS RUSHING

New Mexico: 233, Jacory Croskey-Merritt vs Utah State (11/24/2023)

Opponent: 253, Jonathan Taylor, Wisconsin (9/8/2018)

TWO PLAYERS, 100 + YARDS RUSHING

New Mexico: Tyrone Owens (164), Daryl Chestnut (145) & Lamar Jordan (116) vs. UNLV (11/17/2017)

Opponent: Adam Jones (167), Scottre Humphrey (140), Montana State (8/24/2024)

THREE PLAYERS, 100 + YARDS RUSHING

New Mexico: Tyrone Owens (164), Daryl Chestnut (145) & Lamar

Jordan (116) vs. UNLV (11/17/2017)

Opponent: Marvin Kinsey (127), Izzy Matthews (107) & Dalyn Dawkins (102), Colorado State (11/19/2016)

30 PASS COMPLETIONS

New Mexico: 33, Devon Dampier vs. Fresno State (9/21/2024) Opponent: 33, Brayden Schager, Hawai'i (10/21/2023)

50 PASS ATTEMPTS

New Mexico: 53, Devon Dampier vs. Fresno State (9/21/2024)

Opponent: 52, Bryaden Schager, Hawai'i (10/21/2023) **300 YARDS PASSING**

New Mexico: 338, Devon Dampier vs. Fresno State (9/21/2024) Opponent: 422, Noah Fafita, Arizona (8/31/2024)

400 YARDS PASSING

New Mexico: 408, Casey Kelly vs. UNLV (11/1/2003) Opponent: 422, Noah Fafita, Arizona (8/31/2024)

100 YARDS RUSHING & PASSING

New Mexico: Devon Dampier (130 rushing, 260 passing) at Arizona

(8/31/2024)

Opponent: Levi Williams (153 rushing, 198 passing), Utah State (11/24/2023)

500 YARDS TOTAL OFFENSE

New Mexico: 594, Jeremy Leach vs. Utah (11/11/1989) Opponent: 527, Derek Carr, Fresno State (11/23/2013)

10 PASS RECEPTIONS

New Mexico: 10, Luke Wysong vs. Fresno State (9/21/2024) Opponent: 10, Terairoa McMillan, Arizona (8/31/2024)

150 YARDS RECEIVING New Mexico: 209, Deon Long vs. Sam Houston State (9/24/2011)

Opponent: 304, Terairoa McMillan, Arizona (8/31/2024) 2+ PLAYERS, 100 + YARDS RECEIVING

New Mexico: Deon Long (209) & Ty Kirk (127) vs. Sam Houston State (9/24/2011)

Opponent: Bailey Gaither (208) & Tre Walker (107), San José State (10/31/2020)

SCORED THREE TOUCHDOWNS

New Mexico: 3, Na'Quari Rogers, at New Mexico State (9/28/2024)
Opponent: 4, Terairoa McMillan, Arizona (8/31/2024)

FOUR TOUCHDOWN PASSES

New Mexico: 4, Dylan Hopkins vs. Tennessee Tech (9/9/2023) Opponent: 5, Conner Weigman, Texas A&M (9/2/2023)

FOUR RUSHING TOUCHDOWNS

New Mexico: 4, Ahmari Davis at New Mexico State (9/15/2018) Opponent: 4, Brad Roberts, Air Force (11/20/2020)

THREE TOUCHDOWN RECEPTIONS

New Mexico: 3, Deon Long vs. Sam Houston State (2011) Opponent: 4, Terairoa McMillan, Arizona (8/31/2024)

FIVE FIELD GOALS

New Mexico: 5, James Aho vs. Arizona (2008)

Opponent: 5, Cayden Camper, Colorado State (10/16/2021)

50-YARD FIELD GOAL

New Mexico: 51, George Steinkamp vs. UTEP (9/17/2022)

Opponent: 54, Tyler Loop (8/31/2024)

TWO INTERCEPTIONS

New Mexico: 2, Jermarius Lewis vs. Hawai'i (10/21/2023) Opponent: 2, Tariq Thompson, San Diego State (11/24/2017)

TWO FUMBLE RECOVERIES

New Mexico: 2, Adebayo Soremekun vs. San Diego St. (11/3/2018) Opponent: 2, Sonatane Lui, Boise State, 11/16/2019

PUNT RETURN FOR TOUCHDOWN (no block)

New Mexico: 63 yards, Luke Wysong vs. Colorado St. (10/16/2021) Opponent: 44 yards, Tyson Thompson, Houston Baptist (9/2/2021)

TWO PUNT RETURNS FOR TOUCHDOWN (no block) New Mexico: Has not occurred

Opponent: 64 yards, 61 yards Cliff Harris, Oregon (2010)

TWO BLOCKED PUNTS FOR TOUCHDOWN New Mexico: Has not occurred

Opponent: Boise State (7 yards for Tyreque Jones; 6 yards for

Dylan Herberg, 11/20/2021) KICKOFF RETURN FOR A TOUCHDOWN

New Mexico: 100 yards, Christian Washington vs. Boise State (9/9/2022)

Opponent: 100 yards, Mike Edwards, Hawai'i (10/13/2012)

INTERCEPTION RETURN FOR TOUCHDOWN New Mexico: 22 yards, Reco Hannah vs. UTEP (9/17/2022) Opponent: 43 yards, Richard Toney, Jr., Nevada (10/28/2023)

BLOCKED PAT New Mexico: Adebayo Soremekun at San José State (10/4/2019)

Opponent: DeVonne Harris, Wyoming (9/30/2023)

BLOCKED FIELD GOAL

New Mexico: Tavian Combs at Texas A&M (9/2/2023) Opponent: Michael Purcell, Air Force (11/20/2020) **BLOCKED FIELD GOAL RETURN**

New Mexico: 45 yards, Anthony Hooks vs. UTEP (2010)

Opponent: Houston **BLOCKED PUNT**

New Mexico: Victor James at San Diego State (10/31/2009) Opponent: Keynan Higgins, San Jose State (10/14/2023 - Recov-

ered by Justin Stearns, returned 7 yards for TD)

FUMBLE RETURN FOR A TOUCHDOWN New Mexico: 13 yards, Noah Avinger vs. Montana State (8/24/2024)

Opponent: 55 yards, Hunter Reynolds, Utah State (11/26/2022)

DEFENSIVE TWO-POINT CONVERSION

New Mexico: Jalin Burrell vs. New Mexico State (9/9/2017) Opponent: Jakorey Hawkins, Wyoming (9/30/2023)

TĖÄM OVERTIME GAME

1 OT - W 34-31 at UMass (9/23/2023)

2 OT - L 41-44 Utah State (11/24/2023) 3 OT - W 39-36 Utah State (9/12/1998)

New Mexico: 41-0vs Maine (9/3/2022); FBS: 24-0vs. Wyoming (10/4/2008)

Opponent: 38-0, at LSU (9/24/2022)

50 POINTS

New Mexico: 50 at New Mexico State (9/28/2024)

Opponent: 61, Arziona (8/31/2024) **60 RUSHING ATTEMPTS**

New Mexico: 60 at UNLV (10/6/2018) Opponent: 70, Air Force (11/12/2022)

300 YARDS RUSHING

New Mexico: 331, at New Mexico State (9/28/24) Opponent: 362, Montana State (8/24/2024)

400 YARDS RUSHING

New Mexico: 482, UNLV (11/17/2017) Opponent: 423, Air Force (11/12/2022)

FOUR RUSHING TDS

New Mexico: 7, New Mexico State (9/28/2023)

The University of New Mexico

Opponent: 4, Utah State (11/24/2023)

300 YARDS PASSING

New Mexico: 338 vs. Fresno State (9/21/2024)

Opponent: 422, Arizona (8/31/2024)

400 YARDS PASSING

New Mexico: 434 vs. Sam Houston State (9/24/2011)

Opponent: 422, Arizona (8/31/2024)

FOUR PASSING TDS

New Mexico: 4, Tennessee Tech (9/9/2023) Opponent: 4, Auburn (9/14/2024) **500 YARDS TOTAL OFFENSE**

New Mexico: 579, at New Mexico State (9/28/24)

Opponent: 503, Auburn (9/14/2024)

30 FIRST DOWNS

New Mexico: 30, Arizona (8/31/2024) Opponent: 30. Utah State (11/24/2023)

INTERCEPTED FIVE PASSES

New Mexico: 5 at New Mexico State (9/15/2018)

Opponent: 5, Wyoming (10/28/2017)

100 YARDS IN PENALTIES

New Mexico: 155, at New Mexico State (9/28/2024)

Opponent: 100, Arizona (8/31/2024)

NO PENALTIES

New Mexico: Air Force (11/10/2018) **Opponent**: Air Force (10/23/2008)

LOST FIVE FUMBLES

New Mexico: 5 vs. Brigham Young (10/25/1984)

Opponent: 5, Air Force (10/25/2007) **FAILED TO GAIN 100 YARDS RUSHING** New Mexico: 83, at Nevada (10/28/2023) Opponent: 93, Fresno State (9/21/2023) FAILED TO GAIN 100 YARDS PASSING New Mexico: 42, Utah State (11/5/2022) Opponent: 96, Maine (9/3/2022)

FAILED TO GAIN 200 YARDS TOTAL OFFENSE New Mexico: 172, Air Force (11/12/2022)

Opponent: 118, Maine (9/3/2022) RECORDED A SAFETY

New Mexico: Jermane Conyers tackled Utah State's Derrick Thompson

in the end zone after a fumbled handoff (10/27/2018)

Opponent: Int. Grounding in end zone, New Mexico St. (9/11/2021)

NO PUNTS

New Mexico: vs. Colorado State (11/16/2013)

Opponent: UMass (9/23/2023)

SCORED TDS ON OFFENSE, DEFENSE AND SPECIAL TEAMS

New Mexico: vs. ULM (10/22/2016) Opponent: Utah (9/18/2010)

(Non-Traditional), Utah State (11/5/2022 - Fake FG for ST TD)

100, Cedric Johnson, UTEP (1996)

100, Ivory McCann, Texas Tech (2001)

<u>TOP MARKS BY UNM OPPONENTS VS. LOBOS</u>

INDIVIDUAL	TEAM	INDIVIDUAL	TEAM
First Downs	40, Boise State (11/14/2015)	INTs	3, Gerald Campbell, UTEP (1950)
Rushing Att.	47, Steve Bartalo, CSU (1985)		3, Gene Franz, BYU (1962)
	82, Air Force (1987)		3, Derwin Gray, BYU (1990)
Rushing Yards	325, Andre Davis, TCU (1994)		7, UTEP (1950)
	646, Air Force (1987)		7, West Texas (1950)
Long TD	94, Alvester Alexander, Wyoming (2010)		7, Arizona (1953)
Rushing TDs	6, Kapri Bibbs, Colorado State (2013)	Rec. Yards	304, Terairoa McMillan, Arizona (8/31/2024)
	10, Air Force (1987)	Receptions	22, Jay Miller, BYU (1973)
Pass Att.	75, Brett Rypien, Boise State (11/14/2015)	TD Rec.	4, Terairoa McMillan (8/31/2024)
	75, Boise State (11/14/2015)		4, Kirk Pendleton, BYU (1983)
Pass Comp.	47, Chase Holbrook, New Mexico St. (2007)		4, Roger Garidel, Utah (1971)
	47, New Mexico St. (2007)	INT Return	100, Larry Durham, UTEP (1962)
Passing Yards	585, Robbie Bosco, BYU (1985)	Field Goals	5, Hawai'i (1981)
	585, BYU (1985)		5, Washington St. (2003)
Long Pass	98, Jack Steptoe from Dan Hagemann, Utah (1976)	Long FG	56, Owen Pochman, BYU (2000)
Total Plays	84, Brad Smith, Missouri (2005)	Punts	13, Lonnie Crittenden, UTEP (1962)
	105, Missouri (2005)		13, UTEP (1962)
Total Off.	592, Robbie Bosco, BYU (1985)		13, UTEP (1983)
	822, Fresno State (2013)	Long Punt	89, Jeff Babcock, Colorado St. (2004)
TD Passes	7, Derek Carr, Fresno State (2013)	Punt Return	95, Morris Owens, Arizona St. (1972)

KO Return

7, Fresno State (2013)

7, UTEP (1967)





35 Game 1: 8/24/2024 Albuquerque, N.M. 31 Att: 17,314

ALBUQUERQUE, N.M. --- Montana State outscored New Mexico 21-0 in the final quarter as the No. 4 FCS Bobcats defeated the Lobos. The Bobcats got the winning score on a 4-yard Scottre Humphrey run with 10 seconds left in the game. That score gave MSU its first lead of the game.

Until that fourth quarter, it was a stellar performance by the Lobos, which got two touchdowns by the offense and two by the defense to take a 31-14 lead. The Lobos scored twice on fumble recoveries, the first time that has happened in at least 50 years.

The Lobos got into Montana State territory on the opening possession but had to punt, but the defense ended up scoring first. On second down from midfield, Jayden Wilson sacked Tommy Mellott, who fumbled, and the ball bounced right to Christian Ellis, who raced 41 yards for his first career touchdown. Luke Drzewiecki added a 45-yard field goal later in the quarter and UNM led 10-0 at the break.

It was 17-0 after Devon Dampier hit Trace Bruckler for a 12-yard touchdown and just 1:15 into the second quarter UNM led 17-0. After that, Montana State started to get its offense in gear, and they got on the board with a 5-yard pass from Mellott to Rylan Schlepp. That was the first of five 75-yard touchdown drives for the Bobcats.

Mellott threw a second TD, this to an open Ty McCullouch to make it 17-14, but UNM answered as Dampier scored untouched from 24 yards out on a drive in which UNM never faced a third down. That made it 24-14, and it staved that way into halftime.

UNM's only score in the second half came on the opening drive for Montana State when Gabe Lopez sacked Mellott and knocked the ball loose with Noah Avinger picking it up and scurrying 13 yards for a second defensive touchdown. That made it 31-14 and set up the fateful fourth quarter.

The Bobcats, after getting stopped by Ellis and Bobby Arnold III on the fourth-and-1 at the Lobo 25 in the third quarter, opened the fourth with a 15-yard run by Mellott.

UNM drove from its 25 to the Bobcat 23-yard line, but on third-and-5, Eli Sanders lost two yards and with the wind suddenly whipping to 40 miles per hour, Drzewiecki missed his second field goal of the game. In the end, UNM's defense got a stop as Ellis and Randolph Kpai got in Mellott's face and forced an incompletion from the Bobcat 42. UNM had the ball up 10 in MSU territory with just 6:15 to go.

However UNM couldn't kill much clock and on third down, Luke Wysong dropped an out-pattern that had the first down and a lot more, forcing UNM to punt. On the second play of the drive, Adam Jones went around the left end and raced 93 yards for the second-longest rushing touchdown in MSU history, and the second-longest one given up by UNM. That made it 31-28 with 4:35 left.

UNM again got the ball back, and picked up one first down, but another critical third-down drop, this by Caleb Medford, force a punt. A catch there would have forced MSU to use its final timeout with the two-minute warning and at worst-case gotten the ball back with under 30 seconds. Instead, a Rodriguez punt meant the Bobcats would start with 1:59 left at its 11.

The key plays on the drive were a pair of third-down conversions. The first was a broken play that went for 37 yards and put the Bobcats in field goal territory. The second came on third-and -6 from the Lobo 16 and set up MSU at the 4, where they took the lead on the next play.

Team	1st	2nd	3rd	4th	<u>Total</u>
FCS No. 4 Montana State	0	14	0	21	35
New Mexico	10	14	7	0	31

SCORING SUMMARY

Team	Qtr	Time	Scoring Play	Plays-Yds, TOP	MSU-UNM
UNM	1	10:37	Christian Ellis 41 fumble return (Luke Drzewiecki kick)		0-7
UNM	1	4:49	Drzewiecki 45 FG	7-67, 3:13	0-10
UNM	2	13:45	Trace Bruckler 12 pass from Devon Dampier (Drzewiecki kick)	8-68, 3:23	0-17
MSU	2	10:36	Rylan Schlepp 5 pass from Tommy Mellott (Myles Sansted kick	6-75, 3:09	7-17
MSU	2	4:37	Ty McCollouch 17 pass from Mellott (Bond kick)	10-76, 4:43	14-17
UNM	2	1:33	Dampier 24 run (Drzewiecki kick)	9-75, 3:04	14-24
UNM	3	13:03	Noah Avinger 13 fumble return (Drzewiecki kick)		14-31
MSU	4	13:39	Mellott 15 run (Sansted kick)	10-80, 5:30	21-31
MSU	4	4:35	Adam Jones 93 run (Sansted kick)	1-93, 0:37	28-31
MSU	4	0:10	Scottre Humphrey 4 run (Sansted kick)	11-89, 1:49	35-31

TIME DETAILS

Kickoff time: 2:05 PM End of Game: 5:28 PM Total elapsed: 3:21

	Montana State	New Mexico
First Downs	27	19
Rushes-Yards	47-362	28-152
C-A-I-Yards	21-32-0	18-26-0
Plays-Total Offense	79-567	54-324
Fumbles-Lost	2-2	1-1
Penalties-Yards	6-72	4-30
Punts-Avg	2-45.5	4-41.5
Time of Possession	34:40	25:20
3rd Downs	6-12	1-8
4th Downs	0-3	0-0

Passing: MSU-Tommy Mellott 21-32-0-205; UNM-Devon Dampier 18-26-0-172

Rushing: MSU-Adam Jones 17-167, Scottre Humphrey 19-140, Tommy Mellott 9-30, Ty McCollouch 2-25; UNM-Eli Sanders 17-87, Devon Dampier 3-34, Na'Quari Rogers 6-26, Javen Jacobs 2-5.

Receiving: MSU-Ty McCullouch 7-66, Lonyatta Alexander 5-58, Rohan Jones 3-25, Adam Jones 2-10, Hunter Provience 1-25, Ryan King 1-9, Taco Dowler 1-7, Rylan Schlepp 1-5; UNM-Luke Wysong 6-95, Trace Bruckler 4-34, Ryan Davis 3-21, Nic Trujillo 2-1, Shawn Miller 1-8, Caleb Medford 1-7, Javen Jacobs 1-6.



39 61

Game 2: 8/31/2024 Tucson, Ariz. Att: 44,748

TUCSON, Ariz. --- No. 21 Arizona scored two touchdowns in the opening 2:34 of the second half to give itself some breathing room and New Mexico couldn't ever quite close the gap as the Wildcats outlasted the Lobos 61-39 at Arizona Stadium. The loss dropped UNM to 0-2 on the year while Arizona started 1-0.

The loss spoiled a brilliant offensive day for UNM as Devon Dampier and Luke Wysong both had career days, but there was no stopping Terairoa McMillan, who had 10 catches for an Arizona record 304 yards and four touchdowns. The 304 yards were the most ever allowed by UNM, besting the 281 by Marshall Sperbeck of Boise State, who did that on 14 catches on November 14, 2015 in UNM's 31-24 win over the Broncos.

The Lobos went toe-to-toe with the Wildcats in the first half in what was a back-and-forth affair in the opening 30 minutes. Arizona scored on a 69-yard pass from Fafita to McMillan in what was the start of a career-day for him. However, UNM had an answer as Dampier led the Lobos right down the field, and two highlight reel catches by Luke Wysong, the last from 16 yards out tied the game at 7-7.

After Arizona responded with another Fifita to McMillan scoring strike, this from 17 yards, UNM again answered with Na'Quari Rogers scoring his first UNM touchdown on a short pass from Dampier. That made it 14-14 at the break. After the teams traded field goals at the start of the third, UNM got a stop when Noa Pola-Gates, who played terrific with two pass breakups, forced a tipped pass that Christian Ellis picked off. That led to a Dampier 13 yard touchdown run and a 24-17.

That lead was short-lived as Fifita had time and hit a crossing McMillan for his third touchdown of the half, this time going for a 78-yard catch and run for a 24-24 tie. A late 46-yard field goal by Tyler Loop gave the 'Cats a 27-24 lead at the break. The Wildcats opened the second half with the ball and on a third-and-1 from midfield, Quali Conley raced 51 yards for a touchdown and a 34-24 lead. The back-breaker came when a Dampier pass went off the hands of a Lobo receiver and into the waiting arms of Treydan Stukes. Arizona took that interception and turned it into six when McMillan caught his fourth TD on the next pass, this from 40 yards out for a 41-24 lead.

Dampier led UNM right back and got UNM within 10 with some nifty work. He hit Nic Trujillo to move the **sticks** on third down, and then eventually scored his second rushing touchdown when he faked a pitch and scored from seven yards out.

After another Conley TD made it 48-31, UNM was forced to punt, but Aaron Rodriguez' punt hit a Wildcat blocker and Hyrum Hatch, the long snapper, recovered for UNM. The Lobos couldn't capitalize on the short field and Conley eventually added his third TD to make it 55-31.

The Lobos stayed in the game with a 13-play, 75-yard touchdown drive with Dampier accounting for a fifth touchdown on the night, hitting Caleb Medford for a 9-yard score. UNM went for two and Dampier flipped the ball to Eli Sanders for a deuce and UNM was within two scores at 55-41. The Lobos didn't recover the onside kick and Arizona tacked on a late TD to account for the 61-39 final.

Team	1st	2nd	3rd	4th	Total
New Mexico	14	10	7	8	39
No. 21 Arizona	14	13	21	13	61

SCORING SUMMARY

Team	Qtr	Time	Scoring Play	Plays-Yds, TOP	UNM-UA
UA	1	11:45	Terairoa McMillan 69 pass from Noah Fafita (Tyler Loop kick)	3-98, 1:14	0-7
UNM	1	7:23	Luke Wysong 13 pass from Devon Dampier (Luke Drzewiecki ki	ck) 8-75, 4:22	7-7
UA	1	5:06	McMillan 17 pass from Fafita (Loop kick)	4-75, 2:17	7-14
UNM	1	0:58	Na'Quari Rogers 6 pass from Dampier (Drzewiecki kick)	8-75, 4:08	14-14
UA	2	12:16	Loop 54 FG	4-2, 1:00	14-17
UNM	2	9:17	Drzewiecki 20 FG	9-72, 2:59	17-17
UNM	2	4:51	Dampier 13 run (Drzewiecki kick)	7-51, 2:34	24-17
UA	2	4:21	McMillan 78 pass from Fafita (Loop kick)	3-78, 0:24	24-24
UA	2	0:30	Loop 46 FG	8-17, 2:52	24-27
UA	3	13:40	Quali Conley 51 run (Loop kick)	3:60, 1:11	24-34
UA	3	12:26	McMillan 40 pass from Fafita (Loop kick)	1-40, 0:09	24-41
UNM	3	8:02	Dampier 7 run (Drzewiecki kick)	10-75, 4:24	31-41
UA	3	3:13	Conley 1 run (Loop kick)	8-77, 4:43	31-48
UA	4	10:18	Conley 23 run (Loop kick)	11-86, 4:49	31-55
UNM	4	4:44	Caleb Medford 9 pass from Dampier (Eli Sanders pass from Dampier	r) 13-75, 5:34	39-55
UA	4	2:24	Jacory Crosky-Merritt 36 run (pass failed)	4-48, 2:19	39-61

TIME DETAILS

Kickoff time: 7:35 PM End of Game: 11:34 PM Total elapsed: 3:59

	New Mexico	Arizona
First Downs	30	22
Rushes-Yards	38-211	26-205
C-A-I-Yards	24-42-2-260	19-31-1-422
Plays-Total Offense	80-471	57-627
Fumbles-Lost	0-0	2-1
Penalties-Yards	8-65	9-100
Punts-Avg	4-41.5	1-48.0
Time of Possession	34:58	25:02
3rd Downs	6-13	8-12
4th Downs	2-2	1-1

Passing: UNM-Devon Dampier 24-42-2-260; UA-Noah Fafita 19-31-1-422

Rushing: UNM-Devon Dampier 15-130, Javen Jacobs 4-40, Eli Sanders 16-30, Na'Quari Rogers 2-10, Isaiah Chavez 1-1; UA-Jacory Croskey-Merritt 13-106, Quali Conley 10-90, Noah Fafita 1-10, Kedrick Reescano 1-0, Rayshon Luke 1-(-1).

Receiving: UNM-Luke Wysong 8-129, Trace Bruckler 4-23, Ryan Davis 3-31, Javen Jacobs 3-11, Eli Sanders 2-39, Nic Trujillo 1-11, Caleb Medford 1-9, Na'Quari Rogers 1-6, Sol-Jay Maiava-Peters 1-3; UA-Terairoa McMillan 10-304, Qauali Conley 3-29, Keyan Burnett 1-27, Rayshon Luke 1-26, Chris Hunter 1-15, Jeremiah Peterson 1-8, Malachi Riley 1-7, Montana Lemonious-Craig 1-6.





19 Game 3: 9/14/2024 Auburn, Ala. 45 Att: 88,043

AUBURN, Ala. --- New Mexico threw a critical interception in the third quarter on a fourth-and-5 and UNM couldn't capitalize in the red zone in the first half and Auburn was able to outlast the Lobos 45-19 in a game that was playing in the rain for most of the game. Auburn pulled away after halftime in a game that was just 17-13 Tigers at the break.

UNM had four first half drives in the red zone but only got 13 points on a touchdown and two field goals. UNM opened the game with a 60-yard drive that led to a 33-yard Luke Drzewiecki field goal. UNM missed a shot at an early touchdown when Devon Dampier, who threw for a career-high 291 yards in the game, just missed a diving Luke Wysong in the end zone. It marked the second straight game in which Dampier threw for a career-high.

Auburn got a 66-yard kickoff return to the UNM 32, and the Tigers took nine plays to get into the end zone for a 7-3 lead. The Loibos answered right back with its lone touchdown drive of the opening half. A 3-yard Na'Quari Rogers touchdown was set up by a wild over-the-shoulder catch from Caleb Medford on a season-long 42-yard reception. The Lobos ran a version of the swinging gate and Justin Holaday ran the ball in for a two-point conversion, but a motion penalty negated that, so UNM was up 10-7.

Auburn eventually scored on its next two possessions for a 17-10 lead, sandwiched around a richochet interception for the Tigers. UNM went down and got a second Drzewiecki field goal to make it 17-13, but could have had six as a long pass from Dampier to Jacobs was a little behind the running back, and he adjusted to make the catch but got caught from behind.

After a three-and-out, UNM again drove into the red zone, but Drzewiecki missed a 37-yard field goal in a driving rain storm as the game got sloppy due to the conditions.

After the break at 17-13 Auburn, the Tigers took the second half kickoff and went 75 yards in 10 plays with Hunter Brown tossing a 3-yard touchdown pass to Micah Riley. UNM drove the field but on fourth-and-5 from the 25-yard line, Bronco Mendenhall passed on a field goal and went for it, but a pass to Ryan Davis had its timing thrown off when he was clipped by a defender, and the pass was intercepted, eventually leading to a touchdown and a 31-13 lead.

The Lobos got back in it early in the fourth when Caleb Medford hauled in a four-yard touchdown pass from Dampier to make it 31-19, missing on a two-point conversion. Auburn then gave itself breathing room with a third straight second half touchdown after a long kickoff return to the UNM 43 set up a short field, with a third Hank Brown touchdown pass making it 38-19, and a fourth quarter TD after a missed fourth down conversion made it the final of 45-19.

down pass making it 38-19, and a fourth quarter ID after a missed fourth down conversion made it the final of 45-19.

UNM gained 448 yards on offense and allowed 503 but were hampered by a 16 penalties, third-most in school history, although they went for just 112 total.

38	Game 4: 9/21/2024 Albuquerque, N.M.
21	Att: 18,019

The University of New Mexico

ALBUQUERQUE, N.M. — Fresno State took an early lead and never let UNM into the game, despite a solid effort, as the Bulldogs moved to 3-1 on the season and 1-0 in the Mountain West with a 31-10 victory over UNM, the seventh straight win in Albuquerque over UNM for the Bulldogs. The Lobos dropped to 0-4 and 0-1 in the Mountain West.

The Lobos head on the road next week to take on rival New Mexico State in Las Cruces.

UNM's defense opened the game with a three-and-out, forcing an early punt by the Bulldogs, but UNM coughed the ball up. On third down, Eli Sanders went around the end for a first down but the ball was punched out and recovered at the Lobo 39-yard line. The defense held tough, but Fresno State eventually scored on the 10th play of the drive on a 5-yard toss from Mikey Keene to Josiah Freeman, and then Fresno State ran the swinging gate for a two-point conversion for an 8-0 lead

UNM then went right down the field, going 73 yards on 14 plays, but UNM couldn't punch it in on first-and-goal from the 10-yard line when on third down Devon Dampier's scramble only got to the three-yard line. Fresno State responded with a touchdown to go up 15-3, and eventually the Bulldogs went up 25-3 when a trick play halfback pass turned into a 26-yard touchdown with 1:24 to go in the half.

UNM started its next drive at the 7-yard line, but moved all the way down the field, scoring on a 5-yard Dampier to Trace Bruckler pass for a 25-10 deficit with six seconds left in the half. UNM then got the ball to start the third quarter, but couldn't move it. Eventually Fresno State kicked a field goal, and then UNM, down 28-10, got hurt with a pair of penalties.

First, a holding call nullified a 58-yard Dampier to Nic Trujillo score that would have made it 28-16 with the conversion pending in the third quarter. After that was marked off, UNM continued down the field and a Dampier scramble to the half-yard line was nullified by another holding penalty, and UNM had to settle for a second Luke Drzewiecki field goal.

After a stop, UNM in desperation mode down 28-13 went for a fourth-and-1 at its own 12-yard line and couldn't convert. Fresno State eventually punched that one in, somehow getting three first downs due to penalties, giving the Bulldogs a 35-13 lead.

After UNM got a 1-yard run by Javen Jacobs and then a two-point conversion run by backup quarterback James Laubstein, UNM looked to have recovered an onside kick, but Isaiah Chavez was called for being offside, although all replays showed otherwise. A second onside was almost recovered by UNM again, but Fresno State knocked it out of bounds, and Fresno State added a late field goal to close the scoring.

UNM outgained the Bulldogs 485 to 345, the 345 being the lowest output allowed by UNM this season.

Team	1st	2nd	3rd	4th	Total
New Mexico	10	3	0	6	19
Auburn	14	3	14	14	45

SCORING	SUMN	/ARY

Team	Qtr	Time	Scoring Play P	lays-Yds, TOP	UNM-UA
UNM	1	11:12	Luke Drzewiecki 33 FG	3-98, 1:14	3-7
UA	1	7:45	Camden Brown 10 pass from Hank Brown (Towns McGough kick	8-75, 4:22	3-7
UNM	1	4:14	Na'Quari Rogers 3 run (Drzewiecki kick)	4-75, 2:17	10-7
UA	1	1:12	Jarquez Hunter 2 run (McGough kick)	8-75, 4:08	10-14
UA	2	13:34	McGough 24 FG	4-2, 1:00	10-17
UNM	2	10:01	Drzewiecki 21 FG	9-72, 2:59	13-17
UA	3	9:58	Micah Riley 3 pass from H. Brown (McGough kick)	7-51, 2:34	13-17
UA	3	4:55	J. Hunter 14 pass from H. Brown (McGough kick)	3-78, 0:24	13-24
UNM	4	13:50	Caleb Medford 4 pass from Devon Dampier (pass failed)	8-17, 2:52	19-31
UA	4	12:08	Rivaldo Fairweather 26 pass from H. Brown (McGough kick)	3:60, 1:11	19-38
UA	4	5:51	Damari Alston 22 run (McGough kick)	1-40, 0:09	19-45

TIME DETAILS

Kickoff time: 6:35 PM	End of Game: 10:19 PM	Total elapsed: 3:44

	New Mexico	Auburn
First Downs	22	27
Rushes-Yards	26-157	40-268
C-A-I-Yards	22-44-2	17-26-0
Plays-Total Offense	70-448	66-503
Fumbles-Lost	2-0	4-2
Penalties-Yards	16-112	8-88
Punts-Avg	3-39.0	1-49.0
Time of Possession	32:31	27:29
3rd Downs	4-13	4-9
4th Downs	1-2	1-1

Passing: UNM-Devon Dampier 22-44-2-291; UA-Hank Brown 17-25-0-235

Rushing: UNM-Eli Sanders 7-72, Javen Jacobs 4-23, Luke Wysong 3-22, Devon Dampier 6-17, Sol-Jay Maiava-Peters 1-12, Na'Quari Rogers 5-11; UA-Jarquez Hunter 20-152, Damari Alston 10-80, Jeremiah Cobb 7-34, Holden Geriner 1-6, Hank Brown 1-(-2), TEAM 1-(-2).

Receiving: UNM-Ryan Davis 6-100, Luke Wysong 6-57, Javen Jacobs 4-60, Caleb Medford 2-45, Trace Bruckler 2-12, Nic Trujillo 1-12, Eli Sanders 1-5; UA-Camden Brown 4-33, Rivaldo Fairweather 3-37, KeAndre Lambert-Smith 2-72, Robert Lewis 2-11, Perry Thompson 1-32, Sam Jackson V 1-26, Jarquez Hunter 1-14, Malcolm Simmons 1-5, Micah Riley 1-3, Luke Deal 1-2.

Team	1st	2nd	3rd	4th	Total
Fresno State	8	17	3	10	38
New Mexico	3	7	0	11	21

SCORING SUMMARY

Team	Qtr	Time	Scoring Play	Plays-Yds, TOP	UNM-UA
FS	1	8:37	Josiah Freeman 5 pass from Mikey Keene (Brock Lium pass from Jayden Manda	10-39, 4:55	8-0
UNM	1	2:20	Luke Drzewiecki 20 FG	14-73, 6:09	8-3
FS	2	7:45	Bryson Donelson 1 run (Lynch kick)	11-75, 6:10	15-3
FS	2	4:14	Lynch 36 FG	9-58, 4:25	18-3
FS	2	1:12	Kamron Beacham 26 pass from Raylen Sharpe (Lynch kick)	4-58, 0:40	25-3
UNM	2	13:34	Trace Bruckler 5 pass from Devon Dampier (Drzewiecki kick)	10-93, 1:24	25-10
FS	3	4:51	Lynch 42 FG	14-57, 7:45	28-10
UNM	4	9:58	Drzewiecki 32 FG	11-65, 5:34	28-13
FS	4	7:08	Elijah Gilliam 1 run (Lynch kick)	5-12, 1:59	35-13
UNM	4	3:45	Javen Jacobs 1 run (James Laubstein run)	9-75, 3:23	35-21
FS	4	1:46	Lynch 31 FG	6-28, 1:46	38-21

TIME DETAILS

Kickoff time: 6:35 PM End of Game: 10:07 PM Total elapsed: 3:32

Fresno State	New Mexico
22	25
33-93	28-147
27-34-0	33-55-2
67-345	81-485
1-0	2-1
5-45	17-128
3-44.0	2-39.0
31:47	28:13
4-12	5-14
2-2	1-3
	22 33-93 27-34-0 67-345 1-0 5-45 3-44.0 31:47 4-12

Passing: FS-Mikey Keene 26-33-0-226, Raylen Sharpe 1-1-0-26; UNM-Devon Dampier 33-53-2-338

Rushing: FS-Elijah Gilliam 18-54, Bryson Donelson 8-32, Joshua Wood 3-16, Mac Delena 1-1, Team 1-(-1), Mikey Keene 2-(-9); UNM-Devon Dampier 9-67, Javen Jacobs 7-41, Eli Sanders 7-29, Luke Wysong 2-5, Na'Quari Rogers 2-5

Receiving: FS-Raylen Sharpe 6-49, Josiah Freeman 5-46, Elijah Gilliam 4-15, Mac Delena 3-47, Jalen Moss 3-40, Kamron Beachem 2-31, Richie Anderson 1-7, Lyndon Ravare 1-6, Nathan Acevedo 1-6, Jake Boust 1-5; UNM-Luke Wysong 10-126, Ryan Davis 7-79, Javen Jacobs 6-17, Nic Trujillo 4-77, Caleb Medford 2-25, Eli Sanders 2-4, Na'Quari Rogers 1-5, Trace Bruckler 1-5.





50 Game 5: 9/28/2024 Las Cruces, N.M. 40 Att: 21,062

LAS CRUCES, N.M. --- New Mexico rushed for seven touchdowns including a back-breaking 50-yard touchdown on an end-around by Javen Jacobs as the Lobos rolled to 579 yards of offense in taking the 114th meeting of the Rio Grande Rivalry, winning 50-40 over New Mexico State. The 50 points were the most by the Lobos in Aggie Memorial Stadium in 30 years.

The Lobos never trailed in the game, and were tied just once, at 7-7. UNM rushed for 331 yards in the game, it's most of the season, and never suffered an offensive play for a loss until Devon Dampier took two kneel-downs to end the game. The team's seven rushing touchdowns were rolled up by three players with three by Dampier, three by Na'Quari Rogers and one by Jacobs.

Rogers was the superstar with 122 yards rushing on just 21 carries with his career-best three touchdowns.

Up 21-10, UNM opened the third quarter with a 75-yard drive that took just 3:01 with Dampier racing in from 24 yards out. UNM went for a two-point conversion and missed, keeping the game at 27-10. The Aggies answered with a touchdown to make it 27-17, but Luke Drzewiecki capped off a time-consuming driving with a short 20-yard field goal and UNM had a 30-17 lead at the end of three.

UNM then held on a first-and-goal, allowing just a short field goal to move the score to 30-20, but Na'Quari Rogers scored his second rushing touchdown of the day to make it 36-20. It stayed a two-score game when UNM missed the extra point. The Aggies scored but missed their own two-point conversion leaving it at 10 points, 36-26. After Nigel Williams recovered the onside kick, UNM faced a third-and-9 at midfield when Jacobs went around the end and outraced everyone for a clinching touchdown. The Aggies tacked on a touchdown on a quarterback scramble but Williams again recovered the onside kick, and again UNM ended up scoring as Rogers scored on the third play from 29 yards out with 1:46 to go, making it 50-33.

The Aggies ended the scoring with a 2-yard run on a drive that was aided by four penalties. UNM didn't need to recover the onside this time as it was kicked straight out of bounds, and Dampier knelt down twice for the win.

The Lobos took a 21-10 lead into the break when Dampier scored his second touchdown of the game with just 22 seconds left in the half. That capped a 67-yard drive, although UNM allowed a late long field goal by the Aggies to make it 21-10 at the break.

The Lobos pulled away in the second quarter when Dampier led UNM on a long 95-yard touchdown drive, capping that off with first of his three touchdowns. Dampier, who started the game just 6-for-15 passing, ended up 13-for-28 for 248 yards but his career-high three TDs led the way.

Rogers capped the opening touchdown drive, a drive that featured UNM converting on a fourth-and-1. On the first play after that touchdown, New Mexico State got an 84-yard run for a score, but until the field goal at the end of the half, that was its only points.

Team	1st	2nd	3rd	4th	Tota
New Mexico	7	14	9	20	50
New Mexico State	7	3	7	23	40

SCORING SUMMARY

Team	Qtr	Time	Scoring Play	Plays-Yds, TOP	UNM-NMSU
UNM	1	9:42	Na'Quari Rogers 3 run (Luke Drzewiecki kick)	9-64, 3:48	7-0
NMSU	1	9:25	Larenzo McMillan 84 run (Abraham Montano kick)	1-84, 0:14	7-7
UNM	2	6:44	Devon Dampier 11 run (Drzewiecki kick)	7-95, 3:07	14-7
UNM	2	0:22	Dampier 2 run (McGough kick)	11-67, 4:42	21-7
NMSU	2	0:00	Montano 47 FG	3-35, 0:19	21-10
UNM	3	11:53	Dampier 24 run (pass failed)	9-75, 3:01	27-10
NMSU	3	7:06	Mike Washington 25 pass from Santino Marucci (Montano kick) 10-60, 4:47	27-17
UNM	3	1:27	Drzewiecki 20 FG	11-72, 5:39	30-17
NMSU	4	14:53	Montano 30 FG	5-63, 1:34	30-20
UNM	4	12:13	Rogers 4 run (kick failed)	5-75, 2:40	36-20
NMSU	4	6:09	Washington 10 run (pass failed)	4-51, 2:12	36-26
UNM	4	5:14	Javen Jacobs 50 run (Drzewiecki kick)	3-51, 0:54	43-26
NMSU	4	2:34	Marucci 16 run (Montanao kick)	9-76, 2:33	43-33
UNM	4	1:46	Rogers 29 run (Drzewiecki kick)	3-46, 0:47	50-33
NMSU	4	0:52	Washington 2 run (Montano kick	5-49, 0:46	50-40

TIME DETAILS

Kickoff time: 6:03 PM End of Game: 9:38 PM Total elapsed: 3:35

	New Mexico	New Mexico State
First Downs	28	27
Rushes-Yards	49-331	35-285
C-A-I-Yards	13-28-0	13-29-0
Plays-Total Offense	77-579	64-474
Fumbles-Lost	1-0	1-0
Penalties-Yards	14-170	7-64
Punts-Avg	4-45.8	5-47.0
Time of Possession	33:36	26:24
3rd Downs	9-15	5-13
4th Downs	1-1	1-1

Passing: UNM-Devon Dampier 13-28-0-248; NMSU-Santino Marucci 13-29-0-189

Rushing: UNM-Na'Quari Rogers 21-122, Javen Jacobs 10-91, Devon Dampier 8-70, Sol-Jay Maiava-Peters 4-23, Luke Wysong 1-15, Eli Sanders 3-14, TEAM 2-(-4); NMSU-Larenzo McMillan 1-84, Seth McGowan 10-74, Mike Washington 13-54, Santino Marucci 7-42, Monte Watkins 3-30, TJ Pride 1-1.

Receiving: UNM-Luke Wysong 5-47, Ryan Davis 3-59, Caleb Medford 2-91, Nic Trujillo 1-41, Sol-Jay Maiava-Peters 1-6, Trace Bruckler 1-4. NMSU-TJ Pride 3-63, Seth McGowan 3-38, Kordell David 3-33, PJ Johnson III 2-18, Mike Washington 1-25, Allen Ortiz 1-12.