

### **ATHLETIC COMMUNICATIONS**

Frank Mercogliano, Assoc. A.D. for Communications Email: fmercog@unm.edu Cell Phone: 505-410-4844 Twitter: @fmmercogliano Allison Weiss, Director (Secondary Contact) Email: allisonweiss@unm.edu Cell Phone: 661-313-5402 www.GoLobos.com

1939 Sun Bowl \* 1944 Sun Bowl \* 1946 Sun Bowl \* 1947 Harbor Bowl \* 1961 Aviation Bowl \* 1997 Insight.com Bowl \* 2002 Las Vegas Bowl \* 2003 Las Vegas Bowl \* 2004 Emerald Bowl \* 2006 New Mexico Bowl \* 2007 New Mexico Bowl \* 2015 Gildan New Mexico Bowl \* 2016 Gildan New Mexico Bowl \* 2007 New Mexico Bowl \* 2015 Gildan New Mexico Bowl \* 2008 Las Vegas Bowl \* 2004 Emerald Bowl \* 2006 New Mexico Bowl \* 2007 New Mexico Bowl \* 2015 Gildan New Mexico Bowl \* 2016 Gildan New Mexico Bowl \* 2007 New Mexico Bowl \* 2015 Gildan New Mexico Bowl \* 2016 Gildan New Mexico Bowl \* 2007 New Mexico Bowl \* 2015 Gildan New Mexico Bowl \* 2016 Gildan New Mexico Bowl \* 2017 New Mexico Bowl \* 2015 Gildan New Mexico Bowl \* 2016 Gildan New Mexico Bowl \* 2016 Gildan New Mexico Bowl \* 2017 New Mexico Bowl \* 2016 Gildan New Mexico Bowl \* 2016 Gildan New Mexico Bowl \* 2017 New Mexico Bowl \* 2017

### <u>Game 10</u>

DateFriday, November 8 Time7:30 pm Pacific/8:30 pm Mountain LocationSan Diego, Calif.
Venue Snapdragon Stadium
Capacity
TelevisionFS1
Series Record San Diego State leads 29-15
In San DiegoSan Diego State leads 14-8
In AlbuquerqueSan Diego State leads 14-7
In CarsonSan Diego State leads 1-0
Current Streak San Diego State, 9
Last Meeting in San DiegoSDSU 35-10, 11/24/17
Last Meeting in AlbuquerqueSDSU 34-10, 11/18/22
Last Meeting in CarsonSDSU, 7-31, 10/9/21

Opp. (AP/Coaches Poll) TV

**FSPN** 

ESPN2

Aug. 24 (4 FCS) Montana State FS1

Aug. 31 at (21/21) Arizona

Sept. 14 at Auburn

Date



New Mexico Lobos Record: 3-6 MW: 2-3

Head Coach: Bronco Mendenhall UNM Record: 3-6 (1st Year) Career Record: 138-87 (18th Year)



Head Coach: Sean Lewis San Diego State Record: 3-5 (1st season) Career Record: 27-36 (6th season)

OY2

### **Broadcast Info**

IV: FS1	
Play-by-Play	Dan Hellie
Analyst	Petros Papadakis
Sidelines	None

### RADIO: Lobo Radio Network

-----

(770 KKOB-AM flagship in Albuquerque)				
Play-by-Play	Robert Portnoy			
Analyst	DonTrell Moore			
Sidelines	None			

# Time (MT)/Res. Series Standing Quick Facts L 31-35 MSU now leads 2-0-1 First FCS loss since Sam Houston State on 9/24/11 (48-45 OT) ... Ellis & Avinger score of fumble rec., first time with two in a game in at least 50 years ... Sanders 87 rushing L 39-61 Arizona now leads 45-20-3 Most points vs. team ranked 21 or better since 1975 ... Dampier 5 TDs (3 throwing, 2 rushing) ... Wysong CH 129 yards receiving ... Dampier 260 passing, 130 rushing L 19-45 Auburn now leads 1-0 Dampier CH 291 yards ... Davis CH 6 rec, 100 yards ... UNM two takeaways ... Ellis involved in takeaway for third straight week ... Sanders 72 yards rushing ... Rogers 2nd TD.

SC

nedule

Sept. 21 \*Fresno State (HC) TruTV/MAX Fresno State now leads 17-5 L 21-38 Sept. 28 at New Mexico State ESPN+ W 50-40 New Mexico now leads 74-35-5 Oct. 12 \*Air Force TruTV/MAX W 52-37 Air Force now leads 26-15 Oct. 19 \*at Utah State TruTV/MAX W 50-45 Utah State now leads 17-14 Oct. 26 \*at Colorado State MWN I 6-17 Colorado State now leads 45-25 Nov. 2 \*Wyoming TruTV/MAX L 45-49 Wyoming now leads 41-36 Nov. 8 \*at San Diego State ES1 8:30 pm San Diego State leads 29-15 Nov. 16 (20/20) Washington St. FS1 7:30 pm Washington State leads 2-0 Nov. 30 \*at Hawai'i Spectrum 10 pm Hawai'i leads 16-11

fumble rec., first time with two in a game in at least 50 years ... Sanders 87 rushing Most points vs. team ranked 21 or better since 1975 ... Dampier 5 TDs (3 throwing, 2 rushing) ... Wysong CH 129 yards receiving ... Dampier 260 passing, 130 rushing Dampier CH 291 yards ... Davis CH 6 rec, 100 yards ... UNM two takeaways ... Ellis involved in takeaway for third straight week ... Sanders 72 yards rushing ... Rogers 2nd TD. Dampier CH 33 completions, 53 attempts, 338 yards ... Wysong CH 10 catches, 126 yards ... Drzewiecki 2-2 FGs ... no takeaways ending 5- gm streak ... Dampier 405 TotOff Lobos rushed for 7 TDs, 331 yards ... Dampier, Rogers career-high 3 rushing TDs each ... Lobos played down four starters on defense ... Medofrd averaged 45.5 per catch. First back-to-back 50-pt games in 108 years ... Trujillo CH 85 yards rec ... Wysong 79-yd PR TD ... UNM five rushing TDs, Sanders 80 yds on 5 carries ... Kpai CH 17 tackles. Lobos outscored USU 27-7 over final 25 minutes ... Sanders winning TD with 1:13 left ... Dampier 272/105 passing/rushing, 4 TDs ... Wysong 10-156 rec ... Johnson INT with :59 left 13th straight CSU win in series ... Drzewiecki two FGs for only points ... second-straight game with 4 TOs ... UNM outgained CSU 453-334 ... allowed 82 PR TD ... CSU 0 2H pts. First game in UNM history with two 200-yd rushers (Sanders/Dampier) ... Dampier 4 TDs (1 pass, 3 rush), 85-yd TD longest QB run in UNM history ... Rodriguez 75 yd punt. First visit to Snapdragon Stadium ... 3rd different stadium in last 3 trips to SD (Qualcomm, 2017, Dignity Health Sports Park, 2021) ... last win vs. SDSU 2008 (70-7). Senior Day ... first visit to University Stadium by Wazzu since 9/3/2004 ... last non-con matchup since 11/24/2001 vs. NMSU (makeup of 9/11 week game). First trip to Ching Sports Complex ... UNM won four of last five in Honolulu vs. Hawaii ...

overall UNM has won eight of last 10.

### What's Inside

#### Career Stats - To Enhance Talking About Lobos

curcer stats to Enhance talking Ase	/ut 10005
Quarterbacks	
Running Backs	
Receivers	
Tight Ends	
Defensive Backs	
Edges	
Linebackers/DL	
Defensive Line	
Specialists	

# Section That Will Make Any Stats & Numbers Person Happy Drive Charts 36-37 Results and Team Statistics 38-39 Starting Lineups 39 Offensive Statistics 40-41 Defensive Statistics 42

#### The Fox/TruTV Happy Announcer Section

Game-by-Game Rushing/Receiving	43
Game-by Game Passing	
UNM Game-by-Game Statistics	45
Opponent Game-by-Game Statistics	46
Game-by-Game Comparison	47
Game-by-Game UNM Tackles	48
The Last Time it Happened	
Game Recaps	

### Must Haves for the Media Section

mast naves for the meana section	
Schedule/Staff/At a Glance	
Media Schedule/Policies	2
Roster	
Where They Come From	5
Two-Deep (Just kidding)	
5	

#### 

Notes	Τ.
Uniform Tracker	5

#### Stuff That Didn't Fit Under a Fun Title

General Information -

Name of School ..... University of New Mexico

### City/Zip Albuquerque, N.M. 87106 Founded 1889 by Territorial Legislature Enrollment 22,852 Nickname .....Lobos School Colors.....Cherry and Silver Stadium ..... University Stadium Affiliation NCAA I President Dr. Garnett Stokes Interim VP/Athletic Director Dave Williams coaching Staff -Head Coach .....Bronco Mendenhall Alma Mater, Year ..... Oregon State, 1988 Best Time of Day to Reach Coach ......Contact SID Assistant Coaches.....Jason Beck.....Off. Coord./QB Famika Anae.....OL Kirk Garner......RB Matt Johns ..... TE Micah Simon ......WR Koy Detmer .....Offensive Analyst Jan Jorgensen.....Edge Charles Mack ..... CB Donte Wilkins..... DL Austin Gatewood ......Defensive Analyst De'Vante Cross ..... GA (DL) Nick Grant ..... GA (DL) Brett Arkelian ..... Special Teams Analyst Joe Spaziani...... Director of Operations Pat Hickman ...... Chief of Staff/Dir. of Player Personnel Evan Butts ...... Director of Scouting Summer Tujague .. Admin. Asst. for Coach Mendenhall Patrick Martin ..... Director of Team Video Zach Dillard .....Asst. Director of Team Video Aaron Marlowe ......Asst. Director of Team Video Nate Pototschnik ...... Athletic Performance Richard Burney.....Asst. Athletic Performance Logan Ruiz-Jones .....Asst. Athletic Performance David Flores ..... Grad. Asst. Athletic Performance Ben Hogg.....Athletic Performance Intern

### Team Information —

2023 Overall Record	
2023 Mountain West Record/Finish2	2-6/T10th Mtn

#### HISON

First Year of Football	
Overall All-Time Record	
Number of Bowls/last	
Bowl Record	
NFL Draft Picks	

### Communications -

@UNMLoboFB

Press Box Phone	
SID Mailing Address	New Mexico Athletics
Colleen J. Maloof	Administration Building
1 U	niversity of New Mexico
	MSC04 2680
Albuqi	uerque, NM 87131-0001
Overnight Address	New Mexico Athletics
Colleen J. Maloof	Administration Building
	University Boulevard SE
/	Albuquerque, NM 87106

Frank Mercogliano......Assoc. A.D. for Communications Cell/Email ......... 505-410-4844/fmercog@unm.edu Allison Weiss..... Director Cell/Email .... 661-313-5402/allsonweiss@unm.edu



\_ . \_ . . \_ . . . . . .

### The University of New Mexico Typical Game Week Media Policies & Procedures MONDAY TUESDAY WEDNESDAY THURSDAY FRIDAY SATURDAY SUNDAY

<u>Practice</u> 3:20-5 pm	<u>Practice</u> 3:00-4:45 pm	<u>Practice</u> 3:15-4:45 pm	<u>Practice</u> Travel Day	Practice at San Diego State 7:30 PT/8:30 MT	<u>Game</u> Off Day	Off Day
Media Open first 30 minutes Interviews with after practice (Menden- hall/Dampier in group) Mendenhall with the Opening Drive at 9 am		Media No media availability or interviews	Media No media availability or interviews	Media Coach Mendenhall and Players after game via ZOOM	No media availability or interviews	No media availability or interviews

### <u>Game Week Media Schedule</u> New Mexico Weekly Press Conference

The New Mexico Weekly Press Conference will take place on Mondays (which is a change from Tuesday) and Coach Bronco Mendenhall will meet with the media for about 30 minutes or so starting at noon. The press conference is on the third floor of the Tow Diehm Football Complex, and after the press conference, there will be lunch courtesy of Levy Restaurants (last year's Taco Bar was insanely good).

#### Mendenhall Interview Opportunities

During the week, Mendenhall will be available on Mondays at his press conference, and then after games. After home games he will meet the media in the New Mexico Mutual Champions Training Center, and for road games, Coach Mendenhall will be available via ZOOM (links will be sent to participating media).

#### New Mexico Player Interview Opportunities

All player interviews must be arranged through the UNM athletics communications office. For the season, players are available after practice on Monday and Tuesday. The starting guarterback will meet with the media on Tuesday after practice. Media outlets are asked to request no more than three players each day due to lifting and things of that nature.

Postgame: The UNM locker room is closed. Requested players will be brought to the New Mexico Mutual Champions Training Center and outside the locker room for road games. UNM communications will have coach Mendenhall and two players address the media, and other players that are needed for oneon-ones may be requested. The student-athletes will be available after the press conferences for one-on-one opportunities. For road games, we will have ZOOM press conferences. UNM media that aren't in the stadium, ZOOM links will be sent day of the game.

#### Wireless in the Press Box

The press box at University Stadium is fully equipped for wireless connections. Access is free, but those wanting access need their own internal or external wireless cards. Phone lines are available. The new wifi installed in 2019 has worked great and the password is located on the name cards in the press box. If you have been to the press box before, it's the same password because I have no clue how to change it, and never remember to ask Charley to change the password, which is why my home internet password never changes. Basically, I'm old and his youngest daughter Angie (a.k.a. Frank's personal tech support) and Charley just can't always rescue him.

#### www.collegepressbox.com

CollegePressBox.com gives the media one-stop access to updated contact information, media guides, game books, photos, quotes, links and more for each of the league's schools and the Mountain West office. Log-in information will be provided by the MW office to accredited media, or you can apply for a password by sending an e-mail to password@collegepressbox.com.

### Live Stats

The University of New Mexico will utilize StatBroadcast in 2024. Media members for any game can go to www.golobos.com/fbstats

#### **Ticket Information**

- online at www.golobos.com/tickets
  by calling 925-5858 or toll-free at 800-955-HOWL.
- Albertson's stores in Albuquerque, Rio Rancho, Los Lunas and Santa Fe
- . Lobo Ticket Office inside the Pit at the NW corner of University & Cesar Chavez boulevards from 8:30-5 Monday-Friday

• UNM Bookstore (Bookstore Ticket Office is closed on Mondays) For more information call the New Mexico Athletics Ticket Office at (505) 925-5626 or 1-800-955-HOWL (4695). Call (505) 925-5500 for group tickets and

ask to speak to a customer service representative.

On Game Day, the northeast box office at University Stadium opens four hours prior to kickoff, and the Lobo Ticket Office at University Arena opens three hours before game time. The northwest University Stadium box office opens 90 minutes before kickoff.

In the fall, host Robert Portnoy and coach Bronco Mendenhall discuss UNM football at Lobo Talk on Tuesday evenings from 6-7 pm at Sandia Resort. Fans can call 866-350-4309 to ask coach Mendenhall a question.

#### Game Credentials

Regular UNM media will receive game credentials prior to the start of the season. Season credentials doubles as a parking pass for the Baseball East lot across from the stadium.

Visiting team media should request single-game credentials through their team's media relations office. Media passes work as parking passes for the Baseball South lots.

Media members not associated directly with a team can email requests via our media request link, which is located near the top of the football page on GoLobos.com under "Credential Request Form". It's hard to miss (yet it happens...)

For media members picking up credentials at will call without parking passes, it is located in the Northeast corner of the stadium by Gate 7 or 8. With parking passes credentials will be located at the University Drive entrance to the Baseball South lot with the parking attendant. This should allow you to get your credential without having to wait in line or deal with parking on the north side of the stadium.

#### Parking

Media parking is located across and just south of the stadium off University Drive. Media members can park in the Baseball East lot which is located next to University Drive. The Baseball East lot entrance is off University Drive south directly across from the Stadium West lot entrance, and it's the driveway between Santa Ana Star Field and the Davalos Practice Center.

#### Visiting Radio

The visiting radio booth is located on the fourth level of the main press box, next to the main media area.



# 2024 Numerical Roster

No.	Name	Pos.	Ht.	Wt.	CI-Exp.	Hometown (Last School)	Pronunciation
0	Bobby Arnold III	S	5-9	179	So-JC	Newark, Del. (Dodge City CC/Salem [NJ] HS)	
1	Noah Avinger	CB	6-0	186	Jr-TR	Cerritos, Calif. (San Diego State/Servite HS)	
2	Andrew Henry	RB	5-10	200	Sr&-1VL	Dallas, Texas (ULM/Fort Scott CC/Allen HS)	
2	Noa Pola-Gates	S	6-0	183	Sr&-1VL	Gilbert, Ariz. (Nebraska/Williams Field HS)	PAULA gates
3	David Murphy	S	5-10	193	So-1VL-RS	Rio Rancho, N.M. (Cleveland HS)	You park a d*#0/ heat at the DAMN DIED
4 5	Devon Dampier Trace Bruckler	QB TE	5-10 6-3	198 244	So-1VL# Sr-3VL-RS	Phoenix, Ariz. (Saguaro HS)	You park a d*#% boat at the DAMN PIER
6	Eli Sanders	RB	5-11	244 194	Jr-TR	Frisco, Texas (Lone Star HS) Oceanside, Calif. (Iowa State/Chandler [Ariz.] HS)	
7	Nic Trujillo	WR	6-1	176	Fr-RS	Rio Rancho, N.M. (Cleveland HS)	
, 7	Tyler Kiehne	DL	6-3	276	Jr-2VL	Los Lunas, N.M. (UCLA/Los Lunas HS)	KEY nay
8	Christian Ellis	S	6-0	202	Jr-2VL#	Jacksonville, Fla. (Edward H. White HS)	KET HOY
9	Gabriel Lopez	OLB	6-2	236	Sr*-1VL	Las Vegas, Nev. (Washington State/Desert Pines HS)	
10	Aaron Rodriguez	P	5-11	195	Sr&-3VL	Newhall, Calif. (Missouri/Hart HS)	
11	Mihalis Santorineos	LB	6-1	235	Jr-1VL#	Rohnert Park, Calif. (Sierra College/Rancho Cotate HS)	
12	Caleb Medford	WR	6-1	198	Jr-1VL	Henderson, Texas (TCU/Henderson HS)	
12	Pierre Kemeni, Jr.	CB	6-1	211	Sr*-JC	Milton, Ont., Can. (Garden City CC/Texas State/Ohio/Clarkston North HS)	
13	James Laubstein	QB	6-4	205	Jr-JC	Bethany, Conn. (Sussex County CC/New Haven/Hamden Hall HS)	lob STEEN
13	Bryson Taylor	CB	6-0	175	Jr-2VL#	Hoschton, Ga. (Mill Creek HS)	
14	Shawn Miller	WR	6-2	194	So-TR	Chandler, Ariz. (Illinois/IMG/Saguaro HS)	
15	Luke Wysong	WR	5-10	184	Jr-2VL-RS	Rio Rancho, N.M. (Cleveland HS)	WHY SONG
16	Isaiah Chavez	QB	6-0	208	Sr*-2SQ-1VL-RS	Rio Rancho, N.M. (Rio Rancho HS)	
16	Tavian Combs	S	6-2	192	Sr*-3VL-MRS#	Amarillo, Texas (Randall HS)	
17	Okiki Olorunfunmi	OLB	6-6	252	Sr&-TR	Clovis, Calif. (Weber State/Reedley JC/Clovis North HS)	oh KEY KEY oh lah run FOON me
18	Ryan Davis	WR	5-11	176	Sr&-1VL	Roswell, Ga. (UAB/Trinity Catholic HS)	
18	Cam Watts	CB	5-10	190	Sr*-TR	Tulsa, Okla. (Texas Tech/Union HS)	
19	Magnus Geers	TE	6-6	249	Sr*-1VL	Zurich, Switzerland (Temple LaSalle College HS [PA])	
20	Dereck Moore	S	6-3	205	So-1VL#	Irvine, Calif. (Woodbridge HS)	
21	Javen Jacobs	RB	5-9	190	So-TR	Chandler, Ariz. (Arizona State/Saguaro HS)	
22	Dimitri Johnson	LB	6-1	223	Sr-1VL#	Rohnert Park, Calif. (Santa Rosa JC/Rancho Cotate HS)	
23	Josh Perry	RB	5-11	202	Fr-HS#	Rio Rancho, N.M. (Cleveland HS)	
23	Melaki Gutierrez	CB	6-0	153	Fr-HS#	Los Alamos, N.M. (Los Alamos HS)	
24	Ryan Cook	QB/ATH	6-0	176	Jr-TR	Albuquerque, N.M. (South Dakota School of Mines/La Cueva HS)	
24 25	Jayden Wilson	LB	6-1	218	So-1VL	El Paso, Texas (Austin HS)	
25 25	Hyrum Hatch D'Sean Martinez	LS	6-0	196 180	Fr-JC So-HS	Buffalo, Wyo. (Snow College/Buffalo HS)	duh SHAWN
25 26	Rei Iwai	CB RB	5-11 5-5	169	So-1SQ-RS	Hernandez, N.M. (Pojoaque Valley HS) Mitaka-City, Japan (Kosei-Gakuen HS)	Just say the letters E Y
26	Luke Drzewiecki	K	5-5 6-0	181	Jr-2VL#	Shelby Township, Mich. (Utica Eisenhower HS)	driz WICK ee
27	Jaylen Morgan	RB	5-7	183	Sr&-1SQ-RS	Rio Rancho, N.M. (New Mexico Highlands/Rio Rancho HS)	
27	Jahvante Royal	CB	6-4	191	Sr*-TR	Miramar, Fla. (Pittsburgh/St. Thomas Aquinas HS)	
28	Na'Quari Rogers	RB	5-11	209	Jr-TR#	Virginia Beach, Va. (Campbell/Portsmouth Christian HS)	nah KWAAR ee
28	Nigel Williams	СВ	5-11	196	Jr-TR	Richmond, Va. (Northwestern/Collegiate School)	
29	Terrell Davis	WR	6-1	176	Fr-HS	Minneapolis, Minn. (Fridley HS)	
29	Aaron Smith	S	5-11	193	Sr-1VL#	Long Beach, Calif. (Mt. San Antonio/Long Beach Poly)	
30	Sol-Jay Maiava-Peters	RB	6-1	200	Sr*-TR	Hua'ula, Haw. (BYU/St. John's College HS)	SOUL jay MAY ah vah PEE terz
30	Brendan Durkin	LS	6-1	206	So-1VL	Goshen, N.Y. (Albany/Burke Catholic)	
31	Landon Williams	OLB	6-4	237	So-1VL-RS	Albuquerque, N.M. (Albuquerque HS)	
32	Skylar Cook	S	5-11	199	Fr-RS	El Centro, Calif. (Central Union HS)	
33	Randolph Kpai	LB	6-3	221	Jr-TR	Sioux Falls, S.D. (Nebraska/Washington HS)	kah PIE
34	Niko Bohler	LB	6-2	210	Jr-JC#	Concord, Calif. (Diablo Valley CC/Clayton Valley Charter)	
35	Charles Steinkamp	K-P	6-5	205	So-1SQ-RS	Los Alamos, N.M. (Los Alamos HS)	
35	Victor Villafuerte	S	6-3	201	Jr-JC#	Hollister, Calif. (Monterey Peninsula JC/Hollister HS)	
36	Hunter Wiggins	LB	6-0	197	So-1VL	San Diego, Calif. (Lincoln HS)	
37	Lucas Lucero	LB	6-1	226	So-1SQ	Rio Rancho, N.M. (Western New Mexico/Rio Rancho HS)	
38	Isaiah Sillemon Devin Costello	TE CB	6-1 5-10	303 168	Jr-2VL-RS Fr-HS#	Dallas, Texas (Lancaster HS) Kingston, N.Y. (IMG/Arch Bishop Stepinac)	sill IH MON
38 39	Dominick Tatum	S	6-3	201	Sr&-TR	Culver City, Calif. (Washington State/Utah State/Culver HS)	
41	Tirek Austin-Cave	LB	6-1	2201	Sr*TR	Pennsauken, N.J. (West Virginia/Miami (FL)/Camden HS)	tah REEK
45	Kyler Drake	DL	6-3	285	Sr-3VL-RS#	San Bernardino, Calif. (Carter HS)	UTINEER
46	Blake Tabaracci	LB	6-2	203	Fr-HS#	Park City, Utah (Park City HS)	
48	John Sierra	OLB	6-2	221	Fr-HS#	Las Cruces, N.M. (Centennial HS)	
49	Matthew Lashley	S	6-0	169	Fr-HS#	Las Cruces, N.M. (Las Cruces HS)	
51	, Malik Aliane	OL	6-1	330	So-JC	Rouen, France (New Mexico Military Institute/LR Leopards de Rouen)	mah LEEK ah LAY ahn
52	Lajuan Owens	OL	6-5	335	Fr-TR	Keller, Texas (Tulane/Fossil Ridge HS)	
53	James Bailey	OL	6-3	315	So-TR	Katy, Texas (Texas A&M/Paetow)	
54	Javier Marquez	OL	6-5	280	Fr-HS#	Albuquerque, N.M. (West Mesa HS)	
54	Hunter Haemker	LB	6-2	222	So-1VL-RS	Albuquerque, N.M. (La Cueva HS)	ham KER
55	Antoineo Harris, Jr.	OLB	6-3	253	Sr*-TR	Chicago, Ill. (Indiana State/Iowa Central CC/Morton West HS)	
55	Jawaun Singletary	OL	6-1	310	Sr&-TR	Houston, Texas (Grambling State/Navarro College/Westfield HS)	
56	Baraka Beckett	OL	6-4	340	Sr&-TR	Pacific Palisades, Calif. (Campbell/UCLA/Palisades Charter HS)	ba ROCK ah
60	Jacob Webb	OL	6-4	304	Jr-2SQ-RS	Chino, Calif. (Diamond Ranch, Calif.)	
65	Matthew Toilolo	OL	6-2	312	Fr-RS	Long Beach, Calif. (Orem [UT])	
66	McKenzie Agnello	OL	6-4	314	Jr-TR	Copperas Cove, Texas (Cooperas Cove HS)	ag NEL oh
69	Drew Speech	CB	6-3	189	Jr-JC	Hollister, Calif. (Monterrey Peninsula JC/San Benito HS)	
70	Elvin Harris	OL	6-7	314	Fr-TR	Miami, Fla. (Campbell/Chaminade Prep)	an TOE KNEE oh
71	Travis Gray	OL	6-7	327	So-1SQ	Aurora, Colo. (Colorado/Cherokee Trail HS)	



### **2024 Numerical Roster**

No.	Name	Pos.	Ht.	Wt.	Cl-Exp.	Hometown (Last School)	Pronunciation
72	Griffin Schureman	OL	6-2	275	Fr-HS#	Queen Creek, Ariz (Queen Creek HS)	SURE mihn
75	Tevin Shaw	OL	6-6	320	So-TR	Houston, Texas (Houston/Manvel HS)	
75	Leonardo Gallegos	LB	5-9	192	Jr-1SQ-RS	Albuquerque, N.M. (Atrisco Heritage HS)	
76	Wallace Unamba	OL	6-4	330	Jr-TR	Garland, Texas (FAU/Kilgore CC/Rowlett HS)	
77	Jermarques Bailey	OL	6-6	366	Sr*-2VL-1SQ-RS	Humble, Texas (Atascocita HS)	JER mar KEZ
77	Ishmael Az-Zahir	CB	6-2	190	Sr&-TR	Slidell, La. (TCU/Missouri/Slidell HS)	
78	Richard Pearce	OL	6-2	320	Jr-TR	Hueytown, Ala. (East Carolina/Hueytown HS)	
80	Evan Wysong	WR	5-10	167	Fr-RS	Rio Rancho, N.M. (Cleveland HS)	WHY SONG
81	Kader Diop	WR	6-0	184	Jr-JC	Minneapolis, Minn. (San Diego Mesa CC/Southwestern College/Concordia/Minneapolis South HS)	kuh DEER JOPE
81	Adrian Melesio	К	5-10	200	Jr-JC	Patterson, Calif. (Delta JC/Modesto JC/Patterson HS)	muh leh SEE yo
82	Xavier Van	WR	5-11	175	So-1SQ	La Mesa, Calif. (San Diego/Helix HS)	ZAY vee yer
83	Everett Hunter	TE	6-3	237	Jr-1VL#	Modesto, Calif. (Modesto JC/Modesto Christian HS)	
84	Michael Buckley	WR	6-0	180	Jr-2SQ-RS	Cabo San Lucas, Mexico (Santa Margarita [Calif.] HS)	
85	Elijah Brody	WR	6-3	191	Fr-HS#	Albuquerque, N.M. (West Mesa HS)	
85	Jackson Epes	EDGE	6-3	180	Sr-&TR	Garland, Texas (Valdosta State/Austin College/Bishop Lynch HS)	eh PESS
86	D'Angelo Mayes	WR	6-2	172	Fr-HS#	Syracuse, Utah (Syracuse HS)	
86	De'Jon Benton	DL	6-2	260	Sr&-TR	Pittsburg, Calif. (USC/Pittsburg HS)	
87	Justin Holaday	QB/ATH	6-3	208	Jr-1VL-RS	Lemoore, Calif. (Fresno City JC/Lemoore HS)	
88	Vincent Santos	TE	6-2	280	Sr*-3SQ-RS	Chula Vista, Calif. (Naval Prep/Eastlake HS)	
88	Joe Ray Maez	DL	6-5	282	Jr-2VL#	Rio Rancho, N.M. (Cleveland HS)	
89	Moso'oipala Tuitele	OLB	6-3	252	So-TR	Aurora, Colo. (California/Regis Jesuit HS)	
90	Max Elkman	OLB	6-2	250	So-1SQ-RS	Dallas, Texas (Woodrow Wilson HS)	
91	Keith Reddix	СВ	6-1	174	Fr-HS	Colorado Springs, Colo. (Sand Creek HS)	
92	Hyrum McCarter	OLB	6-3	237	Fr-HS#	San Antonio, Texas (Pieper HS)	
93	Sa'Kylee Woodard	OL	6-4	296	Fr-HS#	Tucson, Ariz. (Canyon Del Oro HS)	
95	Colby Brewer	EDGE	6-4	233	Fr-HS#	Lynchburg, Va. (Brookville HS)	
96	Garrison Walker	DL	6-1	296	Sr&-TR	Toccoa, Ga. (Auburn/Reinhardt/Stephens County HS)	
97	Devin Brandt-Epps	DL	6-3	303	Sr&-TR	Muskogee, Okla. (Old Dominion/Hilldale HS)	
98	Max Lantzsch	OLB	6-5	250	FrRS-MHS	Dresden, Germany (East Carolina/Rabun Gap-Nocoochee HS)	LUNCH
99	Emery Floyd	QB	6-2	194	Jr-JC#	Tampa, Fla. (College of the Canyons/Antelope Valley JC/Wharton HS)	
99	Bryce Santana	DL	6-2	301	Sr-3VL-RS#	Los Lunas, N.M. (Los Lunas HS)	
	Mateo Contreras	WR	6-2	158	Fr-HS#	Las Vegas, N.M. (Robertson HS)	
	Tavien Ford	OL	6-3	300	Sr-2VL	Charlotte, N.C. (Georgia Military College/Olympic HS)	
	Ja'Shon Lowery	OLB	6-3	217	Jr-1VL-1SQ-RS	Albuquerque, N.M. (La Cueva HS)	JAY shaun
	Nico Rivera	OL	6-2	275	Fr-HS#	Long Beach, Calif. (St. Anthony HS)	
		-	-	-	-		

#denotes has a redshirt year available (NOTE: some players could redshirt if they have redshirted the 2020 COVID season) \*denotes has a super senior year available due to the COVID 2020 season &denotes utilizing his super senior season due to the COVID 2020 season

#### **Coaching Staff**

Head Coach: Bronco Mendenhall Offensive Coordinator/QBs: Jason Beck Defensive Coordinator: Nick Howell Special Teams Coordinator/LBs: Shane Hunter Offensive Line: Famika Anae Running Backs: Kirk Garner Tight Ends: Matt Johns Edges: Jan Jorgensen Cornerbacks: Charles Mack Wide Receivers: Micah Simon Defensive Line: Donte Wilkins Analysts: Koy Detmer, Jr. (Offense), Austin Gatewood (Defense), Brett Arkelian (Special Teams) Graduate Assistants: Josh Clifford (Offense), Tre'Vour Wallace-Simms (Offense), De'Vante Cross (Defense), Nick Grant (Defense) Director of Operations: Joe Spaziani Administrative Assistant: Summer Tujague Chief of Staff/Director of Player Personnel: Pat Hickman Director of Scouting: Evan Butts Director of Athletic Performance: Nate Pototschnik Asst. Director of Athletic Performance: Logan Ruiz-Jones, Richard Burney Athletic Performance Graduate Assistants: David Flores Assoc. A.D. for Health and Performance: Bob Waller Assoc. Athletic Trainer (Head Football): Geoff Zonn Asst. Football Trainers: Nolan Hardiman, Grant Smith Equipment Director: Ashley Nowak Video Coordinator: Patrick Martin Asst. Video Coordinator: Zach Dillard, Aaron Marlowe Interim VP/Athletic Director: Dave Williams Associate Athletics Director/Communications (Primary Contact): Frank Mercogliano Director of Communications (Secondary Contact): Allison Weiss

Players with numbers 106, players without numbers 4

### 2024 Audio Pronunciation Guide

golobos.com/2024FBPronunciationGuide

or scan the code below



The University of New Mexico



Tevin Shaw.....

Juwuan Singletary.....Houston

Jer'Marques Bailey .....Humble James Bailey .....

....Houston

..... Katy

### Alabama (1)

Richard Pierce.....Hueytown

### Arizona (6)

Chandler
Chandler
Gilbert
Phoenix
Queen Creek
Tucson

### California (24)

Noah Avinger	
Jacob Webb	Chino
Vincent Santos	
Okiki Olorunfunmi	Clovis
Niko Bohler	Concord
Dominick Tatum	Culver City
Skylar Cook	El Centro
Drew Speech	Hollister
Victor Villafuerte	Hollister
Dereck Moore	Irvine
Xavier Van	La Mesa
Justin Holaday	Lemoore
Aaron Smith	Long Beach
Matthew Toilolo	Long Beach
Everett Hunter	Modesto
Aaron Rodriguez	Newhall
Eli Sanders	Oceanside
Avery Burt	Oakland
Baraka Beckett	. Pacific Palisades
Adrian Melesio	Patterson
De'jon Benton	Pittsburg
Dimirti Johnson	
Mihalis Santorineos	Rohnert Park
Kyler Drake	
Hunter Wiggins	
Connecticut (1)	
Connecticut (1) James Laubstein	Dathany
James Laubstein	Bethany

### 

Colorado (3)	
Travis Gray	Aurora
Moso Tuitele	Aurora
Keith Reddix	Colorado Springs

#### Delaware (1) Bobby Arnold III..... Newark

Florida (4) Christian EllisJacksonville Elvin HarrisMiami Jahvante RoyalMiramar Emery FloydTampa
Georgia (3) Bryson TaylorHoschton Ryan DavisRoswell Garrison WalkerToccoa
Illinois (2) Devon CostelloBraidwood Antoineo Harris, JrChicago
Louisiana (1) Ishmael Az-ZahirSiddell
Michigan (1) Luke DrzewieckiShelby Township
Minnesota (2) Terrell Davis Minneapolis Kader Diop Minneapolis
Nevada (1) Gabriel LopezLas Vegas
New Mexico (25)

Elijah Brody	Albuquerque
Ryan Cook	Albuquerque
Leonardo Gallegos	Albuquerque
Hunter Haemker	Albuquerque
Ja'Shon Lowery	Albuquerque
Javier Marquez	Albuquerque
Landon Williams	Albuquerque
D'Sean Martinez	Hernandez
Mathew Lashley	Las Cruces
John Sierra	Las Cruces
Mateo Contreras	Las Vegas
Charles Steinkamp	Los Alamos
Melaki Gutierrez	Los Alamos

Tyler Kiehne       Los Lunas         Bryce Santana       Los Lunas         Isaiah Chavez       Rio Rancho         Lucas Lucero       Rio Rancho         Joe Ray Maez       Rio Rancho         Jaylen Morgan       Rio Rancho         David Murphy       Rio Rancho         Josh Perry       Rio Rancho         Nic Trujillo       Rio Rancho         Evan Wysong       Rio Rancho         Luke Wysong       Rio Rancho
New Jersey (1) Tirek Austin-CavePennsauken
New York (1) Brendan DurkinGoshen
North Carolina (1) Tavien Ford Charlotte
Oklahoma (2) Devin Brandt-EppsMuskogee Cam WattsTulsa
South Dakota (1) Randolph KpaiSioux Falls
Texas (18)         Tavian Combs.       Amarillo         MacKenzie Agnello       Copperas Cove         Max Elkman       Dallas         Jackson Epes       Dallas         Isaiah Sillemon       Dallas         Jayden Wilson       El Paso         Trace Bruckler       Frisco         Wallace Unamba       Garland         Caleb Medford       Henderson

Nico RiveraSan Antonio
Utah (3) Dante BondMillville Blake TabaracciPark City D'Angelo MayesSyracuse
Virginia (3) Colby Brewer Lynchburg Nigel Williams Richmond Na'Quari RogersVirginia Beach
Wyoming (1) Hyrum HatchBuffalo
Canada (1) Pierre Kemeni, JrMilton, Ontario
France (1) Malik AlianeRouen
Germany (1) Max LantzschDresden
Japan (1) Rei IwaiMitaka-City
Mexico (1) Michael BuckleyCabo San Lucas
Switzerland (1)

witzerland (1) Magnus Geers ...... Zurich



### 2024 Primary Two-Deep

### OFFENSE

Pos.	#	Player	Ht.	Wt.	ClEx.
QB	4	Devon Dampier	5-10	198	So-1VL#
	16	Isaiah Chavez	6-0	208	Sr*-2SQ-1VL-RS
-OR-	13	James Laubstein	6-4	205	Jr-JC
-OR-	99	Emery Floyd	6-2	194	Jr-JC#
LT	52	Lajuan Owens	6-5	335	Fr-TR
	70	Elvin Harris	6-7	314	Fr-TR
LG	56	Baraka Beckett	6-4	340	Sr&-TR
	65	Matthew Toilolo	6-2	312	Fr-RS
С	66	McKenzie Agnello	6-4	314	Jr-TR
	51	Malik Alaine	6-1	330	So-JC
RG	78	Richard Pearce	6-2	320	Jr-TR
	53	James Bailey	6-3	315	So-TR
RT	76	Wallace Unamba	6-4	330	Jr-TR
	70	Elvin Harris	6-7	314	Fr-TR
WR-X	12	Caleb Medford	6-1	198	Jr-1VL
	7	Nic Trujillo	6-1	176	Fr-RS
<u>WR-Y</u>	15	Luke Wysong	5-10	184	Jr-2VL-RS
-OR-	84	Michael Buckley	6-0	180	Jr-2SQ-RS
-OR-	21	Javen Jacobs	5-9	190	So-TR
<u>WR-Z</u>	18	Ryan Davis	5-11	176	Sr&-TR
	14	Shawn Miller	6-2	194	So-TR
TE	5	Trace Bruckler	6-3	244	Sr-3VL-RS
	38	Isaiah Sillemon	6-1	303	Jr-2VL-RS
RB	6	Eli Sanders	5-11	194	Jr-TR
-OR-	21	Javen Jacobs	5-9	190	So-TR
-OR-	28	Na'Quari Rogers	5-11	209	Jr-TR#
-OR-	30	Sol-Jay Maiava-Peters	6-1	200	Sr*-TR

### DEFENSE

UCFC	IJ				
Pos.	#	Player	Ht.	Wt.	ClEx.
WILL	9	Gabe Lopez	6-2	236	Sr*-1VL
	55	Antoineo Harris, Jr.	6-3	253	Sr*-TR
DT	99	Bryce Santana	6-2	301	Sr-3VL-RS
-OR-	45	Kyler Drake	6-3	285	Sr-3VL-RS
	7	Tyler Kiehne	6-3	276	Jr-2VL
NT	97	Devin Brandt-Epps	6-3	303	Sr&-TR
	7	Tyler Kiehne	6-3	276	Jr-2VL
END	89	Moso'oipala Tuitele	6-3	252	So-TR
	17	Okiki Olorunfunmi	6-6	252	Sr&-TR
MIKE	22	Dimitri Johnson	6-1	233	Sr-1VL#
	24	Jayden Wilson	6-1	218	So-1VL
BUCK	33	Randolph Kpai	6-3	221	Jr-TS
	34	Niko Bohler	6-2	210	Jr-JC#
FCB	2	Noa Pola-Gates	6-0	183	Sr&-1VL
	27	Jahvante Royal	6-4	191	Sr*-TR
FS	8	Christian Ellis	6-0	202	Jr-2VL#
	20	Dereck Moore	6-3	205	So-1VL#
BS	1	Noah Avinger	6-0	186	Jr-TR
	18	Cam Watts	5-10	190	Sr*-TR
	3	David Murphy	5-10	193	So-1VL-RS
BCB	13	Bryson Taylor	6-0	175	Jr-2VL#
	12	Pierre Kemeni, Jr.	6-1	211	Sr*-JC
NICK	28	Nigel Williams	5-11	196	Jr-TR
	16	Tavian Combs	6-2	192	Sr*-3VL-MRS#
	0	Bobby Arnold III	5-9	179	So-JC
	20	Dereck Moore	6-3	205	So-1VL#

BOLD denotes starter

#denotes has redshirt available

&denotes using super senior season

\*denotes has a super season year available

### SPECIAL TEAMS

Pos.	#	Player	Ht.	Wt.	ClEx.
РК	26	Luke Drzewiecki	6-0	181	Jr-2VL#
	35	Charles Steinkamp	6-5	205	So-1SQ-RS
КО	26	Luke Drzewiecki	6-0	181	Jr-2VL#
	35	Charles Steinkamp	6-5	205	So-1SQ-RS
Р	10	Aaron Rodriguez	5-11	195	Sr&-3VL
	35	Charles Steinkamp	6-5	205	So-1SQ-RS
LS	25	Hyrum Hatch	6-0	196	Fr-JC
	30	Brendan Durkin	6-1	206	So-1VL
H	87	Justin Holaday	6-3	208	Jr-1VL-RS
	10	Aaron Rodriguez	5-11	195	Sr&-3VL
KR	15	Luke Wysong	5-10	184	Jr-2VL-RS
-OR-	21	Javen Jacobs	5-9	190	So-TR
-OR-	18	Ryan Davis	5-11	176	Sr&-TR
-OR-	23	Melaki Gutierrez	6-0	153	Fr-HS#
PR	15	Luke Wysong	5-10	184	Jr-2VL-RS
-OR-	21	Javen Jacobs	5-9	190	So-TR
-OR-	84	Michael Buckley	6-0	180	Jr-2SQ-RS
-OR-	18	Ryan Davis	5-11	176	Sr&-TR

### **Roster Breakdown**

#### LETTERWINNERS RETURNING (32)

Offense (11): QB (1) Devon Dampier\* RB (1) Andrew Henry\* WR (2) Ryan Davis\*, Caleb Medford\* TE (3) Trace Bruckler\*\*, Magnus Geers\*, Everett Hunter\* OL (4) Jer'Marques Bailey\*\*, Tavien Ford\*\*, Travis Gray\*, Isaiah Sillemon\*

Defense (18): DL (4) Kyler Drake\*\*\*, Tyler Kiehne\*,\* Joe Ray Maez\*\*, Bryce Santana\*\*\* OLB (3) Gabe Lopez\*, JaShon Lowery\*, Landon Williams\* LB (3) Dimitri Johnson\*, Mihalis Santorineos\*, Jayden Wilson\* CB (1) Bryson Taylor\* S (7) Tavian Combs\*\*\*, Christian Ellis\*\*, Dereck Moore\*, David Murphy\*, Nap Dela Cetara\* Agrae Sath\* Noa Pola-Gates\*, Aaron Smith\*, Hunter Wiggins\*

Specialists (3): K (1) Luke Drzewiecki\*; LS (1) Brendan Durkin\*; P (1) Aaron Rodriguez

### STARTERS RETURNING (11) Offense (2): WR Caleb Medford. TE Trace Bruckler

Defense (6): DL Tyler Kiehne, DL James Drake, DL Gabe Lopez, LB Dimitri Johnson S Dereck Moore, S Christian Ellis

Specialists (3): P Aaron Rodriguez, PK Luke Drzewiecki, LS Brendan Durkin

<u>STARTERS LOST (14)</u> Offense (9): QB Dylan Hopkins, RB Jacory Croskey-Merritt, WR Andrew Erickson, WR DJ Washington, OL JC Davis, OL Taurrian 'Teedo" Stafford, OL CJ James, OL Shancco "Ise" Matautia, OL DJ Wingfield

Defense (5): LB Syaire Riley, MLB Alec Marenco, CB Donte Martin, CB Zach Morris, S Jermarius Lewis

#### Specialists (0): None

## **REDSHIRTS/SQUAD MEMBERS RETURNING (19)** Offense (12): QB (2) Isaiah Chavez\*\*, Justin Holaday\* RB (2) Ray Iwai, Jaylen Morgan WR (5) Michael Buckley, Nic Trujillo, Xavier Van, Luke Wysong\*\*, Evan Wysong TE (0) None OL (3) Vincent Santos, Matthew Toilolo, Jacob Webb

Defense (6): DL (0) None OLB (2) Max Elkman, Max Lantzsch LB (3) Leo Gallegos, Hunter Haemker\*, Lucas Lucero CB (0) None (1) Skylar Cook

Specialists (1): K-P (1) Charles Steinkamp

#### **INCOMING FRESHMEN (17)**

Offense (8): QB (0) None RB (1) Josh Perry WR (4) Elijah Brody, Mateo Contreras, Terrell Davis, D'Angelo Mayes TE (0) None OL (3) Javier Marquez, Nico Rivera, Sa'Kylee Woodard

Defense (9): DL (0) None ENDS (3) Colby Brewer, Hyrum Mc-Carter, John Sierra LB (1) Blake Tabaracci CB (4) Devin Costello, Melaki Gutierrez, D'Sean Martinez, Keith Reddix S (1) Matthew Lashlev

#### Specialists (0): K (0) None

#### **INCOMING TRANSFERS (42)**

Offense (21): QB (3) Ryan Cook (South Dakota School of Mines), Emery Floyd (College of the Canyons), James Laubstein (Sussex County) RB (4) Javen Jacobs (Arizona State), Sol-Jay Maiava-Peters (BYU), Na'Quari Rodgers (Campbell), Eli Sanders (Iowa State) WR (2) Kade Diop (San Diego Mesa), Shawn Miller (Illinois) TE (1) Jackson Epes (Valdosta State) OL (11) McKenzie Agnello (Tex-as A&M-Commerce), Malik Alaine (NMMI), James Bailey (Texas A&M), Baraka Beckett (Campbell), Elvin Harris (Campbell), Lajuan Owens (Tulane), Richard Pearce (East Carolina), Griffin Schureman (Arizona State), Tevin Shaw (Houston), Jawaun Singletary (Grambling State), Wallace Unamba (FAU)

Defense (19): DL (3) De'jon Benton (USC), Devin Brandt-Epps (Old Dominion), Garrison Walker (Auburn) ENDS (3) Antoineo Harris, Jr. (Indiana State) Okiki Olorunfunmi (Weber State), Moso Tuitele (California) LB (3) Tirek Austin-Cave (West Virginia), Niko Bohler (Diablo Valley); Randolph Kpai (Nebraska) CB (7) Noah Avinger (San Diego State), Ishmael Az-Zahir (TCU), Pierre Kemeni, Jr. (Garden City), Jahvante Royal (Pittsburgh), Drew Speech (Mon-terrey Peninsula), Cam Watts (Texas Tech), Nigel Williams (Northwestern) S (3) Bobby Arnold III (Dodge City), Dominic Tatum (Washington State), Victor Villafuerte (Monterey Peninsula)

Specialists (2): LS (1) Hyrum Hatch (Snow College) K (1) Adrian Melesio (Delta JC)

\*denotes number of letters won.

### italics denotes redshirt/squad member but has played in a game

### **The Opening List**

It doesn't happen all that often, but of the 1,178 games of football played by the University of New Mexico, only 24 have been played the week after a presidential election. If you love statistics, the election of a president for the United States involves winning states, which earns you electors in the electoral college, and if a candidate gets 270 electors, they win. It's how five times a president has been elected despite losing the popular vote (John Quincy Adams in 1824, Rutherford B. Hayes in 1876, Benjamin Harrison in 1988, George W. Bush in 2000 and Donald Trump in 2016).

The magical number this year is 270 to win (in fact, there is a website all about the election called 270towin.com), and for a while, it looked like either Eli Sanders or Devon Dampier would get to 270 yards on the ground, but they each hit 200 yards together.

In the history of Lobo football, there had been 16 games of 200 or more rushing yards in a game. Only once had there ever been two such games in the same season. That happened last year when Jacory Croskey-Merritt did it in back-to-back games, rushing for 209 yards against Fresno State on November 18 and then rushing for 233 yards against Utah State just six days later on November 24.

Sanders went over the 200-yard mark first, as his 35yard run at the 11:11 mark of the third quarter gave him 203 vards.

### The University of New Mexico

### new mexico stat comparison

UNM	Category	SDSU
34.8	Points Per Game For	
40.8	Points Per Game Against	
220	First Downs	
323	Rushing Attempts	270
2078	Rushing Yards	
6.4	Average Per Rush	
230.9	Average Per Game	
27	Rushing TDs	9
180-310-12	Passing (Comp-Att-Int)	143-241-6
58.1	Completion Pct	59.3
2243	Passing Yards	
249.2	Average Per Game	
10	TD Passes	
4321	Total Offense	
6.8	Avg. Per Play	5.2
480.1	Avg Per Game	
13-5	Fumbles-Lost	3-1
-0.67	Turnover margin/game	+0.38
28-34.8	Punts-Net Avg	
50/113 (44%)	Third Down Conversion	. 36/115 (31%)
10/14 (71%)	Fourth Down Conversion	14/22 (64%)
29:07	Average time of possession.	25:57
8-30	Sacks-Yards	29-143

Dampier didn't go over the 200-yard mark until the 12:50 mark of the fourth quarter, when his 14-yard scramble put him at 207 yards for the game.

While two 200-yard rushers had never happened in Lobo history, it also had never happened in Mountain West history, and it had never happened outside of the Central or Eastern time zones. According to the NCAA Record Book, it has now happened nine times (that includes the one we found that wasn't in there). Those nine times (of which no one rushed for 270 yards) is the start of a Opening List in which we want to play "Hail to the Chief!"

Team

New Mexico

North Carolina

Middle Tenn. State

Mississippi

Wisconsin

Ball State

Tulsa

West Virginia

Michigan State

Opponent

Wyoming

Arkansas

Miami (FL)

Nebraska

Pittsburgh

Penn State

Wichita State

Fla. Atlantic

Date

Nov. 2, 2024

Nov. 19, 2022

Dec. 12, 2020

Nov. 26, 2016

Nov. 16, 2006

Nov. 29, 1997

Nov. 2, 1985

Eastern Michigan Oct. 24, 2009

Dec. 1, 2012

### Rushers, Yards (rushes)

Devon Dampier, 207 yards (12 rushes) & Eli Sanders, 205 (17 rushes) Quinshon Judkins, 214 yards (24 rushes) & Zach Evans, 208 (17 rushes) Michael Carter, 308 (24 rushes) & Javonte Williams 236 (23 rushes) l'Tavius Mathers, 213 (18 rushes) & Richie James, 207 (22 rushes) Melvin Gordon, 216 (9 rushes) & Montee Ball, 202 (21 rushes) MiQuale Lewis, 301 (26 rushes) & Cory Sykes, 203 (23 rushes) Patrick White, 220 (22 rushes) & Steve Slaton, 215 (23 rushes) Sedrick Irvin, 238 (28 rushes) & Marc Renaud, 203 (21 rushes) Gordon Brown, 214 (23 rushes) & Steve Gage (QB), 206 (26 rushes)

### So About that UNM List

So where does Dampier and Sanders' game stack up in UNM history? They were the 17th and 18th 200-yard games in school history.

#### SINGLE GAME YARDS

	Yds.	Player	Year		
1.	338	Kasey Carrier at Air Force	10/20/2012		
2.	291	Kasey Carrier at UTEP	9/7/2013		
3.	265	Quincy Wright vs. Weber State	8/31/2002		
4.	242	DonTrell Moore vs. Colorado St.	11/7/2003		
5.	236	Mike Williams vs. UTEP	11/5/1977		
6.	233	Jacory Croskey-Merritt vs. Utah St.	11/24/2023		
7.	232	Reginal Johnson at Tulsa	11/2/1996		
8.	218	David Bookert at Wyoming	10/26/1968		
	218	Fred Henry vs. Utah	11/6/1971		
10.	217	Teriyon Gipson vs. Wyoming	11/26/2016		
11.	210	Rodney Ferguson vs. San Diego State	11/25/2006		
12.	209	Jacory Croskey-Merritt at Fresno St.	11/18/2023		
13.	208	Fred Henry at Utah	9/26/1970		
14.	207	Devon Dampier vs. Wyoming	11/2/2024		
15.	206	Mike Williams at Utah	11/6/1976		
16.	205	Eli Sanders vs. Wyoming	11/2/2024		
	205	Teriyon Gipson vs. Boise State	11/8/2014		
18.	200	Ahmari Davis vs. Hawai'i	10/26/2019		



### Lobos in the NCAA (2024)

Stat	Rank	Value
Total Offense	7	480.1
Rushing Offense	8	230.9
Passing Offense	50	249.2
Team Passing Efficiency	109	121.75
Scoring Offense	26	34.8
Total Defense	130	492.3
Rushing Defense	130	237.2
Passing Yards Allowed	110	255.1
Team Passing Efficiency Defense	127	161.72
Scoring Defense	131	40.8
Turnover Margin	118	-0.89
3rd Down Conversion Pct	37	0.442
4th Down Conversion Pct	T-17	0.714
3rd Down Conversion Pct Defense	129	0.487
4th Down Conversion Pct Defense	T-93	0.611
Red Zone Offense	20	0.921
Red Zone Defense	132	0.971
Net Punting	130	34.79
Punt Returns	43	10.43
Kickoff Returns	58	20.33
First Downs Offense	5	220
First Downs Defense	129	214
Fewest Penalties Per Game	133	10.00
Fewest Penalty Yards Per Game	129	83.22
Time of Possession	91	29:07
View Complete Ranking Summary (	133 teams ranked)	

### Pre-Season/In-Season Honors

<u>Trace Bruckler - TE</u> Preseason All-Mountain West Athlon (4th team)

Tavian Combs - S Preseason All-Mountain West Athlon (4th team)

Preseason All-Mountain West Phil Steele (4th team)

<u>Devon Dampier - QB</u> Mountain West Offensive Player of the Week (October 21)

Kyler Drake - DL Preseason All-Mountain West Phil Steele (3rd team) Preseason All-Mountain West Athlon (4th team)

Dimitri Johnson - LB Preseason All-Mountain West Athlon (4th team)

Andrew Henry - RB Preseason All-Mountain West Athlon (4th team)

<u>Tyler Kiehne - NT</u> Preseason All-Mountain West Phil Steele (4th team)

Caleb Medford - WR

Preseason All-Mountain West Athlon (4th team) Wuerffel Trophy Watch List Earl Campbell Tyler Rose Watch List

<u>Aaron Rodriguez - P</u> Ray Guy Watch List

Mountain West Special Teams Player of the Week (September 30)

Isaiah Sillemon - OL Preseason All-Mountain West Athlon (4th team)

Luke Wysong - WR/KR

Paul Hornung Watch List Comeback Player of the Year Watch List Bilentikoff Watch List

### **Dampier's Long Run**

Devon Dampier's 85-yard run was the longest ever by a Lobo quarterback, topping two 80-yard runs. One was also against Wyoming, in an election year, as Kole McKamey went 80 yards on November 20, 2004. The other was by Stan Quintana against Colorado State on November 14, 1964... also a presidential election year.

### LONGEST RUN FROM SCRIMMAGE

LO	LONGEST RUN FROM SCRIMMAGE					
		Player	Year			
1.		Bobby Santiago vs. Colorado State				
2.		Devon Dampier (QB) vs. Wyoming				
		Don Perkins at Arizona	10/19/1957			
	85 I	David Osborn at North Texas	10/30/1982			
4.		Teriyon Gipson vs. South Dakota	9/1/2016			
	84 .	ames Wright vs. Air Force	9/19/2009			
6.	83 -	Γyrone Owens vs. ULM	10/22/2016			
7.		Ninslow Oliver vs. Northern Arizor				
		Vike Carter vs. UTEP (no TD)	10/10/1981			
		Don Rumley vs. Eastern New Mexico				
		Bryan Brock at UTEP	11/1/1947			
11.		Bucky Brandenburg at Arizona Stat				
		Stan Quintana (QB) vs. Colorado St.				
		Winslow Oliver vs. Air Force	9/26/1992			
		Kole McKamey (QB) vs. Wyoming	11/20/2004			
	80 .	hurell Pressley at Fresno State	11/23/2013			
ν	/ell	He Warmed Up	_			
		d, Wysong's injury was a little too				
		wouldn't have been 100%, he mis				
		th Wyoming. His status for the we				
		will be a game time decision. Whi				
		he air, that doesn't mean we can't				
		song has done this year to get on				
		eback Player of the Year Watch Lis				
		ff Watch List.				
Diii	cunko	in watch List.				
SF/	SON	RECEPTIONS				
52,	Rec		Year			
1.	93		2007			
2.	88		1989			
3.	80		1990			
4.	76		1991			
ч.	76		2007			
6.	73		1987			
0. 7.	69		1987			
7. 8.	6		1997			
ō.	6		2005			
10						
10.	66		1987			
11.			2006			
12.			2004			
13.			2006			
14	50	1	2024			
15.	4	1	2011			
	4	7 Deon Long	2011			

Luke's also moving up the career chart...

#### CAREER RECEPTIONS

	Rec.	Player	Years			
1.	263	Terance Mathis	1985-87, '89			
2.	202	Carl Winston	1990-93			
3.	182	Travis Brown	2004-07			
4.	153	Marcus Smith	2004-07			
5.	142	Preston Dennard	1974-77			
6.	141	Mike Henderson	1987-90			
7.	140	Hank Baskett	2002-05			
8.	136	Eric Morgan	1989-90			
9.	134	Ty Kirk	2009-12			
10.	122	Dwight Counter	2000-03			
11.	116	Luke Wysong	2021-24			
12.	97	Keith McGee	1979-82			
13.	94	Shane Hall	1985-87			
14.	92	DonTrell Moore	2002-05			
15.	91	Zack Wesley	1991-94			
16.	85	Ace Hendricks	1966-68			
	85	Bryant Williams	2008-10			

### **Turnover Table**

**The University of New Mexico** 

2023	Takeaways	Pts.	Giveaways	Pts.
at TAMU	0	0	1	7
TTU	2	14	2	Ó
NMSU	0	0	1	7
at UMASS	0	0	0	0
at WYO	0	0	2	7
SJSU	0	0	1	7
HAW	4	14	0	0
@NEV	0	0	3	18*
UNLV	0	0	2	14
@BSU	0	0	1	3
@FS	1	0	2	0
USU	1	0	0	0
Total	8	28	15	63
UNM Turnover	Margin: -7			
<b>UNM TO Scori</b>	ng Margin: -35 (	UNM 4-0	of-7, Opp 10-of	-15)

2024	Takeaways	Pts.	Giveaways	Pts.			
MSU	2	14**	1	0			
@ARIZ	2	7	2	10			
@AUBURN	2	0	2	10			
FS	1	0	3	15			
@NMSU	0	0	0	0			
AF	1	3	0	0			
@USU	2	8	4	14			
@CSU	0	0	4	0			
WYO	1	7	1	7			
@SDSU							
WSU							
@HAW							
Total	11	39	17	56			
UNM Turnover Margin: -6							
UNM TO Scorin		UNM 6-c	of-10, Opp 9-of	-17)			
*denotes Defensive TD							

### Election Year Nomenclature Stat

74

That's the number of players that have lettered for UNM that have the same last name as a U.S. President. Names represented are Washington (5), Adams (2), Jackson (5), Harrison (2), Polk (1), Taylor (7), Johnson (19), Hayes (2), McKinley (1), Wilson (15), Kennedy (3), Ford (1), Carter (8), and Bush (3). While there has never been a Lobo that lettered named Trump, there have been 10 with the last name Harris. Additional, only one player had the same name as a U.S. President ... kind of. From 1980-83, the Lobos had a player named Jimmie Carter



### Associated Press Poll (Nov. 3, 2024)

	Team (First-place votes)			
1.	Oregon (62)			
2	Georgia	7-1	1449	2
3	Ohio State	7-1	1442	4
4	Miami (FL)		1348	5
5	Texas	7-1	1310	6
6	Penn State	7-1	1158	3
7	Tennessee	7-1	1150	7
8	Indiana		1123	13
9	BYU		1084	9
10	Notre Dame	7-1	1066	8
11	Alabama	6-2	867	14
12	Boise State	7-1	853	15
13	SMU		752	20
14	LSU	6-2	707	16
15	Texas A&M	7-2	662	10
16	Ole Miss	7-2	653	19
17	Iowa State		592	
18	Army		468	21
19	Clemson	6-2	447	
20	Washington State		351	22
	Colorado			
	Kansas State			
23				
24	Vanderbilt			
	Louisville			
	200.00			

Others receiving votes: Missouri 81, South Carolina 58, Tulane 41, UNLV 9, Lafayette 9, Washington 4, Arizona St. 3, Iowa 2, Texas Tech 2.

### AFCA Coaches Poll (Nov. 3, 2024)

<u>Pl. Team</u> F	Record	Pts1	st PlI	Prev	+/Hi/Lo
1 Oregon	9-0	1349	53	1.	1/7
2 Georgia	7-1	1267	1	2.	1/5
3 Ohio State	7-1	1245	0	4.	+1 2/5
4 Miami (FL)	9-0		0	5 .	+1 4/19
5 Texas	7-1	1138	0	6.	+1 1/6
6 Tennessee	7-1	1039	0	7.	+1 4/15
7 Penn State	7-1	982	0	3.	4 3/9
8 Notre Dame	7-1	961	0	9.	+1 7/19
9 BYU	8-0	918	0	12 .	+39/NR
10 Indiana	9-0	916	0	13 .	+310/NR
11 Alabama	6-2	772	0	14 .	+3 2/15
12 Ole Miss	7-2	657	0	18 .	+6 5/18
13 LSU	6-2	653	0	16.	+3 7/19
14 Boise State	7-1	615	0	19	.+5.14/NR
15 SMU	8-1	603	0	20.	+515/NR
16 Texas A&M	7-2	518	0	11.	511/NR
17 Clemson	6-2	513	0	8.	9 8/22
18 Iowa State	7-1	511	0	10.	810/NR
19 Army	8-0	404	0	21.	+219/NR
20 Washington State	7-1	284	0	22	.+2.20/NR
21 Kansas State	7-2	201	0	15 .	614/25
22 Missouri	6-2	192	0	23.	+1 8/23
23 Pittsburgh	7-1	178	0	17 .	617/NR
24 Colorado	6-2	124	0	NR .	+224/NR
25 Vanderbilt	6-3	85	0	NR .	+425/NR

Others receiving votes: Tulane 38; Louisville 38; South Carolina 33; Louisiana 27; Syracuse 24; UNLV 17; Arizona State 17; Minnesota 14; Iowa 13; Memphis 5; Illinois 3; Texas Tech 1; James Madison 1.

### The University of New Mexico It Does Have the Most Electoral Votes

Noah Avinger went from San Diego State in California, a state with 54 electoral votes, to New Mexico, which has just five. He obviously didn't move based on that, but UNM is sure glad he moved.

Avinger, who set a career-high in the season opener with 14 tackles, bested that on Saturday with perhaps his best game as a Lobo. He had a career-high 15 tackles, a pass breakup and an interception. Avinger also had a half-tackle for loss, getting in on a fourth-down stop to open the second half.

Avinger is second on the team with 74 tackles, and he is now second on the team in passes defensed (one interception and five pass breakups). His 35 solo tackles also leads the team.

This game marks the second time this season where a Lobo is playing against his former team. Dom Tatum got snaps against his former team Utah State, Avinger will play against San Diego State, and next week Gabe Lopez will play against Washington State.

Oddly, he ended up being a de facto "player to be named later" as former Lobo Cody Moon transferred after a 105-tackle season in 2022 to San Diego State.

### **Drzewiecki Continues His Climb**

Luke Drzewiecki officially will not finish the season 10-for-14 in field goals, as he attempted and made one on Saturday, making him 11for-15 on the year. As both a freshman and a sophomore, Drzewiecki went 10-for-14, and he was at one point 10-for-14 this season.

Drzewiecki, who is second on the team in scoring with 63 points (15 behind Devon Dampier who has 78) was the first true freshman to lead UNM in scoring since 1985 when he accomplished the feat in 2022. He now has 31 made field goals and he is moving up the Lobo career charts both in total field goals and in accuracy.

#### CAREER FIELD GOALS MADE

	FGs	Player	Year
1.	53	David Margolis	1989-92
2.	45	James Aho	2008-11
3.	41	Colby Cason	1995-97
	41	Bob Berg	1973-75
5.	33	Kenny Byrd	2002-06
6.	31	Luke Drzewiecki	2022-present
6.	29	Wes Zunker	2001-04
	29	John Sullivan	2004-07
8.	28	Andrew Shelley	2018-21
9.	27	Vladimir Borombozin	2000-01
10.	25	Jason Sanders	2014-17
	25	Pete Parks	1980-82

### CAREER FIELD GOAL ACCURACY

	Pct.	Player (FGM-FGA)	Year
1.	82.9	John Sullivan (29-35)	2004-07
2.	81.8	Vladimir Borombozin (27-33)	2000-01
3.	80.5	Kenny Byrd (33-41)	2002-06
4.	75.0	Rick Walsh (18-24)	1987-88
5.	73.7	Andrew Shelley (28-38)	2018-21
6.	73.2	Bob Berg (41-56)	1973-75
7.	72.1	Luke Drzewiecki (31-43)	2022-current
8.	71.4	Jason Sanders (25-35)	2014-17
9.	70.7	Wes Zunker (29-41)	2001-04
10.	68.3	Colby Cason (41-60)	1995-97
11.	68.2	James Aho (45-66)	2008-11

### **Overtime Stat**



UNM's all-time record in overtime after beating UMass 34-31 in Week 4. UNM is 3-3 on the road, 2-3 at home, and 3-5 in single OT.

### Stat You Wouldn't Think is a Stat Stat



That's the number consecutive extra points made against UNM. Opponents are 44-for-44 this year, and they made 47 in 2023, 37 in 2022, 39 in 2021 and 26 in 2020. The last time an extra point was missed was October 19, 2019 when Cooper Rothe missed for Wyoming. Opponents hit the final 27 of 2019 to start this streak.

### It's Still Prolific, Despite the Six Points...

While New Mexico didn't hit 50 points for a school record fourth time, the Lobos still scored 45 points, and that pushed UNM's scoring average up to 34.78 points per game, and that number is second all-time. It's going to be tough for UNM to break the all-time record of 36.69 points per game, as UNM would need 128 points over the next three games (or 165 points over the final four games). UNM needs just 47 points over the final three games to guarantee a 30.0 average and a 48 points to guarantee a top 10 average all-time in Lobo history.

#### HIGHEST PER GAME AVERAGE (Season) \*modern era only, 1946 onward

	Avg.	Games	Points	Year
1.	36.69	13	477	2016
2.	34.78	9	313	2024
3.	34.00	11	374	1982
4.	33.42	12	401	1994
5.	32.75	12	393	2013
6.	32.50	12	390	1997
7.	31.00	11	341	1971
8.	30.45	11	335	1993
9.	30.09	11	331	1996
10.	30.07	13	391	2003



### **Career Starts (UNM only)**

OFFENSE							
<u>QBs</u>	<u>'19</u>	<u> '20 .</u> .	<u> '21</u>	<u>'22</u>	<u>'23</u>	<u> '24</u>	Total
4 Devon Dampier .					1	9	10
16 Isaiah Chavez		1	4	0	0		5
RBs	'19	'20	. '21	'22	'23	'24	Total
6 Eli Sanders						4	4
21 Javen Jacobs				0	0		2
28 Na'Ouari Rogers.							2
TEs		'20	. '21	'22	'23	. '24	Total
5 Trace Bruckler	-	-	3	2	10	8	24
38 Isaiah Sillemon	-		0	2 (01)	3 (01)	o 3	3
19 Magnus Geers							
WRs	/10	, ,	'21	'22	'72	'21	Total
15 Luke Wysong	13	20	<u> </u>	7	<u> 23</u>	0	22
18 Ryan Davis			0	/	Z 1	0	
12 Caleb Medford					<u>1</u>	9	10
7 Nic Trujillo	······ - ····						
87 Justin Holaday				3 (QB).	0		
84 Michael Buckley							
14 Shawn Miller					···· - ····	1	1
<u>OL</u>							
Tavien Ford							
56 Beraka Beckett							
78 Richard Pearce							
66 McKenzie Agnelle	o					9	9
76 Wallace Unamba						8	8
52 Lajuan Owens							
75 Tevin Shaw							
51 Malik Aliane							
DEFENSE							
DL	/10	'20	'21	'22	172	'24	Total
45 Kyler Drake							
9 Gabriel Lopez							
99 Bryce Santana			····- <sup>-</sup> ····	 c	12	0 7	10 1E
7 Tyler Kiehne 89 Moso Tuitele							
97 Devin Brandt-Epp							
55 Antoineo Harris,							
17 Okiki Olorunfunn							
88 Joe Maez							
96 Garrison Walker.							
LBs	'19	'20	'21	'22	'23	'24	Total
22 Dimitri Johnson .							
33 Randolph Kpai						7	7
24 Javden Wilson						4	4
11 Mihalis Santorine	eos				2		2
Ja'Shon Lowery	-	-	-	-	2	-	2
DBs	·'19	. '20	. '21	.'22	/23	'24	Total
16 Tavian Combs	-	6	11	3	5	-	25
8 Christian Ellis							
13 Bryson Taylor				2	1 10		12
2 Noa Pola-Gates				2	<u>1</u>		
1 Noah Avinger					4	/	
20 Dereck Moore							
28 Nigel Williams							
29 Aaron Smith							
0 Bobby Arnold III.							
18 Cam Watts						3	3
	-				-		

### Lobos in the NFL

Jason SandersMiami DolphinsKickerSanders is entering his seventh season with Miami after getting drafted in<br/>the seventh round by Miami. Over his first six seasons he was 233-for-240<br/>on extra points in his career and 150-for-180 on field goals, with a long of<br/>457. He has hit 360 of 486 kickoffs for touchbacks. He was named to the<br/>PFWA 2018 All-Rookie Team and is Miami's all-time leader in field goal<br/>accuracy. He has six game-winning field goals in the final two minutes and<br/>in overtime, and he also has a touchdown reception in his career. He led<br/>the NFL in field goals and points in 2020.

Corey BojorquezCleveland BrownsPunterBojorquez is in his third season with Cleveland after one year with GreenBay and his first three with Buffalo. He spent the 2018 camp with New En-<br/>gland after earning an invite to tryout camp and then getting signed to a<br/>free agent contract. He was snagged off waivers by Buffalo and started for<br/>three seasons. He then signed a free agent contract with the L.A. Rams,<br/>but was traded to Green Bay right before the 2021 season. He has played<br/>in 90 career games with a 46.8 career average. In 2020 Bojorquez led the<br/>NFL with a 50.8-yard average, just the fourth 50.0-yard average in NFL<br/>history. In 2021, his 82-yard punt was the longest in the NFL.

Jerrick Reed II Seattle Seahawks Safety Reed is in his second season with the Seahawks after being drafted by the team in the sixth round in 2023. In his first season, playing mostly on special teams, he recorded 11 tackles in 10 games before a season-ending injury

D'Angelo Ross Houston Texans Defensive Back Ross is in his fifth season after signing a free agent contract with the Houston Texans. After two years on New England's practice squad, he was activated for New England's final game of the 2020 season and then played three games in 2021. In 2023 he saw action in 13 games. Overall he has played in 16 NFL games with one start, and has 11 tackles to his credit.

### Seven In Swing States, Seven in Top Offenses

According to 270towin.com (told you it's a crazy fun website ... beware of the rabbit hole in your life if you go there...) Kamala Harris should get 226 electoral votes based on states that she is predicted to win, and Donald Trump is set for 219 electoral votes. Of Harris' 226, 191 are considered locks with a few states most likely going blue but close enough to have a little doubt (New Mexico falls into that category). Of Trumps 191, only 122 are considered locks, with 97 close enough that there is a tinge of doubt (Texas' 40 electoral votes fall into that category).

What should decide the election is the seven swing states of Nevada (6), Wisconsin (10), Arizona (11), Michigan (15), Georgia (16), North Carolina (16), and Pennsylvania (19). Seven is a very important number heading into the week. Seven is a pretty important number for the Lobo offense, as after posting 576 yards against Wyoming, UNM's average yards per game is all the way up to seventh nationally at 480.1 yards per game

Best Total Offense Teams (Based on Yards Per Game)						
PI.	Year	Games	Yards	Avg.		
1.	2024	9	4,321	480.1		
2.	1994	12	5,664	472.0		
3.	1985	11	5,165	469.5		
4.	1971	11	5,148	468.0		
5.	2016	13	5,939	456.8		
6.	1986	12	5,269	439.1		
7.	1982	11	4,822	438.4		
8.	1996	11	4,793	435.7		
9.	2013	12	5,062	421.8		
10.	1995	11	4,603	418.5		
11.	1993	11	4,541	412.8		



per game.

**The University of New Mexico** 

For UNM, it has only finished higher than seventh in total offense three times, coming in sixth in 1994, fourth in 1986 and second in 1971. UNM has only had eight seasons in which the team has cross the 5,000-yard mark for the season, and UNM is just 679 yards away from breaking that threshold.

### The Streak Ends at 474

Over a stretch of seven games, Bryson Taylor played 474 consecutive plays at corner, which is borderline insane. He played the final 15 plays against Arizona, and then all of the plays against Auburn (67), Fresno State (76), New Mexico State (70), Air Force (77), Utah State (85) and Colorado State (57). He played the first 27 plays against Wyoming before coming out with 7:11 left in the second quarter.

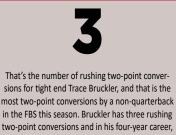
Only five presidents have ever received as many as 474 electoral votes. Ronald Reagan did it twice, defeating Walter Mondale 525-13 in 1988 (which is just 13 more electoral votes than I got, and I was 14 years old at the time and I almost tied him) and defeating Jimmy Carter 489-49 in 1984. Richard Nixon of all folks did it, winning 520-17 over George McGovern in 1972, Lyndon Johnson won 486-52 over Barry Goldwater in 1964, and Franklin Roosevelt destroyed Alfie Landon (if you said who is Alfie Landon, so did I) 523-8 in 1936 in the widest margin ever in a presidential election.

Taylor remained at 11 PBUs on the season, staying tied for ninth on the UNM single-season chart.

### PASSES BROKEN UP (SEASON)

	No.	Player	Year
1.	17	Brandon Payne	2004
2.	16	George Oakes	1972
3.	14	Eric Jack	1993
	14	Steve Bradshaw	1973
5.	13	Marcus McDavid	1998
6.	12	Glover Quin	2006
	12	Stephen Persley	2000
	12	Larry Dibbles	1971
9.	11	Bryson Taylor	2024
	11	Jerrick Reed II	2022
	11	D'Angelo Ross	2017
	11	Nias Martin	2016
	11	Destry Berry	2012
	11	Glover Quin	2008
	11	Stephen Persley	2001
	11	Tim Westcott	1977

### The Petros Papadakis Rushing Stat That Gets Him Giddy



he has one career rush.

### The answer to the ultimate question of life, the universe, and everything

If you've ever watched *The Hitchhiker's Guide to the Galaxy* (and yes, I'm one of those who would say read the book ... it's so much better, and you should read more ... it's good for you), you know that the answer to the ultimate question of life, the universe and everything is the number 42.

That bodes well for UNM then. Beside the fact that the No. 42 is retired for the great Bobby Santiago, 42 represents the number of transfers into the Lobo program this season as Bronco Mendenhall and company needed to replenish and fortify, and better the roster. The 42 is easily the most in Lobo history, bettering the 30 from last year. Where does the 42 stand for the school with the most transfers? We did the research, and for the second straight year, Colorado has the most transfers, this time with 44 but they are tied with Charlotte, and UNM is third with 42. When you couple the transfers with the 17 freshmen, UNM has 59 newcomers, and that total ranks 12th overall.

### **UNM vs. Ranked Teams**

New Mexico is 6-61 all-time against ranked opponents dating back to the 1940 season. UNM is 4-26 at home vs. ranked opponents, 2-34 on the road and 0-1 on neutral fields. UNM's last win over a ranked opponent was on October 25, 2003 when the Lobos won at No. 23 Utah 47-35. UNM's last win over a top 10 program was also against Utah, a 23-21 win on November 5, 1994. UNM is 1-18 all-time against top-10 teams and 0-5 vs. top-five teams. UNM has lost 26 straight to ranked foes.

Opponent (RK)	Res	Score	Date
Texas Tech (18)	W	19-14	Nov. 30, 1940
at Army (1)	L	0-51	Nov. 11, 1950
Air Force (9)	L	7-45	Nov. 22, 1958
Wyoming (7)	L	6-42	Nov. 11, 1967
at Kansas (8)	L	7-68	Oct. 5, 1968
at Arizona State (9)	L	21-33	Nov. 21, 1968
Arizona State (14) at Arizona State (19)	L	28-60 7-60	Oct. 23, 1971 Nov. 11, 1972
Arizona State (12)	Ľ	24-67	Oct. 6, 1973
Arizona (15)	Ľ	10-15	Sept. 28, 1974
at Arizona State (14)	Ē	7-41	Oct. 26, 1974
Arizona State (11)	L	10-16	Oct. 11, 1975
at Arizona (17)	W	44-34	Oct. 25, 1975
BYU (19)	L	8-21	Nov. 13, 1976
at BYU (14)	L	19-54	Sept. 30, 1977
at BYU (11)	L	7-59	Oct. 27, 1979
BYU (19)	w	25-21	Sept. 6, 1980
at Missouri (17)	L	16-47	Sept. 13, 1980
at BYU (19) BYU (4)	L	21-66 0-48	Oct. 15, 1983 Oct. 25, 1984
Air Force (18)	L	12-49	Sept. 28, 1984
at Nebraska (13)	Ľ	7-38	Oct. 5, 1985
BYU (9)	Ē	23-45	Oct. 19, 1985
at Tennessee (10)	L	21-35	Sept. 6, 1986
at BYU (9)	L	30-31	Sept. 13, 1986
BYU (19)	L	3-24	Sept. 2, 1989
Fresno State (23)	W	45-22	Nov. 18, 1989
Arizona (20)	L	10-25	Sept. 15, 1990
at Wyoming (23)	L	22-25	Oct. 13, 1990
at BYU (7)	L	31-55	Oct. 29, 1990
BYU (19) Calarada Stata (21)	L	31-34	Sept. 4, 1993
Colorado State (21)	L W	31-38	Oct. 1, 1994
<b>Utah (8)</b> Texas Tech (22)	L	<b>23-21</b> 7-34	Nov. 5, 1994 Oct. 28, 1995
at BYU (25)	L	14-17	Sept. 21, 1996
vs. Colorado State (20)	L	13-41	Dec. 6, 1997
BYU (20)	L	7-31	Oct. 16, 1999
BYU (17)	L	20-24	Oct. 13, 2001
at N.C. State (25)	L	14-34	Aug. 24, 2002
at Colorado State (20)	L	14-22	Nov. 23, 2002
at Utah (23)	W	47-35	Oct. 25, 2003
Utah (14)	L	7-28	Oct. 1, 2004
at BYU (23)	L	17-42	Nov. 18, 2006
at BYU (8) Utah (9)	L	3-21	Oct. 11, 2008
at Utah (14)	L	10-13 14-45	Nov. 1, 2008 Nov. 7, 2009
BYU (22)	L	19-24	Nov. 14, 2009
at TCU (4)	L	10-51	Nov. 28, 2009
at Oregon (11)	L	0-72	Sept. 4, 2010
Utah (14)	L	14-56	Sept. 18, 2010
TCU (3)	L	17-66	Nov. 27, 2010
at Arkansas (13)	L	3-52	Sept. 10, 2011
at Boise State (8)	L	0-45	Dec. 3, 2011
at Texas (17)	L	0-45	Sept. 8, 2012
Boise State (24)	L	29-32	Sept. 29, 2012
at Fresno State (15)	L	28-69	Nov. 23, 2013
Arizona State (17)	L	23-58	Sept. 6, 2014
at Colorado State (22) Boise State (19)	L	20-58 21-49	Nov. 22, 2014 Oct. 3, 2016
at Wisconsin (5)	L	14-45	Sept. 8, 2018
Boise State (23)	L	14-45	Nov. 16, 2018
at Notre Dame (7)	L	14-66	Sept. 14, 2019
at Boise State (19)	L	9-42	Nov. 16, 2019
at Texas A&M (5)	L	0-34	Sept. 18, 2021
at San Diego St. (25)	L	7-31	Oct. 9, 2021
at Texas A&M (23)	L	10-52	Sept. 2, 2023
at Arizona (21)	L	39-61	Aug. 31, 2024

#### Most Total Transfers

Colorado	
Charlotte	
New Mexico	42
Utah State	38
New Mexico State	
North Texas	
San Diego State	
Arizona State	
Middle Tennessee State	
Houston	
	New Mexico Utah State New Mexico State North Texas San Diego State Arizona State

### The University of New Mexico

### Most Total Newcomers

1.	North Texas	
2.	Army	74
3.	Charlotte	71
4.	Navy	69
5.	Arkansas State	64
6.	Colorado	63
7.	Michigan State	61
	Troy	61
9.	Nebraska	60
	Arizona State	60
	Middle Tennessee State .	60
12.	New Mexico	59
	Houston	59

### **Power 4 Fun**

Well generally, playing a Power 4 isn't associated with fun, but it will be for UNM as the team will play two Power 4 teams (and one former Power 4 in Washington State which counts as a Power 4 this year and next year but not in 2026 when the Pac-12, which is the Pac-2, becomes the Pac-7, but maybe the Pac-8, which is what it was 1978, because who doesn't want to go back to 1978?). UNM took on Arizona and Auburn in back-to-back games (with a bye week between the two games). It marked the first time UNM faced two Power 4 teams in the same season since 2015 when UNM lost to Arizona State in the regular season 34-10 and then to Arizona in the Gildan New Mexico Bowl 45-37. The last time UNM faced off with two such opponents in the regular season was in 2012 when UNM in Bob Davie's first season when UNM lost to Texas (45-0 in a game that was 10-0 at the half) and Texas Tech (49-14) in back-to-back weeks.

### Speaking of the Schedule...

The Mountain West schedule is just seven games this season instead of eight,

Stat Frank Hates Updating 5.487

That's the number of days since UNM's last blocked punt (October 31, 2009 to November 8, 2024). The Lobos have the longest streak in the FBS. Overall, opponents have punted 861 consecutive times without a Lobo block. The next longest streak? Utah has the next longest streak at October 24, 2015.

since the league has a scheduling alliance with Oregon State and Washington State for the next two years this year only and those games don't count as conference games. Oregon State and Washington State also aren't involved in postseason awards as well. Also, this worked out really well.

However, UNM has three bye weeks for the first time in a season in school history. The Lobos also have just five home games for the first time since 2005, which was also the last time that UNM played an 11-game schedule. Also, yes, we remember that UNM famously became the first time in since 1914 (Clemson) to play at least a seven-game season without a home game and the first time in FBS history to play an entire season without a home game or a game within its own home state. Still can't forget that one.

UNM played just three homes games over the first 10 weeks of the season. The last time UNM had five non-conference games scheduled in a season was in 2012 when UNM went 3-2, beating Southern, New Mexico State and Texas State but losing at Texas Tech and Texas.

### They Were Just Keeping Up With the Head Coach

In the past coaching cycle, two different publications named Bronco Mendenhall either an A or A+ hire, or the best hire of the coaching cycle. 247 Sports graded all the coaching hires (doing so twice, as it had looked settled until Nick Saban retired, kicking off a chain of coaching moves that necessitated some new grades). That didn't matter as the only coach in the complete hiring cycle to get an A+ grade was the hire of Mendenhall. CBS Sports also gave out one A+ and it was for Mendenhall's hire.

Athlon Sports ranked the hire of Mendenhall as the best of the cycle with an A+, well, the players had something to shoot for grade wise. Now, UNM's grade report history goes back to 1988 (obviously there were grades before 1988, but as for good record-keeping of those grades? Whoever had them doesn't work here anymore), so over the course of the previous 75 semesters, the best the Lobo Football had every done collectively was a 3.05 in the Spring of 2023. The team had a 3.10 in the pass/fail COVID semester of the Spring of 2020.

What did the team do in the first semester under Bronco Mendenhall? They destroyed the old record. The team, a team with over 30 newcomers and transfers last semester AND still had players on scholarship that were in the transfer portal, recorded a 3.22 GPA. It marked the highest GPA in the history of the program, and it was a very quick tangible piece of evidence that it's a whole new era.

### **Eight is Enough? Is it?**

Bronco Mendenhall has been a head coach for 17 previous seasons, so that's a lot of players that he has coached. Well, it would only stand to reason that at least one of them would eventually be on his staff for year 18.

But eight?

Among the 10 full-time assistant coaches on staff for Mendenhall, eight were coached by Mendenhall in college.

The great eight are Jason Beck (BYU), Famika Anae (BYU), Kirk Garner (Virginia), Matt Johns (Virginia), Nick Howell (BYU), Shane Hunter (BYU), Jan Jorgensen (BYU) and Charles Mack (Virginia). Only Micah Simon and Donte Wilkins were not coached in college at any point by Mendenhall.

It got us (and Bronco) wondering if that was the most in the country. It's not even close.

The only school with even FOUR assistant coaches that played at one time for the head coach is Iowa, as Kirk Ferentz has coached four of



### Series History vs. San Diego State

San Diego State leads the all-time series 29-15, and this game will be UNM's first game in San Diego since 2017 as the 2021 game was played in Carson, California at the home of the L.A. Galaxy. The Lobos are 8-14 in San Diego, 7-14 in Albuquerque and 0-1 in Carson. The Aztecs have won the last nine meetings between the two, and that followed an eight-game winning streak.

Opponent	Site	Score
11/18/2022	Albuquerque, NM	L 10-34
10/9/2021	Carson, CA	L 7-31
11/3/2018	Albuquerque, NM	L 23-31
11/24/2017	San Diego, CA	L 10-35
10/10/2014	Albuquerque, NM	L 14-24
11/2/2013	San Diego, CA	L 30-35
11/5/2011	San Diego, CA	L 7-35
10/23/2010	Albuquerque, NM	L 20-30
10/31/2009	San Diego, CA	L 20-23
10/18/2008	Albuquerque, NM	W 70-7
10/20/2007	San Diego, CA	W 20-17
11/25/2006	Albuquerque, NM	W 41-25
10/22/2005	San Diego, CA	W 47-24
10/23/2004	Albuquerque, NM	W 19-9
10/18/2003	San Diego, CA	W 30-7
11/9/2002	Albuquerque, NM	W 15-8
11/3/2001	San Diego, CA	W 20-15
11/4/2000	Albuquerque, NM	L 16-17
10/9/1999	San Diego, CA	W 24-21
10/17/1998	Albuquerque, NM	L 33-36
10/11/1997	San Diego, CA	W 36-21
10/19/1996	Albuquerque, NM	L 42-48
11/4/1995	San Diego, CA	L 29-38
10/15/1994	Albuquerque, NM	L 13-20
10/23/1993	San Diego, CA	L 17-20
10/3/1992	Albuquerque, NM	L 21-49
10/12/1991	San Diego, CA	L 24-38
11/17/1990	Albuquerque, NM	L 34-40
11/4/1989	San Diego, CA	L 28-45
11/19/1988	Albuquerque, NM	L 10-18
11/21/1987	San Diego, CA	L 30-53
9/27/1986	Albuquerque, NM	L 34-38
11/23/1985	San Diego, CA	L 20-55
11/17/1984	San Diego, CA	L 31-37
11/19/1983	Albuquerque, NM	W 34-14
10/16/1982	San Diego, CA	W 22-17
10/3/1981	Albuquerque, NM	L 15-17
11/22/1980	San Diego, CA	L 22-24
10/6/1979	Albuquerque, NM	L 7-35
11/25/1978	San Diego, CA	L 24-27
11/27/1976	San Diego, CA	L 14-17
11/24/1956 9/25/1954	Albuquerque, NM	W 34-6 W 28-7
9/25/1954	San Diego, CA Albuquerque, NM	W 28-7 W 41-12
10/1//1933	Abuquerque, ww	vv 41-12

The University of New Mexico his players. Utah is close, but of their four players, two played under Kyle Whittingham when he was an assistant coach at Utah.

It should be noted that UNM's total doesn't include guys like Director of Operations Joe Spaziani or Director of Scouting Evan Butts or several of UNM's graduate assistants. Counting those guys, Mendenhall has coached 14 of his staff members.

### Rodriguez On Pace To Set a Record ... But Not That One...

Look, I have spent the last three years posting about how Aaron Rodriguez was on a ridiculous pace punting the ball, which let's face it he led the nation as a sophomore in 2021 with 81 punts in the regular season, and then did it again as a junior in 2022, again with 81 punts.

But the Lobos found an offense last year, and it was the nation's most improved in terms of yards per game, so Rodriguez didn't get quite the workout. This year ... I'm not even sure Ashley Nowak and her staff have washed his uniform. In the last three weeks, Rodriguez has punted just 11 times, and just three in the second half.

This year, after leading the nation in 2021 and 2022 in punts, has punted a grand total of 28 times. He is on pace for 37 punts on the year. The school record for fewest punts as a team is 37, but that was in the seven-game, COVID shortened 2020 season. Outside of that season, the fewest punts in a season is 41 in a 10-game season in 1962.

Rodriguez started his career at Missouri in 2019 and 2020, where he was not only a teammate of transfer Ishmael Az-Zahir, but both other those guys were teammates of current graduate assistant coach Tre'Vour Wallace-Simms.

Aaron, who went over the 10,000-yard mark becoming the fourth Lobo to do that, is still third on the career punting list at UNM.

### **CAREER PUNTING AVERAGE (100 punts)**

		Years	No.	Yards	Avg.
1.	Corey Bojorquez	2016-17	116	5,237	45.15
2.	Tyson Dyer	2018-20	133	5,996	44.12
3.	Aaron Rodriguez	2021-present	242	10,440	43.14
3.	Mike Nesbitt	1992-93	103	4,418	42.89
4.	Jason Bloom	1995-98	181	7,743	42.78
5.	Ron Keller	1983-86	252	10,737	42.60
6.	Steve Bauer	1973-74	131	5,556	42.41
7.	Zack Rogers	2012-15	124	5,223	42.12
8.	Adam Miller	2008-09	122	5,129	42.04
9.	Ben Skaer	2010-13	259	10,858	41.93

# **Global Stat**

That's the number of countries represented on the 2024 roster for UNM with players from Japan (Ray Iwei), Germany (Max Lantzsch), Canada (Pierre Kemeni, Jr.), France (Malik Alaine), Mexico (Michael Buckley), Switzerland (Magnus Geers) and obviously the U.S. It's almost eight but Mihalis Santorineos, who was born in Greece, lists his hometown as Rohnert Park, California. Temple also has seven, and Boise State and Hawai'i are next with six countries.

**Reminder No One is Actually Born in Flor**ida...

If it feels like the United Nations is interested in Lobo Football ... well they should be. Everyone should be, but the U.N. really should be. New Mexico is tied with Temple for the most countries represented on its football roster as both schools have seven players. Along with the United States, the Lobos have players from Japan (Ray Iwei), Germany (Max Lantzsch), Canada (Pierre Kemeni, Jr.), France (Malik Alaine), Mexico (Michael Buckley), and fittingly Switzerland (Magnus Geers) to keep things neutral between North America and the rest of the world.

Now, since the list is not where you are born, but where your hometown is listed, it's seven, but if it was where you are born, it would actually be nine for UNM as Randolph Kpai was born in Ghana and lived in Liberia before coming to the United States as in infant, and Mihalis Santorineos was born in Greece, but lists his hometown as Rohnert Park. While Rohnert Park is lovely, it's also not Thessaloniki Greece, home of Thermiac Gulf, the Heptapyrgion and the Arch of Galeius either.

School	No.	Countries Represented
New Mexico	7	(U.S., Canada, Mexico, Switzerland, Germany, France, Japan
Temple	7	(U.S., Australia, Canada, England, Germany, Sweden, Nigeria)
Boise State	6	(U.S. Australia, Egypt, The Bahamas, Ireland, Germany)
Hawai'i	6	(U.S., American Samoa*, Australia, Canada, Japan, Samoa)
Colorado State	5	(U.S., Canada, England, Australia, Japan)
Mississippi State	5	(U.S., Canada, England, Nigeria, Cuba)
FAU	5	(U.S., Australia, Canada, Germany, Puerto Rico*)

### Can You Buy the Schedule Maker a Fruit Basket? Is This Allowed?

With the additions of Washington State and Oregon State into the Mountain West for a scheduling alliance, the Mountain West dropped one conference game, meaning the league will be decided on a seven-game season. It also means that every team in the league will miss four conference opponents.

Somehow, UNM lucked out in a way. Last year, three teams tied for first place in the Mountain West at 6-2. Boise State and UNLV were the team teams to move onto the Mountain West title game, with San Jose State the odd man out. In 2024, every Mountain West team has to play at least one of those teams ... except UNM, who through sheer randomness, will miss all three of those teams.



### **Birthday Chart**

August	
Date	Player/Coach
20	Garrison Walker
21	Coach Jan Jorgensen
22	Caleb Medford
23	Tavian Ford
28	Nic Trujillo
29	Okiki Olorunfunmi
30	Tavian Combs
September	
Date	Player/Coach
3	Josh Perry
5	Hyrum McCarter
8	Ja'Shon Lowery
9	Vincent Santos

1	0	Evan Wysong
1	3	James Laubstein
1	5	Tirek Austin-Cave
1	5	Niko Bohler
1	9	Trace Bruckler
1	9	Adrian Melesio
2	0	Pierre Kemeni, Jr.
2	1	Javen Jacobs
2	1	D'Sean Martinez
2	2	Emery Floyd
2	2	Sa'Kylee Wooard
2	5	Tre'Vour Wallace-Simms
2	5	Zach Benedict
2	5	Kader Diop
2	6	Ishmael Burdine
2	8	Noah Avinger
2	9	Noa Pola-Gates

#### October

Date	Player/Coach
4	Richard Pearce
4	Devon Dampier
6	Max Lantzsch
6	Luke Drzewiecki
8	Antoineo Harris, Jr.
9	Joe Ray Maez
10	Isaiah Chavez
10	Jayden Wilson
15	Lucas Lucero

#### November

Date	Player/Coach	
2	Tyler Kiehne	
5	Coach Shane Hunter	
6	Bryce Santana	
10	Dimitri Johnson	
23	David Murphy	
24	Coach Logan Ruiz-Jones	
25	Coach Da'Vante Cross	
25	Cam Watts	
28	Devin Brandt-Epps	
28	Blake Tabaracci	

### December

Date	Player/Coach
6	Hunter Wiggins
12	Nigel Williams
12	Mihalis Santorineous
16	Charles Steinkamp
20	Jackson Epes
27	Christian Ellis
31	Lajuan Owens

Oldest Lobo: Colby Brewer (5/30/1995) Youngest Lobo: Hyrum McCarter (9/5/2006)

Note that both the youngest and oldest Lobos are freshmen.

### Total Football

Age

23

40

23

22

20

23

22

Age

20

18

22

24

19

27

22 21

24

23 24

Age

> 27 27 24

> 23 19

Age

24 21 20 If you ever watched Ted Lasso (and if you haven't seriously ... borrow an Apple password and watch it) you know that in season three they switch AFC Richmond to "Total Football". While it's sort of not known what "Total Football" actually is, in football there is a thing called "Total Offense", which combines passing yards per game and rushing yards per game ... that's total offense.

Devon Dampier is the Mountain West leader in total offense as the only player averaging over 300 yards a game. Dampier is averaging 332.0 yards per game of total offense, with 249.2 yards passing per game and 82.8 yards rushing per game. Among Group of 5 Group of 6 Group of 5 players, Dampier is second overall behind only Chandler Morris of North Texas as he is sixth nationally.

Dampier is on pace for 3,984 yards of total offense, which would break Stoney Case's school record of 3,649 yards set exactly 30 years ago in 1994. Dampier is 661 yards away from Case's record and he is fourth in school history.

#### SEASON TOTAL OFFENSE

32430	IN IOIAL OI		
	Yds.	Player	Year
1.	3,649	Stoney Case	1994
2.	3,363	Jeremy Leach	1989
3.	3,065	Barry Garrison	1987
4.	2,988	Devon Dampier	2024
5.	2,972	Donovan Porterie	2007
6.	2,904	Graham Leigh	1998
7.	2,857	Billy Rucker	1985
8.	2,846	Graham Leigh	1997
9.	2,819	Stoney Case	1993
10.	2,805	Donald Sellers	1996

The University of New Mexico Educational Stat



That's the number of players that already have graduated on UNM's roster. Ishmael Az-Zahir, Tirek Austin-Cave, Jermarques Bailey, Baraka Beckett, De'Jon Benton, Tavian Combs, Ryan Davis, Jackson Epes, Tavien Ford, Andrew Henry, Sol-Jay Maiava-Peters, Caleb Medford, Jaylen Morgan, Okiki Olorunfunmi, Noa Pola-Gates, Aaron Rodriguez, Jahvante Royal, Bryce Santana, Vincent Santos, Jawaun Singletary, Dominic Tatum, Garrison Walker, Cam Watts, Nigel

Williams have all graduated

Additionally, Dampier's total is now the most total offense yardage for any Lobo in a season in the Mountain West era, ahead of Donovan Porterie, who had 2,972 yards in a 13-game season in 2007, when the Lobos beat Nevada 23-0 in the second New Mexico Bowl.

### **Running Away With it**

Dampier is also putting his mark on a few other quarterback categories nationally. Since Petros prefers I get to the point sometimes, let's do that.

Among quarterbacks, his 13 rushing touchdowns is second in the nation, sandwiched between a couple of option quarterbacks.

<u>PI.</u>	Player	School	TDs	
1.	Bryson Daily	Army	19	
2.	Devon Dampier	New Mexico	13	tied 8th nationally
3.	Blake Horvath	Navy	12	
	Jalen Milroe	Alabama	12	
5.	Riley Leonard	Notre Dame	11	

Among quarterbacks, his 745 rushing yards is fourth in the nation, and again, two option quarterbacks are ahead of him.

<u>PI.</u>	Player	School	Yards	
1.	Player Bryson Daily Blake Horvath Tyler Huff	Army	909	
2.	Blake Horvath	Navy	814	
3.	Tyler Huff	Jacksonville State	784	
4.	Devon Dampier	New Mexico	745	35th nationally
5.	Brendon Lewis	Nevada	660	

Among quarterbacks, his 29 runs of 10 yards or more is third nationally.

PI.	Player	School	10-yard Rushes	
1.	Tyler Huff	Jacksonville S	tate 34	
2.	Brendon Lewis	Nevada	31	
3.	Devon Dampier	New Mexico	29	T12th nationally
4.	Bryson Daily	Army	26	
	John Mateer	Washington S	tate 26	

Getting straight to the point is also boring. Petros = Party Pooper.

### 47 Is More Than 28, But One Less Than 48

Whomever wins the election, they will be the 47th President of the United States. Even though Donald Trump was the 45th President, he would be considered the 47th President. This happened with Grover Cleveland, who was the 22nd and 24th President of the United States.

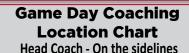
The 48 comes from UNM having 48 plays of 20 yards or more. Overall, UN's 154 plays of 10 or more yards is tied for sixth nationally, its 48 plays of 20 or more yards is tied for 19th, and its 28 plays of 30 or more yards is tied for third.

UNM's 64 rushing plays of 10 or more yards is seventh nationally. Dampier's 85-yard touchdown run was the second-longest this season by a quarterback, behind Blake Horvath's 90-yard touchdown run earlier this season.

### www.GoLobos.com | @UNMLoboFB | Earned Not Given

I.

### **The University of New Mexico**





Offense - In the press box



Offense - On the sidelines









Josh Clifford-GA

Micah Simon-WR

on-WR Koy Detmer, Jr.-OA Josh
Defense - In the press box





Nick Howell-DC/S Jan Jorgensen-EDGE Evan Butts - Pers. Defense - On the sidelines





Shane Hunter-ST/LB



Austin Gatewood-DA De'Vante Cross-GA Nick Grant-GA Special Teams - On the sidelines



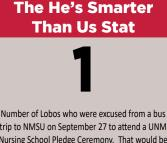
### **On This Date**

November 8 is the 312th day of the year, and there are just 53 days remaining in 2024. You should really use them wisely, because you can't get them back. November 8 is a fun day if you like Vodka, as it's National Harvey Wallbanger Day. If you celebrate that a bit too much, no worries, just have a hot recovery drink as it's also National Cappuccino Day. Additionally, and this might be why folks are drinking, it's National Parents as Teachers Day.

This week is National Nurse Practitioner Week, National Young Readers Week, and because it NEVER TOO EARLY, it's National Santa Letter Week.

UNM is 4-9 all-time on November 8 and it's the first November 8 game in 10 years. UNM is 2-5 on the road on this date.

11/8/2014	Boise State	L	49-60	Albuquerque
11/8/2013	Air Force	W	45-37	Albuquerque
11/8/2008	at UNLV	L	20-27	Las Vegas
11/8/1986	Tulsa	L	27-34	Albuquerque
11/8/1980	at Utah	L	21-49	Salt Lake City, Utah
11/8/1975	at San Jose State	L	20-29	San Jose, Calif.
11/8/1969	Arizona State	L	17-48	Albuquerque
11/8/1958	at BYU	L	19-36	Provo, Utah
11/8/1952	at Denver	W	15-0	Denver, Colo.
11/8/1947	Fresno State	W	34-3	Albuquerque
11/8/1941	at New Mexico State	W	28-0	Las Cruces, N.M.
11/8/1930	New Mexico State	L	6-14	Albuquerque
11/8/1913	at New Mexico	L	0-13	Las Cruces, N.M.



Number of Lobos who were excused from a bus trip to NMSU on September 27 to attend a UNM Nursing School Pledge Ceremony. That would be punter Aaron Rodriguez, who stayed back in Albuquerque for his pledge ceremony, symbolizing his advancement into the professional nursing world. Rodriguez hopped on the cheerleader/administrative/booster bus on Saturday, he arrived at the team hotel 20 minutes before the team left for the game at New Mexico State. He went on to earn MW Special Teams Player of the Week.

On this date in history Donald Trump became the first reality star to be elected President of the United States, despite losing the popular vote (2016), the world almost ended as an asteroid passed within 200,000 miles of earth (that's inside the distance of the moon...2011), the first internet murder occurred when Bruce Miller was killed by his wife's online lover (1999), George Herbert Walker Bush was elected the 41st President (1988), John Paul Getty III's right ear was sent to a local paper as part of a ransom note (1973), The Home Box Office channel debuted, better known as HBO (1972), President Johnson signed an antitrust exemption that allowed the NFL to merge with the AFL (1966), John F. Kennedy nipped Richard Nixon in the closest presidential election at the time (1960), Wilhelm Rontgen makes a mistake while experimenting with electricity and accidentally discovers x-rays (1895) and Montana became the 41st state (1889) and the Bodleian Library at Oxford was opened to the public (1602).

Famous folks born on this date include slugger Giancarlo Stanton (New York Yankees, 1989), quarterback Sam Bradford (St. Louis Rams, 1987), reality actor and son of Ozzy Osbourne Jack Osbourne (The Osbournes, 1985), wrestler Ted DiBiase, Jr. (1982), baseball player Nick Punto (St. Louis Cardinals, 1977), actress Tara Reid (American Pie, 1975), actress Gretchen Mol (Rounders, 1972), actress Parker Posey (Coyote Ugly, 1968), actress Courtney Thorne-Smith (Summer School, 1967), foul-mouthed Scottish chef Gordon Ramsay (Kitchen Nightmares, 1966), singer Lief Garrett (The Wanderer, 1961), former Boston Red Sox announcer Jerry Remy, former Cleveland Indians and Philadelphia Phillies pitcher John Denny and businesswoman Christine Hefner (all 1952), singer Bonnie Raitt (Something to Talk About, 1949), Swedish psychoanalyst Hermann Rorschach (yes the ink-blot guy, 1884), Dracula writer Bram Stoker (1847), astronomer Thomas Halley (who figured out the orbit of what is now known as Halley's Comet (1656)

Throughout history, November 8 has seen the sad passing of game show hosting legend Alex Trebek (Jeopardy!, High Rollers, Pitfall, Classic Concentration, The Wizard of Odds, 2020), former American League President Lee McPhail (2012), rapper Heavy D. (2011), basketball player Quintin Dailey (2010) Norman Rockwell (1978), and Doc Holliday (1887).

### **Election Results**

The Lobos have played 24 times in election week since the first time in 1908 (the only years UNM didn't have a game on election week was 1916, 1924, 1928, 1956 and 2004). Here are the all important stats from UNM's election week games. Yes, this was fun to look up.

The Lobos are 8-16, having gone just 2-10 in the last 12 election week games. UNM is 3-10 in road election week games (as this game is) and 5-6 at home in election week games.

When the Democratic nominee wins the election, the Lobos are 4-11, and when the Republic nominee wins the election, the Lobos are 4-5. Dating back to the 1968 election, UNM's only two wins are when the Republican nominee wins the election, as UNM beat Colorado State 24-23 on November 12, 1988 right after George H. W. Bush won the 1988 election. UNM also beat Utah State 24-21 on November 12, 2016 when Donald Trump won the 2016 election. The last four times UNM has won it's election week game, the President didn't get to a second term (Kennedy in 1960, Johnson in 1964, Bush in 1988 and Trump in 2016).

Five of the last seven times UNM has had an election week game, the Democratic nominee has won the election (Clinton in 1992 and 1996, Obama in 2008 and 2012 and Biden in 2020). Of the 24 election week games, the Democrats have

### The Guiding Principles of Lobo Football

Family: First, Last, Always Everybody is Somebody Earned Not Given Will Before Skill Hard Things Together ADE Two Ways The Power of Choice Less Drama, More Work 400% Greater Than, Not Equal To Champions Do Extra It Pays to Be a Winner AND... Make It a Masterpiece

15 wins, the Republicans nine. The last Lobo win after a Republican victory was 2016 when Trump won, and the last Lobo win after a Democratic victory was in 1964 when Johnson won. UNM beat Utah State 24-21 in Logan in 2016 and UNM beat UTEP 20-12 in 1964.

14





# OUARTERBACKS - CAREER CAME BY CAME

#4 - Dav	on Dampier			_		_			_	ī
#4 - Dev 2023	on Dampier									L
Date	Opponent	C-A-I	Yds	TD	LG	Rush	Yds	TD	LG	L
Sept 2	at TAMU			Die	d Not I	Play				L
Sept 9	TTU	2-2-0	18	0	16	3	14	1	6	L
Sept 16	NMSU				d Not I					L
Sept 23	at UMASS				d Not I	'		_		Т
Sept 30	at WYO	4-6-0	41	2	14	6	71	0	37	Т
Oct 14	SJSU	5-6-0	75	1	21	5	29	0	9	Т
Oct 21	HAW	0-1-0	0	0	0	5 4	43 15	0	22	Т
Oct 28 Nov 4	at NEV UNLV	3-6-0 2-2-0	46 9	0 1	28 8	4	32	1 0	7 19	Т
Nov 11	at BSU	17-26-0	200	0	59	13	48	0	19	Т
Nov 18	at FS	2-3-0	59	1	33	11	40	0	11	Т
Nov 24	USU	5-12-0	77	1	29	8	36	2	13	Т
TOTAL	030	40-64-0	525	6	59	59	328	4	37	l
2024										L
2024 Date	Opponent	C-A-I	Yds	TD	LG	Rush	Yds	TD	LG	L
Aug 24	MSU	18-26-0	172	1	53	3	34	1	24	Т
Aug 31	at AZ	24-42-2	260	3	31	15	130	2	26	Т
Sept 14	at AUB	22-44-2	291	1	55	6	31	0	15	Т
Sept 21	FS	33-53-2	338	1	36	9	67	0	18	Т
Sept 28	at NMSU	13-28-0	248	0	47	8	70	3	24	Т
Oct 12	AFA	14-19-0	179	1	30	11	50	2	10	T
Oct 19	at USU	17-27-3	272	2	43	15	105	2	33	I
Oct 26	at CSU	23-40-2	319	0	37	15	51	0	12	
Nov 2	WYO	16-31-1	164	1	17	12	207	3	85	1
Nov 9	at SDSU									T
Nov 16	WSU									I
Nov 30	at HAW	100 210 11	22/2	10		94	745	12	OE	I
TOTAL CAREER		180-310-11 220-374-11		16	55 59	94 153	745 1073	13 17	85 85	L
CARLER		220 3/4 11	2700	10	33	100	10/0		05	L
	nes Laubstei	n								l
2024	<b>.</b> .			-				-		L
Date	Opponent	C-A-I	Yds		LG	Rush	Yds	TD	LG	L
Aug 24	MSU at A7				d Not F					L
Aug 31	at AZ at AUB				d Not F d Not F					I
Sept 14 Sept 21	FS	0-0-0	0	0	1 NOL 1 0	Play 0	0	0	0	I
Sept 28	at NMSU	000	0		d Not F		0	0	0	I
Oct 12	AFA				d Not F					I
Oct 19	at USU				d Not F					I
Oct 26	at CSU				d Not F					I
Nov 2	WYO				d Not F					I
Nov 9	at SDSU					,				I
Nov 16	WSU									I
Nov 30	at HAW									I
TOTAL		0-0-0	0	0	0	0	0	0	0	l
#16 - Isai	iah Chavez									l
2020										
Date Ort 24	Opponent	C-A-I	Yds	TD	LG	Rush	Yds	TD	LG	I
Oct 24	at CSU				Conte					1
Oct 31	SJSU at HAW				d Not F d Not F					I
Nov 7					d Not F d Not F	'				I
Nov 14 Nov 20	NEV at AFA				d Not F d Not F	'				
Nov 20 Nov 26	at AFA at USU				d Not F					
Dec 5	WYO	5-10-0	55	1	44	Pidy 7	16	0	10	
Dec 5 Dec 12	FS	5-10-0 14-18-0	55 196	1	44 49	7 15	16 95	1	10 54	1
TOTAL	-	19-28-0	251	2	49	22	111	1	54	
2024										
2021 Date	Opponent	C-A-I	Yds	тп	LG	Rush	Yds	TD	LG	
Sept 2	HBU	5 A-1	145		d Not F		143			I
Sept 11	NMSU				d Not F					I
Sept 18	at TAMU				d Not F	'				1
Sept 25	at UTEP				d Not F					1
Oct 2	AFA				d Not F	'				I
Oct 9	at SDSU				d Not F					
Oct 16	CSU	1-1-0	5	0	5	2	-12	0	0	
Oct 23	at WYO	10-11-0	112	1	43	16	49	0	19	
Nov 6	UNLV	3-3-0	8	1	4	5	23	0	21	I
Nov 13	at FS	2-7-1	34	0	25	7	14	0	6	1
Nov 20	at BSU	1-2-0	2	0	2	4	8	0	3	1
Nov 26	USU				d Not F		•-		•	
						2/	82	0	21	1
TOTAL		17-24-1	161	2	43	34	02	U	21	J

2022 Date Sept 3									
	Opponent	C-A-I	Vds	тп	16	Ruch	Vdc	тп	LG
າະເມິລ	MAINE	0.4.1	143		d Not P		103		
Sept 9	BSU				d Not P	'			
Sept 17	UTEP				d Not P				
Sept 24	at LSU				d Not P				
Sept 24 Sept 30	at UNLV				d Not P	'			
Oct 8	WYO				d Not P				
						'			
Oct 15	at NMSU				d Not P				
Oct 22	FS				d Not P				
Nov 5	at USU				d Not P				
Nov 12	at AFA				d Not P	'			
Nov 18	SDSU			Dio	d Not P	lay			
Nov 25	at CSU			Dio	d Not P	lay			
TOTAL		0-0-0	0	0	0	0	0	0	0
2023									
Date	Opponent	C-A-I	Yds	TD	LG	Rush	Yds	TD	LG
Sept 2	at TAMU				d Not P				
Sept 9	TTU				d Not P				
Sept 16					d Not P				
•									
	at UMASS				d Not P				
Sept 30					d Not P				
Oct 14	SJSU				d Not P				
Oct 21	HAW			Dio	d Not P	lay			
Oct 28	at NEV			Dio	d Not P	lay			
Nov 4	UNLV			Dio	d Not P	lay			
Nov 11	at BSU			Dio	d Not P	lay			
Nov 18	at FS			Dio	d Not P	lay			
Nov 24	USU				d Not P				
TOTAL		0-0-0	0	0	0	0	0	0	0
			•	•	-	-	•	•	•
2024									
Date	Opponent	C-A-I	Yds	TD	IG	Rush	Yds	TD	LG
Aug 24	MSU	- CAI	145		d Not P		145	10	
Aug 31	at AZ	0-0-0	0	0	0	1	1	0	1
						1	-14		
Sept 14		0-0-0	0	0	0			0	0
Sept 21		0-0-0	0	0	0	0	0	0	0
	at NMSU	0-0-0	0	0	0	0	0	0	0
Oct 12	AFA	0-0-0	0	0	0	0	0	0	0
Oct 19	at USU	0-0-0	0	0	0	0	0	0	0
Oct 26	at CSU	0-0-0	0	0	0	0	0	0	0
Nov 2	WYO	0-0-0	0	0	0	0	0	0	0
Nov 9	at SDSU								
Nov 16	WSU								
Nov 30	at HAW								
TOTAL		0-0-0	0	0	0	2	-13	0	1
CAREER		36-52-1	412	4	49	58	180	1	54
CAREER		30-32-1	412	4	43	20	100	1	54
#99 - Fm	ery Floyd								
2024	ery noya								
	Opponent	C-A-I	Vds	TD	IG	Rush	Yds	TD	LG
Aug 24	MSU	C-A-1	143		d Not P		143		
						'			
Aug 31	at AZ				d Not P				
Sept 14	at AUB				d Not P				
					d Not P				
Sept 21	FS				d Not P	lay			
Sept 21 Sept 28	at NMSU								
Sept 21 Sept 28 Oct 12	at NMSU AFA			Dio	d Not P	'			
Sept 21 Sept 28 Oct 12 Oct 19	at NMSU AFA at USU			Dio Dio	d Not P d Not P	lay			
Sept 21 Sept 28 Oct 12 Oct 19 Oct 26	at NMSU AFA			Dio Dio	d Not P d Not P d Not P	lay			
Sept 21 Sept 28 Oct 12 Oct 19	at NMSU AFA at USU	0-0-0	0	Dio Dio	d Not P d Not P	lay	0	0	0
Sept 21 Sept 28 Oct 12 Oct 19 Oct 26	at NMSU AFA at USU at CSU	0-0-0	0	Dia Dia Dia	d Not P d Not P d Not P	y Play Play	0	0	0
Sept 21 Sept 28 Oct 12 Oct 19 Oct 26 Nov 2	at NMSU AFA at USU at CSU WYO	0-0-0	0	Dia Dia Dia	d Not P d Not P d Not P	y Play Play	0	0	0
Sept 21 Sept 28 Oct 12 Oct 19 Oct 26 Nov 2 Nov 9	at NMSU AFA at USU at CSU WYO at SDSU	0-0-0	0	Dia Dia Dia	d Not P d Not P d Not P	y Play Play	0	0	0
Sept 21 Sept 28 Oct 12 Oct 19 Oct 26 Nov 2 Nov 9 Nov 16	at NMSU AFA at USU at CSU WYO at SDSU WSU			Dia Dia Dia O	d Not P d Not P d Not P 0	'lay 'lay O			0
Sept 21 Sept 28 Oct 12 Oct 19	at NMSU AFA at USU			Dio Dio	d Not P d Not P	lay			
Sept 21 Sept 28 Oct 12 Oct 19 Oct 26 Nov 2 Nov 9 Nov 16 Nov 30	at NMSU AFA at USU at CSU WYO at SDSU WSU	0-0-0 <b>0-0-0</b>	0	Dia Dia Dia	d Not P d Not P d Not P	y Play Play	0		0 0

### RUNNING BACKS - CAREER GAME BY GAME

#### 2 - Andrew Henry 2021 (ULM) Yds TD LG Yds TD LG Date Opponent Rush Rec Sept 4 at UK Sept 18 JACKSON ST Sept 25 TROY Oct 2 at COASTAL GA ST Oct 9 LIBERTY Oct 16 Oct 23 USA at APP ST Oct 30 Nov 6 at TEXAS ST Nov 13 ARKST Did Not Play Nov 20 at LSU Nov 27 at ULL Δ -5 TOTAL 2022 (ULM) Yds TD Yds TD Date Opponent Rush LG Rec LG at TEX Sept 3 Sept 10 NICHOLLS Sept 17 at ALA Sept 24 ULL at ARKST Oct 1 Oct 8 COASTAL Oct 15 at USA Oct 22 at ARMY Nov 5 TEXAS ST Nov 12 at GA ST Nov 19 at TROY Nov 26 SOMISS TOTAL Rush Yds TD LG Rec Yds TD LG Date Opponent Did Not Play Sept 2 at TAMU Sept 9 TTU Sept 16 NMSU Did Not Play Sept 23 at UMASS Sept 30 at WYO Did Not Play Oct 14 SISU Oct 21 HAW Oct 28 at NFV Nov 4 UNLV Nov 11 at BSU Nov 18 at FS Nov 24 USU τοται ULM CAREER (23 GMS) Vds TD IG Vds TD IG Date Onnonent Ruch Roc

Date	opponent	Nusii	Tus	10	10	Neu	Tus	10	10
Aug 24	MSU			Die	d Not F	lay			
Aug 31	at AZ			Die	d Not F	lay			
Sept 14	at AUB	0	0	0	0	0	0	0	0
Sept 21	FS			Dio	lay				
Sept 28	at NMSU			Dio	d Not F	lay			
Oct 12	AFA			Dio	d Not F	lay			
Oct 19	at USU	Did Not Play							
Oct 26	at CSU			Dio	d Not F	lay			
Nov 2	WYO			Dio	d Not F	lay			
Nov 9	at SDSU								
Nov 16	WSU								
Nov 30	at HAW								
TOTAL		0	0	0	0	0	0	0	0
ULM CA	REER (23 GMS)	206	807	8	75	25	180	2	29
OVERAL	L CAREER	258	1157	11	75	30	220	2	29

#### #6 - Eli Sanders 2021 (Iowa State) TD LG TD LG Yds Yds Date Opponent Rush Rec Sept 4 UNI Did Not Play Sept 11 IOWA at UNLV Sept 18 Sept 25 at BAY Oct 2 KANSAS Oct 16 at KSTATE Did Not Play Oct 23 OKSTATE Did Not Play Oct 30 at WVU Did Not Play Nov 6 TEXAS Did Not Play Nov 13 at TTU Did Not Play Nov 20 at OKLA Did Not Play Nov 26 TCU Did Not Play Dec 29 vs. CLEM Did Not Play TOTAL 0 11 0 19

2022/10	un Chata)								
Date	wa State) Opponent	Rush	Yds	TD	LG	Rec	Yds	TD	LG
Sept 3	SEMO	7	24	0	7	2	14	0	9
Sept 10	at IOWA	4	10	0	5	0	0	0	0
Sept 17	OHIO	8	28	0	10	1	3	0	3
Sept 24	BAY	_			d Not F		_	_	_
Oct 1	at KANSAS	7	20	0	7	1	5	0	5
Oct 8	KSTATE at TEXAS	0 2	0 0	0	0 3	1 0	4 0	0 0	4 0
Oct 15 Oct 29	at TEXAS OKLA	2	0	0 Dir	د Not F		0	U	0
Nov 5	WVU				d Not F				
Nov 12	at OKSTATE				d Not F				
Nov 19	TTU	12	24	0	9	2	25	0	15
Nov 26	at TCU	7	91	0	43	0	0	0	0
TOTAL		47	197	0	43	7	51	0	15
2022 (10	wa State)								
Date	Opponent	Rush	Yds	TD	LG	Rec	Yds	TD	LG
Sept 2	UNI	5	13	0	6	0	0	0	0
Sept 9	IOWA			Dio	d Not F	Play			
Sept 16	at OHIO			Dio	d Not F	Play			
Sept 23	OKSTATE	15	58	1	15	2	18	0	11
Sept 30	at OKLA	7	41	0	13	1	0	0	0
Oct 7	TCU	16	99	1	29	0	0	0	0
Oct 14 Oct 28	at CINCY at BAY	16 14	52 90	0 0	13 27	0 1	0 11	0 0	0 11
Nov 4	KANSAS	14	90 57	1	10	0	0	0	0
Nov 1	at BYU	9	57	1	15	0	Ő	0	0
Nov 18	TEXAS	6	10	0	6	1	14	1	14
Nov 25	at KSTATE			Dio	d Not F	Play			
Dec 29	vs. MEM			Dio	d Not F	Play			
TOTAL		102	477	4	29	5	43	1	14
2024 Data	Onnonont	Duch	Yds	тп	16	Per	Velo	то	16
Date	Opponent MSU	Rush 17	87	<u>TD</u> 0	LG 36	<u>Rec</u> 0	<u>Yds</u> 0	<u>TD</u> 0	<u>LG</u> 0
Aug 24 Aug 31	at AZ	16	30	0	30 10	2	39	0	31
Sept 14	at AUB	7	72	0	20	1	5	0	5
Sept 14 Sept 21	FS	7	29	0	10	2	4	0	8
Sept 28	at NMSU	3	14	0	7	0	0	0	0
Oct 12	AFA	5	80	2	35	0	Ő	Ő	Ő
Oct 19	at USU	14	75	2	20	0	0	0	0
Oct 26	at CSU	15	70	0	17	4	42	0	27
Nov 2	WYO	17	205	2	75	1	6	0	6
Nov 9	at SDSU								
Nov 16	WSU								
Nov 30	at HAW								
TOTAL		101	662	6	75	10	96	0	31
	EER (21 GMS) L CAREER	158 259	703 1365	4 10	43 75	15 25	135 231	1 1	39 39
OVERAL		235	1305	10	/5	25	231	1	35
#21 - Jav	en Jacobs								
2022 (Ar	izona State)								
Date	Opponent	Rush	Yds	TD	LG	Rec	Yds	TD	LG
Sept 1	NAU	0	0	0	0	0	0	0	0
Sept 10	OKST	0	~		d Not F		•	~	0
Sept 17 Sept 24	emu Utah	0 0	0 0	0 0	0 0	0 0	0 0	0 0	0 0
Oct 1	at USC	0	0	0	0	0	0	0	0
Oct 8	WASH	0	0	0	0	0	0	0	0
Oct 22	at STAN	Ő	Ő	Õ	Ő	Ő	Ő	Ő	Ő
Oct 29	at CU	0	0	0	0	0	0	0	0
Nov 5	UCLA	0	0	0	0	0	0	0	0
Nov 12	at WSU	0	0	0	0	0	0	0	0
Nov 19	OSU	0	0	0	0	0	0	0	0
Nov 25	at ARIZ	0	0	0	0	0	0	0	0
TOTAL		0	0	0	0	0	0	0	0
2023 / ٨٠	izona State)								
Date	Opponent	Rush	Yds	TD	LG	Rec	Yds	TD	LG
Aug 31	SO UTAH				d Not F				
Sept 9	OKSTATE				d Not F				
Sept 16	FS	0	0	0	0	0	0	0	0
Sept 23	USC				d Not F				
Sept 30	at CAL	~	~		d Not F	· .	~	~	~
Oct 7	COLO	0	0	0		0	0	0	0
Oct 21	at WASH				d Not F				
Oct 28 Nov 4	WAZZU at UTAH	3	8	0	d Not F 5	viay 0	0	0	0
Nov 4 Nov 11	at UTAH at UCLA	э	0		5 d Not F		U	U	U
Nov 11	ORE				d Not F				
Nov 25	ARIZ	0	0	0	0	0	0	0	0
TOTAL		3	8	0	5	0	0	0	0

#### Yds TD LG Date Rush Rec Yds TD LG Opponent Aug 24 MSU Aug 31 at AZ Sept 14 at AUB Sept 21 FS Sept 28 at NMSU Oct 12 AFA Oct 19 at USU Oct 26 at CSU Did Not Play WYO Nov 2 Did Not Play Nov 9 at SDSU Nov 16 WSU Nov 30 at HAW TOTAL 277 3 50 1 33 ASU CAREER (15 GMS) OVERALL CAREER 1 33 #23 - Josh Perry Date Rush Yds TD LG Rec Yds TD LG Opponent Aug 24 MSU Did Not Play Aug 31 at AZ Sept 14 at AUB Sept 21 FS Did Not Play Sept 28 at NMSU Oct 12 AFA Oct 19 at USU Oct 26 at CSU Did Not Play Nov 2 WYO Did Not Play Nov 9 at SDSU Nov 16 WSU Nov 30 at HAW 0 0 0 TOTAL #27 - Jaylen Morgan 2021 (New Mexico Highlands) Yds TD LG Rec Yds TD LG Date Opponent Rush Did Not Play Sept 7 FLC Sept 14 at ADAMS ST Did Not Play Sept 21 DIXIE ST Sept 28 at CO MINES Oct 12 CSU PUEBLO Did Not Play BHSU Oct 19 SD MINES Oct 26 Did Not Play CHADRON Nov 2 Nov 9 at WEST CO Nov 16 at CO MESA Nov 23 WNMU Did Not Play TOTAL Date Rush Yds TD LG Rec Yds TD LG Opponent Sept 2 at TAMU Did Not Play Sept 9 TTU 0 0 0 0 Sept 16 NMSU Did Not Play Did Not Play Sept 23 at UMASS Sept 30 at WYO **Did Not Play** Oct 14 Did Not Play SJSU Oct 21 HAW 0 0 0 4 Oct 28 at NEV Did Not Play Nov 4 UNLV Did Not Play Nov 11 at BSU Did Not Play Nov 18 at FS Nov 24 USU Did Not Play TOTAL 0 4 Rush Yds TD LG Rec Yds TD LG Date Opponent Did Not Play Aug 24 MSU Aug 31 at AZ Did Not Play Sept 14 at AUB Did Not Play Did Not Play Sept 21 FS Did Not Play Sept 28 at NMSU Oct 12 AFA **Did Not Play** Oct 19 Did Not Play at USU Oct 26 at CSU Did Not Play Nov 2 WYO Did Not Play at SDSU Nov 9 Nov 16 WSU Nov 30 at HAW TOTAL NMHU TOTAL (6 GMS) CAREER

The University of New Mexico

# RUNNING BACKS = CAREER GAME BY CAME

### The University of New Mexico

#20 No.	Our and Deserves								
#28 - Na 2022 (Ca	Quari Rogers								
Date	Opponent	Rush	Yds	TD	LG	Rec	Yds	TD	LG
Sept 1	CIT				d Not F				
Sept 10	at W&M	3	15	0	6	0	0	0	0
Sept 17	at ECU	13	35	0	13	3	27	0	22
Oct 1	at NCCENT	11	78	1	35	1	12	0	12
Oct 8	CHAR SO	12	54	0	11	0	0	0	0
Oct 15	RMU	10	33	0	10	3	12	0	6
Oct 22	at JSU	13	22	0	6	3	31	0	18
Oct 29	at NC A&T	12	<b>C</b> 0		Not F		17	4	•
Nov 5 Nov 12	at BRYANT G-WEBB	12 4	68 -1	1 1	24 5	2 1	17 8	1 0	9 8
Nov 12 Nov 19	at DEL	8	47	1	35	0	0	0	0
TOTAL		86	351	4	35	13	107	1	22
10 IAL			551	-	55	15	107	-	
2023 (Ca	mpbell)								
Date	Opponent	Rush	Yds	TD	LG	Rec	Yds	TD	LG
Aug 31	W&M	5	26	0	17	0	0	0	0
Sept 9	at CIT	7	42	0	12	0	0	0	0
Sept 16	at MONMOUT	H 21	152	3	32	1	24	0	24
Sept 23	ELON	9	32	1	6	5	22	0	11
Sept 30	at NC CENT	14	57	1	17	1	2	0	2
Oct 7	at HAMP	29	90	1	25	3	52	0	33
Oct 21	MAINE	1	12	0	12	1	12	0	12
Oct 28	at RICH				l Not F	'			
Nov 4	at UNC				Not F	'			
Nov 11	DEL	12	64		Not F	'	0	~	0
Nov 18	at NC A&T	13	64	0	11	0	0	0	0
TOTAL		99	475	6	32	11	112	0	33
2024									
Date	Opponent	Rush	Yds	TD	LG	Rec	Yds	TD	LG
Aug 24	MSU	6	26	0	8	0	0	0	0
Aug 31	at AZ	2	10	0	11	1	6	1	6
Sept 14	at AUB	5	11	1	4	0	0	0	0
Sept 21	FS	3	5	0	4	1	5	0	5
Sept 28	at NMSU	21	122	3	29	0	0	0	0
Oct 12	AFA	6	24	0	9	0	0	0	0
Oct 19	at USU	9	52	0	12	0	0	0	0
Oct 26	at CSU				l Not F				
Nov 2	WYO				l Not F				
	at SDSU					.,			
Nov 9									
Nov 9 Nov 16	WSU								
Nov 16	WSU	52	250	4	29	2	11	1	6
Nov 16 Nov 30 TOTAL CAMP CA	WSU at HAW AREER (17 GMS)	185	826	10	35	2 24	219	1	33
Nov 16 Nov 30 <b>TOTAL</b>	WSU at HAW AREER (17 GMS)								
Nov 16 Nov 30 TOTAL CAMP CA OVERALI	WSU at HAW AREER (17 GMS) . CAREER	185 237	826	10	35	24	219	1	33
Nov 16 Nov 30 TOTAL CAMP CA OVERALL #30 - Sol	WSU at HAW AREER (17 GMS) CAREER -Jay Maiava-Pet	185 237	826	10	35	24	219	1	33
Nov 16 Nov 30 TOTAL CAMP C/ OVERALL #30 - Sol 2020 (BY	WSU at HAW AREER (17 GMS) . CAREER -Jay Maiava-Pet U)	185 237 ers	826 1076	10 14	35 35	24 26	219 230	1 2	33 33
Nov 16 Nov 30 TOTAL CAMP C/ OVERALI #30 - Sol 2020 (BY Date	WSU at HAW AREER (17 GMS) CAREER -Jay Maiava-Pet U) Opponent	185 237 ers <u>Rush</u>	826 1076 Yds	10 14 TD	35 35 LG	24 26 Rec	219 230 Yds	1 2 TD	33 33 LG
Nov 16 Nov 30 TOTAL CAMP C/ OVERALI #30 - Sol 2020 (BY Date Sept 7	WSU at HAW AREER (17 GMS) CAREER -Jay Maiava-Pet U) Opponent at Navy	185 237 ers	826 1076	10 14 TD 0	35 35 LG 0	24 26 <u>Rec</u> 0	219 230	1 2	33 33
Nov 16 Nov 30 TOTAL CAMP C/ OVERALL #30 - Sol 2020 (BY Date Sept 7 Sept 19	WSU at HAW AREER (17 GMS) CAREER Jay Maiava-Pet U) Opponent at Navy at Army	185 237 ers <u>Rush</u>	826 1076 Yds	10 14 TD 0 Dic	35 35 LG 0 Not F	24 26 <u>Rec</u> 0 Play	219 230 Yds	1 2 TD	33 33 LG
Nov 16 Nov 30 TOTAL CAMP C/ OVERALL #30 - Sol 2020 (BY Date Sept 7 Sept 19 Sept 26	WSU at HAW AREER (17 GMS) CAREER Jay Maiava-Pet U) Opponent at Navy at Army TROY	185 237 ers <u>Rush</u>	826 1076 Yds	10 14 TD 0 Dic Dic	<b>35</b> <b>35</b> <b>LG</b> 0 Not F	24 26 <u>Rec</u> 0 Play	219 230 Yds	1 2 TD	33 33 LG
Nov 16 Nov 30 TOTAL CAMP C/ OVERALL #30 - Sol 2020 (BY Date Sept 7 Sept 19 Sept 26 Oct 2	WSU at HAW AREER (17 GMS) . CAREER -Jay Maiava-Pet U) Opponent at Navy at Army TROY LA TECH	185 237 ers <u>Rush</u>	826 1076 Yds	10 14 TD Dic Dic Dic	<b>35</b> <b>35</b> <b>LG</b> 0 1 Not F 1 Not F	24 26 <u>Rec</u> 0 Play Play Play	219 230 Yds	1 2 TD	33 33 LG
Nov 16 Nov 30 TOTAL CAMP C/ OVERALL #30 - Sol 2020 (BY Date Sept 7 Sept 19 Sept 26	WSU at HAW AREER (17 GMS) CAREER Jay Maiava-Pet U) Opponent at Navy at Army TROY	185 237 ers <u>Rush</u>	826 1076 Yds	10 14 TD Dic Dic Dic Dic	<b>35</b> <b>35</b> <b>LG</b> 0 Not F	24 26 Rec 0 Play Play Play Play	219 230 Yds	1 2 TD	33 33 LG
Nov 16 Nov 30 TOTAL CAMP C/ OVERALL #30 - Sol 2020 (BY Date Sept 7 Sept 19 Sept 26 Oct 2 Oct 10	WSU at HAW AREER (17 GMS) CAREER -Jay Maiava-Pet U) Opponent at Navy at Army TROY LA TECH UTSA	185 237 ers <u>Rush</u>	826 1076 Yds	10 14 TD Dia Dia Dia Dia Dia	<b>35</b> <b>35</b> <b>LG</b> 0 1 Not F 1 Not F 1 Not F 1 Not F	24 26 <u>Rec</u> 0 Play Play Play Play Play Play	219 230 Yds	1 2 TD	33 33 LG
Nov 16 Nov 30 TOTAL CAMP C/ OVERALL #30 - Sol 2020 (BY Date Sept 7 Sept 19 Sept 26 Oct 2 Oct 10 Oct 16	WSU at HAW AREER (17 GMS) CAREER -Jay Maiava-Pet U) Opponent at Navy at Army TROY LA TECH UTSA at HOU	185 237 ers <u>Rush</u>	826 1076 Yds	10 14 TD Dia Dia Dia Dia Dia Dia	35 35 0 1 Not F 1 Not F 1 Not F 1 Not F 1 Not F	24 26 Rec 0 Play Play Play Play Play Play Play Play	219 230 Yds	1 2 TD	33 33 LG
Nov 16 Nov 30 TOTAL CAMP C/ OVERALI #30 - Sol 2020 (BY Date Sept 7 Sept 19 Sept 26 Oct 20 Oct 10 Oct 16 Oct 24	WSU at HAW AREER (17 GMS) CAREER -Jay Maiava-Pet U) Opponent at Navy at Army TROY LA TECH UTSA at HOU TXST	185 237 ers <u>Rush</u>	826 1076 Yds	10 14 TD Dia Dia Dia Dia Dia Dia Dia Dia	35 35 0 1 Not F 1 Not F 1 Not F 1 Not F 1 Not F 1 Not F	24 26 Network Play Play Play Play Play Play Play Play	219 230 Yds	1 2 TD	33 33 LG
Nov 16 Nov 30 TOTAL CAMP C/ OVERALL #30 - Sol 2020 (BY Date Sept 7 Sept 19 Sept 26 Oct 2 Oct 10 Oct 16 Oct 24 Oct 31 Nov 6 Nov 21	WSU at HAW AREER (17 GMS) CAREER Jay Maiava-Pet U) Opponent at Navy at Navy at Army TROY LA TECH UTSA at HOU TXST WKU	185 237 ers <u>Rush</u>	826 1076 Yds	10 14 TD Dia Dia Dia Dia Dia Dia Dia Dia O Dia Dia O Dia Dia Dia Dia Dia Dia Dia Dia Dia Dia	<b>35</b> <b>35</b> <b>1</b> <b>1</b> <b>1</b> <b>1</b> <b>1</b> <b>1</b> <b>1</b> <b>1</b> <b>1</b> <b>1</b>	24 26 0 Play Play Play Play Play Play Play Play	219 230 Yds	1 2 TD	33 33 LG
Nov 16 Nov 30 TOTAL CAMP C/ OVERALI #30 - Sol 2020 (BY Date Sept 7 Sept 7 Sept 19 Sept 26 Oct 2 Oct 10 Oct 16 Oct 24 Oct 31 Nov 6 Nov 21 Dec 5	WSU at HAW AREER (17 GMS) .CAREER Jay Maiava-Pet U) Opponent at Navy at Navy at Army TROY LA TECH UTSA at HOU TXST WKU at BSU	185 237 ers <u>Rush</u> 0	826 1076 Yds 0	10 14 TD Dia Dia Dia Dia Dia Dia Dia Dia O Dia Dia O Dia Dia Dia Dia Dia Dia Dia Dia Dia Dia	35 35 0 1 Not F 1 Not F	24 26 0 Play Play Play Play Play Play Play Play	<b>219</b> <b>230</b> <b>Yds</b> 0	1 2 TD 0	<b>33</b> <b>33</b> <u>LG</u> 0
Nov 16 Nov 30 TOTAL CAMP C/ OVERALL #30 - Sol 2020 (BY Date Sept 7 Sept 7 Sept 7 Sept 7 Sept 7 Sept 7 Sept 26 Oct 2 Oct 10 Oct 16 Oct 16 Oct 24 Oct 31 Nov 6 Nov 21 Dec 5 Dec 12	WSU at HAW AREER (17 GMS) CAREER Jay Maiava-Pet U) Opponent at Navy at Army TROY LA TECH UTSA at HOU TXST WKU at BSU N ALA at COASTAL SDSU	185 237 ers <u>Rush</u> 0	826 1076 Yds 0	10 14 TD 0 Dia Dia Dia Dia Dia Dia Dia Dia Dia Dia	<b>35</b> <b>35</b> <b>1</b> <b>1</b> <b>1</b> <b>1</b> <b>1</b> <b>1</b> <b>1</b> <b>1</b> <b>1</b> <b>1</b>	24 26 0 Play Play Play Play Play Play Play O Play	<b>219</b> <b>230</b> <b>Yds</b> 0	1 2 TD 0	<b>33</b> <b>33</b> <u>LG</u> 0
Nov 16 Nov 30 TOTAL CAMP C/ OVERALL #30 - Sol 2020 (BY Date Sept 7 Sept 19 Sept 26 Oct 2 Oct 10 Oct 16 Oct 24 Oct 31 Nov 6 Nov 21 Dec 5 Dec 12 Dec 22	WSU at HAW AREER (17 GMS) -CAREER -Jay Maiava-Pet U) Opponent at Navy at Army TROY LA TECH UTSA at HOU TXST WKU at BSU N ALA at COASTAL	185 237 ers <u>Rush</u> 0	826 1076 <u>Yds</u> 0	10 14 Dia Dia Dia Dia Dia Dia Dia Dia Dia Dia	35 35 0 0 1 Not F 1 Not F 1 Not F 1 Not F 1 Not F 1 Not F 1 Not F 0 0 1 Not F	24 26 0 1/ay 1/ay 1/ay 1/ay 1/ay 1/ay 1/ay 1/ay	219 230 Yds 0	1 2 TD 0	33 33 <u>LG</u> 0
Nov 16 Nov 30 TOTAL CAMP C/ OVERALL #30 - Sol 2020 (BY Date Sept 7 Sept 7 Sept 7 Sept 7 Sept 7 Sept 7 Sept 26 Oct 2 Oct 10 Oct 16 Oct 16 Oct 24 Oct 31 Nov 6 Nov 21 Dec 5 Dec 12	WSU at HAW AREER (17 GMS) CAREER Jay Maiava-Pet U) Opponent at Navy at Army TROY LA TECH UTSA at HOU TXST WKU at BSU N ALA at COASTAL SDSU	185 237 ers <u>Rush</u> 0	826 1076 Yds 0	10 14 TD 0 Dia Dia Dia Dia Dia Dia Dia Dia Dia Dia	<b>35</b> <b>35</b> <b>1</b> <b>1</b> <b>1</b> <b>1</b> <b>1</b> <b>1</b> <b>1</b> <b>1</b> <b>1</b> <b>1</b>	24 26 0 Play Play Play Play Play Play Play O Play	<b>219</b> <b>230</b> <b>Yds</b> 0	1 2 TD 0	<b>33</b> <b>33</b> <u>LG</u> 0
Nov 16 Nov 30 TOTAL CAMP C/ OVERALL #30 - Sol 2020 (BY Date Sept 7 Sept 19 Sept 26 Oct 10 Oct 16 Oct 20 Oct 10 Oct 16 Oct 24 Oct 31 Nov 6 Nov 21 Dec 5 Dec 12 Dec 22 TOTAL	WSU at HAW AREER (17 GMS) -CAREER -Jay Maiava-Pet U) Opponent at Navy at Army TROY LA TECH UTSA at HOU TXST WKU at BSU N ALA at COASTAL SDSU vs. UCF	185 237 ers <u>Rush</u> 0	826 1076 <u>Yds</u> 0	10 14 Dia Dia Dia Dia Dia Dia Dia Dia Dia Dia	35 35 0 0 1 Not F 1 Not F 1 Not F 1 Not F 1 Not F 1 Not F 1 Not F 0 0 1 Not F	24 26 0 1/ay 1/ay 1/ay 1/ay 1/ay 1/ay 1/ay 1/ay	219 230 Yds 0	1 2 TD 0	33 33 <u>LG</u> 0
Nov 16 Nov 30 TOTAL CAMP C/ OVERALL #30 - Sol 2020 (BY Date Sept 7 Sept 7 Sept 7 Sept 7 Sept 7 Sept 7 Sept 26 Oct 2 Oct 10 Oct 16 Oct 24 Oct 31 Nov 6 Nov 21 Dec 5 Dec 12 Dec 22 TOTAL	WSU at HAW AREER (17 GMS) -CAREER Jay Maiava-Pet U) Opponent at Navy at Army TROY LA TECH UTSA at HOU TXST WKU at BSU N ALA at COASTAL SDSU vs. UCF	185 237 eers <u>Rush</u> 0	826 1076 <u>Yds</u> 0	10 14 0 Dia Dia Dia Dia Dia Dia Dia Dia Dia Dia	35 35 0 1 Not F 1 Not F 1 Not F 1 Not F 1 Not F 0 1 Not F 0 1 Not F 0	24 26 0 1ay 21ay 21ay 21ay 21ay 21ay 21ay 21ay	219 230 <u>Yds</u> 0 0	1 2 TD 0	33 33 <u>LG</u> 0
Nov 16 Nov 30 TOTAL CAMP C/ OVERALL #30 - Sol 2020 (BY Date Sept 7 Sept 19 Sept 26 Oct 10 Oct 16 Nov 6 Nov 6 Nov 6 Sept 7 Sept 7	WSU at HAW AREER (17 GMS) CAREER Jay Maiava-Pet U) Opponent at Navy at Army TROY LA TECH UTSA at HOU TXST WKU at BSU N ALA at COASTAL SDSU vs. UCF U) Opponent	185 237 ers <u>Rush</u> 0	826 1076 <u>Yds</u> 0	10 14 0 Dia Dia Dia Dia Dia Dia Dia Dia Dia Dia	35 35 0 1 Not F 1 Not F 1 Not F 1 Not F 1 Not F 0 1 Not F 0 1 Not F 0 1 Not F 0 1 Not F 0 1 Not F 0 1 Not F	24 26 0 21ay 21ay 21ay 21ay 21ay 21ay 21ay 21ay	219 230 <u>Yds</u> 0	1 2 TD 0	33 33 <u>LG</u> 0
Nov 16 Nov 30 TOTAL CAMP CA OVERALI #30 - Sol 2020 (BY Date Sept 7 Sept 19 Sept 26 Oct 20 Oct 10 Oct 16 Oct 24 Oct 30 Ct 10 Oct 16 Nov 6 Nov 21 Dec 5 Dec 12 Dec 22 TOTAL 2022 (BY Date Sept 3	WSU at HAW AREER (17 GMS) CAREER -Jay Maiava-Pet U Opponent at Navy at Army TROY LA TECH UTSA at HOU TXST WKU at BSU N ALA at COASTAL SDSU vs. UCF U) Opponent at USF	185 237 eers <u>Rush</u> 0	826 1076 <u>Yds</u> 0	10 14 0 Dia Dia Dia Dia Dia Dia Dia Dia Dia Dia	35 35 0 1 Not F 1 Not F 1 Not F 1 Not F 1 Not F 0 1 Not F 0 0 1 Not F 0 0	24 26 0 21/39 21/39 21/39 21/39 21/39 0 21/39 0 21/39 0 21/39 0 21/39 20 21/39 21/39 20 21/39 20 21/39 20 20 21/39 20 20 20 20 20 20 20 20 20 20 20 20 20	219 230 <u>Yds</u> 0 0	1 2 TD 0	33 33 <u>LG</u> 0
Nov 16 Nov 30 TOTAL CAMP C/ OVERALI #30 - Sol 2020 (BY Date Sept 7 Sept 19 Sept 26 Oct 2 Oct 10 Oct 16 Oct 24 Oct 31 Nov 6 Nov 21 Dec 5 Dec 12 Dec 22 CTOTAL 2022 (BY Date Sept 3 Sept 3 Sept 10	WSU at HAW AREER (17 GMS) CAREER Jay Maiava-Pet U) Opponent at Navy at Army TROY LA TECH UTSA at HOU TXST WKU AT ECH UTSA at HOU TXST WKU AT ECH UTSA at BSU N ALA at COASTAL SDSU vs. UCF U) Opponent at USF BAYLOR	185 237 eers <u>Rush</u> 0	826 1076 <u>Yds</u> 0	10 14 0 Dia Dia Dia Dia Dia Dia Dia Dia Dia Dia	35 35 0 0 1 Not F 1 Not F 1 Not F 1 Not F 1 Not F 0 1 Not F 0 1 Not F 0 0 1 Not F 0 0 1 Not F 1 Not F	24 26 0 1/lay 1/lay 1/lay 1/lay 1/lay 1/lay 1/lay 0 0 1/lay 2/lay	219 230 <u>Yds</u> 0 0	1 2 TD 0	33 33 <u>LG</u> 0
Nov 16 Nov 30 TOTAL CAMP CA OVERALI #30 - Sol 2020 (BY Date Sept 7 Sept 19 Sept 26 Oct 20 Oct 10 Oct 16 Oct 24 Oct 30 Ct 10 Oct 16 Nov 6 Nov 21 Dec 5 Dec 12 Dec 22 TOTAL 2022 (BY Date Sept 3	WSU at HAW AREER (17 GMS) CAREER -Jay Maiava-Pet U Opponent at Navy at Army TROY LA TECH UTSA at HOU TXST WKU at BSU N ALA at COASTAL SDSU vs. UCF U) Opponent at USF	185 237 eers <u>Rush</u> 0	826 1076 <u>Yds</u> 0	10 14 0 Dia Dia Dia Dia Dia Dia Dia Dia Dia Dia	35 35 0 1 Not F 1 Not F 1 Not F 1 Not F 1 Not F 0 1 Not F 0 0 1 Not F 0 0	24 26 0 1/lay 1/lay 1/lay 1/lay 1/lay 1/lay 1/lay 1/lay 0 0 <b>Rec</b> 1/lay 1/lay 2/lay	219 230 <u>Yds</u> 0 0	1 2 TD 0	33 33 <u>LG</u> 0
Nov 16 Nov 30 TOTAL CAMP C/ OVERALL #30 - Sol 2020 (BY Date Sept 7 Sept 7 Sept 19 Sept 26 Oct 10 Oct 16 Oct 2 Oct 10 Oct 16 Oct 24 Oct 31 Nov 6 Nov 21 Dec 5 Dec 12 Dec 22 TOTAL 2022 (BY Date Sept 3 Sept 10 Sept 17	WSU at HAW AREER (17 GMS) CAREER Jay Maiava-Pet U) Opponent at Navy at Army TROY LA TECH UTSA at HOU TXST WKU at BSU N ALA at COASTAL SDSU vs. UCF U) Opponent at USF BAYLOR at OREGON	185 237 eers <u>Rush</u> 0	826 1076 <u>Yds</u> 0	10 14 0 Dia Dia Dia Dia Dia Dia Dia Dia Dia Dia	35 35 0 1 Not F 1 Not F 1 Not F 1 Not F 1 Not F 0 1 Not F 0 1 Not F 0 1 Not F 1 Not F	24 26 0 1/ay 1/ay 1/ay 1/ay 1/ay 1/ay 0 1/ay 1/ay 1/ay 0 <b>Rec</b> 0 1/ay 1/ay	219 230 <u>Yds</u> 0 0	1 2 TD 0	33 33 <u>LG</u> 0
Nov 16 Nov 30 TOTAL CAMP C/ OVERALI #30 - Sol 2020 (BY Date Sept 7 Sept 19 Sept 7 Sept 19 Sept 26 Oct 2 Oct 10 Oct 16 Oct 24 Oct 31 Nov 21 Dec 5 Dec 12 Dec 22 TOTAL 2022 (BY Date Sept 3 Sept 17	WSU at HAW AREER (17 GMS) CAREER Jay Maiava-Pet U) Opponent at Navy at Army TROY LA TECH UTSA at HOU TXST WKU at BCH UTSA at HOU TXST WKU at BSU N ALA at COASTAL SDSU vs. UCF U) Opponent at USF BAYLOR at OREGON WYO	185 237 eers <u>Rush</u> 0	826 1076 <u>Yds</u> 0	10 14 0 Dia Dia Dia Dia Dia Dia Dia Dia Dia Dia	35 35 0 1 Not F 1 Not F 1 Not F 1 Not F 1 Not F 1 Not F 0 1 Not F 0 1 Not F 0 1 Not F 0 1 Not F 1 Not	24 26 0 1/ay 1/ay 1/ay 1/ay 1/ay 1/ay 1/ay 1/ay	219 230 <u>Yds</u> 0 0	1 2 TD 0	33 33 <u>LG</u> 0
Nov 16 Nov 30 TOTAL CAMP CA OVERALI #30 - Sol 2020 (BY Date Sept 7 Sept 19 Sept 26 Oct 2 Oct 10 Oct 16 Oct 24 Oct 30 Oct 10 Oct 16 Oct 24 Oct 30 Ct 10 Oct 16 Oct 24 Oct 30 Dec 12 Dec 22 TOTAL 2022 (BY Date Sept 3 Sept 10 Sept 17 Sept 24 Sept 3 Sept 10 Sept 17 Sept 24 Sept 3 Sept 10 Sept 24 Oct 30 Dec 12 Dec 22 TOTAL	WSU at HAW AREER (17 GMS) CAREER -Jay Maiava-Pet U) Opponent at Navy at Army TROY LA TECH UTSA at HOU TXST WKU at BSU N ALA at COASTAL SDSU vs. UCF U) Opponent at USF BAYLOR at OREGON WYO USU	185 237 eers <u>Rush</u> 0	826 1076 <u>Yds</u> 0	10 14 0 Dia Dia Dia Dia Dia Dia Dia Dia Dia Dia	35 35 0 1 Not F 1 Not F 1 Not F 1 Not F 1 Not F 0 1 Not F 0 1 Not F 0 1 Not F 0 1 Not F 1 Not F 1 Not F 1 Not F 1 Not F 1 Not F 1 Not F	24 26 0 1/ay 1/ay 1/ay 1/ay 1/ay 1/ay 1/ay 1/ay	219 230 <u>Yds</u> 0 0	1 2 TD 0	33 33 <u>LG</u> 0
Nov 16 Nov 30 TOTAL CAMP C/ OVERALI #30 - Sol 2020 (BY Date Sept 7 Sept 19 Sept 26 Oct 2 Oct 10 Oct 10 Oct 16 Oct 24 Oct 31 Nov 6 Nov 21 Dec 5 Dec 12 Dec 22 (BY Date 2022 (BY Date Sept 3 Sept 10 Sept 17 Sept 24 Sept 29 Oct 8	WSU at HAW AREER (17 GMS) CAREER Jay Maiava-Pet U) Opponent at Navy at Army TROY LA TECH UTSA at HOU TXST WKU UTSA at HOU TXST WKU N ALA at COASTAL SDSU vs. UCF U) Opponent at USF BAYLOR at USF BAYLOR at USF BAYLOR at USF BAYLOR at USF BAYLOR at USF BAYLOR at USF BAYLOR at USF	185 237 eers <u>Rush</u> 0	826 1076 <u>Yds</u> 0	10 14 TD 0 Dia Dia Dia Dia Dia Dia Dia Dia Dia Dia	35 35 0 1 Not F 1 Not F 1 Not F 1 Not F 1 Not F 0 1 Not F 0 1 Not F 0 1 Not F 0 1 Not F 0 1 Not F 1 Not F	24 26 0 1/ay 1/ay 1/ay 1/ay 1/ay 0 1/ay 0 1/ay 0 1/ay 0 0 0 0 0 0 0 0 0 0 0 0 0 0 0 0 0 0 0	219 230 <u>Yds</u> 0 0	1 2 TD 0	33 33 <u>LG</u> 0
Nov 16 Nov 30 TOTAL CAMP C/ OVERALI #30 - Sol 2020 (BY Date Sept 7 Sept 19 Sept 26 Oct 20 Oct 10 Oct 16 Oct 24 Oct 31 Nov 6 Nov 21 Dec 5 Dec 12 Dec 22 TOTAL 2022 (BY Date Sept 10 Sept 10 Sept 10 Sept 10 Sept 10 Sept 24 Sept 29 Oct 8 Sept 29 Oct 8 Sept 10 Sept 10	WSU at HAW AREER (17 GMS) CAREER Jay Maiava-Pet U) Opponent at Navy at Army TROY LA TECH UTSA at HOU TXST WKU at BSU N ALA at COASTAL SDSU vs. UCF U) Opponent at USF BAYLOR at OREGON WYO USU Vs. UND ARK	185 237 eers <u>Rush</u> 0	826 1076 <u>Yds</u> 0	10 14 TD 0 Dice Dice Dice Dice Dice Dice Dice Dice	35 35 0 1 Not F 1 Not F 1 Not F 1 Not F 1 Not F 0 1 Not F 0 1 Not F 0 1 Not F 1 Not F	24 26 0 1/ay 1/ay 1/ay 1/ay 1/ay 1/ay 1/ay 1/ay	219 230 <u>Yds</u> 0 0	1 2 TD 0	33 33 <u>LG</u> 0
Nov 16 Nov 30 TOTAL CAMP C/ OVERALI #30 - Sol 2020 (BY Date Sept 7 Sept 19 Sept 26 Oct 2 Oct 10 Oct 16 Oct 2 Oct 10 Oct 16 Oct 24 Oct 31 Nov 6 Nov 21 Dec 5 Dec 12 Dec 22 TOTAL 2022 (BY Date Sept 3 Sept 17 Sept 3 Sept 17 Sept 24 Sept 29 Oct 8 Oct 15 Oct 20	WSU at HAW AREER (17 GMS) CAREER Jay Maiava-Pet U) Opponent at Navy at Army TROY LA TECH UTSA at HOU TXST WKU at BSU N ALA at COASTAL SDSU vs. UCF U) Opponent at USF BAYLOR at OREGON WYO USU vs. UND ARK at LIB	185 237 eers <u>Rush</u> 0	826 1076 <u>Yds</u> 0	10 14 0 Dia Dia Dia Dia Dia Dia Dia Dia Dia Dia	35 35 0 1 Not F 1 Not F	24 26 0 1/ay 1/ay 1/ay 1/ay 1/ay 1/ay 1/ay 0 <b>Rec</b> 1/ay 1/ay 1/ay 1/ay 1/ay 1/ay 1/ay 1/ay	219 230 <u>Yds</u> 0 0	1 2 TD 0	33 33 <u>LG</u> 0
Nov 16 Nov 30 TOTAL CAMP CL OVERALL #30 - Sol 2020 (BY Date Sept 7 Sept 19 Sept 26 Oct 2 Oct 10 Oct 16 Oct 24 Oct 31 Nov 6 Nov 21 Dec 12 Dec 12 Dec 22 TOTAL 2022 (BY Date Sept 3 Sept 10 Sept 17 Sept 24 Sept 3 Sept 10 Sept 17 Sept 24 Sept 3 Sept 10 Sept 17 Sept 24 Sept 3 Sept 10 Sept 17 Sept 24 Date Dec 22 TOTAL	WSU at HAW AREER (17 GMS) CAREER -Jay Maiava-Pet U Opponent at Navy at Army TROY LA TECH UTSA at HOU TXST WKU at BSU N ALA at COASTAL SDSU vs. UCF U) Opponent at USF BAYLOR at OREGON WYO USU vs. UND ARK at LIB ECU	185 237 eers <u>Rush</u> 0	826 1076 <u>Yds</u> 0	10 14 0 Dia Dia Dia Dia Dia Dia Dia Dia Dia Dia	35 35 0 1 Not F 1 Not F 1 Not F 1 Not F 1 Not F 0 1 Not F 0 1 Not F 0 1 Not F 0 1 Not F 1 Not F	24 26 0 1/ay 1/ay 1/ay 1/ay 1/ay 1/ay 1/ay 1/ay	219 230 <u>Yds</u> 0 0	1 2 TD 0	33 33 <u>LG</u> 0
Nov 16 Nov 30 TOTAL CAMP C/ OVERALI #30 - Sol 2020 (BY Date Sept 7 Sept 19 Sept 7 Sept 19 Sept 26 Oct 2 Oct 10 Oct 16 Oct 24 Oct 31 Nov 6 Nov 21 Dec 5 Dec 12 Dec 22 TOTAL 2022 (BY Date Sept 3 Sept 10 Sept 10 Sept 17 Sept 24 Sept 29 Oct 8 Sept 10 Sept 17 Sept 24 Sept 29 Oct 8 Sept 17 Sept 24 Sept 29 Oct 8 Sept 17 Sept 24 Sept 29 Oct 8 Sept 17 Sept 24 Sept 29 Oct 8 Sept 19 Sept 20 Sept 10 Sept 20 Sept 10 Sept 20 Sept 20	WSU at HAW AREER (17 GMS) CAREER Jay Maiava-Pet U) Opponent at Navy at Army TROY LA TECH UTSA at HOU TXST WKU at BSU WKU at BSU N ALA at COASTAL SDSU vs. UCF U) Opponent at USF BAYLOR at OREGON WYO USU VS. UND ARK at LIB ECU at BSU UT TECH at STANFORD	185 237 eers <u>Rush</u> 0	826 1076 <u>Yds</u> 0	10 14 0 Dia Dia Dia Dia Dia Dia Dia Dia Dia Dia	35 35 0 1 Not F 1 Not F 1 Not F 1 Not F 1 Not F 1 Not F 0 1 Not F 1 Not F	24 26 0 1/ay 1/ay 1/ay 1/ay 1/ay 1/ay 1/ay 1/ay	219 230 0 0 Yds	1 2 0 0	33 33 <u>LG</u> 0
Nov 16 Nov 30 TOTAL CAMP C/ OVERALI #30 - Sol 2020 (BY Date Sept 7 Sept 19 Sept 26 Oct 2 Oct 10 Oct 16 Oct 24 Oct 10 Oct 16 Oct 24 Oct 31 Nov 6 Nov 21 Dec 5 Dec 12 Dec 12 Dec 22 (BY Date Sept 7 Sept 3 Sept 10 Sept 3 Sept 10 Sept 3 Sept 10 Sept 17 Sept 24 Sept 29 Oct 8 Oct 8 Oct 8 Sept 10 Sept	WSU at HAW AREER (17 GMS) CAREER Jay Maiava-Pet U) Opponent at Navy at Army TROY LA TECH UTSA at HOU TXST WKU AT ECH UTSA at BSU N ALA at COASTAL SDSU VS. UCF U) Opponent at USF BAYLOR at USF BAYLOR ARK at BSU UTTECH	185 237 eers <u>Rush</u> 0	826 1076 <u>Yds</u> 0	10 14 TD 0 Dia Dia Dia Dia Dia Dia Dia Dia Dia Dia	35 35 0 0 1 Not F 1 Not F 1 Not F 1 Not F 1 Not F 1 Not F 0 1 Not F 1	24 26 0 1/ay 1/ay 1/ay 1/ay 1/ay 1/ay 1/ay 1/ay	219 230 <u>Yds</u> 0 0	1 2 TD 0	33 33 <u>LG</u> 0

2024									
Date	Opponent	Rush	Yds	TD	LG	Rec	Yds	TD	LG
Aug 24	MSU			Dio	d Not F	Play			
Aug 31	at AZ	0	0	0	0	1	1	0	1
Sept 14	at AUB	1	12	0	12	0	0	0	0
Sept 21	FS			Dio	d Not F	Play			
Sept 28	at NMSU	4	23	0	11	1	6	0	6
Oct 12	AFA	9	63	1	20	1	6	0	6
Oct 19	at USU	2	5	0	3	0	0	0	0
Oct 26	at CSU	5	13	0	4	0	0	0	0
Nov 2	WYO	0	0	0	0	0	0	0	0
Nov 9	at SDSU								
Nov 16	WSU								
Nov 30	at HAW								
TOTAL		21	114	1	20	3	13	0	6
BYU CAR	REER (3 GMS)	14	96	1	17	0	0	0	0
CAREER		35	210	2	20	3	13	0	6

## RECEIVERS - CAREER CAMEBLEARME

### **The University of New Mexico**

					<u></u>				
#7 Nic Tr	uiillo								
2023	.,								
Date	Opponent	Rush	Yds	TD	LG	Rec	Yds	TD	LG
Sept 2	at TAMU			Dio	l Not F	Play			
Sept 9	TTU	0	0	0	0	0	0	0	0
Sept 16	NMSU				l Not F	'			
Sept 23	at UMASS				l Not F				
Sept 30	at WYO				l Not F	'	_		
Oct 14	SJSU	0	0	0	0	0	0	0	0
Oct 21	HAW				Not F				
Oct 28	at NEV				Not F				
Nov 4	UNLV	0	0		d Not F		0	0	0
Nov 11 Nov 18	at BSU at FS	0	0	0	0 I Not F	0	0	0	0
Nov 18	USU	0	0	0	0	0	0	0	0
TOTAL	030	Ő	Ő	0	o	Ő	Ő	0	õ
TOTAL		U	U	U	U	U	U	U	U
2024									
Date	Opponent	Rush	Yds	TD	LG	Rec	Yds	TD	LG
Aug 24	MSU	0	0	0	0	2	1	0	2
Aug 31	at AZ	0	0	0	0	1	11	0	11
Sept 14	at AUB	0	0	0	0	1	12	0	12
Sept 21	FS	0	0	0	0	4	77	0	36
Sept 28	at NMSU	0	0	0	0	1	41	0	41
Oct 12	AFA	0	0	0	0	4	85	1	30
Oct 19	at USU	0	0	0	0	0	0	0	0
Oct 15	at CSU	0	0	0	0	2	35	0	30
Nov 2	WYO	0	0	0	0	0	0	0	0
Nov 9	at SDSU	v	U	v	Ū	v	v	v	~
Nov 16	WSU								
Nov 30	at HAW								
TOTAL	at man	0	0	0	0	15	262	1	41
CAREER		ō	ŏ	ŏ	õ	15	262	1	41
CHILLIN		Ů	Ũ	Ũ	Ũ	10	202	-	
#12 - Cal	eb Medford								
2021 (TC									
Date	Opponent	Rush	Yds	TD	LG	Rec	Yds	TD	LG
Sept 4	DUQU	0	0	0	0	0	0	0	0
Sept 11	CAL	-	-		l Not F		-	-	-
Sept 25	SMU				l Not F				
Oct 2	TEX				l Not F				
Oct 9	at TTU				l Not F	'			
Oct 16	at OKLA				l Not F				
Oct 10	WVU				l Not F				
Oct 23 Oct 30	at KSTATE	0	0	0	0	0	0	0	0
Nov 6	BAY	0	0	0	0	0	0	0	0
Nov 13	at OKSTATE	U	0		l Not F		0	0	U
Nov 13	KAN	0	0	0	0	0	0	0	0
			0	0	0	0	0	0	
Nov 26 TOTAL	at IOWA ST	0 0	0	0	0	0	0	0	0 0
TOTAL		U	U	U	U	U	U	U	U
2022 (TC									
Date	Opponent	Rush	Yds	TD	LG	Rec	Yds	TD	LG
Sept 2	at CU	Nusii	Tus		d Not F		Tus	10	
		0	0	0		0	0	0	0
Sept 10	TARLETON ST	0	0		0 Not 1		U	0	0
Sept 24	at SMU				Not F				
Oct 1	OKLA				Not F				
Oct 8	at KAN				Not F	'			
Oct 15	OKST				l Not F	'			
Oct 22	KSTATE				l Not F				
Oct 29	at WVU				Not F				
Nov 5	TTU				l Not F				
Nov 12	at TEX				l Not F				
Nov 19	at BAY				l Not F				
Nov 26	IOWA ST				l Not F				
Dec 3	vs. KSU				l Not F				
Dec 31	vs. MICH				l Not F				
Jan 9	vs UGA				d Not F				
TOTAL		0	0	0	0	0	0	0	0
2020									
2023	Onneret	Deral	د بر	TD	10	D	V-1-	TD	10
Date Sent 2	Opponent at TAMU	Rush 0	Yds 0	<u>TD</u> 0	LG 0	<b>Rec</b> 0	Yds 0	<u>TD</u> 0	<u>LG</u> 0
Sept 2	at TAMU TTU	0	0	0	0	1	0 49	0	0 49
Sept 9 Sept 16	NMSU	0	0	0	0	1	49 11	0	49 11
Sept 10	at UMASS	0	0	0	0	3	82	1	55
Sept 23 Sept 30	at WYO	0	0	0	0	3	45	0	20
Oct 14	SJSU	0	0	0	0	3	41	0	19
Oct 21	HAW	0	0	0	0	2	13	0	7
Oct 21	at NEV	Ő	0	0	0	3	16	0	, 9
Nov 4	UNLV	Ő	0	0	Ő	4	70	0	41
Nov 11	at BSU	Ő	Ő	0	Ő	3	77	0	59
Nov 18	at FS	0	0	0	0	6	122	1	46
Nov 24	USU	0	0	0	0	1	25	0	25
TOTAL		Ō	0	Ō	Ō	30	551	2	59

2024										2
Date	Opponent	Rush	Yds	TD	LG	Rec	Yds	TD	LG	₫
Aug 24	MSU	0	0	0	0	1	7	0	7	S
Aug 31	at AZ	0	0	0	0	1	9	1	9	S
Sept 14	at AUB	0	0	0	0	2	45	1	41	S
Sept 21	FS	0	0	0	0	2	25	0	18	S
Sept 28	at NMSU	0	0	0	0	2	91	0	47	S
Oct 12	AFA	0	0	0	0	2	23	0	15	0
Oct 19	at USU	0	0	0	0	0	0	0	0	C
Oct 26	at CSU			Dio	d Not F	Play				N
Nov 2	WYO	0	0	0	0	4	46	0	13	N
Nov 9	at SDSU									N
Nov 16	WSU									N
Nov 30	at HAW									Т
TOTAL		0	0	0	0	14	246	1	47	L
	EER (5 gms)	0	0	0	0	0	0	0	0	2
CAREER		0	0	0	0	44	797	3	59	₫
#14 Ch	wn Miller									A
2023 (Illi										A
Date	Opponent	Rush	Yds	TD	LG	Rec	Yds	TD	LG	S
Sept 2	TOL	nasn	103		d Not F		103			S
Sept 8	at KAN				d Not F					S
Sept 16	PSU	0	0	0	0	0	0	0	0	C
Sept 23	FAU	0	0	0	0	0	0	0	0	C
Sept 30	at PUR	0	0	0	0	0	0	0	0	0
Oct 6	NEB			Dio	d Not F	Play				N
Oct 14	at MARY	0	0	0	0	0	0	0	0	N
Oct 21	WISC	0	0	0	0	0	0	0	0	N
Nov 4	at MINN				d Not F	.,				N
Nov 11	IND	0	0	0	0	0	0	0	0	I
Nov 18	at IOWA				d Not F	'				0
Nov 25	NW	-	-		d Not F	'	-		-	#
TOTAL		0	0	0	0	0	0	0	0	2
2024	<b>.</b> .					_				A
Date	Opponent	Rush	Yds	TD	LG	Rec	Yds	TD	LG	S
Aug 24	MSU	0	0	0	0	1	8	0	8	S
Aug 31	at AZ	0	0	0	0	0	0	0	0	S
Sept 14	at AUB	0	0	0	0	0	0	0	0	
Sept 21	FS	0	0	0	0	0	0	0	0	
Sept 28	at NMSU	0	0	0	0	0	0	0	0	
Oct 12 Oct 19	AFA at USU	0 0	0 0	0 0	0 0	0 0	0 0	0 0	0 0	N
Oct 19 Oct 26	at USU at CSU	0	0	0	0	0	0	0	0	N
Nov 2	WYO	0	0	0	0	0	0	0	0	N
Nov 2	at SDSU	0	0	0	U	0	0	0	0	N
Nov 16	WSU									N
Nov 10	at HAW									
TOTAL	action	0	0	0	0	1	8	0	8	
	ER (6 gms)	Ő	ō	Ö	õ	Ō	Ő	Ő	õ	T
CAREER	En (0 5m3)	ő	Ő	ō	ō	1	8	Ő	8	
		-	-	-	-	-	-	2	-	2
WR - #15	Luke Wysong									Ē
2021										S
Date	Opponent	Rush	Yds	TD	LG	Rec	Yds	TD	LG	S
Sept.2	HBU	0	0	0	0	7	46	0	22	S
Sept. 11	NMSU	4	19	0	11	3	24	0	14	C
Sept. 18	at TAMU	6	20	0	6	1	4	0	4	C
Sept. 25	at UTEP	1	9	0	9	3	27	0	28	C
Oct. 2	AFA	0	0	0	0	3	70	0	37	0
Oct. 9	at SDSU	0	0	0	0	4	51	0	26	
Oct. 16	CSU	0	0	0	0	0	0	0	0	
Oct. 23	at WYO	8	46	0	9	2	1	0	4	T
Nov. 6	UNLV	4	26	0	17	1	1	0	1	
Nov. 13	at FS	1	-5	0	0	0	0	0	0	2
Nov. 20	at BSU	1	-3	0	0	0	0	0	0	
Nov. 26	USU				d Not F		-		-	S
TOTAL		25	112	0	17	24	224	0	37	S
										S
2022	_	<b>.</b> .				_		-		S
	Opponent	Rush	Yds	TD	LG	Rec	Yds	TD	LG	C
Date		6	43	1	13	3	51	1	25	0
Sept. 3	MAINE			0	3	4	16	0	9	10
Sept. 3 Sept 9	MAINE BSU	5	6		~	-	27	~	20	1
Sept. 3 Sept 9 Sept 17	MAINE BSU UTEP	5 2	1	0	3	5	37	0	28	
Sept. 3 Sept 9 Sept 17 Sept 24	MAINE BSU UTEP at LSU	5 2 2	1 -1	0 0	1	2	0	0	0	Ν
Sept. 3 Sept 9 Sept 17 Sept 24 Sept 30	MAINE BSU UTEP at LSU at UNLV	5 2	1	0 0 0	1 0	2 2				N N
Sept. 3 Sept 9 Sept 17 Sept 24 Sept 30 Oct 8	MAINE BSU UTEP at LSU at UNLV WYO	5 2 2 1	1 -1 -14	0 0 0 Dio	1 0 d Not F	2 2 Play	0 12	0 0	0 7	N N N
Sept. 3 Sept 9 Sept 17 Sept 24 Sept 30 Oct 8 Oct 15	MAINE BSU UTEP at LSU at UNLV WYO at NMSU	5 2 2 1	1 -1 -14 0	0 0 0 Dio 0	1 0 d Not F 0	2 2 Play 5	0 12 75	0 0 0	0 7 33	N N N
Sept. 3 Sept 9 Sept 17 Sept 24 Sept 30 Oct 8 Oct 15 Oct 22	MAINE BSU UTEP at LSU at UNLV WYO at NMSU FS	5 2 1 0 0	1 -1 -14 0 0	0 0 Dic 0 0	1 0 1 Not F 0 0	2 2 Play 5 3	0 12 75 15	0 0 0 0	0 7 33 9	
Sept. 3 Sept 9 Sept 17 Sept 24 Sept 30 Oct 8 Oct 15 Oct 22 Nov 5	MAINE BSU UTEP at LSU at UNLV WYO at NMSU FS at USU	5 2 1 0 0 1	1 -1 -14 0 0 3	0 0 Dia 0 0 0	1 0 1 Not F 0 0 3	2 2 Play 5 3 3	0 12 75 15 36	0 0 0 0	0 7 33 9 18	N N N
Sept. 3 Sept 9 Sept 17 Sept 24 Sept 30 Oct 8 Oct 15 Oct 22 Nov 5 Nov 12	MAINE BSU UTEP at LSU at UNLV WYO at NMSU FS at USU at AFA	5 2 1 0 0 1 0	1 -1 -14 0 0 3 0	0 0 Dia 0 0 0 0	1 0 1 Not F 0 0 3 0	2 2 Play 5 3 3 1	0 12 75 15 36 16	0 0 0 0 0	0 7 33 9 18 16	
Sept. 3 Sept 9 Sept 17 Sept 24 Sept 30 Oct 8 Oct 15 Oct 22 Nov 5 Nov 12 Nov 18	MAINE BSU UTEP at LSU at UNLV WYO at NMSU FS at USU at AFA SDSU	5 2 1 0 0 1 0 0	1 -1 -14 0 0 3 0 0	0 0 Dia 0 0 0 0 0	1 0 0 0 3 0 0	2 2 Play 5 3 3 1 5	0 12 75 15 36 16 24	0 0 0 0 0 0	0 7 33 9 18 16 7	
Sept. 3 Sept 9 Sept 17 Sept 24 Sept 30 Oct 8 Oct 15 Oct 22 Nov 5 Nov 12	MAINE BSU UTEP at LSU at UNLV WYO at NMSU FS at USU at AFA	5 2 1 0 0 1 0	1 -1 -14 0 0 3 0	0 0 Dia 0 0 0 0	1 0 1 Not F 0 0 3 0	2 2 Play 5 3 3 1	0 12 75 15 36 16	0 0 0 0 0	0 7 33 9 18 16	

ne (	Jniver	SU	y O		AG.	W I	19		0
2023									
Date	Opponent	Rush	Yds	TD	LG	Rec	Yds	TD	LG
Sept 2	at TAMU	0	0	0	0	1	5	0	5
Sept 9	TTU	0	0	0	0	4	53	1	27
Sept 16 Sept 23	NMSU	0	0	0	0 d Not P	1	41	0	41
Sept 30	at UMASS at WYO				d Not P	'			
Oct 14	SJSU	0	0	0	0	1	11	0	11
Oct 21	HAW	Ū	Ũ		d Not P			Ũ	
Oct 28	at NEV			Dio	d Not P	lay			
Nov 4	UNLV			Dio	d Not P	Play			
Nov 11	at BSU				d Not P				
Nov 18	at FS				d Not P				
Nov 24 TOTAL	USU	0	0		d Not P 0	riay 7	110	1	41
IUIAL		U	U	0	U	'	110	1	41
2024									
Date	Opponent	Rush	Yds	TD	LG	Rec	Yds	TD	LG
Aug 24	MSU	0	0	0	0	6	95	0	53
Aug 31	at AZ	0	0	0	0	8	129	1	31
Sept 14	at AUB	3	22	0	8	6	57	0	21
Sept 21	FS	2	5	0	4	10	126	0	27
Sept 28	at NMSU	1	15	0	15	5	47	0	18
Oct 12	AFA	0	7	0	7	5	53	0	19
Oct 19	at USU	2	3	0	2	10	156	0	43
Oct 26	at CSU	0	0	0	0	0	0	0	0
Nov 2	WYO			Dio	d Not P	lay			
Nov 9	at SDSU								
Nov 16	WSU								
Nov 30	at HAW	0	<b>F</b> 2	^	15	50		4	52
total Career		8 52	52 200	0 1	15 17	50 116	663 1290	1	53 53
CAREER		52	200	1	1/	110	1290	3	55
#18 - Rya	n Davis								
2019 (UA									
Date	Opponent	Rush	Yds	TD	LG	Rec	Yds	TD	LG
Aug 29	ALA ST				d Not P				
Sept 7	at AKRON			Dio	d Not P	lay			
Sept 21	SAU	0	0	0	0	0	0	0	0
Sept 28	at WKU			Dio	d Not P	lay			
Oct 5	RICE			Dio	d Not P	lay			
Oct 12	at UTSA			Dio	d Not P	lay			
Oct 19	ODU				l Not P				
Nov 2	at TENN				l Not P				
Nov 9	at SOMISS				l Not P	'			
Nov 16	UTEP				Not P				
Nov 23	LATECH	0	0	0	d Not P	nay 0	0	0	0
Nov 30 Dec 7	at UNT at FAU	0	0		0 d Not P		U	0	0
Dec 21	vs. APP ST				d Not P				
TOTAL	V3. AFF 31	0	0	0	0	0	0	0	0
		•	•	•	•	•	•	•	•
2020 (UA	B)								
Date	Opponent	Rush	Yds	TD	LG	Rec	Yds	TD	LG
Sep 3	UCA				d Not P	Play			
Sept 10	at MIAMI (FL)	0	0	0	0	0	0	0	0
Sept 24	at USA	0	0	0	0	1	11	0	11
Oct 3	UTSA	0	0	0	0	0	0	0	0
Oct 17	WKU	0	0	0	0	0	0	0	0
Oct 23	ULL	0	0	0	0	2	34	0	28
Oct 31	at LATECH	0	0	0	0	0	0	0	0
Dec 12	at RICE				Not P	'			
Dec 18	at MARSH	•	0		d Not P	'	45	0	20
TOTAL		0	U	0	0	3	45	U	28
2021 (UA	(B)								
Date	Opponent	Rush	Yds	TD	LG	Rec	Yds	TD	LG
Sep 1	JAX ST	0	0	0	0	3	51	0	30
Sept 11	at UGA	0	0	0	0	2	14	0	8
Sept 18	at UNT	0	0	0	0	1	11	0	11
Sept 25	at TULANE	0	0	0	0	2	18	0	10
Oct 2	LIBERTY				d Not P				
Oct 9	FAU				l Not P				
Oct 16	at SOMISS				l Not P				
Oct 23	RICE				d Not P	'			
Nov 6	LATECH	0	0	0	0	0	0	0	0
Nov 13	at MARSH	0	0	0	0	2	17	0	9
Nov 20	at UTSA	0	0	0	0	0	0	0	0
Nov 26	UTEP	0	0	0	0	0	0	0	0
Dec 18	vs BYU	0	0	0	0	3	50	0	32
TOTAL		0	0	0	0	13	161	0	32

### egelvers dareer game by game

The University of New Mexico

	944	<u> </u>	90		-111	ىبك	Ш	ויא	עניא								III G	Jnive			_				10	2
2022 (UAB)									2023								2024									
Date Opponent	Rush	Yds	TD	LG	Rec	Yds	TD	LG	Date	Opponent	Rush	Yds	TD LG Rec	Yds	TD	LG	Date	Opponent	Rush	Yds	TD	LG	Rec	Yds	TD	LG
Sept 1 ALA A&M	0	0	0	0	0	0	0	0	Sept 2	at TAMU			Did Not Play				Aug 24	MSU	0	0	0	0	0	0	0	0
Sept 10 at LIBERTY	0	0	0	0	3	19	0	8	Sept 9	TTU			Did Not Play				Aug 31	at AZ	0	0	0	0	0	0	0	0
Sept 17 GASO	0	0	0	0	1	36	0	36	Sept 16	NMSU			Did Not Play				Sept 14	at AUB	0	0	0	0	0	0	0	0
Oct 1 at RICE	0	0	0	0	2	19	0	11	Sept 23	at UMASS			Did Not Play				Sept 21	FS	0	0	0	0	0	0	0	0
Oct 8 MTSU			Dio	d Not Pl	lav				Sept 30	at WYO			Did Not Play				Sept 28	at NMSU	0	0	0	0	0	0	0	0
Oct 15 CHARLOTTE				d Not Pl					Oct 14	SJSU			Did Not Play				Oct 12	AFA	0	0	0	0	0	0	0	0
Oct 21 at WKU				d Not Pl					Oct 21	HAW			Did Not Play				Oct 19	at USU	0	0	0	0	0	0	0	0
Oct 29 at FAU				d Not Pl					Oct 28	at NEV			Did Not Play				Oct 26	at CSU	0	0	0	0	7	90	0	18
lov 5 UTSA				d Not Pl					Nov 4	UNLV			Did Not Play				Nov 2	WYO	0	0	0	0	1	13	0	13
Nov 12 UNT				d Not Pl					Nov 11	at BSU			Did Not Play				Nov 9	at SDSU	Ũ	Ũ	Ũ	Ũ	-	10	Ũ	
Nov 19 at LSU				d Not Pl					Nov 18	at FS			Did Not Play				Nov 16	WSU								
Nov 26 at LATECH				d Not Pl					Nov 24	USU	-		Did Not Play	_			Nov 30	at HAW								
Dec 16 vs. MIAMI (OH	) ()	0	0	0	0	0	0	0	TOTAL		0	0	0 0 0	0	0	0	TOTAL	at HAW	0	0	0	0	8	103	0	18
TOTAL	, 0 0	Ő	Ő	0		74		36									CAREER		Ő	õ	õ	õ	8	103		18
IUIAL	U	U	U	U	6	74	U	30	2024								CANLLN		U	U	U	U	0	105	U	10
2023									Date	Opponent	Rush	Yds	TD LG Rec	Yds	TD	LG	#07 1.00	tin Holaday								
Date Opponent	Puch	Yds	TD	16	Rec	Yds	TD	16	Aug 24	MSU			Did Not Play				#87 - Jus 2022	un Holaday								
ept 2 at TAMU	Rush 0	0	0	<u>LG</u> 0	0	0	0	0	Aug 31	at AZ			DId Not Play					<b>0</b>		v.l.	TD		Durah	V-I-	TD	
ept 9 TTU	0	0	0	0	1	5	0	5	Sept 14	at AUB			Did Not Play				Date	Opponent	C-A-I	Yas		LG		ras	עו	LG
iept 16 NMSU	0	0	0	0	1	11	0	11	Sept 21	FS			Did Not Play				Sept 3	MAINE				d Not Pl				
ept 23 at UMASS	U	0		d Not Pl	-	11	0	11	Sept 28	at NMSU			Did Not Play				Sept 9	BSU				d Not Pl				
	0	0	0		1dy 4	59	0	20	Oct 12	AFA			Did Not Play				Sept 17					d Not Pl				
iept 30 at WYO Oct 14 SJSU	0	0	0	0 0	2	59 54	0 0	20 41	Oct 19	at USU			Did Not Play				Sept 24	at LSU				d Not Pl				
	-	0			1	3		41 3	Oct 26	at CSU			Did Not Play				Sept 30	at UNLV			Dio	d Not Pl	ay			
Oct 21 HAW	0		0	0			1		Nov 2	WYO			Did Not Play				Oct 8	WYO	1-4-1	15	0	15	6	28	1	15
ct 28 at NEV	0	0	0	0	4	40	0	19 10	Nov 9	at SDSU							Oct 15	at NMSU	0-0-0	0	0	0	1	1	0	1
Nov 4 UNLV	0	0	0	0	1	10	0	10	Nov 16	WSU							Oct 22	FS	8-16-0	37	0	15	11	39	0	35
lov 11 at BSU	0	0	0	0	3	21	0	12	Nov 10	at HAW							Nov 5	at USU	7-18-0	42	0	18	20	63	0	23
Nov 18 at FS	0	0	0	0	1	8	0	8		al HAVV	•	•		•			Nov 12	at AFA	10-21-0	128	0	31	12	4	0	17
Nov 24 USU	0	0	0	0	3	44	0	21	TOTAL		0	0	0 0 0	0	0	0	Nov 18	SDSU	10 11 0	120		d Not Pl			Ũ	
OTAL	0	0	0	0	21	255	1	41		EER (2 games)	0	0	0 0 0	0	0	0	Nov 25	at CSU				d Not Pl				
									CAREER		0	0	0 0 0	0	0	0	TOTAL	at CJO	26-59-1	222	0			135	1	35
024					_												IUIAL		20-33-1	~~~	U	51	50	135	-	33
Date Opponent	Rush	Yds	TD	LG	Rec	Yds	TD			chael Buckley							2023									
lug 24 MSU	0	0	0	0	3	21		11	2021									<b>0</b>		v.l.	TD		Durah	V-I-	TD	
ug 31 at AZ	0	0	0	0	3	31	0	15	Date	Opponent	Rush	Yds	TD LG Rec	Yds	TD	LG	Date	Opponent	C-A-I	Yas				ras	TD	LG
ept 14 at AUB	0	0	0	0	6	100	0	55	Sept.2	HBU			Did Not Play				Sept 2	at TAMU				d Not Pl				
ept 21 FS	0	0	0	0	7	79	0	16	Sept. 11	NMSU			Did Not Play				Sept 9	TTU	0-0-0	0	0	0	0	0	0	0
Sept 28 at NMSU	0	0	0	0	3	59	0	40	Sept. 18	at TAMU			Did Not Play				Sept 16		0-0-0	0	0	0	1	0	0	0
Oct 12 AFA	0	0	0	0	0	0	0	0	Sept. 25	at UTEP			Did Not Play				Sept 23	at UMASS			Dic	d Not Pl	ay			
Oct 19 at USU	0	0	0	0	4	77	1	39	Oct. 2	AFA			Did Not Play				Sept 30	at WYO			Dio	d Not Pl	ау			
Oct 26 at CSU	0	0	0	0	9	146	0	37	Oct. 9	at SDSU			Did Not Play				Oct 14	SJSU			Dio	d Not Pl	ау			
lov 2 WYO	0	0	0	0	6	74	1	17	Oct. 16	CSU			Did Not Play				Oct 21	HAW			Dio	d Not Pl	ay			
Nov 9 at SDSU									Oct. 23	at WYO			Did Not Play				Oct 28	at NEV			Dio	d Not Pl	ау			
Nov 16 WSU									Nov. 6	UNLV			Did Not Play				Nov 4	UNLV			Dic	d Not Pl	ay			
lov 30 at HAW									Nov. 13	at FS			Did Not Play				Nov 11	at BSU			Dic	d Not Pl	ay			
OTAL	0	0	0	0	41	587	2	55	Nov. 13	at BSU			Did Not Play				Nov 18	at FS	0-0-0	0	0	0	0	0	0	0
JAB CAREER (22 gms)	Ő	ŏ	ō	õ	22	280	ō	36		USU	0	0		0	0	0	Nov 24	USU	0-0-0	0	0	0	0	0	0	0
JNM CAREER	0	Ő	ō	0	62	842	3	55	Nov. 26	030	0	0		0	0		TOTAL		0-0-0	Ó	0	Ó	1	0	0	0
AREER	0	0	0	0	84	042 1122		55	TOTAL		0	U	0 0 0	U	0	0				•	•	•	-	•	•	•
JONEEN	U	U	U	U	04	1122	5		2022								2024									
#81 - Kader Diop									Date	Onnonant	Buch	Velo	TD LG Rec	Yds	тп	16	Date	Opponent	C-A-I	Yds	TD	LG	Rush	Yds	TD	LG
2024										Opponent	Rush	Tus		TUS	10	10	Aug 24	MSU				lder On				
Date Opponent	Rush	Yds	тр	LG	Rec	Yds	тп	16	Sept. 3				Did Not Play				Aug 31					lder On				
Aug 24 MSU	114311	103		d Not Pl		103	- 0		Sept 9	BSU			Did Not Play				Sept 14					lder On				
									Sept 17				Did Not Play				Sept 14 Sept 21		0-0-0	0	0	0	0	0	0	0
ug 31 at AZ				d Not Pl		~	~		Sept 24				Did Not Play					rs at NMSU					0	0	0	
		~			0	0	0	0	Sept 30	at UNLV								αι ινινίου	0-0-0	0	0	0	U	U	U	0
	0	0	0	0	<u> </u>	<u> </u>	<u> </u>	•					Did Not Play								L~	Idor 0-	dv.			
iept 21 FS	0	0	0	0	0	0	0	0	Oct 8	WYO			Did Not Play				Oct 12	AFA	0.0-0	0		older On	'	٥	0	Λ
ept 21 FS Sept 28 at NMSU	0 0	0 0	0	0 0	0	0	0	0	Oct 8 Oct 15	at NMSU			Did Not Play Did Not Play				Oct 12 Oct 19	AFA at USU	0-0-0	0	0	0	0	0	0	0
iept 21 FS iept 28 at NMSU Oct 12 AFA	0 0 0	0 0 0	0 0 0	0 0 0	0	0 0	0 0	0 0	Oct 8				Did Not Play Did Not Play Did Not Play				Oct 12 Oct 19 Oct 26	AFA at USU at CSU	0-0-0	0	0 Ho	0 older On	0 Ily	0	0	0
ept 21 FS ept 28 at NMSU Oct 12 AFA Oct 19 at USU	0 0 0 0	0 0 0 0	0 0 0 0	0 0 0 0	0 0 0	0 0 0	0 0 0	0 0 0	Oct 8 Oct 15	at NMSU			Did Not Play Did Not Play				Oct 12 Oct 19 Oct 26 Nov 2	AFA at USU at CSU WYO	0-0-0	0	0 Ho	0	0 Ily	0	0	0
Sept 21 FS Sept 28 at NMSU Oct 12 AFA Oct 19 at USU Oct 26 at CSU	0 0 0 0 0	0 0 0 0 0	0 0 0 0 0	0 0 0 0	0 0 0 0	0 0 0 0	0 0 0 0	0 0 0 0	Oct 8 Oct 15 Oct 22	at NMSU FS			Did Not Play Did Not Play Did Not Play				Oct 12 Oct 19 Oct 26 Nov 2 Nov 9	AFA at USU at CSU WYO at SDSU	0-0-0	0	0 Ho	0 older On	0 Ily	0	0	0
ept 21 FS ept 28 at NMSU Oct 12 AFA Oct 19 at USU Oct 26 at CSU	0 0 0 0	0 0 0 0	0 0 0 0	0 0 0 0	0 0 0	0 0 0	0 0 0	0 0 0	Oct 8 Oct 15 Oct 22 Nov 5	at NMSU FS at USU			Did Not Play Did Not Play Did Not Play Did Not Play				Oct 12 Oct 19 Oct 26 Nov 2 Nov 9 Nov 16	AFA at USU at CSU WYO at SDSU WSU	0-0-0	0	0 Ho	0 older On	0 Ily	0	0	0
Sept 21 FS Sept 28 at NMSU Dct 12 AFA Dct 19 at USU Dct 26 at CSU Nov 2 WYO	0 0 0 0 0	0 0 0 0 0	0 0 0 0 0	0 0 0 0	0 0 0 0	0 0 0 0	0 0 0 0	0 0 0 0	Oct 8 Oct 15 Oct 22 Nov 5 Nov 12 Nov 18	at NMSU FS at USU at AFA SDSU			Did Not Play Did Not Play Did Not Play Did Not Play Did Not Play Did Not Play				Oct 12 Oct 19 Oct 26 Nov 2 Nov 9 Nov 16 Nov 30	AFA at USU at CSU WYO at SDSU		0	0 Ho	0 older On	0 Ily	0	0	0
Sept 21 FS Sept 28 at NMSU Oct 12 AFA Oct 19 at USU Oct 26 at CSU Nov 2 WYO Nov 9 at SDSU	0 0 0 0 0	0 0 0 0 0	0 0 0 0 0	0 0 0 0	0 0 0 0	0 0 0 0	0 0 0 0	0 0 0 0	Oct 8 Oct 15 Oct 22 Nov 5 Nov 12 Nov 18 Nov 25	at NMSU FS at USU at AFA	0	0	Did Not Play Did Not Play	0	0	0	Oct 12 Oct 19 Oct 26 Nov 2 Nov 9 Nov 16	AFA at USU at CSU WYO at SDSU WSU	0-0-0 0-0-0	0	0 Ho	0 older On	0 Ily	0	0	0 0
Sept 21         FS           iept 28         at NMSU           Oct 12         AFA           Oct 19         at USU           Oct 26         at CSU           Nov 2         WYO           Nov 4         ASDU           Nov 56         WSU	0 0 0 0 0	0 0 0 0 0	0 0 0 0 0	0 0 0 0	0 0 0 0	0 0 0 0	0 0 0 0	0 0 0 0	Oct 8 Oct 15 Oct 22 Nov 5 Nov 12 Nov 18	at NMSU FS at USU at AFA SDSU	0	0	Did Not Play Did Not Play	0	0	0	Oct 12 Oct 19 Oct 26 Nov 2 Nov 9 Nov 16 Nov 30	AFA at USU at CSU WYO at SDSU WSU			0 Ho Dio	0 older On d Not Pl	0 Ily ay 0			0
ept 21 FS ept 28 at NMSU kt 12 AFA kt 19 at USU kt 26 at CSU lov 2 WYO lov 9 at SDSU lov 16 WSU lov 30 at HAW	0 0 0 0 0	0 0 0 0 0	0 0 0 0 0	0 0 0 0	0 0 0 0	0 0 0 0	0 0 0 0	0 0 0 0	Oct 8 Oct 15 Oct 22 Nov 5 Nov 12 Nov 18 Nov 25 TOTAL	at NMSU FS at USU at AFA SDSU	0	0	Did Not Play Did Not Play	0	0	0	Oct 12 Oct 19 Oct 26 Nov 2 Nov 9 Nov 16 Nov 30 TOTAL	AFA at USU at CSU WYO at SDSU WSU	0-0-0	0	0 Ho Dic	0 older On d Not Pl <b>0</b>	0 Ily ay 0	0	0	0
Sept 21         FS           sept 28         at NMSU           Oct 12         AFA           Oct 13         at USU           Oct 26         at CSU           Nov 2         WYO           Nov 4         SDSU           Nov 5         at SDSU           Nov 6         WSU           Nov 30         at HAW	0 0 0 0 0	0 0 0 0 0	0 0 0 0 0	0 0 0 0 0	0 0 0 0	0 0 0 0	0 0 0 0	0 0 0 0	Oct 8 Oct 15 Oct 22 Nov 5 Nov 12 Nov 18 Nov 25 TOTAL 2023	at NMSU FS at USU at AFA SDSU at CSU		-	Did Not Play Did Not Play <b>0 0 0</b>				Oct 12 Oct 19 Oct 26 Nov 2 Nov 9 Nov 16 Nov 30 TOTAL	AFA at USU at CSU WYO at SDSU WSU at HAW	0-0-0	0	0 Ho Dic	0 older On d Not Pl <b>0</b>	0 Ily ay 0	0	0	0
ept 21 FS lept 28 at NMSU 2ct 12 AFA 2ct 19 at USU 2ct 26 at CSU lov 2 WYO lov 9 at SDSU lov 16 WSU lov 30 at HAW OTAL	0 0 0 0 0	0 0 0 0 0	0 0 0 0 0	0 0 0 0 0	0 0 0 0	0 0 0 0	0 0 0 0	0 0 0 0	Oct 8 Oct 15 Oct 22 Nov 5 Nov 12 Nov 18 Nov 25 TOTAL 2023 Date	at NMSU FS at USU at AFA SDSU at CSU Opponent		-	Did Not Play Did Not Play <b>0 0 0</b>				Oct 12 Oct 19 Oct 26 Nov 2 Nov 9 Nov 16 Nov 30 TOTAL CAREER Ryan Coo	AFA at USU at CSU WYO at SDSU WSU at HAW	0-0-0 26-59-1	0 222	0 Ho Dic	0 older On d Not Pl <b>0</b>	0 Ily ay 0	0	0	0
sept 21         FS           sept 28         at NMSU           Jct 12         AFA           Dct 19         at USU           Joct 26         at CSU           Nov 2         WYO           Nov 9         at SDSU           Nov 16         WSU           Nov 30         at HAW           YOTAL         #82 - Xavier Van	0 0 0 0 0	0 0 0 0 0	0 0 0 0 0	0 0 0 0 0	0 0 0 0	0 0 0 0	0 0 0 0	0 0 0 0	Oct 8 Oct 15 Oct 22 Nov 5 Nov 12 Nov 18 Nov 25 <b>TOTAL</b> <b>2023</b> Date Sept 2	at NMSU FS at USU at AFA SDSU at CSU <b>Opponent</b> at TAMU		-	Did Not Play Did Not Play <b>0 0</b> <b>10</b> <b>10</b> <b>10</b> <b>10</b> <b>10</b> <b>10</b> <b>10</b> <b>1</b>				Oct 12 Oct 19 Oct 26 Nov 2 Nov 9 Nov 16 Nov 30 TOTAL CAREER Ryan Coo	AFA at USU at CSU WYO at SDSU WSU at HAW	0-0-0 26-59-1 chool of M	0 222 lines)	0 Ho Did 0 0	0 older On d Not Pl <b>0</b>	0 Ily ay 0 51	0 135	0 1	0 35
sept 21         FS           sept 28         at NMSU           Jct 12         AFA           Dct 19         at USU           Dct 26         at CSU           Nov 2         WYO           Nov 9         at SDSU           Nov 16         WSU           Nov 30         at HAW           YOTAL         #82 - Xavier Van           2022 (San Diego)	0 0 0 0 0 0	0 0 0 0 0 0 0	0 0 0 0 0 0	0 0 0 0 0	0 0 0 0 0	0 0 0 0	0 0 0 0	0 0 0 0	Oct 8 Oct 15 Oct 22 Nov 5 Nov 12 Nov 18 Nov 25 <b>TOTAL</b> 2023 Date Sept 2 Sept 9	at NMSU FS at USU at AFA SDSU at CSU Opponent at TAMU TTU		-	Did Not Play Did Not Play				Oct 12 Oct 19 Oct 26 Nov 2 Nov 16 Nov 30 TOTAL CAREER Ryan Coo 2022 (So	AFA at USU at CSU WYO at SDSU WSU at HAW ok uth Dakota S Opponent	0-0-0 26-59-1 chool of M	0 222 lines)	0 Ho Dic 0 0 TD	0 older On d Not Pl 0 31	0 ily ay 0 51 <u>Rec</u>	0 135	0 1	0 35
Sept 21         FS           Sept 28         at NMSU           Oct 12         AFA           Oct 13         at USU           Oct 26         at CSU           Nov 2         WYO           Nov 4         SSU           Nov 30         at HAW           TOTAL         #82 - Xavier Van           2022 (San Diego)         Date	0 0 0 0 0 0 <b>0</b> <b>0</b>	0 0 0 0 0 0 0 <b>0</b> <b>0</b>	0 0 0 0 0 0 0 0 0 0	0 0 0 0 0 0	0 0 0 0 0 0 <b>0</b>	0 0 0 0 0 <b>0</b> <b>0</b>	0 0 0 0 0 0	0 0 0 0 0 0	Oct 8 Oct 15 Oct 22 Nov 5 Nov 12 Nov 18 Nov 25 <b>TOTAL</b> <b>2023</b> Date Sept 2 Sept 9 Sept 16	at NMSU FS at USU at AFA SDSU at CSU <b>Opponent</b> at TAMU TTU NMSU		-	Did Not Play Did Not Play				Oct 12 Oct 19 Oct 26 Nov 2 Nov 9 Nov 16 Nov 30 TOTAL CAREER Ryan Coo 2022 (So Date Sept 1	AFA at USU at CSU WYO at SDSU WSU at HAW wkuth Dakota S Opponent at MO S&T	0-0-0 26-59-1 chool of M	0 222 lines)	0 Ho Dic 0 0 0 TD	0 older On d Not Pl 0 31 LG d Not Pl	0 lly ay 0 51 <u>Rec</u> ay	0 135	0 1	0 35
ept 21 FS lept 22 FA Oct 12 AFA Oct 19 at USU Oct 26 at CSU lov 2 WYO lov 2 WYO lov 30 at HAW OTAL R22 - Xavier Van C022 (San Diego) Date Opponent lept 3 LA VERNE	0 0 0 0 0 0 <b>0</b> <b>0</b> <b>0</b> <b>0</b>	0 0 0 0 0 0 <b>0</b> <b>0</b> <b>0</b> <b>0</b>	0 0 0 0 0 0 0 0 0 0 0 0 0	0 0 0 0 0 0 <b>0</b> 0	0 0 0 0 0 0 <b>0</b> <b>0</b> <b>0</b>	0 0 0 0 0 <b>0</b> <b>0</b> <b>1</b> <b>1</b> <b>1</b> <b>1</b> <b>1</b> <b>1</b> <b>1</b> <b>1</b> <b>1</b> <b>1</b>	0 0 0 0 0 <b>0</b> <b>0</b> <b>0</b>	0 0 0 0 0 <b>0</b> <b>0</b>	Oct 8 Oct 15 Oct 22 Nov 5 Nov 12 Nov 18 Nov 25 <b>TOTAL</b> <b>2023</b> Date Sept 2 Sept 9 Sept 16 Sept 23	at NMSU FS at USU at AFA SDSU at CSU <b>Opponent</b> at TAMU TTU TMSU at UMASS		-	Did Not Play Did Not Play Did Not Play Did Not Play Did Not Play Did Not Play Did Not Play <b>0 0 0</b> TD LG Rec Did Not Play Did Not Play Did Not Play Did Not Play Did Not Play				Oct 12 Oct 12 Oct 26 Nov 2 Nov 9 Nov 16 Nov 30 TOTAL CAREER Ryan Coc 2022 (So Date Sept 1 Sept 10	AFA at USU at CSU WYO at SDSU WSU at HAW wth Dakota S Opponent at MO S&T TRUST	0-0-0 26-59-1 chool of M Rush	0 222 lines)	0 Ho Dia 0 0 <b>TD</b> Dia Dia	0 older On d Not Pl 0 31 LG d Not Pl d Not Pl d Not Pl	0 lly ay 0 51 <u>Rec</u> ay ay	0 135	0 1	0 35
Sept 21         FS           sept 28         at NMSU           Oct 12         AFA           Oct 19         at USU           Oct 26         at CSU           Nov 2         WYO           Nov 4         MSU           Nov 50         at DSU           Nov 30         at HAW           FOTAL         F82 - Xavier Van           2022 (San Diego)         Opponent           Sept 3         LA VERNE           Sept 30         at CAL POLY	0 0 0 0 0 0 <b>0</b> <b>0</b>	0 0 0 0 0 0 0 <b>0</b> <b>0</b>	0 0 0 0 0 0 0 0 0 0 0 0 0	0 0 0 0 0 <b>0</b> <b>0</b> <b>0</b> <b>0</b> <b>1</b> <b>0</b> 0 0	0 0 0 0 0 0 <b>0</b> <b>0</b> <b>0</b> <b>0</b>	0 0 0 0 0 <b>0</b> <b>0</b>	0 0 0 0 0 0	0 0 0 0 0 0	Oct 8 Oct 15 Oct 22 Nov 5 Nov 12 Nov 18 Nov 25 <b>TOTAL</b> <b>2023</b> Date Sept 2 Sept 9 Sept 16 Sept 23 Sept 30	at NMSU FS at USU at AFA SDSU at CSU <b>Opponent</b> at TAMU TTU NMSU at UMASS at WYO		-	Did Not Play Did Not Play				Oct 12 Oct 19 Oct 26 Nov 2 Nov 9 Nov 16 Nov 30 TOTAL CAREER Ryan Cor 2022 (So Date Sept 1 Sept 10 Sept 17	AFA at USU at CSU WYO at SDSU WSU at HAW wth Dakota S <u>Opponent</u> at MO S&T RUST at COLO ME	0-0-0 26-59-1 chool of M Rush	0 222 lines)	0 Ho Dia 0 0 Dia Dia Dia Dia	0 older On d Not Pl 0 31 LG d Not Pl d Not Pl d Not Pl d Not Pl	0 ly ay 0 51 <u>Rec</u> ay ay	0 135	0 1	0 35
Sept 21         FS           Sept 28         at NMSU           Oct 12         AFA           Oct 19         at USU           Oct 26         at CSU           Nov 2         WYO           Nov 4         MSU           Nov 30         at HAW           TOTAL         TOTAL           #82 - Xavier Van         2022 (San Diego)           Date         Opponent           Sept 3         LA VERNE           Sept 10         at CAL POLY           Sept 17         at UC DAVIS	0 0 0 0 0 0 <b>0</b> <b>0</b> <b>0</b> <b>0</b>	0 0 0 0 0 0 <b>0</b> <b>0</b> <b>0</b> <b>0</b>	0 0 0 0 0 0 0 0 0 0 0 0 0 0 0 0	0 0 0 0 0 0 <b>0</b> 0 0 0 0 0 0 0	0 0 0 0 0 0 <b>0</b> <b>0</b> <b>0</b> <b>Rec</b> 0 0 0	0 0 0 0 0 <b>0</b> <b>0</b> <b>1</b> <b>1</b> <b>1</b> <b>1</b> <b>1</b> <b>1</b> <b>1</b> <b>1</b> <b>1</b> <b>1</b>	0 0 0 0 0 <b>0</b> <b>0</b> <b>0</b>	0 0 0 0 0 <b>0</b> <b>0</b>	Oct 8 Oct 15 Oct 22 Nov 5 Nov 12 Nov 12 Nov 25 <b>TOTAL</b> <b>2023</b> Date Sept 2 Sept 9 Sept 16 Sept 23 Sept 30 Oct 14	at NMSU FS at USU at AFA SDSU at CSU <b>Opponent</b> at TAMU TTU NMSU at UMASS at WYO SJSU		-	Did Not Play Did Not Play				Oct 12 Oct 19 Oct 26 Nov 2 Nov 16 Nov 30 TOTAL CAREER Ryan Cor 2022 (So Date Sept 10 Sept 10 Sept 17 Sept 24	AFA at USU at CSU WYO at SDSU WSU at HAW wth Dakota S <u>Opponent</u> at MO S&T TRUST at COLO ME NMHU	0-0-0 26-59-1 chool of M Rush	0 222 lines)	0 Ho Dia 0 0 TD Dia Dia Dia Dia	0 older On d Not Pl 0 31 d Not Pl d Not Pl d Not Pl d Not Pl d Not Pl d Not Pl	0 ly ay 0 51 <u>Rec</u> ay ay ay ay	0 135	0 1	0 35
sept 21         FS           sept 28         at NMSU           Oct 12         AFA           Oct 13         at USU           Oct 26         at CSU           Nov 2         WYO           Nov 4         WSU           Nov 5         WSU           Nov 16         WSU           Nov 30         at HAW <b>707AL 707AL #82 - Xavier Van 2022 (San Diego) Date Opponent</b> sept 3         LA VERNE           sept 10         at CAL POLY           sept 17         at UC DAVIS           sept 24         at VALPO	0 0 0 0 0 0 <b>0</b> <b>0</b> <b>0</b> <b>0</b>	0 0 0 0 0 0 <b>0</b> <b>0</b> <b>0</b> <b>0</b>	0 0 0 0 0 0 0 0 0 0 0 0 0 0 0 0 0 0 0	0 0 0 0 0 0 <b>LG</b> 0 0 0 0 0 0 0 0 0 0 0	0 0 0 0 0 0 <b>0</b> 0 0 0 1 ay	0 0 0 0 0 <b>0</b> <b>0</b> <b>1</b> <b>1</b> <b>1</b> <b>1</b> <b>1</b> <b>1</b> <b>1</b> <b>1</b> <b>1</b> <b>1</b>	0 0 0 0 0 <b>0</b> <b>0</b> <b>0</b>	0 0 0 0 0 <b>0</b> <b>0</b>	Oct 8 Oct 15 Oct 22 Nov 5 Nov 12 Nov 12 Nov 25 <b>TOTAL</b> <b>2023</b> Date Sept 2 Sept 2 Sept 16 Sept 23 Sept 30 Oct 14 Oct 21	at NMSU FS at USU at AFA SDSU at CSU <b>Opponent</b> at TAMU TTU NMSU at UMASS at WYO SJSU HAW		-	Did Not Play Did Not Play				Oct 12 Oct 12 Oct 26 Nov 2 Nov 2 Nov 16 Nov 30 TOTAL CAREER Ryan Cor 2022 (So Date Sept 1 Sept 10 Sept 12 Sept 24 Oct 1	AFA at USU at CSU WYO at SDSU WSU at HAW wth Dakota S <u>Opponent</u> at MO S&T TRUST at COLO ME NMHU BSHU	0-0-0 26-59-1 chool of M <u>Rush</u> :SA	0 222 lines)	0 Ho Dia 0 0 TD Dia Dia Dia Dia	0 older On d Not Pl 0 31 d Not Pl d Not Pl d Not Pl d Not Pl d Not Pl d Not Pl d Not Pl	0 lly ay <b>0</b> 51 <b>Rec</b> ay ay ay ay ay	0 135	0 1	0 35
sept 21         FS           sept 28         at NMSU           Jct 12         AFA           Oct 19         at USU           Oct 26         at CSU           Nov 2         WYO           Nov 4         SDU           Nov 5         WSU           Nov 16         WSU           Nov 30         at HAW <b>YOTAL Paponent R22 - Xavier Van Opponent</b> Stept 10         at CAL POLY           sept 10         at CAL POLY           sept 12         at VALPO           Oct 1         STETSON	0 0 0 0 0 0 <b>0</b> <b>0</b> <b>0</b> <b>0</b>	0 0 0 0 0 0 <b>0</b> <b>0</b> <b>0</b> <b>0</b>	0 0 0 0 0 0 0 0 0 0 0 0 0 0 0 0 0 0 0	0 0 0 0 0 0 0 0 0 0 0 0 0 0 0 0 0 0 0	0 0 0 0 0 0 <b>0</b> 0 0 0 1 0 0 1 0 1 0 1 0	0 0 0 0 0 <b>0</b> <b>0</b> <b>1</b> <b>1</b> <b>1</b> <b>1</b> <b>1</b> <b>1</b> <b>1</b> <b>1</b> <b>1</b> <b>1</b>	0 0 0 0 0 <b>0</b> <b>0</b> <b>0</b>	0 0 0 0 0 0 <b>0</b>	Oct 8 Oct 15 Oct 22 Nov 5 Nov 12 Nov 18 Nov 25 <b>TOTAL</b> <b>2023</b> Date Sept 2 Sept 9 Sept 16 Sept 23 Sept 30 Oct 14 Oct 21 Oct 28	at NMSU FS at USU at AFA SDSU at CSU <b>Opponent</b> at TAMU TTU TTU NMSU at UMASS at WYO SJSU HAW at NEV		-	Did Not Play Did Not Play				Oct 12 Oct 12 Oct 26 Nov 2 Nov 9 Nov 16 Nov 30 <b>TOTAL</b> <b>CAREER</b> Ryan Cot 2022 (So Date Sept 1 Sept 10 Sept 17 Sept 24 Oct 1 Oct 8	AFA at USU at CSU WYO at SDSU WSU at HAW bk uth Dakota S Opponent at MO S&T TRUST at COLO ME NMHU BSHU at WEST CO	0-0-0 26-59-1 chool of M <u>Rush</u> :SA	0 222 lines)	0 Ho Dia 0 0 0 TD Dia Dia Dia Dia Dia Dia Dia	0 older On d Not Pl 0 31 d Not Pl d Not Pl	0 0 1 0 51 <u>Rec</u> aay aay aay aay aay aay aay aay aay	0 135	0 1	0 35
Sept 21         FS           Sept 28         at NMSU           Oct 12         AFA           Oct 12         at USU           Oct 26         at USU           Nov 2         WYO           Nov 4         MSU           Nov 5         at SDSU           Nov 6         WSU           Nov 30         at HAW           TOTAL         TOTAL           #82 - Xavier Van         2022 (San Diego)           Date         Opponent           Sept 3         LA VERNE           Sept 10         at CAL POLY           Sept 12         at VALPO           Oct 1         STETSON	0 0 0 0 0 0 <b>0</b> <b>0</b> <b>0</b> <b>0</b>	0 0 0 0 0 0 <b>0</b> <b>0</b> <b>0</b> <b>0</b>	0 0 0 0 0 0 0 0 0 0 0 0 0 0 0 0 0 0 0	0 0 0 0 0 0 <b>LG</b> 0 0 0 0 0 0 0 0 0 0 0	0 0 0 0 0 0 <b>0</b> 0 0 0 1 0 0 1 0 1 0 1 0	0 0 0 0 0 <b>0</b> <b>0</b> <b>1</b> <b>1</b> <b>1</b> <b>1</b> <b>1</b> <b>1</b> <b>1</b> <b>1</b> <b>1</b> <b>1</b>	0 0 0 0 0 <b>0</b> <b>0</b> <b>0</b>	0 0 0 0 0 0 <b>0</b>	Oct 8 Oct 15 Oct 22 Nov 5 Nov 12 Nov 18 Nov 25 <b>TOTAL</b> <b>2023</b> Date Sept 2 Sept 9 Sept 16 Sept 23 Sept 30 Oct 14 Oct 21 Oct 22 Nov 4	at NMSU FS at USU at AFA SDSU at CSU <b>Opponent</b> at CSU <b>Opponent</b> at TAMU TTU NMSU at UMASS at WYO SJSU HAW at NEV UNLV		-	Did Not Play Did Not Play				Oct 12 Oct 12 Oct 26 Nov 2 Nov 9 Nov 16 Nov 30 TOTAL CAREER Ryan Cor 2022 (So Date Sept 1 Sept 10 Sept 17 Sept 24 Oct 1 Oct 8 Oct 15	AFA at USU at CSU WYO at SDSU WSU at HAW At HAW At HAW At MO S&T TRUST at COLO ME NMHU BSHU at WEST CO CO MINES	0-0-0 26-59-1 chool of M Rush :SA	0 222 iines) Yds	0 Ho Dia 0 0 0 Dia Dia Dia Dia Dia Dia Dia Dia Dia	0 older On d Not Pl 0 31 d Not Pl d Not Pl	0 0 1 1 0 51 8 2 3 2 3 2 3 2 3 2 3 2 3 2 3 3 2 3	0 135 Yds	0 1 TD	0 35 LG
sept 21         FS           sept 28         at NMSU           Oct 12         AFA           Oct 19         at USU           Oct 26         at CSU           Nov 2         WYO           Nov 4         SDSU           Nov 4         WSU           Nov 30         at HAW           FOTAL         Capponent           Sept 3         LA VERNE           Sept 10         at CAL POLY           Sept 24         at VALPO           Oct 1         STETSON           Oct 1         STETSON	0 0 0 0 0 0 <b>0</b> <b>0</b> <b>0</b> <b>0</b>	0 0 0 0 0 0 <b>0</b> <b>0</b> <b>0</b> <b>0</b>	0 0 0 0 0 0 0 0 0 0 0 0 0 0 0 0 0 0 0	0 0 0 0 0 0 0 0 0 0 0 0 0 0 0 0 0 0 0	0 0 0 0 0 0 0 0 0 0 0 1 0 0 1 0 1 0 0 1 0 1 0 0 1 0	0 0 0 0 0 <b>0</b> <b>0</b> <b>1</b> <b>1</b> <b>1</b> <b>1</b> <b>1</b> <b>1</b> <b>1</b> <b>1</b> <b>1</b> <b>1</b>	0 0 0 0 0 <b>0</b> <b>0</b> <b>0</b>	0 0 0 0 0 0 <b>0</b>	Oct 8 Oct 15 Oct 22 Nov 5 Nov 12 Nov 18 Nov 25 <b>TOTAL</b> <b>2023</b> <b>Date</b> Sept 2 Sept 16 Sept 23 Sept 16 Sept 23 Sept 30 Oct 14 Oct 28 Nov 4 Nov 11	at NMSU FS at USU at AFA SDSU at CSU <b>Opponent</b> at CSU <b>Opponent</b> at TAMU TTU NMSU at TAMU TTU NMSU at WASS at WYO SJSU HAW at NEV UNLV at BSU		-	Did Not Play           Did Not Play				Oct 12 Oct 12 Oct 26 Nov 2 Nov 9 Nov 16 Nov 30 <b>TOTAL</b> <b>CAREER</b> Ryan Cot 2022 (So Date Sept 1 Sept 10 Sept 17 Sept 24 Oct 1 Oct 8	AFA at USU at CSU WYO at SDSU WSU at HAW wth Dakota S Opponent at MO S&T RUST at COLO ME NMHU BSHU at WEST CO CO MINES at FTLEW	0-0-0 26-59-1 chool of M <u>Rush</u> :SA	0 222 lines)	0 Ho Dia 0 0 0 Dia Dia Dia Dia Dia Dia Dia Dia Dia	0 older On d Not Pl 0 31 d Not Pl d Not Pl	0 0 1 0 51 <u>Rec</u> ay ay ay ay ay ay ay ay	0 135	0 1	0 35
Sept 21 FS Sept 28 at NMSU Oct 12 AFA Oct 19 at USU Oct 26 at CSU Nov 2 WYO Nov 9 at SDSU Nov 10 WSU Nov 30 at HAW TOTAL #82 - Xavier Van 2022 (San Diego) Date Opponent Sept 3 LA VERNE Sept 10 at CAL POLY Sept 17 at UC DAVIS Sept 24 at VALPO Oct 1 STETSON Oct 8 at DRAKE Oct 15 PRES	0 0 0 0 0 0 <b>0</b> <b>0</b> <b>0</b> <b>0</b>	0 0 0 0 0 0 <b>0</b> <b>0</b> <b>0</b> <b>0</b>	0 0 0 0 0 0 0 0 0 0 0 0 0 0 0 0 0 0 0	0 0 0 0 0 0 0 0 0 0 0 0 0 0 0 0 0 0 0	0 0 0 0 0 0 0 0 0 0 0 0 0 0 0 0 0 0 0	0 0 0 0 0 <b>0</b> <b>0</b> <b>1</b> <b>1</b> <b>1</b> <b>1</b> <b>1</b> <b>1</b> <b>1</b> <b>1</b> <b>1</b> <b>1</b>	0 0 0 0 0 <b>0</b> <b>0</b> <b>0</b>	0 0 0 0 0 0 <b>0</b>	Oct 8 Oct 15 Oct 22 Nov 5 Nov 12 Nov 12 Nov 12 Nov 12 <b>2023</b> Date Sept 2 Sept 9 Sept 16 Sept 23 Sept 30 Oct 14 Oct 21 Oct 28 Nov 4 Nov 11 Nov 18	at NMSU FS at USU at AFA SDSU at CSU <b>Opponent</b> at TAMU TTU NMSU at TAMU TTU NMSU at WYO SJSU HAW at NEV UNLV at BSU at FS		-	Did Not Play Did Not Play				Oct 12 Oct 12 Oct 26 Nov 2 Nov 9 Nov 16 Nov 30 TOTAL CAREER Ryan Cor 2022 (So Date Sept 1 Sept 10 Sept 17 Sept 24 Oct 1 Oct 8 Oct 15	AFA at USU at CSU WYO at SDSU WSU at HAW At HAW At HAW At MO S&T TRUST at COLO ME NMHU BSHU at WEST CO CO MINES	0-0-0 26-59-1 chool of M Rush :SA	0 222 iines) Yds	0 Ho Dia 0 0 TD Dia Dia Dia Dia Dia Dia Dia Dia O 0	0 older On d Not Pl 0 31 d Not Pl d Not Pl	0 lly ay 0 51 Rec ay ay ay ay ay ay ay ay o 0	0 135 Yds	0 1 TD	0 35 LG
Sept 21         FS           Sept 28         at NMSU           Oct 12         AFA           Oct 19         at USU           Oct 26         at CSU           Nov 2         WYO           Nov 4         MSU           Nov 30         at HAW           TOTAL         FRE           #82 - Xavier Van         2022 (San Diego)           Date         Opponent           Sept 3         LA VERNE           Sept 10         at CAL POLY           Sept 24         at VALPO           Oct 15         PRES           Oct 15         PRES	0 0 0 0 0 0 <b>0</b> <b>0</b> <b>0</b> <b>0</b>	0 0 0 0 0 0 <b>0</b> <b>0</b> <b>0</b> <b>0</b>	0 0 0 0 0 0 0 0 0 0 0 0 0 0 0 0 0 0 0	0 0 0 0 0 0 0 0 0 0 0 0 0 0 0 0 0 0 0	0 0 0 0 0 0 0 0 0 0 0 0 0 0 0 0 0 0 0	0 0 0 0 0 <b>0</b> <b>0</b> <b>1</b> <b>1</b> <b>1</b> <b>1</b> <b>1</b> <b>1</b> <b>1</b> <b>1</b> <b>1</b> <b>1</b>	0 0 0 0 0 <b>0</b> <b>0</b> <b>0</b>	0 0 0 0 0 0 <b>0</b>	Oct 8 Oct 15 Oct 22 Nov 12 Nov 12 Nov 12 Nov 12 <b>2023</b> Date Sept 2 Sept 9 Sept 16 Sept 23 Sept 30 Oct 14 Oct 21 Oct 28 Nov 4 Nov 11 Nov 18	at NMSU FS at USU at AFA SDSU at CSU <b>Opponent</b> at CSU <b>Opponent</b> at TAMU TTU NMSU at TAMU TTU NMSU at WASS at WYO SJSU HAW at NEV UNLV at BSU	Rush	Yds	Did Not Play Did Not Play	Yds	TD	LG	Oct 12 Oct 12 Oct 26 Nov 2 Nov 9 Nov 16 Nov 30 TOTAL CAREER Ryan Cot 2022 (So Date Sept 10 Sept 10 Sept 10 Sept 17 Sept 24 Oct 1 Oct 8 Oct 15 Oct 22	AFA at USU at CSU WYO at SDSU WSU at HAW wth Dakota S Opponent at MO S&T RUST at COLO ME NMHU BSHU at WEST CO CO MINES at FTLEW	0-0-0 26-59-1 chool of M Rush :SA	0 222 iines) Yds	0 Ho Dia 0 0 Dia Dia Dia Dia Dia Dia Dia Dia Dia Dia	0 older On d Not Pl 0 31 d Not Pl d Not	0 ly ay 0 51 Rec ay ay ay ay ay ay ay ay ay ay ay ay ay	0 135 Yds	0 1 TD	0 35 LG
Sept 21         FS           Sept 28         at NMSU           Oct 12         AFA           Oct 12         at USU           Oct 12         at USU           Oct 12         at USU           Oct 12         at USU           Nov 2         WYO           Nov 9         at SDSU           Nov 16         WSU           Nov 30         at HAW           TOTAL         TOTAL           #82 - Xavier Van         2022 (San Diego)           Date         Opponent           Sept 3         LA VERNE           Sept 3         LA VERNE           Sept 17         at UC DAVIS           Sept 124         at VALPO           Oct 1         STETSON           Oct 1         STETSON           Oct 1         PRES           Oct 29         at ST THOMAS           Nov 5         BUTLER	0 0 0 0 0 0 <b>0</b> <b>0</b> <b>0</b> <b>0</b>	0 0 0 0 0 0 <b>0</b> <b>0</b> <b>0</b> <b>0</b>	0 0 0 0 0 0 0 0 0 0 0 0 0 0 0 0 0 0 0	0 0 0 0 0 0 0 0 0 0 0 0 0 0 0 0 0 0 0	0 0 0 0 0 0 0 0 0 0 0 0 0 0 0 0 0 0 0	0 0 0 0 0 <b>0</b> <b>0</b> <b>1</b> <b>1</b> <b>1</b> <b>1</b> <b>1</b> <b>1</b> <b>1</b> <b>1</b> <b>1</b> <b>1</b>	0 0 0 0 0 <b>0</b> <b>0</b> <b>0</b>	0 0 0 0 0 0 <b>0</b>	Oct 8 Oct 15 Oct 22 Nov 5 Nov 12 Nov 12 Nov 12 Nov 12 <b>2023</b> Date Sept 2 Sept 9 Sept 16 Sept 23 Sept 30 Oct 14 Oct 21 Oct 28 Nov 4 Nov 11 Nov 18	at NMSU FS at USU at AFA SDSU at CSU <b>Opponent</b> at TAMU TTU NMSU at TAMU TTU NMSU at WYO SJSU HAW at NEV UNLV at BSU at FS		-	Did Not Play Did Not Play				Oct 12 Oct 12 Oct 26 Nov 2 Nov 9 Nov 16 Nov 30 <b>TOTAL</b> <b>CAREER</b> Ryan Cor 2022 (So <u>Date</u> Sept 17 Sept 10 Sept 17 Sept 24 Oct 1 Oct 8 Oct 12 Oct 29 Nov 5	AFA at USU at CSU WYO at SDSU WSU at HAW wth Dakota S <u>Opponent</u> at MO S&T TRUST at COLO ME NMHU BSHU at WEST CO CO MINES at FTLEW ADAMS ST	0-0-0 26-59-1 chool of M Rush ISA LO	0 222 iines) Yds	0 Ho Dia 0 0 Dia Dia Dia Dia Dia Dia Dia Dia Dia Dia	0 older On d Not Pl o 31 d Not Pl d Not	0 lly ay 0 51 Rec_ ay ay ay ay ay ay ay ay ay ay ay ay ay	0 135 Yds	0 1 TD	0 35 LG
Oct 19         at USU           Oct 26         at CSU           Nov 2         WYO           Nov 9         at SDSU           Nov 16         WSU           Nov 30         at HAW           TOTAL         #82 - Xavier Van           2022 (San Diego)         Date           Date         Opponent           Sept 3         LA VERNE           Sept 10         at CAL POLY           Sept 24         at VALPO           Oct 1         STETSON           Oct 1         PRES           Oct 29         at THOMAS           Nov 5         BUTLER           Nov 12         DAVIDSON	0 0 0 0 0 0 <b>0</b> <b>0</b> <b>0</b> <b>0</b>	0 0 0 0 0 0 <b>0</b> <b>0</b> <b>0</b> <b>0</b>	0 0 0 0 0 0 0 0 0 0 0 0 0 0 0 0 0 0 0	0 0 0 0 0 0 0 0 0 0 0 0 0 0 0 0 0 0 0	0 0 0 0 0 0 0 0 0 0 0 0 0 0 0 0 0 0 0	0 0 0 0 0 <b>0</b> <b>0</b> <b>1</b> <b>1</b> <b>1</b> <b>1</b> <b>1</b> <b>1</b> <b>1</b> <b>1</b> <b>1</b> <b>1</b>	0 0 0 0 0 <b>0</b> <b>0</b> <b>0</b>	0 0 0 0 0 0 <b>0</b>	Oct 8 Oct 15 Oct 22 Nov 12 Nov 12 Nov 12 Nov 12 <b>2023</b> Date Sept 2 Sept 9 Sept 16 Sept 23 Sept 30 Oct 14 Oct 21 Oct 28 Nov 4 Nov 11 Nov 18	at NMSU FS at USU at AFA SDSU at CSU <b>Opponent</b> at TAMU TTU NMSU at TAMU TTU NMSU at WYO SJSU HAW at NEV UNLV at BSU at FS	Rush	Yds	Did Not Play Did Not Play	Yds	TD	LG	Oct 12 Oct 12 Oct 26 Nov 2 Nov 9 Nov 16 Nov 30 TOTAL CAREER Ryan Coi 2022 (So Date Sept 1 Sept 10 Sept 17 Sept 24 Oct 1 Oct 8 Oct 22 Oct 29 Nov 5 Nov 12	AFA at USU at CSU WYO at SDSU WSU at HAW wth Dakota S Opponent at MO S&T TRUST at COLO ME NMHU BSHU at WEST CO CO MINES at FTLEW ADAMS ST at CSU PUE	0-0-0 26-59-1 chool of M Rush ISA LO	0 222 iines) Yds	0 Ho Dia 0 0 Dia Dia Dia Dia Dia Dia Dia Dia Dia Dia	0 0 d Not Pl 0 31 d Not Pl d Not Pl	0 lly ay 0 51 Rec_ ay ay ay ay ay ay ay ay ay ay ay ay ay	0 135 Yds 0	0 1 TD	0 35 LG
Sept 21         FS           Sept 28         at NMSU           Oct 12         AFA           Oct 19         at USU           Oct 26         at CSU           Nov 2         WYO           Nov 16         WSU           Nov 30         at HAW           TOTAL         TRE           Sept 3         LA VERNE           Sept 10         at CAL POLY           Sept 24         at VALPO           Oct 1         STETSON           Oct 15         PRES           Oct 29         at ST THOMAS           Nov 5         BUTLER           Nov 12         at MOREHEAD	0 0 0 0 0 0 0 0 0 0	0 0 0 0 0 0 <b>0</b> <b>0</b> <b>0</b> <b>0</b>	0 0 0 0 0 0 0 0 0 0 0 0 0 0 0 0 0 0 0	0 0 0 0 0 0 0 0 0 0 0 0 0 0 0 0 0 0 0	0 0 0 0 0 0 0 0 0 0 0 0 0 0 0 0 0 0 0	0 0 0 0 0 <b>0</b> 0 0	0 0 0 0 0 0 0	0 0 0 0 0 0 0	Oct 8 Oct 15 Oct 22 Nov 12 Nov 12 Nov 12 Nov 12 <b>2023</b> Date Sept 2 Sept 9 Sept 16 Sept 23 Sept 30 Oct 14 Oct 21 Oct 28 Nov 4 Nov 11 Nov 18	at NMSU FS at USU at AFA SDSU at CSU <b>Opponent</b> at TAMU TTU NMSU at TAMU TTU NMSU at WYO SJSU HAW at NEV UNLV at BSU at FS	Rush	Yds	Did Not Play Did Not Play	Yds	TD	LG	Oct 12 Oct 12 Oct 26 Nov 2 Nov 9 Nov 16 Nov 30 <b>TOTAL</b> <b>CAREER</b> Ryan Cor 2022 (So <u>Date</u> Sept 17 Sept 10 Sept 17 Sept 24 Oct 1 Oct 8 Oct 12 Oct 29 Nov 5	AFA at USU at CSU WYO at SDSU WSU at HAW wth Dakota S Opponent at MO S&T TRUST at COLO ME NMHU BSHU at WEST CO CO MINES at FTLEW ADAMS ST at CSU PUE	0-0-0 26-59-1 chool of M Rush :SA LO 0	0 222 iines) Yds	0 Ho Dia 0 0 Dia Dia Dia Dia Dia Dia Dia Dia Dia Dia	0 0 d Not Pl 0 31 d Not Pl d Not Pl	0 0 0 51 Rec ay ay ay ay ay ay ay ay ay ay ay ay ay	0 135 Yds	0 1 TD	0 35 LG
Sept 21         FS           Sept 28         at NMSU           Oct 12         AFA           Oct 12         at USU           Oct 26         at CSU           Nov 2         WYO           Nov 16         WSU           Nov 30         at HAW           TOTAL         #82 - Xavier Van           2022 (San Diego)         Date           Date         Opponent           Sept 3         LA VERNE           Sept 10         at CAL POLY           Sept 24         at VALPO           Oct 1         STETSON           Oct 15         PRES           Oct 29         at THOMAS           Nov 5         BUTLER           Nov 5         BUTLER           Nov 12         DAVIDSON	0 0 0 0 0 0 <b>0</b> <b>0</b> <b>0</b> <b>0</b>	0 0 0 0 0 0 <b>0</b> <b>0</b> <b>0</b> <b>0</b>	0 0 0 0 0 0 0 0 0 0 0 0 0 0 0 0 0 0 0	0 0 0 0 0 0 0 0 0 0 0 0 0 0 0 0 0 0 0	0 0 0 0 0 0 0 0 0 0 0 0 0 0 0 0 0 0 0	0 0 0 0 0 <b>0</b> <b>0</b> <b>1</b> <b>1</b> <b>1</b> <b>1</b> <b>1</b> <b>1</b> <b>1</b> <b>1</b> <b>1</b> <b>1</b>	0 0 0 0 0 <b>0</b> <b>0</b> <b>0</b>	0 0 0 0 0 0 0	Oct 8 Oct 15 Oct 22 Nov 12 Nov 12 Nov 12 Nov 12 <b>2023</b> Date Sept 2 Sept 9 Sept 16 Sept 23 Sept 30 Oct 14 Oct 21 Oct 28 Nov 4 Nov 11 Nov 18	at NMSU FS at USU at AFA SDSU at CSU <b>Opponent</b> at TAMU TTU NMSU at TAMU TTU NMSU at WYO SJSU HAW at NEV UNLV at BSU at FS	Rush	Yds	Did Not Play Did Not Play	Yds	TD	LG	Oct 12 Oct 12 Oct 26 Nov 2 Nov 9 Nov 16 Nov 30 TOTAL CAREER Ryan Coi 2022 (So Date Sept 1 Sept 10 Sept 17 Sept 24 Oct 1 Oct 8 Oct 22 Oct 29 Nov 5 Nov 12	AFA at USU at CSU WYO at SDSU WSU at HAW wth Dakota S Opponent at MO S&T TRUST at COLO ME NMHU BSHU at WEST CO CO MINES at FTLEW ADAMS ST at CSU PUE	0-0-0 26-59-1 chool of M Rush :SA LO 0	0 222 iines) Yds	0 Ho Dia 0 0 Dia Dia Dia Dia Dia Dia Dia Dia Dia Dia	0 0 d Not Pl 0 31 d Not Pl d Not Pl	0 0 0 51 Rec ay ay ay ay ay ay ay ay ay ay ay ay ay	0 135 Yds 0	0 1 TD	0 35 LG

### RECEIVERS/TICHT (EIDS = CAREER CAMEBUCAME

### The University of New Mexico

	<u> </u>	<u>IEEEIV</u>			Ľ		Ш			!!Ii
1	2024		_		-		_			-
	Date	Opponent	Rush	Yds	тр	LG	Rec	Yds	TD	LG
	Aug 24	MSU	Nusii	103		d Not F		103		
	Aug 31	at AZ				d Not F	'			
	Sept 14	at AUB				l Not F				
	Sept 21	FS				l Not F	'			
	Sept 28	at NMSU				l Not F				
	Oct 12	AFA				l Not F				
	Oct 19	at USU				l Not F				
	Oct 26	at CSU				l Not F				
	Nov 2	WYO				l Not F				
	Nov 9	at SDSU					,			
	Nov 16	WSU								
	Nov 30	at HAW								
	TOTAL		0	0	0	0	0	0	0	0
	CAREER		0	0	0	0	0	0	0	0
		e Bruckler								
	2021 Date	Onnonont	Rush	Yds	TD	LG	Rec	Yds	TD	LG
	Sept.2	Opponent HBU	0	0	0	0	2	12	1	8
	Sept. 2	NMSU	0	0	0	0	2	52	0	30
	Sept. 11 Sept. 18	at TAMU	0	0	0	0	2	12	0	8
	Sept. 18 Sept. 25	at UTEP	0	0		d Not F		12	0	0
	Oct. 2	AFA	0	0	0	0	0	0	0	0
	Oct. 9	at SDSU	Ő	0	0	0	Ő	0	Ő	0
	Oct. 16	CSU	Ő	Ő	0	Ő	Ő	0	õ	0
	Oct. 23	at WYO	Ő	0	0	0	1	43	1	43
	Nov. 6	UNLV	Ő	Ő	0	Ő	3	11	1	6
	Nov. 13	at FS	Ő	0	0	0	1	25	Ō	25
	Nov. 20	at BSU	Ő	0	0	0	1	16	Ő	16
	Nov. 26	USU	Ő	Ő	0	0	4	23	õ	15
	TOTAL	000	ŏ	ŏ	ŏ	õ	16	194	3	43
			•	•	•	•			•	
	2022									
	Date	Opponent	Rush	Yds	TD	LG	Rec	Yds	TD	LG
	Sept. 3	MAINE	0	0	0	0	0	0	0	0
	Sept 9	BSU	0	0	0	0	0	0	0	0
	Sept 17	UTEP	0	0	0	0	0	0	0	0
	Sept 24	at LSU	0	0	0	0	0	0	0	0
	Sept 30	at UNLV			Dio	l Not F	Play			
	Oct 8	WYO			Dio	l Not F	Play			
	Oct 8 Oct 15	WYO at NMSU				d Not F d Not F				
					Dio		Play			
	Oct 15	at NMSU			Dio Dio Dio	d Not F d Not F d Not F	Play Play Play			
	Oct 15 Oct 22	at NMSU FS			Dio Dio Dio	d Not F d Not F	Play Play Play			
	Oct 15 Oct 22 Nov 5	at NMSU FS at USU			Dia Dia Dia Dia Dia	d Not F d Not F d Not F d Not F d Not F d Not F	Play Play Play Play Play Play			
	Oct 15 Oct 22 Nov 5 Nov 12 Nov 18 Nov 25	at NMSU FS at USU at AFA			Dia Dia Dia Dia Dia Dia	d Not F d Not F d Not F d Not F d Not F d Not F d Not F	Play Play Play Play Play Play			
	Oct 15 Oct 22 Nov 5 Nov 12 Nov 18	at NMSU FS at USU at AFA SDSU	0	0	Dia Dia Dia Dia Dia	d Not F d Not F d Not F d Not F d Not F d Not F	Play Play Play Play Play Play	0	0	0
	Oct 15 Oct 22 Nov 5 Nov 12 Nov 18 Nov 25 TOTAL	at NMSU FS at USU at AFA SDSU	0	0	Dia Dia Dia Dia Dia Dia	d Not F d Not F d Not F d Not F d Not F d Not F d Not F	Play Play Play Play Play Play	0	0	0
	Oct 15 Oct 22 Nov 5 Nov 12 Nov 18 Nov 25 TOTAL 2023	at NMSU FS at USU at AFA SDSU at CSU			Dia Dia Dia Dia Dia Dia <b>D</b>	1 Not F 1 Not F 1 Not F 1 Not F 1 Not F 1 Not F 0	Play Play Play Play Play Play <b>0</b>			
	Oct 15 Oct 22 Nov 5 Nov 12 Nov 18 Nov 25 TOTAL 2023 Date	at NMSU FS at USU at AFA SDSU	0 <u>Rush</u> 0	0 Yds 0	Dia Dia Dia Dia Dia Dia	d Not F d Not F d Not F d Not F d Not F d Not F	Play Play Play Play Play Play	<b>0</b> <u>Yds</u> 0	0 TD 0	0 <u>LG</u> 0
	Oct 15 Oct 22 Nov 5 Nov 12 Nov 18 Nov 25 <b>TOTAL</b> 2023 Date Sept 2	at NMSU FS at USU at AFA SDSU at CSU Opponent	Rush	Yds	Dia Dia Dia Dia Dia Dia <b>D</b> Dia <b>D</b> Dia <b>D</b> Dia <b>D</b> Dia <b>D</b> Dia Dia Dia Dia Dia Dia Dia Dia Dia Dia	1 Not F 1 Not F 1 Not F 1 Not F 1 Not F 1 Not F 0 0 LG	Play Play Play Play Play O Rec	Yds	TD	LG
	Oct 15 Oct 22 Nov 5 Nov 12 Nov 18 Nov 25 TOTAL 2023 Date	at NMSU FS at USU at AFA SDSU at CSU <b>Opponent</b> at TAMU	Rush 0	Yds 0	Dia Dia Dia Dia Dia Dia Dia Dia Dia Dia	1 Not F Not F Not F Not F Not F Not F Not F Not F <b>0</b>	Play Play Play Play Play <b>0</b> <b>Rec</b> 0	Yds 0	<b>TD</b>	<b>LG</b>
	Oct 15 Oct 22 Nov 5 Nov 12 Nov 18 Nov 25 <b>TOTAL</b> <b>2023</b> Date Sept 2 Sept 9	at NMSU FS at USU at AFA SDSU at CSU <b>Opponent</b> at TAMU TTU	<b>Rush</b> 0 0 0 0	<b>Yds</b> 0 0	Dia Dia Dia Dia Dia Dia Dia Dia Dia Dia	4 Not F 4 Not F 4 Not F 5 Not F 5 Not F 6 Not F 0 0 LG 0 0	Play Play Play Play Play <b>0</b> <b>Rec</b> 0 0	<b>Yds</b> 0 0	<b>TD</b> 0 0	<b>LG</b> 0 0
	Oct 15 Oct 22 Nov 5 Nov 12 Nov 18 Nov 25 <b>TOTAL</b> <b>2023</b> <b>Date</b> Sept 2 Sept 2 Sept 16 Sept 23 Sept 30	at NMSU FS at USU at AFA SDSU at CSU <b>Opponent</b> at TAMU TTU NMSU at UMASS at WYO	<b>Rush</b> 0 0 0 0 0	<b>Yds</b> 0 0 0 0 0	Dia Dia Dia Dia Dia Dia Dia Dia Dia Dia	i Not F Not F Not F Not F Not F Not F Not F 0 <b>LG</b> 0 0 0 0 0 0	Play Play Play Play Play <b>0</b> <b>Rec</b> 0 0 0 0 2 0	<b>Yds</b> 0 0 0 0 0	<b>TD</b> 0 0 0 0 0	LG 0 0 1 0
	Oct 15 Oct 22 Nov 5 Nov 12 Nov 18 Nov 25 <b>TOTAL</b> 2023 Date Sept 2 Sept 2 Sept 16 Sept 23 Sept 30 Oct 14	at NMSU FS at USU at AFA SDSU at CSU Opponent at TAMU TTU NMSU at UMASS at WYO SJSU	<b>Rush</b> 0 0 0 0 0 0	<b>Yds</b> 0 0 0 0 0 0	Dia Dia Dia Dia Dia Dia Dia Dia Dia Dia	i Not F i Not F i Not F i Not F i Not F i Not F 0 0 0 0 0 0 0 0 0 0 0 0 0 0	Play Play Play Play Play <b>0</b> <b>Rec</b> 0 0 0 0 2 0 1	Yds 0 0 0 0 0 0 12	<b>TD</b> 0 0 0 0 0 0	LG 0 0 1 0 12
	Oct 15 Oct 22 Nov 5 Nov 12 Nov 18 Nov 25 <b>TOTAL</b> <b>2023</b> <b>Date</b> Sept 2 Sept 2 Sept 2 Sept 2 Sept 16 Sept 23 Sept 30 Oct 14 Oct 21	at NMSU FS at USU at AFA SDSU at CSU <b>Opponent</b> at TAMU TTU NMSU at UMASS at WYO SJSU HAW	<b>Rush</b> 0 0 0 0 0 0 0	<b>Yds</b> 0 0 0 0 0 0 0	Dia Dia Dia Dia Dia Dia Dia Dia Dia Dia	i Not F i Not F i Not F i Not F i Not F 0 0 0 0 0 0 0 0 0 0 0 0 0 0 0 0 0 0 0	Play Play Play Play Play Play <b>0</b> <b>0</b> 0 0 0 0 2 0 1 0	Yds 0 0 0 0 0 0 12 0	<b>TD</b> 0 0 0 0 0 0 0	LG 0 0 1 0 12 0
	Oct 15 Oct 22 Nov 5 Nov 12 Nov 18 Nov 25 <b>TOTAL</b> <b>2023</b> Date Sept 2 Sept 2 Sept 16 Sept 23 Sept 30 Oct 14 Oct 21 Oct 28	at NMSU FS at USU at AFA SDSU at CSU	<b>Rush</b> 0 0 0 0 0 0 0 0 0	Yds 0 0 0 0 0 0 0 0	Dia Dia Dia Dia Dia Dia Dia Dia Dia Dia	i Not F i Not F i Not F i Not F i Not F i Not F 0 0 0 0 0 0 0 0 0 0 0 0 0 0 0 0 0 0 0	Play Play Play Play Play Play <b>0</b> <b>0</b> 0 0 0 0 2 0 1 0 1	Yds 0 0 0 0 0 0 12 0 25	TD 0 0 0 0 0 0 0 0 0	LG 0 0 1 0 12 0 25
	Oct 15 Oct 22 Nov 5 Nov 12 Nov 18 Nov 25 <b>TOTAL</b> 2023 Date Sept 2 Sept 2 Sept 2 Sept 23 Sept 30 Oct 14 Oct 21 Oct 28 Nov 4	at NMSU FS at USU at AFA SDSU at CSU <b>Opponent</b> at TAMU TTU NMSU at UMASS at WYO SJSU HAW at NEV UNLV	<b>Rush</b> 0 0 0 0 0 0 0 0 0 0	Yds 0 0 0 0 0 0 0 0 0 0	Dic Dic Dic Dic Dic Dic Dic Dic Dic Dic	i Not F i Not F i Not F i Not F i Not F i Not F <b>0</b> 0 0 0 0 0 0 0 0 0 0 0 0 0 0 0 0 0 0	Play Play Play Play Play Play Play <b>0</b> 0 0 0 0 2 0 1 0 1 0	Yds 0 0 0 0 0 12 0 25 0	TD 0 0 0 0 0 0 0 0 0 0 0	LG 0 0 1 0 12 0 25 0
	Oct 15 Oct 22 Nov 5 Nov 12 Nov 18 Nov 25 <b>TOTAL</b> <b>2023</b> <b>Date</b> Sept 2 Sept 9 Sept 16 Sept 23 Sept 30 Oct 14 Oct 21 Oct 28 Nov 4 Nov 11	at NMSU FS at USU at AFA SDSU at CSU <b>Opponent</b> at CSU <b>Opponent</b> at TAMU TTU NMSU at TAMU TTU NMSU at UMASS at WYO SJSU HAW at NEV UNLV at BSU	<b>Rush</b> 0 0 0 0 0 0 0 0 0 0 0 0 0	Yds 0 0 0 0 0 0 0 0 0 0 0 0	Dia Dia Dia Dia Dia Dia Dia Dia Dia Dia	i Not F i Not F i Not F i Not F i Not F i Not F 0 0 0 0 0 0 0 0 0 0 0 0 0 0 0 0 0 0 0	21/12y 21/2y 21/2y 21/2y 21/2y 21/2y 21/2y 0 0 0 0 0 0 0 0 0 0 0 0 0 0 0 0 0 0 0	Yds 0 0 0 0 0 12 0 25 0 53	TD 0 0 0 0 0 0 0 0 0 0 0 0	LG 0 0 1 0 12 0 25 0 15
	Oct 15 Oct 22 Nov 5 Nov 12 Nov 25 <b>TOTAL</b> 2023 Date Sept 2 Sept 2 Sept 16 Sept 23 Sept 30 Oct 14 Oct 21 Oct 28 Nov 4 Nov 11 Nov 18	at NMSU FS at USU at AFA SDSU at CSU <b>Opponent</b> at TAMU TTU NMSU at TAMU TTU NMSU at UMASS at WYO SJSU HAW at NEV UNLV at BSU at FS	Rush 0 0 0 0 0 0 0 0 0 0 0 0 0 0 1	Yds 0 0 0 0 0 0 0 0 0 0 0 0 2	Dia Dia Dia Dia Dia Dia Dia Dia Dia Dia	i Not F i Not F i Not F i Not F i Not F i Not F i Not F 0 0 0 0 0 0 0 0 0 0 0 0 0 0 0 0 0 0 0	Play Play Play Play Play 0 0 0 0 0 0 0 0 0 0 1 0 0 1 0 0 1 0 0 4 0 0	Yds 0 0 0 0 0 12 0 25 0 53 0	TD 0 0 0 0 0 0 0 0 0 0 0 0 0 0	LG 0 0 1 0 12 0 25 0 15 0
	Oct 15 Oct 22 Nov 5 Nov 12 Nov 18 Nov 25 <b>TOTAL</b> 2023 Date 2023 Date Sept 2 Sept 2 Sept 2 Sept 3 Sept 30 Oct 14 Oct 21 Oct 28 Nov 4 Nov 18 Nov 24	at NMSU FS at USU at AFA SDSU at CSU	Rush 0 0 0 0 0 0 0 0 0 0 0 0 1 0	Yds 0 0 0 0 0 0 0 0 0 0 0 0 0 2 0	Dia Dia Dia Dia Dia Dia Dia Dia Dia Dia	i Not F i Not F i Not F i Not F i Not F i Not F i Not F 0 0 0 0 0 0 0 0 0 0 0 0 0 0 0 0 0 0 0	Play Play Play Play Play 0 0 0 0 0 0 0 0 0 0 0 1 0 0 1 0 0 4 0 0 1 0 1	Yds 0 0 0 0 0 12 0 25 0 53 0 1	TD 0 0 0 0 0 0 0 0 0 0 0 0 0 0 0 0	LG 0 0 1 0 12 0 25 0 15 0 1
	Oct 15 Oct 22 Nov 5 Nov 12 Nov 25 <b>TOTAL</b> 2023 Date Sept 2 Sept 2 Sept 16 Sept 23 Sept 30 Oct 14 Oct 21 Oct 28 Nov 4 Nov 11 Nov 18	at NMSU FS at USU at AFA SDSU at CSU <b>Opponent</b> at TAMU TTU NMSU at TAMU TTU NMSU at UMASS at WYO SJSU HAW at NEV UNLV at BSU at FS	Rush 0 0 0 0 0 0 0 0 0 0 0 0 0 0 1	Yds 0 0 0 0 0 0 0 0 0 0 0 0 2	Dia Dia Dia Dia Dia Dia Dia Dia Dia Dia	i Not F i Not F i Not F i Not F i Not F i Not F i Not F 0 0 0 0 0 0 0 0 0 0 0 0 0 0 0 0 0 0 0	Play Play Play Play Play 0 0 0 0 0 0 0 0 0 0 1 0 0 1 0 0 1 0 0 4 0 0	Yds 0 0 0 0 0 12 0 25 0 53 0	TD 0 0 0 0 0 0 0 0 0 0 0 0 0 0	LG 0 0 1 0 12 0 25 0 15 0
	Oct 15 Oct 22 Nov 5 Nov 12 Nov 18 Nov 25 <b>TOTAL</b> 2023 Date 2023 Date Sept 2 Sept 2 Sept 2 Sept 3 Sept 30 Oct 14 Oct 21 Oct 28 Nov 4 Nov 18 Nov 24	at NMSU FS at USU at AFA SDSU at CSU <b>Opponent</b> at TAMU TTU NMSU at TAMU TTU NMSU at UMASS at WYO SJSU HAW at NEV UNLV at BSU at FS	Rush 0 0 0 0 0 0 0 0 0 0 0 0 1 0	Yds 0 0 0 0 0 0 0 0 0 0 0 0 0 2 0	Dia Dia Dia Dia Dia Dia Dia Dia Dia Dia	i Not F i Not F i Not F i Not F i Not F i Not F i Not F 0 0 0 0 0 0 0 0 0 0 0 0 0 0 0 0 0 0 0	Play Play Play Play Play 0 0 0 0 0 0 0 0 0 0 0 1 0 0 1 0 0 4 0 0 1 0 1	Yds 0 0 0 0 0 12 0 25 0 53 0 1	TD 0 0 0 0 0 0 0 0 0 0 0 0 0 0 0 0	LG 0 0 1 0 12 0 25 0 15 0 1
	Oct 15 Oct 22 Nov 5 Nov 12 Nov 18 Nov 25 <b>TOTAL</b> <b>2023</b> <b>Date</b> Sept 2 Sept 2 Sept 2 Sept 3 Sept 30 Oct 14 Oct 21 Oct 28 Nov 4 Nov 4 Nov 24 <b>TOTAL</b>	at NMSU FS at USU at AFA SDSU at CSU <b>Opponent</b> at TAMU TTU NMSU at TAMU TTU NMSU at UMASS at WYO SJSU HAW at NEV UNLV at BSU at FS	Rush 0 0 0 0 0 0 0 0 0 0 0 0 1 0	Yds 0 0 0 0 0 0 0 0 0 0 0 0 0 2 0	Dia Dia Dia Dia Dia Dia Dia Dia Dia Dia	i Not F i Not F i Not F i Not F i Not F i Not F i Not F 0 0 0 0 0 0 0 0 0 0 0 0 0 0 0 0 0 0 0	Play Play Play Play Play 0 0 0 0 0 0 0 0 0 0 0 1 0 0 1 0 0 4 0 0 1 0 1	Yds 0 0 0 0 0 12 0 25 0 53 0 1	TD 0 0 0 0 0 0 0 0 0 0 0 0 0 0 0 0	LG 0 0 1 0 12 0 25 0 15 0 1
	Oct 15 Oct 22 Nov 5 Nov 12 Nov 18 Nov 25 TOTAL 2023 Date Sept 2 Sept 2 Sept 2 Sept 2 Sept 2 Sept 2 Sept 2 Sept 2 Sept 2 Oct 14 Oct 21 Oct 22 Nov 4 Nov 4 Nov 11 Nov 18 Nov 24 TOTAL 2024	at NMSU FS at USU at AFA SDSU at CSU <b>Opponent</b> at CSU at TAMU TTU NMSU at UMASS at WYO SJSU HAW at NEV UNLV at BSU at FS USU	Rush 0 0 0 0 0 0 0 0 0 0 0 0 1 0 1	Yds 0 0 0 0 0 0 0 0 0 0 0 0 0 2 0 0 2 0 2	Dia Dia Dia Dia Dia Dia Dia Dia Dia Dia	i Not F i Not F i Not F i Not F i Not F i Not F 0 0 0 0 0 0 0 0 0 0 0 0 0 0 0 0 0 0 0	Play Play Play Play Play D Play 0 0 0 0 0 0 0 0 2 0 0 1 0 1 0 1 0 4 0 0 1 9	Yds 0 0 0 0 12 0 25 0 53 0 1 91	<b>TD</b> 0 0 0 0 0 0 0 0 0 0 0 0 0 0 0 0 0 0 0	LG 0 0 1 0 12 0 25 0 15 0 15 0 1 <b>25</b>
	Oct 15 Oct 22 Nov 5 Nov 12 Nov 18 Nov 25 <b>TOTAL</b> <b>2023</b> <b>Date</b> Sept 2 Sept 9 Sept 16 Sept 23 Sept 30 Oct 14 Oct 21 Oct 28 Nov 4 Nov 118 Nov 18 Nov 14 Nov 18 Nov 24 <b>TOTAL</b> <b>2024</b> <b>Date</b>	at NMSU FS at USU at AFA SDSU at CSU	Rush           0           0           0           0           0           0           0           0           0           0           0           0           1           Rush	Yds           0           0           0           0           0           0           0           0           0           0           0           0           0           0           2           0           2           Yds	Dia Dia Dia Dia Dia Dia Dia Dia Dia Dia	i Not F i Not F i Not F i Not F i Not F i Not F 0 0 0 0 0 0 0 0 0 0 0 0 0 0 0 0 0 0 0	Play Play Play Play Play D D C C C C C C C C C C C C C C C C C	Yds           0           0           0           0           0           0           0           0           25           0           53           0           1           91           Yds	TD 0 0 0 0 0 0 0 0 0 0 0 0 0 0 0 0 0 0 0	LG 0 0 1 0 12 0 25 0 15 0 15 0 1 <b>25</b>
	Oct 15 Oct 22 Nov 5 Nov 12 Nov 18 Nov 25 <b>TOTAL</b> 2023 Date Sept 2 Sept 2 Sept 2 Sept 2 Sept 30 Oct 14 Oct 21 Oct 28 Nov 4 Nov 11 Nov 18 Nov 24 <b>TOTAL</b> 2024 Date Aug 24	at NMSU FS at USU at AFA SDSU at CSU	Rush           0           0           0           0           0           0           0           0           0           0           0           0           1           Rush           0	Yds           0           0           0           0           0           0           0           0           0           0           0           0           0           0           2           0           2           Yds	Dia Dia Dia Dia Dia Dia Dia Dia Dia Dia	i Not F i Not F i Not F i Not F i Not F i Not F 0 0 0 0 0 0 0 0 0 0 0 0 0 0 0 0 0 0 0	Play Play Play Play Play Play <b>0</b> <b>0</b> <b>0</b> <b>0</b> <b>0</b> <b>0</b> <b>0</b> <b>0</b> <b>0</b> <b>0</b>	Yds 0 0 0 0 25 0 25 0 1 91 91	TD 0 0 0 0 0 0 0 0 0 0 0 0 0 0 0 0 0 0 0	LG 0 0 1 0 12 0 25 0 15 0 1 25 0 1 25 0 1 25
	Oct 15 Oct 22 Nov 5 Nov 12 Nov 18 Nov 25 <b>TOTAL</b> <b>2023</b> Date Sept 2 Sept 9 Sept 16 Sept 23 Sept 30 Oct 14 Oct 28 Nov 4 Nov 11 Nov 18 Nov 24 <b>TOTAL</b>	at NMSU FS at USU at AFA SDSU at CSU at CSU Opponent MMSU at NMSU at UMASS at WYO SJSU HAW at NEV UNLV at BSU at FS USU Opponent MSU at AZ	Rush           0           0           0           0           0           0           0           0           0           0           0           0           0           0           1           Rush           0           0	Yds 0 0 0 0 0 0 0 0 0 0 0 2 0 2 0 2 2 0 2 2 0 2 0 0 2 0	Dia Dia Dia Dia Dia Dia Dia Dia Dia Dia	i Not F i Not F i Not F i Not F i Not F 0 0 0 0 0 0 0 0 0 0 0 0 0 0 0 0 0 0 0	Play Play Play Play Play Play 0 0 0 0 0 0 0 0 0 0 0 0 1 1 0 0 1 1 0 4 0 1 1 9 9 8 8 4 4	Yds 0 0 0 0 25 0 25 0 1 91 91 25 3 3 4 23	TD 0 0 0 0 0 0 0 0 0 0 0 0 0 0 0 0 0 0 0	LG 0 0 1 0 12 0 25 0 15 0 1 5 0 1 25 0 1 25
	Oct 15 Oct 22 Nov 5 Nov 12 Nov 18 Nov 25 <b>TOTAL</b> <b>2023</b> Date Sept 2 Sept 2 Sept 2 Sept 3 Sept 30 Oct 14 Oct 28 Nov 4 Nov 41 Nov 11 Nov 24 <b>TOTAL</b> <b>2024</b> Date Aug 24 Aug 31 Sept 14	at NMSU FS at USU at AFA SDSU at CSU at CSU	Rush           0           0           0           0           0           0           0           0           0           0           0           0           0           0           0           0           0           1           0           0           0           0           0           0           0           0           0	Yds 0 0 0 0 0 0 0 0 0 0 0 0 0 0 2 0 0 2 2 0 2 2 2 0 0 2 0	Dia Dia Dia Dia Dia Dia Dia Dia Dia Dia	i Not F i Not F i Not F i Not F i Not F 0 0 0 0 0 0 0 0 0 0 0 0 0 0 0 0 0 0 0	Play Play Play Play Play Play <b>0</b> 0 0 0 0 0 0 0 0 0 0 0 0 0 0 0 0 0 0	Yds           0           0           0           0           0           12           0           25           0           53           0           1           91           Yds           34           23           12	TD 0 0 0 0 0 0 0 0 0 0 0 0 0 0 0 0 0 0 0	LG 0 0 1 0 12 0 25 0 15 0 1 5 0 1 5 25 15 25
	Oct 15 Oct 22 Nov 5 Nov 12 Nov 18 Nov 25 <b>TOTAL</b> <b>2023</b> Date Sept 2 Sept 2 Sept 2 Sept 2 Sept 30 Oct 14 Oct 21 Oct 28 Nov 4 Nov 11 Nov 11 Nov 11 Nov 12 <b>2024</b> Date Aug 24 Aug 31 Sept 21	at NMSU FS at USU at AFA SDSU at CSU Opponent at TAMU TTU NMSU at TAMU TTU NMSU at WYO SJSU HAW at WYO SJSU HAW at NEV UNIV at NEV UNIV at RSU at FS USU Opponent MSU at AZ at AUB FS	Rush           0	Yds 0 0 0 0 0 0 0 0 0 0 0 0 0 0 0 2 0 0 2 2 0 2 2 0 2 0	Dia Dia Dia Dia Dia Dia Dia Dia Dia Dia	i Not F i Not F i Not F i Not F i Not F i Not F 0 0 0 0 0 0 0 0 0 0 0 0 0 0 0 0 0 0 0	Play Play Play Play Play D Play 0 0 0 0 0 0 0 0 0 0 0 0 0 1 0 0 1 0 0 1 0 0 1 0 0 1 0 0 4 0 0 2 0 0 0 0 0 0 0 0 0 0 0 0 0 0	Yds           0           0           0           0           0           0           12           0           25           0           53           0           1           91           Yds           34           23           12           5	TD 0 0 0 0 0 0 0 0 0 0 0 0 0 0 0 0 0 0 0	LG 0 0 1 0 12 0 25 0 15 0 1 25 0 1 25 0 1 25 5
	Oct 15 Oct 22 Nov 5 Nov 12 Nov 18 Nov 25 <b>TOTAL</b> <b>2023</b> Date Sept 2 Sept 2 Sept 2 Sept 2 Sept 2 Sept 30 Oct 14 Oct 21 Oct 28 Nov 4 Nov 11 Nov 18 Nov 24 <b>TOTAL</b> <b>2024</b> Date Aug 24 Aug 21 Sept 14 Sept 13 Sept 14 Sept 14 Sept 21 Sept 28	at NMSU FS at USU at AFA SDSU at CSU	Rush           0	Yds           0	Dia Dia Dia Dia Dia Dia Dia Dia Dia Dia	i Not F i Not F i Not F i Not F i Not F i Not F 0 0 0 0 0 0 0 0 0 0 0 0 0 0 0 0 0 0 0	Play Play Play Play Play Play 0 0 0 0 0 0 0 0 0 0 0 0 0 0 0 0 0 0 0	Yds           0           0           0           0           0           12           0           25           0           53           0           1           91           Yds           34           23           12           5           4	TD 0 0 0 0 0 0 0 0 0 0 0 0 0 0 0 0 0 0 0	LG 0 0 1 0 12 0 25 0 15 0 1 25 0 1 25 0 1 25 5 4
	Oct 15 Oct 22 Nov 5 Nov 12 Nov 18 Nov 25 <b>TOTAL</b> <b>2023</b> Date Sept 2 Sept 2 Sept 2 Sept 3 Sept 30 Oct 14 Oct 21 Oct 28 Nov 4 Nov 11 Nov 24 <b>TOTAL</b> <b>2024</b> Date Aug 24 Aug 31 Sept 14 Sept 21 Sept 22 Sept 2 Sept 20 Sept 20 Sep	at NMSU FS at USU at AFA SDSU at CSU	Rush           0	Yds           0	Dia Dia Dia Dia Dia Dia Dia Dia O 0 0 0 0 0 0 0 0 0 0 0 0 0 0 0 0 0 0	i Not F i Not F i Not F i Not F i Not F i Not F 0 0 0 0 0 0 0 0 0 0 0 0 0 0 0 0 0 0 0	Play Play Play Play Play Play O 0 0 0 0 0 0 0 0 0 0 0 0 0 0 0 0 0 0	Yds           0           0           0           0           0           0           0           0           12           0           53           0           533           0           54           5           4           5	TD 0 0 0 0 0 0 0 0 0 0 0 0 0 0 0 0 0 0 0	LG 0 0 1 0 1 2 5 0 1 5 0 1 5 0 1 2 5 1 2 5 4 5 4 5
	Oct 15 Oct 22 Nov 5 Nov 12 <b>2023</b> Date Sept 2 Sept 2 Sept 2 Sept 2 Sept 3 Sept 3 Sept 3 Oct 14 Oct 28 Nov 4 Nov 11 Nov 18 Nov 24 <b>TOTAL</b> <b>2024</b> Date Aug 24 Aug 31 Sept 21 Sept 28 Sept 14 Sept 29 Sept 14 Sept 29 Sept 14 Sept 28 Sept 29 Sept 14 Sept 29 Sept 14 Sept 28 Sept 29 Sept 14 Sept 29 Sept 14 Sept 29 Sept 12 Sept 29 Sept 20 Sept 20 Sep	at NMSU FS at USU at AFA SDSU at CSU	Rush           0	Yds 0 0 0 0 0 0 0 0 0 2 0 0 2 2 0 2 2 2 0	Dia Dia Dia Dia Dia Dia Dia Dia Dia Dia	i Not F i Not F i Not F i Not F i Not F i Not F 0 0 0 0 0 0 0 0 0 0 0 0 0 0 0 0 0 0 0	Play Play Play Play Play Play Play Play	Yds           0           0           0           0           0           0           0           0           12           0           53           0           1           91           Yds           34           23           12           5           4           5           10	TD 0 0 0 0 0 0 0 0 0 0 0 0 0 0 0 0 0 0 0	LG 0 0 1 0 1 2 5 0 1 5 0 1 5 0 1 2 5 1 2 5 4 5 10
	Oct 15 Oct 22 Nov 5 Nov 12 <b>2023</b> Date Sept 2 Sept 2 Sept 2 Sept 3 Sept 16 Sept 23 Sept 30 Oct 14 Oct 21 Oct 28 Nov 4 Nov 4 Nov 41 Nov 24 TOTAL <b>2024</b> Date Date Qate 2 Sept 16 Sept 23 Sept 3 Sept 16 Sept 23 Sept 30 Oct 14 Oct 21 Oct 28 Nov 4 Nov 4 Nov 24 TOTAL <b>2024</b> Date Date Qate 2 Sept 10 Sept 10 Sept 2 Sept 2 Sept 3 Sept 4 Sept 2 Sept 3 Sept 4 Sept 2 Sept 3 Sept 3 Sept 3 Sept 3 Sept 3 Sept 4 Sept 2 Sept 3 Sept 4 Sept 2 Sept 3 Sept 3 Sept 3 Sept 4 Sept 2 Sept 3 Sept 4 Sept 2 Sept 3 Sept 3 Sept 3 Sept 3 Sept 4 Sept 4 Sept 4 Sept 2 Sept 4 Sept 3 Sept 4 Sept 4 Se	at NMSU FS at USU at AFA SDSU at CSU	Rush           0           0           0           0           0           0           0           0           0           1           0	Yds           0	Dic Dic Dic Dic Dic Dic Dic Dic Dic Dic	i Not F i Not F i Not F i Not F i Not F i Not F 0 0 0 0 0 0 0 0 0 0 0 0 0 0 0 0 0 0 0	Play Play Play Play Play Play <b>0</b> 0 0 0 0 0 0 0 0 0 0 0 1 0 0 1 0 0 1 0 0 1 0 0 1 0 0 4 0 0 1 9 9 9 9 9 1 1 1 1 1 1 1 1 1 1 1 1	Yds           0           0           0           0           0           0           0           0           25           0           53           0           1           91           Yds           34           23           12           5           4           5           10           6	TD 0 0 0 0 0 0 0 0 0 0 0 0 0 0 0 0 0 0 0	LG 0 0 1 0 12 0 25 0 15 0 1 25 0 1 5 0 1 25 0 1 25 0 1 25 0 1 25 0 1 5 0 1 25 0 1 25 0 1 25 0 1 25 0 0 1 25 0 0 1 25 0 0 1 25 0 0 1 25 0 0 1 25 0 0 1 25 0 0 1 25 0 0 1 25 1 25
	Oct 15 Oct 22 Nov 5 Nov 12 <b>2023</b> Date Sept 2 Sept 2 Sept 2 Sept 2 Sept 2 Sept 30 Oct 14 Oct 21 Oct 28 Nov 4 Nov 11 Nov 18 Nov 24 <b>TOTAL</b> <b>2024</b> Date Aug 24 Aug 21 Sept 21 Sept 23 Sept 23 Sept 30 Oct 14 Sept 30 Sept 30 Oct 14 Sept 30 Sept 30 Sept 30 Sept 30 Sept 40 Sept 4	at NMSU FS at USU at AFA SDSU at CSU	Rush           0           0           0           0           0           0           0           0           0           1           0	Yds           0	Dic Dic Dic Dic Dic Dic Dic Dic Dic Dic	i Not F i Not F i Not F i Not F i Not F i Not F 0 0 0 0 0 0 0 0 0 0 0 0 0 0 0 0 0 0 0	Play Play Play Play Play Play <b>0</b> 0 0 0 0 0 0 0 0 0 0 0 1 0 0 1 0 0 1 0 0 1 0 0 1 0 0 4 0 0 1 9 9 9 9 9 1 1 1 1 1 1 1 1 1 1 1 1	Yds           0           0           0           0           0           0           0           0           25           0           53           0           1           91           Yds           34           23           12           5           4           5           10           6	TD 0 0 0 0 0 0 0 0 0 0 0 0 0 0 0 0 0 0 0	LG 0 0 1 0 12 0 25 0 15 0 1 25 0 1 5 0 1 25 0 1 25 0 1 25 0 1 25 0 1 5 0 1 25 0 1 25 0 1 25 0 1 25 0 0 1 25 0 0 1 25 0 0 1 25 0 0 1 25 0 0 1 25 0 0 1 25 0 0 1 25 0 0 1 25 1 25
	Oct 15 Oct 22 Nov 5 Nov 12 <b>2023</b> Date Sept 2 Sept 2 Sept 9 Sept 16 Sept 23 Sept 30 Oct 14 Oct 21 Oct 28 Nov 4 Nov 11 Nov 18 Nov 24 <b>TOTAL</b> <b>2024</b> Date Aug 24 Aug 31 Sept 21 Sept 23 Sept 16 Ct 28 Nov 24 Aug 24 Aug 31 Sept 21 Sept 28 Sept 28 Sept 29 Sept 16 Sept 29 Sept 16 Sept 29 Sept 20 Sept	at NMSU FS at USU at AFA SDSU at CSU	Rush           0           0           0           0           0           0           0           0           0           1           0	Yds           0	Dic Dic Dic Dic Dic Dic Dic Dic Dic Dic	i Not F i Not F i Not F i Not F i Not F i Not F 0 0 0 0 0 0 0 0 0 0 0 0 0 0 0 0 0 0 0	Play Play Play Play Play Play <b>0</b> 0 0 0 0 0 0 0 0 0 0 0 1 0 0 1 0 0 1 0 0 1 0 0 1 0 0 4 0 0 1 9 9 9 9 9 1 1 1 1 1 1 1 1 1 1 1 1	Yds           0           0           0           0           0           0           0           0           25           0           53           0           1           91           Yds           34           23           12           5           4           5           10           6	TD 0 0 0 0 0 0 0 0 0 0 0 0 0 0 0 0 0 0 0	LG 0 0 1 0 12 0 25 0 15 0 1 25 0 1 5 0 1 25 0 1 25 0 1 25 0 1 25 0 1 5 0 1 25 0 1 25 0 1 25 0 1 25 0 0 1 25 0 0 1 25 0 0 1 25 0 0 1 25 0 0 1 25 0 0 1 25 0 0 1 25 0 0 1 25 1 25
	Oct 15 Oct 22 Nov 5 Nov 12 <b>2023</b> Date Sept 2 Sept 2 Sept 9 Sept 16 Sept 23 Sept 30 Oct 14 Oct 21 Oct 28 Nov 4 Nov 11 Nov 12 Nov 24 Aug 24 Aug 31 Sept 21 Sept 21 Sept 21 Sept 23 Sept 30 Oct 14 Oct 28 Nov 4 Nov 20 TOTAL	at NMSU FS at USU at AFA SDSU at CSU	Rush           0           0           0           0           0           0           0           0           0           1           0	Yds           0	Dice Dice Dice Dice Dice Dice Dice Dice	i Not F i Not F i Not F i Not F i Not F 0 0 0 0 0 0 0 0 0 0 0 0 0 0 0 0 0 0 0	Play Play Play Play Play Play 0 0 0 0 0 0 0 0 1 0 0 1 0 0 1 0 0 1 0 0 1 0 0 1 0 0 1 0 0 1 0 0 2 0 0 0 0	Yds           0           0           0           0           0           0           0           0           0           0           0           0           0           12           0           25           34           5           4           5           10           6           25           12	TD 0 0 0 0 0 0 0 0 0 0 0 0 0 0 0 0 0 0 0	LG 0 0 1 0 12 0 12 0 15 0 1 5 0 1 5 0 1 25 10 6 8 7 5 4 5 10 6 8 12
	Oct 15 Oct 22 Nov 5 Nov 12 <b>2023</b> Date Sept 2 Sept 2 Sept 9 Sept 16 Sept 23 Sept 30 Oct 14 Oct 21 Oct 28 Nov 4 Nov 11 Nov 18 Nov 24 <b>TOTAL</b> <b>2024</b> Date Aug 24 Aug 31 Sept 21 Sept 23 Sept 16 Ct 28 Nov 24 Aug 24 Aug 31 Sept 21 Sept 28 Sept 28 Sept 29 Sept 16 Sept 29 Sept 16 Sept 29 Sept 20 Sept	at NMSU FS at USU at AFA SDSU at CSU	Rush           0           0           0           0           0           0           0           0           0           1           0	Yds           0	Dia Dia Dia Dia Dia Dia Dia Dia Dia Dia	i Not F i Not F i Not F i Not F i Not F i Not F 0 0 0 0 0 0 0 0 0 0 0 0 0 0 0 0 0 0 0	Play Play Play Play Play Play Play Play	Yds           0           0           0           0           0           0           0           0           0           0           0           0           12           0           53           0           11           91           Yds           34           23           12           5           10           6           25	<b>TD</b> 0 0 0 0 0 0 0 0 0 0 0 0 0 0 0 0 0 0 0	LG 0 0 1 0 12 0 12 0 12 0 1 25 0 1 25 0 1 25 0 1 25 0 1 25 0 1 25 0 1 25 0 1 25 0 1 25 0 1 25 0 1 0 25 0 0 1 0 25 0 0 1 0 25 0 1 0 25 0 0 1 0 25 0 0 1 0 25 0 1 2 25 0 0 1 2 25 0 0 1 2 25 0 0 1 2 25 0 0 1 2 25 0 0 1 2 25 0 0 1 2 25 0 2 25 0 1 2 25 0 2 25 0 2 25 0 2 25 0 2 25 0 2 25 0 2 25 0 2 25 0 2 25 0 2 2 2 2

_		-	_	_					
#19 - Ma 2021 (TE	ignus Geers MPLE)								
Date	Opponent	Rush	Yds	TD	LG	Rec	Yds	TD	LG
Sept 4	at RUTGERS			Dic	Not F	Play			
Sept 11	at AKRON				l Not F				
Sept 18	at BC			Dic	Not F	Play			
Sept 25	WAGNER	0	0	0	0	0	0	0	0
Oct 2	MEMPHIS			Dic	Not F	Plav			
Oct 8	at CINCY				Not F				
Oct 23	at USF				Not F				
Oct 30	UCF				Not				
Nov 6	at ECU				Not	'			
Nov 13	HOUSTON				Not F	'			
Nov 20	at TULSA				Not F				
Nov 27	NAVY				Not F	'			
TOTAL		0	0	0	0	0	0	0	0
2022 (TE Date	MPLE) Opponent	Rush	Yds	TD	LG	Rec	Yds	TD	LG
Sept 2	at DUKE	0	0	0	0	0	0	0	0
Sept 10	LAFAYETTE	0	0	0	0	0	0	0	0
Sept 10	RUTGERS	0	0	0	0	0	0	0	0
		U	U				U	U	U
Sept 24	UMASS				Not				
Oct 1	at MEMPHIS				Not F				
Oct 13	at UCF				Not F				
Oct 21	TULSA				Not F				
Oct 29	at NAVY	0	0	0	0	0	0	0	0
Nov 5	USF	0	0	0	0	0	0	0	0
Nov 12	at HOUSTON			Dic	Not F	Play			
Nov 19	CINCY			Dic	Not F	Play			
Nov 26	ECU	0	0	0	0	0	0	0	0
TOTAL		ŏ	ŏ	Ő	õ	ŏ	Ő	ŏ	ŏ
		-	-	-	-	-	-		
2023		<b>.</b> .				-			
Date	Opponent	Rush	Yds	TD	LG	Rec	Yds	TD	LG
Sept 2	at TAMU	0	0	0	0	0	0	0	0
Sept 9	TTU	0	0	0	0	0	0	0	0
Sept 16	NMSU	0	0	0	0	0	0	0	0
Sept 23	at UMASS				Not F				
Sept 30	at WYO				Not				
Oct 14	SJSU				Not F				
Oct 21	HAW	0	0	0	0	0	0	0	0
Oct 28	at NEV				l Not F				
Nov 4	UNLV			Dic	l Not F	Play			
Nov 11	at BSU	0	0	0	0	0	0	0	0
Nov 18	at FS			Dic	l Not F	Play			
Nov 24	USU			Dic	l Not F	Play			
TOTAL		0	0	0	0	0	0	0	0
2024									
Date	Opponent	Rush	Yds	TD	LG	Rec	Yds	TD	LG
Aug 24	MSU	0	0	0	0	0	0	0	0
Aug 31	at AZ			Dic	l Not F	Play			
Sept 14	at AUB	0	0	0	0	0	0	0	0
Sept 21	FS	·			l Not F		ũ	5	5
Sept 28	at NMSU				Not F				
Oct 12	AFA				Not F				
Oct 19	at USU				Not F				
Oct 26	at CSU				Not F				
Nov 2	WYO			Dic	Not F	riay			
Nov 9	at SDSU								
Nov 16	WSU								
Nov 30	at HAW								
TOTAL		0	0	0	0	0	0	0	0
TEMPLE	CAREER (6 gam	es) 0	0	0	0	0	0	0	0
CAREER		0	0	0	0	0	0	0	0
	h Sillemon								
2024 Date	Opponent	Rush	Yds	TD	LG	Rec	Yds	TD	LG
			0				0		
Aug 24	MSU	0		0	0	0		0	0
Aug 31	at AZ	0	0	0	0	0	0	0	0
Sept 14	at AUB	0	0	0	0	0	0	0	0
Sept 21	FS	0	0	0	0	0	0	0	0
Sept 28	at NMSU	0	0	0	0	0	0	0	0
Oct 12	AFA	0	0	0	0	0	0	0	0
Oct 19	at USU	Ő	0	0	0	Ő	0	0	0
Oct 26	at CSU	0	0	0	0	0	0	0	0
Nov 2	WYO	0	0	0	0	0	0	0	0
		U	U	U	U	U	U	U	U
Nov 9	at SDSU								
Nov 16	WSU								
Nov 30	at HAW	~				-	-	-	-
TOTAL		0	0	0	0	0	0	0	0
CAREER		0	0	0	0	0	0	0	0
AKEEK		U	U	U	U	U	U	U	U

ne u	Jnivei	SUY	0		ev	NŇ	еx		D
#83 Eve	rett Hunter								
2023									
Date	Opponent	Rush	Yds			Rec	Yds	TD	LG
Sept 2	at TAMU				d Not F				
Sept 9	TTU	0	0	0	0	2	18	0	16
Sept 16	NMSU				Not F				
Sept 23	at UMASS				d Not F				
Sept 30	at WYO	0	0	0	0	0	0	0	0
Oct 14	SJSU	0 0	0	0	0	0 0	0 0	0 0	0
Oct 21 Oct 28	HAW at NEV	U	0	0	0 1 Not F		U	0	0
Nov 4	UNLV	0	0	0	0	0	0	0	0
Nov 4 Nov 11	at BSU	0	0	0	0	0	0	0	0
Nov 11 Nov 18	at FS	0	0	0	0	0	0	0	0
Nov 24	USU	0	Ő	0	0	0	0	0	0
TOTAL	000	ŏ	ŏ	ŏ	õ	2	18	Ő	16
		•	•	•	•	-		•	
2024									
Date	Opponent	Rush	Yds	TD	LG	Rec	Yds	TD	LG
Aug 24	MSU	0	0	0	0	0	0	0	0
Aug 31	at AZ	0	0	0	0	0	0	0	0
Sept 14	at AUB	0	0	0	0	0	0	0	0
Sept 21	FS	0	0	0	0	0	0	0	0
Sept 28	at NMSU			Dio	d Not F	Play			
Oct 12	AFA			Dio	d Not F	Play			
Oct 19	at USU			Dio	d Not F	Play			
Oct 26	at CSU			Dio	d Not F	Play			
Nov 2	WYO			Dio	d Not F	Play			
Nov 9	at SDSU								
Nov 16	WSU								
Nov 30	at HAW								
TOTAL		0	0	0	0	0	0	0	0
CAREER		0	0	0	0	2	18	0	16

### DEFENSIVE BACKS - CAREER CAME BY LOAME

8/-		<u>F</u>	ובע	БНЧ	Ľ	)""	<u>L'L</u>	ععل	ЦŪ
#0 - Bobl 2024	oy Arnold III								
Date	Opponent	TKL	TFL-Yds	Sack-Yds	FF	FR-Yds	PBU	INT-yds	TD
Aug 24	MONT ST	5	0.0-0	0.0-0	0	0-0	0	0-0	0
Aug 31	at ARIZ	8	0.0-0	0.0-0	0	0-0	0	0-0	0
Sept 14	at AUB	1	1.0-1	0.0-0	0	0-0	0	0-0	0
Sept 21	FS			Did	Not	Play			
Sept 28	at NMSU			Did	Not	Play			
Oct 12	AFA	7	1.5-3	0.0-0	0	0-0	0	0-0	0
Oct 19	at USU			Did	Not	Play			
Oct 26	at CSU			Did	Not	Play			
Nov 2	WYO					Play			
Nov 9	at SDSU					,			
Nov 16	WSU								
Nov 30 TOTAL	at HAW	21	2.5-4	0.0-0	0	0-0	0	0-0	0
	n Avinger n Diego State	a)							
Date	Opponent	•	TEL_Vds	Sack-Yds	FF	FR_Vds	DRII	INT-yds	то
Sept 4	NMSU	5	0.0-0	0.0-0	0	0-0	0	0-0	0
Sept 4	at ARIZ	1	0.0-0	0.0-0	0	0-0	0	0-0	0
Sept 11 Sept 18	UTAH	2	0.0-0	0.0-0	0	0-0	0	0-0	0
			0.5-1						
Sept 25	TOWSON	3		0.0-0	0	0-0	1	1-(-2)	0
Oct 9	UNM	1	0.0-0	0.0-0	0	0-0	0	0-0	0
Oct 15	at SJSU	0	0.0-0	0.0-0	0	0-0	0	0-0	0
Oct 23	at AFA	0	0.0-0	0.0-0	0	1-0	0	0-0	0
Oct 30	FS	0	0.0-0	0.0-0	0	0-0	0	0-0	0
Nov 6	at HAW	0	0.0-0	0.0-0	0	0-0	0	0-0	0
Nov 13	NEV	0	0.0-0	0.0-0	0	0-0	1	0-0	0
Nov 19	at UNLV	3	0.0-0	0.0-0	0	0-0	0	0-0	0
Dec 4	USU	0	0.0-0	0.0-0	0	0-0	0	0-0	0
TOTAL		15	0.5-1	0.0-0	0	1-0	2	0-0	0
	n Diego State	•							
Date	Opponent			Sack-Yds	FF			INT-yds	
Sept 3	ARIZ	8	0.0-0	0.0-0	0	0-0	1	0-0	0
Sept 10	IDST	0	0.0-0	0.0-0	0	0-0	0	0-0	0
Sept 17	at UTAH	1	0.0-0	0.0-0	0	0-0	0	0-0	0
Sept 24	TOLEDO	1	0.0-0	0.0-0	0	0-0	0	0-0	0
Sept 30	at BSU	2	0.0-0	0.0-0	0	0-0	0	0-0	0
Oct 8	HAW	3	0.5-3	0.0-0	0	0-0	0	0-0	0
Oct 22	at NEV	4	1.0-2	0.0-0	0	0-0	1	0-0	0
Oct 29	at FS	5	0.0-0	0.0-0	0	0-0	0	1-0	0
Nov 5	UNLV	2	0.0-0	0.0-0	1	0-0	1	0-0	0
Nov 12	SJSU	1	0.0-0	0.0-0	0	0-0	0	0-0	0
Nov 18	at UNM	5	0.0-0	0.0-0	0	0-0	0	0-0	0
Nov 26	AFA	3	0.0-0	0.0-0	0	0-0	0	0-0	0
Dec 24	vs MTSU	1	0.0-0	0.0-0	0	0-0	0	0-0	0
TOTAL		36	1.5-5	0.0-0	1	0-0	3	1-0	0
2024	0	<b>T</b> 1/1		Carali Vila				INIT	70
Date	Opponent MONT ST						2		4
Aug 24		14	0.0-0	0.0-0	0	1-13	2	0-0	1
Aug 31	at ARIZ	6	0.0-0	0.0-0	0	0-0	0	0-0	0
Sept 14		9	0.0-0	0.0-0	0	0-0	1	0-0	0
Sept 21		3	0.0-0	0.0-0	0	0-0	0	0-0	0
Sept 28	at NMSU	5	0.0-0	0.0-0	0	0-0	1	0-0	0
Oct 12	AFA	8	0.0-0	0.0-0	0	0-0	0	0-0	0
Oct 19	at USU	8	0.0-0	0.0-0	0	0-0	0	0-0	0
Oct 26	at CSU	6	0.0-0	0.0-0	0	0-0	0	0-0	0
Nov 2	WYO	15	0.5-1	0.0-0	0	0-0	1	1-0	0
Nov 9	at SDSU								
Nov 16	WSU								
Nov 30	at HAW								
TOTAL		74	0.5-1	0.0-0	0	1-13	5	1-0	1
SDSU TO	TAL (25 gms)		2.0-6	0.0-0	1	1-0	5	1-0	0
CAREER		125	2.5-7	0.0-0	1	2-13	10	2-0	1
	Pola-Gates								
2019 (Ne									
Date	Opponent	TKL	TFL-Yds				PBU	INT-yds	TD
Aug 31	USA					Play			
Sept 7	at CU	0	0.0-0	0.0-0	0	0-0	1	0-0	0
Sept 14	NIU	0	0.0-0	0.0-0	0	0-0	0	0-0	0
Sept 21	at ILL			Did	Not	Play			
Sept 28	OSU			Did	Not	Play			
Oct 5	NW			Did	Not	Play			
Oct 12	at MINN					Play			
Oct 26	IND					Play			
Nov 2	at PUR					Play			
Nov 16	WISC					Play			
Nov 23	at MARY					Play			

Did Not Play

Did Not Play

0 0.0-0 0.0-0 0 0-0 0 0-0 0

2020 (Ne Date Oct 24 Oct 31 Nov 7 Nov 14 Nov 21 Nov 27 Dec 5	•		-						
Oct 24 Oct 31 Nov 7 Nov 14 Nov 21 Nov 27	Onnonant								
Oct 31 Nov 7 Nov 14 Nov 21 Nov 27				Sack-Yds					
Nov 7 Nov 14 Nov 21 Nov 27	at OSU	1	0.0-0	0.0-0	0	0-0	0	0-0	
Nov 14 Nov 21 Nov 27	WISC			Ca	incel	ed			
Nov 21 Nov 27	at NW	0	0.0-0	0.0-0	0	0-0	0	0-0	
Nov 21 Nov 27	PSU	2	0.0-0	0.0-0	0	0-0	0	0-0	
Nov 27									
	ILL	0	0.0-0	0.0-0	0	0-0	0	0-0	
Dec 5	at IOWA	0	0.0-0	0.0-0	0	0-0	0	0-0	
	at PUR	0	0.0-0	0.0-0	0	0-0	0	0-0	
Dec 12	MINN	0	0.0-0	0.0-0	0	0-0	0	0-0	
Dec 18	at RUT								
TOTAL	at no i	3	0.0-0	0.0-0	0	0-0	0	0-0	
TOTAL		3	0.0-0	0.0-0	U	0-0	U	0-0	
2021 (Ne	braska)								
Date	Opponent	TKL	TFL-Yds	Sack-Yds	FF	FR-Yds	PBU	INT-yds	; 1
Aug 28	at ILL	0	0.0-0	0.0-0	0	0-0	0	0-0	
Sept 4	FORD	0	0.0-0	0.0-0	0	0-0	0	0-0	
Sept 11	BUFF	Ũ	0.0 0			Play	Ũ		
						'			
Sept 18	at OU					Play			
Sept 25	at MSU	1	0.0-0	0.0-0	0	0-0	0	0-0	1
Oct 2	NW	0	0.0-0	0.0-0	0	0-0	0	0-0	
Oct 9	MICH	0	0.0-0	0.0-0	0	0-0	0	0-0	
Oct 16	at MINN	0	0.0-0	0.0-0	0	0-0	0	0-0	
							0		
Oct 30	PUR	0	0.0-0	0.0-0	0	0-0		0-0	
Nov 6	OSU	0	0.0-0	0.0-0	0	0-0	0	0-0	
Nov 20	at WIS			Did	Not	Play			
Nov 26	IOWA			Did	Not	Play			
TOTAL		1	0.0-0	0.0-0	0	0-0	0	0-0	
TOTAL		-	0.0 0	0.0 0	v		v		
/									
2022 (Ne									
Date	Opponent	TKL	TFL-Yds	Sack-Yds	FF	FR-Yds	PBU	INT-yds	şΤ
Aug 27	vs. NW			Did	Not	Play			
Sept 3	NODAK			Did	Not	Play			
Sept 10	GASO					Play			
Sept 17	OU					Play			
Oct 1	IND			Did	Not	Play			
Oct 7	at RUT			Did	Not	Play			
Oct 15	at PUR			Did	Not	Play			
Oct 29	ILL					Play			
		•					~		
Nov 5	MINN	0	0.0-0	0.0-0	0	0-0	0	0-0	
Nov 12	at MICH	0	0.0-0	0.0-0	0	0-0	0	0-0	1
Nov 19	WISC			Did	Not	Play			
Nov 25	at IOWA			Did	Not	Play			
TOTAL		0	0.0-0	0.0-0	0	0-0	0	0-0	
IUIAL		v	0.0-0	0.0-0	•	0-0	v	0-0	
2022									
2023	<b>.</b> .								
Date	Opponent	TKL	TFL-Yds	Sack-Yds	FF	FR-Yds	PBU	INT-yds	; T
Sept 2	at TAMU	7	0.0-0	0.0-0	0	0-0	0	0-0	
Sept 9	TTU	3	0.0-0	0.0-0	0	0-0	0	0-0	
Sept 16	NMSU	1	0.0-0	0.0-0	0	0-0	1	0-0	
		7		0.0-0			ō		1
Sept 23	at UMASS		0.0-0		0	0-0		0-0	
Sept 30	at WYO	1	0.0-0	0.0-0	0	0-0	0	0-0	1
Oct 14	SJSU	5	0.0-0	0.0-0	0	0-0	0	0-0	
Oct 21	HAW	0	0.0-0	0.0-0	0	0-0	1	0-0	
Oct 28	at NEV	1	0.0-0	0.0-0	0	0-0	0	0-0	
Nov 4	UNLV	0	0.0-0	0.0-0	0	0-0	0	0-0	
	at BSU	1	0.0-0	0.0-0	0	0-0	1	0-0	
Nov 11	at FS	0	0.0-0	0.0-0	0	0-0	0	0-0	
Nov 11 Nov 18		1	0.0-0	0.0-0	0	0-0	0	0-0	
Nov 11	USU							0-0	
Nov 11 Nov 18 Nov 24	USU	27	0.0-0	0.0-0	0		2		1
Nov 11 Nov 18	USU	27	0.0-0	0.0-0	0	0-0	2		1
Nov 11 Nov 18 Nov 24 TOTAL	USU	27	0.0-0	0.0-0	0		2		
Nov 11 Nov 18 Nov 24 TOTAL 2024						0-0			
Nov 11 Nov 18 Nov 24 TOTAL 2024 Date	Opponent	TKL	TFL-Yds	Sack-Yds	FF	0-0 FR-Yds	PBU	INT-yds	5 T
Nov 11 Nov 18 Nov 24 <b>TOTAL</b> 2024 Date Aug 24	<b>Opponent</b> MONT ST	<u>ткі</u> 0	<b>TFL-Yds</b> 0.0-0	<u>Sack-Yds</u> 0.0-0	<b>FF</b> 0	0-0 FR-Yds 0-0	<b>PBU</b> 0	<u>INT-yds</u> 0-0	<u>; T</u>
Nov 11 Nov 18 Nov 24 TOTAL 2024 Date	Opponent	TKL	TFL-Yds	Sack-Yds	FF	0-0 FR-Yds	PBU	INT-yds	<u>; T</u>
Nov 11 Nov 18 Nov 24 <b>TOTAL</b> 2024 Date Aug 24	<b>Opponent</b> MONT ST	<u>ткі</u> 0	<b>TFL-Yds</b> 0.0-0	<u>Sack-Yds</u> 0.0-0	<b>FF</b> 0	0-0 FR-Yds 0-0	<b>PBU</b> 0	<u>INT-yds</u> 0-0	<u>;</u> T
Nov 11 Nov 18 Nov 24 <b>TOTAL</b> 2024 Date Aug 24 Aug 31 Sept 14	Opponent MONT ST at ARIZ at AUB	<b>TKL</b> 0 6 2	<b>TFL-Yds</b> 0.0-0 0.0-0 0.0-0	Sack-Yds 0.0-0 0.0-0 0.0-0	<b>FF</b> 0 0 0	0-0 FR-Yds 0-0 0-0 0-0	<b>PBU</b> 0 2 0	<u>INT-yds</u> 0-0 0-0 0-0	; T
Nov 11 Nov 18 Nov 24 <b>TOTAL</b> 2024 Date Aug 24 Aug 31 Sept 14 Sept 21	Opponent MONT ST at ARIZ at AUB FS	<b>TKL</b> 0 6 2 6	TFL-Yds 0.0-0 0.0-0 0.0-0 0.0-0	<u>Sack-Yds</u> 0.0-0 0.0-0 0.0-0 0.0-0	<b>FF</b> 0 0 0 0	0-0 FR-Yds 0-0 0-0 0-0 0-0	<b>PBU</b> 0 2 0 1	INT-yds 0-0 0-0 0-0 0-0	<u>; T</u>
Nov 11 Nov 18 Nov 24 <b>TOTAL</b> 2024 <u>Date</u> Aug 24 Aug 31 Sept 14 Sept 21 Sept 28	Opponent MONT ST at ARIZ at AUB FS at NMSU	<b>TKL</b> 0 6 2 6 7	<b>TFL-Yds</b> 0.0-0 0.0-0 0.0-0 0.0-0 0.0-0	Sack-Yds 0.0-0 0.0-0 0.0-0 0.0-0 0.0-0	<b>FF</b> 0 0 0 0 0	0-0 FR-Yds 0-0 0-0 0-0 0-0 0-0 0-0	<b>PBU</b> 0 2 0 1	<u>INT-yds</u> 0-0 0-0 0-0 0-0 0-0	<u>; T</u>
Nov 11 Nov 18 Nov 24 <b>TOTAL</b> 2024 <u>Date</u> Aug 24 Aug 31 Sept 14 Sept 21 Sept 28 Oct 12	Opponent MONT ST at ARIZ at AUB FS at NMSU AFA	<b>TKL</b> 0 6 2 6 7 5	TFL-Yds 0.0-0 0.0-0 0.0-0 0.0-0	<u>Sack-Yds</u> 0.0-0 0.0-0 0.0-0 0.0-0	<b>FF</b> 0 0 0 0 0 0	0-0 FR-Yds 0-0 0-0 0-0 0-0 0-0 0-0	<b>PBU</b> 0 2 0 1 0 0	<u>INT-yds</u> 0-0 0-0 0-0 0-0 0-0 0-0	<u>;</u> T
Nov 11 Nov 18 Nov 24 <b>TOTAL</b> 2024 <u>Date</u> Aug 24 Aug 31 Sept 14 Sept 21 Sept 28	Opponent MONT ST at ARIZ at AUB FS at NMSU	<b>TKL</b> 0 6 2 6 7	<b>TFL-Yds</b> 0.0-0 0.0-0 0.0-0 0.0-0 0.0-0	Sack-Yds 0.0-0 0.0-0 0.0-0 0.0-0 0.0-0	<b>FF</b> 0 0 0 0 0	0-0 FR-Yds 0-0 0-0 0-0 0-0 0-0 0-0	<b>PBU</b> 0 2 0 1	<u>INT-yds</u> 0-0 0-0 0-0 0-0 0-0	<u>;</u> T
Nov 11 Nov 18 Nov 24 <b>TOTAL</b> 2024 <u>Date</u> Aug 24 Aug 31 Sept 14 Sept 21 Sept 28 Oct 12	Opponent MONT ST at ARIZ at AUB FS at NMSU AFA at USU	<b>TKL</b> 0 6 2 6 7 5	TFL-Yds 0.0-0 0.0-0 0.0-0 0.0-0 0.0-0 0.0-0 0.0-0	Sack-Yds 0.0-0 0.0-0 0.0-0 0.0-0 0.0-0 0.0-0 0.0-0	<b>FF</b> 0 0 0 0 0 0	0-0 FR-Yds 0-0 0-0 0-0 0-0 0-0 0-0 1-0	<b>PBU</b> 0 2 0 1 0 0	INT-yds 0-0 0-0 0-0 0-0 0-0 0-0 0-0	<u>;</u> T
Nov 11 Nov 18 Nov 24 <b>TOTAL</b> 2024 Aug 24 Aug 24 Aug 21 Sept 14 Sept 21 Sept 28 Oct 12 Oct 19 Oct 26	Opponent MONT ST at ARIZ at AUB FS at NMSU AFA at USU at CSU	TKL 0 6 2 6 7 5 4 3	TFL-Yds 0.0-0 0.0-0 0.0-0 0.0-0 0.0-0 0.0-0 0.0-0 0.0-0	<u>Sack-Yds</u> 0.0-0 0.0-0 0.0-0 0.0-0 0.0-0 0.0-0 0.0-0 0.0-0	<b>FF</b> 0 0 0 0 0 0 0 0	0-0 FR-Yds 0-0 0-0 0-0 0-0 0-0 1-0 0-0	PBU 0 2 0 1 0 0 0 0 1	INT-yds 0-0 0-0 0-0 0-0 0-0 0-0 0-0 0-0	<u>; T</u>
Nov 11 Nov 18 Nov 24 <b>TOTAL</b> 2024 Date Aug 24 Aug 21 Sept 14 Sept 21 Sept 22 Sept 22 Sept 22 Oct 12 Oct 19 Oct 26 Nov 2	Opponent MONT ST at ARIZ at AUB FS at NMSU AFA at USU at CSU WYO	<b>TKL</b> 0 6 7 5 4	TFL-Yds 0.0-0 0.0-0 0.0-0 0.0-0 0.0-0 0.0-0 0.0-0	Sack-Yds 0.0-0 0.0-0 0.0-0 0.0-0 0.0-0 0.0-0 0.0-0	FF 0 0 0 0 0 0 0	0-0 FR-Yds 0-0 0-0 0-0 0-0 0-0 0-0 1-0	<b>PBU</b> 0 2 0 1 0 0 0	INT-yds 0-0 0-0 0-0 0-0 0-0 0-0 0-0	<u>; T</u>
Nov 11 Nov 18 Nov 24 <b>TOTAL</b> 2024 <u>Date</u> Aug 24 Aug 31 Sept 14 Sept 21 Sept 28 Oct 12 Oct 19 Oct 26 Nov 2 Nov 9	Opponent MONT ST at ARIZ at AUB FS at NMSU AFA at USU at CSU WYO at SDSU	TKL 0 6 2 6 7 5 4 3	TFL-Yds 0.0-0 0.0-0 0.0-0 0.0-0 0.0-0 0.0-0 0.0-0 0.0-0	<u>Sack-Yds</u> 0.0-0 0.0-0 0.0-0 0.0-0 0.0-0 0.0-0 0.0-0 0.0-0	<b>FF</b> 0 0 0 0 0 0 0 0	0-0 FR-Yds 0-0 0-0 0-0 0-0 0-0 1-0 0-0	PBU 0 2 0 1 0 0 0 0 1	INT-yds 0-0 0-0 0-0 0-0 0-0 0-0 0-0 0-0	<u>; T</u>
Nov 11 Nov 18 Nov 24 <b>TOTAL</b> 2024 Date Aug 24 Aug 21 Sept 14 Sept 21 Sept 22 Sept 22 Sept 22 Oct 12 Oct 19 Oct 26 Nov 2	Opponent MONT ST at ARIZ at AUB FS at NMSU AFA at USU at CSU WYO	TKL 0 6 2 6 7 5 4 3	TFL-Yds 0.0-0 0.0-0 0.0-0 0.0-0 0.0-0 0.0-0 0.0-0 0.0-0	<u>Sack-Yds</u> 0.0-0 0.0-0 0.0-0 0.0-0 0.0-0 0.0-0 0.0-0 0.0-0	<b>FF</b> 0 0 0 0 0 0 0 0	0-0 FR-Yds 0-0 0-0 0-0 0-0 0-0 1-0 0-0	PBU 0 2 0 1 0 0 0 0 1	INT-yds 0-0 0-0 0-0 0-0 0-0 0-0 0-0 0-0	<u>; T</u>
Nov 11 Nov 18 Nov 24 <b>TOTAL</b> 2024 <u>Date</u> Aug 24 Aug 31 Sept 14 Sept 21 Sept 28 Oct 12 Oct 19 Oct 26 Nov 2 Nov 9	Opponent MONT ST at ARIZ at AUB FS at NMSU AFA at USU at CSU WYO at SDSU	TKL 0 6 2 6 7 5 4 3	TFL-Yds 0.0-0 0.0-0 0.0-0 0.0-0 0.0-0 0.0-0 0.0-0 0.0-0	<u>Sack-Yds</u> 0.0-0 0.0-0 0.0-0 0.0-0 0.0-0 0.0-0 0.0-0 0.0-0	<b>FF</b> 0 0 0 0 0 0 0 0	0-0 FR-Yds 0-0 0-0 0-0 0-0 0-0 1-0 0-0	PBU 0 2 0 1 0 0 0 0 1	INT-yds 0-0 0-0 0-0 0-0 0-0 0-0 0-0 0-0	<u>; T</u>
Nov 11 Nov 18 Nov 24 TOTAL 2024 Date Aug 24 Aug 31 Sept 14 Sept 21 Sept 21 Sept 22 Oct 12 Oct 19 Oct 26 Nov 2 Nov 16 Nov 30	Opponent MONT ST at ARIZ at AUB FS at NMSU AFA at USU at CSU WYO at SDSU WSU	TKL           0           6           2           6           7           5           4           3           7	<b>TFL-Yds</b> 0.0-0 0.0-0 0.0-0 0.0-0 0.0-0 0.0-0 0.0-0 0.0-0	Sack-Yds 0.0-0 0.0-0 0.0-0 0.0-0 0.0-0 0.0-0 0.0-0 0.0-0 0.0-0	<b>FF</b> 0 0 0 0 0 0 0 0 0	0-0 FR-Yds 0-0 0-0 0-0 0-0 0-0 1-0 0-0 0-0	<b>PBU</b> 0 1 0 0 0 1 1 1	INT-yds 0-0 0-0 0-0 0-0 0-0 0-0 0-0 0-0 0-0	5 T
Nov 11 Nov 18 Nov 24 TOTAL 2024 Date Aug 24 Aug 31 Sept 14 Sept 21 Sept 228 Oct 12 Oct 19 Oct 26 Nov 2 Nov 2 Nov 16 Nov 30 TOTAL	Opponent. MONT ST at ARIZ at AUB FS at NMSU AFA at USU at CSU WYO at SDSU WSU at HAW	TKL 0 6 7 5 4 3 7	<b>TFL-Yds</b> 0.0-0 0.0-0 0.0-0 0.0-0 0.0-0 0.0-0 0.0-0 0.0-0 <b>0.0-0</b>	Sack-Yds 0.0-0 0.0-0 0.0-0 0.0-0 0.0-0 0.0-0 0.0-0 0.0-0 0.0-0 0.0-0	FF 0 0 0 0 0 0 0 0 0 0 0	0-0 FR-Yds 0-0 0-0 0-0 0-0 0-0 1-0 0-0 0-0	<b>PBU</b> 0 2 0 1 0 0 0 1 1 1 5	INT-yds 0-0 0-0 0-0 0-0 0-0 0-0 0-0 0-0 0-0	<u>;</u> T
Nov 11 Nov 18 Nov 24 TOTAL 2024 Date Aug 24 Aug 21 Sept 24 Sept 21 Sept 28 Oct 19 Oct 26 Nov 2 Nov 9 Nov 16 Nov 30 Nov 30 Nov 30	Opponent MONT ST at ARIZ at AUB FS at NMSU AFA at USU at USU at USU at USU wYO at SDSU WSU at HAW ER (20 gms)	TKL         0         6         7         5         4         3         7         40         4	TFL-Yds 0.0-0 0.0-0 0.0-0 0.0-0 0.0-0 0.0-0 0.0-0 0.0-0 0.0-0 0.0-0 0.0-0 0.0-0	Sack-Yds 0.0-0 0.0-0 0.0-0 0.0-0 0.0-0 0.0-0 0.0-0 0.0-0 0.0-0 0.0-0 0.0-0	<b>FF</b> 0 0 0 0 0 0 0 0 0 0 0 0 0 0	0-0 FR-Yds 0-0 0-0 0-0 0-0 0-0 1-0 0-0 1-0 0-0 1-0 0-0	PBU 0 2 0 1 0 0 0 1 1 1 5 0	INT-yds 0-0 0-0 0-0 0-0 0-0 0-0 0-0 0-0 0-0 0-	
Nov 11 Nov 18 Nov 24 TOTAL 2024 Date Aug 24 Aug 24 Aug 24 Aug 24 Sept 14 Sept 21 Sept 28 Oct 12 Oct 12 Oct 12 Oct 26 Nov 2 Nov 2 Nov 9 Nov 16 Nov 30 TOTAL	Opponent MONT ST at ARIZ at AUB FS at NMSU AFA at USU at USU at USU at USU wYO at SDSU WSU at HAW ER (20 gms)	TKL 0 6 7 5 4 3 7	<b>TFL-Yds</b> 0.0-0 0.0-0 0.0-0 0.0-0 0.0-0 0.0-0 0.0-0 0.0-0 <b>0.0-0</b>	Sack-Yds 0.0-0 0.0-0 0.0-0 0.0-0 0.0-0 0.0-0 0.0-0 0.0-0 0.0-0 0.0-0	FF 0 0 0 0 0 0 0 0 0 0 0	0-0 FR-Yds 0-0 0-0 0-0 0-0 0-0 1-0 0-0 0-0	<b>PBU</b> 0 2 0 1 0 0 0 1 1 1 5	INT-yds 0-0 0-0 0-0 0-0 0-0 0-0 0-0 0-0 0-0	<u>;</u> T

The University of New Mexico
------------------------------

DateOpponentTKLTFL-YdsSack-YdsFFFR-YdsPBU INT-ydsSept 3MAINE00.0-00000000Sept 3at LSU-Did Not Play	#3 - Davi 2022	d Murphy								
Sept 3MAINE00.0-000.00.00.00.00.0Sept 3BSUUDid Not PlayUUSept 30at UNUUDid Not PlayUUSept 30at UNUUDid Not PlayUUOct 15at NMSUUDid Not PlayUUOct 25at USUUDid Not PlayUUNov 53at USUUDid Not PlayUUNov 12at AFAUDid Not PlayUUNov 25at USUUDid Not PlayUUNov 25at USUUDid Not PlayUUNov 25at USUUDid Not PlayUUNov 25at USUUDid Not PlayUUSept 3at MAU10.0-00.0000Sept 3at UMAS10.0-00.00000Sept 3at UMAS10.0-00.000000Sept 3at UMAS10.0-00.0000000Sept 4at MAU00.0-0000000000Sept 3at UMAS10.0-00.0000000000000000000000 <th></th> <th><u>Opponen</u>t</th> <th>TKL</th> <th>TFL-Yds</th> <th>Sack-Yds</th> <th>FF</th> <th>FR-Yds</th> <th>PBU</th> <th>INT-yds</th> <th>TD</th>		<u>Opponen</u> t	TKL	TFL-Yds	Sack-Yds	FF	FR-Yds	PBU	INT-yds	TD
Sept 17UTEPDidNot PlaySept 24at LSUDidNot PlayOct 15at NMSUDidNot PlayOct 15at NMSUDidNot PlayNov 12at AFADidNot PlayNov 12at AFADidNot PlayNov 13at CSUDidNot PlayTOTALat CSUDidNot PlayTOTAL00.0-00000Sept 2at CSUDidNot PlayTOTAL100.0-00.0000Sept 3at CSUDidNot PlaySept 3at MNU10.0-00.0000Sept 3at NEV00.0-00.00000Sept 3at NEV00.0-00.000000Sept 3at NEV00.0-00.0000000Nov14at NEV00.0-00.00000000Nov14at NEV00.0-0000000000Nov14at NEV00.0-000000000000000000000000000000000000<	Sept 3	MAINE	0	0.0-0	0.0-0	0	0-0	0	0-0	0
Sept 24at LSUDidNot PlayUSept 30at UNUVDidNot PlayVCt 15at NMSUDidNot PlayVOct 22r5DidNot PlayVNov 12at AFADidNot PlayVNov 13SDSUDidNot PlayVNov 25at CSUDidNot PlayNov 25Sept 2at CMUDidO.0000Sept 3at MAU00.00000Sept 3at UMASS10.00.00000Sept 3at UMASS00.00.000000Sept 3at UMASS00.00.0000000Sept 4at SU00.00.00000000Nov 4UNU00.00000000000Nov 4UNUS00.000000000000Nov 4UNUS00.00<	Sept 9	BSU			Did	Not	Play			
Sept 24at LSUDidNot PlayUSept 30at UNUVDidNot PlayVCt 15at NMSUDidNot PlayVOct 22r5DidNot PlayVNov 12at AFADidNot PlayVNov 13SDSUDidNot PlayVNov 25at CSUDidNot PlayNov 25Sept 2at CMUDidO.0000Sept 3at MAU00.00000Sept 3at UMASS10.00.00000Sept 3at UMASS00.00.000000Sept 3at UMASS00.00.0000000Sept 4at SU00.00.00000000Nov 4UNU00.00000000000Nov 4UNUS00.000000000000Nov 4UNUS00.00<		UTEP			Did	Not	Play			
Sept 30at UNLVDidNot PlayUCrt 15at NAVCPlayUOct 25at NAVCPlayUNov 12at AFADidNot PlayUNov 12at AFADidNot PlayUNov 13SDSUDidNot PlayVNov 25at CSUDidNot PlayVNov 25at CSUDidNot PlayVTOTA000.0000PateOpponentTUTUNov 26Nov 20Nov 20Sept 2at TAMUNov 200.00000Sept 3at MAVC00.000000Sept 3at MAV00.0000000Sept 3at MAV00.000000000Sept 3at MAV00.000 </td <td></td>										
Oct 8WYODid Not PlayUOct 12FSDid Not PlayUOct 22FSDid Not PlayUNov 12at AFADid Not PlayUNov 23at CSUDid Not PlayUTOTAL00.0-00.0-000-00TOTAL00.0-00.0-000.0-000Sept 2at CSUTFLTFL TFLYGSSack-YGSFFFR-YGSSept 3at MMSU10.0-00.0-0000Sept 3at UMASS10.0-00.0-0000Sept 3at UMASS10.0-00.0-0000Sept 3at UMAS10.0-00.0-00000Sept 3at UMAS00.0-0000000Sept 3at WYO00.0-0000000Sept 4at SSU10.0-00.0-000000Nov 14UNLV00.0-000000000Nov 24USU00.0-000000000Sept 2at ARI200.0-000000000Sept 3at ARI200.0-000000000 <t< td=""><td></td><td></td><td></td><td></td><td></td><td></td><td></td><td></td><td></td><td></td></t<>										
Oct 15at NMSUDid Not PlayOct 22FSDid Not PlayNov 12at GADid Not PlayNov 12at AFADid Not PlayNov 18SDSUDid Not PlayNov 25at CSUDid Not PlayTOTAL00.0-000.00DeOpponentTFL <te-vs< td="">Sack-VSFFFR-VGSep12atTAMUDid Not PlaySep13at UMASS10.0-00.00.0Sep13at UMASS10.0-00.00.0Sep13at UMASS10.0-00.00.0Sep13at UMYO00.0-00.00.00Sep13at UNV00.0-00.00.00Sep13at UNV00.0-00.000.0C121HAW00.0-00.000.00Nov 14at NEV00.0-00.0000Nov 14at SS00.0-00.0000Nov 14at SS00.0-00000Nov 14at SS00.0-00000Nov 14at SS00.0-00000Nov 14at SS00.0-00000Nov 14at SS00.0-00000Nov 14at SS00.0-000<td></td><td></td><td></td><td></td><td></td><td></td><td></td><td></td><td></td><td></td></te-vs<>										
Oct 22PSDidDidNov 1PayNov 12at USUDidNov 1PayNov 20Nov 12at AFADidNov 1PayNov 25at CSUDidNov 20Nov 25Nov 25at CSUDidNov 20Nov 25Nov 25at CSUDidNov 20Nov 25Nov 25at CSUDidNov 20Nov 25Nov 25At CSUNov 25Nov 20Nov										
Nov 12at USUDid Not PlayNov 13SDSUDid Not PlayNov 18SDSUDid Not PlayNov 18SDSUDid Not PlayNov 18SDSUDid Not PlayNov 18SDSUSDSUNov 18SDSU <t< td=""><td></td><td></td><td></td><td></td><td></td><td></td><td>'</td><td></td><td></td><td></td></t<>							'			
Nov 12at AFA SOSUDid Not Play Did Not PlayJord Not Play Did Not PlayNov 25at CSUDid Not Play 										
Nov 25         SDSU         Did Not Play         Nov 25         at CSU         Did Not Play         Did Not Play           TOTAL         0         0.0-0         0.0-0         0         0.0         0         0           2023           Did Not Play          Sept 3										
Nov 25 TOTALat CSUDid No-T PlayTOTALrrr <td></td>										
TOTAL00.0.	Nov 18									
2023CoponentTKLFL/LSSack-YGFFFR-YGPBUINT-VGSept12atTAMUDid NotPIavSept39TTU00.0-00.0-000.00Sept30at UMASS10.0-00.0-000.000Sept30at WNC00.0-00.0-000.0-000.0-0C144SISU10.0-00.0-000.0000C128at WNC00.0-00.0-000.0000Nov14UNLV00.0-00.0-0000000Nov13at SSU00.0-00.0-00000000Nov14at SSU00.0-00.0-000000000Nov13at SSU00.0-00000000000Sept21FS10.0-00.0-00<	Nov 25	at CSU				Not	Play			
DateTKLTFL-YdsSack-YdsFFFR-YdsPBU INT-ydsSept 2atTAMU00.0-00000000Sept 3atUMASS10.0-00.0-00000000Sept 3atUMASS10.0-00.0-00	TOTAL		0	0.0-0	0.0-0	0	0-0	0	0-0	0
Sept 2atTAMUDid NUT PlaySept 3TUU00.0-000.000.000.000.000		Onnonent	ткі	TFI -Vds	Sack-Vds	FF	FR-Vds	PRII	INT-vds	тр
Sept 9TTU00.0-00.0-000-000-00Sept 23at UMASS10.0-00.0-000.0000Sept 30at WVO00.0-00.0-0000000Sept 30at WVO00.0-00.0-00000000Sept 30at WVO00.0-00.0-000 <td></td> <td></td> <td>TRE</td> <td>11 6-103</td> <td></td> <td></td> <td></td> <td>100</td> <td>IIII-yus</td> <td></td>			TRE	11 6-103				100	IIII-yus	
Sept 16NMSU10.0-00.0-000.000000Sept 23at UMASS10.0-00.0-000			0	000				0	0.0	0
Sept 23at UMASS10.0-00.0-000-0000-0Sept 30at WYO00.0-00.0-000.00 <td></td>										
Sept 30at WYO00.0-00.0-000.000.0-0Oct 14SISU10.0-00.0-000.000.0-0Oct 21HAW00.0-00.0-000.0-000.0-0Nov 4UNIV00.0-00.0-000.0-000.0-0Nov 41at BSU00.0-00.0-000.0-000.0-0Nov 11at BSU00.0-00.0-000.0-000.0-0Nov 24USU00.0-00.0-000.000.0-0Nov 24USU00.0-00.0-000.000.0-0TOTAL20.0-00.0-00000Aug 24MONTST30.0-00.0-000000Aug 24MONTST10.0-00.0-000000Aug 24MONTST30.0-00.0-000000Aug 24MONTST10.0-00.0-000000Sept 14at AUB00.0-00.0-000000Sept 28at MSU40.5-10.5-100000C112AFA00.0-00.0-0000000Nov 2wtUSUNov <td></td> <td></td> <td></td> <td></td> <td></td> <td></td> <td></td> <td></td> <td></td> <td>0</td>										0
Oct 14SISU10.0-00.0-000-000-000-000-000-000-000-0000-000 <t< td=""><td></td><td></td><td></td><td></td><td></td><td></td><td></td><td></td><td></td><td>0</td></t<>										0
Oct 21HAW00.0-00.0-000-000-000-0Nov 4UNLV00.0-000000000Nov 11at BSU00.0-000	•									0
Oct 28         at NEV         0         0.0-0         0.0-0         0         0-0         0         0-0           Nov 4         UNUV         0         0.0-0         0.0-0         0         0.0         0         0         0           Nov 11         at BSU         0         0.0-0         0.0-0         0				0.0-0	0.0-0					0
Nov 4UNLV00.0-00.0-000-000000Nov 11at RSU00.0-00.0-00000000Nov 24USU00.0-00.0-000000000Nov 24USU00.0-00.0-000 <t< td=""><td>Oct 21</td><td>HAW</td><td>0</td><td>0.0-0</td><td>0.0-0</td><td>0</td><td>0-0</td><td>0</td><td>0-0</td><td>0</td></t<>	Oct 21	HAW	0	0.0-0	0.0-0	0	0-0	0	0-0	0
Nov 11at BSU00.0-00.0-000-010-0Nov 24USU00.0-00.0-000.00000Nov 24USU00.0-00.0-0000.00000TOTALZ0.0-00.0-000000000CoponentTKLTE-VSSack-VGFFFR-VGPBU INT-VGSAug 24MONTS30.0-00.0-000000Aug 31at ARIZ00.0-0000000Sept 14at AUB00.0-00.0-000000Sept 28at NMSU40.5-10.5-1000000Sept 28at SUSU00.0-00.0-00000000Nov 2WYO00.0-00.0-000000000Nov 3at HAW100.5-100.00000000Nov 49at SUSUNovNovNSUNovNovNovNovNovNovNovSept 3MAINEEDid Not PlaySept 3NAINENovNovNovNovSept 3at MINSU00.0-000 </td <td>Oct 28</td> <td>at NEV</td> <td>0</td> <td>0.0-0</td> <td>0.0-0</td> <td>0</td> <td>0-0</td> <td>0</td> <td>0-0</td> <td>0</td>	Oct 28	at NEV	0	0.0-0	0.0-0	0	0-0	0	0-0	0
Nov 11at BSU00.0-00.0-000-010-0Nov 24USU00.0-00.0-000.00000Nov 24USU00.0-00.0-0000.00000TOTALZ0.0-00.0-000000000CoponentTKLTE-VSSack-VGFFFR-VGPBU INT-VGSAug 24MONTS30.0-00.0-000000Aug 31at ARIZ00.0-0000000Sept 14at AUB00.0-00.0-000000Sept 28at NMSU40.5-10.5-1000000Sept 28at SUSU00.0-00.0-00000000Nov 2WYO00.0-00.0-000000000Nov 3at HAW100.5-100.00000000Nov 49at SUSUNovNovNSUNovNovNovNovNovNovNovSept 3MAINEEDid Not PlaySept 3NAINENovNovNovNovSept 3at MINSU00.0-000 </td <td></td> <td></td> <td>0</td> <td></td> <td></td> <td>0</td> <td></td> <td>0</td> <td></td> <td>0</td>			0			0		0		0
Nov 18         at FS         0         0.0-0         0.0-0         0         0-0         0         0-0           Nov 24         USU         0         0.0-0         0.0-0         0         0-0         0         0-0           TOTAL         USU         0         0.0-0         0.0-0         0         0.0         0         0-0           202         Opponent         TKL         TFL-Yds         Sack-Yds         FF         FR-Yds         PBU INT-yds           Aug 24         MONT ST         3         0.0-0         0.0-0         0         0.0         0         0.0         0         0.0         0         0.0         0         0.0         0         0.0         0         0.0         0         0.0         0         0.0         0         0.0         0         0.0         0         0.0         0.0         0         0.0         0.0         0         0.0 <td></td> <td></td> <td></td> <td></td> <td></td> <td></td> <td></td> <td></td> <td></td> <td>0</td>										0
Nov 24USU00.0-00.0-000.00.00.00.00.0TOTALT20.0-00.0-0000.00.00.00.0DateOpponentTKLTFLYdsSackYdsFFF-KrJsPBU INT-visAug 24MONT ST30.0-00.0-000.00000Aug 31at ARIZ00.0-00.0-0000000Sept 14ist AUB00.0-00.0-0000000Sept 21FF100.0-00000000Sept 28at NMSU40.5-10.5-100.000000Sept 28at NMSU40.5-10.5-100.000000Ct26at SSU00.0-00.0-000000000Nov 16WSUNov30at HAW10.5-100.000000Nov 30at HAW30.5-10.00.00.0000000Nov 16WSUNov<16WSUNov<16Nov<16Nov<16Nov<16Nov<16Nov<16Nov<16Nov<16Nov<16Nov<16Nov<16Nov<16Nov<17Nov<16Nov<17Nov<16										0
TOTAL20.0-00.0-00.00.00.00.0-02024Aug 24MONTST30.0-00.0-000.00.00.0Aug 31at ARIZ00.0-000.00.00.00.0Sept 14at AUB00.0-000.00.00.00.0Sept 15at ANISU40.5-10.5-10.0-00.00.00.0Sept 28at MNSU40.5-10.0-00.00.00.00.0Oct 12AFA00.0-00.00.00.00.00.0Oct 12AFA00.0-00.0-000.00.00.0Oct 24at NSU00.0-00.00.00.00.00.0Oct 25at CSU00.0-00.0-000.00.00.0Nov 3at HAW00.5-10.5-100.00.00.0Nov 3at HAW00.5-10.5-100.00.00.0Nov 3at HAW00.5-10.5-100.00.00.00.0Restrict TotalTETE-YESSect YESFFK-YESFKFKSept 3MAINEEEEEEESept 4at LSUEEEEEESept 3MAINEEEEEEE										0
DateOpponentTKLTFL-YdsSack-YdsFFFR-YdsPBU INT-ydsAug 24MONT ST30.0-00.0-000.000.0-000.0-0Aug 31at ARIZ00.0-00.0-000.0-000.0-000.0-0Sept 14at AIBZ00.0-00.0-000.0-000.0-000.0-0Sept 21FS10.0-00.0-000.0-000.0-000.0-0Sept 28at NMSU40.5-10.5-100.000.0-000.0-0Oct 19at CSU00.0-000.0-0000.0-000.0-0Oct 26at CSU00.0-00.0-000.000.0-000.0-0Nov 2WYO00.0-510.000.0-000.0-000.0-0Nov 16WSU0.5-100.000.0-000.0-0Nov 16WSU0.5-100.0-000.0-000.0-0Nov 16WSU0.5-100.000.0-000.0-0Nov 16WSU0.5-100.0000.0-0Sept 3MAINEDid Not PlayNotSept 4at LSUDid Not Play <td></td> <td>030</td> <td></td> <td></td> <td></td> <td></td> <td></td> <td></td> <td></td> <td>0</td>		030								0
Aug 24         MONT ST         3         0.0-0         0.0-0         0         0-0         0         0-0           Aug 31         at ARIZ         0         0.0-0         0.0-0         0         0-0         0         0-0           Sept 14         at AUB         0         0.0-0         0.0-0         0         0-0         0         0-0           Sept 28         at MUSU         4         0.5-1         0.5-1         0         0-0         0         0-0           Oct 12         AFA         0         0.0-0         0.0-0         0         0-0         0         0-0         0-0           Oct 12         AFA         0         0.0-0         0.0-0         0         0-0         0         0-0         0-0           Oct 26         at SDSU         0         0.0-0         0.0-0         0         0-0         0         0-0           Nov 30         at HAW         0         0.5-1         0.5         0         0.0         0         0-0           Nov 30         at HAW         0         0.5-1         0.0         0.0         0.0         0.0           Rot 7         BSU         Did         0.5-1         0.0 <td>2024</td> <td></td> <td></td> <td></td> <td></td> <td></td> <td></td> <td></td> <td></td> <td></td>	2024									
Aug 31         at ARIZ         0         0.0-0         0.0-0         0         0-0         0         0-0           Sept 14         at AUB         0         0.0-0         0.0-0         0         0.0         0         0.0           Sept 14         at AUB         0         0.0-0         0.0-0         0         0.0         0         0.0           Sept 28         at NMSU         4         0.5-1         0.0-0         0         0.0         0         0.0           OC112         AFA         0         0.0-0         0.0-0         0         0.0         0         0.0           OC125         at USU         0         0.0-0         0.0-0         0         0.0         0         0.0           Nov 2         WYO         0         0.0-0         0.0-0         0         0.0         0.0           Nov 3         at HAW         TOTAL <b>8</b> 0.5-1         0.5-1         0         0.0         0         0.0           RAGRER         TOTAL <b>8</b> 0.5-1         0.5-1         0         0.0         0         0.0           RAGRER         TOTAL <b>8</b> 0.5-1         0.5-1 <td< th=""><th>Date</th><th>Opponent</th><th></th><th>TFL-Yds</th><th>Sack-Yds</th><th></th><th>FR-Yds</th><th>PBU</th><th>INT-yds</th><th>TD</th></td<>	Date	Opponent		TFL-Yds	Sack-Yds		FR-Yds	PBU	INT-yds	TD
Sepi 14         at AUB         0         0.0-0         0.0-0         0         0-0         0-0         0         0-0         0-0         0         0-0	Aug 24	MONT ST	3	0.0-0	0.0-0	0	0-0	0	0-0	0
Sept 21         FS         1         0.0-0         0.0-0         0         0-0         0         0-0           Sept 28         at NMSU         4         0.5-1         0.5-1         0         0-0         0         0-0           OCt 12         AFA         0         0.0-0         0.0-0         0         0-0         0         0-0           Oct 12         AFA         0         0.0-0         0.0-0         0         0-0         0         0-0           Oct 26         at CSU         0         0.0-0         0.0-0         0         0-0         0         0-0           Nov 2         WYO         0         0.0-0         0.0-0         0         0-0         0         0-0           Nov 30         at HAW         T         T         0.5-1         0         0-0         0         0-0           TOTAL         K         NG.5-1         0.5-1         0         0-0         0         0-0           CAREER         ID         0.5-1         0.5-1         0         0-0         0         0-0           Sept 3         MAINE         Did Not Play         Sept 3         MAINE         Did Not Play         Sept 3 <td< td=""><td>Aug 31</td><td>at ARIZ</td><td>0</td><td>0.0-0</td><td>0.0-0</td><td>0</td><td>0-0</td><td>0</td><td>0-0</td><td>0</td></td<>	Aug 31	at ARIZ	0	0.0-0	0.0-0	0	0-0	0	0-0	0
Sept 21         FS         1         0.0-0         0.0-0         0         0-0         0         0-0           Sept 28         at NMSU         4         0.5-1         0.5-1         0         0-0         0         0-0           Oct 12         AFA         0         0.0-0         0.0-0         0         0-0         0         0-0           Oct 12         at CSU         0         0.0-0         0.0-0         0         0-0         0         0-0           Nov 2         WYO         0         0.0-0         0.0-0         0         0-0         0         0-0           Nov 30         at HAW         -         55-1         0.5-1         0         0-0         0         0-0           TOTAL         KSU         Nov 16         MSU         Nov 16         0         0-0         0         0-0           CAREER         10         0.5-1         0.5-1         0         0-0         0         0-0           Sept 3         MAINE         Elis         Seck-Yds         FF         FR-Yds         PEU INT-yds           Sept 3         MAINE         Did Not Play         Sept 3         0         0.0-0         0         0-0	Sept 14	at AUB	0	0.0-0	0.0-0	0	0-0	0	0-0	0
Sept 28         at NMSU         4         0.5-1         0.5-1         0         0-0         0         0-0           Oct 12         AFA         0         0.0-0         0.0-0         0         0.0         0         0         0           Oct 12         at USU         0         0.0-0         0.0-0         0         0.0         0         0         0.0           Oct 26         at CSU         0         0.0-0         0.0-0         0         0.0         0<		FS	1	0.0-0	0.0-0	0	0-0	0	0-0	0
Oct 12         AFA         0         0.0-0         0.0-0         0         0-0         0         0-0           Oct 12         at USU         0         0.0-0         0.0-0         0         0.0         0         0         0           Oct 126         at USU         0         0.0-0         0.0-0         0         0.0         0	•									0
Oct 19         at USU         0         0.0-0         0.0-0         0         0.0         0         0.0           Oct 26         at CSU         0         0.0-0         0.0-0         0         0.0         0         0.0           Nov 2         WYO         0         0.0-0         0.0-0         0         0.0         0.0         0.0           Nov 2         wYO         0         0.0-0         0.0-0         0         0.0         0.0           Nov 30         at HAW           0.5-1         0         0.0         0.0         0.0           TOTAL <b>8</b> 0.5-1         0.5-1         0         0.0         0.0         0.0           #8 - Christian Ellis         Did         0.5-1         0.0         0.0         0.0         0.0           Sept 3         MAINE         Elsex-Kvis         FF         F-Kvis         PBU INT-vis           Sept 3         at UNU         Did Not Play         Evertain         Evertain         Evertain         Evertain           Sept 3         at UNU         Did Not Play         Evertain         Evertain         Evertain         Evertain         Evertain         Evertain         Evertain										0
Oct 26         at CSU         0         0.0-0         0.0-0         0         0-0         0         0-0           Nov 2         WYO         0         0.0-0         0.0-0         0         0-0         0         0-0           Nov 2         WYO         0         0.0-0         0.0-0         0         0-0         0         0-0           Nov 10         WSU         Nov 30         at HAW           0         0-0         0         0-0         0         0-0         0         0-0           CAREER         10         0.5-1         0.5-1         0         0-0         0         0-0         0         0-0         0         0-0           Sept 3         MAINE         FL*YS Sack-Yds         FF         FR-Yds         PBU INT-yds         Sept 3         at ISU         Did Not Play         Sept 3         at UNU         Did Not Play         Sept 3         at UNU         Did Not Play         Sept 3         at UNU         Did Not Play         Sept 3         at USU         0         0.0-0         0         0         0         0         0         0         0         0         0         0         0         0         0         0 <t< td=""><td></td><td></td><td></td><td></td><td></td><td></td><td></td><td></td><td></td><td>0</td></t<>										0
Nov 2         WYO         0         0.0-0         0.0-0         0.0         0.0         0.0-0 <td></td> <td></td> <td></td> <td></td> <td></td> <td></td> <td></td> <td></td> <td></td> <td>0</td>										0
Nov 10at SDSUNov 16WSUNov 30at HAWTOTAL80.5-10.00.00.0CAREER100.5-10.5-100.00.0BCALERTOTAL80.5-10.5-100.00.00.0#8 - Christian Ellis2022OpponentTKLFL-YdsSack-YdsFFF-YdsPBU INT-ydsSept 3MAINEDid Not PlaySept 4at SUDid Not PlaySept 24at UNIVDid Not PlaySept 30at UNIVDid Not PlayOct 8WYO00.0-000.00.0Oct 15at NMSU00.0-000.00.00.0Oct 15at NMSU00.0-000.0-000.0-0Nov 3at USU10.0-00.0-000.0-000.0-0Nov 12at AFA00.0-00.0-000.0-000.0-0Nov 13SDSU20.0-00.0-000.0-000.0-0Nov 25at CSU00.0-000.0-000.0-0Nov 18SDSU20.0-00.0-0000.0-0Nov 25at CSU00.0-0000.0-00Sept 9TTU61.0-00.0-0000.0-0Sept 9TTU61.0-0										
Nov 16 Nov 30 at HAW         WSU at HAW           TOTAL         8 B         0.5-1 0         0.5-1 0.5-1         0 0         0-0 0         0 0         0-0 0           CAREER         10         0.5-1 0         0.5-1 0.5-1         0 0         0-0 0         0-0 0         0-0 0           #8 - Christian Ellis 2022         Opponent         TKL         TFL-Yds         Sack-Yds         F         FL-Yds         PBU INT-yds           Sept 30         MAINE         Did Not Play         Sett 34         MAINE         Did Not Play         Sett 34         at UNU         On-0         0         0.0         0.00 <td></td> <td></td> <td>U</td> <td>0.0-0</td> <td>0.0-0</td> <td>U</td> <td>0-0</td> <td>U</td> <td>0-0</td> <td>0</td>			U	0.0-0	0.0-0	U	0-0	U	0-0	0
Nov 30         at HAW           TOTAL         8         0.5-1         0.5-1         0         0         0         0         0           CAREER         10         0.5-1         0.5-1         0										
TOTAL CAREER80.5-10.5-10.00.00.00.0Resolution0.5-10.5-10.00.00.00.00.0Weight of the term Sept 3MAINEVVVVVVSept 3MAINETKLTFLYSSack-YsFF-NdsPBU INT-visSept 3MAINEVDid Not PlayVVVVSept 4at LSUVDid Not PlayVVSept 3at UNLVVDid Not PlayVVSept 4at LSU00.0-0000.0Cot 8WYO00.0-000.00.00.0Cot 12FS00.0-000.00.00.0Cot 22FS00.0-000.00.00.0Nov 5at USU10.0-00.0-000.00.0Nov 12at AFA00.0-000.000.0Nov 25at CSU00.0-000.000.0Nov 25at CSU00.0-000.000.0Nov 25at CSU00.0-000.000.0Sept 4TTU61.0-00.0-000.00Sept 5TTU60.0-00000.0Sept 6MTMU20.0-00000Se										
CAREER100.5-10.00.00.9#3 - CharacterFKFK-16FKFK-16FK2023PaponentTKIFK-VSFKFK-VSPUSept 3MAINESinterDid Not PlaySinterSinterSept 3MAINESinterDid Not PlaySinterSinterSept 4BSUSinterDid Not PlaySinterSinterSept 3at UNUSinterDid NotSinterSinterSept 4at UNUSinterDid Not000Cot 8WYO00.0-00000Cot 15at NMSU00.0-00000Cot 22FS00.0-000000Nov 12at AFA00.0-0000000Nov 13SDSU20.0-00.0-000000Nov 25at CSU00.0-00000000Sept 4TTU61.0-90.0-00000000Sept 5at MMSU20.0-0000000000Sept 6TTU61.0-90.0-00000000000000000000 <td>Nov 30</td> <td>at HAW</td> <td></td> <td></td> <td></td> <td></td> <td></td> <td></td> <td></td> <td></td>	Nov 30	at HAW								
#8 - Christian Ellis         Sack-Yds         FF         FR-Yds         PBU INT-yds           2022         Date         Opponent         TKL         TFL-Yds         Sack-Yds         FF         FR-Yds         PBU INT-yds           Sept 3         MAINE         Did Not Play         Sept 3         Jid Not Play           Sept 9         BSU         Did Not Play         Sept 34         At Not Play           Sept 24         at LSU         Did Not Play         Sept 30         UNLV         Did Not Play           Sept 30         at UNLV         Did Not Play         Sept 30         0.0-0         0.0-0         0.0-0         0.0-0           Oct 8         WYO         0         0.0-0         0.0-0         0.0-0         0.0-0         0.0-0           Nov 5         at USU         1         0.0-0         0.0-0         0.0-0         0.0-0           Nov 12         at AFA         0         0.0-0         0.0-0         0         0.0-0           Nov 25         at CSU         0         0.0-0         0.0-0         0         0.0-0           2023         Date         Opponent         TKL         TE-Yds         Sack-Yds         FF         FR-Yds         PBU INT-yds	TOTAL		8	0.5-1	0.5-1	0	0-0	0	0-0	0
2022         Sack-Ys         F         F-K-Ys         PBU INT-Ys           Sept 3         MAINE         Did Not Play         Sept 3         MAINE         Did Not Play           Sept 3         MINE         Did Not Play         Sept 3         ALISU         Did Not Play           Sept 30         at LSU         Sept 30         at LSU         Did Not Play           Sept 30         at UNU         Did Not Play         Sept 30         at UNU         Did Not Play           Sept 30         at UNU         0         0.0         0         0         0         0           Oct 8         WYO         0         0.00         0.00         0         0         0         0           Oct 15         at NMSU         0         0.00         0.00         0         0         0         0         0           Nov 12         at AFA         0         0.00         0.0         0         0         0         0           Nov 12         at AFA         0         0.00         0.00         0         0         0         0           Nov 12         at AFA         0         0.00         0         0         0         0         0	CAREER		10	0.5-1	0.5-1	0	0-0	0	0-0	0
Date         Opponent         TKL         TFL-Yds         Sack-Yds         FF         FR-Yds         PBU INT-yds           Sept 3         MAINE         Did Not Play         Did Not Play         Sept 9         BSU         Did Not Play         Sept 9         Sept 7         UTEP         Did Not Play         Sept 9         Sept 7         at LSU         Did Not Play         Sept 7         at LSU         Not 0         0.0-0         0		stian Ellis								
Sept 3         MAINE         Did Not Play           Sept 9         BSU         Did Not Play           Sept 17         UTEP         Did Not Play           Sept 24         at LSU         Did Not Play           Sept 30         at UNLV         Did Not Play           Sept 30         at UNLV         Did Not Play           Cct 8         WYO         0         0.0-0         0         0-0         0         0-0           Oct 15         at NMSU         0         0.0-0         0.0-0         0         0-0         0         0-0           Nov 5         at USU         1         0.0-0         0.0-0         0         0-0         0         0-0           Nov 5         at USU         1         0.0-0         0.0-0         0         0-0         0         0-0           Nov 12         at AFA         0         0.0-0         0.0-0         0         0-0         0         0-0           Nov 25         at CSU         0         0.0-0         0.0-0         0         0-0         0         0-0           Sept 2         at MSU         2         0.0-0         0.0-0         0         0-0         0         0-0 <t< td=""><td></td><td>Onnonant</td><td>ישד</td><td>TELVA</td><td>Sack Vde</td><td>FC</td><td></td><td>יוםס</td><td>INT</td><td>тг</td></t<>		Onnonant	ישד	TELVA	Sack Vde	FC		יוםס	INT	тг
Sept 9         BSU         Did Not Play           Sept 17         UTEP         Did Not Play           Sept 137         UTEP         Did Not Play           Sept 20         at LSU         Did Not Play           Sept 30         at UNLV         Did Not Play           Oct 8         WYO         0         0.0-0         0         0         0           Oct 8         WYO         0         0.0-0         0         0         0         0           Nov 15         at NMSU         0         0.0-0         0         0         0         0         0         0           Nov 12         at AFA         0         0.0-0         0			TRE	Tre-Tus				FDU	invi-yus	11
Sept 17         UTEP         Did Not Play           Sept 24         at LSU         Did Not Play           Sept 30         at UNLV         Did Not Play           Oct 8         WYO         0         0.0-0         0.0-0         0         0-0           Oct 15         at NMSU         0         0.0-0         0.0-0         0         0-0         0         0-0           Oct 15         at NMSU         0         0.0-0         0.0-0         0         0-0         0         0-0           Nov 5         at USU         1         0.0-0         0.0-0         0         0-0         0         0-0           Nov 18         SDSU         2         0.0-0         0.0-0         0         0-0         0         0-0           Nov 25         at CSU         0         0.0-0         0.0-0         0         0-0         0         0-0           TOTAL         -         3         0.0-0         0.0-0         0         0         0-0         0         0-0           Sept 2         atTAMU         2         0.0-0         0         0         0-0         0         0-0         0         0-0         0         0-0         0							'			
Sept 24         at LSU         Did Not Play           Sept 30         at UNLV         Did Not Play           Oct 8         WYO         0         0.0-0         0.0         0         0.0           Oct 15         at NMSU         0         0.0-0         0.0-0         0         0.0         0.0-0           Oct 15         at NMSU         0         0.0-0         0.0-0         0         0.0         0         0.0           Not 22         FS         0         0.0-0         0.0-0         0         0.0         0         0.0           Nov 12         at AFA         0         0.0-0         0.0-0         0         0.0         0         0.0           Nov 12         at AFA         0         0.0-0         0.0-0         0         0.0         0         0.0           Nov 25         at CSU         2         0.0-0         0.0-0         0         0.0         0         0.0           TOTAL         Z         0.0-0         0.0-0         0         0         0.0         0         0.0           Sept 2         atTAMU         2         0.0-0         0.0-0         0         0.0         0         0.0										
Sept 30         at UNLV         Did Not Play           Oct 8         WYO         0         0.0-0         0.0-0         0         0.0         0         0         0.0         0         0         0         0.0         0 <td></td>										
Oct 8         WYO         0         0.0-0         0.0-0         0         0-0         0         0-0           Oct 15         at NMSU         0         0.0-0         0.0-0         0         0.0         0										
Oct 15         at NMSU         0         0.0-0         0.0-0         0         0.0         0         0         0         0.0         0										
Oct 22         FS         0         0.0-0         0.0-0         0         0-0         0         0-0           Nov 5         at USU         1         0.0-0         0.0-0         0         0.0         0         0.0           Nov 12         at AFA         0         0.0-0         0.0-0         0         0.0         0         0.0           Nov 18         SDSU         2         0.0-0         0.0-0         0         0.0         0         0.0           Nov 25         at CSU         0         0.0-0         0.0-0         0         0.0         0         0.0           TOTAL         3         0.0-0         0.0-0         0         0.0         0         0.0         0         0.0           Sept 2         atTAMU         2         0.0-0         0.0-0         0         0.0         0         0.0           Sept 2         atTAMU         2         0.0-0         0.0-0         0         0.0         0         0.0           Sept 3         at WASS         10         0.0-0         0.0-0         0         0.0         0         0.0           Sept 3         at WASS         10         0.0-0         0.0-0	Oct 8	WYO	0	0.0-0	0.0-0	0	0-0	0	0-0	0
Oct 22         FS         0         0.0-0         0.0-0         0         0-0         0         0-0           Nov 5         at USU         1         0.0-0         0.0-0         0         0.0         0         0.0           Nov 12         at AFA         0         0.0-0         0.0-0         0         0.0         0         0.0           Nov 18         SDSU         2         0.0-0         0.0-0         0         0.0         0         0.0           Nov 25         at CSU         0         0.0-0         0.0-0         0         0.0         0         0.0           TOTAL         3         0.0-0         0.0-0         0         0.0         0         0.0         0         0.0           Sept 2         atTAMU         2         0.0-0         0.0-0         0         0.0         0         0.0           Sept 2         atTAMU         2         0.0-0         0.0-0         0         0.0         0         0.0           Sept 3         at WASS         10         0.0-0         0.0-0         0         0.0         0         0.0           Sept 3         at WASS         10         0.0-0         0.0-0	Oct 15	at NMSU	0	0.0-0		0	0-0	0	0-0	0
Nov 5         at USU         1         0.0-0         0.0-0         0         0-0         0         0-0           Nov 12         at AFA         0         0.0-0         0.0-0         0         0.0         0         0.0           Nov 12         at AFA         0         0.0-0         0.0-0         0         0.0         0         0.0           Nov 12         at AFA         0         0.0-0         0.0-0         0         0.0         0         0.0           Nov 25         at CSU         0         0.0-0         0.0-0         0         0.0         0         0.0           TOTAL										0
Nov 12         at AFA         0         0.0-0         0.0-0         0         0-0         0         0-0           Nov 18         SDSU         2         0.0-0         0.0-0         0         0.0         0         0.0           Nov 25         at CSU         0         0.0-0         0.0-0         0         0.0         0         0.0           TOTAL         -         3         0.0-0         0.0-0         0         0.0         0         0.0           2025         -         -         -         0.0-0         0.0-0         0         0.0         0         0           2024         -         TKL         TELYS         Sack-Yds         FF         FR-Yds         PBU INT-yds           Sept 2         atTAMU         2         0.0-0         0.0-0         0         0.0         0         0           Sept 3         TTU         6         1.0-9         0.0-0         0         0.0         0 <td< td=""><td></td><td></td><td></td><td></td><td></td><td></td><td></td><td></td><td></td><td>0</td></td<>										0
Nov 18         SDSU         2         0.0-0         0.0-0         0         0-0         0         0-0           Nov 25         at CSU         0         0.0-0         0.0-0         0         0         0         0-0           TOTAL         3         0.0-0         0.0-0         0         0         0         0         0           2023           1         TFL Yds Sack-Yds         FF         FR-Yds         PBU INT-yds           Sept 2         atTAM         2         0.0-0         0.0-0         0 </td <td></td> <td></td> <td></td> <td></td> <td></td> <td></td> <td></td> <td></td> <td></td> <td>0</td>										0
Nov 25 TOTAL         at CSU         0         0.0-0         0.0-0         0         0         0-0         0         0-0         0         0-0         0         0-0         0         0-0         0         0-0         0         0-0         0 <td></td> <td></td> <td></td> <td></td> <td></td> <td></td> <td></td> <td></td> <td></td> <td>0</td>										0
TOTAL         3         0.0-0         0.0-0         0.0         0.0         0.0-0           Date         Opponent         TK         TFL-Yds         Sack-Yds         FF         FR-Yds         PBU         INT-vds           Sept 2         atTAMU         2         0.0-0         0.0-0         0         0.0         0         0.0-0           Sept 2         atTAMU         2         0.0-0         0.0-0         0         0.0         0         0.0-0           Sept 3         tUMASS         10         0.0-0         0.0-0         0         0.0         1         0-0-0           Sept 3         at UMASS         10         0.0-0         0.0-0         0         0.0-0         1         0-0-0           Sept 3         at UMASS         7         0.0-0         0.0-0         0         0.0-0         0         0.0-0           Sept 30         at WA         5         0.0-0         0.0-00         0         0.0-0         1         0-0-0           Ct214         HAW         6         0.0-0         0.0-00         0         0.0-0         0         0.0-0           Ct228         at NEV         5         0.0-0         0.0-00										0
Date         Opponent         TKL         TFL-Yds         Sack-Yds         FF         FR-Yds         PBU INT-yds           Sept 2         atTAMU         2         0.0-0         0.0-0         0         0.0         0         0.0           Sept 3         TTU         6         1.0-9         0.0-0         0         0.0         0         0.0           Sept 16         NMSU         2         0.0-0         0.0-0         0         0.0         0         0.0           Sept 23         at UMASS         10         0.0-0         0.0-0         0         0.0         0         0.0           Sept 30         at WYO         5         0.0-0         0.0-0         0         0.0         0         0.0           Sot14         SISU         7         0.0-0         0.0-0         0         0.0         0         0.0           Oct 24         HAW         6         0.0-0         0.0-0         0         0.0         0         0.0           Oct 28         at NEV         5         0.0-0         0.0-0         0         0.0-0         0         0.0-0		at 030								0
Date         Opponent         TKL         TFL-Yds         Sack-Yds         FF         FR-Yds         PBU INT-yds           Sept 2         atTAMU         2         0.0-0         0.0-0         0         0.0         0         0.0           Sept 3         TTU         6         1.0-9         0.0-0         0         0.0         0         0.0           Sept 16         NMSU         2         0.0-0         0.0-0         0         0.0         0         0.0           Sept 23         at UMASS         10         0.0-0         0.0-0         0         0.0         0         0.0           Sept 30         at WYO         5         0.0-0         0.0-0         0         0.0         0         0.0           Oct 14         SISU         7         0.0-0         0.0-0         0         0.0         0         0.0           Oct 24         HAW         6         0.0-0         0.0-0         0         0.0         0         0.0           Oct 28         at NEV         5         0.0-0         0.0-0         0         0.0-0         0         0         0.0-0	2023									
Sept 2         atTAMU         2         0.0-0         0.0-0         0         0-0         0         0-0           Sept 9         TTU         6         1.0-9         0.0-0         0         0.0         0         0-0           Sept 16         MSU         2         0.0-0         0.0-0         0         0.0         0         0-0           Sept 16         MMSU         2         0.0-0         0.0-0         0         0.0         1         0-0           Sept 30         at UMASS         10         0.0-0         0.0-0         0         0-0         0         0-0           Sept 30         at WYO         5         0.0-0         0.0-0         0         0-0         0         0-0           Oct 14         SISU         7         0.0-0         0.0-0         0         0-0         0         0-0           Oct 21         HAW         6         0.0-0         0.0-0         0         0-0         0         0-0           Oct 28         at NEV         5         0.0-0         0.0-0         0         0-0         0         0-0		Opponent	TKL	TFL-Yds	Sack-Yds	FF	FR-Yds	PBU	INT-vds	TC
Sept 9         TTU         6         1.0-9         0.0-0         0         0-0         0         0-0           Sept 16         NMSU         2         0.0-0         0.0-0         0         0-0         0         0-0           Sept 23         at UMASS         10         0.0-0         0.0-0         0         0-0         1         0-0           Sept 30         at WYO         5         0.0-0         0.0-0         0         0-0         1         0-0           Oct 14         SISU         7         0.0-0         0.0-0         0         0-0         1         0-0           Oct 21         HAW         6         0.0-0         0.0-0         0         0-0         0         0-0           Oct 28         at NEV         5         0.0-0         0.0-0         0         0-0         0         0-0										0
Sept 16         NMSU         2         0.0-0         0.0-0         0         0-0         0         0-0           Sept 23         at UMASS         10         0.0-0         0.0-0         0         0.0         1         0-0           Sept 23         at UMASS         5         0.0-0         0.0-0         0         0-0         0         0-0           Sept 30         at WYO         5         0.0-0         0.0-0         0         0-0         0         0-0           Oct 14         SISU         7         0.0-0         0.0-0         0         0-0         0         0-0           Oct 21         HAW         6         0.0-0         0.0-0         0         0-0         0         0-0           Oct 28         at NEV         5         0.0-0         0.0-0         0         0-0         0         0-0										0
Sept 23         at UMASS         10         0.0-0         0.0-0         0         0-0         1         0-0           Sept 30         at WYO         5         0.0-0         0.0-0         0         0-0         0         0-0           Oct 14         SISU         7         0.0-0         0.0-0         0         0-0         1         0-0           Oct 21         HAW         6         0.0-0         0.0-0         0         0-0         0         0-0           Oct 28         at NEV         5         0.0-0         0.0-0         0         0-0         0         0-0										0
Sept 30         at WYO         5         0.0-0         0.0-0         0         0-0         0         0-0           Oct 14         SISU         7         0.0-0         0.0-0         0         0-0         1         0-0           Oct 21         HAW         6         0.0-0         0.0-0         0         0-0         0         0-0           Oct 28         at NEV         5         0.0-0         0.0-0         0         0-0         0         0-0	•									
Oct 14         SISU         7         0.0-0         0.0-0         0         0-0         1         0-0           Oct 21         HAW         6         0.0-0         0.0-0         0         0-0         0         0-0           Oct 28         at NEV         5         0.0-0         0.0-0         0         0-0         0         0-0										0
Oct 21         HAW         6         0.0-0         0.0-0         0         0-0<										0
Oct 28 at NEV 5 0.0-0 0.0-0 0 0-0 0 0-0	Oct 14	SJSU	7	0.0-0	0.0-0	0	0-0	1	0-0	0
Oct 28 at NEV 5 0.0-0 0.0-0 0 0-0 0 0-0	Oct 21	HAW	6	0.0-0	0.0-0	0	0-0	0	0-0	0
		at NEV	5	0.0-0	0.0-0	0	0-0	0	0-0	0
	Nov 4	UNLV	3	0.0-0	0.0-0	0	0-0	1	0-0	0
Nov 11 at BSU 5 0.0-0 0.0-0 0 0-0 1 0-0										0
Nov 18 at FS 1 0.0-0 0.0-0 0 0-0 0 0-0										0
Nov 24 USU 7 0.0-0 0.0-0 0 0-0 1 0-0										0
		030								
TOTAL 59 1.0-9 0.0-0 0 0-0 4 0-0	TOTAL		74	T.0-3	0.0-0	U	0-0	4	0-0	0

TOTAL

Nov 23 at MARY Nov 30 IOWA

# Detail We Budis - Child Budine The University of New Mexico

<u> </u>	have.	Ð	ШG	عتنع	1P	<u>י</u> ינ	4 i I	μee	Ш
2024									
Date	Opponent	TKL	TFL-Yds	Sack-Yds	FF	FR-Yds	PBU	INT-yds	TD
Aug 24	MONT ST	11	0.0-0	0.0-0	0	1-41	0	0-0	1
Aug 31	at ARIZ	8	0.0-0	0.0-0	0	0-0	1	1-0	0
Sept 14	at AUB	5	2.0-4	0.0-0	0	0-0	0	0-0	0
Sept 21	FS	8	0.0-0	0.0-0	0	0-0	0	0-0	0
Sept 28	at NMSU	8	0.0-0	0.0-0	0	0-0	2	0-0	0
Oct 12	AFA	9	0.5-2	0.0-0	0	0-0	0	0-0	0
Oct 19	at USU	14	1.0-4	0.0-0	0	0-0	0	0-0	0
Oct 26	at CSU	10	0.0-0	0.0-0	0	0-0	0	0-0	0
Nov 2	WYO	9	0.0-0	0.0-0	0	0-0	0	0-0	0
Nov 9	at SDSU								
Nov 16	WSU								
Nov 30	at HAW		3 5 40		•		•		
TOTAL		82 144	3.5-10	0.0-0	0	1-41	3 7	1-0	1 1
CAREER		144	4.5-19	0.0-0	0	1-41	'	1-0	1
#12 - Pie	rre Kemeni, J	r.							
2020 (Oh									
Date	Opponent	TKL	TFL-Yds	Sack-Yds	FF	FR-Yds	PBU	INT-yds	TD
Nov 4	at CMU	0	0.0-0	0.0-0	0	0-0	0	0-0	0
Nov 10	AKR	0	0.0-0	0.0-0	0	0-0	0	0-0	0
Nov 28	at BG	0	0.0-0	0.0-0	0	0-0	0	0-0	0
TOTAL		0	0.0-0	0.0-0	0	0-0	0	0-0	0
2021 (Oh	•	TVI		Code Val-			יוסם	- <b>ل</b> INIT	TD
Date Sont 4	Opponent	2	0.0-0	Sack-Yds 0.0-0	<u> </u>	0-0	0	<u>INT-yds</u> 0-0	<u>TD</u> 0
Sept 4	'CUSE DUQ	2	0.0-0	0.0-0	0	0-0 0-0	1	0-0 0-0	0
Sept 11 Sept 16	at L'SANA	Ŧ	0.0-0			Play	T	0-0	U
Sept 16 Sept 25	at L SANA at NW	2	0.0-0	0.0-0	0	0-0	0	0-0	0
Oct 2	at AKRON	2	0.0-0			Play	0	0-0	U
Oct 2 Oct 9	CMU	4	0.0-0	0.0-0	0	0-0	0	0-0	0
Oct 16	at BUFF	4	0.0-0	0.0-0	0	0-0	0	0-0	0
Oct 23	KENT ST	1	0.0-0	0.0-0	0	0-0	0	0-0	0
Nov 2	MIA (OH)	1	0.0 0			Play	5	00	5
Nov 9	at EMU	0	0.0-0	0.0-0	0	0-0	0	0-0	0
Nov 16	TOL	0	0.0-0	0.0-0	0	0-0	0	0-0	0
Nov 26	at BGU	0	0.0-0	0.0-0	0	0-0	0	0-0	0
TOTAL		11	0.0-0	0.0-0	ŏ	0-0	1	0-0	ŏ
•	xas State)				_			•••= ·	
Date	Opponent	TKL	TFL-Yds				PBU	INT-yds	TD
Sept 3	at NEV					Play			
Sept 10	FIU					Play			
Sept 17	at BAY					Play			
Sept 24	HCU					Play			
Oct 1	at JMU				Not				
Oct 8	APP ST					Play			
Oct 15 Oct 22	at TROY					Play			
	SO MISS at ULM					Play			
Nov 5 Nov 12	at ULM at USA					Play			
Nov 12 Nov 19	ARK ST				Not Not	,			
Nov 19	L'SIANA					Play			
TOTAL		0	0.0-0	0.0-0	0	0-0	0	0-0	0
2024	•								-
Date	Opponent			Sack-Yds				INT-yds	
Aug 24	MONT ST	0	0.0-0	0.0-0	0	0-0	0	0-0	0
Aug 31	at ARIZ	2	0.0-0	0.0-0	0	0-0	0	0-0	0
Sept 14	at AUB	0	0.0-0	0.0-0	0	0-0	0	0-0	0
Sept 21	FS at NMSU	0 0	0.0-0 0.0-0	0.0-0	0	0-0	0 0	0-0	0
Sept 28	at NMSU	U	0.0-0	0.0-0 Did	0 Not	0-0 Play	U	0-0	0
Oct 12 Oct 19	AFA at USU	0	00-0	0.0-0	NOT 0	0-0	0	0-0	0
Oct 19 Oct 26	at USU at CSU	0	0.0-0 0.0-0	0.0-0	0	0-0	0	0-0	0
Nov 2	WYO	0	0.0-0	0.0-0	0	0-0 0-0	0	0-0 0-0	0
Nov 2 Nov 9	at SDSU	U	0.0-0	0.0-0	U	0-0	U	0-0	U
Nov 16	WSU								
Nov 10	at HAW								
TOTAL	30 11/100	2	0.0-0	0.0-0	0	0-0	0	0-0	0
				0.0-0	0	0-0	1	0-0	0
	EER (12 oms)	-11							
OHIO CAR	EER (12 gms) REER (0 gms)	11 0	0.0-0 0.0-0						
OHIO CAR	EER (12 gms) REER (0 gms)		0.0-0 0.0-0 0.0-0	0.0-0 0.0-0 0.0-0	0	0-0 0-0 0-0	0	0-0 0-0	0

		11	ща						
#13 - Bry 2022	son Taylor								
Date	Opponent	TKL	TFL-Yds	Sack-Yds	FF	FR-Yds	PBU	INT-yds	TD
Sept 3	MAINE	0	0.0-0	0.0-0	0	0-0	0	0-0	0
Sept 9	BSU			Did	Not	Play			
Sept 17	UTEP			Did	Not	Play			
Sept 24	at LSU	0	0.0-0	0.0-0	0	0-0	0	0-0	0
Sept 30	at UNLV			Did	Not	Play			
Oct 8	WYO	0	0.0-0	0.0-0	0	0-0	0	0-0	0
Oct 15	at NMSU	1	0.0-0	0.0-0	0	0-0	0	0-0	0
Oct 22	FS	1	0.5-2	0.0-0	0	0-0	0	0-0	0
Nov 5	at USU	0	0.0-0	0.0-0	0	0-0	0	0-0	0
Nov 12	at AFA	0	0.0-0	0.0-0	0	0-0	0	0-0	0
Nov 18	SDSU	0	0.0-0	0.0-0	0	0-0	0	0-0	0
Nov 25	at CSU	0	0.0-0	0.0-0	0	0-0	0	0-0	0
TOTAL		2	0.5-2	0.0-0	0	0-0	0	0-0	0
2023									
Date	Opponent	TKL	TFL-Yds	Sack-Yds	FF	FR-Yds	PBU	INT-yds	TD
Sept 2	atTAMU	0	0.0-0	0.0-0	0	0-0	0	0-0	0
Sept 9	TTU	1	1.0-4	0.0-0	0	0-0	0	0-0	0
Sept 16	NMSU	0	0.0-0	0.0-0	0	0-0	0	0-0	0
Sept 23	at UMASS	0	0.0-0	0.0-0	0	0-0	0	0-0	0
Sept 30	at WYO	0	0.0-0	0.0-0	0	0-0	0	0-0	0
Oct 14	SJSU	1	0.0-0	0.0-0	0	0-0	0	0-0	0
Oct 21	HAW	3	0.0-0	0.0-0	0	0-0	0	0-0	0
Oct 28	at NEV	0	0.0-0	0.0-0	0	0-0	0	0-0	0
Nov 4	UNLV	0	0.0-0	0.0-0	0	0-0	0	0-0	0
Nov 11	at BSU	0	0.0-0	0.0-0	0	0-0	1	0-0	0
Nov 18	at FS	0	0.0-0	0.0-0	0	0-0	0	0-0	0
Nov 24	USU	3	0.0-0	0.0-0	0	0-0	0	0-0	0
TOTAL		8	1.0-4	0.0-0	0	0-0	1	0-0	0
2024									
Date	Opponent	ткі	TFI-Yds	Sack-Yds	FF	FR-Yds	PBU	INT-vds	TD
Aug 24	MONT ST	5	0.0-0	0.0-0	0	0-0	1	0-0	0
Aug 31	at ARIZ	2	0.0-0	0.0-0	0	0-0	2	0-0	0
Sept 14	at AUB	8	0.0-0	0.0-0	0	0-0	3	0-0	0
Sept 21	FS	8	0.0-0	0.0-0	0	0-0	1	0-0	Õ
Sept 28	at NMSU	8	0.0-0	0.0-0	0	0-0	0	0-0	0
Oct 12	AFA	5	0.0-0	0.0-0	0	0-0	0	0-0	0
Oct 19	at USU	5	1.0-3	0.0-0	0	0-0	3	0-0	0
Oct 26	at CSU	6	0.0-0	0.0-0	0	0-0	1	0-0	0
Nov 2	WYO	8	0.0-0	0.0-0	0	0-0	0	0-0	0
Nov 9	at SDSU								
Nov 16	WSU								
Nov 30	at HAW								
TOTAL		55	1.0-3	0.0-0	0	0-0	11	0-0	0
CAREER		65	2.5-9	0.0-0	0	0-0	12	0-0	0
	ian Combs								
2020	-								
Date	Opponent	TKL	TFL-Yds				PBU	INT-yds	ĭD
Oct 24	at CSU	10	000		Con		0	0.0	0
Oct 31	SJSU at HAW	10	0.0-0 0.0-0	0.0-0	0	0-0	0	0-0	0
Nov 7		7		0.0-0	0	0-0	0	0-0	0
Nov 14	NEV	7 5	0.0-0	0.0-0	0	0-0	0	0-0	0
Nov 20 Nov 26	at AFA at USU	5 7	0.0-0 0.0-0	0.0-0 0.0-0	0 1	0-0 0-0	0 0	0-0 0-0	0 0
Dec 5	WYO FS	3	0.0-0	0.0-0	0	0-0	1	0-0	0
Dec 12	FS	12	0.5-1 <b>0.5-1</b>	0.5-1	0 1	0-0	0 1	0-0	0 0
TOTAL		51	0.5-1	0.5-1	1	0-0	T	0-0	U
2021		_							
Date	Opponent					FR-Yds			
Sept 2	HBU	12	0.5-0	0.0-0	1	0-0	1	1-1	0
Sept. 11	NMSU	5	0.0-0	0.0-0	0	0-0	0	0-0	0
Sept. 18	at TAMU	11	0.0-0	0.0-0	0	0-0	1	1-0	0
Sept. 25	at UTEP	4	0.0-0	0.0-0	0	0-0	0	0-0	0
Oct. 2	AFA	7	0.0-0	0.0-0	0	0-0	0	0-0	0
Oct. 9	at SDSU	11	0.0-0	0.0-0	0	0-0	0	0-0	0
Oct. 16	CSU	6	0.0-0	0.0-0	0	0-0	0	0-0	0
Oct. 23	at WYO	7	0.0-0	0.0-0	0	0-0	1	0-0	0
Nov. 6	UNLV	5	0.0-0	0.0-0	0	0-0	0	0-0	0
Nov. 13	at FS			Did		Play			
Nov. 20	at BSU	8	1.0-1	0.0-0	0	0-0	1	0-0	0
Nov. 26	USU	5	0.0-0	0.0-0	0	0-0	0	0-0	0
TOTAL		81	1.5-1	0.0-0	1	0-0	4	2-1	0

2022									
Date	Opponent								
Sept 3	MAINE	4	0.0-0	0.0-0	0	0-0	1	0-0	0
Sept 9 Sept 17	BSU UTEP	11 1	0.0-0 0.0-0	0.0-0 0.0-0	1 0	0-0 0-0	0 0	0-0 0-0	0 0
Sept 17	at LSU	1	0.0-0			Play	0	0-0	0
Sept 30	at UNLV					Play			
Oct 8	WYO					Play			
Oct 15	at NMSU			Did	Not	Play			
Oct 22	FS					Play			
Nov 5	at USU					Play			
Nov 12 Nov 18	at AFA SDSU					Play			
Nov 18	at CSU					Play Play			
TOTAL	ut 050	15	0.0-0	0.0-0	1	0-0	1	0-0	0
2023									
Date	Opponent								
Sept 2	atTAMU	11	0.0-0	0.0-0	0	0-0	1	0-0	0
Sept 9 Sept 16	TTU NMSU	8	1.0-5	0.0-0	NOT 1	Play 0-0	0	0-0	0
Sept 10	at UMASS	。 14	1.0-5	0.0-0	0	0-0	0	0-0	0
Sept 30	at WYO	9	1.0-2	0.0-0	0	0-0	0	0-0	0
Oct 14	SJSU	4	0.0-0	0.0-0	0	0-0	0	0-0	0
Oct 21	HAW			Did	Not	Play			
Oct 28	at NEV					Play			
Nov 4	UNLV					Play			
Nov 11	at BSU					Play			
Nov 18 Nov 24	at FS USU					Play Play			
TOTAL	030	46	3.0-8	0.0-0	1	0-0	1	0-0	0
					-		-		•
2024									
Date	Opponent	TKL	TFL-Yds	Sack-Yds	FF	FR-Yds	PBU	INT-yds	TD
Aug 24	MONT ST					Play			
Aug 31	at ARIZ					Play			
Sept 14 Sept 21	at AUB FS					Play Play			
Sept 21	at NMSU					Play			
Oct 12	AFA					Play			
Oct 19	at USU					Play			
Oct 26	at CSU					Play			
Nov 2	WYO	0	0.0-0	0.0-0	0	0-0	0	0-0	0
Nov 9	at SDSU								
Nov 16 Nov 30	WSU at HAW								
	at HAW				•	0-0			•
TOTAL		0	0.0-0	0.0-0	0		0	0-0	0
TOTAL CAREER		0 193	0.0-0 5.0-10	0.0-0 0.5-1	0 3	0-0	0 6	0-0 2-1	0 0
CAREER									
CAREER #18 - Car									
CAREER #18 - Car 2020 (Te	xas Tech)	193	5.0-10	0.5-1	3	0-0	6	2-1	0
CAREER #18 - Car 2020 (Te <u>Date</u>	kas Tech) Opponent	193 TKL	5.0-10 TFL-Yds	0.5-1 Sack-Yds	3 FF	0-0 FR-Yds	6 PBU	2-1 INT-yds	0 TD
CAREER #18 - Car 2020 (Te <u>Date</u> Sept 12	kas Tech) Opponent HCU	193 <u>TKL</u> 3	5.0-10 TFL-Yds 0.5-2	0.5-1 <u>Sack-Yds</u> 0.0-0	3 FF 0	0-0 FR-Yds 0-0	6 PBU 0	<b>2-1</b> <u>INT-yds</u> 0-0	0 <u>TD</u> 0
CAREER #18 - Car 2020 (Te <u>Date</u> Sept 12 Sept 26	<b>xas Tech)</b> Opponent HCU TEX	193 TKL	5.0-10 TFL-Yds	0.5-1 Sack-Yds	3 FF	0-0 FR-Yds 0-0	6 PBU	2-1 INT-yds	0 TD
CAREER #18 - Car 2020 (Te <u>Date</u> Sept 12	kas Tech) Opponent HCU	<b>193</b> <b>TKL</b> 3 0	<b>5.0-10</b> <b>TFL-Yds</b> 0.5-2 0.0-0	0.5-1 <u>Sack-Yds</u> 0.0-0 0.0-0	3 FF 0 0	0-0 FR-Yds 0-0 0-0	6 <u>PBU</u> 0 0	<b>2-1</b> <u>INT-yds</u> 0-0 0-0	0 TD 0 0
<b>CAREER</b> #18 - Car 2020 (Te <u>Date</u> Sept 12 Sept 26 Oct 3 Oct 10 Oct 24	kas Tech) Opponent HCU TEX at KSTATE at IAST WVU	<b>193</b> <b>TKL</b> 3 0 0	<b>5.0-10</b> <b>TFL-Yds</b> 0.5-2 0.0-0 0.0-0	0.5-1 <u>Sack-Yds</u> 0.0-0 0.0-0 0.0-0 0.0-0 Did	3 FF 0 0 0 0 Not	0-0 FR-Yds 0-0 0-0 0-0 0-0 Play	6 PBU 0 0 0	<b>2-1</b> <u>INT-yds</u> 0-0 0-0 0-0 0-0	0 <u>TD</u> 0 0 0
<b>CAREER</b> #18 - Can 2020 (Te <u>Date</u> Sept 12 Sept 26 Oct 3 Oct 10 Oct 24 Oct 31	kas Tech) Opponent HCU TEX at KSTATE at IAST WVU OKLA	<b>193</b> <b>TKL</b> 3 0 0 0	<b>5.0-10</b> <b>TFL-Yds</b> 0.5-2 0.0-0 0.0-0 0.0-0	0.5-1 Sack-Yds 0.0-0 0.0-0 0.0-0 0.0-0 Did Did	3 FF 0 0 0 0 Not Not	0-0 <u>FR-Yds</u> 0-0 0-0 0-0 0-0 Play Play	6 PBU 0 0 0 0 0	2-1 <u>INT-yds</u> 0-0 0-0 0-0 0-0 0-0	0 TD 0 0 0 0
CAREER #18 - Car 2020 (Te Date Sept 12 Sept 26 Oct 3 Oct 10 Oct 24 Oct 31 Nov 7	Arr Stech) Opponent HCU TEX at KSTATE at IAST WVU OKLA at TCU	<b>193 TKL</b> 3 0 0 0 0	<b>5.0-10</b> <b>TFL-Yds</b> 0.5-2 0.0-0 0.0-0 0.0-0 0.0-0	0.5-1 <u>Sack-Yds</u> 0.0-0 0.0-0 0.0-0 0.0-0 Did Did 0.0-0	3 FF 0 0 0 0 Not Not 0	0-0 <u>FR-Yds</u> 0-0 0-0 0-0 0-0 Play Play 0-0	6 PBU 0 0 0 0 0	<b>2-1</b> <u>INT-yds</u> 0-0 0-0 0-0 0-0 0-0 0-0	0 TD 0 0 0 0
CAREER #18 - Car 2020 (Te Date Sept 12 Sept 26 Oct 3 Oct 10 Oct 24 Oct 31 Nov 7 Nov 14	Arr Stech) Opponent HCU TEX at KSTATE at IAST WVU OKLA at TCU BAY	<b>193</b> <b>TKL</b> 3 0 0 0	<b>5.0-10</b> <b>TFL-Yds</b> 0.5-2 0.0-0 0.0-0 0.0-0	0.5-1 <u>Sack-Yds</u> 0.0-0 0.0-0 0.0-0 Did Did 0.0-0 0.0-0 0.0-0 0.0-0	3 FF 0 0 0 0 Not Not 0 0	0-0 <u>FR-Yds</u> 0-0 0-0 0-0 0-0 Play Play 0-0 0-0 0-0	6 PBU 0 0 0 0 0	2-1 <u>INT-yds</u> 0-0 0-0 0-0 0-0 0-0	0 TD 0 0 0 0
CAREER #18 - Car 2020 (Te Date Sept 12 Sept 26 Oct 3 Oct 10 Oct 24 Oct 31 Nov 7 Nov 14 Nov 28	xas Tech) Opponent HCU TEX at KSTATE at IAST WVU OKLA at TCU BAY at OSU	<b>193 TKL</b> 3 0 0 0 0	<b>5.0-10</b> <b>TFL-Yds</b> 0.5-2 0.0-0 0.0-0 0.0-0 0.0-0	0.5-1 <u>Sack-Yds</u> 0.0-0 0.0-0 0.0-0 Did 0.0-0 0.0-0 0.0-0 Did 0.0-0 Did	3 FF 0 0 0 0 Not Not Not	0-0 FR-Yds 0-0 0-0 0-0 Play Play 0-0 0-0 Play Play	6 PBU 0 0 0 0 0	<b>2-1</b> <u>INT-yds</u> 0-0 0-0 0-0 0-0 0-0 0-0	0 TD 0 0 0 0
CAREER #18 - Can 2020 (Te Date Sept 12 Sept 26 Oct 3 Oct 10 Oct 24 Oct 31 Nov 7 Nov 14 Nov 28 Dec 5	Arr Stech) Opponent HCU TEX at KSTATE at IAST WVU OKLA at TCU BAY	<b>193 TKL</b> 3 0 0 0 0 0 0	<b>5.0-10</b> <b>TFL-Yds</b> 0.5-2 0.0-0 0.0-0 0.0-0 0.0-0 0.0-0	0.5-1 <u>Sack-Yds</u> 0.0-0 0.0-0 0.0-0 Did 0.0-0 0.0-0 0.0-0 Did Did Did	3 FF 0 0 0 0 Not Not Not Not	0-0 FR-Yds 0-0 0-0 0-0 Play Play 0-0 0-0 Play Play Play	6 PBU 0 0 0 0 0 0 0	<b>2-1</b> 0-0 0-0 0-0 0-0 0-0 0-0 0-0	0 TD 0 0 0 0 0 0
CAREER #18 - Car 2020 (Te Date Sept 12 Sept 26 Oct 3 Oct 10 Oct 24 Oct 31 Nov 7 Nov 14 Nov 28	xas Tech) Opponent HCU TEX at KSTATE at IAST WVU OKLA at TCU BAY at OSU	<b>193 TKL</b> 3 0 0 0 0	<b>5.0-10</b> <b>TFL-Yds</b> 0.5-2 0.0-0 0.0-0 0.0-0 0.0-0	0.5-1 <u>Sack-Yds</u> 0.0-0 0.0-0 0.0-0 Did 0.0-0 0.0-0 0.0-0 Did 0.0-0 Did	3 FF 0 0 0 0 Not Not Not	0-0 FR-Yds 0-0 0-0 0-0 Play Play 0-0 0-0 Play Play	6 PBU 0 0 0 0 0	<b>2-1</b> <u>INT-yds</u> 0-0 0-0 0-0 0-0 0-0 0-0	0 TD 0 0 0 0
CAREER #18 - Car 2020 (Te Date Sept 12 Sept 26 Oct 3 Oct 10 Oct 24 Oct 31 Nov 7 Nov 14 Nov 28 Dec 5 TOTAL	xas Tech) <u>Opponent</u> HCU TEX at KSTATE at IAST WVU OKLA at TCU BAY at OSU KAN xas Tech)	193 TKL 3 0 0 0 0 0 3	<b>5.0-10</b> <b>TFL-Yds</b> 0.5-2 0.0-0 0.0-0 0.0-0 0.0-0 <b>0.0-0</b> <b>0.5-2</b>	0.5-1 <u>Sack-Yds</u> 0.0-0 0.0-0 0.0-0 Did 0.0-0 Did Did 0.0-0 Did Did 0.0-0	3 FF 0 0 0 Not Not Not Not Not 0	0-0 0-0 0-0 0-0 Play Play 0-0 0-0 Play Play Play 0-0	6 PBU 0 0 0 0 0 0 0 0 0 0 0 0 0	2-1 <u>INT-yds</u> 0-0 0-0 0-0 0-0 0-0 0-0 0-0 0-	0 3 1 1 0 0 0 0 0 0 0 0 0 0 0 0 0
CAREER #18 - Car 2020 (Te Date Sept 12 Sept 12 Sept 26 Oct 3 Oct 10 Oct 24 Oct 31 Nov 7 Nov 14 Nov 28 Dec 5 TOTAL 2021 (Te Date	xas Tech) <u>Opponent</u> HCU TEX at KSTATE at KSTATE at IAST WVU OKLA at TCU BAY at OSU KAN was Tech) <u>Opponent</u>	193 TKL 3 0 0 0 0 0 3	<b>5.0-10</b> <b>TFL-Yds</b> 0.5-2 0.0-0 0.0-0 0.0-0 0.0-0 <b>0.0-0</b> <b>0.5-2</b>	0.5-1 <u>Sack-Yds</u> 0.0-0 0.0-0 0.0-0 Did 0.0-0 Did Did 0.0-0 Did Did <b>0.0-0</b> Sack-Yds	3 FF 0 0 0 0 Not Not Not 0 FF	0-0 FR-Yds 0-0 0-0 0-0 0-0 Play Play 0-0 0-0 Play Play 0-0 0-0 FR-Yds	6 PBU 0 0 0 0 0 0 0 0 0 0 0 0 0	2-1 <u>INT-yds</u> 0-0 0-0 0-0 0-0 0-0 0-0 0-0 0-	0 3 1 1 0 0 0 0 0 0 0 0 0 0 0 0 0
CAREER #18 - Car 2020 (Te Date Sept 12 Sept 26 Oct 3 Oct 10 Oct 24 Oct 31 Nov 7 Nov 14 Nov 28 Dec 5 TOTAL 2021 (Te Date Sept 4	xas Tech) Opponent. HCU TEX at KSTATE at IAST WVU OKLA at TCU BAY at CSU KAN Kas Tech) Opponent vs HOU	193 TKL 3 0 0 0 0 0 3	<b>5.0-10</b> <b>TFL-Yds</b> 0.5-2 0.0-0 0.0-0 0.0-0 0.0-0 <b>0.0-0</b> <b>0.5-2</b>	0.5-1 <u>Sack-Yds</u> 0.0-0 0.0-0 0.0-0 Did 0.0-0 Did Did 0.0-0 <u>Sack-Yds</u> Did	3 FF 0 0 0 0 Not Not Not 0 FF Not	0-0 FR-Yds 0-0 0-0 0-0 0-0 Play Play 0-0 Play Play 0-0 FR-Yds Play	6 PBU 0 0 0 0 0 0 0 0 0 0 0 0 0	2-1 <u>INT-yds</u> 0-0 0-0 0-0 0-0 0-0 0-0 0-0 0-	0 3 1 1 0 0 0 0 0 0 0 0 0 0 0 0 0
CAREER #18 - Car 2020 (Te Date Sept 12 Sept 26 Oct 3 Oct 24 Oct 31 Nov 7 Nov 14 Nov 78 Dec 5 TOTAL 2021 (Te Date Sept 4 Sept 10	xas Tech) Opponent HCU TEX at KSTATE at KSTATE at IAST WVU OKLA at TCU BAY at OSU KAN Copponent vs HOU SFA	193 <u>TKL</u> 3 0 0 0 0 0 3 <u>TKL</u>	5.0-10 TFL-Yds 0.5-2 0.0-0 0.0-0 0.0-0 0.0-0 0.0-0 0.5-2 TFL-Yds	0.5-1 <u>Sack-Yds</u> 0.0-0 0.0-0 Did Did 0.0-0 Did 0.0-0 Did 0.0-0 Did Did Did Did Did Did Did Did	3 FF 0 0 0 0 Not Not 0 Not 0 FF Not Not	0-0 FR-Yds 0-0 0-0 0-0 0-0 Play Play 0-0 Play Play Play Play Play Play	6 PBU 0 0 0 0 0 0 0 0 0 0 PBU	2-1 INT-yds 0-0 0-0 0-0 0-0 0-0 0-0 0-0 0-	0 0 0 0 0 0 0 0 0
CAREER #18 - Car 2020 (Te Date Sept 12 Sept 26 Oct 3 Oct 10 Oct 24 Oct 31 Nov 7 Nov 14 Nov 28 Dec 5 TOTAL 2021 (Te Date Sept 4 Sept 10 Sept 12 Sept 26 Oct 30 Oct 24 Oct 31 Nov 7 Nov 14 Nov 28 Dec 5 TOTAL	xas Tech) Opponent HCU TEX at KSTATE at IAST WVU OKLA at TCU BAY at OSU KAN xas Tech) Opponent VS HOU SFA FIU	193 TKL 3 0 0 0 0 0 3	<b>5.0-10</b> <b>TFL-Yds</b> 0.5-2 0.0-0 0.0-0 0.0-0 0.0-0 <b>0.0-0</b> <b>0.5-2</b>	0.5-1 <u>Sack-Yds</u> 0.0-0 0.0-0 Did 0.0-0 Did 0.0-0 Did 0.0-0 <u>Did</u> 0.0-0 <u>Did</u> Did Did Did Did Did Did Did Did	3 FF 0 0 0 0 Not Not 0 FF Not Not 0	0-0 FR-Yds 0-0 0-0 0-0 0-0 Play 0-0 Play Play 0-0 FR-Yds Play Play 0-0	6 PBU 0 0 0 0 0 0 0 0 0 0 0 0 0	2-1 <u>INT-yds</u> 0-0 0-0 0-0 0-0 0-0 0-0 0-0 0-	0 3 1 1 0 0 0 0 0 0 0 0 0 0 0 0 0
CAREER #18 - Car 2020 (Te Date Sept 12 Sept 12 Sept 26 Oct 3 Oct 10 Oct 24 Oct 31 Nov 7 Nov 14 Nov 28 Dec 5 TOTAL 2021 (Te Date Sept 4 Sept 10 Sept 18	kas Tech) Opponent HCU TEX at KSTATE at KSTATE at KSTATE at KSTATE at KSTATE at KSTATE AT KSTATE KAN KAN KAN KAN KAN KAN KAN KAN	193 <u>TKL</u> 3 0 0 0 0 0 0 3 <u>TKL</u> 0	5.0-10 TFL-Yds 0.5-2 0.0-0 0.0-0 0.0-0 0.0-0 0.5-2 TFL-Yds 0.0-0	0.5-1 <u>Sack-Yds</u> 0.0-0 0.0-0 Did Did 0.0-0 Did Did Did Did Did Did Did Did	3 FF 0 0 0 0 0 Not Not 0 FF Not 0 Not Not 0 Not Not 0 Not 0 Not Not 0 0 Not Not Not Not Not Not Not Not	0-0 FR-Yds 0-0 0-0 0-0 0-0 Play Play 0-0 Play Play 0-0 FR-Yds Play Play Play 0-0 0-0 Play	6 PBU 0 0 0 0 0 PBU 0	2-1 <u>INT-yds</u> 0-0 0-0 0-0 0-0 0-0 0-0 0-0 <b>0-0</b> 0-0 <b>0-0</b> 0-0 0-0 0-0 0-0 0-0 0-0 0-0	0 <u>TD</u> 0 0 0 0 0 0 0 0 0 0 0 0 0
CAREER #18 - Car 2020 (Te Date Sept 12 Sept 26 Oct 3 Oct 10 Oct 24 Oct 31 Nov 7 Nov 14 Nov 7 Nov 14 Nov 28 Dec 5 TOTAL 2021 (Te Date Sept 4 Sept 10 Sept 12 Sept 25 Oct 2	xas Tech) Opponent. HCU TEX at KSTATE at IAST WVU OKLA at TCU BAY at OSU KAN xas Tech) Opponent vs HOU SFA FIU at TEX at WVU	193 <u>TKL</u> 3 0 0 0 0 0 3 <u>TKL</u>	5.0-10 TFL-Yds 0.5-2 0.0-0 0.0-0 0.0-0 0.0-0 0.0-0 0.5-2 TFL-Yds	0.5-1 <u>Sack-Yds</u> 0.0-0 0.0-0 Did Did 0.0-0 Did Did 0.0-0 Did Did 0.0-0 Did 0	3 FF 0 0 0 0 Not Not 0 FF Not 0 Not 0 Not 0 Not 0 0 0 0 0 0 0 0 0 0 0 0 0	0-0 FR-Yds 0-0 0-0 0-0 0-0 Play Play 0-0 Play Play Play 0-0 FR-Yds Play 0-0 0-0 Play Play 0-0 0-0 0-0 0-0 0-0 0-0 0-0 0-	6 PBU 0 0 0 0 0 0 0 0 0 0 0 0 0	2-1 INT-yds 0-0 0-0 0-0 0-0 0-0 0-0 0-0 0-	0 0 0 0 0 0 0 0 0
CAREER #18 - Car 2020 (Te Date Sept 12 Sept 12 Sept 26 Oct 3 Oct 10 Oct 24 Oct 31 Nov 7 Nov 14 Nov 28 Dec 5 TOTAL 2021 (Te Date Sept 4 Sept 10 Sept 18	kas Tech) Opponent HCU TEX at KSTATE at KSTATE at KSTATE at KSTATE at KSTATE at KSTATE AT KSTATE KAN KAN KAN KAN KAN KAN KAN KAN	193 <u>TKL</u> 3 0 0 0 0 0 0 3 <u>TKL</u> 0	5.0-10 TFL-Yds 0.5-2 0.0-0 0.0-0 0.0-0 0.0-0 0.5-2 TFL-Yds 0.0-0	0.5-1 <u>Sack-Yds</u> 0.0-0 0.0-0 Did Did 0.0-0 Did	3 FF 0 0 0 0 Not Not 0 Not Not 0 Not Not 0 Not Not 0 Not Not 0 Not Not 0 Not Not Not Not Not Not Not Not	0-0 FR-Yds 0-0 0-0 0-0 0-0 Play Play 0-0 Play Play 0-0 FR-Yds Play Play Play 0-0 0-0 Play	6 PBU 0 0 0 0 0 PBU 0	2-1 <u>INT-yds</u> 0-0 0-0 0-0 0-0 0-0 0-0 0-0 <b>0-0</b> 0-0 <b>0-0</b> 0-0 0-0 0-0 0-0 0-0 0-0 0-0	0 <u>TD</u> 0 0 0 0 0 0 0 0 0 0 0 0 0
CAREER #18 - Car 2020 (Te Date Sept 12 Sept 26 Oct 3 Oct 10 Oct 24 Oct 31 Nov 7 Nov 14 Nov 28 Dec 5 TOTAL 2021 (Te Date Sept 4 Sept 10 Sept 18 Sept 25 Oct 2 Oct 9	xas Tech) Opponent. HCU TEX at KSTATE at IAST WVU OKLA at TCU BAY at OSU KAN Kas Tech) Opponent vs HOU SFA FIU at TEX at WVU TCU	193 <u>TKL</u> 3 0 0 0 0 0 0 3 <u>TKL</u> 0	5.0-10 TFL-Yds 0.5-2 0.0-0 0.0-0 0.0-0 0.0-0 0.5-2 TFL-Yds 0.0-0	0.5-1 <u>Sack-Yds</u> 0.0-0 0.0-0 Did Did 0.0-0 Did	3 FF 0 0 0 0 Not Not 0 Not Not 0 Not Not 0 Not Not 0 Not Not 0 Not Not 0 Not Not Not Not Not Not Not Not	0-0 FR-Yds 0-0 0-0 0-0 0-0 Play Play 0-0 0-0 Play Play 0-0 FR-Yds Play Play 0-0 Play Play 0-0 Play 0-0 Play 0-0 Play 0-0 Play 0-0 Play 0-0 Play 0-0 Play 0-0 0-0 Play 0-0 0-0 Play 0-0 0-0 Play 0-0 0-0 Play 0-0 0-0 Play 0-0 0-0 Play 0-0 0-0 Play 0-0 0-0 Play 0-0 0-0 Play 0-0 0-0 Play Play 0-0 0-0 Play Play 0-0 0-0 Play Play 0-0 0-0 Play Play 0-0 0-0 Play Play 0-0 0-0 Play Play 0-0 0-0 Play Play 0-0 0-0 Play Play 0-0 0-0 Play Play 0-0 0-0 Play Play 0-0 0-0 Play Play 0-0 0-0 Play Play 0-0 0-0 Play Play 0-0 0-0 Play Play 0-0 0-0 Play Play 0-0 0-0 Play Play 0-0 0-0 Play Play 0-0 Play 0-0 Play 0-0 Play Play 0-0 Play 0-0 Play 0-0 Play 0-0 Play 0-0 Play Play 0-0 Play Play 0-0 Play Play 0-0 Play Play 0-0 Play Play Play Play 0-0 Play	6 PBU 0 0 0 0 0 PBU 0	2-1 <u>INT-yds</u> 0-0 0-0 0-0 0-0 0-0 0-0 0-0 <b>0-0</b> 0-0 <b>0-0</b> 0-0 0-0 0-0 0-0 0-0 0-0 0-0	0 <u>TD</u> 0 0 0 0 0 0 0 0 0 0 0 0 0
CAREER #18 - Car 2020 (Te Date Sept 12 Sept 26 Oct 3 Oct 10 Oct 24 Oct 31 Nov 7 Nov 14 Nov 28 Dec 5 TOTAL 2021 (Te Date Date Sept 4 Sept 10 Sept 18 Sept 25 Oct 2 Oct 9 Oct 16 Oct 23 Oct 10 Oct 24 Sept 25 Oct 9 Oct 16 Oct 23 Oct 10 Sept 30 Sept 30 Sept 30 Sept 12 Sept 4 Sept 4 Sept 4 Sept 12 Sept 4 Sept 4 Sept 4 Sept 12 Sept 4 Sept 4 Sept 4 Sept 4 Sept 30 Sept 4 Sept 4 Sept 4 Sept 12 Sept 4 Sept 4 S	xas Tech) Opponent. HCU TEX at KSTATE at KSTATE at KSTATE at KSTATE at KAT WVU OKLA at CSU KAN KAN KAN KAN KAN KAN KAN KAN	<b>193 TKL</b> 3 0 0 0 0 <b>3 TKL</b> 0 0 0	5.0-10 TFL-Yds 0.5-2 0.0-0 0.0-0 0.0-0 0.0-0 0.0-0 0.5-2 TFL-Yds 0.0-0 0.0	0.5-1 <u>Sack-Yds</u> 0.0-0 0.0-0 Did Did 0.0-0 Did Did 0.0-0 Did Did 0.0-0 Did Did 0.0-0 Did Did 0.0-0 Did Did 0.0-0 Did Did 0.0-0 Did Did 0.0-0 Did Did 0.0-0	3 FF 0 0 0 0 Not Not 0 Not Not 0 Not Not 0 Not Not 0 Not Not 0 Not Not Not Not Not Not Not Not	0-0 FR-Yds 0-0 0-0 0-0 0-0 Play Play 0-0 Play Play 0-0 FR-Yds Play 0-0 Play Play 0-0 Play Play 0-0 Play 0-0 Play 0-0 Play 0-0 Play 0-0 Play 0-0 Play 0-0 Play 0-0 0-0 Play 0-0 0-0 Play 0-0 0-0 Play 0-0 0-0 Play 0-0 0-0 0-0 Play 0-0 0-0 Play 0-0 0-0 Play 0-0 0-0 Play 0-0 0-0 Play 0-0 0-0 Play Play 0-0 0-0 Play Play 0-0 0-0 Play 0-0 0-0 Play 0-0 0-0 Play 0-0 0-0 Play 0-0 0-0 Play 0-0 0-0 Play 0-0 0-0 Play 0-0 Play 0-0 0-0 Play 0-0 Play 0-0 Play 0-0 Play Play 0-0 Play 0-0 Play Play 0-0 Play Play 0-0 Play Play 0-0 Play Play 0-0 Play Play 0-0 Play Play 0-0 Play Play 0-0 Play 0-0 Play Play 0-0 Play Play 0-0 Play Play 0-0 Play Play 0-0 Play Play 0-0 Play	6 PBU 0 0 0 0 0 0 0 0 0 0 0 0 0	2-1 INT-yds 0-0 0-0 0-0 0-0 0-0 0-0 INT-yds 0-0 0-0 0-0 0-0 0-0 0-0 0-0 0-	0 0 0 0 0 0 0 0 0 0 0 0 0 0 0 0 0 0 0
CAREER #18 - Car 2020 (Te Date Sept 12 Sept 26 Oct 3 Oct 10 Oct 24 Oct 31 Nov 7 Nov 14 Nov 28 Dec 5 TOTAL 2021 (Te Date Date Sept 4 Sept 10 Sept 18 Sept 25 Oct 2 Oct 9 Oct 16 Oct 23 Oct 30 Nov 13	xas Tech) Opponent. HCU TEX at KSTATE at IAST WVU OKLA at TCU BAY at OSU KAN xs Tech) Opponent vs HOU SFA FIU at TEX at WVU TCU at KAN KSTATE at OKLA IAST	193 <u>TKL</u> 3 0 0 0 0 3 <u>TKL</u> 0 0 0 0 0 0 0 0 0 0 0 0 0	5.0-10 TFL-Yds 0.5-2 0.0-0 0.0-0 0.0-0 0.0-0 0.0-0 0.5-2 TFL-Yds 0.0-0 0.0-	0.5-1 <u>Sack-Yds</u> 0.0-0 0.0-0 Did Did 0.0-0 Did Did 0.0-0 Did	3 FF 0 0 0 0 0 0 0 Not Not 0 FF Not Not 0 Not 0 Not Not 0 0 Not Not 0 0 0 0 0 0 0 0 0 0 0 0 0	0-0 FR-Yds 0-0 0-0 0-0 Play 0-0 Play Play 0-0 Play Play 0-0 Play Play 0-0 Play 0-0 Play Play 0-0 0-0 Play Play 0-0 0-0 Play Play 0-0 0-0 Play Play 0-0 0-0 Play Play 0-0 0-0 Play Play 0-0 0-0 Play Play 0-0 0-0 Play Play 0-0 0-0 Play Play 0-0 0-0 Play Play 0-0 0-0 Play Play 0-0 0-0 Play Play 0-0 0-0 Play Play 0-0 0-0 Play Play 0-0 0-0 Play Play 0-0 Play Play 0-0 Play Play 0-0 0-0 Play Play 0-0 0-0 Play Play 0-0 Play Play 0-0 Play Play 0-0 Play Play 0-0 Play Play 0-0 Play Play 0-0 Play Play 0-0 Play Play 0-0 Play Play 0-0 Play Play 0-0 Play Play 0-0 Play Play 0-0 Play Play 0-0 Play Play 0-0 Play Play 0-0 Play Play 0-0 Play Pla	6 PBU 0 0 0 0 0 0 0 0 0 0 0 0 0	2-1 INT-yds 0-0 0-0 0-0 0-0 0-0 0-0 0-0 0-	• • • • • • • • • • • • • • • • • • •
CAREER #18 - Car 2020 (Te Date Sept 12 Sept 26 Oct 3 Oct 10 Oct 24 Oct 31 Nov 7 Nov 14 Nov 28 Dec 5 TOTAL 2021 (Te Date Sept 4 Sept 10 Sept 18 Sept 25 Oct 9 Oct 9 Oct 9 Oct 16 Oct 23 Oct 30 Nov 13 Nov 20	xas Tech) Opponent. HCU TEX at KSTATE at IAST WVU OKLA at TCU BAY at OSU KAN KAN COpponent. vs HOU SFA FIU at TEX at WVU TCU at KAN KSTATE at WVU TCU at KAN KSTATE at OSU	193 <u>TKL</u> 3 0 0 0 0 3 <u>TKL</u> 0 0 0 0 0 0 0 0 0 0 0 0 0	5.0-10 TFL-Yds 0.5-2 0.0-0	0.5-1 Sack-Yds 0.0-0 0.0-0 Did Did Did 0.0-0 Did Did 0.0-0 Did Did 0.0-0 Did	3 FF 0 0 0 0 0 0 0 Not Not 0 Not Not 0 Not 0 Not Not 0 Not 0 0 Not Not 0 0 0 0 0 0 0 0 0 0 0 0 0	0-0 FR-Yds 0-0 0-0 0-0 Play Play 0-0 Play Play 0-0 Play Play 0-0 Play Play 0-0 Play Play 0-0 0-0 Play Play 0-0 0-0 Play Play 0-0 0-0 Play Play 0-0 0-0 Play Play 0-0 0-0 Play Play 0-0 0-0 Play Play 0-0 0-0 0-0 Play Play 0-0 0-0 0-0 Play Play 0-0 0-0 0-0 0-0 0-0 Play Play 0-0 0-0 0-0 0-0 Play Play 0-0 0-0 0-0 0-0 0-0 0-0 0-0 0-	6 PBU 0 0 0 0 0 0 0 0 0 0 0 0 0	2-1 INT-yds 0-0 0-0 0-0 0-0 0-0 0-0 INT-yds 0-0 0-0 0-0 0-0 0-0 0-0 0-0 0-	• • • • • • • • • • • • • • • • • • •
CAREER #18 - Car 2020 (Te Date Sept 12 Sept 26 Oct 3 Oct 10 Oct 24 Oct 31 Nov 7 Nov 14 Nov 7 Nov 14 Nov 28 Dec 5 TOTAL 2021 (Te Date Sept 4 Sept 4 Sept 10 Sept 4 Sept 10 Sept 18 Sept 25 Oct 2 Oct 9 Oct 9 Oct 16 Oct 23 Oct 10 Sept 18 Sept 25 Oct 9 Oct 9 Oct 10 Sept 12 Sept 4 Sept 10 Sept 10 Sep	xas Tech) Opponent. HCU TEX at KSTATE at IAST WVU OKLA at TCU BAY at CSU KAN xs Tech) Opponent vs HOU SFA FIU at TEX at WVU TCU at KAN KSTATE at WVU TCU at KAN KSTATE at OSU at BAY	193 TKL 3 0 0 0 0 0 0 0 0 0 0 0 0 0	5.0-10 TFL-Yds 0.5-2 0.0-0	0.5-1 <u>Sack-Yds</u> 0.0-0 0.0-0 Did Did 0.0-0 0.0-0 Did 0.0-0 Did 0.0-0 Did 0.0-0 Did 0.0-0 Did 0.0-0 Did 0.0-0	3 FF 0 0 0 Not Not 0 Not Not 0 Not 0 Not 0 Not 0 Not 0 0 Not 0 0 0 0 0 0 0 0 0 0 0 0 0	0-0 FR-Yds 0-0 0-0 0-0 0-0 Play 0-0 Play 0-0 Play 0-0 Play 0-0 Play 0-0 Play 0-0 Play 0-0 Play 0-0 0-0 Play Play 0-0 0-0 0-0 Play Play 0-0 0-0 Play 0-0 0-0 Play 0-0 0-0 Play 0-0 0-0 Play 0-0 0-0 Play 0-0 0-0 Play 0-0 0-0 Play 0-0 0-0 Play 0-0 0-0 Play 0-0 0-0 Play 0-0 0-0 Play 0-0 0-0 Play 0-0 0-0 0-0 Play 0-0 0-0 0-0 Play 0-0 0-0 0-0 0-0 0-0 Play 0-0 0-0 0-0 0-0 0-0 0-0 0-0 0-	6 PBU 0 0 0 0 0 0 0 0 0 0 0 0 0	2-1 <u>INT-yds</u> 0-0 0-0 0-0 0-0 0-0 <b>0-0</b> 0-0 0-0 0-0 0-0 0-0 0-0 0-0	0 1 1 1 1 1 1 1 1 1 1 1 1 1
CAREER #18 - Car 2020 (Te Date Sept 12 Sept 26 Oct 3 Oct 10 Oct 24 Oct 31 Nov 7 Nov 14 Nov 28 Dec 5 TOTAL 2021 (Te Date Sept 4 Sept 10 Sept 18 Sept 25 Oct 9 Oct 9 Oct 9 Oct 16 Oct 23 Oct 30 Nov 13 Nov 20	xas Tech) Opponent. HCU TEX at KSTATE at IAST WVU OKLA at TCU BAY at OSU KAN KAN COpponent. vs HOU SFA FIU at TEX at WVU TCU at KAN KSTATE at WVU TCU at KAN KSTATE at OSU	193 <u>TKL</u> 3 0 0 0 0 3 <u>TKL</u> 0 0 0 0 0 0 0 0 0 0 0 0 0	5.0-10 TFL-Yds 0.5-2 0.0-0	0.5-1 Sack-Yds 0.0-0 0.0-0 Did Did Did 0.0-0 Did Did 0.0-0 Did Did 0.0-0 Did	3 FF 0 0 0 0 0 0 0 Not Not 0 Not Not 0 Not 0 Not 0 Not 0 Not 0 0 0 0 0 0 0 0 0 0 0 0 0	0-0 FR-Yds 0-0 0-0 0-0 Play Play 0-0 Play Play 0-0 Play Play 0-0 Play Play 0-0 Play Play 0-0 0-0 Play Play 0-0 0-0 Play Play 0-0 0-0 Play Play 0-0 0-0 Play Play 0-0 0-0 Play Play 0-0 0-0 Play Play 0-0 0-0 0-0 Play Play 0-0 0-0 0-0 Play Play 0-0 0-0 0-0 0-0 0-0 Play Play 0-0 0-0 0-0 0-0 Play Play 0-0 0-0 0-0 0-0 0-0 0-0 0-0 0-	6 PBU 0 0 0 0 0 0 0 0 0 0 0 0 0	2-1 INT-yds 0-0 0-0 0-0 0-0 0-0 0-0 INT-yds 0-0 0-0 0-0 0-0 0-0 0-0 0-0 0-	• • • • • • • • • • • • • • • • • • •

0005																													
10	DEFE	ÎĿ	IVE	BA	<b>q</b> /{	5-	<b>G</b> A	REE	<b>B</b> (	<b>FAM</b>	<b>HBH</b> A	<b>r</b> ;	ME						1	'he l	Unive	ers	sity	of	Ne	W	Me	X	CO
V.	_			_			-		-	_	vante Roya	-	_							#28 - Nig	el Williams								
2022 (Te Date	exas Tech) Opponent	TKL	TFL-Yds	Sack-Yd	s FF	FR-Yds	s PBU	INT-vds	TD	2020 (Pi	, tsburgh)									2024 Data	Opponent	<b>T</b> 1/1		Coole Vela			ווחח	INIT	
Sept 3	MUR ST			Di	d Not	Play				Date Sept 12	Opponent	TKL	TFL-Yds		s FF d Not		PBU	INT-yds	TD	Date Aug 24	MONT ST	2	0.0-0	0.0-0	0	0-0	0	0-0	0
Sept 10					d Not	. *				Sept 12 Sept 19	CUSE				d Not	'				Aug 31	at ARIZ	1	0.0-0	0.0-0	0	0-0	0	0-0	0
Sept 17 Sept 24					d Not d Not	'				Sept 26					d Not	'				Sept 14	at AUB	2	0.0-0	0.0-0	1	0-0	0	0-0	0
Oct 1	at KSTATE				d Not					Oct 3	NCST				d Not	'				Sept 21 Sept 28	FS at NMSU	5 4	0.0-0 0.0-0	0.0-0 0.0-0	0 0	0-0 0-0	0 1	0-0 0-0	0 0
Oct 8	at OSU			Di	d Not	Play				Oct 10 Oct 17	at BC at MIAMI				d Not d Not					Oct 12	AFA	3	0.0-0	0.0-0	0	0-0	0	0-0	Ő
Oct 22 Oct 29	WVU BAY				d Not d Not					Oct 24	ND				d Not					Oct 19	at USU	6	0.0-0	0.0-0	0	0-0	1	0-0	0
Nov 5	at TCU				d Not					Nov 7	at FSU	0	0.0-0	0.0-0	0	0-0	0	0-0	0	Oct 26 Nov 2	at CSU WYO	5 12	0.0-0 0.0-0	0.0-0 0.0-0	0 0	0-0 0-0	0 0	0-0 0-0	0 0
Nov 12	KAN				d Not					Nov 21	VTU				d Not	'	•			Nov 2 Nov 9	at SDSU	12	0.0-0	0.0-0	0	0-0	0	0-0	0
Nov 19	at IAST	_			d Not				_	Nov 28 Dec 10	at CLEM at GTECH	0	0.0-0	0.0-0 Di	0 d Not	0-0 Play	0	0-0	0	Nov 16	WSU								
Nov 26 Dec 28	OKLA vs OLE MISS	0	0.0-0 0.0-0	0.0-0 0.0-0	0	0-0 0-0	0 0	0-0 0-0	0 0	TOTAL		0	0.0-0	0.0-0	0	0-0	3	0-0	0	Nov 30	at HAW					• •		• •	
TOTAL	V3 OLL IVIIS.	ō	0.0-0	0.0-0	Ő	0-0	Ő	0-0	õ											TOTAL		40	0.0-0	0.0-0	1	0-0	2	0-0	0
										2021 (Pit Date	tsburgh) Opponent	ткі	TEL_Vds	Sack-Yd		FR-Vds	DRILI	INT-vds	то	#29 - Aa	ron Smith								
•	exas Tech)	<b>T</b> 1/1		Coole Vel	s FF				TD	Sept 4	UMASS	0	0.0-0	0.0-0	0	0-0	0	0-0	0	2023									
Date Sept 2	Opponent at WYO	0	0.0-0	0.0-0	<u>0 0 0 0 0 0 0 0 0 0 0 0 0 0 0 0 0 0 0 </u>	0-0	0	<u>INT-yds</u> 0-0	0	Sept 11	at TENN			Di	d Not	Play				Date Sept 2	Opponent atTAMU	0	0.0-0	Sack-Yds 0.0-0	<u>FF</u>	PR-Yds 0-0	0 0	<u>INT-yds</u> 0-0	<u>s td</u> 0
Sept 9	ORE	0	0.0-0	0.0-0	0	0-0	0	0-0	0	Sept 18	WMU				d Not	'	•			Sept 2 Sept 9	TTU	2	0.0-0	0.0-0	0	0-0	1	0-0	0
Sept 16		2	0.0-0	0.0-0	0	0-0	0	0-0	0	Sept 25 Oct 2	UNH at GTU	1	0.0-0	0.0-0	0 d Not		0	0-0	0	Sept 16	NMSU	0	0.0-0	0.0-0	0	0-0	0	0-0	0
Sept 23 Sept 30		2 0	0.0-0 0.0-0	0.0-0 0.0-0	0	0-0 0-0	0 0	0-0 0-0	0	Oct 16	at VTU				d Not	'				Sept 23	at UMASS	0	0.0-0	0.0-0	0	0-0	1	0-0	0
Oct 7	at BAY	1	0.0-0	0.0-0	0	0-0	0	0-0	0	Oct 23	CLEM			Di	d Not	Play				Sept 30 Oct 14	at WYO SJSU	6 0	0.0-0 0.0-0	0.0-0 0.0-0	0 0	0-0 0-0	0	0-0 0-0	0 0
Oct 14	KSTATE	0	0.0-0	0.0-0	0	0-0	0	0-0	0	Oct 30	MIAMI	,			d Not		~	0.0		Oct 21	HAW	0	0.0-0	0.0-0	0	0-0	0	0-0	0
Oct 21	at BYU	1	0.0-0	0.0-0	0	0-0	0	0-0	0	Nov 6 Nov 11	at DUKE UNC	1	0.0-0	0.0-0 Di	0 d Not	0-0 Play	0	0-0	0	Oct 28	at NEV				d Not F	'			
Nov 2 Nov 11	TCU at KAN	1 0	0.0-0 0.0-0	0.0-0 0.0-0	0 0	0-0 0-0	0 0	0-0 0-0	0	Nov 11 Nov 20	UVA				d Not	'				Nov 4 Nov 11	UNLV at BSU	0 1	0.0-0 0.0-0	0.0-0 0.0-0	0 0	0-0 0-0	0 1	0-0 0-0	0 0
Nov 11	UCF	0	0.0-0	0.0-0	0	0-0	0	0-0	0	Nov 27	at 'CUSE	1	0.0-0	0.0-0	0	0-0	0	0-0	0	NOV 11 Nov 18	at BSU at FS	1	0.0-0	0.0-0	0	0-0 0-0	0	0-0 0-0	0
Nov 24	at TEXAS	0	0.0-0	0.0-0	0	0-0	0	0-0	0	Dec 4	vs WF	0	0.0-0	0.0-0	0	0-0	0	0-0	0	Nov 24	USU	2	0.0-0	0.0-0	0	0-0	0	0-0	0
Dec 16	CAL	0	0.0-0	0.0-0	0	0-0	0	0-0	0	Dec 30 TOTAL	vs MSU	0 3	0.0-0 <b>0.0-0</b>	0.0-0 <b>0.0-0</b>	0 0	0-0 <b>0-0</b>	0 0	0-0 <b>0-0</b>	0 0	TOTAL		12	0.0-0	0.0-0	0	0-0	2	0-0	0
TOTAL		7	0.0-0	0.0-0	0	0-0	0	0-0	0	IUIAL		3	0.0-0	0.0-0	U	0-0	U	0-0	v	2024									
2024										2022 (Pi	• •									Date	Opponent	TKL	TFL-Yds	Sack-Yds	FF	FR-Yds	PBU	INT-yd	s TD
Date	Opponent									Date	Opponent WVU	<u>TKL</u> 0			<u>s FF</u> 0	FR-Yds 0-0	0 0			Aug 24	MONT ST			Dio	d Not F	Play			
Aug 24	MONT ST	4	0.0-0	0.0-0 0.0-0	0	0-0 0-0	0 0	0-0 0-0	0 0	Sept 1 Sept 10	TENN	U	0.0-0	0.0-0 Di	d Not		U	0-0	0	Aug 31	at ARIZ				d Not F	'			
Aug 31 Sept 14	at ARIZ at AUB	1 0	0.0-0 0.0-0	0.0-0	0	0-0	0	0-0 0-0	0	Sept 17	at WMU				d Not					Sept 14 Sept 21	at AUB FS	0	0.0-0	0.0-0	Not F 0	21ay 0-0	0	0-0	0
Sept 21		0	0.0-0	0.0-0	0	0-0	0	0-0	0	Sept 24	URI	1	0.0-0	0.0-0	0	0-0	0	0-0	0	Sept 28	at NMSU	Ū	0.0 0		d Not F		Ū	00	0
Sept 28					d Not	'				Oct 1 Oct 8	GTU VTU					'				Oct 12	AFA	0	0.0-0	0.0-0	0	0-0	0	0-0	0
Oct 12 Oct 19	AFA at USU	4 3	1.0-1 0.0-0	0.0-0 0.0-0	0	0-0 0-0	0 1	0-0 0-0	0 0	Oct 8 Oct 22	at L'VILLE				d Not d Not					Oct 19 Oct 26	at USU at CSU	0	0.0-0	0.0-0	0 d Not F	0-0	0	0-0	0
Oct 26	at CSU	0	0.0-0	0.0-0	0	0-0	0	0-0	0	Oct 29	at UNC				d Not					Nov 2	WYO				d Not P	'			
Nov 2	WYO	0	0.0-0	0.0-0	0	0-0	0	0-0	0	Nov 5	<b>CUSE</b>				d Not					Nov 9	at SDSU					.,			
Nov 9	at SDSU									Nov 12 Nov 19	at UVA DUKE	0	0.0-0	Di 0.0-0	d Not 0	Play 0-0	0	0-0	0	Nov 16	WSU								
Nov 16 Nov 30	WSU at HAW									Nov 19	at MIAMI	0	0.0-0	0.0-0	0	0-0	0	0-0	0	Nov 30 TOTAL	at HAW	0	0.0-0	0.0-0	0	0-0	0	0-0	0
TOTAL		12	1.0-1	0.0-0	0	0-0	1	0-0	0	Dec 30	vs UCLA				d Not				-	CAREER		12	0.0-0	0.0-0	ō	0-0	Ö	0-0	ő
	REER (28 gms)		0.5-2	0.0-0	0	0-0	0	0-0	0	TOTAL		1	0.0-0	0.0-0	0	0-0	0	0-0	0										
CAREER	ł	23	1.5-3	0.0-0	0	0-0	1	0-0	0	2023 (Pi	ttsburgh)									#32 - Sky 2024	lar Cook								
#20 - De	ereck Moore									Date	Opponent	TKL	TFL-Yds	Sack-Yd	s FF	FR-Yds	PBU	INT-yds	TD	Date	Opponent	TKL	TFL-Yds	Sack-Yds	FF	FR-Yds	PBU	INT-yds	s TD
2023	0-	<b>T</b>	<b></b>	<b>6</b> -1		FD			<b>T</b> 2	Sept 2	WOFF	0	0.0-0	0.0-0	0	0-0	0	0-0	0	Aug 24	MONT ST	1	0.0-0	0.0-0	0	0-0	0	0-0	0
Date Sept 2	Opponent atTAMU	TKL	TFL-Yds		s FF d Not		s pbu	INT-yds	TD	Sept 9 Sept 16	CINCY at WVU	0 0	0.0-0 0.0-0	0.0-0 0.0-0	0 0	0-0 0-0	0 0	0-0 0-0	0 0	Aug 31 Sont 14	at ARIZ	1	0.0-0	0.0-0 Dic	0 d Not F	0-0	0	0-0	0
Sept 2 Sept 9	TTU				d Not d Not					Sept 10 Sept 23		0	0.0-0	0.0-0	0	0-0	0	0-0	0	Sept 14 Sept 21					1 NOT F 1 Not F	'			
	NMSU			Di	d Not	Play				Sept 30	at VTU	1	0.0-0	0.0-0	0	0-0	0	0-0	0	Sept 28	at NMSU			Dic	d Not P	lay			
	at UMASS	1		0.0-0	0	0-0	0	0-0	0	Oct 14	L'VILLE	0 0	0.0-0	0.0-0	0	0-0	0 0	0-0	0	Oct 12	AFA	~	0.0.0		d Not F		~		~
Sept 30 Oct 14	at WYO SJSU	0 0	0.0-0 0.0-0	0.0-0 0.0-0	0	0-0 0-0	0 0	0-0 0-0	0 0	Oct 21 Oct 28	at WFU at UND	0	0.0-0 0.0-0	0.0-0 0.0-0	0 0	0-0 0-0	0	0-0 0-0	0 0	Oct 19 Oct 26	at USU at CSU	0 4	0.0-0 0.0-0	0.0-0 0.0-0	0 0	0-0 0-0	0 0	0-0 0-0	0 0
Oct 21	HAW	7	0.0-0	0.0-0	0	0-0	0	0-0	0	Nov 4	FSU0	0	0.0-0	0.0-0	0	0-0	0	0-0	0	Nov 2	WYO	0	0.0-0	0.0-0	0	0-0	0	0-0	0
Oct 28	at NEV	10	0.0-0	0.0-0	0	0-0	0	0-0	0		vs. 'CUSE				d Not	'	-			Nov 9	at SDSU								
Nov 4	UNLV	8	0.0-0	0.0-0	0	0-0	0	0-0	0	Nov 16	BC at DUKE	0 0	0.0-0	0.0-0	0	0-0	0	0-0	0	Nov 16	WSU								
Nov 11 Nov 18	at BSU at FS	8 3	0.0-0 0.0-0	0.0-0 0.0-0	0	0-0 0-0	1 0	0-0 0-0	0 0	Nov 25 TOTAL	at DUKE	0 1	0.0-0 <b>0.0-0</b>	0.0-0 <b>0.0-0</b>	0 0	0-0 <b>0-0</b>	0 0	0-0 <b>0-0</b>	0 0	Nov 30 TOTAL	at HAW	6	0.0-0	0.0-0	0	0-0	0	0-0	0
Nov 24		12		0.0-0	0	0-0	0	0-0	0			-	2.00				-		-			v	0.0.0	0.0-0	J		·		·
TOTAL		49	0.0-0	0.0-0	0	0-0	0	0-0	0	2024	_						_				nter Wiggins								
2024										Date Aug 24	Opponent MONT ST	TKL	TFL-Yds		s FF d Not		PBU	INT-yds	TD	2023 Date	Onnorat	ישד		- لد ۷ بامد		ᇚᅭ	ייםם	است INT	
2024 Date	Opponent	TKL	TFL-Yd<	Sack-Yd	s FF	FR-Yd	s PBU	INT-vds	TD	Aug 24 Aug 31	MONT ST at ARIZ				d Not d Not	'				Date Sept 2	Opponent atTAMU	IKL	IFL-YOS		s FF d Not P		чвU	IN I-yds	5 10
Aug 24	MONT ST	1	0.0-0	0.0-0	0	0-0	0	0-0	0	Sept 14	at AUB				d Not					Sept 9	TTU	0	0.0-0	0.0-0	0	0-0	0	0-0	0
	at ARIZ	1	0.0-0	0.0-0	0	0-0	0	0-0	0	Sept 21					d Not					Sept 16	NMSU	0	0.0-0	0.0-0	0	0-0	0	0-0	0
Sept 14 Sept 21	at AUB	4 0	0.0-0 0.0-0	0.0-0 0.0-0	0 0	0-0 0-0	0 0	0-0 0-0	0 0	Sept 28 Oct 12	at NMSU AFA				d Not d Not						at UMASS at WYO	2	0.0-0 0.0-0	0.0-0 0.0-0	0 0	0-0	0 0	0-0 0-0	0
	FS at NMSU	2		0.0-0	0	0-0 0-0	0	0-0 0-0	0	Oct 12 Oct 19	at USU	1	0.0-0	0.0-0	0	0-0	0	0-0	0	Sept 30 Oct 14	at wyo SJSU	0 0	0.0-0 0.0-0	0.0-0 0.0-0	0	0-0 0-0	0	0-0 0-0	0 0
Oct 12	AFA	1	0.0-0	0.0-0	0	0-0	0	0-0	0	Oct 26	at CSU	1	0.0-0	0.0-0	0	0-0	0	0-0	0	Oct 21	HAW	0	0.0-0	0.0-0	0	0-0	0	0-0	0
Oct 19	at USU	5	0.0-0	0.0-0	0	0-0	0	0-0	0	Nov 2	WYO	1	0.0-0	0.0-0	0	0-0	0	0-0	0	Oct 28	at NEV	1	0.0-0	0.0-0	0	0-0	0	0-0	0
Oct 26 Nov 2	at CSU WYO				d Not d Not					Nov 9 Nov 16	at SDSU WSU									Nov 4 Nov 11	UNLV at BSU	0	0.0-0	0.0-0 0.0-0	0 0	0-0 0-0	0	0-0 0-0	0
Nov 2 Nov 9	at SDSU			וט	u NUL	ridy					at HAW									Nov 11 Nov 18	at BSU at FS	1 1	0.0-0 0.0-0	0.0-0 0.0-0	0	0-0 0-0	1 0	0-0 0-0	0 0
Nov 16	WSU									TOTAL		3	0.0-0	0.0-0	0	0-0	0	0-0	0	Nov 24	USU	0	0.0-0	0.0-0	0	0-0	0	0-0	0
Nov 30	at HAW				~		~		~		ER (23 gms)	5	0.0-0	0.0-0	0	0-0	0	0-0	0	TOTAL		5	0.0-0	0.0-0	0	0-0	0	0-0	0
TOTAL		14	0.0-0	0.0-0 0.0-0	0	0-0 0-0	0	0-0 0-0	0 0	CAREER		8	0.0-0	0.0-0	0	0-0	0	0-0	0										
CAREER		63	0.0-0			U-U																							

www.GoLobos.com | @UNMLoboFB | Earned Not Given

### NEEENSIIJEIROGKS-GOREERIGOME!RV:GOME

	<b>ل الم</b>	ΠĿ	<u>UU</u>	Blu	16	i - (	<u>¶:]</u>	ile	Шl	<u>नः।।।।</u>		<b>آ</b> !	ШЗ							he l	Univ	ers	sity	of	Ne	W	1e	xic	0
2024				-	-		-			2023 (TC	11)	-	_							2022 (TC	11)								
Date	Opponent	TKL	TFL-Yds	Sack-Yds	FF FF	R-Yds	PBU II	NT-yds	TD	Date	Opponent	TKL	TFL-Yds	Sack-Yds	FF FR	-Yds P	BU IN	IT-yds	TD	Date	Opponent	TKL	TFL-Yds	Sack-Yds	FF F	R-Yds	PBU I	NT-yds	TD
Aug 24	MONT ST				Not Pla					Sept 2	at CSU	0	0.0-0	0.0-0				0-0	0	Sept 2	at COLO	1	0.0-0	0.0-0	0	0-0	0	0-0	0
Aug 31	at ARIZ	1	0.0-0	0.0-0		0-0	0	0-0	0	Sept 9	WISC	0	0.0-0	0.0-0	0 0	0-0	0	0-0	0	Sept 10	TARLETON	2	0.0-0	0.0-0	0	0-0	0	0-0	0
Sept 14		1	0.0-0	0.0-0		0-0	0	0-0	0	Sept 16	NO COLO				Not Pla					Sept 24	at SMU				Not P				
Sept 21		0	0.0-0	0.0-0		0-0	0	0-0	0	Sept 23	OSU				Not Pla					Oct 1	OKLA				Not P				
	at NMSU	2	0.0-0	0.0-0		0-0	0	0-0	0	Oct 7	at UCLA				Not Pla					Oct 8	at KAN				Not P				
Oct 12 Oct 19	AFA at USU				Not Pla Not Pla					Oct 14 Oct 21	ARIZ at OREGON				Not Pla					Oct 15 Oct 22	okstate KSU				Not P				
Oct 26	at CSU				Not Pla					Oct 21 Oct 28	at ASU				Not Pla Not Pla					Oct 22 Oct 29	at WVU				l Not P I Not P				
Nov 2	WYO				Not Pla					Nov 4	STAN				Not Pla					Nov 5	TTU				Not P				
Nov 9	at SDSU					,				Nov 11	at CAL				Not Pla					Nov 12	at TEX				Not P				
Nov 16	WSU									Nov 17	COLO			Did	Not Pla	y y				Nov 19	at BAY			Dio	Not P	ay			
Nov 30	at HAW									Nov 25	at WASH			Did	Not Pla	y				Nov 26	IAST			Dio	Not P	ay			
TOTAL		4	0.0-0	0.0-0	0	0-0	0	0-0	0	TOTAL		0	0.0-0	0.0-0	0 (	0-0	0	0-0	0	Dec 3	vs KSTATE				Not P				
#39 - Do	minic Tatum									2024										Dec 31 Jan 9	vs MICH vs. UGA				Not P				
	tah State)									Date	Opponent	TKL	TFL-Yds	Sack-Yds	FF FR	-Yds P	BU IN	IT-vds	TD	TOTAL	VS. UGA	3	0.0-0	0.0-0	I Not P 0		0	0-0	0
Date	Opponent	TKL	TFL-Yds	Sack-Yds	FF FF	R-Yds	PBU I	NT-yds	TD	Aug 24	MONT ST	0	0.0-0	0.0-0				0-0	0	101742		5	0.0 0	0.0 0	Ū		Ŭ		Ũ
Aug 30	at WFU			Did	Not Pla	ay				Aug 31	at ARIZ	1	0.0-0	0.0-0	0 0	0-0	0	0-0	0	2023 (TC	:U)								
Sept 7	STONY BK	2	0.0-0	0.0-0		0-0	0	0-0	0	Sept 14	at AUB			Did	Not Pla	y				Date	Opponent	TKL	TFL-Yds				PBU I	NT-yds	TD
	at SDSU				Not Pla						FS				Not Pla					Sept 2	COLO				Not P				
Sept 28 Oct 5					Not Pla						at NMSU				Not Pla					Sept 9	NICHOLLS				Not P				
Oct 5 Oct 19	at LSU NEV	0	0.0-0	0.0-0	Not Pla	iy 0-0	0	0-0	0	Oct 12 Oct 19	AFA at USU	1	0.0-0	Dia 0.0-0	Not Pla 0 (		0	0-0	0	Sept 16					Not P	'			
Oct 19	at AFA	1	0.0-0	0.0-0		0-0	0	0-0	0	Oct 19 Oct 26	at CSU	T	0.0-0		Not Pla		0	0-0	0	Sept 23 Sept 30	WVU				l Not P I Not P				
Nov 2	BYU	-	0.0 0		Not Pla		Ū		Ũ	Nov 2	WYO				Not Pla					Oct 7	at IAST	1	0.0-0	0.0-0	0	0-0	0	0-0	0
Nov 9	at FS	0	0.0-0	0.0-0	0	, 0-0	0	0-0	0	Nov 9	at SDSU					,				Oct 14	BYU	3	0.0-0	0.0-0	0	0-0	1	0-0	0
Nov 16	WYO			Did	Not Pla	iy				Nov 16	WSU									Oct 21	at KSU	2	0.0-0	0.0-0	0	0-0	0	0-0	0
Nov 23	BSU	0	0.0-0	0.0-0		0-0	0	0-0	0	Nov 30	at HAW									Nov 2	at TTU			Dic	Not P	lay			
Nov 30	at UNM				Not Pla	,				TOTAL		2	0.0-0	0.0-0				0-0	0	Nov 11	TEX				Not P				
Dec 20	vs. KENT ST				Not Pla	,			•		ER (27 gms)	69	3.0-11	1.0-3				0-0	0	Nov 18	BAY				Not P	'			
TOTAL		3	0.0-0	0.0-0	0	0-0	0	0-0	0	CAREER	REER (2 gms		0.0-0 3.0-11	0.0-0 1.0-3				0-0 0-0	0 0	Nov 24	at OKLA	~			Not P	'		• •	0
2020 (Ut	tah State)									CANEEN		/1	5.0-11	1.0-5		-0	•	0-0	U	TOTAL		6	0.0-0	0.0-0	0	0-0	1	0-0	U
Date	Opponent	TKL	TFL-Yds	Sack-Yds	FF FF	R-Yds	PBU I	NT-yds	TD	#77 - Ish	mael Az-Zah	ir								2024									
Oct 24	at BSU	0	0.0-0	0.0-0		0-0	0	0-0	0	2019 (M	•									Date	Opponent	TKL	TFL-Yds	Sack-Yds	FF F	R-Yds	PBU I	NT-yds	TD
Oct 31	SDSU	0	0.0-0	0.0-0		0-0	0	0-0	0	Date	Opponent	TKL	TFL-Yds				PBU IN	IT-yds	TD	Aug 24	MONT ST	1	0.0-0	0.0-0	0	0-0	0	0-0	0
Nov 5	at NEV	1	0.0-0	0.0-0		0-0	0	0-0	0	Aug 31	at WYO				Not Pla	,				Aug 31	at ARIZ				Not P				
Nov 14	FS	8	0.5-2	0.0-0		0-0	0	0-0	0	Sept 7	WVU				Not Pla					Sept 14					Not P				
Nov 26 Dec 3	UNM AFA	5 5	0.0-0 0.0-0	0.0-0 0.0-0		0-0 0-0	0 0	0-0 0-0	0	Sept 14 Sept 21	SEMO SOCAR				Not Pla Not Pla					Sept 21 Sept 28	FS at NMSU				l Not P I Not P				
TOTAL	AIA	19	0.5-2	0.0-0 0.0-0		0-0 0-0	3	0-0	0	Oct 5	TROY				Not Pla					Oct 12	AFA				Not P				
TOTAL		15	0.5 2	0.0 0			5		Ũ	Oct 12	MISS				Not Pla					Oct 12 Oct 19	at USU				Not P				
2021 (Ut	tah State)									Oct 19	at VANDY			Did	Not Pla	y y				Oct 26	at CSU				Not P				
Date	Opponent	TKL	TFL-Yds	Sack-Yds	FF FF	R-Yds	PBU I	NT-yds	TD	Oct 26	at KENT			Did	Not Pla	y				Nov 2	WYO			Dic	Not P	ay			
Sept 4	at WAZZU	7	0.5-2	0.0-0		0-0	0	0-0	0	Nov 9	at UGA				Not Pla					Nov 9	at SDSU								
Sept 10		6	0.0-0	0.0-0		0-0	0	0-0	0	Nov 16	FLA				Not Pla					Nov 16	WSU								
Sept 18		8	0.0-0	0.0-0		0-0	0	0-0	0	Nov 23 Nov 29	TENN at ARK	1	000		Not Pla		0	0.0	0	Nov 30 TOTAL	at HAW	1	0.0-0		0	• •	0	0-0	0
Sept 25	BYU				Not Pla					TOTAL	dl AKK	1	0.0-0 <b>0.0-0</b>	0.0-0 <b>0.0-0</b>				0-0 <b>0-0</b>	0		AREER (14 gn	1 nc)14	0.0-0	0.0-0 0.0-0	0	0-0 0-0	3	0-0	0
Oct 1 Oct 16	at UNLV				Not Pla Not Pla					TOTAL		-	0.0-0	0.0-0				3-0	v		EER (5 gms)		0.0-0	0.0-0	ō	0-0	1	0-0	0
	CSU				Not Pla					2020 (M	issouri)									CAREER	1. 9	24		0.0-0	ō	0-0	4	0-0	Ō
Oct 30					Not Pla					Date	Opponent	TKL	TFL-Yds	Sack-Yds	FF FR	-Yds P	PBU IN	IT-yds	TD										
Nov 6	at NMSU			Did	Not Pla	ау				Sept 26	BAMA	0	0.0-0	0.0-0	0 (	0-0	0	0-0	0										
	at SJSU				Not Pla					Oct 3	at TENN	1	0.0-0	0.0-0				0-0	0										
Nov 20					Not Pla					Oct 10	LSU	1	0.0-0	0.0-0				0-0	0										
	at UNM				Not Pla					Oct 24	KENT	1	0.0-0	0.0-0				0-0	0										
Dec 4	at SDSU				Not Pla	,				Oct 31	at FLA	1	0.0-0	0.0-0 Did			0	0-0	0										
	vs. ORST	21			Not Pla		•	• •	•	Nov 21 Nov 28	at SOCAR VANDY	1	0.0-0	0.0-0	Not Pla 0 (		0	0-0	0										
TOTAL		21	0.5-2	0.0-0	U	0-0	0	0-0	U	Dec 5	at ARK	1 1	0.0-0	0.0-0				0-0	0										
2022 (Ut	tah State)									Dec 12	at UGA	3	0.0-0	0.0-0	0 0			0-0	õ										
Date	Opponent	TKL	TFL-Yds	Sack-Yds	FF FF	R-Yds	PBU II	NT-yds	TD	Dec 19	at MISSST				Not Pla														
Aug 27	UCONN	0	0.0-0	0.0-0		0-0	0	0-0	0	TOTAL		9	0.0-0	0.0-0	0 (	)-0	3	0-0	0										
Sept 3	at BAMA	1	0.0-0	0.0-0		0-0	0	0-0	0																				
	WEBER ST	1	0.0-0	0.0-0		0-0	0	0-0	0	2021 (M	•																		
Sept 24		2	2.0-7	1.0-3		0-0	0	0-0	0	Date	Opponent								-										
Sept 29		0	0.0-0	0.0-0		0-0	0	0-0	0	Sept 4	CMU	1		0.0-0				0-0	0										
Oct 8	AFA at CSU	4	0.0-0	0.0-0		0-0	0	0-0	0	Sept 11		1	0.0-0	0.0-0				0-0	0										
Oct 15	at CSU	1	0.0-0	0.0-0		0-0	0	0-0	0 0		SEMO at BC	1 1	0.0-0 0.0-0	0.0-0 0.0-0				0-0 0-0	0 0										
Oct 22 Nov 5	at WYO UNM	0 6	0.0-0 0.0-0	0.0-0 0.0-0		0-0 0-0	0 0	0-0 0-0	0	Sept 25 Oct 2	at BC TENN	T	0.0-0		0 ( Not Pla		U	0-0	U										
	at HAW	о З	0.0-0	0.0-0		0-0 0-0	0	0-0 0-0	0	Oct 2 Oct 9	UNT	3	0.0-0	0.0-0	0 (		0	0-0	0										
Nov 12		1	0.0-0	0.0-0		0-0	0	0-0	0	Oct 16	TAMU	5	0.0 0		Not Pla		-		č										
Nov 25		4	0.0-0	0.0-0		0-0	0	0-0	0	Oct 30	at VANDY				Not Pla														
	vs MEM	3	0.0-0	0.0-0		0-0	0	0-0	0	Nov 6	at UGA			Did	Not Pla	y y													
ΤΟΤΛΙ		26	20.7	10.2	0	<b>^ ^</b>	•	0 0	0	Nov 13	SUCVD			Did	Not Pla	v													

Nov 13 SOCAR

Nov 20 FLA

TOTAL

Nov 26 at ARK

Dec 22 vs ARMY

### The University of New Mexico

Did Not Play

Did Not Play

Did Not Play

Did Not Play

1 0.0-0 0.0-0 0 0-0 0 0-0 0

TOTAL

26 2.0-7 1.0-3 0 0-0 0 0-0 0

### EDGE - CAREER GAMEBY-GAME

#9 - Gab	riel Lopez								
2020 (W	ASHINGTON	STATI	E)						
Date	Opponent	TKL	TFL-Yds	Sack-Yds	FF	FR-Yds	PBU	INT-yds	TD
Nov 7	at OSU	0	0.0-0	0.0-0	0	0-0	0	0-0	0
Nov 14	OREGON	0	0.0-0	0.0-0	0	0-0	0	0-0	0
Nov 21	at STAN			Ca	nce	ed			
Nov 27	WASH			Ca	nce	led			
Dec 6	at USC	0	0.0-0	0.0-0	0	0-0	0	0-0	0
Dec 12	CAL			Ca	nce	led			
Dec 19	at UTAH	0	0.0-0	0.0-0	0	0-0	0	0-0	0
TOTAL		0	0.0-0	0.0-0	0	0-0	0	0-0	0

#### 2021 (WASHINGTON STATE)

Date	Opponent	TKL	TFL-Yds	Sack-Yds	FF	FR-Yds	PBU	INT-yds	TD				
Sept 4	USU			Did	Not	Play							
Sept 11	PORTST			Did	Not	Play							
Sept 18	USC			Did	Not	Play							
Sept 25	at UTAH			Did	Not	Play							
Oct 2	at CAL	Did Not Play											
Oct 9	OSU	Did Not Play											
Oct 16	STAN	0	0.0-0	0.0-0	0	0-0	0	0-0	0				
Oct 23	BYU			Did	Not	Play							
Oct 30	at ASU	0	0.0-0	0.0-0	0	0-0	0	0-0	0				
Nov 13	at UO	0	0.0-0	0.0-0	0	0-0	0	0-0	0				
Nov 19	AZ	0	0.0-0	0.0-0	0	0-0	0	0-0	0				
Nov 26	at WASH			Did	Not	Play							
Dec 31	vs. CMU			Did	Not	Play							
TOTAL		0	0.0-0	0.0-0	0	0-0	0	0-0	0				

#### 2022 (WASHINGTON STATE)

Date	Opponent			Sack-Vds	FF	FR-Vdc	DRII	INT-vds	тп
Sept 3	IDAHO	TRE	11 6-103			Play	100	iivi-yus	10
Sept 9	at WISC					Play			
Sept 3	CSU	1	0.0-0	0.0-0	0	0-0	0	0-0	0
Sept 24	00	1	0.0 0		Not		0	00	0
	CAL	0	0.0-0	0.0-0	0	0-0	0	0-0	0
Sept 30		0	0.0-0				0	0-0	0
Oct 8	at USC				Not	'			
Oct 15	at OSU					Play			
Oct 22	UTAH					Play			
Nov 5	at STAN	0	0.0-0	0.0-0	0	0-0	0	0-0	0
Nov 12	ASU					Play			
Nov 19	at AZ					Play			
Nov 26	WASH					Play			
Dec 17	FS					Play			
TOTAL		1	0.0-0	0.0-0	0	0-0	0	0-0	0
2023									
Date	Opponent					FR-Yds	PBU		TD
Sept 2	atTAMU	1	0.0-0	0.0-0	0	0-0	0	0-0	0
Sept 9	TTU	2	0.0-0	0.0-0	0	1-0	0	0-0	0
Sept 16	NMSU	2	0.0-0	0.0-0	0	0-0	0	0-0	0
Sept 23	at UMASS	2	1.0-2	0.0-0	0	0-0	0	0-0	0
Sept 30	at WYO	0	0.0-0	0.0-0	0	0-0	0	0-0	0
Oct 14	SJSU	2	0.0-0	0.0-0	0	0-0	0	0-0	0
Oct 21	HAW	3	1.0-9	1.0-9	1	0-0	0	0-0	0
Oct 28	at NEV	3	0.5-0	0.0-0	0	0-0	0	0-0	0
Nov 4	UNLV	3	0.0-0	0.0-0	0	0-0	0	0-0	0
Nov 11	at BSU	3	0.5-1	0.0-0	0	0-0	1	0-0	0
Nov 18	at FS	0	0.0-0	0.0-0	0	0-0	1	0-0	0
Nov 24	USU	5	1.0-6	1.0-6	0	0-0	0	0-0	0
TOTAL		22	4.0-18	2.0-15	1	1-0	2	0-0	0
2024									
Date	Opponent	TKL	TFL-Yds	Sack-Yds	FF	FR-Yds	PBU	INT-yds	TD
Aug 24	MONT ST	4	2.0-4	1.0-3	1	0-0	0	0-0	0
Aug 31	at ARIZ	2	0.0-0	0.0-0	0	0-0	1	0-0	0
Sept 14	at AUB	1	0.0-0	0.0-0	0	1-0	0	0-0	0
Sept 21	FS	4	0.0-0	0.0-0	0	0-0	0	0-0	0
Sept 28	at NMSU			Did	Not	Play			
Oct 12	AFA			Did	Not	Play			
Oct 19	at USU			Did	Not	Play			
Oct 26	at CSU	6	1.0-2	0.0-0	0	0-0	0	0-0	0
Nov 2	WYO	8	1.0-1	0.0-0	0	0-0	0	0-0	0
Nov 9	at SDSU								
Nov 16	WSU								
Nov 30	at HAW								
TOTAL		25	2.0-3	0.0-0	1	1-0	1	0-0	0
WSU CAI	REER (11 gm	s) 1	0.0-0	0.0-0	0	0-0	0	0-0	0
CADEED		. 40	0.0.25	2 0 10	•	2.0		~ ~	•

48 8.0-25 3.0-18 2 2-0 3 0-0 0

9									_
#17 - Oki	ki Olorunfur	mi							
	eber State)								
Date	Opponent	ткі	TEL-Yds	Sack-Vds	FF	FR-Vds	PRII	INT-vds	тр
Sept 2	at UTAH	1	0.0-0	0.0-0	0	0-0	0	0-0	0
Sept 11	at DIXIE ST	1	0.0-0	0.0-0	Ő	0-0	0	0-0	0
Sept 18	JMU	0	0.0-0	0.0-0	0	0-0	0	0-0	0 0
Sept 25	UCD	0	0.0-0	0.0-0	0	0-0	0	0-0	0
Oct 2	at CP	1	0.5-3	0.5-3	0	0-0	0	0-0	0
Oct 15	MONT ST	0	0.0-0	0.0-0	0	0-0	0	0-0	0
Oct 23	at EWU	1	0.0-0	0.0-0	0	0-0	0	0-0	0
Oct 30	at IDST	2	0.0-0	0.0-0	0	0-0	0	0-0	0
Nov 6	PSU	1	0.0-0	0.0-0	0	0-0	0	0-0	0
Nov 13	at SUU	1	0.5-3	0.5-3	0	0-0	1	0-0	0
Nov 20	NO COLO	3	2.0-2	0.0-0	0	0-0	0	0-0	0
TOTAL	NO COLO	11	3.0-8	1.0-6	õ	0-0	1	0-0	ŏ
101/12			5.0 0	1.0 0	v		-		Ů
2022 (W	eber State)								
Date	Opponent	ткі	TFI -Yds	Sack-Vds	FF	FR-Vds	PRII	INT-vds	TD
Sept 1	WOU	TINE	116-103		Not		100	inti-yus	
Sept 1 Sept 10	at USU				Not				
Sept 10	UTAH TECH				Not				
Sept 24	at UCD				Not				
Oct 8	EWU				Not				
Oct 15	at PSU				Not				
Oct 22	at MONT ST	r			Not	'			
Oct 22 Oct 29	MONT					Play			
Nov 5	SAC ST	2	0.0-0			'	0	0-0	0
	IDST	2	0.0-0	0.0-0	0 Not	0-0	0	0-0	0
Nov 12		1	000		Not	'	0	0.0	0
Nov 19	at NAU	1	0.0-0	0.0-0	0	0-0	0	0-0	0
Nov 26	NODAK					Play	~		
Dec 3	at MONT ST		1.0-9	1.0-9	0	0-0	0	0-0	0
TOTAL		5	1.0-9	1.0-9	0	0-0	0	0-0	0
2022 (14)	- h Ca-a-a)								
	eber State)					<b>5</b> 0 V I			-
Date	Opponent							INT-yds	
Aug 31	CWU	2	0.0-0	0.0-0	0	0-0	1	0-0	0
Sept 9	at UNI	1	0.0-0	0.0-0	0	0-0	0	0-0	0
Sept 16	at UTAH				Not	'			
Sept 23	MONT ST				Not				
Sept 30	at NO COLC	)			Not	'			
Oct 7	NAU				Not				
Oct 14	UCD				Not				
Oct 21	at EWU				Not	'			
Nov 4	at IDST				Not				
Nov 11	IDAHO				Not				
Nov 18	at CP					Play			
TOTAL		3	0.0-0	0.0-0	0	0-0	1	0-0	0
2024	_								_
Date	Opponent			Sack-Yds				INT-yds	
Aug 24	MONT ST	3	0.0-0	0.0-0	0	0-0	0	0-0	0
Aug 31	at ARIZ	0	0.0-0	0.0-0	0	0-0	0	0-0	0
Sept 14	at AUB	0	0.0-0	0.0-0	0	0-0	0	0-0	0
Sept 21	FS	1	0.0-0	0.0-0	0	0-0	0	0-0	0
Sept 28	at NMSU	2	0.0-0	0.0-0	0	0-0	1	0-0	0
Oct 12	AFA	2	0.0-0	0.0-0	0	0-0	0	0-0	0
Oct 19	at USU	1	0.0-0	0.0-0	0	0-0	0	0-0	0
Oct 26	at CSU	0	0.0-0	0.0-0	0	0-0	0	0-0	0
Nov 2	WYO			Did	Not	Play			
Nov 9	at SDSU								
Nov 16	WSU								
Nov 30	at HAW	c			~				
TOTAL		9	0.0-0	0.0-0	0	0-0	1	0-0	0
	TALS (16 gms	-	4.0-17	2.0-15	0	0-0	2	0-0	0
CAREER		28	4.0-17	2.0-15	0	0-0	3	0-0	0
	idon William	S							
2023								·	_
Date	Opponent	TKL	TFL-Yds				PBU	INT-yds	TD
Sept 2	atTAMU					Play		_	
Sept 9	TTU	0	0.0-0	0.0-0	0	0-0	0	0-0	0
Sept 16	NMSU	0	0.0-0	0.0-0	0	0-0	0	0-0	0
Sept 23						Play		_	
Sept 30	at WYO	0	0.0-0	0.0-0	0	0-0	0	0-0	0
Oct 14	SJSU	0	0.0-0	0.0-0	0	0-0	0	0-0	0
Oct 21	H A\A/	0	0.0-0	0.0-0	Δ	0.0	0	0.0	0

# The University of New Mexico

2024									
Date	Opponent	TKL	TFL-Yds	Sack-Yds	FF	FR-Yds	PBU	INT-yds	TD
Aug 24	MONT ST			Did	Not	Play			
Aug 31	at ARIZ			Did	Not	Play			
Sept 14	at AUB			Did	Not	Play			
Sept 21	FS			Did	Not	Play			
Sept 28	at NMSU			Did	Not	Play			
Oct 12	AFA			Did	Not	Play			
Oct 19	at USU			Did	Not	Play			
Oct 26	at CSU			Did	Not	Play			
Nov 2	WYO			Did	Not	Play			
Nov 9	at SDSU								
Nov 16	WSU								
Nov 30	at HAW								
TOTAL		0	0.0-0	0.0-0	0	0-0	0	0-0	0
CAREER		1	0.0-0	0.0-0	0	0-0	0	0-0	0

#### #55 - Antoineo Harris, Jr. 2022 (Indiana State)

2022 (111)	lialia Statej								
Date	Opponent	TKL	TFL-Yds	Sack-Yds	FF	FR-Yds	PBU	INT-yds	TD
Sept 1	NORTH ALA	0	0.0-0	0.0-0	0	0-0	1	0-0	0
Sept 10	at PURDUE	3	0.0-0	0.0-0	0	0-0	0	0-0	0
Sept 17	MONT			Did	Not	Play			
Oct 1	at UNI			Did	Not	Play			
Oct 8	NDSU	0	0.0-0	0.0-0	0	0-0	0	0-0	0
Oct 15	at YSU	0	0.0-0	0.0-0	0	0-0	0	0-0	0
Oct 22	ILL ST	0	0.0-0	0.0-0	0	0-0	0	0-0	0
Oct 29	at SDSU	0	0.0-0	0.0-0	0	0-0	0	0-0	0
Nov 5	NODAK	2	0.0-0	0.0-0	0	0-0	0	0-0	0
Nov 12	at WIU	0	0.0-0	0.0-0	0	0-0	1	0-0	0
Nov 19	MOST	0	0.0-0	0.0-0	0	0-0	0	0-0	0
TOTAL		5	0.0-0	0.0-0	0	0-0	2	0-0	0

#### 2023 (Indiana State) Date Opponent TKL TFL-Yds Sack-Yds FF FR-Yds PBU INT-yds TD Aug 31 EIU 2 0.5-3 0.5-3 0 0-0 0 0-0 0 Sept 8 at IND 2 0.0-0 0.0-0 0 0-0 0-0 0 0 Sept 16 at BALL ST 4 2.0-14 1.0-6 0 0-0 0 0-0 0 Sept 30 at MURRAY 4 1.0-11 0-0 0.0-0 0 0-0 0 0 Oct 7 UNI 1 0.0-0 0.0-0 0 0-0 0 0-0 0 Oct 14 at ILL ST 0 0.0-0 0.0-0 0 0-0 0 0-0 0 Oct 21 SODAK 1 1.0-9 1.0-9 0 0-0 0 0-0 0 Oct 28 at NODAK 0 0.0-0 0.0-0 0 0-0 0-0 0 2 Nov 4 YSU 1 0.0-0 0.0-0 0 0-0 0 0-0 0 0 0.0-0 0.0-0 Nov 11 WIU 0 0-0 0-0 0 1 Nov 18 at SO ILL 2 1.0-9 1.0-9 0 0-0 0 0-0 0 TOTAL 17 5.5-46 3.5-27 0 0-0 0 3 0-0

2024									
Date	Opponent	TKL	TFL-Yds	Sack-Yds	FF	FR-Yds	PBU	INT-yds	TD
Aug 24	MONT ST			Did	Not	Play			
Aug 31	at ARIZ			Did	Not	Play			
Sept 14	at AUB	3	2.0-4	0.0-0	0	0-0	0	0-0	0
Sept 21	FS	2	0.0-0	0.0-0	0	0-0	0	0-0	0
Sept 28	at NMSU	3	0.5-1	0.5-1	0	0-0	0	0-0	0
Oct 12	AFA	4	0.0-0	0.0-0	0	0-0	0	0-0	0
Oct 19	at USU	3	0.0-0	0.0-0	0	0-0	0	0-0	0
Oct 26	at CSU	5	1.0-1	0.0-0	0	0-0	0	0-0	0
Nov 2	WYO	4	1.0-1	0.0-0	0	0-0	0	0-0	0
Nov 9	at SDSU								
Nov 16	WSU								
Nov 30	at HAW								
TOTAL		24	4.5-7	0.5-1	0	0-0	0	0-0	0
ISU TOTA	LS (20 gms)	22	5.5-46	3.5-27	0	0-0	5	0-0	0
CAREER		46	10.0-53	4.0-28	0	0-0	5	0-0	0

#### #89 -Moso'oipala Tuitele 2024

0

0

0

0-0

2024									
Date	Opponent	TKL	TFL-Yds	Sack-Yds	FF	FR-Yds	PBU	INT-yds	TD
Aug 24	MONT ST	2	1.0-2	1.0-2	0	0-0	0	0-0	0
Aug 31	at ARIZ	5	0.5-1	0.0-0	0	0-0	0	0-0	0
Sept 14	at AUB	1	0.0-0	0.0-0	0	0-0	0	0-0	0
Sept 21	FS	7	0.0-0	0.0-0	0	0-0	0	0-0	0
Sept 28	at NMSU	3	1.0-2	0.0-0	0	0-0	0	0-0	0
Oct 12	AFA	7	1.0-2	1.0-2	0	0-0	0	0-0	0
Oct 19	at USU	3	0.0-0	0.0-0	0	0-0	0	0-0	0
Oct 26	at CSU	0	0.0-0	0.0-0	0	0-0	0	0-0	0
Nov 2	WYO	0	0.0-0	0.0-0	0	0-0	0	0-0	0
Nov 9	at SDSU								
Nov 16	WSU								
Nov 30	at HAW								
TOTAL		28	3.5-7	2.0-4	0	0-0	0	0-0	0

0.0-0 0 0-0 0 0-0 0

0.0-0 0 0-0 0 0-0 0

0.0-0 0 0-0 0 0-0

0.0-0 0

0.0-0 0 0-0 0 0-0 0

0.0-0 0

0.0-0 0 0-0 0

0-0

0-0 0 0-0 0

1 0-0

Oct 21

Oct 28

Nov 4

TOTAL

HAW

at NEV

UNLV

Nov 11 at BSU

Nov 18 at FS

Nov 24 USU

0 0.0-0

0 0.0-0

0 0.0-0

1

0 0.0-0

1

0.0-0

0.0-0

0 0.0-0

CAREER

# 🧭 व्यातः = व्यास्वदाः व्याणसंक्षभवत्राणद

### The University of New Mexico

		_		_			_		-
#90 Max	Elleman								
	EIKIIIdii								
2023	<b>.</b> .								
Date	Opponent	TKL	TFL-Yds				PBU	INT-yds	TD
Sept 2	at TAMU			Did	Not	Play			
Sept 9	TTU			Did	Not	Play			
Sept 16	NMSU			Did	Not	Play			
Sept 23	at UMASS					Play			
Sept 30	at WYO					Play			
Oct 14	SJSU					Play			
Oct 21	HAW					Play			
Oct 28	at NEV			Did	Not	Play			
Nov 4	UNLV			Did	Not	Play			
Nov 11	at BSU			Did	Not	Play			
Nov 18	at FS			Did	Not	Play			
Nov 24	USU					Play			
TOTAL	000	0	0.0-0	0.0-0	0	0-0	0	0-0	0
IOIAL		U	0.0-0	0.0-0	U	0-0	U	0-0	U
2024									
Date	Opponent	TKL	TFL-Yds	Sack-Yds	FF	FR-Yds	PBU	INT-yds	TD
Aug 24	MONT ST			Did	Not	Play			
Aug 31	at ARIZ			Did	Not	Play			
Sept 14	at AUB					Play			
Sept 21	FS					Play			
						Play			
Sept 28	at NMSU								
Oct 12	AFA					Play			
Oct 19	at USU			Did	Not	Play			
Oct 26	at CSU			Did	Not	Play			
Nov 2	WYO	0	0.0-0	0.0-0	0	0-0	0	0-0	0
Nov 9	at SDSU								
Nov 16	WSU								
Nov 30	at HAW								
	at HAW	•			•	• •	•		•
TOTAL		0	0.0-0	0.0-0	0	0-0	0	0-0	0
Ja'Shon	Lowery								
2022									
Date	Opponent	TKL	TFL-Yds	Sack-Yds	FF	FR-Yds	PBU	INT-yds	TD
Sept 3	MAINE	0	0.0-0	0.0-0	0	0-0	0	0-0	0
Sept 9	BSU					Play			
Sept 17	UTEP					Play			
						. '			
Sept 24	at LSU					Play			
Sept 30	at UNLV					Play			
Oct 8	WYO			Did	Not	Play			
Oct 15	at NMSU			Did	Not	Play			
Oct 22	FS			Did	Not	Play			
Nov 5	at USU			Did	Not	Play			
Nov 12	at AFA					Play			
Nov 18	SDSU					Play			
Nov 25	at CSU					Play			
	at CSU	•				,	•		•
TOTAL		0	0.0-0	0.0-0	0	0-0	0	0-0	0
2023	<b>.</b> .								
Date	Opponent			Sack-Yds		FR-Yds			
Sept 2	atTAMU	0	0.0-0	0.0-0	0	0-0	0	0-0	0
Sept 9	TTU	0	0.0-0	0.0-0	0	0-0	0	0-0	0
Sept 16	NMSU			Did	Not	Play			
Sept 23	at UMASS			Did	Not	Play			
Sept 30	at WYO					Play			
Oct 14	SJSU					Play			
Oct 21	HAW	5	0.0-0	0.0-0	0	0-0	0	0-0	0
Oct 28	at NEV	2	2.0-5	0.0-0	0 Not	0-0	0	0-0	0
Nov 4	UNLV					Play			
Nov 11	at BSU					Play			
Nov 18	at FS			Did	Not	Play			
Nov 24	USU			Did	Not	Play			
TOTAL		7	2.0-5	0.0-0	0	0-0	0	0-0	0
2024									
Date	Opponent	TKL	TFL-Yds	Sack-Yds	FF	FR-Yds	PBU	INT-yds	TD
Aug 24	MONT ST					Play			
Aug 31	at ARIZ			Did	Not	Play			
Sept 14	at AUB					Play			
	FS					,			
Sept 21						Play			
Sept 28	at NMSU					Play			
Oct 12	AFA					Play			
Oct 19	at USU			Did	Not	Play			
Oct 26	at CSU			Did	Not	Play			
Nov 2	WYO			Did	Not	Play			
Nov 9	at SDSU								
Nov 16	WSU								
Nov 30	at HAW								
TOTAL	3110111	0	0.0-0	0.0-0	0	0-0	0	0-0	0
		7			0		0		0
CAREER		'	2.0-5	0.0-0	0	0-0	0	0-0	U

### UINABNAKARS - AARAAR (AAMAABYAAAMA

S/		44			G	щe	<b>_</b>	نكر	Ш
#11 - Mi	halis Santori	neos							
2023									
Date	Opponent	TKL	TFL-Yds	Sack-Yds	FF	FR-Yds	PBU	INT-yds	TD
Sept 2	at TAMU	0	0.0-0	0.0-0	0	0-0	0	0-0	0
Sept 9	TTU	4	1.0-9	1.0-9	0	0-0	0	0-0	0
Sept 16	NMSU	1	0.0-0	0.0-0	0	0-0	0	0-0	0
Sept 23	at UMASS	0	000		Not		0	0.0	0
Sept 30 Oct 14	at WYO SJSU	0 0	0.0-0 0.0-0	0.0-0 0.0-0	0 0	0-0 0-0	0 0	0-0 0-0	0 0
Oct 21	HAW	4	0.0-0	0.0-0	0	0-0	0	0-0	0
Oct 28	at NEV	3	1.5-5	0.5-3	0	0-0	0	0-0	0
Nov 4	UNLV	2	0.0-0	0.0-0	0	0-0	0	0-0	0
Nov 11	at BSU	4	0.0-0	0.0-0	0	0-0	1	0-0	0
Nov 18	at FS	1	0.0-0	0.0-0	0	0-0	0	0-0	0
Nov 24	USU	1	0.0-0	0.0-0	0	0-0	0	0-0	0
TOTAL		20	2.5-14	1.5-12	0	0-0	0	0-0	0
2024	0	<b>T</b> 1/1	TEL VI-					181 <b>7</b>	TD
Date	Opponent MONT ST			Sack-Yds	<u>FF</u>			INT-yds	
Aug 24 Aug 31	MONT ST at ARIZ	0 1	0.0-0 0.0-0	0.0-0 0.0-0	0 0	0-0 0-0	0 0	0-0 0-0	0 0
Sept 14	at AUB	T	0.0-0		Not		0	0-0	U
Sept 14 Sept 21	FS				Not	'			
Sept 21 Sept 28	at NMSU				Not				
Oct 12	AFA				Not	'			
Oct 12	at USU				Not				
Oct 26	at CSU				Not	'			
Nov 2	WYO					Play			
Nov 9	at SDSU			Dia					
Nov 16	WSU								
Nov 30	at HAW								
TOTAL		1	0.0-0	0.0-0	0	0-0	0	0-0	0
CAREER		21	2.5-14	1.5-12	0	0-0	0	0-0	0
	nitri Johnson	1							
2023	<b>.</b> .			e 1 v 1		<b>55</b> V I			
Date	Opponent							INT-yds	
Sept 2	at TAMU	4	0.0-0	0.0-0	0	0-0	0	0-0	0
Sept 9	TTU	4	0.0-0	0.0-0	0	1-37	1	0-0	0
Sept 16	NMSU	2	0.0-0	0.0-0	0 1	0-0	0	0-0	0
Sept 23 Sept 30	at UMASS at WYO	6 1	0.5-1 0.0-0	0.0-0 0.0-0	0	0-0 0-0	0 0	0-0 0-0	0 0
Oct 14	SJSU	1	0.0-0	0.0-0	0	0-0	0	0-0	0
Oct 21	HAW	6	0.0-0	0.0-0	0	1-0	1	0-0	0
Oct 21	at NEV	5	1.5-6	0.5-3	0	0-0	0	0-0	0
Nov 4	UNLV	5	0.0-0	0.0-0	0	0-0	1	0-0	0
Nov 11	at BSU	4	0.0-0	0.0-0	0	0-0	1	0-0	0
Nov 18	at FS	4	0.0-0	0.0-0	Ő	0-0	Ō	0-0	Ő
Nov 24	USU	6	0.0-0	0.0-0	0	0-0	1	0-0	0
TOTAL	000	47	2.0-7	0.5-3	1	2-37	4	0-0	Ő
2024									
Date	Opponent					FR-Yds			
Aug 24	MONT ST	4	0.0-0		0		0	0-0	0
Aug 31	at ARIZ	1	0.0-0	0.0-0	0	0-0	0	0-0	0
Sept 14	at AUB	3	0.0-0	0.0-0	0	0-0	0	0-0	0
Sept 21	FS	8	1.0-4	1.0-4	0	0-0	0	0-0	0
Sept 28	at NMSU	5 4	0.0-0	0.0-0	0 0	0-0	0	0-0	0
Oct 12	AFA	4 10	1.5-6	1.0-5	0	1-0	0 1	0-0	0 0
Oct 19 Oct 26	at USU at CSU	4	0.0-0 0.5-1	0.0-0 0.0-0	0	0-0 0-0	0	1-3 0-0	0
Nov 2	WYO	11	0.0-0	0.0-0	0	0-0	0	0-0	0
Nov 9	at SDSU	11	0.0-0	0.0-0	0	0-0	0	0-0	U
Nov 16	WSU								
Nov 30	at HAW								
TOTAL	active	50	3.0-11	2.0-9	0	1-0	1	1-3	0
CAREER		97	5.0-17	2.5-12	1	3-37	5	1-3	Ō
							-	-	-
#24 - Jay	den Wilson								
2023									
Date	Opponent			Sack-Yds	FF			INT-yds	
Sept 2	at TAMU	0	0.0-0	0.0-0	0	0-0	0	0-0	0
Sept 9	TTU	3	0.0-0	0.0-0	0	0-0	0	0-0	0
Sept 16	NMSU	0	0.0-0	0.0-0	0	0-0	0	0-0	0
Sept 23	at UMASS	1	0.0-0	0.0-0	0	0-0	0	0-0	0
Sept 30	at WYO	0	0.0-0	0.0-0	0	0-0	0	0-0	0
Oct 14	SJSU	1	0.0-0	0.0-0	0	0-0	0	0-0	0
Oct 21	HAW	2	0.0-0	0.0-0	0	0-0	0	0-0	0
Oct 28	at NEV	2	0.0-0	0.0-0	0	0-0	0	0-0	0
Nov 4	UNLV	0 0	0.0-0	0.0-0	0	0-0	0 1	0-0	0
Nov 11 Nov 18	at BSU at FS	1	0.0-0 0.0-0	0.0-0 0.0-0	0 0	0-0 0-0	0	0-0 0-0	0 0
Nov 24		1	0.0-0	0.0-0	0	0-0	0	0-0	0

0 0.0-0 0.0-0 0 0-0 0 0-0

0.0-0 0 0-0 0

10 0.0-0

0

0-0 0

		/							
2024									
Date	Opponent	ткі	TEL-Vds	Sack-Yds	FF	FR-Vdc	DRII	INT-yds	тр
Aug 24	MONT ST	7	1.0-9	1.0-9	1	0-0	0	0-0	0
Aug 31	at ARIZ	1	0.0-0	0.0-0	0	0-0	0	0-0	0
Sept 14	at AUB	5	0.0-0	0.0-0	1	0-0	0	0-0	0
Sept 21	FS	4	0.0-0	0.0-0	0	0-0	0	0-0	0
Sept 28	at NMSU	3	1.0-3	1.0-3	0	0-0	0	0-0	0
Oct 12	AFA	0	0.0-0	0.0-0	Õ	0-0	0	0-0	0
Oct 19	at USU	0	0.0-0	0.0-0	0	0-0	0	0-0	0
Oct 26	at CSU	0	0.0-0	0.0-0	0	0-0	0	0-0	0
Nov 2	WYO	2	0.5-0	0.0-0	0	0-0	0	0-0	0
Nov 9	at SDSU								
Nov 16	WSU								
Nov 30	at HAW								
TOTAL		22	2.5-12	2.0-12	2	0-0	0	0-0	0
CAREER		32	2.5-12	2.0-12	2	0-0	0	0-0	0
#33 - Rar	ndolph Kpai								
2024									
Date	Opponent	TKL	TFL-Yds	Sack-Yds	FF	FR-Yds	PBU	INT-yds	TD
Aug 24	MONT ST	5	0.0-0	0.0-0	0	0-0	0	0-0	0
Aug 31	at ARIZ	4	0.0-0	0.0-0	0	0-0	0	0-0	0
Sept 14	at AUB	2	0.0-0	0.0-0	0	0-0	0	0-0	0
Sept 21	FS	6	0.0-0	0.0-0	0	0-0	0	0-0	0
Sept 28	at NMSU	4	2.0-8	0.0-0	0	0-0	0	0-0	0
Oct 12	AFA	17	0.5-1	0.0-0	0	0-0	0	0-0	0
Oct 19	at USU	7	0.0-0	0.0-0	0	0-0	0	0-0	0
Oct 26	at CSU	11	0.0-0	0.0-0	0	0-0	0	0-0	0
Nov 2	WYO	3	0.0-0	0.0-0	0	0-0	0	0-0	0
Nov 9	at SDSU								
Nov 16	WSU								
Nov 30	at HAW								
TOTAL		59	2.0-8	0.0-0	0	0-0	0	0-0	0
#37 - Luc	as Lucero								
2024									
Date	Opponent	TKL	TFL-Yds	Sack-Yds	FF	FR-Yds	PBU	INT-yds	TD
Aug 24	MONT ST	0	0.0-0	0.0-0	0	0-0	0	0-0	0
Aug 31	at ARIZ	0	0.0-0	0.0-0	0	0-0	0	0-0	0
Sept 14	at AUB	0	0.0-0	0.0-0	0	0-0	0	0-0	0
Sept 21	FS	0	0.0-0	0.0-0	0	0-0	0	0-0	0
Sept 28	at NMSU	0	0.0-0	0.0-0	0	0-0	0	0-0	0
Oct 12	AFA	0	0.0-0	0.0-0	0	0-0	0	0-0	0
Oct 19	at USU	0	0.0-0	0.0-0	0	0-0	0	0-0	0
Oct 26	at CSU	0	0.0-0	0.0-0	0	0-0	0	0-0	0
Nov 2	WYO	0	0.0-0	0.0-0	0	0-0	0	0-0	0
Nov 9	at SDSU								
Nov 16	WSU								
Nov 30	at HAW								
TOTAL		0	0.0-0	0.0-0	0	0-0	0	0-0	0
#41 - Tar	ik Austin Cav	e							
2020 (Mi	iami)								
Date	Opponent	TKL	TFL-Yds	Sack-Yds	FF	FR-Yds	PBU	INT-yds	TD
Sept 10	AUB	0	0.0-0	0.0-0	0	0-0	0	0-0	0
Sept 19	at L'VILLE	2	0.0-0	0.0-0	0	0-0	0	0-0	0
Sept 26	FSU			Did	Not	Play			
Oct 10	at CLEMSO	0	0.0-0	0.0-0			0	0-0	-
0+17	UL CELINISOI		0.0-0	0.0-0	0	0-0	U		0
Oct 17	PITT	1	0.0-0	0.0-0	0 0	0-0 0-0	0	0-0	0 0
Oct 17 Oct 24									
	PITT	1 0	0.0-0	0.0-0	0	0-0	0	0-0	0
Oct 24	PITT UVA	1 0	0.0-0 0.0-0	0.0-0 0.0-0 0.0-0	0 0 0	0-0 0-0	0 0	0-0 0-0	0 0
Oct 24 Nov 6	PITT UVA at NC STATE	1 0	0.0-0 0.0-0	0.0-0 0.0-0 0.0-0	0 0 0	0-0 0-0 0-0	0 0	0-0 0-0	0 0
Oct 24 Nov 6 Nov 14	PITT UVA at NC STATE at VA TECH	1 0 0	0.0-0 0.0-0 0.0-0	0.0-0 0.0-0 0.0-0 Did	0 0 0 Not	0-0 0-0 0-0 Play	0 0 0	0-0 0-0 0-0	0 0 0
Oct 24 Nov 6 Nov 14 Dec 5	PITT UVA at NC STATE at VA TECH at DUKE	1 0 0 3	0.0-0 0.0-0 0.0-0 0.0-0	0.0-0 0.0-0 0.0-0 Did 0.0-0	0 0 0 Not 0	0-0 0-0 0-0 Play 0-0	0 0 0	0-0 0-0 0-0	0 0 0
Oct 24 Nov 6 Nov 14 Dec 5 Dec 12	PITT UVA at NC STATE at VA TECH at DUKE UNC	1 0 0 3 0	0.0-0 0.0-0 0.0-0 0.0-0 0.0-0	0.0-0 0.0-0 0.0-0 Did 0.0-0 0.0-0	0 0 Not 0 0	0-0 0-0 0-0 Play 0-0 0-0	0 0 0 0	0-0 0-0 0-0 0-0 0-0	0 0 0 0
Oct 24 Nov 6 Nov 14 Dec 5 Dec 12 Dec 19	PITT UVA at NC STATE at VA TECH at DUKE UNC	1 0 0 3 0 1	0.0-0 0.0-0 0.0-0 0.0-0 0.0-0 0.0-0	0.0-0 0.0-0 Did 0.0-0 0.0-0 0.0-0 0.0-0	0 0 Not 0 0 0	0-0 0-0 Play 0-0 0-0 0-0	0 0 0 0 0	0-0 0-0 0-0 0-0 0-0 0-0	0 0 0 0 0
Oct 24 Nov 6 Nov 14 Dec 5 Dec 12 Dec 19 TOTAL 2021 (Mi	PITT UVA at NC STATE at VA TECH at DUKE UNC GA TECH	1 0 3 0 1 7	0.0-0 0.0-0 0.0-0 0.0-0 0.0-0 0.0-0 <b>0.0-0</b>	0.0-0 0.0-0 Did 0.0-0 0.0-0 0.0-0 0.0-0 <b>0.0-0</b>	0 0 Not 0 0 0 <b>0</b>	0-0 0-0 Play 0-0 0-0 0-0 0-0 <b>0-0</b>	0 0 0 0 0 0 0	0-0 0-0 0-0 0-0 0-0 0-0 <b>0-0</b>	0 0 0 0 0 0 <b>0</b>
Oct 24 Nov 6 Nov 14 Dec 5 Dec 12 Dec 19 TOTAL	PITT UVA at NC STATE at VA TECH at DUKE UNC GA TECH	1 0 3 0 1 7	0.0-0 0.0-0 0.0-0 0.0-0 0.0-0 0.0-0 <b>0.0-0</b>	0.0-0 0.0-0 Did 0.0-0 0.0-0 0.0-0 0.0-0 0.0-0 <b>0.0-0</b>	0 0 Not 0 0 0 <b>0</b> <b>FF</b>	0-0 0-0 Play 0-0 0-0 0-0 0-0 <b>0-0</b> <b>0-0</b>	0 0 0 0 0 0 0	0-0 0-0 0-0 0-0 0-0 0-0 <b>0-0</b>	0 0 0 0 0 0 <b>0</b>
Oct 24 Nov 6 Nov 14 Dec 5 Dec 12 Dec 19 TOTAL 2021 (Mi	PITT UVA at NC STATE at VA TECH at DUKE UNC GA TECH	1 0 3 0 1 7	0.0-0 0.0-0 0.0-0 0.0-0 0.0-0 0.0-0 <b>0.0-0</b>	0.0-0 0.0-0 Did 0.0-0 0.0-0 0.0-0 0.0-0 0.0-0 <b>0.0-0</b>	0 0 Not 0 0 0 <b>0</b> <b>FF</b>	0-0 0-0 Play 0-0 0-0 0-0 0-0 <b>0-0</b>	0 0 0 0 0 0 0	0-0 0-0 0-0 0-0 0-0 0-0 <b>0-0</b>	0 0 0 0 0 0 <b>0</b>
Oct 24 Nov 6 Nov 14 Dec 5 Dec 12 Dec 19 TOTAL 2021 (Mi Date	PITT UVA at NC STATE at VA TECH at DUKE UNC GA TECH iami) Opponent	1 0 3 0 1 7	0.0-0 0.0-0 0.0-0 0.0-0 0.0-0 0.0-0 <b>0.0-0</b>	0.0-0 0.0-0 Did 0.0-0 0.0-0 0.0-0 0.0-0 0.0-0 <b>5.ack-Yds</b> Did Did	0 0 Not 0 0 0 <b>FF</b> Not	0-0 0-0 Play 0-0 0-0 0-0 <b>0-0</b> <b>0-0</b> <b>Play</b> Play	0 0 0 0 0 0 0	0-0 0-0 0-0 0-0 0-0 0-0 <b>0-0</b>	0 0 0 0 0 0 <b>0</b>
Oct 24 Nov 6 Nov 14 Dec 5 Dec 12 Dec 19 TOTAL 2021 (Mi Date Sept 4	PITT UVA at NC STATE at VA TECH at DUKE UNC GA TECH iami) Opponent vs. BAMA	1 0 3 0 1 7	0.0-0 0.0-0 0.0-0 0.0-0 0.0-0 0.0-0 <b>0.0-0</b> <b>TFL-Yds</b>	0.0-0 0.0-0 Did 0.0-0 0.0-0 0.0-0 0.0-0 0.0-0 <b>5.ack-Yds</b> Did Did	0 0 Not 0 0 0 <b>FF</b> Not	0-0 0-0 Play 0-0 0-0 0-0 <b>0-0</b> <b>0-0</b> <b>Play</b>	0 0 0 0 0 0 <b>0</b> <b>0</b> <b>0</b> <b>0</b>	0-0 0-0 0-0 0-0 0-0 <b>0-0</b> <b>0-0</b>	0 0 0 0 0 0 0 0
Oct 24 Nov 6 Nov 14 Dec 5 Dec 12 Dec 19 <b>TOTAL</b> <b>2021 (Mit Date</b> Sept 4 Sept 11	PITT UVA at NC STATE at VA TECH at DUKE UNC GA TECH iami) Opponent vs. BAMA APP ST	1 0 3 0 1 7	0.0-0 0.0-0 0.0-0 0.0-0 0.0-0 0.0-0 <b>0.0-0</b>	0.0-0 0.0-0 Did 0.0-0 0.0-0 0.0-0 0.0-0 0.0-0 <b>5.ack-Yds</b> Did Did	0 0 Not 0 0 0 <b>FF</b> Not	0-0 0-0 Play 0-0 0-0 0-0 <b>0-0</b> <b>0-0</b> <b>Play</b> Play	0 0 0 0 0 0 0	0-0 0-0 0-0 0-0 0-0 0-0 <b>0-0</b>	0 0 0 0 0 0 <b>0</b>
Oct 24 Nov 6 Nov 14 Dec 5 Dec 12 Dec 19 <b>TOTAL</b> <b>2021 (Mi</b> <u>Date</u> Sept 4 Sept 11 Sept 18	PITT UVA at NC STATE at VA TECH at DUKE UNC GA TECH iami) <b>Opponent</b> vs. BAMA APP ST MICH ST	1 0 3 0 1 7 <b>TKL</b>	0.0-0 0.0-0 0.0-0 0.0-0 0.0-0 0.0-0 <b>0.0-0</b> <b>TFL-Yds</b>	0.0-0 0.0-0 Did 0.0-0 0.0-0 0.0-0 0.0-0 0.0-0 <b>0.0-0</b> <b>5ack-Yds</b> Did Did Did	0 0 Not 0 0 0 <b>FF</b> Not Not	0-0 0-0 Play 0-0 0-0 0-0 0-0 0-0 Play Play Play	0 0 0 0 0 0 <b>0</b> <b>0</b> <b>0</b> <b>0</b>	0-0 0-0 0-0 0-0 0-0 <b>0-0</b> <b>0-0</b>	0 0 0 0 0 0 0 0
Oct 24 Nov 6 Nov 14 Dec 5 Dec 12 Dec 19 <b>TOTAL</b> <b>2021 (Mi</b> <u>Date</u> Sept 4 Sept 11 Sept 18 Sept 25	PITT UVA at NC STATE at VA TECH at DUKE UNC GA TECH ws. BAMA APP ST MICH ST CCSU	1 0 3 0 1 7 <b>TKL</b> 2	0.0-0 0.0-0 0.0-0 0.0-0 0.0-0 0.0-0 <b>0.0-0</b> <b>TFL-Yds</b>	0.0-0 0.0-0 Did 0.0-0 0.0-0 0.0-0 0.0-0 0.0-0 <u>5ack-Yds</u> Did Did Did Did 0.0-0	0 0 Not 0 0 0 <b>FF</b> Not Not Not	0-0 0-0 Play 0-0 0-0 0-0 0-0 0-0 Play Play Play Play 0-0	0 0 0 0 0 0 <b>0</b> <b>0</b> <b>0</b> <b>0</b> <b>0</b>	0-0 0-0 0-0 0-0 0-0 0-0 <b>0-0</b> <b>INT-yds</b>	0 0 0 0 0 0 0 0
Oct 24 Nov 6 Nov 14 Dec 5 Dec 12 Dec 19 TOTAL 2021 (Mi <u>Date</u> Sept 4 Sept 11 Sept 18 Sept 25 Sept 30	PITT UVA at NC STATE at VA TECH at DUKE UNC GA TECH iami) Opponent Vs. BAMA APP ST MICH ST CCSU UVA	1 0 3 0 1 7 7 TKL 2 0	0.0-0 0.0-0 0.0-0 0.0-0 0.0-0 0.0-0 <b>TFL-Yds</b> 0.0-0 0.0-0	0.0-0 0.0-0 Did 0.0-0 0.0-0 0.0-0 <b>0.0-0</b> <b>5ack-Yds</b> Did Did Did Did 0.0-0	0 0 Not 0 0 0 <b>FF</b> Not Not Not 0 0	0-0 0-0 Play 0-0 0-0 0-0 0-0 0-0 Play Play Play Play 0-0 0-0	0 0 0 0 0 0 <b>0</b> <b>0</b> <b>0</b> <b>0</b> <b>0</b> <b>0</b> <b>0</b>	0-0 0-0 0-0 0-0 0-0 0-0 <b>0-0</b> <b>INT-yds</b>	0 0 0 0 0 0 0 0 0 0 0
Oct 24 Nov 6 Nov 14 Dec 5 Dec 12 Dec 19 <b>TOTAL</b> <b>2021 (Mi</b> <u>Date</u> Sept 4 Sept 11 Sept 18 Sept 25 Sept 30 Oct 16	PITT UVA at NC STATE at VA TECH at DUKE UNC GA TECH ws. BAMA APP ST MICH ST CCSU UVA at UNC	1 0 3 0 1 7 7 <b>TKL</b> 2 0 0	0.0-0 0.0-0 0.0-0 0.0-0 0.0-0 0.0-0 <b>0.0-0</b> <b>TFL-Yds</b>	0.0-0 0.0-0 Did 0.0-0 0.0-0 0.0-0 0.0-0 0.0-0 <u>5ack-Yds</u> Did Did Did Did 0.0-0 0.0-0	0 0 Not 0 0 0 <b>FF</b> Not Not 0 0 0	0-0 0-0 Play 0-0 0-0 0-0 0-0 <b>0-0</b> Play Play Play Play 0-0 0-0 0-0	0 0 0 0 0 0 0 0 0 0 0 0 0	0-0 0-0 0-0 0-0 0-0 0-0 0-0 INT-yds	0 0 0 0 0 0 0 0 0 0 0 0
Oct 24 Nov 6 Nov 14 Dec 5 Dec 19 TOTAL 2021 (Mi Date Sept 4 Sept 11 Sept 18 Sept 23 Sept 30 Oct 16 Oct 23	PITT UVA at NC STATE at VA TECH at DUKE UNC GA TECH ws. BAMA APP ST MICH ST CCSU UVA at UNC NC STATE	1 0 3 0 1 7 7 <b>TKL</b> 2 0 0 0	0.0-0 0.0-0 0.0-0 0.0-0 0.0-0 0.0-0 <b>0.0-0</b> 0.0-0 0.0-0 0.0-0 0.0-0 0.0-0	0.0-0 0.0-0 Did 0.0-0 0.0-0 0.0-0 0.0-0 0.0-0 <u>5ack-Yds</u> Did Did Did 0.0-0 0.0-0 0.0-0	0 0 Not 0 0 0 0 <b>FF</b> Not Not 0 0 0 0	0-0 0-0 Play 0-0 0-0 0-0 0-0 0-0 Play Play Play Play 0-0 0-0 0-0 0-0	0 0 0 0 0 0 0 0 0 0 0 0 0 0 0 0	0-0 0-0 0-0 0-0 0-0 0-0 0-0 <u>INT-yds</u> 0-0 0-0 0-0 0-0	0 0 0 0 0 0 0 0 0 0 0 0 0 0
Oct 24 Nov 6 Nov 14 Dec 5 Dec 12 Dec 19 <b>TOTAL</b> <b>2021 (Mi</b> <u>Date</u> Sept 4 Sept 11 Sept 18 Sept 25 Sept 30 Oct 16 Oct 16 Oct 23 Oct 30	PITT UVA at NC STATE at VA TECH at DUKE UNC GA TECH WS. BAMA APP ST MICH ST CCSU UVA at UNC NC STATE at PITT	1 0 3 0 1 7 <b>TKL</b> 2 0 0 0 1	0.0-0 0.0-0 0.0-0 0.0-0 0.0-0 0.0-0 0.0-0 0.0-0 0.0-0 0.0-0 0.0-0 0.0-0 0.0-0 0.0-0 0.0-0	0.0-0 0.0-0 Did 0.0-0 0.0-0 0.0-0 0.0-0 0.0-0 Did Did Did Did Did 0.0-0 0.0-0 0.0-0 0.0-0 0.0-0	0 0 Not 0 0 0 0 <b>FF</b> Not Not Not 0 0 0 0 0	0-0 0-0 Play 0-0 0-0 0-0 0-0 Play Play Play Play 0-0 0-0 0-0 0-0 0-0	0 0 0 0 0 0 0 0 0 0 0 0 0 0 0 0	0-0 0-0 0-0 0-0 0-0 0-0 0-0 <u>INT-yds</u> 0-0 0-0 0-0 0-0 0-0 0-0	0 0 0 0 0 0 0 0 0 0 0 0 0 0 0 0 0
Oct 24 Nov 6 Nov 14 Dec 5 Dec 19 <b>TOTAL</b> <b>2021 (Mi</b> <u>Date</u> Sept 11 Sept 18 Sept 25 Sept 30 Oct 16 Oct 23 Nov 6	PITT UVA at NC STATE at VA TECH UNC GA TECH UNC GA TECH VS. BAMA APP ST MICH ST UVA at UNC NC STATE GA TECH	1 0 3 0 1 7 <b>TKL</b> 2 0 0 0 1 0 0	0.0-0 0.0-0 0.0-0 0.0-0 0.0-0 0.0-0 TFL-Yds 0.0-0 0.0-0 0.0-0 0.0-0 0.0-0 0.0-0	0.0-0 0.0-0 0.0-0 0.0-0 0.0-0 0.0-0 0.0-0 0.0-0 0.0-0 0.0-0 0.0-0 0.0-0 0.0-0 0.0-0 0.0-0	0 0 Not 0 0 0 0 <b>FF</b> Not Not 0 0 0 0 0 0 0 0	0-0 0-0 Play 0-0 0-0 0-0 0-0 <b>0-0</b> Play Play Play 0-0 0-0 0-0 0-0 0-0 0-0 0-0	0 0 0 0 0 0 0 0 0 0 0 0 0 0 0 0	0-0 0-0 0-0 0-0 0-0 0-0 <b>0-0</b> <b>0-0</b> <b>INT-yds</b> 0-0 0-0 0-0 0-0 0-0 0-0 0-0 0-0	0 0 0 0 0 0 0 0 0 0 0 0 0 0 0 0 0 0
Oct 24 Nov 6 Nov 14 Dec 5 Dec 12 TOTAL 2021 (Mi <u>Date</u> Sept 14 Sept 4 Sept 18 Sept 25 Sept 30 Oct 16 Oct 23 Oct 30 Nov 6 Nov 13	PITT UVA at NC STATE at VA TECH at DUKE UNC GA TECH UNC GA TECH MICH ST CCSU UVA at UNC NC STATE at PITT GA TECH at FSU	1 0 3 0 1 7 <b>TKL</b> 2 0 0 0 0 1 0 0 0	0.0-0 0.0-0 0.0-0 0.0-0 0.0-0 0.0-0 0.0-0 0.0-0 0.0-0 0.0-0 0.0-0 0.0-0 0.0-0 0.0-0 0.0-0	0.0-0 0.0-0 Did 0.0-0 0.0-0 0.0-0 0.0-0 Did Did Did Did 0.0-0 0.0-0 0.0-0 0.0-0 0.0-0 0.0-0 0.0-0 0.0-0	0 0 Not 0 0 0 0 <b>FF</b> Not Not Not 0 0 0 0 0 0 0 0 0	0-0 0-0 Play 0-0 0-0 0-0 0-0 Play Play Play Play Play 0-0 0-0 0-0 0-0 0-0 0-0 0-0	0 0 0 0 0 0 0 0 0 0 0 0 0 0 0 0 0 0	0-0 0-0 0-0 0-0 0-0 0-0 0-0 0-0 0-0 0-0	0 0 0 0 0 0 0 0 0 0 0 0 0 0 0 0 0 0 0
Oct 24 Nov 6 Nov 14 Dec 5 Dec 12 Dec 19 <b>TOTAL</b> <b>2021 (Mi</b> <b>Date</b> Sept 4 Sept 11 Sept 18 Sept 25 Sept 30 Oct 16 Oct 23 Oct 30 Nov 6 Nov 13 Nov 20	PITT UVA at NC STATE at VA TECH at DUKE UNC GA TECH ws. BAMA APP ST MICH ST CCSU UVA at UNC NC STATE at PITT GA TECH VTU	1 0 3 0 1 7 <b>TKL</b> 2 0 0 0 0 1 0 0 0	0.0-0 0.0-0 0.0-0 0.0-0 0.0-0 0.0-0 0.0-0 0.0-0 0.0-0 0.0-0 0.0-0 0.0-0 0.0-0 0.0-0 0.0-0	0.0-0 0.0-0 Did 0.0-0 0.0-0 0.0-0 0.0-0 Did Did Did Did 0.0-0 0.0-0 0.0-0 0.0-0 0.0-0 0.0-0 0.0-0 0.0-0	0 0 Not 0 0 0 0 <b>FF</b> Not Not Not 0 0 0 0 0 0 0 0 0	0-0 0-0 Play 0-0 0-0 0-0 0-0 Play Play Play Play Play 0-0 0-0 0-0 0-0 0-0 0-0 0-0	0 0 0 0 0 0 0 0 0 0 0 0 0 0 0 0 0 0	0-0 0-0 0-0 0-0 0-0 0-0 0-0 0-0 0-0 0-0	0 0 0 0 0 0 0 0 0 0 0 0 0 0 0 0 0 0 0
Oct 24 Nov 6 Nov 14 Dec 5 Dec 12 Dec 19 TOTAL 2021 (Mi Sept 19 Sept 4 Sept 11 Sept 18 Sept 30 Oct 16 Oct 23 Oct 16 Oct 23 Oct 30 Nov 6 Nov 13 Nov 20	PITT UVA at NC STATE at VA TECH at DUKE UNC GA TECH ws. BAMA APP ST MICH ST CCSU UVA at UNC NC STATE at PITT GA TECH VTU	1 0 3 0 1 7 7 7 7 7 7 7 7 7 7 7 7 7 7 7 7 7 7	0.0-0 0.0-0 0.0-0 0.0-0 0.0-0 0.0-0 <b>0.0-0</b> <b>0.0-0</b> 0.0-0 0.0-0 0.0-0 0.0-0 0.0-0 0.0-0 0.0-0	0.0-0 0.0-0 Did 0.0-0 0.0-0 0.0-0 0.0-0 Did Did Did Did 0.0-0 0.0-0 0.0-0 0.0-0 0.0-0 0.0-0 0.0-0 0.0-0 0.0-0 0.0-0	0 0 Not 0 0 0 0 <b>FF</b> Not Not 0 0 0 0 0 0 0 0 0 0 0 0 0 0	0-0 0-0 Play 0-0 0-0 0-0 0-0 0-0 Play Play 0-0 0-0 0-0 0-0 0-0 0-0 0-0 0-0 0-0 0-	0 0 0 0 0 0 0 0 0 0 0 0 0 0 0 0 0 0 0	0-0 0-0 0-0 0-0 0-0 0-0 0-0 0-0 0-0 0-0	0 0 0 0 0 0 0 0 0 0 0 0 0 0 0 0 0 0 0

#### 2022 (West Virginia) Date Opponent TKL TFL-Yds Sack-Yds FF FR-Yds PBU INT-yds TD Did Not Play Sept 1 at PITT Sept 10 KANSAS Did Not Play Sept 17 TOWSON 0 0.0-0 0.0-0 0 0-0 0 0-0 0 Sept 22 at VA TECH 1 0.0-0 0.0-0 0 0-0 0 0-0 0 Oct 1 at TEXAS 0 0.0-0 0.0-0 0 0-0 0 0-0 0 Oct 13 BAYLOR 0 0.0-0 0.0-0 0 0-0 0 0-0 0 Oct 22 at TX TECH 0 0.0-0 0.0-0 0 0-0 0 0-0 0 Oct 29 TCU 0 0.0-0 0.0-0 0 0-0 0 0-0 0 Nov 5 at IOWA ST 0 0.0-0 0.0-0 0 0-0 0 0-0 0 OKLA 0.0-0 0.0-0 0 0-0 Nov 12 0 0 0-0 0 Nov 19 KSTATE 0 0.0-0 0.0-0 0 0-0 0 0-0 0 Nov 26 at OK STATE Did Not Play TOTAL 1 0.0-0 0.0-0 0 0-0 0 0-0 0 2023 (West Virginia) Date Opponent TKL TFL-Yds Sack-Yds FF FR-Yds PBU INT-yds TD Sept 2 at PENN ST 0 0.0-0 0.0-0 0 0-0 0 0-0 0 Sent 9 DUO'SNE Did Not Play Sept 16 PITT Did Not Play Sept 23 TX TECH Did Not Play Did Not Play Sept 30 at TCU Did Not Play Oct 12 at HOUSTON Did Not Play Oct 21 OK STATE Oct 28 at UCF Did Not Play Nov 4 Did Not Play BYU Nov 11 at OKLA 1 0.0-0 0.0-0 0 0-0 0-0 0 Nov 18 CINCY 2 0.5-1 0.0-0 0 0-0 0 0-0 0 Nov 25 at BAYLOR Did Not Play Dec 27 vs. UNC Did Not Play 3 0.5-1 0.0-0 0 0-0 0 0-0 0 TOTAL 2024 Opponent TKL TFL-Yds Sack-Yds FF FR-Yds PBU INT-yds TD Date Did Not Play Aug 24 MONT ST Aug 31 at ARIZ Sept 14 at AUB Did Not Play Sept 21 FS Did Not Play Sept 28 at NMSU Did Not Play Oct 12 AFA Did Not Play Did Not Play Oct 19 at USU Oct 26 at CSU Did Not Play Nov 2 WYO Did Not Play at SDSU Nov 9 Nov 16 WSU Nov 30 at HAW MIA. (FL) TOTAL (17 gms) 12 0.0-0 0-0 0.0-0 0 0 0-0 0 WVU TOTAL (12 gms) 4 0.5-1 0.0-0 0 0-0 0 0-0 0 CAREER (29 gms) 16 0.5-1 0.0-0 0 0-0 0 0-0 0 CAREER 0 0.0-0 0.0-0 0 0-0 0 0-0 0 #54 - Hunter Haemaker 2022 Opponent TKL TFL-Yds Sack-Yds FF FR-Yds PBU INT-yds TD Date Sept 3 MAINE Did Not Play Sept 9 BSU Did Not Play Sept 17 UTEP Did Not Play Sept 24 at LSU Did Not Play Sept 30 at UNLV Did Not Play Oct 8 WYO 0 0.0-0 0 0.0-0 0 0-0 0 0-0 Oct 15 at NMSU 0 0.0-0 0.0-0 0 0-0 0 0-0 0 Oct 22 FS 0 0.0-0 0.0-0 0 0-0 0-0 0 0 Nov 5 at USU Did Not Play 0 0.0-0 Nov 12 at AFA 0 0-0 0 0-0 0 0.0-0 Nov 18 SDSU 0 0.0-0 0.0-0 0 0-0 0 0-0 0 Nov 25 at CSU 0 0.0-0 0.0-0 0 0-0 0 0-0 0 TOTAL 0 0.0-0 0.0-0 0 0-0 0 0-0 0 2023 Date Opponent TKL TFL-Yds Sack-Yds FF FR-Yds PBU INT-yds TD atTAMU Did Not Play Sept 2 Sept 9 TTU 0 0.0-0 0.0-0 0 0-0 0 0-0 0 Sept 16 NMSU Did Not Play Sept 23 at UMASS 0 0.0-0 0.0-0 0 0-0 0 0-0 0 Sept 30 at WYO 0 0.0-0 0.0-0 0 0-0 0 0-0 0 Oct 14 SISU Did Not Play 0 0.0-0 0.0-0 0 0-0 0 0-0 0 HAW Oct 21 Oct 28 at NEV Did Not Play Nov 4 UNIV Did Not Play Nov 11 at BSU Did Not Play Nov 18 at FS Did Not Play Nov 24 USU Did Not Play TOTAL 0 0.0-0 0.0-0 0 0-0 0 0-0 0

The University of New Mexico

TOTAL

Nov 24 USU

# W U3/DEFENSIVEUME\_COREER COMEBLOOME

The University of New Mexico

	للالالك	<u>, 1</u>	EIS	IVE	41	י 13	<u>,</u>	<u>HK</u>	EK	للنك
2024		-	_	_		_		_	_	2022
Date	Opponent	TKL	TFL-Yds	Sack-Yds	FF	FR-Yds	PBU	INT-yds	TD	Date
Aug 24	MONT ST			Did	Not	Play				Sept 3
Aug 31	at ARIZ				Not	,				Sept 9
Sept 14	at AUB				Not	,				Sept 17
Sept 21	FS				Not					Sept 24
Sept 28 Oct 12	at NMSU AFA				Not Not	,				Sept 30
Oct 12 Oct 19	at USU				Not					Oct 8
Oct 26	at CSU				Not					Oct 15
Nov 2	WYO				Not	,				Oct 22
Nov 9	at SDSU					.,				Nov 5 Nov 12
Nov 16	WSU									Nov 12 Nov 18
Nov 30	at HAW									Nov 18
TOTAL		0	0.0-0	0.0-0	0	0-0	0	0-0	0	TOTAL
CAREER		0	0.0-0	0.0-0	0	0-0	0	0-0	0	
#7 - Tyle	r Kiehne									2023
2022										Date Sept 2
Date	Opponent	TKL	TFL-Yds	Sack-Yds	FF	FR-Yds	PBU	INT-yds	TD	Sept 2
Sept 3	MAINE			Did	Not	Play				Sept 16
Sept 9	BSU	0	0.0-0	0.0-0	0	0-0	0	0-0	0	Sept 23
Sept 17	UTEP	0	0.0-0	0.0-0	0	0-0	0	0-0	0	Sept 30
Sept 24	at LSU				Not	.,				Oct 14
Sept 30	at UNLV	0	0.0-0	0.0-0	0	0-0	0	0-0	0	Oct 21
Oct 8	WYO				Not					Oct 28
Oct 15	at NMSU				Not	'				Nov 4
Oct 22	FS	0	0.0-0	0.0-0	0	0-0	0	0-0	0	Nov 11
Nov 5	at USU	1	0.0-0	0.0-0	0	0-0	0	0-0	0	Nov 18
Nov 12	at AFA				Not	,				Nov 24
Nov 18	SDSU				Not	.,	_			TOTAL
Nov 25	at CSU	1	0.0-0	0.0-0	0	0-0	0	0-0	0	
TOTAL		2	0.0-0	0.0-0	0	0-0	0	0-0	0	2024
										Date
2023	<b>.</b> .			e 1 v 1		<b>50</b> V I			-	Aug 24
Date	Opponent			Sack-Yds				INT-yds		Aug 31
Sept 2	at TAMU	3	0.0-0	0.0-0	0	0-0	0	0-0	0	Sept 14
Sept 9	TTU	1 2	0.0-0	0.0-0	0	0-0 0-0	1	0-0	0	Sept 21
Sept 16	NMSU		0.0-0	0.0-0	0		0	0-0	0	Sept 28
Sept 23	at UMASS at WYO	2 2	0.0-0 1.0-8	0.0-0 1.0-8	0 1	0-0 0-0	0 1	0-0 0-0	0 0	Oct 12
Sept 30 Oct 14	SJSU	0	0.0-0	0.0-0	0	0-0	1	0-0	0	Oct 19
Oct 14 Oct 21	HAW	0	0.0-0	0.0-0	0	0-0	0	0-0	0	Oct 26
Oct 28	at NEV	3	0.0-0	0.0-0	0	0-0	0	0-0	0	Nov 2
Nov 4	UNLV	1	0.0-0	0.0-0	0	0-0	0	0-0	0	Nov 9
Nov 11	at BSU	2	0.5-0	0.0-0	0	0-0	0	0-0	0	Nov 16
Nov 11	at FS	1	0.0-0	0.0-0	0	0-0	0	0-0	0	Nov 30
Nov 24	USU	0	0.0-0	0.0-0	0	0-0	0	0-0	0	TOTAL CAREEF
TOTAL	050	17	1.5-8	1.0-8	1	0-0	3	0-0	ŏ	CAREEP
										#86 - D
2024 Data	0	TKL	TEL Velo	Sack-Yds	FF		ווממ	INT-yds	TD	2019 (L
Date Aug 24	Opponent MONT ST	1	0.0-0	0.0-0	0	0-0	0	0-0	0	Date
Aug 24 Aug 31	at ARIZ	1	0.0-0	0.0-0	0	0-0	0	0-0	0	Aug 31
Sept 14	at AUB	0	0.0-0	0.0-0	0	0-0	0	0-0	0	Sept 7
Sept 14 Sept 21	FS	Ŭ	0.0 0			Play	Ŭ	00	Ū	Sept 14
Sept 21 Sept 28	at NMSU	4	0.5-1	0.0-0	0	0-0	0	0-0	0	Sept 20
Oct 12	AFA		0.0 1			Play	Ũ		•	Sept 28
Oct 19	at USU	0	0.0-0	0.0-0	0	0-0	1	0-0	0	Oct 12
Oct 26	at CSU	0	0.0-0	0.0-0	0	0-0	0	0-0	0	Oct 19 Oct 25
Nov 2	WYO	0	0.0-0	0.0-0	0	0-0	0	0-0	0	
Nov 9	at SDSU									Nov 2 Nov 9
Nov 16	WSU									Nov 9 Nov 16
Nov 30	at HAW									
TOTAL		6	0.5-1	0.0-0	0	0-0	1	0-0	0	Nov 23 Dec 27
CAREER		25	2.0-9	1.0-8	1	0-0	4	0-0	0	TOTAL
#45 - Kv	er Drake									2022 //
2021										2020 (U Date
Date	Opponent	TKL	TFL-Yds	Sack-Yds	FF	FR-Yds	PBU	INT-yds	TD	Nov 7
Sept 2	HBU			Did	Not	Play				Nov 14
Sept. 11						Play				Nov 21
	at TAMU	0	0.0-0	0.0-0	0	0-0	0	0-0	0	Dec 6
Sept. 25		2	0.0-0	0.0-0	0	0-0	0	0-0	0	Dec 12
Oct. 2	AFA	0	0.0-0	0.0-0	0	0-0	0	0-0	0	Dec 18
Oct. 9	at SDSU	1	0.0-0	0.0-0	0	0-0	0	0-0	0	TOTAL
Oct. 16	CSU	0	0.0-0	0.0-0	0	0-0	0	0-0	0	
Oct. 23	at WYO	1	1.0-1	0.0-0	0	0-0	0	0-0	0	
Nov. 6	UNLV					Play			_	
Nov. 13	at FS	0	0.0-0	0.0-0	0	0-0	0	0-0	0	
Nov. 20	at BSU	0	0.0-0	0.0-0	0	0-0	0	0-0	0	
Nov. 26	USU	2	0.0-0	0.0-0	0	0-0	0	0-0	0	
TOTAL		6	0.0-0	0.0-0	0	0-0	0	0-0	0	

	_																		
2022										2021 (US	6C)								
Date	Opponent	TKL	TFL-Yds	Sack-Yds	FF	FR-Yds	PBU	INT-yds	TD	Date	Opponent	TKL	TFL-Yds	Sack-Yds	FF	FR-Yds	PBU	INT-yds	TD
Sept 3	MAINE			Did	Not	Play				Sept 4	SJSU	0	0.0-0	0.0-0	0	0-0	0	0-0	0
Sept 9	BSU	1	0.0-0	0.0-0	0	0-0	0	0-0	0	Sept 11	STAN	0	0.0-0	0.0-0	0	0-0	0	0-0	0
Sept 17	UTEP	0	0.0-0	0.0-0	0	0-0	0	0-0	0	Sept 18	at WAZZU	2	0.0-0	0.0-0	0	0-0	0	0-0	0
Sept 24	at LSU	3	0.5-1	0.0-0	0	0-0	0	0-0	0	Sept 25	OREST	0	0.0-0	0.0-0	0	0-0	0	0-0	0
Sept 30	at UNLV	1	0.0-0	0.0-0	0	0-0	0	0-0	0	Oct 2	at CU	1	0.0-0	0.0-0	0	0-0	0	0-0	0
Oct 8	WYO	1	0.0-0	0.0-0	0	0-0	0	0-0	0	Oct 9	UTAH	0	0.0-0	0.0-0	0	0-0	0	0-0	0
Oct 15	at NMSU	0	0.0-0	0.0-0	0	0-0	0	0-0	0	Oct 23	at UND	0	0.0-0	0.0-0	0	0-0	0	0-0	0
Oct 22	FS	1	0.0-0	0.0-0	0	0-0	0	0-0	0	Oct 30	ARIZ	0	0.0-1	0.0-0	0	0-0	0	0-0	0
Nov 5	at USU	5	2.0-7	0.0-0	0	0-0	0	0-0	0	Nov 6	at ASU			Did	Not	Play			
Nov 12	at AFA	2	0.0-0	0.0-0	0	0-0	0	0-0	0	Nov 20	UCLA			Did	Not	Play			
Nov 18	SDSU	3	0.0-0	0.0-0	0	0-0	0	0-0	0	Nov 27	BYU			Did	Not	Play			
Nov 25	at CSU	2	0.5-1	0.0-0	0	0-0	0	0-0	0	Dec 4	at CAL			Did	Not	Play			
TOTAL		19	3.0-9	0.0-0	0	0-0	0	0-0	0	TOTAL		3	0.0-0	0.0-0	0	0-0	0	0-0	0
2023										2022 (US	6C)								
Date	Opponent	TKL	TFL-Yds	Sack-Yds	FF	FR-Yds	PBU	INT-yds	TD	Date	Opponent	TKL	TFL-Yds	Sack-Yds	FF	FR-Yds	PBU	INT-yds	TD
Sept 2	atTAMU	3	1.0-15	1.0-15	0	0-0	0	0-0	0	Sept 3	RICE	5	0.5-0	0.0-0	0	0-0	0	0-0	0
Sept 9	TTU	4	1.0-3	0.0-0	0	0-0	0	0-0	0	Sept 17	FS	2	0.0-0	0.0-0	0	0-0	0	0-0	0
Sept 16	NMSU	2	0.5-2	0.5-2	0	0-0	0	0-0	0	Sept 24	at OREST	0	0.0-0	0.0-0	0	0-0	0	0-0	0
Sept 23	at UMASS	1	0.0-0	0.0-0	0	0-0	0	0-0	0	Oct 1	ASU	2	0.0-0	0.0-0	0	0-0	0	0-0	0
Sept 30	at WYO	0	0.0-0	0.0-0	0	0-0	0	0-0	0	Oct 8	WAZZU	1	0.0-0	0.0-0	0	0-0	0	0-0	0
Oct 14	SJSU	2	0.5-3	0.0-0	0	0-0	0	0-0	0	Oct 15	at UTAH	0	0.0-0	0.0-0	0	0-0	0	0-0	0
Oct 21	HAW	1	0.0-0	0.0-0	0	0-0	0	0-0	0	Oct 29	at ARIZ	2	0.0-0	0.0-0	0	0-0	0	0-0	0
Oct 28	at NEV	4	1.0-4	0.0-0	0	0-0	0	0-0	0	Nov 5	CAL	1	1.0-1	0.0-0	Õ	0-0	Ő	0-0	0
Nov 4	UNLV	5	0.0-0	0.0-0	0	0-0	0	0-0	0	Nov 11	COL	0	0.0-0	0.0-0	Ő	0-0	0	0-0	0
Nov 11	at BSU	0	0.0-0	0.0-0	0	0-0	1	0-0	0	Nov 19	at UCLA	0	0.0-0	0.0-0	0	0-0	0	0-0	0
Nov 18	at FS	1	1.0-13	1.0-13	0	0-0	0	0-0	0	Nov 26	UND	0	0.0-0	0.0-0	0	0-0	0	0-0	0
Nov 24	USU	2	1.0-4	1.0-4	0	0-0	0	0-0	0	Dec 2	UTAH	0	0.0-0	0.0-0	0	0-0	0	0-0	0
TOTAL	000	25	6.0-44	3.5-34	Ő	0-0	ŏ	0-0	ŏ		vs TUL	1			0	0-0	0	0-0	0
					•		•	•••	•	Jan 2 TOTAL	VSTUL	14	0.0-0 <b>1.5-1</b>	0.0-0 <b>0.0-0</b>	0	0-0 0-0	0	0-0 0-0	0
2024										IUIAL		14	1.5-1	0.0-0	U	0-0	U	0-0	U
Date	Opponent	TKL	TFL-Yds	Sack-Yds	FF	FR-Yds	PBU	INT-yds	TD	2023 (US	SC)								
Aug 24	MONT ST	4	0.0-0	0.0-0	0	0-0	0	0-0	0	Date	Opponent	ткі	TFL-Yds	Sack-Yds	FF	FR-Yds	PBU	INT-vds	TD
Aug 31	at ARIZ	3	0.0-0	0.0-0	0	0-0	0	0-0	0	Aug 26	SJSU				Not				
Sept 14	at AUB	2	0.0-0	0.0-0	0	0-0	0	0-0	0	Sept 2	NEV	3	1.0-7	1.0-7	0	0-0	0	0-0	0
Sept 21	FS	2	0.0-0	0.0-0	0	0-0	0	0-0	0	Sept 2	STAN	1	0.0-0	0.0-0	0	0-0	0	0-0	0
Sept 28	at NMSU	0	0.0-0	0.0-0	0	0-0	0	0-0	0	Sept 23	at ASU	0	0.0-0	0.0-0	0	0-0	0	0-0	Ő
Oct 12	AFA	3	1.0-3	0.0-0	0	0-0	0	0-0	0	Sept 20	at COLO	3	1.5-7	1.0-5	0	0-0	0	0-0	0
Oct 19	at USU			Did	Not	Play				Oct 7	ARIZ	2	1.0-3	0.0-0	0	0-0	0	0-0	0
Oct 26	at CSU	2	0.0-0	0.0-0	0	0-0	0	0-0	0	Oct 14	at UND	0	0.0-0	0.0-0	0	0-0	0	0-0	0
Nov 2	WYO	2	0.0-0	0.0-0	0	0-0	0	0-0	0	Oct 21	UTAH	1	1.0-2	0.0-0	0	0-0	0	0-0	0
Nov 9	at SDSU														0		0		
Nov 16	WSU									Oct 28	at CAL	2	0.5-1	0.0-0		0-0		0-0	0
Nov 30	at HAW									Nov 4	WASH	0	0.0-0	0.0-0	0	0-0	0	0-0	0
TOTAL		16	1.0-3	0.0-0	0	0-0	0	0-0	0	Nov 11	at ORE				Not	'			
CAREER			10.0-56		ō	0-0	ō	0-0	ō	Nov 18	UCLA				Not				
					-		-		-	Dec 27	vs LOUIS	43	F 0 20		Not		0	• •	
#86 - De'																		0-0	0
	Jon Benton									TOTAL		12	5.0-20	1.5-12	0	0-0	U		
	'Jon Benton SC)											12	5.0-20	1.5-12	0	0-0	U		
2019 (US Date		TKL	TFL-Yds	Sack-Yds	FF	FR-Yds	PBU	INT-yds	TD	2024	Onnonant							INT.vde	то
2019 (US Date	SC)	TKL	TFL-Yds		FF Not		PBU	INT-yds	TD	2024 Date	Opponent			Sack-Yds	FF	FR-Yds		INT-yds	TD
2019 (US Date Aug 31	GC) Opponent FS	TKL	TFL-Yds	Did	Not	Play	PBU	INT-yds	TD	2024 Date Aug 24	MONT ST			Sack-Yds	FF Not	FR-Yds Play		INT-yds	TD
2019 (US Date Aug 31 Sept 7	<b>Opponent</b> FS STAN	TKL	TFL-Yds	Did Did	Not Not	Play Play	PBU	INT-yds	TD	<b>2024</b> Date Aug 24 Aug 31	MONT ST at ARIZ			Sack-Yds Did Did	FF Not Not	FR-Yds Play Play		INT-yds	TD
2019 (US Date Aug 31 Sept 7 Sept 14	GC) Opponent FS STAN at BYU	TKL	TFL-Yds	Did Did Did	Not Not Not	Play Play Play	PBU	INT-yds	TD	<b>2024</b> Date Aug 24 Aug 31 Sept 14	MONT ST at ARIZ at AUB			Sack-Yds Did Did Did	FF Not Not Not	FR-Yds Play Play Play		INT-yds	TD
2019 (US Date Aug 31 Sept 7 Sept 14 Sept 20	GC) Opponent FS STAN at BYU UTAH	TKL	TFL-Yds	Did Did Did Did	Not   Not   Not   Not	Play Play Play Play Play	PBU	INT-yds	TD	<b>2024</b> Date Aug 24 Aug 31 Sept 14 Sept 21	MONT ST at ARIZ at AUB FS			Sack-Yds Did Did Did Did	FF Not Not Not Not	FR-Yds Play Play Play Play Play		INT-yds	<u>TD</u>
<b>2019 (US</b> <u>Date</u> Aug 31 Sept 7 Sept 14 Sept 20 Sept 28	GC) FS STAN at BYU UTAH at WASH	TKL	TFL-Yds	Did Did Did Did Did	Not   Not   Not   Not   Not	Play Play Play Play Play Play	PBU	<u>INT-yds</u>	<u>TD</u>	<b>2024</b> Date Aug 24 Aug 31 Sept 14 Sept 21 Sept 28	MONT ST at ARIZ at AUB FS at NMSU			Sack-Yds Did Did Did Did Did	FF Not Not Not Not	FR-Yds Play Play Play Play Play Play		INT-yds	TD
2019 (US Date Aug 31 Sept 7 Sept 14 Sept 20 Sept 28 Oct 12	SC) Opponent FS STAN at BYU UTAH at WASH at UND			Did Did Did Did Did Did	Not   Not   Not   Not   Not   Not	Play Play Play Play Play Play		·		<b>2024</b> Date Aug 24 Aug 31 Sept 14 Sept 21 Sept 28 Oct 12	MONT ST at ARIZ at AUB FS at NMSU AFA			Sack-Yds Did Did Did Did Did Did	FF Not Not Not Not Not	FR-Yds Play Play Play Play Play Play Play		INT-yds	<u>TD</u>
2019 (US Date Aug 31 Sept 7 Sept 14 Sept 20 Sept 28 Oct 12 Oct 12	SC) PS STAN at BYU UTAH at WASH at UND ARIZ	<u>TKL</u>	<b>TFL-Yds</b> 0.0-0	Did Did Did Did Did Did 0.0-0	Not Not Not Not Not Not 0	Play Play Play Play Play Play 0-0	• <b>PBU</b>	<u>INT-yds</u> 0-0	<u>TD</u>	<b>2024</b> Date Aug 24 Aug 31 Sept 14 Sept 21 Sept 28 Oct 12 Oct 19	MONT ST at ARIZ at AUB FS at NMSU AFA at USU			Sack-Yds Did Did Did Did Did Did Did	FF Not Not Not Not Not Not	FR-Yds Play Play Play Play Play Play Play		INT-yds	<u>TD</u>
2019 (US Date Aug 31 Sept 7 Sept 14 Sept 20 Sept 28 Oct 12 Oct 19 Oct 25	SC) PS STAN at BYU UTAH at WASH at UND ARIZ at CU	1	0.0-0	Did Did Did Did Did Did 0.0-0 Did	Not Not Not Not Not Not 0 Not	Play Play Play Play Play Play 0-0 Play	0	0-0	0	2024 Date Aug 24 Aug 31 Sept 14 Sept 21 Sept 28 Oct 12 Oct 19 Oct 26	MONT ST at ARIZ at AUB FS at NMSU AFA at USU at CSU			Sack-Yds Did Did Did Did Did Did Did Did	FF Not Not Not Not Not Not Not	FR-Yds Play Play Play Play Play Play Play Play		INT-yds	<u>TD</u>
2019 (US Date Aug 31 Sept 7 Sept 14 Sept 20 Sept 28 Oct 12 Oct 19 Oct 25 Nov 2	C) Opponent FS STAN at BYU UTAH at WASH at UND ARIZ at CU ORE	1	0.0-0	Did Did Did Did Did O.0-0 Did 0.0-0	Not Not Not Not Not Not Not 0	Play Play Play Play Play Play Play Play	0	0-0 0-0	0	2024 Date Aug 24 Aug 31 Sept 14 Sept 21 Sept 28 Oct 12 Oct 19 Oct 26 Nov 2	MONT ST at ARIZ at AUB FS at NMSU AFA at USU at CSU WYO			Sack-Yds Did Did Did Did Did Did Did Did	FF Not Not Not Not Not Not	FR-Yds Play Play Play Play Play Play Play Play		INT-yds	<u>TD</u>
2019 (US Date Aug 31 Sept 7 Sept 14 Sept 20 Sept 28 Oct 12 Oct 19 Oct 25 Nov 2 Nov 9	C) Opponent FS STAN at BYU UTAH at WASH at UND ARIZ at CU ORE at ASU	1	0.0-0	Did Did Did Did Did Did 0.0-0 Did 0.0-0 0.0-0	Not Not Not Not Not Not Not 0 Not 0	Play Play Play Play Play Play 0-0 Play 0-0 0-0	0	0-0	0	2024 Date Aug 24 Aug 31 Sept 14 Sept 21 Sept 28 Oct 12 Oct 12 Oct 19 Oct 26 Nov 2 Nov 9	MONT ST at ARIZ at AUB FS at NMSU AFA at USU at CSU WYO at SDSU			Sack-Yds Did Did Did Did Did Did Did Did	FF Not Not Not Not Not Not Not	FR-Yds Play Play Play Play Play Play Play Play		<u>INT-yds</u>	<u>. TD</u>
2019 (US Date Aug 31 Sept 7 Sept 14 Sept 20 Sept 28 Oct 12 Oct 19 Oct 25 Nov 2 Nov 9 Nov 16	C) C) FS STAN at BYU UTAH at WASH at UND ARIZ at CU ORE at ASU at CAL	1	0.0-0	Did Did Did Did Did 0.0-0 Did 0.0-0 0.0-0 Did	Not   Not   Not   Not   Not   Not   Not   Not	Play Play Play Play Play 0-0 Play 0-0 Play Play	0	0-0 0-0	0	2024 Date Aug 24 Aug 31 Sept 14 Sept 21 Sept 28 Oct 12 Oct 19 Oct 26 Nov 2 Nov 9 Nov 16	MONT ST at ARIZ at AUB FS at NMSU AFA at USU at CSU WYO at SDSU WSU			Sack-Yds Did Did Did Did Did Did Did Did	FF Not Not Not Not Not Not Not	FR-Yds Play Play Play Play Play Play Play Play		INT-yds	<u>. TD</u>
2019 (US Date Aug 31 Sept 7 Sept 14 Sept 20 Sept 28 Oct 12 Oct 19 Oct 25 Nov 2 Nov 9 Nov 16 Nov 23	C) Opponent FS STAN at BYU UTAH at WASH at UND ARIZ at CU ORE at ASU at CAL UCLA	1 1 0	0.0-0 1.0-1 0.0-0	Did Did Did Did Did O.O-O Did 0.0-0 Did Did	Not   Not   Not   Not   Not   Not   Not   Not	Play Play Play Play Play 0-0 Play 0-0 Play Play Play	0 0 0	0-0 0-0 0-0	0 0 0	2024 Date Aug 24 Aug 31 Sept 14 Sept 14 Sept 28 Oct 12 Oct 19 Oct 26 Nov 2 Nov 16 Nov 30	MONT ST at ARIZ at AUB FS at NMSU AFA at USU at CSU WYO at SDSU	TKL	TFL-Yds	Sack-Yds Did Did Did Did Did Did Did	FF Not Not Not Not Not Not Not	FR-Yds Play Play Play Play Play Play Play Play	PBU		
2019 (US Date Aug 31 Sept 7 Sept 14 Sept 20 Sept 28 Oct 12 Oct 19 Oct 25 Nov 2 Nov 9 Nov 16 Nov 23 Dec 27	C) C) FS STAN at BYU UTAH at WASH at UND ARIZ at CU ORE at ASU at CAL	1 1 0	0.0-0 1.0-1 0.0-0 0.0-0	Did Did Did Did Did 0.0-0 0.0-0 0.0-0 Did Did 0.0-0	Not   Not   Not   Not   Not 0   Not   Not   Not   Not   Not	Play Play Play Play Play O-O Play O-O Play Play O-O	0 0 0	0-0 0-0 0-0	0 0 0	2024 Date Aug 24 Aug 31 Sept 14 Sept 14 Sept 28 Oct 12 Oct 19 Oct 26 Nov 2 Nov 16 Nov 9 Nov 16 Nov 30 TOTAL	MONT ST at ARIZ at AUB FS at NMSU AFA at USU at CSU WYO at SDSU WSU at HAW	<u>TKL</u>	<u>TFL-Yds</u>	Sack-Yds Did Did Did Did Did Did Did Did Did	FF Not Not Not Not Not Not Not	FR-Yds Play Play Play Play Play Play Play Play	PBU	0-0	0
2019 (US Date Aug 31 Sept 7 Sept 14 Sept 20 Sept 28 Oct 12 Oct 19 Oct 25 Nov 2 Nov 9 Nov 16 Nov 23	C) Opponent FS STAN at BYU UTAH at WASH at UND ARIZ at CU ORE at ASU at CAL UCLA	1 1 0	0.0-0 1.0-1 0.0-0	Did Did Did Did Did O.O-O Did 0.0-0 Did Did	Not   Not   Not   Not   Not   Not   Not   Not	Play Play Play Play Play 0-0 Play 0-0 Play Play Play	0 0 0	0-0 0-0 0-0	0 0 0	2024 Date Aug 24 Aug 21 Sept 14 Sept 14 Sept 12 Sept 14 Sept 28 Oct 19 Oct 26 Nov 2 Nov 9 Nov 16 Nov 30 TOTAL USC TOT	MONT ST at ARIZ at AUB FS at NMSU AFA at USU at CSU WYO at SDSU WSU	<u>TKL</u> 0 36	0.0-0 6.5-21	Sack-Yds Did Did Did Did Did Did Did Did Did Did	FF Not Not Not Not Not Not Not O 0	FR-Yds Play Play Play Play Play Play Play Play	<u>PBU</u> 0 0	0-0 0-0	00
2019 (US Date Aug 31 Sept 7 Sept 14 Sept 20 Sept 28 Oct 12 Oct 19 Oct 25 Nov 2 Nov 9 Nov 16 Nov 23 Dec 27 TOTAL	C) Opponent FS STAN at BYU UTAH at WASH at UND ARIZ at CU ORE at ASU at CAL UCLA vs. IOWA	1 1 0	0.0-0 1.0-1 0.0-0 0.0-0	Did Did Did Did Did 0.0-0 0.0-0 0.0-0 Did Did 0.0-0	Not   Not   Not   Not   Not 0   Not   Not   Not   Not   Not	Play Play Play Play Play O-O Play O-O Play Play O-O	0 0 0	0-0 0-0 0-0	0 0 0	2024 Date Aug 24 Aug 31 Sept 14 Sept 14 Sept 28 Oct 12 Oct 19 Oct 26 Nov 2 Nov 16 Nov 9 Nov 16 Nov 30 TOTAL	MONT ST at ARIZ at AUB FS at NMSU AFA at USU at CSU WYO at SDSU WSU at HAW	<u>TKL</u> 0 36	0.0-0 6.5-21	Sack-Yds Did Did Did Did Did Did Did Did Did	FF Not Not Not Not Not Not Not	FR-Yds Play Play Play Play Play Play Play Play	PBU	0-0	0
2019 (US <u>Date</u> Aug 31 Sept 7 Sept 14 Sept 20 Sept 28 Oct 12 Oct 19 Oct 25 Nov 2 Nov 9 Nov 16 Nov 23 Dec 27 TOTAL 2020 (US	IC) Opponent FS STAN at BYU UTAH at WASH at UND ARIZ at CU ORE at ASU at CAL UCLA vs. IOWA SC)	1 1 0 1 <b>3</b>	0.0-0 1.0-1 0.0-0 0.0-0 <b>0.0-0</b>	Did Did Did Did Did Did 0.0-0 Did 0.0-0 Did 0.0-0 0.0-0 0.0-0	Not   Not   Not   Not   Not   Not   Not   Not   Not 0   Not 0 0	Play Play Play Play Play 0-0 Play 0-0 Play Play 0-0 <b>0-0</b> <b>0-0</b>	0 0 0 0 0	0-0 0-0 0-0 0-0 <b>0-0</b>	0 0 0 0 0	2024 Date Aug 24 Aug 31 Sept 14 Sept 14 Sept 21 Oct 12 Oct 19 Oct 26 Nov 2 Nov 16 Nov 30 TOTAL USC TOT CAREER	MONT ST at ARIZ at AVIB FS at NMSU AFA at USU at CSU WYO at SDSU WSU at HAW ALS (35 gms)	<u>TKL</u> 0 36 36	0.0-0 6.5-21 6.5-21	Sack-Yds Did Did Did Did Did Did Did Did 1.5-12 1.5-12	FF Not Not Not Not Not Not Not O 0	FR-Yds Play Play Play Play Play Play Play Play	<u>PBU</u> 0 0	0-0 0-0	00
2019 (US <u>Date</u> Aug 31 Sept 7 Sept 14 Sept 20 Sept 28 Oct 12 Oct 19 Oct 25 Nov 2 Nov 16 Nov 23 Dec 27 TOTAL 2020 (US <u>Date</u>	IC) Opponent FS STAN at BYU UTAH at WASH at UND ARIZ at CAL UCLA vs. IOWA ICLA Opponent	1 1 0 1 <b>3</b>	0.0-0 1.0-1 0.0-0 0.0-0 <b>0.0-0</b>	Did Did Did Did Did Did 0.0-0 Did 0.0-0 Did 0.0-0 0.0-0 <b>0.0-0</b> <b>0.0-0</b>	Not Not Not Not Not Not Not Not Not <b>0</b> <b>0</b> <b>0</b> <b>0</b> <b>0</b> <b>0</b> <b>0</b> <b>0</b> <b>0</b> <b>0</b>	Play Play Play Play Play 0-0 Play 0-0 Play Play 0-0 0-0 <b>FR-Yds</b>	0 0 0 0 0	0-0 0-0 0-0 0-0 <b>0-0</b>	0 0 0 0 0	2024 Date Aug 24 Aug 31 Sept 14 Sept 14 Sept 21 Sept 28 Oct 12 Oct 29 Oct 26 Nov 2 Nov 16 Nov 30 TOTAL USC TOT CAREER #88 - Joe	MONT ST at ARIZ at AUB FS at NMSU AFA at USU at CSU WYO at SDSU WSU at HAW	<u>TKL</u> 0 36 36	0.0-0 6.5-21 6.5-21	Sack-Yds Did Did Did Did Did Did Did Did 1.5-12 1.5-12	FF Not Not Not Not Not Not Not O 0	FR-Yds Play Play Play Play Play Play Play Play	<u>PBU</u> 0 0	0-0 0-0	00
2019 (US <u>Date</u> Aug 31 Sept 7 Sept 20 Sept 22 Oct 12 Oct 12 Oct 25 Nov 2 Nov 9 Nov 16 Nov 23 Dec 27 TOTAL 2020 (US <u>Date</u> Nov 7	IC) Opponent FS STAN at BYU UTAH at WASH at WASH at CU ORE at ASU at CU ORE at ASU SC) Opponent ASU	1 1 0 1 <b>3</b>	0.0-0 1.0-1 0.0-0 0.0-0 <b>0.0-0</b>	Did Did Did Did Did 0.0-0 Did 0.0-0 Did 0.0-0 <b>0.0-0</b> <b>0.0-0</b> <b>5ack-Yds</b> Did	Not Not Not Not Not Not Not Not Not <b>FF</b>	Play Play Play Play Play 0-0 Play 0-0 Play Play 0-0 <b>0-0</b> <b>FR-Yds</b> Play	0 0 0 0 0	0-0 0-0 0-0 0-0 <b>0-0</b>	0 0 0 0 0	2024 Date Aug 24 Aug 31 Sept 14 Sept 14 Sept 14 Sept 28 Oct 12 Oct 19 Oct 26 Nov 2 Nov 9 Nov 16 Nov 30 TOTAL USC TOT CAREER #88 - Joe 2022	MONT ST at ARIZ at ARIZ at ARIZ FS at NMSU AFA at USU at USU at USU at SDSU WYO at SDSU WSU at HAW ALS (35 gms)	0 36 36 21ayee	0.0-0 6.5-21 d TE in 2	Sack-Yds Did Did Did Did Did Did Did Did Did Did	FF Not Not Not Not Not Not Not	FR-Yds           Play           Play	<u>PBU</u> 0 0	0-0 0-0 0-0	0 0 0
2019 (US Date Aug 31 Sept 7 Sept 14 Sept 20 Sept 28 Oct 12 Oct 25 Nov 2 Nov 9 Nov 16 Nov 23 Dec 27 TOTAL 2020 (US Date Nov 7 Nov 14	IC) Opponent FS STAN at BYU UTAH at WASH at WASH at UND ARIZ at CU ORE at ASU at CU ORE at ASU at CAL UCLA VS. IOWA ICC) Opponent ASU at ARIZ	1 1 0 1 <b>3</b>	0.0-0 1.0-1 0.0-0 0.0-0 <b>0.0-0</b>	Did Did Did Did Did 0.0-0 Did 0.0-0 Did 0.0-0 <b>0.0-0</b> <b>0.0-0</b> <b>5ack-Yds</b> Did Did	Not   Not   Not   Not   Not   Not   Not   Not <b>FF</b>   Not	Play Play Play Play Play 0-0 Play 0-0 Play Play Play Play Play	0 0 0 0 0	0-0 0-0 0-0 0-0 <b>0-0</b>	0 0 0 0 0	2024 Date Aug 24 Aug 21 Sept 14 Sept 14 Sept 12 Sept 14 Sept 28 Oct 12 Oct 19 Oct 26 Nov 2 Nov 9 Nov 16 Nov 30 TOTAL USC TOT CAREER #88 - Joe 2022 Date	MONT ST at ARIZ at AUB FS at NMSU AFA at USU at CSU WYO at SDSU WSU at HAW ALS (35 gms) PRay Maez (F Opponent	0 36 36 21ayee	0.0-0 6.5-21 6.5-21 J TE in 2	Sack-Yds Did Did Did Did Did Did Did Did Did Did	FF Not Not Not Not Not Not Not LG	FR-Yds Play Play Play Play Play Play Play Play	9BU 0 0 0 Vd:	0-0 0-0 0-0 s TD	0 0 0
2019 (US <u>Date</u> Aug 31 Sept 7 Sept 14 Sept 20 Sept 28 Oct 12 Oct 25 Nov 2 Nov 9 Nov 16 Nov 23 Dec 27 TOTAL 2020 (US Date Nov 7 Nov 14 Nov 21	IC) Opponent FS STAN at BYU UTAH at WASH at UND ARIZ at CU ORE at ASU at CAL UCLA vs. IOWA CO Opponent ASU at ARIZ at Utah	1 1 3 <b>TKL</b>	0.0-0 1.0-1 0.0-0 0.0-0 <b>0.0-0</b> TFL-Yds	Did Did Did Did Oid Oid Oid Oid Oid Oid Oid Oid Oid O	Not   Not   Not   Not   Not   Not   Not   Not   Not   Not	Play Play Play Play Play O-O Play O-O Play O-O O-O Play Play Play Play	0 0 0 0 0	0-0 0-0 0-0 0-0 <b>0-0</b> <b>INT-yds</b>	0 0 0 0 0 0	2024 Date Aug 24 Aug 31 Sept 14 Sept 21 Sept 28 Oct 12 Oct 26 Nov 2 Nov 9 Nov 16 Nov 30 TOTAL USC TOT CAREER #88 - Joe 2022 Date Sept 3	MONT ST at ARIZ at ARIZ at AND FS at NMSU AFA at USU at USU WYO at SDSU WSU at SDSU WSU at SDSU WSU at SDSU WSU at SDSU WSU at SDSU WSU at SDSU WSU at SDSU WSU ALS (35 gms) Ray Maez (F Opponent MAINE	0 36 36 21ayee	0.0-0 6.5-21 6.5-21 d TE in 2 0	Sack-Yds           Did	FF Not Not Not Not Not Not Not LG 0	FR-Yds Play Play Play Play Play Play Play Play	0 0 0 0 0 0	0-0 0-0 0-0 s <u>TD</u> 0	0 0 0 <u>LG</u> 0
2019 (US Date Aug 31 Sept 7 Sept 20 Sept 20 Sept 28 Oct 12 Oct 19 Oct 25 Nov 2 Nov 9 Nov 16 Nov 23 Dec 27 TOTAL 2020 (US Date Nov 7 Nov 14 Nov 21 Dec 6	IC) Opponent FS STAN at BYU UTAH at WASH at UND ARIZ at UND ARIZ at CAL UCLA VS. IOWA COpponent ASU at ARIZ at UTAh WAZZU	1 1 0 1 <b>3</b>	0.0-0 1.0-1 0.0-0 0.0-0 <b>0.0-0</b>	Did Did Did Did Did Did O.0-0 Did Did 0.0-0 <b>0.0-0</b> <b>0.0-0</b> <b>0.0-0</b> <b>0.0-0</b> <b>0.0-0</b> Did Did Did Did	Not   Not	Play Play Play Play Play O-O Play O-O Play Play Play Play Play Play Play O-O	0 0 0 0 0	0-0 0-0 0-0 0-0 <b>0-0</b>	0 0 0 0 0	2024 Date Aug 24 Aug 31 Sept 14 Sept 14 Sept 28 Oct 12 Oct 26 Nov 2 Nov 9 Nov 16 Nov 30 TOTAL USC TOT CAREER #88 - Joe 2022 Date Sept 3 Sept 9	MONT ST at ARIZ at ARIZ at ARIZ FS at NMSU AFA at USU at CSU WYO at SDSU WSU at SDSU WSU at HAW ALS (35 gms) Ray Maez (F Opponent MAINE BSU	0 36 36 21ayee	0.0-0 6.5-21 6.5-21 1 TE in 2 0 0	Sack-Yds           Did	FF Not Not Not Not Not Not Not Not <b>0</b> <b>0</b> <b>0</b> <b>0</b> <b>0</b> <b>0</b> <b>0</b> <b>0</b> <b>0</b> <b>0</b>	FR-Yds           Play           Play	PBU 0 0 0 0 0 0	0-0 0-0 0-0 s TD 0 0	0 0 0 0 0 0
2019 (US Date Aug 31 Sept 7 Sept 7 Sept 14 Sept 20 Sept 28 Oct 12 Oct 25 Nov 2 Nov 2 Nov 16 Nov 23 Dec 27 TOTAL 2020 (US Date Nov 7 Nov 14 Nov 21 Dec 6 Dec 12	C) Opponent FS STAN at BYU UTAH at WASH at WASH at UND ARIZ at CU ORE at ASU at CAL UCLA vs. IOWA COpponent ASU at VI ASU at ULA XAZZU at UCLA	1 1 3 <b>TKL</b>	0.0-0 1.0-1 0.0-0 0.0-0 <b>0.0-0</b> TFL-Yds	Did Did Did Did Did Did Did 0.0-0 Did Did 0.0-0 <b>0.0-0</b> <b>0.0-0</b> <b>5ack-Yds</b> Did Did Did Did Did	Not   Not	Play Play Play Play Play Play 0-0 0-0 Play 0-0 0-0 Play Play Play Play Play 0-0 0-0	0 0 0 0 0	0-0 0-0 0-0 0-0 <b>0-0</b> <b>INT-yds</b>	0 0 0 0 0 0	2024 Date Aug 24 Aug 21 Sept 14 Sept 14 Sept 21 Sept 28 Oct 19 Oct 26 Nov 2 Nov 9 Nov 16 Nov 30 TOTAL USC TOT CAREER #88 - Joe 2022 Date Sept. 3 Sept 3 Sept 3 Sept 17	MONT ST at ARIZ at ARIZ at ARIZ at ARIZ at ARA AFA at USU at USU at SDSU WYO at SDSU WSU at HAW ALS (35 gms) Ray Maez (F Opponent MAINE BSU UTEP	0 36 36 21ayee	0.0-0 6.5-21 6.5-21 1 TE in 2 0 0 0	Sack-Yds           Did           0           0           0           0           0           0           0           0           0           0           0	FF Not Not Not Not Not Not Not Not <b>0</b> <b>0</b> <b>0</b> <b>0</b> <b>0</b> <b>0</b> <b>0</b> <b>0</b> <b>0</b> <b>0</b>	FR-Yds           Play           Play	PBU 0 0 0 0 0 0	0-0 0-0 0-0 5 TD 0 0 0	0 0 0 0 0 0 0
2019 (US Date Aug 31 Sept 7 Sept 14 Sept 20 Sept 28 Oct 12 Oct 25 Nov 2 Nov 2 Nov 2 Nov 26 Nov 23 Dec 27 TOTAL 2020 (US Date Nov 7 Nov 14 Nov 21 Dec 6 Dec 12 Dec 18	IC) Opponent FS STAN at BYU UTAH at WASH at UND ARIZ at UND ARIZ at CAL UCLA VS. IOWA COpponent ASU at ARIZ at UTAh WAZZU	1 1 3 <b>TKL</b> 0	0.0-0 1.0-1 0.0-0 0.0-0 TFL-Yds 0.0-0	Did Did Did Did Did Did Did 0.0-0 Did Did 0.0-0 <b>0.0-0</b> <b>0.0-0</b> <b>0.0-0</b> <b>0.0-0</b> Did Did Did Did Did Did Did Did Did Did	Not   Not	Play Play Play Play Play O-0 Play O-0 Play Play O-0 <b>FR-Yds</b> Play Play Play O-0 Play Play Play O-0 Play	0 0 0 0 9 9 9 0	0-0 0-0 0-0 0-0 <b>0-0</b> <b>INT-yds</b>	0 0 0 0 <b>0</b> <b>1</b> D	2024 Date Aug 24 Aug 24 Sept 14 Sept 14 Sept 12 Oct 12 Oct 29 Oct 26 Nov 2 Nov 9 Nov 16 Nov 30 TOTAL USC TOT CAREER #88 - Joe 2022 Date Sept 3 Sept 9 Sept 17 Sept 24	MONT ST at ARIZ at ARIZ at ARIZ at ARIZ at ARIZ at AIS AFA at USU at SDSU WYO at SDSU WSU at HAW ALS (35 gms) Ray Maez (F Opponent MAINE BSU UTEP at LSU	0 36 36 21ayee	0.0-0 6.5-21 6.5-21 11 TE in 2 0 0 0 0	Sack-Yds           Did           0           0           0           0           0           0	FF Not Not Not Not Not Not Not Not <b>0</b> <b>0</b> <b>0</b> <b>0</b> <b>0</b> <b>1</b> <b>LG</b> <b>0</b> <b>0</b> <b>0</b> <b>0</b> <b>0</b> <b>0</b> <b>0</b> <b>0</b> <b>0</b> <b>0</b>	FR-Yds           Play           O-O           O-O           O-O           O-O           O-O           O           O           O           O           O           O           O           O           O           O           O           O           O           O           O	<b>PBU</b> <b>0</b> <b>0</b> <b>0</b> <b>1</b> <b>1</b> <b>1</b> <b>1</b> <b>1</b> <b>1</b> <b>1</b> <b>1</b> <b>1</b> <b>1</b>	0-0 0-0 0-0 0 0 0 0 0 0	0 0 0 0 0 0 0 0 0
2019 (US Date Aug 31 Sept 7 Sept 7 Sept 14 Sept 20 Sept 28 Oct 12 Oct 25 Nov 2 Nov 9 Nov 16 Nov 23 Dec 27 TOTAL 2020 (US Date Nov 7 Nov 14 Nov 21 Dec 6 Dec 12	C) Opponent FS STAN at BYU UTAH at WASH at WASH at UND ARIZ at CU ORE at ASU at CAL UCLA vs. IOWA COpponent ASU at VI ASU at UCLA WAZZU at UCLA	1 1 3 <b>TKL</b>	0.0-0 1.0-1 0.0-0 0.0-0 <b>0.0-0</b> TFL-Yds	Did Did Did Did Did Did Did 0.0-0 Did Did 0.0-0 <b>0.0-0</b> <b>0.0-0</b> <b>5ack-Yds</b> Did Did Did Did Did	Not   Not	Play Play Play Play Play Play 0-0 0-0 Play 0-0 0-0 Play Play Play Play Play 0-0 0-0	0 0 0 0 0	0-0 0-0 0-0 0-0 <b>0-0</b> <b>INT-yds</b>	0 0 0 0 0 0	2024 Date Aug 24 Aug 31 Sept 14 Sept 14 Sept 12 Oct 19 Oct 26 Nov 2 Nov 9 Nov 16 Nov 30 TOTAL USC TOT CAREER #88 - Joe 2022 Date Sept 3 Sept 9 Sept 7 Sept 24 Sept 30	MONT ST at ARIZ at AVB FS at NMSU AFA at USU at CSU WSU at SDSU WSU at SDSU WSU at HAW ALS (35 gms) PRAY MAEZ (F Opponent MAINE BSU UTEP at LSU at UNLV	0 36 36 21ayee	0.0-0 6.5-21 6.5-21 d TE in 2 0 0 0 0 0 0	Sack-Yds           Did           O           O           O           O           O           O           O           O           O           O           O           O           O           O           O           O           O	FF Not Not Not Not Not Not Not Not <b>0</b> <b>0</b> <b>0</b> <b>0</b> <b>0</b> <b>0</b> <b>0</b> <b>0</b> <b>0</b> <b>0</b>	FR-Yds           Play           Play	<b>PBU</b> <b>0</b> <b>0</b> <b>0</b> <b>1</b> <b>1</b> <b>1</b> <b>1</b> <b>1</b> <b>1</b> <b>1</b> <b>1</b> <b>1</b> <b>1</b>	0-0 0-0 0-0 0 0 0 0 0 0 0 0	0 0 0 0 0 0 0 0 0 0 0
2019 (US Date Aug 31 Sept 7 Sept 14 Sept 20 Sept 28 Oct 12 Oct 25 Nov 2 Nov 2 Nov 2 Nov 26 Nov 23 Dec 27 TOTAL 2020 (US Date Nov 7 Nov 14 Nov 21 Dec 6 Dec 12 Dec 18	C) Opponent FS STAN at BYU UTAH at WASH at WASH at UND ARIZ at CU ORE at ASU at CAL UCLA vs. IOWA COpponent ASU at VI ASU at UCLA WAZZU at UCLA	1 1 3 <b>TKL</b> 0	0.0-0 1.0-1 0.0-0 0.0-0 TFL-Yds 0.0-0	Did Did Did Did Did Did Did 0.0-0 Did Did 0.0-0 <b>0.0-0</b> <b>0.0-0</b> <b>0.0-0</b> <b>0.0-0</b> Did Did Did Did Did Did Did Did Did Did	Not   Not	Play Play Play Play Play O-0 Play O-0 Play Play O-0 <b>FR-Yds</b> Play Play Play O-0 Play Play Play O-0 Play	0 0 0 0 9 9 9 0	0-0 0-0 0-0 0-0 <b>0-0</b> <b>INT-yds</b>	0 0 0 0 <b>0</b> <b>1</b> D	2024 Date Aug 24 Aug 31 Sept 14 Sept 14 Sept 21 Oct 12 Oct 19 Oct 26 Nov 2 Nov 16 Nov 30 TOTAL USC TOT CAREER #88 - Joe 2022 Date Sept 3 Sept 9 Sept 17 Sept 24 Sept 25 Sept 3 Sept 9 Sept 17 Sept 24 Sept 24 Sept 24 Sept 24 Sept 25 Sept 3 Sept 9 Sept 17 Sept 24 Sept 24 Sept 24 Sept 26 Sept 3 Sept 24 Sept 26 Sept 3 Sept 9 Sept 17 Sept 24 Sept 24 Sept 24 Sept 26 Sept 3 Sept 9 Sept 17 Sept 24 Sept 24 Sept 24 Sept 24 Sept 24 Sept 26 Sept 3 Sept 9 Sept 17 Sept 24 Sept 26 Sept 26 Sept 3 Sept 26 Sept 27 Sept 26 Sept 3 Sept 26 Sept 26 Sept 26 Sept 3 Sept 26 Sept 36 Sept	MONT ST at ARIZ at ARIZ at ARIZ at ARIZ at ANSU AFA at USU at CSU WSU at SDSU WSU at SDSU WSU ALS (35 gms) MAINE BSU UTEP at LSU at USU wYO	0 36 36 21ayee	0.0-0 6.5-21 d TE in 20 0 0 0 0 0 0 0 0	Sack-Yds           Did           0.0-0           0           0           0           0           0           0           0	FF Not Not Not Not Not Not Not <b>0</b> <b>0</b> <b>0</b> <b>0</b> <b>0</b> <b>0</b> <b>0</b> <b>0</b> <b>0</b> <b>0</b>	FR-Ydds           Play           Play	0 0 0 0 0 0 0 0 0 0 0 0 0 0 0 0 0 0 0	0-0 0-0 0-0 0 0 0 0 0 0 0 0 0 0	0 0 0 0 0 0 0 0 0 0 0 0
2019 (US Date Aug 31 Sept 7 Sept 14 Sept 20 Sept 28 Oct 12 Oct 25 Nov 2 Nov 2 Nov 2 Nov 26 Nov 23 Dec 27 TOTAL 2020 (US Date Nov 7 Nov 14 Nov 21 Dec 6 Dec 12 Dec 18	C) Opponent FS STAN at BYU UTAH at WASH at WASH at UND ARIZ at CU ORE at ASU at CAL UCLA vs. IOWA COpponent ASU at VI ASU at UCLA WAZZU at UCLA	1 1 3 <b>TKL</b> 0	0.0-0 1.0-1 0.0-0 0.0-0 TFL-Yds 0.0-0	Did Did Did Did Did Did Did 0.0-0 Did Did 0.0-0 <b>0.0-0</b> <b>0.0-0</b> <b>0.0-0</b> <b>0.0-0</b> Did Did Did Did Did Did Did Did Did Did	Not   Not	Play Play Play Play Play O-0 Play O-0 Play Play O-0 <b>FR-Yds</b> Play Play Play O-0 Play Play Play O-0 Play	0 0 0 0 9 9 9 0	0-0 0-0 0-0 0-0 <b>0-0</b> <b>INT-yds</b>	0 0 0 0 <b>0</b> <b>1</b> D	2024 Date Aug 24 Aug 21 Sept 14 Sept 14 Sept 28 Oct 12 Oct 19 Oct 26 Nov 2 Nov 9 Nov 16 Nov 30 TOTAL USC TOT CAREER #88 - Joc 2022 Date Sept 3 Sept 9 Sept 17 Sept 24 Sept 30 Oct 8 Oct 8 Oct 8 Sept 9 Sept 17 Sept 24 Sept 30 Oct 8 Oct 8 Oct 8 Sept 9 Sept 17 Sept 24 Sept 10 Sept 10	MONT ST at ARIZ at ARIZ at ARIZ at ARIZ FS at NMSU AFA at USU at USU at CSU WYO at SDSU WSU at HAW ALS (35 gms) Copponent MAINE BSU UTEP at LSU at UNLV WYO at NMSU	0 36 36 21ayee	0.0-0 6.5-21 6.5-21 1 TE in 2/ 0 0 0 0 0 0 0 0	Sack-Yds           Did           0.0-0           1.5-12           D22)           rds           rds           Did           0           0           0           0           0           0           0           0           0           0           0           0           0           0           0	FF Not Not Not Not Not Not Not Not Not <b>0</b> <b>0</b> <b>0</b> <b>0</b> <b>0</b> <b>0</b> <b>0</b> <b>0</b> <b>0</b> <b>0</b>	FR-Ydds           Play           Play	0 0 0 0 0 0 0 0 0 0 0 0 0 0 0 0 0 0 0	0-0 0-0 0-0 0 0 0 0 0 0 0 0 0 0 0 0 0	0 0 0 0 0 0 0 0 0 0 0
2019 (US Date Aug 31 Sept 7 Sept 14 Sept 20 Sept 28 Oct 12 Oct 25 Nov 2 Nov 2 Nov 2 Nov 26 Nov 23 Dec 27 TOTAL 2020 (US Date Nov 7 Nov 14 Nov 21 Dec 6 Dec 12 Dec 18	C) Opponent FS STAN at BYU UTAH at WASH at WASH at UND ARIZ at CU ORE at ASU at CAL UCLA vs. IOWA COpponent ASU at VI ASU at UCLA WAZZU at UCLA	1 1 3 <b>TKL</b> 0	0.0-0 1.0-1 0.0-0 0.0-0 TFL-Yds 0.0-0	Did Did Did Did Did Did Did 0.0-0 Did Did 0.0-0 <b>0.0-0</b> <b>0.0-0</b> <b>0.0-0</b> <b>0.0-0</b> Did Did Did Did Did Did Did Did Did Did	Not   Not	Play Play Play Play Play O-0 Play O-0 Play Play O-0 <b>FR-Yds</b> Play Play Play O-0 Play Play Play O-0 Play	0 0 0 0 9 9 9 0	0-0 0-0 0-0 0-0 <b>0-0</b> <b>INT-yds</b>	0 0 0 0 <b>0</b> <b>1</b> D	2024 Date Aug 24 Aug 24 Aug 21 Sept 14 Sept 14 Sept 28 Oct 12 Oct 29 Nov 16 Nov 20 TOTAL USC TOT CAREER #88 - Joe 2022 Date Sept 3 Sept 9 Sept 17 Sept 24 Sept 30 Oct 8 Oct 8 Oct 8 Oct 19 Oct 22	MONT ST at ARIZ at ARIZ at ARIZ at ARIZ FS at NMSU AFA at USU at USU at SDSU WYO at SDSU WSU at ALS (35 gms) Ray Maez (F Opponent MAINE BSU UTEP at LSU at UNLV WYO at NNSU FS	0 36 36 21ayee	0.0-0 6.5-21 6.5-21 J TE in 2 0 0 0 0 0 0 0 0 0 0 0 0 0 0 0 0 0 0 0	Sack-Yds           Did           0	FF Not Not Not Not Not Not Not Not O O O O O O O O O O O O O O O O O O O	FR-Ydds           Play           Play	<b>PBU</b> <b>0</b> <b>0</b> <b>0</b> <b>0</b> <b>0</b> <b>0</b> <b>0</b> <b>0</b> <b>0</b> <b>0</b>	0-0 0-0 0-0 0 0 0 0 0 0 0 0 0 0 0 0 0 0	0 0 0 0 0 0 0 0 0 0 0 0 0 0 0
2019 (US Date Aug 31 Sept 7 Sept 14 Sept 20 Sept 28 Oct 12 Oct 25 Nov 2 Nov 2 Nov 26 Nov 26 Nov 23 Dec 27 TOTAL 2020 (US Date Nov 7 Nov 14 Nov 21 Dec 6 Dec 12 Dec 18	C) Opponent FS STAN at BYU UTAH at WASH at WASH at UND ARIZ at CU ORE at ASU at CAL UCLA vs. IOWA COpponent ASU at VI ASU at UCLA WAZZU at UCLA	1 1 3 <b>TKL</b> 0	0.0-0 1.0-1 0.0-0 0.0-0 TFL-Yds 0.0-0	Did Did Did Did Did Did Did 0.0-0 Did Did 0.0-0 <b>0.0-0</b> <b>0.0-0</b> <b>0.0-0</b> <b>0.0-0</b> Did Did Did Did Did Did Did Did Did Did	Not   Not	Play Play Play Play Play O-0 Play O-0 Play Play O-0 <b>FR-Yds</b> Play Play Play O-0 Play Play Play O-0 Play	0 0 0 0 9 9 9 0	0-0 0-0 0-0 0-0 <b>0-0</b> <b>INT-yds</b>	0 0 0 0 <b>0</b> <b>1</b> D	2024 Date Aug 24 Aug 21 Sept 14 Sept 14 Sept 28 Oct 12 Oct 19 Oct 26 Nov 2 Nov 9 Nov 16 Nov 30 TOTAL USC TOT CAREER #88 - Joc 2022 Date Sept 3 Sept 9 Sept 17 Sept 24 Sept 30 Oct 8 Oct 8 Oct 8 Sept 9 Sept 17 Sept 24 Sept 30 Oct 8 Oct 8 Oct 8 Sept 9 Sept 17 Sept 24 Sept 10 Sept 10	MONT ST at ARIZ at ARIZ at ARIZ at ARIZ FS at NMSU AFA at USU at USU at CSU WYO at SDSU WSU at HAW ALS (35 gms) Copponent MAINE BSU UTEP at LSU at UNLV WYO at NMSU	0 36 36 21ayee	0.0-0 6.5-21 6.5-21 1 TE in 2/ 0 0 0 0 0 0 0 0	Sack-Yds           Did           0.0-0           1.5-12           D22)           rds           rds           Did           0           0           0           0           0           0           0           0           0           0           0           0           0           0           0	FF Not Not Not Not Not Not Not Not Not <b>0</b> <b>0</b> <b>0</b> <b>0</b> <b>0</b> <b>0</b> <b>0</b> <b>0</b> <b>0</b> <b>0</b>	FR-Ydds           Play           Play	0 0 0 0 0 0 0 0 0 0 0 0 0 0 0 0 0 0 0	0-0 0-0 0-0 0 0 0 0 0 0 0 0 0 0 0 0 0	0 0 0 0 0 0 0 0 0 0 0
2019 (US Date Aug 31 Sept 7 Sept 14 Sept 20 Sept 28 Oct 12 Oct 25 Nov 2 Nov 9 Nov 16 Nov 23 Dec 27 TOTAL 2020 (US Date Nov 7 Nov 14 Nov 21 Dec 6 Dec 12 Dec 18	C) Opponent FS STAN at BYU UTAH at WASH at WASH at UND ARIZ at CU ORE at ASU at CAL UCLA vs. IOWA COpponent ASU at VI ASU at UCLA WAZZU at UCLA	1 1 3 <b>TKL</b> 0	0.0-0 1.0-1 0.0-0 0.0-0 TFL-Yds 0.0-0	Did Did Did Did Did Did Did 0.0-0 Did Did 0.0-0 <b>0.0-0</b> <b>0.0-0</b> <b>0.0-0</b> <b>0.0-0</b> Did Did Did Did Did Did Did Did Did Did	Not   Not	Play Play Play Play Play O-0 Play O-0 Play Play O-0 <b>FR-Yds</b> Play Play Play O-0 Play Play Play O-0 Play	0 0 0 0 9 9 9 0	0-0 0-0 0-0 0-0 <b>0-0</b> <b>INT-yds</b>	0 0 0 0 <b>0</b> <b>1</b> D	2024 Date Aug 24 Aug 24 Aug 21 Sept 14 Sept 14 Sept 28 Oct 12 Oct 29 Nov 16 Nov 20 TOTAL USC TOT CAREER #88 - Joe 2022 Date Sept 3 Sept 9 Sept 17 Sept 24 Sept 30 Oct 8 Oct 8 Oct 8 Oct 19 Oct 22	MONT ST at ARIZ at ARIZ at ARIZ at ARIZ FS at NMSU AFA at USU at USU at SDSU WYO at SDSU WSU at ALS (35 gms) Ray Maez (F Opponent MAINE BSU UTEP at LSU at UNLV WYO at NNSU FS	0 36 36 21ayee	0.0-0 6.5-21 6.5-21 J TE in 2 0 0 0 0 0 0 0 0 0 0 0 0 0 0 0 0 0 0 0	Sack-Yds           Did           0	FF Not Not Not Not Not Not Not Not O O O O O O O O O O O O O O O O O O O	FR-Ydds           Play           Play	<b>PBU</b> <b>0</b> <b>0</b> <b>0</b> <b>0</b> <b>0</b> <b>0</b> <b>0</b> <b>0</b> <b>0</b> <b>0</b>	0-0 0-0 0-0 0 0 0 0 0 0 0 0 0 0 0 0 0 0	0 0 0 0 0 0 0 0 0 0 0 0 0 0 0
2019 (US Date Aug 31 Sept 7 Sept 14 Sept 20 Sept 28 Oct 12 Oct 25 Nov 2 Nov 9 Nov 16 Nov 23 Dec 27 TOTAL 2020 (US Date Nov 7 Nov 14 Nov 21 Dec 6 Dec 12 Dec 18	C) Opponent FS STAN at BYU UTAH at WASH at WASH at UND ARIZ at CU ORE at ASU at CAL UCLA vs. IOWA COpponent ASU at VI ASU at UCLA WAZZU at UCLA	1 1 3 <b>TKL</b> 0	0.0-0 1.0-1 0.0-0 0.0-0 TFL-Yds 0.0-0	Did Did Did Did Did Did Did 0.0-0 Did Did 0.0-0 <b>0.0-0</b> <b>0.0-0</b> <b>0.0-0</b> <b>0.0-0</b> Did Did Did Did Did Did Did Did Did Did	Not   Not	Play Play Play Play Play O-0 Play O-0 Play Play O-0 <b>FR-Yds</b> Play Play Play O-0 Play Play Play O-0 Play	0 0 0 0 9 9 9 0	0-0 0-0 0-0 0-0 <b>0-0</b> <b>INT-yds</b>	0 0 0 0 <b>0</b> <b>1</b> D	2024 Date Aug 24 Aug 24 Aug 21 Sept 14 Sept 14 Sept 12 Oct 12 Oct 26 Nov 2 Nov 9 Nov 16 Nov 30 TOTAL USC TOT CAREER #88 - Joe 2022 Date Sept 3 Sept 9 Sept 13 Sept 9 Sept 14 Sept 24 Sept 24 Sept 30 Oct 8 Oct 8 Oct 8 Oct 22 Nov 5	MONT ST at ARIZ at ARIZ at ARIZ at NMSU AFA at USU at SDSU WSU at SDSU WSU at SDSU WSU at ARW ALS (35 gms) Ray Maez (F Opponent MAINE BSU UTEP at LSU at LSU at LSU at NMSU FS at USU	0 36 36 21ayee	0.0-0 6.5-21 6.5-21 1 TE in 2 0 0 0 0 0 0 0 0 0 0 0 0 0 0 0 0 0 0 0	Sack-Yds           Did           0	FF Not Not Not Not Not Not Not O O O O O O O O O O O O O O O O O O O	FR-Yds           Play           Play	<b>PBU</b> <b>0</b> <b>0</b> <b>0</b> <b>0</b> <b>0</b> <b>0</b> <b>0</b> <b>0</b> <b>0</b> <b>0</b>	0-0 0-0 0-0 0 0 0 0 0 0 0 0 0 0 0 0 0 0	0 0 0 0 0 0 0 0 0 0 0 0 0 0 0 0
2019 (US Date Aug 31 Sept 7 Sept 14 Sept 20 Sept 28 Oct 12 Oct 25 Nov 2 Nov 9 Nov 16 Nov 23 Dec 27 TOTAL 2020 (US Date Nov 7 Nov 14 Nov 21 Dec 6 Dec 12 Dec 18	C) Opponent FS STAN at BYU UTAH at WASH at WASH at UND ARIZ at CU ORE at ASU at CAL UCLA vs. IOWA COpponent ASU at VI ASU at UCLA WAZZU at UCLA	1 1 3 <b>TKL</b> 0	0.0-0 1.0-1 0.0-0 0.0-0 TFL-Yds 0.0-0	Did Did Did Did Did Did Did 0.0-0 Did Did 0.0-0 <b>0.0-0</b> <b>0.0-0</b> <b>0.0-0</b> <b>0.0-0</b> Did Did Did Did Did Did Did Did Did Did	Not   Not	Play Play Play Play Play O-0 Play O-0 Play Play O-0 <b>FR-Yds</b> Play Play Play O-0 Play Play Play O-0 Play	0 0 0 0 9 9 9 0	0-0 0-0 0-0 0-0 <b>0-0</b> <b>INT-yds</b>	0 0 0 0 <b>0</b> <b>1</b> D	2024 Date Aug 24 Aug 31 Sept 14 Sept 14 Sept 28 Oct 12 Oct 26 Nov 2 Nov 9 Nov 16 Nov 30 TOTAL USC TOT CAREER #88 - Joc 2022 Date Sept 3 Sept 9 Sept 7 Sept 24 Sept 30 Oct 8 Oct 15 Oct 25 Nov 22 Nov 5 Sept 24	MONT ST at ARIZ at ARIZ at ARIZ at NMSU AFA at USU at SUU at SUU WSU at SDSU WSU at SDSU WSU at AFA <b>ALS (35 gms)</b> <b>Copponent</b> MAINE BSU UTEP at LSU at UNLV WYO at UNLV WYO at USU at USU at USU at USU at USU at USU at USU	0 36 36 21ayee	0.0-0 6.5-21 6.5-21 d TE in 2 0 0 0 0 0 0 0 0 0 0 0 0 0 0 0 0 0 0 0	Sack-Yds           Did           O	FF Not Not Not Not Not Not Not Not <b>0</b> <b>0</b> <b>0</b> <b>0</b> <b>0</b> <b>0</b> <b>0</b> <b>0</b> <b>0</b> <b>0</b>	FR-Yds           Play           Play	<b>PBU</b> <b>0</b> <b>0</b> <b>0</b> <b>0</b> <b>0</b> <b>0</b> <b>0</b> <b>0</b> <b>0</b> <b>0</b>	0-0 0-0 0-0 0 0 0 0 0 0 0 0 0 0 0 0 0 0	0 0 0 0 0 0 0 0 0 0 0 0 0 0 0 0 0 0 0
2019 (US Date Aug 31 Sept 7 Sept 14 Sept 20 Sept 28 Oct 12 Oct 25 Nov 2 Nov 9 Nov 16 Nov 23 Dec 27 TOTAL 2020 (US Date Nov 7 Nov 14 Nov 21 Dec 6 Dec 12 Dec 18	C) Opponent FS STAN at BYU UTAH at WASH at WASH at UND ARIZ at CU ORE at ASU at CAL UCLA vs. IOWA COpponent ASU at VI ASU at UCLA WAZZU at UCLA	1 1 3 <b>TKL</b> 0	0.0-0 1.0-1 0.0-0 0.0-0 TFL-Yds 0.0-0	Did Did Did Did Did Did Did 0.0-0 Did Did 0.0-0 <b>0.0-0</b> <b>0.0-0</b> <b>0.0-0</b> <b>0.0-0</b> Did Did Did Did Did Did Did Did Did Did	Not   Not	Play Play Play Play Play O-0 Play O-0 Play Play O-0 <b>FR-Yds</b> Play Play Play O-0 Play Play Play O-0 Play	0 0 0 0 9 9 9 0	0-0 0-0 0-0 0-0 INT-yds	0 0 0 0 <b>0</b> <b>1</b> D	2024 Date Aug 24 Aug 31 Sept 14 Sept 14 Sept 21 Oct 12 Oct 19 Oct 26 Nov 2 Nov 16 Nov 30 TOTAL USC TOT CAREER #88 - Joe 2022 Date 2022 Date Sept 3 Sept 9 Sept 17 Sept 24 Sept 24 Sept 24 Sept 20 Oct 8 Oct 12 Nov 5 Nov 18 Nov 18 Nov 10 Nov 10 No	MONT ST at ARIZ at ARIZ at ARIZ at ARIZ at NMSU AFA at USU at CSU WYO at SDSU WSU at SDSU WSU at SDSU WSU at SDSU WSU at SDSU WSU at SDSU WSU at SDSU WSU at SDSU WSU at LSU at UNIV WYO at NMSU FS at USU at AFA SDSU	0 36 36 21ayee	0.0-0 6.5-21 6.5-21 d TE in 2 0 0 0 0 0 0 0 0 0 0 0 0 0 0 0 0 0 0 0	Sack-Yds           Did           Did	FF Not Not Not Not Not Not Not Not Not <b>0</b> <b>0</b> <b>0</b> <b>0</b> <b>0</b> <b>0</b> <b>0</b> <b>0</b> <b>0</b> <b>0</b>	FR-Ydds           Play           Play	<b>PBU</b> <b>0</b> <b>0</b> <b>0</b> <b>0</b> <b>0</b> <b>0</b> <b>0</b> <b>0</b> <b>0</b> <b>0</b>	0-0 0-0 0-0 0 0 0 0 0 0 0 0 0 0 0 0 0 0	0 0 0 0 0 0 0 0 0 0 0 0 0 0 0 0 0 0 0

### efensiveluine gareer game by game

V.											
2023										2022 (Au	iburn)
Date	Opponent	TKL	TFL-Yds	Sack-Yds	FF	FR-Yds	PBU	INT-yds	TD	Date	Oppor
Sept 2	atTAMU	0	0.0-0	0.0-0	0	0-0	0	0-0	0	Sept 3	MERC
Sept 9	TTU	0	0.0-0	0.0-0	0	0-0	0	0-0	0	Sept 10	SJSU
Sept 16	NMSU	0	0.0-0	0.0-0	0	0-0	0	0-0	0	Sept 17	PSU
Sept 23	at UMASS	0	0.0-0	0.0-0	0	0-0	0	0-0	0	Sept 24	MIZZO
Sept 30	at WYO	0	0.0-0	0.0-0	0	0-0	0	0-0	0	Oct 1	LSU
Oct 14	SJSU	0	0.0-0	0.0-0	0	0-0	0	0-0	0	Oct 8	at UG/
Oct 21	HAW	1	0.0-0	0.0-0	0	0-0	0	0-0	0	Oct 15	OLE M
Oct 28	at NEV	1	0.0-0	0.0-0	0	0-0	0	0-0	0	Oct 29	ARK
Nov 4	UNLV	0	0.0-0	0.0-0	0	0-0	0	0-0	0	Nov 5	at MIS
Nov 11	at BSU	0	0.0-0	0.0-0	0	0-0	1	0-0	0	Nov 12	TXA&I
Nov 18	at FS	0	0.0-0	0.0-0	0	0-0	0	0-0	0	Nov 19	WKU
Nov 24	USU	0	0.0-0	0.0-0	0	0-0	0	0-0	0	Nov 26	at BAN
TOTAL		2	0.0-0	0.0-0	0	0-0	0	0-0	0	TOTAL	

2024									
Date	Opponent	TKL	TFL-Yds	Sack-Yds	FF	FR-Yds	PBU	INT-yds	TD
Aug 24	MONT ST			Did	Not	Play			
Aug 31	at ARIZ			Did	Not	Play			
Sept 14	at AUB			Did	Not	Play			
Sept 21	FS			Did	Not	Play			
Sept 28	at NMSU			Did	Not	Play			
Oct 12	AFA			Did	Not	Play			
Oct 19	at USU			Did	Not	Play			
Oct 26	at CSU			Did	Not	Play			
Nov 2	WYO			Did	Not	Play			
Nov 9	at SDSU								
Nov 16	WSU								
Nov 30	at HAW								
TOTAL		0	0.0-0	0.0-0	0	0-0	0	0-0	0
CAREER		2	0.0-0	0.0-0	0	0-0	0	0-0	0

#### #96 - Garrison Walker 2019 (Reinhardt)

2024

7013 (ve	iiiiaiuuj								
Date	Opponent	TKL	TFL-Yds	Sack-Yds	FF	FR-Yds	PBU	INT-yds	TD
Aug 29	at CNU			Did	Not	Play			
Sept 7	at FAULK			Did	Not	Play			
Sept 14	at S'EASTER	Ν		Did	Not	Play			
Sept 21	CUMBER			Did	Not	Play			
Sept 28	at G'TOWN			Did	Not	Play			
Oct 5	at PIKE	2	0.5-1	0.0-0	0	0-0	0	0-0	0
Oct 12	POINT			Did	Not	Play			
Oct 26	SAC			Did	Not	Play			
Nov 2	at BLUE			Did	Not	Play			
Nov 9	KY CHR			Did	Not	Play			
Nov 16	at UNION-K	Y 1	0.5-3	0.5-3	0	0-0	0	0-0	0
Nov 23	at MARIAN								
TOTAL		3	1.0-4	0.5-3	0	0-0	0	0-0	0

#### 2020 (Reinhardt - played in 2021)

2020 (Re	innardt - play	ea II	n 2021)						
Date	Opponent	TKL	TFL-Yds	Sack-Yds	FF	FR-Yds	PBU	INT-yds	TD
Feb 6	at POINT			Did	Not	Play			
Feb 13	FAULK			Did	Not	Play			
Feb 20	at SAC			Did	Not	Play			
Feb 27	POINT	4	0.5-4	0.5-4	0	0-0	0	0-0	0
Mar 6	at UNION-K	Y 6	0.0-0	0.0-0	0	0-0	1	0-0	0
Mar 13	SAC	3	0.5-1	0.0-0	0	0-0	0	0-0	0
Mar 20	at FAULK	2	0.0-0	0.0-0	0	0-0	0	0-0	0
Mar 27	at BLUE			Did	Not	Play			
Apr 3	KY CHR	1	0.0-0	0.0-0	0	0-0	0	0-0	0
Apr 17	MARIAN	3	1.0-6	0.5-4	0	0-0	0	0-0	0
Apr 24	at KEISER	4	1.0-1	0.0-0	0	0-0	0	0-0	0
TOTAL		23	3.0-12	1.0-8	0	0-0	1	0-0	0

#### 2021 (Auburn) Date Opponent TKL TFL-Yds Sack-Yds FF FR-Yds PBU INT-yds TD Sept 4 AKRON 0 0.0-0 0.0-0 0 0-0 0 0-0 0

Sept 11	ALA ST	1	0.0-0	0.0-0	0	0-0	0	0-0	0	
Sept 18	at PSU			Did	Not	Play				
Sept 25	GA ST			Did	Not	Play				
Oct 2	at LSU			Did	Not	Play				
Oct 9	UGA			Did	Not	Play				
Oct 16	at ARK			Did	Not	Play				
Oct 30	OLE MISS			Did	Not	Play				
Nov 6	at TXA&M			Did	Not	Play				
Nov 13	MISS ST			Did	Not	Play				
Nov 20	at SOCAR			Did	Not	Play				
Nov 27	BAMA			Did	Not	Play				
Dec 28	vs HOUS	1	0.5-0	0.0-0	0	0-0	0	0-0	0	
TOTAL		2 0.5-0 0.0-0 0 0-0 0 0-0 0								

	ourn) Opponent	TKL	TFL-Yds	Sack-Yds	FF	FR-Yds	PBU	INT-yds	TD
Sept 3	MERCER			Did	Not	Play			
Sept 10	SJSU	0	0.0-0	0.0-0	0	0-0	0	0-0	0
Sept 17	PSU			Did	Not	Play			
Sept 24	MIZZOU			Did	Not	Play			
Oct 1	LSU			Did	Not	Play			
Oct 8	at UGA			Did	Not	Play			
Oct 15	OLE MISS			Did	Not	Play			
Oct 29	ARK			Did	Not	Play			
Nov 5	at MISS ST			Did	Not	Play			
Nov 12	TXA&M			Did	Not	Play			
Nov 19	WKU	1	0.0-0	0.0-0	0	0-0	0	0-0	0
Nov 26	at BAMA			Did	Not	Play			
TOTAL		1	0.0-0	0.0-0	0	0-0	0	0-0	0
2023 (Au	burn)								
Date		TKL		Sack-Yds	FF	FR-Yds	PBU	INT-yds	TD
Sept 2	UMASS	0	0.0-0	0.0-0	0	0-0	0	0-0	0
Sept 9	at CAL			Did	Not	Play			
Sept 16	SAMFORD	0	0.0-0	0.0-0	0	0-0	0	0-0	0
Sept 23	at TXA&M			Did	Not	Play			
Sept 30	UGA			Did	Not	Play			
Oct 14	at LSU			Did	Not	Play			
Oct 21	OLE MISS			Did	Not	Play			
Oct 28	MISS ST			Did	Not	Play			
Nov 4	at VANDY	0	0.0-0	0.0-0	0	0-0	0	0-0	0
Nov 11	at ARK			Did	Not	Play			
Nov 18	NMSU			Did	Not	Play			
Nov 25	BAMA			Did	Not	Play			
Dec 30	vs. M'LAND	0	0.0-0	0.0-0	0	0-0	0	0-0	0
TOTAL		0	0.0-0	0.0-0	0	0-0	0	0-0	0
2024									
Date				Sack-Yds				INT-yds	
Aug 24	MONT ST	0	0.0-0	0.0-0	0	0-0	0	0-0	0
Aug 31	at ARIZ	2	0.0-0	0.0-0	0	0-0	0	0-0	0
Sept 14	at AUB	0	0.0-0	0.0-0	0	0-0	0	0-0	0
Sept 21	FS	3	1.0-2	0.0-0	0	0-0	0	0-0	0
Sept 28	at NMSU	3	0.0-0	0.0-0	0	0-0	0	0-0	0
Oct 12	AFA	1	0.0-0	0.0-0	0	0-0	0	0-0	0
Oct 19	at USU	2	0.0-0	0.0-0	0	0-0	0	0-0	0
Oct 26	at CSU	0	0.0-0	0.0-0	0	0-0	0	0-0	0
Nov 2	WYO	2	0.0-0	0.0-0	0	0-0	0	0-0	0
	at SDSU								
Nov 9	WSU								
Nov 16	at HAW				0	0-0	0	0-0	0
Nov 16 Nov 30	at HAW	13	1.0-2	0.0-0	U	0-0	•	0-0	v
Nov 16 Nov 30 TOTAL	at HAW LS (9 gms)	13 26	1.0-2 4.0-16	0.0-0 1.5-11	0	0-0	1	0-0	
									0

- · ·	·								
Date	Opponent	TKL	TFL-Yds	Sack-Yds	FF	FR-Yds	PBU	INT-yds	TD
Sept 3	at WF	0	0.0-0	0.0-0	0	0-0	0	0-0	0
Sept 11	HAMPTON	2	1.0-5	0.0-0	0	0-0	0	0-0	0
Sept 18	at LIB	2	1.0-1	0.0-0	0	0-0	0	0-0	0
Sept 25	BUFF	3	0.0-0	0.0-0	0	0-0	0	0-0	0
Oct 2	at UTEP	4	0.5-1	0.0-0	0	0-0	0	0-0	0
Oct 9	at MARSH	2	0.5-0	0.0-0	0	0-0	0	0-0	0
Oct 16	WKU	0	0.0-0	0.0-0	0	0-0	0	0-0	0
Oct 30	LATECH	1	0.5-0	0.0-0	0	0-0	0	0-0	0
Nov 6	at FIU	3	0.0-0	0.0-0	0	0-0	0	0-0	0
Nov 13	FAU	2	0.5-0	0.0-0	0	0-0	1	0-0	0
Nov 20	at MTSU	0	0.0-0	0.0-0	0	0-0	0	0-0	0
Nov 27	CHAR	4	1.0-3	0.0-0	0	0-0	0	0-0	0
Dec 20	vs. TULSA	8	0.0-0	0.0-0	0	0-0	0	0-0	0
TOTAL		31	5.0-10	0.0-0	0	0-0	1	0-0	0

Date	Opponent	TKL	TFL-Yds	Sack-Yds	FF	FR-Yds	PBU	INT-yds	TD		
Sept 2	VTECH	2	0.0-0	0.0-0	0	0-0	0	0-0	0		
Sept 10	at ECU	5	1.0-4	1.0-4	0	0-0	0	0-0	0		
Sept 17	at UVA	2	0.0-0	0.0-0	0	0-0	0	0-0	0		
Sept 24	ARKST	5	2.0-10	1.5-9	0	0-0	0	0-0	0		
Oct 1	LIB	5	0.0-0	0.0-0	0	0-0	1	0-0	0		
Oct 15	at CCU	3	1.0-3	0.5-2	0	0-0	0	0-0	0		
Oct 22	GSU	2	0.0-0	0.0-0	0	0-0	0	0-0	0		
Oct 29	at GAST			Did	Not	Play					
Nov 5	MAR	8	0.5-0	0.0-0	0	0-0	0	0-0	0		
Nov 12	JMU	Did Not Play									
Nov 19	at APPST	Did Not Play									
Nov 26	at USA	2	1.0-1	0.0-0	0	0-0	0	0-0	0		
TOTAL		34	5.5-18	3.0-15	0	0-0	1	0-0	0		

### **The University of New Mexico**

2023 (OI	d Dominion)								
Date	Opponent	TKL	TFL-Yds	Sack-Yds	FF	FR-Yds	PBU	INT-yds	TD
Sept 2	at VTECH	3	0.0-0	0.0-0	0	0-0	0	0-0	0
Sept 9	lo'sana	1	0.0-0	0.0-0	0	0-0	0	0-0	0
Sept 16	WF	1	0.0-0	0.0-0	0	0-0	2	0-0	0
Sept 23	TAM-COM	2	0.0-0	0.0-0	0	0-0	0	0-0	0
Sept 30	at MARSH	4	0.0-0	0.0-0	0	0-0	0	0-0	0
Oct 7	at SOMISS	7	0.0-0	0.0-0	0	0-0	0	0-0	0
Oct 21	APPST			Did	Not	Play			
Oct 28	at JMU	1	0.0-0	0.0-0	0	0-0	0	0-0	0
Nov 4	CCU	0	0.0-0	0.0-0	0	0-0	0	0-0	0
Nov 11	at LIB	0	0.0-0	0.0-0	0	0-0	0	0-0	0
Nov 18	at GASO			Did	Not	Play			
Nov 25	GAST			Did	Not	Play			
Dec 18	vs. WKU			Did	Not	Play			
TOTAL		19	0.0-0	0.0-0	0	0-0	2	0-0	0
2024									
Date	Opponent	TKL		Sack-Yds	FF			INT-yds	
Aug 24	MONT ST	1	0.0-0	0.0-0	0	0-0	0	0-0	0
Aug 31	at ARIZ	1	1.0-4	0.0-0	0	0-0	0	0-0	0
Sept 14	at AUB	4	0.0-0	0.0-0	0	0-0	0	0-0	0
Sept 21	FS	5	0.0-0	0.0-0	0	0-0	0	0-0	0
Sept 28	at NMSU					Play			
Oct 12	AFA	2	0.0-0	0.0-0	0	0-0	0	0-0	0
Oct 19	at USU	7	0.0-0	0.0-0	0	0-0	0	0-0	0
Oct 26	at CSU	1	0.0-0	0.0-0	0	0-0	0	0-0	0
Nov 2	WYO	1	0.0-0	0.0-0	0	0-0	0	0-0	0
Nov 9	at SDSU								
Nov 16	WSU								
Nov 30	at HAW								
TOTAL		22	1.0-4	0.0-0	0	0-0	0	0-0	0
ODU TO	TALS (31 gms	) 84	10.5-28	3.0-15	0	0-0	4	0-0	0
CAREER		106	11.5-32	3.0-15	0	0-0	2	0-0	0

#### 2024 Opponent TKL TFL-Yds Sack-Yds FF FR-Yds PBU INT-yds TD Date Aug 24 MONT ST Did Not Play Aug 31 at ARIZ Did Not Play Sept 14 at AUB Did Not Play Did Not Play Sept 21 FS Did Not Play Sept 28 at NMSU 0 0.0-0 0.0-0 0 0-0 Oct 12 AFA 0 0-0 0 0 0.0-0 0.0-0 0 0-0 0 0-0 Oct 19 at USU 0 0 0.0-0 0.0-0 0 0-0 0 0-0 0 Oct 26 at CSU Nov 2 WYO Did Not Play Nov 9 at SDSU Nov 16 WSU Nov 30 at HAW TOTAL 0 0.0-0 0.0-0 0 0-0 0 0-0 0

#### #99 - Bryce Santana

#98 - Max Lanztsch

2020												
Date	Opponent	TKL	TFL-Yds	Sack-Yds	FF	FR-Yds	PBU	INT-yds	TD			
Oct 24	at CSU			No	Con	test						
Oct 31	SJSU	Did Not Play										
Nov 7	at HAW	Did Not Play										
Nov 14	NEV	Did Not Play										
Nov 20	at AFA			Did	Not	Play						
Nov 26	at USU	2	0.0-0	0.0-0	0	0-0	0	0-0	0			
Dec 5	WYO	0	0.0-0	0.0-0	0	0-0	0	0-0	0			
Dec 12	FS	0	0.0-0	0.0-0	0	0-0	0	0-0	0			
TOTAL		2	0.0-0	0.0-0	0	0-0	0	0-0	0			

Opponent	TKL	TFL-Yds	Sack-Yds	FF	FR-Yds	PBU	INT-yds	TD			
HBU	0	0.0-0	0.0-0	0	0-0	0	0-0	0			
NMSU	Did Not Play										
at TAMU			Did	Not	Play						
at UTEP	2	0.0-0	0.0-0	0	0-0	0	0-0	0			
AFA	2	0.0-0	0.0-0	0	0-0	0	0-0	0			
at SDSU			Did	Not	Play						
CSU			Did	Not	Play						
at WYO			Did	Not	Play						
UNLV			Did	Not	Play						
at FS	0	0.0-0	0.0-0	0	0-0	0	0-0	0			
at BSU	0	0.0-0	0.0-0	0	0-0	0	0-0	0			
USU	2	0.0-0	0.0-0	0	0-0	0	0-0	0			
	4	0.0-0	0.0-0	0	0-0	0	0-0	0			
	HBU NMSU at TAMU at UTEP AFA at SDSU CSU at WYO UNLV at FS at BSU	HBU         0           NMSU         at TAMU           at TAMU         2           at TAM         2           at SDSU         2           cSU         at SDSU           vWYO         v           at FS         0           at BSU         0           USU         2	HBU NMSU         0         0.0-0           at TAMU	HBU         0         0.0-0         0.0-0           NMSU         Did           at TAMU         Did           at WTP         2         0.0-0         0.0-0           AFA         2         0.0-0         Did           AFA         2         0.0-0         Did           CSU         Did         Did         d           at WYO         Did         Did         d           at FS         0         0.0-0         0.0-0           at BSU         0         0.0-0         0.0-0           USU         2         0.0-0         0.0-0	HBU         0         0.0-0         0.0-0         0           NMSU         Did Not         at TAMU         Did Not           at TAMU         Did Not         0.0-0         0           at TAMU         Did Not         0.0-0         0           at TAWU         Did Not         0.0-0         0           at SDSU         Did Not         Did Not           CSU         Did Not         Did Not           at WYO         Did Not         Did Not           uNLV         Did Not         0.0-0         0           at BSU         0.0-0         0.0-0         0           USU         2         0.0-0         0.0-0         0	HBU         0         0.0-0         0.0-0         0         0-0           NMSU         Did Not Play         Did Not Play         Did Not Play           at TAMU         Did Not Play         0.0-0         0         0         0           at TAMU         2         0.0-0         0.0-0         0<	HBU         0         0.0-0         0.0-0         0         0-0         0           NMSU         Did Not Play         Did Not Play         1           at TAMU         Did Not Play         0         0         0         0           at TAMU         Did Not Play         0         0         0         0         0           at TAMU         0.0-0         0.0-0         0         0         0         0         0           AFA         2         0.0-0         0.0-0         0         0         0         0           at SDSU         Did Not Play         Did Not Play         1	NMSU         Did Not Play           at TAMU         Did Not Play           at UTEP         2         0.0-0         0.0-0         0         0-0           AFA         2         0.0-0         0.0-0         0         0-0         0         0-0           at SDSU         Did Not Play         Did Not Play         1			

### SPECIALISTS = CAREER GAME BY GAME

### The University of New Mexico

	JKEAT	44	Ы	ם פו	4:1	iEE	ВL	וו:ר	ll 3	באני	٤ЩЦ									I ne U	nive	rs	L)		1	Ne	W	мех	
2022					-			-		2023	_									#35 K-P C	harles Stein	kamp							
Date	Opponent	TKL	TFL-Yds	Sack-Yd	s FF	FR-Yds	PBU	INT-yds	TD	Date	Opponent	No	Yds	Avg	Lg	Blkd	тв	FC	50+ i20	2023									
Sept 3	MAINE	1	0.5-3	0.5-3	0	0-0	0	0-0	0	Sept 2	at TAMU	6	225	37.5	50	0	0	2	1 1	Date	Opponent	FGM	FGA	LG				YDS AV	<u>TBOB</u>
Sept 9	BSU	0	0.0-0	0.0-0	0	0-0	0	0-0	0 0	Sept 9 Sept 16	ttu NMSU	2	92 128	46.0 42.7	53 48	0 0	0 0	1 0	1 1 0 1		at TAMU TTU	0	0	-		Not Pl		122 61.	1 1 0
Sept 17 Sept 24		0 4	0.0-0 1.0-1	0.0-0 1.0-1	0 1	0-0 1-0	0 1	0-0 0-0	0	Sept 10	at UMASS	5	128	37.6		0	0	2	1 2	Sept 9 Sept 16		0	0	-		Not Pl		122 01.	5 1 0
	at UNLV	1	0.0-0	0.0-0	0	0-0	0	0-0	0	Sept 30	at WYO	4	201	50.3	61	0	1	0	2 1		at UMASS					Not Pl			
Oct 8	WYO	1	0.0-0	0.0-0	0	0-0	0	0-0	0	Oct 14	SJSU	6	278	46.3	59	1	0	3	33		at WYO	0	0	-	0	0 0	0	0	0 0
Oct 15	at NMSU	1	0.0-0	0.0-0	0	0-0	0	0-0	0	Oct 21	HAW	3	161	53.7	60	0	0	1	2 2		SJSU					Not Pl			
Oct 22	FS	1	0.0-0	0.0-0	0	0-0	0	0-0	0	Oct 28	at NEV	5	210	42.0	50	0	0	2	1 2		HAW	•	~			Not Pl			
Nov 5	at USU	6	1.0-6	1.0-6 0.0-0	0	0-0	0 0	0-0 0-0	0	Nov 4 Nov 11	UNLV at BSU	6 4	270 158	45.0 39.5	53 46	0 0	0 0	2 3	3 1 0 0	Oct 28 Nov 4	at NEV UNLV	0	0	-		0 0 Not Pl		0	0 0
Nov 12 Nov 18	at AFA SDSU	2 3	0.0-0 0.0-0	0.0-0	0 0	0-0 0-0	0	0-0	0 0	Nov 11 Nov 18	at FS	3	110	36.7	40	0	0	1	0 1		at BSU					Not Pl	'		
Nov 25	at CSU	4	0.5-4	0.5-4	0	0-0	Ő	0-0	0	Nov 24	USU	5	183	36.6		0	0	2	0 3		at FS					Not Pl			
TOTAL		24	3.0-14	3.0-14	1	1-0	1	0-0	0	TOTAL		52	2204	42.4	61	1	1	19	14 18		USU		_		_		_		
2022										2024										TOTAL		0	0	-	0	0 0	2	122 61.	0 1 0
2023 Date	Opponent	ткі	TFI -Yds	Sack-Yd	s FF	FR-Yds	PBU	INT-vds	TD	Date	Opponent	No	Yds	Avg	Lg	Blkd	ТВ	FC	50+ i20	2024									
Sept 2	atTAMU	0	0.0-0	0.0-0	0	0-0	0	0-0	0	Aug 24	MONT ST	4	166	41.5	-	0	1	0	1 1	Date	Opponent	FGM	FGA	LG	XPM	XPA PT	s ko	YDS AV	<u>TBOB</u>
Sept 9	TTU	0	0.0-0	0.0-0	0	0-0	0	0-0	0	Aug 31	at ARIZ	4	166	41.5		0	0	0	1 2	-	MONT ST	0	0	0	0	0 0	6	369 61.	
Sept 16		0	0.0-0	0.0-0	0	0-0	0	0-0	0	Sept 14	at AUB	3 2	117 78	39.0	43 44	0	0	0	0 0 0 0	-	at ARIZ	0	0	0	0	0 0	6	366 61.	
	at UMASS	5	0.5-6	0.5-6	0	0-0	0	0-0	0 0	Sept 21 Sept 28	FS at NMSU	4	183	39.0 45.8	44 56	0 0	0 0	1 0	1 2	Sept 14 Sept 21	at AUB FS	0 0	0 0	0 0	0 0	0 0 0	5 4	234 46. 235 58.	
Oct 14	at WYO SJSU	3 1	0.0-0 0.0-0	0.0-0 0.0-0	0 0	0-0 0-0	0 0	0-0 0-0	0	Oct 12	AFA	1	49	49.0	49	0	0	1	0 0		at NMSU	0	0	0	0	0 0	9	555 61.	
Oct 21	HAW	0	0.0-0	0.0-0	0	0-0	0	0-0	0	Oct 19	at USU	3	119	39.7	45	0	0	0	0 0		AFA	0	0	0	0	0 0		318 63.	
Oct 28	at NEV	0	0.0-0	0.0-0	0	0-0	0	0-0	0	Oct 26	at CSU	3	123	41.0	46	0	1	0	0 1		at USU								
Nov 4	UNLV	1	0.0-0	0.0-0	0	0-0	0	0-0	0	Nov 2	WYO	4	191	47.8	75	0	1	2	1 2		at CSU								
Nov 11	at BSU	0	0.0-0	0.0-0	0	0-0	1	0-0	0	Nov 9 Nov 16	at SDSU WSU										WYO at SDSU								
Nov 18	at FS USU	1 0	0.0-0 0.0-0	0.0-0 0.0-0	0 0	0-0 0-0	0 0	0-0 0-0	0 0	Nov 10	at HAW										WSU								
Nov 24 TOTAL	030		0.0-0 <b>0.5-6</b>	0.0-0 0.5-6	0	0-0 0-0	0	0-0 0-0	0	TOTAL		28	1,192	42.6	75	0	3	4	4 8		at HAW								
										CAREER		242	10,440	43.1	75	4	17	90	53 65	TOTAL		0	0	-	0	0 0		2077 59.	
2024 Data	0	<b>T</b> 1/1		Cool: Ve			ווסח	INTuda	TD	#26 - K I	uke Drzewie	rki								CAREER		0	0	-	0	0 0	37	2199 59.	4 13 0
Date Aug 24	Opponent MONT ST	4	0.0-0	0.0-0	<u>s ff</u> 0	0-0	0	<u>11x 1-yas</u> 0-0	0	2022	une Dizewie	CRI																	
Aug 31	at ARIZ	3	0.5-1	0.0-0	0	0-0	Ő	0-0	0	Date	Opponent	FGM	FGA LG	XPM	KPA P	IS KO	) YD	S AVG	<u>TBOB</u>										
Sept 14		2	0.0-0	0.0-0	0	0-0	0	0-0	0	Sept 3	MAINE	_			Not P		_												
Sept 21		1	0.0-0	0.0-0	0	0-0	0	0-0	0	Sept 9	BSU	0	0 0		2 2														
•	at NMSU	2	0.5-0	0.0-0	0	0-0	0	0-0	0 0	Sept 17 Sept 24	UTEP at LSU	1	3 37		2 S Not P		0	0.0	0 0 0										
Oct 12 Oct 19	AFA at USU	3 9	0.0-0 0.0-0	0.0-0 0.0-0	0	0-0 0-0	0 0	0-0 0-0	0	Sept 24 Sept 30	at UNLV				Not P	'													
Oct 19	at CSU	2	0.5-0	0.0-0	0	0-0	0	0-0	0	Oct 8	WYO				Not P														
Nov 2	WYO	2	0.0-0	0.0-0	0	0-0	0	0-0	0	Oct 15	at NMSU	3	3 44		0 9			0.0											
Nov 9	at SDSU									Oct 22	FS	3	3 33		0 9														
Nov 16	WSU									Nov 5 Nov 12	at USU at AFA	1 1	2 31 1 39		1 4			0.0 0.0											
Nov 30 TOTAL	at HAW	20	1.5-1	0.0-0	0	0-0	0	0-0	0	Nov 12 Nov 18	SDSU	1	1 39		1 4														
CAREER			5.0-21				1	0-0	0	Nov 25	at CSU	0	1 0	Ō		) ) )													
										TOTAL		10	14 44	6	63	60	0	0.0	0 0										
P - #10 A 2021	aron Rodrig	Jez								2023																			
Date	Opponent	No	Yds	Avg	Lg	Blkd T	B FC	50+	i20	Date	Opponent	FGM	FGA LG	XPM	KPA P	rs ko	) YD	S AVO	<u>G TBOB</u>										
Sept. 2	HBU	7	298	42.6	51	0 (	) 2	1	2	Sept 2									3 0 0										
Sept. 11		3	121	40.3	58	0 1	L 0	1	1	Sept 9 Sept 16	TTU	0 1	0 - 2 25		2 5				340 220										
	at TAMU	11	441	40.1	49 61	0 0		0	2		at UMASS	0	0 -		4 4				8 0 0										
Oct. 25	at UTEP AFA	7 4	370 168	52.6 42.0	61 45	0 1		5 0	1 1	Sept 20	at WYO	2	2 39		3 8				5 3 0										
Oct. 9	at SDSU	9	362	40.2	50	0 0				Oct 14	SJSU	1	1 41	3	3 6	5 5	30	6 61.2	220										
Oct. 16	CSU	9	376	41.8	54	0 1	L 3	2	1	Oct 21	HAW	0	0 -		6 6				950										
	at WYO	5	228	45.6	49	0 2		0		Oct 28 Nov 4	at NEV UNLV	1 0	1 47 1 -		1 4				D 0 0 D 2 0										
Nov. 6 Nov. 13		5	228 247	45.6 41.2	49 49	0 0		0 0		Nov 11	at BSU	0	1 -		2 2				4 0 0										
Nov. 13		6 7	298	41.2	46	2 1		0		Nov 18	at FS	2	2 38					-											
Nov. 26		7	295	42.1	58	0 1		2		Nov 24	USU	2	3 22	5	5 1	1 6	30	2 50.3	320										
TOTAL		81	3466	42.8	61	2 7	33	12	16	TOTAL		10	14 47	37	38 6	/ 52	2 303	\$7 58.4	4 20 0										
2022										2024																			
Date	Opponent	No	Yds	Avg	Lg	<u>Blkd</u> T	<u>B F</u> C	50+	i20	Date	Opponent																		
Sept 3	MAINE	2	80	40.0	43	0 1	l 1	0	0		MONT ST	1	3 45																
Sept 9	BSU	10	509	50.9	63	1 (				Aug 31 Sont 14		1	1 20 3 33		4 7														
Sept 17		6	264 389	44.0	52	0 1				Sept 14 Sept 21		2 2	3 33 2 32		1 7														
Sept 24 Sept 30	at UNLV	9 5	389 219	43.2 43.8	55 51	0 1		1 1			at NMSU	1	1 20		6 8														
Oct 8	WYO	7	219	43.8	49	0 0		0		Oct 12	AFA	1	1 24		7 1				280										
Oct 15	at NMSU	6	255		56	0 0				Oct 19	at USU	0	0 -		4 4				0 1 0										
Oct 22	FS	7	358		60	0 1				Oct 26	at CSU	2	3 44						7 1 0										
Nov 5	at USU	7	221	31.6	42	0 (				Nov 2 Nov 9	WYO at SDSU	1	1 30	4	4	ŏ	51	9 04.5	960										
Nov 12 Nov 18		6 7	270 276	45.0 39.4	55 51	0 (					WSU																		
Nov 18		9	439	48.8	58	0 2				Nov 30	at HAW																		
TOTAL			3578				5 34			TOTAL									9 16 0										
										CAREER		31	43 47	/3	/5 16	<b>7</b> 5	6 452	19 60.4	4 36 0										

20244 022011 = 117 51911 = 1044 = 5

### #2 Montana St. (9-0, 5-0 BSC) New Mexico St. (2-6, 1-4 CUSA)

Aug 24 New Mexico	W 35-31
Aug 31 at Utah Tech	W 31-7
Sept 7 Maine	W 41-24
Sept 21 Mercyhurst	W 52-13
Sept 28 *at Idaho State	W 37-17
Oct 5 *Northern Colorado	W 55-17
Oct 12 *Idaho	W 38-7
Oct 19 *at Portland State	W 44-14
Nov 2 *at Eastern Washington	W 42-28
Nov 9 *Sacramento State	
Nov 16 *at UC Davis	
Nov 23 *Montana	

### Arizona (3-6, 1-5 Big XII)

Aug 31 New Mexico W 61-39
Sept 7 Northern Arizona W 22-10
Sept 13 at No. 14 Kansas State L 7-31
Sept 28 *at No. 10 Utah W 23-10
Oct 5 *Texas Tech L 22-28
Oct 12 *at No. 14 BYU L 19-41
Oct 19 *ColoradoL 7-34
Oct 26 *West Virginia L 26-31
Nov 2 *at UCF L 12-56
Nov 15 *Houston
Nov 23 *at TCU
Nov. 30 *Arizona State

### Auburn (3-6, 1-5 SEC)

Aug 31 Alabama A&M	W 73-3
Sept 7 California	L 14-21
Sept 14 New Mexico	W 45-19
Sept 21 *Arkansas	L 14-24
Sept 28 *No. 21 Oklahoma	L 21-27
Oct 5 *at No. 5 Georgia	L 13-31
Oct 19 *at No. 19 Missouri	L 17-21
Oct 26 *at Kentucky	W 24-10
Nov 2 *Vanderbilt	L 7-17
Nov 16 ULM	
Nov 23 *Texas A&M	
Nov 30 *at Alabama	

Aug 31 at No. 9 Michigan	L 10-30
Sept 7 Sacramento State	W 46-30
Sept 14 New Mexico State	W 48-0
Sept 21 *at New Mexico	W 38-21
Sept 28 *at No. 23 UNLV	L 14-59
Oct 12 Washington State	L 17-25
Oct 18 *at Nevada	W 24-21
Oct 26 *San Jose State	W 33-10
Nov 2 *Hawai'i	L 20-21
Nov 9 *at Air Force	
Nov 23 *Colorado State	
Nov 30 at UCLA	

Aug 31 SE Missouri State	W 23-16
Sept 7 *Liberty	L 24-30
Sept 14 at Fresno State	L 0-48
Sept 21 *at Sam Houston State	L 11-31
Sept 28 New Mexico	L 40-50
Oct 9 *at Jacksonville State	L 13-54
Oct 15 *Louisiana TechW	-20T 33-30
Oct 29 *at FIU	L 13-34
Nov 9 *Western Kentucky	
Nov 16 at Texas A&M	
Nov 23 *at Middle Tennessee State	
Nov 30 *UTEP	

### Air Force (1-7, 0-4 MW)

Aug 31 Merrimack	W 21-6
Sept 7 *San Jose State	L 7-17
Sept 14 at Baylor	L 3-31
Sept 28 *at Wyoming	L 19-31
Oct 5 Navy	L 7-34
Oct 12 *at New Mexico	L 37-52
Oct 19 *Colorado State	L 13-21
Nov 2 at No. 21 Army	L 3-20
Nov 9 *Fresno State	
Nov 16 Oregon State	
Nov 23 *at Nevada	
Nov 30 *at San Diego State	

### Utah State (2-6, 1-3 MW)

Aug 31 Robert Morris	W 36-14
Sept 7 at No. 13 USC	L 0-48
Sept 14 No. 12 Utah	L 21-38
Sept 21 at Temple	L 29-45
Oct 5 *at No. 21 Boise State	L 30-62
Oct 11 *UNLV	L 34-50
Oct 19 *New Mexico	L 45-50
Oct 26 *at Wyoming	W 27-25
Nov 9 at Washington State	
Nov 16 *Hawai'i	
Nov 23 *San Diego State	
Nov 29 *at Colorado State	

### Fresno State (5-4, 3-2 MW) Colorado State (6-3, 4-0 MW)

· · · · · · · · · · · · · · · · · · ·	
Aug 31 at No. 4 Texas	L 0-52
Sept 7 Northern Colorado	W 38-17
Sept 14 Colorado	L 9-28
Sept 21 UTEP	W 27-17
Oct 5 at Oregon State	L (2OT) 31-39
Oct 12 *San Jose State	W 31-24
Oct 19 *at Air Force	W 21-13
Oct 26 *New Mexico	W 17-6
Nov 2 *at Nevada	W 38-21
Nov 15 *Wyoming	
Nov 23 *at Fresno State	
Nov 29 *Utah State	

### The University of New Mexico

### Wyoming (2-7, 2-3 MW)

Aug 31 at Arizona State	L 7-48
Sept 7 Idaho	L 13-17
Sept 14 BYU	L 14-34
Sept 21 at North Texas	L 17-44
Sept 28 *at Air Force	W 31-19
Oct 12 *San Diego State	L 24-27
Oct 19 *at San Jose State	L 14-24
Oct 26 *Utah State	L 25-27
Nov 2 *at New Mexico	W 49-45
Nov 15 *at Colorado State	
Nov 23 *Boise State	
Nov 30 at Washington State	

### San Diego State (3-5, 2-1 MW)

Aug 31 Texas A&M-Commerce	W 45-14
Sept 7 Oregon State	L 0-21
Sept 14 at California	L 10-31
Sept 28 at Central Michigan	L 21-22
Oct 5 *Hawai'i	W 27-24
Oct 12 *at Wyoming	W 27-24
Oct 26 Washington State	L 26-29
Nov 1 *at No. 19 Boise State	L 24-56
Nov 8 *New Mexico	
Nov 16 *at UNLV	
Nov 23 *at Utah State	
Nov 30 *Air Force	

### Washington State (7-1, 0-0 Pac 12)

Aura 24 Deutleural Chata	W 70 20
Aug 31 Portland State	W /U-30
Sept 7 Texas Tech	W 37-16
Sept 14 vs. Washington	W 24-19
Sept 20 San Jose State	W (20T) 54-52
Sept 28 at No. 25 Boise State	L 24-45
Oct 12 at Fresno State	W 25-17
Oct 19 Hawai'i	W 42-10
Oct 26 at San Diego State	W 29-26
Nov 9 Utah State	
Nov 16 at New Mexico	
Nov 23 *at Oregon State	
Nov 30 Wyoming	

### Hawai'i (4-5, 2-3 MW)

Aug 24 Delaware State	W 35-14
Aug 31 UCLA	L 13-16
Sept 14 at Sam Houston State	L 13-31
Sept 21 Northern Iowa	W 36-7
Oct 5 *at San Diego State	L 24-27
Oct 12 *No. 17 Boise State	L 7-28
Oct 19 at Washington State	L 10-42
Oct 26 *Nevada	W 34-13
Nov 2 *at Fresno State	W 21-20
Nov 9 *UNLV	
Nov 16 *at Utah State	
Nov 30 *New Mexico	

### HEAD GOACH BRONGO MENDENHAUL



### Winningest Active FBS Head Coaches - Wins

PI.	Coach	Current School	Wins
1.	Mack Brown	North Carolina	281
2.	Kirk Ferentz	lowa	202
3.	Dabo Swinney	Clemson	176
4.	Brian Kelly	LSU	172
5.	Mike Gundy	Oklahoma State	169
6.	Kyle Whittingham	Utah	166
7.	Bronco Mendenhall	New Mexico	138
8.	Rich Rodriguez	Jacksonville State	132
9.	Troy Calhoun	Air Force	131
10.	Bret Bielema	Illinois	121
As a	of 11/3/24		

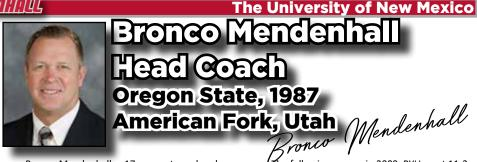
### Winningest All-Time MW Head Coaches - Wins

#### (minimum one full season)

Pl. Coach	Current School	<u>Wins</u>
1. Rocky Long	UNM, SDSU 1999-08, 11-19	91
2. Troy Calhoun	Air Force 2007-	77
3. Gary Patterson	TCU 2005-11	48
4. Bryan Harsin	Boise State 2014-20	45
5. Bronco Mendenhall	BYU, UNM 2005-10, 24-	41
6. Sonny Lubick	Colorado State 1999-07	37
Craig Bohl	Wyoming 2014-23	37
8. Kyle Whittingham	Utah 2005-10	35
9. Jay Norvell	NEV, CSU 2017-21, 22-	33
Matt Wells	Utah State 2013-18	30
italics denote active		

### All-Time Winningest MW Head Coaches - MW Win %

(minimum one full season) MW W-L .PCT Pl.Coach Team(s) Tenure 1. Urban Meyer 2003-04 13-1 .929 Utah 2. Gary Patterson 2005-11 48-7 .873 TCU 3. Bryan Harsin Boise State 2014-20 45-8 849 4. Chris Petersen Boise State 2011-13 19-4 .826 5. Bronco Mendenhall BYU, UNM 2005-10, 24- 41-12 .774 Boise State 2021-23 17-5 .773 6. Andv Avalos 7. Kyle Whittingham Utah 2005-10 35-13 .729 Fresno State 2017-19, 22- 27-13 .675 8 Jeff Tedford 9. Kalen DeBoer Fresno State 2020-21 9-5 .643 LaVell Edwards 9-5 .643 BYU 1999-00 italics denote active



Bronco Mendenhall, a 17-year veteran head coach who has twice turned around struggling programs, joined the Lobo Family on Dec. 6, 2023 when he was named the 33rd head football coach at The

University of New Mexico. The announcement was made by Vice President/Director of Athletics Eddie Nuñez. Mendenhall is no stranger to Albuquerque or The University of New Mexico, having served as defensive coordinator and associate head coach for the Lobos under Rocky Long from 1998-2002.

Mendenhall, 57, served as the head coach at former Mountain West rival BYU for 11 years and at Virginia for six, both times inheriting programs that were coming off a string of losing seasons and turning both into consistent winners.

After leaving UNM in 2002, Mendenhall spent two seasons as the defensive coordinator for BYU under Gary Crowton before being elevated to the head coaching position in 2005. In his first season at the helm of the Cougars, Mendenhall led BYU to a 6-6 record, returning BYU to a bowl game for the first time since 2001, losing 35-28 in the Las Vegas Bowl to California.

Mendenhall enamored himself to the Cougar fan base in that first season by returning the traditional "Y" to the team's helmets and more traditional uniforms. That opening season with BYU in 2005 would be his only non-winning season, as the Cougars reeled off double-digit wins four consecutive years from 2006-09, winning a pair of Mountain West titles as BYU would play in bowl games in all 11 of his seasons in Provo.

In 2006 and 2007, BYU went 11-2 each season and a perfect 8-0 in the Mountain West, finishing the 2006 season ranked No. 15 in the final AP Poll and No. 16 in the final Coaches Poll. In 2007, BYU finished 14th in both polls. The 2006 squad won its final 10 games including a 33-31 win over rival Utah to end a four-year winning streak for the Utes, a game in which BYU threw an 11-yard touchdown pass with no time left. Mendenhall was named Mountain West Coach of the Year as well as the Region 5 Coach of the Year by the AFCA.

In 2007, BYU again finished the season off with 10 consecutive wins, and by the time of season's end, it was the nation's longest winning streak. The Cougars again won the Las Vegas Bowl and this time they were able to exact some revenge with a 17-16 win over UCLA after the Bruins won the regular season matchup 27-17. The BYU defense finished 10th nationally, and overall BYU allowed 16 or fewer points in eight of the team's 13 games.

The 2008 Cougars again won double-digit games, going 10-3, and Mendenhall became the first Cougar coach to ever go unbeaten at home over three consecutive seasons. BYU opened the season 6-0 to run its winning streak to 16 straight, moving as high as No. 7 in the polls after a 21-3 win over New Mexico in Provo. BYU again played in the Las Vegas Bowl, and three Cougars earned Academic All-America honors, a program first. Give following season in 2009, BYU went 11-2, going 7-1 in the Mountain West and 3-1 against nationally-ranked foes. Included in that was a season-opening 14-13 neutral site win over No. 3 Oklahoma State in Arlington, Texas. Once again the Cougars excelled on the field and in the classroom. Two more Cougars earned Academic All-America honors while quarterback Max Hall threw for 3,560 yards. Running back Harvey Unga rushed for 1,087 yards and tight end Dennis Pitta earned All-America honors as he broke the NCAA record for most career receiving yards by a tight end.

In 2010, Mendenhall took over as defensive coordinator after a 2-5 start and BYU won five of its final six games. That season culminated in a 52-24 thrashing of UTEP in the Gildan New Mexico Bowl, making Mendenhall a perfect 4-0 inside University Stadium.

Mendenhall led the Cougars into the uncharted territory of football independence from 2011-15, starting with another double-digit win season in 2011 as BYU went 10-3, winning a third-straight bowl game. The Cougars finished 22nd nationally in points allowed per game at 20.4, and BYU won nine of its last 10 including a come-from-behind win over Tulsa 27-24 in the Armed Forces Bowl. The Cougars finished the season ranked No. 25 in the Coaches Poll, giving BYU five seasons under Mendenhall in the final rankings.

The Cougars reeled off three straight 8-5 seasons under challenging schedules that saw BYU face off, and beat, the likes of No. 15 Texas (40-21 and 41-7), Boise State (37-20), Georgia Tech (38-20 and 41-17), Cal (42-35) and Washington State (30-6). BYU made it 10 straight seasons of bowl games as BYU earned bids to the Poinsettia Bowl in 2012, beating former conference foe San Diego State 23-6. BYU also faced off with Washington in the 2013 Fight Hunger Bowl and with Memphis in the 2014 Miami Beach Bowl.

In 2015, his final season with the Cougars, Mendenhall led BYU to a 9-3 record that included wins over No. 20 Boise State 35-24 and a seasonopening win at Nebraska 33-28. The Cougars also won seven of their final eight games to finish off the regular season before facing Utah in the Royal Purple Las Vegas Bowl.

After stepping down from BYU, Mendenhall took over the Virginia Cavaliers, who were suffering through four straight losing seasons. It took Mendenhall two seasons to get the Cavs back to a bowl game for the first time in six years as his 2017 team went 6-6 in the regular season, earning an invitation to the Military Bowl Presented by Northrop Grumman. He also continued to win games against ranked opponents, beating Boise State 42-23 in Boise, and he continued to win rivalry games, defeating North Carolina in "The South's Oldest Rivalry" for the first time in eight years.



His next two seasons saw Virginia go 8-5 in 2018 and 9-5 in 2019. The 2018 squad again won the "South's Oldest Rivalry" and Virginia picked up another ranked win, beating No. 16 Miami 16-13. Virginia was invited to the Belk Bowl, where Mendenhall's Cavs shut out South Carolina of the SEC 28-0.

In 2019, Virginia went 9-3 and won the ACC's Coastal Division with a 6-2 mark, playing Clemson for the ACC title. The Cavs went unbeaten at home and defeated Virginia Tech for the first time in 15 years, earning a New Year's Six Bowl appearance against Florida in the Capital One Orange Bowl. The Cavs finished the year ranked No. 25 in the final Coaches Poll, and defense was again a calling card as the Cavs had three players record double-digit TFLs.

Mendenhall navigated Virginia to a 5-5 mark over the abbreviated 2020 COVID season, passing up a bowl opportunity. The squad did pick up another ranked win with Virginia winning 44-41 over No. 13 North Carolina. In 2021, the Cavs went 6-6, finishing third nationally in total offense and 24th in scoring offense before Mendenhall stepped away from coaching. It marked the 16th time in 17 seasons as a head coach that his team was bowl eligible.

The Alpine, Utah native got his start in the coaching world at Oregon State as a graduate assistant after finishing a two-year playing career there as a defensive back in 1986 and 1987. His two years with Oregon State saw Mendenhall assist with the defensive line. He moved to the junior college ranks with the highly successful Snow College program, serving as the defensive coordinator and defensive backs coach in 1991 and 1992. He then spent two years at Northern Arizona (one as co-defensive coordinator) before returning to Oregon State in 1995 as a defensive line coach. In 1996, he served as the Beavers' defensive coordinator and defensive backs coach.

After a season at Louisiana Tech in 1997, he came to Albuquerque to serve as Rocky Long's first defensive coordinator, coaching five seasons from 1998-2002. UNM's defense excelled under Mendenhall, earning a quick reputation as a hardnosed, hard-hitting unit led by safety Brian Urlacher, whom Mendenhall served as position coach for two seasons.

In his first seasons as defensive coordina-

### The University of New Mexico

tor, the Lobos had six players earn first team All-Mountain West honors and Brandon Ratcliff was co- Mountain West Freshman of the Year. Under Mendenhall, Urlacher was twice an All-American and Nick Speegle earned Freshman All-America honors as well.

Over his time with UNM, the Lobos improved from just three wins in 1998 to seven wins and an invitation to the Las Vegas Bowl in 2002. In the Lobos' 27-13 loss against UCLA in the Las Vegas Bowl, the Mendenhall-led defense held the Bruins to a season-low 167 yards.

Under Mendenhall, the Lobos led the Mountain West in rushing defense for three straight seasons. In 2001, New Mexico gave up just 87.4 yards per game over the season. In his final season in Albuquerque, Mendenhall led the Lobos to a top ranking against league opponents in total defense, allowing just 316.4 yards per game. The Lobos also led the MWC in sacks in the 2000 and 2002 seasons, totaling 46 and 38, respectively.

Mendenhall and his wife, Holly, have three sons, Raeder, Breaker and Cutter.

### **Bronco Mendenhall vs. All Opponents Collegiate Coaching Record**

_	OVERALL	HOME	ROAD	NEUTRAL		OVERALL	HOME	ROAD	NEUTRAL
Team Abilana Chaistian	<u> </u>	W L	W L		Team	<u>W L</u>	W L	WL	W L
Abilene Christian	1 0	1 0	0 0	0 0	New Mexico	6 0	3 0	3 0	0 0
Air Force	6 1	4 0	2 1	0 0	New Mexico State	3 1	1 1	2 0	0 0
Arizona	1 3	1 0	0 2	0 1	North Carolina	4 2	2 1	2 1	0 0
Auburn	0 1	0 0	0 1	0 0	North Carolina State	0 1	0 0	0 1	0 0
Boise State	3 2	2 0	1 2	0 0	Northern Iowa	1 0	1 0	0 0	0 0
Boston College	1 3	1 2	0 1	0 0	Notre Dame	0 5	0 1	0 4	0 0
BYU	0 1	0 0	0 1	0 0	Ohio	1 0	1 0	0 0	0 0
California	1 1	0 0	1 0	0 1	Oklahoma	1 0	0 0	0 0	1 0
Central Michigan	1 0	1 0	0 0	0 0	Old Dominion	1 0	1 0	0 0	0 0
Cincinnati	1 0	1 0	0 0	0 0	Oregon	1 1	0 0	0 1	1 0
Clemson	0 2	0 0	0 1	0 1	Oregon State	2 1	0 1	1 0	1 0
Colorado State	61	3 0	3 1	0 0	Pittsburgh	1 4	02	1 2	0 0
Connecticut	31	2 0	1 1	0 0	Richmond	1 1	1 1	0 0	0 0
Duke	60	4 0	2 0	0 0	San Diego State	61	30	3 1	0 0
East Carolina	1 0	1 0	0 0	0 0	San Jose State	2 1	1 0	1 1	0 0
Eastern Illinois	1 0	1 0	0 0	0 0	Savannah State	1 0	1 0	0 0	0 0
Eastern Washington	1 0	1 0	0 0	0 0	South Carolina	1 0	0 0	0 0	1 0
Florida	0 1	0 0	0 0	0 1	TCU	25	12	1 2	0 1
Florida State	1 2	1 1	0 1	0 0	Texas	2 1	1 0	1 1	0 0
Fresno State	1 1	1 1	0 0	0 0	Tulane	1 0	0 0	1 0	0 0
Georgia Tech	52	4 0	1 2	0 0	Tulsa	2 1	1 0	0 1	1 0
Hawai'i	2 0	1 0	1 0	0 0	UCF	1 1	1 0	0 1	0 0
Houston	2 0	1 0	1 0	0 0	UCLA	22	1 0	0 2	1 0
Idaho	2 0	2 0	0 0	0 0	UNLV	70	4 0	3 0	0 0
Idaho State	2 0	2 0	0 0	0 0	Utah	37	23	1 3	0 1
Illinois	1 0	1 0	0 0	0 0	Utah State	82	4 1	4 1	0 0
Indiana	0 2	0 1	0 1	0 0	UTEP	1 0	0 0	0 0	1 0
Liberty	2 0	2 0	0 0	0 0	Virginia	1 1	1 0	0 1	0 0
Lousiville	33	2 1	1 2	0 0	Virginia Tech	15	12	0 3	0 0
Memphis	0 1	0 0	0 0	0 1	Wagner	1 0	1 0	0 0	0 0
Miami	2 4	1 1	1 3	0 0	Wake Forest	03	0 1	0 2	0 0
Michigan	0 1	0 0	0 1	0 0	Washington	2 1	1 0	1 0	0 1
Middle Tennessee State	2 0	1 0	1 0	0 0	Washington State	1 0	1 0	0 0	0 0
Mississippi	1 0	0 0	1 0	0 0	Weber State	1 0	1 0	0 0	0 0
Missouri	0 1	0 0	0 1	0 0	William & Mary	3 0	3 0	0 0	0 0
Montana State	0 1	0 1	0 0	0 0	Wisconsin	0 1	0 0	0 1	0 0
Navy	0 1	0 0	0 0	0 1	Wyoming	6 1	3 1	3 0	0 0
Nebraska	1 0	0 0	1 0	0 0	TOTAL	135 83	83 26	45 48	7 9
Nevada	1 2	0 2	1 0	0 0					



# **Bronco Mendenhall's All-Time Record When...**

RECORD WHEN	'05	'06	'07	'08	'09		'11	' <b>12</b>	'13		'15	'16	'17	'18	'19	'20	'21	'24	OVERALL
Leading after 1st quarter																			
Trailing after 1st quarter	1-3	0-0	1-2	1-3	2-2	1-4	3-2	1-4	2-4	1-3	3-3	1-5	0-4	0-1	1-3	2-3	1-4	1-3	22-53
Tied after 1st quarter																			
Leading at halftime																			
Trailing at halftime																			
Tied at halftime	0-0	0-0	0-0	3-0	0-0	0-0	1-0	0-2	0-0	1-0	1-0	0-0	1-0	0-0	1-0	0-1	0-0	0-1	8-4
Leading after 3rd quarter																			
Trailing after 3rd quarter	1-5	1-2	0-2	1-3	1-2	0-4	2-2	1-3	1-5	1-1	4-2	0-7	0-7	0-4	5-4	1-5	1-4	1-4	21-66
Tied after 3rd quarter																			
SCHEDULE BREAKDOWN																			
Overall																			
August																			
September	1-2	3-2	3-2	3-0	3-1	1-3	3-2	2-2	2-1	3-0	2-2	1-3	3-1	3-2	3-1	1-0	3-2	1-2	41-28
October	3-2	3-0	2-0	3-1	3-1	2-2	3-1	2-2	4-0	0-4	4-0	1-3	2-2	3-0	1-2	1-4	3-1	2-1	42-26
November	2-1	4-0	4-0	3-1	4-0	3-1	2-0	2-1	2-2	4-0	3-1	0-4	1-3	1-3	4-0	2-0	0-3	0-1	41-21
December	0-1	1-0	2-0	0-1	1-0	1-0	2-0	1-0	0-1	0-1	0-1	0-0	0-1	1-0	0-2	1-1	0-0	0-0	
CONFERENCE GAMES	'05	'06	'07	'08	'09	'10	'11	'12	' <b>13</b>		'15	'16	'17	'18	'19	' <b>20</b>	'21	'24	OVERALL
Home																			
Road	2-2	4-0	4-0	2-2	4-0	1-3	0-0	0-0	0-0	0-0	0-0	1-3	1-3	1-3	2-2	0-4	2-2	1-1	25-25
Neutral																			
non-conference games																			
Home																			
Road	0-1	0-2	0-2	2-0	1-0	0-2	3-2	2-4	3-3	4-2	3-2	0-2	1-0	1-1	0-1	0-0	0-1	1-2	21-27
Neutral																			
MISCELLANEOUS																			
Games Decided by a TD or less (8 pts)																			
Games Decided by a FG or less (3 pts)																			
Games Played on Grass																			
Games Played on Turf																			
Day Games (start before 5 pm)																			
Night Games (start 5 pm or later)																			
vs. Ranked																			
Overtime																			
(Single OT)																			
(Double OT)	0-0	0-1	0-0	0-0	0-0	0-0	0-0	0-0	0-0	0-1	0-0	0-0	0-0	0-0	0-0	0-0	0-0	0-0	0-2

<b>dens</b>																	
NO IN	EWIME	XIC	DDRI	रिवि	HARTS						1	'he Un	iversi	ity o	f Nev	/ Me	xico
New Mey	xico Offens	ive Dri	Ves			New Mexic	o State					Wyoming					
Montana S			VES			Q. Time	Starting YL	Pl-Yds	QB	Time	Result		Starting YL	Pl-Yds	QB	Time	Result
	Starting YL	PI-Yds	QB	Time	Result	1st 13:30	UNM 36	9-64	Dampier	3:48	Touchdown	1st 15:00	UNM 25	7-75	Dampier		Touchdown
1st 15:00	UNM 25	6-35	Dampier	1:42	Punt	9:25	UNM 25	7-24	Dampier	2:39	Punt	8:41	UNM 25	8-75	Dampier	2:45	Touchdown
8:02	UNM 5	7-67	Dampier	3:13	Field Goal	1:06	UNM 40	3-0	Dampier	0:23	Punt	2:02	UNM 25	3-(-11)	Dampier	0:50	Punt
2:08	UNM 32	8-68	Dampier		Touchdown	2nd 13:02	UNM 13	3-1	Dampier	1:47	Punt Touch douw	2nd 14:49	UNM 31	9-69	Dampier		Touchdown
2nd 10:36	UNM 25	3-4	Dampier	1:16	Punt	9:51 5:04	UNM 5 UNM 33	7-95 11-67	Dampier Dampier		Touchdown Touchdown	9:48 <b>6:29</b>	UNM 16 UNM 39	3-9 <b>4-61</b>	Dampier Dampier	2:13	Punt <b>Touchdown</b>
<b>4:37</b> 0:45	UNM 25 UNM 9	<b>9-75</b> 1-4	Dampier Dampier	<b>3:04</b> 0:45	Touchdown Half	3rd 15:00	UNM 25	9-75	Dampier		Touchdown	1:51	UNM 19	2-81	Dampier Dampier		Touchdown
3rd 8:11	UMM 25	7-57	Dampier	4:02		7:06	UNM 25	11-72	Dampier		Field Goal	3rd 11:29	UNM 37	7-50	Dampier	2:00	Fied Goal
4th 13:39	UNM 25	7-50	Dampier	4:06	Missed FG	4th 14:53	UNM 25	5-75	Dampier	2:40	Touchdown	7:24	UNM 20	5-20	Dampier	2:22	Punt
6:15	MSU 42	3-5	Dampier	1:03	Punt	11:30	UNM 10	5-17	Dampier	3:09	Punt	1:18	UNM 8	2-92	Dampier	0:38	Touchdown
4:35	UNM 25	5-12	Dampier	2:36	Punt	6:08	UNM 49	3-51	Dampier		Touchdown	4th 13:02	UNM 23	1-0	Dampier	0:07 I	nterception
0:10	UNM 25	1-(-6)	Dampier	0:10	Fumble	2:33	NMSU 46	3-46	Dampier		Touchdown	12:55	UNM 25	5-18	Dampier	2:20	Punt
						0:52	UNM 40	2-(-4)	Dampier	0:52	Game	4:44	UNM 25	5-23	Dampier	1:56	Fumble
Arizona	Chautium VI		0.0	<b>T</b> :	Decula	Air Force											
<u>Q. Time</u> 1st 15:00	Starting YL UNM 25	Pl-Yds 5-19	<b>QB</b> Dampier	<u>Time</u> 2:01	<u>Result</u> Punt	Q. Time	Starting YL	Pl-Yds	QB	Time	Result						
13t 15.00 11:45	UNM 25	8-75	Dampier Dampier		Touchdown	1st 15:00	UNM 25	3-6	Dampier	0:43	Punt						
5:06	UNM 25	8-75	Dampier		Touchdown	4:49	UNM 25	11-75	Dampier	4:39	Touchdown						
<b>2nd</b> 14:08	UNM 7	3-1	Dampier	0:52	Punt	2nd 7:36	UNM 28	6-72	Dampier	2:47	Touchdown						
12:16	UNM 25	9-72	Dampier	2:59	Field Goal	2:46	UNM 25	11-75	Dampier		Touchdown						
7:25	UNM 49	7-51	Dampier	2:34	Touchdown	3rd 13:19	AFA 32		Maiava-Peters		Touchdown						
4:21	UNM 25	2-1	Dampier	0:59	Interception	8:49	AFA 49	7-42	Dampier		Field Goal						
0:30	UNM 25	1-1	Dampier	0:30	Half	2:31	AFA 44	3-44	Dampier		Touchdown						
3rd 13:40	UNM 25	3-18	Dampier		Interception	4th 12:31 8:27	<b>AFA 43</b> AFA 49	<b>4-43</b> 7-22	Dampier Dampier	4:09	Touchdown						
12:26	UNM 25	10-75	Dampier		Touchdown	2:18	AFA 49 AFA 43	5-13	Dampier Dampier	2:18	Downs Game						
3:13 2:00	UNM 25 UA 42	3-0 3-(-6)	Dampier Dampier	1:13 1:53	Punt Punt	2.10		5 15	Dumpier	2.10	Guine						
4th 10:18	UNM 25	13-75	Dampier		Touchdown	at Utah Sta	ite										
2:24	UNM 25	6-24	Dampier	2:24	Game	Q. Time	Starting YL	Pl-Yds	QB	Time	Result						
						1st 15:00	UNM 25	4-9	Dampier	1:16	Interception						
Auburn						8:13	UNM 18	3-3	Dampier	2:07	Punt						
<u>Q. Time</u>	Starting YL	Pl-Yds	QB	Time	Result	3:02	UNM 25	4-14	Dampier	1:22	Punt						
1st 15:00	UNM 25	9-60	Dampier	3:48		2nd 14:55	UNM 25	4-10	Dampier	1:55	Punt Turt						
7:45	UNM 25	10-75	Dampier		Touchdown	13:00	USU 21	3-21	Dampier		Touchdown						
1:12	UNM 25	2-11	Dampier		Interception	9:30 0:26	UNM 10 UNM 22	10-90 5-28	Dampier <b>Dampier</b>		Touchdown nterception						
2nd 13:34 8:35	UNM 25 UNM 8	<b>11-71</b> 7-72	Dampier Dampier	<b>3:33</b> 3:33	Field Goal Missed FG	3rd 14:05	UNM 25	4-75	Dampier		Touchdown						
8.55 1:26	UNM 20	3-(-1)	Dampier Dampier	5.55 0:36	Punt	10:15	UNM 20	8-80	Dampier		Touchdown						
3rd 9:58	UNM 25	9-50	Dampier		Interception	4:15	UNM 27	9-39	Dampier		Interception						
4:44	UNM 26	12-74	Dampier		Touchdown	4th 13:32	UNM 49	7-51	Dampier		Touchdown						
4th 12:08	UNM 25	3-8	Dampier	1:36	Punt	7:43	UNM 25	11-75	Dampier		Touchdown						
10:32	UA 32	4-2	Dampier	2:26	Down		USU 34	3-34	-		Touchdown						
5:51	UNM 25	3-(-8)	Dampier	2:11	Punt	0:59	USU 47	2-(-2)	Dampier	0:59	Game						
<b>_</b> -						at Colour 1	- Ctoto										
Fresno Stat			05	<b></b>	Dec. II	at Colorado	State Starting YL	Pl-Yds	QB	Time	Result						
<u>Q. Time</u> 1st 14:08	Starting YL		<u>QB</u>	<u>Time</u> 0:36	Result Fumble			4-44	<u>ор</u> Dampier	1:31	Fumble						
	UNIVI 26 UNM 24		Dampier Dampier	6:09			UNM 12		Dampier		Field Goal						
2nd 11:11		4-16	Dampier	1:43	Punt	2nd 14:55			Dampier	3:30	Punt						
	UNM 25	6-27	-		Interception	13:00	UNM 25	9-35	Dampier	4:34	Punt						
	UNM 7		Dampier		Touchdown	9:30	UNM 25	1-3	Dampier	0:25	Half						
3rd 15:00	UNM 25	6-12	-	2:24	Punt	3rd 14:05	UNM 25		Dampier	2:56	Fumble						
	UNM 25	3-4			Interception		UNM 20		Dampier		Field Goal						
	UNM 20	11-65	•		Field Goal	4:15			Dampier	2:55	Missed FG						
4th 10:23		4-9		1:16	Downs	4th 13:32			Dampier Dampier	3:54	Punt						
	UNM 25		Dampier		Touchdown	7:43 2:20	UNM 1 UNM 19	4-41 7-45	Dampier Dampier		Interception Interception						
1:51	UNM 31	12-43	Dampier	1:51	Downs	2.20	514141 13	/-+J	Dampier	1.02	merception						

## 🖗 ०२२०११=१४ ०२.७५ ०२.०२४

## The University of New Mexico

V		. D	_	_		New Meyle	a Stata										
••	nt Offensive	e Drive	S			New Mexic	Starting YL	Pl-Yds	QB	Time	Result	Wyoming	Chardler a VI		0.0	<b>T</b> :	Decula
Montana S			0.0	Time	Decult	<b>1st</b> 15:00	NMSU 25	3-3	Marucci	1:30	Punt		Starting YL		QB	Time	
	Starting YL			Time		9:39	NMSU 16	1-84	Marucci		Touchdown	1st 12:29	WYO 25		Anderson		Touchdown
<b>1st</b> 13:18 10:28	MSU 20 MSU 30	6-21 5-26	Mellott Mellott	2:41 2:26	Fumble Punt	6:46	NMSU 2	13-58	Marucci	5:40	Missed FG	5:48	UNM 45 UNM 35		Anderson		Touchdown
4:48	MSU 25	6-43	Mellott	2:20	Downs	0:43	NMSU 4	5-42	Marucci	2:41	Punt	1:12 2nd 11:17			Anderson		Touchdown
			Mellott		Touchdown	2nd 11:15	NMSU 49	3-(-3)	Marucci	1:24	Punt		WYO 20		Anderson		Touchdown
2nd 13:45 9:20	MSU 25 MSU 24	6-75 10-76	Mellott		Touchdown	6:36	NMSU 15	3-4	Marucci	1:32	Punt	7:35	WYO 20	3-(-9)	Anderson Anderson	1:06	
1:33	MSU 25	5-14	Mellott	0:48	Punt	0:19	NMSU 35	3-35	Marucci	0:19	Field Goal	<b>5:20</b> 1:36	<b>WYO 25</b> WYO 25				Touchdown
3rd 14:56	MSU 18	3-(-5)	Mellott	1:53	Fumble	3rd 11:53	NMSU 40	10-60	Marucci		Touchdown	3rd 15:00	WYO 25 WYO 25		Anderson Anderson	1:36	
12:57	MSU 23		Mellott	4:46	Downs	1:27	NMSU 25	5-63	Marucci	1:34	Field Goal					3:31	
4:09	MSU 25	10-52 <b>10-80</b>	Mellott		Touchdown	4th 12:06	NMSU 32	3-17	Marucci	0:36	Punt	9:29 5:02	WYO 25 WYO 10		Anderson	2:05	Punt Interception
4.05 4th 13:39	MSU 25	6-18	Mellott	3:18	Downs	8:21	NMSU 49	4-51	Marucci		Touchdown	0:40	WYO 25		Anderson Anderson		Missed FG
6:15	MSU 7	1-93	Mellott		Touchdown	5:07	NMSU 24	9-76	Marucci		Touchdown	4th 10:35	WYO 12	11-88	Anderson		Touchdown
4:35	MSU 11	11-95	Mellott		Touchdown	1:38	UNM 49	5-49	Marucci		Touchdown	2:48	UNM 48		Anderson	2:48	
4.55	14150 11	11-05	Wenou	1.45	louciluowii							2.40		0-21	Anuerson	2.40	Game
Arizona						Air Force											
Q. Time	Starting YL	Pl-Yds	QB	Time	Result	Q. Time	Starting YL	Pl-Yds	QB	Time	Result						
1st 12:59	UA 2	3-98	Fafita		Touchdown	1st 14:17	AFA 20	17-54	Hayes	9:28	Fleid Goal						
7:23	UA 25	4-75	Fafita		Touchdown	0:14	AFA 25	3-(-3)	Hayes	1:42	Punt						
0:52	UA 26	6-21	Fafita	1:44	Punt	2nd 13:32	AFA 25	11-75	Hayes		Touchdown						
2nd 13:16	UNM 38	4-2	Fafita	1:00		5:05	AFA 25	5-75	Hayes		Touchdown						
9:12	UA 23	4-15	Fafita		Interception	0:11	AFA 25	1-(-2)	Hayes	0:11	Half						
4:45	UA 22	3-78	Fafita		Touchdown	3rd 15:00	AFA 25	4-7	Hayes	1:41	Downs						
3:22	UNM 45	8-17	Fafita		Field Goal	12:49	AFA 25	8-24	Hayes	4:00	Fumble						
3rd 15:00	UA 40	3-60	Fafita		Touchdown	5:37	AFA 25	6-19	Hayes	3:06	Downs						
12:35	UNM 40	1-40	Fafita		Touchdown	1:25	AFA 25	9-75	Hayes		Touchdown						
7:56	UA 23	8-77	Fafita		Touchdown	4th 10:48	AFA 33	6-67	Johnson		Touchdown						
0:07	UA 14	11-86	Fafita		Touchdown		AFA 27	5-73	Johnson		Touchdown						
4th 4:43	UNM 48	4-48	Fafita		Touchdown												
	01111 40		Tunta	2.15	louchuown	Utah State											
Auburn						Q. Time	Starting YL	PI-Yds	QB	Time	Result						
	Starting YL	Pl-Yds	QB	Time	Result	1st 13:44	UNM 25	14-58	Petras	5:26	Touchdown						
1st 11:03	UNM 32		H. Brown		Touchdown	6:06	UNM 18	7-58	Petras	3:04	Touchdown						
4:14	UA 25		H. Brown		Touchdown	1:40	UNM 25	6-33	Petras	1:45	Field Goal						
0:25	UNM 33	5-27	H. Brown	1:51		<b>2nd</b> 12:16	UNM 25	6-7	Petras	2:46	Punt						
2nd 9:57	UA 38	3-0	H. Brown	1:22	Punt	5:05	USU 21	16-74	Petras	4:33	Touchdown						
5:02	UA 20	9-60	H. Brown	3:36	Fumble	3rd 15:00	UNM 25	3-75	Petras	0:56	Touchdown						
0:50	UA 19	6-42	H. Brown	0:50	Half	11:57	UNM 20	3-7	Petras	1:11	Punt						
3rd 15:00	UA 25	10-75	H. Brown		Touchdown	10:46	UNM 27	3-19	Petras	0:26	Touchdown						
5:33	UA 39		H. Brown		Touchdown	7:04	UNM 27	9-48	Petras	2:49	Missed FG						
4th 4:43	UNM 43	4-43	H. Brown		Touchdown	0:02	UNM 27	4-6	Petras	1:30	Punt						
8:06	UA 30		H. Brown	2:15	Touchdown	4th 10:18	UNM 49	6-75	Petras	2:35	Touchdown						
3:40	UA 40		H. Brown	3:40	Game	3:53	UNM 25	4-9	Petras	1:33	Downs						
						1:08	USU 34	2-0	Petras	0:09	Interception						
Fresno Stat	e																
Q. Time	Starting YL	PI-Yds	QB	Time	Result	at Colorado	o State										
1st 15:00	FS 25	3-5	Keene	0:52	Punt	Q. Time	Starting YL	Pl-Yds	QB	Time	Result						
	UNM 39	10-39	Keene		Touchdown	1st 15:00	CSU 25	11-43 F	owler-Nicolosi	5:41	Missed FG						
2:20	FS 25	11-75	Keene	6:10	Touchdown	8:13	CSU 24	9-42 F	owler-Nicolosi	4:20	Punt						
2nd 9:28	FS 24	9-58	Keene	4:25	Field Goal	2nd 14:55	CSU 21	4-79 F	owler-Nicolosi	1:26	Touchdown						
2:04		4-58	Keene		Touchdown	13:00		9-51 F	owler-Nicolosi	4:12	Field Goal						
0:06	FS 25	1-(-1)	Keene	0:06	Half	3rd 14:05	CSU 4	3-8 F	owler-Nicolosi	2:05	Punt						
3rd 12:36	FS 20	14-57	Keene	7:45		10:15	CSU 25	3-(-1) F	owler-Nicolosi	1:35	Punt						
4:04	UNM 44	3-3	Keene	1:18	Punt	4:15	CSU 26	5-19 F	owler-Nicolosi	2:30	Punt						
4th 12:12		4-28	Keene	1:49	Punt	4th 13:32	CSU 17	8-29 F	owler-Nicolosi	4:04	Punt						
9:07	UNM 12	5-12	Keene		Touchdown	7:43	CSU 40	5-25 F	owler-Nicolosi	3:22	Punt						
	UNM 41	6-28	Keene		Field Goal	2:20	CSU 44	1-4 F	owler-Nicolosi	0:48	Game						



# Game=by=Game Results

	Date	Opponent		Score	Overall	Conf	Time	Attend
	08/24/2024	Montana St.	L	31-35	0-1	0-0	3:22	17314
	08/31/2024	at Arizona	L	39-61	0-2	0-0	3:59	44748
	09/14/2024	at Auburn	L	19-45	0-3	0-0	3:44	88043
*	09/21/2024	Fresno St.	L	21-38	0-4	0-1	3:32	18019
	09/28/2024	at New Mexico St.	W	50-40	1-4	0-1	3:35	21062
*	10/12/2024	Air Force	W	52-37	2-4	1-1	3:08	15561
*	10/19/2024	at Utah St.	W	50-45	3-4	2-1	3:39	14584
*	10/26/2024	at Colorado St.	L	6-17	3-5	2-2	2:59	36980
*	11/02/2024	Wyoming	L	45-49	3-6	2-3	3:27	15046

# Team Statistics

	UNM	OPF
Scoring	313	367
Points per game	34.8	40.8
Points Off Turnovers	25	56
First Downs	220	214
Rushing	101	100
Passing	101	93
Penalty	18	21
Rushing Yardage	2078	2135
Yards gained rushing	2159	2249
Yards lost rushing	81	114
Rushing attempts	323	368
Average per rush	6.4	5.8
Average per game	230.9	237.2
TDs Rushing	27	26
Passing Yardage	2243	2296
Comp-Att-Int	180-310-12	166-259-3
Average per pass	7.2	8.9
Average per catch	12.5	13.8
Average per game	249.2	255.1
TDs Passing	10	20
Total offense	4321	4431
Total plays	633	627
Average per play	6.8	7.1
Average per game	480.1	492.3
Kick returns: #-Yards	12-244	24-592
Punt returns: #-Yards	7-73	11-158
Int returns: #-Yards	3-3	12-109
Kick return average	20.3	24.7
Punt return average	10.4	14.4
Int return average	1.0	9.1

38

www.GoLobos.com | @UNMLoboFB | Earned Not Given

<b>AGINE</b>	R.
A 4	k
1. 200	7
	<u> </u>
v.	

F	The Universit	y of New Mexic
Fumbles-Lost	14-6	16-7
Penalties-Yards	90-749	60-578
Average per game	83.2	64.2
Punts-Yards	28-1192	24-1024
Average per punt	42.6	42.7
Net punt average	36.5	38.0
Kickoffs-Yards	58-3569	65-3980
Average per kick	61.5	61.2
Net kick average	37.7	38.4
Time of possession / game	29:07	30:53
3rd-down conversion	50/113	58/119
3rd-down pct	44%	49%
4rd-down conversion	10/14	11/18
4rd-down pct	71%	61%
Sacks by-Yards	8-30	5-21
Misc Yards	0	C
Touchdowns scored	40	48
Field goals - attempts	11-15	11-15
On-Side kicks	0-2	0-4
Red-zone scores	(35-38) 92%	(34-35) 97%
Red-zone touchdowns	(26-38) 68%	(30-35) 86%
PAT-attempts	(30-31) 97%	(44-44) 100%
2-point conversion-attempts	(5-9) 56%	(1-4) 25%
Attendance	65940	205417
Games / Avg per game	4/16485	5/41083
Neutral site games	_	0/0

#### **Score by Periods**

Team	1st	2nd	3rd	4th	ОТ	тот
New Mexico	64	109	67	73	0	313
Opponents	74	112	59	122	0	367

## 2024 STARTING LINEUPS

OFFENSE									_		
OPPONENT	QB	WR	WR	WR/#TE	TE/#WR	RB/#TE	LT	LG	Ľ	RG	RT
MSU	Dampier	Wysong	Miller	Trujillo	#Davis	Sanders	Shaw	Beckett	Agnello	Pearce	Unamba
at ARIZ	Dampier	Wysong	Miller	Trujillo	Bruckler	Sanders	Shaw	Beckett	Agnello	Pearce	Unamba
at AUB	Dampier	Wysong	Davis	Medford	Bruckler	Jacobs	Owens	Beckett	Agnello	Pearce	Unamba
FS	Dampier	Wysong	Davis	Medford	Bruckler	Sanders	Owens	Beckett	Agnello	Pearce	Unamba
at NMSU	Dampier	Wysong	Davis	Trujillo	Bruckler	Jacobs	Owens	Beckett	Aliane	Pearce	Agnello
AFA	Dampier	Wysong	Davis	Medford	Bruckler	Rogers	Owens	Beckett	Agnello	Pearce	Unamba
at USU	Dampier	Wysong	Davis	#Sillemon	Bruckler	Rogers	Owens	Beckett	Agnello	Pearce	Unamba
at CSU	Dampier	Wysong	Davis	#Sillemon	Bruckler	Sanders	Owens	Beckett	Agnello	Pearce	Unamba
WYO	Dampier	Buckley	Davis	Medford	Bruckler	#Sillemon	Owens	Beckett	Agnello	Pearce	Unamba
at SDSU											
WAZZU											
at HAW											
DEFENSE											
OPPONENT	END	DT	DT	end/#LB	MIKE	BUCK	FCB	F5	NICKEL	BS	BCB
MSU	Olorunfunmi	Santana	Drake	Lopez	Wilson	Johnson	Watts	Ellis	Arnold III	Avinger	Taylor
at ARIZ	Tuitele	Santana	Drake	Lopez	Wilson	Johnson	Watts	Ellis	Arnold III	Avinger	Taylor
at AUB	Tuitele	Santana	Drake	Lopez	Wilson	Kpai	Pola-Gates	Ellis	N. Williams	Avinger	Taylor
FS	Tuitele	Brandt-Epps	Drake	Lopez	Wilson	Kpai	Pola-Gates	Ellis	N. Williams	Avinger	Taylor
at NMSU	Tuitele	Santana	Garrison	Harris, Jr.	Johnson	Koai	Pola-Gates	Ellis	N. Williams	Avinger	Taylor
AFA	Tuitele	Brandt-Epps	Drake	Harris, Jr.	Johnson	Kpai	Pola-Gates	Ellis	Arnold III	Avinger	Taylor
at USU	Tuitele	Brandt-Epps	Santana	Lopez	Johnson	Kpai	Pola-Gates	Ellis	N. Williams	Avinger	Taylor
at CSU	Tuitele	Brandt-Epps	Santana	Lopez	Johnson	Kpai	Pola-Gates	Ellis	N. Williams	Avinger	Taylor
WYO	Harris, Jr.	Santana	Drake	Lopez	Johnson	Краі	Pola-Gates	Ellis	N. Williams	Avinger	Taylor
at SDSU											

WAZZU at HAW

## www.GoLobos.com | @UNMLoboFB | Earned Not Given



# Individual Statistics

		-			-				-							••••						
Date	Opponent	no.	yds	td	lg	no.	yds	td	lg	cmp-att-int	yds	td	lg	no.	yds	td	lg	no.	yds	td	lg	off
08/24/2024	Montana St.	47	362	3	93	21	205	2	37	21-32-0	205	2	37	3	50	0	20	2	19	0	12	567
08/31/2024	at Arizona	26	205	4	51	19	422	4	78	19-31-1	422	4	78	5	125	0	40	2	15	0	8	627
09/14/2024	at Auburn	40	268	2	31	17	235	4	50	17-26-0	235	4	50	3	111	0	66	1	2	0	2	503
09/21/2024	Fresno St.	33	93	2	12	27	252	2	29	27-34-0	252	2	29	0	0	0	0	0	0	0	0	345
09/28/2024	at New Mexico St.	35	285	4	84	13	189	1	50	13-29-0	189	1	50	6	123	0	33	2	17	0	12	474
10/12/2024	Air Force	63	325	4	42	6	149	1	43	6-11-0	149	1	43	1	20	0	20	0	0	0	0	474
10/19/2024	at Utah St.	34	143	4	43	32	360	2	59	32-47-1	360	2	59	3	68	0	26	3	23	0	22	503
10/26/2024	at Colorado St.	36	192	0	27	11	142	1	46	11-20-0	142	1	46	1	20	0	20	1	82	1	82	334
11/02/2024	Wyoming	54	262	3	36	20	342	3	68	20-29-1	342	3	68	2	75	0	54	0	0	0	0	604
Opponents	;	368	2135	26	93	166	2296	20	78	166-259-3	2296	20	78	24	592	0	66	11	158	1	82	4431
New Mexic	0	323	2078	27	85	180	2243	10	55	180-310-12	2243	10	55	12	244	0	31	7	73	1	79	4321

#### **Opponents Averages**

Games	Avg/ rush	Avg/ catch	Pass effic	KR avg	PR avg	All purpose avg/game	Total offense avg/game
9	5.8	13.8	161.7	24.7	14.4	587.8	492.3

			Та	ackles	;	Sacks	Fu	mble	Pass D	Defer	ise	blkd	PAT at	temp	ots		off	
Date	Opponent	ua	a	total	tfl-yds	no-yds	ff	fr-yds	int-yds	qbh	brup	kick	kick	rush	rcv	saf	t/o	pts
08/24/2024	Montana St.	32	20	52	5.0-7	0-0	0	1-0	0-0	2	2	0	5-5	0	0	0	0	35
08/31/2024	at Arizona	33	40	73	3.0-5	0-0	0	0-0	2-12	14	5	0	7-7	0	0	0	10	61
09/14/2024	at Auburn	34	14	48	1.0-3	0-0	0	0-0	2-19	6	5	0	6-6	0	0	0	10	45
09/21/2024	Fresno St.	44	28	72	4.0-10	0-0	1	1-0	2-4	3	5	0	3-3	0	1	0	15	38
09/28/2024	at New Mexico St.	29	42	71	0.0-0	0-0	0	0-0	0-0	4	3	0	4-4	0	0	0	0	40
10/12/2024	Air Force	35	22	57	4.0-7	1-1	1	0-0	0-0	0	2	0	4-4	0	0	0	0	37
10/19/2024	at Utah St.	29	58	87	5.0-24	2-15	0	1-0	3-35	4	1	0	6-6	0	0	0	14	45
10/26/2024	at Colorado St.	37	42	79	2.0-12	1-4	2	2-0	2-10	5	6	0	2-2	0	0	0	0	17
11/02/2024	Wyoming	31	18	49	1.0-1	1-1	1	1-0	1-29	1	2	0	7-7	0	0	0	7	49
Opponents	;	304	284	588	25.0-69	5-21	5	6-0	12-109	39	31	0	44-44	0	1	0	56	367
New Mexic	0	296	386	682	35.0-86	8-30	4	7-54	3-3	16	31	0	30-31	4	1	0	25	313

					Punti	ing					Field	l Goa	ls		Kic	koffs		
Date	Opponent	no.	yds	avg	long	blkd	tb	fc	50+	i20	md-att	long	blkd	no.	yds	avg	tb	ob
08/24/2024	Montana St.	2	91	45.5	52	0	0	2	1	2	0-0	0	0	6	390	65.0	6	0
08/31/2024	at Arizona	1	48	48.0	48	0	0	0	0	1	2-2	54	0	11	715	65.0	11	0
09/14/2024	at Auburn	1	49	49.0	49	0	0	0	0	1	1-1	24	0	9	515	57.2	7	0
09/21/2024	Fresno St.	3	132	44.0	47	0	1	1	0	1	3-3	42	0	8	512	64.0	5	0
09/28/2024	at New Mexico St.	5	235	47.0	61	0	1	1	1	2	2-3	47	0	5	274	54.8	3	1
10/12/2024	Air Force	1	57	57.0	57	0	0	0	1	0	1-1	43	0	6	291	48.5	3	2
10/19/2024	at Utah St.	3	137	45.7	53	0	0	2	1	1	1-2	38	0	8	517	64.6	5	0
10/26/2024	at Colorado St.	6	207	34.5	54	0	0	1	1	4	1-2	47	0	4	252	63.0	0	0
11/02/2024	Wyoming	2	68	34.0	39	0	0	1	0	0	0-1	0	0	8	514	64.3	5	0
Opponents		24	1024	42.7	61	0	2	8	5	12	11-15	54	0	65	3980	61.2	45	3
New Mexic	0	28	1192	42.6	75	0	3	4	5	8	11-15	45	0	58	3569	61.5	28	1

👝 І ШІГОТАТО

# Individual Statistics

#### Rushing

Player	gp	att	gain	loss	net	avg	td	lg	avg/g
Devon Dampier	9	93	775	30	745	8.0	13	85	82.8
Eli Sanders	9	101	673	12	661	6.5	6	75	73.4
Javen Jacobs	7	40	285	8	277	6.9	3	50	39.6
NaQuari Rogers	7	52	251	1	250	4.8	4	29	35.7
Sol-Jay Maiava-Peters	8	21	122	6	116	5.5	1	20	14.5
Luke Wysong	8	8	52	0	52	6.5	0	15	6.5
Isaiah Chavez	8	2	1	14	-13	-6.5	0	1	-1.6
Team	9	6	0	10	-10	-1.7	0	0	-1.1
Total	9	323	2159	81	2078	6.4	27	85	230.9
Opponents	9	368	2249	114	2135	5.8	26	93	237.2

#### **Punt Returns**

Player	no.	yds	avg	td	lg
Luke Wysong	1	79	79.0	1	79
Michael Buckley	1	4	4.0	0	4
Javen Jacobs	3	0	0.0	0	3
Dereck Moore	1	1	1.0	0	1
Jahvante Royal	1	-11	-11.0	0	0
Total	7	73	10.4	1	79
Opponents	11	158	14.4	1	82

#### Interceptions

-					
Player	no.	yds	avg	td	lg
Noah Avinger	1	0	0.0	0	0
Christian Ellis	1	0	0.0	0	0
Dimitri Johnson	1	3	3.0	0	3
Total	3	3	1.0	0	3
Opponents	12	109	9.1	1	35

#### Passing

Player	gp	effic	comp-att-int	pct	yds	td	lg	avg/g
Devon Dampier	9	121.7	180-310-12	58.1	2243	10	55	249.2
Total	9	121.7	180-310-12	58.1	2243	10	55	249.2
Opponents	9	161.7	166-259-3	64.1	2296	20	78	255.1

#### Receiving

Player	gp	no.	yds	avg	td	lg	avg/g
Luke Wysong	8	50	663	13.3	1	53	82.9
Ryan Davis	9	41	587	14.3	2	55	65.2
Trace Bruckler	9	19	124	6.5	2	12	13.8
Javen Jacobs	7	17	130	7.6	1	33	18.6
Nic Trujillo	9	15	262	17.5	1	41	29.1
Caleb Medford	8	14	246	17.6	2	47	30.8
Eli Sanders	9	10	96	9.6	0	31	10.7
Michael Buckley	8	8	103	12.9	0	18	12.9
Sol-Jay Maiava-Peters	8	3	13	4.3	0	6	1.6
NaQuari Rogers	7	2	11	5.5	1	6	1.6
Shawn Miller	9	1	8	8.0	0	8	0.9
Total	9	180	2243	12.5	10	55	249.2
Opponents	9	166	2296	13.8	20	78	255.1

#### **Kick Returns**

Player	no.	yds	avg	td	lg
Javen Jacobs	6	139	23.2	0	31
Luke Wysong	3	45	15.0	0	16
Melaki Gutierrez	3	60	20.0	0	29
Total	12	244	20.3	0	31
Opponents	24	592	24.7	0	66

#### **Fumble Returns**

Player	no.	yds	avg	td	lg
Christian Ellis	1	41	41.0	1	41
Noah Avinger	1	13	13.0	1	13
Noa Pola-Gates	1	0	0.0	0	0
Gabriel Lopez	1	0	0.0	0	0
Luke Wysong	1	0	0.0	0	0
Dimitri Johnson	1	0	0.0	0	0
Hyrum Hatch	1	0	0.0	0	0
Total	7	54	7.7	2	41
Opponents	6	0	0.0	0	0

The University of New Mexico Inclividual Defensive Statistics

#### New Mexico Inside Opponent Red-Zone

	••			Times	Times	Total		Rush	Pass	FGs	F	ailed t	o se	core in	side	RZ
Date	Opponent		Score	In RZ	Scored	Pts	TDs	TDs	TDs	Made	FGA	Down	Int	Fumb	Half	Game
08/24/2024	Montana St.	L	31-35	2	1	7	1	0	1	0	1	0	0	0	0	0
08/31/2024	at Arizona	L	39-61	6	6	39	5	2	3	1	1	0	0	0	0	0
09/14/2024	at Auburn	L	19-45	5	4	19	2	1	1	2	3	0	0	0	0	0
09/21/2024	Fresno St.	L	21-38	4	4	21	2	1	1	2	2	0	0	0	0	0
09/28/2024	at New Mexico St.	W	50-40	5	5	30	4	4	0	1	1	0	0	0	0	0
10/12/2024	Air Force	W	52-37	5	5	31	4	3	1	1	1	0	0	0	0	0
10/19/2024	at Utah St.	W	50-45	6	6	42	6	4	2	0	0	0	0	0	0	0
10/26/2024	at Colorado St.	L	6-17	2	1	3	0	0	0	1	1	0	0	1	0	0
11/02/2024	Wyoming	L	45-49	3	3	17	2	1	1	1	1	0	0	0	0	0
	Totals 35 of 38 (	92.	1%)	38	35	209	26	16	10	9	11	0	0	1	0	0

#### **Opponents Inside New Mexico Red-Zone**

3rd Down

4th Down

Time of

				Times	Times	Total		Rush	Pass	FGs	F	ailed to	o se	ore in	side	RZ
Date	Opponent		Score	In RZ	Scored	Pts	TDs	TDs	TDs	Made	FGA	Down	Int	Fumb	Half	Game
08/24/2024	Montana St.	L	31-35	4	4	28	4	2	2	0	0	0	0	0	0	0
08/31/2024	Arizona	L	39-61	2	2	14	2	1	1	0	0	0	0	0	0	0
09/14/2024	Auburn	L	19-45	6	5	31	4	1	3	1	1	0	0	1	0	0
09/21/2024	Fresno St.	L	21-38	5	5	28	3	2	1	2	2	0	0	0	0	0
09/28/2024	New Mexico St.	W	50-40	4	4	23	3	3	0	1	1	0	0	0	0	0
10/12/2024	Air Force	W	52-37	4	4	28	4	4	0	0	0	0	0	0	0	0
10/19/2024	Utah St.	W	50-45	5	5	35	5	3	2	0	0	0	0	0	0	0
10/26/2024	Colorado St.	L	6-17	0	0	0	0	0	0	0	0	0	0	0	0	0
11/02/2024	Wyoming	L	45-49	5	5	35	5	3	2	0	0	0	0	0	0	0
	Totals 34 of 35	5 (9	7.1%)	35	34	222	30	19	11	4	4	0	0	1	0	0

opponent	Score	IULAI	Rusn	Pd55	ren	Number-Tarus	Comp-AttInt	Tarus	Pidys-Tarus	Tarus	overs
Montana St.	31-35	19/27	9/14	7/11	3/2	28-152 / 47-362	18-26-0 / 21-32-0	172 / 205	54-324 / 79-567	54 / 69	1/2
Arizona	39-61	30 / 22	11/9	15/12	4/1	38-210 / 26-205	24-42-2 / 19-31-1	260 / 422	80-470 / 57-627	2/152	2/2
Auburn	19-45	22 / 27	9/15	10/10	3/2	26-157 / 40-268	22-44-2 / 17-26-0	291 / 235	70-448 / 66-503	11/132	2/2
Fresno St.	21-38	25 / 22	9/5	15/12	1/5	28-147 / 33-93	33-53-2 / 27-34-0	338 / 252	81-485 / 67-345	63/4	3/0
New Mexico St.	50-40	28/27	15/11	10/10	3/6	49-331 / 35-285	13-28-0 / 13-29-0	248 / 189	77-579 / 64-474	24/140	0/0
Air Force	52-37	21/21	12 / 16	9/4	0/1	39-255 / 63-325	14-19-0 / 6-11-0	179 / 149	58-434 / 74-474	106/20	0/1
Utah St.	50-45	28/24	14/6	14/16	0/2	51-280 / 34-143	17-27-3 / 32-47-1	272 / 360	78-552 / 81-503	61/126	4/2
Colorado St.	6-17	25/14	9/9	13/5	3/0	35-134 / 36-192	23-40-2 / 11-20-0	319 / 142	75-453 / 56-334	4/112	4/0
Wyoming	45-49	22 / 30	13/15	8/13	1/2	29-412 / 54-262	16-31-1 / 20-29-1	164 / 342	60-576 / 83-604	49/104	2/1
Totals	313-367	220 / 214	101 / 100	101 / 93	18 / 21	323-2078 / 368-2135	180-310-12 / 166-259-3	2243 / 2296	633-4321 / 627-4431	374 / 859	18 / 10

Avg

Avg

Avg

Punting

Penalties

TOP

Game-By-Game Rushing/Receiving

#### **Team Results**

	Date	Opponent		Score	Att.
	08/24/2024	Montana St.	L	31-35	17314
	08/31/2024	at Arizona	L	39-61	44748
	09/14/2024	at Auburn	L	19-45	88043
*	09/21/2024	Fresno St.	L	21-38	18019
	09/28/2024	at New Mexico St.	w	50-40	21062
*	10/12/2024	Air Force	W	52-37	15561
*	10/19/2024	at Utah St.	w	50-45	14584
*	10/26/2024	at Colorado St.	L	6-17	36980
*	11/02/2024	Wyoming	L	45-49	15046

## Rushina

Rashing									
Player	gp	att	gain	loss	net	avg	td	lg	avg/g
Devon Dampier	9	93	775	30	745	8.0	13	85	82.8
Eli Sanders	9	101	673	12	661	6.5	6	75	73.4
Javen Jacobs	7	40	285	8	277	6.9	3	50	39.6
NaQuari Rogers	7	52	251	1	250	4.8	4	29	35.7
Sol-Jay Maiava-Peters	8	21	122	6	116	5.5	1	20	14.5
Luke Wysong	8	8	52	0	52	6.5	0	15	6.5
Isaiah Chavez	8	2	1	14	-13	-6.5	0	1	-1.6
Team	9	6	0	10	-10	-1.7	0	0	-1.1
Total	9	323	2159	81	2078	6.4	27	85	230.9
Opponents	9	368	2249	114	2135	5.8	26	93	237.2

#### Passing

Player	gp	effic	comp-att-int	pct	yds	td	lg	avg/g
Devon Dampier	9	121.7	180-310-12	58.1	2243	10	55	249.2
Total	9	121.7	180-310-12	58.1	2243	10	55	249.2
Opponents	9	161.7	166-259-3	64.1	2296	20	78	255.1

#### Receiving

Player	gp	no.	yds	avg	td	lg	avg/g
Luke Wysong	8	50	663	13.3	1	53	82.9
Ryan Davis	9	41	587	14.3	2	55	65.2
Trace Bruckler	9	19	124	6.5	2	12	13.8
Javen Jacobs	7	17	130	7.6	1	33	18.6
Nic Trujillo	9	15	262	17.5	1	41	29.1
Caleb Medford	8	14	246	17.6	2	47	30.8
Eli Sanders	9	10	96	9.6	0	31	10.7
Michael Buckley	8	8	103	12.9	0	18	12.9
Sol-Jay Maiava-Peters	8	3	13	4.3	0	6	1.6
NaQuari Rogers	7	2	11	5.5	1	6	1.6

#### **Game Records**

Record	Overall	Home	Away	Neutral
ALL GAMES	3-6	1-3	2-3	0-0
CONFERENCE	2-3	1-2	1-1	0-0
NON-CONFERENCE	1-3	0-1	1-2	0-0

#### **Team Statistics**

	UNM	OPP
First Downs	220	214
Rushing	101	100
Passing	101	93
Penalty	18	21
Rushing Yardage	2078	2135
Rushing attempts	323	368
Average per rush	6.4	5.8
Average per game	230.9	237.2
TDs Rushing	27	26
Passing Yardage	2243	2296
Comp-Att-Int	180-310-12	166-259-3
Average per pass	7.2	8.9
Average per catch	12.5	13.8
Average per game	249.2	255.1
TDs Passing	10	20
Total offense	4321	4431
Average per play	6.8	7.1
Average per game	480.1	492.3
Kick returns: #-Yards	12-244	24-592
Punt returns: #-Yards	7-73	11-158
Int returns: #-Yards	3-3	12-109
Fumbles-Lost	14-6	16-7
Penalties-Yards	90-749	60-578
Punts-Avg	28-42.6	24-42.7
Time of possession / game	29:07	30:53
3rd-down conversion	50/113	58/119
	50/113 10/14	58/119 11/18
3rd-down conversion		

#### Interceptions

Player	no.	yds	avg	td	lg
Noah Avinger	1	0	0.0	0	0
Christian Ellis	1	0	0.0	0	0

# Game-By-Game Passing

#### Scoring

				PAT	-				
Player	td	fg	kick	rush	rcv	pass	dxp	saf	pts
Devon Dampier	13	-	-	-	-	1	-	-	78
Luke Drzewiecki	-	11-15	30-31	-	-	-	-	-	63
Eli Sanders	6	-	-	-	1	-	-	-	38
NaQuari Rogers	5	-	-	-	-	-	-	-	30
Javen Jacobs	4	-	-	-	-	-	-	-	24
Trace Bruckler	2	-	-	3	-	-	-	-	18
Ryan Davis	2	-	-	-	-	-	-	-	12
Caleb Medford	2	-	-	-	-	-	-	-	12
Luke Wysong	2	-	-	-	-	-	-	-	12
Sol-Jay Maiava-Peters	1	-	-	-	-	-	-	-	6
Noah Avinger	1	-	-	-	-	-	-	-	6
Christian Ellis	1	-	-	-	-	-	-	-	6
Nic Trujillo	1	-	-	-	-	-	-	-	6
James Laubstein	-	-	-	1	-	-	-	-	2
Total	40	11-15	30-31	4	1	1	0	0	313
Opponents	48	11-15	44-44	0	1	1	0	0	367

	Player	g	plays	rush	pass	total	avg/g
ts	Devon Dampier	9	403	745	2243	2988	332.0
78	Eli Sanders	9	101	661	0	661	73.4
53	Javen Jacobs	7	40	277	0	277	39.6
38	NaQuari Rogers	7	52	250	0	250	35.7
30	Sol-Jay Maiava-Peters	8	21	116	0	116	14.5
24	Luke Wysong	8	8	52	0	52	6.5
18	Isaiah Chavez	8	2	-13	0	-13	-1.6
12	Team	9	0	-10	0	-10	-1.1
12	Total	9	633	2078	2243	4321	480.1
12	Opponents	9	627	2135	2296	4431	492.3

#### Punting

**Total Offense** 

Player	no.	yds	avg	lg	tb	fc	i20	50+	blk
Aaron Rodriguez	28	1192	42.6	75	3	4	8	5	0
Total	28	1192	42.6	75	3	4	8	5	0
Opponents	24	1024	42.7	61	2	8	12	5	0

#### **Field Goals**

Player	fg	pct.	01-19	20-29	30-39	40-49	50-99	lg	blk
Luke Drzewiecki	11-15	73.3	0-0	6-6	3-5	2-4	0-0	45	0
Opponents	11-15	73.3	0-0	1-1	4-4	5-7	1-3	54	0

Kickoffs								
Player	no.	yds	avg	tb	ob	retn	net	ydln
Charles Steinkamp	35	2077	59.3	12	1			
Luke Drzewiecki	23	1492	64.9	16	0			
Total	58	3569	61.5	28	1	24	37.7	27
Opponents	65	3980	61.2	45	3	12	38.4	26

#### **FG Sequence**

Team Name	New Mexico	Opponents
Auburn	(33),(21),37	(24)
Arizona	(20)	(54),(46)
Air Force	(24)	(43)
Wyoming	(30)	40
Colorado St.	(29),(44),43	50,(47)
Fresno St.	(20),(32)	(36),(42),(31)
Montana St.	(45),35,42	
New Mexico St.	(20)	57,(47),(30)
Utah St.		(38),45

Numbers in (parentheses) indicate field goal was made

# The University of New Mexico New Mexico Game-By-Game

#### Rushing

Player	No-Yds/TD	MSU	UA	AU	Fresno	NMSU	USAFA	USU	CSU	UW
Eli Sanders	101-661/6	17-87/0	16-29/0	7-72/0	7-29/0	3-14/0	5-80/2	14-75/2	15-70/0	17-205/2
Devon Dampier	93-745/13	3-34/1	15-130/2	5-31/0	9-67/0	8-70/3	11-50/2	15-105/2	15-51/0	12-207/3
NaQuari Rogers	52-250/4	6-26/0	2-10/0	5-11/1	3-5/0	21-122/3	6-24/0	9-52/0	DNP	DNP
Javen Jacobs	40-277/3	2-5/0	4-40/0	4-23/0	7-41/1	10-91/1	6-35/0	7-42/1	DNP	DNP
Sol-Jay Maiava-Peters	21-116/1	DNP	-	1-12/0	-	4-23/0	9-63/1	2-5/0	5-13/0	-
Luke Wysong	8-52/0	-	-	3-22/0	2-5/0	1-15/0	-	2-3/0	-	DNP
Isaiah Chavez	213/0	DNP	1-1/0	114/0	-	-	-	-	-	-

#### Receiving

Player	No-Yds/TD	MSU	UA	AU	Fresno	NMSU	USAFA	USU	CSU	UW
Luke Wysong	50-663/1	6-95/0	8-129/1	6-57/0	10-126/0	5-47/0	5-53/0	10-156/0	-	DNP
Ryan Davis	41-587/2	3-21/0	3-31/0	6-100/0	7-79/0	3-59/0	-	4-77/1	9-146/0	6-74/1
Trace Bruckler	19-124/2	4-34/1	4-23/0	2-12/0	1-5/1	1-4/0	1-5/0	1-10/0	1-6/0	4-25/0
Javen Jacobs	17-130/1	1-6/0	3-11/0	4-60/0	6-17/0	-	1-7/0	2-29/1	DNP	DNP
Nic Trujillo	15-262/1	2-1/0	1-11/0	1-12/0	4-77/0	1-41/0	4-85/1	-	2-35/0	-
Caleb Medford	14-246/2	1-7/0	1-9/1	2-45/1	2-25/0	2-91/0	2-23/0	-	DNP	4-46/0
Eli Sanders	10-96/0	-	2-39/0	1-5/0	2-4/0	-	-	-	4-42/0	1-6/0
Michael Buckley	8-103/0	-	-	-	DNP	-	-	-	7-90/0	1-13/0
Sol-Jay Maiava-Peters	3-13/0	DNP	1-1/0	-	-	1-6/0	1-6/0	-	-	-
NaQuari Rogers	2-11/1	-	1-6/1	-	1-5/0	-	-	-	DNP	DNP
Shawn Miller	1-8/0	1-8/0	-	-	-	-	-	-	-	-



# Opponent Game-By-Game

			Tackles			Sacks	Pass defense			Fumbles blka		d		
##	Player	gp	ua	а	tot	tfl/yds	no-yds	int-yds	brup	qbh	fr-yds	ff	kick	saf
	Totals	9	296	386	682	35-86	8-30	3-3	31	16	7-54	4	0	0
	Opponents	9	304	284	588	25-69	5-21	12-109	31	39	6-0	5	0	0

# Third/Fourth Downs/TOP

#4 Devon Dampier	Comp	Att	Int	Pct	Yards	TD	Long	Sacked	Effic.
Montana St.	18	26	0	69.2	172	1	53	0-0	137.5
Arizona	24	42	2	57.1	260	3	31	0-0	123.2
Auburn	22	44	2	50.0	291	1	55	0-0	104.0
Fresno St.	33	53	2	62.3	338	1	36	0-0	114.5
New Mexico St.	13	28	0	46.4	248	0	47	0-0	120.8
Air Force	14	19	0	73.7	179	1	30	1-1	170.2
Utah St.	17	27	3	63.0	272	2	43	2-15	149.8
Colorado St.	23	40	2	57.5	319	0	37	1-4	114.5
Wyoming	16	31	1	51.6	164	1	17	1-1	100.2
Totals	180	310	12	58.1	2243	10	55	5-21	121.7

# Game-By-Game Tackles

#### All Purpose

Player	g	rush	rcv	pr	kr	ir	total	avg/g
Luke Wysong	8	52	663	79	45	0	839	104.9
Eli Sanders	9	661	96	0	0	0	757	84.1
Devon Dampier	9	745	0	0	0	0	745	82.8
Ryan Davis	9	0	587	0	0	0	587	65.2
Javen Jacobs	7	277	130	0	139	0	546	78.0
Nic Trujillo	9	0	262	0	0	0	262	29.1
NaQuari Rogers	7	250	11	0	0	0	261	37.3
Caleb Medford	8	0	246	0	0	0	246	30.8
Sol-Jay Maiava-Peters	8	116	13	0	0	0	129	16.1
Trace Bruckler	9	0	124	0	0	0	124	13.8
Michael Buckley	8	0	103	4	0	0	107	13.4
Melaki Gutierrez	1	0	0	0	60	0	60	60.0
Shawn Miller	9	0	8	0	0	0	8	0.9
Dimitri Johnson	9	0	0	0	0	3	3	0.3
Dereck Moore	7	0	0	1	0	0	1	0.1
Jahvante Royal	3	0	0	-11	0	0	-11	-3.7
Isaiah Chavez	8	-13	0	0	0	0	-13	-1.6
Team	9	-10	0	0	0	0	-10	-1.1
Total	9	2078	2243	73	244	3	4641	515.7
Opponents	9	2135	2296	158	592	109	5290	587.8

UAST TIME IT HAPPENED.... NDIVIDUAL PUNT RETURN FOR TOUCHDOWN (no block) 50-YARD TOUCHDOWN RUN New Mexico: 85, Devon Dampier, Wyoming (11/2/2024) Opponent: 84, Larenzo McMillan, New Mexico State (9/28/2024) 70-YARD RUN New Mexico: 85, Devon Dampier, Wyoming (11/2/2024) Opponent: 84, Larenzo McMillan, New Mexico State (9/28/2024) 70-YARD RECEPTION New Mexico: 78, Duece Jones from Dylan Hopkins vs. Tennessee Tech (9/9/2023) Opponent: 78, Terairoa McMillan from Noah Fafita, Arizona (8/31/2024) **30 RUSHING ATTEMPTS** New Mexico: 31, Jacory Croskey-Merritt vs. Utah State (11/24/2023) Opponent: 33, Xavien Valladay, Wyoming (10/19/2019) **150 YARDS RUSHING** New Mexico: 207, Devon Dampier & 205, Eli Sanders, Wyoming (11/2/2024) Opponent: 170, Harrison Waylee, Wyoming (11/2/24) 200 YARDS RUSHING BLOCKED PAT New Mexico: 207, Devon Dampier & 205, Eli Sanders, Wyoming (11/2/2024) Opponent: 253, Jonathan Taylor, Wisconsin (9/8/2018) TWO PLAYERS, 100 + YARDS RUSHING New Mexico: 207, Devon Dampier & 205, Eli Sanders, Wyoming (11/2/2024)Opponent: Adam Jones (167), Scottre Humphrey (140), Montana State (8/24/2024) **Opponent:** Houston THREE PLAYERS, 100 + YARDS RUSHING New Mexico: Tyrone Owens (164), Daryl Chestnut (145) & Lamar BLOCKED PUNT Jordan (116) vs. UNLV (11/17/2017) Opponent: Marvin Kinsey (127), Izzy Matthews (107) & Dalyn Dawkins (102), Colorado State (11/19/2016) **30 PASS COMPLETIONS** New Mexico: 33, Devon Dampier vs. Fresno State (9/21/2024) Opponent: 32, Spencer Petras, Utah State (10/19/24) **50 PASS ATTEMPTS** New Mexico: 53, Devon Dampier vs. Fresno State (9/21/2024) Opponent: 52, Bryaden Schager, Hawai'i (10/21/2023) TÉAM **300 YARDS PASSING** OVERTIME GAME New Mexico: 319, Devon Dampier at Colorado State (10/26/2024) Opponent: 342, Kaden Anderson, Wyoming (11/2/2024) 400 YARDS PASSING New Mexico: 408, Casey Kelly vs. UNLV (11/1/2003) Opponent: 422, Noah Fafita, Arizona (8/31/2024) SHUTOUT **100 YARDS RUSHING & PASSING** New Mexico: Devon Dampier (207 rushing, 164 passing) Wyoming 50 POINTS (11/2/2024) Opponent: Levi Williams (153 rushing, 198 passing), Utah State (11/24/2023) 500 YARDS TOTAL OFFENSE New Mexico: 594, Jeremy Leach vs. Utah (11/11/1989) Opponent: 527, Derek Carr, Fresno State (11/23/2013) **10 PASS RECEPTIONS** New Mexico: 10, Luke Wysong at Utah State (10/19/2024) Opponent: 11, Jalen Royals, Utah State (10/19/2024) 150 YARDS RECEIVING New Mexico: 209, Deon Long vs. Sam Houston State (9/24/2011) Opponent: 186, Jaylen Sargent, Wyoming (11/2/2024) 2+ PLAYERS, 100 + YARDS RECEIVING New Mexico: Deon Long (209) & Ty Kirk (127) vs. Sam Houston State (9/24/2011) Opponent: Bailey Gaither (208) & Tre Walker (107), San José State (10/31/2020)SCORED THREE TOUCHDOWNS New Mexico: 3, Devon Dampier, Wyoming (11/2/2024) Opponent: 4, Terairoa McMillan, Arizona (8/31/2024) FOUR TOUCHDOWN PASSES New Mexico: 4, Dylan Hopkins vs. Tennessee Tech (9/9/2023) Opponent: 4, Kaden Anderson, Wyoming (11/2/2024) FOUR RUSHING TOUCHDOWNS New Mexico: 4, Ahmari Davis at New Mexico State (9/15/2018) Opponent: 4, Brad Roberts, Air Force (11/20/2020) THREE TOUCHDOWN RECEPTIONS New Mexico: 3, Deon Long vs. Sam Houston State (2011) Opponent: 4, Terairoa McMillan, Arizona (8/31/2024) **FIVE FIELD GOALS** New Mexico: 5, James Aho vs. Arizona (2008) Opponent: 5, Cayden Camper, Colorado State (10/16/2021) **50 YARD FIELD GOAL** 

New Mexico: 51, George Steinkamp vs. UTEP (9/17/2022) Opponent: 54, Tyler Loop (8/31/2024) TWO INTERCEPTIONS

New Mexico: 2, Jermarius Lewis vs. Hawai'i (10/21/2023) Opponent: 2, Tariq Thompson, San Diego State (11/24/2017) TWO FUMBLE RECOVERIES

New Mexico: 2, Adebayo Soremekun vs. San Diego St. (11/3/2018) Opponent: 2, Sonatane Lui, Boise State, 11/16/2019

New Mexico: 79 yards, Luke Wysong vs. Air Force (10/12/2024) Opponent: 82 yards, Kobe Johnson, Colorado State (10/26/2024) TWO PUNT RETURNS FOR TOUCHDOWN (no block) New Mexico: Has not occurred Opponent: 64 yards, 61 yards Cliff Harris, Oregon (2010) TWO BLOCKED PUNTS FOR TOUCHDOWN New Mexico: Has not occurred Opponent: Boise State (7 yards for Tyreque Jones; 6 yards for Dylan Herberg, 11/20/2021) KICKOFF RETURN FOR A TOUCHDOWN New Mexico: 100 yards, Christian Washington vs. Boise State (9/9/2022) Opponent: 100 yards, Mike Edwards, Hawai'i (10/13/2012) INTERCEPTION RETURN FOR TOUCHDOWN New Mexico: 22 yards, Reco Hannah vs. UTEP (9/17/2022) Opponent: 29 yards, Wrook Brown, Wyoming (11/2/2024) New Mexico: Adebayo Soremekun at San José State (10/4/2019) Opponent: DeVonne Harris, Wyoming (9/30/2023) BLOCKED FIELD GOAL New Mexico: Tavian Combs at Texas A&M (9/2/2023) Opponent: Michael Purcell, Air Force (11/20/2020) **BLOCKED FIELD GOAL RETURN** New Mexico: 45 yards, Anthony Hooks vs. UTEP (2010) New Mexico: Victor James at San Diego State (10/31/2009) Opponent: Keynan Higgins, San Jose State (10/14/2023 - Recovered by Justin Stearns, returned 7 yards for TD) FUMBLE RETURN FOR A TOUCHDOWN New Mexico: 13 yards, Noah Avinger vs. Montana State (8/24/2024) **Opponent:** 55 yards, Hunter Reynolds, Utah State (11/26/2022) DEFENSIVE TWO-POINT CONVERSION New Mexico: Jalin Burrell vs. New Mexico State (9/9/2017) Opponent: Jakorey Hawkins, Wyoming (9/30/2023) 1 OT - W 34-31 at UMass (9/23/2023) 2 OT - L 41-44 Utah State (11/24/2023) 3 OT - W 39-36 Utah State (9/12/1998) New Mexico: 41-0 vs Maine (9/3/2022); FBS: 24-0 vs. Wyoming (10/4/2008) Opponent: 38-0, at LSU (9/24/2022) New Mexico: 50, Utah State (10/19/2024) Opponent: 61, Arziona (8/31/2024) **60 RUSHING ATTEMPTS** New Mexico: 60 at UNLV (10/6/2018) Opponent: 63, Air Force (10/12/2024) **300 YARDS RUSHING** New Mexico: 412, Wyoming (11/2/2024) Opponent: 325, Air Force (10/12/2024)

#### **The University of New Mexico**

400 YARDS RUSHING New Mexico: 407, Wyoming (11/2/2024) Opponent: 423, Air Force (11/12/2022) FOUR RUSHING TDS New Mexico: 5, Wyoming (11/2/2024) Opponent: 4, Utah State (10/19/2024) 300 YARDS PASSING New Mexico: 319 at Colorado State (10/26/2024) Opponent: 342, Wyoming (11/2/2024) 400 YARDS PASSING New Mexico: 434 vs. Sam Houston State (9/24/2011) Opponent: 422, Arizona (8/31/2024) FOUR PASSING TDS New Mexico: 4, Tennessee Tech (9/9/2023) Opponent: 4, Auburn (9/14/2024) **500 YARDS TOTAL OFFENSE** New Mexico: 576, Wyoming (11/2/2024) Opponent: 604, Wyoming (11/2/2024) **30 FIRST DOWNS** New Mexico: 30, Arizona (8/31/2024) Opponent: 30. Utah State (11/24/2023) **INTERCEPTED FIVE PASSES** New Mexico: 5 at New Mexico State (9/15/2018) Opponent: 5, Wyoming (10/28/2017) **100 YARDS IN PENALTIES** New Mexico: 155, at New Mexico State (9/28/2024) Opponent: 100, Arizona (8/31/2024) NO PENALTIES New Mexico: Air Force (11/10/2018) Opponent: Air Force (10/23/2008) LOST FIVE FUMBLES New Mexico: 5 vs. Brigham Young (10/25/1984) Opponent: 5, Air Force (10/25/2007) FAILED TO GAIN 100 YARDS RUSHING New Mexico: 83, at Nevada (10/28/2023) Opponent: 93, Fresno State (9/21/2023) FAILED TO GAIN 100 YARDS PASSING New Mexico: 42, Utah State (11/5/2022) Opponent: 96, Maine (9/3/2022) FAILED TO GAIN 200 YARDS TOTAL OFFENSE New Mexico: 172, Air Force (11/12/2022) **Opponent:** 118, Maine (9/3/2022) **RECORDED A SAFETY** New Mexico: Jermane Conyers tackled Utah State's Derrick Thompson in the end zone after a fumbled handoff (10/27/2018) Opponent: Int. Grounding in end zone, New Mexico St. (9/11/2021) NO PUNTS New Mexico: vs. Colorado State (11/16/2013) Opponent: UMass (9/23/2023) SCORED TDS ON OFFENSE, DEFENSE AND SPECIAL TEAMS New Mexico: vs. ULM (10/22/2016) **Opponent**: Utah (9/18/2010)

TOP MARKS BY UNM OPPONENTS US. LOBOS

INDIVIDUAL	TEAM
First Downs	40, Boise State (11/14/2015)
Rushing Att.	47, Steve Bartalo, CSU (1985)
	82, Air Force (1987)
Rushing Yards	325, Andre Davis, TCU (1994)
	646, Air Force (1987)
Long TD	94, Alvester Alexander, Wyoming (2010)
Rushing TDs	6, Kapri Bibbs, Colorado State (2013)
	10, Air Force (1987)
Pass Att.	75, Brett Rypien, Boise State (11/14/2015)
	75, Boise State (11/14/2015)
Pass Comp.	47, Chase Holbrook, New Mexico St. (2007)
	47, New Mexico St. (2007)
Passing Yards	585, Robbie Bosco, BYU (1985)
	585, BYU (1985)
Long Pass	98, Jack Steptoe from Dan Hagemann, Utah (1976)
Total Plays	84, Brad Smith, Missouri (2005)
	105, Missouri (2005)
Total Off.	592, Robbie Bosco, BYU (1985)
	822, Fresno State (2013)
TD Passes	7, Derek Carr, Fresno State (2013)
	7, Fresno State (2013)
	7, UTEP (1967)

INDIVIDUAL	TEAM
INTs	3, Gerald Campbell, UTEP (1950)
	3, Gene Franz, BYU (1962)
	3, Derwin Gray, BYU (1990)
	7, UTEP (1950)
	7, West Texas (1950)
	7, Arizona (1953)
Rec. Yards	304, Terairoa McMillan, Arizona (8/31/2024)
Receptions	22, Jay Miller, BYU (1973)
TD Rec.	4, Terairoa McMillan (8/31/2024)
	4, Kirk Pendleton, BYU (1983)
	4, Roger Garidel, Utah (1971)
INT Return	100, Larry Durham, UTEP (1962)
Field Goals	5, Hawai'i (1981)
	5, Washington St. (2003)
Long FG	56, Owen Pochman, BYU (2000)
Punts	13, Lonnie Crittenden, UTEP (1962)
	13, UTEP (1962)
	13, UTEP (1983)
Long Punt	89, Jeff Babcock, Colorado St. (2004)
Punt Return	95, Morris Owens, Arizona St. (1972)
KO Return	100, Cedric Johnson, UTEP (1996)
	100, Ivory McCann, Texas Tech (2001)

(Non-Traditional), Utah State (11/5/2022 - Fake FG for ST TD)

www.GoLobos.com | @UNMLoboFB | Earned Not Given

49

## Game 1: 8/24/2024 Albuquerque, N.M. Att: 17,314

ALBUQUERQUE, N.M. --- Montana State outscored New Mexico 21-0 in the final quarter as the No. 4 FCS Bobcats defeated the Lobos. The Bobcats got the winning score on a 4-yard Scottre Humphrey run with 10 seconds left in the game. That score gave MSU its first lead of the game.

Until that fourth guarter, it was a stellar performance by the Lobos, which got two touchdowns by the offense and two by the defense to take a 31-14 lead. The Lobos scored twice on fumble recoveries, the first time that has happened in at least 50 years.

The Lobos got into Montana State territory on the opening possession but had to punt, but the defense ended up scoring first. On second down from midfield, Jayden Wilson sacked Tommy Mellott, who fumbled, and the ball bounced right to Christian Ellis, who raced 41 vards for his first career touchdown. Luke Drzewiecki added a 45-vard field goal later in the quarter and UNM led 10-0 at the break.

It was 17-0 after Devon Dampier hit Trace Bruckler for a 12-yard touchdown and just 1:15 into the second quarter UNM led 17-0. After that, Montana State started to get its offense in gear, and they got on the board with a 5-yard pass from Mellott to Rylan Schlepp. That was the first of five 75-yard touchdown drives for the Bobcats.

Mellott threw a second TD, this to an open Tv McCullouch to make it 17-14, but UNM answered as Dampier scored untouched from 24 yards out on a drive in which UNM never faced a third down. That made it 24-14, and it staved that way into halftime.

UNM's only score in the second half came on the opening drive for Montana State when Gabe Lopez sacked Mellott and knocked the ball loose with Noah Avinger picking it up and scurrying 13 yards for a second defensive touchdown. That made it 31-14 and set up the fateful fourth quarter.

The Bobcats, after getting stopped by Ellis and Bobby Arnold III on the fourth-and-1 at the Lobo 25 in the third quarter, opened the fourth with a 15-yard run by Mellott.

UNM drove from its 25 to the Bobcat 23-yard line, but on third-and-5, Eli Sanders lost two yards and with the wind suddenly whipping to 40 miles per hour, Drzewiecki missed his second field goal of the game. In the end, UNM's defense got a stop as Ellis and Randolph Kpai got in Mellott's face and forced an incompletion from the Bobcat 42. UNM had the ball up 10 in MSU territory with just 6:15 to go.

However UNM couldn't kill much clock and on third down, Luke Wysong dropped an out-pattern that had the first down and a lot more, forcing UNM to punt. On the second play of the drive, Adam Jones went around the left end and raced 93 yards for the second-longest rushing touchdown in MSU history, and the second-longest one given up by UNM. That made it 31-28 with 4:35 left.

UNM again got the ball back, and picked up one first down, but another critical third-down drop, this by Caleb Medford, force a punt. A catch there would have forced MSU to use its final timeout with the two-minute warning and at worst-case gotten the ball back with under 30 seconds. Instead, a Rodriguez punt meant the Bobcats would start with 1:59 left at its 11.

The key plays on the drive were a pair of third-down conversions. The first was a broken play that went for 37 yards and put the Bobcats in field goal territory. The second came on third-and -6 from the Lobo 16 and set up MSU at the 4, where they took the lead on the next play.

Team	1st	2nd	3rd	4th	Total
FCS No. 4 Montana State	0	14	0	21	35
New Mexico	10	14	7	0	31

10 301				
Qtr	Time	Scoring Play	Plays-Yds, TOP	MSU-UNM
1	10:37	Christian Ellis 41 fumble return (Luke Drzewiecki kick)		0-7
1	4:49	Drzewiecki 45 FG	7-67, 3:13	0-10
2	13:45	Trace Bruckler 12 pass from Devon Dampier (Drzewiecki kick)	8-68, 3:23	0-17
2	10:36	Rylan Schlepp 5 pass from Tommy Mellott (Myles Sansted kick	<li>6-75, 3:09</li>	7-17
2	4:37	Ty McCollouch 17 pass from Mellott (Bond kick)	10-76, 4:43	14-17
2	1:33	Dampier 24 run (Drzewiecki kick)	9-75, 3:04	14-24
3	13:03	Noah Avinger 13 fumble return (Drzewiecki kick)		14-31
4	13:39	Mellott 15 run (Sansted kick)	10-80, 5:30	21-31
4	4:35	Adam Jones 93 run (Sansted kick)	1-93, 0:37	28-31
4	0:10	Scottre Humphrey 4 run (Sansted kick)	11-89, 1:49	35-31
	Qtr 1 2 2 2 2 3 4 4	1         10:37           1         4:49           2         13:45           2         10:36           2         4:37           2         1:33           3         13:03           4         13:39           4         4:35	Qtr         Time         Scoring Play           1         10:37         Christian Ellis 41 fumble return (Luke Drzewiecki kick)           1         4:49         Drzewiecki 45 FG           2         13:45         Trace Bruckler 12 pass from Devon Dampier (Drzewiecki kick)           2         10:36         Rylan Schlepp 5 pass from Tommy Mellott (Myles Sansted kick)           2         4:37         Ty McCollouch 17 pass from Mellott (Bond kick)           2         1:33         Dampier 24 run (Drzewiecki kick)           3         13:03         Noah Avinger 13 fumble return (Drzewiecki kick)           4         13:39         Mellott 15 run (Sansted kick)           4         4:35         Adam Jones 93 run (Sansted kick)	Qtr         Time         Scoring Play         Plays-Yds, TOP           1         10:37         Christian Ellis 41 fumble return (Luke Drzewiecki kick)         7-67, 3:13           1         4:49         Drzewiecki 45 FG         7-67, 3:13           2         13:45         Trace Bruckler 12 pass from Devon Dampier (Drzewiecki kick)         8-68, 3:23           2         10:36         Rylan Schlepp 5 pass from Tommy Mellott (Myles Sansted kick)         6-75, 3:09           2         4:37         Ty McCollouch 17 pass from Mellott (Bond kick)         10-76, 4:43           2         1:33         Dampier 24 run (Drzewiecki kick)         9-75, 3:04           3         13:03         Noah Avinger 13 fumble return (Drzewiecki kick)         10-80, 5:30           4         13:39         Mellott 15 run (Sansted kick)         10-80, 5:30           4         4:35         Adam Jones 93 run (Sansted kick)         1-93, 0:37

3:21

#### TIME DETAILS

Kickoff time: 2:05 PM	End of Game: 5:28 PM	Total elapsed:
	Montana State	New Mexico
First Downs	27	19
Rushes-Yards	47-362	28-152
C-A-I-Yards	21-32-0	18-26-0
Plays-Total Offense	79-567	54-324
Fumbles-Lost	2-2	1-1
Penalties-Yards	6-72	4-30
Punts-Avg	2-45.5	4-41.5
Time of Possession	34:40	25:20
3rd Downs	6-12	1-8

0-3 Passing: MSU-Tommy Mellott 21-32-0-205: UNM-Devon Dampier 18-26-0-172

Rushing: MSU-Adam Jones 17-167, Scottre Humphrey 19-140, Tommy Mellott 9-30, Ty McCollouch 2-25; UNM-Eli Sanders 17-87, Devon Dampier 3-34, Na'Quari Rogers 6-26, Javen Jacobs 2-5.

0-0

Receiving: MSU-Ty McCullouch 7-66, Lonvatta Alexander 5-58, Rohan Jones 3-25, Adam Jones 2-10, Hunter Provience 1-25, Ryan King 1-9, Taco Dowler 1-7, Rylan Schlepp 1-5; UNM-Luke Wysong 6-95, Trace Bruckler 4-34, Ryan Davis 3-21, Nic Trujillo 2-1, Shawn Miller 1-8, Caleb Medford 1-7, Javen Jacobs 1-6.

#### The University of New Mexico



TUCSON, Ariz. --- No. 21 Arizona scored two touchdowns in the opening 2:34 of the second half to give itself some breathing room and New Mexico couldn't ever quite close the gap as the Wildcats outlasted the Lobos 61-39 at Arizona Stadium. The loss dropped UNM to 0-2 on the year while Arizona started 1-0.

The loss spoiled a brilliant offensive day for UNM as Devon Dampier and Luke Wysong both had career days, but there was no stopping Terairoa McMillan, who had 10 catches for an Arizona record 304 vards and four touchdowns The 304 yards were the most ever allowed by UNM, besting the 281 by Marshall Sperbeck of Boise State, who did that on 14 catches on November 14, 2015 in UNM's 31-24 win over the Broncos.

The Lobos went toe-to-toe with the Wildcats in the first half in what was a back-and-forth affair in the opening 30 minutes. Arizona scored on a 69-yard pass from Fafita to McMillan in what was the start of a career-day for him. However, UNM had an answer as Dampier led the Lobos right down the field, and two highlight reel catches by Luke Wysong, the last from 16 yards out tied the game at 7-7

After Arizona responded with another Fifita to McMillan scoring strike, this from 17 yards, UNM again answered with Na'Quari Rogers scoring his first UNM touchdown on a short pass from Dampier. That made it 14-14 at the break. After the teams traded field goals at the start of the third, UNM got a stop when Noa Pola-Gates, who played terrific with two pass breakups, forced a tipped pass that Christian Ellis picked off. That led to a Dampier 13 yard touchdown run and a 24-17.

That lead was short-lived as Fifita had time and hit a crossing McMillan for his third touchdown of the half, this time going for a 78-yard catch and run for a 24-24 tie. A late 46-yard field goal by Tyler Loop gave the 'Cats a 27-24 lead at the break. The Wildcats opened the second half with the ball and on a third-and-1 from midfield, Quali Conley raced 51 yards for a touchdown and a 34-24 lead. The back-breaker came when a Dampier pass went off the hands of a Lobo receiver and into the waiting arms of Treydan Stukes. Arizona took that interception and turned it into six when McMillan caught his fourth TD on the next pass, this from 40 yards out for a 41-24 lead.

Dampier led UNM right back and got UNM within 10 with some nifty work. He hit Nic Trujillo to move the sticks on third down, and then eventually scored his second rushing touchdown when he faked a pitch and scored from seven yards out.

After another Conley TD made it 48-31, UNM was forced to punt, but Aaron Rodriguez' punt hit a Wildcat blocker and Hyrum Hatch, the long snapper, recovered for UNM. The Lobos couldn't capitalize on the short field and Conley eventually added his third TD to make it 55-31.

The Lobos stayed in the game with a 13-play, 75-yard touchdown drive with Dampier accounting for a fifth touchdown on the night, hitting Caleb Medford for a 9-yard score. UNM went for two and Dampier flipped the ball to Eli Sanders for a deuce and UNM was within two scores at 55-41. The Lobos didn't recover the onside kick and Arizona tacked on a late TD to account for the 61-39 final.

Team	1st	2nd	3rd	4th	Total
New Mexico	14	10	7	8	39
No. 21 Arizona	14	13	21	13	61

#### SCORING SUMMARY

Т

Ш

l

Team	Qtr	Time	Scoring Play F	Plays-Yds, TOP	UNM-UA
UA	1	11:45	Terairoa McMillan 69 pass from Noah Fafita (Tyler Loop kick)	3-98, 1:14	0-7
UNM	1	7:23	Luke Wysong 13 pass from Devon Dampier (Luke Drzewiecki kie	:k) 8-75, 4:22	7-7
UA	1	5:06	McMillan 17 pass from Fafita (Loop kick)	4-75, 2:17	7-14
UNM	1	0:58	Na'Quari Rogers 6 pass from Dampier (Drzewiecki kick)	8-75, 4:08	14-14
UA	2	12:16	Loop 54 FG	4-2, 1:00	14-17
UNM	2	9:17	Drzewiecki 20 FG	9-72, 2:59	17-17
UNM	2	4:51	Dampier 13 run (Drzewiecki kick)	7-51, 2:34	24-17
UA	2	4:21	McMillan 78 pass from Fafita (Loop kick)	3-78, 0:24	24-24
UA	2	0:30	Loop 46 FG	8-17, 2:52	24-27
UA	3	13:40	Quali Conley 51 run (Loop kick)	3:60, 1:11	24-34
UA	3	12:26	McMillan 40 pass from Fafita (Loop kick)	1-40, 0:09	24-41
UNM	3	8:02	Dampier 7 run (Drzewiecki kick)	10-75, 4:24	31-41
UA	3	3:13	Conley 1 run (Loop kick)	8-77, 4:43	31-48
UA	4	10:18	Conley 23 run (Loop kick)	11-86, 4:49	31-55
UNM	4	4:44	Caleb Medford 9 pass from Dampier (Eli Sanders pass from Dampier	) 13-75, 5:34	39-55
UA	4	2:24	Jacory Crosky-Merritt 36 run (pass failed)	4-48, 2:19	39-61

#### TIME DETAILS

Kickoff time: 7:35 PM End of Game: 11:34 PM Total elapsed: 3:59

	New Mexico	Arizona
First Downs	30	22
Rushes-Yards	38-211	26-205
C-A-I-Yards	24-42-2-260	19-31-1-422
Plays-Total Offense	80-471	57-627
Fumbles-Lost	0-0	2-1
Penalties-Yards	8-65	9-100
Punts-Avg	4-41.5	1-48.0
Time of Possession	34:58	25:02
3rd Downs	6-13	8-12
4th Downs	2-2	1-1

Passing: UNM-Devon Dampier 24-42-2-260: UA-Noah Fafita 19-31-1-422

Rushing: UNM-Devon Dampier 15-130, Javen Jacobs 4-40, Eli Sanders 16-30, Na'Quari Rogers 2-10, Isaiah Chavez 1-1; UA-Jacory Croskey-Merritt 13-106, Quali Conley 10-90, Noah Fafita 1-10, Kedrick Reescano 1-0, Rayshon Luke 1-(-1).

Receiving: UNM-Luke Wysong 8-129, Trace Bruckler 4-23, Ryan Davis 3-31, Javen Jacobs 3-11, Eli Sanders 2-39, Nic Trujillo 1-11, Caleb Medford 1-9, Na'Quari Rogers 1-6, Sol-Jay Maiava-Peters 1-3; UA-Terairoa McMillan 10-304, Qauali Conley 3-29, Keyan Burnett 1-27, Rayshon Luke 1-26, Chris Hunter 1-15, Jeremiah Peterson 1-8, Malachi Riley 1-7, Montana Lemonious-Craig 1-6.

4th Downs





AUBURN, Ala. --- New Mexico threw a critical interception in the third quarter on a fourth-and-5 and UNM couldn't capitalize in the red zone in the first half and Auburn was able to outlast the Lobos 45-19 in a game that was playing in the rain for most of the game. Auburn pulled away after halftime in a game that was just 17-13 Tigers at the break.

UNM had four first half drives in the red zone but only got 13 points on a touchdown and two field goals. UNM opened the game with a 60-yard drive that led to a 33-yard Luke Drzewiecki field goal. UNM missed a shot at an early touchdown when Devon Dampier, who threw for a career-high 291 yards in the game, just missed a diving Luke Wysong in the end zone. It marked the second straight game in which Dampier threw for a career-high.

Auburn got a 66-yard kickoff return to the UNM 32, and the Tigers took nine plays to get into the end zone for a 7-3 lead. The Loibos answered right back with its lone touchdown drive of the opening half. A 3-yard Na'Quari Rogers touchdown was set up by a wild over-the-shoulder catch from Caleb Medford on a season-long 42-yard reception. The Lobos ran a version of the swinging gate and Justin Holaday ran the ball in for a two-point conversion, but a motion penalty negated that, so UNM was up 10-7.

Auburn eventually scored on its next two possessions for a 17-10 lead, sandwiched around a richochet interception for the Tigers. UNM went down and got a second Drzewiecki field goal to make it 17-13, but could have had six as a long pass from Dampier to Jacobs was a little behind the running back, and he adjusted to make the catch but got caught from behind.

After a three-and-out, UNM again drove into the red zone, but Drzewiecki missed a 37-yard field goal in a driving rain storm as the game got sloppy due to the conditions.

After the break at 17-13 Auburn, the Tigers took the second half kickoff and went 75 yards in 10 plays with Hunter Brown tossing a 3-yard touchdown pass to Micah Riley. UNM drove the field but on fourth-and-5 from the 25-yard line, Bronco Mendenhall passed on a field goal and went for it, but a pass to Ryan Davis had its timing thrown off when he was clipped by a defender, and the pass was intercepted, eventually leading to a touchdown and a 31-13 lead.

The Lobos got back in it early in the fourth when Caleb Medford hauled in a four-yard touchdown pass from Dampier to make it 31-19, missing on a two-point conversion. Auburn then gave itself breathing room with a third straight second half touchdown after a long kickoff return to the UNM 43 set up a short field, with a third Hank Brown touchdown pass making it 38-19, and a fourth quarter TD after a missed fourth down conversion made it the final of 45-19.

UNM gained 448 yards on offense and allowed 503 but were hampered by a 16 penalties, third-most in school history, although they went for just 112 total.

Team	1st	2nd	3rd	4th	Total
New Mexico	10	3	0	6	19
Auburn	14	3	14	14	45

SCORIN	NG SUN	<u>IMARY</u>			
Team	Qtr	Time	Scoring Play	Plays-Yds, TOP	UNM-UA
UNM	1	11:12	Luke Drzewiecki 33 FG	3-98, 1:14	3-7
UA	1	7:45	Camden Brown 10 pass from Hank Brown (Towns McGough kit	:k) 8-75, 4:22	3-7
UNM	1	4:14	Na'Quari Rogers 3 run (Drzewiecki kick)	4-75, 2:17	10-7
UA	1	1:12	Jarquez Hunter 2 run (McGough kick)	8-75, 4:08	10-14
UA	2	13:34	McGough 24 FG	4-2, 1:00	10-17
UNM	2	10:01	Drzewiecki 21 FG	9-72, 2:59	13-17
UA	3	9:58	Micah Riley 3 pass from H. Brown (McGough kick)	7-51, 2:34	13-17
UA	3	4:55	J. Hunter 14 pass from H. Brown (McGough kick)	3-78, 0:24	13-24
UNM	4	13:50	Caleb Medford 4 pass from Devon Dampier (pass failed)	8-17, 2:52	19-31
UA	4	12:08	Rivaldo Fairweather 26 pass from H. Brown (McGough kick)	3:60, 1:11	19-38
UA	4	5:51	Damari Alston 22 run (McGough kick)	1-40, 0:09	19-45

Total elapsed: 3:44

#### TIME DETAILS Kickoff time: 6:35 PM

	New Mexico	Auburn
First Downs	22	27
Rushes-Yards	26-157	40-268
C-A-I-Yards	22-44-2	17-26-0
Plays-Total Offense	70-448	66-503
Fumbles-Lost	2-0	4-2
Penalties-Yards	16-112	8-88
Punts-Avg	3-39.0	1-49.0
Time of Possession	32:31	27:29
3rd Downs	4-13	4-9
4th Downs	1-2	1-1

End of Game: 10:19 PM

Passing: UNM-Devon Dampier 22-44-2-291; UA-Hank Brown 17-25-0-235

Rushing: UNM-Eli Sanders 7-72, Javen Jacobs 4-23, Luke Wysong 3-22, Devon Dampier 6-17, Sol-Jay Maiava-Peters 1-12, Na'Quari Rogers 5-11; UA-Jarquez Hunter 20-152, Damari Alston 10-80, Jeremiah Cobb 7-34, Holden Geriner 1-6, Hank Brown 1-(-2), TEAM 1-(-2).

Receiving: UNM-Ryan Davis 6-100, Luke Wysong 6-57, Javen Jacobs 4-60, Caleb Medford 2-45, Trace Bruckler 2-12, Nic Trujillo 1-12, Eli Sanders 1-5; UA-Camden Brown 4-33, Rivaldo Fairweather 3-37, KeAndre Lambert-Smith 2-72, Robert Lewis 2-11, Perry Thompson 1-32, Sam Jackson V 1-26, Jarquez Hunter 1-14, Malcolm Simmons 1-5, Micah Riley 1-3, Luke Deal 1-2.



ALBUQUERQUE, N.M. — Fresno State took an early lead and never let UNM into the game, despite a solid effort, as the Buildogs moved to 3-1 on the season and 1-0 in the Mountain West with a 31-10 victory over UNM, the seventh straight win in Albuquerque over UNM for the Buildogs. The Lobos dropped to 0-4 and 0-1 in the Mountain West. The Lobos head on the road next week to take on rival New Mexico State in Las Cruces.

UNM's defense opened the game with a three-and-out, forcing an early punt by the Bulldogs, but UNM coughed the ball up. On third down, Eli Sanders went around the end for a first down but the ball was punched out and recovered at the Lobo 39-yard line. The defense held tough, but Fresno State eventually scored on the 10th play of the drive on a 5-yard toss from Mikey Keene to Josiah Freeman, and then Fresno State ran the swinging gate for a two-point conversion for an 8-0 lead.

UNM then went right down the field, going 73 yards on 14 plays, but UNM couldn't punch it in on first-and-goal from the 10-yard line when on third down Devon Dampier's scramble only got to the three-yard line. Fresno State responded with a touchdown to go up 15-3, and eventually the Bulldogs went up 25-3 when a trick play halfback pass turned into a 26-yard touchdown with 1:24 to go in the half.

UNM started its next drive at the 7-yard line, but moved all the way down the field, scoring on a 5-yard Dampier to Trace Bruckler pass for a 25-10 deficit with six seconds left in the half. UNM then got the ball to start the third quarter, but couldn't move it. Eventually Fresno State kicked a field goal, and then UNM, down 28-10, got hurt with a pair of penalties.

First, a holding call nullified a 58-yard Dampier to Nic Trujillo score that would have made it 28-16 with the conversion pending in the third quarter. After that was marked off, UNM continued down the field and a Dampier scramble to the half-yard line was nullified by another holding penalty, and UNM had to settle for a second Luke Drzewiecki field goal.

After a stop, UNM in desperation mode down 28-13 went for a fourth-and-1 at its own 12-yard line and couldn't convert. Fresno State eventually punched that one in, somehow getting three first downs due to penalties, giving the Bulldogs a 35-13 lead.

After UNM got a 1-yard run by Javen Jacobs and then a two-point conversion run by backup quarterback James Laubstein, UNM looked to have recovered an onside kick, but Isaiah Chavez was called for being offside, although all replays showed otherwise. A second onside was almost recovered by UNM again, but Fresno State knocked it out of bounds, and Fresno State added a late field goal to close the scoring.

UNM outgained the Bulldogs 485 to 345, the 345 being the lowest output allowed by UNM this season.

Team	1st	2nd	3rd	4th	Total
Fresno State	8	17	3	10	38
New Mexico	3	7	0	11	21

#### SCORING SUMMARY

T F N

Team	Qtr	Time	Scoring Play	Plays-Yds, TOP	UNM-UA
FS	1	8:37	Josiah Freeman 5 pass from Mikey Keene (Brock Lium pass from Jayden Manda	l) 10-39, 4:55	8-0
UNM	1	2:20	Luke Drzewiecki 20 FG	14-73, 6:09	8-3
FS	2	7:45	Bryson Donelson 1 run (Lynch kick)	11-75, 6:10	15-3
FS	2	4:14	Lynch 36 FG	9-58, 4:25	18-3
FS	2	1:12	Kamron Beacham 26 pass from Raylen Sharpe (Lynch kick)	4-58, 0:40	25-3
UNM	2	13:34	Trace Bruckler 5 pass from Devon Dampier (Drzewiecki kick)	10-93, 1:24	25-10
FS	3	4:51	Lynch 42 FG	14-57, 7:45	28-10
UNM	4	9:58	Drzewiecki 32 FG	11-65, 5:34	28-13
FS	4	7:08	Elijah Gilliam 1 run (Lynch kick)	5-12, 1:59	35-13
UNM	4	3:45	Javen Jacobs 1 run (James Laubstein run)	9-75, 3:23	35-21
FS	4	1:46	Lynch 31 FG	6-28, 1:46	38-21

TIME DETAILS

Kickoff time: 6:35 PM End of Game: 10:07 PM Total elapsed: 3:32

	Fresno State	New Mexico
First Downs	22	25
Rushes-Yards	33-93	28-147
C-A-I-Yards	27-34-0	33-55-2
Plays-Total Offense	67-345	81-485
Fumbles-Lost	1-0	2-1
Penalties-Yards	5-45	17-128
Punts-Avg	3-44.0	2-39.0
Time of Possession	31:47	28:13
3rd Downs	4-12	5-14
4th Downs	2-2	1-3

Passing: FS-Mikey Keene 26-33-0-226, Raylen Sharpe 1-1-0-26; UNM-Devon Dampier 33-53-2-338

Rushing: FS-Elijah Gilliam 18-54, Bryson Donelson 8-32, Joshua Wood 3-16, Mac Delena 1-1, Team 1-(-1), Mikey Keene 2-(-9); UNM-Devon Dampier 9-67, Javen Jacobs 7-41, Eli Sanders 7-29, Luke Wysong 2-5, Na'Quari Rogers 2-5

Receiving: FS-Raylen Sharpe 6-49, Josiah Freeman 5-46, Elijah Gilliam 4-15, Mac Delena 3-47, Jalen Moss 3-40, Kamron Beachem 2-31, Richie Anderson 1-7, Lyndon Ravare 1-6, Nathan Acevedo 1-6, Jake Boust 1-5; UNM-Luke Wysong 10-126, Ryan Davis 7-79, Javen Jacobs 6-17, Nic Trujillo 4-77, Caleb Medford 2-25, Eli Sanders 2-4, Na'Quari Rogers 1-5, Trace Bruckler 1-5. CASON BOX SCORES

#### The University of New Mexico



LAS CRUCES, N.M. --- New Mexico rushed for seven touchdowns including a back-breaking 50-yard touchdown on an end-around by Javen Jacobs as the Lobos rolled to 579 yards of offense in taking the 114th meeting of the Rio Grande Rivalry, winning 50-40 over New Mexico State. The 50 points were the most by the Lobos in Aggie Memorial Stadium in 30 years.

The Lobos never trailed in the game, and were tied just once, at 7-7. UNM rushed for 331 yards in the game, it's most of the season, and never suffered an offensive play for a loss until Devon Dampier took two kneel-downs to end the game. The team's seven rushing touchdowns were rolled up by three players with three by Dampier, three by Na'Quari Rogers and one by Jacobs.

Rogers was the superstar with 122 yards rushing on just 21 carries with his career-best three touchdowns

Up 21-10, UNM opened the third quarter with a 75-yard drive that took just 3:01 with Dampier racing in from 24 yards out. UNM went for a two-point conversion and missed, keeping the game at 27-10. The Aggies answered with a touchdown to make it 27-17, but Luke Drzewiecki capped off a time-consuming driving with a short 20-yard field goal and UNM had a 30-17 lead at the end of three.

UNM then held on a first-and-goal, allowing just a short field goal to move the score to 30-20, but Na'Quari Rogers scored his second rushing touchdown of the day to make it 36-20. It stayed a two-score game when UNM missed the extra point. The Aggies scored but missed their own two-point conversion leaving it at 10 points, 36-26. After Nigel Williams recovered the onside kick, UNM faced a third-and-9 at midfield when Jacobs went around the end and outraced everyone for a clinching touchdown. The Aggies tacked on a touchdown on a quarterback scramble but Williams again recovered the onside kick, and again UNM ended up scoring as Rogers scored on the third play from 29 yards out with 1:46 to go, making it 50-33.

The Aggies ended the scoring with a 2-yard run on a drive that was aided by four penalties. UNM didn't need to recover the onside this time as it was kicked straight out of bounds, and Dampier knelt down twice for the win.

The Lobos took a 21-10 lead into the break when Dampier scored his second touchdown of the game with just 22 seconds left in the half. That capped a 67-yard drive, although UNM allowed a late long field goal by the Aggies to make it 21-10 at the break.

The Lobos pulled away in the second quarter when Dampier led UNM on a long 95-yard touchdown drive, capping that off with first of his three touchdowns. Dampier, who started the game just 6-for-15 passing, ended up 13-for-28 for 248 yards but his career-high three TDs led the way.

Rogers capped the opening touchdown drive, a drive that featured UNM converting on a fourth-and-1. On the first play after that touchdown, New Mexico State got an 84-yard run for a score, but until the field goal at the end of the half, that was its only points.

Team	1st	2nd	3rd	4th	Total
New Mexico	7	14	9	20	50
New Mexico State	7	3	7	23	40

SCORING SUMMARY					
Team	Qtr	Time	Scoring Play	Plays-Yds, TOP	UNM-NMSU
UNM	1	9:42	Na'Quari Rogers 3 run (Luke Drzewiecki kick)	9-64, 3:48	7-0
NMSU	1	9:25	Larenzo McMillan 84 run (Abraham Montano kick)	1-84, 0:14	7-7
UNM	2	6:44	Devon Dampier 11 run (Drzewiecki kick)	7-95, 3:07	14-7
UNM	2	0:22	Dampier 2 run (McGough kick)	11-67, 4:42	21-7
NMSU	2	0:00	Montano 47 FG	3-35, 0:19	21-10
UNM	3	11:53	Dampier 24 run (pass failed)	9-75, 3:01	27-10
NMSU	3	7:06	Mike Washington 25 pass from Santino Marucci (Montano kick	) 10-60, 4:47	27-17
UNM	3	1:27	Drzewiecki 20 FG	11-72, 5:39	30-17
NMSU	4	14:53	Montano 30 FG	5-63, 1:34	30-20
UNM	4	12:13	Rogers 4 run (kick failed)	5-75, 2:40	36-20
NMSU	4	6:09	Washington 10 run (pass failed)	4-51, 2:12	36-26
UNM	4	5:14	Javen Jacobs 50 run (Drzewiecki kick)	3-51, 0:54	43-26
NMSU	4	2:34	Marucci 16 run (Montanao kick)	9-76, 2:33	43-33
UNM	4	1:46	Rogers 29 run (Drzewiecki kick)	3-46, 0:47	50-33
NMSU	4	0:52	Washington 2 run (Montano kick	5-49, 0:46	50-40

Total elapsed: 3:35

#### TIME DETAILS Kickoff time: 6:03 PM

	New Mexico	New Mexico State
First Downs	28	27
Rushes-Yards	49-331	35-285
C-A-I-Yards	13-28-0	13-29-0
Plays-Total Offense	77-579	64-474
Fumbles-Lost	1-0	1-0
Penalties-Yards	14-170	7-64
Punts-Avg	4-45.8	5-47.0
Time of Possession	33:36	26:24
3rd Downs	9-15	5-13
4th Downs	1-1	1-1

End of Game: 9:38 PM

Passing: UNM-Devon Dampier 13-28-0-248; NMSU-Santino Marucci 13-29-0-189

Rushing: UNM-Na'Quari Rogers 21-122, Javen Jacobs 10-91, Devon Dampier 8-70, Sol-Jay Maiava-Peters 4-23, Luke Wysong 1-15, Eli Sanders 3-14, TEAM 2-(-4); NMSU-Larenzo McMillan 1-84, Seth McGowan 10-74, Mike Washington 13-54, Santino Marucci 7-42, Monte Watkins 3-30, TJ Pride 1-1.

Receiving: UNM-Luke Wysong 5-47, Ryan Davis 3-59, Caleb Medford 2-91, Nic Trujillo 1-41, Sol-Jay Maiava-Peters 1-6, Trace Bruckler 1-4. NMSU-TJ Pride 3-63, Seth McGowan 3-38, Kordell David 3-33, PJ Johnson III 2-18, Mike Washington 1-25, Allen Ortiz 1-12.



ALBUQUERQUE, N.M. --- New Mexico's offense rolled with five more rushing touchdowns, Luke Wysong had his second career punt return touchdown and the Lobos rolled to a second straight win, taking down Air Force 52-37 in a game that marked the first conference win at New Mexico for Bronco Mendenhall.

The Lobos overall rushed for 255 yards with Eli Sanders scoring two touchdowns on the ground, Devon Dampier scoring two and Sol-Jay Maiava-Peters getting one. Sanders scored on a pair of long runs, of 35 and 31 yards as he had a team-best 80 yards on just five carries. The 50 points by UNM in back-to-back games marked the first time UNM had done that is 108 years.

UNM's only drive in which they didn't score was the opening drive of the game in which UNM went three-and-out. Air Force went down the field after a 49-yard punt by Aaron Rodriguez, but on a third-and-5 from the Lobo 22, Christian Ellis and Bobby Arnold III tackled Tylor Latham for a four-yard loss forcing a field goal.

From there, UNM's offense was basically unstoppable. Dampier led a 75-yard touchdown drive, finishing it off with a 7-yard touchdown run to make it 7-3 with 14 seconds left in the first quarter. On Air Force's next drive, Moso Tuitele sacked quarterback Quentin Hayes to force a punt, and Luke Freer outkicked his coverage with a 57-yard boot. Luke Wysong, returning his first punt of the season, took it at the Lobo 21, shook out of a tackle, got a great seal block from Max Lantzsch in his first game as a Lobo and he was off to the races for a 79-yard touchdown. That made it 14-3, and UNM really was never threatened after that.

The teams traded touchdowns for the rest of the second quarter, with Air Force scoring on a 5-yard Cade Harris run, but the Lobos quickly answered. After two Sol-Jay Maiava-Peters runs, Dampier hit Wysong for a 19-yard gain. Facing third down at the 18, Dampier hit Nic Trujillo for the freshman's first career touchdown, giving UNM a 21-10 lead. Air Force responded again on a short run set up by its first completion of the game, but UNM basically killed off the final 2:46 of the half, scoring a back-breaking touchdown with 11 seconds left.

On that drive, Dampier found Wysong twice, and then he combined with him on a lateral play for 16 yards. Eventually on first-and-goal with 14 seconds left, Dampier waltzed in from two yards out for his third touchdowns of the game, second rushing, and UNM had a 28-17 halftime lead.

On the first drive of the second half, Air Force went for it on fourth-and-1 from its 34 but Noah Avinger broke through for a tackle for loss, and UNM took over at the Falcon 32. Maiava-Peters entered at quarterback and rushed twice to cover the 32 yards for a 35-17 lead.

On its next drive, Air Force fumbled and Dimitri Johnson recovered, giving UNM the ball again in Air Force territory, and that led to a short Luke Drzewiecki field goal and a 38-17 lead. Eli Sanders then scored after another failed four down by Air Force for a 45-17 after three quarters.

The game was effectively over from there, although Air Force did put up 20 points in the final quarter. They got a little help when the only defensive penalty of the game continued a drive after a third-down stop. Overall, UNM seemingly solved its penalty issues, with just four on the day after a school record 17 in its last game.

Sanders completed the scoring for UNM with a second long touchdown run, giving UNM five rushing touchdowns one game after seven against New Mexico State.

Team	1st	2nd	3rd	4th	Total
Air Force	3	14	0	20	37
New Mexico	7	21	17	7	52

SCORIN	IG SUN	MARY			
Team	Qtr	Time	Scoring Play	Plays-Yds, TOP	AFA-UNM
AFA	1	4:49	Matthew Dapore 43 FG	17-54, 9:28	3-0
UNM	1	0:14	Devon Dampier 7 run (Luke Drzewiecki kick)	11-75, 4:35	3-7
UNM	2	13:32	Luke Wysong 79 punt return (Drzewiecki kick)		3-14
AFA	2	7:44	Cade Harris 5 run (Dapore kick)	11-75, 5:48	10-14
UNM	2	5:05	Nic Trujillo 18 pass from Dampier (Drzewiecki kick)	6-72, 2:31	10-21
AFA	2	2:46	Tylor Latham 4 run (Dapore kick)	5-75, 2:19	17-21
UNM	2	0:11	Dampier 2 run (Drzewiecki kick)	11-75, 2:35	17-28
UNM	3	12:49	Sol-Jay Maiava-Peters 15 run (Drzewiecki kick)	2-32, 0:30	17-35
UNM	3	5:37	Drzewiecki 24 FG	7-42, 3:12	17-38
UNM	3	1:25	Eli Sanders 31 run (Drzewiecki kick)	3-44, 1:06	17-45
AFA	4	12:31	Quentin Hayes 18 run (Dapore kick)	9-75, 3:54	24-45
UNM	4	10:54	Sanders 35 run (Drzewiecki kick)	4-43, 1:37	24-52
AFA	4	8:27	Kemper Hodges 11 run (Dapore kick)	6-67, 2:21	31-52
AFA	4	2:18	Quin Smith 39 pass from Josh Johnson (pass failed)	5-73, 1:23	37-52

TIME DETAILS Kickoff time: 5:10 PM

<u>S</u> T

۵

End of Game: 8:18 PM Total elapsed: 3:08

	Air Force	New Mexico
First Downs	21	21
Rushes-Yards	63-325	39-255
C-A-I-Yards	6-11-0-149	14-19-0-179
Plays-Total Offense	74-474	58-434
Fumbles-Lost	2-1	1-0
Penalties-Yards	5-35	4-40
Punts-Avg	1-57.0	1-49.0
Time of Possession	35:59	24:01
3rd Downs	9-18	6-10
4th Downs	3-5	1-2

Passing: AFA-Quentin Hayes 4-7-0-79, Josh Johnson 2-4-0-70; UNM-Devon Dampier 14-19-0-179

Rushing: AFA-Quentin Hayes 18-103, Terrence Gist 13-54, John Johnson 4-49, Tylor Latham 8-36, Cade Harris 4-22, Dylan Carson 5-21, Kemper Hodges 2-16, Owen Allen 2-13, Kaden Cloud 2-7, Rocco Conti 4-6, TEAM 1-(-2); UNM-Eli Sanders 5-80, Sol-Jay Maiava-Peters, 9-63, Devon Dampier 11-50, Javen Jacobs 6-35, Na'Quari Rogers 6-24, Luke Wysong 0-7, Team 2-(-4).

Receiving: AFA-Quin Smith 3-82, Cade Harris 2-24, Bruin Fleischmann 1-43; UNM-Luke Wysong 5-53, Nic Trujillo 4-85, Caleb Medford 2-23, Javen Jacobs 1-7, Sol-Jay Maiava-Peters 1-6, Trace Bruckler 1-5.

#### www.GoLobos.com | @UNMLoboFB | Earned Not Given



LOGAN, Utah --- In a game in which both offenses combined for 1,055 and 95 points, it was the Lobo defense that came up with arguably the two biggest plays of the game, getting a fourth down stop with 2:18 to go leading to an Eli Sanders go ahead touchdown, and then Dimitri Johnson picked off Spencer Petras with 59 seconds left to give New Mexico a wild 50-45 victory in Logan. The win was UNM's third straight, its longest in-season winning streak in eight years, and it moved the Lobos to 3-4 overall and 2-1 in the Mountain West, good for fifth place in the 12-team league.

The Lobos overcame a 17-point first half deficit and a 16-point second half deficit. The 17-point comeback tied for the sixth-largest in school history, and it was the largest since a school-record 21-point comeback against UTEP on November 23, 1974. The 16-point second half deficit was the largest second half deficit overcome in school history.

It was keyed by a 21-point fourth quarter for New Mexico with the Lobos trailing 38-29. After forcing a three-andout that followed a Devon Dampier interception at the 1-yard line, UNM set up shop at their own 49-yard line. UNM kept the ball on the ground and Eli Sanders did yeoman's work on the drive, carrying on five of the seven plays on the drive. He went around the end to cover the final 20 yards to make it 38-36. Utah State answered right back with a Herschel Turrer 43-yard run for a score, and it was 45-36 with 7:43 left.

That's when UNM went to work again, twice converting long third downs and getting a fourth down conversion as well. The first was on third-and-10, a 14-yard gain to Luke Wysong. On fourth-and-6, Dampier went deep to Ryan Davis, and he somehow made the catch between two defenders for an incredible conversion. Dampier than hit Trace Bruckler for a 10-yard gain on third-and-9 from the 14 before Dampier finished it with a 5-yard run.

Up 45-43 with 3:53 to go, Utah State got three straight three-yard gains to set up fourth-and-1 from its own 34yard line. Petras tried to keep it, but a host of Lobos including Devin Brandt-Epps and Garrison Walker made the stop for no gain giving UNM the ball.

The Lobos needed a first down to force Utah State to use all its timeouts, which it got on a 15-yard run by Dampier with a 1:40 to go. UNM then took the lead with 1:13 left when Eli Sanders was basically allowed to waltz into the end zone untouched. That gave UNM a 50-45 lead, and two plays later Johnson snagged a pass over the middle for a game-clinching interception.

Nothing went right for UNM in the opening quarter as the Lobos were outgained 169-31 in the first quarter as Utah State raced to a 14-0 lead after one. After an opening drive for UNM fizzled, the Lobos got a fourth down stop in Aggie territory, but a facemask penalty as they were riding the rusher out of bounds gave Utah State a fresh set of downs, and they made UNM pay.

Quarterback Spencer Petras rushed in from two yards out for a 7-0 lead, and after a three-and-out and short punt, the Aggies again went down the field, as Rahsul Faison scored from the 6-yard line. The Aggies then made it 17-0 on the first play of the second quarter on a 38-yard field goal by Tanner Cragun.

UNM finally got the break it needed when it punted and Aaron Rodriguez' 45-yard punt was fumbled and Noa Pola-Gates recovered at the Aggie 21-yard line. That led to a Devon Dampier to Javen Jacobs connection from the 21 and UNM trailed 17-6. The Lobos then run a trick play on the conversion to make it 17-8. After a long punt, UNM drove 90 yards in 10 plays with Dampier again finding the end zone, this time with Ryan Davis on the back-end of a 14-yard completion for a 17-15 deficit.

However, Utah State scored at the end of the half and on the opening drive of the second, to open up a 16-point lead in the third quarter.

Team	1st	2nd	3rd	4th	Total
New Mexico	0	15	14	21	50
Utah State	14	10	14	7	45

SCORIN	NG SUN	/MARY			
Team	Qtr	Time	Scoring Play	Plays-Yds, TOP	UNM-USU
USU	1	8:18	Spencer Petras 2 run (Tanner Cragun kick)	14-58, 5:26	0-7
USU	1	3:02	Rahsul Faison 6 run (Cragun kick)	7-58, 3:04	0-14
USU	2	14:55	Cragun 38 FG	6-33, 1:45	0-17
UNM	2	12:16	Javen Jacobs 21 pass from Devon Dampier (Trace Bruckler rush	n) 3-21, 0:44	8-17
UNM	2	5:12	Ryan Davis 14 pass from Dampier (Luke Drewiecki kick)	10-90, 4:18	15-17
USU	2	0:32	Otto Tia 4 pass from Petras (Cragun kick)	16-74, 4:33	15-24
USU	3	14:04	Faison 9 run (Cragun kick)	3-75, 0:56	15-31
UNM	3	11:57	Dampier 33 run (Bruckler rush)	4-75, 2:08	23-31
USU	3	10:20	Jalen Royals 13 pass from Petras (Cragun kick)	3-19, 0:26	23-38
UNM	3	7:03	Jacobs 15 run (rush failed)	8-80, 3:12	29-38
UNM	4	10:18	Eli Sanders 20 run (Drzewiecki kick)	7-51, 3:14	36-38
USU	4	7:43	Hershel Turner 43 run (Cragun kick)	6-75, 2:35	36-45
UNM	4	3:53	Dampier 5 run (Drzewiecki kick)	11-75, 3:50	43-45
UNM	4	1:13	Sanders 12 run (Drzewiecki kick)	4-34, 1:07	50-43

TIME DETAILS Kickoff time: 2:05 PM

End of Game: 5:44 PM Total elapsed: 3:39

	New Mexico	Utah State
First Downs	28	23
Rushes-Yards	51-280	34-143
C-A-I-Yards	17-27-3-272	32-47-1-360
Plays-Total Offense	78-552	81-503
Fumbles-Lost	1-1	1-1
Penalties-Yards	10-75	7-59
Punts-Avg	3-39.7	1-45.7
Time of Possession	31:06	28:54
3rd Downs	10-15	8-16
4th Downs	1-1	1-3

Passing: UNM-Devon Dampier 17-27-3-272; USU-Petras-32-47-1-360.

Rushing: UNM-Devon Dampier 15-105, Eli Sanders 14-75, NaQuari Rogers 9-52, Javen Jacobs 7-42, Sol-Jay Maiava-Peters 2-5, Luke Wysong 2-3, TEAM 2-(-2); USU-Rahsul Faison 24-79, Herschel Turner 5-54, Spencer Patras 6-10.

Receiving: UNM-Luke Wysong 10-156, Ryan Davis 4-77, Javen Jacobs 2-29, Trace Bruckler 1-10; USU-Jalen Royals 11-188, Kyrses White 6-44, Broc Lane 4-51, Otto Tia 4-29, Rahsul Faison 3-16, Josh Sterzer 1-11, Herschel Turner 1-11, Grant Page 1-5, Will MOnney 1-5.



FORT COLLINS, Colo. --- New Mexico's record-setting offense could never capitalize when it needed to, suffering from untimely penalties, a missed field goal and costly fumble inside the five-yard line and four turnovers overall as UNM's three-game winning streak ended at the hands of Colorado State, falling 17-6 in Fort Collins. It ran CSU's winning streak to 13 straight over UNM.

The Lobos dropped to 3-5 overall and 2-2 in the Mountain West and UNM hosts Wyoming at 2 pm at University Stadium on Saturday. Colorado State moved to 5-3 overall and 3-0 in the Mountain West. New Mexico was looking for its third straight road win, which would have been a first since 2007.

The loss dampened a terrific outing by the Lobo defense, which allowed just 10 points and just 334, it fewest allowed this year. The only touchdown came after a 30-yard Luke Drzewiecki field goal when Caleb Goodie hauled in a 46-yard touchdown pass from Brayden Fowler-Nicolosi, but that was the only offensive touchdown for Colorado State. The Lobo defense forced a punt on every drive of the second half until the Rams took a knee with under a minute left.

After a drive in which UNM looked like it was moving into the Colorado State down 7-3, Devon Dampier was called for an illegal forward pass, turning a 15-yard gain into a third-and-10. Dampier was then sacked and Aaron Rodriguez' ensuing punt was returned 82 yards for a touchdown by Kobe Johnson for a 14-3 lead. The Rams tacked on a 47-yard field goal at the end of the half.

From there, the Lobo defense came up with stop after stop, and UNM just could never cash in. On the opening drive of the second half, UNM moved right down the field to end up with third-and-goal at the 1-yard line, but a false start moved UNM back and Dampier fumbled on the next snap. After a three-and-out, UNM again was in Colorado State territory and convert a third-and-3 at the 34-yard line but a holding penalty moved UNM back, although it did eventually convert on fourth down. That drive ended in Drzewiecki's second field goal of the game, this from 44 to make it 17-6.

A second straight three-and-out gave UNM the ball, and again UNM moved into CSU territory. UNM took two shots to the end zone and from the 26, the Lobos ended up not scoring when Drzewiecki missed a 43-yard field goal. After a punt to the 1-yard line, the Lobos got to midfield before punting, and twice in the fourth quarter the Lobos drove into CSU territory but Dampier threw interceptions on both drives.

Penalties were both plentiful for UNM, but they were untimely, and almost exclusively on the offense. Driving for a potential score in the second quarter, a face mask on the offense moved them out of field goal range, and then on a 52-yard attempt for Drzewiecki, a substitution penalty moved UNM out of range. Overall UNM had 10 penalties with nine on offense and one on the field goal attempt.

Team	1st	2nd	3rd	4th	Total
New Mexico	0	3	3	0	6
Colorado State	0	17	0	0	17

SCORING SUMMARY

(

Team	Qtr	Time	Scoring Play	Plays-Yds, TOP	UNM-CSU
UNM	2	14:13	Luke Drzewiecki 30 FG	10-76, 4:15	3-0
CSU	2	12:41	Caleb Goodie 46 pass from Brayden Fowler-Nicolosi (Jordan Noyes kic	k) 4-79, 1:26	3-7
CSU	2	9:11	Kobe Johnson 82 punt return (Noyes kick)		3-10
CSU	2	0:25	Noyes 47 FG	9-51, 4:12	3-17
UNM	3	6:22	Drzewiecki 44 FG	8-15, 3:37	6-17

#### TIME DETAILS

Kickoff time: 3:02 PM End of Game: 6:01 PM Total elapsed: 2:59

	New Mexico	Colorado State
First Downs	25	14
Rushes-Yards	35-134	36-192
C-A-I-Yards	23-40-2-319	11-20-0-142
Plays-Total Offense	75-453	56-334
Fumbles-Lost	4-2	2-0
Penalties-Yards	10-65	7-65
Punts-Avg	3-41.0	6-34.5
Time of Possession	29:35	30:25
3rd Downs	5-15	5-13
4th Downs	3-3	0-0

Passing: UNM-Devon Dampier 23-40-2-319; CSU-Bryaden Fowler-Nicolosi 11-20-0-142

Rushing: UNM-Eli Sanders 15-70, Devon Dampier 15-51, Sol-Jay Maiava-Peters 5-13. CSU-Avery Morrow 16-89, Justin Marshall 14-74, Bryaden Fowler-Nicolosi 5-23, Jordan Ross 1-6.

Receiving: UNM-Ryan Davis 9-146, Michael Buckley 7-90, Eli Sanders 6-42, Nic Trujillo 2-35, Trace Bruckler 1-6. CSU-Caleb Goodie 3-62, Armani Winfield 3-44, Dane Olson 2-27, Jordan Ross 1-7, Jamari Person 1-4, Avery Morrow 1-(-2). SEASON BOX SCORES



ALBUQUERQUE, N.M. --- In a game where the two teams combined for 1,180 yards of offense, it was an interception return for a touchdown by Wyoming's Wrook Brown that set up a fourth quarter comeback to give the Cowboys a 49-45 win over New Mexico and deal the Lobos a blow to potential bowl hopes.

Wyoming moved to 2-7 overall and 2-3 in the Mountain West, and UNM is now 3-6 overall and 2-3 in the Mountain West. The Lobos must win the final three games to get bowl eligible. UNM plays at San Diego State on Friday night in San Diego.

After a wild first half in which there were 10 touchdowns and the game was even at 35, UNM built a 45-35 lead on a Luke Drzewiecki 30-yard field goal and then a dazzling 85-yard touchdown run by quarterback Devon Dampier, who cut right, broke a tackle and raced for the longest run ever by a UNM quarterback. That touchdown run came after a Noah Avinger interception at the Lobo 8-yard line that snuffed out a Wyoming drive and was another big play by the Lobo defense in the quarter. On the opening drive of the second half, UNM stopped Wyoming on a fourth-and-1, a play that led to the field goal drive and the UNM lead.

Wyoming drove to the Lobo 23 to open the fourth quarter, but that drive stalled and John Hoyland, who earlier in the game became the all-time leading scorer in Cowboy history, missed wide right from 40 yards. UNM took over with 13:02 to go at the 23, and a score could have put the game out of reach. Instead, it was Wyoming that scored. On the first play of the drive, Dampier threw towards Ryan Davis, but Wrook Davis stepped in front of it at the 29-yard line and raced untouched for a touchdown, and suddenly a Wyoming team that could do nothing in the second half was back within three at 45-42.

UNM got just one first down and had to punt, and the Cowboys drove 88 yards in 11 plays, overcoming a pass interference in the end zone. On second-and-goal after the pass interference moved the ball to the Lobo 27, Kaden Anderson, making his first start, hit Justin Stevenson for a 27-yard touchdown and a 49-45 lead.

UNM mounted a comeback attempt, moving the ball into Wyoming territory. Eli Sanders burst through the line to the Cowboy 27-yard line, but a holding call negated it and made it first-and-20. On third-and-14, Dampier was sacked from behind and fumbled, with Wyoming recovering. The Cowboys ran out the clock from there.

The opening half was wild with 717 yards and 70 combined points. UNM opened the scoring with a 10-yard touchdown from Dampier to Ryan Davis, but UNM's two-point conversion failed. Eli Sanders had a 34-yard touchdown run to answer a Wyoming score, but the Cowboys another touchdown pass and a rushing touchdown by Anderson. Dampier answered with an 18-yard score, and then UNM's Trace Bruckler scored his third rushing two-pointer of the season.

The teams traded touchdowns going into halftime, with Dampier scoring from 40 yards out and Sanders from 75 yards out.

Team	1st	2nd	3rd	4th	Total
Wyoming	14	21	0	14	49
New Mexico	13	22	10	0	45

#### SCORING SUMMARY

Team	Qtr	Time	Scoring Play	Plays-Yds, TOP	WYO-UNM
UNM	1	12:33	Ryan Davis 10 pass from Devon Dampier (rush failed)	7-75, 2:27	0-6
WYO	1	8:41	Jamari Ferrell 1 run (John Hoyland kick)	9-75, 3:48	7-6
UNM	1	5:56	Eli Sanders 34 run (Luke Drzewiecki kick)	8-75, 2:45	6-13
WYO	1	2:02	John Michael Gyllenborg 15 pass from Kaden Anderson (Hoylan	d kick) 9-45, 3:46	14-13
WYO	2	14:55	Anderson 7 run (Hoyland kick)	4-35, 1:17	21-13
UNM	2	11:22	Dampier 18 run (Bruckler rush)	9-69, 3:27	21-21
WYO	2	9:54	Jaylen Sargent 68 pass from Anderson (Hoyland kick)	3-79, 1:23	28-21
UNM	2	5:20	Dampier 40 run (Drzewiecki kick)	4-61, 1:09	28-28
WYO	2	1:57	Harrison Waylee 6 run (Hoyland kick)	7-75, 3:23	35-28
UNM	2	1:36	Sanders 75 run (Drzewiecki kick)	2-81, 0:15	35-35
UNM	3	9:29	Drzewiecki 30 FG	7-50, 2:00	35-38
UNM	3	0:40	Dampier 85 run (Drzewiecki kick)	2-92, 0:38	35-45
WYO	4	12:55	Wrook Brown 29 interception return (Hoyland kick)		42-45
WYO	4	4:44	Justin Stevenson 27 pass from Anderson (Hoyland kick)	11-88, 5:51	49-45

#### TIME DETAILS Kickoff time: 2:05 PM

End of Game: 5:32 PM Total elapsed: 3:26

	Wyoming	New Mexico
First Downs	30	22
Rushes-Yards	54-262	29-412
C-A-I-Yards	20-29-1-342	16-31-1-164
Plays-Total Offense	83-604	60-576
Fumbles-Lost	1-0	1-0
Penalties-Yards	6-50	7-64
Punts-Avg	2-34.0	4-47.8
Time of Possession	37:13	22:47
3rd Downs	9-15	4-10
4th Downs	2-3	0-0

Passing: WYO-Kaden Anderson 20-29-1-342; UNM-Devon Dampier-16-31-1-164

Rushing: WYO-Harrison Waylee 27-170; Jamari Ferrell 20-89, Justin Stevenson 1-7, Kaden Anderson 4-(-1), Evan Svoboda 1-(-1), TEAM 1-(-2). UNM-Devon Dampier 12-207, Eli Sanders 17-205.

Receiving: WYO-Jaylen Sargent 6-186, John Michael Gyllenborg 4-38, Justin Stevenson 3-45, Chris Durr 3-28, Will Pelissier 2-19, Nick Miles 1-25, Clay Nanke 1-1. UNM-Ryan Davis 6-74, Caleb Medford 4-46, Trace Bruckler 4-25, Michael Buckley 1-13, Eli Sanders 1-6.