THE UNIVERSITY OF NEW MEXICO LOBO FOOTBALL

ATHLETIC COMMUNICATIONS

Frank Mercogliano, Assoc. A.D. for Communications Email: fmercog@unm.edu Cell Phone: 505-410-4844 Twitter: @fmmercogliano Allison Weiss, Director (Secondary Contact) Email: allisonweiss@unm.edu Cell Phone: 661-313-5402 www.GoLobos.com

1939 Sun Bowl * 1944 Sun Bowl * 1946 Sun Bowl * 1947 Harbor Bowl * 1961 Aviation Bowl * 1997 Insight.com Bowl * 2002 Las Vegas Bowl * 2003 Las Vegas Bowl * 2004 Emerald Bowl * 2006 New Mexico Bowl * 2007 New Mexico Bowl * 2015 Gildan New Mexico Bowl * 2016 Gildan New Mexico Bowl

Game 10

Date	Friday, November 8
Time	7:30 pm Pacific/8:30 pm Mountain
Location	San Diego, Calif.
Venue	Snapdragon Stadium
Capacity	35,000
Television	F\$1
Series Record	San Diego State leads 29-15
In San Diego	San Diego State leads 14-8
In Albuquerque	San Diego State leads 14-7
In Carson	San Diego State leads 1-0
Current Streak	San Diego State, 9
Last Meeting in San I	DiegoSDSU 35-10, 11/24/17
Last Meeting in Albu	querqueSDSU 34-10, 11/18/22
Last Meeting in Carso	onSDSU, 7-31, 10/9/21



New Mexico Lobos

Record: 3-6 MW: 2-3

Head Coach: Bronco Mendenhall UNM Record: 3-6 (1st Year) Career Record: 138-87 (18th Year)



San Diego State Aztecs

Record: 3-5 MW: 2-1

Head Coach: Sean Lewis

San Diego State Record: 3-5 (1st season) Career Record: 27-36 (6th season)

Broadcast Info

TV: FS1	
Play-by-Play	Dan Hellie
Analyst	Petros Papadakis
Sidelines	None
RADIO: Lobo Radio Netwo (770 KKOB-AM flagship in	n Albuquerque)
	Robert Portnoy
Analyst	DonTrell Moore
Sidelines	None

nedule Opp. (AP/Coaches Poll) TV Time (MT)/Res. Series Standing **Ouick Facts** Aug. 24 (4 FCS) Montana State FS1 L 31-35 MSU now leads 2-0-1 First FCS loss since Sam Houston State on 9/24/11 (48-45 OT) ... Ellis & Avinger score of fumble rec., first time with two in a game in at least 50 years ... Sanders 87 rushing L 39-61 Aug. 31 at (21/21) Arizona **FSPN** Arizona now leads 45-20-3 Most points vs. team ranked 21 or better since 1975 ... Dampier 5 TDs (3 throwing, 2 rushing) ... Wysong CH 129 yards receiving ... Dampier 260 passing, 130 rushing Sept. 14 at Auburn ESPN2 L 19-45 Auburn now leads 1-0 Dampier CH 291 yards ... Davis CH 6 rec, 100 yards ... UNM two takeaways ... Ellis involved in takeaway for third straight week ... Sanders 72 yards rushing ... Rogers 2nd TD. Sept. 21 *Fresno State (HC) TruTV/MAX Fresno State now leads 17-5 Dampier CH 33 completions, 53 attempts, 338 yards ... Wysong CH 10 catches, 126 L 21-38 yards ... Drzewiecki 2-2 FGs ... no takeaways ending 5- gm streak ... Dampier 405 TotOff New Mexico now leads 74-35-5 Sept. 28 at New Mexico State ESPN+ W 50-40 Lobos rushed for 7 TDs, 331 yards ... Dampier, Rogers career-high 3 rushing TDs each ... Lobos played down four starters on defense ... Medofrd averaged 45.5 per catch. Oct. 12 *Air Force TruTV/MAX W 52-37 Air Force now leads 26-15 First back-to-back 50-pt games in 108 years ... Trujillo CH 85 yards rec ... Wysong 79-yd PR TD ... UNM five rushing TDs, Sanders 80 yds on 5 carries ... Kpai CH 17 tackles. Oct. 19 *at Utah State TruTV/MAX W 50-45 Utah State now leads 17-14 Lobos outscored USU 27-7 over final 25 minutes ... Sanders winning TD with 1:13 left ... Dampier 272/105 passing/rushing, 4 TDs ... Wysong 10-156 rec ... Johnson INT with :59 left Oct. 26 *at Colorado State Colorado State now leads 45-25 13th straight CSU win in series ... Drzewiecki two FGs for only points ... second-straight MWN I 6-17 game with 4 TOs ... UNM outgained CSU 453-334 ... allowed 82 PR TD ... CSU 0 2H pts. Nov. 2 *Wyoming First game in UNM history with two 200-yd rushers (Sanders/Dampier) ... Dampier 4 TruTV/MAX L 45-49 Wyoming now leads 41-36 TDs (1 pass, 3 rush), 85-yd TD longest QB run in UNM history ... Rodriguez 75 yd punt. *at San Diego State FS1 8:30 pm San Diego State leads 29-15 First visit to Snapdragon Stadium ... 3rd different stadium in last 3 trips to SD (Qualcomm, 2017, Dignity Health Sports Park, 2021) ... last win vs. SDSU 2008 (70-7). Nov. 16 (20/20) Washington St. 7:30 pm Washington State leads 2-0 Senior Day ... first visit to University Stadium by Wazzu since 9/3/2004 ... last non-con matchup since 11/24/2001 vs. NMSU (makeup of 9/11 week game). Nov. 30 *at Hawai'i Spectrum 10 pm Hawai'i leads 16-11 First trip to Ching Sports Complex ... UNM won four of last five in Honolulu vs. Hawaii ... overall UNM has won eight of last 10.

What's Inside

Must Haves for the Media Section				
Schedule/Staff/At a Glance1				
Media Schedule/Policies2				
Roster 3-4				
Where They Come From5				
Two-Deep (Just kidding)				
Section Where Broadcasters Wonder About the SID				
Notes				
Uniform Tracker				

Career Stats - To Enhance Talking A	bout Lobos
Quarterbacks	16
Running Backs	17-18
Receivers	19-21
Tight Ends	21
Defensive Backs	22-25
Edges	26-27
Linebackers/DL	
Defensive Line	29-30
Specialists	31
Stuff That Didn't Fit Under a Fu	n Title

Drive Charts	30-3
Results and Team Statistics	38-39
Starting Lineups	39
Offensive Statistics	40-42
Defensive Statistics	42
The Fox/TruTV Happy Announcer Section	
Game-by-Game Rushing/Receiving	43
Game-by Game Passing	44
UNM Game-by-Game Statistics	45
Opponent Game-by-Game Statistics	46
Game-by-Game Comparison	
Game-by-Game UNM Tackles	
The Last Time it Happened	
Game Recaps	

Section That Will Make Any Stats & Numbers Person Happy

2024 Opponent Schedules



Typical Game Week Media Policies & Procedures

MONDAY	TUESDAY	WEDNESDAY	THURSDAY	FRIDAY	SATURDAY	SUNDAY
<u>Practice</u> 3:20-5 pm	<u>Practice</u> 3:00-4:45 pm	<u>Practice</u> 3:15-4:45 pm	<u>Practice</u> Travel Day	Practice at San Diego State 7:30 PT/8:30 MT	<u>Game</u> Off Day	Off Day
Media Open first 30 minutes Interviews with after practice (Menden- hall/Dampier in group) Mendenhall with the Opening Drive at 9 am		Media No media availability or interviews	Media No media availability or interviews	Media Coach Mendenhall and Players after game via ZOOM	No media availability or interviews	No media availability or interviews

Game Week Media Schedule

New Mexico Weekly Press Conference

The New Mexico Weekly Press Conference will take place on Mondays (which is a change from Tuesday) and Coach Bronco Mendenhall will meet with the media for about 30 minutes or so starting at noon. The press conference is on the third floor of the Tow Diehm Football Complex, and after the press conference, there will be lunch courtesy of Levy Restaurants (last year's Taco Bar was insanely good).

Mendenhall Interview Opportunities

During the week, Mendenhall will be available on Mondays at his press conference, and then after games. After home games he will meet the media in the New Mexico Mutual Champions Training Center, and for road games, Coach Mendenhall will be available via ZOOM (links will be sent to participating media).

New Mexico Player Interview Opportunities

All player interviews must be arranged through the UNM athletics communications office. For the season, players are available after practice on Monday and Tuesday. The starting quarterback will meet with the media on Tuesday after practice. Media outlets are asked to request no more than three players each day due to lifting and things of that nature.

Postgame: The UNM locker room is closed. Requested players will be brought to the New Mexico Mutual Champions Training Center and outside the locker room for road games. UNM communications will have coach Mendenhall and two players address the media, and other players that are needed for one-on-ones may be requested. The student-athletes will be available after the press conferences for one-on-one opportunities. For road games, we will have ZOOM press conferences. UNM media that aren't in the stadium, ZOOM links will be sent day of the game.

Wireless in the Press Box

The press box at University Stadium is fully equipped for wireless connections. Access is free, but those wanting access need their own internal or external wireless cards. Phone lines are available. The new wifi installed in 2019 has worked great and the password is located on the name cards in the press box. If you have been to the press box before, it's the same password because I have no clue how to change it, and never remember to ask Charley to change the password, which is why my home internet password never changes. Basically, I'm old and his youngest daughter Angie (a.k.a. Frank's personal tech support) and Charley just can't always rescue him.

www.collegepressbox.com

CollegePressBox.com gives the media one-stop access to updated contact information, media guides, game books, photos, quotes, links and more for each of the league's schools and the Mountain West office. Log-in information will be provided by the MW office to accredited media, or you can apply for a password by sending an e-mail to password@collegepressbox.com.

Live Stats

The University of New Mexico will utilize StatBroadcast in 2024. Media members for any game can go to www.golobos.com/fbstats

Ticket Information

- online at www.golobos.com/tickets
- by calling 925-5858 or toll-free at 800-955-HOWL.
- Albertson's stores in Albuquerque, Rio Rancho, Los Lunas and Santa Fe
- Lobo Ticket Office inside the Pit at the NW corner of University & Cesar Chavez boulevards from 8:30-5 Monday-Friday
- UNM Bookstore (Bookstore Ticket Office is closed on Mondays) For more information call the New Mexico Athletics Ticket Office at (505) 925-5626 or 1-800-955-HOWL (4695). Call (505) 925-5500 for group tickets and ask to speak to a customer service representative.

On Game Day, the northeast box office at University Stadium opens four hours prior to kickoff, and the Lobo Ticket Office at University Arena opens three hours before game time. The northwest University Stadium box office opens 90 minutes before kickoff.

Lobo Talk

In the fall, host Robert Portnoy and coach Bronco Mendenhall discuss UNM football at Lobo Talk on Tuesday evenings from 6-7 pm at Sandia Resort. Fans can call 866-350-4309 to ask coach Mendenhall a question.

Game Credential

Regular UNM media will receive game credentials prior to the start of the season. Season credentials doubles as a parking pass for the Baseball East lot across from the stadium

Visiting team media should request single-game credentials through their team's media relations office. Media passes work as parking passes for the Baseball South lots.

Media members not associated directly with a team can email requests via our media request link, which is located near the top of the football page on GoLobos.com under "Credential Request Form". It's hard to miss (yet it happens...)

For media members picking up credentials at will call without parking passes, it is located in the Northeast corner of the stadium by Gate 7 or 8. With parking passes credentials will be located at the University Drive entrance to the Baseball South lot with the parking attendant. This should allow you to get your credential without having to wait in line or deal with parking on the north side of the stadium.

Parkin

Media parking is located across and just south of the stadium off University Drive. Media members can park in the Baseball East lot which is located next to University Drive. The Baseball East lot entrance is off University Drive south directly across from the Stadium West lot entrance, and it's the driveway between Santa Ana Star Field and the Davalos Practice Center.

Visiting Radio

The visiting radio booth is located on the fourth level of the main press box, next to the main media area.

//	
General Information	
Name of School	University of New Mexico
City/Zip	Albuquerque, N.M. 87106
Founded	1889 by Territorial Legislature
Enrollment	22,852
	Lobos
	Cherry and Silver
Stadium	University Stadium
Capacity	37,440
Conference	Mountain West
	NCAA I
	Dr. Garnett Stokes
Interim VP/Athletic Director	orDave Williams
Athletic Dept. Phone	505-925-5501
Ticket Office Phone	505-925-LOBO
ලකුත්වන ලකු -	
DV 1- Tal 1 Tal	

Ticket Office Phone505-925-LOBO
Coaching Staff —
Head CoachBronco Mendenhall
Alma Mater, Year Oregon State, 1988
Record at School (years) 3-6, 1st season
Career Record (years)
Football Office Phone
Best Time of Day to Reach CoachContact SID
Assistant Coaches
Jason BeckOff. Coord./QB
Famika AnaeOL
Kirk GarnerRB
Matt Johns TE
Micah SimonWR
Koy DetmerOffensive Analyst
Josh CliffordGA (WR)
Tre'Vour Wallace-SimmsGA (OL)
Nick Howell Def. Coord/S
Shane HunterSTC/LB
Jan JorgensenEdge
Charles MackCB
Donte WilkinsDL
Austin GatewoodDefensive Analyst
De'Vante Cross GA (DL)
Nick Grant GA (DL)
Brett Arkelian Special Teams Analyst
Joe Spaziani Director of Operations
Pat Hickman Chief of Staff/Dir. of Player Personnel
Evan Butts
Summer Tujague Admin. Asst. for Coach Mendenhall

Team Information ——	
2023 Overall Record	4-8
2023 Mountain West Record/Finish	

Nate Pototschnik Athletic Performance Richard Burney..... Asst. Athletic Performance

Logan Ruiz-JonesAsst. Athletic Performance

David Flores Grad. Asst. Athletic Performance

Ben Hogg.....Athletic Performance Intern

шшш	
First Year of Football	1892
Overall All-Time Record	502-645-31
Number of Bowls/last	13/2016
Bowl Record	4-8-1
NFL Draft Picks	66

Press Box Phone	505-925-5805
SID Mailing Address	New Mexico Athletics
Colleen J. Maloof A	dministration Building
1 Univ	ersity of New Mexico
	MSC04 2680
Albuquei	que, NM 87131-0001
Overnight Address	New Mexico Athletics
Colleen J. Maloof A	dministration Building
1414 U	niversity Boulevard SE

Frank Mercogliano.......Assoc. A.D. for Communications Cell/Email505-410-4844/fmercog@unm.edu Allison Weiss.......Director Cell/Email661-313-5402/allsonweiss@unm.edu





Albuquerque, NM 87106

@UNMLoboFB



2024 Numerical Roster

No.	Name	Pos.	Ht.	Wt.	Cl-Exp.	Hometown (Last School)	Pronunciation
	Bobby Arnold III	S	5-9	179	So-JC	Newark, Del. (Dodge City CC/Salem [NJ] HS)	
	Noah Avinger	CB	6-0	186	Jr-TR	Cerritos, Calif. (San Diego State/Servite HS)	
	Andrew Henry	RB	5-10	200	Sr&-1VL	Dallas, Texas (ULM/Fort Scott CC/Allen HS)	
	Noa Pola-Gates	S	6-0	183	Sr&-1VL	Gilbert, Ariz. (Nebraska/Williams Field HS)	PAULA gates
	David Murphy	S	5-10	193	So-1VL-RS	Rio Rancho, N.M. (Cleveland HS)	
	Devon Dampier	QB	5-10	198	So-1VL#	Phoenix, Ariz. (Saguaro HS)	You park a d*#% boat at the DAMN PIER
	Trace Bruckler	TE	6-3	244	Sr-3VL-RS	Frisco, Texas (Lone Star HS)	
	Eli Sanders	RB	5-11	194	Jr-TR	Oceanside, Calif. (Iowa State/Chandler [Ariz.] HS)	
	Nic Trujillo	WR	6-1	176	Fr-RS	Rio Rancho, N.M. (Cleveland HS)	W5V
	Tyler Kiehne	DL	6-3	276	Jr-2VL	Los Lunas, N.M. (UCLA/Los Lunas HS)	KEY nay
3	Christian Ellis	S	6-0	202	Jr-2VL#	Jacksonville, Fla. (Edward H. White HS)	
)	Gabriel Lopez	OLB	6-2	236	Sr*-1VL	Las Vegas, Nev. (Washington State/Desert Pines HS)	
10	Aaron Rodriguez	Р	5-11	195	Sr&-3VL	Newhall, Calif. (Missouri/Hart HS)	
.1	Mihalis Santorineos	LB	6-1	235	Jr-1VL#	Rohnert Park, Calif. (Sierra College/Rancho Cotate HS)	
12	Caleb Medford	WR	6-1	198	Jr-1VL	Henderson, Texas (TCU/Henderson HS) Milton Ont, Con (Condon City CC/Toyos State (Obio (Cloudeton North HS)	
12	Pierre Kemeni, Jr.	CB	6-1 6-4	211 205	Sr*-JC	Milton, Ont., Can. (Garden City CC/Texas State/Ohio/Clarkston North HS)	lob STEEN
13	James Laubstein	QB			Jr-JC	Bethany, Conn. (Sussex County CC/New Haven/Hamden Hall HS)	IOD STEEN
13 14	Bryson Taylor Shawn Miller	CB WR	6-0	175 194	Jr-2VL# So-TR	Hoschton, Ga. (Mill Creek HS) Chandler, Ariz. (Illinois/IMG/Saguaro HS)	
15	Luke Wysong	WR	6-2 5-10	184	Jr-2VL-RS	Rio Rancho, N.M. (Cleveland HS)	WHY SONG
16	Isaiah Chavez	QB	6-0	208	Sr*-2SQ-1VL-RS	Rio Rancho, N.M. (Rio Rancho HS)	WITI SONG
16	Tavian Combs	S S	6-2	192	Sr*-3VL-MRS#	Amarillo, Texas (Randall HS)	
17	Okiki Olorunfunmi	OLB	6-6	252	Sr&-TR	Clovis, Calif. (Weber State/Reedley JC/Clovis North HS)	oh KEY KEY oh lah run FOON me
17 18	Ryan Davis	WR	5-11	252 176	Sr&-1K Sr&-1VL	Roswell, Ga. (UAB/Trinity Catholic HS)	OH KET KET OH I GHT TUH FOON ME
18	Cam Watts	CB	5-11	190	Sr*-TR	Tulsa, Okla. (Texas Tech/Union HS)	
10 19	Magnus Geers	TE	6-6	249	Sr*-1VL	Zurich, Switzerland (Temple LaSalle College HS [PA])	
20	Dereck Moore	S	6-3	205	So-1VL#	Irvine, Calif. (Woodbridge HS)	
21	Javen Jacobs	RB	5-9	190	So-TR	Chandler, Ariz. (Arizona State/Saguaro HS)	
22	Dimitri Johnson	LB	6-1	223	Sr-1VL#	Rohnert Park, Calif. (Santa Rosa JC/Rancho Cotate HS)	
23	Josh Perry	RB	5-11	202	Fr-HS#	Rio Rancho, N.M. (Cleveland HS)	
23	Melaki Gutierrez	CB	6-0	153	Fr-HS#	Los Alamos, N.M. (Los Alamos HS)	
24	Ryan Cook	QB/ATH	6-0	176	Jr-TR	Albuguergue, N.M. (South Dakota School of Mines/La Cueva HS)	
24	Jayden Wilson	LB	6-1	218	So-1VL	El Paso, Texas (Austin HS)	
25	Hyrum Hatch	LS	6-0	196	Fr-JC	Buffalo, Wyo. (Snow College/Buffalo HS)	
25	D'Sean Martinez	CB	5-11	180	So-HS	Hernandez, N.M. (Pojoaque Valley HS)	duh SHAWN
26	Rei Iwai	RB	5-5	169	So-1SQ-RS	Mitaka-City, Japan (Kosei-Gakuen HS)	Just say the letters E Y
26	Luke Drzewiecki	K	6-0	181	Jr-2VL#	Shelby Township, Mich. (Utica Eisenhower HS)	driz WICK ee
27	Jaylen Morgan	RB	5-7	183	Sr&-1SQ-RS	Rio Rancho, N.M. (New Mexico Highlands/Rio Rancho HS)	
27	Jahvante Royal	СВ	6-4	191	Sr*-TR	Miramar, Fla. (Pittsburgh/St. Thomas Aguinas HS)	
28	Na'Quari Rogers	RB	5-11	209	Jr-TR#	Virginia Beach, Va. (Campbell/Portsmouth Christian HS)	nah KWAAR ee
28	Nigel Williams	СВ	5-11	196	Jr-TR	Richmond, Va. (Northwestern/Collegiate School)	
29	Terrell Davis	WR	6-1	176	Fr-HS	Minneapolis, Minn. (Fridley HS)	
29	Aaron Smith	S	5-11	193	Sr-1VL#	Long Beach, Calif. (Mt. San Antonio/Long Beach Poly)	
30	Sol-Jay Maiava-Peters	RB	6-1	200	Sr*-TR	Hua'ula, Haw. (BYU/St. John's College HS)	SOUL jay MAY ah vah PEE terz
30	Brendan Durkin	LS	6-1	206	So-1VL	Goshen, N.Y. (Albany/Burke Catholic)	
31	Landon Williams	OLB	6-4	237	So-1VL-RS	Albuquerque, N.M. (Albuquerque HS)	
32	Skylar Cook	S	5-11	199	Fr-RS	El Centro, Calif. (Central Union HS)	
33	Randolph Kpai	LB	6-3	221	Jr-TR	Sioux Falls, S.D. (Nebraska/Washington HS)	kah PIE
34	Niko Bohler	LB	6-2	210	Jr-JC#	Concord, Calif. (Diablo Valley CC/Clayton Valley Charter)	
35	Charles Steinkamp	K-P	6-5	205	So-1SQ-RS	Los Alamos, N.M. (Los Alamos HS)	
35	Victor Villafuerte	S	6-3	201	Jr-JC#	Hollister, Calif. (Monterey Peninsula JC/Hollister HS)	
36	Hunter Wiggins	LB	6-0	197	So-1VL	San Diego, Calif. (Lincoln HS)	
37	Lucas Lucero	LB	6-1	226	So-1SQ	Rio Rancho, N.M. (Western New Mexico/Rio Rancho HS)	
38	Isaiah Sillemon	TE	6-1	303	Jr-2VL-RS	Dallas, Texas (Lancaster HS)	sill IH MON
38	Devin Costello	CB	5-10	168	Fr-HS#	Kingston, N.Y. (IMG/Arch Bishop Stepinac)	
39	Dominick Tatum	S	6-3	201	Sr&-TR	Culver City, Calif. (Washington State/Utah State/Culver HS)	
41	Tirek Austin-Cave	LB	6-1	220	Sr*TR	Pennsauken, N.J. (West Virginia/Miami (FL)/Camden HS)	tah REEK
45	Kyler Drake	DL	6-3	285	Sr-3VL-RS#	San Bernardino, Calif. (Carter HS)	
46	Blake Tabaracci	LB	6-2	203	Fr-HS#	Park City, Utah (Park City HS)	
48	John Sierra	OLB	6-2	221	Fr-HS#	Las Cruces, N.M. (Centennial HS)	
49	Matthew Lashley	S	6-0	169	Fr-HS#	Las Cruces, N.M. (Las Cruces HS)	
51	Malik Aliane	OL	6-1	330	So-JC	Rouen, France (New Mexico Military Institute/LR Leopards de Rouen)	mah LEEK ah LAY ahn
52	Lajuan Owens	OL	6-5	335	Fr-TR	Keller, Texas (Tulane/Fossil Ridge HS)	
53	James Bailey	OL	6-3	315	So-TR	Katy, Texas (Texas A&M/Paetow)	
54	Javier Marquez	OL	6-5	280	Fr-HS#	Albuquerque, N.M. (West Mesa HS)	
54	Hunter Haemker	LB	6-2	222	So-1VL-RS	Albuquerque, N.M. (La Cueva HS)	ham KER
55	Antoineo Harris, Jr.	OLB	6-3	253	Sr*-TR	Chicago, Ill. (Indiana State/Iowa Central CC/Morton West HS)	
55	Jawaun Singletary	OL	6-1	310	Sr&-TR	Houston, Texas (Grambling State/Navarro College/Westfield HS)	
56	Baraka Beckett	OL	6-4	340	Sr&-TR	Pacific Palisades, Calif. (Campbell/UCLA/Palisades Charter HS)	ba ROCK ah
60	Jacob Webb	OL	6-4	304	Jr-2SQ-RS	Chino, Calif. (Diamond Ranch, Calif.)	
65	Matthew Toilolo	OL	6-2	312	Fr-RS	Long Beach, Calif. (Orem [UT])	
66	McKenzie Agnello	OL	6-4	314	Jr-TR	Copperas Cove, Texas (Cooperas Cove HS)	ag NEL oh
69	Drew Speech	CB	6-3	189	Jr-JC	Hollister, Calif. (Monterrey Peninsula JC/San Benito HS)	
	Elita Daniela	ΟΙ	6-7	314	Fr-TR	Miami, Fla. (Campbell/Chaminade Prep)	an TOE KNEE oh
70 71	Elvin Harris Travis Gray	OL OL	6-7	327	So-1SQ	Aurora, Colo. (Colorado/Cherokee Trail HS)	all TOL KIVLE OII



2024 Numerical Roster

No.	Name	Pos.	Ht.	Wt.	Cl-Exp.	Hometown (Last School)	Pronunciation
72	Griffin Schureman	OL	6-2	275	Fr-HS#	Queen Creek, Ariz (Queen Creek HS)	SURE mihn
75	Tevin Shaw	OL	6-6	320	So-TR	Houston, Texas (Houston/Manvel HS)	
75	Leonardo Gallegos	LB	5-9	192	Jr-1SQ-RS	Albuquerque, N.M. (Atrisco Heritage HS)	
76	Wallace Unamba	OL	6-4	330	Jr-TR	Garland, Texas (FAU/Kilgore CC/Rowlett HS)	
77	Jermarques Bailey	OL	6-6	366	Sr*-2VL-1SQ-RS	Humble, Texas (Atascocita HS)	JER mar KEZ
77	Ishmael Az-Zahir	CB	6-2	190	Sr&-TR	Slidell, La. (TCU/Missouri/Slidell HS)	
78	Richard Pearce	OL	6-2	320	Jr-TR	Hueytown, Ala. (East Carolina/Hueytown HS)	
80	Evan Wysong	WR	5-10	167	Fr-RS	Rio Rancho, N.M. (Cleveland HS)	WHY SONG
81	Kader Diop	WR	6-0	184	Jr-JC	Minneapolis, Minn. (San Diego Mesa CC/Southwestern College/Concordia/Minneapolis South HS)	kuh DEER JOPE
81	Adrian Melesio	K	5-10	200	Jr-JC	Patterson, Calif. (Delta JC/Modesto JC/Patterson HS)	muh leh SEE yo
82	Xavier Van	WR	5-11	175	So-1SQ	La Mesa, Calif. (San Diego/Helix HS)	ZAY vee yer
83	Everett Hunter	TE	6-3	237	Jr-1VL#	Modesto, Calif. (Modesto JC/Modesto Christian HS)	
84	Michael Buckley	WR	6-0	180	Jr-2SQ-RS	Cabo San Lucas, Mexico (Santa Margarita [Calif.] HS)	
85	Elijah Brody	WR	6-3	191	Fr-HS#	Albuquerque, N.M. (West Mesa HS)	
85	Jackson Epes	EDGE	6-3	180	Sr-&TR	Garland, Texas (Valdosta State/Austin College/Bishop Lynch HS)	eh PESS
86	D'Angelo Mayes	WR	6-2	172	Fr-HS#	Syracuse, Utah (Syracuse HS)	
86	De'Jon Benton	DL	6-2	260	Sr&-TR	Pittsburg, Calif. (USC/Pittsburg HS)	
87	Justin Holaday	QB/ATH	6-3	208	Jr-1VL-RS	Lemoore, Calif. (Fresno City JC/Lemoore HS)	
88	Vincent Santos	TE	6-2	280	Sr*-3SQ-RS	Chula Vista, Calif. (Naval Prep/Eastlake HS)	
88	Joe Ray Maez	DL	6-5	282	Jr-2VL#	Rio Rancho, N.M. (Cleveland HS)	
89	Moso'oipala Tuitele	OLB	6-3	252	So-TR	Aurora, Colo. (California/Regis Jesuit HS)	
90	Max Elkman	OLB	6-2	250	So-1SQ-RS	Dallas, Texas (Woodrow Wilson HS)	
91	Keith Reddix	СВ	6-1	174	Fr-HS	Colorado Springs, Colo. (Sand Creek HS)	
92	Hyrum McCarter	OLB	6-3	237	Fr-HS#	San Antonio, Texas (Pieper HS)	
93	Sa'Kylee Woodard	OL	6-4	296	Fr-HS#	Tucson, Ariz. (Canyon Del Oro HS)	
95	Colby Brewer	EDGE	6-4	233	Fr-HS#	Lynchburg, Va. (Brookville HS)	
96	Garrison Walker	DL	6-1	296	Sr&-TR	Toccoa, Ga. (Auburn/Reinhardt/Stephens County HS)	
97	Devin Brandt-Epps	DL	6-3	303	Sr&-TR	Muskogee, Okla. (Old Dominion/Hilldale HS)	
98	Max Lantzsch	OLB	6-5	250	FrRS-MHS	Dresden, Germany (East Carolina/Rabun Gap-Nocoochee HS)	LUNCH
99	Emery Floyd	QB	6-2	194	Jr-JC#	Tampa, Fla. (College of the Canyons/Antelope Valley JC/Wharton HS)	
99	Bryce Santana	DL	6-2	301	Sr-3VL-RS#	Los Lunas, N.M. (Los Lunas HS)	
	Mateo Contreras	WR	6-2	158	Fr-HS#	Las Vegas, N.M. (Robertson HS)	
	Tavien Ford	OL	6-3	300	Sr-2VL	Charlotte, N.C. (Georgia Military College/Olympic HS)	
	Ja'Shon Lowery	OLB	6-3	217	Jr-1VL-1SQ-RS	Albuquerque, N.M. (La Cueva HS)	JAY shaun
	Nico Rivera	OL	6-2	275	Fr-HS#	Long Beach, Calif. (St. Anthony HS)	

#denotes has a redshirt year available (NOTE: some players could redshirt if they have redshirted the 2020 COVID season)

Coaching Staff

Head Coach: Bronco Mendenhall
Offensive Coordinator/QBs: Jason Beck
Defensive Coordinator: Nick Howell
Special Teams Coordinator/LBs: Shane Hunter

Offensive Line: Famika Anae Running Backs: Kirk Garner Tight Ends: Matt Johns Edges: Jan Jorgensen Cornerbacks: Charles Mack Wide Receivers: Micah Simon Defensive Line: Donte Wilkins

Analysts: Koy Detmer, Jr. (Offense), Austin Gatewood (Defense), Brett Arkelian (Special Teams)

Graduate Assistants: Josh Clifford (Offense), Tre'Vour Wallace-Simms (Offense), De'Vante Cross (Defense), Nick Grant (Defense)

Director of Operations: Joe Spaziani **Administrative Assistant:** Summer Tujague

Chief of Staff/Director of Player Personnel: Pat Hickman

Director of Scouting: Evan Butts

Director of Athletic Performance: Nate Pototschnik

Asst. Director of Athletic Performance: Logan Ruiz-Jones, Richard Burney

Athletic Performance Graduate Assistants: David Flores Assoc. A.D. for Health and Performance: Bob Waller Assoc. Athletic Trainer (Head Football): Geoff Zonn Asst. Football Trainers: Nolan Hardiman, Grant Smith

Equipment Director: Ashley Nowak **Video Coordinator:** Patrick Martin

Asst. Video Coordinator: Zach Dillard, Aaron Marlowe

Interim VP/Athletic Director: Dave Williams

Associate Athletics Director/Communications (Primary Contact): Frank Mercogliano

Director of Communications (Secondary Contact): Allison Weiss

Players with numbers 106, players without numbers 4

2024 Audio Pronunciation Guide

golobos.com/2024FBPronunciationGuide

or scan the code below



^{*}denotes has a super senior year available due to the COVID 2020 season &denotes utilizing his super senior season due to the COVID 2020 season





Richard Pierce	.Huey	towr
Arizona (6)		

Alizolia (0)	
Javen Jacobs	Chandler
Shawn Miller	Chandler
Noa Pola-Gates	Gilbert
Devon Dampier	Phoenix
Griffin Schureman	Queen Creek
Sa'Kylee Woodard	Tucson

California (24)

California (24)	
Noah Avinger	Cerritos
Jacob Webb	Chino
Vincent Santos	
Okiki Olorunfunmi	Clovis
Niko Bohler	Concord
Dominick Tatum	Culver City
Skylar Cook	El Centro
Drew Speech	Hollister
Victor Villafuerte	Hollister
Dereck Moore	Irvine
Xavier Van	La Mesa
Justin Holaday	Lemoore
Aaron Smith	
Matthew Toilolo	Long Beach
Everett Hunter	Modesto
Aaron Rodriguez	Newhall
Eli Sanders	Oceanside
Avery Burt	
Baraka Beckett	Pacific Palisades
Adrian Melesio	Patterson
De'jon Benton	Pittsburg
Dimirti Johnson	Rohnert Park
Mihalis Santorineos	Rohnert Park
Kyler Drake	San Bernardino
Hunter Wiggins	San Diego

Connecticut (1) James Laubstein Bethany

Colorado (3)	
Travis Gray	Aurora
Moso Tuitele	Aurora
Keith Reddix	Colorado Springs

Delaware (1)	
Bobby Arnol	d III Newa	ark

Florida (4)

Christian Ellis	Jacksonville
Elvin Harris	Miami
Jahvante Royal	Miramar
Emery Floyd	Tampa

Georgia (3) Bryson Taylor..

Ryan Davis	. Rosweii
Garrison Walker	Toccoa
Carrison Wanter III	
Illinois (2)	
Devon CostelloBr	hoowhis
DCVOIT COStCITO	aiavvooa

.. Hoschton

Antoineo Harris, Jr	Chicago
Louisiana (1) Ishmael Az-Zahir	Siddell

Michigan (1) Luke Drzewic

Luke	Drzewiecki	Srieiby	iownsnip
Minn	esota (2)		

Gabriel Lopez..

Terrell Davis	
Nevada (1)	

.....Las Vegas

New Mexico (25)

Elijah Brody	Albuquerque
Ryan Cook	Albuquerque
Leonardo Gallegos	Albuquerque
Hunter Haemker	Albuquerque
Ja'Shon Lowery	Albuquerque
Javier Marquez	Albuquerque
Landon Williams	Albuquerque
D'Sean Martinez	Hernandez
Mathew Lashley	Las Cruces
John Sierra	Las Cruces
Mateo Contreras	Las Vegas

Charles Steinkamp...... Los Alamos

Melaki Gutierrez..... Los Alamos

Tyler Kiehne	Los Lunas
Bryce Santana	Los Lunas
Isaiah Chavez	Rio Rancho
Lucas Lucero	Rio Rancho
Joe Ray Maez	Rio Rancho
Jaylen Morgan	Rio Rancho
David Murphy	Rio Rancho
Josh Perry	Rio Rancho
Nic Trujillo	Rio Rancho
Evan Wysong	Rio Rancho
Luke Wysong	Rio Rancho

New Jersey (1)

TIREK AUSTIN-Cave	Pennsauker

New York (1) Brendan Durkin Goshen

North Carolina (1)	
Tayion Ford	Charlotte

Oklahoma (2)

Devin Brandt-Eppsiviusko	gee
Cam WattsT	ulsa

South Dakota (1)

Randolph Kpa	iSioux Fa	lls

Texas (18) Tavian Combs.

iexas (18)	
Tavian Combs	Amarillo
MacKenzie Agnello	Copperas Cove
Max Elkman	Dallas
Jackson Epes	Dallas
Andrew Henry	
Isaiah Sillemon	Dallas
Jayden Wilson	
Trace Bruckler	Frisco
Wallace Unamba	Garland
Caleb Medford	Henderson
Tevin Shaw	Houston
Juwuan Singletary	Houston
Jer'Marques Bailey	Humble
James Bailey	Katy
Laiuan Owens	Keller

Hyrum McCarter.....San Antonio

Nico Rivera	San	Antonio

Utah (3)

Dante Bond	Millville
Blake Tabaracci	,
D'Angelo Mayes	Syracuse

Virginia (3) Colby Brewe

colby biewei	Lynchburg
Nigel Williams	Richmond
Na'Quari Rogers	Virginia Beach

Wyoming (1) Hyrum Hatch

. Buffalo

Canada (1) Pierre Keme

FIELLE	Keinein,	J1	 ton,	Ontani

France (1) Malik Aliane.....

Germany (1)		

.....Dresden

Max Lantzsch..

Japan (1) Mitaka-City Rei Iwai...

Mexico (1)

Michael BuckleyCabo San Lucas

Switzerland (1)

Mag	gη	us	Ge	ers	 Zurich



2024 Primary Two-Deep

OFFENSE

Pos.	#	Player	Ht.	Wt.	ClEx.
QB	4	Devon Dampier	5-10	198	So-1VL#
	16	Isaiah Chavez	6-0	208	Sr*-2SQ-1VL-RS
<u>-OR-</u>	13	James Laubstein	6-4	205	Jr-JC
<u>-OR-</u>	99	Emery Floyd	6-2	194	Jr-JC#
LT	52	Lajuan Owens	6-5	335	Fr-TR
	70	Elvin Harris	6-7	314	Fr-TR
<u>LG</u>	56	Baraka Beckett	6-4	340	Sr&-TR
	65	Matthew Toilolo	6-2	312	Fr-RS
<u>C</u>	66	McKenzie Agnello	6-4	314	Jr-TR
	51	Malik Alaine	6-1	330	So-JC
RG	78	Richard Pearce	6-2	320	Jr-TR
	53	James Bailey	6-3	315	So-TR
RT	76	Wallace Unamba	6-4	330	Jr-TR
	70	Elvin Harris	6-7	314	Fr-TR
WR-X	12	Caleb Medford	6-1	198	Jr-1VL
	7	Nic Trujillo	6-1	176	Fr-RS
WR-Y	15	Luke Wysong	5-10	184	Jr-2VL-RS
-OR-	84	Michael Buckley	6-0	180	Jr-2SQ-RS
-OR-	21	Javen Jacobs	5-9	190	So-TR
WR-Z	18	Ryan Davis	5-11	176	Sr&-TR
	14	Shawn Miller	6-2	194	So-TR
<u>TE</u>	5	Trace Bruckler	6-3	244	Sr-3VL-RS
	38	Isaiah Sillemon	6-1	303	Jr-2VL-RS
RB	6	Eli Sanders	5-11	194	Jr-TR
-OR-	21	Javen Jacobs	5-9	190	So-TR
-OR-	28	Na'Quari Rogers	5-11	209	Jr-TR#
-OR-	30	Sol-Jay Maiava-Peters	6-1	200	Sr*-TR
		-		· · · · · · · · · · · · · · · · · · ·	

SPECIAL TEAMS

Pos.	#	Player	Ht.	Wt.	ClEx.
PK	26	Luke Drzewiecki	6-0	181	Jr-2VL#
	35	Charles Steinkamp	6-5	205	So-1SQ-RS
KO	26	Luke Drzewiecki	6-0	181	Jr-2VL#
	35	Charles Steinkamp	6-5	205	So-1SQ-RS
<u>P</u>	10	Aaron Rodriguez	5-11	195	Sr&-3VL
	35	Charles Steinkamp	6-5	205	So-1SQ-RS
LS	25	Hyrum Hatch	6-0	196	Fr-JC
	30	Brendan Durkin	6-1	206	So-1VL
Н	87	Justin Holaday	6-3	208	Jr-1VL-RS
	10	Aaron Rodriguez	5-11	195	Sr&-3VL
KR	15	Luke Wysong	5-10	184	Jr-2VL-RS
-OR-	21	Javen Jacobs	5-9	190	So-TR
-OR-	18	Ryan Davis	5-11	176	Sr&-TR
-OR-	23	Melaki Gutierrez	6-0	153	Fr-HS#
PR	15	Luke Wysong	5-10	184	Jr-2VL-RS
-OR-	21	Javen Jacobs	5-9	190	So-TR
-OR-	84	Michael Buckley	6-0	180	Jr-2SQ-RS
-OR-	18	Ryan Davis	5-11	176	Sr&-TR

DEFENSE

Pos.	#	Player	Ht.	Wt.	ClEx.
WILL	9	Gabe Lopez	6-2	236	Sr*-1VL
	55	Antoineo Harris, Jr.	6-3	253	Sr*-TR
DT	99	Bryce Santana	6-2	301	Sr-3VL-RS
<u>-OR-</u>	45	Kyler Drake	6-3	285	Sr-3VL-RS
	7	Tyler Kiehne	6-3	276	Jr-2VL
NT	97	Devin Brandt-Epps	6-3	303	Sr&-TR
	7	Tyler Kiehne	6-3	276	Jr-2VL
END	89	Moso'oipala Tuitele	6-3	252	So-TR
	17	Okiki Olorunfunmi	6-6	252	Sr&-TR
MIKE	22	Dimitri Johnson	6-1	233	Sr-1VL#
	24	Jayden Wilson	6-1	218	So-1VL
BUCK	33	Randolph Kpai	6-3	221	Jr-TS
	34	Niko Bohler	6-2	210	Jr-JC#
FCB	2	Noa Pola-Gates	6-0	183	Sr&-1VL
	27	Jahvante Royal	6-4	191	Sr*-TR
FS	8	Christian Ellis	6-0	202	Jr-2VL#
	20	Dereck Moore	6-3	205	So-1VL#
BS	1	Noah Avinger	6-0	186	Jr-TR
	18	Cam Watts	5-10	190	Sr*-TR
	3	David Murphy	5-10	193	So-1VL-RS
BCB	13	Bryson Taylor	6-0	175	Jr-2VL#
	12	Pierre Kemeni, Jr.	6-1	211	Sr*-JC
NICK	28	Nigel Williams	5-11	196	Jr-TR
	16	Tavian Combs	6-2	192	Sr*-3VL-MRS#
	0	Bobby Arnold III	5-9	179	So-JC
	20	Dereck Moore	6-3	205	So-1VL#

BOLD denotes starter

#denotes has redshirt available

&denotes using super senior season

*denotes has a super season year available



Roster Breakdown

LETTERWINNERS RETURNING (32)

Offense (11): QB (1) Devon Dampier* RB (1) Andrew Henry* WR (2) Ryan Davis*, Caleb Medford* TE (3) Trace Bruckler**, Magnus Geers*, Everett Hunter* OL (4) Jer'Marques Bailey**, Tavien Ford**, Travis Gray*, Isaiah Sillemon*

Defense (18): DL (4) Kyler Drake***, Tyler Kiehne*,* Joe Ray Maez**, Bryce Santana*** OLB (3) Gabe Lopez*, JaShon Lowery*, Landon Williams* LB (3) Dimitri Johnson*, Mihalis Santorineos*, Jayden Wilson* CB (1) Bryson Taylor* S (7) Tavian Combs***, Christian Ellis**, Dereck Moore*, David Murphy*, Nep Del Cata ** Area Safet** (1) Livrate Wingin** Noa Pola-Gates*, Aaron Smith*, Hunter Wiggins*

Specialists (3): K (1) Luke Drzewiecki*; LS (1) Brendan Durkin*; P (1) Aaron Rodriguez

STARTERS RETURNING (11)
Offense (2): WR Caleb Medford. TE Trace Bruckler

Defense (6): DL Tyler Kiehne, DL James Drake, DL Gabe Lopez, LB Dimitri Johnson S Dereck Moore, S Christian Ellis

Specialists (3): P Aaron Rodriguez, PK Luke Drzewiecki, LS Brendan Durkin

STARTERS LOST (14)
Offense (9): QB Dylan Hopkins, RB Jacory Croskey-Merritt, WR
Andrew Erickson, WR DJ Washington, OL JC Davis, OL Taurrian 'Teedo" Stafford, OL CJ James, OL Shancco "Ise" Matautia, OL

Defense (5): LB Syaire Riley, MLB Alec Marenco, CB Donte Martin, CB Zach Morris, S Jermarius Lewis

Specialists (0): None

REDSHIRTS/SQUAD MEMBERS RETURNING (19) Offense (12): QB (2) Isaiah Chavez**, Justin Holaday* RB (2) Ray Iwai, Jaylen Morgan WR (5) Michael Buckley, Nic Trujillo, Xavier Van, Luke Wysong**, Evan Wysong TE (0) None OL (3) Vincent Santos, Matthew Toilolo, Jacob Webb

Defense (6): DL (0) None OLB (2) Max Elkman, Max Lantzsch LB (3) Leo Gallegos, *Hunter Haemker**, Lucas Lucero CB (0) None (1) Skylar Cook

Specialists (1): K-P (1) Charles Steinkamp

INCOMING FRESHMEN (17)

Offense (8): QB (0) None RB (1) Josh Perry WR (4) Elijah Brody, Mateo Contreras, Terrell Davis, D'Angelo Mayes TE (0) None OL (3) Javier Marquez, Nico Rivera, Sa'Kylee Woodard

Defense (9): DL (0) None ENDS (3) Colby Brewer, Hyrum Mc-Carter, John Sierra LB (1) Blake Tabaracci CB (4) Devin Costello, Melaki Gutierrez, D'Sean Martinez, Keith Reddix S (1) Matthew Lashlev

Specialists (0): K (0) None

INCOMING TRANSFERS (42)

Offense (21): QB (3) Ryan Cook (South Dakota School of Mines), Emery Floyd (College of the Canyons), James Laubstein (Sussex County) RB (4) Javen Jacobs (Arizona State), Sol-Jay Maiava-Peters (BYU), Na'Quari Rodgers (Campbell), Eli Sanders (Iowa State) WR (2) Kader Diop (San Diego Mesa), Shawn Miller (Illinois) TE (1) Jackson Epes (Valdosta State) OL (11) McKenzie Agnello (Texas A&M-Commerce), Malik Alaine (NMMI), James Bailey (Texas A&M), Baraka Beckett (Campbell), Elvin Harris (Campbell), Lajuan Owens (Tulane), Richard Pearce (East Carolina), Griffin Schureman (Arizona State), Tevin Shaw (Houston), Jawaun Singletary (Grambling State), Wallace Unamba (FAU)

Defense (19): DL (3) De'jon Benton (USC), Devin Brandt-Epps (Old Dominion), Garrison Walker (Auburn) **ENDS (3)** Antoineo Harris, Jr. (Indiana State) Okiki Olorunfunmi (Weber State), Moso Tuitele (California) LB (3) Tirek Austin-Cave (West Virginia), Niko Bohler (Diablo Valley); Randolph Kpai (Nebraska) CB (7) Noah Avinger (San Diego State), Ishmael Az-Zahir (TCU), Pierre Kemeni, Jr. (Garden City), Jahvante Royal (Pittsburgh), Drew Speech (Monterrey Peninsula), Cam Watts (Texas Tech), Nigel Williams (Northwestern) S (3) Bobby Arnold III (Dodge City), Dominic Tatum (Washington State), Victor Villafuerte (Monterey Peninsula)

Specialists (2): LS (1) Hyrum Hatch (Snow College) K (1) Adrian Melesio (Delta JC)

*denotes number of letters won. italics denotes redshirt/squad member but has played in a game

The Opening List

It doesn't happen all that often, but of the 1,178 games of football played by the University of New Mexico, only 24 have been played the week after a presidential election. If you love statistics, the election of a president for the United States involves winning states, which earns you electors in the electoral college, and if a candidate gets 270 electors, they win. It's how five times a president has been elected despite losing the popular vote (John Quincy Adams in 1824, Rutherford B. Hayes in 1876, Benjamin Harrison in 1988, George W. Bush in 2000 and Donald Trump in 2016).

The magical number this year is 270 to win (in fact, there is a website all about the election called 270towin.com), and for a while, it looked like either Eli Sanders or Devon Dampier would get to 270 yards on the ground, but they each hit 200 yards together.

In the history of Lobo football, there had been 16 games of 200 or more rushing yards in a game. Only once had there ever been two such games in the same season. That happened last year when Jacory Croskey-Merritt did it in back-to-back games, rushing for 209 yards against Fresno State on November 18 and then rushing for 233 yards against Utah State just six days later on November 24.

Sanders went over the 200-yard mark first, as his 35yard run at the 11:11 mark of the third quarter gave him 203 yards.

The University of New Mexico

	NEW MEXICO STAT COMPARISON
UNM	SDSU
34.8	Points Per Game For22.5
40.8	Points Per Game Against
220	First Downs
323	
2078	
6.4	Average Per Rush3.7
230.9	Average Per Game123.3
27	Rushing TDs9
180-310-12	Passing (Comp-Att-Int)143-241-6
58.1	
2243	Passing Yards
249.2	Average Per Game206.3
10	TD Passes
4321	
6.8	
480.1	
13-5	Fumbles-Lost3-1
-0.67	+0.38
28-34.8	Punts-Net Avg42-40.4
50/113 (449	%)Third Down Conversion 36/115 (31%)
10/14 (71%)Fourth Down Conversion 14/22 (64%)
29:07	Average time of possession25:57
8-30	

Dampier didn't go over the 200-yard mark until the 12:50 mark of the fourth quarter, when his 14-yard scramble put him at 207 yards for the game.

While two 200-yard rushers had never happened in Lobo history, it also had never happened in Mountain West history, and it had never happened outside of the Central or Eastern time zones. According to the NCAA Record Book, it has now happened nine times (that includes the one we found that wasn't in there). Those nine times (of which no one rushed for 270 yards) is the start of a Opening List in which we want to play "Hail to the Chief!"

Rushers, Yards (rushes)	Team	Opponent	Date
Devon Dampier, 207 yards (12 rushes) & Eli Sanders, 205 (17 rushes)	New Mexico	Wyoming	Nov. 2, 2024
Quinshon Judkins, 214 yards (24 rushes) & Zach Evans, 208 (17 rushes)	Mississippi	Arkansas	Nov. 19, 2022
Michael Carter, 308 (24 rushes) & Javonte Williams 236 (23 rushes)	North Carolina	Miami (FL)	Dec. 12, 2020
l'Tavius Mathers, 213 (18 rushes) & Richie James, 207 (22 rushes)	Middle Tenn. State	Fla. Atlantic	Nov. 26, 2016
Melvin Gordon, 216 (9 rushes) & Montee Ball, 202 (21 rushes)	Wisconsin	Nebraska	Dec. 1, 2012
MiQuale Lewis, 301 (26 rushes) & Cory Sykes, 203 (23 rushes)	Ball State	Eastern Michigan	Oct. 24, 2009
Patrick White, 220 (22 rushes) & Steve Slaton, 215 (23 rushes)	West Virginia	Pittsburgh	Nov. 16, 2006
Sedrick Irvin, 238 (28 rushes) & Marc Renaud, 203 (21 rushes)	Michigan State	Penn State	Nov. 29, 1997
Gordon Brown, 214 (23 rushes) & Steve Gage (OB), 206 (26 rushes)	Tulsa	Wichita State	Nov. 2, 1985

So About that UNM List

So where does Dampier and Sanders' game stack up in UNM history? They were the 17th and 18th 200-yard games in school history.

SINGLE GAME YARDS

	Yds.	Player	Year
1.	338		10/20/2012
2.	291	Kasey Carrier at UTEP	9/7/2013
3.	265	Quincy Wright vs. Weber State	8/31/2002
4.	242	DonTrell Moore vs. Colorado St.	11/7/2003
5.	236	Mike Williams vs. UTEP	11/5/1977
6.	233	Jacory Croskey-Merritt vs. Utah St.	11/24/2023
7.	232	Reginal Johnson at Tulsa	11/2/1996
8.	218	David Bookert at Wyoming	10/26/1968
	218	Fred Henry vs. Utah	11/6/1971
10.	217	Teriyon Gipson vs. Wyoming	11/26/2016
11.	210	Rodney Ferguson vs. San Diego State	11/25/2006
12.	209	Jacory Croskey-Merritt at Fresno St.	11/18/2023
13.	208	Fred Henry at Utah	9/26/1970
14.	207	Devon Dampier vs. Wyoming	11/2/2024
15.	206	Mike Williams at Utah	11/6/1976
16.	205	Eli Sanders vs. Wyoming	11/2/2024
	205	Teriyon Gipson vs. Boise State	11/8/2014
18.	200	Ahmari Davis vs. Hawai'i	10/26/2019





Lobos in the NCAA (2024)

Stat	Rank	<u>Value</u>		
Total Offense	7	480.1		
Rushing Offense	8	230.9		
Passing Offense	50	249.2		
Team Passing Efficiency	109	121.75		
Scoring Offense	26	34.8		
Total Defense	130	492.3		
Rushing Defense	130	237.2		
Passing Yards Allowed	110	255.1		
Team Passing Efficiency Defense	127	161.72		
Scoring Defense	131	40.8		
Turnover Margin	118	-0.89		
3rd Down Conversion Pct	37	0.442		
4th Down Conversion Pct	T-17	0.714		
3rd Down Conversion Pct Defense	129	0.487		
4th Down Conversion Pct Defense	T-93	0.611		
Red Zone Offense	20	0.921		
Red Zone Defense	132	0.971		
Net Punting	130	34.79		
Punt Returns	43	10.43		
Kickoff Returns	58	20.33		
First Downs Offense	5	220		
First Downs Defense	129	214		
Fewest Penalties Per Game	133	10.00		
Fewest Penalty Yards Per Game	129	83.22		
Time of Possession	91	29:07		
View Complete Ranking Summary (133 teams ranked)				

Pre-Season/In-Season Honors

<u>Trace Bruckler - TE</u>

Preseason All-Mountain West Athlon (4th team)

Tavian Combs - S

Preseason All-Mountain West Athlon (4th team)
Preseason All-Mountain West Phil Steele (4th team)

Devon Dampier - QB

Mountain West Offensive Player of the Week (October 21)

Kyler Drake - DL

Preseason All-Mountain West Phil Steele (3rd team) Preseason All-Mountain West Athlon (4th team)

<u>Dimitri Johnson - LB</u>

Preseason All-Mountain West Athlon (4th team)

Andrew Henry - RB

Preseason All-Mountain West Athlon (4th team)

<u>Tyler Kiehne - NT</u>

Preseason All-Mountain West Phil Steele (4th team)

Caleb Medford - WR

Preseason All-Mountain West Athlon (4th team)

Wuerffel Trophy Watch List

Earl Campbell Tyler Rose Watch List

<u>Aaron Rodriguez - P</u>

Ray Guy Watch List

Mountain West Special Teams Player of the Week (September 30)

Isaiah Sillemon - OL

Preseason All-Mountain West Athlon (4th team)

Luke Wysong - WR/KR

Paul Hornung Watch List

Comeback Player of the Year Watch List

Bilentikoff Watch List

Dampier's Long Run

Devon Dampier's 85-yard run was the longest ever by a Lobo quarterback, topping two 80-yard runs. One was also against Wyoming, in an election year, as Kole McKamey went 80 yards on November 20, 2004. The other was by Stan Quintana against Colorado State on November 14, 1964 ... also a presidential election year.

LONGEST RUN FROM SCRIMMAGE

Y	/ds.	Player	Year
1.	91	Bobby Santiago vs. Colorado State	11/10/1962
2.	85	Devon Dampier (QB) vs. Wyoming	11/2/2024
	85	Don Perkins at Arizona	10/19/1957
	85	David Osborn at North Texas	10/30/1982
4.	84	Teriyon Gipson vs. South Dakota	9/1/2016
	84	James Wright vs. Air Force	9/19/2009
6.	83	Tyrone Owens vs. ULM	10/22/2016
7.	82	Winslow Oliver vs. Northern Arizor	na 9/2/1995
	82	Mike Carter vs. UTEP (no TD)	10/10/1981
	82	Don Rumley vs. Eastern New Mexico	9/22/1945
	82	Bryan Brock at UTEP	11/1/1947
11.	80	Bucky Brandenburg at Arizona Stat	e 9/30/1950
	80	Stan Quintana (QB) vs. Colorado St.	11/14/1964
	80	Winslow Oliver vs. Air Force	9/26/1992
	80	Kole McKamey (QB) vs. Wyoming	11/20/2004
	80	Jhurell Pressley at Fresno State	11/23/2013

Well He Warmed Up...

In the end, Wysong's injury was a little too much, and since he wouldn't have been 100%, he missed the game with Wyoming. His status for the week, much like last, will be a game time decision. While his status is up in the air, that doesn't mean we can't talk about what Wysong has done this year to get on both the CSC Comeback Player of the Year Watch List and the Biletnikoff Watch List.

SEASON RECEPTIONS

	Kec.	Player	<u> </u>
1.	91	Marcus Smith	2007
2.	88	Terance Mathis	1989
3.	80	Eric Morgan	1990
4.	76	Carl Winston	1991
	76	Travis Brown	2007
6.	73	Terance Mathis	1987
7.	69	Pascal Volz	1997
8.	67	Ace Hendricks	1967
	67	Hank Baskett	2005
10.	66	Shane Hall	1987
11.	64	Travis Brown	2006
12.	54	Hank Baskett	2004
13.	53	Marcus Smith	2006
14	50	Luke Wysong	2024
15.	47	Ty Kirk	2011
	47	Deon Long	2011

Luke's also moving up the career chart...

CAREER RECEPTIONS

	Rec.	Player	Years
1.	263	Terance Mathis	1985-87, '89
2.	202	Carl Winston	1990-93
3.	182	Travis Brown	2004-07
4.	153	Marcus Smith	2004-07
5.	142	Preston Dennard	1974-77
6.	141	Mike Henderson	1987-90
7.	140	Hank Baskett	2002-05
8.	136	Eric Morgan	1989-90
9.	134	Ty Kirk	2009-12
10.	122	Dwight Counter	2000-03
11.	116	Luke Wysong	2021-24
12.	97	Keith McGee	1979-82
13.	94	Shane Hall	1985-87
14.	92	DonTrell Moore	2002-05
15.	91	Zack Wesley	1991-94
16.	85	Ace Hendricks	1966-68
	85	Bryant Williams	2008-10

Turnover Table					
2023	Takeaways	Pts.	Giveaways	Pts.	
at TAMU	0	0	1	7	
TTU	2	14	2	0	
NMSU	0	0	1	7	
at UMASS	0	0	0	0	
at WYO	0	0	2	7	
SJSU	0	0	1	7	
HAW	4	14	0	0	
@NEV	0	0	3	18*	
UNLV	0	0	2	14	
@BSU	0	0	1	3	
@FS	1	0	2	0	
USU	1	0	0	0	
Total	8	28	15	63	

UNM Turnover Margin: -7
UNM TO Scoring Margin: -35 (UNM 4-of-7, Opp 10-of-15)

2024	iakeaways	Pts.	Giveaways	Pts.		
MSU	2	14**	1	0		
@ARIZ	2	7	2	10		
@AUBURN	2	0	2	10		
FS	1	0	3	15		
@NMSU	0	0	0	0		
AF	1	3	0	0		
@USU	2	8	4	14		
@CSU	0	0	4	0		
WYO	1	7	1	7		
@SDSU						
WSU						
@HAW						
Total	11	39	17	56		
UNM Turnover Margin: -6						
UNM TO Scoring Margin: -17 (UNM 6-of-10, Opp 9-of-17)						
*denotes Defensive TD						

Election Year Nomenclature Stat

74

That's the number of players that have lettered for UNM that have the same last name as a U.S. President. Names represented are Washington (5), Adams (2), Jackson (5), Harrison (2), Polk (1), Taylor (7), Johnson (19), Hayes (2), McKinley (1), Wilson (15), Kennedy (3), Ford (1), Carter (8), and Bush (3). While there has never been a Lobo that lettered named Trump, there have been 10 with the last name Harris. Additional, only one player had the same name as a U.S. President ... kind of. From 1980-83, the Lobos had a player named Jimmie Carter



Associated Press Poll (Nov. 3, 2024)

Pl. Team (First-place votes)	Record	Pts	Prev.
1. Oregon (62)			
2 Georgia	7-1	1449	2
3 Ohio State			
4 Miami (FL)	9-0	1348	5
5 Texas	7-1	1310	6
6 Penn State	7-1	1158	3
7 Tennessee	7-1	1150	7
8 Indiana	9-0	1123	13
9 BYU	8-0	1084	9
10 Notre Dame	7-1	1066	8
11 Alabama	6-2	867	14
12 Boise State	7-1	853	15
13 SMU	8-1	752	20
14 LSU	6-2	707	16
15 Texas A&M	7-2	662	10
16 Ole Miss	7-2	653	19
17 Iowa State	7-1	592	11
18 Army	8-0	468	21
19 Clemson	6-2	447	11
20 Washington State	7-1	351	22
21 Colorado	6-2	234	23
22 Kansas State	7-2	227	17
23 Pittsburgh	7-1	203	18
24 Vanderbilt	6-3	130	NR
25 Louisville	6-3	115	NR

Others receiving votes: Missouri 81, South Carolina 58, Tulane 41, UNLV 9, Lafayette 9, Washington 4, Arizona St. 3, Iowa 2, Texas Tech 2.

AFCA Coaches Poll (Nov. 3, 2024)

Pl.	Team	.Record	. Pts 1	st PlP	rev	.+/Hi/Lo
1	Oregon	9-0	1349	53	1	1/7
2	Georgia	7-1	1267	1	2.	1/5
3	Ohio State	7-1	1245	0	4.	+1 2/5
4	Miami (FL)	9-0	1194	0	5	+1 4/19
5	Texas	7-1	1138	0	6.	+1 1/6
6	Tennessee	7-1	1039	0	7.	+14/15
7	Penn State	7-1	982	0	3 .	4 3/9
8	Notre Dame	7-1	961	0	9.	+17/19
9	BYU	8-0	918	0	. 12 .	+39/NR
10	Indiana	9-0	916	0	13	+310/NR
11	Alabama	6-2	772	0	. 14 .	+3 2/15
12	Ole Miss	7-2	657	0	. 18 .	+6 5/18
13	LSU	6-2	653	0	. 16 .	+3 7/19
14	Boise State	7-1	615	0	19	+5.14/NR
15	SMU	8-1	603	0	. 20 .	+515/NR
16	Texas A&M	7-2	518	0	11	511/NR
17	Clemson	6-2	513	0	8	9 8/22
18	Iowa State	7-1	511	0	10	810/NR
19	Army	8-0	404	0	21	+219/NR
20	Washington State	7-1	284	0	22	+2.20/NR
21	Kansas State	7-2	201	0	15	6 14/25
22	Missouri	6-2	192	0	23	+18/23
23	Pittsburgh	7-1	178	0	17	617/NR
24	Colorado	6-2	124	0	NR.	+224/NR
25	Vanderbilt	6-3	85	0	NR.	+425/NR

Others receiving votes: Tulane 38; Louisville 38; South Carolina 33; Louisiana 27; Syracuse 24; UNLV 17; Arizona State 17; Minnesota 14; Iowa 13; Memphis 5; Illinois 3; Texas Tech 1; James Madison 1.

It Does Have the Most Electoral Votes

Noah Avinger went from San Diego State in California, a state with 54 electoral votes, to New Mexico, which has just five. He obviously didn't move based on that, but UNM is sure glad he moved.

Avinger, who set a career-high in the season opener with 14 tackles, bested that on Saturday with perhaps his best game as a Lobo. He had a career-high 15 tackles, a pass breakup and an interception. Avinger also had a half-tackle for loss, getting in on a fourth-down stop to open the second half.

Avinger is second on the team with 74 tackles, and he is now second on the team in passes defensed (one interception and five pass breakups). His 35 solo tackles also leads the team.

This game marks the second time this season where a Lobo is playing against his former team. Dom Tatum got snaps against his former team Utah State, Avinger will play against San Diego State, and next week Gabe Lopez will play against Washington State.

Oddly, he ended up being a de facto "player to be named later" as former Lobo Cody Moon transferred after a 105-tackle season in 2022 to San Diego State.

Drzewiecki Continues His Climb

Luke Drzewiecki officially will not finish the season 10-for-14 in field goals, as he attempted and made one on Saturday, making him 11-for-15 on the year. As both a freshman and a sophomore, Drzewiecki went 10-for-14, and he was at one point 10-for-14 this season.

Drzewiecki, who is second on the team in scoring with 63 points (15 behind Devon Dampier who has 78) was the first true freshman to lead UNM in scoring since 1985 when he accomplished the feat in 2022. He now has 31 made field goals and he is moving up the Lobo career charts both in total field goals and in accuracy.

CAREER FIELD GOALS MADE

	FGs	Player	Year
1.	53	David Margolis	1989-92
2.	45	James Aho	2008-11
3.	41	Colby Cason	1995-97
	41	Bob Berg	1973-75
5.	33	Kenny Byrd	2002-06
6.	31	Luke Drzewiecki	2022-present
6.	29	Wes Zunker	2001-04
	29	John Sullivan	2004-07
8.	28	Andrew Shelley	2018-21
9.	27	Vladimir Borombozin	2000-01
10.	25	Jason Sanders	2014-17
	25	Pete Parks	1980-82

CAREER FIELD GOAL ACCURACY

	Pct.	Player (FGM-FGA)	Year
1.	82.9	John Sullivan (29-35)	2004-07
2.	81.8	Vladimir Borombozin (27-33)	2000-01
3.	80.5	Kenny Byrd (33-41)	2002-06
4.	75.0	Rick Walsh (18-24)	1987-88
5.	73.7	Andrew Shelley (28-38)	2018-21
6.	73.2	Bob Berg (41-56)	1973-75
7.	72.1	Luke Drzewiecki (31-43)	2022-current
8.	71.4	Jason Sanders (25-35)	2014-17
9.	70.7	Wes Zunker (29-41)	2001-04
10.	68.3	Colby Cason (41-60)	1995-97
11.	68.2	James Aho (45-66)	2008-11

Overtime Stat

5-6

UNM's all-time record in overtime after beating UMass 34-31 in Week 4. UNM is 3-3 on the road, 2-3 at home, and 3-5 in single OT.

Stat You Wouldn't Think is a Stat Stat

220

That's the number consecutive extra points made against UNM. Opponents are 44-for-44 this year, and they made 47 in 2023, 37 in 2022, 39 in 2021 and 26 in 2020. The last time an extra point was missed was October 19, 2019 when Cooper Rothe missed for Wyoming. Opponents hit the final 27 of 2019 to start this streak.

It's Still Prolific, Despite the Six Points...

While New Mexico didn't hit 50 points for a school record fourth time, the Lobos still scored 45 points, and that pushed UNM's scoring average up to 34.78 points per game, and that number is second all-time. It's going to be tough for UNM to break the all-time record of 36.69 points per game, as UNM would need 128 points over the next three games (or 165 points over the final four games). UNM needs just 47 points over the final three games to guarantee a 30.0 average and a 48 points to guarantee a top 10 average all-time in Lobo history.

HIGHEST PER GAME AVERAGE (Season) *modern era only, 1946 onward

	Avg.	Games	Points	<u>Year</u>
1.	36.69	13	477	2016
2.	34.78	9	313	2024
3.	34.00	11	374	1982
4.	33.42	12	401	1994
5.	32.75	12	393	2013
6.	32.50	12	390	1997
7.	31.00	11	341	1971
8.	30.45	11	335	1993
9.	30.09	11	331	1996
10.	30.07	13	391	2003



Career Starts (UNM only)

05	Guicci	210	Lrs ((UI	шч	UII	Hy)
UF	FENSE						
ОВ	S	'19	'20 '21	'22	'23	'24	Total
4	Devon Dampier				1	9	10
16	Isaiah Chavez		. 14	0	0	-	5
	· · · · · · · · · · · · · · · · · · ·	'19	'20 '21	'22	'23	'24	Total
6	Eli Sanders						
21	Javen Jacobs						
28	Na'Ouari Rogers	_			_	2	2
TES	iva Quarriogers	'19	'20 '21	'22	'23	'24	Total
5	Trace Bruckler		3 .	2	10	8	24
38	Isaiah Sillemon						
19	Magnus Geers	_		`- '	1	_	1
WF	ls	'19	.'20 '21	'22	'23	24	Total
15	Luke Wysong		6.	7	2	8	23
18	Rvan Davis				1	9	10
12	Caleb Medford				6	4	10
7	Nic Truiillo					3	3
87	Justin Holaday						
84	Michael Buckley						
14	Shawn Miller						
OL		'19	'20 '21	'22	'23	'24	Total
	Tavien Ford						
56	Beraka Beckett					9	9
78	Richard Pearce						
66	McKenzie Agnello						
76	Wallace Unamba					8	8
52	Laiuan Owens						
75	Tevin Shaw						
51	Malik Aliane						
	FENSE						
DL		'19	'20 '21	'22	'23	'24	Total
45	Kyler Drake		- n	3	11	6	20
9	a' i i						
00	Gabriel Lopez				12	6	18
99	Bryce Santana		 3 .	5 5	12	6 7	18
7	Gabriel Lopez Bryce Santana Tyler Kiehne	 		5	12 0	6 7	18
7	Tyler Kiehne			5 0	12 0 11	6 7	
	Tyler Kiehne Moso Tuitele	 	3 . 3 . 	5 0	12 0 11	6 7 	18 15 11
7 89	Tyler Kiehne Moso Tuitele Devin Brandt-Epp)S	3 . 3 . 	5 0	12 0 11 	6 7 7 7	18 15 11 7
7 89 97 55	Tyler Kiehne Moso Tuitele Devin Brandt-Epp Antoineo Harris,)S Jr		5 0	12 0 11	6 7 7 7 4	18 15 7 4
7 89 97	Tyler Kiehne Moso Tuitele Devin Brandt-Epp Antoineo Harris, Okiki Olorunfunn	 os Jr ni	3	5	12 0 11	6 7 7 4 3	
7 89 97 55 17	Tyler Kiehne Moso Tuitele Devin Brandt-Epp Antoineo Harris, Okiki Olorunfunn Joe Maez	 os Jr ni	3.	5 0 	12 0 11 0	6 7 7 4 3 1	
7 89 97 55 17 88 96	Tyler Kiehne Moso Tuitele Devin Brandt-Epp Antoineo Harris, Okiki Olorunfunn Joe Maez Garrison Walker	os Jr ni		5	120 11	6 77 743 11	18 15 11 7 7 4 3 3 11 11 11 11 11 11 11 11 11 11 11 11
7 89 97 55 17 88	Tyler Kiehne Moso Tuitele Devin Brandt-Epp Antoineo Harris, Okiki Olorunfunn Joe Maez Garrison Walker	os Jr ni		5	120 11	6 77 743 11	18 15 11 7 7 4 3 3 11 11 11 11 11 11 11 11 11 11 11 11
7 89 97 55 17 88 96 LBs	Tyler Kiehne Moso Tuitele Devin Brandt-Epp Antoineo Harris, Okiki Olorunfunn Joe Maez			55	12 0 11 0 0 	67	1815
7 89 97 55 17 88 96 LBs 22	Tyler Kiehne Moso Tuitele Devin Brandt-Epp Antoineo Harris, Okiki Olorunfunn Joe Maez Garrison Walker Dimitri Johnson Randolph Kpai			5	12 0 11 	67	
7 89 97 55 17 88 96 <u>LBs</u> 22 33	Tyler Kiehne Moso Tuitele Devin Brandt-Epp Antoineo Harris, Okiki Olorunfunn Joe Maez Garrison Walker Dimitri Johnson Randolph Kpai Jayden Wilson	os		5	120	67	1815
7 89 97 55 17 88 96 LBs 22 33 24	Tyler Kiehne			5	120	67	
7 89 97 55 17 88 96 LBs 22 33 24 11	Tyler Kiehne Moso Tuitele Devin Brandt-Epp Antoineo Harris, Okiki Olorunfunn Joe Maez Garrison Walker Dimitri Johnson. Randolph Kpai Jayden Wilson Mihalis Santorine Ja'Shon Lowery			5	120	67	
7 89 97 55 17 88 96 LBs 22 33 24 11	Tyler Kiehne			5	12011	67	
7 89 97 55 17 88 96 LBs 22 33 24 11 	Tyler Kiehne. Moso Tuitele Devin Brandt-Epp Antoineo Harris, Okiki Olorunfunn Joe Maez Garrison Walker Dimitri Johnson Randolph Kpai Jayden Wilson Mihalis Santorine Ja'Shon Lowery	Jr		5	12011	67	
7 89 97 55 17 88 96 LBs 22 33 24 11 DB 16	Tyler Kiehne. Moso Tuitele Devin Brandt-Epp Antoineo Harris, Okiki Olorunfunn Joe Maez Garrison Walker Dimitri Johnson. Randolph Kpai Jayden Wilson. Mihalis Santorine Ja'Shon Lowery S. Tavian Combs Christian Ellis	/19		5	12 0 11 	67	
7 89 97 55 17 88 96 LBs 22 33 24 11 DB 16 8	Tyler Kiehne. Moso Tuitele Devin Brandt-Epp Antoineo Harris, Okiki Olorunfunn Joe Maez Garrison Walker Dimitri Johnson Randolph Kpai Jayden Wilson Mihalis Santorine Jay'shon Lowery Tavian Combs Christian Ellis Bryson Taylor			5		67	1815
7 89 97 55 17 88 96 LBs 22 33 24 11 DB 16 8	Tyler Kiehne. Moso Tuitele Devin Brandt-Epp Antoineo Harris, Okiki Olorunfunn Joe Maez Garrison Walker Dimitri Johnson Randolph Kpai Jayden Wilson Jayden Wilson Tavian Combs Christian Ellis Bryson Taylor Noa Pola-Gates			5	120	67	
7 89 97 55 17 88 96 LBs 22 33 24 11 DB 16 8 13 2	Tyler Kiehne. Moso Tuitele Devin Brandt-Epp Antoineo Harris, Okiki Olorunfunn Joe Mæez. Garrison Walker Dimitri Johnson. Randolph Kpai Jayden Wilson. Mihalis Santorine Ja'Shon Lowery Tavian Combs Christian Ellis Bryson Taylor Noa Pola-Gates Noa Pola-Gates Noa Pola-Gates			5	120	67	
7 89 97 55 17 88 96 LBs 22 33 24 11 DB 16 8 13 2 1	Tyler Kiehne. Moso Tuitele Devin Brandt-Epp Antoineo Harris, Okiki Olorunfunn Joe Maez Dimitri Johnson Randolph Kpai Jayden Wilson Jayden Wilson Jayden Wilson Jayden Lowery S Tavian Combs Tavian Combs Tavian Combs Noa Pola-Gates Noa Pola-Gates Noah Avinger Dereck Moore Dereck Moore	19	,'20'21 		120		18 15 15 11 1 1 1 1 1 1 1 1 1 1 1 1 1 1
7 89 97 55 17 88 96 LBs 22 33 24 11 DB 16 8 13 2 1 20 28	Tyler Kiehne. Moso Tuitele Devin Brandt-Epp Antoineo Harris, Okiki Olorunfunn Joe Maez Garrison Walker Dimitri Johnson Randolph Kpai Jayden Wilson Jayden Wilson Tavian Combs Christian Ellis Bryson Taylor Noa Pola-Gates Noah Avinger Dereck Moore Wigel Williams	2005	3		120		
7 89 97 55 17 88 96 LBs 22 33 24 11 DB 8 13 2 1 20 28 29	Tyler Kiehne. Moso Tuitele Devin Brandt-Epp Antoineo Harris, Okiki Olorunfunn Joe Maez. Garrison Walker Dimitri Johnson. Randolph Kpai Jayden Wilson Mihalis Santorine Ja'Shon Lowery S. Tavian Combs Christian Ellis Bryson Taylor. Noa Pola-Gates Noa Pola-Gates Noa Pola-Gates Dereck Moore. Nigel Williams Aron Smith	'19		50	120	6	
7 89 97 55 17 88 96 LBs 22 33 24 11 DB 16 8 13 2 1 20 28	Tyler Kiehne. Moso Tuitele Devin Brandt-Epp Antoineo Harris, Okiki Olorunfunn Joe Maez Garrison Walker Dimitri Johnson Randolph Kpai Jayden Wilson Jayden Wilson Tavian Combs Christian Ellis Bryson Taylor Noa Pola-Gates Noah Avinger Dereck Moore Wigel Williams				12		18 15 15 11 1 1 1 1 1 1 1 1 1 1 1 1 1 1

Lobos in the NFL

Jason Sanders	Miami Dolphins	Kicker
Sanders is entering hi	s seventh season with Mia	mi after getting drafted in
the seventh round by	Miami. Over his first six s	easons he was 233-for-240
on extra points in his	career and 150-for-180 or	field goals, with a long of
57. He has hit 360 of	486 kickoffs for touchback	s. He was named to the
PFWA 2018 All-Rookie	e Team and is Miami's all-t	ime leader in field goal
accuracy. He has six g	ame-winning field goals in	the final two minutes and
in overtime, and he al	lso has a touchdown recep	otion in his career. He led
the NFL in field goals	and points in 2020.	

Corey Bojorquez Cleveland Browns Punter

Bojorquez is in his third season with Cleveland after one year with Green Bay and his first three with Buffalo. He spent the 2018 camp with New England after earning an invite to tryout camp and then getting signed to a free agent contract. He was snagged off waivers by Buffalo and started for three seasons. He then signed a free agent contract with the L.A. Rams, but was traded to Green Bay right before the 2021 season. He has played in 90 career games with a 46.8 career average. In 2020 Bojorquez led the NFL with a 50.8-yard average, just the fourth 50.0-yard average in NFL history. In 2021, his 82-yard punt was the longest in the NFL.

Jerrick Reed II Seattle Seahawks Safety

Reed is in his second season with the Seahawks after being drafted by the team in the sixth round in 2023. In his first season, playing mostly on special teams, he recorded 11 tackles in 10 games before a season-ending injury

D'Angelo Ross Houston Texans Defensive Back

Ross is in his fifth season after signing a free agent contract with the Houston Texans. After two years on New England's practice squad, he was activated for New England's final game of the 2020 season and then played three games in 2021. In 2023 he saw action in 13 games. Overall he has played in 16 NFL games with one start, and has 11 tackles to his credit.

Seven In Swing States, Seven in Top Offenses

According to 270towin.com (told you it's a crazy fun website ... beware of the rabbit hole in your life if you go there...) Kamala Harris should get 226 electoral votes based on states that she is predicted to win, and Donald Trump is set for 219 electoral votes. Of Harris' 226, 191 are considered locks with a few states most likely going blue but close enough to have a little doubt (New Mexico falls into that category). Of Trumps 191, only 122 are considered locks, with 97 close enough that there is a tinge of doubt (Texas' 40 electoral votes fall into that category).

What should decide the election is the seven swing states of Nevada (6), Wisconsin (10), Arizona (11), Michigan (15), Georgia (16), North Carolina (16), and Pennsylvania (19). Seven is a very important number heading into the week. Seven is a pretty important number for the Lobo offense, as after posting 576 yards against Wyoming, UNM's average yards per game is all the way up to seventh nationally at 480.1 yards per game

Best Total Offense Teams (Based on Yards Per Game)

Year	Games	Yards	Avg.
2024	9	4,321	480.1
1994	12	5,664	472.0
1985	11	5,165	469.5
1971	11	5,148	468.0
2016	13	5,939	456.8
1986	12	5,269	439.1
1982	11	4,822	438.4
1996	11	4,793	435.7
2013	12	5,062	421.8
1995	11	4,603	418.5
1993	11	4,541	412.8
	2024 1994 1985 1971 2016 1986 1982 1996 2013 1995	2024 9 1994 12 1985 11 1971 11 2016 13 1986 12 1982 11 1996 11 2013 12 1995 11	2024 9 4,321 1994 12 5,664 1985 11 5,165 1971 11 5,148 2016 13 5,939 1986 12 5,269 1982 11 4,822 1996 11 4,793 2013 12 5,062 1995 11 4,603

Hurt Your Brain Stat

19.3

That's the combined number of penalties between the two teams. New Mexico averages 10.0 penalties per game, the most in the FBS, and sitting right behind the Lobos is San Diego State, as the Aztecs are next-highest with 9.3 penalties per game.

For UNM, it has only finished higher than seventh in total offense three times, coming in sixth in 1994, fourth in 1986 and second in 1971. UNM has only had eight seasons in which the team has cross the 5,000-yard mark for the season, and UNM is just 679 yards away from breaking that threshold.

The Streak Ends at 474

Over a stretch of seven games, Bryson Taylor played 474 consecutive plays at corner, which is borderline insane. He played the final 15 plays against Arizona, and then all of the plays against Auburn (67), Fresno State (76), New Mexico State (70), Air Force (77), Utah State (85) and Colorado State (57). He played the first 27 plays against Wyoming before coming out with 7:11 left in the second quarter.

Only five presidents have ever received as many as 474 electoral votes. Ronald Reagan did it twice, defeating Walter Mondale 525-13 in 1988 (which is just 13 more electoral votes than I got, and I was 14 years old at the time and I almost tied him) and defeating Jimmy Carter 489-49 in 1984. Richard Nixon of all folks did it, winning 520-17 over George McGovern in 1972, Lyndon Johnson won 486-52 over Barry Goldwater in 1964, and Franklin Roosevelt destroyed Alfie Landon (if you said who is Alfie Landon, so did I) 523-8 in 1936 in the widest margin ever in a presidential election.

Taylor remained at 11 PBUs on the season, staying tied for ninth on the UNM single-season chart.

PASSES BROKEN UP (SEASON)

	No.	Player	Year
1.	17	Brandon Payne	2004
2.	16	George Oakes	1972
3.	14	Eric Jack	1993
	14	Steve Bradshaw	1973
5.	13	Marcus McDavid	1998
6.	12	Glover Quin	2006
	12	Stephen Persley	2000
	12	Larry Dibbles	1971
9.	11	Bryson Taylor	2024
	11	Jerrick Reed II	2022
	11	D'Angelo Ross	2017
	11	Nias Martin	2016
	11	Destry Berry	2012
	11	Glover Quin	2008
	11	Stephen Persley	2001
	11	Tim Westcott	1977

The Petros Papadakis Rushing Stat That Gets Him Giddy

3

That's the number of rushing two-point conversions for tight end Trace Bruckler, and that is the most two-point conversions by a non-quarterback in the FBS this season. Bruckler has three rushing two-point conversions and in his four-year career, he has one career rush.

The answer to the ultimate question of life, the universe, and everything

If you've ever watched *The Hitchhiker's Guide to the Galaxy* (and yes, I'm one of those who would say read the book ... it's so much better, and you should read more ... it's good for you), you know that the answer to the ultimate question of life, the universe and everything is the number 42.

That bodes well for UNM then. Beside the fact that the No. 42 is retired for the great Bobby Santiago, 42 represents the number of transfers into the Lobo program this season as Bronco Mendenhall and company needed to replenish and fortify, and better the roster. The 42 is easily the most in Lobo history, bettering the 30 from last year. Where does the 42 stand for the school with the most transfers? We did the research, and for the second straight year, Colorado has the most transfers, this time with 44 but they are tied with Charlotte, and UNM is third with 42. When you couple the transfers with the 17 freshmen, UNM has 59 newcomers, and that total ranks 12th overall.



UNM vs. Ranked Teams

New Mexico is 6-61 all-time against ranked opponents dating back to the 1940 season. UNM is 4-26 at home vs. ranked opponents, 2-34 on the road and 0-1 on neutral fields. UNM's last win over a ranked opponent was on October 25, 2003 when the Lobos won at No. 23 Utah 47-35. UNM's last win over a roll op rogram was also against Utah, a 23-21 win on November 5, 1994. UNM is 1-18 all-time against top-10 teams and 0-5 vs. top-five teams. UNM has lost 26 straight to ranked foes.

top-five teams. UNM ha	as lost	26 straight to ra	anked foes.
Opponent (RK)	Res	Score	<u>Date</u>
Texas Tech (18)	W	19-14	Nov. 30, 1940
at Army (1)	L	0-51	Nov. 11, 1950
Air Force (9) Wyoming (7)	L	7-45 6-42	Nov. 22, 1958
at Kansas (8)	L	7-68	Nov. 11, 1967 Oct. 5, 1968
at Arizona State (9)	Ĺ	21-33	Nov. 21, 1968
Arizona State (14)	Ĺ	28-60	Oct. 23, 1971
at Arizona State (19)	L	7-60	Nov. 11, 1972
Arizona State (12)	L	24-67	Oct. 6, 1973
Arizona (15)	L	10-15	Sept. 28, 1974
at Arizona State (14)	L	7-41	Oct. 26, 1974
Arizona State (11) at Arizona (17)	L W	10-16 44-34	Oct. 11, 1975 Oct. 25, 1975
BYU (19)	L	8-21	Nov. 13, 1976
at BYU (14)	Ĺ	19-54	Sept. 30, 1977
at BYU (11)	L	7-59	Oct. 27, 1979
BYU (19)	W	25-21	Sept. 6, 1980
at Missouri (17)	L	16-47	Sept. 13, 1980
at BYU (19)	L	21-66	Oct. 15, 1983
BYU (4)	L	0-48	Oct. 25, 1984
Air Force (18)	L	12-49 7-38	Sept. 28, 1985 Oct. 5, 1985
at Nebraska (13) BYU (9)	Ĺ	23-45	Oct. 19, 1985
at Tennessee (10)	Ĺ	21-35	Sept. 6, 1986
at BYU (9)	Ĺ	30-31	Sept. 13, 1986
BYU (19)	L	3-24	Sept. 2, 1989
Fresno State (23)	W	45-22	Nov. 18, 1989
Arizona (20)	L	10-25	Sept. 15, 1990
at Wyoming (23)	L	22-25	Oct. 13, 1990
at BYU (7) BYU (19)	L	31-55 31-34	Oct. 29, 1990 Sept. 4, 1993
Colorado State (21)	Ĺ	31-34	Oct. 1, 1994
Utah (8)	w	23-21	Nov. 5, 1994
Texas Tech (22)	L	7-34	Oct. 28, 1995
at BYU (25)	L	14-17	Sept. 21, 1996
vs. Colorado State (20)	L	13-41	Dec. 6, 1997
BYU (20)	L	7-31	Oct. 16, 1999
BYU (17)	L	20-24	Oct. 13, 2001
at N.C. State (25) at Colorado State (20)	L L	14-34 14-22	Aug. 24, 2002 Nov. 23, 2002
at Utah (23)	w	47-35	Oct. 25, 2003
Utah (14)	L	7-28	Oct. 1, 2004
at BYU (23)	L	17-42	Nov. 18, 2006
at BYU (8)	L	3-21	Oct. 11, 2008
Utah (9)	L	10-13	Nov. 1, 2008
at Utah (14)	L	14-45	Nov. 7, 2009
BYU (22)	L	19-24	Nov. 14, 2009
at TCU (4) at Oregon (11)	L	10-51 0-72	Nov. 28, 2009 Sept. 4, 2010
Utah (14)	L	14-56	Sept. 4, 2010
TCU (3)	Ĺ	17-66	Nov. 27, 2010
at Arkansas (13)	L	3-52	Sept. 10, 2011
at Boise State (8)	L	0-45	Dec. 3, 2011
at Texas (17)	L	0-45	Sept. 8, 2012
Boise State (24)	L	29-32	Sept. 29, 2012
at Fresno State (15)	L	28-69	Nov. 23, 2013
Arizona State (17)	L	23-58	Sept. 6, 2014
at Colorado State (22) Boise State (19)	L	20-58 21-49	Nov. 22, 2014 Oct. 3, 2016
at Wisconsin (5)	L	14-45	Sept. 8, 2018
Boise State (23)	L	14-45	Nov. 16, 2018
at Notre Dame (7)	L	14-66	Sept. 14, 2019
at Boise State (19)	L	9-42	Nov. 16, 2019
at Texas A&M (5)	L	0-34	Sept. 18, 2021
at San Diego St. (25)	L	7-31	Oct. 9, 2021
at Texas A&M (23) at Arizona (21)	L L	10-52 39-61	Sept. 2, 2023 Aug. 31, 2024
ut A112011a (21)	L	33-01	Aug. 31, 2024

Most Total Transfers

Ι.	C0101 du0	4
	Charlotte	4
3.	New Mexico	4
4.	Utah State	3
5.	New Mexico State	3
	North Texas	3
7.	San Diego State	3
	Arizona State	3
	Middle Tennessee State	3
10.	Houston	3

Most Total Newcomers

1.	North Texas	
2.	Army	74
3.	Charlotte	
4.	Navy	69
5.	Arkansas State	
6.	Colorado	63
7.	Michigan State	61
	Troy	61
9.	Nebraska	
	Arizona State	60
	Middle Tennessee State	60
12.	New Mexico	59
	Houston	59

The University of New Mexico

Power 4 Fun

Well generally, playing a Power 4 isn't associated with fun, but it will be for UNM as the team will play two Power 4 teams (and one former Power 4 in Washington State which counts as a Power 4 this year and next year but not in 2026 when the Pac-12, which is the Pac-2, becomes the Pac-7, but maybe the Pac-8, which is what it was 1978, because who doesn't want to go back to 1978?). UNM took on Arizona and Auburn in back-to-back games (with a bye week between the two games). It marked the first time UNM faced two Power 4 teams in the same season since 2015 when UNM lost to Arizona State in the regular season 34-10 and then to Arizona in the Gildan New Mexico Bowl 45-37. The last time UNM faced off with two such opponents in the regular season was in 2012 when UNM in Bob Davie's first season when UNM lost to Texas (45-0 in a game that was 10-0 at the half) and Texas Tech (49-14) in back-to-back weeks.

Speaking of the Schedule...

The Mountain West schedule is just seven games this season instead of eight, since the league has a scheduling alliance with Oregon State and Washington

State for the next two years this year only and those games don't count as conference games. Oregon State and Washington State also aren't involved in postseason awards as well. Also, this worked out really well.

However, UNM has three bye weeks for the first time in a season in school history. The Lobos also have just five home games for the first time since 2005, which was also the last time that UNM played an 11-game schedule. Also, yes, we remember that UNM famously became the first time in since 1914 (Clemson) to play at least a seven-game season without a home game and the first time in FBS history to play an entire season without a home game or a game within its own home state. Still can't forget that one.

UNM played just three homes games over the first 10 weeks of the season. The last time UNM had five non-conference games scheduled in a season was in 2012 when UNM went 3-2, beating Southern, New Mexico State and Texas State but losing at Texas Tech and Texas.

They Were Just Keeping Up With the Head Coach

In the past coaching cycle, two different publications named Bronco Mendenhall either an A or A+ hire, or the best hire of the coaching cycle. 247 Sports graded all the coaching hires (doing so twice, as it had looked settled until Nick Saban retired, kicking off a chain of coaching moves that necessitated some new grades). That didn't matter as the only coach in the complete hiring cycle to get an A+ grade was the hire of Mendenhall. CBS Sports also gave out one A+ and it was for Mendenhall's hire.

Athlon Sports ranked the hire of Mendenhall as the best of the cycle with an A+, well, the players had something to shoot for grade wise. Now, UNM's grade report history goes back to 1988 (obviously there were grades before 1988, but as for good record-keeping of those grades? Whoever had them doesn't work here anymore), so over the course of the previous 75 semesters, the best the Lobo Football had every done collectively was a 3.05 in the Spring of 2023. The team had a 3.10 in the pass/fail COVID semester of the Spring of 2020.

What did the team do in the first semester under Bronco Mendenhall? They destroyed the old record. The team, a team with over 30 newcomers and transfers last semester AND still had players on scholarship that were in the transfer portal, recorded a 3.22 GPA. It marked the highest GPA in the history of the program, and it was a very quick tangible piece of evidence that it's a whole new era.

Eight is Enough? Is it?

Bronco Mendenhall has been a head coach for 17 previous seasons, so that's a lot of players that he has coached. Well, it would only stand to reason that at least one of them would eventually be on his staff for year 18.

But eight?

Among the 10 full-time assistant coaches on staff for Mendenhall, eight were coached by Mendenhall in college.

The great eight are Jason Beck (BYU), Famika Anae (BYU), Kirk Garner (Virginia), Matt Johns (Virginia), Nick Howell (BYU), Shane Hunter (BYU), Jan Jorgensen (BYU) and Charles Mack (Virginia). Only Micah Simon and Donte Wilkins were not coached in college at any point by Mendenhall

It got us (and Bronco) wondering if that was the most in the country. It's not even close.

The only school with even FOUR assistant coaches that played at one time for the head coach is Iowa, as Kirk Ferentz has coached four of

Stat Frank Hates Updating

5,487

That's the number of days since UNM's last blocked punt (October 31, 2009 to November 8, 2024). The Lobos have the longest streak in the FBS. Overall, opponents have punted 861 consecutive times without a Lobo block. The next longest streak? Utah has the next longest streak at October 24, 2015.



Series History vs. San Diego State

San Diego State leads the all-time series 29-15, and this game will be UNM's first game in San Diego since 2017 as the 2021 game was played in Carson, California at the home of the L.A. Galaxy. The Lobos are 8-14 in San Diego, 7-14 in Albuquerque and 0-1 in Carson. The Aztecs have won the last nine meetings between the two, and that followed an eight-game winning streak.

Opponent	Site	Score
11/18/2022	Albuquerque, NM	L 10-34
10/9/2021	Carson, CA	L 7-31
11/3/2018	Albuquerque, NM	L 23-31
11/24/2017	San Diego, CA	L 10-35
10/10/2014	Albuquerque, NM	L 14-24
11/2/2013	San Diego, CA	L 30-35
11/5/2011	San Diego, CA	L 7-35
10/23/2010	Albuquerque, NM	L 20-30
10/31/2009	San Diego, CA	L 20-23
10/18/2008	Albuquerque, NM	W 70-7
10/20/2007	San Diego, CA	W 20-17
11/25/2006	Albuquerque, NM	W 41-25
10/22/2005	San Diego, CA	W 47-24
10/23/2004	Albuquerque, NM	W 19-9
10/18/2003	San Diego, CA	W 30-7
11/9/2002	Albuquerque, NM	W 15-8
11/3/2001	San Diego, CA	W 20-15
11/4/2000	Albuquerque, NM	L 16-17
10/9/1999	San Diego, CA	W 24-21
10/17/1998	Albuquerque, NM	L 33-36
10/11/1997	San Diego, CA	W 36-21
10/19/1996	Albuquerque, NM	L 42-48
11/4/1995	San Diego, CA	L 29-38
10/15/1994	Albuquerque, NM	L 13-20
10/23/1993	San Diego, CA	L 17-20
10/3/1992	Albuquerque, NM	L 21-49
10/12/1991	San Diego, CA	L 24-38
11/17/1990	Albuquerque, NM	L 34-40
11/4/1989	San Diego, CA	L 28-45
11/19/1988	Albuquerque, NM	L 10-18
11/21/1987	San Diego, CA	L 30-53
9/27/1986	Albuquerque, NM	L 34-38
11/23/1985	San Diego, CA	L 20-55
11/17/1984	San Diego, CA	L 31-37
11/19/1983	Albuquerque, NM	W 34-14
10/16/1982	San Diego, CA	W 22-17
10/3/1981	Albuquerque, NM	L 15-17
11/22/1980	San Diego, CA	L 22-24
10/6/1979	Albuquerque, NM	L 7-35
11/25/1978	San Diego, CA	L 24-27
11/27/1976	San Diego, CA	L 14-17
11/24/1956	Albuquerque, NM	W 34-6
9/25/1954	San Diego, CA	W 28-7
10/17/1953	Albuquerque, NM	W 41-12

his players. Utah is close, but of their four players, two played under Kyle Whittingham when he was an assistant coach at Utah.

It should be noted that UNM's total doesn't include guys like Director of Operations Joe Spaziani or Director of Scouting Evan Butts or several of UNM's graduate assistants. Counting those guys, Mendenhall has coached 14 of his staff members.

Rodriguez On Pace To Set a Record ... But Not That One...

Look, I have spent the last three years posting about how Aaron Rodriguez was on a ridiculous pace punting the ball, which let's face it he led the nation as a sophomore in 2021 with 81 punts in the regular season, and then did it again as a junior in 2022, again with 81 punts.

But the Lobos found an offense last year, and it was the nation's most improved in terms of yards per game, so Rodriguez didn't get quite the workout. This year ... I'm not even sure Ashley Nowak and her staff have washed his uniform. In the last three weeks, Rodriguez has punted just 11 times, and just three in the second half.

This year, after leading the nation in 2021 and 2022 in punts, has punted a grand total of 28 times. He is on pace for 37 punts on the year. The school record for fewest punts as a team is 37, but that was in the seven-game, COVID shortened 2020 season. Outside of that season, the fewest punts in a season is 41 in a 10-game season in 1962.

Rodriguez started his career at Missouri in 2019 and 2020, where he was not only a teammate of transfer Ishmael Az-Zahir, but both other those guys were teammates of current graduate assistant coach Tre'Vour Wallace-Simms.

Aaron, who went over the 10,000-yard mark becoming the fourth Lobo to do that, is still third on the career punting list at UNM.

CAREER PUNTING AVERAGE (100 punts)

		Years	No.	Yards	Avg.
1.	Corey Bojorquez	2016-17	116	5,237	45.15
2.	Tyson Dyer	2018-20	133	5,996	44.12
3.	Aaron Rodriguez	2021-present	242	10,440	43.14
3.	Mike Nesbitt	1992-93	103	4,418	42.89
4.	Jason Bloom	1995-98	181	7,743	42.78
5.	Ron Keller	1983-86	252	10,737	42.60
6.	Steve Bauer	1973-74	131	5,556	42.41
7.	Zack Rogers	2012-15	124	5,223	42.12
8.	Adam Miller	2008-09	122	5,129	42.04
9.	Ben Skaer	2010-13	259	10,858	41.93

Reminder No One is Actually Born in Florida...

If it feels like the United Nations is interested in Lobo Football ... well they should be. Everyone should be, but the U.N. really should be. New Mexico is tied with Temple for the most countries represented on its football roster as both schools have seven players. Along with the United States, the Lobos have players from Japan (Ray Iwei), Germany (Max Lantzsch), Canada (Pierre Kemeni, Jr.), France (Malik Alaine), Mexico (Michael Buckley), and fittingly Switzerland (Magnus Geers) to keep things neutral between North America and the rest of the world.

Global Stat

7

That's the number of countries represented on the 2024 roster for UNM with players from Japan (Ray Iwei), Germany (Max Lantzsch), Canada (Pierre Kemeni, Jr.), France (Malik Alaine), Mexico (Michael Buckley), Switzerland (Magnus Geers) and obviously the U.S. It's almost eight but Mihalis Santorineos, who was born in Greece, lists his hometown as Rohnert Park, California. Temple also has seven, and Boise State and Hawai'i are next with six countries.

Now, since the list is not where you are born, but where your hometown is listed, it's seven, but if it was where you are born, it would actually be nine for UNM as Randolph Kpai was born in Ghana and lived in Liberia before coming to the United States as in infant, and Mihalis Santorineos was born in Greece, but lists his hometown as Rohnert Park. While Rohnert Park is lovely, it's also not Thessaloniki Greece, home of Thermiac Gulf, the Heptapyrgion and the Arch of Galeius either.

School	No.	Countries Represented
New Mexico	7	(U.S., Canada, Mexico, Switzerland, Germany, France, Japan
Temple	7	(U.S., Australia, Canada, England, Germany, Sweden, Nigeria)
Boise State	6	(U.S. Australia, Egypt, The Bahamas, Ireland, Germany)
Hawai'i	6	(U.S., American Samoa*, Australia, Canada, Japan, Samoa)
Colorado State	5	(U.S., Canada, England, Australia, Japan)
Mississippi State	5	(U.S., Canada, England, Nigeria, Cuba)
FAU	5	(U.S., Australia, Canada, Germany, Puerto Rico*)

Can You Buy the Schedule Maker a Fruit Basket? Is This Allowed?

With the additions of Washington State and Oregon State into the Mountain West for a scheduling alliance, the Mountain West dropped one conference game, meaning the league will be decided on a seven-game season. It also means that every team in the league will miss four conference opponents.

Somehow, UNM lucked out in a way. Last year, three teams tied for first place in the Mountain West at 6-2. Boise State and UNLV were the team teams to move onto the Mountain West title game, with San Jose State the odd man out. In 2024, every Mountain West team has to play at least one of those teams ... except UNM, who through sheer randomness, will miss all three of those teams.



Birthday Chart

August		
Date	Player/Coach	Age
20	Garrison Walker	23
21	Coach Jan Jorgensen	40
22	Caleb Medford	23
23	Tavian Ford	22
28	Nic Trujillo	20
29	Okiki Olorunfunmi	23
30	Tavian Combs	22
September		

Date	Player/Coach	Age
3	Josh Perry	20
5	Hyrum McCarter	18
8	Ja'Shon Lowery	22
9	Vincent Santos	24
10	Evan Wysong	20
13	James Laubstein	22
15	Tirek Austin-Cave	23
15	Niko Bohler	21
19	Trace Bruckler	22
19	Adrian Melesio	21
20	Pierre Kemeni, Jr.	23
21	Javen Jacobs	21
21	D'Sean Martinez	21
22	Emery Floyd	22
22	Sa'Kylee Wooard	19
25	Tre'Vour Wallace-Simms	27
25	Zach Benedict	22
25	Kader Diop	21
26	Ishmael Burdine	24
28	Noah Avinger	23
29	Noa Pola-Gates	24

October

Date	Player/Coach	Age
4	Richard Pearce	22
4	Devon Dampier	20
6	Max Lantzsch	22
6	Luke Drzewiecki	21
8	Antoineo Harris, Jr.	23
9	Joe Ray Maez	21
10	Isaiah Chavez	23
10	Jayden Wilson	20
15	Lucas Lucero	21

November

<u>Date</u>	Player/Coach	Age
2	Tyler Kiehne	22
5	Coach Shane Hunter	40
6	Bryce Santana	23
10	Dimitri Johnson	22
23	David Murphy	22
24	Coach Logan Ruiz-Jones	27
25	Coach Da'Vante Cross	27
25	Cam Watts	24
28	Devin Brandt-Epps	23
28	Blake Tabaracci	19

December

Date	Player/Coach	Age
6	Hunter Wiggins	20
12	Nigel Williams	23
12	Mihalis Santorineous	22
16	Charles Steinkamp	21
20	Jackson Epes	24
27	Christian Ellis	21
31	Lajuan Owens	20

Oldest Lobo: Colby Brewer (5/30/1995) Youngest Lobo: Hyrum McCarter (9/5/2006)

Note that both the youngest and oldest Lobos are freshmen.

Total Football

If you ever watched Ted Lasso (and if you haven't seriously ... borrow an Apple password and watch it) you know that in season three they switch AFC Richmond to "Total Football". While it's sort of not known what "Total Football" actually is, in football there is a thing called "Total Offense", which combines passing yards per game and rushing yards per game ... that's total offense.

Devon Dampier is the Mountain West leader in total offense as the only player averaging over 300 yards a game. Dampier is averaging 332.0 yards per game of total offense, with 249.2 yards passing per game and 82.8 yards rushing per game. Among Group of 5 Group of 6 Group of 5 players, Dampier is second overall behind only Chandler Morris of North Texas as he is sixth nationally.

Dampier is on pace for 3,984 yards of total offense, which would break Stoney Case's school record of 3,649 yards set exactly 30 years ago in 1994. Dampier is 661 yards away from Case's record and he is fourth in school history.

SEASON TOTAL OFFENSE

	Yds.	Player	Year
1.	3,649	Stoney Case	1994
2.	3,363	Jeremy Leach	1989
3.	3,065	Barry Garrison	1987
4.	2,988	Devon Dampier	2024
5.	2,972	Donovan Porterie	2007
6.	2,904	Graham Leigh	1998
7.	2,857	Billy Rucker	1985
8.	2,846	Graham Leigh	1997
9.	2,819	Stoney Case	1993
10.	2,805	Donald Sellers	1996

Educational Stat

24

That's the number of players that already have graduated on UNM's roster. Ishmael Az-Zahir, Tirek Austin-Cave, Jermarques Bailey, Baraka Beckett, De'Jon Benton, Tavian Combs, Ryan Davis, Jackson Epes, Tavien Ford, Andrew Henry, Sol-Jay Maiava-Peters, Caleb Medford, Jaylen Morgan, Okiki Olorunfunmi, Noa Pola-Gates, Aaron Rodriguez, Jahvante Royal, Bryce Santana, Vincent Santos, Jawaun Singletary, Dominic Tatum, Garrison Walker, Cam Watts, Nigel Williams have all graduated

Additionally, Dampier's total is now the most total offense yardage for any Lobo in a season in the Mountain West era, ahead of Donovan Porterie, who had 2,972 yards in a 13-game season in 2007, when the Lobos beat Nevada 23-0 in the second New Mexico Bowl.

Running Away With it

Dampier is also putting his mark on a few other quarterback categories nationally. Since Petros prefers I get to the point sometimes, let's do that.

Among quarterbacks, his 13 rushing touchdowns is second in the nation, sandwiched between a couple of option quarterbacks.

Pl.	Player	School	TDs	
1.	Bryson Daily	Army	19	
2.	Devon Dampier	New Mexico	13	tied 8th nationally
3.	Blake Horvath	Navy	12	
	Jalen Milroe	Alabama	12	
5.	Riley Leonard	Notre Dame	11	

Among quarterbacks, his 745 rushing yards is fourth in the nation, and again, two option quarterbacks are ahead of him.

Pl.	Player	School	Yards	
1.	Bryson Daily	Army	909	
2.	Blake Horvath	Navy	814	
3.	Tyler Huff	Jacksonville State	784	
4.	Devon Dampier	New Mexico	745	35th nationally
5.	Brendon Lewis	Nevada	660	

Among quarterbacks, his 29 runs of 10 yards or more is third nationally.

Pl.	Player	School	10-yard Rushes	
1.	Tyler Huff	Jacksonville S	State 34	
2.	Brendon Lewis	Nevada	31	
3.	Devon Dampier	New Mexico	29	T12th nationally
4.	Bryson Daily	Army	26	
	John Mateer	Washington S	State 26	

Getting straight to the point is also boring. Petros = Party Pooper.

47 Is More Than 28, But One Less Than 48

Whomever wins the election, they will be the 47th President of the United States. Even though Donald Trump was the 45th President, he would be considered the 47th President. This happened with Grover Cleveland, who was the 22nd and 24th President of the United States.

The 48 comes from UNM having 48 plays of 20 yards or more. Overall, UN's 154 plays of 10 or more yards is tied for sixth nationally, its 48 plays of 20 or more yards is tied for 19th, and its 28 plays of 30 or more yards is tied for third.

UNM's 64 rushing plays of 10 or more yards is seventh nationally. Dampier's 85-yard touchdown run was the second-longest this season by a quarterback, behind Blake Horvath's 90-yard touchdown run earlier this season.



Game Day Coaching Location Chart

Head Coach - On the sidelines



Offense - In the press box





Jason Beck-OC/OB Trevour Wallace-Simms-GA

Offense - On the sidelines







Matt Johns-TE

Kirk Garner-RB





Koy Detmer, Jr.-OA Micah Simon-WR

Defense - In the press box







Josh Clifford-GA

Nick Howell-DC/S Jan Jorgensen-EDGE Evan Butts - Pers.

Defense - On the sidelines







Charles Mack-CB





Austin Gatewood-DA De'Vante Cross-GA

Nick Grant-GA

Special Teams - On the sidelines



Brett Arkelian-STA

On This Date

November 8 is the 312th day of the year, and there are just 53 days remaining in 2024. You should really use them wisely, because you can't get them back. November 8 is a fun day if you like Vodka, as it's National Harvey Wallbanger Day. If you celebrate that a bit too much, no worries, just have a hot recovery drink as it's also National Cappuccino Day. Additionally, and this might be why folks are drinking, it's National Parents as Teachers Day.

This week is National Nurse Practitioner Week, National Young Readers Week, and because it NEVER TOO EARLY, it's National Santa Letter Week.

UNM is 4-9 all-time on November 8 and it's the first November 8 game in 10 years. UNM is 2-5 on the road on this date.

11/8/2014	Boise State	L	49-60	Albuquerque
11/8/2013	Air Force	W	45-37	Albuquerque
11/8/2008	at UNLV	L	20-27	Las Vegas
11/8/1986	Tulsa	L	27-34	Albuquerque
11/8/1980	at Utah	L	21-49	Salt Lake City, Utah
11/8/1975	at San Jose State	L	20-29	San Jose, Calif.
11/8/1969	Arizona State	L	17-48	Albuquerque
11/8/1958	at BYU	L	19-36	Provo, Utah
11/8/1952	at Denver	W	15-0	Denver, Colo.
11/8/1947	Fresno State	W	34-3	Albuquerque
11/8/1941	at New Mexico State	W	28-0	Las Cruces, N.M.
11/8/1930	New Mexico State	L	6-14	Albuquerque
11/8/1913	at New Mexico	L	0-13	Las Cruces, N.M.

The He's Smarter **Than Us Stat**

Number of Lobos who were excused from a bus trip to NMSU on September 27 to attend a UNM Nursing School Pledge Ceremony. That would be punter Aaron Rodriguez, who stayed back in Albuquerque for his pledge ceremony, symbolizing his advancement into the professional nursing world. Rodriguez hopped on the cheerleader/administrative/booster bus on Saturday, he arrived at the team hotel 20 minutes before the team left for the game at New Mexico State. He went on to earn MW Special Teams Player of the Week.

On this date in history Donald Trump became the first reality star to be elected President of the United States, despite losing the popular vote (2016), the world almost ended as an asteroid passed within 200,000 miles of earth (that's inside the distance of the moon...2011), the first internet murder occurred when Bruce Miller was killed by his wife's online lover (1999), George Herbert Walker Bush was elected the 41st President (1988), John Paul Getty III's right ear was sent to a local paper as part of a ransom note (1973), The Home Box Office channel debuted, better known as HBO (1972), President Johnson signed an antitrust exemption that allowed the NFL to merge with the AFL (1966), John F. Kennedy nipped Richard Nixon in the closest presidential election at the time (1960), Wilhelm Rontgen makes a mistake while experimenting with electricity and accidentally discovers x-rays (1895) and Montana became the 41st state (1889) and the Bodleian Library at Oxford was opened to the public (1602).

Famous folks born on this date include slugger Giancarlo Stanton (New York Yankees, 1989), quarterback Sam Bradford (St. Louis Rams, 1987), reality actor and son of Ozzy Osbourne Jack Osbourne (The Osbournes, 1985), wrestler Ted DiBiase, Jr. (1982), baseball player Nick Punto (St. Louis Cardinals, 1977), actress Tara Reid (American Pie, 1975), actress Gretchen Mol (Rounders, 1972), actress Parker Posey (Coyote Ugly, 1968), actress Courtney Thorne-Smith (Summer School, 1967), foul-mouthed Scottish chef Gordon Ramsay (Kitchen Nightmares, 1966), singer Lief Garrett (The Wanderer, 1961), former Boston Red Sox announcer Jerry Remy, former Cleveland Indians and Philadelphia Phillies pitcher John Denny and businesswoman Christine Hefner (all 1952), singer Bonnie Raitt (Something to Talk About, 1949), Swedish psychoanalyst Hermann Rorschach (yes the ink-blot guy, 1884), Dracula writer Bram Stoker (1847), astronomer Thomas Halley (who figured out the orbit of what is now known as Halley's Comet (1656)

Throughout history, November 8 has seen the sad passing of game show hosting legend Alex Trebek (Jeopardy!, High Rollers, Pitfall, Classic Concentration, The Wizard of Odds, 2020), former American League President Lee McPhail (2012), rapper Heavy D. (2011), basketball player Quintin Dailey (2010) Norman Rockwell (1978), and Doc Holliday (1887).

Election Results

The Lobos have played 24 times in election week since the first time in 1908 (the only years UNM didn't have a game on election week was 1916, 1924, 1928, 1956 and 2004). Here are the all important stats from UNM's election week games. Yes, this was fun to look up.

The Lobos are 8-16, having gone just 2-10 in the last 12 election week games. UNM is 3-10 in road election week games (as this game is) and 5-6 at home in election week games.

When the Democratic nominee wins the election, the Lobos are 4-11, and when the Republic nominee wins the election, the Lobos are 4-5. Dating back to the 1968 election, UNM's only two wins are when the Republican nominee wins the election, as UNM beat Colorado State 24-23 on November 12, 1988 right after George H. W. Bush won the 1988 election. UNM also beat Utah State 24-21 on November 12, 2016 when Donald Trump won the 2016 election. The last four times UNM has won it's election week game, the President didn't get to a second term (Kennedy in 1960, Johnson in 1964, Bush in 1988 and Trump in 2016).

Five of the last seven times UNM has had an election week game, the Democratic nominee has won the election (Clinton in 1992 and 1996, Obama in 2008 and 2012 and Biden in 2020). Of the 24 election week games, the Democrats have

15 wins, the Republicans nine. The last Lobo win after a Republican victory was 2016 when Trump won, and the last Lobo win after a Democratic victory was in 1964 when Johnson won. UNM beat Utah State 24-21 in Logan in 2016 and UNM beat UTEP 20-12 in 1964.

The Guiding Principles of Lobo Football

Family: First, Last, Always

Everybody is Somebody Earned Not Given Will Before Skill Hard Things Together ADE Two Ways The Power of Choice Less Drama, More Work 400% Greater Than, Not Equal To Champions Do Extra It Pays to Be a Winner AND... Make It a Masterpiece



8/24 Montana State



8/31 AT ARIZONA



9/14 AT AUBURN



9/21 FRESNO STATE



9/28 AT NEW MEXICO ST.

10/12 AIR FORCE

10/19 AT UTAH STATE

10/26 AT COLORADO STATE



11/2 WYOMING



11/8 AT SAN DIEGO STATE



11/16 WASHINGTON STATE



11/30 AT HAWAI'I





	اللليك	بسا	<u> </u>	ட		7,11,1	ובב	ט ני	ш
#4 - Devo	on Dampier								
Date	Opponent	C-A-I	Yds	TD	LG	Rush	Yds	TD	<u>LG</u>
Sept 2	at TAMU	220	10		d Not I		14	4	_
Sept 9 Sept 16	TTU NMSU	2-2-0	18	0	16 d Not I	3 Dlav	14	1	6
Sept 10	at UMASS				d Not I				
Sept 30	at WYO	4-6-0	41	2	14	6	71	0	37
Oct 14	SJSU	5-6-0	75	1	21	5	29	0	9
Oct 21	HAW	0-1-0	0	0	0	5	43	0	22
Oct 28	at NEV	3-6-0	46	0	28	4	15	1	7
Nov 4	UNLV	2-2-0	9	1	8	4	32	0	19
Nov 11	at BSU	17-26-0	200	0	59	13	48	0	19
Nov 18 Nov 24	at FS USU	2-3-0 5-12-0	59 77	1 1	33 29	11 8	40 36	0 2	11 13
TOTAL	030	40-64-0	525	6	59	59	328	4	37
2024									
Date	Opponent	C-A-I	Yds	TD	LG	Rush	Yds	TD	LG
Aug 24	MSU	18-26-0	172	1	53	3	34	1	24
Aug 31	at AZ	24-42-2	260	3	31	15	130	2	26
Sept 14	at AUB	22-44-2	291	1	55	6	31	0	15
Sept 21	FS	33-53-2	338	1	36	9	67	0	18
Sept 28	at NMSU	13-28-0	248	0	47	8	70	3	24
Oct 12 Oct 19	AFA at USU	14-19-0 17-27-3	179 272	1 2	30 43	11 15	50 105	2	10 33
Oct 26	at CSU	23-40-2	319	0	37	15	51	0	12
Nov 2	WYO	16-31-1	164	1	17	12	207	3	85
Nov 9	at SDSU			_				-	
Nov 16	WSU								
Nov 30	at HAW								
TOTAL		180-310-11		10	55	94	745	13	85
CAREER		220-374-11	2768	16	59	153	1073	17	85
#13 - Jan 2024	nes Laubstei	n							
Date	Opponent	C-A-I	Yds	TD	LG	Rush	Yds	TD	LG
Aug 24	MSU				d Not I				
Aug 31	at AZ			Dio	d Not I	Play			
Sept 14	at AUB				d Not I				
Sept 21	FS	0-0-0	0	0	0	. 0	0	0	0
Sept 28	at NMSU				d Not I				
Oct 12	AFA				d Not I				
Oct 19 Oct 26	at USU at CSU				d Not I d Not I				
Nov 2	WYO				d Not I				
Nov 9	at SDSU					,			
Nov 16	WSU								
Nov 30	at HAW								
TOTAL		0-0-0	0	0	0	0	0	0	0
#16 - Isai 2020	ah Chavez								
Date	Opponent	C-A-I	Yds	TD	IG	Rush	Yds	TD	LG
Oct 24	at CSU	• • • • • • • • • • • • • • • • • • • •			Cont				
Oct 31	SJSU				d Not I				
Nov 7	at HAW			Dic	d Not I	Play			
Nov 14	NEV				d Not I				
Nov 20	at AFA				l Not I				
Nov 26	at USU	F 40 0			d Not I		4.0	•	40
Dec 5 Dec 12	WYO FS	5-10-0 14-18-0	55 196	1 1	44 49	7 15	16 95	0 1	10 54
TOTAL	13	19-28-0	251	2	49	22	111	1	54
2021									
Date	Opponent	C-A-I	Yds	TD	LG	Rush	Yds	TD	LG
Sept 2	HBU				d Not I				
Sept 11	NMSU				d Not I				
Sept 18	at TAMU			Dio	d Not I	Play			
Sept 25	at UTEP				d Not I				
Oct 2	AFA				l Not I				
Oct 9	at SDSU	4	-		d Not I		4.0	_	_
Oct 16	CSU at M/VO	1-1-0	5	0	5	2	-12	0	0
Oct 23 Nov 6	at WYO UNLV	10-11-0 3-3-0	112 8	1 1	43 4	16 5	49 23	0	19 21
Nov 13	at FS	3-3-0 2-7-1	ە 34	0	25	5 7	23 14	0	6
Nov 20	at BSU	1-2-0	2	0	2	4	8	0	3
Nov 26	USU			Dio	d Not I	Play			
TOTAL		17-24-1	161	2	43	34	82	0	21

2022									
Date	Opponent	C-A-I	Yds	TD	LG	Rush	Yds	TD	LG
Sept 3	MAINE				d Not F				
Sept 9	BSU				d Not F				
Sept 17	UTEP			Dic	d Not F	Play			
Sept 24	at LSU			Dic	d Not F	Play			
Sept 30	at UNLV			Dic	d Not F	Play			
Oct 8	WYO			Dic	d Not F	Play			
Oct 15	at NMSU			Dic	d Not F	Play			
Oct 22	FS			Dic	d Not F	Play			
Nov 5	at USU			Dic	d Not F	Play			
Nov 12	at AFA			Dic	d Not F	Play			
Nov 18	SDSU			Dic	d Not F	Play			
Nov 25	at CSU			Dic	d Not F	Play			
TOTAL		0-0-0	0	0	0	0	0	0	0
2023	0		V-I-			Dl.	V-I-		
Date	Opponent	C-A-I	Yds			Rush	Yds	TD	LG
Sept 2	at TAMU				d Not F				
Sept 9	TTU				Not F				
Sept 16	NMSU				l Not F				
Sept 23	at UMASS				d Not F				
Sept 30	at WYO				Not F				
Oct 14	SJSU				Not F				
Oct 21	HAW				d Not F	,			
Oct 28	at NEV				Not F				
Nov 4	UNLV				Not F				
Nov 11	at BSU				Not F				
Nov 18	at FS				d Not F	,			
Nov 24	USU		•		d Not F	,		•	
TOTAL		0-0-0	0	0	0	0	0	0	0
2024									
Date	Opponent	C-A-I	Yds	TD	ıs	Rush	Vdc	TD	LG
Aug 24	MSU	<u> </u>	ius		d Not F		ius		
Aug 31	at AZ	0-0-0	0	0	0	1	1	0	1
Sept 14	at AUB	0-0-0	0	0	0	1	-14	0	0
Sept 21	FS	0-0-0	0	0	0	0	0	0	0
Sept 28	at NMSU	0-0-0	0	0	0	0	0	0	0
Oct 12	AFA	0-0-0	0	0	0	0	0	0	0
Oct 19	at USU	0-0-0	0	0	0	0	0	0	0
Oct 26	at CSU	0-0-0	0	0	0	0	0	0	0
Nov 2	WYO	0-0-0	0	0	0	0	0	0	0
Nov 9	at SDSU	000	U	U	U	U	U	U	٠
Nov 16	WSU								
Nov 30	at HAW								
TOTAL	attiAw	0-0-0	0	0	0	2	-13	0	1
CAREER		36-52-1	412	4	49	58	180	1	54
#99 - Em	ery Floyd								
2024									
Date	Opponent	C-A-I	Yds		LG	Rush	Yds	TD	LG
Aug 24	MSU	C-A-I	Yds	Dic	l Not F	Play	Yds	TD	LG
Aug 24 Aug 31		C-A-I	Yds	Dic Dic	d Not F	Play Play	Yds	TD	LG
Aug 24 Aug 31 Sept 14	MSU at AZ at AUB	C-A-I	Yds	Dic Dic Dic	d Not F d Not F d Not F	Play Play Play	Yds	TD	LG
Aug 24 Aug 31 Sept 14 Sept 21	MSU at AZ at AUB FS	C-A-I	Yds	Dic Dic Dic Dic	d Not F d Not F d Not F d Not F	Play Play Play Play	Yds	TD	LG
Aug 24 Aug 31 Sept 14 Sept 21 Sept 28	MSU at AZ at AUB FS at NMSU	C-A-I	Yds	Dic Dic Dic Dic	d Not F d Not F d Not F d Not F d Not F	Play Play Play Play Play	Yds	TD	LG
Aug 24 Aug 31 Sept 14 Sept 21 Sept 28 Oct 12	MSU at AZ at AUB FS at NMSU AFA	C-A-I	Yds	Did Did Did Did Did Did	d Not F d Not F d Not F d Not F d Not F d Not F	Play Play Play Play Play Play	Yds	TD	LG
Aug 24 Aug 31 Sept 14 Sept 21 Sept 28 Oct 12 Oct 19	MSU at AZ at AUB FS at NMSU AFA at USU	C-A-I	Yds	Dic Dic Dic Dic Dic Dic	d Not F d Not F d Not F d Not F d Not F d Not F d Not F	Play Play Play Play Play Play	Yds	TD	LG
Aug 24 Aug 31 Sept 14 Sept 21 Sept 28 Oct 12 Oct 19 Oct 26	MSU at AZ at AUB FS at NMSU AFA at USU at CSU			Dic Dic Dic Dic Dic Dic Dic	d Not F d Not F	Play Play Play Play Play Play Play			
Aug 24 Aug 31 Sept 14 Sept 21 Sept 28 Oct 12 Oct 19 Oct 26 Nov 2	MSU at AZ at AUB FS at NMSU AFA at USU at CSU WYO	C-A-I 0-0-0	Yds 0	Dic Dic Dic Dic Dic Dic	d Not F d Not F d Not F d Not F d Not F d Not F d Not F	Play Play Play Play Play Play	Yds 0	TD	<u>LG</u>
Aug 24 Aug 31 Sept 14 Sept 21 Sept 28 Oct 12 Oct 19 Oct 26 Nov 2 Nov 9	MSU at AZ at AUB FS at NMSU AFA at USU at CSU WYO at SDSU			Dic Dic Dic Dic Dic Dic Dic	d Not F d Not F	Play Play Play Play Play Play Play			
Aug 24 Aug 31 Sept 14 Sept 21 Sept 28 Oct 12 Oct 19 Oct 26 Nov 2 Nov 9 Nov 16	MSU at AZ at AUB FS at NMSU AFA at USU at CSU WYO at SDSU WSU			Dic Dic Dic Dic Dic Dic Dic	d Not F d Not F	Play Play Play Play Play Play Play			
Aug 24 Aug 31 Sept 14 Sept 21 Sept 28 Oct 12 Oct 19 Oct 26 Nov 2 Nov 9 Nov 16 Nov 30	MSU at AZ at AUB FS at NMSU AFA at USU at CSU WYO at SDSU	0-0-0	0	Dic Dic Dic Dic Dic Dic O	d Not F d Not F	Play Play Play Play Play Play O	0	0	0
Aug 24 Aug 31 Sept 14 Sept 21 Sept 28 Oct 12 Oct 19 Oct 26 Nov 2 Nov 9 Nov 16	MSU at AZ at AUB FS at NMSU AFA at USU at CSU WYO at SDSU WSU			Dic Dic Dic Dic Dic Dic Dic	d Not F d Not F	Play Play Play Play Play Play Play			

	יוע	יווני		;Int	4 4 <u>1</u>	لنك (<i>∭≢₿≀₺₫₽</i> ₿	<u>كلا</u>	_				ne u	Jniver	SILY	U		EW	Z LM	IE X	71
- Andrew Henry 2021 (ULM)							2022 (Iowa State) <u>Date</u> Opponent	Rush	Yds	TD LG Rec	Yds	TD LG	2024 <u>Date</u>	Opponent	Rush	Yds	TD	LG	Rec	Yds	Т
Date Opponent	Rush	Yds				D LG	Sept 3 SEMO	7	24	0 7 2	14	0 9	Aug 24	MSU	2	5	0	4	1	6	(
ept 4 at UK	8	9				0 0	Sept 10 at IOWA	4	10	0 5 0	0	0 0	Aug 31	at AZ	4	40	0	32	3	11	(
ept 18 JACKSON ST ept 25 TROY	9 19	52 108				0 1 0 10	Sept 17 OHIO Sept 24 BAY	8	28	0 10 1 Did Not Play	3	0 3	Sept 14 Sept 21		4 7	23 41	0 1	19 19	4 6	60 17	(
ct 2 at COASTAL	6	15				0 10	Oct 1 at KANSAS	7	20	0 7 1	5	0 5	Sept 21	at NMSU	10	91	1	50	0	0	(
ct 9 GA ST	9	19	0 8	0	0	0 0	Oct 8 KSTATE	0	0	0 0 1	4	0 4	Oct 12	AFA	6	35	0	11	1	7	(
ct 16 LIBERTY	15	80				1 12	Oct 15 at TEXAS	2	0	0 3 0	0	0 0	Oct 19	at USU	7	42	1	15	2	29	1
ct 23 USA	18	88				0 17	Oct 29 OKLA			Did Not Play			Oct 26	at CSU				d Not Pla			
ct 30 at APP ST ov 6 at TEXAS ST	15 23	26 82				0 2 0 9	Nov 5 WVU Nov 12 at OKSTATE			Did Not Play Did Not Play			Nov 2	WYO OYW			Dic	d Not Pla	ay		
lov 13 ARKST	23	02	Did Not Play			0 3	Nov 19 TTU	12	24	0 9 2	25	0 15	Nov 9 Nov 16	at SDSU WSU							
lov 20 at LSU	5	11	0 5	0	0	0 0	Nov 26 at TCU	7	91	0 43 0	0	0 0	Nov 30	at HAW							
lov 27 at ULL	4	-5				0 5	TOTAL	47	197	0 43 7	51	0 15	TOTAL		40	277	3	50	17	130	1
OTAL	131	485	4 40 1	14 8	38	1 17	2023 (Iowa State)							REER (15 GMS)	3	8	0	5	0	0	(
022 (ULM)							Date Opponent	Rush	Yds	TD LG Rec	Yds	TD LG	OVERAL	L CAREER	43	285	3	50	17	130	1
ate Opponent	Rush	Yds	TD LG R	Rec Y	'ds 1	D LG	Sept 2 UNI	5	13	0 6 0	0	0 0	#23 - Jos	sh Perrv							
ept 3 at TEX	10	17	•			0 0	Sept 9 IOWA			Did Not Play			2024	• •							
ept 10 NICHOLLS ept 17 at ALA	5 3	25 3				0 0	Sept 16 at OHIO Sept 23 OKSTATE	15	58	Did Not Play 1 15 2	18	0 11	Date	Opponent	Rush	<u>Yds</u>	TD			Yds	T
ept 17 at ALA ept 24 ULL	11	123		-		0 0	Sept 30 at OKLA	7	41	0 13 1	0	0 0	Aug 24	MSU		0		d Not Pla	,	•	
oct 1 at ARKST	5	13		1		0 0	Oct 7 TCU	16	99	1 29 0	0	0 0	Aug 31	at AZ at AUB	0	0	0	0	0	0	(
oct 8 COASTAL	9	41		- '		0 3	Oct 14 at CINCY	16	52	0 13 0	0	0 0	Sept 21		0	0	0	0	0	0	(
ct 15 at USA	4	15				0 0	Oct 28 at BAY	14	90	0 27 1	11	0 11	Sept 28	at NMSU			Dic	d Not Pla	ay		
ct 22 at ARMY ov 5 TEXAS ST	5 5	17 12		-		0 4 0 29	Nov 4 KANSAS Nov 11 at BYU	14 9	57 57	1 10 0 1 15 0	0	0 0	Oct 12	AFA	0	0	0	0	0	0	(
lov 12 at GA ST	6	14				0 7	Nov 18 TEXAS	6	10	0 6 1	14	1 14	Oct 19	at USU	0	0	0	0	. 0	0	(
ov 19 at TROY	3	3	0 2	3 1	18	0 7	Nov 25 at KSTATE			Did Not Play			Oct 26	at CSU				d Not Pla d Not Pla			
ov 26 SOMISS	9	39				1 23	Dec 29 vs. MEM			Did Not Play			Nov 2 Nov 9	WYO at SDSU			DIC	J NOL PI	ay		
OTAL	75	322	4 75 3	11 9	92	1 29	TOTAL	102	477	4 29 5	43	1 14	Nov 16	WSU							
023							2024						Nov 30	at HAW							
ate Opponent	Rush	Yds	TD LG R	Rec Y	ds 1	D LG	Date Opponent	Rush	Yds	TD LG Rec	Yds	TD LG	TOTAL		0	0	0	0	0	0	(
ept 2 at TAMU			Did Not Play	/			Aug 24 MSU	17	87	0 36 0	0	0 0	#27 lo	dan Maraan							
ept 9 TTU	3	34		-	0	0 0	Aug 31 at AZ	16	30	0 10 2	39	0 31		/len Morgan ew Mexico High	lands)						
ept 16 NMSU	2		Did Not Play		^		Sept 14 at AUB	7	72	0 20 1	5	0 5	Date	Opponent	Rush	Yds	TD	LG	Rec	Yds	т
ept 23 at UMASS ept 30 at WYO	2 1	1 6				0 0 0 0	Sept 21 FS	7 3	29	0 10 2 0 7 0	4 0	0 8	Sept 7	FLC				d Not Pla			
Oct 14 SJSU	-	Ü	Did Not Play	-	•	0 0	Sept 28 at NMSU Oct 12 AFA	5 5	14 80	2 35 0	0	0 0		at ADAMS ST				d Not Pla			
Oct 21 HAW	13	112	1 33	3 2	27	0 11	Oct 19 at USU	14	75	2 20 0	0	0 0	Sept 21		8	25	0	8	0	0	(
Oct 28 at NEV	5	18				0 0	Oct 26 at CSU	15	70	0 17 4	42	0 27	Oct 12	at CO MINES CSU PUEBLO	3	1	0 Dic	1 d Not Pla	-	U	(
lov 4 UNLV	8	30				0 0	Nov 2 WYO	17	205	2 75 1	6	0 6	Oct 19	BHSU	0	0	0	0	0	0	(
lov 11 at BSU lov 18 at FS	3 11	2 65				0 5 0 0	Nov 9 at SDSU						Oct 26	SD MINES			Dic	d Not Pla	ay		
lov 24 USU	6	82		1		0 8	Nov 16 WSU Nov 30 at HAW						Nov 2	CHADRON	1	0	0	0	0	0	(
OTAL	52	350	3 64			0 11	TOTAL	101	662	6 75 10	96	0 31	Nov 9 Nov 16	at WEST CO at CO MESA	0 2	0	0	0 2	0	0	(
LM CAREER (23 GMS)	206	807	8 75 2	25 1	80	2 29	ISU CAREER (21 GMS)	158	703	4 43 15	135	1 39	Nov 23	WNMU	2	3		d Not Pla	-	U	
024							OVERALL CAREER	259	1365	10 75 25	231	1 39	TOTAL		14	29	0	8	0	0	(
ate Opponent	Rush	Yds	TD LG R	Rec Y	ds 1	D LG	#21 - Javen Jacobs														
ug 24 MSU			Did Not Play				2022 (Arizona State)						2023 Data	0	Duals	Vala	TD	10	Daa	Vala	
ug 31 at AZ			Did Not Play				Date Opponent	Rush	Yds	TD LG Rec	Yds	TD LG	<u>Date</u> Sept 2	Opponent at TAMU	Rush	tus		LG d Not Pla		Yds	
ept 14 at AUB	0	0			0	0 0	Sept 1 NAU	0	0	0 0 0	0	0 0	Sept 9	TTU	0	0		0	0	0	(
ept 21 FS ept 28 at NMSU			Did Not Play Did Not Play				Sept 10 OKST	•	•	Did Not Play	•		Sept 16	NMSU				d Not Pla			
ct 12 AFA			Did Not Play				Sept 17 EMU Sept 24 UTAH	0	0	0 0 0	0	0 0		at UMASS				d Not Pla			
ct 19 at USU			Did Not Play	/			Oct 1 at USC	0	0	0 0 0	0	0 0	Sept 30 Oct 14	at WYO SJSU				d Not Pla d Not Pla			
ct 26 at CSU			Did Not Play				Oct 8 WASH	0	0	0 0 0	0	0 0	Oct 21	HAW	1	4		4	0 0	0	
ov 2 WYO			Did Not Play	!			Oct 22 at STAN	0	0	0 0 0	0	0 0	Oct 28	at NEV				d Not Pla			
lov 9 at SDSU lov 16 WSU							Oct 29 at CU Nov 5 UCLA	0	0	0 0 0	0	0 0	Nov 4	UNLV				d Not Pla			
lov 30 at HAW							Nov 12 at WSU	0	0	0 0 0	0	0 0		at BSU	0	0		d Not Pla 0	lay 0	0	
OTAL	0	0	0 0	0	0	0 0	Nov 19 OSU	0	0	0 0 0	0	0 0	Nov 18 Nov 24	at FS USU	U	U		d Not Pla		U	,
LM CAREER (23 GMS)	206	807				2 29	Nov 25 at ARIZ	0	0	0 0 0	0	0 0	TOTAL	000	1	4	0	4	0	0	(
VERALL CAREER	258	1157	11 75	30 2	20	2 29	TOTAL	0	0	0 0 0	0	0 0									
6 - Eli Sanders							2023 (Arizona State)						2024 Date	Opponent	Rush	Vds	TD	LG	Rec	Vds	т
021 (Iowa State)				_			Date Opponent	Rush	Yds		Yds	TD LG	Aug 24	MSU	.14311			d Not Pla			
ate Opponent	Rush	Yds		Rec Y	ds 1	υ LG	Aug 31 SO UTAH			Did Not Play			Aug 31	at AZ			Dic	d Not Pla	lay		
ept 4 UNI ept 11 IOWA	2	2	Did Not Play 0 5		11	0 19	Sept 9 OKSTATE Sept 16 FS	0	0	Did Not Play 0 0 0	0	0 0		at AUB				d Not Pla			
ept 18 at UNLV	3	4				0 0	Sept 23 USC	·	·	Did Not Play	·		Sept 21					d Not Pla			
ept 25 at BAY	0	0				0 0	Sept 30 at CAL			Did Not Play			Oct 12	at NMSU AFA				d Not Pla d Not Pla			
oct 2 KANSAS	4	23			0	0 0	Oct 7 COLO	0	0	0 0 0	0	0 0	Oct 12	at USU				d Not Pla			
oct 16 at KSTATE oct 23 OKSTATE			Did Not Play Did Not Play				Oct 21 at WASH Oct 28 WAZZU			Did Not Play Did Not Play			Oct 26	at CSU				d Not Pl			
Oct 30 at WVU			Did Not Play				Nov 4 at UTAH	3	8	0 5 0	0	0 0	Nov 2	WYO			Dic	d Not Pla	ay		
lov 6 TEXAS			Did Not Play				Nov 11 at UCLA	,	3	Did Not Play	,	- 0	Nov 9	at SDSU							
			Did Not Play	/			Nov 18 ORE			Did Not Play			Nov 16 Nov 30	WSU at HAW							
lov 13 at TTU			Did Not Play				Nov 25 ARIZ	0	0	0 0 0	0	0 0	TOTAL	OL HAVV	0	0	0	0	0	0	(
lov 20 at OKLA			Did Not Play				TOTAL	3	8	0 5 0	0	0 0		OTAL (6 GMS)	14	29	Ö	8	Ö	Ö	Ì
ov 20 at OKLA ov 26 TCU			Did Not Play																		
	9	29	Did Not Play 0 11		1 1	0 19							CAREER		15	33	0	8	0	0	(



तिपाताति । अति विद्यानि = विद्यानि च विद्यानि । विद्यानि । विद्यानि । विद्यानि । विद्यानि । विद्यानि । विद्यानि

Sept 1 CIT Did Not Play Sept 10 at W&M 3 15 0 6 0 0 0 0 2 Sept 17 at ECU 13 35 0 13 3 27 0 22 Oct 1 at NCCENT 11 78 1 35 1 12 0 12 Oct 8 CHAR SO 12 54 0 11 0	#28 - Na 2022 (Ca	'Quari Rogers mpbell)								
Sept 10 at W&M 3 15 0 6 0 2 2 0 13 3 2 7 0 12 0 11 0	Date	Opponent	Rush	Yds	TD	LG	Rec	Yds	TD	LG
Sept 17 at ECU 13 35 0 13 3 27 0 22 Oct 1 at NCCENT 11 78 1 35 1 12 0 12 Oct 8 CHAR SO 12 54 0 11 0	Sept 1	CIT			Dio	d Not F	Play			
Oct 1 at NCCENT 11 78 1 35 1 12 0 12 Oct 8 CHAR SO 12 54 0 11 0 0 0 0 0 Oct 15 RMU 10 33 0 10 3 12 0 6 Oct 22 at ISU 13 22 0 6 3 31 0 18 Oct 29 at NC A&T Did Not Play Nov 5 at BRYANT 12 68 1 24 2 17 1 9 Nov 12 G-WEBB 4 -1 1 5 1 8 0 8 Nov 19 at DEL 8 47 1 35 0 0 0 0 TOTAL 86 351 4 35 13 107 1 22	Sept 10	at W&M	3	15	0	6	0	0	0	0
Oct 8 CHAR SO 12 54 0 11 0 0 0 0 Oct 15 RMU 10 33 0 10 3 12 0 6 Oct 22 at JSU 13 22 0 6 3 31 0 18 Oct 29 at NC A&T Did Not Play Nov 5 at BRYANT 12 68 1 24 2 17 1 9 Nov 12 G-WEBB 4 -1 1 5 1 8 0 8 Nov 19 at DEL 8 47 1 35 0 0 0 0 TOTAL 86 351 4 35 13 107 1 22	Sept 17	at ECU	13	35	0	13	3	27	0	22
Oct 15 RMU 10 33 0 10 3 12 0 6 Oct 22 at JSU 13 22 0 6 3 31 0 18 Oct 29 at NC A&T Did Not Play Nov 5 at BRYANT 12 68 1 24 2 17 1 9 Nov 12 G-WEBB 4 -1 1 5 1 8 0 8 Nov 19 at DEL 8 47 1 35 0 0 0 0 TOTAL 86 351 4 35 13 107 1 22	Oct 1	at NCCENT	11	78	1	35	1	12	0	12
Oct 22 at JSU 13 22 0 6 3 31 0 18 Oct 29 at NC A&T Did Not Play Nov 5 at BRYANT 12 68 1 24 2 17 1 9 Nov 12 G-WEBB 4 -1 1 5 1 8 0 8 Nov 19 at DEL 8 47 1 35 0 0 0 0 TOTAL 86 351 4 35 13 107 1 22	Oct 8	CHAR SO	12	54	0	11	0	0	0	0
Oct 29 at NC A&T Did Not Play Nov 5 at BRYANT 12 68 1 24 2 17 1 9 Nov 12 G-WEBB 4 -1 1 5 1 8 0 8 Nov 19 at DEL 8 47 1 35 0 0 0 0 0 Total 0 <td< td=""><td>Oct 15</td><td>RMU</td><td>10</td><td>33</td><td>0</td><td>10</td><td>3</td><td>12</td><td>0</td><td>6</td></td<>	Oct 15	RMU	10	33	0	10	3	12	0	6
Nov 5 at BRYANT 12 68 1 24 2 17 1 9 Nov 12 G-WEBB 4 -1 1 5 1 8 0 8 Nov 19 at DEL 8 47 1 35 0 0 0 0 TOTAL 86 351 4 35 13 107 1 22	Oct 22	at JSU	13	22	0	6	3	31	0	18
Nov 12 G-WEBB 4 -1 1 5 1 8 0 8 Nov 19 at DEL 8 47 1 35 0 0 0 0 0 TOTAL 86 351 4 35 13 107 1 22	Oct 29	at NC A&T			Dio	d Not F	Play			
Nov 19 at DEL 8 47 1 35 0 0 0 0 0 TOTAL 86 351 4 35 13 107 1 22	Nov 5	at BRYANT	12	68	1	24	2	17	1	9
TOTAL 86 351 4 35 13 107 1 22	Nov 12	G-WEBB	4	-1	1	5	1	8	0	8
	Nov 19	at DEL	8	47	1	35	0	0	0	0
2023 (Campbell)	TOTAL		86	351	4	35	13	107	1	22
	2023 (Ca	mpbell)								
Date Opponent Rush Yds TD LG Rec Yds TD LG	Date		Rush	Yds		LG	Rec	Yds	TD	LG

2023 (Ca	mpbell)								
Date	Opponent	Rush	Yds	TD	LG	Rec	Yds	TD	LG
Aug 31	W&M	5	26	0	17	0	0	0	0
Sept 9	at CIT	7	42	0	12	0	0	0	0
Sept 16	at MONMOUTH	21	152	3	32	1	24	0	24
Sept 23	ELON	9	32	1	6	5	22	0	11
Sept 30	at NC CENT	14	57	1	17	1	2	0	2
Oct 7	at HAMP	29	90	1	25	3	52	0	33
Oct 21	MAINE	1	12	0	12	1	12	0	12
Oct 28	at RICH			Dio	Not P	lay			
NI A	-+ LINIC			D:-	1 NI - + P	d =			

Nov 4	at UNC			Die	d Not F	Play				
Nov 11	DEL			Dio	d Not F	Play				
Nov 18	at NC A&T	13	64	0	11	0	0	0	0	
TOTAL		99	475	6	32	11	112	0	33	
2024										
Date	Opponent	Rush	Yds	TD	LG	Rec	Yds	TD	LG	
Aug 24	MSU	6	26	0	8	0	0	0	0	
							_			

Date	Opponent	Kusn	<u> Yas</u>	<u> </u>	LG	<u> </u>	<u> Yas</u>	<u> עו</u>	LG	
Aug 24	MSU	6	26	0	8	0	0	0	0	
Aug 31	at AZ	2	10	0	11	1	6	1	6	
Sept 14	at AUB	5	11	1	4	0	0	0	0	
Sept 21	FS	3	5	0	4	1	5	0	5	
Sept 28	at NMSU	21	122	3	29	0	0	0	0	
Oct 12	AFA	6	24	0	9	0	0	0	0	
Oct 19	at USU	9	52	0	12	0	0	0	0	
Oct 26	at CSU			Dic	Not F	Play				
Nov 2	WYO			Dio	l Not F	Play				
Nov 9	at SDSU									
Nov 16	WSU									
Nov 30	at HAW									
TOTAL		52	250	4	29	2	11	1	6	
CAMP CA	AREER (17 GMS)	185	826	10	35	24	219	1	33	
OVERALL	. CAREER	237	1076	14	35	26	230	2	33	

#30 - Sol-Jay Maiava-Peters

2020 (BYU)

Date	Opponent	Rush	Yds	TD	LG	Rec	Yds	TD	LG			
Sept 7	at Navy	0	0	0	0	0	0	0	0			
Sept 19	at Army			Dio	d Not F	Play						
Sept 26	TROY			Play								
Oct 2	LA TECH			Play								
Oct 10	UTSA			Play								
Oct 16	at HOU			Dio	d Not F	Play						
Oct 24	TXST			Dio	d Not F	Play						
Oct 31	WKU			Dio	d Not F	Play						
Nov 6	at BSU			Dio	d Not F	Play						
Nov 21	N ALA	0	0	0	0	0	0	0	0			
Dec 5	at COASTAL			Dio	d Not F	Play						
Dec 12	SDSU											
Dec 22	vs. UCF	Did Not Play										
TOTAL		0	0	0	0	0	0	0	0			

2022 (BYU)

2022 (01	Ο,													
Date	Opponent	Rush	Yds	TD	LG	Rec	Yds	TD	LG					
Sept 3	at USF			Die	d Not P	lay								
Sept 10	BAYLOR			Dio	d Not P	lay								
Sept 17	at OREGON			Die	d Not P	lay								
Sept 24	WYO			Dio	d Not P	lay								
Sept 29	USU	Did Not Play												
Oct 8	vs. UND	Did Not Play												
Oct 15	ARK			Dio	d Not P	lay								
Oct 22	at LIB			Dio	d Not P	lay								
Oct 28	ECU			Die	d Not P	lay								
Nov 5	at BSU			Dio	d Not P	lay								
Nov 19	UT TECH			Dio	d Not P	lay								
Nov 26	at STANFORD			Die	d Not P	lay								
Dec 17	vs. SMU	14	96	0	0	0	0							
TOTAL		14	0	0	0	0								

2024									
Date	Opponent	Rush	Yds	TD	LG	Rec	Yds	TD	LG
Aug 24	MSU			Die	d Not F	Play			
Aug 31	at AZ	0	0	0	0	1	1	0	1
Sept 14	at AUB	1	12	0	12	0	0	0	0
Sept 21	FS			Die	d Not F	Play			
Sept 28	at NMSU	4	23	0	11	1	6	0	6
Oct 12	AFA	9	63	1	20	1	6	0	6
Oct 19	at USU	2	5	0	3	0	0	0	0
Oct 26	at CSU	5	13	0	4	0	0	0	0
Nov 2	WYO	0	0	0	0	0	0	0	0
Nov 9	at SDSU								
Nov 16	WSU								
Nov 30	at HAW								
TOTAL		21	114	1	20	3	13	0	6
BYU CAR	EER (3 GMS)	14	96	1	17	0	0	0	0
CAREER		35	210	2	20	3	13	0	6

1	1/2 L	HEGELV		5 - (<u>411</u>	KE		<u> 77</u>	iii	B	# 4	M3								1	he l	Jniver	sity	/ 0	fl	۷e۱	N N	1e)	(ic	0
1	#7 Nic Tr	uiillo									2024										2023									
	2023	ujiilo									Date	Opponent	Rush	Yds	TD	LG	Rec	Yds	TD	LG	Date	Opponent	Rush	Yds		LG	Rec	Yds	TD	
	Date Sont 2	Opponent at TAMU	Rush	Yds		LG Not Pla	Rec	Yds	TD	LG	Aug 24	MSU	0	0	0	0	1	7	0	7	Sept 2	at TAMU TTU	0	0	0	0	1 4	5 53	0 1	5 27
	Sept 2 Sept 9	TTU	0	0	0	0	ау О	0	0	0	Aug 31 Sept 14	at AZ at AUB	0	0	0	0	1 2	9 45	1 1	9 41	Sept 9 Sept 16		0	0	0	0	1	55 41		41
	Sept 16				Did	Not Pla	ay				Sept 21		0	0	0	0	2	25	0	18		at UMASS			Dic	d Not Pl				
		at UMASS				Not Pla					Sept 28	at NMSU	0	0	0	0	2	91	0	47	Sept 30	at WYO	_			l Not Pl				
	Sept 30 Oct 14	at WYO SJSU	0	0	Did 0	Not Pla	ay O	0	0	0	Oct 12	AFA	0	0	0	0	2	23	0	15	Oct 14 Oct 21	SJSU HAW	0	0	0 Dic	0 d Not Pl	1 2v	11	0	11
	Oct 21	HAW	U	U		Not Pla	-	U	U	U	Oct 19 Oct 26	at USU	0	0	0	0 Not Pl	0	0	0	0	Oct 28	at NEV				Not Pl				
	Oct 28	at NEV				Not Pla					Nov 2	at CSU WYO	0	0	0	0	ау 	46	0	13	Nov 4	UNLV				d Not Pl				
	Nov 4	UNLV	•	•		Not Pla		•	•	^	Nov 9	at SDSU	Ů	ŭ	·	·	·		·		Nov 11	at BSU				Not Pl				
	Nov 11 Nov 18	at BSU at FS	0	0	0 Did	0 Not Pla	0 av	0	0	0	Nov 16	WSU									Nov 18 Nov 24	at FS USU				d Not Pl d Not Pl				
	Nov 24	USU	0	0	0	0	0	0	0	0	Nov 30	at HAW	_	_	_	_					TOTAL		0	0	0	0	7	110	1	41
	TOTAL		0	0	0	0	0	0	0	0	TOTAL	EER (5 gms)	0	0	0	0	14 0	246 0	1 0	47 0										
	2024										CAREER	LLIN (3 gills)	0	0	0	0	44	797	3	59	2024 Data	0	Duck	Vala	TD	LG	Daa	Vala	TD	
	Date	Opponent	Rush	Yds	TD	LG	Rec	Yds	TD	LG											Date Aug 24	Opponent MSU	Rush 0	Yds 0	0	0	Rec 6	<u>Yds</u> 95	<u>TD</u> 0	53
	Aug 24	MSU	0	0	0	0	2	1	0	2		wn Miller									Aug 31	at AZ	0	0	0	0	8	129	1	31
	Aug 31		0	0	0	0	1	11	0	11	2023 (Illi Date	nois) Opponent	Rush	Yds	TD	LG	Rec	Vdc	TD	ıG	Sept 14		3	22	0	8	6	57	0	21
	Sept 14		0	0	0	0	1	12 77	0	12 36	Sept 2	TOL	Itusii	ius		Not Pl		ius	10		Sept 21	FS	2	5	0	4	10	126	0	27
	Sept 21 Sept 28	at NMSU	0	0	0	0	4 1	41	0	41	Sept 8	at KAN			Did	Not Pl	ay				Sept 28 Oct 12	at NMSU AFA	1 0	15 7	0	15 7	5 5	47 53	0	18 19
	Oct 12	AFA	0	0	0	0	4	85	1	30	Sept 16		0	0	0	0	0	0	0	0	Oct 12	at USU	2	3	0	2	10	156	0	43
	Oct 19	at USU	0	0	0	0	0	0	0	0	Sept 23 Sept 30	FAU at PUR	0	0	0	0	0	0	0	0	Oct 26	at CSU	0	0	0	0	0	0	0	0
	Oct 26	at CSU	0	0	0	0	2	35	0	30	Oct 6	NEB	U	U		Not Pl	-	U	U	U	Nov 2	WYO			Dio	d Not Pl	ay			
	Nov 2	WYO at SDSU	0	0	0	0	0	0	0	0	Oct 14	at MARY	0	0	0	0	0	0	0	0	Nov 9	at SDSU								
	Nov 9 Nov 16	WSU									Oct 21	WISC	0	0	0	0	0	0	0	0	Nov 16 Nov 30	WSU at HAW								
	Nov 30	at HAW									Nov 4 Nov 11	at MINN IND	0	0	Did 0	Not Pl 0	ay O	0	0	0	TOTAL	attiAvv	8	52	0	15	50	663	1	53
	TOTAL		0	0	0	0	15	262	1	41	Nov 18	at IOWA	U	U	-	l Not Pl	•	U	U	U	CAREER		52	200	1	17	116	1290		53
	CAREER		0	0	0	0	15	262	1	41	Nov 25	NW				Not Pl	,													
	#12 _ Cal	eb Medford									TOTAL		0	0	0	0	0	0	0	0	#18 - Rya 2019 (UA									
	2021 (TC										2024										Date	Opponent	Rush	Yds	TD	LG	Rec	Yds	TD	LG
	Date .	Opponent	Rush	Yds	TD	LG	Rec	Yds	TD	LG	Date	Opponent	Rush	Yds	TD	LG	Rec	Yds	TD	LG	Aug 29	ALA ST				l Not Pl				
	Sept 4	DUQU	0	0	0	0	0	0	0	0	Aug 24	MSU	0	0	0	0	1	8	0	8	Sept 7	at AKRON				l Not Pl				
	Sept 11					Not Pla					Aug 31	at AZ	0	0	0	0	0	0	0	0		SAU	0	0	0	0	0	0	0	0
	Sept 25 Oct 2	SMU TEX				Not Pla					Sept 14		0	0	0	0	0	0	0	0	Sept 28 Oct 5	at WKU RICE				d Not Pl d Not Pl				
	Oct 9	at TTU				Not Pla					Sept 21 Sept 28	FS at NMSU	0	0	0	0	0	0	0	0	Oct 12	at UTSA				Not Pl	,			
	Oct 16	at OKLA			Did	Not Pla	ay				Oct 12	AFA	0	0	0	0	0	0	0	0	Oct 19	ODU				Not Pl				
	Oct 23	WVU	_	_		Not Pla	•			_	Oct 19	at USU	0	0	0	0	0	0	0	0	Nov 2	at TENN			Dic	l Not Pl	ay			
	Oct 30	at KSTATE BAY	0	0	0	0	0	0	0	0	Oct 26	at CSU	0	0	0	0	0	0	0	0	Nov 9	at SOMISS				Not Pl				
	Nov 6 Nov 13	at OKSTATE	U	U		Not Pla	-	U	U	U	Nov 2	WYO	0	0	0	0	0	0	0	0	Nov 16 Nov 23	UTEP LATECH				d Not Pl d Not Pl	,			
	Nov 20	KAN	0	0	0	0	0	0	0	0	Nov 9 Nov 16	at SDSU WSU									Nov 30	at UNT	0	0	0	0	ау О	0	0	0
	Nov 26	at IOWA ST	0	0	0	0	0	0	0	0		at HAW									Dec 7	at FAU				Not Pl	ay			
	TOTAL		0	0	0	0	0	0	0	0	TOTAL		0	0	0	0	1	8	0	8	Dec 21	vs. APP ST			Dic	l Not Pl				
	2022 (TC	11)										ER (6 gms)	0	0	0	0	0	0	0	0	TOTAL		0	0	0	0	0	0	0	0
	Date	Opponent	Rush	Yds	TD	LG	Rec	Yds	TD	LG	CAREER		0	0	0	0	1	8	0	8	2020 (UA	(B)								
	Sept 2	at CU			Did	Not Pla	ay				WR - #1	Luke Wysong									Date	Opponent	Rush	Yds	TD	LG	Rec	Yds	TD	LG
	Sept 10	TARLETON ST	0	0	0	0	0	0	0	0	2021	, , ,									Sep 3	UCA				d Not Pl	,			
	Sept 24	at SMU				Not Pla	,				Date	Opponent	Rush	Yds		LG	Rec	Yds	TD			at MIAMI (FL)	0	0	0	0	0	0	0	0
	Oct 1 Oct 8	OKLA at KAN				Not Pla					Sept.2	HBU	0	0	0	0	7	46	0	22	Sept 24 Oct 3	at USA UTSA	0	0	0	0	1 0	11 0	0	11 0
	Oct 15	OKST				Not Pla					Sept. 11	at TAMU	4 6	19 20	0	11 6	3 1	24 4	0	14 4	Oct 17	WKU	0	0	0	0	0	0	0	0
	Oct 22	KSTATE				Not Pla						at UTEP	1	9	0	9	3	27	0	28	Oct 23	ULL	0	0	0	0	2	34	0	28
	Oct 29	at WVU				Not Pla					Oct. 2	AFA	0	0	0	0	3	70	0	37	Oct 31	at LATECH	0	0	0	0	0	0	0	0
	Nov 5 Nov 12	TTU				Not Pla					Oct. 9	at SDSU	0	0	0	0	4	51	0	26	Dec 12	at RICE				Not Pl				
	Nov 12 Nov 19	at BAY				Not Pla						CSU	0	0	0	0	0	0	0	0	Dec 18 TOTAL	at MARSH	0	0	0	d Not Pl 0	ау 3	45	0	28
	Nov 26	IOWA ST				Not Pla					Oct. 23 Nov. 6	at WYO UNLV	8 4	46 26	0	9 17	2 1	1 1	0	4 1	IOIAL		٠	٠	Ü	٠	•	73	٠	20
	Dec 3	vs. KSU			Did	Not Pla	ay				Nov. 13		1	-5	0	0	0	0	0	0	2021 (UA	AB)								
	Dec 31	vs. MICH				Not Pla	,				Nov. 20		1	-3	0	0	0	0	0	0	Date	Opponent	Rush	Yds	TD	LG	Rec	Yds	TD	
	Jan 9 TOTAL	vs UGA	0	0		Not Pla	ау О	0	0	0	Nov. 26	USU				Not Pl	,				Sep 1	JAX ST	0	0	0	0	3	51		30
	IUIAL		U	U	U	U	U	U	U	U	TOTAL		25	112	0	17	24	224	0	37	Sept 11 Sept 18		0	0	0	0	2	14 11	0	8 11
	2023										2022											at TULANE	0	0	0	0	2	18		10
	Date	Opponent	Rush	Yds	TD	LG	Rec	Yds	TD	_	Date	Opponent	Rush	Yds	TD	LG	Rec	Yds	TD	LG	Oct 2	LIBERTY				l Not Pl				
	Sept 2 Sept 9	at TAMU TTU	0	0	0	0	0 1	0 49	0	0 49	Sept. 3	MAINE	6	43	1	13	3	51	1	25	Oct 9	FAU				Not Pl				
	Sept 16		0	0	0	0	1	11	0	11	Sept 9	BSU	5	6	0	3	4	16	0	9	Oct 16 Oct 23	at SOMISS RICE				d Not Pl d Not Pl				
		at UMASS	0	0	0	0	3	82	1	55	Sept 17 Sept 24		2 2	1 -1	0	3 1	5 2	37 0	0	28 0	Nov 6	LATECH	0	0	0	0	ау О	0	0	0
	Sept 30		0	0	0	0	3	45 41	0	20 19		at UNLV	1	-1 -14	0	0	2	12	0	7	Nov 13	at MARSH	0	0	0	0	2	17	0	9
	Oct 14 Oct 21	SJSU HAW	0	0	0	0	3 2	41 13	0	7	Oct 8	WYO				Not Pl					Nov 20	at UTSA	0	0	0	0	0	0	0	0
	Oct 28	at NEV	0	0	0	0	3	16	0	9	Oct 15	at NMSU	0	0	0	0	5	75	0	33	Nov 26	UTEP	0	0	0	0	0	0	0	0
	Nov 4	UNLV	0	0	0	0	4	70	0	41	Oct 22	FS at USU	0	0	0	0	3	15	0	9	Dec 18 TOTAL	vs BYU	0 0	0 0	0 0	0 0	3 13	50 161	0 0	32 32
	Nov 11 Nov 18	at BSU at FS	0	0	0	0	3 6	77 122	0 1	59 46	Nov 5 Nov 12	at USU at AFA	1 0	3	0	3 0	3 1	36 16	0	18 16	IOIAL		U	U	U	J	13	101	U	32
	Nov 24	USU	0	0	0	0	1	25	0	25	Nov 12	SDSU	0	0	0	0	5	24	0	7										
	TOTAL		0	0	0	0	30	551	2	59	Nov 25	at CSU	2	-2	0	3	2	11	0	6										
											TOTAL		19	36	1	13	35	293	1	33										

	REGELV	ER	7 ₀	ال	RE	ER	GD)	m	R	<i>YEG</i> 0										The J	Unive	ersit	V G	f.	Ne.	w N	1e	de	<u>.</u>
**			<i>y</i> = (Щ	בע	<i></i>	ייי	Щ													JIIIV	1316	y	4	16		162	716	<u>U</u>
2022 (UA Date Sept 1 Sept 10 Sept 17 Oct 1 Oct 8 Oct 15 Oct 21 Oct 29	•	Rush 0 0 0 0 0	Yds 0 0 0 0	Did Did	0 0 0 0 1 Not P	lay lay	7ds 0 19 36 19	TD 0 0 0 0	0 8 36 11	2023 Date Sept 2 Sept 9 Sept 16 Sept 23 Sept 30 Oct 14 Oct 21 Oct 28 Nov 4	Opponent at TAMU TTU NMSU at UMASS at WYO SJSU HAW at NEV UNILV	Rush	Yds	Di Di Di Di Di Di	LG id Not Plid Not Pl	ay ay ay ay ay ay ay	Yds	TD	<u>LG</u>	2024 Date Aug 24 Aug 31 Sept 14 Sept 21 Sept 28 Oct 12 Oct 19 Oct 26	Opponent MSU at AZ at AUB FS at NMSU AFA at USU at CSU	Rush 0 0 0 0 0 0 0 0 0 0 0 0	Yds 0 0 0 0 0 0 0 0 0 0	TD 0 0 0 0 0 0 0 0 0 0	LG 0 0 0 0 0 0 0	Rec 0 0 0 0 0 0 0 0 0 7	Yds 0 0 0 0 0 0 0 0 0 90	TD 0 0 0 0 0 0	LG 0 0 0 0 0 0 0
Nov 5 Nov 12 Nov 19 Nov 26 Dec 16 TOTAL	UTSA UNT at LSU at LATECH vs. MIAMI (OH)	0 0	0 0	Did Did	Not P Not P Not P Not P 0	lay lay	0 74	0 0	0 36	Nov 11 Nov 18 Nov 24 TOTAL	at BSU at FS USU	0	0	Di Di	id Not Pl id Not Pl id Not Pl 0	ay ay	0	0	0	Nov 2 Nov 9 Nov 16 Nov 30 TOTAL CAREER	WYO at SDSU WSU at HAW	0 0 0	0 0 0	0 0 0	0 0 0	1 8 8	13 103 103	0 0 0	13 18 18
2023										Date Aug 24	Opponent MSU	Rush	Yds	TD Di	LG id Not P	Rec	Yds	TD	LG	#87 - Jus	tin Holaday								
	Opponent at TAMU TTU NMSU at UMASS at WYO SJSU HAW at NEV	0 0 0 0 0 0 0	9 0 0 0 0 0 0 0 0 0 0 0 0 0 0 0 0 0 0 0	0 0 0 Did 0 0 0	0 0 0 1 Not Pl 0 0	Rec 0 1 1 lay 4 2 1	9 54 3 40	0 0 0 0 0 1	LG 0 5 11 20 41 3 19	Aug 31 Sept 14 Sept 21 Sept 28 Oct 12 Oct 19 Oct 26 Nov 2	at AZ at AUB			DI Di Di Di Di Di	Id Not P	ay ay ay ay ay ay ay				Date Sept 3 Sept 9 Sept 17 Sept 24 Sept 30 Oct 8	Opponent MAINE BSU UTEP at LSU at UNLV WYO	C-A-I 1-4-1	Yds 15	Did Did Did Did	d Not P d Not P d Not P d Not P d Not P d Not P	lay lay lay lay lay	28	1	15
Nov 4 Nov 11 Nov 18 Nov 24 TOTAL	UNLV at BSU at FS USU	0 0 0 0 0	0 0 0 0 0	0 0 0 0 0	0 0 0 0 0	1 3 1 3 21	10 21 8 44 255	0 0 0 0 1	10 12 8 21 41	Nov 9 Nov 16 Nov 30 TOTAL USD CA CAREER	at SDSU WSU at HAW REER (2 games)	0 0 0	0 0 0	0 0 0	0 0 0	0 0 0	0 0 0	0 0 0	0 0 0	Oct 15 Oct 22 Nov 5 Nov 12 Nov 18 Nov 25 TOTAL	at NMSU FS at USU at AFA SDSU at CSU	0-0-0 8-16-0 7-18-0 10-21-0 26-59-1	0 37 42 128	Dio	0 15 18 31 d Not P d Not P		1 39 63 4	0 0 0 0	1 35 23 17
Date Aug 24	Opponent MSU	Rush 0	Yds	TD	LG	Rec 3	Yds 21	TD	<u>LG</u> 11	#84 - M 2021	ichael Buckley									2023				_					
Aug 31 Sept 14 Sept 21 Sept 28	at AZ at AUB FS at NMSU	0 0 0	0 0 0	0 0 0	0 0 0	3 6 7 3	31 100 79 59	0 0 0 0	15 55 16 40	Date Sept.2 Sept. 11 Sept. 18		Rush	Yds	Di Di	LG id Not P id Not P id Not P	ay ay	Yds	TD	<u>LG</u>	Date Sept 2 Sept 9 Sept 16	Opponent at TAMU TTU NMSU	0-0-0 0-0-0	Yds 0 0	Dic 0 0	LG d Not P 0 0	Rush lay 0 1	Yds 0 0	0 0	0 0
Oct 12 Oct 19 Oct 26 Nov 2 Nov 9 Nov 16 Nov 30 TOTAL UAB CAR	AFA at USU at CSU WYO at SDSU WSU at HAW	0 0 0 0	0 0 0 0	0 0 0 0	0 0 0 0	0 4 9 6	0 77 146 74 587 280	0 1 0 1	0 39 37 17 55 36	Sept. 25 Oct. 2 Oct. 9 Oct. 16 Oct. 23 Nov. 6 Nov. 13 Nov. 20 Nov. 26	at UTEP AFA at SDSU CSU at WYO UNLV at FS at BSU USU	0	0	Di Di Di Di Di	id Not P id Not P O	ay ay ay ay ay ay	0	0	0	Sept 23 Sept 30 Oct 14 Oct 21 Oct 28 Nov 4 Nov 11 Nov 18 Nov 24	at UMASS at WYO SJSU HAW at NEV UNLV at BSU at FS USU	0-0-0 0-0-0	0 0	Did Did Did Did Did O	d Not P O O	lay lay lay lay lay	0 0	0 0	0 0
UNM CA CAREER	REER	0	0	0	0	62 84	842 1122	3	55 55	TOTAL		0	0	0	0	0	0	0	0	TOTAL 2024		0-0-0	0	0	0	1	0	0	0
#81 - Kad 2024 Date Aug 24	Opponent MSU	Rush	Yds		Not P	lay	Yds	TD	<u>LG</u>	2022 Date Sept. 3 Sept 9 Sept 17		Rush	Yds	Di Di Di	LG id Not P id Not P id Not P	ay ay ay	Yds	TD	<u>LG</u>	Date Aug 24 Aug 31 Sept 14 Sept 21		C-A-I	Yds 0	Ho Ho	LG older Or older Or older Or	nly	Yds 0	TD	LG 0
Aug 31 Sept 14	at AUB	0	0	0 0	0 0 0	0 0	0	0	0	Sept 24 Sept 30	at UNLV			Di	id Not P id Not P	ay					at NMSU AFA	0-0-0	0	0	0 older Or	0	0	0	0
Sept 21 Sept 28 Oct 12 Oct 19 Oct 26 Nov 2 Nov 9 Nov 16	at NMSU AFA at USU at CSU WYO at SDSU WSU	0 0 0 0	0 0 0 0	0 0 0 0 0	0 0 0 0 0	0 0 0 0 0	0 0 0 0 0	0 0 0 0 0	0 0 0 0	Oct 8 Oct 15 Oct 22 Nov 5 Nov 12 Nov 18 Nov 25 TOTAL	WYO at NMSU FS at USU at AFA SDSU at CSU	0	0	Die Die Die Die	id Not P id Not P id Not P id Not P id Not P id Not P id Not P	ay ay ay ay ay	0	0	0	Oct 19 Oct 26 Nov 2 Nov 9 Nov 16 Nov 30 TOTAL	at USU at CSU WYO at SDSU WSU at HAW	0-0-0	0 0	0 Ho	0 older Or d Not P	0 nly	0	0 0	0 0
Nov 30 TOTAL	at HAW	0	0	0	0	0	0	0	0	2023										CAREER	-1.	26-59-1	222	0	31	51	135	1	35
#82 - Xav 2022 (Sa										Date Sept 2 Sept 9	Opponent at TAMU TTU	Rush	Yds	Di	LG id Not P id Not P		Yds	TD	<u>LG</u>	<u>Date</u>	outh Dakota S Opponent					Rec	Yds	TD	LG
Date Sept 3 Sept 10 Sept 17	Opponent	0 0	9 0 0	Did Did	O O I Not PI I Not PI I Not PI	lay lay	9 0 0	0 0	0 0	Sept 23 Sept 30 Oct 14 Oct 21 Oct 28 Nov 4	at WYO SJSU HAW at NEV UNLV			Die Die Die Die Die	id Not Plid	ay ay ay ay ay ay				Sept 1 Sept 10 Sept 17 Sept 24 Oct 1 Oct 8 Oct 15	at MO S&T TRUST at COLO ME NMHU BSHU at WEST CO CO MINES			Die Die Die Die	d Not P	lay lay lay lay lay			
Oct 15 Oct 29 Nov 5 Nov 12	PRES at ST THOMAS BUTLER DAVIDSON			Did Did Did	Not Pl Not Pl Not Pl Not Pl	lay lay lay				Nov 11 Nov 18 Nov 24 TOTAL	at BSU at FS USU	0	0	Di	id Not Pl id Not Pl id Not Pl 0	ay	0	0	0	Oct 22 Oct 29 Nov 5 Nov 12	at FTLEW ADAMS ST at CSU PUE CHADRON S	ST	0	0 Did Did Did	0 d Not P d Not P d Not P	0 lay lay lay	0	0	0
Nov 19 TOTAL	at MOREHEAD	0	0		Not Pl 0		0	0	0											TOTAL		0	0	0	0	0	0	0	0



	~~~~	<u>GIF</u>	וט ע	~		GII		<u> </u>	
2024									
Date	Opponent	Rush	Yds	TD	IG	Rec	Yds	TD	IG
Aug 24	MSU				l Not I				
Aug 31	at AZ				l Not I				
Sept 14	at AUB				l Not I				
Sept 21	FS			Dio	l Not I	Play			
Sept 28	at NMSU			Dio	l Not I	Play			
Oct 12	AFA				l Not I				
Oct 19	at USU				Not I				
Oct 26	at CSU				Not I				
Nov 2	WYO			Dio	l Not I	Play			
Nov 9	at SDSU								
Nov 16 Nov 30	WSU at HAW								
TOTAL	at HAW	0	0	0	0	0	0	0	0
CAREER		0	0	0	0	0	0	0	0
CARLER		ŭ	Ü	٠	٠	·	٠	Ü	٠
#5 - Trac	e Bruckler								
2021									
Date	Opponent	Rush	Yds	TD	LG	Rec	Yds	TD	LG
Sept.2	HBU	0	0	0	0	2	12	1	8
Sept. 11	NMSU	0	0	0	0	2	52	0	30
Sept. 18	at TAMU	0	0	0	0	. 2	12	0	8
Sept. 25	at UTEP	_	_		l Not I				
Oct. 2	AFA	0	0	0	0	0	0	0	0
Oct. 9	at SDSU	0	0	0	0	0	0	0	0
Oct. 16	CSU	0	0	0	0	0	0	0	0
Oct. 23	at WYO	0 0	0	0	0	1	43 11	1 1	43
Nov. 6 Nov. 13	UNLV at FS	0	0	0	0	1	25	0	6 25
Nov. 13	at BSU	0	0	0	0	1	16	0	16
Nov. 26	USU	0	0	0	0	4	23	0	15
TOTAL	030	0	0	0	0	16	194	3	43
TOTAL		·	٠	·	٠		134	•	
2022									
Date	Opponent	Rush	Yds	TD	LG	Rec	Yds	TD	LG
Sept. 3	MAINE	0	0	0	0	0	0	0	0
Sept 9	BSU	0	0	0	0	0	0	0	0
Sept 17	UTEP	0	0	0	0	0	0	0	0
Sept 24	at LSU	0	0	0	0	0	0	0	0
Sept 30	at UNLV			Dic	l Not I	Play			
Oct 8	WYO			Dic	l Not I	Play			
Oct 15	at NMSU			Dio	l Not I	Play			
Oct 22	FS				l Not I				
Nov 5	at USU				Not I				
Nov 12	at AFA				l Not I				
Nov 18	SDSU				l Not I				
Nov 25	at CSU	0	0		Not I				0
TOTAL		U	U	0	0	0	0		
2022								0	•
2023								U	·
2023 Date	Opponent	Rush	Yds	TD	LG	Rec	Yds	TD	LG
	Opponent at TAMU	Rush 0	Yds 0	<b>TD</b>	<b>LG</b>	Rec 0	Yds 0		
Date								TD	LG
Date Sept 2	at TAMU	0 0 0	0 0 0	0	0 0 0	0 0 0	0 0 0	<b>TD</b> 0 0 0 0	<b>LG</b> 0 0
Date Sept 2 Sept 9 Sept 16 Sept 23	at TAMU TTU NMSU at UMASS	0 0 0	0 0 0 0	0 0 0	0 0 0	0 0 0 2	0 0 0 0	<b>TD</b> 0 0 0 0 0	LG 0 0 0
Date Sept 2 Sept 9 Sept 16 Sept 23 Sept 30	at TAMU TTU NMSU at UMASS at WYO	0 0 0 0	0 0 0 0	0 0 0 0	0 0 0 0	0 0 0 2 0	0 0 0 0	TD 0 0 0 0 0 0 0	LG 0 0 0 1
Sept 2 Sept 9 Sept 16 Sept 23 Sept 30 Oct 14	at TAMU TTU NMSU at UMASS at WYO SJSU	0 0 0 0 0	0 0 0 0 0	0 0 0 0 0	0 0 0 0 0	0 0 0 2 0 1	0 0 0 0 0 0	TD 0 0 0 0 0 0 0 0 0	LG 0 0 0 1 0 12
Date Sept 2 Sept 9 Sept 16 Sept 23 Sept 30 Oct 14 Oct 21	at TAMU TTU NMSU at UMASS at WYO SJSU HAW	0 0 0 0 0	0 0 0 0 0	0 0 0 0 0 0	0 0 0 0 0 0	0 0 0 2 0 1	0 0 0 0 0 12 0	TD 0 0 0 0 0 0 0 0 0 0 0	LG 0 0 0 1 0 12 0
Date Sept 2 Sept 9 Sept 16 Sept 23 Sept 30 Oct 14 Oct 21 Oct 28	at TAMU TTU NMSU at UMASS at WYO SJSU HAW at NEV	0 0 0 0 0 0	0 0 0 0 0 0	0 0 0 0 0 0	0 0 0 0 0 0	0 0 0 2 0 1 0	0 0 0 0 0 12 0 25	TD 0 0 0 0 0 0 0 0 0 0 0 0 0 0	LG 0 0 0 1 0 12 0 25
Date Sept 2 Sept 9 Sept 16 Sept 23 Sept 30 Oct 14 Oct 21 Oct 28 Nov 4	at TAMU TTU NMSU at UMASS at WYO SJSU HAW at NEV UNLV	0 0 0 0 0 0	0 0 0 0 0 0 0	0 0 0 0 0 0 0	0 0 0 0 0 0 0	0 0 0 2 0 1 0 1	0 0 0 0 0 12 0 25	TD 0 0 0 0 0 0 0 0 0 0 0	LG 0 0 0 1 0 12 0 25 0
Date Sept 2 Sept 9 Sept 16 Sept 23 Sept 30 Oct 14 Oct 21 Oct 28 Nov 4 Nov 11	at TAMU TTU NMSU at UMASS at WYO SJSU HAW at NEV UNLV at BSU	0 0 0 0 0 0 0	0 0 0 0 0 0 0	0 0 0 0 0 0 0	0 0 0 0 0 0 0	0 0 0 2 0 1 0 1 0 4	0 0 0 0 0 12 0 25 0 53	TD 0 0 0 0 0 0 0 0 0 0 0 0 0 0 0 0 0 0 0	LG 0 0 1 0 12 0 25 0 15
Date Sept 2 Sept 9 Sept 16 Sept 23 Sept 30 Oct 14 Oct 21 Oct 28 Nov 4	at TAMU TTU NMSU at UMASS at WYO SJSU HAW at NEV UNLV	0 0 0 0 0 0	0 0 0 0 0 0 0	0 0 0 0 0 0 0	0 0 0 0 0 0 0	0 0 0 2 0 1 0 1	0 0 0 0 0 12 0 25	TD 0 0 0 0 0 0 0 0 0 0 0	LG 0 0 0 1 0 12 0 25 0
Date Sept 2 Sept 9 Sept 16 Sept 23 Sept 30 Oct 14 Oct 21 Oct 28 Nov 4 Nov 11 Nov 18	at TAMU TTU NMSU at UMASS at WYO SJSU HAW at NEV UNLV at BSU at FS	0 0 0 0 0 0 0 0	0 0 0 0 0 0 0 0 0	0 0 0 0 0 0 0 0	0 0 0 0 0 0 0 0 0	0 0 0 2 0 1 0 1 0 4	0 0 0 0 0 12 0 25 0 53	TD 0 0 0 0 0 0 0 0 0 0 0 0 0 0 0 0 0 0 0	LG 0 0 1 0 12 0 25 0 15 0
Sept 2 Sept 9 Sept 16 Sept 23 Sept 30 Oct 14 Oct 21 Oct 28 Nov 4 Nov 11 Nov 18 Nov 24	at TAMU TTU NMSU at UMASS at WYO SJSU HAW at NEV UNLV at BSU at FS	0 0 0 0 0 0 0 0 0 0	0 0 0 0 0 0 0 0 0	0 0 0 0 0 0 0 0	0 0 0 0 0 0 0 0 0	0 0 0 2 0 1 0 1 0 4 0	0 0 0 0 0 12 0 25 0 53 0	TD 0 0 0 0 0 0 0 0 0 0 0 0 0 0 0 0 0 0 0	LG 0 0 0 1 0 12 0 25 0 15 0
Sept 2 Sept 9 Sept 16 Sept 23 Sept 30 Oct 14 Oct 21 Oct 28 Nov 4 Nov 11 Nov 18 Nov 24 TOTAL	at TAMU TTU NMSU at UMASS at WYO SJSU HAW at NEV UNIV at BSU at FS USU	0 0 0 0 0 0 0 0 0 0 0 1	0 0 0 0 0 0 0 0 0 0 2	0 0 0 0 0 0 0 0 0 0 0	0 0 0 0 0 0 0 0 0 0 2	0 0 0 2 0 1 0 1 0 4 0 1 <b>9</b>	0 0 0 0 0 12 0 25 0 53 0 1 <b>91</b>	TD 0 0 0 0 0 0 0 0 0 0 0 0 0 0 0 0 0 0 0	LG 0 0 0 1 0 1 2 0 0 15 0 1 15 0 1 15 15 15 15 15 15 15 15 15
Sept 2 Sept 9 Sept 16 Sept 23 Sept 30 Oct 14 Oct 21 Oct 28 Nov 4 Nov 11 Nov 18 Nov 24 TOTAL 2024 Date	at TAMU TTU NMSU at UMASS at WYO SJSU HAW at NEV UNLV at BSU at FS USU	0 0 0 0 0 0 0 0 0 0 1 0 1	0 0 0 0 0 0 0 0 0 2 0 <b>2</b>	0 0 0 0 0 0 0 0 0 0 0 0 0	0 0 0 0 0 0 0 0 0 0 2 0 2	0 0 0 2 0 1 0 1 0 4 0 1 <b>9</b>	0 0 0 0 12 0 25 0 53 0 1 <b>91</b>	TD 0 0 0 0 0 0 0 0 0 0 0 0 0 0 TD	0 0 0 1 0 12 0 25 0 15 0 1 25
Sept 2 Sept 2 Sept 3 Sept 16 Sept 23 Sept 30 Oct 14 Oct 21 Oct 28 Nov 4 Nov 11 Nov 18 Nov 24 TOTAL  2024 Date Aug 24	at TAMU TTU NMSU at UMASS at WYO SJSU HAW at NEV UNILV at BSU at FS USU  Opponent MSU	0 0 0 0 0 0 0 0 0 0 1 0 1	0 0 0 0 0 0 0 0 0 0 2 2 <b>Yds</b>	0 0 0 0 0 0 0 0 0 0 0 0 0 0 0 0 0 0	0 0 0 0 0 0 0 0 0 0 0 2 0 2 2 2	0 0 0 2 0 1 0 1 0 4 0 1 <b>9</b>	0 0 0 0 12 0 25 0 53 0 1 91	TD 0 0 0 0 0 0 0 0 0 0 0 0 0 0 TD 1	0 0 0 1 0 12 0 25 0 15 0 1 25
Sept 2 Sept 9 Sept 16 Sept 23 Sept 30 Oct 14 Oct 21 Oct 28 Nov 4 Nov 11 Nov 18 Nov 24 TOTAL  2024 Date Aug 24 Aug 31	at TAMU TTU NMSU at UMASS at WYO SJSU HAW at NEV UNLV at BSU at FS USU  Opponent MSU at AZ	0 0 0 0 0 0 0 0 0 1 0 1 1	0 0 0 0 0 0 0 0 0 0 0 0 2 2 2	0 0 0 0 0 0 0 0 0 0 0 0 0 0 0	0 0 0 0 0 0 0 0 0 0 0 2 0 2 2 <b>2</b>	0 0 0 2 0 1 0 1 0 4 0 1 <b>9</b>	0 0 0 0 0 12 0 25 0 53 0 1 <b>91</b>	TD 0 0 0 0 0 0 0 0 0 0 0 0 0 0 0 0 TD 1 0 0	LG 0 0 0 1 0 12 0 25 0 15 0 1 25 15 0 1 25
Sept 2 Sept 9 Sept 16 Sept 23 Sept 30 Oct 14 Oct 21 Nov 11 Nov 18 Nov 24 TOTAL  2024 Date Aug 24 Aug 31 Sept 14	at TAMU TTU NMSU at UMASS at WYO SJSU HAW at NEV UNLV at BSU at FS USU  Opponent MSU at AZ at AUB	0 0 0 0 0 0 0 0 0 1 0 <b>1</b> <b>1</b> <b>Rush</b> 0	0 0 0 0 0 0 0 0 0 0 0 2 0 2 2 <b>Yds</b>	0 0 0 0 0 0 0 0 0 0 0 0 0 0 0 0	0 0 0 0 0 0 0 0 0 0 2 0 2 2 <b>LG</b>	0 0 0 2 0 1 0 4 0 1 <b>9</b> <b>Rec</b>	0 0 0 0 0 12 0 25 0 53 0 1 <b>91</b> <b>Yds</b> 34 23 12	TD 0 0 0 0 0 0 0 0 0 0 0 0 TD 1 0 0 0 0	LG 0 0 1 0 12 0 0 15 0 0 1 25 0 1 25 1 25 1 25 1 25 1 25 1 25 1 25 1 25 1 25 1 25 1 25 1 25 1 25 1 25 1 25 25 25 25 25 25 25 25 25 25
Sept 2 Sept 9 Sept 16 Sept 23 Sept 30 Oct 14 Oct 21 Nov 11 Nov 18 Nov 24 TOTAL  2024 Date Aug 24 Aug 31 Sept 14 Sept 21	at TAMU TTU NMSU at UMASS at WYO SJSU HAW at NEV UNIV at BSU at FS USU  Opponent MSU at AZ at AUB FS	0 0 0 0 0 0 0 0 0 1 0 1 1 <b>Rush</b>	0 0 0 0 0 0 0 0 0 0 0 2 0 2 2 7	0 0 0 0 0 0 0 0 0 0 0 0 0 0 0 0 0 0 0	0 0 0 0 0 0 0 0 0 0 0 2 0 <b>2</b> <b>2</b> <b>2</b>	0 0 0 2 0 1 0 4 0 1 <b>9</b> <b>Rec</b>	0 0 0 0 0 12 0 25 0 53 0 1 <b>91</b> <b>Yds</b> 34 23 12 5	TD 0 0 0 0 0 0 0 0 0 0 0 0 0 0 0 0 0 1 1 0 0 0 1	LG 0 0 1 0 12 0 0 15 0 0 1 15 0 1 25 15 15 16 17 25 17 25 18 18 18 18 18 18 18 18 18 18
Sept 2 Sept 2 Sept 3 Sept 16 Sept 23 Sept 30 Oct 14 Oct 21 Oct 28 Nov 4 Nov 11 Nov 18 Nov 24 TOTAL  2024 Date Aug 24 Aug 31 Sept 14 Sept 21 Sept 28	at TAMU TTU NMSU AT UMASS at WYO SJSU HAW at NEV UNIV at BSU at FS USU  Opponent MSU at AZ at AUB FS at NMSU	0 0 0 0 0 0 0 0 0 0 1 0 1 1 <b>Rush</b>	0 0 0 0 0 0 0 0 0 0 0 0 2 0 2 2 0 2	0 0 0 0 0 0 0 0 0 0 0 0 0 0 0 0 0 0 0	0 0 0 0 0 0 0 0 0 0 2 0 <b>2</b> 2 <b>2</b> <b>2</b>	0 0 0 2 0 1 1 0 4 0 1 9	0 0 0 0 0 12 0 25 5 3 0 1 91 Yds 34 23 12 5	TD 0 0 0 0 0 0 0 0 0 0 0 0 0 0 0 0 0 0 0	LG 0 0 0 1 0 12 0 15 0 1 25 0 1 25 0 1 25 0 1 25 4 4 4 5 6 6 7 7 8 8 7 8 8 8 8 8 8 8 8 8 8 8 8 8
Sept 2 Sept 9 Sept 16 Sept 23 Sept 30 Oct 14 Oct 21 Oct 28 Nov 4 Nov 11 Nov 18 Nov 24 TOTAL  2024 Date Aug 24 Aug 31 Sept 14 Sept 21 Sept 28 Oct 12	at TAMU TTU NMSU at UMASS at WYO SJSU HAW at NEV UNLV at BSU at FS USU  Opponent MSU at AZ at AUB FS at NMSU AFA	0 0 0 0 0 0 0 0 0 1 0 1 <b>Rush</b>	0 0 0 0 0 0 0 0 0 0 0 0 0 2 0 2 2 0 0 0 0 0 0 0 0 0 0 0 0 0 0 0 0 0 0 0 0	0 0 0 0 0 0 0 0 0 0 0 0 0 0 0 0 0 0 0	0 0 0 0 0 0 0 0 0 0 0 0 2 0 2 0 2 2 0 0 0 0 0 0 0 0 0 0 0 0 0 0 0 0 0 0 0 0	0 0 0 0 0 0 1 0 0 1 0 0 1 9 9 PRec 4 4 2 1 1 1 1	0 0 0 0 0 12 0 25 5 3 0 1 91 <b>Yds</b> 34 23 12 5 4 5	TD 0 0 0 0 0 0 0 0 0 0 0 0 0 0 0 0 0 0 0	LG 0 0 0 1 0 12 0 25 0 15 0 1 25 15 25 15 4 5
Sept 2 Sept 9 Sept 16 Sept 23 Sept 30 Oct 14 Oct 21 Oct 28 Nov 4 Nov 11 Nov 18 Nov 24 TOTAL  2024 Date Aug 24 Aug 31 Sept 14 Sept 21 Sept 28 Oct 12 Oct 19	at TAMU TTU NMSU at UMASS at WYO SJSU HAW at NEV UNLV at BSU at FS USU  Opponent MSU at AZ at AUB FS at NMSU AFA at USU	0 0 0 0 0 0 0 0 0 0 0 0 0 0 0 0 0 0 0	0 0 0 0 0 0 0 0 0 0 0 0 2 0 2 2 7 2 9 0 0 0 0 0 0 0 0 0 0 0 0 0 0 0 0 0 0	0 0 0 0 0 0 0 0 0 0 0 0 0 0 0 0 0 0 0	0 0 0 0 0 0 0 0 0 0 0 0 2 0 2 0 2 0 0 0 0 0 0 0 0 0 0 0 0 0 0 0 0 0 0 0 0	0 0 0 2 0 1 0 1 0 4 0 1 9 <b>Rec</b> 4 4 4 2 1 1 1 1	0 0 0 0 0 12 0 25 0 53 0 1 91 Yds 23 12 5 4 5 10	TD 0 0 0 0 0 0 0 0 0 0 0 0 0 0 0 0 0 0 0	LG 0 0 0 1 1 0 12 0 25 0 1 1 25   LG 12 8 7 5 4 5 10
Sept 2 Sept 9 Sept 16 Sept 23 Sept 30 Oct 14 Oct 218 Nov 4 Nov 11 Nov 18 Nov 24 TOTAL  2024 Date Aug 24 Aug 31 Sept 14 Sept 21 Sept 28 Oct 19 Oct 26	at TAMU TTU NMSU at UMASS at WYO SJSU HAW at NEV UNLV at BSU at FS USU  Opponent MSU at AZ at AUB FS at NMSU AFA at USU at CSU	0 0 0 0 0 0 0 0 1 1 0 0 0 0 0 0 0 0 0 0	0 0 0 0 0 0 0 0 0 0 0 0 2 0 2 2 2 7 0 0 0 0	0 0 0 0 0 0 0 0 0 0 0 0 0 0 0 0 0 0 0	0 0 0 0 0 0 0 0 0 0 0 2 0 2 2 0 0 0 0 0	0 0 0 0 2 0 1 0 0 1 1 0 0 4 0 1 9 9 8 Rec 4 4 2 2 1 1 1 1 1 1 1 1 1 1 1 1 1 1 1 1	0 0 0 0 0 12 0 25 0 53 0 1 91 Yds 23 12 5 4 5 10 6	TD 0 0 0 0 0 0 0 0 0 0 0 0 0 0 0 0 0 0 0	LG 0 0 0 1 1 0 12 0 25 0 1 1 25 LG 12 8 7 5 4 4 5 10 6
Sept 2 Sept 2 Sept 30 Sept 30 Oct 14 Oct 21 Oct 28 Nov 4 Nov 11 Nov 18 Nov 24 TOTAL  2024 Date Aug 24 Aug 31 Sept 14 Sept 21 Sept 28 Oct 12 Oct 12 Oct 26 Nov 2	at TAMU TTU NMSU AT UMASS at WYO SJSU HAW at NEV UNIV at BSU at FS USU  Opponent  MSU at AZ at AUB FS at NMSU AFA at USU at CSU WYO	0 0 0 0 0 0 0 0 0 0 0 0 0 0 0 0 0 0 0	0 0 0 0 0 0 0 0 0 0 0 0 2 0 2 2 7 2 9 0 0 0 0 0 0 0 0 0 0 0 0 0 0 0 0 0 0	0 0 0 0 0 0 0 0 0 0 0 0 0 0 0 0 0 0 0	0 0 0 0 0 0 0 0 0 0 0 0 2 0 2 0 2 0 0 0 0 0 0 0 0 0 0 0 0 0 0 0 0 0 0 0 0	0 0 0 2 0 1 0 1 0 4 0 1 9 <b>Rec</b> 4 4 4 2 1 1 1 1	0 0 0 0 0 12 0 25 0 53 0 1 91 Yds 23 12 5 4 5 10	TD 0 0 0 0 0 0 0 0 0 0 0 0 0 0 0 0 0 0 0	LG 0 0 0 1 1 0 12 0 25 0 1 1 25   LG 12 8 7 5 4 5 10
Sept 2 Sept 2 Sept 3 Sept 16 Sept 23 Sept 30 Oct 14 Oct 21 Oct 28 Nov 4 Nov 11 Nov 18 Nov 24 TOTAL  2024 Date Aug 24 Aug 31 Sept 14 Sept 23 Sept 14 Sept 21 Sept 28 Oct 12 Oct 19 Oct 26 Nov 9	at TAMU TTU NMSU at UMASS at WYO SJSU HAW AT NEV UNILV at BSU at FS USU  Opponent MSU at AZ at AUB FS at NMSU AFA at USU at CSU WYO at SDSU	0 0 0 0 0 0 0 0 1 1 0 0 0 0 0 0 0 0 0 0	0 0 0 0 0 0 0 0 0 0 0 0 2 0 2 2 2 7 0 0 0 0	0 0 0 0 0 0 0 0 0 0 0 0 0 0 0 0 0 0 0	0 0 0 0 0 0 0 0 0 0 0 2 0 2 2 0 0 0 0 0	0 0 0 0 2 0 1 0 0 1 1 0 0 4 0 1 9 9 8 Rec 4 4 2 2 1 1 1 1 1 1 1 1 1 1 1 1 1 1 1 1	0 0 0 0 0 12 0 25 0 53 0 1 91 Yds 23 12 5 4 5 10 6	TD 0 0 0 0 0 0 0 0 0 0 0 0 0 0 0 0 0 0 0	LG 0 0 0 1 1 0 12 0 25 0 1 1 25 LG 12 8 7 5 4 4 5 10 6
Sept 2 Sept 2 Sept 3 Sept 16 Sept 23 Sept 30 Oct 14 Oct 21 Oct 28 Nov 4 Nov 11 Nov 18 Nov 24 TOTAL  2024 Date Aug 24 Aug 31 Sept 14 Sept 21 Sept 28 Oct 12 Oct 19 Oct 26 Nov 2 Nov 9 Nov 16	at TAMU TTU NMSU AT UMASS at WYO SJSU HAW AT NEV UNLV at BSU at FS USU  Opponent MSU at AZ at AUB FS at NMSU AFA at USU at CSU WYO at SDSU WSU	0 0 0 0 0 0 0 0 1 1 0 0 0 0 0 0 0 0 0 0	0 0 0 0 0 0 0 0 0 0 0 0 2 0 2 2 2 7 0 0 0 0	0 0 0 0 0 0 0 0 0 0 0 0 0 0 0 0 0 0 0	0 0 0 0 0 0 0 0 0 0 0 2 0 2 2 0 0 0 0 0	0 0 0 0 2 0 1 0 0 1 1 0 0 4 0 1 9 9 8 Rec 4 4 2 2 1 1 1 1 1 1 1 1 1 1 1 1 1 1 1 1	0 0 0 0 0 12 0 25 0 53 0 1 91 Yds 23 12 5 4 5 10 6	TD 0 0 0 0 0 0 0 0 0 0 0 0 0 0 0 0 0 0 0	LG 0 0 0 1 1 0 12 0 25 0 1 1 25 LG 12 8 7 5 4 4 5 10 6
Sept 2 Sept 9 Sept 16 Sept 23 Sept 30 Oct 14 Oct 21 Oct 28 Nov 4 Nov 11 Nov 18 Nov 24 TOTAL  2024 Date Aug 24 Aug 31 Sept 14 Sept 21 Sept 28 Oct 12 Oct 19 Oct 26 Nov 2 Nov 9 Nov 16 Nov 30	at TAMU TTU NMSU at UMASS at WYO SJSU HAW AT NEV UNILV at BSU at FS USU  Opponent MSU at AZ at AUB FS at NMSU AFA at USU at CSU WYO at SDSU	0 0 0 0 0 0 0 0 0 0 0 0 0 0 0 0 0 0 0	0 0 0 0 0 0 0 0 0 0 0 2 0 2 2 <b>Yds</b> 0 0 0 0 0 0 0 0 0 0 0 0 0 0 0 0 0 0 0	0 0 0 0 0 0 0 0 0 0 0 0 0 0 0 0 0 0 0	0 0 0 0 0 0 0 0 0 0 2 0 2 0 2 0 0 0 0 0	0 0 0 0 0 1 0 1 0 0 1 9 9 PRec 4 4 4 2 1 1 1 1 4 4	0 0 0 0 0 12 0 53 0 1 91 Yds 34 23 12 5 4 5 10 6 6 25	TD 0 0 0 0 0 0 0 0 0 0 0 0 0 0 0 0 0 0 0	LG 0 0 0 1 0 12 0 25 0 1 15 0 1 25 15 15 16 17 18 18 19 19 19 19 19 19 19 19 19 19
Sept 2 Sept 2 Sept 3 Sept 16 Sept 23 Sept 30 Oct 14 Oct 21 Oct 28 Nov 4 Nov 11 Nov 18 Nov 24 TOTAL  2024 Date Aug 24 Aug 31 Sept 14 Sept 21 Sept 28 Oct 12 Oct 19 Oct 26 Nov 2 Nov 9 Nov 16	at TAMU TTU NMSU AT UMASS at WYO SJSU HAW AT NEV UNLV at BSU at FS USU  Opponent MSU at AZ at AUB FS at NMSU AFA at USU at CSU WYO at SDSU WSU	0 0 0 0 0 0 0 0 1 1 0 0 0 0 0 0 0 0 0 0	0 0 0 0 0 0 0 0 0 0 0 0 2 0 2 2 2 7 0 0 0 0	0 0 0 0 0 0 0 0 0 0 0 0 0 0 0 0 0 0 0	0 0 0 0 0 0 0 0 0 0 0 2 0 2 2 0 0 0 0 0	0 0 0 0 2 0 1 0 0 1 1 0 0 4 0 1 9 9 8 Rec 4 4 2 2 1 1 1 1 1 1 1 1 1 1 1 1 1 1 1 1	0 0 0 0 0 12 0 25 0 53 0 1 91 Yds 23 12 5 4 5 10 6	TD 0 0 0 0 0 0 0 0 0 0 0 0 0 0 0 0 0 0 0	LG 0 0 0 1 1 0 12 0 25 0 1 1 25 LG 12 8 7 5 4 4 5 10 6

#19 - Ma	ignus Geers								
2021 (TE	MPLE)	Dorah	V-I-			D	V-I-	TD	10
<u>Date</u> Sept 4	Opponent at RUTGERS	Rush	Yas		LG d Not F		Yds	עו	<u>LG</u>
Sept 4	at AKRON				d Not F	. "			
Sept 18	at BC				l Not F				
Sept 25	WAGNER	0	0	0	0	0	0	0	0
Oct 2	MEMPHIS			Dio	d Not F	Play			
Oct 8	at CINCY				l Not F				
Oct 23	at USF				l Not F				
Oct 30	UCF at FCU				Not F				
Nov 6 Nov 13	at ECU HOUSTON				d Not F d Not F	,			
Nov 20	at TULSA				d Not F	. *			
Nov 27	NAVY				d Not F				
TOTAL		0	0	0	0	0	0	0	0
2022 (TE <u>Date</u>	MPLE) Opponent	Rush	Yds	TD	LG	Rec	Yds	TD	LG
Sept 2	at DUKE	0	0	0	0	0	0	0	0
Sept 10	LAFAYETTE	0	0	0	0	0	0	0	0
Sept 17	RUTGERS	0	0	0	0	0	0	0	0
Sept 24	UMASS			Dio	d Not F	Play			
Oct 1	at MEMPHIS			Dio	d Not F	Play			
Oct 13	at UCF				l Not F				
Oct 21	TULSA				l Not F				
Oct 29	at NAVY	0	0	0	0	0	0	0	0
Nov 5 Nov 12	USF at HOUSTON	0	0	0	0 1 Not 1	0 Nav	0	0	0
Nov 12 Nov 19	at HOUSTON CINCY				d Not F d Not F				
Nov 26	ECU	0	0	0	0	0	0	0	0
TOTAL	100	Ö	Ö	Ö	Ö	Ö	0	Ö	Ö
2023 <u>Date</u>	Opponent	Rush	Yds	TD	LG	Rec	Yds	TD	LG
Sept 2	at TAMU	0	0	0	0	0	0	0	0
Sept 9	TTU	0	0	0	0	0	0	0	0
Sept 16	NMSU	0	0	0	0	0	0	0	0
Sept 23	at UMASS				l Not F				
Sept 30	at WYO				l Not F				
Oct 14 Oct 21	SJSU HAW	0	0	0	l Not F 0	riay 0	0	0	0
Oct 21	at NEV	U	U		d Not F		U	U	U
Nov 4	UNLV				d Not F				
Nov 11	at BSU	0	0	0	0	0	0	0	0
Nov 18	at FS				d Not F				
Nov 24	USU	•	•		l Not F	,	•		•
TOTAL		0	0	0	0	0	0	0	0
2024									
<u>Date</u>	Opponent	Rush	Yds	TD	LG	Rec	Yds	TD	LG
Aug 24	MSU at A7	0	0	0	0	0	0	0	0
Aug 31 Sept 14	at AZ at AUB	0	0	0	l Not F 0	riay O	0	0	0
Sept 21	FS	U	U		d Not F		U	U	U
Sept 28	at NMSU				d Not F	. ,			
Oct 12	AFA				d Not F				
Oct 19	at USU			Die	d Not F	Play			
Oct 26	at CSU				d Not F				
Nov 2	WYO			Die	d Not F	Play			
Nov 9	at SDSU								
Nov 16 Nov 30	WSU at HAW								
TOTAL	atriAvv	0	0	0	0	0	0	0	0
	CAREER (6 gam		Ö	0	Ō	Ö	Ö	0	Ö
CAREER		0	0	0	0	0	0	0	0
	ah Sillemon								
2024	0	Durch	V.J.	TO	10	D	V-I-	т.	10
Date Aug 24	Opponent MSU	Rush 0	Yds 0		<b>LG</b> 0	Rec 0	Yds 0	<b>TD</b> 0	<u>LG</u> 0
Aug 24 Aug 31	at AZ	0	0	0	0	0	0	0	0
Sept 14	at AZ at AUB	0	0	0	0	0	0	0	0
Sept 21	FS	0	0	0	0	0	0	0	0
Sept 28	at NMSU	0	0	0	0	0	0	0	0
Oct 12	AFA	0	0	0	0	0	0	0	0
Oct 19	at USU	0	0	0	0	0	0	0	0
Oct 26	at CSU	0	0	0	0	0	0	0	0
Nov 2	WYO	0	0	0	0	0	0	0	0
Nov 9	at SDSU								
Nov 16 Nov 30	WSU at HAW								
TOTAL	at HAW	0	0	0	0	0	0	0	0
CAREER		0	0	0	0	Ö	Ö	0	0

	#83 Ever	rett Hunter								
	Date	Opponent	Rush	Yds	TD	LG	Rec	Yds	TD	LG
l	Sept 2	at TAMU				l Not F				
l	Sept 9	TTU	0	0	0	0	2	18	0	16
l	Sept 16	NMSU			Dio	Not F	Play			
l	Sept 23	at UMASS			Dio	l Not F	Play			
l	Sept 30	at WYO	0	0	0	0	0	0	0	0
l	Oct 14	SJSU	0	0	0	0	0	0	0	0
l	Oct 21	HAW	0	0	0	0	0	0	0	0
l	Oct 28	at NEV			Dio	l Not F	Play			
l	Nov 4	UNLV	0	0	0	0	0	0	0	0
l	Nov 11	at BSU	0	0	0	0	0	0	0	0
l	Nov 18	at FS	0	0	0	0	0	0	0	0
l	Nov 24	USU	0	0	0	0	0	0	0	0
l	TOTAL		0	0	0	0	2	18	0	16
l										
l	2024	_					_			
l	Date	Opponent	Rush	Yds	TD	LG	Rec	Yds	TD	LG
l	Aug 24	MSU	0	0	0	0	0	0	0	0
l	Aug 31	at AZ	0	0	0	0	0	0	0	0
l	Sept 14	at AUB	0	0	0	0	0	0	0	0
l	Sept 21	FS	0	0	0	0	0	0	0	0
l	Sept 28	at NMSU				d Not F	,			
l	Oct 12	AFA			Dio	d Not F	Play			
l	Oct 19	at USU			Dio	d Not F	Play			
l	Oct 26	at CSU			Dio	d Not F	Play			
l	Nov 2	WYO			Dio	d Not F	Play			
l	Nov 9	at SDSU								
l	Nov 16	WSU								
I	Nov 30	at HAW								
l	TOTAL		0	0	0	0	0	0	0	0
I	CAREER		0	0	0	0	2	18	0	16
l										
ı										



## The University of New Mexico

	DEFE	15	WE	BAG	/[	] = [[	$\Pi$	REG	ï
#O Dah	by Arnold III								
#0 - BOD 2024	by Arriolu III								
Date	Opponent	TKL	TFL-Yds	Sack-Yds	FF	FR-Yds	PBU	INT-yds	
Aug 24	MONT ST	5	0.0-0	0.0-0	0	0-0	0	0-0	
Aug 31	at ARIZ	8	0.0-0	0.0-0	0	0-0	0	0-0	
Sept 14	at AUB	1	1.0-1	0.0-0	0	0-0	0	0-0	
	FS	-	1.0 1				U	0 0	
Sept 21						Play			
Sept 28	at NMSU	-	450			Play	_		
Oct 12	AFA	7	1.5-3	0.0-0	0	0-0	0	0-0	
Oct 19	at USU					Play			
Oct 26	at CSU					Play			
Nov 2	WYO			Did	Not	Play			
Nov 9	at SDSU								
Nov 16	WSU								
Nov 30	at HAW								
TOTAL		21	2.5-4	0.0-0	0	0-0	0	0-0	
	h Avinger								
2021 (Sa <u>Date</u>	n Diego Stat Opponent		TEL Vdc	Sack-Yds	FF	ED.Vdc	DRII	INT-yds	
Sept 4	NMSU	5	0.0-0	0.0-0	0	0-0	0	0-0	
		1							
Sept 11	at ARIZ	2	0.0-0 0.0-0	0.0-0	0	0-0	0	0-0	
Sept 18	UTAH			0.0-0		0-0		0-0	
Sept 25	TOWSON	3	0.5-1	0.0-0	0	0-0	1	1-(-2)	
Oct 9	UNM	1	0.0-0	0.0-0	0	0-0	0	0-0	
Oct 15	at SJSU	0	0.0-0	0.0-0	0	0-0	0	0-0	
Oct 23	at AFA	0	0.0-0	0.0-0	0	1-0	0	0-0	
Oct 30	FS	0	0.0-0	0.0-0	0	0-0	0	0-0	
Nov 6	at HAW	0	0.0-0	0.0-0	0	0-0	0	0-0	
Nov 13	NEV	0	0.0-0	0.0-0	0	0-0	1	0-0	
Nov 19	at UNLV	3	0.0-0	0.0-0	0	0-0	0	0-0	
Dec 4	USU	0	0.0-0	0.0-0	0	0-0	0	0-0	
TOTAL		15	0.5-1	0.0-0	0	1-0	2	0-0	
	n Diego Stat								
Date	Opponent							INT-yds	_
Sept 3	ARIZ	8	0.0-0	0.0-0	0	0-0	1	0-0	
Sept 10	IDST	0	0.0-0	0.0-0	0	0-0	0	0-0	
Sept 17	at UTAH	1	0.0-0	0.0-0	0	0-0	0	0-0	
Sept 24	TOLEDO	1	0.0-0	0.0-0	0	0-0	0	0-0	
Sept 30	at BSU	2	0.0-0	0.0-0	0	0-0	0	0-0	
Oct 8	HAW	3	0.5-3	0.0-0	0	0-0	0	0-0	
Oct 22	at NEV	4	1.0-2	0.0-0	0	0-0	1	0-0	
Oct 29	at FS	5	0.0-0	0.0-0	0	0-0	0	1-0	
Nov 5	UNLV	2	0.0-0	0.0-0	1	0-0	1	0-0	
Nov 12	SJSU	1	0.0-0	0.0-0	0	0-0	0	0-0	
Nov 18	at UNM	5	0.0-0	0.0-0	0	0-0	0	0-0	
Nov 26	AFA	3	0.0-0	0.0-0	0	0-0	0	0-0	
Dec 24	vs MTSU	1	0.0-0	0.0-0	0	0-0	0	0-0	
TOTAL		36	1.5-5	0.0-0	1	0-0	3	1-0	
2024									
Date Avan 24	Opponent	TKL		Sack-Yds	FF ∩			INT-yds	_
Aug 24	MONT ST	14	0.0-0	0.0-0	0	1-13	2	0-0	
Aug 31	at ARIZ	6	0.0-0	0.0-0	0	0-0	0	0-0	
Sept 14	at AUB	9	0.0-0	0.0-0	0	0-0	1	0-0	
Sept 21	FS	3	0.0-0	0.0-0	0	0-0	0	0-0	
Sept 28	at NMSU	5	0.0-0	0.0-0	0	0-0	1	0-0	
Oct 12	AFA	8	0.0-0	0.0-0	0	0-0	0	0-0	
Oct 19	at USU	8	0.0-0	0.0-0	0	0-0	0	0-0	
Oct 26	at CSU	6	0.0-0	0.0-0	0	0-0	0	0-0	
Nov 2	WYO	15	0.5-1	0.0-0	0	0-0	1	1-0	
Nov 9	at SDSU								
Nov 16	WSU								
Nov 30	at HAW								
TOTAL		74	0.5-1	0.0-0	0	1-13	5	1-0	
SDSU TO	TAL (25 gms	51	2.0-6	0.0-0	1	1-0	5	1-0	
CAREER	- '	125	2.5-7	0.0-0	1	2-13	10	2-0	
#2 - Noa	Pola-Gates								
2019 (Ne	ebraska)								
Date		TKL	TFL-Yds				PBU	INT-yds	
Aug 31	USA	_	000			Play			
Sept 7	at CU	0	0.0-0	0.0-0	Ω	0-0	1	0-0	

TKL		Sack-Yds	FF		PBU	INT-yds	TD
14	0.0-0	0.0-0	0	1-13	2	0-0	1
6	0.0-0	0.0-0	0	0-0	0	0-0	0
9	0.0-0	0.0-0	0	0-0	1	0-0	0
3	0.0-0	0.0-0	0	0-0	0	0-0	0
5	0.0-0	0.0-0	0	0-0	1	0-0	0
8	0.0-0	0.0-0	0	0-0	0	0-0	0
8	0.0-0	0.0-0	0	0-0	0	0-0	0
6	0.0-0	0.0-0	0	0-0	0	0-0	0
15	0.5-1	0.0-0	0	0-0	1	1-0	0
74	0.5-1	0.0-0	0	1-13	5	1-0	1
51	2.0-6	0.0-0	1	1-0	5	1-0	ō
125	2.5-7	0.0-0	1	2-13	10	2-0	1
	,	0.0 0	-				-
TKL	TFL-Yds	Sack-Yds			PBU	INT-yds	TD
		Did	Not	Play			
0	0.0-0	0.0-0	0	0-0	1	0-0	0
0	0.0-0	0.0-0	0	0-0	0	0-0	0
		Did	Not	Play			
		Did	Not	Play			
		Did	Not	Play			
		Did	Not	Play			
		Did	Not	Play			
		Did	Not	Play			
		Did	Not	Play			
		Did	Not	Play			
		Did	Not	Play			
0	0.0-0	0.0-0	0	0-0	0	0-0	0
			VAVA	VA/VA/	C	οL	ok

_	_	_	_						
2020 (Ne	hraska)								
Date	Opponent	TKI	TFI-Yds	Sack-Yds	FF	FR-Yds	PRU	INT-vds	TD
Oct 24	at OSU	1	0.0-0	0.0-0	0	0-0	0	0-0	0
Oct 31	WISC	-	0.0 0		ince		U	0 0	U
Nov 7	at NW	0	0.0-0	0.0-0	0	0-0	0	0-0	0
Nov 14	PSU	2	0.0-0	0.0-0	0	0-0	0	0-0	0
Nov 21	ILL	0	0.0-0		0	0-0	0	0-0	0
Nov 21	at IOWA	0		0.0-0	0	0-0	0	0-0	0
		0	0.0-0	0.0-0	0	0-0	0	0-0	0
Dec 5	at PUR		0.0-0	0.0-0					
Dec 12	MINN	0	0.0-0	0.0-0	0	0-0	0	0-0	0
Dec 18	at RUT	3	0.0-0	000	0	0.0	0	0.0	0
TOTAL		3	0.0-0	0.0-0	U	0-0	U	0-0	U
2021 (Ne	hracka)								
•	•	TVI	TEL VAL	Cook Vdo		ED Vda	DDII	INIT vala	TD
Date	Opponent			Sack-Yds	FF_			INT-yds	
Aug 28	at ILL	0	0.0-0	0.0-0	0	0-0	0	0-0	0
Sept 4	FORD	0	0.0-0	0.0-0	0	0-0	0	0-0	0
Sept 11	BUFF					Play			
Sept 18	at OU		000			Play		0.0	
Sept 25	at MSU	1	0.0-0	0.0-0	0	0-0	0	0-0	0
Oct 2	NW	0	0.0-0	0.0-0	0	0-0	0	0-0	0
Oct 9	MICH	0	0.0-0	0.0-0	0	0-0	0	0-0	0
Oct 16	at MINN	0	0.0-0	0.0-0	0	0-0	0	0-0	0
Oct 30	PUR	0	0.0-0	0.0-0	0	0-0	0	0-0	0
Nov 6	OSU	0	0.0-0	0.0-0	0	0-0	0	0-0	0
Nov 20	at WIS					Play			
Nov 26	IOWA			Did	Not	Play			
TOTAL		1	0.0-0	0.0-0	0	0-0	0	0-0	0
2022 (Ne	ebraska)								
Date	Opponent	TKL	TFL-Yds	Sack-Yds	FF	FR-Yds	PBU	INT-yds	TD
Aug 27	vs. NW			Did	Not	Play			
Sept 3	NODAK			Did	Not	Play			
Sept 10	GASO			Did	Not	Play			
Sept 17	OU			Did	Not	Play			
Oct 1	IND			Did	Not	Play			
Oct 7	at RUT			Did	Not	Play			
Oct 15	at PUR					Play			
Oct 29	ILL					Play			
Nov 5	MINN	0	0.0-0	0.0-0	0	0-0	0	0-0	0
Nov 12	at MICH	0	0.0-0	0.0-0	0	0-0	0	0-0	0
		U	0.0-0				٠	0.0	U
Nov 19	WISC	U	0.0-0	Did	Not	Play	·		Ü
Nov 19 Nov 25				Did Did	Not Not	Play Play			
Nov 19	WISC	0	0.0-0	Did	Not	Play	0	0-0	0
Nov 19 Nov 25 TOTAL	WISC			Did Did	Not Not	Play Play			
Nov 19 Nov 25 <b>TOTAL</b> 2023	WISC at IOWA	0	0.0-0	Did Did <b>0.0-0</b>	Not Not 0	Play Play <b>0-0</b>	0	0-0	0
Nov 19 Nov 25 TOTAL 2023 Date	WISC at IOWA Opponent	0 TKL	0.0-0	Did Did <b>0.0-0</b> Sack-Yds	Not Not 0	Play Play <b>0-0</b> FR-Yds	0 PBU	0-0 INT-yds	0 : <u>TD</u>
Nov 19 Nov 25 TOTAL 2023 Date Sept 2	WISC at IOWA  Opponent at TAMU	0 TKL 7	0.0-0 TFL-Yds 0.0-0	Did Did <b>0.0-0</b> Sack-Yds 0.0-0	Not Not 0	Play Play <b>0-0</b> FR-Yds 0-0	<b>0 PBU</b> 0	<b>0-0</b> INT-yds  0-0	0 5 TD 0
Nov 19 Nov 25 TOTAL 2023 Date Sept 2 Sept 9	WISC at IOWA  Opponent at TAMU TTU	0 TKL 7 3	0.0-0 TFL-Yds 0.0-0 0.0-0	Did Did <b>0.0-0</b> Sack-Yds 0.0-0 0.0-0	Not 0 FF 0 0	Play Play <b>0-0</b> <b>FR-Yds</b> 0-0 0-0	0 PBU 0 0	<b>0-0</b> INT-yds 0-0 0-0	0 : TD 0 0
Nov 19 Nov 25 TOTAL 2023 Date Sept 2 Sept 9 Sept 16	WISC at IOWA Opponent at TAMU TTU NMSU	0 TKL 7	0.0-0 TFL-Yds 0.0-0 0.0-0 0.0-0	Did Did <b>0.0-0</b> Sack-Yds 0.0-0 0.0-0 0.0-0	Not Not 0	Play Play <b>0-0</b> FR-Yds  0-0  0-0  0-0  0-0	<b>0 PBU</b> 0	0-0 INT-yds 0-0 0-0 0-0	0 5 TD 0 0
Nov 19 Nov 25 TOTAL 2023 Date Sept 2 Sept 9 Sept 16 Sept 23	Opponent at TAMU TTU NMSU at UMASS	7 3 1 7	0.0-0 TFL-Yds 0.0-0 0.0-0 0.0-0 0.0-0	Did Did 0.0-0 Sack-Yds 0.0-0 0.0-0 0.0-0 0.0-0	Not 0 FF 0 0 0 0 0	Play Play <b>0-0</b> FR-Yds  0-0  0-0  0-0  0-0  0-0	0 PBU 0 0 1	0-0 INT-yds 0-0 0-0 0-0 0-0	0 5 TD 0 0 0
Nov 19 Nov 25 TOTAL 2023 Date Sept 2 Sept 9 Sept 16 Sept 23 Sept 30	WISC at IOWA Opponent at TAMU TTU NMSU	7 3 1 7 1	0.0-0 TFL-Yds 0.0-0 0.0-0 0.0-0 0.0-0 0.0-0	Did Did 0.0-0 Sack-Yds 0.0-0 0.0-0 0.0-0 0.0-0 0.0-0	Not Not 0 0 0 0 0 0 0	Play Play <b>0-0</b> FR-Yds 0-0 0-0 0-0 0-0 0-0	0 PBU 0 0 1 0	0-0 INT-yds 0-0 0-0 0-0 0-0 0-0	0 5 TD 0 0 0 0
Nov 19 Nov 25 TOTAL 2023 Date Sept 2 Sept 9 Sept 16 Sept 23 Sept 30 Oct 14	Opponent at TAMU TTU NMSU at UMASS at WYO SJSU	7 3 1 7 1 5	0.0-0 TFL-Yds 0.0-0 0.0-0 0.0-0 0.0-0 0.0-0 0.0-0	Did Did O.0-0  Sack-Yds 0.0-0 0.0-0 0.0-0 0.0-0 0.0-0 0.0-0 0.0-0	Not Not 0 0 0 0 0 0 0 0	Play Play 0-0 0-0 0-0 0-0 0-0 0-0 0-0 0-0 0-0 0-	0 0 0 0 1 0 0	0-0 INT-yds 0-0 0-0 0-0 0-0 0-0 0-0	0 5 TD 0 0 0 0
Nov 19 Nov 25 TOTAL 2023 Date Sept 2 Sept 9 Sept 16 Sept 23 Sept 30 Oct 14 Oct 21	WISC at IOWA  Opponent at TAMU TTU NMSU at UMASS at WYO SJSU HAW	0 TKL 7 3 1 7 1 5 0	0.0-0 TFL-Yds 0.0-0 0.0-0 0.0-0 0.0-0 0.0-0 0.0-0 0.0-0	Did Did O.0-0  Sack-Yds 0.0-0 0.0-0 0.0-0 0.0-0 0.0-0 0.0-0 0.0-0 0.0-0 0.0-0	Not Not 0 0 0 0 0 0 0 0 0 0 0 0 0 0 0 0 0 0 0	Play Play 0-0 0-0 0-0 0-0 0-0 0-0 0-0 0-0 0-0 0-	0 0 0 1 0 0 0	0-0 INT-yds 0-0 0-0 0-0 0-0 0-0 0-0 0-0	0 5 TD 0 0 0 0 0
Nov 19 Nov 25 TOTAL 2023 Date Sept 2 Sept 9 Sept 16 Sept 23 Sept 30 Oct 14 Oct 21 Oct 28	WISC at IOWA  Opponent at TAMU TTU NMSU at UMASS at WYO SJSU HAW at NEV	0 TKL 7 3 1 7 1 5 0 1	0.0-0 TFL-Yds 0.0-0 0.0-0 0.0-0 0.0-0 0.0-0 0.0-0 0.0-0 0.0-0	Did Did  0.0-0  Sack-Yds  0.0-0  0.0-0  0.0-0  0.0-0  0.0-0  0.0-0  0.0-0  0.0-0  0.0-0	FF 0 0 0 0 0 0 0 0 0 0 0 0 0 0 0 0 0 0	Play Play 0-0 0-0 0-0 0-0 0-0 0-0 0-0 0-0 0-0 0-	0 PBU 0 0 1 0 0 0	0-0 INT-yds 0-0 0-0 0-0 0-0 0-0 0-0 0-0	0 0 0 0 0 0 0
Nov 19 Nov 25 TOTAL  2023  Date  Sept 2  Sept 9  Sept 16  Sept 23  Sept 30  Oct 14  Oct 21  Oct 28  Nov 4	WISC at IOWA  Opponent at TAMU TTU NMSU at UMASS at WYO SJSU HAW at NEV UNIV	0 TKL 7 3 1 7 1 5 0 1 0	0.0-0 TFL-Yds 0.0-0 0.0-0 0.0-0 0.0-0 0.0-0 0.0-0 0.0-0 0.0-0 0.0-0	Did Did Did O.0-0  Sack-Yds  0.0-0 0.0-0 0.0-0 0.0-0 0.0-0 0.0-0 0.0-0 0.0-0 0.0-0 0.0-0	FF 0 0 0 0 0 0 0 0 0 0 0 0 0 0 0 0 0 0	Play Play 0-0   FR-Yds   0-0   0-0   0-0   0-0   0-0   0-0   0-0   0-0   0-0   0-0   0-0   0-0   0-0   0-0   0-0   0-0   0-0   0-0   0-0   0-0   0-0   0-0   0-0   0-0   0-0   0-0   0-0   0-0   0-0   0-0   0-0   0-0   0-0   0-0   0-0   0-0   0-0   0-0   0-0   0-0   0-0   0-0   0-0   0-0   0-0   0-0   0-0   0-0   0-0   0-0   0-0   0-0   0-0   0-0   0-0   0-0   0-0   0-0   0-0   0-0   0-0   0-0   0-0   0-0   0-0   0-0   0-0   0-0   0-0   0-0   0-0   0-0   0-0   0-0   0-0   0-0   0-0   0-0   0-0   0-0   0-0   0-0   0-0   0-0   0-0   0-0   0-0   0-0   0-0   0-0   0-0   0-0   0-0   0-0   0-0   0-0   0-0   0-0   0-0   0-0   0-0   0-0   0-0   0-0   0-0   0-0   0-0   0-0   0-0   0-0   0-0   0-0   0-0   0-0   0-0   0-0   0-0   0-0   0-0   0-0   0-0   0-0   0-0   0-0   0-0   0-0   0-0   0-0   0-0   0-0   0-0   0-0   0-0   0-0   0-0   0-0   0-0   0-0   0-0   0-0   0-0   0-0   0-0   0-0   0-0   0-0   0-0   0-0   0-0   0-0   0-0   0-0   0-0   0-0   0-0   0-0   0-0   0-0   0-0   0-0   0-0   0-0   0-0   0-0   0-0   0-0   0-0   0-0   0-0   0-0   0-0   0-0   0-0   0-0   0-0   0-0   0-0   0-0   0-0   0-0   0-0   0-0   0-0   0-0   0-0   0-0   0-0   0-0   0-0   0-0   0-0   0-0   0-0   0-0   0-0   0-0   0-0   0-0   0-0   0-0   0-0   0-0   0-0   0-0   0-0   0-0   0-0   0-0   0-0   0-0   0-0   0-0   0-0   0-0   0-0   0-0   0-0   0-0   0-0   0-0   0-0   0-0   0-0   0-0   0-0   0-0   0-0   0-0   0-0   0-0   0-0   0-0   0-0   0-0   0-0   0-0   0-0   0-0   0-0   0-0   0-0   0-0   0-0   0-0   0-0   0-0   0-0   0-0   0-0   0-0   0-0   0-0   0-0   0-0   0-0   0-0   0-0   0-0   0-0   0-0   0-0   0-0   0-0   0-0   0-0   0-0   0-0   0-0   0-0   0-0   0-0   0-0   0-0   0-0   0-0   0-0   0-0   0-0   0-0   0-0   0-0   0-0   0-0   0-0   0-0   0-0   0-0   0-0   0-0   0-0   0-0   0-0   0-0   0-0   0-0   0-0   0-0   0-0   0-0   0-0   0-0   0-0   0-0   0-0   0-0   0-0   0-0   0-0   0-0   0-0   0-0   0-0   0-0   0-0   0-0   0-0   0-0   0-0   0-0   0-0   0-0   0-0   0-0   0-0   0-0   0-0   0-0   0-0   0-0   0-0   0-0   0-0   0-0   0-0   0-0   0-0   0-0	0 PBU 0 0 0 1 0 0 0 1 0 0	0-0 INT-yds 0-0 0-0 0-0 0-0 0-0 0-0 0-0 0-	0 5 TD 0 0 0 0 0 0 0
Nov 19 Nov 25 TOTAL  2023 Date Sept 2 Sept 9 Sept 16 Sept 23 Sept 30 Oct 14 Oct 21 Oct 28 Nov 4 Nov 11	WISC at IOWA  Opponent at TAMU TTU NMSU at UMASS at WYO SJSU HAW UNILV at BSU	0 TKL 7 3 1 7 1 5 0 1 0 1	0.0-0 TFL-Yds 0.0-0 0.0-0 0.0-0 0.0-0 0.0-0 0.0-0 0.0-0 0.0-0 0.0-0	Did Did O.0-0  Sack-Yds 0.0-0 0.0-0 0.0-0 0.0-0 0.0-0 0.0-0 0.0-0 0.0-0 0.0-0 0.0-0 0.0-0 0.0-0	FF 0 0 0 0 0 0 0 0 0 0 0 0 0 0 0 0 0 0	Play Play O-O  FR-Yds  0-0  0-0  0-0  0-0  0-0  0-0  0-0  0	0 PBU 0 0 1 0 0 0 1 0 0 0	0-0  INT-yds 0-0 0-0 0-0 0-0 0-0 0-0 0-0 0-0 0-0 0-	0 0 0 0 0 0 0 0 0 0
Nov 19 Nov 25 TOTAL 2023 Date Sept 2 Sept 9 Sept 16 Sept 23 Sept 30 Oct 14 Oct 21 Oct 28 Nov 4 Nov 11 Nov 18	WISC at IOWA  Opponent at TAMU TTU NMSU At UMASS at WYO SJSU HAW at NEV UNILV at BSU at FS	7 3 1 7 1 5 0 1 0 1	0.0-0  TFL-Yds 0.0-0 0.0-0 0.0-0 0.0-0 0.0-0 0.0-0 0.0-0 0.0-0 0.0-0 0.0-0 0.0-0 0.0-0 0.0-0	Did Did O.0-0  Sack-Yds  0.0-0  0.0-0  0.0-0  0.0-0  0.0-0  0.0-0  0.0-0  0.0-0  0.0-0  0.0-0  0.0-0	FF 0 0 0 0 0 0 0 0 0 0 0 0 0 0 0 0 0 0	Play Play 0-0 0-0 0-0 0-0 0-0 0-0 0-0 0-0 0-0 0-	0 PBU 0 0 1 0 0 0 1 0 0 0 1 0 0 1 0 0	0-0  INT-yds  0-0 0-0 0-0 0-0 0-0 0-0 0-0 0-0 0-0 0	0 0 0 0 0 0 0 0 0 0 0 0
Nov 19 Nov 25 TOTAL 2023 Date Sept 2 Sept 9 Sept 16 Sept 23 Sept 30 Oct 14 Oct 21 Oct 21 Oct 22 Nov 4 Nov 11 Nov 18 Nov 24	WISC at IOWA  Opponent at TAMU TTU NMSU at UMASS at WYO SJSU HAW UNILV at BSU	7 3 1 7 1 5 0 1 0 1	0.0-0  TFL-Yds 0.0-0 0.0-0 0.0-0 0.0-0 0.0-0 0.0-0 0.0-0 0.0-0 0.0-0 0.0-0 0.0-0 0.0-0 0.0-0 0.0-0	Did Did O.0-0  Sack-Yds 0.0-0 0.0-0 0.0-0 0.0-0 0.0-0 0.0-0 0.0-0 0.0-0 0.0-0 0.0-0 0.0-0 0.0-0 0.0-0	FF 0 0 0 0 0 0 0 0 0 0 0 0 0 0 0 0 0 0	Play Play 0-0 0-0 0-0 0-0 0-0 0-0 0-0 0-0 0-0 0-	0 PBU 0 0 0 1 0 0 0 1 0 0 0 1 0 0	0-0  INT-yds  0-0 0-0 0-0 0-0 0-0 0-0 0-0 0-0 0-0 0	0 0 0 0 0 0 0 0 0 0 0 0 0 0 0 0 0 0 0
Nov 19 Nov 25 TOTAL 2023 Date Sept 2 Sept 9 Sept 16 Sept 23 Sept 30 Oct 14 Oct 21 Oct 28 Nov 4 Nov 11 Nov 18	WISC at IOWA  Opponent at TAMU TTU NMSU At UMASS at WYO SJSU HAW at NEV UNILV at BSU at FS	7 3 1 7 1 5 0 1 0 1	0.0-0  TFL-Yds 0.0-0 0.0-0 0.0-0 0.0-0 0.0-0 0.0-0 0.0-0 0.0-0 0.0-0 0.0-0 0.0-0 0.0-0 0.0-0	Did Did O.0-0  Sack-Yds  0.0-0  0.0-0  0.0-0  0.0-0  0.0-0  0.0-0  0.0-0  0.0-0  0.0-0  0.0-0  0.0-0	FF 0 0 0 0 0 0 0 0 0 0 0 0 0 0 0 0 0 0	Play Play 0-0 0-0 0-0 0-0 0-0 0-0 0-0 0-0 0-0 0-	0 PBU 0 0 1 0 0 0 1 0 0 0 1 0 0 1 0 0	0-0  INT-yds  0-0 0-0 0-0 0-0 0-0 0-0 0-0 0-0 0-0 0	0 0 0 0 0 0 0 0 0 0 0 0
Nov 19 Nov 25 TOTAL  2023  Date  Sept 2 Sept 9 Sept 16 Sept 23 Sept 30 Oct 14 Oct 21 Nov 14 Nov 11 Nov 18 Nov 24 TOTAL	WISC at IOWA  Opponent at TAMU TTU NMSU At UMASS at WYO SJSU HAW at NEV UNILV at BSU at FS	7 3 1 7 1 5 0 1 0 1	0.0-0  TFL-Yds 0.0-0 0.0-0 0.0-0 0.0-0 0.0-0 0.0-0 0.0-0 0.0-0 0.0-0 0.0-0 0.0-0 0.0-0 0.0-0 0.0-0	Did Did O.0-0  Sack-Yds 0.0-0 0.0-0 0.0-0 0.0-0 0.0-0 0.0-0 0.0-0 0.0-0 0.0-0 0.0-0 0.0-0 0.0-0 0.0-0	FF 0 0 0 0 0 0 0 0 0 0 0 0 0 0 0 0 0 0	Play Play 0-0   FR-Yds   0-0   0-0   0-0   0-0   0-0   0-0   0-0   0-0   0-0   0-0   0-0   0-0   0-0   0-0   0-0   0-0   0-0   0-0   0-0   0-0   0-0   0-0   0-0   0-0   0-0   0-0   0-0   0-0   0-0   0-0   0-0   0-0   0-0   0-0   0-0   0-0   0-0   0-0   0-0   0-0   0-0   0-0   0-0   0-0   0-0   0-0   0-0   0-0   0-0   0-0   0-0   0-0   0-0   0-0   0-0   0-0   0-0   0-0   0-0   0-0   0-0   0-0   0-0   0-0   0-0   0-0   0-0   0-0   0-0   0-0   0-0   0-0   0-0   0-0   0-0   0-0   0-0   0-0   0-0   0-0   0-0   0-0   0-0   0-0   0-0   0-0   0-0   0-0   0-0   0-0   0-0   0-0   0-0   0-0   0-0   0-0   0-0   0-0   0-0   0-0   0-0   0-0   0-0   0-0   0-0   0-0   0-0   0-0   0-0   0-0   0-0   0-0   0-0   0-0   0-0   0-0   0-0   0-0   0-0   0-0   0-0   0-0   0-0   0-0   0-0   0-0   0-0   0-0   0-0   0-0   0-0   0-0   0-0   0-0   0-0   0-0   0-0   0-0   0-0   0-0   0-0   0-0   0-0   0-0   0-0   0-0   0-0   0-0   0-0   0-0   0-0   0-0   0-0   0-0   0-0   0-0   0-0   0-0   0-0   0-0   0-0   0-0   0-0   0-0   0-0   0-0   0-0   0-0   0-0   0-0   0-0   0-0   0-0   0-0   0-0   0-0   0-0   0-0   0-0   0-0   0-0   0-0   0-0   0-0   0-0   0-0   0-0   0-0   0-0   0-0   0-0   0-0   0-0   0-0   0-0   0-0   0-0   0-0   0-0   0-0   0-0   0-0   0-0   0-0   0-0   0-0   0-0   0-0   0-0   0-0   0-0   0-0   0-0   0-0   0-0   0-0   0-0   0-0   0-0   0-0   0-0   0-0   0-0   0-0   0-0   0-0   0-0   0-0   0-0   0-0   0-0   0-0   0-0   0-0   0-0   0-0   0-0   0-0   0-0   0-0   0-0   0-0   0-0   0-0   0-0   0-0   0-0   0-0   0-0   0-0   0-0   0-0   0-0   0-0   0-0   0-0   0-0   0-0   0-0   0-0   0-0   0-0   0-0   0-0   0-0   0-0   0-0   0-0   0-0   0-0   0-0   0-0   0-0   0-0   0-0   0-0   0-0   0-0   0-0   0-0   0-0   0-0   0-0   0-0   0-0   0-0   0-0   0-0   0-0   0-0   0-0   0-0   0-0   0-0   0-0   0-0   0-0   0-0   0-0   0-0   0-0   0-0   0-0   0-0   0-0   0-0   0-0   0-0   0-0   0-0   0-0   0-0   0-0   0-0   0-0   0-0   0-0   0-0   0-0   0-0   0-0   0-0   0-0   0-0   0-0   0-0   0-0   0-0   0-0   0-0   0-0   0-0   0-0   0-0   0-0   0-0   0-0	0 PBU 0 0 0 1 0 0 0 1 0 0 0 1 0 0	0-0  INT-yds  0-0 0-0 0-0 0-0 0-0 0-0 0-0 0-0 0-0 0	0 0 0 0 0 0 0 0 0 0 0 0 0 0 0 0 0 0 0
Nov 19 Nov 25 TOTAL  2023  Date  Sept 2 Sept 2 Sept 9 Sept 16 Sept 23 Sept 30 Oct 14 Oct 21 Oct 21 Nov 11 Nov 18 Nov 24 TOTAL  2024	WISC at IOWA  Opponent at TAMU TTU NMSU at UMASS at WYO SJSU HAW at NEV UNILV at BSU at FS USU	7 3 1 7 1 5 0 1 0 1 0 1 27	0.0-0  TFL-Yds 0.0-0 0.0-0 0.0-0 0.0-0 0.0-0 0.0-0 0.0-0 0.0-0 0.0-0 0.0-0 0.0-0 0.0-0 0.0-0 0.0-0	Did Did O.0-0  Sack-Yds  0.0-0 0.0-0 0.0-0 0.0-0 0.0-0 0.0-0 0.0-0 0.0-0 0.0-0 0.0-0 0.0-0 0.0-0 0.0-0	FF 0 0 0 0 0 0 0 0 0 0 0 0 0 0 0 0 0 0	Play Play 0-0 0-0 0-0 0-0 0-0 0-0 0-0 0-0 0-0 0-	0 0 0 0 1 0 0 0 1 0 0 0 1 0 0 2 2 2 2 2	0-0 INT-yds 0-0 0-0 0-0 0-0 0-0 0-0 0-0 0-	0 0 0 0 0 0 0 0 0 0 0 0 0 0 0 0 0 0 0
Nov 19 Nov 25 TOTAL  2023 Date Sept 2 Sept 19 Sept 16 Sept 23 Sept 30 Oct 14 Oct 21 Oct 24 Nov 11 Nov 18 Nov 24 TOTAL  2024 Date	WISC at IOWA  Opponent at TAMU TTU NMSU at UMASS at WYO SJSU HAW at NEV UNILV at BSU at FS USU  Opponent	0 TKL 7 3 1 7 1 5 0 1 0 1 27 TKL	0.0-0  TFL-Yds  0.0-0 0.0-0 0.0-0 0.0-0 0.0-0 0.0-0 0.0-0 0.0-0 0.0-0 0.0-0 0.0-0 TFL-Yds	Did Did O.0-0  Sack-Yds  0.0-0 0.0-0 0.0-0 0.0-0 0.0-0 0.0-0 0.0-0 0.0-0 0.0-0 0.0-0 0.0-0 0.0-0 0.0-0 0.0-0 0.0-0 0.0-0	FF 0 0 0 0 0 0 0 0 0 0 0 0 0 0 0 0 0 0	Play Play 0-0 0-0 0-0 0-0 0-0 0-0 0-0 0-0 0-0 0-	0 PBU 0 0 0 1 0 0 0 1 0 0 0 2 2	0-0  INT-yds 0-0 0-0 0-0 0-0 0-0 0-0 0-0 0-0 0-0 0-	0 0 0 0 0 0 0 0 0 0 0 0 0 0 0 0 0 0 0
Nov 19 Nov 25 TOTAL  2023 Date Sept 2 Sept 9 Sept 16 Sept 23 Sept 30 Oct 14 Oct 21 Oct 28 Nov 4 Nov 11 Nov 18 Nov 24 TOTAL  2024 Date Aug 24	WISC at IOWA  Opponent at TAMU TTU NMSU At UMASS at WYO SJSU HAW at NEV UNILV at BSU at FS USU  Opponent MONT ST	0 TKL 7 3 1 7 1 5 0 1 0 1 0 1 27 TKL 0	0.0-0  TFL-Yds  0.0-0 0.0-0 0.0-0 0.0-0 0.0-0 0.0-0 0.0-0 0.0-0 0.0-0 0.0-0 0.0-0 0.0-0 0.0-0 0.0-0 0.0-0 0.0-0 0.0-0 0.0-0 0.0-0 0.0-0 0.0-0	Did Did Did O.0-0  Sack-Yds  0.0-0 0.0-0 0.0-0 0.0-0 0.0-0 0.0-0 0.0-0 0.0-0 0.0-0 0.0-0 0.0-0 0.0-0 0.0-0 0.0-0 0.0-0	Not   Not   O     FF   O   O   O   O   O   O   O	Play Play 0-0 0-0 0-0 0-0 0-0 0-0 0-0 0-0 0-0 0-	0 PBU 0 0 1 0 0 0 1 0 0 0 2 1 0 0 2 0 2 1 0 0 0 0	0-0  INT-yds 0-0 0-0 0-0 0-0 0-0 0-0 0-0 0-0 0-0 0-	0 0 0 0 0 0 0 0 0 0 0 0 0 0 0 0 0 0 0
Nov 19 Nov 25 TOTAL  2023  Date  Sept 2  Sept 9  Sept 16  Sept 30  Oct 14  Oct 28  Nov 4  Nov 11  Nov 18  Nov 24  TOTAL  2024  Date  Aug 24  Aug 31	WISC at IOWA  Opponent at TAMU TTU NMSU at UMASS at WYO SISU HAW at NEV UNILV at BSU at FS USU  Opponent MONT ST at ARIZ	0 TKL 7 3 1 7 1 5 0 1 0 1 0 1 27 TKL 0 6	1FL-Yds 0.0-0 0.0-0 0.0-0 0.0-0 0.0-0 0.0-0 0.0-0 0.0-0 0.0-0 0.0-0 0.0-0 0.0-0 0.0-0 0.0-0 0.0-0 0.0-0 0.0-0 0.0-0 0.0-0	Did Did O.0-0  Sack-Yds  0.0-0 0.0-0 0.0-0 0.0-0 0.0-0 0.0-0 0.0-0 0.0-0 0.0-0 0.0-0 0.0-0 0.0-0 0.0-0 0.0-0 0.0-0 0.0-0	Not   Not   O     FF   O   O   O   O   O   O   O	Play Play 0-0 0-0 0-0 0-0 0-0 0-0 0-0 0-0 0-0 0-	0 PBU 0 0 0 1 0 0 0 1 0 0 2 PBU	0-0  INT-yds 0-0 0-0 0-0 0-0 0-0 0-0 0-0 0-0 0-0 0-	0 0 0 0 0 0 0 0 0 0 0 0 0 0 0 0 0 0 0
Nov 19 Nov 25 TOTAL  2023  Date  Sept 2 Sept 9 Sept 16 Sept 23 Sept 30 Oct 14 Oct 21 Nov 11 Nov 18 Nov 24 TOTAL  2024  Date Aug 24 Aug 31 Sept 14	WISC at IOWA  Opponent at TAMU TTU NMSU at UMASS at WYO SJSU HAW UNLV at BSU at FS USU  Opponent MONT ST at ARIZ at AUB	7 3 1 7 1 5 0 1 0 1 27 TKL 0 6 2	1FL-Yds 0.0-0 0.0-0 0.0-0 0.0-0 0.0-0 0.0-0 0.0-0 0.0-0 0.0-0 0.0-0 0.0-0 0.0-0 0.0-0 0.0-0 0.0-0 0.0-0 0.0-0 0.0-0 0.0-0	Did Did O.0-0  Sack-Yds  0.0-0 0.0-0 0.0-0 0.0-0 0.0-0 0.0-0 0.0-0 0.0-0 0.0-0 0.0-0 0.0-0 0.0-0 0.0-0 0.0-0 0.0-0	Not   Not   Not   O     FF   O   O   O   O   O   O   O	Play Play Play 0-0 0-0 0-0 0-0 0-0 0-0 0-0 0-0 0-0 0-	0 PBU 0 0 0 1 0 0 0 1 0 0 2 PBU	0-0  INT-yds 0-0 0-0 0-0 0-0 0-0 0-0 0-0 0-0 0-0 0-	0 0 0 0 0 0 0 0 0 0 0 0 0 0 0 0 0 0 0
Nov 19 Nov 25 TOTAL  2023 Date Sept 2 Sept 9 Sept 30 Oct 14 Oct 21 Oct 21 Nov 18 Nov 24 TOTAL  2024 Date Aug 24 Aug 31 Sept 14 Sept 14 Sept 14	WISC at IOWA  Opponent at TAMU TTU NMSU at UMASS at WYO SJSU HAW UNILV at BSU at FS USU  Opponent MONT ST at ARIZ at AUB FS	7 3 1 7 1 5 0 1 0 1 27  TKL 0 6 2 6	0.0-0  TFL-Yds 0.0-0 0.0-0 0.0-0 0.0-0 0.0-0 0.0-0 0.0-0 0.0-0 0.0-0 0.0-0 0.0-0 0.0-0 0.0-0 0.0-0 0.0-0 0.0-0 0.0-0 0.0-0 0.0-0 0.0-0 0.0-0 0.0-0 0.0-0 0.0-0 0.0-0	Did Did O.0-0  Sack-Yds  0.0-0 0.0-0 0.0-0 0.0-0 0.0-0 0.0-0 0.0-0 0.0-0 0.0-0 0.0-0 0.0-0 0.0-0 0.0-0 0.0-0 0.0-0 0.0-0 0.0-0 0.0-0 0.0-0	FF 0 0 0 0 0 0 0 0 0 0 0 0 0 0 0 0 0 0	Play Play 0-0 0-0 0-0 0-0 0-0 0-0 0-0 0-0 0-0 0-	0 PBU 0 0 0 1 0 0 0 1 0 0 0 2 PBU 0 2	0-0  INT-yds 0-0 0-0 0-0 0-0 0-0 0-0 0-0 0-0 0-0 0-	0 0 0 0 0 0 0 0 0 0 0 0 0 0 0 0 0 0 0
Nov 19 Nov 25 TOTAL  2023 Date Sept 2 Sept 9 Sept 16 Sept 23 Sept 30 Oct 14 Oct 21 Oct 28 Nov 11 Nov 18 Nov 24 TOTAL  2024 Date Aug 24 Aug 31 Sept 14 Sept 21 Sept 28	WISC at IOWA  Opponent at TAMU TTU NMSU at UMASS at WYO SJSU HAW at NEV UNILV at BSU at FS USU  Opponent MONT ST at ARIZ at AUB FS at NMSU	0 TKL 7 3 1 7 1 5 0 1 0 1 27 TKL 0 6 2 6 7	0.0-0  TFL-Yds 0.0-0 0.0-0 0.0-0 0.0-0 0.0-0 0.0-0 0.0-0 0.0-0 0.0-0 0.0-0 0.0-0 0.0-0 0.0-0 0.0-0 0.0-0 0.0-0 0.0-0 0.0-0 0.0-0 0.0-0 0.0-0 0.0-0 0.0-0 0.0-0 0.0-0 0.0-0 0.0-0 0.0-0 0.0-0 0.0-0 0.0-0	Did Did Did O.0-0  Sack-Yds  0.0-0 0.0-0 0.0-0 0.0-0 0.0-0 0.0-0 0.0-0 0.0-0 0.0-0 0.0-0 0.0-0 0.0-0 0.0-0 0.0-0 0.0-0 0.0-0 0.0-0 0.0-0 0.0-0 0.0-0 0.0-0 0.0-0	Not Not   FF	Play Play 0-0 PR-Yds 0-0 0-0 0-0 0-0 0-0 0-0 0-0 0-0 0-0 0-	0 PBU 0 0 0 0 1 0 0 0 1 0 0 2 PBU	0-0  INT-yds 0-0 0-0 0-0 0-0 0-0 0-0 0-0 0-0 0-0 0-	0 0 0 0 0 0 0 0 0 0 0 0 0 0 0 0 0 0 0
Nov 19 Nov 25 TOTAL  2023  Date  Sept 2  Sept 2  Sept 30  Oct 14  Oct 21  Oct 28  Nov 4  Nov 18  Nov 18  Nov 24  TOTAL  2024  Date  Aug 24  Aug 31  Sept 14  Sept 14  Sept 12  Sept 28  Oct 12	WISC at IOWA  Opponent at TAMU TTU NMSU at UMASS at WYO SJSU HAW at NEV UNILV at BSU at FS USU  Opponent MONT ST at ARIZ at AUB FS at NMSU AFA	TKL 7 3 1 7 1 5 0 1 0 1 27  TKL 0 6 2 6 7 5	1FL-Yds 0.0-0 0.0-0 0.0-0 0.0-0 0.0-0 0.0-0 0.0-0 0.0-0 0.0-0 0.0-0 0.0-0 0.0-0 0.0-0 0.0-0 0.0-0 0.0-0 0.0-0 0.0-0 0.0-0 0.0-0 0.0-0 0.0-0 0.0-0 0.0-0 0.0-0 0.0-0 0.0-0 0.0-0 0.0-0 0.0-0	Did Did Did O.0-0  Sack-Yds  0.0-0 0.0-0 0.0-0 0.0-0 0.0-0 0.0-0 0.0-0 0.0-0 0.0-0 0.0-0 0.0-0 0.0-0 0.0-0 0.0-0 0.0-0 0.0-0 0.0-0 0.0-0 0.0-0 0.0-0 0.0-0 0.0-0 0.0-0 0.0-0	FF 0 0 0 0 0 0 0 0 0 0 0 0 0 0 0 0 0 0	Play Play 0-0 0-0 0-0 0-0 0-0 0-0 0-0 0-0 0-0 0-	0 PBU 0 0 0 1 0 0 0 1 0 0 2 PBU 2 0 1	0-0  INT-yds 0-0 0-0 0-0 0-0 0-0 0-0 0-0 0-0 0-0 0-	0 0 0 0 0 0 0 0 0 0 0 0 0 0 0 0 0 0 0
Nov 19 Nov 25 TOTAL  2023 Date Sept 2 Sept 9 Sept 16 Sept 23 Sept 30 Oct 14 Oct 21 Nov 11 Nov 18 Nov 24 TOTAL  2024 Date Aug 24 Aug 31 Sept 14 Sept 21 Sept 21 Sept 22 Oct 19	WISC at IOWA  Opponent at TAMU TTU NMSU at UMASS at WYO SISU HAW at NEV UNILV at BSU at FS USU  Opponent MONT ST at ARIZ at AUB FS at NMSU AFA at USU	0 TKL 7 3 1 7 7 1 5 0 1 0 1 27 TKL 0 6 2 6 7 5 4	1FL-Yds 0.0-0 0.0-0 0.0-0 0.0-0 0.0-0 0.0-0 0.0-0 0.0-0 0.0-0 0.0-0 0.0-0 0.0-0 0.0-0 0.0-0 0.0-0 0.0-0 0.0-0 0.0-0 0.0-0 0.0-0 0.0-0 0.0-0 0.0-0 0.0-0 0.0-0 0.0-0 0.0-0 0.0-0 0.0-0 0.0-0 0.0-0 0.0-0 0.0-0	Did Did Did O.0-0  Sack-Yds  0.0-0 0.0-0 0.0-0 0.0-0 0.0-0 0.0-0 0.0-0 0.0-0 0.0-0 0.0-0 0.0-0 0.0-0 0.0-0 0.0-0 0.0-0 0.0-0 0.0-0 0.0-0 0.0-0 0.0-0 0.0-0 0.0-0	FF 0 0 0 0 0 0 0 0 0 0 0 0 0 0 0 0 0 0	Play Play 0-0 FR-Yds 0-0 0-0 0-0 0-0 0-0 0-0 0-0 0-0 0-0 0-	0 PBU 0 0 0 1 0 0 0 1 0 0 2 PBU 0 2 0 0 1 0 0 0 0 0 0 0 0 0 0 0 0 0 0 0	0-0  INT-yds 0-0 0-0 0-0 0-0 0-0 0-0 0-0 0-0 0-0 0-	0 0 0 0 0 0 0 0 0 0 0 0 0 0 0 0 0 0 0
Nov 19 Nov 25 TOTAL  2023 Date Sept 2 Sept 9 Sept 16 Sept 23 Sept 30 Oct 14 Oct 21 Nov 11 Nov 18 Nov 24 TOTAL  2024 Date Aug 24 Aug 31 Sept 14 Sept 21 Sept 21 Sept 22 Oct 12 Oct 12 Oct 26	WISC at IOWA  Opponent at TAMU TTU NMSU at UMASS at WYO SISU HAW UNLV at BSU at FS USU  Opponent AONT ST at ARIZ at AUB FS at NMSU AFA at USU at CSU	0 TKL 7 3 1 7 1 5 0 1 0 1 27 TKL 0 6 2 6 7 5 4 3	1FL-Yds 0.0-0 0.0-0 0.0-0 0.0-0 0.0-0 0.0-0 0.0-0 0.0-0 0.0-0 0.0-0 0.0-0 0.0-0 0.0-0 0.0-0 0.0-0 0.0-0 0.0-0 0.0-0 0.0-0 0.0-0 0.0-0 0.0-0 0.0-0 0.0-0 0.0-0 0.0-0 0.0-0 0.0-0 0.0-0 0.0-0 0.0-0 0.0-0 0.0-0 0.0-0 0.0-0 0.0-0	Did Did Did O.0-0  Sack-Yds  0.0-0 0.0-0 0.0-0 0.0-0 0.0-0 0.0-0 0.0-0 0.0-0 0.0-0 0.0-0 0.0-0 0.0-0 0.0-0 0.0-0 0.0-0 0.0-0 0.0-0 0.0-0 0.0-0 0.0-0 0.0-0 0.0-0 0.0-0 0.0-0 0.0-0 0.0-0	Not   Not	Play Play 0-0 FR-Yds 0-0 0-0 0-0 0-0 0-0 0-0 0-0 0-0 0-0 0-	PBU 0 0 1 0 0 0 1 0 0 0 2 PBU 0 2 0 0 1 0 0 0 1 1 0 0 0 0 1 1 0 0 0 0	0-0  INT-yds 0-0 0-0 0-0 0-0 0-0 0-0 0-0 0-0 0-0 0-	0 0 0 0 0 0 0 0 0 0 0 0 0 0 0 0 0 0 0
Nov 19 Nov 25 TOTAL  2023 Date Sept 2 Sept 9 Sept 16 Sept 23 Sept 30 Oct 14 Oct 21 Oct 28 Nov 4 Nov 11 Nov 18 Nov 24 TOTAL  2024 Date Aug 24 Aug 31 Sept 14 Sept 21 Sept 14 Sept 21 Sept 28 Oct 12 Oct 19 Oct 26 Nov 2	WISC at IOWA  Opponent at TAMU TTU NMSU at UMASS at WYO SJSU HAW UNILV at BSU at FS USU  Opponent MONT ST at ARIZ at AUB FS at NMSU AFA AFA at USU at CSU WYO	0 TKL 7 3 1 7 7 1 5 0 1 0 1 27 TKL 0 6 2 6 7 5 4	1FL-Yds 0.0-0 0.0-0 0.0-0 0.0-0 0.0-0 0.0-0 0.0-0 0.0-0 0.0-0 0.0-0 0.0-0 0.0-0 0.0-0 0.0-0 0.0-0 0.0-0 0.0-0 0.0-0 0.0-0 0.0-0 0.0-0 0.0-0 0.0-0 0.0-0 0.0-0 0.0-0 0.0-0 0.0-0 0.0-0 0.0-0 0.0-0 0.0-0 0.0-0	Did Did Did O.0-0  Sack-Yds  0.0-0 0.0-0 0.0-0 0.0-0 0.0-0 0.0-0 0.0-0 0.0-0 0.0-0 0.0-0 0.0-0 0.0-0 0.0-0 0.0-0 0.0-0 0.0-0 0.0-0 0.0-0 0.0-0 0.0-0 0.0-0 0.0-0	FF 0 0 0 0 0 0 0 0 0 0 0 0 0 0 0 0 0 0	Play Play 0-0 FR-Yds 0-0 0-0 0-0 0-0 0-0 0-0 0-0 0-0 0-0 0-	0 PBU 0 0 0 1 0 0 0 1 0 0 2 PBU 0 2 0 0 1 0 0 0 0 0 0 0 0 0 0 0 0 0 0 0	0-0  INT-yds 0-0 0-0 0-0 0-0 0-0 0-0 0-0 0-0 0-0 0-	0 0 0 0 0 0 0 0 0 0 0 0 0 0 0 0 0 0 0
Nov 19 Nov 25 TOTAL  2023 Date Sept 2 Sept 9 Sept 16 Sept 23 Sept 30 Oct 14 Oct 21 Oct 28 Nov 4 Nov 11 Nov 18 Nov 24 TOTAL  2024 Date Aug 24 Aug 31 Sept 14 Sept 14 Sept 14 Sept 12 Sept 18 Oct 26 Nov 2 Nov 9	WISC at IOWA  Opponent at TAMU TTU NMSU at UMASS at WYO SJSU HAW at NEV UNIV at BSU at FS USU  Opponent MONT ST at ARIZ at AUB FS at NMSU AFA at USU at CSU WYO at SDSU	0 TKL 7 3 1 7 1 5 0 1 0 1 27 TKL 0 6 2 6 7 5 4 3	1FL-Yds 0.0-0 0.0-0 0.0-0 0.0-0 0.0-0 0.0-0 0.0-0 0.0-0 0.0-0 0.0-0 0.0-0 0.0-0 0.0-0 0.0-0 0.0-0 0.0-0 0.0-0 0.0-0 0.0-0 0.0-0 0.0-0 0.0-0 0.0-0 0.0-0 0.0-0 0.0-0 0.0-0 0.0-0 0.0-0 0.0-0 0.0-0 0.0-0 0.0-0 0.0-0 0.0-0 0.0-0	Did Did Did O.0-0  Sack-Yds  0.0-0 0.0-0 0.0-0 0.0-0 0.0-0 0.0-0 0.0-0 0.0-0 0.0-0 0.0-0 0.0-0 0.0-0 0.0-0 0.0-0 0.0-0 0.0-0 0.0-0 0.0-0 0.0-0 0.0-0 0.0-0 0.0-0 0.0-0 0.0-0 0.0-0 0.0-0	Not   Not	Play Play 0-0 FR-Yds 0-0 0-0 0-0 0-0 0-0 0-0 0-0 0-0 0-0 0-	PBU 0 0 1 0 0 0 1 0 0 0 2 PBU 0 2 0 0 1 0 0 0 1 1 0 0 0 0 1 1 0 0 0 0	0-0  INT-yds 0-0 0-0 0-0 0-0 0-0 0-0 0-0 0-0 0-0 0-	0 0 0 0 0 0 0 0 0 0 0 0 0 0 0 0 0 0 0
Nov 19 Nov 25 TOTAL  2023 Date Sept 2 Sept 9 Sept 16 Sept 23 Sept 30 Oct 14 Oct 21 Nov 11 Nov 18 Nov 24 TOTAL  2024 Date Aug 24 Aug 31 Sept 14 Sept 21 Sept 22 Oct 19 Oct 26 Nov 9 Nov 16	WISC at IOWA  Opponent at TAMU TTU NMSU at UMASS at WYO SJSU HAW at NEV UNILV at BSU at FS USU  Opponent MONT ST at ARIZ at AUB FS at NMSU AFA at USU at CSU WYO WYO WSU	0 TKL 7 3 1 7 1 5 0 1 0 1 27 TKL 0 6 2 6 7 5 4 3	1FL-Yds 0.0-0 0.0-0 0.0-0 0.0-0 0.0-0 0.0-0 0.0-0 0.0-0 0.0-0 0.0-0 0.0-0 0.0-0 0.0-0 0.0-0 0.0-0 0.0-0 0.0-0 0.0-0 0.0-0 0.0-0 0.0-0 0.0-0 0.0-0 0.0-0 0.0-0 0.0-0 0.0-0 0.0-0 0.0-0 0.0-0 0.0-0 0.0-0 0.0-0 0.0-0 0.0-0 0.0-0	Did Did Did O.0-0  Sack-Yds  0.0-0 0.0-0 0.0-0 0.0-0 0.0-0 0.0-0 0.0-0 0.0-0 0.0-0 0.0-0 0.0-0 0.0-0 0.0-0 0.0-0 0.0-0 0.0-0 0.0-0 0.0-0 0.0-0 0.0-0 0.0-0 0.0-0 0.0-0 0.0-0 0.0-0 0.0-0	Not   Not	Play Play 0-0 FR-Yds 0-0 0-0 0-0 0-0 0-0 0-0 0-0 0-0 0-0 0-	0 PBU 0 0 1 0 0 0 1 0 0 0 2 PBU 0 2 0 0 1 0 0 0 1 0 0 0 1 0 0 0 1 0 0 0 0	0-0  INT-yds 0-0 0-0 0-0 0-0 0-0 0-0 0-0 0-0 0-0 0-	0 0 0 0 0 0 0 0 0 0 0 0 0 0 0 0 0 0 0
Nov 19 Nov 25 TOTAL  2023 Date Sept 2 Sept 9 Sept 16 Sept 23 Sept 30 Oct 14 Oct 28 Nov 4 Nov 11 Nov 18 Nov 24 TOTAL  2024 Date Aug 24 Aug 31 Sept 14 Sept 21 Sept 22 Oct 19 Oct 26 Nov 2 Nov 9 Nov 16 Nov 30	WISC at IOWA  Opponent at TAMU TTU NMSU at UMASS at WYO SJSU HAW at NEV UNIV at BSU at FS USU  Opponent MONT ST at ARIZ at AUB FS at NMSU AFA at USU at CSU WYO at SDSU	0 TKL 7 3 1 7 1 5 0 1 0 1 27 TKL 0 6 2 6 7 5 4 3 7	1FL-Yds 0.0-0 0.0-0 0.0-0 0.0-0 0.0-0 0.0-0 0.0-0 0.0-0 0.0-0 0.0-0 0.0-0 0.0-0 0.0-0 0.0-0 0.0-0 0.0-0 0.0-0 0.0-0 0.0-0 0.0-0 0.0-0 0.0-0 0.0-0 0.0-0 0.0-0 0.0-0 0.0-0 0.0-0 0.0-0 0.0-0 0.0-0 0.0-0 0.0-0 0.0-0 0.0-0 0.0-0 0.0-0 0.0-0	Did Did Did O.0-0  Sack-Yds  0.0-0 0.0-0 0.0-0 0.0-0 0.0-0 0.0-0 0.0-0 0.0-0 0.0-0 0.0-0 0.0-0 0.0-0 0.0-0 0.0-0 0.0-0 0.0-0 0.0-0 0.0-0 0.0-0 0.0-0 0.0-0 0.0-0 0.0-0 0.0-0 0.0-0 0.0-0 0.0-0 0.0-0 0.0-0	FF 0 0 0 0 0 0 0 0 0 0 0 0 0 0 0 0 0 0	Play Play 0-0 PR-Yds 0-0 0-0 0-0 0-0 0-0 0-0 0-0 0-0 0-0 0-	0 PBU 0 0 0 1 0 0 0 1 0 0 0 2 0 2 0 0 0 1 0 0 0 0	0-0  INT-yds 0-0 0-0 0-0 0-0 0-0 0-0 0-0 0-0 0-0 0-	0 0 0 0 0 0 0 0 0 0 0 0 0 0 0 0 0 0 0
Nov 19 Nov 25 TOTAL  2023 Date Sept 2 Sept 9 Sept 16 Sept 23 Sept 30 Oct 14 Oct 21 Nov 11 Nov 18 Nov 24 TOTAL  2024 Date Aug 24 Aug 31 Sept 14 Sept 21 Sept 28 Oct 12 Oct 26 Nov 2 Nov 9 Nov 16 Nov 30 TOTAL	WISC at IOWA  Opponent at TAMU TTU NMSU at UMASS at WYO SISU HAW UNILV at BSU at FS USU  Opponent AMONT ST at ARIZ at AUB FS at NMSU AFA at USU at CSU WYO at SDSU WYO at SDSU WSU at HAW	0 TKL 7 3 1 7 1 5 0 1 0 1 27 TKL 0 6 2 6 7 5 4 3 7 1 4 4 4 4 4 4 4 4 4 4 4 4 4	TFL-Yds 0.0-0 0.0-0 0.0-0 0.0-0 0.0-0 0.0-0 0.0-0 0.0-0 0.0-0 0.0-0 0.0-0 0.0-0 0.0-0 0.0-0 0.0-0 0.0-0 0.0-0 0.0-0 0.0-0 0.0-0 0.0-0 0.0-0 0.0-0 0.0-0 0.0-0 0.0-0 0.0-0 0.0-0 0.0-0 0.0-0 0.0-0 0.0-0 0.0-0 0.0-0 0.0-0 0.0-0 0.0-0	Did Did Did O.0-0  Sack-Yds  0.0-0 0.0-0 0.0-0 0.0-0 0.0-0 0.0-0 0.0-0 0.0-0 0.0-0 0.0-0 0.0-0 0.0-0 0.0-0 0.0-0 0.0-0 0.0-0 0.0-0 0.0-0 0.0-0 0.0-0 0.0-0 0.0-0 0.0-0 0.0-0 0.0-0 0.0-0 0.0-0 0.0-0 0.0-0 0.0-0 0.0-0 0.0-0	FF 0 0 0 0 0 0 0 0 0 0 0 0 0 0 0 0 0 0	Play Play 0-0 FR-Yds 0-0 0-0 0-0 0-0 0-0 0-0 0-0 0-0 0-0 0-	0 PBU 0 0 0 1 0 0 0 1 0 0 0 2 0 2 0 1 0 0 0 1 0 0 0 1 0 0 0 1 0 0 0 1 0 0 0 0 0 0 0 0 0 0 0 0 0 0 0 0 0 0 0 0	0-0  INT-yds 0-0 0-0 0-0 0-0 0-0 0-0 0-0 0-0 0-0 0-	0 0 0 0 0 0 0 0 0 0 0 0 0 0 0 0 0 0 0
Nov 19 Nov 25 TOTAL  2023 Date Sept 2 Sept 9 Sept 16 Sept 23 Sept 30 Oct 14 Oct 21 Oct 28 Nov 4 Nov 11 Nov 18 Nov 24 TOTAL  2024 Date Aug 24 Aug 31 Sept 14 Sept 21 Sept 28 Oct 12 Oct 19 Oct 26 Nov 2 Nov 9 Nov 16 Nov 30 TOTAL  NU CARE	WISC at IOWA  Opponent at TAMU TTU NMSU at UMASS at WYO SJSU HAW at NEV UNILV at BSU at FS USU  Opponent MONT ST at ARIZ at ARIZ at AUB FS at NMSU AFA AFA AFA WYO at SDSU WYO at SDSU WYO at HAW WSU at HAW	0 TKL 7 3 1 7 1 5 0 1 0 1 27 TKL 6 2 6 7 5 4 3 7 7 4 4 4 4 4 4 4 4 4 4 4 4 4	TFL-Yds 0.0-0 0.0-0 0.0-0 0.0-0 0.0-0 0.0-0 0.0-0 0.0-0 0.0-0 0.0-0 0.0-0 0.0-0 0.0-0 0.0-0 0.0-0 0.0-0 0.0-0 0.0-0 0.0-0 0.0-0 0.0-0 0.0-0 0.0-0 0.0-0 0.0-0 0.0-0 0.0-0 0.0-0 0.0-0 0.0-0 0.0-0 0.0-0 0.0-0 0.0-0 0.0-0 0.0-0 0.0-0 0.0-0 0.0-0	Did Did Did O.0-0  Sack-Yds  0.0-0 0.0-0 0.0-0 0.0-0 0.0-0 0.0-0 0.0-0 0.0-0 0.0-0 0.0-0 0.0-0 0.0-0 0.0-0 0.0-0 0.0-0 0.0-0 0.0-0 0.0-0 0.0-0 0.0-0 0.0-0 0.0-0 0.0-0 0.0-0 0.0-0 0.0-0 0.0-0 0.0-0 0.0-0 0.0-0 0.0-0 0.0-0	FF 0 0 0 0 0 0 0 0 0 0 0 0 0 0 0 0 0 0	Play Play 0-0 FR-Yds 0-0 0-0 0-0 0-0 0-0 0-0 0-0 0-0 0-0 0-0	0 PBU 0 0 0 1 0 0 0 1 0 0 0 2 0 2 0 1 0 0 0 1 1 0 0 0 1 1 0 0 0 1 1 0 0 0 0 1 1 0 0 0 0 0 0 0 0 0 0 0 0 0 0 0 0 0 0 0 0	0-0  INT-yds  0-0 0-0 0-0 0-0 0-0 0-0 0-0 0-0 0-0 0	0 0 0 0 0 0 0 0 0 0 0 0 0 0 0 0 0 0 0
Nov 19 Nov 25 TOTAL  2023 Date Sept 2 Sept 9 Sept 16 Sept 23 Sept 30 Oct 14 Oct 28 Nov 4 Nov 11 Nov 18 Nov 24 TOTAL  2024 Date Aug 24 Aug 31 Sept 14 Sept 21 Sept 29 Oct 26 Nov 2 Nov 9 Nov 16 Nov 30 TOTAL  NU CARE UNM CARE	WISC at IOWA  Opponent at TAMU TTU NMSU at UMASS at WYO SJSU HAW at NEV UNILV at BSU at FS USU  Opponent MONT ST at ARIZ at ARIZ at AUB FS at NMSU AFA AFA AFA WYO at SDSU WYO at SDSU WYO at HAW WSU at HAW	0 TKL 7 3 1 7 1 5 0 1 0 1 27 TKL 6 2 6 7 5 4 3 7 7 4 6 6 7 7 8 7 8 8 8 8 8 8 8 8 8 8 8 8 8	TFL-Yds 0.0-0 0.0-0 0.0-0 0.0-0 0.0-0 0.0-0 0.0-0 0.0-0 0.0-0 0.0-0 0.0-0 0.0-0 0.0-0 0.0-0 0.0-0 0.0-0 0.0-0 0.0-0 0.0-0 0.0-0 0.0-0 0.0-0 0.0-0 0.0-0 0.0-0 0.0-0 0.0-0 0.0-0 0.0-0 0.0-0 0.0-0 0.0-0 0.0-0 0.0-0 0.0-0 0.0-0 0.0-0 0.0-0 0.0-0	Did Did Did O.0-0  Sack-Yds  0.0-0  0.0-0  0.0-0  0.0-0  0.0-0  0.0-0  0.0-0  0.0-0  0.0-0  0.0-0  0.0-0  0.0-0  0.0-0  0.0-0  0.0-0  0.0-0  0.0-0  0.0-0  0.0-0  0.0-0  0.0-0  0.0-0  0.0-0  0.0-0  0.0-0  0.0-0  0.0-0  0.0-0  0.0-0  0.0-0  0.0-0	FF 0 0 0 0 0 0 0 0 0 0 0 0 0 0 0 0 0 0	Play Play 0-0 PR-Yds 0-0 0-0 0-0 0-0 0-0 0-0 0-0 0-0 0-0 0-	0 PBU 0 0 0 1 0 0 0 1 0 0 2 0 2 0 0 0 1 1 0 0 0 0	0-0  INT-yds 0-0 0-0 0-0 0-0 0-0 0-0 0-0 0-0 0-0 0-	0 0 0 0 0 0 0 0 0 0 0 0 0 0 0 0 0 0 0
Nov 19 Nov 25 TOTAL  2023 Date Sept 2 Sept 9 Sept 16 Sept 23 Sept 30 Oct 14 Oct 21 Oct 28 Nov 4 Nov 11 Nov 18 Nov 24 TOTAL  2024 Date Aug 24 Aug 31 Sept 14 Sept 21 Sept 28 Oct 12 Oct 19 Oct 26 Nov 2 Nov 9 Nov 16 Nov 30 TOTAL  NU CARE	WISC at IOWA  Opponent at TAMU TTU NMSU at UMASS at WYO SJSU HAW at NEV UNILV at BSU at FS USU  Opponent MONT ST at ARIZ at ARIZ at AUB FS at NMSU AFA AFA AFA WYO at SDSU WYO at SDSU WYO at HAW WSU at HAW	0 TKL 7 3 1 7 1 5 0 1 0 1 27 TKL 6 2 6 7 5 4 3 7 7 4 4 4 4 4 4 4 4 4 4 4 4 4	TFL-Yds 0.0-0 0.0-0 0.0-0 0.0-0 0.0-0 0.0-0 0.0-0 0.0-0 0.0-0 0.0-0 0.0-0 0.0-0 0.0-0 0.0-0 0.0-0 0.0-0 0.0-0 0.0-0 0.0-0 0.0-0 0.0-0 0.0-0 0.0-0 0.0-0 0.0-0 0.0-0 0.0-0 0.0-0 0.0-0 0.0-0 0.0-0 0.0-0 0.0-0 0.0-0 0.0-0 0.0-0 0.0-0 0.0-0 0.0-0	Did Did Did O.0-0  Sack-Yds  0.0-0 0.0-0 0.0-0 0.0-0 0.0-0 0.0-0 0.0-0 0.0-0 0.0-0 0.0-0 0.0-0 0.0-0 0.0-0 0.0-0 0.0-0 0.0-0 0.0-0 0.0-0 0.0-0 0.0-0 0.0-0 0.0-0 0.0-0 0.0-0 0.0-0 0.0-0 0.0-0 0.0-0 0.0-0 0.0-0 0.0-0 0.0-0	FF 0 0 0 0 0 0 0 0 0 0 0 0 0 0 0 0 0 0	Play Play 0-0 FR-Yds 0-0 0-0 0-0 0-0 0-0 0-0 0-0 0-0 0-0 0-0	0 PBU 0 0 0 1 0 0 0 1 0 0 0 2 0 2 0 1 0 0 0 1 1 0 0 0 1 1 0 0 0 1 1 0 0 0 0 1 1 0 0 0 0 0 0 0 0 0 0 0 0 0 0 0 0 0 0 0 0	0-0  INT-yds  0-0 0-0 0-0 0-0 0-0 0-0 0-0 0-0 0-0 0	0 0 0 0 0 0 0 0 0 0 0 0 0 0 0 0 0 0 0

#3 - Davi	id Murphy								
2022 Date	Opponent	TKI	TFI -Yds	Sack-Yds	FF	FR-Yds	PRU	INT-vds	: TD
Sept 3	MAINE	0	0.0-0	0.0-0	0	0-0	0	0-0	0
Sept 9	BSU	-				Play	-		-
Sept 17	UTEP					Play			
Sept 24	at LSU					Play			
Sept 30	at UNLV					Play			
Oct 8	WYO					Play			
Oct 15	at NMSU					Play			
Oct 22	FS					Play			
Nov 5	at USU					Play			
Nov 12	at AFA					Play			
Nov 18	SDSU					Play			
Nov 25	at CSU					Play			
TOTAL		0	0.0-0	0.0-0	0	0-0	0	0-0	0
2023									
Date	Opponent	TKL	TFL-Yds				PBU	INT-yds	TD
Sept 2	atTAMU					Play			
Sept 9	TTU	0	0.0-0	0.0-0	0	0-0	0	0-0	0
Sept 16	NMSU	1	0.0-0	0.0-0	0	0-0	0	0-0	0
Sept 23	at UMASS	1	0.0-0	0.0-0	0	0-0	0	0-0	0
Sept 30	at WYO	0	0.0-0	0.0-0	0	0-0	0	0-0	0
Oct 14	SJSU	1	0.0-0	0.0-0	0	0-0	0	0-0	0
Oct 21	HAW	0	0.0-0	0.0-0	0	0-0	0	0-0	0
Oct 28	at NEV	0	0.0-0	0.0-0	0	0-0	0	0-0	0
Nov 4	UNLV	0	0.0-0	0.0-0	0	0-0	0	0-0	0
Nov 11	at BSU	0	0.0-0	0.0-0	0	0-0	1	0-0	0
Nov 18	at FS	0	0.0-0	0.0-0	0	0-0	0	0-0	0
Nov 24	USU	0	0.0-0	0.0-0	0	0-0	0	0-0	0
TOTAL		2	0.0-0	0.0-0	0	0-0	0	0-0	0
2024 Date	Onnonont	TKL	TEL Vde	Sack-Yds	FF	ED Vdc	DDII	INT vdc	TD
Date Aug 24	Opponent MONT ST	3	0.0-0	0.0-0	0	0-0	0	INT-yds 0-0	0
Aug 31	at ARIZ	0	0.0-0	0.0-0	0	0-0	0	0-0	0
Sept 14	at AUB	0	0.0-0	0.0-0	0	0-0	0	0-0	0
Sept 21	FS	1	0.0-0	0.0-0	0	0-0	0	0-0	0
Sept 28	at NMSU	4	0.5-1	0.5-1	0	0-0	0	0-0	0
Oct 12	AFA	0	0.0-0	0.0-0	0	0-0	0	0-0	0
Oct 12	at USU	0	0.0-0	0.0-0	0	0-0	0	0-0	0
Oct 26	at CSU	0	0.0-0	0.0-0	0	0-0	0	0-0	0
Nov 2	WYO	0	0.0-0	0.0-0	0	0-0	0	0-0	0
Nov 9	at SDSU	·	0.0 0	0.0 0	٠	00	Ü	0 0	Ü
Nov 16	WSU								
Nov 30	at HAW								
TOTAL	GC 111111	8	0.5-1	0.5-1	0	0-0	0	0-0	0
CAREER		10	0.5-1	0.5-1	0	0-0	0	0-0	0
	stian Ellis								
2022 Date	Opponent	TKI	TEL-Vde	Sack-Vds	FE	FR-Vd-	PRII	INT-vde	חד
Sept 3	MAINE	INL	L-IUS			Play	טט .	yuS	<u>. יט</u>
Sept 9	BSU					Play			
Sept 17	UTEP					Play			
Sept 24	at LSU					Play			
Sept 30	at UNLV					Play			
Oct 8	WYO	0	0.0-0	0.0-0	0	0-0	0	0-0	0
Oct 15	at NMSU	0	0.0-0	0.0-0	0	0-0	0	0-0	0
Oct 22	FS	0	0.0-0	0.0-0	0	0-0	0	0-0	0
Nov 5	at USU	1	0.0-0	0.0-0	0	0-0	0	0-0	0
Nov 12	at AFA	0	0.0-0	0.0-0	0	0-0	0	0-0	0
Nov 18	SDSU	2	0.0-0	0.0-0	0	0-0	0	0-0	0
Nov 25	at CSU	0	0.0-0	0.0-0	0	0-0	0	0-0	0
TOTAL		3	0.0-0	0.0-0	0	0-0	0	0-0	0
2023								·	
Date	Opponent							INT-yds	
Sept 2	atTAMU	2	0.0-0	0.0-0	0	0-0	0	0-0	0
Sept 9	TTU	6	1.0-9	0.0-0	0	0-0	0	0-0	0
Sept 16	NMSU	2	0.0-0	0.0-0	0	0-0	0	0-0	0
Sept 23	at UMASS	10	0.0-0	0.0-0	0	0-0	1	0-0	0
Sept 30	at WYO	5	0.0-0	0.0-0	0	0-0	0	0-0	0
		7	0.0-0	0.0-0	0	0-0	1	0-0	0
Oct 14	SJSU	_		0.0-0	0	0-0	0	0-0	0
Oct 14 Oct 21	HAW	6	0.0-0		_		_		
Oct 14 Oct 21 Oct 28	HAW at NEV	5	0.0-0	0.0-0	0	0-0	0	0-0	0
Oct 14 Oct 21 Oct 28 Nov 4	HAW at NEV UNLV	5 3	0.0-0 0.0-0	0.0-0 0.0-0	0	0-0	1	0-0	0
Oct 14 Oct 21 Oct 28 Nov 4 Nov 11	HAW at NEV UNLV at BSU	5 3 5	0.0-0 0.0-0 0.0-0	0.0-0 0.0-0 0.0-0	0	0-0 0-0	1	0-0 0-0	0 0 0
Oct 14 Oct 21 Oct 28 Nov 4 Nov 11 Nov 18	HAW at NEV UNLV at BSU at FS	5 3 5 1	0.0-0 0.0-0 0.0-0 0.0-0	0.0-0 0.0-0 0.0-0 0.0-0	0 0 0	0-0 0-0 0-0	1 1 0	0-0 0-0 0-0	0 0 0
Oct 14 Oct 21 Oct 28 Nov 4 Nov 11 Nov 18 Nov 24	HAW at NEV UNLV at BSU	5 3 5 1 7	0.0-0 0.0-0 0.0-0 0.0-0 0.0-0	0.0-0 0.0-0 0.0-0 0.0-0 0.0-0	0 0 0	0-0 0-0 0-0 0-0	1 1 0 1	0-0 0-0 0-0 0-0	0 0 0 0
Oct 14 Oct 21 Oct 28 Nov 4 Nov 11 Nov 18	HAW at NEV UNLV at BSU at FS	5 3 5 1	0.0-0 0.0-0 0.0-0 0.0-0	0.0-0 0.0-0 0.0-0 0.0-0	0 0 0	0-0 0-0 0-0	1 1 0	0-0 0-0 0-0	0 0 0

Nov 2 Nov 16 WISC Nov 23 at MARY Nov 30 IOWA TOTAL

Sept 7 at CU Sept 14 NIU Sept 21 at ILL Sept 28 OSU Oct 5 NW Oct 12 at MINN Oct 26 IND at PUR



Did Not Play

0 0-0

Did Not Play

**Did Not Play** 

Did Not Play

Did Not Play

0 0-0

0-0

TOTAL

2021

Date Sept 2 HBU

Sept. 11 NMSU

Sept. 18 at TAMU

Sept. 25 at UTEP

Oct. 9 at SDSU

Oct. 23 at WYO

Nov. 6 UNLV

Nov 13 at FS

Nov 20 at BSU

Nov. 26 USU

TOTAL

Oct. 2 AFA

Oct. 16 CSU

0.0-0

0.0-0 0 0-0 0 0-0 0

0.0-0 0 0-0 0 0-0 0

0.0-0 0 0-0

Date Opponent TKL TFL-Yds Sack-Yds FF FR-Yds PBU INT-yds TD

#### Opponent TKL TFL-Yds Sack-Yds FF FR-Yds PBU INT-yds TD 0 0.0-0 0.0-0 0 0-0 0 0-0 Did Not Play Did Not Play 0.0-0 0.0-0 0 0-0 0 0-0 0 Did Not Play 0.0-0 0 0-0 0 0.0-0 0 0-0 0.0-0 0.0-0 0-0 0 0-0 0 0.5-2 0.0-0 0-0 0 0-0 0 0.0-0 0.0-0 0-0 Λ 0-0 0 0.0-0 0.0-0 0-0 0 0-0 0 0.0-0 0.0-0 0 0-0 0 0-0 0 0.0-0 0.0-0 0 0-0 0 0-0 0 0.5-2 0.0-0 0 0-0 0 0-0 Opponent TKL TFL-Yds Sack-Yds FF FR-Yds PBU INT-yds TD 0.0-0 0.0-0 0 0-0 0.0-0 0.0-0 0.0-0 0.0-0 0.0-0 0-0 0.0-0 0.0-0 0-0 0 0-0 0 0.0-0 0.0-0 0-0 0 0-0 0 0.0-0 0.0-0 0 0-0 0 0-0 0 0.0-0 0.0-0 0-0 0 0-0 0 0.0-0 0.0-0 0-0 0 0 0-0 0 0.0-0 0.0-0 0-0 1 0-0 0 0.0-0 0.0-0 0 0-0 0 0-0 0 0.0-0 0.0-0 0 0-0 0 0-0 0 1.0-4 0.0-0 0 0-0 Date Opponent TKL TFL-Yds Sack-Yds FF FR-Yds PBU INT-yds TD Aug 24 MONT ST 5 0.0-0 0.0-0 Aug 31 at ARIZ 0.0-0 0.0-0 0.0-0 0.0-0 Sept 14 at AUB 0-0 Sept 21 FS 0.0-0 0.0-0 0-0 0 8 Sept 28 at NMSU 8 0.0-0 0.0-0 0-0 0 0-0 0 AFA 0.0-0 0.0-0 0-0 0 0-0 0 Oct 12 0.0-0 at USU 1.0-3 0 0-0 3 0-0 0 Oct 19 at CSU 0.0-0 0 0-0 Oct 26 6 0.0-0 1 0-0 0 Nov 2 WYO 8 0.0-0 0.0-0 0 0-0 0 0-0 Nov 9 at SDSU Nov 16 WSU Nov 30 at HAW TOTAL 55 1.0-3 0.0-0 0 0-0 11 0-0 CAREER 65 2.5-9 0.0-0 0 0-0 12 0-0 #16 - Tavian Combs 2020 Opponent TKL TFL-Yds Sack-Yds FF FR-Yds PBU INT-yds TD Date Oct 24 at CSU No Contest 10 0.0-0 0.0-0 Oct 31 SJSU 0 0-0 Nov 7 at HAW 7 0.0-0 0.0-0 0-0 0 0-0 0 7 Nov 14 NFV 0.0-0 0.0-0 Ω 0-0 0 0-0 0 Nov 20 at AFA 5 0.0-0 0.0-0 0 0-0 0 0-0 0 Nov 26 at USU 7 0.0-0 0.0-0 1 0-0 0 0-0 0 WYO 0.0-0 0.0-0 0 0-0 0 Dec 5 1 0-0 0.5-1 0.5-1 0 0-0 Dec 12 FS 12 0 0-0 0

	ut 02			0.0		,			
Nov 12	at USA			Did	Not	Play			
Nov 19	ARK ST			Did	Not	Play			
Nov 26	L'SIANA			Did	Not	Play			
TOTAL		0	0.0-0	0.0-0	0	0-0	0	0-0	0
2024									
Date	Opponent	TKL	TFL-Yds	Sack-Yds	FF	FR-Yds	PBU	INT-yds	TD
Aug 24	MONT ST	0	0.0-0	0.0-0	0	0-0	0	0-0	0
Aug 31	at ARIZ	2	0.0-0	0.0-0	0	0-0	0	0-0	0
Sept 14	at AUB	0	0.0-0	0.0-0	0	0-0	0	0-0	0
Sept 21	FS	0	0.0-0	0.0-0	0	0-0	0	0-0	0
Sept 28	at NMSU	0	0.0-0	0.0-0	0	0-0	0	0-0	0
Oct 12	AFA			Did	Not	Play			
Oct 19	at USU	0	0.0-0	0.0-0	0	0-0	0	0-0	0
Oct 26	at CSU	0	0.0-0	0.0-0	0	0-0	0	0-0	0
Nov 2	WYO	0	0.0-0	0.0-0	0	0-0	0	0-0	0
Nov 9	at SDSU								
Nov 16	WSU								
Nov 30	at HAW								
TOTAL		2	0.0-0	0.0-0	0	0-0	0	0-0	0
OHIO CAR	EER (12 gms)	11	0.0-0	0.0-0	0	0-0	1	0-0	0
TXST CAF	REER (0 gms)	0	0.0-0	0.0-0	0	0-0	0	0-0	0
CAREER		13	0.0-0	0.0-0	0	0-0	1	0-0	0

MIA (OH)

at EMU

at BGU

at NEV

APP ST

at TROY

at ULM

0.0-0

0 0.0-0

Ω 0.0-0

11 0.0-0

Nov 2

Nov 9

Nov 26

TOTAL

Sept 3

Oct 8

Oct 15

Nov 5

Sept 10 FIU

Sept 17 at BAY

Sept 24 HCU

Oct 1 at JMU

Oct 22 SO MISS

Nov 16 TOL

2022 (Texas State)

yson Taylor									2022									
									Date	Opponent	TKL	TFL-Yds	Sack-Yds	FF	FR-Yds	PBU	INT-yds	TD
Opponent								TD	Sept 3	MAINE	4	0.0-0	0.0-0	0	0-0	1	0-0	0
MAINE	0	0.0-0	0.0-0	0	0-0	0	0-0	0	Sept 9	BSU	11	0.0-0	0.0-0	1	0-0	0	0-0	0
BSU				Not	,				Sept 17	UTEP	1	0.0-0	0.0-0	0	0-0	0	0-0	0
UTEP at LSU	0	0.0-0	0.0-0	Not 0	0-0	0	0-0	0	Sept 24	at LSU				Not F				
at UNLV	U	0.0-0		Not		U	0-0	U	Sept 30	at UNLV				Not F	,			
WYO	0	0.0-0	0.0-0	0	0-0	0	0-0	0	Oct 8 Oct 15	WYO at NMSU				Not F				
at NMSU	1	0.0-0	0.0-0	0	0-0	0	0-0	0	Oct 22	FS				Not I Not I				
FS	1	0.5-2	0.0-0	0	0-0	0	0-0	0	Nov 5	at USU				Not f				
at USU	0	0.0-0	0.0-0	0	0-0	0	0-0	0	Nov 12	at AFA				Not f				
at AFA	0	0.0-0	0.0-0	0	0-0	0	0-0	0	Nov 18	SDSU				Not F				
SDSU	0	0.0-0	0.0-0	0	0-0	0	0-0	0	Nov 25	at CSU				Not F				
at CSU	0	0.0-0	0.0-0	0	0-0	0	0-0	0	TOTAL		15	0.0-0	0.0-0	1	0-0	1	0-0	0
	2	0.5-2	0.0-0	0	0-0	0	0-0	0	'									
									2023									
			6 1 1/1		<b>50</b> V I				Date	Opponent	TKL	TFL-Yds	Sack-Yds	FF	FR-Yds	PBU	INT-yds	TD
Opponent atTAMU	0	0.0-0	0.0-0	0	0-0	0 0	0-0	<u> 10</u>	Sept 2	atTAMU	11	0.0-0	0.0-0	0	0-0	1	0-0	0
TTU	1	1.0-4	0.0-0	0	0-0	0	0-0	0	Sept 9	TTU				Not F				
NMSU	0	0.0-0	0.0-0	0	0-0	0	0-0	0	Sept 16	NMSU	8	1.0-5	0.0-0	1	0-0	0	0-0	0
at UMASS	0	0.0-0	0.0-0	0	0-0	0	0-0	0	Sept 23	at UMASS	14	1.0-1	0.0-0	0	0-0	0	0-0	0
at WYO	0	0.0-0	0.0-0	0	0-0	0	0-0	0	Sept 30	at WYO	9	1.0-2	0.0-0	0	0-0	0	0-0	0
SJSU	1	0.0-0	0.0-0	0	0-0	0	0-0	0	Oct 14	SJSU	4	0.0-0	0.0-0	0	0-0	0	0-0	0
HAW	3	0.0-0	0.0-0	0	0-0	0	0-0	0	Oct 21 Oct 28	HAW at NEV				Not I				
at NEV	0	0.0-0	0.0-0	0	0-0	0	0-0	0	Nov 4	at NEV UNLV				Not I Not I				
UNLV	0	0.0-0	0.0-0	0	0-0	0	0-0	0	Nov 11	at BSU				Not i				
at BSU	0	0.0-0	0.0-0	0	0-0	1	0-0	0	Nov 18	at FS				Not I				
at FS	0	0.0-0	0.0-0	0	0-0	0	0-0	0	Nov 24	USU				Not I				
USU	3	0.0-0	0.0-0	0	0-0	0	0-0	0	TOTAL		46	3.0-8	0.0-0	1	0-0	1	0-0	0
	8	1.0-4	0.0-0	0	0-0	1	0-0	0										
									2024									
Opponent	TVI	TEI Vdc	Sack-Yds	cc	ED Vdc	DDII	INT vdc	TD	Date	Opponent	TKL	TFL-Yds	Sack-Yds	FF	FR-Yds	PBU	INT-yds	TD
MONT ST	5	0.0-0	0.0-0	0	0-0	1	0-0	0	Aug 24	MONT ST				Not I	,			
at ARIZ	2	0.0-0	0.0-0	0	0-0	2	0-0	0	Aug 31	at ARIZ				Not I				
at AUB	8	0.0-0	0.0-0	0	0-0	3	0-0	0	Sept 14	at AUB				Not I				
FS	8	0.0-0	0.0-0	0	0-0	1	0-0	0	Sept 21	FS				Not I				
at NMSU	8	0.0-0	0.0-0	0	0-0	0	0-0	0	Sept 28	at NMSU				Not I				
AFA	5	0.0-0	0.0-0	0	0-0	0	0-0	0	Oct 12	AFA at USU				Not I				
at USU	5	1.0-3	0.0-0	0	0-0	3	0-0	0	Oct 19 Oct 26	at USU at CSU				Not I Not I				
at CSU	6	0.0-0	0.0-0	0	0-0	1	0-0	0	Nov 2	WYO	0	0.0-0	0.0-0	0	0-0	0	0-0	0
WYO	8	0.0-0	0.0-0	0	0-0	0	0-0	0	Nov 9	at SDSU	U	0.0-0	0.0-0	U	0-0	U	0-0	U
at SDSU									Nov 16	WSU								
WSU									Nov 30	at HAW								
at HAW									TOTAL		0	0.0-0	0.0-0	0	0-0	0	0-0	0
		1.0-3	0.0-0	0	0-0	11	0-0	0	CAREER		193	5.0-10	0.5-1	3	0-0	6	2-1	0
	55				0-0	12	0-0	0										
1	65	2.5-9	0.0-0	0					#18 - Car	- 14/-44-								
l vian Combs			0.0-0	U														
vian Combs			0.0-0	U					2020 (Te	xas Tech)								
	65	2.5-9			FR-Yds	PBU	INT-vds	TD	2020 (Te: <u>Date</u>	xas Tech) Opponent								_
vian Combs  Opponent at CSU	65	2.5-9	Sack-Yds			PBU	INT-yds	TD	<b>2020 (Te</b> : <b>Date</b> Sept 12	Kas Tech) Opponent HCU	3	0.5-2	0.0-0	0	0-0	0	0-0	0
Opponent	65	2.5-9	Sack-Yds	FF		<b>PBU</b> 0	INT-yds 0-0	<b>TD</b> 0	2020 (Text Date Sept 12 Sept 26	Mas Tech) Opponent HCU TEX	3 0	0.5-2 0.0-0	0.0-0 0.0-0	0	0-0 0-0	0	0-0 0-0	0
<b>Opponent</b> at CSU	65 TKL	2.5-9	Sack-Yds No	<b>FF</b> Con	test				2020 (Test Date Sept 12 Sept 26 Oct 3	MASS Tech) Opponent HCU TEX at KSTATE	3 0 0	0.5-2 0.0-0 0.0-0	0.0-0 0.0-0 0.0-0	0 0 0	0-0 0-0 0-0	0 0 0	0-0 0-0 0-0	0 0 0
Opponent at CSU SJSU	65 TKL	2.5-9 TFL-Yds 0.0-0 0.0-0 0.0-0	Sack-Yds No 0.0-0 0.0-0 0.0-0	FF Con	test 0-0	0	0-0	0	2020 (Text Date Sept 12 Sept 26 Oct 3 Oct 10	MASS Tech) Opponent HCU TEX at KSTATE at IAST	3 0	0.5-2 0.0-0	0.0-0 0.0-0 0.0-0 0.0-0	0 0 0	0-0 0-0 0-0 0-0	0	0-0 0-0	0
Opponent at CSU SJSU at HAW	65 TKL 10 7	2.5-9 TFL-Yds 0.0-0 0.0-0	No 0.0-0 0.0-0	FF Con	0-0 0-0	0	0-0 0-0	0	2020 (Text Date Sept 12 Sept 26 Oct 3 Oct 10 Oct 24	MASS Tech) Opponent HCU TEX at KSTATE at IAST WVU	3 0 0	0.5-2 0.0-0 0.0-0	0.0-0 0.0-0 0.0-0 0.0-0 Did	0 0 0 0 Not I	0-0 0-0 0-0 0-0 0-0 Play	0 0 0	0-0 0-0 0-0	0 0 0
Opponent at CSU SJSU at HAW NEV at AFA at USU	65 TKL 10 7 7 5 7	2.5-9 TFL-Yds 0.0-0 0.0-0 0.0-0 0.0-0 0.0-0	No 0.0-0 0.0-0 0.0-0 0.0-0 0.0-0	FF Con 0 0 0 1	0-0 0-0 0-0 0-0 0-0	0 0 0 0	0-0 0-0 0-0 0-0 0-0	0 0 0	2020 (Ter Date Sept 12 Sept 26 Oct 3 Oct 10 Oct 24 Oct 31	Opponent HCU TEX at KSTATE at IAST WVU OKLA	3 0 0 0	0.5-2 0.0-0 0.0-0 0.0-0	0.0-0 0.0-0 0.0-0 0.0-0 Did Did	0 0 0 0 Not I	0-0 0-0 0-0 0-0 Play	0 0 0 0	0-0 0-0 0-0 0-0	0 0 0 0
Opponent at CSU SJSU at HAW NEV at AFA at USU WYO	10 7 7 5 7 3	2.5-9 TFL-Yds 0.0-0 0.0-0 0.0-0 0.0-0 0.0-0 0.0-0	No 0.0-0 0.0-0 0.0-0 0.0-0 0.0-0 0.0-0	FF Con 0 0 0 0	0-0 0-0 0-0 0-0 0-0 0-0	0 0 0	0-0 0-0 0-0 0-0	0 0 0	2020 (Ter Date Sept 12 Sept 26 Oct 3 Oct 10 Oct 24 Oct 31 Nov 7	MASTECH) Opponent HCU TEX at KSTATE at IAST WVU OKLA at TCU	3 0 0 0	0.5-2 0.0-0 0.0-0 0.0-0	0.0-0 0.0-0 0.0-0 0.0-0 Did Did 0.0-0	0 0 0 0 Not I Not I	0-0 0-0 0-0 0-0 Play Play 0-0	0 0 0 0	0-0 0-0 0-0 0-0 0-0	0 0 0 0
Opponent at CSU SJSU at HAW NEV at AFA at USU	65 TKL 10 7 7 5 7 3 12	0.0-0 0.0-0 0.0-0 0.0-0 0.0-0 0.0-0 0.0-0 0.5-1	Sack-Yds No 0.0-0 0.0-0 0.0-0 0.0-0 0.0-0 0.0-0 0.5-1	FF Con 0 0 0 1 0 0 0	0-0 0-0 0-0 0-0 0-0 0-0 0-0	0 0 0 0 0 1	0-0 0-0 0-0 0-0 0-0 0-0	0 0 0 0 0	2020 (Te: Date Sept 12 Sept 26 Oct 3 Oct 10 Oct 24 Oct 31 Nov 7 Nov 14	MASTECH) Opponent HCU TEX at KSTATE at IAST WVU OKLA at TCU BAY	3 0 0 0	0.5-2 0.0-0 0.0-0 0.0-0	0.0-0 0.0-0 0.0-0 0.0-0 Did Did 0.0-0	0 0 0 0 Not I Not I	0-0 0-0 0-0 0-0 Play Play 0-0	0 0 0 0	0-0 0-0 0-0 0-0	0 0 0 0
Opponent at CSU SJSU at HAW NEV at AFA at USU WYO	10 7 7 5 7 3	2.5-9 TFL-Yds 0.0-0 0.0-0 0.0-0 0.0-0 0.0-0 0.0-0	No 0.0-0 0.0-0 0.0-0 0.0-0 0.0-0 0.0-0	FF Con 0 0 0 1 0	0-0 0-0 0-0 0-0 0-0 0-0	0 0 0 0 0	0-0 0-0 0-0 0-0 0-0 0-0	0 0 0 0 0	2020 (Te: Date Sept 12 Sept 26 Oct 3 Oct 10 Oct 24 Oct 31 Nov 7 Nov 14 Nov 28	MASTECH) Opponent HCU TEX at KSTATE at IAST WVU OKLA at TCU BAY at OSU	3 0 0 0	0.5-2 0.0-0 0.0-0 0.0-0	0.0-0 0.0-0 0.0-0 0.0-0 Did Did 0.0-0 0.0-0	0 0 0 0 Not I Not I 0 0	0-0 0-0 0-0 0-0 Play Play 0-0 0-0	0 0 0 0	0-0 0-0 0-0 0-0 0-0	0 0 0 0
Opponent at CSU SJSU at HAW NEV at AFA at USU WYO	65 TKL 10 7 7 5 7 3 12	0.0-0 0.0-0 0.0-0 0.0-0 0.0-0 0.0-0 0.0-0 0.5-1	Sack-Yds No 0.0-0 0.0-0 0.0-0 0.0-0 0.0-0 0.0-0 0.5-1	FF Con 0 0 0 1 0 0 0	0-0 0-0 0-0 0-0 0-0 0-0 0-0	0 0 0 0 0 1	0-0 0-0 0-0 0-0 0-0 0-0	0 0 0 0 0	2020 (Te:  Date  Sept 12  Sept 26  Oct 3  Oct 10  Oct 24  Oct 31  Nov 7  Nov 14  Nov 28  Dec 5	MASTECH) Opponent HCU TEX at KSTATE at IAST WVU OKLA at TCU BAY	3 0 0 0	0.5-2 0.0-0 0.0-0 0.0-0 0.0-0	0.0-0 0.0-0 0.0-0 0.0-0 Did Did 0.0-0 0.0-0	0 0 0 0 Not I Not I	0-0 0-0 0-0 0-0 Play Play 0-0 0-0	0 0 0 0	0-0 0-0 0-0 0-0 0-0	0 0 0 0
Opponent at CSU SJSU at HAW NEV at AFA at USU WYO FS	65 TKL  10  7  7  5  7  3  12  51	2.5-9  TFL-Yds  0.0-0 0.0-0 0.0-0 0.0-0 0.0-0 0.0-1 0.5-1 0.5-1	Sack-Yds No 0.0-0 0.0-0 0.0-0 0.0-0 0.0-0 0.0-0 0.0-1 0.5-1 0.5-1	FF Con 0 0 0 1 0 0 1	0-0 0-0 0-0 0-0 0-0 0-0 0-0 0-0	0 0 0 0 0 1 0 <b>1</b>	0-0 0-0 0-0 0-0 0-0 0-0 0-0	0 0 0 0 0 0 0	2020 (Te: Date Sept 12 Sept 26 Oct 3 Oct 10 Oct 24 Oct 31 Nov 7 Nov 14 Nov 28	MASTECH) Opponent HCU TEX at KSTATE at IAST WVU OKLA at TCU BAY at OSU	3 0 0 0	0.5-2 0.0-0 0.0-0 0.0-0	0.0-0 0.0-0 0.0-0 0.0-0 Did Did 0.0-0 0.0-0 Did	0 0 0 Not I Not I 0 0 Not I	0-0 0-0 0-0 0-0 Play Play 0-0 0-0 Play	0 0 0 0	0-0 0-0 0-0 0-0 0-0	0 0 0 0 0
Opponent at CSU SJSU at HAW NEV at AFA at USU WYO FS	10 7 7 5 7 3 12 51	2.5-9  TFL-Yds  0.0-0 0.0-0 0.0-0 0.0-0 0.0-0 0.5-1 0.5-1  TFL-Yds	Sack-Yds No 0.0-0 0.0-0 0.0-0 0.0-0 0.0-0 0.0-0 0.5-1 0.5-1 Sack-Yds	FF Con 0 0 0 1 0 0 1 1 FF	test 0-0 0-0 0-0 0-0 0-0 0-0 0-0	0 0 0 0 0 1 0 <b>1</b>	0-0 0-0 0-0 0-0 0-0 0-0 0-0	0 0 0 0 0 0 0	2020 (Te: Date Sept 12 Sept 26 Oct 3 Oct 10 Oct 24 Oct 31 Nov 7 Nov 14 Nov 28 Dec 5 TOTAL	MASTECH) Opponent HCU TEX at KSTATE at IAST WVU OKLA at TCU BAY at OSU	3 0 0 0	0.5-2 0.0-0 0.0-0 0.0-0 0.0-0	0.0-0 0.0-0 0.0-0 0.0-0 Did Did 0.0-0 0.0-0 Did	0 0 0 Not I Not I 0 0 Not I	0-0 0-0 0-0 0-0 Play Play 0-0 0-0 Play	0 0 0 0	0-0 0-0 0-0 0-0 0-0	0 0 0 0 0
Opponent at CSU SJSU at HAW NEV at AFA at USU WYO FS  Opponent HBU	55 TKL 10 7 7 5 7 3 12 51 TKL	2.5-9  TFL-Yds  0.0-0 0.0-0 0.0-0 0.0-0 0.5-1 0.5-1  TFL-Yds 0.5-0	Sack-Yds  No 0.0-0 0.0-0 0.0-0 0.0-0 0.0-0 0.5-1 0.5-1  Sack-Yds 0.0-0	FF Con 0 0 0 1 0 0 1 1 FF 1	test 0-0 0-0 0-0 0-0 0-0 0-0 0-0 <b>FR-Yds</b> 0-0	0 0 0 0 1 0 <b>1</b>	0-0 0-0 0-0 0-0 0-0 0-0 0-0 <b>0-0</b>	0 0 0 0 0 0 0 0 <b>0</b>	2020 (Te: Date Sept 12 Sept 26 Oct 3 Oct 10 Oct 24 Oct 31 Nov 7 Nov 14 Nov 28 Dec 5 TOTAL	xas Tech) Opponent HCU TEX at KSTATE at KSTATE WVVU OKLA at TCU BAY at OSU KAN	3 0 0 0 0	0.5-2 0.0-0 0.0-0 0.0-0 0.0-0 0.0-0	0.0-0 0.0-0 0.0-0 0.0-0 Did Did 0.0-0 0.0-0 Did Did 0.0-0	0 0 0 0 Not I 0 0 Not I Not I	0-0 0-0 0-0 0-0 Play 0-0 0-0 Play Play	0 0 0 0	0-0 0-0 0-0 0-0 0-0 0-0	0 0 0 0 0
Opponent at CSU SJSU at HAW NEV at AFA at USU WYO FS  Opponent HBU NMSU	7 7 7 3 12 51 TKL 12 5	2.5-9  TFL-Yds  0.0-0 0.0-0 0.0-0 0.0-0 0.0-1 0.5-1  TFL-Yds  0.5-0 0.0-0	Sack-Yds No 0.0-0 0.0-0 0.0-0 0.0-0 0.0-0 0.5-1 0.5-1  Sack-Yds 0.0-0 0.0-0	FF Con 0 0 0 1 0 0 1 1 FF 1 0	test 0-0 0-0 0-0 0-0 0-0 0-0 0-0 0-0 <b>FR-Yds</b> 0-0 0-0	0 0 0 0 0 1 1 1 PBU	0-0 0-0 0-0 0-0 0-0 0-0 0-0 0-0 INT-yds	0 0 0 0 0 0 0 0 <b>TD</b>	2020 (Te:  Date Sept 12 Sept 26 Oct 3 Oct 10 Oct 24 Oct 31 Nov 7 Nov 14 Nov 28 Dec 5 TOTAL 2021 (Te: Date Sept 4	xas Tech) Opponent HCU TEX AT KSTATE AT KSTATE AT LAST WVU OKLA AT CU BAY AT OSU KAN  COpponent VS HOU	3 0 0 0 0	0.5-2 0.0-0 0.0-0 0.0-0 0.0-0 0.0-0	0.0-0 0.0-0 0.0-0 0.0-0 Did Did 0.0-0 Did 0.0-0 Sack-Yds	0 0 0 0 Not I Not I 0 Not I 0	0-0 0-0 0-0 0-0 Play 0-0 0-0 Play Play 0-0	0 0 0 0	0-0 0-0 0-0 0-0 0-0 0-0	0 0 0 0 0
Opponent at CSU SJSU at HAW NEV at AFA at USU WYO FS  Opponent HBU NMSU at TAMU	10 7 7 5 7 3 12 51 12 5 11	2.5-9  TFL-Yds  0.0-0 0.0-0 0.0-0 0.0-0 0.5-1 0.5-1  TFL-Yds  0.5-0 0.0-0 0.0-0	Sack-Yds No 0.0-0 0.0-0 0.0-0 0.0-0 0.0-0 0.5-1 0.5-1  Sack-Yds 0.0-0 0.0-0 0.0-0	FF Con 0 0 0 1 0 0 1 1 0 0 0 1 1 0 0 0 0 0 0	test 0-0 0-0 0-0 0-0 0-0 0-0 0-0 0-0  FR-Yds 0-0 0-0 0-0	0 0 0 0 0 1 0 1 1	0-0 0-0 0-0 0-0 0-0 0-0 0-0 <b>INT-yds</b> 1-1 0-0	0 0 0 0 0 0 0 0 <b>TD</b>	2020 (Te:  Date Sept 12 Sept 26 Oct 3 Oct 10 Oct 24 Oct 31 Nov 7 Nov 14 Nov 28 Dec 5 TOTAL  2021 (Te:  Date Sept 4 Sept 10	xas Tech) Opponent HCU TEX at KSTATE at IAST WVU OKLA at TCU BAY at OSU KAN  xas Tech) Opponent vs HOU SFA	3 0 0 0 0 0	0.5-2 0.0-0 0.0-0 0.0-0 0.0-0 0.5-2	0.0-0 0.0-0 0.0-0 0.0-0 Did Did 0.0-0 Did 0.0-0 Sack-Yds	0 0 0 0 Not I 0 0 Not I Not I Not I	0-0 0-0 0-0 0-0 Play 0-0 0-0 Play Play <b>0-0</b>	0 0 0 0 0	0-0 0-0 0-0 0-0 0-0 0-0 0-0	0 0 0 0 0 0
Opponent at CSU SJSU at HAW NEV at AFA at USU WYO FS  Opponent HBU L NMSU 3 at TAMU 5 at UTEP	10 7 7 5 7 3 12 51 12 5 11 4	2.5-9  TFL-Yds  0.0-0 0.0-0 0.0-0 0.0-0 0.5-1 0.5-1  TFL-Yds  0.5-0 0.0-0 0.0-0 0.0-0	Sack-Yds No 0.0-0 0.0-0 0.0-0 0.0-0 0.0-0 0.5-1 0.5-1  Sack-Yds 0.0-0 0.0-0 0.0-0 0.0-0	FF Con 0 0 0 1 0 0 1 FF 1 0 0 0 0	test 0-0 0-0 0-0 0-0 0-0 0-0 0-0 0-0  FR-Yds 0-0 0-0 0-0 0-0	0 0 0 0 0 1 0 1	0-0 0-0 0-0 0-0 0-0 0-0 0-0 <b>INT-yds</b> 1-1 0-0 1-0	0 0 0 0 0 0 0 0 0	2020 (Te:  Date Sept 12 Sept 26 Oct 3 Oct 10 Oct 24 Oct 31 Nov 7 Nov 14 Nov 28 Dec 5 TOTAL  2021 (Te: Date Sept 4 Sept 10 Sept 18	xas Tech) Opponent HCU TEX at KSTATE at IAST WVU OKLA at TCU BAY at OSU KAN  xas Tech) Opponent vs HOU SFA FIU	3 0 0 0 0	0.5-2 0.0-0 0.0-0 0.0-0 0.0-0 0.0-0	0.0-0 0.0-0 0.0-0 0.0-0 0.0-0 Did 0.0-0 Did 0.0-0 Sack-Yds Did 0.0-0	0 0 0 0 Not I Not I 0 0 Not I Not I Not I	0-0 0-0 0-0 0-0 Play Play 0-0 Play Play 0-0	0 0 0 0	0-0 0-0 0-0 0-0 0-0 0-0	0 0 0 0 0
Opponent at CSU SJSU at HAW NEV at AFA at USU WYO FS  Opponent HBU NMSU S at TAMU S at UTEP AFA	10 7 7 5 7 3 12 51 12 5 11 4 7	2.5-9  TFL-Yds  0.0-0 0.0-0 0.0-0 0.0-0 0.0-1 0.5-1 0.5-1  TFL-Yds 0.5-0 0.0-0 0.0-0 0.0-0 0.0-0	Sack-Yds No 0.0-0 0.0-0 0.0-0 0.0-0 0.0-0 0.5-1 0.5-1  Sack-Yds 0.0-0 0.0-0 0.0-0 0.0-0	FF Con 0 0 0 1 0 0 1 1 0 0 0 0 0 0 0 0 0 0 0	test 0-0 0-0 0-0 0-0 0-0 0-0 0-0 0-0  FR-Yds 0-0 0-0 0-0 0-0 0-0 0-0	0 0 0 0 0 1 0 1 1	0-0 0-0 0-0 0-0 0-0 0-0 0-0 0-0 1-1 0-0 1-0 0-0	0 0 0 0 0 0 0 0 0 0	2020 (Te:  Date Sept 12 Sept 26 Oct 3 Oct 10 Oct 24 Oct 31 Nov 7 Nov 14 Nov 28 Dec 5 TOTAL  2021 (Te: Date Sept 4 Sept 18 Sept 18 Sept 25	xas Tech) Opponent HCU TEX at KSTATE at IAST WVU OKLA at TCU BAY at OSU KAN  xas Tech) Opponent vs HOU SFA FIU at TEX	3 0 0 0 0 0 3	0.5-2 0.0-0 0.0-0 0.0-0 0.0-0 0.5-2 TFL-Yds	0.0-0 0.0-0 0.0-0 0.0-0 Did 0.0-0 Did Did 0.0-0 Sack-Yds Did 0.0-0	0 0 0 0 Not F 0 Not F Not F Not F	0-0 0-0 0-0 0-0 Play Play 0-0 Play <b>0-0</b> <b>FR-Yds</b> Play Play 0-0	0 0 0 0 0 0	0-0 0-0 0-0 0-0 0-0 0-0 <b>0-0</b> <b>INT-yds</b>	0 0 0 0 0 0 <b>0</b> <b>TD</b>
Opponent at CSU SISU at HAW NEV at AFA at USU WYO FS  Opponent HBU NMSU at AMSU at AFA at SDSU	10 7 7 5 7 3 12 51 12 5 11 4	2.5-9  TFL-Yds  0.0-0 0.0-0 0.0-0 0.0-0 0.0-0 0.5-1 0.5-1  TFL-Yds  0.5-0 0.0-0 0.0-0 0.0-0 0.0-0 0.0-0 0.0-0 0.0-0	Sack-Yds No 0.0-0 0.0-0 0.0-0 0.0-0 0.0-0 0.5-1 0.5-1  Sack-Yds 0.0-0 0.0-0 0.0-0 0.0-0 0.0-0 0.0-0	FF Con 0 0 0 1 0 0 1 FF 1 0 0 0 0	test 0-0 0-0 0-0 0-0 0-0 0-0 0-0 0-0 0-0 0-	0 0 0 0 0 1 0 1 1	0-0 0-0 0-0 0-0 0-0 0-0 0-0 0-0 1-1 0-0 1-0 0-0 0	0 0 0 0 0 0 0 0 0 0 0 0 0 0 0 0 0 0 0	2020 (Te:  Date Sept 12 Sept 26 Oct 3 Oct 10 Oct 24 Oct 31 Nov 7 Nov 14 Nov 28 Dec 5 TOTAL 2021 (Te: Date Sept 4 Sept 10 Sept 18 Sept 25 Oct 2	xas Tech) Opponent HCU TEX at KSTATE at IAST WVU OKLA at TCU BAY at OSU KAN  xas Tech) Opponent vs HOU SFA FIU at TEX at WVU	3 0 0 0 0 0	0.5-2 0.0-0 0.0-0 0.0-0 0.0-0 0.5-2	0.0-0 0.0-0 0.0-0 0.0-0 Did Did 0.0-0 Did Did 0.0-0 Sack-Yds Did Did 0.0-0	0 0 0 Not F 0 Not F 0 0 Not F 0 0 Not	0-0 0-0 0-0 0-0 0-0 Play 0-0 Play 0-0 Play 0-0 Play 0-0	0 0 0 0 0	0-0 0-0 0-0 0-0 0-0 0-0 0-0	0 0 0 0 0 0
Opponent at CSU SJSU at HAW NEV at AFA at USU WYO FS  Opponent HBU NMSU AT TAMU AT TAMU AFA at SDSU CSU	7 7 7 3 12 51 11 4 7 11	2.5-9  TFL-Yds  0.0-0 0.0-0 0.0-0 0.0-0 0.0-1 0.5-1 0.5-1  TFL-Yds 0.5-0 0.0-0 0.0-0 0.0-0 0.0-0	Sack-Yds No 0.0-0 0.0-0 0.0-0 0.0-0 0.0-0 0.5-1 0.5-1  Sack-Yds 0.0-0 0.0-0 0.0-0 0.0-0	FF 0 Con 0 0 0 0 1 1 0 0 0 0 0 0 0 0 0 0 0 0 0	test 0-0 0-0 0-0 0-0 0-0 0-0 0-0 0-0  FR-Yds 0-0 0-0 0-0 0-0 0-0 0-0	0 0 0 0 0 1 0 1 1 0 1 0 1 0 0	0-0 0-0 0-0 0-0 0-0 0-0 0-0 0-0 1-1 0-0 1-0 0-0	0 0 0 0 0 0 0 0 0 0	2020 (Te:  Date Sept 12 Sept 26 Oct 3 Oct 10 Oct 24 Oct 31 Nov 7 Nov 14 Nov 28 Dec 5 TOTAL  2021 (Te: Date Sept 4 Sept 10 Sept 18 Sept 25 Oct 2 Oct 9	xas Tech) Opponent HCU TEX AT KSTATE AT IAST WVU OKLA AT CU BAY AT OSU KAN  xas Tech) Opponent vs HOU SFA FIU AT TEX AT WU TCU	3 0 0 0 0 0 3	0.5-2 0.0-0 0.0-0 0.0-0 0.0-0 0.5-2 TFL-Yds	0.0-0 0.0-0 0.0-0 0.0-0 Did Did 0.0-0 Did Did 0.0-0 Sack-Yds Did 0.0-0 Did 0.0-0	0 0 0 Not F 0 0 Not F 0 Not F 0 Not F 0 Not F Not F 0	0-0 0-0 0-0 0-0 0-0 Play 0-0 Play 0-0 Play 0-0 Play 0-0	0 0 0 0 0 0	0-0 0-0 0-0 0-0 0-0 0-0 <b>0-0</b> <b>INT-yds</b>	0 0 0 0 0 0 <b>0</b> <b>TD</b>
Opponent at CSU SISU at HAW NEV at AFA at USU WYO FS  Opponent HBU NMSU at AMSU at AFA at SDSU	7 TKL 10 7 7 5 7 3 12 51 11 4 7 11 6	2.5-9  TFL-Yds  0.0-0 0.0-0 0.0-0 0.0-0 0.0-5-1 0.5-1  TFL-Yds  TFL-Yds 0.0-0 0.0-0 0.0-0 0.0-0 0.0-0 0.0-0 0.0-0 0.0-0 0.0-0 0.0-0 0.0-0	Sack-Yds No 0.0-0 0.0-0 0.0-0 0.0-0 0.0-0 0.5-1 0.5-1  Sack-Yds 0.0-0 0.0-0 0.0-0 0.0-0 0.0-0 0.0-0	FF 1 0 0 0 0 0 0 0 0 0 0 0 0 0 0 0 0 0 0	test 0-0 0-0 0-0 0-0 0-0 0-0 0-0 0-0 0-0 0-	0 0 0 0 0 1 1 0 1 0 1 0 0 0 0 0 0 0 0 0	0-0 0-0 0-0 0-0 0-0 0-0 0-0 0-0 1-1 0-0 0-0	0 0 0 0 0 0 0 0 0 0 0 0 0 0 0 0 0 0 0	2020 (Te:  Date Sept 12 Sept 26 Oct 3 Oct 10 Oct 24 Oct 31 Nov 7 Nov 14 Nov 28 Dec 5 TOTAL  2021 (Te: Date Sept 4 Sept 10 Sept 18 Sept 25 Oct 2 Oct 9 Oct 16	xas Tech) Opponent HCU TEX at KSTATE at IAST WVU OKLA at TCU BAY at OSU KAN  xas Tech) Opponent vs HOU SFA FIU at TEX at WVU TCU at KAN	3 0 0 0 0 0 3 TKL	0.5-2 0.0-0 0.0-0 0.0-0 0.0-0 0.5-2 TFL-Yds 0.0-0	0.0-0 0.0-0 0.0-0 0.0-0 Did Did 0.0-0 Did 0.0-0 Sack-Yds Did 0.0-0 Did 0.0-0 Did 0.0-0	0 0 0 0 Not 1 Not 1 0 0 Not 1 Not 1 0 0 Not 1 No	0-0 0-0 0-0 0-0 0-0 Play 0-0 0-0 Play 0-0 Play 0-0 Play 0-0 Play	0 0 0 0 0 0 <b>0</b> <b>PBU</b>	0-0 0-0 0-0 0-0 0-0 0-0 0-0 INT-yds	0 0 0 0 0 0 0
Opponent at CSU SJSU at HAW NEV at AFA at USU WYO FS  Opponent HBU NMSU AT AMU AT ATA AT AT USU AT ATA AT AT USU AT ATA AT AT USU AT AT USU AT UTEP AFA AT AT USU AT US	10 7 7 3 12 51 11 4 7 111 6 7 7	2.5-9  TFL-Yds  0.0-0 0.0-0 0.0-0 0.0-0 0.0-0 0.5-1 0.5-1  TFL-Yds  0.5-0 0.0-0 0.0-0 0.0-0 0.0-0 0.0-0 0.0-0 0.0-0 0.0-0 0.0-0 0.0-0 0.0-0 0.0-0 0.0-0	Sack-Yds No 0.0-0 0.0-0 0.0-0 0.0-0 0.0-0 0.5-1 0.5-1  Sack-Yds 0.0-0 0.0-0 0.0-0 0.0-0 0.0-0 0.0-0 0.0-0 0.0-0 0.0-0	FF 0 0 0 0 1 1 0 0 0 0 0 0 0 0 0 0 0 0 0	test 0-0 0-0 0-0 0-0 0-0 0-0 0-0 0-0 0-0 0-	0 0 0 0 1 0 1 1 0 1 0 1 0 0 1 0 0 0 0 0	0-0 0-0 0-0 0-0 0-0 0-0 0-0 0-0 0-0 1-1 0-0 0-0	0 0 0 0 0 0 0 0 0 0 0	2020 (Te:  Date Sept 12 Sept 26 Oct 3 Oct 10 Oct 24 Oct 31 Nov 7 Nov 14 Nov 28 Dec 5 TOTAL  2021 (Te: Date Sept 4 Sept 10 Sept 18 Sept 25 Oct 2 Oct 9 Oct 16 Oct 23	xas Tech) Opponent HCU TEX at KSTATE at IAST WVU OKLA at TCU BAY at OSU KAN  xas Tech) Opponent vs HOU SFA FIU at TEX at WVU TCU at KAN KSTATE	3 0 0 0 0 0 3 TKL	0.5-2 0.0-0 0.0-0 0.0-0 0.0-0 0.0-0 0.5-2 TFL-Yds 0.0-0 0.0-0	0.0-0 0.0-0 0.0-0 Did Did 0.0-0 0.0-0 Did 0.0-0	0 0 0 0 Not I 0 0 Not I 0 0 Not I 0 0 Not I 0	0-0 0-0 0-0 0-0 Play 0-0 Play 0-0 Play 0-0 Play 0-0 Play 0-0 0-0 Play	0 0 0 0 0 0 <b>0</b> <b>PBU</b>	0-0 0-0 0-0 0-0 0-0 0-0 0-0 0-0 0-0	0 0 0 0 0 0 0 0 0
Opponent at CSU SJSU at HAW NEV at AFA at USU WYO FS  Opponent HBU I NMSU 3 at TAMU 5 at UTEP AFA at SDSU CSU at WYO UNLV	10 7 7 3 12 51 11 4 7 111 6 7 7	2.5-9  TFL-Yds  0.0-0 0.0-0 0.0-0 0.0-0 0.0-0 0.5-1 0.5-1  TFL-Yds  0.5-0 0.0-0 0.0-0 0.0-0 0.0-0 0.0-0 0.0-0 0.0-0 0.0-0 0.0-0 0.0-0 0.0-0 0.0-0 0.0-0	Sack-Yds No 0.0-0 0.0-0 0.0-0 0.0-0 0.0-0 0.5-1 0.5-1  Sack-Yds 0.0-0 0.0-0 0.0-0 0.0-0 0.0-0 0.0-0 0.0-0 0.0-0 0.0-0	FF 1 0 0 0 0 0 0 0 0 0 0 0 0 0 0 0 0 0 0	test 0-0 0-0 0-0 0-0 0-0 0-0 0-0 0-0 0-0 0-	0 0 0 0 1 0 1 1 0 1 0 1 0 0 1 0 0 0 0 0	0-0 0-0 0-0 0-0 0-0 0-0 0-0 0-0 0-0 1-1 0-0 0-0	0 0 0 0 0 0 0 0 0 0 0	2020 (Te:  Date Sept 12 Sept 26 Oct 3 Oct 10 Oct 24 Oct 31 Nov 7 Nov 14 Nov 28 Dec 5 TOTAL  2021 (Te: Date Sept 4 Sept 18 Sept 25 Oct 2 Oct 9 Oct 16 Oct 23 Oct 30	xas Tech) Opponent HCU TEX at KSTATE at IAST WVU OKLA at TCU BAY at OSU KAN  xas Tech) Opponent vs HOU SFA FIU at TEX at WVU TCU at TEX at KAN KSTATE at OKLA	3 0 0 0 0 0 3 TKL	0.5-2 0.0-0 0.0-0 0.0-0 0.0-0 0.5-2 TFL-Yds 0.0-0	0.0-0 0.0-0 0.0-0 0.0-0 Did Did 0.0-0 Did	0 0 0 0 Not I 0 Not I 0 0 Not I 0 0 Not I 0 Not I 0 0 Not I 0 Not I 0 Not I 0 0 Not I	0-0 0-0 0-0 0-0 0-0 Play 0-0 Play 0-0 Play 0-0 Play 0-0 Play 0-0 0-0 Play	0 0 0 0 0 0 <b>0</b> <b>PBU</b>	0-0 0-0 0-0 0-0 0-0 0-0 0-0 INT-yds	0 0 0 0 0 0 0
Opponent at CSU SJSU at HAW NEV at AFA at USU WYO FS  Opponent HBU NMSU at TAMU 5 at TAMU 5 at TAMU CSU at WYO UNITY at FS	10 7 7 5 7 3 12 51 14 7 11 6 7 5	2.5-9  TFL-Yds  0.0-0 0.0-0 0.0-0 0.0-0 0.0-0 0.5-1 0.5-1  TFL-Yds 0.5-0 0.0-0 0.0-0 0.0-0 0.0-0 0.0-0 0.0-0 0.0-0 0.0-0 0.0-0 0.0-0 0.0-0	Sack-Yds No 0.0-0 0.0-0 0.0-0 0.0-0 0.0-0 0.5-1 0.5-1  Sack-Yds 0.0-0 0.0-0 0.0-0 0.0-0 0.0-0 0.0-0 0.0-0 0.0-0 0.0-0 0.0-0 0.0-0 0.0-0 0.0-0 0.0-0 0.0-0 0.0-0	FF Con 0 0 0 0 1 1 0 0 0 0 0 0 0 0 0 Not	test 0-0 0-0 0-0 0-0 0-0 0-0 0-0 0-0 0-0 0-	0 0 0 0 0 1 0 1 1 0 1 0 0 0 0 1 0 0 0 0	0-0 0-0 0-0 0-0 0-0 0-0 0-0 0-0 0-0 1-1 1-0 0-0 0	0 0 0 0 0 0 0 0 0 0 0 0 0 0 0 0 0 0 0	2020 (Te:  Date Sept 12 Sept 26 Oct 3 Oct 10 Oct 24 Oct 31 Nov 7 Nov 14 Nov 28 Dec 5 TOTAL  2021 (Te: Date Sept 4 Sept 10 Sept 18 Sept 25 Oct 2 Oct 9 Oct 16 Oct 23 Oct 30 Nov 13	xas Tech) Opponent HCU TEX at KSTATE at IAST WVU OKLA at TCU BAY at OSU KAN  xas Tech) Opponent vs HOU SFA FIU at TEX at WVU TCU at KAN LCU AT TEX at WVU TCU at KAN LCU AT TEX at WVU TCU AT KAN LCU	3 0 0 0 0 3 TKL	0.5-2 0.0-0 0.0-0 0.0-0 0.0-0 0.5-2 TFL-Yds 0.0-0 0.0-0	0.0-0 0.0-0 0.0-0 0.0-0 Did Did 0.0-0 Did Did Did O.0-0 Did Did O.0-0 Did	0 0 0 0 Not   Not   O 0 Not   Not   O 0 Not	0-0 0-0 0-0 0-0 Play Play 0-0 0-0 Play Play 0-0 Play 0-0 Play 0-0	0 0 0 0 0 0 <b>0</b> <b>PBU</b>	0-0 0-0 0-0 0-0 0-0 0-0 0-0 0-0 0-0 0-0	0 0 0 0 0 0 0 0
Opponent at CSU SJSU at HAW NEV at AFA at USU WYO FS  Opponent HBU NMSU B at TAMU S at TAMU S at UTEP AFA at SDSU CSU at WYO UNLV at FS at BSU	7 TKL 10 7 7 5 7 3 12 51 11 4 7 7 111 6 7 5 8	2.5-9  TFL-Yds  0.0-0 0.0-0 0.0-0 0.0-0 0.0-0 0.5-1 0.5-1  TFL-Yds 0.5-0 0.0-0 0.0-0 0.0-0 0.0-0 0.0-0 0.0-0 0.0-0 0.0-0 0.0-0 0.0-0 0.0-0 1.0-1	Sack-Yds No 0.0-0 0.0-0 0.0-0 0.0-0 0.5-1 0.5-1  Sack-Yds 0.0-0 0.0-0 0.0-0 0.0-0 0.0-0 0.0-0 0.0-0 0.0-0 0.0-0 0.0-0 0.0-0 0.0-0 0.0-0 0.0-0 0.0-0 0.0-0	FF Con 0 0 0 0 1 1 0 0 0 0 0 0 0 0 Not 0	test 0-0 0-0 0-0 0-0 0-0 0-0 0-0 0-0 0-0 0-	0 0 0 0 0 1 0 1 1 0 1 0 0 0 0 1 0 0 1 0 0 0 0 1 0 0 0 0 1 0 0 0 0 0 0 0 0 0 0 0 0 0 0 0 0 0 0 0 0	0-0 0-0 0-0 0-0 0-0 0-0 0-0 0-0 1-1 1-0 0-0 0	0 0 0 0 0 0 0 0 0 0 0 0 0 0 0 0 0 0 0	2020 (Te:  Date Sept 12 Sept 26 Oct 3 Oct 10 Oct 24 Oct 31 Nov 7 Nov 14 Nov 28 Dec 5 TOTAL  2021 (Te: Date Sept 4 Sept 10 Sept 18 Sept 25 Oct 2 Oct 9 Oct 16 Oct 23 Oct 30 Nov 13 Nov 20	xas Tech) Opponent HCU TEX AT KSTATE AT IAST WVU OKLA AT CU BAY AT OSU KAN  XAS Tech) Opponent VS HOU SFA FIU AT TEX AT WVU TCU AT KAN KSTATE AT OSU IAST OSU	3 0 0 0 0 3 TKL	0.5-2 0.0-0 0.0-0 0.0-0 0.0-0 0.5-2 TFL-Yds 0.0-0 0.0-0 0.0-0	0.0-0 0.0-0 0.0-0 0.0-0 Did Did Did 0.0-0 0.0-0 Did Did Did O.0-0 Did Did 0.0-0 Did Did 0.0-0	0 0 0 0 Not I Not I 0 0 Not I Not I 0 Not I 0 Not I 0 0 Not I 0 Not	0-0 0-0 0-0 0-0 Play Play 0-0 0-0 Play Play 0-0 Play 0-0 Play 0-0 Play 0-0 Play 0-0	0 0 0 0 0 0 <b>0</b> <b>PBU</b>	0-0 0-0 0-0 0-0 0-0 0-0 0-0 0-0 0-0 0-0	0 0 0 0 0 0 0 0 0 0
Opponent at CSU SJSU at HAW NEV at AFA at USU WYO FS  Opponent HBU NMSU B at TAMU S at TAMU S at UTEP AFA at SDSU CSU at WYO UNLV at FS at BSU	10 7 7 5 7 3 12 51 11 4 7 7 11 6 6 7 5 8 5	2.5-9  TFL-Yds  0.0-0 0.0-0 0.0-0 0.0-0 0.0-0 0.5-1 0.5-1  TFL-Yds 0.0-0 0.0-0 0.0-0 0.0-0 0.0-0 0.0-0 0.0-0 0.0-0 0.0-0 0.0-0 0.0-0 0.0-0 0.0-0 0.0-0 0.0-0 0.0-0 0.0-0 0.0-0 0.0-0 0.0-0 0.0-0 0.0-0 0.0-0 0.0-0 0.0-0 0.0-0 0.0-0 0.0-0 0.0-0 0.0-0 0.0-0 0.0-0 0.0-0 0.0-0 0.0-0 0.0-0 0.0-0 0.0-0 0.0-0 0.0-0 0.0-0 0.0-0 0.0-0 0.0-0 0.0-0 0.0-0 0.0-0 0.0-0 0.0-0 0.0-0 0.0-0 0.0-0 0.0-0 0.0-0 0.0-0 0.0-0 0.0-0 0.0-0 0.0-0 0.0-0 0.0-0 0.0-0 0.0-0 0.0-0 0.0-0 0.0-0 0.0-0 0.0-0 0.0-0 0.0-0 0.0-0 0.0-0 0.0-0 0.0-0 0.0-0 0.0-0 0.0-0 0.0-0 0.0-0 0.0-0 0.0-0 0.0-0 0.0-0 0.0-0 0.0-0 0.0-0 0.0-0 0.0-0 0.0-0 0.0-0 0.0-0 0.0-0 0.0-0 0.0-0 0.0-0 0.0-0 0.0-0 0.0-0 0.0-0 0.0-0 0.0-0 0.0-0 0.0-0 0.0-0 0.0-0 0.0-0 0.0-0 0.0-0 0.0-0 0.0-0 0.0-0 0.0-0 0.0-0 0.0-0 0.0-0 0.0-0 0.0-0 0.0-0 0.0-0 0.0-0 0.0-0 0.0-0 0.0-0 0.0-0 0.0-0 0.0-0 0.0-0 0.0-0 0.0-0 0.0-0 0.0-0 0.0-0 0.0-0 0.0-0 0.0-0 0.0-0 0.0-0 0.0-0 0.0-0 0.0-0 0.0-0 0.0-0 0.0-0 0.0-0 0.0-0 0.0-0 0.0-0 0.0-0 0.0-0 0.0-0 0.0-0 0.0-0 0.0-0 0.0-0 0.0-0 0.0-0 0.0-0 0.0-0 0.0-0 0.0-0 0.0-0 0.0-0 0.0-0 0.0-0 0.0-0 0.0-0 0.0-0 0.0-0 0.0-0 0.0-0 0.0-0 0.0-0 0.0-0 0.0-0 0.0-0 0.0-0 0.0-0 0.0-0 0.0-0 0.0-0 0.0-0 0.0-0 0.0-0 0.0-0 0.0-0 0.0-0 0.0-0 0.0-0 0.0-0 0.0-0 0.0-0 0.0-0 0.0-0 0.0-0 0.0-0 0.0-0 0.0-0 0.0-0 0.0-0 0.0-0 0.0-0 0.0-0 0.0-0 0.0-0 0.0-0 0.0-0 0.0-0 0.0-0 0.0-0 0.0-0 0.0-0 0.0-0 0.0-0 0.0-0 0.0-0 0.0-0 0.0-0 0.0-0 0.0-0 0.0-0 0.0-0 0.0-0 0.0-0 0.0-0 0.0-0 0.0-0 0.0-0 0.0-0 0.0-0 0.0-0 0.0-0 0.0-0 0.0-0 0.0-0 0.0-0 0.0-0 0.0-0 0.0-0 0.0-0 0.0-0 0.0-0 0.0-0 0.0-0 0.0-0 0.0-0 0.0-0 0.0-0 0.0-0 0.0-0 0.0-0 0.0-0 0.0-0 0.0-0 0.0-0 0.0-0 0.0-0 0.0-0 0.0-0 0.0-0 0.0-0 0.0-0 0.0-0 0.0-0 0.0-0 0.0-0 0.0-0 0.0-0 0.0-0 0.0-0 0.0-0 0.0-0 0.0-0 0.0-0 0.0-0 0.0-0 0.0-0 0.0-0 0.0-0 0.0-0 0.0-0 0.0-0 0.0-0 0.0-0 0.0-0 0.0-0 0.0-0 0.0-0 0.0-0 0.0-0 0.0-0 0.0-0 0.0-0 0.0-0 0.0-0 0.0-0 0.0-0 0.0-0 0.0-0 0.0-0 0.0-0 0.0-0 0.0-0 0.0-0 0.0-0 0.0-0 0.0-0 0.0-0 0.0-0 0.0-0 0.0-0 0.0-0 0.0-0 0.0-0 0.0-0 0.0-0 0.0-0 0.0-0 0.0-0 0.0-0 0.0-0 0.0-0 0.0-0 0.0-0 0.0-0 0.0-0 0.0-0 0.0-0 0.0-0 0.0-0 0.0-0	Sack-Yds No 0.0-0 0.0-0 0.0-0 0.0-0 0.0-0 0.5-1 0.5-1 0.5-1 0.0-0 0.0-0 0.0-0 0.0-0 0.0-0 0.0-0 0.0-0 0.0-0 0.0-0 0.0-0 0.0-0 0.0-0 0.0-0 0.0-0 0.0-0 0.0-0 0.0-0 0.0-0	FF   Con   0   0   0   1   0   0   1   1   0   0	test 0-0 0-0 0-0 0-0 0-0 0-0 0-0 0-0 0-0 0-	0 0 0 0 1 0 1 1 0 1 0 0 0 0 1 0 1	0-0 0-0 0-0 0-0 0-0 0-0 0-0 0-0 0-0 1-1 0-0 0-0	0 0 0 0 0 0 0 0 0 0 0 0 0 0 0 0 0 0 0	2020 (Te:  Date Sept 12 Sept 26 Oct 3 Oct 10 Oct 24 Oct 31 Nov 7 Nov 14 Nov 28 Dec 5 TOTAL  2021 (Te: Sept 4 Sept 10 Sept 18 Sept 25 Oct 2 Oct 9 Oct 16 Oct 23 Oct 30 Nov 13 Nov 20 Nov 27	xas Tech) Opponent HCU TEX AT KSTATE AT KSTATE AT KSTATE AT KSTATE AT CU BAY AT CU BAY AT OSU KAN  XAS Tech) Opponent VS HOU SFA FIU AT TEU AT TEU AT TEU AT KAN KSTATE AT OSU AT KAN KSTATE AT OSU AT BAY AT BAY AT BAY	3 0 0 0 0 3 TKL 0 0 0	0.5-2 0.0-0 0.0-0 0.0-0 0.0-0 0.5-2 TFL-Yds 0.0-0 0.0-0 0.0-0	0.0-0 0.0-0 0.0-0 0.0-0 Did Did 0.0-0 0.0-0 Did Did 0.0-0	0 0 0 0 Not I Not I 0 0 Not I Not I 0 0 Not I 0 0 0 Not I	0-0 0-0 0-0 0-0 0-0 Play 0-0 Play 0-0 Play 0-0 Play 0-0 Play 0-0 Play 0-0 0-0 Play 0-0 0-0	0 0 0 0 0 0 <b>0</b> <b>PBU</b>	0-0 0-0 0-0 0-0 0-0 0-0 0-0 0-0 0-0 0-0	0 0 0 0 0 0 0 0 0 0 0 0 0 0 0 0 0 0 0
Opponent at CSU SJSU at HAW NEV at AFA at USU WYO FS  Opponent HBU NMSU B at TAMU S at TAMU S at UTEP AFA at SDSU CSU at WYO UNLV at FS at BSU	10 7 7 5 7 3 12 51 11 4 7 7 11 6 6 7 5 8 5	2.5-9  TFL-Yds  0.0-0 0.0-0 0.0-0 0.0-0 0.0-0 0.5-1 0.5-1  TFL-Yds 0.0-0 0.0-0 0.0-0 0.0-0 0.0-0 0.0-0 0.0-0 0.0-0 0.0-0 0.0-0 0.0-0 0.0-0 0.0-0 0.0-0 0.0-0 0.0-0 0.0-0 0.0-0 0.0-0 0.0-0 0.0-0 0.0-0 0.0-0 0.0-0 0.0-0 0.0-0 0.0-0 0.0-0 0.0-0 0.0-0 0.0-0 0.0-0 0.0-0 0.0-0 0.0-0 0.0-0 0.0-0 0.0-0 0.0-0 0.0-0 0.0-0 0.0-0 0.0-0 0.0-0 0.0-0 0.0-0 0.0-0 0.0-0 0.0-0 0.0-0 0.0-0 0.0-0 0.0-0 0.0-0 0.0-0 0.0-0 0.0-0 0.0-0 0.0-0 0.0-0 0.0-0 0.0-0 0.0-0 0.0-0 0.0-0 0.0-0 0.0-0 0.0-0 0.0-0 0.0-0 0.0-0 0.0-0 0.0-0 0.0-0 0.0-0 0.0-0 0.0-0 0.0-0 0.0-0 0.0-0 0.0-0 0.0-0 0.0-0 0.0-0 0.0-0 0.0-0 0.0-0 0.0-0 0.0-0 0.0-0 0.0-0 0.0-0 0.0-0 0.0-0 0.0-0 0.0-0 0.0-0 0.0-0 0.0-0 0.0-0 0.0-0 0.0-0 0.0-0 0.0-0 0.0-0 0.0-0 0.0-0 0.0-0 0.0-0 0.0-0 0.0-0 0.0-0 0.0-0 0.0-0 0.0-0 0.0-0 0.0-0 0.0-0 0.0-0 0.0-0 0.0-0 0.0-0 0.0-0 0.0-0 0.0-0 0.0-0 0.0-0 0.0-0 0.0-0 0.0-0 0.0-0 0.0-0 0.0-0 0.0-0 0.0-0 0.0-0 0.0-0 0.0-0 0.0-0 0.0-0 0.0-0 0.0-0 0.0-0 0.0-0 0.0-0 0.0-0 0.0-0 0.0-0 0.0-0 0.0-0 0.0-0 0.0-0 0.0-0 0.0-0 0.0-0 0.0-0 0.0-0 0.0-0 0.0-0 0.0-0 0.0-0 0.0-0 0.0-0 0.0-0 0.0-0 0.0-0 0.0-0 0.0-0 0.0-0 0.0-0 0.0-0 0.0-0 0.0-0 0.0-0 0.0-0 0.0-0 0.0-0 0.0-0 0.0-0 0.0-0 0.0-0 0.0-0 0.0-0 0.0-0 0.0-0 0.0-0 0.0-0 0.0-0 0.0-0 0.0-0 0.0-0 0.0-0 0.0-0 0.0-0 0.0-0 0.0-0 0.0-0 0.0-0 0.0-0 0.0-0 0.0-0 0.0-0 0.0-0 0.0-0 0.0-0 0.0-0 0.0-0 0.0-0 0.0-0 0.0-0 0.0-0 0.0-0 0.0-0 0.0-0 0.0-0 0.0-0 0.0-0 0.0-0 0.0-0 0.0-0 0.0-0 0.0-0 0.0-0 0.0-0 0.0-0 0.0-0 0.0-0 0.0-0 0.0-0 0.0-0 0.0-0 0.0-0 0.0-0 0.0-0 0.0-0 0.0-0 0.0-0 0.0-0 0.0-0 0.0-0 0.0-0 0.0-0 0.0-0 0.0-0 0.0-0 0.0-0 0.0-0 0.0-0 0.0-0 0.0-0 0.0-0 0.0-0 0.0-0 0.0-0 0.0-0 0.0-0 0.0-0 0.0-0 0.0-0 0.0-0 0.0-0 0.0-0 0.0-0 0.0-0 0.0-0 0.0-0 0.0-0 0.0-0 0.0-0 0.0-0 0.0-0 0.0-0 0.0-0 0.0-0 0.0-0 0.0-0 0.0-0 0.0-0 0.0-0 0.0-0 0.0-0 0.0-0 0.0-0 0.0-0 0.0-0 0.0-0 0.0-0 0.0-0 0.0-0 0.0-0 0.0-0 0.0-0 0.0-0 0.0-0 0.0-0 0.0-0 0.0-0 0.0-0 0.0-0 0.0-0 0.0-0 0.0-0 0.0-0 0.0-0 0.0-0 0.0-0 0.0-0 0.0-0 0.0-0 0.0-0 0.0-0 0.0-0 0.0-0 0.0-0 0.0-0 0.0-0 0.0-0 0.0-0 0.0-0 0.0-0 0.0-0 0.0-0 0.0-0 0.0-0 0.0-0 0.0-0 0.0-0 0.0-0 0.0-0 0.0-0	Sack-Yds No 0.0-0 0.0-0 0.0-0 0.0-0 0.0-0 0.5-1 0.5-1 0.5-1 0.0-0 0.0-0 0.0-0 0.0-0 0.0-0 0.0-0 0.0-0 0.0-0 0.0-0 0.0-0 0.0-0 0.0-0 0.0-0 0.0-0 0.0-0 0.0-0 0.0-0 0.0-0	FF   Con   0   0   0   1   0   0   1   1   0   0	test 0-0 0-0 0-0 0-0 0-0 0-0 0-0 0-0 0-0 0-	0 0 0 0 1 0 1 1 0 1 0 0 0 0 1 0 1	0-0 0-0 0-0 0-0 0-0 0-0 0-0 0-0 0-0 1-1 0-0 0-0	0 0 0 0 0 0 0 0 0 0 0 0 0 0 0 0 0 0 0	2020 (Te:  Date Sept 12 Sept 26 Oct 3 Oct 10 Oct 24 Oct 31 Nov 7 Nov 14 Nov 28 Dec 5 TOTAL  2021 (Te: Date Sept 4 Sept 10 Sept 18 Sept 25 Oct 2 Oct 9 Oct 16 Oct 23 Oct 30 Nov 13 Nov 20	xas Tech) Opponent HCU TEX AT KSTATE AT IAST WVU OKLA AT CU BAY AT OSU KAN  XAS Tech) Opponent VS HOU SFA FIU AT TEX AT WVU TCU AT KAN KSTATE AT OSU IAST OSU	3 0 0 0 0 3 TKL 0 0 0	0.5-2 0.0-0 0.0-0 0.0-0 0.0-0 0.5-2 TFL-Yds 0.0-0 0.0-0 0.0-0	0.0-0 0.0-0 0.0-0 0.0-0 Did Did Did 0.0-0 0.0-0 Did Did Did O.0-0 Did Did 0.0-0 Did Did 0.0-0	0 0 0 0 Not I Not I 0 0 Not I Not I 0 Not I 0 Not I 0 0 Not I 0 Not	0-0 0-0 0-0 0-0 Play Play 0-0 0-0 Play Play 0-0 Play 0-0 Play 0-0 Play 0-0 Play 0-0	0 0 0 0 0 0 <b>0</b> <b>PBU</b>	0-0 0-0 0-0 0-0 0-0 0-0 0-0 0-0 0-0 0-0	0 0 0 0 0 0 0 0 0 0
Opponent at CSU SJSU at HAW NEV at AFA at USU WYO FS  Opponent HBU NMSU B at TAMU S at TAMU S at UTEP AFA at SDSU CSU at WYO UNLV at FS at BSU	10 7 7 5 7 3 12 51 11 4 7 7 11 6 6 7 5 8 5	2.5-9  TFL-Yds  0.0-0 0.0-0 0.0-0 0.0-0 0.0-0 0.5-1 0.5-1  TFL-Yds 0.0-0 0.0-0 0.0-0 0.0-0 0.0-0 0.0-0 0.0-0 0.0-0 0.0-0 0.0-0 0.0-0 0.0-0 0.0-0 0.0-0 0.0-0 0.0-0 0.0-0 0.0-0 0.0-0 0.0-0 0.0-0 0.0-0 0.0-0 0.0-0 0.0-0 0.0-0 0.0-0 0.0-0 0.0-0 0.0-0 0.0-0 0.0-0 0.0-0 0.0-0 0.0-0 0.0-0 0.0-0 0.0-0 0.0-0 0.0-0 0.0-0 0.0-0 0.0-0 0.0-0 0.0-0 0.0-0 0.0-0 0.0-0 0.0-0 0.0-0 0.0-0 0.0-0 0.0-0 0.0-0 0.0-0 0.0-0 0.0-0 0.0-0 0.0-0 0.0-0 0.0-0 0.0-0 0.0-0 0.0-0 0.0-0 0.0-0 0.0-0 0.0-0 0.0-0 0.0-0 0.0-0 0.0-0 0.0-0 0.0-0 0.0-0 0.0-0 0.0-0 0.0-0 0.0-0 0.0-0 0.0-0 0.0-0 0.0-0 0.0-0 0.0-0 0.0-0 0.0-0 0.0-0 0.0-0 0.0-0 0.0-0 0.0-0 0.0-0 0.0-0 0.0-0 0.0-0 0.0-0 0.0-0 0.0-0 0.0-0 0.0-0 0.0-0 0.0-0 0.0-0 0.0-0 0.0-0 0.0-0 0.0-0 0.0-0 0.0-0 0.0-0 0.0-0 0.0-0 0.0-0 0.0-0 0.0-0 0.0-0 0.0-0 0.0-0 0.0-0 0.0-0 0.0-0 0.0-0 0.0-0 0.0-0 0.0-0 0.0-0 0.0-0 0.0-0 0.0-0 0.0-0 0.0-0 0.0-0 0.0-0 0.0-0 0.0-0 0.0-0 0.0-0 0.0-0 0.0-0 0.0-0 0.0-0 0.0-0 0.0-0 0.0-0 0.0-0 0.0-0 0.0-0 0.0-0 0.0-0 0.0-0 0.0-0 0.0-0 0.0-0 0.0-0 0.0-0 0.0-0 0.0-0 0.0-0 0.0-0 0.0-0 0.0-0 0.0-0 0.0-0 0.0-0 0.0-0 0.0-0 0.0-0 0.0-0 0.0-0 0.0-0 0.0-0 0.0-0 0.0-0 0.0-0 0.0-0 0.0-0 0.0-0 0.0-0 0.0-0 0.0-0 0.0-0 0.0-0 0.0-0 0.0-0 0.0-0 0.0-0 0.0-0 0.0-0 0.0-0 0.0-0 0.0-0 0.0-0 0.0-0 0.0-0 0.0-0 0.0-0 0.0-0 0.0-0 0.0-0 0.0-0 0.0-0 0.0-0 0.0-0 0.0-0 0.0-0 0.0-0 0.0-0 0.0-0 0.0-0 0.0-0 0.0-0 0.0-0 0.0-0 0.0-0 0.0-0 0.0-0 0.0-0 0.0-0 0.0-0 0.0-0 0.0-0 0.0-0 0.0-0 0.0-0 0.0-0 0.0-0 0.0-0 0.0-0 0.0-0 0.0-0 0.0-0 0.0-0 0.0-0 0.0-0 0.0-0 0.0-0 0.0-0 0.0-0 0.0-0 0.0-0 0.0-0 0.0-0 0.0-0 0.0-0 0.0-0 0.0-0 0.0-0 0.0-0 0.0-0 0.0-0 0.0-0 0.0-0 0.0-0 0.0-0 0.0-0 0.0-0 0.0-0 0.0-0 0.0-0 0.0-0 0.0-0 0.0-0 0.0-0 0.0-0 0.0-0 0.0-0 0.0-0 0.0-0 0.0-0 0.0-0 0.0-0 0.0-0 0.0-0 0.0-0 0.0-0 0.0-0 0.0-0 0.0-0 0.0-0 0.0-0 0.0-0 0.0-0 0.0-0 0.0-0 0.0-0 0.0-0 0.0-0 0.0-0 0.0-0 0.0-0 0.0-0 0.0-0 0.0-0 0.0-0 0.0-0 0.0-0 0.0-0 0.0-0 0.0-0 0.0-0 0.0-0 0.0-0 0.0-0 0.0-0 0.0-0 0.0-0 0.0-0 0.0-0 0.0-0 0.0-0 0.0-0 0.0-0 0.0-0 0.0-0 0.0-0 0.0-0 0.0-0 0.0-0 0.0-0 0.0-0 0.0-0 0.0-0 0.0-0 0.0-0 0.0-0 0.0-0 0.0-0 0.0-0 0.0-0	Sack-Yds No 0.0-0 0.0-0 0.0-0 0.0-0 0.0-0 0.5-1 0.5-1 0.5-1 0.0-0 0.0-0 0.0-0 0.0-0 0.0-0 0.0-0 0.0-0 0.0-0 0.0-0 0.0-0 0.0-0 0.0-0 0.0-0 0.0-0 0.0-0 0.0-0 0.0-0 0.0-0	FF   Con   0   0   0   1   0   0   1   1   0   0	test 0-0 0-0 0-0 0-0 0-0 0-0 0-0 0-0 0-0 0-	0 0 0 0 1 0 1 1 0 1 0 0 0 0 1 0 1	0-0 0-0 0-0 0-0 0-0 0-0 0-0 0-0 0-0 1-1 0-0 0-0	0 0 0 0 0 0 0 0 0 0 0 0 0 0 0 0 0 0 0	2020 (Te:  Date Sept 12 Sept 26 Oct 3 Oct 10 Oct 24 Oct 31 Nov 7 Nov 14 Nov 28 Dec 5 TOTAL  2021 (Te: Date Sept 4 Sept 10 Sept 18 Sept 25 Oct 2 Oct 9 Oct 16 Oct 23 Oct 30 Nov 13 Nov 27 Dec 28	xas Tech) Opponent HCU TEX AT KSTATE AT KSTATE AT KSTATE AT KSTATE AT CU BAY AT CU BAY AT OSU KAN  XAS Tech) Opponent VS HOU SFA FIU AT TEU AT TEU AT TEU AT KAN KSTATE AT OSU AT KAN KSTATE AT OSU AT BAY AT BAY AT BAY	3 0 0 0 0 3 TKL 0 0 0	0.5-2 0.0-0 0.0-0 0.0-0 0.0-0 0.5-2 TFL-Yds 0.0-0 0.0-0 0.0-0 0.0-0	0.0-0 0.0-0 0.0-0 0.0-0 Did Did 0.0-0	0 0 0 0 Not I 0 0 0 0 0 0 0 0 0 0 0 0 0 0 0 0 0 0	0-0 0-0 0-0 0-0 Play 0-0 0-0 Play 0-0 Play 0-0 Play 0-0 Play 0-0 Play 0-0 0-0 0-0 0-0	0 0 0 0 0 0 0 <b>PBU</b>	0-0 0-0 0-0 0-0 0-0 0-0 0-0 0-0 0-0 0-0	0 0 0 0 0 0 0 0 0 0 0

**The University of New Mexico** 

100																													
	DEFE	15	WE	BA	9/\$	<i>5 -</i> (	<u>q:</u>	REE	BU	<i>AM</i>		<b>7</b> !	ME						_1	he l	Jniv	ers	ity	of l	Ne	W	Me	xic	:0
2022 (Te	xas Tech)										vante Royal									#28 - Nig 2024	el Williams								
Date Sept 3	Opponent MUR ST	TKL	TFL-Yds		s FF d Not		PBU	INT-yds	TD	2020 (Pit Date	Opponent	TKL	TFL-Yds	Sack-Yds	FF	FR-Yds	PBU	INT-yds	TD	Date	Opponent		TFL-Yds			FR-Yds		INT-yds	
Sept 3	HOU				d Not	. ,				Sept 12	APU				Not F	,				Aug 24 Aug 31	MONT ST at ARIZ	2 1	0.0-0 0.0-0	0.0-0 0.0-0	0	0-0 0-0	0	0-0 0-0	0
Sept 17	at NCST				d Not	. *				Sept 19 Sept 26	'CUSE L'VILLE				Not F   Not F					Sept 14	at AUB	2	0.0-0	0.0-0	1	0-0	0	0-0	0
Sept 24 Oct 1	TEX at KSTATE				d Not d Not	. *				Oct 3	NCST				Not F					Sept 21	FS	5	0.0-0	0.0-0	0	0-0	0	0-0	0
Oct 8	at OSU				d Not	,				Oct 10	at BC				Not F					Sept 28 Oct 12	at NMSU AFA	4	0.0-0 0.0-0	0.0-0	0	0-0 0-0	1 0	0-0 0-0	0
Oct 22	WVU				d Not	. *				Oct 17 Oct 24	at MIAMI ND				Not F   Not F	. *				Oct 19	at USU	6	0.0-0	0.0-0	0	0-0	1	0-0	0
Oct 29 Nov 5	BAY at TCU				d Not d Not	,				Nov 7	at FSU	0	0.0-0	0.0-0	0	0-0	0	0-0	0	Oct 26	at CSU	5	0.0-0	0.0-0	0	0-0	0	0-0	0
Nov 12	KAN				d Not	,				Nov 21	VTU	•	000		Not F	,	•		•	Nov 2 Nov 9	WYO at SDSU	12	0.0-0	0.0-0	0	0-0	0	0-0	0
Nov 19	at IAST				d Not	,				Nov 28 Dec 10	at CLEM at GTECH	0	0.0-0	0.0-0 Dic	0 Not F	0-0 Plav	0	0-0	0	Nov 16	WSU								
Nov 26 Dec 28	OKLA vs OLE MIS	0	0.0-0	0.0-0 0.0-0	0	0-0 0-0	0	0-0 0-0	0	TOTAL	dt Gileii	0	0.0-0	0.0-0	0	0-0	3	0-0	0	Nov 30	at HAW	40							•
TOTAL	V3 OLL IVIIS.	0	0.0-0	0.0-0	0	0-0	0	0-0	0	/										TOTAL		40	0.0-0	0.0-0	1	0-0	2	0-0	0
/										2021 (Pit Date	tsburgh) Opponent	TKI	TFI-Yds	Sack-Yds	FF	FR-Yds	PRU	INT-vds	TD		on Smith								
2023 (Te Date	xas Tech) Opponent	TKI	TFI -Yds	Sack-Vde	. FF	FR-Yds	PRII	INT-yds	TD	Sept 4	UMASS	0	0.0-0	0.0-0	0	0-0	0	0-0	0	2023 Data	Opponent	TVI	TFL-Yds	Cack Vde		ED Vdc	DDII	INT vde	TD
Sept 2	at WYO	0	0.0-0	0.0-0	0	0-0	0	0-0	0	Sept 11	at TENN				Not F	,				Date Sept 2	atTAMU	0	0.0-0	0.0-0	0	0-0	0	INT-yds 0-0	0
Sept 9	ORE	0	0.0-0	0.0-0	0	0-0	0	0-0	0	Sept 18 Sept 25	WMU UNH	1	0.0-0	0.0-0	Not F	Play 0-0	0	0-0	0	Sept 9	TTU	2	0.0-0	0.0-0	0	0-0	1	0-0	0
Sept 16 Sept 23	TARL ST at WVU	2	0.0-0	0.0-0	0	0-0 0-0	0	0-0 0-0	0	Oct 2	at GTU	-	0.0 0		Not F		Ü	0 0	Ü	Sept 16	NMSU	0	0.0-0	0.0-0	0	0-0	0	0-0	0
Sept 30	HOU	0	0.0-0	0.0-0	0	0-0	0	0-0	0	Oct 16	at VTU			Did	Not F	Play				Sept 23 Sept 30	at UMASS at WYO	0 6	0.0-0	0.0-0 0.0-0	0	0-0 0-0	1	0-0 0-0	0
Oct 7	at BAY	1	0.0-0	0.0-0	0	0-0	0	0-0	0	Oct 23	CLEM				Not F					Oct 14	SJSU	0	0.0-0	0.0-0	0	0-0	0	0-0	0
Oct 14	KSTATE at DVII	0	0.0-0	0.0-0	0	0-0	0	0-0	0	Oct 30 Nov 6	MIAMI at DUKE	1	0.0-0	0.0-0	0	0-0	0	0-0	0	Oct 21	HAW	0	0.0-0	0.0-0	0	0-0	0	0-0	0
Oct 21 Nov 2	at BYU TCU	1	0.0-0	0.0-0 0.0-0	0	0-0 0-0	0	0-0 0-0	0	Nov 11	UNC			Dic	Not F	Play	-			Oct 28 Nov 4	at NEV UNLV	0	0.0-0	0.0-0	l Not I 0	Play 0-0	0	0-0	0
Nov 11	at KAN	0	0.0-0	0.0-0	0	0-0	0	0-0	0	Nov 20	UVA	4	000		Not F		^	0.0		Nov 11	at BSU	1	0.0-0	0.0-0	0	0-0	1	0-0	0
Nov 18	UCF	0	0.0-0	0.0-0	0	0-0	0	0-0	0	Nov 27 Dec 4	at 'CUSE vs WF	1	0.0-0 0.0-0	0.0-0 0.0-0	0	0-0 0-0	0	0-0 0-0	0	Nov 18	at FS	1	0.0-0	0.0-0	0	0-0	0	0-0	0
Nov 24 Dec 16	at TEXAS CAL	0	0.0-0	0.0-0	0	0-0 0-0	0	0-0 0-0	0	Dec 30	vs MSU	0	0.0-0	0.0-0	0	0-0	0	0-0	0	Nov 24 TOTAL	USU	2 <b>12</b>	0.0-0 <b>0.0-0</b>	0.0-0 <b>0.0-0</b>	0 <b>0</b>	0-0 <b>0-0</b>	0 <b>2</b>	0-0 <b>0-0</b>	0 <b>0</b>
TOTAL	CAL	7	0.0-0	0.0-0	0	0-0	0	0-0	0	TOTAL		3	0.0-0	0.0-0	0	0-0	0	0-0	0	IUIAL		12	0.0-0	0.0-0	U	0-0	2	0-0	U
										2022 (Pit	tchurgh)									2024									
2024 Date	Opponent	TKI	TEL-Vds	Sack-Yds	. FF	FR-Yds	DRII	INT-vds	TD	Date	Opponent	TKL	TFL-Yds	Sack-Yds	FF	FR-Yds	PBU	INT-yds	TD	Date Aug 24	Opponent MONT ST	TKL	TFL-Yds		FF Not		PBU	<u>INT-yds</u>	TD
Aug 24	MONT ST	4	0.0-0	0.0-0	0	0-0	0	0-0	0	Sept 1	WVU	0	0.0-0	0.0-0	0	0-0	0	0-0	0	Aug 31	at ARIZ				Not	,			
Aug 31	at ARIZ	1	0.0-0	0.0-0	0	0-0	0	0-0	0	Sept 10 Sept 17	TENN at WMU				Not F   Not F	,				Sept 14	at AUB				Not I				
Sept 14 Sept 21	at AUB FS	0	0.0-0	0.0-0	0	0-0 0-0	0	0-0 0-0	0	Sept 17	URI	1	0.0-0	0.0-0	0	0-0	0	0-0	0	Sept 21	FS at NMSU	0	0.0-0	0.0-0	0 l Not l	0-0 Dlay	0	0-0	0
Sept 28	at NMSU	U	0.0-0		d Not		U	0-0	U	Oct 1	GTU			Dic	Not F					Sept 28 Oct 12	AFA	0	0.0-0	0.0-0	0	0-0	0	0-0	0
Oct 12	AFA	4	1.0-1	0.0-0	0	0-0	0	0-0	0	Oct 8	VTU				Not F	. *				Oct 19	at USU	0	0.0-0	0.0-0	0	0-0	0	0-0	0
Oct 19	at USU at CSU	3	0.0-0	0.0-0	0	0-0	1	0-0	0	Oct 22 Oct 29	at L'VILLE at UNC				Not F   Not F	. *				Oct 26	at CSU				Not				
Oct 26 Nov 2	WYO	0	0.0-0	0.0-0	0	0-0 0-0	0	0-0 0-0	0	Nov 5	'CUSE				Not F					Nov 2 Nov 9	WYO at SDSU			Di	l Not I	Play			
Nov 9	at SDSU	-			-		-		•	Nov 12	at UVA			Dic	Not F	Play				Nov 16	WSU								
Nov 16	WSU									Nov 19 Nov 26	DUKE at MIAMI	0	0.0-0 0.0-0	0.0-0 0.0-0	0	0-0 0-0	0	0-0 0-0	0	Nov 30	at HAW	_					_		_
Nov 30 TOTAL	at HAW	12	1.0-1	0.0-0	0	0-0	1	0-0	0	Dec 30	vs UCLA	U	0.0-0		Not F		U	0-0	U	TOTAL CAREER		0 12	0.0-0 0.0-0	0.0-0 0.0-0	0	0-0 0-0	0	0-0 0-0	0
	EER (28 gms)		0.5-2	0.0-0	0	0-0	0	0-0	0	TOTAL		1	0.0-0	0.0-0	0	0-0	0	0-0	0	Critical			0.0 0	0.0 0	٠	• •	٠	• •	·
CAREER		23	1.5-3	0.0-0	0	0-0	1	0-0	0	2023 (Pit	tchurah)									#32 - Sky	lar Cook								
#20 - De	reck Moore									Date	Opponent	TKL	TFL-Yds	Sack-Yds	FF	FR-Yds	PBU	INT-yds	TD	2024 Date	Opponent	TKL	TFL-Yds	Sack-Yds	FF	FR-Yds	PBU	INT-vds	TD
2023										Sept 2	WOFF	0	0.0-0	0.0-0	0	0-0	0	0-0	0	Aug 24	MONT ST	1	0.0-0	0.0-0	0	0-0	0	0-0	0
Date Cont 2	Opponent	TKL	TFL-Yds				PBU	INT-yds	TD	Sept 9 Sept 16	CINCY at W//II	0	0.0-0 0.0-0	0.0-0 0.0-0	0	0-0 0-0	0	0-0 0-0	0	Aug 31	at ARIZ	1	0.0-0	0.0-0	0	0-0	0	0-0	0
Sept 2 Sept 9	atTAMU TTU				d Not d Not	,				Sept 23	UNC	0	0.0-0	0.0-0	0	0-0	0	0-0	0	Sept 14 Sept 21					l Not I l Not I				
	NMSU				d Not	,				Sept 30	at VTU	1	0.0-0	0.0-0	0	0-0	0	0-0	0	Sept 28	at NMSU				Not I				
	at UMASS	1	0.0-0	0.0-0	0	0-0	0	0-0	0	Oct 14	L'VILLE at WFU	0	0.0-0	0.0-0 0.0-0	0	0-0 0-0	0	0-0	0	Oct 12	AFA				Not I				
Sept 30 Oct 14	at WYO SJSU	0	0.0-0	0.0-0 0.0-0	0	0-0 0-0	0	0-0 0-0	0	Oct 21 Oct 28	at WFO	0	0.0-0 0.0-0	0.0-0	0	0-0	0	0-0 0-0	0	Oct 19 Oct 26	at USU at CSU	0 4	0.0-0 0.0-0	0.0-0 0.0-0	0	0-0 0-0	0	0-0 0-0	0
Oct 21	HAW	7	0.0-0	0.0-0	0	0-0	0	0-0	0	Nov 4	FSU0	0	0.0-0	0.0-0	0	0-0	0	0-0	0	Nov 2	WYO	0	0.0-0	0.0-0	0	0-0	0	0-0	0
Oct 28	at NEV	10	0.0-0	0.0-0	0	0-0	0	0-0	0	Nov 11	vs. 'CUSE				Not F					Nov 9	at SDSU								
Nov 4 Nov 11	UNLV at BSU	8	0.0-0	0.0-0	0	0-0 0-0	0 1	0-0 0-0	0	Nov 16 Nov 25	BC at DUKE	0	0.0-0 0.0-0	0.0-0 0.0-0	0	0-0 0-0	0	0-0 0-0	0	Nov 16 Nov 30	WSU at HAW								
Nov 11	at FS	3	0.0-0	0.0-0	0	0-0	0	0-0	0	TOTAL	at DOKE	1	0.0-0	0.0-0	0	0-0	0	0-0	0	TOTAL	at HAVV	6	0.0-0	0.0-0	0	0-0	0	0-0	0
Nov 24	USU	12	0.0-0	0.0-0	0	0-0	0	0-0	0																				
TOTAL		49	0.0-0	0.0-0	0	0-0	0	0-0	0	2024 Date	Opponent	TVI	TEL_Vda	Sach Vala	EE	EB V4-	DDII	INT-v-l-	TN		nter Wiggins	S							
2024										Aug 24	MONT ST	IKL	ir-tus		Not F		rDU	vir-yuS	עו	2023 Date	Opponent	TKL	TFL-Yds	Sack-Yds	_FF	FR-Yds	PBU	INT-vds	_TD
Date	Opponent									Aug 31	at ARIZ			Dic	Not F	Play				Sept 2	atTAMU			Dio	Not I	Play			
Aug 24	MONT ST at ARIZ	1 1	0.0-0	0.0-0 0.0-0	0	0-0 0-0	0	0-0 0-0	0	Sept 14 Sept 21					Not F					Sept 9	TTU	0	0.0-0	0.0-0	0	0-0	0	0-0 0-0	0
Aug 31 Sept 14	at AUB	4	0.0-0	0.0-0	0	0-0	0	0-0	0		at NMSU				Not F					Sept 16 Sept 23	NMSU at UMASS	2	0.0-0 0.0-0	0.0-0	0	0-0 0-0	0	0-0	0
Sept 21	FS	0	0.0-0	0.0-0	0	0-0	0	0-0	0	Oct 12	AFA			Dic	Not F	Play				Sept 30	at WYO	0	0.0-0	0.0-0	0	0-0	0	0-0	0
	at NMSU	2	0.0-0	0.0-0	0	0-0	0	0-0	0	Oct 19	at USU	1	0.0-0	0.0-0	0	0-0	0	0-0	0	Oct 14	SJSU	0	0.0-0	0.0-0	0	0-0	0	0-0	0
Oct 12 Oct 19	AFA at USU	1 5	0.0-0 0.0-0	0.0-0 0.0-0	0	0-0 0-0	0	0-0 0-0	0	Oct 26 Nov 2	at CSU WYO	1	0.0-0 0.0-0	0.0-0 0.0-0	0	0-0 0-0	0	0-0 0-0	0	Oct 21 Oct 28	HAW at NEV	0	0.0-0 0.0-0	0.0-0 0.0-0	0	0-0 0-0	0	0-0 0-0	0
Oct 26	at CSU	٠	2.00		d Not		-	, ,	-	Nov 9	at SDSU	-		•	-		-		-	Nov 4	UNLV	0	0.0-0	0.0-0	0	0-0	0	0-0	0
Nov 2	WYO			Die	d Not	Play				Nov 16	WSU									Nov 11	at BSU	1	0.0-0	0.0-0	0	0-0	1	0-0	0
Nov 9 Nov 16	at SDSU WSU									Nov 30 TOTAL	at HAW	3	0.0-0	0.0-0	0	0-0	0	0-0	0	Nov 18 Nov 24	at FS USU	1 0	0.0-0 0.0-0	0.0-0 0.0-0	0	0-0 0-0	0	0-0 0-0	0
Nov 30	at HAW										ER (23 gms)	5	0.0-0	0.0-0	0	0-0	0	0-0	0	TOTAL	550	5	0.0-0	0.0-0	0	0-0	0	0-0	0
TOTAL		14	0.0-0	0.0-0	0	0-0	0	0-0	0	CAREER		8	0.0-0	0.0-0	0	0-0	0	0-0	0						-		-	•	-

CAREER

14 0.0-0 0.0-0 0 0-0 0 0-0 0 63 0.0-0 0.0-0 0 0-0 0 0-0 0



#### FENSIVE BACKS - CAREER GAME BY GAME

## **The University of New Mexico**

2024									
Date	Opponent	TKL	TFL-Yds	Sack-Yds	FF	FR-Yds	PBU	INT-yds	TD
Aug 24	MONT ST			Did	Not	Play			
Aug 31	at ARIZ	1	0.0-0	0.0-0	0	0-0	0	0-0	0
Sept 14	at AUB	1	0.0-0	0.0-0	0	0-0	0	0-0	0
Sept 21	FS	0	0.0-0	0.0-0	0	0-0	0	0-0	0
Sept 28	at NMSU	2	0.0-0	0.0-0	0	0-0	0	0-0	0
Oct 12	AFA			Did	Not	Play			
Oct 19	at USU			Did	Not	Play			
Oct 26	at CSU			Did	Not	Play			
Nov 2	WYO			Did	Not	Play			
Nov 9	at SDSU								
Nov 16	WSU								
Nov 30	at HAW								
TOTAL		4	0.0-0	0.0-0	0	0-0	0	0-0	0

#39 -	<b>Dominic Tatum</b>
2019	(Utah State)

Date	Opponent	TKL	TFL-Yds	Sack-Yds	FF	FR-Yds	PBU	INT-yds	TD
Aug 30	at WFU			Did	Not	Play			
Sept 7	STONY BK	2	0.0-0	0.0-0	0	0-0	0	0-0	0
Sept 21	at SDSU			Did	Not	Play			
Sept 28	CSU			Did	Not	Play			
Oct 5	at LSU			Did	Not	Play			
Oct 19	NEV	0	0.0-0	0.0-0	0	0-0	0	0-0	0
Oct 26	at AFA	1	0.0-0	0.0-0	0	0-0	0	0-0	0
Nov 2	BYU			Did	Not	Play			
Nov 9	at FS	0	0.0-0	0.0-0	0	0-0	0	0-0	0
Nov 16	WYO			Did	Not	Play			
Nov 23	BSU	0	0.0-0	0.0-0	0	0-0	0	0-0	0
Nov 30	at UNM			Did	Not	Play			
Dec 20	vs. KENT ST			Did	Not	Play			
TOTAL		3	0.0-0	0.0-0	0	0-0	0	0-0	0

#### 2020 (Utah State)

Date	Opponent	IKL	I FL-Yas	Sack-Yas	- 11	FK-Yas	<b>PRO</b>	IN I-yas	<u> 10</u>	
Oct 24	at BSU	0	0.0-0	0.0-0	0	0-0	0	0-0	0	
Oct 31	SDSU	0	0.0-0	0.0-0	0	0-0	0	0-0	0	
Nov 5	at NEV	1	0.0-0	0.0-0	0	0-0	0	0-0	0	
Nov 14	FS	8	0.5-2	0.0-0	0	0-0	0	0-0	0	
Nov 26	UNM	5	0.0-0	0.0-0	0	0-0	0	0-0	0	
Dec 3	AFA	5	0.0-0	0.0-0	0	0-0	0	0-0	0	
TOTAL		19	0.5-2	0.0-0	0	0-0	3	0-0	0	

#### 2021 (Utah State)

Date	Opponent	TKL	TFL-Yds	Sack-Yds	FF	FR-Yds	<u>PBU</u>	INT-yds	TI	
Sept 4	at WAZZU	7	0.5-2	0.0-0	0	0-0	0	0-0	0	
Sept 10	UND	6	0.0-0	0.0-0	0	0-0	0	0-0	0	
Sept 18	at AFA	8	0.0-0	0.0-0	0	0-0	0	0-0	0	
Sept 25	BSU			Did	Not	Play				
Oct 1	BYU			Did	Not	Play				
Oct 16	at UNLV		Did Not Play							
Oct 22	CSU	Did Not Play								
Oct 30	HAW			Did	Not	Play				
Nov 6	at NMSU			Did	Not	Play				
Nov 13	at SJSU			Did	Not	Play				
Nov 20	WYO			Did	Not	Play				
Nov 26	at UNM			Did	Not	Play				
Dec 4	at SDSU			Did	Not	Play				
Dec 18	vs. ORST	Did Not Play								
ΤΟΤΔΙ		21	0 5-2	0.0-0	n	0-0	Λ	0-0	n	

#### 2022 (Utah State)

Date	Opponent	IKL	TFL-Yas	Sack-Yas	FF	FR-Yas	PBU	IIN I-yas	IL
Aug 27	UCONN	0	0.0-0	0.0-0	0	0-0	0	0-0	0
Sept 3	at BAMA	1	0.0-0	0.0-0	0	0-0	0	0-0	0
Sept 10	WEBER ST	1	0.0-0	0.0-0	0	0-0	0	0-0	0
Sept 24	UNLV	2	2.0-7	1.0-3	0	0-0	0	0-0	0
Sept 29	at BYU	0	0.0-0	0.0-0	0	0-0	0	0-0	0
Oct 8	AFA	4	0.0-0	0.0-0	0	0-0	0	0-0	0
Oct 15	at CSU	1	0.0-0	0.0-0	0	0-0	0	0-0	0
Oct 22	at WYO	0	0.0-0	0.0-0	0	0-0	0	0-0	0
Nov 5	UNM	6	0.0-0	0.0-0	0	0-0	0	0-0	0
Nov 12	at HAW	3	0.0-0	0.0-0	0	0-0	0	0-0	0
Nov 19	SJSU	1	0.0-0	0.0-0	0	0-0	0	0-0	0
Nov 25	at BSU	4	0.0-0	0.0-0	0	0-0	0	0-0	0
Dec 27	vs MEM	3	0.0-0	0.0-0	0	0-0	0	0-0	0
TOTAL		26	2.0-7	1.0-3	0	0-0	0	0-0	0

2023	(TCU)
D-4-	,

2023 (10	u,								
Date	Opponent	TKL	TFL-Yds	Sack-Yds	FF	FR-Yds	PBU	INT-yds	TD
Sept 2	at CSU	0	0.0-0	0.0-0	0	0-0	0	0-0	0
Sept 9	WISC	0	0.0-0	0.0-0	0	0-0	0	0-0	0
Sept 16	NO COLO			Did	Not	Play			
Sept 23	OSU			Did	Not	Play			
Oct 7	at UCLA		Did Not Play						
Oct 14	ARIZ		Did Not Play						
Oct 21	at OREGON			Did	Not	Play			
Oct 28	at ASU			Did	Not	Play			
Nov 4	STAN			Did	Not	Play			
Nov 11	at CAL			Did	Not	Play			
Nov 17	COLO		Did Not Play						
Nov 25	at WASH		Did Not Play						
TOTAL		0	0.0-0	0.0-0	0	0-0	0	0-0	0

#### 2024

2024									
Date	Opponent	TKL	TFL-Yds	Sack-Yds	FF	FR-Yds	PBU	INT-yds	TD
Aug 24	MONT ST	0	0.0-0	0.0-0	0	0-0	0	0-0	0
Aug 31	at ARIZ	1	0.0-0	0.0-0	0	0-0	0	0-0	0
Sept 14	at AUB			Did	Not	Play			
Sept 21	FS			Did	Not	Play			
Sept 28	at NMSU			Did	Not	Play			
Oct 12	AFA			Did	Not	Play			
Oct 19	at USU	1	0.0-0	0.0-0	0	0-0	0	0-0	0
Oct 26	at CSU			Did	Not	Play			
Nov 2	WYO			Did	Not	Play			
Nov 9	at SDSU								
Nov 16	WSU								
Nov 30	at HAW								
TOTAL		2	0.0-0	0.0-0	0	0-0	0	0-0	0
USU CARE	ER (27 gms)	69	3.0-11	1.0-3	0	0-0	0	0-0	0
WSU CA	REER (2 gms)	0	0.0-0	0.0-0	0	0-0	0	0-0	0
CARFFR		71	3 0-11	1 0-3	Λ	0-0	Λ	0-0	Λ

#### #77 - Ishmael Az-Zahir

#### 2019 (Missouri)

Date	Opponent	TKL	TFL-Yds	Sack-Yds	FF	FR-Yds	PBU	INT-yds	<u> T</u>
Aug 31	at WYO			Did	Not	Play			
Sept 7	WVU			Did	Not	Play			
Sept 14	SEMO			Did	Not	Play			
Sept 21	SOCAR			Did	Not	Play			
Oct 5	TROY			Did	Not	Play			
Oct 12	MISS		Did Not Play						
Oct 19	at VANDY			Did	Not	Play			
Oct 26	at KENT			Did	Not	Play			
Nov 9	at UGA			Did	Not	Play			
Nov 16	FLA			Did	Not	Play			
Nov 23	TENN			Did	Not	Play			
Nov 29	at ARK	1	0.0-0	0.0-0	0	0-0	0	0-0	(
TOTAL		1	0.0-0	0.0-0	0	0-0	0	0-0	(

Date	Opponent	TKL	TFL-Yds	Sack-Yds	FF	FR-Yds	PBU	INT-yds	TD
Sept 26	BAMA	0	0.0-0	0.0-0	0	0-0	0	0-0	0
Oct 3	at TENN	1	0.0-0	0.0-0	0	0-0	1	0-0	0
Oct 10	LSU	1	0.0-0	0.0-0	0	0-0	2	0-0	0
Oct 24	KENT	1	0.0-0	0.0-0	0	0-0	0	0-0	0
Oct 31	at FLA	1	0.0-0	0.0-0	0	0-0	0	0-0	0
Nov 21	at SOCAR			Did	Not	Play			
Nov 28	VANDY	1	0.0-0	0.0-0	0	0-0	0	0-0	0
Dec 5	at ARK	1	0.0-0	0.0-0	0	0-0	0	0-0	0
Dec 12	at UGA	3	0.0-0	0.0-0	0	0-0	0	0-0	0
Dec 19	at MISSST			Did	Not	Plav			

0.0-0

9 0.0-0

#### 2021 (Missouri)

TOTAL

<u>Date</u> `	Opponent	TKL	TFL-Yds	Sack-Yds	FF	FR-Yds	PBU	INT-yds	TD
Sept 4	CMU	1	0.0-0	0.0-0	0	0-0	0	0-0	0
Sept 11	at KENT	1	0.0-0	0.0-0	0	0-0	0	0-0	0
Sept 18	SEMO	1	0.0-0	0.0-0	0	0-0	0	0-0	0
Sept 25	at BC	1	0.0-0	0.0-0	0	0-0	0	0-0	0
Oct 2	TENN			Did	Not	Play			
Oct 9	UNT	3	0.0-0	0.0-0	0	0-0	0	0-0	0
Oct 16	TAMU			Did	Not	Play			
Oct 30	at VANDY			Did	Not	Play			
Nov 6	at UGA			Did	Not	Play			
Nov 13	SOCAR			Did	Not	Play			
Nov 20	FLA			Did	Not	Play			
Nov 26	at ARK			Did	Not	Play			
Dec 22	vs ARMY			Did	Not	Play			
TOTAL		1	0.0-0	0.0-0	0	0-0	0	0-0	0

## 2022 (TCU)

<u>Date</u>	Opponent	TKL	TFL-Yds	Sack-Yds	FF	FR-Yds	PBU	INT-yds	TD	
Sept 2	at COLO	1	0.0-0	0.0-0	0	0-0	0	0-0	0	
Sept 10	TARLETON	2	0.0-0	0.0-0	0	0-0	0	0-0	0	
Sept 24	at SMU			Did	Not	Play				
Oct 1	OKLA			Did	Not	Play				
Oct 8	at KAN			Did	Not	Play				
Oct 15	OKSTATE			Did	Not	Play				
Oct 22	KSU		Did Not Play							
Oct 29	at WVU		Did Not Play							
Nov 5	TTU		Did Not Play Did Not Play							
Nov 12	at TEX		Did Not Play Did Not Play Did Not Play Did Not Play							
Nov 19	at BAY			Did	Not	Play				
Nov 26	IAST			Did	Not	Play				
Dec 3	vs KSTATE			Did	Not	Play				
Dec 31	vs MICH		Did Not Play							
Jan 9	vs. UGA		Did Not Play							
TOTAL		3	0.0-0	0.0-0	0	0-0	0	0-0	0	

#### 2023 (TCU)

	-,								
<u>Date</u>	Opponent	TKL	TFL-Yds	Sack-Yds	FF	FR-Yds	PBU	INT-yds	TD
Sept 2	COLO			Did	Not	Play			
Sept 9	NICHOLLS			Did	Not	Play			
Sept 16	at HOU			Did	Not	Play			
Sept 23	SMU			Did	Not	Play			
Sept 30	WVU			Did	Not	Play			
Oct 7	at IAST	1	0.0-0	0.0-0	0	0-0	0	0-0	0
Oct 14	BYU	3	0.0-0	0.0-0	0	0-0	1	0-0	0
Oct 21	at KSU	2	0.0-0	0.0-0	0	0-0	0	0-0	0
Nov 2	at TTU			Did	Not	Play			
Nov 11	TEX			Did	Not	Play			
Nov 18	BAY			Did	Not	Play			
Nov 24	at OKLA			Did	Not	Play			
TOTAL		6	0.0-0	0.0-0	0	0-0	1	0-0	0

#### 2024

Date	Opponent	TKL	TFL-Yds	Sack-Yds	FF	FR-Yds	PBU	INT-yds	TD
Aug 24	MONT ST	1	0.0-0	0.0-0	0	0-0	0	0-0	0
Aug 31	at ARIZ			Did	Not	Play			
Sept 14	at AUB			Did	Play				
Sept 21	FS			Did	Play				
Sept 28	Sept 28 at NMSU Did Not Play								
Oct 12	AFA			Did	Play				
Oct 19	at USU			Did	Not	Play			
Oct 26	at CSU			Did	Not	Play			
Nov 2	WYO			Did	Not	Play			
Nov 9	at SDSU								
Nov 16	WSU								
Nov 30	at HAW								
TOTAL		1	0.0-0	0.0-0	0	0-0	0	0-0	0
MITTOLL	ADEED /1/ am	c\1.1	000	000	^	0.0	•	0.0	^

#### MIZZOU CAREER (14 gms)14 0.0-0 TCU CAREER (5 gms) 9 0.0-0 0.0-0 0 0-0 1 0-0 0 24 0.0-0 0.0-0 0 0-0

V	<u> </u>	قىلاق	<u> </u>	<u> 1:1:11</u>	<b>44</b> 11 L	$T_i$	<u>      </u>	Æ	ЪФЦ	Ш	
١	₩.							_	_	_	
	#9 - Gabr										
	•	ASHINGTON		•							
	Date	Opponent	TKL	TFL-Yds	Sack-Yds	FF	FR-Yds	PBU	INT-yds	TD	
	Nov 7	at OSU	0	0.0-0	0.0-0	0	0-0	0	0-0	0	
	Nov 14	OREGON	0	0.0-0	0.0-0	0	0-0	0	0-0	0	
	Nov 21	at STAN			Ca	ncel	ed				
	Nov 27	WASH			Ca	ncel	ed				
	Dec 6	at USC	0	0.0-0	0.0-0	0	0-0	0	0-0	0	
	Dec 12	CAL			Ca	ncel	ed				
	Dec 19	at UTAH	0	0.0-0	0.0-0	0	0-0	0	0-0	0	
	TOTAL		0	0.0-0	0.0-0	0	0-0	0	0-0	0	
	2021 (W	ASHINGTON	STATI	E)							
	Date	Opponent	TKL	TFL-Yds	Sack-Yds	FF	FR-Yds	PBU	INT-yds	TD	
	Sept 4	USU			Did	Not	Play				
	Sept 11	PORTST			Did	Not	Play				
	Sept 18	USC			Did	Not	Play				
	Sept 25	at UTAH			Did	Not	Play				
	Oct 2	at CAL			Did	Not	Play				
	Oct 9	OSU			Did	Not	Plav				

Date	Opponent	TKL	TFL-Yds	Sack-Yds	FF	FR-Yds	PBU	INT-yds	TD
Sept 4	USU			Did	Not	Play			
Sept 11	PORTST			Did	Not	Play			
Sept 18	USC			Did	Not	Play			
Sept 25	at UTAH			Did	Not	Play			
Oct 2	at CAL			Did	Not	Play			
Oct 9	OSU			Did	Not	Play			
Oct 16	STAN	0	0.0-0	0.0-0	0	0-0	0	0-0	0
Oct 23	BYU			Did	Not	Play			
Oct 30	at ASU	0	0.0-0	0.0-0	0	0-0	0	0-0	0
Nov 13	at UO	0	0.0-0	0.0-0	0	0-0	0	0-0	0
Nov 19	AZ	0	0.0-0	0.0-0	0	0-0	0	0-0	0
Nov 26	at WASH			Did	Not	Play			
Dec 31	vs. CMU			Did	Not	Play			
TOTAL		0	0.0-0	0.0-0	0	0-0	0	0-0	0

Date	Opponent	TKL	TFL-Yds	Sack-Yds	FF	FR-Yds	PBU	INT-yds	TD
Sept 3	IDAHO			Did	Not	Play			
Sept 9	at WISC			Did	Not	Play			
Sept 17	CSU	1	0.0-0	0.0-0	0	0-0	0	0-0	0
Sept 24	UO			Did	Not	Play			
Sept 30	CAL	0	0.0-0	0.0-0	0	0-0	0	0-0	0
Oct 8	at USC			Did	Not	Play			
Oct 15	at OSU			Did	Not	Play			
Oct 22	UTAH			Did	Not	Play			
Nov 5	at STAN	0	0.0-0	0.0-0	0	0-0	0	0-0	0
Nov 12	ASU			Did	Not	Play			
Nov 19	at AZ			Did	Not	Play			
Nov 26	WASH			Did	Not	Play			
Dec 17	FS			Did	Not	Play			
TOTAL		1	0.0-0	0.0-0	0	0-0	0	0-0	0

2023									
Date	Opponent	TKL	TFL-Yds	Sack-Yds	FF	FR-Yds	PBU	INT-yds	TD
Sept 2	atTAMU	1	0.0-0	0.0-0	0	0-0	0	0-0	0
Sept 9	TTU	2	0.0-0	0.0-0	0	1-0	0	0-0	0
Sept 16	NMSU	2	0.0-0	0.0-0	0	0-0	0	0-0	0
Sept 23	at UMASS	2	1.0-2	0.0-0	0	0-0	0	0-0	0
Sept 30	at WYO	0	0.0-0	0.0-0	0	0-0	0	0-0	0
Oct 14	SJSU	2	0.0-0	0.0-0	0	0-0	0	0-0	0
Oct 21	HAW	3	1.0-9	1.0-9	1	0-0	0	0-0	0
Oct 28	at NEV	3	0.5-0	0.0-0	0	0-0	0	0-0	0
Nov 4	UNLV	3	0.0-0	0.0-0	0	0-0	0	0-0	0
Nov 11	at BSU	3	0.5-1	0.0-0	0	0-0	1	0-0	0
Nov 18	at FS	0	0.0-0	0.0-0	0	0-0	1	0-0	0
Nov 24	USU	5	1.0-6	1.0-6	0	0-0	0	0-0	0
TOTAL		22	4.0-18	2.0-15	1	1-0	2	0-0	0

2024									
Date	Opponent	TKL	TFL-Yds	Sack-Yds	FF	FR-Yds	PBU	INT-yds	TD
Aug 24	MONT ST	4	2.0-4	1.0-3	1	0-0	0	0-0	0
Aug 31	at ARIZ	2	0.0-0	0.0-0	0	0-0	1	0-0	0
Sept 14	at AUB	1	0.0-0	0.0-0	0	1-0	0	0-0	0
Sept 21	FS	4	0.0-0	0.0-0	0	0-0	0	0-0	0
Sept 28	at NMSU			Did	Not	Play			
Oct 12	AFA			Did	Not	Play			
Oct 19	at USU			Did	Not	Play			
Oct 26	at CSU	6	1.0-2	0.0-0	0	0-0	0	0-0	0
Nov 2	WYO	8	1.0-1	0.0-0	0	0-0	0	0-0	0
Nov 9	at SDSU								
Nov 16	WSU								
Nov 30	at HAW								
TOTAL		25	2.0-3	0.0-0	1	1-0	1	0-0	0
WSU CAF	REER (11 gm	s) 1	0.0-0	0.0-0	0	0-0	0	0-0	0
CAREER		48	8.0-25	3.0-18	2	2-0	3	0-0	0

#17 - Oki	ki Olorunfur	nmi							
2021 (W	eber State)								
<u>Date</u>	Opponent	TKL	TFL-Yds	Sack-Yds	FF	FR-Yds	PBU	INT-yds	TD
Sept 2	at UTAH	1	0.0-0	0.0-0	0	0-0	0	0-0	0
Sept 11	at DIXIE ST	1	0.0-0	0.0-0	0	0-0	0	0-0	0
Sept 18	JMU	0	0.0-0	0.0-0	0	0-0	0	0-0	0
Sept 25	UCD	0	0.0-0	0.0-0	0	0-0	0	0-0	0
Oct 2	at CP	1	0.5-3	0.5-3	0	0-0	0	0-0	0
Oct 15	MONT ST	0	0.0-0	0.0-0	0	0-0	0	0-0	0
Oct 23	at EWU	1	0.0-0	0.0-0	0	0-0	0	0-0	0
		_			_		_		_

-									
TOTAL		11	3.0-8	1.0-6	0	0-0	1	0-0	0
Nov 20	NO COLO	3	2.0-2	0.0-0	0	0-0	0	0-0	0
Nov 13	at SUU	1	0.5-3	0.5-3	0	0-0	1	0-0	0
Nov 6	PSU	1	0.0-0	0.0-0	0	0-0	0	0-0	0
Oct 30	at IDST	2	0.0-0	0.0-0	0	0-0	0	0-0	0
Oct 23	at EWU	1	0.0-0	0.0-0	0	0-0	0	0-0	0
Oct 15	MONT ST	0	0.0-0	0.0-0	0	0-0	0	0-0	0
Oct 2	at CP	1	0.5-3	0.5-3	0	0-0	0	0-0	0
Sept 25	UCD	0	0.0-0	0.0-0	0	0-0	0	0-0	0
Sept 18	JMU	0	0.0-0	0.0-0	0	0-0	0	0-0	0
		_			-		-		-

IUIAL		11	3.0-0	1.0-0	U	0-0	1	0-0	U
2022 (We	eber State)								
Date	Opponent	TKL	TFL-Yds	Sack-Yds	FF	FR-Yds	PBU	INT-yds	TD
Sept 1	WOU			Did	Not	Play			
Sept 10	at USU			Did	Not	Play			
Sept 17	UTAH TECH			Did	Not	Play			
Sept 24	at UCD			Did	Not	Play			
Oct 8	EWU			Did	Not	Play			
Oct 15	at PSU			Did	Not	Play			
Oct 22	at MONT ST	Γ		Did	Not	Play			
Oct 29	MONT			Did	Not	Plav			

	Oct 22	at MONT ST			Did	Not I	Play			
	Oct 29	MONT			Did	Not I	Play			
	Nov 5	SAC ST	2	0.0-0	0.0-0	0	0-0	0	0-0	0
	Nov 12	IDST			Did	Not I	Play			
	Nov 19 Nov 26	at NAU	1	0.0-0	0.0-0	0	0-0	0	0-0	0
	Nov 26	NODAK			Did	Not I	Play			
	Dec 3	at MONT ST	2	1.0-9	1.0-9	0	0-0	0	0-0	0
	TOTAL		5	1.0-9	1.0-9	0	0-0	0	0-0	0
ı										

2023 (W	eber State)								
Date	Opponent	TKL	TFL-Yds	Sack-Yds	FF	FR-Yds	PBU	INT-yds	TI
Aug 31	CWU	2	0.0-0	0.0-0	0	0-0	1	0-0	0
Sept 9	at UNI	1	0.0-0	0.0-0	0	0-0	0	0-0	0
Sept 16	at UTAH			Did	Not	Play			
Sept 23	MONT ST			Did	Not	Play			
Sept 30	at NO COLO	)		Did	Not	Play			
Oct 7	NAU			Did	Not	Play			
Oct 14	UCD			Did	Not	Play			
Oct 21	at EWU			Did	Not	Play			
Nov 4	at IDST			Did	Not	Play			
Nov 11	IDAHO			Did	Not	Play			
Nov 18	at CP			Did	Not	Plav			

TOTAL

Nov 18 at FS

Nov 24 USU

TOTAL

2024									
Date	Opponent	TKL	TFL-Yds	Sack-Yds	FF	FR-Yds	PBU	INT-yds	TD
Aug 24	MONT ST	3	0.0-0	0.0-0	0	0-0	0	0-0	0
Aug 31	at ARIZ	0	0.0-0	0.0-0	0	0-0	0	0-0	0
Sept 14	at AUB	0	0.0-0	0.0-0	0	0-0	0	0-0	0
Sept 21	FS	1	0.0-0	0.0-0	0	0-0	0	0-0	0
Sept 28	at NMSU	2	0.0-0	0.0-0	0	0-0	1	0-0	0
Oct 12	AFA	2	0.0-0	0.0-0	0	0-0	0	0-0	0
Oct 19	at USU	1	0.0-0	0.0-0	0	0-0	0	0-0	0
Oct 26	at CSU	0	0.0-0	0.0-0	0	0-0	0	0-0	0
Nov 2	WYO			Did	Not	Play			
Nov 9	at SDSU								
Nov 16	WSU								
Nov 20	at HAM/								

3 0.0-0 0.0-0 0 0-0 1 0-0 0

Nov 16	WSU								
Nov 30	at HAW								
TOTAL		9	0.0-0	0.0-0	0	0-0	1	0-0	0
WSU TOT	ALS (16 gms)	19	4.0-17	2.0-15	0	0-0	2	0-0	0
CAREER		28	4.0-17	2.0-15	0	0-0	3	0-0	0

#31 - Lan	ndon William	IS							
2023									
Date	Opponent	TKL	TFL-Yds	Sack-Yds	FF	FR-Yds	PBU	INT-yds	TD
Sept 2	atTAMU			Did	Not	Play			
Sept 9	TTU	0	0.0-0	0.0-0	0	0-0	0	0-0	0
Sept 16	NMSU	0	0.0-0	0.0-0	0	0-0	0	0-0	0
Sept 23				Did	Not	Play			
Sept 30	at WYO	0	0.0-0	0.0-0	0	0-0	0	0-0	0
Oct 14	SJSU	0	0.0-0	0.0-0	0	0-0	0	0-0	0
Oct 21	HAW	0	0.0-0	0.0-0	0	0-0	0	0-0	0
Oct 28	at NEV	0	0.0-0	0.0-0	0	0-0	0	0-0	0
Nov 4	UNLV	0	0.0-0	0.0-0	0	0-0	0	0-0	0
Nov 11	at BSU	1	0.0-0	0.0-0	0	0-0	1	0-0	0

0 0.0-0 0.0-0 0 0-0 0 0-0 0 0 0.0-0 0.0-0 0 0-0 0 0-0 1 0.0-0 0.0-0 0 0-0 0 0-0

0

0

2024									
Date	Opponent	TKL	TFL-Yds	Sack-Yds	FF	FR-Yds	PBU	INT-yds	TD
Aug 24	MONT ST			Did	Not	Play			
Aug 31	at ARIZ			Did	Not	Play			
Sept 14	at AUB			Did	Not	Play			
Sept 21	FS			Did	Not	Play			
Sept 28	at NMSU			Did	Not	Play			
Oct 12	AFA			Did	Not	Play			
Oct 19	at USU			Did	Not	Play			
Oct 26	at CSU			Did	Not	Play			
Nov 2	WYO			Did	Not	Play			
Nov 9	at SDSU								
Nov 16	WSU								
Nov 30	at HAW								
TOTAL		0	0.0-0	0.0-0	0	0-0	0	0-0	0

1 0.0-0 0.0-0 0 0-0 0 0-0 0

CAREER

	oineo Harris liana State)	, Jr.							
Date	Opponent	TKL	TFL-Yds	Sack-Yds	FF	FR-Yds	PBU	INT-yds	TD
Sept 1	NORTH ALA	0	0.0-0	0.0-0	0	0-0	1	0-0	0
Sept 10	at PURDUE	3	0.0-0	0.0-0	0	0-0	0	0-0	0
Sept 17	MONT			Did	Not	Play			
Oct 1	at UNI			Did	Not	Play			
Oct 8	NDSU	0	0.0-0	0.0-0	0	0-0	0	0-0	0
Oct 15	at YSU	0	0.0-0	0.0-0	0	0-0	0	0-0	0
Oct 22	ILL ST	0	0.0-0	0.0-0	0	0-0	0	0-0	0
Oct 29	at SDSU	0	0.0-0	0.0-0	0	0-0	0	0-0	0
Nov 5	NODAK	2	0.0-0	0.0-0	0	0-0	0	0-0	0
Nov 12	at WIU	0	0.0-0	0.0-0	0	0-0	1	0-0	0
Nov 19	MOST	0	0.0-0	0.0-0	0	0-0	0	0-0	0
TOTAL		5	0.0-0	0.0-0	0	0-0	2	0-0	0

2023 (Inc	diana State)								
Date	Opponent	TKL	TFL-Yds	Sack-Yds	FF	FR-Yds	PBU	INT-yds	TD
Aug 31	EIU	2	0.5-3	0.5-3	0	0-0	0	0-0	0
Sept 8	at IND	2	0.0-0	0.0-0	0	0-0	0	0-0	0
Sept 16	at BALL ST	4	2.0-14	1.0-6	0	0-0	0	0-0	0
Sept 30	at MURRAY	4	1.0-11	0.0-0	0	0-0	0	0-0	0
Oct 7	UNI	1	0.0-0	0.0-0	0	0-0	0	0-0	0
Oct 14	at ILL ST	0	0.0-0	0.0-0	0	0-0	0	0-0	0
Oct 21	SODAK	1	1.0-9	1.0-9	0	0-0	0	0-0	0
Oct 28	at NODAK	0	0.0-0	0.0-0	0	0-0	2	0-0	0
Nov 4	YSU	1	0.0-0	0.0-0	0	0-0	0	0-0	0
Nov 11	WIU	0	0.0-0	0.0-0	0	0-0	1	0-0	0
Nov 18	at SO ILL	2	1.0-9	1.0-9	0	0-0	0	0-0	0
TOTAL		17	5.5-46	3.5-27	0	0-0	3	0-0	0

2024									
Date	Opponent	TKL	TFL-Yds	Sack-Yds	FF	FR-Yds	PBU	INT-yds	TD
Aug 24	MONT ST			Did	Not	Play			
Aug 31	at ARIZ			Did	Not	Play			
Sept 14	at AUB	3	2.0-4	0.0-0	0	0-0	0	0-0	0
Sept 21	FS	2	0.0-0	0.0-0	0	0-0	0	0-0	0
Sept 28	at NMSU	3	0.5-1	0.5-1	0	0-0	0	0-0	0
Oct 12	AFA	4	0.0-0	0.0-0	0	0-0	0	0-0	0
Oct 19	at USU	3	0.0-0	0.0-0	0	0-0	0	0-0	0
Oct 26	at CSU	5	1.0-1	0.0-0	0	0-0	0	0-0	0
Nov 2	WYO	4	1.0-1	0.0-0	0	0-0	0	0-0	0
Nov 9	at SDSU								
Nov 16	WSU								
Nov 30	at HAW								
TOTAL		24	4.5-7	0.5-1	0	0-0	0	0-0	0
ISU TOTA	LS (20 gms)	22	5.5-46	3.5-27	0	0-0	5	0-0	0
CAREER		46	10.0-53	4.0-28	0	0-0	5	0-0	0
l									

	so'oipala Tui	tele							
2024									
Date	Opponent	TKL	TFL-Yds	Sack-Yds	FF	FR-Yds	PBU	INT-yds	TD
Aug 24	MONT ST	2	1.0-2	1.0-2	0	0-0	0	0-0	0
Aug 31	at ARIZ	5	0.5-1	0.0-0	0	0-0	0	0-0	0
Sept 14	at AUB	1	0.0-0	0.0-0	0	0-0	0	0-0	0
Sept 21	FS	7	0.0-0	0.0-0	0	0-0	0	0-0	0
Sept 28	at NMSU	3	1.0-2	0.0-0	0	0-0	0	0-0	0
Oct 12	AFA	7	1.0-2	1.0-2	0	0-0	0	0-0	0
Oct 19	at USU	3	0.0-0	0.0-0	0	0-0	0	0-0	0
Oct 26	at CSU	0	0.0-0	0.0-0	0	0-0	0	0-0	0
Nov 2	WYO	0	0.0-0	0.0-0	0	0-0	0	0-0	0
Nov 9	at SDSU								
Nov 16	WSU								
Nov 30	at HAW								
ΤΩΤΔΙ		28	3 5-7	2 0-4	Λ	0-0	Λ	0-0	Λ



## 

#90 May			_			_			
#JU IVIU	Elkman								
2023									
Date	Opponent	TKL	TFL-Yds	Sack-Yds	FF	FR-Yds	PBU	INT-yds	TD
Sept 2	at TAMU			Did	Not	Play			
Sept 9	TTU			Did	Not	Play			
Sept 16	NMSU			Did	Not	Play			
Sept 23	at UMASS					Play			
Sept 30	at WYO					Play			
Oct 14	SJSU					Play			
Oct 21	HAW					Play			
						,			
Oct 28	at NEV					Play			
Nov 4	UNLV					Play			
Nov 11	at BSU					Play			
Nov 18	at FS					Play			
Nov 24	USU			Did	Not	Play			
TOTAL		0	0.0-0	0.0-0	0	0-0	0	0-0	0
2024									
Date	Opponent	TKL	TFL-Yds	Sack-Yds	FF	FR-Yds	PBU	INT-yds	TD
Aug 24	MONT ST					Play			
Aug 31	at ARIZ					Play			
Sept 14	at AUB					Play			
	FS					,			
Sept 21						Play			
Sept 28	at NMSU					Play			
Oct 12	AFA					Play			
Oct 19	at USU					Play			
Oct 26	at CSU			Did	Not	Play			
Nov 2	WYO	0	0.0-0	0.0-0	0	0-0	0	0-0	0
Nov 9	at SDSU								
Nov 16	WSU								
Nov 30	at HAW								
TOTAL		0	0.0-0	0.0-0	0	0-0	0	0-0	0
IOIAL		٠	0.0-0	0.0-0	٠	0-0	٠	0-0	٠
la/Chan	Laurani								
Ja'Shon	Lowery								
2022									
Date	Opponent	TKL	TFL-Yds	Sack-Yds	FF	FR-Yds	PBU	INT-yds	TD
Sept 3	MAINE	0	0.0-0	0.0-0	0	0-0	0	0-0	0
Sept 9	BSU			Did	Not	Play			
Sept 17	UTEP			Did	Not	Play			
Sept 24	at LSU			Did	Not	Play			
Sept 30	at UNLV					Play			
Oct 8	WYO					Play			
Oct 15	at NMSU					Play			
Oct 22	FS					Play			
						,			
Nov 5	at USU					Play			
Nov 12	at AFA			חונו	NOT	Play			
Nov 18	SDSU			Did	Not	Play			
Nov 18 Nov 25	SDSU at CSU			Did	Not	Play Play			
		0	0.0-0	Did	Not		0	0-0	0
Nov 25		0	0.0-0	Did Did	Not Not	Play	0	0-0	0
Nov 25		0	0.0-0	Did Did	Not Not	Play	0	0-0	0
Nov 25 TOTAL				Did Did <b>0.0-0</b>	Not Not 0	Play <b>0-0</b>			
Nov 25 TOTAL 2023 Date	at CSU  Opponent	TKL		Did Did 0.0-0 Sack-Yds	Not Not 0	Play 0-0 FR-Yds		INT-yds	TD
Nov 25 TOTAL 2023 Date Sept 2	at CSU  Opponent atTAMU	<b>TKL</b> 0	<b>TFL-Yds</b> 0.0-0	Did Did <b>0.0-0</b> Sack-Yds 0.0-0	Not Not 0	Play 0-0 FR-Yds 0-0	<b>PBU</b> 0	INT-yds 0-0	<b>TD</b> 0
Nov 25 TOTAL 2023 Date Sept 2 Sept 9	Opponent atTAMU TTU	TKL	TFL-Yds	Did Did <b>0.0-0</b> Sack-Yds 0.0-0 0.0-0	Not Not 0 FF 0 0	Play 0-0 FR-Yds 0-0 0-0	PBU	INT-yds	TD
Nov 25 TOTAL 2023 Date Sept 2 Sept 9 Sept 16	Opponent atTAMU TTU NMSU	<b>TKL</b> 0	<b>TFL-Yds</b> 0.0-0	Did Did 0.0-0 Sack-Yds 0.0-0 0.0-0 Did	Not Not O FF O O Not	Play 0-0 FR-Yds 0-0 0-0 Play	<b>PBU</b> 0	INT-yds 0-0	<b>TD</b> 0
Nov 25 TOTAL 2023 Date Sept 2 Sept 9 Sept 16 Sept 23	Opponent atTAMU TTU NMSU at UMASS	<b>TKL</b> 0	<b>TFL-Yds</b> 0.0-0	Did Did 0.0-0 Sack-Yds 0.0-0 0.0-0 Did Did	Not Not O FF 0 0 Not Not	Play 0-0  FR-Yds 0-0 0-0 Play Play	<b>PBU</b> 0	INT-yds 0-0	<b>TD</b> 0
Nov 25 TOTAL 2023 Date Sept 2 Sept 9 Sept 16 Sept 23 Sept 30	Opponent atTAMU TTU NMSU at UMASS at WYO	<b>TKL</b> 0	<b>TFL-Yds</b> 0.0-0	Did Did 0.0-0 Sack-Yds 0.0-0 0.0-0 Did Did Did	Not Not O FF O O Not Not Not	Play 0-0  FR-Yds 0-0 0-0 Play Play Play	<b>PBU</b> 0	INT-yds 0-0	<b>TD</b> 0
Nov 25 TOTAL 2023 Date Sept 2 Sept 9 Sept 16 Sept 23 Sept 30 Oct 14	Opponent atTAMU TTU NMSU at UMASS at WYO SJSU	<b>TKL</b> 0 0	<b>TFL-Yds</b> 0.0-0 0.0-0	Sack-Yds 0.0-0  Sack-Yds 0.0-0 0.0-0 Did Did Did Did	Not Not O FF O O Not Not Not	Play 0-0  FR-Yds 0-0 0-0 Play Play Play Play Play	<b>PBU</b> 0 0	INT-yds 0-0 0-0	0 0
Nov 25 TOTAL  2023 Date Sept 2 Sept 9 Sept 16 Sept 23 Sept 30 Oct 14 Oct 21	at CSU  Opponent  atTAMU TTU NMSU at UMASS at WYO SJSU HAW	<b>TKL</b> 0 0	7FL-Yds 0.0-0 0.0-0	Sack-Yds 0.0-0  Sack-Yds 0.0-0 0.0-0 Did Did Did Did 0.0-0	Not Not O O Not Not Not Not Not O	Play 0-0  FR-Yds 0-0 0-0 Play Play Play Play 0-0	<b>PBU</b> 0 0	0-0 0-0 0-0	0 0 0
2023 Date Sept 2 Sept 9 Sept 16 Sept 23 Sept 30 Oct 14 Oct 21 Oct 28	Opponent atTAMU TTU NMSU at UMASS at WYO SJSU HAW at NEV	<b>TKL</b> 0 0	<b>TFL-Yds</b> 0.0-0 0.0-0	Did Did Did Did O.0-0	Not Not O O Not Not Not Not O O	Play 0-0  FR-Yds 0-0 0-0 Play Play Play Play O-0 0-0	<b>PBU</b> 0 0	INT-yds 0-0 0-0	0 0
Nov 25 TOTAL 2023 Date Sept 2 Sept 9 Sept 16 Sept 23 Sept 30 Oct 14 Oct 21 Oct 28 Nov 4	at CSU  Opponent atTAMU TTU NMSU at UMASS at WYO SJSU HAW at NEV UNILV	<b>TKL</b> 0 0	7FL-Yds 0.0-0 0.0-0	Did Did O.0-0  Sack-Yds 0.0-0 0.0-0 Did Did Did Oid Oid O.0-0 0.0-0 0.0-0 Did	Not Not O FF O Not Not Not Not Not Not Not	Play 0-0  FR-Yds 0-0 0-0 Play Play Play Play 0-0 0-0 Play	<b>PBU</b> 0 0	0-0 0-0 0-0	0 0 0
2023 Date Sept 2 Sept 9 Sept 16 Sept 23 Sept 30 Oct 14 Oct 21 Oct 28	Opponent atTAMU TTU NMSU at UMASS at WYO SJSU HAW at NEV	<b>TKL</b> 0 0	7FL-Yds 0.0-0 0.0-0	Sack-Yds 0.0-0 0.0-0 0.0-0 0.0-0 Did Did Did 0.0-0 0.0-0 0.0-0	FF 0 0 Not	Play  O-O  FR-Yds  O-O  O-O  Play  Play  Play  O-O  O-O  Play	<b>PBU</b> 0 0	0-0 0-0 0-0	0 0 0
Nov 25 TOTAL 2023 Date Sept 2 Sept 9 Sept 16 Sept 23 Sept 30 Oct 14 Oct 21 Oct 28 Nov 4	at CSU  Opponent atTAMU TTU NMSU at UMASS at WYO SJSU HAW at NEV UNILV	<b>TKL</b> 0 0	7FL-Yds 0.0-0 0.0-0	Sack-Yds 0.0-0 0.0-0 0.0-0 0.0-0 Did Did Did 0.0-0 0.0-0 0.0-0	FF 0 0 Not	Play 0-0  FR-Yds 0-0 0-0 Play Play Play Play 0-0 0-0 Play	<b>PBU</b> 0 0	0-0 0-0 0-0	0 0 0
Nov 25 TOTAL 2023 Date Sept 2 Sept 9 Sept 16 Sept 23 Oct 14 Oct 21 Oct 28 Nov 4 Nov 11	at CSU  Opponent atTAMU TTU NMSU at UMASS at WYO SJSU HAW at NEV UNLV at BSU	<b>TKL</b> 0 0	7FL-Yds 0.0-0 0.0-0	Did Did O.0-0  Sack-Yds O.0-0 O.0-0 Did Did Did O.0-0 O.0-0 Did	FF 0 0 Not	Play  O-O  FR-Yds  O-O  O-O  Play  Play  Play  O-O  O-O  Play	<b>PBU</b> 0 0	0-0 0-0 0-0	0 0 0
Nov 25 TOTAL 2023 Date Sept 2 Sept 9 Sept 16 Sept 23 Sept 30 Oct 14 Oct 21 Oct 28 Nov 4 Nov 11 Nov 18	at CSU  Opponent  atTAMU TTU NMSU at UMASS at WYO SJSU HAW at NEV UNILV at BSU at FS	<b>TKL</b> 0 0	7FL-Yds 0.0-0 0.0-0	Did Did O.0-0  Sack-Yds O.0-0 O.0-0 Did Did Did O.0-0 O.0-0 Did	FF 0 0 Not	Play  O-O  FR-Yds  O-O  O-O  Play  Play  O-O  O-O  Play	<b>PBU</b> 0 0	0-0 0-0 0-0	0 0 0
Nov 25 TOTAL  2023 Date Sept 2 Sept 9 Sept 16 Sept 23 Sept 30 Oct 14 Oct 21 Oct 28 Nov 4 Nov 11 Nov 18 Nov 24	at CSU  Opponent  atTAMU TTU NMSU at UMASS at WYO SJSU HAW at NEV UNILV at BSU at FS	5 2	TFL-Yds 0.0-0 0.0-0 0.0-0 2.0-5	Sack-Yds 0.0-0  Sack-Yds 0.0-0 0.0-0 Did Did Did Did O.0-0 0.0-0 Did	FF 0 0 Not	Play 0-0  FR-Yds 0-0 0-0 Play Play Play O-0 0-0 Play Play Play Play Play Play Play Play	PBU 0 0 0 0 0	0-0 0-0 0-0	0 0 0
Nov 25 TOTAL  2023 Date Sept 2 Sept 9 Sept 16 Sept 23 Sept 30 Oct 14 Oct 21 Oct 28 Nov 4 Nov 11 Nov 18 Nov 24 TOTAL	at CSU  Opponent  atTAMU TTU NMSU at UMASS at WYO SJSU HAW at NEV UNILV at BSU at FS	5 2	TFL-Yds 0.0-0 0.0-0 0.0-0 2.0-5	Sack-Yds 0.0-0  Sack-Yds 0.0-0 0.0-0 Did Did Did Did O.0-0 0.0-0 Did	FF 0 0 Not	Play 0-0  FR-Yds 0-0 0-0 Play Play Play O-0 0-0 Play Play Play Play Play Play Play Play	PBU 0 0 0 0 0	0-0 0-0 0-0	0 0 0
Nov 25 TOTAL 2023 Date Sept 2 Sept 9 Sept 16 Sept 23 Sept 30 Oct 14 Oct 21 Oct 22 Nov 4 Nov 11 Nov 18 Nov 24 TOTAL	at CSU  Opponent  atTAMU TTU NMSU SISU HAW at NEV UNILV at BSU at FS USU	5 2	7FL-Yds 0.0-0 0.0-0 0.0-0 2.0-5	Did Did O.0-0  Sack-Yds O.0-0 O.0-0 Did Did Did O.0-0 O.0-0 Did Did Did O.0-0 O.0-0 O.0-0 Did Did Oid Oid Oid Oid Oid Oid Oid Oid Oid O	Not Not O O Not	Play 0-0  FR-Yds 0-0 0-0 Play Play Play 0-0 0-0 Play Play Play O-0 0-0 Play Play Play Play Play Play Play Play	PBU 0 0 0 0 0 0 0 0	0-0 0-0 0-0 0-0 0-0	0 0 0
Nov 25 TOTAL  2023  Date  Sept 2  Sept 9  Sept 16  Sept 23  Sept 30  Oct 14  Oct 21  Oct 28  Nov 4  Nov 11  Nov 18  Nov 24  TOTAL  2024  Date	at CSU  Opponent  atTAMU TTU NMSU at UMASS at WYO SISU HAW at NEV UNILV at BSU at FS USU  Opponent	5 2	7FL-Yds 0.0-0 0.0-0 0.0-0 2.0-5	Did Did O.0-0  Sack-Yds  0.0-0 0.0-0 Did	Not Not O O Not	Play  O-O  FR-Yds  O-O  Play  Play  Play  O-O  O-O  Play  Play  Play  O-O  Play  Play  O-O  FR-Yds	PBU 0 0 0 0 0 0 0 0	0-0 0-0 0-0 0-0 0-0	0 0 0
Nov 25 TOTAL  2023 Date Sept 2 Sept 9 Sept 16 Sept 23 Sept 30 Oct 14 Oct 21 Oct 28 Nov 4 Nov 11 Nov 18 Nov 24 TOTAL  2024 Date Aug 24	at CSU  Opponent atTAMU TTU NMSU at UMASS at WYO SJSU HAW at NEV UNILV UNILV UNILV Opponent MONT ST	5 2	7FL-Yds 0.0-0 0.0-0 0.0-0 2.0-5	Sack-Yds 0.0-0  Sack-Yds 0.0-0 0.0-0 Did Did Did 0.0-0 Did Did 0.0-0 Did Did Ond Ond Did Ond Did Ond Did Did Ond Did Did Did Did Did Did Did Did Did Di	Not Not O O Not	Play	PBU 0 0 0 0 0 0 0 0	0-0 0-0 0-0 0-0 0-0	0 0 0
Nov 25 TOTAL  2023 Date Sept 2 Sept 9 Sept 16 Sept 23 Sept 30 Oct 14 Oct 218 Nov 4 Nov 11 Nov 18 Nov 24 TOTAL  2024 Date Aug 24 Aug 31	Opponent atTAMU TTU NMSU at UMASS at WYO SJSU HAW at NEV UNLV at BSU SUSU Opponent MONT ST at ARIZ	5 2	7FL-Yds 0.0-0 0.0-0 0.0-0 2.0-5	Did Did O.0-0  Sack-Yds 0.0-0 0.0-0 Did Did Did Did Did Did O.0-0 Did	Not	Play	PBU 0 0 0 0 0 0 0 0	0-0 0-0 0-0 0-0 0-0	0 0 0
Nov 25 TOTAL  2023  Date  Sept 2  Sept 9  Sept 16  Sept 23  Sept 30  Oct 14  Oct 21  Oct 28  Nov 4  Nov 11  Nov 18  Nov 24  TOTAL  2024  Date  Aug 24  Aug 31  Sept 14	at CSU  Opponent  atTAMU TTU NMSU at UMASS at WYO SJSU HAW at NEV UNILV at BSU at FS USU  Opponent  AMONT ST at ARIZ at AUB	5 2	7FL-Yds 0.0-0 0.0-0 0.0-0 2.0-5	Did Did O.0-0  Sack-Yds 0.0-0 0.0-0 Did Did Did Did Did Did O.0-0 O.0-0 Did	Not	Play	PBU 0 0 0 0 0 0 0 0	0-0 0-0 0-0 0-0 0-0	0 0 0
Nov 25 TOTAL  2023 Date Sept 2 Sept 9 Sept 16 Sept 23 Sept 30 Oct 14 Oct 21 Oct 28 Nov 4 Nov 11 Nov 18 Nov 24 TOTAL  2024 Date Aug 24 Aug 31 Sept 14 Sept 14 Sept 21	opponent atTAMU TTU NMSU At UMASS at WYO SJSU HAW at NEV UNILV at PS USU  Opponent MONT ST at ARIZ at AUB FS	5 2	7FL-Yds 0.0-0 0.0-0 0.0-0 2.0-5	Sack-Yds 0.0-0  Sack-Yds 0.0-0 0.0-0 0.0-0 0.0-0 0.0-0 0.0-0 0.0-0 0.0-0 0.0-0 0.0-0 0.0-0 0.0-0 0.0-0 0.0-0 0.0-0 0.0-0 0.0-0 0.0-0 0.0-0 0.0-0 0.0-0 0.0-0 0.0-0 0.0-0 0.0-0 0.0-0 0.0-0 0.0-0 0.0-0 0.0-0 0.0-0 0.0-0 0.0-0 0.0-0 0.0-0 0.0-0 0.0-0 0.0-0 0.0-0 0.0-0 0.0-0 0.0-0 0.0-0 0.0-0 0.0-0 0.0-0 0.0-0 0.0-0 0.0-0 0.0-0 0.0-0 0.0-0 0.0-0 0.0-0 0.0-0 0.0-0 0.0-0 0.0-0 0.0-0 0.0-0 0.0-0 0.0-0 0.0-0 0.0-0 0.0-0 0.0-0 0.0-0 0.0-0 0.0-0 0.0-0 0.0-0 0.0-0 0.0-0 0.0-0 0.0-0 0.0-0 0.0-0 0.0-0 0.0-0 0.0-0 0.0-0 0.0-0 0.0-0 0.0-0 0.0-0 0.0-0 0.0-0 0.0-0 0.0-0 0.0-0 0.0-0 0.0-0 0.0-0 0.0-0 0.0-0 0.0-0 0.0-0 0.0-0 0.0-0 0.0-0 0.0-0 0.0-0 0.0-0 0.0-0 0.0-0 0.0-0 0.0-0 0.0-0 0.0-0 0.0-0 0.0-0 0.0-0 0.0-0 0.0-0 0.0-0 0.0-0 0.0-0 0.0-0 0.0-0 0.0-0 0.0-0 0.0-0 0.0-0 0.0-0 0.0-0 0.0-0 0.0-0 0.0-0 0.0-0 0.0-0 0.0-0 0.0-0 0.0-0 0.0-0 0.0-0 0.0-0 0.0-0 0.0-0 0.0-0 0.0-0 0.0-0 0.0-0 0.0-0 0.0-0 0.0-0 0.0-0 0.0-0 0.0-0 0.0-0 0.0-0 0.0-0 0.0-0 0.0-0 0.0-0 0.0-0 0.0-0 0.0-0 0.0-0 0.0-0 0.0-0 0.0-0 0.0-0 0.0-0 0.0-0 0.0-0 0.0-0 0.0-0 0.0-0 0.0-0 0.0-0 0.0-0 0.0-0 0.0-0 0.0-0 0.0-0 0.0-0 0.0-0 0.0-0 0.0-0 0.0-0 0.0-0 0.0-0 0.0-0 0.0-0 0.0-0 0.0-0 0.0-0 0.0-0 0.0-0 0.0-0 0.0-0 0.0-0 0.0-0 0.0-0 0.0-0 0.0-0 0.0-0 0.0-0 0.0-0 0.0-0 0.0-0 0.0-0 0.0-0 0.0-0 0.0-0 0.0-0 0.0-0 0.0-0 0.0-0 0.0-0 0.0-0 0.0-0 0.0-0 0.0-0 0.0-0 0.0-0 0.0-0 0.0-0 0.0-0 0.0-0 0.0-0 0.0-0 0.0-0 0.0-0 0.0-0 0.0-0 0.0-0 0.0-0 0.0-0 0.0-0 0.0-0 0.0-0 0.0-0 0.0-0 0.0-0 0.0-0 0.0-0 0.0-0 0.0-0 0.0-0 0.0-0 0.0-0 0.0-0 0.0-0 0.0-0 0.0-0 0.0-0 0.0-0 0.0-0 0.0-0 0.0-0 0.0-0 0.0-0 0.0-0 0.0-0 0.0-0 0.0-0 0.0-0 0.0-0 0.0-0 0.0-0 0.0-0 0.0-0 0.0-0 0.0-0 0.0-0 0.0-0 0.0-0 0.0-0 0.0-0 0.0-0 0.0-0 0.0-0 0.0-0 0.0-0 0.0-0 0.0-0 0.0-0 0.0-0 0.0-0 0.0-0 0.0-0 0.0-0 0.0-0 0.0-0 0.0-0 0.0-0 0.0-0 0.0-0 0.0-0 0.0-0 0.0-0 0.0-0 0.0-0 0.0-0 0.0-0 0.0-0 0.0-0 0.0-0 0.0-0 0.0-0 0.0-0 0.0-0 0.0-0 0.0-0 0.0-0 0.0-0 0.0-0 0.0-0 0.0-0 0.0-0 0.0-0 0.0-0 0.0-0 0.0-0 0.0-0 0.0-0 0.0-0 0.0-0 0.0-0 0.0-0 0.0-0 0.0-0 0.0-0 0.0-0 0.0-0 0.0-0 0.0-0 0.0-0 0.0-0 0.0-0 0.0-0 0.0-0 0.0-0 0.0-0 0.0-0 0.0-0	Not	Play	PBU 0 0 0 0 0 0 0 0	0-0 0-0 0-0 0-0 0-0	0 0 0
Nov 25 TOTAL  2023 Date Sept 2 Sept 9 Sept 16 Sept 23 Sept 30 Oct 14 Oct 21 Oct 28 Nov 4 Nov 11 Nov 18 Nov 24 TOTAL  2024 Date Aug 24 Aug 31 Sept 31	Opponent atTAMU TTU NMSU at UMASS at WYO SISU HAW at NEV UNILV at BSU at FS USU  Opponent MONT ST at ARIZ at AUB FS at NMSU	5 2	7FL-Yds 0.0-0 0.0-0 0.0-0 2.0-5	Sack-Yds 0.0-0  Sack-Yds 0.0-0 0.0-0 Did Did Did Did Did Did Did Did On-0 0.0-0 Did	Not	Play	PBU 0 0 0 0 0 0 0 0	0-0 0-0 0-0 0-0 0-0	0 0 0
Nov 25 TOTAL  2023 Date Sept 2 Sept 9 Sept 16 Sept 23 Oct 14 Oct 21 Oct 28 Nov 4 Nov 11 Nov 18 Nov 24 TOTAL  2024 Date Aug 24 Aug 31 Sept 14 Sept 23 Oct 12	at CSU  Opponent atTAMU TTU NMSU at UMASS at WYO SJSU HAW at NEV UNILV UNILV Opponent MONT ST at ARIZ at ANIZ at ANISU AFA	5 2	7FL-Yds 0.0-0 0.0-0 0.0-0 2.0-5	Sack-Yds 0.0-0  Sack-Yds 0.0-0 0.0-0 Did Did Did Oid Oid Oid Oid Oid Did Did Did Did Did Did Did Did Did D	Not	Play  O-O  FR-Yds  0-O  0-O  Play	PBU 0 0 0 0 0 0 0 0	0-0 0-0 0-0 0-0 0-0	0 0 0
Nov 25 TOTAL  2023 Date Sept 2 Sept 9 Sept 16 Sept 23 Sept 30 Oct 14 Oct 21 Oct 28 Nov 4 Nov 11 Nov 18 Nov 24 TOTAL  2024 Date Aug 24 Aug 31 Sept 31	Opponent atTAMU TTU NMSU at UMASS at WYO SISU HAW at NEV UNILV at BSU at FS USU  Opponent MONT ST at ARIZ at AUB FS at NMSU	5 2	7FL-Yds 0.0-0 0.0-0 0.0-0 2.0-5	Sack-Yds 0.0-0  Sack-Yds 0.0-0 0.0-0 Did Did Did Oid Oid Oid Oid Oid Did Did Did Did Did Did Did Did Did D	Not	Play	PBU 0 0 0 0 0 0 0 0	0-0 0-0 0-0 0-0 0-0	0 0 0
Nov 25 TOTAL  2023 Date Sept 2 Sept 9 Sept 16 Sept 23 Oct 14 Oct 21 Oct 28 Nov 4 Nov 11 Nov 18 Nov 24 TOTAL  2024 Date Aug 24 Aug 31 Sept 14 Sept 23 Oct 12	at CSU  Opponent atTAMU TTU NMSU at UMASS at WYO SJSU HAW at NEV UNILV UNILV Opponent MONT ST at ARIZ at ANIZ at ANISU AFA	5 2	7FL-Yds 0.0-0 0.0-0 0.0-0 2.0-5	Sack-Yds 0.0-0  Sack-Yds 0.0-0 0.0-0 0id 0id 0id 0.0-0 0.0-0 0id 0id 0id 0id 0id 0id 0id 0id 0id 0i	Not	Play  O-O  FR-Yds  0-O  0-O  Play	PBU 0 0 0 0 0 0 0 0	0-0 0-0 0-0 0-0 0-0	0 0 0
Nov 25 TOTAL  2023 Date Sept 2 Sept 9 Sept 16 Sept 23 Sept 30 Oct 14 Oct 21 Oct 28 Nov 4 Nov 11 Nov 18 Nov 24 TOTAL  2024 Aug 31 Sept 14 Sept 21 Sept 21 Sept 22 Oct 19	opponent atTAMU TTU NMSU at UMASS at WYO SJSU HAW UNILV at BSU at FS USU  Opponent T ARIZ at AUB FS at NMSU AFA at USU	5 2	7FL-Yds 0.0-0 0.0-0 0.0-0 2.0-5	Sack-Yds 0.0-0  Sack-Yds 0.0-0 0.0-0 0.0-0 0.0-0 0.0-0 0.0-0 0.0-0 0.0-0 0.0-0 0.0-0 0.0-0 0.0-0 0.0-0 0.0-0 0.0-0 0.0-0 0.0-0 0.0-0 0.0-0 0.0-0 0.0-0 0.0-0 0.0-0 0.0-0 0.0-0 0.0-0 0.0-0 0.0-0 0.0-0 0.0-0 0.0-0 0.0-0 0.0-0 0.0-0 0.0-0 0.0-0 0.0-0 0.0-0 0.0-0 0.0-0 0.0-0 0.0-0 0.0-0 0.0-0 0.0-0 0.0-0 0.0-0 0.0-0 0.0-0 0.0-0 0.0-0 0.0-0 0.0-0 0.0-0 0.0-0 0.0-0 0.0-0 0.0-0 0.0-0 0.0-0 0.0-0 0.0-0 0.0-0 0.0-0 0.0-0 0.0-0 0.0-0 0.0-0 0.0-0 0.0-0 0.0-0 0.0-0 0.0-0 0.0-0 0.0-0 0.0-0 0.0-0 0.0-0 0.0-0 0.0-0 0.0-0 0.0-0 0.0-0 0.0-0 0.0-0 0.0-0 0.0-0 0.0-0 0.0-0 0.0-0 0.0-0 0.0-0 0.0-0 0.0-0 0.0-0 0.0-0 0.0-0 0.0-0 0.0-0 0.0-0 0.0-0 0.0-0 0.0-0 0.0-0 0.0-0 0.0-0 0.0-0 0.0-0 0.0-0 0.0-0 0.0-0 0.0-0 0.0-0 0.0-0 0.0-0 0.0-0 0.0-0 0.0-0 0.0-0 0.0-0 0.0-0 0.0-0 0.0-0 0.0-0 0.0-0 0.0-0 0.0-0 0.0-0 0.0-0 0.0-0 0.0-0 0.0-0 0.0-0 0.0-0 0.0-0 0.0-0 0.0-0 0.0-0 0.0-0 0.0-0 0.0-0 0.0-0 0.0-0 0.0-0 0.0-0 0.0-0 0.0-0 0.0-0 0.0-0 0.0-0 0.0-0 0.0-0 0.0-0 0.0-0 0.0-0 0.0-0 0.0-0 0.0-0 0.0-0 0.0-0 0.0-0 0.0-0 0.0-0 0.0-0 0.0-0 0.0-0 0.0-0 0.0-0 0.0-0 0.0-0 0.0-0 0.0-0 0.0-0 0.0-0 0.0-0 0.0-0 0.0-0 0.0-0 0.0-0 0.0-0 0.0-0 0.0-0 0.0-0 0.0-0 0.0-0 0.0-0 0.0-0 0.0-0 0.0-0 0.0-0 0.0-0 0.0-0 0.0-0 0.0-0 0.0-0 0.0-0 0.0-0 0.0-0 0.0-0 0.0-0 0.0-0 0.0-0 0.0-0 0.0-0 0.0-0 0.0-0 0.0-0 0.0-0 0.0-0 0.0-0 0.0-0 0.0-0 0.0-0 0.0-0 0.0-0 0.0-0 0.0-0 0.0-0 0.0-0 0.0-0 0.0-0 0.0-0 0.0-0 0.0-0 0.0-0 0.0-0 0.0-0 0.0-0 0.0-0 0.0-0 0.0-0 0.0-0 0.0-0 0.0-0 0.0-0 0.0-0 0.0-0 0.0-0 0.0-0 0.0-0 0.0-0 0.0-0 0.0-0 0.0-0 0.0-0 0.0-0 0.0-0 0.0-0 0.0-0 0.0-0 0.0-0 0.0-0 0.0-0 0.0-0 0.0-0 0.0-0 0.0-0 0.0-0 0.0-0 0.0-0 0.0-0 0.0-0 0.0-0 0.0-0 0.0-0 0.0-0 0.0-0 0.0-0 0.0-0 0.0-0 0.0-0 0.0-0 0.0-0 0.0-0 0.0-0 0.0-0 0.0-0 0.0-0 0.0-0 0.0-0 0.0-0 0.0-0 0.0-0 0.0-0 0.0-0 0.0-0 0.0-0 0.0-0 0.0-0 0.0-0 0.0-0 0.0-0 0.0-0 0.0-0 0.0-0 0.0-0 0.0-0 0.0-0 0.0-0 0.0-0 0.0-0 0.0-0 0.0-0 0.0-0 0.0-0 0.0-0 0.0-0 0.0-0 0.0-0 0.0-0 0.0-0 0.0-0 0.0-0 0.0-0 0.0-0 0.0-0 0.0-0 0.0-0 0.0-0 0.0-0 0.0-0 0.0-0 0.0-0 0.0-0 0.0-0 0.0-0 0.0-0 0.0-0 0.0-0 0.0-0 0.0-0 0.0-0 0.0-0 0.0-0 0.0-0 0.0-0 0.0-0	Not Not O O Not	Play O-O O-O O-O Play Play O-O O-O Play Play Play O-O O-O Play Play Play Play Play Play Play Play	PBU 0 0 0 0 0 0 0 0	0-0 0-0 0-0 0-0 0-0	0 0 0
Nov 25 TOTAL  2023 Date Sept 2 Sept 9 Sept 16 Sept 23 Sept 30 Oct 14 Oct 21 Oct 28 Nov 4 Nov 11 Nov 18 Nov 24 TOTAL  2024 Date Aug 24 Aug 24 Sept 14 Sept 21 Sept 28 Oct 12 Oct 26	at CSU  Opponent  atTAMU TTU NMSU at UMASS at WYO SJSU HAW at NEV UNILV at BSU at FS USU  Opponent MONT ST at ARIZ at AUB FS at NMSU AFA at USU at CSU	5 2	7FL-Yds 0.0-0 0.0-0 0.0-0 2.0-5	Sack-Yds 0.0-0  Sack-Yds 0.0-0 0.0-0 0.0-0 0.0-0 0.0-0 0.0-0 0.0-0 0.0-0 0.0-0 0.0-0 0.0-0 0.0-0 0.0-0 0.0-0 0.0-0 0.0-0 0.0-0 0.0-0 0.0-0 0.0-0 0.0-0 0.0-0 0.0-0 0.0-0 0.0-0 0.0-0 0.0-0 0.0-0 0.0-0 0.0-0 0.0-0 0.0-0 0.0-0 0.0-0 0.0-0 0.0-0 0.0-0 0.0-0 0.0-0 0.0-0 0.0-0 0.0-0 0.0-0 0.0-0 0.0-0 0.0-0 0.0-0 0.0-0 0.0-0 0.0-0 0.0-0 0.0-0 0.0-0 0.0-0 0.0-0 0.0-0 0.0-0 0.0-0 0.0-0 0.0-0 0.0-0 0.0-0 0.0-0 0.0-0 0.0-0 0.0-0 0.0-0 0.0-0 0.0-0 0.0-0 0.0-0 0.0-0 0.0-0 0.0-0 0.0-0 0.0-0 0.0-0 0.0-0 0.0-0 0.0-0 0.0-0 0.0-0 0.0-0 0.0-0 0.0-0 0.0-0 0.0-0 0.0-0 0.0-0 0.0-0 0.0-0 0.0-0 0.0-0 0.0-0 0.0-0 0.0-0 0.0-0 0.0-0 0.0-0 0.0-0 0.0-0 0.0-0 0.0-0 0.0-0 0.0-0 0.0-0 0.0-0 0.0-0 0.0-0 0.0-0 0.0-0 0.0-0 0.0-0 0.0-0 0.0-0 0.0-0 0.0-0 0.0-0 0.0-0 0.0-0 0.0-0 0.0-0 0.0-0 0.0-0 0.0-0 0.0-0 0.0-0 0.0-0 0.0-0 0.0-0 0.0-0 0.0-0 0.0-0 0.0-0 0.0-0 0.0-0 0.0-0 0.0-0 0.0-0 0.0-0 0.0-0 0.0-0 0.0-0 0.0-0 0.0-0 0.0-0 0.0-0 0.0-0 0.0-0 0.0-0 0.0-0 0.0-0 0.0-0 0.0-0 0.0-0 0.0-0 0.0-0 0.0-0 0.0-0 0.0-0 0.0-0 0.0-0 0.0-0 0.0-0 0.0-0 0.0-0 0.0-0 0.0-0 0.0-0 0.0-0 0.0-0 0.0-0 0.0-0 0.0-0 0.0-0 0.0-0 0.0-0 0.0-0 0.0-0 0.0-0 0.0-0 0.0-0 0.0-0 0.0-0 0.0-0 0.0-0 0.0-0 0.0-0 0.0-0 0.0-0 0.0-0 0.0-0 0.0-0 0.0-0 0.0-0 0.0-0 0.0-0 0.0-0 0.0-0 0.0-0 0.0-0 0.0-0 0.0-0 0.0-0 0.0-0 0.0-0 0.0-0 0.0-0 0.0-0 0.0-0 0.0-0 0.0-0 0.0-0 0.0-0 0.0-0 0.0-0 0.0-0 0.0-0 0.0-0 0.0-0 0.0-0 0.0-0 0.0-0 0.0-0 0.0-0 0.0-0 0.0-0 0.0-0 0.0-0 0.0-0 0.0-0 0.0-0 0.0-0 0.0-0 0.0-0 0.0-0 0.0-0 0.0-0 0.0-0 0.0-0 0.0-0 0.0-0 0.0-0 0.0-0 0.0-0 0.0-0 0.0-0 0.0-0 0.0-0 0.0-0 0.0-0 0.0-0 0.0-0 0.0-0 0.0-0 0.0-0 0.0-0 0.0-0 0.0-0 0.0-0 0.0-0 0.0-0 0.0-0 0.0-0 0.0-0 0.0-0 0.0-0 0.0-0 0.0-0 0.0-0 0.0-0 0.0-0 0.0-0 0.0-0 0.0-0 0.0-0 0.0-0 0.0-0 0.0-0 0.0-0 0.0-0 0.0-0 0.0-0 0.0-0 0.0-0 0.0-0 0.0-0 0.0-0 0.0-0 0.0-0 0.0-0 0.0-0 0.0-0 0.0-0 0.0-0 0.0-0 0.0-0 0.0-0 0.0-0 0.0-0 0.0-0 0.0-0 0.0-0 0.0-0 0.0-0 0.0-0 0.0-0 0.0-0 0.0-0 0.0-0 0.0-0 0.0-0 0.0-0 0.0-0 0.0-0 0.0-0 0.0-0 0.0-0 0.0-0 0.0-0 0.0-0 0.0-0 0.0-0 0.0-0 0.0-0 0.0-0 0.0-0 0.0-0 0.0-0 0.0-0 0.0-0 0.0-0 0.0-0 0.0-0 0.0-0 0.0-0 0.0-0	Not Not O O Not	Play  O-O  FR-Yds  O-O  O-O  Play  Play  O-O  O-O  Play  Play  O-O  Play  Play	PBU 0 0 0 0 0 0 0 0	0-0 0-0 0-0 0-0 0-0	0 0 0
Nov 25 TOTAL  2023 Date Sept 2 Sept 9 Sept 16 Sept 23 Sept 30 Oct 14 Oct 21 Oct 28 Nov 4 Nov 11 Nov 18 Nov 24 TOTAL  2024 Date Aug 24 Aug 31 Sept 31 Sept 30 Oct 12 Oct 12 Oct 26 Nov 2 Nov 9	Opponent atTAMU TTU NMSU at UMASS at WYO SISU HAW at NEV UNILV at BSU at FS USU  Opponent MONT ST at ARIZ at AUB FS at NMSU AFA at USU at CSU WYO at SDSU	5 2	7FL-Yds 0.0-0 0.0-0 0.0-0 2.0-5	Sack-Yds 0.0-0  Sack-Yds 0.0-0 0.0-0 0.0-0 0.0-0 0.0-0 0.0-0 0.0-0 0.0-0 0.0-0 0.0-0 0.0-0 0.0-0 0.0-0 0.0-0 0.0-0 0.0-0 0.0-0 0.0-0 0.0-0 0.0-0 0.0-0 0.0-0 0.0-0 0.0-0 0.0-0 0.0-0 0.0-0 0.0-0 0.0-0 0.0-0 0.0-0 0.0-0 0.0-0 0.0-0 0.0-0 0.0-0 0.0-0 0.0-0 0.0-0 0.0-0 0.0-0 0.0-0 0.0-0 0.0-0 0.0-0 0.0-0 0.0-0 0.0-0 0.0-0 0.0-0 0.0-0 0.0-0 0.0-0 0.0-0 0.0-0 0.0-0 0.0-0 0.0-0 0.0-0 0.0-0 0.0-0 0.0-0 0.0-0 0.0-0 0.0-0 0.0-0 0.0-0 0.0-0 0.0-0 0.0-0 0.0-0 0.0-0 0.0-0 0.0-0 0.0-0 0.0-0 0.0-0 0.0-0 0.0-0 0.0-0 0.0-0 0.0-0 0.0-0 0.0-0 0.0-0 0.0-0 0.0-0 0.0-0 0.0-0 0.0-0 0.0-0 0.0-0 0.0-0 0.0-0 0.0-0 0.0-0 0.0-0 0.0-0 0.0-0 0.0-0 0.0-0 0.0-0 0.0-0 0.0-0 0.0-0 0.0-0 0.0-0 0.0-0 0.0-0 0.0-0 0.0-0 0.0-0 0.0-0 0.0-0 0.0-0 0.0-0 0.0-0 0.0-0 0.0-0 0.0-0 0.0-0 0.0-0 0.0-0 0.0-0 0.0-0 0.0-0 0.0-0 0.0-0 0.0-0 0.0-0 0.0-0 0.0-0 0.0-0 0.0-0 0.0-0 0.0-0 0.0-0 0.0-0 0.0-0 0.0-0 0.0-0 0.0-0 0.0-0 0.0-0 0.0-0 0.0-0 0.0-0 0.0-0 0.0-0 0.0-0 0.0-0 0.0-0 0.0-0 0.0-0 0.0-0 0.0-0 0.0-0 0.0-0 0.0-0 0.0-0 0.0-0 0.0-0 0.0-0 0.0-0 0.0-0 0.0-0 0.0-0 0.0-0 0.0-0 0.0-0 0.0-0 0.0-0 0.0-0 0.0-0 0.0-0 0.0-0 0.0-0 0.0-0 0.0-0 0.0-0 0.0-0 0.0-0 0.0-0 0.0-0 0.0-0 0.0-0 0.0-0 0.0-0 0.0-0 0.0-0 0.0-0 0.0-0 0.0-0 0.0-0 0.0-0 0.0-0 0.0-0 0.0-0 0.0-0 0.0-0 0.0-0 0.0-0 0.0-0 0.0-0 0.0-0 0.0-0 0.0-0 0.0-0 0.0-0 0.0-0 0.0-0 0.0-0 0.0-0 0.0-0 0.0-0 0.0-0 0.0-0 0.0-0 0.0-0 0.0-0 0.0-0 0.0-0 0.0-0 0.0-0 0.0-0 0.0-0 0.0-0 0.0-0 0.0-0 0.0-0 0.0-0 0.0-0 0.0-0 0.0-0 0.0-0 0.0-0 0.0-0 0.0-0 0.0-0 0.0-0 0.0-0 0.0-0 0.0-0 0.0-0 0.0-0 0.0-0 0.0-0 0.0-0 0.0-0 0.0-0 0.0-0 0.0-0 0.0-0 0.0-0 0.0-0 0.0-0 0.0-0 0.0-0 0.0-0 0.0-0 0.0-0 0.0-0 0.0-0 0.0-0 0.0-0 0.0-0 0.0-0 0.0-0 0.0-0 0.0-0 0.0-0 0.0-0 0.0-0 0.0-0 0.0-0 0.0-0 0.0-0 0.0-0 0.0-0 0.0-0 0.0-0 0.0-0 0.0-0 0.0-0 0.0-0 0.0-0 0.0-0 0.0-0 0.0-0 0.0-0 0.0-0 0.0-0 0.0-0 0.0-0 0.0-0 0.0-0 0.0-0 0.0-0 0.0-0 0.0-0 0.0-0 0.0-0 0.0-0 0.0-0 0.0-0 0.0-0 0.0-0 0.0-0 0.0-0 0.0-0 0.0-0 0.0-0 0.0-0 0.0-0 0.0-0 0.0-0 0.0-0 0.0-0 0.0-0 0.0-0 0.0-0 0.0-0 0.0-0 0.0-0 0.0-0 0.0-0 0.0-0 0.0-0 0.0-0 0.0-0 0.0-0 0.0-0 0.0-0 0.0-0 0.0-0 0.0-0 0.0-0	Not Not O O Not	Play  O-O  FR-Yds  O-O  O-O  Play  Play  O-O  O-O  Play  Play  O-O  Play  Play	PBU 0 0 0 0 0 0 0 0	0-0 0-0 0-0 0-0 0-0	0 0 0
Nov 25 TOTAL  2023 Date Sept 2 Sept 9 Sept 16 Sept 23 Sept 30 Oct 14 Oct 21 Oct 28 Nov 4 Nov 11 Nov 18 Nov 24 TOTAL  2024 Date Aug 24 Aug 31 Sept 14 Sept 21 Nov 2 Nov 2 Nov 9 Nov 16	Opponent atTAMU TTU NMSU at UMASS at WYO SJSU HAW at NEV UNILV at BSU at FS USU  Opponent MONT ST at ARIZ at AUB FS at NMSU AFA at USU at CSU WYO WYO WSU	5 2	7FL-Yds 0.0-0 0.0-0 0.0-0 2.0-5	Sack-Yds 0.0-0  Sack-Yds 0.0-0 0.0-0 0.0-0 0.0-0 0.0-0 0.0-0 0.0-0 0.0-0 0.0-0 0.0-0 0.0-0 0.0-0 0.0-0 0.0-0 0.0-0 0.0-0 0.0-0 0.0-0 0.0-0 0.0-0 0.0-0 0.0-0 0.0-0 0.0-0 0.0-0 0.0-0 0.0-0 0.0-0 0.0-0 0.0-0 0.0-0 0.0-0 0.0-0 0.0-0 0.0-0 0.0-0 0.0-0 0.0-0 0.0-0 0.0-0 0.0-0 0.0-0 0.0-0 0.0-0 0.0-0 0.0-0 0.0-0 0.0-0 0.0-0 0.0-0 0.0-0 0.0-0 0.0-0 0.0-0 0.0-0 0.0-0 0.0-0 0.0-0 0.0-0 0.0-0 0.0-0 0.0-0 0.0-0 0.0-0 0.0-0 0.0-0 0.0-0 0.0-0 0.0-0 0.0-0 0.0-0 0.0-0 0.0-0 0.0-0 0.0-0 0.0-0 0.0-0 0.0-0 0.0-0 0.0-0 0.0-0 0.0-0 0.0-0 0.0-0 0.0-0 0.0-0 0.0-0 0.0-0 0.0-0 0.0-0 0.0-0 0.0-0 0.0-0 0.0-0 0.0-0 0.0-0 0.0-0 0.0-0 0.0-0 0.0-0 0.0-0 0.0-0 0.0-0 0.0-0 0.0-0 0.0-0 0.0-0 0.0-0 0.0-0 0.0-0 0.0-0 0.0-0 0.0-0 0.0-0 0.0-0 0.0-0 0.0-0 0.0-0 0.0-0 0.0-0 0.0-0 0.0-0 0.0-0 0.0-0 0.0-0 0.0-0 0.0-0 0.0-0 0.0-0 0.0-0 0.0-0 0.0-0 0.0-0 0.0-0 0.0-0 0.0-0 0.0-0 0.0-0 0.0-0 0.0-0 0.0-0 0.0-0 0.0-0 0.0-0 0.0-0 0.0-0 0.0-0 0.0-0 0.0-0 0.0-0 0.0-0 0.0-0 0.0-0 0.0-0 0.0-0 0.0-0 0.0-0 0.0-0 0.0-0 0.0-0 0.0-0 0.0-0 0.0-0 0.0-0 0.0-0 0.0-0 0.0-0 0.0-0 0.0-0 0.0-0 0.0-0 0.0-0 0.0-0 0.0-0 0.0-0 0.0-0 0.0-0 0.0-0 0.0-0 0.0-0 0.0-0 0.0-0 0.0-0 0.0-0 0.0-0 0.0-0 0.0-0 0.0-0 0.0-0 0.0-0 0.0-0 0.0-0 0.0-0 0.0-0 0.0-0 0.0-0 0.0-0 0.0-0 0.0-0 0.0-0 0.0-0 0.0-0 0.0-0 0.0-0 0.0-0 0.0-0 0.0-0 0.0-0 0.0-0 0.0-0 0.0-0 0.0-0 0.0-0 0.0-0 0.0-0 0.0-0 0.0-0 0.0-0 0.0-0 0.0-0 0.0-0 0.0-0 0.0-0 0.0-0 0.0-0 0.0-0 0.0-0 0.0-0 0.0-0 0.0-0 0.0-0 0.0-0 0.0-0 0.0-0 0.0-0 0.0-0 0.0-0 0.0-0 0.0-0 0.0-0 0.0-0 0.0-0 0.0-0 0.0-0 0.0-0 0.0-0 0.0-0 0.0-0 0.0-0 0.0-0 0.0-0 0.0-0 0.0-0 0.0-0 0.0-0 0.0-0 0.0-0 0.0-0 0.0-0 0.0-0 0.0-0 0.0-0 0.0-0 0.0-0 0.0-0 0.0-0 0.0-0 0.0-0 0.0-0 0.0-0 0.0-0 0.0-0 0.0-0 0.0-0 0.0-0 0.0-0 0.0-0 0.0-0 0.0-0 0.0-0 0.0-0 0.0-0 0.0-0 0.0-0 0.0-0 0.0-0 0.0-0 0.0-0 0.0-0 0.0-0 0.0-0 0.0-0 0.0-0 0.0-0 0.0-0 0.0-0 0.0-0 0.0-0 0.0-0 0.0-0 0.0-0 0.0-0 0.0-0 0.0-0 0.0-0 0.0-0 0.0-0 0.0-0 0.0-0 0.0-0 0.0-0 0.0-0 0.0-0 0.0-0 0.0-0 0.0-0 0.0-0 0.0-0 0.0-0 0.0-0 0.0-0 0.0-0 0.0-0 0.0-0 0.0-0 0.0-0 0.0-0 0.0-0 0.0-0 0.0-0 0.0-0 0.0-0 0.0-0 0.0-0 0.0-0 0.0-0 0.0-0	Not Not O O Not	Play  O-O  FR-Yds  O-O  O-O  Play  Play  O-O  O-O  Play  Play  O-O  Play  Play	PBU 0 0 0 0 0 0 0 0	0-0 0-0 0-0 0-0 0-0	0 0 0
Nov 25 TOTAL  2023 Date Sept 2 Sept 9 Sept 16 Sept 23 Sept 30 Oct 14 Oct 21 Oct 28 Nov 4 Nov 11 Nov 18 Nov 24 TOTAL  2024 Date Aug 24 Aug 31 Sept 14 Sept 21 Sept 28 Oct 12 Oct 19 Oct 26 Nov 2 Nov 9 Nov 16 Nov 30	Opponent atTAMU TTU NMSU at UMASS at WYO SISU HAW at NEV UNILV at BSU at FS USU  Opponent MONT ST at ARIZ at AUB FS at NMSU AFA at USU at CSU WYO at SDSU	TKL 0 0 0 5 2 TKL	TFL-Yds 0.0-0 0.0-0 0.0-0 2.0-5 TFL-Yds	Did Did O.0-0  Sack-Yds  0.0-0  0.0-0  Did	Not	Play O-O O-O O-O Play Play Play Play Play Play Play Play	PBU 0 0 0 PBU	0-0 0-0 0-0 0-0 0-0	0 0 0
Nov 25 TOTAL  2023 Date Sept 2 Sept 9 Sept 16 Sept 23 Sept 30 Oct 14 Oct 21 Oct 28 Nov 4 Nov 11 Nov 18 Nov 24 TOTAL  2024 Date Aug 24 Aug 31 Sept 14 Sept 21 Nov 2 Nov 2 Nov 9 Nov 16	Opponent atTAMU TTU NMSU at UMASS at WYO SJSU HAW at NEV UNILV at BSU at FS USU  Opponent MONT ST at ARIZ at AUB FS at NMSU AFA at USU at CSU WYO WYO WSU	5 2	7FL-Yds 0.0-0 0.0-0 0.0-0 2.0-5	Sack-Yds 0.0-0  Sack-Yds 0.0-0 0.0-0 0.0-0 0.0-0 0.0-0 0.0-0 0.0-0 0.0-0 0.0-0 0.0-0 0.0-0 0.0-0 0.0-0 0.0-0 0.0-0 0.0-0 0.0-0 0.0-0 0.0-0 0.0-0 0.0-0 0.0-0 0.0-0 0.0-0 0.0-0 0.0-0 0.0-0 0.0-0 0.0-0 0.0-0 0.0-0 0.0-0 0.0-0 0.0-0 0.0-0 0.0-0 0.0-0 0.0-0 0.0-0 0.0-0 0.0-0 0.0-0 0.0-0 0.0-0 0.0-0 0.0-0 0.0-0 0.0-0 0.0-0 0.0-0 0.0-0 0.0-0 0.0-0 0.0-0 0.0-0 0.0-0 0.0-0 0.0-0 0.0-0 0.0-0 0.0-0 0.0-0 0.0-0 0.0-0 0.0-0 0.0-0 0.0-0 0.0-0 0.0-0 0.0-0 0.0-0 0.0-0 0.0-0 0.0-0 0.0-0 0.0-0 0.0-0 0.0-0 0.0-0 0.0-0 0.0-0 0.0-0 0.0-0 0.0-0 0.0-0 0.0-0 0.0-0 0.0-0 0.0-0 0.0-0 0.0-0 0.0-0 0.0-0 0.0-0 0.0-0 0.0-0 0.0-0 0.0-0 0.0-0 0.0-0 0.0-0 0.0-0 0.0-0 0.0-0 0.0-0 0.0-0 0.0-0 0.0-0 0.0-0 0.0-0 0.0-0 0.0-0 0.0-0 0.0-0 0.0-0 0.0-0 0.0-0 0.0-0 0.0-0 0.0-0 0.0-0 0.0-0 0.0-0 0.0-0 0.0-0 0.0-0 0.0-0 0.0-0 0.0-0 0.0-0 0.0-0 0.0-0 0.0-0 0.0-0 0.0-0 0.0-0 0.0-0 0.0-0 0.0-0 0.0-0 0.0-0 0.0-0 0.0-0 0.0-0 0.0-0 0.0-0 0.0-0 0.0-0 0.0-0 0.0-0 0.0-0 0.0-0 0.0-0 0.0-0 0.0-0 0.0-0 0.0-0 0.0-0 0.0-0 0.0-0 0.0-0 0.0-0 0.0-0 0.0-0 0.0-0 0.0-0 0.0-0 0.0-0 0.0-0 0.0-0 0.0-0 0.0-0 0.0-0 0.0-0 0.0-0 0.0-0 0.0-0 0.0-0 0.0-0 0.0-0 0.0-0 0.0-0 0.0-0 0.0-0 0.0-0 0.0-0 0.0-0 0.0-0 0.0-0 0.0-0 0.0-0 0.0-0 0.0-0 0.0-0 0.0-0 0.0-0 0.0-0 0.0-0 0.0-0 0.0-0 0.0-0 0.0-0 0.0-0 0.0-0 0.0-0 0.0-0 0.0-0 0.0-0 0.0-0 0.0-0 0.0-0 0.0-0 0.0-0 0.0-0 0.0-0 0.0-0 0.0-0 0.0-0 0.0-0 0.0-0 0.0-0 0.0-0 0.0-0 0.0-0 0.0-0 0.0-0 0.0-0 0.0-0 0.0-0 0.0-0 0.0-0 0.0-0 0.0-0 0.0-0 0.0-0 0.0-0 0.0-0 0.0-0 0.0-0 0.0-0 0.0-0 0.0-0 0.0-0 0.0-0 0.0-0 0.0-0 0.0-0 0.0-0 0.0-0 0.0-0 0.0-0 0.0-0 0.0-0 0.0-0 0.0-0 0.0-0 0.0-0 0.0-0 0.0-0 0.0-0 0.0-0 0.0-0 0.0-0 0.0-0 0.0-0 0.0-0 0.0-0 0.0-0 0.0-0 0.0-0 0.0-0 0.0-0 0.0-0 0.0-0 0.0-0 0.0-0 0.0-0 0.0-0 0.0-0 0.0-0 0.0-0 0.0-0 0.0-0 0.0-0 0.0-0 0.0-0 0.0-0 0.0-0 0.0-0 0.0-0 0.0-0 0.0-0 0.0-0 0.0-0 0.0-0 0.0-0 0.0-0 0.0-0 0.0-0 0.0-0 0.0-0 0.0-0 0.0-0 0.0-0 0.0-0 0.0-0 0.0-0 0.0-0 0.0-0 0.0-0 0.0-0 0.0-0 0.0-0 0.0-0 0.0-0 0.0-0 0.0-0 0.0-0 0.0-0 0.0-0 0.0-0 0.0-0 0.0-0 0.0-0 0.0-0 0.0-0 0.0-0 0.0-0 0.0-0 0.0-0 0.0-0 0.0-0 0.0-0 0.0-0 0.0-0 0.0-0 0.0-0	Not Not O O Not	Play  O-O  FR-Yds  O-O  O-O  Play  Play  O-O  O-O  Play  Play  O-O  Play  Play	PBU 0 0 0 0 0 0 0 0	0-0 0-0 0-0 0-0 0-0	0 0 0



#11 - WIII 2023	halis Santor									2024 Date	Opponent	TKI	TFL-Yds
Date	Opponent	TKL	TFL-Yds	Sack-Yds	FF	FR-Yds	PBU	INT-vds	TD	Aug 24	MONT ST	7	1.0-9
Sept 2	at TAMU	0	0.0-0	0.0-0	0	0-0	0	0-0	0	Aug 31	at ARIZ	1	0.0-0
Sept 9	TTU	4	1.0-9	1.0-9	0	0-0	0	0-0	0	Sept 14	at AUB	5	0.0-0
Sept 16	NMSU	1	0.0-0	0.0-0	0	0-0	0	0-0	0	Sept 21	FS	4	0.0-0
Sept 23	at UMASS					Play				Sept 28	at NMSU	3	1.0-3
Sept 30	at WYO	0	0.0-0	0.0-0	0	0-0	0	0-0	0	Oct 12	AFA	0	0.0-0
Oct 14	SJSU	0	0.0-0	0.0-0	0	0-0	0	0-0	0	Oct 19	at USU	0	0.0-0
Oct 21	HAW	4	0.0-0	0.0-0	0	0-0	0	0-0	0	Oct 26	at CSU	0	0.0-0
Oct 28	at NEV	3	1.5-5	0.5-3	0	0-0	0	0-0	0	Nov 2	WYO	2	0.5-0
Nov 4	UNLV	2	0.0-0	0.0-0	0	0-0	0	0-0	0	Nov 9	at SDSU		
Nov 11	at BSU	4	0.0-0	0.0-0	0	0-0	1	0-0	0	Nov 16	WSU		
Nov 18	at FS	1	0.0-0	0.0-0	0	0-0	0	0-0	0	Nov 30	at HAW		
Nov 24	USU	1	0.0-0	0.0-0	0	0-0	0	0-0	0	TOTAL		22	2.5-12
TOTAL		20	2.5-14	1.5-12	0	0-0	0	0-0	0	CAREER		32	2.5-12
2024 Date	Opponent	TKI	TEL-Vdc	Sack Vds		ED Vdc	DRII	INT-vdc	TD	#33 - Rai 2024	ndolph Kpai		
	MONT ST	0	0.0-0	0.0-0	0	0-0	0	0-0	0	Date	Opponent	TVI	TEL VA
Aug 24		1					0						
Aug 31	at ARIZ	1	0.0-0	0.0-0	0	0-0	U	0-0	0	Aug 24	MONT ST	5	0.0-0
Sept 14	at AUB					Play				Aug 31	at ARIZ	4	0.0-0
Sept 21	FS NINACLI					Play				Sept 14	at AUB	2	0.0-0
Sept 28	at NMSU					Play				Sept 21	FS	6	0.0-0
Oct 12	AFA					Play				Sept 28	at NMSU	4	2.0-8
Oct 19	at USU					Play				Oct 12	AFA	17	0.5-1
Oct 26	at CSU					Play				Oct 19	at USU	7	0.0-0
Nov 2	WYO			Did	Not	Play				Oct 26	at CSU	11	0.0-0
Nov 9	at SDSU									Nov 2	WYO	3	0.0-0
Nov 16	WSU									Nov 9	at SDSU		
Nov 30	at HAW									Nov 16	WSU		
TOTAL CAREER		1 21	0.0-0	0.0-0	0	0-0 0-0	0	0-0 0-0	0	Nov 30 TOTAL	at HAW	59	200
LAKEEK		21	2.5-14	1.5-12	U	0-0	U	0-0	U	IOIAL		23	2.0-8
#22 - Din	nitri Johnsor	1								#37 - Luc	as Lucero		
2023										2024			
Date	Opponent								_	<u>Date</u>	Opponent	TKL	
Sept 2	at TAMU	4	0.0-0	0.0-0	0	0-0	0	0-0	0	Aug 24	MONT ST	0	0.0-0
Sept 9	TTU	4	0.0-0	0.0-0	0	1-37	1	0-0	0	Aug 31	at ARIZ	0	0.0-0
Sept 16	NMSU	2	0.0-0	0.0-0	0	0-0	0	0-0	0	Sept 14	at AUB	0	0.0-0
Sept 23	at UMASS	6	0.5-1	0.0-0	1	0-0	0	0-0	0	Sept 21	FS	0	0.0-0
Sept 30	at WYO	1	0.0-0	0.0-0	0	0-0	0	0-0	0	Sept 28	at NMSU	0	0.0-0
Oct 14	SJSU	1	0.0-0	0.0-0	0	0-0	0	0-0	0	Oct 12	AFA	0	0.0-0
Oct 21	HAW	6	0.0-0	0.0-0	0	1-0	1	0-0	0	Oct 19	at USU	0	0.0-0
Oct 28	at NEV	5	1.5-6	0.5-3	0	0-0	0	0-0	0	Oct 26	at CSU	0	0.0-0
Nov 4	UNLV	5	0.0-0	0.0-0	0	0-0	1	0-0	0	Nov 2	WYO	0	0.0-0
Nov 11	at BSU	4	0.0-0	0.0-0	0	0-0	1	0-0	0	Nov 9	at SDSU		
Nov 18	at FS	4	0.0-0	0.0-0	0	0-0	0	0-0	0	Nov 16	WSU		
Nov 24	USU	6	0.0-0	0.0-0	0	0-0	1	0-0	0	Nov 30	at HAW		
TOTAL		47	2.0-7	0.5-3	1	2-37	4	0-0	0	TOTAL		0	0.0-0
2024										#41 - Tar	ik Austin Cav	e	
Date	Opponent	TKL	TFL-Yds	Sack-Yds	FF	FR-Yds	PBU	INT-yds	TD	2020 (M	iami)		
Aug 24	MONT ST	4	0.0-0	0.0-0	0	0-0	0	0-0	0	<u>Date</u>	Opponent	TKL	TFL-Yds
Aug 31	at ARIZ	1	0.0-0	0.0-0	0	0-0	0	0-0	0	Sept 10	AUB	0	0.0-0
Sept 14	at AUB	3	0.0-0	0.0-0	0	0-0	0	0-0	0	Sept 19	at L'VILLE	2	0.0-0
Sept 21	FS	8	1.0-4	1.0-4	0	0-0	0	0-0	0	Sept 26	FSU		
Sept 28	at NMSU	5	0.0-0	0.0-0	0	0-0	0	0-0	0	Oct 10	at CLEMSOI	N 0	0.0-0
Oct 12	AFA	4	1.5-6	1.0-5	0	1-0	0	0-0	0	Oct 17	PITT	1	0.0-0
Oct 19	at USU	10	0.0-0	0.0-0	0	0-0	1	1-3	0	Oct 24	UVA	0	0.0-0
Oct 26	at CSU	4	0.5-1	0.0-0	0	0-0	0	0-0	0	Nov 6	at NC STATE		0.0-0
Nov 2	WYO	11	0.0-0	0.0-0	0	0-0	0	0-0	0	Nov 14	at VA TECH		
Nov 9	at SDSU									Dec 5	at DUKE	3	0.0-0
Nov 16	WSU									Dec 12	UNC	0	0.0-0
Nov 30	at HAW									Dec 12	GA TECH	1	0.0-0
TOTAL		50	3.0-11	2.0-9	0	1-0	1	1-3	0	TOTAL	GATTECH	7	0.0-0
CAREER		97	5.0-17	2.5-12	1	3-37	5	1-3	0			•	
										2021 (M		_	
#24 !-	uen Wilson									Date Sont 4	Opponent	TKL	TFL-Yds
				Sack-Vds	FF	FR-Yds	PBU	INT-yds	TD	Sept 4 Sept 11	vs. BAMA APP ST		
2023	Opponent	TKL	TFL-Yds		_				0		ALL DI		
2023 Date	Opponent at TAMU				n	0-0	()	()-()		Cant 10			
<b>2023 Date</b> Sept 2	at TAMU	0	0.0-0	0.0-0	0	0-0 0-0	0	0-0 0-0		Sept 18	MICH ST	า	000
2023 Date Sept 2 Sept 9	at TAMU TTU	0	0.0-0 0.0-0	0.0-0 0.0-0	0	0-0	0	0-0	0	Sept 25	MICH ST CCSU	2	0.0-0
2023 Date Sept 2 Sept 9 Sept 16	at TAMU TTU NMSU	0 3 0	0.0-0 0.0-0 0.0-0	0.0-0 0.0-0 0.0-0	0	0-0 0-0	0	0-0 0-0	0	Sept 25 Sept 30	MICH ST CCSU UVA	0	0.0-0
2023 Date Sept 2 Sept 9 Sept 16 Sept 23	at TAMU TTU NMSU at UMASS	0 3 0 1	0.0-0 0.0-0 0.0-0 0.0-0	0.0-0 0.0-0 0.0-0 0.0-0	0 0 0	0-0 0-0 0-0	0 0 0	0-0 0-0 0-0	0 0 0	Sept 25 Sept 30 Oct 16	MICH ST CCSU UVA at UNC	0	0.0-0 0.0-0
	at TAMU TTU NMSU at UMASS at WYO	0 3 0 1 0	0.0-0 0.0-0 0.0-0 0.0-0 0.0-0	0.0-0 0.0-0 0.0-0 0.0-0 0.0-0	0 0 0	0-0 0-0 0-0 0-0	0 0 0	0-0 0-0 0-0 0-0	0 0 0	Sept 25 Sept 30 Oct 16 Oct 23	MICH ST CCSU UVA at UNC NC STATE	0 0 0	0.0-0 0.0-0 0.0-0
2023 Date Sept 2 Sept 9 Sept 16 Sept 23 Sept 30 Oct 14	at TAMU TTU NMSU at UMASS at WYO SJSU	0 3 0 1 0 1	0.0-0 0.0-0 0.0-0 0.0-0 0.0-0 0.0-0	0.0-0 0.0-0 0.0-0 0.0-0 0.0-0 0.0-0	0 0 0 0	0-0 0-0 0-0 0-0 0-0	0 0 0 0	0-0 0-0 0-0 0-0 0-0	0 0 0 0	Sept 25 Sept 30 Oct 16 Oct 23 Oct 30	MICH ST CCSU UVA at UNC NC STATE at PITT	0 0 0 1	0.0-0 0.0-0 0.0-0 0.0-0
2023 Date Sept 2 Sept 9 Sept 16 Sept 23 Sept 30 Oct 14 Oct 21	at TAMU TTU NMSU at UMASS at WYO SJSU HAW	0 3 0 1 0 1 2	0.0-0 0.0-0 0.0-0 0.0-0 0.0-0 0.0-0	0.0-0 0.0-0 0.0-0 0.0-0 0.0-0 0.0-0 0.0-0	0 0 0 0 0	0-0 0-0 0-0 0-0 0-0 0-0	0 0 0 0 0	0-0 0-0 0-0 0-0 0-0 0-0	0 0 0 0 0	Sept 25 Sept 30 Oct 16 Oct 23 Oct 30 Nov 6	MICH ST CCSU UVA at UNC NC STATE at PITT GA TECH	0 0 0 1	0.0-0 0.0-0 0.0-0 0.0-0 0.0-0
2023 Date Sept 2 Sept 9 Sept 16 Sept 23 Sept 30 Oct 14 Oct 21 Oct 28	at TAMU TTU NMSU at UMASS at WYO SJSU HAW at NEV	0 3 0 1 0 1 2 2	0.0-0 0.0-0 0.0-0 0.0-0 0.0-0 0.0-0 0.0-0	0.0-0 0.0-0 0.0-0 0.0-0 0.0-0 0.0-0 0.0-0	0 0 0 0 0	0-0 0-0 0-0 0-0 0-0 0-0	0 0 0 0 0	0-0 0-0 0-0 0-0 0-0 0-0 0-0	0 0 0 0 0	Sept 25 Sept 30 Oct 16 Oct 23 Oct 30 Nov 6 Nov 13	MICH ST CCSU UVA at UNC NC STATE at PITT GA TECH at FSU	0 0 0 1 0	0.0-0 0.0-0 0.0-0 0.0-0 0.0-0 0.0-0
2023 Date Sept 2 Sept 9 Sept 16 Sept 23 Sept 30 Oct 14	at TAMU TTU NMSU at UMASS at WYO SJSU HAW at NEV UNLV	0 3 0 1 0 1 2	0.0-0 0.0-0 0.0-0 0.0-0 0.0-0 0.0-0	0.0-0 0.0-0 0.0-0 0.0-0 0.0-0 0.0-0 0.0-0	0 0 0 0 0	0-0 0-0 0-0 0-0 0-0 0-0	0 0 0 0 0	0-0 0-0 0-0 0-0 0-0 0-0	0 0 0 0 0	Sept 25 Sept 30 Oct 16 Oct 23 Oct 30 Nov 6	MICH ST CCSU UVA at UNC NC STATE at PITT GA TECH	0 0 0 1	0.0-0 0.0-0 0.0-0 0.0-0 0.0-0

HRYL	GAME	7							-
		_			_		_		
2024 Date	Opponent	TKI	TEI -Vdc	Sack-Yds	FF	ER-Vdc	DRII	INT-yds	TD
Aug 24	MONT ST	7	1.0-9	1.0-9	1	0-0	0	0-0	0
Aug 31	at ARIZ	1	0.0-0	0.0-0	0	0-0	0	0-0	0
Sept 14	at AUB	5	0.0-0	0.0-0	1	0-0	0	0-0	0
Sept 21	FS NIMELL	4	0.0-0	0.0-0	0	0-0	0	0-0	0
Sept 28 Oct 12	at NMSU AFA	3	1.0-3 0.0-0	1.0-3 0.0-0	0	0-0 0-0	0	0-0 0-0	0
Oct 12	at USU	0	0.0-0	0.0-0	0	0-0	0	0-0	0
Oct 26	at CSU	0	0.0-0	0.0-0	0	0-0	0	0-0	0
Nov 2	WYO	2	0.5-0	0.0-0	0	0-0	0	0-0	0
Nov 9	at SDSU								
Nov 16 Nov 30	WSU at HAW								
TOTAL	dl NAVV	22	2.5-12	2.0-12	2	0-0	0	0-0	0
CAREER		32	2.5-12	2.0-12	2	0-0	0	0-0	0
#33 - Rar	ndolph Kpai								
2024									
Date	Opponent			Sack-Yds				INT-yds	
Aug 24 Aug 31	MONT ST at ARIZ	5 4	0.0-0 0.0-0	0.0-0 0.0-0	0	0-0 0-0	0	0-0 0-0	0
Sept 14	at ANIZ	2	0.0-0	0.0-0	0	0-0	0	0-0	0
Sept 21	FS	6	0.0-0	0.0-0	0	0-0	0	0-0	0
Sept 28	at NMSU	4	2.0-8	0.0-0	0	0-0	0	0-0	0
Oct 12	AFA	17	0.5-1	0.0-0	0	0-0	0	0-0	0
Oct 19	at USU	7	0.0-0	0.0-0	0	0-0	0	0-0	0
Oct 26 Nov 2	at CSU WYO	11 3	0.0-0 0.0-0	0.0-0 0.0-0	0	0-0 0-0	0	0-0 0-0	0
Nov 9	at SDSU	J	0.0 0	0.0 0	U	0 0	U	0 0	U
Nov 16	WSU								
Nov 30	at HAW								
TOTAL		59	2.0-8	0.0-0	0	0-0	0	0-0	0
#37 - Luc	as Lucero								
2024 Date	Opponent	TKI	TEL-Vdc	Sack-Yds	FF	ED.Vdc	DRII	INT-yds	TD
Aug 24	MONT ST	0	0.0-0	0.0-0	0	0-0	0	0-0	0
Aug 31	at ARIZ	0	0.0-0	0.0-0	0	0-0	0	0-0	0
Sept 14	at AUB	0	0.0-0	0.0-0	0	0-0	0	0-0	0
Sept 21	FS	0	0.0-0	0.0-0	0	0-0	0	0-0	0
Sept 28 Oct 12	at NMSU AFA	0	0.0-0	0.0-0	0	0-0	0	0-0 0-0	0
Oct 12	at USU	0	0.0-0 0.0-0	0.0-0 0.0-0	0	0-0 0-0	0	0-0	0
Oct 26	at CSU	0	0.0-0	0.0-0	0	0-0	0	0-0	0
Nov 2	WYO	0	0.0-0	0.0-0	0	0-0	0	0-0	0
Nov 9	at SDSU								
Nov 16	WSU								
Nov 30 TOTAL	at HAW	0	0.0-0	0.0-0	0	0-0	0	0-0	0
	ik Austin Cav								
#41 - Iar 2020 (Mi		e							
Date	Opponent	TKL	TFL-Yds	Sack-Yds	FF	FR-Yds	PBU	INT-yds	TD
Sept 10	AUB	0	0.0-0	0.0-0	0	0-0	0	0-0	0
Sept 19	at L'VILLE	2	0.0-0	0.0-0	0	0-0	0	0-0	0
Sept 26 Oct 10	FSU at CLEMSOI	N N	0.0-0	0.0-0	Not 0	0-0	0	0-0	0
Oct 17	PITT	1	0.0-0	0.0-0	0	0-0	0	0-0	0
Oct 24	UVA	0	0.0-0	0.0-0	0	0-0	0	0-0	0
Nov 6	at NC STATE	0	0.0-0	0.0-0	0	0-0	0	0-0	0
Nov 14	at VA TECH			Did	Not				
Dec 5	at DUKE	3	0.0-0	0.0-0	0	0-0	0	0-0	0
Dec 12	UNC	0	0.0-0	0.0-0	0	0-0	0	0-0	0
Dec 19 TOTAL	GA TECH	1 7	0.0-0 <b>0.0-0</b>	0.0-0 <b>0.0-0</b>	0 <b>0</b>	0-0 <b>0-0</b>	0 <b>0</b>	0-0 <b>0-0</b>	0 <b>0</b>
2024 (84)	iami\								
2021 (Mi Date	Opponent	TKL	TFL-Yds	Sack-Yds	FF	FR-Yds	PBU	INT-yds	TD
Sept 4	vs. BAMA					Play			
Sept 11	APP ST					Play			
Sept 18	MICH ST	_	000			Play	^	0.0	
Sept 25 Sept 30	CCSU UVA	2	0.0-0	0.0-0 0.0-0	0	0-0	0	0-0	0
Oct 16	at UNC	0	0.0-0 0.0-0	0.0-0	0	0-0 0-0	0	0-0 0-0	0
Oct 23	NC STATE	0	0.0-0	0.0-0	0	0-0	0	0-0	0
Oct 20	at DITT	1	0.0.0	0.0.0	٥	0.0	n	0.0	0

2022 (W	est Virginia)								
Date	Opponent	TKL	TFL-Yds				PBU	INT-yds	TD
Sept 1	at PITT					Play			
Sept 10	KANSAS	^	000		Not		0	0.0	0
Sept 17		0	0.0-0	0.0-0	0	0-0	0	0-0	0
Sept 22	at VA TECH	1	0.0-0	0.0-0	0	0-0	0	0-0	0
Oct 1 Oct 13	at TEXAS BAYLOR	0	0.0-0	0.0-0 0.0-0	0	0-0 0-0	0	0-0 0-0	0
Oct 22	at TX TECH		0.0-0 0.0-0	0.0-0	0	0-0	0	0-0	0
Oct 29	TCU	0	0.0-0	0.0-0	0	0-0	0	0-0	0
Nov 5	at IOWA ST		0.0-0	0.0-0	0	0-0	0	0-0	0
Nov 12	OKLA	0	0.0-0	0.0-0	0	0-0	0	0-0	0
Nov 19	KSTATE	0	0.0-0	0.0-0	0	0-0	0	0-0	0
Nov 26	at OK STATE					Play			
TOTAL		1	0.0-0	0.0-0	0	0-0	0	0-0	0
	est Virginia)								
	Opponent								
Sept 2	at PENN ST	0	0.0-0	0.0-0	0	0-0	0	0-0	0
Sept 9	DUQ'SNE				Not	,			
Sept 16	PITT				Not	,			
Sept 23	TX TECH at TCU				Not				
Sept 30 Oct 12	at HOUSTO	N			Not	,			
Oct 12	OK STATE	14			Not Not				
Oct 28	at UCF				Not	,			
Nov 4	BYU				Not	,			
Nov 11	at OKLA	1	0.0-0	0.0-0	0	0-0	0	0-0	0
Nov 18	CINCY	2	0.5-1	0.0-0	0	0-0	0	0-0	0
Nov 25	at BAYLOR	-				Play	-		-
Dec 27	vs. UNC					Play			
TOTAL		3	0.5-1	0.0-0	0	0-0	0	0-0	0
2024	_								
Date	Opponent	TKL	TFL-Yds				PBU	INT-yds	TD
Aug 24	MONT ST	•	000		Not	,	_		_
Aug 31	at ARIZ	0	0.0-0	0.0-0	0	0-0	0	0-0	0
Sept 14					Not	,			
Sept 21 Sept 28	FS at NMSU				Not	Play			
Oct 12	AFA				Not	,			
Oct 12	at USU				Not	,			
Oct 26	at CSU				Not	,			
Nov 2	WYO				Not	,			
Nov 9	at SDSU								
Nov 16	WSU								
Nov 30	at HAW								
	TOTAL (17 gms		0.0-0	0.0-0	0	0-0	0	0-0	0
	TAL (12 gms)		0.5-1	0.0-0	0	0-0	0	0-0	0
	(29 gms)	16	0.5-1	0.0-0	0	0-0	0	0-0	0
CAREER		0	0.0-0	0.0-0	0	0-0	0	0-0	0
#54 - Hu	nter Haemak	er							
2022									
Date	Opponent	TKL	TFL-Yds				PBU	INT-yds	TD
Sept 3	MAINE					Play			
Sept 9	BSU					Play			
Sept 17	UTEP					Play Play			
Sept 24	at LSU at UNLV					Play			
Sept 30 Oct 8	WYO	0	0.0-0	0.0-0	0	0-0	0	0-0	0
Oct 15	at NMSU	0	0.0-0	0.0-0	0	0-0	0	0-0	0
Oct 22	FS	0	0.0-0	0.0-0	0	0-0	0	0-0	0
Nov 5	at USU	,				Play	·		·
Nov 12	at AFA	0	0.0-0	0.0-0	0	0-0	0	0-0	0
Nov 18	SDSU	0	0.0-0	0.0-0	0	0-0	0	0-0	0
Nov 25	at CSU	0	0.0-0	0.0-0	0	0-0	0	0-0	0
	at Cou			0.0-0	0	0-0	0	0-0	0
TOTAL	at C30	0	0.0-0	0.0	U		•		
	at Co	0	0.0-0	0.00	Ü		•		
2023								INIT	70
2023 <u>Date</u>	Opponent			Sack-Yds	FF	FR-Yds		INT-yds	TD
<b>2023 Date</b> Sept 2	<b>Opponent</b> atTAMU	TKL	TFL-Yds	Sack-Yds Did	FF Not	<b>FR-Yds</b> Play	PBU		
2023 Date Sept 2 Sept 9	<b>Opponent</b> atTAMU TTU			Sack-Yds Did 0.0-0	FF Not 0	FR-Yds Play 0-0		<b>INT-yds</b> 0-0	<b>TD</b> 0
2023 Date Sept 2 Sept 9 Sept 16	Opponent atTAMU TTU NMSU	<b>TKL</b>	<b>TFL-Yds</b> 0.0-0	Sack-Yds Did 0.0-0 Did	FF Not 0 Not	<b>FR-Yds</b> Play	PBU	0-0	
2023 Date Sept 2 Sept 9 Sept 16 Sept 23	Opponent atTAMU TTU NMSU at UMASS	TKL	0.0-0 0.0-0	Sack-Yds Did 0.0-0	FF Not 0 Not 0	FR-Yds Play 0-0 Play	<b>PBU</b>	0-0	0
2023 Date Sept 2 Sept 9 Sept 16	Opponent atTAMU TTU NMSU	0 0	<b>TFL-Yds</b> 0.0-0	Sack-Yds	FF Not 0 Not 0	FR-Yds Play 0-0 Play 0-0 0-0	<b>PBU</b> 0 0	0-0	0
2023 Date Sept 2 Sept 9 Sept 16 Sept 23 Sept 30	Opponent atTAMU TTU NMSU at UMASS at WYO	0 0	0.0-0 0.0-0	Sack-Yds	FF Not 0 Not 0	FR-Yds Play 0-0 Play 0-0	<b>PBU</b> 0 0	0-0	0
2023 Date Sept 2 Sept 9 Sept 16 Sept 23 Sept 30 Oct 14	Opponent atTAMU TTU NMSU at UMASS at WYO SJSU	0 0 0	0.0-0 0.0-0 0.0-0	Sack-Yds Did 0.0-0 Did 0.0-0 0.0-0 Did 0.0-0	FF Not 0 Not 0 0 Not	FR-Yds Play 0-0 Play 0-0 0-0 Play	0 0 0	0-0 0-0 0-0	0 0 0
2023 Date Sept 2 Sept 9 Sept 16 Sept 23 Sept 30 Oct 14 Oct 21	Opponent atTAMU TTU NMSU at UMASS at WYO SJSU HAW	0 0 0	0.0-0 0.0-0 0.0-0	Sack-Yds	FF Not 0 Not 0 0 Not 0 Not	FR-Yds Play 0-0 Play 0-0 0-0 Play 0-0	0 0 0	0-0 0-0 0-0	0 0 0
2023 Date Sept 2 Sept 9 Sept 16 Sept 23 Sept 30 Oct 14 Oct 21 Oct 28	Opponent atTAMU TTU NMSU at UMASS at WYO SJSU HAW at NEV	0 0 0	0.0-0 0.0-0 0.0-0	Sack-Yds Did 0.0-0 Did 0.0-0 0.0-0 Did 0.0-0 Did 0.0-0 Did 0.0-0 Did Did	FF Not 0 Not 0 Not 0 Not Not Not Not Not	FR-Yds Play 0-0 Play 0-0 0-0 Play 0-0 Play Play	0 0 0	0-0 0-0 0-0	0 0 0
2023 <u>Date</u> Sept 2 Sept 9 Sept 16 Sept 23 Sept 30 Oct 14 Oct 21 Oct 28 Nov 4 Nov 11 Nov 18	Opponent atTAMU TTU NMSU at UMASS at WYO SJSU HAW UNILV at BSU at FS	0 0 0	0.0-0 0.0-0 0.0-0	Sack-Yds Did 0.0-0 Did 0.0-0 0.0-0 Did 0.0-0 Did 0.0-0 Did 0id Did Did	FF Not 0 Not 0 Not 0 Not Not Not Not	FR-Yds Play 0-0 Play 0-0 0-0 Play 0-0 Play Play Play Play Play	0 0 0	0-0 0-0 0-0	0 0 0
2023 Date Sept 2 Sept 9 Sept 16 Sept 23 Sept 30 Oct 14 Oct 21 Oct 28 Nov 4 Nov 11 Nov 18 Nov 24	Opponent atTAMU TTU NMSU at UMASS at WYO SJSU HAW at NEV UNLV at BSU	0 0 0 0	0.0-0 0.0-0 0.0-0 0.0-0	Sack-Yds Did 0.0-0 Did 0.0-0 0.0-0 Did 0.0-0 Did 0.0-0 Did Did Did Did Did	FF Not 0 Not 0 Not 0 Not Not Not Not Not Not Not	FR-Yds Play 0-0 Play 0-0 Play 0-0 Play Play Play Play Play Play Play	0 0 0 0	0-0 0-0 0-0 0-0	0 0 0
2023 <u>Date</u> Sept 2 Sept 9 Sept 16 Sept 23 Sept 30 Oct 14 Oct 21 Oct 28 Nov 4 Nov 11 Nov 18	Opponent atTAMU TTU NMSU at UMASS at WYO SJSU HAW UNILV at BSU at FS	0 0 0	0.0-0 0.0-0 0.0-0	Sack-Yds Did 0.0-0 Did 0.0-0 0.0-0 Did 0.0-0 Did 0.0-0 Did 0id Did Did	FF Not 0 Not 0 Not 0 Not Not Not Not	FR-Yds Play 0-0 Play 0-0 0-0 Play 0-0 Play Play Play Play Play	0 0 0	0-0 0-0 0-0	0 0 0

5 0.0-0 0.0-0

TOTAL

Nov 27 at DUKE

1 0.0-0 0.0-0 0 0-0 0

0 0.0-0 0.0-0 0 0-0 0 0-0

0 0-0

0 0-0

0 0-0

0.0-0

0.0-0

0-0

0-0

0 0-0 0

0 0-0

0

0

TOTAL

at BSU

Nov 18 at FS

Nov 24 USU

0.0-0

1 0.0-0

0.0-0

0.0-0

0.0-0

0.0-0 0 0-0

0-0

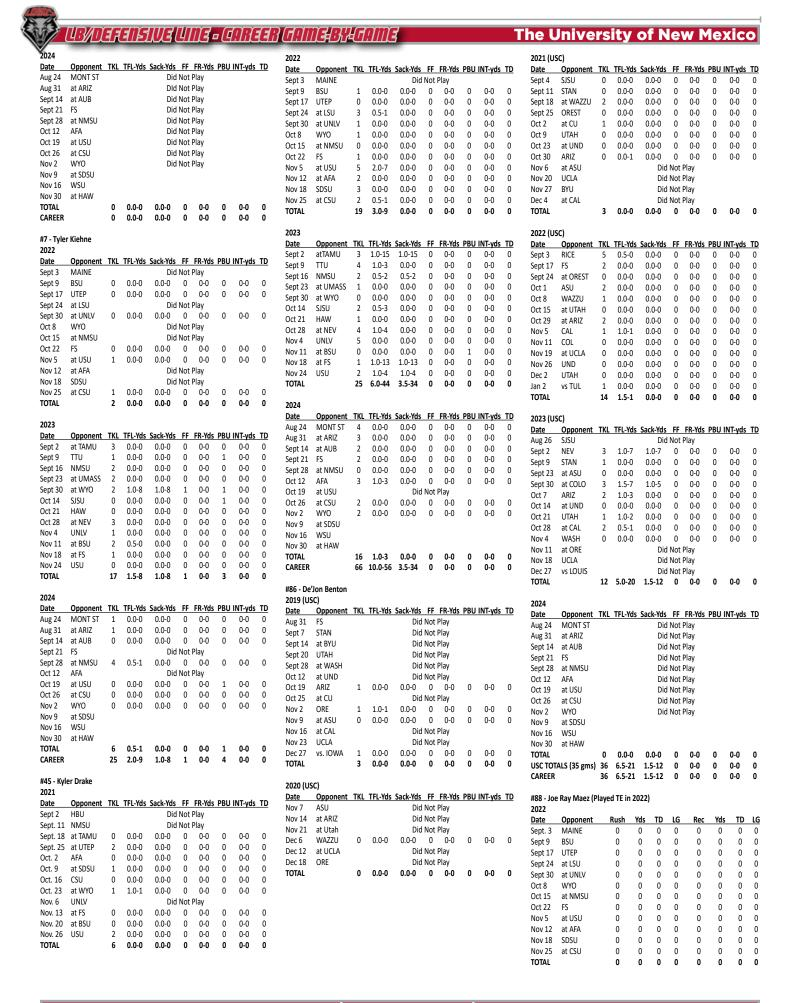
0 0-0 0 0-0 0

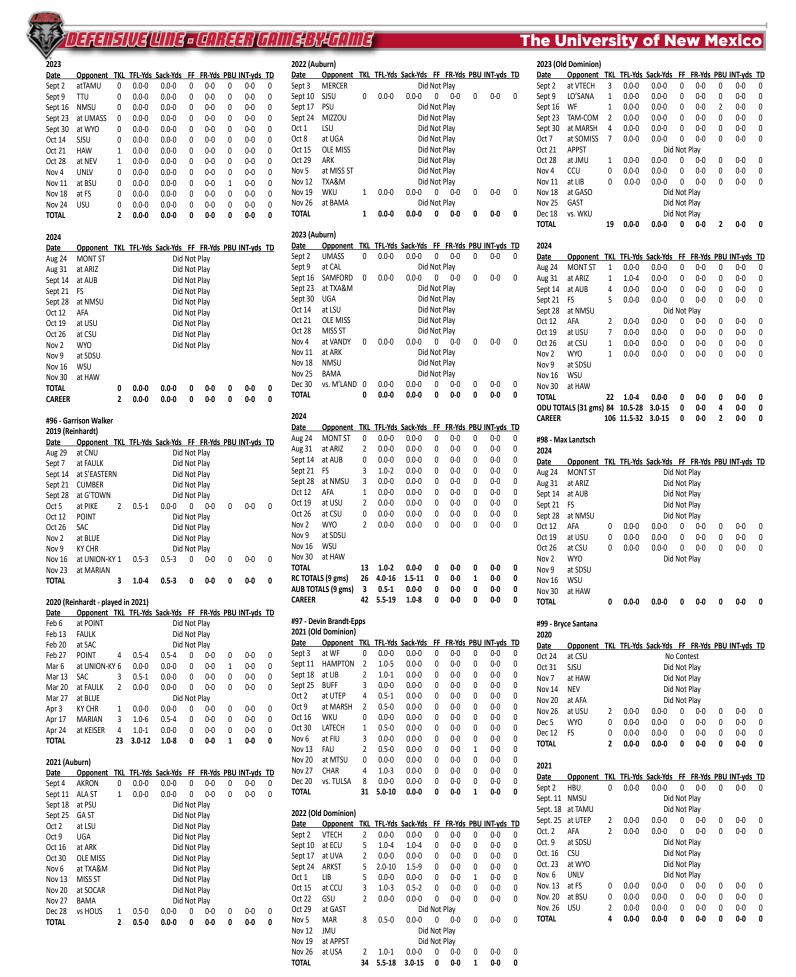
0 0-0

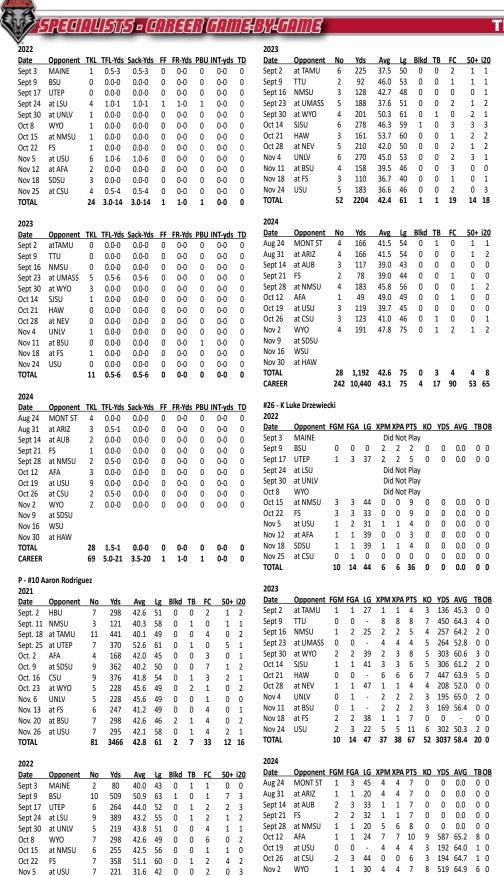
0

0-0

0-0 0







Nov 9

TOTAL

CARFFR

Nov 16 WSU

Nov 30 at HAW

2

23 23

at SDSU

he U	Inive	rs	ŧ١	7 (	of	N	ev	7	Μe	Xi	C	5
												1
#35 K-P ( 2023	Charles Stein	kamp	)									
Date	Opponent	FGM	FGA	LG	XPM	XPA	PTS	ко	YDS	AVG	ТВ	ОВ
Sept 2	at TAMU						Play					
Sept 9	TTU	0	0	-	0	0	0	2	122	61.0	1	0
Sept 16	NMSU				Dic	l Not	Play					
Sept 23	at UMASS				Dic	l Not	: Play					
Sept 30	at WYO	0	0	-	0	0	0 '	0	0		0	0
Oct 14	SJSU				Dic	l Not	Play					
Oct 21	HAW				Dic	l Not	: Play					
Oct 28	at NEV	0	0	-	0	0	0	0	0		0	0
Nov 4	UNLV				Dic	l Not	Play					
Nov 11	at BSU				Dic	l Not	: Play					
Nov 18	at FS				Dic	l Not	Play	`				
Nov 24	USU											
TOTAL		0	0	-	0	0	0	2	122	61.0	1	0
2024												
Date	Opponent	FGM	FGA	LG	XPM	XPA	PTS	ко	YDS	AVG	ТВ	ОВ
Aug 24	MONT ST	0	0	0	0	0	0	6	369	61.5	3	0
Aug 31	at ARIZ	0	0	0	0	0	0	6	366	61.0	1	0
Sept 14	at AUB	0	0	0	0	0	0	5	234	46.8	0	0
Sept 21	FS	0	0	0	0	0	0	4	235	58.8	3	0
Sept 28	at NMSU	0	0	0	0	0	0	9	555	61.7	3	0
Oct 12	AFA	0	0	0	0	0	0	5	318	63.6	2	1
Oct 19	at USU											
Oct 26	at CSU											
Nov 2	WYO											
Nov 9	at SDSU											
Nov 16	WSU											
Nov 30	at HAW											
TOTAL		0	0	-	0	0	0		2077		12	
CAREER		0	0	-	0	0	0	37	2199	59.4	13	0

11 15 45 30 31 63 23 1492 64.9 16 0

31 43 47 73 75 166 75 4529 60.4 36 0

Nov 12

Nov 18 SDSU

Nov 25

TOTAL

at AFA

at CSU

270 45.0 55 0 0

276 39.4 51 0 0 4 1 3

439 48.8 58 0 2

44.2 63 1 6 34

81 3578

## #2 Montana St. (9-0, 5-0 BSC) New Mexico St. (2-6, 1-4 CUSA)

Aug 24 New Mexico	W 35-31
Aug 31 at Utah Tech	W 31-7
Sept 7 Maine	W 41-24
Sept 21 Mercyhurst	W 52-13
Sept 28 *at Idaho State	W 37-17
Oct 5 *Northern Colorado	W 55-17
Oct 12 *Idaho	W 38-7
Oct 19 *at Portland State	W 44-14
Nov 2 *at Eastern Washington	W 42-28
Nov 9 *Sacramento State	
Nov 16 *at UC Davis	
Nov 23 *Montana	

Aug 31 SE Missouri State	W 23-16
Sept 7 *Liberty	L 24-30
Sept 14 at Fresno State	L 0-48
Sept 21 *at Sam Houston State	L 11-31
Sept 28 New Mexico	L 40-50
Oct 9 *at Jacksonville State	L 13-54
Oct 15 *Louisiana Tech	W-2OT 33-30
Oct 29 *at FIU	L 13-34
Nov 9 *Western Kentucky	
Nov 16 at Texas A&M	
Nov 23 *at Middle Tennessee Stat	e
Nov 30 *UTEP	

## **Wyoming (2-7, 2-3 MW)**

Aug 31 at Arizona State	L 7-48
Sept 7 Idaho	L 13-17
Sept 14 BYU	L 14-34
Sept 21 at North Texas	L 17-44
Sept 28 *at Air Force	W 31-19
Oct 12 *San Diego State	L 24-27
Oct 19 *at San Jose State	L 14-24
Oct 26 *Utah State	L 25-27
Nov 2 *at New Mexico	W 49-45
Nov 15 *at Colorado State	
Nov 23 *Boise State	
Nov 30 at Washington State	

#### **Arizona (3-6, 1-5 Big XII)**

Aug 31 New Mexico W 61-39
Sept 7 Northern Arizona
Sept 13 at No. 14 Kansas State L 7-31
Sept 28 *at No. 10 Utah W 23-10
Oct 5 *Texas TechL 22-28
Oct 12 *at No. 14 BYUL 19-41
Oct 19 *ColoradoL 7-34
Oct 26 *West VirginiaL 26-31
Nov 2 *at UCFL 12-56
Nov 15 *Houston
Nov 23 *at TCU
Nov. 30 *Arizona State

#### **Air Force (1-7, 0-4 MW)**

Aug 31 Merrimack	W 21-6
Sept 7 *San Jose State	L 7-17
Sept 14 at Baylor	L 3-31
Sept 28 *at Wyoming	L 19-31
Oct 5 Navy	L 7-34
Oct 12 *at New Mexico	L 37-52
Oct 19 *Colorado State	L 13-21
Nov 2 at No. 21 Army	L 3-20
Nov 9 *Fresno State	
Nov 16 Oregon State	
Nov 23 *at Nevada	
Nov 30 *at San Diego State	

#### San Diego State (3-5, 2-1 MW)

Aug 31 Texas A&M-Commerce	W 45-14
Sept 7 Oregon State	L 0-21
Sept 14 at California	L 10-31
Sept 28 at Central Michigan	L 21-22
Oct 5 *Hawai'i	W 27-24
Oct 12 *at Wyoming	W 27-24
Oct 26 Washington State	L 26-29
Nov 1 *at No. 19 Boise State	L 24-56
Nov 8 *New Mexico	
Nov 16 *at UNLV	
Nov 23 *at Utah State	
Nov 30 *Air Force	

#### **Auburn (3-6, 1-5 SEC)**

Aug 31 Alabama A&M	W 73-3
Sept 7 California	L 14-21
Sept 14 New Mexico	W 45-19
Sept 21 *Arkansas	L 14-24
Sept 28 *No. 21 Oklahoma	L 21-27
Oct 5 *at No. 5 Georgia	L 13-31
Oct 19 *at No. 19 Missouri	L 17-21
Oct 26 *at Kentucky	W 24-10
Nov 2 *Vanderbilt	L 7-17
Nov 16 ULM	
Nov 23 *Texas A&M	
Nov 30 *at Alabama	

#### **Utah State (2-6, 1-3 MW)**

Aug 31 Robert Morris	W 36-14
Sept 7 at No. 13 USC	L 0-48
Sept 14 No. 12 Utah	L 21-38
Sept 21 at Temple	L 29-45
Oct 5 *at No. 21 Boise State	L 30-62
Oct 11 *UNLV	L 34-50
Oct 19 *New Mexico	L 45-50
Oct 26 *at Wyoming	W 27-25
Nov 9 at Washington State	
Nov 16 *Hawai'i	
Nov 23 *San Diego State	
Nov 29 *at Colorado State	

#### Washington State (7-1, 0-0 Pac 12)

Aug 31 Portland State	W 70-30
Sept 7 Texas Tech	W 37-16
Sept 14 vs. Washington	W 24-19
Sept 20 San Jose State	W (2OT) 54-52
Sept 28 at No. 25 Boise State	L 24-45
Oct 12 at Fresno State	W 25-17
Oct 19 Hawai'i	W 42-10
Oct 26 at San Diego State	W 29-26
Nov 9 Utah State	
Nov 16 at New Mexico	
Nov 23 *at Oregon State	
Nov 30 Wyoming	

#### Fresno State (5-4, 3-2 MW) Colorado State (6-3, 4-0 MW)

Aug 31	at No. 9 Michigan	L 10-30
Sept 7	Sacramento State	W 46-30
Sept 14	New Mexico State	W 48-0
Sept 21	*at New Mexico	W 38-21
Sept 28	*at No. 23 UNLV	L 14-59
Oct 12	Washington State	L 17-25
Oct 18	*at Nevada	W 24-21
Oct 26	*San Jose State	W 33-10
Nov 2	. *Hawai'i	L 20-21
Nov 9	*at Air Force	
Nov 23	. *Colorado State	
Nov 30	at UCLA	

	_
Aug 31 at No. 4 Texas	L 0-52
Sept 7 Northern Colorado	W 38-17
Sept 14 Colorado	L 9-28
Sept 21 UTEP	W 27-17
Oct 5 at Oregon State	L (2OT) 31-39
Oct 12 *San Jose State	W 31-24
Oct 19 *at Air Force	W 21-13
Oct 26 *New Mexico	W 17-6
Nov 2 *at Nevada	W 38-21
Nov 15 *Wyoming	
Nov 23 *at Fresno State	
Nov 29 *Utah State	

#### Hawai'i (4-5, 2-3 MW)

Aug 24 Delaware State	W 35-14
Aug 31 UCLA	L 13-16
Sept 14 at Sam Houston State	L 13-31
Sept 21 Northern Iowa	W 36-7
Oct 5 *at San Diego State	L 24-27
Oct 12 *No. 17 Boise State	L 7-28
Oct 19 at Washington State	L 10-42
Oct 26 *Nevada	W 34-13
Nov 2 *at Fresno State	W 21-20
Nov 9 *UNLV	
Nov 16 *at Utah State	
Nov 30 *New Mexico	

# Winningest Active FBS Head Coaches - Wins

Pl.	Coach	Current School	Wins
1.	Mack Brown	North Carolina	281
2.	Kirk Ferentz	lowa	202
3.	Dabo Swinney	Clemson	176
4.	Brian Kelly	LSU	172
5.	Mike Gundy	Oklahoma State	169
6.	Kyle Whittingham	Utah	166
7.	Bronco Mendenhall	New Mexico	138
8.	Rich Rodriguez	Jacksonville State	132
9.	Troy Calhoun	Air Force	131
10.	Bret Bielema	Illinois	121
Asc	of 11/3/24		

# Winningest All-Time MW Head Coaches - Wins

#### (minimum one full season)

	(IIIIIIIIIIIIIIIIIIIIIIIIIIIIIIIIIIIII	i one iun seasoni	
<u>Pl.</u>	Coach	Current School	Wins 1
1.	Rocky Long	UNM, SDSU 1999-08, 11-19	9 91
2.	Troy Calhoun	Air Force 2007-	77
3.	Gary Patterson	TCU 2005-11	48
4.	Bryan Harsin	Boise State 2014-20	45
5.	<b>Bronco Mendenhall</b>	BYU, UNM 2005-10, 24-	41
6.	Sonny Lubick	Colorado State 1999-07	37
	Craig Bohl	Wyoming 2014-23	37
8.	Kyle Whittingham	Utah 2005-10	35
9.	Jay Norvell	NEV, CSU 2017-21, 22-	33
	Matt Wells	Utah State 2013-18	30
ita	lics denote active		

# All-Time Winningest MW Head Coaches - MW Win %

#### (minimum one full season)

Pl.Coach `	Team(s)	Tenure 1	MW W-L	.PCT
1. Urban Meyer	Utah	2003-04	13-1	.929
2. Gary Patterson	TCU	2005-11	48-7	.873
3. Bryan Harsin	Boise State	2014-20	45-8	.849
4. Chris Petersen	Boise State	2011-13	19-4	.826
5. Bronco Mendenhall	BYU, UNM	2005-10, 24	- 41-12	.774
6. Andy Avalos	Boise State	2021-23	17-5	.773
7. Kyle Whittingham	Utah	2005-10	35-13	.729
8 Jeff Tedford	Fresno State	2017-19, 22	- 27-13	.675
9. Kalen DeBoer	Fresno State	2020-21	9-5	.643
LaVell Edwards	BYU	1999-00	9-5	.643
italics denote active				



# Bronco Mendenhall Head Coach Oregon State, 1987 American Fork, Utah Pronco Mendenhall

Bronco Mendenhall, a 17-year veteran head coach who has twice turned around struggling programs, joined the Lobo Family on Dec. 6, 2023 when he was named the 33rd head football coach at The

University of New Mexico. The announcement was made by Vice President/Director of Athletics Eddie Nuñez. Mendenhall is no stranger to Albuquerque or The University of New Mexico, having served as defensive coordinator and associate head coach for the Lobos under Rocky Long from 1998-2002.

Mendenhall, 57, served as the head coach at former Mountain West rival BYU for 11 years and at Virginia for six, both times inheriting programs that were coming off a string of losing seasons and turning both into consistent winners.

After leaving UNM in 2002, Mendenhall spent two seasons as the defensive coordinator for BYU under Gary Crowton before being elevated to the head coaching position in 2005. In his first season at the helm of the Cougars, Mendenhall led BYU to a 6-6 record, returning BYU to a bowl game for the first time since 2001, losing 35-28 in the Las Vegas Bowl to California.

Mendenhall enamored himself to the Cougar fan base in that first season by returning the traditional "Y" to the team's helmets and more traditional uniforms. That opening season with BYU in 2005 would be his only non-winning season, as the Cougars reeled off double-digit wins four consecutive years from 2006-09, winning a pair of Mountain West titles as BYU would play in bowl games in all 11 of his seasons in Provo.

In 2006 and 2007, BYU went 11-2 each season and a perfect 8-0 in the Mountain West, finishing the 2006 season ranked No. 15 in the final AP Poll and No. 16 in the final Coaches Poll. In 2007, BYU finished 14th in both polls. The 2006 squad won its final 10 games including a 33-31 win over rival Utah to end a four-year winning streak for the Utes, a game in which BYU threw an 11-yard touchdown pass with no time left. Mendenhall was named Mountain West Coach of the Year as well as the Region 5 Coach of the Year by the AFCA.

In 2007, BYU again finished the season off with 10 consecutive wins, and by the time of season's end, it was the nation's longest winning streak. The Cougars again won the Las Vegas Bowl and this time they were able to exact some revenge with a 17-16 win over UCLA after the Bruins won the regular season matchup 27-17. The BYU defense finished 10th nationally, and overall BYU allowed 16 or fewer points in eight of the team's 13 games.

The 2008 Cougars again won double-digit games, going 10-3, and Mendenhall became the first Cougar coach to ever go unbeaten at home over three consecutive seasons. BYU opened the season 6-0 to run its winning streak to 16 straight, moving as high as No. 7 in the polls after a 21-3 win over New Mexico in Provo. BYU again played in the Las Vegas Bowl, and three Cougars earned Academic All-America honors, a program first.

The following season in 2009, BYU went 11-2, going 7-1 in the Mountain West and 3-1 against nationally-ranked foes. Included in that was a season-opening 14-13 neutral site win over No. 3 Oklahoma State in Arlington, Texas. Once again the Cougars excelled on the field and in the classroom. Two more Cougars earned Academic All-America honors while quarterback Max Hall threw for 3,560 yards. Running back Harvey Unga rushed for 1,087 yards and tight end Dennis Pitta earned All-America honors as he broke the NCAA record for most career receiving yards by a tight end.

In 2010, Mendenhall took over as defensive coordinator after a 2-5 start and BYU won five of its final six games. That season culminated in a 52-24 thrashing of UTEP in the Gildan New Mexico Bowl, making Mendenhall a perfect 4-0 inside University Stadium.

Mendenhall led the Cougars into the uncharted territory of football independence from 2011-15, starting with another double-digit win season in 2011 as BYU went 10-3, winning a third-straight bowl game. The Cougars finished 22nd nationally in points allowed per game at 20.4, and BYU won nine of its last 10 including a come-from-behind win over Tulsa 27-24 in the Armed Forces Bowl. The Cougars finished the season ranked No. 25 in the Coaches Poll, giving BYU five seasons under Mendenhall in the final rankings.

The Cougars reeled off three straight 8-5 seasons under challenging schedules that saw BYU face off, and beat, the likes of No. 15 Texas (40-21 and 41-7), Boise State (37-20), Georgia Tech (38-20 and 41-17), Cal (42-35) and Washington State (30-6). BYU made it 10 straight seasons of bowl games as BYU earned bids to the Poinsettia Bowl in 2012, beating former conference foe San Diego State 23-6. BYU also faced off with Washington in the 2013 Fight Hunger Bowl and with Memphis in the 2014 Miami Beach Bowl.

In 2015, his final season with the Cougars, Mendenhall led BYU to a 9-3 record that included wins over No. 20 Boise State 35-24 and a season-opening win at Nebraska 33-28. The Cougars also won seven of their final eight games to finish off the regular season before facing Utah in the Royal Purple Las Vegas Bowl.

After stepping down from BYU, Mendenhall took over the Virginia Cavaliers, who were suffering through four straight losing seasons. It took Mendenhall two seasons to get the Cavs back to a bowl game for the first time in six years as his 2017 team went 6-6 in the regular season, earning an invitation to the Military Bowl Presented by Northrop Grumman. He also continued to win games against ranked opponents, beating Boise State 42-23 in Boise, and he continued to win rivalry games, defeating North Carolina in "The South's Oldest Rivalry" for the first time in eight years.



His next two seasons saw Virginia go 8-5 in 2018 and 9-5 in 2019. The 2018 squad again won the "South's Oldest Rivalry" and Virginia picked up another ranked win, beating No. 16 Miami 16-13. Virginia was invited to the Belk Bowl, where Mendenhall's Cavs shut out South Carolina of the SEC 28-0.

In 2019, Virginia went 9-3 and won the ACC's Coastal Division with a 6-2 mark, playing Clemson for the ACC title. The Cavs went unbeaten at home and defeated Virginia Tech for the first time in 15 years, earning a New Year's Six Bowl appearance against Florida in the Capital One Orange Bowl. The Cavs finished the year ranked No. 25 in the final Coaches Poll, and defense was again a calling card as the Cavs had three players record double-digit TFLs.

Mendenhall navigated Virginia to a 5-5 mark over the abbreviated 2020 COVID season, passing up a bowl opportunity. The squad did pick up another ranked win with Virginia winning 44-41 over No. 13 North Carolina. In 2021, the Cavs went 6-6, finishing third nationally in total offense and 24th in scoring offense before Mendenhall stepped away from coaching. It marked the 16th time in 17

seasons as a head coach that his team was bowl eligible.

The Alpine, Utah native got his start in the coaching world at Oregon State as a graduate assistant after finishing a two-year playing career there as a defensive back in 1986 and 1987. His two years with Oregon State saw Mendenhall assist with the defensive line. He moved to the junior college ranks with the highly successful Snow College program, serving as the defensive coordinator and defensive backs coach in 1991 and 1992. He then spent two years at Northern Arizona (one as co-defensive coordinator) before returning to Oregon State in 1995 as a defensive line coach. In 1996, he served as the Beavers' defensive coordinator and defensive backs coach.

After a season at Louisiana Tech in 1997, he came to Albuquerque to serve as Rocky Long's first defensive coordinator, coaching five seasons from 1998-2002. UNM's defense excelled under Mendenhall, earning a quick reputation as a hardnosed, hard-hitting unit led by safety Brian Urlacher, whom Mendenhall served as position coach for two seasons.

In his first seasons as defensive coordina-

tor, the Lobos had six players earn first team All-Mountain West honors and Brandon Ratcliff was co- Mountain West Freshman of the Year. Under Mendenhall, Urlacher was twice an All-America and Nick Speegle earned Freshman All-America honors as well.

Over his time with UNM, the Lobos improved from just three wins in 1998 to seven wins and an invitation to the Las Vegas Bowl in 2002. In the Lobos' 27-13 loss against UCLA in the Las Vegas Bowl, the Mendenhall-led defense held the Bruins to a season-low 167 yards.

Under Mendenhall, the Lobos led the Mountain West in rushing defense for three straight seasons. In 2001, New Mexico gave up just 87.4 yards per game over the season. In his final season in Albuquerque, Mendenhall led the Lobos to a top ranking against league opponents in total defense, allowing just 316.4 yards per game. The Lobos also led the MWC in sacks in the 2000 and 2002 seasons, totaling 46 and 38, respectively.

Mendenhall and his wife, Holly, have three sons, Raeder, Breaker and Cutter.

## **Bronco Mendenhall vs. All Opponents Collegiate Coaching Record**

	OVERALL	HOME	ROAD	NEUTRAL		OVERALL		ROAD	NEUTRAL	
<u>Team</u>	W L	W L	W L	<u> </u>	<u>Team</u>	W L	W L	W L	W L	
Abilene Christian	1 0	1 0	0 0	0 0	New Mexico	6 0	3 0	3 0	0 0	
Air Force	6 1	4 0	2 1	0 0	New Mexico State	3 1	1 1	2 0	0 0	
Arizona	1 3	1 0	0 2	0 1	North Carolina	4 2	2 1	2 1	0 0	
Auburn	0 1	0 0	0 1	0 0	North Carolina State	0 1	0 0	0 1	0 0	
Boise State	3 2	2 0	1 2	0 0	Northern Iowa	1 0	1 0	0 0	0 0	
Boston College	1 3	1 2	0 1	0 0	Notre Dame	0 5	0 1	0 4	0 0	
BYU	0 1	0 0	0 1	0 0	Ohio	1 0	1 0	0 0	0 0	
California	1 1	0 0	1 0	0 1	Oklahoma	1 0	0 0	0 0	1 0	
Central Michigan	1 0	1 0	0 0	0 0	Old Dominion	1 0	1 0	0 0	0 0	
Cincinnati	1 0	1 0	0 0	0 0	Oregon	1 1	0 0	0 1	1 0	
Clemson	0 2	0 0	0 1	0 1	Oregon State	2 1	0 1	1 0	1 0	
Colorado State	6 1	3 0	3 1	0 0	Pittsburgh	1 4	0 2	1 2	0 0	
Connecticut	3 1	2 0	1 1	0 0	Richmond	1 1	1 1	0 0	0 0	
Duke	6 0	4 0	2 0	0 0	San Diego State	6 1	3 0	3 1	0 0	
East Carolina	1 0	1 0	0 0	0 0	San Jose State	2 1	1 0	1 1	0 0	
Eastern Illinois	1 0	1 0	0 0	0 0	Savannah State	1 0	1 0	0 0	0 0	
Eastern Washington	1 0	1 0	0 0	0 0	South Carolina	1 0	0 0	0 0	1 0	
Florida	0 1	0 0	0 0	0 1	TCU	2 5	1 2	1 2	0 1	
Florida State	1 2	1 1	0 1	0 0	Texas	2 1	1 0	1 1	0 0	
Fresno State	1 1	1 1	0 0	0 0	Tulane	1 0	0 0	1 0	0 0	
Georgia Tech	5 2	4 0	1 2	0 0	Tulsa	2 1	1 0	0 1	1 0	
Hawai'i	2 0	1 0	1 0	0 0	UCF	1 1	1 0	0 1	0 0	
Houston	2 0	1 0	1 0	0 0	UCLA	2 2	1 0	0 2	1 0	
Idaho	2 0	2 0	0 0	0 0	UNLV	7 0	4 0	3 0	0 0	
Idaho State	2 0	2 0	0 0	0 0	Utah	3 7	2 3	1 3	0 1	
Illinois	1 0	1 0	0 0	0 0	Utah State	8 2	4 1	4 1	0 0	
Indiana	0 2	0 1	0 1	0 0	UTEP	1 0	0 0	0 0	1 0	
Liberty	2 0	2 0	0 0	0 0	Virginia	1 1	1 0	0 1	0 0	
Lousiville	3 3	2 1	1 2	0 0	Virginia Tech	1 5	1 2	0 3	0 0	
Memphis	0 1	0 0	0 0	0 1	Wagner	1 0	1 0	0 0	0 0	
Miami	2 4	1 1	1 3	0 0	Wake Forest	0 3	0 1	0 2	0 0	
Michigan	0 1	0 0	0 1	0 0	Washington	2 1	1 0	1 0	0 1	
Middle Tennessee State	2 0	1 0	1 0	0 0	Washington State	1 0	1 0	0 0	0 0	
Mississippi	1 0	0 0	1 0	0 0	Weber State	1 0	1 0	0 0	0 0	
Missouri	0 1	0 0	0 1	0 0	William & Mary	3 0	3 0	0 0	0 0	
Montana State	0 1	0 1	0 0	0 0	Wisconsin	0 1	0 0	0 1	0 0	
Navy	0 1	0 0	0 0	0 1	Wyoming	6 1	3 1	3 0	0 0	
Nebraska	1 0	0 0	1 0	0 0	TOTAL	135 83	83 26	45 48	7 9	
Nevada	1 2	0 2	1 0	0 0						



## **Bronco Mendenhall's All-Time Record When...**

RECORD WHEN	'05	'06	'07	'08	'09	'10	'11	'12	'13	'14	'15	'16	'17	'18	'19	'20	'21	'24	OVERALL
Leading after 1st quarter																			
Trailing after 1st quarter																			
Tied after 1st quarter																			
Leading at halftime																			
Trailing at halftime																			
Tied at halftime	0-0	0-0	0-0	3-0	0-0	0-0	1-0	0-2	0-0	1-0	1-0	0-0	1-0	0-0	1-0	0-1	0-0	0-1	8-4
Leading after 3rd quarter																			
Trailing after 3rd quarter																			
Tied after 3rd quarter																			
SCHEDULE BREAKDOWN																			
Overall																			
August																			
September																			
October																			
November																			
December																			
CONFERENCE GAMES																			
Home																			
Road																			
Neutral																			
NON-CONFERENCE GAMES																			
Home																			
Road																			
Neutral																			
MISCELLANEOUS																			
Games Decided by a TD or less (8 pts).																			
Games Decided by a FG or less (3 pts).																			
Games Played on Grass																			
Games Played on Turf																			
Day Games (start before 5 pm)																			
Night Games (start 5 pm or later)																			
vs. Ranked																			
Overtime																			
(Single OT)																			
(Double OT)	0-0	0-1	0-0	0-0	0-0	0-0	0-0	0-0	0-0	0-1	0-0	0-0	0-0	0-0	0-0	0-0	0-0	0-0	0-2



QB

7-75 Dampier

8-75 Dampier

3-(-11) Dampier

9-69 Dampier

4-61 Dampier

2-81 Dampier

7-50 Dampier

5-20 Dampier

2-92 Dampier

1-0 Dampier

5-18 Dampier

5-23 Dampier 1:56

3-9 Dampier

Time Result

2:27 Touchdown

2:45 Touchdown

3:27 Touchdown

2:13 Punt

1:09 Touchdown

0:15 Touchdown

2:00 Fied Goal

0:38 Touchdown

0:07 Interception

Punt

Punt

Punt

Fumble

0:50

2:22

2:20

Wyoming

Q. Time Starting YL PI-Yds

1st 15:00 UNM 25

2nd 14:49 UNM 31

3rd 11:29 UNM 37

4th 13:02 UNM 23

8:41 UNM 25

2:02 UNM 25

9:48 UNM 16

6:29 UNM 39

1:51 UNM 19

7:24 UNM 20

1:18 UNM 8

12:55 UNM 25

4:44 UNM 25

			_							
	xico Offens	ive Dri	ves		New Mexico State					
Montana S	tate				Q. Time		Pl-Yds	QB	Time Result	
Q. Time	Starting YL	Pl-Yds	QB	Time Result	1st 13:30	UNM 36	9-64	Dampier	3:48 Touchdown	
<b>1st</b> 15:00	UNM 25	6-35	Dampier	1:42 Punt	9:25	UNM 25	7-24	Dampier	2:39 Punt	
8:02	UNM 5	7-67	Dampier	3:13 Field Goal	1:06	UNM 40	3-0	Dampier	0:23 Punt	
2:08	UNM 32	8-68	Dampier	3:23 Touchdown	<b>2nd</b> 13:02	UNM 13	3-1	Dampier	1:47 Punt	
<b>2nd</b> 10:36	UNM 25	3-4	Dampier	1:16 Punt	9:51	UNM 5	7-95	Dampier	3:07 Touchdown	
4:37	UNM 25	9-75	Dampier	3:04 Touchdown	5:04	UNM 33	11-67	Dampier	4:42 Touchdown	
0:45	UNM 9	1-4	Dampier	0:45 Half	3rd 15:00	UNM 25	9-75	Dampier	3:01 Touchdown	
<b>3rd</b> 8:11	UMM 25	7-57	Dampier	4:02 Missed FG	7:06	UNM 25	11-72	Dampier	5:39 Field Goal	
4th 13:39	UNM 25	7-50	Dampier	4:06 Missed FG	4th 14:53	UNM 25	5-75	Dampier	2:40 Touchdown	
6:15	MSU 42	3-5	Dampier	1:03 Punt	11:30	UNM 10	5-17	Dampier	3:09 Punt	
4:35	UNM 25	5-12	Dampier	2:36 Punt	6:08	UNM 49	3-51	Dampier	0:54 Touchdown	
0:10	UNM 25	1-(-6)	Dampier	0:10 Fumble	2:33	NMSU 46	3-46	Dampier	0:47 Touchdown	
					0:52	UNM 40	2-(-4)	Dampier	0:52 Game	
Arizona										
Q. Time	Starting YL	PI-Yds	QB	Time Result	Air Force					
1st 15:00	UNM 25	5-19	Dampier	2:01 Punt	Q. Time	Starting YL	PI-Yds	QB	Time Result	
11:45	UNM 25	8-75	Dampier	4:22 Touchdown	<b>1st</b> 15:00	UNM 25	3-6	Dampier	0:43 Punt	
5:06	UNM 25	8-75	Dampier	4:08 Touchdown	4:49	UNM 25	11-75	Dampier	4:39 Touchdown	
2nd 14:08	UNM 7	3-1	Dampier	0:52 Punt	2nd 7:36	UNM 28	6-72	Dampier	2:47 Touchdown	
12:16	UNM 25	9-72	Dampier	2:59 Field Goal	2:46	UNM 25	11-75	Dampier	2:07 Touchdown	
7:25	UNM 49	7-51	Dampier	2:34 Touchdown	3rd 13:19	AFA 32		Maiava-Peters	0:01 Touchdown	
4:21	UNM 25	2-1	Dampier	0:59 Interception	8:49	AFA 49	7-42	Dampier	3:39 Field Goal	
0:30	UNM 25	1-1	Dampier	0:30 Half	2:31	AFA 44	3-44	Dampier	1:52 Touchdown	
3rd 13:40	UNM 25	3-18	Dampier	1:05 Interception	4th 12:31	AFA 43	4-43	Dampier	1:40 Touchdown	
12:26	UNM 25	10-75	Dampier	4:24 Touchdown	8:27	AFA 49	7-22	Dampier	4:09 Downs	
3:13	UNM 25	3-0	Dampier	1:13 Punt	2:18	AFA 43	5-13	Dampier	2:18 Game	
2:00	UA 42	3-(-6)	Dampier	1:53 Punt						
4th 10:18	UNM 25	13-75	Dampier	5:34 Touchdown	at Utah Sta	te				
2:24	UNM 25	6-24	Dampier	2:24 Game	Q. Time	Starting YL	Pl-Yds	QB	Time Result	
					<b>1st</b> 15:00	UNM 25	4-9	Dampier	1:16 Interception	
Auburn					8:13	UNM 18	3-3	Dampier	2:07 Punt	
Q. Time	Starting YL	PI-Yds	QB	Time Result	3:02	UNM 25	4-14	Dampier	1:22 Punt	
1st 15:00	UNM 25	9-60	Dampier	3:48 Field Goal	<b>2nd</b> 14:55	UNM 25	4-10	Dampier	1:55 Punt	
7:45	UNM 25	10-75	Dampier	3:31 Touchdown	13:00	USU 21	3-21	Dampier	0:44 Touchdown	
1:12	UNM 25	2-11	Dampier	0:47 Interception	9:30	UNM 10	10-90	Dampier	4:18 Touchdown	
2nd 13:34	UNM 25	11-71	Dampier	3:33 Field Goal	0:26	UNM 22	5-28	Dampier	0:26 Interception	
8:35	UNM 8	7-72	Dampier	3:33 Missed FG	3rd 14:05	UNM 25	4-75	Dampier	2:08 Touchdown	
1:26	UNM 20	3-(-1)	Dampier	0:36 Punt	10:15	UNM 20	8-80	Dampier	3:12 Touchdown	
<b>3rd</b> 9:58	UNM 25	9-50	Dampier	4:25 Interception	4:15	UNM 27	9-39	Dampier	4:13 Interception	
4:44	<b>UNM 26</b>	12-74	Dampier	5:54 Touchdown	4th 13:32	UNM 49	7-51	Dampier	3:14 Touchdown	
4th 12:08	UNM 25	3-8	Dampier	1:36 Punt	7:43	UNM 25	11-75	Dampier	3:50 Touchdown	
10:32	UA 32	4-2	Dampier	2:26 Down	2:20	USU 34	3-34	Dampier	1:07 Touchdown	
5:51	UNM 25	3-(-8)	Dampier	2:11 Punt	0:59	USU 47	2-(-2)	Dampier	0:59 Game	
Fresno Stat	te				at Colorado					
	Starting YL		QB	Time Result	Q. Time	Starting YL	Pl-Yds	QB	Time Result	
<b>1st</b> 14:08	UNM 26	3-13	Dampier	0:36 Fumble	<b>1st</b> 15:00	UNM 32	4-44	Dampier	1:31 Fumble	
8:29	<b>UNM 24</b>	14-73	Dampier	6:09 Field Goal	8:13	UNM 12	10-76	Dampier	4:15 Field Goal	
2nd 11:11	UNM 25	4-16	Dampier	1:43 Punt	<b>2nd</b> 14:55	UNM 25	6-11	Dampier	3:30 Punt	
5:03	UNM 25	6-27	Dampier	2:59 Interception	13:00	UNM 25	9-35	Dampier	4:34 Punt	
1:18	UNM 7	11-93	Dampier	1:12 Touchdown	9:30	UNM 25	1-3	Dampier	0:25 Half	
3rd 15:00	UNM 25	6-12	Dampier	2:24 Punt	<b>3rd</b> 14:05	UNM 25	7-71	Dampier	2:56 Fumble	
4:51	UNM 25	3-4	Dampier	0:47 Interception	10:15	UNM 20	8-15	Dampier	3:37 Field Goal	
2:46	UNM 20	11-65	Dampier	5:34 Field Goal	4:15	CSU 42	11-32	Dampier	2:55 Missed FG	
4th 10:23	UNM 3	4-9	Dampier	1:16 Downs	4th 13:32	UNM 42	11-45	Dampier	3:54 Punt	
7:08	UNM 25	9-75	Dampier	3:23 Touchdown	7:43	UNM 1	4-41	Dampier	0:56 Interception	
1:51	UNM 31	12-43	Dampier	1:51 Downs	2:20	UNM 19	7-45	Dampier	1:02 Interception	

### **The University of New Mexico**

9-75 Anderson

9-45 Anderson

4-35 Anderson

3-79 Anderson

7-75 Anderson

4-24 Anderson

8-38 Anderson

4-26 Anderson

8-55 Anderson

8-52 Anderson

11-88 Anderson

6-21 Anderson 2:48

3-(-9) Anderson 1:06

Time Result
3:48 Touchdown

3:46 Touchdown

1:17 Touchdown

1:23 Touchdown

3:23 Touchdown

3:44 Interception

2:38 Missed FG

5:51 Touchdown

1:36

3:31

2:05

Punt

Half

Downs Punt

Q. Time Starting YL Pl-Yds QB

Wyoming

1st 12:29 WYO 25

2nd 11:17 WYO 21

5:48 UNM 45

1:12 UNM 35

7:35 WYO 20

5:20 WYO 25

1:36 WYO 25

9:29 WYO 25

5:02 WYO 10

0:40 WYO 25

2:48 UNM 48

4th 10:35 WYO 12

**3rd** 15:00 WYO 25

Ø.		- Duine	_		Now Movie	a Stata				
	nt Offensiv	e prive	S		New Mexic Q. Time		DI Vde	QB	Timo	Result
Montana S		DI VII.	0.0	T	1st 15:00	NMSU 25	PI-Yds 3-3	Marucci	1:30	Punt
Q. Time	Starting YL		QB	Time Result	9:39	NMSU 16	1-84	Marucci		Touchdown
1st 13:18	MSU 20	6-21	Mellott	2:41 Fumble	6:46	NMSU 2	13-58	Marucci	5:40	Missed FG
10:28	MSU 30	5-26	Mellott	2:26 Punt	0:43	NMSU 4	5-42	Marucci	2:41	Punt
4:48	MSU 25	6-43	Mellott	2:40 Downs	2nd 11:15	NMSU 49	3-(-3)	Marucci	1:24	Punt
2nd 13:45	MSU 25	6-75	Mellott	3:09 Touchdown	6:36	NMSU 15	3-(-3)	Marucci	1:32	Punt
9:20	MSU 24	10-76	Mellott	4:43 Touchdown	0:30	NMSU 35	3-35	Marucci	0:19	Field Goal
1:33	MSU 25	5-14	Mellott	0:48 Punt	3rd 11:53	NMSU 40	10-60	Marucci		Touchdown
3rd 14:56	MSU 18	3-(-5)	Mellott	1:53 Fumble	1:27	NMSU 25	5-63	Marucci	1:34	Field Goal
12:57	MSU 23	10-52	Mellott	4:46 Downs	4th 12:06	NMSU 32	3-03	Marucci	0:36	Punt
4:09 4th 13:39	MSU 20 MSU 25	10-80	Mellott	5:30 Touchdown 3:18 Downs	8:21	NMSU 49	4-51	Marucci		Touchdown
	MSU 7	6-18 <b>1-93</b>	Mellott	0:37 Touchdown	5:07	NMSU 24	9-76	Marucci		Touchdown
6:15 4:35	MSU 11	11-89	Mellott Mellott	1:49 Touchdown	1:38	UNM 49	5-49	Marucci		Touchdown
4.33	IVISO 11	11-03	Wellott	1.45 IOUCHUOWH	1.50	011111 43	3 43	maracci	0.40	TOUCH GOVE
Arizona					Air Force					
Q. Time	Starting YL	PI-Yds	QB	Time Result	Q. Time	Starting YL	PI-Yds	QB	Time	Result
1st 12:59	UA 2	3-98	Fafita	1:14 Touchdown	1st 14:17	AFA 20	17-54	Hayes	9:28	Field Goal
7:23	UA 25	4-75	Fafita	2:17 Touchdown	0:14	AFA 25	3-(-3)	Hayes	1:42	Punt
0:52	UA 26	6-21	Fafita	1:44 Punt	2nd 13:32	AFA 25	11-75	Hayes	5:48	Touchdown
2nd 13:16	UNM 38	4-2	Fafita	1:00 Field Goal	5:05	AFA 25	5-75	Hayes	2:19	Touchdown
9:12	UA 23	4-15	Fafita	1:47 Interception	0:11	AFA 25	1-(-2)	Hayes	0:11	Half
4:45	UA 22	3-78	Fafita	0:24 Touchdown	3rd 15:00	AFA 25	4-7	Hayes	1:41	Downs
3:22	UNM 45	8-17	Fafita	2:52 Field Goal	12:49	AFA 25	8-24	Hayes	4:00	Fumble
3rd 15:00	UA 40	3-60	Fafita	1:11 Touchdown	5:37	AFA 25	6-19	Hayes	3:06	Downs
12:35	UNM 40	1-40	Fafita	0:09 Touchdown	1:25	AFA 25	9-75	Hayes	3:54	Touchdown
7:56	UA 23	8-77	Fafita	4:43 Touchdown	4th 10:48	AFA 33	6-67	Johnson	2:21	Touchdown
0:07	UA 14	11-86	Fafita	4:49 Touchdown	3:41	AFA 27	5-73	Johnson	1:23	Touchdown
4th 4:43				242 - 11						
4tn 4:43	UNM 48	4-48	Fafita	2:19 Touchdown						
4tn 4:43	UNIVI 48	4-48	ғапта	2:19 louchdown	Utah State					
Auburn	UNIVI 48	4-48	гапта	2:19 louchdown	Utah State Q. Time	Starting YL	Pl-Yds	QB	Time	Result
	Starting YL	4-48 Pl-Yds	напта QB	2:19 Touchdown  Time Result		Starting YL UNM 25	Pl-Yds 14-58	QB Petras		Result Touchdown
Auburn					Q. Time				5:26	
Auburn Q. Time	Starting YL	Pl-Yds	QB	Time Result	Q. Time 1st 13:44	UNM 25	14-58	Petras	5:26	Touchdown
Auburn Q. Time 1st 11:03	Starting YL UNM 32	Pl-Yds 9-32	QB H. Brown	Time Result 3:18 Touchdown	Q. Time 1st 13:44 6:06	UNM 25 UNM 18	14-58 7-58	Petras Petras	5:26 3:04	Touchdown Touchdown
Auburn  Q. Time  1st 11:03  4:14	Starting YL UNM 32 UA 25	PI-Yds 9-32 7-75	QB H. Brown H. Brown	Time Result 3:18 Touchdown 3:02 Touchdown	Q. Time 1st 13:44 6:06 1:40	UNM 25 UNM 18 UNM 25	14-58 7-58 6-33	Petras Petras Petras	5:26 3:04 1:45 2:46	Touchdown Touchdown Field Goal
Auburn Q. Time 1st 11:03 4:14 0:25	Starting YL UNM 32 UA 25 UNM 33	PI-Yds 9-32 7-75 5-27	QB H. Brown H. Brown H. Brown	Time Result 3:18 Touchdown 3:02 Touchdown 1:51 Field Goal	Q. Time 1st 13:44 6:06 1:40 2nd 12:16	UNM 25 UNM 18 UNM 25 UNM 25	<b>14-58 7-58 6-33</b> 6-7	Petras Petras Petras Petras	5:26 3:04 1:45 2:46 4:33	Touchdown Touchdown Field Goal Punt
Auburn Q. Time 1st 11:03 4:14 0:25 2nd 9:57	Starting YL UNM 32 UA 25 UNM 33 UA 38	<b>PI-Yds 9-32 7-75</b> 5-27 3-0	QB H. Brown H. Brown H. Brown	Time Result 3:18 Touchdown 3:02 Touchdown 1:51 Field Goal 1:22 Punt	Q. Time 1st 13:44 6:06 1:40 2nd 12:16 5:05	UNM 25 UNM 18 UNM 25 UNM 25 USU 21	14-58 7-58 6-33 6-7 16-74	Petras Petras Petras Petras Petras	5:26 3:04 1:45 2:46 4:33 0:56 1:11	Touchdown Touchdown Field Goal Punt Touchdown Touchdown Punt
Auburn Q. Time 1st 11:03 4:14 0:25 2nd 9:57 5:02	Starting YL UNM 32 UA 25 UNM 33 UA 38 UA 20	<b>PI-Yds 9-32 7-75</b> 5-27 3-0 9-60	QB H. Brown H. Brown H. Brown H. Brown H. Brown	Time Result 3:18 Touchdown 3:02 Touchdown 1:51 Field Goal 1:22 Punt 3:36 Fumble	Q. Time 1st 13:44 6:06 1:40 2nd 12:16 5:05 3rd 15:00 11:57 10:46	UNM 25 UNM 18 UNM 25 UNM 25 UNM 25 UNM 25 UNM 20 UNM 20 UNM 27	14-58 7-58 6-33 6-7 16-74 3-75 3-7 3-19	Petras Petras Petras Petras Petras Petras Petras Petras Petras	5:26 3:04 1:45 2:46 4:33 0:56 1:11 0:26	Touchdown Touchdown Field Goal Punt Touchdown Touchdown Punt Touchdown
Auburn Q. Time 1st 11:03	Starting YL UNM 32 UA 25 UNM 33 UA 38 UA 20 UA 19	<b>PI-Yds 9-32 7-75</b> 5-27 3-0 9-60 6-42 <b>10-75</b>	QB H. Brown H. Brown H. Brown H. Brown H. Brown H. Brown	Time Result 3:18 Touchdown 3:02 Touchdown 1:51 Field Goal 1:22 Punt 3:36 Fumble 0:50 Half	Q. Time 1st 13:44 6:06 1:40 2nd 12:16 5:05 3rd 15:00 11:57 10:46 7:04	UNM 25 UNM 18 UNM 25 UNM 25 USU 21 UNM 25 UNM 20 UNM 27 UNM 27	14-58 7-58 6-33 6-7 16-74 3-75 3-7 3-19 9-48	Petras Petras Petras Petras Petras Petras Petras Petras	5:26 3:04 1:45 2:46 4:33 0:56 1:11 0:26 2:49	Touchdown Touchdown Field Goal Punt Touchdown Touchdown Punt Touchdown Missed FG
Auburn Q. Time 1st 11:03         4:14         0:25 2nd 9:57         5:02         0:50 3rd 15:00	Starting YL UNM 32 UA 25 UNM 33 UA 38 UA 20 UA 19 UA 25	<b>PI-Yds 9-32 7-75</b> 5-27 3-0 9-60 6-42 <b>10-75</b>	QB H. Brown	Time         Result           3:18 Touchdown           3:02 Touchdown           1:51 Field Goal           1:22 Punt           3:36 Fumble           0:50 Half           5:02 Touchdown	Q. Time 1st 13:44 6:06 1:40 2nd 12:16 5:05 3rd 15:00 11:57 10:46 7:04 0:02	UNM 25 UNM 18 UNM 25 UNM 25 USU 21 UNM 25 UNM 20 UNM 27 UNM 27 UNM 27	7-58 6-33 6-7 16-74 3-75 3-7 3-19 9-48 4-6	Petras	5:26 3:04 1:45 2:46 4:33 0:56 1:11 0:26 2:49 1:30	Touchdown Touchdown Field Goal Punt Touchdown Touchdown Punt Touchdown Missed FG Punt
Auburn Q. Time 1st 11:03 4:14 0:25 2nd 9:57 5:02 0:50 3rd 15:00 5:33	Starting YL UNM 32 UA 25 UNM 33 UA 38 UA 20 UA 19 UA 25 UA 39	PI-Yds 9-32 7-75 5-27 3-0 9-60 6-42 10-75 2-51	QB H. Brown	Time         Result           3:18 Touchdown           3:02 Touchdown           1:51 Field Goal           1:22 Punt           3:36 Fumble           0:50 Half           5:02 Touchdown           0:38 Touchdown	Q. Time 1st 13:44 6:06 1:40 2nd 12:16 5:05 3rd 15:00 11:57 10:46 7:04 0:02 4th 10:18	UNM 25 UNM 18 UNM 25 UNM 25 USU 21 UNM 25 UNM 20 UNM 27 UNM 27 UNM 27 UNM 27	7-58 6-33 6-7 16-74 3-75 3-7 3-19 9-48 4-6 6-75	Petras	5:26 3:04 1:45 2:46 4:33 0:56 1:11 0:26 2:49 1:30 2:35	Touchdown Touchdown Field Goal Punt Touchdown Touchdown Punt Touchdown Missed FG Punt Touchdown
Auburn Q. Time 1st 11:03 4:14 0:25 2nd 9:57 5:02 0:50 3rd 15:00 5:33 4th 4:43	Starting YL UNM 32 UA 25 UNM 33 UA 38 UA 20 UA 19 UA 25 UA 39 UNM 43	9-32 7-75 5-27 3-0 9-60 6-42 10-75 2-51 4-43	QB H. Brown	Time         Result           3:18 Touchdown           3:02 Touchdown           1:51 Field Goal           1:22 Punt           3:36 Fumble           0:50 Half           5:02 Touchdown           0:38 Touchdown           1:32 Touchdown	Q. Time 1st 13:44 6:06 1:40 2nd 12:16 5:05 3rd 15:00 11:57 10:46 7:04 0:02 4th 10:18 3:53	UNM 25 UNM 18 UNM 25 UNM 25 USU 21 UNM 25 UNM 20 UNM 27 UNM 27 UNM 27 UNM 27 UNM 29 UNM 29	14-58 7-58 6-33 6-7 16-74 3-75 3-7 3-19 9-48 4-6 6-75 4-9	Petras	5:26 3:04 1:45 2:46 4:33 0:56 1:11 0:26 2:49 1:30 2:35 1:33	Touchdown Touchdown Field Goal Punt Touchdown Touchdown Punt Touchdown Missed FG Punt Touchdown Downs
Auburn Q. Time 1st 11:03 4:14 0:25 2nd 9:57 5:02 0:50 3rd 15:00 5:33 4th 4:43 8:06	Starting YL UNM 32 UA 25 UNM 33 UA 38 UA 20 UA 19 UA 25 UA 39 UNM 43 UA 30	9-32 7-75 5-27 3-0 9-60 6-42 10-75 2-51 4-43 6-70	QB H. Brown	Time         Result           3:18 Touchdown           3:02 Touchdown           1:51 Field Goal           1:22 Punt           3:36 Fumble           0:50 Half           5:02 Touchdown           0:38 Touchdown           1:32 Touchdown           2:15 Touchdown	Q. Time 1st 13:44 6:06 1:40 2nd 12:16 5:05 3rd 15:00 11:57 10:46 7:04 0:02 4th 10:18	UNM 25 UNM 18 UNM 25 UNM 25 USU 21 UNM 25 UNM 20 UNM 27 UNM 27 UNM 27 UNM 27	7-58 6-33 6-7 16-74 3-75 3-7 3-19 9-48 4-6 6-75	Petras	5:26 3:04 1:45 2:46 4:33 0:56 1:11 0:26 2:49 1:30 2:35 1:33	Touchdown Touchdown Field Goal Punt Touchdown Touchdown Punt Touchdown Missed FG Punt Touchdown
Auburn Q. Time 1st 11:03 4:14 0:25 2nd 9:57 5:02 0:50 3rd 15:00 5:33 4th 4:43 8:06	Starting YL UNM 32 UA 25 UNM 33 UA 38 UA 20 UA 19 UA 25 UA 39 UNM 43 UA 30 UA 40	Pl-Yds 9-32 7-75 5-27 3-0 9-60 6-42 10-75 2-51 4-43 6-70 6-28	QB H. Brown	Time         Result           3:18 Touchdown           3:02 Touchdown           1:51 Field Goal           1:22 Punt           3:36 Fumble           0:50 Half           5:02 Touchdown           0:38 Touchdown           1:32 Touchdown           2:15 Touchdown	Q. Time 1st 13:44 6:06 1:40 2nd 12:16 5:05 3rd 15:00 11:57 10:46 7:04 0:02 4th 10:18 3:53 1:08	UNM 25 UNM 18 UNM 25 UNM 25 USU 21 UNM 25 UNM 20 UNM 27 UNM 27 UNM 27 UNM 27 UNM 25 UNM 25 UNM 25	14-58 7-58 6-33 6-7 16-74 3-75 3-7 3-19 9-48 4-6 6-75 4-9	Petras	5:26 3:04 1:45 2:46 4:33 0:56 1:11 0:26 2:49 1:30 2:35 1:33	Touchdown Touchdown Field Goal Punt Touchdown Touchdown Punt Touchdown Missed FG Punt Touchdown Downs
Auburn Q. Time 1st 11:03 4:14 0:25 2nd 9:57 5:02 0:50 3rd 15:00 5:33 4th 4:43 8:06 3:40	Starting YL UNM 32 UA 25 UNM 33 UA 38 UA 20 UA 19 UA 25 UA 39 UNM 43 UA 30 UA 40	Pl-Yds 9-32 7-75 5-27 3-0 9-60 6-42 10-75 2-51 4-43 6-70 6-28	QB H. Brown	Time         Result           3:18 Touchdown           3:02 Touchdown           1:51 Field Goal           1:22 Punt           3:36 Fumble           0:50 Half           5:02 Touchdown           0:38 Touchdown           1:32 Touchdown           2:15 Touchdown           3:40 Game           Time         Result	Q. Time 1st 13:44 6:06 1:40 2nd 12:16 5:05 3rd 15:00 11:57 10:46 7:04 0:02 4th 10:18 3:53 1:08 at Colorado	UNM 25 UNM 18 UNM 25 UNM 25 USU 21 UNM 25 UNM 20 UNM 27 UNM 27 UNM 27 UNM 27 UNM 27 UNM 25 UNM 25 UNM 25 UNM 25 UNM 25	14-58 7-58 6-33 6-7 16-74 3-75 3-7 3-19 9-48 4-6 6-75 4-9 2-0	Petras	5:26 3:04 1:45 2:46 4:33 0:56 1:11 0:26 2:49 1:30 2:35 1:33 0:09	Touchdown Touchdown Field Goal Punt Touchdown Touchdown Punt Touchdown Missed FG Punt Touchdown Downs Interception
Auburn Q. Time 1st 11:03 4:14 0:25 2nd 9:57 5:02 0:50 3rd 15:00 5:33 4th 4:43 8:06 3:40  Fresno Stat Q. Time 1st 15:00	Starting YL UNM 32 UA 25 UNM 33 UA 38 UA 20 UA 19 UA 25 UA 39 UNM 43 UA 30 UA 40	Pl-Yds 9-32 7-75 5-27 3-0 9-60 6-42 10-75 2-51 4-43 6-70 6-28	QB H. Brown	Time         Result           3:18 Touchdown           3:02 Touchdown           1:51 Field Goal           1:22 Punt           3:36 Fumble           0:50 Half           5:02 Touchdown           0:38 Touchdown           1:32 Touchdown           3:40 Game           Time         Result           0:52 Punt	Q. Time  1st 13:44 6:06 1:40 2nd 12:16 5:05 3rd 15:00 11:57 10:46 7:04 0:02 4th 10:18 3:53 1:08 at Colorado Q. Time	UNM 25 UNM 18 UNM 25 UNM 25 USU 21 UNM 25 UNM 27 UNM 27 UNM 27 UNM 27 UNM 27 UNM 27 UNM 25 UNM 27 UNM 25 UNM 25 UNM 27 UNM 25 UNM 27 UNM 27 UNM 27 UNM 28 UNM 29 UNM 29 UNM 25 UNM 25 UNM 27 UNM 27 UNM 27 UNM 27 UNM 27 UNM 28 UNM 28 UNM 29 UNM 29 UNM 29 UNM 20 UNM 27 UNM 20 UNM 27 UNM 20 UNM 27 UNM 25 UNM 25 UNM 27 UNM 26 UNM 27 UNM 27 UNM 26 UNM 26 UNM 27 UNM 26 UNM 27 UNM 27 UNM 28 UNM 29 UNM 29	14-58 7-58 6-33 6-7 16-74 3-75 3-7 3-19 9-48 4-6 6-75 4-9 2-0	Petras	5:26 3:04 1:45 2:46 4:33 0:56 1:11 0:26 2:49 1:30 2:35 1:33 0:09	Touchdown Touchdown Field Goal Punt Touchdown Touchdown Punt Touchdown Missed FG Punt Touchdown Downs Interception
Auburn Q. Time 1st 11:03 4:14 0:25 2nd 9:57 5:02 0:50 3rd 15:00 5:33 4th 4:43 8:06 3:40  Fresno Stat Q. Time 1st 15:00 13:32	Starting YL UNM 32 UA 25 UNM 33 UA 38 UA 20 UA 19 UA 25 UA 39 UNM 43 UA 30 UA 40 te Starting YL FS 25 UNM 39	Pl-Yds 9-32 7-75 5-27 3-0 9-60 6-42 10-75 2-51 4-43 6-70 6-28  Pl-Yds 3-5 10-39	QB H. Brown	Time         Result           3:18 Touchdown           3:02 Touchdown           1:51 Field Goal           1:22 Punt           3:36 Fumble           0:50 Half           5:02 Touchdown           0:38 Touchdown           2:15 Touchdown           3:40 Game           Time         Result           0:52 Punt           4:55 Touchdown	Q. Time  1st 13:44 6:06 1:40 2nd 12:16 5:05 3rd 15:00 11:57 10:46 7:04 0:02 4th 10:18 3:53 1:08 at Colorado Q. Time 1st 15:00	UNM 25 UNM 18 UNM 25 UNM 25 USU 21 UNM 25 UNM 27 UNM 27 UNM 27 UNM 27 UNM 27 UNM 27 UNM 29 UNM 25 USU 34 State Starting YL	14-58 7-58 6-33 6-7 16-74 3-75 3-7 9-48 4-6 6-75 4-9 2-0	Petras	5:26 3:04 1:45 2:46 4:33 0:56 1:11 0:26 2:49 1:30 0:09 Time 5:41	Touchdown Touchdown Field Goal Punt Touchdown Touchdown Punt Touchdown Missed FG Punt Touchdown Downs Interception  Result Missed FG
Auburn Q. Time 1st 11:03 4:14 0:25 2nd 9:57 5:02 0:50 3rd 15:00 5:33 4th 4:43 8:06 3:40  Fresno Stat Q. Time 1st 15:00 13:32 2:20	Starting YL UNM 32 UA 25 UNM 33 UA 38 UA 20 UA 19 UA 25 UA 39 UNM 43 UA 30 UA 40 te Starting YL FS 25 UNM 39 FS 25	Pl-Yds 9-32 7-75 5-27 3-0 9-60 6-42 10-75 2-51 4-43 6-70 6-28 Pl-Yds 3-5 10-39 11-75	QB H. Brown	Time   Result	Q. Time  1st 13:44 6:06 1:40 2nd 12:16 5:05 3rd 15:00 11:57 10:46 7:04 0:02 4th 10:18 3:53 1:08  at Colorado Q. Time 1st 15:00 8:13	UNM 25 UNM 18 UNM 25 UNM 25 USU 21 UNM 25 UNM 27 UNM 27 UNM 27 UNM 27 UNM 27 UNM 27 UNM 28 UNM 25 USU 34 State Starting YL CSU 25 CSU 24	14-58 7-58 6-33 6-7 16-74 3-75 3-7 3-19 9-48 4-6 6-75 4-9 2-0 PI-Yds 11-43   9-42	Petras	5:26 3:04 1:45 2:46 4:33 0:56 1:11 0:26 2:49 1:30 2:35 1:33 0:09	Touchdown Touchdown Field Goal Punt Touchdown Touchdown Punt Touchdown Missed FG Punt Touchdown Downs Interception  Result Missed FG Punt
Auburn Q. Time 1st 11:03 4:14 0:25 2nd 9:57 5:02 0:50 3rd 15:00 5:33 4th 4:43 8:06 3:40  Fresno Stat Q. Time 1st 15:00 13:32 2:20 2nd 9:28	Starting YL UNM 32 UA 25 UNM 33 UA 38 UA 20 UA 19 UA 25 UA 39 UNM 43 UA 30 UA 40  te  Starting YL FS 25 UNM 39 FS 25 FS 24	Pl-Yds 9-32 7-75 5-27 3-0 9-60 6-42 10-75 2-51 4-43 6-70 6-28 Pl-Yds 3-5 10-39 11-75 9-58	QB H. Brown Keene Keene Keene	Time   Result	Q. Time  1st 13:44 6:06 1:40 2nd 12:16 5:05 3rd 15:00 11:57 10:46 7:04 0:02 4th 10:18 3:53 1:08  at Colorado Q. Time 1st 15:00 8:13 2nd 14:55	UNM 25 UNM 18 UNM 25 UNM 25 USU 21 UNM 25 UNM 27 UNM 27 UNM 27 UNM 27 UNM 27 UNM 25 USU 34 State Starting YL CSU 25 CSU 24 CSU 21	14-58 7-58 6-33 6-7 16-74 3-75 3-7 3-19 9-48 4-6 6-75 4-9 2-0  PI-Yds  11-43   9-42   4-79	Petras	5:26 3:04 1:45 2:46 4:33 0:56 1:11 0:26 2:49 1:30 2:35 1:33 0:09 Time 5:41 4:20 1:26	Touchdown Touchdown Field Goal Punt Touchdown Funt Touchdown Missed FG Punt Touchdown Downs Interception  Result Missed FG Punt Touchdown
Auburn Q. Time 1st 11:03 4:14 0:25 2nd 9:57 5:02 0:50 3rd 15:00 5:33 4th 4:43 8:06 3:40  Fresno Stat Q. Time 1st 15:00 13:32 2:20 2nd 9:28 2:04	Starting YL UNM 32 UA 25 UNM 33 UA 38 UA 20 UA 19 UA 25 UA 39 UNM 43 UA 30 UA 40  te  Starting YL FS 25 UNM 39 FS 25 FS 24 FS 42	Pl-Yds 9-32 7-75 5-27 3-0 9-60 6-42 10-75 2-51 4-43 6-70 6-28  Pl-Yds 3-5 10-39 11-75 9-58 4-58	QB H. Brown Keene Keene Keene Keene	Time   Result	Q. Time 1st 13:44 6:06 1:40 2nd 12:16 5:05 3rd 15:00 11:57 10:46 7:04 0:02 4th 10:18 3:53 1:08 at Colorado Q. Time 1st 15:00 8:13 2nd 14:55 13:00	UNM 25 UNM 18 UNM 25 UNM 25 USU 21 UNM 25 UNM 20 UNM 27 UNM 27 UNM 27 UNM 27 UNM 27 UNM 27 UNM 25 USU 34 DESTRIBUTION TO SERVING	14-58 7-58 6-33 6-7 16-74 3-75 3-7 3-19 9-48 4-6 6-75 4-9 2-0  PI-Yds  11-43   9-42   4-79   9-51   8-75   8-75   8-75   9-51   8-75   8-75   8-75   8-75   8-75   8-75   8-75   8-75   8-75   8-75   8-75   8-75   8-75   8-75   8-75   8-75   8-75   8-75   8-75   8-75   8-75   8-75   8-75   8-75   8-75   8-75   8-75   8-75   8-75   8-75   8-75   8-75   8-75   8-75   8-75   8-75   8-75   8-75   8-75   8-75   8-75   8-75   8-75   8-75   8-75   8-75   8-75   8-75   8-75   8-75   8-75   8-75   8-75   8-75   8-75   8-75   8-75   8-75   8-75   8-75   8-75   8-75   8-75   8-75   8-75   8-75   8-75   8-75   8-75   8-75   8-75   8-75   8-75   8-75   8-75   8-75   8-75   8-75   8-75   8-75   8-75   8-75   8-75   8-75   8-75   8-75   8-75   8-75   8-75   8-75   8-75   8-75   8-75   8-75   8-75   8-75   8-75   8-75   8-75   8-75   8-75   8-75   8-75   8-75   8-75   8-75   8-75   8-75   8-75   8-75   8-75   8-75   8-75   8-75   8-75   8-75   8-75   8-75   8-75   8-75   8-75   8-75   8-75   8-75   8-75   8-75   8-75   8-75   8-75   8-75   8-75   8-75   8-75   8-75   8-75   8-75   8-75   8-75   8-75   8-75   8-75   8-75   8-75   8-75   8-75   8-75   8-75   8-75   8-75   8-75   8-75   8-75   8-75   8-75   8-75   8-75   8-75   8-75   8-75   8-75   8-75   8-75   8-75   8-75   8-75   8-75   8-75   8-75   8-75   8-75   8-75   8-75   8-75   8-75   8-75   8-75   8-75   8-75   8-75   8-75   8-75   8-75   8-75   8-75   8-75   8-75   8-75   8-75   8-75   8-75   8-75   8-75   8-75   8-75   8-75   8-75   8-75   8-75   8-75   8-75   8-75   8-75   8-75   8-75   8-75   8-75   8-75   8-75   8-75   8-75   8-75   8-75   8-75   8-75   8-75   8-75   8-75   8-75   8-75   8-75   8-75   8-75   8-75   8-75   8-75   8-75   8-75   8-75   8-75   8-75   8-75   8-75   8-75   8-75   8-75   8-75   8-75   8-75   8-75   8-75   8-75   8-75   8-75   8-75   8-75   8-75   8-75   8-75   8-75   8-75   8-75   8-75   8-75   8-75   8-75   8-75   8-75   8-75   8-75   8-75   8-75   8-75   8-75   8-75   8-75   8-75   8-75   8-75   8-75   8-75   8-75   8-75   8-75   8-75	Petras	5:26 3:04 1:45 2:46 4:33 0:56 1:11 0:26 2:49 1:30 0:09 Time 5:41 4:20 4:12	Touchdown Touchdown Field Goal Punt Touchdown Funt Touchdown Missed FG Punt Touchdown Downs Interception  Result Missed FG Punt Touchdown Field Goal
Auburn Q. Time 1st 11:03 4:14 0:25 2nd 9:57 5:02 0:50 3rd 15:00 5:33 4th 4:43 8:06 3:40  Fresno Stat Q. Time 1st 15:00 13:32 2:20 2nd 9:28 2:04 0:06	Starting YL UNM 32 UA 25 UNM 33 UA 38 UA 20 UA 19 UA 25 UA 39 UNM 43 UA 30 UA 40  te  Starting YL FS 25 UNM 39 FS 25 FS 24 FS 42 FS 42 FS 25	Pl-Yds 9-32 7-75 5-27 3-0 9-60 6-42 10-75 2-51 4-43 6-70 6-28 Pl-Yds 3-5 10-39 11-75 9-58 4-58 1-(-1)	QB H. Brown	Time         Result           3:18 Touchdown           3:02 Touchdown           1:51 Field Goal           1:22 Punt           3:36 Fumble           0:50 Half           5:02 Touchdown           0:38 Touchdown           2:15 Touchdown           3:40 Game           Time         Result           0:52 Punt           4:55 Touchdown           6:10 Touchdown           4:25 Field Goal           0:40 Touchdown           0:06 Half	Q. Time 1st 13:44 6:06 1:40 2nd 12:16 5:05 3rd 15:00 11:57 10:46 7:04 0:02 4th 10:18 3:53 1:08 at Colorado Q. Time 1st 15:00 8:13 2nd 14:55 13:00 3rd 14:05	UNM 25 UNM 18 UNM 25 UNM 25 USU 21 UNM 25 UNM 20 UNM 27 UNM 27 UNM 27 UNM 27 UNM 27 UNM 25 USU 34 DESTRUCTION OF TOTAL OF TO	14-58 7-58 6-33 6-7 16-74 3-75 3-7 3-19 9-48 4-6 6-75 4-9 2-0  PI-Yds  11-43   9-42   4-79   9-51   3-8	Petras	5:26 3:04 1:45 2:46 4:33 0:56 1:11 0:26 2:49 1:30 0:09 Time 5:41 4:20 4:12 2:05	Touchdown Touchdown Field Goal Punt Touchdown Funt Touchdown Missed FG Punt Touchdown Downs Interception  Result Missed FG Punt Touchdown Field Goal Punt
Auburn Q. Time 1st 11:03 4:14 0:25 2nd 9:57 5:02 0:50 3rd 15:00 5:33 4th 4:43 8:06 3:40  Fresno Stat Q. Time 1st 15:00 13:32 2:20 2nd 9:28 2:04 0:06 3rd 12:36	Starting YL UNM 32 UA 25 UNM 33 UA 38 UA 20 UA 19 UA 25 UA 39 UNM 43 UA 30 UA 40  te  Starting YL FS 25 UNM 39 FS 25 FS 24 FS 42 FS 42 FS 25 FS 20	Pl-Yds 9-32 7-75 5-27 3-0 9-60 6-42 10-75 2-51 4-43 6-70 6-28  Pl-Yds 3-5 10-39 11-75 9-58 4-58 1-(-1) 14-57	QB H. Brown	Time         Result           3:18 Touchdown           3:02 Touchdown           1:51 Field Goal           1:22 Punt           3:36 Fumble           0:50 Half           5:02 Touchdown           0:38 Touchdown           2:15 Touchdown           3:40 Game           Time         Result           0:52 Punt           4:55 Touchdown           6:10 Touchdown           4:25 Field Goal           0:40 Touchdown           0:06 Half           7:45 Field Goal	Q. Time 1st 13:44 6:06 1:40 2nd 12:16 5:05 3rd 15:00 11:57 10:46 7:04 0:02 4th 10:18 3:53 1:08  at Coloradd Q. Time 1st 15:00 8:13 2nd 14:55 13:00 3rd 14:05 10:15	UNM 25 UNM 18 UNM 25 UNM 25 USU 21 UNM 25 UNM 20 UNM 27 UNM 27 UNM 27 UNM 27 UNM 27 UNM 27 UNM 25 USU 34 D State  Starting YL  CSU 25 CSU 24 CSU 21 CSU 20 CSU 4 CSU 25	14-58 7-58 6-33 6-7 16-74 3-75 3-7 3-19 9-48 4-6 6-75 4-9 2-0  PI-Yds 11-43   9-42   4-79   9-51   3-8   3-(-1)   3-(-1)   3-(-1)   1   3-(-1)   1   3-(-1)   1   3-(-1)   1   3-(-1)   1   3-(-1)   1   3-(-1)   1   3-(-1)   1   3-(-1)   1   3-(-1)   1   3-(-1)   1   3-(-1)   1   3-(-1)   1   3-(-1)   1   3-(-1)   1   3-(-1)   1   3-(-1)   1   3-(-1)   1   3-(-1)   1   3-(-1)   1   3-(-1)   1   3-(-1)   1   3-(-1)   1   3-(-1)   1   3-(-1)   1   3-(-1)   1   3-(-1)   1   3-(-1)   1   3-(-1)   1   3-(-1)   1   3-(-1)   1   3-(-1)   1   3-(-1)   1   3-(-1)   1   3-(-1)   1   3-(-1)   1   3-(-1)   1   3-(-1)   1   3-(-1)   1   3-(-1)   1   3-(-1)   1   3-(-1)   1   3-(-1)   1   3-(-1)   1   3-(-1)   1   3-(-1)   1   3-(-1)   1   3-(-1)   1   3-(-1)   1   3-(-1)   1   3-(-1)   1   3-(-1)   1   3-(-1)   1   3-(-1)   1   3-(-1)   1   3-(-1)   1   3-(-1)   1   3-(-1)   1   3-(-1)   1   3-(-1)   1   3-(-1)   1   3-(-1)   1   3-(-1)   1   3-(-1)   1   3-(-1)   1   3-(-1)   1   3-(-1)   3-(-1)   3-(-1)   3-(-1)   3-(-1)   3-(-1)   3-(-1)   3-(-1)   3-(-1)   3-(-1)   3-(-1)   3-(-1)   3-(-1)   3-(-1)   3-(-1)   3-(-1)   3-(-1)   3-(-1)   3-(-1)   3-(-1)   3-(-1)   3-(-1)   3-(-1)   3-(-1)   3-(-1)   3-(-1)   3-(-1)   3-(-1)   3-(-1)   3-(-1)   3-(-1)   3-(-1)   3-(-1)   3-(-1)   3-(-1)   3-(-1)   3-(-1)   3-(-1)   3-(-1)   3-(-1)   3-(-1)   3-(-1)   3-(-1)   3-(-1)   3-(-1)   3-(-1)   3-(-1)   3-(-1)   3-(-1)   3-(-1)   3-(-1)   3-(-1)   3-(-1)   3-(-1)   3-(-1)   3-(-1)   3-(-1)   3-(-1)   3-(-1)   3-(-1)   3-(-1)   3-(-1)   3-(-1)   3-(-1)   3-(-1)   3-(-1)   3-(-1)   3-(-1)   3-(-1)   3-(-1)   3-(-1)   3-(-1)   3-(-1)   3-(-1)   3-(-1)   3-(-1)   3-(-1)   3-(-1)   3-(-1)   3-(-1)   3-(-1)   3-(-1)   3-(-1)   3-(-1)   3-(-1)   3-(-1)   3-(-1)   3-(-1)   3-(-1)   3-(-1)   3-(-1)   3-(-1)   3-(-1)   3-(-1)   3-(-1)   3-(-1)   3-(-1)   3-(-1)   3-(-1)   3-(-1)   3-(-1)   3-(-1)   3-(-1)   3-(-1)   3-(-1)   3-(-1)   3-(-1)   3-(-1)   3-(-1)   3-(-1)   3-(-1)   3-(-1)   3-(-1)   3-(-1)   3-(-1)   3-(-1)   3-(-1)   3-(-1)   3-(	Petras Pe	5:26 3:04 1:45 2:46 4:33 0:56 1:11 0:26 2:49 1:30 0:09  Time 5:41 4:20 1:26 4:12 2:05 1:35	Touchdown Touchdown Field Goal Punt Touchdown Punt Touchdown Missed FG Punt Touchdown Downs Interception  Result Missed FG Punt Touchdown Field Goal Punt Punt
Auburn Q. Time 1st 11:03 4:14 0:25 2nd 9:57 5:02 0:50 3rd 15:00 5:33 4th 4:43 8:06 3:40  Fresno Stat Q. Time 1st 15:00 13:32 2:20 2nd 9:28 2:04 0:06 3rd 12:36 4:04	Starting YL UNM 32 UA 25 UNM 33 UA 38 UA 20 UA 19 UA 25 UA 39 UNM 43 UA 30 UA 40  Tee Starting YL FS 25 UNM 39 FS 25 FS 24 FS 42 FS 42 FS 25 FS 20 UNM 44	Pl-Yds 9-32 7-75 5-27 3-0 9-60 6-42 10-75 2-51 4-43 6-70 6-28  Pl-Yds 3-5 10-39 11-75 9-58 4-58 1-(-1) 14-57 3-3	QB H. Brown	Time         Result           3:18 Touchdown           3:02 Touchdown           1:51 Field Goal           1:22 Punt           3:36 Fumble           0:50 Half           5:02 Touchdown           0:38 Touchdown           2:15 Touchdown           3:40 Game           Time         Result           0:52 Punt           4:55 Touchdown           6:10 Touchdown           4:25 Field Goal           0:40 Touchdown           0:06 Half           7:45 Field Goal           1:18 Punt	Q. Time 1st 13:44 6:06 1:40 2nd 12:16 5:05 3rd 15:00 11:57 10:46 7:04 0:02 4th 10:18 3:53 1:08  at Coloradd Q. Time 1st 15:00 8:13 2nd 14:55 13:00 3rd 14:05 10:15 4:15	UNM 25 UNM 18 UNM 25 UNM 25 USU 21 UNM 25 UNM 20 UNM 27 UNM 27 UNM 27 UNM 27 UNM 27 UNM 27 UNM 25 USU 34 D State  Starting YL  CSU 25 CSU 24 CSU 21 CSU 20 CSU 4 CSU 25 CSU 26	14-58 7-58 6-33 6-7 16-74 3-75 3-7 3-19 9-48 4-6 6-75 4-9 2-0  PI-Yds 11-43   9-42   4-79   9-51   3-8   3-(-1)   5-19   15-19   15-19   15-19   15-19   15-19   15-19   15-19   15-19   15-18   15-19   15-19   15-19   15-19   15-19   15-19   15-19   15-19   15-19   15-19   15-19   15-19   15-19   15-19   15-19   15-19   15-19   15-19   15-19   15-19   15-19   15-19   15-19   15-19   15-19   15-19   15-19   15-19   15-19   15-19   15-19   15-19   15-19   15-19   15-19   15-19   15-19   15-19   15-19   15-19   15-19   15-19   15-19   15-19   15-19   15-19   15-19   15-19   15-19   15-19   15-19   15-19   15-19   15-19   15-19   15-19   15-19   15-19   15-19   15-19   15-19   15-19   15-19   15-19   15-19   15-19   15-19   15-19   15-19   15-19   15-19   15-19   15-19   15-19   15-19   15-19   15-19   15-19   15-19   15-19   15-19   15-19   15-19   15-19   15-19   15-19   15-19   15-19   15-19   15-19   15-19   15-19   15-19   15-19   15-19   15-19   15-19   15-19   15-19   15-19   15-19   15-19   15-19   15-19   15-19   15-19   15-19   15-19   15-19   15-19   15-19   15-19   15-19   15-19   15-19   15-19   15-19   15-19   15-19   15-19   15-19   15-19   15-19   15-19   15-19   15-19   15-19   15-19   15-19   15-19   15-19   15-19   15-19   15-19   15-19   15-19   15-19   15-19   15-19   15-19   15-19   15-19   15-19   15-19   15-19   15-19   15-19   15-19   15-19   15-19   15-19   15-19   15-19   15-19   15-19   15-19   15-19   15-19   15-19   15-19   15-19   15-19   15-19   15-19   15-19   15-19   15-19   15-19   15-19   15-19   15-19   15-19   15-19   15-19   15-19   15-19   15-19   15-19   15-19   15-19   15-19   15-19   15-19   15-19   15-19   15-19   15-19   15-19   15-19   15-19   15-19   15-19   15-19   15-19   15-19   15-19   15-19   15-19   15-19   15-19   15-19   15-19   15-19   15-19   15-19   15-19   15-19   15-19   15-19   15-19   15-19   15-19   15-19   15-19   15-19   15-19   15-19   15-19   15-19   15-19   15-19   15-19   15-19   15-19   15-19   15-19   15-19   15-19   15-19   15-19   15-19   15-19	Petras Pe	5:26 3:04 1:45 2:46 4:33 0:56 1:11 0:26 2:49 1:30 0:09  Time 5:41 4:20 1:26 4:12 2:05 1:35 2:30	Touchdown Touchdown Field Goal Punt Touchdown Punt Touchdown Missed FG Punt Touchdown Downs Interception  Result Missed FG Punt Touchdown Field Goal Punt Punt Punt Punt
Auburn Q. Time 1st 11:03 4:14 0:25 2nd 9:57 5:02 0:50 3rd 15:00 5:33 4th 4:43 8:06 3:40  Fresno Stat Q. Time 1st 15:00 13:32 2:20 2nd 9:28 2:04 0:06 3rd 12:36 4:04 4th 12:12	Starting YL UNM 32 UA 25 UNM 33 UA 38 UA 20 UA 19 UA 25 UA 39 UNM 43 UA 30 UA 40  Tele Starting YL FS 25 FS 24 FS 42 FS 25 FS 20 UNM 44 FS 25	Pl-Yds 9-32 7-75 5-27 3-0 9-60 6-42 10-75 2-51 4-43 6-70 6-28  Pl-Yds 3-5 10-39 11-75 9-58 4-58 1-(-1) 14-57 3-3 4-28	QB H. Brown	Time         Result           3:18 Touchdown           3:02 Touchdown           1:51 Field Goal           1:22 Punt           3:36 Fumble           0:50 Half           5:02 Touchdown           0:38 Touchdown           2:15 Touchdown           3:40 Game           Time         Result           0:52 Punt           4:55 Touchdown           6:10 Touchdown           4:25 Field Goal           0:40 Touchdown           0:06 Half           7:45 Field Goal           1:18 Punt           1:49 Punt	Q.     Time       1st     13:44       6:06     1:40       2nd     12:16       5:05     3rd       3rd     15:70       10:46     7:04       0:02     4th       4th     10:18       3:53     1:08       at Colorado     Q.       Q.     Time       1st     15:00       8:13     2nd       2nd     14:05       10:15     4:15       4th     13:32	UNM 25 UNM 18 UNM 25 UNM 25 UNM 25 UNM 25 UNM 20 UNM 27 UNM 27 UNM 27 UNM 27 UNM 27 UNM 25 USU 34  D State Starting YL CSU 24 CSU 21 CSU 24 CSU 21 CSU 26 CSU 4 CSU 25 CSU 26 CSU 17	14-58 7-58 6-33 6-7 16-74 3-75 3-7 3-19 9-48 4-6 6-75 4-9 2-0  PI-Yds 11-43   9-42   4-79   9-51   3-8   3-(-1)   5-19   8-29	Petras Pe	5:26 3:04 1:45 2:46 4:33 0:56 1:11 0:26 2:49 1:30 0:09  Time 5:41 4:20 1:26 4:12 2:05 1:35 2:30 4:04	Touchdown Touchdown Field Goal Punt Touchdown Punt Touchdown Missed FG Punt Touchdown Downs Interception  Result Missed FG Punt Touchdown Touchdown Punt Touchdown Field Goal Punt Punt Punt Punt
Auburn Q. Time 1st 11:03 4:14 0:25 2nd 9:57 5:02 0:50 3rd 15:00 5:33 4th 4:43 8:06 3:40  Fresno Stat Q. Time 1st 15:00 13:32 2:20 2nd 9:28 2:04 0:06 3rd 12:36 4:04	Starting YL UNM 32 UA 25 UNM 33 UA 38 UA 20 UA 19 UA 25 UA 39 UNM 43 UA 30 UA 40  Tee Starting YL FS 25 UNM 39 FS 25 FS 24 FS 42 FS 42 FS 25 FS 20 UNM 44	Pl-Yds 9-32 7-75 5-27 3-0 9-60 6-42 10-75 2-51 4-43 6-70 6-28  Pl-Yds 3-5 10-39 11-75 9-58 4-58 1-(-1) 14-57 3-3	QB H. Brown	Time         Result           3:18 Touchdown           3:02 Touchdown           1:51 Field Goal           1:22 Punt           3:36 Fumble           0:50 Half           5:02 Touchdown           0:38 Touchdown           2:15 Touchdown           3:40 Game           Time         Result           0:52 Punt           4:55 Touchdown           6:10 Touchdown           4:25 Field Goal           0:40 Touchdown           0:06 Half           7:45 Field Goal           1:18 Punt	Q. Time 1st 13:44 6:06 1:40 2nd 12:16 5:05 3rd 15:00 11:57 10:46 7:04 0:02 4th 10:18 3:53 1:08  at Coloradd Q. Time 1st 15:00 8:13 2nd 14:55 13:00 3rd 14:05 10:15 4:15	UNM 25 UNM 18 UNM 25 UNM 25 USU 21 UNM 25 UNM 20 UNM 27 UNM 27 UNM 27 UNM 27 UNM 27 UNM 27 UNM 25 USU 34 D State  Starting YL  CSU 25 CSU 24 CSU 21 CSU 20 CSU 4 CSU 25 CSU 26	14-58 7-58 6-33 6-7 16-74 3-75 3-7 3-19 9-48 4-6 6-75 4-9 2-0  PI-Yds 11-43   9-42   4-79   9-51   3-8   3-(-1)   5-19   8-29   5-25	Petras Pe	5:26 3:04 1:45 2:46 4:33 0:56 1:11 0:26 2:49 1:30 0:09  Time 5:41 4:20 1:26 4:12 2:05 1:35 2:30	Touchdown Touchdown Field Goal Punt Touchdown Punt Touchdown Missed FG Punt Touchdown Downs Interception  Result Missed FG Punt Touchdown Field Goal Punt Punt Punt Punt



# Game-by-Game Results

	Date	Opponent		Score	Overall	Conf	Time	Attend
	08/24/2024	Montana St.	L	31-35	0-1	0-0	3:22	17314
	08/31/2024	at Arizona	L	39-61	0-2	0-0	3:59	44748
	09/14/2024	at Auburn	L	19-45	0-3	0-0	3:44	88043
*	09/21/2024	Fresno St.	L	21-38	0-4	0-1	3:32	18019
	09/28/2024	at New Mexico St.	W	50-40	1-4	0-1	3:35	21062
*	10/12/2024	Air Force	W	52-37	2-4	1-1	3:08	15561
*	10/19/2024	at Utah St.	W	50-45	3-4	2-1	3:39	14584
*	10/26/2024	at Colorado St.	L	6-17	3-5	2-2	2:59	36980
*	11/02/2024	Wyoming	L	45-49	3-6	2-3	3:27	15046

### Team Statistics

	UNM	OPP
Scoring	313	367
Points per game	34.8	40.8
Points Off Turnovers	25	56
First Downs	220	214
Rushing	101	100
Passing	101	93
Penalty	18	21
Rushing Yardage	2078	2135
Yards gained rushing	2159	2249
Yards lost rushing	81	114
Rushing attempts	323	368
Average per rush	6.4	5.8
Average per game	230.9	237.2
TDs Rushing	27	26
Passing Yardage	2243	2296
Comp-Att-Int	180-310-12	166-259-3
Average per pass	7.2	8.9
Average per catch	12.5	13.8
Average per game	249.2	255.1
TDs Passing	10	20
Total offense	4321	4431
Total plays	633	627
Average per play	6.8	7.1
Average per game	480.1	492.3
Kick returns: #-Yards	12-244	24-592
Punt returns: #-Yards	7-73	11-158
Int returns: #-Yards	3-3	12-109
Kick return average	20.3	24.7
Punt return average	10.4	14.4
Int return average	1.0	9.1



### The University of New Mexico

Fumbles-Lost	14-6	16-7
Penalties-Yards	90-749	60-578
Average per game	83.2	64.2
Punts-Yards	28-1192	24-1024
Average per punt	42.6	42.7
Net punt average	36.5	38.0
Kickoffs-Yards	58-3569	65-3980
Average per kick	61.5	61.2
Net kick average	37.7	38.4
Time of possession / game	29:07	30:53
3rd-down conversion	50/113	58/119
3rd-down pct	44%	49%
4rd-down conversion	10/14	11/18
4rd-down pct	71%	61%
Sacks by-Yards	8-30	5-21
Misc Yards	0	0
Touchdowns scored	40	48
Field goals - attempts	11-15	11-15
On-Side kicks	0-2	0-4
Red-zone scores	(35-38) 92%	(34-35) 97%
Red-zone touchdowns	(26-38) 68%	(30-35) 86%
PAT-attempts	(30-31) 97%	(44-44) 100%
2-point conversion-attempts	(5-9) 56%	(1-4) 25%
Attendance	65940	205417
Games / Avg per game	4/16485	5/41083
Neutral site games	-	0/0

### **Score by Periods**

Team	1st	2nd	3rd	4th	ОТ	TOT
New Mexico	64	109	67	73	0	313
Opponents	74	112	59	122	0	367

### **2024 STARTING LINEUPS**

<i>OFFENSE</i>											
OPPONENT	QВ	WR	WR	WR/#TE	TE/#WR	RB/#TE	LT	LG	E	RG	RT
MSU	Dampier	Wysong	Miller	Trujillo	#Davis	Sanders	Shaw	Beckett	Agnello	Pearce	Unamba
at ARIZ	Dampier	Wysong	Miller	Trujillo	Bruckler	Sanders	Shaw	Beckett	Agnello	Pearce	Unamba
at AUB	Dampier	Wysong	Davis	Medford	Bruckler	Jacobs	Owens	Beckett	Agnello	Pearce	Unamba
FS	Dampier	Wysong	Davis	Medford	Bruckler	Sanders	Owens	Beckett	Agnello	Pearce	Unamba
at NMSU	Dampier	Wysong	Davis	Trujillo	Bruckler	Jacobs	Owens	Beckett	Aliane	Pearce	Agnello
AFA	Dampier	Wysong	Davis	Medford	Bruckler	Rogers	Owens	Beckett	Agnello	Pearce	Unamba
at USU	Dampier	Wysong	Davis	#Sillemon	Bruckler	Rogers	Owens	Beckett	Agnello	Pearce	Unamba
at CSU	Dampier	Wysong	Davis	#Sillemon	Bruckler	Sanders	Owens	Beckett	Agnello	Pearce	Unamba
WYO	Dampier	Buckley	Davis	Medford	Bruckler	#Sillemon	Owens	Beckett	Agnello	Pearce	Unamba
at SDSU									_		
WAZZU											
at HAW											
DEFENSE											
OPPONENT	END	DT	DT	END/#LB	MIKE	BUCK	FCB	F5	NICKEL	B5	BCB
MSU	Olorunfunmi	Santana	Drake	Lopez	Wilson	Johnson	Watts	Ellis	Arnold III	Avinger	Taylor
at ARIZ	Tuitele	Santana	Drake	Lopez	Wilson	Johnson	Watts	Ellis	Arnold III	Avinger	Taylor
at AUB	Tuitele	Santana	Drake	Lopez	Wilson	Kpai	Pola-Gates	Ellis	N. Williams	Avinger	Taylor
FS	Tuitele	Brandt-Epps	Drake	Lopez	Wilson	Kpai	Pola-Gates	Ellis	N. Williams	Avinger	Taylor
at NMSU	Tuitele	Santana	Garrison	Harris, Jr.	Johnson	Koai	Pola-Gates	Ellis	N. Williams	Avinger	Taylor
AFA	Tuitele	Brandt-Epps	Drake	Harris, Jr.	Johnson	Kpai	Pola-Gates	Ellis	Arnold III	Avinger	Taylor
at USU	Tuitele	Brandt-Epps	Santana	Lopez	Johnson	Kpai	Pola-Gates	Ellis	N. Williams	Avinger	Taylor
at CSU	Tuitele	Brandt-Epps	Santana	Lopez	Johnson	Kpai	Pola-Gates	Ellis	N. Williams	Avinger	Taylor
WYO	Harris, Jr.	Santana	Drake	Lopez	Johnson	Kpai	Pola-Gates	Ellis	N. Williams	Avinger	Taylor
at SDSU											
WAZZU											
at HAW											



## Inclividual Statistics

### Rushing

Player	gp	att	gain	loss	net	avg	td	lg	avg/g
Devon Dampier	9	93	775	30	745	8.0	13	85	82.8
Eli Sanders	9	101	673	12	661	6.5	6	75	73.4
Javen Jacobs	7	40	285	8	277	6.9	3	50	39.6
NaQuari Rogers	7	52	251	1	250	4.8	4	29	35.7
Sol-Jay Maiava-Peters	8	21	122	6	116	5.5	1	20	14.5
Luke Wysong	8	8	52	0	52	6.5	0	15	6.5
Isaiah Chavez	8	2	1	14	-13	-6.5	0	1	-1.6
Team	9	6	0	10	-10	-1.7	0	0	-1.1
Total	9	323	2159	81	2078	6.4	27	85	230.9
Opponents	9	368	2249	114	2135	5.8	26	93	237.2

### **Passing**

Player	gp	effic	comp-att-int	pct	yds	td	lg	avg/g
Devon Dampier	9	121.7	180-310-12	58.1	2243	10	55	249.2
Total	9	121.7	180-310-12	58.1	2243	10	55	249.2
Opponents	9	161.7	166-259-3	64.1	2296	20	78	255.1

### Receiving

Player	gp	no.	yds	avg	td	lg	avg/g
Luke Wysong	8	50	663	13.3	1	53	82.9
Ryan Davis	9	41	587	14.3	2	55	65.2
Trace Bruckler	9	19	124	6.5	2	12	13.8
Javen Jacobs	7	17	130	7.6	1	33	18.6
Nic Trujillo	9	15	262	17.5	1	41	29.1
Caleb Medford	8	14	246	17.6	2	47	30.8
Eli Sanders	9	10	96	9.6	0	31	10.7
Michael Buckley	8	8	103	12.9	0	18	12.9
Sol-Jay Maiava-Peters	8	3	13	4.3	0	6	1.6
NaQuari Rogers	7	2	11	5.5	1	6	1.6
Shawn Miller	9	1	8	8.0	0	8	0.9
Total	9	180	2243	12.5	10	55	249.2
Opponents	9	166	2296	13.8	20	78	255.1

### **Punt Returns**

Player	no.	yds	avg	td	lg
Luke Wysong	1	79	79.0	1	79
Michael Buckley	1	4	4.0	0	4
Javen Jacobs	3	0	0.0	0	3
Dereck Moore	1	1	1.0	0	1
Jahvante Royal	1	-11	-11.0	0	0
Total	7	73	10.4	1	79
Opponents	11	158	14.4	1	82

### **Interceptions**

Player	no.	yds	avg	td	lg
Noah Avinger	1	0	0.0	0	0
Christian Ellis	1	0	0.0	0	0
Dimitri Johnson	1	3	3.0	0	3
Total	3	3	1.0	0	3
Opponents	12	109	9.1	1	35

### **Kick Returns**

Player	no.	yds	avg	td	lg
Javen Jacobs	6	139	23.2	0	31
Luke Wysong	3	45	15.0	0	16
Melaki Gutierrez	3	60	20.0	0	29
Total	12	244	20.3	0	31
Opponents	24	592	24.7	0	66

### **Fumble Returns**

Player	no.	yds	avg	td	lg
Christian Ellis	1	41	41.0	1	41
Noah Avinger	1	13	13.0	1	13
Noa Pola-Gates	1	0	0.0	0	0
Gabriel Lopez	1	0	0.0	0	0
Luke Wysong	1	0	0.0	0	0
Dimitri Johnson	1	0	0.0	0	0
Hyrum Hatch	1	0	0.0	0	0
Total	7	54	7.7	2	41
Opponents	6	0	0.0	0	0



## inclividual Statistics

_						
	r	^	r	n	q	
	•	v			ч	

				PAT					
Player	td	fg	kick	rush	rcv	pass	dxp	saf	pts
Devon Dampier	13	-	-	-	-	1	-	-	78
Luke Drzewiecki	-	11-15	30-31	-	-	-	-	-	63
Eli Sanders	6	-	-	-	1	-	-	-	38
NaQuari Rogers	5	-	-	-	-	-	-	-	30
Javen Jacobs	4	-	-	-	-	-	-	-	24
Trace Bruckler	2	-	-	3	-	-	-	-	18
Ryan Davis	2	-	-	-	-	-	-	-	12
Caleb Medford	2	-	-	-	-	-	-	-	12
Luke Wysong	2	-	-	-	-	-	-	-	12
Sol-Jay Maiava-Peters	1	-	-	-	-	-	-	-	6
Noah Avinger	1	-	-	-	-	-	-	-	6
Christian Ellis	1	-	-	-	-	-	-	-	6
Nic Trujillo	1	-	-	-	-	-	-	-	6
James Laubstein	-	-	-	1	-	-	-	-	2
Total	40	11-15	30-31	4	1	1	0	0	313
Opponents	48	11-15	44-44	0	1	1	0	0	367

### **Field Goals**

Player	fg	pct.	01-19	20-29	30-39	40-49	50-99	lg	blk
Luke Drzewiecki	11-15	73.3	0-0	6-6	3-5	2-4	0-0	45	0
Opponents	11-15	73.3	0-0	1-1	4-4	5-7	1-3	54	0

### **FG Sequence**

Team Name	New Mexico	Opponents
Auburn	(33),(21),37	(24)
Arizona	(20)	(54),(46)
Air Force	(24)	(43)
Wyoming	(30)	40
Colorado St.	(29),(44),43	50,(47)
Fresno St.	(20),(32)	(36),(42),(31)
Montana St.	(45),35,42	
New Mexico St.	(20)	57,(47),(30)
Utah St.		(38),45

Numbers in (parentheses) indicate field goal was made

### **Total Offense**

Player	g	plays	rush	pass	total	avg/g
Devon Dampier	9	403	745	2243	2988	332.0
Eli Sanders	9	101	661	0	661	73.4
Javen Jacobs	7	40	277	0	277	39.6
NaQuari Rogers	7	52	250	0	250	35.7
Sol-Jay Maiava-Peters	8	21	116	0	116	14.5
Luke Wysong	8	8	52	0	52	6.5
Isaiah Chavez	8	2	-13	0	-13	-1.6
Team	9	0	-10	0	-10	-1.1
Total	9	633	2078	2243	4321	480.1
Opponents	9	627	2135	2296	4431	492.3

### **Punting**

Player	no.	yds	avg	lg	tb	fc	i20	50+	blk
Aaron Rodriguez	28	1192	42.6	75	3	4	8	5	0
Total	28	1192	42.6	75	3	4	8	5	0
Opponents	24	1024	42.7	61	2	8	12	5	0

### **Kickoffs**

Player	no.	yds	avg	tb	ob	retn	net	ydln
Charles Steinkamp	35	2077	59.3	12	1			
Luke Drzewiecki	23	1492	64.9	16	0			
Total	58	3569	61.5	28	1	24	37.7	27
Opponents	65	3980	61.2	45	3	12	38.4	26



## inclividual Defensive Statistics

### **Team Defense**

				Tac	kles		Sacks	acks Pass		Pass defense		Fumbles		<b>d</b>
##	Player	gp	ua	а	tot	tfl/yds	no-yds	int-yds	brup	qbh	fr-yds	ff	kick	saf
8	Christian Ellis	9	28	52	80	2.5-8		1-0	3	2	1-41			
1	Noah Avinger	9	35	39	74	1.5-3		1-0	5		1-13			
33	Randolph Kpai	9	26	33	59	2.5-9				3				
13	Bryson Taylor	9	28	27	55	1-3			11					
22	Dimitri Johnson	9	18	32	50	3-11	2-9	1-3	1	2	1-0			
2	Noa Pola-Gates	8	26	14	40				5		1-0			
28	Nigel Williams	9	22	18	40				2			1		
99	Bryce Santana	9	13	15	28	1.5-1				1				
89	Moso'oipala Tuitele	9	7	19	26	3.5-7	2-4			2				
9	Gabriel Lopez	6	10	15	25	4-7	1-3		1	1	1-0	1		
55	Antoineo Harris Jr.	7	11	13	24	4.5-7	0.5-1			1				
24	Jayden Wilson	8	10	12	22	3.5-14	2-12			1		2		
97	Devin Brandt-Epps	8	9	13	22	1-4								
0	Bobby Arnold III	4	8	13	21	2.5-4								
45	Kyler Drake	8	6	12	18	1-3				2				
20	Dereck Moore	7	3	11	14									
96	Garrison Walker	9	3	10	13	1-2								
18	Cameron Watts	8	5	7	12	1-1			1					
17	Okiki Olorunfunmi	8	3	6	9				1					
3	David Murphy	9	3	5	8	0.5-1	0.5-1							
32	Skylar Cook	5	1	5	6					1				
7	Tyler Kiehne	7	2	4	6	0.5-1			1					
36	Hunter Wiggins	4	3	1	4									
25	Hyrum Hatch	9	1	2	3						1-0			
27	Jahvante Royal	3	2	1	3									
4	Devon Dampier	9	2		2									
86	D' Angelo Mayes	5	2		2									
12	Pierre Kemeni	7	1	1	2									
39	Dominic Tatum	3	1	1	2									
26	Luke Drzewiecki	9	1		1									
14	Shawn Miller	9		1	1									
6	Eli Sanders	9	1		1									
5	Trace Bruckler	9		1	1									
15	Luke Wysong	8		1	1						1-0			
11	Mihalis Santorineos	2		1	1									
16	Isaiah Chavez	8	1		1									
12	Caleb Medford	8	1		1									
76	Wallace Unamba	8	1		1									
77	Ishmael Az-Zahir	1	1		1									
85	Elijah Brody	4		1	1									
18	Ryan Davis	9	1		1									
##	Player	gp	ua	а	tot	tfl/yds		int-yds						<del></del>
	<b>Totals</b> Opponents	<b>9</b>	<b>296</b> 304	<b>386</b> 284	<b>682</b> 588	<b>35-86</b> 25-69	<b>8-30</b> 5-21	<b>3-3</b> 12-109	<b>31</b> 31	<b>16</b> 39	<b>7-54</b> 6-0	<b>4</b> 5	<b>0</b>	<b>0</b>



## Came-By-Came Rushing/Receiving

### **Rushing**

Player	No-Yds/TD	MSU	UA	AU	Fresno	NMSU	USAFA	USU	CSU	UW
Eli Sanders	101-661/6	17-87/0	16-29/0	7-72/0	7-29/0	3-14/0	5-80/2	14-75/2	15-70/0	17-205/2
Devon Dampier	93-745/13	3-34/1	15-130/2	5-31/0	9-67/0	8-70/3	11-50/2	15-105/2	15-51/0	12-207/3
NaQuari Rogers	52-250/4	6-26/0	2-10/0	5-11/1	3-5/0	21-122/3	6-24/0	9-52/0	DNP	DNP
Javen Jacobs	40-277/3	2-5/0	4-40/0	4-23/0	7-41/1	10-91/1	6-35/0	7-42/1	DNP	DNP
Sol-Jay Maiava-Peters	21-116/1	DNP	-	1-12/0	-	4-23/0	9-63/1	2-5/0	5-13/0	-
Luke Wysong	8-52/0	-	-	3-22/0	2-5/0	1-15/0	-	2-3/0	-	DNP
Isaiah Chavez	213/0	DNP	1-1/0	114/0	-	-	-	-	-	-

### Receiving

Receiving										
Player	No-Yds/TD	MSU	UA	AU	Fresno	NMSU	USAFA	USU	CSU	UW
Luke Wysong	50-663/1	6-95/0	8-129/1	6-57/0	10-126/0	5-47/0	5-53/0	10-156/0	-	DNP
Ryan Davis	41-587/2	3-21/0	3-31/0	6-100/0	7-79/0	3-59/0	-	4-77/1	9-146/0	6-74/1
Trace Bruckler	19-124/2	4-34/1	4-23/0	2-12/0	1-5/1	1-4/0	1-5/0	1-10/0	1-6/0	4-25/0
Javen Jacobs	17-130/1	1-6/0	3-11/0	4-60/0	6-17/0	-	1-7/0	2-29/1	DNP	DNP
Nic Trujillo	15-262/1	2-1/0	1-11/0	1-12/0	4-77/0	1-41/0	4-85/1	-	2-35/0	-
Caleb Medford	14-246/2	1-7/0	1-9/1	2-45/1	2-25/0	2-91/0	2-23/0	-	DNP	4-46/0
Eli Sanders	10-96/0	-	2-39/0	1-5/0	2-4/0	-	-	-	4-42/0	1-6/0
Michael Buckley	8-103/0	-	-	-	DNP	-	-	-	7-90/0	1-13/0
Sol-Jay Maiava-Peters	3-13/0	DNP	1-1/0	-	-	1-6/0	1-6/0	-	-	-
NaQuari Rogers	2-11/1	-	1-6/1	-	1-5/0	-	-	-	DNP	DNP
Shawn Miller	1-8/0	1-8/0	-	-	-	-	-	-	-	-



## Game-By-Game Passing

#4 Devon Dampier	Comp	Att	Int	Pct	Yards	TD	Long	Sacked	Effic.
Montana St.	18	26	0	69.2	172	1	53	0-0	137.5
Arizona	24	42	2	57.1	260	3	31	0-0	123.2
Auburn	22	44	2	50.0	291	1	55	0-0	104.0
Fresno St.	33	53	2	62.3	338	1	36	0-0	114.5
New Mexico St.	13	28	0	46.4	248	0	47	0-0	120.8
Air Force	14	19	0	73.7	179	1	30	1-1	170.2
Utah St.	17	27	3	63.0	272	2	43	2-15	149.8
Colorado St.	23	40	2	57.5	319	0	37	1-4	114.5
Wyoming	16	31	1	51.6	164	1	17	1-1	100.2
Totals	180	310	12	58.1	2243	10	55	5-21	121.7



## New Mexico Came-By-Came

			Rushii	ng			Receiv	ing		Pas	sing			Kid	k Re	tur	ns	Pu	nt Re	tur	ns	tot
Date	Opponent	no.	yds	td	lg	no.	yds	td	lg	cmp-att-int	yds	td	lg	no.	yds	td	lg	no.	yds	td	lg	off
08/24/2024	Montana St.	28	152	1	36	18	172	1	53	18-26-0	172	1	53	0	0	0	0	0	0	0	0	324
08/31/2024	at Arizona	38	210	2	32	24	260	3	31	24-42-2	260	3	31	0	0	0	0	1	2	0	2	470
09/14/2024	at Auburn	26	157	1	20	22	291	1	55	22-44-2	291	1	55	1	16	0	16	1	-5	0	0	448
09/21/2024	Fresno St.	28	147	1	19	33	338	1	36	33-53-2	338	1	36	3	60	0	31	1	3	0	3	485
09/28/2024	at New Mexico St.	49	331	7	50	13	248	0	47	13-28-0	248	0	47	1	24	0	24	0	0	0	0	579
10/12/2024	Air Force	39	255	5	35	14	179	1	30	14-19-0	179	1	30	1	27	0	27	1	79	1	79	434
10/19/2024	at Utah St.	51	280	5	33	17	272	2	43	17-27-3	272	2	43	3	57	0	20	1	1	0	1	552
10/26/2024	at Colorado St.	35	134	0	17	23	319	0	37	23-40-2	319	0	37	0	0	0	0	1	4	0	4	453
11/02/2024	Wyoming	29	412	5	85	16	164	1	17	16-31-1	164	1	17	3	60	0	29	1	-11	0	0	576
New Mexic	0	323	2078	27	85	180	2243	10	55	180-310-12	2243	10	55	12	244	0	31	7	73	1	79	4321
Opponents	3	368	2135	26	93	166	2296	20	78	166-259-3	2296	20	78	24	592	0	66	11	158	1	82	4431

### **New Mexico Averages**

Games	Avg/ rush	Avg/ catch	Pass effic	KR avg	PR avg	All purpose avg/game	Total offense avg/game
9	6.4	12.5	121.7	20.3	10.4	515.7	480.1

			Ta	ackles	6	Sacks	Fu	ımble	Pass D	efens	se	blkd	PAT at	ttemp	ts		off	
Date	Opponent	ua	a	total	tfl-yds	no-yds	ff	fr-yds	int-yds	qbh b	rup	kick	kick	rush	rcv	saf	t/o	pts
08/24/2024	Montana St.	39	46	85	4.0-15	3-14	2	2-54	0-0	6	2	0	4-4	0	0	0	0	31
08/31/2024	at Arizona	19	44	63	2.0-6	0-0	0	1-0	1-0	0	7	0	4-4	0	1	0	7	39
09/14/2024	at Auburn	43	12	55	5.0-9	0-0	2	2-0	0-0	0	4	0	1-1	0	0	0	0	19
09/21/2024	Fresno St.	30	44	74	2.0-6	1-4	0	0-0	0-0	0	2	0	1-1	1	0	0	0	21
09/28/2024	at New Mexico St.	28	42	70	6.0-16	2-5	0	0-0	0-0	1	5	0	5-6	0	0	0	0	50
10/12/2024	Air Force	37	48	85	8.0-20	2-7	0	1-0	0-0	0	0	0	7-7	0	0	0	3	52
10/19/2024	at Utah St.	31	64	95	2.0-7	0-0	0	1-0	1-3	3	7	0	4-4	2	0	0	8	50
10/26/2024	at Colorado St.	27	40	67	3.0-4	0-0	0	0-0	0-0	3	2	0	0-0	0	0	0	0	6
11/02/2024	Wyoming	42	46	88	3.0-3	0-0	0	0-0	1-0	3	2	0	4-4	1	0	0	7	45
New Mexico	0	296	386	682	35.0-86	8-30	4	7-54	3-3	16	31	0	30-31	4	1	0	25	313
Opponents		304	284	588	25.0-69	5-21	5	6-0	12-109	39	31	0	44-44	0	1	0	56	367

					Punti	ing					Field	d Goa	ls		Kic	koffs		
Date	Opponent	no.	yds	avg	long	blkd	tb	fc	50+	i20	md-att	long	blkd	no.	yds	avg	tb	ob
08/24/2024	Montana St.	4	166	41.5	54	0	1	0	1	1	1-3	45	0	6	369	61.5	3	0
08/31/2024	at Arizona	4	166	41.5	54	0	0	0	1	2	1-1	20	0	6	366	61.0	1	0
09/14/2024	at Auburn	3	117	39.0	43	0	0	0	0	0	2-3	33	0	5	234	46.8	0	0
09/21/2024	Fresno St.	2	78	39.0	43	0	0	1	0	0	2-2	32	0	4	235	58.8	3	0
09/28/2024	at New Mexico St.	4	183	45.8	56	0	0	0	1	2	1-1	20	0	9	555	61.7	3	0
10/12/2024	Air Force	1	49	49.0	49	0	0	1	0	0	1-1	24	0	9	587	65.2	8	0
10/19/2024	at Utah St.	3	119	39.7	45	0	0	0	0	0	0-0	0	0	8	510	63.8	3	1
10/26/2024	at Colorado St.	3	123	41.0	46	0	1	0	0	1	2-3	44	0	3	194	64.7	1	0
11/02/2024	Wyoming	4	191	47.8	75	0	1	2	2	2	1-1	30	0	8	519	64.9	6	0
<b>New Mexic</b>	0	28	1192	42.6	75	0	3	4	5	8	11-15	45	0	58	3569	61.5	28	1
Opponents		24	1024	42.7	61	0	2	8	5	12	11-15	54	0	65	3980	61.2	45	3



## Opponent Came-By-Came

	Rushing					ı	Receiv	ing		Pas	sing			Kid	k Re	tur	ns	Pui	nt Re	tur	ns	tot
Date	Opponent	no.	yds	td	lg	no.	yds	td	lg	cmp-att-int	yds	td	lg	no.	yds	td	lg	no.	yds	td	lg	off
08/24/2024	Montana St.	47	362	3	93	21	205	2	37	21-32-0	205	2	37	3	50	0	20	2	19	0	12	567
08/31/2024	at Arizona	26	205	4	51	19	422	4	78	19-31-1	422	4	78	5	125	0	40	2	15	0	8	627
09/14/2024	at Auburn	40	268	2	31	17	235	4	50	17-26-0	235	4	50	3	111	0	66	1	2	0	2	503
09/21/2024	Fresno St.	33	93	2	12	27	252	2	29	27-34-0	252	2	29	0	0	0	0	0	0	0	0	345
09/28/2024	at New Mexico St.	35	285	4	84	13	189	1	50	13-29-0	189	1	50	6	123	0	33	2	17	0	12	474
10/12/2024	Air Force	63	325	4	42	6	149	1	43	6-11-0	149	1	43	1	20	0	20	0	0	0	0	474
10/19/2024	at Utah St.	34	143	4	43	32	360	2	59	32-47-1	360	2	59	3	68	0	26	3	23	0	22	503
10/26/2024	at Colorado St.	36	192	0	27	11	142	1	46	11-20-0	142	1	46	1	20	0	20	1	82	1	82	334
11/02/2024	Wyoming	54	262	3	36	20	342	3	68	20-29-1	342	3	68	2	75	0	54	0	0	0	0	604
Opponents		368	2135	26	93	166	2296	20	78	166-259-3	2296	20	78	24	592	0	66	11	158	1	82	4431
New Mexic	0	323	2078	27	85	180	2243	10	55	180-310-12	2243	10	55	12	244	0	31	7	73	1	79	4321

### **Opponents Averages**

	Games	Avg/ rush	Avg/ catch	Pass effic	KR avg	PR avg	All purpose avg/game	Total offense avg/game
ĺ	9	5.8	13.8	161.7	24.7	14.4	587.8	492.3

			Ta	ackles	;	Sacks	Fı	ımble	Pass D	efen	se	blkd	PAT a	ttemp	ts		off	
Date	Opponent	ua	a	total	tfl-yds	no-yds	ff	fr-yds	int-yds	qbh l	brup	kick	kick	rush	rcv	saf	t/o	pts
08/24/2024	Montana St.	32	20	52	5.0-7	0-0	0	1-0	0-0	2	2	0	5-5	0	0	0	0	35
08/31/2024	at Arizona	33	40	73	3.0-5	0-0	0	0-0	2-12	14	5	0	7-7	0	0	0	10	61
09/14/2024	at Auburn	34	14	48	1.0-3	0-0	0	0-0	2-19	6	5	0	6-6	0	0	0	10	45
09/21/2024	Fresno St.	44	28	72	4.0-10	0-0	1	1-0	2-4	3	5	0	3-3	0	1	0	15	38
09/28/2024	at New Mexico St.	29	42	71	0.0-0	0-0	0	0-0	0-0	4	3	0	4-4	0	0	0	0	40
10/12/2024	Air Force	35	22	57	4.0-7	1-1	1	0-0	0-0	0	2	0	4-4	0	0	0	0	37
10/19/2024	at Utah St.	29	58	87	5.0-24	2-15	0	1-0	3-35	4	1	0	6-6	0	0	0	14	45
10/26/2024	at Colorado St.	37	42	79	2.0-12	1-4	2	2-0	2-10	5	6	0	2-2	0	0	0	0	17
11/02/2024	Wyoming	31	18	49	1.0-1	1-1	1	1-0	1-29	1	2	0	7-7	0	0	0	7	49
Opponents		304	284	588	25.0-69	5-21	5	6-0	12-109	39	31	0	44-44	0	1	0	56	367
New Mexico	0	296	386	682	35.0-86	8-30	4	7-54	3-3	16	31	0	30-31	4	1	0	25	313

					Punti	ing					Field	d Goa	ıls		Kic	koffs		
Date	Opponent	no.	yds	avg	long	blkd	tb	fc	50+	i20	md-att	long	blkd	no.	yds	avg	tb	ob
08/24/2024	Montana St.	2	91	45.5	52	0	0	2	1	2	0-0	0	0	6	390	65.0	6	0
08/31/2024	at Arizona	1	48	48.0	48	0	0	0	0	1	2-2	54	0	11	715	65.0	11	0
09/14/2024	at Auburn	1	49	49.0	49	0	0	0	0	1	1-1	24	0	9	515	57.2	7	0
09/21/2024	Fresno St.	3	132	44.0	47	0	1	1	0	1	3-3	42	0	8	512	64.0	5	0
09/28/2024	at New Mexico St.	5	235	47.0	61	0	1	1	1	2	2-3	47	0	5	274	54.8	3	1
10/12/2024	Air Force	1	57	57.0	57	0	0	0	1	0	1-1	43	0	6	291	48.5	3	2
10/19/2024	at Utah St.	3	137	45.7	53	0	0	2	1	1	1-2	38	0	8	517	64.6	5	0
10/26/2024	at Colorado St.	6	207	34.5	54	0	0	1	1	4	1-2	47	0	4	252	63.0	0	0
11/02/2024	Wyoming	2	68	34.0	39	0	0	1	0	0	0-1	0	0	8	514	64.3	5	0
Opponents		24	1024	42.7	61	0	2	8	5	12	11-15	54	0	65	3980	61.2	45	3
New Mexico	0	28	1192	42.6	75	0	3	4	5	8	11-15	45	0	58	3569	61.5	28	1



## Red Zone Statistics

### **New Mexico Inside Opponent Red-Zone**

				Times	Times	Total		Rush	Pass	FGs	F	ailed t	o so	ore in	side	RZ
Date	Opponent		Score	In RZ	Scored	Pts	TDs	TDs	TDs	Made	FGA	Down	Int	Fumb	Half	Game
08/24/2024	Montana St.	L	31-35	2	1	7	1	0	1	0	1	0	0	0	0	0
08/31/2024	at Arizona	L	39-61	6	6	39	5	2	3	1	1	0	0	0	0	0
09/14/2024	at Auburn	L	19-45	5	4	19	2	1	1	2	3	0	0	0	0	0
09/21/2024	Fresno St.	L	21-38	4	4	21	2	1	1	2	2	0	0	0	0	0
09/28/2024	at New Mexico St.	W	50-40	5	5	30	4	4	0	1	1	0	0	0	0	0
10/12/2024	Air Force	W	52-37	5	5	31	4	3	1	1	1	0	0	0	0	0
10/19/2024	at Utah St.	W	50-45	6	6	42	6	4	2	0	0	0	0	0	0	0
10/26/2024	at Colorado St.	L	6-17	2	1	3	0	0	0	1	1	0	0	1	0	0
11/02/2024	Wyoming	L	45-49	3	3	17	2	1	1	1	1	0	0	0	0	0
	Totals 35 of 38 (	92.	1%)	38	35	209	26	16	10	9	11	0	0	1	0	0

### **Opponents Inside New Mexico Red-Zone**

opponents	morac new m															
				Times	Times	Total		Rush	Pass	FGs	F	ailed to	score	ins	ide R	Z
Date	Opponent		Score	In RZ	Scored	Pts	TDs	TDs	TDs	Made	FGA	Down	Int Fun	ıb F	lalf G	ame
08/24/2024	Montana St.	L	31-35	4	4	28	4	2	2	0	0	0	0	0	0	0
08/31/2024	Arizona	L	39-61	2	2	14	2	1	1	0	0	0	0	0	0	0
09/14/2024	Auburn	L	19-45	6	5	31	4	1	3	1	1	0	0	1	0	0
09/21/2024	Fresno St.	L	21-38	5	5	28	3	2	1	2	2	0	0	0	0	0
09/28/2024	New Mexico St.	W	50-40	4	4	23	3	3	0	1	1	0	0	0	0	0
10/12/2024	Air Force	W	52-37	4	4	28	4	4	0	0	0	0	0	0	0	0
10/19/2024	Utah St.	W	50-45	5	5	35	5	3	2	0	0	0	0	0	0	0
10/26/2024	Colorado St.	L	6-17	0	0	0	0	0	0	0	0	0	0	0	0	0
11/02/2024	Wyoming	L	45-49	5	5	35	5	3	2	0	0	0	0	0	0	0
	Totals 34 of 35	5 (9	7.1%)	35	34	222	30	19	11	4	4	0	0	1	0	0



## Came-By-Came Tackles

### **Total Tackles**

Player	S-A	Total	MSII	UA	AU	Fresno	NMCII	IICAEA	IICII	CSII	UW
	<u> </u>								<u> </u>		<u> </u>
Christian Ellis	28-52	80	5-6	3-5	4-0	1-6	1-7	4-5 2.5	3-11	5-5	2-7
Noah Avinger	35-39	74	9-5	1-5	8-1	2-1	2-3	3-5	1-7	2-4	7-8
Randolph Kpai	26-33	59	4-1	2-2	2-0	2-4	2-2	8-9	1-6	5-6	0-3
Bryson Taylor	28-27	55	1-4	0-2	7-1	4-4	3-5	2-3	3-2	3-3	5-3
Dimitri Johnson	18-32	50	2-2	0-1	2-1	7-1	0-5	1-3	1-9	1-3	4-7
Noa Pola-Gates	26-14	40	DNP	4-2	2-0	3-3	5-2	3-2	3-1	2-1	4-3
Nigel Williams	22-18	40	0-2	0-1	2-0	2-3	2-2	1-2	3-3	3-2	9-3
Bryce Santana	13-15	28	2-2	0-3	1-1	0-1	0-2	1-2	7-2	0-2	2-0
Moso'oipala Tuitele	7-19	26	1-1	0-4	1-0	1-5	1-2	3-4	0-3	-	-
Gabriel Lopez	10-15	25	3-1	1-1	0-1	1-3	DNP	DNP	DNP	1-5	4-4
Antoineo Harris Jr.	11-13	24	DNP	DNP	3-0	1-1	1-2	1-3	0-3	3-2	2-2
Jayden Wilson	10-12	22	3-4	0-1	4-1	1-3	1-2	-	DNP	-	1-1
Devin Brandt-Epps	9-13	22	1-0	1-0	3-1	1-4	DNP	1-1	2-5	0-1	0-1
Bobby Arnold III	8-13	21	2-3	2-6	1-0	DNP	DNP	3-4	DNP	DNP	DNP
Kyler Drake	6-12	18	2-2	1-2	1-1	0-2	-	2-1	DNP	0-2	0-2
Dereck Moore	3-11	14	0-1	0-1	1-3	-	2-0	0-1	0-5	DNP	DNP
Garrison Walker	3-10	13	-	0-2	-	2-1	1-2	0-1	0-2	-	0-2
Cameron Watts	5-7	12	0-4	0-1	-	-	DNP	3-1	2-1	-	-
Okiki Olorunfunmi	3-6	9	2-1	-	-	0-1	0-2	1-1	0-1	-	DNP
David Murphy	3-5	8	1-2	-	-	0-1	2-2	-	-	-	-
Tyler Kiehne	2-4	6	0-1	0-1	-	DNP	2-2	DNP	-	-	-
Skylar Cook	1-5	6	0-1	0-1	DNP	DNP	DNP	DNP	-	1-3	-
Hunter Wiggins	3-1	4	DNP	1-0	0-1	-	2-0	DNP	DNP	DNP	DNP
Jahvante Royal	2-1	3	DNP	DNP	DNP	DNP	DNP	DNP	1-0	0-1	1-0
Hyrum Hatch	1-2	3	0-1	-	-	-	-	-	1-1	-	-
Devon Dampier	2-0	2	-	-	-	-	-	-	1-0	1-0	-
D' Angelo Mayes	2-0	2	DNP	DNP	DNP	DNP	1-0	-	1-0	-	-
Pierre Kemeni	1-1	2	-	1-1	-	-	-	DNP	-	-	DNP
Dominic Tatum	1-1	2	-	1-0	DNP	DNP	DNP	DNP	0-1	DNP	DNP
Eli Sanders	1-0	1	-	1-0	-	-	-	-	-	-	-
Caleb Medford	1-0	1	-	-	-	1-0	-	-	-	DNP	-
Isaiah Chavez	1-0	1	DNP	-	-	_	-	-	1-0	_	-
Ryan Davis	1-0	1	-	-	-	1-0	-	-	_	_	-
Luke Drzewiecki	1-0	1	_	_	_		-	-	_	_	1-0
Wallace Unamba	1-0	1	_	_	1-0	_	DNP	_	_	_	_
Ishmael Az-Zahir	1-0	1	1-0	DNP	DNP	DNP	DNP	DNP	DNP	DNP	DNP
Trace Bruckler	0-1	1	-	0-1	-	-	-	- -			-
Mihalis Santorineos	0-1	1		0-1	DNP	DNP	DNP	DNP	DNP	DNP	DNP
Shawn Miller	0-1	1	0-1	O-T	DINI	DIVI	- -	- DINI	DINI	DINI	-
Luke Wysong	0-1	1	0-1	_	_	-	-	-	_	-	DNP
Elijah Brody	0-1	1		- DNP	DNID	- DNP	- DNP	-	0-1	•	
Elijali brody	0-T	_ <u> </u>	אוטן	אוט	אוט	אוט	אוט	-	0-T	-	-

### NDIVIDUAL

50-YARD TOUCHDOWN RUN

New Mexico: 85, Devon Dampier, Wyoming (11/2/2024) Opponent: 84, Larenzo McMillan, New Mexico State (9/28/2024)

New Mexico: 85, Devon Dampier, Wyoming (11/2/2024) Opponent: 84, Larenzo McMillan, New Mexico State (9/28/2024)

70-YARD RECEPTION **New Mexico:** 78, Duece Jones from Dylan Hopkins vs. Tennessee Tech (9/9/2023) Opponent: 78, Terairoa McMillan from Noah Fafita, Arizona (8/31/2024)

**30 RUSHING ATTEMPTS** New Mexico: 31, Jacory Croskey-Merritt vs. Utah State (11/24/2023) Opponent: 33, Xavien Valladay, Wyoming (10/19/2019)

150 YARDS RUSHING

New Mexico: 207, Devon Dampier & 205, Eli Sanders, Wyoming (11/2/2024) Opponent: 170, Harrison Waylee, Wyoming (11/2/24)

**200 YARDS RUSHING** 

New Mexico: 207, Devon Dampier & 205, Eli Sanders, Wyoming (11/2/2024) Opponent: 253, Jonathan Taylor, Wisconsin (9/8/2018)

TWO PLAYERS, 100 + YARDS RUSHING

New Mexico: 207, Devon Dampier & 205, Eli Sanders, Wyoming (11/2/2024)

Opponent: Adam Jones (167), Scottre Humphrey (140), Montana State (8/24/2024)

THREE PLAYERS, 100 + YARDS RUSHING

New Mexico: Tyrone Owens (164), Daryl Chestnut (145) & Lamar Jordan (116) vs. UNLV (11/17/2017)

Opponent: Marvin Kinsey (127), Izzy Matthews (107) & Dalyn Dawkins (102), Colorado State (11/19/2016)

30 PASS COMPLETIONS

New Mexico: 33, Devon Dampier vs. Fresno State (9/21/2024) Opponent: 32, Spencer Petras, Utah State (10/19/24)

**50 PASS ATTEMPTS** New Mexico: 53, Devon Dampier vs. Fresno State (9/21/2024) Opponent: 52, Bryaden Schager, Hawai'i (10/21/2023)

**300 YARDS PASSING** 

New Mexico: 319, Devon Dampier at Colorado State (10/26/2024) Opponent: 342, Kaden Anderson, Wyoming (11/2/2024)

**400 YARDS PASSING** 

New Mexico: 408, Casey Kelly vs. UNLV (11/1/2003) Opponent: 422, Noah Fafita, Arizona (8/31/2024)

**100 YARDS RUSHING & PASSING** 

New Mexico: Devon Dampier (207 rushing, 164 passing) Wyoming (11/2/2024)

Opponent: Levi Williams (153 rushing, 198 passing), Utah State (11/24/2023)

**500 YARDS TOTAL OFFENSE** 

New Mexico: 594, Jeremy Leach vs. Utah (11/11/1989) Opponent: 527, Derek Carr, Fresno State (11/23/2013)

10 PASS RECEPTIONS

New Mexico: 10, Luke Wysong at Utah State (10/19/2024) Opponent: 11, Jalen Royals, Utah State (10/19/2024)

150 YARDS RECEIVING

New Mexico: 209, Deon Long vs. Sam Houston State (9/24/2011) Opponent: 186, Jaylen Sargent, Wyoming (11/2/2024)

2+ PLAYERS, 100 + YARDS RECEIVING

New Mexico: Deon Long (209) & Ty Kirk (127) vs. Sam Houston State (9/24/2011)

Opponent: Bailey Gaither (208) & Tre Walker (107), San José State (10/31/2020)

SCORED THREE TOUCHDOWNS

New Mexico: 3, Devon Dampier, Wyoming (11/2/2024) Opponent: 4, Terairoa McMillan, Arizona (8/31/2024) **FOUR TOUCHDOWN PASSES** 

New Mexico: 4, Dylan Hopkins vs. Tennessee Tech (9/9/2023) Opponent: 4, Kaden Anderson, Wyoming (11/2/2024)

FOUR RUSHING TOUCHDOWNS

New Mexico: 4, Ahmari Davis at New Mexico State (9/15/2018) Opponent: 4, Brad Roberts, Air Force (11/20/2020)

THREE TOUCHDOWN RECEPTIONS

New Mexico: 3, Deon Long vs. Sam Houston State (2011) Opponent: 4, Terairoa McMillan, Arizona (8/31/2024)

**FIVE FIELD GOALS** 

New Mexico: 5, James Aho vs. Arizona (2008) Opponent: 5, Cayden Camper, Colorado State (10/16/2021)

50-YARD FIELD GOAL

New Mexico: 51, George Steinkamp vs. UTEP (9/17/2022)

Opponent: 54, Tyler Loop (8/31/2024)

TWO INTERCEPTIONS

New Mexico: 2, Jermarius Lewis vs. Hawai'i (10/21/2023) **Opponent:** 2, Tariq Thompson, San Diego State (11/24/2017) TWO FUMBLE RECOVERIES

New Mexico: 2, Adebayo Soremekun vs. San Diego St. (11/3/2018)

Opponent: 2, Sonatane Lui, Boise State, 11/16/2019

PUNT RETURN FOR TOUCHDOWN (no block)

New Mexico: 79 yards, Luke Wysong vs. Air Force (10/12/2024) Opponent: 82 yards, Kobe Johnson, Colorado State (10/26/2024) TWO PUNT RETURNS FOR TOUCHDOWN (no block)

New Mexico: Has not occurred

Opponent: 64 yards, 61 yards Cliff Harris, Oregon (2010)

TWO BLOCKED PUNTS FOR TOUCHDOWN New Mexico: Has not occurred

Opponent: Boise State (7 yards for Tyreque Jones; 6 yards for

Dylan Herberg, 11/20/2021) KICKOFF RETURN FOR A TOUCHDOWN

New Mexico: 100 yards, Christian Washington vs. Boise State (9/9/2022)

Opponent: 100 yards, Mike Edwards, Hawai'i (10/13/2012)

INTERCEPTION RETURN FOR TOUCHDOWN

New Mexico: 22 yards, Reco Hannah vs. UTEP (9/17/2022) Opponent: 29 yards, Wrook Brown, Wyoming (11/2/2024) BLOCKED PAT

New Mexico: Adebayo Soremekun at San José State (10/4/2019) Opponent: DeVonne Harris, Wyoming (9/30/2023)

**BLOCKED FIELD GOAL** 

New Mexico: Tavian Combs at Texas A&M (9/2/2023) Opponent: Michael Purcell, Air Force (11/20/2020) **BLOCKED FIELD GOAL RETURN** 

New Mexico: 45 yards, Anthony Hooks vs. UTEP (2010)

**Opponent:** Houston **BLOCKED PUNT** 

New Mexico: Victor James at San Diego State (10/31/2009) Opponent: Keynan Higgins, San Jose State (10/14/2023 - Recov-

ered by Justin Stearns, returned 7 yards for TD)

**FUMBLE RETURN FOR A TOUCHDOWN** New Mexico: 13 yards, Noah Avinger vs. Montana State (8/24/2024)

Opponent: 55 yards, Hunter Reynolds, Utah State (11/26/2022)

DEFENSIVE TWO-POINT CONVERSION

New Mexico: Jalin Burrell vs. New Mexico State (9/9/2017) Opponent: Jakorey Hawkins, Wyoming (9/30/2023)

TĖAM

OVERTIME GAME 1 OT - W 34-31 at UMass (9/23/2023)

2 OT - L 41-44 Utah State (11/24/2023) 3 OT - W 39-36 Utah State (9/12/1998)

New Mexico: 41-0vs Maine (9/3/2022); FBS: 24-0vs. Wyoming (10/4/2008)

**Opponent:** 38-0, at LSU (9/24/2022) 50 POINTS

New Mexico: 50, Utah State (10/19/2024) Opponent: 61, Arziona (8/31/2024) **60 RUSHING ATTEMPTS** 

New Mexico: 60 at UNLV (10/6/2018) Opponent: 63, Air Force (10/12/2024)

**300 YARDS RUSHING** 

New Mexico: 412, Wyoming (11/2/2024) Opponent: 325, Air Force (10/12/2024)

**The University of New Mexico 400 YARDS RUSHING** 

New Mexico: 407, Wyoming (11/2/2024) Opponent: 423, Air Force (11/12/2022)

FOUR RUSHING TDS

New Mexico: 5, Wyoming (11/2/2024) Opponent: 4, Utah State (10/19/2024)

300 YARDS PASSING

New Mexico: 319 at Colorado State (10/26/2024)

Opponent: 342, Wyoming (11/2/2024)

**400 YARDS PASSING** 

New Mexico: 434 vs. Sam Houston State (9/24/2011)

Opponent: 422, Arizona (8/31/2024)

**FOUR PASSING TDS** 

New Mexico: 4, Tennessee Tech (9/9/2023) Opponent: 4, Auburn (9/14/2024) 500 YARDS TOTAL OFFENSE

New Mexico: 576, Wyoming (11/2/2024) Opponent: 604, Wyoming (11/2/2024)

**30 FIRST DOWNS** 

New Mexico: 30, Arizona (8/31/2024) Opponent: 30. Utah State (11/24/2023)

**INTERCEPTED FIVE PASSES** 

New Mexico: 5 at New Mexico State (9/15/2018)

Opponent: 5, Wyoming (10/28/2017) **100 YARDS IN PENALTIES** 

New Mexico: 155, at New Mexico State (9/28/2024)

Opponent: 100, Arizona (8/31/2024) **NO PENALTIES** 

New Mexico: Air Force (11/10/2018) **Opponent**: Air Force (10/23/2008)

LOST FIVE FUMBLES

New Mexico: 5 vs. Brigham Young (10/25/1984)

Opponent: 5, Air Force (10/25/2007) **FAILED TO GAIN 100 YARDS RUSHING** New Mexico: 83, at Nevada (10/28/2023) Opponent: 93, Fresno State (9/21/2023) FAILED TO GAIN 100 YARDS PASSING New Mexico: 42, Utah State (11/5/2022) Opponent: 96, Maine (9/3/2022)

**FAILED TO GAIN 200 YARDS TOTAL OFFENSE** New Mexico: 172, Air Force (11/12/2022)

**Opponent:** 118, Maine (9/3/2022) **RECORDED A SAFETY** 

New Mexico: Jermane Conyers tackled Utah State's Derrick Thompson

in the end zone after a fumbled handoff (10/27/2018)

Opponent: Int. Grounding in end zone, New Mexico St. (9/11/2021)

NO PUNTS New Mexico: vs. Colorado State (11/16/2013)

Opponent: UMass (9/23/2023)

SCORED TDS ON OFFENSE, DEFENSE AND SPECIAL TEAMS

New Mexico: vs. ULM (10/22/2016) Opponent: Utah (9/18/2010)

(Non-Traditional), Utah State (11/5/2022 - Fake FG for ST TD)

### TOP MARKS BY UNM OPPONENTS US. LOBOS

INDIVIDUAL	TEAM	INDIVIDUAL	TEAM
First Downs	40, Boise State (11/14/2015)	INTs	3, Gerald Campbell, UTEP (1950)
Rushing Att.	47, Steve Bartalo, CSU (1985)		3, Gene Franz, BYU (1962)
	82, Air Force (1987)		3, Derwin Gray, BYU (1990)
Rushing Yards	325, Andre Davis, TCU (1994)		7, UTEP (1950)
	646, Air Force (1987)		7, West Texas (1950)
Long TD	94, Alvester Alexander, Wyoming (2010)		7, Arizona (1953)
Rushing TDs	6, Kapri Bibbs, Colorado State (2013)	Rec. Yards	304, Terairoa McMillan, Arizona (8/31/2024)
	10, Air Force (1987)	Receptions	22, Jay Miller, BYU (1973)
Pass Att.	75, Brett Rypien, Boise State (11/14/2015)	TD Rec.	4, Terairoa McMillan (8/31/2024)
	75, Boise State (11/14/2015)		4, Kirk Pendleton, BYU (1983)
Pass Comp.	47, Chase Holbrook, New Mexico St. (2007)		4, Roger Garidel, Utah (1971)
	47, New Mexico St. (2007)	INT Return	100, Larry Durham, UTEP (1962)
Passing Yards	585, Robbie Bosco, BYU (1985)	Field Goals	5, Hawai'i (1981)
	585, BYU (1985)		5, Washington St. (2003)
Long Pass	98, Jack Steptoe from Dan Hagemann, Utah (1976)	Long FG	56, Owen Pochman, BYU (2000)
Total Plays	84, Brad Smith, Missouri (2005)	Punts	13, Lonnie Crittenden, UTEP (1962)
	105, Missouri (2005)		13, UTEP (1962)
Total Off.	592, Robbie Bosco, BYU (1985)		13, UTEP (1983)
	822, Fresno State (2013)	Long Punt	89, Jeff Babcock, Colorado St. (2004)
TD Passes	7, Derek Carr, Fresno State (2013)	Punt Return	95, Morris Owens, Arizona St. (1972)
	7, Fresno State (2013)	KO Return	100, Cedric Johnson, UTEP (1996)
	7, UTEP (1967)		100, Ivory McCann, Texas Tech (2001)





### Game 1: 8/24/2024 Albuquerque, N.M. Att: 17,314

**ALBUQUERQUE, N.M.** --- Montana State outscored New Mexico 21-0 in the final quarter as the No. 4 FCS Bobcats defeated the Lobos. The Bobcats got the winning score on a 4-yard Scottre Humphrey run with 10 seconds left in the game. That score gave MSU its first lead of the game.

Until that fourth quarter, it was a stellar performance by the Lobos, which got two touchdowns by the offense and two by the defense to take a 31-14 lead. The Lobos scored twice on fumble recoveries, the first time that has happened in at least 50 years.

The Lobos got into Montana State territory on the opening possession but had to punt, but the defense ended up scoring first. On second down from midfield, Jayden Wilson sacked Tommy Mellott, who fumbled, and the ball bounced right to Christian Ellis, who raced 41 yards for his first career touchdown. Luke Drzewiecki added a 45-yard field goal later in the quarter and UNM led 10-0 at the break.

It was 17-0 after Devon Dampier hit Trace Bruckler for a 12-yard touchdown and just 1:15 into the second quarter UNM led 17-0. After that, Montana State started to get its offense in gear, and they got on the board with a 5-yard pass from Mellott to Rylan Schlepp. That was the first of five 75-yard touchdown drives for the Bobcats.

Mellott threw a second TD, this to an open Ty McCullouch to make it 17-14, but UNM answered as Dampier scored untouched from 24 yards out on a drive in which UNM never faced a third down. That made it 24-14, and it staved that way into halftime.

UNM's only score in the second half came on the opening drive for Montana State when Gabe Lopez sacked Mellott and knocked the ball loose with Noah Avinger picking it up and scurrying 13 yards for a second defensive touchdown. That made it 31-14 and set up the fateful fourth quarter.

The Bobcats, after getting stopped by Ellis and Bobby Arnold III on the fourth-and-1 at the Lobo 25 in the third quarter, opened the fourth with a 15-yard run by Mellott.

UNM drove from its 25 to the Bobcat 23-yard line, but on third-and-5, Eli Sanders lost two yards and with the wind suddenly whipping to 40 miles per hour, Drzewiecki missed his second field goal of the game. In the end, UNM's defense got a stop as Ellis and Randolph Kpai got in Mellott's face and forced an incompletion from the Bobcat 42. UNM had the ball up 10 in MSU territory with just 6:15 to go.

However UNM couldn't kill much clock and on third down, Luke Wysong dropped an out-pattern that had the first down and a lot more, forcing UNM to punt. On the second play of the drive, Adam Jones went around the left end and raced 93 yards for the second-longest rushing touchdown in MSU history, and the second-longest one given up by UNM. That made it 31-28 with 4:35 left.

UNM again got the ball back, and picked up one first down, but another critical third-down drop, this by Caleb Medford, force a punt. A catch there would have forced MSU to use its final timeout with the two-minute warning and at worst-case gotten the ball back with under 30 seconds. Instead, a Rodriguez punt meant the Bobcats would start with 1:59 left at its 11.

The key plays on the drive were a pair of third-down conversions. The first was a broken play that went for 37 yards and put the Bobcats in field goal territory. The second came on third-and -6 from the Lobo 16 and set up MSU at the 4, where they took the lead on the next play.

Team	1st	2nd	3rd	4th	Total
FCS No. 4 Montana State	0	14	0	21	35
New Mexico	10	14	7	0	31

### SCORING SUMMARY

Team	Qtr	Time	Scoring Play	Plays-Yds, TOP	MSU-UNM
UNM	1	10:37	Christian Ellis 41 fumble return (Luke Drzewiecki kick)		0-7
UNM	1	4:49	Drzewiecki 45 FG	7-67, 3:13	0-10
UNM	2	13:45	Trace Bruckler 12 pass from Devon Dampier (Drzewiecki kick)	8-68, 3:23	0-17
MSU	2	10:36	Rylan Schlepp 5 pass from Tommy Mellott (Myles Sansted kick	6-75, 3:09	7-17
MSU	2	4:37	Ty McCollouch 17 pass from Mellott (Bond kick)	10-76, 4:43	14-17
UNM	2	1:33	Dampier 24 run (Drzewiecki kick)	9-75, 3:04	14-24
UNM	3	13:03	Noah Avinger 13 fumble return (Drzewiecki kick)		14-31
MSU	4	13:39	Mellott 15 run (Sansted kick)	10-80, 5:30	21-31
MSU	4	4:35	Adam Jones 93 run (Sansted kick)	1-93, 0:37	28-31
MSU	4	0:10	Scottre Humphrey 4 run (Sansted kick)	11-89, 1:49	35-31

### TIME DETAILS

Kickoff time: 2:05 PM End of Game: 5:28 PM Total elapsed: 3:21

	Montana State	New Mexico
First Downs	27	19
Rushes-Yards	47-362	28-152
C-A-I-Yards	21-32-0	18-26-0
Plays-Total Offense	79-567	54-324
Fumbles-Lost	2-2	1-1
Penalties-Yards	6-72	4-30
Punts-Avg	2-45.5	4-41.5
Time of Possession	34:40	25:20
3rd Downs	6-12	1-8
4th Downs	0-3	0-0

Passing: MSU-Tommy Mellott 21-32-0-205; UNM-Devon Dampier 18-26-0-172

Rushing: MSU-Adam Jones 17-167, Scottre Humphrey 19-140, Tommy Mellott 9-30, Ty McCollouch 2-25; UNM-Eli Sanders 17-87, Devon Dampier 3-34, Na'Quari Rogers 6-26, Javen Jacobs 2-5.

Receiving: MSU-Ty McCullouch 7-66, Lonyatta Alexander 5-58, Rohan Jones 3-25, Adam Jones 2-10, Hunter Provience 1-25, Ryan King 1-9, Taco Dowler 1-7, Rylan Schlepp 1-5; UNM-Luke Wysong 6-95, Trace Bruckler 4-34, Ryan Davis 3-21, Nic Trujillo 2-1, Shawn Miller 1-8, Caleb Medford 1-7, Javen Jacobs 1-6.



**39 61** 

Game 2: 8/31/2024 Tucson, Ariz. Att: 44.748

**TUCSON, Ariz.** --- No. 21 Arizona scored two touchdowns in the opening 2:34 of the second half to give itself some breathing room and New Mexico couldn't ever quite close the gap as the Wildcats outlasted the Lobos 61-39 at Arizona Stadium. The loss dropped UNM to 0-2 on the year while Arizona started 1-0.

The loss spoiled a brilliant offensive day for UNM as Devon Dampier and Luke Wysong both had career days, but there was no stopping Terairoa McMillan, who had 10 catches for an Arizona record 304 yards and four touchdowns. The 304 yards were the most ever allowed by UNM, besting the 281 by Marshall Sperbeck of Boise State, who did that on 14 catches on November 14, 2015 in UNM's 31-24 win over the Broncos.

The Lobos went toe-to-toe with the Wildcats in the first half in what was a back-and-forth affair in the opening 30 minutes. Arizona scored on a 69-yard pass from Fafita to McMillan in what was the start of a career-day for him. However, UNM had an answer as Dampier led the Lobos right down the field, and two highlight reel catches by Luke Wysong, the last from 16 yards out tied the game at 7-7.

After Arizona responded with another Fifita to McMillan scoring strike, this from 17 yards, UNM again answered with Na'Quari Rogers scoring his first UNM touchdown on a short pass from Dampier. That made it 14-14 at the break. After the teams traded field goals at the start of the third, UNM got a stop when Noa Pola-Gates, who played terrific with two pass breakups, forced a tipped pass that Christian Ellis picked off. That led to a Dampier 13 yard touchdown run and a 24-17.

That lead was short-lived as Fifita had time and hit a crossing McMillan for his third touchdown of the half, this time going for a 78-yard catch and run for a 24-24 tie. A late 46-yard field goal by Tyler Loop gave the 'Cats a 27-24 lead at the break. The Wildcats opened the second half with the ball and on a third-and-1 from midfield, Quali Conley raced 51 yards for a touchdown and a 34-24 lead. The back-breaker came when a Dampier pass went off the hands of a Lobo receiver and into the waiting arms of Treydan Stukes. Arizona took that interception and turned it into six when McMillan caught his fourth TD on the next pass, this from 40 yards out for a 41-24 lead.

Dampier led UNM right back and got UNM within 10 with some nifty work. He hit Nic Trujillo to move the **sticks** on third down, and then eventually scored his second rushing touchdown when he faked a pitch and scored from seven yards out.

After another Conley TD made it 48-31, UNM was forced to punt, but Aaron Rodriguez' punt hit a Wildcat blocker and Hyrum Hatch, the long snapper, recovered for UNM. The Lobos couldn't capitalize on the short field and Conley eventually added his third TD to make it 55-31.

The Lobos stayed in the game with a 13-play, 75-yard touchdown drive with Dampier accounting for a fifth touchdown on the night, hitting Caleb Medford for a 9-yard score. UNM went for two and Dampier flipped the ball to Eli Sanders for a deuce and UNM was within two scores at 55-41. The Lobos didn't recover the onside kick and Arizona tacked on a late TD to account for the 61-39 final.

Team	1st	2nd	3rd	4th	Total
New Mexico	14	10	7	8	39
No. 21 Arizona	14	13	21	13	61

#### **SCORING SUMMARY**

Team	Qtr	Time	Scoring Play	lays-Yds, TOP	UNM-UA
UA	1	11:45	Terairoa McMillan 69 pass from Noah Fafita (Tyler Loop kick)	3-98, 1:14	0-7
UNM	1	7:23	Luke Wysong 13 pass from Devon Dampier (Luke Drzewiecki kic	k) 8-75, 4:22	7-7
UA	1	5:06	McMillan 17 pass from Fafita (Loop kick)	4-75, 2:17	7-14
UNM	1	0:58	Na'Quari Rogers 6 pass from Dampier (Drzewiecki kick)	8-75, 4:08	14-14
UA	2	12:16	Loop 54 FG	4-2, 1:00	14-17
UNM	2	9:17	Drzewiecki 20 FG	9-72, 2:59	17-17
UNM	2	4:51	Dampier 13 run (Drzewiecki kick)	7-51, 2:34	24-17
UA	2	4:21	McMillan 78 pass from Fafita (Loop kick)	3-78, 0:24	24-24
UA	2	0:30	Loop 46 FG	8-17, 2:52	24-27
UA	3	13:40	Quali Conley 51 run (Loop kick)	3:60, 1:11	24-34
UA	3	12:26	McMillan 40 pass from Fafita (Loop kick)	1-40, 0:09	24-41
UNM	3	8:02	Dampier 7 run (Drzewiecki kick)	10-75, 4:24	31-41
UA	3	3:13	Conley 1 run (Loop kick)	8-77, 4:43	31-48
UA	4	10:18	Conley 23 run (Loop kick)	11-86, 4:49	31-55
UNM	4	4:44	Caleb Medford 9 pass from Dampier (Eli Sanders pass from Dampier	13-75, 5:34	39-55
UA	4	2:24	Jacory Crosky-Merritt 36 run (pass failed)	4-48, 2:19	39-61

### TIME DETAILS

Kickoff time: 7:35 PM

End of Game: 11:34 PM Total elapsed: 3:59

	New Mexico	Arizona
First Downs	30	22
Rushes-Yards	38-211	26-205
C-A-I-Yards	24-42-2-260	19-31-1-422
Plays-Total Offense	80-471	57-627
Fumbles-Lost	0-0	2-1
Penalties-Yards	8-65	9-100
Punts-Avg	4-41.5	1-48.0
Time of Possession	34:58	25:02
3rd Downs	6-13	8-12
4th Downs	2-2	1-1

Passing: UNM-Devon Dampier 24-42-2-260; UA-Noah Fafita 19-31-1-422

Rushing: UNM-Devon Dampier 15-130, Javen Jacobs 4-40, Eli Sanders 16-30, Na'Quari Rogers 2-10, Isaiah Chavez 1-1; UA-Jacory Croskey-Merritt 13-106, Quali Conley 10-90, Noah Fafita 1-10, Kedrick Reescano 1-0, Rayshon Luke 1-(-1).

Receiving: UNM-Luke Wysong 8-129, Trace Bruckler 4-23, Ryan Davis 3-31, Javen Jacobs 3-11, Eli Sanders 2-39, Nic Trujillo 1-11, Caleb Medford 1-9, Na'Quari Rogers 1-6, Sol-Jay Maiava-Peters 1-3; UA-Terairoa McMillan 10-304, Qauali Conley 3-29, Keyan Burnett 1-27, Rayshon Luke 1-26, Chris Hunter 1-15, Jeremiah Peterson 1-8, Malachi Riley 1-7, Montana Lemonious-Craig 1-6.



### Game 3: 9/14/2024 Auburn, Ala. Att: 88,043

**AUBURN, Ala.** --- New Mexico threw a critical interception in the third quarter on a fourth-and-5 and UNM couldn't capitalize in the red zone in the first half and Auburn was able to outlast the Lobos 45-19 in a game that was playing in the rain for most of the game. Auburn pulled away after halftime in a game that was just 17-13 Tigers at the break.

UNM had four first half drives in the red zone but only got 13 points on a touchdown and two field goals. UNM opened the game with a 60-yard drive that led to a 33-yard Luke Drzewiecki field goal. UNM missed a shot at an early touchdown when Devon Dampier, who threw for a career-high 291 yards in the game, just missed a diving Luke Wysong in the end zone. It marked the second straight game in which Dampier threw for a career-high.

Auburn got a 66-yard kickoff return to the UNM 32, and the Tigers took nine plays to get into the end zone for a 7-3 lead. The Loibos answered right back with its lone touchdown drive of the opening half. A 3-yard Na'Quari Rogers touchdown was set up by a wild over-the-shoulder catch from Caleb Medford on a season-long 42-yard reception. The Lobos ran a version of the swinging gate and Justin Holaday ran the ball in for a two-point conversion, but a motion penalty negated that, so UNM was up 10-7.

Auburn eventually scored on its next two possessions for a 17-10 lead, sandwiched around a richochet interception for the Tigers. UNIN went down and got a second Drzewiecki field goal to make it 17-13, but could have had six as a long pass from Dampier to Jacobs was a little behind the running back, and he adjusted to make the catch but got caught from behind.

After a three-and-out, UNM again drove into the red zone, but Drzewiecki missed a 37-yard field goal in a driving rain storm as the game got sloppy due to the conditions.

After the break at 17-13 Auburn, the Tigers took the second half kickoff and went 75 yards in 10 plays with Hunter Brown tossing a 3-yard touchdown pass to Micah Riley. UNM drove the field but on fourth-and-5 from the 25-yard line, Bronco Mendenhall passed on a field goal and went for it, but a pass to Ryan Davis had its timing thrown off when he was clipped by a defender, and the pass was intercepted, eventually leading to a touchdown and a 31-13 lead.

The Lobos got back in it early in the fourth when Caleb Medford hauled in a four-yard touchdown pass from Dampier to make it 31-19, missing on a two-point conversion. Auburn then gave itself breathing room with a third straight second half touchdown after a long kickoff return to the UNM 43 set up a short field, with a third Hank Brown touchdown pass making it 38-19, and a fourth quarter TD after a missed fourth down conversion made it the final of 45-19.

UNM gained 448 yards on offense and allowed 503 but were hampered by a 16 penalties, third-most in school history, although they went for just 112 total.

1 Maria	<b>38</b>	Game 4: 9/21/2024 Albuquerque, N.M.
	21	Att: 18,019

**ALBUQUERQUE, N.M.** — Fresno State took an early lead and never let UNM into the game, despite a solid effort, as the Bulldogs moved to 3-1 on the season and 1-0 in the Mountain West with a 31-10 victory over UNM, the seventh straight win in Albuquerque over UNM for the Bulldogs. The Lobos dropped to 0-4 and 0-1 in the Mountain West.

The Lobos head on the road next week to take on rival New Mexico State in Las Cruces.

UNM's defense opened the game with a three-and-out, forcing an early punt by the Bulldogs, but UNM coughed the ball up. On third down, Eli Sanders went around the end for a first down but the ball was punched out and recovered at the Lobo 39-yard line. The defense held tough, but Fresno State eventually scored on the 10th play of the drive on a 5-yard toss from Mikey Keene to Josiah Freeman, and then Fresno State ran the swinging gate for a two-point conversion for an 8-0 lead

UNM then went right down the field, going 73 yards on 14 plays, but UNM couldn't punch it in on first-and-goal from the 10-yard line when on third down Devon Dampier's scramble only got to the three-yard line. Fresno State responded with a touchdown to go up 15-3, and eventually the Bulldogs went up 25-3 when a trick play halfback pass turned into a 26-yard touchdown with 1:24 to go in the half.

UNM started its next drive at the 7-yard line, but moved all the way down the field, scoring on a 5-yard Dampier to Trace Bruckler pass for a 25-10 deficit with six seconds left in the half. UNM then got the ball to start the third quarter, but couldn't move it. Eventually Fresno State kicked a field goal, and then UNM, down 28-10, got hurt with a pair of penalties.

First, a holding call nullified a 58-yard Dampier to Nic Trujillo score that would have made it 28-16 with the conversion pending in the third quarter. After that was marked off, UNM continued down the field and a Dampier scramble to the half-yard line was nullified by another holding penalty, and UNM had to settle for a second Luke Drzewiecki field goal.

After a stop, UNM in desperation mode down 28-13 went for a fourth-and-1 at its own 12-yard line and couldn't convert. Fresno State eventually punched that one in, somehow getting three first downs due to penalties, giving the Bulldogs a 35-13 lead.

After UNM got a 1-yard run by Javen Jacobs and then a two-point conversion run by backup quarterback James Laubstein, UNM looked to have recovered an onside kick, but Isaiah Chavez was called for being offside, although all replays showed otherwise. A second onside was almost recovered by UNM again, but Fresno State knocked it out of bounds, and Fresno State added a late field goal to close the scoring.

UNM outgained the Bulldogs 485 to 345, the 345 being the lowest output allowed by UNM this season.

Team	1st	2nd	3rd	4th	Total
New Mexico	10	3	0	6	19
Auburn	14	3	14	14	45

SCORING	SUMMARY	
JCOMING	JUIVIIVIAILI	

Team	Qtr	Time	Scoring Play F	Plays-Yds, TOP	UNM-UA
UNM	1	11:12	Luke Drzewiecki 33 FG	3-98, 1:14	3-7
UA	1	7:45	Camden Brown 10 pass from Hank Brown (Towns McGough kic	k) 8-75, 4:22	3-7
UNM	1	4:14	Na'Quari Rogers 3 run (Drzewiecki kick)	4-75, 2:17	10-7
UA	1	1:12	Jarquez Hunter 2 run (McGough kick)	8-75, 4:08	10-14
UA	2	13:34	McGough 24 FG	4-2, 1:00	10-17
UNM	2	10:01	Drzewiecki 21 FG	9-72, 2:59	13-17
UA	3	9:58	Micah Riley 3 pass from H. Brown (McGough kick)	7-51, 2:34	13-17
UA	3	4:55	J. Hunter 14 pass from H. Brown (McGough kick)	3-78, 0:24	13-24
UNM	4	13:50	Caleb Medford 4 pass from Devon Dampier (pass failed)	8-17, 2:52	19-31
UA	4	12:08	Rivaldo Fairweather 26 pass from H. Brown (McGough kick)	3:60, 1:11	19-38
UA	4	5:51	Damari Alston 22 run (McGough kick)	1-40, 0:09	19-45

### TIME DETAILS

KICKOTT TIME: 6:35 PIVI	End of Game: 10:19 PM	iotai eiapsed: 3:44

	New Mexico	Auburn
First Downs	22	27
Rushes-Yards	26-157	40-268
C-A-I-Yards	22-44-2	17-26-0
Plays-Total Offense	70-448	66-503
Fumbles-Lost	2-0	4-2
Penalties-Yards	16-112	8-88
Punts-Avg	3-39.0	1-49.0
Time of Possession	32:31	27:29
3rd Downs	4-13	4-9
4th Downs	1-2	1-1

Passing: UNM-Devon Dampier 22-44-2-291; UA-Hank Brown 17-25-0-235

Rushing: UNM-Eli Sanders 7-72, Javen Jacobs 4-23, Luke Wysong 3-22, Devon Dampier 6-17, Sol-Jay Maiava-Peters 1-12, Na'Quari Rogers 5-11; UA-Jarquez Hunter 20-152, Damari Alston 10-80, Jeremiah Cobb 7-34, Holden Geriner 1-6, Hank Brown 1-(-2), TEAM 1-(-2).

Receiving: UNM-Ryan Davis 6-100, Luke Wysong 6-57, Javen Jacobs 4-60, Caleb Medford 2-45, Trace Bruckler 2-12, Nic Trujillo 1-12, Eli Sanders 1-5; UA-Camden Brown 4-33, Rivaldo Fairweather 3-37, KeAndre Lambert-Smith 2-72, Robert Lewis 2-11, Perry Thompson 1-32, Sam Jackson V 1-26, Jarquez Hunter 1-14, Malcolm Simmons 1-5, Micah Riley 1-3, Luke Deal 1-2.

Team	1st	2nd	3rd	4th	Total
Fresno State	8	17	3	10	38
New Mexico	3	7	0	11	21

### SCORING SUMMARY

Team	Qtr	Time	Scoring Play	Plays-Yds, TOP	UNM-UA
FS	1	8:37	Josiah Freeman 5 pass from Mikey Keene (Brock Lium pass from Jayden Manda	10-39, 4:55	8-0
UNM	1	2:20	Luke Drzewiecki 20 FG	14-73, 6:09	8-3
FS	2	7:45	Bryson Donelson 1 run (Lynch kick)	11-75, 6:10	15-3
FS	2	4:14	Lynch 36 FG	9-58, 4:25	18-3
FS	2	1:12	Kamron Beacham 26 pass from Raylen Sharpe (Lynch kick)	4-58, 0:40	25-3
UNM	2	13:34	Trace Bruckler 5 pass from Devon Dampier (Drzewiecki kick)	10-93, 1:24	25-10
FS	3	4:51	Lynch 42 FG	14-57, 7:45	28-10
UNM	4	9:58	Drzewiecki 32 FG	11-65, 5:34	28-13
FS	4	7:08	Elijah Gilliam 1 run (Lynch kick)	5-12, 1:59	35-13
UNM	4	3:45	Javen Jacobs 1 run (James Laubstein run)	9-75, 3:23	35-21
FS	4	1:46	Lynch 31 FG	6-28, 1:46	38-21

### TIME DETAILS

Kickoff time: 6:35 PM End of Game: 10:07 PM Total elapsed: 3:32

Fresno State	New Mexico
22	25
33-93	28-147
27-34-0	33-55-2
67-345	81-485
1-0	2-1
5-45	17-128
3-44.0	2-39.0
31:47	28:13
4-12	5-14
2-2	1-3
	22 33-93 27-34-0 67-345 1-0 5-45 3-44.0 31:47 4-12

Passing: FS-Mikey Keene 26-33-0-226, Raylen Sharpe 1-1-0-26; UNM-Devon Dampier 33-53-2-338

Rushing: FS-Elijah Gilliam 18-54, Bryson Donelson 8-32, Joshua Wood 3-16, Mac Delena 1-1, Team 1-(-1), Mikey Keene 2-(-9); UNM-Devon Dampier 9-67, Javen Jacobs 7-41, Eli Sanders 7-29, Luke Wysong 2-5, Na'Quari Rogers 2-5

Receiving: FS-Raylen Sharpe 6-49, Josiah Freeman 5-46, Elijah Gilliam 4-15, Mac Delena 3-47, Jalen Moss 3-40, Kamron Beachem 2-31, Richie Anderson 1-7, Lyndon Ravare 1-6, Nathan Acevedo 1-6, Jake Boust 1-5; UNM-Luke Wysong 10-126, Ryan Davis 7-79, Javen Jacobs 6-17, Nic Trujillo 4-77, Caleb Medford 2-25, Eli Sanders 2-4, Na'Quari Rogers 1-5, Trace Bruckler 1-5.





### Game 5: 9/28/2024 Las Cruces, N.M. Att: 21,062

LAS CRUCES, N.M. --- New Mexico rushed for seven touchdowns including a back-breaking 50-yard touchdown on an end-around by Javen Jacobs as the Lobos rolled to 579 yards of offense in taking the 114th meeting of the Rio Grande Rivalry, winning 50-40 over New Mexico State. The 50 points were the most by the Lobos in Aggie Memorial Stadium in 30 years.

The Lobos never trailed in the game, and were tied just once, at 7-7. UNM rushed for 331 yards in the game, it's most of the season, and never suffered an offensive play for a loss until Devon Dampier took two kneel-downs to end the game. The team's seven rushing touchdowns were rolled up by three players with three by Dampier, three by Na'Quari Rozers and one by Jacobs.

Rogers was the superstar with 122 yards rushing on just 21 carries with his career-best three touchdowns.

Up 21-10, UNM opened the third quarter with a 75-yard drive that took just 3:01 with Dampier racing in from 24 yards out. UNM went for a two-point conversion and missed, keeping the game at 27-10. The Aggies answered with a touchdown to make it 27-17, but Luke Drzewiecki capped off a time-consuming driving with a short 20-yard field goal and UNM had a 30-17 lead at the end of three.

UNM then held on a first-and-goal, allowing just a short field goal to move the score to 30-20, but Na'Quari Rogers scored his second rushing touchdown of the day to make it 36-20. It stayed a two-score game when UNM missed the extra point. The Aggies scored but missed their own two-point conversion leaving it at 10 points, 36-26. After Nigel Williams recovered the onside kick, UNM faced a third-and-9 at midfield when Jacobs went around the end and outraced everyone for a clinching touchdown. The Aggies tacked on a touchdown on a quarterback scramble but Williams again recovered the onside kick, and again UNM ended up scoring as Rogers scored on the third play from 29 yards out with 1:46 to go, making it 50-33.

The Aggies ended the scoring with a 2-yard run on a drive that was aided by four penalties. UNM didn't need to recover the onside this time as it was kicked straight out of bounds, and Dampier knelt down twice for the win.

The Lobos took a 21-10 lead into the break when Dampier scored his second touchdown of the game with just 22 seconds left in the half. That capped a 67-yard drive, although UNM allowed a late long field goal by the Aggies to make it 21-10 at the break.

The Lobos pulled away in the second quarter when Dampier led UNM on a long 95-yard touchdown drive, capping that off with first of his three touchdowns. Dampier, who started the game just 6-for-15 passing, ended up 13-for-28 for 248 yards but his career-high three TDs led the way.

Rogers capped the opening touchdown drive, a drive that featured UNM converting on a fourth-and-1. On the first play after that touchdown, New Mexico State got an 84-yard run for a score, but until the field goal at the end of the half, that was its only points.

Team	1st	2nd	3rd	4th	Total
New Mexico	7	14	9	20	50
New Mexico State	7	3	7	23	40

#### SCORING SUMMARY

Team	Qtr	Time	Scoring Play	Plays-Yds, TOP	UNM-NMSU
UNM	1	9:42	Na'Quari Rogers 3 run (Luke Drzewiecki kick)	9-64, 3:48	7-0
NMSU	1	9:25	Larenzo McMillan 84 run (Abraham Montano kick)	1-84, 0:14	7-7
UNM	2	6:44	Devon Dampier 11 run (Drzewiecki kick)	7-95, 3:07	14-7
UNM	2	0:22	Dampier 2 run (McGough kick)	11-67, 4:42	21-7
NMSU	2	0:00	Montano 47 FG	3-35, 0:19	21-10
UNM	3	11:53	Dampier 24 run (pass failed)	9-75, 3:01	27-10
NMSU	3	7:06	Mike Washington 25 pass from Santino Marucci (Montano kick	) 10-60, 4:47	27-17
UNM	3	1:27	Drzewiecki 20 FG	11-72, 5:39	30-17
NMSU	4	14:53	Montano 30 FG	5-63, 1:34	30-20
UNM	4	12:13	Rogers 4 run (kick failed)	5-75, 2:40	36-20
NMSU	4	6:09	Washington 10 run (pass failed)	4-51, 2:12	36-26
UNM	4	5:14	Javen Jacobs 50 run (Drzewiecki kick)	3-51, 0:54	43-26
NMSU	4	2:34	Marucci 16 run (Montanao kick)	9-76, 2:33	43-33
UNM	4	1:46	Rogers 29 run (Drzewiecki kick)	3-46, 0:47	50-33
NMSU	4	0:52	Washington 2 run (Montano kick	5-49, 0:46	50-40

### TIME DETAILS

Kickoff time: 6:03 PM	End of Game: 9:38 PM	Total elapsed: 3:35
-----------------------	----------------------	---------------------

	New Mexico	New Mexico State
First Downs	28	27
Rushes-Yards	49-331	35-285
C-A-I-Yards	13-28-0	13-29-0
Plays-Total Offense	77-579	64-474
Fumbles-Lost	1-0	1-0
Penalties-Yards	14-170	7-64
Punts-Avg	4-45.8	5-47.0
Time of Possession	33:36	26:24
3rd Downs	9-15	5-13
4th Downs	1-1	1-1

Passing: UNM-Devon Dampier 13-28-0-248; NMSU-Santino Marucci 13-29-0-189

Rushing: UNM-Na'Quari Rogers 21-122, Javen Jacobs 10-91, Devon Dampier 8-70, Sol-Jay Maiava-Peters 4-23, Luke Wysong 1-15, Eli Sanders 3-14, TEAM 2-(-4); NMSU-Larenzo McMillan 1-84, Seth McGowan 10-74, Mike Washington 13-54, Santino Marucci 7-42, Monte Watkins 3-30, TJ Pride 1-1.

Receiving: UNM-Luke Wysong 5-47, Ryan Davis 3-59, Caleb Medford 2-91, Nic Trujillo 1-41, Sol-Jay Maiava-Peters 1-6, Trace Bruckler 1-4. NMSU-TJ Pride 3-63, Seth McGowan 3-38, Kordell David 3-33, PJ Johnson III 2-18, Mike Washington 1-25, Allen Ortiz 1-12.



**37 52** 

### Game 6: 10/12/2024 Albuquerque, N.M. Att: 15,561

**ALBUQUERQUE, N.M.** --- New Mexico's offense rolled with five more rushing touchdowns, Luke Wysong had his second career punt return touchdown and the Lobos rolled to a second straight win, taking down Air Force 52-37 in a game that marked the first conference win at New Mexico for Bronco Mendenhall.

The Lobos overall rushed for 255 yards with Eli Sanders scoring two touchdowns on the ground, Devon Dampier scoring two and Sol-Jay Maiava-Peters getting one. Sanders scored on a pair of long runs, of 35 and 31 yards as he had a team-best 80 yards on just five carries. The 50 points by UNM in back-to-back games marked the first time UNM had done that is 108 years.

UNM's only drive in which they didn't score was the opening drive of the game in which UNM went three-and-out. Air Force went down the field after a 49-yard punt by Aaron Rodriguez, but on a third-and-5 from the Lobo 22, Christian Ellis and Bobby Arnold III tackled Tylor Latham for a four-yard loss forcing a field goal.

From there, UNM's offense was basically unstoppable. Dampier led a 75-yard touchdown drive, finishing it off with a 7-yard touchdown run to make it 7-3 with 14 seconds left in the first quarter. On Air Force's next drive, Moso Tuitele sacked quarterback Quentin Hayes to force a punt, and Luke Freer outkicked his coverage with a 57-yard boot. Luke Wysong, returning his first punt of the season, took it at the Lobo 21, shook out of a tackle, got a great seal block from Max Lantzsch in his first game as a Lobo and he was off to the races for a 79-yard touchdown. That made it 14-3, and UNM really was never threatened after that.

The teams traded touchdowns for the rest of the second quarter, with Air Force scoring on a 5-yard Cade Harris run, but the Lobos quickly answered. After two Sol-Jay Maiava-Peters runs, Dampier hit Wysong for a 19-yard gain. Facing third down at the 18, Dampier hit Nic Trujillo for the freshman's first career touchdown, giving UNM a 21-10 lead. Air Force responded again on a short run set up by its first completion of the game, but UNM basically killed off the final 2:46 of the half, scoring a back-breaking touchdown with 11 seconds left.

On that drive, Dampier found Wysong twice, and then he combined with him on a lateral play for 16 yards. Eventually on first-and-goal with 14 seconds left, Dampier waltzed in from two yards out for his third touchdowns of the game, second rushing, and UNM had a 28-17 halftime lead.

On the first drive of the second half, Air Force went for it on fourth-and-1 from its 34 but Noah Avinger broke through for a tackle for loss, and UNM took over at the Falcon 32. Maiava-Peters entered at quarterback and rushed twice to cover the 32 yards for a 35-17 lead.

On its next drive, Air Force fumbled and Dimitri Johnson recovered, giving UNM the ball again in Air Force territory, and that led to a short Luke Drzewiecki field goal and a 38-17 lead. Eli Sanders then scored after another failed four down by Air Force for a 45-17 after three quarters.

The game was effectively over from there, although Air Force did put up 20 points in the final quarter. They got a little help when the only defensive penalty of the game continued a drive after a third-down stop. Overall, UNM seemingly solved its penalty issues, with just four on the day after a school record 17 in its last game.

Sanders completed the scoring for UNM with a second long touchdown run, giving UNM five rushing touchdowns one game after seven against New Mexico State.

Dlave Vdc TOD

AEA LININA

Team	1st	2nd	3rd	4th	Total
Air Force	3	14	0	20	37
New Mexico	7	21	17	7	52

### SCORING SUMMARY

ieam	ЦlГ	rime	Scoring Play	Plays-rus, 10P	AFA-UINIVI
AFA	1	4:49	Matthew Dapore 43 FG	17-54, 9:28	3-0
UNM	1	0:14	Devon Dampier 7 run (Luke Drzewiecki kick)	11-75, 4:35	3-7
UNM	2	13:32	Luke Wysong 79 punt return (Drzewiecki kick)		3-14
AFA	2	7:44	Cade Harris 5 run (Dapore kick)	11-75, 5:48	10-14
UNM	2	5:05	Nic Trujillo 18 pass from Dampier (Drzewiecki kick)	6-72, 2:31	10-21
AFA	2	2:46	Tylor Latham 4 run (Dapore kick)	5-75, 2:19	17-21
UNM	2	0:11	Dampier 2 run (Drzewiecki kick)	11-75, 2:35	17-28
UNM	3	12:49	Sol-Jay Maiava-Peters 15 run (Drzewiecki kick)	2-32, 0:30	17-35
UNM	3	5:37	Drzewiecki 24 FG	7-42, 3:12	17-38
UNM	3	1:25	Eli Sanders 31 run (Drzewiecki kick)	3-44, 1:06	17-45
AFA	4	12:31	Quentin Hayes 18 run (Dapore kick)	9-75, 3:54	24-45
UNM	4	10:54	Sanders 35 run (Drzewiecki kick)	4-43, 1:37	24-52
AFA	4	8:27	Kemper Hodges 11 run (Dapore kick)	6-67, 2:21	31-52
AFA	4	2:18	Quin Smith 39 pass from Josh Johnson (pass failed)	5-73, 1:23	37-52

### TIME DETAILS

Kickoff time: 5:10 PM End of Game: 8:18 PM Total elapsed: 3:08

	Air Force	New Mexico
First Downs	21	21
Rushes-Yards	63-325	39-255
C-A-I-Yards	6-11-0-149	14-19-0-179
Plays-Total Offense	74-474	58-434
Fumbles-Lost	2-1	1-0
Penalties-Yards	5-35	4-40
Punts-Avg	1-57.0	1-49.0
Time of Possession	35:59	24:01
3rd Downs	9-18	6-10
4th Downs	3-5	1-2

Passing: AFA-Quentin Hayes 4-7-0-79, Josh Johnson 2-4-0-70; UNM-Devon Dampier 14-19-0-179

Rushing: AFA-Quentin Hayes 18-103, Terrence Gist 13-54, John Johnson 4-49, Tylor Latham 8-36, Cade Harris 4-22, Dylan Carson 5-21, Kemper Hodges 2-16, Owen Allen 2-13, Kaden Cloud 2-7, Rocco Conti 4-6, TEAM 1-(-2); UNM-Eli Sanders 5-80, Sol-Jay Maiava-Peters, 9-63, Devon Dampier 11-50, Javen Jacobs 6-35, Na'Quari Rogers 6-24, Luke Wysong 0-7, Team 2-(-4).

Receiving: AFA-Quin Smith 3-82, Cade Harris 2-24, Bruin Fleischmann 1-43; UNM-Luke Wysong 5-53, Nic Trujillo 4-85, Caleb Medford 2-23, Javen Jacobs 1-7, Sol-Jay Maiava-Peters 1-6, Trace Bruckler 1-5.

### The University of New Mexico



50 Game 7: 10/19/2024 Logan, Utah 45 Att: 14.584

LOGAN, Utah -- In a game in which both offenses combined for 1,055 and 95 points, it was the Lobo defense that came up with arguably the two biggest plays of the game, getting a fourth down stop with 2:18 to go leading to an Eli Sanders go ahead touchdown, and then Dimitri Johnson picked off Spencer Petras with 59 seconds left to give New Mexico a wild 50-45 victory in Logan. The win was UNM's third straight, its longest in-season winning streak in eight years, and it moved the Lobos to 3-4 overall and 2-1 in the Mountain West, good for fifth place in the 12-team league.

The Lobos overcame a 17-point first half deficit and a 16-point second half deficit. The 17-point comeback tied for the sixth-largest in school history, and it was the largest since a school-record 21-point comeback against UTEP on November 23, 1974. The 16-point second half deficit was the largest second half deficit overcome in school history.

It was keyed by a 21-point fourth quarter for New Mexico with the Lobos trailing 38-29. After forcing a three-andout that followed a Devon Dampier interception at the 1-yard line, UNM set up shop at their own 49-yard line. UNM kept the ball on the ground and Eli Sanders did yeoman's work on the drive, carrying on five of the seven plays on the drive. He went around the end to cover the final 20 yards to make it 38-36. Utah State answered right back with a Herschel Turner 43-yard run for a score, and it was 45-36 with 7:43 left.

That's when UNM went to work again, twice converting long third downs and getting a fourth down conversion as well. The first was on third-and-10, a 14-yard gain to Luke Wysong. On fourth-and-6, Dampier went deep to Ryan Davis, and he somehow made the catch between two defenders for an incredible conversion. Dampier than hit Trace Bruckler for a 10-yard gain on third-and-9 from the 14 before Dampier finished it with a 5-yard run.

Up 45-43 with 3:53 to go, Utah State got three straight three-yard gains to set up fourth-and-1 from its own 34-yard line. Petras tried to keep it, but a host of Lobos including Devin Brandt-Epps and Garrison Walker made the stop for no gain giving UNM the ball.

The Lobos needed a first down to force Utah State to use all its timeouts, which it got on a 15-yard run by Dampier with a 1:40 to go. UMM then took the lead with 1:13 left when Eli Sanders was basically allowed to waltz into the end zone untouched. That gave UMM a 50-45 lead, and two plays later Johnson snagged a pass over the middle for a game-clinching interception.

Nothing went right for UNM in the opening quarter as the Lobos were outgained 169-31 in the first quarter as Utah State raced to a 14-0 lead after one. After an opening drive for UNM fizzled, the Lobos got a fourth down stop in Aggie territory, but a facemask penalty as they were riding the rusher out of bounds gave Utah State a fresh set of downs, and they made UNM pay.

Quarterback Spencer Petras rushed in from two yards out for a 7-0 lead, and after a three-and-out and short punt, the Aggies again went down the field, as Rahsul Faison scored from the 6-yard line. The Aggies then made it 17-0 on the first play of the second quarter on a 38-yard field goal by Tanner Cragun.

UNM finally got the break it needed when it punted and Aaron Rodriguez' 45-yard punt was fumbled and Noa Pola-Gates recovered at the Aggie 21-yard line. That led to a Devon Dampier to Javen Jacobs connection from the 21 and UNM trailed 17-6. The Lobos then run a trick play on the conversion to make it 17-8. After a long punt, UNM drove 90 yards in 10 plays with Dampier again finding the end zone, this time with Ryan Davis on the back-end of a 14-yard completion for a 17-15 deficit.

However, Utah State scored at the end of the half and on the opening drive of the second, to open up a 16-point lead in the third quarter.

Team	1st	2nd	3rd	4th	Total
New Mexico	0	15	14	21	50
Utah State	14	10	14	7	45

### SCORING SUMMARY

Team	Qtr	Time	Scoring Play	Plays-Yds, TOP	UNM-USU
USU	1	8:18	Spencer Petras 2 run (Tanner Cragun kick)	14-58, 5:26	0-7
USU	1	3:02	Rahsul Faison 6 run (Cragun kick)	7-58, 3:04	0-14
USU	2	14:55	Cragun 38 FG	6-33, 1:45	0-17
UNM	2	12:16	Javen Jacobs 21 pass from Devon Dampier (Trace Bruckler rush	3-21, 0:44	8-17
UNM	2	5:12	Ryan Davis 14 pass from Dampier (Luke Drewiecki kick)	10-90, 4:18	15-17
USU	2	0:32	Otto Tia 4 pass from Petras (Cragun kick)	16-74, 4:33	15-24
USU	3	14:04	Faison 9 run (Cragun kick)	3-75, 0:56	15-31
UNM	3	11:57	Dampier 33 run (Bruckler rush)	4-75, 2:08	23-31
USU	3	10:20	Jalen Royals 13 pass from Petras (Cragun kick)	3-19, 0:26	23-38
UNM	3	7:03	Jacobs 15 run (rush failed)	8-80, 3:12	29-38
UNM	4	10:18	Eli Sanders 20 run (Drzewiecki kick)	7-51, 3:14	36-38
USU	4	7:43	Hershel Turner 43 run (Cragun kick)	6-75, 2:35	36-45
UNM	4	3:53	Dampier 5 run (Drzewiecki kick)	11-75, 3:50	43-45
UNM	4	1:13	Sanders 12 run (Drzewiecki kick)	4-34, 1:07	50-43

### TIME DETAILS

Kickoff time: 2:05 PM End of Game: 5:44 PM Total elapsed: 3:39

	New Mexico	Utah State
First Downs	28	23
Rushes-Yards	51-280	34-143
C-A-I-Yards	17-27-3-272	32-47-1-360
Plays-Total Offense	78-552	81-503
Fumbles-Lost	1-1	1-1
Penalties-Yards	10-75	7-59
Punts-Avg	3-39.7	1-45.7
Time of Possession	31:06	28:54
3rd Downs	10-15	8-16
4th Downs	1-1	1-3

Passing: UNM-Devon Dampier 17-27-3-272; USU-Petras-32-47-1-360.

Rushing: UNM-Devon Dampier 15-105, Eli Sanders 14-75, NaQuari Rogers 9-52, Javen Jacobs 7-42, Sol-Jay Maiava-Peters 2-5, Luke Wysong 2-3, TEAM 2-(-2); USU-Rahsul Faison 24-79, Herschel Turner 5-54, Spencer Patras 6-10.

Receiving: UNM-Luke Wysong 10-156, Ryan Davis 4-77, Javen Jacobs 2-29, Trace Bruckler 1-10; USU-Jalen Royals 11-188, Kyrses White 6-44, Broc Lane 4-51, Otto Tia 4-29, Rahsul Faison 3-16, Josh Sterzer 1-11, Herschel Turner 1-11, Grant Page 1-5, Will MOnney 1-5.



6 Game 8: 10/26/2024 Fort Collins, Colo. 7 Att: 36,980

FORT COLLINS, Colo. --- New Mexico's record-setting offense could never capitalize when it needed to, suffering from untimely penalties, a missed field goal and costly fumble inside the five-yard line and four turnovers overall as UNM's three-game winning streak ended at the hands of Colorado State, falling 17-6 in Fort Collins. It ran CSU's winning streak to 13 straight over UNM.

The Lobos dropped to 3-5 overall and 2-2 in the Mountain West and UNM hosts Wyoming at 2 pm at University Stadium on Saturday. Colorado State moved to 5-3 overall and 3-0 in the Mountain West. New Mexico was looking for its third straight road win, which would have been a first since 2007.

The loss dampened a terrific outing by the Lobo defense, which allowed just 10 points and just 334, it fewest allowed this year. The only touchdown came after a 30-yard Luke Drzewiecki field goal when Caleb Goodie hauled in a 46-yard touchdown pass from Brayden Fowler-Nicolosi, but that was the only offensive touchdown for Colorado State. The Lobo defense forced a punt on every drive of the second half until the Rams took a knee with under a minute left.

After a drive in which UNM looked like it was moving into the Colorado State down 7-3, Devon Dampier was called for an illegal forward pass, turning a 15-yard gain into a third-and-10. Dampier was then sacked and Aaron Rodriguez' ensuing punt was returned 82 yards for a touchdown by Kobe Johnson for a 14-3 lead. The Rams tacked on a 47-yard field goal at the end of the half.

From there, the Lobo defense came up with stop after stop, and UNM just could never cash in. On the opening drive of the second half, UNM moved right down the field to end up with third-and-goal at the 1-yard line, but a false start moved UNM back and Dampier fumbled on the next snap. After a three-and-out, UNM again was in Colorado State territory and convert a third-and-3 at the 34-yard line but a holding penalty moved UNM back, although it did eventually convert on fourth down. That drive ended in Drzewiecki's second field goal of the game, this from 44 to make it 17-6.

A second straight three-and-out gave UNM the ball, and again UNM moved into CSU territory. UNM took two shots to the end zone and from the 26, the Lobos ended up not scoring when Drzewiecki missed a 43-yard field goal. After a punt to the 1-yard line, the Lobos got to midfield before punting, and twice in the fourth quarter the Lobos drove into CSU territory but Dampier threw interceptions on both drives.

Penalties were both plentiful for UNM, but they were untimely, and almost exclusively on the offense. Driving for a potential score in the second quarter, a face mask on the offense moved them out of field goal range, and then on a 52-yard attempt for Drzewiecki, a substitution penalty moved UNM out of range. Overall UNM had 10 penalties with nine on offense and one on the field goal attempt.

Team	1st	2nd	3rd	4th	Total
New Mexico	0	3	3	0	6
Colorado State	0	17	0	0	17

#### SCORING SUMMARY

Team	Qtr	Time	Scoring Play	Plays-Yds, TOP	UNM-CSU
UNM	2	14:13	Luke Drzewiecki 30 FG	10-76, 4:15	3-0
CSU	2	12:41	Caleb Goodie 46 pass from Brayden Fowler-Nicolosi (Jordan Noyes kir	ck) 4-79, 1:26	3-7
CSU	2	9:11	Kobe Johnson 82 punt return (Noyes kick)		3-10
CSU	2	0:25	Noyes 47 FG	9-51, 4:12	3-17
UNM	3	6:22	Drzewiecki 44 FG	8-15. 3:37	6-17

### TIME DETAILS

	New Mexico	Colorado Stato
Kickoff time: 3:02 PM	End of Game: 6:01 PM	Total elapsed: 2:59

	New Mexico	Colorado State
First Downs	25	14
Rushes-Yards	35-134	36-192
C-A-I-Yards	23-40-2-319	11-20-0-142
Plays-Total Offense	75-453	56-334
Fumbles-Lost	4-2	2-0
Penalties-Yards	10-65	7-65
Punts-Avg	3-41.0	6-34.5
Time of Possession	29:35	30:25
3rd Downs	5-15	5-13
4th Downs	3-3	0-0

Passing: UNM-Devon Dampier 23-40-2-319; CSU-Bryaden Fowler-Nicolosi 11-20-0-142

Rushing: UNM-Eli Sanders 15-70, Devon Dampier 15-51, Sol-Jay Maiava-Peters 5-13. CSU-Avery Morrow 16-89, Justin Marshall 14-74, Bryaden Fowler-Nicolosi 5-23, Jordan Ross 1-6.

Receiving: UNM-Ryan Davis 9-146, Michael Buckley 7-90, Eli Sanders 6-42, Nic Trujillo 2-35, Trace Bruckler 1-6. CSU-Caleb Goodie 3-62, Armani Winfield 3-44, Dane Olson 2-27, Jordan Ross 1-7, Jamari Person 1-4, Avery Morrow 1-(-2).





### Game 9: 11/2/2024 Albuquerque, N.M. Att: 15,046

**ALBUQUERQUE, N.M.** --- In a game where the two teams combined for 1,180 yards of offense, it was an interception return for a touchdown by Wyoming's Wrook Brown that set up a fourth quarter comeback to give the Cowboys a 49-45 win over New Mexico and deal the Lobos a blow to potential bowl hopes.

Wyoming moved to 2-7 overall and 2-3 in the Mountain West, and UNM is now 3-6 overall and 2-3 in the Mountain West. The Lobos must win the final three games to get bowl eligible. UNM plays at San Diego State on Friday night in San Diego.

After a wild first half in which there were 10 touchdowns and the game was even at 35, UNM built a 45-35 lead on a Luke Drzewiecki 30-yard field goal and then a dazzling 85-yard touchdown run by quarterback Devon Dampier, who cut right, broke a tackle and raced for the longest run ever by a UNM quarterback. That touchdown run came after a Noah Avinger interception at the Lobo 8-yard line that snuffed out a Wyoming drive and was another big play by the Lobo defense in the quarter. On the opening drive of the second half, UNM stopped Wyoming on a fourth-and-1, a play that led to the field goal drive and the UNM lead.

Wyoming drove to the Lobo 23 to open the fourth quarter, but that drive stalled and John Hoyland, who earlier in the game became the all-time leading scorer in Cowboy history, missed wide right from 40 yards. UNM took over with 13:02 to go at the 23, and a score could have put the game out of reach. Instead, it was Wyoming that scored. On the first play of the drive, Dampier threw towards Ryan Davis, but Wrook Davis stepped in front of it at the 29-yard line and raced untouched for a touchdown, and suddenly a Wyoming team that could do nothing in the second half was back within three at 45-42.

UNM got just one first down and had to punt, and the Cowboys drove 88 yards in 11 plays, overcoming a pass interference in the end zone. On second-and-goal after the pass interference moved the ball to the Lobo 27, Kaden Anderson, making his first start, hit Justin Stevenson for a 27-yard touchdown and a 49-45 lead.

UNM mounted a comeback attempt, moving the ball into Wyoming territory. Eli Sanders burst through the line to the Cowboy 27-yard line, but a holding call negated it and made it first-and-20. On third-and-14, Dampier was sacked from behind and fumbled, with Wyoming recovering. The Cowboys ran out the clock from there.

The opening half was wild with 717 yards and 70 combined points. UNM opened the scoring with a 10-yard touchdown from Dampier to Ryan Davis, but UNM's two-point conversion failed. Eli Sanders had a 34-yard touchdown run to answer a Wyoming score, but the Cowboys another touchdown pass and a rushing touchdown by Anderson. Dampier answered with an 18-yard score, and then UNM's Trace Bruckler scored his third rushing two-pointer of the season.

The teams traded touchdowns going into halftime, with Dampier scoring from 40 yards out and Sanders from 75 yards out.

Team	1st	2nd	3rd	4th	Total
Wyoming	14	21	0	14	49
New Mexico	13	22	10	0	45

### SCORING SUMMARY

JCOIL	10 3011	1111/11/11			
Team	Qtr	Time	Scoring Play	Plays-Yds, TOP	WYO-UNM
UNM	1	12:33	Ryan Davis 10 pass from Devon Dampier (rush failed)	7-75, 2:27	0-6
WYO	1	8:41	Jamari Ferrell 1 run (John Hoyland kick)	9-75, 3:48	7-6
UNM	1	5:56	Eli Sanders 34 run (Luke Drzewiecki kick)	8-75, 2:45	6-13
WYO	1	2:02	John Michael Gyllenborg 15 pass from Kaden Anderson (Hoylar	nd kick) 9-45, 3:46	14-13
WYO	2	14:55	Anderson 7 run (Hoyland kick)	4-35, 1:17	21-13
UNM	2	11:22	Dampier 18 run (Bruckler rush)	9-69, 3:27	21-21
WYO	2	9:54	Jaylen Sargent 68 pass from Anderson (Hoyland kick)	3-79, 1:23	28-21
UNM	2	5:20	Dampier 40 run (Drzewiecki kick)	4-61, 1:09	28-28
WYO	2	1:57	Harrison Waylee 6 run (Hoyland kick)	7-75, 3:23	35-28
UNM	2	1:36	Sanders 75 run (Drzewiecki kick)	2-81, 0:15	35-35
UNM	3	9:29	Drzewiecki 30 FG	7-50, 2:00	35-38
UNM	3	0:40	Dampier 85 run (Drzewiecki kick)	2-92, 0:38	35-45
WYO	4	12:55	Wrook Brown 29 interception return (Hoyland kick)		42-45
WYO	4	4:44	Justin Stevenson 27 pass from Anderson (Hoyland kick)	11-88, 5:51	49-45

### TIME DETAILS

	Wyoming	New Mexico
First Downs	30	22
Rushes-Yards	54-262	29-412
C-A-I-Yards	20-29-1-342	16-31-1-164
Plays-Total Offense	83-604	60-576
Fumbles-Lost	1-0	1-0
Penalties-Yards	6-50	7-64
Punts-Avg	2-34.0	4-47.8
Time of Possession	37:13	22:47
3rd Downs	9-15	4-10
4th Downs	2-3	0-0

Passing: WYO-Kaden Anderson 20-29-1-342; UNM-Devon Dampier-16-31-1-164

Rushing: WYO-Harrison Waylee 27-170; Jamari Ferrell 20-89, Justin Stevenson 1-7, Kaden Anderson 4-(-1), Evan Svoboda 1-(-1), TEAM 1-(-2). UNM-Devon Dampier 12-207, Eli Sanders 17-205.

Receiving: WYO-Jaylen Sargent 6-186, John Michael Gyllenborg 4-38, Justin Stevenson 3-45, Chris Durr 3-28, Will Pelissier 2-19, Nick Miles 1-25, Clay Nanke 1-1. UNM-Ryan Davis 6-74, Caleb Medford 4-46, Trace Bruckler 4-25, Michael Buckley 1-13, Eli Sanders 1-6.