IVERSITY OF NEW MEXICO WOMEN'S BASKETBALL MARCH 10 | vs San Diego State | MW Quarterfinals

2024-25 SCHEDULE

OVERALL: 18-13 • MW: 11-7 • H: 12-8 • A: 6-5 • N: 0-0

DATE	OPPONENT	TIME/SCORE
10/20	New Mexico Highlands (Exh.)	W,93-67
10/26	Western Colorado (Exh.)	W, 78-54
11/4	Northern Arizona	L, 80-78
11/7	Morehead State	W, 66-56
11/12	at Texas Tech	L, 75-68
11/15	Western New Mexico	W, 85-56
11/20	South Carolina State	W, 80-38
11/24	Gonzaga	L, 81-68
11/27	UC Irvine	W, 65-62
12/1	North Texas	W, 75-58
12/6	New Mexico State	L, 81-71
12/8	at New Mexico State	L, 68-60
12/15	Pepperdine	W, 82-59
12/19	Sacramento State	W, 69-57
12/21	Abilene Christian	L, 77-69
12/29	at Air Force*	W, 69-63
1/1	Nevada*	W, 70-62
1/4	at San Diego State*	W, 68-59
1/8	Wyoming*	W, 73-67
1/12	UNLV*	L, 88-73
1/18	at Colorado State*	W, 78-74
1/21	at Utah State*	W, 101-79
1/25	Fresno State*	L, 77-64
1/28	at Boise State*	L, 89-80
2/1	San Diego State*	L, 59-46
2/4	Colorado State*	L, 69-63
2/8	at UNLV*	L, 90-65
2/13		W, 88-83 (OT)
2/19	at San José State*	W, 72-65
2/22	Utah State*	W, 73-65
2/26	at Wyoming*	L, 59-40
3/1	at Fresno State*	W, 65-61
3/4	Air Force*	W, 77-74
3/10	San Diego State (MW Quarterfinals)	
	OLD: Home * : Mountain Wes	t
A	Il times are Mountain Time	

QUICK POINTS BY THE NUMBER

• 3 Lobos scored in double figures in 14 games • 4 Lobos scored in double figures in 8 games Cumber scored in double figures in 26 games, Hooks in 26, Hargrove in 13 games, Joaquim in 9 • Hooks has led team in scoring in 14 games, Cumber

in 11 • 16x a Lobo has scored 20+ points in a game Season-low 7 turnovers against Wyoming, had 8
 against San Diego State & Air Force and 9 against

Fresno State UNM had 8 steals and 10 blocks vs. MSU, 13 steals and 6 blocks vs. WNMU, 13 steals and 7 blocks vs. SCSU, 15 steals and 6 blocks vs. UNT, 12 steals and 7 blocks vs. ACU, 11 steals and 6 blocks at Air Force, 10 steals and 6 blocks at San José State

• UNM finished with 53 rebounds vs. USU;

40+ rebounds in 16 games • UNM leads the MW in: Def. Rebounds/Game (28.2) & Rebounds/ Game (39.0) • NCAA Rankings: 27th in Def. Rebounds/Game, 26th ir

locks/ game (4.5); Hooks 75th in FG (185), More-land 44th in blocks (51) & 60th in blocks/game (1.6), Hargrove 66th in steals (65) & 58th in assists (134), Cumber 13th in 3-pointers (82), 20th in 3-pointers/ game (2.6), 8th in FT % (90.7) • 10 percent 10 newcomers and 4 returners

• 8 underclassmen and 6 upperclassmen

22 home games on the schedule

Picked 6th in the MW Preseason Poll





18-13, 11-7 MW Head Coach: Mike Bradbury Record at UNM: 180-102 (9th year) Career Record: 358-219 (18th year)

DDO IECTED STADTEDS

FR					
#	NAME	POS.	HT.	YR.	NOTE
3	Destinee Hooks	G	5-9	So.	6 games with 20-plus pts; 14x leading team in scoring
4	Alyssa Hargrove	G	5-8	Sr.	Multiple steals in 17 games; avg. 8.2 ppg, 4.3 apg, 2.1 spg
13	Joana Magalhães	G	5-5	Fr.	Averaging 9.8 ppg in MW; season-high 20 pts at CSU
14	Hulda Joaquim	F	6-1	Gr.	Averaging 7.3 ppg, 7.0 rpg; 6.9 ppg, 6.9 rpg in MW games
33	Vianè Cumber	G	5-11	Sr.	26 games with 10+ points; 8 with 20+; avg. 15.5 ppg, 2.6 3-pt/g

Series History

Current Streak: l ast Meeting:

Broadcast Information

Overall Neutral Record:

Radio:

LOBO NOTES

SERIES HISTORY

The Lobos are 42-37 all-time against the Aztecs, 8-7 in neutral games. UNM is 5-5 in the last 10 games against SDSU.

UNM split the season series with SDSU, with each team winning on the road.

TOURNAMENT HISTORY

For the fourth consecutive year and the 10th time overall, the Lobos will open the MW tournament against San Diego State. UNM is 7-3 when facing the Aztecs in its first game, and in the last three years, two of the three games have been decided by one possession.

The Lobos enter the tournament as the five seed, the fifth time doing so. UNM was the fifth-seed in 2017 (lost to Boise State), in 2016 (defeated San José State and lost to Colorado State), 2013 (defeated UNLV before losing to San Diego State) and 2010 (defeating Colorado State before losing to Utah).

UNM is 2-3 in the MW Championships as the five seed and 8-5 all-time in the tournament against San Diego State.

MOUNTAIN OF STATS

Among the Mountain West teams, the Lobos rank in the top three in six categories: first in two, second in two and third in two.

The Lobos lead the MW in defensive rebounds per game (28.2) and rebounds per game (39.0), are second in scoring (71.0) and blocks per game (4.5) and are third in rebounding margin (+3.2) and tied for third in steals per game (7.9).

UNM's 10 blocks against Morehead State are tied for the second most in a game by a MW team this season. UNM's 26 assists at Utah State are tied for the second most by a MW team this season and the 101 points at Utah State are the second most scored by a MW team this season. The 15 made threepointers at UNLV is tied for the most by a MW team this season.


On an individual level, Viané Cumber leads the conference in free throw percentage (.907), three-point field goal percentage (.363), three-pointers per game (2.6), and in made three-pointers with 82, 13 more than the next MW player. She's also fifth in minutes played (33.0), eighth in defensive rebounds per game (4.9) as well as ninth in field goal percentage (.409), and sixth in scoring (15.5). Cumber's seven three-pointers against Morehead State are the most made by a MW player this season with her 14 three-point attempts at Utah State also the most. Her six at Boise State is tied for the second most three-pointers. Destinee Hooks is eighth in the conference in points per game at 15.3 and fourth in field goal percentage (.452).

Alyssa Hargrove is third in the conference in assists per game (4.3), tied for third in steals per game (2.1) and fifth in assist/turnover ratio (1.4). Amhyia Moreland is third in blocks per game (1.6) and Hulda Joaquim is fifth in rebounds per game (7.0) and third in offensive rebounds per game (3.2).

Against MW opponents, the Lobos lead in two categories, are second in three categories and third in two. UNM leads in defensive rebounds per game (28.6) and rebounds per game (39.0). The Lobos are second in scoring (70.3), assists per game (14.4) and blocks per game (4.3) and third in three-pointers per game (tied at 7.6) and defensive three-point field goal percentage (.322).

Cumber is 10th in points per game (15.2) and leads the conference in three-pointers made per game (2.6) and in made three-pointers (47, eight more than the next MW player), as well as in three-point percentage (.359). She is also second in free-throw percentage (.873). Joaquim leads the MW in offensive rebounds (3.3) and seventh in rebounds per game (6.9). Hargrove is second in assists per

» Eight NCAA Tournament Appearances | 1998, 2002, 2003, 2004, 2005, 2006, 2007, 2008 « » Five Mountain West Tournament Championships | 2003, 2004, 2005, 2007, 2008 «



San Diego State Aztecs

22-9, 11-7 MW Head Coach: Stacie Terry-Hutson Record at SDSU: 176-194 (12th year) Career Record: Same

NAME	POS.	HT.	YR.	NOTE
Destinee Hooks	G	5-9	So.	6 games with 20-plus pts; 14x leading team in scoring
Alyssa Hargrove	G	5-8	Sr.	Multiple steals in 17 games; avg. 8.2 ppg, 4.3 apg, 2.1 spg
Joana Magalhães	G	5-5	Fr.	Averaging 9.8 ppg in MW; season-high 20 pts at CSU
Hulda Joaquim	F	6-1	Gr.	Averaging 7.3 ppg, 7.0 rpg; 6.9 ppg, 6.9 rpg in MW games
Vianè Cumber	G	5-11	Sr.	26 games with 10+ points; 8 with 20+; avg. 15.5 ppg, 2.6 3-pt/g

THE UNIVERSITY OF NEW MEXICO

Location	Albuquerque, N.M.
Founded18	889 by Territorial Legislature
Enrollment	
Nickname	Lobos
Colors Cherry (PMS 200)	& Silver (PMS Cool Gray 6)
Conference	.Mountain West Conference
National Affiliation	
President	Dr. Garnett Stokes
Director of Athletics	Fernando Lovo
Asst. Vice President/Deputy Directo	or of AthleticsDavid Williams
Deputy Title IX Coordinator/	
Faculty Representative	

FACILITY INFORMATION

Facility (The Pit
Capacity		
		(Renovated in 2009-10)
All-Time Home Re	cord	

PROGRAM HISTORY

First Season
Overall Record
Overall MW Record
Postseason Tournament Appearances
NCAA Tournament Appearances8
Last NCAA Postseason Appearance 2022-23 (WNIT)
Last NCAA Postseason OpponentWashington
Last NCAA Postseason ResultL, 67-56
MW Regular Season Championships
MW Tournament Championships5

TEAM INFORMATION

2023-24 Overall Record	
2023-24 Mountain West Record	
2023-24 Mountain West Season Finish	2nd
2023-24 MW Tournament Finish	
Letterwinners Returning Lost	
Starters Returning Lost	

» Three Mountain West Regular-Season Championships
 » Five Mountain West Tournament Championships
 » Seven NCAA Tournament Appearances Since 2001-02
 » Mountain West Attendance Leader 21 Seasons in a Row

» WBCA Academic Top 25 Eight Times Since 2004-05

COACHING STAFF

Head Coach: Mike Bradbury (Chattanooga, 1993) Record at UNM (Years): 180-102 (9th season) Career Record (Years): 358-219 (18th season) Associate H.C.: Keith Freeman (3rd season) Alma Mater: Huntington College, 1986 Assistant Coach: Nike McClure (3rd season) Alma Mater: New Mexico, 2019 Assistant Coach: Mackenzie Novak (2nd season) Alma Mater: Bethel University, 2021 Graduate Assistant: Jaisa Nunn (2nd season) Dir. of Operations: Hanna Hudson (3rd season) Dir. of Player Development: Isaiah Fernandez (3rd season) Athletic Trainer: Lexi Smith (4th season) Strength Coach: Emily Meinert (1st season)

MISCELLANEOUS INFORMATION

2023-24 Total Attendance	90,187
2023-24 Average Attendance	5,010
2023-24 NCAA Attendance Rank	
2023-24 Mountain West Attendance Rank	1st

MULTIMEDIA INFORMATION

Athletics Website	.www.GoLobos.com
Main University Web Site	www.unm.edu
Conference Web Site	
Facebookwww.facebook.com	
Twitter	@UNMLobos

MEDIA RELATIONS

Women's Basketball Contact	Allison Weiss
Cell Phone (Preferred)	
Email	allisonweiss@unm.edu

INTERVIEW REQUESTS

All interviews with UNM student-athletes and coaches should be coordinated through the athletics communications office. Interviews may be arranged by contacting Allison Weiss in the athletics communications office (allisonweiss@unm.edu). All interview requests should be made at least 24 hours in advance.

The University of New Mexico Athletics 1155 University Drive Albuquerque, N.M. 87106 game (4.9) and tied for fourth in steals per game (2.0).

The 36 made baskets against Utah State are tied for the most by a MW team in a conference game this season with the 26 assists in the game the second most. The 101 points are the most scored by a MW team against a MW opponent and the 15 three-pointers at UNLV are tied for the most.

10 AGAIN

With the win at Fresno State, the Lobos won their 10th conference game of the season, the fifth consecutive season winning at least 10 games and the eighth time under Coach Mike Bradbury.

COMEBACK COMPLETE

The Lobos trailed 31-9 with 8:26 on the clock in the second quarter of Saturday's MW contest at Fresno State, but worked their way back, outscoring the Bulldogs 56-30 from that point on for the 65-61 victory.

UNM outscored FS 19-12 in the second quarter, 20-9 in the third and 19-15 in the fourth and led for 3:16 of the contest.

Paris Lauro led the Lobos back with a career-high 18 points on 4-5 shooting from three-point range, with Amhyia Moreland finishing with a double-double of 11 points and 10 rebounds, and added five blocks as well, and Alyssa Hargrove rounding out the Lobos in double figures with 10 points to go with a game-high six assists.

UNM assisted on 20 of the 25 baskets with Drew Jordon adding a careerbest five to go with a season-high six rebounds, also tying her career high.

The Lobos outscored the Bulldogs 30-16 in the paint, 7-1 in fast-break points, 10-7 in second-chance points and 35-16 in bench points.

IT'S FREE, ISN'T IT?

If the free-throw streak isn't indicative enough, Viané Cumber is about as automatic as they come from the line. The New Mexico native is 78-86 on the season, missing her first free throw before making 55 consecutive free throws, which came to an end on Jan. 18.

Cumber is currently tied for eighth in the NCAA in free-throw percentage at 90.7%. In her career, Cumber is shooting 85.7% from the free-throw line, which would rank second all-time in program history. Her season percentage would be the third best in program history.

4-FOR-4 DEAL

The Lobos have had four players score in double figures eight times: against Western New Mexico, South Carolina State, Pepperdine, Air Force, Nevada, Utah State (twice) and Boise State. Against WNMU, the Lobos were led by 15 from Destinee Hooks, 13 from Viané Cumber, 12 from Hulda Joaquim and 10 from Alyssa Hargrove, and against South Carolina State, Joaquim led with a career-high 14 points, followed by 13 from Cumber and Hooks and a season-high 12 from Amhyia Moreland. Against the Waves, Hooks and Joaquim shared the team high with 14 points and Cumber and Moreland scored 12 each. In the MW opener, Cumber led with 20 points, Joaquim finished with a career-best 16 points, Hooks finished with 15 and Joana Magalhães scored a seasonhigh 11 points. The Lobos made it consecutive games against Nevada with Hooks scoring a game-high 18, Cumber with 17 and Magalhães and Moreland with 10 each. In the game at Utah State, Cumber led with 25 points, followed by 20 from Hargrove, 17 from Magalhães and 15 from Hooks. In the game against Boise State, Cumber led with 27 points, followed by 15 from Magalhães, 13 from Hooks and 11 from Joaquim. Against Utah State, Cumber led with 20 points, followed by 14 from Magalhães, 12 from Hooks and 10 from Nayli Padilla.

UNM is 8-0 when four players score in double figures this season.

In the game against San José State, UNM had a season-high five players score in double figures.

20 POINT CLUB

UNM has had a player score 20-plus points 16 times this season and had two players finish with 20 or more in the same game for the first time at Colorado State and followed it up in the next game at Utah State.

Destinee Hooks has scored 20-plus points six times (21 vs. Northern Arizona, 28 at Texas Tech, 24 vs. Gonzaga, 27 at New Mexico State, 20 against Wyoming and 27 against UNLV) and Viané Cumber eight times (scored 23 against Morehead State, 25 against Sacramento State, 20 at Air Force, 25 at Colorado State, 25 at Utah State, 23 at Boise State, a career-high 27 against Boise State and 20 against Utah State).

Cumber and Joana Magalhães (20 points) both reached 20 points at CSU, the first time with 20 points for Magalhães as a Lobo, and the first time with two in a game since Jan. 24, 2024 against Fresno State. UNM had two in consecutive games with Cumber (25) and Alyssa Hargrove (a

– GAME 32: NEW MEXICO vs SAN DIEGO STATE

season-high 20 points) at Utah State.

GOOD THINGS COME IN THREES

UNM has had three players finish in double figures in 14 games.

Up until the San Diego State game on Feb. 1, the Lobos have had three different players lead the team in scoring in a game, with Destinee Hooks leading the team in 13 (NAU, Texas Tech, Western New Mexico, Gonzaga, UC Irvine, at New Mexico State, Nevada, San Diego State, Wyoming, UNLV twice, Colorado State and Air Force). Viané Cumber has led in nine (Morehead State, New Mexico State, Sacramento State, Abilene Christian, Air Force, Colorado State, Utah State, Fresno State and Boise State) and Hulda Joaquim in one (South Carolina State). Cumber and Hooks shared the team lead against North Texas and Joaquim and Hooks shared the team high in scoring against Pepperdine.

Off the bench, UNM has had three players lead the team in scoring in a game. Nayli Padilla led the Lobos with 12 points against the Aztecs and Amhyia Moreland led with 12 points at Wyoming. In the last game at Fresno State, Paris Lauro led in scoring with a career-high 18 points.

Further, the trio of Hooks, Cumber and Alyssa Hargrove have all scored in double figures in the same game in eight games (NAU, Texas Tech, UC Irvine, New Mexico State, San Diego State, Utah State, at UNLV and at San José State).

BLOCK IT UP

Blocks have been a prevalent statistic this season with the Lobos, finishing with five or more blocks in 15 of the games, going 10-5 in those games. UNM has had more than six blocks in each of the last six games.

In the game against South Carolina State, Amhyia Moreland finished with a career-high six blocks, with the Lobo matching her career high of four by halftime. Of note, she is the first Lobo to record six blocks in a game since Antonia Anderson did it against UC Riverside on Nov. 5, 2019 and one of 12 Lobos to record six or more blocks in a game dating back to 2002. While Carol Moreland holds the program record of most blocks in a game, 11 done twice in 1978, Nike McClure holds the most recent record of blocks in a game with nine, done in 2018 against Oklahoma.

The Lobos finished with 10 blocks against Morehead State, the most in a game since 2021, when UNM had 11 against Houston Baptist on Nov. 23. Seven different Lobos had at least one block with Hulda Joaquim, Destinee Hooks and Alyssa Hargrove leading with two apiece. Lara Langermann recorded her first career block, with Lydie Mwamba, Moreland and Reza Po all contributing one.

UNM has 141 blocks this season with Moreland with 51, Hargrove with 28, Joaquim with 20, Hooks with nine and Nayli Padilla with seven. As a team, UNM is 26th in the NCAA in blocks per game (4.5) and second in the Mountain West. Moreland is third in the MW in blocks per game at 1.6 with Hargrove tied for ninth (0.9).

Moreland has had a block in 24 games, with 15 games with multiple blocks including in each of the last five. Joaquim has had a block in 15 games with four games with multiple blocks and Hargrove has had a block in 17 games with eight games with multiple blocks, three times with three blocks for her career high.

QUITE THE STEAL

The Lobos have created six or more steals in 21 games and 10 or more steals in 10 this season, including a season-high 15 against North Texas, 13 in two games, 12 against Pepperdine, Abilene Christian and Utah State, 11 at Air Force and at San Diego and 10 against New Mexico State and San José State.

UNM is averaging 7.9 steals per game and 6.8 steals per game in conference games. The Lobos are tied for third in the conference in steals per game overall and fourth in steals per game in MW games.

Alyssa Hargrove leads the team in steals with 65 (2.1 per game), following three or more steals in 12 games with five against North Texas, New Mexico State and at UNLV, four against Western New Mexico, Air Force and Utah State, and three against South Carolina State, Nevada, Gonzaga, San Diego State, Colorado State and San José State. She's recorded a steal in 26 games and multiple steals in 17. Hargrove led the team in steals against NAU, TTU, WNMU, North Texas, New Mexico State, Air Force, Nevada, Colorado State and UNLV, and tied for the team lead against South Carolina State, San Diego State (both games), Utah State (both games), Colorado State (second game), Boise State (second game), San José State and at Wyoming. Hargrove has had three or more steals in seven MW games to date.

Destinee Hooks has recorded a steal in 18 games, and had four against North Texas. Joana Magalhães has had a steal in 21 games with multiple steals in 13 games. In the game at Utah State, the freshman had a

GAME 32: NEW MEXICO vs SAN DIEGO STATE

season-high four and followed it up with three against Fresno State. Viané Cumber has had a steal in 15 games, with multiple steals in six games, and a game-high four against Gonzaga which tied her career high. Hulda Joaquim has recorded a steal in 15 games and six games with multiple steals. Against New Mexico State, Joaquim tied her career high with three steals, which she last did in 2022. Amhyia Moreland has had a steal in 14 games, credited with a career-high four against ACU.

Two Lobos are averaging over a steal per game with Hargrove (2.1) and Magalhães (1.3). Hargrove is 66th in steals in the NCAA. In MW games, she's averaging 2.0 steals per game and is tied for fourth in the conference.

START STRONG, NEED TO FINISH STRONG

UNM has entered the fourth quarter with the lead in 18 games which includes eight Mountain West games (NAU, Morehead State, Western New Mexico, South Carolina State, UC Irvine, North Texas, at New Mexico State, Pepperdine, Sacramento State, at Air Force, Nevada, San Diego State, Wyoming, Colorado State, Utah State, Fresno State, Boise State and Air Force).

In those 18 games, UNM outscored opponents 343-264 in the first quarter and 313-257 in the second quarter (656-521 in the first 20 minutes), 345-293 in the third quarter, but trailing 350-334 in the fourth (679-643 in the last 20 minutes). UNM is 15-3 this season when taking a lead into the final quarter, 8-1 in MW games.

The Lobos have led for the majority of the game in 17 games, leading 34:12 and by as many as 13 against NAU but lost the lead and the game late. Against Morehead State, the Lobos led 39:33 and by as many as 24 in the fourth, but the lead was cut down to 10 in the 66-56 final. They only trailed for 3:47 (3:30 vs. NAU, 0:17 vs. MSU) in the first two games of the season. Against Western New Mexico, UNM led by as many as 29 and for 76-78 and LNM every trailed source South Correling State and and for 36:38 and UNM never trailed against South Carolina State and led by as many as 43. Against UNT, the Lobos led for 39:27 and never trailed, leading by as many as 19 in the second quarter. In the game against Pepperdine, UNM led for 34:10 and by as many as 30. Against Sacramento State, the Lobos never trailed, leading for 38:30 and by as many as 18 in the third quarter. In the MW opener against Air Force, UNM used a 10-0 run to close the first quarter and led for the entire second quarter and second half, in what amounted to 34:21 of the game. Much like the Air Force game, the Lobos used a 10-0 run in the first quarter to pull away and started the second guarter on a 10-2 run, leading for all but 46 seconds in the game against the Wolf Pack. UNM led for 37:36 against Nevada and by as many as 12 in the second guarter and against SDSU, UNM led for 36:07 and by as many as 13. Against Wyoming, UNM led for 27:14 and by as many as eight. At Colorado State, UNM led for 37:06 and by as many as 18 and at Utah State, led for 36:41 and by as many as 10, but lost the lead in the fourth quarter. Against San José State, UNM led for 34:06 and by as many as 13 in the second quarter.

In MW games, UNM has led for 362:45 and trailed for 321:00 and hasn't trailed by more than five in nine games (occurring in the first quarter in seven games). UNM has led after the first, second and third quarters in six MW games and was tied after the first and third against UNLV, tied at the half against Fresno State and after the third at San José State. Against BSU, the Lobos led at the half, losing the lead in the third. The Feb. 1 game against San Diego State was the first time the Lobos never led in a MW game this season, which happened again in the following game against Colorado State. UNM didn't lead in the game at Wyoming.

During seven of the last 11 games, UNM has had one quarter in which the Lobos have scored less than 10 points (seven in the fourth quarter against Fresno State, five in the fourth quarter against San Diego State, nine in the third quarter against Colorado State, eight in the second quarter at UNLV, nine in the first quarter against Utah State, nine in the third quarter and eight in the fourth quarter at Wyoming and seven in the first guarter at Fresno State).

On the season, UNM is outscoring its opponents 562-511 in the first quarter (+51). The Lobos are outscoring opponents by 505-469 in the second (+36) and 547-541 (+7) in the third, but trailing 584-555 (-29) in the fourth. UNM holds a 2201-2131 (+70) edge in overall points.

In addition, the Lobos have led for a total of 664:26 this season, leading after the first quarter in 18 games, and trailed for a total of 481:11, with the largest time trailing coming against San Diego State of 39:28. UNM never trailed in the game against South Carolina State, North Texas and Sacramento State, but also never led against Gonzaga although tying the game three times, against San Diego State, coming as close as one point at the end of the third quarter, against Colorado State although tying the game twice.

The Lobos are 13-5 (7-1 MW) when leading after the first quarter, 15-2 (9-1 MW) when leading at the half and 1-9 (1-5 MW) when trailing after the third quarter.

FAST-BREAK POINTS

On the season, UNM has scored 326 fast-break points (10.5 per game), while limiting opponents to 224 (7.2 per game). The Lobos held NAU, NMSU, USU, FS, BSU and SJSU to five fast-break points, Western New Mexico, Pepperdine, UC Irvine and Colorado State to four and South Carolina State, Sacramento State, Gonzaga and Wyoming to two. The Lobos didn't allow a fast-break point against SDSU or at Wyoming and allowed one at Fresno State.

The Lobos have had the edge in fast-break points in 22 games and are 15-7 when having the advantage.

PAINT POINTS

The trend of prioritizing the paint points has continued from last season with UNM scoring 1050 of its 2201 points in the paint, accounting for 47.7% of the points and an average of 33.9 points per game. The Lobos are outscoring opponents 1050-900 (+150) in the paint and have outscored opponents in the paint in 19 games (16-3 in those games).

UNM has scored 50.0% or more of its points in a game in the paint in 15 games, four times scoring 60.0% or more of its points in a game in the paint.

In the season opener, UNM scored 42 of its 78 points in the paint, accounting for 53.8%. UNM outscored NAU 42-34 in the paint, with 14 points in both the first and second quarters coming in the paint to account for 28 of UNM's 42 points at the half. UNM had a season-best 56 paint points in the game against Western New Mexico, accounting for a season-high 65.9% of the total points. In the game against South Carolina State, UNM outscored the Lady Bulldogs 48-18 in the paint, scoring 60.0% of the total points in the paint. In the game against Gonzaga, UNM outscored the Bulldogs 38-30 in the paint with 55.9% of UNM's total points coming in the paint. Against UNT, UNM outscored the Mean Green 38-36 in the paint and 50.7% of its points came in the paint. In the game at NMSU, the Lobos outscored the Aggies 40-30 in the paint, accounting for 66.7% of the total points (60). Against Pepperdine, the Lobos outscored the Waves 40-18 in the paint and 48.8% of the total points (82). UNM held the edge in the paint against Sacramento State 32-26, with 46.4% of its points coming in the paint (69 total points). In the MW opener at Air Force, UNM scored 38 of its 70 points in the paint (54.3%), and followed that up with 42 of its 68 points in the paint (54.3%), and followed that up with 42 of its 68 points in the paint (54.3%), and followed that up with 20 fits 61 points. At San José State, the Lobos scored 42 of their 72 points in the paint. In the final MW conference game against Air Force, UNM scored 42 of its 77 points in the paint. In the final MW conference game against Air Force, UNM scored 73 points and 50.3% and against Utah State, scored 38 of their 73 points (52.1%) in the paint. In the final MW conference game against Air Force, UNM scored 42 of its 77 points in the paint. In the final MW conference game against Air Force, UNM scored 42 of its 77 points in the paint. In the final MW conference game against Air Force, UNM scored 42 of its 77 points in the paint. In the final MW conference game against Air Force, UNM sco

Last season, UNM outscored opponents in the paint in 24 games and by a 978-810 (+168) margin. UNM scored 47.2% of its points (978 of 2071) in the paint last season, averaging 30.6 points per game with 14 games scoring 50% or more of its total points in the paint.

SCORING 101

In New Mexico's win at Utah State, the Lobos set several season highs, including a season-high 101 points.

Among the season highs, UNM shot a season-high 58.1% and made a season-best 36 baskets, including a season-high 12 three-pointers. Of the 36 baskets, the Lobos finished with a season-high 26 assists. The 26 assists were the most since the Lobos had 25 against Utah State on Feb. 25, 2023. UNM also scored a season-high 53 points in the final 20 minutes after scoring a season-high 48 points in the first 20 minutes. The 101 points were the most scored in a game since UNM scored 111 against Utah State on Feb. 25, 2023 and marked the seventh time in the last eight games in the series in which the Lobos scored over 90 points.

On an individual level, Alyssa Hargrove scored a season-high 20 points on a season-high eight made baskets, shooting a season-best 8-9 (.889), and had a career-high nine assists. Joana Magalhães had a season-high four steals and Drew Jordon scored a season-high six points, making her first three-pointer of the season. Vianè Cumber tied her season- and career-high with 25 points, scoring 25 points in consecutive games and was credited with a career-high six assists.

IT WAS FUN WHILE IT LASTED

Viané Cumber's consecutive free throw streak came to an end in the fourth quarter at Colorado State on Jan. 18, ending at 55. Her 55 consecutive made free throws set the program record, surpassing Julie Briody's record of 35 she set Feb. 8-March 4, 2006. The 35th and 36th free throws came in the fourth quarter against Nevada on New Year's Day, with Cumber adding four more in the quarter.

KEEP IT BELOW 10

The Lobos have held an opponent below 10 points in a quarter 10 times

this season, doing it twice in a game twice, with both occurring in the second and third quarters. Five of the times happened in the second quarter.

UNM held Morehead State to eight points in the second quarter and seven points in the third quarter and held South Carolina State to nine points in the second quarter and five points in the third. Against North Texas, UNM held the Mean Green to eight points in the second quarter and against Pepperdine, UNM held the Waves to seven points in the second quarter. In the game against Sacramento State, UNM held the Hornets to nine points in the second quarter. The Lobos held San Diego State to nine points in the first quarter. and San José State to eight points in the first quarter. In the last game at Fresno State, the Lobos held the Bulldogs to nine points in the third quarter.

CONSISTENT V

Viané Cumber has scored in double figures in 26 games this season, tied for the most by a Lobo this season, with eight games with 20 or more points.

She scored 23 points against Morehead State to lead the team in scoring, had 14 in the season opener against Northern Arizona, 10 at Texas Tech, 13 against Western New Mexico and South Carolina State, 16 against Gonzaga, 15 against UC Irvine, 19 against North Texas and 18 and 11 against New Mexico State. She scored 12 points against Pepperdine and a game- and career-high 25 points against Sacramento State. She led the Lobos in scoring for the second time in the week with 18 against Abilene Christian and for the third consecutive game with a game-high 20 at Air Force. Cumber scored 10 of her 17 points against Nevada in the fourth quarter and went 6-6 from the free-throw line against SDSU to finish with 12 points. Against Wyoming, she finished with 16 points and at Colorado State, she tied her career high of 25 points with a career-high eight free throws and added 11 rebounds for her third double-double of the season. Cumber produced her third 25-point game at Utah State, making five three-pointers and scored 22 of her 25 points in the final 20 minutes (13 in the third quarter). She made four three-pointers against Fresno State, leading the Lobos with 19 points. At Boise State, Cumber made six three-pointers and finished with a game-high 23 points, the third time in four games reaching 20 points. In the second game against Boise State, Cumber scored a career-high 27 points with five threepointers, and in the second game against Utah State, led the team with 20 points. In the last game against Air Force, she finished with 15 points.

She is currently averaging 15.5 points per game, 5.7 rebounds per game, 1.5 assists per game and shooting 40.9% from the floor, 36.3% from three-point range and 90.7% from the free-throw line. Cumber leads the team in points per game, behind 160 made field goals (second on the team), and is second in rebounds per game. She is fourth in steals (25) and in assists (47). The Albuquerque native also leads the team in made three-pointers with 82, 39 more than the next Lobo. Cumber has led the Lobos in scoring in 11 games, tied for the team lead in one, and has three double-doubles. In conference games, she's averaging 15.2 points per game and 5.1 rebounds per game, shooting 38.0% and 35.9% from three-point range in 33.3 minutes per game.

Last season, Cumber scored in double figures in 17 games with four games of 20-plus points, leading the Lobos in scoring six times. The Lobo also registered three double-doubles, with 14 points and a careerhigh 14 rebounds against Eastern Illinois, 21 points and 11 rebounds against Utah State and 11 rebounds and 10 points at San Diego State.

Further, Cumber has scored in double figures 62 times and 20 or more points 14 times in her career.

Cumber recently reached a couple of milestones, becoming the 27th Lobo to reach 1000-career points at Colorado State (currently at 1182) and has a program-record 240 three-pointer, which she hit in at the 8:53 mark of the third quarter at home against Air Force. She is the fourth Lobo in program history to reach 200 career three-pointers, which she did against Wyoming on Jan. 8.

THREES IN VIANÈ'S DNA

The easiest way to know how to pronounce Vianè's name is VNA, like DNA but VNA. And three-pointers are in Vianè's DNA.

In her career, she has made a three in 88 games with 64 games with multiple threes, three or more three-pointers in 38 career games and 15 career games with five or more three-pointers. She has made at least one three-pointer in 62 of the last 66 games she's played in.

Among one of the best three-point shooters in the conference, she made three or more three-pointers 10 times last season. This season, she's made multiple three-pointers in 20 games and three or more in 14 games.

This season, she's made 82 with multiple three-pointers in 20: seven against Morehead State, six at Boise State, five against Sacramento State,

- GAME 32: NEW MEXICO vs SAN DIEGO STATE

Utah State (twice) and Boise State, four against Gonzaga, Air Force and Fresno State, three against South Carolina State, North Texas, Abilene Christian, Colorado State and UNLV, and two against Northern Arizona, Texas Tech, Pepperdine, Wyoming (twice) and Colorado State. Her seven are tied for the eighth most in a game by a Lobo in program history.

She leads the Mountain West in three-point percentage (.363), threepointers per game (2.6) and in made three-pointers (13 more than the next MW player). In MW games, she is shooting 35.9% from three and leads the conference in three-pointers (47) and three-pointers per game (2.6). Nationally, she is 13th in the NCAA in three-pointers, eighth in three-point attempts (226) and 20th in three-pointers per game.

3-4 INSTANT IMPACT

Alyssa Hargrove has reached double digits in 13 games as a Lobo, averaging 8.2 ppg on the season. Additionally, she is averaging 4.3 apg, 2.1 spg, 3.6 rpg, and 0.9 bpg in 31.2 mpg, while shooting 38.4% from the floor and 39.3% from three with two three-pointers in nine games and tied her career high with three against Colorado State and again at UNLV. This season she has also set a career high in blocks (three versus Abilene Christian, San Diego State and San José State). She also had a seasonhigh 20 points at Utah State on a season-high eight made baskets and had four steals and eight rebounds.

Hargrove currently leads the team in steals (65) and assists (134), is third in made three-pointers (35), second in blocks (28) and third in scoring with a steal in 27 games and a block in 17. The Ohio native has 25 more steals than the next Lobo and 55 more assists than the next Lobo. Hargrove is 66th in steals in the NCAA and 58th in assists in the NCAA.

In MW games, Hargrove is averaging 8.2 ppg, 4.6 rpg, 4.9 apg, 2.0 spg in 33.3 mpg. Her minutes are the eighth most in the MW.

Destinee Hooks has been a consistent scorer for the Lobos, reaching double figures in 26 games overall, and has scored 20-plus points in six games. She has also led the Lobos in scoring in 14 games.

In MW games, Hooks is averaging 14.2 ppg, shooting 42.0%. Additionally, Hooks recorded at least 15 points and a steal in the first five conference games this season. The only MW players to start a campaign with a longer streak in conference play are Utah's Morgan Warburton in 2008 (first seven games) and Fresno State's KiKi Moore in 2013 (first seven games). She has had 15 points with at least a steal in eight of the MW games to date.

Hooks is second on the team in scoring at 15.4 ppg, in made free throws (63) and three-pointers (43). Additionally, she is currently 75th in the NCAA in field goals (185).

DOUBLE TIME

The Lobos have had multiple double-doubles in three games. The Lobos had two double-doubles in the win against Morehead State behind a 23-point and 12-rebound performance from Viané Cumber that included seven three-pointers and a 12-point and 10-rebound performance from Hulda Joaquim. For Joaquim, it was her career high in points and the third time with double-digit rebounds as a Lobo, recording her first career double-double.

UNM had its second game with multiple double-doubles against UC Irvine with Destinee Hooks scoring 17 points to go with 10 rebounds for her first as a Lobo and Cumber recording her second of the season with 15 points and 10 rebounds. The third time was against New Mexico State with Hooks scoring 27 points and finished with 10 rebounds while Joaquim recorded 14 rebounds and 12 points, setting a career high in rebounds,

UNM has 11 double-doubles on the season with Joaquim accounting for four (also had 14 points, 10 rebounds vs. South Carolina State and a career-best 16 points and 11 rebounds at Air Force) to go with three for Cumber (added one at CSU with 25 points and 11 rebounds) and two for Hooks. Amhyia Moreland had her first double-double as a Lobo at Fresno State with 11 points and 10 rebounds.

A UNIQUE DOUBLE-DOUBLE

In the game against Boise State on Feb. 13, Alyssa Hargrove recorded her first double-double behind a career-high 11 rebounds and a careerhigh 10 assists. Hargrove became the first Lobo to register an assist and rebound double-double since 2016, when Cherise Beynon had 13 rebounds and 10 assists against Fairleigh Dickinson on Nov. 12, 2016.

POINT OF EMPHASIS

UNM entered the season having to replace its point guard from a season ago in Aniyah Augmon. The Lobos have options in freshmen Reza Po and Joana Magalhães, returning sophomore Lara Langermann and senior Alyssa Hargrove.

All four have been the one in games this season with Hargrove and

GAME 32: NEW MEXICO vs SAN DIEGO STATE

Magalhães the primary ball handlers. Hargrove leads the team in assists with 134 (4.3 per game), followed by Magalhães (79, 2.5 per game). Langermann had a career-high four assists in the game against Gonzaga with Hargrove having a career high against Boise State with 10 and has had five or more assists in 12 games.

UNM is averaging 14.8 assists per game on the season, fourth in the MW, and 14.4 assists per game in conference games, second in the MW.

HELLO FROM THE OTHER SIDE

Amhyia Moreland spent the last two seasons at MW opponent San José State.

Against the Lobos, Moreland scored 19 points on 8-13 shooting with four rebounds and two steals at The Pit on Feb. 14 and scored eight points on the other two occasions she played her future team (both were in San Jose).

Moreland averaged 11.6 ppg and 5.9 rpg last season with the Spartans.

DÉJÀ VU

UNM was picked to finish sixth in the MW preseason poll for the secondstraight season, but finished better than preseason predictions, finishing second last season and finished tied for fourth this season.

UNM received 172 points, with the Lobos receiving 168 points in last year's preseason poll before finishing second in the final standings. The Lobos were picked ahead of Nevada (125 points), Air Force (116 points), Fresno State (109 points), San José State (60 points) and Utah State (41 points), with San Diego State above them in fifth (218 points).

UNLV was picked as the preseason favorite with 21 first-place votes and 298 points, followed by Wyoming (three first-place votes, 251 points), Colorado State (four first-place votes, 248 points), Boise State (221 points) and the aforementioned San Diego State.

STILL THE ONE

The lone returning starter from a season ago, Viané Cumber was selected to the Preseason All-Mountain West Team. Cumber was one of 10 players selected to the preseason team, marking the first conference selection of her career. Entering her fourth year at UNM, the Albuquerque native has appeared in 80 games with 45 starts, including starting all 29 games she played in last season.

Cumber is coming off a season in which she averaged 11.4 points per game, 6.0 rebounds per game, both career bests, as well as had a careerbest 39 assists, 22 steals and five blocks. A three-point threat, the Lobo guard made 70 last season, bringing her career total to 158 and her career three-point percentage to 36.0.

Against MW opponents, Cumber averaged 11.4 points per game, 6.7 rebounds per game, and finished in double figures in 12 games with two games with 20-plus points. She registered two double-doubles against Utah State (21 points, 11 rebounds) and at San Diego State (10 points, 11 rebounds) and made at least one three-pointer in all but two conference games. She made multiple three-pointers in 13 MW games and five or more in three, including six three-pointers at UNLV with the sixth one the game winner to give her 22 points.

She led the Lobos in scoring in six games and tied for the team high in one, and led the team in rebounds in seven games while tied for the team high in four.

A WHOLE NEW TEAM

The 2024-25 Lobos has a different look than a season ago, with 10 newcomers on the roster. Of the 10, four are freshmen and six are transfers.

UNM returns one starter from a season ago in Viané Cumber, who averaged 11.4 points per game, 6.0 rebounds per game, both career bests, as well as had a career-best 39 assists, 22 steals and five blocks last season. Entering their sophomore seasons, Lara Langermann and Paris Lauro return after making 32 appearances with six starts and 22 appearances, respectively. Hulda Joaquim begins her third year with the Lobos and played in 31 games last year for a combined 44 games during her Lobo career.

Joining the Lobos in the offseason were freshmen Reza Po, Joana Magalhães, Nayli Padilla and Lilli Hakkarainen. The Lobos are a relatively young team with eight of the 14 underclassmen, however, of the 14, eight also bring Division I collegiate experience with the addition of transfers Drew Jordon (Wagner), Clarissa Craig (Cincinnati), Amhyia Moreland (San José State) and Alyssa Hargrove (Austin Peay) to compliment the four Lobo returners.

ROSTER BREAKDOWN

The roster breaks down to 4 freshmen (28.6%), 4 sophomores (28.6%), 1

junior (7.1%), 4 seniors (28.6%) and 1 graduate student (7.1%). Eight of the 14 are underclassmen (57.1%) with six upperclassmen (42.9%).

AROUND THE WORLD

The roster breaks down further to span across the globe with seven countries represented and seven U.S. states with 12 different languages spoken. UNM has players from six international countries in Germany, Republic Democratic of Congo, Spain, Portugal, Mozambique, Finland as well as a greater U.S. footprint with Washington DC, North Carolina, Ohio, California, Texas, Indiana and New Mexico.

SUMMER ABROAD

Two Lobos spent their summer with their respective national teams, playing in the FIBA U20 Women's EuroBasket in Klaipeda and Vilnius, Lithuania.

Lara Langermann played for the German National Team, finishing in fourth place after losing to France in the semifinals and Italy in the third-place game. Lilli Hakkarainen played for the Finnish National Team.

Langermann and Hakkarainen faced each other in the round of 16 with Germany winning 90-60. Langermann scored 11 points on 4-5 shooting, 3-4 from three-point range, while Hakkarainen finished with five points and three rebounds.

Hakkarainen finished the tournament averaging 6.1 ppg, 4.0 rpg, 1.9 apg and 0.7 spg while playing 24.4 mpg. Langermann finished averaging 4.4 ppg, 1.3 rpg, 1.6 apg, 0.7 spg in 14.3 mpg.

As	Α	Team

<u>As A Team</u>	
	101 - at Utah State (1-21-25)
	+56 (W, 111-55) - vs. Utah State (2-25-23)
	D-38) - vs. South Carolina State (11-20-24)
Won By 30 Points:	+38 (W, 98-60) - at Utah State (1-28-23)
Lost By 30 Points:37	' (L, 47-84) - at (RV) Arizona St. (12-14-19)
	42 (L, 63-105) - at Oklahoma (12-16-17)
Shot 60% or Better:	
Shot Less Than 30%:	2.7% (15-66) - vs. San Diego State (2-1-25)
Shot 60% 3FG or Better:	64.0% (16-25) - at Fresno State (2-28-23)
Made 15 3-Pointers:	
Shot 90% on FTs (10 or more):	91.7 (11-12) - vs. Texas Southern (11-6-23)
Shot Less Than 40% On FTs:	. 33.3% (2-6) - vs. Colorado State (2-4-25)
Had 20 Offensive Rebounds:	
Had Less Than 10 Turnovers:	
Had 10 Blocks:	
Had Two 20-Point Scorers:	at Utah State (1-21-25)
Viar	nè Cumber (25) and Alyssa Hargrove (20)
Had Three 20-Point Scorers:	vs. Grand Canyon (3-16-22)
LaTascya Duff (27), Jaedyn De L	a Cerda (22) and Shaiquel McGruder (20)
Had 7 Double-Digit Scorers:	vs. Utah State (2-25-23)
Had 6 Double-Digit Scorers:	at Arkansas-Pine Bluff (12-17-20)
Had 5 Double-Digit Scorers:	vs. San José State (2-19-25)
Had No Double-Digit Scorers:	vs. (RV) Arizona St. (12-14-19)
Had Two 10+ Rebounders:	vs. New Mexico State (12-8-24)
Hulda .	loaguim (14) and Destinee Hooks (10)
Scored 50-60 Points In 1st Half:	
Scored 50-60 Points In 2nd Half:	
Scored 60+ Points in a 2nd Half:	
Scored 20 Or Fewer Points In 1st Half:	
Scored 20 Or Fewer Points In 2nd Half:	
Scored Less Than 10 Points in a Quarter	:
	at (RV) Arizona St. (12-14-19)
Defeated a Ranked Team:	W, 69-66 vs. No. 25 UNLV (1-20-24)
Lost To a Ranked Team:	L, 67-56 at No. 20 Gonzaga (12-22-23)
Lost an OT Game:	L, 83-77 vs Arizona State (11-20-22)
	L, 69-65 vs. Fresno St. (1-2-16)
	,
As An Individual	
	Aisia Robertson (28 pts. 11 rebs. 11 assists)

	Aisia Robertson (28 pts, 11 rebs, 11 assists) at Houston (11-24-18)
Had a Double-Double (Pts/Reb):	Amhyia Moreland (11 pts, 10 reb.) at Fresno State (3-1-25)
Had a Double-Double (Pts/Asst):	Aniyah Augmon (15 pts & 10 assists) vs. Nevada (3-2-24)
Had a Double-Double (Reb/Asst):	Alyssa Hargrove (11 reb, 10 assists) vs. Boise State (2-13-25)
Scored 20+ Pts with 10+ Rebs:	Vianè Cumber (25 pts, 11 reb.) at Colorado State (1-18-25)
Scored 30 Points:Nya	ah Wilson (33 pts) at Fresno State (3-5-24) Cherise Beynon (41) at SDSU (1-20-18)
Scored 40 points (MW Only):	ah Wilson (33 pts) at Fresno State (3-5-24) Cherise Beynon (41) at San Diego St. (1-20-18)
Had 20+ Rebounds:Charlotte Ko Had 15+ Rebounds:Aniyał Had 15+ Assists:A Had 5+ Steals:A	hl (20) vs. Mississippi Valley State (12-4-23) Augmon (16) vs. Colorado State (2-10-24) Augmon (16) vs. Oklahoma (11-28-18) Augmon (16) vs. UNLV (2-8-25) Augmon (25) at Fresno State (3-1-25)

LAST TIME IT HAPPENED (UNM) | LAST TIME IT HAPPENED (OPP)

<u>As A Team</u>	
	105 - Oklahoma (12-16-17)
Scored 90 Points:	
Shot 50% Or Better:	
Shot Less Than 30%:	29.4% (15-51) - South Carolina State (11-20-24)
Shot Less Than 20% 3FG:	
	.Emma Ronsiek (29) and Hannah Simental (24)
	UNLV (2-8-25)
	UNLV (2-3-24)
	Desi-Rae Young (10) and Alyssa Brown (11)
Scored 50+ Points In 1st Half:	
Scored 20 Or Less Points In 1st Ha	lf:
	rter:
Failed To Make a 3FG:	0-1 by San Diego State (2-18-15)

As An Individual

Had a Double-Double (Pts/Reb):	Mia Jacobs (21 pts, 11 reb) Fresno State (3-1-25)
Had a Double-Double (Pts/Asst):	
Had a Double-Double (Pts/Steals):	
Had 20+ Points & 10+ Rebounds:	
Scored 30 Points:Molly K Scored 30 Points (MW Only):Had 20+ Rebounds:Kaylee Had 15+ Rebounds:Kaylee Had 10+ Assists:Miah N Had 5+ Steals:Hannah Had 5+ Blocks:G	Essence Booker (31) - UNLV (1-27-22) Johnson (22) - No. 1 Stanford (11-24-14) Cali Clark (17) - San Diego State (2-1-25) Ionahan (10) - Eastern Illinois (11-28-23) I Simental (5) - Colorado State (2-4-25)

GAME 32: NEW MEXICO vs SAN DIEGO STATE -

		STATS	
	STA	T COMPARISON	
	SDSU		UNM
	69.5	Points Per Game	71.0
	43.7	FG%	43.0
	34.5	3FG%	33.4
	75.2	FT%	69.6
	5.4	Made 3-pt PG	7.6
	35.7	Rebounds PG	39.0
	13.3	Turnovers PG	15.5
	13.3	Assists PG	14.8
	3.5	Blocks PG	4.5
	7.9	Steals PG	7.9
	60.4	Scoring Defense	68.7
	38.7	FG% Defense	40.6
	29.6	3FG% Defense	32.2
	+2.4	Rebound Margin	+3.2
UNM WHEN		AY/NEUTRAL	
STAT	HOME (20		NEUTRAL
PPG	71.8	69.6	
Opp PPG	67.5	71.1	
FG % 3FG%	42.8 32.8	43.5 34.6	
3 FG MPG	32.8 7.5	7.7	
FT%	71.4	66.8	
Opp FG%	41.7	38.9	
Opp 3FG%	32.7	31.2	
RÞĠ	39.5	38.1	
Opp RPG	34.8	37.5	
APG	15.7	13.3	
SPG	8.3	7.2	
TOV	14.8	16.7	

SPECIALTY STAT COMPARISON

(UNM/Opp.)					
Opp.	Paint	Off TO	2nd Chance	Fast Break	Bench
Northern Arizona	42/34	17/17	11/11	14/5	21/18
Morehead State	20/26	11/11	2/5	18/15	14/24
Texas Tech	30/32	12/22	11/20	3/13	18/25
Western New Mexico	56/28	29/9	21/2	13/4	35/25
South Carolina State	48/18	33/9	17/2	18/2	32/19
Gonzaga	38/30	13/9	2/14	9/2	17/12
UC Irvine	26/22	6/20	13/9	13/4	18/22
North Texas	38/36	26/13	13/2	16/13	19/19
New Mexico State	26/30	16/21	3/7	8/9	20/13
New Mexico State	40/30	5/18	15/5	2/5	2/9
Pepperdine	40/18	20/16	12/4	13/4	30/33
Sacramento State	32/26	11/12	6/9	10/2	14/23
Abilene Christian	24/24	22/30	11/5	7/15	23/4
Air Force	36/36	18/24	8/8	20/13	16/21
Nevada	38/24	17/10	21/16	11/18	6/18
San Diego State	42/24	16/9	13/5	6/0	27/22
Wyoming	42/38	14/7	8/0	5/2	19/14
UNLV	34/36	9/20	7/12	11/13	8/12
Colorado State	20/14	4/9	9/6	13/9	9/38
Utah State	48/20	22/19	13/16	14/5	16/18
Fresno State	24/24	11/12	11/13	10/5	9/16
Boise State	26/32	7/9	9/17	12/5	20/29
San Diego State	20/38	13/2	9/7	12/7	14/18
Colorado State	24/32	11/17	9/2	8/4	18/9
UNLV	14/38	20/12	3/4	8/10	20/33
Boise State	50/42	7/8	15/9	7/14	25/37
San José State	42/26	12/15	7/20	16/5	16/16
Utah State	38/34	13/10	13/8	15/14	13/16
Wyoming	20/38	4/17	2/4	2/0	22/19
Fresno State.	30/16	15/16	10/7	7/1	35/16
Air Force	42/34	6/12	9/8	5/6	22/15

Game	G	G	G	G	F
Northern Arizona	Hooks	Hargrove	Magalhães	Cumber	Joaquim
Morehead State	Hooks	Hargrove	Magalhães	Cumber	Joaquim
Texas Tech	Hooks	Hargrove	Magalhães	Cumber	Joaquim
Western New Mexico	Hooks	Hargrove	Langermann	Cumber	Joaquim
South Carolina State	Hooks	Hargrove	Magalhães	Cumber	Joaquim
Gonzaga	Hooks	Hargrove	Magalhães	Cumber	Joaquim
UC Irvine	Hooks	Hargrove	Magalhães	Cumber	Joaquim
North Texas	Hooks	Hargrove	Magalhães	Cumber	Joaquim
New Mexico State	Hooks	Hargrove	Magalhães	Cumber	Joaquim
New Mexico State	Hooks	Hargrove	Magalhães	Cumber	Joaquim
Pepperdine	Hooks	Hargrove	Magalhães	Cumber	Joaquim
Sacramento State	Hooks	Hargrove	Magalhães	Cumber	Joaquim
Abilene Christian	Hooks	Hargrove	Magalhães	Cumber	Joaquim
Air Force	Hooks	Hargrove	Magalhães	Cumber	Moreland
Nevada	Hooks	Hargrove	Magalhães	Cumber	Moreland
San Diego State	Langermann	Hargrove	Magalhães	Cumber	Joaquim
Wyoming	Hooks	Hargrove	Magalhães	Cumber	Moreland
UNLV	Hooks	Hargrove	Magalhães	Cumber	Moreland
Colorado State	Hooks	Hargrove	Magalhães	Cumber	Joaquim
Utah State	Hooks	Hargrove	Magalhães	Cumber	Joaquim
Fresno State	Hooks	Hargrove	Magalhães	Cumber	Joaquim
Boise State	Hooks	Hargrove	Magalhães	Cumber	Joaquim
San Diego State	Hooks	Hargrove	Magalhães	Cumber	Joaquim
Colorado State	Hooks	Hargrove	Magalhães	Cumber	Joaquim
UNLV	Hooks	Hargrove	Magalhães	Cumber	Joaquim
Boise State	Hooks	Hargrove	Padilla	Cumber	Joaquim
San José State	Hooks	Hargrove	Magalhães	Cumber	Joaquim
Utah State	Hooks	Hargrove	Magalhães	Cumber	Joaquim
Wyoming	Hooks	Hargrove	Magalhães	Cumber	Joaquim
Fresno State	Hooks	Hargrove	Magalhães	Cumber	Joaquim
Air Force	Hooks	Hargrove	Magalhães	Cumber	Joaquim

UNM STARTING LINEUPS (RECORD)	
Joaquim, Hooks, Hargrove, Magalhães, Cumber12-12	
Moreland, Hooks, Hargrove, Magalhães, Cumber	
Joaquim, Hooks, Hargrove, Padilla, Cumber	
Hooks, Hargrove, Langermann, Cumber, Joaquim	
Magalhães, Hargrove, Langermann, Cumber, Joaquim	

DOUBLE-DOUBLE TRACKER

Destinee Hooks Viané Cumber Hulda Joaquim	12 pts, 10 reb 14 pts, 10 reb 17 pts, 10 reb 15 pts, 10 reb 12 pts, 14 reb 27 pts, 10 reb 16 pts, 11 reb 10 asts, 11 reb	Morehead State (11/7) South Carolina State (11/20) UC Irvine (11/27) UC Irvine (11/27) New Mexico State (12/8) New Mexico State (12/8) Air Force (12/29) Colorado State (1/18) Boise State (2/13)
Amnyia Moreland	. 11 pts, 10 reb	Fresho State (3/1)

	E-DOUBLES		
	2024-25	Career	
Hulda Joaquim	4	4	
Viané Cumber	3	6	
Destinee Hooks	2	2	
Alyssa Hargrove	1	1	
Amhyia Moreland	1	4	

	20-POINT TRACK	(ER
Destinee Hooks		NAU (11/4)
Vianè Cumber		Morehead State (11/7)
Destinee Hooks		
Destinee Hooks		
Destinee Hooks		New Mexico State (12/8)
Vianè Cumber		
Vianè Cumber		Air Force (12/29)
Destinee Hooks		
Destinee Hooks		UNLV (1/12)
Vianè Cumber		Colorado State (1/18)
Joana Magalhães		
Vianè Cumber		
Alyssa Hargrove		Utah State (1/21)
Vianè Cumber		Boise State (1/28)
		Boise State (2/13)
		Utah State (2/22)

GAME 32: NEW MEXICO vs SAN DIEGO STATE

			CO	NFERENC	E				OVERALI	-				
Team (AP/Coaches)	W	L	Pct.	Home	Away	Neutral	W	L	Pct.	Home	Away	Neutral	Last 10	Strk
UNLV^	16	2	.889	9-0	7-2	0-0	24	6	.800	16-1	8-5	0-0	8-2	L1
Wyoming	14	4	.778	8-2	6-2	0-0	20	10	.667	11-2	7-7	2-1	8-2	W4
Colorado State	13	5	.722	5-4	8-1	0-0	22	9	.710	12-5	8-2	2-2	7-3	W1
San Diego State	11	7	.611	5-4	6-3	0-0	22	9	.720	10-5	10-3	2-1	8-2	W5
New Mexico	11	7	.611	5-4	6-3	0-0	18	13	.581	12-8	6-5	0-0	5-5	W2
Fresno State	8	10	.444	3-6	5-4	0-0	17	14	.548	10-7	6-6	1-1	5-5	L4
Air Force	7	11	.389	4-6	3-5	0-0	17	13	.567	10-5	5-8	2-0	6-4	L1
Boise State	7	11	.389	6-3	1-8	0-0	17	14	.548	13-3	2-8	2-3	3-7	W1
Nevada	6	12	.333	4-5	2-7	0-0	11	20	.355	8-8	3-9	0-3	2-8	L5
San José State	3	15	.167	2-7	1-8	0-0	10	21	.323	7-10	2-10	1-1	1-9	L6
Utah State	3	15	.167	2-6	1-9	0-0	4	26	.133	3-10	1-14	0-2	2-8	L1

_

^ MW Regular Season Champions % MW Tournament Champion

MOUNTAIN WEST STATISTICS

MOUNT	AIN WEST	STATISTICS
TEAM	A.I.	Carlonna
Def. Rebounds/Game Rebounds/Game Blocks per Game Scoring Rebounding Margin Steals/Game FG % 3-Pt FG Made Assists per Game FG % Defense 3-PT FG % Assist/Turnover Ratio Scoring Margin Rebounding Defense Off. Rebounds/Game Free Throw % 3-Pt FG % Defense Scoring Defense	All 28.2 (1st) 39.0 (1st) 4.5 (2nd) 71.0 (2nd) +3.2 (3rd) 7.9 (T-3rd) 4.30 (4th) 7.6 (4th) 14.8 (4th) 4.406 (6th) .334 (6th) 1.0 (7th) +2.3 (7th) 10.8 (7th) 10.8 (7th) 68.7 (9th)	Conference 28.6 (1st) 39.1 (1st) 4.3 (2nd) 70.3 (2nd) +1.5 (4th) 6.8 (4th) .417 (5th) 7.6 (T-3rd) 14.4 (2nd) .413 (5th) .10 (6th) -1.0 (6th) -1.0 (6th) 10.4 (7th) 10.4 (7th) .691 (11th) .322 (3rd) 71.3 (9th)
INDIVIDUAL	All	Conference
Scoring Vianè Cumber Destinee Hooks	15.5 (6th) 15.3 (8th)	15.2 (10th) 14.2 (11th)
Rebounding Hulda Joaquim Vianè Cumber Offensive Rebounds	7.0 (5th) 5.7 (14th)	6.9 (7th) 5.1 (T-19th)
Hulda Joaquim Amhyia Moreland Defensive Rebounds	3.2 (3rd) 1.8 (T-15th)	3.3 (1st)
Vianè Cumber Hulda Joaquim Joana Magalhães Alyssa Hargrove FG%	4.9 (8th) 3.8 (13th) 	4.3 (T-12th) 4.6 (9th) 4.2 (14th)
Destinee Hooks Vianè Cumber Free Throw %	.452 (4th) .409 (9th)	.420 (10th)
Vianè Cumber 3-Point FG Made	.907 (1st)	.873 (2nd)
Vianè Cumber 3-Point FG %	2.6 (1st)	2.6 (1st)
Vianè Cumber Assists	.363 (1st)	.359 (1st)
Alyssa Hargrove Joana Magalhães Blocks	4.3 (3rd) 2.6 (T-11th)	4.9 (2nd) 2.6 (13th)
Amhyia Moreland Alyssa Hargrove Steals	1.6 (3rd) 0.9 (T-9th)	1.7 (3rd) 0.8 (T-10th)
Alyssa Hargrove Joana Magalhães Assist/Turnover Ratio	2.1 (T-3rd) 	2.0 (T-4th) 1.4 (12th)
Alyssa Hargrove Minutes Played	1.4 (5th)	1.6 (7th)
Vianè Cumber Alyssa Hargrove	33.0 (5th) 31.2 (11th)	33.34 (9th) 33.35 (8th)

NCAA STATIST	ICS
TEAM Blocks Per Game Defensive Rebounds Per Game Rebounds Per Game 3-Pointers Per Game Scoring Offense Assists Per Game 3-Point FG %	26th (4.5) 27th (28.2) 61st (39.0) 67th (7.6) 83rd (71.0) 85th (14.8) 93rd (33.4)
INDIVIDUAL Vianè Cumber Free Throw % 3-Point Attempts 3-Pointers 3-Pointers Per Game	8th (90.7) 8th (226) 13th (82) 20th (2.6)
Alyssa Hargrove Assists Steals Assists Per Game	58th (134) 66th (65) 87th (4.3)
Destinee Hooks Field Goals	75th (185)
Amhyia Moreland Blocks Blocks Per Game	44th (51) 60th (1.6)

PLAYER OF THE WEEK FRESHMAN OF THE WEEK

UNM'S RECORD WHEN...

	Overall	In MW
Overall At home	18-13 12-8	11-7 5-4
On the road	6-5	6-3
At neutral sites After a win	10-7	7-3
After a loss	8-5	3-4
In overtime		
vs. ranked opponents		
Games decided by 1-4 points	4-1	3-0
Games decided by 5-9 points Games decided by 10-19 points	7-5 3-6	7-2 0-4
Games decided by 20+ points	4-1	1-1
Leading after Q1	13-5	7-2
Trailing after Q1	4-6	4-4 0-1
Tied after Q1 Leading at half	1-2 15-2	9-1
Trailing at half	2-9	1-5
Tied at half Leading after Q3	1-2 15-3	1-1 8-1
Trailing after Q3	1-9	1-5
Tied after Q3	2-1	2-1
Shooting 50% or better Shooting between 40-49.9%	3-0 12-10	1-0 8-4
Shooting less than 40%	3-3	2-3
Opponent shoots 50% or better Opponent shoots b/w 40-49.9%	1-2 5-8	1-1 3-5
Opponent shoots b/w 40-49.9% Opponent shoots b/w 30-39.9%	11-3	7-1
Opponent shoots less than 30%	1-0	
UNM higher FG%	14-5	8-1
Opponent higher FG% FG% Tied	4-8	3-6
UNM outrebounds	15-3	8-1
Opponent outrebounds Rebounds tied	3-10	3-6
UNM more made free throws Opponent more made free throws	11-3 6-9	6-2 5-4
Made free throws tied	1-1	0-1
UNM 3FG% higher Opponent 3FG% higher	9-5 9-8	5-2 6-5
3FG% tied	50	
UNM has more fouls Opponent has more fouls	6-8 11-4	4-3 6-3
Fouls are tied	1-1	1-1
UNM more turnovers Opponent more turnovers	9-9 8-4	6-5 4-2
Turnovers tied	1-0	1-0
Scoring less than 50 points	0-2	0-2
Scoring 50-59 points Scoring 60-69 points	6-7	3-3
Scoring 70-79 points Scoring 80-89 points	7-3 4-1	6-1 1-1
Scoring 90-99 points	41	
Scoring 100+ points Allowing 40 points or less	1-0 1-0	1-0
Allowing 41-49 points		
Allowing 50-59 points Allowing 60-69 points	6-2 7-2	1-2 6-1
Allowing 70-79 points	3-3	3-1
Allowing 80-89 points Allowing 90+ points	2-5 0-1	1-2 0-1
In November In December	4-3 4-3	1-O
In January	5-3 3-4	5-3 3-4
In February In March	3-4 2-0	3-4 2-0

	SAN D	DIEGO	5 HISTORY STATE (4) A: 16-17; N:	2-37)	
1/18/92 L 2/15/92 L 1/24/93 L 2/11/94 L 2/20/94 L 3/9/94 L 3/9/95 L 2/11/95 L 2/11/95 L 2/11/95 L 2/11/95 L 2/11/95 L 2/11/95 L 3/8/95 L 1/18/96 W 1/27/96 W 2/21/00 W 2/21/00 W 2/17/00 W 2/17/00 W 2/20/01 W 2/17/00 W 2/17/00 W 2/23/02 W 3/10/33 W 1/29/05 W 1/29/05 W 2/28/04 W 1/22/05 W 3/10/307 W 1/2/208 W 2/13/08 W 2/13/08 W 2/13/08 W 2/13/08 <td>$\begin{array}{c} \textbf{\Gamma}, \textbf{I}\\ 91-44\\ 78-51\\ 98-52\\ 96-38\\ 95-60\\ 85-61\\ 75-47\\ 57-39\\ 57-59\\ 57-50\\ 66-53\\ 75-52\\ 57-50\\ 66-53\\ 55-42\\ 65-63\\ 56-53\\ 55-42\\ 65-63\\ 56-53\\ 55-42\\ 65-42\\ 65-42\\ 65-42\\ 65-42\\ 65-42\\ 65-42\\ 65-42\\ 65-42\\ 65-42\\ 65-42\\ 65-42\\ 65-42\\ 75-44\\ 65-53\\ 50-44\\ 65-53\\ 50-52\\ 75-5$</td> <td>A 1 1 A 1 A 2 A 1 1 A 2 A 1 1 A 1 A 2 A 1 2 1 A 2 A 2</td> <td>2/27/13 3/15/13 2/22/14 3/7/14 1/7/15 2/6/16 3/1/16 12/32/16 12/32/16 12/32/16 12/32/16 12/32/16 12/32/16 12/32/16 12/32/16 12/32/16 12/31/16 12/32/16 12/32/10 12/32/12 12/9/22 12/9/22 12/9/22 12/9/22 12/9/22 12/19/23 2//24 12/22 12/12/25 2/1/25 2/1/25 2/1/25</td> <td>6-7 LLLWWWWLWWLLLLLWWWWWLWLLWLWL</td> <td>$\begin{array}{ccccc} 722-44 & A \\ 67-39 & N \\ 53-48 & A \\ 62-53 & H \\ 63-51 & A \\ 57-56 & N \\ 51-46 & H \\ 64-45 & A \\ 85-42 & A \\ 85-42 & A \\ 85-42 & A \\ 85-42 & A \\ 89-97 & A \\ 70-62 & H \\ 59-61 & A \\ 63-51 & A \\ 63-51 & A \\ 63-62 & H \\ 67-58 & A \\ 63-60 & N \\ 65-61 & A \\ 63-61 & A \\ 63-63 & H \\ 69-68 & N \\ 60-53 & A \\ 66-63 & H \\ 67-56 & N \\ 68-59 & A \\ 59-46 & H \\ \end{array}$</td>	$\begin{array}{c} \textbf{\Gamma}, \textbf{I}\\ 91-44\\ 78-51\\ 98-52\\ 96-38\\ 95-60\\ 85-61\\ 75-47\\ 57-39\\ 57-59\\ 57-50\\ 66-53\\ 75-52\\ 57-50\\ 66-53\\ 55-42\\ 65-63\\ 56-53\\ 55-42\\ 65-63\\ 56-53\\ 55-42\\ 65-42\\ 65-42\\ 65-42\\ 65-42\\ 65-42\\ 65-42\\ 65-42\\ 65-42\\ 65-42\\ 65-42\\ 65-42\\ 65-42\\ 75-44\\ 65-53\\ 50-44\\ 65-53\\ 50-52\\ 75-5$	A 1 1 A 1 A 2 A 1 1 A 2 A 1 1 A 1 A 2 A 1 2 1 A 2 A 2	2/27/13 3/15/13 2/22/14 3/7/14 1/7/15 2/6/16 3/1/16 12/32/16 12/32/16 12/32/16 12/32/16 12/32/16 12/32/16 12/32/16 12/32/16 12/32/16 12/31/16 12/32/16 12/32/10 12/32/12 12/9/22 12/9/22 12/9/22 12/9/22 12/9/22 12/19/23 2//24 12/22 12/12/25 2/1/25 2/1/25 2/1/25	6-7 LLLWWWWLWWLLLLLWWWWWLWLLWLWL	$\begin{array}{ccccc} 722-44 & A \\ 67-39 & N \\ 53-48 & A \\ 62-53 & H \\ 63-51 & A \\ 57-56 & N \\ 51-46 & H \\ 64-45 & A \\ 85-42 & A \\ 85-42 & A \\ 85-42 & A \\ 85-42 & A \\ 89-97 & A \\ 70-62 & H \\ 59-61 & A \\ 63-51 & A \\ 63-51 & A \\ 63-62 & H \\ 67-58 & A \\ 63-60 & N \\ 65-61 & A \\ 63-61 & A \\ 63-63 & H \\ 69-68 & N \\ 60-53 & A \\ 66-63 & H \\ 67-56 & N \\ 68-59 & A \\ 59-46 & H \\ \end{array}$
3/10/12 L					
1/26/13 L	63-39	Н			
	63-39	Н		ADS (UNM/ TIME LED	OPP.) BIGGEST LEAD
1/26/13 L STARTER/ B Opp. Northern Arizona	63-39 ENCH C Points 78	H COMPA S/B 57/21	RISON LE % 73.1/26.9	TIME LED 34:12/3:30	BIGGEST LEAD 13/3
1/26/13 L STARTER/ B Opp. Northern Arizona Morehead State	63-39 ENCH (Points 78 66	H S/B 57/21 52/14	RISON LE % 73.1/26.9 78.8/21.2	TIME LED 34:12/3:30 39:33/0:17	BIGGEST LEAD 13/3 24/2
1/26/13 L STARTER/ B Opp. Northern Arizona	63-39 ENCH C Points 78	H S/B 57/21 52/14 50/18	RISON LE % 73.1/26.9	TIME LED 34:12/3:30 39:33/0:17 12:43/25:17	BIGGEST LEAD 13/3 24/2 6/12
1/26/13 L STARTER/ B Opp. Northern Arizona Morehead State Texas Tech	63-39 ENCH C Points 78 66 68	H S/B 57/21 52/14	RISON LE % 73.1/26.9 78.8/21.2 73.5/26.5	TIME LED 34:12/3:30 39:33/0:17	BIGGEST LEAD 13/3 24/2
1/26/13 L STARTER/ B Opp. Northern Arizona Morehead State Texas Tech Western New Mexico	63-39 Points 78 66 68 85	H S/B 57/21 52/14 50/18 50/35	RISON LE % 73.1/26.9 78.8/21.2 73.5/26.5 58.8/41.2	TIME LED 34:12/3:30 39:33/0:17 12:43/25:17 36:38/2:41	BIGGEST LEAD 13/3 24/2 6/12 29/4
1/26/13 L STARTER/ B Opp. Northern Arizona Morehead State Texas Tech Western New Mexico South Carolina State Gonzaga UC Irvine	63-39 Points 78 66 68 85 80 68 65	H S/B 57/21 52/14 50/18 50/18 50/35 48/32 51/17 47/18	RISON LE/ % 73.1/26.9 78.8/21.2 73.5/26.5 58.8/41.2 60.0/40.0 75.0/25.0 72.3/27.7	TIME LED 34:12/3:30 39:33/0:17 12:43/25:17 36:38/2:41 39:37/0:00 0:00/39:13 16:41/19:33	BIGGEST LEAD 13/3 24/2 6/12 29/4 43/0 0/13 10/8
1/26/13 L STARTER/ B Opp. Northern Arizona Morehead State Texas Tech Western New Mexico South Carolina State Gonzaga UC Irvine North Texas	63-39 ENCH C Points 78 66 68 85 80 68 68 65 75	H 57/21 52/14 50/18 50/35 48/32 51/17 47/18 56/19	RISON LE/ % 73.1/26.9 78.8/21.2 73.5/26.5 58.8/41.2 60.0/40.0 75.0/25.0 72.3/27.7 74.7/25.3	TIME LED 34:12/3:30 39:33/0:17 12:43/25:17 36:38/2:41 39:37/0:00 0:00/39:13 16:41/19:33 39:27/0:00	BIGGEST LEAD 13/3 24/2 6/12 29/4 43/0 0/13 10/8 19/0
1/26/13 L STARTER/ B Opp. Northern Arizona Morehead State Texas Tech Western New Mexico South Carolina State Gonzaga UC Irvine North Texas New Mexico State	63-39 ENCH C Points 78 66 68 85 80 68 68 65 75 71	H S/B 57/21 52/14 50/18 50/35 48/32 51/17 47/18 56/19 51/20	RISON LE/ % 73.1/26.9 78.8/21.2 73.5/26.5 58.8/41.2 60.0/40.0 75.0/25.0 72.3/27.7 74.7/25.3 71.8/28/2	TIME LED' 34:12/3:30 39:33/0:17 12:43/25:17 36:38/2:41 39:37/0:00 0:00/39:13 16:41/19:33 39:27/0:00 15:37/19:08	BIGGEST LEAD 13/3 24/2 6/12 29/4 43/0 0/13 10/8 19/0 6/13
1/26/13 L STARTER/ B Opp. Northern Arizona Morehead State Texas Tech Western New Mexico South Carolina State Gonzaga UC Irvine North Texas	63-39 ENCH C Points 78 66 68 85 80 68 68 65 75	H S/B 57/21 52/14 50/18 50/35 48/32 51/17 47/18 56/19 51/20 58/2	RISON LE/ % 73.1/26.9 78.8/21.2 73.5/26.5 58.8/41.2 60.0/40.0 75.0/25.0 72.3/27.7 74.7/25.3 71.8/28/2 96.7/3.3	TIME LED' 34:12/3:30 39:33/0:17 12:43/25:17 36:38/2:41 39:37/0:00 0:00/39:13 16:41/19:33 39:27/0:00 15:37/19:08 5:53/32:06	BIGGEST LEAD 13/3 24/2 6/12 29/4 43/0 0/13 10/8 19/0 6/13 3/9
1/26/13 L STARTER/ B Opp. Northern Arizona Morehead State Texas Tech Western New Mexico South Carolina State Gonzaga UC Irvine North Texas New Mexico State New Mexico State	63-39 Points 78 66 68 85 80 68 68 65 75 71 60	H S/B 57/21 52/14 50/18 50/35 48/32 51/17 47/18 56/19 51/20	RISON LE/ % 73.1/26.9 78.8/21.2 73.5/26.5 58.8/41.2 60.0/40.0 75.0/25.0 72.3/27.7 74.7/25.3 71.8/28/2	TIME LED' 34:12/3:30 39:33/0:17 12:43/25:17 36:38/2:41 39:37/0:00 0:00/39:13 16:41/19:33 39:27/0:00 15:37/19:08	BIGGEST LEAD 13/3 24/2 6/12 29/4 43/0 0/13 10/8 19/0 6/13
1/26/13 L STARTER/ B Opp. Northern Arizona Morehead State Texas Tech Western New Mexico South Carolina State Gonzaga UC Irvine North Texas New Mexico State New Mexico State Pepperdine	63-39 Points 78 66 68 85 80 68 65 75 71 60 82	H S/B 57/21 52/14 50/18 50/35 48/32 51/17 47/18 56/19 51/20 58/2 58/2 52/30	RISON LE/ % 73.1/26.9 78.8/21.2 73.5/26.5 58.8/41.2 60.0/40.0 75.0/25.0 72.3/27.7 74.7/25.3 71.8/28/2 96.7/3.3 63.4/36.6	TIME LED' 34:12/3:30 39:33/0:17 12:43/25:17 36:38/2:41 39:37/0:00 0:00/39:13 16:41/19:33 39:27/0:00 15:37/19:08 5:53/32:06 34:10/2:55	BIGGEST LEAD 13/3 24/2 6/12 29/4 43/0 0/13 10/8 19/0 6/13 3/9 30/2
1/26/13 L STARTER/ B Opp. Northern Arizona Morehead State Texas Tech Western New Mexico South Carolina State Gonzaga UC Irvine North Texas New Mexico State New Mexico State Pepperdine Sacramento State Abilene Christian Air Force	63-39 Points 78 66 68 85 80 68 65 75 71 60 82 69 69 69 69	H 5/B 57/21 52/14 50/35 48/32 51/17 47/18 56/19 51/20 58/2 52/30 55/14 46/23 55/14	RISON LE/ % 73.1/26.9 78.8/21.2 73.5/26.5 58.8/41.2 60.0/40.0 75.0/25.0 72.3/27.7 74.7/25.3 71.8/28/2 96.7/3.3 63.4/36.6 79.7/20.3 66.7/33.3 76.8/23.2	TIME LED' 34:12/3:30 39:33/0:17 12:43/25:17 36:38/2:41 39:37/0:00 0:00/39:13 16:41/19:33 39:27/0:00 15:37/19:08 5:53/32:06 34:10/2:55 38:30/0:00 8:40/25:31 34:21/4:41	BIGGEST LEAD 13/3 24/2 6/12 29/4 43/0 0/13 10/8 19/0 6/13 3/9 30/2 18/0 5/11 9/4
1/26/13 L STARTER/ B Opp. Northern Arizona Morehead State Texas Tech Western New Mexico South Carolina State Gonzaga UC Irvine North Texas New Mexico State New Mexico State Pepperdine Sacramento State Abilene Christian Air Force Nevada	63-39 Points 78 66 68 85 80 68 65 75 71 60 82 69 69 69 69 70	H 5/B 57/21 52/14 50/8 50/35 48/32 51/17 47/8 56/9 51/20 58/2 52/30 55/14 46/23 55/14 46/23 53/16 64/6	RISON LE/ % 73.1/26.9 78.8/21.2 73.5/26.5 58.8/41.2 60.0/40.0 75.0/25.0 72.3/27.7 74.7/25.3 71.8/28/2 96.7/3.3 63.4/36.6 79.7/20.3 66.7/33.3 76.8/23.2 91.4/8.6	TIME LED 34:12/3:30 39:33/0:17 12:43/25:17 36:38/2:41 39:37/0:00 0:00/39:13 16:41/19:33 39:27/0:00 15:37/19:08 5:53/32:06 34:10/2:55 38:30/0:00 8:40/25:31 34:21/4:41 37:36/0:46	BIGGEST LEAD 13/3 24/2 6/12 29/4 43/0 0/13 10/8 19/0 6/13 3/9 30/2 18/0 5/11 9/4 12/2
1/26/13 L STARTER/ B Opp. Northern Arizona Morehead State Texas Tech Western New Mexico South Carolina State Gonzaga UC Irvine North Texas New Mexico State New Mexico State New Mexico State Pepperdine Sacramento State Abilene Christian Air Force Nevada San Diego State	63-39 Points 78 66 88 85 80 68 65 75 71 60 82 69 69 69 69 69 70 68	H S/B 57/21 52/14 50/35 48/32 51/17 47/18 56/99 51/20 58/2 52/30 55/14 46/23 53/16 64/6 41/27	RISON LE/ % 73.1/26.9 78.8/21.2 73.5/26.5 58.8/41.2 60.0/40.0 75.0/25.0 72.3/27.7 74.7/25.3 71.8/28/2 96.7/3.3 63.4/36.6 79.7/20.3 66.7/33.3 76.8/23.2 91.4/8.6 60.3/39.7	TIME LED 34:12/3:30 39:33/0:17 12:43/25:17 36:38/2:41 39:37/0:00 0:00/39:13 16:41/19:33 39:27/0:00 15:37/19:08 5:53/32:06 34:10/2:55 38:30/0:00 8:40/25:31 34:21/4:41 37:36/0:46 36:07/2:41	BIGGEST LEAD 13/3 24/2 6/12 29/4 43/0 0/13 10/8 19/0 6/13 3/9 30/2 18/0 5/11 9/4 12/2 13/4
1/26/13 L STARTER/ B Opp. Northern Arizona Morehead State Texas Tech Western New Mexico South Carolina State Gonzaga UC Irvine North Texas New Mexico State New Mexico State Pepperdine Sacramento State Abilene Christian Air Force Nevada	63-39 Points 78 66 68 85 80 68 65 75 71 60 82 69 69 69 69 70	H 5/B 57/21 52/14 50/8 50/35 48/32 51/17 47/8 56/9 51/20 58/2 52/30 55/14 46/23 55/14 46/23 53/16 64/6	RISON LE/ % 73.1/26.9 78.8/21.2 73.5/26.5 58.8/41.2 60.0/40.0 75.0/25.0 72.3/27.7 74.7/25.3 71.8/28/2 96.7/3.3 63.4/36.6 79.7/20.3 66.7/33.3 76.8/23.2 91.4/8.6	TIME LED 34:12/3:30 39:33/0:17 12:43/25:17 36:38/2:41 39:37/0:00 0:00/39:13 16:41/19:33 39:27/0:00 15:37/19:08 5:53/32:06 34:10/2:55 38:30/0:00 8:40/25:31 34:21/4:41 37:36/0:46	BIGGEST LEAD 13/3 24/2 6/12 29/4 43/0 0/13 10/8 19/0 6/13 3/9 30/2 18/0 5/11 9/4 12/2
1/26/13 L STARTER/ B Opp. Northern Arizona Morehead State Texas Tech Western New Mexico South Carolina State Gonzaga UC Irvine North Texas New Mexico State New Mexico State New Mexico State Pepperdine Sacramento State Abilene Christian Air Force Nevada San Diego State Wyoming	63-39 Points 78 66 88 85 80 68 65 75 71 60 82 69 69 69 69 69 70 68 73	H S/B 57/21 52/14 50/35 48/32 51/17 47/18 56/99 51/20 58/2 52/30 55/14 46/23 53/16 64/6 41/27 54/19	RISON LE/ % 73.1/26.9 78.8/21.2 73.5/26.5 58.8/41.2 60.0/40.0 75.0/25.0 72.3/27.7 74.7/25.3 71.8/28/2 96.7/3.3 63.4/36.6 79.7/20.3 66.7/33.3 76.8/23.2 91.4/8.6 60.3/39.7 74.0/26.0 74.0/26.0	TIME LED 34:12/3:30 39:33/0:17 12:43/25:17 36:38/2:41 39:37/0:00 0:00/39:13 16:41/19:33 39:27/0:00 15:37/19:08 5:53/32:06 34:10/2:55 38:30/0:00 8:40/25:31 34:21/4:41 37:36/0:46 36:07/2:41 27:14/10:22	BIGGEST LEAD 13/3 24/2 6/12 29/4 43/0 0/13 10/8 19/0 6/13 3/9 30/2 18/0 5/11 9/4 12/2 13/4 8/5
1/26/13 L STARTER/ B Opp. Northern Arizona Morehead State Texas Tech Western New Mexico South Carolina State Gonzaga UC Irvine North Texas New Mexico State New Mexico State New Mexico State Pepperdine Sacramento State Abilene Christian Air Force Nevada San Diego State Wyoming UNLV	63-39 Points 78 66 88 85 80 68 65 75 71 60 82 69 69 69 69 69 69 70 68 73 73	H S/B 57/21 52/14 50/18 50/35 48/32 51/17 47/18 56/19 51/20 58/2 52/30 55/14 46/23 53/16 64/6 41/27 54/19 65/8	RISON LE/ % 73.1/26.9 78.8/21.2 73.5/26.5 58.8/41.2 60.0/40.0 75.0/25.0 72.3/27.7 74.7/25.3 71.8/28/2 96.7/3.3 63.4/36.6 79.7/20.3 66.7/33.3 76.8/23.2 91.4/8.6 60.3/39.7 74.0/26.0 89.0/11.0	TIME LED' 34:12/3:30 39:33/0:17 12:43/25:17 36:38/2:41 39:37/0:00 0:00/39:13 16:41/19:33 39:27/0:00 15:37/19:08 5:53/32:06 34:10/2:55 38:30/0:00 8:40/25:31 34:21/4:41 37:36/0:46 36:07/2:41 27:14/10:22 13:13/23:41	BIGGEST LEAD 13/3 24/2 6/12 29/4 43/0 0/13 10/8 19/0 6/13 3/9 30/2 18/0 5/11 9/4 12/2 13/4 8/5 7/15
1/26/13 L STARTER/ B Opp. Northern Arizona Morehead State Texas Tech Western New Mexico South Carolina State Gonzaga UC Irvine North Texas New Mexico State New Mexico State New Mexico State Pepperdine Sacramento State Abilene Christian Air Force Nevada San Diego State Wyoming UNLV Colorado State Utah State Fresno State	63-39 Points 78 66 88 85 80 68 65 75 71 60 82 69 69 69 69 69 69 70 68 73 73 73 73 78 101 64	H S/B 57/21 52/14 50/18 50/35 48/32 51/17 47/18 56/19 51/20 58/2 52/30 55/14 46/23 53/16 64/6 41/27 54/19 65/8 69/9 85/16 55/9	RISON LE/ % 73.1/26.9 78.8/21.2 73.5/26.5 58.8/41.2 60.0/40.0 75.0/25.0 72.3/27.7 74.7/25.3 71.8/28/2 96.7/3.3 63.4/36.6 79.7/20.3 66.7/33.3 76.8/23.2 91.4/8.6 60.3/39.7 74.0/26.0 89.0/11.0 88.5/11.5 84.2/15.8 85.9/14.1	TIME LED' 34:12/3:30 39:33/0:17 12:43/25:17 36:38/2:41 39:37/0:00 0:00/39:13 16:41/19:33 39:27/0:00 15:37/19:08 5:53/32:06 34:10/2:55 38:30/0:00 8:40/25:31 34:21/4:41 37:36/0:46 36:07/2:41 27:14/10:22 13:13/23:41 37:06/1:49 36:41/1:13 19:49/16:05	BIGGEST LEAD 13/3 24/2 6/12 29/4 43/0 0/13 10/8 19/0 6/13 3/9 30/2 18/0 5/11 9/4 12/2 13/4 8/5 7/15 18/2 22/3 10/13
1/26/13 L STARTER/ B Opp. Northern Arizona Morehead State Texas Tech Western New Mexico South Carolina State Gonzaga UC Irvine North Texas New Mexico State New Mexico State New Mexico State Pepperdine Sacramento State Abilene Christian Air Force Nevada San Diego State Wyoming UNLV Colorado State Utah State Fresno State Boise State	63-39 Points 78 66 88 85 80 68 65 75 71 60 82 69 69 69 69 69 69 69 70 68 73 73 73 73 78 101 64 80	H S/B 57/21 52/14 50/18 50/35 48/32 51/17 47/18 56/19 51/20 58/2 52/30 55/14 46/23 53/16 64/6 41/27 54/19 65/8 69/9 85/16 55/9 60/20	RISON LE/ % 73.1/26.9 78.8/21.2 73.5/26.5 58.8/41.2 60.0/40.0 75.0/25.0 72.3/27.7 74.7/25.3 71.8/28/2 96.7/3.3 63.4/36.6 79.7/20.3 66.7/33.3 76.8/23.2 91.4/8.6 60.3/39.7 74.0/26.0 89.0/11.0 88.5/11.5 84.2/15.8 85.9/14.1 75.0/25.0	TIME LED' 34:12/3:30 39:33/0:17 12:43/25:17 36:38/2:41 39:37/0:00 0:00/39:13 16:41/19:33 39:27/0:00 15:37/19:08 5:53/32:06 34:10/2:55 38:30/0:00 8:40/25:31 34:21/4:41 37:36/0:46 36:07/2:41 27:14/10:22 13:13/23:41 37:06/1:49 36:41/1:13 19:49/16:05 17:44/18:41	BIGGEST LEAD 13/3 24/2 6/12 29/4 43/0 0/13 10/8 19/0 6/13 3/9 30/2 18/0 5/11 9/4 12/2 13/4 8/5 7/15 18/2 22/3 10/13 11/11
1/26/13 L STARTER/ B Opp. Northern Arizona Morehead State Texas Tech Western New Mexico South Carolina State Gonzaga UC Irvine North Texas New Mexico State New Mexico State Sacramento State Abilene Christian Air Force Nevada San Diego State UNLV Colorado State ULAN State Fresno State Boise State San Diego State	63-39 Points 78 66 68 85 80 68 65 75 71 60 82 69 69 69 69 69 69 70 68 73 73 73 73 73 78 101 64 80 46	H S/B 57/21 52/14 50/18 50/18 50/15 48/32 51/17 47/18 56/19 51/20 58/2 52/30 55/14 46/23 55/14 46/23 55/14 46/23 55/14 46/23 55/14 46/23 55/14 46/23 55/14 46/23 55/14 64/6 41/27 54/19 65/8 69/9 85/16 55/9 60/20 32/14	RISON LE/ % 73.1/26.9 78.8/21.2 73.5/26.5 58.8/41.2 60.0/40.0 75.0/25.0 72.3/27.7 74.7/25.3 71.8/28/2 96.7/3.3 63.4/36.6 79.7/20.3 66.7/33.3 76.8/23.2 91.4/8.6 60.3/39.7 74.0/26.0 89.0/11.0 88.5/11.5 84.2/15.8 85.9/14.1 75.0/25.0 69.6/30.4 69.6/30.4	TIMÉ LED' 34:12/3:30 39:33/0:17 12:43/25:17 36:38/2:41 39:37/0:00 0:00/39:13 16:41/19:33 39:27/0:00 15:37/19:08 5:53/32:06 34:10/2:55 38:30/0:00 8:40/25:31 34:21/4:41 37:36/0:46 36:07/2:41 27:14/10:22 13:13/23:41 37:06/1:49 36:41/1:13 19:49/16:05 17:44/18:41 0:00/39:28	BIGGEST LEAD 13/3 24/2 6/12 29/4 43/0 0/13 10/8 19/0 6/13 3/9 30/2 18/0 5/11 9/4 12/2 13/4 8/5 7/15 18/2 22/3 10/13 11/11 0/16
1/26/13 L STARTER/ B Opp. Northern Arizona Morehead State Texas Tech Western New Mexico South Carolina State Gonzaga UC Irvine North Texas New Mexico State New Mexico State New Mexico State Pepperdine Sacramento State Abilene Christian Air Force Nevada San Diego State Wyoming UNLV Colorado State Utah State Fresno State Boise State	63-39 Points 78 66 88 85 80 68 65 75 71 60 82 69 69 69 69 69 69 69 70 68 73 73 73 73 78 101 64 80	H S/B 57/21 52/14 50/18 50/35 48/32 51/17 47/18 56/19 51/20 58/2 52/30 55/14 46/23 53/16 64/6 41/27 54/19 65/8 69/9 85/16 55/9 60/20	RISON LE/ % 73.1/26.9 78.8/21.2 73.5/26.5 58.8/41.2 60.0/40.0 75.0/25.0 72.3/27.7 74.7/25.3 71.8/28/2 96.7/3.3 63.4/36.6 79.7/20.3 66.7/33.3 76.8/23.2 91.4/8.6 60.3/39.7 74.0/26.0 89.0/11.0 88.5/11.5 84.2/15.8 85.9/14.1 75.0/25.0	TIME LED' 34:12/3:30 39:33/0:17 12:43/25:17 36:38/2:41 39:37/0:00 0:00/39:13 16:41/19:33 39:27/0:00 15:37/19:08 5:53/32:06 34:10/2:55 38:30/0:00 8:40/25:31 34:21/4:41 37:36/0:46 36:07/2:41 27:14/10:22 13:13/23:41 37:06/1:49 36:41/1:13 19:49/16:05 17:44/18:41	BIGGEST LEAD 13/3 24/2 6/12 29/4 43/0 0/13 10/8 19/0 6/13 3/9 30/2 18/0 5/11 9/4 12/2 13/4 8/5 7/15 18/2 22/3 10/13 11/11
1/26/13 L STARTER/ B Opp. Northern Arizona Morehead State Texas Tech Western New Mexico South Carolina State Gonzaga UC Irvine North Texas New Mexico State New Mexico State Abilene Christian Air Force Nevada San Diego State Wyoming UNLV Colorado State Diago State Boise State San Diego State Colorado State	63-39 Points 78 66 88 85 80 68 65 75 71 60 82 69 69 69 69 69 69 70 68 73 73 73 73 73 78 101 64 80 46 63	H S/B 57/21 52/14 50/18 50/35 48/32 51/17 47/18 56/19 51/20 58/2 52/300 58/2 52/300 55/14 46/23 55/14 46/23 55/14 46/23 53/16 64/6 41/27 54/19 65/8 69/9 85/16 55/9 60/20 32/14 45/18	RISON LE/ % 73.1/26.9 78.8/21.2 73.5/26.5 58.8/41.2 60.0/40.0 75.0/25.0 72.3/27.7 74.7/25.3 71.8/28/2 96.7/3.3 63.4/36.6 79.7/20.3 66.7/33.3 76.8/23.2 91.4/8.6 60.3/39.7 74.0/26.0 89.0/11.0 88.5/11.5 84.2/15.8 85.9/14.1 75.0/25.0 69.6/30.4 71.4/28.6	TIMÉ LED' 34:12/3:30 39:33/0:17 12:43/25:17 36:38/2:41 39:37/0:00 0:00/39:13 16:41/19:33 39:27/0:00 15:37/19:08 5:53/32:06 34:10/2:55 38:30/0:00 8:40/25:31 34:21/4:41 37:36/0:46 36:07/2:41 27:14/10:22 13:13/23:41 37:06/1:49 36:41/1:13 19:49/16:05 17:44/18:41 0:00/39:28 0:00/38:47	BIGGEST LEAD 13/3 24/2 6/12 29/4 43/0 0/13 10/8 19/0 6/13 3/9 30/2 18/0 5/11 9/4 12/2 13/4 8/5 7/15 18/2 22/3 10/13 11/11 0/16 0/15
1/26/13 L STARTER/ B Opp. Northern Arizona Morehead State Texas Tech Western New Mexico South Carolina State Gonzaga UC Irvine North Texas New Mexico State New Mexico State New Mexico State New Mexico State Pepperdine Sacramento State Abilene Christian Air Force Nevada San Diego State Wyoming UNLV Colorado State Utah State Fresno State Boise State San Diego State Colorado State UNLV Boise State San José State	63-39 Points 78 66 68 85 80 68 65 75 71 60 82 69 69 69 69 69 69 69 69 70 68 73 73 73 73 78 101 64 80 46 63 65 88 72	H S/B 57/21 52/14 50/18 50/35 48/32 51/17 47/18 56/19 51/20 58/2 52/30 55/14 46/23 53/16 64/6 41/27 54/19 65/8 69/9 85/16 55/9 60/20 32/14 45/18 45/20	RISON LE/ % 73.1/26.9 78.8/21.2 73.5/26.5 58.8/41.2 60.0/40.0 75.0/25.0 72.3/27.7 74.7/25.3 71.8/28/2 96.7/3.3 63.4/36.6 79.7/20.3 66.7/33.3 76.8/23.2 91.4/8.6 60.3/39.7 74.0/26.0 89.0/11.0 88.5/11.5 84.2/15.8 85.9/14.1 75.0/25.0 69.6/30.4 71.4/28.6 69.2/30.8 71.6/28.4 71.6/28.4 77.8/22.2	TIMÉ LED' 34:12/3:30 39:33/0:17 12:43/25:17 36:38/2:41 39:37/0:00 0:00/39:13 16:41/19:33 39:27/0:00 15:37/19:08 5:53/32:06 34:10/2:55 38:30/0:00 8:40/25:31 34:21/4:41 37:36/0:46 36:07/2:41 27:14/10:22 13:13/23:41 37:06/1:49 36:41/1:13 19:49/16:05 17:44/18:41 0:00/38:47 0:58/37:55 32:08/9:19 34:06/2:37	BIGGEST LEAD 13/3 24/2 6/12 29/4 43/0 0/13 10/8 19/0 6/13 3/9 30/2 18/0 5/11 9/4 12/2 13/4 8/5 7/15 18/2 22/3 10/13 11/11 0/16 0/15 3/26 8/4 13/3
1/26/13 L STARTER/ B Opp. Northern Arizona Morehead State Texas Tech Western New Mexico South Carolina State Gonzaga UC Irvine North Texas New Mexico State New Mexico State New Mexico State Pepperdine Sacramento State Abilene Christian Air Force Nevada San Diego State Wyoming UNLV Colorado State Utah State Fresno State Boise State San Diego State Colorado State ULV Boise State San José State Utah State	63-39 Points 78 66 68 85 80 68 65 71 60 82 69 69 69 69 69 69 69 69 69 69	H S/B 57/21 52/14 50/18 50/18 50/18 51/20 51/20 52/30 55/14 46/23 53/16 64/6 41/27 54/19 65/8 69/9 85/16 55/9 60/20 32/14 45/18 45/20 63/25 56/16 60/13	RISON LE/ % 73.1/26.9 78.8/21.2 73.5/26.5 58.8/41.2 60.0/40.0 75.0/25.0 72.3/27.7 74.7/25.3 71.8/28/2 96.7/3.3 63.4/36.6 79.7/20.3 66.7/33.3 76.8/23.2 91.4/8.6 60.3/39.7 74.0/26.0 89.0/11.0 88.5/11.5 84.2/15.8 85.9/14.1 75.0/25.0 69.6/30.4 71.4/28.6 69.2/30.8 71.6/28.4 71.6/28.4 77.8/22.2 82.2/17.8 82.2/17.8	TIME LED' 34:12/3:30 39:33/0:17 12:43/25:17 36:38/2:41 39:37/0:00 0:00/39:13 16:41/19:33 39:27/0:00 15:37/19:08 5:53/32:06 34:10/2:55 38:30/0:00 8:40/25:31 34:21/4:41 37:36/0:46 36:07/2:41 27:14/10:22 13:13/23:41 37:06/1:49 36:41/1:13 19:49/16:05 17:44/18:41 0:00/38:47 0:58/37:55 32:08/9:19 34:06/2:37 11:29/25:41	BIGGEST LEAD 13/3 24/2 6/12 29/4 43/0 0/13 10/8 19/0 6/13 3/9 30/2 18/0 5/11 9/4 12/2 13/4 8/5 7/15 18/2 22/3 10/13 11/11 0/16 0/15 3/26 8/4 13/3 10/9
1/26/13 L STARTER/ B Opp. Northern Arizona Morehead State Texas Tech Western New Mexico South Carolina State Gonzaga UC Irvine North Texas New Mexico State New Mexico State New Mexico State Pepperdine Sacramento State Abilene Christian Air Force Nevada San Diego State Wyoming UNLV Colorado State Utah State Fresno State Boise State San Diego State Colorado State Utah State San José State Utah State San José State Utah State Nevada	63-39 Points 78 66 68 85 80 68 65 71 60 82 69 69 69 69 69 69 69 69 69 69	H S/B 57/21 52/14 50/18 50/35 48/32 51/17 47/18 56/19 51/20 52/30 55/14 46/23 53/16 64/6 41/27 54/19 65/8 64/6 41/27 54/19 65/8 69/9 85/16 55/9 60/20 32/14 45/18 45/20 63/25 56/16 60/13 18/22	RISON LE/ % 73.1/26.9 78.8/21.2 73.5/26.5 58.8/41.2 60.0/40.0 75.0/25.0 72.3/27.7 74.7/25.3 71.8/28/2 96.7/3.3 63.4/36.6 79.7/20.3 66.7/33.3 76.8/23.2 91.4/8.6 60.3/39.7 74.0/26.0 89.0/11.0 88.5/11.5 84.2/15.8 85.9/14.1 75.0/25.0 69.6/30.4 71.4/28.6 69.2/30.8 71.6/28.4 77.8/22.2 82.2/17.8 45.0/55.0 45.0/55.0	TIME LED' 34:12/3:30 39:33/0:17 12:43/25:17 36:38/2:41 39:37/0:00 0:00/39:13 16:41/19:33 39:27/0:00 15:37/19:08 5:53/32:06 34:10/2:55 38:30/0:00 8:40/25:31 34:21/4:41 37:36/0:46 36:07/2:41 27:14/10:22 13:13/23:41 37:06/1:49 36:41/1:13 19:49/16:05 17:44/18:41 0:00/38:47 0:58/37:55 32:08/9:19 34:06/2:37 11:29/25:41 0:00/38:17	BIGGEST LEAD 13/3 24/2 6/12 29/4 43/0 0/13 10/8 19/0 6/13 3/9 30/2 18/0 5/11 9/4 12/2 13/4 8/5 7/15 18/2 22/3 10/13 11/11 0/16 0/15 3/26 8/4 13/3 10/9 0/22
1/26/13 L STARTER/ B Opp. Northern Arizona Morehead State Texas Tech Western New Mexico South Carolina State Gonzaga UC Irvine North Texas New Mexico State New Mexico State New Mexico State Pepperdine Sacramento State Abilene Christian Air Force Nevada San Diego State Wyoming UNLV Colorado State Utah State Fresno State Boise State San Diego State Colorado State ULV Boise State San José State Utah State	63-39 Points 78 66 68 85 80 68 65 71 60 82 69 69 69 69 69 69 69 69 69 69	H S/B 57/21 52/14 50/18 50/18 50/18 51/20 51/20 52/30 55/14 46/23 53/16 64/6 41/27 54/19 65/8 69/9 85/16 55/9 60/20 32/14 45/18 45/20 63/25 56/16 60/13	RISON LE/ % 73.1/26.9 78.8/21.2 73.5/26.5 58.8/41.2 60.0/40.0 75.0/25.0 72.3/27.7 74.7/25.3 71.8/28/2 96.7/3.3 63.4/36.6 79.7/20.3 66.7/33.3 76.8/23.2 91.4/8.6 60.3/39.7 74.0/26.0 89.0/11.0 88.5/11.5 84.2/15.8 85.9/14.1 75.0/25.0 69.6/30.4 71.4/28.6 69.2/30.8 71.6/28.4 71.6/28.4 77.8/22.2 82.2/17.8 82.2/17.8	TIME LED' 34:12/3:30 39:33/0:17 12:43/25:17 36:38/2:41 39:37/0:00 0:00/39:13 16:41/19:33 39:27/0:00 15:37/19:08 5:53/32:06 34:10/2:55 38:30/0:00 8:40/25:31 34:21/4:41 37:36/0:46 36:07/2:41 27:14/10:22 13:13/23:41 37:06/1:49 36:41/1:13 19:49/16:05 17:44/18:41 0:00/38:47 0:58/37:55 32:08/9:19 34:06/2:37 11:29/25:41	BIGGEST LEAD 13/3 24/2 6/12 29/4 43/0 0/13 10/8 19/0 6/13 3/9 30/2 18/0 5/11 9/4 12/2 13/4 8/5 7/15 18/2 22/3 10/13 11/11 0/16 0/15 3/26 8/4 13/3 10/9

CONFERENCE TOURNAMENT HISTORY

2000 MW - Las Vegas, Nev. (March 9-12) | No. 4-Seed UNLV 52, New Mexico 50

2001 MW - Las Vegas, Nev. (March 7-10) | No. 4-Seed New Mexico 55, San Diego State 49 Colorado State 70, New Mexico 65

2002 MW - Las Vegas, Nev. (March 6-9) | No. 2-Seed New Mexico 65, San Diego State 52 BYU 71, New Mexico 58

2003 MW - Las Vegas, Nev. (March 11-15) | No. 2-Seed New Mexico 54, San Diego State 49 New Mexico 65, Colorado State 51 New Mexico 52, BYU 46 (Championship)

2004 MW - Denver, Colo. (March 10-13) | No. 1-Seed New Mexico 63, Air Force 50 New Mexico 51, Wyoming 44 New Mexico 71, Utah 50 (Championship)

2005 MW - Denver, Colo. (March 9-12) | No. 1-Seed New Mexico 81, San Diego State 52 New Mexico 70, UNLV 67 New Mexico 47, Utah 37 (Championship)

2006 MW - Denver, Colo. (March 9-13) | No. 3-Seed UNLV 57, New Mexico 45 2007 MW - Las Vegas, Nev. (March 6-10) | No. 3-Seed New Mexico 80, UNLV 52 New Mexico 65, Wyoming 53 New Mexico 63, BYU 49 (Championship)

2008 MW - Las Vegas, Nev. (March 11-15) | No. 4-Seed New Mexico 59, BYU 41 New Mexico 65, Colorado State 41 New Mexico 62, SDSU 59 (Championship)

2009 MW - Las Vegas, Nev. (March 10-14) | No. 4-Seed New Mexico 84, Air Force 41 New Mexico 62, Colorado State 48 Utah 56, New Mexico 55

2010 MW - Las Vegas, Nev. (March 9-13) | No. 5-Seed New Mexico 67, Colorado State 54 Utah 51, New Mexico 45 (OT)

2011 MW - Las Vegas, Nev. (March 8-12) | No. 7-Seed New Mexico 65, San Diego St. 57 New Mexico 67, Wyoming 61 TCU 61, New Mexico 40

2012 MW - Las Vegas, Nev. (March 6-10) | No. 7-Seed New Mexico 61, UNLV 58 New Mexico 51, Boise State 50 San Diego St. 57, New Mexico 43 2013 MW - Las Vegas, Nev. (March 14-16) | No. 5-Seed New Mexico 72, UNLV 59 San Diego St. 67, New Mexico 39

2014 MW - Las Vegas, Nev. (March 10-15) | No. 9-Seed Utah State 69, New Mexico 66

2015 MW - Las Vegas, Nev. (March 8-13) | No. 2-Seed New Mexico 57, San Diego State 56 New Mexico 64, Fresno State 53 Boise State 66, New Mexico 60

2016 MW - Las Vegas, Nev. (March 7-11) | No. 5-Seed New Mexico 65, San José State 51 Colorado State 60, New Mexico 42

2017 MW - Las Vegas, Nev. (March 6-10) | No. 5-Seed Boise State 64, New Mexico 62

2018 MW - Las Vegas, Nev. (March 5-9) | No. 6-Seed New Mexico 84, San José State 54 Wyoming 69, New Mexico 66

2019 MW - Las Vegas, Nev. (March 10-13) | No. 2-Seed San Diego St. 70, New Mexico 61

2020 MW - Las Vegas, Nev. (March 1-4) | No. 9-Seed Nevada 74, New Mexico 64 2021 MW - Las Vegas, Nev. (March 7-10) | No. 1-Seed New Mexico 67, Air Force 51 Fresno State 77, New Mexico 72

2022 MW - Las Vegas, Nev. (March 7-10) | No. 2-Seed New Mexico 63, San Diego State 60 Colorado State 82, New Mexico 71

2023 MW - Las Vegas, Nev. March 5-8 | No. 4-Seed San Diego State 69, New Mexico 68

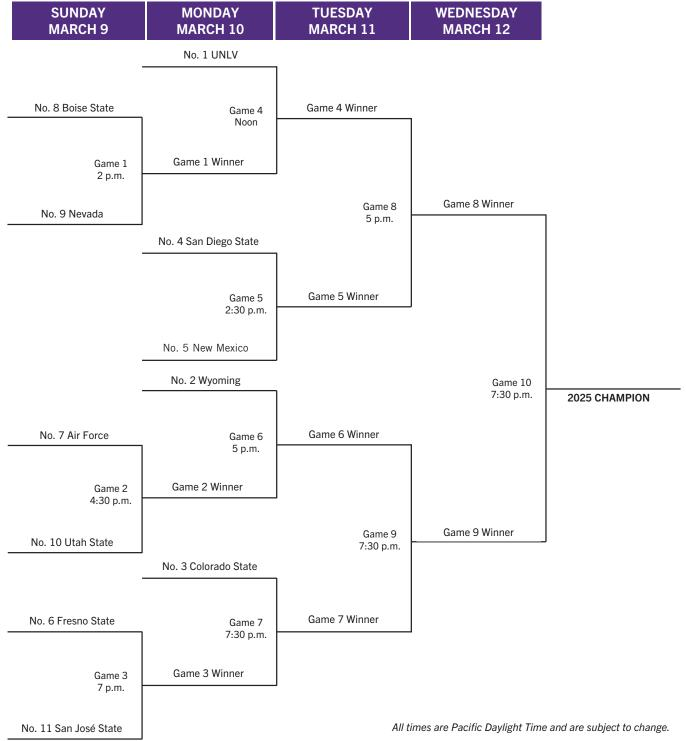
2024 MW - Las Vegas, Nev. March 10-13 | No. 2-Seed San Diego State 67, New Mexico 56

CONFE	RENCE TO	OURNAME	NT RECORD BR	EAKDOW	N
	ALL	MW		ALL	MW
Overall:	39-26	31-19	at Albuquerque:	2-2	0-0
Opening Round:	6-2	4-2	at Denver	6-1	6-1
Quarterfinals:	18-13	15-8	at Las Vegas:	31-21	25-19
Semifinals:	9-9	7-8	at Salt Lake City:	0-3	0-0
Championship:	6-3	5-2			
			as No. 1 seed:	8-3	7-2
Western Athletic:	8-7		as No. 2 seed:	7-5	7-5
			as No. 3 seed	3-1	3-1
vs. Air Force	3-0	3-0	as No. 4 seed:	12-5	7-4
vs. Boise State	1-2	1-2	as No. 5 seed:	4-4	2-3
vs. BYU:	3-2	3-1	as No. 7 seed:	4-2	4-2
vs. Colorado State:	5-4	4-3	as No. 6 seed:	1-1	1-1
vs. Creighton:	O-1		as No. 8 seed:	0-4	0-0
vs. Hawaii:	1-O		as No. 9 seed:	0-2	0-2
vs. Fresno State:	2-1	1-1			
vs. Nevada	O-1	O-1			
vs. UNLV:	4-2	4-2			
vs. Rice:	1-O				
vs. San Diego State:	8-8	8-5			
vs. San José State:	2-0	2-0			
vs. SMU:	O-1				
vs. TCU:	1-1	O-1			
vs. Tulsa:	1-O				
vs. Utah:	3-2	2-2			
vs. Utah State:	O-1	O-1			
vs. Wyoming:	4-1	3-1			

2025 CREDIT UNION 1 MOUNTAIN WEST WOMEN'S BASKETBALL CHAMPIONSHIP



SUNDAY-WEDNESDAY, MARCH 9-12 THOMAS & MACK CENTER



GAME 32: NEW MEXICO vs SAN DIEGO STATE



Lydie Mwamba G | 5-11 | JR. Kinshasa, Republic Democratic of Congo



Destinee Hooks G | 5-9 | SO. Indianapolis, Ind.



Alyssa Hargrove G | 5-9 | SR. Dayton, Ohio



Lara Langermann G | 5-7 | SO. Breckerfeld, Germany



Paris Lauro F | 6-1 | SO. Dallas, Texas



Nayli Padilla G | 5-11 | FR. Santa Cruz de Tenerife, Spain



Joana Magalhães G | 5-5 | FR. Lisbon, Portugal



Hulda Joaquim F | 6-1 | GR. Maputo, Mozambique



Drew Jordon G | 5-11 | SO. Washington, DC



Reza Po G | 5-3 | FR. San Bruno, Calif.



Amhyia Moreland F | 6-1 | SR. Charlotte, N.C.



Vianè Cumber G | 5-10 | SR. Albuquerque, N.M.



Clarissa Craig F/C | 6-3 | SR. Cincinnati, Ohio



Lilli Hakkarainen G | 5-7 | FR. Kotka, Finland



Mike Bradbury Head Coach



Keith Freeman Assoc. Head Coach



Nike McClure Assistant Coach



Mackenzie Nova Assistant Coach



Jaisa Nunn Graduate Assistant



Hanna Hudson Director of Operations



Isaiah Fernandez Director of Player Development

GAME 32: NEW MEXICO vs SAN DIEGO STATE -NUMERICAL

#	Name	Pos	Ht	Yr	Hometown (Previous School)
1	Lydie Mwamba	G	5-9	Jr.	Kinshasa, Republic Democratic of Congo (Trinity Valley CC)
3	Destinee Hooks	G	5-9	So.	Indianapolis, Ind. (Vincennes)
4	Alyssa Hargrove	G	5-8	Sr.	Dayton, Ohio (Austin Peay State)
5	Lara Langermann	G	5-7	So.	Breckerfeld, Germany (Theodor-Heuss-Gymnasium Hagen)
10	Paris Lauro	F	6-0	So.	Dallas, Texas (Highland Park HS)
11	Nayli Padilla	G	5-9	Fr.	Santa Cruz de Tenerife, Spain (ÍES Tarahales)
13	Joana Magalhães	G	5-5	Fr.	Lisbon, Portugal (Quinta Do Marquês)
14	Hulda Joaquim	F	6-1	Gr.	Maputo, Mozambique (Seward County CC)
15	Drew Jordon	G	5-11	So.	Washington, DC (Wagner)
21	Reza Po	G	5-2	Fr.	San Bruno, Calif. (Sacred Heart Cathedral)
24	Amhyia Moreland	F	6-1	Sr.	Charlotte, N.C. (San José State)
33	Viane Cumber	G	5-11	Sr.	Albuquerque, N.M. (Sandia HS)
40	Clarissa Craig	F/C	6-3	Sr.	Cincinnati, Ohio (Cincinnati)
45	Lilli Hakkarainen	G	5-7	Fr.	Kotka, Finland (Mäkelänrinne Upper Secondary School)

ALPHABETICAL

#	Name	Pos	Ht	Yr	Hometown (Previous School)
40	Clarissa Craig	F/C	6-3	Sr.	Cincinnati, Ohio (Cincinnati)
33	Vianè Cumber	G	5-11	Sr.	Albuquerque, N.M. (Sandia HS)
45	Lilli Hakkarainen	G	5-7	Fr.	Kotka, Finland (Mäkelänrinne Upper Secondary School)
4	Alyssa Hargrove	G	5-8	Sr.	Dayton, Ohio (Austin Peay State)
3	Destinee Hooks	G	5-9	So.	Indianapolis, Ind. (Vincennes)
14	Hulda Joaquim	F	6-1	Gr.	Maputo, Mozambique (Seward County CC)
15	Drew Jordon	G	5-11	So.	Washington, DC (Wagner)
5	Lara Langermann	G	5-7	So.	Breckerfeld, Germany (Theodor-Heuss-Gymnasium Hagen)
10	Paris Lauro	F	6-0	So.	Dallas, Texas (Highland Park HS)
13	Joana Magalhães	G	5-5	Fr.	Lisbon, Portugal (Quinta Do Marquês)
24	Amhyia Moreland	F	6-1	Sr.	Charlotte, N.C. (San José State)
1	Lydie Mwamba	G	5-9	Jr.	Kinshasa, Republic Democratic of Congo (Trinity Valley CC)
11	Nayli Padilla	G	5-9	Fr.	Santa Cruz de Tenerife, Spain (ÍES Tarahales)
21	Reza Po	G	5-2	Fr.	San Bruno, Calif. (Sacred Heart Cathedral)

STAFF Mike Bradbury

Keith Freeman

Nike McClure

Jaissa Nunn

Lexi Smith

Hanna Hudson

Emily Meinert

Isaiah Fernandez

Mackenzie Novak

Head Coach Associate Head Coach Assistant Coach Assistant Coach Graduate Assistant **Director of Operations** Director of Player Development Associate Athletic Trainer (WBB) Assistant Director of Athletic Performance (WBB)

by eligibility Grad Student (1) 14 Hulda Joaquim F Seniors (4) 4 Alyssa Hargrove G 24 Amhyia Moreland F 33 Vianè Cumber G F/C 40 Clarissa Craig Juniors (1) 1 Lydie Mwamba G Sophomores (4) 3 Destinee Hooks G Lara Langermann 5 G 10 Paris Lauro F 15 Drew Jordon G Freshmen (4) 11 Nayli Padilla G 13 Joana Magalhães G 21 Reza Po G 45 Lilli Hakkarainen G home state California (1) 21 Reza Po G Indiana (1) 3 Destinee Hooks G North Carolina (1) F 24 Amhyia Moreland New Mexico (1) 33 Vianè Cumber G Ohio (2) 4 Alyssa Hargrove G 40 Clarissa Craig F/C Texas (1) F 10 Paris Lauro Washington DC (1) 15 Drew Jordon G

international

1 Lydie Mwamba (Republic Democratic of Congo)


- 5 Lara Langermann (Germany)
- 11 Nayli Padilla (Spain)
- 13 Joana Magalhães (Portugal)
- 14 Hulda Joaquim (Mozambique)
- 45 Lilli Hakkarainen (Finland)

PRONUNCIATIONS

Audio pronunciations are also available on their roster bios online

	La Dala Lava CDD man
LARA LANGERMANN	La-Rah Lane-GRR-man
Paris LAURO	Loro (rhymes with Zorro)
NAYLI PADILLA	Nay-LEE PA-dee-ya
Joana MAGALHAES	Ma-ga-LANE-SHH
HULDA JOAQUIM	Ul-da JOY-key-m
VIANE Cumber	V-UH-nay
	(like DNA but VNA)
Lilli HAKKARAINEN	HAWK-KERR-rine-in

Lilli HAKKARAINEN





MIKE BRADBURY Record at UNM: 180-102 (9th Season) CAREER RECORD: 358

NOTEWORTHY:

- Named the sixth head coach in program history on March 31, 2016 26 wins in 2021-22 tied for most wins in program history Led UNM to 25 wins in 2017-18; tied for second-most wins in program history Led UNM to 20+ wins in five seasons, and .500 or better in seven Earned his 100th win at UNM on Nov. 30, 2021; only the second coach in program history to reach 100. Earned big 200th coroor win on Nov. 22, 2022 against Western N M his 300th career win on Nov. 22, 2022 against Western N.M.

Mike Bradbury enters his ninth season as head coach for The University of New Mexico women's basketball team. In his previous eight seasons at the helm, Bradbury has guided the Lobos to a 162-89 (.645) and 89-51 (.636) in conference and became just the second coach in UNM history to win 100 games with a win over Grambling on Nov. 30, 2021.

Five times in his tenure (2017-18, 2018-19, 2021-22, 2022-23, 2023-24) the Lobos eclipsed the 20-win mark, with the Lobos tying the program record for most wins in a single season with 26 in 2021-22. Further, the 25 wins in 2017-18 were tied for the second-most wins in program history. The consecutive 20-plus win seasons under Bradbury in 2017-18 and 2018-19 were the first for the program since the 2007-08 - 2008-09 seasons.

Further, the last time the Lobos finished with 20-plus wins in three consecutive seasons was 2006-07, 2007-08 and 2008-09.

Of note, there are only three Mountain West teams that have won 20 games in each of the last three years (UNM, UNLV and CSU), and in the last four years, only two MW teams that have won 10 or more conference games all four years (UNM and UNLV).

The Lobos have sustained success under Bradbury as historically, UNM has finished either first or second in the conference in scoring offense in six of the last seven years (four times first). In Bradbury's time at UNM,

the Lobos have finished with 15 or made three-pointers 11 times and hold the topfive spots in three-pointers per game in program history.

During the most recent season, the Lobos were among the most consistent defensive teams in the country, ranking 14th in defensive rebounds per game and 10th in the fewest fouls per game. On an individual level, the Lobos garnered several awards with five Mountain West Player of the Week selections, the most since the 2018-19 season, as well as earning MW Newcomer of the Year (Nyah Wilson), MW Defensive Player of the Year (Aniyah Augmon), two All-Mountain West Team selections in Augmon and Wilson, an All-Defensive Team selection for Augmon and a MW Coach of the Year selection for Bradbury.

Wilson became the seventh Lobo to earn Newcomer of the Year and the fourth under Bradbury, with the last one back in 2018-19. Augmon became only the second Lobo to win Defensive Player of the Year, joining Porche Torrance who won in 2011-12. The



selection marked the first Coach of the Year award for Bradbury and the third for a New Mexico coach.

In his time at UNM, Bradbury has coached 19 All-Mountain West performers, six on the All-Defensive Team and three on the All-Newcomer/ Freshman Team.

In terms of major individual awards, Bradbury coached the league's Newcomer of the Year each of his first three seasons in charge of the Lobos with Richelle van der Keijl earning the award in 2016-17, Tesha Buck in 2017-18 and Aisia Robertson in 2018-19. Additionally, Bradbury has coached the MW Player of the Year in Jaisa Nunn (2018-19) and the Freshman of the Year in Jayla Everett (2018-19) as well as Sixth Person of the Year in LaTascya Duff (2020-21).

Further, a Lobo has been named Mountain West Player of the Week 20 times during his tenure, with four named Freshman of the Week.

In the 2022-23 season, UNM finished 15th in the NCAA in made three-pointers per game at 8.5 per game, with 12 games with double-digit three-pointers. Of the 12 games, UNM made 18 (against South Carolina State) and three games with 16 (twice against Utah State and at Fresno State).

During the 2021-22 season, the program established several program

records. UNM set the program record in made three-pointers (346), a program-best 171 made three-pointers in conference season, as well as a program-record 596 assists on the season and 292 in conference games. In addition, the Lobos made a program-high 523 field goals in conference and scored the most points in conference in program history with 1,413 points. On Jan. 6 at Utah State, the Lobos set the program record and the MW record in made three-pointers in a game with 21, and three games later made 19 three-pointers for the second most in a game in program history. The Lobos also went on a ninegame win streak, the second longest in program history.

New Mexico ranked in the top 10 in the NCAA in made three-pointers (third), made three-pointers per game (fifth, 9.6 per game) and in assists (10th). In total, UNM ranked in the top 30 in nine categories, including scoring offense (14th, 76.7 points per game), assists per game (16th, 16.6 per game), assist/turnover ratio (18th, 1.21), field-goal percentage (19th, 45.1 percent), blocked shots (25th, 147) and three-point fieldgoal percentage (30th, 35.1 percent).

GAME 32: NEW MEXICO vs SAN DIEGO STATE

UNM added six postseason Mountain West honors with a conference-high three all-conference players in Antonia Anderson, Shaiquel McGruder and Jaedyn De La Cerda, an honorable mention in LaTora Duff, an all-defensive player in McGruder and an all-freshman in Paula Reus. The Lobos have had 12 conference selections in the last two seasons.

Further, five Lobos finished the 2021-22 season averaging double figures in points per game.

In the 2020-21 season, Bradbury led the Lobos to a Mountain West regular season championship, the first outright in program history and the first regular season title since the 2004-05 season. In addition, the Lobos were selected for the WNIT for the third time in four years.

The Lobos produced one of the most prolific offenses not only in the conference, but in the country, finishing among the top 25 in several categories. Among them, UNM finished fourth in the NCAA in made three-pointers per game (10.2), sixth in assist-turnover ratio (1.40), ninth in scoring offense (81.2 points per game), 14th in fewest turn-overs per game (12.0) and assists per game (16.8) and 22nd in scoring margin (12.7). The Lobos led the Mountain West in scoring offense, scoring margin, assists per game, turnover margin, assist-turnover ratio and made three-pointers as well as second in field-goal percentage and steals per game.

UNM set a program record in scoring with 120 points against Arkansas-Pine Bluff on Dec. 17, 2020 and in the process, made 17 three-pointers, falling just one short of tying the program record. Further, the Lobos registered 90-plus points in five games and 80-plus points in 11 of the 20 games on the season.

Four Lobos finished the 2020-21 season averaging double figures in points per game with six players finishing in double figures in scoring in two games (the only times it has been accomplished in program history), five players in five games and four in seven games.

As a result of UNM's successful season, five players were named to the All-Mountain West Team with LaTascya Duff also earning the superlative of Sixth Person of the Year. Duff was just the second Lobo to win the sixth person award. Making the all-conference team for the first time were Duff, Jaedyn De La Cerda and Antonia Anderson, as well as Shaiquel McGruder earning all-defensive and Ahlise Hurst earning the honorable mention distinction.

In his third year at the helm, Bradbury continued to put his mark on the program while also continuing to bring Lobo women's basketball back to national prominence. Overall, Bradbury's 2018-19 team went 24-7 and earned a bid to the WNIT for a second-straight season. It marked the first time since the 2008-09 – 2009-10 seasons that the program made consecutive trips to the postseason.

Prior to coming to Albuquerque, Bradbury built a successful nine year run as a Division-I head coach with stops at Morehead State (Morehead, Ky.) and Wright State (Dayton, Ohio). Most recently with the Raiders, Bradbury led his squad to five 20-win seasons, including each of his final three seasons. During that time, Wright State has amassed a 75-28 record, the best amongst the 13 Division I programs in the state of Ohio.

Overall at Wright State, Bradbury had five winning seasons, all of which were 20-plus win seasons, in six years – a feat made all the more remarkable as Wright State had just one winning season in the previous 22 before his arrival. In the previous 37 seasons of women's basketball at Wright State, the Raider program had tallied 20 wins just once before Bradbury led the team to 20 wins in five of his six seasons.

His most prominent three-year run at Wright State started in 2013-14, when the Raiders won a school-record 26 games on the way to a 26-9 season and the program's first-ever appearance in the NCAA Tournament. That season saw the Raiders finish second in the Horizon League and win its first Horizon League Tournament. It also featured the program's first road win at perennial league power Wisconsin-Green Bay. Kim Demmings was named the Horizon League Player of the Year and Tournament MVP, and it marked the first time in school history the program had a pair of first team All-Conference selections.

He followed up that by earning Horizon League Coach of the Year in 2014-15 after a 25-9 season that saw his squad lose its Horizon League Preseason Player of the Year less than two minutes into the season opener. The Raiders just missed a second straight NCAA Tournament appearance, falling in overtime in the conference championship game. The team did make its first appearance in the Women's NIT as the league's automatic qualifier, and in 2015-16, the team made it back-to-back WNIT appearances after a 24-11 season, earning the program's first at-large bid.

Those three seasons are the three winningest seasons in the history of Wright State women's basketball.

In his first two seasons at Wright State, he led the team to a 20-13 campaign and a 21-13 mark and berths in the Women's Basketball Invitational, the first NCAA Division I postseason berths for the program. Overall, Bradbury has coached three Horizon League Players of the Year (all in his last three seasons), six first-team All-Horizon League players, three second-team members and four All-Freshman team members.

Prior to his time at Wright State, Bradbury was the head coach at Morehead State where he led the Division I program to a 50-44 mark in three seasons, including a watershed 22-11 season, which was the second-most wins in Morehead State history and the most wins by the Eagles in the previous 38 years.

At Morehead State he coached one Ohio Valley Conference Player of the Year, along with one first-team All-OVC pick (two seasons) and three second-team All-OVC picks.

Bradbury also spent time as an assistant coach at Xavier (2002-06), Cincinnati (1996-02), VCU (1995-96), East Tennessee State (1994-95) and Chattanooga (1991-94). In his 30 seasons as an assistant and as a head coach, Bradbury's teams have finished below .500 only three times.

GAME 32: NEW MEXICO vs SAN DIEGO STATE CAREER HEAD COACHING YEAR-BY-YEAR

2007-08 2008-09 2009-10 2010-11 2011-12 2012-13 2013-14 2014-15 2015-16 2016-17 2017-18 2018-19 2019-20 2020-21 2020-21 2021-22 2022-23 2023-24	11-19 (9-11) 17-14 (11-7) 22-11 (14-4) 20-13 (11-7) 21-13 (12-6) 12-18 (6-10) 26-9 (12-4) 25-9 (12-4) 24-11 (12-6) 15-15 (10-8) 24-7 (14-4) 15-17 (6-12) 15-5 (11-3) 26-10 (14-4) 21-13 (12-6) 21-11 (12-6)	Morehead State Morehead State Morehead State Wright State Wright State Wright State Wright State Wright State Wright State Wright State New Mexico New Mexico New Mexico New Mexico New Mexico New Mexico New Mexico New Mexico New Mexico New Mexico
<u>2024-25</u> Total	<u>18-13 (11-7)</u> 358-219 (180-102, 100-5	<u>New Mexico</u> 58 at UNM)

EDUCATION

UT-Chattanooga - B.S. Recreation (1993)

COACHING EXPERIENCE

1991-93	Student Assistant	Chattanooga
1993-94	Assistant Coach	Chattanooga
1994-95	Assistant Coach	East Tennesse
1995-96	Assistant Coach	VCU
1996-02	Assistant Coach	Cincinnati
2002-07	Assistant Coach	Xavier
2007-10	Head Coach	Morehead State
2010-16	Head Coach	Wright State
2016-pres.	Head Coach	New Mexico

HEAD COACHING RECORD

2007-10	Morehead State	50-44 (.532)
2010-16	Wright State	128-73 (.637)
<u>2016-pres.</u>	New Mexico	180-102 (.638)
18 years		358-219 (.620)

RANKED OPPONENTS

#16 Marquette	11/13/17	W, 88-87
#23 West Virginia	11/29/19	L, 73-60
#6 Arizona	12/12/21	L, 77-60
#14 Arizona	12/4/22	L, 77-60
#20 Gonzaga	12/22/23	L, 67-56
#25 UNLV	1/20/24	W, 69-66

ALL-TIME SERIES UNDE	R COACH BR Series	H	AT UNM	N
Abilene Christian	1-1	1-1		
Air Force	13-2	6-1	6-1	1-0
Arizona	0-2	0-1	0-1	
Arkansas-Pine Bluff	1-0		1-0	
Arizona State	0-2	0-1	0-1	
			0-1	
Auburn	0-1	0-1		
Ball State	0-1	0-1		
Boise State	6-10	5-2	1-7	0-1
California Baptist	0-1			0-1
Colorado State	11-7	8-2	3-4	0-1
Denver	0-1	0-1		
Eastern Illinois	1-0	1-0		
Fairleigh Dickinson	1-0	1-0		
	11-7	5-2	5-3	1-2
Fresno State		5-2	5-5	
Georgia Tech	0-1			0-1
Gonzaga	0-2	0-1	0-1	
Grambling State	1-0	1-0		
Grand Canyon	1-0	1-0		
Hampton	1-0	1-0		
Hartford	1-0	1-0		
Houston	3-1	2-0	1-1	
			1.1	
Houston Baptist	1-0	1-0		
Illinois	1-0	1-0		
Lamar	2-0	2-0		
Louisiana-Monroe	1-0			1-0
Loyola Marymount	0-1	0-1		
Marquette	1-1	1-0	0-1	
Midwestern State	1-0		1-0	
Minnesota	0-1	0-1	10	
	0-1	0-1		0-1
Mississippi State				0-1
Mississippi Valley State	1-0	1-0		
Missouri	1-0			1-0
Montana State	0-1			0-1
Morehead State	1-0	1-0		
Navy	1-0	1-0		
Nevada	12-4	6-1	6-2	0-1
New Mexico State	11-4	7-1	4-3	01
		/-1		
Nicholls	1-0		1-0	
Northern Arizona	3-1	2-1	1-0	
Northern New Mexico	4-0	4-0		
North Texas	1-0	1-0		
Oklahoma	1-1	1-0	0-1	
Old Dominion	1-0			1-0
Oregon State	0-1		0-1	
Pepperdine	2-0	1-0	1-0	
			1-0	
Prairie View A&M	1-0	1-0		
Providence	1-0	1-0		
Rice	1-0	1-0		
Sacramento State	2-0	2-0		
Saint Mary's	1-0	1-0		
Sam Houston State	1-0		1-0	
San Diego		1_0		
	1-0	1-0	1.0	, -
San Diego State	10-11	5-2	4-6	1-3
San Jose State	11-3	5-1	5-2	1-0
SMU	1-0	1-0		
South Carolina State	2-0	2-0		
Southern Utah	0-2	0-1	0-1	
St. Joseph's	0-1	0-1		
Stephen F. Austin	1-1			0-1
•		1-0		U-I
Tarleton State	1-0	1-0		
TCU	0-1	0-1		
Texas A&M-Commerce	2-0	1-0	1-0	
Texas State	1-0	1-0		
Texas Southern	1-0	1-0		
Texas Tech	1-3	1-0	0-2	0-1
			υZ	0-1
Tulsa	0-1	0-1		
UC Irvine	2-0	2-0		
UC Riverside	1-0	1-0		
UNLV	5-13	2-6	3-7	
Utah State	16-0	7-0	9-0	
UTEP	5-0	4-0	1-0	
		-+=0		
Washington	0-1		0-1	<u> </u>
West Virginia	0-1			0-1
Western Michigan	1-0	1-0		
Western New Mexico	3-0	2-0		
Wichita State	1-0	1-0		
	1-0 8-9	1-0 4-4	4-4	0-1



LYDIE MWAMBA

G | 5-9 | JR | Kinshasa, Republic Democratic of Congo (Trinity Valley CC)

3.0 .414 .412 .833 1.7 0.4 0.4 0.3 7.5	PPG	FG %	3PT %	FT %	RPG	APG	SPG	BPG	MPG
	3.0	.414	.412	.833	1.7	0.4	0.4	0.3	7.5

NOTEWORTHY

• Played the past 2 seasons at Trinity Valley Community College

Named NJCAA Second Team All-American and Second Team All-Conference
Averaged 4.7 points per game, shooting 44.4% from the floor and averaged

12.1 minutes per game in 34 games with 10 starts her freshman season • Played in all 33 games, and averaged 16.9 points per game, shot 47.9% and improved her rebounding to 6.8 boards a game from 2.2 her freshman season, going from 76 to 225 total rebounds as a sophomore

• Majoring in liberal arts and integrative studies

• Speaks five languages: French, English, Lingala, Swahili and Tshiluba

GAME-BY-GAME STATISTICS

				Tota	al	3-Point	ers	Free t	hrows	F	Rebo	unds	5							
Opponent	Date	GS	MIN	FG-FGA	PCT	3FG-3FGA	РСТ	FT-FTA	РСТ	OFF	DEF	TOT	AVG	PF	A	то	BLK	STL	PTS	AVG
Morehead St.	11/07/2024		08:01	2-3	.667	2-2	1.000	2-2	1.000	1	1	2	2.0	0	1	0	1	0	8	8.0
Western N.M.	11/15/2024		11:34	3-6	.500	1-2	.500	0-0	.000	1	1	2	2.0	0	0	0	0	1	7	7.5
South Carolina St.	11/20/2024		11:07	0-1	.000	0-1	.000	0-0	.000	2	4	6	3.3	0	1	0	1	3	0	5.0
Gonzaga	11/24/2024		11:17	2-7	.286	0-4	.000	0-0	.000	2	1	3	3.3	0	1	0	0	0	4	4.8
UC Irvine	11/27/2024		10:43	2-4	.500	2-3	.667	1-2	.500	0	2	2	3.0	0	2	0	0	0	7	5.2
North Texas	12/01/2024		04:28	0-0	.000	0-0	.000	0-0	.000	0	0	0	2.5	0	0	0	0	0	0	4.3
New Mexico St.	12/06/2024		12:11	2-3	.667	1-1	1.000	2-2	1.000	0	0	0	2.1	0	0	1	0	0	7	4.7
at New Mexico St.	12/08/2024		09:51	0-2	.000	0-2	.000	0-0	.000	0	2	2	2.1	0	0	0	1	0	0	4.1
Pepperdine	12/15/2024		02:52	1-2	.500	1-2	.500	0-0	.000	1	1	2	2.1	0	0	0	0	1	3	4.0
Sacramento St.	12/19/2024		02:03	0-0	.000	0-0	.000	0-0	.000	0	0	0	1.9	0	0	1	0	0	0	3.6
Wyoming	01/08/2025		02:48	0-1	.000	0-0	.000	0-0	.000	0	1	1	1.8	0	0	0	0	0	0	3.3
at Boise St.	01/28/2025		03:12	0-0	.000	0-0	.000	0-0	.000	0	0	0	1.7	0	0	0	0	0	0	3.0
Totals		0	90:06	12-29	.414	7-17	.412	5-6	.833	7	13	20	1.7	0	5	2	3	5	36	3.0

TOP PERFORMANCES

Points	Season MW	8, Morehead St. (11/7)
	Career	8, Morehead St. (11/7)
FGM	Season MW	3, Western N.M. (11/15)
	Career	3, Western N.M. (11/15)
FGA	Season MW Career	7, Gonzaga (11/24) 1, Wyoming (1/8) 7, Gonzaga (11/24)
3PT FGM	Season MW	2, 2x, last: UC Irvine (11/27)
	Career	2, 2x, last: UC Irvine (11/27)
3PT FGA	Season MW	4, Gonzaga (11/24)
	Career	4, Gonzaga (11/24)
FTM	Season MW	2, 2x, last: NMSU (12/6)
	Career	2, 2x, last: NMSU (12/6)
FTA	Season MW	2, 3x, last: NMSU (12/6)
	Career	2, 3x, last: NMSU (12/6)
Reb.	Season MW Career	6, South Carolina St. (11/20) 1, Wyoming (1/8) 6, South Carolina St. (11/20)
Asts.	Season MW	2, UC Irvine (11/27)
	Career	2, UC Irvine (11/27)
Blocks	Season MW	1, 3x, last: NMSU (12/8)
	Career	1, 3x, last: NMSU (12/8)
Steals	Season MW	3, South Carolina St. (11/20)
	Career	3, South Carolina St. (11/20)
ТО	Season MW Career	0, 10x, last: Boise St. (1/28) 0, 2x, last: Boise St. (1/28) 0, 10x, last: Boise St. (1/28)
Min.	Season MW Career	12, NMSU (12/6) 3, Boise St. (1/28) 12, NMSU (12/6)

PRODUCTION TRACKER

2024-25 Career

Double-Double Scored 10+ pts Scored 20+ pts 10+ reb 3+ 3-pt

				Field G	ioals	3-Poi	nt	F-Thr	ows	F	Rebo	und	5						Sco	ring
SEASON	TEAM	GP-GS	MIN/AVG	FG-FGA	FG%	3FG-3FGA	3FG%	FT-FTA	FT%	OFF	DEF	тот	AVG	PF-FO	A	T0	BLK	STL	PTS	AVG
2024-25	UNM	12-0	90/7.5	12-29	.414	7-17	.412	5-6	.833	7	13	20	1.7	0-0	5	2	3	5	36	3.0
TOT	AL	12-0	90/7.5	12-29	.414	7-17	.412	5-6	.833	7	13	20	1.7	0-0	5	2	3	5	36	3.0



DESTINEE HOOKS G | 5-9 | SO | Indianapolis, Ind. (Vincennes)



PPG FG % 3PT % FT % RPG APG SPG BPG MPG 15.4 .452 .326 .600 4.0 1.8 0.9 0.3 28.5

NOTEWORTHY

Has led the team in scoring in 14 games this season, tied for lead 2x; 20+ points in 6 games
26 games in double figures
First double-double came against UC Irvine with career-high 10 rebounds and had team-high 17 points. Second came at NMSU with team-high 27 points and 10 rebounds.
Recorded at least 15 points and a steal in first 5 MW games this season. The only MW players to start a campaign with a longer streak in conference play are Utah's Morgan Warburton in 2008 (first 7 games) and Fresno State's KiKi Moore in 2013 (first 7 games).
Eighth in the MW in scoring, fourth in FG %
75th in the NCAA in field goals
Averaged 21.1 points per game, 6.5 rebounds per game, 5.0 assists per game, 2.9 steals per game and 11 blocks per game as a freshman.
Points per game ranked sixth in the NJCAA, was 17th in assists per game and 28th in steals per game

 Freshman of the Year, Player of the Year and Region 24 Player of the Year
 Scored in double figures 19 times with 11 games with 20-plus points and four games scoring 30plus points • Majoring in liberal arts and integrative studies

GAME-BY-GAME STATISTICS

				Tota	I	3-Point	ers	Free th	rows		Rebo	ounds								
Opponent	Date	GS	MIN	FG-FGA	РСТ	3FG-3FGA	РСТ	FT-FTA	РСТ	OFF	DEF	тот	AVG	PF	A	то	BLK	STL	PTS	AVG
Northern Ariz.	11/04/2024	*	23:35	8-12	.667	2-4	.500	3-6	.500	2	4	6	6.0	4	2	3	0	1	21	21.0
Morehead St.	11/07/2024	*	26:06	3-12	.250	0-3	.000	0-0	.000	1	3	4	5.0	0	2	3	2	0	6	13.5
at Texas Tech	11/12/2024	*	34:05	11-18	.611	1-4	.250	5-8	.625	0	3	3	4.3	3	0	6	0	1	28	18.3
Western N.M.	11/15/2024	*	19:14	6-9	.667	1-3	.333	2-5	.400	1	2	3	4.0	0	2	3	0	0	15	17.5
South Carolina St.	11/20/2024	*	23:39	6-7	.857	0-0	.000	1-2	.500	0	1	1	3.4	0	3	2	0	1	13	16.6
Gonzaga	11/24/2024	*	28:43	10-22	.455	1-3	.333	3-4	.750	1	3	4	3.5	1	1	3	0	1	24	17.8
UC Irvine	11/27/2024	*	36:15	7-16	.438	1-5	.200	2-6	.333	4	6	10	4.4	2	2	5	1	1	17	17.7
North Texas	12/01/2024	*	35:32	7-10	.700	2-4	.500	3-3	1.000	1	4	5	4.5	1	2	3	0	4	19	17.9
New Mexico St.	12/06/2024	*	27:49	5-18	.278	3-7	.429	2-4	.500	2	2	4	4.4	3	3	3	0	0	15	17.6
at New Mexico St.	12/08/2024	*	34:12	9-15	.600	2-2	1.000	7-10	.700	2	8	10	5.0	2	1	10	0	0	27	18.5
Pepperdine	12/15/2024	*	26:46	6-9	.667	1-2	.500	1-2	.500	0	7	7	5.2	1	3	0	1	0	14	18.1
Sacramento St.	12/19/2024	*	21:43	5-12	.417	1-3	.333	3-4	.750	0	4	4	5.1	4	2	7	0	1	14	17.8
Abilene Christian	12/21/2024	*	22:18	2-11	.182	1-6	.167	2-2	1.000	1	1	2	4.8	3	1	1	1	2	7	16.9
at Air Force	12/29/2024	*	34:14	7-14	.500	1-4	.250	0-0	.000	2	6	8	5.1	1	2	6	1	2	15	16.8
Nevada	01/01/2025	*	27:19	8-12	.667	2-4	.500	0-0	.000	0	2	2	4.9	2	1	2	1	2	18	16.9
at San Diego St.	01/04/2025		31:29	6-15	.400	1-4	.250	5-5	1.000	0	4	4	4.8	1	3	2	0	1	18	16.9
Wyoming	01/08/2025	*	34:18	9-16	.563	1-3	.333	1-1	1.000	0	1	1	4.6	3	4	1	0	1	20	17.1
UNLV	01/12/2025	*	33:07	9-20	.450	2-6	.333	7-8	.875	0	5	5	4.6	0	1	4	0	2	27	17.7
at Colorado St.	01/18/2025	*	35:18	5-15	.333	2-7	.286	1-4	.250	1	3	4	4.6	3	2	3	0	0	13	17.4
at Utah St.	01/21/2025	*	32:48	6-12	.500	3-5	.600	0-0	.000	2	2	4	4.6	0	4	3	0	1	15	17.3
Fresno St.	01/25/2025	*	32:52	6-12	.500	3-6	.500	2-4	.500	0	3	3	4.5	3	1	1	1	1	17	17.3
at Boise St.	01/28/2025	*	21:14	4-14	.286	1-9	.111	1-4	.250	1	1	2	4.4	2	3	0	0	0	10	17.0
San Diego St.	02/01/2025	*	20:13	2-11	.182	0-5	.000	4-6	.667	1	2	3	4.3	1	0	1	0	2	8	16.6
Colorado St.	02/04/2025	*	28:50	7-13	.538	2-3	.667	0-0	.000	0	1	1	4.2	3	1	3	0	0	16	16.5
at UNLV	02/08/2025	*	32:07	5-12	.417	3-6	.500	2-3	.667	1	3	4	4.2	3	3	5	0	0	15	16.5
Boise St.	02/13/2025	*	37:53	5-16	.313	2-4	.500	1-2	.500	1	3	4	4.2	0	1	2	1	0	13	16.3
at San Jose St.	02/19/2025	*	32:59	8-16	.500	2-8	.250	0-0	.000	1	5	6	4.2	2	3	4	0	0	18	16.4
Utah St.	02/22/2025	*	27:31	5-18	.278	0-4	.000	2-5	.400	2	2	4	4.2	1	2	1	0	2	12	16.3
at Wyoming	02/26/2025	*	23:16	1-6	.167	0-3	.000	1-2	.500	0	1	1	4.1	2	0	1	0	0	3	15.8
at Fresno St.	03/01/2025	*	11:38	0-5	.000	0-3	.000	1-2	.500	0	0	0	4.0	1	0	1	0	0	1	15.3
Air Force	03/04/2025	*	26:22	7-11	.636	2-2	1.000	1-3	.333	1	3	4	4.0	2	0	1	0	2	17	15.4
Totals		30	883:25	185-409	.452	43-132	.326	63-105	.600	28	95	123	4.0	54	55	90	9	28	476	15.4

TOP PERFORMANCES

Points	Season MW Career	28, Texas Tech (11/12) 27, UNLV (1/12) 28, Texas Tech (11/12)
FGM	Season MW Career	11, Texas Tech (11/12) 9, 2x, last:UNLV (1/12) 11, Texas Tech (11/12)
FGA	Season MW Career	22, Gonzaga (11/24) 20, UNLV (1/12) 22, Gonzaga (11/24)
3PT FGM	Season MW Career	3, 4x,last: UNLV (2/8) 3, 3x,last: UNLV (2/8) 3, 4x,last: UNLV (2/8)
3PT FGA	Season MW Career	9, Boise St. (1/28) 9, Boise St. (1/28) 9, Boise St. (1/28)
FTM	Season MW Career	7, 2x, last: UNLV (1/12) 7, UNLV (1/12) 7, 2x, last: UNLV (1/12)
FTA	Season MW Career	10, NMSU (12/8) 8, UNLV (1/12) 10, NMSU (12/8)
Reb.	Season MW Career	10, 2x, last: NMSU (12/8) 8, Air Force (12/29) 10, 2x, last: NMSU (12/8)
Asts.	Season MW Career	4, 2x, last: Utah St. (1/21) 4, 2x, last: Utah St. (1/21) 4, 2x, last: Utah St. (1/21)
Blocks	Season MW Career	2, Morehead St. (11/7) 1, 4x, last: Boise St. (2/13) 2, Morehead St. (11/7)
Steals	Season MW Career	4, North Texas (12/1) 2, 6x, last: Air Force (3/4) 4, North Texas (12/1)
ТО	Season MW Career	0, 2x, last: Boise St. (1/28) 0, Boise St. (1/28) 0, 2x, last: Boise St. (1/28)
Min.	Season MW Career	37, Boise St. (2/13) 37, Boise St. (2/13) 37, Boise St. (2/13)

PRODUCTION TRACKER 2024-25 Career Double-Double 2 Scored 10+ pts 26 26 Scored 20+ pts 6 6 10+ reb 2 2 3+ 3-pt 4 4

			Field G	oals	3-Poir	nt	F-Thr	ows		Rebo	ounds	5						Sco	oring
SEASON TEAM	GP-GS	MIN/AVG	FG-FGA	FG%	3FG-3FGA	3FG%	FT-FTA	FT%	OFF	DEF	тот	AVG	PF-FO	A	T0	BLK	STL	PTS	AVG
2024-25 UNM	31-30	883/28.5	185-409	.452	43-132	.326	63-105	.600	28	95	123	4.0	54-0	55	90	9	28	476	15.4
TOTAL	31-30	883/28.5	185-409	.452	43-132	.326	63-105	.600	28	95	123	4.0	54-0	55	90	9	28	476	15.4



ALYSSA HARGROVE G | 5-8 | SR | Dayton, Ohio (Austin Peay State University)

PPG	FG %	3PT %	FT %	RPG	APG	SPG	BPG	MPG
8.2	.384	.393	.723	3.6	4.3	2.1	0.9	31.2
NOTEV • Has had games • Leads te • Tied for games; th • First Lob rebounds • 66th in 1 • Spent la • Credited steals in 8 • Scored	eam in ste fourth in aird in assi to since 2 vs. Boise the NCAA ast season d with a st games la	steal in 2 mals and as MW in ste ists per ga O16 to rec State on A in steals, a at Austin teal in 18 g ast seasor	eals per ga ame and t ord a rebo Feb. 13 58th in a Peay Sta games wit	ond in blc ame and s ied for thi ound/assi ssists te after p h consect	ocks, third second in rd in stea st double laying 2 so utive gam	in 3-poin assists pe ls per gan -double w easons at es with 5	ters and in er game in ne overall vith 10 ass Stetson steals and	n scoring 1 MW ists & 11 d multiple

Per game as a sophomore at Stetson
Majoring in liberal arts and integrative studies

GAME-BY-GAME STATISTICS

				Tota	al	3-Point	ers	Free t	hrows		Rebo	unds	;							
Opponent	Date	GS	MIN	FG-FGA	РСТ	3FG-3FGA	РСТ	FT-FTA	РСТ	OFF	DEF	тот	AVG	PF	A	то	BLK	STL	PTS	AVG
Northern Ariz.	11/04/2024	*	31:54	5-12	.417	2-4	.500	0-0	.000	2	4	6	6.0	1	4	3	0	2	12	12.0
Morehead St.	11/07/2024	*	27:00	3-6	.500	2-4	.500	3-4	.750	0	1	1	3.5	3	3	4	2	1	11	11.5
at Texas Tech	11/12/2024	*	30:30	4-9	.444	1-1	1.000	1-2	.500	1	2	3	3.3	5	2	2	2	2	10	11.0
Western N.M.	11/15/2024	*	20:28	4-8	.500	1-3	.333	1-2	.500	0	0	0	2.5	1	2	1	1	4	10	10.8
South Carolina St.	11/20/2024	*	22:59	0-4	.000	0-1	.000	0-0	.000	0	4	4	2.8	0	3	3	0	3	0	8.6
Gonzaga	11/24/2024	*	35:18	2-6	.333	1-1	1.000	0-0	.000	0	3	3	2.8	2	4	1	2	3	5	8.0
UC Irvine	11/27/2024	*	28:46	4-7	.571	2-5	.400	0-0	.000	0	1	1	2.6	2	7	3	0	1	10	8.3
North Texas	12/01/2024	*	22:05	4-9	.444	1-3	.333	0-0	.000	0	2	2	2.5	4	5	4	0	5	9	8.4
New Mexico St.	12/06/2024	*	33:47	4-9	.444	2-3	.667	2-2	1.000	0	0	0	2.2	3	3	5	0	5	12	8.8
at New Mexico St.	12/08/2024	*	31:51	3-11	.273	0-3	.000	0-0	.000	1	3	4	2.4	4	2	5	1	1	6	8.5
Pepperdine	12/15/2024	*	28:35	3-9	.333	2-4	.500	0-0	.000	0	0	0	2.2	1	7	4	1	1	8	8.5
Sacramento St.	12/19/2024	*	25:52	0-2	.000	0-0	.000	1-2	.500	0	6	6	2.5	3	2	2	1	0	1	7.8
Abilene Christian	12/21/2024	*	28:28	4-8	.500	2-4	.500	4-4	1.000	0	0	0	2.3	4	2	2	3	1	14	8.3
at Air Force	12/29/2024	*	32:57	1-6	.167	1-2	.500	2-2	1.000	0	6	6	2.6	3	5	3	2	4	5	8.1
Nevada	01/01/2025	*	33:55	3-9	.333	1-1	1.000	2-2	1.000	0	1	1	2.5	2	4	3	0	3	9	8.1
at San Diego St.	01/04/2025	*	31:03	5-8	.625	2-3	.667	0-0	.000	0	5	5	2.6	3	1	6	0	3	12	8.4
Wyoming	01/08/2025	*	17:54	1-10	.100	0-3	.000	0-0	.000	0	1	1	2.5	5	3	1	0	0	2	8.0
UNLV	01/12/2025	*	36:25	4-6	.667	0-1	.000	5-7	.714	1	3	4	2.6	3	1	2	1	1	13	8.3
at Colorado St.	01/18/2025	*	36:40	2-9	.222	1-3	.333	1-2	.500	1	8	9	2.9	2	6	0	1	3	6	8.2
at Utah St.	01/21/2025	*	37:40	8-9	.889	2-3	.667	2-2	1.000	0	8	8	3.2	3	9	6	1	4	20	8.8
Fresno St.	01/25/2025	*	34:03	3-9	.333	0-1	.000	1-1	1.000	1	2	3	3.2	3	7	1	0	1	7	8.7
at Boise St.	01/28/2025	*	36:49	2-8	.250	1-2	.500	2-4	.500	0	2	2	3.1	4	4	3	0	0	7	8.6
San Diego St.	02/01/2025	*	36:28	1-7	.143	0-5	.000	3-3	1.000	1	2	3	3.1	0	2	3	3	2	5	8.4
Colorado St.	02/04/2025	*	37:05	3-9	.333	3-4	.750	0-0	.000	1	2	3	3.1	1	8	4	1	2	9	8.5
at UNLV	02/08/2025	*	29:37	5-10	.500	3-5	.600	0-0	.000	0	0	0	3.0	2	3	2	0	5	13	8.6
Boise St.	02/13/2025	*	39:44	1-9	.111	0-3	.000	1-2	.500	2	9	11	3.3	3	10	3	1	1	3	8.4
at San Jose St.	02/19/2025	*	25:27	4-5	.800	1-1	1.000	2-4	.500	0	4	4	3.3	4	2	1	3	3	11	8.5
Utah St.	02/22/2025	*	35:52	3-7	.429	0-2	.000	0-0	.000	0	9	9	3.5	1	8	6	0	2	6	8.4
at Wyoming	02/26/2025	*	30:42	1-3	.333	1-2	.500	1-2	.500	1	7	8	3.7	3	3	2	0	1	4	8.3
at Fresno St.	03/01/2025	*	32:40	4-9	.444	2-5	.400	0-0	.000	0	2	2	3.6	4	6	6	0	1	10	8.3
Air Force	03/04/2025	*	35:13	2-9	.222	1-7	.143	0-0	.000	0	4	4	3.6	2	6	2	2	0	5	8.2
Totals		31	967:46	93-242	.384	35-89	.393	34-47	.723	12	101	113	3.6	81	134	93	28	65	255	8.2

				Field G	oals	3-Poi	nt	F-Thro	ws		Rebo	unds							Sco	ring
SEASON	TEAM	GP-GS	MIN/AVG	FG-FGA	FG%	3FG-3FGA	3FG%	FT-FTA	FT%	OFF	DEF	тот	AVG	PF-FO	A	T0	BLK	STL	PTS	AVG
2021-22	Stet	31-15	850/27.4	89-221	.403	18-78	.231	52-69	.754	21	98	119	3.8	65-1	47	66	10	44	248	8.0
2022-23	Stet	9-6	229/25.4	35-82	.427	9-31	.290	16-26	.615	7	16	23	2.6	25-1	21	26	2	10	95	10.6
2023-24	APSU	32-0	638/19.9	46-115	.400	15-46	.326	29-42	.690	11	62	73	2.3	80-2	35	60	11	32	136	4.3
2024-25	UNM	31-31	968/31.2	93-242	.384	35-89	.393	34-47	.723	12	101	113	3.6	81-2	134	93	28	65	255	8.2
TOTAL FO	R UNM	31-31	968/31.2	93-242	.384	35-89	.393	34-47	.723	12	101	113	3.6	81-2	134	93	28	65	255	8.2
TOT	AL	103-52	2685/26.1	263-660	.398	77-244	.316	131-184	.712	51	277	328	3.2	251-6	237	245	51	151	734	7.1

TOP PERFORMANCES

Points	Season MW Career	20, Utah St. (1/21) 20, Utah St. (1/21) 25, Furman (11/19/22)
FGM	Season MW Career	8, Utah St. (1/21) 8, Utah St. (1/21) 10, 2x, last: Furman (11/19/22)
FGA	Season MW Career	12, NAU (11/4) 10, 2x, last: UNLV (2/8) 16, Furman (11/19/22)
3PT FGM	Season MW Career	3, 2x, last: UNLV (2/8) 3, 2x, last: UNLV (2/8) 3, 5x, last: UNLV (2/8)
3PT FGA	Season MW Career	7, Air Force (3/4) 7, Air Force (3/4) 8, UCSD (11/26/22)
FTM	Season MW Career	5, UNLV (1/12) 5, UNLV (1/12) 6, La. Tech (11/25/22)
FTA	Season MW Career	7, UNLV (1/12) 7, UNLV (1/12) 9, La. Tech (11/25/22)
Reb.	Season MW Career	11, Boise St. (2/13) 11, Boise St. (2/13) 11, Boise St. (2/13)
Asts.	Season MW Career	10, Boise St. (2/13) 10, Boise St. (2/13) 10, Boise St. (2/13)
Blocks	Season MW Career	3, 3x, last: SJSU (2/19) 3, 2x, last: SJSU (2/19) 3, 3x, last: SJSU (2/19)
Steals	Season MW Career	5, 3x, last: UNLV (2/8) 5, UNLV (2/8) 6, Johnson (FL) (11/9/21)
то	Season MW Career	0, Colorado St., (1/18) 0, Colorado St., (1/18) 0, 5x
Min.	Season MW Career	39, Boise St. (2/13) 39, Boise St. (2/13) 39, Boise St. (2/13)

PRODUCTION TRACKER

	2024-25	Career
Double-Double	1	1
Scored 10+ pts	13	30
Scored 20+ pts	1	3
10+ reb	1	1
3+ 3-pt	2	5



LARA LANGERMANN

G | 5-7 | SO | Breckerfeld, Germany (Theodor-Heuss-Gymnasium Hagen)

	2
1	
	÷.

	PPG	FG %	3PT %	FT %	RPG	APG	SPG	BPG	MPG
	2.9	.306	.207	.786	1.5	0.8	0.5	0.1	17.0
Ī	ΝΟΤΕν	VORTH	Y						

• Made game-winning 3-pointer against UC Irvine with 0.2 seconds left

Played for the U18 and U20 German National Team

Played for Vfl Viactiv AstroLadies Bochum, a Division 2 team in the Damen
 Packethallhum dealing the PacketCirle Dubr in the Weikliche Nachuruchaburg

Basketballbundesliga, the BasketGirls Ruhr in the Weibliche Nachwuchsbundesliga (WNBL), a first German under 18 league, and for VFI Viactiv AstroLadies Bochum in the

Damen Basketballbundesliga, as well as Herner TC.

Majoring in exercise science

GAME-BY-GAME STATISTICS

				Tot	al	3-Point	ers	Free t	nrows	I	Rebo	unds	5							
Opponent	Date	GS	MIN	FG-FGA	РСТ	3FG-3FGA	PCT	FT-FTA	РСТ	OFF	DEF	тот	AVG	PF	A	T0	BLK	STL	PTS	AVG
Northern Ariz.	11/04/2024		16:38	2-6	.333	1-3	.333	2-2	1.000	0	2	2	2.0	3	2	4	0	1	7	7.0
Morehead St.	11/07/2024		26:45	1-11	.091	0-7	.000	0-0	.000	2	0	2	2.0	2	1	0	1	2	2	4.5
at Texas Tech	11/12/2024		29:25	2-7	.286	1-3	.333	2-2	1.000	1	2	3	2.3	1	2	2	0	1	7	5.3
Western N.M.	11/15/2024	*	19:51	0-3	.000	0-2	.000	0-0	.000	1	1	2	2.3	0	1	1	1	0	0	4.0
South Carolina St.	11/20/2024		17:03	2-5	.400	1-3	.333	0-0	.000	1	1	2	2.2	1	0	0	0	0	5	4.2
Gonzaga	11/24/2024		31:14	3-6	.500	1-4	.250	0-0	.000	0	0	0	1.8	1	4	1	0	0	7	4.7
UC Irvine	11/27/2024		15:21	1-3	.333	1-3	.333	0-0	.000	0	3	3	2.0	0	0	0	0	0	3	4.4
North Texas	12/01/2024		27:44	1-7	.143	1-5	.200	0-0	.000	0	3	3	2.1	4	3	3	0	1	3	4.3
New Mexico St.	12/06/2024		19:24	1-2	.500	1-2	.500	0-0	.000	0	4	4	2.3	3	1	2	0	0	3	4.1
at New Mexico St.	12/08/2024		25:18	0-1	.000	0-1	.000	0-0	.000	0	1	1	2.2	2	0	2	0	1	0	3.7
Pepperdine	12/15/2024		18:35	1-3	.333	1-3	.333	0-0	.000	1	1	2	2.2	2	1	2	0	0	3	3.6
Sacramento St.	12/19/2024		28:26	2-3	.667	0-1	.000	0-0	.000	0	3	3	2.3	1	1	3	0	2	4	3.7
Abilene Christian	12/21/2024		19:11	2-2	1.000	1-1	1.000	0-0	.000	0	0	0	2.1	1	2	2	0	1	5	3.8
Nevada	01/01/2025		18:50	0-1	.000	0-0	.000	0-0	.000	0	2	2	2.1	1	1	0	0	1	0	3.5
at San Diego St.	01/04/2025	*	25:50	3-6	.500	0-2	.000	0-0	.000	0	2	2	2.1	1	2	1	0	0	6	3.7
Wyoming	01/08/2025		33:03	3-4	.750	0-1	.000	1-2	.500	0	5	5	2.3	3	0	0	0	2	7	3.9
UNLV	01/12/2025		20:45	1-5	.200	0-3	.000	0-0	.000	0	1	1	2.2	1	0	0	0	0	2	3.8
at Colorado St.	01/18/2025		08:27	1-3	.333	1-2	.500	0-0	.000	0	1	1	2.1	5	1	1	0	0	3	3.7
at Utah St.	01/21/2025		06:26	0-2	.000	0-2	.000	2-2	1.000	0	1	1	2.1	1	0	3	0	0	2	3.6
Fresno St.	01/25/2025		20:55	1-3	.333	0-2	.000	0-0	.000	0	2	2	2.1	1	0	0	0	1	2	3.6
at Boise St.	01/28/2025		17:19	3-4	.750	2-3	.667	0-0	.000	0	0	0	2.0	1	0	1	0	2	8	3.8
San Diego St.	02/01/2025		06:53	0-5	.000	0-1	.000	0-0	.000	1	0	1	1.9	0	1	0	0	0	0	3.6
Colorado St.	02/04/2025		03:56	0-0	.000	0-0	.000	0-0	.000	0	0	0	1.8	1	0	1	1	0	0	3.4
at UNLV	02/08/2025		08:13	0-2	.000	0-2	.000	0-0	.000	0	0	0	1.8	0	0	1	0	0	0	3.3
Boise St.	02/13/2025		08:23	0-1	.000	0-1	.000	2-2	1.000	0	1	1	1.7	0	1	0	0	0	2	3.2
at San Jose St.	02/19/2025		09:08	0-3	.000	0-1	.000	1-2	.500	0	1	1	1.7	0	0	0	0	0	1	3.2
Utah St.	02/22/2025		02:39	0-0	.000	0-0	.000	0-0	.000	0	0	0	1.6	0	0	2	0	0	0	3.0
at Wyoming	02/26/2025		07:20	0-0	.000	0-0	.000	1-2	.500	0	0	0	1.6	0	0	0	0	0	1	3.0
at Fresno St.	03/01/2025		01:18	0-0	.000	0-0	.000	0-0	.000	0	0	0	1.5	0	0	0	0	0	0	2.9
Totals		2	494:21	30-98	.306	12-58	.207	11-14	.786	7	37	44	1.5	36	24	32	3	15	83	2.9

TOP PERFORMANCES

PointsSeason MW Career8, Boise St. (1/28) 13, San José St. (1/31/24) 13, San José St. (1/31/24)FGMSeason MW Career3, 4x, last: Boise St. (1/28) 4, 2xFGASeason MW Career11, Morehead St. (11/7) 7, Wyoming (2/24/24) (Career3PT FGMSeason S. 2x2, Boise St. (1/28) 3, 2x3PT FGASeason MW Career2, Boise St. (1/28) 3, 2x3PT FGASeason MW Career7, Morehead St. (11/7) 5, Wyoming (2/24/24) 7, Morehead St. (11/7)FTMSeason MW Career2, 4x, last: Boise St. (2/13) 3, San Diego St. (2/28/24) 2, San Diego St. (2/28/24) 3, San Diego St. (2/28/24) 4, Gonzaga (11/24)Asts.Season Season MW Career5, Wyoming (1/8) 5, 2x, last: Wyoming (1/8) 5, 2x, last: Wyoming (1/8) 5, 2x, last: Wyoming (1/8) 4, Gonzaga (11/24)BlocksSeason MW MW Career1, 3x, last: CSU (2/4) 1, Colorado State (2/4) 1, 3x, last: CSU (2/4)StealsSeason MW 2, 3x, last: Boise St. (1/28) 2, 3x, last: Fresno St. (3/1) 0, 15x, last: Fresno St. (2/21/24)Min.Season MW 34, Boise St. (2/21/24)			
MW Career4, 2x 4, 2xFGASeason MW Career11, Morehead St. (11/7) 7. Wyoming (2/24/24) 1. Morehead St. (11/7)3PT FGMSeason X. 2x Career2. Boise St. (1/28) 3. 2x Career3PT FGASeason X. 2x Career7. Morehead St. (11/7) 5. Wyoming (2/24/24) 7. Morehead St. (11/7)FTMSeason X. 2x Career7. Morehead St. (11/7) 5. Wyoming (2/24/24) 7. Morehead St. (11/7)FTMSeason X. 3an Diego St. (2/28/24) Career2. 4x, last: Boise St. (2/28/24) 3. San Diego St. (2/28/24) CareerFTASeason X. 3an Diego St. (2/28/24) Career2. 7x, last:Wyoming (2/26) 3. San Diego St. (2/28/24) CareerFTASeason X. 3an Diego St. (2/28/24) Career5. Wyoming (1/8) 5. 2x, last: Wyoming (1/8) S. 2x, last: Wyoming (1/8) CareerAsts.Season X. 4x, last: SDSU (1/4) Career1. 3x, last: SDSU (1/4) CareerBlocksSeason Z. 4x, last: Boise St. (1/28) Career2. 4x, last: Boise St. (1/28) Z. 3x, last: Boise St. (1/28) Z. 3x, last: Boise St. (1/28)TOSeason MW Q. 24x, last: Freson St. (3/1) Q. 24x, last: Freson St. (3/1) Q. 24x, last: Freson St. (3/1) Q. 24x, last: Freson St. (3/1) MWMin.Season Season33, Wyoming (1/8) S4, Boise St. (2/21/24)	Points	MW	13, San José St. (1/31/24)
MW Career7, Wyoming (2/24/24) (Career3PT FGMSeason MW 3, 2x Career2, Boise St. (1/28) 3, 2x3PT FGASeason MW Career7, Morehead St. (11/7) 5, Wyoming (2/24/24) CareerFTMSeason MW Career7, Morehead St. (11/7)FTMSeason 2, 4x, last: Boise St. (2/13) MW Career2, 4x, last: Boise St. (2/28/24) CareerFTASeason 2, 7x, last:Wyoming (2/26) MW 3, San Diego St. (2/28/24)FTASeason MW 3, San Diego St. (2/28/24) CareerFTASeason 2, 7x, last: Wyoming (1/8) 5, 2x, last: Wyoming (1/8) S, 2x, last: Wyoming (1/8) CareerAsts.Season 2, 2x, last: Wyoming (1/8) CareerAsts.Season 2, 4x, last: SDSU (1/4) CareerBlocksSeason 2, 4x, last: CSU (2/4) MW CareerStealsSeason 2, 3x, last: Boise St. (1/28) CareerTOSeason 0, 12x, last: Fresno St. (3/1) MW 0, 15x, last: Fresno St. (3/1)Min.Season 33, Wyoming (1/8) 34, Boise St. (2/21/24)	FGM	MW	4, 2x
MW 3, 2x Career 3, 2x 3PT FGA Season 7, Morehead St. (11/7) MW 5, Wyoming (2/24/24) Career 7, Morehead St. (11/7) FTM Season 2, 4x, last: Boise St. (2/13) MW 3, San Diego St. (2/28/24) Career 3, San Diego St. (2/28/24) FTA Season 2, 7x, last:Wyoming (2/26) MW 3, San Diego St. (2/28/24) Career 5, 2x, last: Wyoming (1/8) Stasts Season MW 5, 2x, last: Wyoming (1/8) Career 5, 2x, last: SDSU (1/4) Career 1, 3x, last: CSU (2/4) NW 1, 3x, last: CSU (2/4) Blocks Season 2, 4x, last: Boise St. (1/28) Career 2, 5x, last: Boise St. (1/28) Career 2, 5x, last: Boise St. (1/28) Career 2, 5x, last: Fres	FGA	MW	7, Wyoming (2/24/24)
MW 5, Wyoming (2/24/24) Career 7, Morehead St. (11/7) FTM Season 2, 4x, last: Boise St. (2/13) MW 3, San Diego St. (2/28/24) Career 3, San Diego St. (2/28/24) FTA Season 2, 7x, last:Wyoming (2/26) MW FTA Season 2, 7x, last:Wyoming (1/8) Career 3, San Diego St. (2/28/24) Career 5, 2x, last: Wyoming (1/8) Season 5, Wyoming (1/8) Asts. Season Season 4, Gonzaga (11/24) Z, 4x, last: SDSU (1/4) 2, 4x, last: SDSU (1/4) Career 1, 3x, last: CSU (2/4) MW 2, 4x, last: Boise St. (1/28) Career 2, 4x, last: Boise St. (1/28) Career 2, 5x, last: Boise St. (1/28) Career 2, 5x, last: Fresno St. (3/1) MW 0, 12x, last: Freson St. (3/1) Career 2, 4x, last: Fresno St. (3/1)	3PT FGM	MW	3, 2x
MW 3, San Diego St. (2/28/24) Career 3, San Diego St. (2/28/24) FTA Season 2, 7x, last:Wyoming (2/26) MW 3, San Diego St. (2/28/24) Career 3, 2x Reb. Season 5, Wyoming (1/8) Career 5, 2x, last: Wyoming (1/8) Career 5, 2x, last: SDSU (1/4) Career 4, Gonzaga (11/24) Blocks Season 1, 3x, last: CSU (2/4) MW 2, 4x, last: CSU (2/4) MW 2, 3x, last: Boise St. (1/28) Career 2, 5x, last: Boise St. (1/28) Career 2, 5x, last: Fresno St. (3/1) TO Season 0, 12x, last: Freson St. (3/1) Min. Season 33, Wyoming (1/8) MW 0, 24x, last: FS (3/1)	3PT FGA	MW	5, Wyoming (2/24/24)
MW 3, San Diego St. (2/28/24) Career 3, 2x Reb. Season 5, Wyoming (1/8) MW 5, 2x, last: Wyoming (1/8) Career 5, 2x, last: Wyoming (1/8) Asts. Season 4, Gonzaga (11/24) MW 2, 4x, last: SDSU (1/4) Career 4, Gonzaga (11/24) Blocks Season 1, 3x, last: CSU (2/4) MW 1, 3x, last: CSU (2/4) Career 1, 3x, last: CSU (2/4) Steals Season 2, 4x, last: Boise St. (1/28) MW 2, 3x, last: Boise St. (1/28) Career TO Season 0, 12x, last: Fresno St. (3/1) Min. Season 33, Wyoming (1/8) MW 34, Boise St. (2/21/24)	FTM	MW	3, San Diego St. (2/28/24)
MW 5, 2x, last: Wyoming (1/8) Career Career 5, 2x, last: Wyoming (1/8) Asts. Season 4, Gonzaga (11/24) MW 2, 4x, last: SDSU (1/4) Career 4, Gonzaga (11/24) Blocks Season 1, 3x, last: CSU (2/4) MW 1, Colorado State (2/4) Career 1, 3x, last: CSU (2/4) Steals Season 2, 4x, last: Boise St. (1/28) MW 2, 3x, last: Boise St. (1/28) Career 2, 5x, last: Boise St. (1/28) Career 2, 5x, last: Fresno St. (3/1) MW 0, 15x, last: Fresno St. (3/1) Min. Season 33, Wyoming (1/8) MW 34, Boise St. (2/21/24)	FTA	MW	3, San Diego St. (2/28/24)
MW 2, 4x, last: SDSU (1/4) Career 4, Gonzaga (11/24) Blocks Season 1, 3x, last: CSU (2/4) MW 1, Colorado State (2/4) Career 1, 3x, last: CSU (2/4) Steals Season 2, 4x, last: Boise St. (1/28) Career 2, 3x, last: Boise St. (1/28) Career 2, 5x, last: Boise St. (1/28) Career 2, 5x, last: Fresno St. (3/1) TO Season 0, 12x, last: Fresno St. (3/1) Min. Season 33, Wyoming (1/8) MW 34, Boise St. (2/21/24)	Reb.	MW	5, 2x, last: Wyoming (1/8)
MW 1, Colorado State (2/4) Career 1, 3x, last: CSU (2/4) Steals Season 2, 4x, last: Boise St. (1/28) MW 2, 3x, last: Boise St. (1/28) Career TO Season 0, 12x, last: Fresno St. (3/1) MW 0, 15x, last: Fresno St. (3/1) Min. Season 33, Wyoming (1/8) MW 34, Boise St. (2/21/24)	Asts.	MW	2, 4x, last: SDSU (1/4)
MW 2, 3x, last: Boise St. (1/28) Career 2, 5x, last: Boise St. (1/28) TO Season 0, 12x, last: Fresno St. (3/1) MW 0, 15x, last: Fresno St. (3/1) Career 0, 24x, last: FS (3/1) Min. Season 33, Wyoming (1/8) MW 34, Boise St. (2/21/24)	Blocks	MW	1, Colorado State (2/4)
MW 0, 15x, last: Fresno St. (3/1) Career 0, 24x, last: FS (3/1) Min. Season 33, Wyoming (1/8) MW 34, Boise St. (2/21/24)	Steals	MW	2, 3x, last: Boise St. (1/28)
MW 34, Boise St. (2/21/24)	ТО	MW	0, 15x, last: Fresno St. (3/1)
	Min.	MW	34, Boise St. (2/21/24)

PRODUCTION TRACKER

	2024-25	Career	
Double-Double			
Scored 10+ pts		2	
Scored 20+ pts			
10+ reb			
3+ 3-pt		2	

			Field G	oals	3-Poir	nt	F-Thr	ows	R	ebo	unds	5						Sco	ring
SEASON TEAM	GP-GS	MIN/AVG	FG-FGA	FG%	3FG-3FGA	3FG%	FT-FTA	FT%	OFF [DEF	тот	AVG	PF-FO	A	TO	BLK	STL	PTS	AVG
2023-24 UNM	32-6	645/20.2	31-97	.320	20-69	.290	15-21	.714	4	41	45	1.4	44-0	26	33	0	11	97	3.0
2024-25 UNM	29-2	494/17.0	30-98	.306	12-58	.207	11-14	.786	7	37	44	1.5	36-1	24	32	3	15	83	2.9
TOTAL	61-8	1140/18.7	61-195	.313	32-127	.252	26-35	.743	11	78	89	1.5	80-1	50	65	3	26	180	3.0



PARIS LAURO

F | 6-0 | SO | Dallas, Texas (Highland Park HS)

PPG	FG %	3PT %	FT %	RPG	APG	SPG	BPG	MPG
2.6	.411	.349	.000	1.3	0.2	0.1	0.2	7.7

NOTEWORTHY

Named MW Freshman of the Week on Dec. 26 last season
Averaged 17.3 ppg, 8.3 rpg, 2.0 bpg her junior season and 23.6 ppg, 8.0 rpg and 1.8 bpg and was named the District 7-6A Most Valuable Player her senior season.

Named to the TABC 5A All-Region Team, named Offensive Player of the Year for District 13-5A and earned academic all-district her junior year

• Majoring in exercise science

GAME-BY-GAME STATISTICS

				Tot	al	3-Point	ers	Free th	rows		Rebo	unds								
Opponent	Date	GS	MIN	FG-FGA	РСТ	3FG-3FGA	РСТ	FT-FTA	РСТ	OFF	DEF	тот /	VG	PF	A	то	BLK	STL	PTS	AVG
Northern Ariz.	11/04/2024		13:30	0-2	.000	0-2	.000	0-0	.000	0	2	2	2.0	0	1	0	0	0	0	0.0
Morehead St.	11/07/2024		09:45	0-2	.000	0-1	.000	0-0	.000	0	1	1	1.5	1	1	1	0	0	0	0.0
at Texas Tech	11/12/2024		04:34	1-1	1.000	0-0	.000	0-0	.000	0	1	1	1.3	0	0	0	0	0	2	0.7
Western N.M.	11/15/2024		14:00	3-7	.429	1-4	.250	0-0	.000	1	3	4	2.0	0	1	0	1	0	7	2.3
South Carolina St.	11/20/2024		17:01	1-4	.250	1-2	.500	0-0	.000	1	2	3	2.2	1	1	0	0	0	3	2.4
Gonzaga	11/24/2024		02:34	0-0	.000	0-0	.000	0-0	.000	0	0	0	1.8	1	0	0	0	0	0	2.0
UC Irvine	11/27/2024		00:47	0-0	.000	0-0	.000	0-0	.000	0	0	0	1.6	0	0	1	0	0	0	1.7
North Texas	12/01/2024		04:54	0-1	.000	0-1	.000	0-0	.000	0	1	1	1.5	0	0	0	1	0	0	1.5
New Mexico St.	12/06/2024		08:07	1-3	.333	1-2	.500	0-0	.000	0	0	0	1.3	0	0	1	0	0	3	1.7
at New Mexico St.	12/08/2024		06:36	1-2	.500	0-1	.000	0-0	.000	2	0	2	1.4	0	0	1	0	0	2	1.7
Pepperdine	12/15/2024		10:52	1-6	.167	0-3	.000	0-2	.000	1	1	2	1.5	0	0	2	0	0	2	1.7
Abilene Christian	12/21/2024		03:18	0-0	.000	0-0	.000	0-0	.000	0	0	0	1.3	0	0	0	0	0	0	1.6
at Air Force	12/29/2024		03:25	0-3	.000	0-2	.000	0-0	.000	1	0	1	1.3	0	0	1	0	1	0	1.5
at San Diego St.	01/04/2025		08:28	2-2	1.000	1-1	1.000	0-0	.000	1	0	1	1.3	0	0	0	0	0	5	1.7
Wyoming	01/08/2025		05:10	1-3	.333	1-2	.500	0-0	.000	0	0	0	1.2	1	0	0	0	0	3	1.8
UNLV	01/12/2025		05:53	2-2	1.000	0-0	.000	0-0	.000	1	1	2	1.3	0	1	2	0	0	4	1.9
at Colorado St.	01/18/2025		03:11	0-2	.000	0-1	.000	0-0	.000	1	0	1	1.2	0	0	0	0	0	0	1.8
at Utah St.	01/21/2025		02:27	0-0	.000	0-0	.000	0-0	.000	0	1	1	1.2	0	0	0	0	0	0	1.7
Fresno St.	01/25/2025		07:40	0-3	.000	0-2	.000	0-0	.000	0	1	1	1.2	0	0	0	0	0	0	1.6
at Boise St.	01/28/2025		05:24	3-3	1.000	1-1	1.000	0-0	.000	0	3	3	1.3	0	0	0	0	0	7	1.9
San Diego St.	02/01/2025		13:28	0-3	.000	0-2	.000	0-0	.000	1	1	2	1.3	0	1	1	0	0	0	1.8
Colorado St.	02/04/2025		10:22	1-3	.333	1-3	.333	0-0	.000	0	0	0	1.3	0	0	0	1	0	3	1.9
at UNLV	02/08/2025		16:56	3-7	.429	2-4	.500	0-0	.000	1	4	5	1.4	3	0	0	1	1	8	2.1
Boise St.	02/13/2025		01:44	0-0	.000	0-0	.000	0-0	.000	0	0	0	1.4	0	0	0	0	0	0	2.0
at San Jose St.	02/19/2025		05:49	0-1	.000	0-1	.000	0-0	.000	0	0	0	1.3	1	0	1	0	0	0	2.0
Utah St.	02/22/2025		02:17	0-1	.000	0-1	.000	0-0	.000	0	1	1	1.3	0	0	1	1	0	0	1.9
at Wyoming	02/26/2025		05:06	0-0	.000	0-0	.000	0-0	.000	0	1	1	1.3	1	0	0	1	0	0	1.8
at Fresno St.	03/01/2025		22:40	7-9	.778	4-5	.800	0-0	.000	2	1	3	1.4	1	0	0	1	0	18	2.4
Air Force	03/04/2025		08:03	3-3	1.000	2-2	1.000	0-0	.000	0	1	1	1.3	0	1	0	0	0	8	2.6
Totals		0	224:00	30-73	.411	15-43	.349	0-2	.000	13	26	39	1.3	10	7	12	7	2	75	2.6

TOP PERFORMANCES

Points	Season MW Career	18, Fresno St. (3/1) 18, Fresno St. (3/1) 18, Fresno St. (3/1)
FGM	Season MW Career	7, Fresno St. (3/1) 7, Fresno St. (3/1) 7, Fresno St. (3/1)
FGA	Season MW Career	9, Fresno St. (3/1) 9, Fresno St. (3/1) 9, Fresno St. (3/1)
3PT FGM	Season MW Career	4, Fresno St. (3/1) 4, Fresno St. (3/1) 4, 2x, last: Fresno St. (3/1)
3PT FGA	Season MW Career	5, Fresno St. (3/1) 5, Fresno St. (3/1) 8, Gonzaga (12/22/23)
FTM	Season MW Career	1, Nevada (3/2/24) 1, 2x
FTA	Season MW Career	2, Pepperdine (12/15) 1, Nevada (3/2/24) 2, 2x, last: Pepp. (12/15)
Reb.	Season MW Career	5, UNLV (2/8) 6, Utah State (1/10/24) 6, Utah State (1/10/24)
Asts.	Season MW Career	1, 7x, last: Air Force (3/4) 1, 5x, last: Air Force (3/4) 1, 10x, last: Air Force (3/4)
Blocks	Season MW Career	1, 7x, last: Fresno St. (3/1) 1, 7x, last: Fresno St. (3/1) 1, 11x, last: Fresno St. (3/1)
Steals	Season MW Career	1, 2x, last: UNLV (2/8) 1, 2x, last: UNLV (2/8) 1, 4x, last: UNLV (2/8)
ТО	Season MW Career	0, 19x,last: Air Force (3/4) 0, 22x,last: Air Force (3/4) 0, 34x,last: Air Force (3/4)
Min.	Season MW Career	22, Fresno St. (3/1) 22, Fresno St. (3/1) 22, Fresno St. (3/1)

PRODUCTION TRACKER 2024-25 Career

Double-Double Scored 10+ pts	1	2	
Scored 20+ pts			
10+ reb			
3+ 3-pt	1	3	

			Field G	oals	3-Poi	nt	F-Thr	ows		Rebo	unds	5						Scor	ring
SEASON TEAM	GP-GS	MIN/AVG	FG-FGA	FG%	3FG-3FGA	3FG%	FT-FTA	FT%	OFF	DEF	тот	AVG	PF-FO	A	T0	BLK	STL	PTS	AVG
2023-24 UNM	22-0	152/6.9	19-47	.404	10-27	.370	2-3	.667	6	22	28	1.3	9-0	3	6	4	2	50	2.3
2024-25 UNM	29-0	224/7.7	30-73	.411	15-43	.349	0-2	.000	13	26	39	1.3	10-0	7	12	7	2	75	2.6
TOTAL	51-0	376/7.4	49-120	.408	25-70	.357	2-5	.400	19	48	67	1.3	19-0	10	18	11	4	125	2.5



NAYLI PADILLA

G | 5-9 | FR | Santa Cruz de Tenerife, Spain (ÍES Tarahales)

	PPG	FG %	3PT %	FT %	RPG	APG	SPG	BPG	MPG					
	3.8	.318	.310	.808	2.2	1.5	0.6	0.3	12.9					
	NOTEWORTHY													
,	• Played for Tenerife Central, CB Santa Cruz, Spar Gran Canaria in													
	Spain													

• Majoring in business administration

GAME-BY-GAME STATISTICS

				Tota	al	3-Pointe	ers	Free t	nrows		Rebo	unds	5							
Opponent	Date	GS	MIN	FG-FGA	РСТ	3FG-3FGA	РСТ	FT-FTA	РСТ	OFF	DEF	тот	AVG	PF	A	то	BLK	STL	PTS	AVG
Northern Ariz.	11/04/2024		08:52	0-0	.000	0-0	.000	0-0	.000	0	3	3	3.0	1	2	0	1	0	0	0.0
Morehead St.	11/07/2024		00:31	0-0	.000	0-0	.000	0-0	.000	0	1	1	2.0	0	0	0	0	0	0	0.0
Western N.M.	11/15/2024		09:54	1-3	.333	1-2	.500	1-2	.500	0	0	0	1.3	0	0	0	0	2	4	1.3
South Carolina St.	11/20/2024		05:14	0-1	.000	0-1	.000	2-2	1.000	0	1	1	1.3	0	2	0	0	1	2	1.5
Pepperdine	12/15/2024		10:22	1-4	.250	1-3	.333	4-4	1.000	0	1	1	1.2	0	1	1	0	2	7	2.6
Sacramento St.	12/19/2024		12:33	0-1	.000	0-1	.000	1-2	.500	0	0	0	1.0	0	1	0	0	1	1	2.3
Abilene Christian	12/21/2024		21:22	3-9	.333	1-4	.250	2-3	.667	2	3	5	1.6	1	3	2	1	0	9	3.3
at Air Force	12/29/2024		15:47	0-1	.000	0-0	.000	0-0	.000	0	2	2	1.6	0	2	0	1	0	0	2.9
Nevada	01/01/2025		05:34	0-3	.000	0-2	.000	0-0	.000	0	0	0	1.4	1	0	0	0	0	0	2.6
at San Diego St.	01/04/2025		01:27	0-0	.000	0-0	.000	0-0	.000	0	0	0	1.3	0	0	0	0	0	0	2.3
Wyoming	01/08/2025		02:54	0-1	.000	0-0	.000	0-0	.000	0	0	0	1.2	1	2	0	0	0	0	2.1
UNLV	01/12/2025		00:52	0-0	.000	0-0	.000	0-0	.000	0	0	0	1.1	0	0	1	0	0	0	1.9
at Colorado St.	01/18/2025		01:28	0-0	.000	0-0	.000	0-0	.000	0	0	0	1.0	0	0	1	0	0	0	1.8
Fresno St.	01/25/2025		03:18	0-0	.000	0-0	.000	0-0	.000	0	1	1	1.0	0	1	1	0	0	0	1.6
at Boise St.	01/28/2025		18:24	2-6	.333	1-2	.500	0-0	.000	0	1	1	1.0	1	0	3	0	0	5	1.9
San Diego St.	02/01/2025		29:47	4-11	.364	2-5	.400	2-2	1.000	1	6	7	1.4	2	2	1	0	2	12	2.5
Colorado St.	02/04/2025		21:40	3-7	.429	1-2	.500	1-2	.500	1	6	7	1.7	3	2	3	0	2	8	2.8
at UNLV	02/08/2025		29:18	1-10	.100	1-4	.250	0-0	.000	2	5	7	2.0	1	5	1	0	0	3	2.8
Boise St.	02/13/2025	*	18:04	4-8	.500	1-2	.500	0-0	.000	0	1	1	1.9	0	3	1	1	1	9	3.2
at San Jose St.	02/19/2025		22:56	4-9	.444	1-5	.200	4-5	.800	1	4	5	2.1	4	0	4	1	0	13	3.7
Utah St.	02/22/2025		20:20	3-5	.600	2-3	.667	2-2	1.000	1	3	4	2.2	1	1	0	1	1	10	4.0
at Wyoming	02/26/2025		24:01	1-3	.333	1-3	.333	0-0	.000	0	4	4	2.3	0	4	2	1	1	3	3.9
at Fresno St.	03/01/2025		13:43	1-3	.333	0-2	.000	0-0	.000	0	1	1	2.2	2	3	1	0	1	2	3.8
Air Force	03/04/2025		10:11	0-3	.000	0-1	.000	2-2	1.000	1	1	2	2.2	0	3	1	0	0	2	3.8
Totals		1	308:32	28-88	.318	13-42	.310	21-26	.808	9	44	53	2.2	18	37	23	7	14	90	3.8

TOP PERFORMANCES

Points	Season MW Career	13, SJSU (2/19) 13, SJSU (2/19) 13, SJSU (2/19)
FGM	Season MW Career	4, 3x, last: SJSU (2/19) 4, 3x, last: SJSU (2/19) 4, 3x, last: SJSU (2/19)
FGA	Season MW Career	11, SDSU (2/1) 11, SDSU (2/1) 11, SDSU (2/1)
3PT FGM	Season MW Career	2, 2x, last: Utah St. (2/22) 2, 2x, last: Utah St. (2/22) 2, 2x, last: Utah St. (2/22)
3PT FGA	Season MW Career	5, 2x, last: SJSU (2/19) 5, 2x, last: SJSU (2/19) 5, 2x, last: SJSU (2/19)
FTM	Season MW Career	4, 2x, last: SJSU (2/19) 4, SJSU (2/19) 4, 2x, last: SJSU (2/19)
FTA	Season MW Career	5, SJSU (2/19) 5, SJSU (2/19) 5, SJSU (2/19)
Reb.	Season MW Career	7, 3x, last: UNLV (2/8) 7, 3x, last: UNLV (2/8) 7, 3x, last: UNLV (2/8)
Asts.	Season MW Career	5, UNLV (2/8) 5, UNLV (2/8) 5, UNLV (2/8)
Blocks	Season MW Career	1, 7x, last: Wyoming (2/26) 1, 5x, last: Wyoming (2/26) 1, 7x, last: Wyoming (2/26)
Steals	Season MW Career	2, 4x, last: CSU (2/4) 2, 2x, last: CSU (2/4) 2, 4x, last: CSU (2/4)
ТО	Season MW Career	0, 10x, last: Utah St. (2/22) 0, 5x, last: Utah St. (2/22) 0, 10x, last: Utah St. (2/22)
Min.	Season MW Career	29, 2x, last: UNLV (2/8) 29, 2x, last: UNLV (2/8) 29, 2x, last: UNLV (2/8)
PR	ορυςτ	ION TRACKER

PRODUCTIO	ON TRAC	KER
	2024-25	Career
Double-Double Scored 10+ pts Scored 20+ pts 10+ reb 3+ 3-pt	3	3

				Field G	ioals	3-Poir	nt	F-Thr	ows		Rebo	unds	5			Scoring				
SEASON	TEAM	GP-GS	MIN/AVG	FG-FGA	FG%	3FG-3FGA	3FG%	FT-FTA	FT%	OFF	DEF	тот	AVG	PF-FO	A	T0	BLK	STL	PTS	AVG
2024-25	UNM	24-1	309/12.9	28-88	.318	13-42	.310	21-26	.808	9	44	53	2.2	18-0	37	23	7	14	90	3.8
TOT	AL	24-1	309/12.9	28-88	.318	13-42	.310	21-26	.808	9	44	53	2.2	18-0	37	23	7	14	90	3.8



JOANA MAGALHÃES G | 5-5 | FR | Lisbon, Portugal (Quinta Do Marquês)



PPG	FG %	3PT %							
7.0	.411	.258	.698	3.8	2.5	1.3	0.2	23.1	
 At leas Average MW gan Has sc Played in 2023- 22. 	nes ored in d for CRC	in 21 gam opg, 1.4 s louble fig Quinta I won a cl	pg, 2.6 a gures in 1 Dos Lom nampion	apg, 5.2 r 10 MW g 1bos and ship whi	pg, shoo ames won the	nationa	% in 27.6 I champi 1arquês i	onship	

GAME-BY-GAME STATISTICS

				Tota	al	3-Point	ers	Free t	hrows		Rebo	unds								
Opponent	Date	GS	MIN	FG-FGA	РСТ	3FG-3FGA	РСТ	FT-FTA	PCT	OFF	DEF	TOT	AVG	PF	A	то	BLK	STL	PTS	AVG
Northern Ariz.	11/04/2024	*	18:05	3-6	.500	0-0	.000	0-0	.000	0	2	2	2.0	4	2	6	0	1	6	6.0
Morehead St.	11/07/2024	*	17:43	0-2	.000	0-1	.000	0-0	.000	0	3	3	2.5	1	6	3	0	2	0	3.0
at Texas Tech	11/12/2024	*	02:34	0-0	.000	0-0	.000	0-0	.000	0	0	0	1.7	2	0	3	0	0	0	2.0
Western N.M.	11/15/2024		18:03	1-5	.200	0-2	.000	1-2	.500	0	2	2	1.8	1	5	1	0	1	3	2.3
South Carolina St.	11/20/2024	*	17:43	3-4	.750	1-1	1.000	1-2	.500	0	1	1	1.6	1	5	0	0	3	8	3.4
Gonzaga	11/24/2024	*	08:46	1-3	.333	0-1	.000	0-0	.000	0	2	2	1.7	1	1	1	0	0	2	3.2
UC Irvine	11/27/2024	*	15:00	0-2	.000	0-0	.000	0-0	.000	0	5	5	2.1	1	2	1	0	0	0	2.7
North Texas	12/01/2024	*	12:16	0-2	.000	0-1	.000	0-0	.000	0	1	1	2.0	1	1	4	1	2	0	2.4
New Mexico St.	12/06/2024	*	20:36	2-4	.500	0-1	.000	0-0	.000	0	3	3	2.1	2	3	0	0	0	4	2.6
at New Mexico St.	12/08/2024	*	14:42	1-2	.500	0-0	.000	0-0	.000	0	0	0	1.9	3	0	1	0	1	2	2.5
Pepperdine	12/15/2024	*	19:55	1-3	.333	1-3	.333	1-2	.500	0	2	2	1.9	2	3	1	0	2	4	2.6
Sacramento St.	12/19/2024	*	24:43	4-6	.667	1-2	.500	0-0	.000	0	3	3	2.0	5	2	2	0	2	9	3.2
Abilene Christian	12/21/2024	*	29:57	1-3	.333	1-3	.333	0-0	.000	0	1	1	1.9	2	3	5	0	1	3	3.2
at Air Force	12/29/2024	*	29:59	4-8	.500	1-4	.250	2-5	.400	0	5	5	2.1	2	4	3	0	2	11	3.7
Nevada	01/01/2025	*	31:04	2-9	.222	0-3	.000	6-8	.750	0	6	6	2.4	1	1	3	0	2	10	4.1
at San Diego St.	01/04/2025	*	30:11	2-7	.286	0-2	.000	1-3	.333	1	3	4	2.5	4	2	2	0	2	5	4.2
Wyoming	01/08/2025	*	29:03	3-7	.429	2-3	.667	0-0	.000	1	1	2	2.5	1	3	3	0	0	8	4.4
UNLV	01/12/2025	*	31:04	5-9	.556	0-2	.000	6-6	1.000	0	7	7	2.7	3	2	3	0	1	16	5.1
at Colorado St.	01/18/2025	*	30:23	7-14	.500	3-7	.429	3-3	1.000	1	6	7	2.9	5	1	2	0	0	20	5.8
at Utah St.	01/21/2025	*	34:06	6-8	.750	1-2	.500	4-4	1.000	0	6	6	3.1	4	4	2	1	4	17	6.4
Fresno St.	01/25/2025	*	21:13	2-9	.222	0-3	.000	0-0	.000	1	3	4	3.1	4	3	5	0	3	4	6.3
at Boise St.	01/28/2025	*	23:02	3-8	.375	1-3	.333	1-4	.250	0	6	6	3.3	0	5	3	0	1	8	6.4
San Diego St.	02/01/2025	*	16:45	0-7	.000	0-4	.000	1-2	.500	0	2	2	3.2	1	1	2	0	2	1	6.1
Colorado St.	02/04/2025	*	24:51	5-13	.385	2-4	.500	0-2	.000	1	3	4	3.3	3	3	1	0	0	12	6.4
at UNLV	02/08/2025	*	04:53	2-3	.667	1-2	.500	0-0	.000	0	0	0	3.1	0	0	1	0	0	5	6.3
Boise St.	02/13/2025		30:56	6-9	.667	1-3	.333	2-2	1.000	1	6	7	3.3	1	4	1	0	0	15	6.7
at San Jose St.	02/19/2025	*	29:30	3-7	.429	0-0	.000	4-4	1.000	1	1	2	3.2	3	2	1	0	3	10	6.8
Utah St.	02/22/2025	*	33:38	4-7	.571	0-0	.000	6-6	1.000	1	5	6	3.3	3	2	5	1	1	14	7.0
at Wyoming	02/26/2025	*	28:26	0-4	.000	0-2	.000	1-2	.500	0	9	9	3.5	3	3	5	1	1	1	6.8
at Fresno St.	03/01/2025	*	33:15	2-6	.333	0-2	.000	1-2	.500	1	6	7	3.6	3	4	5	0	3	5	6.8
Air Force	03/04/2025	*	34:36	5-13	.385	1-5	.200	3-4	.750	2	7	9	3.8	2	2	1	1	0	14	7.0
Totals		29	716:59	78-190	.411	17-66	.258	44-63	.698	11	107	118	3.8	69	79	76	5	40	217	7.0

			Field G	ioals	3-Poir	nt	F-Thr	ows		Rebo	unds							Scor	ring
SEASON TEAM	GP-GS	MIN/AVG	FG-FGA	FG%	3FG-3FGA	3FG%	FT-FTA	FT%	OFF	DEF	тот	AVG	PF-FO	A	T0	BLK	STL	PTS	AVG
2024-25 UNM	31-29	717/23.1	78-190	.411	17-66	.258	44-63	.698	11	107	118	3.8	69-2	79	76	5	40	217	7.0
TOTAL	31-29	717/23.1	78-190	.411	17-66	.258	44-63	.698	11	107	118	3.8	69-2	79	76	5	40	217	7.0

TOP	PERFORMANCES	

Points	Season MW Career	20, Colorado St. (1/18) 20, Colorado St. (1/18) 20, Colorado St. (1/18)
FGM	Season MW Career	7, Colorado St. (1/18) 7, Colorado St. (1/18) 7, Colorado St. (1/18)
FGA	Season MW Career	14, Colorado St. (1/18) 14, Colorado St. (1/18) 14, Colorado St. (1/18)
3PT FGM	Season MW Career	3, Colorado St. (1/18) 3, Colorado St. (1/18) 3, Colorado St. (1/18)
3PT FGA	Season MW Career	7, Colorado St. (1/18) 7, Colorado St. (1/18) 7, Colorado St. (1/18)
FTM	Season MW Career	6, 3x, last: Utah St. (2/22) 6, 3x, last: Utah St. (2/22) 6, 3x, last: Utah St. (2/22)
FTA	Season MW Career	8, Nevada (1/1) 8, Nevada (1/1) 8, Nevada (1/1)
Reb.	Season MW Career	9, 2x, last: Air Force (3/4) 9, 2x, last: Air Force (3/4) 9, 2x, last: Air Force (3/4)
Asts.	Season MW Career	6, Morehead St. (11/7) 5, Boise St. (1/28) 6, Morehead St. (11/7)
Blocks	Season MW Career	1, 5x, last: Air Force (3/4) 1, 4x, last: Air Force (3/4) 1, 5x, last: Air Force (3/4)
Steals	Season MW Career	4, Utah St. (1/21) 4, Utah St. (1/21) 4, Utah St. (1/21)
то	Season MW Career	0, 2x, last: NMSU (12/6) 1, 5x, last: Air Force (3/4 0, 2x, last: NMSU (12/6)
Min.	Season MW Career	34, 2x, last: Air Force (3/4) 34, 2x, last: Air Force (3/4) 34, 2x, last: Air Force (3/4)

PRODUCTIO	ON TRAC	KER
	2024-25	Career
Double-Double		
Scored 10+ pts	10	10
Scored 20+ pts	1	1
10+ reb		
3+ 3-pt	1	1
51 5 pt	1	1



HULDA JOAQUIM

F | 6-1 | GR | Maputo, Mozambique (Seward County CC)



PPG FG % 3PT % FT % RPG APG SPG BPG MPG 7.3 .548 .250 .566 7.0 0.8 0.7 0.6 24.9 NOTEWORTHY

• Third season with the Lobos

Third season with the Lobos
Leads team in rebounds, third in blocks, fourth in scoring
Eifth in MW in rebounds per game, leads in offensive rebounds per game in MW games
First double-double came against Morehead State, where she also set career high in made field goals and tied career high in blocks. Had second against South Carolina State with career-high 14 points. Led team in rebounds and points in the game. Third was at NMSU with 14 rebounds, 12 points & fourth was season-high 16 points and 11 rebounds at Air Force
Played in 31 games, averaging 15.4 minutes per game, 2.3 points per game, 4.2 rebounds per game, 0.7 assists per game, 0.4 steals per game and 0.3 blocks per game last season
Working on her master's in project management after graduating with a degree in business administration with a minor in economics

administration with a minor in economics

GAME-BY-GAME STATISTICS

				Tot	al	3-Point	ers	Free th	nrows		Rebo	unds								
Opponent	Date	GS	MIN	FG-FGA	PCT	3FG-3FGA	PCT	FT-FTA	PCT	OFF	DEF	TOT	AVG	PF	A	то	BLK	STL	PTS	AVG
Northern Ariz.	11/04/2024	*	22:19	1-4	.250	0-0	.000	2-2	1.000	3	4	7	7.0	0	0	0	1	1	4	4.0
Morehead St.	11/07/2024	*	28:01	6-12	.500	0-0	.000	0-0	.000	3	7	10	8.5	1	1	3	2	1	12	8.0
at Texas Tech	11/12/2024	*	24:13	1-2	.500	0-0	.000	0-0	.000	1	4	5	7.3	2	0	0	0	0	2	6.0
Western N.M.	11/15/2024	*	18:08	6-7	.857	0-0	.000	0-0	.000	3	6	9	7.8	1	0	2	1	2	12	7.5
South Carolina St.	11/20/2024	*	18:48	7-10	.700	0-0	.000	0-2	.000	7	3	10	8.2	1	1	2	0	0	14	8.8
Gonzaga	11/24/2024	*	18:07	2-3	.667	0-0	.000	0-0	.000	2	4	6	7.8	1	1	0	1	0	4	8.0
UC Irvine	11/27/2024	*	30:49	1-5	.200	0-0	.000	3-4	.750	5	3	8	7.9	2	1	0	3	0	5	7.6
North Texas	12/01/2024	*	23:20	3-5	.600	0-0	.000	3-4	.750	4	3	7	7.8	2	2	2	2	0	9	7.8
New Mexico St.	12/06/2024	*	29:28	1-4	.250	0-0	.000	0-0	.000	2	4	6	7.6	1	1	0	1	3	2	7.1
at New Mexico St.	12/08/2024	*	34:17	6-10	.600	0-0	.000	0-0	.000	6	8	14	8.2	3	0	0	1	1	12	7.6
Pepperdine	12/15/2024	*	20:54	6-6	1.000	0-0	.000	2-4	.500	2	1	3	7.7	3	0	1	0	1	14	8.2
Sacramento St.	12/19/2024	*	25:11	2-4	.500	0-0	.000	2-2	1.000	1	2	3	7.3	3	1	0	0	2	6	8.0
Abilene Christian	12/21/2024	*	16:48	2-4	.500	0-0	.000	0-0	.000	0	4	4	7.1	1	1	2	0	2	4	7.7
at Air Force	12/29/2024		31:56	6-9	.667	0-0	.000	4-7	.571	6	5	11	7.4	3	1	0	1	2	16	8.3
Nevada	01/01/2025		24:38	2-7	.286	0-0	.000	2-4	.500	5	6	11	7.6	2	1	0	1	0	6	8.1
at San Diego St.	01/04/2025	*	27:38	3-7	.429	0-0	.000	0-0	.000	2	3	5	7.4	4	0	0	0	2	6	8.0
Wyoming	01/08/2025		20:04	3-7	.429	1-1	1.000	2-2	1.000	3	3	6	7.4	0	2	0	0	0	9	8.1
UNLV	01/12/2025		28:06	0-1	.000	0-0	.000	2-4	.500	1	1	2	7.1	1	1	1	0	1	2	7.7
at Colorado St.	01/18/2025	*	33:13	2-3	.667	0-0	.000	1-2	.500	1	4	5	6.9	2	1	0	0	0	5	7.6
at Utah St.	01/21/2025	*	27:01	3-6	.500	0-0	.000	2-2	1.000	4	6	10	7.1	2	2	0	0	1	8	7.6
Fresno St.	01/25/2025	*	29:20	4-6	.667	0-0	.000	0-2	.000	4	2	6	7.0	0	1	0	0	1	8	7.6
at Boise St.	01/28/2025	*	30:36	6-9	.667	0-0	.000	0-0	.000	3	6	9	7.1	1	2	0	0	0	12	7.8
San Diego St.	02/01/2025	*	26:56	4-6	.667	0-0	.000	2-4	.500	3	5	8	7.2	4	0	0	1	0	10	7.9
Colorado St.	02/04/2025	*	25:04	1-3	.333	0-1	.000	0-0	.000	2	3	5	7.1	0	0	0	0	0	2	7.7
at UNLV	02/08/2025	*	25:28	0-3	.000	0-0	.000	1-2	.500	4	2	6	7.0	1	0	0	0	0	1	7.4
Boise St.	02/13/2025	*	30:08	5-7	.714	0-1	.000	1-2	.500	5	3	8	7.1	1	1	0	1	0	11	7.5
at San Jose St.	02/19/2025	*	28:04	3-6	.500	0-0	.000	1-4	.250	6	5	11	7.2	2	1	2	0	1	7	7.5
Utah St.	02/22/2025	*	23:19	4-6	.667	0-0	.000	0-0	.000	5	5	10	7.3	1	2	1	1	0	8	7.5
at Wyoming	02/26/2025	*	15:18	1-5	.200	0-1	.000	0-0	.000	1	2	3	7.2	1	0	3	1	1	2	7.3
at Fresno St.	03/01/2025	*	14:59	4-6	.667	0-0	.000	0-0	.000	2	2	4	7.1	0	0	0	2	0	8	7.4
Air Force	03/04/2025	*	20:28	2-4	.500	0-0	.000	0-0	.000	3	2	5	7.0	1	1	1	0	0	4	7.3
Totals		27	772:40	97-177	.548	1-4	.250	30-53	.566	99	118	217	7.0	47	25	20	20	22	225	7.3

Points Season 16, Air Force (12/29)

TOP PERFORMANCES

Foints	MW Career	16, Air Force (12/29) 16, Air Force (12/29) 16, Air Force (12/29)
FGM	Season MW Career	7, South Carolina St. (11/20) 6, 2x, last: Boise St. (1/28) 7, South Carolina St. (11/20)
FGA	Season MW Career	12, Morehead St. (11/7) 9, 2x, last: Boise St. (1/28) 12, Morehead St. (11/7)
3PT FGM	Season MW Career	1, Wyoming (1/8) 2, UNLV (1/20/24) 2, UNLV (1/20/24)
3PT FGA	Season MW Career	1, 3x, last: Boise St. (2/13) 3, UNLV (1/20/24) 3, UNLV (1/20/24)
FTM	Season MW Career	4, Air Force (12/29) 4, 2x, last:Air Force (12/29) 4, 2x, last:Air Force (12/29)
FTA	Season MW Career	7, Air Force (12/29) 7, Air Force (12/29) 7, Air Force (12/29)
Reb.	Season MW Career	14, NMSU (12/8) 12, Colorado St. (2/10/24) 14, NMSU (12/8)
Asts.	Season MW Career	2, 5x, last: Utah St. (2/22) 2, 5x, last: Utah St. (2/22) 4, Western N.M. (12/17/24)
Blocks	Season MW Career	3, UC Irvine (11/27) 2, 2x, last: Fresno St. (3/1) 3, 3x
Steals	Season MW Career	3, NMSU (12/6) 2, 5x, last: SDSU (1/4) 3, 2x, last: NMSU (12/6)
ТО	Season MW Career	0, 20x,last: Fresno St. (3/1) 0, 30x, last: FS (3/1) 0, 51x, last: FS (3/1)
Min.	Season MW Career	34, NMSU (12/8) 33, Colorado St. (1/18) 34, NMSU (12/8)

PRODUCTIO	DN TRAC 2024-25	
Double-Double Scored 10+ pts	4 9	4 9
Scored 20+ pts 10+ reb 3+ 3-pt	8	10

				Field G	oals	3-Poir	nt	F-Thr	ows		Rebo	unds							Scoring	
SEASON	TEAM	GP-GS	MIN/AVG	FG-FGA	FG%	3FG-3FGA	3FG%	FT-FTA	FT%	OFF	DEF	TOT	AVG	PF-FO	A	T0	BLK	STL	PTS	AVG
2022-23	UNM	13-0	80/6.2	11-26	.423	2-6	.333	4-6	.667	9	9	18	1.4	2-0	3	3	6	4	28	2.2
2023-24	UNM	31-0	478/15.4	30-74	.405	3-10	.300	9-14	.643	52	78	130	4.2	41-1	21	13	8	11	72	2.3
2024-25	UNM	31-27	773/24.9	97-177	.548	1-4	.250	30-53	.566	99	118	217	7.0	47-0	25	20	20	22	225	7.3
TOT	AL	75-27	1331/17.7	138-277	.498	6-20	.300	43-73	.589	160	205	365	4.9	90-1	49	36	34	37	325	4.3



DREW JORDON G | 5-11 | SO | Washington, DC (Wagner)



PPG	FG %	3PT %	FT %	RPG	APG	SPG	BPG	MPG
2.0	.583	.667	.500	1.0	0.6	0.1	0.1	6.0
NOTEV	VORTH	Y						
last seat • Average average as a fres • Led W lead the • Finishe with 3 g 10 game	son ged 6.0 d 1.9 reb shman 'agner w Seahaw ed in dou ames w	points p pounds p vith 54 n vks in fre uble figu ith 3 ste a block	er game ber gam nade fre ee-throw ures in 4 als and	e, shootii e, while e throws / percen games,	ng 40.99 playing 5, going tage recorde	% from t 16.3 min 54-69 fi d a stea	Sacred the floor, utes per rom the Il in 14 ga teals, as	and game line to ames

GAME-BY-GAME STATISTICS

				Tot	al	3-Point	ers	Free t	hrows	I	Rebo	unds	;							
Opponent	Date	GS	MIN	FG-FGA	PCT	3FG-3FGA	РСТ	FT-FTA	РСТ	OFF	DEF	тот	AVG	PF	A	то	BLK	STL	PTS	AVG
Northern Ariz.	11/04/2024		04:32	2-2	1.000	0-0	.000	0-0	.000	0	0	0	0.0	1	0	1	1	0	4	4.0
Morehead St.	11/07/2024		03:47	0-0	.000	0-0	.000	0-0	.000	1	0	1	0.5	0	0	0	0	0	0	2.0
at Texas Tech	11/12/2024		00:32	0-0	.000	0-0	.000	0-0	.000	0	0	0	0.3	0	0	1	0	0	0	1.3
Western N.M.	11/15/2024		07:30	2-2	1.000	0-0	.000	0-0	.000	0	3	3	1.0	1	0	1	0	1	4	2.0
South Carolina St.	11/20/2024		05:14	0-0	.000	0-0	.000	1-2	.500	1	0	1	1.0	0	1	0	0	0	1	1.8
UC Irvine	11/27/2024		04:46	1-1	1.000	0-0	.000	0-0	.000	0	0	0	0.8	0	0	0	0	0	2	1.8
Pepperdine	12/15/2024		01:30	0-0	.000	0-0	.000	0-0	.000	0	0	0	0.7	0	0	0	0	0	0	1.6
UNLV	01/12/2025		01:11	0-0	.000	0-0	.000	0-0	.000	0	0	0	0.6	0	0	0	0	0	0	1.4
at Colorado St.	01/18/2025		07:44	1-2	.500	0-0	.000	0-0	.000	0	2	2	0.8	2	0	1	0	0	2	1.4
at Utah St.	01/21/2025		09:00	2-3	.667	1-1	1.000	1-2	.500	1	0	1	0.8	0	1	1	0	0	6	1.9
Fresno St.	01/25/2025		03:21	0-0	.000	0-0	.000	0-0	.000	0	0	0	0.7	0	1	1	0	0	0	1.7
at Boise St.	01/28/2025		00:29	0-0	.000	0-0	.000	0-0	.000	0	0	0	0.7	1	0	0	0	0	0	1.6
at UNLV	02/08/2025		05:20	1-1	1.000	0-0	.000	0-0	.000	0	0	0	0.6	2	1	1	0	0	2	1.6
Utah St.	02/22/2025		04:03	0-1	.000	0-0	.000	0-0	.000	1	1	2	0.7	0	0	0	0	0	0	1.5
at Wyoming	02/26/2025		03:48	1-1	1.000	0-0	.000	2-2	1.000	0	0	0	0.7	0	0	0	0	0	4	1.7
at Fresno St.	03/01/2025		25:51	2-4	.500	0-0	.000	0-2	.000	1	5	6	1.0	0	5	0	0	0	4	1.8
Air Force	03/04/2025		13:38	2-7	.286	1-2	.500	0-0	.000	0	1	1	1.0	2	1	1	1	0	5	2.0
Totals		0	102:17	14-24	.583	2-3	.667	4-8	.500	5	12	17	1.0	9	10	8	2	1	34	2.0

PointsSeason
MW
Career6, Utah St. (1/21)
6, Utah St. (1/21)
17, LIU (2/24/24)FGMSeason
MW
Career2, 5x, last: Air Force (3/4)
2, 3x, last: Air Force (3/4)
7, LIU (2/24/24)FGASeason
MW
Career7, Air Force (3/4)
7, Air Force (3/4)
12, Saint Elizabeth (12/30/23)

TOP PERFORMANCES

3PT FGM	Season MW Career	1, 2x, last:Air Force (3/4) 1, 2x, last: Air Force (3/4) 1, 5x, last: Air Force (3/4)
3PT FGA	Season MW Career	2, Air Force (3/4)
FTM	Season MW Career	2, Wyoming (2/26) 2, Wyoming (2/26) 7, 2x, last: Sacred Heart (1/21/24)
FTA	Season MW Career	2, 4x, last: Fresno St. (3/1) 2, 3x, last: Fresno St. (3/1) 11, Sacred Heart (1/21/24)
Reb.	Season MW Career	6, Fresno St. (3/1) 6, Fresno St. (3/1) 6, 2x, last: Fresno St. (3/1)
Asts.	MW	5, Fresno St. (3/1) 5, Fresno St. (3/1) 5, Fresno St. (3/1)
Blocks	Season MW Career	1, 2x, last: Air Force (3/4) 1, Air Force (3/4) 2, Stonehill (2/3/24)
Steals	Season MW Career	1, Western N.M. (11/15) 3, 3x, last: FDU (3/2/24)
ТО	Season MW Career	0, 8x, last: FS (3/1) 0, 5x, last: FS (3/1) 0, 14x, last: FS (3/1)
Min.	Season MW Career	25, Fresno St. (3/1) 25, Fresno St. (3/1) 27, 2x, last: Saint Peter's (12/6/23)

PRODUCTION TRACKER 2024-25 Career Double-Double Scored 10+ pts 4 Scored 20+ pts 10+ reb 3+ 3-pt

				Field G	ioals	3-Poi	nt	F-Thr	ows		Rebo	ound	5					Sco	ring	
SEASON	TEAM	GP-GS	MIN/AVG	FG-FGA	FG%	3FG-3FGA	3FG%	FT-FTA	FT%	OFF	DEF	тот	AVG	PF-FO	A	T0	BLK	STL	PTS	AVG
2023-24	WC	28-1	462/16.5	56-137	.409	3-18	.167	54-69	.783	16	38	54	1.9	61-1	23	48	11	22	169	6.0
2024-25	UNM	17-0	102/6.0	14-24	.583	2-3	.667	4-8	.500	5	12	17	1.0	9-0	10	8	2	1	34	2.0
TOTAL FO	R UNM	17-0	102/6.0	14-24	.583	2-3	.667	4-8	.500	5	12	17	1.0	9-0	10	8	2	1	34	2.0
TOTA	۱L	45-1	564/12.5	70-161	.435	5-21	.238	58-77	.753	21	50	71	1.6	70-1	33	56	13	23	203	4.5



REZA PO G | 5-2 | FR | San Bruno, Calif. (Sacred Heart Cathedral)

PPG	FG %	3PT %	FT %	RPG	APG	SPG	BPG	MPG
2.8	.390	.389	.667	1.3	1.2	0.2	0.1	10.0
NOTEV	VORTH	Υ						

• Named West Coast Athletic League honorable mention her sophomore season and following her junior season, was named to the West Coast Athletic League first team and the San Francisco Chronicle Women's Basketball Player of the Year

• Averaged 12.2 points per game, 4.0 rebounds per game, 3.8 assists per game, 1.6 steals per game, while drawing 0.4 charges per game as a junior

• Majoring in criminology

GAME-BY-GAME STATISTICS

				Tot	al	3-Point	ers	Free th	nrows		Rebo	unds	5							
Opponent	Date	GS	MIN	FG-FGA	РСТ	3FG-3FGA	PCT	FT-FTA	РСТ	OFF	DEF	тот	AVG	PF	A	то	BLK	STL	PTS	AVG
Northern Ariz.	11/04/2024		15:13	2-5	.400	1-2	.500	0-0	.000	0	1	1	1.0	1	2	0	1	1	5	5.0
Morehead St.	11/07/2024		13:45	0-1	.000	0-0	.000	4-4	1.000	0	1	1	1.0	2	3	1	1	0	4	4.5
at Texas Tech	11/12/2024		23:10	1-3	.333	0-0	.000	2-5	.400	0	4	4	2.0	0	0	1	0	1	4	4.3
Western N.M.	11/15/2024		17:26	2-6	.333	1-4	.250	0-0	.000	0	2	2	2.0	0	5	0	0	0	5	4.5
South Carolina St.	11/20/2024		17:01	2-6	.333	2-5	.400	0-0	.000	0	2	2	2.0	0	3	1	0	0	6	4.8
Gonzaga	11/24/2024		04:42	0-1	.000	0-0	.000	0-0	.000	0	0	0	1.7	0	2	0	0	0	0	4.0
UC Irvine	11/27/2024		11:12	1-3	.333	0-1	.000	0-0	.000	0	3	3	1.9	0	0	2	0	0	2	3.7
North Texas	12/01/2024		17:55	2-5	.400	1-2	.500	1-2	.500	0	3	3	2.0	1	3	3	0	0	6	4.0
New Mexico St.	12/06/2024		06:12	1-1	1.000	0-0	.000	1-2	.500	0	2	2	2.0	0	1	0	0	0	3	3.9
at New Mexico St.	12/08/2024		04:08	0-0	.000	0-0	.000	0-0	.000	0	0	0	1.8	1	0	3	0	0	0	3.5
Pepperdine	12/15/2024		11:25	1-1	1.000	0-0	.000	1-1	1.000	0	1	1	1.7	0	1	0	0	2	3	3.5
Sacramento St.	12/19/2024		06:43	0-1	.000	0-0	.000	2-2	1.000	0	0	0	1.6	1	0	1	0	0	2	3.3
at Air Force	12/29/2024		07:03	0-0	.000	0-0	.000	0-0	.000	0	0	0	1.5	0	0	1	0	0	0	3.1
Nevada	01/01/2025		03:38	0-1	.000	0-0	.000	0-0	.000	0	2	2	1.5	0	0	1	0	0	0	2.9
Fresno St.	01/25/2025		04:18	1-1	1.000	0-0	.000	1-2	.500	0	1	1	1.5	0	0	0	0	0	3	2.9
at UNLV	02/08/2025		10:23	2-4	.500	2-3	.667	0-0	.000	0	2	2	1.5	0	2	1	0	0	6	3.1
at Wyoming	02/26/2025		03:48	1-2	.500	0-1	.000	0-0	.000	0	0	0	1.4	0	0	0	0	0	2	3.0
at Fresno St.	03/01/2025		01:18	0-0	.000	0-0	.000	0-0	.000	0	0	0	1.3	0	0	0	0	0	0	2.8
Totals		0	179:20	16-41	.390	7-18	.389	12-18	.667	0	24	24	1.3	6	22	15	2	4	51	2.8

TOP PERFORMANCES

Points	Season MW Career	6, 3x, last: UNLV (2/8) 6, UNLV (2/8) 6, 3x, last: UNLV (2/8)
FGM	Season MW Career	2, 5x, last: UNLV (2/8) 2, UNLV (2/8) 2, 5x, last: UNLV (2/8)
=GA	Season MW Career	6, 2x, last: SCSU (11/20) 4, UNLV (2/8) 6, 2x, last: SCSU (11/20)
3PT FGM	Season MW Career	2, 2x, last: UNLV (2/8) 2, UNLV (2/8) 2, 2x, last: UNLV (2/8)
3PT FGA	Season MW Career	5, South Carolina St. (11/20) 3, UNLV (2/8) 5, South Carolina St. (11/20)
FTM	Season MW Career	4, Morehead St. (11/7) 1, Fresno St. (1/25) 4, Morehead St. (11/7)
=ta	Season MW Career	5, Texas Tech (11/12) 2, Fresno St. (1/25) 5, Texas Tech (11/12)
Reb.	Season MW Career	4, Texas Tech (11/12) 2, 2x, last: UNLV (2/8) 4, Texas Tech (11/12)
Asts.	Season MW Career	5, Western N.M. (11/15) 2, UNLV (2/8) 5, Western N.M. (11/15)
Blocks	Season MW Career	1, 2x, last: MSU (11/7) 1, 2x, last: MSU (11/7)
Steals	Season MW Career	2, Pepperdine (12/15) 2, Pepperdine (12/15)
ТО	Season MW Career	0, 8x, last: FS (3/1) 0, 3x, last: FS (3/1) 0, 8x, last: FS (3/1)
Min.	Season MW Career	23, Texas Tech (11/12) 10, UNLV (2/8) 23, Texas Tech (11/12)

PRODUCTION TRACKER

2024-25 Career

Double-Double Scored 10+ pts Scored 20+ pts 10+ reb 3+ 3-pt

			Field G	ioals	3-Poir	nt	F-Thr	ows	F	Rebour	ds						Sco	ring
SEASON TEAM	GP-GS	MIN/AVG	FG-FGA	FG%	3FG-3FGA	3FG%	FT-FTA	FT%	OFF	DEF TO)T AVG	PF-FO	A	T0	BLK	STL	PTS	AVG
2024-25 UNM	18-0	179/10.0	16-41	.390	7-18	.389	12-18	.667	0	24 2	4 1.3	6-0	22	15	2	4	51	2.8
TOTAL	18-0	179/10.0	16-41	.390	7-18	.389	12-18	.667	0	24 2	4 1.3	6-0	22	15	2	4	51	2.8



24 AMHYIA MORELAND F|6-1|SR|Charlotte, N.C. (San José State)

Gem men	

100		PPG	FG %	3PT %	FT %	RPG	APG	SPG	BPG	MPG
166		5.7	.552	.000	.609	4.5	0.5	0.7	1.6	14.4
Kell ment		 First Lok At least Third in 44th in t Played t Started 	1 steal in 13 MW in blo he NCAA he last 2 se n 25 game	6 blocks ir 3 games w cks per ga in blocks, (easons at S es while pla	ith 4 agair me, third i 60th in blo 6an José S aying in 30	st ACU; 15 n MW gam ocks per ga tate and 1) last sease	ame year at Olo	d Dominio	n	ehind the
		 Made a 1 Produce shooting 		le-digit ga			am-high 34 nigh 26 poi		t Bethesda	a on 13-17
GAME-BY-	GAM	E STAT	ISTICS							
			Total			e throws	Rebounds			
Opponent	Date	GS MIN	FG-FGA	PCT 3FG-3F	GA PCT FT-	FTA PCT OI	FF DEF TOT	AVG PF A	TO BLK STL	PTS AVG

		100			Free throws					5										
Opponent	Date	GS	MIN	FG-FGA	PCT	3FG-3FGA	РСТ	FT-FTA	PCT	OFF	DEF	TOT	AVG	PF	A	то	BLK	STL	PTS	AVG
Northern Ariz.	11/04/2024		13:09	2-6	.333	0-0	.000	1-1	1.000	4	3	7	7.0	3	0	1	1	0	5	5.0
Morehead St.	11/07/2024		08:12	0-1	.000	0-0	.000	0-0	.000	1	3	4	5.5	3	0	3	1	0	0	2.5
at Texas Tech	11/12/2024		15:31	1-2	.500	0-1	.000	3-5	.600	3	5	8	6.3	5	0	0	0	1	5	3.3
Western N.M.	11/15/2024		17:23	2-6	.333	0-0	.000	1-2	.500	3	1	4	5.8	1	0	1	2	1	5	3.8
South Carolina St.	11/20/2024		17:48	6-7	.857	0-0	.000	0-0	.000	1	5	6	5.8	2	1	0	6	1	12	5.4
Gonzaga	11/24/2024		21:53	2-5	.400	0-0	.000	2-2	1.000	2	2	4	5.5	2	0	1	0	1	6	5.5
UC Irvine	11/27/2024		09:11	2-3	.667	0-0	.000	0-0	.000	0	0	0	4.7	3	1	1	0	1	4	5.3
North Texas	12/01/2024		16:40	4-6	.667	0-0	.000	2-3	.667	3	3	6	4.9	1	1	0	2	3	10	5.9
New Mexico St.	12/06/2024		10:32	2-4	.500	0-0	.000	0-2	.000	1	1	2	4.6	4	0	3	1	1	4	5.7
at New Mexico St.	12/08/2024		00:48	0-0	.000	0-0	.000	0-0	.000	0	0	0	4.1	2	0	1	0	0	0	5.1
Pepperdine	12/15/2024		17:36	5-8	.625	0-0	.000	2-4	.500	3	3	6	4.3	4	0	2	2	1	12	5.7
Sacramento St.	12/19/2024		14:49	3-6	.500	0-0	.000	1-1	1.000	4	2	6	4.4	2	1	1	3	0	7	5.8
Abilene Christian	12/21/2024		23:12	4-6	.667	0-0	.000	1-2	.500	6	4	10	4.8	3	2	2	2	4	9	6.1
at Air Force	12/29/2024	*	08:04	1-2	.500	0-0	.000	0-0	.000	0	1	1	4.6	5	2	1	1	0	2	5.8
Nevada	01/01/2025	*	15:22	4-7	.571	0-0	.000	2-2	1.000	4	2	6	4.7	4	0	2	2	0	10	6.1
at San Diego St.	01/04/2025		12:22	2-3	.667	0-0	.000	0-0	.000	1	1	2	4.5	1	1	1	0	0	4	5.9
Wyoming	01/08/2025	*	19:56	4-5	.800	0-0	.000	0-0	.000	2	2	4	4.5	2	1	1	3	0	8	6.1
UNLV	01/12/2025	*	11:47	2-4	.500	0-0	.000	0-0	.000	1	1	2	4.3	3	0	0	1	0	4	5.9
at Colorado St.	01/18/2025		06:47	1-1	1.000	0-0	.000	2-2	1.000	1	0	1	4.2	4	0	0	0	0	4	5.8
at Utah St.	01/21/2025		12:59	3-4	.750	0-0	.000	2-4	.500	2	4	6	4.3	2	0	3	0	2	8	6.0
Fresno St.	01/25/2025		10:40	1-1	1.000	0-0	.000	2-2	1.000	2	2	4	4.2	2	1	0	2	1	4	5.9
at Boise St.	01/28/2025		09:24	0-0	.000	0-0	.000	0-0	.000	0	3	3	4.2	2	1	1	1	1	0	5.6
San Diego St.	02/01/2025		13:04	1-3	.333	0-0	.000	0-0	.000	0	5	5	4.2	4	0	0	1	0	2	5.4
Colorado St.	02/04/2025		14:56	3-6	.500	0-1	.000	1-2	.500	1	4	5	4.3	2	0	1	2	0	7	5.5
at UNLV	02/08/2025		13:23	0-3	.000	0-0	.000	1-2	.500	0	1	1	4.1	4	1	1	1	3	1	5.3
Boise St.	02/13/2025		14:52	4-6	.667	0-0	.000	0-0	.000	2	3	5	4.2	5	0	1	1	0	8	5.4
at San Jose St.	02/19/2025		11:56	1-4	.250	0-0	.000	0-0	.000	0	3	3	4.1	2	0	1	2	0	2	5.3
Utah St.	02/22/2025		16:41	1-4	.250	0-0	.000	1-2	.500	4	3	7	4.2	5	0	2	4	1	3	5.2
at Wyoming	02/26/2025		21:42	6-8	.750	0-0	.000	0-3	.000	2	3	5	4.2	4	0	0	2	0	12	5.4
at Fresno St.	03/01/2025		25:01	4-8	.500	0-0	.000	3-3	1.000	2	8	10	4.4	4	1	1	5	0	11	5.6
Air Force	03/04/2025		19:32	3-5	.600	0-0	.000	1-2	.500	2	4	6	4.5	1	1	0	3	0	7	5.7
Totals		4	445:11	74-134	.552	0-2	.000	28-46	.609	57	82	139	4.5	91	15	32	51	22	176	5.7

т		FORMANCES
Points	Season MW Career	12, 3x, last: UW (2/26) 19, New Mexico (2/14/24) 26, Bethesda (CA) (11/27/23)
FGM	Season MW Career	6, 2x, last: UW (2/26) 8, 3x, last: Utah St. (2/21/24) 13, Bethesda (CA) (11/27/23)
FGA	Season MW Career	8, 3x, last: Fresno St. (3/1) 18, Utah St. (2/21/24) 18, Utah St. (2/21/24)
3PT FGM	Season MW Career	1, 3x 1, 4x
3PT FGA	Season MW Career	1, 2x, last: CSU (2/4) 2, Wyoming (2/282/24) 2, Wyoming (2/282/24)
FTM	Season MW Career	3, 2x, last: Fresno St. (3/1) 6, Nevada (1/26/23) 6, Nevada (1/26/23)
FTA	Season MW Career	5, Texas Tech (11/12) 8, Nevada (1/26/23) 8, Nevada (1/26/23)
Reb.	Season MW Career	10, 2x, last: Fresno St. (3/1) 13, Colorado St. (1/2/24) 13, Colorado St. (1/2/24)
Asts.	Season MW Career	2, 2x, last:Air Force (12/29) 5, Colorado St. (3/2/24) 5, Colorado St. (3/2/24)
Blocks	Season MW Career	6, South Carolina St. (11/20) 5, Fresno St. (3/1) 6, South Carolina St. (11/20)
Steals	Season MW Career	4, ACU (12/21) 3, 2x, last: UNLV (2/8) 4, ACU (12/21)
ТО	Season MW Career	0, 9x, last: Air Force (3/4) 0, 11x, last: Air Force (3/4) 0, 27x, last: Air Force (3/4)
Min.	Season MW Career	25, Fresno St. (3/1) 38, Fresno St. (1/3/24) 38, Fresno St. (1/3/24)

ON TRAC	KER
2024-25	Career
1	4
6	30
	1
2	5
	1 6

					oals	3-Poi	3-Point		F-Throws		Rebounds									
SEASON	TEAM	GP-GS	MIN/AVG	FG-FGA	FG%	3FG-3FGA	3FG%	FT-FTA	FT%	OFF	DEF	тот	AVG	PF-FO	A	T0	BLK	STL	PTS	AVG
2021-22	ODU	19-0	117/6.1	10-26	.385	0-0	.000	7-15	.467	16	21	37	1.9	27-0	3	18	10	5	27	1.4
2022-23	SJSU	30-10	509/17.0	59-144	.410	1-1	1.000	40-58	.690	52	62	114	3.8	109-6	7	55	24	22	159	5.3
2023-24	SJSU	30-25	645/21.5	148-274	.540	3-7	.429	48-77	.623	86	91	177	5.9	102-3	24	63	42	25	347	11.6
2024-25	UNM	31-4	445/14.4	74-134	.552	0-2	.000	28-46	.609	57	82	139	4.5	91-4	15	32	51	22	176	5.7
TOTAL FO	R UNM	31-4	445/14.4	74-134	.552	0-2	.000	28-46	.609	57	82	139	4.5	91-4	15	32	51	22	176	5.7
тоти	AL	110-39	1715/15.6	291-578	.503	4-10	.400	123-196	.628	211	256	467	4.2	329-13	49	168	127	74	709	6.4



333 VIANÈ CUMBER G | 5-11 | SR | Albuquerque, N.M. (Sandia HS)

100
All - M
Tel Int
nelli Mexico

GAME-BY-GAI

South Carolina St. 11/20/20

at New Mexico St. 12/08/2024 *

Abilene Christian 12/21/2024 *

Date

11/04/20

11/07/20

11/12/20

11/15/20

11/24/20

11/27/2024 *

12/01/2024 *

12/06/2024 *

12/15/2024 *

12/19/2024 *

12/29/2024 *

01/01/2025 *

01/04/2025 *

01/08/2025 *

01/12/2025 *

01/18/2025 *

01/21/2025 *

01/25/2025 *

01/28/2025 *

02/01/2025 *

02/04/2025 *

02/08/2025 *

02/13/2025 *

02/19/2025 *

02/22/2025 *

02/26/2025 *

03/01/2025 *

03/04/2025 *

37:10

35:06

31:53

38:19

29:08

37:57

35:26

36:35

37:14

31:32

34:50

30:50

36:49

37:33

32:20

34:07

36:26

33:16

24:22

43:16

34:11

33:40

33:33

17:36

31:57

5-16

7-13

5-9

3-9

5-14

9-13

6-14

6-15

5-13

3-11

6-12

2-8

7-16

8-18

7-15

7-14

3-13

2-6

4-10

10-22

3-9

6-17

3-15

1-7

6-13

31 1023:14 160-391 .409

.313

.538

.556

.333

.357

.692

.429

.400

.385

.273

.500

.250

.438

.444

.467

.500

.231

.333

.400

.455

.333

.353

.200

.143

.462

1-9

3-9

1-4

1-5

2-7

5-8

3-8

4-9

1-6

0-3

2-3

1-2

3-7

5-14

4-11

6-11

1-7

2-4

3-6

5-13

1-3

5-13

2-11

1-5

1-3

.111

.333 2-2 1.000 0 6 6 5.8

.250 7-7 1.000 0 6 6 5.8

.200 4-4 1.000 0 9 9

.286 0-0

.625

.375 3-3 1.000 0 8 8 6.6

.444 4-4 1.000 1 7 8 6.7

.167 6-6 1.000 0 5 5 6.6

.000 6-6 1.000 2 6 8

.667 2-2 1.000 0 4 4 6.5

.500

.429 8-9

.357 4-4 1.000 1 3 4 6.5

.364 1-2

.545 3-4

.143 1-2

.500 0-0

.500 0-0

.385 2-2

.333 3-4

.385 3-4

.182 0-0

.200 3-4

333 2-2 1.000 2 5 7

0-0

4-4 1.000

2-2 1.000

.000 5 4 9 6.4

.000 2

.889 1 10 11 6.6

.500 1 2 3 6.3

.750 0 3 3

.500 0 3 3 6.0

.000 1 7 8 6.1

.000 0 3 3 6.0

1.000

.750 2 4 6

.750

.000 0 1 1 5.8

.750 0 4 4 5.7

1

0 8 8 6.5

1

4

5

82-226 .363 78-86 .907 25 153 178 5.7 55 47 52 4 25 480 15.5

1

1

9 10 5.7

6.1

6.7

6.3

6.1

5.9

5.9

5.9

5.7

1 2 1 0 3

5

6

3

3 3 2 0 0 15 14.9

3 1 1 0 0 19 15.4

1 1 3 0 0 11 15.2

0 0

2 0 1 0 3 12 16.0

0 1

0

1 0 25 15.9

0 1 19 16.5

0 1

0 0 11 15.8

0 0

0 0

0 0

1 6 1 0 0

1 1 2 1 0

1 2 1 0 0

0 0 1 1 0

0

0 1 18 15.7

0 1 25 15.8

0 1 18 15.9

0 0 17 16.3

2 16 16.0

5 15.4

25 16.4

23 16.8

8 16.4

6 16.0

27 16.2

10 16.0

20 16.1

8 15.8

6 15.5

0 0 15 15.5

2 12 14.9

20 16.2

4 2 0

1 3 2

3 3 4

4 1 2

1 1 6

2 1 4

0 1 0

5 1 1

1 1 3

3 2 0

1 0 0

3 1 1

2 2 4

1 0 2

0 1 0

1 0 1

Opponent

Northern Ariz

Morehead St.

at Texas Tech

Western N.M.

Gonzaga

UC Irvine

North Texas

Pepperdine

at Air Force

Nevada

Wyoming

UNLV

New Mexico St.

Sacramento St.

at San Diego St.

at Colorado St.

at Utah St.

Fresno St.

at Boise St.

San Diego St.

Colorado St.

at San Jose St.

at Wyoming

at Fresno St.

Air Force

Totals

at UNLV

Boise St.

Utah St.

	Ρ	PG	FG %	31	⊃Т %	FT	%	RPG	;	AF	PG		SP	G		ΒP	G		MPG
	1	5.5	.409		363	.90	7	5.7		1	.5		0.8	3		0.	1		33.0
, , , , , , , , , , , , , , , , , , ,	Sele Lead At le Beca Mad 8th i MW Scor 8 thi layer 2019 Twice Nam Aver ssist: Led	acted to the ds MW in east 1 three ame the 2 le 55 consi in the NC. Freshmai red in dou ree-point historically 2-20 and 3 ce named ned the bi- raged 26.1 s and 3.3 her team	e-pointer 27th Lobo secutive fr AA in free n of the W uble figure ers agains y has made 2020-21 N MaxPreps est high s 5 points, S steals as a	son M' v %, in in 62 to rea ee thr e throw /eek N s in 17 t Mon e eight lew M s New chool 9.3 reb a junic of dist	3-pointers of the last ach 1000-c. ows, settin v %, 13th in lov. 15, 202 games, 4y tana State or more thr exico Gato Mexico Hig basketball bounds, 2.2	66 ga areer ing the 3-po 11 k with tied fo ee-poi rade (gh Scl playe assist	ames she points a prograr inters, 2 20+ po or the thin nters in a Girls Bas hool Girl r in New ts and 1.	e's play it CSU m record oth in 3 ints las rd-mosi a game. ketball is Bask Mexic 5 steals	red ir on Ja rd (w 3-po st sea t in a t in a I Play etba o by s her	an. 18; vas 35 inters, game ver of II Play MaxF senic	all-ti don /gam 21 ga in pro the N rer of Preps	ime le e in 2 mes v ogram rear the Y	eade 006 with histo	er in 6). Er 20+ ory a	care ndeo poi	eer th d at C ints 6 was th	ree- SU x th	poin on Ja is sea	ters an. 18 ason I time a
MI	E S	IAT	STICS Tota		3-Point	orc	Free t	hrowc		Rebo	unde								
9	GS	MIN	FG-FGA		3FG-3FGA				OFF	DEF			PF	A	то	BLK	STL	PTS	AVG
024	*	32:13	4-10	.400	2-4	.500	4-5	.800	0		8		2		-		1		14.0
024	*	30:23	8-15	.533	7-12	.583	0-0	.000	2	10	12	10.0	0	3	3	0	2	23	18.5
024			015															25	10.0
	*	35:26	3-9	.333	2-6	.333	2-2	1.000	0	3	3	7.7	3	2			0		16.5 15.7
	*	21:30	3-9 5-9	.333 .556	1-4	.250	2-2	1.000	1	1	2	6.3	0	1	2 0	1 0	0 1	10 13	15.7 15.0
024 024 024	*		3-9	.333			2-2 0-0		-	1 2	-	6.3 5.6		1 3	2 0 3	1 0 0	0	10 13 13	15.7

		Career	27, Boise St. (2/13)
	FGM	Season MW Career	10, Boise St. (2/13) 10, Boise St. (2/13) 10, Boise St. (2/13)
	FGA	Season MW Career	22, Boise St. (2/13) 22, 2x, last: Boise St. (2/13) 22, 2x, last: Boise St. (2/13)
a	3PT FGM	Season MW Career	7, Morehead St. (11/7) 6, 2x, last: Boise St. (1/28) 8, Montana St. (11/23/23)
2.5	3PT FGA	Season MW Career	14, Utah St. (1/21) 14, Utah St. (1/21) 15, Montana State (11/23)
1	FTM	Season MW Career	8, Colorado St. (1/18) 8, Colorado St. (1/18) 8, Colorado St. (1/18)
	FTA	Season MW Career	9, Colorado St. (1/18) 9, Colorado St. (1/18) 9, Colorado St. (1/18)
	Reb.	Season MW Career	12, Morehead St. (11/7) 11, 3x, last: CSU (1/18) 14, Eastern Illinois (11/28)
	Asts.	Season MW Career	6, Utah St. (1/21) 6, Utah St. (1/21) 6, Utah St. (1/21)
	Blocks	Season MW Career	1, 4x, last: Boise St. (2/13) 1, 10x 1, 13x
	Steals	Season MW Career	4, Gonzaga (11/24) 3, 2x, last: SJSU (2/19) 4, 2x, last: Gonzaga (11/24)
	ТО	Season MW Career	0, 7x, last: Fresno St. (3/1) 0, 25x, last: Fresno St. (3/1) 0, 41x, last: Fresno St. (3/1)
	Min.	Season MW Career	43, Boise St. (2/13) 43, Boise St. (2/13) 43, 2x, last: Boise St. (2/13)

TOP PERFORMANCES Season 27, Boise St. (2/13) MW 27, Boise St. (2/13)

PRODUCTI	ON TRAC	KER
	2024-25	Career
Double-Double	3	6
Scored 10+ pts	26	62
Scored 20+ pts	8	14
10+ reb	3	6
3+ 3-pt	14	38

				Field Go	als	3-Point		F-Throws		Rebounds					Scoring					
SEASON	TEAM	GP-GS	MIN/AVG	FG-FGA	FG%	3FG-3FGA	3FG%	FT-FTA	FT%	OFF	DEF	тот	AVG	PF-FO	A	T0	BLK	STL	PTS	AVG
2021-22	UNM	18-1	198/11.0	25-62	.403	15-45	.333	2-2	1.000	4	25	29	1.6	6-0	5	10	1	5	67	3.7
2022-23	UNM	33-15	757/22.9	107-249	.430	73-180	.406	18-22	.818	5	90	95	2.9	39-0	30	32	3	17	305	9.2
2023-24	UNM	29-29	975/33.6	119-331	.360	70-214	.327	22-30	.733	18	157	175	6.0	48-0	39	35	5	22	330	11.4
2024-25	UNM	31-31	1023/33.0	160-391	.409	82-226	.363	78-86	.907	25	153	178	5.7	55-1	47	52	4	25	480	15.5
TOT	AL	111-76	2953/26.6	411-1033	.398	240-665	.361	120-140	.857	52	425	477	4.3	148-1	121	129	13	69	1182	10.6

40 CLARISSA CRAIG F/C | 6-3 | SR | Cincinnati, Ohio (Cincinnati)



PPG FG % 3PT % RPG APG SPG BPG MPG FT % ___ ---___ ------___ ---___ **NOTEWORTHY** •Played the last 3 seasons at Cincinnati • Averaged 4.5 points and 2.2 rebounds per game while averaging 12.7 minutes per game last season • Finished in double figures in three games, twice against Big 12 opponents with 13 points at Oklahoma behind 5-7 shooting and again with 12 points at UCF that included 4-4 shooting from the floor

Majoring in liberal arts and integrative studies

GAME-BY-GAME STATISTICS

т		RFORMANCES
Points	Season MW Career	16, Temple (2/11/23)
FGM	Season MW Career	7, Temple (2/11/23)
FGA	Season MW Career	9, 4x
3PT FGM	Season MW Career	
3PT FGA	Season MW Career	1, 3x, last: Texas Tech (2/3/24)
FTM	Season MW	8, East Carolina (1/16/22)
FTA	Season MW Career	10, East Carolina (1/16/22)
Reb.	Season MW Career	10, IUC (12/4/22)
Asts.	Season MW Career	4, Temple (2/11/23)
Blocks	Season MW Career	2, 4x
Steals	Season MW Career	3, UTA (11/25/22)
ТО	Season MW Career	0, 2x
Min.	Season MW Career	36, Temple (2/11/23)

PRODUCTION TRACKER

2024-25 Career

Double-Double	1
Scored 10+ pts	13
Scored 20+ pts	
10+ reb	1
3+ 3-pt	

					oals	3-Point		F-Throws		Rebounds						Scoring				
SEASON	TEAM	GP-GS	MIN/AVG	FG-FGA	FG%	3FG-3FGA	3FG%	FT-FTA	FT%	OFF	DEF	TOT	AVG	PF-FO	A	TO	BLK	STL	PTS	AVG
2021-22	UC	28-1	332/11.9	35-88	.398	0-0	.000	20-29	.690	18	24	42	1.5	52-0	5	30	5	6	90	3.2
2022-23	UC	28-17	573/20.5	69-122	.566	0-2	.000	50-65	.769	46	51	97	3.5	79-4	8	48	15	11	188	6.7
2023-24	UC	21-0	267/12.7	30-60	.500	0-1	.000	35-45	.778	17	30	47	2.2	48-0	4	24	2	8	95	4.5
TOTAL FO	R UNM	0-0	0/0.0	0-0	.000	0-0	.000	0-0	.000	0	0	0	0.0	0-0	0	0	0	0	0	0.0
TOT	AL	77-18	1172/15.2	134-270	.496	0-3	.000	105-139	.755	81	105	186	2.4	179-4	17	102	22	25	373	4.8



LILLI HAKKARAINEN

G | 5-7 | FR | Kotka, Finland (Mäkelänrinne Upper Secondary School)



Opponent

PPG MPG FG % 3PT % FT % RPG APG SPG BPG 0.6 .200 .333 ---0.6 0.0 0.0 0.2 3.4 NOTEWORTHY • Played on the Finland National Team at the FIBA U20 Women's EuroBasket over the summer • Spent past two seasons with HBA-Märsky (Helsinki Basketball Academy) in the Naisten Korisliiga, the highest tier league in Finland • In the 2022-2023 season, was a vice-captain in 2022-23 and captain in 2023-24 • Averaged 11.0 ppg, 5.2 rpg and 1.8 apg and 25:41 minutes per game.. • Won the women's Finnish Championship and the Finnish Cup with Peli-Karhut in 2021-22 • Played 37 games with the Youth Finnish National Team • Majoring in pharmacy Speaks Finnish and Swedish **GAME-BY-GAME STATISTICS** Total 3-Pointers Free throws Rebounds Date GS MIN FG-FGA PCT 3FG-3FGA PCT FT-FTA PCT OFF DEF TOT AVG PF A TO BLK STL PTS AVG ----04 50 000 000 000 0 0 0 0 0 0 _

Totals		0 17:08	1-5	.200	1-3	.333	0-0	.000	2	1	3	0.6	000	0	1	3 0.6
at Wyoming	02/26/2025	03:00	0-0	.000	0-0	.000	0-0	.000	0	1	1	0.6	0 0 0	0	0	0 0.6
Nevada	01/01/2025	02:25	0-1	.000	0-0	.000	0-0	.000	1	0	1	0.5	0 0 0	0	1	0 0.8
Pepperdine	12/15/2024	01:30	0-0	.000	0-0	.000	0-0	.000	0	0	0	0.3	0 0 0	0	0	0 1.0
South Carolina St.	11/20/2024	05:14	1-3	.333	1-3	.333	0-0	.000	1	0	1	0.5	0 0 0	0	0	3 1.5
Western N.M.	11/15/2024	04:59	0-1	.000	0-0	.000	0-0	.000	0	0	0	0.0	0 0 0	0	0	0 0.0

т		RFORMANCES
Points	Season MW	3, South Carolina St. (11/20)
	Career	3, South Carolina St. (11/20)
FGM	Season MW	1, South Carolina St. (11/20)
	Career	1, South Carolina St. (11/20)
FGA	Season MW Career	3, South Carolina St. (11/20) 1, Nevada (1/1) 3, South Carolina St. (11/20)
3PT FGM	Season MW	1, South Carolina St. (11/20)
	Career	1, South Carolina St. (11/20)
3PT FGA	Season MW	3, South Carolina St. (11/20)
	Career	3, South Carolina St. (11/20)
FTM	Season MW Career	
FTA	Season MW Career	
Reb.	Season MW Career	1, 3x, last: UW (2/26) 1, 2x, last: UW (2/26) 1, 3x, last: UW (2/26)
Asts.	Season MW Career	
Blocks	Season MW Career	
Steals	Season MW Career	1, Nevada (1/1) 1, Nevada (1/1) 1, Nevada (1/1)
ТО	Season MW Career	0, 5x, last: UW (2/26) 0, 2x, last: UW (2/26) 0, 5x, last: UW (2/26)
Min.	Season MW Career	5, South Carolina St. (11/20) 3, UW (2/26) 5, South Carolina St. (11/20)

PRODUCTION TRACKER

2024-25 Career

Double-Double Scored 10+ pts Scored 20+ pts 10+ reb 3+ 3-pt

				Field G	ioals	3-Poi	nt	F-Thr	ows	F	Rebo	unds						Scoring
SEASON	TEAM	GP-GS	MIN/AVG	FG-FGA	FG%	3FG-3FGA	3FG%	FT-FTA	FT%	OFF	DEF	TOT AV	G PF-FC	A	T0	BLK	STL	PTS AVG
2024-25	UNM	5-0	17/3.4	1-5	.200	1-3	.333	0-0	.000	2	1	3 0.	5 0-0	0	0	0	1	3 0.6
TOT	AL	5-0	17/3.4	1-5	.200	1-3	.333	0-0	.000	2	1	3 0.	5 0-0	0	0	0	1	3 0.6

SEASON STATS

						Score by Periods					Game Records
тот	ОТ	4th	3rd	2nd	1st	Team	Neutral	Away	Home	Overall	Record
-	-				-		0-0	6-5	12-8	18-13	ALL GAMES
2201	13	555	566	505	562	New Mexico	0-0	6-3	5-4	11-7	CONFERENCE
2131	8	584	559	469	511	Opponents	0-0	0-2	7-4	7-6	NON-CONFERENCE
3	8	584	559	469	511	Opponents			-		

Теа	m Box Score																					
No	Player				Tota	l	3-Poir	nt	F-Thr	w		Reb	ounds									
NO.	riayei	GP-GS	MIN	AVG	FG-FGA	FG%	3FG-3FGA	3FG%	FT-FTA	FT%	OFF	DEF	тот	AVG	PF	DQ	Α	то	BLK	STL	PTS	AVG
33	CUMBER, Vianè	31-31	1023:14	33.0	160-391	.409	82-226	.363	78-86	.907	25	153	178	5.7	55	1	47	52	4	25	480	15.5
3	HOOKS, Destinee	31-30	883:25	28.5	185-409	.452	43-132	.326	63-105	.600	28	95	123	4.0	54	0	55	90	9	28	476	15.4
4	HARGROVE, Alyssa	31-31	967:46	31.2	93-242	.384	35-89	.393	34-47	.723	12	101	113	3.6	81	2	134	93	28	65	255	8.2
14	JOAQUIM, Hulda	31-27	772:40	24.9	97-177	.548	1-4	.250	30-53	.566	99	118	217	7.0	47	0	25	20	20	22	225	7.3
13	MAGALHÃES, Joana	31-29	716:59	23.1	78-190	.411	17-66	.258	44-63	.698	11	107	118	3.8	69	2	79	76	5	40	217	7.0
24	MORELAND, Amhyia	31-4	445:11	14.4	74-134	.552	0-2	.000	28-46	.609	57	82	139	4.5	91	4	15	32	51	22	176	5.7
11	PADILLA, Nayli	24-1	308:32	12.9	28-88	.318	13-42	.310	21-26	.808	9	44	53	2.2	18	0	37	23	7	14	90	3.8
1	MWAMBA, Lydie	12-0	90:06	7.5	12-29	.414	7-17	.412	5-6	.833	7	13	20	1.7	0	0	5	2	3	5	36	3.0
5	LANGERMANN, Lara	29-2	494:21	17.0	30-98	.306	12-58	.207	11-14	.786	7	37	44	1.5	36	1	24	32	3	15	83	2.9
21	PO, Reza	18-0	179:20	10.0	16-41	.390	7-18	.389	12-18	.667	0	24	24	1.3	6	0	22	15	2	4	51	2.8
10	LAURO, Paris	29-0	224:00	7.7	30-73	.411	15-43	.349	0-2	.000	13	26	39	1.3	10	0	7	12	7	2	75	2.6
15	JORDON, Drew	17-0	102:17	6.0	14-24	.583	2-3	.667	4-8	.500	5	12	17	1.0	9	0	10	8	2	1	34	2.0
45	HAKKARAINEN, LIIII	5-0	17:08	3.4	1-5	.200	1-3	.333	0-0	.000	2	1	3	0.6	0	0	0	0	0	1	3	0.6
Теа	im										59	61	120					25				
Tot	tal	31	6225		818-1901	.430	235-703	.334	330-474	.696	334	874	1208	39.0	476	10	460	480	141	244	2201	71.0
Op	ponents	31	6225		773-1902	.406	227-706	.322	358-495	.723	304	804	1108	35.7	476	10	476	445	116	235	2131	68.7

Team Statistics

Team Results

	UNM	OPP	Date	Opponent		Score	Att
Scoring	2201	2131	11/04/2024	Northern Ariz.	L	78-80	5114
Points per game	71.0	68.7	11/07/2024	Morehead St.	W	66-56	4372
Scoring margin	+2.3	-	11/12/2024	at Texas Tech	L	68-75	3690
Field goals-att	818-1901	773-1902	11/15/2024	Western N.M.	W	85-56	4521
Field goal pct	.430	.406	11/20/2024	South Carolina St.	W	80-38	4423
3 point fg-att	235-703	227-706	11/24/2024	Gonzaga	L	68-81	4943
3-point FG pct	.334	.322	11/27/2024	UC Irvine	W	65-62	4669
3-pt FG made per game	7.6	7.3	12/01/2024	North Texas	W	75-58	4489
Free throws-att	330-474	358-495	12/06/2024	New Mexico St.	L	71-81	4880
Free throw pct	.696	.723	12/08/2024	at New Mexico St.	L	60-68	547
F-Throws made per game	10.6	11.5	12/15/2024	Pepperdine	W	82-59	4575
Rebounds	1208	1108	12/19/2024	Sacramento St.	W	69-57	4260
Rebounds per game	39.0	35.7	12/21/2024	Abilene Christian	L	69-77	4672
Rebounding margin	+3.2	-	12/29/2024	at Air Force	W	69-63	684
Assists	460	476	01/01/2025	Nevada	W	70-62	5216
Assists per game	14.8	15.4	01/04/2025	at San Diego St.	W	68-59	1529
Turnovers	480	445	01/08/2025	Wyoming	W	73-67	4470
Turnovers per game	15.5	14.4	01/12/2025	UNLV	L	73-88	5767
Turnover margin	-1.1	14.4	01/18/2025	at Colorado St.	W	78-74	2338
Assist/turnover ratio	1.0	1.1	01/21/2025	at Utah St.	W	101-79	491
Steals	244	235	01/25/2025	Fresno St.	L	64-77	5127
Steals per game	7.9	7.6	01/28/2025	at Boise St.	L	80-89	1467
1.5		116	02/01/2025	San Diego St.	L	46-59	5186
Blocks	4.5	3.7	02/04/2025	Colorado St.	L	63-69	4414
Blocks per game	-	3.7	02/08/2025	at UNLV	L	65-90	1376
Winning streak	2	-	02/13/2025	Boise St.	Wot	88-83	4705
Home win streak	3	-	02/19/2025	at San Jose St.	W	72-65	356
Attendance	96860	16034	02/22/2025	Utah St.	W	73-65	5620
Home games-Avg/Game	20-4843	11-1458	02/26/2025	at Wyoming	L	40-59	2191
Neutral site-Avg/Game	-	0-0	03/01/2025	at Fresno St.	W	65-61	1365
			03/04/2025	Air Force	W	77-74	5437

CONFERENCE STATS

Game Records					Score by Periods						
Record	Overall	Home	Away	Neutral	Team	1st	2nd	3rd	4th	ОТ	тот
ALL GAMES	11-7	5-4	6-3	0-0	New Mexico	305	304	329	314	13	1265
CONFERENCE	11-7	5-4	6-3	0-0	New Mexico					15	
NON-CONFERENCE	0-0	0-0	0-0	0-0	Opponents	302	302	335	336	8	1283

					Total		3-Poir	nt	F-Thre	bw		Rebo	ounds	;								
NO.	Player	GP-GS	MIN	AVG	FG-FGA	FG%	3FG-3FGA	3FG%	FT-FTA	FT%	OFF	DEF	тот	AVG	PF	DQ	Α	то	BLK	STL	PTS	AVG
33	CUMBER, Vianè	18-18	600:08	33.3	89-234	.380	47-131	.359	48-55	.873	15	77	92	5.1	26	1	22	29	3	11	273	15.2
3	HOOKS, Destinee	18-17	523:27	29.1	100-238	.420	27-86	.314	29-49	.592	13	47	60	3.3	30	0	31	41	4	16	256	14.2
13	MAGALHÃES, Joana	18-17	496:56	27.6	61-148	.412	13-51	.255	41-57	.719	11	82	93	5.2	43	1	46	48	4	25	176	9.8
4	HARGROVE, Alyssa	18-18	600:13	33.3	53-142	.373	19-53	.358	22-31	.710	8	75	83	4.6	48	1	88	54	15	36	147	8.2
14	JOAQUIM, Hulda	18-14	462:16	25.7	53-101	.525	1-4	.250	18-35	.514	60	65	125	6.9	26	0	16	8	8	9	125	6.9
24	MORELAND, Amhyia	18-4	258:27	14.4	41-74	.554	0-1	.000	15-24	.625	26	50	76	4.2	56	3	9	16	31	8	97	5.4
11	PADILLA, Nayli	17-1	239:44	14.1	23-70	.329	10-31	.323	11-13	.846	7	35	42	2.5	16	0	28	20	5	8	67	3.9
10	LAURO, Paris	17-0	128:02	7.5	22-45	.489	12-27	.444	0-0	.000	8	15	23	1.4	7	0	3	6	5	2	56	3.3
15	JORDON, Drew	10-0	74:26	7.4	9-19	.474	2-3	.667	3-6	.500	3	9	12	1.2	7	0	9	5	1	0	23	2.3
5	LANGERMANN, Lara	16-1	199:25	12.5	12-39	.308	3-20	.150	7-10	.700	1	16	17	1.1	15	1	6	10	1	6	34	2.1
21	PO, Reza	6-0	30:28	5.1	4-8	.500	2-4	.500	1-2	.500	0	5	5	0.8	0	0	2	3	0	0	11	1.8
1	MWAMBA, Lydie	2-0	06:00	3.0	0-1	.000	0-0	.000	0-0	.000	0	1	1	0.5	0	0	0	0	0	0	0	0.0
45	HAKKARAINEN, LIIII	2-0	05:25	2.7	0-1	.000	0-0	.000	0-0	.000	1	1	2	1.0	0	0	0	0	0	1	0	0.0
Tea	am										35	37	72					11				
Tot	tal	18	3625		467-1120	.417	136-411	.331	195-282	.691	188	515	703	39.1	274	7	260	251	77	122	1265	70.3
Op	ponents	18	3625		465-1127	.413	133-413	.322	220-301	.731	174	502	676	37.6	275	5	283	224	66	127	1283	71.3

Team Statistics

Team Results

	UNM	OPP	Date
Scoring	1265	1283	12/29/2024
Points per game	70.3	71.3	01/01/2025
Scoring margin	-1.0	-	01/04/2025
Field goals-att	467-1120	465-1127	01/08/2025
Field goal pct	.417	.413	01/12/2025
3 point fg-att	136-411	133-413	01/18/2025
3-point FG pct	.331	.322	01/21/2025
3-pt FG made per game	7.6	7.4	01/25/2025
Free throws-att	195-282	220-301	01/28/2025
Free throw pct	.691	.731	02/01/2025
F-Throws made per game	10.8	12.2	02/04/2025
Rebounds	703	676	02/08/2025
Rebounds per game	39.1	37.6	02/13/2025
Rebounding margin	+1.5	-	02/19/2025
Assists	260	283	02/22/2025
Assists per game	14.4	15.7	02/26/2025
Turnovers	251	224	03/01/2025
Turnovers per game	13.9	12.4	03/04/2025
Turnover margin	-1.5	-	
Assist/turnover ratio	1.0	1.3	
Steals	122	127	
Steals per game	6.8	7.1	
Blocks	77	66	
Blocks per game	4.3	3.7	
Winning streak	2	-	
Home win streak	3	-	
Attendance	45942	11797	
Home games-Avg/Game	9-5105	9-1311	
Neutral site-Avg/Game	-	0-0	

ann Results				
Date	Opponent		Score	Att.
12/29/2024	at Air Force	W	69-63	684
01/01/2025	Nevada	W	70-62	5216
01/04/2025	at San Diego St.	W	68-59	1529
01/08/2025	Wyoming	W	73-67	4470
01/12/2025	UNLV	L	73-88	5767
01/18/2025	at Colorado St.	W	78-74	2338
01/21/2025	at Utah St.	W	101-79	491
01/25/2025	Fresno St.	L	64-77	5127
01/28/2025	at Boise St.	L	80-89	1467
02/01/2025	San Diego St.	L	46-59	5186
02/04/2025	Colorado St.	L	63-69	4414
02/08/2025	at UNLV	L	65-90	1376
02/13/2025	Boise St.	Wot	88-83	4705
02/19/2025	at San Jose St.	W	72-65	356
02/22/2025	Utah St.	w	73-65	5620
02/26/2025	at Wyoming	L	40-59	2191
03/01/2025	at Fresno St.	W	65-61	1365
03/04/2025	Air Force	W	77-74	5437

LAST 6 GAMES

				Score by Periods						
verall	Home	Away	Neutral	Team	1st	2nd	3rd	4th	ОТ	тот
5-1	3-0	2-1	0-0		72	-		115	12	415
5-1	3-0	2-1	0-0		12			112	12	
0-0	0-0	0-0	0-0	Opponents	102	91	110	96	8	407
י <u>כ</u>	5-1 5-1	5-1 3-0 5-1 3-0	5-1 3-0 2-1 5-1 3-0 2-1	5-1 3-0 2-1 0-0 5-1 3-0 2-1 0-0	5-1 3-0 2-1 0-0 5-1 3-0 2-1 0-0	5-1 3-0 2-1 0-0 New Mexico 72 5-1 3-0 2-1 0-0 100 100 100	5-1 3-0 2-1 0-0 New Mexico 72 115 5-1 3-0 2-1 0-0	5-1 3-0 2-1 0-0 New Mexico 72 115 100 5-1 3-0 2-1 0-0	5-1 3-0 2-1 0-0 5-1 3-0 2-1 0-0 New Mexico 72 115 100 115	5-1 3-0 2-1 0-0 5-1 3-0 2-1 0-0 New Mexico 72 115 100 115 13

Team Box Score

No	Player				Tota	I	3-Poir	nt	F-Thr	ow		Rebo	ounds	5								
NO.	Player	GP-GS	MIN	AVG	FG-FGA	FG%	3FG-3FGA	3FG%	FT-FTA	FT%	OFF	DEF	тот	AVG	PF	DQ	Α	то	BLK	STL	PTS	AVG
33	CUMBER, Vianè	6-6	194:13	32.4	29-83	.349	15-48	.313	13-16	.813	6	23	29	4.8	5	0	5	9	1	3	86	14.3
3	HOOKS, Destinee	6-6	159:39	26.6	26-72	.361	6-24	.250	6-14	.429	5	14	19	3.2	8	0	6	10	1	4	64	10.7
13	MAGALHÃES, Joana	6-5	190:22	31.7	20-46	.435	2-12	.167	17-20	.850	6	34	40	6.7	15	0	17	18	3	8	59	9.8
24	MORELAND, Amhyia	6-0	109:44	18.3	19-35	.543	0-0	.000	5-10	.500	12	24	36	6.0	21	2	2	5	17	1	43	7.2
14	JOAQUIM, Hulda	6-6	132:16	22.0	19-34	.559	0-2	.000	2-6	.333	22	19	41	6.8	6	0	5	7	5	2	40	6.7
4	HARGROVE, Alyssa	6-6	199:38	33.3	15-42	.357	5-20	.250	4-8	.500	3	35	38	6.3	17	0	35	20	6	8	39	6.5
11	PADILLA, Nayli	6-1	109:15	18.2	13-31	.419	5-16	.313	8-9	.889	3	14	17	2.8	7	0	14	9	4	4	39	6.5
10	LAURO, Paris	6-0	45:39	7.6	10-14	.714	6-9	.667	0-0	.000	2	4	6	1.0	3	0	1	2	3	0	26	4.3
15	JORDON, Drew	4-0	47:20	11.8	5-13	.385	1-2	.500	2-4	.500	2	7	9	2.3	2	0	6	1	1	0	13	3.3
21	PO, Reza	2-0	05:06	2.6	1-2	.500	0-1	.000	0-0	.000	0	0	0	0.0	0	0	0	0	0	0	2	1.0
5	LANGERMANN, Lara	5-0	28:48	5.8	0-4	.000	0-2	.000	4-6	.667	0	2	2	0.4	0	0	1	2	0	0	4	0.8
45	HAKKARAINEN, Lilli	1-0	03:00	3.0	0-0	.000	0-0	.000	0-0	.000	0	1	1	1.0	0	0	0	0	0	0	0	0.0
Теа	m										11	16	27					5				
Tot	al	6	1225		157-376	.418	40-136	.294	61-93	.656	72	193	265	44.2	84	2	92	88	41	30	415	69.2
Op	ponents	6	1225		154-396	.389	41-141	.291	58-90	.644	63	163	226	37.7	88	1	86	61	22	37	407	67.8

Team Statistics

	UNM	OPP	Date
Scoring	415	407	02/13/
Points per game	69.2	67.8	02/19/
Scoring margin	+1.3	-	02/22/
Field goals-att	157-376	154-396	02/26/
Field goal pct	.418	.389	03/01/
3 point fg-att	40-136	41-141	03/04/
3-point FG pct	.294	.291	
3-pt FG made per game	6.7	6.8	
Free throws-att	61-93	58-90	
Free throw pct	.656	.644	
F-Throws made per game	10.2	9.7	
Rebounds	265	226	
Rebounds per game	44.2	37.7	
Rebounding margin	+6.5	-	
Assists	92	86	
Assists per game	15.3	14.3	
Turnovers	88	61	
Turnovers per game	14.7	10.2	
Turnover margin	-4.5	-	
Assist/turnover ratio	1.0	1.4	
Steals	30	37	
Steals per game	5.0	6.2	
Blocks	41	22	
Blocks per game	6.8	3.7	
Winning streak	2	-	
Home win streak	3	-	
Attendance	15762	3912	
Home games-Avg/Game	3-5254	3-1304	
Neutral site-Avg/Game		0-0	

Feam Results				
Date	Opponent		Score	Att.
02/13/2025	Boise St.	Wot	88-83	4705
02/19/2025	at San Jose St.	W	72-65	356
02/22/2025	Utah St.	W	73-65	5620
02/26/2025	at Wyoming	L	40-59	2191
03/01/2025	at Fresno St.	W	65-61	1365
03/04/2025	Air Force	W	77-74	5437

Date	Onnonont		Score	A ++	High Doints	High Dohoundo
	Opponent	1.			High Points	High Rebounds
11/04/2024	Northern Ariz.	L	78-80	5114	, , ,	(8) CUMBER, Vianè
11/07/2024	Morehead St.	W	66-56	4372		(12) CUMBER, Vianè
11/12/2024	at Texas Tech	L	68-75	3690		(8) MORELAND, Amhyia
11/15/2024	Western N.M.	W	85-56	4521		(9) JOAQUIM, Hulda
11/20/2024	South Carolina St.	W	80-38	4423		(10) JOAQUIM, Hulda
11/24/2024	Gonzaga	L	68-81	4943	(24) HOOKS, Destinee	(6) JOAQUIM, Hulda
11/27/2024	UC Irvine	W	65-62	4669	(17) HOOKS, Destinee	(10) CUMBER, Vianè
						(10) HOOKS, Destinee
12/01/2024	North Texas	W	75-58	4489	(19) CUMBER, Vianè	(7) JOAQUIM, Hulda
					(19) HOOKS, Destinee	
12/06/2024	New Mexico St.	L	71-81	4880	(18) CUMBER, Vianè	(6) CUMBER, Vianè
						(6) JOAQUIM, Hulda
12/08/2024	at New Mexico St.	L	60-68	547	(27) HOOKS, Destinee	(14) JOAQUIM, Hulda
12/15/2024	Pepperdine	W	82-59	4575	(14) JOAQUIM, Hulda	(9) CUMBER, Vianè
					(14) HOOKS, Destinee	
12/19/2024	Sacramento St.	W	69-57	4260	(25) CUMBER, Vianè	(8) CUMBER, Vianè
12/21/2024	Abilene Christian	L	69-77	4672	(18) CUMBER, Vianè	(10) MORELAND, Amhyia
12/29/2024	at Air Force	W	69-63	684	(20) CUMBER, Vianè	(11) JOAQUIM, Hulda
01/01/2025	Nevada	W	70-62	5216	(18) HOOKS, Destinee	(11) JOAQUIM, Hulda
01/04/2025	at San Diego St.	W	68-59	1529	(18) HOOKS, Destinee	(8) CUMBER, Vianè
01/08/2025	Wyoming	W	73-67	4470	(20) HOOKS, Destinee	(6) JOAQUIM, Hulda
01/12/2025	UNLV	L	73-88	5767	(27) HOOKS, Destinee	(7) MAGALHÃES, Joana
01/18/2025	at Colorado St.	W	78-74	2338	(25) CUMBER, Vianè	(11) CUMBER, Vianè
01/21/2025	at Utah St.	W	101-79	491	(25) CUMBER, Vianè	(10) JOAQUIM, Hulda
01/25/2025	Fresno St.	L	64-77	5127	(19) CUMBER, Vianè	(6) JOAQUIM, Hulda
01/28/2025	at Boise St.	L	80-89	1467	(23) CUMBER, Vianè	(9) JOAQUIM, Hulda
02/01/2025	San Diego St.	L	46-59	5186	(12) PADILLA, Nayli	(8) JOAQUIM, Hulda
02/04/2025	Colorado St.	L	63-69	4414	-	(8) CUMBER, Vianè
02/08/2025	at UNLV	L	65-90	1376	(15) HOOKS, Destinee	(7) PADILLA, Nayli
02/13/2025	Boise St.	Wot	88-83	4705	(27) CUMBER, Vianè	(11) HARGROVE, Alyssa
02/19/2025	at San Jose St.	W	72-65		(18) HOOKS, Destinee	(11) JOAQUIM, Hulda
02/22/2025	Utah St.	W	73-65	5620		(10) JOAQUIM, Hulda
02/26/2025	at Wyoming	L	40-59	2191		(9) MAGALHÃES, Joana
03/01/2025	at Fresno St.	W	65-61		(18) LAURO, Paris	(10) MORELAND, Amhyia
03/04/2025	Air Force	W	77-74	5437		(9) MAGALHÃES, Joana

GAME 32: NEW MEXICO VS SAN DIEGO STATE

				1	3	4	5	10	11	13	14	15	21	24
Opponent	Date	Score					LANGERMANN							
Northern Ariz.	11/04/2024	78-80	L	DNP	21-6-2	12-6-4	7-2-2	0-2-1	0-3-2	6-2-2	4-7-0	4-0-0	5-1-2	5-7-0
Morehead St.	11/07/2024	66-56	W	8-2-1	6-4-2	11-1-3	2-2-1	0-1-1	0-1-0	0-3-6	12-10-1	0-1-0	4-1-3	0-4-0
at Texas Tech	11/12/2024	68-75	L	DNP	28-3-0	10-3-2	7-3-2	2-1-0	DNP	0-0-0	2-5-0	0-0-0	4-4-0	5-8-0
Western N.M.	11/15/2024	85-56	W	7-2-0	15-3-2	10-0-2	0-2-1	7-4-1	4-0-0	3-2-5	12-9-0	4-3-0	5-2-5	5-4-0
South Carolina St.	11/20/2024	80-38	W	0-6-1	13-1-3	0-4-3	5-2-0	3-3-1	2-1-2	8-1-5	14-10-1	1-1-1	6-2-3	12-6-1
Gonzaga	11/24/2024	68-81	L	4-3-1	24-4-1	5-3-4	7-0-4	0-0-0	DNP	2-2-1	4-6-1	DNP	0-0-2	6-4-0
UC Irvine	11/27/2024	65-62	W	7-2-2	17-10-2	10-1-7	3-3-0	0-0-0	DNP	0-5-2	5-8-1	2-0-0	2-3-0	4-0-1
North Texas	12/01/2024	75-58	W	0-0-0	19-5-2	9-2-5	3-3-3	0-1-0	DNP	0-1-1	9-7-2	DNP	6-3-3	10-6-1
New Mexico St.	12/06/2024	71-81	L	7-0-0	15-4-3	12-0-3	3-4-1	3-0-0	DNP	4-3-3	2-6-1	DNP	3-2-1	4-2-0
at New Mexico St.	12/08/2024	60-68	L	0-2-0	27-10-1	6-4-2	0-1-0	2-2-0	DNP	2-0-0	12-14-0	DNP	0-0-0	0-0-0
Pepperdine	12/15/2024	82-59	W	3-2-0	14-7-3	8-0-7	3-2-1	2-2-0	7-1-1	4-2-3	14-3-0	0-0-0	3-1-1	12-6-0
Sacramento St.	12/19/2024	69-57	W	0-0-0	14-4-2	1-6-2	4-3-1	DNP	1-0-1	9-3-2	6-3-1	DNP	2-0-0	7-6-1
Abilene Christian	12/21/2024	69-77	L	DNP	7-2-1	14-0-2	5-0-2	0-0-0	9-5-3	3-1-3	4-4-1	DNP	DNP	9-10-2
at Air Force	12/29/2024	69-63	W	DNP	15-8-2	5-6-5	DNP	0-1-0	0-2-2	11-5-4	16-11-1	DNP	0-0-0	2-1-2
Nevada	01/01/2025	70-62	W	DNP	18-2-1	9-1-4	0-2-1	DNP	0-0-0	10-6-1	6-11-1	DNP	0-2-0	10-6-0
at San Diego St.	01/04/2025	68-59	W	DNP	18-4-3	12-5-1	6-2-2	5-1-0	0-0-0	5-4-2	6-5-0	DNP	DNP	4-2-1
Wyoming	01/08/2025	73-67	W	0-1-0	20-1-4	2-1-3	7-5-0	3-0-0	0-0-2	8-2-3	9-6-2	DNP	DNP	8-4-1
UNLV	01/12/2025	73-88	L	DNP	27-5-1	13-4-1	2-1-0	4-2-1	0-0-0	16-7-2	2-2-1	0-0-0	DNP	4-2-0
at Colorado St.	01/18/2025	78-74	W	DNP	13-4-2	6-9-6	3-1-1	0-1-0	0-0-0	20-7-1	5-5-1	2-2-0	DNP	4-1-0
at Utah St.	01/21/2025	101-79	W	DNP	15-4-4	20-8-9	2-1-0	0-1-0	DNP	17-6-4	8-10-2	6-1-1	DNP	8-6-0
Fresno St.	01/25/2025	64-77	L	DNP	17-3-1	7-3-7	2-2-0	0-1-0	0-1-1	4-4-3	8-6-1	0-0-1	3-1-0	4-4-1
at Boise St.	01/28/2025	80-89	L	0-0-0	10-2-3	7-2-4	8-0-0	7-3-0	5-1-0	8-6-5	12-9-2	0-0-0	DNP	0-3-1
San Diego St.	02/01/2025	46-59	L	DNP	8-3-0	5-3-2	0-1-1	0-2-1	12-7-2	1-2-1	10-8-0	DNP	DNP	2-5-0
Colorado St.	02/04/2025	63-69	L	DNP	16-1-1	9-3-8	0-0-0	3-0-0	8-7-2	12-4-3	2-5-0	DNP	DNP	7-5-0
at UNLV	02/08/2025	65-90	L	DNP	15-4-3	13-0-3	0-0-0	8-5-0	3-7-5	5-0-0	1-6-0	2-0-1	6-2-2	1-1-1
Boise St.	02/13/2025	88-83	Wot	DNP	13-4-1	3-11-10	2-1-1	0-0-0	9-1-3	15-7-4	11-8-1	DNP	DNP	8-5-0
at San Jose St.	02/19/2025	72-65	W	DNP	18-6-3	11-4-2	1-1-0	0-0-0	13-5-0	10-2-2	7-11-1	DNP	DNP	2-3-0
Utah St.	02/22/2025	73-65	W	DNP	12-4-2	6-9-8	0-0-0	0-1-0	10-4-1	14-6-2	8-10-2	0-2-0	DNP	3-7-0
at Wyoming	02/26/2025	40-59	L	DNP	3-1-0	4-8-3	1-0-0	0-1-0	3-4-4	1-9-3	2-3-0	4-0-0	2-0-0	12-5-0
at Fresno St.	03/01/2025	65-61	W	DNP	1-0-0	10-2-6	0-0-0	18-3-0	2-1-3	5-7-4	8-4-0	4-6-5	0-0-0	11-10-1
Air Force	03/04/2025	77-74	W	DNP	17-4-0	5-4-6	DNP	8-1-1	2-2-3	14-9-2	4-5-1	5-1-1	DNP	7-6-1

Opponent	Date	Score		33 CUMPER VIA	45 HAKKARAINE
Northern Ariz.	11/04/2024	70.00	L	14-8-0	DNP
	11/04/2024		-		
Morehead St.	11/07/2024		W	23-12-3	DNP
at Texas Tech	11/12/2024		L	10-3-2	DNP
Western N.M.	11/15/2024		W	13-2-1	0-0-0
South Carolina St.	11/20/2024		W	13-3-3	3-1-0
Gonzaga	11/24/2024		L	16-2-2	DNP
UC Irvine	11/27/2024	65-62	W	15-10-3	DNP
North Texas	12/01/2024	75-58	W	19-6-1	DNP
New Mexico St.	12/06/2024	71-81	L	18-6-2	DNP
at New Mexico St.	12/08/2024	60-68	L	11-9-1	DNP
Pepperdine	12/15/2024	82-59	W	12-9-3	0-0-0
Sacramento St.	12/19/2024	69-57	W	25-8-3	DNP
Abilene Christian	12/21/2024	69-77	L	18-8-1	DNP
at Air Force	12/29/2024	69-63	W	20-8-1	DNP
Nevada	01/01/2025	70-62	W	17-5-1	0-1-0
at San Diego St.	01/04/2025	68-59	W	12-8-0	DNP
Wyoming	01/08/2025	73-67	W	16-4-1	DNP
UNLV	01/12/2025	73-88	L	5-3-1	DNP
at Colorado St.	01/18/2025	78-74	W	25-11-1	DNP
at Utah St.	01/21/2025	101-79	W	25-4-6	DNP
Fresno St.	01/25/2025	64-77	L	19-3-2	DNP
at Boise St.	01/28/2025	80-89	L	23-3-1	DNP
San Diego St.	02/01/2025	46-59	L	8-3-0	DNP
Colorado St.	02/04/2025	63-69	L	6-8-2	DNP
at UNLV	02/08/2025	65-90	L	11-3-1	DNP
Boise St.	02/13/2025	88-83	Wot	27-5-0	DNP
at San Jose St.	02/19/2025	72-65	W	10-6-2	DNP
Utah St.	02/22/2025		W	20-6-2	DNP
at Wyoming	02/26/2025		L	8-1-0	0-1-0
at Fresno St.	03/01/2025	65-61	W	6-4-1	DNP
Air Force	03/04/2025	77-74	W	15-7-0	DNP

				Total		3-Point	ore	Free thr	OWE		Poh	ounds								
Onnonont	Data	Casur								OFF			AVG	PF	Α	то	BLK	STL	PTS	AVG
Opponent	Date	Score		FG-FGA	-	3FG-3FGA	-	FT-FTA	PCT	-		тот	-			TO			-	-
Northern Ariz.	11/04/2024		L	29-65	.446	8-19	.421	12-16	.750	12	36	48	48.0	20	15	18	5	8	78	78.0
Morehead St.	11/07/2024	66-56	W	23-65	.354	11-30	.367	9-10	.900	14	34	48	48.0	13	21	24	10	8	66	72.0
at Texas Tech	11/12/2024	68-75	L	24-51	.471	5-15	.333	15-24	.625	7	25	32	42.7	21	6	17	3	6	68	70.7
Western N.M.	11/15/2024	85-56	W	35-72	.486	7-26	.269	8-15	.533	15	23	38	41.5	5	17	10	6	13	85	74.3
South Carolina St.	11/20/2024	80-38	W	33-65	.508	9-26	.346	5-10	.500	16	27	43	41.8	8	24	14	7	13	80	75.4
Gonzaga	11/24/2024	68-81	L	28-66	.424	7-23	.304	5-6	.833	8	20	28	39.5	12	16	9	3	9	68	74.2
UC Irvine	11/27/2024	65-62	W	24-60	.400	7-26	.269	10-16	.625	14	33	47	40.6	13	18	16	4	3	65	72.9
North Texas	12/01/2024	75-58	W	28-58	.483	8-25	.320	11-14	.786	9	27	36	40.0	17	18	20	6	15	75	73.1
New Mexico St.	12/06/2024	71-81	L	24-57	.421	9-20	.450	14-19	.737	5	22	27	38.6	20	14	16	2	10	71	72.9
at New Mexico St.	12/08/2024	60-68	L	23-52	.442	3-14	.214	11-14	.786	12	31	43	39.0	18	4	26	3	4	60	71.6
Pepperdine	12/15/2024	82-59	W	31-65	.477	9-27	.333	11-19	.579	16	30	46	39.6	14	19	16	4	12	82	72.5
Sacramento St.	12/19/2024	69-57	W	25-48	.521	7-15	.467	12-15	.800	7	28	35	39.3	22	13	22	4	9	69	72.3
Abilene Christian	12/21/2024	69-77	L	24-57	.421	9-26	.346	12-14	.857	11	23	34	38.8	19	15	21	7	12	69	72.0
at Air Force	12/29/2024	69-63	W	25-58	.431	7-21	.333	12-18	.667	10	33	43	39.1	15	17	22	6	11	69	71.8
Nevada	01/01/2025	70-62	W	24-63	.381	4-16	.250	18-22	.818	14	28	42	39.3	15	9	16	4	9	70	71.7
at San Diego St.	01/04/2025	68-59	W	26-59	.441	4-15	.267	12-14	.857	9	25	34	39.0	16	9	14	0	11	68	71.4
Wyoming	01/08/2025	73-67	W	30-66	.455	7-16	.438	6-7	.857	8	21	29	38.4	16	16	7	3	5	73	71.5
UNLV	01/12/2025	73-88	L	25-55	.455	3-14	.214	20-25	.800	9	22	31	38.0	16	7	15	2	6	73	71.6
at Colorado St.	01/18/2025	78-74	W	26-65	.400	10-27	.370	16-22	.727	8	35	43	38.3	24	12	11	2	3	78	71.9
at Utah St.	01/21/2025	101-79	W	36-62	.581	12-27	.444	17-20	.850	12	31	43	38.5	13	26	19	2	12	101	73.4
Fresno St.	01/25/2025	64-77	L	25-59	.424	7-25	.280	7-13	.538	10	20	30	38.1	16	17	9	3	9	64	73.0
at Boise St.	01/28/2025	80-89	L	30-66	.455	13-31	.419	7-16	.438	6	27	33	37.9	13	16	13	2	4	80	73.3
San Diego St.	02/01/2025	46-59	L	15-66	.227	3-29	.103	13-19	.684	11	29	40	38.0	13	7	8	5	9	46	72.1
Colorado St.	02/04/2025	63-69	L	25-60	.417	11-22	.500	2-6	.333	10	28	38	38.0	14	16	14	5	4	63	71.7
at UNLV	02/08/2025	65-90	L	23-65	.354	15-32	.469	4-7	.571	9	23	32	37.7	19	16	15	2	9	65	71.4
Boise St.	02/13/2025	88-83	Wot	35-78	.449	9-27	.333	9-12	.750	17	34	51	38.2	10	20	11	6	2	88	72.1
at San Jose St.	02/19/2025	72-65	W	26-60	.433	5-19	.263	15-23	.652	11	29	40	38.3	19	10	17	6	10	72	72.1
Utah St.	02/22/2025	73-65	W	26-66	.394	7-23	.304	14-19	.737	16	37	53	38.8	14	17	22	8	7	73	72.1
at Wyoming	02/26/2025	40-59	L	15-47	.319	4-23	.174	6-13	.462	4	32	36	38.7	15	10	16	6	4	40	71.0
at Fresno St.	03/01/2025	65-61	w	25-57	.439	7-22	.318	8-13	.615	10	30	40	38.8	15	20	14	8	5	65	70.8
Air Force	03/04/2025	77-74	w	30-68	.441	8-22	.364	9-13	.692	14	31	45	39.0	11	15	8	7	2	77	71.0
Total	00,01/2025	2201	••	818-1901	.430	235-703	.334	330-474	.696	334		1208	39.0	476	460	480		244	2201	71.0
Opponents		2131		773-1902	.406	227-706	.322	358-495	.723	304		1108	35.7	476	476	445	116	235	2131	68.7
орроненсь		2171	1	115 1902	.400	227-700	.522	556-455	.,25	1 304	004	1100	55.7	-70	470	-+J	110	255	2131	00.7

OPPONENT GAME-BY-GAME

							r												
			Total		3-Point	ers	Free th	rows		Reb	ounds								
Date	Score		FG-FGA	РСТ	3FG-3FGA	РСТ	FT-FTA	PCT	OFF	DEF	тот	AVG	PF	Α	то	BLK	STL	PTS	AVG
11/04/2024	78-80	L	29-72	.403	11-35	.314	11-18	.611	12	24	36	36.0	17	20	14	4	5	80	80.0
11/07/2024	66-56	W	22-61	.361	7-22	.318	5-7	.714	6	26	32	34.0	20	12	19	5	13	56	68.0
11/12/2024	68-75	L	26-66	.394	7-25	.280	16-20	.800	16	25	41	36.3	23	15	13	6	8	75	70.3
11/15/2024	85-56	W	24-53	.453	6-16	.375	2-5	.400	6	26	32	35.3	19	15	24	6	7	56	66.8
11/20/2024	80-38	W	15-51	.294	4-14	.286	4-8	.500	9	18	27	33.6	11	10	22	1	8	38	61.0
11/24/2024	68-81	L	29-64	.453	10-29	.345	13-14	.929	16	30	46	35.7	8	22	15	6	3	81	64.3
11/27/2024	65-62	W	22-66	.333	9-29	.310	9-9	1.000	9	24	33	35.3	16	17	8	5	6	62	64.0
12/01/2024	75-58	W	22-54	.407	1-12	.083	13-17	.765	7	21	28	34.4	14	12	23	4	12	58	63.3
12/06/2024	71-81	L	29-52	.558	8-19	.421	15-24	.625	4	29	33	34.2	14	18	18	1	7	81	65.2
12/08/2024	60-68	L	25-68	.368	6-20	.300	12-15	.800	13	17	30	33.8	13	13	10	1	13	68	65.5
12/15/2024	82-59	W	21-56	.375	9-25	.360	8-12	.667	6	22	28	33.3	17	13	18	3	6	59	64.9
12/19/2024	69-57	W	20-54	.370	5-19	.263	12-20	.600	10	17	27	32.8	14	13	18	3	10	57	64.3
12/21/2024	69-77	L	24-58	.414	11-28	.393	18-25	.720	16	23	39	33.2	15	13	19	5	10	77	65.2
12/29/2024	69-63	W	24-69	.348	5-23	.217	10-14	.714	14	25	39	33.6	18	9	17	1	13	63	65.1
01/01/2025	70-62	W	22-62	.355	4-14	.286	14-16	.875	11	27	38	33.9	17	12	17	3	10	62	64.9
01/04/2025	68-59	W	22-55	.400	7-21	.333	8-15	.533	10	25	35	34.0	16	16	18	5	3	59	64.5
01/08/2025	73-67	W	25-48	.521	6-13	.462	11-15	.733	4	29	33	33.9	14	21	15	6	4	67	64.6
01/12/2025	73-88	L	32-68	.471	10-27	.370	14-16	.875	14	22	36	34.1	22	15	10	4	9	88	65.9
01/18/2025	78-74	W	20-60	.333	7-28	.250	27-32	.844	7	34	41	34.4	18	12	8	3	7	74	66.4
01/21/2025	101-79	W	26-67	.388	13-42	.310	14-16	.875	10	15	25	34.0	18	15	17	2	10	79	67.0
01/25/2025	64-77	L	28-58	.483	12-27	.444	9-15	.600	12	26	38	34.1	13	22	15	2	5	77	67.5
01/28/2025	80-89	L	33-73	.452	11-25	.440	12-13	.923	8	33	41	34.5	13	21	9	2	9	89	68.5
02/01/2025	46-59	L	24-61	.393	3-13	.231	8-13	.615	11	42	53	35.3	18	16	15	6	5	59	68.0
02/04/2025	63-69	L	26-54	.481	6-17	.353	11-19	.579	4	26	30	35.0	8	15	9	7	8	69	68.1
02/08/2025	65-90	L	29-56	.518	8-22	.364	24-27	.889	6	35	41	35.3	12	23	13	3	7	90	69.0
02/13/2025	88-83	Wot	33-73	.452	7-30	.233	10-13	.769	8	27	35	35.3	12	28	7	7	5	83	69.5
02/19/2025	72-65	W	22-67	.328	5-18	.278	16-20	.800	16	26	42	35.5	16	6	17	2	2	65	69.3
02/22/2025	73-65	W	25-73	.342	6-28	.214	9-14	.643	12	26	38	35.6	19	8	15	4	14	65	69.2
02/26/2025	40-59	L	24-60	.400	5-17	.294	6-15	.400	9	32	41	35.8	16	14	6	3	7	59	68.8
03/01/2025	65-61	W	21-59	.356	10-28	.357	9-17	.529	12	25	37	35.8	12	16	11	2	5	61	68.6
03/04/2025	77-74	W	29-64	.453	8-20	.400	8-11	.727	6	27	33	35.7	13	14	5	4	4	74	68.7
	2131		773-1902	.406	227-706	.322	358-495	.723	304	804	1108	35.7	476	476	445	116	235	2131	68.7
	2201		818-1901	.430	235-703	.334	330-474	.696	334	874	1208	39.0	476	460	480	141	244	2201	71.0
	Date 11/04/2024 11/07/2024 11/12/2024 11/12/2024 11/2/02024 11/2/12024 12/07/2024 12/07/2024 12/07/2024 12/07/2024 12/07/2024 12/08/2024 12/19/2024 12/19/2024 12/19/2024 12/12/2025 01/04/2025 01/04/2025 01/12/2025 01/12/2025 01/12/2025 01/12/2025 01/28/2025 01/28/2025 02/08/2025 02/08/2025 02/13/2025 02/13/2025 02/12/2025 02/12/2025 02/12/2025 02/12/2025 02/22/2025 02/22/2025 02/22/2025 02/22/2025 02/22/2025 03/01/2025	Date Score 11/04/2024 78-80 11/07/2024 66-56 11/12/2024 68-75 11/15/2024 85-56 11/20/2024 80-38 11/2/10244 68-81 11/27/2024 65-62 12/01/2024 75-58 12/06/2024 71-81 12/08/2024 60-68 12/15/2024 82-59 12/19/2024 69-67 12/21/2024 69-67 12/21/2024 69-57 12/21/2024 69-57 12/12/2024 69-63 01/01/2025 70-62 01/04/2025 68-59 01/04/2025 73-67 01/12/2025 73-68 01/12/2025 73-68 01/12/2025 63-69 02/04/2025 63-69 02/04/2025 63-69 02/13/2025 63-69 02/12/2025 73-65 02/204/2025 73-65 02/204/2025 73-65 <	Date Score 11/04/2024 78-80 L 11/07/2024 66-56 W 11/12/2024 68-75 L 11/12/2024 85-56 W 11/12/2024 85-56 W 11/20/2024 80-38 W 11/2/2024 68-61 L 11/2/2024 68-61 L 11/2/2024 65-62 W 12/01/2024 75-58 W 12/06/2024 71-81 L 12/06/2024 71-81 L 12/15/2024 69-63 W 12/15/2024 69-63 W 01/01/2025 70-62 W 01/01/2025 73-67 W 01/02/2025 73-67 W 01/02/2025 73-67 W 01/12/2025 73-67 W 01/12/2025 73-67 W 01/12/2025 73-67 W 01/12/2025 80-89 L 02/0	Date Score FG-FGA 11/04/2024 78-80 L 29-72 11/07/2024 66-56 W 22-61 11/12/2024 68-75 L 26-66 11/12/2024 85-56 W 24-53 11/20/2024 80-38 W 15-51 11/2/2024 68-81 L 29-64 11/2/2024 68-81 L 29-64 11/2/1024 65-62 W 22-56 12/01/2024 75-58 W 22-52 12/06/2024 71-81 L 29-52 12/08/2024 60-68 L 25-68 12/15/2024 82-59 W 21-56 12/19/2024 69-67 W 20-54 12/21/2024 69-57 W 22-62 01/01/2025 70-62 W 22-62 01/04/2025 68-59 W 22-55 01/08/2025 73-67 W 22-62 01/04/2025 68-59<	Date Score FG-FGA PCT 11/04/2024 78-80 L 29-72 .403 11/07/2024 66-56 W 22-61 .361 11/12/2024 68-75 L 26-66 .394 11/12/2024 85-56 W 24-53 .453 11/20/2024 80-38 W 15-51 .294 11/20/2024 68-81 L 29-64 .453 11/2/2024 68-81 L 29-64 .453 11/2/1024 65-62 W 22-54 .407 12/06/2024 71-81 L 29-52 .558 12/08/2024 60-68 L 25-68 .368 12/19/2024 69-57 W 20-54 .375 12/19/2024 69-57 W 22-62 .355 01/01/2025 70-62 W 22-62 .355 01/04/2025 68-59 W 22-55 .400 01/01/2025 73-67	Date Score FG-FGA PCT 3FG-3FGA 11/04/2024 78-80 L 29-72 .403 11.35 11/07/2024 66-56 W 22-61 .361 7-22 11/12/2024 68-75 L 26-66 .394 7-25 11/15/2024 85-56 W 24-53 .453 6-16 11/20/2024 80-38 W 15-51 .294 4-14 11/2/2024 68-81 L 29-64 .453 10-29 11/2/1024 65-62 W 22-54 .407 1-12 12/06/2024 75-58 W 22-54 .407 1-12 12/06/2024 75-58 W 22-54 .407 1-12 12/06/2024 75-58 W 22-54 .407 1-12 12/06/2024 69-67 W 20-54 .375 9-25 12/19/2024 69-67 W 22-55 .404 11-28 12/2/202024 <td>DateScoreFG-FGAPCT3FG-3FGAPCT11/04/202478-80L29-72.40311-35.31411/07/202466-56W22-61.3617-22.31811/12/202468-75L26-66.3947-25.28011/15/202485-56W24-53.4536-16.37511/20/202480-38W15-51.2944-144.28611/2/202468-81L29-64.45310-29.31012/01/202465-62W22-66.3339-29.31012/01/202465-62W22-54.4071-12.08312/06/202471-81L29-52.5588-19.42112/08/202460-68L25-68.3686-20.30012/19/202469-67W20-54.3759-25.36012/19/202469-67W20-54.3759-25.36012/19/202469-67W22-62.3554-14.28601/04/202578-67K22-55.4007-21.33301/08/202573-67W22-54.41411-28.39301/08/202573-67W22-64.3337-28.52001/04/202568-59W22-55.4007-21.33301/08/202573-67W22-55.4007-21.33301/08/202573-67L28</td> <td>Image: Note of the system of the sy</td> <td>Date Score FG-FGA PCT 3FG-3FGA PCT FT-FTA PCT 11/04/2024 78-80 L 29-72 .403 11-35 .314 11-18 .611 11/07/2024 66-56 W 22-61 .361 7-22 .318 5-7 .714 11/12/2024 68-75 L 26-66 .394 7-25 .280 16-20 .800 11/15/2024 68-75 L 26-66 .394 7-25 .280 16-20 .800 11/2/2024 68-81 L 29-64 .453 10-29 .345 13.14 .929 11/2/1/2024 65-62 W 22-54 .407 1-12 .083 13.17 .765 12/06/2024 71-81 L 29-52 .558 8-19 .421 15-24 .625 12/08/2024 60-68 L 25-68 .368 6-20 .300 12-15 .800 12/19/2024 69-57<td>Total 3-Point_ Free throws Formal Date Score FG-FGA PCT 3FG-3FGA PCT FT-FTA PCT OFF 11/04/2024 78-80 L 29-72 .403 11-35 .314 11-18 .611 12 11/07/2024 66-56 W 22-61 .361 7-22 .318 5-7 .714 6 11/12/2024 68-75 L 26-66 .394 7-25 .280 16-20 .800 16 11/20/2024 80-38 W 15-51 .294 4.14 .286 4-88 .500 9 11/2/2024 68-81 L 29-64 .453 10-29 .345 13-14 .929 16 11/2/7024 65-62 W 22-66 .333 9-29 .310 9-9 1.000 9 12/06/2024 75-58 W 22-54 .407 1-12 .083 13-17 .667 6</td><td>Total 3-Point≥r Free th™s Peb Date Score FG-FGA PCT 3FG-3FGA PCT FT-FTA PCT OFF DEF 11/04/2024 78-80 L 29-72 .403 11-35 .314 11-18 .611 12 24 11/07/2024 68-56 W 22-61 .361 7-22 .318 5-7 .714 6 26 11/12/2024 68-56 W 22-51 .400 6 25 11/12/2024 80-38 W 15-51 .294 4-14 .286 4-88 .500 9 18 11/20/2024 80-81 L 29-64 .453 10-29 .345 13-14 .929 16 .30 12/06/2024 71-58 W 22-54 .407 1-12 .308 13-17 .52 .42 .22 12/08/2024 60-68 L 25-68 .368 6-20 .300 12-15</td><td>Total 3-Point≥r Free trvs Reburds Date Score FG-FGA PCT 3FG-3FGA PCT FT-FTA PCT OFF DEF TOT 11/04/2024 78-0 L 29-72 .403 11-35 .314 11-18 .611 .12 24 .36 11/07/2024 66-56 W 22-61 .361 -7-22 .380 5-7 .714 .6 26 .321 11/12/2024 68-75 L 26-66 .394 -725 .280 16-20 .800 16 .25 .411 11/2/2024 68-78 W 24-53 .453 10-29 .345 13-14 .92 .16 .30 .46 11/27/2024 65-62 W 22-66 .333 9-29 .300 12-15 .800 13 .17 .705 .7 .1 .24 .28 .21 .206/024 .414 .29 .321 .21.080 .21</td><td>Total Jeroint='' Free th='' Free th='' Jeroint='' Free th='' Jeroint='' Free th='' Jeroint='' Jeroint=''<</td><td>Image: body body body body body body body body</td><td>Image: body body body body body body body body</td><td>Image: body body body body body body body body</td><td>Date Score FGe FGA PC1 3FA-3FGA PCT FT-FTA PCT OFT OFT OFT Store VA PC A O BLK 11/04/2024 68-56 W 29-72 403 11-35 .314 11-18 .611 12 24 36.0 17 20 12 19 5 11/12/02024 68-56 W 22-61 .354 7.75 .280 16-20 .800 16 25 41 .36.3 .23 15 12 14 46 11/12/0224 68-81 U 29-64 .453 10-29 .345 13-14 .929 16 30 46 .57 .8 12 23 4 11/27/0224 68-61 U 29-66 .33 .929 .310 .131 .766 7 21 28 .4 14 12 23 4 12/01/2024 75-58 W 22-555</td><td>Date Score FG-6A PC1 3FG-3FGA PC1 FF-TA PC1 OFF DET NC PF AU PD AU BL ST1 11/04/2024 68-56 W 22-61 .361 7-22 .318 5-7 .714 6 26 36.0 17 20 14 4 5 11/12/2024 68-56 W 22-66 .394 7-25 .280 16-20 .800 16 25 41 35.3 15 12 4 6 7 11/12/02/24 80-58 W 15-51 .294 4-14 .286 4-8 .500 9 18 27 3.6 11 10 22 1 8 1 11/24/024 68-81 L 29-64 433 10-29 .313 13-14 .929 33 3.53 16 17 8 2 15 .217 .20 28 3.3 .13 10</td><td>Total 3-Pointers Free Hr-rs PC PF PT PC OF PE PT PC OF DE PF PE PE<!--</td--></td></td>	DateScoreFG-FGAPCT3FG-3FGAPCT11/04/202478-80L29-72.40311-35.31411/07/202466-56W22-61.3617-22.31811/12/202468-75L26-66.3947-25.28011/15/202485-56W24-53.4536-16.37511/20/202480-38W15-51.2944-144.28611/2/202468-81L29-64.45310-29.31012/01/202465-62W22-66.3339-29.31012/01/202465-62W22-54.4071-12.08312/06/202471-81L29-52.5588-19.42112/08/202460-68L25-68.3686-20.30012/19/202469-67W20-54.3759-25.36012/19/202469-67W20-54.3759-25.36012/19/202469-67W22-62.3554-14.28601/04/202578-67K22-55.4007-21.33301/08/202573-67W22-54.41411-28.39301/08/202573-67W22-64.3337-28.52001/04/202568-59W22-55.4007-21.33301/08/202573-67W22-55.4007-21.33301/08/202573-67L28	Image: Note of the system of the sy	Date Score FG-FGA PCT 3FG-3FGA PCT FT-FTA PCT 11/04/2024 78-80 L 29-72 .403 11-35 .314 11-18 .611 11/07/2024 66-56 W 22-61 .361 7-22 .318 5-7 .714 11/12/2024 68-75 L 26-66 .394 7-25 .280 16-20 .800 11/15/2024 68-75 L 26-66 .394 7-25 .280 16-20 .800 11/2/2024 68-81 L 29-64 .453 10-29 .345 13.14 .929 11/2/1/2024 65-62 W 22-54 .407 1-12 .083 13.17 .765 12/06/2024 71-81 L 29-52 .558 8-19 .421 15-24 .625 12/08/2024 60-68 L 25-68 .368 6-20 .300 12-15 .800 12/19/2024 69-57 <td>Total 3-Point_ Free throws Formal Date Score FG-FGA PCT 3FG-3FGA PCT FT-FTA PCT OFF 11/04/2024 78-80 L 29-72 .403 11-35 .314 11-18 .611 12 11/07/2024 66-56 W 22-61 .361 7-22 .318 5-7 .714 6 11/12/2024 68-75 L 26-66 .394 7-25 .280 16-20 .800 16 11/20/2024 80-38 W 15-51 .294 4.14 .286 4-88 .500 9 11/2/2024 68-81 L 29-64 .453 10-29 .345 13-14 .929 16 11/2/7024 65-62 W 22-66 .333 9-29 .310 9-9 1.000 9 12/06/2024 75-58 W 22-54 .407 1-12 .083 13-17 .667 6</td> <td>Total 3-Point≥r Free th™s Peb Date Score FG-FGA PCT 3FG-3FGA PCT FT-FTA PCT OFF DEF 11/04/2024 78-80 L 29-72 .403 11-35 .314 11-18 .611 12 24 11/07/2024 68-56 W 22-61 .361 7-22 .318 5-7 .714 6 26 11/12/2024 68-56 W 22-51 .400 6 25 11/12/2024 80-38 W 15-51 .294 4-14 .286 4-88 .500 9 18 11/20/2024 80-81 L 29-64 .453 10-29 .345 13-14 .929 16 .30 12/06/2024 71-58 W 22-54 .407 1-12 .308 13-17 .52 .42 .22 12/08/2024 60-68 L 25-68 .368 6-20 .300 12-15</td> <td>Total 3-Point≥r Free trvs Reburds Date Score FG-FGA PCT 3FG-3FGA PCT FT-FTA PCT OFF DEF TOT 11/04/2024 78-0 L 29-72 .403 11-35 .314 11-18 .611 .12 24 .36 11/07/2024 66-56 W 22-61 .361 -7-22 .380 5-7 .714 .6 26 .321 11/12/2024 68-75 L 26-66 .394 -725 .280 16-20 .800 16 .25 .411 11/2/2024 68-78 W 24-53 .453 10-29 .345 13-14 .92 .16 .30 .46 11/27/2024 65-62 W 22-66 .333 9-29 .300 12-15 .800 13 .17 .705 .7 .1 .24 .28 .21 .206/024 .414 .29 .321 .21.080 .21</td> <td>Total Jeroint='' Free th='' Free th='' Jeroint='' Free th='' Jeroint='' Free th='' Jeroint='' Jeroint=''<</td> <td>Image: body body body body body body body body</td> <td>Image: body body body body body body body body</td> <td>Image: body body body body body body body body</td> <td>Date Score FGe FGA PC1 3FA-3FGA PCT FT-FTA PCT OFT OFT OFT Store VA PC A O BLK 11/04/2024 68-56 W 29-72 403 11-35 .314 11-18 .611 12 24 36.0 17 20 12 19 5 11/12/02024 68-56 W 22-61 .354 7.75 .280 16-20 .800 16 25 41 .36.3 .23 15 12 14 46 11/12/0224 68-81 U 29-64 .453 10-29 .345 13-14 .929 16 30 46 .57 .8 12 23 4 11/27/0224 68-61 U 29-66 .33 .929 .310 .131 .766 7 21 28 .4 14 12 23 4 12/01/2024 75-58 W 22-555</td> <td>Date Score FG-6A PC1 3FG-3FGA PC1 FF-TA PC1 OFF DET NC PF AU PD AU BL ST1 11/04/2024 68-56 W 22-61 .361 7-22 .318 5-7 .714 6 26 36.0 17 20 14 4 5 11/12/2024 68-56 W 22-66 .394 7-25 .280 16-20 .800 16 25 41 35.3 15 12 4 6 7 11/12/02/24 80-58 W 15-51 .294 4-14 .286 4-8 .500 9 18 27 3.6 11 10 22 1 8 1 11/24/024 68-81 L 29-64 433 10-29 .313 13-14 .929 33 3.53 16 17 8 2 15 .217 .20 28 3.3 .13 10</td> <td>Total 3-Pointers Free Hr-rs PC PF PT PC OF PE PT PC OF DE PF PE PE<!--</td--></td>	Total 3-Point_ Free throws Formal Date Score FG-FGA PCT 3FG-3FGA PCT FT-FTA PCT OFF 11/04/2024 78-80 L 29-72 .403 11-35 .314 11-18 .611 12 11/07/2024 66-56 W 22-61 .361 7-22 .318 5-7 .714 6 11/12/2024 68-75 L 26-66 .394 7-25 .280 16-20 .800 16 11/20/2024 80-38 W 15-51 .294 4.14 .286 4-88 .500 9 11/2/2024 68-81 L 29-64 .453 10-29 .345 13-14 .929 16 11/2/7024 65-62 W 22-66 .333 9-29 .310 9-9 1.000 9 12/06/2024 75-58 W 22-54 .407 1-12 .083 13-17 .667 6	Total 3-Point≥r Free th™s Peb Date Score FG-FGA PCT 3FG-3FGA PCT FT-FTA PCT OFF DEF 11/04/2024 78-80 L 29-72 .403 11-35 .314 11-18 .611 12 24 11/07/2024 68-56 W 22-61 .361 7-22 .318 5-7 .714 6 26 11/12/2024 68-56 W 22-51 .400 6 25 11/12/2024 80-38 W 15-51 .294 4-14 .286 4-88 .500 9 18 11/20/2024 80-81 L 29-64 .453 10-29 .345 13-14 .929 16 .30 12/06/2024 71-58 W 22-54 .407 1-12 .308 13-17 .52 .42 .22 12/08/2024 60-68 L 25-68 .368 6-20 .300 12-15	Total 3-Point≥r Free trvs Reburds Date Score FG-FGA PCT 3FG-3FGA PCT FT-FTA PCT OFF DEF TOT 11/04/2024 78-0 L 29-72 .403 11-35 .314 11-18 .611 .12 24 .36 11/07/2024 66-56 W 22-61 .361 -7-22 .380 5-7 .714 .6 26 .321 11/12/2024 68-75 L 26-66 .394 -725 .280 16-20 .800 16 .25 .411 11/2/2024 68-78 W 24-53 .453 10-29 .345 13-14 .92 .16 .30 .46 11/27/2024 65-62 W 22-66 .333 9-29 .300 12-15 .800 13 .17 .705 .7 .1 .24 .28 .21 .206/024 .414 .29 .321 .21.080 .21	Total Jeroint='' Free th='' Free th='' Jeroint='' Free th='' Jeroint='' Free th='' Jeroint='' Jeroint=''<	Image: body body body body body body body body	Image: body body body body body body body body	Image: body body body body body body body body	Date Score FGe FGA PC1 3FA-3FGA PCT FT-FTA PCT OFT OFT OFT Store VA PC A O BLK 11/04/2024 68-56 W 29-72 403 11-35 .314 11-18 .611 12 24 36.0 17 20 12 19 5 11/12/02024 68-56 W 22-61 .354 7.75 .280 16-20 .800 16 25 41 .36.3 .23 15 12 14 46 11/12/0224 68-81 U 29-64 .453 10-29 .345 13-14 .929 16 30 46 .57 .8 12 23 4 11/27/0224 68-61 U 29-66 .33 .929 .310 .131 .766 7 21 28 .4 14 12 23 4 12/01/2024 75-58 W 22-555	Date Score FG-6A PC1 3FG-3FGA PC1 FF-TA PC1 OFF DET NC PF AU PD AU BL ST1 11/04/2024 68-56 W 22-61 .361 7-22 .318 5-7 .714 6 26 36.0 17 20 14 4 5 11/12/2024 68-56 W 22-66 .394 7-25 .280 16-20 .800 16 25 41 35.3 15 12 4 6 7 11/12/02/24 80-58 W 15-51 .294 4-14 .286 4-8 .500 9 18 27 3.6 11 10 22 1 8 1 11/24/024 68-81 L 29-64 433 10-29 .313 13-14 .929 33 3.53 16 17 8 2 15 .217 .20 28 3.3 .13 10	Total 3-Pointers Free Hr-rs PC PF PT PC OF PE PT PC OF DE PF PE PE </td

2024-25 LOBO WOMEN'S BASKETBALL

NEW MEXICO INDIVIDUAL GAME HIGHS

POINTS FIELD GOALS MADE	28 27 27 27 25 25 25		Destinee Hooks at Texas Tech (11/12/2024) Vianè Cumber vs Boise St. (02/13/2025) Destinee Hooks vs UNLV (01/12/2025) Destinee Hooks at New Mexico St. (12/08/2024) Vianè Cumber at Utah St. (01/21/2025)
FIELD GOALS MADE	27 27 25 25		Destinee Hooks vs UNLV (01/12/2025) Destinee Hooks at New Mexico St. (12/08/2024)
FIELD GOALS MADE	27 25 25		Destinee Hooks at New Mexico St. (12/08/2024)
FIELD GOALS MADE	25 25		
FIELD GOALS MADE	25		Vianè Cumber at Utah St. (01/21/2025)
FIELD GOALS MADE			
FIELD GOALS MADE	25		Vianè Cumber at Colorado St. (01/18/2025)
FIELD GOALS MADE			Vianè Cumber vs Sacramento St. (12/19/2024)
	11		Destinee Hooks at Texas Tech (11/12/2024)
	10		Vianè Cumber vs Boise St. (02/13/2025)
	10		Destinee Hooks vs Gonzaga (11/24/2024)
FIELD GOAL ATTEMPTS	22		Vianè Cumber vs Boise St. (02/13/2025)
	22		Destinee Hooks vs Gonzaga (11/24/2024)
FIELD GOAL PERCENTAGE (min 5 made) 1.0	000	(6-6)	Hulda Joaquim vs Pepperdine (12/15/2024)
	889	(8-9)	Alyssa Hargrove at Utah St. (01/21/2025)
3 PT FG MADE	7		Vianè Cumber vs Morehead St. (11/07/2024)
	6		Vianè Cumber at Boise St. (01/28/2025)
3 PT FG ATTEMPTS	14		Vianè Cumber at Utah St. (01/21/2025)
	13		Vianè Cumber vs Utah St. (02/22/2025)
	13		Vianè Cumber vs Boise St. (02/13/2025)
3 PT FG PERCENTAGE (min 2 made) 1.0	000	(2-2)	Paris Lauro vs Air Force (03/04/2025)
1.0	000	(2-2)	Destinee Hooks vs Air Force (03/04/2025)
1.0	000	(2-2)	Destinee Hooks at New Mexico St. (12/08/2024)
1.0	000	(2-2)	Lydie Mwamba vs Morehead St. (11/07/2024)
FREE THROWS MADE	8		Vianè Cumber at Colorado St. (01/18/2025)
	7		Destinee Hooks vs UNLV (01/12/2025)
	7		Destinee Hooks at New Mexico St. (12/08/2024)
	7		Vianè Cumber vs New Mexico St. (12/06/2024)
FREE THROW ATTEMPTS	10		Destinee Hooks at New Mexico St. (12/08/2024)
	9		Vianè Cumber at Colorado St. (01/18/2025)
FREE THROW PERCENTAGE (min 3 made) 1.0	000	(7-7)	Vianè Cumber vs New Mexico St. (12/06/2024)
1.0	000	(6-6)	Joana Magalhães vs Utah St. (02/22/2025)
1.0	000	(6-6)	Joana Magalhães vs UNLV (01/12/2025)
1.0	000	(6-6)	Vianè Cumber at San Diego St. (01/04/2025)
1.0	000	(6-6)	Vianè Cumber vs Nevada (01/01/2025)
1.0	000	(5-5)	Destinee Hooks at San Diego St. (01/04/2025)
1.0	000	(4-4)	Joana Magalhães at San Jose St. (02/19/2025)
1.0	000	(4-4)	Joana Magalhães at Utah St. (01/21/2025)
1.0	000	(4-4)	Vianè Cumber at Utah St. (01/21/2025)
1.0	000	(4-4)	Vianè Cumber at Air Force (12/29/2024)
1.0	000	(4-4)	Alyssa Hargrove vs Abilene Christian (12/21/2024)
1.0	000	(4-4)	Nayli Padilla vs Pepperdine (12/15/2024)
1.0	000	(4-4)	Vianè Cumber at New Mexico St. (12/08/2024)
1.0	000	(4-4)	Vianè Cumber vs UC Irvine (11/27/2024)
1.0	000	(4-4)	Reza Po vs Morehead St. (11/07/2024)
1.0	000	(3-3)	Amhyia Moreland at Fresno St. (03/01/2025)
1.0	000	(3-3)	Alyssa Hargrove vs San Diego St. (02/01/2025)
1.0	000	(3-3)	Joana Magalhães at Colorado St. (01/18/2025)
1.0	000	(3-3)	Vianè Cumber vs Abilene Christian (12/21/2024)
1.0	000	(3-3)	Destinee Hooks vs North Texas (12/01/2024)
REBOUNDS	14		Hulda Joaquim at New Mexico St. (12/08/2024)
	12		Vianè Cumber vs Morehead St. (11/07/2024)
ASSISTS	10		Alyssa Hargrove vs Boise St. (02/13/2025)
	9		Alyssa Hargrove at Utah St. (01/21/2025)

NEW MEXICO TEAM GAME HIGHS

LAN MEXICO TEAM OAME II			
POINTS	101		at Utah St. (01/21/2025)
	88		Boise St. (02/13/2025)
	85		Western N.M. (11/15/2024)
	82		Pepperdine (12/15/2024)
	80		at Boise St. (01/28/2025)
	80		South Carolina St. (11/20/2024)
FIELD GOALS MADE	36		at Utah St. (01/21/2025)
	35		Boise St. (02/13/2025)
	35		Western N.M. (11/15/2024)
FIELD GOAL ATTEMPTS	78		Boise St. (02/13/2025)
	72		Western N.M. (11/15/2024)
FIELD GOAL PERCENTAGE	.581	(36-62)	at Utah St. (01/21/2025)
	.521	(25-48)	Sacramento St. (12/19/2024)
3 PT FG MADE	15		at UNLV (02/08/2025)
	13		at Boise St. (01/28/2025)
3 PT FG ATTEMPTS	32		at UNLV (02/08/2025)
	31		at Boise St. (01/28/2025)
3 PT FG PERCENTAGE	.500	(11-22)	Colorado St. (02/04/2025)
	.469	(15-32)	at UNLV (02/08/2025)
FREE THROWS MADE	20		UNLV (01/12/2025)
	18		Nevada (01/01/2025)
FREE THROW ATTEMPTS	25		UNLV (01/12/2025)
	24		at Texas Tech (11/12/2024)
FREE THROW PERCENTAGE	.900	(9-10)	Morehead St. (11/07/2024)
	.857	(12-14)	
	.857	(12-14)	Abilene Christian (12/21/2024)
	.857	(6-7)	Wyoming (01/08/2025)
REBOUNDS	53		Utah St. (02/22/2025)
	51		Boise St. (02/13/2025)
ASSISTS	26		at Utah St. (01/21/2025)
	24		South Carolina St. (11/20/2024)
STEALS	15		North Texas (12/01/2024)
	13		South Carolina St. (11/20/2024)
	13		Western N.M. (11/15/2024)
BLOCKED SHOTS	10		Morehead St. (11/07/2024)
	8		at Fresno St. (03/01/2025)
	8		Utah St. (02/22/2025)
TURNOVERS	26		at New Mexico St. (12/08/2024)
	24		Morehead St. (11/07/2024)
FOULS			Morehead St. (11/07/2024) at Colorado St. (01/18/2025)

NEW MEXICO LEADERBOARD

Points

##	Player	G	Pts	Pts/G
33	Cumber, Vianè	31	480	15.5
3	Hooks, Destinee	31	476	15.4
4	Hargrove, Alyssa	31	255	8.2
14	Joaquim, Hulda	31	225	7.3
13	Magalhães, Joana	31	217	7.0
24	Moreland, Amhyia	31	176	5.7
11	Padilla, Nayli	24	90	3.8
5	Langermann, Lara	29	83	2.9
10	Lauro, Paris	29	75	2.6
21	Po, Reza	18	51	2.8
1	Mwamba, Lydie	12	36	3.0
15	Jordon, Drew	17	34	2.0
45	Hakkarainen, Lilli	5	3	0.6

Field Goal Percentage

##	Player	FG	Att	Pct
15	Jordon, Drew	14	24	.583
24	Moreland, Amhyia	74	134	.552
14	Joaquim, Hulda	97	177	.548
3	Hooks, Destinee	185	409	.452
1	Mwamba, Lydie	12	29	.414
10	Lauro, Paris	30	73	.411
13	Magalhães, Joana	78	190	.411
33	Cumber, Vianè	160	391	.409
21	Po, Reza	16	41	.390
4	Hargrove, Alyssa	93	242	.384
11	Padilla, Nayli	28	88	.318
5	Langermann, Lara	30	98	.306
45	Hakkarainen, Lilli	1	5	.200

Scoring Average

##	Player	G	Pts	Pts/G
33	Cumber, Vianè	31	480	15.5
3	Hooks, Destinee	31	476	15.4
4	Hargrove, Alyssa	31	255	8.2
14	Joaquim, Hulda	31	225	7.3
13	Magalhães, Joana	31	217	7.0
24	Moreland, Amhyia	31	176	5.7
11	Padilla, Nayli	24	90	3.8
1	Mwamba, Lydie	12	36	3.0
5	Langermann, Lara	29	83	2.9
21	Po, Reza	18	51	2.8
10	Lauro, Paris	29	75	2.6
15	Jordon, Drew	17	34	2.0
45	Hakkarainen, Lilli	5	3	0.6

Field Goal Attempts

##	Player	G	Att	Att/G
3	Hooks, Destinee	31	409	13.2
33	Cumber, Vianè	31	391	12.6
4	Hargrove, Alyssa	31	242	7.8
13	Magalhães, Joana	31	190	6.1
14	Joaquim, Hulda	31	177	5.7

Field Goals Made

##	Player	G	Made	Made/G
3	Hooks, Destinee	31	185	6.0
33	Cumber, Vianè	31	160	5.2
14	Joaquim, Hulda	31	97	3.1
4	Hargrove, Alyssa	31	93	3.0
13	Magalhães, Joana	31	78	2.5

GAME 32: NEW MEXICO VS SAN DIEGO STATE _____

3-Point FG Percentage

##	Player	3FG	Att	Pct
15	Jordon, Drew	2	3	.667
1	Mwamba, Lydie	7	17	.412
4	Hargrove, Alyssa	35	89	.393
21	Po, Reza	7	18	.389
33	Cumber, Vianè	82	226	.363
10	Lauro, Paris	15	43	.349
45	Hakkarainen, Lilli	1	3	.333
3	Hooks, Destinee	43	132	.326
11	Padilla, Nayli	13	42	.310
13	Magalhães, Joana	17	66	.258
14	Joaquim, Hulda	1	4	.250
5	Langermann, Lara	12	58	.207

Free Throw Percentage

##	Player	Made	Att	Pct
33	Cumber, Vianè	78	86	.907
1	Mwamba, Lydie	5	6	.833
11	Padilla, Nayli	21	26	.808.
5	Langermann, Lara	11	14	.786
4	Hargrove, Alyssa	34	47	.723
13	Magalhães, Joana	44	63	.698
21	Po, Reza	12	18	.667
24	Moreland, Amhyia	28	46	.609
3	Hooks, Destinee	63	105	.600
14	Joaquim, Hulda	30	53	.566
15	Jordon, Drew	4	8	.500

Rebounds

##	Player	G	Reb	Reb/G
14	Joaquim, Hulda	31	217	7.0
33	Cumber, Vianè	31	178	5.7
24	Moreland, Amhyia	31	139	4.5
3	Hooks, Destinee	31	123	4.0
13	Magalhães, Joana	31	118	3.8

Rebounds Average

##	Player	G	Reb	Reb/G
14	Joaquim, Hulda	31	217	7.0
33	Cumber, Vianè	31	178	5.7
24	Moreland, Amhyia	31	139	4.5
3	Hooks, Destinee	31	123	4.0
13	Magalhães, Joana	31	118	3.8

3-Point FG Attempts

##	Player	G	Att	Att/G
33	Cumber, Vianè	31	226	7.3
3	Hooks, Destinee	31	132	4.3
4	Hargrove, Alyssa	31	89	2.9
13	Magalhães, Joana	31	66	2.1
5	Langermann, Lara	29	58	2.0

3-Point FG Made

##	Player	G	Made	Made/G
33	Cumber, Vianè	31	82	2.6
3	Hooks, Destinee	31	43	1.4
4	Hargrove, Alyssa	31	35	1.1
13	Magalhães, Joana	31	17	0.5
10	Lauro, Paris	29	15	0.5

Free Throw Attempts

##	Player	G	Att	Att/G
3	Hooks, Destinee	31	105	3.4
33	Cumber, Vianè	31	86	2.8
13	Magalhães, Joana	31	63	2.0
14	Joaquim, Hulda	31	53	1.7
4	Hargrove, Alyssa	31	47	1.5

Free Throws Made

##	Player	G	Made	Made/G
33	Cumber, Vianè	31	78	2.5
3	Hooks, Destinee	31	63	2.0
13	Magalhães, Joana	31	44	1.4
4	Hargrove, Alyssa	31	34	1.1
14	Joaquim, Hulda	31	30	1.0

Assi	Assists				
##	Player	G	Ast	Ast/G	
4	Hargrove, Alyssa	31	134	4.3	
13	Magalhães, Joana	31	79	2.5	
3	Hooks, Destinee	31	55	1.8	
33	Cumber, Vianè	31	47	1.5	
11	Padilla, Nayli	24	37	1.5	

Steals

##	Player	G	Stl	Stl/G
4	Hargrove, Alyssa	31	65	2.1
13	Magalhães, Joana	31	40	1.3
3	Hooks, Destinee	31	28	0.9
33	Cumber, Vianè	31	25	0.8
14	Joaquim, Hulda	31	22	0.7

NEW MEXICO LEADERBOARD

Offensive Rebounds

##	Player	G	OReb	OReb/G
14	Joaquim, Hulda	31	99	3.2
24	Moreland, Amhyia	31	57	1.8
3	Hooks, Destinee	31	28	0.9
33	Cumber, Vianè	31	25	0.8
10	Lauro, Paris	29	13	0.4

Defensive Rebounds

##	Player	G	DReb	DReb/G
33	Cumber, Vianè	31	153	4.9
14	Joaquim, Hulda	31	118	3.8
13	Magalhães, Joana	31	107	3.5
4	Hargrove, Alyssa	31	101	3.3
3	Hooks, Destinee	31	95	3.1

Fouls

##	Player	G	PF	PF/G
24	Moreland, Amhyia	31	91	2.9
4	Hargrove, Alyssa	31	81	2.6
13	Magalhães, Joana	31	69	2.2
33	Cumber, Vianè	31	55	1.8
3	Hooks, Destinee	31	54	1.7

Foul Outs

##	Player	G	FO
24	Moreland, Amhyia	31	4
4	Hargrove, Alyssa	31	2
13	Magalhães, Joana	31	2
33	Cumber, Vianè	31	1
5	Langermann, Lara	29	1

Blocked Shots

##	Player	G	Blk	Blk/G
24	Moreland, Amhyia	31	51	1.6
4	Hargrove, Alyssa	31	28	0.9
14	Joaquim, Hulda	31	20	0.6
3	Hooks, Destinee	31	9	0.3
11	Padilla, Nayli	24	7	0.3

Minutes

##	Player	G	Min	Min/G
33	Cumber, Vianè	31	1023	33:00
4	Hargrove, Alyssa	31	968	31:13
3	Hooks, Destinee	31	883	28:30
14	Joaquim, Hulda	31	773	24:55
13	Magalhães, Joana	31	717	23:08

Turnovers

##	Player	G	то	TO/G
4	Hargrove, Alyssa	31	93	3.0
3	Hooks, Destinee	31	90	2.9
13	Magalhães, Joana	31	76	2.5
33	Cumber, Vianè	31	52	1.7
24	Moreland, Amhyia	31	32	1.0