# THE UNIVERSITY OF NEW MEXICO SOFTBALL

#### 2025 SCHEDULE

	DATE	OPPONENT	TIME/SCORE
	2/6	Texas A&M-Corpus C	
	2/6	at Sam Houston	L, 5-0
ı	Housto	on Classic	Houston, Texas
	2/7	at Houston Christian	W, 1-0
	2/7	at Houston	L, 9-8
	2/8	at Houston Christian	W, 3-2
	2/8	at Houston	L, 6-4 (10)
	2/9	St. John's	T, 2-2 (8)
ı	Bobcat '	Tournament	San Marcos, Texas
Ī	2/14	Fordham	L, 4-2
	2/14	St. Thomas	W, 8-3
	2/15	at Texas State	L, 3-0
	2/15	St. Thomas	L, 5-4
	2/16	at Texas State	L, 6-2

Bulldog Invitational		Starkville, Mississippi
2/22 2/23 2/23	North Dakota Texas Southern at Tarleton State	L, 10-9 W, 13-3 (5) L, 2-0
2/22	Texas Southern	W, 10-5
2/21	North Dakota	W, 2-0

Stephenville, Texas

**Tarleton Invitational** 

	g Invitational	Starkville, Mississippi
2/28	Northwestern State	W, 11-3 (5)
2/28	at #21 Mississippi St	
3/1	at #21 Mississippi St	ate L, 10-4
3/1	Alabama State	Ŵ, 6-3
3/2	Alabama State	W, 6-0

	Classic	Phoenix, Arizona
3/6	Saint Joseph's	W, 7-4
3/7	San Diego	W, 2-0
3/7	Penn	W, 4-1
3/8	Saint Joseph's	W, 10-0 (5)
3/8	San Diego	Ćancelled
3/11	at New Mexico State	L, 6-2

3/14 3/15 3/16	San José State * San José State * San José State *	L, 12-3 (5) W, 5-4 W, 6-4
3/21 3/22 3/23	at San Diego State * at San Diego State * at San Diego State *	L, 1-0 L, 6-2 L, 7-1
3/25	at UC San Diego	W, 5-0
4/2	at I Itah State *	I 7-6 (12)

4/2 4/2	at Utah State * at Utah State *	L, 7-6 (12) L, 8-6
4/5 4/6	Boise State * Boise State *	W, 2-1 L, 6-3
4/11 4/12 4/13	Colorado State * Colorado State * Colorado State *	W, 6-3 W, 3-1 L, 4-1
4/45	LUTED	1 40 2 (5)

4/22	UTEP	2 p.m.
4/17 4/18 4/19	at Fresno State * at Fresno State * at Fresno State *	7 p.m. 7 p.m. 1 p.m.
4/15	at UTEP	L, 10-2 (5)

4/25	Nevada *	5 p.m.	
4/26	Nevada *	2 p.m.	
4/27	Nevada *	12 p.m.	
5/1	UNLV *	7 p.m.	

UNLV \* 1 p.m.

5/8-10 MW Conference Tournament San Diego, California

**Bold** denotes home games \*denotes Mountain West game All times listed are Mountain Time Game times are subject to change



#### APRIL 17-19 • FRESNO STATE • FRESNO, CALIFORNIA • MW NETWORK



Record: 5-8 MW Last Five: Head Coach: Record at UNM: (3rd yr.) Career Record: 224-213-1 (9th yr.)



**FRESNO STATE** 

**Record:** 26-17, 10-6 MW Last Five:

Head Coach: Stacy May-Johnson Record at FS: (4th vr Career Record: 137-137 (6th yr.)

The Lobos are 11-56 all-time against Fresno State, but did win the series last season. It was just the third time in program history the Lobos have won the series against the Bulldogs, also done in 2022 and 1993.

Overall: 11-56 Last Five: 2-3 Last Game: 5/4/24 (L, 13-4) Last Win: 5/3/24 (4-1) Series Trend: L1

#### LOBO NOTES

#### PUT THE PRESSURE ON

- The Lobos have scored in the first inning in 17 games and scored in the second inning in 13 games while not allowing a run in the first two innings in 20 games overall. UNM has scored in the first inning in six of the last seven games, four times with one run, once with two runs and once with three runs.
- UNM is outscoring opponents 26-25 in the first inning, 30-20 in the second inning and 56-45 through the
- first two innings.
  In addition, the Lobos are outscoring opponents 25-23 in the fourth, 38-34 in the fifth and 20-8 in the
- sixth inning. On the season, UNM is outscoring opponents 180-172 (+8).

  UNM is 9-2 when leading after the first, 13-2 after the second, 14-1 after the third, 15-2 when leading after the fourth, 14-2 after the fifth and 16-2 leading after the sixth.

  UNM is 11-6 when scoring in the first inning and 14-6-1 when scoring first.

#### **BIG INNINGS**

- New Mexico has scored four or more runs in an inning in six games this season.

  The Lobos scored 13 runs in the fifth inning against Texas Southern on Feb. 23, sending 17 Lobos to the plate and finishing with eight hits, four of which went for extra bases. In the inning, Ashley Archuleta was the first Lobo to reach base on a hit-by-pitch and in her next plate appearance in the same inning hit a three-run home run. DeNae Vasquez-Dickson singled up the middle in her first plate appearance of the inning and then reached on an error by the left fielder, coming all the way around to score. Allie Williams hit a double to score two runs, Keyannah Chavez entered to pinch hit and hit a double to score two runs and Katherine Brunger hit an infield single that tight the game at three and later hit a double that made it. and Katherine Brunner hit an infield single that tied the game at three and later hit a double that made it
- 12-3.

  UNM scored seven runs on six hits in the third inning against North Dakota, including a pinch-hit grand slam by Ella Dawson that gave UNM a 7-4 lead. Sydney Carithers led off the inning with a home run, Hayden Luderer singled up the middle and Vasquez-Dickson doubled to right field to score Luderer from second. A liner back to the circle by Miracle McKenzie allowed Vasquez-Dickson to score for the third run before Dawson gave UNM the lead with her grand slam. The Lobos scored seven runs on seven hits (which included three doubles) in the third inning against Northwestern State, sending 11 to the plate. It was the third time this season scoring seven or more runs in an inning. Luderer led off with an infield single followed by Archuleta hitting a double to put two runners in scoring position. Vasquez-Dickson drove both in on a single to right and took second on the throw, with Williams keeping the hits going with a single to right to put runners on the corners. Jessica DeLeon drove both in on a double to center field and Brunner walked to load the bases with one out. McKenzie made it 6-0 on a single down the left field line to score Williams and DeLeon and Carithers hit a double to right field on the next at-bat to score Brunner. A grounder to the shortstop allowed pinch runner Emma Bramson to score for the 8-0 Lobo lead.

  In the season opener against Texas A&M-Corpus Christi, UNM scored five runs in the second inning to build a 7-0 lead, needing three hits to score the five runs. With bases loaded, Vasquez-Dickson cleared
- build a 7-0 lead, needing three hits to score the five runs. With bases loaded, Vasquez-Dickson cleared the bases with a double to left center, and four at-bats later with runners on second and third, Williams doubled to center to score both runners.
- Against St. Thomas, UNM scored four runs in the sixth inning to tie the game. In the Feb. 22 game against Texas Southern, UNM scored three runs in the first, second and fourth innings to build its lead.

  UNM has scored three or more runs in an inning 17 times, which included a walk-off, three-run home run by McKenzie against Alabama State on March 1 for her first collegiate home run.

- NO SOPHOMORE SLUMP
  DeNae Vasquez-Dickson and McKenna Guest have dispelled the notion of the sophomore slump.
  Vasquez-Dickson leads the team with 16 sac bunts, second with 30 runs scored and fourth in RBI (20). She is also tied for third in walks (16) and in hits (40). She's had eight multiple-hit games and five multiple-RBI games, more multiple-hit games than as a freshman, as well as had a nine-game hitting streak and a 17-game streak of reaching base this season, career bests in both categories.
  She is also third in the NCAA in sac bunts per game (0.38) and leads the MW in sac bunts.
  Through 42 games, she's already surpassed her number of walks from last season (16 from seven) and has improved her batting average, slugging percentage and on-base percentage and has scored 30 runs, 11 more than she did all of last season. She has increased her RBI, total bases total and hit total from last season. She has also surpassed her double total and hit three triples, the first of her career.
  In the circle, Guest has a 2.63 ERA with 120 strikeouts to 42 walks, and has finished with five or more strikeouts in 11 games after having five all of last season. She's had eight appearances not allowing a run in 120.0 innings and 29 appearances with 20 starts. Guest went 14.2 innings to start the season before allowing a run. allowing a run.
- Guest threw two shutouts in her first two starts this season and combined with Natalie Fritz for another shutout. She added her third shutout against Alabama State on March 2 with nine strikeouts to one walk and two hits allowed and threw her fourth in the last game at UCSD with four strikeouts to zero walks

- and four hits.

  She currently leads the Lobos in ERA, innings pitched, opposing batting average, wins, starts and strikeouts with 46 more strikeouts than the next Lobo pitcher (Fritz).

  Guest has already surpassed her win total from a season ago (14 compared to 10 last season) and her
  strikeouts from 2024 with 120 to date (had 90 in 40 appearances last season).

  Additionally, from stats dating back to 2006, Guest currently holds the lowest single-season ERA with
  a minimum 100 innings pitched at 2.62 and the second-lowest single-season opponent batting average
  (.249). She also has the second-most single-season strikeouts per seven innings (7.00) in program histo-

#### **2025 QUICK FACTS**

Name of School	University of New Mexico
Founded	1889 by Territorial Legislature
Enrollment	27,413
Nickname	Lobos
School Colors	Cherry & Silver
Conference	Mountain West
Affiliation	NCAA Division I
Venue	Lobo Softball Field
Dimensions	205-225-205
Capacity	1,500
President	Dr. Garnett Stokes
Athletic Director _	Fernando Lovo

#### PROGRAM HISTORY

First Year of Softball	1978
All-Time Record	1089-1291-4
Mountain West Record	155-361-1
NCAA Tournament Appearances_	3
1980 (AIAW), 1981 (AIAW) and 1983 (N	ICAA)
Last NCAA Postseason Opponent	Cal St. Fullerton
Last NCAA Postseason Result CSU	F won series 2-1
Conference Championships	3
1980 (Intermountain), 1981 (Intermountain) a	and
1983 (High Country)	

#### **TEAM INFORMATION**

2024 Overall Record	16-38
2024 MW Record	8-14 (7th)
Letterwinners Returning/Lost	12/12
Pitchers Returning/Lost	2/4
Starters Returning/Lost	6/3
Newcomers	14

#### SOFTBALL STAFF

Head Coach	Nicole Dickson (3rd	season)
Record at UNM _		55-90-1
Career Record_	224-213-1 (9th	season)
Assistant Coach	Morgan Spearman (3rd	season)
Assistant Coach	Sophie Hannabas (2nd	season)
Assistant Coach	Mackenzie Bennett (1st	season)

#### COMMUNICATIONS

Softball Contact	Allison Weiss
Email	_ allisonweiss@unm.edu
Cell Phone (Preferred) _	(661) 313-5402

#### **DIGITAL MEDIA**

Athletics Website	GoLobos.com
Main University Web Site	unm.edu
Conference Website	TheMW.com
X	@UNMLoboSB
Instagram	@UNMLoboSB
Facebook	@UNMLoboSB

#### **INTERVIEW REQUESTS**

All interviews with UNM student-athletes and coaches are to be coordinated through the athletics communications office. Interviews may be arranged by contacting Allison Weiss in the athletics communications office (allisonweiss@unm.edu). All interview requests should be made at least 24 hours in advance.

- In the Bobcat Tournament, she struck out 18 to five walks allowed and had a season-high seven
- In the Bobcat Tournament, she struck out 18 to five walks allowed and had a season-high seven strikeouts in 4.0 innings against Fordham. She followed that up with six strikeouts in 3.0 innings and 10 batters faced against St. Thomas, while also not allowing a hit.

  At the Bulldog Invitational, Guest struck out a career-high 10 in the win against Northwestern State and finished the weekend with 19 strikeouts to one walk and threw two complete games. After allowing a leadoff single in Sunday's game against Alabama State, she retired the next 14 Hornet batters, striking out three of the first five Hornets faced and retired the side in order in four innings against ASU. Against Northwestern State, struck out the first six Demons she faced in the first and second innings and struck out eight of the first nine NSU batters through the third, retiring the first nine batters in order. Of the five innings she pitched, sat down NSU in order in four of them, getting her career-high 10th strikeout in the fifth for another 1-2-3 inning. In addition to 10 strikeouts, she also didn't allow a walk against NSU.

  In the first week of play, she was one of nine pitchers in the NCAA to record two shutouts. Nationally, Guest is 17th in the NCAA in shutouts, 38th in wins, 40th in strikeouts, 73rd in innings pitched and 85th in strikeouts per seven innings.

- From the season opener onward, the freshmen class have stepped in to the lineup and contribut-
- Of UNM's 170 RBI on the season, 91 (53.5%) have come from freshmen and of the 302 hits, 131
- (43.4%) have been by freshmen.

  Freshmen constitute the top three RBI producers, top three home runs, two of the top three in batting averages and two of the top four in hits and in slugging percentages and on-base percentages and three of the top five in hits on the team.
- Miracle McKenzie drove in the game-winning run in the first inning at Houston Christian on a hit back up the middle for her first collegiate hit and RBI. In the second game at Houston Christian on Saturday, Natalie Fritz threw 4.2 scoreless innings, striking out four and allowing one hit on 16 batters faced and 59 pitches, 40 of which went for
- striking out four and allowing one hit on 16 batters faced and 59 pitches, 40 of which went for strikes. In addition, she retired 11 consecutive hitters between the fourth and seventh innings. Holding a one-run lead, Fritz struck out the first two batters in the bottom of the seventh before allowing a walk. However, Fritz struck out the next batter to secure her first win as a Lobo. Dawson hit a pinch-hit, three-run home run in Friday's game at Houston to lead the Lobos in RBI, while Williams went 2-4 with two RBI to lead the Lobos in hits, including a hit to centerfield in the top of the fourth to score a run and give UNM back the lead at 4-3. In the second game at Houston, and trailing 3-2 in the top of the seventh, Jessica DeLeon had her first clutch hit of the game with a single to the outfield to score DeNae Vasquez-Dickson and tie the game. DeLeon broke the tie in the top of the 10th on a leadoff home run to left for her first of the season.
- the season.

  Dawson delivered a pinch-hit grand slam against North Dakota to give UNM a 7-4 lead on Feb. 22 and DeLeon hit a three-run home run in the first inning of the Feb. 22 game against Texas
- Southern.

  McKenzie hit a walk-off three-run home run against Alabama State on March 1 for her first colle-
- giate home run.

  Dawson hit her third pinch-hit home run (a three-run HR) against St. Joseph's on March 8 to end the game in five innings.

  DeLeon walked off the Lobos in the March 15 game against San José State on a single to right for
- Williams currently is tied for the team lead with 48 hits, while DeLeon leads in RBI (30) with McKenzie second (25) and Williams third (21). DeLeon is second (.364) and Williams third (.353) in batting average, with DeLeon leading in walks (19), second in slugging percentage (.527), on-base percentage (.444) and total bases (58). Dawson is tied for the team lead in home runs with DeLeon and McKenzie (three).
- DeLeon and McKenzie (three). Further, McKenzie leads with nine multiple-RBI games (eight with two and one with three). Williams has 11 multiple-hit games (second on the team) and DeLeon has 10 multiple-hit games (the third most) and six multiple-RBI games (second on the team). In the month of March, McKenzie had a team-best 15 RBI and tied with DeLeon with the second-most hits on the team at 15. McKenzie was second on the team in slugging percentage (.558)
- and on-base percentage (.442).

  In the circle, Fritz has thrown 83.0 innings in 24 appearances and 12 starts, with three complete games and three saves and has the second-most strikeouts among the pitching staff with 74.

  Fritz is tied for sixth in the MW in strikeouts and third in strikeouts looking (33).
- Fritz had 11 strikeouts in the Feb. 22 win against Texas Southern, the most for a Lobo in a game since 2023, as well as the most by a freshman since 2019 and tied for the second most by a Lobo freshman pitcher since 2013 when Lauren Soles struck out 14. Between the third out of the first inning and the third inning, the freshman struck out five consecutive hitters and six of the seven Tigers faced with Sydney Carithers making a diving catch to get the foul out, accounting for nine straight Tigers retired before a single to start the fourth inning.
- In nine of Fritz's appearances, she has held opponents scoreless and in three appearances allowed only one hit. She has finished with five or more strikeouts in five games. Freshman Caprice Barela threw 4.1 scoreless innings of relief at NMSU, striking out three to one walk while not allowing a hit. Barela retired the side in order in the third, the fourth and the fifth, ultimately retiring the first 12 batters she faced before allowing a two-out walk in the bottom of
- Williams has started all 42 games with DeLeon playing in all 42 with 40 starts, McKenzie has started in 39 and played in 40 and Dawson appearing in 34 with five starts.

- The Lobo pitching staff has 233 strikeouts to 125 walks, with the 217 strikeouts already surpassing the season total from last season (166), the walks going down from 3.4 per game last season to 3.0 this season and the strikeouts going up from 3.1 per game last season to 5.5 this season. At the plate, the Lobos have already surpassed their total walks from last season, drawing 106 walks in 54 games last season and already at 134 through 42 games this season. UNM outscored opponents 63-58 in March, hitting .286 with a .426 slugging percentage and .369 on-base percentage behind 112 hits, 27 doubles, two triples, eight home runs and 48 walks. UNM made a jump from February to March in batting average (from .255), slugging percentage (from .351), on-base percentage (from .357) and decreased the number of strikeouts from 92 to 43 at the plate. The Lobos also increased their hits per game from 6.7 in February to 7.5 in March and improved their fielding percentage from .966 to .971.

  In the circle, the Lobo pitching staff improved their ERA from 3.56 to 3.14 and brought down their walks per game from 3.3 in February to 2.9 in March. Further, the staff went from three complete games and three shutouts (one combined) in February to seven complete games and four shutouts (one combined) in March.
- games and three shutouts (one combined) in February to seven complete games and four shutouts (one combined) in March. In the circle, UNM had a 3.14 ERA in March with 72 strikeouts to 43 walks with Natalie Fritz striking out 23 to 10 walks and McKenna Guest striking out 40 to 17 walks. Individually, Guest went from a 2.52 ERA in February to a 1.72 in March and Fritz lowered her ERA from 3.57 in February to 3.42 in March. Ashley Archuleta improved her batting average (.319 to .447), slugging percentage (.532 to .617), on-base percentage (.467 to .481), hits (15 to 21) and doubled her doubles (three to six); Miracle McKenzie improved her batting average (.209 to .349), slugging percentage (.233 to .558), on-base percentage (.292 to .442) and increased her hits (nine to 15); and Jessica DeLeon improved her batting average (.319 to .357), slugging percentage (.489 to .548), on-base percentage (.424 to .426) and doubles (two to five). Four players improved their hit totals from February to March with Emma Bramson (one to eight) and Hayden Luderer (six to 11) joining Archuleta and McKenzie. The Lobos outscored their opponents in the second (10-8), third (10-9), fourth (5-4), sixth (8-2) and seventh (8-6) and scored first in eight games (6-2 in those games). The Lobos also outhit their opponent in 11 games and went 9-2 in those games. UNM was 6-0 when leading after three innings and again after four innings, 7-0 when leading after five innings and 8-0 when leading
- innings and again after four innings, 7-0 when leading after five innings and 8-0 when leading after six innings in March.

  At the Purple Classic, UNM went 4-0, outscoring opponents 23-5. The pitching staff finished with

a 0.54 ERA with 21 strikeouts to eight walks, allowing five runs (two earned) in 26.0 innings. UNM shut out two opponents and recorded its fourth run-rule of the season.

#### TRENDING UP, PART II

- The Lobos rank among the top teams in the Mountain West and NCAA in several categories.

  UNM ranks 14th in the NCAA in sac bunts (37), 47th in team strikeouts per seven innings (5.98), 58th in shutouts (seven), 61st in HBP (30), 70th in strikeout-to-walk ratio (1.86), 76th in doubles (59), 90th in fielding percentage (.966) and 92nd in ERA (3.54).

  DeNae Vasquez-Dickson is third in the NCAA in sac bunts per game (0.38) with Ashley Archuleta 69th in doubles (12), Natalie Fritz 15th in fewest hit batters (two) and 31st in saves (three), and McKenna Guest 17th in shutouts (four), 40th in strikeouts (120) and 38th in wins (14).

  Among the MW, UNM leads in batters struck out looking (pitching, 83), is second in strikeouts (pitching, 233), fourth in ERA (3.57), opposing batting average (272) and fewest hits allowed (298).
- (.272) and fewest hits allowed (298). Guest is tied for the lead in wins (14), is second in shutouts, starts (20), strikeouts (120) and strikeouts looking (34) and fifth in ERA (2.62). Vasquez-Dickson leads the MW in sac bunts (16) and Ashley Archuleta is third in doubles (12), tied for second in triples (four), third in batting average (.407) and sixth in on-base percentage (.503). Allie Williams is tied for eighth in hits (48) and Jessica DeLeon is 14th in batting average (.364) and tied for 13th in on-base percentage (.444), while tied for the conference lead in sac flies (four). In MW games, Archuleta leads the conference in on-base percentage (.560) and in doubles (seven), is second in batting average (.488), tied for second in hits (20) and tied for eighth in slugging percentage (.707). Hayden Luderer is third in stolen bases (four) and Vasquez-Dickson leads in sac bunts (eight). Guest is second in strikeouts (36) and tied for fourth in wins (four) and Natalie Fritz is sixth in ERA (2.26) and 10th in strikeouts (18), tied for fifth in strikeouts (18), tied for fifth in strikeouts (18), tied for fifth in strikeouts (36) and tied for fourth in wins (four) and Natalie Fritz is sixth in ERA (2.26) and 10th in strikeouts (18), tied for fifth in strikeouts
- outs looking (six).
  As a team, in MW games, UNM has the fewest strikeouts (hitting, 37), is tied for first in sac flies (six) and sac bunts (13), second in doubles (23), fourth in batting average (.294) and in on-base percentage (.371). The pitchers are third in strikeouts (59) and fifth in ERA (3.94).

#### SHUT IT DOWN

- To date, the Lobo pitching staff has recorded seven shutouts (four solo by McKenna Guest, one solo by Natalie Fritz and one combined by Fritz and Guest
- and one combined by Lexi Atcitty and Caprice Barela).

  Dating back to 2006, it is the fifth time that the Lobos have recorded at least four shutouts in a season (others were in 2006, 2007, 2013, 2023), and the second time under Head Coach Nicole Dickson, but reached the feat in the fewest amount of games (22). The last season the Lobos had more than four was
- Guest and Fritz combined for the third shutout of the season in the 2-0 win over North Dakota on Feb. 21, combining for 11 strikeouts with Guest throwing 6.0 innings and nine strikeouts and Fritz closing with two strikeouts on three batters faced.

  The Lobo sophomore threw her third shutout of the season in the March 2 game against Alabama State, striking out nine to one walk and two hits.

  Fritz threw her first shutout in the 2-0 win against San Diego on March 7 and Atcitty and Barela combined for the run-rule shutout against St. Joseph's on
- March 8
- Guest added her fourth shutout against UC San Diego on March 25, the most shutouts by a Lobo pitcher in a season since 2004 when Ashley Perkins had six.

- The Lobos have thrown 11 complete games this season, eight from McKenna Guest and three from Natalie Fritz.
- Guest started her sophomore season throwing two complete-game shutouts with an 8-0, five inning shutout against Texas A&M-Corpus Christi and a 1-0 shutout against Houston Christian.
- Guest threw a complete game in the season opener, allowing a single in the second inning, and finished with three strikeouts for her first shutout as a Lobo. The sophomore retired the side in both the fourth and fifth innings and retired eight consecutive batters between the third and the fifth innings. After allowing leadoff walk on her first Husky faced, Guest retired the next nine Huskies before giving up a leadoff single in the fourth. HCU had a runner reach on a one-out walk in the fifth, but Guest struck out the next Husky looking and got the third out on a swinging strikeout to leave two runners on. Guest finished the game with four strikeouts, four hits allowed and two walks on 26 batters faced.

  Fritz threw her first complete game, finishing with nine strikeouts, four hits allowed and of the three runs, one earned in the 6-3 win over Alabama State on
- March 1.
- The freshman added a second complete game in the 2-0 shutout of San Diego six days later, allowing three hits with four strikeouts to one walk on 25 batters faced.
- ters faced.
  Guest also threw a complete game against Northwestern State in an 11-3 run-rule in which she struck out a career-high 10 Demons, against Alabama State in a 6-0 shutout in which she allowed two hits with nine strikeouts to one walk, against Penn in which she struck out six and allowed one run, and in the series finale against San José State, where she had five strikeouts.
  During the four-game road trip to San Diego, Fritz added a complete game in Friday's game at San Diego State and Guest threw her seventh against UC San Diego. Guest threw a complete-game shutout with four strikeouts to zero walks, allowing just four hits, retiring the first eight Tritons she faced and eight between the third and sixth innings. She also retired the side in order in four innings.

- In her senior season, Ashley Archuleta is leading the Lobos in eight categories.

  The New Mexico native leads in batting average (.407), slugging percentage (.602), on-base percentage (.503), doubles (12), triples (four), runs scored (33) and total bases (71) and with a team-high 16 multiple-hit games (14 games with two, one with three and one with four).

  In conference games, Archuleta has had a team-best eight multiple-hit games, had an 11-game streak of reaching base and a six-game hitting streak, and leads the team in batting average (.488), slugging percentage (.707), on-base percentage (.560), runs scored (12), hits (20), doubles (seven), triples (one) and total bases (29)
- Prior to Sunday's game against Colorado State, the Lobo had reached base in 12 consecutive games with a hit in seven consecutive games.
- Her batting average, slugging percentage, on-base percentage, doubles and number of strikeouts are the best in her four-year career.

  Among conference players, she leads in doubles and on-base percentage, is second in batting average, tied for second in hits, tied for seventh in total bases
- and tied for eighth in slugging percentage in conference games.

  Additionally, Archuleta has hit in the leadoff spot in 30 games, including the last 17 and 21 of the last 22 games. UNM is 17-13 with Archuleta in the leadoff

#### WHAT'S THE LINEUP?

- VINM has used 38 different lineup combinations, repeating in the Saint Joseph's game on March 6 and against San Diego on March 7, in three consecutive games with final two games against San José State and the first game at San Diego State and both games against Boise State.

  Four different players have been in the leadoff spot with Ashley Archuleta leading off in 30 games, including 27 of the last 30. The Lobos have had six different players third in the lineup with Allie Williams third in 24 games, and six players in the cleanup spot with Jessica DeLeon hitting cleanup in 25 games. Seven different players have been sixth in the lineup with Katherine Brunner hitting sixth in 11 games, as well as 11 different players hitting seventh with Sydney Carithers hitting seventh in 10 games. Carithers has hit eighth in 22 games including the last seven, and seven different players have hit ninth with Luderer hitting ninth in 18 games but Emma Bramson hitting ninth in five of the last seven and seven different players have hit ninth with Luderer hitting ninth in 18 games but Emma Bramson hitting ninth in five of the last seven games.
- Keyannah Chavez has had the most movement in the lineup, appearing in eight different spots, followed by Archuleta in six different spots in the lineup. Williams, McKenzie and Brunner have appeared in five different spots. Emma Bramson, DeLeon and Carithers in four different spots and DeNae Vasquez-Dickson, Ella Dawson and Luderer in three different spots.

  Further, Archuleta has led off in the last 17 games and Vasquez-Dickson has hit second in the last 22.

- IT'S ABOUT THE SACRIFICE
  To date, the Lobos have 37 sac bunts, leading the Mountain West, led by a conference-high 16 from DeNae Vasquez-Dickson, six from Hayden Luderer and
- To date, the Lobos have 37 sac bunts, leading the Mountain West, lead by a conference-nigh to from Denae vasquez-Dickson, six from Hayden Luderer and four from Sydney Carithers and Emma Bramson. Luderer's six are tied for fifth in the MW. Heading into the series, the Lobos are 14th in the NCAA in sac bunts and Vasquez-Dickson third. In the opening weekend, seven of UNM's runs scored were as a result of a sac bunt moving the runner over, with two runs in the Texas A&M-Corpus Christi game, two in the first Houston game and two against St. John's. The go-ahead run in the second game at HCU was set up by a sac bunt with Bramson moving Carithers over with Carithers later scoring on a passed ball with two outs. Both runs scored in the St. John's game came from a sac bunt with Carithers laying down the bunt.
- In the Bulldog Invitational, four runs were set up by sac bunts, twice in two games. Against Northwestern State, the first run was set up by a Vasquez-Dickson sac bunt that moved Archuleta over, and in the fifth inning, Luderer laid down a sac bunt that moved Ava Castillo into scoring position with Castillo later coming around to end the game via run-rule. In the fifth inning in the first game against Alabama State, Vasquez-Dickson moved Archuleta over on a sac bunt that the Lobo later scoring from second. In the next inning, Bramson put down a sac bunt to move Georgia Heathcock over with Heathcock scoring from second on the next at-bat.
- Against USD in the Purple Classic, Katherine Brunner laid down a bunt in the second inning to move runners over, leading to Grace Rana scoring for the 1-0
- Dating back to 2006, the most sacrifice hits in a season was 51 done in 2006. The Lobos had 44 last season, the third most in that time span.

- The Lobos rank fourth in the Mountain West in walks with 134 walks, with 14 different players recording a walk and 13 with multiple walks.

  UNM has six players with 10 or more walks, led by 19 from Jessica DeLeon, 18 for Ashley Archuleta, 16 for DeNae Vasquez-Dickson and Allie Williams, and Miracle McKenzie and Sydney Carithers at 14.

  Of the 134 walks, 37 have been on 3-0 counts, 46 on 3-1 counts and 51 have come on full counts.

  UNM has started the game with a walk in nine games with Archuleta leading out with a walk in seven games (four times on four pitches and three times at 2.30 and Vasquez Dickson business one on four pitches and three times at 2.30 and Vasquez Dickson business one on four pitches and three times at 2.30 and Vasquez Dickson business one on four pitches and three times at 2.30 and Vasquez Dickson business one on four pitches and three times at 2.30 and Vasquez Dickson business one of the pitches and three times at 2.30 and Vasquez Dickson business one of the pitches and three times at 2.30 and Vasquez Dickson business one of the pitches and three times at 2.30 and Vasquez Dickson business one of the pitches and three times at 2.30 and Vasquez Dickson business one of the pitches and three times at 2.30 and Vasquez Dickson business one of the pitches and three times at 2.30 and Vasquez Dickson business one of the pitches and three times at 2.30 and Vasquez Dickson business one of the pitches and three times at 2.30 and Vasquez Dickson business one of the pitches and three times at 2.30 and Vasquez Dickson business of the pitches and three times at 2.30 and Vasquez Dickson business of the pitches and three times at 2.30 and Vasquez Dickson business of the pitches and three times at 2.30 and Vasquez Dickson business of the pitches and three times at 2.30 and Vasquez Dickson business of the pitches and three times at 2.30 and th
- 3-2) and Vasquez-Dickson twice, once on four pitches and once with a full count.
  The Lobos have drawn five or more walks in seven games with a season-high seven in the Feb. 23 game against Texas Southern.
  Conversely, UNM's pitchers did not allow a walk in Friday's game against Colorado State, the fourth time not allowing a walk this season. UNM is 4-0 when

not allowing a walk.

- TWO OUTS, SO WHAT

  Of UNM's 178 runs, 81 (45.5%) have come with two outs in the inning.
- All three runs in Saturday's game against Colorado State came with two outs for the 3-1 Lobo lead and a run in the first inning of Friday's game came with two outs to give UNM a 1-0 lead.

  At the Purple Classic, the Lobos scored 13 runs with two outs, five in the first game against Saint Joseph's, one against San Diego and seven in the second
- At the Purple Classic, the Lobos scored 13 runs with two outs, five in the first game against Saint Joseph's, one against San Diego and seven in the second game against Saint Joseph's. The four runs in the third inning against SJU were with two outs as was the run in the sixth. In the second game against the Hawks, two runs in the first, two runs in the second and the three runs in the fifth inning that ended the game all came with two outs.

  At the Tarleton Invitational, the Lobos scored seven runs with two outs in the 13-run fifth inning against Texas Southern on Feb. 23, scored five runs with two outs in the first game against Texas Southern and five runs with two outs in the second game against UND.

  In the first game against St. Thomas, six of UNM's eight runs scored came with two outs with three in the second, one in the fourth and two in the sixth. Five of UNM's eight runs in the season opener came with two outs, with four of UNM's runs in the first game against Houston coming with two outs. UNM scored three runs in the second game at Houston with two outs, two in the second game at HCU and one in the first game at HCU and one in the first game at HCU and one in the seventh inning in the second game at Texas State.

  In the 1-O win against Houston Christian, Miracle McKenzie's hit that scored the only run of the game came with two outs in the inning.

  With two outs and trailing 3-2 in Saturday's game at Houston, Jessica DeLeon had her first clutch hit of the game with a single to the outfield to score DeNae Vasquez-Dickson and tie the game.

  Hayden Luderer's double in the fifth inning of Sunday's game against San José State that scored two runs and put UNM up 5-3 happened with two outs.

  DeLeon leads the team with 14, two-out RBI with Allie Williams second at 12, Ella Dawson with 11, and Miracle McKenzie fourth with 10.

  Freshmen have contributed to 49 of the team's 75 two-out RBI (65.3%).

  Of UNM's 296 hits, 91 have come with two outs (30.7%), with Williams 18-52 (34.6%) with two outs, DeLeon 16-37 (43.2

- AND THE AWARD GOES TO...
  The Lobos have won five Mountain West weekly awards this season, including four MW Freshman of the Week awards in the last six weeks.
  Following a week in which the Lobos went 4-0 at the Purple Classic that included two shutouts, UNM garnered two Mountain West awards as McKenna Guest was named Mountain West Pitcher of the Week and Natalie Fritz Mountain West Freshman of the Week on March 10.
  The selection marked the second weekly award for Guest, who won Freshman of the Week last season, and the first pitcher of the week award. Fritz is the fourth Lobo freshman to win the weekly freshman award in the last two seasons.
  Fritz went 1-0 on the week and also added a save, throwing her first shutout against USD and her second complete game of the season. Fritz held the Toreros to three hits, retiring the side in order in five consecutive innings between the second and sixth innings, and finished with four strikeouts in the win. Of the three hits she allowed, two came in the first inning and one in the seventh, but worked herself out of the jam in both situations, which included a strikeout on a 3-2 count in the first inning with bases loaded.
  In her home state of Arizona, Fritz picked up the save against Saint Joseph's on Thursday, entering in the fifth inning with a runner on first and got the next three Hawks out to get the Lobos out of the inning. The right-handed pitcher retired the side in order in the sixth, needing eight pitches in the inning which also included a strikeout.
- also included a strikeout.

  In her two appearances, Fritz had a 0.70 ERA while not allowing any extra-base hits in either appearance and struck out six to one walk in 10.0 innings in the

- also included a strikeout. In her two appearances, Fritz had a 0.70 ERA while not allowing any extra-base hits in either appearance and struck out six to one walk in 10.0 innings in the circle. Guest finished the Purple Classic going 2-0 with a 0.64 ERA behind one complete game, throwing 11.0 innings with 13 strikeouts to five walks. The sophomore went 4.0 innings in the win against Saint Joseph's to open the Purple Classic, finishing with seven strikeouts, including two in the first to leave a runner on third and two in the second, retiring the side in order. She added two strikeouts in the fourth, also retiring the side in order. After allowing a run against Penn in the first, Guest threw six scoreless innings to get the complete-game win, finishing with six strikeouts. Guest accounted for half of UNM's wins on the weekend, averaging 8.3 strikeouts per game. In total, Guest faced 50 batters between the two games, throwing 215 pitches, 142 of them going for strikes.

  Miracle McKenzie made it consecutive Freshman of the Week winners on March 17 after leading the Lobos in a series win over San José State. McKenzie's accolade comes after leading the Lobos with four RBI in the series against SJSU and six RBI on the week. The California native hit. 429 with a .556 on-base percentage with two, two RBI games against the Spartans and three, two RBI games on the week.

  In Saturday's win over the Spartans, McKenzie hit a single that scored a run that made it 3-1 Lobos and later reached on a fielder's choice that allowed a run to score to put UNM 4-3 in the fifth inning. The freshman first baseman led the Lobos with two RBI in the game. In Sunday's series-deciding game, she drew a walk following a full count in which she faced 10 pitches to load the bases with two outs, and on the next at-bat, UNM hit a double to score two runs to break the 3-3 tie and take the lead for good.

  McKenzie was 5-5 in successfully advancing runners against SJSU, as well as 2-3 with runners in scoring position.

  UNM added a third MW Freshman o

- DELEON'S DAY AT THE PLATE
   In game 1 against Utah State yesterday, Jessica DeLeon went 5-5 which included two doubles and a season-high seven total bases. In the last 20 seasons, there have been 186 instances that a Lobo has had five at-bats or more in a game (178 with five at-bats). Of those, DeLeon is the only player that has record-
- In addition, DeLeon is the only Lobo to go 5-5 in a game and the most hits in a game in program history.

  The freshman added a 2-2 outing at the plate in game two of the doubleheader, finishing with four RBI, a 1.286 slugging percentage and a .900 on-base percentage on the day. Adding her final at-bat at UCSD, DeLeon has recorded a hit in her last eight at-bats.
- DeLeon is one of 17 players in the NCAA to have five hits in a game this season, tied for the most in the NCAA, and one of four freshmen with five hits in a game this season.

- With the 8-0 win against Texas A&M-Corpus Christi in five innings to start the season, Coach Dickson became the only Lobo coach to win their first three season openers, with two also coming in run-rule fashion.

  In her Lobo coaching debut, she won with the largest margin of victory (+9) for a coach in their first game, when UNM run-ruled Nicholls 12-3 in five on Feb. 9, 2023. Erica Beach was the other head coach to win in her first game (a 10-2, five inning win against Utah Valley on Feb. 12, 2011). Dickson and Beach are also the only two coaches to win the season opener in their first two seasons.

#### FRESH PERSPECTIVE

- The Lobos revamped their roster with a total of 14 newcomers, comprising half of the roster.

  Of the newcomers are 10 freshmen: three pitchers, two outfielders, two utility players, two infielders and a catcher/infielder.

  UNM also added four transfers with a redshirt-sophomore left-handed pitcher in Lexi Atcitty from BYU, a junior right-handed pitcher in Nova Montes from Paris Junior College, a junior utility player in Georgia Heathcock from UC San Diego and a sophomore left-handed pitcher/outfielder in Marina Tinari from Florida Gulf Coast.
- Heathcock played in 33 games with 10 starts and Tinari appeared in 12 games with one start, pitching a total of 15.2 innings.

- Of the 28 players on the roster, the Lobos have 20 underclassmen with 10 freshmen and 10 sophomores, and eight upperclassmen with five juniors and three
- The sophomores feature a trio of returners who played a bulk of innings last season, with McKenna Guest in the circle, DeNae Vasquez-Dickson in the out-
- The sophomores feature a trio of returners who played a bulk of innings last season, with McKenna Guest in the circle, DeNae Vasquez-Dickson in the outfield and Katherine Brunner in the infield. Guest appeared in 40 games with 24 starts and nine complete games. The RHP threw 147.0 innings and struck out a team-high 90 batters, 56 more than the next pitcher. Guest accounted for 54.2% of the team's strikeouts and threw 43.4% of the innings, played in 74.1% of the games and started in 44.4% of the games. Her 40 appearances tied for the third most in a single season in program history, and Guest recorded a strikeout in 30 games with 24 games with multiple strikeouts, including five games with at least five strikeouts. Nationally, her 40 appearances in the regular season tied for the fourth most in the NCAA, the most by a freshman, and her 24 starts tied for the sixth most by a freshman pitcher in the NCAA through the regular season. Vasquez-Dickson started 46 games and played in 53 as a freshman, with 29 starts in center field, 12 in left field and five in right. She played in 94.1% of the innings last season. Vasquez-Dickson led the team with 15 sac bunts, which led the Mountain West and the third most in the NCAA in the regular season and most by a freshman. An offensive threat, she finished with four multi-hit games (three with two and one with three) and seven multi-RBI games (all with two RBI), and was third on the team in doubles (six) and fourth in RBI (18).

  Brunner played in 49 games with 44 starts, starting in 25 games as the designated player, 12 games at third and seven games at second. The Lobo played in 82.6% innings and registered multiple hits in five games (four with two and one with three) and four games with multiple RBI (two with two and two with three).

- Brunner was named MW Freshman of the Week on April 22, Vasquez-Dickson was MW Freshman of the Week on May 6 and Guest was named MW Freshman of the Week on March 25.

- UNM entered the season with a total of nine pitchers on the roster with only two returners from last season. Of the nine, three are freshmen, four are sophomores, one is a redshirt-sophomore and one is a junior, and only three have DI collegiate experience entering the season (McKenna Guest, Brooke Umali and Marina Tinari)
- Guest entered the season with the most experience at 147.0 innings, with Umali pitching 29.0 innings her freshman season and Tinari tallying 15.2 innings in her freshman season at Florida Gulf Coast.

#### TAKE ME HOME COUNTRY ROADS

- This season, the Lobos will travel to the home states of 20 players. There are 11 players from Texas, six from California, two from Arizona, and one from Utah. In addition, there are four players from the state of New Mexico.

  Overall, the Lobos span from coast-to-coast with a player from Virginia (Ella Dawson) to Hawai'i (Jewels Hanawahine) and from nine different states (Arizona, California, Colorado, Hawai'i, New Mexico, Oklahoma, Texas, Utah and Virginia).

- LIFE ON THE ROAD
   The Lobos have 12 of 53 total games at home with the home opener on March 14.
- UNM played 28 games between the season opener and the home opener with three trips to Texas, a trip to Mississippi and Arizona and a game at New Mexico State. The first game played in the state of New Mexico for the Lobos was in Las Cruces on March 11.

  The longest stretch at home for the Lobos is a five-game homestand against Boise State (April 5-6) and Colorado State (April 11-13).

  The Lobos had 14 home games a season ago, with UNM going 7-7, and 16 home games in Coach Dickson's first season with the Lobos going 9-7.

- Senior Emma Bramson is in her fourth season with the Lobos, and in her 186 games, has played six different positions.
  Bramson has started 179 of the 186 games and has started 78 games at third, 41 games at first, 31 at shortstop, 18 at second, eight as the DP and three in
- Last season, the California native started the final 39 games at first base and started four games at third, three games in right and eight as the designated player. Her sophomore season, Bramson started 39 games at third and five games at second, and as a freshman played 25 games at third base and 21 games
- This season, Bramson has started 35 games with 13 at second, 10 at third, 10 games at shortstop and two at first.

#### LIKE MOTHER, LIKE DAUGHTER

Keyannah Chavez followed in her mother's footsteps, as her mother also played at UNM. Cassandra Abdulaziz was a middle infielder for the Lobos from 2001-06.

#### LEAD ON

- Instead of captains, the Lobos have a Leadership Council comprised of four players selected by Coach Dickson that serve as the leaders of the team. On the Leadership Council are seniors Ashley Archuleta, Emma Bramson and Sydney Carithers and junior Grace Rana.

  Archuleta and Bramson enter their fourth seasons, Carithers enters her second season with UNM and Rana entering her third season.

- ROM PLAYER TO COACH
  Two former players of Coach Dickson are now on her staff in assistant coaches Sophie Hannabas and Mackenzie Bennett.
  In 2021, Hannabas transferred to SFA to play under Coach Dickson, and through her two seasons with the Lumberjacks, combined for 101.3 innings with 63 strikeouts, a .331 opposing batting average, and allowed 10 home runs appearing in 41 games with 20 starts, with SFA winning the WAC Conference in 2022. Hannabas works with the pitchers and handles director of operations duties.

  Bennett joined the Lobo coaching staff this past July and works with the catchers and as a secondary hitting coach. She has ties to the entire UNM coaching staff as Bennett played for Coach Dickson and assistant coach Morgan Spearman at SFA from 2019-22 and played with Hannabas in 2022 and 2023. During her five years with the Lumberjacks, Bennett played in 164 games with 136 starts and finished with 139 hits, 31 doubles, two triples and 25 home runs, along with 101 RBI and hit .330, with a .591 slugging percentage and .387 on-base percentage. Of her 164 games, she recorded multiple hits in 42 of the games and multiple RBI in 33 and twice carried a 10-game hitting streak (in 2021 and 2022) as well as a 17-game streak of reaching base in 2021. In her final season, she led the team at the plate behind a .367 batting average, 14 doubles and 49 RBI and was second on the team with 12 home runs and a .686 slugging percentage.

#### YEARS OF IMPROVEMENT UNDER DICKSON

- The Lobos took significant statistical strides in Coach Dickson's first two years in Albuquerque, producing numbers and wins that hadn't been achieved in
- The Lobos took significant statistical strides in Coach Dickson's first two years in Albuquerque, producing numbers and wins that hadn't been achieved in several years.

  This past season, the Lobos won in Boise for the first time since 2016 and won against Boise State for the first time since 2021. In addition, the Lobos' sweep of Utah State was the first sweep of a Mountain West opponent since 2016 and the first sweep of the Aggies since 1989; the Lobos earned their first win over UNLV since 2021 and beat Fresno State twice for the series win after having only nine wins total all-time against the Bulldogs entering the season. Statistically, UNM finished with 60 errors with the last time the team finished with 60 or fewer errors was back in 2014. The Lobos had three players earn Mountain West Freshman of the Week awards (McKenna Guest, DeNae Vasquez-Dickson and Katherine Brunner), the second most among MW schools, with the freshmen finishing among the top of the NCAA in several statistical categories. Through the regular season, Guest's 40 appearances tied for fourth in the NCAA, but most among freshmen, and tied for the third most in a season in program history. In addition, her 24 starts tied for the sixth most by a freshman pitcher in the NCAA and her 147.0 innings tied for the 11th most by a freshman pitcher. For Vasquez-Dickson, her 15 sac bunts were the most by a freshman in the NCAA, led the MW and third in the NCAA.

  In the last two years, UNM has had five MW Freshmen of the Week, two MW Players of the Week and two MW Pitchers of the Week.

  In the last two years, the Lobos stole 77 bases, the most in a two-year span since 2015-16 (also 41). In the season opener against Tennessee State, Keyannah Chavez finished with three stolen bases, the most for a Lobo in a single game since 2015-16 (also 41). In the season opener against Tennessee State, Keyannah Chavez finished with three stolen bases, the most for a Lobo in a single game since 2017, and as a team, the Lobos had six stolen bases, the most in a singl

- double plays turined (141 spots). The Lobos ranked 45th in batting average, 27th in double plays per game, 28th in triples per game, 68th in on-base percentage and 88th in slugging percentage. During the 2023 season, Dickson guided the Lobos to their first series win over Nevada since 2015, UNM's 8-0 win over SJSU on March 25 was the first shutout against the Spartans since May 8, 2015, and the 12 runs scored against CSU on April 16 were the most runs the Lobos have scored against the Rams since April 15, 2016. In the March 19th win at Utah State, the Lobos finished with 18 hits, 15 runs and struck out 14 Aggies, with the 18 hits the most since 2018 and the 15 runs were the most since 2019. The 15 runs were the most against the Aggies since April 26, 2014, and the 14 strikeouts by Amber Linton were the most in a game by a Lobo since 2013.

  Among the conference in 2023, UNM had players in the top four in the MW in batting average (Rachael Hathoot second at .396 and Peyton Robinson fourth at .380), two players in the top 5 in the MW in hits (Robinson fourth at 60 and Hathoot fifth at 59), two players in the top 2 in triples (Hathoot first at seven and Ashley Archuleta tied for second at 5) and had two MW Player of the Week, one Pitcher of the Week and two Freshman of the Week honors.

  UNM produced two All-Mountain West First Team members in Archuleta and Hathoot, who each had their best seasons in a Lobo uniform. In the circle, Amber Linton recorded a MW-best 164 strikeouts and set a program record in strikeouts per game at 7.24, besting her own program record of 6.97 she set in 2022. Her 14 compolete games doubled her total from the previous year and she also registered 15 games with five or more strikeouts and three games with

- Amber Linton recorded a MW-best 164 strikeouts and set a program record in strikeouts per game at 7.24, besting her own program record of 6.97 she set in 2022. Her 14 complete games doubled her total from the previous year and she also registered 15 games with five or more strikeouts and three games with 10-plus strikeouts, an improvement over last season as well.

  In Dickson's first two years, the Lobos also cultivated a standard of success in the classroom, producing the two highest GPAs in program history during the 2023-24 academic year after establishing a program record of 3.59 in the fall and besting that with a 3.63 in the spring. Additionally, the Lobos added a 3.58 GPA in the fall of 2024, the third-highest GPA in program history, signifying the last three semesters have been the three highest in program history. In total, Dickson's last four semesters have produced four of the top-5 highest GPAs in the last 10 years (not including COVID year). In the last five semesters under Dickson, the team GPA has improved from 3.47 to 3.63. The Lobos had a program-record 16 on the Spring 2023 Academic All-Mountain West Team and a program-record 12 named a MW Scholar-Athlete, which improved to a MW- and program-best 20 MW Scholar-Athletes in 2024 and 14 on the Spring 2024 Academic All-Mountain West Team.

#### PRESEASON PROJECTION

The Lobos were picked eighth in the Mountain West preseason poll with 17 points.UNM finished five points behind Utah State.

NEW LOOK FOR LOBO SOFTBALL FIELD

• Lobo Softball Field underwent a renovation that added turf to the outfield and a red halo around the edge of the field. The renovation was completed in January 2025.

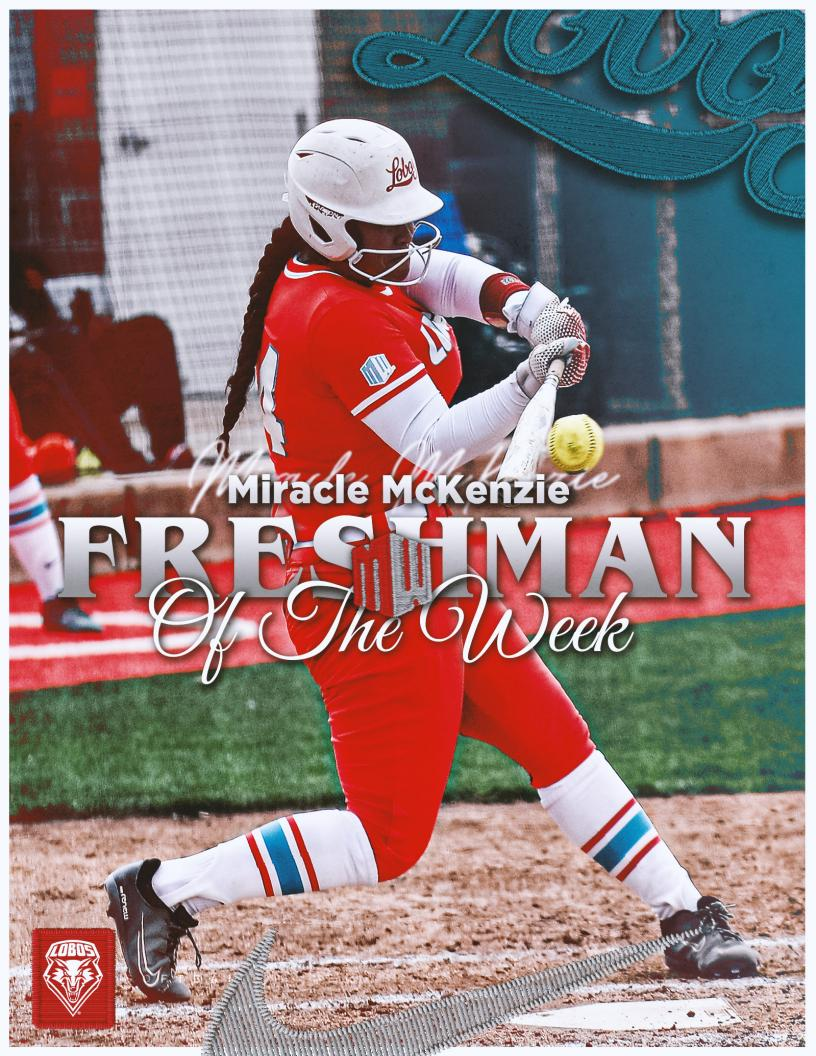
DEFEUSE PRO O

# PITCHER R Of Cive Vice R



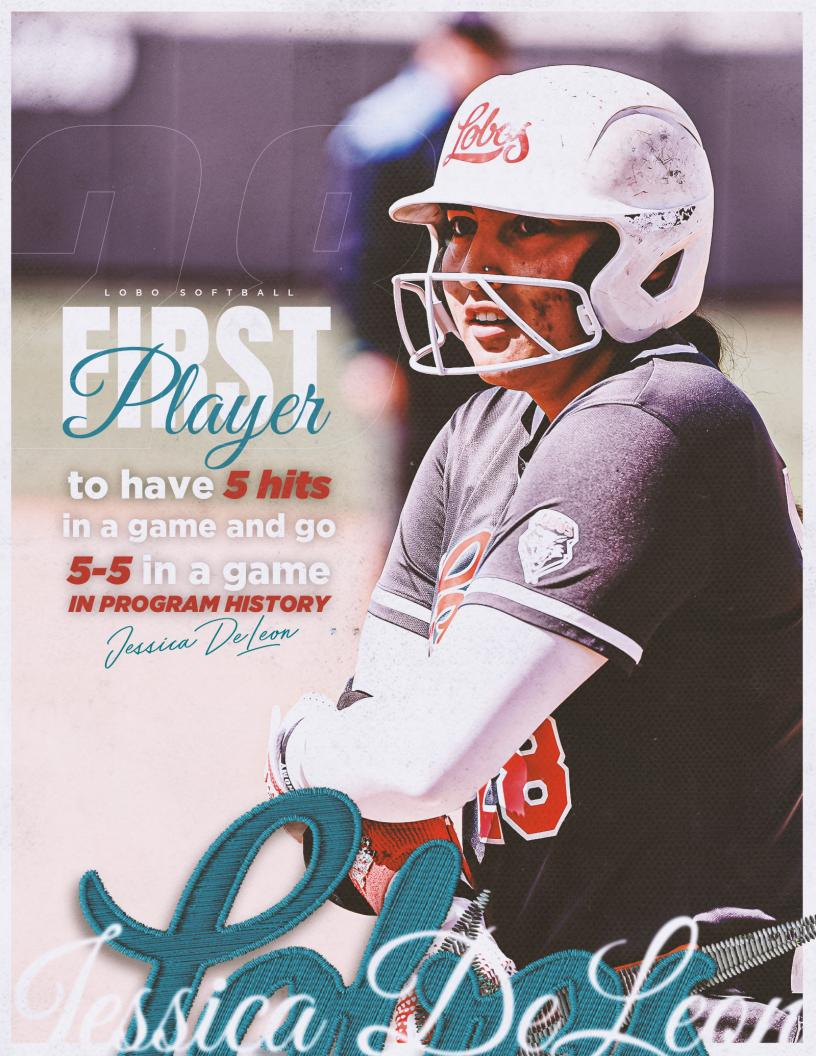
OFTBALL











#### **NUMERICAL ROSTER**

S-So. L/L L/R b. R/R	Las Cruces, N.M. (Centennial HS) Aldie, Va. (John Champe HS) Mansfield, Texas (Pantego Christian Academy) Lehi, Utah (BYU) Rio Rancho, N.M. (Cleveland HS)
L/R R/R L/R S-So. L/L L/R s. R/R	Las Cruces, N.M. (Centennial HS) Aldie, Va. (John Champe HS) Mansfield, Texas (Pantego Christian Academy) Lehi, Utah (BYU) Rio Rancho, N.M. (Cleveland HS)
R/R L/R S-So. L/L L/R o. R/R	Aldie, Va. (John Champe HS) Mansfield, Texas (Pantego Christian Academy) Lehi, Utah (BYU) Rio Rancho, N.M. (Cleveland HS)
L/R 5-So. L/L L/R b. R/R	Mansfield, Texas (Pantego Christian Academy) Lehi, Utah (BYU) Rio Rancho, N.M. (Cleveland HS)
S-So. L/L L/R b. R/R	Lehi, Utah (BYU) Rio Rancho, N.M. (Cleveland HS)
L/R . R/R	Rio Rancho, N.M. (Cleveland HS)
. R/R	
,	Katy Teyas (James F. Taylor HS)
. R/R	Raty, Texas (Jaines L. Taylor 115)
	Waimanalo, Hawai'i (Kamehameha Kapalama)
R.R	Houston, Texas (Episcopal HS)
R/R	Oklahoma City, Okla. (Westmoore HS)
. R/R	Corona, Calif. (Centennial HS)
R/R	Rio Rancho, N.M. (V. Sue Cleveland HS)
. L/L	Burlingame, Calif. (Aragon HS)
R/R	Queen Creek, Ariz. (Queen Creek HS)
R/R	Valencia, Calif. (Valencia HS)
R/R	Gallup, N.M. (Trinidad State College)
. R/R	Pattonville, Texas (Prairiland HS)
R/R	Little Elm, Texas (UC San Diego)
R/R	Covina, Calif. (Paris Junior College)
R/R	Grand Prairie, Texas (South Grand Prairie HS)
. R/R	Thousand Oaks, Calif. (Louisville HS)
L/L	San Marcos, Texas (San Marcos HS)
R/R	Fort Worth, Texas (Stephen F. Austin)
R/R	Long Beach, Calif. (St. Anthony HS)
L/L	Leander, Texas (Glen HS)
D /D	
R/R	Chandler, Ariz. (Basha HS)
	R/R R/R R/R R/R R/R R/R R/R R/R R/R R/R

#### **COACHING STAFF**

Head Coach: Nicole Dickson	3rd season	Eastern New Mexico
Assistant Coach: Morgan Spearman	3rd season	Angelo State
Assistant Coach: Sophie Hannabas	2nd season	Stephen F. Austin
Assistant Coach: Mackenzie Bennett	1st season	Stephen F. Austin

#### **HOME**

#### ARIZONA (2)

Natalie Fritz, Grace Rana

#### CALIFORNIA (6)

Emma Bramson, Hayden Luderer, Miracle McKenzie, Nova Montes, Alina Ortiz, Brooke Umali

#### COLORADO (1)

Marina Tinari

#### HAWAI'I (1)

Jewels Hanawhine

#### **NEW MEXICO (4)**

Ashley Archuleta, Caprice Barela, Taylor Morgan, Mya Pacheco

#### OKLAHOMA (1)

Adelaide Haack

Gabrielle Briones, Katherine Brunner, Sydney Carithers, Ava Castillo, Keyannah Chavez, Jessica DeLeon, McKenna Guest, Georgia Heathcock, Jasmyn Lloyd, Danae Vasguez-Dickson, Allie Williams

#### **UTAH (1)**

Lexi Atcitty

#### VIRGINIA (1)

Ella Dawson

#### **PRONUNCIATION GUIDE**

9 Jewels HANAWAHINE 11 Adelaide HAACK 16 Brooke UMALI 18 Grace RANA 27 Hayden LUDERER	HA-nah-WHA-he-nay HAWK OOH-mall-e RAIN-ah Lew-DUR-urr
CLASS SENIORS (3) 7 Ashley Archuleta 20 Emma Bramson	INF INF
33 Sydney Carithers JUNIORS (5)	C
38 Keyannah Chavez 24 Georgia Heathcock	OF UTIL
25 Nova Montes 21 Taylor Morgan 18 Grace Rana	P OF C
SOPHOMORES (10)	Ü
5 Lexi Atcitty (RS)	р
1 Gabrielle Briones	INF
8 Katherine Brunner	INF
23 McKenna Guest	RHP
9 Jewels Hanawahine	INF
<ul><li>9 Jewels Hanawahine</li><li>27 Hayden Luderer</li><li>12 Alina Ortiz</li></ul>	UTIL
12 Alina Ortiz	Р
77 Marina Tinari	P/OF
16 Brooke Umali	LHP
00 DeNae Vasquez-Dickso	on OF
FRESHMEN (10)	_
2 Caprice Barela	P
4 Ava Castillo	OF
3 Ella Dawson	P
28 Jessica DeLeon 44 Natalie Fritz	C/INF P
11 Adelaide Haack	UTIL
26 Jasmyn Lloyd	UTIL
ZO SUSTINIT LIOYU	JIL

INF

INF

OF

# POSITIONAL BREAKDOWN PITCHERS (8)

Caprice Barela Ella Dawson Lexi Atcitty

13 Mya Pacheco

10 Allie Williams

34 Miracle McKenzie

- Alina Ortiz 16 Brooke Umali
- 23 McKenna Guest
- 25 Nova Montes 44 Natalie Fritz

# CATCHERS (1) 18 Grace Rana

## 18 Grace Rana CATCHER/INFIELDER (2)

- 28 Jessica DeLeon 33 Sydney Carithers INFIELDERS (5)
- Ashley Archuleta
- 8 Katherine Brunner 13 Mya Pacheco 20 Emma Bramson

#### 34 Miracle McKenzie **OUTFIELDERS (5)**

- 00 DeNae Vasquez-Dickson
- 4 Ava Castillo
- 10 Allie Williams
- 21 Taylor Morgan 38 Keyannah Chavez UTILITY (6) 1 Gabrielle Briones

- 9 Jewels Hanawahine 11 Adelaide Haack
- 24 Georgia Heathcock
- 26 Jasmyn Lloyd 27 Hayden Luderer PITCHER/OUTFIELDER (1) 77 Marina Tinari



OF • 5-4 • SO. • L/L Grapevine, Texas



Gabrielle Briones UTIL • 5-3 • SO. • R/R Mesquite, Texas



Caprice Barela P • 5-6 • FR. • L/R Las Cruces, N.M.



Ella Dawson P • 5-9 • FR. • R/R Aldie, Va.



Ava Castillo OF • 5-4 • FR. • L/R Mansfield, Texas



Lexi Atcitty
P • 6-0 • RS-SO. • L/L
Lehi, Utah



Ashley Archuleta INF • 5-4 • SR. • L/R Rio Rancho, N.M.



Katherine Brunner INF • 5-7 • SO. • R/R Katy, Texas



Jewels Hanawahine UTIL • 5-9 • SO. • R/R Waimanalo, Hawai'i



Allie Williams OF • 5-5 • FR. • R/R Houston, Texas



Adelaide Haack UTIL • 5-7 • FR. • R/R Oklahoma City, Okla.



Alina Ortiz P • 5-6 • SO. • R/R Corona, Calif.



Mya Pacheco INF • 5-3 • FR. • R/R Rio Rancho, N.M.



P • 5-3 • SO. • L/L Burlingame, Calif.



Grace Rana C • 5-6 • JR. • R/R Queen Creek, Ariz.



Emma Bramson INF • 5-7 • SR. • R/R Valencia, Calif.



Taylor Morgan OF • 5-6 • JR. • R/R Gallup, N.M.



McKenna Guest P • 5-6 • SO. • R/R Pattonville, Texas



Georgia Heathcock UTIL • 5-8 • JR. • R/R Little Elm, Texas



Nova Montes P • 5-8 • JR. • R/R Covina, Calif.



**Jasmyn Lloyd** UTIL • 5-4 • FR. • R/R Grand Prairie, Texas



Hayden Luderer Thousand Oaks, Calif.



Jessica DeLeon C/INF • 5-7 • FR. • L/L San Marcos, Texas



Sydney Carithers C/INF • 5-6 • SR. • R/R Fort Worth, Texas



Miracle McKenzie INF • 5-10 • FR. • R/R Long Beach, Calif.



Keyannah Chavez Leander, Texas



Natalie Fritz P • 6-0 • FR. • R/R Chandler, Ariz.



Marina Tinari P/OF • 5-4 • SO. • L/L Castle Rock, Colo.



Nicole Dickson Head Coach



Morgan Spearman Sophie Hannabas Assistant Coach







Assistant Coach

13

#### **HEAD COACH NICOLE DICKSON**



Nicole Dickson enters her third season as head coach of the Lobo softball program in 2024-25. Hired on June 3, 2022, Dickson is the sixth head coach in program history.

The Lobos took significant statistical strides in her first year in Albuquerque, producing numbers that hadn't been achieved in several years. Of note, UNM's .299 batting average was the best since 2015 and tied the best average for the program in the last 11 years. The 399 hits and 231 runs scored were the most since 2015 and 2016, respectively, and the 214 RBI and .368 on-base percentage were the highest since 2015. The team's 14 triples were the most in a single season since 2010 and the Lobos' 40 stolen bases were the most since 2013. Defensively, the Lobos led the MW with 22 double plays, the most turned since 2015 and the four shutouts were the most since 2013.

Additionally, UNM jumped in the NCAA rankings from a season ago in eight categories: batting average (a ranking improvement of 86 spots), triples per game (88 spots), stolen bases per game (87 spots), runs (49 spots), on-base percentage (46 spots), slugging percentage (12 spots), shutouts (16 spots) and double plays turned (141 spots). The Lobos ranked 45th in batting average, 27th in double plays per game, 29th in triples per game, 68th in on-base percentage and 88th in slugging percentage.

It didn't take long to see the potential as with UNM's season-opening win over Nicholls, Dickson became just the second Lobo head coach in program history to win in their coaching debut, doing so with the largest margin of victory (12-3 in five innings). Three games later, Dickson and the Lobos made more history, beating No. 19 Oregon State 8-0 in five innings for UNM's first win over a ranked opponent since 2016 and UNM's first run-rule win over a ranked opponent since 2012.

During the season, Dickson guided the Lobos to their first series win over Nevada since 2015, UNM's 8-0 win over SJSU on March 25 was the first shutout against the Spartans since May 8, 2015, and the 12 runs scored against CSU on April 16 were the most runs the Lobos have scored against the Rams since April 15, 2016. In the March 19th win at Utah State, the Lobos finished with 18 hits, 15 runs and struck out 14 Aggies, with the 18 hits the most since 2018 and the 15 runs were the most since 2018 and the 15 runs were the most since 2018.

Among the conference, UNM had players in the top four in the MW in batting average (Rachael Hathoot second at .396 and Peyton Robinson fourth at .380), two players in the top 5 in the MW in hits (Robinson fourth at 60 and Hathoot fifth at 59), two players in the top 2 in triples (Hathoot first at seven and Ashley Archuleta tied for second at 5) and had two MW Player of the Week, one Pitcher of the Week and two Freshman of the Week honors.

UNM produced two All-Mountain West First Team members in Archuleta and Hathoot, who each had their best seasons in a Lobo uniform.

Hathoot produced her best season as a Lobo with 59 hits, nine doubles, seven triples, 31 RBI, 91 total bases, 12 walks, 38 runs scored, a .396 batting average, .452 on-base percentage and .611 slugging percentage and her seven triples tied for the third most in a single season in program history, last done in 1998. Her 59 hits were more than her freshman and sophomore seasons combined, as were her total bases. Further, she had a career-best 15-game hit streak and career-best 20-game streak of reaching base, while also leading the team with 18 multiple hit games, five games with these hits and had seven multiple RBI games with a career-high five RBI against NMSU. Among the MW, the Lobo led the MW in triples and assists (114), was second in fielding double plays, second in batting average, fifth in hits, eighth in slugging percentage and total bases and ninth in on-base percentage. Archuleta finished with 43 hits, four doubles, five triples (tied for the ninth most in a single season in program history) and three high more runs, 25 RBI and 66 total bases, had a .508 slugging percentage and solve the season as a Lobo in terms of home runs, triples, batting average, slugging percentage and stolen bases.

In the circle, Amber Linton recorded a MW-best 164 strikeouts and set a program record in strikeouts per game at 7.24, besting her own program record of 6.97 she set in 2022. Her 14 complete games doubled her total from the previous year and she also registered 15 games with five or more strikeouts and three games with 10-plus strikeouts, an improvement over last season as well.

Nationally, Hathoot finished 53rd in the NCAA in batting average, fifth in triples and seventh in triples per game, Archuleta finished 28th in triples and 30th in triples per game, Robinson finished 30th in sacrifice bunts and Linton finished 58th in strikeouts.

"I am excited to have Nicole join the Lobo Family," said Vice President/Director of Athletics Eddie Nuñez at the time of her hire. "She has been highly successful at multiple levels and she has a history of building programs. Her vision for what Lobo Softball can be, and how to build it, is what we need to bring our program to a championship

Prior to arriving at UNM, Dickson spent six seasons as the head coach at Stephen F. Austin, with the Ladyjacks surpassing 30 wins in four of five seasons and were on pace for another stellar result in the shortened 2020 season with a 19-4 record. Through her six seasons, Dickson compiled a 169-123 record and was named the 2021 Southland Conference Coach of the Year.

Under her leadership, SFA had 20 all-conference selections, as well as two hitter of the year and pitcher of the year selections, a player of the year and a freshman of the year

"I am grateful for the opportunity to join UNM Athletics," Dickson stated upon her selection as the new Lobo head coach. "I really value, and aligned with, the core values and vision for the program. Both Eddie Nuñez and Deputy A.D. for External Affairs Dave Williams are all in, and are willing to support the student-athletes to have a quality experience and want to see softball be successful. I loved the community and coaches and the beautiful campus sells itself.

"I am excited to work with the student-athletes and develop a competitive, hard-working culture focused on getting better every day. The goal is to compete for championships and represent the campus and community positively on and off the field."

In her last season at SFA, the Ladyjacks went 18-6 in conference play and 31-27 overall, winning the Southwest Division and advancing to the WAC Tournament final as the No. 2 seed. The Ladyjacks had three players make the All-WAC team with Kassidy Wilbur claiming Pitcher of the Year. Wilbur struck out a conference-best 219 batters, holding the opposition to a .211 batting average while recording a WAC-high 37 appearances and tying the WAC lead in wins with 19. In her 18 complete games, she recorded a conference-high six shutouts.

Prior to that, the Ladyjacks won their second Southland Conference regular season title in 2021 with a 35-12 overall and 25-2 conference record, resulting in Dickson being selected Coach of the Year.

As a result of Dickson's and the Ladyjacks' success, three players were named to the 2021 NFCA All-Region Division I teams, with two first team selections and a third team selection. In addition, under her guidance, SFA had seven named to the all-conference teams that included the Southland Conference's Pitcher of the Year, Hitter of the Year and Player of the Year. Wilbur was also named Southland Conference Pitcher and Player of the Year in the league, the first time a Ladyjack has collected both honors simultaneously, as well as named a JWOS All-American Second Team.

Further, in 2021, the program set three program records. SFA's 25 league wins and just two conference losses were a program best, with the team setting another program record with 18 consecutive wins.

In the shortened 2020 season, Dickson and the Ladyjacks went 19-4 and set a program record with a then-13 consecutive wins with a NCAA Division I best nine true road wins. In the 2019, SFA went 36-23, compiling wins over Power Five programs Illinois, Mississippi State, Indiana and Baylor.

Before taking the helm at SFA, Dickson gained experience as the head coach at Tyler Junior College (2013-16) and a spent a year as the head coach at Paris Junior College (2012-13). Dickson got her start in coaching as a graduate assistant at Hardin-Simmons in 2008 before getting her first coaching job as an assistant coach at Howard College in 2010.

Dickson earned a B.S. in health and physical education from Eastern New Mexico in 2008 and earned a master's in sports management and kinesiology from Hardin-Simmons in 2009.

In addition, Coach Dickson's first win at SFA was against UNM (a 5-1 win on Feb. 17, 2017).

## **HEAD COACH NICOLE DICKSON**

YEAR	SCHOOL	OVERALL	CONFERENCE
2025	New Mexico	20-21-1 (.488)	5-8 (.385)
2024	New Mexico	16-38 (.296)	8-14 (.364)
2023	New Mexico	19-31 (.380)	6-16 (.273)
2022	Stephen F. Austin	31-27 (.534)	18-6 (.750)
2021	Stephen F. Austin	35-12 (.745)	25-2 (.926)
2020	Stephen F. Austin	19-4 (.826)	3-0 (1.000)
2019	Stephen F. Austin	36-23 (.610)	18-9 (.667)
2018	Stephen F. Austin	31-24 (.564)	18-9 (.667)
2017	Stephen F. Austin	17-33 (.340)	9-15 (.375)
2016	Tyler JC	60-6 (.909)	27-1 (.964)
2015	Tyler JC	39-18 (.684)	18-10 (.643)
2014	Tyler JC	Hired to start softball program	
2013	Paris JC		
2012	Paris JC		

COACHING HISTORY
2017-22: Stephen F. Austin, Head Coach
2013-16: Tyler Junior College, Head Coach
2012-13: Paris Junior College, Head Coach
2010-12: Howard College, Assistant Coach
2008-09:Hardin-Simmons, Graduate Assistant

COACH DICKSON UNI	M RECORDS			
OPPONENT	Series 0-2	Н	Α	N
Abilene Christian Alabama State	0-2 2-0		0-2	2-0
Arizona State	0-1		0-1	2-0
Boise State	2-6	1-4	1-2	
Buffalo	3-0			3-0
Cal Cal State Bakersfield	0-1 2-0	2-0		0-1
Charlotte	1-0	2-0		1-0
Chattanooga	0-1			0-1
Cleveland State	0-1	7.0		0-1
Colorado State	3-4 1-0	3-2	0-2	1-0
Creighton Fordham	0-1			0-1
Fresno State	2-4	2-1	0-3	-
Grand Canyon	0-2		0-2	
Hawai'i'	1-1 1-2		1-1 0-2	1-0
Houston Houston Christian	2-1		2-0	0-1
Louisiana	0-1		0-1	
LSU	0-2		0-2	
Manhattan Marist	1-0 2-0			1-0 2-0
McNeese	0-1		0-1	2-0
Minnesota	0-1		0 1	0-1
Mississippi State	0-2		0-2	
Montana	1-0			1-0
Nebraska Nevada	0-2 2-4	2-1	0-3	0-2
New Mexico State	1-5	1-1	0-4	
Nicholls	1-0		1-0	
North Dakota	1-1		0.0	1-1
North Texas Northwestern State	0-2 1-0		0-2	1-0
Oklahoma State	0-1			0-1
Oregon State	1-1			1-1
Pacific	0-1 1-0			0-1 1-0
Penn Sam Houston	0-1		0-1	1-0
San Diego	1-0		0 1	1-0
San Diego State	0-8	0-2	0-6	
San José State	5-4	4-2	1-2	0.1
Santa Clara St. John's	0-1 0-0-1			0-1 0-0-1
St. Joseph's	2-0			2-0
St. Thomas	1-1			1-1
Stephen F. Austin Tarleton State	1-1 O-1		0-1	1-1
Tennessee State	1-0		0-1	1-0
Texas A&M- CC	1-0			1-0
Texas Southern	2-0			2-0
Texas State Texas Tech	0-2 0-6	0-1	0-2 0-4	0-1
Toledo	1-0	0-1	0-4	1-0
UConn	0-1			0-1
UC San Diego	1-0		1-0	
UNLV	1-4	1-2	0-2	
Utah State UTEP	4-4 2-4	3-0 2-1	1-4 0-3	
Washington	0-1	2 1	0 0	0-1
	55-90-1	21-17	8-55	26-18-
RANKED WINS AT UNM				
No. 19 Oregon State	8-0 (5)	2/11/23		
OVERALL RANKED WINS		- /a /c -		
No. 16 Indiana	1-0	3/1/19		
No. 24 Mississippi St.	1-0 7-2	2/10/19		
No. 25 Illinois No. 19 Oregon State	7-2 8-0 (5)	2/23/19 2/11/23		
140. 13 Oregon state	0-0 (3)	Z/ 11/ ZJ		

COACH DICKSON ALL-TI	ME RECORDS			
OPPONENT Abilene Christian	<u>Series</u> 9-11 2-0	H 2-4	7-7	N
Alabama State Arizona State	0-1		0-1	2-0
Arkansas-Pine Bluff Austin Peay	1-0 1-0			1-0 1-0
Baylor Belmont	1-3 1-0	0-1	1-2	1-0
Boise State Bowling Green	2-6 0-1	1-4	1-2	0-1
Buffalo	3-0			3-0
Butler Cal	1-1 0-1	2.0		1-1 O-1
Cal State Bakersfield Central Arkansas	2-0 6-6	2-0 2-1	4-4	0-1
Charlotte Chattanooga	1-0 0-1			1-0 0-1
Chattanooga Cleveland State Colorado State	0-1 3-4 1-0	3-2	0-2	0-1
Coppin State Creighton	1-0 1-0			1-0 1-0
Drake Evansville	1-0 0-1			1-0 0-1
Fordham Fresno State	0-1 2-4	2-1	0-3	Ŏ-1
Georgia State Grambling State	Ō-1 1-0			0-1 1-0
Grand Canyon Hawai'i	1-3 1-1		0-2 1-1	1-2
Hofstra	1-0 1-4		0-4	1-0
Houston Houston Baptist (now HCU)	12-3	7-2	5-0	1-0 0-1
Illinois Illinois State	1-0 0-1	2.1	0.0	1-0 0-1
Incarnate Word Indiana	11-1 1-0	2-1	9-0	1-0
Jackson State Jacksonville	3-0 1-1	1-0		2-0 1-1
Jacksonville St. Kansas	1-0 0-3 1-0			1-0 0-3
Kent State Lamar	15-6	7-5	8-1	1-0
Louisiana Louisiana-Monroe	0-3 6-3	1-1	0-3 4-2	1-0
LSU Louisiana Tech	0-6 2-4	2-1	0-6 0-2	0-1
Manhattan	1-0	2-1	0-2	1-0
Marist Maryland	2-0 1-0	4.7	0.5	2-0 1-0
McNeese Memph <u>is</u>	4-10 3-0	4-3 2-0	0-5	0-2 1-0
Middle Tennessee Minnesota	4-0 0-1	1-0		3-0 0-1
Mississippi State Mississippi Valley	1-5 2-1		1-5	2-1
Missouri Missouri State	0-1 1-5		0-1 0-1	1-4
Montana Nebraska	1-0 0-2			1-0 0-2
Nevada New Mexico	2-4 2-0	2-1	0-3	2-0
New Mexico State Nicholls	1-5 5-5	1-1 4-2	0-4 1-3	
North Dakota North Texas	1-1 0-6	. 2	0-6	1-1
Northern Iowa Northwestern State	2-0 9-3 0-1	6-3	1-0	2-0 2-0
Oklahoma State	9-3 0-1	0-3		0-1
Ole Miss Oregon	0-3 0-1		0-3	0-1
Oregon State Pacific	1-1 0-1			1-1 0-1
Penn Pitt	1-0 0-1			0-1
Prairie View Purdue	6-0 2-0	2-0	4-0	2-0
Sam Houston State San Diego	13-7 1-0	5-1	8-5	0-1 1-0
San Diego State San José State	0-8 5-4	0-2 4-2	0-6 1-2	
Santa Clara Seattle	∩-1			0-1 2-0
South Alabama South Dakota State	2-0 2-3 0-1		2-3	0-1
Southeastern La.	1-3		1-2	0-1
Southern Illinois	3-0 0-1		1 1	3-0 0-1
Southern Miss St. John's	1-1 0-0-1		1-1	0-0-1
St. Joseph's St. Thomas	2-0 1-1			2-0 1-1
Stephen F. Austin Syracuse	1-1 O-1			1-1 O-1
Tarleton State	6-3 1-0	2-1	3-1	1-1 1-0
Tennessee State Tennessee Tech Texas Arlington	1-1 2-3	1-1	1-2	1-1
Texas A&M	0-5 9-1	3-0	1-2 0-5 5-1	1-0
Texas A&M-CC Texas Southern Texas State Texas Tech	10-0 0-2	3-0	4-0 0-2	3-0
Texas Tech	0-2 0-7 1-0	0-1	0-2	0-2
Tolego	0-1		1.0	1-0 0-1
UConn UC San Diego UMKC	1-0 0-2	1.0	1-0	0-2
UNLV USC Upstate UTEP	1-4 0-1	1-2	0-2	0-1
Utah State	2-4 4-4	2-1 3-0	0-3 1-4	
UT Martin Valparaiso	1-0 1-0	-		1-0 1-0
Washington Western Kentucky	0-1 0-2			0-1 0-2
Western Michigan	3-0 224-213-1	78-44	75-116	3- <u>0</u> 71-53-1
1	1 - 10 1	, 5 77	. 5 110	, , 55-1

## **SERIES HISTORY**

W

W

L

4-3 (9)

4-1 13-4

## FRESNO STATE

		FRESNO SERIES REC	
3/14/81	W	2-1	5/2/24
3/2/90	Ľ	3-1	5/3/24
2/28/91	L	15-4	5/4/24
4/4/93	W	5-3 (11)	
4/493	W	1-0	
5/15/93	W	2-1	
5/15/93	L	10-0 (6)	
3/18/94	L	4-0	
3/18/94	L	4-2	
4/23/94	L	5-0	
4/23/94	L	6-1	
3/18/95	L	10-0 (5)	
3/18/95	L	4-3	
4/21/95	L	11-2	
4/21/95	L L	7-4	
4/12/96 4/12/96	L	8-1 4-0	
4/27/96	L	7-0	
4/27/96	L	4-1	
3/29/97	Ĺ	1-0	
3/29/97	L	4-0	
4/17/97	L	3-0	
4/19/97	W	3-1	
4/5/98	L	9-0	
4/5/98	L	5-3	
4/25/98	L	2-1	
4/25/98	L	3-2	
3/26/99	L	6-1	
3/27/99	L	5-1	
3/27/99	L	4-1	
2/18/01	L	4-0	
2/16/03 2/10/07	L L	10-0 8-1 No. 21	
3/21/10	L	8-2	
5/3/13	L	3-0	
5/4/13	Ĺ	2-1	
5/5/13	L	4-0	
4/4/14	W	11-9 (8)	
4/5/14	L	9-0	
4/6/14	L	20-0 (5)	
4/7/15	L	7-1	
4/8/15	L	4-0	
4/8/15	L	4-1	
4/8/16	L	11-5 No. 23	
4/9/16	L	6-2	
4/9/16	L	11-1 (5) No. 23	
5/5/17 5/6/17	L L	5-0 10-1 (5)	
5/7/17	L	3-1	
3/29/18	W	4-3	
3/30/18	Ĺ	14-4 (5)	
3/31/18	L	10-0 (5)	
4/26/19	L	9-1 (5)	
4/27/19	L	5-1	
4/28/19	L	4-0	
4/2/21	L	6-0	
4/2/21	L	9-1 (6)	
4/3/21	L	14-0 (5)	
4/14/22	L	7-6 (8)	
4/15/22	W	6-5	
4/16/22	W	4-1	
3/31/23	L	3-1	
4/1/23 4/2/23	L L	1-0 4-1	
712123	L	<del>-1-</del> 1	

## STAT COMPARISON

FS

OFFENSE AVG. OB % SLG% RUNS   AVG. HITS   AVG. BB   AVG. RBI HR SB-ATT	.275 .366 .384 180   4.3 302   7.2 134   3.2 170 15 11-16	.270 .344 .376 185   4.3 300   7.0 105   2.4 166 15 45-54
PITCHING ERA SO   AVG. BB   AVG. OPP. AVG. FIELDING DP FLD %	3.57 233   5.5 125   3.0 .272 8 .967	2.91 159   3.7 83   1.9 .263 12 .963

UNM

UNM WHEN HOME/AWAY/NEUTRAL				
	STAT		AWAY (18)	NEUTRAL (16)
	RUNS	29	47	104
	Орр	35	94	43
	BAVG.	.304	.234	.311
	Орр	.301	.296	.227
	HITS	59	116	127
	Орр	69	139	90
	HR	2	5	8
	SO	18	91	48
	Орр	40	74	119
	BB	24	52	58
	Орр	22	65	38
	ERA	3.11	4.86	2.33
	Opp	4.00	2.05	5.80

## BY MONTH

#### **BATTING**

MONTH	AVG.	G	AB	R	Н	2B	3B	HR	RBI	TB	SLG%	BB	SO	OB%	SF	SH	SB	SBA
Feb.	.255	19	498	88	127	20	5	6	80	175	.351	61	92	.357	4	17	5	88
March	.286	15	392	63	112	27	2	8	61	167	.426	48	43	.369	4	7	5	7
April	.301	8	209	29	63	12	1	1	29	80	.383	25	22	.382	3	13	1	1
May																		
TOT	.275	42	1099	180	302	59	8	15	170	422	.384	134	157	.366	11	32	10	15

#### **PITCHING**

Month	ERA	W-L	G	CG	SHO	SV	ΙP	Н	R	ER	SO	BB	2B	3B	HR	AVG.	WP	HBP
Feb.	3.56	8-10	19	3	3/1	1	122.0	128	74	62	120	63	18	4	11	.264	7	7
March	3.14	9-6	15	7	4/1	1	96.0	95	58	43	72	43	16	1	10	.249	7	6
April	4.35	3-5	8	1	0/0	2	54.2	75	40	34	41	19	15	4	7	.326	0	7
May																		
TOT	3.57	20-21	42	11	7/2	4	272.2	298	172	139	233	125	49	9	28	.272	14	20

#### **2025 MW PLAYERS OF THE WEEK**

PLAYER OF THE WEEK PITCHER OF THE WEEK

**FRESHMAN OF THE WEEK** 

McKenna Guest - March 10 Natalie Fritz - March 10 Miracle McKenzie - March 17 Jessica DeLeon - April 7 Natalie Fritz - April 14

# GAME-BY-GAME STARTERS BY POSITION

BY POSIT		c D	_	15	20		70		65	D.F.	55
DATE	OPPONENT	SP	Cavitlaava	1B	2B	SS	3B	LF Van Dielesen	CF	RF Charres	<u>DP</u>
2/6	Texas A&M-Corpus Christi		Carithers		Archuleta	Bramson	Brunner	VasDickson	Luderer	Chavez	Williams
2/6	Sam Houston	Tinari	Carithers		Archuleta	Bramson	Brunner	VasDickson	Luderer	Chavez	Williams
2/7	Houston Christian	Guest	Carithers		Archuleta				VasDickson		DeLeon
2/7	Houston Christian	Atcitty	DeLeon		Archuleta	Bramson	Carithers	Chavez	VasDickson	Williams	Tinari
2/8	Houston Christian	Atcitty	DeLeon		Archuleta	Bramson	Carithers	Chavez	VasDickson	Williams	Dawson
2/8	Houston	Guest	Carithers	McKenzie			Hanawahine	Chavez	VasDickson	Williams	DeLeon
2/9	St. John's	Fritz	Carithers			Hanawahine		Chavez	VasDickson		DeLeon
2/14	Fordham	Guest	DeLeon		Archuleta	Bramson	Carithers	Chavez		VasDickson	
2/14	St. Thomas	Atcitty	Carithers	Bramson	Pacheco		Hanawahine		VasDickson		DeLeon
2/15	Texas State	Tinari	Carithers	DeLeon	Pacheco	Brunner	Bramson	Chavez		VasDickso	
2/15	St. Thomas	Fritz	Carithers		Archuleta	Brunner	Hanawahine		VasDickson		DeLeon
2/16	Texas State	Guest	DeLeon		Archuleta	Brunner	Bramson	Chavez	VasDickson		Pacheco
2/21	North Dakota	Guest	DeLeon		Archuleta	Brunner	Carithers	VasDickson	Luderer	Williams	Chavez
2/22	Texas Southern	Fritz	Carithers		Archuleta	Brunner	Heathcock	VasDickson	Luderer	Williams	DeLeon
2/22	North Dakota	Atcitty	Carithers	McKenzie		Brunner		VasDickson	Luderer	Williams	DeLeon
2/23	Texas Southern	Tinari	DeLeon		Archuleta	Brunner	Carithers	VasDickson	Luderer	Williams	Dawson
2/23	Tarleton State	Fritz	Carithers		Archuleta	Brunner	Luderer	Chavez	VasDickson	Williams	DeLeon
2/28	Northwestern State	Guest	DeLeon		Archuleta	Brunner	Carithers	Vas,-Dickson	Luderer	Williams	Dawson
2/28	Mississippi State	Fritz	Carithers		Hanawahin		Heathcock	VasDickson	Luderer	Williams	DeLeon
3/1	Mississippi State	Guest	DeLeon		Carithers	Brunner	Bramson	VasDickson	Luderer	Williams	Dawson
3/1	Alabama State	Fritz	DeLeon	McKenzie		Brunner	Carithers	VasDickson	Luderer	Williams	Archuleta
3/2	Alabama State	Guest	DeLeon		Bramson	Brunner	Carithers	VasDickson	Luderer	Williams	Archuleta
3/6	Saint Joseph's	Guest	DeLeon	McKenzie		Brunner	Bramson	VasDickson	Luderer	Williams	Archuleta
3/7	San Diego	Fritz	DeLeon	McKenzie		Brunner	Bramson	VasDickson	Luderer	Williams	Archuleta
3/7	UPenn	Guest	DeLeon	McKenzie		Brunner	Bramson	VasDickson	Luderer	Williams	Chavez
3/8	Saint Joseph's	Atcitty	DeLeon	McKenzie		Brunner	Bramson	VasDickson	Luderer	Williams	Archuleta
3/11	New Mexico State	Fritz	DeLeon		Carithers	Brunner	Bramson	Vas-Dickson	Luderer	Williams	Archuleta
3/14	San José State	Guest	DeLeon	McKenzie		Brunner	Bramson	VasDickson	Luderer	Williams	Archuleta
3/15	San José State	Fritz	DeLeon			Brunner	Carithers	VasDickson	Luderer	Williams	Archuleta
3/16	San José State	Guest	DeLeon	McKenzie	Bramson	Brunner	Carithers	VasDickson	Luderer	Williams	Archuleta
3/21	San Diego State	Fritz	DeLeon	McKenzie	Bramson	Brunner	Carithers	VasDickson	Luderer	Williams	Archuleta
3/22	San Diego State	Guest	DeLeon	McKenzie		Brunner	Carithers	VasDickson	Luderer	Williams	Archuleta
3/23	San Diego State	Fritz	DeLeon	McKenzie		Brunner	Carithers	VasDickson	Luderer	Williams	Archuleta
3/25	UC San Diego	Guest	DeLeon	McKenzie		Bramson	Luderer	Williams	VasDickson		Archuleta
4/2	Utah State	Guest	DeLeon	McKenzie	Bramson	Brunner	Carithers	VasDickson	Luderer	Williams	Archuleta
4/2	Utah State	Guest	DeLeon	McKenzie	Bramson	Brunner	Carithers	VasDickson	Luderer	Williams	Archuleta
4/5	Boise State	Guest	DeLeon			Brunner	Carithers	VasDickson	Luderer	Williams	Archuleta
4/6	Boise State	Umali	DeLeon	McKenzie		Brunner	Carithers	VasDickson	Luderer	Williams	Archuleta
4/11	Colorado State	Guest	DeLeon	McKenzie	Bramson	Hanawahine		VasDickson	Luderer	Williams	Archuleta
4/12	Colorado State	Fritz	DeLeon			Bramson	Luderer	Chavez	VasDickson	Williams	Archuleta
4/13	Colorado State	Guest	DeLeon	McKenzie		Bramson	Luderer	Chavez	VasDickson	Williams	Archuleta
4/15	UTEP	Barela	DeLeon	McKenzie	Bramson	Hanawahine	e Carithers	Chavez	VasDickson	Williams	Archuleta
4/17	at Fresno State										
4/18	at Fresno State										
4/19	at Fresno State										
4/22	UTEP										
4/25	Nevada										
4/26	Nevada										
4/27	Nevada										
5/1	UNLV										
E /つ	LINILAZ										

## BREAKDOWN

UNLV

UNLV

5/2

5/3

SP	С	1B	2B	SS	3B	LF	CF	RF	DP
Guest (20)	DeLeon (30)	McKenzie (39)	Archuleta (16)	Brunner (29)	Carithers (19)	VasDickson (27)	Luderer (29)	Williams (37)	Archuleta (21)
Fritz (12)	Carithers (12)	Bramson (2)	Bramson (13)	Bramson (10)	Bramson (10)	Chavez (14)	VasDickson (13)	Chavez (2)	DeLeon (9)
Atcitty (5)		DeLeon (1)	Carithers (10)	Hanawahine (3)	Hanawahine (5)	Williams (1)		VasDickson(2	2) Dawson (4)
Tinari (3)			Pacheco (2)		Luderer (4)			Dawson (1)	Williams (4)
Barela (1)			Hanawahine (1)		Brunner (2)				Chavez (2)
Umali (1)					Heathcock (2)				Pacheco (1)
									Tinari (1)

#### GAME-BY-GAME STARTERS

#### BY BATTING ORDER

4/22 UTEP

4/25 Nevada

4/26 Nevada

Nevada

UNLV

UNLV

UNLV

4/27

5/1

5/2

5/3

DATE	OPPONENT	1	2	3	4	5	6	7	8	9
2/6	A&M-CC		VasDickson		Chavez		Carithers		Bramson	Luderer
2/6			VasDickson	McKenzie	Chavez	Williams	Brunner		Carithers	Tinari
2/7	HCU		VasDickson	Chavez	Williams	McKenzie			Carithers	Hanawahine
2/7	Houston	Chavez	VasDickson	Williams		McKenzie		Tinari	Carithers	Bramson
2/8	HCU		VasDickson	DeLeon	Chavez		McKenzie		Carithers	Bramson
2/8	Houston	VasDickson		McKenzie	DeLeon			Carithers	Bramson	Hanawahine
2/9	St. John's	VasDickson		Archuleta	DeLeon			Carithers	Bramson	Hanawahine
2/14	Fordham	VasDickson		Archuleta	DeLeon			Carithers	Bramson	Luderer
2/14		VasDickson		Williams	DeLeon	Brunner		Hanawahine		Carithers
2/15		VasDickson		Williams	DeLeon	Brunner		Luderer	Carithers	Bramson
2/15		VasDickson		Williams	DeLeon	Brunner		Hanawahine	Bramson	Carithers
2/16	Texas State	VasDickson	Pacheco	Williams	DeLeon	Brunner	McKenzie	Archuleta	Bramson	Chavez
2/21	North Dakota	a Archuleta	Williams	VasDickson	DeLeon	Brunner	Chavez	McKenzie	Carithers	Luderer
2/22	Texas So.	Archuleta	VasDickson	Williams	DeLeon	McKenzie	Brunner	Heathcock	Carithers	Luderer
2/22	North Dakota	a Archuleta	VasDickson	Williams	DeLeon	McKenzie	Brunner	Hanawahine	Carithers	Luderer
2/23	Texas So.	Archuleta	VasDickson	Williams	DeLeon	McKenzie	Brunner	Dawson	Carithers	Luderer
2/23	Tarleton St.	Archuleta	VasDickson	Williams	DeLeon	McKenzie	Brunner	Chavez	Carithers	Luderer
2/28	NW St.	Archuleta	VasDickson	Williams	DeLeon	Dawson	Brunner	McKenzie	Carithers	Luderer
2/28	Miss. St.	VasDickson	Williams	DeLeon	McKenzie	Brunner	Heathcock	c Carithers	Hanawahine	e Luderer
3/1	Miss. St.	VasDickson	Williams	DeLeon	Dawson	Brunner	McKenzie	Carithers	Bramson	Luderer
3/1	Alabama St.	Archuleta	VasDickson	Williams	DeLeon	McKenzie	Brunner	Carithers	Bramson	Luderer
3/2	Alabama St.	Archuleta	VasDickson	Williams	McKenzie	DeLeon	Carithers	Brunner	Bramson	Luderer
3/6	St. Joseph's	Archuleta	VasDickson	Williams	DeLeon	McKenzie	Brunner	Bramson	Carithers	Luderer
3/7	San Diego	Archuleta	VasDickson	Williams	DeLeon	McKenzie	Brunner	Bramson	Carithers	Luderer
3/7	UPenn	Chavez	VasDickson	Williams	DeLeon	McKenzie	Brunner	Bramson	Carithers	Luderer
3/8	St. Joseph's	Archuleta	VasDickson	Williams	DeLeon	McKenzie	Luderer	Carithers	Brunner	Bramson
3/11	NMSU	Archuleta	VasDickson	Williams	DeLeon	McKenzie	Luderer	Bramson	Brunner	Carithers
3/14	San José St.	Archuleta	VasDickson	Williams	DeLeon	McKenzie	Luderer	Brunner	Carithers	Bramson
3/15	San José St.	Archuleta	VasDickson	Williams	DeLeon	McKenzie	Luderer	Carithers	Bramson	Brunner
3/16	San José St.	Archuleta	VasDickson	Williams	DeLeon	McKenzie	Luderer	Carithers	Bramson	Brunner
3/21	San Diego St	. Archuleta	VasDickson	Williams	DeLeon	McKenzie	Luderer	Carithers	Bramson	Brunner
3/22	San Diego St	. Archuleta	VasDickson	McKenzie	DeLeon	Williams	Carithers	Bramson	Brunner	Luderer
3/23	San Diego St	. Archuleta	VasDickson	Williams	McKenzie	DeLeon	Carithers	Luderer	Bramson	Brunner
3/25	UC San Dieg	o Archuleta	VasDickson	McKenzie	Williams	DeLeon	Carithers	Dawson	Bramson	Luderer
4/2	Utah State	Archuleta	VasDickson	DeLeon	Williams	McKenzie	Carithers	Bramson	Brunner	Luderer
4/2	Utah State	Archuleta	VasDickson	DeLeon	Williams	McKenzie	Brunner	Luderer	Carithers	Bramson
4/5	Boise State	Archuleta	VasDickson	DeLeon	Williams	McKenzie	Luderer	Brunner	Carithers	Bramson
4/6	Boise State	Archuleta	VasDickson	DeLeon	Williams	McKenzie	Luderer	Brunner	Carithers	Bramson
4/11	Colorado St.	Archuleta	VasDickson	DeLeon	Williams	McKenzie	Bramson	Luderer	Carithers	Hanawahine
4/12	Colorado St.	Archuleta	VasDickson	Williams	McKenzie	DeLeon	Chavez	Luderer	Carithers	Bramson
4/13	Colorado St.	Archuleta	VasDickson	Williams	Chavez	McKenzie	DeLeon	Luderer	Carithers	Bramson
4/15	UTEP	Archuleta	VasDickson	Chavez	DeLeon	Williams	McKenzie	Bramson	Carithers	Hanawahine
4/17	at Fresno St.									
4/18	at Fresno St.									
4/19	at Fresno St.									

## BREAKDOWN

#### **LEADOFF**

Archuleta (30) Vasquez-Dickson (9) Chavez (2)

# Williams (1) 2ND

Vasquez-Dickson (32) Williams (6) Chavez (3)

Pacheco (1)

#### 3RD

Williams (24) DeLeon (8) McKenzie (5)

Archuleta (2) Chavez (2)

Vasquez-Dickson (1)

#### **CLEANUP**

DeLeon (25) Williams (7)

Chavez (4)

McKenzie (4) Archuleta (1)

Dawson (1)

#### 5TH

McKenzie (23)

Brunner (7) DeLeon (4)

Williams (4)

Archuleta (2)

Chavez (1) Dawson (1)

#### **6TH**

Brunner (11) Luderer (8)

Carithers (6)

McKenzie (5) Chavez (4)

DeLeon (3)

Pacheco (2)

Archuleta (1)

Bramson (1) Heathcock (1) **7TH** 

Carithers (10) Bramson (9)

Luderer (6)

Brunner (5)

Dawson (3) Hanawahine (3)

McKenzie (2)

Archuleta (1)

Chavez (1)

Heathcock (1)

#### Tinari (1) HT8

Carithers (22) Bramson (15)

Brunner (4)

#### Hanawahine (1)

#### **9TH**

Luderer (18)

Bramson (10) Hanawahine (5)

Brunner (4)

Carithers (3)

Chavez (1)

Tinari (1)

# NEW MEXICO OVERALL STATISTICS

Record: 20-21-1 Home: 5-3 Away: 3-15 Neutral: 12-3-1 MW: 5-8

Player	avg	gp-gs	ab	r	h	2b	3b	hr	rbi	tb	slg%	bb	hp	so	gdp	ob%	sf	sh	sb-att	ро	а	е	fld%
7 ARCHULETA, Ashley	.407	41-37	118	33	48	12	4	1	16	71	.602	18	6	12	0	.503	1	0	2-4	23	27	4	.926
28 DELEON, Jessica	.364	42-40	110	8	40	9	0	3	30	58	.527	19	0	25	2	.444	4	0	0-0	156	8	3	.982
10 WILLIAMS, Allie	.353	42-42	136	12	48	9	0	0	21	57	.419	16	1	6	2	.419	2	0	0-1	61	0	4	.938
0 VASQUEZ-DICKSO	.328	42-42	122	30	40	7	3	1	20	56	.459	16	3	19	0	.418	0	16	1-2	54	5	3	.952
27 LUDERER, Hayden	.307	41-33	75	18	23	3	0	1	14	29	.387	3	6	16	1	.381	0	6	5-5	39	9	3	.941
34 MCKENZIE, Miracle	.266	40-39	109	7	29	4	0	3	25	42	.385	14	4	10	2	.367	1	0	0-0	218	8	1	.996
33 CARITHERS, Sydney	.207	42-40	92	12	19	6	0	2	10	31	.337	14	5	11	1	.339	1	4	2-2	103	47	4	.974
8 BRUNNER, Katherine	.183	39-31	82	8	15	3	0	1	9	21	.256	6	1	12	2	.244	1	2	0-0	34	54	6	.936
38 CHAVEZ, Keyannah	.159	34-18	63	11	10	2	1	0	6	14	.222	8	0	14	0	.254	0	3	0-0	21	1	1	.957
20 BRAMSON, Emma	.155	42-35	84	10	13	3	0	0	3	16	.190	8	2	6	0	.245	0	4	1-1	71	47	4	.967
13 PACHECO, Mya	.333	6-3	12	1	4	0	0	0	3	4	.333	1	0	3	0	.385	0	0	0-0	1	3	0	1.000
3 DAWSON, Ella	.244	34-5	41	5	10	0	0	3	12	19	.463	5	1	11	0	.340	0	0	0-1	2	0	0	1.000
18 RANA, Grace	.125	22-0	8	7	1	0	0	0	1	1	.125	0	0	0	0	.111	1	0	0-0	24	2	0	1.000
77 TINARI, Marina	.100	10-2	10	1	1	0	0	0	0	1	.100	3	0	1	0	.308	0	0	0-0	0	2	0	1.000
9 HANAWAHINE, Jewels	.053	12-9	19	0	1	1	0	0	0	2	.105	0	1	6	0	.100	0	2	0-0	4	17	1	.955
24 HEATHCOCK, Georgia	.000	13-3	17	1	0	0	0	0	0	0	.000	3	0	5	0	.150	0	0	0-0	3	2	0	1.000
4 CASTILLO, Ava	.000	25-0	1	15	0	0	0	0	0	0	.000	0	0	0	0	.000	0	0	0-0	0	0	0	.000
11 HAACK, Adelaide	.000	4-0	0	1	0	0	0	0	0	0	.000	0	0	0	0	.000	0	0	0-0	0	0	0	.000
Totals	.275	42	1099	180	302	59	8	15	170	422	.384	134	30	157	10	.366	11	37	11-16	818	276	37	.967
Opponents	.272	42	1096	172	298	49	9	28	154	449	.410	125	20	233	4	.355	8	18	49-56	834	355	41	.967

LOB - Team (298), Opp (277). DPs turned - Team (8), Opp (20). IBB - Team (1), WILLIAMS 1.

#### (All games Sorted by Earned run avg)

Player	era	w-l	арр	gs	cg	sho	sv	ip	h	r	er	bb	so	2b	3b	hr	b/avg	wp	hp	bk	sfa	sha
23 GUEST, McKenna	2.62	14-6	29	20	8	4/1	1	120.0	119	64	45	42	120	19	4	7	.249	3	12	0	5	5
44 FRITZ, Natalie	2.95	5-7	24	12	3	1/1	3	83.0	86	40	35	35	74	13	2	7	.263	3	2	0	1	5
5 ATCITTY, Lexi	4.71	1-2	16	5	0	0/1	0	35.2	42	28	24	17	20	7	1	7	.290	3	0	0	2	3
2 BARELA, Caprice	4.98	0-2	11	1	0	0/1	0	19.2	19	17	14	12	15	3	0	3	.257	0	3	0	0	3
16 UMALI, Brooke	7.00	0-1	5	1	0	0/0	0	3.0	10	4	3	3	1	2	1	0	.526	1	2	0	0	1
77 TINARI, Marina	10.16	0-3	8	3	0	0/0	0	10.1	20	15	15	12	3	4	1	4	.408	2	1	0	0	1
25 MONTES, Nova	21.00	0-0	1	0	0	0/0	0	0.1	1	1	1	1	0	1	0	0	.500	2	0	0	0	0
3 DAWSON, Ella	31.50	0-0	2	0	0	0/0	0	0.2	1	3	3	3	0	0	0	0	.333	0	0	0	0	0
Totals	3.57	20-21	42	42	11	7/2	4	272.2	298	172	139	125	233	49	9	28	.272	14	20	0	8	18
Opponents	3.73	21-20	42	42	12	4/2	4	278.0	302	180	148	134	157	59	8	15	.275	24	30	0	11	37

PB - Team (7), CARITHERS 4, DELEON 2, RANA 1, Opp (6). SBA/ATT - DELEON (28-30), FRITZ (17-19), CARITHERS (15-18), GUEST (14-15), ATCITTY (9-11), BARELA (7-9), RANA (5-5), TINARI (2-2).

# **MOUNTAIN WEST STATISTICS**

Record: 5-8 Home: 5-3 Away: 0-5 MW: 5-8

Player	avg	gp-gs	ab	r	h	2b	3b	hr	rbi	tb	slg%	bb	hp	so	gdp	ob%	sf	sh	sb-att	ро	а	е	fld%
7 ARCHULETA, Ashley	.488	13-13	41	12	20	7	1	0	6	29	.707	5	3	3	0	.560	1	0	0-1	0	0	0	.000
28 DELEON, Jessica	.375	13-13	40	1	15	4	0	0	10	19	.475	3	0	9	1	.400	2	0	0-0	54	3	2	.966
10 WILLIAMS, Allie	.366	13-13	41	4	15	2	0	0	5	17	.415	5	1	1	0	.438	1	0	0-0	18	0	1	.947
27 LUDERER, Hayden	.300	13-13	30	4	9	2	0	0	3	11	.367	3	1	7	1	.382	0	2	4-4	21	5	2	.929
34 MCKENZIE, Miracle	.250	13-13	36	2	9	1	0	1	8	13	.361	6	1	3	1	.364	1	0	0-0	82	1	0	1.000
20 BRAMSON, Emma	.241	13-13	29	2	7	2	0	0	0	9	.310	3	0	1	0	.313	0	1	0-0	24	17	1	.976
33 CARITHERS, Sydney	.233	13-13	30	3	7	1	0	1	4	11	.367	6	0	4	1	.351	1	0	0-0	12	25	1	.974
0 VASQUEZ-DICKSO	.222	13-13	36	6	8	1	0	1	3	12	.333	4	0	5	0	.300	0	8	0-1	19	1	0	1.000
38 CHAVEZ, Keyannah	.200	10-2	15	1	3	1	0	0	3	4	.267	1	0	1	0	.250	0	1	0-0	5	1	0	1.000
8 BRUNNER, Katherine	.136	13-10	22	2	3	1	0	1	2	7	.318	1	0	1	0	.174	0	0	0-0	12	16	3	.903
9 HANAWAHINE, Jewels	.333	2-1	3	0	1	1	0	0	0	2	.667	0	0	0	0	.333	0	1	0-0	2	1	0	1.000
3 DAWSON, Ella	.222	11-0	9	1	2	0	0	0	0	2	.222	2	0	2	0	.364	0	0	0-0	0	0	0	.000
77 TINARI, Marina	.000	2-0	2	0	0	0	0	0	0	0	.000	0	0	0	0	.000	0	0	0-0	0	0	0	.000
18 RANA, Grace	.000	11-0	2	3	0	0	0	0	0	0	.000	0	0	0	0	.000	0	0	0-0	9	2	0	1.000
24 HEATHCOCK, Georgia	.000	1-0	1	0	0	0	0	0	0	0	.000	0	0	0	0	.000	0	0	0-0	1	0	0	1.000
4 CASTILLO, Ava	.000	7-0	0	3	0	0	0	0	0	0	.000	0	0	0	0	.000	0	0	0-0	0	0	0	.000
11 HAACK, Adelaide	.000	1-0	0	0	0	0	0	0	0	0	.000	0	0	0	0	.000	0	0	0-0	0	0	0	.000
Totals	.294	13	337	44	99	23	1	4	44	136	.404	39	6	37	4	.371	6	13	4-6	261	89	11	.970
Opponents	.311	13	366	64	114	20	4	9	60	169	.462	43	10	59	1	.395	4	7	13-16	261	123	5	.987

LOB - Team (96), Opp (105). DPs turned - Team (2), Opp (7).

## (MW games only Sorted by Earned run avg)

Player	era	w-l	арр	gs	cg	sho	sv	ip	h	r	er	bb	so	2b	3b	hr	b/avg	wp	hp	bk	sfa	sha
44 FRITZ, Natalie	2.26	1-3	8	4	1	0/0	1	31.0	35	10	10	16	18	6	1	2	.287	1	2	0	0	2
23 GUEST, McKenna	3.58	4-2	12	8	2	0/0	1	45.0	60	36	23	15	36	9	2	3	.305	2	7	0	3	2
16 UMALI, Brooke	7.88	0-1	2	1	0	0/0	0	2.2	4	4	3	2	1	1	1	0	.333	0	1	0	0	1
5 ATCITTY, Lexi	10.50	0-1	3	0	0	0/0	0	4.2	9	7	7	4	2	4	0	2	.429	0	0	0	1	0
2 BARELA, Caprice	13.36	0-1	4	0	0	0/0	o	3.2	6	7	7	4	2	0	0	2	.429	0	0	0	0	2
77 TINARI, Marina	0.00	0-0	1	0	0	0/0	0	0.0	0	0	0	2	0	0	0	0		0	0	0	0	0
Totals	3.94	5-8	13	13	3	0/0	2	87.0	114	64	49	43	59	20	4	9	.311	3	10	0	4	7
Opponents	3.38	8-5	13	13	4	1/1	3	87.0	99	44	42	39	37	23	1	4	.294	5	6	0	6	13

PB - Team (1), DELEON 1, Opp (1). SBA/ATT - DELEON (11-13), FRITZ (7-8), GUEST (3-3), BARELA (2-3), RANA (2-2), ATCITTY (1-2).

# LAST WEEK STATISTICS

Record: 2-1 Home: 2-1 Away: 0-0 MW: 2-1

Player	avg	gp-gs	ab	r	h	2b	3b	hr	rbi	tb	slg%	bb	hp	so	gdp	ob%	sf	sh	sb-att	ро	а	e	fld%
27 LUDERER, Hayden	.600	3-3	5	2	3	0	0	0	1	3	.600	2	0	0	0	.714	0	0	1-1	1	4	1	.833
0 VASQUEZ-DICKSO	.375	3-3	8	1	3	0	0	0	1	3	.375	0	0	1	0	.375	0	3	0-0	7	1	0	1.000
7 ARCHULETA, Ashley	.300	3-3	10	3	3	1	1	0	4	6	.600	1	0	1	0	.364	0	0	0-0	0	0	0	.000
10 WILLIAMS, Allie	.286	3-3	7	1	2	0	0	0	1	2	.286	3	0	0	0	.500	0	0	0-0	6	0	0	1.000
38 CHAVEZ, Keyannah	.286	3-2	7	1	2	1	0	0	3	3	.429	0	0	0	0	.286	0	1	0-0	3	0	0	1.000
20 BRAMSON, Emma	.167	3-3	6	0	1	0	0	0	0	1	.167	0	0	0	0	.167	0	0	0-0	7	4	0	1.000
28 DELEON, Jessica	.143	3-3	7	0	1	0	0	0	0	1	.143	1	0	5	0	.250	0	0	0-0	7	1	2	.800
34 MCKENZIE, Miracle	.125	3-3	8	1	1	0	0	0	0	1	.125	1	0	0	0	.222	0	0	0-0	20	0	0	1.000
33 CARITHERS, Sydney	.125	3-3	8	0	1	0	0	0	0	1	.125	1	0	1	1	.222	0	0	0-0	5	2	0	1.000
											ı												
3 DAWSON, Ella	.500	2-0	2	0	1	0	0	0	0	1	.500	0	0	1	0	.500	0	0	0-0	0	0	0	.000
9 HANAWAHINE, Jewels	.500	1-1	2	0	1	1	0	0	0	2	1.000	0	0	0	0	.500	0	0	0-0	2	0	0	1.000
18 RANA, Grace	.000	3-0	2	0	0	0	0	0	0	0	.000	0	0	0	0	.000	0	0	0-0	4	0	0	1.000
8 BRUNNER, Katherine	.000	3-0	2	0	0	0	0	0	0	0	.000	0	0	1	0	.000	0	0	0-0	0	1	0	1.000
4 CASTILLO, Ava	.000	1-0	0	1	0	0	0	0	0	0	.000	0	0	0	0	.000	0	0	0-0	0	0	0	.000
Totals	.257	3	74	10	19	3	1	0	10	24	.324	9	0	10	1	.337	0	4	1-1	63	18	3	.964
Opponents	.310	3	87	8	27	2	1	0	7	31	.356	3	3	12	1	.355	0	1	0-0	57	28	2	.977

LOB - Team (20), Opp (23). DPs turned - Team (2), Opp (1).

## (CSU series Sorted by Earned run avg)

Player	era	w-l	арр	gs	cg	sho	sv	ip	h	r	er	bb	so	2b	3b	hr	b/avg	wp	hp	bk	sfa	sha
2 BARELA, Caprice	0.00	0-0	1	0	0	0/0	0	1.0	0	0	0	0	1	0	0	0	.000	0	0	0	0	1
44 FRITZ, Natalie	0.88	1-0	2	1	0	0/0	0	8.0	9	1	1	3	3	2	0	0	.290	0	1	0	0	0
23 GUEST, McKenna	2.33	1-1	3	2	1	0/0	1	12.0	18	7	4	0	8	0	1	0	.333	0	2	0	0	0
Totals	1.67	2-1	3	3	1	0/0	1	21.0	27	8	5	3	12	2	1	0	.310	0	3	0	0	1
Opponents	3.32	1-2	3	3	3	0/0	0	19.0	19	10	9	9	10	3	1	0	.257	1	0	0	0	4

PB - Team (0), Opp (1).

## BATTING

## **GAME-BY-GAME STATISTICS**

Date	Opponent	ab	r	h	rbi	2b	3b	hr	tb	bb	ibb	sb	CS	hbps	sac	sf	gdp	k	ро	а	е	lob	avg
Feb 06	vs A&M-Corpus Chr	i 19	8	7	8	3	1	0	12	4	0	0	0	2	2	0	0	1	15	6	1	5	.368
Feb 06	at Sam Houston	22	0	2	0	0	0	0	2	5	0	0	0	0	1	0	0	2	18	10	2	7	.220
Feb 7	at Houston Christian	23	1	3	1	0	0	0	3	3	0	1	0	0	0	0	0	5	21	11	0	4	.188
Feb 07	at HOUSTON	30	8	8	7	0	0	1	11	4	0	0	0	1	2	0	0	4	20	9	2	8	.213
Feb 08	at Houston Christian	27	3	4	2	0	0	0	4	2	0	1	0	1	1	0	0	6	21	6	1	7	.198
Feb 08	at HOUSTON	42	4	13	3	1	0	1	17	3	1	0	0	0	0	0	1	3	28	13	1	11	.227
Feb 09	vs St. John's	27	2	4	1	1	0	0	5	2	0	1	0	1	2	0	0	7	21	7	1	9	.216
Feb 14	vs Fordham	24	2	5	2	0	1	0	7	4	0	0	0	0	0	1	1	2	18	3	2	6	.215
Feb 14	vs St. Thomas	26	8	10	8	1	1	0	13	5	0	0	0	2	1	1	0	5	21	3	0	9	.233
Feb 15	at Texas State	26	0	4	0	0	0	0	4	1	0	0	0	0	0	0	0	8	18	8	0	6	.226
Feb 15	vs St. Thomas	30	4	9	4	0	0	0	9	2	0	0	0	1	1	0	0	9	18	6	0	9	.233
Feb 16	at Texas State	29	2	7	2	0	0	0	7	2	0	0	0	1	0	0	0	8	18	5	2	9	.234
Feb 21	vs Hawks	24	2	5	2	1	0	0	6	5	0	2	1	2	1	0	1	5	21	4	1	9	.232
Feb 22	vs Texas Southern	27	10	11	9	4	1	1	20	5	0	0	1	2	2	0	0	2	21	4	0	8	.245
Feb 22	vs Hawks	28	9	11	9	2	1	2	21	2	0	0	1	1	1	1	1	3	21	13	2	3	.255
Feb 23	vs Texas Southern	25	13	8	11	3	0	1	14	7	0	0	0	1	1	0	0	2	15	4	0	6	.259
Feb 23	at Tarleton State	22	0	0	0	0	0	0	0	2	0	0	0	1	0	0	1	9	18	4	1	4	.246
Feb 28	vs Northwestern Sta	23	11	13	10	4	0	0	17	2	0	0	0	1	2	1	0	3	15	1	1	5	.262
Feb 28	at Mississippi State	24	1	3	1	0	0	0	3	1	0	0	0	3	0	0	0	8	18	4	0	6	.255
Mar 01	at Mississippi State	30	4	10	4	1	1	1	16	4	0	0	0	0	0	0	1	7	18	8	0	9	.259
Mar 01	vs Alabama State	24	6	9	6	1	1	1	15	4	0	0	0	1	3	0	0	1	21	5	2	8	.264
Mar 02	vs Alabama State	29	6	7	6	1	0	0	8	6	0	0	0	1	0	1	0	0	21	7	0	10	.263
Mar 06	vs Saint Joseph's	33	7	10	6	3	0	0	13	2	0	0	0	0	0	0	0	4	21	8	4	7	.265
Mar 07	vs San Diego	21	2	4	1	0	0	0	4	2	0	0	0	0	1	0	0	2	21	7	0	4	.263
Mar 07	vs Penn	27	4	6	4	0	0	2	12	2	0	2	0	0	1	0	0	1	21	10	1	5	.261
Mar 08	vs Saint Joseph's	22	10	8	10	4	0	1	15	4	0	0	0	0	1	0	0	1	15	6	1	3	.265
Mar 11	at NM State	29	2	8	2	3	0	0	11	3	0	0	0	0	0	0	0	5	18	6	0	9	.265
*Mar 14	SAN JOSE STATE	19	3	3	3	1	0	0	4	4	0	1	0	1	0	0	0	2	15	7	0	6	.262
*Mar 15	SAN JOSE STATE	27	5	12	5	4	0	0	16	3	0	1	1	0	0	1	1	0	21	10	0	8	.269
*Mar 16	SAN JOSE STATE	25	6	9	6	4	0	2	19	3	0	0	0	1	1	1	0	4	21	7	3	7	.272
*Mar 21	at San Diego State	27	0	7	0	0	0	0	7	3	0	0	0	0	0	0	1	4	18	7	0	9	.271
*Mar 22	at San Diego State	26	2	7	2	2	0	0	9	3	0	1	0	0	0	1	0	1	18	8	0	7	.271
*Mar 23	at San Diego State	24	1	4	1	1	0	1	8	1	0	0	1	0	0	0	0	5	18	8	1	3	.268
Mar 25	at UC San Diego	29	5	8	5	2	0	0	10	4	0	0	0	2	0	0	0	6	21	5	0	9	.269
*Apr 02	at Utah State	43	6	12	6	5	0	1	20	3	0	0	0	2	2	1	1	6	33	8	1	9	.269
*Apr 02	at Utah State	23	6	10	6	2	0	0	12	5	0	0	0	0	2	1	0	3	12	6	1	10	.273
*Apr 06	BOISE STATE	20	2	5	2	0	0	0	5	3	0	0	0	1	2	1	0	1	21	5	0	7	.273
*Apr 06	BOISE STATE	29	3	11	3	1	0	0	12	2	0	0	0	1	2	0	0	1	21	5	2	10	.276
*Apr 11	COLORADO STAT	24	6	8	6	2	1	0	12	3	0	0	0	0	3	0	0	3	21	4	1	6	.277
*Apr 12	COLORADO STAT	21	3	4	3	0	0	0	4	4	0	1	0	0	1	0	1	4	21	7	0	5	.275
*Apr 13	COLORADO STAT	29	1	7	1	1	0	0	8	2	0	0	0	0	0	0	0	3	21	7	2	9	.274
Apr 15	at UTEP	20	2	6	2	1	0	0	7	3	0	0	0	0	1	0	0	1	14	4	1	7	.275
Totals		1099	180	302	170	59	8	15	422	134	1	11	5	30	37	11	10	157	818	276	37	298	.275



## **GAME-BY-GAME STATISTICS**

Date	Opponent	ip	h	r	er	bb	S0	2b	3b	hr	wp	bk	hbp	dр	ibb	score	W -	SV	era
Feb 06	vs A&M-Corpus Chri	5.0	1	0	0	2	3	0	0	0	0	0	0	0	0	8-0	1-0	0	0.00
Feb 06	at Sam Houston	6.0	12	5	4	3	3	1	0	0	0	0	0	0	0	0-5	1-1	0	2.55
Feb 7	at Houston Christian	7.0	4	0	0	2	4	0	0	0	0	0	0	1	0	1-0	2-1	0	1.56
Feb 07	at HOUSTON	6.2	5	9	7	13	7	1	0	0	3	0	1	0	0	8-9	2-2	0	3.12
Feb 08	at Houston Christian	7.0	4	2	2	1	4	1	0	0	0	0	0	0	0	3-2	3-2	0	2.87
Feb 08	at HOUSTON	9.1	10	6	5	2	4	0	1	1	0	0	0	1	0	4-6	3-3	0	3.07
Feb 09	vs St. John's	7.0	10	2	2	3	2	3	0	1	1	0	1	0	0	2-2	3-3	0	2.92
Feb 14	vs Fordham	6.0	6	4	3	3	10	1	0	0	0	0	3	0	0	2-4	3-4	0	2.98
Feb 14	vs St. Thomas	7.0	8	3	2	3	13	1	0	1	0	0	1	0	0	8-3	4-4	0	2.87
Feb 15	at Texas State	6.0	5	3	3	2	4	0	1	1	0	0	0	1	0	0-3	4-5	0	2.93
Feb 15	vs St. Thomas	6.0	10	5	5	1	8	3	1	0	0	0	0	0	0	4-5	4-6	0	3.16
Feb 16	at Texas State	6.0	9	6	3	2	5	1	0	0	0	0	0	0	0	2-6	4-7	0	3.19
Feb 21	vs Hawks	7.0	4	0	0	5	11	2	0	0	0	0	1	0	0	2-0	5-7	1	2.93
Feb 22	vs Texas Southern	7.0	7	5	5	3	11	1	0	1	2	0	0	0	0	10-5	6-7	1	3.09
Feb 22	vs Hawks	7.0	9	10	9	5	6	2	0	2	0	0	0	1	0	9-10	6-8	1	3.50
Feb 23	vs Texas Southern	5.0	5	3	3	2	6	0	0	0	1	0	0	0	0	13-3	7-8	1	3.53
Feb 23	at Tarleton State	6.0	5	2	1	6	7	1	0	1	0	0	0	0	0	0-2	7-9	1	3.41
Feb 28	vs Northwestern Sta	5.0	4	3	2	0	10	0	1	0	0	0	0	0	0	11-3	8-9	1	3.38
Feb 28	at Mississippi State	6.0	10	6	6	5	2	0	0	3	0	0	0	0	0	1-6	8-10	1	3.56
Mar 01	at Mississippi State	6.0	10	10	10	3	2	1	0	5	1	0	2	0	0	4-10	8-11	1	3.94
Mar 01	vs Alabama State	7.0	4	3	1	2	9	1	0	0	0	0	0	0	0	6-3	9-11	1	3.79
Mar 02	vs Alabama State	7.0	2	0	0	1	9	0	0	0	0	0	0	0	0	6-0	10-11	1	3.60
Mar 06	vs Saint Joseph's	7.0	7	4	1	2	9	0	0	0	0	0	0	0	0	7-4	11-11	2	3.48
Mar 07	vs San Diego	7.0	3	0	0	1	4	0	0	0	0	0	0	0	0	2-0	12-11	2	3.32
Mar 07	vs Penn	7.0	5	1	1	3	6	2	0	0	1	0	1	1	0	4-1	13-11	2	3.22
Mar 08	vs Saint Joseph's	5.0	5	0	0	2	2	1	0	0	2	0	0	1	0	10-0	14-11	2	3.12
Mar 11	at NM State	6.0	5	6	6	3	5	3	0	1	0	0	0	0	0	2-6	14-12	2	3.26
*Mar 14	SAN JOSE STATE	5.0	11	12	.7	10	3	3	0	1	1	0	2	0	0	3-12	14-13	2	3.44
*Mar 15	SAN JOSE STATE	7.0	11	4	4	0	4	3	0	1	0	0	0	0	0	5-4	15-13	2	3.46
*Mar 16	SAN JOSE STATE	7.0	6	4	2	4	5	2	0	0	0	0	0	0	0	6-4	16-13	2	3.41
*Mar 21	at San Diego State	6.0	6	1	1	5	2	0	0	0	1	0	0	0	0	0-1	16-14	2	3.34
*Mar 22	at San Diego State	6.0	8	6	6	4	5	0	1	1	1	0	0	0	0	2-6	16-15	2	3.45
*Mar 23	at San Diego State	6.0	8	7	4	3	3	0	0	1	0	0	1	0	0	1-7	16-16	2	3.48
Mar 25	at UC San Diego	7.0	4	0	0	0	4	0	0	0	0	0	0	0	0	5-0	17-16	2	3.37
*Apr 02	at Utah State	11.0	14	7	7	6	8	5	1	1	0	0	1	0	0	6-7	17-17	2	3.42
*Apr 02	at Utah State	4.0	9	8	7	3	1	3	0	2	0	0	1	0	0	6-8	17-18	2	3.58
*Apr 06	BOISE STATE	7.0	7	1	1	2	10	1	0	1	0	0	1	0	0	2-1	18-18	3	3.50
*Apr 06	BOISE STATE	7.0	7	6	5	3	6	1	1	1	0	0	1	0	0	3-6	18-19	3	3.54
*Apr 11	COLORADO STAT	7.0	11	3	2	0	4	0	0	0	0	0	1	0	0	6-3	19-19	3	3.50
*Apr 12	COLORADO STAT	7.0	5	1	1	2	2	2	0	0	0	0	1	2	0	3-1	20-19	4	3.43
*Apr 13	COLORADO STAT	7.0	11	4	2	1	6	0	1	0	0	0	1	0	0	1-4	20-20	4	3.40
Apr 15	at UTEP	4.2	11	10	9	2	4	3	1	2	0	0	0	0	0	2-10	20-21	4	3.57
Totals		272.2	298	172	139	125	233	49	9	28	14	0	20	8	0	180-172		4	3.57

# RECORD AND INNING BREAKDOWN

Score by New Mex	_		<b>1</b> 26	<b>2</b> 30	<b>3</b> 28	<b>4</b> 25	<b>5</b> 38	<b>6</b> 20	<b>7</b> 12	<b>8</b> 0	<b>9</b> 0	<b>EX</b> 1	<b>Total</b> 180
Opponen	its		25	20	42	23	34	8	16	0	0	4	172
		Reco	rd when	•••						_			
			Over		20-21-1					Af		leading	15-2
			Conferer Conferer		5-8 15-13-1							trailing tied	2-16 3-3-1
			ome gam		5-3				14-2				
			way gan		3-15				leading trailing	0-15			
			Neutral s		12-3-1			tied					2-1-1
			Day gam		17-15-1					Af		leading	16-2
			light gam		3-6							trailing	0-15
		VS		3-2							tied	0-1-1	
			light star		17-19-1								
			-Run gam		4-5							ne runs	14-15-1
			-Run gam		4-4							me run	4-5 2-1
			-Run gam xtra innir		8-6 0-2-1					2	+ 11011	ne runs	2-1
		L	Shuto		7-4				Орр	onent		ne runs me run	16-7 4-9-1
		Scori	ing 0-2 ru	ınc	4-12-1	l					_	2+ HRs	4-9-1 0-5
			3-5 ru		5-5							2111113	0 3
			6-9 ru		7-4					M	lade C	errors	10-8
			10+ ru		4-0	)						1 error	7-6-1
											2+	- errors	3-7
		Oppone		11-2-1									
			3-5 rเ		9-5					Opp. m			7-10
			6-9 ru		0-10							1 error	8-9
			10+ ru	ins	0-4	+				••••	21	- errors	5-2-1
		Scored in	n 1st inni	ng	11-6					Out-l	nit op	ponent	15-7
			cored in :		6-9				(	Out-hit			4-13-1
			Scores fi		14-6-1						Hits a	are tied	1-1
		Орр.	scores fi	rst	6-15	•							
Record w	hen tea	m scores:	:										
Runs	0	1	2	3	4		5	6	5	7	8	3	9 10+
W-L	0-4	1-3	3-5	2-2	1-3	3	2-0	4-	2	1-0	2-	1 0	-1 4-0
Record w	hen opp	onent sc	ores:										
Runs	0	1	2	3	4		5	6		7	8		9 10+
W-L	7-0	3-1	1-1	5-1	3-2	2	1-2	0-	6	0-2	0-	1 0	-1 0-4
Record w	hen lea	ding after	:										
Inn.	1	2	3	4			6						
W-L	9-2	13-2	14-1	15-2	2 14-	-2	16-2						
		ling after		_	_		•						
lnn. W-L	1	2	3	4 2-16	5		6						
W-L 3-8 3-14 3-17 2-1					6 0-1	.Э	0-15						
Record w	hen tied	l after:											
Inn.	1	2	3	4	5		6						
W-L	8-11	4-5	3-3	3-3	2-:	1	0-1						

# TEAM SITUATION

## **GAME-BY-GAME STATISTICS**

		Total	VS	VS	With	Bases	Bases	With	With	Reach as	3rd and	
Date	Opponent	h/ab	Left	Right	Runners	Empty	Loaded	2-outs	RBI-op			LOB
Feb 06	vs A&M-Corpus Christi	7-19	3-6	4-13	5-12	2-7	1-1	4-8	5-9	2-5	1-3	3
Feb 06	at Sam Houston	2-22	0-0	2-22	1-7	1-15	0-2	1-8	1-5	1-7	0-1	7
Feb 7	at Houston Christian	3-23	0-0	3-23	2-8	1-15	0-0	2-8	2-3	1-7	0-0	3
Feb 07	at HOUSTON	8-30	0-0	8-30	7-24	1-6	1-3	3-9	5-14	5-7	2-4	7
Feb 08	at Houston Christian	4-27	0-0	4-27	2-12	2-15	1-2	1-10	2-8	2-7	0-2	7
Feb 08	at HOUSTON	13-42	0-0	13-42	6-17	7-25	0-1	6-15	3-10	1-10	0-1	11
Feb 09	vs St. John's	4-27	2-7	2-20	1-12	3-15	0-0	2-9	1-9	1-7	1-2	7
Feb 14	vs Fordham	5-24	0-0	5-24	3-13	2-11	0-2	0-6	1-6	4-7	2-3	6
Feb 14	vs St. Thomas	10-26	0-0	10-26	7-17	3-9	1-3	5-12	6-15	3-6	2-4	9
Feb 15	at Texas State	4-26	4-26	0-0	2-12	2-14	0-1	1-8	1-5	3-7	0-0	6
Feb 15	vs St. Thomas	9-30	0-0	9-30	6-14	3-16	2-5	3-10	3-8	1-7	4-6	9
Feb 16	at Texas State	7-29	0-0	7-29	4-17	3-12	1-2	2-9	2-7	3-7	0-0	9
Feb 21	vs Hawks	5-24	0-0	5-24	3-14	2-10	0-2	2-7	2-10	2-7	2-3	9
Feb 22	vs Texas Southern	11-27	0-0	11-27	8-18	3-9	0-2	4-11	7-12	3-6	1-2	8
Feb 22	vs Hawks	11-28	0-0	11-28	6-15	5-13	1-1	3-8	6-10	3-7	2-3	3
Feb 23	vs Texas Southern	8-25	0-0	8-25	8-18	0-7	4-5	3-10	7-12	2-5	4-5	6
Feb 23	at Tarleton State	0-22	0-0	0-22	0-10	0-12	0-0	0-7	0-0	2-7	0-0	4
Feb 28	vs Northwestern State	13-23	0-0	13-23	10-17	3-6	1-1	1-5	8-13	4-5	6-8	3
Feb 28	at Mississippi State	3-24	0-0	3-24	1-8	2-16	0-1	0-7	0-5	1-7	0-2	6
Mar 01	at Mississippi State	10-30	3-14	7-16	6-18	4-12	0-2	2-8	3-10	4-7	1-2	9
Mar 01	vs Alabama State	9-24	0-0	9-24	6-15	3-9	0-0	3-9	4-12	4-7	1-1	8
Mar 02	vs Alabama State	7-29	0-0	7-29	2-14	5-15	0-5	2-11	1-10	2-7	3-5	10
Mar 06	vs Saint Joseph's	10-33	0-0	10-33	6-19	4-14	1-1	5-14	5-11	2-7	2-3	7
Mar 07	vs San Diego	4-21	0-0	4-21	1-7	3-14	0-0	1-7	1-5	2-6	1-2	4
Mar 07	vs Penn	6-27	0-0	6-27	2-11	4-16	0-0	0-8	1-5	3-7	0-0	5
Mar 08	vs Saint Joseph's	8-22	0-0	8-22	6-18	2-4	1-1	3-6	5-12	5-5	2-5	3
Mar 11	at NM State	8-29	6-23	2-6	4-19	4-10	0-1	2-8	2-16	4-7	0-3	9
*Mar 14	SAN JOSE STATE	3-19	0-0	3-19	2-10	1-9	0-0	2-7	2-6	1-5	0-0	6
*Mar 15	SAN JOSE STATE	12-27	0-0	12-27	5-16	7-11	0-0	0-4	3-11	3-7	3-3	6
*Mar 16	SAN JOSE STATE	9-25	0-0	9-25	4-12	5-13	1-1	1-7	2-7	3-6	1-2	7
*Mar 21	at San Diego State	7-27	2-8	5-19	3-13	4-14	0-2	2-8	1-6	3-7	0-0	9
*Mar 22	at San Diego State	7-26	3-15	4-11	3-12	4-14	0-1	2-7	1-7	3-7	1-1	7
*Mar 23	at San Diego State	4-24	0-0	4-24	1-7	3-17	0-0	1-8	0-3	3-7	0-2	3
Mar 25	at UC San Diego	8-29	0-0	8-29	6-17	2-12	0-3	2-9	4-11	1-7	1-2	9
*Apr 02	at Utah State	12-43	0-0	12-43	5-17	7-26	0-2	4-15	3-10	5-12	2-5	9
*Apr 02	at Utah State	10-23	0-0	10-23	7-17	3-6	1-5	3-8	5-12	4-5	3-5	10
*Apr 06	BOISE STATE	5-20	5-17	0-3	2-9	3-11	0-1	1-7	1-6	2-6	1-1	7
*Apr 06	BOISE STATE	11-29	0-0	11-29	7-18	4-11	0-0	3-9	3-9	2-7	1-2	9
*Apr 11	COLORADO STATE	8-24	8-24	0-0	6-15	2-9	0-0	3-9	3-9	3-6	3-3	6
*Apr 12	COLORADO STATE	4-21	0-0	4-21	3-7	1-14	1-2	3-8	2-6	1-6	0-1	5
*Apr 13	COLORADO STATE	7-29	0-0	7-29	3-11	4-18	0-1	3-11	1-5	0-7	0-1	9
Apr 15	at UTEP	6-20	0-0	6-20	3-13	3-7	0-2	0-5	2-12	3-6	1-3	7
Totals		302-109			175-580		18-64			107-282		287
		.275	.257	.277	.302	.245	.281	.253	.323	.379	.535	

# SITUATIONAL BREAKDOWN

	vs l	eft vs righ	t w/runners	w/bases empty	w/bases loade	as leadoff fly gnd fly/
Player		ivg h ab av		h ab avg	h ab avg	rch op pct out out gnd
7 ARCHULETA, As		00 41 10 .39			0 1 .000	26 50 .520 24 32 0.8
20 BRAMSON, Emm		86 9 70 .129 54 13 69 .189			0 7 .000 2 8 .250	7 21 .333 29 36 0.8 4 19 .211 32 25 1.3
8 BRUNNER, Kathe 33 CARITHERS, Sy		54 13 69 .186 67 17 80 .213			2 8 .250 1 5 .200	4 19 .211 32 25 1.3 9 24 .375 28 35 0.8
4 CASTILLO, Ava		0 1 .00		0 0	0 0	0 0 0 0 0.0
38 CHAVEZ, Keyan		00 9 58 .15			2 4 .500	3 17 .176 18 19 0.9
3 DAWSON, Ella		00 7 36 .19		1 9 .111	2 2 1.000	1 3 .333 11 9 1.2
28 DELEON, Jessic		43 38 96 .39			3 6 .500	10 29 .345 29 18 1.6
9 HANAWAHINE, J		33 0 16 .00			0 0	0 6 .000 7 6 1.2
24 HEATHCOCK, G		00 0 16 .00			0 1 .000	1 5 .200 5 7 0.7
27 LUDERER, Hayd 34 MCKENZIE, Mira		08 19 62 .30 33 27 94 .28			2 6 .333 2 6 .333	9 21 .429 9 30 0.3 10 27 .370 29 37 0.8
13 PACHECO, Mya		00 4 11 .36			1 2 .500	2 2 1.000 1 4 0.2
18 RANA, Grace		00 1 6 .16			0 1 .000	1 3 .333 3 5 0.6
77 TINARI, Marina		1 10 .10			0 1 .000	1 4 .250 2 6 0.3
0 VASQUEZ-DICKS	2 13 .1	54 38 10 .34	9 24 62 .387	16 60 .267	2 6 .333	15 29 .517 28 46 0.6
10 WILLIAMS, Allie		00 42 12 .34		16 55 .291	1 8 .125	8 22 .364 29 52 0.6
Totals		257 266 959 .27		1	18 64 .281	107 282 .379 284 367 0.8
Opponents	72 213 .3	338 226 883 .25	6 142 554 .256	156 542 .288	7 47 .149	110 278 .396 297 265 1.1
		w/runner	s w/runner on 3r	I	success	2- rnrs
	pinch hitti		•	with 2 outs	adv runners	out adv rnrs rch rch
Player		ivg hab av		h ab avg	adv op pct	rbi w/o lob err fc kl
7 ARCHULETA, As	-	00 11 29 .37			33 59 .559	4 3 23 3 7 4
20 BRAMSON, Emm		2 26 .07			17 49 .347	2 6 37 4 6 3
8 BRUNNER, Kathe 33 CARITHERS, Sy	1 1 1.0	00 7 28 .25 00 5 24 .20			22 50 .440 24 57 .421	4 8 23 1 5 2 4 7 29 3 5 1
4 CASTILLO, Ava		00 0 0		0 1 .000	1 1 1.000	0 0 0 1 0 0
38 CHAVEZ, Keyan		54 6 19 .31			15 40 .375	3 4 20 5 3 3
3 DAWSON, Ella		69 6 19 .31			16 36 .444	11 3 16 0 2 2
28 DELEON, Jessic		19 44 .43		16 37 .432	36 67 .537	14 5 19 2 2 4
9 HANAWAHINE, J	• •	0 6 .00		1 9 .111	4 9 .444	0 2 6 1 0 1
24 HEATHCOCK, G 27 LUDERER, Hayd		00 0 7 .000			1 12 .083 29 48 .604	0 1 10 0 3 1 8 9 15 3 6 6
34 MCKENZIE, Mira		00 14 41 .34			37 65 .569	10 5 21 4 4 1
13 PACHECO, Mya		00 3 7 .42			4 10 .400	2 2 8 0 3 2
18 RANA, Grace	0 2 .0	00 0 3 .00	1 2 .500	0 4 .000	2 5 .400	0 2 4 0 1 0
77 TINARI, Marina		00 1 3 .33		0 3 .000	2 6 .333	0 0 4 0 0 0
0 VASQUEZ-DICKS	7 7	14 33 .42			54 84 .643	1 21 21 4 6 9
10 WILLIAMS, Allie		21 50 .42 191 117 362 .32			52 89 .584	12 11 31 2 11 0
Totals Opponents		191 117 362 .32 200 88 360 .24		1	349 687 .508 272 623 .437	75 89 298 33 64 39 51 90 277 22 45 83
Opponents	1 35 .2	200  00 300 .24	41 44 90 .403	00 340 .231	272 023 .437	31 90 211 22 45 63
I	vs le	eft vs right	w/runners	w/bases empty	vs leadoff	with 2 outs   fly gnd fly/
Player	h ab av		h ab avg	h ab avg	rch op pct	h ab avg out out gn gd
5 ATCITTY, Lexi	16 53 .30		18 74 .243	24 71 .338	13 35 .371	7 40 .175 49 33 1. 1
2 BARELA, Caprice	4 16 .25		11 44 .250	8 30 .267	10 18 .556	6 27 .222 16 24 0. 0
3 DAWSON, Ella 44 FRITZ, Natalie	1 1 1.00 25 98 .25		1 1 1.000 38 16 .236	0 2 .000 48 16 .289	0 1 .000	1 1 1.000 0 2 0. 0 23 10 .221 103 66 1. 1
23 GUEST, McKenn	49 15 .32		57 23 .243	62 24 .256	41 12 .333	38 15 .241 111 122 0. 2
25 MONTES, Nova		1 2 .500	1 2 .500	0 0	0 0	1 11.000 0 1 0. 0
77 TINARI, Marina	3 19 .15	58 17 30 .567	9 24 .375	11 25 .440	6 13 .462	3 11 .273 14 13 1. 0
16 UMALI, Brooke	2 3 .66			3 6 .500	3 5 .600	1 4 .250 4 4 1. 0
Totals		92 198 754 .263	I	156 542 .288	110 278 .396	80 346 .231 297 265 1.1 4
Opponents	139 424 .3	28 163 675 .241	175 580 .302	127 519 .245	107 282 .379	91 360 .253 284 367 0.8 10
Player ap	gs ip/app	*h/g *r/g *er/g		*2b/ *3b/ *hr/g		
5 ATCITTY, Lexi 16		8.24 5.50 4.71 3		1.37 0.20 1.37		
2 BARELA, Capri 11		6.76 6.05 4.98 4		1.07 0.00 1.07		
3 DAWSON, Ella   2 44 FRITZ, Natalie   24		10.5		0.00 0.00 0.00 1.10 0.17 0.59		
		6.94 3.73 2.62 2		1.11 0.23 0.41		
25 MONTES, Nov 1		21.0 21.0 21.0 2	1.0 0.00 0.0	21.0 0.00 0.00	0.00 21.0 63.0	0 0
77 TINARI, Marin 8	3 1.29 1	13.5 10.1 10.1 8	.13 2.03 0.3	2.71 0.68 2.71		
16 UMALI, Brook 5		23.3 9.33 7.00 7		4.67 2.33 0.00		
I		7.65 4.42 3.57 3 7.60 4.53 3.73 3		1.26 0.23 0.72		
Opponents  42	72  0.02 /	1.00 4.00 0.10 0	1.2	1.49 0.20 0.38	1.10 5.24 00.0	11 10 .00

# LEADERS

Batting avg		Slugging pct		On base pct	
<ol> <li>7 ARCHULETA, Ashley</li> </ol>	.407	<ol> <li>7 ARCHULETA, Ashley</li> </ol>	.602	<ol> <li>7 ARCHULETA, Ashley</li> </ol>	.503
<ol><li>2. 28 DELEON, Jessica</li></ol>	.364	<ol><li>2. 28 DELEON, Jessica</li></ol>	.527	<ol><li>2. 28 DELEON, Jessica</li></ol>	.444
3. 10 WILLIAMS, Allie	.353	3. 0 VASQUEZ-DICKSON, DeN	.459	3. 10 WILLIAMS, Allie	.419
4. 0 VASQUEZ-DICKSON, DeN	.328	4. 10 WILLIAMS, Allie	.419	4. 0 VASQUEZ-DICKSON, DeN	.418
5. 27 LUDERER, Hayden	.307	5. 27 LUDERER, Hayden	.387	5. 27 LUDERER, Hayden	.381
Runs scored		Hits		Runs batted in	
1. 7 ARCHULETA, Ashley	33	1. 10 WILLIAMS, Allie	48	1. 28 DELEON, Jessica	30
2. 0 VASQUEZ-DICKSON, DeN	30	7 ARCHULETA, Ashley	48	2. 34 MCKENZIE, Miracle	25
3. 27 LUDERER, Hayden	18	3. 0 VASQUEZ-DICKSON, DeN	40	3. 10 WILLIAMS, Allie	21
4. 4 CASTILLO, Ava	15	28 DELEON, Jessica	40	4. 0 VASQUEZ-DICKSON, DeN	20
5. 2 tied at	12	5. 34 MCKENZIE, Miracle	29	5. 7 ARCHULETA, Ashley	16
Doubles		Triples		Home runs	
<ol> <li>7 ARCHULETA, Ashley</li> </ol>	12	<ol> <li>7 ARCHULETA, Ashley</li> </ol>	4	<ol> <li>3 DAWSON, Ella</li> </ol>	3
2. 10 WILLIAMS, Allie	9	<ol><li>0 VASQUEZ-DICKSON, DeN</li></ol>	3	34 MCKENZIE, Miracle	3
28 DELEON, Jessica	9	<ol><li>38 CHAVEZ, Keyannah</li></ol>	1	28 DELEON, Jessica	3
4. 0 VASQUEZ-DICKSON, DeN	7			4. 33 CARITHERS, Sydney	2
5. 33 CARITHERS, Sydney	6			5. 4 tied at	1
Total bases		Walks		Hit by nitch	
1. 7 ARCHULETA, Ashley	71	1. 28 DELEON, Jessica	19	Hit by pitch  1. 7 ARCHULETA, Ashley	6
2. 28 DELEON, Jessica	58	2. 7 ARCHULETA, Ashley	18	27 LUDERER, Hayden	6
3. 10 WILLIAMS, Allie	57	3. 10 WILLIAMS, Allie	16	3. 33 CARITHERS, Sydney	5
4. 0 VASQUEZ-DICKSON, DeN	56	0 VASQUEZ-DICKSON, DeN	16	4. 34 MCKENZIE, Miracle	4
5. 34 MCKENZIE, Miracle	42	5. 2 tied at	14	5. 0 VASQUEZ-DICKSON, DeN	3
,				,	
Sac bunts		Sac flies		Stolen bases	
<ol> <li>0 VASQUEZ-DICKSON, DeN</li> </ol>	16	1. 28 DELEON, Jessica	4	1. 27 LUDERER, Hayden	5
2. 27 LUDERER, Hayden	6	2. 10 WILLIAMS, Allie	2	2. 33 CARITHERS, Sydney	2
3. 33 CARITHERS, Sydney	4	3. 5 tied at	1	7 ARCHULETA, Ashley	2
20 BRAMSON, Emma	4			4. 20 BRAMSON, Emma	1
5. 38 CHAVEZ, Keyannah	3			0 VASQUEZ-DICKSON, DeN	1
Cought steeling		Stool attamets		Stolon hasa net	
Caught stealing 1. 7 ARCHULETA, Ashley	2	Steal attempts 1. 27 LUDERER, Hayden	5	Stolen base pct 1. 33 CARITHERS, Sydney	1.000
2. 3 DAWSON, Ella	1	2. 7 ARCHULETA, Ashley	4	20 BRAMSON, Emma	1.000
10 WILLIAMS, Allie	1	3. 33 CARITHERS, Sydney	2	27 LUDERER, Hayden	1.000
0 VASQUEZ-DICKSON, DeN	1	0 VASQUEZ-DICKSON, DeN	2	4. 0 VASQUEZ-DICKSON, DeN	.500
	_	5. 3 tied at	1	7 ARCHULETA, Ashley	.500
				,	
Strikeouts		Grounded into DP		Total plate appearances	
<ol> <li>28 DELEON, Jessica</li> </ol>	25	<ol> <li>8 BRUNNER, Katherine</li> </ol>	2	<ol> <li>0 VASQUEZ-DICKSON, DeN</li> </ol>	157
2. 0 VASQUEZ-DICKSON, DeN	19	28 DELEON, Jessica	2	2. 10 WILLIAMS, Allie	155
3. 27 LUDERER, Hayden	16	10 WILLIAMS, Allie	2	3. 7 ARCHULETA, Ashley	143
4. 38 CHAVEZ, Keyannah	14	34 MCKENZIE, Miracle	2	4. 28 DELEON, Jessica	133
5. 2 tied at	12	5. 2 tied at	1	5. 34 MCKENZIE, Miracle	128
At bats		Games played		Game starts	
1. 10 WILLIAMS, Allie	136	1. 10 WILLIAMS, Allie	42	1. 10 WILLIAMS, Allie	42
2. 0 VASQUEZ-DICKSON, DeN	122	0 VASQUEZ-DICKSON, DeN	42	0 VASQUEZ-DICKSON, DeN	42
3. 7 ARCHULETA, Ashley	118	20 BRAMSON, Emma	42	3. 33 CARITHERS, Sydney	40
4. 28 DELEON, Jessica	110	28 DELEON, Jessica	42	28 DELEON, Jessica	40
5. 34 MCKENZIE, Miracle	109	33 CARITHERS, Sydney	42	5. 34 MCKENZIE, Miracle	39
Games as sub	20				
1. 3 DAWSON, Ella	29				
2. 4 CASTILLO, Ava	25 22				
<ol> <li>18 RANA, Grace</li> <li>38 CHAVEZ, Keyannah</li> </ol>	22 16				
5. 24 HEATHCOCK, Georgia	10				
Fielding pct	10	Chances		Putouts	
1. 18 RANA, Grace	1.000	1. 34 MCKENZIE, Miracle	227	1. 34 MCKENZIE, Miracle	218
24 HEATHCOCK, Georgia	1.000	2. 28 DELEON, Jessica	167	2. 28 DELEON, Jessica	156
13 PACHECO, Mya	1.000	3. 33 CARITHERS, Sydney	154	3. 33 CARITHERS, Sydney	103
3 DAWSON, Ella	1.000	4. 20 BRAMSON, Emma	122	4. 20 BRAMSON, Emma	71
77 TINARI, Marina	1.000	5. 8 BRUNNER, Katherine	94	5. 10 WILLIAMS, Allie	61
•		-		·	
Assists		Errors		Fielding double plays	
1. 8 BRUNNER, Katherine	54	1. 8 BRUNNER, Katherine	6	1. 34 MCKENZIE, Miracle	6
2. 20 BRAMSON, Emma	47	2. 20 BRAMSON, Emma	4	2. 8 BRUNNER, Katherine	3
33 CARITHERS, Sydney	47	33 CARITHERS, Sydney	4	3. 33 CARITHERS, Sydney	2
4. 7 ARCHULETA, Ashley	27	7 ARCHULETA, Ashley	4	28 DELEON, Jessica	2
5. 23 GUEST, McKenna	26	10 WILLIAMS, Allie	4	5. 6 tied at	1
Stolen bases against		Caught stealing by		Steal attempts against	
1. 28 DELEON, Jessica	28	1. 33 CARITHERS, Sydney	3	1. 28 DELEON, Jessica	30
2. 44 FRITZ, Natalie	17	2. 2 BARELA, Caprice	2	2. 44 FRITZ, Natalie	19
3. 33 CARITHERS, Sydney	15	5 ATCITTY, Lexi	2	3. 33 CARITHERS, Sydney	18
4. 23 GUEST, McKenna	14	28 DELEON, Jessica	2	4. 23 GUEST, McKenna	15
5. 5 ATCITTY, Lexi	9	44 FRITZ, Natalie	2	5. 5 ATCITTY, Lexi	11

Earned run avg 1. 23 GUEST, McKenna					
1. 23 GUEST, McKenna		Opposing bat avg		Won-loss pct	
	2.62	<ol> <li>23 GUEST, McKenna</li> </ol>	.249	<ol> <li>23 GUEST, McKenna</li> </ol>	.700
2. 44 FRITZ, Natalie	2.95	<ol><li>2 BARELA, Caprice</li></ol>	.257	2. 44 FRITZ, Natalie	.417
<ol><li>5 ATCITTY, Lexi</li></ol>	4.71	3. 44 FRITZ, Natalie	.263	3. 5 ATCITTY, Lexi	.333
4. 2 BARELA, Caprice	4.98	4. 5 ATCITTY, Lexi	.290	4. 16 UMALI, Brooke	.000
5. 16 UMALI, Brooke	7.00	5. 77 TINARI, Marina	.408	77 TINARI, Marina	.000
Wins		Losses		Saves	
1. 23 GUEST, McKenna	14	1. 44 FRITZ, Natalie	7	1. 44 FRITZ, Natalie	3
2. 44 FRITZ, Natalie	5	2. 23 GUEST, McKenna	6	2. 23 GUEST, McKenna	1
3. 5 ATCITTY, Lexi	1	3. 77 TINARI, Marina	3		
		4. 2 BARELA, Caprice	2		
		5 ATCITTY, Lexi	2		
		,			
Innings pitched		Batters struck out		Appearances	
<ol> <li>23 GUEST, McKenna</li> </ol>	120.0	<ol> <li>23 GUEST, McKenna</li> </ol>	120	1. 23 GUEST, McKenna	29
2. 44 FRITZ, Natalie	83.0	2. 44 FRITZ, Natalie	74	2. 44 FRITZ, Natalie	24
3. 5 ATCITTY, Lexi	35.2	3. 5 ATCITTY, Lexi	20	3. 5 ATCITTY, Lexi	16
4. 2 BARELA, Caprice	19.2	4. 2 BARELA, Caprice	15	4. 2 BARELA, Caprice	11
5. 77 TINARI, Marina	10.1	5. 77 TINARI, Marina	3	5. 77 TINARI, Marina	8
•		,		,	
Games started		Games finished		Games in relief	
1. 23 GUEST, McKenna	20	1. 44 FRITZ, Natalie	9	1. 44 FRITZ, Natalie	12
2. 44 FRITZ, Natalie	12	2. 5 ATCITTY, Lexi	6	2. 5 ATCITTY, Lexi	11
3. 5 ATCITTY, Lexi	5	23 GUEST, McKenna	6	3. 2 BARELA, Caprice	10
4. 77 TINARI, Marina	3	4. 2 BARELA, Caprice	5	4. 23 GUEST, McKenna	9
5. 2 tied at	1	5. 77 TINARI, Marina	2	5. 77 TINARI, Marina	5
Wild pitches		Balks		Hit batters	
<ol> <li>5 ATCITTY, Lexi</li> </ol>	3			<ol> <li>23 GUEST, McKenna</li> </ol>	12
44 FRITZ, Natalie	3			<ol><li>2. 2 BARELA, Caprice</li></ol>	3
23 GUEST, McKenna	3			3. 44 FRITZ, Natalie	2
4. 25 MONTES, Nova	2			16 UMALI, Brooke	2
77 TINARI, Marina	2			5. 77 TINARI, Marina	1
Intentional BB allowed		Runners picked off		Batters SO out looking	
				4 22 CLIECT Makes	
				<ol> <li>23 GUEST, McKenna</li> </ol>	34
				2. 44 FRITZ, Natalie	34 33
				The state of the s	
				2. 44 FRITZ, Natalie	33
				<ol> <li>44 FRITZ, Natalie</li> <li>5 ATCITTY, Lexi</li> </ol>	33 10
				<ol> <li>44 FRITZ, Natalie</li> <li>5 ATCITTY, Lexi</li> <li>2 BARELA, Caprice</li> </ol>	33 10
Sac bunts allowed		Sac flies allowed		<ol> <li>44 FRITZ, Natalie</li> <li>5 ATCITTY, Lexi</li> <li>2 BARELA, Caprice</li> </ol> Hits allowed	33 10 6
1. 44 FRITZ, Natalie	5	1. 23 GUEST, McKenna	5	<ol> <li>44 FRITZ, Natalie</li> <li>5 ATCITTY, Lexi</li> <li>2 BARELA, Caprice</li> <li>Hits allowed</li> <li>16 UMALI, Brooke</li> </ol>	33 10 6
<ol> <li>44 FRITZ, Natalie</li> <li>33 GUEST, McKenna</li> </ol>	5	<ol> <li>23 GUEST, McKenna</li> <li>5 ATCITTY, Lexi</li> </ol>	2	<ul> <li>2. 44 FRITZ, Natalie</li> <li>3. 5 ATCITTY, Lexi</li> <li>4. 2 BARELA, Caprice</li> <li>Hits allowed</li> <li>1. 16 UMALI, Brooke</li> <li>2. 2 BARELA, Caprice</li> </ul>	33 10 6
<ol> <li>44 FRITZ, Natalie</li> <li>33 GUEST, McKenna</li> <li>2 BARELA, Caprice</li> </ol>	5 3	1. 23 GUEST, McKenna		<ul> <li>2. 44 FRITZ, Natalie</li> <li>3. 5 ATCITTY, Lexi</li> <li>4. 2 BARELA, Caprice</li> <li>Hits allowed</li> <li>1. 16 UMALI, Brooke</li> <li>2. 2 BARELA, Caprice</li> <li>3. 77 TINARI, Marina</li> </ul>	33 10 6 10 19 20
<ol> <li>44 FRITZ, Natalie</li> <li>33 GUEST, McKenna</li> <li>2 BARELA, Caprice</li> <li>5 ATCITTY, Lexi</li> </ol>	5 3 3	<ol> <li>23 GUEST, McKenna</li> <li>5 ATCITTY, Lexi</li> </ol>	2	2. 44 FRITZ, Natalie 3. 5 ATCITTY, Lexi 4. 2 BARELA, Caprice  Hits allowed 1. 16 UMALI, Brooke 2. 2 BARELA, Caprice 3. 77 TINARI, Marina 4. 5 ATCITTY, Lexi	33 10 6 10 19 20 42
<ol> <li>44 FRITZ, Natalie</li> <li>33 GUEST, McKenna</li> <li>2 BARELA, Caprice</li> </ol>	5 3	<ol> <li>23 GUEST, McKenna</li> <li>5 ATCITTY, Lexi</li> </ol>	2	<ul> <li>2. 44 FRITZ, Natalie</li> <li>3. 5 ATCITTY, Lexi</li> <li>4. 2 BARELA, Caprice</li> <li>Hits allowed</li> <li>1. 16 UMALI, Brooke</li> <li>2. 2 BARELA, Caprice</li> <li>3. 77 TINARI, Marina</li> </ul>	33 10 6 10 19 20
<ol> <li>44 FRITZ, Natalie</li> <li>23 GUEST, McKenna</li> <li>2 BARELA, Caprice</li> <li>5 ATCITTY, Lexi</li> <li>2 tied at</li> </ol>	5 3 3	<ol> <li>23 GUEST, McKenna</li> <li>5 ATCITTY, Lexi</li> <li>44 FRITZ, Natalie</li> </ol>	2	2. 44 FRITZ, Natalie 3. 5 ATCITTY, Lexi 4. 2 BARELA, Caprice  Hits allowed 1. 16 UMALI, Brooke 2. 2 BARELA, Caprice 3. 77 TINARI, Marina 4. 5 ATCITTY, Lexi 5. 44 FRITZ, Natalie	33 10 6 10 19 20 42
<ol> <li>44 FRITZ, Natalie</li> <li>23 GUEST, McKenna</li> <li>2 BARELA, Caprice</li> <li>5 ATCITTY, Lexi</li> <li>2 tied at</li> </ol> Runs allowed	5 3 3 1	<ol> <li>23 GUEST, McKenna</li> <li>5 ATCITTY, Lexi</li> <li>44 FRITZ, Natalie</li> </ol> Earned runs allowed	2 1	2. 44 FRITZ, Natalie 3. 5 ATCITTY, Lexi 4. 2 BARELA, Caprice  Hits allowed 1. 16 UMALI, Brooke 2. 2 BARELA, Caprice 3. 77 TINARI, Marina 4. 5 ATCITTY, Lexi 5. 44 FRITZ, Natalie  Walks allowed	33 10 6 10 19 20 42 86
<ol> <li>44 FRITZ, Natalie</li> <li>23 GUEST, McKenna</li> <li>2 BARELA, Caprice</li> <li>5 ATCITTY, Lexi</li> <li>2 tied at</li> <li>Runs allowed</li> <li>16 UMALI, Brooke</li> </ol>	5 3 3 1	<ol> <li>23 GUEST, McKenna</li> <li>5 ATCITTY, Lexi</li> <li>44 FRITZ, Natalie</li> </ol> Earned runs allowed <ol> <li>16 UMALI, Brooke</li> </ol>	2 1	2. 44 FRITZ, Natalie 3. 5 ATCITTY, Lexi 4. 2 BARELA, Caprice  Hits allowed 1. 16 UMALI, Brooke 2. 2 BARELA, Caprice 3. 77 TINARI, Marina 4. 5 ATCITTY, Lexi 5. 44 FRITZ, Natalie  Walks allowed 1. 16 UMALI, Brooke	33 10 6 10 19 20 42 86
<ol> <li>44 FRITZ, Natalie</li> <li>23 GUEST, McKenna</li> <li>2 BARELA, Caprice</li> <li>5 ATCITTY, Lexi</li> <li>2 tied at</li> <li>Runs allowed</li> <li>16 UMALI, Brooke</li> <li>77 TINARI, Marina</li> </ol>	5 3 3 1 4 15	<ol> <li>23 GUEST, McKenna</li> <li>5 ATCITTY, Lexi</li> <li>44 FRITZ, Natalie</li> </ol> Earned runs allowed <ol> <li>16 UMALI, Brooke</li> <li>2 BARELA, Caprice</li> </ol>	2 1 3 14	2. 44 FRITZ, Natalie 3. 5 ATCITTY, Lexi 4. 2 BARELA, Caprice  Hits allowed 1. 16 UMALI, Brooke 2. 2 BARELA, Caprice 3. 77 TINARI, Marina 4. 5 ATCITTY, Lexi 5. 44 FRITZ, Natalie  Walks allowed 1. 16 UMALI, Brooke 2. 2 BARELA, Caprice	33 10 6 10 19 20 42 86
<ol> <li>44 FRITZ, Natalie</li> <li>23 GUEST, McKenna</li> <li>2 BARELA, Caprice</li> <li>5 ATCITTY, Lexi</li> <li>2 tied at</li> <li>Runs allowed</li> <li>16 UMALI, Brooke</li> <li>77 TINARI, Marina</li> <li>2 BARELA, Caprice</li> </ol>	5 3 3 1 4 15 17	<ol> <li>23 GUEST, McKenna</li> <li>5 ATCITTY, Lexi</li> <li>44 FRITZ, Natalie</li> </ol> Earned runs allowed <ol> <li>16 UMALI, Brooke</li> <li>2 BARELA, Caprice</li> <li>77 TINARI, Marina</li> </ol>	2 1 3 14 15	2. 44 FRITZ, Natalie 3. 5 ATCITTY, Lexi 4. 2 BARELA, Caprice  Hits allowed 1. 16 UMALI, Brooke 2. 2 BARELA, Caprice 3. 77 TINARI, Marina 4. 5 ATCITTY, Lexi 5. 44 FRITZ, Natalie  Walks allowed 1. 16 UMALI, Brooke 2. 2 BARELA, Caprice 77 TINARI, Marina	33 10 6 10 19 20 42 86 3 12 12
<ol> <li>44 FRITZ, Natalie</li> <li>23 GUEST, McKenna</li> <li>2 BARELA, Caprice</li> <li>5 ATCITTY, Lexi</li> <li>2 tied at</li> <li>Runs allowed</li> <li>16 UMALI, Brooke</li> <li>77 TINARI, Marina</li> <li>2 BARELA, Caprice</li> <li>5 ATCITTY, Lexi</li> </ol>	5 3 3 1 4 15 17 28	1. 23 GUEST, McKenna 2. 5 ATCITTY, Lexi 3. 44 FRITZ, Natalie  Earned runs allowed 1. 16 UMALI, Brooke 2. 2 BARELA, Caprice 3. 77 TINARI, Marina 4. 5 ATCITTY, Lexi	2 1 3 14 15 24	2. 44 FRITZ, Natalie 3. 5 ATCITTY, Lexi 4. 2 BARELA, Caprice  Hits allowed 1. 16 UMALI, Brooke 2. 2 BARELA, Caprice 3. 77 TINARI, Marina 4. 5 ATCITTY, Lexi 5. 44 FRITZ, Natalie  Walks allowed 1. 16 UMALI, Brooke 2. 2 BARELA, Caprice 77 TINARI, Marina 4. 5 ATCITTY, Lexi	33 10 6 10 19 20 42 86 3 12 12 17
<ol> <li>44 FRITZ, Natalie</li> <li>23 GUEST, McKenna</li> <li>2 BARELA, Caprice</li> <li>5 ATCITTY, Lexi</li> <li>2 tied at</li> <li>Runs allowed</li> <li>16 UMALI, Brooke</li> <li>77 TINARI, Marina</li> <li>2 BARELA, Caprice</li> </ol>	5 3 3 1 4 15 17	<ol> <li>23 GUEST, McKenna</li> <li>5 ATCITTY, Lexi</li> <li>44 FRITZ, Natalie</li> </ol> Earned runs allowed <ol> <li>16 UMALI, Brooke</li> <li>2 BARELA, Caprice</li> <li>77 TINARI, Marina</li> </ol>	2 1 3 14 15	2. 44 FRITZ, Natalie 3. 5 ATCITTY, Lexi 4. 2 BARELA, Caprice  Hits allowed 1. 16 UMALI, Brooke 2. 2 BARELA, Caprice 3. 77 TINARI, Marina 4. 5 ATCITTY, Lexi 5. 44 FRITZ, Natalie  Walks allowed 1. 16 UMALI, Brooke 2. 2 BARELA, Caprice 77 TINARI, Marina	33 10 6 10 19 20 42 86 3 12 12
<ol> <li>44 FRITZ, Natalie</li> <li>23 GUEST, McKenna</li> <li>2 BARELA, Caprice</li> <li>5 ATCITTY, Lexi</li> <li>2 tied at</li> <li>Runs allowed</li> <li>16 UMALI, Brooke</li> <li>77 TINARI, Marina</li> <li>2 BARELA, Caprice</li> <li>5 ATCITTY, Lexi</li> <li>44 FRITZ, Natalie</li> </ol>	5 3 3 1 4 15 17 28	1. 23 GUEST, McKenna 2. 5 ATCITTY, Lexi 3. 44 FRITZ, Natalie  Earned runs allowed 1. 16 UMALI, Brooke 2. 2 BARELA, Caprice 3. 77 TINARI, Marina 4. 5 ATCITTY, Lexi 5. 44 FRITZ, Natalie	2 1 3 14 15 24	2. 44 FRITZ, Natalie 3. 5 ATCITTY, Lexi 4. 2 BARELA, Caprice  Hits allowed 1. 16 UMALI, Brooke 2. 2 BARELA, Caprice 3. 77 TINARI, Marina 4. 5 ATCITTY, Lexi 5. 44 FRITZ, Natalie  Walks allowed 1. 16 UMALI, Brooke 2. 2 BARELA, Caprice 77 TINARI, Marina 4. 5 ATCITTY, Lexi 5. 44 FRITZ, Natalie	33 10 6 10 19 20 42 86 3 12 12 17
<ol> <li>44 FRITZ, Natalie         <ul> <li>23 GUEST, McKenna</li> </ul> </li> <li>2 BARELA, Caprice             <ul> <li>5 ATCITTY, Lexi</li> <li>2 tied at</li> </ul> </li> <li>Runs allowed         <ul> <li>16 UMALI, Brooke</li> <li>77 TINARI, Marina</li> <li>2 BARELA, Caprice</li> <li>5 ATCITTY, Lexi</li> <li>44 FRITZ, Natalie</li> <li>Doubles allowed</li> </ul> </li> </ol>	5 3 3 1 4 15 17 28 40	1. 23 GUEST, McKenna 2. 5 ATCITTY, Lexi 3. 44 FRITZ, Natalie  Earned runs allowed 1. 16 UMALI, Brooke 2. 2 BARELA, Caprice 3. 77 TINARI, Marina 4. 5 ATCITTY, Lexi 5. 44 FRITZ, Natalie  Triples allowed	2 1 3 14 15 24 35	2. 44 FRITZ, Natalie 3. 5 ATCITTY, Lexi 4. 2 BARELA, Caprice  Hits allowed 1. 16 UMALI, Brooke 2. 2 BARELA, Caprice 3. 77 TINARI, Marina 4. 5 ATCITTY, Lexi 5. 44 FRITZ, Natalie  Walks allowed 1. 16 UMALI, Brooke 2. 2 BARELA, Caprice 77 TINARI, Marina 4. 5 ATCITTY, Lexi 5. 44 FRITZ, Natalie  Home runs allowed	33 10 6 10 19 20 42 86 3 12 12 17 35
<ol> <li>44 FRITZ, Natalie         <ul> <li>23 GUEST, McKenna</li> </ul> </li> <li>2 BARELA, Caprice             <ul> <li>5 ATCITTY, Lexi</li> <li>2 tied at</li> </ul> </li> <li>Runs allowed         <ul> <li>16 UMALI, Brooke</li> <li>77 TINARI, Marina</li> <li>2 BARELA, Caprice</li> <li>5 ATCITTY, Lexi</li> <li>44 FRITZ, Natalie</li> <li>Doubles allowed</li> <li>16 UMALI, Brooke</li> </ul> </li> </ol>	5 3 3 1 4 15 17 28 40	1. 23 GUEST, McKenna 2. 5 ATCITTY, Lexi 3. 44 FRITZ, Natalie  Earned runs allowed 1. 16 UMALI, Brooke 2. 2 BARELA, Caprice 3. 77 TINARI, Marina 4. 5 ATCITTY, Lexi 5. 44 FRITZ, Natalie  Triples allowed 1. 2 BARELA, Caprice	2 1 3 14 15 24 35	2. 44 FRITZ, Natalie 3. 5 ATCITTY, Lexi 4. 2 BARELA, Caprice  Hits allowed 1. 16 UMALI, Brooke 2. 2 BARELA, Caprice 3. 77 TINARI, Marina 4. 5 ATCITTY, Lexi 5. 44 FRITZ, Natalie  Walks allowed 1. 16 UMALI, Brooke 2. 2 BARELA, Caprice 77 TINARI, Marina 4. 5 ATCITTY, Lexi 5. 44 FRITZ, Natalie  Home runs allowed 1. 16 UMALI, Brooke	33 10 6 10 19 20 42 86 3 12 12 17 35
<ol> <li>44 FRITZ, Natalie         23 GUEST, McKenna     </li> <li>2 BARELA, Caprice         5 ATCITTY, Lexi     </li> <li>2 tied at</li> <li>Runs allowed</li> <li>16 UMALI, Brooke</li> <li>77 TINARI, Marina</li> <li>2 BARELA, Caprice</li> <li>5 ATCITTY, Lexi</li> <li>44 FRITZ, Natalie</li> <li>Doubles allowed</li> <li>16 UMALI, Brooke</li> <li>2 BARELA, Caprice</li> </ol>	5 3 3 1 4 15 17 28 40	1. 23 GUEST, McKenna 2. 5 ATCITTY, Lexi 3. 44 FRITZ, Natalie  Earned runs allowed 1. 16 UMALI, Brooke 2. 2 BARELA, Caprice 3. 77 TINARI, Marina 4. 5 ATCITTY, Lexi 5. 44 FRITZ, Natalie  Triples allowed 1. 2 BARELA, Caprice 2. 16 UMALI, Brooke	2 1 3 14 15 24 35	2. 44 FRITZ, Natalie 3. 5 ATCITTY, Lexi 4. 2 BARELA, Caprice  Hits allowed 1. 16 UMALI, Brooke 2. 2 BARELA, Caprice 3. 77 TINARI, Marina 4. 5 ATCITTY, Lexi 5. 44 FRITZ, Natalie  Walks allowed 1. 16 UMALI, Brooke 2. 2 BARELA, Caprice 77 TINARI, Marina 4. 5 ATCITTY, Lexi 5. 44 FRITZ, Natalie  Home runs allowed 1. 16 UMALI, Brooke 2. 2 BARELA, Caprice	33 10 6 10 19 20 42 86 3 12 12 17 35
1. 44 FRITZ, Natalie 23 GUEST, McKenna 3. 2 BARELA, Caprice 5 ATCITTY, Lexi 5. 2 tied at  Runs allowed 1. 16 UMALI, Brooke 2. 77 TINARI, Marina 3. 2 BARELA, Caprice 4. 5 ATCITTY, Lexi 5. 44 FRITZ, Natalie  Doubles allowed 1. 16 UMALI, Brooke 2. 2 BARELA, Caprice 3. 77 TINARI, Marina	5 3 3 1 4 15 17 28 40	1. 23 GUEST, McKenna 2. 5 ATCITTY, Lexi 3. 44 FRITZ, Natalie  Earned runs allowed 1. 16 UMALI, Brooke 2. 2 BARELA, Caprice 3. 77 TINARI, Marina 4. 5 ATCITTY, Lexi 5. 44 FRITZ, Natalie  Triples allowed 1. 2 BARELA, Caprice 2. 16 UMALI, Brooke 77 TINARI, Marina	2 1 3 14 15 24 35	2. 44 FRITZ, Natalie 3. 5 ATCITTY, Lexi 4. 2 BARELA, Caprice  Hits allowed 1. 16 UMALI, Brooke 2. 2 BARELA, Caprice 3. 77 TINARI, Marina 4. 5 ATCITTY, Lexi 5. 44 FRITZ, Natalie  Walks allowed 1. 16 UMALI, Brooke 2. 2 BARELA, Caprice 77 TINARI, Marina 4. 5 ATCITTY, Lexi 5. 44 FRITZ, Natalie  Home runs allowed 1. 16 UMALI, Brooke 2. 2 BARELA, Caprice 3. 77 TINARI, Marina	33 10 6 10 19 20 42 86 3 12 12 17 35
<ol> <li>44 FRITZ, Natalie         23 GUEST, McKenna     </li> <li>2 BARELA, Caprice         5 ATCITTY, Lexi     </li> <li>2 tied at</li> <li>Runs allowed</li> <li>16 UMALI, Brooke</li> <li>77 TINARI, Marina</li> <li>2 BARELA, Caprice</li> <li>5 ATCITTY, Lexi</li> <li>44 FRITZ, Natalie</li> <li>Doubles allowed</li> <li>16 UMALI, Brooke</li> <li>2 BARELA, Caprice</li> </ol>	5 3 3 1 4 15 17 28 40	1. 23 GUEST, McKenna 2. 5 ATCITTY, Lexi 3. 44 FRITZ, Natalie  Earned runs allowed 1. 16 UMALI, Brooke 2. 2 BARELA, Caprice 3. 77 TINARI, Marina 4. 5 ATCITTY, Lexi 5. 44 FRITZ, Natalie  Triples allowed 1. 2 BARELA, Caprice 2. 16 UMALI, Brooke	2 1 3 14 15 24 35	2. 44 FRITZ, Natalie 3. 5 ATCITTY, Lexi 4. 2 BARELA, Caprice  Hits allowed 1. 16 UMALI, Brooke 2. 2 BARELA, Caprice 3. 77 TINARI, Marina 4. 5 ATCITTY, Lexi 5. 44 FRITZ, Natalie  Walks allowed 1. 16 UMALI, Brooke 2. 2 BARELA, Caprice 77 TINARI, Marina 4. 5 ATCITTY, Lexi 5. 44 FRITZ, Natalie  Home runs allowed 1. 16 UMALI, Brooke 2. 2 BARELA, Caprice	33 10 6 10 19 20 42 86 3 12 12 17 35

# MISC. STATS

Multiple Hit Games	2	3	4	5+	Total
7 ARCHULETA, Ashley	14	1	1	-	16
10 WILLIAMS, Allie	8	3	-	-	11
28 DELEON, Jessica	8	1	-	1	10
0 VASQUEZ-DICKSON, DeN	5	3	-	-	8
34 MCKENZIE, Miracle	4	-	-	-	4
33 CARITHERS, Sydney	2	1	-	-	3
27 LUDERER, Hayden	3	-	-	-	3
8 BRUNNER, Katherine	2	-	-	-	2
20 BRAMSON, Emma	1	-	-	-	1
3 DAWSON, Ella	1	-	-	-	1
38 CHAVEZ, Keyannah	1	-	-	-	1
13 PACHECO, Mya	-	1	-	-	1
TEAM	49	10	1	1	61

Multiple RBI Games	2	3	4	5+	Total
34 MCKENZIE, Miracle	8	1	-	-	9
28 DELEON, Jessica	3	2	1	-	6
0 VASQUEZ-DICKSON, DeN	3	2	-	-	5
10 WILLIAMS, Allie	2	2	-	-	4
27 LUDERER, Hayden	3	1	-	-	4
7 ARCHULETA, Ashley	1	1	1	-	3
3 DAWSON, Ella	-	2	1	-	3
38 CHAVEZ, Keyannah	2	-	-	-	2
8 BRUNNER, Katherine	1	1	-	-	2
13 PACHECO, Mya	1	-	-	-	1
33 CARITHERS, Sydney	-	1	-	-	1
TEAM	24	13	3	0	40

Hitting Streaks	Longest	Current
10 WILLIAMS, Allie	11	-
0 VASQUEZ-DICKSON, DeN	9	2
34 MCKENZIE, Miracle	8	1
7 ARCHULETA, Ashley	7	1
8 BRUNNER, Katherine	6	-
27 LUDERER, Hayden	5	1
28 DELEON, Jessica	5	-
33 CARITHERS, Sydney	4	1
20 BRAMSON, Emma	3	-
38 CHAVEZ, Keyannah	3	-
3 DAWSON, Ella	2	-
77 TINARI, Marina	1	-
13 PACHECO, Mya	1	-
18 RANA, Grace	1	-
9 HANAWAHINE, Jewels	1	-

Reached Base Streaks	Longest	Current
0 VASQUEZ-DICKSON, DeN	17	2
10 WILLIAMS, Allie	16	-
7 ARCHULETA, Ashley	12	1
28 DELEON, Jessica	9	2
34 MCKENZIE, Miracle	8	1
8 BRUNNER, Katherine	7	-
27 LUDERER, Hayden	6	1
20 BRAMSON, Emma	5	-
33 CARITHERS, Sydney	4	1
38 CHAVEZ, Keyannah	4	4
13 PACHECO, Mya	3	-
77 TINARI, Marina	2	-
3 DAWSON, Ella	2	-
18 RANA, Grace	1	-
24 HEATHCOCK, Georgia	1	-
9 HANAWAHINE, Jewels	1	-

# CONFERENCE STANDINGS

			MOUNTA	AIN WE	ST		AL	ALL GAMES							
Team (NFCA/USA Softball)	W	L	Pct.	Н	Α	N	w	L	Т	Pct.	Н	Α	N	Streak	Last 10
Nevada	10	3	.769	4-1	6-2	0-0	32	11	0	.744	5-1	11-6	16-4	W2	7-3
Utah State	9	4	.692	4-4	5-0	0-0	24	18	0	.571	5-7	8-6	11-5	L1	6-4
San Diego State	11	5	.688	7-1	4-4	0-0	27	14	0	.659	12-3	4-6	11-5	W4	6-4
Fresno State	10	6	.625	5-3	5-3	0-0	26	17	0	.605	16-6	7-7	3-4	L1	4-6
Boise State	7	6	.538	3-2	4-4	0-0	28	15	0	.651	6-5	10-4	12-6	L3	6-4
New Mexico	5	8	.385	5-3	0-5	0-0	20	21	1	.488	5-3	3-15	12-3-1	L2	4-6
San José State	5	9	.357	3-5	2-4	0-0	18	22	0	.450	12-7	2-6	4-9	L2	4-6
Colorado State	5	11	.312	3-5	2-6	0-0	15	25	0	.375	8-9	3-10	4-6	W1	3-7
UNLV	2	12	.143	1-5	1-7	0-0	18	22	0	.450	9-7	3-10	6-5	L8	2-8



SO • OF • 5-4 • L/L Grapevine, Texas (Colleyville Heritage HS)

#### SEASON BESTS

Hits	3	3x, last: Colorado St., 4-13-25
Doubles	1	7x, last: San José St., 3-15-25
Triples	1	3x, last: Miss. St., 3-1-25
Home Runs	1	San José State, 3-16-25
RBI	3	2x, last: NW St., 2-28-25
Runs	2	7x, last: St. Joseph's, 3-8-25
Walks	2	2x, last: Miss. St., 3-1-25
Stolen Bases	1	HCU, 2-7-25

#### **CAREER BESTS**

Hits	3	4x, last: Colorado St., 4-13-25
Doubles	1	13x, last: San José St., 3-15-25
Triples	1	3x, last: Miss. St., 3-1-25
Home Runs	1	4x, last: San José St., 3-16-25
RBI	3	2x, last: NW St., 2-28-25
Runs	2	9x, last: St. Joseph's, 3-8-25
Walks	2	2x, last: Miss. St., 3-1-25
Stolen Bases	1	6x, last: HCU, 2-7-25

#### **STREAKS**

	Current	Career Best	
Hitting	2	9	
On-Base	2	17	

#### **MULTI-HIT GAMES**

	2	3	4	5+	TOTAL	
2024	3	1	-	-	4	
2025	5	3			8	

#### **MULTI-RBI GAMES**

	2	3	4	5+	TOTAL
2024	7	-	-	-	7
2025	3	2			5

2025 GAME-BY-GAME
-------------------

DATE	OPPONENT	POS	АВ	R	н	ТВ	2B	3B	HR	RBI	ВВ	НВР	s	0	SB-ATT	E
2/6	Texas A&M-CC	*If	2	1	1	2	1	0	0	3	0	0		С	0-0	0
2/6	Sam Houston	*If	3	0	0	0	0	0	0	0	0	0		1	0-0	1
2/7	Houston Christian	*cf *cf	2	0 2	0	0	0	0	0	0	1	0		1 1	1-1	0
2/7 2/8	Houston Houston Christian	*cf	4	1	1	1	0	0	0	0	Ó	0		) )	0-0 0-0	0
2/8	Houston	*cf	3	1	1	2	1	0	0	0	2	0		)	0-0	Ö
2/9	St. John's	*cf	4	Ó	Ó	0	Ó	Ö	0	0	0	0		1	0-0	Ö
2/14	Fordham	*rf	3	2	1	3	0	1	Ô	0	1	Ô		1	0-0	Ö
2/14	St. Thomas	*cf	2	2	1	3	Õ	1	Õ	Ō	1	ī		1	0-0	Õ
2/15	Texas State	*rf	3	0	1	1	0	0	0	0	0	0		1	0-0	0
2/15	St. Thomas	*cf	4	0	3	3	0	0	0	1	0	0	(	С	0-0	0
2/16	Texas State	*cf	3	0	2	2	0	0	0	0	0	1	(	С	0-0	0
2/21	North Dakota	*If	3	0	1	1	0	0	0	0	1	0		С	0-0	0
2/22	Texas Southern	*If	2	2	1	2	1	0	0	1	1	0		2	0-0	0
2/22	North Dakota	*If	3	1	2	3	1	0	0	2	0	0		С	0-0	0
2/23	Texas Southern	*If	4	2	1	1	0	0	0	0	0	0		1	0-0	0
2/23	Tarleton State	*cf • *If	2	0 2	0	0	0	0	0	0	0	1 O		1 )	0-0 0-0	0
2/28 2/28	Northwestern State Mississippi State	*If	3 4	0	3 1	1	0	0	0	0	0	0		2	0-0	0
3/1	Mississippi State	*If	2	1	1	3	0	1	0	1	2	0	-	2 1	0-0	0
3/1	Alabama State	*lf	3	Ó	i	1	Ö	Ó	0	i	Õ	0		Ò	0-0	Ö
3/2	Alabama State	*If	4	1	1	1	Ö	Ö	Ö	Ö	Ö	Ö		) C	0-0	Ö
3/6	Saint Joseph's	*If	4	1	1	1	Õ	Õ	Õ	1	Õ	Ö		1	0-0	2
3/7	San Diego	*If	3	1	1	1	0	0	0	0	0	0		1	0-0	0
3/7	UPenn	*If	3	0	0	0	0	0	0	0	0	0	(	С	0-0	0
3/8	Saint Joseph's	*If	3	2	2	3	1	0	0	2	0	0		С	0-0	0
3/11	New Mexico State	*If	3	1	1	2	1	0	0	0	1	0		С	0-0	0
3/14	San José State	*If	2	1	0	0	0	0	0	0	1	0		С	0-0	0
3/15	San José State	*If	4	1	1	2	1	0	0	0	0	0		0	0-1	0
3/16	San José State	*If *If	2	1	1	4	0	0	1 O	2	1	0		) )	0-0	0
3/21 3/22	San Diego State San Diego State	*If	4	0	1 0	0	0	0	0	0	1	0		) 1	0-0 0-0	0
3/23	San Diego State	*If	1	0	0	0	0	0	0	0	0	0		1	0-0	Ö
3/25	UC San Diego	*cf	3	Ô	2	2	0	0	0	1	1	0		Ò	0-0	Ö
4/2	Utah State	*If	4	1	Ō	Ō	Ö	Ö	Ö	Ö	i	Ö		1	0-0	Ö
4/2	Utah State	*If	3	0	0	0	0	0	0	0	0	0		1	0-0	0
4/5	Boise State	*If	1	0	0	0	0	0	0	0	0	0	(	С	0-0	0
4/6	Boise State	*lf/cf	4	1	2	2	0	0	0	0	0	0	(	С	0-0	0
4/11	Colorado State	*If/cf	2	0	0	0	0	0	0	1	0	0		С	0-0	0
4/12	Colorado State	*cf	2	0	0	0	0	0	0	0	0	0		1	0-0	0
4/13	Colorado State	*cf	4	1	3	3	0	0	0	0	0	0		) )	0-0	0
4/15	UTEP	*cf/lf	2	1	1	1	0	0	0	0	0	0	(	С	0-0	0
4/17	at Fresno State															
4/18 4/19	at Fresno State at Fresno State															
4/22	UTEP															
4/25	Nevada															
4/26	Nevada															
4/27	Nevada															
5/1	UNLV															
5/2	UNLV															
5/3	UNLV															_
		42-42	122	30	40	56	7	3	1	20	16	3	1	9	1-2	3

#### **CAREER STATS**

SEASON	GP	GS	AVG.	AB	R	Н	2B	3B	HR	RBI	TB	SLG%	BB	SO	HBP	OB% S	F SI	I SB-SA	PO	A	E	FLD%
2024	53	46	.237	135	19	32	6	0	3	18	47	.348	7	19	2	.285	0 1	5 5-7	83	4	1	.989
2025	42	42	.328	122	30	40	7	3	1	20	56	.459	16	19	3	.418 (	0 1	5 1-2	54	4	3	.951
TOTAL	95	88	.280	257	49	72	13	3	4	38	103	.401	23	38	5	.351 (	0 3	L 6-9	137	8	4	.973

- · Leads team in sac bunts and second in runs scored. Tied for third in hits, third in slugging percentage, fourth in doubles, total bases, batting average and on-base %. Tied for third in walks and fourth in in RBI.
- 3rd in NCAA in sac bunts per game (0.38), leads MW in sac bunts.
  Started 12 games in left, 29 in center, 5 in right last season
  Had a career-best on-base streak of 17 games this season

- Led MW in sac bunts (15), finished 6th in the NCAA in sac bunts/game (.28) as a freshman.
- Her 15 sac bunts tied the MW record for sac bunts by a freshman, last done by Tiffany Messerschmidt (BYU) in 2009.
- Named MW Freshman of the Week on May 6, 2024
- Majoring in exercise science and wants to be a physical therapist
- Played for Glory Adkinds Gold 18U



FR • UTIL • 5-3 • R/R Mesquite, Texas (North Mesquite HS)

#### **SEASON BESTS**

Hits
Doubles
Triples
Home Runs
RBI
Runs
Walks
Stolen Bases

#### **CAREER BESTS**

Hits	1	5x, last: San Diego State, 4-3-24
Doubles	1	2x, last: San Diego State, 4-3-24
Triples		
Home Runs		
RBI		
Runs	1	2x, last: San Diego State, 4-3-24
Walks	1	Utah State, 4-21-24
Stolen Bases	1	Cal, 2-10-24

#### STREAKS

	Current	Career Best
Hitting		2
On-Base		2

## **MULTI-HIT GAMES**

	2	3	4	5+	TOTAL	
2024	-	-	-	-	-	
2025						

#### **MULTI-RBI GAMES**

	2	3	4	5+	TOTAL	
2024	-	-	-	-	-	
2025						

## 2025 GAME-BY-GAME

DATE	OPPONENT	POS	AB	R	Н	ТВ	2B	3B	HR	RBI	ВВ	HBP	so	SB-ATT E
2/6	Texas A&M-CC						-Di	d Not	Play-	-				
2/6	Sam Houston							d Not						
2/7	Houston Christian							d Not						
2/7	Houston							d Not	- 5					
2/8	Houston Christian						-Di	d Not	Play-	-				
2/8	Houston						-Di	d Not	Play-	-				
2/9	St. John's						-Di	d Not	Play-	-				
2/14	Fordham						-Dio	d Not	Play-	-				
2/14	St. Thomas						-Die	d Not	Play-	-				
2/15	Texas State						-Dio	d Not	Play-	-				
2/15	St. Thomas						-Dio	d Not	Play-	-				
2/16	Texas State						-Die	d Not	Play-	-				
2/21	North Dakota						-Dio	d Not	Play-	-				
2/22	Texas Southern						-Die	d Not	Play-	-				
2/22	North Dakota							d Not						
2/23	Texas Southern						-Di	d Not	Play-	-				
2/23	Tarleton State						-Dio	d Not	Play-	-				
2/28	Northwestern State						-Dio	d Not	Play-	-				
2/28	Mississippi State						-Die	d Not	Play-	-				
3/1	Mississippi State						-Dio	d Not	Play-	-				
3/1	Alabama State						-Dio	d Not	Play-	-				
3/2	Alabama State						-Die	d Not	Play-	-				
3/6	Saint Joseph's						-Di	d Not	Play-	-				
3/7	San Diego						-Dio	d Not	Play-	-				
3/7	UPenn						-Di	d Not	Play-	-				
3/8	Saint Joseph's						-Dio	d Not	Play-	-				
3/11	New Mexico State						-Dio	d Not	Play-	-				
3/14	San José State						-Dio	d Not	Play-	-				
3/15	San José State							d Not						
3/16	San José State						-Dio	d Not	Play-	-				
3/21	San Diego State						-Di	d Not	Play-	-				
3/22	San Diego State						-Dio	d Not	Play-	-				
3/23	San Diego State						-Dio	d Not	Play-	-				
3/25	UC San Diego						-Dio	d Not	Play-	-				
4/2	Utah State						-Dio	d Not	Play-	-				
4/2	Utah State							d Not						
4/5	Boise State						-Dio	d Not	Play-	-				
4/6	Boise State							d Not						
4/11	Colorado State							d Not						
4/12	Colorado State						-Die	d Not	Play-	-				
4/13	Colorado State							d Not						
4/15	UTEP						-Dic	toN b	Play-					
4/17	at Fresno State													
4/18	at Fresno State													
4/19	at Fresno State													
4/22	UTEP													
4/25	Nevada													
4/26	Nevada													
4/27	Nevada													
5/1	UNLV													
5/2	UNLV													
<u>5/3</u>	UNLV													

## **CAREER STATS**

SEASON	GP	GS	AVG.	AB	R	Н	2B	3B	HR	RBI	TB	SLG%	BB	SO	HBP	OB%	SF	SH	SB-SA	PO	Α	Ε	FLD%
2024	18	5	.217	23	2	5	2	0	0	0	7	.304	1	5	0	.250	0	1	1-1	5	7	0	1.000
TOTAL	18	5	.217	23	2	5	2	0	0	0	7	.304	1	5	0	.250	0	1	1-1	5	7	0	1.000

- Majoring in criminology and wants to be either a criminal investigator or criminal/forensic psychologist
- Named the 2022 District 10-6A Defensive Player of the Year and the 2021 District 10-6A Offensive Player of the Year
- Played club ball for Texas Glory



FR • P • 5-6 • L/R Las Cruces, N.M. (Centennial HS)

CE	AC	$\triangle$	νг.	TC	TC
SE.	AS	OI	ΝЕ	3ES	15

IP (high)	4.1	New Mexico State, 3-11-25
H (low)	0	3x, last: Colorado St., 4-13-25
R (low)	0	4x, last: Colorado St., 4-13-25
ER (low)	0	5x, last: Colorado St., 4-13-25
BB (low)	0	3x, last: UTEP, 4-15-25
SO (high)	3	3x, last: UTEP, 4-15-25
BF (high)	17	Mississippi St., 3-1-25
NP (high)	57	Mississippi St., 3-1-25

## CAREER BESTS(MIN. 3.0 IP)

IP (high)	4.1	New Mexico State, 3-11-25
H (low)	0	New Mexico St., 3-11-25
R (low)	0	New Mexico St., 3-11-25
ER (low)	0	New Mexico St., 3-11-25
BB (low)	1	2x, last: New Mexico St., 3-11-25
SO (high)	3	New Mexico St., 3-11-25
BF (high)	17	Mississippi St., 3-1-25
NP (high)	57	Mississippi St., 3-1-25

#### PITCHING SUPERLATIVES (MIN. 4.0 IP)

			4
	Season	Career	
5+ K			
10+ K			
1 R or Less	1	1	
Shutout			

			20	25 (	GAN	1E-	BY-	GA	ME							
DATE	OPPONENT	W-L	ERA	CG	ΙP	н	R	ER	вв	so	2B	3B	HR	BF	НВР	
2/6 2/6 2/7 2/7 2/8	Texas A&M-CC Sam Houston Houston Christian Houston Houston Christian	0-0	42.00	0	O.1	0	-Dio -Dio 3	d Not d Not 2	Play- Play- Play- 2 Play-	1	0	0	0	4	0	
2/8 2/9 2/14 2/14	Houston St. John's Fordham St. Thomas	0-0	0.00	0	1.2	1	-Dio -Dio 1	d Not d Not 0	Play- Play- Play- O	- - 3	0	0	0	7	1	
2/15 2/15 2/16 2/21 2/22 2/22 2/23 2/23 2/28	Texas State St. Thomas Texas State North Dakota Texas Southern North Dakota Texas Southern Tarleton State Northwestern State						-Dio -Dio -Dio -Dio -Dio -Dio	d Not d Not d Not d Not d Not d Not d Not	Play- Play- Play- Play- Play- Play- Play- Play- Play-	- - - - -						
2/28 3/1 3/1 3/2 3/6 3/7 3/7	Mississippi State Mississippi State Alabama State Alabama State Saint Joseph's San Diego UPenn	0-0	0.00 5.25	0	2.2 4.0	3 3	-Dio -Dio -Dio	d Not d Not d Not	3 1 Play- Play- Play- Play- Play-	- - -	0	0 0	0	14 17	0 2	
3/8 3/11 3/14 3/15 3/16 3/21	Saint Joseph's New Mexico State San José State San José State San Diego State	0-0 0-0 0-0	0.00 0.00 0.00	0 0 0	1.0 4.1 0.0	2 0 0	-Dio	d Not	1 2 Play- Play- Play-	-	1 0 0	0 0 0	0 0	5 14 2	0 0	
3/22 3/23 3/25 4/2	San Diego State San Diego State UC San Diego Utah State	O-1	21.00	0	1.1	3	4 -Dio -Dio	4 d Not d Not	1 Play- Play- Play-	0	0	0	1	9	0	
4/2 4/5 4/6 4/11 4/12	Utah State Boise State Boise State Colorado State Colorado State	0-0	10.50	0	1.1	3	-Did -Did	d Not d Not	1 Play- Play- Play- Play-	-	0	0	1	6	0	
4/13 4/15 4/17 4/18 4/19 4/22 4/25 4/26 4/27 5/1 5/2	Colorado State UTEP at Fresno State at Fresno State uTEP Nevada Nevada Nevada UNLV UNLV UNLV	O-O O-1	0.00	0	1.0 2.0	0 4	0 3	0 2	0	1 3	0 1	0 0	0 0	3 11	0 0	
5/3	UNLV	0-2	4.98	0	19.2	19	17	14	12	15	3	0	3	92		

#### **CAREER STATS**

SEASON	GS	APP	CG	W-L	ERA	SHO	SV	IP	Н	R	ER	BB	SO	2B	3B	HR	BF	NP-STK	WP	HBP	PO	Α	Е	FLD%
2025	1	11	0	0-2	4.98	0/1	0	19.2	19	17	14	12	15	3	0	3	92	335-196	0	3	0	4	0	1.000
TOTAL	1	11	0	0-2	4 98	0/1	0	19 2	19	17	14	12	15	3	Ω	3	92	335-196	0	3	0	4	Ω	1.000

- Combined with Lexi Atcitty for a shutout against Saint Joseph's on March 8
- Didn't allow a hit in 4.1 innings against NMSU, throwing a season-high 4.1 IP. Retired first 12 batters faced.
- Two-time 5A district champion (2022, 2023), was a 5A New Mexico state runner-up in 2022 and 5A New Mexico state champion in 2024
- 5A all-state pitcher in 2023 and 5A all-district pitcher in 2021, 2022 and 2023
- Played for NM Ice and Zia Storm
- Majoring in family and child studies



FR • P • 5-9 • R/R Aldie, Va. (John Champe HS)

#### **SEASON BESTS**

Hits	2	Mississippi St., 3-1-25
Doubles		
Triples		
Home Runs	1	3x, last: St. Joseph's, 3-8-25
RBI	4	North Dakota, 2-22-25
Runs	1	5x, last: Utah State, 4-2-25
Walks	1	5x, last: Boise State, 4-6-25
Stolen Bases		

## **CAREER BESTS**

Hits	2	Mississippi St., 3-1-25
Doubles		
Triples		
Home Runs	1	3x, last: St. Joseph's, 3-8-25
RBI	4	North Dakota, 2-22-25
Runs	1	5x, last: Utah State, 4-2-25
Walks	1	5x, last: Boise State, 4-6-25
Stolen Bases		

#### **STREAKS**

	Current	Career Best	
Hitting		2	
On-Base		2	

#### **MULTI-HIT GAMES**

	2	3	4	5+	TOTAL	
2025	1				1	

#### **MULTI-RBI GAMES**

	2	3	4	5+ TOTAL	5+ TOTAL	
2025		2	1	3	3	

		202	25 G <i>A</i>	ME	-B\	/-G	AM	E (ŀ	HT.	TIN	G)				
DATE	OPPONENT	POS	AB	R	н	ТВ	2B	3B	HR	RBI	ВВ	нвр	so	SB-ATT	Е
2/6	Texas A&M-CC	ph	1	0	1	1	0	0	0	1	0	0	0	0-0	0
2/6	Sam Houston						-D	id No	t Play	-					
2/7	Houston Christian	ph	1	0	0	0	0	0	0	0	0	0	1	0-0	0
2/7	Houston	ph	1	1	1	4	0	0	1	3	0	0	0	0-0	0
2/8	Houston Christian	*dp	3	0	0	0	0	0	0	0	0	0	1	0-0	0
2/8	Houston	ph	1	0	0	0	0	0	0	0	0	0	0	0-0	0
2/9	St. John's	ph	1	0	0	0	0	0	0	0	0	0	0	0-0	0
2/14	Fordham	ph	1	0	0	0	0_	0	0	0	0	0	0	0-0	0
2/14	St. Thomas		1	0	_	_		id No			_	0	0	0.0	_
2/15	Texas State	ph	1	0	0	0	0	0	0	0	0	0	0	0-0	0
2/15	St. Thomas Texas State							id No id No							
2/16 2/21	North Dakota	ph	1	0	0	0	-D	0	t Play	0	0	0	1	0-0	0
2/21	Texas Southern	рп	'	O	U	U	-	id No		-	U	U	,	0-0	U
2/22	North Dakota	ph/dp	1	1	1	4	0	0	1 - 1	4	0	1	0	0-1	0
2/23	Texas Southern	*dp	3	i	i	1	Ö	Ö	Ó	1	1	Ó	Ö	0-0	Ö
2/23	Tarleton State	ph	1	Ó	Ó	Ó	Ö	Ö	Ö	Ö	Ó	Ö	1	0-0	Ö
2/28	Northwestern State		3	Ö	Ö	Ö	Ö	Ö	Ö	Ö	Ö	Ö	2	0-0	Ö
2/28	Mississippi State	ph	1	Ö	Ö	Ö	Ö	Ö	Ö	Ö	Ö	Ö	1	0-0	Ö
3/1	Mississippi State	*dp	4	0	2	2	0	0	0	0	0	0	1	0-0	0
3/1	Alabama State	ph	1	O	0	0	0	0	0	0	0	0	0	0-0	O
3/2	Alabama State	ph	1	0	0	0	0	0	0	0	1	0	0	0-0	0
3/6	Saint Joseph's	ph	1	0	0	0	0	0	0	0	0	0	1	0-0	0
3/7	San Diego	ph	1	0	0	0	0	0	0	0	0	0	0	0-0	0
3/7	UPenn	ph	1	0	0	0	0	0	0	0	0	0	0	0-0	0
3/8	Saint Joseph's	ph	1	1	1	4	0	0	1	3	0	0	0	0-0	0
3/11	New Mexico State	ph	1	0	1	1	0	0	0	0	0	0	0	0-0	0
3/14	San José State	ph	1	0	0	0	0	0	0	0	0	0	1	0-0	0
3/15	San José State							id No							
3/16	San José State	ph	1	0	0	0	0	0	0	0	0	0	0	0-0	0
3/21	San Diego State	ph	1	0	0	0	0	0	0	0	0	0	0	0-0	0
3/22	San Diego State	ph	1	0	1	1	0	0	0	0	0	0	0	0-0	0
3/23	San Diego State	ph **f	1 2	0	0	0	0	0	0	0	0	0	0	0-0	0
3/25 4/2	UC San Diego	*rf	1	0	0	0	0	0	0	0	0	0	0	0-0 0-0	0
4/2	Utah State Utah State	ph ph/rf	0	1	0	0	0	0	0	0	1	0	0	0-0	0
4/5	Boise State	ph	Ö	Ó	0	0	0	0	0	0	1	0	Ö	0-0	Ö
4/6	Boise State	ph	1	0	0	0	0	0	0	0	0	0	0	0-0	0
4/11	Colorado State	рп	,	O	0	0		id No			0	O	O	0 0	0
4/12	Colorado State	ph	1	0	1	1	0	0	0	0	0	0	0	0-0	0
4/13	Colorado State	ph	i	Ö	Ö	Ö	Ö	Ö	Ö	Ö	0	Ö	1	0-0	Ö
4/15	UTFP	ρ		Ü	Ŭ	Ů		id No			•	Ü		0 0	Ŭ
4/17	at Fresno State														
4/18	at Fresno State														
4/19	at Fresno State														
4/22	UTEP														
4/25	Nevada														
4/26	Nevada														
4/27	Nevada														
5/1	UNLV														
5/2	UNLV														
5/3	UNLV														_
		34-5	41	5	10	19	0	0	3	12	5	1	11	O-1	0

## **CAREER STATS**

SEASON	GP	GS	AVG.	AB	R	H	2B	3B	HR	RBI	TB	SLG%	BB	SO	HBP	OB% SF	SH	SB-SA	PO	Α	E	FLD%
2025	32	5	.231	39	5	9	0	0	3	12	18	.462	5	10	1	.333 0	0	0-1	2	0	0	1.000
TOTAL	32	5	.231	39	5	9	0	0	3	12	18	.462	5	10	1	.333 0	0	0-1	2	0	0	1.000

- First career hit came on her first at-bat, which scored the game-ending run in the 5th inning against Texas A&M-Corpus Christi.

- Hit a pinch-hit 3-run home run against Houston in the 5th inning
  Hit a pinch-hit grand slam in the Feb. 22 game against North Dakota in the 3rd inning
  Hit a pinch-hit 3-run home run against Saint Joseph's on March 8 to end the game in 5
- · Named to the first team all-district her freshman and sophomore years while also being named first team all-region and second team all-state as a sophomore
- Named district player of the year, first team all-region and first team all-district as a junior
- Played for Lady Dukes Lamar, Top Gun National and Virginia Glory.
- Majoring in business administration



FR • P • 5-9 • R/R Aldie, Va. (John Champe HS)

#### SEASON BESTS

IP (high)	0.1	2x, last: UTEP, 4-15-25
H (low)	0	Texas Southern, 2-22-25
R (low)	2	Texas Southern, 2-22-25
ER (low)	2	Texas Southern, 2-22-25
BB (low)	1	UTEP, 4-15-25
SO (high)		
BF (high)	3	2x, last: UTEP, 4-15-25
NP (high)	17	2x Jast: LITEP 4-15-25

## CAREER BESTS(MIN. 3.0 IP)

IP (high)
H (low)
R (low)
ER (low)
BB (low)
SO (high)
BF (high)
NP (high)

#### PITCHING SUPERLATIVES (MIN. 4.0 IP)

	Season	Career
5+ K		
10+ K		
1 R or Less		
Shutout		

		202	5 GA	ME-	BY.	-GA	ME (P	ITC	HIN	NG)				
DATE	OPPONENT	W-L	ERA	CG	ΙP	н	R ER	ВВ	so	2B	3B	HR	BF	НВР
2/6 2/6 2/7 2/7 2/8 2/8 2/9 2/14 2/15 2/15 2/16	Texas A&M-CC Sam Houston Houston Christian Houston Christian Houston St. John's Fordham St. Thomas Texas State St. Thomas						-Did No	t Play	- - - - - -					
2/21 2/22 2/23 2/23 2/28 2/28 3/1 3/1 3/7 3/7 3/8 3/11 3/15 3/16 3/21 3/22 3/23 3/25 4/2 4/5 4/6 4/11 4/12	North Dakota Texas Southern North Dakota Texas Southern Tarleton State Northwestern State Mississippi State Alabama State Alabama State Alabama State Saint Joseph's San Diego UPenn Saint Joseph's New Mexico State San José State San José State San José State San Diego State Colorado State Colorado State Colorado State	0-0	42.00	0	O.1	0	-Did No 2 2 -Did No	t Plays t Play	0	0	0	0	3	0
4/15 4/17 4/18 4/19 4/22 4/25 4/26 4/27 5/1 5/2 5/3	at Fresno State at Fresno State at Fresno State uTEP Nevada Nevada Nevada UNLV UNLV UNLV	0-0	21.00	0	0.1	1	1 1	1	0	0	0	0	3	0
-		0-0	31.50	0	0.2	1	3 3	3	0	0	0	0	6	0

								C	AR	E	ER	S	T	٩T	S									
SEASON	GS	APP	CG	W-L	ERA	SHO	sv	IP	Н	R	ER	ВВ	so	2B	3B	HR	BF	NP-STK	WP	НВР	РО	Α	Ε	FLD%
2025	0	2	0	0-0	31.50	0 (	0	0.2	1	3	3	3	0	0	0	0	6	34-17	0	0	0	0	0	.000
TOTAL	0	2	0	0-0	31.50	0 (	0	0.2	1	3	3	3	0	0	0	0	6	34-17	0	0	0	0	0	.000

- Named to the first team all-district her freshman and sophomore years while also being named first team all-region and second team all-state as a sophomore
- Named district player of the year, first team all-region and first team all-district as a junior
- Played for Lady Dukes Lamar, Top Gun National and Virginia Glory.
- Majoring in business administration



 $FR \bullet OF \bullet 5-4 \bullet L/R$  Mansfield, Texas (Pantego Christian Academy)

#### **SEASON BESTS**

Hits
Doubles
Triples
Home Runs
RBI
Runs 2 Texas Southern, 2-23-25
Walks
Stolen Bases

#### **CAREER BESTS**

Hits
Doubles
Triples
Home Runs
RBI
Runs 2 Texas Southern, 2-23-25
Walks
Stolen Bases

#### **STREAKS**

Current Career Best Hitting On-Base

#### **MULTI-HIT GAMES**

2 3 4 5+ TOTAL 2025

#### **MULTI-RBI GAMES**

2 3 4 5+ TOTAL 2025

			20	25 (	GAI	ME-	ВҮ	-GA	ME						
DATE	OPPONENT	POS	AB	R	н	ТВ	2B	3B	HR		ВВ	НВР	so	SB-ATT	· F
2/6	Texas A&M-CC	pr	0	1	0	0	0	0	0	0	0	0	0	0-0	<u>_</u>
2/6	Sam Houston	10.	-		-	_		id No		/-	-	-	-		-
2/7	Houston Christian	pr	0	0	0	0	0	0	0	0	0	0	0	0-0	0
2/7	Houston	pr	Ö	1	Ö	0	0	Õ	0	Ö	0	Ö	Ô	0-0	Ö
2/8	Houston Christian	pr	Ö	Ö	0	0	0	Ô	0	0	0	Ô	Ô	0-0	0
2/8	Houston	pr	Ö	Õ	Ô	0	0	Õ	0	Ô	0	Ö	Ô	0-0	Ö
2/9	St. John's	10.	-	-	-	_	-D	id No	t Plav	/-	-	-	-		-
2/14	Fordham	pr	0	0	0	0	0	0	0	Ο	0	0	0	0-0	0
2/14	St. Thomas	pr	Õ	ĩ	Õ	Õ	Õ	Õ	Õ	Õ	Õ	Ô	Ô	0-0	Ö
2/15	Texas State	1					-D	id No		/-					
2/15	St. Thomas						-D	id No	t Plav	/-					
2/16	Texas State							id No							
2/21	North Dakota	pr	0	0	0	0	0	0	0	0	0	0	0	0-0	0
2/22	Texas Southern	pr	O	1	0	Ō	0	0	0	0	0	0	0	0-0	0
2/22	North Dakota	pr	Ô	0	0	O	0	O	0	0	0	0	0	0-0	O
2/23	Texas Southern	pr/dp	1	2	0	0	0	0	0	0	0	0	0	0-0	0
2/23	Tarleton State						-D	id No	t Play	/-					
2/28	Northwestern Stat	e pr	0	1	0	0	0	0	0	0	0	0	0	0-0	0
2/28	Mississippi State						-D	id No	t Play	/-					
3/1	Mississippi State	pr	0	0	0	0	0	0	0	0	0	0	0	0-0	0
3/1	Alabama State	pr	0	1	0	0	0	0	0	0	0	0	0	0-0	0
3/2	Alabama State	pr	0	1	0	0	0	0	0	0	0	0	0	0-0	0
3/6	Saint Joseph's						-D	id No	t Play	/-					
3/7	San Diego						-D	id No	t Play	/-					
3/7	UPenn -	pr	0	1	0	0	0	0	0	0	0	0	0	0-0	0
3/8	Saint Joseph's	pr	0	1	0	0	0	0	0	0	0	0	0	0-0	0
3/11	New Mexico State						-Di	id Not	: Play	-					
3/14	San José State	pr	0	0	0	0	0	0	0	0	0	0	0	0-0	0
3/15	San José State	pr	0	1	0	0	0	0	0	0	0	0	0	0-0	0
3/16	San José State	pr	0	0	0	0	0	0	0	0	0	0	0	0-0	0
3/21	San Diego State						-Di	id Not	: Play	-					
3/22	San Diego State						-Di	id Not	: Play	-					
3/23	San Diego State	pr	0	0	0	0	0	0	0	0	0	0	0	0-0	0
3/25	UC San Diego	pr	0	1	0	0	0	0	0	0	0	0	0	0-0	0
4/2	Utah State	pr	0	0	0	0	0	0	0	0	0	0	0	0-0	0
4/2	Utah State	pr	0	1	0	0	0	0	0	0	0	0	0	0-0	0
4/5	Boise State						-Di	id Not	: Play	-					
4/6	Boise State						-Di	id Not	: Play	-					
4/11	Colorado State	pr	0	1	0	0	0	0	0	0	0	0	0	0-0	0
4/12	Colorado State						-Di	id Not	: Play	-					
4/13	Colorado State						-Di	id Not	: Play	-					
4/15	UTEP						-Di	id Not	: Play	-					
4/17	at Fresno State														
4/18	at Fresno State														
4/19	at Fresno State														
4/22	UTEP														
4/25	Nevada														
4/26	Nevada														
4/27	Nevada														
5/1	UNLV														
5/2	UNLV														
5/3	UNLV														
		25-0	1	15	0	0	0	0	0	0	0	0	0	0-0	0

#### **CAREER STATS**

SEASON	GP	GS	AVG.	AB	R	н	2B	3B	HR	RBI	ТВ	SLG%	ВВ	so	НВР	OB%	SF	SH	SB-SA	PO	Α	Е	FLD%
2025	25	0	.000	1	15	0	0	0	0	0	0	.000	0	0	0	.000	0	0	0-0	0	0	0	.000
TOTAL	2 =	0	000	1	1 [	Λ	0	0	0	Λ.	Λ	000	Λ	Λ.	0	000	Λ.	0	0.0	Λ.	0	0	000

- Majoring in exercise science
- Named first team all-district three times, second team all-state twice, district freshman of the year, district defensive player of the year, team defensive MVP, team offensive MVP and honorable mention all-state as well as was named Max Preps/NFCA High School Player of the Week: South Central Region
- Played soccer, volleyball, archery, track and field and cross country
- Qualified for nationals in archery



RS-SO • P • 6-0 • L/L Lehi, Utah (BYU)

e i	<b>=</b> A	C	$\frown$	NI.	D	ES1	
Э1	-/-	9	U	N	D	EDI	9

IP (high)	5.0	Texas State, 2-15-25
H (low)	0	Houston, 2-7-25
R (low)	0	3x, last : St. Joseph's, 3-8-25
ER (low)	0	5x, last : St. Joseph's, 3-8-25
BB (low)	0	4x, last: Mississippi St., 3-1-25
SO (high)	4	2x, last: Texas State, 2-15-25
BF (high)	19	Texas State, 2-15-25
NP (high)	75	2x, last : St. Joseph's, 3-8-25

# CAREER BESTS(MIN. 3.0 IP) IP (high) 5.0 Texas State, 2-15-25

IP (high)	5.0	Texas State, 2-15-25
H (low)	2	2x, last: Tarleton State, 2-23-25
R (low)	0	St. Joseph's, 3-8-25
ER (low)	0	2x, last : St. Joseph's, 3-8-25
BB (low)	0	Houston, 2-8-25
SO (high)	4	Texas State, 2-15-25
BF (high)	19	Texas State, 2-15-25
NP (high)	75	2x, last : St. Joseph's, 3-8-

#### PITCHING SUPERLATIVES (MIN. 4.0 IP)


	Season	Career
5+ K		
10+ K		
1 R or Less	1	1
Shutout	1	1

			20	25	GAI	ΛF-	RV.	-GA	ME						
DATE	OPPONENT	W-L	ERA	CG	IP	Н	R	ER	ВВ		2B	3B	HR	BF	НВР
2/6	Texas A&M-CC	VV-L	EKA		IF				t Play			36	пк	БГ	пог
2/6	Sam Houston	0-0	0.00	0	2.2	2	0	0	0	1	0	0	0	11	0
2/7	Houston Christian						-D	id No	t Play	-					
2/7	Houston	0-0	0.00	0	2.0	0	0	0	3	1	0	0	0	10	0
2/8	Houston Christian	0-0	6.00	0	2.1	3	2	2	0	0	1	0	0	11	0
2/8	Houston	O-1	6.30	0	3.1	3	3	3	0	1	0	0	1	13	0
2/9	St. John's								t Play						
2/14 2/14	Fordham St. Thomas	0-0	6.00	0	2.1	5	-D	10 INO 2	t Play 2	4	0	0	1	14	0
2/14	Texas State	0-0	2.80	0	5.0	2	2	2	2	4	0	1	0	19	0
2/15	St. Thomas	0 0	2.00	O	5.0	_		_	t Play		0	'	O	13	O
2/16	Texas State	0-0	0.00	0	2.2	3	3	0	1	1	0	0	0	12	0
2/21	North Dakota	0 0	0.00	•		_			t Play		Ŭ	Ü	Ū		Ü
2/22	Texas Southern								t Play						
2/22	North Dakota	0-0	5.25	0	1.1	3	1	1	1	0	1	0	0	8	0
2/23	Texas Southern						-D	id No	t Play	-					
2/23	Tarleton State	0-0	0.00	0	3.0	2	1	0	1	3	0	0	0	12	0
2/28	Northwestern State			_		_			t Play		_	_		_	
2/28	Mississippi State	0-0	84.00	0	0.1	3	4	4	1	0	0	0	2	5	0
3/1	Mississippi State	0-0	7.00	0	1.0	2	1	1	0	. 0	0	0	0	5	0
3/1 3/2	Alabama State Alabama State								t Play t Play						
3/6	Saint Joseph's								t Play						
3/7	San Diego								t Play						
3/7	UPenn								t Play						
3/8	Saint Joseph's	1-0	0.00	0	4.0	3	0	0	1	2	0	0	0	15	0
3/11	New Mexico State						-D	id No	t Play	-					
3/14	San José State	0-0	21.00	0	1.2	6	5	5	2	1	3	0	1	13	0
3/15	San José State								t Play						
3/16	San José State								t Play						
3/21	San Diego State		0.00	_					t Play		_	_			
3/22	San Diego State	0-0	0.00	0	1.2	1	0	0	1 + Dlay	. 1	0	0	0	6	0
3/23 3/25	San Diego State UC San Diego								t Play t Play						
4/2	Utah State								t Play						
4/2	Utah State	0-1	10.50	0	1.1	2	2	2	1 1ay	0	1	0	1	7	0
4/5	Boise State	0 1	10.50	0		-			t Play	-		0	'	,	Ü
4/6	Boise State								t Play						
4/11	Colorado State								Play						
4/12	Colorado State						-Di	d Not	Play	-					
4/13	Colorado State								: Play						
4/15	UTEP	0-0	14.00	0	1.0	2	2	2	1	1	1	0	1	6	0
4/17	at Fresno State														
4/18	at Fresno State														
4/19 4/22	at Fresno State UTEP														
4/25	Nevada														
4/26	Nevada														
4/27	Nevada														
5/1	UNLV														
5/2	UNLV														
5/3	UNLV														
		1-2	4.44	0	34.2	40	26	22	16	19	6	1	6	161	0

#### **CAREER STATS**

SEASON	GS	APP	CG	W-L	ERA	SHO	SV	IP	Н	R	ER	BB	SO	2B	3B	HR	BF	NP-STK	WP	HBP	PO	Α	E	FLD%
2021									DI	D N	OT P	LAY												
2022									DI	D N	OT P	LAY												
2025	5	16	0	1-2	4.71	0/1	0	35.2	42	28	24	17	20	7	1	7	167	685-396	3	0	0	3	1	.750
TOTAL	5	16	0	1-2	4.71	0/1	0	35.2	42	28	24	17	20	7	1	7	167	685-396	3	0	0	3	1	.750

- Threw a combined shutout with Caprice Barela against St. Joseph's on March 8 for her first win as a Lobo
- Four appearances not allowing a run
- Graduated from Skyridge High School
- Also played basketball in high school
- $\bullet$  HS team won the 2A State Championship and was named 2A State MVP in 2022
- Also lettered in basketball and cheer
- Spent 18 months on a mission trip on the border of southern Texas
- Member of the Navajo tribe
- Majoring in liberal arts and integrative studies



SR • INF • 5-4 • L/R Rio Rancho, N.M. (Cleveland HS)

#### **SEASON BESTS**

Hits	4	San José State, 3-16-25
Doubles	2	San José State, 3-16-25
Triples	1	3x, last: Alabama St., 3-1-25
Home Runs	1	Texas Southern, 2-23-25
RBI	3	Texas Southern, 2-23-25
Runs	3	Texas Southern, 2-22-25
Walks	2	Texas A&M-CC, 2-6-25
Stolen Bases	1	2x, last: Penn, 3-7-25

#### CAREER BESTS

Hits	4	2x, last: San José St., 3-16-25
Doubles	2	2x, last: San José St., 3-16-25
Triples	1	10x, last: Alabama St., 3-1-25
Home Runs	2	Fresno State, 4-15-22
RBI	4	Fresno State, 4-15-22
Runs	3	Texas Southern, 2-22-25
Walks	3	Nevada, 4-23-22
Stolen Bases	2	Tennessee State, 2-9-24

#### **STREAKS**

	Current	Career Best
Hitting	1	13
On-Base	1	22

#### **MULTI-HIT GAMES**

	2	3	4	5+	TOTAL	
2022	12	3	-	-	15	
2023	12	1	-	-	13	
2024	4	1	1	-	6	
2025	14	1	1		16	

#### **MULTI-RBI GAMES**

	2	3	4	5+	TOTAL	
2022	3	1	1	-	5	
2023	5	3	-	-	8	
2024	3	-	-	-	3	
2025	1	1	1		3	

			20	25 (	GAI	ME-	ВҮ	-GA	ME						
DATE	OPPONENT	POS	AB	R	н	ТВ	2B	3B	HR	RBI	ВВ	НВР	so	SB-ATT	Е
2/6	Texas A&M-CC	*2b	1	2	0	0	0	0	0	0	2	0	0	0-0	0
2/6	Sam Houston	*2b	3	0	0	0	0	0	0	0	1	0	0	0-0	1
2/7	Houston Christian	*2b	2	0	0	0	0	0	0	0	1	0	1	0-0	0
2/7	Houston	*2b	3	0	0	0	0	0	0	0	1	0	0	0-0	1
2/8	Houston Christian	*2b	2	0	1	1	0	0	0	0	1	0	0	1-1	1
2/8	Houston	*2b	5	1	2	2	0	0	0	0	0	0	0	0-0	0
2/9	St. John's	*2b	4	0	1	2	1	0	0	0	0	0	1	0-0	0
2/14	Fordham	*2b	3 1	0	0	0	0	0	0	0	0	0	1 O	0-0 0-0	0
2/14 2/15	St. Thomas Texas State	ph ph/2b	1	0	0	0	0	0	0	0	0	0	0	0-0	0
2/15	St. Thomas	*2b	3	1	1	1	0	0	0	1	1	0	2	0-0	0
2/13	Texas State	*2b/dp	2	Ó	1	1	0	0	0	Ó	Ó	0	1	0-0	0
2/21	North Dakota	*2b/ap	3	Ö	i	i	0	0	0	1	0	1	Ó	0-1	Ö
2/22	Texas Southern	*2b	2	3	2	5	1	1	Ö	2	1	i	Ö	0-0	0
2/22	North Dakota	*2b	4	2	2	4	Ö	1	Ö	Ō	Ö	Ö	Ö	0-0	1
2/23	Texas Southern	*2b	2	2	1	4	0	0	1	3	1	1	0	0-0	0
2/23	Tarleton State	*2b	2	0	0	0	0	0	0	0	1	0	0	0-0	0
2/28	Northwestern Stat	e *2b	4	2	3	4	1	0	0	0	0	0	1	0-0	0
2/28	Mississippi State							t Play							
3/1	Mississippi State	ph	1	1	1	2	1	0	0	0	0	0	0	0-0	0
3/1	Alabama State	*dp	3	2	2	4	0	1	0	0	1	0	0	0-0	0
3/2	Alabama State	*dp	5	0	1	1	0	0	0	0	0	0	0	0-0	0
3/6	Saint Joseph's	*dp	4	1	2	2	0	0	0	1	0	0	0	0-0	0
3/7	San Diego	*dp	3	0	0	0	0	0	0	0	0	0	1	0-0	0
3/7 3/8	UPenn	ph/dp	2 2	2	1	2	1	0	0	1 1	1	0	0	1-1 O-O	0
3/8	Saint Joseph's New Mexico State	*dp *dp	4	1	2	2	0	0	0	0	0	0	0	0-0	0
3/14	San José State	*dp	3	Ó	Ó	0	0	0	0	0	0	0	1	0-0	0
3/15	San José State	*dp	3	0	2	3	1	0	0	1	0	Ö	Ó	0-0	0
3/16	San José State	*dp	4	2	4	6	2	0	0	Ò	0	Õ	Ô	0-0	0
3/21	San Diego State	*dp	3	Ō	2	2	0	Õ	Õ	Õ	ī	Ö	Ö	0-0	Õ
3/22	San Diego State	*dp	4	1	2	3	1	0	0	0	0	0	0	0-0	0
3/23	San Diego State	*dp	2	0	0	0	0	0	0	0	1	0	0	O-1	0
3/25	UC San Diego	*dp	4	1	1	1	0	0	0	0	0	0	1	0-0	0
4/2	Utah State	*dp	3	1	1	2	1	0	0	0	1	2	0	0-0	0
4/2	Utah State	*dp	3	2	2	3	1	0	0	1	1	0	1	0-0	0
4/5	Boise State	*dp	3	1	2	2	0	0	0	0	0	0	0	0-0	0
4/6	Boise State	*dp	3	2	2	2	0	0	0	0	0	1	0	0-0	0
4/11	Colorado State	*dp	3	2	2	5	1	1	0	4	1	0	1	0-0	0
4/12	Colorado State	*dp	3	1	1	1	0	0	0	0	0	0	0	0-0	0
4/13	Colorado State	*dp	4	0	0	0	0	0	0	0	0	0	0	0-0	0
4/15	UTEP	*dp	2	0	2	2	0	0	0	0	1	0	0	0-0	0
4/17 4/18	at Fresno State														
4/18 4/19	at Fresno State at Fresno State														
4/19	UTEP														
4/25	Nevada														
4/26	Nevada														
4/27	Nevada														
5/1	UNLV														
5/2	UNLV														
5/3	UNLV														
		41-37	118	33	48	71	12	4	1	16	18	6	12	2-4	4
							-	•	•			-		- '	

#### **CAREER STATS**

SEASON	GP	GS	AVG.	AB	R	Н	2B	3B	HR	RBI	ТВ	SLG%	ВВ	so	НВР	OB%	SF	SH	SB-SA	РО	Α	Ε	FLD%
2022	53	53	.326	172	29	56	9	1	2	21	73	.424	20	36	3	.405	0	1	1-1	86	100	15	.926
2023	47	45	.331	130	22	43	4	5	3	25	66	.508	16	25	0	.401	1	2	2-2	82	89	9	.950
2024	49	48	.250	136	19	34	7	1	2	19	49	.360	13	29	4	.331	1	0	7-8	85	58	7	.953
2025	41	37	.407	118	33	48	12	4	1	16	71	.602	18	12	6	.503	1	0	2-4	23	27	4	.926
TOTAL	190	183	.326	556	103	181	32	11	8	81	259	.466	67	102	13	.408	3	3	12-15	276	274	35	.940

- Member of the Leadership Council
- · Leads the team in batting average, slugging %, on-base %, doubles, triples, total bases, runs scored, and tied for team high in hits.
- Has 8 multi-hit games in MW play and has reached base in 11 of last 12 MW games with a hit in 6 of last 7.
  • All-Conference First Team in 2022 and 2023
- First two-time first team all-conference player for UNM since Brandi Heimburg (2014 and 2015)
- Played in 49 games with 48 starts. Started 45 games at second, 3 games as DP last season
   Led the team in stolen bases (seven) and tied for the team high in doubles (seven) last season
- Was 7-7 with runners on third and less than two outs last season
- Played 45 games at second her sophomore season
- Played 51 games at second, 1 game at shortstop and 1 game as DP freshman season
- 2nd on the team in total bases (73), hits (56) and doubles (9) as a freshman
- · Majoring in biochemistry



SO • INF • 5-7 • R/R

Katy, Texas (James E. Taylor HS)

#### SEASON BESTS

Hits	2	2x, last: Utah State, 4-2-25
Doubles	1	3x, last: Utah State, 4-2-25
Triples		
Home Runs	1	San José State, 3-16-25
RBI	3	Texas Southern, 2-23-25
Runs	1	8x, last: Utah State, 4-2-25
Walks	1	6x, last: San José State, 3-15-25
Stolen Bases		

#### **CAREER BESTS**

Hits	3	Marist, 2-16-24
Doubles	1	7x, last: Utah State, 4-2-25
Triples		
Home Runs	1	3x, last: San José State, 3-16-25
RBI	3	3x, last: Texas Southern, 2-23-25
Runs	2	Utah State, 4-19-24
Walks	2	2x, last: UConn, 3-8-24
Stolen Bases	1	Tennessee State, 2-9-24

#### STREAKS

	Current	Career Best	
Hitting		6	
On-Base		7	

#### **MULTI-HIT GAMES**

	2	3	4	5+	TOTAL
2024	4	1	-	-	5
2025	2				2

#### **MULTI-RBI GAMES**

	2	3	4	5+	TOTAL	
2024	2	2	-	-	4	
2025	1	1			2	

			20	25 (	GAI	ME-	BY	-GA	ME						
DATE	OPPONENT	POS	AB	R	Н	ТВ	2B	3B	HR	RBI	ВВ	НВР	so	SB-ATT	E
2/6	Texas A&M-CC	*3b	2	0	0	0	0	0	0	0	0	0	0	0-0	0
2/6	Sam Houston	*3b	1	0	0	0	0	0	0	0	0	0	0	0-0	0
2/7	Houston Christian	<b>-</b> 1						id No			_				
2/7	Houston	3b	2	1	1	1	0	0	0	0	0	0	1	0-0	0
2/8	Houston Christian							id No							
2/8 2/9	Houston	مامد	1	0	1	1	ں- ں	id No	t Play O	/- O	0	0	0	0-0	0
2/9 2/14	St. John's Fordham	ph ph	0	0	1	Ó	0	0	0	0	1	0	0	0-0	0
2/14	St. Thomas	*ss	4	0	1	2	1	0	0	2	0	0	0	0-0	0
2/15	Texas State	*SS	3	0	1	1	Ó	0	0	0	0	0	0	0-0	0
2/15	St. Thomas	*SS	4	1	i	i	0	0	0	0	0	0	2	0-0	Ö
2/16	Texas State	*SS	4	Ö	i	i	Ö	Ö	Ö	Ö	Ö	Ö	1	0-0	1
2/21	North Dakota	*SS	3	Ö	Ö	Ö	Ö	Ö	Ö	Ö	Ö	Ö	Ö	0-0	i
2/22	Texas Southern	*ss	3	0	1	1	0	0	0	0	0	0	1	0-0	0
2/22	North Dakota	*ss	4	1	1	1	0	0	0	0	0	0	1	0-0	0
2/23	Texas Southern	*ss	2	1	2	3	1	0	0	3	1	0	0	0-0	0
2/23	Tarleton State	*ss	3	0	0	0	0	0	0	0	0	0	1	0-0	0
2/28	Northwestern State		2	1	1	1	0	0	0	1	1	0	0	0-0	0
2/28	Mississippi State	*SS	2	1	0	0	0	0	0	0	0	1	1	0-0	0
3/1	Mississippi State	*SS	3	0	0	0	0	0	0	0	0	0	1	0-0	0
3/1	Alabama State	*ss	2	0	0	0	0	0	0	0	0	0	1	0-0	0
3/2	Alabama State	*SS	3	0	0	0	0	0	0	1	0	0	0	0-0	0
3/6	Saint Joseph's	*SS *SS	2 1	0	0	0	0	0	0	0	1	0	0	0-0	0
3/7 3/7	San Diego UPenn	*SS	2	0	0	0	0	0	0	0	0	0	0	0-0	0
3/8	Saint Joseph's	*SS	3	0	1	1	0	0	0	0	0	0	0	0-0	1
3/11	New Mexico State	*SS	2	0	Ó	Ó	0	0	Ö	0	1	0	Ö	0-0	Ó
3/14	San José State	*SS	1	Ö	Ö	Ö	0	Ö	Ö	Ö	Ò	Ö	Ö	0-0	Ö
3/15	San José State	*ss	i	0	0	0	0	Ô	0	1	1	Ô	0	0-0	Ö
3/16	San José State	*SS	3	ĩ	1	4	Õ	Õ	ĩ	1	Ó	Ö	Õ	0-0	ī
3/21	San Diego State	*ss	2	0	0	0	0	0	0	0	0	0	0	0-0	0
3/22	San Diego State	*ss	2	0	0	0	0	0	0	0	0	0	0	0-0	0
3/23	San Diego State	*ss	1	0	0	0	0	0	0	0	0	0	0	0-0	0
3/25	UC San Diego	SS	1	0	0	0	0	0	0	0	0	0	1	0-0	0
4/2	Utah State	*ss	5	1	2	3	1	0	0	0	0	0	0	0-0	0
4/2	Utah State	*SS	2	0	0	0	0	0	0	0	0	0	0	0-0	1
4/5	Boise State	*ss	2	0	0	0	0	0	0	0	0	0	0	0-0	0
4/6	Boise State	*SS	1	0	0	0	0	0	0	0	0	0	0	0-0	1
4/11	Colorado State	SS	0	0	0	0	0	0	0	0	0	0	0	0-0	0
4/12	Colorado State	SS	0	0	0	0	0	0	0	0	0	0	0	0-0	0
4/13 4/15	Colorado State UTFP	SS	2 1	0	0	0	0	0	0	0	0	0	1 0	0-0 0-0	0
4/13	at Fresno State	SS	ļ	O	U	U	U	O	U	U	U	U	U	0-0	O
4/17	at Fresho State														
4/19	at Fresho State														
4/22	UTEP														
4/25	Nevada														
4/26	Nevada														
4/27	Nevada														
5/1	UNLV														
5/2	UNLV														
5/3	UNLV														
		39-31	82	8	15	21	3	0	1	9	6	1	12	0-0	6

#### **CAREER STATS**

SEASON	GP	GS	AVG.	AB	R	Н	2B	3B	HR	RBI	TB	SLG%	BB	SO	HBP	OB% SF	SH	SB-SA	PO	Α	_E_	FLD%
2024	49	44	.224	116	6	26	4	0	2	17	36	.310	8	25	1	.276 2	1	1-1	33	18	3	.944
2025	39	31	.183	82	8	15	3	0	1	9	21	.256	6	12	1	.244 1	2	0-0	34	54	6	.936
TOTAL	88	75	.207	198	14	41	7	0	3	26	57	.288	14	37	2	.263 3	3	1-1	67	72	9	.940

- Named MW Freshman of the Week April 22, 2024
- Started 25 games as the DP, 12 games at third and 7 games at second as a freshman
- Majoring in business administration
- #8 was the first number she wore when she started playing softball at age 6
- Played for the Bombers, the Lady Dukes and Prolific
- Also lettered in basketball in high school



SO • UTIL • 5-9 • R/R Waimanalo, Hawai'i (Kamehameha Kapalama)

#### SEASON BESTS

Hits	1	Colorado State, 4-11-25
Doubles	1	Colorado State, 4-11-25
Triples		
Home Runs		
RBI		
Runs		
Walks		
Stolen Bases		

#### CAREER BESTS

_		
Hits	1	2x, last: Colorado State, 4-11-25
Doubles	1	Colorado State, 4-11-25
Triples		
Home Runs		
RBI		
Runs		
Walks		
Stolen Bases		

## STREAKS

	Current	Career Best	
Hitting		1	
On-Base		1	

#### **MULTI-HIT GAMES**

	2	3	4	5+	TOTAL
2024	-	-	-	-	-
2025					

#### **MULTI-RBI GAMES**

	2	3	4	5+	TOTAL
2024	-	-	-	-	-
2025					

DATE	OPPONENT	POS	AB	R	н	ТВ	2B 3B	HR R	ві вв	НВР	so	SB-ATT	Е	
2/6	Texas A&M-CC						-Did No	t Play-						
2/6	Sam Houston						-Did No	t Play-						
2/7	Houston Christian	*3b	2	0	0	0	0 0	0 (	0	0	2	0-0	0	
2/7	Houston						-Did No							
2/8	Houston Christian						-Did No							
2/8	Houston	*3b	5	0	0	0	0 0	0 (		0	0	0-0	0	
2/9	St. John's	*ss	2	0	0	0	0 0	0 (	0	0	1	0-0	0	
2/14	Fordham	*3b	2	0	0	0	-Did No	t Play- 0 (	) ()	0	1	0-0	Ο	
2/14 2/15	St. Thomas Texas State	30	2	U	U	U	-Did No		) (	U	ı	0-0	U	
2/15	St. Thomas	*3b	2	0	0	0	0 0	() (	) ()	0	1	0-0	0	
2/16	Texas State	30	2	O	O	O	-Did No		) 0	O		0-0	O	
2/21	North Dakota						-Did No							
2/22	Texas Southern						-Did No							
2/22	North Dakota	*3b	1	0	0	0	0 0	0 (	0 0	0	1	0-0	0	
2/23	Texas Southern						-Did No	t Play-						
2/23	Tarleton State	3b	0	0	0	0	0 0	0 (	0 0	0	0	0-0	0	
2/28	Northwestern State						-Did No	t Play-						
2/28	Mississippi State	*2b	1	0	0	0	0 0	0 (	0	1	0	0-0	0	
3/1	Mississippi State						-Did No							
3/1	Alabama State						-Did No							
3/2	Alabama State						-Did No							
3/6	Saint Joseph's						-Did No							
3/7	San Diego UPenn	2b	0	0	0	0	-Did No	t Play- 0 (	0	0	0	0-0	0	
3/7 3/8	Saint Joseph's	20	U	U	U	U	-Did No		) 0	U	U	0-0	O	
3/11	New Mexico State						-Did No	-						
3/14	San José State						-Did No							
3/15	San José State						-Did No							
3/16	San José State						-Did No							
3/21	San Diego State						-Did No							
3/22	San Diego State						-Did No	t Play-						
3/23	San Diego State						-Did No	t Play-						
3/25	UC San Diego						-Did No	t Play-						
4/2	Utah State						-Did Not							
4/2	Utah State						-Did Not	-						
4/5	Boise State				_		-Did Not						_	
4/6	Boise State	SS	1	0	0	0	0 0	0 (		0	0	0-0	0	
4/11	Colorado State	*ss	2	0	1	2	1 0	0 (	0	0	0	0-0	0	
4/12	Colorado State						-Did Not	-						
4/13 4/15	Colorado State UTEP	*ss	1	0	0	0	-Did Not	0 (	) ()	0	0	0-0	1	
4/17	at Fresno State	55	1	O	O	O	0 0	0 (	) 0	O	O	0-0	1	
4/18	at Fresno State													
4/19	at Fresno State													
4/22	UTFP													
4/25	Nevada													
4/26	Nevada													
4/27	Nevada													
5/1	UNLV													
5/2	UNLV													
5/3	UNLV												_	
		12-9	19	0	1	2	1 0	0 (	0	1	6	0-0	1	

## **CAREER STATS**

SEASON	GP	GS	AVG.	AB	R	Н	2B	3B	HR	RBI	TB	SLG%	BB	SO	HBP	OB%	SF	SH	SB-SA	PO	Α	E	FLD%
2024	4	0	.250	4	0	1	0	0	0	0	1	.250	0	3	0	.250	0	0	0-0	0	0	0	.000
2025	12	9	.053	19	0	1	1	0	0	0	2	.105	0	6	1	.100	0	2	0-0	4	17	1	.955
TOTAL	16	9	.087	23	0	2	1	0	0	0	3	.130	0	9	1	.125	0	2	0-0	4	17	1	.955

- Majoring in business administration
- Played for Firecrackers Rico 18U, Firecrackers Brasher Smith and Firecrackers Hawaii
- Wears #9 because she and her two siblings were all born on the 9th of different months



FR • OF • 5-5 • R/R Houston, Texas (Episcopal HS)

C	E.	Δ	50	16	П	R	E٩	TS
J	ᅳ	-	•	211				

Hits	3	3x, last: Utah State, 4-2-25
Doubles	2	2x, last: Texas Southern, 2-22-25
Triples		
Home Runs		
RBI	3	2x, last: St. Thomas, 2-14-25
Runs	2	2x, last: NW St., 2-28-25
Walks	2	Texas State, 2-16-25
Stolen Bases		

#### **CAREER BESTS**

Hits	3	3x, last: Utah State, 4-2-25
Doubles	2	2x, last: Texas Southern, 2-22-25
Triples		
Home Runs		
RBI	3	2x, last: St. Thomas, 2-14-25
Runs	2	2x, last: NW St., 2-28-25
Walks	2	Texas State, 2-16-25
Stolen Bases	5	

#### **STREAKS**

	Current	Career Best	
Hitting	4	11	
On-Base	4	16	

#### **MULTI-HIT GAMES**

	2	3	4	5+	TOTAL
2025	8	3			11

#### **MULTI-RBI GAMES**

	2	3	4	5+	TOTAL	
2025	2	2			4	

			20	25 (	GAI	ME-	BY	-GA	ME						
DATE	OPPONENT	POS	AB	R	н	тв	2B	3B	HR	RBI	ВВ	НВР	so	SB-ATT	E
2/6	Texas A&M-CC	*dp	3	0	3	5	2	0	0	3	0	0	0	0-0	0
2/6	Sam Houston	*dp/rf	3	0	1	1	0	0	0	0	0	0	0	0-0	0
2/7	Houston Christian	*rf	2	0	1	1	0	0	0	0	1	0	0	0-0	0
2/7	Houston	*rf	4	0	2	2	0	0	0	2	0	0	0	0-0	0
2/8	Houston Christian	*rf	4	0	1	1	0	0	0	0	0	0	0	0-0	0
2/8	Houston	*rf	4	0	2	2	0	0	0	0	1	0	0	0-0	0
2/9	St. John's	*rf	4	0	1	1	0	0	0	0	0	0	0	0-0	0
2/14	Fordham	*dp	4	0	2	2	0	0	0	1	0	0	0	0-0	0
2/14 2/15	St. Thomas Texas State	*rf *dp	3 3	0	3 1	3 1	0	0	0	3 0	0	0	0	0-0 0-0	0
2/15	St. Thomas	*rf	3	1	1	1	0	0	0	0	1	0	0	0-0	0
2/15	Texas State	*rf	2	0	0	Ó	0	0	0	0	2	0	1	0-0	0
2/10	North Dakota	*rf	3	0	0	0	0	0	0	0	1	0	1	0-0	0
2/22	Texas Southern	*rf	3	1	2	4	2	0	0	2	1	0	0	0-0	0
2/22	North Dakota	*rf	4	Ó	1	1	0	0	0	0	0	0	0	0-0	0
2/23	Texas Southern	*rf	3	2	i	2	1	Ö	Ö	1	1	Ö	Ö	0-0	Ö
2/23	Tarleton State	*rf	3	0	Ö	Ō	Ö	Ö	Ö	Ó	Ó	Ö	Ö	0-0	1
2/28	Northwestern State		3	2	2	3	1	Ö	Ö	Ö	Ö	Ö	Ö	0-0	Ó
2/28	Mississippi State	*rf	3	Ō	1	1	Ö	Ö	Ö	Ö	Ö	Ö	Ö	0-0	Ö
3/1	Mississippi State	*rf	3	Ô	1	1	Õ	Ō	Õ	1	1	Ö	Ö	0-0	Ō
3/1	Alabama State	*rf	3	Õ	1	2	1	Ö	Ö	Ö	1	Ö	Ô	0-0	Ö
3/2	Alabama State	*rf	3	Ö	1	1	Ó	Õ	Õ	Õ	1	Ö	Õ	0-0	Ö
3/6	Saint Joseph's	*rf	4	1	2	2	0	0	Ō	1	0	0	0	0-0	2
3/7	San Diego	*rf	3	0	1	1	0	0	0	0	0	0	O	0-0	0
3/7	UPenn	*rf	4	O	1	1	0	0	0	0	0	0	O	0-0	0
3/8	Saint Joseph's	*rf	3	0	0	0	0	0	0	0	0	0	0	0-0	0
3/11	New Mexico State	*rf	4	0	1	1	0	0	0	0	0	0	2	0-0	0
3/14	San José State	*rf	2	1	1	1	0	0	0	0	1	0	0	0-0	0
3/15	San José State	*rf	4	0	2	2	0	0	0	0	0	0	0	0-0	0
3/16	San José State	*rf	2	1	0	0	0	0	0	1	0	1	0	0-0	0
3/21	San Diego State	*rf	4	0	1	1	0	0	0	0	0	0	0	0-0	0
3/22	San Diego State	*rf	2	0	1	2	1	0	0	0	1	0	0	0-0	0
3/23	San Diego State	*rf	3	0	1	1	0	0	0	0	0	0	1	0-0	0
3/25	UC San Diego	*If	4	1	0	0	0	0	0	1	0	0	1	0-0	0
4/2	Utah State	*rf	6	0	3	4	1	0	0	1	0	0	0	0-0	0
4/2	Utah State	*rf	4	1	2	2	0	0	0	0	0	0	0	0-0	0
4/5	Boise State	*rf	3	0	1	1	0	0	0	1	0	0	0	0-0	0
4/6	Boise State	*rf	4	0	1	1	0	0	0	1	0	0	0	0-0	1
4/11	Colorado State	*rf	2	0	1	1	0	0	0	1	1	0	0	0-0	0
4/12	Colorado State	*rf	2	1	0	0	0	0	0	0	1	0	0	0-0	0
4/13	Colorado State	*rf	3	0	1	1	0	0	0	0	1	0	0	0-0	0
4/15	UTEP	*rf	3	0	0	0	0	0	0	1	0	0	0	0-0	0
4/17	at Fresno State														
4/18	at Fresno State														
4/19	at Fresno State														
4/22	UTEP														
4/25	Nevada Nevada														
4/26															
4/27 5/1	Nevada UNLV														
5/1	UNLV														
5/2	UNLV														
<u> </u>	OINEV	42-42	136	12	48	57	9	0	0	21	16	1	6	0-1	
			100	12		٠,	_	_	_				9	0 1	

#### **CAREER STATS**

SEASON	GP	GS	AVG.	AB	R	H	2B	3B	HR	RBI	TB	SLG%	BB	so	HBP	OB% SF	SH	SB-SA	PO	Α_	E	FLD%
2025	42	42	.353	136	12	48	9	0	0	21	57	.419	16	6	1	.419 2	0	0-1	61	0	4	.938
TOTAL	42	42	.353	136	12	48	9	0	0	21	57	.419	16	6	1	.419 2	0	0-1	61	0	4	.938

- Third on the team in batting average, RBI, total bases and on-base %. Tied for the team lead in hits and tied for second in doubles.
- Has reached base in all 13 MW games with a hit in last eight of nine.
- Tied for 8th in the MW in hits
- Majoring in business administration
- Named to the Houston Chronicle All Private School Team and to the VYPE Sports All Private School Team in both 2022 and 2023
- Was the VYPE Private School Player of the Year in 2023 and 2024
- Third member in her immediate family to play a collegiate sport, joining her mother who played basketball at Howard and her father who played football at Howard



FR • UTIL • 5-7 • R/R Oklahoma City, Okla. (Westmoore HS)

#### SEASON BESTS

Hits
Doubles
Triples
Home Runs
RBI
Runs 1 UTEP, 4-15-25
Walks
Stolen Bases

#### **CAREER BESTS**

Hits
Doubles
Triples
Home Runs
RBI
Runs 1 UTEP, 4-15-25
Walks
Stolen Bases

#### STREAKS

Current Career Best Hitting On-Base

#### MULTI-HIT GAMES

2 3 4 5+ TOTAL 2025

#### **MULTI-RBI GAMES**

2 3 4 5+ TOTAL 2025

			20	25 (	3A1	ME-	BY-G	AME						
DATE	OPPONENT	POS	АВ	R	н	тв	2B 3	B HR	RBI	ВВ	НВР	so	SB-ATT	E
2/6 2/6 2/7 2/7 2/8	Texas A&M-CC Sam Houston Houston Christian Houston Houston Christian						-Did 1 -Did 1 -Did 1	Not Plag Not Plag Not Plag Not Plag Not Plag	y- y- y-					
2/8 2/8 2/9 2/14 2/15 2/15 2/16 2/21 2/22 2/22 2/23	Houston St. John's Fordham St. Thomas Texas State St. Thomas Texas State North Dakota Texas Southern North Dakota Texas Southern	pr	0	0	0	0	0 0 -Did 1 -Did 1 -Did 1 -Did 1 -Did 1 -Did 1 -Did 1	Not Plai Not Plai Not Plai Not Plai Not Plai Not Plai Not Plai Not Plai	O y- y- y- y- y- y- y-	0	0	0	0-0	0
2/23 2/28 2/28 2/28 3/1 3/2 3/6 3/7 3/7 3/7 3/13 3/14 3/15 3/16 3/21 3/22 3/23 3/25 4/2 4/2	Tarleton State Northwestern State Mississippi State Mississippi State Alabama State Alabama State Saint Joseph's San Diego UPenn Saint Joseph's New Mexico State San José State San José State San José State San Diego State San Diego State San Diego State UC San Diego Utah State Utah State Boise State	pr	0	0	0	0	O C -Did f -Did	O O Not Play	O y-	0	0	0	0-0	0
4/6 4/11 4/12 4/13	Boise State Colorado State Colorado State Colorado State	pr	0	0	0	0	0 ( -Did N -Did N	O O Not Play Not Play Not Play	O /- /-	0	0	0	0-0	0
4/15 4/17 4/18 4/19 4/22 4/25 4/26 4/27 5/1 5/2 5/3	UTEP at Fresno State at Fresno State at Fresno State UTEP Nevada Nevada Nevada UNLV UNLV UNLV	pr	0	1	0	0		0	0	0	0	0	0-0	0
<u> </u>	OINLV	4-0	0	1	0	0	0 (	0	0	0	0	0	0-0	0

#### **CAREER STATS**

SEASON	GP	GS	AVG.	AB	R	Н	2B	3B	HR	RBI	TB	SLG%	BB	SO	HBP	OB% SF	SH	SB-SA	PO	Α	E	FLD%
2025	4	0	.000	0	1	0	0	0	0	0	0	.000	0	0	0	.000 0	0	0-0	0	0	0	.000
TOTAL	4	0	.000	0	1	0	0	0	0	0	0	.000	0	0	0	.000 0	0	0-0	0	0	0	.000

- Majoring in business administration
- Won a district championship in 2021
- Named all-state, all-region and all-district in 2023 and All-COAC Honorable Mention in 2023, 2022 and 2021
- · Also lettered in track and field



SO • P • 5-6 • R/R Corona, Calif. (Centennial HS)

#### **SEASON BESTS**

IP (high)
H (low)
R (low)
ER (low)
BB (low)
SO (high)
BF (high)
NP (high)

#### CAREER BESTS(MIN. 3.0 IP)

IP (high)
H (low)
R (low)
ER (low)
BB (low)
SO (high)
BF (high)
NP (high)

#### PITCHING SUPERLATIVES (MIN. 4.0 IP)

Season Career 5+ K 10+ K 1 R or Less Shutout

			20	25 (	GAN	1E-	BY-GA	ME						
DATE	OPPONENT	W-L	ERA	CG	ΙP	н	R ER	ВВ	so	2B	3B	HR	BF	НВР
2/6	Texas A&M-CC						-Did Not	t Play	-					
2/6	Sam Houston						-Did Not	t Play	-					
2/7	Houston Christian						-Did Not	t Play	-					
2/7	Houston						-Did Not	t Play	-					
2/8	Houston Christian						-Did Not	t Play	-					
2/8	Houston						-Did Not	t Play	-					
2/9	St. John's						-Did Not	t Play	-					
2/14	Fordham						-Did Not	_						
2/14	St. Thomas						-Did Not							
2/15	Texas State						-Did Not	_						
2/15	St. Thomas						-Did Not							
2/16	Texas State						-Did Not	_						
2/21	North Dakota						-Did Not	_						
2/22	Texas Southern						-Did Not							
2/22	North Dakota						-Did Not	_						
2/23	Texas Southern						-Did Not							
2/23	Tarleton State						-Did Not							
2/28	Northwestern State						-Did Not							
2/28	Mississippi State						-Did Not							
3/1	Mississippi State						-Did Not	_						
3/1	Alabama State						-Did Not							
3/2	Alabama State						-Did Not	_						
3/6	Saint Joseph's						-Did Not							
3/7	San Diego						-Did Not							
3/7	UPenn						-Did Not	_						
3/8	Saint Joseph's						-Did Not							
3/11	New Mexico State San José State						-Did Not	_						
3/14 3/15	San José State						-Did Not -Did Not	_						
3/16	San José State						-Did Not							
3/10	San Diego State						-Did Not	_						
3/22	San Diego State						-Did Not							
3/23	San Diego State						-Did Not	_						
3/25	UC San Diego						-Did Not							
4/2	Utah State						-Did Not							
4/2	Utah State						-Did Not	_						
4/5	Boise State						-Did Not							
4/6	Boise State						-Did Not	_						
4/11	Colorado State						-Did Not							
4/12	Colorado State						-Did Not	_						
4/13	Colorado State						-Did Not	-						
4/15	UTEP						-Did Not							
4/17	at Fresno State							- 3						
4/18	at Fresno State													
4/19	at Fresno State													
4/22	UTEP													
4/25	Nevada													
4/26	Nevada													
4/27	Nevada													
5/1	UNLV													
5/2	UNLV													
5/3	UNLV													

#### **CAREER STATS**

<u>SEASON GS APP CG W-L ERA SHO SV IP H R ER BB SO 2B 3B HR BF NP-STK WP HBP PO A E FLD%</u>
2024

TOTAL

- Majoring in nursing.
- Named a MW Scholar-Athlete



FR • INF • 5-3 • R/R Rio Rancho, N.M. (V. Sue Cleveland HS)

#### SEASON BESTS

Hits	3	St. Thomas, 2-14-25
Doubles		
Triples		
Home Runs		
RBI	2	St. Thomas, 2-14-25
Runs	1	Texas State, 2-16-25
Walks	1	Texas State, 2-15-25
Stolen Bases		

#### **CAREER BESTS**

Hits	3	St. Thomas, 2-14-25
Doubles		
Triples		
Home Runs		
RBI	2	St. Thomas, 2-14-25
Runs	1	Texas State, 2-16-25
Walks	1	Texas State, 2-15-25
Stolen Bases		

## STREAKS

	Current	Career Best
Hitting		1
On-Base		3

#### **MULTI-HIT GAMES**

	2	3	4	5+ TOTAL	
2025		1		1	

#### **MULTI-RBI GAMES**

	2	3	4	5+	TOTAL	
2025	1				1	

			20	25 (	GAN	ΛE-	BY-GA	ME				
DATE	OPPONENT	POS	AB	R	Н			HR RB	ВВ	НВР	so	SB-ATT E
2/6 2/6 2/7 2/7 2/8 2/8 2/9 2/14	Texas A&M-CC Sam Houston Houston Christian Houston Houston Christian Houston St. John's Fordham		0	0	0	0	-Did Not -Did Not -Did Not -Did Not -Did Not -Did Not -Did Not 0 0	t Play- t Play- t Play- t Play- t Play- t Play-	0	0	0	0-0 0
2/14 2/14 2/15 2/15 2/15 2/16 2/21 2/22 2/23 2/28 2/28 3/1 3/1 3/1 3/15 3/16 3/13 3/25 4/2 4/15 4/15 4/15 4/15 4/15 4/15 4/15 4/15 4/16 4/17 5/1 5/2 5/3	Fordham St. Thomas Texas State St. Thomas Texas State North Dakota Texas Southern North Dakota Texas Southern Tarleton State Northwestern Stat Mississippi State Mississippi State Mississippi State Alabama State Alabama State Saint Joseph's San Diego UPenn Saint Joseph's New Mexico State San José State San José State San José State San Diego State Can Diego State San Diego State Can Diego Can Die	*2b *2b ph/dp *dp/2b ph	12	0 0 0 1 0	0 3 0 1 0 0	0 3 0 1 0 0	O O O O O O O O O O O O O O O O O O O	O 2 O 0 0 O 1 O 0 0 t Play- Play- Play- Play- Play- Play- Play- Play-	0 0 1 0 0 0 0	0 0 0 0 0 0	0 0 1 0 1 1	0-0 0 0-0 0 0-0 0 0-0 0 0-0 0

## **CAREER STATS**

SEASON	GP	GS	AVG.	AB	R	н	2B	3B	HR	RBI	ТВ	SLG%	ВВ	so	НВР	OB%	SF	SH	SB-SA	PO	Α	Е	FLD%
2025	6	3	.333	12	1	4	0	0	0	3	4	.333	1	3	0	.385	0	0	0-0	1	3	0	1.000
TOTAL	6	3	333	12	1	1	0	0	0	3	1	333	1	3	0	385	0	0	0-0	1	3	0	1 000

- Majoring in electrical engineering
- Named the District 1-5A Offensive Player of the Year in 2022, District 1-5A First Team All-District, 5A Metro First Team and 5A all-state first team in 2022



SO • P • 5-3 • L/L Burlingame, Calif. (Aragon HS)

#### **SEASON BESTS**

IP (high)	2.0	Boise State, 4-6-25
H (low)	1	2x, last: San José State, 3-14-25
R (low)	0	Texas Southern, 2-23-25
ER (low)	0	Texas Southern, 2-23-25
BB (low)	0	2x, last: Boise State, 4-6-25
SO (high)	1	Boise State, 4-6-25
BF (high)	10	Boise State, 4-6-25
NP (high)	33	Boise State, 4-6-25

#### CAREER BESTS(MIN. 3.0 IP)

_			
IF	(high)	5.0	San Diego State, 4-3-24
Н	l (low)	1	Boise State, 4-28-24
R	(low)	1	2x, last: Boise State, 4-28-24
Е	R (low)	0	Boise State, 4-28-24
В	B (low)	1	2x, last: Montana, 3-1-24
S	O (high)	3	Boise State, 4-28-24
В	F (high)	20	San Diego State, 4-3-24
Ν	IP (high)	73	San Diego State, 4-3-24

#### PITCHING SUPERLATIVES (MIN. 4.0 IP)

I		Season	Career	
	5+ K			
	10+ K			
	1 R or Less		1	
	Shutout			

			20	25	GAN	1E-	BY-G	A	ME						
DATE	OPPONENT	W-L	ERA	CG	ΙP	н	R E	ER	вв	so	2B	3B	HR	BF	НВР
2/6	Texas A&M-CC						-Did								
2/6	Sam Houston						-Did								
2/7	Houston Christian			_			-Did		_		_	_		_	_
2/7	Houston	0-0	0.00	0	0.0	1		0	1	0	0	0	0	3	1
2/8	Houston Christian						-Did		- 5						
2/8 2/9	Houston St. John's						-Did								
2/9	Fordham						-Did -Did		_						
2/14	St. Thomas	0-0	0.00	0	0.0	2		Ω	()	0	1	0	0	2	0
2/15	Texas State	0 0	0.00	0	0.0	_	-Did	-	-		'	0	0	_	0
2/15	St. Thomas						-Did		_						
2/16	Texas State						-Did		_						
2/21	North Dakota						-Did	Not	Play	-					
2/22	Texas Southern						-Did	Not	Play	-					
2/22	North Dakota						-Did		- 5						
2/23	Texas Southern	0-0	0.00	0	0.1	3		0	0	0	0	0	0	4	0
2/23	Tarleton State						-Did		_						
2/28 2/28	Northwestern State						-Did		_						
2/20 3/1	Mississippi State Mississippi State						-Did -Did		_						
3/1	Alabama State						-Did		- 5						
3/2	Alabama State						-Did		_						
3/6	Saint Joseph's						-Did		_						
3/7	San Diego						-Did								
3/7	UPenn						-Did	Not	Play	-					
3/8	Saint Joseph's						-Did	Not	Play	-					
3/11	New Mexico State			_			-Did				_	_			_
3/14	San José State	0-0	10.50	0	0.2	1		1	2	0	0	0	0	6	1
3/15	San José State						-Did								
3/16 3/21	San José State San Diego State						-Did -Did								
3/22	San Diego State						-Did								
3/23	San Diego State						-Did		_						
3/25	UC San Diego						-Did								
4/2	Utah State						-Did 1								
4/2	Utah State						-Did 1	Not I	Play-	-					
4/5	Boise State						-Did 1	Not I	Play-						
4/6	Boise State	O-1	7.00	0	2.0	3		2	0	1	1	1	0	10	0
4/11	Colorado State						-Did 1								
4/12	Colorado State						-Did 1								
4/13	Colorado State						-Did 1								
4/15 4/17	UTEP at Fresno State						-Did 1	NOT I	Play.						
4/17	at Fresno State														
4/19	at Fresno State														
4/22	UTEP														
4/25	Nevada														
4/26	Nevada														
4/27	Nevada														
5/1	UNLV														
5/2	UNLV														
5/3	UNLV	0-1	7.00	0	3.0	10	4	3	3	1	2	1	0	25	
		0-1	7.00	U	3.0	IU	4	J	3	- 1	_	1	U	20	_

## **CAREER STATS**

SEASON	GS	APP	CG	W-L	ERA	SHO	sv	IP	Н	R	ER	BB	so	2B	3B	HR	BF	NP-STK	WP	HBP	PO	Α	E	FLD%
2024	4	19	0	0-0	6.28	0	0	29.0	37	29	26	13	14	5	3	10	137	523-304	1	1	1	7	0	1.000
2025	1	5	0	0-1	7.00	0	0	3.0	10	4	3	3	1	2	1	0	25	92-47	1	2	0	1	0	1.000
TOTAL	5	24	0	0-1	6.34	0	0	32.0	47	33	29	16	15	7	4	10	162	615-351	2	3	1	8	0	1.000

- First collegiate start was against Montana last season
- 7 games with a strikeout, 6 games with multiple strikeouts last season
- Pitched a scoreless 2.2 innings against UConn on March 8, not allowing a hit or walk and striking out 2
- Majoring in business administration
- Played for Warrior Academy
- Wore 16 since she started playing softball at age 7



#### **SEASON BESTS**

Hits	1	St. Joseph's, 3-6-25
Doubles		
Triples		
Home Runs		
RBI	1	Northwestern State, 2-28-25
Runs	1	7x, last: Utah State, 4-2-25
Walks		
Stolen Bases		

#### CAREER BESTS

Hits	1	2x, last: St. Joseph's, 3-6-25
Doubles		
Triples		
Home Runs		
RBI	1	2x, last: NW State, 2-28-25
Runs	1	14x, last: Utah State, 4-2-25
Walks	1	Marist, 2-18-24
Stolen Bases	1	Oregon State, 2-11-23

#### STREAKS

	Current	Career Best	
Hitting		1	
On-Base		2	

#### **MULTI-HIT GAMES**

	2	3	4	5+	TOTAL
2023	-	-	-	-	0
2024	-	-	-	-	0
2025					

#### **MULTI-RBI GAMES**

	2	3	4	5+	TOTAL
2023	-	-	-	-	0
2024	-	-	-	-	0
2025					

			20	25 (	GAI	ME-	BY-GAI	ME						
DATE	OPPONENT	POS	AB	R	Н	ТВ		HR F	RBI E	зв	НВР	so	SB-ATT	. E
2/6 2/6 2/7	Texas A&M-CC Sam Houston Houston Christian						-Did Not -Did Not -Did Not	Play- Play-						
2/7 2/8 2/8 2/9	Houston Houston Christian Houston St. John's	ph	1	0	0	0	-Did Not O O -Did Not -Did Not	O Play- Play-	0	0	0	0	0-0	0
2/14 2/14 2/15 2/15 2/16	Fordham St. Thomas Texas State St. Thomas Texas State	ph	1	0	0	0	-Did Not O O -Did Not -Did Not -Did Not	O Play- Play-	0	0	0	0	0-0	0
2/21 2/22 2/22 2/23	North Dakota Texas Southern North Dakota Texas Southern	С	0	0	0	0	-Did Not O O -Did Not -Did Not	Play- O Play-	0	0	0	0	0-0	0
2/23 2/28 2/28 3/1	Tarleton State Northwestern State Mississippi State Mississippi State	e ph/c	0	0	0	0	-Did Not 0 0 -Did Not -Did Not	0 Play-	1	0	0	0	0-0	0
3/1 3/2 3/6 3/7	Alabama State Alabama State Saint Joseph's San Diego	pr/c pr/c pr/c pr/c	0 0 2 1	O 1 1 1	O O 1 O	0 0 1 0	0 0 0 0 0 0 0 0	0 0	0 0	0 0 0	0 0 0	0 0 0	0-0 0-0 0-0 0-0	0 0 0
3/7 3/8	UPenn Saint Joseph's	pr/c	0	1	0	0	-Did Not 0 0	Play-	0	0	0	0	0-0	0
3/11 3/14	New Mexico State San José State	pr/c	0	1	0	0	-Did Not 0 0	0	0	0	0	0	0-0	0
3/15 3/16 3/21	San José State San José State San Diego State	pr/c	0	1	0	0	-Did Not 0 0 -Did Not	0	0	0	0	0	0-0	0
3/22 3/23 3/25 4/2 4/2 4/5 4/6 4/11 4/12 4/13 4/15 4/17	San Diego State San Diego State UC San Diego Utah State Utah State Utah State Boise State Boise State Colorado State Colorado State Colorado State UTEP at Fresno State	pr/c c pr/c pr/c pr/c pr pr/c c c pr/c pr/	O O O O O O 2 1 1 1 1	0 0 0 1 0 0 0 0	0 0 0 0 0 0 0 0 0	0 0 0 0 0 0 0 0 0 0	0 0 0 0 0 0 0 0 0 0 0 0 0 0 0 0 0 0 0	0 0 0 0 0 0 0 0 0 0 0 0	000000000000000000000000000000000000000	0 0 0 0 0 0 0 0 0 0	0 0 0 0 0 0 0 0 0 0 0 0 0 0 0	0 0 0 0 0 0 0 0 0 0 0	0-0 0-0 0-0 0-0 0-0 0-0 0-0 0-0 0-0	0 0 0 0 0 0 0 0 0 0
4/18 4/19 4/22 4/25 4/26 4/27 5/1 5/2 5/3	at Fresno State at Fresno State UTEP Nevada Nevada Nevada UNLV UNLV UNLV	22-0	8	7	1	1	0 0	0	1	0	0	0	0-0	

#### **CAREER STATS**

SEASON	GP	GS	AVG.	AB	R	н	2B	3B	HR	RBI	ТВ	SLG%	ВВ	so	НВР	OB% SF	SH	SB-SA	РО	Α	Е	FLD%
2023	20	0	.000	1	6	0	0	0	0	0	0	.000	0	0	0	.000 0	0	1-1	0	0	0	.000
2024	12	6	.100	10	1	1	0	0	0	1	1	.100	1	2	1	.250 0	1	0-0	16	0	2	.889
2025	22	0	.125	8	7	1	0	0	0	1	1	.125	0	0	0	.111 1	0	0-0	24	2	0	1.000
TOTAL	54	6	.105	19	14	2	0	0	0	2	2	.105	1	2	1	.182 1	1	1-1	40	2	2	.955

- Member of the Leadership Council
- Psychology major
- Started 5 games at catcher, 1 as DP last season
- First career hit came against ACU on Feb. 18, 2024
- Appeared in 20 games, primarily as a pinch runner as a freshman
- Made first career start and recorded first career hit and RBI against Marist on Feb. 16
- At-bat freshman season came against Boise State on April 7, 2023
- Named to the All-Region Second Team in 2019
- Played for the AZ Hotshots- Delsante



SR • INF • 5-7 • R/R Valencia, Calif. (Valencia HS)

#### SEASON BESTS

Hits	2	Mississippi State, 3-1-25
Doubles	1	3x, last: Boise State, 4-6-25
Triples		
Home Runs		
RBI	1	3x, last: UCSD, 3-25-25
Runs	1	10x, last: Boise State, 4-6-25
Walks	1	8x, last: San José State, 3-16-25
Stolen Bases	1	North Dakota, 2-21-25

#### CAREER BESTS

Hits	4	Utah State, 3-19-23
Doubles	2	Utah State, 3-19-23
Triples	1	McNeese, 2-9-24
Home Runs	2	UC Santa Barbara, 3-3-22
RBI	5	UC Santa Barbara, 3-3-22
Runs	4	Utah State, 3-19-23
Walks	3	2x, last: Utah State, 3-17-23
Stolen Bases	2	Marist, 2-16-24

#### STREAKS

	Current	Career Best
Hitting		8
On-Base		8

#### **MULTI-HIT GAMES**

	2	3	4	5+	TOTAL
2022	9	1	-	-	10
2023	5	1	1	-	7
2024	4	-	-	-	4
2025	1				1

#### **MULTI-RBI GAMES**

	2	3	4	5+	TOTAL	
2022	3	-	-	1	4	
2023	1	-	-	-	1	
2024	2	-	-	-	2	
2025						

			20	25 (	GAI	ME-	BY	-GA	ME						
DATE	OPPONENT	POS	АВ	R	н	ТВ	2B	3B	HR	RBI	ВВ	НВР	so	SB-ATT	E
2/6	Texas A&M-CC	*ss	2	1	1	1	0	0	0	0	1	0	0	0-0	1
2/6	Sam Houston	*ss	2	0	0	0	0	0	0	0	1	0	0	0-0	0
2/7	Houston Christian	*ss	3	0	0	0	0	0	0	0	0	0	0	0-0	0
2/7	Houston	*ss	2	1	0	0	0	0	0	0	0	0	0	0-0	1
2/8	Houston Christian	*ss	1	0	0	0	0	0	0	0	0	0	0	0-0	0
2/8	Houston	*ss	4	0	0	0	0	0	0	0	0	0	0	0-0	0
2/9	St. John's	*3b	0	0	0	0	0	0	0	0	0	0	0	0-0	1
2/14	Fordham	*SS	2	0	0	0	0	0	0	0	1	0	0	0-0	0
2/14	St. Thomas	*1b	3	0	0	0	0	0	0	0	0	0	2	0-0	0
2/15	Texas State	*3b	3	0	0	0	0	0	0	0	0	0	0	0-0	0
2/15	St. Thomas	*1b	2	0	0	0	0	0	0	1	0	1 0	0	0-0	0
2/16	Texas State North Dakota	*3b	-	0	0	0	0	0	0	0	0	-	0	0-0	0
2/21		pr/1b	1 1	1 O	0	0	0	0	0	0	0	0	0	1-1 O-O	0
2/22 2/22	Texas Southern North Dakota	pr/1b pr/3b	1	1	0	0	0	0	0	0	0	0	0	0-0	0
2/23	Texas Southern	pr/1b	1	0	0	0	0	0	0	0	0	0	0	0-0	0
2/23	Tarleton State	pr/1b	i	0	0	0	0	Ö	0	0	0	0	0	0-0	0
2/28	Northwestern State		i	1	Ö	Ö	Ö	Ö	Ö	Ö	0	Ö	Ö	0-0	0
2/28	Mississippi State	3b	i	Ö	Ö	Ö	Ö	Ö	Ö	Ö	1	Ö	Ö	0-0	Ö
3/1	Mississippi State	*3b	3	1	2	2	0	Ö	Ö	0	Ö	Ö	1	0-0	Ö
3/1	Alabama State	*2b/3b	Ĩ.	Ó	0	0	Õ	Õ	Õ	Õ	Õ	ī	0	0-0	Ö
3/2	Alabama State	*2b	3	1	1	1	0	0	0	1	0	0	0	0-0	0
3/6	Saint Joseph's	*3b	3	0	1	2	1	0	0	0	0	0	0	0-0	0
3/7	San Diego	*3b	2	0	0	0	0	0	0	0	0	0	0	0-0	0
3/7	UPenn	*3b	2	0	0	0	0	0	0	0	1	0	0	0-0	0
3/8	Saint Joseph's	*3b	2	1	0	0	0	0	0	0	0	0	1	0-0	0
3/11	New Mexico State	*3b	2	0	0	0	0	0	0	0	0	0	1	0-0	0
3/14	San José State	*3b	1	0	0	0	0	0	0	0	1	0	0	0-0	0
3/15	San José State	*2b	2	0	1	2	1	0	0	0	1	0	0	0-0	0
3/16	San José State	*2b	1	1	0	0	0	0	0	0	1	0	0	0-0	1
3/21	San Diego State	*2b	2	0	1	1	0	0	0	0	0	0	0	0-0	0
3/22	San Diego State	*2b	3	0	0	0	0	0	0	0	0	0	0	0-0	0
3/23	San Diego State	*2b	2 4	0	1	1	0	0	0	0	0	0	0	0-0	0
3/25	UC San Diego	*ss/2b *2b	4	0	1	1 0	0	0	0	1	0	0	0	0-0	0
4/2 4/2	Utah State Utah State	*2b/ss	2	0	0	1	0	0	0	0	0	0	0	0-0 0-0	0
4/5	Boise State	*2b/ss	3	1	i	1	0	0	0	0	0	0	1	0-0	0
4/6	Boise State	*2b	3	Ó	i	2	1	0	0	0	0	0	Ó	0-0	0
4/11	Colorado State	*2b/ss	3	0	Ó	0	Ó	0	0	0	0	0	Ö	0-0	0
4/12	Colorado State	*ss/2b	1	Ö	Ö	Ö	Ö	Ö	Ö	Ö	Ö	Ö	Ö	0-0	Ö
4/13	Colorado State	*ss/2b	2	Ö	1	1	Ö	Ö	Ö	Ö	0	Ö	Ö	0-0	0
4/15	UTEP	*2b	2	0	Ó	Ó	Ô	0	0	0	0	Ô	0	0-0	Ö
4/17	at Fresno State		_	Ü	Ŭ	•	Ü	Ü	•	Ü	•	Ü	Ŭ	0 0	Ü
4/18	at Fresno State														
4/19	at Fresno State														
4/22	UTEP														
4/25	Nevada														
4/26	Nevada														
4/27	Nevada														
5/1	UNLV														
5/2	UNLV														
5/3	UNLV														_
		42-35	84	10	13	16	3	0	0	3	8	2	6	1-1	4

#### **CAREER STATS**

SEASON	GP	GS	AVG.	AB	R	Н	2B	3B	HR	RBI	ТВ	SLG%	BB	SO	HBP	OB%	SF	SH	SB-SA	PO	Α	E	FLD%
2022	46	46	.245	139	24	34	4	0	6	23	56	.403	11	20	1	.301	2	1	0-0	45	69	9	.926
2023	44	44	.314	121	18	38	5	0	1	11	46	.380	8	16	2	.361	2	2	2-2	41	67	9	.923
2024	54	54	.219	151	16	33	2	1	0	11	37	.245	5	11	4	.258	3	4	6-6	265	7	5	.982
2025	42	35	.155	84	10	13	3	0	0	3	16	.190	8	6	2	.245	0	4	1-1	71	47	4	.967
TOTAL	186	179	.238	495	68	118	14	1	7	48	155	.313	32	53	9	.293	7	11	9-9	422	190	27	.958

- Member of the Leadership Council
- Named MW Freshman of the Week on Feb. 22, 2022
- Has played 6 different positions during her career: 78 starts at third, 41 games at first, 29 at shortstop, eight as the DP, 14 at second and 3 in right field
- Has started 11 at second, 10 games at third, eight at shortstop, two at first this season
- Started 39 games at first, 4 at third, 3 in right and 8 as the DP last season
- Started in 44 games, 39 games at third and 5 games at second as a sophomore
- Played 25 games at third base and 21 games at shortstop as a freshman
- Career-high 9 total bases against UC Santa Barbara on March 3, 2022
- Had a 7 game streak of reaching base (Feb. 9 to Feb. 16) and a 6-game hitting streak (Feb. 9 to Feb. 14) last season
- · Majoring in sociology with a psychology minor



JR • OF • 5-6 • R/R
Gallup, N.M. (Trinidad State College)

#### **SEASON BESTS**

Hits
Doubles
Triples
Home Runs
RBI
Runs
Walks
Stolen Bases

#### **CAREER BESTS**

Hits
Doubles
Triples
Home Runs
RBI
Runs
Walks
Stolen Bases

#### **STREAKS**

Current Career Best Hitting On-Base

#### **MULTI-HIT GAMES**

2 3 4 5+ TOTAL 2024 - - - - - -2025

#### **MULTI-RBI GAMES**

2 3 4 5+ TOTAL 2024 - - - - - -2025

					UAI	115	BY-	JA						
DATE	OPPONENT	POS	AB	R	Н	ТВ	2B	3B	HR	RBI B	В	НВР	so	SB-ATT E
2/6	Texas A&M-CC								: Play-					
2/6	Sam Houston								Play-					
2/7	Houston Christian								: Play-					
2/7	Houston								: Play-					
2/8	Houston Christian								: Play-					
2/8	Houston								Play-					
2/9	St. John's								: Play-					
2/14 2/14	Fordham St. Thomas								: Play- : Plav-					
2/14	Texas State								: Play-					
2/15	St. Thomas								: Plav-					
2/16	Texas State								: Play-					
2/21	North Dakota								: Play-					
2/22	Texas Southern								: Plav-					
2/22	North Dakota								: Play-					
2/23	Texas Southern								Play-					
2/23	Tarleton State								Play-					
2/28	Northwestern State								Play-					
2/28	Mississippi State						-Did	l Not	: Play-					
3/1	Mississippi State						-Did	l Not	: Play-					
3/1	Alabama State						-Did	l Not	Play-					
3/2	Alabama State						-Did	l Not	: Play-					
3/6	Saint Joseph's								: Play-					
3/7	San Diego								: Play-					
3/7	UPenn								: Play-					
3/8	Saint Joseph's								Play-					
3/11	New Mexico State								: Play-					
3/14	San José State								Play-					
3/15	San José State								: Play-					
3/16 3/21	San José State San Diego State								Play-					
3/21	San Diego State								: Play- : Plav-					
3/23	San Diego State								: Play-					
3/25	UC San Diego								: Play-					
4/2	Utah State								: Play-					
4/2	Utah State								: Play-					
4/5	Boise State								: Play-					
4/6	Boise State								: Play-					
4/11	Colorado State								Play-					
4/12	Colorado State								Play-					
4/13	Colorado State								Play-					
4/15	UTEP						-Did	Not	Play-					
4/17	at Fresno State													
4/18	at Fresno State													
4/19	at Fresno State													
4/22	UTEP													
4/25	Nevada													
4/26	Nevada													
4/27	Nevada													
5/1	UNLV													
5/2	UNLV													
5/3	UNLV													

#### **CAREER STATS**

<u>SEASON GP GS AVG. AB R H 2B 3B HR RBI TB SLG% BB SO HBP OB% SF SH SB-SA PO A E FLD%</u>

2024

DID NOT PLAY

TOTAL

- Named an Easton/NFCA All-America Scholar-Athlete and a MW Scholar-Athlete in 2024
- New Mexico 4A State champions in 2022 and a New Mexico 4A State runner-up in 2021
- Majoring in liberal arts and integrative studies



SO • P • 5-6 • R/R Pattonville, Texas (Prairiland HS)

#### **SEASON BESTS**

IP (high)	7.0	6x, last: Colorado St., 4-11-25
H (low)	0	3x, last: Colorado St., 4-12-25
R (low)	0	8x, last: Colorado St., 4-12-25
ER (low)	0	9x, last: Colorado St., 4-12-25
BB (low)	0	6x, last: Colorado St., 4-12-25
SO (high)	10	Northwestern State, 2-28-25
BF (high)	35	San José State, 3-16-25
NP (high)	142	Penn, 3-7-25

## CAREER BESTS(MIN. 3.0 IP)

IP (high)	8.0	UNLV, 3-23-24
H (low)	0	2x, last: Texas Southern, 2-23-25
R (low)	0	9x, last: UCSD, 3-25-25
ER (low)	0	10x, last: UCSD, 3-25-25
BB (low)	0	9x, last: Colorado St., 4-13-25
SO (high)	10	Northwestern State, 2-28-25
BF (high)	36	UNLV, 3-23-24
NP (high)	148	UNLV, 3-23-24

#### PITCHING SUPERLATIVES (MIN. 4.0 IP)

	Season	Career
5+ K	10	15
10+ K	1	1
1 R or Less	7	12
Shutout	4/1	4/1

			20	25 (	GAN	1E-	BY	-GA	ME						
DATE	OPPONENT	W-L	ERA	CG	IP	н	R	ER	вв	so	2B	3B	HR	BF	НВР
2/6	Texas A&M-CC	1-0	0.00	1	5.0	1	0	0	2	3	0	0	0	19	0
2/6	Sam Houston							id Not		-					
2/7	Houston Christian	1-0	0.0	1	7.0	4	0_	0	2	4	0	0	0	26	0
2/7	Houston							id Not							
2/8	Houston Christian	0.0	277	0	60	7		id Not			0	1	0	26	0
2/8 2/9	Houston St. John's	0-0	2.33 14.00	0	6.0 1.0	7 3	3 2	2 2	2	3	0	1 O	0	26 6	0
2/9	Fordham	0-0	5.25	0	4.0	5	4	3	2	7	1	0	0	22	3
2/14	St. Thomas	1-0	0.00	0	3.0	0	0	0	1	6	Ó	0	0	10	0
2/15	Texas State	. 0	0.00	Ü	0.0	Ü	-	id Not	Play-	-	•	•	Ū		Ü
2/15	St. Thomas	O-1	3.00	0	2.1	3	1	1	1	3	2	0	0	11	0
2/16	Texas State	O-1	15.75	0	1.1	5	3	3	1	2	1	0	0	9	0
2/21	North Dakota	1-0	0.00	0	6.0	4	0	0	5	9	2	0	0	29	1
2/22	Texas Southern							id Not							_
2/22	North Dakota	0-0	7.50	0	4.2	4	6	5	3	5	1	0	1	22	0
2/23 2/23	Texas Southern Tarleton State	1-0	0.00	0	4.2	0	0	0 id Not	1 Dlav	6	0	0	0	15	0
2/23	Northwestern State	1_0	2.80	1	5.0	4	-D	2	O Play	10	0	1	0	20	0
2/28	Mississippi State	1-0	2.00	'	5.0	4		id Not			O	- 1	O	20	O
3/1	Mississippi State	0-1	0.00	0	0.0	3	3	3	Ω	0	0	0	2	3	0
3/1	Alabama State	0 1	0.00	0	0.0	0		id Not	-	-	0	0	_	0	O
3/2	Alabama State	1-0	0.00	1	7.0	2	0	0	1	9	0	0	0	24	0
3/6	Saint Joseph's	1-0	0.00	0	4.0	5	2	0	2	7	0	0	0	19	0
3/7	San Diego							id Not							
3/7	UPenn	1-0	1.00	1	7.0	5	1	1	3	6	2	0	0	31	1
3/8	Saint Joseph's							id Not							
3/11	New Mexico State	0-1	2.63	0	2.2	4	-D	id Not 1	Play-	2	0	0	0	16	1
3/14 3/15	San José State San José State	1-0	2.63	0	2.2	6	1	1	0	1	2	0	0	14	0
3/16	San José State	1-0	2.00	1	7.0	6	4	2	4	5	2	0	0	35	0
3/21	San Diego State	1 0	2.00		7.0	0		id Not		-	_	0	0	00	O
3/22	San Diego State	0-0	4.67	0	3.0	4	2	2	2	4	0	1	0	15	0
3/23	San Diego State	0-0	1.62	0	4.1	3	4	1	3	2	0	0	0	21	1
3/25	UC San Diego	1-0	0.00	1	7.0	4	0	0	0	4	0	0	0	25	0
4/2	Utah State	0-0	8.08	0	4.1	8	5	5	1	2	3	0	1	23	1
4/2	Utah State	0-0	15.75	0	1.1	4	4	3	1	0	2	0	0	10	1
4/5	Boise State	1-0	1.24	0	5.2	5	1 3	1	1	8	0	0	1	23	0
4/6 4/11	Boise State Colorado State	0-0 1-0	10.50 2.00	0	2.0 7.0	2 11	3	3 2	1 0	4 4	0	0	1	11 32	1 1
4/11	Colorado State	0-0	0.00	Ö	1.0	0	0	0	0	1	0	0	0	32	Ó
4/13	Colorado State	0-1	3.50	0	4.0	7	4	2	Ö	3	0	1	0	21	1
4/15	UTEP	0 1	0.00	0	1.0	,		id Not			0		O	21	,
4/17	at Fresno State														
4/18	at Fresno State														
4/19	at Fresno State														
4/22	UTEP														
4/25	Nevada														
4/26	Nevada														
4/27 5/1	Nevada UNLV														
5/1	UNLV														
5/3	UNLV														

#### **CAREER STATS**

8 120.0 119 64 45 42 120 19 4

SEASON	GS	APP	CG	W-L	ERA	SHO	SV	IP	Н	R	ER	BB	SO	2B	3B	HR	BF	NP-STK	WP	HBP	PO	Α	E	FLD%
2024	24	40	9	10-19	5.05	0/0	1	147.0	167	119	106	68	90	26	8	24	694	2473-1406	8	19	3	23	1	.963
2025	20	29	8	14-6	2.62	4/1	1	120.0	119	64	45	42	120	19	4	7	485	2110-1303	3	12	2	26	2	.933
TOTAL	44	69	17	24-25	3.96	4/1	2	267.0	286	183	151	110	210	45	12	31	1235	4583-2709	11	31	5	49	3	.947

#### **HIGHLIGHTS**

14-6

2.62

- Named MW Pitcher of the Week on March 10, 2025
  Pitched 2 complete-game shutouts in first 2 starts, went 14.2 innings before allowing a run
  Seven appearances of not allowing a run, including four shutouts
  Second in the MW in strikeouts looking and strikeouts and tied for most wins. Fifth in ERA.
  40th in NCAA in strikeouts, 85th in strikeouts per 7 innings (7.0), 17th in shutouts, 38th in wins, 73rd in innings pitched, 49th in appearances and 54th in games started.
  11 games with 5 or more strikeouts this season, had 5 last season
  Named MW Freshman of the Week on March 25, 2024
  Earned save against Marist on Feb. 18 last season
  3 appearances not allowing a run, 23 appearances with multiple strikeouts, 5 w/ 5+ last season
  Named District 12-3A Newcomer of the Year, All-RRV Pitcher of the Year and the Prairiland HS Softball MVP in 2021
- Named District 12-3A Newcomer of the Year, All-RRV Pitcher of the Year and the Prairiland HS Softball MVP in 2021
  TGCA all-state, District 12-3 MVP, Prairiland Co-MVP, All-RRV Co-MVP in 2022
  Involved in robotics in high school, and won the 2021 Prairiland Robotics Award. Her robotics team placed third at the Robotics state qualifier.
  Majoring in business administration

541 12



JR • UTIL • 5-8 • R/R Little Elm, Texas (UC San Diego)

#### **SEASON BESTS**

1	3x, last: Alabama State, 3-1-25
	1

#### CAREER BESTS

Hits	2	Syracuse, 3-12-23
Doubles	1	2x, last: Cal Poly, 5-10-24
Triples		
Home Runs		
RBI	1	Syracuse, 3-12-23
Runs	2	Syracuse, 3-12-23
Walks	1	6x, last: Alabama State, 3-1-25
Stolen Bases	1	Western Carolina, 3-7-23

## STREAKS

	Current	Career Best
Hitting		2
On-Base		2

## **MULTI-HIT GAMES**

	2	3	4	5+	TOTAL
2023	1	-	-	-	1
2024	-	-	-	-	-
2025					

#### **MULTI-RBI GAMES**

	2	3	4	5+	TOTAL
2023	-	-	-	-	-
2024	-	-	-	-	-
2025					

			20	25 (	GAI	ME-	BY-	GA	ME						
DATE	OPPONENT	POS	AB	R	н	ТВ	2B	3B	HR	RBI	ВВ	НВР	so	SB-ATT	Е
2/6	Texas A&M-CC								t Play						
2/6	Sam Houston	ph/3b	2	0	0	0	0	0	0	0	0	0	0	0-0	0
2/7	Houston Christian						-Di	d No	t Play	-					
2/7	Houston						-Di	d No	t Play	-					
2/8	Houston Christian						-Di	d No	t Play	-					
2/8	Houston						-Di	d No	t Play	-					
2/9	St. John's	ph/3b	2	0	0	0	0	0	0	0	1	0	1	0-0	0
2/14	Fordham						-Di	d No	t Play	-					
2/14	St. Thomas								t Play						
2/15	Texas State						-Di		t Play						
2/15	St. Thomas	ph	1	0	0	0	0	0	0	0	0	0	1	0-0	0
2/16	Texas State								t Play						
2/21	North Dakota						-Di		t Play						
2/22	Texas Southern	*3b	3	0	0	0	0	0	0	0	1	0	0	0-0	0
2/22	North Dakota								t Play						
2/23	Texas Southern						-Di		t Play						
2/23	Tarleton State	ph	1	0	0	0	0	0	0	0	0	0	0	0-0	0
2/28	Northwestern Stat								t Play						
2/28	Mississippi State	*3b	2	0	0	0	0	0	0	0	0	0	1	0-0	0
3/1	Mississippi State	ph/c	2	0	0	0	0	0	0	0	0	0	1	0-0	0
3/1	Alabama State	ph	0	1	0	0	0	0	0	0	1	0	0	0-0	0
3/2	Alabama State								t Play						
3/6	Saint Joseph's								t Play						
3/7	San Diego								t Play						
3/7	UPenn	ph	1	0	0	0	0	0	0	0	0	0	0	0-0	0
3/8	Saint Joseph's	ph	1	0	0	0	0	0	0	0	0	0	0	0-0	0
3/11	New Mexico State								t Play						
3/14	San José State								t Play						
3/15	San José State								t Play						
3/16	San José State								t Play						
3/21	San Diego State								t Play						
3/22	San Diego State		_		_	_			t Play		_	_			_
3/23	San Diego State	3b	1	0	0	0	0	0	0	0	0	0	0	0-0	0
3/25	UC San Diego	ph/c	1	0	0	0	0	0	0	0	0	0	1	0-0	0
4/2	Utah State								t Play						
4/2	Utah State								t Play						
4/5	Boise State								t Play						
4/6	Boise State								t Play						
4/11	Colorado State								: Play-						
4/12	Colorado State								: Play						
4/13	Colorado State								: Play-						
4/15	UTEP						-Dic	d Not	: Play						
4/17	at Fresno State														
4/18	at Fresno State														
4/19	at Fresno State														
4/22	UTEP														
4/25	Nevada														
4/26	Nevada														
4/27	Nevada														
5/1	UNLV														
5/2	UNLV														
5/3	UNLV	10.0	17	1							7			0.0	_
		12-2	17	1	0	0	0	0	0	0	3	0	5	0-0	0

									C	ΑI	₹E	ER :	ST.	ΑT	S								
SEASON	I GP	GS	AVG.	AB	R	Н	2B	3B	HR	RBI	ТВ	SLG%	ВВ	so	НВР	OB% SF	SH	SB-SA	РО	Α	Е	FLD%	
2023*	21	6	.172	29	3	5	1	0	0	1	6	.207	2	5	1	.250 0	0	1-1	3	0	0	1.000	
2024*	12	4	.214	14	0	3	1	0	0	0	4	.286	1	5	0	.267 0	0	0-0	9	0	0	1.000	
2025	12	2	.000	17	1	0	0	0	0	0	0	.000	3	5	0	.150 0	0	0-0	3	2	0	1.000	
TOTAL	45	12	.133	60	4	8	2	0	0	1	10	.167	6	15	1	.224 0	0	1-1	15	2	0	1.000	
* at UC S	* at UC San Diego																						

- As a freshman, made 6 starts with 4 in the outfield, 2 as DP, and played in 21 games with a pinch hit 14 games.
- •In 2024, made 3 starts in the outfield, 1 as DP.
- Recorded first collegiate hit against Stonehill College on Feb. 10, 2023, which resulted in 1 RBI
- Majoring in liberal arts and integrative studies



JR • P • 5-8 • R/R Covina, Calif. (Paris Junior College)

#### **SEASON BESTS**

IP (high)	0.1	Texas Southern, 2-22-25
H (low)	1	Texas Southern, 2-22-25
R (low)	1	Texas Southern, 2-22-25
ER (low)	1	Texas Southern, 2-22-25
BB (low)	1	Texas Southern, 2-22-25
SO (high)		
BF (high)	3	Texas Southern, 2-22-25
NP (high)	17	Texas Southern, 2-22-25

#### CAREER BESTS(MIN. 3.0 IP)

IP (high)
H (low)
R (low)
ER (low)
BB (low)
SO (high)
BF (high)
NP (high)

#### PITCHING SUPERLATIVES (MIN. 4.0 IP)

	Season	Career
5+ K		
10+ K		
1R or Less		
Shutout		

			20	25 (	GAN	1E-	BY-0	GΑ	ME						
DATE	OPPONENT	W-L	ERA	CG	IP	Н		ER	вв		2B	3B	HR	BF	НВР
2/6	Texas A&M-CC								Play						
2/6	Sam Houston								Play						
2/7 2/7	Houston Christian Houston								Play						
2/8	Houston Christian								Play Play						
2/8	Houston								Play						
2/9	St. John's								Play						
2/14	Fordham								Play						
2/14	St. Thomas						-Did	Not	Play	-					
2/15	Texas State								Play						
2/15	St. Thomas								Play						
2/16	Texas State								Play						
2/21 2/22	North Dakota Texas Southern	0-0	21.00	0	0.1	1	-Dia	Not	Play 1	'- O	1	0	0	3	0
2/22	North Dakota	0-0	21.00	U	0.1	- 1			Play	-	- 1	U	U	3	U
2/23	Texas Southern								Play						
2/23	Tarleton State								Play						
2/28	Northwestern State								Play						
2/28	Mississippi State						-Did	Not	Play	-					
3/1	Mississippi State						-Did	Not	Play	-					
3/1	Alabama State								Play						
3/2	Alabama State								Play						
3/6	Saint Joseph's								Play						
3/7 3/7	San Diego UPenn								Play Play						
3/8	Saint Joseph's								Play						
3/11	New Mexico State								Play						
3/14	San José State								Play						
3/15	San José State								Play						
3/16	San José State						-Did	Not	Play	-					
3/21	San Diego State						-Did	Not	Play	-					
3/22	San Diego State								Play						
3/23	San Diego State								Play						
3/25	UC San Diego								Play						
4/2 4/2	Utah State								Play						
4/2 4/5	Utah State Boise State								Play Play						
4/6	Boise State								Play						
4/11	Colorado State						-Did								
4/12	Colorado State						-Did		_						
4/13	Colorado State						-Did								
4/15	UTEP						-Did	Not	Play	-					
4/17	at Fresno State														
4/18	at Fresno State														
4/19	at Fresno State														
4/22	UTEP														
4/25	Nevada														
4/26 4/27	Nevada Nevada														
5/1	UNLV														
5/2	UNLV														
5/3	UNLV														
		0-0	21.00	0	0.1	1	1	1	1	0	1	0	0	3	0

# SEASON GS APP CG W-L ERA SHO SV IP H R ER BB SO 2B 3B HR BF NP-STK WP HBP PO A E FLD% 2025 0 1 0 0-0 21.00 0 0 0.1 1 1 1 1 0 1 0 0 3 17-10 2 0 0 0 0 0.000 TOTAL 0 1 0 0-0 21.00 0 0 0.1 1 1 1 1 1 0 1 0 0 3 17-10 2 0 0 0 0 0.000

- Compiled a 2.23 ERA in 166.0 innings pitched last season, and registered 142 strikeouts for an average of 5.99 per game.
- Threw 17 complete games in 29 starts and made 34 appearances, throwing seven shut-
- Ranked fourth nationally for most wins in the NJCAA with 24 wins and also added two saves
- Appeared in 17 games with six starts and three complete games as a freshman, throwing 50.2 innings with 30 strikeouts
- Majoring in liberal arts and integrative studies



FR • UTIL • 5-4 • R/R
Grand Prairie, Texas (South Grand Prairie HS)

#### **SEASON BESTS**

Hits
Doubles
Triples
Home Runs
RBI
Runs
Walks
Stolen Bases

#### **CAREER BESTS**

Hits
Doubles
Triples
Home Runs
RBI
Runs
Walks
Stolen Bases

#### **STREAKS**

Current Career Best Hitting On-Base

#### **MULTI-HIT GAMES**

2 3 4 5+ TOTAL 2025

#### **MULTI-RBI GAMES**


2 3 4 5+ TOTAL 2025

			2025	<b>GAME-</b>	BY-G	AME				
DATE		POS	AB R	н тв		B HR		НВР	so	SB-ATT E
2/6	Texas A&M-CC					Not Play-				
2/6	Sam Houston					Not Play-				
2/7	Houston Christian					Not Play-				
2/7	Houston					Not Play-				
2/8	Houston Christian					Not Play-				
2/8	Houston					Not Play-				
2/9	St. John's					Not Play-				
2/14	Fordham St. Thomas					Not Play-				
2/14 2/15	Texas State					Not Play- Not Play-				
2/15	St. Thomas					Not Play-				
2/16	Texas State					Not Play-				
2/21	North Dakota					Not Play				
2/22	Texas Southern					Not Play				
2/22	North Dakota					Not Play				
2/23	Texas Southern					Not Play-				
2/23	Tarleton State					Not Play-				
2/28	Northwestern State					Not Play				
2/28	Mississippi State					Not Play-				
3/1	Mississippi State					Not Play-				
3/1	Alabama State					Not Play-				
3/2	Alabama State					Not Play-				
3/6	Saint Joseph's					Not Play-				
3/7	San Diego				-Did I	Not Play-	•			
3/7	UPenn				-Did I	Not Play-	-			
3/8	Saint Joseph's				-Did I	Not Play-	-			
3/11	New Mexico State				-Did I	Not Play-				
3/14	San José State				-Did I	Not Play-				
3/15	San José State				-Did I	Not Play-				
3/16	San José State				-Did I	Not Play-	-			
3/21	San Diego State					Not Play-				
3/22	San Diego State					Not Play-				
3/23	San Diego State					Not Play-				
3/25	UC San Diego					Not Play-				
4/2	Utah State					Not Play-				
4/2	Utah State					Not Play-				
4/5	Boise State					Not Play-				
4/6	Boise State					Not Play-				
4/11	Colorado State					Not Play-				
4/12	Colorado State					Not Play-				
4/13	Colorado State					Not Play-				
4/15	UTEP				-Dia i	Not Play-				
4/17	at Fresno State									
4/18	at Fresno State									
4/19 4/22	at Fresno State UTEP									
	Nevada									
4/25 4/26	Nevada Nevada									
4/27	Nevada									
5/1	UNLV									
5/2	UNLV									
5/3	UNLV									
<u> </u>	0112									

#### **CAREER STATS**

<u>SEASON GP GS AVG. AB R H 2B 3B HR RBI TB SLG% BB SO HBP OB% SF SH SB-SA PO A E FLD%</u>
2025
TOTAL

- Majoring in chemistry
- 3x district champion (2021, 2022, 2023). Team was bi-district champion in 2021, reached the regional quarterfinals in 2022 and area champions in 2023
- Named first team all-district her freshman through junior years, was the offensive player of the year and second team all-metroplex in 2022



SO • UTIL • 5-5 • R/R Thousand Oaks, Calif. (Louisville HS)

#### **SEASON BESTS**

Hits	2	3x, last: Colorado St., 4-11-25
Doubles	2	San José State, 3-16-25
Triples		
Home Runs	1	Mississippi State, 3-1-25
RBI	3	Alabama State, 3-2-25
Runs	2	2x, last: St. Joseph's, 3-6-25
Walks	1	3x, last: Colorado St., 4-12-25
Stolen Bases	1	5x, last: Colorado St., 4-12-25

## **CAREER BESTS**

Hits	2	3x, last: Colorado St., 4-11-25
Doubles	2	San José State, 3-16-25
Triples		
Home Runs	1	Mississippi State, 3-1-25
RBI	3	Alabama State, 3-2-25
Runs	2	3x, last: St. Joseph's, 3-6-25
Walks	1	8x, last: Colorado St., 4-12-25
Stolen Bases	1	7x, last: Colorado St., 4-12-25

#### STREAKS

	Current	Career Best	
Hitting	1	5	
On-Base	1	6	

#### **MULTI-HIT GAMES**

	2	3	4	5+	TOTAL
2024	-	-	-	-	-
2025	3				3

#### **MULTI-RBI GAMES**

	2	3	4	5+	TOTAL
2024	-	-	-	-	-
2025	3	1			4

2025 GAME-BY-GAME															
DATE	OPPONENT	POS	AB	R	н	тв	2B	3B	HR	RBI	ВВ	НВР	so	SB-ATT E	
2/6	Texas A&M-CC	*cf	1	1	0	0	0	0	0	0	0	1	0	0-0	
2/6	Sam Houston	*cf	0	0	0	0	0	0	0	0	0	0	0	0-0 0	
2/7	Houston Christian	cf	0	0	0	0	0	0	0	0	0	0	0	0-0 0	)
2/7 2/8	Houston Houston Christian	pr	0	0	0	0	-D	id No 0	t Play O	/- O	0	0	0	0-0 0	١
2/8	Houston	cf	0	0	0	0	0	0	0	0	0	0	0	0-0 0	
2/9	St. John's	pr	Ö	1	Ö	Ö	Ö	Ö	Ö	Ö	Ö	Ö	Ö	0-0 0	
2/14	Fordham	*cf	1	0	0	0	0	0	0	0	0	0	0	0-0 0	)
2/14	St. Thomas	pr/cf	0	2	0	0	0	0	0	0	0	1	0	0-0	
2/15	Texas State	*cf	3	0	1	1	0	0	0	0	0	0	2	0-0 0	
2/15	St. Thomas	pr	0	1	0	0	0	0	0	0	0	0	0	0-0	
2/16 2/21	Texas State North Dakota	cf *cf	2 2	1 O	1 1	1 1	0	0	0	0	0	0	0	0-0 0	
2/21	Texas Southern	*cf	2	1	i	i	0	0	0	Ó	0	1	0	0-0 0	
2/22	North Dakota	*cf	3	i	i	i	Ö	Ö	Ö	Ö	Ö	Ö	Ö	0-0 0	
2/23	Texas Southern	*cf	3	0	0	0	0	0	0	0	0	O	0	0-0 0	)
2/23	Tarleton State	*3b	1	0	0	0	0	0	0	0	0	0	0	0-0	)
2/28	Northwestern Stat		2	1	1	1	0	0	0	1	0	0	0	0-0 0	
2/28	Mississippi State	*cf	1	1	0	0	0	0	0	1	0	1	1	0-0	
3/1 3/1	Mississippi State Alabama State	*cf *cf	3 2	1 0	1 1	4 1	0	0	1 O	2	0	0	0	0-0 0 0-0 1	
3/2	Alabama State	*cf	4	0	Ó	Ó	0	0	0	3	0	0	0	0-0 0	
3/6	Saint Joseph's	*cf	3	2	1	1	Ö	Ö	Ö	Ö	Ô	Ö	1	0-0 0	
3/7	San Diego	*cf	ī	Ō	Ó	Ó	Õ	Õ	Ö	Õ	Ö	Ö	Ó	0-0 0	
3/7	UPenn	*cf	2	0	1	1	0	0	0	0	0	0	1	1-1 O	
3/8	Saint Joseph's	*cf	3	1	2	3	1	0	0	2	0	0	0	0-0 0	
3/11	New Mexico State	- ,	3 1	0	0	0	0	0	0	0	0	0	1	0-0 0	
3/14 3/15	San José State San José State	*cf *cf	3	0	1	0	0	0	0	0	0	1 0	0	1-1 O	
3/16	San José State	*cf	3	Ó	2	4	2	0	0	2	0	0	1	0-0 0	
3/21	San Diego State	*cf	3	Ö	Ō	Ö	Ō	Ö	Ö	Ō	Ö	Ö	3	0-0 0	
3/22	San Diego State	*cf	3	1	1	1	0	0	0	0	0	0	0	1-1 O	)
3/23	San Diego State	*cf	3	0	0	0	0	0	0	0	0	0	1	0-0	
3/25	UC San Diego	*3b	2	1	1	1	0	0	0	0	0	1	1	0-0 0	
4/2	Utah State	*cf	3	0	0	0	0	0	0	0	0	0	1	0-0 1	
4/2 4/5	Utah State Boise State	*cf *cf	3 2	0	1 1	1 1	0	0	0	0	0	0	0	0-0 0	
4/6	Boise State	*cf	1	0	Ó	Ó	0	0	0	0	Ö	0	1	0-0 0	
4/11	Colorado State	*cf/3b	2	2	2	2	0	0	0	Ô	1	Ô	Ó	0-0	
4/12	Colorado State	*3b	2	Ō	1	1	Õ	Õ	Õ	1	1	Õ	Ö	1-1 O	)
4/13	Colorado State	*3b	1	0	0	0	0	0	0	0	0	0	0	0-0 1	
4/15	UTEP	cf	1	0	1	1	0	0	0	0	0	0	0	0-0 0	)
4/17	at Fresno State														
4/18	at Fresno State														
4/19 4/22	at Fresno State UTEP														
4/25	Nevada														
4/26	Nevada														
4/27	Nevada														
5/1	UNLV														
5/2	UNLV														
5/3	UNLV	41 77	7-	10	07					1.					
		41-33	75	18	23	29	3	0	1	14	3	6	16	5-5 3	•

#### **CAREER STATS**

SEASON	GP	GS	AVG.	AB	R	Н	2B	3B	HR	RBI	TB	SLG%	BB	SO	HBP	OB%	SF	SH	SB-SA	PO	Α	E	FLD%
2024	31	17	.111	36	6	4	0	0	0	0	4	.111	5	10	1	.238	0	2	2-2	25	0	0	1.000
2025	41	33	.307	75	18	23	3	0	1	14	29	.387	3	16	6	.381	0	6	5-5	39	9	3	.941
TOTAL	72	50	.243	111	24	27	3	0	1	14	33	.297	8	26	7	.333	0	8	7-7	64	9	3	.961

- $\bullet$  Leads team with 5 stolen bases and tied for lead with 6 hit-by-pitches, third in runs scored, fifth in batting average, on-base % and slugging %
- Had a career-best 5-game hitting streak and 6-game streak of reaching base this season
- Double in 5th inning of March 16 game against San José State scored 2 runs to break 3-3 tie in 6-4 Lobo win.
- Started 17 games with 8 games in center, 1 in left, 7 in right and 1 as DP last season
- Played both third and in the outfield in high school
- Ranked 68th in the country for the class of 2023 by Extra Innings Softball
- Played for Athletics Wellbaum and Firecrackers Rico
- Majoring in psychology



FR • C/INF • 5-7 • L/L San Marcos, Texas (San Marcos HS)

#### **SEASON BESTS**

Hits	5	Utah State, 4-2-25
Doubles	2	Utah State, 4-2-25
Triples		
Home Runs	1	3x, last: Penn, 3-7-25
RBI	4	Texas Southern, 2-22-25
Runs	1	8x, last: Utah State, 4-2-25
Walks	2	3x, last: Utah State, 4-2-25
Stolen Bases		

#### CAREER BESTS

_		
Hits	5	Utah State, 4-2-25
Doubles	2	Utah State, 4-2-25
Triples		
Home Runs	1	3x, last: Penn, 3-7-25
RBI	4	Texas Southern, 2-22-25
Runs	1	8x, last: Utah State, 4-2-25
Walks	2	3x, last: Utah State, 4-2-25
Stolen Bases		

#### STREAKS

	Current	Career Best
Hitting		5
On-Base		9

#### **MULTI-HIT GAMES**

	2	3	4	5+	TOTAL
2025	8	1		1	10

#### **MULTI-RBI GAMES**

	2	3	4	5+	TOTAL	
2025	3	2	1		6	

	2025 GAME-BY-GAME														
DATE	OPPONENT	POS	AB	R	н	тв	2B	3B	HR	RBI	вв	НВР	so	SB-ATT	E
2/6	Texas A&M-CC	ph	0	0	0	0	0	0	0	0	1	0	0	0-0	0
2/6	Sam Houston	ph	0	0	0	0	0	0	0	0	1	0	0	0-0	0
2/7	Houston Christian	*dp	3	0	1	1	0	0	0	0	0	0	0	0-0	0
2/7	Houston	*C	1	0	1	1	0	0	0	1	1	0	0	0-0	0
2/8	Houston Christian	*C	4 5	O 1	0	0 5	0	0	0	0	0	0	2 1	0-0	0
2/8 2/9	Houston St. John's	*dp *dp	5 4	0	1	1	0	0	0	0	0	0	2	0-0	0
2/9	Fordham	*c	2	0	1	1	0	0	0	1	0	0	0	0-0	0
2/14	St. Thomas	*dp	2	0	1	1	0	0	0	1	1	0	0	0-0	0
2/15	Texas State	*1b	2	0	Ó	Ó	Ô	0	Ö	Ó	Ó	Ô	1	0-0	Ö
2/15	St. Thomas	*dp/c	4	Ô	1	1	0	0	Ö	0	0	Ô	1	0-0	0
2/16	Texas State	*c/1b	4	Ö	2	2	Õ	Õ	Õ	2	Õ	Ö	1	0-0	Ō
2/21	North Dakota	*c	3	0	1	1	0	0	0	0	1	0	1	0-0	0
2/22	Texas Southern	*dp	3	1	2	5	0	0	1	4	1	0	1	0-0	0
2/22	North Dakota	*dp	2	1	1	2	1	0	0	1	1	0	0	0-0	1
2/23	Texas Southern	*C	1	0	0	0	0	0	0	0	2	0	1	0-0	0
2/23	Tarleton State	*dp	3	0	0	0	0	0	0	0	0	0	1	0-0	0
2/28	Northwestern Stat		1	1	1	2	1	0	0	1	1	0	0	0-0	0
2/28	Mississippi State	*dp	3	0	0	0	0	0	0	0	0	0	1	0-0	0
3/1	Mississippi State	*C	2	0	0	0	0	0	0	0	0	0	1	0-0	0
3/1 3/2	Alabama State Alabama State	*c *c	3 2	1 1	2	2	0	0	0	1	1 2	0	0	0-0 0-0	0
3/6	Saint Joseph's	*c	2	Ó	1	2	1	0	0	3	0	0	0	0-0	0
3/7	San Diego	*c	1	0	1	1	Ó	0	0	0	1	0	0	0-0	0
3/7	UPenn	*C	3	1	i	4	Ô	0	1	1	Ó	Ô	0	0-0	0
3/8	Saint Joseph's	*C	2	Ó	Ö	Ö	Ö	Ö	Ö	Ö	1	Ö	Ö	0-0	Ö
3/11	New Mexico State		4	Ö	2	3	ī	Õ	Õ	Õ	Ó	Ö	ĩ	0-0	Ō
3/14	San José State	*C	3	0	1	2	1	0	0	1	0	0	0	0-0	0
3/15	San José State	*C	4	0	3	4	1	0	0	1	0	0	0	0-0	0
3/16	San José State	*C	4	0	0	0	0	0	0	0	0	0	3	0-0	0
3/21	San Diego State	*C	3	0	0	0	0	0	0	0	0	0	0	0-0	0
3/22	San Diego State	*C	3	0	1	1	0	0	0	1	0	0	0	0-0	0
3/23	San Diego State	*C	3	0	0	0	0	0	0	0	0	0	1	0-0	0
3/25	UC San Diego	*C	3	0	1	1	0	0	0	1	0	0	0	0-0	0
4/2	Utah State	*c *c	5 2	1 0	5 2	7 2	2	0	0	3 1	0	0	0	0-0 0-0	0
4/2 4/5	Utah State Boise State	*C	2	0	0	0	0	0	0	1	0	0	0	0-0	0
4/6	Boise State	*c	4	0	2	2	0	0	0	2	0	0	0	0-0	0
4/11	Colorado State	*c	2	0	Ó	0	0	0	0	Ó	0	0	2	0-0	1
4/12	Colorado State	*C	3	Ö	Ö	Ö	Ö	Ö	Ö	Ö	Ö	Ö	3	0-0	Ó
4/13	Colorado State	*C	2	Ô	1	1	0	Ö	Ö	0	1	Ö	Ö	0-0	1
4/15	UTEP	*C	1	Ö	Ö	Ö	Ö	Ö	Ö	Ö	1	Ö	Ö	0-0	Ö
4/17	at Fresno State														
4/18	at Fresno State														
4/19	at Fresno State														
4/22	UTEP														
4/25	Nevada														
4/26	Nevada														
4/27	Nevada														
5/1	UNLV														
5/2	UNLV														
5/3	UNLV	12.10	110	8	40	FO	9	0	3	70	19	0	25	0.0	
		42-40	110	ŏ	40	58	9	U	5	30	19	U	25	0-0	3

#### **CAREER STATS**

SEASON	GP	GS	AVG.	AB	R	Н	2B	3B	HR	RBI	TB	SLG%	BB	SO	HBP	OB%	SF	SH	SB-SA	PO	Α	Ε	FLD%
2025	42	40	.364	110	8	40	9	0	3	30	58	.527	19	25	0	.444	4	0	0-0	156	8	3	.982
TOTAL	12	40	364	110	Q	40	۵	Λ	3	30	5.0	527	10	25	Λ	111	1	Λ	0-0	156	Q	3	082

- Named MW Freshman of the Week on April 7
- Holds team lead in RBI, sac flies and walks. Second in batting average, slugging %, on-base % and total bases. Tied for team lead in home runs, tied for third in hits.
- Went 5-5 in first game at Utah State, the only Lobo in program history to go 5-5 in a game and with the most hits in a game by a Lobo.
- Walked off the Lobos in the March 15 game against San José State with single to right in 5-4 Lobo win.
- Had 2 clutch hits against Houston on Feb. 8, with a single with 2 outs in the 7th tying the game at 3. Hit a HR in the top of the 10th to give UNM 4-3 lead.
- Undecided on major
- Named as a second team all-district catcher in 2022, a 27-6A first team all-district catcher in 2023, team MVP and to the All-Central Texas Third Team Catcher by the Austin American Statesman in 2023



SR • C/INF • 5-6 • R/R Fort Worth, Texas (Stephen F. Austin)

#### **SEASON BESTS**

Hits	3	Houston, 2-8-25
Doubles	2	UCSD, 3-25-25
Triples		
Home Runs	1	2x, last: San Diego St., 3-23-25
RBI	3	Utah State, 4-2-25
Runs	1	12x, last: Utah State, 4-2-25
Walks	2	San Diego State, 3-22-25
Stolen Bases	1	2x, last: North Dakota, 2-21-25

#### **CAREER BESTS**

Hits	3	2x, last: Houston, 2-8-25
Doubles	2	UCSD, 3-25-25
Triples	1	Missouri St., 2-20-22
Home Runs	1	6x, last: San Diego St., 3-23-25
RBI	4	Southern Utah, 4-1-23
Runs	2	3x, last: Marist, 2-16-24
Walks	2	5x, last: San Diego St., 3-22-25
Stolen Bases	1	6x, last: North Dakota, 2-21-25

#### STREAKS (AT UNM)

	Current	Career Best	
Hitting	1	4	
On-Base	1	5	

#### **MULTI-HIT GAMES**

	2	3	4	5+	TOTAL
2022	7	1	-	-	8
2023	6	-	-	-	6
2024	1	-	-	-	1
2025	2	1			3

#### **MULTI-RBI GAMES**

	2	3	4	5+	TOTAL
2022	3	-	-	-	3
2023	1	-	1	-	2
2024	2	-	-	-	2
2025		1			1

			20	25 (	GAI	ME-	BY.	-GA	ME						
DATE	OPPONENT	POS	АВ	R	н	тв	2B	3B	HR	RBI	вв	НВР	so	SB-ATT	E
DATE  2/6 2/6 2/7 2/8 2/8 2/9 2/14 2/15 2/15 2/15 2/16 2/21 2/22 2/23 2/28 3/1 3/2 3/6 3/7 3/8 3/11 3/14 3/15 3/16 3/21 3/22 4/2 4/13 4/15 4/17 4/18 4/19 4/22 4/25 4/26 4/27 5/1 5/2 5/3	Texas A&M-CC Sam Houston Houston Christian Houston Houston Christian Houston St. John's Fordham St. Thomas Texas State St. Thomas Texas State St. Thomas Texas State North Dakota Texas Southern North Dakota Texas Southern State Northwestern State Mississippi State Mississippi State Alabama State Saint Joseph's San Diego UPenn Saint Joseph's New Mexico State San José State San José State San José State San Diego State Colorado State UC San Diego Utah State Utah State Boise State Boise State Colorado State Colorado State Colorado State UTEP At Fresno State at Fresno State at Fresno State at Fresno State UTEP Nevada Nevada Nevada Nevada Nevada UNLV UNLV	*c *c *c *sb/c *3b *c *c *3b *c *3b *c *3b *c *3b *c *3b *2b *3b *2b *2b *2b *2b *2b *2b *2b	2 1 2 3 2 2 2 2 1 4 2 2 2 2 2 1 1 2 2 2 2 2 1 2 3 3 2 2 2 2	0 0 0 0 1 1 0 0 0 0 0 1 1 0 0 0 0 0 0 0	H 0 0 0 0 0 0 0 0 1 1 0 0 0 1 1 0 0 0 1 1 1 1 2 0 0 1 1 1 1 1 1 1 1 1 1 1 1 1	TB 0 0 0 0 0 0 0 0 0 0 0 0 0 0 0 0 0 0 0	2B 0 0 0 0 0 0 0 0 0 0 0 0 0 0 0 0 0 0 0	3B 0 0 0 0 0 0 0 0 0 0 0 0 0 0 0 0 0 0 0	HR 0 0 0 0 0 0 0 0 0 0 0 0 0 0 0 0 0 0 0	RBI 0 0 0 0 0 0 0 0 0 0 0 0 0 0 0 0 0 0 0	BB 0 1 0 0 0 0 0 0 0 0 1 0 0 0 0 0 0 0 1 0	HBP 0 0 0 0 0 0 0 0 0 0 0 0 0 0 0 0 0 0 0	1 0 0 0 0 0 0 0 0 0 0 0 0 0 0 0 0 0 0 0	SB-ATT  O-O O-O O-O O-O O-O O-O O-O O-O O-O	E 0 0 0 0 0 0 1 0 0 0 0 0 0 0 0 0 0 0 0
		42-40	92	12	19	31	6	0	2	10	14	5	11	2-2	4

#### **CAREER STATS**

SEASON	GP	GS	AVG.	AB	R	н	2B	3B	HR	RBI	тв	SLG%	ВВ	so	НВР	OB%	SF	SH	SB-SA	РО	Α	Е	FLD%
2022*	55	53	.245	155	11	38	6	1	2	16	52	.335	8	33	1	.285	1	2	0-0	112	50	5	.970
2023*	51	50	.212	118	19	25	4	0	2	13	35	.297	10	18	4	.293	1	2	1-2	112	80	10	.950
2024	53	51	.173	104	10	18	3	0	0	9	21	.202	12	17	4	.281	1	4	3-4	97	68	12	.932
2025	42	40	.207	92	12	19	6	0	2	10	31	.337	14	11	5	.339	1	4	2-2	103	47	4	.974
TOTAL	201	194	.213	469	52	100	19	1	6	48	139	.296	44	79	14	.298	4	12	6-8	424	245	31	.956
*at SFA																							

- Member of the Leadership Council
- Played at SFA for 2 seasons, graduated from Brewer High School in 2021
- Recorded a hit in 19 games with multiple hits in six games and at least one RBI in nine games in 2023
- Threw out 5 runners sophomore season
- Threw out 4 runners last season with 2 against Houston Christian
- Started 10 games at third, 7 at second and 12 behind the plate this season
- Started 36 games at third, 15 games at catcher last season
- Posted a hit in 28 games with 2 five-game hitting streaks, 8 multi-hit games and drove in a run in 13 games as a freshman
- Played for Coach Dickson her freshman season
- Majoring in liberal arts



FR • INF • 5-10 • R/R Long Beach, Calif. (St. Anthony HS)

#### **SEASON BESTS**

Hits	2	4x, last: Boise State, 4-6-25
Doubles	1	4x, last: San Diego St., 3-23-25
Triples		
Home Runs	1	3x, last : Utah State, 4-2-25
RBI	3	Alabama State, 3-1-25
Runs	2	Texas Southern, 2-23-25
Walks	2	St. Joseph's, 3-8-25
Stolen Bases		

#### **CAREER BESTS**

Hits	2	4x, last: Boise State, 4-6-25
Doubles	1	4x, last: San Diego St., 3-23-25
Triples		
Home Runs	1	3x, last : Utah State, 4-2-25
RBI	3	Alabama State, 3-1-25
Runs	2	Texas Southern, 2-23-25
Walks	2	St. Joseph's, 3-8-25
Stolen Bases		

## **STREAKS**

#### **MULTI-HIT GAMES**

	2	3	4	5+	TOTAL	
2025	4				4	

#### **MULTI-RBI GAMES**

	2	3	4	5+	IOIAL	
2025	8	1			9	

			20	25 (	GAI	ME-	ВΥ	-GA	ME					
DATE	OPPONENT	POS	AB	R	н	ТВ	2B	3B	HR	RBI	ВВ	НВР	so	SB-ATT E
2/6	Texas A&M-CC	*1b	2	1	0	0	0	0	0	0	0	1	0	0-0 0
2/6	Sam Houston	*1b	3	0	0	0	0	0	0	0	0	0	1	0-0 0
2/7	Houston Christian	*1b	3	0	1	1	0	0	0	1	0	0	0	0-0 0
2/7	Houston	*1b	4	0	1	1	0	0	0	0	0	0	0	0-0 0
2/8	Houston Christian	*1b	3	0	1	1	0	0	0	2	0	0	1	0-0 0
2/8	Houston	*1b	5	0	1	1	0	0	0	0	0	0	1	0-0 0
2/9	St. John's	*1b	2	0	0	0	0	0	0	0	0	1	0	0-0 0
2/14	Fordham	*1b	3	0	0	0	0	0	0	0	0	0	0	0-0 1
2/14	St. Thomas						-D	id No	t Play	/-				
2/15	Texas State	ph/1b	1	0	0	0	0	0	0	0	0	0	1	0-0 0
2/15	St. Thomas						-D	id No	t Play	/-				
2/16	Texas State	*1b	1	0	0	0	0	0	0	0	0	0	1	0-0 0
2/21	North Dakota	*1b	1	0	1	2	1	0	0	0	1	0	0	0-0 0
2/22	Texas Southern	*1b	3	0	1	1	0	0	0	0	0	0	0	0-0
2/22	North Dakota	*1b	3	0	1	1	0	0	0	1	0	0	0	0-0
2/23	Texas Southern	*1b	3	2	1	1	0	0	0	1	1	0	0	0-0 0
2/23	Tarleton State	*1b	2	0	0	0	0	0	0	0	1	0	1	0-0
2/28	Northwestern Stat	e *1b	2	0	1	1	0	0	0	2	0	0	0	0-0
2/28	Mississippi State	*1b	2	O	0	0	0	O	0	0	0	0	Ô	0-0 0
3/1	Mississippi State	*1b	4	0	2	2	0	0	0	0	0	0	0	0-0 0
3/1	Alabama State	*1b	4	Ĩ.	2	5	Õ	Ö	1	3	Õ	Ö	Õ	0-0 0
3/2	Alabama State	*1b	3	Ó	1	1	Õ	Ö	Ó	Õ	1	Ö	Õ	0-0 0
3/6	Saint Joseph's	*1b	4	Ô	0	0	Ô	Ô	Ō	0	0	Ô	Ō	0-0 0
3/7	San Diego	*1b	2	Ô	1	1	0	Õ	Ö	1	1	Ô	0	0-0 0
3/7	UPenn	*1b	3	1	2	5	0	Õ	1	2	Ö	Ô	0	0-0 0
3/8	Saint Joseph's	*1b	1	Ó	1	2	1	Ö	Ó	2	2	Ö	Ö	0-0 0
3/11	New Mexico State	*1b	4	Ô	i	2	i	Ö	Ö	2	Õ	0	0	0-0 0
3/14	San José State	*1b	2	0	1	1	Ó	0	Ö	2	1	0	0	0-0 0
3/15	San José State	*1b	3	0	i	i	0	0	0	2	Ó	0	0	0-0 0
3/16	San José State	*1b	2	0	1	1	0	0	0	0	1	0	0	0-0 0
3/21	San Diego State	*1b	3	0	1	1	0	0	0	0	0	0	1	0-0 0
3/22	San Diego State	*1b	3	0	Ó	Ó	0	Ö	0	1	0	0	Ó	0-0 0
3/23	San Diego State	*1b	3	0	1	2	1	0	0	Ó	0	0	0	0-0 0
3/25	UC San Diego	*1b	2	0	Ó	0	Ó	0	0	0	1	1	1	0-0 0
	~	*1b	5	1	1	4	0	0	1	2	1	0	1	0-0 0
4/2	Utah State	*1b	2	Ó	Ó	0	0	0	Ó	1	1	0	1	0-0 0
4/2 4/5	Utah State Boise State	*1b	2	0	0	0	0	0	0	0	0	1	0	0-0 0
			3	-	2		0	0	0			0	0	
4/6	Boise State	*1b *1b	3	0	1	2	-	0	-	0	1	-	-	
4/11	Colorado State			0		1	0	-	0	0	0	0	0	
4/12	Colorado State	*1b	2	1	0	0	0	0	0	0	1	0	0	0-0 0
4/13	Colorado State	*1b	3	0	0	0	0	0	0	0	0	0	0	0-0 0
4/15	UTEP	*1b	3	0	1	1	0	0	0	0	0	0	0	0-0 0
4/17	at Fresno State													
4/18	at Fresno State													
4/19	at Fresno State													
4/22	UTEP													
4/25	Nevada													
4/26	Nevada													
4/27	Nevada													
5/1	UNLV													
5/2	UNLV													
5/3	UNLV													
		40-39	109	7	29	42	4	0	3	25	14	4	10	0-0 1

#### **CAREER STATS**

SEASON	GP	GS	AVG.	AB	R	н	28	3B	HR	RBI	TB	SLG%	BB	SO	HBP	OB%	SF	SH	SB-SA	PO	A	E	FLD%
2025	40	39	.266	109	7	29	4	0	3	25	42	.385	14	10	4	.367	1	0	0-0	218	8	1	.996
TOTAL	40	39	.266	109	7	29	4	0	3	25	42	.385	14	10	4	.367	1	0	0-0	218	8	1	.996

- Named MW Freshman of the Week on March 17, 2025
- First career hit scored the game-winning run at HCU on Feb. 7
- First home run walked off the Lobos against Alabama State on March 1
- Leads the team with 9 multi-RBI games, including 2 RBI in 5 consecutive games (March 7-March 15). Second on team in RBI, tied for the team high in home runs.
- Won the 2022 Division 3 Del Ray League and the Division 3 CIF State Championship
- Named to the Del Rey All-League First Team and the MVP in 2022
- Ranked 33rd in the Extra Inning Class of 2024 in 2022 after being ranked 69th in the 2021 rankings
- Majoring in business administration.



JR • OF • 5-1 • L/L Leander, Texas (Glen HS)

#### **SEASON BESTS**

Hits	2	Houston, 2-8-25
Doubles	1	2x, last: Colorado St., 4-12-25
Triples	1	Texas A&M-CC, 2-6-25
Home Runs		
RBI	2	2x, last: Colorado St., 4-12-25
Runs	2	St. Thomas, 2-14-25
Walks	2	St. Thomas, 2-14-25
Stolen Bases		

#### **CAREER BESTS**

Hits	3	5x, last: GCU, 3-2-24
Doubles	1	13x, last: Colorado St., 4-12-25
Triples	1	6x, last: Texas A&M-CC, 2-6-25
Home Runs	1	8x, last: Fresno State, 5-4-24
RBI	4	2x, last: Texas Tech, 3-12-24
Runs	3	2x, last: Tennessee St., 2-9-24
Walks	3	Utah State, 3-17-23
Stolen Bases	3	Tennessee State, 2-9-24

#### **STREAKS**

	Current	Career Best
Hitting		7
On-Base	4	16

#### **MULTI-HIT GAMES**

	2	3	4	5+	TOTAL	
2023	10	2	-	-	12	
2024	10	3			13	
2025	1				1	

#### **MULTI-RBI GAMES**

	2	3	4	5+	TOTAL
2023	4	-	1	-	5
2024	6		1		7
2025	2				2

			20	25 (	GAI	ME-	BY	-GA	ME						
DATE	OPPONENT	POS	AB	R	н	ТВ	2B	3B	HR	RBI	ВВ	НВР	so	SB-ATT	E
2/6	Texas A&M-CC	*rf	3	1	1	3	0	1	0	1	0	0	0	0-0	0
2/6	Sam Houston	*rf/lf	3	0	0	0	0	0	0	0	0	0	0	0-0	0
2/7	Houston Christian	*If	3	1	0	0	0	0	0	0	0	0	0	0-0	0
2/7	Houston	*If	5	1	1	1	0	0	0	0	0	0	1	0-0	0
2/8	Houston Christian	*If	3	1	0	0	0	0	0	0	1	0	2	0-0	0
2/8	Houston	*If	5	1	2	2	0	0	0	0	0	0	1	0-0	0
2/9	St. John's	*If	2	1	0	0	0	0	0	0	0	0	1	0-0	0
2/14	Fordham	*If	2	0	1	1	0	0	0	0	1	0	0	0-0	1
2/14	St. Thomas	*If	2	2	1	1	0	0	0	0	2	0	0	0-0	0
2/15	Texas State	*If	3	0	0	0	0	0	0	0	0	0	1	0-0	0
2/15	St. Thomas	*If	3	0	0	0	0	0	0	0	0	0	2	0-0	0
2/16	Texas State	*If	1	0	0	0	0	0	0	0	0	0	1	0-0	0
2/21	North Dakota	*dp	2	0	0	0	0	0	0	0	0	0	1	0-0	0
2/22	Texas Southern	ph	1	0	0	0	0	0	0	0	0	0	0	0-0	0
2/22	North Dakota	1 / 6	-	-	1			t Play		_	_	_	_	0.0	0
2/23	Texas Southern	ph/rf	1	1	1	2	1	0	0	2	0	0	0	0-0	0
2/23	Tarleton State	*If	2	0	0	0	0	0	0	0	0	0	2	0-0	0
2/28	Northwestern State		1	0	0	-D	110 INC	t Play 0	·- O	0	0	0	1	0-0	0
2/28	Mississippi State	ph	0	0	0	0	0	0	0	0	1	0	0	0-0	0
3/1	Mississippi State	ph	O	O	U		-	ot Plav	-	U	- 1	U	O	0-0	O
3/1 3/2	Alabama State Alabama State	ph	0	1	0	- U	0	O Play	0	0	1	0	0	0-0	0
3/6	Saint Joseph's	ph	1	0	0	0	0	0	0	0	0	0	0	0-0	0
3/7	San Diego	ph	1	0	0	0	0	0	0	0	0	0	0	0-0	0
3/7	UPenn	*dp	2	0	0	0	0	0	0	0	0	0	0	0-0	0
3/8	Saint Joseph's	uρ	_	O	O	-	_	t Plav	_	O	U	O	O	0-0	O
3/11	New Mexico State	ph/lf	1	0	0	0	0	) ( Flay	0	0	0	0	0	0-0	0
3/14	San José State	ph	i	0	0	0	0	0	0	0	0	0	0	0-0	0
3/15	San José State	ph	i	Ö	Ö	Ö	0	Ö	Ö	0	0	0	0	0-0	0
3/16	San José State	ph	i	Ö	Ö	0	Ô	0	Ö	Ö	Ö	Ö	Ö	0-0	Ö
3/21	San Diego State	ph	i	0	0	0	0	Õ	Ô	0	0	Ô	Ô	0-0	0
3/22	San Diego State	ρ		Ü	Ü	-D	-	t Plav	-	Ü	•	Ü	Ü	0 0	Ü
3/23	San Diego State	ph/lf	1	0	0	0	0	0	0	0	0	0	1	0-0	0
3/25	UC San Diego	Je ,		-	-	-D	id No	t Play	-	-	-	-			-
4/2	Utah State							t Play							
4/2	Utah State							t Play							
4/5	Boise State	ph	1	0	0	0	0	0	0	0	0	0	0	0-0	0
4/6	Boise State	ph/lf	2	0	1	1	0	0	0	0	1	0	0	0-0	0
4/11	Colorado State	pr/lf	0	1	0	0	0	0	0	0	0	0	0	0-0	0
4/12	Colorado State	*If	3	0	1	1	0	0	0	2	0	0	0	0-0	0
4/13	Colorado State	*If	4	0	1	2	1	0	0	1	0	0	0	0-0	0
4/15	UTEP	*If	1	0	0	0	0	0	0	0	1	0	0	0-0	0
4/17	at Fresno State														
4/18	at Fresno State														
4/19	at Fresno State														
4/22	UTEP														
4/25	Nevada														
4/26	Nevada														
4/27	Nevada														
5/1	UNLV														
5/2	UNLV														
5/3	UNLV	7													_
		34-18	63	11	10	14	2	1	0	6	8	0	14	0-0	1

	CAREER STATS																						
SEASON	GP	GS	AVG.	AB	R	н	2B	3B	HR	RBI	ТВ	SLG%	ВВ	so	HBP	ОВ%	SF	SH	SB-SA	PO	Α	Е	FLD%
2023	50	50	.315	143	36	45	7	0	0	19	52	.364	19	18	4	.410	0	8	8-8	70	4	2	.974
2024	49	48	.380	129	32	49	4	5	8	25	87	.674	19	12	5	.471	2	5	3-5	87	2	5	.947
2025	34	18	.159	63	11	10	2	1	0	6	14	.222	8	14	0	.254	0	3	0-0	21	1	1	.957
TOTAL	133	116	.310	335	79	104	13	6	8	50	153	.457	46	44	9	.406	2	16	11-13	178	7	8	.959

- Started 29 games in left, 17 games in center, 2 games at DP last season
- Finished 2024 season on a 5-game hitting streak and a 12-game streak of reaching base
- Named MW Freshman of the Week on Feb. 21, 2023
- First collegiate hit came against Nicholls in her first collegiate at-bat
- Played all 50 games in left as a freshman
- Criminology major
- Mother (Cassandra) and cousin (Anthony Chavez) graduated from UNM. Mother played at UNM from 2002-06 and was a middle infielder
- Played for the Texas Bombers- Gold



FR • P • 6-0 • R/R Chandler, Ariz. (Basha HS)

#### **SEASON BESTS**

IP (high)	70	2x. last : San Diego, 3-7-25
		,
H (low)	0	North Dakota, 2-21-25
R (low)	0	9x, last: Colorado State, 4-13-25
ER (low)	0	9x, last: Colorado State, 4-13-25
BB (low)	0	7x, last: San Diego St., 3-23-25
SO (high)	11	Texas Southern, 2-22-25
BF (high)	32	Utah State, 4-2-25
NP (high)	127	Utah State, 4-2-25

#### CAREER BESTS(MIN. 3.0 IP)

			,
1	P (high)	7.0	2x, last : San Diego, 3-7-25
H	H (low)	1	HCU, 2-8-25
F	R (low)	0	3x, last : Boise State, 4-6-25
Е	ER (low)	0	3x, last : Boise State, 4-6-25
Е	BB (low)	0	4x, last: San José State, 3-15-25
5	SO (high)	11	Texas Southern, 2-22-25
Е	BF (high)	32	Utah State, 4-2-25
1	NP (high)	127	Utah State, 4-2-25

#### PITCHING SUPERLATIVES (MIN. 4.0 IP)

	Season	Career	
5+ K	3	3	
10+ K	1	1	
1 R or Less	4	4	
Shutout	1	1	
1 R or Less	1 4 1	1 4 1	

			20	25	GAN	1E-	-BY-	GAM	1E							
DATE	OPPONENT	W-L	ERA	CG	ΙP	Н	R		BB S	0	2B	3B	HR	В		НВР
2/6 2/6	Texas A&M-CC Sam Houston	0-0	7.00	0	1.0	5	2		1	0	0	0	0	8		0
2/7 2/7 2/8	Houston Christian Houston Houston Christian	0-0 1-0	7.50 0.00	0	3.2 4.2	4 1	5 0		3	5 4	1 O	0	0	19 16		0
2/8 2/9 2/14	Houston St. John's Fordham	0-0	0.00	0	2.0	3	-Did 0 0	_	1	1	0	0	0	1C 8		0
2/14 2/14 2/15	St. Thomas Texas State	0-0	0.00	O	2.0	1	-Dio	d Not P d Not P	lay-	J	O	O	O	0		O
2/15 2/16 2/21	St. Thomas Texas State North Dakota	0-0 0-0	7.64 0.00 0.00	0	3.2 2.0 1.0	7 1 0	4 0 0	0 (	0	5 2 2	1 0 0	1 0 0	0	18 7 3		0
2/22 2/22	Texas Southern North Dakota	1-O O-1	2.21 21.00	0	6.1 1.0	6	2 3	2 (	0	2 11 1	0	0	1	25 6	5	0
2/23 2/23 2/28	Texas Southern Tarleton State Northwestern State	O-1	2.33	0	3.0	3	1	Not P 1 ! d Not P	5	4	1	0	1	17		0
2/28 3/1	Mississippi State Mississippi State	O-1	4.67	0	3.0	4	2 -Dio	2 d Not P	1 Play-	1	0	0	1	14		0
3/1 3/2 3/6	Alabama State Alabama State Saint Joseph's	1-0	1.00 2.33	1	7.0	2	3 -Dia 2	d Not P	lay-	9	1	0	0	28 12		0
3/7 3/7 3/8	San Diego UPenn Saint Joseph's	1-0	0.00	1	7.0	3	0 -Did		1 Play-	4	Ŏ	Ŏ	Ö	25		Ö
3/11 3/14	New Mexico State San José State	O-1	25.20	0	1.2	5	6		2	2	3	0	1	12		0
3/15 3/16	San José State San José State	0-0	4.85	0	4.1	5		d Not P	lay-	3	1	0	1	18		0
3/21 3/22 3/23	San Diego State San Diego State San Diego State	O-1 O-1	1.17 12.60	1	6.0	6 5	1 -Dia 3	d Not P	lay-	2	0	0	0	27 10		0
3/25 4/2	UC San Diego Utah State	0-1	2.10	0	6.2	6	-Dio	Not P	lay- 5	6	2	1	0	32		0
4/2 4/5 4/6 4/11	Utah State Boise State Boise State Colorado State	0-0 0-0	0.00	0	1.1 3.0	2	0	-	1 2	2 1	1 O	0	0	8 12		1 O
4/12 4/13 4/15	Colorado State Colorado State UTEP	1-0 0-0	1.17 0.00	0	6.0 2.0	5 4	1 O	1 2	2 1	1	2	0	0	24 11		1 O
4/17 4/18 4/19 4/22 4/25	at Fresno State at Fresno State at Fresno State UTEP Nevada															
4/26 4/27 5/1	Nevada Nevada UNLV															
5/2 5/3	UNLV UNLV															
-		5-7	2.95	3	83.0	86	40	35 3	35 7	74	13	2	7	37	0	2

#### **CAREER STATS**

SEASON	GS	APP	CG	W-L	ERA	SHO	SV	IP	Н_	R	ER	BB	SO	2B	3B	HR	BF	NP-STK	WP	HBP	PO	Α	E	FLD%
2025	12	24	3	4-7	2.95	1/1	3	83.0	86	40	35	35	74	13	2	7	370	1468-867	3	2	2	10	0	1.000
TOTAL	12	24	3	4-7	2.95	1/1	3	83.0	86	40	35	35	74	13	2	7	370	1468-867	3	2	2	10	0	1.000

- Named Mountain West Freshman of the Week on March 10 and April 14
- Threw 1st complete game against Alabama State on March 1, added 2nd against San Diego on March 7 and 3rd against San Diego State on March 21
   Struck out all 3 batters in the bottom of the 7th to earn her first win, throwing 4.2 innings with one
- hit and no runs allowed against Houston Christian
   Tied for 6th in the MW in strikeouts, 3rd in batters struck out looking, tied for 4th in saves, 9th in
- ERA

- In Bobcat Tournament, struck out 10 to 1 walk allowed
  Has not allowed a run in 9 outings and limited opponents to 1 hit in 3
  Of her 3.2 IP at Houston on Feb. 7, threw 2.2 scoreless innings, retiring the side in order in the 5th

- Of the 3.2 if at houston of Feb. 7, threw 2.2 scoreless infilings, retiring the side in order in the sth
  HS team won the state championship in 2023
  Played for AZ Storm National-Mathis
  Named Defensive Player of the Year following her sophomore and junior years and was named first team all-conference
- Majoring in exercise science



SO • P/OF • 5-4 • L/L
Castle Rock, Colo. (Florida Gulf Coast)

#### **SEASON BESTS**

IP (high)	4.0	St. John's, 2-9-25
H (low)	0	Houston, 2-7-25
R (low)	0	St. John's, 2-9-25
ER (low)	0	St. John's, 2-9-25
BB (low)	1	2x, last: Texas Southern, 2-23-25
SO (high)	2	Sam Houston, 2-6-25
BF (high)	18	St. John's, 2-9-25
NP (high)	54	St. John's, 2-9-25

#### CAREER BESTS(MIN. 3.0 IP)

IP (high)	4.0	St. John's, 2-9-25
H (low)	4	St. John's, 2-9-25
R (low)	0	St. John's, 2-9-25
ER (low)	0	St. John's, 2-9-25
BB (low)	1	St. John's, 2-9-25
SO (high)	1	St. John's, 2-9-25
BF (high)	18	St. John's, 2-9-25
NP (high)	54	St. John's, 2-9-25

#### PITCHING SUPERLATIVES (MIN. 4.0 IP)

		Season	Career
5+ K			
10+ K	(		
1R or	Less	1	1
Shute	out		

							ME (PITCH	IING					
DATE	TOWARD A S.M. C.C.	W-L	ERA	CG	IP	Н_		0 2	3	В	HR	BF	HBP
2/6 2/6 2/7	Texas A&M-CC Sam Houston Houston Christian	O-1	9.00	0	2.1	5	-Did Not Play- 3 3 2 2 -Did Not Play-	2 1	(	)	0	14	0
2/7 2/8	Houston Christian	O-1	10.50	0	0.2	0		0 0	) (	)	0	6	0
2/8 2/9 2/14	Houston St. John's Fordham	0-0	0.00	0	4.0	4	-Did Not Play- O O 1 -Did Not Play-	1 2	? (	)	0	18	1
2/14 2/15	St. Thomas Texas State	O-1	7.00	0	1.0	3	-Did Not Play- 1 1 0 (	0 0	) (	)	1	5	0
2/15 2/16 2/21 2/22 2/22	St. Thomas Texas State North Dakota Texas Southern North Dakota						-Did Not Play- -Did Not Play- -Did Not Play- -Did Not Play- -Did Not Play-						
2/23 2/23 2/23 2/28 2/28	Texas Southern Tarleton State Northwestern State Mississippi State	0-0	0.00	0	0.0	2		0 0	) (	)	0	3	0
3/1 3/1 3/2 3/6 3/7 3/7 3/8	Mississippi State Alabama State Alabama State Saint Joseph's San Diego UPenn Saint Joseph's	0-0	21.00	0	1.0	2	3 3 2 ( -Did Not PlayDid Not PlayDid Not PlayDid Not PlayDid Not PlayDid Not Play-	Э С	) (	)	2	7	0
3/11 3/14 3/15 3/16 3/21 3/22 3/23 3/25 4/2 4/2 4/6 4/11 4/12 4/13	New Mexico State San José State San José State San José State San Diego State San Diego State San Diego State UC San Diego Utah State Utah State Boise State Boise State Colorado State Colorado State	0-0	0.00	0	0.0	0	-Did Not Play- 0 0 2 ( -Did Not PlayDid Not Play-	O (	) (	)	0	2	0
4/15 4/17 4/18 4/19 4/22 4/25 4/26 4/27 5/1 5/2 5/3	at Fresno State at Fresno State at Fresno State UTEP Nevada Nevada Nevada UNLV UNLV UNLV	0-0	21.00	0	1.1	4	4 4 0 (	0 1	ĺ	I	1	8	0
		0-3	10.16	0	10.1	20	15 15 12 3	3 4			4	63	1

#### **CAREER STATS**

SEASON	GS	APP	CG	W-L	ERA	SHO	sv	IP	н	R	ER	ВВ	so	2B	3B	HR	BF	NP-STK	WP	НВР	РО	Α	Е	FLD%
2024*	1	12	0	0-2	4.47	0	0	15.2	20	14	10	10	6	4	0	4	79	288-161	2	3	0	4	1	.800
2025	3	8	0	0-3	10.16	6 0	0	10.1	20	15	15	12	3	4	1	4	63	237-122	2	1	0	2	0	1.000
TOTAL	4	20	0	0-5	6.73	0	0	26.0	40	29	25	22	9	8	1	8	142	525-283	4	4	0	6	1	.857
*at Florid	a Gul	f Coast																						

- Spent last season at Florida Gulf Coast
- Threw 2.2 innings against Louisville and Florida State for season highs
- Recorded 2 strikeouts in 2 games last season (against Louisville and MTSU)
- Didn't allow a run in a combined 5.1 innings through 4 consecutive appearances in the circle
- Majoring in psychology



SO • P/OF • 5-4 • L/L Castle Rock, Colo. (Florida Gulf Coast)

#### **SEASON BESTS**

Hit	S	1	Sam Houston, 2-6-25
Do	ubles		
Tri	oles		
Но	me Runs		
RB	I		
Ru	ns	1	Penn, 3-7-25
Wá	ılks	1	3x, last: Penn, 3-7-25
Sto	len Bases		

#### **CAREER BESTS**

Hits	1	Sam Houston, 2-6-25
Doubles		
Triples		
Home Runs		
RBI		
Runs	1	Penn, 3-7-25
Walks	1	3x, last: Penn, 3-7-25
Stolen Bases		

## STREAKS

	Current	Career Best
Hitting		1
On-Base		2

#### **MULTI-HIT GAMES**

	2	3	4	5+	TOTAL
2024	-	-	-	-	-
2025					

#### **MULTI-RBI GAMES**

	2	3	4	5+	TOTAL	
2024	-	-	-	-	-	
2025						

DATE	AME (	Y-G	-B\	ME	5 GA	202		
2/6							E OPPONENT	DATE
2/7 Houston Christian 2/7 Houston *dp/p 3 0 0 0 0 0 0 1 0 1 0 1 0-0 0 2/8 Houston Christian 2/8 Houston 2/8 Houston 2/8 Houston 2/9 St. John's p 0 0 0 0 0 0 0 0 0 0 0 0 0 0 0 0 0 2/14 Fordham pr 0 0 0 0 0 0 0 0 0 0 0 0 0 0 0 0 0 2/14 Fordham pr 0 0 0 0 0 0 0 0 0 0 0 0 0 0 0 0 0 2/14 St. Thomas 2/15 Texas State 2/15 Texas State 2/15 St. Thomas 2/16 Texas State ph 1 0 0 0 0 0 0 0 0 0 0 0 0 0 0 0 0 0 0 2/21 North Dakota 2/22 Texas Southern 2/22 Texas Southern 2/23 Tarleton State 2/28 Mississippi State 3/1 Alabama State 3/1 Alabama State 3/6 Saint Joseph's ph 1 0 0 0 0 0 0 0 0 0 0 0 0 0 0 0 0 0 0 3/7 San Diego 3/8 Saint Joseph's ph 0 1 0 0 0 0 0 0 0 0 0 0 0 0 0 0 0 0 0								
2/7       Houston Christian       *dp/p       3       0       0       0       0       0       0       0       0       1       0       1       0 <td>0 0</td> <td>1</td> <td>1</td> <td>0</td> <td>1</td> <td>*p/dp</td> <td>Sam Houston</td> <td>2/6</td>	0 0	1	1	0	1	*p/dp	Sam Houston	2/6
2/8       Houston Christian       -Did Not PlayDid Not Play	-Did N						Houston Christian	
2/8       Houston       -Did Not Play-         2/9       St. John's       p       0	0 0	0	0	0	3	*dp/p	Houston	2/7
2/9         St. John's         p         0 <t< td=""><td>-Did N</td><td></td><td></td><td></td><td></td><td></td><td>Houston Christian</td><td>2/8</td></t<>	-Did N						Houston Christian	2/8
2/14	-Did N						Houston	2/8
2/14       St. Thomas       -Did Not Play-         2/15       Texas State       -Did Not Play-         2/15       St. Thomas       -Did Not Play-         2/16       Texas State       ph       1       0        0       0       0       0       0       0       0       0       0       0       0       0       0       0       0        0       0       0       0       0       0       0       0       0       0       0       0       0       0       0        0       0       0       0       0       0       0       0       0       0       0       0       0       0       0		-				р		
2/15       Texas State       -Did Not PlayDid Not PlayDi		0	0	0	0	pr		
2/15       St. Thomas       -Did Not Play-         2/16       Texas State       ph       1       0<								
2/16       Texas State       ph       1       0        0       0       0       0       0       0       0       0       0       0       0       0       0       0       0        0								
2/21       North Dakota       -Did Not Play-         2/22       Texas Southern       -Did Not Play-         2/22       North Dakota       -Did Not Play-         2/23       Texas Southern       ph       1       0        0 <td></td> <td>0</td> <td>0</td> <td>0</td> <td></td> <td></td> <td></td> <td>, -</td>		0	0	0				, -
2/22       Texas Southern       -Did Not PlayDid Not Play-		O	O	O	I	ph		
2/22       North Dakota       -Did Not Play-         2/23       Texas Southern ph       1       0								
2/23         Texas Southern         ph         1         0								,
2/23       Tarleton State       -Did Not PlayDid Not Play-		0	$\circ$	0	1	nh		
2/28       Northwestern State       -Did Not Play-         2/28       Mississippi State ph 1 0 0 0 0 0 0 0 0 0 0 0 0 0 0 0 0 0 0	0 0	O	U	O	'	рп		
2/28       Mississippi State       ph       1       0						0		
3/1       Mississippi State       -Did Not Play-         3/1       Alabama State       -Did Not Play-         3/2       Alabama State       -Did Not Play-         3/6       Saint Joseph's ph 1 0 0 0 0 0 0 0 0 0 0 0 0 0 0 0 0 0 0		0	0	0	1			
3/1       Alabama State       -Did Not PlayDid Not PlayD		Ü	0	Ü		PII		
3/2       Alabama State       -Did Not Play-         3/6       Saint Joseph's ph       1       0								
3/6       Saint Joseph's       ph       1       0								
3/7 San Diego -Did Not Play- 3/7 UPenn ph 0 1 0 0 0 0 0 0 1 0 0 0-0 0 3/8 Saint Joseph's -Did Not Play- 3/11 New Mexico State -Did Not Play- 3/14 San José State -Did Not Play- 3/15 San José State -Did Not Play- 3/16 San José State -Did Not Play- 3/21 San Diego State -Did Not Play-		0	0	0	1	hq		
3/7       UPenn       ph       0       1       0<						Į.		
3/11 New Mexico State -Did Not Play- 3/14 San José State -Did Not Play- 3/15 San José State -Did Not Play- 3/16 San José State -Did Not Play- 3/21 San Diego State -Did Not Play-	0 0	0	0	1	0	ph	UPenn	
3/14San José State-Did Not Play-3/15San José State-Did Not Play-3/16San José State-Did Not Play-3/21San Diego State-Did Not Play-	-Did N						Saint Joseph's	3/8
3/15San José State-Did Not Play-3/16San José State-Did Not Play-3/21San Diego State-Did Not Play-	-Did N						New Mexico State	3/11
3/16San José State-Did Not Play-3/21San Diego State-Did Not Play-								
3/21 San Diego State -Did Not Play-								
, , , , , , , , , , , , , , , , , , ,								
4/22 San Diago State Liid Not Dlav-								,
		0	0	0				3/22
3/23 San Diego State ph 1 0 0 0 0 0 0 0 0 0 0 0-0 0		O	U	O	I	pn		
3/25 UC San Diego -Did Not Play-		0	0	0	1			-,
4/2 Utah State ph 1 0 0 0 0 0 0 0 0 0 0 0 0 0 0 0 0 0 0		O	U	O	- 1	pn		
4/2 Utah State -Did Not Play- 4/5 Boise State -Did Not Play-								
4/6 Boise State -Did Not Play-								
4/11 Colorado State -Did Not Play-								, -
4/12 Colorado State -Did Not Play-								
4/13 Colorado State -Did Not Play-								
4/15 UTEP -Did Not Play-								
4/17 at Fresno State	5.0							
4/18 at Fresno State								,
4/19 at Fresno State								
4/22 UTEP							2 UTEP	4/22
4/25 Nevada							5 Nevada	4/25
4/26 Nevada							6 Nevada	4/26
4/27 Nevada							7 Nevada	4/27
5/1 UNLV								
5/2 UNLV								· .
5/3 UNLV							UNLV	5/3
10-2 10 1 1 1 0 0 0 3 0 1 0-0 0	0 0	I	ı	ı	Ю	10-2		

## **CAREER STATS**

SEASON	GP	GS	AVG.	AB	R	Н	2B	3B	HR	RBI	TB	SLG%	BB	SO	HBP	OB% S	F SI	SB-SA	PO	Α	Ε	FLD%
2024	14	1	.000	0	1	0	0	0	0	0	0	.000	0	0	0	.000	) (	0-0	0	4	1	.800
2025	10	2	.100	10	1	1	0	0	0	0	1	.100	3	1	0	.308	) (	0-0	0	2	0	1.000
TOTAL	24	3	.100	10	2	1	0	0	0	0	1	.100	3	1	0	.308 0	) (	0-0	0	6	1	.857

- Spent last season at Florida Gulf Coast
- Pinch ran once at Jacksonville on March 24, 2024
- Majoring in psychology



**X 2025 LOBO SOFTBALL FIELD X**