

PENN STATE WOMEN'S BASKETBALL

#Ignite HePRIDE

GAME 8 | PENN STATE VS. #19/18 INDIANA | JANUARY 7, 2021 | BRYCE JORDAN CENTER

2020-21 SCHEDULE

Date	Opponent	Time/Result
NOVE	MBER	
25 30	COPPIN STATE ST. FRANCIS (Pa.)	W, 84-45 W, 87-54
DECE	MBER	
3 6 20 23 31	RHODE ISLAND at #22 Syracuse PURDUE* at #17 Michigan* #14 MARYLAND*	W, 70-69 L, 72-82 L, 87-91 Postponed L, 82-96
JANU	JARY	
4 7 10 17 21	at #16 Ohio State* #19 INDIANA* at Minnesota* #22 NORTHWESTERN* at Rutgers*	L, 69-82 6 PM 5 PM TBA TBA
25 28 31	MINNESOTA* at Illinois* at Purdue*	TBA TBA TBA
FEBF 4 7 10 13 18 21 24 28	NEBRASKA* WISCONSIN* at #19 Indiana* #23 MICHIGAN STATE* at lowa* at Nebraska* #16 OHIO STATE* RUTGERS*	TBA TBA TBA TBA TBA TBA TBA TBA
MAR		
5 or 6 9-13	at #12 Maryland* Big Ten Tournament	TBA TBD

* Big Ten Opponent HOME GAMES IN CAPS All times Eastern Standard Time All games and tip times subject to change



PENN STATE LADY LIONS

(3-4, 0-3 BIG TEN)

VS.

#19/18 INDIANA HOOSIERS

(5-3, 3-1 BIG TEN)



VIDEO | Big Ten Network-Plus

RADIO | Penn State Sports Network - 93.3 FM & 1390 AM - Justin Antweil & Joe Putnam ONLINE | Links to live video, live audio and live stats available at GoPSUSports.com

OPENING TIPS

- Penn State returns home to face its fourth ranked opponent in the last five games and third straight when the Lady Lions host #19/18 Indiana Thursday night.
- The young Penn State team is 3-4 on the season and coming off a tough road loss at #16/15
 Ohio State Monday night.
- Penn State's balanced offense has shined this season as eight different Lady Lions have scored in double figures and Penn State is averaging 78.7 points per game.
- Graduate transfer Kelly Jekot leads the team with 16.4 ppg and 7.1 rpg. Makenna Marisa (14.3 ppg) and Johnasia Cash (10.9 ppg) are also averaging double-digit points.

IF PENN STATE BEATS INDIANA

- Penn State would beat a team ranked in the top 20 of the AP poll for the first time since Nov. 20, 2016 when unranked PSU defeated #13 Tennessee 70-56 inside the Bryce Jordan Center.
- Penn State would earn its first Big Ten win of the season and improve to 4-4 overall.
- The Lady Lions would move to 4-2 in the Bryce Jordan Center this season.

LAST GAME STARTING LINEUP

#0 Nyam Thornton	PPG	RPG	APG	MPG
Fr./Fr. G 5-7	3.6	2.6	1.7	14.9
#15 Maddie Burke	PPG	RPG	APG	MPG
Fr./Fr. G 6-0	6.9	2.0	0.4	20.7
#20 Makenna Marisa	PPG	RPG	APG	MPG
So./So. G 5-11	14.3	5.7	5.1	30.1
#25 Kelly Jekot	PPG	RPG	APG	MPG
Gr./Sr. G 6-0	16.4	7.1	1.9	33.7
#33 Johnasia Cash	PPG	RPG	APG	MPG
Sr./Sr. F 6-2	10.9	6.0	0.6	18.9

STRATEGIC COMMUNICATIONS

WBB Primary Contact	814-865-1757 610-937-4035
WBB Secondary Contact	

No.	Name	Pos.	Ht.	Cl./Elig.	PPG	RPG	APG	MPG
1	Niya Beverley	G	5-7	Sr./Sr.	5.7	1.7	1.3	15.6
2	Mekkena Boyd	G	5-8	Fr./Fr.	1.0	0.5	0.0	3.7
3	Nia Staples	G	5-8	Gr./Sr.	4.0	1.0	0.0	4.3
4	Constance Thomas	G	5-9	Fr./Fr.	2.0	1.2	1.2	7.8
5	Leilani Kapinus	G	5-10	Fr./Fr.				
10	Tova Sabel	G	5-10	Fr./Fr.	8.0	3.3	0.7	21.2
11	Anna Camden	G/F	6-3	So./So.	6.9	3.9	0.7	23.4
14	Britnay Gore	F	6-2	Jr./Jr.	0.0	1.0	0.0	4.6
22	Kaci Donovan	G	6-1	Fr./Fr.	1.5	0.0	0.0	3.8

So./So.

Fr./Fr.

6.4

2.6

0.9

20.3

5-6

Shay Hagans Nan Garcia PENN STATE RESERVES

PAGE 2 | GAME 8 | PENN STATE VS. #19/18 INDIANA

High-Octane Offense

- Head Coach Carolyn Kieger's high-octane offense has been on full display through the first seven games of the season as the Lady Lions are averaging 78.7 points per game, a mark that ranks in 42nd in Division I as of Jan. 6.
- Penn State scored 87 points in its Big Ten opener against Purdue on Dec. 20. It marked the most points the Lady Lions have scored in a Big Ten game since Jan. 17, 2016 when PSU put up 87 against Michigan.
- Penn State has scored 70-plus points in six of seven games this season, including four games of at least 80 points. Last season, the Lady Lions scored 70-plus points 10 times in 30 games and eclipsed 80 points just four times.

Steady Improvement

 Penn State has seen significant improvement in a number of statistical categories from the 2019-20 season to thus far this season.

Category	2019-20	2020-21	Difference
Points per game	66.6	78.7	+12.1
3-pt. FG pct. defense	34.5%	25.6%	+8.9%
Field goal percentage	39.2%	44.6%	+5.4%

Into The Fire

- The strength of the Big Ten is on full display as Penn State is in the midst of facing top-20 opponents in three-straight games and four of five contests.
- The Lady Lions took on #14 Maryland last Thursday, traveled to #16 Ohio State Monday and are now returning home to host #19 Indiana on Jan. 7. Penn State will then face #22 Northwestern at home on Jan. 17 after a road trip to Minnesota.
- The Big Ten currently has six teams in the AP Top 25, the most of any conference. Two
 other Big Ten teams are receiving votes in the poll.

Balanced Attack

- Penn State has had eight different players score in double figures through just seven games this season.
- The Lady Lions had seven different players put together double-digit efforts in 30 games a season ago.
- Kelly Jekot has scored in double figures in all seven games, while Johnasia Cash has tallied five double-digit efforts.
- Makenna Marisa (4), Tova Sabel (3), Anna Camden (2), Shay Hagans (2), Niya Beverley
 (1) and Maddie Burke (1) have also put together double-digit games.
- Additionally, three different Lady Lions have record 20-plus point games. Jekot and Marisa have two 20-plus point games apiece, while Maddie Burke has also gone off for 20 on one occasion.

Transfers Making An Immediate Impact

- Graduate transfer Kelly Jekot (previously Villanova) and senior Johnasia Cash (previously SMU) have made an immediate impact for Penn State.
- Jekot leads the team with 16.4 points and 7.1 rebounds per game and has recorded double-doubles in three of Penn State's seven games thus far this season. Jekot tallied just one double-double in her three years at Villanova and has flourished under Kieger's system.
- Jekot scored the 1,000th point of her career with her 11th point of the game against Coppin State. Jekot scored 990 points during her three years at Villanova from 2016-2019. She transferred to Penn State in January 2020 and sat out the entirety of the 2019-2020 season with an injury.
- Cash currently ranks third on the team with 10.9 points and second with 6.0 rebounds
 per contest. The SMU transfer came to Penn State over the offseason and was granted
 immediate eligibility for 2020-21. Cash, a McKeesport, Pa. native, provides key post
 presence for Kieger's squad and recorded her first double-double in a Penn State
 uniform (13 points, 10 rebounds) at #22 Syracuse on Dec. 6.
- Senior Niya Beverley (previously Wisconsin) was granted immediate eligibility for Big Ten play thanks to the NCAA's blanket transfer waiver. She is coming off a 14-point and 5-rebound performance at #16 Ohio State Monday night.

PENN STATE QUICK FACTS

University Information

Location	University Park, Pa.
Founded	1855
Enrollment	45,901
Nickname	Lady Lions
School Colors	Blue and White
Conference	Big Ten
President	Dr. Eric Barron
VP For Intercollegiate Athletics.	Sandy Barbour
Senior Woman Administrator	Charmelle Green
Deputy AD (WBB Administrator)	Lynn Holleran
Facility (Capacity)Bryce Jor	dan Center (15,104)
All-Time Record at BJC27	1-100 (27th season)

Basketball Staff

Head CoachCarolyn Kieger (Marquette '06)
Penn State Record: 10-27(2nd season)
Career Record: 109-91 (7th season)
Postseason Appearances - Three (3 NCAA)
Assistant CoachGinny Boggess (Wingate '03)
Assistant Coach Ashley Earley (Vanderbilt '05)
Assistant Coach Myia Johnson (Rutgers '10)
Director of Operations Pam Brown (Charlotte '06)
Dir. of Program Development MaryLynne Schaefer
(Hartford '06)
Dir. of Video & Analytics Sean Bair (Dickinson '12)
Dir. of Recruiting Ops & Player Dev Tyler Dandridge
(Old Dominion '16)
Operations Assistant Amari Boyd (Penn State '19)
Athletic Trainer Heather Gagne (Bridgewater '08)
Strength Coach Rhian Davis (Florida '08)
SID

Program History

First Year of Women's Basketball	1965
All-Time Record958-509	(57th season)
All-Time Big Ten Record 274-195	(29th season)
NCAA Tournament App./Last	25/2014
NCAA Tournament Record	32-25
NCAA Regional App./Last	13/2014
NCAA Final Four App./Last	One/2000
Big Ten Reg. Season Championships.	Eight
Big Ten Tournament Championships.	Two

Team Information

2019-20 Record	7-23
	Home - 5-11
	Away - 1-10
	Neutral - 1-2
Big Ten Record (finish)	1-17 (14)
	Home - 1-8
	Away - 0-9
Letterwinners Returning/Lost	4/9
Starters Returning/Lost	2/3
Big Ten Tournament	First Round
Postseason	

#IgniteThePRIDE

Women's Basketball Twitter.	@PennStateWBB
Women's Basketball Instagra	am pennstateWBB
Women's Basketball Facebo	okPenn State Lady
	Lion Basketball
Penn State Athletics Twitter	@GoPSUSports
Penn State Athletics Website	gopsusports.com
Hashtags	#IgniteThePRIDE
	#WeAre

Marisa Coming Into Her Own

- Makenna Marisa's court vision has grown exponentially in her sophomore season, as she currently ranks in the top 50 in the nation with a mark of 5.1 assists per game.
- Marisa put together a career-best scoring performance in Penn State's Big Ten opener vs. Purdue in which she tallied 26 points behind 12 made field goals.
- She ranks second on the team with 14.3 points per game.
- Marisa narrowly missed a triple-double in the non-conference finale at #22 Syracuse, tallying nine points and career-best marks of 11 rebounds and nine assists. She nearly had her first double-double at #16 Ohio State with 21 points and nine rebounds.

Super Sophomores

Penn State's three-member sophomore class of Anna Camden, Shay Hagans and Makenna Marisa are the only three players on the PSU
roster who had seen court time under Kieger prior to this season, and are being relied upon as key on-court and culture leaders in 2020-21.

Youngest Team In The Big Ten

- Penn State's 2020-21 roster features eight freshmen and five transfers who are seeing their first court time in in the Blue and White this season.
- The eight freshmen, all true freshmen, are tied for the national lead in number of freshmen on Division I rosters. Oral Roberts and Incarnate Word also have eight freshmen on their rosters.
- Penn State is ranked as the ninth-youngest team in Division I, and the youngest in the Big Ten, with an average age of 19.56.
- Penn State has 12 players that have two or less years of Division I playing experience, which equates to 75 percent of its roster. The 12 rostered players with two or less years of DI playing experience is tied for ninth-most amongst all Division I rosters.

THE OPPOSITION

Scouting Indiana

- The #19/18 Hoosiers carry a 5-3 overall mark and 3-1 record in Big Ten play into Thursday night's matchup in Happy Valley.
- Indiana is coming off its first loss of the season Monday night. The Hoosiers fell 84-80 on the road at Maryland, the Big Ten's top-ranked
- The Hoosiers got off to a 3-0 start in Big Ten action thanks to wins over Nebraska (81-45), Minnesota (75-54) and Illinois (79-56).
- Mackenzie Holmes leads three Hoosiers that are averaging double-digit points with 16.5 points per game. She is followed by Grace Berger (15.0 ppg) and Ali Patberg (11.1 ppg).
- The Hoosiers were picked to finish atop the Big Ten in the B1G Preseason Poll.

Against The Hoosiers

- · Penn State leads the all-time series 33-15, but Indiana has won six of the last seven matchups.
- The Lady Lions hold a 19-4 advantage when playing the Hoosiers in Happy Valley.
- Indiana won last season's meeting, 76-60, on Jan. 23, 2020 inside the Bryce Jordan Center.
- Penn State was within one of #17/24 Indiana at halftime, but the Hoosiers pulled away in the second half to secure the 76-60 victory.
- Kamaria McDaniel led Penn State with a game-high 24 points, while Siyeh Frazier followed with 14.

BY THE NUMBERS INSIDE THE SERIES

	Penn State	Indiana
Scoring Offense	78.7	76.5
Scoring Defense	74.1	56.8
Scoring Margin	+4.6	+19.8
Field Goal Pct.	44.6	44.2
Field Goal Pct. Defense	42.1	34.9
Free Throw Pct.	65.9	71.0
3FG Made Per Game	7.1	5.0
3FG Pct.	34.0	26.7
3FG Pct. Defense	25.6	28.7
Rebounding	40.9	43.0
Rebounding Allowed	39.3	<u>37.6</u>
Rebounding Margin	+1.6	+5.4
Assists	13.6	<u> 15.8</u>
Steals	7.6	7.9
Turnovers	16.4	11.3

Overall:	Penn State leads, 33-15
Last Meeting:	Jan. 23, 2020 - Indiana, 76-60
Current Streak:	Indiana, 2
Against Indiana at Home:	19-4
Against Indiana on the Ro	ad: 11-9
Neutral Locations Against Indiana:	

Last Five Meetings:
Jan. 23, 2020 (Home)
Dec. 31, 2018 (Away)
Jan. 3, 2018 (Home)

Indiana, 76-60 Indiana, 83-75 Penn State, 77-74

Jan. 23, 2017 (Away) Dec. 28, 2016 (Home) Indiana, 72-66 Indiana, 89-70

PAGE 4 | GAME 8 | PENN STATE VS. #19/18 INDIANA

Non-Conference Success

- Penn State wrapped up non-conference play with a 3-1 record. The Lady Lions got off to their first 3-0 start since the 2017-18 season before taking nationally-ranked Syracuse down to the wire on the road in the non-conference finale.
- Penn State's first two wins were fueled by a pair of 30-plus point victories as the Lady Lions took down Coppin State 84-45 on Nov. 25 before defeating St. Francis (Pa.) 87-54 on Nov. 30. It was the first time PSU has opened a season with consecutive 30-point victories in nearly 40 years, dating back to Dec. 2 & 5, 1980, when it started off the season with wins over Howard (82-44) and Fairleigh Dickinson (106-66).
- Penn State secured its 3-0 start in thrilling fashion when sophomore Makenna Marisa hit a game-winning, buzzer-beating layup to seal a 70-69 victory over Rhode Island on Dec. 3. Marisa's game-winner marked the first time that a Penn State player hit a game-winning field goal with less than 10 seconds to play since Julia Trogele did so on Jan. 27, 2011 at
- Penn State was within four of nationally-ranked Syracuse in the final minutes, but the then-#22 Orange pulled away down the stretch to hand the Lady Lions their first loss of the season, 82-72, in PSU's non-conference finale on Dec. 6.

#IgniteTheCHANGE

- The Penn State women's basketball team has been highly active in the fight against social
- The team is wearing Penn State United warm-up shirts this season, as well as holding a moment of silence prior to every home game in remembrance of those who have lost their lives to COVID-19 and racial injustice.
- The team's mantra is #IgniteThePRIDE, and the team's culture is centered around the acronym PRIDE - Passion, Respect, Investment, Discipline, Excellence. The "R" in PRIDE stands for Respect and treating others how they want to be treated.
- During quarantine, the initiative of #IgniteTheCHANGE developed as a way for the team to commit to taking purposeful steps every month to ignite change, with the intention of educating themselves and others as well as continuing to spread awareness of social
- Action items that were spearheaded by the Lady Lions over the offseason included a candle lighting, registering the entire team to vote in the 2020 general election, watching the Netflix documentary "13th" and holding a powerful discussion about the documentary with the women's soccer team, and participating in a peaceful protest in honor of Breonna Taylor.
- The team plans to participate in this initiative every month in order to continue the important conversations surrounding social injustice.

TRADITION OF EXCELLENCE

958 **ALL-TIME VICTORIES**

108 ACADEMIC ALL-BIG TEN PICKS

62 **ALL-AMERICANS**

35 FIRST-TEAM ALL-BIG TEN SELECTIONS

NCAA TOURNAMENT APPEARANCES

15 WNBA DRAFT PICKS

10 BIG TEN CHAMPIONSHIPS

MEDIA INFORMATION

KIEGER AVAILABILITY

Coach Kieger will be available for weekly media sessions via Zoom during the regular season. Interview requests outside of these availabilities should be arranged through Chelsea Vielhauer in the Strategic Communications office.

PLAYER INTERVIEWS

All student-athlete interviews must be arranged through Chelsea Vielhauer at least 72 hours in advance. Interviews will not be granted on game day prior to tip-off. Player phone numbers will not be released. Following games, requested Penn State student-athletes will be available via Zoom. The Penn State locker room is closed.

CREDENTIALS

Single game press credentials are issued to accredited members of the working media only. Requests for credentials should be directed to Chelsea Vielhauer at least one week in advance of each game. Press credentials can be picked up at the media entrance to the Bryce Jordan Center. The 2020 media entrance is located at the BJC Guest Entrance (formerly Founders Entrance). A health check and temperature check will be required prior to admittance into the BJC for the 2020-21 season.

PHOTOGRAPHERS

A photo pass must be issued to gain access courtside in the Bryce Jordan Center. Please contact Chelsea Vielhauer one week in advance for photo passes. Courtside photographers must follow NCAA guidelines.

RADIO NETWORKS

The Penn State Sports Network originates from the first row of Booth C23 in the press area. Visiting radio stations are located on the first row of Booth C21 in the press area. Visiting radio is provided Ethernet, POTS and ISDN connections.

PRESS ROW SEATING

The press seating area is located atop section 122 and 123 of the Bryce Jordan Center. Please allow several minutes when taking the elevator to the press room or media seating areas.

GAME NOTES

Game notes will be provided at least 24 hours in advance of each game. Penn State, Big Ten and opposing team game notes will be available in the Media Central Box folder. If you would like to receive game notes via email, please contact Chelsea Vielhauer in the Strategic Communications office.

NATIONAL POLLS - WEEK 7

	AP :	COP 25	5	
Rank	Team	Record	Pts.	Prev.
1.	Stanford (27)	9-0	745	1
2.	Louisville	7-0	695	2
3.	NC State (2)	10-0	680	3
	UConn (1)	6-0	680	4
5.	South Carolina	6-1	647	5
6.	Baylor	8-1	590	7
7.	Arizona	8-1	535	6
8.	Texas A&M	10-0	534	9
9.	UCLA	6-2	505	11
10.	Kentucky	9-1	497	13
11.	Oregon	8-1	453	8
<u>12.</u>	Maryland	6-1	392	14
13.	Arkansas	10-2	372	10
<u>14.</u>	Mississippi State	6-2	365	12
15 .	Michigan	7-0	349	16
16.	Ohio State	4-0	256	17
<u>17.</u>	Texas	8-1	251	19
18.	South Florida	7-1	204	21
19.	Indiana	5-2	193	20
20.	DePaul	5-3	173	18
21.	Gonzaga	8-2	113	23
22.	Northwestern	4-2	108	15
23.	Michigan State	8-0	106	25
24.	Syracuse	5-1	98	22
25.	Missouri State	4-2	66	24

Others receiving votes: North Carolina 32, South Dakota State 27, Georgia 25, Iowa 18, Tennessee 10, Rice 9, Alabama 8, Arizona State 7, Washington State 3, Oregon State 2, Iowa State 2

COACHES POLL

Rank	Team	Record	Pts.	Prev.
1.	Stanford (31)	9-0	799	1
2.	Louisville (1)	7-0	756	2
3.	NC State	10-0	733	3
4.	South Carolina	7-1	694	4
5.	UConn	6-0	687	5
6.	Baylor	8-1	630	6
7.	Texas A&M	10-0	575	9
8.	Kentucky	9-1	553	11
9.	UCLA	6-2	509	12
10.	Arizona	8-1	506	8
11.	Oregon	8-1	484	7
<u>12.</u>	Maryland	7-1	435	14
13.	Arkansas	10-2	420	10
14.	Michigan	7-0	365	17
<u>15.</u>	Mississippi State	6-2	357	13
16.	Ohio State	5-0	339	<u> 15</u>
<u>17.</u>	Texas	8-1	261	19
<u> 18.</u>	Indiana	5-3	191	18
19.	South Florida	7-1	188	22
20.	Syracuse	5-1	186	20
21.	Gonzaga	9-2	145	23
22.	DePaul	6-3	136	21
23.	Northwestern	4-2	95	16
24.	Michigan State	8-0	77	RV
25.	Missouri State	4-2	67	24
Others	receiving votes	South Dal	kota Sta	te 55

Others receiving votes: South Dakota State 55, Georgia 43, Iowa 37, Florida State 31, Arizona State 13, Florida Gulf Coast 9, Tennessee 6, UCF 5, North Carolina 5, IUPUI 4, Clemson 3, Dayton 1

*Bold denotes 2020-21 opponent

2020-21 AWARDS AND HONORS

MISCELLANEOUS STATISTICS	
Games Led Penn State in Scoring	
Marisa	3
Sabel	
Burke	
Jekot	
Games Led Penn State in Rebounds*	
Jekot	4
Marisa	3
Camden	1
Cash	1
Sabel	1
Games Led Penn State in Assists*	_
Marisa	
Thornton	
Beverley	1
Games Double-Figure Scoring	_
Jekot	
Cash	
Marisa	
Sabel	
Camden	
Hagans	
Beverley	1
Burke	1
Games With 20 or more Points	
Jekot	
Marisa	
Burke	
Duine	
Games With 10 or more Rebounds	
Jekot	3
Camden	
Cash	
Games With 5 or more Assists	
Marisa	
Thomas	
Thornton	1
Double-Doubles	
Jekot	-
Camden	
Cash	
Uasii	
ske i in algorida a Albert Carrado a Assaura I a and	
* - includes tied for the team lead	

PAGE 6 | GAME 8 | PENN STATE VS. #19/18 INDIANA

PENN STATE WHEN... **LADY LIONS...** Played at home 3-2 **Bv Time** Played on the road 0-2 Day Game (before 5 p.m. local) 0-3 Played at a neutral location 0-0 Night Game vs. Top 10 teams **By Month** vs. Top 25 teams 0-3 November 2-0 December 1-3 Games decided by 3 points or less 0-1 January Games decided by 4-10 points 0-2February 0-0 Games decided by 11-19 points 0-2 0-0 March Games decided by 20 points or more By Day Led at the half 3-0 0-2 Sunday Trailed at the half Monday 1-1 0-0 Was tied at the half Tuesday 0-0 Went to overtime 0-0 1-0 Wednesday Went to double overtime Thursday 1-1 Friday 0-0 Scored 90 or more points 0-0 0-0 Saturday Scored 80-89 points 2-2 Scored 70-79 points **Vs. The Conferences** 1-1 Scored 60-69 points 0-1 ACC 0-1Scored 50-59 points 0-0 Atlantic 10 1-0 Scored fewer than 50 points 0-0 Big Ten 0-3 MEAC 1-0 Allowed 90 or more points 0-2 NEC 1-0 Allowed 80-89 0-2 Allowed 70-79 0-0 Allowed 60-69 1-0 Allowed 50-59 1-0 Allowed fewer than 50 points 1-0 Shot 50% or more 1-0 Shot 40-49% 2-3 Shot 30-39% 0-1 Shot under 30% 0-0 Allowed 50% or more 1-2 Allowed 40-49% 0-1Allowed 30-39% 1-1 Allowed under 30% 1-0 Shot better from the field Shot same/worse from the field 1-4 Shot better from the FT line 2-2 Shot same/worse from the FT line 1-2 2-0 Outrebounded opponents Was outrebounded 1-4 Tied opponent in rebounding 0-0 Committed fewer turnovers 2-2 Committed more turnovers 1-2 Turnovers are even 0-0 Committed 15 or more turnovers 2-3 Committed 14 or less turnovers 1-1 Records 7 or more steals 3-1 Records 6 or less steals 0-3 PSU wins the tip 3-3 Opponent wins the tip 0-1

BIG TEN STANDINGS

(through games on Jan. 4)

	Big 7	Cen .	Ove	rall
	W-L	Pct.	W-L	Pct.
Michigan St.	3-0	1.00	8-0	1.00
Maryland	3-0	1.00	7-1	.875
Michigan	2-0	1.00	7-0	1.00
Ohio State	1-0	1.00	5-0	1.00
Iowa	3-1	.750	7-1	.875
Indiana	3-1	.750	5-3	.625
Nebraska	3-2	.600	5-3	.625
Northwestern	2-2	.500	4-2	.667
Purdue	2-2	.500	5-3	.625
Rutgers	1-3	.250	5-3	.625
Minnesota	1-3	.000	2-4	.333
Penn State	0-3	.000	3-4	.429
Illinois	0-3	.000	2-4	.333
Wisconsin	0-4	.000	3-4	.429



This Week Around the BIG

Inursday, Jan. 1
Maryland at Michigan State 5 PM
Nebraska at Michigan 6 PM
Indiana at Penn State 6 PM
Purdue at Rutgers 7 PM
Ohio State at Illinois 7 PM
Saturday, Jan. 9 Iowa at Northwestern
Sunday, Jan. 10
Purdue at Maryland
Illinois at Michigan
Rutgers at Ohio State
Nebraska at Michigan State 3 PM
Wisconsin at Indiana 4 PM
Penn State at Minnesota 5 PM

B1G Media Services

Big Ten Weekly Release/Statistics

The Big Ten Conference women's basketball release, with standings and statistics, is available at www.bigten.org.

Big Ten Player of the Week

The Big Ten Conference announced Players of the Week every Monday during the regular season.

Big Ten Tournament

The 2021 Big Ten Women's Basketball Tournament is scheduled for March 9-13 at Bankers Life Fieldhouse in Indianapolis, Ind. For media credential information, contact the Big Ten Conference office at (847) 696-1010 ext. 146.

THE LAST TIME...

SCORING		FREE THROW SHOOTING	
Player scored 20 points:	Makenna Marisa; at Ohio State, 1/4/21	Player made every shot from FT line (min. 10): Kelly Jekot (10-10); Maryland, 12/31/20
Player scored 25 points:	Makenna Marisa (26); Purdue, 12/20/20	PSU shot 90% (min. 10 att.):	.900 (9-10); Purdue, 12/20/20
Player scored 30 points: Player scored 35 points:	Kamaria McDaniel (35); at Purdue, 1/26/20 Kamaria McDaniel (35); at Purdue, 1/26/20	PSU shot below 50% (min. 10 att.):	.438 (7-16); at Ohio State, 1/4/2
Player scored 40 points:	Kamaria McDaniel (40); Pittsburgh, 12/5/19	PSU made 30 free throws:	37; St. Francis (Pa.), 11/8/13
	Burke (24) & Kelly Jekot (23); Maryland, 12/31/20	PSU made fewer than five FTs:	3; at Wisconsin, 1/14/18
	nn (22), Moore (21), Mitchell (20); Wagner, 12/7/14	PSU attempted 40 free throws:	40; Pittsburgh, 12/5/19
	(27) & Siyeh Frazier (25); at Michigan State, 3/1/20	PSU attempted fewer than five FTs:	4; at Wisconsin, 1/10/16
Player scored 25 points/3 consecutive games:	Maggie Lucas	REBOUNDS	
	; 25 Wisconsin, 2/16/14; 26, Northwestern, 2/20/14	Player had 15 rebounds:	De'Janae Boykin (19); Drexel, 11/12/17
ive in double figures:	Purdue, 12/20/20	Player had 20 rebounds:	Nikki Greene (20); at Cal State Northridge, 11/24/12
Makenna Marisa (26), Kelly Jekot (14), Anna ix in double figures:	a Camden (11), Johnasia Cash (11), Tova Sabel (10) at Oakland, 11/18/10		Syracuse, 12/6/20; Makenna Marisa (11) & Johnasia Cash (10)
8	y (16), Maggie Lucas (13), Mia Nickson (10), Gizelle	Three players w/ 10-plus rebounds: (13), Kaliyah Mitchell (11)	Northwestern, 12/31/15; Candice Agee (13), Peyton Whitted
1,000	Studevent (10), Julia Trogele(10)		(2) Marthaustern 12/21/15
even in double figures:	at Oakland, 11/18/10	PSU had 60 rebounds: PSU had 50 rebounds:	62; Northwestern, 12/31/15 52; at Syracuse, 12/6/20
Alex Bentley (15), Ariel Edwards (16), Zhaque Gra	ny (16), Maggie Lucas (13), Mia Nickson (10), Gizelle	PSU had 20 or fewer rebounds:	19; at Rutgers, 2/6/20
	Studevent (10), Julia Trogele(10)	PSU had 25 offensive rebounds:	25; vs. Minnesota, 3/2/17
PSU scored 50 points in a half:	51 (2nd); St. Francis (Pa.), 11/30/20	PSU had 20 offensive rebounds:	23; Minnesota, 12/28/19
PSU scored 55 points in a half: PSU scored 60 points in a half:	55 (2nd); at Towson, 11/5/19 64 (1st); Saint Peter's, 11/13/16	OPP had 20 or fewer rebounds:	20; at Indiana, 2/13/11
PSU scored 50 points in both halves:	55 (1st) & 62 (2nd); St. Francis (Pa.), 11/8/13		20, at indiana, 2/13/11
SU scored 55 points in both halves:	55 (1st) & 62 (2nd); St. Francis (Pa.), 11/8/13	BLOCKED SHOTS Player blocked 5 shots:	Jaylen Williams (6); vs. Michigan, 3/1/18
PSU scored fewer than 20 points in a half:	19 (2nd); at Rutgers, 2/6/20	Player blocked 6 shots:	Jaylen Williams (6); vs. Michigan, 3/1/18
PSU scored fewer than 15 points in a half:	14 (1st); at Maryland, 2/23/14	Player blocked 7 shots:	Talia East (7); Purdue, 1/12/14
PSU scored 100 points:	106; Saint Peter's, 11/13/16	PSU blocked 10 or more shots:	15, Jacksonville, 12/2/18
PSU scored 100 points in Big Ten game:	101; Illinois, 2/15/01	PSU blocked 0 shots:	vs. Purdue, 2/21/19
PSU scored 100 points in a home game: PSU scored 90 points:	106; Saint Peter's, 11/13/16 92; vs. N.C. Central, 11/30/19	ASSISTS	
PSU scored fewer than 50 points in a game:	39; at Rutgers, 2/6/20	Player had 10 assists:	Dara Taylor (10); Minnesota, 1/26/14
PSU scored fewer than 50 points in a Big Ten gan		Player had 15 assists:	Alex Bentley (15); North Carolina, 11/30/11
SU scored fewer than 40 points in a game:	39; at Rutgers, 2/6/20	Player had 10 assists/consecutive game	es: Helen Darling
OPP scored 50 points in a half:	58 (2nd); at Michigan State, 3/1/20	at LaSalle, 12/8/9	99 (12), vs. Auburn, 12/11/99 (11), vs. Clemson, 12/19/99 (10)
OPP scored 100 points:	100; at Iowa, 2/22/20	PSU has 20 assists:	22; Michigan State, 1/9/20
OPP scored 100 points in Big Ten game:	100; at Iowa, 2/22/20	PSU had 25 assists:	28; Saint Peter's, 11/13/16
OPP scored fewer than 50 points in a game: OPP scored fewer than 50 points in a Big Ten gar	45; Coppin State, 11/25/20 ne: 48; Illinois, 1/12/19	PSU had 30 assists:	32; St. Francis (Pa.), 12/2/99
OPP scored 40 or fewer points in a game:	40; Wisconsin, 1/17/13	PSU had fewer than 10 assists:	8; Ohio State, 1/4/21
OPP scored 30 or fewer points in a game:	28; Virginia Tech, 12/6/11	PSU had fewer than 5 assists:	4; at St. Bonaventure, 12/12/15
OPP scored 20 or fewer points in a game:	16; at Fairleigh Dickinson, 3/6/71	STEALS	0. 1.7 (0) 0
FIELD GOAL SHOOTING		Player had 7 steals: Player had 8 steals:	Siyeh Frazier (8); Siena, 11/10/17 Siyeh Frazier (8); Siena, 11/10/17
Player made every shot from the field (min. 7):	Amanda Brown (8-8); Michigan State, 1/25/07	PSU had 20 steals:	· ·
SU shot 50% or better in a game: SU shot 55% or better in a game:	.567; St. Francis (Pa.), 11/30/20 .567; St. Francis (Pa.), 11/30/20		21; Bucknell, 12/28/10
PSU shot 50% or better in a game.	.500; vs. Purdue, 2/21/19 & .528 at Illinois, 2/24/19	TURNOVERS PSU committed 20 or more:	24. at Suracusa 12/6/20
	82; vs. Northwestern, 3/2/96 & .585; vs. Ohio State,	PSU committed 20 or more:	24; at Syracuse, 12/6/20 38; Rutgers, 1/10/15
	3/3/96	PSU committed 20 or more and won:	28; vs. N.C. Central, 11/30/19
PSU shot 60% in a game: PSU shot below 30% in a game:	.611; Illinois, 2/20/13	PSU committed 10 or fewer:	9; Rhode Island ,12/3/20
PSU shot below 50% in a game:	.292; #24 Cal, 11/11/18 .224; vs. Michigan State, 3/9/13	PSU committed 5 or fewer:	5; American, 12/16/18
PSU shot below 35% in a game and won:	.333; at Towson, 11/5/19	PSU committed 10 or fewer in consecu	utive games: Ohio State (8), 2/6/19; Michigan (7), 2/10/19
PSU shot below 30% in a game and won:	.288; Wake Forest, 11/30/17		traight games: Wisconsin (6), 1/16/17; Nebraska (10), 1/19/17; at
PSU shot 70% in a half:	.714 (2nd); Virginia Tech, 12/6/11		Indiana (10), 1/23/17
PSU shot 65% in a half:	.692 (2nd); at Ohio State, 1/12/20	OPP committed 25 or more:	25; N.C. Central, 11/30/19
PSU shot 60% in a half:	.607 (2nd); Maryland, 2/16/20	DOUBLE-DOUBLES	
PSU shot 55% in a half:	.576 (2nd); St. Francis (Pa.), 11/30/20	Points & rebounds:	Kelly Jekot (23 p, 10 r); Maryland, 12/31/20
PSU shot 55% in both halves: PSU shot below 25% in a half:	.556 (1st) & .576 (2nd); St. Francis (Pa.), 11/30/20 .182 (1st); at Northwestern, 1/19/20	Points & rebounds/consecutive games:	
SU shot below 20% in a half:	.182 (1st); at Northwestern, 1/19/20		te, 11/25/20 (11 p, 11 r), St. Francis (Pa.), 11/30/20 (24 p, 10 r)
THREE-POINT SHOOTING		Points & rebounds/3 consecutive game	
Player made every shot from the field (min. 4):	Anna Camden (4-4); Fordham, 11/13/19	Points & rebounds/4 consecutive game), Minnesota, 2/15/07 (14 p, 10 r), at Iowa, 2/18/07 (14 p, 11 r) es: Angie Potthofi
Player made 5 three-pointers in a game:	Maddie Burke (7); Maryland, 12/31/20		nois, 2/2/97; Michigan, 2/7/97; Indiana, 2/9/97; Iowa, 2/16/97;
Player made 6 three-pointers in a game:	Maddie Burke (7); Maryland, 12/31/20		Michigan State, 2/21/97
Player made 7 three-pointers in a game:	Maddie Burke (7); Maryland, 12/31/20	Points & rebounds/5 consecutive game	
Player made 8 three-pointers in a game:	Maggie Lucas (8); at Nebraska, 3/3/13	vs. Northwestern, 1/31/97; at Illin	nois, 2/2/97; Michigan, 2/7/97; Indiana, 2/9/97; Iowa, 2/16/97; Michigan State, 2/21/97
Player made 4 three-pointers in a half: Player made 5 three-pointers in a half:	Maddie Burke (4, 2nd); Maryland, 12/31/20 Teniya Page (5, 2nd); Jacksonville, 12/2/18	Points & assists:	Michigan State, 2/21/97 Dara Taylor (15 p, 10 a); Minnesota, 1/26/14
Player made 5 three-pointers in a hair:	Jaida Travascio-Green (6, 2nd); Drexel, 11/12/17	Points & assists/consecutive games:	Helen Darling
•			La Salle, 12/8/99 (12 p, 12 a), vs. Auburn, 12/11/99 (10 p, 11 a)
layer attempted 10 three-pointers in a game:	Maddie Burke (14); Maryland, 12/31/20	Two players had double-doubles:	Coppin State, 11/25/20
2077 1 40-1			A C 1 (12 10) 0 IZ-II I-I+ (11 11)
	11, Maryland, 12/31/20	m 1 1 1 1 1 1 1 1 1 1 1 1 1 1 1 1 1 1 1	Anna Camden (13 p, 10 r) & Kelly Jekot (11 p, 11 r)
PSU did not make a three-pointer:	at Maryland (0-5), 2/23/15	Three players had double-doubles:	Ohio State, 2/20/12
PSU made 10 three-pointers: PSU did not make a three-pointer: PSU attempted 20 three-pointers: PSU attempted 25 three-pointers:	at Maryland (0-5), 2/23/15 21, at Ohio State, 1/4/21	Nikki Greene (2	
PSU did not make a three-pointer:	at Maryland (0-5), 2/23/15		Ohio State, 2/20/12

PAGE 8 | GAME 8 | PENN STATE VS. #19/18 INDIANA

THE LAST TIME..

MARGIN OF VICTORY

 PSU won by 20-30 points:
 Sacred Heart (23), 12/22/19

 PSU won by 31-40 points:
 St. Francis (Pa.) (33), 11/30/20

 PSU won by 41-50 points:
 Saint Peter's (56), 11/3/16

 PSU won by 51+ points:
 Saint Peter's (56), 11/3/16

 PSU won by 20-29 points in a Big Ten game:
 Ohio State (20), 2/9/14

 PSU won by 30-39 points in a Big Ten game:
 Wisconsin (30), 1/16/17

PSU won by 40+ points in a Big Ten game: PSU won consecutive Big Ten games by 20+ pts.:

Wisconsin (44), 1/17/13; Nebraska (22), 1/13/13; at Michigan State (21), 1/6/13

Wisconsin (44), 1/17/13

PSU lost by 20-29 points:

PSU lost by 30+ points:

PSU lost by 30+ points:

PSU lost by 20-29 points in a Big Ten game:

PSU lost by 20-29 points in a Big Ten game:

PSU lost by 30+ points in a Big Ten game:

at Iowa (43), 2/22/20

at Iowa (43), 2/22/20

MISCELLANEOUS

Led PSU in points/rebounds/assists: Kamaria McDaniel (17 pts., 4 rebs., 2 assts.); at Rutgers 2/6/20
Scored game-winning points w/ less than 10 seconds: Makenna Marisa; Rhode Island, 12/3/20

Scored game-winning points w/ less than 10 seconds:

Makenna Marisa; Rhode Island, 12/3/20
Down 69-68; Hit layup at the buzzer
Hit game-winning field goal w/ less than 10 seconds:

Makenna Marisa; Rhode Island, 12/3/20

Player played every minute:

Player played more than 40 minutes:

Kamaria McDaniel (40); Pittsburgh, 12/5/19
Teniya Page (42); Ohio State, 1/17/19

Committed 10 or fewer fouls:

Committed 30 or more fouls:

PSU rallied from a 10-pt. deficit to win:

Michigan (10), 2/27/20
at Indiana (33), 12/31/18
North Dakota, 11/21/18

Down 11 at 4:49 in 4th quarter -- won 75-68 PSU rallied from a 15-pt. deficit to win: Providence, 11/8/18

Down 15 at 2:30 in 3rd quarter -- won 74-72
OPP rallied from a 10-pt. deficit to beat PSU:

at Syracyse, 12/6/20

PSU led by 14 at 4:26 in 2nd quarter -- Syracuse won, 82-72
OPP rallied from a 15-pt. deficit to beat PSU: George Mason, 11/24/19

PSU led by 15 at 8:29 in 3rd quarter -- George Mason won, 78-68
PSU had a 5-game winning streak: 11/10/17-11/20/17 (Five Games)
PSU had a 10-game winning streak: 12/9/12 - 1/27/13 (11 Games)
PSU had a 5-game losing streak: 1/12/20-3/1/20 (14 Games)
PSU went undefeated at home: 14-0; 2012-13 season
PSU sold out the BJC: Purdue, 2/29/04

2020-21 Penn State Women's Basketball Roster

No.	Name	Class/Elg.	Pos.	Ht.	Hometown	High School (Previous School)
0	Nyam Thornton	Fr./Fr.	G	5-7	Columbus, Ohio	Columbus Africentric
1	Niya Beverley	Sr./Sr.	G	5-7	Laurel, Md.	St. John's College HS (Wisconsin)
2	Mekkena Boyd	Fr./Fr.	G	5-8	Williston, Vt.	Champlain Valley Union
3	Nia Staples	Gr./Sr.	G	5-8	Cincinnati, Ohio	Lakota West (West Virginia)
4	Constance Thomas	Fr./Fr.	G	5-9	Plant City, Fla.	Camp Jewell Academy
5	Leilani Kapinus	Fr./Fr.	G	5-10	Madison, Wis.	James Madison Memorial HS
10	Tova Sabel	Fr./Fr.	G	5-10	Stockholm, Sweden	Bromma Gymnasium
11	Anna Camden	So./So.	G/F	6-3	Downingtown, Pa.	The Shipley School
14	Britnay Gore	Jr./Jr.	F	6-2	Antigua, Carribean	Princess Margaret (Cleveland State CC)
15	Maddie Burke	Fr./Fr.	G	6-0	Doylestown, Pa.	Central Bucks West
20	Makenna Marisa	So./So.	G	5-11	McMurray, Pa.	Peter's Township
22	Kaci Donovan	Fr./Fr.	G	6-1	Owego, N.Y.	Owego Free Academy
23	Shay Hagans	So./So.	G	5-6	Manassas, Va.	Osbourn Park
24	Nan Garcia	Fr./Fr.	G	6-0	Jeffersonville, Ind.	Jeffersonville
25	Kelly Jekot	Gr./Sr.	G	6-0	Enola, Pa.	Cumberland Valley (Villanova)
33	Johnasia Cash	Sr./Sr.	F	6-2	McKeesport, Pa.	McKeesport (SMU)

Head Coach: Carolyn Kieger (Marquette '06), 2nd season Assistant Coach: Ginny Boggess (Wingate '03), 2nd season Assistant Coach: Ashley Earley (Vanderbilt '05), 2nd season **Assistant Coach:** Myia Johnson (Rutgers '10), 2nd season

Director of Basketball Operations: Pam Brown (Charlotte '06), 2nd season Director of Program Development: MaryLynne Schaefer (Hartford '09), 2nd season

Director of Video and Analytics: Sean Bair (Dickinson '12), 1st season

Director of Recruiting Operations and Player Development: Tyler Dandridge (Old Dominion '16), 1st season

Operations Assistant: Amari Boyd (Penn State '19)

Athletic Trainer: Heather Gagne (Bridgewater '08), 2nd season

Performance Enhancement Coach: Rhian Davis (Florida '08), 2nd season

PRONUNCIATIONS

- 110110110111110110		
Student-Athletes		<u>Coaches</u>
Kelly Jekot	Jay-cot	Carolyn Kieger
Johnasia Cash	John-asia	Ginny Boggess
Leilani Kapinus	Lay-lon-ee	Myia Johnson
Makenna Marisa	ma-REE-suh	
Mekkena Boyd	Makenna	
Nia Staples	nee-uh	
Niya Beverley	NYE-a	
Nyam Thornton	Ny-AM	
Tova Sabel	Toe-va	

KEY-grr BOG-ess My-ah

HEAD COACH CAROLYN KIEGER

Second Season • Marquette '06 Overall Career Record: 109-91 Penn State Record: 10-27

Penn State and Vice President of Athletics Sandy Barbour announced the selection of Carolyn Kieger as the sixth head coach of the women's basketball program on April 3, 2019. Kieger (pronounced KEY-grr), a 2019 Naismith Women's Coach of the Year Award semifinalist, enters her second season at the helm for the 2020-21 season.

In her first season leading the Lady Lions, Kieger coached Kamaria McDaniel to a First Team All-Big Ten selection as the conference's second-leading scorer with an average of 19.8 points per game, also a top-15 mark in the nation (13). She developed an aggressive up-tempo offense whose speed got the Lady Lions to the charity stripe 555 times during the 2019-20 season.

Kieger, a 2006 Marquette graduate, came to Happy Valley after five years at the helm of her alma mater, posting a 99-64 overall record. During the past three seasons, Kieger led the Golden Eagles to sparkling 76-26 mark (43-11 in Big East), which included a pair of Big East regular-season championships and a Big East Tournament Championship. Marquette made three consecutive NCAA Tournament appearances for the first time in 20 years, advancing to the round of 32 the past two seasons.

Widely regarded as one of the nation's brightest and rising coaching stars, Kieger's first Marquette team in 2014-15 won nine games. She proceeded to lead the Golden Eagles to 14, 25, 24 and a program-record 27 victories over the next four seasons.

Kieger was named a semifinalist for the 2019 Naismith Women's Coach of the Year Award after leading the Golden Eagles to one of the best seasons in program history in 2018-19. Marquette captured its second consecutive, but first-ever outright Big East regular-season title and a posted a school-best 27-8 record. The Golden Eagles were ranked in every Associated Press poll of the season for the first time in school history.

Marquette earned its third-straight NCAA Tournament berth in 2018-19, advancing to the second round for the second consecutive year. The Golden Eagles garnered a No. 5 seed and defeated Rice before dropping a two-point decision at No. 4 seed Texas A&M in the second round. The three consecutive NCAA Tournament appearances were Marquette's first since a three-year run from 1997-99.



Kieger mentored Allazia Blockton and Natisha Hiedeman to become Marquette's first Big East Players of the Year in 2017-18 and 2018-19, respectively. Kieger coached nine All-Big East selections in the last three seasons.

The 2017-18 campaign was another banner year as Kieger was named Big East Co-Coach of the Year after guiding the Golden Eagles to a program-record 15-3 conference mark and their first Big East regular season title. Kieger earned her first NCAA Tournament coaching victory with a first-round win over Dayton before falling at No. 1 seed Louisville.

Kieger coached Marquette to new heights in 2016-17 as the Golden Eagles won the Big East Tournament title for the first time in program history, while also earning a program-best No. 5 seed in the NCAA Tournament. She directed MU to the Big Dance for the first time since 2011. Kieger led Marquette to a 25-8 record in 2016-17, finishing with a 6-0 mark against teams ranked in the Top 25.

In her second year at the helm of the Golden Eagles, Kieger had the youngest program in NCAA Division I with eight freshmen on the roster in 2015-16, as MU improved its win total by five games. She made her collegiate head coaching debut on Nov. 15, 2014 against Green Bay and earned her first career victory on Nov. 17, 2014 when Marquette defeated Loyola-Chicago.

Prior to being named head coach at her alma mater, Kieger spent six seasons as an assistant coach at the University of Miami from 2008-14. Following graduation, she was at Miami as the coordinator of

basketball operations (2006-07) and then served as director of operations at Marquette in 2007-08.

THE KIEGER FILE

BORN: Roseville, Minn.

UNDERGRADUATE: Marquette, 2006 - Bachelor's degree in broadcasting and electronic communications

PLAYING CAREER: Marquette's all-time assists leader. Only player in Marquette history with at least 1,200 career points, 400 career rebounds and 600 assists. Three-time All-Conference pick who averaged 10.3 points per game over her career.

NAMED PENN STATE HEAD COACH: April 3, 2019

COACHING CAREER:

Penn State, 2019-present - Head Coach

Marquette, 2014-19 - Head Coach

Miami, 2008-14 - Assistant Coach

Marquette, 2007-08 - Director of Operations

Miami, 2006-07 - Coordinator of Basketball Operations

HEAD COACHING CAREER RECORD:

Year	School	Record	Postseason
2014-15	Marquette	9-23	
2015-16	Marquette	14-16	
2016-17	Marquette	25-8	NCAA First Round
2017-18	Marquette	24-10	NCAA Second Round
2018-19	Marquette	27-8	NCAA Second Round
2019-20	Penn State	7-23	
2020-21	Penn State	3-4	
Totals		109-91	

MILESTONE WINS

First career win as head coach: Nov. 17, 2014 - Marguette's 86-71 win over Loyola Chicago

First win at Penn State: Nov. 5, 2019 - 73-67 at Towson

100th career head coaching victory: Nov. 5, 2019 - 73-67 at Towson

First Big Ten win: Jan. 9, 2020 - 86-73 over Michigan State

Kieger returned to Miami as an assistant coach in 2008-09 and was primarily responsible for guard development with the Hurricanes. She helped advance the skills of Miami guard Shenise Johnson, who earned All-America and ACC Player of the Year honors in 2010-11, while the squad was crowned ACC regular-season champions. She also helped guard Riquna Williams earn All-ACC first team accolades and finish as the ACC scoring leader with 21.7 points per game. Miami made three NCAA Tournament appearances and two in the WNIT during Kieger's last five seasons with the Hurricanes.

Kieger was a four-year starter at Marquette, a three-year captain and is MU's all-time assists leader. She is the only player in program history with at least 1,200 career points, 400 career rebounds and 600 assists. Kieger averaged 10.3 points per game during her career and was a second-team All-Big East selection in 2005-06, as well as, a second-team All-Conference USA selection for the 2003-04 and 2004-05 seasons. During her senior campaign, Kieger was a finalist for the Nancy Lieberman Award, presented to the nation's top point guard. In addition to her athletic accomplishments, Kieger received the Big East Conference's Sportsmanship award as a senior.

A native of Roseville, Minnesota, Kieger graduated Cum Laude from Marquette with a bachelor's degree in broadcasting and electronic communications in 2006. She received the McCahill Award in 2007, presented to a graduated MU senior student-athlete who demonstrated the highest performance in scholarship, leadership and athletics.

Nyam THORNTON | Fr./Fr. • Guard • 5-7 Columbus, Ohio/Columbus Africentric

Fr./Fr. • Guard • 5-7 Major: Undeclared



CAREER STATS

F			Field G	ioals	3-Po	int	F-Thr	ows	R	ebo	unds	;						Sco	ring	
SEASON	TEAM	GP-GS	MIN/AVG	FG-FGA	FG%	3FG-FGA	3FG%	FT-FTA	FT%	OFF D)EF	тот	AVG	PF-FO	AST	то	BLK	STL	PTS	AVG
2020-21	PSU	7-2	104/14.9	8-24	.333	0-5	.000	9-15	.600	7	11	18	2.6	10-0	12	16	0	6	25	3.6
TOT	AL.	7-2	104/14.9	8-24	.333	0-5	.000	9-15	.600	7	11	18	2.6	10-0	12	16	0	6	25	3.6

2020-21 GAME-BY-GAME STATS

	Total		3-Point	3-Pointers		Free throws		Rebounds												
Opponent	Date	GS	MIN	FG-FGA	PCT	3FG-3FGA	PCT	FT-FTA	PCT	OFF	DEF	тот	AVG	PF	Α	T/O	BLK	STL	PTS	AVG
Coppin St.	11/25/2020	*	12:02	1-4	.250	0-1	.000	3-6	.500	1	3	4	4.0	0	0	3	0	0	5	5.0
Saint Francis (PA)	11/30/2020		16:15	0-2	.000	0-0	.000	0-2	.000	1	0	1	2.5	3	1	2	0	1	0	2.5
Rhode Island	12/03/2020		10:31	1-3	.333	0-1	.000	0-0	.000	1	1	2	2.3	0	2	1	0	1	2	2.3
at Syracuse	12/06/2020		16:31	1-3	.333	0-0	.000	3-4	.750	2	1	3	2.5	1	1	4	0	0	5	3.0
Purdue	12/20/2020		21:05	4-5	.800	0-1	.000	1-1	1.000	2	1	3	2.6	1	3	3	0	2	9	4.2
Maryland	12/31/2020		14:49	1-4	.250	0-0	.000	2-2	1.000	0	2	2	2.5	3	5	3	0	1	4	4.2
at Ohio St.	01/04/2021	*	12:57	0-3	.000	0-2	.000	0-0	.000	0	3	3	2.6	2	0	0	0	1	0	3.6
Totals		2	104:09	8-24	.333	0-5	.000	9-15	.600	7	11	18	2.6	10	12	16	0	6	25	3.6

Player Averages

Games Played	Minutes/ game	Points/ game	FG Pct	3FG Pct	FT Pct	Rebounds/ game	Assists/ game	Turnovers/ game	Assist/Turnover ratio	Steals/ game	Blocks/ game
7	14.9	3.6	33.3	0.0	60.0	2.6	1.7	2.3	0.8	0.9	0.0

SEASON/CAREER HIGHS

Points	
Season	9 vs. Purdue (12/20/20)
Career	9 vs. Purdue (12/20/20)
Big Ten	9 vs. Purdue (12/20/20)

Rehounds

Season 4 vs. Coppin St. (11/25/20) Career 4 vs. Coppin St. (11/25/20) Big Ten 3 - 2 times

Season 5 vs. Maryland (12/31/20) Career 5 vs. Maryland (12/31/20) Big Ten 5 vs. Maryland (12/31/20)

Steals

Season 2 vs. Purdue (12/20/20) 2 vs. Purdue (12/20/20) Big Ten 2 vs. Purdue (12/20/20)

Blocks

Season Career Big Ten

Field Goals Made

Season 4 vs. Purdue (12/20/20) 4 vs. Purdue (12/20/20) Career Big Ten 4 vs. Purdue (12/20/20)

3-Point Field Goals Made

Season Career Big Ten

Free Throws Made

Season 3 - 2 times 3 - 2 times Career Big Ten 2 vs. Maryland (12/31/20)

Season 21 vs. Purdue (12/20/20) 21 vs. Purdue (12/20/20) Career Big Ten 21 vs. Purdue (12/20/20)

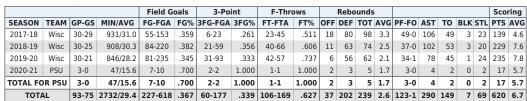
- Dished a career-best five assists against #14 Maryland (12/31).
- Put together the best game of her young career in Big Ten opener vs. Purdue with nine points on 4-of-5 shooting, three rebounds, three assists and two steals.
- Registered five points and three rebounds at #22 Syracuse (12/6).
- · Got the start in her first collgiate game and tallied five points and four rebounds in 12 minutes of action.
- Three-year All-League and All-District pick who helped guide Columbus Africentric High School to a pair of state championships and four regional, four district and four city championships... Led Columbus Africentric to an overall record of 94-9 throughout her four years...Served as team captain for final three seasons, earning first team All-City, All-League and All-District honors in each of those three seasons...Ranked as the No. 31 point guard in the Class of 2020 by ESPN... Played AAU ball for the Michigan Crossover.

1 Niya BEVERLEY | Sr./Sr. · Guard· 5-7 Laurel, Md./St. John's College HS

Wisconsin

Major: Rehabilitation and Human Services





2020-21 GAME-BY-GAME STATS

				Tot	:al	3-Point	ers	Free t	hrows		Rebo	unds						
Opponent	Date	GS	MIN	FG-FGA	PCT	3FG-3FGA	PCT	FT-FTA	PCT	OFF	DEF	TOT AVG	PF	A T/C) BLK	STL	PTS	AVG
Purdue	12/20/2020		07:04	0-1	.000	0-0	.000	0-0	.000	0	0	0.0	1	0 0	0	0	0	0.0
Maryland	12/31/2020		09:57	1-1	1.000	1-1	1.000	0-0	.000	0	0	0.0	2	1 2	0	0	3	1.5
at Ohio St.	01/04/2021		29:48	6-8	.750	1-1	1.000	1-1	1.000	2	3	5 1.7	0	3 (0	2	14	5.7
Totals		0	46:49	7-10	.700	2-2	1.000	1-1	1.000	2	3	5 1.7	3	4 2	0	2	17	5.7

Player Averages

,	tre. ages										
Games Played	Minutes/ game	Points/ game	FG Pct	3FG Pct	FT Pct	Rebounds/ game	Assists/ game	Turnovers/ game	Assist/Turnover ratio	Steals/ game	Blocks/ game
3	15.6	5.7	70.0	100.0	100.0	1.7	1.3	0.7	2.0	0.7	0.0

SEASON/CAREER HIGHS

Points	
Season	14 at Ohio State (1/4/21)
Career	19 vs. Penn State (1/4/20)
Big Ten	19 vs. Penn State (1/4/20)

Rebounds

Season	5 at Ohio State (1/4/21)
Career	5- 3 times
Big Ten	5 - 2 times

Assists

Season	3 at Ohio State (1/4/21)
Career	9 vs. Purdue (12/31/18)
Big Ten	9 vs. Purdue (12/31/18)

Steals

Season	2 at Ohio State (1/4/21)
Career	4 vs. Nebraska (1/27/19)
Big Ten	4 vs. Nebraska (1/27/19)

Blocks

Season	
Career	1 - 4 times
Big Ten	1 vs. Penn State (3/6/19)

Field Goals Made

<u>36a3011</u>	0 at 01110 State (1/4/21)
Career	8 vs. Penn State (1/4/20)
Big Ten	8 vs. Penn State (1/4/20)

3-Point Field Goals Made

Season	1 - 2 times
Career	2 - 9 times
Big Ten	2 vs. lowa (1/19/20)

Free Throws Made

Season	1 at Ohio State (1/4/21)
Career	4 - 2 times
Big Ten	4 at Minnesota - 12/28/18)

Minutes

Season	30 at Ohio State (1/4)	/21
Career	49 vs. Michigan (3/8)	/19
Big Ten	49 vs. Michigan (3/8)	/19

- Had the best game of her Penn State career at #16 Ohio State (1/4), finishing with 14 points, a career high-tying five rebounds and three assists.
- Scored first points in a Penn State uniform against #14 Maryland (12/31) with a three-pointer.
- · Was granted immediate eligibility for start of Big Ten season...played seven minutes in season debut against Purdue (12/20).
- · Comes to Penn State after being a three-year starter at Wisconsin who played in 90 games while making 75 starts for the Badgers...Career numbers of 6.7 points, 3.2 assists and 2.6 rebounds per game in an average of 29.8 minutes per contest.

2 Mekkena BOYD

Fr./Fr. • Guard• 5-8 Williston, Vt./Champlain Valley Union Major: Science Pre-Major



CAREER STATS

				Field G	ioals	3-Poi	nt	F-Thr	ows	ı	Rebo	unds	;						Scor	ring
SEASON	TEAM	GP-GS	MIN/AVG	FG-FGA	FG%	3FG-FGA	3FG%	FT-FTA	FT%	OFF	DEF	тот	AVG	PF-FO	AST	TO E	3LK	STL	PTS	AVG
2020-21	PSU	2-0	7/3.7	1-2	.500	0-0	.000	0-0	.000	1	0	1	0.5	0-0	0	0	0	1	2	1.0
TOTA	\L	2-0	7/3.7	1-2	.500	0-0	.000	0-0	.000	1	0	1	0.5	0-0	0	0	0	1	2	1.0

2020-21 GAME-BY-GAME STATS

				Tot	al	3-Point	ers	Free th	rows	1	Rebo	und	5							
Opponent	Date	GS	MIN	FG-FGA	PCT	3FG-3FGA	PCT	FT-FTA	PCT	OFF	DEF	тот	AVG	PF	Α	T/O	BLK	STL	PTS	AVG
Coppin St.	11/25/2020		05:40	0-1	.000	0-0	.000	0-0	.000	1	0	1	1.0	0	0	0	0	0	0	0.0
Saint Francis (PA)	11/30/2020		01:39	1-1	1.000	0-0	.000	0-0	.000	0	0	0	0.5	0	0	0	0	1	2	1.0
Totals		0	07:19	1-2	.500	0-0	.000	0-0	.000	1	0	1	0.5	0	0	0	0	1	2	1.0

Player Averages

Games Played	Minutes/ game	Points/ game	FG Pct	3FG Pct	FT Pct	Rebounds/ game	Assists/ game	Turnovers/ game	Assist/Turnover ratio	Steals/ game	Blocks/ game
2	3.7	1.0	50.0	0.0	0.0	0.5	0.0	0.0	0.0	0.5	0.0

SEASON/CAREER HIGHS Points 2 vs. SFU (11/30/20) Season 2 vs. SFU (11/30/20) Career Big Ten Rebounds Season 1 vs. Coppin St. (11/25/20) Career 1 vs. Coppin St. (11/25/20) Assists Season Career Big Ten Steals 1 vs. SFU (11/30/20) Season 1 vs. SFU (11/30/20) Career Big Ten Season Career Big Ten Field Goals Made Season 1 vs. SFU (11/30/20) Career 1 vs. SFU (11/30/20) Big Ten 3-Point Field Goals Made Season Career Big Ten Free Throws Made Season Career Big Ten Minutes Season 6 vs. Coppin St. (11/25/20)

2020-21 NOTES

- Scored first career points against St. Francis (11/30), finishing with two points and a steal.
- Pulled down a rebound in collegiate debut against Coppin State (11/25).
- Helped guide Champlain Valley Union to two Vermont state championships, two state runner-up finishes, and an 86-7 overall record during her four-year career...Earned first team All-State, All-Metro and Gatorade Player of the Year nominee honors after guiding Champlain Valley Union to an undefeated 21-0 season as a senior captain...Garnered second team All-State and first team All-Metro honors as a junior...Was also a member of her high school's state championship volleyball team...Earned honor roll distinction in all four years of high school and graduated with a 3.99 GPA...Served as Co-Chairperson of her school's Athletic Leadership Council, an organization of varsity athletes who work together to give back to the community.

Career 6 vs. Coppin St. (11/25/20)

Big Ten

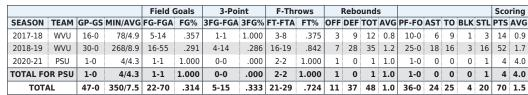
3 Nia STAPLES | Gr./Sr. • Guara• 5-8 Cincinnati, Ohio/Lakota West

Gr./Sr. • Guard• 5-8

Grad Program: Counselor Education

West Virginia

CAREER STATS



2020-21 GAME-BY-GAME STATS

				Tot	:al	3-Point	ers	Free t	hrows	R	lebo	unds	5							
Opponent	Date	GS	MIN	FG-FGA	PCT	3FG-3FGA	PCT	FT-FTA	PCT	OFF	DEF	тот	AVG	PF	ΑT	'/O E	SLK S	TL I	PTS A	٩VG
Saint Francis (PA)	11/30/2020		04:16	1-1	1.000	0-0	.000	2-2	1.000	1	0	1	1.0	1	0	0	0	1	4	4.0
Totals		0	04:16	1-1	1.000	0-0	.000	2-2	1.000	1	0	1	1.0	1	0	0	0	1	4	4.0

Player I	averages										
Games Played	Minutes/ game	Points/ game	FG Pct	3FG Pct	FT Pct	Rebounds/ game	Assists/ game	Turnovers/ game	Assist/Turnover ratio	Steals/ game	Blocks/ game
1	4.3	4.0	100.0	0.0	100.0	1.0	0.0	0.0	0.0	1.0	0.0

SEASON/CAREER HIGHS Season 4 vs. SFU (11/30/20) Career 11 at Texas Tech (2/13/19) Rebounds 1 vs. SFU (11/30/20) Season Career 5 vs. Kansas (2/3/19) Big Ten Assists Season 5 vs. Niagara (12/29/18) Career Big Ten 1 vs. SFU (11/30/20) Season 2 - 5 times Big Ten Blocks Season Career 1 - 5 times Big Ten

Field Goals Made

1 vs. SFU (11/30/20) Season Career 4 at Texas Tech (2/13/19) Big Ten

3-Point Field Goals Made

1 - 5 times Career Big Ten

Free Throws Made

2 vs. SFU (11/30/20) Season Career 6 vs. NJIT (11/11/18) Big Ten

Minutes

4 vs. SFU (11/30/20) Season Career 25 - 2 times Big Ten

- Returned from injury to score her first points in the Blue and White against St. Francis (11/30), tallying four points, a steal and a rebound in four minutes of action.
- Sat out 2019-20 season at Penn State due to injury...Graduated from West Virginia in three years with a bachelor's degree in sport and exercise psychology...Redshirted her freshman season in 2016-17 before seeing game action in both the 2017-18 and 2018-19 seasons...Played in 46 games as a Mountaineer, totaling 66 points, 47 rebounds, 24 assists, 19 steals and 345 minutes.

4 Constance THOMAS Fr./Fr. · Guard · 5-9 Plant City, Fla./Camp Jewell Academy

Major: Undeclared

CAREER STATS



				Field G	ioals	3-Poi	int	F-Thr	ows	I	Rebo	unds						Sco	ring
SEASON	TEAM	GP-GS	MIN/AVG	FG-FGA	FG%	3FG-FGA	3FG%	FT-FTA	FT%	OFF	DEF	TOT A	٩VG	PF-FO	AST T	O BLI	STL	PTS	AVG
2020-21	PSU	6-0	47/7.8	6-14	.429	0-0	.000	0-2	.000	0	7	7	1.2	5-0	7	6 1	3	12	2.0
TOTA	AL	6-0	47/7.8	6-14	.429	0-0	.000	0-2	.000	0	7	7	1.2	5-0	7	6 1	3	12	2.0

2020-21 GAME-BY-GAME STATS

				Tota	al	3-Point	ers	Free th	rows		Rebo	unds	5						
Opponent	Date	GS	MIN	FG-FGA	PCT	3FG-3FGA	PCT	FT-FTA	PCT	OFF	DEF	тот	AVG	PF	ΑТ	/O BL	K S	TL PT	S AVG
Coppin St.	11/25/2020		12:44	2-4	.500	0-0	.000	0-2	.000	0	2	2	2.0	1	1	2	1	1	4 4.0
Saint Francis (PA)	11/30/2020		17:08	3-6	.500	0-0	.000	0-0	.000	0	2	2	2.0	2	5	1	0	0	6 5.0
Rhode Island	12/03/2020		07:57	1-3	.333	0-0	.000	0-0	.000	0	1	1	1.7	1	1	2	0	2	2 4.0
at Syracuse	12/06/2020		02:50	0-0	.000	0-0	.000	0-0	.000	0	1	1	1.5	1	0	1	0	0	0 3.0
Purdue	12/20/2020		03:18	0-1	.000	0-0	.000	0-0	.000	0	1	1	1.4	0	0	0	0	0	0 2.4
at Ohio St.	01/04/2021		02:46	0-0	.000	0-0	.000	0-0	.000	0	0	0	1.2	0	0	0	0	0	0 2.0
Totals		0	46:43	6-14	.429	0-0	.000	0-2	.000	0	7	7	1.2	5	7	6	1	3 1	2 2.0

Player Averages

Player F	averages										
Games	Minutes/	Points/	FG Pct	3FG	FT	Rebounds/	Assists/	Turnovers/	Assist/Turnover	Steals/	Blocks/
Played	game	game	10100	Pct	Pct	game	game	game	ratio	game	game
6	7.8	2.0	42.9	0.0	0.0	1.2	1.2	1.0	1.2	0.5	0.2

SEASON/CAREER HIGHS

Points	
Season	6 vs. SFU (11/30/20)
Career	6 vs. SFU (11/30/20)
Rig Ten	

Rebounds

Season	2 - 2 times
Career	2 - 2 times
Big Ten	1 vs. Purdue (12/20/20)

Assists

Season	5 vs. SFU (11/30/20)
Career	5 vs. SFU (11/30/20)
Rig Ton		

Steals

Season	2 vs. URI (12/3/20)
Career	2 vs. URI (12/3/20)
Big Ten	

Blocks

Season 1 vs. Coppin St. (11/25/20) Career 1 vs. Coppin St. (11/25/20)

Field Goals Made

Season	3 VS. SFU	(11/30/20
Career	3 vs. SFU	(11/30/20
Big Ten		_

3-Point Field Goals Made

Season	
Career	
Big Ten	
_	

Career Big Ten

Season

Free Throws Made

iviinutes	
Season	17 vs. SFU (11/30/20
Career	17 vs. SFU (11/30/20
Big Ten	3 vs. Purdue (12/20/20

- Was a huge spark against St. Francis (11/30), tallying six points, five assists and two rebounds.
- Recorded four points, two rebounds, one assist, one steal and one block in collegiate debut against Coppin State (11/25).
- Tallied career marks of 1,345 points, 300 rebounds, 250 assists, 230 steals and 20 blocks in 81 games played at Camp Jewell Academy...Helped guide high school team to a District Championship in her senior year and a pair of District Runner-Up finishes as a sophomore and junior... Team reached the State Final Four during junior season...Two-time first team All-Region honoree and three-time Team MVP...Scored school-record 54 points in a single game during her senior year...Played AAU ball for Celtics Nard Black...Was Salutatorian of graduating class.

5 Leilani KAPINUS | Fr./Fr. · Guard· 5-10 Madison Wis / James Ma

Madison, Wis./James Madison HS Major: Undeclared



CAREER STATS

2020-21 GAME-BY-GAME STATS

2020-21 NOTES

• Two-time All-State and three-time All-Conference pick at James Madison Memorial High School who tallied school-record career numbers of 1,230 points, 711 rebounds, 282 steals and 129 assists...Named AP First Team All-State and Wisconsin State Journal Player of the Year as a senior after averaging 18.0 points, 9.5 rebounds and 4.5 steals per game and leading James Madison to a Regional Championship...Ranked as the No. 8 player at her position and No. 30 player in the Class of 2020 by ESPN Hoopgurlz...McDonald's All-America nominee...Played AAU ball for Wisconsin Flight Elite and earned Adidas USA invitation... Also excelled in track and field, placing in the top ten in the state of Wisconsin in triple jump and being crowned a three-time conference champion in high jump.

PAGE 18 | GAME 8 | PENN STATE VS. #19/18 INDIANA

10 Tova SABEL

Fr./Fr. • Guard • 5-10 Stockholm, Sweden/Bromma Gymnasium Major: Undeclared



CAREER STATS

				Field G	Field Goals 3			3-Point F-Throws			Rebo	unds	5		Sco	ring				
SEASON	TEAM	GP-GS	MIN/AVG	FG-FGA	FG%	3FG-FGA	3FG%	FT-FTA	FT%	OFF	DEF	тот	AVG	PF-FO	AST	то	BLK	STL	PTS	AVG
2020-21	PSU	7-1	148/21.2	23-47	.489	8-17	.471	2-3	.667	7	16	23	3.3	8-0	5	9	0	4	56	8.0
TOTA	ΔL	7-1	148/21.2	23-47	.489	8-17	.471	2-3	.667	7	16	23	3.3	8-0	5	9	0	4	56	8.0

2020-21 GAME-BY-GAME STATS

			Total		3-Point	ers	Free th	nrows	-	Rebo	und	5								
Opponent	Date	GS	MIN	FG-FGA	PCT	3FG-3FGA	PCT	FT-FTA	PCT	OFF	DEF	тот	AVG	PF	Α	T/O	BLK	STL	PTS	AVG
Coppin St.	11/25/2020		22:47	6-10	.600	1-2	.500	1-1	1.000	3	2	5	5.0	1	1	0	0	0	14	14.0
Saint Francis (PA)	11/30/2020		20:49	3-5	.600	1-2	.500	0-0	.000	0	3	3	4.0	2	0	0	0	1	7	10.5
Rhode Island	12/03/2020		04:23	0-2	.000	0-1	.000	0-0	.000	1	0	1	3.0	0	1	1	0	1	0	7.0
at Syracuse	12/06/2020		23:39	5-9	.556	5-7	.714	0-0	.000	1	1	2	2.8	1	1	3	0	0	15	9.0
Purdue	12/20/2020		28:14	5-8	.625	0-1	.000	0-0	.000	1	3	4	3.0	3	1	0	0	2	10	9.2
Maryland	12/31/2020	*	32:38	2-8	.250	1-3	.333	1-2	.500	1	6	7	3.7	1	1	3	0	0	6	8.7
at Ohio St.	01/04/2021		15:59	2-5	.400	0-1	.000	0-0	.000	0	1	1	3.3	0	0	2	0	0	4	8.0
Totals		1	148:28	23-47	.489	8-17	.471	2-3	.667	7	16	23	3.3	8	5	9	0	4	56	8.0

Player Averages

Games Played	Minutes/ game	Points/ game	FG Pct	3FG Pct	FT Pct	Rebounds/ game	Assists/ game	Turnovers/ game	Assist/Turnover ratio	Steals/ game	Blocks/ game
7	21.2	8.0	48.9	47.1	66.7	3.3	0.7	1.3	0.6	0.6	0.0

SEASON/CAREER HIGHS

Р	n	i	r	1	÷	c	
•	v	•	•	•	۰	3	

 Season
 15 at Syracuse (12/6/20)

 Career
 15 at Syracuse (12/6/20)

 Big Ten
 10 vs. Purdue (12/20/20)

Rebounds

 Season
 7 vs. Maryland (12/31/20)

 Career
 7 vs. Maryland (12/31/20)

 Big Ten
 7 vs. Maryland (12/31/20)

Assists

Season	1 - 5 times
Career	1 - 5 times
Big Ten	1 - 2 times

Steals

<u>3692011</u>	z vs. Purdue	(12/20/20
Career	2 vs. Purdue	(12/20/20
Big Ten	2 vs. Purdue	(12/20/20

Blocks Season

Career -Big Ten -

Field Goals Made

 Season
 6 vs. Coppin St. (11/25/20)

 Career
 6 vs. Coppin St. (11/25/20)

 Big Ten
 5 vs. Purdue (12/20/20)

3-Point Field Goals Made

 Season
 5 at Syracuse (12/6/20)

 Career
 5 at Syracuse (12/6/20)

 Big Ten
 -

Free Throws Made

 Season
 1 vs. Coppin St. (11/25/20)

 Career
 1 vs. Coppin St. (11/25/20)

 Big Ten
 -

Minutes

 Season
 33 vs. Maryland (12/31/20)

 Career
 33 vs. Maryland (12/31/20)

 Big Ten
 33 vs. Maryland (12/31/20)

- Has scored in double figures in three games this season, including 10 points in Big Ten debut against Purdue (12/20).
- Shot 5-for-7 from three-point range to lead Penn State with a career-best 15 points at #22 Syracuse (12/6).
- Scored a team-leading 14 points and added five rebounds in collegiate and American debut against Coppin State (11/25).
- Four-year member of the Swedish National Team...Named Most Valuable Player of the U19 European League in 2019...Scored 23 points in U-19 Swedish Championship game while playing as a 17-year-old...Guided Alvik Basket team to a 2020 Swedish Cup Championship, averaging 10.8 points, 4.7 rebounds, 1.6 assists and 1.2 steals per game with an 8.2 efficiency rating...Scored 44 points in a single game while playing with Alvik Basket in the European League...Voted five-time team MVP...Awarded Bromma Gymnasium's Idrottspremie award for the top athlete in the school in June 2020.

11 Anna CAMDEN

So./So. • Guard/Forward • 6-3 Downingtown, Pa/The Shipley School Major: Broadcast Journalism



CAREER STATS

				Field G	oals	3-Poi	int	F-Thr	ows		Rebo	unds	5						Scor	ring
SEASON	TEAM	GP-GS	MIN/AVG	FG-FGA	FG%	3FG-FGA	3FG%	FT-FTA	FT%	OFF	DEF	тот	AVG	PF-FO	AST	то	BLK	STL	PTS	AVG
2019-20	PSU	30-8	492/16.4	52-136	.382	39-106	.368	5-6	.833	19	40	59	2.0	30-0	11	15	14	13	148	4.9
2020-21	PSU	7-6	164/23.4	16-38	.421	6-21	.286	10-12	.833	5	22	27	3.9	17-0	5	12	8	8	48	6.9
тот	AL	37-14	656/17.7	68-174	.391	45-127	.354	15-18	.833	24	62	86	2.3	47-0	16	27	22	21	196	5.3

2020-21 GAME-BY-GAME STATS

			Total		3-Point	ers	Free ti	nrows		Rebo	und	s								
Opponent	Date	GS	MIN	FG-FGA	PCT	3FG-3FGA	PCT	FT-FTA	PCT	OFF	DEF	тот	AVG	PF	Α	T/O	BLK	STL	PTS	AVG
Coppin St.	11/25/2020	*	23:47	5-8	.625	2-4	.500	1-2	.500	1	9	10	10.0	3	1	2	2	2	13	13.0
Saint Francis (PA)	11/30/2020	*	19:56	1-3	.333	0-2	.000	3-4	.750	1	4	5	7.5	4	0	4	0	3	5	9.0
Rhode Island	12/03/2020	*	30:35	2-6	.333	2-5	.400	0-0	.000	0	2	2	5.7	3	1	0	2	1	6	8.0
at Syracuse	12/06/2020	*	27:43	2-9	.222	0-4	.000	0-0	.000	2	1	3	5.0	1	1	3	2	1	4	7.0
Purdue	12/20/2020	*	32:60	3-7	.429	1-4	.250	4-4	1.000	1	3	4	4.8	2	1	1	1	1	11	7.8
Maryland	12/31/2020	*	17:03	2-3	.667	0-0	.000	0-0	.000	0	3	3	4.5	2	0	2	0	0	4	7.2
at Ohio St.	01/04/2021		12:05	1-2	.500	1-2	.500	2-2	1.000	0	0	0	3.9	2	1	0	1	0	5	6.9
Totals		6	164:09	16-38	.421	6-21	.286	10-12	.833	5	22	27	3.9	17	5	12	8	8	48	6.9

Player Averages

i layer Averages												
	Games Played	Minutes/ game	Points/ game	FG Pct	3FG Pct	FT Pct	Rebounds/ game	Assists/ game	Turnovers/ game	Assist/Turnover ratio	Steals/ game	Blocks/ game
Γ	7	23.4	6.9	42.1	28.6	83.3	3.9	0.7	1.7	0.4	1.1	1.1

SEASON/CAREER HIGHS

O		

 Season 13 vs. Coppin St. (11/25/20)

 Career 14 vs. Fordham (11/13/19)

 Big Ten 11 vs. Purdue (12/20/20)

Rebounds

 Season 10 vs. Coppin St. (11/25/20)

 Career 10 vs. Coppin St. (11/25/20)

 Big Ten
 5 vs. lowa (1/30/20)

Assists

Season	<u> </u>
Career	2 - 3 times
Big Ten	2 vs. Illinois (2/9/20)

Steals

3 VS. SFU (11/30/20)
3 vs. SFU (11/30/20)
2 - 2 times

Blocks

Season	2 - 3 times
Career	3 vs. Fordham (11/13/19)
Big Ten	2 - 2 times

Field Goals Made

Season	5 vs. Coppin St.	(11/25/20)
Career		5 - 2 times
Big Ten		3 - 5 times

3-Point Field Goals Made

Season	2 - 2 times
Career	4 - 2 times
Big Ten	3 - 2 times

Free Throws Made

Season	4 vs. Purdue (12/20/20
Career	4 vs. Purdue (12/20/20
Big Ten	4 vs. Purdue (12/20/20)

Minutes

Season	32 vs. Purdue (12/20/20)
Career	32 vs. Purdue (12/20/20
Big Ten	32 vs. Purdue (12/20/20

- Scored a Big Ten career-best 11 points in conference opener against Purdue (12/20).
- Recorded first-career double-double with 13 points and a career-best 10 rebounds in season opener vs. Coppin State (11/25).
- Saw action in all 30 games while making eight starts as a freshman in 2019-20...Finished with 4.9 points per game and 2.0 rebounds per contest in 16.4 minutes per game.

PAGE 20 | GAME 8 | PENN STATE VS. #19/18 INDIANA

14 Britnay GORE



Jr./Jr. • Forward • 6-2

Antigua, Caribbean/Princess Margaret Cleveland State Community College Major: Social Data Analytics

CAREER STATS

				Field G	ioals	3-Poi	nt	F-Thr	ows	ı	Rebo	unds						Scoring		
SEASON	TEAM	GP-GS	MIN/AVG	FG-FGA	FG%	3FG-FGA	3FG%	FT-FTA	FT%	OFF	DEF	TOT AV	PF-FO	AST	то	BLK	STL	PTS	AVG	
2020-21	PSU	1-0	5/4.6	0-0	.000	0-0	.000	0-0	.000	0	1	1 1.0	2-0	0	0	0	0	0	0.0	
TOTA	AL	1-0	5/4.6	0-0	.000	0-0	.000	0-0	.000	0	1	1 1.0	2-0	0	0	0	0	0	0.0	

2020-21 GAME-BY-GAME STATS

				Tota	al	3-Pointe	ers	Free th	rows	Re	oounc	ls						
Opponent	Date	GS	MIN	FG-FGA	PCT	3FG-3FGA	PCT	FT-FTA	PCT	OFF DE	F TO	AVG	PF A	T/O	BLK	STL	PTS	AVG
Coppin St.	11/25/2020		04:35	0-0	.000	0-0	.000	0-0	.000	0	1 1	1.0	2 0	0	0	0	0	0.0
Totals		0	04:35	0-0	.000	0-0	.000	0-0	.000	0	1 1	1.0	2 0	0	0	0	0	0.0

Player Averages

Games Played	Minutes/ game	Points/ game	FG Pct	3FG Pct	FT Pct	Rebounds/ game	Assists/ game	Turnovers/ game	Assist/Turnover ratio	Steals/ game	Blocks/ game
1	4.6	0.0	0.0	0.0	0.0	1.0	0.0	0.0	0.0	0.0	0.0

SEASON/CAREER HIGHS

Points	
Season	
Career	
Big Ten	
-	

Season 1 vs. Coppin St. (11/25/20) Career 1 vs. Coppin St. (11/25/20) Big Ten --

Assists	
Season	
Career	
Big Ten	

Steals	
Season	
Career	
Big Ten	

Blocks	
Season	
Career	
Big Ten	

Field Goals Made	
Season	
Career	
Big Ten	

3-Point Field Goals Made	
Season	-
Career	-

Free Throws Made	
Season	
Career	
Big Ten	

Minutes	5
Season	5 vs. Coppin St. (11/25/20)
Career	5 vs. Coppin St. (11/25/20)
D:- T	

- Pulled down a rebound in Division I debut against Coppin State (11/25).
- A two-time TCCAA All-Conference First-Team pick at Cleveland State Community College...Averaged career numbers of 13.5 points, 9.8 rebounds and 1.9 blocks per game while shooting 50.4 percent from the field.

15 Maddie BURKE | Fr./Fr. · Guard · 6-0 Doylestown, Pa./Central Bucks West

Major: Undeclared



CAREER STATS

Fiel				Field G	ioals	3-Poi	nt	F-Th	rows		Rebo	und	5						Sco	ring
SEASON	TEAM	GP-GS	MIN/AVG	FG-FGA	FG%	3FG-FGA	3FG%	FT-FTA	FT%	OFF	DEF	тот	AVG	PF-FO	AST	то	BLK	STL	PTS	AVG
2020-21	PSU	7-1	145/20.7	17-42	.405	13-34	.382	1-1	1.000	2	12	14	2.0	8-0	3	9	3	1	48	6.9
TOTA	۱L	7-1	145/20.7	17-42	.405	13-34	.382	1-1	1.000	2	12	14	2.0	8-0	3	9	3	1	48	6.9

2020-21 GAME-BY-GAME STATS

				Tota	al	3-Point	ers	Free t	hrows	ı	Rebo	unds	5							
Opponent	Date	GS	MIN	FG-FGA	PCT	3FG-3FGA	PCT	FT-FTA	PCT	OFF	DEF	тот	AVG	ΡF	АΊ	/0	BLK S	TL I	PTS	AVG
Coppin St.	11/25/2020		19:37	3-5	.600	2-3	.667	0-0	.000	0	2	2	2.0	3	0	3	1	0	8	8.0
Saint Francis (PA)	11/30/2020		16:20	1-3	.333	0-1	.000	0-0	.000	1	0	1	1.5	0	1	1	1	0	2	5.0
Rhode Island	12/03/2020		21:27	1-3	.333	1-2	.500	0-0	.000	0	1	1	1.3	1	0	0	0	0	3	4.3
at Syracuse	12/06/2020		19:21	3-9	.333	3-9	.333	0-0	.000	1	2	3	1.8	1	0	1	0	1	9	5.5
Purdue	12/20/2020		04:03	0-0	.000	0-0	.000	0-0	.000	0	2	2	1.8	0	1	0	0	0	0	4.4
Maryland	12/31/2020		37:03	8-16	.500	7-14	.500	1-1	1.000	0	2	2	1.8	1	0	2	0	0	24	7.7
at Ohio St.	01/04/2021	*	26:48	1-6	.167	0-5	.000	0-0	.000	0	3	3	2.0	2	1	2	1	0	2	6.9
Totals		1	144:40	17-42	.405	13-34	.382	1-1	1.000	2	12	14	2.0	8	3	9	3	1	48	6.9

Player Averages

Games Played	Minutes/ game	Points/ game	FG Pct	3FG Pct	FT Pct	Rebounds/ game	Assists/ game	Turnovers/ game	Assist/Turnover ratio	Steals/ game	Blocks/ game
7	20.7	6.9	40.5	38.2	100.0	2.0	0.4	1.3	0.3	0.1	0.4

SEASON/CAREER HIGHS

Season 24 vs. Maryland (12/31/20) Career 24 vs. Maryland (12/31/20) Big Ten 24 vs. Maryland (12/31/20)

Season	3 at Syracuse (12/6/20)
Career	3 at Syracuse (12/6/20)
Big Ten	3 at Ohio State (1/4/21)

Assists

Season	1 - 3 times
Career	1 - 3 times
Big Ten	1 - 2 times

Steals

1 at Syracuse (12/6/20) Season 1 at Syracuse (12/6/20) Career

Blocks

Season	1 - 3 times
Career	1 - 3 times
Big Ten	1 at Ohio State (1/4/21)

Field Goals Made

Season 8 vs. Maryland (12/31/20) Career 8 vs. Maryland (12/31/20) Big Ten 8 vs. Maryland (12/31/20)

3-Point Field Goals Made

Season	7 vs. Maryland (12/31/20)
Career	7 vs. Maryland (12/31/20)
Big Ten	7 vs. Maryland (12/31/20)

Free Throws Made

Season	1 vs. Maryland (12/31/20)
Career	1 vs. Maryland (12/31/20)
Big Ten	1 vs. Maryland (12/31/20)

Minutes

Season 37 vs. Maryland (12/31/20) Career 37 vs. Maryland (12/31/20) Big Ten 37 vs. Maryland (12/31/20)

- Had a breakout game against #14 Maryland (12/31), talling a career-best 24 points behind seven made three-pointers...finished 7-for-14 from three-point range.
- Drilled three triples for nine points at #22 Syracuse (12/6).
- Went 2-for-3 from three-point range en route to eight points in collegiate debut against Coppin State (11/25).
- A four-time All-State and first team All-League honoree who tallied career numbers of 1,340 points, 660 rebounds, 155 assists, 231 steals and 218 blocks at Central Bucks West High School...Named Pennsylvania 6A Player of the Year as a senior after tallying marks of 13.0 ppg, 5.6 rpg and 2.9 apg and leading Central Bucks West to a District Championship and undefeated conference season...Became first-ever player from CB West to earn Pennsylvania 6A Player of the Year status...Led Central Bucks West to a 74-32 record through her four seasons, including a District Championship as a senior and two Suburban One League Championships...Ranked in the top 50 of her class by Preferred Athlete (#27), Blue Star (#39) and Prospect Nation (#48), and the #80 overall recruit in the class by ASGR...Helped Philadelphia Belles AAU team to Nike Indianapolis Championship.

20 Makenna MARISA | So./So. · Guard · 5-11 McMurray, Pa./Peter's Township

Major: Education



CAREER STATS

	Field Goals			3-Poi	nt	F-Thr	ows		Rebo	unds							Sco	ring		
SEASON	TEAM	GP-GS	MIN/AVG	FG-FGA	FG%	3FG-FGA	3FG%	FT-FTA	FT%	OFF	DEF	TOT	AVG	PF-FO	AST	то	BLK	STL	PTS	AVG
2019-20	PSU	30-29	979/32.6	95-280	.339	39-121	.322	48-57	.842	35	99	134	4.5	71-2	66	75	9	38	277	9.2
2020-21	PSU	7-7	211/30.1	40-96	.417	7-27	.259	13-17	.765	9	31	40	5.7	11-0	36	14	3	9	100	14.3
TOTA	٩L	37-36	1190/32.2	135-376	.359	46-148	.311	61-74	.824	44	130	174	4.7	82-2	102	89	12	47	377	10.2

2020-21 GAME-BY-GAME STATS

				Tota	al	3-Point	ers	Free th	irows		Rebo	unds	s							
Opponent	Date	GS	MIN	FG-FGA	PCT	3FG-3FGA	PCT	FT-FTA	PCT	OFF	DEF	тот	AVG	PF	Α	T/O	BLK	STL	PTS	AVG
Coppin St.	11/25/2020	*	30:14	4-12	.333	0-5	.000	4-4	1.000	1	3	4	4.0	0	7	1	1	3	12	12.0
Saint Francis (PA)	11/30/2020	*	26:43	3-8	.375	1-1	1.000	1-3	.333	1	4	5	4.5	0	6	2	0	3	8	10.0
Rhode Island	12/03/2020	*	33:44	5-15	.333	0-6	.000	7-8	.875	2	3	5	4.7	1	6	1	0	1	17	12.3
at Syracuse	12/06/2020	*	32:23	4-14	.286	1-4	.250	0-0	.000	2	9	11	6.3	2	9	3	0	0	9	11.5
Purdue	12/20/2020	*	31:40	12-20	.600	2-5	.400	0-0	.000	0	4	4	5.8	4	1	2	1	2	26	14.4
Maryland	12/31/2020	*	21:01	3-11	.273	1-2	.500	0-0	.000	1	1	2	5.2	3	5	2	0	0	7	13.2
at Ohio St.	01/04/2021	*	35:16	9-16	.563	2-4	.500	1-2	.500	2	7	9	5.7	1	2	3	1	0	21	14.3
Totals		7	211:01	40-96	.417	7-27	.259	13-17	.765	9	31	40	5.7	11	36	14	3	9	100	14.3

Player Averages

Games Played	Minutes/ game	Points/ game	FG Pct	3FG Pct	FT Pct	Rebounds/ game	Assists/ game	Turnovers/ game	Assist/Turnover ratio	Steals/ game	Blocks/ game
7	30.1	14.3	41.7	25.9	76.5	5.7	5.1	2.0	2.6	1.3	0.4

SEASON/CAREER HIGHS

Points	
Season	26 vs. Purdue (12/20/20)
Career	26 vs. Purdue (12/20/20)
Rig Ten	26 vs. Purdue (12/20/20)

Rebounds

Season	11 at Syracuse	<u>(12/6/20)</u>
Career	11 at Syracuse	(12/6/20)
Big Ten	9	- 2 times

Assists

Season	9 at Syracuse (12/6/20)
Career	9 at Syracuse (12/6/20)
Big Ten	5 - 2 times

Steals

Season	3 - 2 times
Career	4 at Towson (11/5/19)
Big Ten	3 - 3 times

Blocks

Season	1 - 3 times
Career	2 vs. NWestern (2/2/20)
Big Ten	2 vs. NWestern (2/2/20)

Field Goals Made

Season	12 vs. Purdue (12/20/20)
Career	12 vs. Purdue (12/20/20)
Rig Ten	12 vs. Purdue (12/20/20)

3-Point Field Goals Made

Season	2 - 2 times
Career	4 - 2 times
Big Ten	3 - 2 times

Free Throws Made

<u>Season</u>	/ VS. UKI (12/3/20)
Career	8 at Towson (11/5/19)
Big Ten	4 at NWestern (1/19/20)

Minutes

Season	35 at Ohio State (1/4/21
Career	39 vs. Indiana (1/23/20
Big Ten	39 vs. Indiana (1/23/20

- · Narrowly missed a double-double with a team-best 21 points and nine rebounds at Ohio State
- Scored a career-best 26 points behind 12 made field goals in Big Ten opener vs. Purdue (12/20).
- Narrowly missed a triple-double at #22 Syracuse (12/6) with nine points and career-best marks of 11 rebounds and nine assists.
- · Hit the game-winning, buzzer-beating layup to cap a 17-point, 6-assist and 5-rebound effort in a win over Rhode Island (12/3).
- · Put together a strong all-around effort with eight points, six assists, five rebounds and three steals against St. Francis (11/30).
- Scored 12 points and dished a career-best seven assists in season-opening win over Coppin State (11/25).
- Is the team's returning leading scorer...Strong freshman season in 2019-20, making 29 starts and appearing in all 30 games...Finished with 9.2 points per game, 4.5 rebounds per contest and 2.2 assists per game...Tallied 14 double-digit efforts.

22 Kaci DONOVAN |

Fr./Fr. • Forward • 6-1 Owego, N.Y./Owego Free Academy Major: Undeclared



CAREER STATS

	Field Goa				Goals	3-Po	int	F-Thr	R	lebo	unds	;								
SEASON	TEAM	GP-GS	MIN/AVG	FG-FGA	FG%	3FG-FGA	3FG%	FT-FTA	FT%	OFF I	DEF	тот	AVG	PF-FO	AST	то	BLK	STL	PTS	AVG
2020-21	PSU	2-0	8/3.8	1-1	1.000	1-1	1.000	0-0	.000	0	0	0	0.0	0-0	0	0	0	0	3	1.5
тот	AL	2-0	8/3.8	1-1	1.000	1-1	1.000	0-0	.000	0	0	0	0.0	0-0	0	0	0	0	3	1.5

2020-21 GAME-BY-GAME STATS

				Tot	al	3-Point	ers	Free th	irows	Re	eboun	ds							
Opponent	Date	GS	MIN	FG-FGA	PCT	3FG-3FGA	PCT	FT-FTA	PCT	OFF D	EF TO	T AVG	PF	Α.	T/O	BLK S	TL F	PTS	AVG
Coppin St.	11/25/2020		04:22	0-0	.000	0-0	.000	0-0	.000	0	0	0.0	0	0	0	0	0	0	0.0
Saint Francis (PA)	11/30/2020		03:15	1-1	1.000	1-1	1.000	0-0	.000	0	0	0.0	0	0	0	0	0	3	1.5
Totals		0	07:37	1-1	1.000	1-1	1.000	0-0	.000	0	0	0.0	0	0	0	0	0	3	1.5

	werages			
Games	Minutes/	Points/	FG Pct	3FG Pct

Games Played	Minutes/ game	Points/ game	FG Pct	3FG Pct	FT Pct	Rebounds/ game	Assists/ game	Turnovers/ game	Assist/Turnover ratio	Steals/ game	Blocks/ game
2	3.8	1.5	100.0	100.0	0.0	0.0	0.0	0.0	0.0	0.0	0.0

SEASON/CAREER HIGHS Points 3 vs. SFU (11/30/20) Season Career 3 vs. SFU (11/30/20) Big Ten Rebounds Season Career Big Ten Assists Season Career Big Ten Steals Season Career Big Ten Season Career Big Ten **Field Goals Made** 1 vs. SFU (11/30/20) Season Career 1 vs. SFU (11/30/20) Big Ten 3-Point Field Goals Made Season 1 vs. SFU (11/30/20) 1 vs. SFU (11/30/20) Career Big Ten Free Throws Made Season Career Big Ten Season 4 vs. Coppin St. (11/25/20) Career 4 vs. Coppin St. (11/25/20)

2020-21 NOTES

- Drained a three-pointer for her first career points against St. Francis (11/30).
- Made collegiate debut against Coppin State (11/25) with four minutes of action.
- · A three-time All-State and four-time All-Conference pick from Owego Free Academy...Was a member of the varsity basketball team since seventh grade, tallying career numbers of 1,974 points, 633 rebounds, 301 assists, and 298 steals...Holds school records for career points (1,974), single-season points (542), single-game points (55), career three-pointers made (151), career FGs made (151) and career FTs made (351).

Big Ten

23 Shay HAGANS

So./So. • Guard • 5-6 Manassas, Va./Osbourn Park Major: Undeclared



CAREER STATS

				Field G	oals	3-Poi	nt	F-Throws		Rebounds					Scoring					
SEASON	TEAM	GP-GS	MIN/AVG	FG-FGA	FG%	3FG-FGA	3FG%	FT-FTA	FT%	OFF	DEF	тот	AVG	PF-FO	AST	то	BLK	STL	PTS	AVG
2019-20	PSU	30-13	733/24.4	58-165	.352	14-58	.241	27-41	.659	23	58	81	2.7	55-2	32	66	2	30	157	5.2
2020-21	PSU	7-4	142/20.3	17-38	.447	4-7	.571	7-7	1.000	8	10	18	2.6	14-0	6	9	0	8	45	6.4
TOT	٩L	37-17	875/23.7	75-203	.369	18-65	.277	34-48	.708	31	68	99	2.7	69-2	38	75	2	38	202	5.5

2020-21 GAME-BY-GAME STATS

				Tota	al	3-Point	ers	Free t	hrows	-	Rebo	und	5							
Opponent	Date	GS	MIN	FG-FGA	PCT	3FG-3FGA	PCT	FT-FTA	PCT	OFF	DEF	тот	AVG	PF	Α	T/O	BLK	STL	PTS	AVG
Coppin St.	11/25/2020		25:05	4-7	.571	1-1	1.000	0-0	.000	4	3	7	7.0	2	3	2	0	1	9	9.0
Saint Francis (PA)	11/30/2020	*	21:57	4-5	.800	0-0	.000	2-2	1.000	0	2	2	4.5	1	0	1	0	2	10	9.5
Rhode Island	12/03/2020	*	28:22	4-7	.571	3-4	.750	5-5	1.000	1	1	2	3.7	1	1	1	0	1	16	11.7
at Syracuse	12/06/2020	*	23:12	2-6	.333	0-2	.000	0-0	.000	0	3	3	3.5	4	0	3	0	0	4	9.8
Purdue	12/20/2020	*	22:05	3-10	.300	0-0	.000	0-0	.000	2	0	2	3.2	2	0	1	0	3	6	9.0
Maryland	12/31/2020		07:18	0-0	.000	0-0	.000	0-0	.000	0	0	0	2.7	2	2	0	0	0	0	7.5
at Ohio St.	01/04/2021		14:05	0-3	.000	0-0	.000	0-0	.000	1	1	2	2.6	2	0	1	0	1	0	6.4
Totals		4	142:04	17-38	.447	4-7	.571	7-7	1.000	8	10	18	2.6	14	6	9	0	8	45	6.4

Player Averages

Games Played	Minutes/ game	Points/ game	FG Pct	3FG Pct	FT Pct	Rebounds/ game	Assists/ game	Turnovers/ game	Assist/Turnover ratio	Steals/ game	Blocks/ game
7	20.3	6.4	44.7	57.1	100.0	2.6	0.9	1.3	0.7	1.1	0.0

SEASON/CAREER HIGHS

Points	
Season	16 vs. URI (12/3/20)
Career	16 vs. URI (12/3/20)
Big Ten	14 vs. Illinois (2/9/20)

Rebounds

Season	7 vs. Coppin St. (11/25/20)
Career	9 vs. Iowa (1/30/20)
Big Ten	9 vs. Iowa (1/30/20)

Assists

<u>Season</u>	3 vs. Coppin St. (11/25/20)
Career	4 at Iowa (2/22/20)
Big Ten	4 at Iowa (2/22/20)

Steals

Season	3 vs. Purdue (12/20/20)
Career	4 vs. Rider (11/10/19)
Big Ten	3 - 3 times

Blocks

Season 1 - 2 times Career Big Ten 1 vs. Minnesota (12/28/19)

Field Goals Made

Season	4 - 3 times
Career	6 vs. Illinois (2/9/20
Big Ten	6 vs. Illinois (2/9/20

3-Point Field Goals Made

Season	3 vs. URI (12/3/20)
Career	3 vs. URI (12/3/20)
Big Ten	2 at Nebraska (2/13/20)

Free Throws Made

Season	5 vs. URI (12/3/20)
Career	5 vs. URI (12/3/20)
Big Ten	2 - 5 times

28 vs. URI (12/3/20) Season Career 36 vs. Minnesota (3/4/20) 35 at Iowa (2/22/20)

- Scored a career-best 16 points against Rhode Island (12/3) behind a career-high three 3-pointers and a perfect 5-for-5 showing from the free throw line.
- Tallied 10 points in her first double-digit effort of the season against St. Francis (11/30).
- · Scored nine points and added seven rebounds and three assists in season-opening win over Coppin State (11/25).
- · Saw action in all 30 games as a freshman in 2019-20 while making 13 starts...Finished with 5.2 points, 2.7 rebounds and 1.1 assists per game while playing an average of 24.4 minutes per contest...Put together three double-digit efforts.

24 Nan GARCIA

Fr./Fr. • Guard • 6-0
Jeffersonville, Ind./Jeffersonville
Major: Business Pre-Major

CAREER STATS



2020-21 GAME-BY-GAME STATS

SEASON/CAREER HIGHS Points Season Career Big Ten Rebounds Season Career Big Ten Assists Season Career Big Ten Steals Season Career Big Ten Blocks Season Career Big Ten Field Goals Made Career Big Ten 3-Point Field Goals Made Season Career Big Ten Free Throws Made Season Career Big Ten Minutes Season Career Big Ten

2020-21 NOTES

• Averaged 15.3 points, 7.2 rebounds, 1.8 steals and 1.3 assists per game throughout four-year career at Jeffersonville High School...Earned All-State and Team MVP honors after guiding team to conference championship as a senior...Invited to Indiana All-Star game...Averaged 19.9 points and 9.0 rebounds per game as a junior while shooting 51 percent from the field and 41 percent from three-point range...Two-time recipient of News and Tribune Player of the Year award, in addition to being named an IBCA Supreme 15 All-State honoree and a three-time pick to the IBCA Top 100 Underclassmen list... Ranked as the No. 24 player at her position by College Girls Basketball Report... Represented Puerto Rico, her home country, in the summer of 2019 in the FIBA Centrobasket U17 Women's Championships...Member of the National Honors Society.

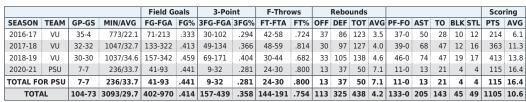
PAGE 26 | GAME 8 | <u>PENN STATE VS. #19/18 INDIANA</u>

25 Kelly JEKOT

Gr./Sr. • Guard • 6-0 Enola, Pa./Cumberland Valley Villanova

Grad Program: Educational Leadership





2020-21 GAME-BY-GAME STATS

				Tota	al	3-Pointe	ers	Free th	hrows	-	Rebo	und	5							
Opponent	Date	GS	MIN	FG-FGA	PCT	3FG-3FGA	PCT	FT-FTA	PCT	OFF	DEF	тот	AVG	PF	Α	T/O	BLK S	STL	PTS	AVG
Coppin St.	11/25/2020	*	26:26	4-13	.308	1-6	.167	2-4	.500	2	9	11	11.0	0	1	3	2	1	11	11.0
Saint Francis (PA)	11/30/2020	*	28:40	9-13	.692	2-3	.667	4-6	.667	3	7	10	10.5	0	2	3	1	0	24	17.5
Rhode Island	12/03/2020	*	38:24	3-8	.375	1-5	.200	4-4	1.000	1	1	2	7.7	1	0	2	0	1	11	15.3
at Syracuse	12/06/2020	*	33:20	6-15	.400	1-7	.143	0-0	.000	2	5	7	7.5	4	4	4	1	1	13	14.8
Purdue	12/20/2020	*	36:16	6-14	.429	1-3	.333	1-1	1.000	1	3	4	6.8	3	2	5	0	0	14	14.6
Maryland	12/31/2020	*	37:02	6-13	.462	1-3	.333	10-10	1.000	2	8	10	7.3	2	3	2	0	1	23	16.0
at Ohio St.	01/04/2021	*	35:43	7-17	.412	2-5	.400	3-5	.600	2	4	6	7.1	1	1	2	0	0	19	16.4
Totals		7	235:51	41-93	.441	9-32	.281	24-30	.800	13	37	50	7.1	11	13	21	4	4	115	16.4

Player Averages

Games Played	Minutes/ game	Points/ game	FG Pct	3FG Pct	FT Pct	Rebounds/ game	Assists/ game	Turnovers/ game	Assist/Turnover ratio	Steals/ game	Blocks/ game
7	33.7	16.4	44.1	28.1	80.0	7.1	1.9	3.0	0.6	0.6	0.6

SEASON/CAREER HIGHS

Points	

 Season
 24 vs. SFU (11/30/20)

 Career
 27 vs. St. Joe's (12/3/17)

 Big Ten
 23 vs. Maryland (12/31/20)

Rebounds

 Season 11 vs. Coppin St. (11/25/20)

 Career
 11 - 2 times

 Big Ten 10 vs. Maryland (12/31/20)

Assists

 Season
 4 at Syracuse (12/6/20)

 Career
 6 - 2 times

 Big Ten
 3 vs. Maryland (12/31/20)

Steals

 Season
 1 - 4 times

 Career
 2 - 7 times

 Big Ten
 1 vs. Maryland (12/31/20)

Blocks

Season 2 vs. Coppin St. (11/25/20)
Career 3 at Providence (1/6/19)
Big Ten --

Field Goals Made

 Season
 9 vs. SFU (11/30/20)

 Career
 11 vs. St. Joe's (12/3/17)

 Big Ten
 7 at Ohio State (1/4/21)

3-Point Field Goals Made

 Season
 2 - 2 times

 Career
 7 vs. Duke (11/19/17)

 Big Ten
 2 at Ohio State (1/4/21)

Free Throws Made

<u>Season 10 vs. Maryland (12/31/20)</u> <u>Career 10 vs. Maryland (12/31/20)</u> <u>Big Ten 10 vs. Maryland (12/31/20)</u>

Minutes

 Season
 38 vs. URI (12/3/20)

 Career
 48 vs. Creighton (2/3/19)

 Big Ten
 37 vs. Maryland (12/31/20)

- Has scored in double figures in all seven of Penn State's games thus far this season, including three double-doubles.
- Tallied 19 points and six rebounds at #16 Ohio State (1/4).
- Recorded her third double-double of the season against #14 Maryland (12/31) with 23 points and a team-best 10 rebounds...was a perfect 10-for-10 from the charity stripe.
- Notched her second-straight double-double against St. Francis (11/30) with a team-leading 24 points and 10 rebounds...shot a blistering 69.2 percent (9-for-13) from the field.
- Made her Penn State debut in style with her second-career double-double with 11 points and 11 rebounds against Coppin State (11/25)...Scored her 1,000th career point as the third quarter expired.
- Came to Penn State in January 2020 as a grad transfer from Villanova...Averaged 13.8 points per game while shooting 45.9 percent from the field in her final season at Villanova.

Major: Recreation, Park & Tourism Management

.182 | 131-241 | .544 | 234 | 444 | 678 | 7.2 | 275-9 | 60 | 230 | 79 | 99 | 735 | 7.8

33 Johnasia CASH | Sr./Sr. · Forward · 6-2

McKeesport, Pa./McKeesport **SMU**





94-62 1898/20.2 298-803 .371 2020-21 GAME-BY-GAME STATS

		Total		3-Pointers		Free throws		Rebounds												
Opponent	Date	GS	MIN	FG-FGA	PCT	3FG-3FGA	PCT	FT-FTA	PCT	OFF	DEF	тот	AVG	PF	Α	T/O	BLK	STL	PTS	AVG
Coppin St.	11/25/2020	*	12:42	3-5	.600	0-0	.000	2-5	.400	1	3	4	4.0	4	2	2	0	0	8	8.0
Saint Francis (PA)	11/30/2020	*	23:02	7-12	.583	0-0	.000	2-5	.400	3	5	8	6.0	3	0	3	0	0	16	12.0
Rhode Island	12/03/2020	*	24:37	6-8	.750	0-0	.000	1-2	.500	2	6	8	6.7	3	0	1	1	1	13	12.3
at Syracuse	12/06/2020	*	21:01	5-11	.455	0-0	.000	3-7	.429	3	7	10	7.5	5	1	1	0	3	13	12.5
Purdue	12/20/2020	*	13:15	4-10	.400	0-0	.000	3-4	.750	3	0	3	6.6	4	1	1	1	1	11	12.2
Maryland	12/31/2020	*	23:08	5-11	.455	0-0	.000	1-4	.250	2	1	3	6.0	4	0	3	1	0	11	12.0
at Ohio St.	01/04/2021	*	14:34	2-8	.250	0-1	.000	0-6	.000	1	5	6	6.0	3	0	5	0	1	4	10.9
Totals		7	132:19	32-65	.492	0-1	.000	12-33	.364	15	27	42	6.0	26	4	16	3	6	76	10.9

Player Averages

Games Played	Minutes/ game	Points/ game	FG Pct	3FG Pct	FT Pct	Rebounds/ game	Assists/ game	Turnovers/ game	Assist/Turnover ratio	Steals/ game	Blocks/ game
7	18.9	10.9	49.2	0.0	36.4	6.0	0.6	2.3	0.3	0.9	0.4

SEASON/CAREER HIGHS

RIG

Points	
Season	16 vs. SFU (

Career 25 vs. Cincinnati (2/8/20) Big Ten 11 - 2 times

Rebounds

Season 10 at Syracuse (12/6/20) Career 16 vs. N. Dakota (12/9/19) Big Ten 6 at Ohio State (1/4/21)

Assists

Season 2 vs. Coppin St. (11/25/20) 3 - 4 times Career 1 vs. Purdue (12/20/20) Big Ten

Steals

Season	3 at Syracuse (12/6/20)
Career	6 vs. Memphis (3/2/20)
Big Ten	1 - 2 times

Blocks

Season	1 - 3 times
Career	4 - 3 times
Big Ten	1 - 2 times

Field Goals Made

7 vs. SFU (11/30/20) Season 11 vs. Cincinnati (2/8/20) Big Ten 5 vs. Maryland (12/31/20)

3-Point Field Goals Made

Season	
Career	1 - 8 times
Big Ten	

Free Throws Made

Season	3 - Z tillles
Career	7 vs. Memphis (3/6/20)
Big Ten	3 vs. Purdue (12/20/20)

24 vs. URI (12/3/20) Season Career 34 at Wichita St. (2/19/20) Big Ten 23 vs. Maryland (12/31/20)

- Has scored in double figures in five of Penn State's seven games this season.
- Registered her first double-double in a Penn State uniform with 13 points and 10 rebounds while adding three steals at #22 Syracuse (12/6).
- Scored 13 second-half points and added a team-best eight rebounds against Rhode Island
- Tallied 16 points and eight rebounds in win over St. Francis (11/30).
- · Scored eight points while adding four rebounds and two assists in 12.42 minutes of action against Coppin State (11/25).
- Transfered to Penn State from Southern Methodist University ahead of 2020-21 season...Threeyear starter at SMU who played in 87 games while making 55 starts and averaging career numbers of 7.6 points and 7.3 rebounds per game.

PAGE 28 | GAME 8 | PENN STATE VS. #19/18 INDIANA

GAME 1: PENN STATE 84, COPPIN STATE 45

Penn State - 84

Official Basketball Box Score - Final Coppin State at Penn State

18-71 5-31 4-10 16 22 38 22 16 45 11 17 7 3 7 -39

Rebounds Fouls TP AS TO ST

Saint Francis (PA) at Penn State

GAME 2: PENN STATE 87, ST. FRANCIS 54

Copp	in State - 45		Re	cord: 0	-1												Onica	ars: IVE	N 2.0
				FG	3P	FT	Re	bοι	ınds	Fo	uls	ΤР	40	то	СТ	Blo	cks	+/-	Г
NO.	Name		Min	M-A	M-A	M-A	OR	DR	TOT	PF	FD	IP	AS	10	31	BS	BA	+/-	1
25	Rebecca Wilson	С	13:16	1-2	0-0	0-0	1	2	3	3	0	2	0	1	0	0	0	-5	П
1	Diamond Adams	G	00:34	0-0	0-0	0-0	0	0	0	0	0	0	0	0	0	0	0	-2	L
2	Alexandria Hamilton	G	28:40	1-5	0-0	0-0	0	0	0	1	3	2	3	0	0	0	0	-21	2
3	Aliyah Lawson	G	31:15	5-20	2-11	0-0	0	3	3	4	2	12	3	6	1	0	2	-22	П
15	Nailah Delinois	G	32:42	3-10	1-5	2-2	2	2	4	2	4	9	1	0	2	1	0	-33	н
10	Hope Evans		22:40	1-5	0-2	0-0	0	4	4	2	2	2	2	2	2	1	1	-22	3
12	Roni Richardson		15:47	0-3	0-3	0-0	0	0	0	2	0	0	1	5	0	0	0	-18	П
0	Tyree Allen		20:25	3-9	1-3	1-2	1	2	3	4	1	8	0	0	2	0	2	-35	ш
11	Abby Weiss		05:39	0-5	0-3	0-0	0	0	0	0	0	0	0	0	0	0	2	-9	4
45	Jalynda Salley		12:21	3-7	0-0	1-4	3	3	6	4	3	7	1	2	0	1	0	-6	П
4	Marley Grenway		06:43	0-3	0-3	0-0	1	1	2	0	0	0	0	1	0	0	0	-8	١.
21	Jamila Mitchell		09:58	1-2	1-1	0-2	2	1	3	0	1	3	0	0	0	0	0	-14	G
_							-					_		-	_				- 1

		20.070
3PT	% 1-7	14.3%
FT%	6 2 -4	50%
2 nd FG	6-18	33.3%
3PT	% 2 -9	22.2%
FT9	6 1-2	50%
3rd FG	6 4 - 19	21.1%
3PT	% 0-4	0.0%
FT%	6 1-2	50%
4th FG	6 4 - 17	23.5%
3PT	% 2-11	18.2%
FT%	6 0-2	0%
GM FG	6 18 - 71	25.4%
3PT	% 5-31	16.1%
FT%	6 4 - 10	40.0%

43.8%

33.3% 100%

44.4%

st FG%

3PT% FT% 3rd FG% 3PT% FT% 4th FG% 3PT% FT% GM FG% 3PT% FT%

2nd FG% 8-18

Saint	Francis (PA) - 54		R	ecord: 0	1-2									
				FG	3P	FT	Re	bοι	ınds	Fo	uls	ΤP	AS	Τ.
NO.	Name		Min	M-A	M-A	M-A	OR	DR	TOT	PF	FD	IP	AS	100
12	Katie Dettwiller	F	14:03	0-0	0-0	2-2	0	0	0	3	2	2	0	1
15	Halley Thomas	F	28:59	3-6	0-2	0-0	1	2	3	3	1	6	2	2
3	Karson Swogger	G	27:52	4-11	3-7	2-2	1	3	4	3	1	13	2	1
5	Kaitlyn Maxwell	G	21:53	2-7	0-2	1-2	1	0	1	1	1	5	1	3
14	Lili Benzel	G	30:28	4-15	3-11	0-0	0	1	1	3	2	11	1	2
31	Sam Miller		18:52	1-5	0-2	4-4	1	3	4	3	3	6	0	2
22	Jenna Mastellone		17:28	0-3	0-2	0-0	0	4	4	2	1	0	0	3
11	Jada Dapaa		19:33	3-5	0-1	1-3	3	5	8	0	4	7	0	3
4	Diajha Allen		06:15	0-1	0-1	0-0	1	0	1	1	0	0	0	2
10	Christina Nichols		06:58	2-2	0-0	0-0	0	1	1	1	0	4	1	1
21	Kayley Kovac		04:56	0-2	0-2	0-0	0	0	0	0	1	0	0	1
20	Halie Murphy		02:43	0-0	0-0	0-0	0	0	0	1	0	0	0	0
Tear	n						1	1	2			0		1
Tota	ils			19-57	6-30	10-13	9	20	29	21	16	54	7	22
													Т	ech
Penn	State - 87		Re	cord: 2	-0									

		Blo	cke			Shooti	na By Pa	riod
0	2 0 1 -22 3PT% 28 25.09 0 0 0 -26 FF% 0-0 00 0 0 -11 3PT% 17 4.39 2 1 0 -11 3PT% 17 14.39 0 0 0 -8 4FFG% 5-15 33.39 0 0 0 -0 -0 5PT% 2-3 66.79 0 0 0 0 -9 GMFG% 19-57 33.39 0 0 0 0 -7 GMFG% 19-57 33.39 0 0 0 0 -7 GMFG% 19-57 33.39 0 0 0 0 -7 GMFG% 19-57 32.39 0 0 0 0 0 0 0 0 0 0 0 0 0 0 0 0 0 0 0							
	-				ļ []"			
	0	1	0	-13	Ш			
	1	1	1	-19				
	1	0	0	-12	2 ⁿ			16.7%
,	2	0	1	-22				25.0%
	0	0	0	-26				0%
	0	0	0	-12	3rc	FG%	5-14	35.7%
,	2	1	0	-11	Ш			14.3%
,	0	0	0	-16	L			
	0	0	0	-8	4 th			
	0	0	0	-10				
	0	0	0	-9				
)	0	0	0	-7	GN			33.3%
	ŕ	_		<u> </u>	H			
				-00	l L	FT%	10-13	76.9%
2	6	3	2	-33		Dead	Ball Rebo	unds: 3, 0
hi	nical	Fou	ıls: N	IONE				

enn	State - 87		Re	cord: 2	-0											. 00		
				FG	3P	FT	Re	bου	ınds	Fo	uls	TP	40	то	ет	Blo	cks	+/-
NO.	Name		Min	M-A	M-A	M-A	OR	DR	TOT	PF	FD	IP	AS	10	31	BS	BA	*/-
11	Anna Camden	F	19:56	1-3	0-2	3-4	1	4	5	4	2	5	0	4	3	0	0	18
33	Johnasia Cash	F	23:02	7-12	0-0	2-5	3	5	8	3	5	16	0	3	0	0	1	21
20	Makenna Marisa	G	26:43	3-8	1-1	1-3	1	4	5	0	4	8	6	2	3	0	1	19
23	Shay Hagans	G	21:57	4-5	0-0	2-2	0	2	2	1	1	10	0	1	2	0	0	10
25	Kelly Jekot	G	28:40	9-13	2-3	4-6	3	7	10	0	5	24	2	3	0	1	0	19
0	Nyam Thornton		16:14	0-2	0-0	0-2	1	0	1	3	2	0	1	2	1	0	0	13
10	Tova Sabel		20:49	3-5	1-2	0-0	0	3	3	2	0	7	0	0	1	0	0	18
15	Maddie Burke		16:20	1-3	0-1	0-0	1	0	1	0	0	2	1	1	0	1	0	6
4	Constance Thomas		17:09	3-6	0-0	0-0	0	2	2	2	1	6	5	1	0	0	1	23
3	Nia Staples		04:16	1-1	0-0	2-2	1	0	1	1	1	4	0	0	1	0	0	6
22	Kaci Donovan		03:15	1-1	1-1	0-0	0	0	0	0	0	3	0	0	0	0	0	7
2	Mekkena Boyd		01:39	1-1	0-0	0-0	0	0	0	0	0	2	0	0	1	0	0	5
Tear	n						0	2	2			0		0				
Tota	ls			34-60	5-10	14-24	11	29	40	16	21	87	15	17	12	2	3	33
													Т	echr	nical	Fou	ls: N	ONE

+/-	Shootii	ng By P	eriod
T/-	1 st FG%	7-12	58.3%
18	3PT%	0-1	0.0%
21	FT%	4-6	66.7%
19	2 nd FG%	8-15	53.3%
10	3PT%	2-4	50.0%
19	FT%	0-0	0%
13	3rd FG%	9-19	47.4%
18	3PT%	0-2	0.0%
6	FT%	4-10	40%
23	4th FG%	10-14	71.4%
6	3PT%	3-3	100.0%
7	FT%	6-8	75%
5	GM FG%	34-60	56.7%
	3PT%	5-10	50.0%
00	FT%	14-24	58.3%
33	Dead	Ball Rebo	ounds: 5,
NE			

		_	- ' "		1		-			-			_		_	1	-	_
												TP	AS	то	ST			+/-
Name			Min	M-A	M-A	M-A	OR	DR	TOT	PF	FD		-			BS	BA	
Anna Camder	1	F	23:47	5-8	2-4	1-2	1	9	10	3	2	13	1	2	2	2	0	29
Johnasia Cas	h	F	12:42	3-5	0-0	2-5	1	3	4	4	4	8	2	2	0	0	0	16
Nyam Thornto	n	G	12:02	1-4	0-1	3-6	1	3	4	0	3	5	0	3	0	0	0	5
Makenna Mari	sa	G	30:13	4-12	0-5	4-4	1	3	4	0	4	12	7	1	3	1	0	33
Kelly Jekot		G	26:26	4-13	1-6	2-4	2	9	11	0	3	11	1	3	1	2	1	17
Shay Hagans			25:05	4-7	1-1	0-0	4	3	7	2	0	9	3	2	1	0	0	31
Tova Sabel			22:47	6-10	1-2	1-1	3	2	5	1	3	14	1	0	0	0	1	25
Maddie Burke			19:37	3-5	2-3	0-0	0	2	2	3	1	8	0	3	0	1	0	32
Constance Th	omas		12:44	2-4	0-0	0-2	0	2	2	1	1	4	1	2	1	1	1	7
Britnay Gore			04:35	0-0	0-0	0-0	0	1	1	2	0	0	0	0	0	0	0	-5
Kaci Donovan	1		04:22	0-0	0-0	0-0	0	0	0	0	0	0	0	0	0	0	0	1
Mekkena Boyo	i i		05:40	0-1	0-0	0-0	1	0	1	0	1	0	0	0	0	0	0	4
n							5	3	8			0		0				
als				32-69	7-22	13-24	19	40	59	16	22	84	16	18	8	7	3	39
													Ŧ	ech	nica	Fou	ils: N	ONE
	CSU		PSU	7	Dointo	from		COL	ре	ш	_						_	
jest lead	5 (1 st 7:58)	41	(4 th 1:	I H			\dashv				Pe							
t Scoring Run	7 (1 st 7:58)	10	(1 st 4·			1010	\dashv		_	_	\vdash	_	+	_	\neg	+	_	
d Changes	. (. 7.00)	2	,			d Char	ıce	13		_	cs	U 1	1 1	5 9	9 1	0 4	5	
es Tied		1		11	Fast B	reaks		3	19	9			٦,			٦,	. 1	
with Lead	01:48		37:08	_	Bench			20	35	5	PS	U 2	0 2	2 1	16 2	6 8	4	
	Johnasia Cas Nyam Thorntc Makenna Mari Kelly Jekot Shay Hagans Tova Sabel Maddie Burke Constance TT Britnay Gore Kaci Donovan Mekkena Boyo m Isla Scoring Run J Changes Is Tied	Anna Camden Johnasia Cash Nyam Thornton Makenna Marisa Kelly Jekot Shay Hagans Tova Sabel Maddie Burke Constance Thomas Britnay Gore Kaci Donovan Mekkena Boyd n Is CSU gest lead 5 (1817:58) Scoring Run 7 (1817:58) I Changes Se Tide	Anna Camden F Johnssis Cash F Nyam Thornton G Makenna Marisa G Kelly Jekot G Shay Hagans Tova Sabel Maddie Burke Constance Thomas Britnay Gore Kaci Donovam Makkena Boyd n Is Scoring Run 7 (1 ⁵¹ 7:58) 10 I Changes 19 Tiel 1	Anna Camden F 23:47 Johnasia Cash F 12:42 Johnasia Cash F 12:42 Nyam Thomton G 12:02 Makenna Marisa G 30:13 Kelly Jekot G 26:26 Shay Hagans 25:05 Tova Sabel 22:47 Maddie Burke 19:37 Maddie	Anna Camden	Name Min Ma M-A Anna Caraden F 23.47 5-8 2-4 Johnasia Cash F 1242 3-5 0-0 Nyam Thornton G 1202 1-4 0-1 Makanna Marisa G 303 4-12 0-5 Kelly Jekot G 2626 4-13 1-6 Shay Hagans 250 4-7 1-1 1-2 Maddie Burke 19:37 5-8 2-3 Constance Thomas 12:4 2-4 0-0 0-0 Mekkena Boyd 05:40 0-1 0-0 0-0 Mekkena Boyd 05:40 0-1 0-0 0-0 Mekkena Boyd 05:40 10-1 0-0 0-0 Secong Run 7 (1817:58) 10 (1814:55) 7-22 1-7 Secong Run 7 (1817:58) 10 (1814:55) 1-8 1-8 1-8 1-8 1-8 1-8 1-8 1-8 1-8 1-8 1-8 <	Name Min M-A M-M M-A Anna Carden F 23-47 5-8 24 1-2 Johnasia Cash F 12-42 3-5 0-0 2-5 Nyam Thornton G 12-02 1-4 0-1 3-6 Makenna Marias G 30-31 4-12 0-5 4-4 Kelly Jakot G 26-26 4-13 1-6 2-4 Kelly Jakot G 6-26 4-7 1-1 -4-2 Kally Jakot B 2-24 7-61 4-2 1-2 Tova Sabel 19-37 5-3 1-0 0-2 2-3 1-0 Tova Sabel 19-37 5-24 1-2 1-1 1-2 1-1 Maddle Burke 19-37 5-2 1-2 1-0 0-0 0-0 0-0 0-0 0-0 0-0 0-0 0-0 0-0 0-0 0-0 0-0 0-0 0-0 0-0 0-0 0-0	Name Min Ms Ms Ms Ms Acceptable CR Anna Camden F 234 7 5-8 2-4 1-2 0-1 3-5 1 Johnasia Cash F 1242 1 3-5 0-0 2-5 1 Nyam Thornton G 1202 1 4-1 0-1 3-6 4-2 1-2 4-4 1 Kelly Jekot G 2626 2 4-13 1-6 2-4 1 0-0 4-4 1 0-0 4-4 1 0-0 4-4 1 0-0 4-4 1 0-0 4-4 1 0-0 4-4 1 0-0 4-4 1 0-0 4 0-0	Name Min Ms Ms Ms QR RP Anna Camden F 23.47 5-8 2-4 1.2 1 9 Johnasia Cash F 12.42 3-5 0-0 2-5 1 3 Nyam Thornton G 12.02 1-4 0-1 3-6 1 3 3 Kelly Jelot G 262.6 4-7 1 6-4 1 3 3 Kelly Jelot 6 262.5 4-7 1 0-0 4-2 2 9 5 4-7 1 0-0 4-2 2 9 5 4-7 1 0.0 4-2 2 9 0 <t< td=""><td> Name</td><td>Name Min M-A M-A M-B R R R R D P SU R D P D P P P P D P D P D P D P D P D P D P D P D P D</td><td> Name</td><td> Name</td><td> Name</td><td> Name</td><td> Manna Camben</td><td> Name</td><td> Name</td></t<>	Name	Name Min M-A M-A M-B R R R R D P SU R D P D P P P P D P D P D P D P D P D P D P D P D P D	Name	Name	Name	Name	Manna Camben	Name	Name

						Tec	hnic	cal F	ouls:
Points from	CSU	PS	J Pe	ric	d b	y Pe	riod	Sco	oring
Turnovers	17	21	┑⊢		1st	2nd	3rd	4th	TOT
Paint	20	44	7 5.						
Second Chance	13	15	cs	įυ	11	15	9	10	45
ast Breaks	3	19	7 5			22			84
Bench	20	35	7 125	ا۳	20	22	16	26	84

	SFU	PSU	1
Biggest lead	2 (1st 7:41)	33 (4 th 0:05)	1
Best Scoring Run	6 (2 nd 6:12)	15 (3 rd 9:11)	1
Lead Changes		2	ı
Times Tied		5	ı
Time with Lead	01:11	33:52	1

								ou.o.
Points from	SFU	PSU	Perio	od b	у Ре	riod	Sco	oring
Turnovers	14	27		1st	2nd	3rd	4th	TOT
Paint	20	54	SFU		_			54
Second Chance	9	15	SFU	16	6	19	13	54
ast Breaks	5	26	PSU	10	10	22	20	07
Bench	17	24	rsu	18	1 18	22	29	0/

GAME 3: PENN STATE 70, RHODE ISLAND 69



NO. Name

2 Marie-Paule Foppossi

31 Emmanuelle Tahane Johanna Muzet

1 Johanna Muzet
5 Yanni Hendley
13 Marta Vargas
3 Catherine Cairns
22 Kassondra Brown
20 Mayé Touré
23 Brazil Harvey-Carr

21 Haby Niang

NC44

GAME 4: #22 SYRACUSE 82, PENN STATE 72

Officials: Kevin Pethtel, Bryan Enterline, Karleena Tobi

ls	Fo	uls	TP	AS	то	ST	Blo	cks	+/-			Shooti	ng By Pe	riod
т	PF	FD	1	Ą	2	ñ	BS	ВА	+/-		1 st	FG%	7-14	50.0%
2	1	1	7	3	0	1	0	1	1			3PT%	1-5	20.0%
3	2	1	17	6	2	1	0	1	5			FT%	2-2	100%
3	3	1	12	4	4	2	1	0	5		2 nd	FG%	6-12	50.0%
ı	3	3	9	1	2	0	0	0	-13			3PT%	3-9	33.3%
2	2	0	8	0	2	1	0	0	6			FT%	0-0	0%
3	3	1	11	2	2	0	0	0	7		3 rd	FG%	6-14	42.9%
)	0	0	0	0	0	0	0	0	-8			3PT%	2-4	50.0%
2	2	0	3	0	4	0	0	0	-2			FT%	3-5	60%
3	0	1	0	0	0	0	0	1	-6		4 th	FG%	8-13	61.5%
3	1	3	2	0	1	0	0	0	0	l		3PT%	2-5	40.0%
1			0		0							FT%	2-4	50%
4	17	11	69	16	17	5	1	3	-1		GM	FG%	27-53	50.9%
				T	echr	chnical Fouls::NONE			3PT%	8-23	34.8%			
												FT%	7-11	63.6%
												Dead	Ball Rebo	unds: 2, 0

Official Basketball Box Score - Fina
Penn St. at Syracuse
12/06/20 Carrier Dome, Syracuse
2020-21 Women's Basketball

Officials: Mark Hardcastle, Talisa Green, Michael Docouto

Penn	St 72		Re	cord: 3-	1													
				FG	3P	FT	Re	bou	nds	Fo	uls	TP	40	то	СТ	Blo	cks	. /
NO.	Name		Min	M-A	M-A	M-A	OR	DR	тот	PF	FD	IP	AS	10	51	BS	ВА	+/-
11	Anna Camden	F	27:43	2-9	0-4	0-0	2	1	3	1	1	4	1	3	1	2	1	8
33	Johnasia Cash	F	21:01	5-11	0-0	3-7	3	7	10	5	6	13	1	1	3	0	1	9
20	Makenna Marisa	G	32:22	4-14	1-4	0-0	2	9	11	2	3	9	9	3	0	0	2	-17
23	Shay Hagans	G	23:13	2-6	0-2	0-0	0	3	3	4	0	4	0	3	0	0	0	2
25	Kelly Jekot	G	33:20	6-15	1-7	0-0	2	5	7	4	0	13	4	4	1	1	0	-8
10	Tova Sabel		23:38	5-9	5-7	0-0	1	1	2	1	1	15	1	3	0	0	1	-10
0	Nyam Thornton		16:32	1-3	0-0	3-4	2	1	3	1	4	5	1	4	0	0	1	-10
15	Maddie Burke		19:20	3-9	3-9	0-0	1	2	3	1	1	9	0	1	1	0	0	-19
4	Constance Thomas		02:51	0-0	0-0	0-0	0	1	1	1	0	0	0	1	0	0	0	-5
Tear	n						4	5	9			0		1				
Tota	ıls			28-76	10-33	6-11	17	35	52	20	16	72	17	24	6	3	6	-10
_							_			_			T	achn	ical	Foul	le ··N	IONI

17	2 nd FG%	4-20	20.0%
2	3PT%	2-9	22.2%
8	FT%	0-0	0%
10	3 rd FG%	8-19	42.1%
10	3PT%	3-7	42.9%
19	FT%	2-5	40%
5	4th FG%	8-18	44.4%
	3PT%	1-8	12.5%
10	FT%	2-4	50%
ΝE	GM FG%	28-76	36.8%
	3PT%	10-33	30.3%
	FT%	6-11	54.5%
		0 11 0 1	1 4 6

Penn	State - 70		Re	cord: 3-4	0													
				FG	3P	FT	Re	bou	ınds	Fo	uls	ΤP	40	то	СТ	Blo	cks	+/-
NO.	Name		Min	M-A	M-A	M-A	OR	DR	TOT	PF	FD	IP	AS	10	31	BS	BA	+/-
11	Anna Camden	Т	30:35	2-6	2-5	0-0	0	2	2	3	0	6	1	0	1	2	0	6
33	Johnasia Cash	F	24:37	6-8	0-0	1-2	2	6	8	3	2	13	0	1	1	1	0	-3
20	Makenna Marisa	G	33:44	5-15	0-6	7-8	2	3	5	1	6	17	6	1	1	0	1	2
23	Shay Hagans	G	28:22	4-7	3-4	5-5	1	1	2	1	5	16	1	1	1	0	0	-2
25	Kelly Jekot	G	38:24	3-8	1-5	4-4	1	1	2	1	4	11	0	2	1	0	0	1
15	Maddie Burke		21:27	1-3	1-2	0-0	0	1	1	1	0	3	0	0	0	0	0	4
0	Nyam Thornton		10:31	1-3	0-1	0-0	1	1	2	0	0	2	2	1	1	0	0	4
10	Tova Sabel		04:23	0-2	0-1	0-0	1	0	1	0	0	0	1	1	1	0	0	-6
4	Constance Thomas		07:57	1-3	0-0	0-0	0	1	1	1	0	2	1	2	2	0	0	-1
Tear	n						0	3	3			0		0				
Tota	ls			23-55	7-24	17-19	8	19	27	11	17	70	12	9	9	3	1	1

	Shooti	ng By Pe	riod
1 st	FG%	6-15	40.0%
	3PT%	2-8	25.0%
	FT%	4-4	100%
2 ^{ne}	FG%	5-14	35.7%
	3PT%	2-6	33.3%
	FT%	4-5	80%
3 rd	FG%	7-14	50.0%
	3PT%	1-2	50.0%
	FT%	2-2	100%
4 th	FG%	5-12	41.7%
Ш	3PT%	2-8	25.0%
	FT%	7-8	87.5%
GN	IFG%	23-55	41.8%

3PT% 7-24 29.2% FT% 17-19 89.5%

Technical Fouls: NON

Syrac	use - 82		Record: 3	-0															Jeau E	MII NED	bunds. 1, 0
			FG	3P	FT	Re	bou	nds	Fo	uls	TP	40	то	СТ	Blo	cks	+/-	Sh	ootin	ng By P	eriod
NO.	Name	Mi	n M-A	M-A	M-A	OR	DR	TOT	PF	FD	IP	AS	10	31	BS	ВА	+/-	1 st FG	1%	6-22	27.3%
45	Digna Strautmane	35:0	3 5-10	2-6	2-2	4	4	8	2	1	14	1	2	3	4	0	15	3P	Т%	1-10	10.0%
14	Kamilla Cardoso (14:0	2-6	0-0	0-0	2	4	6	3	0	4	0	2	0	1	0	-16	FT	%	1-2	50%
2	Priscilla Williams (19:1	3 2-8	0-3	0-4	1	3	4	1	3	4	0	0	1	0	0	8	2 nd FC	3%	6-20	30.0%
4	Tiana Mangakahia (37:5	8 4-12	0-4	6-6	0	6	6	1	7	14	8	9	2	0	1	12	3P	Т%	1-7	14.3%
23	Kiara Lewis C	37:2	2 10-24	2-11	4-6	0	2	2	3	4	26	1	0	5	0	1	14	FT	%	6-11	54.5%
22	Amaya Finklea-Guity	21:0	5 4-6	0-0	2-4	2	7	9	0	2	10	0	1	0	0	0	21	3rd FC	3%	12-22	54.5%
3	Maeva Djaldi-Tabdi	07:3	1 2-4	1-1	3-4	2	1	3	5	3	8	0	0	0	1	0	3	3F	т%	1-6	16.7%
12	Faith Blackstone	04:2	7 0-3	0-2	0-0	0	0	0	0	0	0	1	0	0	0	1	-8	FT	%	3-5	60%
15	Kiara Fisher	02:0	0-0	0-0	0-0	0	0	0	0	0	0	0	1	0	0	0	-2	4 th FC	3%	6-15	40.0%
1	Taleah Washington	02:3	8 0-1	0-0	0-0	0	0	0	0	0	0	0	0	0	0	0	-4		T%	2-6	33.3%
21	Emily Engstler	18:3	1-5	0-2	0-0	2	6	8	1	0	2	1	1	1	0	0	7	FT		7-8	87.5%
Tear	n					5	2	7			0		1					GM FC	3%	30-79	38.0%
Tota	ls		30-79	5-29	17-26	18	35	53	16	20	82	12	17	12	6	3	10		т%	5-29	17.2%
												Te	echn	ical	Fou	ls::N	ONE	FT	%	17-26	65.4%
																		_			

	PSU	SYR									
		_	Points from	PSU	SYR	Perio	ad h	v Do	riod	Car	rina
Biggest lead	14 (2 nd 4:26)	12 (4 th 0:20)	Turnovers	13	24						TOT
Best Scoring Run	11(1 st 1:28)	15(2 nd 1:01)	Paint	34	46		-	_		Ė	
Lead Changes	9)	Second Chance	9	15	PSU	22	10	21	19	72
Times Tied	1		Fast Breaks	21	23	SYR	14	10	28	ď	82
Time with Lead	20:58	17:46	Bench	29	20	oin	14	19	20	21	02

	URI	PSU	П
Biggest lead	7 (1 st 3:56)	11 (2 nd 7:26)	ŀ
Best Scoring Run	7(1st 3:56)	15(2 nd 7:26)	ħ
Lead Changes		9	1
Times Tied		7	Ī
Time with Lead	09:37	27:43	Ī

Points from	URI	PSU	Period by Period Scoring								
Turnovers	10	21		1st	2nd	3rd	4th	TOT			
Paint	32	26	URI		,,						
Second Chance	7	11	URI	17	15	1/	20	69			
ast Breaks	9	14	PSU	•	1		1	70			
Bench	16	7	P30	18	16	17	19	70			

GAME 5: PURDUE 91, PENN STATE 87

NC44

Official Basketball Box Score - Final **Purdue at Penn State** 12/20/20 Bryce Jordan Center, University Park, Pa. 2020-21 Women's Basketball

Maryland - 96

NO. Name 2 Mimi Collins

2 Mimi Collins
55 Chloe Bibby
1 Diamond Miler
11 Katie Benzan
15 Ashley Owusu
3 Channise Lewis

13 Faith Masonius

Totals

38-76 4-19 16-22 16 26 42 18 20 96 21 11 13 2 1 14

Technical Fouls: NONE

Rebounds Fouls TP AS TO ST Blocks BS BA +/-

GAME 6: #14 MARYLAND 96, PENN STATE 82

52.2% 42.9% 83.3%

3-7 5-6 9-18 0-4 3-6 3PT% FT% d FG% 3PT% FT%

1st FG%

nd FG%

3PT% FT% 0-5 2-4

															iiiciai	s. Jes:	SC DICK	0150
Purdu	ıe - 91	Re	cord: 4-	2 (1-1)														
			FG	3P	FT	Re	bou	nds	Fo	uls	Ŧ	40	то	СТ	Blo	cks	+/-	Г
NO.	Name	Min	M-A	M-A	M-A	OR	DR	тот	PF	FD	IP	AS	10	31	BS	BA	+/-	1
45	Fatou Diagne C	31:29	4-8	0-0	5-6	2	7	9	3	4	13	1	2	0	0	1	10	
0	Brooke Moore G	33:47	8-12	2-3	1-2	0	2	2	2	2	19	6	3	3	0	0	10	
23	Kayana Traylor G	36:47	9-16	2-3	8-10	0	4	4	1	7	28	5	4	3	1	2	11	2
25	Tamara Farquhar G	32:15	3-7	0-0	2-2	1	4	5	3	3	8	1	3	0	0	0	6	
33	Madison Layden G	25:44	2-4	1-3	4-4	0	2	2	3	2	9	4	3	2	0	0	2	
22	Jenelle Grant	13:31	0-1	0-1	0-0	0	4	4	3	0	0	2	1	0	0	0	5	3
5	Cassidy Hardin	10:48	3-3	3-3	0-0	0	1	1	0	0	9	0	0	1	0	0	-1	Г
1	Karissa McLaughlin	05:12	0-1	0-1	0-0	0	0	0	1	0	0	0	0	0	0	0	-10	
24	Ra Shaya Kyle	03:19	1-2	0-0	0-0	2	0	2	0	0	2	0	1	0	0	0	-5	4
13	Ajah Stallings	04:45	1-1	1-1	0-2	0	1	1	0	1	3	0	0	0	0	0	-5	Г
30	Nyagoa Gony	02:23	0-0	0-0	0-0	0	0	0	0	1	0	0	0	0	1	0	-3	
Tear	n			•		1	3	4			0		2					G
Tota	ls		31-55	9-15	20-26	6	28	34	16	20	91	19	19	9	2	3	4	Г

Shoo	ting By P	eriod
1 st FG%	10-15	66.7%
3PT%	3-5	60.0%
FT%	4-6	66.7%
2 nd FG%	8-15	53.3%
3PT%	1-5	20.0%
FT%	2-2	100%
3rd FG%	7-13	53.8%
3PT%	3-3	100.0%
FT%	4-6	66.7%
4th FG%	6-12	50.0%
3PT%	2-2	100.0%
FT%	10-12	83.3%
GM FG%	31-55	56.4%
3PT%	9-15	60.0%
FT%	20-26	76.9%

Dead Ball Rebounds: 3, 0 Shooting By Period

st FG% 8-17 47.1% 3PT% 2-4 50.0% FT% 1-1 100% and FG% 10-17 58.8% 3PT% 0-2 FT% 0-0

ord FG% 3PT% FT%

FG% 7-18
3PT% 0-3
5-6
FG% 37-76
3PT% 4-14
FT% 9-10

0.0%

38.99 38.9% 0.0% 83.3% 48.7% 28.6% 90.0%

CIIII	State - 82		К	ecord: 3			_			-	-	_	_		_			
				FG	3P	FT			nds			TP	ΔS	то	ST		cks	+/-
NO.	Name		Min	M-A	M-A	M-A	OR	DR	TOT	PF	FD	•••	~~		٠.	BS	BA	.,
11	Anna Camden	T	17:03	2-3	0-0	0-0	0	3	3	2	0	4	0	2	0	0	0	4
33	Johnasia Cash	F	23:08	5-11	0-0	1-4	2	1	3	4	5	11	0	3	0	1	0	-14
10	Tova Sabel	G	32:38	2-8	1-3	1-2	1	6	7	1	2	6	1	3	0	0	0	-9
20	Makenna Marisa	G	21:02	3-11	1-2	0-0	1	1	2	3	1	7	5	2	0	0	1	-7
25	Kelly Jekot	G	37:02	6-13	1-3	10-10	2	8	10	2	6	23	3	2	1	0	1	-7
15	Maddie Burke		37:03	8-16	7-14	1-1	0	2	2	1	3	24	0	2	0	0	0	-14
0	Nyam Thornton		14:49	1-4	0-0	2-2	0	2	2	3	1	4	5	3	1	0	0	-5
23	Shay Hagans		07:18	0-0	0-0	0-0	0	0	0	2	0	0	2	0	0	0	0	-8
1	Niya Beverley		09:57	1-1	1-1	0-0	0	0	0	2	0	3	1	2	0	0	0	-10
Tear	n						7	2	9			0		0				
Tota	ils			28-67	11-23	15-19	13	25	38	20	18	82	17	19	2	1	2	-14

| New York | 1/20| | New York | N

F 23:04 F 31:11 G 33:02 G 36:00 G 38:02 10:52

4th FG% 3PT% FT% GM FG% 3PT% FT% Dead Shooting By Pt

1st FG% 5-18

3F7% 2-5

FF7% 3-4

2nd FG% 7-14

3F7% 2-6

3F7% 2-6

3F7% 1-1

4th FG% 7-15

3F7% 4-6

GM FG% 2-67

3F7% 15-19

Dead Ball Rebt riod 27.8% 40.0% 75%

····	State - 87		nec	ord: 3-2	` '		_			_					_			_
				FG	3P	FT	Re	bou	nds	Fo	uls	ТР	۸.	то	ст	Blo	cks	+/-
NO.	Name		Min	M-A	M-A	M-A	OR	DR	TOT	PF	FD	11-	AS	10	31	BS	BA	+/-
11	Anna Camden	F	33:00	3-7	1-4	4-4	1	3	4	2	3	11	1	1	1	1	0	0
33	Johnasia Cash	F	13:15	4-10	0-0	3-4	3	0	3	4	3	11	1	1	1	1	0	-4
20	Makenna Marisa	G	31:40	12-20	2-5	0-0	0	4	4	4	1	26	1	2	2	1	0	3
23	Shay Hagans	G	22:05	3-10	0-0	0-0	2	0	2	2	0	6	0	1	3	0	1	-8
25	Kelly Jekot	G	36:16	6-14	1-3	1-1	1	3	4	3	2	14	2	5	0	0	1	-3
10	Tova Sabel		28:13	5-8	0-1	0-0	1	3	4	3	3	10	1	0	2	0	0	1
0	Nyam Thornton		21:06	4-5	0-1	1-1	2	1	3	1	4	9	3	3	2	0	0	-7
1	Niya Beverley		07:04	0-1	0-0	0-0	0	0	0	1	0	0	0	0	0	0	0	-3
4	Constance Thomas		03:18	0-1	0-0	0-0	0	1	1	0	0	0	0	0	0	0	0	-5
15	Maddie Burke		04:03	0-0	0-0	0-0	0	2	2	0	0	0	1	0	0	0	0	6
Tean	n						0	4	4			0		0				
Tota	ls			37-76	4-14	9-10	10	21	31	20	16	87	10	13	11	3	2	-4

PURDUE PSU

11 (2nd 5:24) 5 (4th 8:37) Best Scoring Run 8(1st 1:34) 6(2nd 4:02)

Time with Lead 33:28 04:28 Be

oints from	PURDUE	PSU	ĺ	Period	by I	Perio	d S	cori	ng
urnovers	17	14	ĺ		1st	2nd	3rd	4th	TOT
aint	32	56	ĺ	DUDDUE	07	40	~	~ .	
econd Chance	6	15	ĺ	PURDUE	2/	19	21	24	91
ast Breaks	24	14	ĺ	PSU	10	00	200	10	87
ench	14	19		P50	19	20	29	19	0/

	UMD	PSU
Biggest lead	16 (4 th 1:00)	6 (1 st 6:02)
Best Scoring Run	8 (1 st 3:10)	6 (1 st 6:02)
Lead Changes	3	
Times Tied	2	
Time with Lead	30:19	05:44

oints from	UMD	PSU		Perio	od b	y Pe	riod	Sco	ring
urnovers	24	9			1st	2nd	3rd	4th	TOT
aint	56	34		UMD		00		07	
econd Chance	12	10		UNID	16	32	21	27	96
ast Breaks	33	23		PSU	45		~4	00	00
ench	17	31	1	P50	15	24	21	22	82

GAME 7: #16 OHIO STATE 82, PENN STATE 69



Biggest lead

Lead Changes Times Tied

Penn State at Ohio State

Penn	State - 69		Re	cord: 3-	4 (0-3)																
				FG	3P	FT	Re	bou	nds	Fo	uls	TD	AS	τ0	СТ	Blo	cks	+/-	Shooti	ng By Pe	eriod
NO.	Name		Min	M-A	M-A	M-A	OR	DR	TOT	PF	FD	IP	AS	10	31	BS	BA	+/-	1st FG%	5-16	31.3%
33	Johnasia Cash	F	14:34	2-8	0-1	0-6	1	5	6	3	3	4	0	5	1	0	0	-13	3PT%	1-8	12.5%
0	Nyam Thornton	G	12:57	0-3	0-2	0-0	0	3	3	2	1	0	0	0	1	0	1	-3	FT%	1-7	14.3%
15	Maddie Burke	G	26:48	1-6	0-5	0-0	0	3	3	2	1	2	1	2	0	1	0	-9	2 nd FG%	8-21	38.1%
20	Makenna Marisa	G	35:16	9-16	2-4	1-2	2	7	9	1	4	21	2	3	0	1	2	-10	3PT%	2-6	33.3%
25	Kelly Jekot	G	35:43	7-17	2-5	3-5	2	4	6	1	4	19	1	2	0	0	3	-14	FT%	1-2	50%
11	Anna Camden		12:05	1-2	1-2	2-2	0	0	0	2	1	5	1	0	0	1	0	2	3rd FG%	10-16	62.5%
1	Niya Beverley		29:48	6-8	1-1	1-1	2	3	5	0	1	14	3	0	2	0	1	-7	3PT%	2-5	40.0%
10	Tova Sabel		15:58	2-5	0-1	0-0	0	1	1	0	0	4	0	2	0	0	1	-9	FT%	0-2	0%
23	Shay Hagans		14:05	0-3	0-0	0-0	1	1	2	2	0	0	0	1	1	0	0	-6	4th FG%	5-15	33.3%
4	Constance Thomas		02:46	0-0	0-0	0-0	0	0	0	0	0	0	0	0	0	0	0	4	3PT%	1-2	50.0%
Tear	m						2	2	4			0		0					FT%	5-5	100%
Tota	als			28-68	6-21	7-16	10	29	39	13	15	69	8	15	5	3	8	-13	GM FG%	28-68	41.2%
													T	echr	nical	Fou	ls::N	ONE	3PT%	6-21	28.6%

٥.	Name	Min	M-A	M-A	M-A	OR	DR	TOT	PF	FD	IP	AS	10	31	BS	BA	+/-	1 st FG%	5-16	31.3
3	Johnasia Cash F	14:34	2-8	0-1	0-6	1	5	6	3	3	4	0	5	1	0	0	-13	3PT%	1-8	12.59
1	Nyam Thornton G	12:57	0-3	0-2	0-0	0	3	3	2	1	0	0	0	1	0	1	-3	FT%	1-7	14.39
5	Maddie Burke G	26:48	1-6	0-5	0-0	0	3	3	2	1	2	1	2	0	1	0	-9	2 nd FG%	8-21	38.19
0	Makenna Marisa G	35:16	9-16	2-4	1-2	2	7	9	1	4	21	2	3	0	1	2	-10	3PT%	2-6	33.39
5	Kelly Jekot G	35:43	7-17	2-5	3-5	2	4	6	1	4	19	1	2	0	0	3	-14	FT%	1-2	509
1	Anna Camden	12:05	1-2	1-2	2-2	0	0	0	2	1	5	1	0	0	1	0	2	3rd FG%	10-16	62.59
	Niya Beverley	29:48	6-8	1-1	1-1	2	3	5	0	1	14	3	0	2	0	1	-7	3PT%	2-5	40.09
0	Tova Sabel	15:58	2-5	0-1	0-0	0	1	1	0	0	4	0	2	0	0	1	-9	FT%	0-2	09
3	Shay Hagans	14:05	0-3	0-0	0-0	1	1	2	2	0	0	0	1	1	0	0	-6	4th FG%	5-15	33.39
	Constance Thomas	02:46	0-0	0-0	0-0	0	0	0	0	0	0	0	0	0	0	0	4	3PT%	1-2	50.09
ar	n					2	2	4			0		0					FT%	5-5	1009
ta	ls		28-68	6-21	7-16	10	29	39	13	15	69	8	15	5	3	8	-13	GM FG%	28-68	41.29
												T	echr	ical	Fou	ls::N	ONE	3PT%	6-21	28.69
																		FT%	7-16	43.89
																		Dead	Ball Rebo	unds: 5

Ohio	State - 82		Rec	ord: 5-0	(1-0)													
				FG	3P	FT	Re	bou	nds	Fo	uls	TP	٥,	то	ст	Blo	cks	+/-
NO.	Name		Min	M-A	M-A	M-A	OR	DR	TOT	PF	FD	11	АЗ	10	31	BS	ВА	+/-
32	Aaliyah Patty	F	23:32	3-7	0-2	3-4	0	7	7	4	2	9	1	2	0	0	0	1
35	Tanaya Beacham	F	31:32	3-7	0-0	2-2	2	5	7	2	3	8	0	2	2	1	0	12
0	Madison Greene	G	38:51	9-17	1-3	5-5	3	7	10	1	5	24	5	3	1	0	1	13
4	Jacy Sheldon	G	39:40	8-19	3-9	2-3	2	1	3	3	2	21	3	1	1	2	1	13
10	Braxtin Miller	G	33:05	4-11	1-5	1-2	1	5	6	1	1	10	3	4	1	3	0	11
2	Gabby Hutcherson		26:10	3-6	1-4	0-0	0	6	6	1	0	7	1	1	3	2	0	10
5	Kateri Poole		05:53	1-3	1-2	0-0	0	0	0	2	0	3	0	0	1	0	1	5
21	Hevynne Bristow		01:17	0-0	0-0	0-0	0	0	0	1	0	0	0	0	0	0	0	0
Tear	n						3	3	6			0		1				
Tota	ıls			31-70	7-25	13-16	11	34	45	15	13	82	13	14	9	8	3	13

Technical Fouls::NONE

	Shooti	ng By Pe	riod
1 st	FG%	9-16	56.3%
	3PT%	0-6	0.0%
	FT%	4-4	100%
2 nd	FG%	9-16	56.3%
	3PT%	3-6	50.0%
	FT%	4-5	80%
3 rd	FG%	7-20	35.0%
	3PT%	4-8	50.0%
	FT%	1-2	50%
4th	FG%	6-18	33.3%
	3РТ%	0-5	0.0%
	FT%	4-5	80%
GM	FG%	31-70	44.3%
	3РТ%	7-25	28.0%

	PSU	OSU	1
Biggest lead	2 (1st 9:29)	21 (2 nd 3:04)	
Best Scoring Run	8(3 rd 3:12)	15(2 nd 7:20)	
Lead Changes		1	
Times Tied		2	
Time with Lead	00:29	38:01	

Points from	PSU	osu	Period by Period Scoring								
Turnovers	16	17		1st 2nd 3rd 4th TOT							
Paint	34	42	PSU	10	40		40				
Second Chance	13	2	PSU	12	19	22	16	69			
ast Breaks	11	18	osu	20	or.	10	10	00			
Bench	23	10	USU	22	25	19	16	82			

PAGE 30 | GAME 8 | PENN STATE VS. #19/18 INDIANA



2020-21 Penn St. Women's Basketball Season Schedule/Results & Leaders All games

Page 1/1 as of Jan 05, 2021

Game Records

Record	Overall	Home	Away	Neutral
ALL GAMES	3-4	3-2	0-2	0-0
CONFERENCE	0-3	0-2	0-1	0-0
NON-CONFERENCE	3-1	3-0	0-1	0-0

Team Results

Date	Opponent		Score	Att.	High Points	High Rebounds
11/25/2020	Coppin St.	W	84-45	179	(14) SABEL, Tova	(11) JEKOT, Kelly
11/30/2020	Saint Francis (PA)	W	87-54	217	(24) JEKOT, Kelly	(10) JEKOT, Kelly
12/03/2020	Rhode Island	W	70-69	174	(17) MARISA, Makenna	(8) CASH, Johnasia
12/06/2020	at Syracuse	L	72-82	0	(15) SABEL, Tova	(11) MARISA, Makenna
12/20/2020	Purdue	L	87-91	144	(26) MARISA, Makenna	(4) JEKOT, Kelly
						(4) CAMDEN, Anna
						(4) MARISA, Makenna
						(4) SABEL, Tova
12/31/2020	Maryland	L	82-96	140	(24) BURKE, Maddie	(10) JEKOT, Kelly
01/04/2021	at Ohio St.	L	69-82	0	(21) MARISA, Makenna	(9) MARISA, Makenna

Attendance Summary

riccondunce .	, a,		
	Games	Attend	Avg/Game
Home	5	854	171
Away	2	0	0
Neutral	0	0	0
Total	7	854	122



2020-21 Penn St. Women's Basketball Team Game-by-Game All games

Page 1/1 as of Jan 05, 2021

				Tota	I	3-Point	3-Pointers Free throws				Rebo	ounds	6							
Opponent	Date	Score		FG-FGA	PCT	3FG-FGA	PCT	FT-FTA	PCT	OFF	DEF	TOT	AVG	PF	Α	то	BLK	STL	PTS	AVG
Coppin St.	11/25/2020	84-45	W	32-69	.464	7-22	.318	13-24	.542	19	40	59	59.0	16	16	18	7	8	84	84.0
Saint Francis (PA)	11/30/2020	87-54	W	34-60	.567	5-10	.500	14-24	.583	11	29	40	49.5	16	15	17	2	12	87	85.5
Rhode Island	12/03/2020	70-69	W	23-55	.418	7-24	.292	17-19	.895	8	19	27	42.0	11	12	9	3	9	70	80.3
at Syracuse	12/06/2020	72-82	L	28-76	.368	10-33	.303	6-11	.545	17	35	52	44.5	20	17	24	3	6	72	78.3
Purdue	12/20/2020	87-91	L	37-76	.487	4-14	.286	9-10	.900	10	21	31	41.8	20	10	13	3	11	87	80.0
Maryland	12/31/2020	82-96	L	28-67	.418	11-23	.478	15-19	.789	13	25	38	41.2	20	17	19	1	2	82	80.3
at Ohio St.	01/04/2021	69-82	L	28-68	.412	6-21	.286	7-16	.438	10	29	39	40.9	13	8	15	3	5	69	78.7
Total		551		210-471	.446	50-147	.340	81-123	.659	88	198	286	40.9	116	95	115	22	53	551	78.7
Opponents		519		194-461	.421	44-172	.256	87-124	.702	85	190	275	39.3	124	99	117	25	61	519	74.1

Penn St. Averages

Games Played	Points/ game	FG Pct	3FG Pct	FT Pct	Rebounds/ game	Assists/ game	Turnovers/ game	Assist/Turnover ratio	Steals/ game	Blocks/ game
7	78.7	44.6	34.0	65.9	40.9	13.6	16.4	0.8	7.6	3.1

PAGE 32 | GAME 8 | PENN STATE VS. #19/18 INDIANA



2020-21 Penn St. Women's Basketball **Team High/Low Analysis** All games

Page 1/4 as of Jan 05, 2021

Penn St. - Game Highs

Penn St Game Highs			
POINTS	87		Purdue (12/20/2020)
	87		Saint Francis (PA) (11/30/2020)
	84		Coppin St. (11/25/2020)
	82		Maryland (12/31/2020)
	72		at Syracuse (12/06/2020)
FIELD GOALS MADE	37		Purdue (12/20/2020)
	34		Saint Francis (PA) (11/30/2020)
FIELD GOAL ATTEMPTS	76		Purdue (12/20/2020)
	76		at Syracuse (12/06/2020)
FIELD GOAL PERCENTAGE	.567	(34-60)	Saint Francis (PA) (11/30/2020)
	.487	(37-76)	Purdue (12/20/2020)
3 PT FG MADE	11		Maryland (12/31/2020)
	10		at Syracuse (12/06/2020)
3 PT FG ATTEMPTS	33		at Syracuse (12/06/2020)
	24		Rhode Island (12/03/2020)
3 PT FG PERCENTAGE	.500	(5-10)	Saint Francis (PA) (11/30/2020)
	.478	(11-23)	Maryland (12/31/2020)
FREE THROWS MADE	17		Rhode Island (12/03/2020)
	15		Maryland (12/31/2020)
FREE THROW ATTEMPTS	24		Saint Francis (PA) (11/30/2020)
	24		Coppin St. (11/25/2020)
FREE THROW PERCENTAGE	.900	(9-10)	Purdue (12/20/2020)
	.895	(17-19)	Rhode Island (12/03/2020)
REBOUNDS	59		Coppin St. (11/25/2020)
	52		at Syracuse (12/06/2020)
ASSISTS	17		Maryland (12/31/2020)
	17		at Syracuse (12/06/2020)
STEALS	12		Saint Francis (PA) (11/30/2020)
	11		Purdue (12/20/2020)
BLOCKED SHOTS	7		Coppin St. (11/25/2020)
	3		at Ohio St. (01/04/2021)
	3		Purdue (12/20/2020)
	3		at Syracuse (12/06/2020)
	3		Rhode Island (12/03/2020)
TURNOVERS	24		at Syracuse (12/06/2020)
	19		Maryland (12/31/2020)
FOULS	20		Maryland (12/31/2020)
	20 20		Purdue (12/20/2020)



2020-21 Penn St. Women's Basketball Player Highs Analysis All games

Page 1/2 as of Jan 05, 2021

Penn St. - Individual Game Highs

Penn St Individual Game Highs			
POINTS	26		Makenna Marisa vs Purdue (12/20/2020)
	24		Maddie Burke vs Maryland (12/31/2020)
	24		Kelly Jekot vs Saint Francis (PA) (11/30/2020)
	23		Kelly Jekot vs Maryland (12/31/2020)
	21		Makenna Marisa at Ohio St. (01/04/2021)
FIELD GOALS MADE	12		Makenna Marisa vs Purdue (12/20/2020)
	9		Makenna Marisa at Ohio St. (01/04/2021)
	9		Kelly Jekot vs Saint Francis (PA) (11/30/2020)
FIELD GOAL ATTEMPTS	20		Makenna Marisa vs Purdue (12/20/2020)
	17		Kelly Jekot at Ohio St. (01/04/2021)
FIELD GOAL PERCENTAGE (min 5 made)	.750	(6-8)	Niya Beverley at Ohio St. (01/04/2021)
	.750	(6-8)	Johnasia Cash vs Rhode Island (12/03/2020)
3 PT FG MADE	7		Maddie Burke vs Maryland (12/31/2020)
	5		Tova Sabel at Syracuse (12/06/2020)
3 PT FG ATTEMPTS	14		Maddie Burke vs Maryland (12/31/2020)
	9		Maddie Burke at Syracuse (12/06/2020)
3 PT FG PERCENTAGE (min 2 made)	.750	(3-4)	Shay Hagans vs Rhode Island (12/03/2020)
	.714	(5-7)	Tova Sabel at Syracuse (12/06/2020)
FREE THROWS MADE	10		Kelly Jekot vs Maryland (12/31/2020)
	7		Makenna Marisa vs Rhode Island (12/03/2020)
FREE THROW ATTEMPTS	10		Kelly Jekot vs Maryland (12/31/2020)
	8		Makenna Marisa vs Rhode Island (12/03/2020)
FREE THROW PERCENTAGE (min 3 made)	1.000	(10-10)	Kelly lekot vs Maryland (12/31/2020)
, , , , , , , , , , , , , , , , , , , ,	1.000	(5-5)	Shay Hagans vs Rhode Island (12/03/2020)
	1.000	(4-4)	Anna Camden vs Purdue (12/20/2020)
	1.000	(4-4)	Kelly Jekot vs Rhode Island (12/03/2020)
	1.000	(4-4)	Makenna Marisa vs Coppin St. (11/25/2020)
REBOUNDS	11	. ,	Makenna Marisa at Syracuse (12/06/2020)
	11		Kelly Jekot vs Coppin St. (11/25/2020)
ASSISTS	9		Makenna Marisa at Syracuse (12/06/2020)
	7		Makenna Marisa vs Coppin St. (11/25/2020)
STEALS	3		Shay Hagans vs Purdue (12/20/2020)
	3		Johnasia Cash at Syracuse (12/06/2020)
	3		Makenna Marisa vs Saint Francis (PA) (11/30/2020)
	3		Anna Camden vs Saint Francis (PA) (11/30/2020)
	3		Makenna Marisa vs Coppin St. (11/25/2020)
BLOCKED SHOTS	2		Anna Camden at Syracuse (12/06/2020)
	2		Anna Camden vs Rhode Island (12/03/2020)
	2		Anna Camden vs Coppin St. (11/25/2020)
	2		Kelly Jekot vs Coppin St. (11/25/2020)
TURNOVERS	5		Johnasia Cash at Ohio St. (01/04/2021)
	5		Kelly Jekot vs Purdue (12/20/2020)
FOULS	5		Johnasia Cash at Syracuse (12/06/2020)
	4		Johnasia Cash vs Maryland (12/31/2020)
	4		Johnasia Cash vs Purdue (12/20/2020)
	4		Makenna Marisa vs Purdue (12/20/2020)
	4		Kelly Jekot at Syracuse (12/06/2020)
	4		Shay Hagans at Syracuse (12/06/2020)
	4		Anna Camden vs Saint Francis (PA) (11/30/2020)
	4		Johnasia Cash vs Coppin St. (11/25/2020)
			.,

PAGE 34 | GAME 8 | PENN STATE VS. #19/18 INDIANA



2020-21 Penn St. Women's Basketball Points-rebounds-assists All games

Page 1/1 as of Jan 05, 2021

Opponent Date	Score		0	1	2	3	4	10	11	14	15	20	22	
Орроненс	Date	Jeore		THORNTON,N	BEVERLEY,N	BOYD, MEKKE	STAPLES,NI	THOMAS,CON	SABEL,TOVA	CAMDEN,ANN	GORE, BRITI	BURKE, MADD	MARISA,MAK	DONOVAN,KA
Coppin	11/25/2020	84-45	W	5-4-0	DNP	0-1-0	DNP	4-2-1	14-5-1	13-10-1	0-1-0	8-2-0	12-4-7	0-0-0
SF-PA	11/30/2020	87-54	W	0-1-1	DNP	2-0-0	4-1-0	6-2-5	7-3-0	5-5-0	DNP	2-1-1	8-5-6	3-0-0
URI	12/03/2020	70-69	W	2-2-2	DNP	DNP	DNP	2-1-1	0-1-1	6-2-1	DNP	3-1-0	17-5-6	DNP
at Syr	12/06/2020	72-82	L	5-3-1	DNP	DNP	DNP	0-1-0	15-2-1	4-3-1	DNP	9-3-0	9-11-9	DNP
Purdue	12/20/2020	87-91	L	9-3-3	0-0-0	DNP	DNP	0-1-0	10-4-1	11-4-1	DNP	0-2-1	26-4-1	DNP
MD	12/31/2020	82-96	L	4-2-5	3-0-1	DNP	DNP	DNP	6-7-1	4-3-0	DNP	24-2-0	7-2-5	DNP
at OSU	01/04/2021	69-82	L	0-3-0	14-5-3	DNP	DNP	0-0-0	4-1-0	5-0-1	DNP	2-3-1	21-9-2	DNP

Opponent	Date	Score		23	25	33
Орроненс	Date	Score		HAGANS,SHA	JEKOT,KELL	CASH,JOHNA
Coppin	11/25/2020	84-45	W	9-7-3	11-11-1	8-4-2
SF-PA	11/30/2020	87-54	W	10-2-0	24-10-2	16-8-0
URI	12/03/2020	70-69	W	16-2-1	11-2-0	13-8-0
at Syr	12/06/2020	72-82	L	4-3-0	13-7-4	13-10-1
Purdue	12/20/2020	87-91	L	6-2-0	14-4-2	11-3-1
MD	12/31/2020	82-96	L	0-0-2	23-10-3	11-3-0
at OSU	01/04/2021	69-82	L	0-2-0	19-6-1	4-6-0



2020-21 Penn St. Women's Basketball **Combined Team Statistics** In Conference games

Page 1/1 as of Jan 05, 2021

Game Records Record Overall Home Away Neutral ALL GAMES CONFERENCE 0-3 0-3 0-2 0-2 0-1 0-1 0-0 NON-CONFERENCE 0-0 0-0 0-0 0-0

Score by Periods						
Team	1st	2nd	3rd	4th	ОТ	TOT
Penn St.	46	63	72	57	0	238
Opponents	65	76	61	67	0	269

Team Box Score

ıea	m Box Score																					
NI.	Dinver				Tota	I	3-Po	int	F-Th	row		Reb	ound	S								
NO.	Player	GP-GS	MIN	AVG	FG-FGA	FG%	3FG-FGA	3FG%	FT-FTA	FT%	OFF	DEF	TOT	AVG	PF	DQ	Α	то	BLK	STL	PTS	AVG
25	JEKOT, Kelly	3-3	109:01	36.3	19-44	.432	4-11	.364	14-16	.875	5	15	20	6.7	6	0	6	9	0	1	56	18.7
20	MARISA, Makenna	3-3	87:57	29.3	24-47	.511	5-11	.455	1-2	.500	3	12	15	5.0	8	0	8	7	2	2	54	18.0
33	CASH, Johnasia	3-3	50:57	17.0	11-29	.379	0-1	.000	4-14	.286	6	6	12	4.0	11	0	1	9	2	2	26	8.7
15	BURKE, Maddie	3-1	67:54	22.6	9-22	.409	7-19	.368	1-1	1.000	0	7	7	2.3	3	0	2	4	1	0	26	8.7
10	SABEL, Tova	3-1	76:50	25.6	9-21	.429	1-5	.200	1-2	.500	2	10	12	4.0	4	0	2	5	0	2	20	6.7
11	CAMDEN, Anna	3-2	62:08	20.7	6-12	.500	2-6	.333	6-6	1.000	1	6	7	2.3	6	0	2	3	2	1	20	6.7
1	BEVERLEY, Niya	3-0	46:49	15.6	7-10	.700	2-2	1.000	1-1	1.000	2	3	5	1.7	3	0	4	2	0	2	17	5.7
0	THORNTON, Nyam	3-1	48:51	16.3	5-12	.417	0-3	.000	3-3	1.000	2	6	8	2.7	6	0	8	6	0	4	13	4.3
23	HAGANS, Shay	3-1	43:28	14.5	3-13	.231	0-0	.000	0-0	.000	3	1	4	1.3	6	0	2	2	0	4	6	2.0
4	THOMAS, Constance	2-0	06:04	3.0	0-1	.000	0-0	.000	0-0	.000	0	1	1	0.5	0	0	0	0	0	0	0	0.0
Tea	am										9	8	17									
Tot	tal	3	600		93-211	.441	21-58	.362	31-45	.689	33	75	108	36.0	53	0	35	47	7	18	238	79.3
Op	ponents	3	600		100-201	.498	20-59	.339	49-64	.766	33	88	121	40.3	49	0	53	44	12	31	269	89.7

Team Statistics

	PSU	OPF
Scoring	238	269
Points per game	79.3	89.7
Scoring margin	-10.3	-
Field goals-att	93-211	100-201
Field goal pct	.441	.498
3 point fg-att	21-58	20-59
3-point FG pct	.362	.339
3-pt FG made per game	7.0	6.7
Free throws-att	31-45	49-64
Free throw pct	.689	.766
F-Throws made per game	10.3	16.3
Rebounds	108	121
Rebounds per game	36.0	40.3
Rebounding margin	-4.3	-
Assists	35	53
Assists per game	11.7	17.7
Turnovers	47	44
Turnovers per game	15.7	14.7
Turnover margin	-1.0	-
Assist/turnover ratio	0.7	1.2
Steals	18	31
Steals per game	6.0	10.3
Blocks	7	12
Blocks per game	2.3	4.0
Winning streak	0	-
Home win streak	0	-
Attendance	284	0
Home games-Avg/Game	2-142	1-0
Neutral site-Avg/Game	-	0-0

Team Results

Date	Opponent		Score	Att.
12/20/2020	Purdue	L	87-91	144
12/31/2020	Maryland	L	82-96	140
01/04/2021	at Ohio St.	L	69-82	0

PAGE 36 | GAME 8 | PENN STATE VS. #19/18 INDIANA



2020-21 Penn St. Women's Basketball **Combined Team Statistics** All games

Page 1/1 as of Jan 05, 2021

Game Records Neutral 0-0 0-0 Record Overall Away ALL GAMES
CONFERENCE
NON-CONFERENCE 3-4 0-3 3-2 0-2 0-2 0-1 0-1 0-0 0-0 0-0

Score by Periods						
Team	1st	2nd	3rd	4th	ОТ	TOT
Penn St.	124	129	148	150	0	551
Opponents	123	131	134	131	0	519

					Tota	al	3-Po	int	F-Thi	row		Reb	ounds	5								
No.	Player	GP-GS	MIN	AVG	FG-FGA	FG%	3FG-FGA			FT%	OFF		тот		PF	DQ	Α	то	BLK	STL	PTS	AVG
25	JEKOT, Kelly	7-7	235:51	33.7	41-93	.441	9-32	.281	24-30	.800	13	37	50	7.1	11	0	13	21	4	4	115	16.4
20	MARISA, Makenna	7-7	211:01	30.1	40-96	.417	7-27	.259	13-17	.765	9	31	40	5.7	11	0	36	14	3	9	100	14.3
33	CASH, Johnasia	7-7	132:19	18.9	32-65	.492	0-1	.000	12-33	.364	15	27	42	6.0	26	1	4	16	3	6	76	10.9
10	SABEL, Tova	7-1	148:28	21.2	23-47	.489	8-17	.471	2-3	.667	7	16	23	3.3	8	0	5	9	0	4	56	8.0
15	BURKE, Maddie	7-1	144:40	20.7	17-42	.405	13-34	.382	1-1	1.000	2	12	14	2.0	8	0	3	9	3	1	48	6.9
11	CAMDEN, Anna	7-6	164:09	23.4	16-38	.421	6-21	.286	10-12	.833	5	22	27	3.9	17	0	5	12	8	8	48	6.9
23	HAGANS, Shay	7-4	142:04	20.3	17-38	.447	4-7	.571	7-7	1.000	8	10	18	2.6	14	0	6	9	0	8	45	6.4
1	BEVERLEY, Niya	3-0	46:49	15.6	7-10	.700	2-2	1.000	1-1	1.000	2	3	5	1.7	3	0	4	2	0	2	17	5.7
3	STAPLES, Nia	1-0	04:16	4.3	1-1	1.000	0-0	.000	2-2	1.000	1	0	1	1.0	1	0	0	0	0	1	4	4.0
0	THORNTON, Nyam	7-2	104:09	14.9	8-24	.333	0-5	.000	9-15	.600	7	11	18	2.6	10	0	12	16	0	6	25	3.6
4	THOMAS, Constance	6-0	46:43	7.8	6-14	.429	0-0	.000	0-2	.000	0	7	7	1.2	5	0	7	6	1	3	12	2.0
22	DONOVAN, Kaci	2-0	07:37	3.8	1-1	1.000	1-1	1.000	0-0	.000	0	0	0	0.0	0	0	0	0	0	0	3	1.5
2	BOYD, Mekkena	2-0	07:19	3.7	1-2	.500	0-0	.000	0-0	.000	1	0	1	0.5	0	0	0	0	0	1	2	1.0
14	GORE, Britnay	1-0	04:35	4.6	0-0	.000	0-0	.000	0-0	.000	0	1	1	1.0	2	0	0	0	0	0	0	0.0
Tea	am										18	21	39					1				
To	tal	7	1400		210-471	.446	50-147	.340	81-123	.659	88	198	286	40.9	116	1	95	115	22	53	551	78.7
Op	ponents	7	1400		194-461	.421	44-172	.256	87-124	.702	85	190	275	39.3	124	1	99	117	25	61	519	74.1

Team Statistics

	PSU	OPI
Scoring	551	519
Points per game	78.7	74.1
Scoring margin	+4.6	
Field goals-att	210-471	194-461
Field goal pct	.446	.421
3 point fg-att	50-147	44-172
3-point FG pct	.340	.256
3-pt FG made per game	7.1	6.3
Free throws-att	81-123	87-124
Free throw pct	.659	.702
F-Throws made per game	11.6	12.4
Rebounds	286	275
Rebounds per game	40.9	39.3
Rebounding margin	+1.6	
Assists	95	99
Assists per game	13.6	14.1
Turnovers	115	117
Turnovers per game	16.4	16.7
Turnover margin	+0.3	
Assist/turnover ratio	0.8	0.8
Steals	53	61
Steals per game	7.6	8.7
Blocks	22	25
Blocks per game	3.1	3.6
Winning streak	0	
Home win streak	0	
Attendance	854	(
Home games-Avg/Game	5-171	2-0
Neutral site-Avg/Game	-	0-0

Team Results

Date	Opponent		Score	Att.
11/25/2020	Coppin St.	W	84-45	179
11/30/2020	Saint Francis (PA)	W	87-54	217
12/03/2020	Rhode Island	w	70-69	174
12/06/2020	at Syracuse	L	72-82	0
12/20/2020	Purdue	L	87-91	144
12/31/2020	Maryland	L	82-96	140
01/04/2021	at Ohio St.	L	69-82	0



0 | NYAM THORNTONG | Fr./Fr. | 5-7



1 | NIYA BEVERLEY
G | Sr./Sr. | 5-7

Laurel, Md.



2 | MEKKENA BOYDG | Fr./Fr. | 5-8

Williston, Vt.



3 | NIA STAPLES



4 | CONSTANCE THOMAS

G | Gr./Sr. | 5-8 Cincinnati, Ohio





5 | LEILANI KAPINUS

G | Fr./Fr. | 5-10 Madison, Wis.



10 | TOVA SABEL

G | Fr./Fr. | 5-10 Stockholm, Sweden



11 | ANNA CAMDEN

G/F | So./So. | 6-3 *Downingtown, Pa.*



14 | BRITNAY GORE

F | Jr./Jr. | 6-2 Antigua, Caribbean



15 | MADDIE BURKE

G | Fr./Fr. | 6-0 *Doylestown, Pa*.



20 | MAKENNA MARISA

G | So./So. | 5-11 McMurray, Pa.



22 | KACI DONOVAN

G | Fr./Fr. | 6-1 Owego, N.Y.



23 | SHAY HAGANS

G | So./So. | 5-6 Manassas, Va.



24 | NAN GARCIA

G | Fr./Fr. | 6-0 Jeffersonville, Ind.



25 | KELLY JEKOT

G | Gr./Sr. | 6-0 *Enola, Pa.*



33 | JOHNASIA CASH

F | Sr./Sr. | 6-2 McKeesport, Pa.



CAROLYN KIEGER

Head Coach Second Season Marquette '06



GINNY BOGGESS

Assistant Coach Second Season Wingate '03



ASHLEY EARLEY

Assistant Coach Second Season Vanderbilt '05



MYIA JOHNSON

Assistant Coach Second Season Rutgers'10