Attendance: 105323

### SCORE BY QUARTERS

Team	1st	2nd	3rd	4th	Total
Ball St.	0	6	0	7	13
Penn St.	14	10	10	10	44

### SCORING SUMMARY

Qtr	Time	Scoring Play	V-H
Gu	Tillie	Scotling Flay	V-11
1st	10:01	PSU - #21 N.Cain 5 yd rush (#98 J.Stout kick), 13-78, 04:33	0-7
1st	05:53	PSU - #14 S.Clifford 1 yd rush (#98 J.Stout kick), 8-76, 02:18	0-14
2nd	14:25	BSU - #42 J.Chanove 24 yd FG, 15-69, 06:28	3-14
2nd	11:22	PSU - #98 J.Stout 45 yd FG, 10-41, 02:56	3-17
2nd	02:50	PSU - #5 J.Dotson 25 yd pass from #14 S.Clifford (#98 J.Stout kick), 8-64, 02:41	3-24
2nd	00:00	BSU - #42 J.Chanove 23 yd FG, 12-70, 02:50	6-24
3rd	05:56	PSU - #40 J.Luketa 16 yd interception return (#98 J.Stout kick), 00:07	6-31
3rd	01:53	PSU - #98 J.Stout 26 yd FG, 5-63, 02:50	6-34
4th	09:59	PSU - #98 J.Stout 22 yd FG, 12-55, 05:32	6-37
4th	06:54	BSU - #33 C.Steele 6 yd rush (#42 J.Chanove kick), 10-75, 03:05	13-37
4th	02:10	PSU - #84 T.Johnson 23 yd pass from #2 T.Roberson (#98 J.Stout kick), 5-50, 02:15	13-44

### TIME DETAILS

Kickoff time: 03:41 PM End of Game: 07:11 PM Total elapsed: 03:29

### **OFFICIALS**

Referee: Ron Hudson Umpire: Roger Day Linesman: Marc Shield Line judge: Marcus Allen Back judge: Rick Fahnestock Field judge: Monte Tilgner Side judge: Arthur Lucky Center judge: Anthony Romano Replay Official: Terry Young

### WEATHER

Weather: Sunny 73 F Wind: South 15 mph



FULL GAME	BSU	PSU
FIRST DOWNS	20	32
Rushing	5	16
Passing	12	15
Penalty	3	1
NET YARDS RUSHING	69	240
Rushing Attempts	26	48
Average Per Rush	2.7	5.0
Rushing Touchdowns	1	2
Yards Gained Rushing	85	261
Yards Lost Rushing	16	21
NET YARDS PASSING	226	253
Completions-Attempts-Int	30-45-2	22-31-0
Average Per Attempt	5.0	8.2
Average Per Completion	7.5	11.5
Passing Touchdowns	0	2
OTAL OFFENSE YARDS	295	493
Total offense plays	71	79
Average Gain Per Play	4.2	6.2
Fumbles: Number-Lost	1-0	1-0
Penalties: Number-Yards	5-57	6-62
PUNTS-YARDS	6-269	3-154
Average Yards Per Punt	44.8	51.3
Net Yards Per Punt	44.8	38
Inside 20	1	0
50+ Yards	2	2
Touchbacks	0	2
Fair catch	3	_ 1
CICKOFF-YARDS	3-191	9-585
Average Yards Per Kickoff	63.7	65.0
Net Yards Per Kickoff	41.3	40
Touchbacks	0	9
Fair Catch Yards	0	0
Punt returns: Number-Yards-TD	0-0-0	1-0-0
Average Per Return	0.0	0.0
Cickoff returns: Number-Yds-TD	0-0-0	3-67-0
Average Per Return	0.0	22.3
nterceptions: Number-Yds-TD	0-0-0	2-15-1
Fumble Returns: Number-Yds-TD	0-0-0	0-0-0
Aiscellaneous Yards	0	0
Possession Time	25:51	34:09
1st Quarter	08:09	06:51
2nd Quarter	07:33	07:27
3rd Quarter	04:02	10:58
4th Quarter		
	06:07	08:53
hird-Down Conversions	4-16	6-13
Fourth-Down Conversions	2-3	0-0
Red-Zone Scores-Chances	3-4	4-4
Touchdowns	1-4	2-4
Field goals	2-4	2-4
Sacks By: Number-Yards	3-18	1-9
PAT Kicks	1-1	5-5
Field Goals	2-2	3-4
Points off Turnover	0	10



### **FULL GAME**

### BALL ST.

RUSHING	No.	Gain	Loss	Net	TD	Lg	Avg
Carson Steele	7	22	4	18	1	9	2.6
Will Jones	8	17	1	16	0	5	2.0
Justin Hall	3	16	0	16	0	9	5.3
Donny Marcus	4	12	0	12	0	5	3.0
Drew Plitt	3	18	9	9	0	11	3.0
Jayshon Jackson	1	0	2	-2	0	0	-2.0
Totals:	26	85	16	69	1	11	2.7

PASSING	_	_	C-A	-I	Yds	TD	L	ong	Sack
Drew Plitt			25-3	9-2	176	0		23	1
John Paddock			5-6	-0	50	0		28	0
	Tota	als:	30-4	5-2	226	0		28	1
RECEIVING			TAR	No.	Yard	s Y	AC	TD	Long
Justin Hall			11	6	35		17	0	13
Cody Rudy			5	5	28		30	0	15
Jayshon Jackson			8	4	42		6	0	23
Dylan Koch			2	2	31		11	0	28
Yo'Heinz Tyler			3	2	21		7	0	11
Will Jones			2	2	8		1	0	5
Trevor Hohlt			2	2	8		0	0	6
Jordan Williams			2	2	5		1	0	3
Carson Steele			1	1	21		19	0	21
Chevalier Brenson			4	1	12		4	0	12
Hassan Littles			1	1	8		4	0	8
Ryan Lezon			1	1	6		9	0	6
Donny Marcus			2	1	1		2	0	1
Jalen McGaughy			1	0	0		0	0	0
	Tota	als:	45	30	226	1	11	0	28
PUNTING			No.	Yds	Avg	Lo	ng	In20	) TB
Nathan Snyder			6	269	44.8	į	56	1	0
	Tota	als:	6	269	44.8	,	56	1	0
RETURNS	Pun		ıt		Kickoff			Inter	cept
	No	Yds	s Lg	No	Yds	Lg	N	o Yo	ls Lg
Totals:	0	0	0	0	0	0	0	) 0	0

FIELD GOALS	Qtr	Time	Dist	Result
Jake Chanove	2nd	14:25	24	GOOD
Jake Chanove	2nd	00:00	23	GOOD

KICKOFFS	No.	Yard	s	Avg	ТВ	ОВ
Jonathan Hagee		191		63.7	0	0
ALL-PURPOSE	Rush	Rcv	KR	PR	IR	Total
Justin Hall	16	35	0	0	0	51
Jayshon Jackson	-2	42	0	0	0	40
Carson Steele	18	21	0	0	0	39
Dylan Koch	0	31	0	0	0	31

FUMBLES

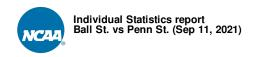
Ball St. - Jordan Williams 1-0

#### PENN ST.

RUSHING		No.	Gain	Loss	Net	TD	Lç	g Avg
Noah Cain		20	70	1	69	1	9	3.4
Keyvone Lee		8	68	0	68	0	12	2 8.5
Sean Clifford		11	81	15	66	1	43	6.0
Devyn Ford		6	32	0	32	0	9	5.3
Jahan Dotson		1	7	0	7	0	7	7.0
Caziah Holmes		1	3	0	3	0	3	3.0
Ta'Quan Roberson		1	0	5	-5	0	0	-5.0
	Totals:	48	261	21	240	2	43	5.0
PASSING	,	С	-A-I	Yds	TD	Lo	ng	Sack
Sean Clifford		21	-29-0	230	1	2	5	2
Ta'Quan Roberson		1	-2-0	23	1	2	3	1
	Totals:	22	-31-0	253	2	2	5	3
RECEIVING		TA	R No	Yard	s Y	AC	TD	Long
Parker Washington		7	6	57	3	31	0	23
Jahan Dotson		7	5	65	6	3	1	25
Noah Cain		5	3	30	2	28	0	15
Theo Johnson		2	2	29	:	3	1	23
Keyvone Lee		1	1	24		2	0	24
Cam Sullivan-Brown		1	1	16		1	0	16
KeAndre Lambert-Smith		4	1	13		7	0	13
Brenton Strange		2	1	10	1	0	0	10
Devyn Ford		1	1	6		0	0	6
Marquis Wilson		1	1	3		4	0	3
	Totals:	31	22	253	3 1	49	2	25

PUNTING			No.	Yds	Avg	Loi	ng	In20	ТВ
Jordan Stout			3	154	51.3	6	2	0	2
	Tot	als:	3	154	51.3	6	2	0	2
RETURNS		Pun	t	ŀ	Cickof	f	ı	Interc	ept
	No	Yds	. Lg	No	Yds	Lg	No	Yds	Lg
Jahan Dotson	1	0	0	0	0	0	0	0	0
Devyn Ford	0	0	0	3	67	31	0	0	0
Jesse Luketa	0	0	0	0	0	0	1	16	16
Daequan Hardy	0	0	0	0	0	0	1	-1	0
Totals:	1	0	0	3	67	31	2	15	16
FIELD GOALS			Qtr	Ti	me	Dist		Res	ult
Jordan Stout			2nd	11	:22	45		GO	OD
Jordan Stout			3rd	12	:02	45		MISS	SED
Jordan Stout			3rd	01	:53	26		GO	DC
Jordan Stout			4th	09	:59	22		GO	DC
KICKOFFS			No.	Ya	rds	Avg		ТВ	ОВ
Jordan Stout			9	58	35	65.0	)	9	0
ALL-PURPOSE			Rush	Rc	v KF	PI	R	IR '	Total
Devyn Ford			32	6	67	0	)	0	105
Noah Cain			69	30	0	0	)	0	99
Keyvone Lee			68	24	0	0	)	0	92
Jahan Dotson			7	65	0	0	)	0	72





Penn St. - Keyvone Lee 1-0



# FULL GAME **BALL ST.**

#	Name		Solo	Ast	Total	Sacks-Yds	TFL-Yds	FF	FR-Yds	Int-Yds	BrUp	Blks	QBH
5	Bryce Cosby		8	3	11	1.0-5	2.0-7	0	0-0	0-0	0	0	0
23	Brett Anderson		6	4	10	0.0-0	1.0-1	0	0-0	0-0	0	0	0
6	Jaylin Thomas		5	3	8	0.0-0	0.0-0	0	0-0	0-0	0	0	0
40	Cole Pearce		5	3	8	0.0-0	0.0-0	0	0-0	0-0	0	0	0
90	Joshua Tarango		5	1	6	0.0-0	0.0-0	0	0-0	0-0	0	0	0
14	J.T. Wahee		5	1	6	0.0-0	0.0-0	1	0-0	0-0	1	0	0
9	Christian Albright		2	3	5	0.5-4	0.5-4	0	0-0	0-0	0	0	0
32	Clayton Coll		1	3	4	0.0-0	0.0-0	0	0-0	0-0	0	0	0
1	Nic Jones		3	0	3	0.0-0	0.0-0	0	0-0	0-0	0	0	0
97	John Harris		2	1	3	0.5-3	0.5-3	0	0-0	0-0	0	0	0
98	Justen Ramsey		2	0	2	0.0-0	0.0-0	0	0-0	0-0	0	0	0
52	Tavion Woodard		2	0	2	1.0-6	1.0-6	0	0-0	0-0	0	0	1
27	Jimmy Daw		1	1	2	0.0-0	0.0-0	0	0-0	0-0	0	0	0
10	Derin McCulley		1	1	2	0.0-0	0.0-0	0	0-0	0-0	0	0	0
94	Jack Sape		0	2	2	0.0-0	0.5-1	0	0-0	0-0	0	0	0
99	Jordan Ward		1	0	1	0.0-0	0.0-0	0	0-0	0-0	0	0	0
93	Kyron Mims		1	0	1	0.0-0	0.0-0	0	0-0	0-0	0	0	0
44	Brock Burns		1	0	1	0.0-0	0.0-0	0	0-0	0-0	0	0	0
18	Jordan Riley-Scott		1	0	1	0.0-0	0.0-0	0	0-0	0-0	0	0	0
3	Amechi Uzodinma		1	0	1	0.0-0	0.0-0	0	0-0	0-0	1	0	0
81	Ryan Lezon		1	0	1	0.0-0	0.0-0	0	0-0	0-0	0	0	0
25	Keionte Newson		1	0	1	0.0-0	0.0-0	0	0-0	0-0	0	0	0
95	Emeka Jillani		0	1	1	0.0-0	0.0-0	0	0-0	0-0	0	0	0
2	Malcom Lee		0	1	1	0.0-0	0.0-0	0	0-0	0-0	0	0	0
4	Trevor Hohlt		0	1	1	0.0-0	0.0-0	0	0-0	0-0	0	0	0
0	Chris Agyemang		0	1	1	0.0-0	0.5-1	0	0-0	0-0	0	0	0
	7	otals	55	30	85	3.0-18	6.0-23	1	0-0	0-0	2	0	1

### PENN ST.

# Name	Solo	Ast	Total	Sacks-Yds	TFL-Yds	FF	FR-Yds	Int-Yds	BrUp	Blks	QBH
12 Brandon Smith	3	4	7	0.0-0	0.0-0	0	0-0	0-0	0	0	0
21 Tyler Rudolph	3	2	5	0.0-0	0.0-0	0	0-0	0-0	0	0	0
3 Johnny Dixon	3	1	4	0.0-0	0.0-0	0	0-0	0-0	0	0	0
40 Jesse Luketa	2	2	4	0.0-0	0.5-2	0	0-0	1-16	0	0	0
<ol> <li>Jonathan Sutherland</li> </ol>	1	3	4	0.0-0	1.0-1	0	0-0	0-0	0	0	0
17 Arnold Ebiketie	1	3	4	0.0-0	1.0-1	0	0-0	0-0	0	0	0
9 Joey Porter Jr.	3	0	3	0.0-0	0.0-0	0	0-0	0-0	0	0	0
4 Kalen King	3	0	3	0.0-0	0.0-0	1	0-0	0-0	0	0	0
25 Daequan Hardy	2	1	3	0.0-0	0.0-0	0	0-0	11	0	0	0
45 Charlie Katshir	2	1	3	0.0-0	0.0-0	0	0-0	0-0	0	0	0
12 Jamari Buddin	2	1	3	0.0-0	0.0-0	0	0-0	0-0	0	0	0
5 Tariq Castro-Fields	1	2	3	0.0-0	0.0-0	0	0-0	0-0	0	0	0
13 Tyler Elsdon	1	2	3	0.0-0	0.0-0	0	0-0	0-0	0	0	0
23 Curtis Jacobs	2	0	2	1.0-9	1.0-9	0	0-0	0-0	0	0	0
46 Nick Tarburton	1	1	2	0.0-0	0.0-0	0	0-0	0-0	0	0	0
1 Jaquan Brisker	1	1	2	0.0-0	0.5-1	0	0-0	0-0	0	0	0
8 Marquis Wilson	1	1	2	0.0-0	1.0-2	0	0-0	0-0	0	0	0
54 Derrick Tangelo	0	2	2	0.0-0	0.0-0	0	0-0	0-0	0	0	0
16 Ji'Ayir Brown	1	0	1	0.0-0	0.0-0	0	0-0	0-0	1	0	0
13 Ellis Brooks	1	0	1	0.0-0	0.0-0	0	0-0	0-0	0	0	0
55 Fatorma Mulbah	1	0	1	0.0-0	0.0-0	0	0-0	0-0	0	0	0
92 Smith Vilbert	1	0	1	0.0-0	1.0-1	0	0-0	0-0	0	0	0
99 Coziah Izzard	0	1	1	0.0-0	0.0-0	0	0-0	0-0	0	0	0





Totals	36	30	66	1.0-9	6.0-17	1	0-0	2-15	2	0	0
29 Sebastian Costantini	0	0	0	0.0-0	0.0-0	0	0-0	0-0	1	0	0
41 Kobe King	0	1	1	0.0-0	0.0-0	0	0-0	0-0	0	0	0
97 PJ Mustipher	0	1	1	0.0-0	0.0-0	0	0-0	0-0	0	0	0



### BALL ST.

			Drive	Started		Drive I	Ended	Consu	med
Team	Qtr	Spot	Time	Obtained	Spot	Time	How lost	PI - Yds	TOP
BSU	1st	BSU25	15:00	Kickoff	BSU25	14:34	Punt	3 - 0	00:26
BSU		BSU25	10:01	Kickoff	BSU33	08:11	Punt	3 - 8	01:50
BSU		BSU25	05:53	Kickoff	PSU06	14:25	*FIELD GOAL	15 - 69	06:28
BSU	2nd	BSU13	11:22	Kickoff	BSU17	08:34	Punt	4 - 4	02:48
BSU		BSU35	06:51	Punt	BSU27	05:31	Punt	38	01:20
BSU		BSU25	02:50	Kickoff	PSU05	00:00	*FIELD GOAL	12 - 70	02:50
BSU	3rd	BSU28	12:02	FieldGoalMissed	BSU30	10:42	Punt	3 - 2	01:20
BSU		BSU20	06:03	Punt	BSU20	05:56	Interception	1 - 0	00:07
BSU		BSU25	05:56	Kickoff	BSU29	04:43	Punt	3 - 4	01:13
BSU		BSU25	01:53	Kickoff	BSU32	00:31	Interception	4 - 7	01:22
BSU	4th	BSU25	09:59	Kickoff	PSU00	06:54	*TOUCHDOWN	10 - 75	03:05
BSU		BSU42	05:17	Punt	BSU50	04:25	Downs	4 - 8	00:52
BSU		BSU25	02:10	Kickoff	PSU07	00:00	End of half	8 - 68	02:10

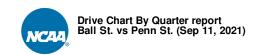
Ball St.	Q1	Q2	Q3	Q4	H1	H2	Total
Time of possession	08:09	07:33	04:02	06:07	15:42	10:09	25:51
3rd down conversions	2-6	1-4	0-3	1-3	3-10	1-6	4-16
Average field position	BSU25	BSU24	BSU25	BSU31	BSU25	BSU27	BSU26
4th down conversions	1-1	0-0	0-0	1-2	1-1	1-2	2-3

### PENN ST.

			Drive Sta	rted		Drive I	Ended	Consu	med
Team	Qtr	Spot	Time	Obtained	Spot	Time	How lost	PI - Yds	TOP
PSU	1st	PSU22	14:34	Punt	BSU00	10:01	*TOUCHDOWN	13 - 78	04:33
PSU		PSU24	08:11	Punt	BSU00	05:53	*TOUCHDOWN	8 - 76	02:18
PSU	2nd	PSU31	14:18	Kickoff	BSU28	11:22	*FIELD GOAL	10 - 41	02:56
PSU		PSU46	08:34	Punt	PSU48	06:51	Punt	313	01:43
PSU		PSU36	05:31	Punt	BSU00	02:50	*TOUCHDOWN	8 - 64	02:41
PSU	3rd	PSU20	14:54	Kickoff	BSU28	12:02	Missed FG	8 - 52	02:52
PSU		PSU14	10:42	Punt	PSU38	06:03	Punt	8 - 24	04:39
PSU		PSU28	04:43	Punt	BSU09	01:53	*FIELD GOAL	5 - 63	02:50
PSU		PSU40	00:31	Interception	BSU05	09:59	*FIELD GOAL	12 - 55	05:32
PSU	4th	PSU20	06:54	Kickoff	PSU18	05:17	Punt	32	01:37
PSU		BSU50	04:25	Downs	BSU00	02:10	*TOUCHDOWN	5 - 50	02:15

Penn St.	Q1	Q2	Q3	Q4	H1	H2	Total
Time of possession	06:51	07:27	10:58	08:53	14:18	19:51	34:09
3rd down conversions	2-2	2-4	2-6	0-1	4-6	2-7	6-13
Average field position	PSU23	PSU38	PSU26	PSU35	PSU32	PSU29	PSU30
4th down conversions	0-0	0-0	0-0	0-0	0-0	0-0	0-0





			Drive	Started		<b>Drive</b>	Ended	Consumed			
Team	Qtr	Spot	Time	Obtained	Spot	Time	How lost	PI - Yds	TOP		
BSU	1st	BSU25	15:00	Kickoff	BSU25	14:34	Punt	3 - 0	00:26		
PSU		PSU22	14:34	Punt	BSU00	10:01	*TOUCHDOWN	13 - 78	04:33		
BSU		BSU25	10:01	Kickoff	BSU33	08:11	Punt	3 - 8	01:50		
PSU		PSU24	08:11	Punt	BSU00	05:53	*TOUCHDOWN	8 - 76	02:18		
BSU		BSU25	05:53	Kickoff	PSU06	14:25	*FIELD GOAL	15 - 69	06:28		
PSU	2nd	PSU31	14:18	Kickoff	BSU28	11:22	*FIELD GOAL	10 - 41	02:56		
BSU		BSU13	11:22	Kickoff	BSU17	08:34	Punt	4 - 4	02:48		
PSU		PSU46	08:34	Punt	PSU48	06:51	Punt	313	01:43		
BSU		BSU35	06:51	Punt	BSU27	05:31	Punt	38	01:20		
PSU		PSU36	05:31	Punt	BSU00	02:50	*TOUCHDOWN	8 - 64	02:41		
BSU		BSU25	02:50	Kickoff	PSU05	00:00	*FIELD GOAL	12 - 70	02:50		
PSU	3rd	PSU20	14:54	Kickoff	BSU28	12:02	Missed FG	8 - 52	02:52		
BSU		BSU28	12:02	FieldGoalMissed	BSU30	10:42	Punt	3 - 2	01:20		
PSU		PSU14	10:42	Punt	PSU38	06:03	Punt	8 - 24	04:39		
BSU		BSU20	06:03	Punt	BSU20	05:56	Interception	1 - 0	00:07		
BSU		BSU25	05:56	Kickoff	BSU29	04:43	Punt	3 - 4	01:13		
PSU		PSU28	04:43	Punt	BSU09	01:53	*FIELD GOAL	5 - 63	02:50		
BSU		BSU25	01:53	Kickoff	BSU32	00:31	Interception	4 - 7	01:22		
PSU		PSU40	00:31	Interception	BSU05	09:59	*FIELD GOAL	12 - 55	05:32		
BSU	4th	BSU25	09:59	Kickoff	PSU00	06:54	*TOUCHDOWN	10 - 75	03:05		
PSU		PSU20	06:54	Kickoff	PSU18	05:17	Punt	32	01:37		
BSU		BSU42	05:17	Punt	BSU50	04:25	Downs	4 - 8	00:52		
PSU		BSU50	04:25	Downs	BSU00	02:10	*TOUCHDOWN	5 - 50	02:15		
BSU		BSU25	02:10	Kickoff	PSU07	00:00	End of half	8 - 68	02:10		



Attendance: 105323

#### BALL ST.

### PENN ST.

Pos	##	OFFENSE	Pos	##	OFFENSE
WR	6	Tyler, Yo'Heinz	WR	5	Dotson, Jahan
TE	8	Rudy, Cody	WR	13	Lambert-Smith, KeAndre
QB	9	Plitt, Drew	QB	14	Clifford, Sean
WR	11	Hall, Justin	RB	21	Cain, Noah
WR	12	Jackson, Jayshon	OL	53	Walker, Rasheed
RB	24	Jones, Will	OL	68	Wilson, Eric
OL	53	Turner, Jaylen	OL	70	Scruggs, Juice
OL	55	Kaylor, Damon	OL	73	Miranda, Mike
OL	62	Blackwell, Curtis	OL	79	Wallace, Caedan
OL	72	Todd, Anthony	TE	84	Johnson, Theo
OL	77	Slaven, Kaleb	TE	86	Strange, Brenton
Daa	ш	DEFENCE	Doo	44	DEFENCE
Pos	##	DEFENSE Assumance Chair	Pos	##	DEFENSE Drieber Leaves
DL	0	Agyemang, Chris	S	1	Brisker, Jaquan
DL CB	0	Agyemang, Chris Uzodinma, Amechi	S CB	1 5	Brisker, Jaquan Castro-Fields, Tariq
DL	0	Agyemang, Chris	S	1	Brisker, Jaquan
DL CB	0	Agyemang, Chris Uzodinma, Amechi	S CB	1 5	Brisker, Jaquan Castro-Fields, Tariq
DL CB DB	0 3 5	Agyemang, Chris Uzodinma, Amechi Cosby, Bryce	S CB CB	1 5 9	Brisker, Jaquan Castro-Fields, Tariq Porter Jr., Joey
DL CB DB LB	0 3 5 6	Agyemang, Chris Uzodinma, Amechi Cosby, Bryce Thomas, Jaylin	S CB CB LB	1 5 9 12	Brisker, Jaquan Castro-Fields, Tariq Porter Jr., Joey Smith, Brandon
DL CB DB LB	0 3 5 6 9	Agyemang, Chris Uzodinma, Amechi Cosby, Bryce Thomas, Jaylin Albright, Christian	S CB CB LB S	1 5 9 12 16	Brisker, Jaquan Castro-Fields, Tariq Porter Jr., Joey Smith, Brandon Brown, Ji'Ayir
DL CB DB LB LB	0 3 5 6 9	Agyemang, Chris Uzodinma, Amechi Cosby, Bryce Thomas, Jaylin Albright, Christian Wahee, J.T.	S CB CB LB S	1 5 9 12 16 17	Brisker, Jaquan Castro-Fields, Tariq Porter Jr., Joey Smith, Brandon Brown, Ji'Ayir Ebiketie, Arnold
DL CB DB LB LB S S	0 3 5 6 9 14 23	Agyemang, Chris Uzodinma, Amechi Cosby, Bryce Thomas, Jaylin Albright, Christian Wahee, J.T. Anderson, Brett	S CB CB LB S DE	1 5 9 12 16 17 23	Brisker, Jaquan Castro-Fields, Tariq Porter Jr., Joey Smith, Brandon Brown, Ji'Ayir Ebiketie, Arnold Jacobs, Curtis
DL CB DB LB LB S S LB	0 3 5 6 9 14 23 27	Agyemang, Chris Uzodinma, Amechi Cosby, Bryce Thomas, Jaylin Albright, Christian Wahee, J.T. Anderson, Brett Daw, Jimmy	S CB CB LB S DE LB LB	1 5 9 12 16 17 23 40	Brisker, Jaquan Castro-Fields, Tariq Porter Jr., Joey Smith, Brandon Brown, Ji'Ayir Ebiketie, Arnold Jacobs, Curtis Luketa, Jesse

#### Ball St.

0-McGaughy, Jalen, 1-Jones, Nic, 2-Lee, Malcom, 4-Hohlt, Trevor, 5-Paddock, John, 10-McCulley, Derin, 13-Williams, Jordan, 16-Littles, Hassan, 18-Riley-Scott, Jordan, 19-Hagee, Jonathan, 20-Marcus, Donny, 22-Blanco, Jack, 25-Newson, Keionte, 26-Hatfield, Trenton, 33-Steele, Carson, 38-Snyder, Nathan, 40-Pearce, Cole, 41-Egenolf, Ben, 42-Chanove, Jake, 44-Burns, Brock, 49-Seiler, Dylan, 50-Schmidt, Seth, 51-Berger, Brandon, 52-Woodard, Tavion, 54-Crowe, Ethan, 63-Lorincz, Tommy, 71-Meeder, Kevin, 74-Haught, Porter, 75-Stewart, Corey, 81-Lezon, Ryan, 84-Brenson, Chevalier, 88-Koch, Dylan, 90-Tarango, Joshua, 93-Mims, Kyron, 95-Jillani, Emeka, 97-Harris, John, 99-Ward, Jordan

0-Sutherland, Jonathan, 2-Roberson, Ta'Quan, 3-Washington, Parker, 3-Dixon, Johnny, 4-King, Kalen, 6-Sullivan-Brown, Cam, 7-Reed, Jaylen, 8-Wilson, Marquis, 11-George, Daniel, 13-Brooks, Ellis, 14-Lytton, A.J., 20-Stahl, Mason, 21-Rudolph, Tyler, 24-Lee, Keyvone, 25-Hardy, Daequan, 26-Holmes, Caziah, 28-Ford, Devyn, 29-Costantini, Sebastian, 30-Brown, Kaleb, 34-DeLuca, Dominic, 36-Fisher, Zuriah, 37-Hartlaub, Drew, 41-King, Kobe, 42-Buddin, Jamari, 43-Elsdon, Tyler, 44-Warren, Tyler, 45-Katshir, Charlie, 50-Chizmar, Max, 52-van den Berg, Jordan, 53-Hansard, Fred, 55-Mulbah, Fatorma, 56-Vanover, Amin, 66-Dawkins, Nick, 72-Effner, Bryce, 74-Fashanu, Olumuyiwa, 75-Holmes, Des, 83-Weller, Justin, 85-Wallace III, Harrison, 87-Wilson, Benjamin, 89-Eubanks, Winston, 90-Checa, Rafael, 91-Stoll, Chris, 91-Ellies, Dvon, 92-Vilbert, Smith, 98-Stout, Jordan, 99-Izzard, Coziah



Date: Sep 11, 2021 Site: University Park, Pa., Pennsylvania

Stadium: Beaver Stadium Attendance: 105323

P10

Р1

R2

P3

R4

#### 1st Quarter

Penn St. wins toss and defers; BSU will receive; PSU will defend North end-zone. #98 J.Stout kickoff 65 yards to the BSU00, Touchback.

#### Ball St. drive starts at 15:00

1-10 BSU25 #9 D.Plitt pass incomplete to #11 J.Hall. 2-10 BSU25 #9 D.Plitt pass incomplete to #6 Y.Tyler. 3-10 BSU25 #9 D.Plitt pass incomplete to #11 J.Hall.

4-10 BSU25 #38 N.Snyder punt 53 yards to the PSU22.

3 plays, 0 yards, 00:26

#### Penn St. drive starts at 14:34

PSU22	#14 S.Clifford pass complete to #5 J.Dotson for 8 yards to the PSU30 (#6 J.Thomas).	
PSU30	#21 N.Cain rush for 4 yards gain to the PSU34 (#99 J.Ward), 1ST DOWN.	R1
PSU34	#21 N.Cain rush for 3 yards gain to the PSU37 (#6 J.Thomas).	
PSU37	#14 S.Clifford pass complete to #21 N.Cain for 15 yards to the BSU48 (#23 B.Anderson), out of bounds, 1ST DOWN.	P2
BSU48	#14 S.Clifford rush for 5 yards gain to the BSU43 (#1 N.Jones), out of bounds.	
BSU43	#21 N.Cain rush for 9 yards gain to the BSU34 (#23 B.Anderson), 1ST DOWN.	R3
BSU34	#21 N.Cain rush for 2 yards gain to the BSU32 (#90 J.Tarango).	
BSU32	#14 S.Clifford rush for 7 yards gain to the BSU25 (#9 C.Albright), out of bounds.	
BSU25	#14 S.Clifford rush for 1 yard gain to the BSU24 (#90 J.Tarango), 1ST DOWN.	R4
BSU24	#24 K.Lee rush for 7 yards gain to the BSU17 (#6 J.Thomas).	
BSU17	#14 S.Clifford pass complete to #3 P.Washington for 6 yards to the BSU11 (#6 J.Thomas; #5 B.Cosby), 1ST DOWN.	P5
BSU11	#14 S.Clifford pass complete to #84 T.Johnson for 6 yards to the BSU05 (#23 B.Anderson), out of bounds.	
BSU05	#21 N.Cain rush for 5 yards gain to the BSU00 TOUCHDOWN, clock 10:01, 1ST DOWN.	R6
	PSU30 PSU34 PSU37 BSU48 BSU43 BSU34 BSU32 BSU25 BSU24 BSU17 BSU11	PSU22 #14 S.Clifford pass complete to #5 J.Dotson for 8 yards to the PSU30 (#6 J.Thomas). PSU30 #21 N.Cain rush for 4 yards gain to the PSU34 (#99 J.Ward), 1ST DOWN. PSU34 #21 N.Cain rush for 3 yards gain to the PSU37 (#6 J.Thomas). PSU37 #14 S.Clifford pass complete to #21 N.Cain for 15 yards to the BSU48 (#23 B.Anderson), out of bounds, 1ST DOWN. BSU48 #14 S.Clifford rush for 5 yards gain to the BSU43 (#1 N.Jones), out of bounds. BSU43 #21 N.Cain rush for 9 yards gain to the BSU34 (#23 B.Anderson), 1ST DOWN. BSU34 #21 N.Cain rush for 2 yards gain to the BSU32 (#90 J.Tarango). BSU32 #14 S.Clifford rush for 7 yards gain to the BSU25 (#9 C.Albright), out of bounds. BSU25 #14 S.Clifford rush for 1 yard gain to the BSU24 (#90 J.Tarango), 1ST DOWN. BSU24 #24 K.Lee rush for 7 yards gain to the BSU17 (#6 J.Thomas). BSU17 #14 S.Clifford pass complete to #3 P.Washington for 6 yards to the BSU11 (#6 J.Thomas; #5 B.Cosby), 1ST DOWN. BSU11 #14 S.Clifford pass complete to #84 T.Johnson for 6 yards to the BSU05 (#23 B.Anderson), out of bounds. BSU05 #21 N.Cain rush for 5 yards gain to the BSU00 TOUCHDOWN, clock 10:01, 1ST DOWN.

#### Ball St. 0, Penn St. 7.

13 plays, 78 yards, 04:33

#98 J.Stout kickoff 65 yards to the BSU00, Touchback.

#### Ball St. drive starts at 10:01

- 1-10 BSU25 #24 W.Jones rush for 3 yards gain to the BSU28 (#46 N.Tarburton; #54 D.Tangelo).
- BSU28 #24 W.Jones rush for 2 yards gain to the BSU30 (#46 N.Tarburton).
- BSU30 #9 D.Plitt pass complete to #13 J.Williams for 3 yards to the BSU33 (#9 J.Porter Jr.).
- BSU33 #38 N.Snyder punt 43 yards to the PSU24 fair catch by #5 J.Dotson at PSU24.

#### 3 plays, 8 yards, 01:50 Penn St. drive starts at 08:11

- 1-10 PSU24 #5 J.Dotson rush for 7 yards gain to the PSU31 (#93 K.Mims).
- PSU31 #14 S.Clifford pass incomplete to #21 N.Cain.
- PSU31 #14 S.Clifford pass complete to #5 J.Dotson for 5 yards to the PSU36 (#9 C.Albright), 1ST DOWN. 3-3 1-10 PSU36 #14 S.Clifford pass complete to #3 P.Washington for 23 yards to the BSU41 (#90 J.Tarango), 1ST DOWN. P8 1-10 BSU41 #14 S.Clifford pass complete to #86 B.Strange for 10 yards to the BSU31 (#6 J.Thomas), 1ST DOWN, PENALTY BSU P9
- Offside declined. 1-10 BSU31 #14 S.Clifford pass complete to #24 K.Lee for 24 yards to the BSU07 (#14 J.Wahee), out of bounds, 1ST DOWN.
- BSU07 #14 S.Clifford pass complete to #28 D.Ford for 6 yards to the BSU01 (#23 B.Anderson). 1-G
- 2-G BSU01 #14 S.Clifford rush for 1 yard gain to the BSU00 TOUCHDOWN, clock 05:53.
  - BSU03 #98 J.Stout kick attempt good.

BSU03 #98 J.Stout kick attempt good

### Ball St. 0, Penn St. 14.

8 plays, 76 yards, 02:18 #98 J.Stout kickoff 65 yards to the BSU00, Touchback.

#### Ball St. drive starts at 05:53

1-10	BSU25	#9 D.Plitt pass complete to #11 J.Hall for 12 yards to the BSU37 (#9 J.Porter Jr.), out of bounds, 1ST DOWN.	
1-10	BSI I37	#20 D Marcus rush for 3 yards gain to the BSI I40 (#12 B Smith: #0 J Sutherland)	

BSU40 #9 D.Plitt pass complete to #11 J.Hall for 0 yards to the BSU40 (#25 D.Hardy).

3-7 BSU40 #9 D.Plitt rush for 11 yards gain to the PSU49, End Of Play, 1ST DOWN.

PSU49 #9 D.Plitt pass complete to #11 J.Hall for 5 yards to the PSU44 (#0 J.Sutherland). PSU44 #33 C.Steele rush for 2 yards gain to the PSU42 (#40 J.Luketa). 1-10

2-5 PSU42 #33 C.Steele rush for 1 yard loss to the PSU43 (#17 A.Ebiketie).

PSU43 #9 D.Plitt pass complete to #33 C.Steele for 21 yards to the PSU22 (#1 J.Brisker), 1ST DOWN.

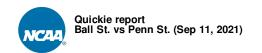
1-10 PSU22 #24 W.Jones rush for 1 yard gain to the PSU21 (#99 C.Izzard; #54 D.Tangelo).

PSU21 #9 D.Plitt pass complete to #8 C.Rudy for 6 yards to the PSU15 (#12 B.Smith; #5 T.Castro-Fields). 2-9

PSU15 #24 W.Jones rush for 4 yards gain to the PSU11 (#12 B.Smith), 1ST DOWN. 3-3 1-10 PSU11 #9 D.Plitt pass complete to #12 J.Jackson for 2 yards to the PSU09 (#23 C.Jacobs).

Time 1st Downs Conversions **Penalties** Summary Score Poss P X т 3rd 4td Rushing **Passing** Ball St. 2 2-5 8-25 7-10-0-49 08:09 2 0 4 0 - 00 1-1 Penn St. 6 10 2-2 11-51 9-10-0-103 0-0 14 06:51 0 - 0





1st 10:01 PSU - #21 N.Cain 5 yd rush (#98 J.Stout kick), 13-78, 04:33

1st 05:53 PSU - #14 S.Clifford 1 yd rush (#98 J.Stout kick), 8-76, 02:18

Date: Sep 11, 2021 Site: University Park, Pa., Pennsylvania Stadium: Beaver Stadium Attendance: 105323

0-7

FIRST QUARTER									BSU					PSI	J	
Score									0					14		
FIRST DOWNS									4					10		
RUSHES-YARDS (N	ET)								8-25					11-5	1	
PASSING YDS (NET	Γ)								49					103	}	
Passes Cmp-Att-Int									7-10-0					9-10	-0	
TOTAL OFFENSE P	LAYS-YAI	RDS							18-74					21-1	54	
Fumble Returns-Yard	ls								0-0					0-0		
Punt Returns-Yards									0-0					0-0		
Kickoff Returns-Yard	s								0-0					0-0		
Interception Returns-	Yards								0-0					0-0		
Punts (Number-Avg)									2-48.0					0-0.	0	
Fumbles-Lost									0-0					0-0		
Penalties-Yards									0-0					0-0		
Possession Time									08:09					06:5	1	
Third-Down Conversi	ons								2 of 5					2 of	2	
Fourth-Down Convers	sions								1 of 1					0 of	0	
Red-Zone Scores-Ch	ances								1-1					2-2		
		BALI	L ST.							P	ENI	N ST.				
Rushing	No.	Gain	Loss	Net	TD	Lg	Avg	Rushing	No	). G	ain	Loss	Net	TD	Lg	Av
Drew Plitt	1	11	0	11	0	11	11.0	Noah Cain	5	:	23	0	23	1	9	4.6
Will Jones	4	10	0	10	0	4	2.5	Sean Clifford	4		14	0	14	1	7	3.5
Donny Marcus	1	3	0	3	0	3	3.0	Keyvone Lee	1		7	0	7	0	7	7.0
Carson Steele	2	2	1	1	0	2	0.5	Jahan Dotson	1		7	0	7	0	7	7.0
Passing	C-A-	I	Yds	TD	Lon	g	Sack	Passing	(	C-A-I		Yds	TD	Lor	ıg	Sack
Drew Plitt	7-10-	0	49	0	21		0	Sean Clifford	ç	-10-0		103	0	24		0
Receiving	TAR	No.	Yards	<b>Y</b> /	AC	TD	Long	Receiving	T	٩R	No.	Yards	Y	AC	TD	Long
Justin Hall	5	3	17	1	7	0	12	Parker Washington	า :	2	2	29	2	2	0	23
Carson Steele	1	1	21	1	9	0	21	Jahan Dotson	:	2	2	13	1	7	0	8
Cody Rudy	1	1	6	!	5	0	6	Keyvone Lee		1	1	24	2	2	0	24
Jordan Williams	1	1	3		1	0	3	Noah Cain	:	2	1	15	1	5	0	15
Punting	No.	Yds	Avg	Lo	ng	In20	ТВ	Punting	N	o. '	Yds	Avg	Loi	ng	In20	TB
Nathan Snyder	2	96	48.0	53	3	0	0									
Punt Returns	No.		Yards		TD	L	.ong	Punt Returns	I	No.		Yards		TD	L	.ong
Kick Returns	No.		Yards		TD	L	.ong	Kick Returns	ı	No.		Yards	,	TD	L	.ong
Tackles	UA-	A	Total		Sacks		TFL	Tackles		UA-A		Total		Sacks	3	TFL
Jaylin Thomas	4-1		5		0.0		0.0	Brandon Smith		1-2		3		0.0		0.0
Brett Anderson	4-0		4		0.0		0.0	Derrick Tangelo		0-2		2		0.0		0.0
Joshua Tarango	3-0		3		0.0		0.0	Joey Porter Jr.		2-0		2		0.0		0.0
Christian Albright	2-0		2		0.0		0.0	Jonathan Sutherla	nd	1-1		2		0.0		0.0
Qtr Time Scoring	Play															V-H



Attendance: 105323

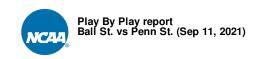
		2nd Quarter	
2-8		#9 D.Plitt pass incomplete to #11 J.Hall.	
3-8 4-5		#9 D.Plitt pass complete to #24 W.Jones for 3 yards to the PSU06 (#12 B.Smith), out of bounds. #42 J.Chanove field goal attempt from 24 yards GOOD, clock 14:25.	
4-3	1 3000	Ball St. 3, Penn St. 14.	
		15 plays, 69 yards, 06:28	
Penn	St. driv	#19 J.Hagee kickoff 65 yards to the PSU00 #28 D.Ford return 31 yards to the PSU31 (#40 C.Pearce).	
1-10	PSU31	#24 K.Lee rush for 2 yards gain to the PSU33 (#9 C.Albright; #95 E.Jillani).	
		#14 S.Clifford pass complete to #8 M.Wilson for 3 yards to the PSU36 (#6 J.Thomas), out of bounds. #14 S.Clifford pass complete to #3 P.Washington for 8 yards to the PSU44 (#14 J.Wahee), 1ST DOWN.	P11
1-10	PSU44	#14 S.Clifford pass complete to #5 J.Dotson for 15 yards to the BSU41 (#23 B.Anderson), 1ST DOWN.	P12
1-10 2-3	BSU41 BSU34	#24 K.Lee rush for 7 yards gain to the BSU34 (#6 J.Thomas; #32 C.Coll). #24 K.Lee rush for 6 yards gain to the BSU28 (#5 B.Cosby), 1ST DOWN.	R13
1-10	BSU28	#14 S.Clifford pass incomplete to #5 J.Dotson.	
		#14 S.Clifford pass incomplete to #13 K.Lambert-Smith broken up by #3 A.Uzodinma. #14 S.Clifford pass incomplete to #13 K.Lambert-Smith.	
		#98 J.Stout field goal attempt from 45 yards GOOD, clock 11:22.	
		Ball St. 3, Penn St. 17.  10 plays, 41 yards, 02:56	
		#98 J.Stout kickoff 65 yards to the BSU00, Touchback PENALTY BSU UNS: Unsportsmanlike Conduct 12 yards from BSU25	
Ball 6	St drivo	to BSU13. starts at 11:22	
		#11 J.Hall rush for 5 yards gain to the BSU18 (#16 J.Brown).	
		#9 D.Plitt pass incomplete to #0 J.McGaughy broken up by #4 K.King PENALTY PSU Holding 10 yards from BSU18 to	X5
1-10	BSU28	BSU28, 1ST DOWN. NO PLAY. #9 D.Plitt pass incomplete to #11 J.Hall.	
2-10	BSU28	#20 D.Marcus rush for 5 yards gain to the BSU33 (#45 C.Katshir).	
3-5	BSU33	#9 D.Plitt pass complete to #12 J.Jackson for 14 yards to the BSU47 (#4 K.King; #0 J.Sutherland), out of bounds PENALTY BSU Pass Interference 15 yards from BSU33 to BSU18. NO PLAY.	
3-20	BSU18	#9 D.Plitt pass complete to #11 J.Hall for 1 yard loss to the BSU17 (#1 J.Brisker; #0 J.Sutherland).	
4-21	BSU17	#38 N.Snyder punt 37 yards to the PSU46 fair catch by #5 J.Dotson at PSU46.  4 plays, 4 yards, 02:48	
		e starts at 08:34	
		#21 N.Cain rush for 2 yards gain to the PSU48 (#98 J.Ramsey). #14 S.Clifford pass complete to #3 P.Washington for 2 yards loss to the PSU46 (#5 B.Cosby).	
3-10	PSU46	#14 S.Clifford rush for 2 yards gain to the PSU48 (#98 J.Ramsey).	
4-8	PSU48	#98 J.Stout punt 52 yards to the BSU00, Touchback PENALTY PSU UNR: Unnecessary Roughness 15 yards from BSU35 to BSU35.	
Pall 6	St drive	3 plays, -13 yards, 01:43 starts at 06:51	
		#33 C.Steele rush for 1 yard gain to the BSU36 (#12 B.Smith).	
2-9	BSU36	#9 D.Plitt pass incomplete to #11 J.Hall.	
3-9 4-18	BSU36 BSU27	#9 D.Plitt sacked for loss of 9 yards to the BSU27 (#23 C.Jacobs). #38 N.Snyder punt 37 yards to the PSU36 PENALTY PSU Offside declined.	
_		3 plays, -8 yards, 01:20	
		e starts at 05:31 #14 S.Clifford pass complete to #21 N.Cain for 10 yards to the PSU46 (#44 B.Burns), 1ST DOWN.	P14
1-10	PSU46	#14 S.Clifford pass incomplete to #5 J.Dotson broken up by #14 J.Wahee.	
2-10 3-7	PSU46 PSU49	#21 N.Cain rush for 3 yards gain to the PSU49 (#97 J.Harris). #14 S.Clifford rush for 16 yards gain to the BSU35, End Of Play, 1ST DOWN.	R15
1-10	BSU35	#14 S.Clifford sacked for loss of 6 yards to the BSU41 (#52 T.Woodard).	
		#14 S.Clifford pass complete to #6 C.Sullivan-Brown for 16 yards to the BSU25 (#32 C.Coll), 1ST DOWN. #21 N.Cain rush for 0 yards to the BSU25 (#5 B.Cosby).	P16
	BSU25	#14 S.Clifford pass complete to #5 J.Dotson for 25 yards to the BSU00 TOUCHDOWN, clock 02:50, 1ST DOWN.	P17
	BS003	#98 J.Stout kick attempt good.  Ball St. 3, Penn St. 24.	
		8 plays, 64 yards, 02:41	•
Ball S	St. drive	#98 J.Stout kickoff 65 yards to the BSU00, Touchback. starts at 02:50	
		#9 D.Plitt pass complete to #6 Y.Tyler for 10 yards to the BSU35 (#21 T.Rudolph; #25 D.Hardy), 1ST DOWN.	P6
1-10 2-7		#9 D.Plitt pass complete to #88 D.Koch for 3 yards to the BSU38 (#12 B.Smith; #5 T.Castro-Fields). #12 J.Jackson rush for 2 yards loss to the BSU36 (#8 M.Wilson).	
		(01:43) Timeout by PSU.	D-7
3-9 1-10		#9 D.Plitt pass complete to #6 Y.Tyler for 11 yards to the BSU47 (#21 T.Rudolph), 1ST DOWN. #9 D.Plitt pass complete to #8 C.Rudy for 15 yards to the PSU38 (#5 T.Castro-Fields), out of bounds, 1ST DOWN.	P7 P8
1-10	PSU38	#9 D.Plitt pass complete to #11 J.Hall for 6 yards to the PSU32 (#8 M.Wilson; #21 T.Rudolph).	-
2-4	PSU32	#24 W.Jones rush for 5 yards gain to the PSU27 (#17 A.Ebiketie; #12 B.Smith), 1ST DOWN. (00:47) Timeout by BSU.	R9
1-10	PSU27	#9 D.Plitt pass complete to #12 J.Jackson for 23 yards to the PSU04, out of bounds, 1ST DOWN. The previous play is under review. The ruling on the field is confirmed	P10



review. The ruling on the field is confirmed.

(00:14) Timeout by BSU.

1-G PSU04 #9 D.Plitt pass incomplete to #12 J.Jackson.
2-G PSU04 #33 C.Steele rush for 3 yards loss to the PSU07 (#40 J.Luketa; #0 J.Sutherland).



Attendance: 105323

3-G PSU07 PENALTY BSU False Start 5 yards from PSU07 to PSU12. NO PLAY.

3-G PSU12 #9 D.Plitt rush for 7 yards gain to the PSU05 (#40 J.Luketa).

(00:04) Timeout by BSU.

PSU05 #42 J.Chanove field goal attempt from 23 yards GOOD, clock 00:00.

Ball St. 6, Penn St. 24.

12 plays, 70 yards, 02:50

		Time		1st D	owns		Conve	ersions			
Summary	Score	Poss	R	Р	X	Т	3rd	4td	Rushing	Passing	Penalties
Ball St.	6	07:33	1	4	1	6	1-5	0-0	8-9	8-12-0-70	3-32
Penn St.	10	07:27	2	5	0	7	2-4	0-0	9-32	7-11-0-75	2-25



3-10

6-10

SECOND QUARTER									BSU				PSU		
Score									6				10		
FIRST DOWNS									6				7		
RUSHES-YARDS (NE	T)								8-9				9-32		
PASSING YDS (NET	)								70				75		
Passes Cmp-Att-Int								8	-12-0				7-11-	0	
TOTAL OFFENSE PI	_AYS-YAF	RDS						2	20-79				20-10	7	
Fumble Returns-Yards	3								0-0				0-0		
Punt Returns-Yards									0-0				0-0		
Kickoff Returns-Yards	;								0-0				1-31		
Interception Returns-	ards								0-0				0-0		
Punts (Number-Avg)								2	-37.0				1-52.	0	
Fumbles-Lost									0-0				0-0		
Penalties-Yards									3-32				2-25		
Possession Time								(	7:33				07:27	7	
Third-Down Conversion	ns							1	of 5				2 of 4	1	
Fourth-Down Convers	ions							(	of 0				0 of (	)	
Red-Zone Scores-Cha	ınces								1-1				0-0		
		BALL	ST.							PENN	N ST.				
Rushing	No.	Gain	Loss	Net	TD	Lg	Avg	Rushing	No.	Gain	Loss	Net	TD	Lg	Av
Justin Hall	1	5	0	5	0	5	5.0	Keyvone Lee	3	15	0	15	0	7	5.0
Donny Marcus	1	5	0	5	0	5	5.0	Sean Clifford	3	18	6	12	0	16	4.0
Will Jones	1	5	0	5	0	5	5.0	Noah Cain	3	5	0	5	0	3	1.7
Carson Steele	2	1	3	-2	0	1	-1.0								
Passing	C-A-	I	Yds	TD	Long	3	Sack	Passing	C-A-	-l	Yds	TD	Lon	g	Sack
Drew Plitt	8-12-	0	70	0	23		1	Sean Clifford	7-11-	-0	75	1	25		1
Receiving	TAR	No.	Yards	YA	C .	TD	Long	Receiving	TAR	No.	Yards	Y	AC	TD	Long
Yo'Heinz Tyler	2	2	21	7	,	0	11	Jahan Dotson	4	2	40	3	32	1	25
Justin Hall	5	2	5	-2	2	0	6	Parker Washington	2	2	6		5	0	8
Jayshon Jackson	2	1	23	C		0	23	Cam Sullivan-Brown	1	1	16		1	0	16
Cody Rudy	1	1	15	1	7	0	15	Noah Cain	1	1	10	(	6	0	10
Punting	No.	Yds	Avg	Lor	ıg	In20	ТВ	Punting	No.	Yds	Avg	Lo	ng	In20	ТВ
Nathan Snyder	2	74	37.0	37	,	0	0	Jordan Stout	1	52	52.0	5	_ <del></del> 2	0	1
Punt Returns	No.		Yards	-	ΓD	L	.ong	Punt Returns	No.		Yards		TD	L	.ong
Kick Returns	No.		Yards	-	ΓD		ong.	Kick Returns	No.		Yards		TD		.ong
								Devyn Ford	1		31		0		31
Tackles	UA-A	4	Total	,	Sacks		TFL	Tackles	UA-	Α	Total		Sacks		TFL
Bryce Cosby	3-0		3		0.0		1.0	Brandon Smith	2-2	<u> </u>	4		0.0		0.0
Clayton Coll	1-1		2		0.0		0.0	Tyler Rudolph	1-2		3		0.0		0.0
Jaylin Thomas	1-1		2		0.0		0.0	Jesse Luketa	1-1		2		0.0		0.5
Justen Ramsey	2-0		2		0.0		0.0	Jonathan Sutherland	0-2		2		0.0		1.0
<b>,</b>															
Qtr Time Scoring	Plav														V-I
<b>Qtr Time Scoring</b> 2nd 14:25 BSU - #4		ve 24	vd FG 15	5-69 NA	:28										<b>V-F</b>



2nd 02:50 PSU - #5 J.Dotson 25 yd pass from #14 S.Clifford (#98 J.Stout kick), 8-64, 02:41

2nd 00:00 BSU - #42 J.Chanove 23 yd FG, 12-70, 02:50

Date: Sep 11, 2021 Site: University Park, Pa., Pennsylvania

Stadium: Beaver Stadium Attendance: 105323

R18

R19

R22

P11

P26

1-5

#### **3rd Quarter**

#19 J.Hagee kickoff 61 yards to the PSU04 #28 D.Ford return 16 yards to the PSU20 (#18 J.Riley-Scott).

#### Penn St. drive starts at 14:54

1-10 PSU20 #24 K.Lee rush for 11 yards gain to the PSU31 (#14 J.Wahee), 1ST DOWN. 1-10 PSU31 #24 K.Lee rush for 12 yards gain to the PSU43 (#32 C.Coll; #5 B.Cosby), 1ST DOWN.

1-10 PSU43 #24 K.Lee rush for 12 yards gain to the BSU45 (#1 N.Jones), 1ST DOWN.

R20 1-10 BSU45 #24 K.Lee rush for 11 yards gain to the BSU34 fumbled by #24 K.Lee at BSU34 forced by #14 J.Wahee recovered by PSU R21 #24 K.Lee at BSU34 (#14 J.Wahee; #23 B.Anderson), 1ST DOWN.

8 plays, 52 yards, 02:52

1-10 BSU34 #14 S.Clifford pass complete to #21 N.Cain for 5 yards to the BSU29 (#5 B.Cosby).

BSU29 #21 N.Cain rush for 1 yard gain to the BSU28 (#5 B.Cosby). 2-5

BSU28 #14 S.Clifford pass incomplete to #86 B.Strange QB hurried by #52 T.Woodard. 3-4

BSU28 #98 J.Stout field goal attempt from 45 yards NO GOOD, clock 12:02.

#### Ball St. drive starts at 12:02

1-10 BSU28 #9 D.Plitt pass incomplete to #0 J.McGaughy

2-10 BSU28 #24 W.Jones rush for 2 yards gain to the BSU30 (#97 P.Mustipher; #17 A.Ebiketie).

3-8 BSU30 #9 D.Plitt pass complete to #8 C.Rudy for 0 yards to the BSU30 (#25 D.Hardy).

BSU30 #38 N.Snyder punt 56 yards to the PSU14 #5 J.Dotson return 0 yards to the PSU14 (#2 M.Lee; #4 T.Hohlt). 4-8

3 plays, 2 yards, 01:20

### Penn St. drive starts at 10:42

1-10 PSU14 #21 N.Cain rush for 5 yards gain to the PSU19 (#90 J.Tarango).

PSU19 #21 N.Cain rush for 4 yards gain to the PSU23 (#6 J.Thomas; #9 C.Albright).

PSU23 #21 N.Cain rush for 5 yards gain to the PSU28 (#40 C.Pearce), 1ST DOWN.

1-10 PSU28 PENALTY PSU False Start 5 yards from PSU28 to PSU23. NO PLAY.

1-15 PSU23 #21 N.Cain rush for 7 yards gain to the PSU30 (#32 C.Coll; #27 J.Daw). 2-8 PSU30 #14 S.Clifford pass complete to #13 K.Lambert-Smith for 13 yards to the PSU43 (#40 C.Pearce; #23 B.Anderson), 1ST P23 DOWN.

1-10 PSU43 #21 N.Cain rush for 0 yards to the PSU43 (#97 J.Harris).

2-10 PSU43 #28 D.Ford rush for 2 yards gain to the PSU45 (#40 C.Pearce).

PSU45 #14 S.Clifford sacked for loss of 7 yards to the PSU38 (#9 C.Albright, #97 J.Harris).

4-15 PSU38 #98 J.Stout punt 62 yards to the BSU00, Touchback.

8 plays, 24 yards, 04:39

#### Ball St. drive starts at 06:03

1-10 BSU20 #9 D.Plitt pass intercepted by #40 J.Luketa at BSU16 #40 J.Luketa return 16 yards to the BSU00 TOUCHDOWN, clock 05:56

BSU03 #98 J.Stout kick attempt good.

### Ball St. 6, Penn St. 31.

1 plays, 0 yards, 00:07

#### #98 J.Stout kickoff 65 yards to the BSU00, Touchback. Ball St. drive starts at 05:56

1-10 BSU25 #20 D.Marcus rush for 2 yards gain to the BSU27 (#13 E.Brooks).

BSU27 #20 D.Marcus rush for 2 yards gain to the BSU29 (#17 A.Ebiketie; #40 J.Luketa). 2-8

3-6 BSU29 #9 D.Plitt pass incomplete to #12 J.Jackson broken up by #16 J.Brown.

BSU29 #38 N.Snyder punt 43 yards to the PSU28 fair catch by #5 J.Dotson at PSU28.

# Penn St. drive starts at 04:43

1-10 PSU28 #14 S.Clifford rush for 43 yards gain to the BSU29 (#1 N.Jones), 1ST DOWN.

R24 1-10 BSU29 #14 S.Clifford pass incomplete to #21 N.Cain PENALTY BSU Roughing The Passer 15 yards from BSU29 to BSU14, 1ST X25 DOWN. NO PLAY.

3 plays, 4 yards, 01:13

1-10 BSU14 #28 D.Ford rush for 3 yards gain to the BSU11 (#5 B.Cosby).

BSU11 #14 S.Clifford rush for 2 yards loss to the BSU13 (#0 C.Agyemang; #94 J.Sape).

BSU13 #14 S.Clifford pass complete to #3 P.Washington for 4 yards to the BSU09 (#3 A.Uzodinma), out of bounds. 3-9

BSU09 #98 J.Stout field goal attempt from 26 yards GOOD, clock 01:53 4-5

### Ball St. 6, Penn St. 34.

5 plays, 63 yards, 02:50

#### #98 J.Stout kickoff 65 yards to the BSU00, Touchback. Ball St. drive starts at 01:53

Summary

Ball St.

Penn St.

1-10 BSU25 #9 D.Plitt pass complete to #12 J.Jackson for 10 yards to the BSU35 (#21 T.Rudolph), 1ST DOWN.

1-10 BSU35 #9 D.Plitt pass complete to #8 C.Rudy for 4 yards to the BSU39 (#45 C.Katshir), out of bounds. BSU39 #9 D.Plitt pass incomplete to #84 C.Brenson PENALTY BSU Holding 10 yards from BSU39 to BSU29. NO PLAY. 2-6

2-16 BSU29 #9 D.Plitt pass complete to #8 C.Rudy for 3 yards to the BSU32 (#9 J.Porter Jr.).

3-13 BSU32 #9 D.Plitt pass intercepted by #25 D.Hardy at PSU41 #25 D.Hardy return for 1 yard loss to the PSU40, End Of Play.

### 4 plays, 7 yards, 01:22

R

0

Penn St. drive starts at 00:31 1-10 PSU40 #14 S.Clifford pass incomplete to #13 K.Lambert-Smith.

Time

**Poss** 

04:02

10:58

Score

0

10

2-10 PSU40 #14 S.Clifford pass complete to #3 P.Washington for 18 yards to the BSU42 (#40 C.Pearce), 1ST DOWN.

1st Downs Conversions X Т 3rd 4td Rushina **Passing Penalties** 3-6 4-8-2-17 2-25 0 0-3 0 - 0

15-107

4-6-0-40



1-4

3rd 01:53 PSU - #98 J.Stout 26 yd FG, 5-63, 02:50

05:56 PSU - #40 J.Luketa 16 yd interception return (#98 J.Stout kick), 00:07

Date: Sep 11, 2021 Site: University Park, Pa., Pennsylvania Stadium: Beaver Stadium Attendance: 105323

0-7

														Attend	dance:	10532	
THIRD QUARTER									В	SU				PSU	J		
Score										0				10			
FIRST DOWNS										1				9			
RUSHES-YARDS (N	ET)								3	-6				15-10	)7		
PASSING YDS (NET	")								1	7				40			
Passes Cmp-Att-Int									4-	8-2				4-6-0	)		
TOTAL OFFENSE P	LAYS-YAF	RDS							11	-23				21-14	7		
Fumble Returns-Yard	s								0	-0				0-0			
Punt Returns-Yards									0	-0				1-0			
Kickoff Returns-Yard	S								0	-0				1-16	;		
Interception Returns-	Yards								0	-0				2-15	;		
Punts (Number-Avg)									2-4	9.5				1-62.	0		
Fumbles-Lost									0	-0				1-0			
Penalties-Yards									2-	25				1-5			
Possession Time									04	:02				10:5	В		
Third-Down Conversion	ons								0 (	of 3				1 of	4		
Fourth-Down Convers	sions								0 (	of O				0 of	0		
Red-Zone Scores-Ch	ances								0	-0				2-2			
		BALL	ST.								PENN	ST.					
Rushing	No.	Gain	Loss	Net	TD	Lg	Avg		Rushing	No.	Gain	Loss	Net	TD	Lg	Αv	
Donny Marcus	2	4	0	4	0	2	2.0		Keyvone Lee	4	46	0	46	0	12	11.	
Will Jones	1	2	0	2	0	2	2.0		Sean Clifford	3	43	9	34	0	43	11.	
									Noah Cain	6	22	0	22	0	7	3.	
									Devyn Ford	2	5	0	5	0	3	2.	
Passing	C-A-I	١	/ds 1	ΓD	Long	g	Sack		Passing	C-A-I	Y	'ds 1	ΓD	Long	9	Sack	
Drew Plitt	4-8-2		17	0	10	_	0		Sean Clifford	4-6-0	1 4	40	0	18		1	
Receiving	TAR	No.	Yards	Y	AC	TD	Long		Receiving	TAR	No.	Yard	s Y	AC	TD	Lon	
Cody Rudy	3	3	7	3	3	0	4		Parker Washington	2	2	22		4	0	18	
Jayshon Jackson	3	1	10	2	2	0	10		KeAndre Lambert-Smitl	n 2	1	13		7	0	13	
Jalen McGaughy	1	0	0	(	)	0	0		Noah Cain	1	1	5		7	0	5	
Donny Marcus	1	0	0	(	)	0	0		Brenton Strange	1	0	0		0	0	0	
Punting	No.	Yds	Avg	Lor	ng	In20	ТВ		Punting	No.	Yds	Avg	Loi	ng	In20	TI	
Nathan Snyder	2	99	49.5	56		1	0		Jordan Stout	1	62	62.0	62		0	1	
Punt Returns	No.		Yards		TD		Long		Punt Returns	No.		Yards		TD	L	ong	
									Jahan Dotson	1		0		0		0	
Kick Returns	No.		Yards		TD		Long		Kick Returns	No.		Yards		TD	L	ong	
									Devyn Ford	1		16		0		16	
Tackles	UA-A	4	Total	;	Sacks	;	TFL		Tackles	UA-	A	Total		Sacks		TFL	
Bryce Cosby	3-1		4		0.0		0.0		Arnold Ebiketie	0-2		2		0.0		0.0	
Cole Pearce	3-1		4		0.0		0.0		Charlie Katshir	1-0		1		0.0		0.0	
J.T. Wahee	2-1		3		0.0		0.0			1-0		1		0.0		0.0	
Brett Anderson	0-2		2		0.0		0.0		Ellis Brooks	1-0		1		0.0		0.0	
Qtr Time Scoring																V-F	



Attendance: 105323

R16

R30

R31

P32

P17

**R18** 

P19

P20

#### 4th Quarter

1-10	SSU42 #14 S.Clifford pass complete to #5 J.Dotson for 12 yards to the BSU30 (#23 B.Anderson; #90 J.Tarango), 1ST DOWN.	P27
1-10	3SU30 #21 N.Cain rush for 6 yards gain to the BSU24 (#40 C.Pearce).	
	3SU24 #21 N.Cain rush for 8 yards gain to the BSU16 (#94 J.Sape; #40 C.Pearce), 1ST DOWN.	R28
1-10	3SU16 #21 N.Cain rush for 2 yards gain to the BSU14 (#52 T.Woodard).	
2-8	3SU14 #21 N.Cain rush for 3 yards gain to the BSU11 (#27 J.Daw).	
3-5	SSU11 #14 S.Clifford rush for 6 yards gain to the BSU05 (#14 J.Wahee), 1ST DOWN.	R29
1-G	3SU05 #21 N.Cain rush for 1 yard gain to the BSU04 (#5 B.Cosby; #23 B.Anderson), out of bounds.	
2-G	SSU04 #14 S.Clifford pass incomplete to #21 N.Cain.	
3-G	3SU04 #21 N.Cain rush for 1 yard loss to the BSU05 (#23 B.Anderson).	
4-G	3SU05 #98 J.Stout field goal attempt from 22 yards GOOD, clock 09:59.	
	Ball St. 6. Penn St. 37	

12 plays, 55 yards, 05:32

#98 J.Stout kickoff 65 yards to the BSU00, Touchback.

### Ball St. drive starts at 09:59

- 1-10 BSU25 #24 W.Jones rush for 0 yards to the BSU25 (#55 F.Mulbah).
- 2-10 BSU25 #24 W.Jones rush for 1 yard loss to the BSU24 (#92 S.Vilbert)
- 3-11 BSU24 #9 D.Plitt pass complete to #11 J.Hall for 13 yards to the BSU37 (#21 T.Rudolph), 1ST DOWN, PENALTY PSU Targeting PX13 (#21 T.Rudolph) 15 yards from BSU37 to PSU48, 1ST DOWN.
- 1-10 PSU48 #9 D.Plitt pass complete to #13 J.Williams for 2 yards to the PSU46 fumbled by #13 J.Williams at PSU46 forced by #4 K.King recovered by BSU #12 J.Jackson at PSU46, End Of Play.
- PSU46 #9 D.Plitt pass complete to #84 C.Brenson for 12 yards to the PSU34 (#4 K.King), 1ST DOWN. 2-8 P14
- 1-10 PSU34 #9 D.Plitt pass complete to #12 J.Jackson for 7 yards to the PSU27 (#45 C.Katshir; #3 J.Dixon), out of bounds.
- PSU27 #9 D.Plitt pass incomplete to #84 C.Brenson PENALTY PSU Pass Interference 12 yards from PSU27 to PSU15, 1ST X15 DOWN. NO PLAY.
- 1-10 PSU15 #9 D.Plitt pass incomplete to #84 C.Brenson broken up by #29 S.Costantini.
- 2-10 PSU15 #11 J.Hall rush for 9 yards gain to the PSU06 (#43 T.Elsdon; #41 K.King).
- PSU06 #9 D.Plitt pass incomplete to #84 C.Brenson. 3-1
- PSU06 #33 C. Steele rush for 6 yards gain to the PSU00 TOUCHDOWN, clock 06:54, 1ST DOWN.

PSU03 #42 J.Chanove kick attempt good.

### Ball St. 13, Penn St. 37.

10 plays, 75 yards, 03:05

#19 J.Hagee kickoff 65 yards to the PSU00 #28 D.Ford return 20 yards to the PSU20 (#81 R.Lezon).

### Penn St. drive starts at 06:54

- 1-10 PSU20 #26 C.Holmes rush for 3 yards gain to the PSU23 (#5 B.Cosby).
- PSU23 #2 T.Roberson pass incomplete to #3 P.Washington.
- PSU23 #2 T.Roberson sacked for loss of 5 yards to the PSU18 (#5 B.Cosby)
- 4-12 PSU18 #98 J.Stout punt 40 yards to the BSU42 fair catch by #11 J.Hall at BSU42.

### 3 plays, -2 yards, 01:37

#### Ball St. drive starts at 05:17

- 1-10 BSU42 #11 J.Hall rush for 2 yards gain to the BSU44 (#42 J.Buddin).
- BSU44 #9 D.Plitt pass complete to #20 D.Marcus for 1 yard to the BSU45, out of bounds.
- BSU45 #9 D.Plitt pass incomplete to #12 J.Jackson.
- BSU45 #9 D.Plitt pass complete to #24 W.Jones for 5 yards to the BSU50 (#3 J.Dixon).

### 4 plays, 8 yards, 00:52

#### Penn St. drive starts at 04:25

- 1-10 BSU50 #28 D.Ford rush for 9 yards gain to the BSU41 (#10 D.McCulley; #40 C.Pearce). BSU41 #28 D.Ford rush for 5 yards gain to the BSU36 (#90 J.Tarango), 1ST DOWN. 1-10 BSU36 #28 D.Ford rush for 9 yards gain to the BSU27 (#10 D.McCulley), out of bounds.
- BSU27 #28 D.Ford rush for 4 yards gain to the BSU23 (#25 K.Newson), 1ST DOWN. 1-10 BSU23 #2 T.Roberson pass complete to #84 T.Johnson for 23 yards to the BSU00 TOUCHDOWN, clock 02:10, 1ST DOWN.

BSU03 #98 J.Stout kick attempt good.

### Ball St. 13, Penn St. 44.

5 plays, 50 yards, 02:15

# #98 J.Stout kickoff 65 yards to the BSU00, Touchback.

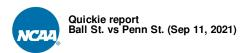
#### Ball St. drive starts at 02:10

- 1-10 BSU25 #33 C.Steele rush for 4 yards gain to the BSU29 (#42 J.Buddin; #43 T.Elsdon).
- BSU29 #5 J.Paddock pass complete to #81 R.Lezon for 6 yards to the BSU35 (#43 T.Elsdon), 1ST DOWN. 2-6
- 1-10 BSU35 #5 J.Paddock pass complete to #4 T.Hohlt for 2 yards to the BSU37, End Of Play. BSU37 #33 C.Steele rush for 9 yards gain to the BSU46 (#4 K.King), 1ST DOWN. 2-8
- 1-10 BSU46 #5 J.Paddock pass complete to #16 H.Littles for 8 yards to the PSU46 (#42 J.Buddin). PSU46 #5 J.Paddock pass complete to #4 T.Hohlt for 6 yards to the PSU40 (#3 J.Dixon), 1ST DOWN. 2-2
- 1-10 PSU40 #5 J.Paddock pass complete to #88 D.Koch for 28 yards to the PSU12 (#3 J.Dixon), 1ST DOWN. (00:06) Timeout by BSU.
- #5 J.Paddock pass incomplete to #16 H.Littles PENALTY PSU Offside 5 yards from PSU12 to PSU07. NO PLAY. 1-10 PSU12 (00:02) Timeout by BSU.
- PSU07 #5 J.Paddock pass incomplete to #84 C.Brenson.

8 plays, 68 yards, 02:10

		Time		1st D	owns		Conve	rsions			
Summary	Score	Poss	R	Р	X	Т	3rd	4td	Rushing	Passing	<b>Penalties</b>
Ball St.	7	06:07	2	5	2	9	1-3	1-2	7-29	11-15-0-90	0-0
Penn St.	10	08:53	4	2	0	6	1-3	0-0	13-50	2-4-0-35	3-32





09:59 PSU - #98 J.Stout 22 yd FG, 12-55, 05:32

06:54 BSU - #33 C.Steele 6 yd rush (#42 J.Chanove kick), 10-75, 03:05

02:10 PSU - #84 T.Johnson 23 yd pass from #2 T.Roberson (#98 J.Stout kick), 5-50, 02:15

4th

Date: Sep 11, 2021 Site: University Park, Pa., Pennsylvania Stadium: Beaver Stadium Attendance: 105323

0-3

7-3

													Attend	ance.	10532
FOURTH QUARTER									BSU				PSU		
Score									7				10		
FIRST DOWNS									9				6		
RUSHES-YARDS (NE	ET)								7-29				13-50	)	
PASSING YDS (NET	)								90				35		
Passes Cmp-Att-Int									11-15-0				2-4-0		
TOTAL OFFENSE PI	LAYS-YAF	RDS							22-119				17-85	j	
Fumble Returns-Yard	S								0-0				0-0		
Punt Returns-Yards									0-0				0-0		
Kickoff Returns-Yards	3								0-0				1-20		
Interception Returns-\	Yards								0-0				0-0		
Punts (Number-Avg)									0-0.0				1-40.0	)	
Fumbles-Lost									1-0				0-0		
Penalties-Yards									0-0				3-32		
Possession Time									06:07				08:53	}	
Third-Down Conversion	ons								1 of 3				1 of 3	3	
Fourth-Down Convers	ions								1 of 2				0 of 0	)	
Red-Zone Scores-Cha	ances								1-2				0-0		
		BALL	ST.							PENI	N ST.				
Rushing		Gain	Loss	Net	TD	Lg	Avg	Rushing	No.	Gain		Net	TD	Lg	A۱
Carson Steele	3	19	0	19	1	9	6.3	Devyn Ford	4	27	0	27	0	9	6.
Justin Hall	2	11	0	11	0	9	5.5	Noah Cain	6	20	1	19	0	8	3.
Will Jones	2	0	1	-1	0	0	-0.5	Sean Clifford	1	6	0	6	0	6	6.
								Caziah Holmes	1	3	0	3	0	3	3.
Passing	C-A-I	Υ	ds	ΓD	Long	I	Sack	Passing	C-A-	ı	Yds T	D	Long	l	Sacl
John Paddock	5-6-0	Ę	50	0	28		0	Ta'Quan Roberson	1-2-0	)	23	1	23		1
Drew Plitt	6-9-0	4	40	0	13		0	Sean Clifford	1-2-0	)	12	0	12		0
Receiving	TAR	No.	Yards	Y/	AC '	TD	Long	Receiving	TAR	No.	Yards	Y	C .	TD	Lon
Trevor Hohlt	2	2	8	(	)	0	6	Theo Johnson	1	1	23	(	)	1	23
Dylan Koch	1	1	28	;	3	0	28	Jahan Dotson	1	1	12	1	4	0	12
Justin Hall	1	1	13	:	2	0	13	Noah Cain	1	0	0	(	)	0	0
Chevalier Brenson	4	1	12	4	4	0	12	Parker Washington	1	0	0	(	)	0	0
Punting	No.	Yds	Avg	Lo	ng	In20	ТВ	Punting	No.	Yds	Avg	Lor	ng	In20	TI
								Jordan Stout	1	40	40.0	40	)	0	C
Punt Returns	No.		Yards		TD	L	.ong	Punt Returns	No.		Yards		TD	L	ong
Kick Returns	No.		Yards		TD	L	.ong	Kick Returns	No.		Yards		TD	L	ong
								Devyn Ford	1		20		0		20
Tackles	UA-A	4	Total		Sacks		TFL	Tackles	UA-	Α	Total	;	Sacks		TFL
Brett Anderson	1-2		3		0.0		1.0	Johnny Dixon	3-1		4		0.0		0.0
Bryce Cosby	2-1		3		1.0		1.0	Jamari Buddin	2-1		3		0.0		0.0
Cole Pearce	1-2		3		0.0		0.0	Kalen King	3-0		3		0.0		0.0
Derin McCulley	1-1		2		0.0		0.0	Tyler Elsdon	1-2		3		0.0		0.0
Qtr Time Scoring					-		-	,					-		V-I

