

### **BUFFALO** QUICK FACTS

Location	Buffalo, NY
Enrollment	31,500
Year Founded	1846
Nickname	Bulls
Conference	Mid-American (East)
Stadium/Capacity	/ UB Stadium (30,270)
Year Opened	1993
Playing Surface	Artificial (A-Turf Titan)
President	Satish K. Tripathi
Athletic Director	Mark Alnutt
Head Coach	Lance Leipold
Alma Mater	Wisconsin-Whitewater, '87
Record at UB	24-27 (5th year)
Overall Record	134-33 (13th year)
Versus Opponent	t 0-1
Record	1-0 overall, 0-0 MAC
Offensive/Defens	ive Sets Multiple/4-3
Website	www.ubbulls.com


### **BULLS ON THE AIR**

RADIO Bu	ffalo (1520)/Rochester (1280)
Paul Peck	play-by-play
Scott Wilson	analysis
Brad Riter	game host
Bob Gaughan	postgame host

TELEVISION	FOX
Tim Brando	play-by-play
Spencer Tillman	analysis
Coley Harvey	sideline

### **ATHLETIC** COMMUNICATIONS

FB Contact	Jon Fuller
Office Phone	716-645-6762
Cell Phone	716-359-2728
Email	jfuller3@buffalo.edu
Press box	716-645-6837



**STORYLINES** 

Buffalo vs. Penn State Date: Sept. 7, 2019 Time: 7:30 pm Stadium: Beaver Stadium TV: FOX Radio: ESPN 1520 Series: PSU leads 2-1



# The Bulls are 1-8 all time against teams from the Big Ten Co

• The Bulls are 1-8 all time against teams from the Big Ten Conference. UB won at Rutgers last season for its first Big Ten win. Buffalo did defeat Penn State in 1900 and Rutgers in 2002, but it was before the teams joined the conference.

• The Bulls are 1-12 all time against ranked opponents. Their lone win came against #14 Ball State in the 2008 MAC Championship Game.

• Penn State leads the all-time series, 2-1.

• This will be the first time the Bulls will appear nationally on an over-the-air network. UB did play Holy Cross on ABC in 1970, however the game was only broadcast on the east coast.

• Matt Myers was the first freshman/redshirt-freshman quarterback to start a season opener for the Bulls since redshirt-freshman Cliff Scott started under center in the 1991 opener.

• This will be Buffalo's third trip to Beaver Stadium in its history - the largest stadium the Bulls have ever played in. UB also played at Penn State in 2007 and 2015.

• The Bulls only attempted 10 passes last week against Robert Morris, it's fewest pass attempts since attempted seven passes in a 48-20 win over UCF on Oct. 2, 2004.

• Returning MAC Freshman of the Year Jaret Patterson is on the watchlist for both the Maxwell Award and the Doak Walker Award.

• This will be the only regular season game the Bulls will play on natural grass.

### 2019 SCHEDULE & RESULTS

Date	Opponent	Time	Site	τν	Result
8.29	ROBERT MORRIS	7:00 pm	UB Stadium	ESPN+	W, 38-10
9.7	at #15 Penn State	7:30 pm	University Park, PA	FOX	
9.14	at Liberty	6:00 pm	Lynchburg, VA	ESPN+	
9.21	TEMPLE	TBA	UB Stadium	TBA	
9.28	at Miami (OH)*	TBA	Oxford, OH	TBA	
10.5	OHIO*	3:30 pm	UB Stadium	TBA	
10.19	at Akron*	TBA	Akron, OH	TBA	
10.26	CENTRAL MICHIGAN*	TBA	UB Stadium	TBA	
11.2	at Eastern Michigan*	TBA	Ypsilanti, MI	TBA	
11.14	at Kent State*	7:00 pm	Kent, OH	CBSSN	
11.20	TOLEDO*	7:30 pm	UB Stadium	ESPN2/ESPNU	
11.29	BOWLING GREEN*	TBA	UB Stadium	ESPNU/CBSSN/	ESPN3



# 41

University at Buffalo football head coach Lance Leipold has announced the number 41 jersey will once again be worn by a different player each game to honor the legacy of former Bull Solomon Jackson who passed away in 2016.

In 2016 and 2017, players were chosen by the coaching staff to wear "41" for the entire year. Cornerback Boise Ross wore it for the 2016 season, while linebacker Jarrett Franklin wore it in 2017.

This is the second season the coaching staff with rotate #41 on a weekly basis.

Solomon Jackson passed away unexpectedly following an offseason workout on February 29, 2016. Jackson, respected and beloved by his teammates, played both linebacker and defensive end over his career. The slogan ALL41 is a prominent fixture throughout the Murchie Family Football Center to honor his legacy.

Players who wore #41

8/29 vs. Robert Morris Taylor Riggins

### #ALL41

### **TEAM CAPTAINS**

Five team captains were selected prior to the start of the season. Voted on by the team, the following players will serve as team captains for the 2019 campaign.

#73 Kyode Awosika	OL	_Jr.
#52 Ledarius Mack	DE _	_Sr.
#42 Matt Otwinowski	LB_	_Sr.
#20 James Patterson	LB_	_So.
#26 Jaret Patterson	RB _	_So.

### Bulls Travel to Penn State to Face 15th-ranked Nittany Lions

The University at Buffalo football team will travel to Penn State for a prime-time matchup with the 15th-ranked Nittany Lions on Saturday night.

The Bulls are 1-0 on the season following a 38-10 win over Robert Morris last Thursday night. The Bulls were led by quarterback **Matt Myers** who threw for two touchdowns and ran for another.

Penn State is 1-0 after routing Idaho, 79-7, last Saturday. The Nittany Lions are led by quarterback Sean Clifford who threw for 280 yards and two touchdowns against the Vandals.

Penn State leads the all-time series, 2-1. The Nittany Lions won the last meeting, 27-14, on Sept. 12, 2015 at Beaver Stadium.

#### **Ground and Pound**

Buffalo used a steady dose of the run game to earn a 38-10 win over Robert Morris in the season opener. Of the Bulls' 57 plays, 47 were run plays. UB rushed for 285 yards against the Colonials, averaging 6.1 yards per carry. The Bulls only attempted 10 passes in the game. It was their fewest pass attempts in a game since the 2004 season when they attempted seven passes in a 48-20 win over UCF. Former quarterback Chris Moore went 5-for-7 for 195 yards against the Knights that day.

### **Not Standing Patt**

UB running back **Jaret Patterson** is coming off the finest freshman season in school history and looks to build on it in his second year with the program. Patterson rushed for 1,013 yards and 14 touchdowns in 2018, becoming the first freshman running back in school history to rush for 1,000 yards in a season. He broke the previous record of 917 set by Aaron Leeper in 2002. In addition, Patterson's 14 rushing touchdowns were the most ever by a UB freshman and was two shy of the single season record held by James Starks (2008).

Patterson, the 2018 MAC Freshman of the Year, is on the preseason watchlist for the Maxwell Award and the Doak Walker Award.

In the opener against Robert Morris, Patterson rushed for 90 yards and a touchdown on only 12 carries. He has now scored a rushing touchdown in 10 of his last 11 games dating back to last season.

#### Experience on the Offensive Line

One of the strengths of the 2019 UB football team is the offensive line. The Bulls return four of their five starters from a season ago. Right guard **Tomas Jack-Kurdyla** has the most starts under his belt with 29. Left tackle **Evin Ksiezarczyk** is second with 26 starts. Right tackle **Kayode Awosika** started all 14 games for the Bulls last season and left guard **Paul Nosworthy** had 13 starts last season. In addition, **Jacob Gall** started the final five games at right guard last year.

Last season, UB's line blocked for an offense that ran for a school-record 2,648 yards and also allowed only 15 sacks, a program low since moving to the FBS level in 1999.

#### Welcome Matt

Redshirt-freshman **Matt Myers** earned the starting quarterback job out of camp. The local product is the first freshman or redshirt freshman quarterback to start the season opener in the Bulls FBS era (since 1999). Cliff Scott was the last freshman to start under center for the Bulls when he started the 1991 opener as a redshirt-freshman.

In his debut against Robert Morris, Myers had a productive game, throwing for 69 yards and two touchdowns and rushing for 47 yards and another score.

As a senior at West Seneca West High School, he led the Indians to an undefeated season and its first ever state championship in 2017 and was named the game MVP. He was named the 2017 Buffalo News Western New York Player of the Year and was a two-time All-WNY First Team choice. He threw for 2,397 yards and rushed for 1,037 yards his senior year to become just the third quarterback in WNY history to pass for 2,000 yards and rush for 1,000 yards in the same season. He had 24 passing touchdowns, only two interceptions and 22 rushing touchdowns is senior season.

### Lefebvre Carries the Tight End Torch

Tight ends have excelled in coach Leipold's offense since he came to Buffalo in 2015. The Bulls have had tight ends named All-MAC in three of the last four years, including Matt Weiser (2015/1st team), Mason Schreck (2016/2nd team) and Tyler Mabry (2018/1st team). **Zac Lefebvre** is hoping to add his name to that list as the Bulls' starting tight end in 2019. The junior from Victor, NY is off to a good start as he had two catches



### 2019 QUICKIE STATS

#### Buffalo's record was:

Buffalo's record was:	
When leading at the half	_1-0
When trailing at the half	_0-0
When tied at the half	_0-0
When leading after three quarters	_1-0
When trailing after three quarters	_0-0
When tied after three quarters	_0-0
When scoring first	_1-0
When opponent scores first	_0-0
When running more plays than opp.	1-0
When opponent runs more plays	_0-0
When running the same number of plays	_0-0
When committing more turnovers	_0-0
When committing less turnovers	_0-0
When turnovers are even	
When committing at least 2 turnovers	
When committing less than 2 turnovers	_1-0
When winning time of possession	
When opponent wins time of possession	1-0
When time of possession is even	_0-0
When running 70 or more off. plays	_0-0
When running less than 70 off. plays	1-0
Rushing for 200 yards or more	1-0
Rushing for less than 200 yards	_0-0
When passing for 200 yards or more	_0-0
When passing for less than 200 yards	1-0
When passing % is over 55%	_0-0
When passing % is less than 55%	1-0
	1-0
When third down conversion is less than 40%	
Gaining more total yards than opponent	
Gaining less total yards than opponent	_0-0
Playing at home	1-0
Playing on the road	_0-0
Playing at a neutral site	_0-0
Playing on natural grass	
Playing on artificial surface	_1-0



### collegepressbox.com

collegepressbox.com is the official media website for MAC football. Access and download weekly game notes, quotes, statistics, media guides, headshots, logos and more for the conference and each of its member schools. Login information will be distributed to accredited media or you can apply for a password by sending an e-mail to password@collegepressbox.com. for 43 yards and two touchdowns in the opener against Robert Morris. He was the first UB tight end with two touchdown receptions in a game since Jesse Rack caught two against Gardner Webb on Oct. 10, 2009.

### Watch Out

The Bulls have three players on five different NCFAA award preseason watch lists. Running back **Jaret Patterson**, linebacker **Matt Otwinowski** and **Evan Finegan** all appear on watch lists.

Buffalo Players on NCFAA Watch Lists Jaret Patterson \_\_\_\_\_ Maxwell Award Doak Walker Award Matt Otwinowski \_\_\_\_Wuerffel Trophy AFCA Good Works Team Evan Finegan \_\_\_\_\_ Ray Guy Award

#### Nine Bulls Named to Athlon Preseason All-MAC Team

Athlon Sports released its preseason All-Mid-American Conference football team and nine University at Buffalo players were named to the squad. The list was headlined by three first-team selections, running back **Jaret Patterson**, offensive tackle **Evin Ksiezarczyk** and offensive quard **Paul Nosworthy**.

Defensive end **Taylor Riggins** and linebacker **James Patterson** were named to the second team.

The third team included running back **Kevin Marks**, offensive tackle **Kayo**-

de Awosika, defensive end Malcolm Koonce and cornerback Aapri Washington.

### **International Flavor**

The Bulls have nine international players on this year's roster - by far the most in school history.

Buffalo has six players who hail from Canada, including **Dominic Johnson** (Ontario), **Dev Lamour** (Quebec), **Cole Burniston** (Ontario), **Tomas Jack-Kurdyla** (Quebec), **Gabe Wallace** (BC) and **Julien Bourassa** (Quebec). In addition, the Bulls have three players from Europe, **Fabian Weitz** (Germany), **Alain Schaerer** (Switzerland) and **Jordan Avissey** (France).

#### The Stable is Able

There is a term running backs coach Andy Kotelnicki uses to describe his group of running backs and that is "the stable". The Bulls have a deep backfield led by MAC Freshman of the Year **Jaret Patterson**. The sophomore rushed for 1,013 yards and 14 touchdowns in 2018. He split time with **Kevin Marks** who also posted impressive numbers in his first season. Marks rushed for 845 yards and 13 touchdowns in 2018, on three less carries than Patterson.

However the Bulls are even deeper than the sophomore duo of Patterson and Marks. Junior **Theo Anderson** has been a productive back over his first two seasons. The Florida native has

### 2019 MID-AMERICAN CONFERENCE STANDINGS

East Division							
Team	MAC		Overall		Points		Strk
	W	L	W	L	PF	PA	
Buffalo	0	0	1	0	38	10	W1
Bowling Green	0	0	1	0	46	3	W1
Ohio	0	0	1	0	41	20	W1
Miami	0	0	0	1	14	38	L1
Kent State	0	0	0	1	7	30	L1
Akron	0	0	0	1	3	42	L1

West Division							
Team	MAC		Overall		Points		Strk
	W	L	W	L	PF	PA	
Western Michigan	0	0	1	0	48	13	W1
Central Michigan	0	0	1	0	38	21	W1
Eastern Michigan	0	0	1	0	30	23	W1
Northern Illinois	0	0	1	0	24	10	W1
Ball State	0	0	0	1	24	34	L1
Toledo	0	0	0	1	0	0	-



MEDIA AVAILABILITY								
Monday (5 days out) Coach Leipold on Mid-American Media Teleconference from 11:14-11:22. Call in # 877-307-1996 UB Football Insider Radio Show 5:00 pm on ESPN1520	<b>Tuesday</b> (4 days out) Weekly Football Media Press Conference Murchie Family Fiedhouse: 11:00 am	Wednesday (3 days out) Coach Leipold and players available after practice (10:30 am)	<b>Thursday</b> (2 days out) Coach Leipold and players available after practice (10:30 am)	<b>Friday</b> (1 day out) Coach Leipold available by appointment only. No player availability.	<b>Saturday</b> (game day) Postgame interviews only.			

rushed for 488 yards and three touchdowns, averaging 4.3 yards per carry over his career. He rushed for a careerhigh 133 yards and a touchdown in a game against Bowling Green in 2017.

Redshirt-freshman **Dylan McDuffie** and freshman **Ron Cook** have both had strong camps and should also get carries as well.

### Otwinowski Named Campbell Trophy Nominee

Senior linebacker **Matt Otwinowski** is a nominee for the William V. Campbell Trophy. Given annually to college football's top student-athlete, the Campbell Trophy is also known as the Academic Heisman.

Otwinowski is an accounting major with a 3.89 cumulative grade point average. He is a two-time Academic All-MAC selection and has been honored as a MAC Distinguished Scholar Athlete.

A pillar of the community, Otwinowski helped save the life of a stranger by donating his stem cells through the Be The Match Program. For his work in the community, he has been placed on the watch list for the AFCA Allstate Good Works Team and the Weurffel Trophy.

#### **Pallotti Boys**

The Bulls have five players from Maryland's Saint Vincent Pallotti High School on this year's team. Running back **Jaret Patterson**, linebackers **James Patterson** and **Justin Mulbah**, wide receiver **Jelani Foster** and cornerback **Dylan Powell** all played together for the Panthers.

Justin Winters, a former All-MAC line-

backer for the Bulls, was a coach at Pallotti when the players were there.

#### Youth at Receiver

The Bulls have a number of new faces at wide receiver this season. In fact, of the UB receiving corps, only two players have registered a catch for the Bulls. **Antonio Nunn** has the most experience, playing in 26 games and making 27 receptions for 447 yards and two touchdowns. **Tito Overton** is the only other receiver with game experience and he has one career catch.

Recruiting wide receivers was a clear focus for the coaching staff in the offseason - especially adding receivers with experience. The Bulls have three new receivers from the junior college ranks on the squad in the fall, including **Daniel Lee** (Cisco College), **Bernard Porter** (Highland CC) and **Carlton Todd** (lowa Central CC).

#### Bulls vs. the Big Ten

This will be Buffalo's tenth matchup with a Big Ten opponent. The Bulls are 1-8 all-time against Big Ten foes with their lone win coming last season at Rutgers, 42-13.

History of Bulls vs. Big Ten Opponents						
Year	Opponent	Result				
1901	at Michigan	L, 128-0				
2002	at Minnesota	L, 41-17				
2003	at #23 Iowa	L, 56-7				
2006	at #12 Wisconsin	L, 35-3				
2007	at #12 Penn State	L, 45-24				
2013	at #2 Ohio State	L, 40-20				
2015	at Penn State	L, 27-14				
2017	at Minnesota	L, 17-7				
2018	at Rutgers	W, 42-13				

### New Faces on the Coaching Staff

Head Coach Lance Leipold added three new coaches to his staff during the offseason.

Scott Fuchs is the new offensive line coach. A 25-year coaching veteran, he most recently spent the past five seasons as offensive line coach at Wyoming.

Jeff Burrow is the new safeties coach. He was the safeties coach at Kent State from 2011-17. He was the Golden Flashes' co-defensive coordinator in 2017.

Brad McCaslin will coach the defensive tackles. McCaslin has over 20 years of coaching experience. He was the defensive coordinator at Eastern Michigan in 2014 and 2015.

#### Murchie Family Fieldhouse Opens

Thanks to a record gift by the Murchie family, the Murchie Family Fieldhouse opened in April. The 92,000-square-foot indoor practice facility is situated just beyond the north end zone of UB Stadium on the university's North Campus.

The multi-use facility not only houses a full-size football field, but also features 6,000 feet of rubber track for sprint practice as well as long/triple jump and pole vault pits. It will also have motorized suspended softball hitting tunnels.



### Last Meeting Penn State 27 Buffalo 14 September 12, 2015

UNIVERSITY PARK, PA - As Christian Hackenberg walked off the field Saturday, his blue jersey and white pants were nearly as clean as when he walked out of the tunnel four hours earlier.

It was a welcome sight for the Penn State junior quarterback's teammates, coaches and Penn State fans who watched as Hackenberg was sacked 10 times the week before. But a reshuffled offensive line with kept Buffalo pass rushers off Hackenberg and Penn State's offense slowly built momentum to outlast Buffalo 27-14.

True freshmen Brandon Polk and Saquon Barkley each ran for touchdowns for Penn State (1-1). Hackenberg completed 14 of 27 passes for 128 yards and a touchdown and Joey Julius kicked a pair of field goals in the 27-14 win.

Buffalo quarterback Joe Licata tossed touchdown passes to Ron Willoughby and Marcus McGill.

But the Bulls struggled to move the ball into the red zone for most of the afternoon. Buffalo (1-1) punted nine times, turned the ball over on downs once and Licata was intercepted by defensive end Carl Nassib in the second quarter.

Nassib led Penn State's defense with three sacks while tackle Austin Johnson led the Nittany Lions with nine tackles.

After the teams traded futile opening possessions, Bulls kicker Adam Mitcheson missed a 47-yard field goal that would've given the Bulls a first-quarter lead.

Penn State took a lead it would never relinquish and got help from its special teams to do so.

Redshirt freshman DeAndre Thompkins returned a second-quarter punt 58 yards to set Penn State's offense up in the red zone. Two plays later, Polk took a sweep around the left side of Buffalo's defense untouched for a 22-yard score.

Joey Julius added a 22-yard field goal in the second quarter and the Nittany Lions led 10-0 at halftime. The Bulls used their second possession of the second half to go 78 yards with 11 plays. The drive ended when Licata hit Willoughby in the corner of the end zone and the Bulls' receiver fought off tight coverage from Christian Campbell to secure the catch.

Penn State responded with a 12-play scoring drive but had to settle for a 21-yard field goal from Julius after sophomore tight end Mike Gesicki dropped two would-be touchdown passes -- one at the goal line. Julius' kick gave Penn State a 13-7 lead.

It was the first of three consecutive scoring drives for the Nittany Lions. Barkley ripped off a 33-yard run then hurdled a Buffalo defender en route to a 17-yard gain to set up Hackenberg's 5-yard touchdown pass to DaeSean Hamilton that gave Penn State a 20-7 lead. Hackenberg hit Chris Godwin for a 38-yard gain down the sideline before Barkley plunged in from nine yards out to cap Penn State's scoring.

Penn State's reshuffled offensive line -- Andrew Nelson moved to left tackle, Brendan Mahon moved to right tackle from left guard and Derek Dowrey started at left guard -- gave Hackenberg time to take the deep shot. Hackenberg had no such time in the season opener wherein Penn State threw deep just once.

But Penn State lost Nelson to an unspecified injury in the first half. Nelson was helped off the field and did not return. Palmer took his spot in the lineup.

Licata hit McGill from 10 yards out with less than five minutes to play.

#### **SCORING BY QUARTER**

Buffalo	0	0	7	7	14
Penn State	0	10	3	14	27

#### **SCORING SUMMARY**

PSU - Polk, Brandon 22 yd run (Julius, Joey kick)

PSU - Julius, Joey 22 yd field goal

UB - WILLOUGHBY, Ron 14 yd pass from LICATA, Joe (MITCHESON, Adam kick)

PSU - Julius, Joey 21 yd field goal

PSU - Hamilton, D. 5 yd pass from Hackenberg, C. (Julius, Joey kick)

PSU - Barkley, Saquon 9 yd run (Julius, Joey kick)

MCGILL, Marcus 10 yd pass from LICATA, Joe (MITCHESON, Adam kick)

#### **TEAM STATISTICS**

	UB	PSU
FIRST DOWNS	15	15
NET YARDS RUSHING	69	200
NET YARDS PASSING	205	128
Completions-Attempts-Int	24-35-1	14-27-0
TOTAL OFFENSE YARDS	274	328
Fumbles: Number-Lost	2-0	0-0
Penalties: Number-Yards	14-107	7-65
Punt returns: Number-Yards-TD	0-0-0	5-71-0
Kickoff returns: Number-Yds-TD	3-54-0	2-76-0
Interceptions: Number-Yds-TD	0-0-0	1-10-0
Third-Down Conversions	5 of 16	6 of 15
Fourth-Down Conversions	2 of 3	1 of 3
Red-Zone Scores-Chances	2-2	4-5
Sacks By: Number-Yards	0-0	6-47

#### INDIVIDUAL STATISTICS

RUSHING: Buffalo-TAYLOR, Anthone 18-93; JOHNSON, Jordan 9-23; LICATA, Joe 6-(-47). Penn State-Barkley, Saquon 12-115; Lynch, Akeel 19-46; Polk, Brandon 3-45; Hackenberg, C. 2-4; Allen, Mark 1-2; TEAM 2- (-12). PASSING: Buffalo-LICATA, Joe 24-35-1-205. Penn State-Hackenberg, C. 14-27-0-128. RECEIVING: Buffalo-WILLOUGHBY, Ron 8-80; MCGILL, Marcus 4-45; LISA, Collin 3-21; SCHRECK, Mason 2-18; ROBINSON, Malco 2-12; TAYLOR, Anthone 2-7; MARTINEZ.

Jacob 1-17; JOHNSON, Jordan 1-3; WEISER, Matt 1-2. Penn State-Godwin, Chris 5-75; Hamilton, D. 3-15; Gesicki, Mike 3-14; Carter, Kyle 2-13; Lewis, Geno 1-11. Time of Game: 3:35. Attendance: 93.065

### 2019 KEY NUMBERS

#### Third Down Efficiency

Opponent	Third Downs	Pct.	Result
Robert Morris	7-for-11	63.7	W
at Penn State			
at Liberty			
Temple			
at Miami			
Ohio			
at Akron			
CMU			
at EMU			
at Kent State			
Toledo			
BGSU			

Time	e of Posse	ession	
Opponent	Buffalo	Opp.	Diff.
Robert Morris	27:11	32:49	-5:38
at Penn State			
at Liberty			
Temple			
at Miami			
Ohio			
at Akron			
CMU			
at EMU			
at Kent State			
Toledo			
BGSU			

Nu	mber of P	lays	
Opponent	Buffalo	Opp.	Diff.
Robert Morris	57	54	+3
at Penn State			
at Liberty			
Temple			
at Miami			
Ohio			
at Akron			
CMU			
at EMU			
at Kent State			
Toledo			
BGSU			

#### Turnover Breakdown

<u>Opponent</u>	Buffalo	Opp.	Diff.
Robert Morris	1	1	-
at Penn State			
at Liberty			
Temple			
at Miami			
Ohio			
at Akron			
CMU			
at EMU			
at Kent State			
Toledo			
BGSU			



0	F	F	E	Ν	S	E	

### **DEPTH CHART VS. PENN STATE**

Pos.	No.	NAME	HT.	WT.	CL.	HOMETOWN	HIGH SCHOOL	NOTES
WR	3	Daniel Lee	6-0	190	Jr.	Breaux Bridge, LA	Breaux Bridge	Newcomer. JUCO transfer from Cisco College
	17	Bernard Porter	6-3	180	So.	Columbia, SC	Ridge View	JUCO transfer from Highland CC
T	67	Evin Ksiezarczyk	6-6	310	Sr.	West Seneca, NY	West Seneca East	Local product who has started 27 games
	69	Gabe Wallace	6-6	315	R-Fr.	Salmon Arm, BC	St. Andrews College	Native of Canada. Redshirted last season
G	72	Paul Nosworthy	6-4	300	Sr.	Baldwin, NY	Baldwin	Transfer from Grambling State. Second season as starter
	75	Trey Derouen	6-3	315	Gr.	Lilburn, GA	Parkview	Graduate transfer from South Carolina. 2nd year with program
-	62	Mike Novitsky	6-5	295	R-Fr.	Victor, NY	Victor	First season as started. Accomplished high school lacrosse player
	78	Danield Clifford	6-4	305	Gr.	Hoboken, NJ	Hoboken	Grad transfer from Wagner
RG	65	Tomas Jack-Kurdyla <b>or</b>	6-4	300	Sr.	Montreal, Quebec	Vanier College	Has started 30 games over his career, most on the O-line
	66	Jacob Gall	6-2	305	So.	Cincinnati, OH	Archbishop Moeller	Started the last five games of 2018
RT.	73	Kayode Awosika	6-5	305	Jr.	Plymouth, MN	Maple Grove	Second season as starter
	59	Jake Fuzak	6-5	300	Jr.	Williamsville, NY	Williamsville South	Local product who made the move from defensive line to offensive line in 20
E	89	Zac Lefebvre	6-6	240	Jr.	Victor, NY	Victor	Had 2 touchdown catches against Robert Morris
	85	Julien Bourassa	6-6	255	So.	Laval, Quebec	Cegep de Vieux	Played in 3 games last season and made one catch
)B	10	Matt Myers	6-4	220	R-Fr.	West Seneca, NY	West Seneca West	Local product who was the first freshman QB to start an opener since '91
	7	Kyle Vantrease	6-3	230	So.	Stow, OH	Stow-Munroe-Falls	Made one start as a true freshman in 2017
B	26	Jaret Patterson	5-9	195	So.	Glendale, MD		2018 MAC Freshman of the Year. Rushed for 1,013 yards and 14 TDs in 2018
	5	Kevin Marks	6-0	200	So.	Norfolk, VA	Norview	Rushed for 845 yards and 13 TDs in 2018
/R	86	Carlton Todd	5-11	175	Jr.	Waterloo, IA	Waterloo West	JUCO transfer from Iowa Central
	13	Tito Overton	5-10	185	Jr.	Lyndhurst, OH	Brush	Has appeared in 17 career games
VR	83	Marlyn Johnson	6-4	194	Fr.	Ambler, PA	The Peddie School	True freshman Had a 27-yd rec. against Robert Morris
	9	Dominic Johnson	6-5	225	Jr.	Windsor, Ontario	Cathlic Central	Moved from quarterback to wide receiver this season
DEFEN Pos.	NSE No.	NAME	HT.	WT.	CL.	HOMETOWN	HIGH SCHOOL	NOTES
DE	49	Taylor Riggins	6-2	245	So.	Webster, NY	Aquinas Institute	Had 5 sacks last season. Originally a transfer from UMass.
	99	Frendy Darelus	6-5	250	So.	Fort Lauderdale, FL	Dillard	Appeared in 4 games last season
)T	91	Eddie Wilson	6-4	320	So.	Jersey City, NJ	Hoboken	Started the last three games of 2018 as a true freshman
	54	DeShondrick Foxworth	6-1	295	Sr.	Columbia, MS	East Marion	Started 4 games last season
T	93	Chibueze Onwuka	6-0	290	Jr.	Bowie, MD	Eleanor Roosevelt	Started five games last season
	92	Ronald McGee	6-3	300	So.	Sumter, SC	Sumter	Transfer from Highland CC
E	50	Malcolm Koonce	6-3	250	Jr.	Peekskill, NY	Archbishop Stepinac	First season as starter. Had a sack and 2 TFLs against RMU
	52	Ledarius Mack	6-1	240	Sr.	Vero Beach, FL	Lincoln Park	Younger brother of Khalil Mack. Had a sack and 2 TFLs against RMU
В	20	James Patterson	6-0	230	So.	Glendale, MD	Saint Vincent Palloti	Bulls leading returning tackler with 77 last season
	21	Justin Mulbah	5-11	220	Jr.	Laurel, MD	Saint Vincent Palloti	High school teammate of James Patterson
В	42	Matt Otwinowski	6-2	220	Sr.	LaPorte, IN	LaPorte	Nominee for the William V. Campbell Trophy
	34	Ja'Varius Harrison	5-11	225	R-So.	Quincy, FL	No. Florida Christian	Has appeared in 15 career games
В	31	Kadofi Wright	6-3	225	Jr.	Richmond, VA	Henrico	Has played in 27 games and has 45 career tackles
	5	Tim Terry, Jr.	6-2	220	So.	Pittsburgh, PA	Central Catholic	Played in all 14 games last season and had 20 tackles
В	3	Aapri Washington	5-9	185	So.	Charlotte, NC		Started 6 games and had 2 interceptions in 2018
	4	lsaiah King	5-10	190	So.	Norfolk, VA	Norview	High School teammate of Kevin Marks
S	9	Joey Banks	5-10	200	Sr.	Sacramento, CA	Franklin	Second season as starter. Transfer from City College of San Francisco
	18	Rov Baker	6-2	200	Jr.	Hialeah, FL	American	Has played in 21 career games. Also plays cornerback

Has played in 21 career games. Also plays cornerback 18 Roy Baker 6-2 200 Jr. Hialeah, FL American FS 33 Tyrone Hill 6-1 205 Jr. Passiac, NJ Don Bosco Prep Started five games last season 24 Cory Gross, Jr. 6-2 200 R-Fr. Rochester, NY Brockport Had a team-high 7 tackles against Robert Morris CB 12 Devon Russell 5-9 185 Sr. Newcastle, DE Elkton Academy Transfer from Ellsworth CC. Spent 2015 at Eastern Michigan 15 Ali Abbas 5-11 220 Jr. Irvington, NJ Irvington Played in 13 games last season

SPECIALISTS

Pos.	No.	NAME	HT.	WT.	CL.	HOMETOWN	HIGH SCHOOL	NOTE
Р	40	Evan Finegan	5-11	195	So.	Sterling Heights, MI	Bishop Foley	Set a single-season school record with a 41.8 avg. in 2018
РК	16	Alex McNulty	6-1	210	So.	Rochester, NY	McQuaid Jesuit	Made a 40-yard field goal and all 4 PATs against Robert Morris
	14	Jackson Baltar	5-11	165	Fr.	Orlando, FL	Bishop Moore	True freshman. Made good on a PAT attempt against Robert Morris
LS	57	Jeremiah Riordan	6-2	230	Jr.	Plymouth, MI	Detroit Jesuit	Third season as starting long snapper
HLD	40	Evan Finegan	5-11	195	So.	Sterling Heights, MI	Bishop Foley	Second season as starting holder
KOR	23	Ron Cook, Jr.	5-7	190	Fr.	Temple Hills, MD	St. John's College	First season as a returner
	13	Tito Overton	5-10	185	Jr.	Lyndhurst, OH	Brush	Has appeared in 17 career games
PR	13	Tito Overton	5-10	185	Jr.	Lyndhurst, OH	Brush	Has appeared in 17 career games

### **NEW YORK'S PUBLIC POWERHOUSE**



Attemnts	22 vs. Rowling Green (11/7/17)
Vards	22 vs. Bowling Green (11/7/17 133 vs. Bowling Green (11/7/17
Touchdowns	155 VS. DOWING CLEEN (11/7/17
	1 - three time: 45 at Ball State (11/16/17 2 vs. Western Michigan (10/7/17
Receptions	2 vs. Western Michigan (10/7/17
Vards receiving	2 vs. western mengan (10/7/17
ROY BAKER	
lackles	8 at Kent State (9/30/1/)
Solos	3 - twice 5 at Kent State (9/30/17)
Assists	5 at Kent State (9/30/17)
Interceptions	0
PBUs	1 - twice
JOEY BANKS	
Tackles	9 vs. Army (9/29/18
Solos	5 at Rutgers (9/22/18)
Assists	6 vs. Armv (9/29/18
Interceptions	6 vs. Army (9/29/18 1 at Central Michigan (10/6/18
PBUs	2 at Rutgers (9/22/18
JULIEN BOURASSA	
Receptions	1 vs. Delaware State (9/1/18) 9 vs. Delaware State (9/1/18)
Kec. Yaros	9 vs. Delaware State (9/1/18)
Touchdowns	() 0.10 Delaurare State (0/1/10)
Long reception	9 vs. Delaware State (9/1/18)
EVAN FINEGAN	6 vs. Delaware State (9/1/18 223 vs. Delaware State (9/1/18
Punts	6 vs. Delaware State (9/1/18
Ava	51.0 vs. Armv (9/29/18
Long	69 at Central Michigan (10/6/18
120	3 at Rutgers (9/22/18
DESHONDRICK FOXWORTH	
Tackles	4 vs. Delaware State (9/1/18)
Solos	3 vs. Delaware State (9/1/18)
Assists	2 - twice
Sacks	2 - twice
Tackles for loss	0.5 - three times
CORY GROSS Tackles	7 vs. Robert Morris (8/29/19
Solos	3 vs. Robert Morris (8/29/19
Assists	4 vs. Robert Morris (8/29/19
Interceptions	(0,23,13
PBUs	
TYRONE HILL	7 vs. Miami (0H) (10/30/18
	/ VS. Mildill (UT) (10/30/10)
20105	4 vs. Northern Illinois (11/30/18) 4 vs. Miami (OH) (10/30/18)
Intercentions	4 vs. iviid111 (UΠ) (10/30/18)
PBUs	( 1-twice
MALCOLM KOONCE	P 11 /20//
lackles	5 VS Akron (10/13/18)
2010S	3 - twice
ASSISIS	3 - twice 3 - twice 3 - three times 1 - five times 2 vs. Robert Morris (8/29/19)
SACKS	I - five times
тгі	

### **CAREER HIGHS**

ZAC LEFEBVRE	
Receptions	2 - seven times
Rec. Yards	43 vs. Robert Morris (8/29/19)
Touchdowns	2 vs. Robert Morris (8/29/19)
Long reception	40 vs. Robert Morris (8/29/19)

### LEDARIUS MACK

3 - twice
2 - three times
1 - four times
1 - three times
2 vs. Robert Morris (8/29/19)

### KEVIN MARKS

Attempts	25 at Temple (9/8/18)
Yards	167 at Central Michigan (10/6/18)
Touchdowns	2 - three times
Long run	70 at Central Michigan (10/6/18)
Receptions	3 at Bowling Green (11/23/18)
Yards receiving	18 at Bowling Green (11/23/18)

#### MAX MICHEL

Tackles	3 vs. Robert Morris (8/29/19)
Solos	1 vs. Robert Morris (8/29/19)
Assists	2 vs. Robert Morris (8/29/19)
Sacks	0
TELS	0

### ANTONIO NUNN

y (12/22/18)
y (12/22/10)
e (11/16/17)
1 - twice
e (11/16/17)

### CHIBUEZE ONWUKA

Tackles	4 vs. Eastern Michigan (9/15/18)
Solos	3 vs. Robert Morris (8/29/19)
Assists	3 vs. Eastern Michigan (9/15/18)
Sacks	1.5 vs. Eastern Michigan (9/15/18)
Tackles for loss	1.5 at Rutgers (9/22/18)

#### MATT OTWINOWSKI Ī

Tackles	10 vs. Delaware State (9/1/18)
Solos	4 - twice
Assists	6 - twice
Sacks	0
TFLs	1 - four times

### TITO OVERTON

Receptions	1 vs. Troy (12/22/18)
Rec. Yards	7 vs. Troy (12/22/18)
Touchdowns	0
Long reception	7 vs. Troy (12/22/18)
• •	•

### JAMES PATTERSON

Tackles	11 vs. Army (9/29/18)
Solos	6 vs. Northern Illinois (11/30/18)
Assists	7 vs. Army (9/29/18)
Sacks	1 vs. Northern Illinois (11/30/18)
TFLs	2 vs. Miami (OH) (10/30/18)

### JARET PATTERSON

Attempts	20 at Toledo (10/20/18)
Yards	187 vs. Kent State (11/6/18)
Touchdowns	2 - three times
Long run	64 vs. Kent State (11/6/18)
Receptions	2 - three times
Yards receiving	23 vs.Troy (12/22/18)

### TAYLOR RIGGINS

Tackles	5 vs. Kent State (11/6/18)
Solos	4 vs. Kent State (11/6/18)
Assists	2 - twice
Sacks	2.0 vs. Akron (10/13/18)
Tackles for loss	2.0 vs. Akron (10/13/18)

### DEVON RUSSELL

Tackles	4 at Rutgers (9/22/18)
Solos	3 vs. Eastern Michigan (9/15/18)
Assists	2 - twice
Interceptions	1 vs. Delaware State (9/1/18)
PBUs	2 at Rutgers (9/22/18)

### KYLE VANTREASE

Completions	17 at Miami (OH) (10/21/17)
Attempts	41 at Miami (OH) (10/21/17)
Yards	202 at Miami (OH) (10/21/17)
Touchdowns	2 at Miami (OH) (10/21/17)
Interceptions	1 - twice
Long Pass	47 vs. Northern Illinois (10/14/17)

#### AAPRI WASHINGTON

Tackles	5 - twice
Solos	4 - twice
Assists	2 vs. Army (9/29/18)
Interceptions	1 - twice
PBUs	1 - three times

### EDDIE WILSON

Tackles	5 at Ohio (11/14/18)
Solos	2 - twice
Assists	4 at Ohio (11/14/18)
Sacks	1 at Central Michigan (10/6/18)
Tackles for loss	1 - twice

#### KADOFI WRIGHT

Tackles	4 vs. Troy (12/22/18)
Solos	3 vs. Rutgers (9/22/18)
Assists	2 vs. Miami (OH) (10/30/18)
Interceptions	0
PBUs	1 - vs. Kent State (11/6/18)



### BUFFALO 38, ROBERT MORRIS 10

### AUG. 29, 2019 • UB STADIUM • BUFFALO, NY

**BUFFALO, NY** – The University at Buffalo football team used a steady dose of the run game to cruise to a 38-10 seasonopening win over Robert Morris at UB Stadium on Thursday night. Of the Bulls 57 plays in the game, 47 were run plays that resulted in 285 yards on the ground.

Redshirt-freshman quarterback Matt Myers looked quite comfortable in his first career start. The first freshman to start at quarterback for the Bulls since 1991, Myers finished 5-for-10 for 69 yards and two touchdowns and added 47 yards and another score on the ground.

Myers opened the scoring with a 1-yard rushing touchdown on UB's first possession. He also tossed a pair of touchdown passes to tight end Zac Lefebvre. He hit Lefebvre in stride for a 40-yard touchdown on the final play of the first quarter and later hit Lefebvre on a three-yard strike late in the first half.

Five different UB running backs had carries in the game led by returning Mid-American Conference Freshman of the Year Jaret Patterson who finished with 90 yards and a touchdown on only 12 carries. Kevin Marks rushed for 75 yards on 13 carries. Dylan McDuffie added 27 yards on four carries and freshman Ron Cook, Jr. had 24 yards on seven carries and scored his first career touchdown on a 3-yard run.

Robert Morris scored all 10 of its points in the first 20 minutes of the game, before the Bulls shut them out for the remainder of the contest. Redshirt-freshman Cory Gross had a team-high seven tackles. James Patterson had five tackles, including 1.5 for loss.

Buffalo had seven tackles for loss in the game. Both Malcolm Koonce and Ledarius Mack each had two tackles for loss and a sack. Koonce forced a fumble on his sack resulting in a recovery by Taylor Riggins.

Overall, Leipold was pleased UB was able to convincingly win the game by playing a fairly one-dimensional offense.

#### **SCORING BY QUARTER**

Robert Morris	7	3	0	0	10
Buffalo	21	7	10	0	38

**SCORING SUMMARY** 

UB - Myers, Matt 1 yd run (McNulty, Alex kick)

UB - Patterson, Jaret 4 yd run (McNulty, Alex kick)

RMU - Jackson, Alijah 28 yd run (Bisceglia, Nick kick) UB - Lefebvre, Zac 40 yd pass from Myers, Matt (McNulty, Alex kick)

ob - Leiebvie, Zac 40 yu pass nonn myers, matt (menuity, Ai

RMU - Bisceglia, Nick 28 yd field goal UB - Lefebvre, Zac 3 yd pass from Myers, Matt (McNulty, Alex kick)

UB - McNulty, Alex 40 yd field goal

UB - Cook, Ron 3 yd run (Baltar, Jackson kick)

#### TEAM STATISTICS

	RMU	UB
FIRST DOWNS	11	21
NET YARDS RUSHING	148	285
NET YARDS PASSING	92	69
Completions-Attempts-Int	7-9-0	5-10-0
TOTAL OFFENSE YARDS	240	354
Fumbles: Number-Lost	1-1	2-1
Penalties: Number-Yards	8-69	4-35
Punt returns: Number-Yards-TD	0-0-0	2-7-0
Kickoff returns: Number-Yds-TD	1-16-0	2-41-0
Interceptions: Number-Yds-TD	0-0-0	0-0-0
Third-Down Conversions	6 of 15	7 of 11
Fourth-Down Conversions	1 of 1	0 of 0
Red-Zone Scores-Chances	1-1	5-5
Sacks By: Number-Yards	0-0	2-9

#### INDIVIDUAL STATISTICS

RUSHING: RMU-Jackson, Alijah 13-89; Johnson, Jordan
13-45; Stephens, Teren 11-19; Martin, George 7-0. Buffalo-
Patterson, Jaret 12-90; Marks, Kevin 13-75; Myers, Matt
4-47; McDuffie, Dylan 4-27; Anderson, Theo 6-26; Cook,
Ron 7-24, Vantrease, Kyle 1-(-4).
PASSING: RMU-Martin, George 7-9-0-92. Buffalo-Myers,
Matt 5-10-0-69.
RECEIVING: RMU-Madison, DeLano 3-60; Houser, Garrett
3-11; White, Deonte 1-17; Petrick, Steve 1-4. Buffalo-
Lefebvre, Zac 2-43; Johnson, Marlyn 1-27; Patterson, Jaret
1-3; Marks, Kevin 1-(-4).
Time of Game: 2:48, Attendance: 18,412





# HEAD COACH LANCE LEIPOLD

Lance Leipold is in his fifth season as head coach of the Buffalo football team.

Leipold led the Bulls to a school-record 10-win campaign in 2018. The 10 wins, included a program-best 7-1 record in the Mid-American Conference, a MAC East Division title and the school's second trip to the MAC Championship game. Among the Bulls non-conference victories in 2018, included a 42-13 win at Rutgers, for the school's first-ever win over a Power 5 opponent. The Bulls earned an invitation

to the 2018 Dollar General Bowl for just their third bowl game berth in program history.

Leipold was named the 2018 Mid-American Conference Coach of the Year as well as a semifinalist for the George Munger College Coach of the Year Award, presented yearly by the Maxwell Football Club.

Buffalo had the finest offensive campaign in school history in 2018. The Bulls scored 484 points, 64 touchdowns and rolled up 5,803 yards of total offense on the season - all school records. Quarterback Tyree Jackson was named the MAC Offensive Player of the Year - the first UB player to ever win the award. Running back Jaret Patterson was named the MAC Freshman of the Year after becoming the first freshman in school history to rush for 1,000 yards in a season. The Bulls had a school-record 10 players named to the All-MAC team, including six on the first team.

In 2017, he guided the Bulls to a 6-6 record and bowl eligibility for just the third time as an FBS program. The six wins were the fourth most in a season since the Bulls made the move to the FBS ranks in 1999.

The Bulls featured an explosive offense in 2017 that ranked second in the Mid-American Conference, averaging 432 yards per game and led the MAC with 291 passing yards per outing. UB's 5,183 yards of total offense were the third most in school history for a single season. The Bulls produced 20 plays of 45 yards or more and those 20 plays came from 10 different players.

Buffalo posted key wins against Conference USA Champion Florida Atlantic as well as a nine-win Ohio team. The Bulls finished the season with three straight wins for the first time as an FBS program. In addition, UB's six losses were by a total of 29 points, including two one-point losses and a three-point, seven-overtime loss.

In 2016, Leipold led a very young squad, featuring 42 new players. The Bulls were the fourth most inexperienced team in the nation. Buffalo earned impressive wins over Army (a bowl team) and Akron. Buffalo had four players named to the All-MAC team.

In 2015, his first with the Bulls, Leipold led UB to a 5-7 mark. He became the first UB head coach to win five games in his first season since Bob Deming went 6-3 in 1969.

Included in the Bulls five wins was a victory at Florida Atlantic - Buffalo's first nonconference road win since the 2009 season. The Bulls won three road games in 2015 - the most in UB's FBS era (since 1999).

The Bulls had five players named to the All-MAC football team in 2015, led by tight end Matt Weiser who was also named an Academic All-American – becoming the first UB football player in the modern era to earn the distinction.

Leipold was named the 25th head coach in the history of the Buffalo football program on December 1, 2014.

Leipold came to UB from Wisconsin-Whitewater where he compiled an astounding 109-6 record and won six Division III National Championships over his eight seasons. A six-time National Coach of the Year, Leipold reached 100 career victories faster than any other coach in NCAA history – at any level.

Leipold has gathered multiple honors from as many as five football-related or-

ganizations. He earned his sixth American Football Coaches Association Division III Coach of the Year award in 2014. He has won the award more times than any active coach at any level. He passed the late Joe Paterno, who was a five-time recipient of the award.

In his first season as head coach at Whitewater, The Warhawks went 14-1 and won the national title. He led the Warhawks back to the national championship game in 2008, but they lost to Mount Union, 31-26. Wisconsin-Whitewater went 15-0, winning the national championship in 2009, 2010 and 2011 and won 46 straight games over that span. Following a 7-3 season in 2012, UWW went a perfect 15-0 and won the national championship in 2013 and followed with another perfect 15-0 season and a national title in 2014.

In Division III, where athletic scholarships aren't a part of the game, Leipold was able to recruit top-notch talent to the campus in southeastern Wisconsin. During his tenure, running back Justin Beaver earned the Gagliardi Trophy as the top player in Division III. Brent Allen earned the Division III Rimington Award as the top center. Jeff Schebler was the first recipient of the Fred Mitchell Award, given to the top placekicker in Division II or III. Tailback Levell Coppage earned D3football.com Offensive Player of the Year accolades, and Cole Klotz was selected D3football.com Defensive Player of the Year. Defensive back Jared Kiesow was named an NCAA Elite 88 Award winner. The Warhawks have piled up 56 All-America honors under Leipold's tutelage.

A native of Jefferson, WI, Leipold began his coaching career at Wisconsin-Whitewater in 1987 as a quarterbacks coach and then wide receivers coach. He moved to the University of Wisconsin from 1991-93 as a graduate assistant and helped the Badgers to a Big Ten title and a Rose Bowl appearance in 1993.

As an assistant coach at Division II Nebraska-Omaha from 1994-2000, Leipold helped turn the Mavericks from a 1-10 team in 1994 into three-time North Central Conference champions during his tenure. After being promoted to offensive coordinator in 2000, he moved on to the University of Nebraska, where he served for three seasons under current Ohio head coach Frank Solich. He was on the same staff as former UB head coach Turner Gill. The Cornhuskers competed in the national championship game in 2001 and earned bowl bids in 2002 and 2003.

He returned to Nebraska-Omaha to serve as associate head coach and offensive coordinator from 2004-06. The Mavericks finished 8-3 and won the conference championship each of his three seasons.

Leipold is a 1987 graduate of Wisconsin-Whitewater where he was a standout quarterback for the Warhawks. He ranks second in school history in career pass attempts (647), fourth in yards (4,277), sixth in completions (303) and tied for 10th with 27 touchdowns. He was inducted into the Whitewater Hall of Fame in 2003. He was inducted into the Wisconsin Football Coaches Association Hall of Fame in 2018.

He is a member of the AFCA Ethics Committee.

Leipold and his wife, Kelly, have a daughter, Lindsey, and a son, Landon. His daughter, Lindsey plays volleyball at Stetson University.

The Leipold File									
Year	School	Assignment							
2015-	Buffalo	Head Coach							
2007-14	Wisconsin-Whitewater	Head Coach							
2004-06	Nebraska-Omaha	Asst. Head Coach/Offensive Coord.							
2001-03	Nebraska	Administrative Assistant/Recruiting							
1994-00	Nebraska-Omaha	Assistant							
1991-93	Wisconsin	Graduate Assistant							
1990	Wiconsin-Whitewater	Assistant							
1989	Doane	Assistant							
1988	Wisconsin-Whitewater	Wide Receivers							
1987	Wisconsin-Whitewater	Quarterbacks							



### **Bulls Coaching Staff**

On the Field



Lance Leipold Head Coach



**Rob Ianello** Wide Receivers



**Scott Fuchs** Offensive Line



Alan Hensell Tight Ends



Jim Zebrowski Quarterbacks



Chris Simpson Linebackers



Jeff Burrow Safeties



**Brad McCaslin** Defensive Tackles



**Andy Kotelnicki** Offensive Coord.



In the Booth

**Brian Borland** Defensive Coord.



Taiwo Onatolu CBs/Special Teams



### **Bulls in the MAC Team Rankings**

Scoring offense	T-4th (38.0 ppg)
Scoring defense	T-2nd (10.0 ppg)
Total offense	7th (354.0 ypg)
Total defense	3rd (240.0 ypg)
Rushing offense	2nd (285.0 ypg)
Rushing defense	T-7th (148.0 ypg)
Passing offense	12th (69.0 ypg)
Pass defense	2nd (92.0 ypg)
Kickoff returns	6th (20.5 ypr)
Punt returns	8th (3.5 avg)
Net punting	9th (26.0 ypg)
Quarterback sacks	T-4th (2)
Penalties against	T-2nd (35.0 ypg)
Turnover margin	T-4th (+0)

### Bulls in the Top 10 MAC Individual Rankings

Rushing	Jaret Patterson (4th/90 ypg)
Pass Efficiency	Matt Myers (5th/174.0)
Scoring	Zac Lefebvre (T-1st/12.0)
Scoring (TDs)	Zac Lefebvre (T-1st/12)
Scoring (Kick)	Alex McNulty (T-4th/7.0)
Punting	Evan Finegan (9th/26.0)
Field Goals	Alex McNulty (T-3rd/1.0)
PAT Kicking Percentage	Alex McNulty (T-1st/100.0)
Sacks	Ledarius Mack (T-3rd/1.0)
	Malcolm Koonce (T-3rd/1.0)
Tackles for Loss	Ledarius Mack (T-1st/2.0)
	Malcolm Koonce (T-1st/2.0)
	James Patterson (T-7th/1.5)
Forced Fumbles	Malcolm Koonce (T-2nd/1.0)
Fumbles Recovered	Taylor Riggins (T-1st/1.0)

	2019 University at Buffalo Game-By-Game Starters											
	RMU	Penn State	Liberty	Temple	Miami	Ohio	Akron	СМО	EMU	Kent State	Toledo	BGSU
LT	Ksiezarczyk											
LG	Nosworthy											
С	Novitsky											
RG	Jack-Kurdyla											
RT	Awosika											
TE	Lefebvre											
WR												
WR												
	J. Molinich											
ΤB	Patterson											
FB												
QB	Myers											
WR	M. Johnson											
DE	Riggins											
DT	Wilson											
DT	Onwuka											
DE	Koonce											
LB	Patterson											
LB	Otwinowski											
LB	Wright											
CB	Washington											
S	Banks											
S	Hill											
CB	Russell											

### **NEW YORK'S PUBLIC POWERHOUSE**



	2019 Buffalo Game-by-Game Statistical Leaders										
Game/Result	Rushing	Passing	Receiving	Punting	FG's/PATs (Good)	Defense					
Aug. 29 Robert Morris W, 38-10	Patterson 12-90, TD Marks 13-75 Myers 4-47	Myers 5-10-0-69, 2 TDs	Lefebvre 2-43, 2 TD M. Johnson 1-27 J. Patterson 1-3	Finegan 2-52 26.0 (long 41)	McNulty 1-1 FG ( <u>40)</u> 4-4 PAT	Gross 3-4-7, TFL Patterson 3-2-5, 1.5 TFL Baker 3-1-4					
Sept. 7 at Penn State											
Sept. 14 at Liberty											
Sept. 21 Temple											
Sept. 28 at Miami											
Oct. 5 Ohio											
Oct. 19 at Akron											
Oct. 26 C. Michigan											
Nov. 2 at E Michigan											
Nov. 14 at Kent State											
Nov. 20 Toledo											
Nov. 29 BGSU											



### The Last Time...

Last 300 yd Passing Game:

Last 400 yd Passing Game:

Last 500 yd Passing Game:

Oct. 30, 2018 - Tyree Jackson vs. Miami (OH) (358)

Nov. 7, 2017 – Tyree Jackson vs. Bowling Green (406)

Last Time a UB Quarterback Has Thrown 3 Touchdowns:

Last Time a UB Quarterback Has Thrown 4 Touchdowns:

Oct. 30, 2018 – Tyree Jackson vs. Miami (OH) (3)

Oct. 7, 2017 – Drew Anderson vs. Western Michigan (597 yards)

**Last Shutout:** Oct. 12, 2013 – Buffalo 33, Western Michigan 0 Last Time Shut Out: Nov. 19, 2016 - at Western Michigan 38, Buffalo 0 **Last Overtime Game:** Oct. 7, 2017 - vs. Western Michigan, 71-68 (70T) **Last Overtime Win:** Sept. 24, 2016 - vs. Army, 23-20 (OT) **Last Overtime Loss:** Oct. 7, 2017 – vs. Western Michigan, 71-68 (70T) Last Kickoff Returned for a Touchdown: Oct. 5, 2013 – Devin Campbell vs. Eastern Michigan (96 yds) Last Punt Returned for a Touchdown: Sept. 5, 2015 - Jacob Martinez vs. Albany (86 yds) Last Interception Returned for a Touchdown: Nov. 11, 2015 – Cameron Lewis vs. Northern Illinois (68 yards) Last Fumble Returned for a Touchdown: Dec. 22, 2018 – Tyrone Hill vs. Troy (93 yards) Last 100 yard Rush Game: Nov. 23, 2018 – Emmanuel Reed at Bowling Green (109 yards, 15 att.) Last 200 yard Rush Game: Oct. 27, 2016 - Jordan Johnson vs. Akron (282 yards, 24 att.) Last UB Player To Score 4 or more rushing TDS/Game Oct. 26, 2013 – Branden Oliver vs. Kent State (5, 17, 38, 4) Last UB Player To Score 3 or more rushing TDS/Game Oct. 30, 2018 – Tyree Jackson vs. Miami (OH) (7, 5, 4) Last UB Rusher To Have 36 or More Carries In a Game Nov. 28, 2014 – Anthone Taylor at Massachusetts (237 yards, 36 att.) Last Time Two UB Rushers Have Gone Over 100 Yards: Oct. 6, 2018 – Kevin Marks at Central Michigan (167 yards, 18 att.) Jaret Patterson at Central Michigan (121 yards, 18 att.) Last Player to Have 10 or More Catches in a Game: Oct. 7, 2017 - Anthony Johnson vs. W. Michigan (11 rec., 195 yds) Last 100 yd Receiving Game: Nov. 30, 2018 - Anthony Johnson vs. Miami (OH) (7 rec., 124 yards) Last 200 yd Receiving Game: Oct. 30, 2018 – Anthony Johnson vs. Miami (OH) (8 rec., 238 yards) Last Receiver To Catch 3 TDs In One Game: Oct. 30, 2018 – Anthony Johnson vs. Miami (OH) (75, 20, 10) Last Receiver To Catch 4 or More TDs In One Game: Nov. 16, 2017 – Anthony Johnson at Ball State (21,14,11,56) Last Time Two UB Receivers Have Gone Over 100 Yards: Nov. 16, 2017 – Anthony Johnson at Ball State (7 rec., 153 yds) Antonio Nunn at Ball State (2 rec., 102 yds) Last Time Three UB Receivers Have Gone Over 100 Yards: Oct. 7, 2017 – Anthony Johnson vs. W. Michigan (11 rec., 195 yds) Kamathi Holsey vs. Western Michigan (6 rec., 143 yds)

K.J. Osborn vs. Western Michigan (7 rec., 138)

Sept. 1, 2018 – Tyree Jackson vs. Delaware State (6) Last Time a UB Quarterback Has Thrown 5+ Touchdowns: Sept. 1, 2018 – Tyree Jackson vs. Delaware State (6) Last Time a UB Quarterback Has Attempted 40 Passes: Oct. 20, 2018 – Tyree Jackson at Toledo (25-of-46) Last Time a UB Quarterback Has Completed 25 Passes: Oct. 20, 2018 – Tyree Jackson at Toledo (25-of-46) Last Successful Two-Point Conversion: Nov. 23, 2018 – Tyree Jackson pass to K.J. Osborn at Bowling Green Last Defensive Two-Point Conversion: Oct. 28, 2008 – Andrae Smith at Ohio on Kendric Hawkins blocked PAT Last 50-Yard Plus Field Goal: Oct. 12, 2013 – Patrick Clarke at Western Michigan (51 yards) Last kicker to record four or more field goals in a game: Oct. 20, 2007 – 4, A.J. Principe at Syracuse (31, 33, 29, 32) **Buffalo recorded a safety:** Sept. 19, 2015 - Nick Gilbo tackles ball carrier in the end zone at FAU A UB player recorded two interceptions Sept. 8, 2018 - Cameron Lewis at Temple A UB player recorded three or more interceptions Nov. 10, 2012 - Cortney Lester (3) vs. Western Michigan A UB player forced two or more fumbles in a game Nov. 7, 2017 – Chuck Harris vs. Bowling Green (2 FF) A UB player recovered two or more fumbles in a game Oct. 24, 2009 - Scott Pettigrew at Western Michigan (2 FR) A UB player recorded 15 or more tackles Sept. 29, 2018 - Khalil Hodge vs. Army (20 tackles) A UB player recorded 20 or more tackles Sept. 29, 2018 - Khalil Hodge vs. Army (20 tackles) A UB player recorded two or more sacks in a game Oct. 13, 2018 - Taylor Riggins vs. Akron (2.0 sacks) A UB player blocked a field goal

- A UB player blocked a neid goal Sept. 1, 2018 - Christian Gonzalez vs. Delaware State A UB player blocked an extra point
- Oct. 11, 2014 Dalton Barksdale at Eastern Michigan A UB player blocked a punt
- Aug. 29, 2019 Theo Anderson vs. Robert Morris Last blocked punt returned for a touchdown

Nov. 17, 2012 - Kyndal Minniefield at UMass (blocked by Adam Redden)



### 2019 University at Buffalo Football Roster

NO		DOC					
NO.	PLAYER	POS	CL	HT	WT	HOMETOWN	HS/PREVIOUS SCHOOL
1	Antonio Nunn	WR	Jr.	5-11	200	Tampa, FL	Jefferson
2 3	Theo Anderson	RB CB	Jr.	5-10 5-9	215 185	Largo, FL Charlotto NC	Indian Rocks Christian
3	Aapri Washington Daniel Lee	WR	So. Jr.	5-9 6-0	185	Charlotte, NC	Mountain Island Charter
4	Isaiah King	CB	So.	5-10	190	Breaux Bridge, LA Norfolk, VA	Breaux Bridge/Cisco College Norview
4	Trevor Bycznski	QB	50. Fr.	6-5	225	Berea, OH	Berea-Midpark
5	Kevin Marks	RB	So.	6-0	200	Norfolk, VA	Norview
5	Tim Terry, Jr.	LB	50. So.	6-2	220	Pittsburgh, PA	Central Catholic
6	Max Michel	LB	R-Fr.	6-2	220	Elizabeth, NJ	Elizabeth
7	Kyle Vantrease	QB	R-So.	6-3	220	Stow, OH	Stow-Munroe Falls
7	Dawun Hylton	S	So.	6-1	205	Opa-Locka, FL	American/Navy Prep
8	Dylan McDuffie	RB	R-Fr.	6-0	205	Amherst, NY	Sweet Home
8	Marcus Fuqua	S	Fr.	6-0	195	Southfield, MI	Southfield A&T
9	Dominic Johnson	ŴR	Jr.	6-5	225	Windsor, Ontario	Catholic Central
9	Joey Banks	S	Sr.	5-10	200	Sacramento, CA	Franklin/City College of San Francisco
10	Matt Myers	QB	R-Fr.	6-4	220	West Seneca, NY	West Seneca West
10	Trey Franklin	ĊB	Fr.	5-9	165	Robins, GA	Warner Robins
11	Wankeith Akin, Jr.	CB	So.	5-10	175	Roseland, NJ	Don Bosco Prep
12	Devon Russell	CB	Sr.	5-9	185	Newcastle, DE	Elkton Academy/Ellsworth CC
12	Aaron Chase	QB	Fr.	6-0	190	Lockport, NY	Starpoint
13	Tito Overton	WR	Jr.	5-10	185	Lyndhurst, OH	Brush
13	Sean Colgan	LB	Jr.	6-1	215	Goshen, NY	Goshen Central
14	Jelani Foster	WR	Fr.	6-1	200	Laurel, MD	St. Vincent Pallotti
14	Jackson Baltar	K/P	Fr.	5-11	165	Orlando, FL	Bishop Moore
15	Ali Abbas	CB	Jr.	5-10	180	Irvington, NJ	Irvington
16	LeMaro Smith, Jr.	WR	R-Fr.	6-3	200	Cleveland, OH	Cleveland Heights
16	Alex McNulty	K	R-Fr.	6-1	210	Rochester, NY	McQuaid Jesuit
17	Bernard Porter	WR	So.	6-3	180	Columbia, SC	Ridge View/Highland CC
17	Jahkeel Reef	CB	Fr.	5-10	170	Brooklyn, NY	Fort Hamilton
18	Roy Baker	CB	Jr.	6-2	200	Hialeah, FL	American
18	Trevor Wilson	WR	Fr.	5-11	190	Tallahassee, FL	Amos P. Godby
19	Javien Cuff	WR	Fr.	6-2	170	Vero Beach, FL	Vero Beach
19	Shemar Hayes	CB	Jr.	6-1	180	Rochester, NY	Aquinas Institute
20	James Patterson	LB	So.	6-0	230	Glendale, MD	Saint Vincent Pallotti
21	Justin Mulbah	LB	Jr.	5-11	220	Laurel, MD	Saint Vincent Pallotti
21	Tajay Ahmed	RB	Fr.	6-1	195	Lockport, NY	Starpoint/Canada Prep Academy
22	Mark Davis	CB	Fr.	6-2	175	Bradenton, FL	Braden River
23	Ron Cook, Jr.	RB	Fr.	5-7	190	Temple Hills, MD	St. John's College HS
24	Cory Gross, Jr.	S	R-Fr.	6-2	210	Rochester, NY	Brockport Tampa Catholic
25 26	Caleb Tate Jaret Patterson	LB RB	Fr. So.	6-0 5-9	205 195	Tampa, FL	Tampa Catholic Saint Vincent Pallotti
26 27		WR		5-9 6-1	195	Glendale, MD	
27	Steven Shoemaker Dev Lamour	S	So. Sr.	6-2	205	East Norwich, NY Montreal, Quebec	Oyster Bay Vanier College
20	Larry Robbins	CB	Fr.	5-8	175	Miami, FL	Miami Northwestern
30	Rich Miller	LB	Fr.	6-1	215	Detroit, MI	Martin Luther King
30	Josh Griffen	WR	So.	5-11	175	Glens Falls, NY	Glens Falls/Wagner
31	Kadofi Wright	LB	Jr.	6-3	225	Richmond, VA	Henrico
32	Owen Chambers	S	R-Fr.	5-10	185	Central Valley, NY	Monroe-Woodbury
33	Tyrone Hill	S	Jr.	6-1	205	Passaic, NJ	Don Bosco Prep
34	Ja'Varius Harrison	LB	R-So.	5-11	225	Quincy, FL	North Florida Christian
35	Max Bowden	WR	Fr.	6-0	200	Lockport, NY	Starpoint
36	Cole Burniston	TE	R-Fr.	6-3	240	Grimsby, Ontario	Canisius
37	Evan Davis	LS	Fr.	5-10	245	Fair Haven, NJ	Rumson-Fair Haven
38	Jackson Westfall	WR	Fr.	6-5	195	Pittsford, NY	Pittsford Mendon
39	Dylan Powell	CB	Jr.	6-3	205	Laurel, MD	St. Vincent Pallotti/ASA College
40	Evan Finegan	Р	So.	5-11	195	Sterling Heights, MI	Bishop Foley
42	Matt Otwinowski	LB	Sr.	6-2	225	LaPorte, IN	LaPorte
43	Liam O'Mara	RB	Fr.	6-1	180	Queensbury, NY	Queensbury
44	Jake Molinich	TE	Jr.	6-0	260	Pittsford, NY	Pittsford Sutherland
45	Evan Gantley	S	So.	5-11	185	Syracuse, NY	Onondaga Central
47	Wyatt Molinich	TE	Fr.	6-0	255	Pittsford, NY	Pittsford Sutherland
48	Fabian Weitz	LB	R-Fr.	6-0	220	Cologne, Germany	
49	Taylor Riggins	DE	Jr.	6-2	255	Webster, NY	Aquinas Institute/Massachusetts
50	Malcolm Koonce	DE	Jr.	6-3	250	Peekskill, NY	Archbishop Stepinac/Milford Academy
51	Zander Heim	DT	So.	6-3	290	Boca Raton, FL	Atlantic/Keiser University
52	Ledarius Mack	DE	Sr.	6-1	240	Vero Beach, FL	Lincoln Park Academy/ASA College
53	C.J. Bazile	DE	Fr.	6-3	255	Bayonne, NJ	Bayonne
54	DeShondrick Foxworth	DT	Sr.	6-1	295	Columbia, MS	East Marion/Jones County JC
55	Kyler Laing	DE	Fr.	6-1	230	Tallahasee, FL	Amos P. Godby

### 2019 BUFFALO BULLS FOOTBALL



NO.	PLAYER	POS	CL	нт	wт	HOMETOWN	HS/PREVIOUS SCHOOL
56	Jake Zimmer	LB	R-Fr.	6-1	230	Pennfield, NY	McQuaid Jesuit/Milford Academy
57	Jeremiah Riordan	LS	Jr.	6-2	215	Plymouth, MI	Detroit Jesuit
58	Alain Schaerer	OL	So.	6-3	290	Zurich, Switzerland	New Mexico Military Institute
59	Jake Fuzak	OL	Jr.	6-5	300	Williamsville, NY	Williamsville South
60	Trevor Cahill	OL	R-Fr.	6-6	300	Bohemia, NY	Connetquot
60	Brian Boyne	DE	Jr.	6-3	235	Glastonbury, NY	Glastonbury/New Hampshire
61	Dom Polizzi	OL	Fr.	6-1	295	Brockport, NY	Brockport
62	Mike Novitsky	OL	R-Fr.	6-5	295	Victor, NY	Victor
63	Austin Kunick	OL	Sr.	6-4	295	Victor, NY	Victor
64	Michael Kenefick	OL	Sr.	6-3	305	Buffalo, NY	Canisius
65	Tomas Jack-Kurdyla	OL	Sr.	6-4	300	Montreal, Quebec	Vanier College
66	Jacob Gall	OL	So.	6-2	305	Cincinnati, OH	Archbishop Moeller
67	Evin Ksiezarczyk	OL	50. Sr.	6-6	310	West Seneca, NY	West Seneca East
68	Christian Gonzalez	DT	Sr.	6-3	310	Newark, NJ	Shabazz
69	Gabe Wallace	OL	R-Fr.	6-6	315	Salmon Arm, BC	St. Andrews College
70	Nick Zikuski	OL	Fr.	6-3	285		
70		OL	So.	6-3 6-7	320	Binghamton, NY	Binghamton Orchard Park
71	Dan Kubik	OL	50. Sr.	6-7 6-4	320 300	Orchard Park, NY	
	Paul Nosworthy	OL		6-4 6-5	300	Baldwin, NY	Baldwin/Grambling State
73	Kayode Awosika		Jr.			Plymouth, MN	Maple Grove
74 75	Bence Polgar	OL OL	Fr.	6-3 6-3	305 315	Wayne Hills, NJ	Wayne Hills Parkview/South Carolina
	Trey Derouen		Gr.			Lilburn, GA	
76	Anthony Laudicina	OL	Fr.	6-6	285	Villanova, PA	Radnor
77 78	Caelan Shepard Dan Clifford	OL OL	Fr.	6-6	320 305	Annapolis, MD	Broadneck
			Gr.	6-4 6-3		Hoboken, NJ	Hoboken/Wagner
79	Jack Klenk	OL	Jr.		300	Pittsford, NY	Pittsford Sutherland
80	Tyler Stephens	TE	Fr.	6-6	240	Newton Falls, OH	LaBrae
82	Taiyo Iburi-Bethel	WR	Fr.	5-10	170	Batavia, NY	Batavia
83	Marlyn Johnson	WR	Fr.	6-4	194	Ambler, PA	The Peddie School
84	Levi Shetler	WR	Sr.	6-4	198	Paris, TX	Chisum/Hardin Simmons University
85	Julien Bourassa	TE	So.	6-6	255	Laval, Quebec	Cegep de Vieux Montreal
86	Carlton Todd	WR	Jr.	5-11	175	Waterloo, IA	Waterloo West/Iowa Central CC
87	Jovany Ruiz	WR	Jr.	6-0	190	Fredonia, NY	Fredonia
89	Zac Lefebvre	TE	Jr.	6-6	240	Victor, NY	Victor
90	Ahmad Holloway	DT	So.	6-4	310	Brooklyn, NY	Clarence/Erie CC
91	Eddie Wilson	DT	So.	6-4	320	Jersey City, NJ	Hoboken/Milford Academy
92	Ronald McGee	DT	So.	6-3	300	Sumter, SC	Sumter/Highland Park CC
93	Chibueze Onwuka	DT	So.	6-0	290	Bowie, MD	Eleanor Roosevelt
94	Eric Black	DE	So.	6-3	245	Henrietta, NY	Rush-Henrietta
95	Tyrece Woods, Jr.	DT	Fr.	6-2	285	Detroit, MI	Martin Luther King
95	Garrett Selover	K	Fr.	5-11	170	Baldwinsville, NY	Baker
96	Jordan Avissey	DE	Fr.	6-5	265	Paris, France	Cegep de Thetford (Quebec)
97	Atunaisa Vainikolo	DT	Sr.	6-2	275	Kihel, HI	Maui/Mt. San Antonio College
98	Georell Kidd	DT	Fr.	6-2	260	Miami, FL	Miami Northwestern
99	Frendy Darelus	DE	So.	6-5	250	Fort Lauderdale, FL	Dillard

Head Coach: Lance Leipold (5th year) Assistants: Andy Kotelnicki (offensive coordinator/running backs), Brian Borland (defensive coordinator/cornerbacks), Rob Ianello (associate head coach/recruiting coordinator/wide receivers), Alan Hensell (tight ends), Chris Simpson (linebackers), Taiwo Onatolu (defensive ends/special teams), Jim Zebrowski (co-offensive coordinator/quarterbacks), Scott Fuchs (offensive line), Jeff Burrow (safeties), Brad McCaslin (defensive tackles)

Disvers	Pronu	nciations	
Players Ali Abbas	_Ah-bahs	Coaching Staff	
Kayode Awosika	Ky-odee Aw-O-seeka	Lance Leipold	
C.J. Bazile	Ba-ZEEL	Scott Fuchs	
	Bi-ZIN-ski	Rob Ianello	Eye-a-nell-oh
Trey Derouen	De-RON	Andy Kotelnicki	Koh-tul-nicky
Jake Fuzak	Few-zack		
Tomas Jack-Kurdyla	Toe-mas Jack-KUR-dee-la		
	Ki-ZAR-zack		
Anthony Laudicini	Law-dee-cee-na		
Zac Lefebvre	Le-FAVE		
Max Michel			
Chibueze Onwuka			
Matt Otwinowski	OT-win-owski		
Devon Russell			
Atunaisa Vainikolo	ATU-niece-ah Vine-e-kolo		
Aapri Washington	Ah-pree		



# University History

### Here is how the years add up to something big.

Through a steady succession of big ideas, big ventures and big achievements, UB has advanced dramatically over the past century and a half. Starting in 1846 as a small, private medical school, we've grown to become the largest institution in the State University of New York system, and we're charging toward world renown as a top-rated public research university. Our history is proud and prodigious—just like UB itself.

### Through continual growth

First was medicine, then pharmacy, followed by law and dentistry: UB in its earliest days was a series of professional schools. The creation of the College of Arts and Sciences (CAS) in 1913 made the university all the richer with its focus on the arts and humanities, natural sciences and social sciences. Students today can choose from 13 schools and colleges, of which CAS is the largest, with 27 departments.

### By breaking new ground

As UB has evolved through the decades, so has our physical presence. The original downtown medical school moved north in 1953 to join the largely E.B. Green-designed Main Street Campus (now the South Campus). Land for the North Campus in suburban Amherst was purchased in 1964. Our newest campus, in downtown Buffalo, has brought the medical school full circle, this time to anchor the city's first academic medical center.

The University at Buffalo has been a member of the prestigious Association of American Universities since 1989.



### Through pioneering progress


Major discoveries are nothing new to UB. From the invention of the implantable cardiac pacemaker to the sequencing of the genome of a common coffee plant, our history is one of continual breakthroughs and innovations by big thinkers in relentless pursuit of answers. Over the years, UB faculty have won the Nobel Prize, the Pulitzer Prize, the National Book Award, the National Medal of Science and the National Medal of Technology.

## With an ever-expanding vista

UB has always been international in outlook and reach. In 1980, we were the first U.S. university to partner with a Chinese university following the normalization of relations between the two countries, and have since founded ongoing partnerships in Singapore, India, Poland, Latvia, Japan and Canada. Meanwhile, UB is consistently among the top 20 universities in the country for international student enrollment.

### With an eye on the future

Throughout the years, leadership has maintained an ever-evolving and ambitious vision for UB. "UB 2020" was launched in 2004 to increase our economic impact, invest in student growth, foster innovative partnerships and advance research that improves life for people across the globe. The related Communities of Excellence initiative, launched in 2015, leverages our passion for innovation and commitment to collaboration to address the most challenging issues facing the planet today.



1846: The UB Medical School is founded in downtown Buffalo

Buffalo 1886: The School of Pharmacy is established,

Pharmacy is established, with the schools of law and dentistry to follow

1930: UB more fully coalesces on what is now known as the South Campus

1953: UB opens three dormitories to become a residential university

1962: The University of Buffalo merges with the State University of New York

1968: Ground is broken in Amherst on what will become UB's largest campus

2013: Ground is broken in downtown Buffalo for the Jacobs School of Medicine and Biomedical Sciences

### DID YOU KNOW? |-

UB has presidential connections! Millard Fillmore, a lawyer and congressman, was named UB's first chancellor in 1846. Still acting in that capacity, he was sworn in as 13th president of the United States on July 10, 1850.



UNIVERSITY ARCHIVES | 716.645.2916 | LIB-ARCHIVES@BUFFALO.EDU | LIBRARY.BUFFALO.EDU/ARCHIVES/

### **NEW YORK'S PUBLIC POWERHOUSE**





# The Academic Experience

### Here is how we prepare you to take on the world.

A college education is more than a degree—it's a journey of personal transformation. The University at Buffalo is with you every step of the way, with an engaged and inspiring faculty, outstanding resources, unlimited opportunities and constant, caring support. UB students graduate as confident, independent thinkers and doers, ready to make their mark.

### Through unlimited choices, and the freedom to forge your own path

We offer more than 375 academic programs—the largest menu of academic choices in New York State including 100+ undergraduate degrees. Choose a program, or design your own. That's par for the course at UB and one reason our students stand out: publishing research studies, launching companies, designing a Mars rover for NASA—all before graduating from college.

## With real-world, hands-on experience

Study glaciers in the Arctic with a leading climate change expert. Pitch your business plan to local investors and CEOs. UB students experience hands-on learning in every discipline, through internships, service learning, alternative spring break, study abroad, entrepreneurial programs, hackathons and more. Whatever your passion, we can connect you to others who share it, and give you the means to pursue it.

From the largest multi-venue performing and visual arts facility in Western New York (below) to a leading academic supercomputing facility, our resources aren't just cutting edge; they are as diverse and rich as our community.



### By providing a solid platform from which to soar


With an emphasis on critical thinking, ethical reasoning, a global perspective and robust communication skills, the UB Curriculum–our core academic experience–was designed to give you the tools you'll need to succeed in a diverse and dynamic world.

# Through a culture of support and collaboration

At UB, we believe in the power of teamwork. Through our innovative Center for Undergraduate Research and Creative Activities, even freshmen participate in faculty-led research. The Academies—living-learning communities for professors and students who share an academic interest—make learning at UB a more intimate experience. Our Finish in 4 program, which offers personal advising, tutoring services and a customized roadmap to graduation, helps students complete their studies on time—or the remaining tuition is on us.

## By being international to the core

**5** Diversity is a hallmark of a UB education, and has been for decades. Consistently ranked among the top 20 U.S. public universities in international enrollment—and with faculty from every region in the world—UB provides students access to a rich variety of multicultural experiences and environments, both on campus and through our 80-plus study abroad programs. This translates into unique partnerships and a deep understanding of diverse viewpoints among our graduates—global citizens who live and work in 146 countries.



- Member of Association of American Universities
- Most comprehensive campus in the State University of New York (SUNY) system
- 13 schools and colleges, including SUNY's only schools of architecture and law
- Student-faculty ratio: 13 to 1
- Libraries and special collections with more than 3.6 million volumes
- 198 faculty members awarded the SUNY Chancellor's Award for Excellence in Teaching the most of any SUNY institution

### DID YOU KNOW? 🖡 🛏

UB is investing \$25 million into its three Communities of Excellence, which bring together faculty, students and staff to tackle urgent global challenges, such as how to design more sustainable building materials for the future, and how to ensure better and more equitable access to health care, food and clean drinking water.

University at Buffalo The State University of New York



### Buffalo Game Results (as of Sep 02, 2019) All games

Date	Opponent		Score	Overall	Conference	Time	Attend
Aug 29, 2019	ROBERT MORRIS	W	38-10	1-0	0-0	2:48	18412



### Buffalo Overall Team Statistics (as of Sep 02, 2019) All games

Team Statistics	UB	OPP
SCORING	38	10
Points Per Game	38.0	10.0
Points Off Turnovers	3	0
FIRST DOWNS	21	11
Rushing	15	7
Passing	2	3
Penalty	4	1
RUSHING YARDAGE	285	148
Yards gained rushing	291	168
Yards lost rushing	6	20
Rushing Attempts	47	45
Average Per Rush	6.1	3.3
Average Per Game	285.0	148.0
	3	140.0
TDs Rushing		
PASSING YARDAGE	69	92
Comp-Att-Int	5-10-0	7-9-0
Average Per Pass	6.9	10.2
Average Per Catch	13.8	13.1
Average Per Game	69.0	92.0
TDs Passing	2	0
TOTAL OFFENSE	354	240
Total Plays	57	54
Average Per Play	6.2	4.4
Average Per Game	354.0	240.0
KICK RETURNS: #-Yards	2-41	1-16
PUNT RETURNS: #-Yards	2-7	0-0
INT RETURNS: #-Yards	0-0	0-0
KICK RETURN AVERAGE	20.5	16.0
PUNT RETURN AVERAGE	3.5	0.0
INT RETURN AVERAGE	0.0	0.0
FUMBLES-LOST	2-1	1-1
PENALTIES-Yards	4-35	8-69
Average Per Game	35.0	69.0
PUNTS-Yards	2-52	5-129
Average Per Punt	26.0	25.8
Net punt average	26.0	24.4
KICKOFFS-Yards	7-440	3-161
Average Per Kick	62.9	53.7
Net kick average	39.1	31.7
TIME OF POSSESSION/Game	27:11	32:49
3RD-DOWN Conversions	7/11	6/15
3rd-Down Pct	64%	40%
4TH-DOWN Conversions	0/0	1/1
4th-Down Pct	0%	100%
SACKS BY-Yards	2-9	0-0
MISC YARDS	0	0-0
TOUCHDOWNS SCORED	5	1
FIELD GOALS-ATTEMPTS	1-1	1-1
ON-SIDE KICKS		0-0
RED-ZONE SCORES	0-0 (F F) 100%	
	(5-5) 100%	$(1-1)\ 100\%$
RED-ZONE TOUCHDOWNS	(4-5) 80%	(0-1) 0%
PAT-ATTEMPTS	(5-5) 100%	(1-1) 100%
ATTENDANCE	18412	0
Games/Avg Per Game	1/18412	0/0
Neutral Site Games		0/0
Score by Quarters 1st 2nd 3rd 4th 01	r Total	

Score by Quarters	ISU	zna	Sru	4th	01	ισται
Buffalo	21	7	10	0	0	38
Opponents	7	3	0	0	0	10



### Buffalo Overall Individual Statistics (as of Sep 02, 2019) All games

Rushing	g	att	gain I	oss	net avg	td	lg avg/g
PATTERSON, Jare	1	12	90	0	90 7.5	1	29 90.0
MARKS, Kevin	1	13	75	0	75 5.8	0	13 75.0
MYERS, Matt	1	4	47	0	4711.8	1	33 47.0
MCDUFFIE, Dylan	1	4	27	0	27 6.8	0	21 27.0
ANDERSON, Theo	1	6	28	2	26 4.3	0	13 26.0
COOK, Ron	1	7	24	0	24 3.4	1	6 24.0
VANTREASE, Kyle	1	1	0	4	-4 -4.0	0	0 -4.0
Total	1	47	291	6	285 6.1	3	33285.0
Opponents	1	45	168	20	148 3.3	1	28148.0

Passing	g	effic	comp-att-in	pct	yds	td	lg	avg/g
MYERS, Matt	11	73.96	5-10-0	50.0	69	2	40	69.0
Total	11	73.96	5-10-0	50.0	69	2	40	69.0
Opponents	11	63.64	7-9-0	77.8	92	0	34	92.0

Receiving		no.	yds	avg	td	lg	avg/g
LEFEBVRE, Zac	1	2	43	21.5	2	40	43.0
JOHNSON, Marlyn	1	1	27	27.0	0	27	27.0
PATTERSON, Jare		1	3	3.0	0	3	3.0
MARKS, Kevin	1	1	-4	-4.0	0	0	-4.0
Total	1	5	69	13.8	2	40	69.0
Opponents	1	7	92	13.1	0	34	92.0

Punt Returns	no.	yds	avg	td	lg
ANDERSON, Theo	2	7	3.5	0	0
Total	2	7	3.5	0	0
Opponents	0	0	0.0	0	0
Interceptions	no.	yds	avg	td	١a
	-				lg
Total	0	0	0.0	0	0
Opponents	0	0	0.0	0	0
Kick Returns	no.	yds	avg	td	lg
Kick Returns BOURASSA, Julie	<b>no.</b> 1		<b>avg</b> 11.0	<b>td</b> 0	<b>lg</b> 11
		11			
BOURASSA, Julie	1	11 30	11.0	0	11
BOURASSA, Julie OVERTON, Tito	1 1	11 30 41	11.0 30.0	0 0	11 30
BOURASSA, Julie OVERTON, Tito Total	1 1 2	11 30 41	11.0 30.0 20.5	0 0 0	11 30 30
BOURASSA, Julie OVERTON, Tito Total	1 1 2	11 30 41	11.0 30.0 20.5	0 0 0	11 30 30
BOURASSA, Julie OVERTON, Tito Total Opponents	1 1 2 1	11 30 41 16	11.0 30.0 20.5 16.0	0 0 0 0	11 30 30 16





### Buffalo Overall Individual Statistics (as of Sep 02, 2019) All games

				PAT	Г				
Scoring	td	fg	kick	rush	rcv	pass	dxs	af	pts
LEFEBVRE, Zac	2	-	-	-	-	-	-	-	12
MCNULTY, Alex	-	1-1	4-4	-	-	-	-	-	7
COOK, Ron	1	-	-	-	-	-	-	-	6
MYERS, Matt	1	-	-	-	-	-	-	-	6
PATTERSON, Jare	1	-	-	-	-	-	-	-	6
BALTAR, Jackson	-	-	1-1	-	-	-	-	-	1
Total	5	1-1	5-5	-	-	-	-	-	38
Opponents	1	1-1	1-1	-	-	-	-	-	10

Total Offense	gr	olays	rush	pass	total avg/g
MYERS, Matt	1	14	47	69	116116.0
PATTERSON, Jare	1	12	90	0	90 90.0
MARKS, Kevin	1	13	75	0	75 75.0
MCDUFFIE, Dylan	1	4	27	0	27 27.0
ANDERSON, Theo	1	6	26	0	26 26.0
COOK, Ron	1	7	24	0	24 24.0
VANTREASE, Kyle	1	1	-4	0	-4 -4.0
Total	1	57	285	69	354354.0
Opponents	1	54	148	92	240240.0

7 44062.9 6 016.039.1

3 161 53.7 1 0 20.5 31.7 33

25

Field Goals	fg pct.01-19	20-29 30-39 40-49 50-99 l	g blk	Punting	no.	yds avg	lg	tb	fc i	2050	+ blk
MCNULTY, Alex	1-1 100. 0-0	0-0 0-0 1-1 0-0 4	0 0	FINEGAN, Evan	2	5226.0	41	0	1	2	0 0
				Total	2	5226.0	41	0	1	2	0 0
FG Sequence	Buffalo	Opponents		Opponents	5	12925.8	44	0	1	2	01
Robert Morris	(40)	(28)									
	. ,			Kickoffs	no.	yds avg	tb	ob	retn	net	ydln
Numbers in (parer	ntheses) indicate f	ield goal was made.		MCNULTY, Alex	6	37562.5	5	0			
, i i i i i i i i i i i i i i i i i i i		-		BALTAR, Jackson	1	6565.0	1	0			

Total

Opponents

### Buffalo Overall Individual Statistics (as of Sep 02, 2019) All games

All Purpose	g	rush	rcv	pr	kr	ir	total avg/g
PATTERSON	1	90	3	0	0	0	93 93.0
MARKS, Kevi	1	75	-4	0	0	0	71 71.0
MYERS, Matt	1	47	0	0	0	0	47 47.0
LEFEBVRE,	1	0	43	0	0	0	43 43.0
ANDERSON,	1	26	0	7	0	0	33 33.0
OVERTON, T	1	0	0	0	30	0	30 30.0
JOHNSON,	1	0	27	0	0	0	27 27.0
MCDUFFIE,	1	27	0	0	0	0	27 27.0
COOK, Ron	1	24	0	0	0	0	24 24.0
BOURASSA,	1	0	0	0	11	0	11 11.0
VANTREASE	1	-4	0	0	0	0	-4 -4.0
Total	1	285	69	7	41	0	402402.0
Opponents	1	148	92	0	16	0	256256.0



			Та	ckles		Sacks	Pass	defens	е	Fumbles		blkd	
# Defensive Leaders	gp	ua	а	tot	tfl/yds	no-yds	int-yds	brup	qbh	rcv-yds	ff	kick	saf
24 GROSS, Cory	1	3	4	7	0.5-1								
20 PATTERSON, Jame	1	3	2	5	1.5-3								
42 OTWINOWSKI, Mat	1	3	1	4									
18 BAKER, Roy	1	3	1	4									
49 RIGGINS, Taylor	1	3	1	4						1-0			
6 MICHEL, Max	1	1	2	3									
91 WILSON, Eddie	1	2	1	3									
33 HILL, Tyrone	1	2	1	3				1					
93 ONWUKA, Chibuez	1	3		3									
12 RUSSELL, Devon	1	2	1	3									
50 KOONCE, Malcolm	1	3		3	2.0-6	1.0-4					1		
9 BANKS, Joey	1	1	1	2									
94 BLACK, Eric	1	2		2									
95 WOODS, Tyrece	1		2	2									
52 MACK, Ledarius	1	2		2	2.0-7	1.0-5							
54 FOXWORTH, DeSho	1	2		2	1.0-2								
39 POWELL, Dylan	1		1	1									
5A TERRY, Tim	1	1		1									
4 KING, Isaiah	1	1		1									
3 WASHINGTON, Aap	1	1		1									
34 HARRISON, Ja'Va	1		1	1									
96 AVISSEY, Jordan	1	1		1									
31 WRIGHT, Kadofi	1	1		1									
30 MILLER, Rich	1		1	1									
97 VAINIKOLO, Atun	1	1		1									
2 ANDERSON, Theo	1							<u> </u>				1	
Total	1	41	20	61	7-19	2-9		1		1-0	1	1	
Opponents	1	42	14	56	2-6	0-0		1		1-0			

### Buffalo Overall Defensive Statistics (as of Sep 02, 2019) All games



### Buffalo Team Game-by-Game (as of Sep 02, 2019) All games

### TEAM STATISTICS

		F	Rushir	g	R	eceivi	ng	Pas	sing	Kic	k Ret	urns	Punt Returns				tot	
Date	Opponent	no.	yds	td Ig	no.	yds	td Ig	cmp-att-int	yds	td Ig	no.	yds	td Ig	no.	yds	td	lg	off
Aug 29	ROBERT MORRIS	47	285	3 33	5	69	2 40	5-10-0	69	2 40	2	41	0 30	2	7	0	0	354
		47	285	3 33	5	69	2 40	5-10-0	69	2 40	2	41	0 30	2	7	0	0	354
Opponents		45	148	1 28	7	92	0 34	7-9-0	92	0 34	1	16	0 16	0	0	0	0	240

Games: 1 • Avg/rush: 6.1 • Avg/catch: 13.8 • Pass effic: 173.96 • KR avg: 20.5 • PR avg: 3.5 • All purpose avg/game: 402.0 • Total offense avg/game

	Tackles				Sacks	Fui	mble	Pass Defense			blkd	PAT Attempts					
Date Opponent	ua	а	total	tfl-yds	no-yds	ff	fr-yds	int-yds	qbh	brup	kick	kick r	ush	rcv	saf	t/o	pts
Aug 2 ROBERT MORRIS	41	20	61	7.0-19	2.0-9	1	1-0	0-0	0	1	1	5-5	0	0	0	3	38
	41	20	61	7.0-19	2.0-9	1	1-0	0-0	0	1	1	5-5	0	0	0	3	38
Opponents	42	14	56	2.0-6	0.0-0	0	1-0	0-0	0	1	0	1-1	0	0	0	0	10

				Pur	nting		Field	Goals	Kickoffs							
Date Opponent	no.	yds	avg	long	blkd	tb	fc	50+	i20	m d-att	long blkd	no.	yds	avg	tb	ob
Aug 2 ROBERT MORRIS	2	52	26.0	41	0	0	1	0	2	1-1	40 0	7	440	62.9	6	0
	2	52	26.0	41	0	0	1	0	2	1-1	40 0	7	440	62.9	6	0
Opponents	5	129	25.8	44	1	0	1	0	2	1-1	28 0	3	161	53.7	1	0

# Buffalo Opponent Game-by-Game (as of Sep 02, 2019) All games

### **OPPONENT STATISTICS**

		F	Rushin	g	R	eceivi	ng	Pas	Kic	k Ret	urns	1	Punt	;	tot				
Date	Opponent	no.	yds	td Ig	no.	yds	td Ig	cmp-att-int	yds	td Ig	no.	yds	td	lg n	o. y	yds	td	lg	off
Aug 29	ROBERT MORRIS	45	148	1 28	7	92	0 34	7-9-0	92	0 34	1	16	0 ′	6	0	0	0	0	240
		45	148	1 28	7	92	0 34	7-9-0	92	0 34	1	16	0 ′	6	0	0	0	0	240
Buffalo		47	285	3 33	5	69	2 40	5-10-0	69	2 40	2	41	0 3	0	2	7	0	0	354

Games: 1 • Avg/rush: 3.3 • Avg/catch: 13.1 • Pass effic: 163.64 • KR avg: 16.0 • All purpose avg/game: 256.0 • Total offense avg/gm: 240.0

	Tackles				Sacks Fumble Pa				Pass Defense blkd			ΡΑΤΑ	ttemp	ots	off		
Date Opponent	ua	а	total	tfl-yds	no-yds	ff	fr-yd	s int-yd	s qbh b	orup	kick	kick	rush	rcv	saf	t/o	pts
Aug 2 ROBERT MORRIS	42	14	56	2.0-6	0.0-0	0	1-(	) 0-	0 0	1	0	1-1	0	0	0	0	10
	42	14	56	2.0-6	0.0-0	0	1-(	) 0-	) ()	1	0	1-1	0	0	0	0	10
Buffalo	41	20	61	7.0-19	2.0-9	1	1-(	0-	0 0	1	1	5-5	0	0	0	3	38
						•		•		•					•		
				Pun	ting				Fie	ld G	oals			Kic	koffs		
Date Opponent	no.	yds	avg	long	blkd	tb	fc	50+ i2	0 md-a	tt lo	ong bli	kd no	). yo	ls	avg	tb	ob
Aug 2 ROBERT MORRIS	5	129	25.8	44	1	0	1	0	2 1-	1	28	0	3 16	61	53.7	1	0
	5	129	25.8	44	1	0	1	0	2 1-	1	28	0	3 16	61	53.7	1	0
Buffalo	2	52	26.0	41	0	0	1	0	2 1-	1	40	0	7 44	0	62.9	6	0



### Buffalo Game Superlatives (as of Sep 02, 2019) All games

### **INDIVIDUAL GAME HIGHS**

Rushes	13	MARKS, Kevin vs Robert Morris (Aug 29, 2019)
Yards Rushing	90	PATTERSON, Jare vs Robert Morris (Aug 29, 2019)
TD Rushes	1	PATTERSON, Jare vs Robert Morris (Aug 29, 2019)
	1	COOK, Ron vs Robert Morris (Aug 29, 2019)
	1	MYERS, Matt vs Robert Morris (Aug 29, 2019)
Long Rush	33	MYERS, Matt vs Robert Morris (Aug 29, 2019)
Pass attempts	10	MYERS, Matt vs Robert Morris (Aug 29, 2019)
Pass completions	5	MYERS, Matt vs Robert Morris (Aug 29, 2019)
Yards Passing	69	MYERS, Matt vs Robert Morris (Aug 29, 2019)
TD Passes	2	MYERS, Matt vs Robert Morris (Aug 29, 2019)
Long Pass	40	MYERS, Matt vs Robert Morris (Aug 29, 2019)
Receptions	2	LEFEBVRE, Zac vs Robert Morris (Aug 29, 2019)
Yards Receiving	43	LEFEBVRE, Zac vs Robert Morris (Aug 29, 2019)
TD Receptions	2	LEFEBVRE, Zac vs Robert Morris (Aug 29, 2019)
Long Reception	40	LEFEBVRE, Zac vs Robert Morris (Aug 29, 2019)
Field Goals	1	MCNULTY, Alex vs Robert Morris (Aug 29, 2019)
Long Field Goal	40	MCNULTY, Alex vs Robert Morris (Aug 29, 2019)
Punts	2	FINEGAN, Evan vs Robert Morris (Aug 29, 2019)
Punting Avg	26.0	FINEGAN, Evan vs Robert Morris (Aug 29, 2019)
Long Punt	41	FINEGAN, Evan vs Robert Morris (Aug 29, 2019)
Punts inside 20	2	FINEGAN, Evan vs Robert Morris (Aug 29, 2019)
Long Kickoff Return	30	OVERTON, Tito vs Robert Morris (Aug 29, 2019)
Tackles	7	GROSS, Cory vs Robert Morris (Aug 29, 2019)
Sacks	1.0	KOONCE, Malcolm vs Robert Morris (Aug 29, 2019)
	1.0	MACK, Ledarius vs Robert Morris (Aug 29, 2019)
Tackles For Loss	2.0	KOONCE, Malcolm vs Robert Morris (Aug 29, 2019)
	2.0	MACK, Ledarius vs Robert Morris (Aug 29, 2019)
	- 1	,



### Buffalo Red-Zone Results (as of Sep 02, 2019) All games

### Buffalo Inside Opponent Red-Zone

			Times	Times	Total		Rush	Pass	FGs		Failed to score inside RZ				
Date	Opponent	Score	In RZ	Score	Pts	TDs	TDs	TDs	Made	FGA	Dow	Int	Fum	Half	Gam
Aug 29, 201	ROBERT MORRIS	38-10	5	5	31	4	3	1	1	0	0	0	0	0	0
	Totals		5	5	31	4	3	1	1	0	0	0	0	0	0
	5 of 5 (100.0%)														

### **Opponents Inside Buffalo Red-Zone**

			Times	Times	Total		Rush	Pass	FGs		Failed to score inside RZ				
Date	Opponent	Score	In RZ	Score	Pts	TDs	TDs	TDs	Made	FGA	Dow	Int	Fum	Half	Gam
Aug 29, 201	<b>ROBERT MORRIS</b>	38-10	1	1	3	0	0	0	1	0	0	0	0	0	0
	Totals		1	1	3	0	0	0	1	0	0	0	0	0	0
	1 of 1 (100.0%)														