

2014-15 @PENNSTATEMBB NOTES

GoPSUsports.com / pennstatebasketball @PennStateMBB







CONTACT: Alissa Clendenen | 814-863-3163 (o) | 814-777-5126 (c) | @GoPSUAlissaC

PENN STATE vs. MICHIGAN

Tuesday, Jan. 6, 2015 | 7 p.m. | Bryce Jordan Center | University Park, Pa.

SCHEDULE/RESULTS					
DATE		OPPONENT	TV	TIME/RESULT	
N14	Fri.	MORGAN STATE	BTN+	W, 61-48	
N16	Sun.	FORDHAM	BTN	W, 73-54	
N20	Thu.	vs. Charlotte ¹	ESPNU	L, 106-97 (2ot)	
N21	Fri.	vs. Cornell ¹	ESPN3	W, 72-71	
N23	Sun.	Southern California ¹	ESPN3	W, 63-61	
N25	Tue.	AKRON ²	ESPN3	W, 78-72	
N28	Fri.	at Bucknell		W, 88-80	
D3	Wed.	VIRGINIA TECH ³	ESPNU	W, 61-58	
D6	Sat.	at Marshall	CBSS	W, 73-69	
D10	Wed.	DUQUESNE	BTN	W, 64-62	
D14	Sun.	GEORGE WASHINGTON	ESPN3	W, 64-51	
D20	Sat.	DREXEL (PPL Center)	ESPN3	W, 73-68	
D22	Mon.	DARTMOUTH	BTN+	W, 69-49	
D31	Wed.	at Wisconsin	BTN	L, 89-72	
J3	Sat.	at Rutgers	ESPN2	L, 50-46	
J6	Tue.	MICHIGAN	BTN	7 p.m.	
J13	Tue.	at Indiana	BTN	7 p.m.	
J17	Sat.	PURDUE	ESPNU	1 p.m.	
J21	Wed.	at Michigan State	BTN	7 p.m.	
J24	Sat.	RUTGERS	ESPNU	Noon	
J28	Wed.	MINNESOTA	BTN	7 p.m.	
J31	Sat.	at Illinois	BTN	1 p.m.	
F4	Wed.	at Maryland	BTN	8:30 p.m.	
F7	Sat.	NEBRASKA	ESPNU	4 p.m.	
F11	Wed.	at Ohio State	BTN	7 p.m.	
F14	Sat.	MARYLAND	BTN	8:30 p.m.	
F18	Wed.	WISCONSIN	BTN	7 p.m.	
F21	Sat.	at Northwestern	ESPNU	3 p.m.	
F28	Sat.	IOWA	ESPNU	6 p.m.	
M4	Wed.	OHIO STATE	BTN	6 p.m.	
M8	Sun.	at Minnesota	CBS/BT		

B1G TOURNAMENT - Chicago, III. (United Center)

M11	Wed.	First Round
M12	Thu.	Second Round
M13	Fri.	Quarterfinals
M14	Sat.	Semifinals
M15	Sun.	Final

1 - Charleston Classic (Charleston, S.C.)

2 - Charleston Classic (University Park, Pa.)

3 - B1G/ACC Challenge (University Park, Pa.)

SINGLE PLAYS

Home Michigan Indiana Purdue Michigan State Nebraska Illinois

Northwestern

GAME 16

PENN STATE NITTANY LIONS 2014-15 Record:



12-3, 0-2 Big Ten

Last Game L, 50-46 at Rutgers

Head Coach Patrick Chambers Career Record 92-90/6th season Record @ PSU 50-62/4th season

Top Players

D.J. Newbill (21.4 ppg, 4.6 rpg, 3.1 apg) Brandon Taylor (10.0 ppg, 6.3 rpg, 1.0 bpg) MICHIGAN WOLVERINES

2014-15 Record:

Last Game L, 64-51 at Purdue

8-6, 1-1 Big Ten

John Beilein **Head Coach** 709-418/37th season Career Record Record @ School 158-100/8th season

Top Players

Caris LeVert (14.6 ppg, 5.2 rpg, 3.9 apg) Zak Irvin (14.6 ppg, 3.7 rpg) **GAMEDAY** INFO

TV Kevin Kugler (play-by-play) Stephen Bardo (analysis) Radio Penn State Sports Network Steve Jones (play-by-play) Dick Jerardi (analysis)

Sirius / XM 93 / 195 Series MICH, 30-12 **Live Stats** GoPSUsports.com **Twitter** @PennStateMBB

QUICK HITS

SETTING THE SCENE | After starting Big Ten play with back-toback games on the road, the Penn State men's basketball team returns to the Bryce Jordan Center for its home league opener vs. Michigan at 7 p.m. Tuesday. The game will be broadcast on BTN with Kevin Kugler and Stephen Bardo on the call.

THRU 15 | At 12-3, the Nittany Lions have tied their best 15game start since going 14-1 in 1995-96. They also started the 2007-08 campaign with 12 wins in the first 15 games.

SUCCESS AT HOME | Penn State is 7-0 on the Bryce Jordan Center floor this season. Another win would tie the most wins to start a campaign in the arena's history.

MICHIGAN | The Wolverines are 8-6 on the season and have split their first two conference games, defeating Illinois in overtime and falling to Purdue on the road. [MORE: Page 2]

THE SERIES | Penn State and Michigan have met 42 times previously with the Wolverines holding a 30-12 advantage in the series. The Nittany Lions won the last meeting between the teams in the BJC in 2013. [MORE: Page 2]

LAST TIME OUT | The Nittany Lions fell to Rutgers, 50-46, Saturday night in The RAC. PSU trailed by 14 and came to within one late in the second half, but couldn't complete comback. [RECAP: Page 34]

LEADER | D.J. Newbill, the Big Ten leading scorer and seventh in the nation, has paced the Nittany Lions throughout the season with 21.4 ppg, with eight outings of 20-plus points.

NEW RECRUIT | Head coach Patrick Chambers "signed" a new recruit, 9-year old Isaac Bennett. Bennett joined the Nittany Lions through the Friends of Jaclyn program, which places children battling brain tumors with sports teams. [MORE: Page 3]

POSSIBLE STARTERS



Shep GARNER Fr. | G 9.7 ppg, 2.2 apg, 36% 3FG



D.J. NEWBILL Sr | G 21.4 ppg, 4.6 rpg, 3.1 apg



Geno THORPE So 1 G 8.6 ppg, 2.5 rpg



Brandon TAYLOR Jr. | F 10.0 ppg, 6.3 rpg, 1.1 bpg



Jordan DICKERSON Jr. | C 2.3 ppg, 3.6 rpg, 1.3 bpg

TABLE OF CONTENTS

Schedule, Results & Main Storylines	Devin Foster11	Brandon Taylor18	Records Watch24
Gameday Info2	Shep Garner12	Geno Thorpe19	2014-15 Statistics & Leaders25
Notes and Media Info3-6	Donovon Jack13	Ross Travis20	2014-15 Big Ten Stats & Starters26
Roster, Breakdown & Headshots7-8	John Johnson14	Isaiah Washington21	Highs & Lows27
PLAYER NOTES9-22	Kevin Montminy15	Alan Wisniewski22	Specialty Stats/Charting PSU28
Payton Banks9	Julian Moore16	HEAD COACH PATRICK CHAMBERS23	The Last Time29
Jordan Dickerson10	D.J. Newbill17	STATISTICS24-29	BOX SCORES30-34

GAMEDAY INFO

THE MATCHUP

SCOUTING MICHIGAN

- Michigan makes its first trip to the Bryce Jordan Center since the Nittany Lions knocked off the then-No. 4 ranked team in 2013. The 2014-15 Wolverines enter Tuesday with an 8-6 record after opening conference play with a split.
- They defeated Illinois in overtime in the opener before falling to Purdue over the weekend.
- Caris LeVert and Zak Irvin share the team lead in scoring with 14.6 ppg, while LeVert adds a team-high 5.2 rebounds and 3.9 assists per game to the mix.
- Derrick Walton is the third UM player to average in double figures with 10.2 ppg and 4.23 rpg.
- LeVert, Irvin and Kameron Chatman have started all 14 games with four others accounting for the other starts. Walton has made 13 starts, missing one game with a toe injury.
- As a team, Michigan is averaging just under 70 points per game with a 41.9 field-goal percentage. Opponents are hitting 44.2 percent of shots, a defensive low among Big Ten teams.

14-15 PLAYERS VS. MICHIGAN

D.J. Newbill leads all current players in scoring vs. Michigan, averaging 16.3 points per game with a personal-best 20 in the 2013 Big Ten tournament. Ross Travis has seen the Wolverines six times in his career and is third in scoring with just under 10 points per appearance.

Player	GP-GS	Ppg	Rpg	Misc.	Pts High
D.J. Newbill	4-4	16.3	3.8	3.3 apg	20, vs. MICH 3/14/13
D. Jack	1-1	12.0	6.0	1 block	12, at MICH 1/14/14
R. Travis	6-5	9.8	7.5	4 blocks	15, vs MICH 2/27/13
J. Johnson	1-0	7.0	1.0	21 mins	7, at MICH 1/14/14
B. Taylor	4-0	4.5	1.8	11.8 mpg	7, vs MICH 2/27/13
G. Thorpe	1-1	2.0	0.0	2-2 FTs	2, at MICH 1/14/14
J. Dickerson	1-0	0.0	0.0	9 mins	
K. Montminy	2-0	0.0	0.5	3.5 mpg	

SERIES HISTORY

- Michigan holds a 30-12 advantage in the series, though just an 11-7 margin when playing in University Park.
- Penn State's last win in the series was Feb. 27, 2013, a 84-78 victory over then-fourth ranked Michigan in the Bryce Jordan Center. The Wolverines went on to the national championship game that season.

LAST TIME VS. MICHIGAN

ANN ARBOR, Mich. (Jan. 14, 2014) - D.J. Newbill and Tim Frazier scored 17 points apiece for Penn State, but those two backcourt standouts weren't enough against a balanced Michigan team. Nik Stauskas scored 13 of his 21 points in the second half, and Michigan remained unbeaten in Big Ten play with an 80-67 victory. The Wolverines led 47-45 when a 3-pointer by Stauskas started a 19-5 run that gave Michigan a comfortable advantage. Derrick Walton added 16 points for the Wolverines, and Glenn Robinson III scored 15.

NOTABLE GAMES IN THE SERIES

Feb. 27, 2013 (PSU, 84-78): Penn State outscored No. 4 Michigan 33-12 in the final 10 minutes and hit a season best 10-of-20 from three to knock off the Wolverines, 84-78, in the Bryce Jordan Center. A raucous crowd witnessed the highest ranked opponent to fall in the BJC and the second ranked foe to fall in Patrick Chambers PSU coaching tenure.

Feb. 20, 2010 (PSU, 55-51): Talor Battle did a little bit of everything for Penn State and Jeff Brooks hit one of the biggest shots of his Nittany Lion career as Penn State downed Michigan 55-51 in Ann Arbor. Brooks' big baseline jumper with 14 seconds to play broke a nearly eight-minute scoring drought for the Lions and put the seal on Penn State's first win in Ann Arbor since 1999 and just its second in 16 trips.

Feb. 19, 2000 (UM, 89-87 (ot)): Jarrett Stephens scored 33 points and grabbed 18 rebounds for the Lions as they fell 89-87 in overtime to the Wolverines in Ann Arbor. The point total has been matched or surpassed just twice since and the game stands as the only OT matchup in the series.

NITTANY LIONS IN TH	E B1G
First Season	1992-93
Reg-Season Record	115-262 (23rd Season)
Home Record	79-108
Road Record	36-154
Openers	7-16
Home Openers	8-14
Most Wins (season)	12-6 (1996); 2nd place finish
.500+ Seasons	5, last 2010-11
Last Year	6-12 (10th)
Best Start	4-0, 1995-96
Longest Win Streak	
Longest Home Win Streak	9 (one season), 1996,
	12 (two seasons) 1995 & 1996
Most Road Wins	3 (8x), last 2014
Longest Road Win Streak	2 (3x), last 2010
B1G Tournament Record	9-17

	AT A GLANCE						
#	PLAYER	GP-GS	PPG	RPG	MISC	NOTES	
0	Payton Banks (6-6, 220, F, R-Fr.)	12-0	1.6	1.0	3 steals	Career-high 7 pts vs Drexel; All but two FGs from 3-range	
1	John Johnson (6-1, 185, G, Sr.)	15-0	6.8	1.7	42% FG	Had team-high tying 17 pts on 57% shooting at Marshall	
2	D.J. Newbill (6-4, 205, G, Sr.)	15-15	21.4	4.6	3.1 apg	Leads B1G/7th in DI in scoring; No. 10 in PSU career pts	
3	Devin Foster (6-2, 205, G, Jr.)	3-0	0.7	1.5		\ensuremath{JUCO} transfer; has seen action in three games; first pts vs. Dartmouth	
5	Donovon Jack (6-9, 210, F Jr.)	15-7	4.5	3.8	0.9 bpg	Avgs 5.4 ppg off bench (3.4 as starter); No. 9 PSU career blocks (69)	
10	Brandon Taylor (6-2, 225, F, Jr.)	15-15	10.0	6.3	1.1 bpg	2nd on team in scoring, rebounds and blocks; 1st career D-D vs. Drexel $$	
13	Geno Thorpe (6-3, 180, G, So.)	15-1	8.6	2.5	86% FT	1st start @ Rutgers, Career-high 19 pts vs. Duquesne, 10+ in 6 gms	
14	Kevin Montminy (6-3, 185, G, Sr.)	2-0	0.0	0.0		Nominee for NABC Good Works Team, 4.0 GPA last 6 semesters	
21	Isaiah Washington (6-3, 160, G, Fr.)	1-0	1.0	0.0	1-2 FTs	Scored first PSU point on FT vs. Fordham	
32	Jordan Dickerson (7-1, 245, C, Jr.)	15-8	2.3	3.6	1.3 bpg	Has started last 8 gms; Had career-high 6 blocks vs. GW	
33	Shep Garner (6-1, 185, G, Fr.)	15-15	9.7	2.5	2.3 apg	3rd on team in scoring/2nd assists; 10+ in 9 of 15 career games	
34	Alan Wisniewski (6-10, 235, F, Sr.)	5-0	0.0	1.0		Spells big men when in foul trouble	
43	Ross Travis (6-6, 225,F, Sr.)	15-14	4.7	7.1	9 steals	4th in B1G rebounding; Had season-high14 pts @ Bucknell	
44	Julian Moore (6-10, 235, C, R-Fr.)	15-0	0.9	1.2	4 blocks	Has seen action in all 15 games; Tallied 4th block vs. GW	

TALE OF	THE TAPE	
PSU	STAT (14-15)	MICH
70.3	Points Per Game	66.9
65.9	Opponent Points Per Game	62.5
43.3	Field-Goal Percentage	41.9
38.7	Opponent Field-Goal Percentage	44.2
6.5	3-pointers Per Game	8.6
31.9	3-point Field Goal Percentage	36.0
30.6	Opponent 3-point Field Goal %	35.8
69.3	Free-Throw Percentage	71.1
37.8	Rebounds Per Game	31.9
35.8	Opponent Rebounds Per Game	33.9
9.8	Assists Per Game	13.2
12.9	Turnovers Per Game	9.8
5.9	Steals Per Game	6.5
4.0	Blocks Per Game	1.9

B1G STANDINGS (thru 1/5 games)						
	0ve	rall	Confe	rence		
	W-L	%	W-L	%		
Maryland	14-1	.933	2-0	1.000		
Purdue	10-5	.667	2-0	1.000		
Wisconsin	14-1	.933	2-0	1.000		
Indiana	11-3	.786	1-0	1.000		
lowa	10-4	.714	1-0	1.000		
Ohio State	12-3	.800	1-1	.500		
Northwestern	10-5	.667	1-1	.500		
Rutgers	9-6	.600	1-1	.500		
Michigan	8-6	.571	1-1	.500		
PENN STATE	12-3	.800	0-2	.000		
Minnesota	11-4	.733	0-2	.000		
Illinois	10-5	.667	0-2	.000		
Michigan State	9-5	.643	0-1	.000		
Nebraska	8-5	.615	0-1	.000		

ALL-HIVE VS.	IHE BIG	
TEAM	RECORD	LAST
Illinois	13-27	ILL, 60-55 (2/9/2014)
Indiana	10-34	PSU, 66-65 (2/12/14)
lowa	13-26	IOWA, 82-70 (2/15/2014)
Maryland	8-9	MD, 62-39 (12/1/2010)
Michigan	12-30	MICH, 80-67 (1/14/2014)
Michigan State	7-33	MSU, 82-67 (2/6/2014)
Minnesota	10-32	MINN, 63-56 (3/13/14)
Nebraska	4-5	NEB, 80-67 (2/20/2014)
Northwestern	28-15	PSU, 59-32 (3/6/2014)
Ohio State	15-32	PSU, 65-63 (2/27/2014)
Purdue	12-30	PSU, 79-68 (2/2/2014)
Rutgers	37-30	RU, 76-71 (3/14/2006)
Wisconsin	10-32	WIS, 89-72 (12/31/14)

ALL TIME VC THE DAC

THIS WEEK	(IN THE B1G	
Mon., Jan. 5	Indiana at Michigan State, 7 p.m.	BTN
	Nebraska at Iowa, 9 p.m.	BTN
Tue., Jan. 6	Michigan at Penn State, 7 p.m.	BTN
	#22/20 Ohio State at Minnesota, 9 p.m.	ESPN
Wed., Jan. 7	Purdue at #4/4 Wisconsin, 7 p.m.	BTN
	#11/9 Maryland at Illinois, 9 p.m.	BTN
Thu., Jan. 8	Michigan State at Iowa, 7 p.m.	ESPN
	Rutgers at Nebraska, 9 p.m.	ESPNU
Sat., Jan. 10	#22/20 Ohio State at Indiana, Noon	ESPN
	Minnesota at Michigan, 1 p.m.	ESPNU
	#11/9 Maryland at Purdue, 2:30 p.m.	BTN
Sun., Jan. 11	Northwestern at Michigan State, Noon	BTN
	#4/4 Wisconsin at Rutgers, 6 p.m.	BTN
	Illinois at Nebraska, 8:30 p.m.	BTN

TEAM NOTABLE

NATIONAL POLLS

AP 1	OP 25 (Jan. 5)		
1	Kentucky (64)	13-0	1,600
2	Duke	13-0	1,535
3	Virginia	13-0	1,446
4	Wisconsin	14-1	1,397
5	Louisville	13-1	1,322
6	Gonzaga	14-1	1,275
7	Arizona	13-1	1,260
8	Villanova	13-1	1,089
9	Utah	12-2	1,059
10	Texas	12-2	976
11	Maryland	14-1	966
12	Kansas	11-2	884
13	Notre Dame	14-1	775
14	West Virginia	13-1	712
15	Wichita St	12-2	686
16	Oklahoma	10-3	674
17	Iowa State	10-2	663
18	North Carolina	11-3	591
19	Seton Hall	12-2	448
20	Va. Commonwealth		311
21	Baylor	11-2	186
22	Ohio State	12-3	184
23	Arkansas	11-2	103
24	St. John's	11-3	92
25	Old Dominion	12-1	80
		e Northorn	Janua 72

Others receiving votes: Northern Iowa 72, Iowa 63, Butler 53, LSU 50, George Washington 39, Temple 33, TCU 33, Colorado St 31, Stanford 29, South Carolina 16, Washington 13, Wyoming 11, Indiana 9, Oklahoma St 9, Georgetown 7, Cincinnati 6, Dayton 5, BYU 3, Xavier 2, Hofstra 1, Davidson 1

USA	TODAY COACHES PO)LL (Jan. 5)	
1	Kentucky (31)	13-0	799
2	Duke (1)	13-0	768
3	Virginia	13-0	727
4	Wisconsin	14-1	703
5	Louisville	13-1	649
6	Arizona	13-1	634
7	Gonzaga	14-1	628
8	Villanova	13-1	546
9	Maryland	14-1	497
10	Texas	12-2	478
11	Utah	12-2	470
12	Notre Dame	14-1	441
13	Kansas	11-2	420
14	West Virginia	13-1	381
15	Wichita St	12-2	320
16	Iowa State	10-2	317
17	North Carolina	11-3	297
18	Oklahoma	10-3	279
19	Seton Hall	12-2	172
20	Ohio State	12-3	142
21	Va. Commonwealth	11-3	135
22	Baylor	11-2	105
23	Northern Iowa	12-2	60
24	St. John's	11-3	55
25	Arkansas	11-2	50
			_

Others receiving votes: Colorado St 35, Georgetown 35, Old Dominion 33, Washington 32, Oklahoma St 27, Indiana 20, Stanford 20, San Diego St 18, TCU 18, Butler 16, Iowa 14, South Carolina 12, LSU 12, George Washington 9, Cincinnati 7, Georgia 4, Minnesota 3, California 3, Dayton 3, Temple 2, BYU 1, Saint Mary's 1, Oregon 1, Wyoming 1

NON-CONFERENCE WINS | The 12 non-conference wins are the most for the Nittany Lions in program history, breaking the previous high of 11 set during the 2008-09 season. In the Big Ten era, Penn State was undefeated in conference play in 1995-96 (9-0) and had one-loss seasons in 2000-01 (9-1) and 1994-95 (8-1).

WIN STREAK | Wisconsin snapped Penn State's 10-game winning streak, which was the longest for a PSU team since the 1995-96 squad opened the year going 13-0. The longest single-season win streak in program history is 15 games (1952).

THRU 15 At 12-3, the Nittany Lions have tied their best 15-game start since going 14-1 in 1995-96. They also started the 2007-08 campaign with 12 wins in the first 15 games.

OFFENSIVE OUTPUT Despite falling to Wisconsin, 89-72, New Year's Eve in Madison, the team shot 53.7 percent from the field (29-54), the highest clip vs. a B1G opponent since 2011 and the seventh-best against a conference foe in 15 years. D.J. Newbill powered PSU with 29 points to make Penn State just the second team to score 70 or more points vs. Wisconsin this season, joining Duke.

RPI WINS | Penn State is one of four Big Ten teams with a win over a Top 25 RPI team (ESPN). George Washington is currently No. 23 in the RPI. The Big Ten is a combined 4-20 vs. the Top 25 with the remaining wins by Iowa, Minnesota and Indiana.

HOME SWEET HOME | Penn State is 7-0 in the Bryce Jordan Center this season and has won each of its last 12 non-conference games in the BJC. The Nittany Lions have started the season 8-0 twice in BJC history (1996 and 2007).

BENCH POINTS | The PSU bench is averaging 21.5 ppg this season, up from 14.7 ppg last season, and has outscored the opponent's bench in nine games. Reserve players have combined to score more than 30 points in three games this season: Duquesne (35), Marshall (32) and Dartmouth (31). [MORE: Page 28]

FIVE-POINT GAMES | Through 14 games, Penn State has had seven decided by five points or fewer, winning each of the first six. The Saturday night loss vs. Rutgers was decided by four points, 50-46. Last season, the Lions were 4-8 in regular-season games decided by the same margin.

ONE-POSSESSION GAMES | Four of 14 games this season have been separated by one possession with Penn State winning all of them. A year ago, the Lions had eight games decided by three points or fewer in the regular season. They lost each of the first five and won the last three, giving them a seven-game win streak in regular-season, one-possession games.

FIELD-GOAL DEFENSE | Penn State's opponents are scoring on just 38.7 percent of their total shots and 30.6 percent of 3-point attempts, marks which stand as first and second all-time since 1965 (among full-season figures).

CHAIRMEN OF THE BOARDS | Penn State is sixth among league teams in rebounds with 37.8 per game, up from 35.2 last season. The Lions have outrebounded its opponent in nine of 15 games.

COMEBACKS | The Lions have battled back from second-half deficits of 14 (Akron), 13 (Cornell), 8 (Virginia Tech) and 6 (Southern California) in wins this season. They trailed Rutgers by 14 and came to within one late in the second half, but were not able to complete comeback.

CHARLESTON CLASSIC | The two wins at the Charleston Classic stand as the first multi-win performance at a neutral-site, regular-season tournament for Penn State since the 2000 ECAC Holiday Classic.

ATTENDANCE ON RISE | Attendance for non-conference home games this season is up nearly 54 percent from where it was a year ago. The Lions are averaging 7,532 fans per game in 2014-15, compared to 4,895 a year ago.

RATINGS PERCENTAGE INDEX

SOURCE	RANK	SOS
RealTime	40	147
ESPN	47	179
NCAA	17	

SOURCE	RANK	SOS	
Yahoo	48	157	
CBS	49	157	



WELCOME. ISAAC!

Following Penn State's win over Dartmouth Dec. 22, head coach Patrick Chambers added a top recruit who signed a letter of intent to join the Nittany Lions for life.

Isaac Bennett, a native of Hollidaysburg, Pa., was presented with a No. 1 jersey and a Certificate of Relentlessness in the postgame ceremony.

Bennett has a non-cancerous, but aggressive brain tumor and signed with Penn State through the Friends of Jaclyn program, which places children battling brain tumors with college and high school sports teams.

For more information about the program, visit: www.friendsofjaclyn.org

PLAYER SPOTLIGHTS

D.J. NEWBILL is averaging 21.4 ppg, tops in the Big Ten and No. 7 in the country among DI players. Through Sunday games this week, his 321 total points and 108 made field goals were the fourth and eighth-most of any DI player, respectively. [More: Page 17]

With 1,429 career points at Penn State, **Newbill** holds the record among players to spend just three years in the Blue and White and is No. 10 all-time. [More: Page 24]

BRANDON TAYLOR | produced the team's first double-double of the season and the first of his career with 14 points and 11 rebounds in the win vs. Drexel Dec. 20. He has produced double-figures in five of the last seven games and is second on the team in scoring with 10.0 points per game. In games when Taylor scores in double figures, the Nittany Lions average 73.4 points per game with a scoring margin of +6.9, compared to 65.5 ppg and +0.7 when he is limited to fewer than 10. [MORE: Page

SHEP GARNER | is third on the team in both scoring (9.7 ppg) and second in assists (2.3 apg) as a freshman. He has scored 10+ in all but six games this season, but has seen increased assist and rebound numers when limited in scoring. [More: Page 12]

JORDAN DICKERSON | has blocked multiple shots in three of the last six games, including a career-high six in the win over George Washington Dec. 14. He leads the team with 18 and 1.3 per game.

DONOVON JACK | is averaging 5.6 points per game in the last eight games since coming off the bench, compared to 3.4 as a starter. He has been an asset around the rim, picking up several points off a rebound and put-back. Against Marshall, there was a 30-second span with an offensive rebound, bucket, defensive rebound and two made FTs to help seal the win late in the game. [MORE: Page 121

GENO THORPE | made his first start of the season vs. Rutgers Saturday and the fourth of his career. He led the Lions with a career-high 19 points vs. Duguesne Dec. 10 and was the top scorer off the bench with 9.1 points per game before moving into the starting lineup.

Thorpe has produced and then topped career highs twice this season. He leads the team and is seventh in the Big Ten with 86 percent free-throw shooting (among players with at least 20 attempts). He is 53-62 from the line after going 4-4 from the charity stripe at Wisconsin.

ROSS TRAVIS | is fourth in the Big Ten in rebounding with 7.2 per game after leading the team in five of the last eight games and nine this season. Travis is 10th all-time at Penn State with 709 boards and with his career average produced this season, will end up in the Top 3. [More: Page 20]

CAREER STARTS

PSU)
112
80
66
15
PSU)
PSU)
47

^{*} at previous school

CAREER DOUBLE-DOUBLES

Penn State is 6-7 when one of the current players ROSS TRAVIS (3-6) finishes with a double-double and 1-0 this season. Brandon Taylor secured the first one of the season and the first one of his career vs. Drexel.

D.J. NEWBILL (2-1)

Pts/Rbs . GameResult
23/2 vs. Duquesne, 12/29/12 W, 84-74
18/11 vs. Wagner, 11/9/13 W, 74-62
17/10 at Purdue, 1/18/14 L, 65-64

BRANDON TAYLOR (1-0)

Pts/Rbs . Game	Result
14/11 vs. Drexel, 12/20/14	W. 73-68

Pts/Rbs . GameResult
11/10 vs. Akron, 11/18/12 L, 86-60
14/10 vs. Army, 12/8/12 W, 78-70
11/10 @ Michigan, 2/17/13 L, 79-71
15/12 vs. Michigan, 2/27/13 W, 84-78
12/11 vs. Michigan, 3/14/13 L, 83-66
11/13 vs. Longwood, 11/24/13 W, 93-67
17/13 vs. Mississippi, 11/30/13 L, 79-76
15/12 vs. Princeton, 12/14/13 L, 81-79 (ot)
18/13 vs. Minnesota, 1/8/14 L, 68-65

BEFORE & AFTER

LAST TIME OUT

PISCATAWAY, N.J. (AP) - Despite trailing by as many as 14 in the first half and 11 at halftime, Penn State men's basketball rallied within one in the final minute of play, but could not complete the comeback in a 50-46 setback on the road at Rutgers Saturday evening.

D.J. Newbill scored 14 for the Nittany Lions (12-3, 0-2), who have dropped two straight. It was the second-lowest scoring output this season for Newbill, who entered the game with Big Ten-leading 21.9 average.

Myles Mack had 10 points and seven rebounds for the Scarlet Knights (9-6, 1-1 Big Ten), who gained their first Big Ten victory since joining the conference this season. [Recap, Notes & Box: Page 34]

The Nittany Lions are off this weekend before traveling to Indiana for a 7 p.m. Tuesday, Jan. 13 matchup at Indiana. The Hoosiers are 11-3 on the season and 1-0 in the Big Ten with a Monday game vs. Michigan State and Saturday meeting with Ohio State on the schedule before welcoming Penn State.

The game at Assembly Hall will be shown on BTN with Dave Revsine and Jim Jackson on the ball.

PSU was victorious in its last trip to Bloomington, Ind., after Tim Frazier scored on a driving layup with 6.1 seconds to go to give Penn State a 66-65 victory at Indiana.

D.J. NEWBILL

21.4 POINTS PER GAME

1st in the Big Ten | 7th in Division I No. 4 in DI total points (321) No. 8 in Made FGs (108)

8 - 20+ point games | 28 Career 35 pts vs Charlotte | Most of any B1G player

1.429 PSU **CAREER POINTS**

No. 10 all-time Holds 3-year player record

1,722 NCAA **CAREER POINTS**

No. 12 among active players



SEASON NOTES

PENN STATE AND THE BIG TEN TAKE NYC

The Big Ten Conference announced a four-year men's basketball and men's hockey doubleheader series in Madison Square Garden, set to begin in 2016 with Penn State vs. Michigan Jan. 30. Big Ten men's basketball and hockey programs will play regular-season games in late January or early February in 2016 through 2019.

Additionally, the 2018 Big Ten Tournament will take place in MSG, scheduled for Feb. 28-March 4 with all 14 conference programs competing for the Big Ten's automatic berth to the NCAA Tournament. The 2018 event will be held one week earlier than previous tournaments, ending seven days before NCAA Tournament Selection Sunday.

THROWBACK UNIS

Penn State wore new throwback uniforms at Bucknell Nov. 28 and. vs. Virginia Tech Dec. 3, going 2-0. The unis are black and pink, honoring the school's original school colors established in 1887. The color pairing lasted just 2.5 years. Problems arose when the pink faded to white after several weeks of exposure to the sun. The students then opted for blue, rather than black, and white. The official announcement of the new choice was made on March 18, 1890.

PLAYER LEADERSHIP

The team elected four captains prior to the start of the season -- D.J. Newbill, who is in his third season as a captain, along with two-time captain Ross Travis, Brandon Taylor and Kevin Montminy. Those four, along with Alan Wisniewski, make up Patrick Chambers' Leadership Council, which the staff relies on for decision making, providing guidance and helping everyone be the best possible teammate.

CHAMBERS BEGINS YEAR FOUR

The 2014-15 season marks the fourth in University Park for head coach Patrick Chambers. The Philly native has seen his win total, both overall and in the power-packed Big Ten, climb each season as he racked up a sweep of Top 25-ranked Ohio State, a road win at Indiana and his first PSU postseason appearance last season.

ROOKIES LOOK TO MAKE IMPACT

Three new faces join the veteran core of Nittany Lions. Devin Foster, a junior college transfer, along with freshmen Shep Garner and Isaiah Washington as Penn State rookies. Garner (Chester, Pa.) and Washington (Williamsport, Pa.) bring the number of Pennsylvania natives on the roster to eight, including four from the Philadelphia area.

MONTMINY EARNS SCHOLARSHIP

Kevin Montminy was awarded a scholarship for the 2014-15 season, Patrick Chambers announced in early August. A three-year walk-on, Montminy has seen action in 40 career games over the last three seasons with 24 total points and 10 rebounds. With a 4.0 grade-point average in each of the last five semesters, Montminy is a Big Ten Distinguished Scholar, Academic All-Big Ten honoree and the team's Academic Award recipient.

CHARLESTON CLASSIC

The Nittany Lions are slated to take part in the 2014 Charleston Classic, Nov. 20-23 in Charleston, S.C. They will open play in the tourney by taking on Charlotte at 5 p.m. Thursday, Nov. 20 on ESPNU and then will face either South Carolina or Cornell on the second day of the three-day event. The remaining teams in the field include Akron, Drexel, Miami (Fla.), and Southern California.

OFFSEASON TRAINING

The Nittany Lions made headlines with their extensive offseason-training regimen. Strength coach Brandon Spayd designed a three-part workout challenge for team members called the Yoke Zone Challenge. Players pushed cars, crawled through sandpits and completed a number of demanding stations in an obstacle course setting. Kevin Montminy and Jordan Dickerson were the top pair among players completed the entire course each week.

Patrick Chambers and his staff also brought in The Program, a leadership development and team building program created and executed by former military personnel. Players completed two days of extensive mental and physical tasks designed to build better leaders and more cohesive teams.

CHAMBERS ADDS ANOTHER FORMER PLAYER TO STAFF

D.J. Irving, a four-year member of the men's basketball team at Boston University, joined the Penn State staff as a graduate manager for the 2014-15 season. He replaced Andrew Jones, who is an assistant coach with the Oklahoma City Thunder's D-League team. Irving is the fourth player coached by Chambers to join his staff. Assistant coach Dwayne Anderson and Ross Condon, director of operations, both played at Villanova with Chambers as an assistant and associate head coach. Irving came into the fold at Boston University and fellow PSU graduate manager Nicholas Colella played two seasons for Chambers as a Lion.

PENN STATE OPENS THE 119TH SEASON

Penn State is competing in its 119th season on the hardwood and its 23rd as a member of the Big Ten conference. The Lions began play in 1897 with a pair of contests vs. Bucknell, which returns to the schedule for the third year in a row. The Lions have made 13 postseason appearances in the last 26 years (4 NCAA, 8 NIT, 1 CBI) and a total of 20 (9 NCAA, 10 NIT, 1 CBI) overall.

PENN STATE'S 2014-15 RECORD WHEN

At home:	7-0
On road:	2-2
Neutral:	3-1
Leading at the half:	10-0
Trailing at the half:	2-3
Tied at halftime:	
Leading with 5:00 to play:	10-0
Trailing with 5:00 to play:	1-3
Tied with 5:00 to play:	1-0
Shoot 50% or above from field:	1-1
Shoot less than 50% from field:	11-2
Opp. shoots 50% or above:	0-1
Opp. shoots less than 50%:	12-2
PSU outshoots opp.:	10-0
Opp. outshoots PSU:	2-3
Both teams shoot same from floor:	
PSU outrebounds opp.:	9-0
Opp. outrebounds PSU:	2-3
Rebounds are equal:	1-0
	F 0
PSU has more turnovers: Opp. has more turnovers:	5-0 4-2
Turnovers are equal:	3-1
•	
Game decided by 1-5 pts:	6-1
Game decided by 6-10 pts: Game decided by 11-15 pts:	2-1 2-0
Game decided by 16+ pts:	2-0
PSU scores fewer than 60 pts:	0-1
PSU scores 60-69 pts: PSU scores 70-79 pts:	6-0 5 1
PSU scores 80+ pts:	5-1 1-1
Opponent scores fewer than 60 pts:	5-1
Opponent scores 60-69 pts: Opponent scores 70-79 pts:	4-0 2-0
Opponent scores 80+ pts:	1-2
PSU in overtime:	0-1
One PSU player scores 10+:	
Two PSU players score 10+:	3-1
Three PSU players score 10+:	5-1
Four PSU players score 10+:	4-1
Five PSU players score 10+:	
Wears white:	6-0
Wears gray:	2-0
Wears blue: Wears pink and black:	2-3 2-0
vvcais pilik allu vidCK.	2-0
In November:	6-1
In December:	6-1
In January: In February:	0-1
In March:	
III ITIGICII.	

MEDIA INFORMATION

PENN STATE IN THE B1G & NCAA (thru 1/4 games)

STAT	Total	B1G	NCAA (Top 100)
>> W-L Percentage	80.0	3rd	32nd
>> Scoring	70.3	10th	
Scoring Defense	65.9	13th	
Scoring Margin	+4.4	13th	
>> Field Goal Percentage	43.3	9th	
Field Goal Pct. Defense	38.7	6th	49th
>> 3-Pointers	97	9th	
3-Pointers Per Game	6.5	9th	
3-Point Percentage	31.9	11th	
3-Point Pct. Defense	30.6	6th	77th
>> Free Throw Percentage	69.3	10th	
Free Throws (made)	233	3rd	42nd
Free Throws (attempted)	336	3rd	48th
>> Total Rebounds	531	4th	30th
Rebounds Per Game	37.8	6th	72nd
Rebounding Margin	+2.0	9th	
>> Blocks Per Game	4.0	10th	
>> Assists Per Game	9.8	14th	
Assist/Turnover Ratio	0.76	13th	
>> Turnovers Per Game	12.9	9th	
>> Steals Per Game	5.9	9th	

					NCAA
PLAYER		STAT TOTA		B1G	(Top 100)
>>	J. Dickerson	Blocks PG	1.3	12th	
		Total Blocks	19	12th	
>>	Shep Garner	Total 3FGs	26	13th	
>>	D.J. Newbill	Total Points	321	1st	4th
		Points PG	21.4	1st	7th
		Total FGs	108	1st	8th
		FG Pct	46.4	6th	
		FTs Made	80	3rd	12th
		FTs Atts	106	2nd	10th
		Total Steals	23	12th	
		MinutesPG	37:28	1st	8th
>>	Brandon Taylor	DefRbsPG	5.1	7th	
		Total Rbs	95	9th	
>>	Geno Thorpe	FT Pct	85.5	7th	49th
>>	Ross Travis	Rbs PG	7.1	4th	
		OffRbsPG	2.5	6th	
		DefRbsPG	4.6	14th	
		Total Rbs	106	2nd	93rd

CHAMBERS INKS THREE FOR 2015

"We are ecstatic about the direction of our program. The diversity of this class is something that really excites me. Our staff has worked so hard over the past three years, especially in the Philly and DC areas, to get our program to this level." - Patrick Chambers

Patrick Chambers and his staff inked the best recruiting class in the program's history with the signing of three elite high school players National Letters of Intent. The trio is rated as the No. 28 class in the nation by 247 Sports, marking the first Top 30 group to head to Penn State.

Josh Reaves (Fairfax, Va./Oak Hill Academy), Mike Watkins (Philadelphia, Pa./The Phelps School) and Deividas Zemgulas (Kaunas, Lithuania/ St. Mary Ryken (Md.)) will join the Nittany Lions for the 2015-16 season.

Reaves and Watkins are both ranked among the Top 100 players in the country by ESPN with Reaves holding the No. 81 spot and Watkins coming in at No. 89.

Josh REAVES | 6-4 | 185 | G | Fairfax, Va.

- · Ranked No. 71 in 2015 ESPN Top 100 recruits
- · ESPN four-star recruit
- · Earned First Team All-Met honors at Paul VI Catholic High
- Played three seasons at Paul VI, leading team to Washington Catholic Athletic Conference title as a junior
- · Transferred to Oak Hill Academy (Va.) for senior season
- · Played with AAU team "Team Takeover"

Chambers on Reaves: "Josh is a high-level player whose versatility on the floor makes him a guy who I expect to be a stat sheet stuffer for us. His athleticism and speed make him an excellent defender, which allows him to get out in transition and attack the rim — where he is at his best!"

Mike WATKINS | 6-8 | 225 | F | Philadelphia, Pa.

- · Ranked No. 89 in 2015 ESPN Top 100 recruits
- · ESPN four-star recruit
- Played three seasons Math, Civics & Science Charter, leading team to PIAA Class A championship game
- · Transferred to Phelps School for senior season
- · Played with AAU team "Team Philly"
- Sixth player from the Philadelphia-area brought in by Patrick Chambers in the last 3.5 years

Chambers on Watkins: "Mike is an elite athlete who will provide us another rim protector. He excels at running the floor in transition and is a phenomenal finisher. It's great to have another Philly product in our program."

Deividas ZEMGULIS | 6-6 | 220 | F | Kaunas, Lithuania

- Goes by "Davis"
- Played with Lithuanian U16 team at the European Championships in August 2013 before coming to the U.S. as exchange student
- · ESPN three-star recruit
- Helped St. Mary Ryken (Leonardtown, Md.) to appearance in the Washington Catholic Athletic Conference quarterfinals in 2014
- Scored more than 13 points per game in 29 contests at St. Mary Ryken
- · Played with AAU club team "Threat 220"

Chambers on Zemgulis: "Davis brings us a bigger wing who is a premier three-point shooter with unlimited range. His competiveness and toughness are things our staff loves about him. His high basketball IQ will help us from day one."

PENN STATE BASKETBALL SHOW



The "Penn State Basketball Show," Coach Patrick Chambers' weekly call-in radio show, broadcasts live from Damon's Grill in State College beginning Thursday, Dec. 4.

Hosted by Steve Jones, the "Penn State Basketball Show" will air live from the clubhouse at Damon's (1031 E. College Ave.) Thursday nights from 6:05 to 7:00 p.m. Fans are encouraged to ask questions of the coach live and in-person or by calling 1-800-52LIONS (525-4667). Questions will also be taken via twitter at @PennStateMBB. The show can be heard on more than 40 radio stations on the Penn State Sports Network and online at GoPSUsports.com.

MEDIA INFORMATION

Penn State will hold in-person press conferences with head coach Patrick Chambers at 2:30 p.m. primarily on Mondays (with some exceptions) and teleconferences at 11 a.m. on most Fridays throughout the year.

Penn State players will be available immediately following most Monday press conferences for 15-20 minutes prior to practice and at selected times throughout the week.

Coach Chambers will also be available Monday mornings at 10:40 a.m. (ET) via the BIG TEN TELECONFERENCE, beginning Jan 5, 2015.

AVAILABILITY SCHEDULE

Press Conferences	Chambers Teleconference
2:30 p.m., BJC Green Room	11 a.m., # available upon request
Monday, Jan. 12	Friday, Jan. 16
Monday, Jan. 19	Friday, Jan. 23
Monday, Jan. 26	Friday, Jan. 30
Monday, Feb. 2	Friday, Feb. 6
Monday, Feb. 9	Friday, Feb. 13
Monday, Feb. 16	Friday, Feb. 20
Thursday, Feb. 26	Friday, Feb. 27
Monday, March 2	Friday, March 6
Monday, March 9	

LOOKING AHEAD

3 - SATURDAY Nittany Lions @ Rutgers, 7:30 p.m., RAC, ESPN2	Chambers on B1G teleconference @ 10:48 a.m. Media Availability @ 12:30 p.m., BJC Green Room
6 - TUESDAY Nittany Lions vs. Michigan @ 7 p.m., BJC, BTN	8 - THURSDAY #PSUMBB Radio Show @ Damon's, 6-7 p.m.
12 - MONDAY Chambers on B1G teleconference @ 10:48 a.m. Media Availability @ 2:30 p.m., BJC Green Room	13 - TUESDAY Nittany Lions @ Indiana, 7 p.m., Assembly Hall, BTN

MONDAY

2014-15 ROSTER / BREAKDOWN

NUMERICAL

		•					
NO.	NAME	POS.	ELG.	HGT.	WGT.	HOMETOWN	HIGH SCHOOL / LAST SCHOOL
0	Payton Banks	F	RS FR	6-6	220	Orange, Calif.	Lutheran
1	John Johnson	G	SR	6-1	185	Philadelphia, Pa.	Life Center Academy (N.J.) (Pittsburgh)
2	D.J. Newbill	G	SR	6-4	210	Philadelphia, Pa.	Strawberry Mansion HS (So. Miss.)
3	Devin Foster	G	JR	6-2	205	Dayton, Ohio	Jefferson Township (Vincennes JC)
5	Donovon Jack	F	JR	6-9	210	Reading, Pa.	Berks Catholic
10	Brandon Taylor	F	JR	6-6	225	Tabernacle, N.J.	Trenton Catholic
13	Geno Thorpe	G	S0	6-3	180	Pittsburgh, Pa.	Shaler
14	Kevin Montminy	G	SR	6-3	185	Centre Hall, Pa.	Penns Valley Area
21	Isaiah Washington	G	FR	6-3	160	Williamsport, Pa.	Williamsport
32	Jordan Dickerson	C	JR	7-1	245	Brooklyn, N.Y.	IMG Academy/Abraham Lincoln (SMU)
33	Shep Garner	G	FR	6-1	185	Chester, Pa.	Roman Catholic
34	Alan Wisniewski	F	SR	6-10	235	Sterling Heights, Mich.	Bishop Foley Catholic
43	Ross Travis	F	SR	6-7	235	Chaska, Minn.	Chaska HS
44	Julian Moore	F	RS FR	6-10	235	Philadelphia, Pa.	Germantown Academy

COACHING STAFF

Head Coach: Patrick Chambers (4th at PSU, 6th overall, Philadelphia University '94) Associate Head Coaches: Keith Urgo (Fairfield, '02) & Brian Daly (Saint Joseph's '92)

Assistant Coaches: Dwayne Anderson (Villanova '07)

Director of Basketball Operations: Ross Condon (Villanova '07) **Director of Player Development:** Ryan Devlin (Pittsburgh '05)

Strength Coach: Brandon Spayd (Juniata College '10) Athletic Trainer: Jon Salazer (Penn State '93)

PLAYERS BY MAJOR

0	Payton BanksIntegrative Arts
32	Jordan DickersonCommunication Arts & Sciences
3	Devin Foster Health Policy & Administration
33	Shep GarnerCommunication Arts & Sciences
5	Donovon Jack Kinesiology - Fitness Studies
1	John JohnsonCommunication Arts & Sciences
14	Kevin MontminyFinance (undergraduate) & Accounting (graduate)
44	Julian MooreInformation Systems & Technology
2	D.J. NewbillCommunication Arts & Sciences
10	Brandon Taylor Broadcast Journalism
13	Geno ThorpeCommunication Arts & Sciences
43	Ross Travis Telecommunications
21	Isaiah Washington Health Policy & Administration
34	Alan WisniewskiIndustrial Engineering

PLAYERS BY HEIGHT

	TI EITO DI TIETUTI	
32	Jordan Dickerson	7-1
44	Julian Moore	6-10
34	Alan Wisniewski	6-10
5	Donovon Jack	6-9
43	Ross Travis	6-7
0	Payton Banks	6-6
10	Brandon Taylor	6-6
2	D.J. Newbill	6-4
14	Kevin Montminy	6-3
13	Geno Thorpe	6-3
21	Isaiah Washington	6-3
3	Devin Foster	6-2
33	Shep Garner	6-1
1	John Johnson	6-1

BY ELIGIBILITY

SENIORS (5) John Johnson......G 1 D.J. Newbill.....G Kevin Montminy G Alan Wisniewski..... F 43 Ross Travis..... F

JUNIORS (4)

301110113 (4)		
3	Devin Foster	
5	Donovon Jack I	
10	Brandon Taylor F	
25	Jordan Dickerson (

SOPHOMORES (1)

٦.	C Tl-		
۲.	Geno Th	nrne	

FRESHMEN (4)

0	Payton Banks F
21	Isaiah Washington . G
33	Shep GarnerG
44	Julian Moore F

MICHIGAN (1) Alan Wisniewski

BY STATE CALIFORNIA (1)

Payton Banks

PENNSYLVANIA (8)

John Johnson

D.J. Newbill

Donovon Jack

Geno Thorpe **Kevin Montminy**

Shep Garner Julian Moore

Isaiah Washington

5

13

14

21

33

MINNESOTA (1)

Ross Travis

NEW JERSEY (1)

Brandon Taylor

NEW YORK (1)

Jordan Dickerson

OHIO (1)

Devin Foster

PRONUNCIATIONS

ALAN WISNIEWSKI

WI7-new-SKI

KEVIN MONTMINY

MONT-minny

QUICK FACTS

Patrick Chambers

THE UNIVERSITY

Name	The Pennsylvania State University
Location	University Park, Pa. 16802
Founded	1855
Enrollment	43,831 (38,205 undergrad)
Nickname	Nittany Lions
Calana	Blue & White
Conference	Big Ten Conference
Division	NCAA Division I
Home Court (capacity):	Bryce Jordan Center (15,261)
President	Dr. Eric Barron
Athletic Director	Sandy Barbour
Ticket Office Phone	1-800-NITTANY

BASKETBALL HISTORY

First Year of Basketball:	1897
No. of Seasons	119th
All-Time Record	1,399 - 1,108
Big Ten Record	125-278 (23rd season)
Record In BJC	180-109 (18th season)
NCAA Tourney Years (Record)	9 (9-11); Last: 2011
NIT Years (Record)	10 (22-9); Last: 2009 Champs
CBI Years (Record)	1 (1-1); Last: 2014

COACHING STAFF Head Coach

Alma Mater	Philadelphia Univ. '94
Overall Record (yrs)	92-89 (6th year)
Record at Penn State	50-61 (4th year)
Basketball Office	814-865-5494
Contact	814-863-3163 (SID)
Associate Head Coaches	Keith Urgo (Fairfield '02)
	Brian Daly (Saint Joseph's '92)
Assistant Coach	Dwayne Anderson (Villanova '09)
Director of Basketball Ops	Ross Condon (Villanova '07)

Director of Player Development	Ryan Devlin
Athletic Trainer	Jon Salazer
Strength & Conditioning Coach	Brandon Spayd

2014-15 TEAM

Letterwinners Returning/Lost	
Starters Returning/Lost	4/1
2013-14	16-18 (H: 10-8; A: 5-8; N: 1-2)
2014 Big Ten Finish	10th 6-12
2014 Big Ten Tournament	0-1, L, 63-56 vs (7) Minnesota

ATHLETIC COMMUNICATIONS

Athletic Media Relations Office

E-Mail	akc16@psu.edu
Office	814-863-3163
Cell	814-777-5126
Twitter:	@PennStateMBB & @GoPSUAlissaC
MBB Secondary Contact	Arielle Sargent
MBB Secondary Contact E-Mail	Arielle Sargent ans26@psu.edu

Assoc. Dir. Athletic Comm./MBB Contact: Alissa Clendenen

Bryce Jordan Center Press Ro	w 814-863-3294
Website	GoPSUsports.com
Address	101 D Bryce Jordan Center,
	University Park, PA 16802-7101

814-865-1757

TV / RADIO ROSTER



Payton BANKSR-Fr. | F | 6-6 | 220
Orange, Calif.



John JOHNSON Sr. | G | 6-1 | 185 Philadelphia, Pa.



D.J. NEWBILLSr. | G | 6-4 | 210
Philadelphia, Pa.



Devin FOSTERJr. | G | 6-2 | 205

Dayton, Ohio



Donovon JACKJr. | F | 6-9 | 210
Reading, Pa.



Brandon TAYLORJr. | F | 6-6 | 225
Tabernacle, N.J.



Geno THORPESo. | G | 6-3 | 180
Pittsburgh, Pa.




Kevin MONTMINY
Sr. | G | 6-3 | 185
Centre Hall, Pa.



Isaiah WASHINGTON Fr. | G | 6-3 | 160 Williamsport, Pa.



Jordan DICKERSON Jr. | C | 7-1 | 245 Brooklyn, N.Y.



Shep GARNER Fr. | G | 6-1 | 185 Chester, Pa.



Alan WISNIEWSKI Sr. | F | 6-10 | 235 Sterling Hgts., Mich.



Ross TRAVISSr. | F | 6-7 | 235
Chaska, Minn.



Julian MOORER-Fr. | F | 6-10 | 235
Philadelphia, Pa.



Patrick CHAMBERS Head Coach Fourth Season



Keith URGOAssociate Head Coach
Fourth Season



Brian DALY Associate Head Coach Fourth Season



Dwayne ANDERSON Assistant Coach Second Season



Ross CONDONDirector of Operations
Fourth Season



Ryan DEVLINDir. of Player Development
Second Season



Jon SALAZER Athletic Trainer 18th Season




Brandon SPAYD Strength Coach Second Season



Dr. Greg BILLYTeam Physician
Fourth Season



Dave CAPORALETTI
On-Campus Recruiting Coord.
Fourth Season



PAYTON BANKS

Forward | 6-6/220 | R - Freshman | Orange, Calif. | Lutheran HS | Major: Integrative Arts

AS A REDSHIRT FRESHMAN (2014-15)

- Has seen action in 12 games this season, including each of the last eight
- Has tallied points in six of the last seven games
- Scored career-high 7 points in 15 minutes vs. Drexel (12/20) ... Was 2-2 from floor with one trey
- Played three minutes vs. George Washington (12/14), tallying a 3-pointer on only shot attempt on the day
- Produced first career block, two steals and a 2-2 showing from FT line in 6 minutes vs. Duquesne (12/10)
- Hit first career FG at Marshall (12/6), draining a 3-pointer at the 6:37 mark of the first half to give the Lions a 19-17 lead ... The team would not trail again
- Saw first career action in first half vs. Fordham (11/16) and has taken the court in seven games this season
- Scored first career point on a free throw vs. the Rams (11/16)

AS A FRESHMAN (2013-14)

- Redshirted the 2013-14 season to gain experience and has four seasons of eligibility remaining
- · Did not see any game action

PRIOR TO PENN STATE

- Rated three-star recruit by Scout.com and 247Sports
- Was a two-time First Team All-CIF Southern Section Division 1AA and Second Team All-Orange County selection
- Averaged 17.9 points, 7.4 rebounds, 1.7 steals and 1.5 assists per game as a senior
- Recorded 466 points and made 33 3-pointers during his senior season
- Scored 20 or more points in 10 games

Full bio page 7 of media guide

CAREER HIGHS

B1G.

Points	
	7, vs. Drexel (12/20/14)
	, v3. DICACI (12/20/14)
DIG	
Rebounds	
Career	5, vs. Virginia Tech (12/3/14)
Assists	
Career	
B1G	
DI I	
Blocks	1 D
	1, vs. Duquesne (12/10/14)
B1G	
Steals	
	2 vs Duguesna (12/10/14)
	2, vs. Duquesne (12/10/14)
DIU	
Minutes	
	15, vs. Drexel (12/20/14)
R1G	
DIG	
Field Goals - Made	
	2, vs. Drexel (12/20/14)
Field Goals - Attempte	
	. 2 (2x), last vs. Drexel (12/20/14)
B1G	
3-Point Field Goals - N	
	. 1 (3x), last vs. Drexel (12/20/14)
B1G	
2 Daint Field Coals A	ttomatod
3-Point Field Goals - A	2, vs. USC (11/23/14)
	2, VS. USC (11/25/14)
DIU	
Free Throws - Made	
	. 2 (2x), last vs. Drexel (12/20/14)
Free Throws - Attemp	ted
	3, vs. Drexel (12/20/14)

2014-15 GAME-BY-GAME

Opponent	Min	FG	3FG	FT	O-D-R	PF	Α	TO	В	S	Pts
11/14 Morgan St.		Di	d Not P	lay							
11/16 Fordham	6	0-1	0-0	1-2	0-0-0	0	0	0	0	0	1
11/20 Charlotte	3	0-1	0-1	0-0	0-1-1	-	-	-	-	1	0
11/21 vs. Cornell	4	0-1	0-1	0-0	0-0-0	0	0	0	0	0	0
11/23 vs. USC	3	0-2	0-2	0-0	0-0-0	1	0	0	0	0	0
11/25 Akron		Di	d Not P	lay							
11/28 @Bucknell		Di	d Not P	lay							
12/3 Va. Tech	12	0-2	0-2	0-1	1-4-5	1	0	0	0	0	0
12/6 @Marshall	4	1-1	1-1	0-0	0-0-0	1	0	1	0	0	3
12/10 Duquesne	6	0-2	0-1	2-2	1-2-3	0	0	1	1	2	2
12/14 Geo. Wash.	2	1-1	1-1	0-0	0-2-2	2	0	0	0	0	3
12/20 Drexel	15	2-2	1-1	2-3	0-0-0	1	0	0	0	0	7
12/22 Dartmouth	9	0-1	0-1	1-2	0-0-0	1	1	0	0	0	1
12/31 @Wisconsin	1 4	0-0	0-0	0-0	0-0-0	0	0	0	0	0	0
1/3 @Rutgers	9	1-1	0-0	0-0	0-1-1	0	0	1	0	0	2
1/6 Michigan											
1/13 @Indiana											
1/17 Purdue											
1/21 at Mich. St.											
1/24 Rutgers											
1/28 Minnesota											
1/31 at Illinois											
2/4 @Maryland											
2/7 Nebraska											
2/11 at Ohio St.											
2/14 Maryland											
2/18 Wisconsin											
2/21 @N'western											
2/28 lowa											
3/4 Ohio St.											
3/8 @Minnesot	a										

BANKS' CAREER STATISTICS																									
					TO	TOTAL			3-POINT					REB	OUND	S									
YEAR	GP	GS	MIN	AVG	FG	FGA	PCT	FG	FGA	PCT	FT	FTA	PCT	OFF	DEF	TOTAL	AVG	PF	F0	Α	TO	BLK	STL	POINTS	AVG
2014-15	12	0	77	6.4	5	15	.333	3	11	.273	6	10	.600	2	10	12	1.0	7	0	1	3	1	3	19	1.6
BIG TEN STATIS		TOTA	۱L		3-P0I	NT				REB	OUND	os													
YEAR	GP	GS	MIN	AVG	FG	FGA	PCT	FG	FGA	PCT	FT	FTA	PCT	OFF	DEF	TOTAL	AVG	PF	F0	Α	TO	BLK	STL	POINTS	AVG
2014-15	2	0	13	6.5	1	1	1 000	0	0	000	Λ	Λ	000	٥	1	1	0.5	0	0	0	1	0	0	2	1.0



JORDAN DICKERSON

Center | 7-1/250 | Junior | Brooklyn, N.Y. | IMG Academy (SMU) | Major: Communications

AS A JUNIOR (2014-15)

- Has seen action in all 14 games, starting in each of the last seven ... 14 total starts at Penn State
- Has had multiple blocks in three of the last five games and leads the team with 18 ... 1.3 blocks per game is 12th in B1G
- Came up with career-high six blocks vs. George Washington, adding to six boards and two dunks
- Pulled down career-high eight boards vs. the Hokies (12/3) ... Had a second-half dunk for lone two points
- Posted four blocks in win vs. Akron (11/25/14), one off career high, and gradded a season-high six rebounds
- Tallied two blocks in the season opener vs. Morgan State (11/14), 10th multi-block game of career

AS A SOPHOMORE (2013-14)

- Saw action in each of the last 22 games of the season, tallying a total of 33 points and 29 blocks
- Started each of the final seven games of the season ...
 Made first career start vs. Ohio State (2/27/14), ending
 night with one thunderous dunk and career-high tying
 four rebounds in 21 minutes of action
- As a starter in seven games, produced 3.1 ppg and 2.9 rpg, compared to 1.5 ppg and 2.0 rpg on the season
- Saw first PSU action against Mount St. Mary's (12/22/13), tallying two blocks in eight minutes of action
- Transferred to Penn State in June of 2013 and was cleared Dec. 20, 2013 by the NCAA to begin play immediately for the Nittany Lions
- Penn State submitted a Legislative Relief Waiver to the NCAA requesting it waive the year in residence requirement that generally applies to transfers in basketball

Full bio page 8-9 of media guide

CAREER HIGHS

Points	
Career	6, at Northwestern (3/6/14)
	6, at Northwestern (3/6/14)
D10	
Rebounds	
Career	
	4 (2x), last vs. Ohio State (2/27/14)
D10	+ (2x), last vs. offic state (2/2// 14)
Assists	
	2, at Wisconsin (12/31/14)
	2, at Wisconsin (12/31/14)
Blocks	
	6, vs. George Washington (12/14/14)
DIG	5, at Ohio State (1/29/14)
Steals	
	1 (3v) last us Durdus (1/10/14)
B1G	1 (3x), last vs. Purdue (1/18/14)
Minutes	
	24 6 W 1: (42/44/44)
	24, vs. George Washington (12/14/14)
B1G	
Field Goals - Mad	
Career	3 at Northwestern (3/6/14)

B1G3, at Northwestern (3/6/14)

Field Goals - Attempted	
Career	5, at Northwestern (3/6/14)
B1G	5, at Northwestern (3/6/14)

Career	
Caleel	
B1G	
010	••

3-Point Field Goals - Attempted
Career
B1G

2 Doint Field Cools Mad

Free Throws - Made	
Career 2 (3	x)*, last vs. Hampton (3/19/14)
R1G	2 vs. lowa (2/15/14)

Free Throws - Attempted	
Career	4, vs. Iowa (2/15/14)
B1G	4, vs. lowa (2/15/14)

* at SMU

2014-15 GAME-BY-GAME

Opponent	Min	FG	3FG	FT	O-D-R	PF	A	TO	В	S	Pts
11/14 Morgan St.	15	2-3	0-0	0-1	0-2-2	3	1	2	2	0	4
11/16 Fordham	13	0-2	0-0	3-4	1-2-3	4	0	0	0	0	3
11/20 Charlotte	9	1-2	0-0	0-0	1-2-3	4	0	0	0	0	2
11/21 vs. Cornell	10	0-3	0-0	1-2	1-1-2	1	0	1	0	0	1
11/23 vs. USC	10	1-1	0-0	1-2	0-1-1	3	0	1	0	0	3
11/25 Akron	16	1-4	0-0	0-0	2-4-6	3	0	0	4	0	2
11/28 @Bucknell	7	0-0	0-0	0-0	0-2-2	3	0	2	1	0	0
12/3 Va. Tech	16*	1-1	0-0	0-2	2-6-8	2	0	2	1	0	2
12/6 @Marshall	17*	0-1	0-1	1-2	1-1-2	4	0	0	0	0	1
12/10 Duquesne	19*	2-3	0-0	1-2	0-3-3	3	0	1	2	0	5
12/14 Geo. Wash.	24*	2-2	0-0	0-0	2-4-6	2	0	0	6	0	4
12/20 Drexel	18*	2-3	0-0	0-0	3-3-6	3	0	0	2	0	4
12/22 Dartmouth	13*	1-1	0-0	0-0	0-4-4	4	0	0	0	1	2
12/31 @Wisconsin	16*	1-2	0-0	0-0	1-2-3	4	2	0	0	0	2
1/3 @Rutgers	20*	0-1	0-0	0-0	2-1-3	3	0	1	1	0	0
1/6 Michigan											
1/13 @Indiana											
1/17 Purdue											
1/21 at Mich. St.											
1/24 Rutgers											
1/28 Minnesota											
1/31 at Illinois											
2/4 @Maryland											
2/7 Nebraska											
2/11 at Ohio St.											
2/14 Maryland											
2/18 Wisconsin											
2/21 @N'western											
2/28 lowa											
3/4 Ohio St.											
3/8 @Minnesot	a										

DICKERSONS' CAREER STATISTICS

						TOTAL			3-P0IN	Τ		REBOUNDS													
YEAR	GP	GS	MIN	AVG	FG	FGA	PCT	FG	FGA	PCT	FT	FTA	PCT	OFF	DEF	TOT	AVG	PF	F0	Α	TO	BLK	STL	PTS	AVG
2012-13*	26	0	92	3.5	4	11	.364	0	0	.000	5	7	.714	7	16	23	0.9	13	0	3	5	9	0	13	0.5
2013-14	22	7	285	13.0	13	26	.500	0	1	.000	7	11	.636	18	25	43	2.0	51	1	0	14	29	3	33	1.5
2014-15	15	8	223	14.9	14	29	.483	0	1	.000	7	15	.467	16	38	54	3.6	46	0	1	10	19	1	35	2.3
PSU	37	15	508	13.7	27	55	.491	0	2	.000	14	26	.538	34	63	97	2.6	97	1	1	24	48	4	68	1.8
TOTAL*	63	15	600	9.5	31	66	.470	0	2	.000	19	33	.576	41	79	120	1.9	110	1	4	29	57	4	81	1.3*
at SMU			•••••																						

BIGTENS	TATIST	ICS				TOTAL		3-POINT				R	EBOUNI	DS											
YEAR	GP	GS	MIN	AVG	FG	FGA	PCT	FG	FGA	PCT	FT	FTA	PCT	OFF	DEF	TOTAL	AVG	PF	F0	Α	TO	BLK	STL	POINTS	AVG
2013-14	18	4	227	12.6	11	20	.550	0	0	.000	3	6	.500	15	18	33	1.8	45	1	0	12	23	2	25	1.4
2014-15	2	2	36	18.0	1	3	.333	0	0	.000	0	0	.000	3	3	6	3.0	7	0	0	1	1	0	2	1.0
TOTAL	20	6	263	13.2	12	23	.522	0	0	.000	3	6	.500	18	21	39	2.0	52	1	0	13	24	2	27	1.4



EVIN FOSTER

Guard | 6-2/205 | Junior | Dayton, Ohio | Jefferson Twp. (Vincennes JC) Major: Health Policy & Administration

CAREER NOTE: Transferred to Penn State in Summer 2014 after a two-year junior college career at Vincennes University (Ind.)

AS A JUNIOR (2015-15)

- Saw first PSU career action vs. Fordham (11/16/14)
- Played nine minutes vs. Dartmouth (12/22/14), tallying first career points on a pair of FTs while also grabbing 3 rebounds
- Took court at Wisconsin (12/31/14)

AS A SOPHOMORE AT VINCENNES (2013-14)

- Earned Second Team JUCO All-America honors
- Led the Trail Blazers to a 34-3 record and a third-place finish in the 2014 NJCAA Division I Tournament
- Tallied 12.2 points and 4.8 assists per game with an assist-to-turnover ratio of 3.1
- · Shot 39 percent from behind the arc, ending the season with 59 3-pointers and an average of 1.6 per contest
- Produced 20 or more points in eight games last season, including a career-high 28 on 10-of-14 shooting vs. Richard J. Daley College (1/3/14)
- Came up with at least five assists in 22 games with a career-best 11 (with one turnover) against Lindsey Wilson (11/19/13)

AS A FRESHMAN AT VINCENNES (2012-13)

· Helped Trailblazers to a 33-4 record and an appearance in the semifinals of the 2014 NJCAA Division I **Tournament**

Full bio page 10 of media quide

CAREER HIGHS

	2, vs. Dartmouth (12/22/14)
Rebounds	
Career	3, vs. Dartmouth (12/22/14)
Assists	
Career	
B1G	
Blocks	
Career	
B1G	
Steals	
B1G	
Minutes	
	9, vs. Dartmouth (12/22/14)
B1G	
Field Goals - Made	
Career	
B1G	
Field Goals - Attempte	d
Career	
B1G	
3-Point Field Goals - M	ade
Career	
B1G	
3-Point Field Goals - At	tempted
	-
B1G	
Free Throws - Made	
Career	2, vs. Dartmouth (12/22/14)
Free Throws - Attempt	ed
	eu 2, vs. Dartmouth (12/22/14)
curcer	2, v3. Dartinoutii (12/22/14)

2014-15 GAME-BY-GAME

Opponent	Min	FG	3FG	FT	0-D-R	PF	A	T0	В	S	Pts
11/14 Morgan St.		Di	d Not P	lay							
11/16 Fordham	3	0-0	0-0	0-0	0-0-0	0	0	0	0	0	0
11/20 Charlotte		Di	d Not P	lay							
11/21 vs. Cornell		Di	d Not P	lay							
11/23 vs. USC		Di	d Not P	lay							
11/25 Akron		Di	d Not P	lay							
11/28 @Bucknell		Di	d Not P	lay							
12/3 Va. Tech		Di	d Not P	lay							
12/6 @Marshall		Di	d Not P	lay							
12/10 Duquesne		Di	d Not P	lay							
12/14 Geo. Wash.		Di	d Not P	lay							
12/20 Drexel		Di	d Not P	lay							
12/22 Dartmouth	9	0-0	0-0	2-2	0-3-3	0	0	2	0	0	2
12/31 @Wisconsin	1	0-0	0-0	0-0	0-0-0	0	0	0	0	0	0
1/3 @Rutgers	D	id No	t Play								
1/6 Michigan											
1/13 @Indiana											
1/17 Purdue											
1/21 at Mich. St.											
1/24 Rutgers											
1/28 Minnesota											
1/31 at Illinois											
2/4 @Maryland											
2/7 Nebraska											
2/11 at Ohio St.											
2/14 Maryland											
2/18 Wisconsin											
2/21 @N'western											
2/28 Iowa											
3/4 Ohio St.											
3/8 @Minnesot	a										

FOSTERS	s' car	EER S	TATIS	TICS																					
						TOTAL			3-POIN	Г				R	EBOUN	IDS									
YEAR	GP	GS	MIN	AVG	FG	FGA	PCT	FG	FGA	PCT	FT	FTA	PCT	OFF	DEF	TOT	AVG	PF	F0	Α	TO	BLK	STL	PTS	AVG
2014-15	3	0	13	4.3	0	0	.000	0	0	.000	2	2	1.000	0	3	3	1.0	0	0	0	2	0	0	2	0.7
BIG TEN S YEAR	TATIST GP	ICS GS	MIN	AVG	FG	TOTAL FGA	PCT	3-POIN FG	T FGA	PCT	FT	R FTA	EBOUNI PCT	OS OFF	DEF	TOTAL	AVG	PF	FO	A	TO	BLK	STL	POINTS	AVG
2014-15	1	0	1	1.0	0	0	.000	0	0	.000	0	0	.000	0	0	0	0.0	0	0	0	0	0	0	0	0.0



[→] GARNER

Guard | 6-1/185 | Freshman | Chester, Pa. | Roman Catholic | Major: Communications

AS A FRESHMAN (2014-15)

- Has started all 15 games, averaging 9.7 ppg, 2.5 rpg
- Shooting 86 percent (18-21) from the FT line
- Has at least one 3-pointer in all but one game this season
- Ended first career Big Ten game at Wisconsin (12/31/14) with 11 points
- Produced career-high four assists in back-to-back games, vs. Duquesne (12/10) and Marshall (12/6)
- Returned to double figures vs. Virginia Tech (12/3), going 4-4 from the FT line and hitting at least four FGs for the fifth time this season
- Limited to 5 points vs. Akron (11/25/14), but posted early career highs in rebounds (3), assists (3), steals (2)
- Hit four-consecutive 3-point field goals in the first half vs. USC (11/23), ending night with 13 points
- Had 10 points and two steals vs. Cornell (11/21/), none more important than the theft on the inbounds pass to set up Newbill's game-winning layup at the buzzer
- Hit all 7 FT attempts in 20T loss to Charlotte (11/20)
- Scored 14 points in the season opener vs. Morgan State (11/14), shooting 67 percent
- Became the first freshman to start in the season opener since Trey Lewis in 2011

PRIOR TO PENN STATE

- Was a three-time All-Catholic, all-state selection at Roman Catholic in Philadelphia
- · Averaged just under 16 points per outing over his career, topping 1,000 points
- Led the Cahillites to the District 12-AAAA title and the state playoffs, finishing with a 19-7 record
- Ran the point for both his high school team and Team Final during AAU play
- · Advanced to the semifinals of the Peach Jam with Nike EYBL Finals, tallying 8.7 points, 5.5 assists and four rebounds per

TOTAL

Full bio page 11 of media guide

CAREER HIGHS

Points . 14 (2x), last vs. Charlotte (11/20/14) . 11, at Wisconsin (12/31/14) Rebounds .6, at Marshall (12/6/14) B1G... Assists . 4 (2x), last vs. Duquesne (12/10/14) Career .. . 2, at Wisconsin (12/31/14)

.. 1 (2x), last vs. George Washington (12/14/14) B1G.

Steals	
Career	2, vs. Akron (11/25/14)
R1G	

Minutes	
Career	. 39, vs. Charlotte (11/20/14)
R1G	26 at Wisconsin (12/31/14)

Field Goals - Made	
Career	. 6, vs. Morgan State (11/14/14)
Dac	E . 110 . (40 (04 (44)

Field Goals - Attempted ..11 (2x), last vs. Akron (11/25/14) Career.....

57 d. 1113 constit (12/51/11)	
3-Point Field Goals - Made	

4 (2x), last vs. USC (11/23/14) 1, at Wisconsin (12/31/14) B1G

3-Point Field Goals - A	Attempted
Career	
B1G	

Free Throws - Made
Career7, vs. Charlotte (11/20/14)

B1G	 •••••	 •••••	 	 	••••

.7, vs. Charlotte (11/20/14)

2014-15 GAME-BY-GAME

Opponent	: Min	FG	3FG	FT	0-D-R	PF	A	T0	В	S	Pts
11/14 Morg	an St. 29*	6-9	2-5	0-0	0-2-2	1	2	3	0	1	14
11/16 Fordh	iam 23*	4-8	4-8	0-0	0-1-1	2	2	2	0	0	12
11/20 Charl	otte 39*	3-11	1-6	7-7	0-3-3	4	2	1	0	1	14
11/21 vs. Co	rnell 19*	4-7	2-3	0-0	0-0-0	0	0	2	0	2	10
11/23 vs. US	SC 32*	4-7	4-6	1-2	0-1-1	1	2	1	0	0	13
11/25 Akror	n 23*	2-11	1-4	0-0	2-1-3	1	3	3	0	2	5
11/28 @Bud	knell 22*	3-4	2-3	0-0	0-1-1	2	2	1	0	0	8
12/3 Va. Te	ch 25*	4-10	1-6	4-4	1-1-2	1	2	3	0	1	13
12/6 @Ma	rshall 26*	0-2	0-2	3-4	1-5-6	2	4	1	0	0	3
12/10 Duqu	esne 37*	5-10	3-8	0-0	0-4-4	0	4	0	1	0	13
12/14 Geo.	Nash. 25*	4-11	2-7	0-0	0-3-3	0	2	2	1	1	10
12/20 Drexe	el 28*	2-5	1-2	3-4	0-4-4	2	3	1	0	1	8
12/22 Dartr	nouth 17*	1-3	1-3	0-0	1-2-3	2	2	1	0	0	3
12/31 @Wis	consin 26*	5-8	1-2	0-0	0-0-0	5	2	1	0	0	11
1/3 @Rut	gers 29*	3-10	1-7	1-2	1-4-5	2	1	2	0	0	5
1/6 Mich	gan										
1/13 @Ind	iana										
1/17 Purdi	ıe										
1/21 at Mi	ch. St.										
1/24 Rutge	ers										
1/28 Minn	esota										
1/31 at Illi	nois										
2/4 @Ma	ryland										
2/7 Nebra	aska										
2/11 at 0h	io St.										
2/14 Mary	land										
2/18 Wisco	onsin										
2/21 @N'w	estern										
2/28 lowa											
3/4 Ohio	St.										······
3/8 @Mir	inesota										·····

GARNERS' CAREER STATISTICS

						IVIAL	2-LAIMI					ULDOONDO													
YEAR	GP	GS	MIN	AVG	FG	FGA	PCT	FG	FGA	PCT	FT	FTA	PCT	OFF	DEF	TOT	AVG	PF	F0	Α	TO	BLK	STL	PTS	AVG
2014-15	15	15	400	26.7	50	116	.431	26	72	.361	19	23	.826	6	32	38	2.5	25	1	33	24	2	9	145	9.7

DEBUINING

2 DOINT

BIG TEN S	TATISTI	ICS				TOTAL	3	3-POIN	Т			R	EBOUNE	os											
YEAR	GP	GS	MIN	AVG	FG	FGA	PCT	FG	FGA	PCT	FT	FTA	PCT	0FF	DEF	TOTAL	AVG	PF	F0	Α	TO	BLK	STL	POINTS	AVG
2014-15	2	2	55	27.5	8	18	.444	2	9	.222	1	2	.500	1	4	5	2.5	7	1	3	3	0	0	19	9.5



DONOVON JACK

Forward | 6-9/210 | Junior | Reading, Pa. | Berks Catholic | Major: Kinesiology

AS A JUNIOR (2014-15)

- Entered the Top 10 in career blocks at Penn State with a single stop vs. Fordham (11/16) ... Now in ninth place with 69 for career [Block Chart: Page 24]
- Started each of the first seven games before coming off the bench the last eight
- Averaging 5.4 ppg coming off the bench the last seven games, compared to 3.4 ppg as a starter
- Well-rounded performance vs. Drexel (12/20/14) with 8 points, 7 rebounds and 2 blocks
- Produced fourth career double-digit scoring outing with 11 vs. Duquesne (12/10), shooting 3-4 from field and 5-6 from FT line
- Had a 30-second span late in the game at Marshall (12/6) with a put-back, defensive rebound and two FTs to help secure win
- Came off the bench vs. Virginia Tech and posted seven boards and four points
- Has been strong in second half of games this season
- Had a huge second half vs. USC (11/23), picking up seven of eight rebounds to go with with eight total points ... No two points were bigger than a tip-in with 2:22 to play to give Penn State a four-point lead, 58-54

Full bio page 12-14 of media guide

CAREER HIGHS

Points
Career
B1G12, at Michigan (1/14/14)
Rebounds
Career12, at Duquesne (12/11/13)
B1G
Assists
Career4, at Northwestern (3/6/14)
B1G4, at Northwestern (3/6/14)
Blocks
Career
B1G5 (2x), last at Purdue (1/18/14)
Steals
Career3 (2x), last at Indiana (2/12/14)
B1G 3 (2x), last at Indiana (2/12/14)
Minutes
Career36, vs. Princeton (12/14/13)
B1G 31, at Purdue (1/18/14)
Field Goals - Made
Career
B1G5, at Michigan (1/14/14)
Field Goals - Attempted
Career
B1G 10 (2x), last vs. Illinois (2/9/14)
3-Point Field Goals - Made
Career
B1G3, vs. Michigan State (12/31/13)
3-Point Field Goals - Attempted
Career
B1G 6, vs. Purdue (2/2/14)
Free Throws - Made
Career
B1G4, vs. lowa (2/15/14)
Free Throws - Attempted

2014-15 GAME-BY-GAME

Opponent	Min	FG	3FG	FT	O-D-R	PF	Α	T0	В	S	Pts
11/14 Morgan St.	17*	1-4	0-0	1-2	1-3-4	3	1	3	1	2	3
11/16 Fordham	19*	0-0	0-0	0-0	0-4-4	2	0	0	1	0	0
11/20 Charlotte	10*	2-5	0-0	0-1	2-0-2	4	0	0	1	0	4
11/21 vs. Cornell	20*	0-1	0-0	0-0	0-3-3	3	1	0	1	1	0
11/23 vs. USC	23*	4-8	0-2	0-0	3-5-8	3	0	2	2	1	8
11/25 Akron	12*	1-1	0-0	2-2	0-1-1	3	0	0	1	1	4
11/28 @Bucknell	19*	2-4	0-1	1-2	2-1-3	5	0	0	0	1	5
12/3 Va. Tech	16	2-5	0-2	0-0	1-6-7	4	0	1	0	0	4
12/6 @Marshall	17	2-6	0-0	2-2	2-2-4	3	2	0	1	1	6
12/10 Duquesne	12	3-4	0-0	5-6	2-1-3	3	1	1	0	1	11
12/14 Geo. Wash.	8	1-2	0-0	0-0	2-1-3	5	0	1	2	0	2
12/20 Drexel	18	3-5	0-0	2-2	2-5-7	5	0	1	2	0	8
12/22 Dartmouth	21	3-6	0-0	0-0	2-1-3	3	1	0	1	0	6
12/31 @Wisconsii	n 10	2-2	0-0	0-2	0-1-1	3	1	0	0	1	4
1/3 @Rutgers	18	1-3	0-1	0-0	1-3-4	4	0	0	0	0	2
1/6 Michigan											
1/13 @Indiana											
1/17 Purdue											
1/21 at Mich. St.											
1/24 Rutgers											
1/28 Minnesota											
1/31 at Illinois											
2/4 @Maryland	ł										
2/7 Nebraska											
2/11 at Ohio St.											
2/14 Maryland											
2/18 Wisconsin											
2/21 @N'westerr	1										
2/28 lowa											
3/4 Ohio St.											
3/8 @Minnesot	a										

JACK'S CAREER STATISTICS

					TOTAL		3-POINT				- R	KEBOUN	DS												
YEAR	GP	GS	MIN	AVG	FG	FGA	PCT	FG	FGA	PCT	FT	FTA	PCT	OFF	DEF	TOT	AVG	PF	F0	Α	TO	BLK	STL	PTS	AVG
2012-13	17	0	112	6.6	11	23	.478	1	2	.500	6	9	.667	5	12	17	1.0	17	0	0	7	3	2	29	1.7
2013-14	34	27	672	19.8	81	180	.450	19	63	.302	30	51	.588	47	81	128	3.8	113	6	27	16	53	14	211	6.2
2014-15	15	7	240	16.0	27	56	.482	0	6	.000	13	19	.684	20	37	57	3.8	53	3	7	9	13	10	67	4.5
TOTAL	66	34	1024	15.5	119	259	.459	20	71	.282	49	79	.620	72	130	202	3.1	183	9	34	32	69	26	307	4.7

7, at lowa (2/15/14)

BIG TEN S	TATIST	ICS				TOTAL	:	3-POIN	T			R	EBOUNI	DS											
YEAR	GP	GS	MIN	AVG	FG	FGA	PCT	FG	FGA	PCT	FT	FTA	PCT	0FF	DEF	TOTAL	AVG	PF	F0	Α	TO	BLK	STL	POINTS	AVG
2012-13	8	0	56	7.0	3	11	.273	1	2	.500	2	2	1.000	2	4	6	8.0	9	0	0	5	1	0	9	1.1
2013-14	18	14	354	19.7	43	105	.410	10	41	.244	13	24	.542	33	43	76	4.2	60	3	19	7	21	10	109	6.1
2014-15	2	0	28	14.0	3	5	.600	0	1	.000	0	2	.000	1	4	5	2.5	7	0	1	0	0	2	6	3.0
TOTAL	28	14	438	15.6	49	121	.405	11	44	.250	15	28	.536	36	51	87	3.1	76	3	20	12	22	12	124	4.4



DHN JOHNSON

Guard | 6-1/185 | Senior | Philadelphia, Pa. | Life Center Academy (Pittsburgh) **Major: Communications**

AS A SENIOR (2014-15)

- Has seen action in all 15 games this season, averaging 6.8 ppg and 1.7 rpg
- Made multiple 3-pointers for the second time this season vs. Dartmouth (12/22/14), finishing with 10 points
- Tied a season high with 17 points at Marshall (12/6) with a career-high tying five rebounds in just 22 minutes
- Tallied season-high 17 points vs. Cornell, with 13 of them coming in the second half ... Nailed a 3-pointer with :04 on the clock to make it a one-point game, 71-70 Cornell
- Only 3 points scored vs. Charlotte (11/20) were on the game-tying 3-pointer with 3 seconds remaining in regulation to force the first of two overtimes
- Took 11 FT attempts vs. Fordham (11/16/14), tied for the most of any player in the Big Ten to start the season

AS A JUNIOR (2013-14)

- Played in 21 contests with an average of 6.9 points per game
- Started in the final two games of the season, the first vs. Hampton (3/19/14) in first round of CBI action, ending night with two points
- One of the first players off the bench in first 19 games once becoming eligible
- · Led team in scoring in two games, including his first appearance as a Nittany Lion against Mount St. Mary's (12/22/13) with 20 points
- Sat out the first half of the season before becoming eligible

Full bio page 15-17 of media quide

CAREER HIGHS (* Pitt statistics)

20, vs. Mount St. Mary's (12/22/13) 18, at Illinois (1/4/14)

.2, at Notre Dame (12/27/11)* Career...

.. 1 (5x), last at Minnesota (3/9/14) Minutes .30, vs. Minnesota (3/13/14) ..30, vs. Minnesota (3/13/14)

Field Goals - Made

...... 6, at Illinois (1/4/14) Field Goals - Attempted

.....11 (2x), last at Illinois (1/4/14) 11, at Illinois (1/4/14)

3-Point Field Goals - Made 4, at Illinois (1/4/14) 4, at Illinois (1/4/14) B1G..

3-Point Field Goals - Attempted 6 (2x), last vs. Nebraska (1/23/14)

Free Throws - Made

... 7 (2x), last at Marshall (12/6/14) 3, vs. Purdue (2/2/14)

Free Throws - Attempted

B1G..

Career......12, at Marshall (12/6/14) .. 6, vs. Purdue (2/2/14)

2014-15 GAME-BY-GAME

11/14 Morgan St. 23 1-3 0-0 4-4 0-2-2 1 1 2 0 0 0 6 11/16 Fordham 25 2-8 0-2 7-11 0-2-2 0 3 1 0 2 11 11/20 Charlotte 19 1-4 1-3 0-0 0-1-1 3 4 3 0 0 1 3 3 1 1/21 3 3 3 1 1/21 3 3 3 3 3 1 0 0 0 17 11/23 vs. USC 15 0-1 0-0 0-0 0-1-1 0 0 0 0 0 0 0 0 0	Opponent	Min	FG	3FG	FT	O-D-R	PF	Α	T0	В	S	Pts
11/20 Charlotte	11/14 Morgan St.	23	1-3	0-0	4-4	0-2-2	1	1	2	0	0	6
11/21 vs. Cornell 25 6-9 1-3 4-4 0-3-3 3 1 0 0 0 17 11/23 vs. USC 15 0-1 0-0 0-0 1-1-2 1 0 2 0 1 0 11/25 Akron 22 3-5 0-0 2-4 0-2-2 0 0 0 0 0 0 8 11/28 @Bucknell 22 1-3 1-2 4-4 0-2-2 1 1 0 0 0 1 8 12/3 Va. Tech 23 2-4 0-1 1-2 0-1-1 2 1 1 0 0 0 5 12/6 @Marshall 22 4-7 2-3 7-12 2-3-5 0 0 2 0 0 0 2 12/10 Duquesne 12 1-2 0-0 0-1 0-0-0 1 0 2 0 0 2 12/14 Geo. Wash. 20 0-3 0-3 0-0 0-1-1 0 0 2 0 0 2 12/20 Drexel 14 1-3 0-2 1-2 0-0-0 3 1 2 0 0 0 10 12/31 @Wisconsin 16 2-4 1-2 0-0 1-2-3 2 2 0 0 0 0 5 1/3 @Rutgers 23 2-5 1-3 3-4 0-1-1 0 2 1 0 2 8 1/6 Michigan 1/13 @Indiana 1/17 Purdue 1/21 at Mich. St. 1/24 Rutgers 1/28 Minnesota 1/31 at Illinois 2/4 @Maryland 2/7 Nebraska 2/11 at Ohio St. 2/21 @M'western 2/21 @M'western 2/21 @M'western 2/228 lowa 3/4 Ohio St. 3/4 Ohio St	11/16 Fordham	25	2-8	0-2	7-11	0-2-2	0	3	1	0	2	11
11/23 vs. USC	11/20 Charlotte	19	1-4	1-3	0-0	0-1-1	3	4	3	0	1	3
11/25 Akron	11/21 vs. Cornell	25	6-9	1-3	4-4	0-3-3	3	1	0	0	0	17
11/28 @Bucknell 22 1-3 1-2 4-4 0-2-2 1 1 0 0 0 1 8 12/3 Va. Tech 23 2-4 0-1 1-2 0-1-1 2 1 1 0 0 0 5 12/6 @Marshall 22 4-7 2-3 7-12 2-3-5 0 0 2 0 0 1 17 12/10 Duguesne 12 1-2 0-0 0-1 0-0-0 1 0 2 0 0 2 12/14 Geo. Wash. 20 0-3 0-3 0-0 0-1-1 0 0 0 2 0 0 0 2 12/20 Drexel 14 1-3 0-2 1-2 0-0-0 3 1 2 0 0 0 3 12/22 Dartmouth 22 2-5 2-3 4-5 0-0-0 2 0 0 0 0 0 10 12/31 @Wisconsin 16 2-4 1-2 0-0 1-2-3 2 2 0 0 0 0 5 1/3 @Rutgers 23 2-5 1-3 3-4 0-1-1 0 2 1 0 2 8 1/6 Michigan 1/17 Purdue 1/13 @Indiana 1/17 Purdue 1/21 at Mich. St. 1/24 Rutgers 1/28 Minnesota 1/31 at Illinois 2/4 @Maryland 2/7 Nebraska 2/11 at Ohio St. 2/14 Maryland 2/18 Wisconsin 2/21 @Wisconsin 2/21 Wisconsin 2/22 Wisconsin 2/23 Wisconsin 2/24 Ohio St. Wisconsi	11/23 vs. USC	15	0-1	0-0	0-0	1-1-2	1	0	2	0	1	0
12/3 Va.Tech 23 2-4 0-1 1-2 0-1-1 2 1 1 0 0 5 12/6 @Marshall 22 4-7 2-3 7-12 2-3-5 0 0 2 0 1 17 12/10 Duquesne 12 1-2 0-0 0-1 0-0-0 1 0 2 0 0 2 12/14 Geo. Wash. 20 0-3 0-3 0-0 0-1-1 0 0 2 0 0 2 12/20 Drexel 14 1-3 0-2 1-2 0-0-0 3 1 2 0 <td>11/25 Akron</td> <td>22</td> <td>3-5</td> <td>0-0</td> <td>2-4</td> <td>0-2-2</td> <td>0</td> <td>0</td> <td>0</td> <td>0</td> <td>0</td> <td>8</td>	11/25 Akron	22	3-5	0-0	2-4	0-2-2	0	0	0	0	0	8
12/6	11/28 @Bucknell	22	1-3	1-2	4-4	0-2-2	1	1	0	0	1	8
12/10 Duquesne 12 1-2 0-0 0-1 0-0-0 1 0 2 0 0 2 12/14 Geo. Wash. 20 0-3 0-3 0-0 0-1-1 0 0 2 0 0 2 12/20 Drexel 14 1-3 0-2 1-2 0-0-0 3 1 2 0 0 0 0 0 0 0 0 0 0 0 0 0 <td< td=""><td>12/3 Va. Tech</td><td>23</td><td>2-4</td><td>0-1</td><td>1-2</td><td>0-1-1</td><td>2</td><td>1</td><td>1</td><td>0</td><td>0</td><td>5</td></td<>	12/3 Va. Tech	23	2-4	0-1	1-2	0-1-1	2	1	1	0	0	5
12/14 Geo.Wash. 20 0-3 0-3 0-0 0-1-1 0 0 2 0 0 2 12 12/20 Drexel 14 1-3 0-2 1-2 0-0-0 3 1 2 0 0 3 3 1 2 0 0 3 3 1 2 0 0 0 3 3 1 2 0 0 0 3 3 1 2 0 0 0 3 3 1 2 0 0 0 3 3 3 3 2 2 2 0 0 0 0 0 10 1	12/6 @Marshall	22	4-7	2-3	7-12	2-3-5	0	0	2	0	1	17
12/20 Drexel 14 1-3 0-2 1-2 0-0-0 3 1 2 0 0 0 3 12/22 Dartmouth 22 2-5 2-3 4-5 0-0-0 2 0 0 0 0 0 10 12/31 @Wisconsin 16 2-4 1-2 0-0 1-2-3 2 2 0 0 0 0 5 1/3 @Rutgers 23 2-5 1-3 3-4 0-1-1 0 2 1 0 2 8 1/6 Michigan 1/13 @Indiana 1/17 Purdue	12/10 Duquesne	12	1-2	0-0	0-1	0-0-0	1	0	2	0	0	2
12/22 Dartmouth 22 2-5 2-3 4-5 0-0-0 2 0 0 0 0 0 10 12/31 @Wisconsin 16 2-4 1-2 0-0 1-2-3 2 2 0 0 0 5 1/3 @Rutgers 23 2-5 1-3 3-4 0-1-1 0 2 1 0 2 8 1/6 Michigan	12/14 Geo. Wash.	20	0-3	0-3	0-0	0-1-1	0	0	2	0	0	2
12/31 @Wisconsin 16 2-4 1-2 0-0 1-2-3 2 2 0 0 0 5	12/20 Drexel	14	1-3	0-2	1-2	0-0-0	3	1	2	0	0	3
1/3 @Rutgers 23 2-5 1-3 3-4 0-1-1 0 2 1 0 2 8 1/6 Michigan 1/13 @Indiana 1/17 Purdue 1/21 at Mich. St. 1/24 Rutgers 1/28 Minnesota 1/31 at Illinois 2/4 @Maryland 2/7 Nebraska 2/11 at Ohio St. 2/14 Maryland 2/18 Wisconsin 2/18 Wisconsin 2/21 @N'western 2/28 lowa 3/4 Ohio St.	12/22 Dartmouth	22	2-5	2-3	4-5	0-0-0	2	0	0	0	0	10
1/6 Michigan 1/13 @Indiana 1/17 Purdue 1/21 at Mich. St. 1/24 Rutgers 1/28 Minnesota 1/31 at Illinois 2/4 @Maryland 2/7 Nebraska 2/11 at Ohio St. 2/14 Maryland 2/18 Wisconsin 2/21 @N'western 2/28 Iowa 3/4 Ohio St.	12/31 @Wisconsi	n 16	2-4	1-2	0-0	1-2-3	2	2	0	0	0	5
1/13 @Indiana 1/17 Purdue 1/21 at Mich. St. 1/24 Rutgers 1/28 Minnesota 1/31 at Illinois 2/4 @Maryland 2/7 Nebraska 2/11 at Ohio St. 2/14 Maryland 2/18 Wisconsin 2/21 @N'western 2/28 lowa 3/4 Ohio St.	1/3 @Rutgers	23	2-5	1-3	3-4	0-1-1	0	2	1	0	2	8
1/17 Purdue 1/21 at Mich. St. 1/24 Rutgers 1/28 Minnesota 1/31 at Illinois 2/4 @Maryland 2/7 Nebraska 2/11 at Ohio St. 2/14 Maryland 2/18 Wisconsin 2/21 @N'western 2/28 lowa 3/4 Ohio St.	1/6 Michigan											·····
1/21 at Mich. St. 1/24 Rutgers 1/28 Minnesota 1/31 at Illinois 2/4 @Maryland 2/7 Nebraska 2/11 at Ohio St. 2/14 Maryland 2/18 Wisconsin 2/21 @N'western 2/28 lowa 3/4 Ohio St.	1/13 @Indiana											
1/24 Rutgers 1/28 Minnesota 1/31 at Illinois 2/4 @Maryland 2/7 Nebraska 2/11 at Ohio St. 2/14 Maryland 2/18 Wisconsin 2/21 @N'western 2/28 lowa 3/4 Ohio St.	1/17 Purdue											
1/28 Minnesota 1/31 at Illinois 2/4 @Maryland 2/7 Nebraska 2/11 at Ohio St. 2/14 Maryland 2/18 Wisconsin 2/21 @N'western 2/28 lowa 3/4 Ohio St.	1/21 at Mich. St.											·····
1/31 at Illinois 2/4 @Maryland 2/7 Nebraska 2/11 at Ohio St. 2/14 Maryland 2/18 Wisconsin 2/21 @N'western 2/28 lowa 3/4 Ohio St.	1/24 Rutgers											
2/4 @Maryland 2/7 Nebraska 2/11 at Ohio St. 2/14 Maryland 2/18 Wisconsin 2/21 @N'western 2/28 lowa 3/4 Ohio St.	1/28 Minnesota											
2/7 Nebraska 2/11 at Ohio St. 2/14 Maryland 2/18 Wisconsin 2/21 @N'western 2/28 lowa 3/4 Ohio St.	1/31 at Illinois											
2/11 at Ohio St. 2/14 Maryland 2/18 Wisconsin 2/21 @N'western 2/28 lowa 3/4 Ohio St.	2/4 @Maryland	l										
2/14 Maryland 2/18 Wisconsin 2/21 @N'western 2/28 lowa 3/4 Ohio St.	2/7 Nebraska											
2/18 Wisconsin 2/21 @N'western 2/28 lowa 3/4 Ohio St.	2/11 at Ohio St.											
2/21 @N'western 2/28 lowa 3/4 Ohio St.	2/14 Maryland											
2/28 lowa 3/4 Ohio St.	2/18 Wisconsin											
3/4 Ohio St.	2/21 @N'westerr	l										
	2/28 lowa											
3/8 @Minnesota	3/4 Ohio St.											
	3/8 @Minnesot	a										<u>.</u>

JOHNSON'S CAREER STATISTICS

at Pitt

					TOTAL		3-POINT				R	REBOUN	DS												
YEAR	GP	GS	MIN	AVG	FG	FGA	PCT	FG	FGA	PCT	FT	FTA	PCT	OFF	DEF	TOT	AVG	PF	FO	Α	TO	BLK	STL	PTS	AVG
2011-12*	39	2	550	14.1	53	132	.402	33	86	.384	25	30	.833	4	21	25	0.6	54	2	46	35	0	12	164	4.2
2013-14	21	2	429	20.4	51	135	.378	21	66	.318	17	22	.773	4	31	35	1.7	42	1	12	26	1	6	140	6.7
2014-15	15	0	303	20.2	28	66	.424	9	27	.333	37	53	.698	5	21	26	1.7	17	0	20	16	0	10	102	6.8
PSU	36	2	732	20.3	79	201	.393	30	93	.323	54	75	.720	9	52	61	1.7	59	1	32	42	1	16	242	6.7
TOTAL*	75	4	1282	17.1	132	333	.396	63	179	.352	79	105	.752	13	73	86	1.1	113	3	78	77	1	28	406	5.4

BIG TEN S	TATIST	ICS				TOTAL	3	3-POIN	Г			R	EBOUND)S											
YEAR	GP	GS	MIN	AVG	FG	FGA	PCT	FG	FGA	PCT	FT	FTA	PCT	OFF	DEF	TOTAL	AVG	PF	F0	Α	TO	BLK	STL	POINTS	AVG
2013-14	17	0	341	20.1	38	108	.352	16	57	.281	15	19	.789	4	28	32	1.9	33	1	10	21	1	5	107	6.3
2014-15	2	0	39	19.5	4	9	.444	2	5	.400	3	4	.750	1	3	4	2.0	2	0	4	1	0	2	13	6.5
TOTAL	19	0	380	20.0	42	117	.359	18	62	.290	18	23	.783	5	31	36	1.9	35	1	14	22	1	7	120	6.3



KEVIN MONTMINY

Guard | 6-3/185 | Senior | Centre Hall, Pa. | Penns Valley Major: MAAC Program -- Finance (Bachelor's) / Accounting (Master's)

CAREER NOTE: Earned a scholarship prior to the 2014-15 season after spending three seasons as a walk-on.

AS A SENIOR (2014-15)

- Has taken the court in each of the last two games
- · Earned sixth-consecutive semester with 4.0 GPA
- Nominated for the NABC Good Works Team, a prestigious community service award
- Serves as president of the student chapter of Coaches vs. Cancer - Penn State

AS A JUNIOR (2013-14)

- Big Ten Distinguished Scholar and Academic All-Big Ten selection
- Earned team's Scholastic Achievement Award
- Took the court in four Big Ten games, including three of the final five regular-season league contests

Full bio page 18-20 of media guide

CAREER HIGHS

Points	
Career 5, vs. lowa (2	2/14/13)
B1G 5, vs. lowa (2	2/14/13)
Rebounds	
Career2 (2x), last vs. Northwestern (1/10/13)
B1G2, vs. Northwestern (1/10/13)
Blocks	
Career	1/13/13)
B1G	1/13/13)
Steals	
Career1 (2x), last at Northwestern	
B1G1 (2x), last at Northwestern	(3/7/13)
Minutes	(40 (40)
Career	
B1G 12, vs. Northwestern (1/10/13)
Field Goals - Made	
Career)/1//12\
B1G	
DTG 2, vs. 10wa (2	2/14/13)
Field Goals - Attempted	
Career	7/23/12)
B1G	
2 (2x), tast 15: 10 va (2	-/ 1 1/ 13/
3-Point Field Goals - Made	
Career1 (4x), last at lowa (2	2/14/13)
B1G1 (3x), last at lowa (2	
(, ,,	,
3-Point Field Goals - Attempted	
Career	1/31/13)
B1G2, at lowa (
Free Throws - Made	
Career1 (2x), last vs. Northwestern (
B1G1, vs. Northwestern (1/10/13)

2014-15 GAME-BY-GAME

Opponent	Min	FG	3FG	FT	O-D-R	PF	A	TO	В	S	Pts
11/14 Morgan S	št.	Di	d Not P	lay							
11/16 Fordham		Di	d Not P	lay							
11/20 Charlotte		Di	d Not P	lay							
11/21 vs. Corne	ll	Di	d Not P	lay							
11/23 vs. USC		Di	d Not P	lay							
11/25 Akron		Di	d Not P	lay							
11/28 @Buckne	11	Di	d Not P	lay							
12/3 Va. Tech		Di	d Not P	lay							
12/6 @Marsha	ıll	Di	d Not P	lay							
12/10 Duquesn	e	Di	d Not P	lay							
12/14 Geo. Was	h.	Di	d Not P	lay							
12/20 Drexel		Di	d Not P	lay							
12/22 Dartmou	th 1	0-1	0-0	0-0	0-0-0	0	0	0	0	0	0
12/31 @Wiscon	sin 0+	0-0	0-0	0-0	0-0-0	0	0	0	0	0	0
1/3 @Rutgers	5	Di	d Not P	lay							
1/6 Michigan	l										
1/13 @Indiana	1										
1/17 Purdue											
1/21 at Mich. 9	St.										
1/24 Rutgers											
1/28 Minnesot											
1/31 at Illinois											
2/4 @Maryla											
2/7 Nebraska											
2/11 at Ohio S											
2/14 Maryland											
2/18 Wisconsii											
2/21 @N'weste	ern										
2/28 Iowa											
3/4 Ohio St.											
3/8 @Minnes	ota										

MONTM	INY'S	CARE	ER ST	ATISTI	CS																				
					TOTAL		3-POINT				R	EBOUN	DS												
YEAR	GP	GS	MIN	AVG	FG	FGA	PCT	FG	FGA	PCT	FT	FTA	PCT	OFF	DEF	TOT	AVG	PF	F0	Α	TO	BLK	STL	PTS	AVG
2011-12	9	0	10	1.1	1	2	.500	0	1	.000	0	0	.000	1	0	1	0.1	0	0	0	0	0	0	2	0.2
2012-13	23	0	71	3.1	7	15	.467	4	11	.364	2	5	.400	4	4	8	0.3	15	1	0	2	1	2	20	0.9
2013-14	8	0	14	1.8	1	1	1.000	0	0	.000	0	0	.000	1	0	1	0.1	2	0	0	0	0	0	2	0.3
2014-15	2	0	1	0.5	0	1	.000	0	0	.000	0	0	.000	0	0	0	0.0	0	0	0	0	0	0	0	0.0
ΤΩΤΔΙ	17	Λ	96	2.3	a	10	171	1	17	333	7	5	400	6	1	10	Λ 2	17	1	Λ	7	1	7	2/	0.6

.......... 3, vs. Duquesne (12/29/12) .1 (2x), last at Minnesota (3/2/13)

BIG TEN S	TATIST	ICS				TOTAL	3	B-POIN	Т			R	EBOUNI	DS											
YEAR	GP	GS	MIN	AVG	FG	FGA	PCT	FG	FGA	PCT	FT	FTA	PCT	OFF	DEF	TOTAL	AVG	PF	F0	Α	TO	BLK	STL	POINTS	AVG
2011-12	5	5	1.0	0	0	1	.000	0	1	.000	0	0	.000	0	0	0	0.0	0	0	0	0	0	0	0	0.0
2012-13	15	0	57	3.8	6	10	.600	3	7	.429	1	2	.500	3	2	5	0.3	14	1	0	2	1	2	16	1.1
2013-14	4	0	6	1.5	0	0	.000	0	0	.000	0	0	.000	0	0	0	0.0	0	0	0	0	0	0	0	0.0
2014-15	1	0	0	0.0	0	0	.000	0	0	.000	0	0	.000	0	0	0	0.0	0	0	0	0	0	0	0	0.0
TOTAL	25	0	68	2.7	6	11	.545	3	8	.375	1	2	.500	3	2	5	0.2	14	1	0	2	1	2	16	0.6



JULIAN MOORE

Forward | 6-10/235 | R-Freshman | Philadelphia, Pa. | Germantown Academy Major: Information Systems & Technology

AS A REDSHIRT FRESHAMN (2014-15)

- Has come off the bench in each of the first 15 games of the season, tallying a total of 13 points, 17 rebounds and 4 blocks
- Saw first career Big Ten action at Wisconsin (12/31/14).
 tallying personal-best tying 4 points on 2-2 shooting

AS A FRESHAMN (2013-14)

- Received a medical hardship waiver for the 2013-14 season and has four seasons of eligibility remaining
- Broke nose prior to the Dec. 14, 2013, Princeton game and was unable to compete for the remainder of the season because of various complications stemming from the injury
- Has added nearly 20 pounds of muscle to his frame and has worked tirelessly in the gym and weight room throughout the summer

Full bio page 21-22 of media guide

CAREER HIGHS

Points

Career
Rebounds 6, vs. Longwood (11/24/13) B1G 2, at Wisconsin (12/31/14)
Assists Career 1, at Penn (11/16/13) B1G
Blocks Career
Steals Career
Minutes Career
Field Goals - Made Career
Field Goals - Attempted Career
3-Point Field Goals - Made Career
3-Point Field Goals - Attempted Career
Free Throws - Made Career
Free Throws - Attempted Career

2014-15 GAME-BY-GAME

2011 15 0		-	•								
Opponent	Min	FG	3FG	FT	0-D-R	PF	A	T0	В	S	Pts
11/14 Morgan St.	8	0-0	0-0	0-1	1-3-4	0	0	1	0	0	0
11/16 Fordham	15	2-3	0-0	0-1	0-2-2	0	0	0	1	0	4
11/20 Charlotte	4	0-0	0-0	0-0	0-1-1	2	0	1	0	0	0
11/21 vs. Cornell	1	0-1	0-0	0-0	0-0-0	0	0	0	0	0	0
11/23 vs. USC	4	0-0	0-0	0-0	0-0-0	0	0	0	1	0	0
11/25 Akron	2	0-1	0-0	0-0	1-0-1	0	0	1	0	0	0
11/28 @Bucknell	7	1-1	0-0	0-0	0-0-0	1	0	1	0	1	2
12/3 Va. Tech	2	0-0	0-0	0-0	0-1-1	0	0	0	1	0	0
12/6 @Marshall	5	1-1	0-0	0-0	0-2-2	2	0	0	0	0	2
12/10 Duquesne	6	0-0	0-0	1-3	0-2-2	3	0	0	0	0	1
12/14 Geo. Wash.	4	0-1	0-0	0-0	0-1-1	0	0	0	1	0	0
12/20 Drexel	3	0-0	0-0	0-0	0-0-0	0	0	0	0	0	0
12/22 Dartmouth	6	0-0	0-0	0-0	0-1-1	0	0	0	0	0	0
12/31 @Wisconsi	n 8	2-2	0-0	0-0	1-1-2	1	0	0	0	0	4
1/3 @Rutgers	3	0-0	0-0	0-0	0-0-0	0	0	0	0	0	0
1/6 Michigan											
1/13 @Indiana											
1/17 Purdue											
1/21 at Mich. St.											
1/24 Rutgers											
1/28 Minnesota											
1/31 at Illinois											
2/4 @Maryland	ł										
2/7 Nebraska											
2/11 at Ohio St.											
2/14 Maryland											
2/18 Wisconsin											
2/21 @N'westerr	1										
2/28 lowa											
3/4 Ohio St.											
3/8 @Minnesot	a										

MOORE'	'S CAR	EER S	TATIS	TICS																					
					TOTAL		3-P0IN1	•			F	REBOUN	DS												
YEAR	GP	GS	MIN	AVG	FG	FGA	PCT	FG	FGA	PCT	FT	FTA	PCT	OFF	DEF	TOT	AVG	PF	F0	Α	TO	BLK	STL	PTS	AVG
2013-14	7	0	68	9.7	2	6	.333	0	0	.000	4	4	1.000	1	10	11	1.6	12	1	1	0	3	2	8	1.1
2014-15	15	0	78	5.2	6	10	.600	0	0	.000	1	5	.200	3	14	17	1.1	9	0	0	4	4	1	13	0.9
TOTAL	22	0	146	6.6	8	16	.500	0	0	.000	5	9	.556	4	24	28	1.3	21	1	1	4	7	3	21	1.0
RIG TEN S	TATIST	ICS				ΤΩΤΔΙ		R-POIN	Т			R	FROUNT	20											

BIG TEN S	TATIST	ICS				TOTAL	3	3-POIN	Г			R	EBOUNE)S											
YEAR	GP	GS	MIN	AVG	FG	FGA	PCT	FG	FGA	PCT	FT	FTA	PCT	0FF	DEF	TOTAL	AVG	PF	F0	Α	TO	BLK	STL	POINTS	AVG
2014-15	2	0	11	5.5	2	2	1.000	0	0	.000	0	0	.000	1	1	2	1.0	1	0	0	0	0	0	4	2.0



NEWBILL

Guard | 6-4/210 | Senior | Philadelphia, Pa. | Strawberry Mansion HS (So. Miss.) **Major: Communications**

- Owns No. 10 spot in career scoring at Penn State (1,429 points) in just his third season in the program [MORE: Page 23]
- Has the PSU record for most points by a three-year player
- Has the 12th-most career points (1,722; including So. Miss.) of any active Division I player

2014-15 HIGHLIGHTS

- Averaging 21.4 ppg, 4.6 rpg and 3.0 apg through 15 games ... 21.4 ppg is tops among players in the Big Ten and 7th in NCAA Div I
- Has fourth-most total points (321) and eighth-most made FGs (108) of any DI player
- Scored 20-plus points in five-consecutive games, eight times this season, including three of the last five
- Tallied Big Ten career-high 29 pts in loss at Wisconsin
- Moved into Top 10 in career scoring with 17 vs. Dartmouth (12/22/14)
- Limited to 18 points vs. Virginia Tech 12/3) with 13 coming in second half ... After trailing by 8, scored go-ahead layup at 9:32 to put Lions on top for good
- Named B1G Player of the Week (12/1) after producing 28.5 ppg in wins over Akron and at Bucknell
- Finished the Charleston Classic with 83 total points (27.7 ppg), setting a tournament record for the three-game span
- Shot 50 percent from 3-point range and 47 percent from the field throughout tourney
- Had 26 points vs. Cornell (11/21), including the game-winning bucket at the buzzer, andc areer-high tying four steals
- Scored 35 points in 20T loss to Charlotte (11/20), the fourth-most points scored by a Division I player to date this season and the most among Big Ten players
- The 35 points also are the most since Joe Crispin tallied 35 vs. lowa Jan. 6, 2001 ... Took 33 field-goal attempts in the process, the second-most attempts in program history (second only to Gene Harris' 37 vs. Holy Cross in 1962)
- Started his 100th career game vs. the 49ers ... Has started every game of his career (105)

Full bio page 23-26 of media guide

CAREER DOUBLE-DOUBLES Pts/Rbs Game vs. Duquesne, 12/29/12 23/12

18/11 vs. Wagner, 11/9/13 17/10 at Purdue, 1/18/14

MISCELLANEOUS

Career 20-Pt Games: last at Wisconsin (12/31/14)

Career 30-Pt Games vs. Charlotte (35; 11/20/14)

CAREER HONORS

2014-15

- B1G Player of the Week (Dec. 1) 2013-14
- Second Team All-Big Ten
- (Coaches & Media) - B1G Player of the Week (Feb. 3)
- Barclays Center Classic all-tourney

2012-13

28,

- Honorable Mention All-Big Ten

CAREER HIGHS

Points .35, vs. Charlotte (11/20/14) Career 29, at Wisconsin (12/31/14)

Career.....

.12, vs. Duquesne (12/29/12) . 10, at Purdue (1/18/14) B1G

Assists

Career 7 (3x), last vs. Longwood (11/24/13) B1G 7, vs. Purdue (2/5/13)

Blocks

.. 1 (17x), last vs. Hampton (3/19/14) 1 (9x), last at Nebraska (2/20/14)

.. 4 (3x), last vs. Cornell (11/21/14) B1G ..4, at Indiana (1/23/13)

Minutes

Career.....50, vs. Charlotte (11/20/14) ... 43, at Ohio State (1/29/14)

Field Goals - Made . 14, vs. Charlotte (11/20/14) 11 (2x), last at Wisconsin (12/31/14)

Field Goals - Attempted

.....33, vs. Charlotte (11/20/14) ...23, vs. Wisconsin (3/2/14)

3-Point Field Goals - Made

Career......4 (2x), last vs. Cornell (11/21/14) .. 3 (5x), last at MInnesota (3/9/14)

3-Point Field Goals - Attempted

Free Throws - Made

Career......12 (2x), last vs. Akron (11/25/14)11 (2x), last Ohio State (2/27/14)

Free Throws - Attempted

..........16, vs. Duquesne (12/29/12)15, vs. Michigan State (1/16/13) Career.....

2014-15 GAME-BY-GAME

0ppor	nent	Min	FG	3FG	FT	O-D-R	PF	Α	T0	В	S	Pts
11/14 <i>l</i>	Morgan St.	36*	4-10	2-3	7-8	1-6-7	1	3	4	0	0	17
11/16 F	ordham	32*	7-15	2-4	2-2	1-2-3	1	5	1	0	1	18
11/20 (Charlotte	50*	14-33	4-11	3-5	2-6-8	4	1	2	0	2	35
11/21 v	rs. Cornell	39*	9-16	4-5	4-4	2-4-6	3	2	2	0	4	26
11/23 v	rs. USC	39*	8-17	2-4	4-4	2-2-4	4	4	2	0	1	22
11/25 A	Akron	39*	8-12	1-3	12-15	0-5-5	3	5	3	0	1	29
11/28 (@Bucknell	36*	9-17	1-2	9-12	1-5-6	1	2	3	0	1	28
12/3 \	/a. Tech	37*	6-14	1-4	5-9	1-3-4	1	1	2	0	1	18
12/6	@Marshall	36*	5-11	0-3	7-9	3-4-7	4	4	4	0	3	17
12/10 [Duquesne	38*	5-17	1-6	0-0	2-3-5	2	2	3	0	0	11
12/14 (Geo. Wash.	39*	6-17	1-5	7-7	2-1-3	3	4	2	0	2	20
12/20 [Orexel	37*	5-7	1-1	9-12	0-2-2	0	4	1	0	1	20
12/22 [Dartmouth	30*	7-12	2-5	1-2	0-2-2	1	4	2	0	1	17
12/31 (@Wisconsin	38*	11-18	2-3	5-8	0-2-2	2	1	3	0	2	29
1/3	@Rutgers	36*	4-17	1-6	5-9	1-4-5	1	4	1	0	3	14
1/6	Michigan											
1/13 (@Indiana											
1/17 F	Purdue											
1/21 a	at Mich. St.											
1/24 F	Rutgers											
1/28 N	Minnesota											
1/31 a	at Illinois											
2/4 (@Maryland											
2/7 N	Nebraska											
2/11 a	at Ohio St.											
2/14 <i>N</i>	Maryland											
2/18 \	Nisconsin											
2/21 (@N'western											
2/28 I	owa											
3/4 (Ohio St.											
3/8 (@Minnesota	1										

NEWBILL'S CAREER STATISTICS

						TOTAL				RI	BOUN	DS													
YEAR	GP	GS	MIN	AVG	FG	FGA	PCT	FG	FGA	PCT	FT	FTA	PCT	OFF	DEF	TOT	AVG	PF	F0	Α	TO	BLK	STL	PTS	AVG
2010-11*	32	32	977	30.5	100	187	.535	6	14	.429	87	126	.690	97	102	199	6.2	89	2	52	60	3	24	293	9.2
2012-13	31	31	1133	36.5	175	432	.405	20	75	.267	134	196	.684	48	107	155	5.0	90	2	125	120	8	36	504	16.3
2013-14	34	34	1171	34.4	209	462	.452	46	141	.326	140	186	.753	61	106	167	4.9	96	3	58	72	11	27	604	17.8
2014-15	15	15	562	37.5	108	233	.464	25	65	.385	80	106	.755	18	51	69	4.6	31	0	46	35	0	23	321	21.4
PSU	80	80	2866	35.8	492	1127	.437	91	281	.324	354	488	.725	127	264	391	4.9	217	5	229	227	19	86	1429	17.9
TOTAL*	112	112	3843	34.3	592	1314	.451	97	295	.329	441	614	.718	224	366	590	5.3	306	7	281	287	22	110	1722	15.4

* at So. Miss.

BIG TEN S	TATIST	ICS				TOTAL	:	3-POIN	T			R	EBOUNI	DS											
YEAR	GP	GS	MIN	AVG	FG	FGA	PCT	FG	FGA	PCT	FT	FTA	PCT	OFF	DEF	TOTAL	AVG	PF	F0	Α	TO	BLK	STL	POINTS	AVG
2012-13	18	18	666	37.0	102	264	.386	13	45	.289	78	110	.709	25	50	75	4.2	54	1	75	73	5	24	295	16.4
2013-14	18	18	613	34.1	106	244	.434	23	75	.307	71	93	.763	28	43	71	3.9	51	1	23	36	4	12	306	17.0
2014-15	2	2	74	37.0	15	35	.429	3	9	.333	10	17	.588	1	6	7	3.5	3	0	5	4	0	5	43	21.5
TOTAL	38	38	1353	35.6	223	5/13	A11	30	120	302	150	220	723	5/1	QQ	153	4.0	102	2	103	112	0	41	644	16 0



BRANDON TAYLOR

Forward | 6-6/225 | Junior | Tabernacle, N.J. | Trenton Catholic | Major: Broadcast Journalism

AS A JUNIOR (2014-15)

- Has started each of the first 15 games with 10.0 ppg and 6.3 rpg to credit
- Currently second on the team in scoring, rebounds and blocks
- Needs four blocks to enter the Top 10 in career blocks at Penn State
- Has scored in double-figures in five of the last seven games
- Produced the team's first double-double of the season and the first of his career with 14 points, 11 rebounds vs. Drexel (12/20)
- Shared the team lead in scoring with 17-point showing at Marshall (12/6)
- Had a team-high eight boards and four blocks at Bucknell (11/28)
- Averaged 10.7 ppg and 5.3 rpg through three Charleston Classic games
- Had 19 points and team-high tying 9 rebounds vs. Charlotte (11/20)
- Shot 5-6 from the field vs. Fordham (11/16) for 11 pts

CAREER DOUBLE-DOUBLES

Pts/Rbs	Game
14/11	vs. Drexel, 12/20/14

Full bio page 27-29 of media guide

CAREER HIGHS

Career25, vs. Longwood (11/24/13)
B1G
Rebounds
Career
B1G10, vs. Wisconsin (3/2/14)
Assists
Career
B1G 2 (2x), last vs. Ohio State (2/27/14)
Blocks
Career
B1G
5 TO 4, WIIIII CSOLA (1/0/14)
Steals
Career
B1G
5142, at 61110 state (1/25/14)
Minutes
Career
B1G
, , , , , , , , , , , , , ,
Field Goals - Made
Career9, vs. Longwood (11/24/13)
Career

2014-15 GAME-BY-GAME

Opponent	Min	FG	3FG	FT	0-D-R	PF	Α	T0	В	S	Pts
11/14 Morgan St.	31*	2-10	0-3	0-0	3-6-9	4	1	1	1	0	4
11/16 Fordham	21*	5-6	1-2	0-0	0-6-6	3	1	3	0	0	11
11/20 Charlotte	40*	6-15	4-10	3-5	1-8-9	5	0	1	1	0	19
11/21 vs. Cornell	24*	4-9	0-4	0-0	1-5-6	4	0	1	2	0	8
11/23 vs. USC	26*	2-8	1-6	0-2	0-2-2	4	2	4	1	0	5
11/25 Akron	32*	5-13	4-11	0-0	2-5-7	2	3	2	3	0	14
11/28 @Bucknell	34*	5-11	1-3	1-2	4-4-8	3	1	2	4	2	12
12/3 Va. Tech	25*	2-7	1-3	2-3	1-6-7	3	0	2	2	1	7
12/6 @Marshall	33*	7-16	3-9	0-1	0-4-4	3	1	4	0	2	17
12/10 Duquesne	17*	0-5	0-2	0-0	0-1-1	3	1	2	0	2	0
12/14 Geo. Wash.	30*	7-13	3-6	0-0	3-5-8	2	1	2	0	2	17
12/20 Drexel	30*	5-13	4-9	0-0	0-11-11	2	0	3	0	0	14
12/22 Dartmouth	29*	3-11	1-5	3-4	1-7-8	1	1	4	2	1	10
12/31 @Wisconsin	29*	1-7	0-3	0-0	2-0-2	1	0	1	0	0	2
1/3 @Rutgers	29*	3-11	2-9	2-2	0-7-7	4	0	1	0	1	10
1/6 Michigan											
1/13 @Indiana											
1/17 Purdue											
1/21 at Mich. St.											
1/24 Rutgers											
1/28 Minnesota											
1/31 at Illinois											
2/4 @Maryland											
2/7 Nebraska											
2/11 at Ohio St.											
2/14 Maryland											
2/18 Wisconsin											
2/21 @N'western											
2/28 Iowa											
3/4 Ohio St.											
3/8 @Minnesot	a										

TAYLOR'	S CAR	EER S	STATIS	TICS																					
					TOTAL		3-P0IN1	Γ			R	EBOUNI	DS												
YEAR	GP	GS	MIN	AVG	FG	FGA	PCT	FG	FGA	PCT	FT	FTA	PCT	OFF	DEF	TOT	AVG	PF	F0	Α	TO	BLK	STL	PTS	AVG
2012-13	31	18	626	20.2	61	175	.349	32	112	.286	11	16	.688	27	75	102	3.3	84	4	8	31	13	9	165	5.3
2013-14	34	30	848	24.9	105	266	.395	46	143	.322	57	65	.877	41	126	167	4.9	98	4	19	33	36	5	313	9.2
2014-15	15	15	430	28.7	57	155	.368	25	85	.294	11	19	.579	18	77	95	6.3	44	1	12	33	15	11	150	10.0
TOTAL	80	63	1904	23.8	223	596	.374	103	340	.303	79	100	.790	86	278	364	4.6	226	9	39	97	64	25	628	7.9

BIG TEN S	TATIST	ICS				TOTAL		3-POIN	Т			R	EBOUNI	OS											
YEAR	GP	GS	MIN	AVG	FG	FGA	PCT	FG	FGA	PCT	FT	FTA	PCT	OFF	DEF	TOTAL	AVG	PF	F0	Α	TO	BLK	STL	POINTS	AVG
2012-13	18	10	353	19.6	28	101	.277	15	67	.224	1	3	.333	16	41	57	3.2	49	3	4	18	7	6	72	4.0
2013-14	18	14	434	24.1	47	128	.367	22	68	.324	29	33	.879	25	53	78	4.3	47	1	9	24	16	4	145	8.1
2014-15	2	2	58	29.0	4	18	.222	2	12	.167	2	2	1.000	2	7	9	4.5	5	0	0	2	0	1	12	6.0
TOTAL	38	26	845	22.2	79	247	.320	39	147	.265	32	38	.842	43	101	144	3.8	101	4	13	44	23	11	229	6.0



) THORPE

Guard | 6-3/180 | Sophomore | Pittsburgh, Pa. | Shaler | Major: Communications

2014-15 HIGHLIGHTS

- · Has seen action in all 15 games, making first start of season vs. Rutgers
- Averaging 8.6 ppg and 2.5 rpg
- Shooting 86 percent from the FT line (53-62), which stands as seventh in the B1G ... Has shot 100 percent from the charity stripe in eight games this season
- · Produced double figures for seventh time this season with 11 points at Wisconsin (12/31/14) ... 11 points vs. Badgers also are a Big Ten career high
- Tallied career-high and team-leading 19 points with 11-14 shooting from FT line and personal-best 4 rebounds in win over Duquesne (12/10/14)
- Played career-high 30 minutes at Bucknell (11/28/14), scoring in double-figures in back-to-back games for the firset time in his career
- Hit all three shot attempts vs. Akron (11/25/14), finishing with 10 points
- · Scored then-career high 14 points in 20T loss to Charlotte (11/20), off strength of 9-10 FT shooting
- Missed first FT of the season vs. 49ers, dropping average to 93 percent (13-14)
- Tallied then-career-high 11 points in win over Morgan State (11/14/14), going 4-7 from the field

Full bio page 30-31 of media guide

TOTAL

CAREER HIGHS

Points Career	
Rebounds Career	
Assists Career 4, at Minnesota (3/9/14) B1G 4, at Minnesota (3/9/14)	
Steals Career 3, at Minnesota (3/9/14) B1G 3, at Minnesota (3/9/14)	
Minutes Career 30, at Bucknell (11/28/14) B1G 29, vs. Minnesota (1/8/14)	
Field Goals - Made Career 4 (2x) last vs Duquesne (12/10/14)	

D10	(Zx), lust	at Wisconsin (12/31/14)
Field Goals	Attompted	

Career	. 9, vs. Duquesne (12/10/14)
B1G	7, vs. Minnesota (1/8/14)

3-Point Field Goals - Made

Career	1 (9x),	last at Wisconsin (12/31/14)	
B1G	1 (2x).	last at Wisconsin (12/31/14)	

3-Point Field Goals - Attempted

Career	3, vs. Cornell (11/21/14)
	, last at Wisconsin (12/31/14)

Free Throws - Made

Career	. 11, vs. Duquesne (12/10/14)
B1G4 (2x)	last at Wisconsin (12/31/14)

Free Throws - Attempted

Career	14, vs. Duquesne (12/10/14)
B1G	6, vs. Minnesota (1/8/14)

2014-15 GAME-BY-GAME

Opponent	Min	FG	3FG	FT	O-D-R	PF	A	T0	В	S	Pts
11/14 Morgan St.	19	4-7	1-2	2-2	2-0-2	4	0	1	0	2	11
11/16 Fordham	16	1-5	0-2	2-2	1-2-3	0	1	3	0	2	4
11/20 Charlotte	30	2-4	1-2	9-10	0-2-2	3	2	0	0	1	14
11/21 vs. Cornell	28	1-5	0-3	4-4	0-3-3	3	2	2	1	2	6
11/23 vs. USC	21	3-7	0-1	0-0	3-1-4	2	2	1	0	0	6
11/25 Akron	21	3-3	1-1	3-5	0-2-2	0	1	2	0	0	10
11/28 @Bucknell	30	3-7	1-1	5-6	2-2-4	3	0	1	0	0	12
12/3 Va. Tech	17	1-5	0-2	4-4	1-1-2	1	0	3	0	1	6
12/6 @Marshall	17	2-6	0-0	0-0	0-3-3	2	2	1	0	0	4
12/10 Duquesne	28	4-9	0-2	11-14	4-0-4	4	0	1	0	1	19
12/14 Geo. Wash.	25	3-9	0-2	2-2	1-0-1	4	1	2	0	0	8
12/20 Drexel	21	1-3	0-1	2-2	0-0-0	4	1	4	0	2	4
12/22 Dartmouth	21	3-5	1-1	5-7	1-3-4	2	1	1	0	1	12
12/31 @Wisconsin	23	3-6	1-2	4-4	0-2-2	2	0	1	0	0	11
1/3 @Rutgers	14*	1-3	0-1	0-0	0-1-1	4	1	4	0	0	2
1/6 Michigan											
1/13 @Indiana											
1/17 Purdue											
1/21 at Mich. St.											
1/24 Rutgers											
1/28 Minnesota											
1/31 at Illinois											
2/4 @Maryland											
2/7 Nebraska											
2/11 at Ohio St.											
2/14 Maryland											
2/18 Wisconsin											
2/21 @N'western											
2/28 lowa											
3/4 Ohio St.											
3/8 @Minnesot	a										

THORPE	'S CAI	REER	STATI:	STICS																					
						TOTAL			3-POIN	Γ				RI	EBOUN	IDS									
YEAR	GP	GS	MIN	AVG	FG	FGA	PCT	FG	FGA	PCT	FT	FTA	PCT	OFF	DEF	TOT	AVG	PF	FO	Α	TO	BLK	STL	PTS	AVG
2013-14	32	3	379	11.8	31	57	.544	3	10	.300	38	55	.691	13	39	52	1.6	42	0	17	20	0	16	103	3.2
2014-15	15	1	331	22.1	35	84	.417	6	23	.261	53	62	.855	17	20	37	2.5	41	0	14	27	1	12	129	8.6
TOTAL	47	4	710	15.1	66	141	.468	9	33	.273	91	117	.778	30	59	89	1.9	83	0	31	47	1	28	232	4.9
BIG TEN S	TATIST	ICS				TOTAL		3-POIN	T			R	EBOUNI	os											
YEAR	GP	GS	MIN	AVG	FG	FGA	PCT	FG	FGA	PCT	FT	FTA	PCT	OFF	DEF	TOTAL	AVG	PF	F0	Α	TO	BLK	STL	POINTS	AVG
2013-14	16	3	188	11.8	14	25	.560	1	4	.250	18	29	.621	6	20	26	1.6	22	0	9	11	0	10	47	2.9
201// 15	7	1	27	10.5	1	0	111	1	2	333	1	1	1 000	Λ	2	2	1.5	6	Λ	1	5	Λ	Λ	12	6.5

29 1.6



ROSS TRAVIS

Forward | 6-7/235 | Senior | Chaska, Minn. | Chaska | Major: Telecommunications

AS A SENIOR (2014-15)

- Entered the Top 10 of all-time career rebounders at Penn State with 709 [More: Page 24]
- Started the first 14 games and has seen action in all 15 with 7.7 ppg and 7.1 rpg
- Leads the team and is fourth in the Big Ten with 7.1 rpg
- Came up with season-high 10 rebounds vs. George Washington (12/14) and Virginia Tech (12/3)
- Of the 10 boards vs. the Hokise, had six off the offensive glass
- Set a season high in scoring with 14 points at Bucknell (11/28), finishing 6-7 from field ... Shot 5-5 from field and 2-2 from 3-point range in first half
- Has had 9 rebounds in four of the last six games
- Tacked on 6 points and team-high tying 4 assists vs. Charlotte (11/20/14)
- Put in steady effort vs. Fordham (11/16) with 8 pts, 9 rbds
- Among the top rebounders in the B1G after finishing fourth last season with 7.0 per game

Full bio page 32-35 of media quide

CAREER HIGHS

	20, vs. Marshall (12/7/13)
B1G	18, vs. Minnesota (1/8/14)
Rebounds	
	13 (6x), last vs. Minnesota (1/8/14) 13 (2x), last vs. Minnesota (1/8/14)
Assists Career	4 (3x), last vs. Charlotte (11/20/14)
B1G	4, vs. Michigan (2/27/13)
Blocks	
Career	3, vs. Indiana (3/8/12) 3, vs. Indiana (3/8/12)
Steals	4, vs. Michigan (2/27/13)
	4, vs. Michigan (2/27/13)
Minutes	
Career	. 40 (3x), last vs. Charlotte (11/20/14)
B1G	37 (2x), last vs. Indiana (1/11/14)
Field Goals - Made	
Career	6 (7x), last at Bucknell (11/28/14) 6 (2x), last vs. Minnesota (1/8/14)
Field Goals - Atter Career	mpted 17, vs. Indiana (1/7/13)
B1G	17, vs. Indiana (1/7/13)
3-Point Field Goal	ls - Made
Career	2 (4x), last at Bucknell (11/28/14)) 2 (2x), last Indiana (1/11/14)
DIG	
3-Point Field Goal	ls - Attempted 5 (3x), last Indiana (1/7/13)
B1G	5 (5x), last illulalla (1/7/13)
Free Throws - Mac	ło
Career	9 (2x), last Marshall (12/7/13)
B1G	8 (2x), last at Michigan State (2/6/14)
Free Throws - Atte	
Career	12, at Northwestern (3/7/13) 12, at Northwestern (3/7/13)
	2, 40.10.11.11.25.01.1 (5/1/15)

2014-15 GAME-BY-GAME

Opponent	Min	FG	3FG	FT	O-D-R	PF	Α	TO	В	S	Pts
11/14 Morgan St.	22*	1-2	0-0	0-5	4-1-5	0	1	1	0	0	2
11/16 Fordham	22*	4-5	0-0	0-1	3-6-9	3	1	4	0	2	8
11/20 Charlotte	40*	3-7	0-1	0-0	5-4-9	5	4	3	0	2	6
11/21 vs. Cornell	30*	2-5	0-2	0-3	5-4-9	2	1	2	0	0	4
11/23 vs. USC	27*	3-8	0-1	0-0	1-5-6	0	0	2	1	0	6
11/25 Akron	33*	3-7	0-0	0-0	3-6-9	1	1	1	1	0	6
11/28 @Bucknell	23*	6-7	2-3	0-0	0-5-5	4	0	3	0	0	14
12/3 Va. Tech	27*	2-6	1-4	1-5	6-4-10	3	0	3	0	0	6
12/6 @Marshall	23*	1-4	0-1	1-2	1-8-9	5	0	0	0	0	3
12/10 Duquesne	25*	0-1	0-0	0-0	1-5-6	1	0	0	1	0	0
12/14 Geo. Wash.	23*	0-3	0-0	0-0	5-5-10	2	1	1	1	0	0
12/20 Drexel	16*	2-6	0-1	1-2	0-4-4	2	0	0	0	2	5
12/22 Dartmouth	21*	3-4	0-1	0-2	2-3-5	1	3	1	1	1	6
12/31 @Wisconsi	n 30*	2-5	0-0	0-0	0-5-5	3	1	3	0	2	4
1/3 @Rutgers	19	0-1	0-0	0-0	1-4-5	2	0	0	0	0	0
1/6 Michigan											
1/13 @Indiana											
1/17 Purdue											
1/21 at Mich. St.											
1/24 Rutgers											
1/28 Minnesota											
1/31 at Illinois											
2/4 @Maryland	1										
2/7 Nebraska											
2/11 at Ohio St.											
2/14 Maryland											
2/18 Wisconsin											
2/21 @N'westerr)										
2/28 lowa											
3/4 Ohio St.											
3/8 @Minnesot	ta										

DOUBLE - DOUBLES

Pts/Rbs	Game	Pts/Rbs	Gamo
11/10	vs. Akron, 11/18/12	11/13	vs. Longwood, 11/24/13
14/10	vs. Army, 12/8/12	17/13	vs. Mississippi, 11/30/13
11/10	@ Michigan, 2/17/13	15/12	vs. Princeton, 12/14/13
15/12	vs. Michigan, 2/27/13	18/13	vs. Minnesota, 1/8/1
12/11	vs. Michigan, 3/14/13		

TRAVIS'	CAREE	R ST	ATISTI	CS																					
					TOTAL		3-POINT				R	EBOUNI	OS												
YEAR	GP	GS	MIN	AVG	FG	FGA	PCT	FG	FGA	PCT	FT	FTA	PCT	OFF	DEF	TOT	AVG	PF	F0	Α	TO	BLK	STL	PTS	AVG
2011-12	32	16	574	17.9	57	127	.449	4	24	.167	24	50	.480	57	78	135	4.2	69	3	13	24	8	16	142	4.4
2012-13	31	27	972	31.4	78	222	.351	5	40	.125	56	84	.667	67	162	229	7.4	82	4	20	43	12	20	217	7.0
2013-14	34	26	999	29.4	100	228	.439	9	30	.300	75	109	.688	64	175	239	7.0	77	2	33	51	12	19	284	8.4
2014-15	15	14	380	25.3	32	71	.451	3	14	.214	3	20	.150	37	69	106	7.1	34	2	13	24	5	9	70	4.7
TOTAL	112	83	2925	26.1	267	648	.412	21	108	.194	158	263	.601	225	484	709	6.3	262	11	79	142	37	64	713	6.4

BIG TEN S	STATIST	ICS				TOTAL	3	3-POIN	T			R	EBOUNI	DS											
YEAR	GP	GS	MIN	AVG	FG	FGA	PCT	FG	FGA	PCT	FT	FTA	PCT	OFF	DEF	TOTAL	AVG	PF	F0	Α	TO	BLK	STL	POINTS	AVG
2011-12	18	8	322	17.9	27	60	.450	0	4	.000	16	24	.667	31	35	66	3.7	37	2	7	10	1	7	70	3.9
2012-13	18	15	561	31.2	40	122	.328	3	19	.158	31	45	.689	33	96	129	7.2	45	3	13	21	8	13	114	6.3
2013-14	18	12	505	28.1	44	106	.415	2	8	.250	31	45	.689	29	82	111	6.2	38	1	16	18	8	10	121	6.7
2014-15	2	1	48	24.0	2	6	.333	0	0	.000	0	0	.000	1	9	10	5.0	5	0	1	3	0	2	4	2.0
TOTAL	56	36	1436	25.6	113	294	.384	5	31	.161	78	114	.684	94	222	316	5.6	125	6	37	52	17	32	309	5.5



ISAIAH WASHINGTON

Guard | 6-3/160 | Freshman | Williamsport, Minn. | Williamsport Major: Health Policy & Administration

CAREER HIGHS

AS A FRESHMAN

 Saw first career action vs. Fordham (11/16), tallying first PSU point off a free throw in the second half

PRIOR TO PENN STATE

- Finished career at Williamsport ranked first all time in steals, made/attempted free throws and is in the Top 5 of games played
- Averaged 22 points per game as a senior after putting up 16.6 ppg during his junior season at Williamsport in 2012-13, guiding the Millionaires to a 23-3 record
- Earned a District 2/4-AAAA crown before advancing to the second round of the PIAA Class AAAA playoffs
- Started all four seasons for coach Allen Taylor's squad, ending his career as a two-time all-state selection
- Was a former AAU teammate of PSU redshirt-freshman Julian Moore, spending several seasons with We R 1

Points Rebounds Career B1G... Assists Career B1G. **Blocks** B1G.. Steals Career. B1G.... Minutes Career. Field Goals - Made Career. B1G.... Field Goals - Attempted 3-Point Field Goals - Made 3-Point Field Goals - Attempted Free Throws - Made Career.. B1G..... Free Throws - Attempted

2011 13 4/1			G/III	-							
Opponent	Min	FG	3FG	FT	0-D-R	PF	A	T0	В	S	Pts
11/14 Morgan St.		D	id Not P	Play							
11/16 Fordham	3	0-0	0-0	1-2	0-0-0	0	0	0	0	0	1
11/20 Charlotte		D	id Not P	Play							
11/21 vs. Cornell		D	id Not P	Play							
11/23 vs. USC		D	id Not P	Play							
11/25 Akron		D	id Not P	Play							
11/28 @Bucknell		D	id Not F	Play							
12/3 Va. Tech		D	id Not F	Play							
12/6 @Marshall		D	id Not F	Play							
12/10 Duquesne		D	id Not P	Play							
12/14 Geo. Wash.		D	id Not P	Play							
12/20 Drexel		D	id Not P	Play							
12/22 Dartmouth		D	id Not P	Play							
12/31 @Wisconsin		D	id Not P	Play							
1/3 @Rutgers		D	id Not P	Play							
1/6 Michigan											
1/13 @Indiana											
1/17 Purdue											
1/21 at Mich. St.											
1/24 Rutgers											
1/28 Minnesota											
1/31 at Illinois											
2/4 @Maryland											
2/7 Nebraska											
2/11 at Ohio St.											
2/14 Maryland											
2/18 Wisconsin											
2/21 @N'western											

2014-15 GAME-BY-GAME

WASHING	GTON	'S CA	REER	STATIS	STICS TOTAL		3-POINT				R	EBOUNI	ns												
YEAR	GP	GS	MIN	AVG	FG	FGA	PCT	FG	FGA	PCT	FT "	FTA	PCT	OFF	DEF	TOT	AVG	PF	F0	Α	TO	BLK	STL	PTS	AVG
2014-15	1	0	3	3.0	0	0	.000	0	0	.000	1	2	.500	0	0	0	0.0	0	0	0	0	0	0	1	1.0
BIG TEN ST YEAR 2014-15	TATISTI GP	CS GS	MIN	AVG	FG	TOTAL FGA	PCT :	B-POINT FG	FGA	PCT	FT	R FTA	EBOUNI PCT	OS OFF	DEF	TOTAL	AVG	PF	FO	Α	то	BLK	STL	POINTS	AVG

2/28 Iowa 3/4 Ohio

Ohio St. @Minnesota



ALAN WISNIEWSKI

Forward | 6-10/235 | Senior | Sterling Heights, Mich. | Bishop Foley Catholic Major: Industrial Engineering

AS A SENIOR (2014-15)

 Has seen action in five games this season, often spelling Donovon Jack or Jordan Dickerson when in foul trouble

AS A JUNIOR (2013-14)

- Saw action in 20 game last season and 10 Big Ten contests, scoring on lone shot attempts vs. Marshall (12/7/13), Princeton (12/14/13) and Nebraska (2/20/14)
- Took the court in four of the last five regular-season games
- Knocked back two free throws vs. Indiana (1/11/14), his first B1G points of season

AS A SOPHOMORE (2012-13)

- Played in 12 games on the season, 11 in Big Ten play, and saw action in seven of the Lions' last nine games
- Saw the first significant action of his career playing 17 minutes while posting career highs of six points and eight rebounds at Nebraska (2/9), his first points and rebounds in a PSU uniform

AS A REDSHIRT FRESHMAN (2011-12)

 Saw limited action in six games but continued to be a hard working and positive presence in practice

AS A FRESHMAN (2010-11)

 Hit the weight room and added nearly 30 pounds of muscle to his frame during a redshirt season

CAREER HIGHS

Points
Career
B1G 6, at Nebraska (2/9/13)
Rebounds
Career
B1G
Assists
Career
B1G
1, at Michigan State (2/0/14)
Blocks
Career2, vs. Wagner (11/9/13)
B1G 1 (2x), last at Northwestern (3/7/13)
Minutes
Career
B1G 17, at Nebraska (2/9/13)
, , , , , ,
Field Goals - Made
Career
B1G
2, at Nebiaska (2/7/13)
Field Goals - Attempted
Career
B1G 3, at Nebraska (2/9/13)
3-Point Field Goals - Made
Career
B1G
3-Point Field Goals - Attempted
Career
B1G
Free Throws - Made
Career
B1G
Z (Z//) lust 15. maidia (1/ 11/ 14)
Free Throws - Attempted
Career
7 at Nahraska (2/9/13)

2014-15 GAME-BY-GAME

Орро	nent	Min	FG	3FG	FT	O-D-R	PF	A	T0	В	S	Pts
11/14	Morgan St.	0+	0-0	0-0	0-0	0-0-0	0	0	0	0	0	0
11/16	Fordham	2	0-0	0-0	0-0	0-2-2	0	0	0	0	0	0
11/20	Charlotte	6	0-0	0-0	0-0	2-0-2	0	0	0	0	0	0
11/21	vs. Cornell		Di	d Not P	lay							
11/23	vs. USC		Di	d Not P	lay							
11/25	Akron		Di	d Not P	lay							
11/28	@Bucknell		Di	d Not P	lay							
12/3	Va. Tech		Di	d Not P	lay							
12/6	@Marshall		Di	d Not P	lay							
12/10	Duquesne		Di	d Not P	lay							
12/14	Geo. Wash.		Di	d Not P	lay							
12/20	Drexel		Di	d Not P	lay							
12/22	Dartmouth	1	0-0	0-0	0-0	0-1-1	0	0	0	0	0	0
12/31	@Wisconsin	0+	0-0	0-0	0-0	0-0-0	0	0	0	0	0	0
1/3	@Rutgers		Di	d Not P	lay							
1/6	Michigan											
1/13	@Indiana											
1/17	Purdue											
1/21	at Mich. St.											
1/24	Rutgers											
1/28	Minnesota											
1/31	at Illinois											
2/4	@Maryland											
2/7	Nebraska											
2/11	at Ohio St.											
2/14	Maryland											
2/18	Wisconsin											
2/21	@N'western											
2/28	Iowa											
3/4	Ohio St.											
3/8	@Minnesot	a										

WISNIE	WSKI'	S CAR	EER S	TATIST	ΓICS																				
					TOTAL		3-POINT				R	EBOUNI	OS												
YEAR	GP	GS	MIN	AVG	FG	FGA	PCT	FG	FGA	PCT	FT	FTA	PCT	OFF	DEF	TOT	AVG	PF	F0	Α	TO	BLK	STL	PTS	AVG
2011-12	6	0	4	0.7	0	0	.000	0	0	.000	0	0	.000	0	0	0	0.0	1	0	0	1	0	0	0	0.0
2012-13	12	0	41	3.4	2	3	.667	0	0	.000	3	9	.333	6	2	8	0.7	8	0	0	2	2	0	7	0.6
2013-14	20	0	88	4.4	4	7	.571	0	0	.000	4	6	.667	5	14	19	1.0	23	0	2	2	4	0	12	0.6
2014-15	5	0	9	1.8	0	0	.000	0	0	.000	0	0	.000	2	3	5	1.0	0	0	0	0	0	0	0	0.0
TOTAL	43	0	142	3.3	6	10	.600	0	0	.000	7	15	.467	13	19	32	0.7	32	0	2	5	6	0	19	0.4

7, at Nebraska (2/9/13)

BIG TEN S	TATISTI	ICS				TOTAL	3	-POIN	T			R	EBOUND	OS											
YEAR	GP	GS	MIN	AVG	FG	FGA	PCT	FG	FGA	PCT	FT	FTA	PCT	OFF	DEF	TOTAL	AVG	PF	F0	Α	TO	BLK	STL	POINTS	AVG
2011-12	3	0	3	1.0	0	0	.000	0	0	.000	0	0	.000	0	0	0	0.0	1	0	0	0	0	0	0	0.0
2012-13	10	0	38	3.8	2	3	.667	0	0	.000	3	9	.333	6	2	8	0.8	8	0	0	2	2	0	7	0.7
2013-14	10	0	28	2.8	1	1	1.000	0	0	.000	2	2	1.000	1	4	5	0.5	7	0	1	1	0	0	4	0.4
2014-15	1	0	0	0.0	0	0	.000	0	0	.000	0	0	.000	0	0	0	0.0	0	0	0	0	0	0	0	0.0
TOTAL	24	0	69	2.9	3	4	.750	0	0	.000	5	11	.455	7	6	13	0.5	16	0	1	3	2	0	11	0.5

PATRICK CHAMBERS, HEAD COACH

Fourth Season | Philadelphia '94 | Career Record: 92-90 | PSU Record: 50-62 Newtown Square, Pa. | Wife: Courtney | Children: Grace, Caitlyn & Ryan



Over the last three seasons, Patrick Chambers has reinvigorated Penn State basketball. Since being named the 12th head coach in program history June 6, 2011, the Philly native quickly energized his players and staff, as well as the Penn State fan base with his passion, enthusiasm and his team's all-out style of play.

He has seen his team's win total, both overall and in the power-packed Big Ten, climb each season, racking up a sweep of Top 25-ranked Ohio State and a road win at Indiana last season. In both victory and defeat, Chambers' teams are heralded for their work ethic, perseverance and relentless attitude.

During his time with the Nittany Lions, Chambers has guided three players to a combined five All-Big Ten honors, including Tim Frazier's first-team nod in 2011. Frazier ended his career as the all-time leader in assists at Penn State — a record Chambers holds to this date at his alma mater Philadelphia — before going on to earn a spot on the Boston Celtics training camp roster.

To Penn State students, Chambers is known around campus for his infectious energy. He ordered up a pair of golf carts and began making spur-of-the-moment trips around the University Park campus distributing t-shirts. In his first few years, he visited amusement parks, pep rallies, student groups, and classes and threw out first pitches. Chambers even went as far as to go behind the counter to serve free Big Macs to students at State College's downtown McDonald's and donned a Penn State football jersey and helmet to fire up the famed "Nittanyville" student campout.

The youngest of 12 children (nine boys, three girls) from a Philadelphia Irish Catholic family so large it ate dinner in shifts, Chambers' route to Penn State was anything but usual and stands as a testament to the values of family, faith and attitude, which he holds dear. It was a path shaped by 2011 Naismith Hall of Fame inductee Herb Magee, Philadelphia high school coaching legend Dan Dougherty and highly successful Villanova coach Jay Wright. It was also shaped by a life altering attack that nearly claimed his life 10 years prior to his accepting the Nittany Lion post.

Chambers rise in coaching has been meteoric. He served as a part-time assistant at Episcopal Academy (HS), Director of Operations at Villanova, assistant coach at Villanova, associate head coach on Jay Wright's 2009 NCAA Final Four team and head coach at Boston University in a short seven years prior to leading a Big Ten program. The dizzying pace is reflective of his no holds barred approach to every day.

1 NCAA, 2 CBI

COACHING HISTORY

92-90

6 Years

.505

38-61

ROSION ON	IIVERSITY					
Year	Record	Pct.	Conf.	Pct.	Finish	Postseason
2009-10	21-14	.600	11-5	.688	4th/2nd in Tourn.	CBI Semifinals
2010-11	21-14	.600	12-4	.750	2nd/Won Tourn.	NCAA 2nd Round
TOTALS	42-28	.600	23-9	.719		
TOTALS	42-28	.600	23 /	.719		

PENN STATE Finish Year Record Pct. Conf. Pct Postseason 2011-12 12-20 .375 4-14 .222 t-11th 322 111 2012-13 10-21 2-16 12th 2013-14 16-18 .470 6-12 333 t-10th **CBI Quarterfinals** 2014-15 12-1 .919 0-0 .000 TOTALS 50-62 .446 12-44 .227 TOTALS

.384

1 Tournament Title

CHAMBERS VS. OPPONENTS

Akron 1-1	Michigan State0-
Albany4-0	Minnesota0-
Army 1-0	Mississippi0-2
Binghampton4-0	Monmouth1-
Boston College 1-1	Morehead State 1-
Bucknell3-2	Morgan State 1-
Canisius1-0	Mount St. Mary's3-
Charlotte0-1	Nebraska2-
Connecticut0-1	Nevada1-
Cornell3-0	New Hampshire5-
Dartmouth1-0	N.C. State 0-
Dayton 0-1	Northeastern 1-
Delaware1-0	Northwestern2-
Delaware State1-0	Ohio State2-
Duquesne3-1	Oregon State1-
Drexel1-0	Penn2-
Fordham 1-0	Pittsburgh0-
George Washington 2-1	Princeton 0-
Georgia Tech 0-1	Providence 1-
Hampton1-1	Purdue2-
Hartford6-1	Quinnipiac0-
Harvard0-2	Radford1-
Illinois1-3	Rutgers0-
Indiana 2-6	Saint Francis1-
lona0-1	St. John's 1-
lowa1-4	Saint Joseph's1-
Kansas 0-1	Siena0-
Kansas State0-1	Soutern California1-
Kentucky0-2	South Florida1-
Lafayette0-1	Stony Brook4-
La Sálle 1-2	UMBC3-
LIU 1-0	VCU0-
Longwood 1-0	Vermont2-
Maine2-2	Villanova0-
Marist2-0	Virginia Tech1-
Marshall2-0	Wagner1-
Massachusetts 0-1	Wisconsin0-
Michigan 1-5	Youngstown State1-
23	

DYK PATRICK CHAMBERS ...

- Has four of his former student-athletes on staff: Dwayne Anderson (asst. coach), Ross Condon (Dir. of Ops), Nick Collela and D.J. Irving (grad. managers).
- Has been on coaching staffs that have made six NCAA Tournament appearances (17 games) in his 10 seasons in collegiate coaching.
- Is the youngest of 12 children
- Has 3 of 11 siblings who graduated from Penn State.
- Spent 10 years as a highly-successful salesman and part owner of his family's printing business in Philadelphia.
- Was in collegiate coaching just five years before earning his first head coaching position at Boston University.
- Played in college for 2011 Naismith
 Hall of Fame inductee Herb Magee, also
 known as "The Shot Doctor."
- Helped lead Villanova to five straight NCAA Tournament appearances and the 2009 Final Four.
- Was instrumental in recruiting the No.
 3 ranked recruiting class in the nation according to ESPN.com to Villanova in 2009
- Has an older brother, Tim, who was the 1984 Ivy League Player of the Year in football and led Penn to three-straight Ivy League titles. He is now a writer, producer and director and released the film "Mighy Macs" about the Immaculata women's 1972 NCAA championship
- Has an older brother, Paul, who was a three-year starter at point guard for the Penn Quakers.

RECORDS WATCH

CAR	EER SC	ORING	
	PTS.	FGM	FTM
1.	2,213	722	452 Talor Battle, 2008-11
2.	2,138	738	662 Jesse Arnelle, 1952-55
3.	1,986	615	448 Joe Crispin, 1998-2001
4.	1,605	525	223 Pete Lisicky, 1995-98
5.	1,579	644	269Jamelle Cornley, 2006-09
6.	1,570	661	229DeRon Hayes, 1990-93
7.	1,543	508	453 Tim Frazier, 2010-14
8.	1,542	545	378 Geary Claxton, 2005-08
9.	1,459	532	223Tom Hovasse, 1986-89
10.	*1,429	492	354 D.J. Newbill, 2013-present
11.	1,372	539	288Jarrett Stephens, 1996-2000
12.	1,369	413	337 Titus Ivory, 1997-2001
13.	1,342	367	447Freddie Barnes, 1989-92
14.	1,329	489	351 Ed Fogell, 1986-90
15.	1,310	406	477John Amaechi, 1993-95
16.	1,288	500	287 Calvin Booth, 1995-1999
17.	1,256	389	284 Dan Earl, 1993-1999
18.	1,244	442	262Monroe Brown, 1989-92
19.	1,184	521	142Ron Brown, 1972-74
20.	1,165	485	185 Carver Clinton, 1964-66
21.	1,139	431	277 Mark DuMars, 1959-61
22.	1,091	430	231 Bob Weiss, 1963-65
23.	1,090	419	252Jeff Persson, 1966-68
24.	1,058	377	303 Gyasi Cline-Heard, 1998-01
25.	1,057	429	199 Steve Kuhn, 1977-80

CAREER FREE THROWS - MADE

	FTM	FTA	%
1.	662	992	66.7Jesse Arnelle, 1952-55
2.	*477	687	69.4John Amaechi, 1993-95
3.	453	585	77.4 Tim Frazier, 2010-14
4.	452	634	71.3 Talor Battle, 2008-11
5.	448	506	88.5 Joe Crispin, 1998-2001
6.	447	554	80.7Freddie Barnes, 1989-92
7.	378	581	65.1 Geary Claxton, 2005-08
8.	354	488	72.5 D.J. Newbill, 2013-present
9.	351	465	75.5 Ed Fogell, 1986-90
10.	337	403	83.6Titus Ivory, 1997-2001

CAREER FREE THROWS - ATTEMPTED

	FTA	FTM	%	
1.	992	662	66.7	Jesse Arnelle, 1952-55
2.	*687	477	69.4	John Amaechi, 1993-95
3.	634	452	71.3	Talor Battle, 2008-11
4.	585	453	77.4	Tim Frazier, 2010-14
5.	581	378	65.1	Geary Claxton, 2005-08
6.	554	447	80.7	Freddie Barnes, 1989-92
7.	506	448	88.5	Joe Crispin, 1998-2001
8.	496	303	61.1	Gyasi Cline-Heard, 1998-2001
9.	488	354	72.5	D.J. Newbill, 2013-present
10.	465	351	75.5	Ed Fogell, 1986-90

SINGLE-GAME FIELD GOAL ATTEMPTS

	FGA	
1.	37	Gene Harris, Holy Cross, 1962
2.	33	D.J. Newbill, Charlotte, 2014
3.	31	Jesse Arnelle, Bucknell, 1955
	31	Bob Weiss, Duke, 1965
	31	Ron Brown, Army, 1972

CAREER REBOUNDS

	RBD	RPG
1.	1,238	12.3Jesse Arnelle, 1952-55
2.	912	8.3 Mike Lang, 1980-83
3.	762	11.0Gene Harris, 1960-62
4.	755	7.4 Geary Claxton, 2005-08
	755	6.2Jamelle Cornley, 2006-09
6.	745	8.9John Amaechi, 1993-95
7.	734	10.3Carver Clinton, 1964-66
8.	728	6.4 Calvin Booth, 1995-99
9.	713	6.8 Carvin Jefferson, 1976-79
10.	709	6.3Ross Travis, 2012-present

CAREER BLOCKS

	BLK	BPG	
1.	428	3.8Calvin	Booth, 1995-99
2.	191	2.3John Am	aechi, 1993-95
3.	110	1.4Jan	Jagla, 2002-04
4.	107	0.8G. Cline-He	ard, 1998-2001
5.	99	0.9Carvin Jeff	erson, 1976-79
6.	90	0.7Ed	Fogell, 1986-90
7.	80	0.6Jeff B	rooks, 2008-11
8.	74	0.7Geary Cl	axton, 2005-08
9.	69	1.1Donovon Jack,	2013-present
10.	68	0.7Frank Bric	kowki, 1978-81
	64	0.8 Brandon Taylo	or, 2013-present

^{*3-}year player record

SCORING

D.J. Newbill has 1,429 points in his third season wearing the Blue and White and ranks No. 10 all-time in career scoring. He also holds the record for scoring among three-year players, passing John Amaechi's 1,310 points with 17 at Marshall Dec. 6.

With his junior point total (604) replicated, Newbill would enter the Top 4 at Penn State. With at least a 500-point season, Newbill would become just the second PSU player to do so in three-consecutive seasons, joining Talor Battle.

REBOUNDS

Ross Travis, who has led the Nittany Lions in rebounding each of the last two seasons and is among the top returning rebounders in the Big Ten, entered the Top 10 in career boards at Penn State. He curently has 709.

By producing the average of his last two seasons (7.2), Travis will entrench himself in the No. 3 spot all-time.

BLOCKS

Donovon Jack entered Penn State's Top 10 with one block vs. Fordham (11/16). He has 69 with all but three coming after his freshman season. His 53 blocks as a sophomore are the eighth-most in a single season and the most since the 1998-99 season. Only Calvin Booth, who owns positions 1-4, and John Amaechi (spots 5-7) rank above Jack.

Brandon Taylor needs four blocks to enter the Top 10 at Penn State. He is second on the team this season with 15 (1.1 per game).

Jordan Dickerson is averaging 1.3 per game, which ranks 12th in the Big Ten. Last season, Dickerson produced 31 blocks in the 24 games he was eligible to compete last season, an average of 1.3 per game. That average would have placed him among the Top 10 in the Big Ten last season had he reached the minimum number of games to be ranked.

2014-15 STATISTICS

OVERALL STATS

					Total		3-Poi	nt	F-Thro	w		Rebou	nds									
##	Player	gp-gs	min	avg	fg-fga	fg%	3fg-fga	3fg%	ft-fta	ft%	off	def	tot	avg	pf	dq	а	to	blk	stl	pts	avg
02	Newbill, D.J.	15-15	562	37.5	108-233	.464	25-65	.385	80-106	.755	18	51	69	4.6	31	0	46	35	0	23	321	21.4
10	Taylor, Brandon	15-15	430	28.7	57-155	.368	25-85	.294	11-19	.579	18	77	95	6.3	44	1	12	33	15	11	150	10.0
33	Garner, Shep	15-15	400	26.7	50-116	.431	26-72	.361	19-23	.826	6	32	38	2.5	25	1	33	24	2	9	145	9.7
13	Thorpe, Geno	15-1	331	22.1	35-84	.417	6-23	.261	53-62	.855	17	20	37	2.5	41	0	14	27	1	12	129	8.6
01	Johnson, John	15-0	303	20.2	28-66	.424	9-27	.333	37-53	.698	5	21	26	1.7	17	0	20	16	0	10	102	6.8
43	Travis, Ross	15-14	380	25.3	32-71	.451	3-14	.214	3-20	.150	37	69	106	7.1	34	2	13	24	5	9	70	4.7
05	Jack, Donovon	15-7	240	16.0	27-56	.482	0-6	.000	13-19	.684	20	37	57	3.8	53	3	7	9	13	10	67	4.5
32	Dickerson, Jordan	15-8	223	14.9	14-29	.483	0-1	.000	7-15	.467	16	38	54	3.6	46	0	1	10	19	1	35	2.3
00	Banks, Payton	12-0	77	6.4	5-15	.333	3-11	.273	6-10	.600	2	10	12	1.0	7	0	1	3	1	3	19	1.6
21	Washington, Isaiah	1-0	3	3.0	0-0	.000	0-0	.000	1-2	.500	0	0	0	0.0	0	0	0	0	0	0	1	1.0
44	Moore, Julian	15-0	78	5.2	6-10	.600	0-0	.000	1-5	.200	3	14	17	1.1	9	0	0	4	4	1	13	0.9
03	Foster, Devin	3-0	13	4.3	0-0	.000	0-0	.000	2-2	1.000	0	3	3	1.0	0	0	0	2	0	0	2	0.7
14	Montminy, Kevin	2-0	1	0.5	0-1	.000	0-0	.000	0-0	.000	0	0	0	0.0	0	0	0	0	0	0	0	0.0
34	Wisniewski, Alan	5-0	9	1.8	0-0	.000	0-0	.000	0-0	.000	2	3	5	1.0	0	0	0	0	0	0	0	0.0
	Team										22	26	48					6				
	Total	15	3050		362-836	.433	97-304	.319	233-336	.693	166	401	567	37.8	307	7	147	193	60	89	1054	70.3
	Opponents	15	3050		332-857	.387	87-284	.306	237-348	.681	181	356	537	35.8	302	-	145	180	57	79	988	65.9

TEAM STATS

TEAM STATISTICS	PSU	OPP
SCORING	1054	988
Points per game	70.3	65.9
Scoring margin	+4.4	-
FIELD GOALS-ATT	362-836	332-857
Field goal pct	.433	.387
3 POINT FG-ATT	97-304	87-284
3-point FG pct	.319	.306
3-pt FG made per game	6.5	5.8
FREE THROWS-ATT	233-336	237-348
Free throw pct	.693	.681
F-Throws made per game	15.5	15.8
REBOUNDS	567	537
Rebounds per game	37.8	35.8
Rebounding margin	+2.0	-
ASSISTS	147	145
Assists per game	9.8	9.7
TURNOVERS	193	180
Turnovers per game	12.9	12.0
Turnover margin	-0.9	-
Assist/turnover ratio	0.8	8.0
STEALS	89	79
Steals per game	5.9	5.3
BLOCKS	60	57
Blocks per game	4.0	3.8
ATTENDANCE	52721	42503
Home games-Avg/Game	7-7532	4-8463
Neutral site-Avg/Game	-	4-2163

Score by Periods	1st	2nd	OT	OT2	Totals
Penn State	489	551	7	7	1054
Opponents	455	510	7	16	988

	IE DV OA	VELENDI	'DO		
GAN	1E-BY-GA I	ME LEADE	:RS		
DATE	OPPONENT	RESULT	PTS. LEADER	RBS. LEADER	ASSISTS LEADER
11/14	Morgan State	W, 61-48	Newbill (17)	Taylor (9)	Newbill (3)
11/16	Fordham	W, 73-54	Newbill (18)	Travis (9)	Newbill (5)
11/20	vs Charlotte	L, 106-97 (2ot)	Newbill (35)	Travis/Taylor (9)	Travis/Johnson (4)
11/21	vs Cornell	W, 72-71	Newbill (26)	Travis (9)	NewbillThorpe (2)
11/23	vs Southern Cal.	W, 63-61	Newbill (22)	Jack (8)	Newbill (4)
11/25	Akron	W, 78-72	Newbill (29)	Travis (9)	Newbill (5)
11/28	at Bucknell	W, 88-80	Newbill (28)	Taylor (8)	Newbill/Garner (2)
12/3	Virginia Tech	W, 61-58	Newbill (18)	Travis (10)	Garner (2)
12/6	at Marshall	W, 73-69	Newbill/Johnson/Taylor (17)	Travis (9)	Newbill/Garner (4)
12/10	Duquesne	W, 64-62	Thorpe (19)	Travis (6)	Garner (4)
12/14	Geo. Washington	W, 64-51	Newbill (20)	Travis (10)	Newbill (4)
12/20	vs. Drexel	W, 73-68	Newbill (20)	Taylor (11)	Newbill (4)
12/22	Dartmouth	W, 69-49	Newbill (17)	Taylor (8)	Newbill (4)
12/31	at Wisconsin	L, 89-72	Newbill (29)	Travis (5)	Garner/Johnson (2)
1/3	at Rutgers	L, 50-46	Newbill (14)	Taylor (7)	Newbill (4)
1/6	Michigan				
1/13	at Indiana				
1/17	Purdue				
1/21	at Mich. St.				
1/24	Rutgers				
1/28	Minnesota				
1/31	at Illinois				
2/4	at Maryland				
2/7	Nebraska				
2/11	at Ohio St.				
2/14	Maryland				
2/18	Wisconsin				
2/21	at N'western				
2/28	lowa				
3/4	Ohio St.				
3/8	at MInnesota				

OWN/SHARE TEAM LEAD

POINTS: Newbill (14), Johnson (1), Taylor (1), Thorpe (1)

REBOUNDS: Travis (9), Taylor (6), Jack (1)

ASSISTS: Newbill (10), Garner (5), Johnson (2), Thorpe (1), Travis (1)

2014-15 STATISTICS

BIG TEN STATS

					Tota	l	3-Poi	nt	F-Thr	ow	ı	Rebou	nds									
##	Player	gp-gs	min	avg	fg-fga	fg%	3fg-fga	3fg%	ft-fta	ft%	off	def	tot	avg	pf	dq	а	to	blk	stl	pts	avg
02	Newbill, D.J.	2-2	74	37.0	15-35	.429	3-9	.333	10-17	.588	1	6	7	3.5	3	0	5	4	0	5	43	21.5
33	Garner, Shep	2-2	55	27.5	8-18	.444	2-9	.222	1-2	.500	1	4	5	2.5	7	1	3	3	0	0	19	9.5
13	Thorpe, Geno	2-1	37	18.5	4-9	.444	1-3	.333	4-4	1.000	0	3	3	1.5	6	0	1	5	0	0	13	6.5
01	Johnson, John	2-0	39	19.5	4-9	.444	2-5	.400	3-4	.750	1	3	4	2.0	2	0	4	1	0	2	13	6.5
10	Taylor, Brandon	2-2	58	29.0	4-18	.222	2-12	.167	2-2	1.000	2	7	9	4.5	5	0	0	2	0	1	12	6.0
05	Jack, Donovon	2-0	28	14.0	3-5	.600	0-1	.000	0-2	.000	1	4	5	2.5	7	0	1	0	0	2	6	3.0
43	Travis, Ross	2-1	48	24.0	2-6	.333	0-0	.000	0-0	.000	1	9	10	5.0	5	0	1	3	0	2	4	2.0
44	Moore, Julian	2-0	11	5.5	2-2	1.000	0-0	.000	0-0	.000	1	1	2	1.0	1	0	0	0	0	0	4	2.0
32	Dickerson, Jordan	2-2	36	18.0	1-3	.333	0-0	.000	0-0	.000	3	3	6	3.0	7	0	0	1	1	0	2	1.0
00	Banks, Payton	2-0	13	6.5	1-1	1.000	0-0	.000	0-0	.000	0	1	1	0.5	0	0	0	1	0	0	2	1.0
34	Wisniewski, Alan	1-0	0	0.0	0-0	.000	0-0	.000	0-0	.000	0	0	0	0.0	0	0	0	0	0	0	0	0.0
03	Foster, Devin	1-0	1	1.0	0-0	.000	0-0	.000	0-0	.000	0	0	0	0.0	0	0	0	0	0	0	0	0.0
14	Montminy, Kevin	1-0	0	0.0	0-0	.000	0-0	.000	0-0	.000	0	0	0	0.0	0	0	0	0	0	0	0	0.0
	Team										4	2	6					1				
	Total	2	400		44-106	.415	10-39	.256	20-31	.645	15	43	58	29.0	43	1	15	21	1	12	118	59.0
	Opponents	2	400		45-97	.464	9-26	.346	40-56	.714	18	51	69	34.5	29	-	15	22	11	5	139	69.5

BIG TEN TEAM STATS

TEAM STATISTICS	PSU	OPP
SCORING	118	139
Points per game	59.0	69.5
Scoring margin	-10.5	-
FIELD GOALS-ATT	44-106	45-97
Field goal pct	.415	.464
3 POINT FG-ATT	10-39	9-26
3-point FG pct	.256	.346
3-pt FG made per game	5.0	4.5
FREE THROWS-ATT	20-31	40-56
Free throw pct	.645	.714
F-Throws made per game	10.0	20.0
REBOUNDS	58	69
Rebounds per game	29.0	34.5
Rebounding margin	-5.5	-
ASSISTS	15	15
Assists per game	7.5	7.5
TURNOVERS	21	22
Turnovers per game	10.5	11.0
Turnover margin	+0.5	-
Assist/turnover ratio	0.7	0.7
STEALS	12	5
Steals per game	6.0	2.5
BLOCKS	1	11
Blocks per game	0.5	5.5
ATTENDANCE	0	24437
Home games-Avg/Game	0-0	2-12218
Neutral site-Avg/Game	-	0-0

Score by Periods	1st	2nd	Totals
Penn State	55	63	118
Opponents	73	66	139

DATE	OPPONENT	G	G	F/G	F	F/C	RECORD W/
11/14	Morgan State	Garner	Newbill	Taylor	Travis	Jack	1-0
11/16	Fordham	Garner	Newbill	Taylor	Travis	Jack	2-0
11/20	vs Charlotte	Garner	Newbill	Taylor	Travis	Jack	2-1
11/21	vs Cornell	Garner	Newbill	Taylor	Travis	Jack	3-1
11/23	vs Southern Cal	Garner	Newbill	Taylor	Travis	Jack	4-1
11/25	Akron	Garner	Newbill	Taylor	Travis	Jack	5-1
11/28	at Bucknell	Garner	Newbill	Taylor	Travis	Jack	6-1
12/3	Virginia Tech	Garner	Newbill	Taylor	Travis	Dickerson	1-0
12/6	at Marshall	Garner	Newbill	Taylor	Travis	Dickerson	2-0
12/10	Duquesne	Garner	Newbill	Taylor	Travis	Dickerson	3-0
12/14	Geo. Washington	Garner	Newbill	Taylor	Travis	Dickerson	4-0
12/20	Drexel	Garner	Newbill	Taylor	Travis	Dickerson	5-0
12/22	Dartmouth	Garner	Newbill	Taylor	Travis	Dickerson	6-0
12/31	at Wisconsin	Garner	Newbill	Taylor	Travis	Dickerson	6-1
1/3	at Rutgers	Garner	Newbill	Thorpe	Taylor	Dickerson	0-1
1/6	Michigan						
1/13	at Indiana						
1/17	Purdue						
1/21	at Mich. St.						
1/24	Rutgers						
1/28	Minnesota						
1/31	at Illinois						
2/4	at Maryland						
2/7	Nebraska						
2/11	at Ohio St.						
2/14	Maryland						
2/18	Wisconsin						
2/21	at N'western						
2/28	lowa						
3/4	Ohio St.						
3/8	at Minnesota						

Bold indicates new lineup combination

SEASON HIGHS & LOWS

PENN STATE TOTALS

HIGHS		
POINTS	97	vs Charlotte (11/20/14)
FG MADE	32	vs Charlotte (11/20/14)
FG ATTEMPTS	82	vs Charlotte (11/20/14)
FG PCT.	.556 (30-54)	at Bucknell (11/28/14)
3FG MADE	11	vs Charlotte (11/20/14)
3FG ATTEMPTS	34	vs Charlotte (11/20/14)
3FG PCT.	.533 (8-15)	at Bucknell (11/28/14)
FT MADE	22	vs Charlotte (11/20/14)
FT ATTEMPTS	32	at Marshall (12/6/14)
FT PCT.	1.00 (9-9)	GEO. WASHINGTON (12/14/14)
	.786 (22-28)	vs Charlotte (11/20/14)
REBOUNDS	47	VIRGINIA TECH (12/3/14)
ASSISTS	15	DARTMOUTH (12/22/14)
	13	at Marshall (12/6/14)
	13	AKRON (11/25/14)
	13	vs Charlotte (11/20/14)
	13	FORDHAM (11/16/14)
STEALS	9	vs Cornell (11/21/14)
BLOCKS	11	GEO. WASHINGTON (12/14/14)
TURNOVERS	18	MORGAN STATE (11/14/14)
FOULS	34	vs Charlotte (11/20/14)

LOWS		
POINTS	46	at Rutgers (1/3/15)
FG MADE	15	at Rutgers (1/3/15)
FG ATTEMPTS	47	vs Drexel (12/20/14)
FG PCT.	.288 (15-52)	at Rutgers (1/3/15)
3FG MADE	4	DUQUESNE (12/10/14)
	4	VIRGINIA TECH (12/3/14)
3FG ATTEMPTS	12	at Wisconsin (12/31/14)
3FG PCT.	.167	VIRGINIA TECH (12/3/14)
FT MADE	6	vs USC (11/23/14)
FT ATTEMPTS	9	GEO. WASHINGTON (12/14/14)
FT PCT.	.567 (17-30)	VIRGINIA TECH (12/3/14)
REBOUNDS	22	at Wisconsin (12/31/14)
ASSISTS	4	VIRGINIA TECH (12/3/14)
STEALS	3	vs USC (11/23/14)
BLOCKS	0	at Wisconsin (12/31/14)
TURNOVERS	9	at Wisconsin (12/31/14)
FOULS	15	DARTMOUTH 912/22/14)
	15	AKRON (11/25/14)

PLAYER HIG	HS	
POINTS	35	Newbill, D.J. vs Charlotte (11/20/14)
FG MADE	14	Newbill, D.J. vs Charlotte (11/20/14)
FG ATTEMPTS	33	Newbill, D.J. vs Charlotte (11/20/14)
FG PCT (min 5)	.857 (6-7)	Travis, Ross at Bucknell (11/28/14)
3FG MADE	4, 7x , last	Taylor, Brandon vs Drexel (12/20/14)
3FG ATTEMPTS	11	Taylor, Brandon vs Akron (11/25/14)
	11	Newbill, D.J. vs Charlotte (11/20/14)
3FG PCT (min 2)	.800 (4-5)	Newbill, D.J. vs Cornell (11/21/14)
FT MADE	12	Newbill, D.J. vs Akron (11/25/14)
FT ATTEMPTS	15	Newbill, D.J. vs Akron (11/25/14)
FT PCT (min 5)	1.000 (9-9)	Newbill, D.J. vs. Geo. Wash. (12/14/14)
	1.000 (7-7)	Garner, Shep vs Charlotte (11/20/14)
REBOUNDS	11	Taylor, Brandon (12/20/14)
ASSISTS	5	Newbill, D.J. vs Akron (11/25/14)
	5	Newbill, D.J. vs Fordham (11/16/14)
STEALS	4	Newbill, D.J. vs Cornell (11/21/14)
BLOCKS	6 Dic	kerson, Jordan vs. Geo. Wash. (12/14/14)
TURNOVERS	4, 7x, last T	aylor, Brandon vs. Dartmouth (12/22/14)
MINUTES	50	Newbill, D.J. vs Charlotte (11/20/14)

OPPONENT TOTALS

HIGHS		
POINTS	106	vs Charlotte (11/20/14)
FG MADE	32	vs Charlotte (11/20/14)
FG ATTEMPTS	66	vs USC (11/23/14)
FG PCT.	.638 (30-47)	at Wisconsin (12/31/14)
3FG MADE	10	at Bucknell (11/28/14)
3FG ATTEMPTS	27	FORDHAM (11/16/14)
3FG PCT.	.625 (10-16)	at Bucknell (11/28/14)
FT MADE	33	vs Charlotte (11/20/14)
FT ATTEMPTS	46	vs Charlotte (11/20/14)
FT PCT.	.955 (21-22)	vs Cornell (11/21/14)
REBOUNDS	51	vs USC (11/23/14)
ASSISTS	16	at Bucknell (11/28/14)
STEALS	8	VIRGINIA TECH (12/3/14)
	8	FORDHAM (11/16/14)
	8	MORGAN STATE (11/14/14)
BLOCKS	6	GEO. WASHINGTON (12/14/14)
	6	AKRON (11/25/14)
	6	FORDHAM (11/16/14)
TURNOVERS	17	FORDHAM (11/16/14)
FOULS	24	at Bucknell (11/28/14)
	24	vs Charlotte (11/20/14)

LOWS		
POINTS	48	MORGAN STATE (11/14/14)
FG MADE	15	at Rutgers (1/3/15)
FG ATTEMPTS	47	at Wisconsin (12/31/14)
FG PCT.	.273 (18-66)	vs USC (11/23/14)
3FG MADE	0	GEO. WASHINGTON (12/14/14)
3FG ATTEMPTS	8	GEO. WASHINGTON (12/14/14)
3FG PCT.	.000 (0-8)	GEO. WASHINGTON (12/14/14)
FT MADE	4	VIRGINIA TECH (12/3/14)
FT ATTEMPTS	12	MORGAN STATE (11/14/14)
FT PCT.	.286 (4-14)	VIRGINIA TECH (12/3/14)
REBOUNDS	25	at Wisconsin (12/31/14)
ASSISTS	6	at Rutgers (1/3/15)
STEALS	1	at Rutgers (1/3/15)
BLOCKS	1	vs Drexel (12/20/14)
	1	VIRGINIA TECH (12/3/14)
	1	vs Charlotte (11/20/14)
TURNOVERS	8	VIRGINIA TECH (12/3/14)
FOULS	13	at Wisconsin (12/31/14)
	13	GEO. WASHINGTON (12/14/14)

PLAYER HIGI	HS	
POINTS	26	Ogbueze, Braxton vs Charlotte (11/20/14)
FG MADE	9	Thorne Jr., Mike vs Charlotte (11/20/14)
FG ATTEMPTS	15	Robotham, Noah vs Akron (11/25/14)
	15	Reinhardt, Katin vs USC (11/23/14)
	15	Thorne Jr., Mike vs Charlotte (11/20/14)
FG PCT (min 5)	.778 (7-9)	Hayes, Nigel at Wisconsin (12/31/14)
3FG MADE	4	Azzinaro, John at Bucknell (11/28/14)
	4	Reinhardt, Katin vs USC (11/23/14)
	4	Hatter, Robert vs Cornell (11/21/14)
3FG ATTEMPTS	12	Lee, Damion vs Drexel (12/20/14)
3FG PCT. (min 2)	1.000 (2-2)	Jackson, Traevon at Wisconsin (12/31/14)
	1.000 (2-2)	Manning, Tamron at Marshall (12/6/14)
FT MADE	12	Cancer, Galal vs Cornell (11/21/14)
FT ATTEMPTS	12	Cancer, Galal vs Cornell (11/21/14)
	12	Thorne Jr, Mike vs Charlotte (11/20/14)
FT PCT (min 5)	1.000 (12-1	2) Cancer, Galal vs Cornell (11/21/14)
	1.000 (11-1	, , ,
	1.000 (6-6)	Daniels, Bishop at Rutgers (1/3/15)
	1.000 (6-6)	Jackson, Traevon at Wisconsin (12/31/14)
	1.000 (5-5)	Garino, Patrico vs. Geo. Wash. (12/14/14)
	1.000 (5-5)	Hatter, Robert vs Cornell (11/21/14)
	1.000 (5-5)	Benkovic, Ivan vs Charlotte (11/20/14)
REBOUNDS	16	Thorne Jr., Mike vs Charlotte (11/20/14)
ASSISTS	6	Cherry, Devin vs Cornell (11/21/14)
STEALS	5	Pretlow, Donte vs Morgan State (11/14/14)
BLOCKS	4	Larsen, Kevin vs. Geo. Wash. (12/14/14)
TURNOVERS	5	Taylor, Ryan at Marshall (12/6/14)
	5	Pretlow, Donte vs Morgan State (11/14/14)

CHARTING PSU

SPECIALTY STATS										
Opponent	T/0	2ndCh	Paint	FastB	Bench	Ties	Leads	WL	Score	Leads overcome
Morgan State	17	5	26	9	21	2	1	W	61-48	trailed by 8 1st-11:12
Fordham	17	6	28	10	24	1	2	W	73-54	trailed by 5 1st-16:22
Charlotte	15	15	28	8	19	3	4	L	97-106	lost 5 1st-12:32
Cornell	10	17	30	4	24	6	2	W	72-71	trailed by 13 1st-05:11
USC	14	10	28	4	9	1	5	W	63-61	trailed by 6 2nd-10:30
Akron	7	6	30	15	20	2	2	W	78-72	trailed by 14 1st-06:30
Bucknell	15	11	30	2	21	0	0	W	88-80	did not trail
Virginia Tech	8	16	30	0	15	2	2	W	61-58	trailed by 8 2nd-11:39
Marshall	11	12	28	6	32	2	2	W	73-69	trailed by 6 1st-16:19
Duquesne	12	11	26	4	35	2	4	W	64-62	trailed by 4 1st-18:49
George Washing	ton 9	8	26	6	13	1	3	W	64-51	trailed by 7 1st-14:57
Drexel	16	4	30	4	22	0	1	W	73-68	trailed by 21st-19:08
Dartmouth	17	9	24	10	31	1	1	W	69-49	trailed by 21st-15:48
Wisconsin	10	12	34	4	24	2	4	L	72-89	lost 3 1st-08:59
Rutgers	16	6	18	4	12	0	0	L	46-50	never led
Totals	194	148	416	90	322	25	33			
Average/Game	12.9	9.9	27.7	6.0	21.5	1.7	2.2			
Opponent	222	164	378	65	289	23	26			
Average/Game	14.8	10.9	25.2	4.3	19.3	1.5	1.7			

POINT DIFFERENTIAL					
W	L				
1					
2					
1					
1	1				
1					
1					
1					
	1				
2					
-	1				
1					
1					
	W 1 2 1 1 1 1 1				

BEN	CH S	CORING
TEAM	PSU	Орр
Morgan State	21	16
Fordham	24	12
Charlotte	19	34
Cornell	24	11
USC	9	15
Akron	20	19
Bucknell	21	20
Virginia Tech	15	30
Marshall	32	37
Duquesne	35	33
George Washington	13	6
Drexel	22	23
Dartmouth	31	11
Wisconsin	24	9
Rutgers	12	13
Penn State bench leads:	8-1	
Opponent bench leads:	4-2	

THE LAST TIME PENN STATE ...

TEAM WON/LOST	
BEAT TOP 25 TEAM	2/27/14 vs. No. 22 Ohio State (65-63)
BEAT TOP 25 TEAM ROAD	1/29/14 at No. 24 Ohio State (71-70(ot))
BEAT TOP 10 TEAM	2/1/09 at No. 9 Michigan State (72-68)
BEAT TOP 5 TEAM	2/27/13 vs. No. 4 Michigan (84-78)
BEAT A BIG TEN TEAM by 20+	3/6/14 at Northwestern (59-32)
WON IN OVERTIME	1/29/14 at No. 24 Ohio State (71-70(ot))
LOST IN OVERTIME	11/20/14 vs. Charlotte (106-97 (2ot))
PLAYED DOUBLE OVERTIME	11/20/14 vs. Charlotte (L, 106-97 (2ot))
CAME FROM 10+DOWN TO WIN	11/25/14 vs Akron (78-72) (-14)
WON BIG TEN ROAD	3/6/14 at Northwestern (59-32)
WON Top 25 BIG TEN ROAD	1/29/14 at No. 24 Ohio State (71-70(ot))
WON NON-CONFERENCE ROAD	12/11/13 at Duquesne (68-59)
WON NON-CONFERENCE NEUTRAL	11/23/14 vs. Southern California (63-61), Charleston Classic
LOST BIG TEN AT HOME	3/2/14 vs. Wisconsin (71-66)
LOST NON-CONFERENCE AT BJC	11/13/14 vs. Bucknell (90-80)
LOST NON-CONFERENCE AT HOME	12/14/13 vs. Princeton (71-69(ot)) - at Rec Hall
TEAM SCORING	
SCORED 100+	12/19/09 vs. Gardner-Webb (104)
ALLOWED 100+	11/20/14 vs. Charlotte (106)
SCORED 90+	11/20/14 vs. Charlotte (97)
ALLOWED 90+	11/20/14 vs. Charlotte (106)
SCORED 80+	11/28/14 at Bucknell (88)
SCORED 80+ IN BIG TEN	2/27/13 vs. No. 4 Michigan (84)
CONSECUTIVE GAMES SCORING $80+$	
3, 11/24 vs. Long	gwood (93), 11/26 vs. Monmouth (84), 11/29 vs. St. John's (89)
SCORED UNDER 50	1/3/15 at Rutgers (46)
SCORED UNDER 40	3/11/11 at BTT v. Wisconsin (36)
SCORED 60+ IN A HALF	12/19/09 vs. Gardner-Webb (60 2nd)
SCORED 50+ IN A HALF	12/22/13 vs Mount St. Mary's (55, 2nd half)
BENCH SCORED 50+	12/7/05 vs. UMKC (50)

	NO	TIN	IG 1		BJ	C
--	----	-----	-------------	--	----	---

(arena records: page 155 of team guide)

RECORD IN BJC:

OPP SCORED 45 OR LESS

OPP SCORED 40 OR LESS

CONSECUTIVE OPP BELOW 45

CONSECUTIVE OPP BELOW 40

OPP SCORED 10 OR LESS IN HALF

180-109 (18th Season) (62%) (289 games)

OPENED: Jan. 11, 1996 vs. Minnesota (W, 76-51)

CAPACITY: 15,261

MOST CONTESTS IN A SEASON: 20 (2008-09)

100TH WIN: 56-55 over Hartford, Dec. 6, 2006 **LONGEST WIN STREAK:** 14; 1/11/96 - 12/27/97 **SEASON HOME WINS RECORD:** 17-3 (2008-09) **SEASON BEST START:** 8-0, 2007-08 & 1996

TOP SEASON WIN MARKS: 17-3 (2008-09); 13-4 (2007-08);

13-4 (1999-2000); 13-5 (2010-11); 12-2 (1997-98);

TOP SEASON WIN PERCENTAGES:

100.0, 8-0 (1996) .862, 17-3 (2008-09) .857, 12-2 (1997-98)

TOP 10 CROWDS:

1. 15,472 vs. Purdue, 2/1/1997 2. 15,464 vs. Indiana, 1/26/1997 3. 15,455 vs. Ohio State, 3/1/1999 4. 15,435 vs. Ohio State, 2/27/1999 5. 15,420 vs. Indiana, 1/8/2000 6. 15,403 vs. No. 1 Ohio State 3/1/2011 7. 15,389 vs. Northwestern, 2/15/1997 8. 15,377 vs. Michigan State, 2/24/2001 9. 15,355 vs. Indiana, 1/31/1999

3/6/14 at Northwestern (32)

3/6/14 at Northwestern (32)

12/15/07 Denver (10)

2009 atTemple (45) & UMBC (42)

2007 vs. Princeton (38) & Denver (39)

TOP CROWDS BY SEASON

10. 15, 232 vs. Indiana, 2/3/2001

2012-13: 11,212 vs. No. 14 Ohio State 1/26 2011-12: 13,103 vs. Nebraska, 2/11 2011-12: 15,403 vs. No. 1 Ohio State, 3/1 2009-10: 14,017 vs. Michigan State, 2/13 2008-09: 15,035 vs. Indiana, 2/28 2007-08: 11,159 vs. Michigan State, 2/2

TEAM SHOOTING

SHOT 60%+ FG	11/25/09 vs. Sacred Heart (63.8)
SHOT 60%+ FG IN BIG TEN	1/3/06 vs Northwestern (64.0)
SHOT 50%+ FG IN BIG TEN	12/31/14 at Wisconsin (29-54, 53.7%)
SHOT 70% IN HALF	12/30/06 vs. VMI (26-37, 70.3%)
SHOT UNDER 30%	1/3/15 at Rutgers (15-52, 28.8%)
SHOT 70%+ FROM 3PT	12/28/05 vs. St. Francis (9-12, 75.0%)
SHOT 60%+ FROM 3PT	11/28/10 vs. Furman (12-19, 63.2%)
SHOT 50%+ FROM 3PT	11/28/14 at Bucknell (8-15, 53.3%)
SHOT 95%+ FROM FT	3/13/11 vs Ohio State (9-9, 100%)
SHOT 85%+ FROM FT	3/13/14 vs. Minnesota (13-14, 92.9%)
SHOT 50% OR LESS FT	1/3/12 at Wisconsin (0-1, 0.0%)
OPP SHOT 60%+ FG	12/31/14 at Wisconsin (63.8%)
OPP SHOT BELOW 30% FG	11/16/14 vs. Fordham (29.3%)
OPP SHOT 0.0% 3FG	12/14/14 vs. George Washington (0-8)

TEAM REBOUNDING

50+ REBOUNDS	12/29/12 vs. Duquesne (50)
45+ REBOUNDS	12/3/14 vs. Virginia Tech (47)
20+ OFFENSIVE REBS	12/7/11 vs. Lafayette (20)
20 OR LESS REBOUNDS	2/29/12 at Purdue (17)
OPP LESS THAN 20 REBS	1/19/11 vs. Purdue (19)

TEAM STEALS, ASSISTS, TURNOVERS, BLOCKS

15+ STEALS	11/12/11 vs. Hartford (15)
10+ STEALS	2/12/14 at Indiana (11)
30+ ASSISTS	12/30/06 vs. VMI (36)
20+ ASSISTS	12/7/13, vs. Marshall (20)
5 OR FEWER TURNOVERS	11/29/13 vs. St. John's (4), 1/23/14 vs. Nebraska (5)
20 + TURNOVERS	12/10/11 at Duquesne (23)
OPP 25+ TURNOVERS	11/12/11 vs. Hartford (26)
10+ BLOCKS	12/11/13 at Duquense (13)
10 PLAYERS 10+ MINUTES	12/19/09 vs. Gardner-Webb (10)

INDIVIDUAL SCORING

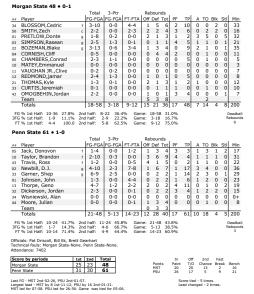
PLAYER 40+ POINTS	Jesse Arnelle (40) vs. Temple, 1/29/1955
PLAYER 35+ POINTS	D.J. Newbill (35) vs. Charlotte, 11/20/14
PLAYER 30+ POINTS	D.J. Newbill (35) vs. Charlotte, 11/20/14
3 PLAYERS 20+ POINTS	Claxton, Cornley, Hassell vs. VMI, 12/30/06
2 PLAYERS 20+ POINTS	Tim Frazier (24), D.J. Newbill (24) vs. Princeton (12/14/13)
6+ PLAYERS 10+ POINTS	12/19/09 vs. Gardner-Webb (6)
5+ PLAYERS 10+ POINTS	12/22/13 vs. Mount St. Mary's (5)

INDIVIDUAL, MISC.

PLAYER 20+ REBOUNDS	A. Johnson (20) vs. Sacred Heart, 11/27/04
PLAYER 15+ REBOUNDS	Geary Claxton (15) atPurdue, 2/18/06
PLAYER 10+ ASSISTS	Tim Frazier (13) at Duquesne, 12/11/13
PLAYER 5+ STEALS	Jermaine Marshall (5) vs. UNH , 12/23/12
PLAYER 5+ BLOCKS	Jordan Dickerson (5) at Ohio State (1/29/14)
PLAYER 6+ THREES	Talor Battle (6) atMichigan State (2/1/09)

Game 1: Penn State 61, Morgan State 48

Nov. 14, 2014 @ Bryce Jordan Center, University Park, Pa.



UNIVERSITY PARK, Pa. - Behind a trio of double-digit scorers, Penn State men's basketball (1-0) earned a 61-48 season-opening victory against Morgan State (0-1) Friday evening at the Bryce Jordan Center. Senior D.J. Newbill (Philadelphia, Pa.) scored 17 points, while freshman Shep Garner (Chester, Pa.) added 14.

Morgan State was led by Cedric Blossom's 10 points and Blake Bozeman's 9. The Bears shot just 18 of 58 from the field and were only 3 of 18 on their 3-point attempts.

Tied at 4-4 in the opening half, Morgan State used a 12-4 run to go up by as many as eight, 16-8, with 9:41 remaining in the frame. Penn State rallied back with a 12-2 stretch to lift the Nittany Lions on top, 21-18, with six minutes left in the period. The Bears answered with a 5-2 strike to keep the frame knotted, 23-23, but PSU regrouped with an 8-2 run to go up by as many as six, 31-25, heading into the intermission.

Garner came out firing to start the second half with his first 3-pointer for a nine-point Penn State lead. Bolstering the lead to as many as 16 in the second half, the Nittany Lions did not let the advantage dip below 10 as PSU powered to a 61-48 win.

POSTGAME NOTES

- Penn State has now won its last 10 season openers. Having not lost a season-opening contest since 2004, the win also marks the fourth consecutive for head coach Patrick Chambers.
- Penn State moves to 89-30 all-time in season openers and 79-10 in yearly home openers.
- The Nittany Lions improve their advantage to 5-0 in all-time series against Morgan State.
- Penn State moves to 13-1 all-time against current squads in the Mid-Eastern Athletic Conference.
- Shep Garner made his first collegiate start for the Nittany Lions against
 Morgan State. Garner is the first true freshman to start in a season
 opener since Trey Lewis in 2011, who made his rookie debut for the
 Nittany Lions Nov. 12, 2011 vs. Hartford. Both Garner (14) and Lewis
 (17) recorded double figure scoring in their debut outings for PSU.
- D.J. Newbill hit the court for his 66th consecutive start in the Blue and White, as he's started every single contest since arriving on campus as a sophomore transfer.
- With 17 points, Newbill recorded his 10th consecutive double-digit scoring outing, having posted double figures in every game since notching 22 against lowa Feb. 15, 2014.
- With 1,125 career points, Newbill needs just 14 more points to move to No. 20 on the Penn State all-time career scoring list.
- Geno Thorpe set a career-high mark with 11 points against Morgan State breaking his previous high (9) that he set last season against Ohio State (2/27/14).

Game 2: Penn State 73, Fordham 54

Nov. 16, 2014 @ Bryce Jordan Center, University Park, Pa.

30 RI 43 SI	aver							ds .							
43 SI				FG-FGA						TP			Blk		
	HOOMES, Ryan	f	3-6	0-0	2-2	3	5	8	3	8	0	0	3	3	32
ns 7	ENGFELDER, Chris	f	3-6	1-2	3-6	4	4	8	2	10	2	1	0	0	31
	ARKOVIC, Nemanja	g	3-9	2-3	6-8	1	1	2	1	14	2	2	0	1	32
	ASCHALL, Eric	g	3-10	1-5	0-0	1	0	1	5	7	0	4	0	1	19
	MITH, Bryan	g	1-5	1-4	0-0	1	5	6	4	3	3	1	1	0	28
	NDERSON, Antwoine		0-0	0-0	1-2	1	1	2	0	1	0	4	0	0	5
	HOMAS, Mandell		3-12	2-7	0-1	1	4	5	3	8	1	1	0	1	27
	EVERE, Jon		0-5	0-3	0-0	0	0	0	1	0	0	3	0	2	11
	UAREZ, Manny		1-5	1-3	0-0	0	0	0	4	3	0	0	2	0	8
	ATTEE-ASTON, Dekeb		0-0	0-0	0-0	0	2	2	0	0	1	0	0	0	7
	eam	_				2	1	3			L.	1			
To	otals		17-58	8-27	12-19	14	23	37	23	54	9	17	6	8	200
	1st Half: 6-8 75.0% 2 State 73 • 2-0	zna	half: 6-	-11 54.5	ne Gan	ne: 1	.2-19 ooun		Z%						3
ss Pl	aver	-		FG-FGA	FT-FTA				DF	TP	Δ	TO	Blk	SH	Min
	ack, Donovon	f	0-0	0-0	0-0	011	4	4	2	0	0	0	1	0	19
	avlor, Brandon	f	5-6	1-2	0-0	0	6	6	3	11	1	3	0	0	21
	ravis, Ross	ŕ	4-5	0-0	0-1		6		3				0	2	22
	ewhill D 1					3		9		18	1 5	4			
	ewbill, D.J. arner, Shen	g	7-15 4-8	2-4 4-8	2-2	1 0	2	3	1 2	18	5 2	1 2	0	1	32
33 G	ewbill, D.J. arner, Shep anks. Pavton	g g	7-15	2-4	2-2	1	2		1		5	1	0	1	32
33 G	arner, Shep		7-15 4-8	2-4 4-8	2-2 0-0	1 0	2	3	1 2	18 12	5	1 2	0	1	32 23
33 G 00 B 01 J	arner, Shep anks, Payton		7-15 4-8 0-1	2-4 4-8 0-0	2-2 0-0 1-2	1 0 0	1 0	3 1 0	1 2 0	18 12 1	5 2 0	1 2 0	0	0 0	32 23 6
33 G 00 B 01 J 03 F	arner, Shep anks, Payton ohnson, John		7-15 4-8 0-1 2-8	2-4 4-8 0-0 0-2	2-2 0-0 1-2 7-11	1 0 0 0	2 1 0 2 0 2	3 1 0 2 0 3	1 2 0	18 12 1 11	5 2 0 3 0	1 2 0 1	0 0 0 0 0	1 0 0 2 0 2	32 23 6 25
33 G 00 B 01 J 03 F 01 Th	arner, Shep anks, Payton ohnson, John oster, Devin		7-15 4-8 0-1 2-8 0-0	2-4 4-8 0-0 0-2 0-0	2-2 0-0 1-2 7-11 0-0	1 0 0 0	2 1 0 2 0 2	3 1 0 2	1 2 0 0	18 12 1 11	5 2 0 3 0	1 2 0 1	0 0 0 0	1 0 0 2	32 23 6 25 3
33 G 00 Bi 01 Jc 03 Fc 13 Th 21 W	arner, Shep anks, Payton phnson, John oster, Devin horpe, Geno		7-15 4-8 0-1 2-8 0-0 1-5	2-4 4-8 0-0 0-2 0-0 0-2	2-2 0-0 1-2 7-11 0-0 2-2	1 0 0 0 0	2 1 0 2 0 2 0 2	3 1 0 2 0 3 0 3	1 2 0 0 0 3	18 12 1 11 0 4 1 3	5 2 0 3 0	1 2 0 1 0 3	0 0 0 0 0	1 0 0 2 0 2	32 23 6 25 3 16
33 G 500 B 501 J 503 F 503 F 503 Th 521 W 532 D	arner, Shep anks, Payton ohnson, John oster, Devin horpe, Geno fashington, Isaiah		7-15 4-8 0-1 2-8 0-0 1-5 0-0	2-4 4-8 0-0 0-2 0-0 0-2 0-0	2-2 0-0 1-2 7-11 0-0 2-2 1-2	1 0 0 0 0 1	2 1 0 2 0 2 0 2 0 2	3 1 0 2 0 3 0 3 2	1 2 0 0 0 3	18 12 1 11 0 4	5 2 0 3 0 1	1 2 0 1 0 3 0	0 0 0 0 0 0	1 0 0 2 0 2	32 23 6 25 3 16 3
33 G 30 B 31 J 32 D 33 F 34 W	arner, Shep anks, Payton ohnson, John oster, Devin horpe, Geno 'ashington, Isaiah ickerson, Jordan		7-15 4-8 0-1 2-8 0-0 1-5 0-0	2-4 4-8 0-0 0-2 0-0 0-2 0-0 0-0	2-2 0-0 1-2 7-11 0-0 2-2 1-2 3-4	1 0 0 0 0 1 0 1 0	2 1 0 2 0 2 0 2 0 2 2 2 2	3 1 0 2 0 3 0 3 2 2	1 2 0 0 0 3 0 4	18 12 1 11 0 4 1 3	5 2 0 3 0 1 0	1 2 0 1 0 3 0	0 0 0 0 0 0 0	1 0 0 2 0 2 0	32 23 6 25 3 16 3
33 G 300 Ba 301 J 303 F 303 F 313 Th 321 W 332 Di 334 W 44 M	arner, Shep anks, Payton obnson, John oster, Devin horpe, Geno 'ashington, Isaiah ickerson, Jordan 'isniewski, Alan		7-15 4-8 0-1 2-8 0-0 1-5 0-0 0-2 0-0	2-4 4-8 0-0 0-2 0-0 0-2 0-0 0-0 0-0	2-2 0-0 1-2 7-11 0-0 2-2 1-2 3-4 0-0	1 0 0 0 0 1 0	2 1 0 2 0 2 0 2 0 2 2 2 2 2 2 2	3 1 0 2 0 3 0 3 2	1 2 0 0 0 3 0 4 0	18 12 1 11 0 4 1 3 0 4	5 2 0 3 0 1 0 0	1 2 0 1 0 3 0 0	0 0 0 0 0 0 0 0	1 0 0 2 0 2 0 0 0	32 23 6 25 3 16 3 13 2

UNIVERSITY PARK, Pa. - Four Nittany Lions scored in double figures as Penn State men's basketball (2-0) powered to a 73-54 victory against Fordham (1-1) Sunday evening at the Bryce Jordan Center. Senior D.J. Newbill scored 18 points, freshman Shep Garner added 12 on four 3-pointers. junior Brandon Taylor and senior John Johnson each scored 11 as the Nittany Lions sank 25 of 53 field-goal attempts and seven of 18 3-pointers. The Lions held the Rams to 17-of-55 shooting, including just 8-of-26 3-pointers.

Nemanja Zarkovic scored 14 points for Fordham and Chris Sengfelder added 10.

The Nittany Lions won the rebounding battle (40-37) and held the Rams' Eric Paschall to just seven points. Paschall, who scored 31 against New York Institute of Technology Friday night, fouled out with 12:56 remaining. Senior Ross Travis had nine rebounds and eight points.

Tied up at 10-10 in the first half after some early back-and-forth action, senior John Johnson sparked a 6-0 run with a three-point play that lifted the Nittany Lions ahead by as many as six, 16-10. The Rams cut off the streak with a free throw, but Penn State surged ahead with eight more unanswered points capped off with a dunk by Newbill to stretch the advantage to double-digits, 24-11.

POSTGAME NOTES

- PSU limited Fordham to 29.3 percent shooting from the field marking the first time that the Nittany Lions have held a team to less than 30 percent from the field since Dec. 23, 2012 against New Hampshire (22.6%).
- Four Nittany Lions recorded double-figure scoring in the win including, D.J. Newbill (18), Shep Garner (12), John Johnson (11) and Brandon Taylor (11)
- Penn State's four-guard rotation of Newbill, Garner, Thorpe and Johnson combined for 62 percent of the Nittany Lions' offense scoring 45 of 73 total points.
- The Penn State victory extended the Nittany Lion winning streak to six straight when playing on Nov. 16, as PSU moved to 7-1 all-time on the day.
- Penn State improved to 3-2 in the all-time series against the Rams in the first meeting between the two teams since 1973. The Nittany Lions also move to 1-1 at home in the series against Fordham.
- The Nittany Lions move to 113-77 all-time against Atlantic 10 teams.
 Penn State has two games remaining against A-10 opponents including Duquesne (Dec. 10) and George Washington (Dec. 14).
- With 1,141 career points, Newbill moved into 20th place all-time, passing Mark DuMars (1,139; 1959-61). He now needs 24 to move into a tie for 19th place with Carver Clinton (1964-66).
- With one block, Jack broke into Penn State's all-time Top 10 in the category. With 58 blocks he's tied for 10th on the record list with Tom Hovasse (1986-89).

Game 3: Charlotte 106, Penn State (97)

Nov. 20, 2014 @ Charleston Classic, TD Arena (Charleston, S.C.)

			Total	3-Ptr			ooun	ds							
::	Player		FG-FGA	FG-FGA	FT-FTA	Off	Def	Tot	PF	TP	Α	TO	Blk	Stl	Mir
05	Jack, Donovon	f	2-5	0-0	0-1	2	0	2	4	4	0	0	1	0	10
10	Taylor, Brandon	f	6-15	4-10	3-5	1	8	9	5	19	0	1	1	0	40
43	Travis, Ross	f	3-7	0-1	0-0	5	4	9	5	6	4	3	0	2	40-
02	Newbill, D.J.	g	14-33	4-11	3-5	2	6	8	4	35	1	2	0	2	50
33	Garner, Shep	g	3-11	1-6	7-7	0	3	3	4	14	2	1	0	1	39
00	Banks, Payton		0-1	0-1	0-0	0	1	1	0	0	0	0	0	1	3
01	Johnson, John		1-4	1-3	0-0	1	1	2	3	3	4	3	0	1	19
13	Thorpe, Geno		2-4	1-2	9-10	0	2	2	3	14	2	0	0	1	30
32	Dickerson, Jordan		1-2	0-0	0-0	1	2	3	4	2	0	0	0	0	9
34	Wisniewski, Alan		0-0	0-0	0-0	2	0	2	0	0	0	0	0	0	6
44	Moore, Julian		0-0	0-0	0-0	0	1	1	2	0	0	1	0	0	4
	Team					3	1	4				1		- 1	
	Totals		32-82	11-34	22-28	17	29	46	34	97	13	12	2	8	250
	6 % 1st Half: 13-33 39.4%		half: 14			5-1		3.3%		ame:			39.09		eadb
	5 % 1st Half: 4-11 36.4%		half: 6			1-5		0.0%		ame:					ebour 3
F	Γ % 1st Half: 4-5 80.0%	2nd	half: 15	-18 83.2	% OT:	3-5	, 6	0.09) G	ame:	22-	28	/8.6	No.	3
ch	arlotte 106 • 2-0														
CII	anotte 100 • 2-0		Total	3-Ptr		Dol	nun	de							
	n.				FT-FTA		Def		PF	TP		то		StI	Mir
22									5		1 1	3		Sti 0	
21	CLAYTON, Willie	f	1-6	0-0	0-1	5	1	6	3	2			0		18
12	THORNE JR., Mike	С	9-15	0-0	5-12	3	13	16		23	0	1	0	0	43
01	OGBUEZE, Braxton	9	7-11	1-3	11-11	0	2	2	2	26	3	2	0	0	37
14	WILLIAMS, Terrence	9	4-7	2-3	3-4	0	6	7	5		5	3	0	2	26
15	HENRY, Pierria	9	2-9	0-3	4-5	1				8					
02	DORN, Torin		3-7	3-5	3-4	1	3	4	1	12	1	3	0	1	33
05	WOODS, Keyshawn		4-7	2-3	1-2	0	2	2	0	11	0	1	0	1	37
11	BENKOVIC, Ivan		1-2	1-2	5-5	0	1	1	3	8	1	0	0	1	11
20	BLAKLEY, Cameron		1-1	0-0	1-2	0	2	2	0	3	0	0	1	0	16
_	Team					1	4	5			_				
	Totals		32-65	9-19	33-46	11	36	47	24	106	15	15	1	5	250
FC	% 1st Half: 15-26 57.7%	2nd	half: 11	-26 42.3	% OT:	6-1	3 4	6.29	, G	ame:	32-	65	49.29	% E	eadb
	6 % 1st Half: 6-8 75.0%		half: 3-			0-1		0.09		ame:			47.49		ebour
F	Г % 1st Half: 4-8 50.0%	2nd	half: 18	-24 75.0	9% OT:	11-1	4 7	8.6%	G	ame:	33-	46	71.79	16	6
Offic	ials: Mark Whitehead, Doug	Show	s. John G	affnev											
	nnical fouls: Penn State-None														
Atte	ndance: 2517														
Car	ere by periods	1-4	2nd OT	OT2	Total				In	Of		2nd		nst ter	
		34	49 7	7	97		Point	ts	Paint	T/1	o c	hanc	e Br	eak	Bench
		40	49 7		106		PSU		28	15	5	15		В	19
una	inotte .	ŦU	72 /	110	100		CHA		30	16	5	9		2	34
	FG - PSU 0T2-00:42. CHA 0T2-0	00.10								core ti	ed -	5 tim	ns		
Last															
Larg	est lead - PSU by 5 1st-12:32, C led for 04:16. CHA led for 43:08	HA b	17 2nd-1						Ĺ	ead ch	ange	d - 8	times		

CHARLESTON, S.C. (AP) - Led by a career-high 35 points from senior D.J. Newbill, Penn State men's basketball (2-1) fell short in a 106-97, double overtime loss to Charlotte (2-0) on the road in the Charleston Classic Thursday evening at TD Arena. The Nittany Lions rallied back from behind by as many as 17 points in the second half to send the game into two overtimes.

Four Nittany Lions posted double digit scoring, led by Newbill's career-high mark. Newbill is the first Nittany Lion to notch 35 points since Pete Lisicky put up the tally against Penn in 1996. Junior Brandon Taylor finished second on the squad with 19 points, including 11 in the first half.

Sophomore Geno Thorpe finished third on the team with a career-high 14 points, while freshman Shep Garner rounded out the group with 12 points. Senior Ross Travis and Taylor led the team with nine rebounds apiece.

This one looked like a runaway with Charlotte up 63-46 with 11:46 left in regulation. But Penn State used a 37-20 run to the buzzer and tied the game on senior John Johnson's 3-pointer with 1.6 seconds left.

Penn State had a chance to win in the first overtime, but Newbill's drive to the basket with the game tied at 90-all was blocked by Cameron Blakley. Ogbueze got the 49ers going in the second extra session. Thorne added two foul shots and a jam and Charlotte was up 97-93.

- Penn State erased a 17-point deficit in the second half to force the game into overtime (83-83) with a clutch three-pointer from John Johnson with two seconds remaining.
- A second overtime was forced (90-90), marking the first double-overtime game for Penn State since March 7, 2009 vs. lowa (lowa, 75-67).
- With a career-high 35 points, senior D.J. Newbill notched his first career 30-point game. The 35 points stand as the most by a Penn State player since Joe Crispin tallied 35 vs. Iowa Jan. 6, 2001.
- Newbill used 33 field-goal attempts in the process, the second-most in program history behind only Gene Harris' 37 vs. Holy Cross in 1962
- Newbill has 1,178 career points, which vaults him into 19th place on the Penn State all-time list. He needs just six more points to match Ron Brown (1972-74) for 18th all-time.
- Sophomore Geno Thorpe finished third on the team with a career-high 14 points, marking the second time this season he's reach double figure scoring.
- Senior John Johnson scored his only three points of the game with a clutch 3-pointer with two seconds remaining in regulation to send the contest into overtime.

Game 4: Penn State 72, Cornell 71

Penn State 72 • 3-1

Nov. 21, 2014 @ Charleston Classic, TD Arena (Charleston, S.C.)

re	IIII State /2 • 3-1														
			Total	3-Ptr			oounc								
::	Player		FG-FGA	FG-FGA	FT-FTA	Off	Def 1	Tot	PF	TP	Α	TO	Blk	Stl	Min
05	Jack, Donovon	f	0-1	0-0	0-0	0	3	3	3	0	1	0	1	1	20
10	Taylor, Brandon	f	4-9	0-4	0-0	1	5	6	4	8	0	1	2	0	24
43	Travis, Ross	f	2-5	0-2	0-3	5	4	9	2	4	1	2	0	0	30
02	Newbill, D.J.	g	9-16	4-5	4-4	2	4	6	3	26	2	2	0	4	39
33	Garner, Shep	g	4-7	2-3	0-0	0	0	0	0	10	0	2	0	2	19
00	Banks, Payton		0-1	0-1	0-0	0	0	0	0	0	0	0	0	0	4
01	Johnson, John		6-9	1-3	4-4	0	3	3	3	17	1	0	0	0	25
13	Thorpe, Geno		1-5	0-3	4-4	2	1	3	1	6	2	2	1	2	28
32	Dickerson, Jordan		0-3	0-0	1-2	1	1	2	1	1	0	1	0	0	10
44	Moore, Julian		0-1	0-0	0-0	0	0	0	0	0	0	0	0	0	1
	Team					2	3	5				2			
	Totals		26-57	7-21	13-17	13	24	37	17	72	7	12	4	9	200
3FG	% 1st Half: 3-12 25.0%	2nc		-28 60.7 -9 44.4 -8 75.0	1% Gan	ne:	6-57 7-21 3-17	33	.3%						Deadball ebounds 2
	rnell 71 • 2-3	2110	iliali. O	-0 /3.0	770 Gail	iie. i	3-17	70	.570						
CU	illeli /1 0 2-5		Total	3-Ptr		Pol	nounc	10							
	Plaver				FT-FTA		Def 1		PF	TP	Α	то	Blk	Stl	Min
00	Onuorah, David	f	0-1	0-0	0-0	011	5	5	4	0	0	0	1	0	20
	Miller, Shonn	f	7-12	1-3	0-0	1	2	3	2	15	0	3	2	2	34
32 05	Hatter, Robert		4-12	4-8	5-5	0	2	2	0	17	1	1	0	0	30
13	Cherry, Devin	q	4-12	1-6	2-3	0	7	7	1	11	6	3	0	0	36
23	Cancer, Galal	g	2-7	1-0	12-12	2	1	3	2	17	2	2	0	2	36
	Smith, Darryl	9	0-0	0-0	0-0	0	0	0	0	0	0	1	0	0	0
01	LaMore, Dave		3-6	0-0	0-0	3	1	4	2	6	0	1	1	0	15
			0-0	0-0	0-0	0	0	0	0	0	0	0	0	0	15
12	Bathurst, Wil		0-0	0-0	0-0	0	0	0	0	0	0	0	0	0	2
20	Fallas, JoJo		1-2	1-2	2-2	1	1	2	1	5	1	0	0	0	16
35	Tomic, Ned		0-1	0-0	0-0	0	0	6	2	0	0	1	0	0	7
50	Giddens, Deion		0-0	0-0	0-0	0	0	0	0	0	0	0	0	0	3
50	Team		0-0	0-0	0-0	1	1	2	U	U	U	1	U	U	3
_	Totals	_	21-52	8-21	21-22	8			14	71	10	13	4	4	200
EC		200	21-52 half: 8-	22 36.4		-	20 .		4%	/ -1	10	13	7		Deadhall
3FG	% 1st Half: 5-11 45.5%	2nc	half: 3-	10 30.0	0% Gan	ne:	8-21	38	1%						ebounds
FT	% 1st Half: 6-6 100.0	2nc	half: 15	-16 93.8	3% Gan	ne: 2	1-22	95	.5%						0
offic	ials: Tony Greene, John Hampt	ton	Kelly Se	ır											
	nical fouls: Penn State-None. (
	ndance:														
Sco	re by periods 1s	t	2nd To	otal					In	O		2nd		st	
	n State 28	В		72			Points	5	Paint 30	T/		hanc		sak	Bench
Con	nell 3:	7	34 7	1			COR		14	10		17			24
		_					CUK		14	1:		9			11

Charleston, S.C. (AP) - D.J. Newbill had 26 points including the driving layup as the buzzer sounded to lift Penn State to a 72-71 victory over Cornell at the Charleston Classic on Friday night.

Last FG - PSU 2nd-00:00, COR 2nd-00:44. Largest lead - PSU by 2 1st-17:38, COR by 13 1st-05:11. PSU led for 00:07. COR led for 32:39. Game was tied for 07:10.

The Big Red (2-3) were up 71-70 with four seconds left but threw the inbounds pass into the backcourt to beat the five-second clock. Geno Thorpe picked it up and passed to Newbill on the left side. Newbill dribbled the baseline and went up for the winning shot before time ran out.

It was the first lead for Penn State (3-1) since going up 4-2 less than three minutes into the game.

John Johnson had 17 points, including a high arcing 3-pointer with 4.5 seconds left that drew the Nittany Lions to 71-70.

Galal Cancer and Robert Hatter had 17 points each for Cornell, which faces Drexel for seventh place game Sunday.

It was a dramatic change of fortune for the Nittany Lions in Charleston. They rallied from 17 points down against Charlotte on Thursday night only to fall 106-97 in double overtime.

POSTGAME NOTES

- Penn State trailed by as many as 13 before erasing an 11-point second-half deficit to earn the win with a buzzer-beating layup from D.J.
- The 13-point deficit is the largest comeback for a win since the Nittany Lions overcame a 13-point disadvantage to defeat Indiana on the road, 66-65, Feb. 12, 2014.
- · Penn State led for all of :07 in the entire contest. The game-winning bucket was its first advantage since the 17:38 mark in the first half.
- The game featured seven ties and three lead changes. Cornell led for 32:39 of the game
- Penn State moves to 6-5 all-time against the Big Red, while head coach Patrick Chambers moves to 3-0 against Cornell in his career at both Penn State and Boston University.
- · With 26 points, D.J. Newbill recorded his second-consecutive 20-plus point outing this season and 22nd of his career.
- · Newbill tallied 15 first-half points going 3-3 from 3-point range and 4-8 from the field. He finished the evening 4-5 from the 3-point line.
- John Johnson set a season-high mark with 17 points, shooting 6-9 from the field and 4-4 from the free-throw line.
- Thirteen of Johnson's 17 points came in the second half, including a 3-pointer with :04 on the clock to make it a one-point game, 71-70
- · Shep Garner put up double-figure scoring (10) for the fourth consecutive game of his career.
- · With two steals, his final steal of the evening led to Newbill's game-winning buzzer-beater.

Game 5: Penn State 72, Cornell 71

Nov. 23, 2014 @ Charleston Classic, TD Arena (Charleston, S.C.)

		Total	3-Ptr			ounc								
# Player	_		FG-FGA						TP		TO			
Clark, Darion	f	2-8	0-0	2-5	5	3	8	1	6	1	3	0	0	29
2 Jovanovic, Nikola	f	3-7	0-1	3-5	3	4	7	3	9	0	3	3	0	25
1 Reinhardt, Katin	9	4-15	4-10	2-2	0	3	3	2	14	4	2	0	0	35
McLaughlin, Jordan	9	4-12	2-4	2-4	3	3	6	0	12	4	3	0	3	34
Stewart, Elijah	9	2-7	1-6	0-0	0	2	2	1	5	1	0	1	1	26
2 Jacobs, Julian		1-3	0-1	0-0	2	1	3	3	2	0	1	1	0	20
4 Gavrilovic, Strahinj		2-10	0-0	9-10	6		10	4	13	1	0	0	2	21
4 Marquetti, Malik		0-4	0-0	0-1	2	0	2	0	0	0	1	0	1	10
Team					8		10						_	
Totals		18-66	7-22	18-27	29	22	51	14	61	11	13	5	7	200
FG % 1st Half: 10-34 29.4% FG % 1st Half: 3-10 30.0% FT % 1st Half: 7-10 70.0%	2nd		32 25.0 12 33.3 -17 64.7	% Gar	ne: 1 ne: 1 ne: 1	7-22	31	.8%						Deadball ebounds 5
enn State 63 • 4-1		Total	3-Ptr			ounc								
# Player		FG-FGA	FG-FGA	FT-FTA	Off	Def 1	Tot	PF	TP	Α	TO	Blk	StI	Min
5 Jack, Donovon	f	4-8	0-2	0-0	3	5	8	3	8	0	2	2	1	23
Taylor, Brandon	f	2-8	1-6	0-2	0	2	2	4	5	2	4	1	ol	26
3 Travis, Ross	f	3-8	0-1	0-0	1	5	6	0	6	0	2	1	0	27
2 Newbill, D.J.	q	8-17	2-4	4-4	2	2	4	4	22	4	2	0	1	39
3 Garner, Shep	g	4-7	4-6	1-2	0	1	1	1	13	2	1	0	0	32
Banks, Payton		0-2	0-2	0-0	0	0	0	1	0	0	0	0	0	3
Johnson, John		0-1	0-0	0-0	1	1	2	1	0	0	2	0	1	15
3 Thorpe, Geno		3-7	0-1	0-0	3	1	4	2	6	2	1	0	0	21
2 Dickerson, Jordan		1-1	0-0	1-2	0	1	1	3	3	0	1	0	0	10
4 Moore, Julian		0-0	0-0	0-0	0	0	0	0	0	0	0	1	0	4
Team					4	5	9							
Totals		25-59	7-22	6-10	14	23	37	19	63	10	15	5	3	200
FG % 1st Half: 13-26 50.0% FG % 1st Half: 5-13 38.5% FT % 1st Half: 0-0 0.0%	2nd		-33 36.4 -9 22.2 -10 60.0	% Gar	ne: 2 ne: i	7-22	31							Deadball ebounds 2
fficials: Ted Valentine, John Har echnical fouls: USC-None. Penn ttendance: 1220	State	-None.												
	1st		otal			Points		In Paint	Of T/I		2nd hance		st	Rench
	30		51 53			USC	•	20	17	7	23		1	15
enn State	21	32 C				PSU		28	14	1	10	-	1	9
											5 time			

Charleston, S.C. (AP) - If Penn State wanted to close the Charleston Classic with a victory, coach Pat Chambers knew D.J. Newbill would have to make the biggest plays.

Newbill came through with 16 of his 22 points in the second half in the Nittany Lions' 63-61 win over Southern Cal in Sunday's fifth place game. He finished the three games with 83 points to set the tournament scoring mark, surpassing the 78 scored by St. Joseph's Carl Jones in 2011.

Penn State opened 4-1 for the third time in Chambers' four sea-

After the Trojans (2-3) built a 49-43 lead with just under 10 minutes left, Newbill scored 10 of Penn State's next 13 points in their go-ahead run. His second 3-pointer put the Nittany Lions ahead to stay at 56-54.

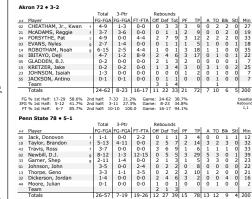
Southern Cal was still within 62-60 on Jordan McLaughlin's foul shot with 1.3 seconds left. But Shep Garner made a foul shot with 0.7 seconds left to provide the final point.

POSTGAME NOTES

- The two wins at the 2014 Charleston Classic mark the first time Penn State has won at least two games at a neutral site tournament since the 2000 ECAC Holiday Classic at Madison Square Garden. The Nittany Lions knocked off Princeton, 65-52, Dec. 26 and Hofstra, 74-71, Dec. 27 before going on to the NCAA Sweet 16 that season.
- The Nittany Lions limited the Trojans to 27.3 percent from the field marking the second time this season Penn State has held a team to less than 30 percent from the field.
- · PSU matched a season-high mark with seven team 3-pointers, marking the second-consecutive game the Nittany Lions have reached the mark.
- · The Nittany Lions did not attempt a free-throw until the 7:57 mark of the second half. USC had a 22-0 advantage in free-throw attempts to that point and finished with a 27-10 margin.
- With 83 points across all three games of the Charleston Classic, D.J. Newbill now holds the scoring record for the most points in tournament history. The previous record was held by Saint Joseph's Carl Jones (2011) with 78 points.
- Newbill averaged 27.7 points, 6.0 rebounds, 2.3 assists and 2.3 steals over the last three games, while shooting 50 percent from 3-point range, 47 percent from the field and 85 percent from the free-throw
- Shep Garner registered 12 points in the first half, shooting 4-5 from both the field and 3-point range. He concluded the night ranked second on the team in scoring with 13 points.

Game 6: Penn State 78, Akron 72

Nov. 25, 2014 @ Bryce Jordan Center, University Park, Pa.



Officials: Brian Dorsey, Chris Beaver, Glenn Mayborg Technical fouls: Akron-JOHNSON, Isaiah. Penn State-Thorpe, Geno.

26-57

	Fast	2nd	Off	In		Total	2nd	1st	Score by periods
	Break		T/O	Paint 22	Points	72	27	45	Akron
5 1 5 2	15	11 6	14 7	30	AKRON PSU	78	46	32	Penn State
		- 3 times. oed - 3 tin		Sco	PSU		02.		Last FG - AKRON 2nd-00:17, PSU 2 Largest lead - AKRON by 14 1st-06

7-19 19-26 12 27

200

UNIVERSITY PARK, Pa. (AP) -- Patrick Chambers made it clear to his Penn State players that their first 20 minutes of play against Akron Tuesday night were not acceptable.

His players made it clear in the second half that they heard him. D.J. Newbill scored 29 points, Penn State outscored Akron by 19 points in the second half and the Nittany Lions defeated the Zips 78-72.

Brandon Taylor was 4 of 11 from 3-point range and added 14 for the Lions, who trailed 45-32 at the half. Geno Thorpe scored 10 points. Penn State (5-1) opened the second half by holding Akron (3-2) scoreless for 6:19 and built a 47-45 lead off a 15-0 run.

Deji Ibitayo scored 17 points and Noah Robotham 16 for the Zips, but Akron's second-half shooting woes opened the door for the Nittany Lions.

The Zips, who shot 58.6 percent from the field in the first half, went 6 of 29 in the second (21.2 percent). Penn State was 14 of 22 and shot 45.6 percent overall.

The Lions also got four blocked shots from Jordan Dickerson and three more from Taylor as Penn State increased its pressure on Akron around the rim.

- Penn State trailed 45-32 at the half, but came out of the break scoring 16 unanswered points and took a 48-45 lead with 13:55 left in regula-
- The game featured three ties and three lead changes with Penn State taking the lead for good with 8:56 to play (56-54).
- · After allowing Akron to shoot 17-of-29 (58.6 percent) in the first half, the Nittany Lions held the Zips to 7-of-33 (21.2 percent) shooting in the second half.
- The Nittany Lions have battled back from deficits of 14 (Akron), 6 (Southern California) and 13 (Cornell) in its three-game winning streak.
- Penn State had a 46-27 advantage in the second half. The Lions are outscoring opponents 236-191 (+45) in the second frame through six games this season, opposed to being outscored 198-194 (-4) in the first period.
- Penn State improved to 5-2 all-time against Akron and 3-0 in games played at home.
- With a game-high 29 points, D.J. Newbill moved into 17th place on Penn State's career scoring list with 1,255 points.
- · Newbill posted his fourth-consecutive 20-plus scoring outing and 24th of his career.
- Brandon Taylor had 14 pts, third double-figure scoring game of season.
- · Four of Taylor's five field goals were from 3-point range.
- · With nine rebounds, Travis moved into 13th place on Penn State's alltime rebounding list with 650 for his career.
- · Dickerson posted a career-high tying six rebounds ... He also totaled a season-high four blocks, one off his career high.

Game 7: Penn State 88, Bucknell 80

Nov. 28, 2014 @ Sojka Pavilion (Lewisburg, Pa.)

Pe	nn State 88 • 6-1														
			Total	3-Ptr			ooun	ds							
22	Player		FG-FGA	FG-FGA		Off	Def			TP			Blk	Stl	Min
05	Jack, Donovon	f	2-4	0-1	1-2	2	1	3	5	5	0	0	0	1	19
10	Taylor, Brandon	f	5-11	1-3	1-2	4	4	8	3	12	1	2	3	2	34
43	Travis, Ross	f	6-7	2-3	0-0	0	5	5	4	14	0	3	0	0	23
02	Newbill, D.J.	9	9-17	1-2	9-12	1	5	6	1	28	2	3	0	1	36
33	Garner, Shep	9	3-4	2-3	0-0	0	1	1	2	8	2	1	0	0	22
01	Johnson, John		1-3	1-2	4-4	0	2	2	1	7	1	0	0	1	22
13	Thorpe, Geno		3-7	1-1	5-6	2	2	4	3	12	0	1	0	0	30
32	Dickerson, Jordan		0-0	0-0	0-0	0	2	2	3	0	0	2	1	0	7
44	Moore, Julian		1-1	0-0	0-0	0	0	0	1	2	0	1	0	1	7
	Team					0	1	1							
	Totals		30-54	8-15	20-26	9	23	32	23	88	6	13	4	6	200
3FC FT	6 % 1st Half: 15-28 53.6% 6 % 1st Half: 6-7 85.7% 7 % 1st Half: 3-4 75.0% cknell 80 • 2-5	2nd	I half: 15 I half: 2 I half: 17	-8 25.0	1% Gan		8-15 9-26	53	.6% .3% .9%						Deadba eboun 2
3FC FT	6 % 1st Half: 6-7 85.7% F % 1st Half: 3-4 75.0%	2nd	I half: 2 I half: 17 Total	-8 25.0 -22 77.3	1% Gan 1% Gan	ne: 2	8-15 10-26	53 76 ds	.3% .9%						eboun
3FC FT	6 % 1st Half: 6-7 85.7% F % 1st Half: 3-4 75.0%	2nd	I half: 2 I half: 17 Total	-8 25.0 -22 77.3	1% Gan 1% Gan	ne: 2	8-15 10-26	53 76 ds	.3% .9%	ТР	A	то	Blk	R	eboun 2
Bu	6 % 1st Half: 6-7 85.7% 6 % 1st Half: 3-4 75.0% 6 cknell 80 • 2-5	2nd	I half: 2 I half: 17 Total	-8 25.0 -22 77.3	1% Gan 1% Gan	ne: 2	8-15 10-26	ds Tot	.3% .9% PF	TP 5	A 3	TO 3	2	R	ebour 2
Bu	% 1st Half: 6-7 85.7% 75.0% cknell 80 • 2-5	2nd	half: 2 half: 17 Total FG-FGA	-8 25.0 -22 77.3 3-Ptr FG-FGA	9% Gan 9% Gan	ne: 2 ne: 2 Ret	8-15 0-26 ooun Def	53 76 ds Tot	.3% .9% PF					Sti	Mir 23
3F0 F1 Bu 50	% 1st Half: 6-7 f % 1st Half: 3-4 cknell 80 • 2-5 Player Hoffman, Dom	2nd 2nd	half: 2 half: 17 Total FG-FGA 2-6	-8 25.0 -22 77.3 3-Ptr FG-FGA 0-0	9% Gan 9% Gan FT-FTA 1-2	Ret Off 1 0	8-15 20-26 50un Def 4 1 2	53 76 ds Tot 5 2	PF 2 2 3	5 14 18	0 2	0 2	2 2 0	Sti 0 1	Min 23 26
3F0 F1 Bu 50 20	% 1st Half: 6-7 85.7% % 1st Half: 3-4 75.0% cknell 80 ◆ 2-5 Player Hoffman, Dom Foulland, Nana	f c	Total FG-FGA 2-6 5-7	-8 25.0 -22 77.3 3-Ptr FG-FGA 0-0 0-0	FT-FTA 1-2 4-8 2-2 1-1	Ret Off 1 0 0	8-15 00-26 00un Def 4 1 2	53 76 ds Tot 5 2 2	.3% .9% PF 2 2 3 4	5 14 18 14	3 0 2 2	3 0 2 2	2 2 0 0	Stl 0 1 0 2	Min 23 26 34 29
3F0 F1 Bu 50 20	96 1st Half: 6-7 85.7% 96 1st Half: 3-4 75.0% 96 1st Half: 3-4 75.0% 96 1st Half: 3-4 75.0% 97 96 1st Half: 3-4 75.0% 97 96 1st Half: 3-4 75.0% Player Hoffman, Dom Foulland, Nana Azzinaro, John Hass, Chris Frazier, Ryan	f c	Total FG-FGA 2-6 5-7 6-11 5-11 2-2	3-Ptr FG-FGA 0-0 0-0 4-7 3-4 1-1	FT-FTA 1-2 4-8 2-2 1-1 4-4	Ret Off 1 0 0	8-15 0-26 boun Def 4 1 2 1	53 76 ds Tot 5 2 2 1	.3% .9% PF 2 2 3 4 4	5 14 18 14 9	3 0 2 2 2	3 0 2 2 3	2 0 0	Stl 0 1 0 2 0	Min 23 26 34 29
3F0 F1 Bu 50 20 05 14	6 % 1st Half: 6-7 85.7% 75.0% cknell 80 • 2-5 Player Hoffman, Dom Foulland, Nana Azzinaro, John Hass, Chris	f c q	Total FG-FGA 2-6 5-7 6-11 5-11	-8 25.0 -22 77.3 3-Ptr FG-FGA 0-0 0-0 4-7 3-4	FT-FTA 1-2 4-8 2-2 1-1 4-4 0-0	Ret Off 1 0 0 0 0	8-15 0-26 0oun Def 4 1 2 1 0 2	53 76 ds Tot 5 2 2 1 0 2	PF 2 2 3 4 4 4 2	5 14 18 14 9	3 0 2 2 2 2	3 0 2 2 3 0	2 0 0 0	Stl 0 1 0 2 0 0 0	Min 23 26 34 29 17
3F0 F1 Bu 50 20 05 14 32	96 1st Half: 6-7 85.7% 96 1st Half: 3-4 75.0% 96 1st Half: 3-4 75.0% 96 1st Half: 3-4 75.0% 97 96 1st Half: 3-4 75.0% 97 96 1st Half: 3-4 75.0% Player Hoffman, Dom Foulland, Nana Azzinaro, John Hass, Chris Frazier, Ryan	f c q	Total FG-FGA 2-6 5-7 6-11 5-11 2-2	-8 25.0 -22 77.3 3-Ptr FG-FGA 0-0 0-0 4-7 3-4 1-1 0-0 0-0	FT-FTA 1-2 4-8 2-2 1-1 4-4 0-0 0-0	Ret Off 1 0 0 0 0 0 0	8-15 00-26 00un Def 4 1 2 1 0 2	53 76 ds Tot 5 2 2 1 0 2	PF 2 2 3 4 4 2 2 2	5 14 18 14 9 2 0	3 0 2 2 2 1 0	3 0 2 2 3 0	2 0 0 0 0	Stl 0 1 0 2 0 0 0 0	Mir 23 26 34 29 17
## 50 20 05 14 32	1% ist Half: 6-7 85.7% och Half: 6-7 85.7% och Half: 3-4 75.0% och	f c q	Total FG-FGA 2-6 5-7 6-11 5-11 2-2 1-3 0-0 0-2	-8 25.0 -22 77.3 3-Ptr FG-FGA 0-0 0-0 4-7 3-4 1-1 0-0 0-0 0-0	FT-FTA 1-2 4-8 2-2 1-1 4-4 0-0 0-0 0-1	Ret Off 1 1 0 0 0 0	8-15 0-26 0oun Def 4 1 2 1 0 2 0	53 76 ds Tot 5 2 2 1 0 2 0	PF 2 2 3 4 4 2 2 1	5 14 18 14 9 2 0	3 0 2 2 2 2 1 0 2	3 0 2 2 3 0 0	2 0 0 0 0 0	Stl 0 1 0 2 0 0 0 1 1	Min 23 26 34 29 17 8 3
3F0 F1 Bu 50 20 05 14 32 00 02 03	"% ist Hall". 6-7 85.7% "ist Hall". 3-7 75.0% cknell 80 • 2-5 Player Hoffman, Dom Foulland, Nana Azzinaro, John Hass, Chris Frazier, Ryan MacLeay, D.J. Brown, Stephen Kaspar, Steven Show, J.C.	f c q	Total FG-FGA 2-6 5-7 6-11 5-11 2-2 1-3 0-0 0-2 3-5	-8 25.0 -22 77.3 3-Ptr FG-FGA 0-0 0-0 4-7 3-4 1-1 0-0 0-0 0-0 2-4	FT-FTA 1-2 4-8 2-2 1-1 4-4 0-0 0-1 2-2	Ret Off 1 1 0 0 0 0	8-15 0-26 0oun Def 4 1 2 1 0 2 0	53 76 ds Tot 5 2 2 1 0 2 0 1 1	PF 2 2 3 4 4 2 2 1 1	5 14 18 14 9 2 0 0	3 0 2 2 2 1 0 2 3	3 0 2 2 3 0 0 1 2	2 0 0 0 0 0	Sti 0 1 0 2 0 0 0 1 0 0 0 0 1 0 0	Min 23 26 34 29 17 8 3 14 24
3F0 F1 Bu 50 20 05 14 32 00 02	, % ist Half: 6-7 85.7% % ist Half: 3-7 75.0% cknell 80 • 2-5 Player Hoffman, Dom Foulland, Nana Azzinaro, John Hass, Chris Frazier, Ryam MacLeay, D.J. Brown, Stephen Show, J.C. Starkey, Cory	f c q	Total FG-FGA 2-6 5-7 6-11 5-11 2-2 1-3 0-0 0-2 3-5 1-4	-8 25.0 -22 77.3 3-Ptr FG-FGA 0-0 0-0 4-7 3-4 1-1 0-0 0-0 0-0 2-4 0-0	FT-FTA 1-2 4-8 2-2 1-1 4-4 0-0 0-1 2-2 4-4	Ret Off 1 1 0 0 0 0 1 0 2	8-15 20-26 000un Def 4 1 2 1 0 2 0 0 1 6	53 76 ds Tot 5 2 2 1 0 2 0 1 1 8	PF 2 2 3 4 4 2 2 1 1 3	5 14 18 14 9 2 0 0 10 6	3 0 2 2 2 1 0 2 3	3 0 2 2 3 0 0 1 2	2 2 0 0 0 0 0 0	Stl 0 1 0 0 0 0 0 0 0 0 0 0 0 0 0 0 0 0 0	Mir 23 26 34 29 17 8 3 14 24
## 50 20 05 14 32 00 02 03 12	, % ist Half: 6-7 85.7% of 5.7% of 5.7	f c q	Total FG-FGA 2-6 5-7 6-11 5-11 2-2 1-3 0-0 0-2 3-5	-8 25.0 -22 77.3 3-Ptr FG-FGA 0-0 0-0 4-7 3-4 1-1 0-0 0-0 0-0 2-4	FT-FTA 1-2 4-8 2-2 1-1 4-4 0-0 0-1 2-2	Ret Off 1 1 0 0 0 0 0 1 0 2 0	8-15 00-26 00un Def 4 1 2 1 0 2 0 0 1 6	53 76 ds Tot 5 2 2 1 0 2 0 1 1 8 1	PF 2 2 3 4 4 2 2 1 1	5 14 18 14 9 2 0 0	3 0 2 2 2 1 0 2 3	3 0 2 2 3 0 0 1 2	2 0 0 0 0 0	Sti 0 1 0 2 0 0 0 1 0 0 0 0 1 0 0	Mir 23 26 34 29 17 8 3
## 50 20 05 14 32 00 02 03 12 22	, % ist Half: 6-7 85.7% % ist Half: 3-7 75.0% cknell 80 • 2-5 Player Hoffman, Dom Foulland, Nana Azzinaro, John Hass, Chris Frazier, Ryam MacLeay, D.J. Brown, Stephen Show, J.C. Starkey, Cory	f c q	Total FG-FGA 2-6 5-7 6-11 5-11 2-2 1-3 0-0 0-2 3-5 1-4 1-2	-8 25.0 -22 77.3 3-Ptr FG-FGA 0-0 0-0 4-7 3-4 1-1 0-0 0-0 0-0 2-4 0-0	FT-FTA 1-2 4-8 2-2 1-1 4-4 0-0 0-1 2-2 4-4 0-0	Ret Off 1 1 0 0 0 0 1 0 2 0 2	8-15 20-26 000un Def 4 1 2 1 0 2 0 0 1 6	53 76 ds Tot 5 2 2 1 0 2 0 1 1 8	PF 2 2 3 4 4 2 2 1 1 3 0 0	5 14 18 14 9 2 0 0 10 6	3 0 2 2 2 1 0 2 3 1	3 0 2 2 3 0 0 1 2	2 2 0 0 0 0 0 0	Stl 0 1 0 0 0 0 0 0 0 0 0 0 0 0 0 0 0 0 0	Mirr 23 26 34 25 17 8 14 24 16 6

Officials: Bill McCarthy, Jeff Janosik, Bernard Clinton Technical fouls: Penn State-None. Bucknell-None. Attendance: 4257 5th largest crowd in Sojka Pavilion history

FG % 1st Half: 12-25 48.0% 2nd half: 14-28 50.0% Game: 26-53 49.1% 3FG % 1st Half: 5-8 62.5% 2nd half: 5-8 62.5% Game: 10-16 62.5% FT % 1st Half: 4-7 57.1% 2nd half: 14-17 82.4% Game: 18-24 75.0%

Last FG - PSU 2nd-01:25, BUCKNELL 2nd-00:08.

Largest lead - PSU 91 12 1st-06:18, BUCKNELL None.
PSU led for 38:57. BUCKNELL led for 00:00. Game was tied for 00:28.

Lewisburg, Pa. (AP) - D.J. Newbill had 28 points and Penn State pulled away late for an 88-80 victory over Bucknell on Friday. The Nittany Lions (6-1) never trailed but never led by more than 12.

Bucknell (2-5) tied the game once, at 66-all, with 6:19 to play. Penn State answered with a 12-4 run and held steady from there with Newbill scoring six of the Nittany Lions' last 10 points to secure the win.

Ross Travis added 14 points, and Brandon Taylor and Geno Thorpe had 12 apiece. Penn State was 8 of 15 from 3-point range and 30 of 54 from the field.

The Bison used a 16-6 run to pull even late in the second half, but Chris Hass and John Azzinaro turned the ball over on consecutive possessions to halt the momentum.

Haas cut the deficit to 83-78 on a 3-poiner with 1:07 left and the Bison would get no closer. Penn State led 39-33 at halftime, and Newbill scored 21 of his 28 in the second half. Taylor's 3-pointer with 6:18 left in the first half gave Penn State its largest lead at 31-19. The Bison answered with nine straight points.

POSTGAME NOTES

- With the 88-80 win on the road at Bucknell, Penn State improves to 6-1on the year, marking the second consecutive year PSU has opened the year with a 6-1 mark under head coach Patrick Chambers.
- The Nittany Lions are 3-1 away from the Bryce Jordan Center and 1-0 after their first true road game. The team has won their first true away game in each of the last two seasons.
- The win also extends the current Nittany Lion winning streak to four straight, marking the third consecutive season PSU has put together a four-game winning streak.
- The Nittany Lions went 30-54 from the field for a season-high 56 percent mark in the win. Penn State also made 20 of 26 attempts from the free throw line for a season-high 77 percent from the charity stripe.
- In the first half alone, Penn State shot 86 percent from the 3-point line, nailing six three's, while also shooting 54 percent from the field in the opening half.
- Penn State made eight 3-pointers for a season-high mark during regulation games. Eight treys also marks the fourth-consecutive game the Nittany Lions have netted at least seven 3's. Penn State finished the night 8-15 (53%) from 3-point range marking the first time PSU has shot 50 percent from three since 2/27/13 against Michigan (10-20, 50%).
- Ross Travis set a season-high in scoring with 14 points, finishing the evening 6-7 from the field. He reached the mark early in the first half with 12 points, shooting 5-5 from the field and 2-2 from three-point range heading into the intermission.
- DJ. Newbill had a game-high 28 points for his fifth-consecutive 20-plus scoring outing and 25th of his career.
- With 1,283 career points, Newbill moves up to No. 16 on the Penn State all-time scoring list, passing Dan Earl (1993-99). He needs just five more points to match Calvin Booth (1995-1999) for No. 15th all-time.

Game 8: Penn State 61, Virginia Tech 58

Dec. 3, 2014 @ Bryce Jordan Center (University Park, Pa.)

Vir	rginia Tech 58 • 4-3														
	=		Total	3-Ptr		Reb	oun	ds							
	Player		FG-FGA	FG-FGA	FT-FTA	Off	Def	Tot	PF	TP	Α	TO	Blk	Stl	Min
00	Shane Henry	f	2-5	0-0	0-0	1	2	3	1	4	0	0	0	1	8
13	Ahmed Hill	f	2-8	1-3	1-2	1	8	9	4	6	2	2	0	0	34
01	Malik Muller	q	0-5	0-1	0-0	0	2	2	3	0	2	0	0	1	16
10	Justin Bibbs	9	5-12	3-5	3-5	1	4			16	1	0	0	2	37
11	Devin Wilson	g	1-6	0-1	0-0	2	2	4	2	2	3	3	0	3	28
02	Joey van Zegeren		9-14	0-0	0-7	4	6	10		18	0	2	0	1	22
03	Adam Smith		2-8	0-4	0-0	0	0	0	2	4	1	0	0	0	30
21	Satchel Pierce		1-3	0-0	0-0	0	1	1	2	2	0	1	1	0	8
23	Jalen Hudson		3-4	0-0	0-0	0	0	0	0	6	2	0	0	0	15
25	Will Johnston		0-0	0-0	0-0	0	0	0	1	0	0	0	0	0	2
	Team					3	1	4							
	Totals		25-65	4-14	4-14	12	26	38	25	58	11	8	1	8	200
FC	3 % 1st Half: 13-35 37.1%	2nd	half: 12	-30 40.0	1% Gar	ne: 2	5-65	38	3.5%						Deadball
	5 % 1st Half: 1-7 14.3%			-7 42.9			4-14		3.6%					R	ebound:
F	T % 1st Half: 0-8 0.0%	2nd	f half: 4	-6 66.7	% Gar	ne: «	4-14	28	3.6%						5,2
Pe	nn State 61 • 7-1														
			Total	3-Ptr		Reb	oun	ds							
	Player		FG-FGA	FG-FGA	FT-FTA	Off	Def	Tot	PF	TP	Α	то	Blk	Stl	Min
10	Taylor, Brandon	f	2-7	1-3	2-3	1	6	7	3	7	0	2	2	1	25
43	Travis, Ross	f	2-6	1-4	1-5	6	4	10		6	0	3	0	0	27
32	Dickerson, Jordan	c	1-1	0-0	0-2	2	6	8	2	2	0	2	1	0	16
02	Newbill, D.J.	q	6-14	1-4	5-9	1	3	4	1	18	1	2	0	1	37

FG % 1st Half: 9-25 36.0% 2nd half: 11-29 37.9% Game: 20-54 37.0% 376% 1st Half: 3-12 25.0% Znd half: 1-12 8.3% Game: 4-24 16.7% FT % 1st Half: 9-13 69.2% 2nd half: 8-17 47.1% Game: 17-30 56.7% Officials: D.J. Carstensen, Pat Driscoll, Larry Scirotto Technical folus: Virginia Tech-None, Penn State-None.

Score by periods	1st	2nd	Total		In
Virginia Tech	27	31	58	Points VT	Pain 40
Penn State	30	31	61	PSII	30

20-54 4-24 17-30 14

UNIVERSITY PARK, Pa. (AP) - Patrick Chambers was eager to point out that Penn State's defense played a huge role in the Nittany Lions' 61-58 ACC-Big Ten Challenge victory over Virginia Tech Wednesday night. D.J. Newbill scored 18 points and Shep Garner added 13 for Penn State (7-1), but the Lions crafted a 47-38 edge in rebounding. They were led by 10 from Ross Travis, eight from Jordan Dickerson and seven each from Brandon Taylor and Donovon lack.

Penn State limited the Hokies (4-3) to 38.5 percent shooting from the field and 28.6 from 3-point range during the back-and-forth game in which a 16-2 second-half run turned momentum in Penn State's favor. It was the fourth one-possession game Penn State has played this season.

Joey van Zegeren scored 18 points for the Hokies and Justin Bibbs added 16. But Tech hit only 4 of 14 free throws and 4 of 14 3-pointers. The Hokies (4-3) led by as many as eight points early in the second half but Penn State's Newbill scored 13 second-half points after a 1-of-5 first-half shooting performance.

POSTGAME NOTES

- The Penn State victory extends the Nittany Lions winning streak to five in a row, putting PSU out to its best start (7-1) under head coach Patrick Chambers and for the program since the 2008-09 campaign.
- Eight different Nittany Lions contributed at least two points in the win, led by D.J. Newbill and Shep Garner, who each recorded double figure scoring.
- Powered by a 16-2 run in the second half, Penn State came from behind by as many eight, marking the fourth time this season the Nittany Lions have come back from down by more than six to win (14 vs. Akron, 6 vs. USC and 13 vs. Cornell).
- Penn State trailed by as many as seven in the first half (17-10, 10:38), before closing out the opening frame with nine unanswered points to enter the intermission with a three-point lead, 30-27.
- Penn State out-rebounded Virginia Tech 47-38, posting a season-high mark on the boards and the most since Dec. 7, 2013 vs. Marshall.
- Penn State wore its throwback uniform for the second time this season, improving to 2-0. The pink and black jerseys honor the original schools colors of the University, which were established in 1887.
- Penn State moves to 6-8 in its 14th Challenge appearance, winning its first since 2011.
- With 1,301 career points, Newbill moves into the No. 15 spot on the Penn State all-time scoring list. He needs nine more points to match John Amaechi (1,310; 1993-95) for No. 14 and for the record among players to spend just three years of action at Penn State.

Game 9: Penn State 73, Marshall 69

Penn State 73 • 8-1

Dec. 6, 2014 @ Henderson Center (Huntington, W. Va.)

			Total	3-Ptr			oun								
**	Player				FT-FTA	Off		Tot		TP			Blk		
10	Taylor, Brandon	f	7-16	3-9	0-1	0	4	4	3	17	1	4	0	2	33
43	Travis, Ross	f	1-4	0-1	1-2	1	8	9	5	3	0	0	0	0	23
32	Dickerson, Jordan	с	0-1	0-1	1-2	1	1	2	4	1	0	0	0	0	17
02	Newbill, D.J.	q	5-11	0-3	7-9	3	4	7	4	17	4	4	0	3	36
33	Garner, Shep	q	0-2	0-2	3-4	1	5	6	2	3	4	1	0	0	26
00	Banks, Payton	1	1-1	1-1	0-0	0	0	0	1	3	0	1	0	0	4
01	Johnson, John		4-7	2-3	7-12	2	3	5	0	17	0	2	0	1	22
05	Jack, Donovon		2-6	0-0	2-2	2	2	4	3	6	2	0	1	1	17
13	Thorpe, Geno		2-6	0-0	0-0	0	3	3	2	4	2	1	0	0	17
44	Moore, Julian		1-1	0-0	0-0	0	2	2	2	2	0	0	0	0	5
	Team					1	3	4				1			
_	Totals		23-55	6-20	21-32	11	35	46	26	73	13	14	1	7	200
Ma	rshall 69 • 3-5		Total	3-Ptr		Dob	oun	de							
	Dieves	- 1	FC FCA	FC FCA	LT	046	D-6		DE	TO		TO	DII.	CHI	MI
**	Player CANE Chailth		FG-FGA							TP			Blk		
05	SANE, Cheikh	f	0-3	0-1	1-3	1	2	3	2	1	0	1	0	0	19
05 25	SANE, Cheikh TAYLOR, Ryan	f f	0-3 3-9	0-1 0-2	1-3 4-7	1	2	3 7	2	1 10	0	1 5	0	0	19 28
05 25 21	SANE, Cheikh TAYLOR, Ryan NIKOLIC, Aleksa	f f g	0-3 3-9 4-11	0-1 0-2 1-4	1-3 4-7 1-2	1 1 0	6	7	2 4 4	1 10 10	0 1 2	1 5 2	0	0	19 28 29
05 25 21 23	SANE, Cheikh TAYLOR, Ryan NIKOLIC, Aleksa EDMONDS, Justin	f f g g	0-3 3-9 4-11 1-4	0-1 0-2 1-4 1-3	1-3 4-7 1-2 3-5	1 1 0 1	2 6 3 1	3 7 3 2	2 4 4 5	1 10 10 6	0 1 2	1 5 2	0 0 0	0 0	19 28 29 15
05 25 21 23 35	SANE, Cheikh TAYLOR, Ryan NIKOLIC, Aleksa EDMONDS, Justin LOOP, Austin	f f g	0-3 3-9 4-11 1-4 2-5	0-1 0-2 1-4 1-3 1-4	1-3 4-7 1-2 3-5 0-0	1 1 0 1 0	2 6 3 1	3 7 3 2	2 4 4 5 4	1 10 10 6 5	0 1 2 1	1 5 2 1 0	0 0 0 0	0 0 0	19 28 29 15 23
05 25 21 23 35 03	SANE, Cheikh TAYLOR, Ryan NIKOLIC, Aleksa EDMONDS, Justin LOOP, Austin JOHNSON, Jay	f f g g	0-3 3-9 4-11 1-4 2-5 5-11	0-1 0-2 1-4 1-3 1-4 2-7	1-3 4-7 1-2 3-5 0-0 7-10	1 0 1 0 1	2 6 3 1 1	3 7 3 2 1	2 4 4 5 4	1 10 10 6 5 19	0 1 2 1 1	1 5 2 1 0	0 0 0 0 1	0 0 0 0	19 28 29 15 23 29
05 25 21 23 35 03 15	SANE, Cheikh TAYLOR, Ryan NIKOLIC, Aleksa EDMONDS, Justin LOOP, Austin JOHNSON, Jay BOYKINS, Devince	f f g g	0-3 3-9 4-11 1-4 2-5 5-11 0-1	0-1 0-2 1-4 1-3 1-4 2-7 0-1	1-3 4-7 1-2 3-5 0-0 7-10 2-4	1 0 1 0 1 0	2 6 3 1 1 0	3 7 3 2 1 2	2 4 4 5 4 4 1	1 10 10 6 5 19 2	0 1 2 1 1 0	1 5 2 1 0 1	0 0 0 0 1 1	0 0 0 0 0 0	19 28 29 15 23 29 13
05 25 21 23 35 03 15 31	SANE, Cheikh TAYLOR, Ryan NIKOLIC, Aleksa EDMONDS, Justin LOOP, Austin JOHNSON, Jay BOYKINS, Devince KAMBOLA, JP	f f g g	0-3 3-9 4-11 1-4 2-5 5-11 0-1 2-5	0-1 0-2 1-4 1-3 1-4 2-7 0-1 0-1	1-3 4-7 1-2 3-5 0-0 7-10 2-4 0-0	1 0 1 0 1 2 2	2 6 3 1 1 1 0 6	3 7 3 2 1 2 2 8	2 4 4 5 4 4 1 1	1 10 10 6 5 19 2	0 1 2 1 1 0 1	1 5 2 1 0 1 0	0 0 0 0 1 1 0 2	0 0 0 0 0 0 2	19 28 29 15 23 29 13 22
05 25 21 23 35 03 15	SANE, Cheikh TAYLOR, Ryan NIKOLIC, Aleksa EDMONDS, Justin LOOP, Austin JOHNSON, Jay BOYKINS, Devince KAMBOLA, JP MANNING, Tamron	f f g g	0-3 3-9 4-11 1-4 2-5 5-11 0-1	0-1 0-2 1-4 1-3 1-4 2-7 0-1	1-3 4-7 1-2 3-5 0-0 7-10 2-4	1 1 0 1 0 1 2 2	2 6 3 1 1 1 0 6 3	3 7 3 2 1 2 2 8 3	2 4 4 5 4 4 1	1 10 10 6 5 19 2	0 1 2 1 1 0	1 5 2 1 0 1	0 0 0 0 1 1	0 0 0 0 0 0	Min 19 28 29 15 23 29 13 22 22
05 25 21 23 35 03 15 31	SANE, Cheikh TAYLOR, Ryan NIKOLIC, Aleksa EDMONDS, Justin LOOP, Austin JOHNSON, Jay BOYKINS, Devince KAMBOLA, JP MANNING, Tamron Team	f f g g	0-3 3-9 4-11 1-4 2-5 5-11 0-1 2-5	0-1 0-2 1-4 1-3 1-4 2-7 0-1 0-1 2-2	1-3 4-7 1-2 3-5 0-0 7-10 2-4 0-0 0-1	1 1 0 1 0 1 2 2 0	2 6 3 1 1 1 0 6 3	3 7 3 2 1 2 2 8 3 4	2 4 4 5 4 4 1 1 2	1 10 10 6 5 19 2 4 12	0 1 2 1 1 0 1 1 2	1 5 2 1 0 1 0	0 0 0 0 1 1 0 2	0 0 0 0 0 0 2 0 2	19 28 29 15 23 29 13 22 22
05 25 21 23 35 03 15 31 32	SANE, Cheikh TAYLOR, Ryan NIKOLIC, Aleksa EDMONDS, Justin LOOP, Austin JOHNSON, Jay BOYKINS, Devince KAMBOLA, JP MANNING, Tamron Team Totals	f f g g g	0-3 3-9 4-11 1-4 2-5 5-11 0-1 2-5 5-8	0-1 0-2 1-4 1-3 1-4 2-7 0-1 0-1 2-2	1-3 4-7 1-2 3-5 0-0 7-10 2-4 0-0 0-1	1 1 0 1 0 1 2 2 0 1	2 6 3 1 1 0 6 3 3 26	3 7 3 2 1 2 2 8 3 4	2 4 4 5 4 4 1 1 2	1 10 10 6 5 19 2	0 1 2 1 1 0 1 1 2	1 5 2 1 0 1 0 0	0 0 0 0 1 1 0 2	0 0 0 0 0 0 2 0 2	19 28 29 15 23 29 13 22 22
05 25 21 23 35 03 15 31 32	SANE, Cheikh TAYLOR, Ryan NIKOLIC, Aleksa EDMONDS, Justin LOOP, Austin JOHNSON, Jay BOYKINS, Devince KAMBOLA, JP MANNING, Tamron Team Totals % 1st Half: 7-26 26.9% 2	f f g g g	0-3 3-9 4-11 1-4 2-5 5-11 0-1 2-5 5-8 22-57	0-1 0-2 1-4 1-3 1-4 2-7 0-1 0-1 2-2 7-25	1-3 4-7 1-2 3-5 0-0 7-10 2-4 0-0 0-1 18-32	1 1 0 1 0 1 2 2 0 1 9	2 6 3 1 1 0 6 3 3 26	3 7 3 2 1 2 8 3 4 35	2 4 4 5 4 4 1 1 2	1 10 10 6 5 19 2 4 12	0 1 2 1 1 0 1 1 2	1 5 2 1 0 1 0 0	0 0 0 0 1 1 0 2	0 0 0 0 0 0 2 0 2	19 28 29 15 23 29 13 22 22
05 25 21 23 35 03 15 31 32 FG	SANE, Cheikh TAYLOR, Ryan NIKOLIC, Aleksa EDMONDS, Justin LOOP, Austin JOHNSON, Jay BOYKINS, Devince KAMBOLA, JP MANNING, Tamron Team 7 Totals % 1st Half: 7-26 26.9% 2 % 1st Half: 415 26.7% 2	f f g g	0-3 3-9 4-11 1-4 2-5 5-11 0-1 2-5 5-8	0-1 0-2 1-4 1-3 1-4 2-7 0-1 0-1 2-2 7-25 -31 48.4 10 30.0	1-3 4-7 1-2 3-5 0-0 7-10 2-4 0-0 0-1 18-32	1 1 0 1 0 1 2 2 0 1	2 6 3 1 1 0 6 3 26	3 7 3 2 1 2 2 8 3 4 35	2 4 4 5 4 1 1 2 27 6%	1 10 10 6 5 19 2 4 12	0 1 2 1 1 0 1 1 2	1 5 2 1 0 1 0 0	0 0 0 0 1 1 0 2	0 0 0 0 0 0 2 0 2	19 28 29 15 23 29 13 22 22

 Score by periods
 1st | 2nd | Total
 Profits
 In off 2nd Periods
 In off 2nd Periods
 In off 2nd Periods
 In off 2nd Periods
 In off 2nd Period Per

HUNTINGTON, W. Va. (AP) - D.J. Newbill, John Johnson and Brandon Taylor each scored 17 points, leading Penn State to a 73-69 win over Marshall on Saturday night. Penn State (8-1) is off to its best start since going 9-1 in the 2000-01 season. Newbill added seven rebounds with four assists and Ross Travis grabbed nine boards.

The Nittany Lions opened the second half with a quick 6-0 run, pushing their lead to 13 after Newbill's three-point play and a split pair of free throws from Jordan Dickerson. Marshall stormed back to pull within one after Jay Johnson's free throws with 1:12 left. Donovan Jack followed with a putback and hit two free throws after Johnson's missed 3-pointer to withstand the rally.

Johnson led Marshall with 19 points. Tamron Manning scored 12 while Ryan Taylor and Aleksa Nikolic had 10 points apiece.

- The Nittany Lions improved to 8-1 on the season with the win over Marshall, securing the program's best start since the 2000-01 Sweet 16 season
- Penn State has now won six-consecutive games, its longest streak since the 2007-08 campaign. The six-game streak is the longest active winning stretch among all 14 Big Ten teams.
- Penn State has won two true road games in 2014-15 and is 4-1 in games played away from the Bryce Jordan Center.
- The Lions have played in four games decided by five points or fewer so far this season, winning all of them.
- The Lions are 6-0 when leading at the half and with 5:00 remaining on the clock this season.

 The little season.
- D.J. Newbill, Brandon Taylor and John Johnson all tallied 17 points in the win. It is the fourth time this season three players have scored in double-figures.
- Payton Banks hit his first FG of his Penn State career, a 3-pointer at the 6:37 mark of the first half to give the Lions a 19-17 lead. The team would not trail again.
- Marshall's last lead of the game was at 7:52 of the first half (17-16).
- The Penn State bench produced a season-high 32 points, led by Johnson's
 17. All 10 players to see action for PSU tallied at least one point.
- With 17 points, D.J. Newbill now has 1,318 career points at Penn State, taking over the point-scoring record for players to spend just three years in the Blue and White, as well as the No. 14 spot all-time from John Amaechi (1,310; 1993-95). Newbill needs 11 to move into 13th-place with Ed Fogell (1,329; 1986-90).
- Newbill has led, or shared the team lead in points in all nine games this season.

Game 10: Penn State 64, Duquesne 62

Dec. 10, 2014 @ Bryce Jordan Center (University Park, Pa.)

Du	quesne 62 • 3-3														
			Total	3-Ptr			bour								
22	Player	_	FG-FGA	FG-FGA	FT-FTA	Off	Def	Tot	PF	TP	Α	TO	Blk	StI	Min
05	POWELL, TySean	f	4-7	0-0	3-6	3	1	4	4	11	0	0	0	0	22
33	GILL, L.G.	f	1-4	0-2	0-0	1	2	3	5	2	0	4	0	0	30
01	COLTER, Derrick	,	2-5	1-1	0-0	0	0	0	2	5	4	1	0	0	28
22	MASON, Micah	ı١	2-9	1-7	0-0	1	4	5	2	5	0	2	0	0	28
23	JONES, Jeremiah	ı١	2-6	1-2	1-2	1	5	6	2	6	2	0	0	2	23
02	JAMES, Eric	1	1-3	0-1	1-2	0	2	2	1	3	0	1	0	2	15
03	McKOY, Dominique	1	0-1	0-0	1-2	0	1	1	2	1	1	1	0	0	10
35	STEVENS, Jordan	1	7-17	1-6	3-4	0	1	1	0	18	3	1	0	1	26
54	LEWIS, Darius	1	4-4	0-0	1-3	3	5	8	4	9	0	0	0	0	14
55	ROBINSON, Jordan	1	0-1	0-0	2-2	2	1	3	3	2	0	1	1	0	4
	Team					2	3	5							
	Totals	٦	23-57	4-19	12-21	13	25	38	25	62	10	11	1	5	200
3FG	% 1st Half: 3-9 33.3% 2r	nd		-27 48.1 10 10.0 -9 77.8	1% Gan	ne:	23-57 4-19 12-21	21	.4% .1% '.1%						ebouni 6

Pe	nn State 64 • 9-1														
			Total	3-Ptr		Ret	ooun	ds							
22	Player		FG-FGA	FG-FGA	FT-FTA	Off	Def	Tot	PF	TP	Α	TO	Blk	Stl	Min
10	Taylor, Brandon	f	0-5	0-2	0-0	0	1	1	3	0	1	2	0	2	17
43	Travis, Ross	f	0-1	0-0	0-0	1	5	6	1	0	0	0	1	0	25
32	Dickerson, Jordan	c	2-3	0-0	1-2	0	3	3	3	5	0	1	2	0	19
02	Newbill, D.J.	g	5-17	1-6	0-0	2	3	5	2	11	2	3	0	0	38
33	Garner, Shep	g	5-10	3-8	0-0	0	4	4	0	13	4	0	1	0	37
00	Banks, Payton		0-2	0-1	2-2	1	2	3	0	2	0	1	1	2	6
01	Johnson, John		1-2	0-0	0-1	0	0	0	1	2	0	2	0	0	12
05	Jack, Donovon		3-4	0-0	5-6	2	1	3	3	11	1	1	0	1	12
13	Thorpe, Geno		4-9	0-2	11-14	4	0	4	4	19	0	1	0	1	28
44	Moore, Julian		0-0	0-0	1-3	0	2	2	3	1	0	0	0	0	6
	Team					1	1	2							
	Totals		20-53	4-19	20-28	11	22	33	20	64	8	11	5	6	200
3FC	6 % 1st Half: 11-27 40.7% 6 % 1st Half: 2-9 22.2% 7 % 1st Half: 5-10 50.0%	2nd	half: 2	-26 34.6 -10 20.0 -18 83.3	0% Gan		0-53 4-19 10-28	21	.7% .1% .4%						Deadbal ebound 5,2

Officials: Terry Wymer, Rob Riley, Brian Dorsey Technical fouls: Duquesne-None. Penn State-None.

Score by periods	1st	2nd	Total
Duquesne	28	34	62
Penn State	29	35	64
Last FG - DUQ 2nd-00:55, F Largest lead - DUQ by 4 1st	-18:49, PSU I	by 10 2	

UNIVERSITY PARK, Pa. (AP) - Penn State has gotten off to its best start in more than a decade because it's been able to finish.

The Nittany Lions took the lead late in the first half and never trailed in the second en route to a 64-62 victory over Duquesne Wednesday night. Their seventh straight victory is the longest streak since 2007-08 and is the longest active streak among Big Ten teams.

Geno Thorpe scored a career-high 19 points, freshman Shep Garner added 13 and Penn State upped its record to 9-1, its best start since the Lions' 2000-01 Sweet 16 season.

The Dukes (3-3), who were led by 18 points from Jordan Stevens and 11 from TySean Powell, took a potential game-winning shot at the final buzzer, but Micah Mason's 3-pointer fell short.

D.J. Newbill and Donovon Jack each added 11 for Penn State. and Jack made good on four free throws in the final two minutes.

Penn State, after a 5-of-10 first-half performance at the free throw line, sank 15 of 18 in the final 20 minutes. Penn State led by 10 early in the second half but Powell and Stevens teamed up for an 8-2 Duguesne run to close to 46-42, and Duguesne got to within 52-51 when Darius Lewis made good on a three-point play.

- Penn State matches its best start, 9-1, since the 2000-01 team also started 9-1. That team finished 21-12 and made an appearance in the NCAA Tournament Sweet Sixteen
- · Penn State has now won seven straight games, its most since winning seven in a row in 2007-08 and the longest active streak among Big Ten teams.
- · The Lions have had five games decided by five or fewer points and four by just one possession. They have won all of them this season and have been victorious in each of their last seven games decided by three or fewer points, dating back to last season.
- The Nittany Lions held Duquesne to just 4-of-19 from beyond the arc (21.1 percent). The Dukes came into the game shooting 45.8 percent collectively from 3-point range.
- The 35 bench points for Penn State are the most since posting 44 vs. Central Connecticut State on Nov. 22, 2010.
- The Nittany Lions, who led by just one (29-28) at the midpoint, started the second half on an 11-2 run to take a 40-30 lead at the 15:59 mark in the second half.
- Penn State improved to 27-19 all-time against Duquesne.
- · Geno Thorpe scored 19 points, a career high. His previous best was 14 against Charlotte on Nov. 20, 2014.
- Shep Garner had 13 points in the game and has now scored in double figures seven times in 10 games this season.
- · Garner posted four assists, tying his personal best, which he also did at Marshall (Dec. 6, 2014).

Game 11: Penn State 64, Geo. Wash. 51

Dec. 14, 2014 @ Bryce Jordan Center (University Park, Pa.)

			Total	3-Ptr			ound:									
	Player		FG-FGA	FG-FGA	FT-FTA	Off I	Def T	ot PF	TP	Α	TO	Blk	Stl	Min	## Player	_
21	LARSEN, Kevin	f	7-14	0-0	1-5	7	6 1	3 1	15	2	2	4	0	37	15 Bah, Mohame	
34	KOPRIVA, John	f	2-3	0-0	1-2	1	0	1 0	5	0	1	1	0	22	24 Williams, Rod	ne
11	SAVAGE, Kethan	g	1-7	0-1	5-6	1	1	2 2	7	1	2	0	0	27	11 Allen, Tavon	
13	GARINO, Patricio	g	5-12	0-1	5-5	1		6 4	15	2	2	1	4	36	13 London, Rash	a
22	McDONALD, Joe	9	1-5	0-0	1-3	0	4	4 3	3	2	3	0	0	32	14 Lee, Damion	
03	JORGENSEN, Paul		0-1	0-1	0-0	0	0	0 0	0	1	0	0	0	6	01 Wilson, Fredd	
04	SWAN, Anthony		0-0	0-0	0-0	0	0	0 0	0	0	0	0	0	0+	02 Mojica, Samn	
05	GRIFFIN, Nick		0-3	0-3	0-0	0	0	0 0	0	0	0	0	0	12	55 Myles, Tysha	N
12	WATANABE, Yuta		1-7	0-2	2-2	2	3	5 0	4	0	1	0	0	21	Team	
15	BRYANT, Darian		1-1	0-0	0-0	1	0	1 2	2	0	0	0	0	6	Totals	
20	McCOY, Ryan		0-0	0-0	0-0	0	0	0 1	0	0	0	0	0	1	FG % 1st Half: 10-	26
45	CIMINO, Matt		0-0	0-0	0-0	0	0	0 0	0	0	0	0	0	0+	3FG % 1st Half: 3-1	12
	Team					2	1	3							FT % 1st Half: 5-	8
	Totals		18-53	0-8	15-23	15	20 3	5 13	51	8	11	6	4	200	Penn State 73	
3F0	6 % 1st Half: 0-3 0.0%	2nc	half: 0	-24 29.2 -5 0.0	1% Gan	ne:	0-8	34.0% 0.0%						Deadball lebounds	Diame.	
3F0	% 1st Half: 0-3 0.0%	2nc	I half: 0 I half: 9	-5 0.0 -12 75.0	1% Gan	ne: 1	0-8 5-23	0.0% 65.2%							## Player 10 Taylor, Brand 43 Travis, Ross	
Pe	% 1st Half: 0-3 0.0% 1 % 1st Half: 6-11 54.5% nn State 64 • 10-1	2nc	I half: 0 I half: 9-	-5 0.0 -12 75.0 3-Ptr	1% Gan 1% Gan	ne: 1 Reb	0-8 5-23 ound:	0.0% 65.2%	то		TO	DIII	R	ebounds 4,1	10 Taylor, Brand 43 Travis, Ross 32 Dickerson, Jo	
Pe	6 % 1st Half: 0-3 0.0% 6 % 1st Half: 6-11 54.5% nn State 64 ◆ 10-1 Player	2nc 2nc	I half: 0 I half: 9- Total FG-FGA	-5 0.0 -12 75.0 3-Ptr FG-FGA	% Gan % Gan	ne: 1 Reb	0-8 5-23 ound:	0.0% 65.2% ot PF	TP		TO 2		StI	4,1 Min	10 Taylor, Brand 43 Travis, Ross 32 Dickerson, Jo 02 Newbill, D.J.	rc
3F0 F Pe	% 1st Half: 0-3 0.0% % 1st Half: 6-11 54.5% nn State 64 • 10-1 Player Taylor, Brandon	2nc 2nc	Total FG-FGA	3-Ptr FG-FGA	FT-FTA	Reb	0-8 5-23 ound: Def T	0.0% 65.2% ot PF 8 2	17	1	2	0	Stl 2	Min 30	10 Taylor, Brand 43 Travis, Ross 32 Dickerson, Jo 02 Newbill, D.J. 33 Garner, Shep	rc
3F0 F Pe ## 10 43	% 1st Half: 0-3 0.0% % 1st Half: 6-11 54.5% nn State 64 • 10-1 Player Taylor, Brandon Travis, Ross	2nd 2nd	Total FG-FGA 7-13 0-3	3-Ptr FG-FGA 3-6 0-0	FT-FTA 0-0 0-0	Reb Off I	0-8 5-23 ound: Def T 5	0.0% 65.2% ot PF 8 2 0 2	17 0	1	2	0	Stl 2	Min 30 23	10 Taylor, Brand 43 Travis, Ross 32 Dickerson, Jo 02 Newbill, D.J. 33 Garner, Shep 00 Banks, Payto	rd
3F0 F Pe 10 43 32	96 1st Half: 0-3 0.0% 96 1st Half: 6-11 54.5% nn State 64 • 10-1 Player Taylor, Brandon Travis, Ross Dickerson, Jordan	f f c	Total FG-FGA 7-13 0-3 2-2	3-Ptr FG-FGA 3-6 0-0 0-0	FT-FTA	Reb Off I	0-8 5-23 ound: Def T 5 5 1	0.0% 65.2% ot PF 8 2 0 2 6 2	17 0 4	1 1 0	1 0	0 1 6	Stl 2 0 0	Min 30	10 Taylor, Brand 43 Travis, Ross 32 Dickerson, Jo 02 Newbill, D.J. 33 Garner, Shep 00 Banks, Payto 01 Johnson, Joh	n
3F0 F Pe 10 43 32 02	96 1st Half: 0-3 0.0% nn State 64 • 10-1 Player Taylor, Brandon Travis, Ross Dickerson, Jordan Newbill, D.J.	f f c g	Total FG-FGA 7-13 0-3 2-2 6-17	3-Ptr FG-FGA 3-6 0-0	FT-FTA 0-0 0-0 0-0	Reb Off I	0-8 5-23 ound: Def T 5	0.0% 65.2% ot PF 8 2 0 2 6 2 3 3	17 0 4 20	1 1 0 4	2	0	Stl 2	Min 30 23 24 39	Taylor, Brand Travis, Ross Dickerson, Jo Newbill, D.J. Garner, Shep Banks, Payto Johnson, Joh	n n
3F0 F Pe 10 43 32	1% 1st Half: 0-3 0.0% 1% 1st Half: 6-11 54.5% nn State 64 ● 10-1 Player Taylor, Brandon Travis, Ross Dickerson, Jordan Newbill, D.J. Garner, Shep	f f c	Total FG-FGA 7-13 0-3 2-2	3-Ptr FG-FGA 3-6 0-0 1-5	FT-FTA 0-0 0-0 0-0 7-7	Reb Off I 3 5 2	0-8 5-23 ound: Def T 5 5 1 4 1	0.0% 65.2% ot PF 8 2 0 2 6 2 3 3 3 0	17 0 4 20 10	1 1 0 4 2	2 1 0 2	0 1 6 0	Stl 2 0 0 2 1	Min 30 23 24	10 Taylor, Brand 43 Travis, Ross 52 Dickerson, Jo 62 Newbill, D.J. 63 Garner, Shep 60 Banks, Payto 61 Johnson, Joh 65 Jack, Donovo 13 Thorpe, Genc	n n
3F0 F Pe 10 43 32 02 33	96 1st Half: 0-3 0.0% nn State 64 • 10-1 Player Taylor, Brandon Travis, Ross Dickerson, Jordan Newbill, D.J.	f f c g	Total FG-FGA 7-13 0-3 2-2 6-17 4-11	3-Ptr FG-FGA 3-6 0-0 0-0 1-5 2-7	FT-FTA 0-0 0-0 0-0 7-7 0-0	Reb Off I 3 5 2 2	0-8 5-23 ound: Def T 5 5 1 4	0.0% 65.2% ot PF 8 2 0 2 6 2 3 3	17 0 4 20	1 1 0 4	2 1 0 2 2	0 1 6 0	Stl 2 0 0 2	Min 30 23 24 39 25	10 Taylor, Brand 43 Travis, Ross 52 Dickerson, Jo 62 Newbill, D.J. 63 Garner, Shep 60 Banks, Payto 61 Johnson, Joh 65 Jack, Donovo 13 Thorpe, Genc	n n
## 10 43 32 02 33 00	5% 1st Haif: 6-1 0-3 0.0% 6% 1st Haif: 6-1 54.5% nn State 64 • 10-1 1	f f c g	Total FG-FGA 7-13 0-3 2-2 6-17 4-11 1-1	3-Ptr FG-FGA 3-6 0-0 1-5 2-7 1-1	FT-FTA 0-0 0-0 0-0 7-7 0-0 0-0	Reb Off I 3 5 2 2 0	0-8 5-23 ound: Def T 5 5 1 4 1 3	0.0% 65.2% ot PF 8 2 0 2 6 2 3 3 3 0 2 2	17 0 4 20 10 3	1 0 4 2	2 1 0 2 2	0 1 6 0 1	Stl 2 0 0 2 1 0	Min 30 23 24 39 25 2	10 Taylor, Brand 43 Travis, Ross 20 Dickerson, Jo 00 Newbill, D.J. 33 Garner, Shep 00 Banks, Payto 10 Johnson, John 05 Jack, Donovo 13 Thorpe, Genc 14 Moore, Julian	n n
## 10 43 32 02 33 00 01	5% 1st Half: 0-3 0.0% 9% 1st Half: 6-11 54.5% 9	f f c g	Total FG-FGA 7-13 0-3 2-2 6-17 4-11 1-1 0-3	3-Ptr FG-FGA 3-6 0-0 0-0 1-5 2-7 1-1 0-3	FT-FTA 0-0 0-0 0-0 7-7 0-0 0-0 0-0	Reb Off I 3 5 2 2 0 0	0-8 5-23 ound: Def T 5 5 1 4 1 3 2	0.0% 65.2% bt PF 8 2 0 2 6 2 3 3 3 0 2 2 1 0	17 0 4 20 10 3 0	1 0 4 2 0 2	2 1 0 2 2 0 0	0 1 6 0 1 0	Stl 2 0 0 2 1 0 2	Min 30 23 24 39 25 2 20	10 Taylor, Brand Travis, Ross 32 Dickerson, Jo 02 Newbill, D.J. 33 Garner, Shep 00 Banks, Payto 10 Johnson, Joh 05 Jack, Donovo 13 Thorpe, Genc 44 Moore, Julian Team Totals	n n
## 10 43 32 02 33 00 01 05	5% 1st Half: 0-3 0.0% % 1st Half: 6-11 54.5% nn State 64 • 10-1 Player	f f c g	Total FG-FGA 7-13 0-3 2-2 6-17 4-11 1-1 0-3 1-2	3-Ptr FG-FGA 3-6 0-0 0-0 1-5 2-7 1-1 0-3 0-0	% Gan FT-FTA 0-0 0-0 7-7 0-0 0-0 0-0 0-0 0-	Reb Off I 3 5 2 2 0 0 0	0-8 5-23 ound: Def T 5 5 1 4 1 3 2 1	0.0% 65.2% bt PF 8 2 0 2 6 2 3 3 0 2 2 2 1 0 3 5	17 0 4 20 10 3 0 2	1 0 4 2 0 2	2 1 0 2 2 2 0 0	0 1 6 0 1 0 0 2	Sti 2 0 0 2 1 0 2 0 0	Min 30 23 24 39 25 2 20 8	10 Taylor, Brand 43 Travis, Ross 32 Dickerson, Jo 00 Newbill, D.J. 33 Garner, Shep 00 Banks, Payto 01 Johnson, Joh 05 Jack, Donovo 13 Thorpe, Genc 44 Moore, Julian Team Totals FG % 1st Half: 13-	n n n
## 10 43 32 02 33 00 01 05 13	5% 1st Half: 0-3 0.0% 9% 1st Half: 6-11 54.5% 10	f f c g	Total FG-FGA 7-13 0-3 2-2 6-17 4-11 1-1 0-3 1-2 3-9	3-Ptr FG-FGA 3-6 0-0 0-0 1-5 2-7 1-1 0-3 0-0 0-2	% Gan FT-FTA 0-0 0-0 7-7 0-0 0-0 0-0 0-0 2-2	Reb Off I 3 5 2 2 0 0 0 2	0-8 5-23 ound: Def T 5 5 1 4 1 3 2 1 0	0.0% 65.2% bt PF 8 2 0 2 6 2 3 3 0 2 2 2 1 0 3 5 1 4	17 0 4 20 10 3 0 2 8	1 0 4 2 0 2 0	2 1 0 2 2 0 0 1 2	0 1 6 0 1 0 0 2	Stl 2 0 0 2 1 0 2 0 0 0	Min 30 23 24 39 25 2 20 8 25	10 Taylor, Brand 43 Travis, Ross 52 Dickerson, Jo 62 Newbill, D.J. 63 Garner, Shep 60 Banks, Payto 61 Jacks, Donovo 61 Jhonson, Joh 65 Jack, Donovo 64 Moore, Julian 7 Totals 67 % 1st Half: 13 67 % 1st Half: 13	n n n
## 10 43 32 02 33 00 01 05 13	% ist hari: 0-3 0.0% % ist harif c.1 54.5% nn State 64 • 10-1 Player Taylor, Brandon Travis, Ross Dickerson, Jordan Newbill, D.J. Garner, Shep Banks, Payton Johnson, John Jack, Donovon Thorpe, Geno Moore, Julian	f f c g	Total FG-FGA 7-13 0-3 2-2 6-17 4-11 1-1 0-3 1-2 3-9	3-Ptr FG-FGA 3-6 0-0 0-0 1-5 2-7 1-1 0-3 0-0 0-2	% Gan FT-FTA 0-0 0-0 7-7 0-0 0-0 0-0 0-0 2-2	Reb Off I 3 5 2 2 0 0 0 2 1	0-8 5-23 ound: Def T 5 5 1 4 1 3 2 1 0 1	0.0% 65.2% bt PF 8 2 0 2 6 2 3 3 0 2 2 2 1 0 3 5 1 4 1 0	17 0 4 20 10 3 0 2 8	1 0 4 2 0 2 0 1	2 1 0 2 2 0 0 1 2 0	0 1 6 0 1 0 0 2	Stl 2 0 0 2 1 0 2 0 0 0	Min 30 23 24 39 25 2 20 8 25 4	10 Taylor, Brand 43 Travis, Ross 32 Dickerson, Jo 00 Newbill, D.J. 33 Garner, Shep 00 Banks, Payto 01 Johnson, Joh 05 Jack, Donovo 13 Thorpe, Genc 44 Moore, Julian Team Totals FG % 1st Half: 13-	n n n 26

Officials: D3 Carstensen, Buddy Mayborg, Earl Walton Technical fouls: George Washington-None. Penn State-None.

UNIVERSITY PARK, Pa. (AP) - A solid defensive effort enabled Penn State to inch closer to its coach's season-long goal of playing a complete, 40-minute game on Sunday. DJ. Newbill scored 20 points, Brandon Taylor added 17, and Penn State defeated GW 64-51 for its eighth straight win. The Nittany Lions (10-1), who also got 10 points from Shep Garner, shot 38.7 percent (18 of 53) from the field and were 9 of 9 from the free throw line. But six blocks from Jordan Dickerson - out of 11 total blocks - and 10 rebounds from Ross Travis helped shut down a Colonials team that averaged nearly 74 points

George Washington (6-3), which was led by 15 points each from Kevin Larsen and Patricio Garino, consistently shot from under the basket but made good on only 18 of 53 shots for 34 percent. The Colonials failed to score on eight 3-point shots and were just 15 of 23 from the free throw line.

Penn State's start is its best since the 1995-96 team jumped to a 13-0 record and ultimately advanced to the NCAA Tournament. The Nittany Lions outrebounded GW 40-35. Its 16 offensive rebounds, many of which came late in the second half, enabled Penn State to kick the ball out to the backcourt and kill time while holding leads that ranged from 10 to 15 points down the stretch.

POSTGAME NOTES

- Penn State extends its winning streak to eight in a row with the win against George Washington to move to 10-1 on the year, marking the best start for the Nittany Lions since the 1995-96 season. The streak also is the longest for the Nittany Lions since the 1995-96 season (13).
- · Having posted wins in its last eight non-conference games, Penn State's 10 non-conference wins are also the most for PSU since the 2008-09 season (11).
- PSU's eight-game winning stretch is the longest among all 14 Big Ten
- The Nittany Lions registered a season-high mark with 11 blocks in the win, marking the most for PSU since posting 13 against Duguesne in
- · Penn State grabbed a season-high 16 offensive rebounds, posting a 40-35 advantage against GW on the glass.
- GW did not hit a 3-point field goal in the game, going 0-8 from behind the arc. The last time Penn State held an opponent without a trey was Feb. 5, 2013 vs. Purdue.
- · Penn State held the Colonials to 34 percent shooting on the game, its fourth opponent to shoot below 35 percent this season, and to a stifling 29 percent in the second half.
- · Improving to 20-11 all-time against the Colonials, Penn State has won eight of the last 10 games in the series, having claimed a win in the first meeting between the two teams since 1991.
- The Nittany Lions also improve to 6-0 at home, having won its last 11 non-conference games in the Bryce Jordan Center.

Game 12: Penn State 73, Drexel 68

Dec. 20, 2014 @ PPL Center (Allentown, Pa.)

	PI.		leo eo .					1	0.5				
00	Player			FG-FGA						TP	A		BII
15	Bah, Mohamed	f	5-8	0-0	0-0	4	4	8	1	10	0	2	- 0
24	Williams, Rodney	f	0-4	0-0	1-2	3	5	8	4	1	0	2	- 3
11	Allen, Tavon	9	5-10	3-4	2-2	0	0	0	4	15	1	2	_ '
13	London, Rashann	9	3-7	0-2	0-0	0	5	5	2	6	2	2	- 0
14	Lee, Damion	9	3-15	2-12	5-6	1	4	5	4	13	3	1	_ !
01	Wilson, Freddie		1-4	1-3	1-2	0	1	1	0	4	2	0	
02	Mojica, Sammy		5-10	2-5	2-5	1	2	3	5	14	1	0	_ '
55	Myles, Tyshawn Team		2-2	0-0	1-2	1	2	3	5	5	0	0	- (
	Totals		24-60	8-26	12-19	11	23	34	25	68	9	10	_
	「% 1st Half: 5-8 62.5%		half: 7-	11 63.6		ne: 1							
Рe	nn State 73 • 11-1												
Pe	nn State 73 • 11-1		Total	3-Ptr		Reb	oun	ds					
	nn State 73 • 11-1 Player			3-Ptr FG-FGA	FT-FTA				PF	TP	А	то	BII
		f			FT-FTA				2	14	A 0	TO 3	BI
## 10	Player	f f	FG-FGA 5-13 2-6	FG-FGA		Off 0 0	Def 11 4	Tot 11 4	2			3	BI
## 10 43	Player Taylor, Brandon		FG-FGA 5-13 2-6 2-3	FG-FGA 4-9	0-0 1-2 0-0	Off 0 0 3	Def 11 4 3	Tot 11 4 6	2 2 3	14 5 4	0	3 0 0	BI
## 10 43 32	Player Taylor, Brandon Travis, Ross	f	5-13 2-6 2-3 5-7	FG-FGA 4-9 0-1 0-0 1-1	0-0 1-2	Off 0 0	Def 11 4 3 2	Tot 11 4 6 2	2 2 3 0	14 5 4 20	0 0 0 4	3 0 0	BI
## 10 43 32 02	Player Taylor, Brandon Travis, Ross Dickerson, Jordan	f c	5-13 2-6 2-3 5-7 2-5	FG-FGA 4-9 0-1 0-0 1-1 1-2	0-0 1-2 0-0 9-12 3-4	Off 0 0 3 0	Def 11 4 3 2 4	Tot 11 4 6 2 4	2 2 3 0 2	14 5 4 20 8	0 0 0 4 3	3 0 0 1	BI
## 10 43 32 02 33	Player Taylor, Brandon Travis, Ross Dickerson, Jordan Newbill, D.J. Garner, Shep Banks, Payton	f c g	FG-FGA 5-13 2-6 2-3 5-7 2-5 2-2	FG-FGA 4-9 0-1 0-0 1-1 1-2 1-1	0-0 1-2 0-0 9-12 3-4 2-3	Off 0 0 3 0 0	Def 11 4 3 2 4 0	Tot 11 4 6 2 4 0	2 2 3 0 2	14 5 4 20 8 7	0 0 0 4 3	3 0 0 1 1	BII
## 10 43 32 02 33 00	Player Taylor, Brandon Travis, Ross Dickerson, Jordan Newbill, D.J. Garner, Shep Banks, Payton Johnson, John	f c g	FG-FGA 5-13 2-6 2-3 5-7 2-5 2-2 1-3	FG-FGA 4-9 0-1 0-0 1-1 1-2 1-1 0-2	0-0 1-2 0-0 9-12 3-4 2-3 1-2	0 0 3 0 0 0	Def 11 4 3 2 4 0	Tot 11 4 6 2 4 0	2 3 0 2 1 3	14 5 4 20 8 7	0 0 0 4 3 0	3 0 0 1 1 0 2	BI
## 10 43 32 02 33 00 01	Player Taylor, Brandon Travis, Ross Dickerson, Jordan Newbill, D.J. Garner, Shep Banks, Payton Johnson, John Jack, Donovon	f c g	FG-FGA 5-13 2-6 2-3 5-7 2-5 2-2 1-3 3-5	FG-FGA 4-9 0-1 0-0 1-1 1-2 1-1 0-2 0-0	0-0 1-2 0-0 9-12 3-4 2-3 1-2 2-2	0 0 3 0 0 0 0	Def 11 4 3 2 4 0 0 5	Tot 11 4 6 2 4 0 0	2 2 3 0 2 1 3 5	14 5 4 20 8 7 3	0 0 0 4 3 0 1	3 0 0 1 1 0 2	BI
## 10 43 32 02 33 00 01 05	Player Taylor, Brandon Travis, Ross Dickerson, Jordan Newbill, D.J. Garner, Shep Banks, Payton Johnson, John Jack, Donovon Thorpe, Geno	f c g	FG-FGA 5-13 2-6 2-3 5-7 2-5 2-2 1-3 3-5 1-3	FG-FGA 4-9 0-1 0-0 1-1 1-2 1-1 0-2 0-0 0-1	0-0 1-2 0-0 9-12 3-4 2-3 1-2 2-2 2-2	Off 0 0 3 0 0 0 0 2	Def 11 4 3 2 4 0 0 5	Tot 11 4 6 2 4 0 0 7	2 2 3 0 2 1 3 5 4	14 5 4 20 8 7 3 8 4	0 0 0 4 3 0 1 0	3 0 0 1 1 0 2 1 4	BI
10 13 32 32 33 30 01 05	Player Taylor, Brandon Travis, Ross Dickerson, Jordan Newbill, D.J. Garner, Shep Banks, Payton John Jack, Donovon Thorpe, Geno Moore, Julian	f c g	FG-FGA 5-13 2-6 2-3 5-7 2-5 2-2 1-3 3-5	FG-FGA 4-9 0-1 0-0 1-1 1-2 1-1 0-2 0-0	0-0 1-2 0-0 9-12 3-4 2-3 1-2 2-2	Off 0 0 3 0 0 0 0 2 0	Def 11 4 3 2 4 0 0 5 0	Tot 11 4 6 2 4 0 0 7 0	2 2 3 0 2 1 3 5	14 5 4 20 8 7 3	0 0 0 4 3 0 1	3 0 0 1 1 0 2	BI
## 10 43 32 02 33 00 01 05 13 44	Player Taylor, Brandon Travis, Ross Dickerson, Jordan Newbill, D.J. Garner, Shep Banks, Payton Johnson, John Jack, Donovon Thorpe, Geno Moore, Julian Team	f c g	FG-FGA 5-13 2-6 2-3 5-7 2-5 2-2 1-3 3-5 1-3 0-0	FG-FGA 4-9 0-1 0-0 1-1 1-2 1-1 0-2 0-0 0-1 0-0	0-0 1-2 0-0 9-12 3-4 2-3 1-2 2-2 2-2 0-0	Off 0 0 3 0 0 0 0 2 0 0	Def 11 4 3 2 4 0 0 5 0 0	Tot 11 4 6 2 4 0 0 7 0 0	2 2 3 0 2 1 3 5 4	14 5 4 20 8 7 3 8 4 0	0 0 0 4 3 0 1 0	3 0 0 1 1 0 2 1 4	BI
## 10 43 32 02 33 00 01 05	Player Taylor, Brandon Travis, Ross Dickerson, Jordan Newbill, D.J. Garner, Shep Banks, Payton John Jack, Donovon Thorpe, Geno Moore, Julian	f c g	FG-FGA 5-13 2-6 2-3 5-7 2-5 2-2 1-3 3-5 1-3	FG-FGA 4-9 0-1 0-0 1-1 1-2 1-1 0-2 0-0 0-1	0-0 1-2 0-0 9-12 3-4 2-3 1-2 2-2 2-2	Off 0 0 3 0 0 0 0 2 0	Def 11 4 3 2 4 0 0 5 0	Tot 11 4 6 2 4 0 0 7 0	2 2 3 0 2 1 3 5 4	14 5 4 20 8 7 3 8 4	0 0 0 4 3 0 1 0	3 0 0 1 1 0 2 1 4	BI
## 10 43 32 02 33 00 01 05 13 44	Player Taylor, Brandon Travis, Ross Drickerson, Jordan Newbill, D.J. Garner, Shep Banks, Payton Johnson, John Jack, Donovon Thorpe, Geno Moore, Julian Team Totals We 1st Half: 13-26 50.0%	f c g g	FG-FGA 5-13 2-6 2-3 5-7 2-5 2-2 1-3 3-5 1-3 0-0 23-47	FG-FGA 4-9 0-1 0-0 1-1 1-2 1-1 0-2 0-0 0-1 0-0 7-17	0-0 1-2 0-0 9-12 3-4 2-3 1-2 2-2 2-2 0-0 20-27	Off 0 0 3 0 0 0 0 2 0 0 0 5	Def 11 4 3 2 4 0 0 5 0 0 2 9 3 3 7	Tot 11 4 6 2 4 0 0 7 0 0 0 34	2 2 3 0 2 1 3 5 4 0	14 5 4 20 8 7 3 8 4 0	0 0 0 4 3 0 1 0	3 0 0 1 1 0 2 1 4	BI
## 10 43 32 02 33 00 01 05 13 44	Player Taylor, Brandon Travis, Ross Dickerson, Jordan Newbill, D.J. Garner, Shep Banks, Payton Johnson, John Jack, Donovon Thorpe, Geno Moore, Julian Team Totals	f c g g g	FG-FGA 5-13 2-6 2-3 5-7 2-5 2-2 1-3 3-5 1-3 0-0 23-47	FG-FGA 4-9 0-1 0-0 1-1 1-2 1-1 0-2 0-0 0-1 0-0 7-17	0-0 1-2 0-0 9-12 3-4 2-3 1-2 2-2 2-2 0-0 20-27	Off 0 0 3 0 0 0 0 0 2 0 0 0 5	Def 11 4 3 2 4 0 0 5 0 0 2 9 3 3 7 7 7 7	Tot 11 4 6 2 4 0 0 7 0 0 0 34 48 41	2 2 3 0 2 1 3 5 4 0	14 5 4 20 8 7 3 8 4 0	0 0 0 4 3 0 1 0	3 0 0 1 1 0 2 1 4	BI

Score by periods Drexel Penn State

s	1st	2nd	Total		In	Off	2nd	Fast	
	28	40	68	Points DREXE	Paint 24	T/0	Chance	Break	Bench
	36	37	73	PSU	30	17 16	10 4	4	23 22
nd-00:01, PSU			0 2nd-07:				- 0 times		

ALLENTOWN, Pa. (AP) - D.J. Newbill scored 20 points, Brandon Taylor had 14 and 11 rebounds and Penn State won its ninthstraight game 73-68 over Drexel on Saturday at the PPL Center.

The Nittany Lions (11-1) made 7 of 8 free throws in the final minute to hold off the Dragons (2-8), who lost their fourth straight. Tavon Allen had 15 points for Drexel with Sammy Mojica adding 14 off the bench, Damion Lee getting 13 and Mohamed Bah 10.

Penn State led 58-38 on a Newbill jumper with 7:23 left before Drexel made a final run. Allen hit the first of two straight 3-pointers at 6:58 and Freddie Wilson followed with a third to fuel a 15-0 run that cut it to 58-53 with 4:13 left.

Newbill hit two free throws, Donovon Jack had a tip-in and the Dragons never got closer until a 3 by Rashann London with 1 second

The Dragons got within 40-35 early in the second half before a Newbill layup and four free throws pushed Penn State ahead 46-35. That was the start of a 14-1 run that gave Penn State a 55-36 lead with nine minutes left.

Penn State finished 20 of 27 from the foul line to 12 of 19 for the Dragons, who shot 40 percent from the field while the Nittany Lions were at 49 percent. The rebounding battle was even but Drexel had an 11-5 advantage in offensive boards.

- The Nittany Lions improve to 11-1 on the season, continuing their best start since the 1995-96 season (13-0) and extending their winning streak to nine games.
- The 11 non-conference wins tie the program record set in the 2008-09 season (11-2).
- The nine-game win streak is the longest since the 13-0 start to the 1995-96 season and is the longest active streak among all Big Ten teams.
- · Penn State is the first Big Ten team to 11 wins and stands atop the standings with a 91.7 win percentage.
- As a team, Penn State shot 48.9 percent from the field, its second-highest showing this season (55.6 vs. Bucknell).
- Drexel attempted 47 field goals, a season low by a Penn State opponent.
- The Dragons' Damion Lee entered the game averaging 20.7 points per game, but was held to 13 points (4 in first half) on 33 percent shooting
- Penn State has had six games decided by five or fewer points this season. It has won all of them after going 4-8 in similar games a year ago.
- The Nittany Lions improve to 5-0 all-time vs. Drexel with a win in the first meeting between the teams since 1992. It was the first neutral-site meeting in the series.
- · Brandon Taylor finished with 14 points and 11 rebounds for his first career double-double and the first for a PSU player this season. The 11 rebounds are a career high.

Game 13: Penn State 69, Dartmouth 49

Dec. 22, 2014 @ Bryce Jordan Center (University Park, Pa.)

Da	rtmouth 49 • 5-6													
			Total	3-Ptr		Rebo	unds							
	Player		FG-FGA	FG-FGA	FT-FTA	Off D	ef Tot	PF	TP	Α	TO	Blk	Stl	Min
03	Boehm, Connor	f	4-6	0-0	0-0	1	2 3	0	8	0	2	0	0	28
23	Golden, John	f	1-3	0-2	1-2	1	2 3	2	3	1	1	0	1	24
12	Maldunas, Gabas	c	2-7	0-0	5-6	1	3 4	1	9	0	2	2	1	23
11	Mitola, Alex	9	5-11	1-7	2-2	0	1 1	1	13	1	2	0	1	34
22	Wright, Miles	g	2-8	0-3	1-4	1	2 3	5	5	0	0	0	2	16
00	Carpenter, Tommy		1-5	0-1	0-2	1	2 3	1	2	3	0	1	0	9 5 7
01	Smith, Cameron		1-1	0-0	0-0	0	1 1	1	2	0	0	0	0	- 5
02	Ngwudo, Ike		0-1	0-0	0-0	0	2 2	2	0	0	0	0	0	
04	Johnson, Taylor		2-5	1-3	0-0	1	0 1	2	5	0	1	0	0	10
10	Gill, Malik		0-2	0-2	0-0	1	2 3 2	1	0	3	2	0	0	
15	Crescenzi, Kevin		0-3	0-2	0-0	0	2 2	3	0	0	0	0	0	18
21	Dickinson, Wesley		1-1	0-0	0-0	0	0 0		2	0	0	0	0	
24	Wolf, Alex		0-0	0-0	0-0	0	0 0	0	0	0	0	0	0	1
44	Harrison, Cole		0-1	0-0	0-0	0	1 1	1	0	0	0	0	1	7
	Team					1	2 3				1			
	Totals		19-54	2-20	9-16	8 2	22 30	21	49	8	11	3	6	200
5/	% 1st Half: 7-24 29.2%	20.	half: 12	-30 40 0	10/ Can	ne: 19	E4 20	2%						Deadhal
	% 1st Half: 0-9 0.0%			-11 18.2				0.096						tebound
F	F % 1st Half: 2-4 50.0%	2ni		-12 58.3				396						4
Pe	nn State 69 • 12-1													
			Total	3-Ptr		Rebo	unds							
	Player		FG-FGA	FG-FGA	FT-FTA	Off D	ef Tot	PF	TP	Α	то	Blk	Stl	Min
								_						

Pe	IIII State 69 • 12-1														
			Total	3-Ptr			oun								
**	Player		FG-FGA	FG-FGA	FT-FTA	Off	Def	Tot	PF	TP	Α	TO	Blk	Stl	Min
10	Taylor, Brandon	f	3-11	1-5	3-4	1	7	8	1	10	1	4	2	1	29
43	Travis, Ross	f	3-4	0-1	0-2	2	3	5	1	6	3	1	1	1	21
32	Dickerson, Jordan	c	1-1	0-0	0-0	0	4	4	4	2	0	0	0	1	13
02	Newbill, D.J.	9	7-12	2-5	1-2	0	2	2	1	17	4	2	0	1	30
33	Garner, Shep	g	1-3	1-3	0-0	1	2	3	2	3	2	1	0	0	17
00	Banks, Payton		0-1	0-1	1-2	0	0	0	1	1	1	0	0	0	9
01	Johnson, John		2-5	2-3	4-5	0	0	0	0	10	2	0	0	0	22
03	Foster, Devin		0-0	0-0	2-2	0	3	3	0	2	0	2	0	0	9
05	Jack, Donovon		3-6	0-0	0-0	2	1	3	3	6	1	0	1	0	21
13	Thorpe, Geno		3-5	1-1	5-7	1	3	4	2	12	1	1	0	1	21
14	Montminy, Kevin		0-1	0-0	0-0	0	0	0	0	0	0	0	0	0	1
34	Wisniewski, Alan		0-0	0-0	0-0	0	1	1	0	0	0	0	0	0	1
44	Moore, Julian		0-0	0-0	0-0	0	1	1	0	0	0	0	0	0	6
	Team					1	3	4							
	Totals		23-49	7-19	16-24	8	30	38	15	69	15	11	4	5	200
3FG	6 % 1st Half: 15-26 57.7% 6 % 1st Half: 4-10 40.0% 7 % 1st Half: 7-7 100.0	2no	half: 3	-23 34.8 -9 33.3 -17 52.9	% Gar		3-49 7-19 6-24	36	.9% .8% .7%						Deadball ebounds 4

Officials: Lamont Simpson, Evon Burroughs, Courtney Green Technical fouls: Dartmouth-None. Penn State-None.

Score by periods	1st	2nd	Total
Dartmouth	16	33	49
Penn State	41	28	69
ast FG - DART 2nd-00:29 argest lead - DART by 2			2nd-17:05

UNIVERSITY PARK, Pa. (AP) - D.J. Newbill scored 17 points, Geno Thorpe added 12 and Penn State defeated Dartmouth 69-49 Monday for its 10th straight win and a school-record 12th non-conference victory.

John Johnson and Brandon Taylor each added 10 points for Penn State (12-1), which held Dartmouth to 19 of 54 from the field and 2 of 20 from 3-point range. The Nittany Lions shot 47 percent from the field and had a 38-30 edge in rebounding. Alex Mitola had 13 points and Gabas Maldunas had nine to lead Dartmouth (5-6).

Dartmouth opened the second half with more energy, out-scoring the Lions 15-11 over the initial 7 1/2 minutes. But the Big Green struggled to stay consistent and remained cold from long range as well as at the foul line. Penn State led by 25 with 10:30 remaining but Maldunas was good on four free throws and Malik Gill lobbed a pass over the basket that Wesley Dickinson slammed through to close Dartmouth's deficit to 60-42. Newbill followed with a driving layup, got the ball from Ross Travis on a team and fed Travis for an easy slam and a 64-42 advantage.

POSTGAME NOTES

- The win against Dartmouth marked the 12th non-conference victory of the season, a program-best mark for Penn State.
- The Nittany Lions extended their winning streak to 10 in a row with a victory against the Big Green. The winning streak is the longest since the 1995-96 season when PSU opened the season 13-0. The 12-1 start also is the best mark since the 1995-96 campaign.
- The 10-game win streak is the longest among all 14 Big Ten teams. Penn State is the first conference team to reach 12 wins this season.
- Penn State limited Dartmouth to a season-low 16 first-half points marking the fewest amount of points allowed in the first half since Northwestern scored 15 on March 16, 2014. The 69-49 final score also marks the first time the Nittany Lions have recorded a 20-point margin of victory since defeating the Wildcats 59-32 in 2014.
- The Nittany Lion bench contributed 31 points in the win, led by double figure scoring from John Johnson (10) and Geno Thorpe (12). Having recorded more than 20 points in nine games this season, the Nittany Lion bench is averaging 22.0 ppg this season. Non-starters produced 15.1 ppg a year ago.
- Along with Johnson and Thorpe, D.J. Newbill and Brandon Taylor posted double figures with 17 and 10, respectively, marking the fifth time this season the Nittany Lions have had four record double digit scoring.
- Penn State improves to 7-0 in the Bryce Jordan Center, marking the most consecutive victories at home for the Nittany Lions since 2007-08, when PSU recorded eight in a row from Nov. 12 – Dec. 31, 2007. They have won each of their last 12 non-conference games in the BJC.
- A season-high tying 13 players saw action for the Nittany Lions with 10 of them tallying points. Thirteen players also took the court opening weekend vs. Fordham.

Game 14: No. 4 Wisconsin 89, Penn State 72

Dec. 31, 2014 @ Kohl Center (Madison, Wis.)

		Total	3-Ptr			oun									
22	Player		FG-FGA	FG-FGA	FT-FTA	Off	Def	Tot	PF	TP	Α	TO	Blk	Stl	Min
10	Taylor, Brandon	f	1-7	0-3	0-0	2	0	2	1	2	0	1	0	0	29
43	Travis, Ross	f	2-5	0-0	0-0	0	5	5	3	4	1	3	0	2	29
32	Dickerson, Jordan	c	1-2	0-0	0-0	1	2	3	4	2	0	0	0	0	16
02	Newbill, D.J.	9	11-18	2-3	5-8	0	2	2	2	29	1	3	0	2	38
33	Garner, Shep	g	5-8	1-2	0-0	0	0	0	5	11	2	1	0	0	26
00	Banks, Payton		0-0	0-0	0-0	0	0	0	0	0	0	0	0	0	4
01	Johnson, John		2-4	1-2	0-0	1	2	3	2	5	2	0	0	0	16
03	Foster, Devin		0-0	0-0	0-0	0	0	0	0	0	0	0	0	0	1
05	Jack, Donovon		2-2	0-0	0-2	0	1	1	3	4	1	0	0	1	10
13	Thorpe, Geno		3-6	1-2	4-4	0	2	2	2	11	0	1	0	0	23
14	Montminy, Kevin		0-0	0-0	0-0	0	0	0	0	0	0	0	0	0	0+
34	Wisniewski, Alan		0-0	0-0	0-0	0	0	0	0	0	0	0	0	0	0+
44	Moore, Julian		2-2	0-0	0-0	1	1	2	1	4	0	0	0	0	8
	Team					2	0	2							
	Totals		29-54	5-12	9-14	7	15	22	23	72	7	9	0	5	200
	6 % 1st Half: 16-25 64.0 6 % 1st Half: 2-6 33.3			-29 44.8 -6 50.0		ne: 2	9-54 5-12		.7%						eadball ebounds
F	F % 1st Half: 2-3 66.7	7% 2n	d half: 7-11 63.6% Gan				ne: 9-14 64.3%								3

		-,													
			Total	3-Ptr			ooun								
22	Player		FG-FGA	FG-FGA	FT-FTA	Off	Def	Tot	PF	TP	Α	TO	Blk	Stl	Min
10	Hayes, Nigel	f	7-9	2-3	5-6	1	1	2	1	21	3	1	1	0	31
15	Dekker, Sam	f	7-10	1-3	2-3	2	3	5	2	17	1	0	0	0	29
44	Kaminsky, Frank	c	7-13	0-2	4-4	2	12	14	1	18	2	2	0	1	33
12	Jackson, Traevon	9	4-6	2-2	6-6	0	2	2	2	16	1	3	1	2	31
21	Gasser, Josh	q	2-3	1-2	3-4	0	0	0	4	8	0	1	0	1	31
02	Smith, Jordan		0-0	0-0	0-0	0	0	0	0	0	0	0	0	0	1
03	Showalter, Zak		0-0	0-0	1-2	0	0	0	0	1	0	0	0	0	2
04	Ferris, Matt		0-0	0-0	0-0	0	0	0	0	0	0	0	1	0	1
05	Moesch, Aaron		0-0	0-0	0-0	0	0	0	0	0	0	0	0	0	1
13	Dukan, Duje		2-4	0-1	2-3	0	0	0	0	6	2	2	0	0	17
24	Koenig, Bronson		1-1	0-0	0-0	0	0	0	2	2	0	0	0	0	15
30	Brown, Vitto		0-1	0-0	0-0	0	2	2	1	0	0	0	0	0	7
35	Dearring, Riley		0-0	0-0	0-0	0	0	0	0	0	0	0	0	0	1
	Team					0	0	0							
	Totals		30-47	6-13	23-28	5	20	25	13	89	9	9	3	4	200
3FG	% 1st Half: 3-9	33.3% 2nd	half: 3	-20 70.0 -4 75.0 -18 83.3	1% Gan		80-47 6-13 23-28	46	.8% .2% .1%						Deadball ebounds 2

Officials: Gene Steratore, Lamont Simpson, Lewis Garrison Technical fouls: Penn State-None. Wisconsin-None.

core by periods	1st	2nd	Total		In	Off	2nd	Fast	
enn State	36	36	72	Points	Paint	T/O	Chance 12	Break	Be
Visconsin	43	46	89	PSU WIS	34 36	16	8	9	- 1

MADISON, Wis. (AP) - Frank Kaminsky had 18 points and 14 rebounds, Nigel Hayes scored 21 points and No. 4 Wisconsin shot a blistering 63 percent from the field to beat Penn State 89-72 on Wednesday. The Badgers (13-1) won their sixth straight with Kaminsky leading a balanced attack. The preseason All-American had secured his sixth double-double of the season by midway through the second half with Wisconsin comfortably ahead by double digits

D.J. Newbill scored 29 points for Penn State (12-2), which had its 10-game winning streak snapped. The Big Ten's leading scorer was 5-of-11 shooting in the second half after going 6 of 7 in the first. Wisconsin's athletic frontcourt asserted control after halftime, with Kaminsky and Hayes getting to the basket at will.Forward Sam Dekker scored 17 after shooting 7 of 10 from the field.

The Nittany Lions withered on both ends of the court to start the second half, when Wisconsin went on an 8-2 run to take a 51-38 lead with 17:03 left on Traevon Jackson's 3-pointer. It was in sharp contrast to the opening 20 minutes, when Penn State stayed stepfor-step for much of the time with Wisconsin.

POSTGAME NOTES

- The Nittany Lions scored more points against Wisconsin than any other team this season. As one of two teams to score 70 points against the Badgers, only Duke has been able to put up at least 70 points.
- The Penn State bench tallied 28 points, led by 11 points from Geno Thorpe. The PSU bench is averaging 22.0 ppg this season, up from 15.1 ppg in non-conference games last season.
- Penn State shot 53.7 percent from the field (29-54) against the Badgers, marking a season-best for the Nittany Lions. PSU opened the game shooting 64 percent in the first half alone.
- Three Nittany Lions recorded double figures, led by D.J. Newbill, who put up a team-high 29 points.
- Penn State's 10-game winning streak came to an end as the Nittany Lions move to 12-2 on the year with the loss.
- Penn State moves to 2-1 in true road games this season and 7-16 in Big Ten openers.
- The Badgers also move to 32-10 in the all-time series against the Nittany Lions
- D.J. Newbill led the team in scoring with 29, including 15 first-half points, going 6-7 from the field in the opening frame ... His 29 points is his eighth 20-point scoring outing of the season.
- With 1,415 career points, he ranks 10th all-time on the Penn State alltime list. He needs 44 points to points to match Tom Hovassee (1986-89) for ninth all-time at 1.459.
- Ross Travis finished with five rebounds to take over the No. 10 spot alltime with 704 career rebounds.

Game 15: Rutgers 50, Penn State 46

Jan. 3, 2015 @ The RAC (Piscataway, N.J.)

Pe	nn State 46 • 12-3, 0-	-2													
		Total	3-Ptr			ooun									
22	Player		FG-FGA	FG-FGA	FT-FTA	Off	Def	Tot	PF	TP	Α	TO	Blk	Stl	Min
10	Taylor, Brandon	f	3-11	2-9	2-2	0	7	7	4	10	0	1	0	1	29
32	Dickerson, Jordan	с		0-0	0-0	2	1	3	3	0	0	1	1	0	20
02	Newbill, D.J.	g	4-17	1-6	5-9	1	4	5	1	14	4	1	0	3	36
13	Thorpe, Geno	9	1-3	0-1	0-0	0	1	1	4	2	1	4	0	0	14
33	Garner, Shep	g	3-10	1-7	1-2	1	4	5	2	8	1	2	0	0	29
00	Banks, Payton		1-1	0-0	0-0	0	1	1	0	2	0	1	0	0	9
01	Johnson, John		2-5	1-3	3-4	0	1	1	0	8	2	1	0	2	23
05	Jack, Donovon		1-3	0-1	0-0	1	3	4	4	2	0	0	0	1	18
43	Travis, Ross		0-1	0-0	0-0	1	4	5	2	0	0	0	0	0	19
44	Moore, Julian		0-0	0-0	0-0	0	0	0	0	0	0	0	0	0	3
	Team					2	2	4				1			
	Totals		15-52	5-27	11-17	8	28	36	20	46	8	12	1	7	200
FC	6 % 1st Half: 5-26 19.2%	2nd	half: 10	-26 38.5	5% Gan	ne: 1	5-52	28	.8%						Deadball
	6 % 1st Half: 1-12 8.3%			-15 26.7			5-27		.5%					F	lebound:
F	Γ% 1st Half: 8-11 72.7%	2nd	1 half: 3	8-6 50.0	0% Gan	ne: 1	1-17	64	.7%						3
Ru	tgers 50 • 9-6, 1-1														
			Total	3-Ptr		Rel	ooun	ds							
	Player		FG-FGA	FG-FGA	FT-FTA	Off	Def	Tot	PF	TP	Α	то	Blk	Stl	Min

Player		FG-FGA	FG-FGA	FI-FIA	UIT	Det	101	PF	IP.	A	10	BIK	Sti	MID
ETOU, Junior	f	1-4	0-0	2-3	2	5	7	3	4	0	1	1	0	32
JACK, Kadeem	f	5-13	0-1	2-7	5	6	11	2	12	2	3	0	0	36
LEWIS, Greg	с	1-3	0-0	4-6	4	3	7	3	6	1	1	3	0	26
04 MACK, Myles g		3-10	3-10 2-8		1	6	7	1	10	1	3	0	0	37
os WILLIAMS, Mike g		2-7 1-3		0-0	0	2	2	2	5	1	0	0	0	18
2 DANIELS, Bishop		1-9 0-1		6-6	0	4	4	3	8	1	4	2	1	30
FOREMAN, D.J.		1-3 0-0		1-2	1	2	3	1	3	0	0	0	0	10
BATIE, Khalil		0-0 0-0		0-0	0	0	0	0	0	0	0	0	0	1
 DOORSON, Shaquille 		1-1	0-0	0-1	0	1	1	1	2	0	1	2	0	10
Team					0	2	2							
Totals		15-50	3-13	17-28	13	31	44	16	50	6	13	8	1	200
9 % 1st Half: 2-7 28.6% 2 6 % 1st Half: 6-9 66.7% 2 cials: Pat Driscoll, DJ Carstenser nnical fouls: Penn State-None. R	ind ind	I half: 1 I half: 11 Gerald Wi	-6 16.7 -19 57.9 Iliams	% Gan	ne:	3-13	23	.1%						Deadbal ebound 5,1
	ETOU, Junior JACK, Kadeem LEWIS, Greg MACK, Myles WILLIAMS, Mike WILLIAMS, Mike WILLIAMS, Mike BATTE, Khall DOORSON, Shaquille Team Totals Williams: 11-25 44,0% 2 % ist half: 12-27 28,6% 2 % ist half: 6-9 66,7% 2 % ist half: 6-9 66,7% 2	ETOU, Junior f JACK, Kadeem f LEWIS, Greg c MACK, Myles g WILLIAMS, Mike g WILLIAMS, Mike g WILLIAMS, Mike G BANIELS, Bishop FOREMAN, D.J. BATTE, Khall DOORSON, Shaquille Team Totals % 1st Half: 11-25 44.0% 2n. % 1st Half: 12-7 28.6% 2n. % 1st Half: 10-9 66.7% 20-1. Laiks: Pat Driscoll, DI Carstensen, minical fouls: Pens State-Mone. RM.	ETÖU, Junior f 1-4 JACK, Kadeem f 5-13 JACK, Kadeem f 5-13 LEWIS, Greg c 1-3 MACK, Myleske g 2-13 MACK, Myleske g 2-12 DANIELS, Bishop FOREMAN, D-1 BATIE, Khalii 0-1 DOORSON, Shaquille 1-1 Team 15-50 % 1st Half: 11-25 44.0% 2nd half: 4 Visit Half: 6-9 66.7% 2nd half: 4 Liski: Pat Driscoll, D Carstensen, Gereld Wincide Joseph 10-1 Liski: Pat Driscoll, D Carstensen, Gerel	ETÖUJ, Junior f 1-4 0-0 JACK, Kadeem f 5-13 0-1 LEWIS, Greg c 1-3 0-0 JACK, Kadeem f 5-13 0-1 JACK, Kadeem f 5-13 0-0 JACK, March f 1-3 0-0 JACK, March f	ETOU, Junior I 1-4 0-0 2-3 JACK, Kadeem f 5-13 0-1 2-7 LEWIS, Greg c 1-3 0-0 4-6 MACK, Myleskie g 310-28 2-3 MACK, Myleskie g 31-3 0-0 1-2 MACK, Myleskie g 3-10 0-0 1-6 MACK, Myleskie g 2-10 0-1 6-6 MACK, Myleskie g 2-10 0-1 0-1 0-1 0-1 0-1 0-1 0-1 0-1 0-1	ETOU, Junior I 1-4 0-0 2-3 2 JACK, Kadeem f 5-13 0-1 2-7 5 LEWIS, Greg c 1-3 0-1 2-7 5 LEWIS, Greg c 1-3 0-0 4-6 4 MACK, Myles g 3-13 0-0 2-8 2-3 1 DANIELS, Bishop 9 1-9 0-1 6-6 0 DANIELS, Bishop 9 1-9 0-1 6-6 0 DANIELS, Bishop 1-9 0-1 0-2 1 BATIE, Khalil 0-0 0-0 0-0 0-0 0 TOALIS S, Bishop 1-2 0-0 1-2 1 BATIE, Khalil 0-0 0-0 0-0 0-0 0 TOALIS S, Bishop 1-2 0-0 1-2 1 BATIE, Khalil 0-1 0-0 0-1 0 TOALIS S	ETÖUJ, Junior r 1-4, 0-0 2-3, 2-5 5 ACK, Kadeem r 5-13 0-1 2-7 5 6 6 LEWIS, Greg c 1-3 0-1 2-7 5 6 6 LEWIS, Greg c 1-3 0-1 2-8 2-3 1 6 6 ACK, Myles e 1 1 0-1 0-1 0-1 0-1 0-1 0-1 0-1 0-1 0-1	ETOU, Junior I 1-4 0-0 2-3 2 5 7 6 11 LEWIS, Greg I 1-3 0-1 2-7 5 6 11 LEWIS, Greg I 1-3 0-0 4-6 4 3 7 7 6 11 LEWIS, Greg I 1-3 0-0 4-6 4 3 7 7 6 11 LEWIS, Greg I 1-3 0-0 4-6 4 3 7 7 6 11 LEWIS, Greg I 1-3 0-0 1-2 1 6 7 6 0 1 4 6 7 6 1 6 7 7 6 1 7 6 7 6 1 7 6 7 6 7 6	ETOU, Junior I 1-4 0-0 2-3 2 5 7 3 3 ACK, Kadeem f 5-13 0-1 2-7 5 6 11 2 LEWIS, Greg c 1-3 0-1 2-7 5 6 11 2 LEWIS, Greg c 1-3 0-1 2-7 3 1 6 7 7 3 MACK, Myles g 3-10 2-8 2-3 1 6 7 1 1 2 MACK, Myles g 3-10 2-8 2-3 1 6 7 1 1 2 MACK, Myles g 3-10 2-8 2-3 1 6 7 1 1 2 MACK, Myles g 3-10 2-8 2-3 1 6 7 1 1 2 MACK, Myles g 3-10 2-8 2-3 1 6 7 1 1 6 1 1 1 1 1 1 1 1 1 1 1 1 1 1	ETOU, Junior I 1-4 0-0 2-3 2 5 7 3 4 2 3 2 3 2 3 3 3 3 3 3 3 3 3 3 3 3 3	ETOU, Junior	ETOU, Junior I 1-4 0-0 2-3 2 5 7 3 4 0 1 3 ACK, Kadeem f 5-13 0-1 2-7 5 6 11 2 12 2 3 LEWIS, Greg c 1-3 0-0 4-6 4 3 7 3 6 1 1 21 2 2 3 LEWIS, Greg c 1-3 0-0 4-6 4 3 7 3 6 1 1 1 1 1 1 1 1 1 1 1 1 1 1 1 1 1 1	ETOU, Junior I 1-4 0-0 2-3 2 5 7 3 4 0 1 1 JACK, Kadeem r 5-13 0-1 2-7 5 6 11 2 12 2 3 0 LEWIS, Greg c 1-3 0-1 2-7 5 6 11 2 12 2 3 0 LEWIS, Greg c 1-3 0-0 4-6 4 3 7 7 3 6 1 1 1 3 MACK, Mydes g 3-10 2-8 2-3 1 6 7 1 1 0 1 3 0 0 1 2 1 0 1 2 1 0 1 3 0 0 1 1 1 1 0 1 3 0 0 1 1 1 1 1	ETOU, Junior

Officials: Pat Driscoll, DJ Carste Technical fouls: Penn State-Nor Attendance: 7158															
Score by periods	1st	2nd	Total		In	Off	2nd	Fast							
Penn State	19	27	46	Points	Paint 18	T/O	Chance	Break 4	Bench 12						
Rutgers	30	20	50	RUTGER		7	12	4	13						
Largest lead - PSU None, RUTGERS	Last FG - PSU 2nd-00:30, RUTGERS 2nd-01:31. Largest lead - PSU None, RUTGERS by 14 1st-01:13. PSU led for 00:00, RUTGERS led for 30:90, Game was tied for 00:51.							Score tied - 0 times. Lead changed - 0 times.							

PISCATAWAY, N.J. (AP) - Despite trailing by as many as 14 in the first half and 11 at halftime, Penn State men's basketball rallied within one in the final minute of play, but could not complete the comeback in a 50-46 setback on the road at Rutgers.

D.J. Newbill scored 14 for the Nittany Lions (12-3, 0-2), who have dropped two straight. It was the second-lowest scoring output this season for Newbill, who entered the game with Big Ten-leading 21.9 average.

Myles Mack had 10 points and seven rebounds for the Scarlet Knights (9-6, 1-1 Big Ten), who gained their first Big Ten victory since joining the conference this season. Rutgers led the entire game and had its biggest advantage at 30-16 near the end of the first half. Penn State got within one twice, at 45-44 and 47-46. Mack hit two foul shots to put Rutgers up 49-46 with 27.0 to play.

Newbill missed a 3-pointer and Jack was fouled on the rebound. He made 1 of 2 free throws with 9.8 seconds remaining to clinch it. The Nittany Lions return home to the Bryce Jordan Center Tuesday, Jan. 6 to host Michigan in its Big Ten home opener.

- D.J. Newbill and Brandon Taylor led the offense with double digit scoring.
 Newbill led all scorers with a game-high 14 points.
- Through 15 games, Penn State has had seven decided by five points or fewer, having won all but tonight's matchup against the Scarlet Knights.
- PSU limited the Scarlet Knights to 16 percent from the field in the second half (4-25), while also holding Rutgers to 17 percent from behind the arc (1-6)
- Despite trailing by as many as 14 in the first half and 11 at the intermission, Penn State rallied within one, 47-46, in the final minute of play, but could not complete the comeback in a 50-46 setback to the Scarlet Knights.
- In the 67th meeting between the two teams, Penn State moved to 37-30 all-time in the series against Rutgers.
- The Scarlet Knights also maintain a 21-13 edge at home in the RAC.
- D.J. Newbill overcame a slow offensive first half to finish with a gamehigh 14 points. He's recorded double-figure scoring in all 15 games this season.
- With 1,429 career points, Newbill remains 10th all-time on the PSU career scoring list, just 30 points away from matching Tom Hovassee (1986-89) for 9th.
- Newbill also finished tied for second on the squad with five rebounds.
- Geno Thorpe entered the starting lineup for the first time this season and fourth of his career
- Brandon Taylor finished second on the team with 10 points, marking his ninth double figure scoring outing of the season.
- Taylor also led the team in rebounding with seven boards.