# MITHIS

#### **MICHIGAN STATE**

January 31, 2018 | 6:30 p.m. ET East Lansing, Mich. Breslin Center (15,000)

#### SCHEDULE / RESULTS

TV Date Opponent Time/Result

#### **NOVEMBER**

10 Fri. CAMPBELL (BTN+) W, 86-75 FAIRLEIGH DICKINSON (BTN+)W, 81-57 12 Sun.

#### LEGENDS CLASSIC **UNIVERSITY PARK REGIONAL**

15 Wed. MONTANA (BTN) W, 70-57

17 Fri. COLUMBIA (BTN+) W, 79-65

#### **LEGENDS CLASSIC** BARCLAYS CENTER - BROOKLYN, N.Y.

20 Mon. vs. Pittsburgh (ESPN3) W, 85-54 21 Tues. vs. #16/#19 Texas A&M (ESPN2) L, 87-98

#### **LEGENDS CLASSIC** UNIVERSITY PARK REGIONAL

24 Fri. ORAL ROBERTS (BTN+) W, 86-48

#### **B1G/ACC CHALLENGE**

29 Wed. at N.C. State (ESPNU) L, 78-85

#### **DECEMBER**

| 2  | Sat.  | at Iowa * (BTN)           | W, 77-73    |
|----|-------|---------------------------|-------------|
| 4  | Mon.  | WISCONSIN * (ESPN2)       | L, 63-64    |
| 9  | Sat.  | GEORGE WASHINGTON (B      | TN)W, 74-54 |
| 17 | Sun.  | at George Mason (Stadium) | W, 72-54    |
| 19 | Tues. | BINGHAMTON (BTN+)         | W, 80-65    |
| 22 | Fri.  | RIDER (BTN)               | L, 70-71    |
| 30 | Sat.  | COPPIN STATE (BTN+)       | W, 88-43    |

#### ΙΔΝΙΙΔΕΥ

| יתי | TOAIL |                             |             |
|-----|-------|-----------------------------|-------------|
| 2   | Tues. | at Maryland * (BTN)         | L, 69-75    |
| 5   | Fri.  | NORTHWESTERN * (FS1)        | W, 78-63    |
| 9   | Tues. | at Indiana * (BTN)          | L, 70-74    |
| 12  | Fri.  | NEBRASKA * (BTN)            | W, 76-74 ot |
| 15  | Mon.  | MINNESOTA * (BTN)           | L, 84-95 ot |
| 20  | Sat.  | at Northwestern * (BTN)     | L, 61-70    |
| 25  | Thur. | at 13/13 Ohio State * (BTN) | W, 82-79    |
| 27  | Sat.  | RUTGERS * (BTN)             | W, 60-43    |
| 31  | Wed.  | at Michigan State * (BTN)   | 6:30 p.m.   |
|     |       |                             |             |

#### **FEBRUARY**

| 3  | Sat.  | IOWA * (BTN)        | 6 p.m.    |
|----|-------|---------------------|-----------|
| 7  | Wed.  | MARYLAND * (BTN)    | 6:30 p.m. |
| 11 | Sun.  | at Illinois * (BTN) | 7 p.m.    |
| 15 | Thur. | OHIO STATE * (BTN)  | 8 p.m.    |
| 18 | Sun.  | at Purdue * (BTN)   | 8 p.m.    |
| 21 | Wed.  | MICHIGAN * (BTN)    | 7 p.m.    |
| 25 | Sun.  | at Nebraska * (BTN) | 5:15 p.m. |
|    |       |                     |           |

#### **BIG TEN TOURNAMENT**

Wed -Sun Madison Square Garden BTN/CBS Feb. 28-March 4 (New York, N.Y.)

All Times Eastern | HOME GAMES in BOLD CAPS |

\* - Big Ten game

Associated Press rankings listed above.

#### **GAMEDAY MATCHUP**

#### MICHIGAN STATE SPARTANS

RECORD: 20-3, 8-2 Big Ten Coach: Tom Izzo (23rd year at Michigan State)

2017-18 Leading Scorer

#22 Miles Bridges, So., G - 17.6 ppg 2017-18 Leading Rebounder:

#44 Nick Ward, So., F - 7.9 rpg

2017-18 Assists Leader:

#5 Cassius Winston, So., G - 6.9 apg

#### PENN STATE NITTANY LIONS RECORD: 15-8, 5-5 Big Ten

Coach: Patrick Chambers (7th year at Penn State)

2017-18 Leading Scorer: #10 Tony Carr, So., G - 19.2 ppg 2017-18 Leading Rebounder:

#24 Mike Watkins, RSo. F - 10.1 rpg

2017-18 Assists Leader:

#10 Tony Carr, So., G - 4.8 apg

#### LAST GAME STARTERS

| #        | NAME            | POS.     | ELG.  | PTS  | REB        | STAT             | NOTES   |
|----------|-----------------|----------|-------|------|------------|------------------|---|
| 11       | Lamar Stevens   | F        | So.   | 15.1 | 6.4        | 2nd ppg/rpg      | Longest current streak of PS gms started with 56    |
| 24       | Mike Watkins    | F        | R-So. | 13.1 | 10.1       | PS FG% leader    | 10th dbl-dbl, 18th car, car best 19 reb vs. Rutgers |
| _1       | Deivis Zemgulis | s G      | Jr.   | 1.4  | 1.0        | 2nd career start | Back-to-back FGs gave PS dble-digit lead @OSU       |
| 10       | Tony Carr       | G        | So.   | 19.2 | 4.5        | ppg 2nd in B1G   | PS leading scorer 19th career gm vs. Rutgers        |
| 33       | Shep Garner     | G        | Sr.   | 10.4 | 2.0        | 282 career 3s    | B1G leader w/66 3FG in 2017-18                      |
| 10<br>33 |                 | <u> </u> |       |      | 4.5<br>2.0 |                  |   |

#### **STAT COMPARISON**

| PS   | STAT                           | MS   |
|------|--------------------------------|------|
| 76.3 | Scoring Average                | 84.4 |
| 66.8 | Opponent Scoring Average       | 64.2 |
| 47.0 | Field-Goal Percentage          | 51.7 |
| 41.5 | Opponent Field-Goal Percentage | 35.6 |
| 7.2  | 3-Pointers Per Game            | 8.4  |
| 38.4 | 3-Point Field Goal Percentage  | 40.8 |
| 34.4 | Opponent 3-Point Field Goal %  | 33.1 |
| 70.8 | Free Throw Percentage          | 74.3 |
| 36.8 | Rebounds Per Game              | 42.2 |
| 32.9 | Opponent Rebounds Per Game     | 30.0 |
| 14.1 | Assists Per Game               | 20.5 |
| 13.0 | Turnovers Per Game             | 14.1 |
| 7.8  | Steals Per Game                | 4.5  |
| 5.7  | Blocks Per Game                | 8.0  |

#### **SERIES RECORD**

Penn State and Michigan State played twice last year, both games on neutral sites, with the Nittany Lions winning 72-63 at The Palestra (1/717), and falling 78-51 in their second game of the Big Ten Tournament (3/9/17).

The Nittany Lions' win over Michigan State at the Palestra was the first in eight tries going back to a March 12, 2001 victory in the Big Ten Tournament (61-48). Penn State last won at East Lansing during the 2008-09 season.

Series streak: Michigan State, W1 Overall series: Michigan State leads 37-8 at East Lansing: Michigan State leads 22-1 Big Ten games: Michigan State leads 33-8

The list of series meetings in the last 10 seasons is on page 3 of these notes. The full list of all games in the series is on page 186 of the Penn State media guide.

#### **NITTANY LIONS' RECORD**

| 2017-18  | Overall | Н       | Α   | N   | OT  |
|----------|---------|---------|-----|-----|-----|
| Overall  | 15-8    | . 11-3. | 3-4 | 1-1 | 1-1 |
| Big Ten  | 5-5     | 3-2     | 2-3 | 0-0 | 1-1 |
| January  | 4-4     | 3-1     | 1-2 | 0-0 | 1-1 |
| December | 5-2     | 3-2     | 2-0 | 0-0 | 0-0 |
| November | 6-2     | 5-0     | 0-1 | 1-1 | 0-0 |

| STREAK  | STREAKS:                                      |  |  |  |  |  |  |
|---------|---|--|--|--|--|--|--|
| Overall | Last Win: 1-27 vs. Rutgers (60-43)            |  |  |  |  |  |  |
| W2      | Last Loss: 1-20 at Northwestern (61-70)       |  |  |  |  |  |  |
| Home    | Last Win: 1-27 vs. Rutgers (60-43)            |  |  |  |  |  |  |
| W1      | Last Loss: 1-15 vs. Minnesota (84-95 ot)      |  |  |  |  |  |  |
| Away    | Last Win: 1-25 at 13/13 Ohio State (82-79)    |  |  |  |  |  |  |
| W1      | Last Loss: 1-20 at Northwestern (61-70)       |  |  |  |  |  |  |
| Neutral | Last Win: 11-20-17 vs. Pittsburgh (85-54)     |  |  |  |  |  |  |
| L1      | Last Loss: 11-21-17 vs. #16 Texas A&M (87-98) |  |  |  |  |  |  |
| B1G     | Lost Win: 1 27 va. Butgoro (60 42)            |  |  |  |  |  |  |

#### Last Win: 1-27 vs. Rutgers (60-43) Last Loss: 1-20 at Northwestern (61-70)

#### **DETAILS**

WATCH: BTN & BTN2Go

Kevin Kugler (pxp) & Jon Crispin (analyst)

LISTEN: Steve Jones (pxp) & Dick Jerardi (analyst)

Online at GoPSUsports.com/lionvision

#### **OPENING TIP**

Penn State has not only matched its win total of 15 from a year ago, but made program history in the process. With 15 wins in 2017-18, for the first time ever, the Nittany Lions have recorded five consecutive seasons of 15 or more wins.

Prior to coach Patrick Chambers' arrival, the most recent occurrence of four-straight seasons with 15 or more wins was from 1988-1992.







#### 2017-18 ROSTER & TEAM INFORMATION

| # NAME             | POS. | ELG.  | HT.  | WT. | HOMETOWN          | HIGH SCHOOL / LAST SCHOOL            |
|--------------------|------|-------|------|-----|-------------------|--------------------------------------|
| 1 Deivis Zemgulis  | F    | Jr.   | 6-6  | 220 | Kaunas, Lithuania | St. Mary Ryken (Md.)                 |
| 3 Satchel Pierce   | F    | Jr.   | 7-0  | 255 | Baberton, Ohio    | The Kiski School (Pa.)/Virginia Tech |
| 4 Nazeer Bostick   | G    | So.   | 6-4  | 203 | Philadelphia, Pa. | Roman Catholic                       |
| 5 Jamari Wheeler   | G    | Fr.   | 6-1  | 170 | Live Oak, Fla.    | Rock School                          |
| 10 Tony Carr       | G    | So.   | 6-5  | 204 | Philadelphia, Pa. | Roman Catholic                       |
| 11 Lamar Stevens   | F    | So.   | 6-8  | 226 | North Wales, Pa.  | Roman Catholic                       |
| 20 Taylor Nussbaum | G    | Fr.   | 6-2  | 175 | South Salem, N.Y. | Cheshire Academy (Conn.)             |
| 21 John Harrar     | F    | Fr.   | 6-9  | 243 | Wallingford, Pa.  | Strath Haven                         |
| 22 Grant Hazle     | F    | So.   | 6-5  | 192 | Kingwood, Texas   | Westbury Christian School            |
| 23 Josh Reaves     | G    | Jr.   | 6-4  | 210 | Fairfax, Va.      | Oak Hill Academy (Va.)               |
| 24 Mike Watkins    | F    | R-So. | 6-9  | 254 | Philadelphia, Pa. | Phelps School                        |
| 33 Shep Garner     | G    | Sr.   | 6-2  | 196 | Chester, Pa.      | Roman Catholic                       |
| 35 Trent Buttrick  | F    | Fr.   | 6-8  | 234 | Bloomsburg, Pa.   | Community School of Naples (Fla.)    |
| 44 Julian Moore    | F    | Gr.   | 6-10 | 248 | Philadelphia, Pa. | Germantown Academy                   |

#### **COACHING STAFF**

Head Coach: Patrick Chambers (Philadelphia '94)
Associate Head Coach: Keith Urgo (Fairfield '02)
Assistant Coach: Dwayne Anderson (Villanova '09)
Assistant Coach: Jim Ferry (Keene State '90)
Director of Basketball Operations: Ross Condon (Villanova '07)

Director of Basketball Operations: Ross Condon (Villanova '07)
Director of Player Development: David Caporaletti (Philadelphia '93)
Director of On-Campus Recruiting: Nicholas Colella (Penn State '13)

Athletic Trainer: Jonathan Salazer (Penn State '93) Strength Coach: Greg Miskinis (Penn State '08)

#### **▶** PRONUNCIATIONS

VIRGINIA (1) Josh Reaves

LITHUANIA (1) Davis Zemgulis

BUTTRICK BUTT-rick

HARRAR Final R is silent, HERR-ah Deivis ZEMGULIS Davis Zem-Goo-Liss

Kaunas CO-nuss

#### THE 2017-18 NITTANY LIONS:

|                    | THE ZU                         | I /-I & NIIIAN     | Y LIUI | N2:               |                         |
|--------------------|--------------------------------|--------------------|--------|-------------------|-------------------------|
| ► BY STATE/COUNTRY | <b>▶</b> BY ELIGIBILITY        | <b>▶</b> BY HEIGHT |        | <b>▶</b> BY MAJOR |                         |
| PENNSYLVANIA (8)   | GRADUATE (1)                   | Satchel Pierce     | 7-0    | Nazeer Bostick:   | Undergraduate Studies   |
| Nazeer Bostick     | Julian Moore                   | Julian Moore       | 6-10   | Trent Buttrick:   | Undergraduate Studies   |
| Trent Buttrick     | SENIORS (1)                    | John Harrar        | 6-9    | Tony Carr:        | Recreation, Park,       |
| Tony Carr          | Shep Garner                    | Mike Watkins       | 6-9    |                   | & Tourism Management    |
| Shep Garner        | JUNIORS (3)                    | Trent Buttrick     | 6-8    | Shep Garner:      | English                 |
| John Harrar        | Satchel Pierce                 | Lamar Stevens      | 6-8    | John Harrar:      | Undergraduate Studies   |
| Julian Moore       | Josh Reaves                    | Davis Zemgulis     | 6-6    | Grant Hazle:      | Biology                 |
| Lamar Stevens      | Davis Zemgulis                 | Tony Carr          | 6-5    | Julian Moore (gra | aduate): Information    |
| Mike Watkins       | SOPHOMORES (5)                 | Grant Hazle        | 6-5    |                   | Systems Technology      |
| ELODIDA (4)        | Nazeer Bostick                 | Josh Reaves        | 6-4    | Taylor Nussbaum   | : Undergraduate Studies |
| FLORIDA (1)        | Tony Carr                      | Nazeer Bostick     | 6-4    | Satchel Pierce:   | International Politics  |
| Jamari Wheeler     | Grant Hazle<br>Lamar Stevens   | Shep Garner        | 6-2    | Josh Reaves:      | Criminology             |
| NEW YORK (1)       | Mike Watkins                   | Taylor Nussbau     | m      | Lamar Stevens:    |                         |
| Taylor Nussbaum    |                                |                    |        | Mike Watkins      | Criminology             |
|                    | FRESHMEN (4)<br>Trent Buttrick |                    | 6-2    | Jamari Wheeler    | Undergraduate Studies   |
| OHIO (1)           | John Harrar                    | Jamari Wheeler     | 6-1    | Davis Zemgulis:   | Food Science            |
| Satchel Pierce     | Taylor Nussbaum                |                    |        |                   |                         |
| TEXAS (1)          | Jamari Wheeler                 |                    |        |                   |                         |
| Grant Hazle        |                                |                    |        |                   |                         |
|                    |                                |                    |        |                   |                         |

| ► THE UNIVERSITY                            |   |
|---|---|
| Name The                                    | e Pennsylvania State University   |
| Location                                    | University Park, Pa. 16802  |
| Founded                                     | 1855  |
| Enrollment                                  | 41,359 undergraduate, 47,261<br>(UP overall)                                  |
| Nickname                                    | Nittany Lions   |
| Colors                                      | Blue & White  |
| Conference                                  | Big Ten Conference  |
| Division                                    | NCAA Division I   |
| Home Court (capacit                         |   |
|   | (15,261)  |
| President                                   | Dr. Eric J. Barron  |
| Athletic Director Deputy Athletic Director  | Sandy Barbour<br>tor/COO Phil Esten   |
| Sport Administrator                         |   |
| Ticket Office Phone                         | 1-800-NITTANY   |
| . DACVETDALL INCTOR                         | NV  |
| ► BASKETBALL HISTOR                         |   |
| First Year of Basketb<br>No. of Seasons     | all: 1897<br>121 (122nd)  |
| All-Time Record                             | 1,451 - 1,163   |
| Record In BJC                               | 222-136 (22nd Season)   |
|   | (Record) 9 (9-11); Last: 2011   |
| NIT Years (Record)                          | 10 (22-9); Last: 2009 Champs  |
| CBI Years (Record)                          | 1 (1-1); Last: 2014   |
| ► COACHING STAFF                            |   |
| Head Coach                                  | Patrick Chambers  |
| Alma Mater                                  | Philadelphia Univ. '94  |
| Overall Record (yi                          |   |
| Record at Penn S                            |   |
| Basketball Office                           | 814-865-5494  |
| Contact                                     | 814-863-3163 (SID)  |
| Associate Head Coa                          | ch Keith Urgo (Fairfield '02)   |
| Assistant Coach D                           | wayne Anderson (Villanova '09)  |
| Assistant Coach                             | Jim Ferry (Keene State '90)   |
| Director of Operation Director of Player De | s Ross Condon (Villanova '07)   |
|   | vid Caporaletti (Philadelphia '93)  |
|   | us Recruiting Nicholas Colella  |
| Athletic Trainer                            | Jon Salazer   |
| Strength & Condition                        | ing Coach Greg Miskinis   |
| ▶ 2017-18 TEAM                              |   |
|   | ing/Lost 9 / 4  |
|   | ost 5/0   |
| Newcomers                                   | 5*  |
| *includes Satche                            | el Pierce who sat out 2016-17 to  |
| (   | comply with NCAA transfer rules   |
| 2016-17                                     | 15-18 (H: 9-7; A: 3-7; N: 3-4)  |
| 2017 Dia Tan Finish                         | C 10 + 10th   |
| 2017 Big Ten Tourna                         | ment 1-1, Second Round  |
|   | ment 1-1, Second Round<br>W, Nebraska, 76-67 (ot)<br>L, Michigan State, 51-78 |
|   | L, Midnigan State, 01 70  |
|   | trategic Communications/  |
| MBB Contact:<br>E-Mail                      |   |
| ***************************************     | rose@psu.edu<br>814-863-3163 / 814-441-8438                                   |
|   | ennStateMBB & @GoPSURose  |
|   | <del>-</del>  |
|   | rategic Communications/   |
| MBB Secondary Con                           | innalum@nau.adu.  |
| 0-11  | jocelyn@psu.edu<br>814-876-2710   |
|   | ······································  |
| Strategic Communica                         | ations Office 814-865-1757  |
| Limina lardon Contar [                      |   |
| Bryce Jordan Center F<br>Website            |   |

#### **QUICK HITS**

 Redshirt sophomore Mike Watkins' careerbest 19 rebounds vs. Rutgers marked the most by a Nittany Lion since Aaron Johnson had 21 vs. Northwestern in 2005.

Saturday's total brought Watkins to 489 in his Penn State career. He needs 11 more boards to reach the 500 career rebound milestone.

- With his 15-point/19-rebound outing vs. the Scarlet Knights, Watkins has 10 doubledoubles in 2017-18, a figure that ranks 18th nationally and second in the Big Ten.
- On the Penn State list, compiled beginning with the 1976-77 season, Watkins' 18 career double-doubles rank seventh all time.
- Junior guard Josh Reaves advanced to the No. 10 spot on Penn State's all-time steals list, now with 138 in his career. Reaves, the Big Ten steals leader, had four against Rutgers to move past Jarrett Stephens (1996-2000).

#### **SERIES VS. MICHIGAN STATE**

Overall series: Michigan State leads 37-8 at East Lansing: Michigan State leads 22-1 Big Ten games: Michigan State leads 33-8

Meetings in the last 10 seasons:

| Data       | Location | PS  | MS<br>Pts | Popult |
|------------|----------|-----|-----------|--------|
| Date       | Location | Pts |           | Result |
| 2/2/2008   | H        | 85  | 76        | W      |
| 2/20/2008  | Α        | 49  | 86        | L      |
| 1/14/2009  | Н        | 73  | 78        | L      |
| 2/1/2009   | Α        | 72  | 68        | W      |
| 2/13/2010  | Н        | 54  | 65        | L      |
| 3/4/2010   | Α        | 65  | 67        | L      |
| 1/8/2011   | Н        | 66  | 62        | W      |
| 2/10/2011  | Α        | 57  | 75        | L      |
| 3/12/2011  | N        | 61  | 48        | W-B10  |
| 2/8/2012   | Α        | 57  | 77        | L      |
| 1/16/2013  | Н        | 72  | 81        | L      |
| 12/31/2013 | Н        | 63  | 79        | L      |
| 2/6/2014   | Α        | 67  | 82        | L      |
| 1/21/2015  | Α        | 60  | 66        | L      |
| 1/10/2016  | Н        | 65  | 92        | L      |
| 2/28/2016  | Α        | 57  | 88        | L      |
| 1/7/2017   | N        | 72  | 63        | W      |
| 3/9/2017   | N        | 51  | 78        | L-B10  |

#### **B1G OPPONENTS**

|              | All B1G<br>Games | B10<br>Tourney | Overall |
|--------------|------------------|----------------|---------|
| Illinois     | 13-28            | 0-3            | 16-28   |
| Indiana      | 11-36            | 2-2            | 11-38   |
| lowa         | 15-27            | 1-1            | 16-29   |
| Maryland     | 1-4              |                | 9-13    |
| Michigan     | 11-33            | 2-1            | 12-34   |
| Michigan St. | 8-33             | 2-1            | 8-37    |
| Minnesota    | 14-32            | 0-3            | 14-33   |
| Nebraska     | 7-6              | 2-0            | 9-7     |
| Northwestern | 30-18            | 1-2            | 30-19   |
| Ohio State   | 14-34            | 1-4            | 16-37   |
| Purdue       | 11-34            | 0-2            | 12-35   |
| Rutgers      | 4-2              |                | 41-31   |
| Wisconsin    | 10-36            | 1-1            | 10-36   |
|              | 148-323          | 12-20          | 203-378 |

#### **FIRST THINGS FIRST**

Penn State became the first Big Ten team to record a win in the 2017-18 season with a late afternoon tipoff time vs. Campbell.

With the Big Ten season-opening win at lowa, Penn State had its first 1-0 start in conference play since the 2010-11 season.

#### **20-POINT TANDEMS**

Sophomores Tony Carr and Lamar Stevens had teamed up for four games with each having 20-plus point efforts with two in 2016-17 and two so far in 2017-18

Against Nebraska, Stevens and Mike Watkins added their names and Carr and Watkins paired for another entry on the list of now six Penn State games with two 20-point scorers on the 2017-18 roster.

| Date     | Орр              | Pts. | Nittany Lions |
|----------|------------------|------|---------------|
| 1/15/18  | Minnesota (ot)   | 33   | Tony Carr     |
|          |                  | 20   | Mike Watkins  |
| 1/12/18  | Nebraska (ot)    | 26   | Lamar Stevens |
|          |                  | 20   | Mike Watkins  |
| 1/9/18   | at Indiana       | 28   | Tony Carr     |
|          |                  | 20   | Lamar Stevens |
| 11/21/17 | vs. Texas A&M    | 31   | Tony Carr     |
|          |                  | 25   | Lamar Stevens |
| 2/1/17   | at Indiana (3ot) | 26   | Lamar Stevens |
|          |                  | 24   | Tony Carr     |
| 11/13/16 | Duquesne         | 24   | Lamar Stevens |
|          | ·                | 20   | Tony Carr     |

When Carr and Stevens recorded their 20-plus pointin November 2016, it marked the first time since March 15, 1989 that two Penn State freshmen posted 20 or more points in the same game (Freddie Barnes-24 & Monroe Brown-32 vs. Murray State in the opening round of the NIT).

## MAKE IT EIGHT OPPONENTS UNDER 60 POINTS

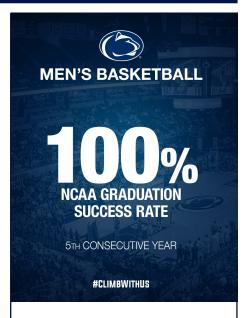
Rutgers became the eighth team in 2017-18 to be held to fewer than 60 points by the defensive-minded Nittany Lions.

Penn State allowed the Scarlet Knights only 43 points, tying the low scoring total by an opponent this season. Coppin State had 43 points (12/30/17) in the final nonconference game.

Twice this season Penn State has kept back-to-back opponents from scoring more than 60 points as it allowed George Washington and George Mason only 54 points each. In November, the Nittany Lions held Fairleigh Dickinson and Montana to 57 points. Coppin State (43) and Oral Roberts (48) were also kept below 50 points.

Penn State is 11-1 in 2017-18 and was 11-0 in 2016-17 when keeping its opponents below 70 points. All six Big Ten wins in 2016-17 came when opponents were kept at or below 70 with two teams held under 60 points.

In the most recent national rankings through games of January 29, the Nittany Lions are ranked 54th in scoring defense, allowing an average of 66.8 points per game.



#### MBB LEADS BIG TEN; POSTS FIFTH-STRAIGHT YEAR WITH 100% GSR

Penn State student-athletes continue to graduate well above their peers nationwide, delivering a record-tying academic performance, according to data announced by the National Collegiate Athletic Association (NCAA).

The NCAA's annual graduation rates study of institutions across the nation revealed Penn State student-athletes at the University Park campus earned a Graduation Success Rate (GSR) of 90 percent to tie the school's all-time record, previously set in the 2010 NCAA report. Nittany Lion students posted a 90 percent graduation rate compared to the 86 percent average for all Division I institutions for students entering from 2007-08 through the 2010-11 academic year.

The NCAA data revealed student-athletes from nine Penn State squads, including men's basketball, earned a Graduation Success Rate of 100 percent, an increase of two from last year's seven teams and up four from the 2015 total of five squads.

The men's basketball team had a perfect 100 percent GSR score for the fifth consecutive year and its graduation figure was 22 points higher than the Division I average (100 to 78 percent).



#### THON HOOPS GAME RAISES MORE THAN \$10,000

The 2017-18 THON Hoops game raised more than \$10,000 for the Penn State Dance Marathon as all student ticket sales from Saturday's game vs. Rutgers benefited the organization. The final amount will be announced the Nittany Lion home game on February 3. Children from Four Diamonds who attended the game at the Bryce Jordan Center were invited to a fun postgame event with some of the Nittany Lions. Read more about the THON Hoops game here: <a href="mailto:gopsu.info/THONHoops1718">gopsu.info/THONHoops1718</a>.

#### **AND UNDER 40**

Penn State added another win to its in 2017-18 record, now 10-0, when holding an opponent under 40 percent shooting from the field. The Nittany Lions are 65-18 in the coach Patrick Chambers era.

The Nittany Lions were 9-1 in 2016-17 when holding opponents under 40 percent shooting from the field. The lone loss was to then-No. 14 Purdue, which shot 39.7 percent Feb. 21 in the BJC.

#### MARGINS OF EXCELLENCE

In the Patrick Chambers era, steady progress has been made in increasing the Nittany Lions' scoring and rebounding averages. In the most recent NCAA statistical rankings, Penn State is ranked 53rd for scoring margin of +9.6. Its highest ranking was last month when the Nittany Lions were 35th with a +14.2. scoring margin.

On the rebounding side, the Nittany Lions improved to 71st with a +3.9 margin.

#### ON THE BOARDS

Penn State had moved up to 56th in the national rankings in rebound margin with a +5.1 advantage over its opponents this season, and are now 71st at +3.9 in the most recent rankings. In 14 games in which the Nittany Lions have outrebounded their opponents, they are 12-2.

The current rebound margin of +3.4 still ranks as Penn State's highest since the 1995-96 season when the Nittany Lions were +6.1.

|         | # GIIIS | ro Keb | Opp Reb |      |
|---------|---------|--------|---------|------|
| Season  | + Reb   | Avg.   | Ävg.    | Mar  |
| 2017-18 | 14      | 36.5   | 33.1    | +3.9 |
| 2016-17 | 10      | 35.4   | 38.8    | -3.4 |
| 2015-16 | 13      | 34.7   | 36.0    | -1.3 |
| 2014-15 | 18      | 35.3   | 35.8    | -0.5 |
| 2013-14 | 16      | 35.2   | 34.5    | +0.7 |
| 2012-13 | 16      | 34.9   | 33.5    | +1.4 |
| 2011-12 | 19      | 33.9   | 32.0    | +1.9 |
|         |         |        |         |      |

# Gme DS Pah Onn Pah

#### **POINTS RISING**

Just one of the indicators of Penn State's increase in its offensive output was the setting of the program's record for points scored in the Big Ten (1,262) and finish in the top 10 for total points (2,367) in 2016-17.

In comparing the season's figures after 23 games, the current 76.3 points per game average is the highest at this point in the season and a 15.0-point difference from Chambers' first season in 2011-12.

|          |        | 300  |         |       |
|----------|--------|------|---------|-------|
|          |        |      | 23-game | Final |
| Season   | Record | FG%  | Avg.    | Avg.  |
| 2017-18* | 15-8   | 47.0 | 76.3    |       |
| 2016-17  | 12-11  | 41.4 | 72.3    | 71.7  |
| 2015-16  | 11-12  | 40.7 | 65.3    | 65.8  |
| 2014-15  | 14-9   | 43.6 | 69.0    | 66.9  |
| 2013-14  | 12-11  | 44.3 | 74.8    | 70.9  |
| 2012-13  | 8-15   | 38.1 | 60.3    | 61.6  |
| 2011-12  | 10-13  | 38.2 | 61.3    | 61.8  |
|          |        |      |         |       |

| PLAYER A   | CCO                     | MPL                                       | ISHI  | MEN.   | TS   |
|--|-------------------------|---|---|--|--|
| Scoring 10+  | 14-15                   | 15-16                                     | 16-17   | 17-18  | Car  |
| Shep Garner  | 15                      | 23  | 21  | 11   | 70   |
| Tony Carr  |                         |   | 26*   | 19   | 45   |
| Lamar Stevens  |                         |   | 21  | 19   | 40   |
| Mike Watkins   |                         |   | 16  | 16   | 32   |
| Josh Reaves  |                         | 6   | 6   | 12   | 24   |
| Julian Moore   | 1                       | 3   | 1   |  | 5  |
| Satchel Pierce   |                         |   |   | 1  | 3  |
| Nazeer Bostick   |                         |   |   | 3  | 3  |
| Jamari Wheeler   |                         |   |   | 1  | 1  |
| Deivis Zemgulis  |                         | 1   |   |  | 1  |
|  | 14-15                   | 15-16                                     | 16-17   | 17 10  |  |
| Rebounds 10+<br>Mike Watkins   | 14-15                   | 10-10                                     | 9   | 17-18<br>11  | 20   |
| Tony Carr  |                         |   | 2   | !!   |  |
| Lamar Stevens  |                         |   |   | 2  |  |
| Josh Reaves  |                         | 1   |   | 2<br>1   |  |
|  |                         | 1   |   | I  | 2 2 1  |
| Julian Moore   |                         | 1   |   |  | 1  |
| DOUBLE-DOUBLE  | ES 16                   | 3-17                                      | 17-18   | Ca   |  |
| Mike Watkins   |                         | 8*  | 10  | 18   | 3  |
|  |                         |   |   |  |  |
| Tony Carr  |                         | 2   |   | 2  | ······································           |
| Lamar Stevens  |                         | 2   | 2   | 2  |  |
| Lamar Stevens<br>Josh Reaves   |                         | 2   | 2<br>1  | 2<br>2<br>1  |  |
| Lamar Stevens Josh Reaves Points 20+   | 14-15                   | 2<br><br>15-16                            | 2<br>1<br><b>16-17</b>                                | 2<br>2<br>1<br><b>17-18</b>                            | Car  |
| Lamar Stevens Josh Reaves  Points 20+ Shep Garner  | 14-15                   |   | 2<br>1<br><b>16-17</b><br>5                           | 2<br>2<br>1  |  |
| Lamar Stevens Josh Reaves  Points 20+ Shep Garner Tony Carr  | 14-15                   | 15-16                                     | 5   | 2<br>2<br>1<br><b>17-18</b>                            | Car  |
| Lamar Stevens Josh Reaves  Points 20+ Shep Garner Tony Carr Lamar Stevens  | 14-15                   | 15-16                                     | 5<br>7  | 2<br>2<br>1<br><b>17-18</b><br>2                       | <b>Car</b> 17 15                                 |
| Lamar Stevens Josh Reaves  Points 20+ Shep Garner Tony Carr Lamar Stevens  | 14-15                   | 15-16                                     | 5<br>7  | 2<br>2<br>1<br><b>17-18</b><br>2<br>8                  | Car<br>17<br>15                                  |
| Lamar Stevens Josh Reaves  Points 20+ Shep Garner Tony Carr  | 14-15                   | 15-16                                     | 5   | 2<br>2<br>1<br>17-18<br>2<br>8<br>7                    | <b>Car</b> 17 15                                 |
| Lamar Stevens Josh Reaves  Points 20+ Shep Garner Tony Carr Lamar Stevens Mike Watkins Josh Reaves   |                         | 15-16<br>10                               | 5<br>7<br>5<br>1<br>2                                 | 2<br>2<br>1<br>17-18<br>2<br>8<br>7<br>3               | Car<br>17<br>15<br>12<br>4                       |
| Lamar Stevens Josh Reaves  Points 20+ Shep Garner Tony Carr Lamar Stevens Mike Watkins Josh Reaves  Points 30+   | 14-15                   | 15-16                                     | 5<br>7  | 2<br>2<br>1<br>17-18<br>2<br>8<br>7<br>3               | Car<br>17<br>15<br>12<br>4<br>2<br>Car           |
| Lamar Stevens Josh Reaves  Points 20+ Shep Garner Tony Carr Lamar Stevens Mike Watkins Josh Reaves  Points 30+ Tony Carr   |                         | 15-16<br>10                               | 5<br>7<br>5<br>1<br>2                                 | 2<br>2<br>1<br>17-18<br>2<br>8<br>7<br>3               | Car<br>17<br>15<br>12<br>4<br>2<br>Car<br>3      |
| Lamar Stevens Josh Reaves  Points 20+ Shep Garner Tony Carr Lamar Stevens Mike Watkins Josh Reaves  Points 30+ Tony Carr Lamar Stevens                                     |                         | 15-16<br>10                               | 5<br>7<br>5<br>1<br>2                                 | 2<br>2<br>1<br>17-18<br>2<br>8<br>7<br>3               | Car<br>17<br>15<br>12<br>4<br>2<br>Car           |
| Lamar Stevens Josh Reaves  Points 20+ Shep Garner Tony Carr Lamar Stevens Mike Watkins Josh Reaves  Points 30+ Tony Carr Lamar Stevens Shep Garner                         | 14-15                   | 15-16<br>10<br>15-16                      | 5<br>7<br>5<br>1<br>2<br>16-17<br>                    | 2<br>2<br>1<br>17-18<br>2<br>8<br>7<br>3               | Car<br>17<br>15<br>12<br>4<br>2<br>Car<br>3      |
| Lamar Stevens Josh Reaves  Points 20+ Shep Garner Tony Carr Lamar Stevens Mike Watkins Josh Reaves  Points 30+ Tony Carr Lamar Stevens Shep Garner  LI                     | 14-15<br>ED TI          | 15-16<br>10<br>15-16                      | 5<br>7<br>5<br>1<br>2<br>16-17<br><br>                | 2<br>2<br>1<br>17-18<br>2<br>8<br>7<br>3<br>17-18<br>3 | Car<br>17<br>15<br>12<br>4<br>2<br>Car<br>3<br>1 |
| Lamar Stevens Josh Reaves  Points 20+ Shep Garner Tony Carr Lamar Stevens Mike Watkins Josh Reaves  Points 30+ Tony Carr Lamar Stevens Shep Garner  LI SCORING             | 14-15<br>ED TI<br>14-15 | 15-16<br>10<br>15-16<br>1<br>EAM<br>15-16 | 5<br>7<br>5<br>1<br>2<br>16-17<br><br><br>IN          | 2 2 1 1 17-18 2 8 7 3 1 17-18 17-18                    | Car<br>17<br>15<br>12<br>4<br>2<br>Car<br>3<br>1 |
| Lamar Stevens Josh Reaves  Points 20+ Shep Garner Tony Carr Lamar Stevens Mike Watkins Josh Reaves  Points 30+ Tony Carr Lamar Stevens Shep Garner  LI SCORING Shep Garner | 14-15<br>ED TI          | 15-16<br>10<br>15-16                      | 5<br>7<br>5<br>1<br>2<br>16-17<br><br><br>IN<br>16-17 | 2<br>1<br>17-18<br>2<br>8<br>7<br>3<br>17-18<br>3<br>1 | Car<br>17<br>15<br>12<br>4<br>2<br>Car<br>3<br>1 |
| Lamar Stevens Josh Reaves  Points 20+ Shep Garner Tony Carr Lamar Stevens Mike Watkins Josh Reaves  Points 30+ Tony Carr Lamar Stevens Shep Garner  LI SCORING             | 14-15<br>ED TI<br>14-15 | 15-16<br>10<br>15-16<br>1<br>EAM<br>15-16 | 5<br>7<br>5<br>1<br>2<br>16-17<br><br><br>IN          | 2 2 1 1 17-18 2 8 7 3 1 17-18 17-18                    | Car<br>17<br>15<br>12<br>4<br>2<br>Car<br>3<br>1 |

| Shep Garner         1         11         7         3         22           Tony Carr         8         11         19           Lamar Stevens         8         6         14           Mike Watkins         4         2         6           Josh Reaves         3         3         3           Jamari Wheeler          1         1           Nazeer Bostick          1         1           Julian Moore         1         1         1           Satchel Pierce          1         1 | SCORING        | 14-15 | 15-16 | 16-17 | 17-18 | Car             |
|--|----------------|-------|-------|-------|-------|-----------------|
| Lamar Stevens       8       6       14         Mike Watkins       4       2       6         Josh Reaves       3       3         Jamari Wheeler        1       1         Nazeer Bostick        1       1         Julian Moore       1       1       1   | Shep Garner    | 1     | 11    | 7     | 3     | 22              |
| Mike Watkins       4       2       6         Josh Reaves       3       3         Jamari Wheeler        1       1         Nazeer Bostick        1       1         Julian Moore       1       1       1  | Tony Carr      |       |       | 8     | 11    | 19              |
| Josh Reaves         3         3           Jamari Wheeler          1         1           Nazeer Bostick          1         1           Julian Moore         1         1         1   | Lamar Stevens  |       |       | 8     | 6     | 14              |
| Jamari Wheeler          1         1           Nazeer Bostick          1         1           Julian Moore         1         1         1   | Mike Watkins   |       |       | 4     | 2     | 6               |
| Nazeer Bostick 1 1<br>Julian Moore 1 1   | Josh Reaves    |       |       | 3     |       | 3               |
| Julian Moore 1 1   | Jamari Wheeler |       |       |       | 1     | 1               |
|  | Nazeer Bostick |       |       |       | 1     | 1               |
| Satchel Pierce 1 <sup>V1</sup>   | Julian Moore   |       | 1     |       |       | 1               |
|  | Satchel Pierce |       |       |       |       | 1 <sup>∨⊤</sup> |

| REBOUNDING      | 14-15 | 15-16 | 16-17 | 17-18 | Car |
|-----------------|-------|-------|-------|-------|-----|
| Mike Watkins    |       |       | 21    | 13    | 34  |
| Lamar Stevens   |       |       | 7     | 5     | 12  |
| Tony Carr       |       |       | 7     | 2     | 9   |
| Shep Garner     | 2     | 4     | 2     |       | 8   |
| Julian Moore    |       | 5     | 2     |       | 7   |
| Josh Reaves     |       | 2     | 2     | 2     | 6   |
| Jamari Wheeler  |       |       |       | 2     | 2   |
| Deivis Zemaulis |       | 1     |       |       | 1   |

| ASSISTS        | 14-15 | 15-16 | 16-17 | 17-18 | Car |
|----------------|-------|-------|-------|-------|-----|
| Shep Garner    | 12    | 22    | 6     | 2     | 42  |
| Tony Carr      |       |       | 23    | 15    | 38  |
| Josh Reaves    |       | 9     | 6     | 5     | 20  |
| Lamar Stevens  |       |       | 2     | 1     | 3   |
| Jamari Wheeler |       |       |       | 3     | 3   |
| Julian Moore   |       | 2     |       |       | 2   |
| Mike Watkins   |       |       | 1     |       | 1   |

| BLOCKS         | 14-15 | 15-16 | 16-17 | 17-18 | Car |
|----------------|-------|-------|-------|-------|-----|
| Mike Watkins   |       |       | 27    | 20    | 47  |
| Julian Moore   | 3     | 5     | 5     | 1     | 16  |
| Josh Reaves    |       | 6     | 5     |       | 11  |
| Lamar Stevens  |       |       | 5     | 5     | 10  |
| Tony Carr      |       |       | 1     |       | 1   |
| Nazeer Bostick |       |       | 1     |       | 1   |

| STEALS         | 14-15 | 15-16 | 16-17 | 17-18 | Car |
|----------------|-------|-------|-------|-------|-----|
| Josh Reaves    |       | 10    | 18    | 9     | 37  |
| Shep Garner    | 8     | 15    | 8     | 2     | 33  |
| Lamar Stevens  |       |       | 7     | 3     | 10  |
| Jamari Wheeler |       |       |       | 9     | 9   |
| Tony Carr      |       |       | 4     | 3     | 7   |
| Mike Watkins   |       |       | 5     | 2     | 7   |
| Nazeer Bostick |       |       | 2     | 2     | 4   |
| Julian Moore   |       | 2     |       |       | 2   |

\*Penn State freshman record

#### THREES HIGHER

The Nittany Lions had their highest three-point field goal total in the Patrick Chambers' era with 14 against Coppin State, one shy of the program-record 15 (Hartford, 2008; Purdue 2001).

When Penn State had 12 three-pointers at lowa (12/2/17), it was the highest total for the Nittany Lions in a Big Ten game since connecting on 14 vs. Northwestern in the BJC during the 2004-05 season. It also matched the high mark for threes in a conference road game, previously recorded at Northwestern on February 8, 1998.

Since the 2011-12 season, Penn State has had 33 games with nine or more three-point field goals and since 2015-16 has registered 14 games with 10 or more three-point field goals.

Here's a look at the Nittany Lions' highest single-game totals since 2011-12:

| No.           | Opponent                 | Date     |  |  |  |
|---------------|--------------------------|----------|--|--|--|
| 1. 14         | vs. Coppin State         | 12/30/17 |  |  |  |
| 2. 13         | vs. St. John's           | 12/18/16 |  |  |  |
| 3. 12         | at Iowa *                | 12/2/17  |  |  |  |
| 4. 11         | at Ohio State *          | 1/25/18  |  |  |  |
| 11            | Indiana (3ot) *          | 2/1/17   |  |  |  |
| 11            | Colgate                  |          |  |  |  |
| 11            | Nebraska *               | 0/05/40  |  |  |  |
| 11            | Youngstown State         | 11/23/11 |  |  |  |
| 9. 10         | 12x, last vs. Binghamton | 12/19/17 |  |  |  |
|               | 13x, last at Maryland *  |          |  |  |  |
| *Big Ten game |                          |          |  |  |  |

#### **ACCURACY, TOO**

Three of the top five 3-point field goal percentages in the Chambers' era have occurred in 2017-18, including the school record 78.6 percent (11-14) at Ohio State (1/25/18).

The 78.6 percent is the highest in the Big Ten this season, best in a conference game and is the second-highest in NCAA D-1 this season behind only Evansville (12-15, 80%) at Bowling Green (12/5/2017).

| _ |    | Pct. | 3FG-A | Opponent       | Date     |
|---|----|------|-------|----------------|----------|
|   | 1. |      |       | at Ohio State  |          |
|   | 2. | 58.8 | 10-17 | Binghamton     | 12/19/18 |
|   | 3. | 56.5 | 13-23 | vs. St. John's | 12//16   |
|   | 4. | 53.5 | 8-14  | Bucknell       | 11/28/14 |
|   | 5. | 52.2 | 12-23 | at Iowa        | 12/2/17  |

<sup>\*</sup> Penn State single-game record

#### **EVERY DAY OF THE WEEK**

Penn State's 2017-18 schedule has the Nittany Lions playing at least one scheduled basketball game on every day of the week during the 2017-18 season, including, for the first time, Big Ten games that span the week. The Nittany Lions played their first Thursday game of the season at Ohio State January 25 (W. 82-79). Penn State played host to Northwestern for its first-ever Friday night conference home game vs. Northwestern January 5 (W, 78-63).

#### AND FIVE TIMES ON SUNDAY

Five Nittany Lion games are slated for Sundays, with two wins during the nonconference portion of the schedule over Farleigh Dickinson (11/12) in the BJC and at George Mason (12/17). The remaining three Sunday games are against league opponents, take place in February, and all are on the road (2/11 at IIlinois, 2/18 at Purdue and 2/25 at Nebraska).



#### **NEW FACES, THE SEQUEL**

Coach Patrick Chambers and the Penn State Men's Basketball program welcomed new Nittany Lions Myles Dread and Rasir Bolton to the family on November 8 when the pair signed their National Letters of Intent to enroll at Penn State and play for the Nittany Lions. The full press release is available here: gopsu.info/MBBDreadBolton.

#### **PENN STATE CAREER** 20-PLUS POINT GAMES

#### Shep Garner (17)

30 at Boston College, 12/2/2015 26 vs. Columbia, 11/17/2017

26 vs. Colorado, 12/22/2015

25 vs. Albany, 11/11/2016

25 vs. Ohio State, 3/10/2016

24 vs. Rutgers, 2/4/2017

22 at Northwestern, 1/20/18

22 vs. Illinois, 3/6/2016

22 at Michigan State, 2/28/2016

22 vs. Nebraska, 2/25/2016

22 vs. Michigan (MSG), 1/30/2016

22 at George Washington, 12/8/2015

21 vs. St. John's, 12/18/2016

20 vs. Minnesota, 1/5/2016

20 vs. Cincinnati, 11/20/2016

20 vs. Ohio State, 2/28/2017

20 at Rutgers, 2/20/2016

#### Tony Carr (15)

33 vs. Minnesota (ot), 1/15/2018 ## 33 vs. Campbell, 11/10/2017

31 vs. Texas A&M. 11/21/2017 \*\*

29 at N.C. State, 11/29/2017

28 at Ohio State, 1/25/2018 28 at Indiana, 1/9/2018 \*\*

24 vs. Indiana, 1/18/2017 >>

23 at Indiana (3ot), 2/1/2017

21 vs. Coppin State, 12/30/2017

21 vs. Purdue, 2/21/2017

21 vs. Ohio State, 2/28/2017

20 vs. Fairleigh Dickinson, 11/12/2017

20 at Minnesota, 2/25/2017

20 vs. Duke, 11/19/2016

20 vs. Duquesne, 11/13/2016 >>

#### Lamar Stevens (12)

30 vs. Northwestern, 1/5/2018

26 vs. Nebraska, 1/12/2018

26 at Indiana (3ot), 2/1/2017 >>

25 vs. Montana, 11/15/2017

25 vs. Texas A&M, 11/21/2017 \*\*

25 vs. Maryland, 2/7/2017

24 vs. Duguesne, 11/13/2016 >>

23 at George Mason, 12/17/17

22 at Iowa, 12/2/2017

21 at Illinois, 2/11/2017

20 at Indiana, 1/9/2018 \*\*

20 vs. Morgan State, 12/21/2016

#### Mike Watkins (4)

22 vs. Wisconsin, 12/4/2017

20 vs. Minnesota (ot), 1/15/2018 ##

20 vs. Nebraska, 1/12/2018 ^^

20 at George Washington, 11/26/2016

#### Josh Reaves (2)

25 at Iowa, 3/5/2017

22 vs. Northwestern, 12/27/2016

## Carr & Watkins scored 20+ points in same game, 2017-18

^^ Stevens & Watkins scored 20+ points in same game, 2017-18

\*\* Carr & Stevens scored 20+ points in same game, 2017-18

>> Carr & Stevens scored 20+ points in same game 2016-17

#### **PENN STATE CAREER 30-PLUS POINT GAMES**

#### Tony Carr (3)

33 vs. Minnesota (ot), 1/15/2018

33 vs. Campbell. 11/10/2017

31 vs. Texas A&M, 11/21/2017

#### Shep Garner (1)

30 at Boston College, 12/2/2015

#### Lamar Stevens (1)

30 vs. Northwestern, 1/5/2018

#### NITTANY LIONS RECORD WHEN

| NITTANY LIONS RECORD                               | WHEN        |
|--|-------------|
| At home  | 11-3        |
| On road  | 3-4         |
| Neutral<br>vs. Top-25 teams                        | 1-1<br>0-1  |
| Leading at the half                                | 15-3        |
| Trailing at the half                               | 0-5         |
| Lead w/ 5:00 to play                               | 14-2        |
| Trail w/ 5:00 to play Tied w/ 5:00 to play         | 0-5<br>1-1  |
| In overtime(s)                                     | 1-1         |
| Wearing white (at home)                            | 10-2        |
| Wearing white (as visiting team)                   | 0-1         |
| Wearing gray                                       | 0-1         |
| Wearing blue Wearing pink and black                | 4-4<br>1-0  |
| -  |             |
| Game decided by 1-5 pts Game decided by 6-10 pts   | 3-3<br>0-3  |
| Game decided 11-15 pts                             | 5-2         |
| Game decided by 16+ pts                            | 7-0         |
| PSU scores < 60 points                             |             |
| PSU scores 60-69 pts<br>PSU scores 70-79 pts       | 1-3<br>7-3  |
| PSU scores 80-89 pts                               | 7-2         |
| PSU scores 90+ pts<br>PSU scores 100+ pts          |             |
|  |             |
| Opp. scores < 60 pts Opp. scores 60-69 pts         | 8-0<br>3-1  |
| Opp. scores 70-79 pts                              | 4-4         |
| Opp. scores 80-89 pts                              | 0-1         |
| Opp. scores 90-99 pts Opp. scores 100+ pts         | 0-2         |
| 1 PSU player scores 10+                            |             |
| 2 PSU players score 10+                            | 1-2         |
| 3 PSU players score 10+                            | 5-4         |
| 4 PSU players score 10+<br>5 PSU players score 10+ | 4-1<br>4-1  |
| 6 PSU players score 10+                            | 1-0         |
| PSU outrebounds opp.                               | 12-2        |
| Opp. outrebounds PSU                               | 3-5         |
| Rebounds are equal                                 |             |
| PSU has more turnovers Opp. has more turnovers     |             |
| Turnovers are equal                                | 2-0         |
| FG% over 40%                                       | 13-7        |
| FG% less than 40%                                  | 2-1         |
| Opp. FG% over 40% Opp. FG% less than 40%           | 5-8<br>10-0 |
| PSU outshoots opp.                                 |             |
| Opp. outshoots PSU                                 | 2-5         |
| In November  | 6-2         |
| In December<br>In January                          | 5-2<br>4-4  |
| to Established                                     |             |
| In March   |             |
| On Sunday  | 2-0         |
| On Monday On Tuesday                               | 1-2<br>1-3  |
| On Tuesday<br>On Wednesday                         | 1-1         |
| On Thursday  | 1-0         |
| On Friday<br>On Saturday                           |             |
| <u> cataraay</u>                                   | 7-1         |



#### THE "CLIMB" CONQUERED

Coach Patrick Chambers led more than 20 members of the "Legion of Blue" student section, the Nittany Lion mascot, media and staff members to the top of Mount Nittany in September.

Tied into the Nittany Lions' social media hashtag #ClimbWithUs, the hike covered 1.2 miles round trip and reached an elevation of 1,900 feet. The top of Mount Nittany offers views of the Bryce Jordan Center, Beaver Stadium, the University Park campus and State College.

To date, Penn State has played five games on Fridays with a 4-1 record and four games on both Tuesdays (1-3) and Saturdays (3-1).

#### **CENTENNIAL GAMES**

On a team dominated with youth, two Nittany Lions have eclipsed the century mark for games played. Graduate student Julian Moore reached the 100-game milestone at the end of the 2016-17 season and now has played in 125 games which is 25th on the NCAA Division I active career leaders list.

Senior Shep Garner played in his 100th game as a Nittany Lion in the season opener vs. Campbell and is now at 122.

#### STAYING ON TOP

Mike Watkins not only set the Penn State freshman mark for rebounds, he also claimed the top spot for career field goal percentage at 59.0 percent following his rookie campaign. With an accuracy of 68.2 from the field so farthis season, Watkins has moved to a 63.1 field goal percentage for his career.

Watkins just reached the minimum for number of field goals made to qualify for the NCAA Division I career leaders list and is ranked fourth.

#### PENN STATE CAREER FG PERCENTAGE

|    | PCT  | -GM | FGA |                            |
|----|------|-----|-----|----------------------------|
| 1. | 63.1 | 246 | 390 | Mike Watkins, 2016-present |
| 2. | 58.3 | 539 | 924 | Jarrett Stephens, 1996-00  |
| 3. | 54.6 | 301 | 551 | Andrew Jones, 2008-11      |
| 4. | 54.2 | 162 | 299 | Sasa Borovnjak, 2009-13    |
| 5. | 53.9 | 489 | 907 | Ed Fogell, 1986-90         |

#### TAKING ANOTHER TOP SPOT

Watkins' season field goal percentage of 68.2 (118-173) would also give him the top spot on the Nittany Lions' season percentage chart.

In January games, Watkins has gone 45-64 from the field for a 70.3 field goal percentage.

#### PENN STATE SEASON FG PERCENTAGE

|    | PCT F | GM  | FGA |                        |
|----|-------|-----|-----|------------------------|
| 1. | 68.2  | 118 | 173 | Mike Watkins, 2018     |
| 2. | 64.0  | 165 | 258 | Jarrett Stephens, 1998 |
| 3. | 62.6  | 67  | 107 | Eric Carr, 1992        |
| 4. | 60.8  | 191 | 314 | Ed Fogel, 1990         |
| 5. | 60.3  | 70  | 116 | Brandon Hassell, 2007  |
| 6. | 60.1  | 131 | 218 | Frank Brickowski, 1981 |
| 7. | 59.0  | 128 | 217 | Mike Watkins, 2017     |

#### **SWAT-KINS**

With his second of four blocks against Rider, Mike Watkins moved into the No. 3 spot on Penn State's career blocked shots list. The Philadelphia, Pa., native, who contributed 90 blocked shots to Penn State's record team total of 182 in 2016-17, now has 153 for his career. Among the NCAA Division I active career leaders, he is fifth with 2.78 per game and his 153 total ranks 21st.

#### **CAREER BLOCKED SHOTS**

|    | BLK | BPG  | i e e e e e e e e e e e e e e e e e e e |
|----|-----|------|---|
| 1. | 428 | 3.8  | Calvin Booth, 1995-99                   |
| 2. | 191 | 2.3  | John Amaechi, 1993-95                   |
| 3. | 153 | 2.78 | Mike Watkins, 2017-present              |

#### **BLOCK PARTY**

Redshirt sophomore Mike Watkins has 63 of the Nittany Lions' 131 blocked shots on the year, a total that has Penn State ranked 10th nationally for total blocked shots and 14th for blocked shots per game (5.7).

His 2017-18 numbers place him 12th nationally with 63 blocks and 2.78 per game (No. 13).

#### **GARNER APPROACHING TOP 10**

Shep Garner's 22 points at Northwestern put the senior guard from Chester, Pa., over the 1,400-point mark for career points. Garner needs just 37 points to move into the top 10 of Penn State's all-time scoring list. He currently has 1,422 career points with 14 at Ohio State and has moved up 10 spots this season after finishing his junior season at No. 21.

|     | PTS   | FGM | 3FG | FTM |                           |
|-----|-------|-----|-----|-----|---------------------------|
| 1.  | 2,213 | 722 | 317 | 452 | Talor Battle, 2008-11     |
| 2.  | 2,138 | 738 |     | 662 | Jesse Arnelle, 1952-55    |
| 3.  | 1,986 | 615 | 308 | 448 | Joe Crispin, 1998-01      |
| 10. | 1,459 | 532 | 172 | 224 | Tom Hovasse, 1986-89      |
| 11. | 1,422 | 466 | 282 | 208 | S.Garner, 2014-present    |
| 12. | 1,372 | 539 | 6   | 288 | Jarrett Stephens, 1996-00 |

#### FOR THREEEEEEE.....

Garner is also moving up the Nittany Lions' rankings for career three-point field goals made. Garner connected on 82 treys in 2016-17, which placed him 10th on the single-season list. With for 282 in his career, Garner has a hold on the No. 4 spot. He also ranks fourth for Penn State in all-time attempts with 762. With his 282 career made three-pointers, Garner ranks seventh on the NCAA D-I active career leader list.

#### **CAREER 3-POINT FIELD GOALS**

|    | 3FG | 3FGA | PCT  |                           |
|----|-----|------|------|---------------------------|
| 1. | 332 | 829  | 40.0 | Pete Lisicky, 1994-98     |
| 2. | 317 | 930  | 34.1 | Talor Battle, 2008-11     |
| 3. | 308 | 885  | 34.8 | Joe Crispin, 1998-2001    |
| 4. | 280 | 762  | 36.7 | Shep Garner, 2014-present |

#### **REAVES, PRINCE OF THIEVES**

Junior Josh Reaves currently ranks in the NCAA top 50 individually for total steals (44th-42) and top 20 for steals per game (16th-2.33). His defensive contributions have helped Penn State to a No. 21 national ranking in total steals and No. 37 spot in steals per game.

With four steals against Rutgers, Reaves is now 10th on Penn State's all-time steals list with 138. His 1.86 career per game average places him 17th on the NCAA list of active career leaders.

Reaves had 60 steals in 2016-17, a total just on the outside of Penn State's single-season chart at 11th, quite an accomplishment since Reaves missed six games to start the season.

#### **DOUBLING UP, AGAIN**

Josh Reaves (10 pts, 13 rebounds) and Lamar Stevens (10 pts, 11 reb) recorded the latest instance of two Nittany Lions with double-doubles in the same game vs. Rider (12/22). Stevens and Watkins teamed up for the feat at George Mason (12/17). Penn State now has had 33 instances of two players recording double-doubles in the same game.

The double-double statistics date back to the 1976-77 season and in that time period, only one known game with three players with double-doubles has occurred. Carvin Jefferson (16 pts, 10 reb), Steve Kuhn (14 pts, 11 reb) and Chris Ericksen (14 pts, 19 reb) all had double-doubles vs. Memphis State (12/17/1976).

#### MINUTE BY MINUTE

An injury at the end of 2016-17 sidelined sophomore guard Nazeer Bostick for the remainder of the season, just as his minutes on the floor were increasing. Bostick has three starts, has been first off the bench in seven games and has connected on five threes this season.

#### NCAA / Big Ten Statistical Rankings top 80 // games through 1-29-2018

| top 80 // games throu                  | ıgh 1- | 29-2018      |            |  |
|--|--------|--------------|------------|--|
| TEAM                                   |        | NCAA<br>Rank | BT<br>Rank |  |
| Total Blocks                           | 131    | 10           | 5          |  |
| Blocked Shots Per Game                 |        |              |            |  |
| Total Steals                           |        |              |            |  |
| Steals Per Game                        | 7.8    | 38           | 1          |  |
| 3-Point Field Goal Pct.                | 38.4   | 52           | 4          |  |
| Scoring Margin                         |        |              |            |  |
| Scoring Defense                        |        |              |            |  |
| Total Rebounds                         |        |              |            |  |
| Field Goal Percentage Defense          |        |              |            |  |
| Rebound Margin                         |        |              |            |  |
| Field Goal Percentage                  | 47.0   |              |            |  |
| INDIVIDUAL                             |        | NCAA         | ВТ         |  |
| Field Goal Percentage Mike Watkins     | 68.2   | 4            | 2          |  |
| Defensive Rebounds Per Game            |        |              |            |  |
| Mike Watkins                           | 7.95   | 6            | 1          |  |
| Total Blocks<br>Mike Watkins           | 63     | 12           | 3          |  |
| Blocked Shots Per Game<br>Mike Watkins | 2.86   | 13           | 2          |  |
| Assist to Turnover Ratio Josh Reaves   | 3.10   | 19           | 6          |  |
| Total Rebounds<br>Mike Watkins         |        |              |            |  |
| Steals Per Game<br>Josh Reaves         | 2.33   | 16           | 1          |  |
| Rebounds Per Game<br>Mike Watkins      | 10.1   | 18           | 2          |  |
| Double Doubles<br>Mike Watkins         |        |              |            |  |
| 3-pt. FG Made<br>Shep Garner           | 66     | 31           | 1          |  |
| Total Steals                           |        |              |            |  |
| Jamari Wheeler<br>Josh Reaves          | 40     | 57           | 2          |  |
| 3-pt. FG Made Per Game<br>Shep Garner  | 2.87   | 53           | 1          |  |
| Dointo Dor Como                        |        |              |            |  |
| Tony Carr                              | 19.2   | 61           | 2          |  |
| 3-pt. FG Percentage<br>Shep Garner     | 41.5   | 58           | 4          |  |
| Total Points Tony Carr                 | 404    | 79           | 3          |  |
|  |        |              |            |  |



#### **BASKETBALL IN THE BAHAMAS**

Penn State traveled to the Bahamas for its foreign tour trip during the summer of 2017. While the Nittany Lions went 2-0 on their trip, including a double-overtime thriller in the first contest, they also got to experience some of the activities and culture of the islands. Coach Chambers, staff members and several players conducted a clinic on a nearby island on one of the first days after arrival.

NCAA champion, Olympian and Penn State alumnus Mike Sands, who now serves as the president of the Bahamas Association of Athletic Associations, was on hand for in the Nittany Lions' first win and visited with members of the coaching staff after the game.

An afternoon of snorkeling off the coast was scheduled as a break from practices and games and the team also met a group of elaborately costumed Junkanoo musicians playing traditional rhythms with trumpets, drums and percussion instruments.

The Philadelphia, Pa., native had his first career start against Columbia (11/17) and played a career-high 35 minutes, producing 10 points and a career-best eight rebounds. Against Pittsburgh, he had 10 points with four assists and four steals with no turnovers. He shared the team scoring lead with Jamari Wheeler with 14 points against Oral Roberts (11-24).

Bostick had consecutive games recording his Big Ten career best in points with eight vs. Minnesota and tying that total with eight at Northwestern.

Coach Patrick Chambers noted in his media availability session January 26 that Bostick has been an all-star in his role.

#### KING WHEELER

Freshman Jamari Wheeler has provided a spark for the Nittany Lions, playing in all 23 games, averaging 18.1 minutes per game this season and earning three-straight starts against Nebraska, Minnesota and at Northwestern. He is second in the Big Ten with 38 steals behind teammate Josh Reaves after leading that category two weeks ago. He is ranked nationally ranking of 57th and his 1.74 steals per game of 91st.

The Live Oak, Fla., native tied his career-best with seven rebounds vs. Coppin State and had a career-best and team season-high six steals at George Mason. In Big Ten play, he has had two games with four points and had a league

game career-best with five rebounds vs. Nebraska.

Wheeler has led the Nittany Lions in steals nine times this year with team-leading totals in assists three times, rebounds twice and scoring once.

#### **CARR'S FRESHMAN 26**

Tony Carr scored in double figures 26 times during his freshman season -- another Penn State rookie record to his credit. In addition to his 139 assists in 2016-17, he topped Jesse Arnelle (23) for most games with 10 or more points in a freshman season.

#### **CARR'S FRESHMAN 28**

When Carr was asked during media day if he had gained 28 pounds in the offseason, the Philadelphia, Pa., native was quick to quip that he gained 28 pounds of *muscle* to his frame, now weighing in, literally, at 204 for his sophomore season.

#### PHILLY SIX NOW SEVEN

With the addition of freshman John Harrar from Wallingford, seven Nittany Lions on the 2017-18 roster hail from the Philadelphia area. Nazeer Bostick, Tony Carr, Shep Garner and Lamar Stevens represent Roman Catholic High School. Mike Watkins is from The Phelps School and Julian Moore is from Germantown Academy.

#### **THE WINS**

Penn State now has 15 or more wins in five straight years -- a first for the Nittany Lion program. Prior to the 2013-17\* seasons under Coach Patrick Chambers, the Nittany Lions had not previously reached at least 15 wins in four-consecutive seasons since joining the Big Ten Conference.

The Lions also have at least eight regular-season, nonconference wins in each of Chambers' seven seasons with 10 in 2017-18.

| Season  | Overall Wins |
|---------|--------------|
| 2017-18 | 15           |
| 2016-17 | 15           |
| 2015-16 | 16           |
| 2014-15 | 18           |
| 2013-14 | 16           |

\* Prior to 2013-17, last time 15 or more wins in four-straight seasons was 1988-89 through 1991-1992.

#### **B1G WINS**

Penn State won a combined 13 Big Ten games in back-to-back seasons for just the seventh time in 25 years of Big Ten play. The Nittany Lions have had at least six league wins in consecutive years just three times previously. (93-95, 94-96 and 07-09).

Penn State's January 1, 2017 win over Rutgers marked its earliest Big Ten win since the 2010-2011 season prior to the December 2, 2017 win at Iowa in 2017-18.

#### REGISTRATION FOR ALUMNI WEEKEND NOW OPEN

Long-time Equipment Manager Mitch Stover to Serve as Honorary Captain for Iowa Game



The Penn State men's basketball program will celebrate alumni weekend Friday-Saturday, February 2-4, 2018. Mitch Stover, who has served as the equipment manager for the Nittany Lion basketball program for 23 years, has been selected as the honorary captain for the Penn State-lowa game on February 3. All former Penn State men's basketball student-athletes and their families are invited back to campus for this fun-filled weekend.

"I have been blessed and honored to have worked with this team and in this athletics department," said Stover, who is planning on retiring at the end of this season. "It has been a privilege to have been a part of this incredible University for more than 36 years."

In addition to the game, a full slate of events is scheduled for the weekend with a Friday evening social, Saturday pre-game event in

the Bryce Jordan Center, alumni pickup game, the Lady Lions game vs. Michigan State on Feb. 4, and other activities. Tipoff for the Iowa game will be announced closer to the date of the contest, but will be either 6 p.m. or 8 p.m. Final event times will be determined once game time is set.

"Having our alumni back on campus is always a great experience," said Coach Patrick Chambers. "This year is even more special in that we all have the opportunity to honor and thank Mitch Stover for his 20-plus years of selfless service to this program."

For additional information, weekend registration information and to receive codes for the guaranteed hotel rate at the Nittany Lion Inn or The Penn Stater, please contact Wendy Miller at wem4@psu.edu or 814-865-5494.

#### THE HEARTBREAKERS

The one-point loss to Ohio State at the BJC on February 28, 2017, was Penn State's seventh Big Ten game decided in overtime or by one possession during the 2016-17 season. Five of the 2016-17 conference losses were decided by five points or less: at Michigan (-3, 69-72); Indiana (-3, 75-78); Rutgers (-2, 68-70); Purdue (-4, 70-74 ot) and Ohio State (-1, 70-71).

#### **NITTANY LION RETURNS**

Penn State men's basketball coach Patrick Chambers announced in December 2017 that alumnus and four-year Nittany Lion letterman, Jarrett Stephens '00, will be working with the program as a consultant.

Stephens, who played from 1996-2000, will assist student-athletes in student development areas, which include life skills development, the transition from high school to college, life after college, and community engagement.

Stephens completed his Penn State career at No. 5 on the Nittany Lions' all-time scoring list with 1,372 career points and was eighth with 703 career rebounds. He held the top spot in career field goal percentage at 58.3 for 17 years until current redshirt sophomore forward Mike Watkins claimed the No. 1 spot following the 2016-17 season.

Penn State's first-ever consensus first-team All-Big Ten selection, Stephens was an All-Big Ten Tournament and All-NIT Finals pick as well as a USWBA All-Region choice. Following his collegiate career, Stephens played professionally for nearly a decade with teams in Europe and South America.

#### **SCORE BY THE NUMBERS**

Five of the six top scorers from a year ago return for Penn State in 2017-18, accounting for 77 percent of the team's total points last season. The 2016-17 freshm trio of Tony Carr (13.2 ppg), Lamar Stevens (12.7 ppg) and Mike Watkins (7.7 ppg) contributed nearly half of the points.

#### RETURNING FIREPOWER

Penn State is one of 16 teams in the nation that returned 70 percent or more of its scoring, rebounding and assists from 2016-17.

|                |      | 2016-1 | 7     |
|----------------|------|--------|-------|
|                | Pe   | rcenta | ges   |
| Team           | Pts  | Reb    | Assts |
| Bradley        | 96.8 | 95.8   | 98.4  |
| Colgate        | 93   | 93.5   | 90.1  |
| Cornell        |      |        |       |
| Hawai'i        | 71   | 75     | 77    |
| Idaho          | 84.8 | 74.6   | 81.5  |
| lowa           | 73.7 | 82     | 77    |
| Minnesota      | 87.1 | 91.8   | 90.9  |
| Navy           | 82   | 73     | 87    |
| No. Kentucky   | 77   | 84     | 84    |
| Oakland        | 82   | 82     | 82    |
| Penn State     | 80.8 | 87.8   | 81.8  |
| Saint Joseph's | 89   | 82     | 88    |
| Seton Hall     | 90.5 | 89.8   | 72    |
| SFA            | 75   | 84.1   | 70.7  |
| USC            | 97.9 | 96.6   | 99.3  |
| Wichita State  | 91.2 | 91.2   | 83.5  |



#### CHEWBACCA... THE NITTANY LION

When Nittany Lion basketball student-athlete Joonas Suotamo included in his profile information that his dream job would be "any part of the movie industry," he probably would have not believed he'd be playing one of the most recognizable roles of all time. When looking to cast for Chewbacca, Disney contacted the Finnish basketball team and found the perfect fit in Suotamo. The former forward is in two franchise movies, including the highest-grossing film (U.S.) of 2017 and ninth-highest grossing film of all time, "Star Wars: The Last Jedi," and "Solo: A Star Wars Story" opening May of 2018.

Check out this USA Today article to learn five things about Joonas Suotamo: <a href="mailto:gopsu.info/USAToday5ThingsAboutJoonas">gopsu.info/USAToday5ThingsAboutJoonas</a>. The 2008 Penn State film studies graduate was also featured in this Pittsburgh Post-Gazette article <a href="mailto:gopsu.info/PPG">gopsu.info/PPG</a> walkingcarpet.

#### **TOPS IN TURNOVERS**

Penn State led the Big Ten in forced turnovers in 2016-17. PSU opponents averaged 14.8 turnovers on the season and 14.5 in Big Ten play. Opponents had the same or more turnovers in all but four games.

#### **ROOKIE MAJORITY**

Penn State's 2016-17 season-opening lineup featured three players with freshman eligibility: Tony Carr, Lamar Stevens and Mike Watkins. It is the first time in program history three rookies have started in the season opener, and the first time at least three freshmen have started in any game since the final three games of the 2007-08 season.

The 2016-17 season opener was the third consecutive featuring at least one true freshman in the starting lineup with Josh Reaves starting last season and Shep Garner in 2014-15.

Chambers' starting five at Indiana included four players with sophomore eligibility and one senior. The last three games, the Nittany Lion starting five featured three sophomores, a freshman and a senior.

#### RANKED FOES TESTED IN BJC

Penn State won four-consecutive games against ranked teams in the Bryce Jordan Center: No. 21 Maryland (2/7/2017), No. 24 Minnesota (1/14/2017), No. 4 Iowa (2/17/16) and No. 22 Indiana (2/6/2016).

Seven of Chambers' nine wins over ranked teams have come in front of a home crowd at the BJC.

#### SHARE THE LOVE

Seven players led the team in scoring at least once in 2016-17 and six players combined for 24 outings with 20 or more points. According to research conducted by Memphis, Penn State, UMass and Memphis were the only schools with six players to tally at least 20 points in a game in 2016-17.

#### THE HOMESTAND

Penn State started the 2017-18 season with four homes games over the span of eight days -- all at the Bryce Jordan Center. This opening homestand is the longest in coach Patrick Chambers' tenure -- previously three to tipoff the 2011-12 season -- and matches Penn State's four-game homestand to open the 2010-11 campaign. The Nittany Lions started 2-0 with wins over Campbell (86-75), scoring the most points in a season opener since the 2000-01 campaign, and Fairleigh Dickinson, notable for Penn State as it broke the BJC record for steals in an individual men's game with 18.

The Nittany Lions defeated Montana as part of the Progressive Legends Classic University Park Regional to improve their record to 3-0. Penn State topped Oral Roberts November 24 to close the homestand at 4-0.

#### **NEW TO THE NITTANY LIONS**

Four teams, Oral Roberts, Binghamton, Campbell and Montana, were first-time opponents for Penn State. The Nittany Lions went 4-0 against first-time opponents after defeating Campbell in the opener and Montana and Oral Roberts in the Legends Classic University Park Regional games. Coach Chambers faced Binghamton four times at Boston University with now has a 5-0 record against the Bearcats after Penn State's December 19 win.

#### **NEW PLACES**

Penn State guard and alumnus Tim Frazier (2009-14), who spent the 2016-17 season with the NBA's New Orleans Pelicans, was acquired by the Washington Wizards on the eve of the league's 2017 draft. In his final 15 games of last season, he dished out 76 assists while only committing 10 turnovers. Nittany Lion D.J. Newbill inked a new contract for 2017-18 and will play with the NBL's New Zealand Sky City Breakers.

Other Nittany Lion alumni will compete for new teams this year as Talor Battle is now with Petrol Olimpja in Ljubljana, Slovenia and both Brandon Taylor (Jamtland, Sweden) and Donovan Jack (Bayer Giants Leverkusen) signed with new clubs in August.

## THE PENN STATE COACHES SHOW PRESENTED BY PEPSI

"The Penn State Coaches Show Featuring Patrick Chambers Presented by Pepsi" began this week with the program broadcast live on 40-plus affiliates and on LionVision on GoP-SUsports.com. Fans are welcome to attend in person or listen live on LionVision on GoPSUsports.com.

In addition to Chambers, "The Penn State Coaches Show" will include segments with various coaches from other Penn State teams and athletics administrators. Guests of "The Penn State Coaches Show Presented by Pepsi" will answer questions from fans at Primanti Bros. and online. Fans can submit questions at www. GoPSUsports.com/askthecoach.

Steve Jones, the radio play-by-play voice of the Nittany Lion basketball and football teams, is host of "The Penn State Coaches Show Presented by Pepsi" and will be joined by Roger Corey, who also hosts the Penn State Sports Network's football pre-game Tailgate Show. Jeff Tarman is the producer of the show.

"The Penn State Coaches Show Featuring Patrick Chambers Presented by Pepsi" can be heard live on stations throughout Pennsylvania as well as New York City. Games and all programs are available live and as encore broadcasts for free online on LionVision and on the GoPSUsports mobile app.

The Penn State Sports Network is syndicated by Penn State Sports Properties, a property of Learfield Sports.

Catch the encore presentations here:

Nov. 30 -- gopsu.info/MBBCoachesShow1130
Dec. 7 -- gopsu.info/MBBCoachesShow127
Dec. 14 -- gopsu.info/MBBCoachesShow1214
Dec. 21 -- gopsu.info/MBBCoachesShow1221
Jan. 4 -- gopsu.info/MBBCoachesShow14
Jan. 11 -- gopsu.info/MBBCoachesShow11118
Jan. 18 -- gopsu.info/MBBCoachesShow11818
Jan. 22 -- gopsu.info/MBBCoachesShow12218

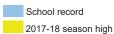
#### PENN STATE SPORTS NETWORK

More than 40 radio stations in Pennsylvania and New York will carry Nittany Lion Basketball games during the 2017-18 season. Radio announcer Steve Jones, in his 36th year with Penn State, will handle the play-by-play with USBWA Hall of Famer Dick Jerardi of the Philadelphia Daily News serving as analyst. Broadcasts begin 30 minutes prior to tip-off with the "Penn State Bookstore Pregame Show." Broadcasts conclude with the PA Propane Association Postgame Show post-game show featuring coach and player interviews, game statistics and scores from around the nation.

Broadcasts are also available on SiriusXM with channels for each game announced in game notes. A station carrying a partial schedule is denoted with an asterisk (\*).

| City/Market           | Station      | Signal       |
|-----------------------|--------------|--------------|
| Allentown/            |              |              |
| Bethlehem/            |              |              |
| Easton*               | WAEB         | 790-AM       |
| Altoona               | WVAM         | 1430-AM      |
| Apollo                | WAVL         | 910-AM       |
| Avoca                 | WILK         | 103.1-FM     |
| Bedford               | WAYC         | 1600-AM      |
| Bradford              | WAGL         | 103.9-FM     |
| Bradford              | WAGL         | 99.1-FM      |
| Clarion               | WCCR         | 92.7-FM      |
| Clearfield            | WCPA         | 900-AM       |
| Corry                 | WWCB         | 1370-AM      |
| Coudersport           | WAGL         | 103.9-FM     |
| Coudersport           | WAGL         | 99.1-FM      |
| Erie                  | WPSE         | 1450-AM      |
| Erie                  | WPSE         | 107.1-FM     |
| Greensburg            | WAVL         | 98.7-FM      |
| Harrisburg            | Sports Radio | 96.5-FM      |
| Harrisburg            | Sports Radio | 95.3-FM      |
| Harrisburg            | Sports Radio | 1400-AM      |
| Harrisburg            |              | 93.5-FM (HD) |
| Hazleton              | WKZN         | 1300-AM      |
| Kane                  | WAGL         | 103.9-FM     |
| Kane                  | WAGL         | 99.1-FM      |
| Lansdale              | WNPV         | 1440-AM      |
| Lebanon               | WLBR         | 1270-AM      |
| Lewistown             | WLIU         | 670-AM       |
| Lewistown             | WLIU         | 92.9-FM      |
| New York Metro*       | WVNJ         | 1160-AM      |
| Oil City              | WKQW         | 96.3-FM      |
| Oil City              | WKQW         | 1120-AM      |
| Philadelphia          | WNTP         | 990-AM       |
| Philadelphia          |              |              |
| (if conflicts on WNTP | ) WFIL       | 560-AM       |
| Pottsville            | WPPA         | 1360-AM      |
| Reading               | WIOV         | 1240-AM      |
| Reading               | WIOV         | 98.5-FM      |
| Scranton              | WBZU         | 910-AM       |
| Smethport             | WAGL         | 103.9-FM     |
| Smethport             | WAGL         | 99.1-FM      |
| State College         | WQWK         | 1450-AM      |
| Sunbury               | WKOK         | 1070-AM      |
| Towanda               | WTTC         | 1550-AM      |
| Troy                  | WTZN         | 1310-AM      |
| Tyrone                | WTRN         | 1340-AM      |
| Tyrone                | WTRN         | 100.7-FM     |
| Wilkes-Barre          | WILK         | 980-AM       |
| Williamsport          | WRAK         | 1400-AM      |
| York / Red Lion       | WGLD         | 1440-AM      |
|                       |              |              |

|                                       |                    | 201                          | 7-1                   | 8 G                          | AM                   | E-B                     | Y-G                       | AM                   | Ε                       | COM                                | PARI               | S                   | 01                    | IS                 |                      |                         |                 |   |
|---------------------------------------|--------------------|------------------------------|-----------------------|------------------------------|----------------------|-------------------------|---------------------------|----------------------|-------------------------|------------------------------------|--------------------|---------------------|-----------------------|--------------------|----------------------|-------------------------|-----------------|---|
| <b>Team</b> Campbell Penn State       | Result W 86-75     | <b>FG-A</b> 25-62 24-65      | <b>Pct.</b> .403 .369 | <b>3FG-A</b><br>6-23<br>5-19 | Pct.<br>.261<br>.263 | <b>FT-A</b> 19-23 33-41 | Pct.<br>.826<br>.805      | <b>O</b><br>11<br>15 | <b>D</b><br>26<br>29    | <b>Tot</b><br>37<br>44 +7          | <b>PF-DQ</b> 27 24 | <b>A</b><br>8<br>11 | <b>TO</b> 18 14       | <b>B</b><br>8<br>4 | <b>S</b> 5 8         | 1H 2H<br>28 47<br>36 50 | <b>OT F</b> 7 8 | 5                                       |
| Fairleigh Dickinson<br>Penn State     | W 81-57            | 20-47<br>30-67               | .426<br>.448          | 5-10<br>4-16                 | .500<br>.250         | 12-18<br>17-22          | .667<br>.773              | 4<br>18              | 22<br>24                | 26<br>42 +16                       | 21<br>18           | 11<br>17            | 31<br><mark>23</mark> | 3<br>5             | 8<br><mark>18</mark> | 29 28<br>45 36          | 5<br>8          |   |
| Montana<br>Penn State                 | W 70-57            | 22-56<br>25-50               | .393<br>.500          | 6-21<br>6-12                 | .286<br>.500         | 7-15<br>14-24           | .467<br>.583              | 10<br>4              | 24<br>28                | 34<br>32 -2                        | 22<br>15           | 9<br>12             | 15<br>15              | 5<br>9             | 9                    | 29 28<br>24 36          | 5<br>7          |   |
| Columbia<br>Penn State                | W 79-65            | 23-59<br>27-65               | .390<br>.415          | 8-19<br>7-23                 | .421<br>.304         | 11-12<br>18-22          | .917<br>.818              | 8<br>14              | 25<br>28                | 33<br>42 +9                        | 17<br>14           | 12<br>11            | 20<br>13              | 4<br>7             | 3<br>10              | 35 30<br>38 41          | 6<br>7          | 9 +14                                   |
| Penn State<br>Pittsburgh              | W 85-54            | 34-59<br>18-58               | .576<br>.310          | 9-22<br>10-29                | .409                 | 8-18<br>8-14            | .444<br>.571              | 10<br>10             | 32<br>.22               | 42<br>32 +10                       | 15<br>             | 16<br>11            | 11<br>14              | 5<br>0             | 10<br>5              | 47 38<br>21 33          | 8<br>5          | 4 +31                                   |
| Penn State<br>#16/19 Texas A&M        | L 98-87            | 31-61<br>33-54               | .508<br>.611          | 5-19<br>6-12                 | .263<br>.500         | 20-28<br>26-29          | .714<br>.897              | 9 9                  | 14<br>.27<br>           | 23<br>36 -13                       | 21<br>21           | 15<br>.18<br>       | 10<br>16              | 5<br>5             | 14<br>5<br>          | 40 47<br>42 56          | 8<br>9          | 8 +11                                   |
| Oral Roberts Penn State Penn State    | W 86-48            | 19-57<br>32-57<br>29-67      | .333<br>.561<br>.433  | 6-16<br>9-20<br>5-13         | .375<br>.450<br>.385 | 4-7<br>13-19<br>15-23   | .571<br>.684<br>.652      | 14<br>11<br>20       | 16<br>.27<br>23         | 30<br>38 +8<br>43                  | 13<br>29           | 8<br>16<br>12       | 18<br>10<br>18        | 3<br>7<br>5        | 7<br>.14<br>8        | 19 29<br>38 48<br>30 48 | 4<br>8<br>7     | 6 +38                                   |
| at N.C. State Penn State              | L 78-85            | 25-57<br>28-64               | .439                  | 10-16<br>12-23               | .625                 | 25-37<br>9-11           | .676<br>.818              | 13<br>11             |                         | 35 +8<br>30                        | 21 22              | 14                  | 14                    |                    | 6<br>8               | 37 48<br>39 38          | 8<br>7          | 5 +7                                    |
| at Iowa * Wisconsin *                 | W 77-73            | 28-55<br>23-52               | .509                  | 4-12<br>5-11                 | .333                 | 13-21<br>13-19          | .619<br>.684              | 14<br>8              | <br>28                  | 39 -9<br>36                        | 15<br>23           | 16<br>13            | 18<br>10              | 64                 | 5<br>8               | 34 39<br>31 33          | 7<br>6          | 3 -4                                    |
| Penn State George Washington          | L 63-64            | 20-56<br>19-52               | .357<br>.365          | 2-14<br>2-15                 | .143                 | 21-25<br>14-20          | <mark>.840</mark><br>.700 | 10<br>6              | 24<br>19                | 34 -2<br>25                        | 16<br>13           | 12<br>5             | 11<br>16              | 13<br>5            | 6<br>7               | 25 38<br>19 35          | 6<br>5          | • |
| Penn State Penn State                 | W 74-54<br>W 72-54 | 29-60<br>28-57<br>20-54      | .483<br>.491<br>.370  | 7-16<br>6-19<br>0-14         | 438<br>.316<br>.000  | 9-16<br>10-16<br>14-17  | .563<br>.625<br>.824      | 15<br>8<br>9         | 27<br>28<br>23          | 42 <mark>+17</mark><br>36<br>32 +4 | 21<br>19<br>18     | 14<br>13<br>6       | 15<br>12<br>15        | <u>4</u><br>4<br>2 | 7<br>11<br>7         | 48 26<br>38 34<br>18 36 | 7<br>7<br>5     | 2                                       |
| at George Mason Binghamton Penn State | W 80-65            | 27-66<br>31-54               |                       | 9-23<br>10-17                | .391                 | 2-5<br>8-15             | .400                      | <br>13<br>9          | <del></del><br>18<br>27 | 31<br>36 +5                        | 18<br>18<br>10     | <br>11<br>17        | 15<br>17              | <del>2</del><br>4  | <u>'</u><br>8<br>7   | 36 29<br>39 41          | 6<br>8          | 5                                       |
| Rider<br>Penn State                   | L 70-71            | 26-64<br>26-62               | 406<br>.419           | 9-27<br>9-23                 | .333                 | 10-19<br>9-15           | .526<br>.600              | 10<br>10             | <del></del><br>30<br>32 | 40<br>42 +2                        | 20<br>19           | ::<br>11<br>16      | ::<br>12<br>13        | :<br>2<br>12       | :<br>5<br>7          | 31 40<br>35 35          | 7<br>7          | 1                                       |
| Coppin State<br>Penn State            | W 88-43            | 14-46<br>28-57               | .304<br>.491          | 6-20<br>14-28                | .300<br>.500         | 9-14<br>18-23           | .643<br>.783              | 4<br>11              | 20<br>30                | 24<br>41 +17                       | 18<br>11           | 8                   | 18<br>10              | 2<br>4             | 5<br>10              | 23 20<br>43 45          | 4<br>8          |   |
| Penn State<br>at Maryland *           | L 69-75            | 29-69<br>24-53               | .420<br>.453          | 9-26<br>4-13                 | .346<br>.308         | 2-4<br>23-34            | .500<br>.676              | 12<br>9              | 26<br>29                | 38<br>38 +/- 0                     | 24<br>12           | 20<br>13            | 6<br>5                | 3<br>1             | 4<br>2               | 34 35<br>30 45          | 6<br>7          |   |
| Northwestern * Penn State             | W 78-63            | 23-62<br>30-55               | .371<br>.545          | 11-28<br>3-13                | .393<br>.231         | 6-6<br>15-23            | 1.00<br>.652              | 10<br>12             | 17<br>28                | 27<br>40 +13                       | 21<br>11           | 11<br>15            | 15<br>16              | 2<br>8             | 8<br>9               | 34 29<br>41 37          | 6<br>7          |   |
| Penn State<br>at Indiana *            | L, 70-74           | 26-52<br>25-62               | .500<br>.403          | 6-14<br>6-27                 | .429<br>.222         | 12-18<br>18-22          | .667<br>.818              | 5<br>12              | 26<br>24                | 31<br>36 -5                        | 20<br>20           | 8<br>14             | 14<br>9               | 4<br>1             | 5<br>6               | 31 39<br>35 39          | 7<br>7          |   |
| Nebraska *<br>Penn State              | W, 76-74 ot        | 25-68<br>26-66               | .368<br>.394          | 9-26<br>7-20                 | .346<br>.350         | 15-24<br>17-24          | .625<br>.708              | 11<br>14             | 25<br>34                | 36<br>48 +12                       | 17<br>18           | 12<br>15            | 7<br>14               | 6<br>4             | 7<br>3               | 24 41<br>33 32          | 9 7<br>11 7     |   |
| Minnesota * Penn State                | L, 84-95 ot        | 35-66<br>33- <mark>74</mark> | .530<br>.446          | 10-17<br>7-22                | .588<br>.318         | 15-23<br>11-15          | .652<br>.733              | 9<br>8               | 36<br>26                | 45<br>34 -11                       | 14<br>18           | 12<br>12            | 12<br>4               | 3<br>5             | 2<br>8               | 41 33<br>37 37          | 21 9<br>10 8    |   |
| Penn State<br>at Northwestern *       | L, 61-70           | 22-43<br>28-65               | .512<br>.431          | 7-19<br>5-19                 | .368<br>.263         | 10-12<br>9-14           | .833<br>.643              | 6<br>16              | 19<br>16                | 25<br>32 -7                        | 18<br>17           | 11<br>16            | 14<br>7               | 6                  | 1<br>5               | 35 26<br>33 37          | 6<br>7          | 0 -9                                    |
| Penn State<br>at Ohio State *         | W, 82-79           | 28-48<br>28-50               | .583<br>.560          | 11-14<br>7-15                | .467                 | 15-20<br>16-16          |                           | 6<br>7               | 15<br>18<br>            | 21<br>25 -4                        | 13<br>16           | 10<br>12            | 10<br>11              | 1<br>4             | 2<br>5               | 38 44<br>37 42          | 8<br>7          | 9 +3                                    |
| Rutgers * Penn State                  | W, 60-43           | 16-51<br>24-55               | .314<br>.436          | 4-17<br>5-18                 | .235<br>278          | 7-9<br>7-12             | .778<br>.583              | 2<br>9               | 25<br>3                 | 27<br>42 +15                       | 15<br>13           | 10<br>12            | 16<br>16              | 3<br>5             | 7<br>7               | 23 20<br>28 32          | 4<br>6          |   |



## **2017-18 GAME-BY-GAME LEADERS**

|       | OPP.                | RESULT      | DBL<br>FIG | POINTS               | REBOUNDS             | ASSISTS            | BLOCKS              | STEALS                   |
|-------|---------------------|-------------|------------|----------------------|----------------------|--------------------|---------------------|--------------------------|
| 11/10 | CAMPBELL            | W, 86-75    | 2          | Carr (33)            | Carr (9)             | Carr (7)           | Stevens (2)         | Reaves (3)               |
| 11/12 | FAIRLEIGH DICKINSON | W, 81-57    | 5          | Carr (20)            | Reaves (9)           | Carr (7)           | Watkins (3)         | Reaves (4)               |
| 11/15 | MONTANA             | W, 70-57    | 3          | Stevens (25)         | Stevens (7)          | Garner/Wheeler (3) | Watkins (4)         | Stevens (2)              |
| 11/17 | COLUMBIA            | W, 79-65    | 5          | Garner (26)          | Watkins (14)         | Wheeler (4)        | Watkins (6)         | Garner/Wheeler (3)       |
| 11/20 | vs. Pittsburgh      | W, 85-54    | 6          | Carr (16)            | Stevens (8)          | Carr (5)           | Watkins (3)         | Bostick (4)              |
| 11/21 | vs. 16/19 Texas A&M | L, 87-98    | 2          | Carr (31)            | Stevens (7)          | Stevens (5)        | Stevens/Watkins (2  | ) Carr/Reaves (4)        |
| 11/24 | ORAL ROBERTS        | W, 86-48    | 4          | Bostick/Wheeler (14) | Wheeler (7)          | Carr (5)           | Watkins (3)         | Wheeler (5)              |
| 11/29 | at N.C. State       | L, 78-85    | 3          | Carr (29)            | Watkins (14)         | Reaves (5)         | Watkins (2)         | Wheeler (3)              |
| 12/2  | at lowa*            | W, 77-73    | 4          | Stevens (22)         | Watkins (7)          | Carr (9)           | Watkins (3)         | Reaves/Stevens (2)       |
| 12/4  | Wisconsin*          | L, 63-64    | 3          | Watkins (22)         | Carr (9)             | Reaves (5)         | Watkins (7)         | Carr/Garner (2)          |
| 12/9  | George Washington   | W, 74-54    | 5          | Carr (19)            | Watkins (12)         | Carr (4)           | Watkins (4)         | Reaves (3)               |
| 12/17 | at George Mason     | W, 72-54    | 3          | Stevens (23)         | Stevens/Watkins (12) | Reaves (4)         | Stevens/Watkins (2  | ) Wheeler (6)            |
| 12/19 | BINGHAMTON          | W, 80-65    | 5          | Stevens (16)         | Watkins (11)         | Carr (9)           | Watkins (3)         | Reaves (2)               |
| 12/22 | RIDER               | L, 70-71    | 5          | Garner (18)          | Reaves (13)          | Reaves (8)         | Watkins (4)         | Reaves (5)               |
| 12/30 | COPPIN STATE        | W, 88-43    | 4          | Carr (21)            | Wheeler (7)          | Reaves (7)         | Watkins (3)         | Reaves (5)               |
| 1/2   | at Maryland         | L, 69-75    | 3          | Watkins (17)         | Watkins (17)         | Carr (8)           | Watkins (2)         | Wheeler (3)              |
| 1/5   | NORTHWESTERN        | W, 78-63    | 3          | Stevens (30)         | Watkins (17)         | Carr/Wheeler (5)   | Watkins (4)         | Wheeler (3)              |
| 1/9   | at Indiana          | L, 70-74    | 3          | Carr (28)            | Watkins (12)         | Carr (2)           | Watkins (2)         | Watkins (2)              |
| 1/12  | NEBRASKA            | W, 76-74 ot | 3          | Stevens (26)         | Watkins (15)         | Carr (8)           | Moore (3)           | Bostick/Carr/Wheeler (1) |
| 1/15  | MINNESOTA           | L, 84-95 ot | 4          | Carr (33)            | Watkins (11)         | Carr, Garner (3)   | Stevens/Watkins (2) | Watkins/Wheeler (2)      |
| 1/20  | at Northwestern     | L, 61-70    | 2          | Garner (22)          | Watkins (8)          | Carr (6)           | Watkins (3)         | Wheeler (1)              |
| 1/25  | at 13/13 Ohio State | W, 82-79    | 4          | Carr (28)            | Stevens (6)          | Carr (5)           | Watkins (1)         | Bostick/Stevens (1)      |
| 1/27  | RUTGERS             | W, 60-43    | 3          | Carr (16)            | Watkins (19)         | Carr (4)           | Watkins (3)         | Reaves (4)               |

| 20               | )16· | -17 S  | TAR    | TERS    |         |     |
|------------------|------|--------|--------|---------|---------|-----|
| OPP.             | G    | G      | G/F    | F       | F/C     | Rec |
| Albany           | Carr | Garner | Samuel | Stevens | Watkins | 0-1 |
| Duquesne         | Carr | Garner | Banks  | Stevens | Watkins | 1-0 |
| GRAND CANYON     | Carr | Garner | Banks  | Stevens | Watkins | 2-0 |
| vs. Duke         | Carr | Garner | Banks  | Stevens | Watkins | 2-1 |
| vs. Cincinnati   | Carr | Garner | Banks  | Stevens | Watkins | 2-2 |
| COLGATE          | Carr | Garner | Banks  | Stevens | Watkins | 3-2 |
| @ Geo. Wash.     | Carr | Garner | Banks  | Stevens | Watkins | 4-2 |
| GA. TECH         | Carr | Garner | Banks  | Stevens | Watkins | 5-2 |
| WRIGHT ST.       | Carr | Garner | Banks  | Stevens | Watkins | 6-2 |
| GEO. MASON       | Carr | Garner | Banks  | Stevens | Watkins | 6-3 |
| vs. Pitt         | Carr | Garner | Reaves | Stevens | Watkins | 0-1 |
| @ St. John's     | Carr | Garner | Reaves | Stevens | Watkins | 1-1 |
| MORGAN ST.       | Carr | Garner | Reaves | Stevens | Watkins | 2-1 |
| N'WESTERN        | Carr | Garner | Reaves | Stevens | Watkins | 2-2 |
| @ Rutgers        | Carr | Reaves | Banks  | Stevens | Moore   | 1-0 |
| @ Michigan       | Carr | Reaves | Banks  | Stevens | Moore   | 1-1 |
| vs. Michigan St. | Carr | Garner | Reaves | Stevens | Moore   | 1-0 |
| MINNESOTA        | Carr | Garner | Reaves | Stevens | Moore   | 2-0 |
| INDIANA          | Carr | Garner | Reaves | Stevens | Moore   | 2-1 |
| @ Purdue         | Carr | Garner | Reaves | Stevens | Watkins | 2-3 |
| @ Wisconsin      | Carr | Garner | Reaves | Stevens | Moore   | 2-2 |
| ILLINOIS         | Carr | Garner | Reaves | Stevens | Moore   | 3-2 |
| @ Indiana        | Carr | Garner | Reaves | Stevens | Moore   | 3-3 |
| RUTGERS          | Carr | Garner | Reaves | Stevens | Moore   | 3-4 |
| MARYLAND         | Carr | Garner | Reaves | Stevens | Watkins | 3-3 |
| at Illinois      | Carr | Garner | Reaves | Stevens | Watkins | 4-3 |
| at Nebraska      | Carr | Garner | Reaves | Stevens | Watkins | 4-4 |
| PURDUE           | Carr | Garner | Reaves | Stevens | Watkins | 4-5 |
| at Minnesota     | Carr | Garner | Reaves | Stevens | Watkins | 4-6 |
| OHIO STATE       | Carr | Garner | Reaves | Stevens | Watkins | 4-7 |
| at Iowa          | Carr | Garner | Reaves | Stevens | Watkins | 4-8 |
| Nebraska         | Carr | Reaves | Banks  | Stevens | Watkins | 1-0 |
| Michigan State   | Carr | Reaves | Banks  | Stevens | Watkins | 1-1 |

| 2                   | 017-    | 18 S   | TAR      | ΓERS    |         |     |
|---------------------|---------|--------|----------|---------|---------|-----|
| OPP.                | G       | G      | G/F      | F       | F/C     | Rec |
| Campbell            | Carr    | Garner | Reaves   | Stevens | Moore   | 1-0 |
| Fairleigh Dickinson | Carr    | Garner | Reaves   | Stevens | Watkins | 1-0 |
| Montana             | Carr    | Garner | Reaves   | Stevens | Watkins | 2-0 |
| Columbia            | Bostick | Garner | Moore    | Stevens | Watkins | 1-0 |
| vs. Pittsburgh      | Carr    | Garner | Reaves   | Stevens | Watkins | 3-0 |
| Texas A&M           | Carr    | Garner | Reaves   | Stevens | Watkins | 3-1 |
| Oral Roberts        | Carr    | Garner | Reaves   | Stevens | Watkins | 4-1 |
| at N.C. State       | Carr    | Garner | Reaves   | Stevens | Watkins | 4-2 |
| at Iowa             | Carr    | Garner | Reaves   | Stevens | Watkins | 5-2 |
| Wisconsin           | Carr    | Garner | Reaves   | Stevens | Watkins | 5-3 |
| Geo. Washington     | Carr    | Garner | Reaves   | Stevens | Watkins | 6-3 |
| at George Mason     | Bostick | Garner | Reaves   | Stevens | Watkins | 1-0 |
| Binghamton          | Carr    | Garner | Reaves   | Stevens | Watkins | 7-3 |
| Rider               | Carr    | Garner | Reaves   | Stevens | Watkins | 7-4 |
| Coppin State        | Carr    | Garner | Reaves   | Stevens | Watkins | 8-4 |
| at Maryland         | Carr    | Garner | Reaves   | Stevens | Watkins | 8-5 |
| Northwestern        | Carr    | Garner | Reaves   | Stevens | Watkins | 9-5 |
| at Indiana          | Carr    | Garner | Bostick  | Stevens | Watkins | 0-1 |
| Nebraska            | Carr    | Garner | Wheeler  | Stevens | Watkins | 1-0 |
| Minnesota           | Carr    | Garner | Wheeler  | Stevens | Watkins | 1-1 |
| at Northwestern     | Carr    | Garner | Wheeler  | Stevens | Watkins | 1-2 |
| at Ohio State       | Carr    | Garner | Zemgulis | Stevens | Watkins | 1-0 |
| Rutgers             | Carr    | Garner | Zemgulis | Stevens | Watkins | 2-0 |
| at Michigan State   |         |        |          |         |         |     |
| lowa                |         |        |          |         |         |     |
| Maryland            |         |        |          |         |         |     |
| at Illinois         |         |        |          |         |         |     |
| Ohio State          |         |        |          |         |         |     |
| at Purdue           |         |        |          |         |         |     |
| Michigan            |         |        |          |         |         |     |
| at Nebraska         |         |        |          |         |         |     |
|                     |         |        |          |         |         |     |

## 2017-18 PENN STATE & OPPONENT HIGHS & LOWS

| PEN                 | IN STATE T  | EAM HIGHS                     |
|---------------------|-------------|-------------------------------|
| POINTS              | 88          | COPPIN STATE, 12/30/17        |
|                     | 87          | vs. Texas A&M, 11/21/17       |
|                     | 86          | ORAL ROBERTS, 11/24/17        |
|                     | 86          | CAMPBELL, 11/10/17            |
|                     | 85          | vs. Pittsburgh, 11/20/17      |
| FIELD GOALS MADE    | 34          | vs. Pittsburgh, 11/20/17      |
|                     | 33          | MINNESOTA (ot), 1/15/18       |
| FIELD GOAL ATTEMPTS | 74          | MINNESOTA (ot), 1/15/18       |
|                     | 69          | at Maryland, 1/2/18           |
| FG PERCENTAGE       | .583, 28-48 | at Ohio State, 1/25/18        |
|                     | .576, 34-59 | vs. Pittsburgh, 11/20/17      |
| 3 PT FG MADE        | 14          | COPPIN STATE, 12/30/17        |
|                     | 12          | at Iowa, 12/2/17              |
| 3 PT FG ATTEMPTS    | 28          | COPPIN STATE, 12/30/17        |
|                     | 26          | at Maryland, 1/2/18           |
| 3 PT FG PERCENTAGE  | .786, 11-14 | at Ohio State, 1/25/18        |
|                     | .588, 10-17 | BINGHAMTON, 12/19/17          |
| FREE THROWS MADE    | 33          | CAMPBELL, 11/10/17            |
|                     | 21          | WISCONSIN, 12/4/17            |
| FREE THROW ATTEMPTS | 41          | CAMPBELL, 11/10/17            |
|                     | 28          | vs. Texas A&M, 11/21/17       |
| FT PERCENTAGE       | .840, 21-25 | WISCONSIN, 12/4/17            |
|                     | .833, 10-12 | at Northwestern, 1/20/18      |
| REBOUNDS            | 48          | NEBRASKA, 1/12/18             |
|                     | 44          | CAMPBELL, 11/10/17            |
| ASSISTS             | 22          | COPPIN STATE, 12/30/17        |
|                     | 20          | at Maryland, 1/2/18           |
|                     | 19          | at Iowa, 12/2/17              |
| STEALS              | 18          | FAIRLEIGH DICKINSON, 11/12/17 |
|                     | 14          | ORAL ROBERTS, 11/24/17        |
|                     | 14          | vs. Texas A&M, 11/21/17       |
| BLOCKED SHOTS       | 13          | WISCONSIN, 12/4/17            |
|                     | 12          | RIDER, 12/22/17               |
| TURNOVERS           | 23          | FAIRLEIGH DICKINSON, 11/12/17 |
|                     | 18          | at NC State, 11/29/17         |
| FOULS               | 29          | at NC State, 11/29/17         |
|                     | 24          | at Maryland, 1/2/18           |
|                     | 24          | CAMPBELL, 11/10/17            |
|                     |             |                               |

| PEN                   | IN STATE TI | EAM LOWS                      |
|-----------------------|-------------|-------------------------------|
| POINTS                | 60          | RUTGERS, 1/27/18              |
|                       | 61          | at Northwestern, 1/20/18      |
|                       | 63          | WISCONSIN, 12/4/17            |
|                       | 69          | at Maryland, 1/2/18           |
|                       | 70          | 3x, last at Indiana, 1/9/18   |
| FIELD GOALS MADE      | 20          | WISCONSIN, 12/4/17            |
|                       | 22          | at Northwestern, 1/20/18      |
| FIELD GOAL ATTEMPTS   | 43          | at Northwestern, 1/20/18      |
|                       | 48          | at Ohio State, 1/25/18        |
| FG PERCENTAGE         | .357, 20-56 | WISCONSIN, 12/4/17            |
|                       | .369, 24-65 | CAMPBELL, 11/10/17            |
| 3 PT FIELD GOALS MADE | 2           | WISCONSIN, 12/4/17            |
|                       | 3           | NORTHWESTERN, 1/5/18          |
| 3 PT FG ATTEMPTS      | 12          | MONTANA, 11/15/17             |
|                       | 13          | 2x, last NORTHWESTERN, 1/5/18 |
| 3 PT FG PERCENTAGE    | .143, 2-14  | WISCONSIN, 12/4/17            |
|                       | .231, 3-13  | NORTHWESTERN, 1/5/18          |
| FREE THROWS MADE      | 2           | at Maryland, 1/2/18           |
|                       | 7           | RUTGERS, 1/27/18              |
| FREE THROW ATTEMPTS   | 4           | at Maryland, 1/2/18           |
|                       | 11          | at Iowa, 12/2/17              |
| FT PERCENTAGE         | .444, 8-18  | vs. Pittsburgh, 11/20/17      |
|                       | .500, 2-4   | at Maryland, 1/2/18           |
| REBOUNDS              | 21          | at Ohio State, 1/25/18        |
|                       | 23          | vs. Texas A&M, 11/21/17       |
| ASSISTS               | 8           | at Indiana, 1/9/18            |
|                       | 10          | at Ohio State, 1/25/18        |
| STEALS                | 1           | at Northwestern, 1/20/18      |
|                       | 2           | at Ohio State, 1/25/18        |
| BLOCKED SHOTS         | 1           | at Ohio State, 1/25/18        |
|                       | 3           | at Maryland, 1/2/18           |
| TURNOVERS             | 4           | MINNESOTA (ot), 1/15/18       |
|                       | 6           | at Maryland, 1/2/18           |
| FOULS                 | 10          | BINGHAMTON, 12/19/17          |
|                       | 11          | COPPIN STATE 12/30/17         |

| OI                    | PPONENT      | TEAM HIGHS                           |
|-----------------------|--------------|--------------------------------------|
| POINTS                | 98           | vs. Texas A&M, 11/21/17              |
|                       | 95           | MINNESOTA (ot), 1/15/18              |
|                       | 85           | at NC State, 11/29/17                |
|                       | 79           | at Ohio State, 1/25/18               |
|                       | 75           | at Maryland, 1/2/18                  |
|                       | 75           | CAMPBELL, 11/10/17                   |
| FIELD GOALS MADE      | 35           | MINNESOTA (ot), 1/15/18              |
|                       | 33           | vs. Texas A&M, 11/21/17              |
| FIELD GOAL ATTEMPTS   | 68           | NEBRASKA, 1/12/18                    |
|                       | 66           | MINNESOTA (ot), 1/15/18              |
|                       | 66           | BINGHAMTON, 12/19/17                 |
| FG PERCENTAGE         | .611, 33-54  | vs. Texas A&M, 11/21/17              |
|                       | .560, 28-50  | at Ohio State, 1/25/18               |
| 3 PT FIELD GOALS MADE | 11           | NORTHWESTERN, 1/5/18                 |
|                       | 10           | 3x, last vs. MINNESOTA (ot), 1/15/18 |
| 3 PT FG ATTEMPTS      | 29           | vs. Pittsburgh, 11/20/17             |
|                       | 28           | NORTHWESTERN, 1/5/18                 |
| 3 PT FG PERCENTAGE    | .625, 10-16  | at NC State, 11/29/17                |
|                       | .588, 10-17  | MINNESOTA (ot), 1/15/18              |
| FREE THROWS MADE      | 26           | vs. Texas A&M, 11/21/17              |
|                       | 25           | at NC State, 11/29/17                |
| FREE THROW ATTEMPTS   | 37           | at NC State, 11/29/17                |
|                       | 34           | at Maryland, 1/2/18                  |
| FT PERCENTAGE         | 1.000, 16-16 | at Ohio State, 1/25/18               |
|                       | 1.000, 6-6   | NORTHWESTERN, 1/5/18                 |
|                       | .917, 11-12  | COLUMBIA, 11/17/17                   |
| REBOUNDS              | 45           | MINNESOTA (ot), 1/15/18              |
|                       | 40           | RIDER, 12/22/17                      |
| ASSISTS               | 18           | vs. Texas A&M, 11/21/17              |
|                       | 16           | at Northwestern, 1/20/18             |
|                       | 16           | at Iowa, 12/4/17                     |
| STEALS                | 9            | MONTANA, 11/15/17                    |
|                       | 8            | 4x, last NORTHWESTERN, 1/5/18        |
| BLOCKED SHOTS         | 8            | CAMPBELL, 11/10/17                   |
|                       | 7            | at NC State, 11/29/17                |
| TURNOVERS             | 31           | FAIRLEIGH DICKINSON, 11/12/17        |
|                       | 20           | COLUMBIA, 11/17/17                   |
| FOULS                 | 27           | CAMPBELL, 11/10/17                   |
|                       | 23           | WISCONSIN, 12/4/17                   |

| OF                    | PPONENT '   | TEAM LOWS                     |
|-----------------------|-------------|-------------------------------|
| POINTS                | 43          | RUTGERS, 1/27/18              |
|                       | 43          | COPPIN STATE, 12/30/17        |
|                       | 48          | ORAL ROBERTS, 11/24/2017      |
|                       | 54          | at George Mason, 12/17/17     |
|                       | 54          | GEORGE WASHINGTON, 12/9/17    |
|                       | 54          | vs. Pittsburgh, 11/20/17      |
| FIELD GOALS MADE      | 14          | COPPIN STATE, 12/30/17        |
|                       | 16          | RUTGERS, 1/27/18              |
| FIELD GOAL ATTEMPTS   | 46          | COPPIN STATE, 12/30/17        |
|                       | 47          | FAIRLEIGH DICKINSON, 11/12/17 |
| FG PERCENTAGE         | .304 14-46  | COPPIN STATE, 12/30/17        |
|                       | .310, 18-38 | vs. Pittsburgh, 11/20/17      |
|                       | .333, 19-57 | ORAL ROBERTS, 11/24/2017      |
| 3 PT FIELD GOALS MADE | 0           | at George Mason, 12/17/17     |
|                       | 2           | GEORGE WASHINGTON, 12/9/17    |
| 3 PT FG ATTEMPTS      | 10          | FAIRLEIGH DICKINSON, 11/12/17 |
|                       | 11          | vs. WISCONSIN, 12/4/17        |
| 3 PT FG PERCENTAGE    | .000, 0-14  | at George Mason, 12/17/17     |
|                       | .133, 2-15  | GEORGE WASHINGTON, 12/9/17    |
| FREE THROWS MADE      | 2           | BINGHAMTON, 12/19/17          |
|                       | 4           | ORAL ROBERTS, 11/24/2017      |
| FREE THROW ATTEMPTS   | 5           | BINGHAMTON, 12/19/17          |
|                       | 6           | NORTHWESTERN, 1/5/18          |
| FT PERCENTAGE         | .400, 2-5   | BINGHAMTON, 12/19/17          |
|                       | .467, 7-15  | MONTANA, 11/15/17             |
| REBOUNDS              | 24          | COPPIN STATE, 12/30/17        |
|                       | 25          | at Ohio State, 1/25/18        |
|                       | 25          | GEORGE WASHINGTON, 12/9/17    |
| ASSISTS               | 5           | GEORGE WASHINGTON, 12/9/17    |
|                       | 6           | at George Mason, 12/17/17     |
| STEALS                | 2           | MINNESOTA (ot), 1/15/18       |
|                       | 2           | at Maryland, 1/2/18           |
| BLOCKED SHOTS         | 0           | vs. Pittsburgh, 11/20/17      |
|                       | 1           | 2x, last at Indiana, 1/9/18   |
| TURNOVERS             | 5           | at Maryland, 1/2/18           |
|                       | 7           | at Northwestern, 1/20/18      |
|                       | 7           | NEBRASKA, 1/12/18             |
| FOULS                 | 12          | at Maryland, 1/2/18           |
|                       | 13          | GEORGE WASHINGTON, 12/9/17    |
|                       | 13          | ORAL ROBERTS, 11/24/2017      |
|                       |             | Home games indicated by CAPS. |

## 2017-18 INDIVIDUAL HIGHS

| Points   33   |                         | PEN         | IN STATE                                   |
|---|-------------------------|-------------|--|
| 31  | Points                  | 33          | Tony Carr vs Minnesota, 1/15/18            |
| 30  |                         | 33          | Tony Carr vs Campbell, 11/10/17            |
| 29   Tony Carr at NC State, 11/29/17  |                         |             | Tony Carr vs Texas A&M, 11/21/17           |
| Field Goals Made         14         Lamar Stevens vs Northwestern, 1/5/18           12         Tony Carr vs Minnesota, 1/15/18           12         Tony Carr at NC State, 11/29/17           Field Goal Att.         30         Tony Carr vs Minnesota, 1/15/18           25         Tony Carr at NC State, 11/29/17           FG Pct, min 10 made         .737, 14-19         Lamar Stevens vs Northwestern, 1/5/18           .714, 10-14         Tony Carr at Ohio State, 1/25/18           .714, 10-14         Mike Watkins vs Minnesota (ot), 1/15/18           .8-Point FG Made         6         Shep Garner at Northwestern, 1/20/18           .6         Shep Garner vs Rider, 12/22/17           .5         Shep Garner vs Columbia, 11/17/17           .6         Shep Garner vs Columbia, 11/17/17           .7         Shep Garner vs Columbia, 11/17/17           .7         Shep Garner vs Geo. Washington 12/9/17           .7         Shep Garner vs Geo. Washington 12/9/17           .7         Shep Garner vs Columbia, 11/17/17           .7         Shep Garner vs Columbia,                                  |                         | 30          | Lamar Stevens vs Northwestern, 1/5/18      |
| 12  |                         | 29          | Tony Carr at NC State, 11/29/17            |
| 12  | Field Goals Made        | 14          | Lamar Stevens vs Northwestern, 1/5/18      |
| Field Goal Att.         30         Tony Carr vs Minnesota, 1/15/18           25         Tony Carr at NC State, 11/29/17           FG Pct, min 10 made         .737, 14-19         Lamar Stevens vs Northwestern, 1/5/18           .714, 10-14         Tony Carr at Ohio State, 1/25/18           .714, 10-14         Mike Watkins vs Minnesota (ot), 1/15/18           3-Point FG Made         6         Shep Garner at Northwestern, 1/20/18           .6         Shep Garner vs Rider, 12/22/17           .7         5         Shep Garner vs Columbia, 11/17/17           .7         3-Point FG Att.         11         Shep Garner at Northwestern, 1/20/18           .7         11         Shep Garner vs Columbia, 11/17/17         Shep Garner vs Rider, 12/22/17           .7         11         Shep Garner vs Columbia, 11/17/17         Shep Garner vs Columbia, 11/17/17           .7         .8         .4         Tony Carr vs Pittsburgh, 11/20/17           .8         .4         Tony Carr vs Pittsburgh, 11/20/17           .8         .9         .5   |                         | 12          | Tony Carr vs Minnesota, 1/15/18            |
| 25  |                         | 12          | Tony Carr at NC State, 11/29/17            |
| FG Pct, min 10 made   | Field Goal Att.         | 30          | Tony Carr vs Minnesota, 1/15/18            |
| 10-14   |                         | 25          |  |
| 3-Point FG Made   | FG Pct, min 10 made     | .737, 14-19 | Lamar Stevens vs Northwestern, 1/5/18      |
| 3-Point FG Made         6         Shep Garner at Northwestern, 1/20/18           6         Shep Garner vs Rider, 12/22/17           5         Shep Garner vs Binghamton, 12/19/17           3-Point FG Att.         11         Shep Garner at Northwestern, 1/20/18           11         Shep Garner at Northwestern, 1/20/18           11         Shep Garner vs Rider, 12/22/17           11         Shep Garner vs Geo. Washington 12/9/17           11         Shep Garner vs Columbia, 11/17/17           3-Pt FG Pct, min 3 made         1.000, 4-4         Tony Carr vs Pittsburgh, 11/20/17           3-Pt FG Pct, min 3 made         1.000, 4-5         Tony Carr at Ohio State, 1/25/18           Free Throws Made         13         Tony Carr at Ohio State, 1/25/18           Free Throws Made         13         Tony Carr at Ohio State, 1/25/18           Free Throw Att         9         Lamar Stevens vs Texas A&M, 11/2/1/17           Free Throw Att         15         Tony Carr vs Campbell, 11/10/17           Free Throw Att         15         Tony Carr vs Campbell, 11/10/17           Free Throw Att         15         Tony Carr vs Campbell, 11/10/17           Free Throw Att         15         Tony Carr vs Texas A&M, 11/2/1/17           FT Pct, min 5 made         1.000, 6-9         Tony Carr vs Fairleigh Dickinson, 11 |                         | .714, 10-14 |  |
| 6         Shep Garner vs Rider, 12/22/17           5         Shep Garner vs Binghamton, 12/19/17           3-Point FG Att.         11         Shep Garner at Northwestern, 1/20/18           11         Shep Garner vs Rider, 12/22/17           11         Shep Garner vs Geo. Washington 12/9/17           11         Shep Garner vs Columbia, 11/17/17           3-Pt FG Pct, min 3 made         1.000, 4-4         Tony Carr vs Pittsburgh, 11/20/17           800, 4-5         Tony Carr at Ohio State, 1/25/18           Free Throws Made         13         Tony Carr vs Campbell, 11/10/17           9         Tony Carr at Indiana, 1/9/18           19         Lamar Stevens vs Texas A&M, 11/21/17           Free Throw Att.         15         Tony Carr vs Campbell, 11/10/17           11         Mike Watkins vs Northwestern, 1/5/18           11         Tony Carr vs Texas A&M, 11/21/17           Free Throw Att.         15         Tony Carr vs Texas A&M, 11/21/17           Free Throw Att.         15         Tony Carr vs Texas A&M, 11/21/17           Free, min 5 made         1.000, 6-6         Tony Carr vs Texas A&M, 11/21/17           Free, min 5 made         1.000, 6-6         Tony Carr vs Minnesota, 1/15/18           1.000, 6-6         Tony Carr vs Wisconsin, 12/4/17           1.000, 6-6<                          |                         | .714, 10-14 | Mike Watkins vs Minnesota (ot), 1/15/18    |
| 5         Shep Garner vs Binghamton, 12/19/17           3-Point FG Att.         11         Shep Garner at Northwestern, 1/20/18           11         Shep Garner vs Rider, 12/22/17           11         Shep Garner vs Geo. Washington 12/9/17           11         Shep Garner vs Columbia, 11/17/17           3-Pt FG Pct, min 3 made         1.000, 4-4         Tony Carr vs Pittsburgh, 11/20/17           800, 4-5         Tony Carr at Ohio State, 1/25/18           Free Throws Made         13         Tony Carr vs Campbell, 11/10/17           9         Tony Carr vs Campbell, 11/10/17           9         Tony Carr vs Texas A&M, 11/21/17           Free Throw Att.         15         Tony Carr vs Campbell, 11/10/17           Free Throw Att.         15         Tony Carr vs Campbell, 11/10/17           Mike Watkins vs Northwestern, 1/5/18         11         Tony Carr vs Texas A&M, 11/21/17           FT Pct, min 5 made         1.000, 6-6         Tony Carr vs Fairleigh Dickinson, 11/12/17           FT Pct, min 5 made         1.000, 6-6         Tony Carr vs Minnesota, 1/15/18           1.000, 6-6         Tony Carr vs Wisconsin, 12/4/17           Lamar Stevens at Iowa, 12/2/17  | 3-Point FG Made         | 6           | Shep Garner at Northwestern, 1/20/18       |
| 5         Shep Garner vs Columbia, 11/17/17           3-Point FG Att.         11         Shep Garner at Northwestern, 1/20/18           11         Shep Garner vs Rider, 12/22/17           11         Shep Garner vs Geo. Washington 12/9/17           3-Pt FG Pct, min 3 made         1.000, 4-4         Tony Carr vs Pittsburgh, 11/20/17           800, 4-5         Tony Carr at Ohio State, 1/25/18           Free Throws Made         13         Tony Carr vs Campbell, 11/10/17           9         Tony Carr vs Campbell, 11/10/17           19         Tony Carr vs Texas A&M, 11/21/17           Free Throw Att.         15         Tony Carr vs Campbell, 11/10/17           Free Throw Att.         15         Tony Carr vs Campbell, 11/10/17           Free Throw Att.         15         Tony Carr vs Campbell, 11/10/17           Free Throw Att.         15         Tony Carr vs Campbell, 11/10/17           Free Throw Att.         15         Tony Carr vs Texas A&M, 11/21/17           Free Throw Att.         15         Tony Carr vs Texas A&M, 11/21/17           Free Throw Att.         15         Tony Carr vs Texas A&M, 11/21/17           Free Throw Att.         15         Tony Carr vs Texas A&M, 11/21/17           Free Throw Att.         15         Tony Carr vs Texas A&M, 11/21/17                                      |                         | 6           | Shep Garner vs Rider, 12/22/17             |
| 3-Point FG Att.         11         Shep Garner at Northwestern, 1/20/18           11         Shep Garner vs Rider, 12/22/17           11         Shep Garner vs Geo. Washington 12/9/17           3-Pt FG Pct, min 3 made         1.000, 4-4         Tony Carr vs Pittsburgh, 11/20/17           800, 4-5         Tony Carr at Ohio State, 1/25/18           Free Throws Made         13         Tony Carr vs Campbell, 11/10/17           9         Tony Carr vs Campbell, 11/10/17           19         Tony Carr vs Texas A&M, 11/21/17           Free Throw Att.         15         Tony Carr vs Campbell, 11/10/17           Free Throw Att.         15         Tony Carr vs Campbell, 11/10/17           Mike Watkins vs Northwestern, 1/5/18         11         Tony Carr vs Texas A&M, 11/21/17           FT Pct, min 5 made         1.000, 6-9         Tony Carr vs Fairleigh Dickinson, 11/12/17           FT Pct, min 5 made         1.000, 6-6         Tony Carr vs Minnesota, 1/15/18           1.000, 6-6         Tony Carr vs Wisconsin, 12/4/17  |                         | 5           |  |
| 11  |                         | 5           | Shep Garner vs Columbia, 11/17/17          |
| 11         Shep Garner vs Geo. Washington 12/9/17           3-Pt FG Pct, min 3 made         1.000, 4-4         Tony Carr vs Pittsburgh, 11/20/17           800, 4-5         Tony Carr at Ohio State, 1/25/18           Free Throws Made         13         Tony Carr vs Campbell, 11/10/17           9         Tony Carr vs Campbell, 11/10/17           9         Tony Carr vs Texas A&M, 11/21/17           Free Throw Att.         15         Tony Carr vs Campbell, 11/10/17           Free Throw Att.         15         Tony Carr vs Campbell, 11/10/17           Mike Watkins vs Northwestern, 1/5/18         11         Tony Carr vs Texas A&M, 11/21/17           FT Pct, min 5 made         1.000, 9-9         Tony Carr vs Fairleigh Dickinson, 11/12/17           FT Pct, min 5 made         1.000, 6-6         Tony Carr vs Minnesota, 1/15/18           1.000, 6-6         Tony Carr vs Wisconsin, 12/4/17           1.000, 6-6         Tony Carr vs Wisconsin, 12/4/17   | 3-Point FG Att.         | 11          | Shep Garner at Northwestern, 1/20/18       |
| 11  |                         | 11          | Shep Garner vs Rider, 12/22/17             |
| 3-Pt FG Pct, min 3 made         1.000, 4-4         Tony Carr vs Pittsburgh, 11/20/17           .800, 4-5         Tony Carr at Ohio State, 1/25/18           .800, 4-5         Shep Garner at Ohio State, 1/25/18           Free Throws Made         13         Tony Carr vs Campbell, 11/10/17           9         Tony Carr at Indiana, 1/9/18           9         Lamar Stevens vs Texas A&M, 11/21/17           Free Throw Att.         15         Tony Carr vs Fairleigh Dickinson, 11/12/17           Free Throw Att.         15         Tony Carr vs Campbell, 11/10/17           Mike Watkins vs Northwestern, 1/5/18         11         Tony Carr vs Texas A&M, 11/21/17           Lamar Stevens vs Texas A&M, 11/21/17         Lamar Stevens vs Texas A&M, 11/21/17           FT Pct, min 5 made         1.000, 6-6         Tony Carr vs Hinnesota, 1/15/18           1.000, 6-6         Tony Carr vs Wisconsin, 12/4/17           1.000, 6-6         Tony Carr vs Wisconsin, 12/4/17  |                         | 11          | Shep Garner vs Geo. Washington 12/9/17     |
| .800, 4-5         Tony Carr at Ohio State, 1/25/18           .800, 4-5         Shep Garner at Ohio State, 1/25/18           Free Throws Made         13         Tony Carr vs Campbell, 11/10/17           9         Tony Carr at Indiana, 1/9/18           9         Lamar Stevens vs Texas A&M, 11/21/17           9         Tony Carr vs Fairleigh Dickinson, 11/12/17           Free Throw Att.         15         Tony Carr vs Campbell, 11/10/17           11         Mike Watkins vs Northwestern, 1/5/18           11         Tony Carr vs Texas A&M, 11/21/17           12         Lamar Stevens vs Texas A&M, 11/21/17           FT Pct, min 5 made         1.000, 9-9         Tony Carr vs Fairleigh Dickinson, 11/12/17           1.000, 6-6         Tony Carr vs Minnesota, 1/15/18           1.000, 6-6         Tony Carr vs Wisconsin, 12/4/17           1.000, 6-6         Lamar Stevens at Iowa, 12/2/17  |                         | 11          | Shep Garner vs Columbia, 11/17/17          |
| Record Figure 1         800, 4-5         Shep Garner at Ohio State, 1/25/18           Free Throws Made         13         Tony Carr vs Campbell, 11/10/17           9         Tony Carr at Indiana, 1/9/18           9         Lamar Stevens vs Texas A&M, 11/21/17           9         Tony Carr vs Fairleigh Dickinson, 11/12/17           Free Throw Att.         15         Tony Carr vs Campbell, 11/10/17           11         Mike Watkins vs Northwestern, 1/5/18           11         Tony Carr vs Texas A&M, 11/21/17           12         Lamar Stevens vs Texas A&M, 11/21/17           FT Pct, min 5 made         1.000, 9-9         Tony Carr vs Fairleigh Dickinson, 11/12/17           1.000, 6-6         Tony Carr vs Minnesota, 1/15/18           1.000, 6-6         Tony Carr vs Wisconsin, 12/4/17           1.000, 6-6         Lamar Stevens at Iowa, 12/2/17  | 3-Pt FG Pct, min 3 made | 1.000, 4-4  | Tony Carr vs Pittsburgh, 11/20/17          |
| Record Figure 1         800, 4-5         Shep Garner at Ohio State, 1/25/18           Free Throws Made         13         Tony Carr vs Campbell, 11/10/17           9         Tony Carr at Indiana, 1/9/18           9         Lamar Stevens vs Texas A&M, 11/21/17           9         Tony Carr vs Fairleigh Dickinson, 11/12/17           Free Throw Att.         15         Tony Carr vs Campbell, 11/10/17           11         Mike Watkins vs Northwestern, 1/5/18           11         Tony Carr vs Texas A&M, 11/21/17           12         Lamar Stevens vs Texas A&M, 11/21/17           FT Pct, min 5 made         1.000, 9-9         Tony Carr vs Fairleigh Dickinson, 11/12/17           FT Pct, min 5 made         1.000, 6-6         Tony Carr vs Minnesota, 1/15/18           1.000, 6-6         Tony Carr vs Wisconsin, 12/4/17           1.000, 6-6         Lamar Stevens at Iowa, 12/2/17   |                         | .800, 4-5   | Tony Carr at Ohio State, 1/25/18           |
| 9 Tony Carr at Indiana, 1/9/18 9 Lamar Stevens vs Texas A&M, 11/21/17 9 Tony Carr vs Fairleigh Dickinson, 11/12/17 Free Throw Att. 15 Tony Carr vs Campbell, 11/10/17 11 Mike Watkins vs Northwestern, 1/5/18 11 Tony Carr vs Texas A&M, 11/21/17 11 Lamar Stevens vs Texas A&M, 11/21/17 FT Pct, min 5 made 1.000, 9-9 Tony Carr vs Fairleigh Dickinson, 11/12/17 1.000, 6-6 Tony Carr vs Minnesota, 1/15/18 1.000, 6-6 Tony Carr vs Wisconsin, 12/4/17 1.000, 6-6 Lamar Stevens at Iowa, 12/2/17  |                         |             | Shep Garner at Ohio State, 1/25/18         |
| 9         Lamar Stevens vs Texas A&M, 11/21/17           9         Tony Carr vs Fairleigh Dickinson, 11/12/17           Free Throw Att.         15         Tony Carr vs Campbell, 11/10/17           11         Mike Watkins vs Northwestern, 1/5/18           11         Tony Carr vs Texas A&M, 11/21/17           11         Lamar Stevens vs Texas A&M, 11/21/17           FT Pct, min 5 made         1.000, 9-9         Tony Carr vs Fairleigh Dickinson, 11/12/17           1.000, 6-6         Tony Carr vs Minnesota, 1/15/18           1.000, 6-6         Tony Carr vs Wisconsin, 12/4/17           1.000, 6-6         Lamar Stevens at Iowa, 12/2/17   | Free Throws Made        | 13          | Tony Carr vs Campbell, 11/10/17            |
| 9         Tony Carr vs Fairleigh Dickinson, 11/12/17           Free Throw Att.         15         Tony Carr vs Campbell, 11/10/17           11         Mike Watkins vs Northwestern, 1/5/18           11         Tony Carr vs Texas A&M, 11/21/17           11         Lamar Stevens vs Texas A&M, 11/21/17           FT Pct, min 5 made         1.000, 9-9         Tony Carr vs Fairleigh Dickinson, 11/12/17           1.000, 6-6         Tony Carr vs Minnesota, 1/15/18           1.000, 6-6         Tony Carr vs Wisconsin, 12/4/17           1.000, 6-6         Lamar Stevens at Iowa, 12/2/17  |                         | 9           | Tony Carr at Indiana, 1/9/18               |
| Free Throw Att.         15         Tony Carr vs Campbell, 11/10/17           11         Mike Watkins vs Northwestern, 1/5/18           11         Tony Carr vs Texas A&M, 11/21/17           11         Lamar Stevens vs Texas A&M, 11/21/17           FT Pct, min 5 made         1.000, 9-9         Tony Carr vs Fairleigh Dickinson, 11/12/17           1.000, 6-6         Tony Carr vs Minnesota, 1/15/18           1.000, 6-6         Tony Carr vs Wisconsin, 12/4/17           1.000, 6-6         Lamar Stevens at Iowa, 12/2/17   |                         | 9           | Lamar Stevens vs Texas A&M, 11/21/17       |
| 11         Mike Watkins vs Northwestern, 1/5/18           11         Tony Carr vs Texas A&M, 11/21/17           11         Lamar Stevens vs Texas A&M, 11/21/17           FT Pct, min 5 made         1.000, 9-9         Tony Carr vs Fairleigh Dickinson, 11/12/17           1.000, 6-6         Tony Carr vs Minnesota, 1/15/18           1.000, 6-6         Tony Carr vs Wisconsin, 12/4/17           1.000, 6-6         Lamar Stevens at Iowa, 12/2/17  |                         | 9           | Tony Carr vs Fairleigh Dickinson, 11/12/17 |
| 11         Tony Carr vs Texas A&M, 11/21/17           11         Lamar Stevens vs Texas A&M, 11/21/17           FT Pct, min 5 made         1.000, 9-9         Tony Carr vs Fairleigh Dickinson, 11/12/17           1.000, 6-6         Tony Carr vs Minnesota, 1/15/18           1.000, 6-6         Tony Carr vs Wisconsin, 12/4/17           1.000, 6-6         Lamar Stevens at Iowa, 12/2/17  | Free Throw Att.         | 15          | Tony Carr vs Campbell, 11/10/17            |
| 11   Lamar Stevens vs Texas A&M, 11/21/17<br>FT Pct, min 5 made   1.000, 9-9   Tony Carr vs Fairleigh Dickinson, 11/12/17<br>  1.000, 6-6   Tony Carr vs Minnesota, 1/15/18<br>  1.000, 6-6   Tony Carr vs Wisconsin, 12/4/17<br>  1.000, 6-6   Lamar Stevens at Iowa, 12/2/17  |                         | 11          | Mike Watkins vs Northwestern, 1/5/18       |
| FT Pct, min 5 made 1.000, 9-9 Tony Carr vs Fairleigh Dickinson, 11/12/17 1.000, 6-6 Tony Carr vs Minnesota, 1/15/18 1.000, 6-6 Tony Carr vs Wisconsin, 12/4/17 1.000, 6-6 Lamar Stevens at Iowa, 12/2/17  |                         | 11          | Tony Carr vs Texas A&M, 11/21/17           |
| 1.000, 6-6     Tony Carr vs Minnesota, 1/15/18       1.000, 6-6     Tony Carr vs Wisconsin, 12/4/17       1.000, 6-6     Lamar Stevens at Iowa, 12/2/17   |                         | 11          | Lamar Stevens vs Texas A&M, 11/21/17       |
| 1.000, 6-6 Tony Carr vs Wisconsin, 12/4/17 1.000, 6-6 Lamar Stevens at Iowa, 12/2/17  | FT Pct, min 5 made      | 1.000, 9-9  | Tony Carr vs Fairleigh Dickinson, 11/12/17 |
| 1.000, 6-6 Lamar Stevens at Iowa, 12/2/17   |                         | 1.000, 6-6  | Tony Carr vs Minnesota, 1/15/18            |
|   |                         | 1.000, 6-6  | Tony Carr vs Wisconsin, 12/4/17            |
| 1 000 6-6 Nazzor Rostick at NC State 11/20/17   |                         | 1.000, 6-6  | Lamar Stevens at Iowa, 12/2/17             |
| 1.000, 0-0 NAZEEL DOSLICK ALING STATE, 11/29/17   |                         | 1.000, 6-6  | Nazeer Bostick at NC State, 11/29/17       |
| 1.000, 6-6 Nazeer Bostick vs Columbia, 11/17/17   |                         | 1.000, 6-6  | Nazeer Bostick vs Columbia, 11/17/17       |
| Rebounds 19 Mike Watkins, vs. Rutgers, 1/27/18  | Rebounds                | 19          | Mike Watkins, vs. Rutgers, 1/27/18         |
| 17 Mike Watkins vs Northwestern, 1/5/18   |                         | 17          | Mike Watkins vs Northwestern, 1/5/18       |
| 17 Mike Watkins at Maryland, 1/2/18   |                         | 17          | Mike Watkins at Maryland, 1/2/18           |
| Assists 9 Tony Carr vs Binghamton, 12/19/17   | Assists                 | 9           | Tony Carr vs Binghamton, 12/19/17          |
| 9 Tony Carr at Iowa, 12/2/17  |                         | 9           | Tony Carr at Iowa, 12/2/17                 |
| Steals 6 Jamari Wheeler at George Mason, 12/17/17   | Steals                  | 6           | Jamari Wheeler at George Mason, 12/17/17   |
| 5 Josh Reaves vs Coppin State, 12/30/17   |                         | 5           | Josh Reaves vs Coppin State, 12/30/17      |
| 5 Josh Reaves vs Rider, 12/22/17  |                         | 5           | Josh Reaves vs Rider, 12/22/17             |
| 5 Jamari Wheeler vs Oral Roberts, 11/24/2017  |                         |             | Jamari Wheeler vs Oral Roberts, 11/24/2017 |
| Blocked Shots 7 Mike Watkins vs Wisconsin, 12/4/17  | Blocked Shots           |             |  |
| 6 Mike Watkins vs Columbia, 11/17/17  |                         | 6           |  |
| Minutes 43 Tony Carr vs Minnesota, 1/15/18  | Minutes                 | 43          |  |
| 41 Shep Garner vs Minnesota, 1/15/18  |                         | 41          | Shep Garner vs Minnesota, 1/15/18          |
| 40 Lamar Stevens vs Minnesota, 1/15/18  |                         |             |  |
| 40 Tony Carr vs Nebraska, 1/12/18   |                         | 40          | Lamar Stevens vs Minnesota, 1/15/18        |
| 40 Lamar Stevens vs Nebraska, 1/12/18   |                         |             |  |

|                        | OP         | PONENT                                  |
|------------------------|------------|---|
| Points                 | 39         | Chris Clemons, CAMPBELL, 11/10/17       |
|                        | 25         | Keita Bates-Diop, Ohio State, 1/25/18   |
|                        | 25         | Nate Mason, MINNESOTA, 1/15/18          |
|                        | 24         | Dupree McBrayer, MINNESOTA ot, 1/15/18  |
|                        | 23         | Tyler Cook, Iowa, 12/02/17              |
|                        | 22         | Jordan Murphy, MINNESOTA ot, 1/15/18    |
|                        | 22         | Duane Wilson, Texas A&M,11/21/17        |
| Field Goals Made       | 12         | Chris Clemons, CAMPBELL, 11/10/17       |
|                        | 10         | Jordan Murphy, MINNESOTA ot, 1/15/18    |
|                        | 10         | Robert Williams, Texas A&M,11/21/17     |
| Field Goal Att.        | 29         | Chris Clemons, CAMPBELL, 11/10/17       |
|                        | 22         | Mike Smith, COLUMBIA,11/17/17           |
| FG Pct,min 10 made     | .833,10-12 | Robert Williams, Texas A&M,11/21/17     |
|                        | .588,10-17 | Jordan Murphy vs Minnesota,1/15/18      |
| 3-Point FG Made        | 5          | Jared Wilson-Frame, Pittsburgh,11/20/17 |
|                        | 4          | Keita Bates-Diop, Ohio State, 1/25/18   |
|                        | 4          | Nate Mason, MINNESOTA ot, 1/15/18       |
|                        | 4          | Bryant McIntosh, NORTHWESTERN,1/5/18    |
|                        | 4          | Sam Hunt at NC State,11/29/17           |
| 3-Point FG Att.        | 12         | Jared Wilson-Frame, Pittsburgh,11/20/17 |
|                        | 11         | Scottie Lindsey, NORTHWESTERN,1/5/18    |
| 3-Pt FG Pct,min 3 made | 1.000,3-3  | Omer Yurtseven, NC State,11/29/17       |
|                        | .800,4-5   | Nate Mason, MINNESOTA ot, 1/15/18       |
|                        | .800,4-5   | Sam Hunt at NC State,11/29/17           |
| Free Throws Made       | 13         | Chris Clemons, CAMPBELL, 11/10/17       |
|                        | 9          | Kevin Huerter, Maryland,1/2/18          |
|                        | 9          | Justin Kier, George Mason,12/17/17      |
|                        | 9          | Tyler Cook, Iowa,12/2/17                |
| Free Throw Att.        | 15         | Chris Clemons, CAMPBELL,11/10/17        |
|                        | 13         | Tyler Cook, Iowa,12/2/17                |
| FT Pct,min 5 made      | 1.000,9-9  | Kevin Huerter, Maryland, 1/2/18         |
|                        | 1.000,9-9  | Justin Kier, George Mason,12/17/17      |
|                        | 1.000,7-7  | Duane Wilson, Texas A&M,11/21/17        |
|                        | 1.000, 5-5 | Jae'Sean Tate, Ohio State, 1/25/18      |
|                        | 1.000, 5-5 | Keita Bates-Diop, Ohio State, 1/25/18   |
| Rebounds               | 19         | Jordan Murphy, Minnesota ot,1/15/18     |
|                        | 12         | Tyler Cook, Tyler, Iowa,12/02/17        |
|                        | 12         | Torin Dorn, NC State,11/29/17           |
| Assists                | 7          | Stevie Jordan, RIDER,12/22/17           |
|                        | 6          | Duane Wilson, Texas A&M,11/21/17        |
|                        | 6          | Mike Smith, COLUMBIA,11/17/17           |
| Steals                 | 3          | Zach McRoberts, Indiana,01/09/18        |
|                        | 3          | Vic Law, NORTHWESTERN,1/5/18            |
|                        | 3          | Willie Rodriguez, BINGHAMTON,12/19/17   |
|                        | 3          | Markell Johnson, NC State,11/29/17      |
|                        | 3          | Ahmaad Rorie, MONTANA,11/15/17          |
| Blocked Shots          | 3          | Jack Nunge, lowa,12/02/17               |
|                        | 3          | Torin Dorn, NC State,11/29/17           |

## 2017-18 POINTS-REBOUNDS-ASSISTS

|  |  |   |   | 01  | 03                                      | 04   | 05   | 10   | 11  | 20  |
|--|--|---|---|---|---|--|--|--|---|---|
| Opponent   | Date   | Score   |   | ZEMGULIS.D  | PIERCE,SAT                              | BOSTICK.NA   | WHEELER,JA   | CARR,TONY  | STEVENS,LA  | NUSSBAUM,T  |
| CAMPBELL   | 11/10/17   | 86-75   | W   | 2-1-0   | 4-5-0                                   | 4-2-0  | 4-0-0  | 33-9-7   | 8-6-0   | DNP   |
| FAIRLEIGH DICKINSON  | 11/12/17   | 81-57   | W   | 3-1-0   | 0-3-0                                   | 12-2-0   | 0-3-0  | 20-4-7   | 12-7-4  | DNP   |
| MONTANA  | 11/15/17   | 70-57   | W   | DNP   | 2-2-1                                   | 2-1-0  | 0-2-3  | 7-2-2  | 25-7-2  | DNP   |
| COLUMBIA   | 11/17/17   | 79-65   | W   | 0-4-1   | 11-3-0                                  | 10-8-3   | 7-2-4  | DNP  | 14-6-2  | DNP   |
| vs Pittsburgh  | 11/20/17   | 85-54   | W   | 0-1-0   | 2-1-1                                   | 10-2-4   | 1-1-2  | 16-6-5   | 10-8-2  | DNP   |
| vs Texas A&M   | 11/21/17   | 87-98   | L   | DNP   | 4-3-0                                   | 1-0-0  | 4-2-0  | 31-1-3   | 25-7-5  | DNP   |
| ORAL ROBERTS   | 11242017   | 86-48   | W   | 3-0-1   | 4-6-0                                   | 14-5-0   | 14-7-4   | 13-1-5   | 8-6-1   | 0-0-0   |
| at NC State  | 11/29/17   | 78-85   | L   | 0-0-0   | 2-0-0                                   | 6-3-1  | 1-0-2  | 29-7-1   | 13-8-1  | DNP   |
| at Iowa  | 12/02/17   | 77-73   | W   | DNP   | 0-2-0                                   | 0-1-1  | 0-1-4  | 16-6-9   | 22-5-0  | DNP   |
| WISCONSIN  | 12/4/17  | 63-64   | L   | DNP   | DNP                                     | 0-0-1  | 0-1-1  | 16-9-1   | 4-6-3   | DNP   |
| GEORGE WASHINGTON  | 12/9/17  | 74-54   | W   | 0-1-1   | DNP                                     | DNP  | 5-4-2  | 19-6-4   | 10-5-3  | DNP   |
| at George Mason  | 12/17/17   | 72-54   | W   | DNP   | 2-1-0                                   | 6-4-2  | 5-1-1  | DNP  | 23-12-2   | DNP   |
| BINGHAMTON   | 12/19/17   | 80-65   | W   | DNP   | 0-1-0                                   | 2-2-0  | 5-3-0  | 15-4-9   | 16-8-1  | DNP   |
| RIDER  | 12/22/17   | 70-71   | L   | DNP   | 0-0-0                                   | 4-1-0  | 4-2-0  | 10-4-2   | 10-11-6   | DNP   |
| COPPIN STATE   | 12/30/17   | 88-43   | W   | 5-1-0   | 0-4-1                                   | 7-2-1  | 4-7-4  | 21-3-4   | 11-5-2  | 0-0-0   |
| at Maryland  | 01/02/18   | 69-75   | L   | DNP   | DNP                                     | 5-1-0  | 4-4-2  | 16-3-8   | 15-2-1  | DNP   |
| NORTHWESTERN   | 1/5/18   | 78-63   | W   | DNP   | DNP                                     | 2-1-1  | 4-2-5  | 12-4-5   | 30-5-2  | DNP   |
| at Indiana   | 01/09/18   | 70-74   | L   | DNP   | 0-1-0                                   | 5-5-0  | 1-1-2  | 28-2-3   | 20-7-1  | DNP   |
| NEBRASKA   | 1/12/18  | 76-74   | W   | 0-2-0   | DNP                                     | 7-5-0  | 0-5-3  | 17-4-8   | 26-7-2  | DNP   |
| MINNESOTA  | 1/15/18  | 84-95   | L   | 0-0-0   | 0-1-0                                   | 8-3-2  | 0-4-2  | 33-6-3   | 12-7-1  | DNP   |
| at Northwestern  | 01/20/18   | 61-70   | L   | 0-0-0   | DNP                                     | 8-4-1  | 2-1-1  | 8-3-6  | 13-2-1  | DNP   |
| at Ohio State  | 01/25/18   | 82-79   | W   | 5-1-1   | DNP                                     | 3-1-0  | 0-0-0  | 28-5-5   | 15-6-1  | DNP   |
| RUTGERS  | 1/27/18  | 60-43   | W   | 0-1-0   | DNP                                     | 2-0-0  | 0-0-0  | 16-5-4   | 6-4-0   | DNP   |
| NOTOLNO  | 1/2//10  | 00 10   | **  | 010   | DIVI                                    | 200  | 000  | 1001   | 0 1 0   | Ditti   |
|  |  |   |   |   |   |  |  |  |   |   |
|  |  |   |   | 21  | 22                                      | 23   | 24   | 33   | 35  | 44  |
| <u>Opponent</u>  | Date   | Score   |   | HARRAR,JOH  | HAZLE,GRAN                              | REAVES,JOS   | WATKINS,MI   | GARNER,SHE   | BUTTRICK,T  | MOORE,JULI  |
| CAMPBELL   | 11/10/17   | 86-75   | W   | HARRAR,JOH<br>0-0-0   | HAZLE,GRAN <b>DNP</b>                   | REAVES,JOS<br>15-8-1   | WATKINS,MI<br>DNP  | GARNER,SHE<br>8-2-3  | BUTTRICK,T<br>DNP   | MOORE,JULI<br>8-6-0   |
|  | 11/10/17<br>11/12/17   | 86-75<br>81-57  | W<br>W  | 0-0-0<br>2-2-0  | HAZLE,GRAN  DNP  DNP                    | REAVES, JOS<br>15-8-1<br>17-9-4  | WATKINS,MI DNP 15-5-1  | GARNER,SHE<br>8-2-3<br>0-2-1   | DNP<br>0-1-0  | MOORE,JULI<br>8-6-0<br>0-0-0  |
| CAMPBELL   | 11/10/17<br>11/12/17<br>11/15/17   | 86-75<br>81-57<br>70-57   |   | 0-0-0<br>2-2-0<br>DNP   | HAZLE,GRAN DNP DNP DNP                  | REAVES, JOS<br>15-8-1<br>17-9-4<br>12-2-1  | WATKINS,MI<br>DNP<br>15-5-1<br>8-6-0   | GARNER,SHE<br>8-2-3<br>0-2-1<br>12-5-3   | DNP<br>0-1-0<br>DNP   | MOORE, JULI<br>8-6-0<br>0-0-0<br>2-3-0  |
| CAMPBELL<br>FAIRLEIGH DICKINSON<br>MONTANA<br>COLUMBIA   | 11/10/17<br>11/12/17<br>11/15/17<br>11/17/17   | 86-75<br>81-57<br>70-57<br>79-65  | W   | 0-0-0<br>2-2-0<br>DNP<br>DNP  | DNP DNP DNP DNP DNP DNP                 | 15-8-1<br>17-9-4<br>12-2-1<br>DNP  | DNP<br>15-5-1<br>8-6-0<br>11-14-0  | 8-2-3<br>0-2-1<br>12-5-3<br>26-1-1   | BUTTRICK,T  DNP  0-1-0  DNP  DNP  | 8-6-0<br>0-0-0<br>2-3-0<br>0-3-0  |
| CAMPBELL<br>FAIRLEIGH DICKINSON<br>MONTANA   | 11/10/17<br>11/12/17<br>11/15/17<br>11/17/17<br>11/20/17   | 86-75<br>81-57<br>70-57<br>79-65<br>85-54   | W<br>W<br>W   | HARRAR, JOH<br>0-0-0<br>2-2-0<br>DNP<br>DNP<br>4-1-0  | DNP DNP DNP DNP DNP DNP DNP DNP         | 15-8-1<br>17-9-4<br>12-2-1<br>DNP<br>10-5-0  | DNP<br>15-5-1<br>8-6-0<br>11-14-0<br>13-5-0  | 8-2-3<br>0-2-1<br>12-5-3<br>26-1-1<br>13-3-2   | DNP 0-1-0 DNP DNP DNP 2-3-0   | 8-6-0<br>0-0-0<br>2-3-0<br>0-3-0<br>4-4-0   |
| CAMPBELL<br>FAIRLEIGH DICKINSON<br>MONTANA<br>COLUMBIA   | 11/10/17<br>11/12/17<br>11/15/17<br>11/17/17<br>11/20/17<br>11/21/17   | 86-75<br>81-57<br>70-57<br>79-65<br>85-54<br>87-98  | W<br>W<br>W   | 0-0-0<br>2-2-0<br>DNP<br>DNP<br>4-1-0<br>0-0-0  | DNP | REAVES,JOS<br>15-8-1<br>17-9-4<br>12-2-1<br>DNP<br>10-5-0<br>7-2-4   | DNP<br>15-5-1<br>8-6-0<br>11-14-0<br>13-5-0<br>7-3-2   | 8-2-3<br>0-2-1<br>12-5-3<br>26-1-1<br>13-3-2<br>6-2-1  | DNP 0-1-0 DNP DNP DNP 2-3-0 DNP   | 8-6-0<br>0-0-0<br>2-3-0<br>0-3-0<br>4-4-0<br>2-0-0  |
| CAMPBELL FAIRLEIGH DICKINSON MONTANA COLUMBIA vs Pittsburgh vs Texas A&M ORAL ROBERTS  | 11/10/17<br>11/12/17<br>11/15/17<br>11/17/17<br>11/20/17<br>11/21/17<br>11242017   | 86-75<br>81-57<br>70-57<br>79-65<br>85-54<br>87-98<br>86-48   | W<br>W<br>W   | 0-0-0<br>2-2-0<br>DNP<br>DNP<br>4-1-0<br>0-0-0<br>4-2-0   | DNP | REAVES, JOS<br>15-8-1<br>17-9-4<br>12-2-1<br>DNP<br>10-5-0<br>7-2-4<br>10-2-3  | DNP<br>15-5-1<br>8-6-0<br>11-14-0<br>13-5-0<br>7-3-2<br>8-6-1  | 8-2-3<br>0-2-1<br>12-5-3<br>26-1-1<br>13-3-2<br>6-2-1<br>6-0-0   | DNP 0-1-0 DNP DNP DNP DNP 2-3-0 DNP 0-0-0   | 8-6-0<br>0-0-0<br>2-3-0<br>0-3-0<br>4-4-0<br>2-0-0<br>2-0-1   |
| CAMPBELL FAIRLEIGH DICKINSON MONTANA COLUMBIA vs Pittsburgh vs Texas A&M   | 11/10/17<br>11/12/17<br>11/15/17<br>11/17/17<br>11/20/17<br>11/21/17<br>11/24/2017<br>11/29/17   | 86-75<br>81-57<br>70-57<br>79-65<br>85-54<br>87-98  | W<br>W<br>W<br>L  | 0-0-0<br>2-2-0<br>DNP<br>DNP<br>4-1-0<br>0-0-0<br>4-2-0<br>DNP  | DNP | REAVES,JOS<br>15-8-1<br>17-9-4<br>12-2-1<br>DNP<br>10-5-0<br>7-2-4<br>10-2-3<br>9-5-5  | DNP<br>15-5-1<br>8-6-0<br>11-14-0<br>13-5-0<br>7-3-2   | 8-2-3<br>0-2-1<br>12-5-3<br>26-1-1<br>13-3-2<br>6-2-1  | DNP 0-1-0 DNP DNP DNP 2-3-0 DNP 0-0-0 DNP   | 8-6-0<br>0-0-0<br>2-3-0<br>0-3-0<br>4-4-0<br>2-0-0  |
| CAMPBELL FAIRLEIGH DICKINSON MONTANA COLUMBIA vs Pittsburgh vs Texas A&M ORAL ROBERTS  | 11/10/17<br>11/12/17<br>11/15/17<br>11/17/17<br>11/20/17<br>11/21/17<br>11/242017<br>11/29/17<br>12/02/17  | 86-75<br>81-57<br>70-57<br>79-65<br>85-54<br>87-98<br>86-48<br>78-85<br>77-73   | W<br>W<br>W<br>L  | 0-0-0 2-2-0 DNP DNP 4-1-0 0-0-0 4-2-0 DNP 0-0-0   | DNP | 15-8-1<br>17-9-4<br>12-2-1<br>DNP<br>10-5-0<br>7-2-4<br>10-2-3<br>9-5-5<br>8-3-3   | DNP<br>15-5-1<br>8-6-0<br>11-14-0<br>13-5-0<br>7-3-2<br>8-6-1<br>8-14-1<br>19-7-0  | 8-2-3<br>0-2-1<br>12-5-3<br>26-1-1<br>13-3-2<br>6-2-1<br>6-0-0<br>10-1-1<br>12-2-2   | DNP 0-1-0 DNP DNP 2-3-0 DNP 0-0-0 DNP   | 8-6-0<br>0-0-0<br>2-3-0<br>0-3-0<br>4-4-0<br>2-0-0<br>2-0-1<br>0-2-0<br>0-1-0   |
| CAMPBELL FAIRLEIGH DICKINSON MONTANA COLUMBIA vs Pittsburgh vs Texas A&M ORAL ROBERTS at NC State  | 11/10/17<br>11/12/17<br>11/15/17<br>11/17/17<br>11/20/17<br>11/21/17<br>11/24/2017<br>11/29/17   | 86-75<br>81-57<br>70-57<br>79-65<br>85-54<br>87-98<br>86-48<br>78-85<br>77-73<br>63-64  | W<br>W<br>W<br>L<br>W   | 0-0-0 2-2-0 DNP DNP 4-1-0 0-0-0 4-2-0 DNP 0-0-0 0-0-0   | DNP | REAVES,JOS<br>15-8-1<br>17-9-4<br>12-2-1<br>DNP<br>10-5-0<br>7-2-4<br>10-2-3<br>9-5-5<br>8-3-3<br>7-3-5  | DNP 15-5-1 8-6-0 11-14-0 13-5-0 7-3-2 8-6-1 8-14-1 19-7-0 22-8-0   | 8-2-3<br>0-2-1<br>12-5-3<br>26-1-1<br>13-3-2<br>6-2-1<br>6-0-0<br>10-1-1<br>12-2-2<br>13-2-1   | DNP 0-1-0 DNP DNP 2-3-0 DNP 0-0-0 DNP   | 8-6-0<br>0-0-0<br>2-3-0<br>0-3-0<br>4-4-0<br>2-0-0<br>2-0-1<br>0-2-0<br>0-1-0<br>1-2-0  |
| CAMPBELL FAIRLEIGH DICKINSON MONTANA COLUMBIA vs Pittsburgh vs Texas A&M ORAL ROBERTS at NC State at lowa WISCONSIN GEORGE WASHINGTON  | 11/10/17<br>11/12/17<br>11/15/17<br>11/17/17<br>11/20/17<br>11/21/17<br>11/29/17<br>12/02/17<br>12/02/17<br>12/9/17  | 86-75<br>81-57<br>70-57<br>79-65<br>85-54<br>87-98<br>86-48<br>78-85<br>77-73<br>63-64<br>74-54   | W<br>W<br>W<br>L<br>W<br>L  | DNP 4-1-0 DNP 0-0-0 4-2-0 DNP 0-0-0 0-0-0 0-0-0 0-2-0   | DNP | 15-8-1<br>17-9-4<br>12-2-1<br>DNP<br>10-5-0<br>7-2-4<br>10-2-3<br>9-5-5<br>8-3-3<br>7-3-5<br>11-3-3  | DNP 15-5-1 8-6-0 11-14-0 13-5-0 7-3-2 8-6-1 8-14-1 19-7-0 22-8-0 15-12-1   | 8-2-3<br>0-2-1<br>12-5-3<br>26-1-1<br>13-3-2<br>6-2-1<br>6-0-0<br>10-1-1<br>12-2-2<br>13-2-1<br>12-1-0   | DNP 0-1-0 DNP DNP 2-3-0 DNP 0-0-0 DNP DNP   | 8-6-0<br>0-0-0<br>2-3-0<br>0-3-0<br>4-4-0<br>2-0-0<br>2-0-1<br>0-2-0<br>0-1-0<br>1-2-0<br>2-0-0                                   |
| CAMPBELL FAIRLEIGH DICKINSON MONTANA COLUMBIA vs Pittsburgh vs Texas A&M ORAL ROBERTS at NC State at lowa WISCONSIN  | 11/10/17<br>11/12/17<br>11/15/17<br>11/17/17<br>11/20/17<br>11/21/17<br>11/29/17<br>11/29/17<br>12/02/17<br>12/4/17  | 86-75<br>81-57<br>70-57<br>79-65<br>85-54<br>87-98<br>86-48<br>78-85<br>77-73<br>63-64  | W<br>W<br>W<br>L<br>W<br>L  | 0-0-0 2-2-0 DNP DNP 4-1-0 0-0-0 4-2-0 DNP 0-0-0 0-0-0   | DNP | REAVES,JOS<br>15-8-1<br>17-9-4<br>12-2-1<br>DNP<br>10-5-0<br>7-2-4<br>10-2-3<br>9-5-5<br>8-3-3<br>7-3-5  | DNP 15-5-1 8-6-0 11-14-0 13-5-0 7-3-2 8-6-1 8-14-1 19-7-0 22-8-0   | 8-2-3<br>0-2-1<br>12-5-3<br>26-1-1<br>13-3-2<br>6-2-1<br>6-0-0<br>10-1-1<br>12-2-2<br>13-2-1   | DNP 0-1-0 DNP DNP 2-3-0 DNP 0-0-0 DNP DNP DNP 0-0-0 DNP DNP DNP DNP 0-5-0 0-0-0                       | 8-6-0<br>0-0-0<br>2-3-0<br>0-3-0<br>4-4-0<br>2-0-0<br>2-0-1<br>0-2-0<br>0-1-0<br>1-2-0  |
| CAMPBELL FAIRLEIGH DICKINSON MONTANA COLUMBIA vs Pittsburgh vs Texas A&M ORAL ROBERTS at NC State at lowa WISCONSIN GEORGE WASHINGTON  | 11/10/17<br>11/12/17<br>11/15/17<br>11/17/17<br>11/20/17<br>11/21/17<br>11/29/17<br>12/02/17<br>12/02/17<br>12/9/17  | 86-75<br>81-57<br>70-57<br>79-65<br>85-54<br>87-98<br>86-48<br>78-85<br>77-73<br>63-64<br>74-54   | W<br>W<br>W<br>L<br>W<br>L  | DNP 4-1-0 DNP 0-0-0 4-2-0 DNP 0-0-0 0-0-0 0-0-0 0-2-0   | DNP | 15-8-1<br>17-9-4<br>12-2-1<br>DNP<br>10-5-0<br>7-2-4<br>10-2-3<br>9-5-5<br>8-3-3<br>7-3-5<br>11-3-3  | DNP 15-5-1 8-6-0 11-14-0 13-5-0 7-3-2 8-6-1 8-14-1 19-7-0 22-8-0 15-12-1   | 8-2-3<br>0-2-1<br>12-5-3<br>26-1-1<br>13-3-2<br>6-2-1<br>6-0-0<br>10-1-1<br>12-2-2<br>13-2-1<br>12-1-0   | DNP 0-1-0 DNP DNP 2-3-0 DNP 0-0-0 DNP DNP   | 8-6-0<br>0-0-0<br>2-3-0<br>0-3-0<br>4-4-0<br>2-0-0<br>2-0-1<br>0-2-0<br>0-1-0<br>1-2-0<br>2-0-0                                   |
| CAMPBELL FAIRLEIGH DICKINSON MONTANA COLUMBIA vs Pittsburgh vs Texas A&M ORAL ROBERTS at NC State at lowa WISCONSIN GEORGE WASHINGTON at George Mason BINGHAMTON RIDER   | 11/10/17<br>11/12/17<br>11/15/17<br>11/17/17<br>11/20/17<br>11/21/17<br>11/29/17<br>12/02/17<br>12/4/17<br>12/9/17<br>12/17/17   | 86-75<br>81-57<br>70-57<br>79-65<br>85-54<br>87-98<br>86-48<br>78-85<br>77-73<br>63-64<br>74-54<br>72-54  | W W W L W L W V W   | DNP 4-1-0 0-0-0 4-2-0 DNP 0-0-0 4-2-0 DNP 0-0-0 0-0-0 0-2-0 0-0-0   | DNP | 15-8-1<br>17-9-4<br>12-2-1<br>DNP<br>10-5-0<br>7-2-4<br>10-2-3<br>9-5-5<br>8-3-3<br>7-3-5<br>11-3-3<br>13-2-4  | DNP 15-5-1 8-6-0 11-14-0 13-5-0 7-3-2 8-6-1 8-14-1 19-7-0 22-8-0 15-12-1 14-12-1 10-9-0  | 8-2-3<br>0-2-1<br>12-5-3<br>26-1-1<br>13-3-2<br>6-2-1<br>6-0-0<br>10-1-1<br>12-2-2<br>13-2-1<br>12-1-0<br>9-3-3  | DNP 0-1-0 DNP DNP 2-3-0 DNP 0-0-0 DNP DNP DNP 0-0-0 DNP DNP DNP DNP 0-5-0 0-0-0                       | 8-6-0 0-0-0 2-3-0 0-3-0 4-4-0 2-0-0 2-0-1 0-2-0 0-1-0 1-2-0 2-0-0 DNP 0-2-0 4-0-0   |
| CAMPBELL FAIRLEIGH DICKINSON MONTANA COLUMBIA vs Pittsburgh vs Texas A&M ORAL ROBERTS at NC State at lowa WISCONSIN GEORGE WASHINGTON at George Mason BINGHAMTON   | 11/10/17<br>11/12/17<br>11/15/17<br>11/17/17<br>11/20/17<br>11/21/17<br>11/29/17<br>11/29/17<br>12/02/17<br>12/4/17<br>12/9/17<br>12/17/17<br>12/19/17<br>12/19/17<br>12/22/17<br>12/30/17   | 86-75<br>81-57<br>70-57<br>79-65<br>85-54<br>87-98<br>86-48<br>78-85<br>77-73<br>63-64<br>74-54<br>72-54<br>80-65<br>70-71<br>88-43                                     | W W W L W L W W W W   | DNP 0-0-0 2-2-0 DNP DNP 4-1-0 0-0-0 4-2-0 DNP 0-0-0 0-0-0 0-2-0 DNP 0-0-0 DNP 0-0-0 3-1-0                           | DNP | 15-8-1<br>17-9-4<br>12-2-1<br>DNP<br>10-5-0<br>7-2-4<br>10-2-3<br>9-5-5<br>8-3-3<br>7-3-5<br>11-3-3<br>13-2-4<br>15-2-4<br>10-13-8<br>12-4-7                                 | DNP 15-5-1 8-6-0 11-14-0 13-5-0 7-3-2 8-6-1 8-14-1 19-7-0 22-8-0 15-12-1 14-12-1 12-11-1 10-9-0 11-6-2   | 8-2-3<br>0-2-1<br>12-5-3<br>26-1-1<br>13-3-2<br>6-2-1<br>6-0-0<br>10-1-1<br>12-2-2<br>13-2-1<br>12-1-0<br>9-3-3<br>15-1-2<br>18-2-0<br>9-2-1                                     | DNP 0-1-0 DNP DNP 2-3-0 DNP 0-0-0 DNP                             | 8-6-0<br>0-0-0<br>2-3-0<br>0-3-0<br>4-4-0<br>2-0-0<br>2-0-1<br>0-2-0<br>0-1-0<br>1-2-0<br>2-0-0<br>DNP<br>0-2-0<br>4-0-0<br>2-3-0 |
| CAMPBELL FAIRLEIGH DICKINSON MONTANA COLUMBIA vs Pittsburgh vs Texas A&M ORAL ROBERTS at NC State at lowa WISCONSIN GEORGE WASHINGTON at George Mason BINGHAMTON RIDER   | 11/10/17<br>11/12/17<br>11/15/17<br>11/17/17<br>11/20/17<br>11/21/17<br>11/24/17<br>11/29/17<br>12/02/17<br>12/4/17<br>12/17/17<br>12/19/17<br>12/19/17<br>12/19/17  | 86-75<br>81-57<br>70-57<br>79-65<br>85-54<br>87-98<br>86-48<br>78-85<br>77-73<br>63-64<br>74-54<br>72-54<br>80-65<br>70-71  | W W W L W L W L W L   | DNP 0-0-0 2-2-0 DNP DNP 4-1-0 0-0-0 4-2-0 DNP 0-0-0 0-0-0 0-2-0 DNP 0-0-0 DNP                                       | DNP | REAVES, JOS  15-8-1 17-9-4 12-2-1 DNP 10-5-0 7-2-4 10-2-3 9-5-5 8-3-3 7-3-5 11-3-3 13-2-4 15-2-4 10-13-8   | DNP 15-5-1 8-6-0 11-14-0 13-5-0 7-3-2 8-6-1 8-14-1 19-7-0 22-8-0 15-12-1 14-12-1 10-9-0  | 8-2-3<br>0-2-1<br>12-5-3<br>26-1-1<br>13-3-2<br>6-2-1<br>6-0-0<br>10-1-1<br>12-2-2<br>13-2-1<br>12-1-0<br>9-3-3<br>15-1-2<br>18-2-0  | DNP 0-1-0 DNP DNP 2-3-0 DNP 0-0-0 DNP DNP DNP DNP DNP DNP DNP DNP 0-5-0 0-0-0 DNP DNP                 | 8-6-0 0-0-0 2-3-0 0-3-0 4-4-0 2-0-0 2-0-1 0-2-0 0-1-0 1-2-0 2-0-0 DNP 0-2-0 4-0-0 2-3-0 0-1-1                                     |
| CAMPBELL FAIRLEIGH DICKINSON MONTANA COLUMBIA vs Pittsburgh vs Texas A&M ORAL ROBERTS at NC State at lowa WISCONSIN GEORGE WASHINGTON at George Mason BINGHAMTON RIDER COPPIN STATE  | 11/10/17<br>11/12/17<br>11/15/17<br>11/17/17<br>11/20/17<br>11/21/17<br>11/29/17<br>11/29/17<br>12/02/17<br>12/4/17<br>12/9/17<br>12/17/17<br>12/19/17<br>12/19/17<br>12/22/17<br>12/30/17   | 86-75<br>81-57<br>70-57<br>79-65<br>85-54<br>87-98<br>86-48<br>78-85<br>77-73<br>63-64<br>74-54<br>72-54<br>80-65<br>70-71<br>88-43<br>69-75                            | W W W U U W L W W L W W W W W W   | DNP 0-0-0 2-2-0 DNP DNP 4-1-0 0-0-0 4-2-0 DNP 0-0-0 0-0-0 0-2-0 DNP 0-0-0 DNP 0-0-0 3-1-0                           | DNP | 15-8-1<br>17-9-4<br>12-2-1<br>DNP<br>10-5-0<br>7-2-4<br>10-2-3<br>9-5-5<br>8-3-3<br>7-3-5<br>11-3-3<br>13-2-4<br>15-2-4<br>10-13-8<br>12-4-7<br>9-4-6<br>7-6-1               | DNP 15-5-1 8-6-0 11-14-0 13-5-0 7-3-2 8-6-1 8-14-1 19-7-0 22-8-0 15-12-1 14-12-1 12-11-1 10-9-0 11-6-2 17-17-1 18-17-0                         | 8-2-3<br>0-2-1<br>12-5-3<br>26-1-1<br>13-3-2<br>6-2-1<br>6-0-0<br>10-1-1<br>12-2-2<br>13-2-1<br>12-1-0<br>9-3-3<br>15-1-2<br>18-2-0<br>9-2-1<br>3-2-1<br>2-2-1                   | DNP 0-1-0 DNP DNP 2-3-0 DNP 0-0-0 DNP                             | 8-6-0 0-0-0 2-3-0 0-3-0 4-4-0 2-0-0 2-0-1 0-2-0 0-1-0 1-2-0 2-0-0 DNP 0-2-0 4-0-0 2-3-0 0-1-1 3-1-0                               |
| CAMPBELL FAIRLEIGH DICKINSON MONTANA COLUMBIA vs Pittsburgh vs Texas A&M ORAL ROBERTS at NC State at lowa WISCONSIN GEORGE WASHINGTON at George Mason BINGHAMTON RIDER COPPIN STATE at Maryland  | 11/10/17<br>11/12/17<br>11/15/17<br>11/17/17<br>11/20/17<br>11/21/17<br>11/29/17<br>11/29/17<br>12/02/17<br>12/4/17<br>12/9/17<br>12/17/17<br>12/19/17<br>12/19/17<br>12/19/17<br>12/22/17<br>12/30/17<br>01/02/18   | 86-75<br>81-57<br>70-57<br>79-65<br>85-54<br>87-98<br>86-48<br>78-85<br>77-73<br>63-64<br>74-54<br>72-54<br>80-65<br>70-71<br>88-43<br>69-75                            | W W W U U W L W W U W U U W U U W U U W U U U U   | DNP 0-0-0 2-2-0 DNP DNP 4-1-0 0-0-0 4-2-0 DNP 0-0-0 0-0-0 0-2-0 0-0-0 DNP 0-0-0 3-1-0 0-0-0                         | DNP | REAVES,JOS  15-8-1 17-9-4 12-2-1 DNP 10-5-0 7-2-4 10-2-3 9-5-5 8-3-3 7-3-5 11-3-3 13-2-4 15-2-4 10-13-8 12-4-7 9-4-6   | DNP 15-5-1 8-6-0 11-14-0 13-5-0 7-3-2 8-6-1 8-14-1 19-7-0 22-8-0 15-12-1 14-12-1 10-9-0 11-6-2 17-17-1   | 8-2-3<br>0-2-1<br>12-5-3<br>26-1-1<br>13-3-2<br>6-2-1<br>6-0-0<br>10-1-1<br>12-2-2<br>13-2-1<br>12-1-0<br>9-3-3<br>15-1-2<br>18-2-0<br>9-2-1<br>3-2-1                            | DNP 0-1-0 DNP DNP 2-3-0 DNP 0-0-0 DNP DNP DNP DNP DNP DNP DNP DNP 0-5-0 0-0-0 DNP DNP                 | 8-6-0 0-0-0 2-3-0 0-3-0 4-4-0 2-0-0 2-0-1 0-2-0 0-1-0 1-2-0 2-0-0 DNP 0-2-0 4-0-0 2-3-0 0-1-1                                     |
| CAMPBELL FAIRLEIGH DICKINSON MONTANA COLUMBIA vs Pittsburgh vs Texas A&M ORAL ROBERTS at NC State at lowa WISCONSIN GEORGE WASHINGTON at George Mason BINGHAMTON RIDER COPPIN STATE at Maryland NORTHWESTERN                               | 11/10/17<br>11/12/17<br>11/15/17<br>11/17/17<br>11/20/17<br>11/21/17<br>11/29/17<br>12/02/17<br>12/02/17<br>12/4/17<br>12/9/17<br>12/17/17<br>12/19/17<br>12/19/17<br>12/19/17<br>12/30/17<br>01/02/18   | 86-75<br>81-57<br>70-57<br>79-65<br>85-54<br>87-98<br>86-48<br>78-85<br>77-73<br>63-64<br>74-54<br>72-54<br>80-65<br>70-71<br>88-43<br>69-75<br>78-63                   | W W W L W L W C L W W W W U W W W W W W W W W W W W W W   | DNP 0-0-0 2-2-0 DNP DNP 4-1-0 0-0-0 4-2-0 DNP 0-0-0 0-0-0 0-0-0 0-2-0 0-0-0 DNP 0-0-0 3-1-0 0-0-0 DNP               | DNP | 15-8-1<br>17-9-4<br>12-2-1<br>DNP<br>10-5-0<br>7-2-4<br>10-2-3<br>9-5-5<br>8-3-3<br>7-3-5<br>11-3-3<br>13-2-4<br>15-2-4<br>10-13-8<br>12-4-7<br>9-4-6<br>7-6-1               | DNP 15-5-1 8-6-0 11-14-0 13-5-0 7-3-2 8-6-1 8-14-1 19-7-0 22-8-0 15-12-1 14-12-1 12-11-1 10-9-0 11-6-2 17-17-1 18-17-0                         | 8-2-3<br>0-2-1<br>12-5-3<br>26-1-1<br>13-3-2<br>6-2-1<br>6-0-0<br>10-1-1<br>12-2-2<br>13-2-1<br>12-1-0<br>9-3-3<br>15-1-2<br>18-2-0<br>9-2-1<br>3-2-1<br>2-2-1                   | DNP 0-1-0 DNP DNP 2-3-0 DNP 0-0-0 DNP                             | 8-6-0 0-0-0 2-3-0 0-3-0 4-4-0 2-0-0 2-0-1 0-2-0 0-1-0 1-2-0 2-0-0 DNP 0-2-0 4-0-0 2-3-0 0-1-1 3-1-0                               |
| CAMPBELL FAIRLEIGH DICKINSON MONTANA COLUMBIA vs Pittsburgh vs Texas A&M ORAL ROBERTS at NC State at lowa WISCONSIN GEORGE WASHINGTON at George Mason BINGHAMTON RIDER COPPIN STATE at Maryland NORTHWESTERN at Indiana                    | 11/10/17<br>11/12/17<br>11/15/17<br>11/17/17<br>11/20/17<br>11/21/17<br>11/29/17<br>12/02/17<br>12/02/17<br>12/4/17<br>12/9/17<br>12/17/17<br>12/19/17<br>12/19/17<br>12/22/17<br>12/30/17<br>01/02/18<br>1/5/18<br>01/09/18   | 86-75<br>81-57<br>70-57<br>79-65<br>85-54<br>87-98<br>86-48<br>78-85<br>77-73<br>63-64<br>74-54<br>72-54<br>80-65<br>70-71<br>88-43<br>69-75<br>78-63<br>70-74          | W W W U U W U U W U U W U U W U U W U   | DNP 0-0-0 2-2-0 DNP DNP 4-1-0 0-0-0 4-2-0 DNP 0-0-0 0-0-0 0-2-0 0-0-0 DNP 0-0-0 3-1-0 0-0-0 DNP DNP                 | DNP | 15-8-1<br>17-9-4<br>12-2-1<br>DNP<br>10-5-0<br>7-2-4<br>10-2-3<br>9-5-5<br>8-3-3<br>7-3-5<br>11-3-3<br>13-2-4<br>15-2-4<br>10-13-8<br>12-4-7<br>9-4-6<br>7-6-1<br>DNP        | DNP 15-5-1 8-6-0 11-14-0 13-5-0 7-3-2 8-6-1 8-14-1 19-7-0 22-8-0 15-12-1 14-12-1 12-11-1 10-9-0 11-6-2 17-17-1 18-17-0 10-12-1                 | 8-2-3<br>0-2-1<br>12-5-3<br>26-1-1<br>13-3-2<br>6-2-1<br>6-0-0<br>10-1-1<br>12-2-2<br>13-2-1<br>12-1-0<br>9-3-3<br>15-1-2<br>18-2-0<br>9-2-1<br>3-2-1<br>2-2-1<br>6-1-0          | DNP 0-1-0 DNP 2-3-0 DNP 0-0-0 DNP DNP DNP DNP DNP DNP DNP DNP DNP D-5-0 0-0-0 DNP DNP DNP DNP         | 8-6-0 0-0-0 2-3-0 0-3-0 4-4-0 2-0-0 2-0-1 0-2-0 0-1-0 1-2-0 2-0-0 DNP 0-2-0 4-0-0 2-3-0 0-1-1 3-1-0 0-1-1                         |
| CAMPBELL FAIRLEIGH DICKINSON MONTANA COLUMBIA vs Pittsburgh vs Texas A&M ORAL ROBERTS at NC State at lowa WISCONSIN GEORGE WASHINGTON at George Mason BINGHAMTON RIDER COPPIN STATE at Maryland NORTHWESTERN at Indiana NEBRASKA           | 11/10/17<br>11/12/17<br>11/15/17<br>11/17/17<br>11/20/17<br>11/21/17<br>11/29/17<br>12/02/17<br>12/02/17<br>12/4/17<br>12/9/17<br>12/17/17<br>12/19/17<br>12/19/17<br>12/19/17<br>12/22/17<br>12/30/17<br>01/02/18<br>1/5/18<br>01/09/18<br>1/12/18  | 86-75<br>81-57<br>70-57<br>79-65<br>85-54<br>87-98<br>86-48<br>78-85<br>77-73<br>63-64<br>74-54<br>72-54<br>80-65<br>70-71<br>88-43<br>69-75<br>78-63<br>70-74<br>76-74 | W W W U U W U W U U W U W U W U W U W U W U W U W U W W U W W U W W U W W U W W W W U W | DNP 0-0-0 2-2-0 DNP DNP 4-1-0 0-0-0 4-2-0 DNP 0-0-0 0-0-0 0-2-0 0-0-0 DNP 0-0-0 3-1-0 0-0-0 DNP DNP DNP             | DNP | 15-8-1<br>17-9-4<br>12-2-1<br>DNP<br>10-5-0<br>7-2-4<br>10-2-3<br>9-5-5<br>8-3-3<br>7-3-5<br>11-3-3<br>13-2-4<br>15-2-4<br>10-13-8<br>12-4-7<br>9-4-6<br>7-6-1<br>DNP<br>DNP | DNP 15-5-1 8-6-0 11-14-0 13-5-0 7-3-2 8-6-1 8-14-1 19-7-0 22-8-0 15-12-1 14-12-1 12-11-1 10-9-0 11-6-2 17-17-1 18-17-0 10-12-1 20-15-0         | 8-2-3<br>0-2-1<br>12-5-3<br>26-1-1<br>13-3-2<br>6-2-1<br>6-0-0<br>10-1-1<br>12-2-2<br>13-2-1<br>12-1-0<br>9-3-3<br>15-1-2<br>18-2-0<br>9-2-1<br>3-2-1<br>2-2-1<br>6-1-0<br>6-4-2 | DNP 0-1-0 DNP 2-3-0 DNP 0-0-0 DNP                                 | 8-6-0 0-0-0 2-3-0 0-3-0 4-4-0 2-0-0 2-0-1 0-2-0 0-1-0 1-2-0 2-0-0 DNP 0-2-0 4-0-0 2-3-0 0-1-1 3-1-0 0-1-1 0-1-0                   |
| CAMPBELL FAIRLEIGH DICKINSON MONTANA COLUMBIA vs Pittsburgh vs Texas A&M ORAL ROBERTS at NC State at lowa WISCONSIN GEORGE WASHINGTON at George Mason BINGHAMTON RIDER COPPIN STATE at Maryland NORTHWESTERN at Indiana NEBRASKA MINNESOTA | 11/10/17<br>11/12/17<br>11/15/17<br>11/17/17<br>11/20/17<br>11/21/17<br>11/24/17<br>11/29/17<br>12/02/17<br>12/4/17<br>12/9/17<br>12/17/17<br>12/19/17<br>12/19/17<br>12/19/17<br>12/19/17<br>12/19/17<br>12/19/17<br>12/19/17<br>12/19/17<br>12/19/17<br>12/19/17<br>12/19/17<br>12/19/17<br>12/19/17 | 86-75<br>81-57<br>70-57<br>79-65<br>85-54<br>87-98<br>86-48<br>78-85<br>77-73<br>63-64<br>74-54<br>80-65<br>70-71<br>88-43<br>69-75<br>78-63<br>70-74<br>76-74<br>84-95 | W W W U W L W W U W W U U W U U W U U W U U U U   | DNP 0-0-0 2-2-0 DNP DNP 4-1-0 0-0-0 4-2-0 DNP 0-0-0 0-0-0 0-2-0 0-0-0 DNP 0-0-0 3-1-0 0-0-0 DNP DNP DNP DNP DNP DNP | DNP | 15-8-1<br>17-9-4<br>12-2-1<br>DNP<br>10-5-0<br>7-2-4<br>10-2-3<br>9-5-5<br>8-3-3<br>7-3-5<br>11-3-3<br>13-2-4<br>15-2-4<br>10-13-8<br>12-4-7<br>9-4-6<br>7-6-1<br>DNP<br>DNP | DNP 15-5-1 8-6-0 11-14-0 13-5-0 7-3-2 8-6-1 8-14-1 19-7-0 22-8-0 15-12-1 14-12-1 12-11-1 10-9-0 11-6-2 17-17-1 18-17-0 10-12-1 20-15-0 20-11-1 | 8-2-3 0-2-1 12-5-3 26-1-1 13-3-2 6-2-1 6-0-0 10-1-1 12-2-2 13-2-1 12-1-0 9-3-3 15-1-2 18-2-0 9-2-1 3-2-1 2-2-1 6-1-0 6-4-2 11-1-3  | DNP 0-1-0 DNP 0-1-0 DNP 2-3-0 DNP 0-0-0 DNP DNP DNP 0-5-0 0-0-0 DNP 3-1-0 DNP DNP DNP DNP DNP DNP DNP | 8-6-0 0-0-0 2-3-0 0-3-0 4-4-0 2-0-0 2-0-1 0-2-0 0-1-0 1-2-0 2-0-0 DNP 0-2-0 4-0-0 2-3-0 0-1-1 3-1-0 0-1-1 0-1-0 0-0-0             |

## PENN STATE: LAST TIME IT HAPPENED

| TEAM                         | I WON / LOSS                                     |
|------------------------------|--|
| BEAT TOP 25 TEAM             | 1/25/18 at 13/13 Ohio State (82-79)              |
| BEAT TOP 25 TEAM ROAD        | 1/25/18 at 13/13 Ohio State (82-79)              |
| BEAT TOP 10 TEAM             | 2/17/16 vs. No. 4/6 Iowa (79-75)                 |
| BEAT TOP 5 TEAM              | 2/17/16 vs. No. 4/6 lowa (79-75)                 |
| BEAT A BIG TEN TEAM BY 20+   | 1/24/15 vs. Rutgers (28, 79-51)                  |
| WON IN OVERTIME              | 1/12/18 vs. Nebraska (76-74 (ot))                |
| LOST IN OVERTIME             | 1/15/18 vs. Minnesota (L, 84-95 (ot))            |
| PLAYED DOUBLE OVERTIME       | 3/6/16 vs. Illinois (W, 86-79 (2ot))             |
| PLAYED TRIPLE OVERTIME       | 2/1/17 at Indiana (L, 110-102 (3ot))             |
| NEVER TRAILED                | 1/5/2018 vs. Northwestern (78-63)                |
| CAME FROM 20+ DOWN TO WIN    | 3/15/95 (NIT) vs Miami (62-56) (-20)             |
| CAME FROM 15+ DOWN TO WIN    | 12/19/15 at Drexel (63-57) (-17)                 |
| CAME FROM 10-14 DOWN TO WIN  | 1/14/17 vs. No. 24 Minnesota (52-50) (-14)       |
| WON BIG TEN ROAD             | 1/25/18 at 13/13 Ohio State (82-79               |
| WON BIG TEN NEUTRAL          | 1/7/17 vs. Michigan State (The Palestra) (72-63) |
| WON TOP 25 BIG TEN ROAD      | 1/25/18 at 13/13 Ohio State (82-79)              |
| WON NON-CONFERENCE ROAD      | 12/17/17 at George Mason, (72-54)                |
| WON NON-CONFERENCE NEUTRAL   | 11/20/17 vs. Pittsburgh (85-54)                  |
| LOST BIG TEN AT HOME         | 1/15/18 vs. Minnesota (84-95 (ot))               |
| LOST NON-CONFERENCE AT BJC   | 12/22/17 vs. Rider (70-71)                       |
| LOST NON-CONFERENCE AT REC H | 1ALL   |

12/14/13 vs. Princeton (71-69 (ot)) - at Rec Hall

| TEAM SC   | ORING   |
|---|---|
| SCORED 100+   | 2/1/17 at Indiana (102 (3ot))                 |
| ALLOWED 100+  | 2/1/17 at Indiana (110 (3ot))                 |
| BOTH TEAMS SCORED 100+                                | 2/1/17 at Indiana (L, 110-102 (3ot))          |
| SCORED 90+ 12/18/16 vs. St. Jo                        | ohn's (92); 12/21/16 vs. Morgan State (96)    |
| ALLOWED 90+   | 1/15/18 vs. Minnesota (95-84 (ot))            |
| SCORED 80+  | 1/25/18 at 13/13 Ohio State (82-79)           |
| CONSECUTIVE GAMES SCORING 80+                         |   |
| 3; 11/20/17 vs. Pittsburgh ((85) 11/21/17 vs. 16/19 T |   |
|   | Duquesne (82), 11/15/16 vs. Grand Canyon (85) |
| SCORED UNDER 50                                       | 1/25/16 at Ohio State (46)                    |
| SCORED UNDER 40                                       | 2/21/15 at Northwestern (39)                  |
| SCORED 60+ IN A HALF                                  | 12/19/09 vs. Gardner-Webb (60 2nd)            |
| SCORED 50+ IN FIRST HALF                              | 12/18/16 vs. St. John's (52)                  |
| SCORED 50+ IN SECOND HALF                             | 11/10/17 vs. Campbell (50)                    |
| SCORED 45+ IN FIRST HALF                              | 12/9/17 vs. George Washington (48)            |
| BENCH SCORED 50+                                      | 12/7/05 vs. UMKC (50)                         |
| OPP SCORED 45 OR LESS                                 | 1/27/18 vs. Rutgers (43)                      |
| CONSECUTIVE OPP BELOW 45                              | 2009 at Temple (45) & UMBC (42)               |
| OPP SCORED 40 OR LESS                                 | 3/6/14 at Northwestern (32)                   |
| CONSECUTIVE OPP BELOW 40                              | 2007 vs. Princeton (38) & Denver (39)         |
| OPP SCORED 10 OR LESS IN HALF                         | 12/15/07 Denver (10)                          |
| OPP SCORED 15 OR LESS IN HALF                         | 2/7/15 Nebraska (13)                          |
| TEAM OUG  | ACTINIO                                       |

|                         | TEAM SHOOTING   |
|-------------------------|---|
| SHOT 60%+ FG            | 11/25/09 vs. Sacred Heart (63.8%)                       |
| SHOT 60%+ FG IN BIG TEN | 1/3/06 vs Northwestern (64.0%)                          |
| SHOT 50%+ FG IN BIG TEN | 1/25/18 at 13/13 Ohio State (28-48, 58.3%)              |
| SHOT 70% IN HALF        | 1/5/18 vs. Northwestern (17-24, 70.8%)                  |
| SHOT 60% IN HALF        | 1/25/18 at 13/13 Ohio State (2nd, 15-25, 60.0%)         |
| SHOT UNDER 30%          | 11/20/15 at Duquesne (19-64, 29.7%)                     |
| SHOT 70%+ FROM 3PT      | PSU record - 1/25/18 at 13/13 Ohio State (11-14, 78.6%) |
| SHOT 60%+ FROM 3PT      | 11/28/10 vs. Furman (12-19, 63.2%)                      |
| SHOT 50%+ FROM 3PT      | 12/30/17 vs. Coppin State (14-28, 58.8%)                |
| SHOT 95%+ FROM FT       | 3/13/11 vs Ohio State (9-9, 100%)                       |
| SHOT 90%+ FROM FT       | 2/11/17 at Illinois (18-20, 90%)                        |
| SHOT 85%+ FROM FT       | 12/21/16 vs Morgan State (21-24, 87.5%)                 |
| SHOT 40% OR LESS FT     |   |
| SHOT 0.0% FT            | 1/3/12 at Wisconsin (0-1, 0.0%)                         |

| OPP SHOT 60%+ FG      | 12/31/14 at Wisconsin (63.8%)    |
|-----------------------|----------------------------------|
| OPP SHOT BELOW 30% FG | 1/1/17 at Rutgers (18-63, 28.6%) |
| OPP SHOT 0.0% 3FG     | 12/17/17 at George Mason (0-14)  |

| TEAM REBO               | UNDING                      |
|-------------------------|-----------------------------|
| 50+ REBOUNDS            | 12/29/12 vs. Duquesne (50)  |
| 45+ REBOUNDS            | 1/12/18 vs. Nebraska (48)   |
| 20+ OFFENSIVE REBS      | 11/29/17 at N.C. State (20) |
| 20 OR LESS REBOUNDS     | 2/29/12 at Purdue (17)      |
| OPP 20 OR LESS REBOUNDS | 2/11/17 at Illinois (20)    |
|                         |                             |

| TEAM STEALS, ASS                 | ISTS, TURNOVERS, BLOCKS                           |
|----------------------------------|---|
| 15+ STEALS                       | 11/12/17 vs. Fairleigh Dickinson (18)             |
| 10+ STEALS                       | 12/17/17 at George Mason (11)                     |
| 30+ ASSISTS                      | 12/30/06 vs. VMI (36)                             |
| 20+ ASSISTS                      | 1/2/18 at Maryland (20)                           |
| CONSEC. GAMES/ 20+ ASSISTS 1/2/1 | 8 at Maryland (20) & 12/30/17 vs. Coppin St. (22) |
| 12/18/16 vs.                     | St. John's (23), 12/21/16 vs Morgan State (23)    |
| 11/13/16 vs. D                   | uquesne (20), 11/15/16 vs. Grand Canyon (20)      |
| 5 OR FEWER TURNOVERS             | 1/15/18 vs. Minnesota (ot) (4)                    |
| 20 + TURNOVERS                   | 11/12/17 vs. Fairleigh Dickinson (23)             |
| OPP 25+ TURNOVERS                | 11/12/17 Fairleigh Dickinson (31)                 |
| 10+ BLOCKS                       | 12/22/17 vs. Rider (12)                           |
| 10 PLAYERS 10+ MINUTES           | 12/19/09 vs. Gardner-Webb (10)                    |

| INDIVI                    | DUAL SCORING  |
|---------------------------|---|
| PLAYER 40+ POINTS         | Jesse Arnelle (40) vs. Temple, 1/29/1955                      |
| PLAYER 35+ POINTS         | D.J. Newbill (37) vs. Purdue, 1/17/2015                       |
| PLAYER 30-34 POINTS       | Tony Carr (33) vs. Minnesota (ot), 1/15/18                    |
| 3 PLAYERS 20+ POINTS      | Claxton, Cornley, Hassell vs. VMI, 12/30/2006                 |
| 2 PLAYERS 20+ POINTS      | Tony Carr (33) & Mike Watkins (20) vs. Minnesota ot (1/15/18) |
| 6+ PLAYERS 10+ POINTS     | 11/20/17 vs. Pittsburgh (6)                                   |
| 5+ PLAYERS 10+ POINTS     | 12/19/17 vs. Binghamton (5)                                   |
| 2+ PLAYERS DOUBLE-DOUBLES | 12/22/17 vs. Rider  |
| Josh Reaves               | s (10 pts/13 reb) & Mike Watkins (10 pts/11 reb)              |

#### MISC. INDIVIDUAL

| PLAYER 20+ REBOUNDS             | Aaron Johnson (21) vs. Northwestern, 1/22/05 |
|---------------------------------|--|
| PLAYER 15+ REBOUNDS             | Mike Watkins (19) vs. Rutgers, 1/27/18       |
| PLAYER 10+ ASSISTS              | Tony Carr (14) at Indiana (3ot), 2/1/17      |
| PLAYER 5+ STEALS                | Josh Reaves (5) vs. Coppin State, 12/30/17   |
| PLAYER 5+ BLOCKS                | Mike Watkins (7) vs. Wisconsin, 12/4/17      |
| PLAYER 5+ BLOCKS, Consec. Games | Mike Watkins (5) vs. Albany, 11/11/16;       |
|                                 | Duquesne, 11/13/16                           |
| PLAYER 6+ THREES                | Shep Garner (8) at Boston College, 12/2/15   |
|                                 | Shep Garner (6) at Northwestern, 1/20/18     |
|                                 | Shep Garner (6) vs. Rider, 12/22/17          |
|                                 | Shep Garner (6) vs. Rutgers, 2/4/17          |
|                                 | Shep Garner (6) at St. John's, 12/18/16      |

Official Basketball Box Score -- Game Totals -- Final Statistics Campbell vs Penn State

11/10/17 4:01 p.m. at University Park, Pa. (Bryce Jordan Ctr)



#### Campbell 75 • 0-1

|    |                   |   | Total  | 3-Ptr  |        | Rel | oour | ıds |    |    |   |    |     |     |     |
|----|-------------------|---|--------|--------|--------|-----|------|-----|----|----|---|----|-----|-----|-----|
| ## | Player            |   | FG-FGA | FG-FGA | FT-FTA | Off | Def  | Tot | PF | TP | Α | TO | Blk | Stl | Min |
| 25 | EUDY, Andrew      | f | 5-10   | 1-1    | 0-0    | 5   | 4    | 9   | 4  | 11 | 3 | 2  | 2   | 1   | 32  |
| 32 | WHITFIELD, Shane  | f | 2-2    | 0-0    | 3-4    | 0   | 2    | 2   | 5  | 7  | 0 | 3  | 1   | 0   | 24  |
| 03 | CLEMONS, Chris    | g | 12-29  | 2-10   | 13-15  | 1   | 6    | 7   | 2  | 39 | 4 | 5  | 0   | 1   | 37  |
| 22 | GENSLER, Cory     | g | 1-6    | 0-3    | 0-0    | 1   | 5    | 6   | 2  | 2  | 0 | 2  | 1   | 2   | 39  |
| 34 | BURK, Marcus      | g | 0-6    | 0-4    | 0-0    | 1   | 2    | 3   | 5  | 0  | 1 | 2  | 0   | 0   | 18  |
| 01 | OLIVER, Damontez  |   | 3-5    | 3-5    | 0-0    | 0   | 1    | 1   | 4  | 9  | 0 | 1  | 1   | 0   | 14  |
| 02 | NELSON, Ja'Cor    |   | 0-0    | 0-0    | 0-0    | 0   | 0    | 0   | 3  | 0  | 0 | 1  | 1   | 0   | 6   |
| 11 | WHITFIELD, Jordan |   | 0-0    | 0-0    | 0-0    | 0   | 0    | 0   | 0  | 0  | 0 | 0  | 0   | 0   | 6   |
| 15 | LADO, Mogga       |   | 2-4    | 0-0    | 3-4    | 2   | 5    | 7   | 1  | 7  | 0 | 2  | 1   | 1   | 23  |
| 21 | CLUXTON, Brooks   |   | 0-0    | 0-0    | 0-0    | 0   | 1    | 1   | 0  | 0  | 0 | 0  | 1   | 0   | 1   |
|    | Team              |   |        |        |        | 1   | 0    | 1   | 1  |    |   |    |     |     |     |
|    | Totals            |   | 25-62  | 6-23   | 19-23  | 11  | 26   | 37  | 27 | 75 | 8 | 18 | 8   | 5   | 200 |

FG % 1st Half: 11-31 35.5% 2nd half: 14-31 45.2% Game: 25-62 40.3% 3F6 % 1st Half: 2-10 20.0% 2nd half: 4-13 30.8% Game: 62-3 26.1% FT % 1st Half: 4-5 80.0% 2nd half: 15-18 83.3% Game: 19-23 82.6%

Total 3-Ptr

#### Penn State 86 • 1-0

| ## | Player           |   | FG-FGA | FG-FGA | FT-FTA | Off | Def | Tot | PF | TP | Α  | TO | Blk | StI | Min |
|----|------------------|---|--------|--------|--------|-----|-----|-----|----|----|----|----|-----|-----|-----|
| 11 | Stevens, Lamar   | f | 2-7    | 1-2    | 3-4    | 1   | 5   | 6   | 5  | 8  | 0  | 6  | 2   | 0   | 28  |
| 23 | Reaves, Josh     | f | 4-11   | 0-3    | 7-8    | 3   | 5   | 8   | 2  | 15 | 1  | 4  | 1   | 3   | 31  |
| 44 | Moore, Julian    | f | 2-5    | 0-0    | 4-6    | 4   | 2   | 6   | 1  | 8  | 0  | 1  | 1   | 0   | 27  |
| 10 | Carr, Tony       | g | 9-23   | 2-5    | 13-15  | 2   | 7   | 9   | 3  | 33 | 7  | 1  | 0   | 1   | 35  |
| 33 |                  | g | 2-9    | 2-8    | 2-2    | 1   | 1   | 2   | 1  | 8  | 3  | 0  | 0   | 1   | 35  |
| 01 | Zemgulis, Deivis |   | 1-1    | 0-0    | 0-0    | 1   | 0   | 1   | 1  | 2  | 0  | 0  | 0   | 0   | 3   |
| 03 | Pierce, Satchel  |   | 0-0    | 0-0    | 4-6    | 1   | 4   | 5   | 1  | 4  | 0  | 0  | 0   | 0   | 11  |
| 04 | Bostick, Nazeer  |   | 2-6    | 0-0    | 0-0    | 0   | 2   | 2   | 4  | 4  | 0  | 2  | 0   | 2   | 14  |
| 05 | Wheeler, Jamari  |   | 2-3    | 0-1    | 0-0    | 0   | 0   | 0   | 5  | 4  | 0  | 0  | 0   | 1   | 15  |
| 21 | Harrar, John     |   | 0-0    | 0-0    | 0-0    | 0   | 0   | 0   | 1  | 0  | 0  | 0  | 0   | 0   | 1   |
|    | Team             |   |        |        |        | 2   | 3   | 5   |    |    |    |    |     |     |     |
|    | Totals           | 1 | 24-65  | 5-19   | 33-41  | 15  | 29  | 44  | 24 | 86 | 11 | 14 | 4   | 8   | 200 |

FG % 1st Half: 11-35 31.4% 2nd half: 13-30 43.3% Game: 24-65 36.9% 3FG % 1st Half: 3-14 21.4% 2nd half: 25- 40.0% Game: 5-19 26.3% FT % 1st Half: 11-14 78.6% 2nd half: 22-27 81.5% Game 33-41 80.5%

Officials: Larry Scirotto, Edwin Young, Bret Wegenke Technical fouls: Campbell-TEAM. Penn State-None. Attendance:

| Score by periods | 1st | 2nd | Total |
|------------------|-----|-----|-------|
| Campbell         | 28  | 47  | 75    |
| Penn State       | 36  | 50  | 86    |

Last FG - CAMPBELL 2nd-00:21, PSU 2nd-00:39. Largest lead - CAMPBELL by 2 1st-19:25, PSU by 17 2nd-12:13. CAMPBELL led for 01:37. PSU led for 33:51. Game was tied for 04:32.

Score tied - 4 times. Lead changed - 3 times.

Official Basketball Box Score -- Game Totals -- Final Statistics Fairleigh Dickinson vs Penn State 11/12/17 5:01 p.m. at University Park, Pa. (Bryce Jordan Ctr)

#### Fairleigh Dickinson 57 • 0-2

|    |                    |   | lotai  | 3-Ptr  |        | Kei | ooun | as . |    |    |    |    |     |     |     |
|----|--------------------|---|--------|--------|--------|-----|------|------|----|----|----|----|-----|-----|-----|
| ## | Player             |   | FG-FGA | FG-FGA | FT-FTA | Off | Def  | Tot  | PF | TP | Α  | TO | Blk | Stl | Min |
| 12 | BISHOP, Kaleb      | f | 0-3    | 0-0    | 1-2    | 0   | 6    | 6    | 5  | 1  | 0  | 2  | 1   | 0   | 17  |
| 14 | WILLIAMS, Elyjah   | f | 3-6    | 0-0    | 1-2    | 1   | 3    | 4    | 5  | 7  | 4  | 3  | 0   | 1   | 24  |
| 34 | HOLLOWAY Jr., Mike | f | 6-12   | 1-2    | 6-7    | 2   | 2    | 4    | 2  | 19 | 1  | 3  | 1   | 2   | 36  |
| 01 | EDGE, Darnell      | g | 1-6    | 0-2    | 0-0    | 0   | 1    | 1    | 3  | 2  | 2  | 2  | 0   | 0   | 27  |
| 03 | JENKINS, Jahlil    | g | 5-11   | 1-2    | 3-5    | 1   | 3    | 4    | 0  | 14 | 4  | 6  | 0   | 1   | 34  |
| 05 | MORGAN, Noah       |   | 3-4    | 1-1    | 0-0    | 0   | 4    | 4    | 3  | 7  | 0  | 6  | 0   | 1   | 19  |
| 10 | McNAMARA, Pat      |   | 2-4    | 2-3    | 0-0    | 0   | 1    | 1    | 2  | 6  | 0  | 2  | 0   | 2   | 24  |
| 13 | SCHROBACK, Mike    |   | 0-1    | 0-0    | 0-0    | 0   | 1    | 1    | 0  | 0  | 0  | 5  | 0   | 1   | 8   |
| 20 | RHODEN, Dondre     |   | 0-0    | 0-0    | 1-2    | 0   | 0    | 0    | 1  | 1  | 0  | 0  | 0   | 0   | 6   |
| 35 | MILLER, Malik      |   | 0-0    | 0-0    | 0-0    | 0   | 0    | 0    | 0  | 0  | 0  | 0  | 1   | 0   | 5   |
|    | Team               |   |        |        |        | 0   | 1    | 1    |    |    |    | 2  |     |     |     |
|    | Totals             |   | 20-47  | 5-10   | 12-18  | 4   | 22   | 26   | 21 | 57 | 11 | 31 | 3   | 8   | 200 |

FG % 1st Half: 10-22 45.5% 2nd half: 10-25 40.0% Game: 20-47 42.6% 3FG % 1st Half: 4-7 57.1% 2nd half: 1-3 33.3% Game: 5-10 50.0% FT % 1st Half: 5-10 50.0% 2nd half: 7-8 87.5% Game: 12-18 66.7%

Rebounds

Total 3-Ptr

#### Penn State 81 • 2-0

| ## | Player           | FG-FGA | FG-FGA | FT-FTA | Off | Def | Tot | PF | TP | Α  | TO | Blk | Stl | Min |
|----|------------------|--------|--------|--------|-----|-----|-----|----|----|----|----|-----|-----|-----|
| 11 | Stevens, Lamar f | 5-11   | 0-1    | 2-2    | 1   | 6   | 7   | 0  | 12 | 4  | 3  | 1   | 2   | 33  |
| 24 | Watkins, Mike f  | 6-9    | 0-0    | 3-5    | 2   | 3   | 5   | 2  | 15 | 1  | 3  | 3   | 2   | 20  |
| 10 | Carr, Tony g     | 5-10   | 1-2    | 9-9    | 0   | 4   | 4   | 0  | 20 | 7  | 2  | 0   | 3   | 30  |
| 23 | Reaves, Josh g   | 7-10   | 2-3    | 1-2    | 3   | 6   | 9   | 4  | 17 | 4  | 3  | 1   | 4   | 30  |
| 33 | Garner, Shep g   | 0-7    | 0-6    | 0-0    | 1   | 1   | 2   | 3  | 0  | 1  | 2  | 0   | 2   | 25  |
| 01 | Zemgulis, Deivis | 1-3    | 1-2    | 0-0    | 1   | 0   | 1   | 0  | 3  | 0  | 2  | 0   | 1   | 7   |
| 03 | Pierce, Satchel  | 0-4    | 0-0    | 0-1    | 2   | 1   | 3   | 3  | 0  | 0  | 3  | 0   | 0   | 11  |
| 04 | Bostick, Nazeer  | 5-7    | 0-0    | 2-3    | 1   | 1   | 2   | 0  | 12 | 0  | 2  | 0   | 1   | 20  |
| 05 | Wheeler, Jamari  | 0-5    | 0-2    | 0-0    | 2   | 1   | 3   | 2  | 0  | 0  | 2  | 0   | 2   | 14  |
| 21 | Harrar, John     | 1-1    | 0-0    | 0-0    | 2   | 0   | 2   | 2  | 2  | 0  | 1  | 0   | 1   | 7   |
| 35 | Buttrick, Trent  | 0-0    | 0-0    | 0-0    | 0   | 1   | 1   | 0  | 0  | 0  | 0  | 0   | 0   | 1   |
| 44 | Moore, Julian    | 0-0    | 0-0    | 0-0    | 0   | 0   | 0   | 2  | 0  | 0  | 0  | 0   | 0   | 2   |
|    | Team             |        |        |        | 3   | 0   | 3   |    |    |    |    |     |     |     |
|    | Totals           | 30-67  | 4-16   | 17-22  | 18  | 24  | 42  | 18 | 81 | 17 | 23 | 5   | 18  | 200 |

FG % 1st Half: 14-29 48.3% 2nd half: 16-38 42.1% Game: 30-67 44.8% 3FG % 1st Half: 3-8 37.5% 2nd half: 1-8 12.5% Game: 4-16 25.0% FT % 1st Half: 14-17 82.4% 2nd half: 3-5 60.0% Game: 17-22 77.3% Deadball Rebounds

Officials: Terry Oglesby, Donnie Eppley, John Floyd Technical fouls: Fairleigh Dickinson-BISHOP, Kaleb. Penn State-Pierce, Satchel.
Attendance: 5802

| Score by periods    | 1st | 2nd | Total |
|---------------------|-----|-----|-------|
| Fairleigh Dickinson | 29  | 28  | 57    |
| Penn State          | 45  | 36  | 81    |

Last FG - FDU 2nd-02:27, PSU 2nd-01:02. Largest lead - FDU by 7 1st-13:37, PSU by 28 2nd-07:18. FDU led for 07:14. PSU led for 29:58. Game was tied for 02:48.

7/O Chance Break Bench 20 3 10 14 29 14 18 17 Points FDU PSU

Score tied - 2 times. Lead changed - 5 times.

### Official Basketball Box Score -- Game Totals -- Final Statistics

Montana vs Penn State 11/15/17 7:01 p.m. at University Park, Pa. (Bryce Jordan Ctr)

Deadball Rebounds

#### Montana 57 ● 2-1

|    |                     | local  | , 3=PU |        | Rei | Journ | ius . |    |    |   |    |     |     |     |
|----|---------------------|--------|--------|--------|-----|-------|-------|----|----|---|----|-----|-----|-----|
| ## | Player              | FG-FGA | FG-FGA | FT-FTA | Off | Def   | Tot   | PF | TP | Α | TO | Blk | Stl | Min |
| 15 | AKOH, Jamar f       | 3-8    | 1-2    | 4-8    | 3   | 3     | 6     | 3  | 11 | 0 | 1  | 2   | 2   | 34  |
| 20 | KRSLOVIC, Fabijan f | 2-2    | 0-0    | 2-2    | 0   | 7     | 7     | 3  | 6  | 0 | 3  | 1   | 2   | 25  |
| 00 | OGUINE, Michael g   | 6-15   | 2-5    | 1-5    | 2   | 5     | 7     | 3  | 15 | 0 | 0  | 1   | 0   | 34  |
| 14 | RORIE, Ahmaad g     | 7-18   | 2-9    | 0-0    | 0   | 3     | 3     | 3  | 16 | 4 | 4  | 0   | 3   | 38  |
| 24 | MOOREHEAD, Bobby g  | 1-4    | 0-3    | 0-0    | 0   | 2     | 2     | 1  | 2  | 2 | 3  | 1   | 2   | 34  |
| 01 | FALLS, Timmy        | 0-1    | 0-1    | 0-0    | 0   | 1     | 1     | 1  | 0  | 0 | 1  | 0   | 0   | 7   |
| 03 | BEVENS, Niko        | 0-0    | 0-0    | 0-0    | 0   | 0     | 0     | 0  | 0  | 0 | 0  | 0   | 0   | 1   |
| 04 | PRIDGETT, Sayeed    | 2-6    | 1-1    | 0-0    | 2   | 1     | 3     | 4  | 5  | 3 | 2  | 0   | 0   | 20  |
| 05 | NICHOLAS, Karl      | 1-2    | 0-0    | 0-0    | 2   | 1     | 3     | 4  | 2  | 0 | 0  | 0   | 0   | 7   |
| 10 | ESPE, Lars          | 0-0    | 0-0    | 0-0    | 0   | 0     | 0     | 0  | 0  | 0 | 0  | 0   | 0   | 0+  |
| 13 | SPOJA, Trever       | 0-0    | 0-0    | 0-0    | 0   | 0     | 0     | 0  | 0  | 0 | 0  | 0   | 0   | 0+  |
| 40 | BESOVIC, Admir      | 0-0    | 0-0    | 0-0    | 0   | 0     | 0     | 0  | 0  | 0 | 0  | 0   | 0   | 0+  |
|    | Team                |        |        |        | 1   | 1     | 2     |    |    |   | 1  |     |     |     |
|    | Totals              | 22-56  | 6-21   | 7-15   | 10  | 24    | 34    | 22 | 57 | 9 | 15 | 5   | 9   | 200 |

FG % 1st Half: 12-25 48.0% 2nd half: 10-31 32.3% Game: 22-56 39.3% 3FG % 1st Half: 2-8 25.0% 2nd half: 4-13 30.8% Game: 6-21 28.6% FT% 1st Half: 3-6 50.0% 2nd half: 4-9 44.4% Game: 7-15 46.7%

Deadball Rebounds

#### Penn State 70 • 3-0

|    |                 |    | Total | 3-Ptr  |        | Rel | bour | ds  |    |    |    |    |     |     |     |
|----|-----------------|----|-------|--------|--------|-----|------|-----|----|----|----|----|-----|-----|-----|
| ## | Player          | F  | G-FGA | FG-FGA | FT-FTA | Off | Def  | Tot | PF | TP | Α  | TO | Blk | Stl | Min |
| 11 | Stevens, Lamar  | :  | 8-14  | 1-2    | 8-9    | 1   | 6    | 7   | 2  | 25 | 2  | 5  | 2   | 2   | 38  |
| 24 | Watkins, Mike   | :  | 3-4   | 0-0    | 2-2    | 0   | 6    | 6   | 3  | 8  | 0  | 1  | 4   | 0   | 19  |
| 10 | Carr, Tony      | ,  | 3-9   | 1-1    | 0-0    | 1   | 1    | 2   | 1  | 7  | 2  | 2  | 0   | 0   | 19  |
| 23 | Reaves, Josh    | ,  | 4-6   | 0-2    | 4-8    | 0   | 2    | 2   | 2  | 12 | 1  | 0  | 1   | 0   | 33  |
| 33 | Garner, Shep    | ,  | 4-7   | 4-7    | 0-2    | 0   | 5    | 5   | 1  | 12 | 3  | 1  | 0   | 0   | 32  |
| 03 | Pierce, Satchel |    | 1-3   | 0-0    | 0-0    | 1   | 1    | 2   | 3  | 2  | 1  | 0  | 1   | 0   | 11  |
| 04 | Bostick, Nazeer |    | 1-4   | 0-0    | 0-1    | 1   | 0    | 1   | 2  | 2  | 0  | 2  | 0   | 0   | 22  |
| 05 | Wheeler, Jamari |    | 0-1   | 0-0    | 0-2    | 0   | 2    | 2   | 1  | 0  | 3  | 2  | 0   | 0   | 17  |
| 44 | Moore, Julian   |    | 1-2   | 0-0    | 0-0    | 0   | 3    | 3   | 0  | 2  | 0  | 0  | 1   | 1   | 9   |
|    | Team            |    |       |        |        | 0   | 2    | 2   |    |    |    | 2  |     |     |     |
|    | Totals          | Τ: | 25-50 | 6-12   | 14-24  | 4   | 28   | 32  | 15 | 70 | 12 | 15 | 9   | 3   | 200 |

FG % 1st Half: 13-29 44.8% 2nd half: 12-21 57.1% Game: 25-50 50.0% 3FG % 1st Half: 25-4 40.0% 2nd half: 4-7 57.1% Game: 45-12 50.0% FT % 1st Half: 6-8 75.0% 2nd half: 8-16 50.0% Game: 14-24 58.3%

Deadball Rebounds 7

Officials: Paul Szelc, Kelly Pfeifer, Brian Dorsey Technical fouls: Montana-None. Penn State-None. Attendance: 5854 Flagrant-1 on Montana #20 at 19:48 first.

Score by periods 1st 2nd Total

Last FG - UM 2nd-00:57, PSU 2nd-00:51. Largest lead - UM by 2 1st-15:47, PSU by 13 2nd-00:32. UM led for 02:58. PSU led for 35:12. Game was tied for 01:50.

Off 2nd Fast T/O Chance Break Bench 14 12 8 7 13 7 4 6

Score tied - 4 times. Lead changed - 6 times.

#### Official Basketball Box Score -- Game Totals -- Final Statistics Columbia vs Penn State 11/17/17 7:01 p.m. at University Park, Pa. (Bryce Jordan Ctr)

|    |                 |   | Total  | 3-Ptr  |        | Rel | ooun | ds  |    |    |    |    |     |     |     |
|----|-----------------|---|--------|--------|--------|-----|------|-----|----|----|----|----|-----|-----|-----|
| ## | Player          |   | FG-FGA | FG-FGA | FT-FTA | Off | Def  | Tot | PF | TP | Α  | TO | Blk | Stl | Min |
| 03 | Tape, Patrick   | f | 3-3    | 0-0    | 2-2    | 4   | 3    | 7   | 4  | 8  | 0  | 4  | 2   | 1   | 24  |
| 11 | Meisner, Lukas  | f | 3-7    | 2-4    | 0-0    | 0   | 2    | 2   | 3  | 8  | 1  | 1  | 1   | 0   | 29  |
| 10 | Adlesh, Quinton | 9 | 3-9    | 3-7    | 2-2    | 0   | 6    | 6   | 3  | 11 | 3  | 1  | 0   | 1   | 37  |
| 12 | Smith, Mike     | 9 | 7-22   | 0-3    | 4-4    | 0   | 2    | 2   | 2  | 18 | 6  | 6  | 0   | 1   | 34  |
| 22 | Hickman, Nate   | 9 | 3-9    | 2-4    | 3-4    | 1   | 5    | 6   | 3  | 11 | 2  | 3  | 0   | 0   | 40  |
| 15 | Stefanini, Gabe |   | 1-2    | 1-1    | 0-0    | 0   | 0    | 0   | 0  | 3  | 0  | 3  | 0   | 0   | 9   |
| 31 | Hanson, Myles   |   | 0-1    | 0-0    | 0-0    | 0   | 2    | 2   | 0  | 0  | 0  | 0  | 0   | 0   | 11  |
| 44 | Faulds, Jaron   |   | 3-6    | 0-0    | 0-0    | 1   | 2    | 3   | 2  | 6  | 0  | 1  | 1   | 0   | 16  |
|    | Team            |   |        |        |        | 2   | 3    | 5   |    |    |    | 1  |     |     |     |
|    | Totals          | 7 | 23-59  | 8-19   | 11-12  | 8   | 25   | 33  | 17 | 65 | 12 | 20 | 4   | 3   | 200 |

FG % 1st Half: 11-29 37.9% 2nd half: 12-30 40.0% Game: 23-59 39.0% 3FG % 1st Half: 6-10 60.0% 2nd half: 2-9 22.2% Game: 8-19 42.1% FT % 1st Half: 7-8 87.5% 2nd half: 4-4 100.0 Game: 11-12 91.7%

#### Penn State 79 • 4-0

Columbia 65 • 1-2

|    |                  |   | Total  | 3-Ptr  |        | Rel | boun | ds  |    |    |    |    |     |     |     |
|----|------------------|---|--------|--------|--------|-----|------|-----|----|----|----|----|-----|-----|-----|
| ## | Player           |   | FG-FGA | FG-FGA | FT-FTA | Off | Def  | Tot | PF | TP | Α  | TO | Blk | Stl | Min |
| 11 | Stevens, Lamar   | f | 6-14   | 2-5    | 0-2    | 4   | 2    | 6   | 3  | 14 | 2  | 2  | 0   | 1   | 28  |
| 24 | Watkins, Mike    | f | 5-7    | 0-0    | 1-1    | 2   | 12   | 14  | 2  | 11 | 0  | 1  | 6   | 1   | 23  |
| 44 | Moore, Julian    | f | 0-0    | 0-0    | 0-0    | 1   | 2    | 3   | 1  | 0  | 0  | 3  | 1   | 0   | 9   |
| 04 | Bostick, Nazeer  | g | 2-11   | 0-2    | 6-6    | 2   | 6    | 8   | 2  | 10 | 3  | 2  | 0   | 2   | 35  |
| 33 | Garner, Shep     | g | 10-18  | 5-11   | 1-2    | 0   | 1    | 1   | 1  | 26 | 1  | 1  | 0   | 3   | 39  |
| 01 | Zemgulis, Deivis |   | 0-1    | 0-1    | 0-0    | 2   | 2    | 4   | 1  | 0  | 1  | 0  | 0   | 0   | 15  |
| 03 | Pierce, Satchel  |   | 2-5    | 0-1    | 7-8    | 1   | 2    | 3   | 2  | 11 | 0  | 2  | 0   | 0   | 15  |
| 05 | Wheeler, Jamari  |   | 2-9    | 0-3    | 3-3    | 1   | 1    | 2   | 2  | 7  | 4  | 1  | 0   | 3   | 36  |
|    | Team             |   |        |        |        | 1   | 0    | 1   |    |    |    | 1  |     |     |     |
|    | Totals           |   | 27-65  | 7-23   | 18-22  | 14  | 28   | 42  | 14 | 79 | 11 | 13 | 7   | 10  | 200 |

FG % 1st Half: 13-36 36.1% 2nd half: 14-29 48.3% Game: 27-65 41.5% 3FG % 1st Half: 4-15 26.7% 2nd half: 3-8 37.5% Game: 7-23 30.4% FT % 1st Half: 8-11 72.7% 2nd half: 10-11 90.9% Game: 18-22 81.8%

Deadball Rebounds

Officials: Rob Riley, Rob Kueneman, Courtney Green Technical fouls: Columbia-None. Penn State-None. Attendance: 6529

| Score by periods | 1st | 2nd | Total |
|------------------|-----|-----|-------|
| Columbia         | 35  | 30  | 65    |
| Penn State       | 38  | 41  | 79    |
|                  |     |     |       |

Last FG - COL 2nd-00:57, PSU 2nd-02:23. Largest lead - COL by 5 1st-19:11, PSU by 19 2nd-08:12. COL led for 04:52. PSU led for 34:51. Game was tied for 00:17.

Score tied - 1 time. Lead changed - 3 times.

Official Basketball Box Score -- Game Totals -- Final Statistics Penn State vs Pittsburgh

11/20/17 9:30 P.M. at Barclays Center (Brooklyn, N.Y.)

#### Penn State 85 • 5-0

|    |                  | Total  | 3-Ptr  |        | Reb | oun | ıds |    |    |    |    |     |     |     |
|----|------------------|--------|--------|--------|-----|-----|-----|----|----|----|----|-----|-----|-----|
| ## | Player           | FG-FGA | FG-FGA | FT-FTA | Off | Def | Tot | PF | TP | Α  | TO | Blk | Stl | Min |
| 11 | STEVENS, Lamar f | 4-11   | 0-4    | 2-2    | 1   | 7   | 8   | 1  | 10 | 2  | 1  | 2   | 0   | 26  |
| 24 | WATKINS, Mike f  | 6-6    | 0-0    | 1-2    | 0   | 5   | 5   | 1  | 13 | 0  | 1  | 3   | 1   | 22  |
| 10 | CARR, Tony g     | 6-9    | 4-4    | 0-0    | 0   | 6   | 6   | 1  | 16 | 5  | 2  | 0   | 1   | 26  |
| 23 | REAVES, Josh g   | 4-8    | 2-4    | 0-0    | 2   | 3   | 5   | 1  | 10 | 0  | 2  | 0   | 3   | 21  |
| 33 | GARNER, Shep     | 5-10   | 3-8    | 0-0    | 0   | 3   | 3   | 1  | 13 | 2  | 1  | 0   | 0   | 26  |
| 01 | ZEMGULIS, Deivis | 0-1    | 0-1    | 0-0    | 1   | 0   | 1   | 1  | 0  | 0  | 0  | 0   | 0   | 8   |
| 03 | PIERCE, Satchel  | 0-1    | 0-0    | 2-5    | 0   | 1   | 1   | 3  | 2  | 1  | 1  | 0   | 0   | 10  |
| 04 | BOSTICK, Nazeer  | 4-5    | 0-0    | 2-4    | 1   | 1   | 2   | 0  | 10 | 4  | 0  | 0   | 4   | 20  |
| 05 | WHEELER, Jamari  | 0-1    | 0-1    | 1-2    | 0   | 1   | 1   | 3  | 1  | 2  | 0  | 0   | 1   | 19  |
| 21 | HARRAR, John     | 2-3    | 0-0    | 0-1    | 1   | 0   | 1   | 0  | 4  | 0  | 0  | 0   | 0   | 5   |
| 35 | BUTTRICK, Trent  | 1-2    | 0-0    | 0-2    | 2   | 1   | 3   | 2  | 2  | 0  | 1  | 0   | 0   | 3   |
| 44 | MOORE, Julian    | 2-2    | 0-0    | 0-0    | 2   | 2   | 4   | 1  | 4  | 0  | 2  | 0   | 0   | 14  |
|    | Team             |        |        |        | 0   | 2   | 2   |    |    |    |    |     |     |     |
|    | Totals           | 34-59  | 9-22   | 8-18   | 10  | 32  | 42  | 15 | 85 | 16 | 11 | 5   | 10  | 200 |

FG % 1st Half: 18-34 52.9% 2nd half: 16-25 64.0% Game: 34-59 57.6% 3FG % 1st Half: 7-15 46.7% 2nd half: 2-7 28.6% Game: 9-22 40.9% FT % 1st Half: 4-6 65.7% 2nd half: 4-12 33.3% Game: 8-18 44.4%

Deadball Rebounds 3,1

#### Pittsburgh 54 ● 1-3

|    |                     |   | iotai  | J-F LI |        | . IVEL | Jour | ius . |    |    |    |    |     |     |     |
|----|---------------------|---|--------|--------|--------|--------|------|-------|----|----|----|----|-----|-----|-----|
| ## | Player              |   | FG-FGA | FG-FGA | FT-FTA | Off    | Def  | Tot   | PF | TP | Α  | TO | Blk | Stl | Min |
| 04 | LUTHER, Ryan        | f | 2-11   | 1-5    | 1-2    | 3      | 6    | 9     | 2  | 6  | 1  | 1  | 0   | 1   | 29  |
| 21 | BROWN, Terrell      | f | 1-3    | 0-0    | 0-0    | 0      | 1    | 1     | 1  | 2  | 0  | 2  | 0   | 0   | 11  |
| 00 | WILSON-FRAME, Jared | g | 6-19   | 5-12   | 0-0    | 2      | 0    | 2     | 2  | 17 | 1  | 3  | 0   | 1   | 25  |
| 02 | MILLIGAN, Jonathan  | g | 3-5    | 1-2    | 1-3    | 0      | 1    | 1     | 0  | 8  | 2  | 0  | 0   | 0   | 19  |
| 13 | DAVIS, Khameron     | g | 0-0    | 0-0    | 0-1    | 0      | 3    | 3     | 1  | 0  | 1  | 1  | 0   | 0   | 21  |
| 01 | STEWART, Parker     |   | 1-7    | 1-5    | 0-0    | 0      | 1    | 1     | 1  | 3  | 1  | 0  | 0   | 0   | 20  |
| 05 | CARR, Marcus        |   | 3-6    | 1-2    | 2-2    | 0      | 1    | 1     | 1  | 9  | 1  | 4  | 0   | 1   | 23  |
| 15 | CHUKWUKA, Kene      |   | 0-0    | 0-0    | 0-0    | 1      | 2    | 3     | 4  | 0  | 1  | 0  | 0   | 1   | 15  |
| 23 | STEVENSON, Shamiel  |   | 1-5    | 0-1    | 0-0    | 0      | 0    | 0     | 0  | 2  | 3  | 0  | 0   | 0   | 13  |
| 24 | GEORGE, Samson      |   | 0-0    | 0-0    | 1-2    | 0      | 1    | 1     | 3  | 1  | 0  | 0  | 0   | 0   | 6   |
| 33 | BOYKINS, Monty      |   | 1-2    | 1-2    | 1-2    | 0      | 1    | 1     | 2  | 4  | 0  | 2  | 0   | 1   | 10  |
| 42 | ILEGOMAH, Peace     |   | 0-0    | 0-0    | 2-2    | 2      | 2    | 4     | 4  | 2  | 0  | 1  | 0   | 0   | 8   |
|    | Team                |   |        |        |        | 2      | 3    | 5     |    |    |    |    |     |     |     |
|    | Totals              |   | 18-58  | 10-29  | 8-14   | 10     | 22   | 32    | 21 | 54 | 11 | 14 | 0   | 5   | 200 |
|    |                     |   |        |        |        |        |      |       |    |    |    |    |     |     |     |

FG % 1st Half: 8-28 28.6% 2nd half: 10-30 33.3% Game: 18-58 31.0% 3FG % 1st Half: 4-14 28.6% 2nd half: 6-15 40.0% Game: 10-29 34.5% FT % 1st Half: 1-2 50.0% 2nd half: 7-12 58.3% Game: 8-14 57.1%

Officials: Earl Walton, Sean Hull, Raymond Styons Technical fouls: Penn State-None. Pittsburgh-None. Attendance: 5904 2017 Progressive Legends Classic - Semifinal Game 2

|            |    | 2nd | Total |
|------------|----|-----|-------|
| Penn State | 47 | 38  | 85    |
| Pittsburgh | 21 | 33  | 54    |

| Points<br>PSU<br>UP | In<br>Paint<br>40<br>12 | Off<br>T/O<br>25<br>3 | 2nd<br>Chance<br>8<br>8 | Fast<br>Break<br>12<br>0 | Bench<br>23<br>21 |
|---------------------|-------------------------|-----------------------|-------------------------|--------------------------|-------------------|
|---------------------|-------------------------|-----------------------|-------------------------|--------------------------|-------------------|

Official Basketball Box Score -- Game Totals -- Final Statistics Penn State vs Texas A&M

11/21/17 6:05 p.m. at Barclays Center (Brooklyn, N.Y.)

#### Penn State 87 • 5-1

| FE | IIII 3tate 67 • 3-1 |   |        |        |        |     |      |     |    |    |    |    |     |     |     |
|----|---------------------|---|--------|--------|--------|-----|------|-----|----|----|----|----|-----|-----|-----|
|    |                     |   | Total  | 3-Ptr  |        | Ret | ooun | ıds |    |    |    |    |     |     |     |
| ## | Player              |   | FG-FGA | FG-FGA | FT-FTA | Off | Def  | Tot | PF | TP | Α  | TO | Blk | Stl | Min |
| 11 | Stevens, Lamar      | f | 8-16   | 0-3    | 9-11   | 3   | 4    | 7   | 3  | 25 | 5  | 1  | 2   | 1   | 36  |
| 24 | Watkins, Mike       | f | 3-5    | 0-0    | 1-2    | 1   | 2    | 3   | 3  | 7  | 2  | 0  | 2   | 1   | 25  |
| 10 | Carr, Tony          | g | 11-20  | 2-4    | 7-11   | 0   | 1    | 1   | 2  | 31 | 3  | 2  | 0   | 4   | 38  |
| 23 | Reaves, Josh        | g | 2-5    | 1-4    | 2-2    | 1   | 1    | 2   | 5  | 7  | 4  | 0  | 1   | 4   | 32  |
| 33 | Garner, Shep        | g | 2-7    | 2-7    | 0-0    | 0   | 2    | 2   | 1  | 6  | 1  | 2  | 0   | 1   | 26  |
| 03 | Pierce, Satchel     |   | 2-2    | 0-0    | 0-0    | 1   | 2    | 3   | 2  | 4  | 0  | 2  | 0   | 1   | 11  |
| 04 | Bostick, Nazeer     |   | 0-1    | 0-0    | 1-2    | 0   | 0    | 0   | 1  | 1  | 0  | 1  | 0   | 0   | 8   |
| 05 | Wheeler, Jamari     |   | 2-3    | 0-1    | 0-0    | 1   | 1    | 2   | 3  | 4  | 0  | 1  | 0   | 2   | 16  |
| 21 | Harrar, John        |   | 0-0    | 0-0    | 0-0    | 0   | 0    | 0   | 1  | 0  | 0  | 1  | 0   | 0   | 2   |
| 44 | Moore, Julian       |   | 1-2    | 0-0    | 0-0    | 0   | 0    | 0   | 0  | 2  | 0  | 0  | 0   | 0   | 6   |
|    | Team                |   |        |        |        | 2   | 1    | 3   |    |    |    |    |     |     |     |
|    | Totals              |   | 31-61  | 5-19   | 20-28  | 9   | 14   | 23  | 21 | 87 | 15 | 10 | 5   | 14  | 200 |
|    |                     |   |        |        |        |     |      |     |    |    |    |    |     |     |     |

FG % 1st Half: 16-26 61.5% 2nd half: 15-35 42.9% Game: 31-61 50.8% 3FG % 1st Half: 2-9 22.2% 2nd half: 3-10 30.0% Game: 5-19 26.3% FT % 1st Half: 6-7 85.7% 2nd half: 14-21 66.7% Game: 20-28 71.4%

Rebounds

#### Texas A&M 98 ● 4-0

|    |                    |   | Total  | 3-Ptr  |        | Rel | ooun | ıds |    |    |    |    |     |     |     |
|----|--------------------|---|--------|--------|--------|-----|------|-----|----|----|----|----|-----|-----|-----|
| ## | Player             |   | FG-FGA | FG-FGA | FT-FTA | Off | Def  | Tot | PF | TP | Α  | TO | Blk | Stl | Min |
| 01 | HOGG, D.J.         | f | 2-10   | 1-4    | 2-4    | 2   | 5    | 7   | 3  | 7  | 4  | 1  | 2   | 1   | 39  |
| 10 | TROCHA-MORELOS,Ton | f | 3-5    | 1-3    | 4-4    | 1   | 4    | 5   | 2  | 11 | 1  | 3  | 0   | 1   | 26  |
| 34 | DAVIS, Tyler       | С | 6-9    | 1-1    | 2-2    | 2   | 4    | 6   | 1  | 15 | 1  | 0  | 0   | 1   | 28  |
| 03 | GILDER, Admon      | g | 4-4    | 2-2    | 4-4    | 0   | 4    | 4   | 4  | 14 | 3  | 4  | 1   | 0   | 26  |
| 13 | WILSON, Duane      | g | 7-10   | 1-1    | 7-7    | 0   | 2    | 2   | 4  | 22 | 6  | 3  | 1   | 1   | 30  |
| 00 | CHANDLER, Jay Jay  |   | 1-2    | 0-1    | 2-2    | 1   | 0    | 1   | 2  | 4  | 1  | 0  | 0   | 0   | 14  |
| 02 | STARKS, T.J.       |   | 0-2    | 0-0    | 4-4    | 0   | 0    | 0   | 1  | 4  | 1  | 3  | 0   | 0   | 14  |
| 44 | WILLIAMS, Robert   |   | 10-12  | 0-0    | 1-2    | 3   | 7    | 10  | 4  | 21 | 1  | 2  | 1   | 1   | 23  |
|    | Team               |   |        |        |        | 0   | 1    | 1   |    |    |    |    |     |     |     |
|    | Totals             |   | 33-54  | 6-12   | 26-29  | 9   | 27   | 36  | 21 | 98 | 18 | 16 | 5   | 5   | 200 |

FG % 1st Half: 15-27 55.6% 2nd half: 18-27 65.7% Game: 33-54 61.1% 3FG % 1st Half: 4-8 50.0% 2nd half: 2-4 50.0% Game: 6-12 50.0% FT % 1st Half: 8-8 100.0 2nd half: 18-21 85.7% Game: 26-29 89.7%

Officials: Brian Dorsey, Donnie Eppley, Rob Riley Technical fouls: Penn State-None. Texas A&M-None. Attendance: 5081

Auctionatics: Joud Progressive Legends Classic Championship Game Progressive Legends Classic MVP - Robert Williams III Progressive Legends Classic All-Tournament Team - Jeffrey Carroll (OSU), Lamar Stevens (PSU), Tony Carr (PSU), Duane Wilson (TA&M)

| Score by periods | 1st | 2nd | Total |
|------------------|-----|-----|-------|
| Penn State       | 40  | 47  | 87    |
| Texas A&M        | 42  | 56  | 98    |

Last FG - PSU 2nd-00:08, TAMU 2nd-00:48. Largest lead - PSU by 5 1st-02:24, TAMU by 17 2nd-12:09. PSU led for 08:59. TAMU led for 27:37. Game was tied for 03:24.

Last FG - PSU 2nd-00:08, TAMU 2nd-00:48.

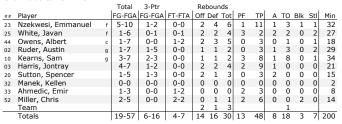
Off 2nd Fast T/O Chance Break Bench 23 11 14 11 19 14 17 29

Score tied - 8 times. Lead changed - 11 times.

Official Basketball Box Score -- Game Totals -- Final Statistics

1124201 **Oral Rob** 

| perts vs Penn State     | came rotals     | · ······· otatiotico |  |
|-------------------------|-----------------|----------------------|--|
| 17 3 p.m. at University | Park, Pa. (Bryc | e Jordan Ctr)        |  |
| berts 48 ● 1-5          |                 |                      |  |



FG % 1st Half: 7-27 25.9% 2nd half: 12-30 40.0% Game: 19-57 33.3% 3FG % 1st Half: 2-5 40.0% 2nd half: 4-11 36.4% Game: 6-16 37.5% FT % 1st Half: 3-5 60.0% 2nd half: 1-2 50.0% Game: 4-7 57.1%

#### Penn State 86 • 6-1

|    |                  | lotal  | 3-Ptr  |        | Rei | ooun | ids |    |    |    |    |     |     |     |
|----|------------------|--------|--------|--------|-----|------|-----|----|----|----|----|-----|-----|-----|
| ## | Player           | FG-FGA | FG-FGA | FT-FTA | Off | Def  | Tot | PF | TP | Α  | TO | Blk | Stl | Min |
| 11 | Stevens, Lamar f | 2-6    | 0-0    | 4-5    | 1   | 5    | 6   | 0  | 8  | 1  | 2  | 1   | 1   | 23  |
| 24 | Watkins, Mike f  | 4-5    | 0-0    | 0-0    | 1   | 5    | 6   | 1  | 8  | 1  | 3  | 3   | 2   | 19  |
| 10 | Carr, Tony g     | 4-5    | 3-4    | 2-2    | 0   | 1    | 1   | 3  | 13 | 5  | 1  | 0   | 0   | 21  |
| 23 | Reaves, Josh g   | 4-6    | 2-4    | 0-0    | 0   | 2    | 2   | 1  | 10 | 3  | 0  | 1   | 4   | 21  |
| 33 | Garner, Shep g   | 2-7    | 2-7    | 0-0    | 0   | 0    | 0   | 2  | 6  | 0  | 0  | 0   | 1   | 22  |
| 01 | Zemgulis, Deivis | 1-2    | 1-2    | 0-0    | 0   | 0    | 0   | 0  | 3  | 1  | 0  | 0   | 0   | 6   |
| 02 | Nussbaum, Taylor | 0-0    | 0-0    | 0-0    | 0   | 0    | 0   | 0  | 0  | 0  | 0  | 0   | 0   | 1   |
| 03 | Pierce, Satchel  | 1-3    | 0-0    | 2-4    | 3   | 3    | 6   | 3  | 4  | 0  | 1  | 0   | 0   | 14  |
| 04 | Bostick, Nazeer  | 5-9    | 0-1    | 4-6    | 3   | 2    | 5   | 0  | 14 | 0  | 1  | 0   | 0   | 23  |
| 05 | Wheeler, Jamari  | 6-8    | 1-2    | 1-2    | 1   | 6    | 7   | 2  | 14 | 4  | 2  | 1   | 5   | 24  |
| 21 | Harrar, John     | 2-2    | 0-0    | 0-0    | 1   | 1    | 2   | 0  | 4  | 0  | 0  | 0   | 0   | 7   |
| 22 | Hazle, Grant     | 0-0    | 0-0    | 0-0    | 0   | 0    | 0   | 0  | 0  | 0  | 0  | 0   | 0   | 2   |
| 35 | Buttrick, Trent  | 0-1    | 0-0    | 0-0    | 0   | 0    | 0   | 0  | 0  | 0  | 0  | 0   | 0   | 4   |
| 44 | Moore, Julian    | 1-3    | 0-0    | 0-0    | 0   | 0    | 0   | 1  | 2  | 1  | 0  | 1   | 1   | 13  |
|    | Team             |        |        |        | 1   | 2    | 3   |    |    |    |    |     |     |     |
|    | Totals           | 32-57  | 9-20   | 13-19  | 11  | 27   | 38  | 13 | 86 | 16 | 10 | 7   | 14  | 200 |

FG % 1st Half: 14-30 46.7% 2nd half: 18-27 66.7% Game: 32-57 56.1% 3FG % 1st Half: 4-13 30.8% 2nd half: 5-7 71.4% Game: 9-20 45.0% FT % 1st Half: 6-9 66.7% 2nd half: 7-10 70.0% Game: 13-19 68.4%

Deadball Rebounds

Officials: Gene Steratore, Chris Beaver, Andy O'Brien Technical fouls: Oral Roberts-None. Penn State-None Attendance: 4463

| Score by periods | 1st | 2nd | Total |
|------------------|-----|-----|-------|
| Oral Roberts     | 19  | 29  | 48    |
| Penn State       | 38  | 48  | 86    |

Last FG - ORU 2nd-01:46, PSU 2nd-00:47. Largest lead - ORU None, PSU by 39 2nd-04:56. ORU led for 00:00. PSU led for 39:45. Game was tied for 00:15.

In Off 2nd Fast
Paint T/O Chance Break Bench
20 6 10 2 21
44 29 16 16 41

Score tied - 0 times. Lead changed - 0 times.

#### Official Basketball Box Score -- Game Totals -- Final Statistics Penn State vs NC State 11/29/17 7:15 p.m. at PNC Arena (Raleigh, N.C.)

#### Penn State 78 • 6-2

|    |                  | Total  | 3-Ptr  |        | Reb | oour | ıds ˌ |    |    |    |    |     |     |     |
|----|------------------|--------|--------|--------|-----|------|-------|----|----|----|----|-----|-----|-----|
| ## | Player           | FG-FGA | FG-FGA | FT-FTA | Off | Def  | Tot   | PF | TP | Α  | TO | Blk | Stl | Min |
| 10 | Carr, Tony *     | 12-25  | 2-6    | 3-4    | 3   | 4    | 7     | 5  | 29 | 1  | 4  | 0   | 1   | 39  |
| 11 | Stevens, Lamar * | 4-12   | 0-0    | 5-7    | 4   | 4    | 8     | 4  | 13 | 1  | 4  | 1   | 0   | 30  |
| 23 | Reaves, Josh *   | 4-6    | 1-1    | 0-0    | 3   | 2    | 5     | 5  | 9  | 5  | 0  | 1   | 1   | 27  |
| 24 | Watkins, Mike *  | 4-10   | 0-0    | 0-2    | 5   | 9    | 14    | 2  | 8  | 1  | 2  | 2   | 1   | 26  |
| 33 | Garner, Shep *   | 4-8    | 2-6    | 0-0    | 0   | 1    | 1     | 4  | 10 | 1  | 1  | 0   | 1   | 23  |
| 01 | Zemgulis, Deivis | 0-0    | 0-0    | 0-0    | 0   | 0    | 0     | 0  | 0  | 0  | 0  | 0   | 0   | 1   |
| 03 | Pierce, Satchel  | 1-2    | 0-0    | 0-0    | 0   | 0    | 0     | 2  | 2  | 0  | 0  | 0   | 0   | 10  |
| 04 | Bostick, Nazeer  | 0-3    | 0-0    | 6-6    | 1   | 2    | 3     | 2  | 6  | 1  | 3  | 0   | 1   | 22  |
| 05 | Wheeler, Jamari  | 0-1    | 0-0    | 1-4    | 0   | 0    | 0     | 5  | 1  | 2  | 1  | 0   | 3   | 17  |
| 44 | Moore, Julian    | 0-0    | 0-0    | 0-0    | 1   | 1    | 2     | 0  | 0  | 0  | 1  | 1   | 0   | 5   |
|    | Team             |        |        |        | 3   | 0    | 3     |    |    |    | 2  |     |     |     |
|    | Totals           | 29-67  | 5-13   | 15-23  | 20  | 23   | 43    | 29 | 78 | 12 | 18 | 5   | 8   | 200 |

FG % 1st Half: 12-37 32.4% 2nd half: 17-30 56.7% Game: 29-67 43.3% 3FG % 1st Half: 2-6 33.3% 2nd half: 3-7 42.9% Game: 5-13 38.5% FT % 1st Half: 4-7 57.1% 2nd half: 11-16 68.8% Game: 15-23 65.2%

#### NC State 85 • 6-2

|    |                    | . Tota | 1 3-Ptr   |        | Rei | Jour | ius |    |    |    |    |     |     |     |
|----|--------------------|--------|-----------|--------|-----|------|-----|----|----|----|----|-----|-----|-----|
| ## | Player             | FG-FC  | GA FG-FGA | FT-FTA | Off | Def  | Tot | PF | TP | Α  | TO | Blk | Stl | Min |
| 01 | FREEMAN, Lennard * | 3-6    | 0-0       | 4-5    | 3   | 1    | 4   | 2  | 10 | 0  | 0  | 2   | 2   | 21  |
| 02 | DORN,Torin *       | 2-1:   | L 0-1     | 2-3    | 6   | 6    | 12  | 5  | 6  | 2  | 3  | 3   | 0   | 30  |
| 10 | BEVERLY,Braxton *  | 1-1:   | l 0-1     | 7-8    | 0   | 1    | 1   | 3  | 9  | 3  | 1  | 0   | 0   | 31  |
| 11 | JOHNSON, Markell * | 0-1    | 0-0       | 4-9    | 0   | 0    | 0   | 0  | 4  | 3  | 4  | 0   | 3   | 16  |
| 12 | FREEMAN,Allerik *  | 7-13   | 3 1-4     | 2-4    | 0   | 2    | 2   | 3  | 17 | 2  | 2  | 0   | 1   | 40  |
| 03 | BATTS,Lavar        | 2-2    | 2-2       | 0-2    | 0   | 0    | 0   | 3  | 6  | 3  | 1  | 1   | 0   | 9   |
| 14 | YURTSEVEN,Omer     | 6-7    | 3-3       | 4-4    | 2   | 9    | 11  | 3  | 19 | 0  | 3  | 1   | 0   | 30  |
| 15 | HUNT,Sam           | 4-6    | 4-5       | 2-2    | 0   | 3    | 3   | 2  | 14 | 1  | 0  | 0   | 0   | 23  |
|    | Team               |        |           |        | 2   | 0    | 2   |    |    |    |    |     |     |     |
|    | Totals             | 25-5   | 7   10-16 | 25-37  | 13  | 22   | 35  | 21 | 85 | 14 | 14 | 7   | 6   | 200 |
|    |                    |        |           |        |     |      |     |    |    |    |    |     |     |     |

Officials: Ron Groover, Ted Valentine, James Luckie Technical fouls: Penn State-None. NC State-None. Attendance: 15270 Fouled out: PSU: #23 Reaves, J. at 0:52.3 in 2nd half #5 Wheeler, J. at 0:14.9 in 2nd half #10 Carr, T. at 0:04.7 in 2nd half NCSU: #2 Dorn, T. at 2:33 in 2nd half

 
 1st
 2nd
 Total

 30
 48
 78

 37
 48
 85
 Score by periods

Last FG - PSU 2nd-00:24, ST 2nd-01:15. Largest lead - PSU by 11 1st-16:25, ST by 13 2nd-04:09. PSU led for 15:54. ST led for 23:54. Game was tied for 00:12.

Score tied - 1 time. Lead changed - 3 times.

Official Basketball Box Score -- Game Totals -- Final Statistics Penn State vs Iowa 12/02/17 4 p.m. at Carver-Hawkeye Arena - Iowa City, IA

Penn State 77 • 7-2, 1-0

|    |                  | Total  | 3-Ptr  |        | Ret | ooun | ıds |    |    |    |    |     |     |     |
|----|------------------|--------|--------|--------|-----|------|-----|----|----|----|----|-----|-----|-----|
| ## | Player           | FG-FGA | FG-FGA | FT-FTA | Off | Def  | Tot | PF | TP | Α  | TO | Blk | Stl | Min |
| 11 | Stevens, Lamar f | 7-15   | 2-4    | 6-6    | 2   | 3    | 5   | 3  | 22 | 0  | 1  | 2   | 2   | 28  |
| 24 | Watkins, Mike f  | 9-13   | 0-0    | 1-3    | 3   | 4    | 7   | 4  | 19 | 0  | 3  | 3   | 1   | 36  |
| 10 | Carr, Tony g     | 5-15   | 4-6    | 2-2    | 2   | 4    | 6   | 2  | 16 | 9  | 2  | 0   | 1   | 39  |
| 23 | Reaves, Josh g   | 3-9    | 2-5    | 0-0    | 1   | 2    | 3   | 4  | 8  | 3  | 0  | 1   | 2   | 31  |
| 33 | Garner, Shep g   | 4-7    | 4-6    | 0-0    | 0   | 2    | 2   | 4  | 12 | 2  | 4  | 0   | 1   | 27  |
| 03 | Pierce, Satchel  | 0-1    | 0-0    | 0-0    | 1   | 1    | 2   | 3  | 0  | 0  | 1  | 0   | 0   | 5   |
| 04 | Bostick, Nazeer  | 0-1    | 0-0    | 0-0    | 0   | 1    | 1   | 0  | 0  | 1  | 1  | 0   | 1   | 8   |
| 05 | Wheeler, Jamari  | 0-3    | 0-2    | 0-0    | 0   | 1    | 1   | 0  | 0  | 4  | 1  | 0   | 0   | 20  |
| 21 | Harrar, John     | 0-0    | 0-0    | 0-0    | 0   | 0    | 0   | 2  | 0  | 0  | 0  | 0   | 0   | 3   |
| 44 | Moore, Julian    | 0-0    | 0-0    | 0-0    | 0   | 1    | 1   | 0  | 0  | 0  | 0  | 1   | 0   | 3   |
|    | Team             |        |        |        | 2   | 0    | 2   |    |    |    | 1  |     |     |     |
|    | Totals           | 28-64  | 12-23  | 9-11   | 11  | 19   | 30  | 22 | 77 | 19 | 14 | 7   | 8   | 200 |

FG % 1st Half: 15-31 48.4% 2nd half: 13-33 39.4% Game: 28-64 43.8% 3FG % 1st Half: 7-12 58.3% 2nd half: 5-11 45.5% Game: 12-23 52.2% FT % 1st Half: 2-2 100.0 2nd half: 7-9 77.8% Game: 9-11 81.8%

Total 3-Ptr

Deadball Rebounds

Iowa 73 • 4-4, 0-1

|    |                  |        |        |        |     | JO 41 |     |    |    |    |    |     |     |     |
|----|------------------|--------|--------|--------|-----|-------|-----|----|----|----|----|-----|-----|-----|
| ## | Player           | FG-FGA | FG-FGA | FT-FTA | Off | Def   | Tot | PF | TP | Α  | TO | Blk | Stl | Min |
| 05 | Cook, Tyler f    | 7-13   | 0-0    | 9-13   | 7   | 5     | 12  | 1  | 23 | 4  | 5  | 0   | 1   | 34  |
| 51 | Baer, Nicholas f | 2-7    | 0-3    | 0-0    | 3   | 2     | 5   | 1  | 4  | 0  | 2  | 2   | 0   | 26  |
| 55 | Garza, Luka      | 2-4    | 0-1    | 2-4    | 0   | 3     | 3   | 0  | 6  | 0  | 0  | 0   | 1   | 14  |
| 03 | Bohannon, Jordan | 3-6    | 2-4    | 0-0    | 0   | 2     | 2   | 2  | 8  | 4  | 3  | 0   | 1   | 34  |
| 04 | Moss, Isaiah     | 6-13   | 1-3    | 0-0    | 0   | 3     | 3   | 2  | 13 | 2  | 4  | 0   | 1   | 31  |
| 00 | Wagner, Ahmad    | 1-2    | 0-0    | 0-0    | 0   | 1     | 1   | 2  | 2  | 0  | 0  | 0   | 0   | 10  |
| 01 | Dailey, Maishe   | 0-0    | 0-0    | 0-0    | 0   | 0     | 0   | 0  | 0  | 0  | 0  | 0   | 0   | 4   |
| 02 | Nunge, Jack      | 1-1    | 0-0    | 0-0    | 0   | 1     | 1   | 2  | 2  | 0  | 2  | 3   | 0   | 15  |
| 15 | Kriener, Ryan    | 2-3    | 1-1    | 0-0    | 3   | 1     | 4   | 2  | 5  | 2  | 0  | 1   | 1   | 7   |
| 24 | Ellingson, Brady | 0-0    | 0-0    | 0-0    | 0   | 0     | 0   | 1  | 0  | 3  | 0  | 0   | 0   | 6   |
| 35 | Pemsl, Cordell   | 4-6    | 0-0    | 2-4    | 0   | 5     | 5   | 2  | 10 | 1  | 2  | 0   | 0   | 19  |
|    | Team             |        |        |        | 1   | 2     | 3   |    |    |    |    |     |     |     |
|    | Totals           | 28-55  | 4-12   | 13-21  | 14  | 25    | 39  | 15 | 73 | 16 | 18 | 6   | 5   | 200 |

Rebounds

FG % 1st Half: 13-29 44.8% 2nd half: 15-26 57.7% Game: 28-55 50.9% 3FG % 1st Half: 1-5 20.0% 2nd half: 3-7 42.9% Game: 4-12 33.3% FT % 1st Half: 7-11 63.6% 2nd half: 6-10 60.0% Game: 13-21 61.9%

Deadball Rebounds 2

Officials: D.J. Carstensen, Larry Scirotto, Bill Ek Technical fouls: Penn State-None. Iowa-None. Attendance: 12805

| Score by periods | 1st | 2nd | Total |
|------------------|-----|-----|-------|
| Penn State       | 39  | 38  | 77    |
| Iowa             | 34  | 39  | 73    |

Last FG - PSU 2nd-00:20, IOWA 2nd-00:04. Largest lead - PSU by 10 1st-17:14, IOWA None. PSU led for 39:17. IOWA led for 00:00. Game was tied for 00:43. Off 2nd Fast T/O Chance Break Bench 22 11 2 0 14 13 6 19

Score tied - 1 time. Lead changed - 0 times.

Official Basketball Box Score -- Game Totals -- Final Statistics Wisconsin vs Penn State 12/4/17 7:01 p.m. at University Park, Pa. (Bryce Jordan Ctr.)

Wisconsin 64 • 4-5, 1-1

|                   | Total   | 3-Ptr  |  | Rel  | boun  | ıds   |  |  |   |   |   |  |   |
|-------------------|---|--|--|--|---|---|--|--|---|---|---|--|---|
| Player            | FG-FGA  | FG-FGA   | FT-FTA   | Off  | Def   | Tot   | PF   | TP   | Α   | TO  | Blk   | Stl  | Min   |
| Ford, Aleem f     | 2-3   | 1-2  | 0-1  | 1  | 3   | 4   | 2  | 5  | 1   | 1   | 0   | 1  | 21  |
| Iverson, Khalil f | 7-8   | 0-0  | 2-4  | 0  | 5   | 5   | 4  | 16   | 1   | 2   | 2   | 2  | 31  |
| Happ, Ethan f     | 3-12  | 0-0  | 3-4  | 5  | 5   | 10  | 5  | 9  | 3   | 2   | 1   | 1  | 28  |
| Trice, D'Mitrik g | 2-9   | 0-2  | 5-6  | 0  | 0   | 0   | 3  | 9  | 3   | 2   | 0   | 0  | 34  |
| Davison, Brad g   | 0-4   | 0-2  | 0-0  | 0  | 2   | 2   | 5  | 0  | 2   | 2   | 0   | 2  | 28  |
| Pritzl, Brevin    | 1-2   | 1-1  | 3-4  | 0  | 5   | 5   | 1  | 6  | 2   | 0   | 0   | 1  | 21  |
| King, Kobe        | 3-4   | 2-2  | 0-0  | 2  | 1   | 3   | 1  | 8  | 1   | 0   | 1   | 0  | 24  |
| Reuvers, Nate     | 5-10  | 1-2  | 0-0  | 0  | 4   | 4   | 2  | 11   | 0   | 0   | 0   | 1  | 13  |
| Team              |   |  |  | 0  | 3   | 3   |  |  |   | 1   |   |  |   |
| Totals            | 23-52   | 5-11   | 13-19  | 8  | 28  | 36  | 23   | 64   | 13  | 10  | 4   | 8  | 200   |
|                   | Ford, Aleem r Iverson, Khalil f Happ, Ethan r Trice, D'Mitrik g Davison, Brad g Pritzl, Brevin King, Kobe Reuvers, Nate | Player   FG-FGA   F | Player   FG-FGA   F | Player   FG-FGA   FG-FGA   FT-FTA   F | Player   FG-FGA   FG-FGA   FT-FTA   Off   Ford, Aleem   f   2-3   1-2   0-1   1   1   1   1   1   1   1   1   1 | Player   FG-FGA   FG-FGA   FT-FTA   Off Def | Player         FG-FGA         FG-FGA         FT-FTA         Off Def Tot           Ford, Aleem         f         2-3         1-2         0-1         1         3         4           Iverson, Khalil         f         7-8         0-0         2-4         0         5         5         10           Happ, Ethan         f         3-12         0-0         3-4         5         5         10           Trice, D'Mitrik         g         2-9         0-2         5-6         0         0         0           Davison, Brad         g         0-4         0-2         0-0         0         2         2           Pritzl, Brevin         1-2         1-1         3-4         0         5         5           King, Kobe         3-4         2-2         0-0         2         1         3           Reuvers, Nate         5-10         1-2         0-0         0         4         4           Team         0         3         3         3         3         3         3 | Player   FG-FGA   FG-FGA   FT-FTA   Off Def Tot   PF | Player   FG-FGA   FG-FGA   FT-FTA   Off Def Tot   PF   TP | Player         FG-FGA         FG-FGA         FT-FTA         Off Def Tot         PF         TP         A           Ford, Aleem         f         2-3         1-2         0-1         1         3         4         2         5         1         1         1         3         4         2         5         5         4         16         1         1         1         6         2         5         5         4         16         1         6         2         4         0         5         5         1         6         9         9         3         3         9         3         3         9         3         3         9         3         3         9         3         3         9         3         3         9         3         3         9         3         3         9         3         3         9         3         3         9         3         3         9         3         3         9         3         3         9         3         3         9         3         3         9         3         3         9         3         3         9         3         3         9         3         < | Player         FG-FGA         FG-FGA         FT-FTA         Off Def Tot         PF         TP         A TO           Ford, Aleem         f         2-3         1-2         0-1         1         3         4         2         5         1         1         1         2         5         5         4         16         1         2         1         1         2         5         5         4         16         1         2         1         1         2         4         1         5         5         1         1         2         4         0         5         5         1         1         2         4         0         5         5         1         1         2         4         0         5         5         1         6         3         2         9         0         2         5         1         0         0         3         3         9         3         2         2         2         Peritzly, Brewin         1         2         1         1         3         4         2         0         0         2         2         2         2         0         0         2         1         3 <t< td=""><td>  Player   FG-FGA   FG-FGA   FT-FTA   Off Def Tot   PF   TP   A TO   Blk    </td><td>Player         FG-FGA         FG-FGA         FG-FGA         FT-FTA         Off Def Tot         PF         TP         A TO Blk         Stl           Ford, Aleem         f         2-3         1-2         0-1         1         3         4         2         5         1         1         0         1           Iverson, Khalii         f         7-8         0-0         2-4         0         5         5         4         16         1         2         0         0         0         3         9         3         2         1         1         1         2         2         0         0         0         0         3         9         3         2         0         0         0         0         2         2         0         0         0         0         0         2&lt;</td></t<> | Player   FG-FGA   FG-FGA   FT-FTA   Off Def Tot   PF   TP   A TO   Blk | Player         FG-FGA         FG-FGA         FG-FGA         FT-FTA         Off Def Tot         PF         TP         A TO Blk         Stl           Ford, Aleem         f         2-3         1-2         0-1         1         3         4         2         5         1         1         0         1           Iverson, Khalii         f         7-8         0-0         2-4         0         5         5         4         16         1         2         0         0         0         3         9         3         2         1         1         1         2         2         0         0         0         0         3         9         3         2         0         0         0         0         2         2         0         0         0         0         0         2< |

FG % 1st Half: 11-24 45.8% 2nd half: 12-28 42.9% Game: 23-52 44.2% 3F6 % 1st Half: 1-4 25.0% 2nd half: 4-7 57.1% Game: 5-11 45.5% FT % 1st Half: 8-12 66.7% 2nd half: 5-7 71.4% Game: 13-19 68.0% 13-1

Penn State 63 • 7-3, 1-1

|    |                  | lotai  | 3-Ptr  |        | . Kei | ooun | ıas į |    |    |    |    |     |     |     |
|----|------------------|--------|--------|--------|-------|------|-------|----|----|----|----|-----|-----|-----|
| ## | Player           | FG-FGA | FG-FGA | FT-FTA | Off   | Def  | Tot   | PF | TP | Α  | TO | Blk | Stl | Min |
| 11 | Stevens, Lamar f | 1-7    | 0-3    | 2-2    | 2     | 4    | 6     | 2  | 4  | 3  | 2  | 0   | 0   | 29  |
| 24 | Watkins, Mike f  | 9-13   | 0-1    | 4-6    | 2     | 6    | 8     | 1  | 22 | 0  | 2  | 7   | 1   | 34  |
| 10 | Carr, Tony g     | 5-22   | 0-3    | 6-6    | 2     | 7    | 9     | 3  | 16 | 1  | 2  | 1   | 2   | 38  |
| 23 | Reaves, Josh g   | 2-5    | 1-3    | 2-2    | 1     | 2    | 3     | 4  | 7  | 5  | 0  | 4   | 0   | 35  |
| 33 | Garner, Shep g   | 3-7    | 1-4    | 6-7    | 1     | 1    | 2     | 3  | 13 | 1  | 2  | 0   | 2   | 33  |
| 04 | Bostick, Nazeer  | 0-0    | 0-0    | 0-0    | 0     | 0    | 0     | 1  | 0  | 1  | 2  | 0   | 0   | 7   |
| 05 | Wheeler, Jamari  | 0-1    | 0-0    | 0-0    | 0     | 1    | 1     | 2  | 0  | 1  | 1  | 0   | 1   | 17  |
| 21 | Harrar, John     | 0-0    | 0-0    | 0-0    | 0     | 0    | 0     | 0  | 0  | 0  | 0  | 0   | 0   | 2   |
| 44 | Moore, Julian    | 0-1    | 0-0    | 1-2    | 2     | 0    | 2     | 0  | 1  | 0  | 0  | 1   | 0   | 5   |
|    | Team             |        |        |        | 0     | 3    | 3     |    |    |    |    |     |     |     |
|    | Totals           | 20-56  | 2-14   | 21-25  | 10    | 24   | 34    | 16 | 63 | 12 | 11 | 13  | 6   | 200 |

FG % 1st Half: 9-26 34.6% 2nd half: 11-30 36.7% Game: 20-56 35.7% 3FG % 1st Half: 1-6 16.7% 2nd half: 1-8 12.5% Game: 2-14 14.3% FT % 1st Half: 6-9 66.7% 2nd half: 15-16 93.8% Game: 21-25 84.0%

Officials: Terry Oglesby, Lamont Simpson, Donnie Eppley Technical fouls: Wisconsin-None. Penn State-None. Attendance: 6730

| Score by periods | 1st | 2nd | Total |
|------------------|-----|-----|-------|
| Wisconsin        | 31  | 33  | 64    |
| Penn State       | 25  | 38  | 63    |

Last FG - WIS 2nd-02:38, PSU 2nd-00:25. Largest lead - WIS by 17 2nd-09:40, PSU by 5 1st-11:51. WIS led for 28:24. PSU led for 09:23. Game was tied for 02:13.

Off 2nd Fast T/O Chance Break Bench 11 4 2 25 13 13 2 1

Official Basketball Box Score -- Game Totals -- Final Statistics George Washington vs Penn State 12/9/17 4:00 p.m. at University Park, Pa. (Bryce Jordan Ctr.)

George Washington 54 ● 5-5

|    |                   |   | Total  | 3-Ptr  |        | Rel | bour | ıds |    |    |   |    |     |     |     |
|----|-------------------|---|--------|--------|--------|-----|------|-----|----|----|---|----|-----|-----|-----|
| ## | Player            |   | FG-FGA | FG-FGA | FT-FTA | Off | Def  | Tot | PF | TP | Α | TO | Blk | Stl | Min |
| 10 | STEEVES, Patrick  | f | 4-6    | 0-1    | 0-0    | 1   | 0    | 1   | 0  | 8  | 2 | 2  | 0   | 1   | 29  |
| 11 | TORO, Arnaldo     | f | 2-8    | 0-1    | 5-7    | 0   | 6    | 6   | 0  | 9  | 0 | 0  | 1   | 1   | 32  |
| 01 | NOLAN JR, Terry   | g | 0-3    | 0-2    | 1-2    | 1   | 2    | 3   | 2  | 1  | 1 | 2  | 1   | 0   | 23  |
| 03 | BOLDEN, Jair      | g | 3-9    | 2-6    | 4-4    | 0   | 1    | 1   | 1  | 12 | 0 | 3  | 0   | 1   | 33  |
| 12 | WATANABE, Yuta    | g | 8-15   | 0-2    | 2-3    | 2   | 4    | 6   | 2  | 18 | 0 | 2  | 1   | 0   | 31  |
| 00 | MAZZULLA, Justin  |   | 0-2    | 0-0    | 2-2    | 1   | 1    | 2   | 3  | 2  | 0 | 1  | 0   | 1   | 13  |
| 04 | WILLIAMS, Justin  |   | 1-2    | 0-0    | 0-0    | 0   | 3    | 3   | 1  | 2  | 0 | 1  | 0   | 0   | 12  |
| 05 | MITOLA, Adam      |   | 0-1    | 0-1    | 0-0    | 0   | 0    | 0   | 0  | 0  | 1 | 0  | 0   | 0   | 4   |
| 14 | JACK, Maceo       |   | 0-1    | 0-0    | 0-0    | 0   | 0    | 0   | 1  | 0  | 0 | 0  | 0   | 0   | 6   |
| 32 | LANGARICA, Javier |   | 1-3    | 0-2    | 0-2    | 0   | 2    | 2   | 0  | 2  | 0 | 0  | 1   | 2   | 4   |
| 35 | ZEIGLER, Bo       |   | 0-2    | 0-0    | 0-0    | 0   | 0    | 0   | 3  | 0  | 1 | 2  | 1   | 1   | 13  |
|    | Team              |   |        |        |        | 1   | 0    | 1   |    |    |   | 3  |     |     |     |
|    | Totals            |   | 19-52  | 2-15   | 14-20  | 6   | 19   | 25  | 13 | 54 | 5 | 16 | 5   | 7   | 200 |

FG % 1st Half: 5-23 21.7% 2nd half: 14-29 48.3% Game: 19-52 36.5% 3FG % 1st Half: 1-7 14.3% 2nd half: 1-8 12.5% Game: 2-15 13.3% FT % 1st Half: 8-9 88.9% 2nd half: 6-11 54.5% Game: 14-20 70.0%

Deadball Rebounds 5,1

Penn State 74 • 8-3

|    |                  | Total  | 3-Ptr  |        | Rel | boun | ıds |    |    |    |    |     |     |     |
|----|------------------|--------|--------|--------|-----|------|-----|----|----|----|----|-----|-----|-----|
| ## | Player           | FG-FGA | FG-FGA | FT-FTA | Off | Def  | Tot | PF | TP | Α  | TO | Blk | Stl | Min |
| 11 | Stevens, Lamar f | 5-10   | 0-0    | 0-2    | 1   | 4    | 5   | 2  | 10 | 3  | 2  | 0   | 0   | 31  |
| 24 | Watkins, Mike f  | 7-11   | 0-0    | 1-1    | 3   | 9    | 12  | 2  | 15 | 1  | 2  | 4   | 0   | 31  |
| 10 | Carr, Tony g     | 6-12   | 2-3    | 5-6    | 1   | 5    | 6   | 1  | 19 | 4  | 3  | 0   | 2   | 35  |
| 23 | Reaves, Josh g   | 5-7    | 0-0    | 1-3    | 2   | 1    | 3   | 4  | 11 | 3  | 1  | 0   | 3   | 28  |
| 33 | Garner, Shep g   | 4-12   | 4-11   | 0-0    | 0   | 1    | 1   | 3  | 12 | 0  | 4  | 0   | 1   | 32  |
| 01 | Zemgulis, Deivis | 0-1    | 0-1    | 0-0    | 1   | 0    | 1   | 1  | 0  | 1  | 0  | 0   | 0   | 9   |
| 05 | Wheeler, Jamari  | 2-4    | 1-1    | 0-1    | 3   | 1    | 4   | 3  | 5  | 2  | 1  | 0   | 1   | 18  |
| 21 | Harrar, John     | 0-1    | 0-0    | 0-1    | 1   | 1    | 2   | 0  | 0  | 0  | 0  | 0   | 0   | 3   |
| 35 | Buttrick, Trent  | 0-1    | 0-0    | 0-0    | 1   | 4    | 5   | 3  | 0  | 0  | 2  | 0   | 0   | 7   |
| 44 | Moore, Julian    | 0-1    | 0-0    | 2-2    | 0   | 0    | 0   | 2  | 2  | 0  | 0  | 0   | 0   | 6   |
|    | Team             |        |        |        | 2   | 1    | 3   |    |    |    |    |     |     |     |
|    | Totals           | 29-60  | 7-16   | 9-16   | 15  | 27   | 42  | 21 | 74 | 14 | 15 | 4   | 7   | 200 |

FG % 1st Half: 20-34 58.8% 2nd half: 9-26 34.6% Game: 29-60 48.3% 3FG % 1st Half: 4-9 44.4% 2nd half: 3-7 42.9% Game: 7-16 43.8% FT % 1st Half: 4-8 50.0% 2nd half: 5-8 62.5% Game: 9-16 56.3%

Officials: Larry Scirotto, Edwin Young, Brooks Wells Technical fouls: George Washington-None. Penn State-None. Attendance: 6652

| Score by periods  | 1st | 2nd | Total |
|-------------------|-----|-----|-------|
| George Washington | 19  | 35  | 54    |
| Penn State        | 48  | 26  | 74    |

Last FG - GW 2nd-00:00, PSU 2nd-04:20. Largest lead - GW None, PSU by 29 1st-02:25. GW led for 00:00. PSU led for 39:38. Game was tied for 00:22.

Score tied - 0 times. Lead changed - 0 times.

Official Basketball Box Score -- Game Totals -- Final Statistics Penn State vs George Mason 12/17/17 4 p.m. at Fairfax, Va. (EagleBank Arena)

Penn State 72 • (9-3)

|    |                 |   | Total  | 3-Ptr  |        | Re  | boun | ds  |    |    |    |    |     |     |     |
|----|-----------------|---|--------|--------|--------|-----|------|-----|----|----|----|----|-----|-----|-----|
| ## | Player          |   | FG-FGA | FG-FGA | FT-FTA | Off | Def  | Tot | PF | TP | Α  | TO | Blk | Stl | Min |
| 11 | Stevens, Lamar  | f | 9-18   | 1-3    | 4-6    | 2   | 10   | 12  | 3  | 23 | 2  | 1  | 2   | 1   | 34  |
| 24 | Watkins, Mike   | f | 5-7    | 0-0    | 4-7    | 2   | 10   | 12  | 2  | 14 | 1  | 2  | 2   | 2   | 33  |
| 04 | Bostick, Nazeer | g | 3-6    | 0-3    | 0-0    | 0   | 4    | 4   | 2  | 6  | 2  | 2  | 0   | 0   | 27  |
| 23 | Reaves, Josh    | g | 5-10   | 2-4    | 1-1    | 1   | 1    | 2   | 4  | 13 | 4  | 0  | 0   | 1   | 31  |
| 33 | Garner, Shep    | g | 3-8    | 3-8    | 0-0    | 1   | 2    | 3   | 3  | 9  | 3  | 2  | 0   | 0   | 37  |
| 03 | Pierce, Satchel |   | 1-2    | 0-0    | 0-0    | 1   | 0    | 1   | 3  | 2  | 0  | 3  | 0   | 1   | 6   |
| 05 | Wheeler, Jamari |   | 2-6    | 0-1    | 1-2    | 0   | 1    | 1   | 2  | 5  | 1  | 2  | 0   | 6   | 27  |
| 21 | Harrar, John    |   | 0-0    | 0-0    | 0-0    | 0   | 0    | 0   | 0  | 0  | 0  | 0  | 0   | 0   | 1   |
| 35 | Buttrick, Trent |   | 0-0    | 0-0    | 0-0    | 0   | 0    | 0   | 0  | 0  | 0  | 0  | 0   | 0   | 4   |
|    | Team            |   |        |        |        | 1   | 0    | 1   |    |    |    |    |     |     |     |
|    | Totals          |   | 28-57  | 6-19   | 10-16  | 8   | 28   | 36  | 19 | 72 | 13 | 12 | 4   | 11  | 200 |

FG % 1st Half: 17-30 56.7% 2nd half: 11-27 40.7% Game: 28-57 49.1% 3FG % 1st Half: 3-11 27.3% 2nd half: 3-8 37.5% Game: 6-19 31.6% FT% 1st Half: 1-3 33.3% 2nd half: 9-13 69.2% Game: 10-16 62.5%

George Mason 54 • (5-7)

|   |   |                     |   | Total  | 3-Ptr  |        | Rel | ooun | ds . |    |    |   |    |     |     |     |
|---|---|---------------------|---|--------|--------|--------|-----|------|------|----|----|---|----|-----|-----|-----|
| # | # | Player              |   | FG-FGA | FG-FGA | FT-FTA | Off | Def  | Tot  | PF | TP | Α | TO | Blk | Stl | Min |
| 0 | 0 | MAR, Goanar         | f | 1-6    | 0-4    | 0-0    | 0   | 1    | 1    | 3  | 2  | 1 | 3  | 0   | 0   | 20  |
| 3 | 3 | CALIXTE, Greg       | f | 2-3    | 0-0    | 0-1    | 3   | 1    | 4    | 4  | 4  | 0 | 0  | 0   | 1   | 23  |
| 0 | 1 | KIER, Justin        | g | 4-10   | 0-0    | 9-9    | 0   | 3    | 3    | 2  | 17 | 1 | 5  | 0   | 2   | 35  |
| 0 | 4 | LIVINGSTON II, Otis | g | 4-11   | 0-2    | 0-0    | 0   | 2    | 2    | 0  | 8  | 1 | 3  | 0   | 0   | 30  |
| 0 | 5 | GRAYER, Jaire       | g | 6-15   | 0-4    | 1-2    | 1   | 8    | 9    | 2  | 13 | 1 | 0  | 1   | 2   | 33  |
| 1 | 2 | WILSON, AJ          |   | 1-2    | 0-0    | 0-1    | 0   | 2    | 2    | 0  | 2  | 0 | 0  | 1   | 1   | 15  |
| 2 | 3 | GREENE, Javon       |   | 1-3    | 0-1    | 0-0    | 1   | 4    | 5    | 4  | 2  | 1 | 2  | 0   | 0   | 19  |
| 3 | 2 | BOYD, Ian           |   | 1-4    | 0-3    | 4-4    | 0   | 2    | 2    | 3  | 6  | 1 | 2  | 0   | 1   | 25  |
|   |   | Team                |   |        |        |        | 4   | 0    | 4    |    |    |   |    |     |     |     |
|   |   | Totals              |   | 20-54  | 0-14   | 14-17  | 9   | 23   | 32   | 18 | 54 | 6 | 15 | 2   | 7   | 200 |

FG % 1st Half: 7-27 25.9% 2nd half: 13-27 48.1% Game: 20-54 37.0% 3FG % 1st Half: 0-9 0.0% 2nd half: 0-5 0.0% Game: 0-14 0.0% FT % 1st Half: 4-4 100.0 2nd half: 10-13 76.9% Game: 14-17 82.4%

Deadball Rebounds 0

Officials: Pat Driscoll, John Gaffney, Earl Walton Technical fouls: Penn State-None. George Mason-None. Attendance: 5439

| Score by periods | 1st | 2nd | Total |
|------------------|-----|-----|-------|
| Penn State       | 38  | 34  | 72    |
| George Mason     | 18  | 36  | 54    |

Last FG - PSU 2nd-01:18, MASON 2nd-00:15. Largest lead - PSU by 26 2nd-19:04, MASON by 2 1st-17:19. PSU led for 35:46. MASON led for 01:03. Game was tied for 02:45.

Off 2nd Fast T/O Chance Break Bench 15 8 6 7 10 9 6 10

Score tied - 2 times. Lead changed - 2 times.

Official Basketball Box Score -- Game Totals -- Final Statistics Binghamton vs Penn State 12/19/17 7 p.m. ET at University Park, Pa. (Bryce Jordan Ctr) 13

Binghamton 65 • 8-5

|    |                  | lotal  | 3-Ptr  |        | Rei | ooun | ds  |    |    |    |    |     |     |     |
|----|------------------|--------|--------|--------|-----|------|-----|----|----|----|----|-----|-----|-----|
| ## | Player           | FG-FGA | FG-FGA | FT-FTA | Off | Def  | Tot | PF | TP | Α  | TO | Blk | Stl | Min |
| 32 | Thomas Bruce     | 5-10   | 0-0    | 0-1    | 4   | 5    | 9   | 4  | 10 | 0  | 3  | 1   | 1   | 25  |
| 42 | Willie Rodriguez | 2-7    | 1-3    | 1-2    | 2   | 2    | 4   | 1  | 6  | 0  | 1  | 0   | 3   | 31  |
| 04 | Timmy Rose       | 2-3    | 1-1    | 0-0    | 0   | 1    | 1   | 0  | 5  | 3  | 4  | 0   | 0   | 23  |
| 22 | Everson Davis    | 3-8    | 0-1    | 0-0    | 1   | 0    | 1   | 2  | 6  | 0  | 1  | 0   | 2   | 18  |
| 33 | J.C. Show        | 5-16   | 3-8    | 0-0    | 1   | 3    | 4   | 2  | 13 | 5  | 2  | 0   | 0   | 38  |
| 00 | Fard Muhammad    | 3-8    | 3-7    | 0-0    | 0   | 1    | 1   | 1  | 9  | 0  | 1  | 0   | 1   | 19  |
| 05 | Tyler Stewart    | 5-9    | 1-1    | 1-2    | 2   | 3    | 5   | 2  | 12 | 0  | 0  | 1   | 1   | 16  |
| 15 | Bobby Ahearn     | 1-2    | 0-1    | 0-0    | 0   | 2    | 2   | 3  | 2  | 1  | 0  | 0   | 0   | 14  |
| 20 | Caleb Stewart    | 1-2    | 0-0    | 0-0    | 1   | 1    | 2   | 2  | 2  | 2  | 2  | 0   | 0   | 13  |
| 41 | Dusan Perovic    | 0-1    | 0-1    | 0-0    | 0   | 0    | 0   | 1  | 0  | 0  | 0  | 0   | 0   | 3   |
|    | Team             |        |        |        | 2   | 0    | 2   |    |    |    | 1  |     |     |     |
|    | Totals           | 27-66  | 9-23   | 2-5    | 13  | 18   | 31  | 18 | 65 | 11 | 15 | 2   | 8   | 200 |

FG % 1st Half: 15-31 48.4% 2nd half: 12-35 34.3% Game: 27-66 40.9% 3FG % 1st Half: 5-10 50.0% 2nd half: 4-13 30.8% Game: 9-23 39.1% FT% 1st Half: 1-2 50.0% 2nd half: 1-3 33.3% Game: 2-5 40.0%

Deadball Rebounds

#### Penn State 80 • 10-3

|    |                  | lotai  | 3-Ptr  |        |     |     |     |    |    |    |    |     |     |     |
|----|------------------|--------|--------|--------|-----|-----|-----|----|----|----|----|-----|-----|-----|
| ## | Player           | FG-FGA | FG-FGA | FT-FTA | Off | Def | Tot | PF | TP | Α  | TO | Blk | Stl | Min |
| 11 | Stevens, Lamar f | 6-14   | 0-1    | 4-6    | 2   | 6   | 8   | 3  | 16 | 1  | 3  | 0   | 1   | 36  |
| 24 | Watkins, Mike f  | 5-8    | 0-0    | 2-4    | 2   | 9   | 11  | 2  | 12 | 1  | 1  | 3   | 1   | 32  |
| 10 | Carr, Tony g     | 6-12   | 2-5    | 1-1    | 0   | 4   | 4   | 1  | 15 | 9  | 2  | 0   | 1   | 36  |
| 23 | Reaves, Josh g   | 6-9    | 2-3    | 1-2    | 1   | 1   | 2   | 2  | 15 | 4  | 3  | 1   | 2   | 29  |
| 33 | Garner, Shep g   | 5-7    | 5-7    | 0-0    | 0   | 1   | 1   | 1  | 15 | 2  | 1  | 0   | 1   | 34  |
| 03 | Pierce, Satchel  | 0-0    | 0-0    | 0-2    | 1   | 0   | 1   | 0  | 0  | 0  | 1  | 0   | 0   | 2   |
| 04 | Bostick, Nazeer  | 1-1    | 0-0    | 0-0    | 0   | 2   | 2   | 0  | 2  | 0  | 0  | 0   | 1   | 11  |
| 05 | Wheeler, Jamari  | 2-3    | 1-1    | 0-0    | 2   | 1   | 3   | 1  | 5  | 0  | 4  | 0   | 0   | 10  |
| 35 | Buttrick, Trent  | 0-0    | 0-0    | 0-0    | 0   | 0   | 0   | 0  | 0  | 0  | 2  | 0   | 0   | 3   |
| 44 | Moore, Julian    | 0-0    | 0-0    | 0-0    | 0   | 2   | 2   | 0  | 0  | 0  | 0  | 0   | 0   | 7   |
|    | Team             |        |        |        | 1   | 1   | 2   |    |    |    |    |     |     |     |
|    | Totals           | 31-54  | 10-17  | 8-15   | 9   | 27  | 36  | 10 | 80 | 17 | 17 | 4   | 7   | 200 |

FG % 1st Half: 16-31 51.6% 2nd half: 15-23 65.2% Game: 31-54 57.4% 3FG % 1st Half: 5-10 50.0% 2nd half: 5-7 71.4% Game: 10-17 58.8% FT% 1st Half: 2-5 40.0% 2nd half: 6-10 60.0% Game: 8-15 53.8%

Deadball Rebounds

Officials: Larry Scirotto, Chris Beaver, Brandon Cruz Technical fouls: Binghamton-None. Penn State-None. Attendance: 4009

| Score by periods | 1st | 2nd | Total |
|------------------|-----|-----|-------|
| Binghamton       | 36  | 29  | 65    |
| Penn State       | 39  | 41  | 80    |

Last FG - BING 2nd-00:47, PSU 2nd-02:39. Largest lead - BING by 3 1st-10:39, PSU by 15 2nd-02:39. BING led for 00:17. PSU led for 37:11. Game was tied for 02:32. | In Off 2nd Fast | Points | Paint T/O | Chance Break | Bench | BING 30 14 9 10 25 | PSU 36 17 14 2 7

Score tied - 4 times. Lead changed - 2 times. Official Basketball Box Score -- Game Totals -- Final Statistics Rider vs Penn State 12/22/17 7:00 p.m. at University Park, Pa. (Bryce Jordan Ctr.)

Rider 71 ● 7-5

|    |                      |   | Total   | 3-Ptr  |        | Rel  | boun | ds  |    |      |    |    |     |     |     |
|----|----------------------|---|---------|--------|--------|------|------|-----|----|------|----|----|-----|-----|-----|
| ## | Player               |   | FG-FGA  | FG-FGA | FT-FTA | Off  | Def  | Tot | PF | TP   | Α  | TO | Blk | Stl | Min |
| 14 | Vaughn, Dimencio     | f | 6-9     | 2-5    | 2-3    | 0    | 7    | 7   | 3  | 16   | 0  | 2  | 0   | 1   | 33  |
| 20 | Marshall, Tyere      | С | 6-13    | 0-0    | 3-5    | 1    | 3    | 4   | 3  | 15   | 0  | 1  | 1   | 0   | 34  |
| 02 | Allen, Jordan        | g | 3-15    | 2-10   | 0-0    | 0    | 6    | 6   | 1  | 8    | 0  | 0  | 0   | 2   | 23  |
| 12 | Durham, Anthony      | g | 2-5     | 2-5    | 0-0    | 0    | 0    | 0   | 4  | 6    | 3  | 0  | 0   | 0   | 29  |
| 23 | Jordan, Stevie       | g | 4-10    | 2-4    | 2-2    | 1    | 3    | 4   | 4  | 12   | 7  | 2  | 0   | 2   | 32  |
| 05 | Randall, Tyrei       |   | 0-0     | 0-0    | 0-0    | 0    | 0    | 0   | 0  | 0    | 0  | 0  | 0   | 0   | 2   |
| 10 | Washington-Ives, Kea |   | 0-1     | 0-0    | 0-0    | 0    | 2    | 2   | 2  | 0    | 1  | 2  | 0   | 0   | 12  |
| 11 | Eke, Devine          |   | 0-0     | 0-0    | 0-0    | 0    | 0    | 0   | 0  | 0    | 0  | 0  | 0   | 0   | 4   |
| 13 | Scott, Frederick     |   | 5-8     | 1-2    | 3-9    | 3    | 6    | 9   | 2  | 14   | 0  | 3  | 1   | 0   | 22  |
| 15 | Cisse, Karamoko      |   | 0-2     | 0-0    | 0-0    | 0    | 1    | 1   | 0  | 0    | 0  | 0  | 0   | 0   | 6   |
| 44 | Wilson, Paxton       |   | 0-1     | 0-1    | 0-0    | 0    | 1    | 1   | 1  | 0    | 0  | 0  | 0   | 0   | 3   |
|    | Team                 |   |         |        |        | 5    | 1    | 6   |    |      |    | 2  |     |     |     |
|    | Totals               |   | 26-64   | 9-27   | 10-19  | 10   | 30   | 40  | 20 | 71   | 11 | 12 | 2   | 5   | 200 |
|    | Totalo               |   | , 20 0. | , , _, | 10 13  | 1 -0 | -    |     |    | , -, |    |    | -   | ٠,  |     |

FG % 1st Half: 11-29 37.9% 2nd half: 15-35 42.9% Game: 26-64 40.6% 3FG % 1st Half: 5-13 38.5% 2nd half: 4-14 28.6% Game: 9-27 33.3% FT % 1st Half: 4-7 57.1% 2nd half: 6-12 50.0% Game: 10-19 52.6%

Deadball Rebounds

#### Penn State 70 • 10-4

|    |                  | lotal  | 3-Ptr  |        | . Rei | boun | ids |    |    |    |    |     |     |     |
|----|------------------|--------|--------|--------|-------|------|-----|----|----|----|----|-----|-----|-----|
| ## | Player           | FG-FGA | FG-FGA | FT-FTA | Off   | Def  | Tot | PF | TP | Α  | TO | Blk | Stl | Min |
| 11 | Stevens, Lamar f | 5-15   | 0-1    | 0-2    | 4     | 7    | 11  | 4  | 10 | 6  | 1  | 1   | 0   | 30  |
| 24 | Watkins, Mike f  | 4-5    | 0-0    | 2-2    | 0     | 9    | 9   | 4  | 10 | 0  | 2  | 4   | 0   | 24  |
| 10 | Carr, Tony g     | 3-14   | 2-6    | 2-2    | 0     | 4    | 4   | 1  | 10 | 2  | 1  | 1   | 0   | 32  |
| 23 | Reaves, Josh g   | 3-8    | 0-3    | 4-4    | 4     | 9    | 13  | 3  | 10 | 8  | 1  | 1   | 5   | 36  |
| 33 | Garner, Shep g   | 6-12   | 6-11   | 0-0    | 1     | 1    | 2   | 0  | 18 | 0  | 3  | 0   | 0   | 35  |
| 03 | Pierce, Satchel  | 0-0    | 0-0    | 0-0    | 0     | 0    | 0   | 1  | 0  | 0  | 2  | 0   | 0   | 3   |
| 04 | Bostick, Nazeer  | 1-1    | 1-1    | 1-2    | 0     | 1    | 1   | 3  | 4  | 0  | 2  | 1   | 0   | 12  |
| 05 | Wheeler, Jamari  | 2-3    | 0-1    | 0-2    | 1     | 1    | 2   | 2  | 4  | 0  | 0  | 0   | 1   | 14  |
| 21 | Harrar, John     | 0-0    | 0-0    | 0-1    | 0     | 0    | 0   | 1  | 0  | 0  | 1  | 0   | 0   | 2   |
| 44 | Moore, Julian    | 2-4    | 0-0    | 0-0    | 0     | 0    | 0   | 0  | 4  | 0  | 0  | 4   | 1   | 12  |
|    | Team             |        |        |        | 0     | 0    | 0   |    |    |    |    |     |     |     |
|    | Totals           | 26-62  | 9-23   | 9-15   | 10    | 32   | 42  | 19 | 70 | 16 | 13 | 12  | 7   | 200 |

FG % 1st Half: 14-34 41.2% 2nd half: 12-28 42.9% Game: 26-62 41.9% 3FG % 1st Half: 7-12 58.3% 2nd half: 2-11 18.2% Game: 9-23 39.1% FT % 1st Half: 0-1 0.0% 2nd half: 9-14 64.3% Game: 9-15 60.0%

Deadball Rebounds 2

Officials: Rob Riley, Steve McJunkins, Edwin Young Technical fouls: Rider-Allen, Jordan. Penn State-Bostick, Nazeer. Attendance: 4217

| Score by periods | 1st | 2nd | Total |
|------------------|-----|-----|-------|
| Rider            | 31  | 40  | 71    |
| Penn State       | 35  | 35  | 70    |

Last FG - RID 2nd-00:00, PSU 2nd-00:22. Largest lead - RID by 3 1st-19:30, PSU by 10 2nd-14:18. RID led for 02:41. PSU led for 35:08. Game was tied for 02:11. | In Off 2nd Fast | Points | Paint | T/O | Chance Break | Bench | RID | 32 | 4 | 9 | 12 | 14 | PSU | 30 | 9 | 13 | 4 | 12 |

Score tied - 3 times. Lead changed - 12 times.

#### Official Basketball Box Score -- Game Totals -- Final Statistics Coppin State vs Penn State

Coppin State vs Penn State 12/30/17 1:00 p.m. at University Park, Pa. (Bryce Jordan Ctr.)



#### Coppin State 43 ● 0-15

|    |                    | Total  | J-FU   |        |     | Doui | ius |    |    |   |    |     |     |     |
|----|--------------------|--------|--------|--------|-----|------|-----|----|----|---|----|-----|-----|-----|
| ## | Player             | FG-FGA | FG-FGA | FT-FTA | Off | Def  | Tot | PF | TP | Α | TO | Blk | Stl | Min |
| 00 | TRAORE,Adam f      | 2-3    | 0-1    | 1-2    | 1   | 3    | 4   | 4  | 5  | 1 | 2  | 0   | 1   | 23  |
| 05 | COUNCIL,Cedric f   | 3-8    | 1-4    | 4-5    | 1   | 3    | 4   | 0  | 11 | 1 | 1  | 1   | 0   | 32  |
| 20 | HARDWICK, Jordan f | 2-3    | 1-1    | 0-0    | 0   | 0    | 0   | 5  | 5  | 0 | 2  | 1   | 0   | 8   |
| 10 | DAVIS,Karonn g     | 1-8    | 0-2    | 3-4    | 0   | 2    | 2   | 0  | 5  | 3 | 5  | 0   | 1   | 29  |
| 22 | MORGAN,Lamar g     | 0-5    | 0-3    | 1-3    | 0   | 6    | 6   | 0  | 1  | 2 | 1  | 0   | 0   | 24  |
| 04 | THOMAS,Tre'        | 3-9    | 3-4    | 0-0    | 0   | 1    | 1   | 3  | 9  | 0 | 3  | 0   | 1   | 32  |
| 15 | SIMPSON,Blake      | 2-3    | 0-0    | 0-0    | 0   | 2    | 2   | 0  | 4  | 0 | 1  | 0   | 0   | 20  |
| 21 | BROWNLEE,Lucian    | 1-5    | 1-3    | 0-0    | 0   | 1    | 1   | 4  | 3  | 1 | 1  | 0   | 1   | 19  |
| 24 | FAIR,Keandre       | 0-2    | 0-2    | 0-0    | 0   | 2    | 2   | 2  | 0  | 0 | 0  | 0   | 1   | 13  |
|    | Team               |        |        |        | 2   | 0    | 2   |    |    |   | 2  |     |     |     |
|    | Totals             | 14-46  | 6-20   | 9-14   | 4   | 20   | 24  | 18 | 43 | 8 | 18 | 2   | 5   | 200 |
|    |                    |        |        |        |     |      |     |    |    |   |    |     |     |     |

FG % 1st Half: 8-23 34.8% 2nd half: 6-23 26.1% Game: 14-46 30.4% 3FG % 1st Half: 3-9 33.3% 2nd half: 3-11 27.3% Game: 6-20 30.0% FT% 1st Half: 4-6 66.7% 2nd half: 5-8 6.5.5% Game: 9-14 64.3%

Deadball Rebounds

#### Penn State 88 • 11-4

|    |                  | local  | 3-PU   |        | . Rei | Jour | ius |    |    |    |    |     |     |     |
|----|------------------|--------|--------|--------|-------|------|-----|----|----|----|----|-----|-----|-----|
| ## | Player           | FG-FGA | FG-FGA | FT-FTA | Off   | Def  | Tot | PF | TP | Α  | TO | Blk | Stl | Min |
| 11 | Stevens, Lamar f | 4-11   | 1-4    | 2-2    | 1     | 4    | 5   | 1  | 11 | 2  | 0  | 0   | 1   | 19  |
| 24 | Watkins, Mike f  | 3-6    | 0-0    | 5-5    | 2     | 4    | 6   | 1  | 11 | 2  | 2  | 3   | 0   | 21  |
| 10 | Carr, Tony g     | 7-9    | 3-4    | 4-5    | 0     | 3    | 3   | 0  | 21 | 4  | 0  | 0   | 1   | 18  |
| 23 | Reaves, Josh g   | 4-9    | 2-4    | 2-2    | 2     | 2    | 4   | 0  | 12 | 7  | 1  | 0   | 5   | 26  |
| 33 | Garner, Shep g   | 3-7    | 3-6    | 0-0    | 0     | 2    | 2   | 1  | 9  | 1  | 0  | 0   | 0   | 27  |
| 01 | Zemgulis, Deivis | 1-2    | 1-2    | 2-2    | 1     | 0    | 1   | 1  | 5  | 0  | 1  | 0   | 0   | 11  |
| 03 | Pierce, Satchel  | 0-1    | 0-0    | 0-0    | 2     | 2    | 4   | 0  | 0  | 1  | 1  | 0   | 0   | 8   |
| 04 | Bostick, Nazeer  | 2-4    | 2-4    | 1-2    | 1     | 1    | 2   | 1  | 7  | 1  | 2  | 1   | 0   | 18  |
| 05 | Wheeler, Jamari  | 1-3    | 1-1    | 1-2    | 0     | 7    | 7   | 2  | 4  | 4  | 0  | 0   | 3   | 23  |
| 20 | Nussbaum, Taylor | 0-0    | 0-0    | 0-0    | 0     | 0    | 0   | 0  | 0  | 0  | 0  | 0   | 0   | 1   |
| 21 | Harrar, John     | 1-1    | 0-0    | 1-2    | 0     | 1    | 1   | 1  | 3  | 0  | 0  | 0   | 0   | 8   |
| 22 | Hazle, Grant     | 0-0    | 0-0    | 0-0    | 0     | 0    | 0   | 0  | 0  | 0  | 0  | 0   | 0   | 1   |
| 35 | Buttrick, Trent  | 1-3    | 1-3    | 0-0    | 0     | 1    | 1   | 2  | 3  | 0  | 2  | 0   | 0   | 9   |
| 44 | Moore, Julian    | 1-1    | 0-0    | 0-1    | 1     | 2    | 3   | 1  | 2  | 0  | 0  | 0   | 0   | 10  |
|    | Team             |        |        |        | 1     | 1    | 2   |    |    |    | 1  |     |     |     |
|    | Totals           | 28-57  | 14-28  | 18-23  | 11    | 30   | 41  | 11 | 88 | 22 | 10 | 4   | 10  | 200 |

FG % 1st Half: 15-35 42.9% 2nd half: 13-22 59.1% Game: 28-57 49.1% 3FG % 1st Half: 6-14 42.9% 2nd half: 8-14 57.1% Game: 14-28 50.0% FT % 1st Half: 7-9 77.8% 2nd half: 11-14 78.6% Game: 18-23 78.3%

Deadball Rebounds 3

Officials: Kelly Pfeifer, Brooks Wells, Brandon Cruz Technical fouls: Coppin State-THOMAS,Tre'. Penn State-Watkins, Mike; Bostick, Nazeer. Attendance: 4512

| Score by periods | 1st | 2nd | Total |
|------------------|-----|-----|-------|
| Coppin State     | 23  | 20  | 43    |
| Penn State       | 43  | 45  | 88    |

Last FG - CSUM 2nd-02:00, PSU 2nd-01:40. Largest lead - CSUM None, PSU by 47 2nd-07:32. CSUM led for 00:00. PSU led for 39:57. Game was tied for 00:03. | In Off 2nd Fast | Points Paint T/O Chance Break Bench | CSUM 8 8 7 0 16 | PSU 20 24 11 15 24 |

Score tied - 0 times. Lead changed - 0 times. Official Basketball Box Score -- Game Totals -- Final Statistics

#### Penn State vs Maryland 01/02/18 7:00 pm at College Park, Md.

16

#### Penn State 69 • 11-5 (1-2)

|    |                 | Total  | 3-Ptr  |        | Rel | bour | ıds |    |    |    |    |     |     |     |
|----|-----------------|--------|--------|--------|-----|------|-----|----|----|----|----|-----|-----|-----|
| ## | Player          | FG-FGA | FG-FGA | FT-FTA | Off | Def  | Tot | PF | TP | Α  | TO | Blk | Stl | Min |
| 11 | Stevens, Lamar  | 7-13   | 1-4    | 0-0    | 0   | 2    | 2   | 5  | 15 | 1  | 0  | 1   | 0   | 24  |
| 24 | Watkins, Mike   | 8-11   | 0-0    | 1-2    | 3   | 14   | 17  | 4  | 17 | 1  | 2  | 2   | 1   | 35  |
| 10 | Carr, Tony      | 6-23   | 3-8    | 1-2    | 3   | 0    | 3   | 2  | 16 | 8  | 3  | 0   | 0   | 37  |
| 23 | Reaves, Josh    | 3-7    | 3-5    | 0-0    | 3   | 1    | 4   | 3  | 9  | 6  | 0  | 0   | 0   | 37  |
| 33 | Garner, Shep    | 1-5    | 1-5    | 0-0    | 0   | 2    | 2   | 4  | 3  | 1  | 0  | 0   | 0   | 24  |
| 04 | Bostick, Nazeer | 2-3    | 1-1    | 0-0    | 0   | 1    | 1   | 1  | 5  | 0  | 0  | 0   | 0   | 8   |
| 05 | Wheeler, Jamari | 2-7    | 0-3    | 0-0    | 2   | 2    | 4   | 1  | 4  | 2  | 0  | 0   | 3   | 22  |
| 21 | Harrar, John    | 0-0    | 0-0    | 0-0    | 0   | 0    | 0   | 1  | 0  | 0  | 0  | 0   | 0   | 2   |
| 44 | Moore, Julian   | 0-0    | 0-0    | 0-0    | 1   | 0    | 1   | 3  | 0  | 1  | 1  | 0   | 0   | 11  |
|    | Team            |        |        |        | 0   | 4    | 4   |    |    |    |    |     |     |     |
|    | Totals          | 29-69  | 9-26   | 2-4    | 12  | 26   | 38  | 24 | 69 | 20 | 6  | 3   | 4   | 200 |

FG % 1st Half: 15-34 44.1% 2nd half: 14-35 40.0% Game: 29-69 42.0% 3FG % 1st Half: 3-11 27.3% 2nd half: 6-15 40.0% Game: 9-26 34.6% FT % 1st Half: 1-2 50.0% 2nd half: 1-2 50.0% Game: 2-4 50.0% Cand the state of th

Deadball Rebounds

#### Maryland 75 • 13-3 (2-1)

|    |                 | 100  | 11 3-PLF  |        | . ĸe | DOUL | ius |    |    |    |    |     |     |     |
|----|-----------------|------|-----------|--------|------|------|-----|----|----|----|----|-----|-----|-----|
| ## | Player          | FG-F | GA FG-FGA | FT-FTA | Off  | Def  | Tot | PF | TP | Α  | TO | Blk | Stl | Min |
| 04 | Kevin Huerter   | 2-6  | 0-2       | 9-9    | 0    | 4    | 4   | 3  | 13 | 3  | 1  | 0   | 0   | 26  |
| 23 | Bruno Fernando  | 7-1  | 2 0-0     | 3-5    | 4    | 7    | 11  | 1  | 17 | 0  | 1  | 0   | 0   | 32  |
| 15 | Michal Cekovsky | 5-6  | 0-0       | 0-3    | 1    | 5    | 6   | 2  | 10 | 2  | 0  | 0   | 0   | 29  |
| 01 | Anthony Cowan   | 5-1  | 4 1-5     | 7-9    | 1    | 3    | 4   | 1  | 18 | 4  | 2  | 0   | 2   | 40  |
| 10 | Darryl Morsell  | 2-1  | 0 1-3     | 4-8    | 1    | 3    | 4   | 2  | 9  | 2  | 0  | 0   | 0   | 34  |
| 05 | Dion Wiley      | 1-3  | 1-2       | 0-0    | 0    | 0    | 0   | 3  | 3  | 0  | 0  | 0   | 0   | 14  |
| 11 | Jared Nickens   | 1-1  | 1-1       | 0-0    | 0    | 4    | 4   | 0  | 3  | 1  | 1  | 1   | 0   | 20  |
| 33 | Joshua Tomaic   | 1-1  | 0-0       | 0-0    | 0    | 0    | 0   | 0  | 2  | 1  | 0  | 0   | 0   | 5   |
|    | Team            |      |           |        | 2    | 3    | 5   |    |    |    |    |     |     |     |
|    | Totals          | 24-5 | 3 4-13    | 23-34  | 9    | 29   | 38  | 12 | 75 | 13 | 5  | 1   | 2   | 200 |

Doboundo

FG % 1st Half: 12-29 41.4% 2nd half: 12-24 50.0% Game: 24-53 45.3% 3FG % 1st Half: 1-6 16.7% 2nd half: 3-7 42.9% Game: 4-13 30.8% FT % 1st Half: 5-10 50.0% 2nd half: 18-24 75.0% Game: 23-34 67.6%

Deadbal Rebound

Officials: Terry Wymer, Larry Scirotto, John Gaffney Technical fouls: Penn State-None. Maryland-None. Attendance: 14374

| Score by periods | 1st | 2nd | Total |
|------------------|-----|-----|-------|
| Penn State       | 34  | 35  | 69    |
| Maryland         | 30  | 45  | 75    |

Last FG - PSU 2nd-00:23, UMD 2nd-01:57. Largest lead - PSU by 5 2nd-16:28, UMD by 6 1st-08:23. PSU led for 19:18. UMD led for 16:19. Game was tied for 04:23. | In Off 2nd Fast | Points Paint T/O Chance Break Bench | PSU 26 6 13 4 9 | UMD 34 5 18 0 8

Score tied - 6 times. Lead changed - 9 times.

Official Basketball Box Score -- Game Totals -- Final Statistics Northwestern vs Penn State 1/5/18 8:00 p.m. at University Park, Pa. (Bryce Jordan Ctr.)

Northwestern 63 • 10-7, 1-3

|    |                   | Total  | 3-Ptr  |        | Reb | our | ıds |    |    |    |    |     |     |     |
|----|-------------------|--------|--------|--------|-----|-----|-----|----|----|----|----|-----|-----|-----|
| ## | Player            | FG-FGA | FG-FGA | FT-FTA | Off | Def | Tot | PF | TP | Α  | TO | Blk | Stl | Min |
| 4  | Vic Law f         | 3-7    | 1-3    | 1-1    | 1   | 5   | 6   | 4  | 8  | 5  | 1  | 0   | 3   | 30  |
| 44 | Gavin Skelly f    | 2-6    | 1-3    | 2-2    | 2   | 2   | 4   | 3  | 7  | 0  | 2  | 0   | 1   | 19  |
| 5  | Dererk Pardon c   | 3-6    | 0-0    | 0-0    | 2   | 2   | 4   | 5  | 6  | 1  | 1  | 1   | 1   | 32  |
| 20 | Scottie Lindsey g | 3-17   | 3-11   | 0-0    | 0   | 4   | 4   | 1  | 9  | 1  | 4  | 1   | 1   | 34  |
| 30 | Bryant McIntosh g | 6-14   | 4-6    | 2-2    | 2   | 1   | 3   | 3  | 18 | 4  | 5  | 0   | 2   | 34  |
| 11 | Anthony Gaines    | 2-4    | 0-1    | 1-1    | 0   | 0   | 0   | 1  | 5  | 0  | 0  | 0   | 0   | 13  |
| 12 | Isiah Brown       | 1-3    | 0-1    | 0-0    | 2   | 0   | 2   | 1  | 2  | 0  | 0  | 0   | 0   | 8   |
| 23 | Jordan Ash        | 2-3    | 2-2    | 0-0    | 0   | 2   | 2   | 0  | 6  | 0  | 1  | 0   | 0   | 16  |
| 25 | Barret Benson     | 1-1    | 0-0    | 0-0    | 1   | 1   | 2   | 2  | 2  | 0  | 1  | 0   | 0   | 12  |
| 35 | Aaron Falzon      | 0-1    | 0-1    | 0-0    | 0   | 0   | 0   | 1  | 0  | 0  | 0  | 0   | 0   | 2   |
|    | Team              |        |        |        | 0   | 0   | 0   |    |    |    |    |     |     |     |
|    | Totals            | 23-62  | 11-28  | 6-6    | 10  | 17  | 27  | 21 | 63 | 11 | 15 | 2   | 8   | 200 |

Deadball Rebounds

Penn State 78 • 12-5, 2-2

|    |                 |   | Total  | 3-Ptr  |        | Rel | bour | ds . |    |    |    |    |     |     |     |
|----|-----------------|---|--------|--------|--------|-----|------|------|----|----|----|----|-----|-----|-----|
| ## | Player          |   | FG-FGA | FG-FGA | FT-FTA | Off | Def  | Tot  | PF | TP | Α  | TO | Blk | Stl | Min |
| 11 | Stevens, Lamar  | f | 14-19  | 1-3    | 1-3    | 2   | 3    | 5    | 1  | 30 | 2  | 4  | 0   | 1   | 37  |
| 24 | Watkins, Mike   | f | 5-6    | 0-0    | 8-11   | 4   | 13   | 17   | 2  | 18 | 0  | 2  | 4   | 2   | 31  |
| 10 | Carr, Tony      | g | 3-13   | 1-4    | 5-7    | 0   | 4    | 4    | 2  | 12 | 5  | 1  | 0   | 0   | 30  |
| 23 | Reaves, Josh    | g | 3-5    | 1-1    | 0-1    | 2   | 4    | 6    | 3  | 7  | 1  | 2  | 2   | 1   | 24  |
| 33 | Garner, Shep    | g | 1-4    | 0-2    | 0-0    | 0   | 2    | 2    | 2  | 2  | 1  | 2  | 1   | 2   | 31  |
| 04 | Bostick, Nazeer |   | 1-2    | 0-1    | 0-0    | 0   | 1    | 1    | 0  | 2  | 1  | 1  | 1   | 0   | 19  |
| 05 | Wheeler, Jamari |   | 2-5    | 0-2    | 0-0    | 1   | 1    | 2    | 0  | 4  | 5  | 3  | 0   | 3   | 19  |
| 44 | Moore, Julian   |   | 1-1    | 0-0    | 1-1    | 1   | 0    | 1    | 1  | 3  | 0  | 0  | 0   | 0   | 9   |
|    | Team            |   |        |        |        | 2   | 0    | 2    |    |    |    | 1  |     |     |     |
|    | Totals          |   | 30-55  | 3-13   | 15-23  | 12  | 28   | 40   | 11 | 78 | 15 | 16 | 8   | 9   | 200 |

FG % 1st Half: 17-24 70.8% 2nd half: 13-31 41.9% Game: 30-55 54.5% 3FG % 1st Half: 2-6 33.3% 2nd half: 17- 14.3% Game: 3-13 23.1% FT% 1st Half: 5-8 62.5% 2nd half: 10-15 66.7% Game: 15-23 65.2%

Officials: Donnie Eppley, Chris Beaver, Steve McJunkins Technical fouls: Northwestern-None. Penn State-None. Attendance: 4682

| Score by periods | 1st | 2nd | Total |
|------------------|-----|-----|-------|
| Northwestern     | 34  | 29  | 63    |
| Penn State       | 41  | 37  | 78    |

Last FG - NU 2nd-01:34, PSU 2nd-00:12. Largest lead - NU None, PSU by 17 2nd-03:19. NU led for 00:00. PSU led for 38:59. Game was tied for 01:01.

Official Basketball Box Score -- Game Totals -- Final Statistics Penn State vs Indiana 01/09/18 6:30pm at Simon Skjodt Assembly Hall

Penn State 70 • 12-6, 2-3

|    |                         |     | lotai    | 3-Ptr    |        | . Kei | ooun | ıas į |    |    |   |    |     |     |         |
|----|-------------------------|-----|----------|----------|--------|-------|------|-------|----|----|---|----|-----|-----|---------|
| ## | Player                  |     | FG-FGA   | FG-FGA   | FT-FTA | Off   | Def  | Tot   | PF | TP | Α | TO | Blk | Stl | Min     |
| 11 | Stevens, Lamar          | f   | 9-15     | 2-3      | 0-3    | 0     | 7    | 7     | 3  | 20 | 1 | 2  | 1   | 1   | 36      |
| 24 | Watkins, Mike           | f   | 4-4      | 0-0      | 2-3    | 4     | 8    | 12    | 3  | 10 | 1 | 3  | 0   | 2   | 27      |
| 04 | Bostick, Nazeer         | g   | 2-6      | 1-2      | 0-0    | 1     | 4    | 5     | 4  | 5  | 0 | 3  | 0   | 1   | 25      |
| 10 | Carr, Tony              | g   | 9-20     | 1-4      | 9-10   | 0     | 2    | 2     | 3  | 28 | 3 | 5  | 0   | 0   | 39      |
| 33 | Garner, Shep            | g   | 2-4      | 2-4      | 0-0    | 0     | 1    | 1     | 4  | 6  | 0 | 0  | 0   | 0   | 34      |
| 03 | Pierce, Satchel         |     | 0-0      | 0-0      | 0-0    | 0     | 1    | 1     | 1  | 0  | 0 | 0  | 0   | 0   | 8       |
| 05 | Wheeler, Jamari         |     | 0-2      | 0-1      | 1-2    | 0     | 1    | 1     | 1  | 1  | 2 | 1  | 2   | 1   | 22      |
| 44 | Moore, Julian           |     | 0-1      | 0-0      | 0-0    | 0     | 1    | 1     | 1  | 0  | 1 | 0  | 1   | 0   | 9       |
|    | Team                    |     |          |          |        | 0     | 1    | 1     |    |    |   |    |     |     |         |
|    | Totals                  |     | 26-52    | 6-14     | 12-18  | 5     | 26   | 31    | 20 | 70 | 8 | 14 | 4   | 5   | 200     |
| FC | % 1st Half: 14-30 46 7% | 2nc | half· 12 | -22 54 5 | % Gan  | ne· 1 | 6-52 | 50    | 0% |    |   |    |     | r   | Deadhal |

FG % 1st Half: 14-30 46.7% 2nd half: 12-22 54.5% Game: 26-52 50.0% FG % 1st Half: 3-9 33.3% 2nd half: 3-5 60.0% Game: 6-14 42.9% FT % 1st Half: 0-0 0.0% 2nd half: 12-18 66.7% Game: 12-18 66.7%

Total 3-Ptr

Indiana 74 • 10-7, 3-2

| ## | Player               | FG-FGA | FG-FGA | FT-FTA | Off | Def | Tot | PF | TP | Α  | TO | Blk | Stl | Min |
|----|----------------------|--------|--------|--------|-----|-----|-----|----|----|----|----|-----|-----|-----|
| 03 | Smith, Justin        | 1-3    | 0-0    | 0-0    | 1   | 1   | 2   | 3  | 2  | 0  | 1  | 0   | 0   | 6   |
| 13 | Morgan, Juwan        | 8-16   | 2-5    | 3-4    | 3   | 8   | 11  | 0  | 21 | 2  | 1  | 0   | 1   | 39  |
| 02 | Newkirk, Josh        | 4-8    | 1-4    | 7-8    | 0   | 1   | 1   | 3  | 16 | 4  | 0  | 0   | 0   | 30  |
| 04 | Johnson, Robert      | 3-13   | 1-7    | 3-3    | 0   | 5   | 5   | 3  | 10 | 2  | 4  | 0   | 2   | 32  |
| 15 | McRoberts, Zach      | 0-0    | 0-0    | 0-0    | 1   | 5   | 6   | 5  | 0  | 3  | 1  | 0   | 3   | 26  |
| 01 | Durham, Aljami       | 0-2    | 0-1    | 0-0    | 0   | 1   | 1   | 1  | 0  | 1  | 0  | 1   | 0   | 11  |
| 11 | Green, Devonte       | 4-9    | 1-3    | 4-4    | 0   | 1   | 1   | 2  | 13 | 1  | 0  | 0   | 0   | 21  |
| 21 | McSwain Jr., Freddie | 1-2    | 0-1    | 0-2    | 2   | 0   | 2   | 2  | 2  | 1  | 0  | 0   | 0   | 8   |
| 30 | Hartman, Collin      | 4-9    | 1-6    | 1-1    | 3   | 2   | 5   | 1  | 10 | 0  | 0  | 0   | 0   | 27  |
|    | Team                 |        |        |        | 2   | 0   | 2   |    |    |    | 2  |     |     |     |
|    | Totals               | 25-62  | 6-27   | 18-22  | 12  | 24  | 36  | 20 | 74 | 14 | 9  | 1   | 6   | 200 |
|    |                      |        |        |        |     |     |     |    |    |    |    |     |     |     |

Rebounds

FG % 1st Half: 12-34 35.3% 2nd half: 13-28 46.4% Game: 25-62 40.3% 3FG % 1st Half: 3-17 17.6% 2nd half: 3-10 30.0% Game: 6-27 22.2% FT % 1st Half: 8-9 88.9% 2nd half: 10-13 76.9% Game: 18-22 81.2%

Deadball Rebounds

Officials: Terry Oglesby, Kelly Pfeifer, Eric Curry Technical fouls: Penn State-None. Indiana-None Attendance: 17222

| Score by periods | 1st | 2nd | Total |
|------------------|-----|-----|-------|
| Penn State       | 31  | 39  | 70    |
| Indiana          | 35  | 39  | 74    |

Last FG - PSU 2nd-00:02, IND 2nd-02:29. Largest lead - PSU by 1 1st-05:40, IND by 11 2nd-15:16. PSU led for 00:59. IND led for 36:06. Game was tied for 02:55.

Score tied - 4 times. Lead changed - 2 times.

Official Basketball Box Score -- Game Totals -- Final Statistics Nebraska vs Penn State 1/12/18 7:00 p.m. at University Park, Pa. (Bryce Jordan Ctr.)

| In Off 2nd Fast | Points | Paint | T/O | Chance Break | Bench | NU | 18 | 14 | 13 | 6 | 15 | PSU | 48 | 19 | 14 | 6 | 9 |

Score tied - 1 time. Lead changed - 0 times.

Nebraska 74 • 12-7, 3-3

|    | Diaska / T T IL // 5 5 |   |        |        |        |     |      |      |    |    |    |    |     |     |     |
|----|------------------------|---|--------|--------|--------|-----|------|------|----|----|----|----|-----|-----|-----|
|    |                        |   | Total  | 3-Ptr  |        | Reb | ooun | ds . |    |    |    |    |     |     |     |
| ## | Player                 |   | FG-FGA | FG-FGA | FT-FTA | Off | Def  | Tot  | PF | TP | Α  | TO | Blk | Stl | Min |
| 14 | Copeland, Isaac        | f | 7-13   | 2-5    | 5-7    | 3   | 5    | 8    | 2  | 21 | 2  | 0  | 1   | 2   | 37  |
| 00 | Okeke, Duby            | С | 0-1    | 0-0    | 0-0    | 0   | 0    | 0    | 1  | 0  | 0  | 0  | 1   | 0   | 12  |
| 05 | Watson Jr., Glynn      | g | 7-20   | 3-7    | 4-6    | 1   | 4    | 5    | 1  | 21 | 2  | 2  | 1   | 1   | 38  |
| 11 | Taylor, Evan           | g | 0-4    | 0-1    | 0-0    | 1   | 2    | 3    | 3  | 0  | 2  | 1  | 0   | 2   | 27  |
| 24 | Palmer Jr., James      | g | 1-9    | 0-1    | 3-4    | 3   | 1    | 4    | 3  | 5  | 3  | 1  | 0   | 0   | 20  |
| 10 | McVeigh, Jack          |   | 0-1    | 0-1    | 0-0    | 0   | 2    | 2    | 3  | 0  | 0  | 0  | 1   | 1   | 21  |
| 12 | Allen, Thomas          |   | 2-5    | 1-3    | 0-0    | 0   | 1    | 1    | 0  | 5  | 0  | 1  | 0   | 0   | 8   |
| 13 | Gill, Anton            |   | 4-8    | 2-5    | 0-0    | 0   | 2    | 2    | 1  | 10 | 0  | 0  | 0   | 0   | 21  |
| 15 | Roby, Isaiah           |   | 4-7    | 1-3    | 3-5    | 0   | 6    | 6    | 1  | 12 | 3  | 0  | 2   | 1   | 28  |
| 20 | Borchardt, Tanner      |   | 0-0    | 0-0    | 0-2    | 2   | 2    | 4    | 2  | 0  | 0  | 1  | 0   | 0   | 13  |
|    | Team                   |   |        |        |        | 1   | 0    | 1    |    |    |    | 1  |     |     |     |
|    | Totals                 |   | 25-68  | 9-26   | 15-24  | 11  | 25   | 36   | 17 | 74 | 12 | 7  | 6   | 7   | 225 |

FG % 1st Half: 9-32 28.1% 2nd half: 14-32 43.8% OT: 2-4 50.0% Game: 25-68 36.8% Deadball 3FG % 1st Half: 3-1 27.3% 2nd half: 4-12 33.3% OT: 2-3 66.7% Game: 9-26 34.6% Rebound FT % 1st Half: 3-4 75.0% 2nd half: 9-16 56.3% OT: 3-4 75.0% Game: 15-24 62.5% 5.1

Rebounds

Total 3-Ptr

Penn State 76 • 13-6, 3-3

|    |                   |        |        |        |     | oou. |     |    |    |    |    |     |     |     |
|----|-------------------|--------|--------|--------|-----|------|-----|----|----|----|----|-----|-----|-----|
| ## | Player            | FG-FGA | FG-FGA | FT-FTA | Off | Def  | Tot | PF | TP | Α  | TO | Blk | Stl | Min |
| 11 | Stevens, Lamar f  | 10-18  | 2-3    | 4-5    | 1   | 6    | 7   | 3  | 26 | 2  | 4  | 0   | 0   | 40- |
| 24 | Watkins, Mike f   | 7-8    | 0-0    | 6-8    | 3   | 12   | 15  | 3  | 20 | 0  | 2  | 0   | 0   | 39  |
| 05 | Wheeler, Jamari g | 0-4    | 0-0    | 0-0    | 2   | 3    | 5   | 2  | 0  | 3  | 1  | 0   | 1   | 26  |
| 10 | Carr, Tony g      | 5-21   | 3-9    | 4-6    | 2   | 2    | 4   | 4  | 17 | 8  | 4  | 0   | 1   | 40  |
| 33 | Garner, Shep g    | 2-5    | 2-4    | 0-0    | 2   | 2    | 4   | 3  | 6  | 2  | 1  | 0   | 0   | 38  |
| 01 | Zemgulis, Deivis  | 0-1    | 0-1    | 0-0    | 0   | 2    | 2   | 0  | 0  | 0  | 0  | 0   | 0   | 7   |
| 04 | Bostick, Nazeer   | 2-6    | 0-2    | 3-5    | 2   | 3    | 5   | 3  | 7  | 0  | 0  | 0   | 1   | 27  |
| 35 | Buttrick, Trent   | 0-2    | 0-1    | 0-0    | 0   | 0    | 0   | 0  | 0  | 0  | 0  | 1   | 0   | 2   |
| 44 | Moore, Julian     | 0-1    | 0-0    | 0-0    | 0   | 1    | 1   | 0  | 0  | 0  | 0  | 3   | 0   | 6   |
|    | Team              |        |        |        | 2   | 3    | 5   |    |    |    | 2  |     |     |     |
|    | Totals            | 26-66  | 7-20   | 17-24  | 14  | 34   | 48  | 18 | 76 | 15 | 14 | 4   | 3   | 225 |

FG % 1st Half: 11-29 37.9% 2nd half: 11-30 36.7% OT: 4-7 57.1% Game: 26-66 39.4% Deadball 3FG % 1st Half: 4-7 57.1% 2nd half: 2-11 18.2% OT: 1-2 50.0% Game: 7-20 35.0% Rebounds FT % 1st Half: 7-11 63.6% 2nd half: 8-11 72.7% OT: 2-2 100.0 Game: 17-24 70.8% 7.2

Officials: Lamont Simpson, Larry Scirotto, Courtney Green Technical fouls: Nebraska-None. Penn State-None. Attendance: 6821

| Score by periods | 1st | 2nd | ОТ | Total |
|------------------|-----|-----|----|-------|
| Nebraska         | 24  | 41  | 9  | 74    |
| Penn State       | 33  | 32  | 11 | 76    |

Last FG - NEB OT-00:14, PSU OT-00:03. Largest lead - NEB by 3 1st-13:32, PSU by 16 2nd-17:53. NEB led for 07:47. PSU led for 31:16. Game was tied for 05:42.

|        | In    | Off | 2nd    | Fast  |       |
|--------|-------|-----|--------|-------|-------|
| Points | Paint | T/O | Chance | Break | Bench |
| NEB    | 14    | 12  | 8      | 4     | 27    |
| PSU    | 28    | 5   | 18     | 2     | 7     |

Score tied - 6 times. Lead changed - 8 times.

Official Basketball Box Score -- Game Totals -- Final Statistics Minnesota vs Penn State
1/15/18 7:00 p.m. at University Park, Pa. (Bryce Jordan Ctr.)

Minnesota 95 • 14-6, 3-4

|    |                     | Total  | 3-Ptr  |        | . Re | ooun | ıds į |    |    |    |    |     |     |     |
|----|---------------------|--------|--------|--------|------|------|-------|----|----|----|----|-----|-----|-----|
| ## | Player              | FG-FGA | FG-FGA | FT-FTA | Off  | Def  | Tot   | PF | TP | Α  | TO | Blk | Stl | Min |
| 03 | Murphy, Jordan f    | 10-17  | 0-1    | 2-5    | 4    | 15   | 19    | 1  | 22 | 3  | 5  | 0   | 2   | 43  |
| 21 | Konate, Bakary      | 0-2    | 0-0    | 2-3    | 1    | 4    | 5     | 2  | 2  | 1  | 1  | 2   | 0   | 32  |
| 01 | McBrayer, Dupree g  | 8-13   | 3-4    | 5-6    | 0    | 3    | 3     | 2  | 24 | 3  | 1  | 0   | 0   | 41  |
| 02 | Mason, Nate         | 9-18   | 4-5    | 3-5    | 0    | 4    | 4     | 3  | 25 | 3  | 2  | 1   | 0   | 45  |
| 04 | Harris, Jamir g     | 5-11   | 3-6    | 3-4    | 1    | 4    | 5     | 2  | 16 | 1  | 0  | 0   | 0   | 36  |
| 10 | Rudrud, Brady       | 0-0    | 0-0    | 0-0    | 0    | 1    | 1     | 0  | 0  | 0  | 0  | 0   | 0   | 0   |
| 11 | Washington, Isaiah  | 0-0    | 0-0    | 0-0    | 0    | 0    | 0     | 1  | 0  | 0  | 1  | 0   | 0   | 2   |
| 20 | Fitzgerald, Davonte | 0-1    | 0-1    | 0-0    | 0    | 0    | 0     | 1  | 0  | 0  | 0  | 0   | 0   | 4   |
| 41 | Diedhiou, Gaston    | 2-3    | 0-0    | 0-0    | 1    | 1    | 2     | 2  | 4  | 1  | 0  | 0   | 0   | 11  |
| 42 | Hurt, Michael       | 1-1    | 0-0    | 0-0    | 1    | 2    | 3     | 0  | 2  | 0  | 1  | 0   | 0   | 11  |
|    | Team                |        |        |        | 1    | 2    | 3     |    |    |    | 1  |     |     |     |
|    | Totals              | 35-66  | 10-17  | 15-23  | 9    | 36   | 45    | 14 | 95 | 12 | 12 | 3   | 2   | 225 |
|    |                     |        |        |        |      |      |       |    |    |    |    |     |     |     |

FG % 1st Half: 16-31 51.6% 2nd half: 13-27 48.1% OT: 6-8 75.0% Game: 35-66 53.0% Deadball 3FG % 1st Half: 7-10 70.0% 2nd half: 0-4 0.0% OT: 3-3 100.0 Game: 10-17 58.8% Rebounds FT % 1st Half: 2-3 66.7% 2nd half: 7-12 58.3% OT: 6-8 75.0% Game: 15-23 65.2% 4

Penn State 84 • 13-7, 3-4

|    |                   | lotai  | 3-Ptr  |        | . Kei | ooun | ıas į |    |    |    |    |     |     |     |
|----|-------------------|--------|--------|--------|-------|------|-------|----|----|----|----|-----|-----|-----|
| ## | Player            | FG-FGA | FG-FGA | FT-FTA | Off   | Def  | Tot   | PF | TP | Α  | TO | Blk | Stl | Min |
| 11 | Stevens, Lamar f  | 4-12   | 1-4    | 3-4    | 3     | 4    | 7     | 4  | 12 | 1  | 1  | 2   | 1   | 40  |
| 24 | Watkins, Mike f   | 10-14  | 0-0    | 0-3    | 2     | 9    | 11    | 5  | 20 | 1  | 1  | 2   | 2   | 37  |
| 05 | Wheeler, Jamari g | 0-1    | 0-0    | 0-0    | 1     | 3    | 4     | 4  | 0  | 2  | 0  | 0   | 2   | 22  |
| 10 | Carr, Tony g      | 12-30  | 3-8    | 6-6    | 0     | 6    | 6     | 0  | 33 | 3  | 2  | 0   | 1   | 43  |
| 33 | Garner, Shep g    | 4-11   | 3-8    | 0-0    | 0     | 1    | 1     | 2  | 11 | 3  | 0  | 0   | 1   | 41  |
| 01 | Zemgulis, Deivis  | 0-0    | 0-0    | 0-0    | 0     | 0    | 0     | 0  | 0  | 0  | 0  | 0   | 0   | 1   |
| 03 | Pierce, Satchel   | 0-1    | 0-0    | 0-0    | 0     | 1    | 1     | 0  | 0  | 0  | 0  | 1   | 0   | 4   |
| 04 | Bostick, Nazeer   | 3-5    | 0-2    | 2-2    | 2     | 1    | 3     | 3  | 8  | 2  | 0  | 0   | 1   | 31  |
| 44 | Moore, Julian     | 0-0    | 0-0    | 0-0    | 0     | 0    | 0     | 0  | 0  | 0  | 0  | 0   | 0   | 6   |
|    | Team              |        |        |        | 0     | 1    | 1     |    |    |    |    |     |     |     |
|    | Totals            | 33-74  | 7-22   | 11-15  | 8     | 26   | 34    | 18 | 84 | 12 | 4  | 5   | 8   | 225 |

FG % 1st Half: 15-34 44.1% 2nd half: 14-31 45.2% OT: 4-9 44.4% Game: 33-74 44.6% Deadball 3FG % 1st Half: 5-10 50.0% 2nd half: 2-9 22.2% OT: 0-3 0.0% Game: 7-22 31.8% Rebounds FT % 1st Half: 2-2 100.0 2nd half: 7-11 63.6% OT: 2-2 100.0 Game: 11-15 73.3% 1

Officials: Pat Driscoll, Gene Steratore, Donnie Eppley Technical fouls: Minnesota-None. Penn State-None. Attendance: 6361 Flagrant-1 on MINN #41 at 5:37 of second half.

| Score by periods | 1st | 2nd | ОТ | Total |
|------------------|-----|-----|----|-------|
| Minnesota        | 41  | 33  | 21 | 95    |
| Penn State       | 37  | 37  | 10 | 84    |

Last FG - MINN OT-01:31, PSU OT-00:38. Largest lead - MINN by 13 2nd-11:25, PSU by 8 1st-09:50. MINN led for 30:46. PSU led for 08:23. Game was tied for 05:51.

Score tied - 13 times. Lead changed - 6 times.

Official Basketball Box Score -- Game Totals -- Final Statistics Penn State vs Northwestern 01/20/18 1:07 p.m. at Rosemont, Ill. (Allstate Arena)

Penn State 61 • 13-8, 3-5 B1G

|    |                   | Total  | 3-Ptr  |        | Re  | bour | ıds |    |    |    |    |     |     |     |
|----|-------------------|--------|--------|--------|-----|------|-----|----|----|----|----|-----|-----|-----|
| ## | Player            | FG-FGA | FG-FGA | FT-FTA | Off | Def  | Tot | PF | TP | Α  | TO | Blk | Stl | Min |
| 11 | Stevens, Lamar f  | 6-11   | 1-3    | 0-0    | 0   | 2    | 2   | 2  | 13 | 1  | 1  | 0   | 0   | 38  |
| 24 | Watkins, Mike f   | 2-2    | 0-0    | 4-4    | 0   | 8    | 8   | 4  | 8  | 1  | 4  | 3   | 0   | 26  |
| 05 | Wheeler, Jamari g | 1-2    | 0-1    | 0-0    | 1   | 0    | 1   | 3  | 2  | 1  | 3  | 0   | 1   | 15  |
| 10 | Carr, Tony g      | 4-10   | 0-3    | 0-2    | 1   | 2    | 3   | 4  | 8  | 6  | 4  | 0   | 0   | 38  |
| 33 | Garner, Shep      | 7-13   | 6-11   | 2-2    | 0   | 3    | 3   | 1  | 22 | 1  | 0  | 1   | 0   | 39  |
| 01 | Zemgulis, Deivis  | 0-0    | 0-0    | 0-0    | 0   | 0    | 0   | 0  | 0  | 0  | 0  | 1   | 0   | 10  |
| 04 | Bostick, Nazeer   | 2-5    | 0-1    | 4-4    | 2   | 2    | 4   | 4  | 8  | 1  | 2  | 1   | 0   | 20  |
| 44 | Moore, Julian     | 0-0    | 0-0    | 0-0    | 2   | 1    | 3   | 0  | 0  | 0  | 0  | 0   | 0   | 14  |
|    | Team              |        |        |        | 0   | 1    | 1   |    |    |    |    |     |     |     |
|    | Totals            | 22-43  | 7-19   | 10-12  | 6   | 19   | 25  | 18 | 61 | 11 | 14 | 6   | 1   | 200 |
|    |                   |        |        |        |     |      |     |    |    |    |    |     |     |     |

FG % 1st Half: 15-22 68.2% 2nd half: 7-21 33.3% Game: 22-43 51.2% 3FG % 1st Half: 5-9 55.6% 2nd half: 2-10 20.0% Game: 7-19 36.8% FT% 1st Half: 0-1 0.0% 2nd half: 10-11 90.9% Game: 10-12 83.6% Deadball Rebounds 0,1 Northwestern 70 • 12-9, 3-5 B1G Total 3-Ptr | New York TP A TO Blk Stl Min ## Player 2 1 0 1 3 0 0 1 3 0 1 0 2 1 0 1 4 3 0 0 04 Vic Law f 5-12 44 Gavin Skelly f 1-4 05 20 Dererk Pardon c
Scottie Lindsey g
Bryant McIntosh g 6-9 0-0

3 1 4 3 12 3 2 5 4 13 0 4 4 0 10 2 1 3 4 6 1 0 1 1 5 2 0 2 2 2 2 1 1 0 0 0 0 0 0 35 Aaron Falzon Team Totals 70 16 FG % 1st Half: 14-30 46.7% 2nd half: 14-35 40.0% Game: 28-65 43.1% 3FG % 1st Half: 2-10 20.0% 2nd half: 3-9 33.3% Game: 5-19 26.3% FT % 1st Half: 3-6 50.0% 2nd half: 6-8 75.0% Game: 9-14 64.3%

1-6 0-4 0-0 0-1

6-16 5-16

Officials: Lewis Garrison, Eric Curry, Tom Eades Technical fouls: Penn State-None. Northwestern-None. Attendance: 6544

 Score by periods
 1st
 2nd
 Total

 Penn State
 35
 26
 61

 Northwestern
 33
 37
 70

Last FG - PSU 2nd-10:37, NU 2nd-03:26. Largest lead - PSU by 9 1st-14:27, NU by 9 2nd-00:17. PSU led for 30:41. NU led for 07:22. Game was tied for 01:57.

34

5 200

Deadball Rebounds 6,1

0

Off 2nd Fast T/O Chance Break 8 4 0 14 17 0

Score tied - 3 times. Lead changed - 7 times.

Penn State vs Ohio State

01/25/18 8:00 p.m. at Columbus, Ohio (Value City Arena)

|    |                    | Total  | 3-Ptr  |        | Rel | ooun | ds  |    |    |    |    |     |     |     |
|----|--------------------|--------|--------|--------|-----|------|-----|----|----|----|----|-----|-----|-----|
| ## | Player             | FG-FGA | FG-FGA | FT-FTA | Off | Def  | Tot | PF | TP | Α  | TO | Blk | Stl | Min |
| 01 | Zemgulis, Deivis f | 2-2    | 1-1    | 0-0    | 0   | 1    | 1   | 0  | 5  | 1  | 0  | 0   | 0   | 14  |
| 11 | Stevens, Lamar f   | 4-10   | 1-1    | 6-9    | 1   | 5    | 6   | 1  | 15 | 1  | 2  | 1   | 1   | 35  |
| 24 | Watkins, Mike f    | 3-7    | 0-0    | 1-3    | 1   | 4    | 5   | 1  | 7  | 0  | 0  | 0   | 0   | 28  |
| 10 | Carr, Tony g       | 10-14  | 4-5    | 4-4    | 1   | 4    | 5   | 2  | 28 | 5  | 2  | 0   | 0   | 39  |
| 33 | Garner, Shep g     | 4-5    | 4-5    | 2-2    | 0   | 0    | 0   | 3  | 14 | 2  | 2  | 0   | 0   | 30  |
| 04 | Bostick, Nazeer    | 1-2    | 1-1    | 0-0    | 1   | 0    | 1   | 2  | 3  | 0  | 1  | 0   | 1   | 9   |
| 05 | Wheeler, Jamari    | 0-0    | 0-0    | 0-0    | 0   | 0    | 0   | 0  | 0  | 0  | 1  | 0   | 0   | 2   |
| 23 | Reaves, Josh       | 4-7    | 0-1    | 2-2    | 2   | 1    | 3   | 3  | 10 | 1  | 2  | 0   | 0   | 31  |
| 44 | Moore, Julian      | 0-1    | 0-0    | 0-0    | 0   | 0    | 0   | 1  | 0  | 0  | 0  | 0   | 0   | 12  |
|    | Team               |        |        |        | 0   | 0    | 0   |    |    |    |    |     |     |     |
|    | Totals             | 28-48  | 11-14  | 15-20  | 6   | 15   | 21  | 13 | 82 | 10 | 10 | 1   | 2   | 200 |

Ohio State 79 • 18-5, 9-1 B1G

|    |                     | Total  | 3-Ptr  |        | Reb | oour | ıds |    |    |    |    |     |     |     |
|----|---------------------|--------|--------|--------|-----|------|-----|----|----|----|----|-----|-----|-----|
| ## | Player              | FG-FGA | FG-FGA | FT-FTA | Off | Def  | Tot | PF | TP | Α  | TO | Blk | Stl | Min |
| 01 | Tate, Jae'Sean f    | 6-11   | 0-0    | 5-5    | 1   | 9    | 10  | 4  | 17 | 2  | 4  | 2   | 2   | 33  |
| 33 | Bates-Diop, Keita f | 8-13   | 4-6    | 5-5    | 2   | 2    | 4   | 4  | 25 | 2  | 0  | 0   | 0   | 32  |
| 34 | Wesson, Kaleb f     | 4-4    | 0-0    | 2-2    | 0   | 3    | 3   | 2  | 10 | 0  | 2  | 1   | 0   | 25  |
| 03 | Jackson, C.J. g     | 4-8    | 2-5    | 2-2    | 0   | 0    | 0   | 4  | 12 | 5  | 3  | 0   | 1   | 28  |
| 15 | Williams, Kam g     | 4-6    | 0-1    | 2-2    | 0   | 1    | 1   | 0  | 10 | 1  | 0  | 0   | 1   | 27  |
| 00 | Potter, Micah       | 1-4    | 0-1    | 0-0    | 1   | 0    | 1   | 0  | 2  | 0  | 0  | 1   | 0   | 10  |
| 02 | Jallow, Musa        | 0-2    | 0-1    | 0-0    | 0   | 0    | 0   | 0  | 0  | 0  | 0  | 0   | 0   | 9   |
| 13 | Dakich, Andrew      | 1-2    | 1-1    | 0-0    | 0   | 2    | 2   | 1  | 3  | 1  | 1  | 0   | 1   | 20  |
| 24 | Wesson, Andre       | 0-0    | 0-0    | 0-0    | 0   | 1    | 1   | 1  | 0  | 1  | 0  | 0   | 0   | 16  |
|    | Team                |        |        |        | 3   | 0    | 3   |    |    |    | 1  |     |     |     |
|    | Totals              | 28-50  | 7-15   | 16-16  | 7   | 18   | 25  | 16 | 79 | 12 | 11 | 4   | 5   | 200 |

FG % 1st Half: 14-27 51.9% 2nd half: 14-23 60.9% Game: 28-50 56.0% 3FG % 1st Half: 1-6 16.7% 2nd half: 6-9 66.7% Game: 7-15 46.7% FT % 1st Half: 8-8 100.0 2nd half: 8-8 100.0 Game: 16-16 100.0

Officials: Mike Eades, Donnie Eppley, Pat Driscoll Technical fouls: Penn State-None. Ohio State-None. Attendance: 13464

 
 1st
 2nd
 Total

 38
 44
 82

 37
 42
 79
 Ohio State

Last FG - PSU 2nd-00:01, OSU 2nd-00:05. Largest lead - PSU by 13 2nd-07:58, OSU by 2 2nd-18:13. PSU led for 37:26. OSU led for 01:28. Game was tied for 01:06.

Off 2nd Fast T/O Chance Break Bench 11 6 3 13 17 4 3 5

Score tied - 3 times. Lead changed - 4 times.

#### Official Basketball Box Score -- Game Totals -- Final Statistics Rutgers vs Penn State

1/27/18 4:00 p.m. at University Park, Pa. (Bryce Jordan Ctr.)

Rutgers 43 • 12-11, 2-8

| Νu | tgers 45 v 12-11, 2-0 |   |        |        |        |     |     |     |    |    |    |    |     |     |     |
|----|-----------------------|---|--------|--------|--------|-----|-----|-----|----|----|----|----|-----|-----|-----|
|    |                       |   | Total  | 3-Ptr  |        | Reb | oun | ds  |    |    |    |    |     |     |     |
| ## | Player                |   | FG-FGA | FG-FGA | FT-FTA | Off | Def | Tot | PF | TP | Α  | TO | Blk | Stl | Min |
| 33 | Freeman, Deshawn      | f | 2-7    | 0-0    | 2-2    | 0   | 8   | 8   | 3  | 6  | 1  | 3  | 1   | 2   | 23  |
| 35 | Thiam, Issa           | f | 5-12   | 2-7    | 0-0    | 0   | 4   | 4   | 0  | 12 | 0  | 2  | 0   | 0   | 28  |
| 21 | Doucoure, Mamadou     | С | 3-6    | 0-0    | 0-0    | 1   | 3   | 4   | 3  | 6  | 0  | 1  | 1   | 0   | 21  |
| 00 | Baker, Geo            | g | 1-9    | 1-6    | 0-0    | 0   | 1   | 1   | 1  | 3  | 4  | 1  | 0   | 2   | 35  |
| 03 | Sanders, Corey        | g | 0-7    | 0-3    | 0-0    | 0   | 2   | 2   | 0  | 0  | 3  | 3  | 0   | 1   | 29  |
| 01 | Sa, Candido           |   | 2-5    | 1-1    | 2-2    | 0   | 4   | 4   | 1  | 7  | 0  | 1  | 0   | 0   | 18  |
| 02 | Doorson, Shaquille    |   | 0-1    | 0-0    | 0-0    | 0   | 0   | 0   | 0  | 0  | 0  | 0  | 0   | 0   | 6   |
| 10 | Dadika, Jake          |   | 0-0    | 0-0    | 0-0    | 0   | 0   | 0   | 0  | 0  | 0  | 0  | 0   | 0   | 3   |
| 11 | Omoruyi, Eugene       |   | 3-4    | 0-0    | 3-5    | 0   | 2   | 2   | 4  | 9  | 1  | 2  | 1   | 1   | 24  |
| 44 | Mensah, Souf          |   | 0-0    | 0-0    | 0-0    | 0   | 0   | 0   | 3  | 0  | 1  | 2  | 0   | 1   | 13  |
|    | Team                  |   |        |        |        | 1   | 1   | 2   |    |    |    | 1  |     |     |     |
|    | Totals                |   | 16-51  | 4-17   | 7-9    | 2   | 25  | 27  | 15 | 43 | 10 | 16 | 3   | 7   | 200 |

FG % 1st Half: 8-28 28.6% 2nd half: 8-23 34.8% Game: 16-51 31.4% 3FG % 1st Half: 2-10 20.0% 2nd half: 2-7 28.6% Game: 4-17 23.5% FT % 1st Half: 5-6 66.7% Game: 7-9 77.8% Deadball Rebounds 2

Penn State 60 • 15-8, 5-5

|    |                    | lotai  | 3-Ptr  |        | . Kei | bour | nas . |    |    |    |    |     |     |     |
|----|--------------------|--------|--------|--------|-------|------|-------|----|----|----|----|-----|-----|-----|
| ## | Player             | FG-FGA | FG-FGA | FT-FTA | Off   | Def  | Tot   | PF | TP | Α  | TO | Blk | Stl | Min |
| 01 | Zemgulis, Deivis f | 0-1    | 0-1    | 0-0    | 1     | 0    | 1     | 2  | 0  | 0  | 0  | 0   | 1   | 12  |
| 11 | Stevens, Lamar f   | 3-8    | 0-2    | 0-1    | 0     | 4    | 4     | 3  | 6  | 0  | 3  | 1   | 0   | 24  |
| 24 | Watkins, Mike f    | 6-12   | 0-0    | 3-6    | 5     | 14   | 19    | 0  | 15 | 1  | 3  | 3   | 0   | 30  |
| 10 | Carr, Tony g       | 6-13   | 2-5    | 2-3    | 0     | 5    | 5     | 2  | 16 | 4  | 4  | 0   | 2   | 39  |
| 33 | Garner, Shep g     | 2-9    | 2-7    | 0-0    | 0     | 4    | 4     | 0  | 6  | 2  | 2  | 0   | 0   | 37  |
| 04 | Bostick, Nazeer    | 1-2    | 0-0    | 0-0    | 0     | 0    | 0     | 1  | 2  | 0  | 1  | 0   | 0   | 12  |
| 05 | Wheeler, Jamari    | 0-1    | 0-1    | 0-0    | 0     | 0    | 0     | 0  | 0  | 0  | 0  | 0   | 0   | 2   |
| 21 | Harrar, John       | 0-0    | 0-0    | 0-0    | 0     | 1    | 1     | 0  | 0  | 0  | 0  | 0   | 0   | 2   |
| 23 | Reaves, Josh       | 6-8    | 1-2    | 2-2    | 1     | 3    | 4     | 3  | 15 | 2  | 1  | 1   | 4   | 30  |
| 44 | Moore, Julian      | 0-1    | 0-0    | 0-0    | 1     | 0    | 1     | 2  | 0  | 3  | 0  | 0   | 0   | 12  |
|    | Team               |        |        |        | 1     | 2    | 3     |    |    |    | 2  |     |     |     |
|    | Totals             | 24-55  | 5-18   | 7-12   | 9     | 33   | 42    | 13 | 60 | 12 | 16 | - 5 | 7   | 200 |

Deadball Rebounds 2

Officials: Terry Wymer, Terry Oglesby, Brooks Wells Technical fouls: Rutgers-None. Penn State-None. Attendance: 13677

 
 Score by periods
 1st
 2nd
 Total

 Rutgers
 23
 20
 43

 Penn State
 28
 32
 60
 Penn State

Last FG - RUTGERS 2nd-02:13, PSU 2nd-00:45. Largest lead - RUTGERS by 3 1st-18:12, PSU by 18 2nd-02:34. RUTGERS led for 03:33. PSU led for 31:39. Game was tied for 04:48.

T/O Chance Break Bench 9 0 2 16 23 12 8 17

Score tied - 4 times. Lead changed - 9 times.

PENN STATE BASKETBALL | 23 | #CLIMBWITHUS

Bonn State 92 a 14-9 4-E B1C

| re | IIII State 62 • 14-6, 4-5 | DIG    |        |        |     |      |     |    |    |    |    |     |     |    |
|----|---------------------------|--------|--------|--------|-----|------|-----|----|----|----|----|-----|-----|----|
|    |                           | Total  | 3-Ptr  |        | Re  | bour | ıds |    |    |    |    |     |     |    |
| ## | Player                    | FG-FGA | FG-FGA | FT-FTA | Off | Def  | Tot | PF | TP | Α  | TO | Blk | Stl | Mi |
| 01 | Zemgulis, Deivis          | 2-2    | 1-1    | 0-0    | 0   | 1    | 1   | 0  | 5  | 1  | 0  | 0   | 0   | 1  |
| 11 | Stevens, Lamar            | 4-10   | 1-1    | 6-9    | 1   | 5    | 6   | 1  | 15 | 1  | 2  | 1   | 1   | 3  |
| 24 | Watkins, Mike             | 3-7    | 0-0    | 1-3    | 1   | 4    | 5   | 1  | 7  | 0  | 0  | 0   | 0   | 2  |
| 10 | Carr, Tony                | 10-14  | 4-5    | 4-4    | 1   | 4    | 5   | 2  | 28 | 5  | 2  | 0   | 0   | 3  |
| 33 | Garner, Shep              | 4-5    | 4-5    | 2-2    | 0   | 0    | 0   | 3  | 14 | 2  | 2  | 0   | 0   | 3  |
| 04 | Bostick, Nazeer           | 1-2    | 1-1    | 0-0    | 1   | 0    | 1   | 2  | 3  | 0  | 1  | 0   | 1   |    |
| 05 | Wheeler, Jamari           | 0-0    | 0-0    | 0-0    | 0   | 0    | 0   | 0  | 0  | 0  | 1  | 0   | 0   |    |
| 23 | Reaves, Josh              | 4-7    | 0-1    | 2-2    | 2   | 1    | 3   | 3  | 10 | 1  | 2  | 0   | 0   | 3  |
| 44 | Moore, Julian             | 0-1    | 0-0    | 0-0    | 0   | 0    | 0   | 1  | 0  | 0  | 0  | 0   | 0   | 1  |
|    | Team                      |        |        |        | 0   | 0    | 0   |    |    |    |    |     |     |    |
|    | Totals                    | 28-48  | 11-14  | 15-20  | 6   | 15   | 21  | 13 | 82 | 10 | 10 | 1   | 2   | 20 |

FG % 1st Half: 13-23 56.5% 2nd half: 15-25 60.0% Game: 28-48 58.3% 3FG % 1st Half: 6-9 66.7% 2nd half: 5-5 100.0 Game: 11-14 78.6% FT % 1st Half: 6-8 75.0% 2nd half: 9-12 75.0% Game: 15-20 75.0%

|    |                   |   | Total  | 3-Ptr  |        | Rel | ooun | ds  |    |    |    |    |     |     |     |
|----|-------------------|---|--------|--------|--------|-----|------|-----|----|----|----|----|-----|-----|-----|
| ## | Player            |   | FG-FGA | FG-FGA | FT-FTA | Off | Def  | Tot | PF | TP | Α  | TO | Blk | Stl | Min |
| 01 | Tate, Jae'Sean    | f | 6-11   | 0-0    | 5-5    | 1   | 9    | 10  | 4  | 17 | 2  | 4  | 2   | 2   | 33  |
| 33 | Bates-Diop, Keita | f | 8-13   | 4-6    | 5-5    | 2   | 2    | 4   | 4  | 25 | 2  | 0  | 0   | 0   | 32  |
| 34 | Wesson, Kaleb     | f | 4-4    | 0-0    | 2-2    | 0   | 3    | 3   | 2  | 10 | 0  | 2  | 1   | 0   | 25  |
| 03 | Jackson, C.J.     | g | 4-8    | 2-5    | 2-2    | 0   | 0    | 0   | 4  | 12 | 5  | 3  | 0   | 1   | 28  |
| 15 | Williams, Kam     | g | 4-6    | 0-1    | 2-2    | 0   | 1    | 1   | 0  | 10 | 1  | 0  | 0   | 1   | 27  |
| 00 | Potter, Micah     |   | 1-4    | 0-1    | 0-0    | 1   | 0    | 1   | 0  | 2  | 0  | 0  | 1   | 0   | 10  |
| 02 | Jallow, Musa      |   | 0-2    | 0-1    | 0-0    | 0   | 0    | 0   | 0  | 0  | 0  | 0  | 0   | 0   | 9   |
| 13 | Dakich, Andrew    |   | 1-2    | 1-1    | 0-0    | 0   | 2    | 2   | 1  | 3  | 1  | 1  | 0   | 1   | 20  |
| 24 | Wesson, Andre     |   | 0-0    | 0-0    | 0-0    | 0   | 1    | 1   | 1  | 0  | 1  | 0  | 0   | 0   | 16  |
|    | Team              |   |        |        |        | 3   | 0    | 3   |    |    |    | 1  |     |     |     |
|    | Totals            |   | 28-50  | 7-15   | 16-16  | 7   | 18   | 25  | 16 | 79 | 12 | 11 | 4   | 5   | 200 |

Deadball Rebounds 0

### TV / RADIO ROSTER



**DEIVIS ZEMGULIS**Jr. | F | 6-6 | 220

Kaunas, Lithuania



SATCHEL PIERCE

Jr. | F | 7-0 | 255

Barberton, Ohio



NAZEER BOSTICK So. | G | 6-4 | 203 Philadelphia, Pa.



JAMARI WHEELER
Fr. | G | 6-1 | 170
Live Oak, Fla.



TONY CARR
So. | G | 6-5 | 204
Philadelphia, Pa.



LAMAR STEVENS
So. | F | 6-8 | 226
North Wales, Pa.



**TAYLOR NUSSBAUM**Fr. | G | 6-2 | 175
South Salem, N.Y.



JOHN HARRAR
Fr. | F | 6-9 | 243
Wallingford, Pa.



**GRANT HAZLE**So. | F | 6-5 | 192
Kingwood, Texas



JOSH REAVES

Jr. | G | 6-4 | 210

Fairfax, Va.



**MIKE WATKINS** R-So. | F | 6-9 | 254 Philadelphia, Pa.



SHEP GARNER
Sr. | G | 6-2 | 196
Chester, Pa.



**TRENT BUTTRICK**Fr. | F | 6-8 | 234
Bloomsburg, Pa.



JULIAN MOORE Gr. | F | 6-10 | 248 Philadelphia, Pa.



PATRICK CHAMBERS

Head Coach

Seventh Season



KEITH URGO Associate Head Coach Seventh Season



**DWAYNE ANDERSON**Assistant Coach
Fifth Season



JIM FERRY Assistant Coach First Season



**ROSS CONDON**Dir. of Operations
Seventh Season



**DAVID CAPORALETTI**Dir. of Player Development
Seventh Season



JONATHAN SALAZER
Athletic Trainer
21st Season



Strength Coach Second Season



DR. GREG BILLY Team Physician Seventh Season



NICHOLAS COLELLA

Dir. of Recruiting

Third Season



# NAZEER BOSTICK

4

G • 6-4 • 204 SOPHOMORE PHILADELPHIA, PA (ROMAN CATHOLIC)

#### AS A SOPHOMORE (2017-18)

- Has scored in each of the Nittany Lions last 12 games and was complimented by Coach Chambers for being an all-star in his role.
- Thunderous dunk vs. Rutgers broke the backboard camera.
- Tied Big Ten career best eight points at Northwestern.
- Hit a jumper in overtime to help defeat Nebraska and finished with a then-Big Ten-best seven points.
- Earned his third start of season and career at Indiana and played 25 minutes. Had five points off two field goals, including a three-pointer, his fifth trey (5-9) over five games.
- Played 19 minutes vs. Northwestern and had his fourth block in five games.
- Scored five points and had one rebound in eight minutes at Maryland.
- Has connected for a field goal in 12 straight games and has six 3-pointers after making his first career trey vs. Rider.
- Played 18 minutes vs. Coppin State and scored seven points with two 3-pointers. Also had a sky-high block for his second in as many games.
- Made his first career three-pointer vs. Rider. Recorded first block of 2017-18.
- Started at George Mason and scored six points, had four rebounds and two assists.
- Missed the George Washington game.
- Gave quality minutes on defense at lowa and had seven minutes with one assist vs. Wisconsin.
- Went 6-6 from the free throw line at N.C. State and added three rebounds, an assist and a steal.
- Shared team lead in scoring with Jamari Wheeler with 14 points vs. Oral Roberts (11/24). Tied his
  career high with five field goals against Golden Eagles.
- Had 10 points off 4-5 shooting against Pittsburgh and had career bests in assists (4) and steals (4).
- Had 10 points vs. Columbia, going 6-6 from the free throw line. Pulled down a career-best eight rebounds with a then-career-best three assists and tying his steals mark at the time (2).
- Upped his minutes on the court to 22 vs. Montana.
- Scored then-career-best 12 points in 20 minutes of action vs. Fairleigh Dickinson (11-12).
- Inserted into the starting lineup vs. Columbia due to injuries to guards Tony Carr and Josh Reaves.
- Had four points, two steals and two rebounds in 15 minutes of play in the opener vs. Campbell.

|                     |          |    | - 1 | Tota   | al    | 3-Poin  | ters  | Free th | rows  |     | Rebou | nds | 1   |    |    |     |     |     |     |     |
|---------------------|----------|----|-----|--------|-------|---------|-------|---------|-------|-----|-------|-----|-----|----|----|-----|-----|-----|-----|-----|
| Opponent            | Date (   | gs | min | fg-fga | pct   | 3fg-fga | pct   | ft-fta  | pct   | off | def   | tot | avg | pf | а  | t/o | blk | stl | pts | avg |
| CAMPBELL            | 11/10/17 |    | 14  | 2-6    | .333  | 0-0     | .000  | 0-0     | .000  | 0   | 2     | 2   | 2.0 | 4  | 0  | 2   | 0   | 2   | 4   | 4.0 |
| FAIRLEIGH DICKINSON | 11/12/17 |    | 20  | 5-7    | .714  | 0-0     | .000  | 2-3     | .667  | 1   | 1     | 2   | 2.0 | 0  | 0  | 2   | 0   | 1   | 12  | 8.0 |
| MONTANA             | 11/15/17 |    | 22  | 1-4    | .250  | 0-0     | .000  | 0-1     | .000  | 1   | 0     | 1   | 1.7 | 2  | 0  | 2   | 0   | 0   | 2   | 6.0 |
| COLUMBIA            | 11/17/17 | *  | 35  | 2-11   | .182  | 0-2     | .000  | 6-6     | 1.000 | 2   | 6     | 8   | 3.3 | 2  | 3  | 2   | 0   | 2   | 10  | 7.0 |
| vs Pittsburgh       | 11/20/17 |    | 20  | 4-5    | .800  | 0-0     | .000  | 2-4     | .500  | 1   | 1     | 2   | 3.0 | 0  | 4  | 0   | 0   | 4   | 10  | 7.6 |
| vs Texas A&M        | 11/21/17 |    | 8   | 0-1    | .000  | 0-0     | .000  | 1-2     | .500  | 0   | 0     | 0   | 2.5 | 1  | 0  | 1   | 0   | 0   | 1   | 6.5 |
| ORAL ROBERTS        | 1124201  |    | 23  | 5-9    | .556  | 0-1     | .000  | 4-6     | .667  | 3   | 2     | 5   | 2.9 | 0  | 0  | 1   | 0   | 0   | 14  | 7.6 |
| at NC State         | 11/29/17 |    | 22  | 0-3    | .000  | 0-0     | .000  | 6-6     | 1.000 | 1   | 2     | 3   | 2.9 | 2  | 1  | 3   | 0   | 1   | 6   | 7.4 |
| at Iowa             | 12/02/17 |    | 8   | 0-1    | .000  | 0-0     | .000  | 0-0     | .000  | 0   | 1     | 1   | 2.7 | 0  | 1  | 1   | 0   | 1   | 0   | 6.6 |
| WISCONSIN           | 12/4/17  |    | 7   | 0-0    | .000  | 0-0     | .000  | 0-0     | .000  | 0   | 0     | 0   | 2.4 | 1  | 1  | 2   | 0   | 0   | 0   | 5.9 |
| at George Mason     | 12/17/17 | *  | 27  | 3-6    | .500  | 0-3     | .000  | 0-0     | .000  | 0   | 4     | 4   | 2.5 | 2  | 2  | 2   | 0   | 0   | 6   | 5.9 |
| BINGHAMTON          | 12/19/17 |    | 11  | 1-1    | 1.000 | 0-0     | .000  | 0-0     | .000  | 0   | 2     | 2   | 2.5 | 0  | 0  | 0   | 0   | 1   | 2   | 5.6 |
| RIDER               | 12/22/17 |    | 12  | 1-1    | 1.000 | 1-1     | 1.000 | 1-2     | .500  | 0   | 1     | 1   | 2.4 | 3  | 0  | 2   | 1   | 0   | 4   | 5.5 |
| COPPIN STATE        | 12/30/17 |    | 18  | 2-4    | .500  | 2-4     | .500  | 1-2     | .500  | 1   | 1     | 2   | 2.4 | 1  | 1  | 2   | 1   | 0   | 7   | 5.6 |
| at Maryland         | 01/02/18 |    | 8   | 2-3    | .667  | 1-1     | 1.000 | 0-0     | .000  | 0   | 1     | 1   | 2.3 | 1  | 0  | 0   | 0   | 0   | 5   | 5.5 |
| NORTHWESTERN        | 1/5/18   |    | 19  | 1-2    | .500  | 0-1     | .000  | 0-0     | .000  | 0   | 1     | 1   | 2.2 | 0  | 1  | 1   | 1   | 0   | 2   | 5.3 |
| at Indiana          | 01/09/18 | *  | 25  | 2-6    | .333  | 1-2     | .500  | 0-0     | .000  | 1   | 4     | 5   | 2.4 | 4  | 0  | 3   | 0   | 1   | 5   | 5.3 |
| NEBRASKA            | 1/12/18  |    | 27  | 2-6    | .333  | 0-2     | .000  | 3-5     | .600  | 2   | 3     | 5   | 2.5 | 3  | 0  | 0   | 0   | 1   | 7   | 5.4 |
| MINNESOTA           | 1/15/18  |    | 31  | 3-5    | .600  | 0-2     | .000  | 2-2     | 1.000 | 2   | 1     | 3   | 2.5 | 3  | 2  | 0   | 0   | 1   | 8   | 5.5 |
| at Northwestern     | 01/20/18 |    | 20  | 2-5    | .400  | 0-1     | .000  | 4-4     | 1.000 | 2   | 2     | 4   | 2.6 | 4  | 1  | 2   | 1   | 0   | 8   | 5.7 |
| at Ohio State       | 01/25/18 |    | 9   | 1-2    | .500  | 1-1     | 1.000 | 0-0     | .000  | 1   | 0     | 1   | 2.5 | 2  | 0  | 1   | 0   | 1   | 3   | 5.5 |
| RUTGERS             | 1/27/18  |    | 12  | 1-2    | .500  | 0-0     | .000  | 0-0     | .000  | 0   | 0     | 0   | 2.4 | 1  | 0  | 1   | 0   | 0   | 2   | 5.4 |
| Totals              |          | 3  | 398 | 40-90  | .444  | 6-21    | .286  | 32-43   | .744  | 18  | 35    | 53  | 2.4 | 36 | 17 | 30  | 4   | 16  | 118 | 5.4 |

#### ▶ BOSTICK'S CAREER HIGHS

#### Point

Career ......14, vs. Oral Roberts, 11/24/17 B1G Career . 8, 2x, last at Northwestern, 1/20/18

#### Rebounds

Career ...... 8, vs. Columbia, 11/17/17 B1G Career 5, 2x, last vs. Nebraska (ot), 1/12/18

#### Assists

#### Blocks

Career .......... 1, 7x, last vs. Northwestern, 1/5/18 B1G Career .......1, 6x, last vs. Northwestern, 1/5/18

#### Steals

Career ......4, vs. Pittsburgh, 11/17/17 B1G Career .....2, at Nebraska, 2/14/17

#### Minutes

Career .......35, vs. Columbia, 11/17/17 B1G Career ......31, vs. Minnesota (ot), 1/15/18 .....regulation: 25 at Indiana, 1/9/18

#### Field Goals - Made

Career ....... 5, 2x, last vs. Oral Roberts, 11/24/17 B1G Career .......3, vs. Minnesota (ot), 1/15/18 .....regulation: 2, 3x, last at Indiana, 1/9/18

#### Field Goals - Attempted

#### 3-Point Field Goals - Made

#### 3-Point Field Goals - Attempted

#### Free Throws - Made

#### Free Throws - Attempted

|         |       |          | Tota   | al   | 3-Po   | int  |        |       |     | Rebou | ınds  |      |    |    |    |    |   |    | Sco  | ring |
|---------|-------|----------|--------|------|--------|------|--------|-------|-----|-------|-------|------|----|----|----|----|---|----|------|------|
| Season  | GP-GS | Min/Avg  | FG-FGA | Pct. | FG-FGA | Pct. | FT-FTA | Pct.  | Off | Def   | Total | Avg. | PF | DQ | Α  | Т  | В | S  | Pts. | Avg. |
| 2016-17 | 18-0  | 120/6.7  | 9-29   | .310 | 0-9    | .000 | 5-5    | 1.000 | 2   | 11    | 13    | 0.7  | 13 | 0  | 6  | 11 | 4 | 7  | 23   | 1.3  |
| 2017-18 | 22-3  | 398/18.1 | 40-90  | .444 | 6-21   | .286 | 32-43  | .744  | 18  | 35    | 53    | 2.4  | 36 | 0  | 17 | 30 | 4 | 16 | 118  | 5.4  |
| TOTAL   | 40-3  | 518/13.0 | 49-119 | .412 | 6-30   | .200 | 37-48  | .771  | 20  | 46    | 66    | 1.7  | 49 | 0  | 23 | 41 | 8 | 23 | 141  | 3.5  |



# TRENT BUTTRICK

35

F • 6-8 • 234 FRESHMAN BLOOMINGTON, PA (COMMUNITY SCHOOL OF NAPLES (FL))

#### AS A FRESHMAN (2017-18)

- Recorded block in two minutes of action vs. Nebraska and has played in eight games.
- Made his first career three-point field goal vs. Coppin State.
- First off the bench vs. George Washington and grabbed a career-best five rebounds in a career-best seven minutes of action.
- Played four minutes vs. Oral Roberts.
- Scored two points vs. Pittsburgh with three rebounds in three minutes of play.
- Saw one minute of action vs. Fairleigh Davidson and pulled down a defensive rebound.

|                     |          |    |     | Tota   | ı    | 3-Poin  | ters | Free th | rows |     | Rebou | nds |     |    |   |     |     |     |     |     |
|---------------------|----------|----|-----|--------|------|---------|------|---------|------|-----|-------|-----|-----|----|---|-----|-----|-----|-----|-----|
| Opponent            | Date     | gs | min | fg-fga | pct  | 3fg-fga | pct  | ft-fta  | pct  | off | def   | tot | avg | pf | а | t/o | blk | stl | pts | avg |
| FAIRLEIGH DICKINSON | 11/12/17 |    | 1   | 0-0    | .000 | 0-0     | .000 | 0-0     | .000 | 0   | 1     | 1   | 1.0 | 0  | 0 | 0   | 0   | 0   | 0   | 0.0 |
| vs Pittsburgh       | 11/20/17 |    | 3   | 1-2    | .500 | 0-0     | .000 | 0-2     | .000 | 2   | 1     | 3   | 2.0 | 2  | 0 | 1   | 0   | 0   | 2   | 1.0 |
| ORAL ROBERTS        | 1124201  |    | 4   | 0-1    | .000 | 0-0     | .000 | 0-0     | .000 | 0   | 0     | 0   | 1.3 | 0  | 0 | 0   | 0   | 0   | 0   | 0.7 |
| GEORGE WASHINGTON   | 12/9/17  |    | 7   | 0-1    | .000 | 0-0     | .000 | 0-0     | .000 | 1   | 4     | 5   | 2.3 | 3  | 0 | 2   | 0   | 0   | 0   | 0.5 |
| at George Mason     | 12/17/17 |    | 4   | 0-0    | .000 | 0-0     | .000 | 0-0     | .000 | 0   | 0     | 0   | 1.8 | 0  | 0 | 0   | 0   | 0   | 0   | 0.4 |
| BINGHAMTON          | 12/19/17 |    | 3   | 0-0    | .000 | 0-0     | .000 | 0-0     | .000 | 0   | 0     | 0   | 1.5 | 0  | 0 | 2   | 0   | 0   | 0   | 0.3 |
| COPPIN STATE        | 12/30/17 |    | 9   | 1-3    | .333 | 1-3     | .333 | 0-0     | .000 | 0   | 1     | 1   | 1.4 | 2  | 0 | 2   | 0   | 0   | 3   | 0.7 |
| NEBRASKA            | 1/12/18  |    | 2   | 0-2    | .000 | 0-1     | .000 | 0-0     | .000 | 0   | 0     | 0   | 1.3 | 0  | 0 | 0   | 1   | 0   | 0   | 0.6 |
| Totals              |          | 0  | 33  | 2-9    | .222 | 1-4     | .250 | 0-2     | .000 | 3   | 7     | 10  | 1.3 | 7  | 0 | 7   | 1   | 0   | 5   | 0.6 |

| ► BUTTRICK'S CAREER HIGHS   |
|---|
| Points Career3, vs. Coppin State, 12/30/17 B1G Career   |
| Rebounds Career 5, vs. Geo. Washington, 11/20/17 B1G Career   |
| Assists Career B1G Career   |
| Blocks Career 1 vs. Nebraska (ot), 1/12/18 B1G Career 1 vs. Nebraska (ot), 1/12/18                                |
| Steals Career B1G Career  |
| Minutes Career9, vs. Coppin State, 12/30/17 B1G Career9   |
| Field Goals - Made<br>Career 1, 2x, last vs. Coppin State, 12/30/17<br>B1G Career                                 |
| Field Goals - Attempted Career3, vs. Coppin State, 12/30/17 B1G Career2 vs. Nebraska (ot), 1/12/18                |
| 3-Point Field Goals - Made Career1, vs. Coppin State, 12/30/17 B1G Career   |
| 3-Point Field Goals - Attempted<br>Career3, vs. Coppin State, 12/30/17<br>B1G Career1, vs. Nebraska (ot), 1/12/18 |
| Free Throws - Made Career   |
| Free Throws - Attempted Career  |

|         |       |         | Tota   | al   | 3-Po   | int  |        |      |     | Rebou | ınds  |      |    |    |   |   |   |   | Scori  | ing  |
|---------|-------|---------|--------|------|--------|------|--------|------|-----|-------|-------|------|----|----|---|---|---|---|--------|------|
| Season  | GP-GS | Min/Avg | FG-FGA | Pct. | FG-FGA | Pct. | FT-FTA | Pct. | Off | Def   | Total | Avg. | PF | DQ | Α | Т | В | S | Pts. / | Avg. |
| 2017-18 | 8-0   | 33/4.1  | 2-9    | .222 | 1-4    | .250 | 0-2    | .000 | 3   | 7     | 10    | 1.3  | 7  | 0  | 0 | 7 | 1 | 0 | 5      | 0.6  |
| TOTAL   | 8-0   | 33/4.1  | 2-9    | .222 | 1-4    | .250 | 0-2    | .000 | 3   | 7     | 10    | 1.3  | 7  | 0  | 0 | 7 | 1 | 0 | 5      | 0.6  |





G • 6-5 • 204 **SOPHOMORE** PHILADELPHIA. PA (ROMAN CATHOLIC)

nnesota, 1/15/18

#### AS A SOPHOMORE (2017-18)

- · Led team in scoring for 19th time in his career with 16 points vs. Rutgers, 12 coming in first half.
- Hit 37-foot game-winning trey at No. 13 Ohio State (1/25) as time expired to give Nittany Lions 82-79 win.
- Scored 20 of his game-high 28 points in the second half vs. Buckeyes and added five assists to his stat line.
- Had eight points and six assists at Northwestern, only second game without double-figure scoring this season.
- Tied his overall career-high with Big Ten-best 33 points vs. Minnesota in overtime. Had 25 points after halftime. Scored nine of Penn State's 11 points in overtime and hit the gamewinner vs. Nebraska. Finished with 17 points, including three 3-pointers, and eight assists in 40 minutes.
- Had 18 of his 28 points in the second half with seven points and assist in final 30 seconds at Indiana.
- "Quiet" 12 points vs. Northwestern with 10 coming in the second half. Also had five assists.
- Scored 16 points and had eight assists at Maryland (1/2). Also had three offensive rebounds.
- Razor sharp vs. Coppin State going 7-9 from the field and 3-4 from beyond the arc for 21 points. Was 5-7 at the half for 15 points (2-3 from 3FG).
- Returned to action after missing George Mason game with 15 points and regulation-game career-best nine assists vs. Binghamton.
- Was 6-12 against both Binghamton & George Washington and averaged 6.5 assists in those games.
- Had 19 points (6-12 FG, 2-3 3FG, 5-6 FT) vs. GW. Also had six rebounds and four assists.
- Second-half offensive production against Wisconsin was 12 points with four field goals and four free throws, finishing with 16 points with a 6-6 effort from the line. Had Big Ten career best with nine rebounds.
- Scored 13 of 16 points in second half against lowa with career-best nine assists (reg game) and six rebounds.
- Recorded 29 points at N.C. State with a career best with 12 field goals made. Pulled down seven rebounds.
- Sparked Nittany Lions by scoring nine of their first 14 points to start the second half against the Wolfpack.
- Scored 21 of his 31 points against No. 16 Texas A&M in the first half, 12 in the final 3:55 of the period.
- Connected on six field goals (6-9) and had four 3-pointers, a career best, in Penn State's 85-54 win over Pittsburgh. Fourteen of his points came in the first half and he collected six rebounds and added five assists and a steal to his final stat line
- Averaged 23.5 points over the two games at the Barclays Center as part of the Legends Classic and earned a spot on the Legends Classic All-Tournament Team with Lamar Stevens.
- Missed the Columbia game due to injury, ending a streak of consecutive games played and starts at 36.
- Had seven points in limited action after leaving the Montana game early in the second half with ankle injury. Scored 20 points against Fairleigh Dickinson, including going 9-9 from the free thrown line and duplicated his previous game's effort with seven assists. Also added a career-best three steals.
- "Falling" away jumper against FDU Knights to end the half was No. 3 play on ESPN's SportsCenter.
- Opened season with a team-leading and career-best 33 points vs. Campbell and pulled down nine rebounds. Had seven assists and set a career high with 13 free throws made and 15 attempted. Had only one turnover in 35 minutes of play. Total 3-Pointers Free throws Rehounds

|                     |          |    |     | lotai   |      | 3-Poin  | ters  | Free th | rows  |     | Rebou | nas |     |    |     |     |     |     |     |      |
|---------------------|----------|----|-----|---------|------|---------|-------|---------|-------|-----|-------|-----|-----|----|-----|-----|-----|-----|-----|------|
| Opponent            | Date     | gs | min | fg-fga  | pct  | 3fg-fga | pct   | ft-fta  | pct   | off | def   | tot | avg | pf | а   | t/o | blk | stl | pts | avg  |
| CAMPBELL            | 11/10/17 | *  | 35  | 9-23    | .391 | 2-5     | .400  | 13-15   | .867  | 2   | 7     | 9   | 9.0 | 3  | 7   | 1   | 0   | 1   | 33  | 33.0 |
| FAIRLEIGH DICKINSON | 11/12/17 | *  | 30  | 5-10    | .500 | 1-2     | .500  | 9-9     | 1.000 | 0   | 4     | 4   | 6.5 | 0  | 7   | 2   | 0   | 3   | 20  | 26.5 |
| MONTANA             | 11/15/17 | *  | 19  | 3-9     | .333 | 1-1     | 1.000 | 0-0     | .000  | 1   | 1     | 2   | 5.0 | 1  | 2   | 2   | 0   | 0   | 7   | 20.0 |
| vs Pittsburgh       | 11/20/17 | *  | 26  | 6-9     | .667 | 4-4     | 1.000 | 0-0     | .000  | 0   | 6     | 6   | 5.3 | 1  | 5   | 2   | 0   | 1   | 16  | 19.0 |
| vs Texas A&M        | 11/21/17 | *  | 38  | 11-20   | .550 | 2-4     | .500  | 7-11    | .636  | 0   | 1     | 1   | 4.4 | 2  | 3   | 2   | 0   | 4   | 31  | 21.4 |
| ORAL ROBERTS        | 1124201  | *  | 21  | 4-5     | .800 | 3-4     | .750  | 2-2     | 1.000 | 0   | 1     | 1   | 3.8 | 3  | 5   | 1   | 0   | 0   | 13  | 20.0 |
| at NC State         | 11/29/17 | *  | 39  | 12-25   | .480 | 2-6     | .333  | 3-4     | .750  | 3   | 4     | 7   | 4.3 | 5  | 1   | 4   | 0   | 1   | 29  | 21.3 |
| at Iowa             | 12/02/17 | *  | 39  | 5-15    | .333 | 4-6     | .667  | 2-2     | 1.000 | 2   | 4     | 6   | 4.5 | 2  | 9   | 2   | 0   | 1   | 16  | 20.6 |
| WISCONSIN           | 12/4/17  | *  | 38  | 5-22    | .227 | 0-3     | .000  | 6-6     | 1.000 | 2   | 7     | 9   | 5.0 | 3  | 1   | 2   | 1   | 2   | 16  | 20.1 |
| GEORGE WASHINGTON   | 12/9/17  | *  | 35  | 6-12    | .500 | 2-3     | .667  | 5-6     | .833  | 1   | 5     | 6   | 5.1 | 1  | 4   | 3   | 0   | 2   | 19  | 20.0 |
| BINGHAMTON          | 12/19/17 | *  | 36  | 6-12    | .500 | 2-5     | .400  | 1-1     | 1.000 | 0   | 4     | 4   | 5.0 | 1  | 9   | 2   | 0   | 1   | 15  | 19.5 |
| RIDER               | 12/22/17 | *  | 32  | 3-14    | .214 | 2-6     | .333  | 2-2     | 1.000 | 0   | 4     | 4   | 4.9 | 1  | 2   | 1   | 1   | 0   | 10  | 18.8 |
| COPPIN STATE        | 12/30/17 | *  | 18  | 7-9     | .778 | 3-4     | .750  | 4-5     | .800  | 0   | 3     | 3   | 4.8 | 0  | 4   | 0   | 0   | 1   | 21  | 18.9 |
| at Maryland         | 01/02/18 | *  | 37  | 6-23    | .261 | 3-8     | .375  | 1-2     | .500  | 3   | 0     | 3   | 4.6 | 2  | 8   | 3   | 0   | 0   | 16  | 18.7 |
| NORTHWESTERN        | 1/5/18   | *  | 30  | 3-13    | .231 | 1-4     | .250  | 5-7     | .714  | 0   | 4     | 4   | 4.6 | 2  | 5   | 1   | 0   | 0   | 12  | 18.3 |
| at Indiana          | 01/09/18 | *  | 39  | 9-20    | .450 | 1-4     | .250  | 9-10    | .900  | 0   | 2     | 2   | 4.4 | 3  | 3   | 5   | 0   | 0   | 28  | 18.9 |
| NEBRASKA            | 1/12/18  | *  | 40  | 5-21    | .238 | 3-9     | .333  | 4-6     | .667  | 2   | 2     | 4   | 4.4 | 4  | 8   | 4   | 0   | 1   | 17  | 18.8 |
| MINNESOTA           | 1/15/18  | *  | 43  | 12-30   | .400 | 3-8     | .375  | 6-6     | 1.000 | 0   | 6     | 6   | 4.5 | 0  | 3   | 2   | 0   | 1   | 33  | 19.6 |
| at Northwestern     | 01/20/18 | *  | 38  | 4-10    | .400 | 0-3     | .000  | 0-2     | .000  | 1   | 2     | 3   | 4.4 | 4  | 6   | 4   | 0   | 0   | 8   | 18.9 |
| at Ohio State       | 01/25/18 | *  | 39  | 10-14   | .714 | 4-5     | .800  | 4-4     | 1.000 | 1   | 4     | 5   | 4.5 | 2  | 5   | 2   | 0   | 0   | 28  | 19.4 |
| RUTGERS             | 1/27/18  | *  | 39  | 6-13    | .462 | 2-5     | .400  | 2-3     | .667  | 0   | 5     | 5   | 4.5 | 2  | 4   | 4   | 0   | 2   | 16  | 19.2 |
| Totals              |          | 21 | 711 | 137-329 | .416 | 45-99   | .455  | 85-103  | .825  | 18  | 76    | 94  | 4.5 | 42 | 101 | 49  | 2   | 21  | 404 | 19.2 |

| Points           |                            |
|------------------|----------------------------|
| Career 33, 2x, v | s. Minnesota (ot), 1/15/18 |
|                  | vs. Campbell, 11/10/17     |
| B1G Career 3     | 33 vs. Minnesota, 1/15/18  |

**► CARR'S CAREER HIGHS** 

Rebounds

regulation: 28, 2x, last at Ohio State, 1/25/18

at lowa, 12/2/17
B1G Career ....... 14, at Indiana (3ot), 2/1/17
.....regulation: 9, at Iowa, 12/2/17

Blocks

Minutes

Career .........43, vs. Minnesota (ot), 1/15/18 ...regulation: 39, 5x, last vs. Rutgers, 1/27/18 B1G Career ...43, vs. Minnesota (ot), 1/15/18 ...regulation: 39, 4x, last vs. Rutgers, 1/27/18

Field Goals - Made

Career .... 12, 2x, vs. Minnesota (ot), 1/15/18 .....regulation: at N.C. State, 11/29/17 B1G...... 12, 2x, vs. Minnesota (ot), 1/15/18

Field Goals - Attempted Career ........30 vs. Minnesota (ot), 1/15/18 ......regulation: 25, at N.C. State, 11/29/17 B1G Career ...30 vs. Minnesota (ot), 1/15/18 .....regulation: 23, at Maryland, 1/2/18

3-Point Field Goals - Made Career .......4, 3x, last at Ohio State, 1/25/18 B1G......4, 2x, last at Ohio State, 1/25/18

3-Point Field Goals - Attempted

Free Throws - Made

Free Throws - Attempted

|         |       |           | Tota    | al   | 3-Po   | int  |         | Rebounds |     |     |       |      |     |    |     |     |    | Scoring |           |
|---------|-------|-----------|---------|------|--------|------|---------|----------|-----|-----|-------|------|-----|----|-----|-----|----|---------|-----------|
| Season  | GP-GS | Min/Avg   | FG-FGA  | Pct. | FG-FGA | Pct. | FT-FTA  | Pct.     | Off | Def | Total | Avg. | PF  | DQ | Α   | Т   | В  | S       | Pts. Avg. |
| 2016-17 | 33-33 | 1084/32.8 | 141-374 | .377 | 33-103 | .320 | 121-157 | .771     | 22  | 136 | 158   | 4.8  | 73  | 1  | 139 | 86  | 9  | 22      | 436 13.2  |
| 2017-18 | 21-21 | 711/33.9  | 137-329 | .416 | 45-99  | .455 | 85-103  | .825     | 18  | 76  | 94    | 4.5  | 42  | 1  | 101 | 49  | 2  | 21      | 404 19.2  |
| TOTAL   | 54-54 | 1795/33.2 | 278-703 | .395 | 78-202 | .386 | 206-260 | .792     | 40  | 212 | 252   | 4.7  | 115 | 2  | 240 | 135 | 11 | 43      | 840 15.6  |



# SHEP GARNER

33

G • 6-2 • 196 SENIOR CHESTER, PA (ROMAN CATHOLIC)

#### AS A SENIOR (2017-18)

- Currently ranks 11th on the Penn State all-time scoring list with 1,422 points.
- Has 133 steals for career, just five shy of a top-10 spot on Penn State career list.
- First in the Big Ten with 66 3-pointers made in 2017-18, good for a No. 29 ranking nationally.
- Possesses best 3-point field goal percentage of his career at 41.5 and 42.3 overall.
- Connected on his Big Ten career-best six 3-pointers at Northwestern.
- · Had 11-point night vs. Minnesota and two treys vs. Nebraska to move up to two spots on all-time scoring list.
- · All nine points vs. Coppin State came on his three three-point field goals. Also had an assist.
- Led Nittany Lions with a game-high 18 points, all on three-point field goals, vs. Rider for his second time as the top scorer in 2017-18 and 21st time in his career.
- · One of five Nittany Lion starters to score 10+ points vs. Binghamton with all 15 of his points coming on treys.
- · Had three 3-pointers and three assists at George Mason in 37 minutes despite not feeling well.
- Dropped three of his four total triples in the first half vs. Colonials.
- · Scored 12 of his 13 points vs. Wisconsin in the second half.
- Sparked the Nittany Lion comeback vs. Badgers with back-to-back jumpers and then a triple to put the Nittany Lions within three points with 1:53 left in the game.
- Connected on four 3-pointers in lowa victory for 12 points. Two 3-pointers in first half helped give Nittany Lions a 14-4 lead to start the game.
- Scored 10 points off four field goals, including two 3-pointers at N.C. State.
- One of six Nittany Lions to score in double figures vs. Pittsburgh. Had 13 points in Legends Classic game at Barclays Center off 5-10 shooting with three treys.
- Suffered a broken nose vs. Montana game and wore a protective mask for Columbia game. Had 16 points in 16 minutes by halftime and added 10 more for a game-high 26 on a career-best tying 10 field goals made.
- Expected to wear the protective mask for about a month, has removed it depending on comfort level.

  Connected on four 3-pointers against Montana for 12 points. Nailed two back to back to help give Penn State
- some breathing room late in the second half. Also had three assists.

  Collided with teammate Nazeer Bostick and, it would later be determined, broke his nose, but continued to
- play in the game against the Grizzlies.

  Played in his 100th career game in the season opener vs. Campbell.

|                     |          |    |     | Total  |      | 3-Point | ers  | Free th | rows  |     | Rebou | nds |     |    |    |     |     |     |     |      |
|---------------------|----------|----|-----|--------|------|---------|------|---------|-------|-----|-------|-----|-----|----|----|-----|-----|-----|-----|------|
| Opponent            | Date     | gs | min | fg-fga | pct  | 3fg-fga | pct  | ft-fta  | pct   | off | def   | tot | avg | pf | а  | t/o | blk | stl | pts | avg  |
| CAMPBELL            | 11/10/17 | *  | 35  | 2-9    | .222 | 2-8     | .250 | 2-2     | 1.000 | 1   | 1     | 2   | 2.0 | 1  | 3  | 0   | 0   | 1   | 8   | 8.0  |
| FAIRLEIGH DICKINSON | 11/12/17 | *  | 25  | 0-7    | .000 | 0-6     | .000 | 0-0     | .000  | 1   | 1     | 2   | 2.0 | 3  | 1  | 2   | 0   | 2   | 0   | 4.0  |
| MONTANA             | 11/15/17 | *  | 32  | 4-7    | .571 | 4-7     | .571 | 0-2     | .000  | 0   | 5     | 5   | 3.0 | 1  | 3  | 1   | 0   | 0   | 12  | 6.7  |
| COLUMBIA            | 11/17/17 | *  | 39  | 10-18  | .556 | 5-11    | .455 | 1-2     | .500  | 0   | 1     | 1   | 2.5 | 1  | 1  | 1   | 0   | 3   | 26  | 11.5 |
| vs Pittsburgh       | 11/20/17 | *  | 26  | 5-10   | .500 | 3-8     | .375 | 0-0     | .000  | 0   | 3     | 3   | 2.6 | 1  | 2  | 1   | 0   | 0   | 13  | 11.8 |
| vs Texas A&M        | 11/21/17 | *  | 26  | 2-7    | .286 | 2-7     | .286 | 0-0     | .000  | 0   | 2     | 2   | 2.5 | 1  | 1  | 2   | 0   | 1   | 6   | 10.8 |
| ORAL ROBERTS        | 1124201  | *  | 22  | 2-7    | .286 | 2-7     | .286 | 0-0     | .000  | 0   | 0     | 0   | 2.1 | 2  | 0  | 0   | 0   | 1   | 6   | 10.1 |
| at NC State         | 11/29/17 | *  | 23  | 4-8    | .500 | 2-6     | .333 | 0-0     | .000  | 0   | 1     | 1   | 2.0 | 4  | 1  | 1   | 0   | 1   | 10  | 10.1 |
| at Iowa             | 12/02/17 | *  | 27  | 4-7    | .571 | 4-6     | .667 | 0-0     | .000  | 0   | 2     | 2   | 2.0 | 4  | 2  | 4   | 0   | 1   | 12  | 10.3 |
| WISCONSIN           | 12/4/17  | *  | 33  | 3-7    | .429 | 1-4     | .250 | 6-7     | .857  | 1   | 1     | 2   | 2.0 | 3  | 1  | 2   | 0   | 2   | 13  | 10.6 |
| GEORGE WASHINGTON   | 12/9/17  | *  | 32  | 4-12   | .333 | 4-11    | .364 | 0-0     | .000  | 0   | 1     | 1   | 1.9 | 3  | 0  | 4   | 0   | 1   | 12  | 10.7 |
| at George Mason     | 12/17/17 | *  | 37  | 3-8    | .375 | 3-8     | .375 | 0-0     | .000  | 1   | 2     | 3   | 2.0 | 3  | 3  | 2   | 0   | 0   | 9   | 10.6 |
| BINGHAMTON          | 12/19/17 | *  | 34  | 5-7    | .714 | 5-7     | .714 | 0-0     | .000  | 0   | 1     | 1   | 1.9 | 1  | 2  | 1   | 0   | 1   | 15  | 10.9 |
| RIDER               | 12/22/17 | *  | 35  | 6-12   | .500 | 6-11    | .545 | 0-0     | .000  | 1   | 1     | 2   | 1.9 | 0  | 0  | 3   | 0   | 0   | 18  | 11.4 |
| COPPIN STATE        | 12/30/17 | *  | 27  | 3-7    | .429 | 3-6     | .500 | 0-0     | .000  | 0   | 2     | 2   | 1.9 | 1  | 1  | 0   | 0   | 0   | 9   | 11.3 |
| at Maryland         | 01/02/18 | *  | 24  | 1-5    | .200 | 1-5     | .200 | 0-0     | .000  | 0   | 2     | 2   | 1.9 | 4  | 1  | 0   | 0   | 0   | 3   | 10.8 |
| NORTHWESTERN        | 1/5/18   | *  | 31  | 1-4    | .250 | 0-2     | .000 | 0-0     | .000  | 0   | 2     | 2   | 1.9 | 2  | 1  | 2   | 1   | 2   | 2   | 10.2 |
| at Indiana          | 01/09/18 | *  | 34  | 2-4    | .500 | 2-4     | .500 | 0-0     | .000  | 0   | 1     | 1   | 1.9 | 4  | 0  | 0   | 0   | 0   | 6   | 10.0 |
| NEBRASKA            | 1/12/18  | *  | 38  | 2-5    | .400 | 2-4     | .500 | 0-0     | .000  | 2   | 2     | 4   | 2.0 | 3  | 2  | 1   | 0   | 0   | 6   | 9.8  |
| MINNESOTA           | 1/15/18  | *  | 41  | 4-11   | .364 | 3-8     | .375 | 0-0     | .000  | 0   | 1     | 1   | 2.0 | 2  | 3  | 0   | 0   | 1   | 11  | 9.9  |
| at Northwestern     | 01/20/18 | *  | 39  | 7-13   | .538 | 6-11    | .545 | 2-2     | 1.000 | 0   | 3     | 3   | 2.0 | 1  | 1  | 0   | 1   | 0   | 22  | 10.4 |
| at Ohio State       | 01/25/18 | *  | 30  | 4-5    | .800 | 4-5     | .800 | 2-2     | 1.000 | 0   | 0     | 0   | 1.9 | 3  | 2  | 2   | 0   | 0   | 14  | 10.6 |
| RUTGERS             | 1/27/18  | *  | 37  | 2-9    | .222 | 2-7     | .286 | 0-0     | .000  | 0   | 4     | 4   | 2.0 | 0  | 2  | 2   | 0   | 0   | 6   | 10.4 |
| Totals              |          | 23 | 727 | 80-189 | .423 | 66-159  | .415 | 13-17   | .765  | 7   | 39    | 46  | 2.0 | 48 | 33 | 31  | 2   | 17  | 239 | 10.4 |

#### ► GARNER'S CAREER HIGHS

| , annuell o onneell mano  |
|---|
| Points Career   |
| Rebounds Career   |
| Assists Career  |
| Blocks<br>Career 1, 13x, last vs. Northwestern, 1/5/18<br>B1G Career . 1, 8x, last vs. Northwestern, 1/5/18   |
| Steals Career   |
| Minutes Career  |
| Field Goals - Made<br>Career 10, 2x, last vs. Columbia, 11/17/17<br>B1G Career                                |
| Field Goals - Attempted<br>Career20, vs. Colorado, 12/22/15<br>B1G Career18, 3x, last vs. Ohio State, 2/28/17 |
| 3-Point Field Goals - Made<br>Career  |
| 3-Point Field Goals - Attempted<br>Career14, vs. Ohio State, 2/28/17<br>B1G Career14, vs. Ohio State, 2/28/17 |
| Free Throws - Made<br>Career8, 2x, last vs. Colorado, 12/22/15<br>B1G Career7, vs. Northwestern, 3/3/16       |
| Free Throws - Attempted Career  |

|         |         |           | Tot      | Total 3-Point |         |      |         |      |     | Reboi | unds  |      |     |    |     |     |    |     | Sco  | ring |
|---------|---------|-----------|----------|---------------|---------|------|---------|------|-----|-------|-------|------|-----|----|-----|-----|----|-----|------|------|
| Season  | GP-GS   | Min/Avg   | FG-FGA   | Pct.          | FG-FGA  | Pct. | FT-FTA  | Pct. | Off | Def   | Total | Avg. | PF  | DQ | Α   | Т   | В  | S   | Pts. | Avg. |
| 2014-15 | 34-33   | 979/28.8  | 104-286  | .364          | 59-175  | .337 | 46-58   | .793 | 17  | 75    | 92    | 2.7  | 69  | 2  | 77  | 48  | 2  | 33  | 313  | 9.2  |
| 2015-16 | 32-32   | 1127/35.2 | 149-390  | .382          | 75-205  | .366 | 101-129 | .783 | 9   | 94    | 103   | 3.2  | 59  | 1  | 109 | 65  | 7  | 42  | 474  | 14.8 |
| 2016-17 | 33-29   | 1058/32.1 | 133-351  | .379          | 82-230  | .357 | 48-63   | .762 | 13  | 80    | 93    | 2.8  | 61  | 1  | 79  | 61  | 3  | 41  | 396  | 12.0 |
| 2017-18 | 23-23   | 727/31.6  | 80-189   | .423          | 66-159  | .415 | 13-17   | .765 | 7   | 39    | 46    | 2.0  | 48  | 0  | 33  | 31  | 2  | 17  | 239  | 10.4 |
| TOTAL   | 122-117 | 3891/31.9 | 466-1216 | .383          | 282-769 | .367 | 208-267 | .779 | 46  | 288   | 334   | 2.7  | 237 | 4  | 298 | 205 | 14 | 133 | 1422 | 11.7 |



# JOHN HARRAR

21

F • 6-9 • 243 FRESHMAN WALLINGFORD, PA (STRATH HAVEN)

#### AS A FRESHMAN (2017-18)

- Has seen action in 13 games overall this season with a career-best eight minutes vs.
   Coppin State. Had a rebound in Rutgers game (1/27)
- Made a field goal and free throw vs. Coppin State for three points.
- Played seven minutes against both Fairleigh Dickinson (11-12) and Oral Roberts (11-24). Had a productive three minutes in Iowa win and was on the court for two minutes against Wisconsin.
- Pulled down two rebounds vs. George Washington.
- Went 2-2 from the field against Golden Eagles (11-24) and tied career-best two rebounds
- Put back a teammate's missed shot against Fairleigh Dickinson for his first career points as a Nittany Lion. Finished with two offensive rebounds and a steal.
- Played one minute in the season opener vs. Campbell and had one personal foul.

|                     |          |    |     | Tota   |       |         | ters | Free th | rows |     | Rebou | nds |     |    |   |     |     |     |     |     |
|---------------------|----------|----|-----|--------|-------|---------|------|---------|------|-----|-------|-----|-----|----|---|-----|-----|-----|-----|-----|
| Opponent            | Date     | gs | min | fg-fga | pct   | 3fg-fga | pct  | ft-fta  | pct  | off | def   | tot | avg | pf | а | t/o | blk | stl | pts | avg |
| CAMPBELL            | 11/10/17 |    | 1   | 0-0    | .000  | 0-0     | .000 | 0-0     | .000 | 0   | 0     | 0   | 0.0 | 1  | 0 | 0   | 0   | 0   | 0   | 0.0 |
| FAIRLEIGH DICKINSON | 11/12/17 |    | 7   | 1-1    | 1.000 | 0-0     | .000 | 0-0     | .000 | 2   | 0     | 2   | 1.0 | 2  | 0 | 1   | 0   | 1   | 2   | 1.0 |
| vs Pittsburgh       | 11/20/17 |    | 5   | 2-3    | .667  | 0-0     | .000 | 0-1     | .000 | 1   | 0     | 1   | 1.0 | 0  | 0 | 0   | 0   | 0   | 4   | 2.0 |
| vs Texas A&M        | 11/21/17 |    | 2   | 0-0    | .000  | 0-0     | .000 | 0-0     | .000 | 0   | 0     | 0   | 0.8 | 1  | 0 | 1   | 0   | 0   | 0   | 1.5 |
| ORAL ROBERTS        | 1124201  |    | 7   | 2-2    | 1.000 | 0-0     | .000 | 0-0     | .000 | 1   | 1     | 2   | 1.0 | 0  | 0 | 0   | 0   | 0   | 4   | 2.0 |
| at Iowa             | 12/02/17 |    | 3   | 0-0    | .000  | 0-0     | .000 | 0-0     | .000 | 0   | 0     | 0   | 0.8 | 2  | 0 | 0   | 0   | 0   | 0   | 1.7 |
| WISCONSIN           | 12/4/17  |    | 2   | 0-0    | .000  | 0-0     | .000 | 0-0     | .000 | 0   | 0     | 0   | 0.7 | 0  | 0 | 0   | 0   | 0   | 0   | 1.4 |
| GEORGE WASHINGTON   | 12/9/17  |    | 3   | 0-1    | .000  | 0-0     | .000 | 0-1     | .000 | 1   | 1     | 2   | 0.9 | 0  | 0 | 0   | 0   | 0   | 0   | 1.3 |
| at George Mason     | 12/17/17 |    | 1   | 0-0    | .000  | 0-0     | .000 | 0-0     | .000 | 0   | 0     | 0   | 0.8 | 0  | 0 | 0   | 0   | 0   | 0   | 1.1 |
| RIDER               | 12/22/17 |    | 2   | 0-0    | .000  | 0-0     | .000 | 0-1     | .000 | 0   | 0     | 0   | 0.7 | 1  | 0 | 1   | 0   | 0   | 0   | 1.0 |
| COPPIN STATE        | 12/30/17 |    | 8   | 1-1    | 1.000 | 0-0     | .000 | 1-2     | .500 | 0   | 1     | 1   | 0.7 | 1  | 0 | 0   | 0   | 0   | 3   | 1.2 |
| at Maryland         | 01/02/18 |    | 2   | 0-0    | .000  | 0-0     | .000 | 0-0     | .000 | 0   | 0     | 0   | 0.7 | 1  | 0 | 0   | 0   | 0   | 0   | 1.1 |
| RUTGERS             | 1/27/18  |    | 2   | 0-0    | .000  | 0-0     | .000 | 0-0     | .000 | 0   | 1     | 1   | 0.7 | 0  | 0 | 0   | 0   | 0   | 0   | 1.0 |
| Totals              |          | 0  | 45  | 6-8    | .750  | 0-0     | .000 | 1-5     | .200 | 5   | 4     | 9   | 0.7 | 9  | 0 | 3   | 0   | 1   | 13  | 1.0 |

## **► HARRAR'S CAREER HIGHS** Career .....4, 2x, last vs. Oral Roberts, 11/24/17 Career ......... 2, 3x, last vs. George Washington, B1G ...... 1, vs. Rutgers, 1/27/18 Career ..... B1G ..... Career ......1, vs. Fairleigh Dickinson, 11/12/17 Career .....8, vs. Coppin State, 12/30/17 Field Goals - Made Career .....2, 2x, last vs. Oral Roberts, 11/24/17 Field Goals - Attempted Career ......3, vs. Pittsburgh, 11/20/17 3-Point Field Goals - Made Career ..... 3-Point Field Goals - Attempted Career ..... Free Throws - Made Career ......1, vs. Coppin State, 12/30/17 Free Throws - Attempted Career ......2, vs. Coppin State, 12/30/17 B1G .....

|         |       |         | Tot    | al   | 3-Po   | int  |        | Rebounds |     |     |       |      |    |    |   |   |   | Sco | ring |      |
|---------|-------|---------|--------|------|--------|------|--------|----------|-----|-----|-------|------|----|----|---|---|---|-----|------|------|
| Season  | GP-GS | Min/Avg | FG-FGA | Pct. | FG-FGA | Pct. | FT-FTA | Pct.     | Off | Def | Total | Avg. | PF | DQ | Α | Т | В | S   | Pts. | Avg. |
| 2017-18 | 13-0  | 45/3.5  | 6-8    | .750 | 0-0    | .000 | 1-5    | .200     | 5   | 4   | 9     | 0.7  | 9  | 0  | 0 | 3 | 0 | 1   | 13   | 1.0  |
| TOTAL   | 13-0  | 45/3.5  | 6-8    | .750 | 0-0    | .000 | 1-5    | .200     | 5   | 4   | 9     | 0.7  | 9  | 0  | 0 | 3 | 0 | 1   | 13   | 1.0  |



# GRANT HAZLE

22

F • 6-5 • 192 SOPHOMORE KINGWOOD, TEXAS (WESTBURY CHRISTIAN)

#### AS A SOPHOMORE (2017-18)

- Entered the game vs. Coppin State.
- Played two minutes against Oral Roberts.
- As a native of the Houston area, fittingly made the final basket in the One America Appeal Hurricane Relief exhibition game vs. Lafayette.

|              |          |        | Tota   | ıl   | 3-Point | ers  | Free th | rows |     | Rebou | nds |     |    |   |     |     |     |     |     |
|--------------|----------|--------|--------|------|---------|------|---------|------|-----|-------|-----|-----|----|---|-----|-----|-----|-----|-----|
| Opponent     | Date g   | gs min | fg-fga | pct  | 3fg-fga | pct  | ft-fta  | pct  | off | def   | tot | avg | pf | а | t/o | blk | stl | pts | avg |
| ORAL ROBERTS | 1124201  | 2      | 0-0    | .000 | 0-0     | .000 | 0-0     | .000 | 0   | 0     | 0   | 0.0 | 0  | 0 | 0   | 0   | 0   | 0   | 0.0 |
| COPPIN STATE | 12/30/17 | 1      | 0-0    | .000 | 0-0     | .000 | 0-0     | .000 | 0   | 0     | 0   | 0.0 | 0  | 0 | 0   | 0   | 0   | 0   | 0.0 |
| Totals       |          | 0 3    | 0-0    | .000 | 0-0     | .000 | 0-0     | .000 | 0   | 0     | 0   | 0.0 | 0  | 0 | 0   | 0   | 0   | 0   | 0.0 |

|         |       |         | Tot    | al   | 3-Po   | int  | Rebounds |      |     |     |       |      |    |    |   |   |   |   | Scor | ring |
|---------|-------|---------|--------|------|--------|------|----------|------|-----|-----|-------|------|----|----|---|---|---|---|------|------|
| Season  | GP-GS | Min/Avg | FG-FGA | Pct. | FG-FGA | Pct. | FT-FTA   | Pct. | Off | Def | Total | Avg. | PF | DQ | Α | T | В | S | Pts. | Avg. |
| 2016-17 | 5-0   | 2/0.4   | 1-2    | .500 | 0-0    | .000 | 0-0      | .000 | 0   | 0   | 0     | 0.0  | 0  | 0  | 0 | 0 | 0 | 0 | 2    | 0.4  |
| 2017-18 | 2-0   | 3/1.5   | 0-0    | .000 | 0-0    | .000 | 0-0      | .000 | 0   | 0   | 0     | 0.0  | 0  | 0  | 0 | 0 | 0 | 0 | 0    | 0.0  |
| TOTAL   | 7-0   | 5/0.7   | 1-2    | .500 | 0-0    | .000 | 0-0      | .000 | 0   | 0   | 0     | 0.0  | 0  | 0  | 0 | 0 | 0 | 0 | 2    | 0.3  |



# JULIAN MOORE

44

F • 6-10 • 248 GRADUATE STUDENT PHILADELPHIA, PA (GERMANTOWN ACADEMY)

#### AS A GRADUATE STUDENT (2017-18)

- Ranks 22nd on the NCAA Division I active career list for total games played with 125.
- Has played in 11 straight games with productive 12 minutes at both Ohio State and vs. Rutgers.
- Set career best for assists with three vs. Scarlet Knights.
- Had three rebounds vs. Wildcats in 14 minutes.
- Blocked three shots and had a rebound vs. Nebraska in six minutes of time.
- Had an assist, block and rebound in nine minutes at Indiana.
- First off the bench vs. Northwestern and played nine minutes. Had a dunk plus one for three points and pulled down a rebound.
- Played 11 minutes at Maryland and tallied an assist on Mike Watkin's dunk. Also had a rebound.
- Grabbed three rebounds and had two points (1-1 FG) in 10 minutes in Coppin State win.
- Tied career best with four blocks and had four points and a steal in 12 first-half minutes vs. Rider.
- Came off the bench for seven quality minutes vs. Binghamton. Picked up two rebounds.
- Contributed two points (2-2 FT) in George Washington win.
- Pulled down two rebounds, had a point and a blocked shot vs. Wisconsin.
- Played five minutes at N.C. State and had a key rebound in three minutes at lowa.
- Played 14 minutes vs. Pittsburgh (11-20) and went 2-2 from the field for four points. Collected four rebounds vs. Panthers as well.
- Inserted back into the starting lineup vs. Columbia and had three rebounds in nine minutes of action.
- Played nine vs. Montana and had three rebounds vs. Grizzlies.
- Earned a start in the season opener vs. Campbell and contributed eight points, six rebounds and had a block in 27 minutes.

|                     |          |    |     | Tota   | al    | 3-Point | ers  | Free th | rows  |     | Rebou | nds |     |    |   |     |     |     |     |     |
|---------------------|----------|----|-----|--------|-------|---------|------|---------|-------|-----|-------|-----|-----|----|---|-----|-----|-----|-----|-----|
| Opponent            | Date     | gs | min | fg-fga | pct   | 3fg-fga | pct  | ft-fta  | pct   | off | def   | tot | avg | pf | а | t/o | blk | stl | pts | avg |
| CAMPBELL            | 11/10/17 | *  | 27  | 2-5    | .400  | 0-0     | .000 | 4-6     | .667  | 4   | 2     | 6   | 6.0 | 1  | 0 | 1   | 1   | 0   | 8   | 8.0 |
| FAIRLEIGH DICKINSON | 11/12/17 |    | 2   | 0-0    | .000  | 0-0     | .000 | 0-0     | .000  | 0   | 0     | 0   | 3.0 | 2  | 0 | 0   | 0   | 0   | 0   | 4.0 |
| MONTANA             | 11/15/17 |    | 9   | 1-2    | .500  | 0-0     | .000 | 0-0     | .000  | 0   | 3     | 3   | 3.0 | 0  | 0 | 0   | 1   | 1   | 2   | 3.3 |
| COLUMBIA            | 11/17/17 | *  | 9   | 0-0    | .000  | 0-0     | .000 | 0-0     | .000  | 1   | 2     | 3   | 3.0 | 1  | 0 | 3   | 1   | 0   | 0   | 2.5 |
| vs Pittsburgh       | 11/20/17 |    | 14  | 2-2    | 1.000 | 0-0     | .000 | 0-0     | .000  | 2   | 2     | 4   | 3.2 | 1  | 0 | 2   | 0   | 0   | 4   | 2.8 |
| vs Texas A&M        | 11/21/17 |    | 6   | 1-2    | .500  | 0-0     | .000 | 0-0     | .000  | 0   | 0     | 0   | 2.7 | 0  | 0 | 0   | 0   | 0   | 2   | 2.7 |
| ORAL ROBERTS        | 1124201  |    | 13  | 1-3    | .333  | 0-0     | .000 | 0-0     | .000  | 0   | 0     | 0   | 2.3 | 1  | 1 | 0   | 1   | 1   | 2   | 2.6 |
| at NC State         | 11/29/17 |    | 5   | 0-0    | .000  | 0-0     | .000 | 0-0     | .000  | 1   | 1     | 2   | 2.3 | 0  | 0 | 1   | 1   | 0   | 0   | 2.3 |
| at Iowa             | 12/02/17 |    | 3   | 0-0    | .000  | 0-0     | .000 | 0-0     | .000  | 0   | 1     | 1   | 2.1 | 0  | 0 | 0   | 1   | 0   | 0   | 2.0 |
| WISCONSIN           | 12/4/17  |    | 5   | 0-1    | .000  | 0-0     | .000 | 1-2     | .500  | 2   | 0     | 2   | 2.1 | 0  | 0 | 0   | 1   | 0   | 1   | 1.9 |
| GEORGE WASHINGTON   | 12/9/17  |    | 6   | 0-1    | .000  | 0-0     | .000 | 2-2     | 1.000 | 0   | 0     | 0   | 1.9 | 2  | 0 | 0   | 0   | 0   | 2   | 1.9 |
| BINGHAMTON          | 12/19/17 |    | 7   | 0-0    | .000  | 0-0     | .000 | 0-0     | .000  | 0   | 2     | 2   | 1.9 | 0  | 0 | 0   | 0   | 0   | 0   | 1.8 |
| RIDER               | 12/22/17 |    | 12  | 2-4    | .500  | 0-0     | .000 | 0-0     | .000  | 0   | 0     | 0   | 1.8 | 0  | 0 | 0   | 4   | 1   | 4   | 1.9 |
| COPPIN STATE        | 12/30/17 |    | 10  | 1-1    | 1.000 | 0-0     | .000 | 0-1     | .000  | 1   | 2     | 3   | 1.9 | 1  | 0 | 0   | 0   | 0   | 2   | 1.9 |
| at Maryland         | 01/02/18 |    | 11  | 0-0    | .000  | 0-0     | .000 | 0-0     | .000  | 1   | 0     | 1   | 1.8 | 3  | 1 | 1   | 0   | 0   | 0   | 1.8 |
| NORTHWESTERN        | 1/5/18   |    | 9   | 1-1    | 1.000 | 0-0     | .000 | 1-1     | 1.000 | 1   | 0     | 1   | 1.8 | 1  | 0 | 0   | 0   | 0   | 3   | 1.9 |
| at Indiana          | 01/09/18 |    | 9   | 0-1    | .000  | 0-0     | .000 | 0-0     | .000  | 0   | 1     | 1   | 1.7 | 1  | 1 | 0   | 1   | 0   | 0   | 1.8 |
| NEBRASKA            | 1/12/18  |    | 6   | 0-1    | .000  | 0-0     | .000 | 0-0     | .000  | 0   | 1     | 1   | 1.7 | 0  | 0 | 0   | 3   | 0   | 0   | 1.7 |
| MINNESOTA           | 1/15/18  |    | 6   | 0-0    | .000  | 0-0     | .000 | 0-0     | .000  | 0   | 0     | 0   | 1.6 | 0  | 0 | 0   | 0   | 0   | 0   | 1.6 |
| at Northwestern     | 01/20/18 |    | 14  | 0-0    | .000  | 0-0     | .000 | 0-0     | .000  | 2   | 1     | 3   | 1.7 | 0  | 0 | 0   | 0   | 0   | 0   | 1.5 |
| at Ohio State       | 01/25/18 |    | 12  | 0-1    | .000  | 0-0     | .000 | 0-0     | .000  | 0   | 0     | 0   | 1.6 | 1  | 0 | 0   | 0   | 0   | 0   | 1.4 |
| RUTGERS             | 1/27/18  |    | 12  | 0-1    | .000  | 0-0     | .000 | 0-0     | .000  | 1   | 0     | 1   | 1.5 | 2  | 3 | 0   | 0   | 0   | 0   | 1.4 |
| Totals              |          | 2  | 207 | 11-26  | .423  | 0-0     | .000 | 8-12    | .667  | 16  | 18    | 34  | 1.5 | 17 | 6 | 8   | 15  | 3   | 30  | 1.4 |

## ► MOORE'S CAREER HIGHS

| Points Career   |
|---|
| Rebounds Career   |
| Assists Career3, vs. Rutgers, 1/27/18 B1G Career3, vs. Rutgers, 1/27/18 |
| Blocks Career4, vs. Kent State, 12/23/15                                |

| 4, vs. Kent State, 12/23/15<br>3, vs. Nebraska (ot), 1/12/18 |
|--|
|  |

| Career  | , |  |
|---------|---|--|
| Minutes |   |  |

| B1G Career3        | 34, vs. Wisconsin, 1/21/16 |
|--------------------|----------------------------|
| Field Goals - Made |                            |
| Career             | 7, vs. Radford, 11/20/15   |

.34, vs. Wisconsin, 1/21/16

| Big Career4, 3x,       | ias | at | indiana (c  | ot), 2/1/17 |
|------------------------|-----|----|-------------|-------------|
| Field Goals - Attempte | d   |    |             |             |
| · ·                    | 44  |    | D = 46 - 44 | 44100145    |

| B1G Career          |        | 7, a | t Illinois, | 1/31/ | 15 |
|---------------------|--------|------|-------------|-------|----|
| 3-Point Field Goals | - Made |      |             |       |    |
|                     |        |      |             |       |    |

| Career                          |
|---------------------------------|
| 3-Point Field Goals - Attempted |

| Career             |
|--------------------|
| Free Throws - Made |

| Tice Tillows - Made |           |            |            |
|---------------------|-----------|------------|------------|
| Career              | .6, vs.   | Canisius,  | 12/10/15   |
| B1G Career 5, 2x    | , last vs | s. Marylan | id, 2/7/17 |

| Free Throws - Atte | em | pte | d        |        |         |
|--------------------|----|-----|----------|--------|---------|
| Career             | 7, | VS. | Michigan | State, | 1/10/16 |
| P1C Coroor         | 7  | VC  | Michigan | State  | 1/10/16 |

| Season  | GP-GS  | Min/Avg   | Tot<br>FG-FGA | al<br>Pct. | 3-P<br>FG-FGA | oint<br>Pct. | FT-FTA | Pct.  | Off | Rebou<br>Def | unds<br>Total | Avg. | PF  | DQ | Α  | т  | В  | s  |     | ring<br>Avg. |
|---------|--------|-----------|---------------|------------|---------------|--------------|--------|-------|-----|--------------|---------------|------|-----|----|----|----|----|----|-----|--------------|
| 2013-14 | 7-0    | 68/9.7    | 2-6           | .333       | 0-0           | .000         | 4-4    | 1.000 | 1   | 10           | 11            | 1.6  | 12  | 1  | 1  | 0  | 3  | 2  | 8   | 1.1          |
| 2014-15 | 33-1   | 250/7.6   | 21-40         | .525       | 1-1           | 1.000        | 7-18   | .389  | 18  | 36           | 54            | 1.6  | 34  | 0  | 1  | 17 | 12 | 3  | 50  | 1.5          |
| 2015-16 | 31-12  | 480/15.5  | 41-92         | .446       | 0-2           | .000         | 37-55  | .673  | 30  | 72           | 102           | 3.3  | 53  | 0  | 7  | 19 | 17 | 8  | 119 | 3.8          |
| 2016-17 | 32-9   | 476/14.9  | 35-76         | .461       | 0-0           | .000         | 19-27  | .704  | 38  | 57           | 95            | 3.0  | 63  | 1  | 11 | 27 | 24 | 8  | 89  | 2.8          |
| 2017-18 | 22-2   | 207/9.4   | 11-26         | .423       | 0-0           | .000         | 8-12   | .667  | 16  | 18           | 34            | 1.5  | 17  | 0  | 6  | 8  | 15 | 3  | 30  | 1.4          |
| TOTAL   | 125-24 | 1481/11.8 | 110-240       | .458       | 1-3           | .333         | 75-116 | .647  | 103 | 193          | 296           | 2.4  | 179 | 2  | 26 | 71 | 71 | 24 | 296 | 2.4          |



## TAYLOR NUSSBAUM

20

G • 6-2 • 175 FRESHMAN SOUTH SALEM, N.Y. (CHESHIRE ACADEMY (Conn.))

#### AS A FRESHMAN (2017-18)

- Saw action in the Oral Roberts (11/24) and Coppin State games (12/30).
- · Walk-on member of the Nittany Lion basketball team who joined the squad this fall.

|              |          |        | Tota   |      | 3-Point | ers  | Free th | rows |     | Rebou | nds |     |    |   |     |     |     |     |     |
|--------------|----------|--------|--------|------|---------|------|---------|------|-----|-------|-----|-----|----|---|-----|-----|-----|-----|-----|
| Opponent     | Date     | gs min | fg-fga | pct  | 3fg-fga | pct  | ft-fta  | pct  | off | def   | tot | avg | pf | а | t/o | blk | stl | pts | avg |
| ORAL ROBERTS | 1124201  | 1      | 0-0    | .000 | 0-0     | .000 | 0-0     | .000 | 0   | 0     | 0   | 0.0 | 0  | 0 | 0   | 0   | 0   | 0   | 0.0 |
| COPPIN STATE | 12/30/17 | 1      | 0-0    | .000 | 0-0     | .000 | 0-0     | .000 | 0   | 0     | 0   | 0.0 | 0  | 0 | 0   | 0   | 0   | 0   | 0.0 |
| Totals       |          | 0 2    | 0-0    | .000 | 0-0     | .000 | 0-0     | .000 | 0   | 0     | 0   | 0.0 | 0  | 0 | 0   | 0   | 0   | 0   | 0.0 |

|         |       | Total 3-Point Rebounds |        |      |        |      |        |      |     |     |       |      |    |    |   |   |   |   | Scori  | ing  |
|---------|-------|------------------------|--------|------|--------|------|--------|------|-----|-----|-------|------|----|----|---|---|---|---|--------|------|
| Season  | GP-GS | Min/Avg                | FG-FGA | Pct. | FG-FGA | Pct. | FT-FTA | Pct. | Off | Def | Total | Avg. | PF | DQ | Α | Т | В | S | Pts. / | Avg. |
| 2017-18 | 2-0   | 2/1.0                  | 0-0    | .000 | 0-0    | .000 | 0-0    | .000 | 0   | 0   | 0     | 0.0  | 0  | 0  | 0 | 0 | 0 | 0 | 0      | 0.0  |
| TOTAL   | 2-0   | 2/1.0                  | 0-0    | .000 | 0-0    | .000 | 0-0    | .000 | 0   | 0   | 0     | 0.0  | 0  | 0  | 0 | 0 | 0 | 0 | 0      | 0.0  |





# SATCHEL PIERCE

F • 7-0 • 255 JUNIOR BARBERTON, OH (THE KISKI SCHOOL/ VIRGINIA TECH)

#### AS A JUNIOR (2017-18)

- Has played in 15 games this season, averaging 8.6 minutes per contest. Has scored in eight games.
- Snatched a rebound and had a block in overtime game vs. Minnesota.
- Had four rebounds and an assist in eight minutes of action vs. Coppin State.
- First off the bench at George Mason and had six minutes on the court. Scored two points and collected a rebound. Also had a steal.
- Had two points in 10 minutes on the court at N.C. State.
- Pulled down six rebounds in 14 minutes against Oral Roberts (11/24).
- Grabbed a key steal in game vs. No. 16 Texas A&M.
- Recorded third career double-figure scoring game with 11 points (2-5 FG) and career-best seven made free throws vs. Columbia (11/17) in 15 minutes.
- Had a Penn State-best five rebounds vs. Campbell.
- Sat out the 2016-17 season to satisfy NCAA transfer requirements.

|                     |          |    |     | Tota   | al    | 3-Point | ers  | Free thi | rows |     | Rebou | nds |     |    |   |     |     |     |     |     |
|---------------------|----------|----|-----|--------|-------|---------|------|----------|------|-----|-------|-----|-----|----|---|-----|-----|-----|-----|-----|
| Opponent            | Date     | gs | min | fg-fga | pct   | 3fg-fga | pct  | ft-fta   | pct  | off | def   | tot | avg | pf | а | t/o | blk | stl | pts | avg |
| CAMPBELL            | 11/10/17 |    | 11  | 0-0    | .000  | 0-0     | .000 | 4-6      | .667 | 1   | 4     | 5   | 5.0 | 1  | 0 | 0   | 0   | 0   | 4   | 4.0 |
| FAIRLEIGH DICKINSON | 11/12/17 |    | 11  | 0-4    | .000  | 0-0     | .000 | 0-1      | .000 | 2   | 1     | 3   | 4.0 | 3  | 0 | 3   | 0   | 0   | 0   | 2.0 |
| MONTANA             | 11/15/17 |    | 11  | 1-3    | .333  | 0-0     | .000 | 0-0      | .000 | 1   | 1     | 2   | 3.3 | 3  | 1 | 0   | 1   | 0   | 2   | 2.0 |
| COLUMBIA            | 11/17/17 |    | 15  | 2-5    | .400  | 0-1     | .000 | 7-8      | .875 | 1   | 2     | 3   | 3.3 | 2  | 0 | 2   | 0   | 0   | 11  | 4.3 |
| vs Pittsburgh       | 11/20/17 |    | 10  | 0-1    | .000  | 0-0     | .000 | 2-5      | .400 | 0   | 1     | 1   | 2.8 | 3  | 1 | 1   | 0   | 0   | 2   | 3.8 |
| vs Texas A&M        | 11/21/17 |    | 11  | 2-2    | 1.000 | 0-0     | .000 | 0-0      | .000 | 1   | 2     | 3   | 2.8 | 2  | 0 | 2   | 0   | 1   | 4   | 3.8 |
| ORAL ROBERTS        | 1124201  |    | 14  | 1-3    | .333  | 0-0     | .000 | 2-4      | .500 | 3   | 3     | 6   | 3.3 | 3  | 0 | 1   | 0   | 0   | 4   | 3.9 |
| at NC State         | 11/29/17 |    | 10  | 1-2    | .500  | 0-0     | .000 | 0-0      | .000 | 0   | 0     | 0   | 2.9 | 2  | 0 | 0   | 0   | 0   | 2   | 3.6 |
| at Iowa             | 12/02/17 |    | 5   | 0-1    | .000  | 0-0     | .000 | 0-0      | .000 | 1   | 1     | 2   | 2.8 | 3  | 0 | 1   | 0   | 0   | 0   | 3.2 |
| at George Mason     | 12/17/17 |    | 6   | 1-2    | .500  | 0-0     | .000 | 0-0      | .000 | 1   | 0     | 1   | 2.6 | 3  | 0 | 3   | 0   | 1   | 2   | 3.1 |
| BINGHAMTON          | 12/19/17 |    | 2   | 0-0    | .000  | 0-0     | .000 | 0-2      | .000 | 1   | 0     | 1   | 2.5 | 0  | 0 | 1   | 0   | 0   | 0   | 2.8 |
| RIDER               | 12/22/17 |    | 3   | 0-0    | .000  | 0-0     | .000 | 0-0      | .000 | 0   | 0     | 0   | 2.3 | 1  | 0 | 2   | 0   | 0   | 0   | 2.6 |
| COPPIN STATE        | 12/30/17 |    | 8   | 0-1    | .000  | 0-0     | .000 | 0-0      | .000 | 2   | 2     | 4   | 2.4 | 0  | 1 | 1   | 0   | 0   | 0   | 2.4 |
| at Indiana          | 01/09/18 |    | 8   | 0-0    | .000  | 0-0     | .000 | 0-0      | .000 | 0   | 1     | 1   | 2.3 | 1  | 0 | 0   | 0   | 0   | 0   | 2.2 |
| MINNESOTA           | 1/15/18  |    | 4   | 0-1    | .000  | 0-0     | .000 | 0-0      | .000 | 0   | 1     | 1   | 2.2 | 0  | 0 | 0   | 1   | 0   | 0   | 2.1 |
| Totals              |          | 0  | 129 | 8-25   | .320  | 0-1     | .000 | 15-26    | .577 | 14  | 19    | 33  | 2.2 | 27 | 3 | 17  | 2   | 2   | 31  | 2.1 |

| Penn State11, vs. Colu<br>B1G   | mbiá, 11/17/17<br> |
|---|--------------------|
| Rebounds Career   | berts, 11/24/17    |
| Assists Career  | State, 12/30/17    |
| Blocks Career 2, 7x, last vs. Alabama Sta Penn State  | ntana 11/15/17     |
| Steals Career 1, 10x, last at George M Penn State . 1, 2x, last at George Ma B1G              | son, 121/17/17     |
| Minutes Career31 vs. Dr Penn State15, vs. Colu B1G8, at                                       | mbia, 11/17/17     |
| Field Goals - Made<br>Career5, 2x, last vs. Miami (<br>Penn State2, 2x, last vs. Texas<br>B1G |                    |
| Field Goals - Attempted Career  | mbia, 11/17/17     |
| 3-Point Field Goals - Made<br>CareerB1G   |                    |
| 3-Point Field Goals - Attempted   |                    |
| Career  | mbia, 11/17/17     |

Career ......8, vs. Columbia, 11/17/17

Free Throws - Made

Free Throws - Attempted

**▶ PIERCE'S CAREER HIGHS** 

Career ...... 13, vs. Miami (Fla.) 3/7/2015

|          |       |          | TOT    | ΓAL  | 3-PO   | INT  | REBOUNDS |      |     |     |     |     |     |    |    |    |     |     |     |     |
|----------|-------|----------|--------|------|--------|------|----------|------|-----|-----|-----|-----|-----|----|----|----|-----|-----|-----|-----|
| YEAR     | GP-GS | MIN/AVG  | FG-FGA | PCT  | FG-FGA | PCT  | FT-FTA   | PCT  | OFF | DEF | TOT | AVG | PF  | FO | Α  | TO | BLK | STL | PTS | AVG |
| 2014-15* | 31-7  | 428/13.8 | 39-81  | .481 | 0-0    | .000 | 21-33    | .636 | 35  | 39  | 74  | 2.4 | 84  | 4  | 14 | 39 | 23  | 6   | 99  | 3.2 |
| 2015-16* | 20-0  | 124/6.2  | 12-19  | .632 | 0-0    | .000 | 8-10     | .800 | 9   | 17  | 26  | 1.3 | 28  | 0  | 6  | 10 | 4   | 3   | 32  | 1.6 |
| 2017-18  | 15-0  | 129/8.6  | 8-25   | .320 | 0-1    | .000 | 15-26    | .577 | 14  | 19  | 33  | 2.2 | 27  | 0  | 3  | 17 | 2   | 2   | 31  | 2.1 |
| TOTAL    | 66-7  | 681/10.3 | 59-125 | .472 | 0-1    | .000 | 44-69    | .638 | 58  | 75  | 133 | 2.0 | 140 | 4  | 23 | 66 | 29  | 11  | 162 | 2.5 |

\*at Virginia Tech



# JOSH REAVES

23

G • 6-4 • 210 JUNIOR FAIRFAX, VA (OAK HILL ACADEMY)

#### AS A JUNIOR (2017-18)

- Leads the Big Ten for total steals (42) and steals per game average (2.33). Ranks 43rd nationally in total steals and 16th in steals per game.
- Second on the team overall with 62 assists and ranks 19th nationally in assist to turnover ratio at 3.10.
- Ranks 17th among active career leaders in NCAA D-I for career steals average at 1.86 per game.
- Second-best field goal percentage by a current Nittany Lion at 53.7 (min 50 attempted).
- Scored 15 points off the bench on 6-8 shooting with four steals and four rebounds on his stat line vs. Rutgers.
- Contributed 10 points off the bench and had three rebounds and an assist at Ohio State.
- · Returned to action at Ohio State (4 games missed: Indiana, Nebraska, Minnesota and Northwestern (1/20).
- · Connected on three 3-pointers for nine points and had six assists (no turnovers) with four rebounds at Maryland.
- · Scored 12 points vs. Coppin State with two of his four field goals from beyond the arc.
- · Tied his career-best in steals AGAIN with five vs. Coppin State.
- Recorded first career double-double with a career-best 13 rebounds and 10 points vs. Rider. Had a career-best eight assists and tied his career mark with five steals against Broncs.
- Made five or more field goals in three-straight games (5-GW, 5-at George Mason and 6-vs. Binghamton).
- Connected on six baskets off nine attempts, including two 3-pointers for 15 points vs. Binghamton. Led the team with four assists and picked up two steals.
- · Scored 13 points and had a game-high four assists in front of friends and family at George Mason.
- · One of five Nittany Lions to score in double figures vs. George Washington with 11, nine points in the first half.
- · Assist leader against Wisconsin and had seven points and four blocks against the Badgers.
- In a minute (4:05 mark in the second half) vs. Wisconsin, Reaves made two free throws, blocked two shots, grabbed an offensive rebound on the other end and dunked the ball to bring Penn State within six points.
- Contributed eight points and three assists on the offensive end at lowa and was a force on the defensive end.
   Had two critical steals vs. Hawkeyes.
- · Scored nine points at N.C. State with a game-high five assists.
- Returned to starting lineup vs. Pittsburgh and had 10 points, for his fourth-straight double-figure game, including two 3-pointers, five rebounds and three steals.
- Missed the Columbia game with an ankle injury.
- Had double figures in points with 12 against Montana.
- One of five Nittany Lions to score in double figures against Fairleigh Dickinson with 17. Pulled down a game-high nine rebounds and had four assists and four steals
- Scored 15 points in the opener against Campbell with eight rebounds and three steals. Made career-best seven free throws on eight trips to the line.

|                     |          |    |     | Total  |      | 3-Poin  | ters  | Free th | rows  |     | Reboui | nds |     |    |    |     |     |     |     |      |
|---------------------|----------|----|-----|--------|------|---------|-------|---------|-------|-----|--------|-----|-----|----|----|-----|-----|-----|-----|------|
| Opponent            | Date     | gs | min | fg-fga | pct  | 3fg-fga | pct   | ft-fta  | pct   | off | def    | tot | avg | pf | а  | t/o | blk | stl | pts | avg  |
| CAMPBELL            | 11/10/17 | *  | 31  | 4-11   | .364 | 0-3     | .000  | 7-8     | .875  | 3   | 5      | 8   | 8.0 | 2  | 1  | 4   | 1   | 3   | 15  | 15.0 |
| FAIRLEIGH DICKINSON | 11/12/17 | *  | 30  | 7-10   | .700 | 2-3     | .667  | 1-2     | .500  | 3   | 6      | 9   | 8.5 | 4  | 4  | 3   | 1   | 4   | 17  | 16.0 |
| MONTANA             | 11/15/17 | *  | 33  | 4-6    | .667 | 0-2     | .000  | 4-8     | .500  | 0   | 2      | 2   | 6.3 | 2  | 1  | 0   | 1   | 0   | 12  | 14.7 |
| vs Pittsburgh       | 11/20/17 | *  | 21  | 4-8    | .500 | 2-4     | .500  | 0-0     | .000  | 2   | 3      | 5   | 6.0 | 1  | 0  | 2   | 0   | 3   | 10  | 13.5 |
| vs Texas A&M        | 11/21/17 | *  | 32  | 2-5    | .400 | 1-4     | .250  | 2-2     | 1.000 | 1   | 1      | 2   | 5.2 | 5  | 4  | 0   | 1   | 4   | 7   | 12.2 |
| ORAL ROBERTS        | 1124201  | *  | 21  | 4-6    | .667 | 2-4     | .500  | 0-0     | .000  | 0   | 2      | 2   | 4.7 | 1  | 3  | 0   | 1   | 4   | 10  | 11.8 |
| at NC State         | 11/29/17 | *  | 27  | 4-6    | .667 | 1-1     | 1.000 | 0-0     | .000  | 3   | 2      | 5   | 4.7 | 5  | 5  | 0   | 1   | 1   | 9   | 11.4 |
| at lowa             | 12/02/17 | *  | 31  | 3-9    | .333 | 2-5     | .400  | 0-0     | .000  | 1   | 2      | 3   | 4.5 | 4  | 3  | 0   | 1   | 2   | 8   | 11.0 |
| WISCONSIN           | 12/4/17  | *  | 35  | 2-5    | .400 | 1-3     | .333  | 2-2     | 1.000 | 1   | 2      | 3   | 4.3 | 4  | 5  | 0   | 4   | 0   | 7   | 10.6 |
| GEORGE WASHINGTON   | 12/9/17  | *  | 28  | 5-7    | .714 | 0-0     | .000  | 1-3     | .333  | 2   | 1      | 3   | 4.2 | 4  | 3  | 1   | 0   | 3   | 11  | 10.6 |
| at George Mason     | 12/17/17 | *  | 31  | 5-10   | .500 | 2-4     | .500  | 1-1     | 1.000 | 1   | 1      | 2   | 4.0 | 4  | 4  | 0   | 0   | 1   | 13  | 10.8 |
| BINGHAMTON          | 12/19/17 | *  | 29  | 6-9    | .667 | 2-3     | .667  | 1-2     | .500  | 1   | 1      | 2   | 3.8 | 2  | 4  | 3   | 1   | 2   | 15  | 11.2 |
| RIDER               | 12/22/17 | *  | 36  | 3-8    | .375 | 0-3     | .000  | 4-4     | 1.000 | 4   | 9      | 13  | 4.5 | 3  | 8  | 1   | 1   | 5   | 10  | 11.1 |
| COPPIN STATE        | 12/30/17 | *  | 26  | 4-9    | .444 | 2-4     | .500  | 2-2     | 1.000 | 2   | 2      | 4   | 4.5 | 0  | 7  | 1   | 0   | 5   | 12  | 11.1 |
| at Maryland         | 01/02/18 | *  | 37  | 3-7    | .429 | 3-5     | .600  | 0-0     | .000  | 3   | 1      | 4   | 4.5 | 3  | 6  | 0   | 0   | 0   | 9   | 11.0 |
| NORTHWESTERN        | 1/5/18   | *  | 24  | 3-5    | .600 | 1-1     | 1.000 | 0-1     | .000  | 2   | 4      | 6   | 4.6 | 3  | 1  | 2   | 2   | 1   | 7   | 10.8 |
| at Ohio State       | 01/25/18 |    | 31  | 4-7    | .571 | 0-1     | .000  | 2-2     | 1.000 | 2   | 1      | 3   | 4.5 | 3  | 1  | 2   | 0   | 0   | 10  | 10.7 |
| RUTGERS             | 1/27/18  |    | 30  | 6-8    | .750 | 1-2     | .500  | 2-2     | 1.000 | 1   | 3      | 4   | 4.4 | 3  | 2  | 1   | 1   | 4   | 15  | 10.9 |
| Totals              |          | 16 | 533 | 73-136 | .537 | 22-52   | .423  | 29-39   | .744  | 32  | 48     | 80  | 4.4 | 53 | 62 | 20  | 16  | 42  | 197 | 10.9 |

#### ► REAVES' CAREER HIGHS

**Points** 

| Career25, at Iowa, 3/5/17<br>B1G Career25, at Iowa, 3/5/17  |
|---|
| Rebounds<br>Career13, vs. Rider, 12/22/17<br>B1G Career8, vs. Minnesota, 1/14/17  |
| Assists<br>Career8, vs. Rider, 12/22/17<br>B1G Career6, vs. Michigan State, 1/7/17  |
| Blocks<br>Career4 vs. Wisconsin, 12/4/17<br>B1G Career4 vs. Wisconsin, 12/4/17  |
| Steals<br>Career 5, 5x, last vs. Coppin State, 12/30/17<br>B1G Career 5, 2x, last vs. Purdue, 2/21/17                       |
| Minutes<br>Career37, 2x, last vs. Northwestern, 12/27/16<br>B1G Career37, vs. Northwestern, 12/27/16                        |
| Field Goals - Made<br>Career10, at Iowa, 3/5/17<br>B1G Career10, at Iowa, 3/5/17  |
| Field Goals - Attempted<br>Career 16, vs. Northwestern, 12/27/16<br>B1G Career 16, vs. Northwestern, 12/27/16               |
| 3-Point Field Goals - Made<br>Career4, at Purdue, 1/21/17<br>B1G Career4, at Purdue, 1/21/17                                |
| 3-Point Field Goals - Attempted<br>Career6, 2x, last vs. at Purdue, 1/21/17<br>B1G Career6, 2x, last vs. at Purdue, 1/21/17 |
| Free Throws - Made<br>Career7, vs. Campbell, 11/10/17<br>B1G Career5, 2x, last vs. Minnesota, 1/14/17                       |
| Free Throws - Attempted Career8, 3x, last vs. Montana, 11/15/17 B1G Career8, at Minnesota, 1/14/17                          |
|   |

|         |       |           | Tot     | al   | 3-Po   | int  |        |      |     | Rebou | ınds  |      |     |    |     |     |    |     | Sco  | oring |
|---------|-------|-----------|---------|------|--------|------|--------|------|-----|-------|-------|------|-----|----|-----|-----|----|-----|------|-------|
| Season  | GP-GS | Min/Avg   | FG-FGA  | Pct. | FG-FGA | Pct. | FT-FTA | Pct. | Off | Def   | Total | Avg. | PF  | DQ | Α   | Т   | В  | S   | Pts. | Avg.  |
| 2015-16 | 26-20 | 620/23.8  | 66-176  | .375 | 3-39   | .077 | 31-41  | .756 | 34  | 62    | 96    | 3.7  | 68  | 2  | 50  | 36  | 23 | 36  | 166  | 6.4   |
| 2016-17 | 28-23 | 759/27.1  | 81-181  | .448 | 19-59  | .322 | 34-48  | .708 | 37  | 75    | 112   | 4.0  | 84  | 3  | 59  | 54  | 21 | 60  | 215  | 7.7   |
| 2017-18 | 18-16 | 533/29.6  | 73-136  | .537 | 22-52  | .423 | 29-39  | .744 | 32  | 48    | 80    | 4.4  | 53  | 2  | 62  | 20  | 16 | 42  | 197  | 10.9  |
| TOTAL   | 72-59 | 1912/26.6 | 220-493 | .446 | 44-150 | .293 | 94-128 | .734 | 103 | 185   | 288   | 4.0  | 205 | 7  | 171 | 110 | 60 | 138 | 578  | 8.0   |



# LAMAR STEVENS



F • 6-7 • 218 SOPHOMORE PHILADELPHIA, PA (ROMAN CATHOLIC)

#### **AS A SOPHOMORE (2017-18)**

- · Second overall on team in scoring (15.1), rebounding (6.4) and blocks (22).
- Has the longest streak of games started among current members of Nittany Lion roster with 56 (23 in 2017-18 and 33 in 2016-17).
- · Longest streak of double-figure scoring games in 2017-18 was 12 ending with 15 points at Ohio State.
- Scored 12 points vs. Minnesota, 11 coming in first half. Also had seven rebounds.
- · Had three-straight games of 20+ points with game-high 26-point outing vs. Nebraska and added 7 boards.
- Registered first back-to-back 20-plus-point games of his career with 20 at Indiana after scoring 30 vs. Northwestern. Tallied 16 points in 17 minutes in first half vs. Hoosiers with two three-pointers.
- Went 14-19 (1-3 3FG) from the field vs. Wildcats for career-best 30 points and broke the Bryce Jordan Center men's single-game field goal record. Had 14 points in his first 10 minutes of action. Became the 45th Nittany Lion to record 30 or more points in a game.
- · Had second career double-double with 10 points and 11 rebounds vs. Rider and career-best six assists.
- · Led all five starters in double figures with 16 points vs. Binghamton and pulled down eight boards.
- Recorded first career double-double with a game-high 23 points and career-best 12 rebounds at George Mason. It was the ninth time in his career and fourth time in 2017-18 that he eclipsed the 20-point mark.
- In a first-half stretch against Patriots, scored nine points to contribute to a 21-4 Penn State run.
- · Had six rebounds, four points and three assists vs. Wisconsin.
- · Leading scorer with 22 points at lowa despite sitting for significant minutes with three fouls in second half.
- Perfect 2-2 from beyond the arc and had 12 points in the first half vs. Hawkeyes. Finished with 22, his eighth career game with 20 or more points.
- Went a perfect 6-6 from the line vs. Hawkeyes, including 2-2 with four seconds remaining in game.
- Scored all 13 of his points against N.C. State in the second half and collected six of his eight rebounds (one shy
  of his career best) in the second period.
- Tied his career best for points in a regulation game with 25 vs. No. 16 Texas A&M.
- · Had team-high eight rebounds vs. Pittsburgh and had two steals vs. Panthers.
- Joined teammate Tony Carr on the Legends Classic All-Tournament Team after averaging 17.5 points per game in the two games at the Barclays Center.
- Led Penn State in scoring and rebounding as well as steals vs. Montana.
- Had a skein of five-straight double-figure scoring games, with 25 points (8-14 FG), including 8 free throws, against Montana. Added two blocks to his stat line vs. Grizzlies.

Total 3-Pointers Free throws Rebounds

|                     |          |    |     | TULAI   |      | 3-FUIII | 1161.5 | riee tii | IIUWS |     | Rebuu | IIIUS | - 1 |    |    |     |     |     |     |      |
|---------------------|----------|----|-----|---------|------|---------|--------|----------|-------|-----|-------|-------|-----|----|----|-----|-----|-----|-----|------|
| Opponent            | Date     | gs | min | fg-fga  | pct  | 3fg-fga | pct    | ft-fta   | pct   | off | def   | tot   | avg | pf | а  | t/o | blk | stl | pts | avg  |
| CAMPBELL            | 11/10/17 | *  | 28  | 2-7     | .286 | 1-2     | .500   | 3-4      | .750  | 1   | 5     | 6     | 6.0 | 5  | 0  | 6   | 2   | 0   | 8   | 8.0  |
| FAIRLEIGH DICKINSON | 11/12/17 | *  | 33  | 5-11    | .455 | 0-1     | .000   | 2-2      | 1.000 | 1   | 6     | 7     | 6.5 | 0  | 4  | 3   | 1   | 2   | 12  | 10.0 |
| MONTANA             | 11/15/17 | *  | 38  | 8-14    | .571 | 1-2     | .500   | 8-9      | .889  | 1   | 6     | 7     | 6.7 | 2  | 2  | 5   | 2   | 2   | 25  | 15.0 |
| COLUMBIA            | 11/17/17 | *  | 28  | 6-14    | .429 | 2-5     | .400   | 0-2      | .000  | 4   | 2     | 6     | 6.5 | 3  | 2  | 2   | 0   | 1   | 14  | 14.8 |
| vs Pittsburgh       | 11/20/17 | *  | 26  | 4-11    | .364 | 0-4     | .000   | 2-2      | 1.000 | 1   | 7     | 8     | 6.8 | 1  | 2  | 1   | 2   | 0   | 10  | 13.8 |
| vs Texas A&M        | 11/21/17 | *  | 36  | 8-16    | .500 | 0-3     | .000   | 9-11     | .818  | 3   | 4     | 7     | 6.8 | 3  | 5  | 1   | 2   | 1   | 25  | 15.7 |
| ORAL ROBERTS        | 1124201  | *  | 23  | 2-6     | .333 | 0-0     | .000   | 4-5      | .800  | 1   | 5     | 6     | 6.7 | 0  | 1  | 2   | 1   | 1   | 8   | 14.6 |
| at NC State         | 11/29/17 | *  | 30  | 4-12    | .333 | 0-0     | .000   | 5-7      | .714  | 4   | 4     | 8     | 6.9 | 4  | 1  | 4   | 1   | 0   | 13  | 14.4 |
| at Iowa             | 12/02/17 | *  | 28  | 7-15    | .467 | 2-4     | .500   | 6-6      | 1.000 | 2   | 3     | 5     | 6.7 | 3  | 0  | 1   | 2   | 2   | 22  | 15.2 |
| WISCONSIN           | 12/4/17  | *  | 29  | 1-7     | .143 | 0-3     | .000   | 2-2      | 1.000 | 2   | 4     | 6     | 6.6 | 2  | 3  | 2   | 0   | 0   | 4   | 14.1 |
| GEORGE WASHINGTON   | 12/9/17  | *  | 31  | 5-10    | .500 | 0-0     | .000   | 0-2      | .000  | 1   | 4     | 5     | 6.5 | 2  | 3  | 2   | 0   | 0   | 10  | 13.7 |
| at George Mason     | 12/17/17 | *  | 34  | 9-18    | .500 | 1-3     | .333   | 4-6      | .667  | 2   | 10    | 12    | 6.9 | 3  | 2  | 1   | 2   | 1   | 23  | 14.5 |
| BINGHAMTON          | 12/19/17 | *  | 36  | 6-14    | .429 | 0-1     | .000   | 4-6      | .667  | 2   | 6     | 8     | 7.0 | 3  | 1  | 3   | 0   | 1   | 16  | 14.6 |
| RIDER               | 12/22/17 | *  | 30  | 5-15    | .333 | 0-1     | .000   | 0-2      | .000  | 4   | 7     | 11    | 7.3 | 4  | 6  | 1   | 1   | 0   | 10  | 14.3 |
| COPPIN STATE        | 12/30/17 | *  | 19  | 4-11    | .364 | 1-4     | .250   | 2-2      | 1.000 | 1   | 4     | 5     | 7.1 | 1  | 2  | 0   | 0   | 1   | 11  | 14.1 |
| at Maryland         | 01/02/18 | *  | 24  | 7-13    | .538 | 1-4     | .250   | 0-0      | .000  | 0   | 2     | 2     | 6.8 | 5  | 1  | 0   | 1   | 0   | 15  | 14.1 |
| NORTHWESTERN        | 1/5/18   | *  | 37  | 14-19   | .737 | 1-3     | .333   | 1-3      | .333  | 2   | 3     | 5     | 6.7 | 1  | 2  | 4   | 0   | 1   | 30  | 15.1 |
| at Indiana          | 01/09/18 | *  | 36  | 9-15    | .600 | 2-3     | .667   | 0-3      | .000  | 0   | 7     | 7     | 6.7 | 3  | 1  | 2   | 1   | 1   | 20  | 15.3 |
| NEBRASKA            | 1/12/18  | *  | 40  | 10-18   | .556 | 2-3     | .667   | 4-5      | .800  | 1   | 6     | 7     | 6.7 | 3  | 2  | 4   | 0   | 0   | 26  | 15.9 |
| MINNESOTA           | 1/15/18  | *  | 40  | 4-12    | .333 | 1-4     | .250   | 3-4      | .750  | 3   | 4     | 7     | 6.8 | 4  | 1  | 1   | 2   | 1   | 12  | 15.7 |
| at Northwestern     | 01/20/18 | *  | 38  | 6-11    | .545 | 1-3     | .333   | 0-0      | .000  | 0   | 2     | 2     | 6.5 | 2  | 1  | 1   | 0   | 0   | 13  | 15.6 |
| at Ohio State       | 01/25/18 | *  | 35  | 4-10    | .400 | 1-1     | 1.000  | 6-9      | .667  | 1   | 5     | 6     | 6.5 | 1  | 1  | 2   | 1   | 1   | 15  | 15.5 |
| RUTGERS             | 1/27/18  | *  | 24  | 3-8     | .375 | 0-2     | .000   | 0-1      | .000  | 0   | 4     | 4     | 6.4 | 3  | 0  | 3   | 1   | 0   | 6   | 15.1 |
| Totals              |          | 23 | 723 | 133-287 | .463 | 17-56   | .304   | 65-93    | .699  | 37  | 110   | 147   | 6.4 | 58 | 43 | 51  | 22  | 16  | 348 | 15.1 |
|                     |          |    |     |         |      |         |        |          |       |     |       |       |     |    |    |     |     |     |     |      |

|                       | P STEVENS GAREER HIGHS   |
|-----------------------|--|
| 8                     | Points  Career   |
| ı <b>-</b>            | Rebounds Career  |
| er<br>y               | Assists Career   |
| I-                    | Blocks Career 3, vs. Duke, 11/19/16 B1G Career 2, 4x, vs. Minnesota (ot), 1/15/18  |
| h                     | Steals Career3, 2x, last vs. Ohio State, 2/28/17 B1G Career3, 2x, last vs. Ohio State, 2/28/17                                   |
| у                     | Minutes Career   |
| е                     | Field Goals - Made<br>Career   |
| s,<br><u>a</u><br>0   | Field Goals - Attempted Career   |
| 0<br>0<br>8<br>8      | 3-Point Field Goals - Made<br>Career 2, 5x, last vs. Nebraska (ot), 1/12/18<br>B1G Career 2, 5x, last vs. Nebraska (ot), 1/12/18 |
| 7<br>6<br>4<br>2<br>1 | 3-Point Field Goals - Attempted Career   |
| 5<br>6<br>3           | Free Throws - Made Career  |
| 1<br>1<br>1<br>3      | Free Throws - Attempted Career   |

▶ STEVENS' CAREER HIGHS

|         |       |           | Tot     | al   | 3-Po   | int  |         |      |     | Rebou | ınds  |      |     |    |    |     |    |    | Scoring   |
|---------|-------|-----------|---------|------|--------|------|---------|------|-----|-------|-------|------|-----|----|----|-----|----|----|-----------|
| Season  | GP-GS | Min/Avg_  | FG-FGA  | Pct. | FG-FGA | Pct. | FT-FTA  | Pct. | Off | Def   | Total | Avg. | PF  | DQ | Α  | Т   | В  | S  | Pts. Avg. |
| 2016-17 | 33-33 | 918/27.8  | 148-345 | .429 | 11-32  | .344 | 112-146 | .767 | 54  | 129   | 183   | 5.5  | 90  | 3  | 55 | 74  | 21 | 27 | 419 12.7  |
| 2017-18 | 23-23 | 723/31.4  | 133-287 | .463 | 17-56  | .304 | 65-93   | .699 | 37  | 110   | 147   | 6.4  | 58  | 2  | 43 | 51  | 22 | 16 | 348 15.1  |
| TOTAL   | 56-56 | 1641/29.3 | 281-632 | .445 | 28-88  | .318 | 177-239 | .741 | 91  | 239   | 330   | 5.9  | 148 | 5  | 98 | 125 | 43 | 43 | 767 13.7  |



# WATKINS

F • 6-9 • 254 REDSHIRT SOPHOMORE PHILADELPHIA. PA (THE PHELPS SCHOOL)

**► WATKINS' CAREER HIGHS** 

#### AS A REDSHIRT SOPHOMORE (2017-18)

- Averaging 14.4 points and 13.0 rebounds in eight games in January with an 70.3% FG percentage (45-64). Had 10th double-double of season and 18th of his career with 15 points and career-high 19 rebounds vs. Rutgers.
- Had eight points and game-high eight rebounds at Northwestern, but streak of 12-straight double-figure scoring and five consecutive double-double games ended.
  Season field goal percentage of 68.2 (118-173) is fourth nationally, also fourth on NCAA D-1 active career list at 63.1.
- Rebounding leader for the Nittany Lions at 10.1 per game (No. 18 nationally) and ranks eightth on the NCAA D-1 active career list at 8.9 per game.
- Ranks 12th nationally with 63 total blocked shots and is No. 9 with 2.86 per game. Third on Penn State's career list for blocked shots with 153.
- Ranks fifth on NCAA D-I active career list (2.78 per game) blocked shot average and 21st in total blocked shots (153).
- The first Nittany Lion to have five consecutive double-doubles against Big Ten foes since John Amaechi in 1994-95.
- Penn State career leader in field goal percentage at 63.1 (246-390).
- Recorded fifth-straight double-double, ninth of season and 17th of career with 20 points and 11 boards vs. Minnesota.
- Scored 20 points and collected 15 rebounds vs. Nebraska in OT win, 12 points coming in second half.
- Had 10 points (all second half) and game-best 12 rebounds at Indiana.
- Collected game-best and tied career-best rebounding mark with 17 in a double-double vs. Northwestern with 18 points. Added four blocks and two steals to his stat line.
- Recorded double-double with a team-leading 17 points and career-best 17 rebounds at Maryland. Went 8-11 from the field and had two blocks, an assist and steal vs. Terps.
- Penn State's male student-athlete of the week (Jan. 2) for 17-point/17-rebound performance at Maryland.
- · Had three field goals and went 5-5 from the free throw line vs. Coppin State. Also had six rebounds, two assists and three steals in the win.
- Registered his third-straight double-double with a 12-point, 11-rebound combination vs. Binghamton.
- Had a double-double with Lamar Stevens at George Mason with Watkins' 14 points and 12 rebounds.
- Followed up a 19-point performance at lowa with a career- and Big Ten-best 22 points vs. Wisconsin, duplicating his 9-13 field goal shooting vs. Badgers. Also had eight rebounds vs. Wisconsin.
- Had then Big Ten-best 19 points (9-13 FG) and seven rebounds in win at lowa in a career-high 36 minutes at lowa.
   Had 14 rebounds at N.C. State for game-high total.
- Improved his field goal percentage with a perfect 6-6 mark from the field vs. Pittsburgh. One of six Nittany Lions to score in double figures vs. Pittsburgh with 13.
- Recorded first double-double of 2017-18 and ninth of his career vs. Columbia with 11 points and 14 rebounds, one board shy of tying his career best.
- Went 5-5 FG in second half vs. Columbia and Nittany Lions leaned on his 10 points and six blocks (4 in second half).
- Pulled down six rebounds (all defensive) and had eight points vs. Montana.
- Had 15 points off 6-9 FG shooting and with five rebounds and three blocks in outing vs. FDU.
- Missed the first game of the season vs. Campbell.

|                     |          |    |     | Tota   | al    | 3-Point | ers  | Free th | rows  |     | Rebou | nds |      |    |   |     |     |     |     |      |
|---------------------|----------|----|-----|--------|-------|---------|------|---------|-------|-----|-------|-----|------|----|---|-----|-----|-----|-----|------|
| Opponent            | Date     | gs | min | fg-fga | pct   | 3fg-fga | pct  | ft-fta  | pct   | off | def   | tot | avg  | pf | а | t/o | blk | stl | pts | avg  |
| FAIRLEIGH DICKINSON | 11/12/17 | *  | 20  | 6-9    | .667  | 0-0     | .000 | 3-5     | .600  | 2   | 3     | 5   | 5.0  | 2  | 1 | 3   | 3   | 2   | 15  | 15.0 |
| MONTANA             | 11/15/17 | *  | 19  | 3-4    | .750  | 0-0     | .000 | 2-2     | 1.000 | 0   | 6     | 6   | 5.5  | 3  | 0 | 1   | 4   | 0   | 8   | 11.5 |
| COLUMBIA            | 11/17/17 | *  | 23  | 5-7    | .714  | 0-0     | .000 | 1-1     | 1.000 | 2   | 12    | 14  | 8.3  | 2  | 0 | 1   | 6   | 1   | 11  | 11.3 |
| vs Pittsburgh       | 11/20/17 | *  | 22  | 6-6    | 1.000 | 0-0     | .000 | 1-2     | .500  | 0   | 5     | 5   | 7.5  | 1  | 0 | 1   | 3   | 1   | 13  | 11.8 |
| vs Texas A&M        | 11/21/17 | *  | 25  | 3-5    | .600  | 0-0     | .000 | 1-2     | .500  | 1   | 2     | 3   | 6.6  | 3  | 2 | 0   | 2   | 1   | 7   | 10.8 |
| ORAL ROBERTS        | 1124201  | *  | 19  | 4-5    | .800  | 0-0     | .000 | 0-0     | .000  | 1   | 5     | 6   | 6.5  | 1  | 1 | 3   | 3   | 2   | 8   | 10.3 |
| at NC State         | 11/29/17 | *  | 26  | 4-10   | .400  | 0-0     | .000 | 0-2     | .000  | 5   | 9     | 14  | 7.6  | 2  | 1 | 2   | 2   | 1   | 8   | 10.0 |
| at Iowa             | 12/02/17 | *  | 36  | 9-13   | .692  | 0-0     | .000 | 1-3     | .333  | 3   | 4     | 7   | 7.5  | 4  | 0 | 3   | 3   | 1   | 19  | 11.1 |
| WISCONSIN           | 12/4/17  | *  | 34  | 9-13   | .692  | 0-1     | .000 | 4-6     | .667  | 2   | 6     | 8   | 7.6  | 1  | 0 | 2   | 7   | 1   | 22  | 12.3 |
| GEORGE WASHINGTON   | 12/9/17  | *  | 31  | 7-11   | .636  | 0-0     | .000 | 1-1     | 1.000 | 3   | 9     | 12  | 8.0  | 2  | 1 | 2   | 4   | 0   | 15  | 12.6 |
| at George Mason     | 12/17/17 | *  | 33  | 5-7    | .714  | 0-0     | .000 | 4-7     | .571  | 2   | 10    | 12  | 8.4  | 2  | 1 | 2   | 2   | 2   | 14  | 12.7 |
| BINGHAMTON          | 12/19/17 | *  | 32  | 5-8    | .625  | 0-0     | .000 | 2-4     | .500  | 2   | 9     | 11  | 8.6  | 2  | 1 | 1   | 3   | 1   | 12  | 12.7 |
| RIDER               | 12/22/17 | *  | 24  | 4-5    | .800  | 0-0     | .000 | 2-2     | 1.000 | 0   | 9     | 9   | 8.6  | 4  | 0 | 2   | 4   | 0   | 10  | 12.5 |
| COPPIN STATE        | 12/30/17 | *  | 21  | 3-6    | .500  | 0-0     | .000 | 5-5     | 1.000 | 2   | 4     | 6   | 8.4  | 1  | 2 | 2   | 3   | 0   | 11  | 12.4 |
| at Maryland         | 01/02/18 | *  | 35  | 8-11   | .727  | 0-0     | .000 | 1-2     | .500  | 3   | 14    | 17  | 9.0  | 4  | 1 | 2   | 2   | 1   | 17  | 12.7 |
| NORTHWESTERN        | 1/5/18   | *  | 31  | 5-6    | .833  | 0-0     | .000 | 8-11    | .727  | 4   | 13    | 17  | 9.5  | 2  | 0 | 2   | 4   | 2   | 18  | 13.0 |
| at Indiana          | 01/09/18 | *  | 27  | 4-4    | 1.000 | 0-0     | .000 | 2-3     | .667  | 4   | 8     | 12  | 9.6  | 3  | 1 | 3   | 0   | 2   | 10  | 12.8 |
| NEBRASKA            | 1/12/18  | *  | 39  | 7-8    | .875  | 0-0     | .000 | 6-8     | .750  | 3   | 12    | 15  | 9.9  | 3  | 0 | 2   | 0   | 0   | 20  | 13.2 |
| MINNESOTA           | 1/15/18  | *  | 37  | 10-14  | .714  | 0-0     | .000 | 0-3     | .000  | 2   | 9     | 11  | 10.0 | 5  | 1 | 1   | 2   | 2   | 20  | 13.6 |
| at Northwestern     | 01/20/18 | *  | 26  | 2-2    | 1.000 | 0-0     | .000 | 4-4     | 1.000 | 0   | 8     | 8   | 9.9  | 4  | 1 | 4   | 3   | 0   | 8   | 13.3 |
| at Ohio State       | 01/25/18 | *  | 28  | 3-7    | .429  | 0-0     | .000 | 1-3     | .333  | 1   | 4     | 5   | 9.7  | 1  | 0 | 0   | 0   | 0   | 7   | 13.0 |

| Career   |
|--|
| Rebounds Career  |
| Assists Career   |
| Blocks Career .8, 2x, last vs. Nebraska (ot-B10), 3/8/17 regulation: 8 vs. Wright State, 12/3/16 B1G7, vs. Wisconsin, 12/4/17                                |
| Steals Career2, 10x, last vs. Minnesota (ot), 1/15/18 B1G2, 6x, last vs. Minnesota (ot), 1/15/18   |
| Minutes Career39, 2x, last vs. Nebraska (ot), 1/12/18 regulation: 36, at lowa, 12/2/17 B1G39, last vs. Nebraska (ot), 1/12/18 regulation36, at lowa, 12/2/17 |
| Field Goals - Made Career  |
| Field Goals - Attempted<br>Career 14, 2x, last vs. Minnesota (ot), 1/15/18<br>regulation: 13, 3x last vs. Wisconsin, 12/4/17                                 |
| B1G14, vs. Minnesota (ot), 1/15/18regulation: 13, 2x last vs. Wisconsin, 12/4/17   |
| 3-Point Field Goals - Made<br>Career<br>B1G  |
| 3-Point Field Goals - Attempted Career   |
| Free Throws - Made Career  |
| Free Throws - Attempted Career   |
|  |

|         |       |           | Tot     | al   | 3-Po   |      |         |      |     | Rebou | ınds  |      |     |    |    |    |     |    | Scoring   |
|---------|-------|-----------|---------|------|--------|------|---------|------|-----|-------|-------|------|-----|----|----|----|-----|----|-----------|
| Season  | GP-GS | Min/Avg   | FG-FGA  | Pct. | FG-FGA | Pct. | FT-FTA  | Pct. | Off | Def   | Total | Avg. | PF  | DQ | Α  | Т  | В   | S  | Pts. Avg. |
| 2016-17 | 33-24 | 786/23.8  | 128-217 | .590 | 0-0    | .000 | 63-98   | .643 | 82  | 185   | 267   | 8.1  | 83  | 0  | 20 | 43 | 90  | 25 | 319 9.7   |
| 2017-18 | 22-22 | 618/28.1  | 118-173 | .682 | 0-1    | .000 | 52-82   | .634 | 47  | 175   | 222   | 10.1 | 52  | 1  | 15 | 42 | 63  | 20 | 288 13.1  |
| TOTAL   | 55-46 | 1404/25.5 | 246-390 | .631 | 0-1    | .000 | 115-180 | .639 | 129 | 360   | 489   | 8.9  | 135 | 1  | 35 | 85 | 153 | 45 | 607 11.0  |



# JAMARI WHEELER



G • 6-1 • 170 FRESHMAN LIVE OAK, FL (THE ROCK SCHOOL)

#### AS A FRESHMAN (2017-18)

- Averages 18.1 minutes per game through 23 games and made three-straight starts vs. Nebraska, Minnesota and Northwestern (1/20).
- Second behind teammate Josh Reaves in the Big Ten with 40 steals. Ranked nationally at No. 54 for total steals (40).
- Pulled down four rebounds and had two assists and two steals without a turnover vs. Minnesota.
- Has scored in 15 games.
- Had a game-high and career-best five assists as well as four points, three steals and two rebounds against Northwestern.
- Had career-best two blocks at Indiana to go along with two assists and a steal. Tied Big Ten career-high for minutes played with 22.
- Contributed four points, four rebounds, three steals and two assists at Maryland.
- Tied his career-high total in rebounds with seven vs. Coppin State, all on the defensive side.
- Grabbed a career-best six steals at George Mason which puts him in a tie for No. 6 on Penn State's single-game steals list. Added five points to his stat line vs. Patriots.
- Played 17 minutes against Wisconsin and had a rebound, assist and steal.
- Critical defensive play in Iowa win and had four assists to only one turnover.
- Second on team with 17 steals, including team-high three at N.C. State.
- Went 8-12 (66.7%) from field combined vs. Pittsburgh, Texas A&M and Oral Roberts, dishing out six assists with eight steals and a block.
- Against 16th-ranked Texas A&M, Wheeler had two steals that lead directly to layups in the second half, the second punctuating a Penn State rally to trim the Aggie lead to five.
- Shared team scoring lead with Nazeer Bostick in Oral Roberts game with career-best 14 points.
- Against Oral Roberts, Wheeler started out quickly with six points and two steals in first four minutes
  of play. He finished with a game-high and career-high 14 points and led the Nittany Lions with seven
  rebounds, and five steals, also career bests. The five steals are a season-high for a Nittany Lion.
- Wheeler played 19 minutes against Pittsburgh and had two assists without any turnovers, a steal and a rebound.
- Scored seven points with four assists and three steals vs. Columbia.

|                     |          |    |     | Total  |      | 3-Poin  | ters  | Free th | rows  |     | Rebou | nds |     |    |    |     |     |     |     |     |
|---------------------|----------|----|-----|--------|------|---------|-------|---------|-------|-----|-------|-----|-----|----|----|-----|-----|-----|-----|-----|
| Opponent            | Date     | gs | min | fg-fga | pct  | 3fg-fga | pct   | ft-fta  | pct   | off | def   | tot | avg | pf | а  | t/o | blk | stl | pts | avg |
| CAMPBELL            | 11/10/17 |    | 15  | 2-3    | .667 | 0-1     | .000  | 0-0     | .000  | 0   | 0     | 0   | 0.0 | 5  | 0  | 0   | 0   | 1   | 4   | 4.0 |
| FAIRLEIGH DICKINSON | 11/12/17 |    | 14  | 0-5    | .000 | 0-2     | .000  | 0-0     | .000  | 2   | 1     | 3   | 1.5 | 2  | 0  | 2   | 0   | 2   | 0   | 2.0 |
| MONTANA             | 11/15/17 |    | 17  | 0-1    | .000 | 0-0     | .000  | 0-2     | .000  | 0   | 2     | 2   | 1.7 | 1  | 3  | 2   | 0   | 0   | 0   | 1.3 |
| COLUMBIA            | 11/17/17 |    | 36  | 2-9    | .222 | 0-3     | .000  | 3-3     | 1.000 | 1   | 1     | 2   | 1.8 | 2  | 4  | 1   | 0   | 3   | 7   | 2.8 |
| vs Pittsburgh       | 11/20/17 |    | 19  | 0-1    | .000 | 0-1     | .000  | 1-2     | .500  | 0   | 1     | 1   | 1.6 | 3  | 2  | 0   | 0   | 1   | 1   | 2.4 |
| vs Texas A&M        | 11/21/17 |    | 16  | 2-3    | .667 | 0-1     | .000  | 0-0     | .000  | 1   | 1     | 2   | 1.7 | 3  | 0  | 1   | 0   | 2   | 4   | 2.7 |
| ORAL ROBERTS        | 1124201  |    | 24  | 6-8    | .750 | 1-2     | .500  | 1-2     | .500  | 1   | 6     | 7   | 2.4 | 2  | 4  | 2   | 1   | 5   | 14  | 4.3 |
| at NC State         | 11/29/17 |    | 17  | 0-1    | .000 | 0-0     | .000  | 1-4     | .250  | 0   | 0     | 0   | 2.1 | 5  | 2  | 1   | 0   | 3   | 1   | 3.9 |
| at lowa             | 12/02/17 |    | 20  | 0-3    | .000 | 0-2     | .000  | 0-0     | .000  | 0   | 1     | 1   | 2.0 | 0  | 4  | 1   | 0   | 0   | 0   | 3.4 |
| WISCONSIN           | 12/4/17  |    | 17  | 0-1    | .000 | 0-0     | .000  | 0-0     | .000  | 0   | 1     | 1   | 1.9 | 2  | 1  | 1   | 0   | 1   | 0   | 3.1 |
| GEORGE WASHINGTON   | 12/9/17  |    | 18  | 2-4    | .500 | 1-1     | 1.000 | 0-1     | .000  | 3   | 1     | 4   | 2.1 | 3  | 2  | 1   | 0   | 1   | 5   | 3.3 |
| at George Mason     | 12/17/17 |    | 27  | 2-6    | .333 | 0-1     | .000  | 1-2     | .500  | 0   | 1     | 1   | 2.0 | 2  | 1  | 2   | 0   | 6   | 5   | 3.4 |
| BINGHAMTON          | 12/19/17 |    | 10  | 2-3    | .667 | 1-1     | 1.000 | 0-0     | .000  | 2   | 1     | 3   | 2.1 | 1  | 0  | 4   | 0   | 0   | 5   | 3.5 |
| RIDER               | 12/22/17 |    | 14  | 2-3    | .667 | 0-1     | .000  | 0-2     | .000  | 1   | 1     | 2   | 2.1 | 2  | 0  | 0   | 0   | 1   | 4   | 3.6 |
| COPPIN STATE        | 12/30/17 |    | 23  | 1-3    | .333 | 1-1     | 1.000 | 1-2     | .500  | 0   | 7     | 7   | 2.4 | 2  | 4  | 0   | 0   | 3   | 4   | 3.6 |
| at Maryland         | 01/02/18 |    | 22  | 2-7    | .286 | 0-3     | .000  | 0-0     | .000  | 2   | 2     | 4   | 2.5 | 1  | 2  | 0   | 0   | 3   | 4   | 3.6 |
| NORTHWESTERN        | 1/5/18   |    | 19  | 2-5    | .400 | 0-2     | .000  | 0-0     | .000  | 1   | 1     | 2   | 2.5 | 0  | 5  | 3   | 0   | 3   | 4   | 3.6 |
| at Indiana          | 01/09/18 |    | 22  | 0-2    | .000 | 0-1     | .000  | 1-2     | .500  | 0   | 1     | 1   | 2.4 | 1  | 2  | 1   | 2   | 1   | 1   | 3.5 |
| NEBRASKA            | 1/12/18  | *  | 26  | 0-4    | .000 | 0-0     | .000  | 0-0     | .000  | 2   | 3     | 5   | 2.5 | 2  | 3  | 1   | 0   | 1   | 0   | 3.3 |
| MINNESOTA           | 1/15/18  | *  | 22  | 0-1    | .000 | 0-0     | .000  | 0-0     | .000  | 1   | 3     | 4   | 2.6 | 4  | 2  | 0   | 0   | 2   | 0   | 3.2 |
| at Northwestern     | 01/20/18 | *  | 15  | 1-2    | .500 | 0-1     | .000  | 0-0     | .000  | 1   | 0     | 1   | 2.5 | 3  | 1  | 3   | 0   | 1   | 2   | 3.1 |
| at Ohio State       | 01/25/18 |    | 2   | 0-0    | .000 | 0-0     | .000  | 0-0     | .000  | 0   | 0     | 0   | 2.4 | 0  | 0  | 1   | 0   | 0   | 0   | 3.0 |
| RUTGERS             | 1/27/18  |    | 2   | 0-1    | .000 | 0-1     | .000  | 0-0     | .000  | 0   | 0     | 0   | 2.3 | 0  | 0  | 0   | 0   | 0   | 0   | 2.8 |
| Totals              |          | 3  | 417 | 26-76  | .342 | 4-25    | .160  | 9-22    | .409  | 18  | 35    | 53  | 2.3 | 46 | 42 | 27  | 3   | 40  | 65  | 2.8 |

#### **► WHEELER'S CAREER HIGHS**

| C | oints<br>areer14, vs. Oral Roberts, 11/24/17<br>1G4, 2x last vs. Northwestern, 1/5/18   |
|---|---|
| В | ebounds<br>areer7, 2x, last vs. Coppin State, 12/30/17<br>1G5, vs. Nebraska (ot), 1/12/18<br>regulation: 4, at Maryland, 1/2/2018 |
| C | ssists<br>areer   |
| C | ocks<br>areer2, at Indiana, 1/9/18<br>1G2, at Indiana, 1/9/18   |
| C | eals<br>areer6, at George Mason, 12/17/17<br>1G3, 2x, last vs. Northwestern, 1/5/18   |
| В | inutes<br>areer   |
| C | eld Goals - Made<br>areer6, vs. Oral Roberts, 11/24/17<br>IG2, 2x, last vs. Northwestern, 1/5/18                                  |
| C | eld Goals - Attempted<br>areer9, vs. Columbia, 11/17/17<br>1G7, at Maryland, 1/2/18   |
| C | Point Field Goals - Made<br>areer1, 4x, last vs. Coppin State, 12/30/17<br>IG   |
| C | Point Field Goals - Attempted areer   |
| C | ree Throws - Made<br>areer3, vs. Columbia, 11/17/17<br>IG1, at Indiana, 1/9/18  |
| C | ree Throws - Attempted<br>areer   |
|   |   |

|         |       |          | Tot    | al   | 3-Po   | int  |        |      |     | Rebou | ınds  |      |    |    |    |    |   |    | Sco  | oring |
|---------|-------|----------|--------|------|--------|------|--------|------|-----|-------|-------|------|----|----|----|----|---|----|------|-------|
| Season  | GP-GS | Min/Avg  | FG-FGA | Pct. | FG-FGA | Pct. | FT-FTA | Pct. | Off | Def   | Total | Avg. | PF | DQ | Α  | Т  | В | S  | Pts. | Avg.  |
| 2017-18 | 23-3  | 417/18.1 | 26-76  | .342 | 4-25   | .160 | 9-22   | .409 | 18  | 35    | 53    | 2.3  | 46 | 2  | 42 | 27 | 3 | 40 | 65   | 2.8   |
| TOTAL   | 23-3  | 417/18.1 | 26-76  | .342 | 4-25   | .160 | 9-22   | .409 | 18  | 35    | 53    | 2.3  | 46 | 2  | 42 | 27 | 3 | 40 | 65   | 2.8   |



# DEIVIS ZEMGULIS

F • 6-6 • 220 JUNIOR KAUNAS, LITHUANIA

(ST. MARY KYKEN (MD.))

#### **AS A JUNIOR (2017-18)**

- Has played in 13 games in 2017-18 with starts at Ohio State and vs. Rutgers.
- Earned first career start at Ohio State and gave Lions good minutes with five points, a rebound and ball possession.
- Had his first blocked shot in Big Ten play at Northwestern.
- Played seven minutes against Nebraska and had two rebounds.
- Had five points with a 3-pointer and two made free throws in 11 minutes of court time vs. Coppin State. Also had a rebound vs. Eagles.
- Played nine minutes vs. George Washington and tallied an assist and a rebound.
- Saw eight minutes of action vs. Pittsburgh (11-20) and six minutes in Oral Roberts game (11-24).
- Collected four rebounds vs. Columbia and had an assist.
- Hit a three vs. Fairleigh Dickinson and added a rebound.
- Scored two points and had a rebound in three minutes vs. Campbell
- Played in first two games to open the season and six games in month of November.

|                     |          |    |     | Tota   | al    | 3-Poin  | iters | Free th | rows  |     | Rebou | nds |     |    |   |     |     |     |     |     |
|---------------------|----------|----|-----|--------|-------|---------|-------|---------|-------|-----|-------|-----|-----|----|---|-----|-----|-----|-----|-----|
| Opponent            | Date     | gs | min | fg-fga | pct   | 3fg-fga | pct   | ft-fta  | pct   | off | def   | tot | avg | pf | а | t/o | blk | stl | pts | avg |
| CAMPBELL            | 11/10/17 |    | 3   | 1-1    | 1.000 | 0-0     | .000  | 0-0     | .000  | 1   | 0     | 1   | 1.0 | 1  | 0 | 0   | 0   | 0   | 2   | 2.0 |
| FAIRLEIGH DICKINSON | 11/12/17 |    | 7   | 1-3    | .333  | 1-2     | .500  | 0-0     | .000  | 1   | 0     | 1   | 1.0 | 0  | 0 | 2   | 0   | 1   | 3   | 2.5 |
| COLUMBIA            | 11/17/17 |    | 15  | 0-1    | .000  | 0-1     | .000  | 0-0     | .000  | 2   | 2     | 4   | 2.0 | 1  | 1 | 0   | 0   | 0   | 0   | 1.7 |
| vs Pittsburgh       | 11/20/17 |    | 8   | 0-1    | .000  | 0-1     | .000  | 0-0     | .000  | 1   | 0     | 1   | 1.8 | 1  | 0 | 0   | 0   | 0   | 0   | 1.3 |
| ORAL ROBERTS        | 1124201  |    | 6   | 1-2    | .500  | 1-2     | .500  | 0-0     | .000  | 0   | 0     | 0   | 1.4 | 0  | 1 | 0   | 0   | 0   | 3   | 1.6 |
| at NC State         | 11/29/17 |    | 1   | 0-0    | .000  | 0-0     | .000  | 0-0     | .000  | 0   | 0     | 0   | 1.2 | 0  | 0 | 0   | 0   | 0   | 0   | 1.3 |
| GEORGE WASHINGTON   | 12/9/17  |    | 9   | 0-1    | .000  | 0-1     | .000  | 0-0     | .000  | 1   | 0     | 1   | 1.1 | 1  | 1 | 0   | 0   | 0   | 0   | 1.1 |
| COPPIN STATE        | 12/30/17 |    | 11  | 1-2    | .500  | 1-2     | .500  | 2-2     | 1.000 | 1   | 0     | 1   | 1.1 | 1  | 0 | 1   | 0   | 0   | 5   | 1.6 |
| NEBRASKA            | 1/12/18  |    | 7   | 0-1    | .000  | 0-1     | .000  | 0-0     | .000  | 0   | 2     | 2   | 1.2 | 0  | 0 | 0   | 0   | 0   | 0   | 1.4 |
| MINNESOTA           | 1/15/18  |    | 1   | 0-0    | .000  | 0-0     | .000  | 0-0     | .000  | 0   | 0     | 0   | 1.1 | 0  | 0 | 0   | 0   | 0   | 0   | 1.3 |
| at Northwestern     | 01/20/18 |    | 10  | 0-0    | .000  | 0-0     | .000  | 0-0     | .000  | 0   | 0     | 0   | 1.0 | 0  | 0 | 0   | 1   | 0   | 0   | 1.2 |
| at Ohio State       | 01/25/18 | *  | 14  | 2-2    | 1.000 | 1-1     | 1.000 | 0-0     | .000  | 0   | 1     | 1   | 1.0 | 0  | 1 | 0   | 0   | 0   | 5   | 1.5 |
| RUTGERS             | 1/27/18  | *  | 12  | 0-1    | .000  | 0-1     | .000  | 0-0     | .000  | 1   | 0     | 1   | 1.0 | 2  | 0 | 0   | 0   | 1   | 0   | 1.4 |
| Totals              |          | 2  | 104 | 6-15   | .400  | 4-12    | .333  | 2-2     | 1.000 | 8   | 5     | 13  | 1.0 | 7  | 4 | 3   | 1   | 2   | 18  | 1.4 |

#### **► ZEMGULIS' CAREER HIGHS**

| Points Career11, vs. Kent State, 12/23/15 B1G8, at Maryland, 12/30/15  |
|--|
| Rebounds Career  |
| Assists Career 2, last vs. Michigan, 1/30/16 B1G 2, last vs. Michigan, 1/30/16                                     |
| Blocks<br>Career1, 2x, last at Northwestern, 1/20/18<br>B1G1, at Northwestern, 1/20/18                             |
| Steals Career 1, 8x, last vs. Rutgers, 1/27/18 B1G 1, 4x, last vs. Rutgers, 1/27/18                                |
| Minutes Career   |
| Field Goals - Made<br>Career4, vs. Kent State, 12/23/15<br>B1G3, at Maryland, 12/30/15                             |
| Field Goals - Attempted<br>Career7, at Ohio State, 1/25/16<br>B1G7, at Ohio State, 1/25/16                         |
| 3-Point Field Goals - Made<br>Career .1, 17x, last at Ohio State, 1/25/18<br>B1G1, 8x, last at Ohio State, 1/25/18 |
| 3-Point Field Goals - Attempted<br>Career  |
| Free Throws - Made<br>Career4, vs. Minnesota, 1/5/16<br>B1G4, vs. Minnesota, 1/5/16                                |
| Free Throws - Attempted<br>Career4, 2x, last vs. Wisconsin, 1/21/16<br>B1G4, 2x, last vs. Wisconsin, 1/21/16       |

|         |       |          | Tota   | al   | 3-Po   | int  |        |       |     | Rebou | ınds  |      |    |    |    |    |   |   | Sco  | ring |
|---------|-------|----------|--------|------|--------|------|--------|-------|-----|-------|-------|------|----|----|----|----|---|---|------|------|
| Season  | GP-GS | Min/Avg  | FG-FGA | Pct. | FG-FGA | Pct. | FT-FTA | Pct.  | Off | Def   | Total | Avg. | PF | DQ | Α  | Т  | В | S | Pts. | Avg. |
| 2015-16 | 26-1  | 318/12.2 | 26-68  | .382 | 10-40  | .250 | 13-19  | .684  | 20  | 24    | 44    | 1.7  | 20 | 0  | 8  | 13 | 0 | 4 | 75   | 2.9  |
| 2016-17 | 18-0  | 111/6.2  | 5-20   | .250 | 3-13   | .231 | 1-2    | .500  | 3   | 9     | 12    | 0.7  | 21 | 0  | 1  | 7  | 1 | 2 | 14   | 8.0  |
| 2017-18 | 13-2  | 104/8.0  | 6-15   | .400 | 4-12   | .333 | 2-2    | 1.000 | 8   | 5     | 13    | 1.0  | 7  | 0  | 4  | 3  | 1 | 2 | 18   | 1.4  |
| TOTAL   | 57-3  | 533/9.4  | 37-103 | .359 | 17-65  | .262 | 16-23  | .696  | 31  | 38    | 69    | 1.2  | 48 | 0  | 13 | 23 | 2 | 8 | 107  | 1.9  |

### **2017-18 BIG TEN STATISTICS**

| RECORD:        | OVERALL | HOME | AWAY | NEUTRAL |
|----------------|---------|------|------|---------|
| ALL GAMES      | 5-5     | 3-2  | 2-3  | 0-0     |
| CONFERENCE     | 5-5     | 3-2  | 2-3  | 0-0     |
| NON-CONFERENCE | 0-0     | 0-0  | 0-0  | 0-0     |

|    |                  |       |      |      | Total   |      | 3-Poi   | nt   | F-Thro  | W    |     | Rebou | ınds |      |     |    |     |     |     |     |     |      |
|----|------------------|-------|------|------|---------|------|---------|------|---------|------|-----|-------|------|------|-----|----|-----|-----|-----|-----|-----|------|
| ## | Player           | gp-gs | min  | avg  | fg-fga  | fg%  | 3fg-fga | 3fg% | ft-fta  | ft%  | off | def   | tot  | avg  | pf  | dq | а   | to  | blk | stl | pts | avg  |
| 10 | Carr, Tony       | 10-10 | 382  | 38.2 | 65-181  | .359 | 21-55   | .382 | 39-48   | .813 | 11  | 36    | 47   | 4.7  | 24  | 0  | 52  | 29  | 1   | 7   | 190 | 19.0 |
| 11 | Stevens, Lamar   | 10-10 | 331  | 33.1 | 65-128  | .508 | 11-30   | .367 | 22-33   | .667 | 11  | 40    | 51   | 5.1  | 27  | 1  | 12  | 20  | 8   | 6   | 163 | 16.3 |
| 24 | Watkins, Mike    | 10-10 | 323  | 32.3 | 63-90   | .700 | 0-1     | .000 | 30-49   | .612 | 27  | 92    | 119  | 11.9 | 27  | 1  | 5   | 22  | 24  | 9   | 156 | 15.6 |
| 33 | Garner, Shep     | 10-10 | 334  | 33.4 | 30-70   | .429 | 25-56   | .446 | 10-11   | .909 | 3   | 18    | 21   | 2.1  | 26  | 0  | 15  | 13  | 2   | 6   | 95  | 9.5  |
| 23 | Reaves, Josh     | 6-4   | 188  | 31.3 | 21-41   | .512 | 8-17    | .471 | 6-7     | .857 | 10  | 13    | 23   | 3.8  | 20  | 0  | 18  | 5   | 8   | 7   | 56  | 9.3  |
| 04 | Bostick, Nazeer  | 10-1  | 166  | 16.6 | 14-32   | .438 | 3-10    | .300 | 9-11    | .818 | 8   | 13    | 21   | 2.1  | 19  | 0  | 6   | 11  | 2   | 5   | 40  | 4.0  |
| 05 | Wheeler, Jamari  | 10-3  | 167  | 16.7 | 5-26    | .192 | 0-10    | .000 | 1-2     | .500 | 7   | 12    | 19   | 1.9  | 13  | 0  | 20  | 11  | 2   | 12  | 11  | 1.1  |
| 01 | Zemgulis, Deivis | 5-2   | 44   | 8.8  | 2-4     | .500 | 1-3     | .333 | 0-0     | .000 | 1   | 3     | 4    | 0.8  | 2   | 0  | 1   | 0   | 1   | 1   | 5   | 1.0  |
| 44 | Moore, Julian    | 10-0  | 87   | 8.7  | 1-6     | .167 | 0-0     | .000 | 2-3     | .667 | 7   | 4     | 11   | 1.1  | 8   | 0  | 5   | 1   | 6   | 0   | 4   | 0.4  |
| 35 | Buttrick, Trent  | 1-0   | 2    | 2.0  | 0-2     | .000 | 0-1     | .000 | 0-0     | .000 | 0   | 0     | 0    | 0.0  | 0   | 0  | 0   | 0   | 1   | 0   | 0   | 0.0  |
| 21 | Harrar, John     | 4-0   | 9    | 2.3  | 0-0     | .000 | 0-0     | .000 | 0-0     | .000 | 0   | 1     | 1    | 0.3  | 3   | 0  | 0   | 0   | 0   | 0   | 0   | 0.0  |
| 03 | Pierce, Satchel  | 3-0   | 17   | 5.7  | 0-2     | .000 | 0-0     | .000 | 0-0     | .000 | 1   | 3     | 4    | 1.3  | 4   | 0  | 0   | 1   | 1   | 0   | 0   | 0.0  |
|    | Team             |       |      |      |         |      |         |      |         |      | 7   | 15    | 22   |      |     |    |     | 6   |     |     |     |      |
|    | Total            | 10    | 2050 |      | 266-582 | .457 | 69-183  | .377 | 119-164 | .726 | 93  | 250   | 343  | 34.3 | 173 | 2  | 134 | 119 | 56  | 53  | 720 | 72.0 |
|    | Opponents        | 10    | 2050 |      | 255-584 | .437 | 65-185  | .351 | 135-188 | .718 | 98  | 243   | 341  | 34.1 | 170 | -  | 129 | 110 | 32  | 55  | 710 | 71.0 |

| TEAM STATISTICS        | PSU     | OPP     |
|------------------------|---------|---------|
| SCORING                | 720     | 710     |
| Points per game        | 72.0    | 71.0    |
| Scoring margin         | +1.0    | -       |
| FIELD GOALS-ATT        | 266-582 | 255-584 |
| Field goal pct         | .457    | .437    |
| 3 POINT FG-ATT         | 69-183  | 65-185  |
| 3-point FG pct         | .377    | .351    |
| 3-pt FG made per game  | 6.9     | 6.5     |
| FREE THROWS-ATT        | 119-164 | 135-188 |
| Free throw pct         | .726    | .718    |
| F-Throws made per game | 11.9    | 13.5    |
| REBOUNDS               | 343     | 341     |
| Rebounds per game      | 34.3    | 34.1    |
| Rebounding margin      | +0.2    | -       |
| ASSISTS                | 134     | 129     |
| Assists per game       | 13.4    | 12.9    |
| TURNOVERS              | 119     | 110     |
| Turnovers per game     | 11.9    | 11.0    |
| Turnover margin        | -0.9    | -       |
| Assist/turnover ratio  | 1.1     | 1.2     |
| STEALS                 | 53      | 55      |
| Steals per game        | 5.3     | 5.5     |
| BLOCKS                 | 56      | 32      |
| Blocks per game        | 5.6     | 3.2     |
| ATTENDANCE             | 38271   | 64409   |
| Home games-Avg/Game    | 5-7654  | 5-12882 |
| Neutral site-Avg/Game  | -       | 0-0     |

| Score by Periods | 1st | 2nd | OT | Totals |
|------------------|-----|-----|----|--------|
| Penn State       | 341 | 358 | 21 | 720    |
| Opponents        | 322 | 358 | 30 | 710    |

|   | Date     | Opponent        |     | Score | Att.  |
|---|----------|-----------------|-----|-------|-------|
| * | 12/02/17 | at Iowa         | W   | 77-73 | 12805 |
| * | 12/4/17  | WISCONSIN       | L   | 63-64 | 6730  |
| * | 01/02/18 | at Maryland     | L   | 69-75 | 14374 |
| * | 1/5/18   | NORTHWESTERN    | W   | 78-63 | 4682  |
| * | 01/09/18 | at Indiana      | L   | 70-74 | 17222 |
| * | 1/12/18  | NEBRASKA        | Wot | 76-74 | 6821  |
| * | 1/15/18  | MINNESOTA       | Lot | 84-95 | 6361  |
| * | 01/20/18 | at Northwestern | L   | 61-70 | 6544  |
| * | 01/25/18 | at Ohio State   | W   | 82-79 | 13464 |
| * | 1/27/18  | RUTGERS         | W   | 60-43 | 13677 |

<sup>\* -</sup> Conference game

BIG TEN POINT DIFFERENTIAL

 W
 1
 1
 1
 1
 1
 1

 MARGIN 1
 2
 3
 4
 5
 6
 7
 8
 9
 10
 11
 12
 13
 14
 15
 16
 17
 18
 19
 20
 21
 22
 23
 24
 25
 26
 27
 28
 29
 30+

 L
 1
 1
 1
 1
 1
 1
 1

### **2017-18 OVERALL STATISTICS**

| RECORD:        | OVERALL | HOME | AWAY | NEUTRAL |
|----------------|---------|------|------|---------|
| ALL GAMES      | 15-8    | 11-3 | 3-4  | 1-1     |
| CONFERENCE     | 5-5     | 3-2  | 2-3  | 0-0     |
| NON-CONFERENCE | 10-3    | 8-1  | 1-1  | 1-1     |

|    |                  |       |      |      | Total    |      | 3-Poir  | nt   | F-Thro  | W     |     | Rebou | nds |      |     |    |     |     |     |     |      |      |
|----|------------------|-------|------|------|----------|------|---------|------|---------|-------|-----|-------|-----|------|-----|----|-----|-----|-----|-----|------|------|
| ## | Player           | gp-gs | min  | avg  | fg-fga   | fg%  | 3fg-fga | 3fg% | ft-fta  | ft%   | off | def   | tot | avg  | pf  | dq | а   | to  | blk | stl | pts  | avg  |
| 10 | Carr, Tony       | 21-21 | 711  | 33.9 | 137-329  | .416 | 45-99   | .455 | 85-103  | .825  | 18  | 76    | 94  | 4.5  | 42  | 1  | 101 | 49  | 2   | 21  | 404  | 19.2 |
| 11 | Stevens, Lamar   | 23-23 | 723  | 31.4 | 133-287  | .463 | 17-56   | .304 | 65-93   | .699  | 37  | 110   | 147 | 6.4  | 58  | 2  | 43  | 51  | 22  | 16  | 348  | 15.1 |
| 24 | Watkins, Mike    | 22-22 | 618  | 28.1 | 118-173  | .682 | 0-1     | .000 | 52-82   | .634  | 47  | 175   | 222 | 10.1 | 52  | 1  | 15  | 42  | 63  | 20  | 288  | 13.1 |
| 23 | Reaves, Josh     | 18-16 | 533  | 29.6 | 73-136   | .537 | 22-52   | .423 | 29-39   | .744  | 32  | 48    | 80  | 4.4  | 53  | 2  | 62  | 20  | 16  | 42  | 197  | 10.9 |
| 33 | Garner, Shep     | 23-23 | 727  | 31.6 | 80-189   | .423 | 66-159  | .415 | 13-17   | .765  | 7   | 39    | 46  | 2.0  | 48  | 0  | 33  | 31  | 2   | 17  | 239  | 10.4 |
| 04 | Bostick, Nazeer  | 22-3  | 398  | 18.1 | 40-90    | .444 | 6-21    | .286 | 32-43   | .744  | 18  | 35    | 53  | 2.4  | 36  | 0  | 17  | 30  | 4   | 16  | 118  | 5.4  |
| 05 | Wheeler, Jamari  | 23-3  | 417  | 18.1 | 26-76    | .342 | 4-25    | .160 | 9-22    | .409  | 18  | 35    | 53  | 2.3  | 46  | 2  | 42  | 27  | 3   | 40  | 65   | 2.8  |
| 03 | Pierce, Satchel  | 15-0  | 129  | 8.6  | 8-25     | .320 | 0-1     | .000 | 15-26   | .577  | 14  | 19    | 33  | 2.2  | 27  | 0  | 3   | 17  | 2   | 2   | 31   | 2.1  |
| 01 | Zemgulis, Deivis | 13-2  | 104  | 8.0  | 6-15     | .400 | 4-12    | .333 | 2-2     | 1.000 | 8   | 5     | 13  | 1.0  | 7   | 0  | 4   | 3   | 1   | 2   | 18   | 1.4  |
| 44 | Moore, Julian    | 22-2  | 207  | 9.4  | 11-26    | .423 | 0-0     | .000 | 8-12    | .667  | 16  | 18    | 34  | 1.5  | 17  | 0  | 6   | 8   | 15  | 3   | 30   | 1.4  |
| 21 | Harrar, John     | 13-0  | 45   | 3.5  | 6-8      | .750 | 0-0     | .000 | 1-5     | .200  | 5   | 4     | 9   | 0.7  | 9   | 0  | 0   | 3   | 0   | 1   | 13   | 1.0  |
| 35 | Buttrick, Trent  | 8-0   | 33   | 4.1  | 2-9      | .222 | 1-4     | .250 | 0-2     | .000  | 3   | 7     | 10  | 1.3  | 7   | 0  | 0   | 7   | 1   | 0   | 5    | 0.6  |
| 22 | Hazle, Grant     | 2-0   | 3    | 1.5  | 0-0      | .000 | 0-0     | .000 | 0-0     | .000  | 0   | 0     | 0   | 0.0  | 0   | 0  | 0   | 0   | 0   | 0   | 0    | 0.0  |
| 20 | Nussbaum, Taylor | 2-0   | 2    | 1.0  | 0-0      | .000 | 0-0     | .000 | 0-0     | .000  | 0   | 0     | 0   | 0.0  | 0   | 0  | 0   | 0   | 0   | 0   | 0    | 0.0  |
|    | Team             |       |      |      |          |      |         |      |         |       | 24  | 28    | 52  |      |     |    |     | 12  |     |     |      |      |
|    | Total            | 23    | 4650 |      | 640-1363 | .470 | 165-430 | .384 | 311-446 | .697  | 247 | 599   | 846 | 36.8 | 402 | 8  | 326 | 300 | 131 | 180 | 1756 | 76.3 |
|    | Opponents        | 23    | 4650 |      | 546-1316 | .415 | 148-430 | .344 | 296-418 | .708  | 219 | 537   | 756 | 32.9 | 420 | -  | 261 | 332 | 80  | 135 | 1536 | 66.8 |

| TEAM STATISTICS        | PSU      | OPP      |
|------------------------|----------|----------|
| SCORING                | 1756     | 1536     |
| Points per game        | 76.3     | 66.8     |
| Scoring margin         | +9.6     | -        |
| FIELD GOALS-ATT        | 640-1363 | 546-1316 |
| Field goal pct         | .470     | .415     |
| 3 POINT FG-ATT         | 165-430  | 148-430  |
| 3-point FG pct         | .384     | .344     |
| 3-pt FG made per game  | 7.2      | 6.4      |
| FREE THROWS-ATT        | 311-446  | 296-418  |
| Free throw pct         | .697     | .708     |
| F-Throws made per game | 13.5     | 12.9     |
| REBOUNDS               | 846      | 756      |
| Rebounds per game      | 36.8     | 32.9     |
| Rebounding margin      | +3.9     | -        |
| ASSISTS                | 326      | 261      |
| Assists per game       | 14.2     | 11.3     |
| TURNOVERS              | 300      | 332      |
| Turnovers per game     | 13.0     | 14.4     |
| Turnover margin        | +1.4     | -        |
| Assist/turnover ratio  | 1.1      | 0.8      |
| STEALS                 | 180      | 135      |
| Steals per game        | 7.8      | 5.9      |
| BLOCKS                 | 131      | 80       |
| Blocks per game        | 5.7      | 3.5      |
| ATTENDANCE             | 88821    | 96103    |
| Home games-Avg/Game    | 14-6344  | 7-12160  |
| Neutral site-Avg/Game  | -        | 2-5492   |

|   | Date     | Opponent            |     | Score | Att.  |
|---|----------|---------------------|-----|-------|-------|
|   | 11/10/17 | CAMPBELL            | W   | 86-75 | 8512  |
|   | 11/12/17 | FAIRLEIGH DICKINSON | W   | 81-57 | 5802  |
|   | 11/15/17 | MONTANA             | W   | 70-57 | 5854  |
|   | 11/17/17 | COLUMBIA            | W   | 79-65 | 6529  |
|   | 11/20/17 | vs Pittsburgh       | W   | 85-54 | 5904  |
|   | 11/21/17 | vs Texas A&M        | L   | 87-98 | 5081  |
|   | 11/24/17 | ORAL ROBERTS        | W   | 86-48 | 4463  |
|   | 11/29/17 | at NC State         | L   | 78-85 | 15270 |
| * | 12/02/17 | at lowa             | W   | 77-73 | 12805 |
| * | 12/4/17  | WISCONSIN           | L   | 63-64 | 6730  |
|   | 12/9/17  | GEORGE WASHINGTON   | W   | 74-54 | 6652  |
|   | 12/17/17 | at George Mason     | W   | 72-54 | 5439  |
|   | 12/19/17 | BINGHAMTON          | W   | 80-65 | 4009  |
|   | 12/22/17 | RIDER               | L   | 70-71 | 4217  |
|   | 12/30/17 | COPPIN STATE        | W   | 88-43 | 4512  |
| * | 01/02/18 | at Maryland         | L   | 69-75 | 14374 |
| * | 1/5/18   | NORTHWESTERN        | W   | 78-63 | 4682  |
| * | 01/09/18 | at Indiana          | L   | 70-74 | 17222 |
| * | 1/12/18  | NEBRASKA            | Wot | 76-74 | 6821  |
| * | 1/15/18  | MINNESOTA           | Lot | 84-95 | 6361  |
| * | 01/20/18 | at Northwestern     | L   | 61-70 | 6544  |
| * | 01/25/18 | at Ohio State       | W   | 82-79 | 13464 |
| * | 1/27/18  | RUTGERS             | W   | 60-43 | 13677 |

<sup>\* -</sup> Conference game

| Score by Periods | 1st | 2nd | OT | Totals |
|------------------|-----|-----|----|--------|
| Penn State       | 852 | 883 | 21 | 1756   |
| Opponents        | 689 | 817 | 30 | 1536   |

