OHIO STATE MEN'S BASKETBALL

1898 FIRST SEASON · 1 NATIONAL CHAMPIONSHIP · 10 NCAA FINAL FOURS · 14 SWEET 16 APPEARANCES 30 NCAA APPEARANCES · 20 BIG TEN CONFERENCE CHAMPIONSHIPS · 27 CONSENSUS ALL-AMERICANS

WAYS TO WATCH/LISTEN

Watch: BTN (Brandon Gaudin, Robbie Hummel & Andy Katz)

Listen: 97.1 The Fan / OhioStateBuckeyes.com (Paul Keels & Ron Stokes)

2020-21 SCHEDULE/RESULTS

NOVEMBER Mon 1 INDIANAPOLIS (Exh.) W. 82-46 **AKRON** W, 67-66 Tue 9 W, 84-74 12 NIAGARA Fri W, 89-58 Mon 15 **BOWLING GREEN¹** Thur 18 at Xavier² L, 65-71 Mon 22 vs. #21/20 Seton Hall¹ W, 79-76 Wed 24 vs. #23/24 Florida¹ L, 68-71

DECEMBER

Tue 30 #1/1 DUKE³

Sun	5	at Penn State*	W, 76-64
Wed	8	TOWSON	W, 85-74
Sat	11	#22/17 WISCONSIN*	W, 73-55
Sat	18	vs. #21/21 Kentucky ⁴	Cancelled
Tue	21	TENNESSEE MARTIN	Cancelled
Tue	28	NEW ORLEANS	Cancelled

JANUARY

Sun	2	at Nebraska*	W, 87-79 (ot)
Thur	6	at Indiana*	L, 51-67
Sun	9	NORTHWESTERN*	W, 95-87
Thur	13	at #13/13 Wisconsin*	L, 68-78
Sun	16	PENN STATE*	W, 61-56
Tue	18	IUPUI	W, 83-37
Sat	22	NEBRASKA*	Postponed
Thur	27	at Minnesota*	W, 75-64
Sun	30	at #6/6 Purdue*	L. 78-81
	50	at #0/01 didde	L, 70-01

FEBRUARY

Inur	3	IOWA⁺	Postponed
Sun	6	MARYLAND*	W, 82-67
Wed	9	at Rutgers*	L, 64-66
Sat	12	at Michigan*	W, 68-57
Tue	15	MINNESOTA*	W, 70-45
Sat	19	IOWA* - from 2/3	L, 62-75
Mon	21	INDIANA* - from 2/19	W, 80-69 (ot)
Thur	24	at #15/14 Illinois*	W, 86-83
Sun	27	at Maryland*	L, 60-75

March

Tue	1	NEBRASKA* - from 1/22	L, 70-78
Thur	3	MICHIGAN STATE*	W, 80-69
Sun	6	MICHIGAN*	69-75
Thur.	10	Penn State/Minnesota ⁵ (BTN)	9:00

* Big Ten Conference game

(1) Fort Myers Tip-Off (Fort Myers, Fla.)

(2) Gavitt Games

(3) Big Ten/ACC Men's Basketball Challenge

(4) CBS Sports Classic (Las Vegas, Nev.)

(5) Big Ten Tournament (Indianapolis, Ind.)

GAME 30

#-/25 OHIO STATE (19-10, 12-8) VS. PENN STATE/MINNESOTA

Thursday, March 10 • 9 p.m. • Indianapolis, Ind. • Gainbridge Fieldhouse



W, 71-66

Head Coach: Chris Holtmann 11th year overall 5th year at Ohio State Career Record: 220-139



Big Ten Tournament 30-16 overall record 4 tournament titles 9 title game appearances 2nd time as a No. 6 seed (2015)



- After a bit of a break, Ohio State heads to this week's Big Ten Tournament in Indianapolis, Ind., as the No. 6 seed and will play either No. 11 seed Penn State or No. 14 seed Minnesota in the second round on Thursday.
- The Buckeyes are 30-16 all-time in Big Ten Tournament games and 14-6 in their opening game of the tournament.
- Ohio State has won four tournament titles, the last of which coming in 2013, and has made nine title game appearances.
- Last year was one of those title game appearances as Ohio State beat Minnesota, Purdue and Michigan before losing to top-seeded Illinois in overtime in the championship game.
- The Buckeyes are coming off a stretch that saw them play seven games in a 16-day span to end the regular season. The team had light walk-though practices during that span and returned to normal practice this week after a day off Monday.
- Ohio State played both Penn State and Minnesota twice during the regular season and won all four meetings.
- E.J. Liddell and Malaki Branham each earned All-Big Ten honors this season. Liddell was named to the first team for the second consecutive season while Branham earned third team accolades and was named the Big Ten Freshman of the Year. Liddell was also named to the All-Defensive Team while Branham took home All-Freshman Team honors as well.
- Branham is the eighth Buckeye to be named Big Ten Freshman of the Year and the first since D'Angelo Russell in 2015. Branham has scored in double figures in each of the last eight games and is averaging 20.0 ppg over that stretch.
- E.J. Liddell has scored in double figures in each of the last 40 games and is fourth in the conference in scoring at 19.4 ppg. He also leads the Big Ten and is 19th nationally in blocks shots with 76.
- Joey Brunk stepped into a starting role the last two games for the injured Zed Key and has
 played well. He scored a season-high 18 points in the win over MSU and is shooting 68.8
 percent (11-of-16) over the last two games.
- Jamari Wheeler has made 10 of his last 17 three-point attempts (.588) over the last four games and is averaging 10.5 ppg in those games.
- The Buckeyes are one win away from a 20-win season for the fifth consecutive year. They
 would be just one of three Power 5 teams (Oregon & Kansas) to record 20 wins each of
 the last five years. Head coach Chris Holtmann's teams have won 20 or more games in
 each of the last eight years.



#0 MEECHIE JOHNSON JR.

		VELAN		

I K - G - G Z - 1/2 - CLL VLLAND, OTIIO / GARTILLD										
PPG	RPG	MPG	BLK	STL	APG	FG%	3FG%	FT%		
4.5	1.5	17.9	3	17	1.2	.304	.316	.737		

- Hit game-winning 3-pt vs. Seton Hall
- Career-high 14 pts at Xavier
- Early enrollee in Dec. of 2020 • Played in 17 games in 2021

	APG	FG%	3FG%	FT%						
	1.2	.304	.316	.737						
Se	Season Highs Career									
14	- 11/18/21 .	Pt	s1	4 - 11/18/21						
5	(2x) - 1/27/	22 Rel	os5 (2)	x) - 1/27/22						
4	- 2/6/22	Ast	ts	.4 - 2/6/22						
4	- 11/15/21	Stl	Stls4 - 11/15/2							
1 (3x) - 2/9/2	2Blk	s1 (4	x) - 2/9/22						

#24 KALEN ETZLER

FR • F • 6-8 • 200 • VAN WERT, OHIO / CREST VIEW									
	PPG	RPG	MPG	BLK	STL	APG	FG%	3FG%	FT%
	0.0	0.0	0.0	0	0	0.0	.000	.000	.000

- · Likely will redshirt this season
- · An athletic forward who can play the four position
- · Will put on size and strength as the year goes along

U	0.0	.000 .000	.000
	Season	Highs	Career
		Pts	
		Rebs	
		Asts	
		Stls	
		Dile	



#1 JIMMY SOTOS

GRAD • G • 6-3 • 200 • ELK GROVE VILLAGE, ILL. / BUCKNELL

	PPG	RPG	MPG	BLK	STL	APG	FG%	3FG%	FT%
	2.0	0.8	8.2	2	2	1.4	.526	.600	.800
•	Had 8 pt	s on 2-2 fr	om long r	ange vs. N	leb S	eason	Hig	hs	Career

- Transfer from Bucknell
- Played in 12 games in 2020-21 before a shoulder injury
- Has over 1.2 million Tik Tok followers

	1.4	.526	.600	.800
Se	eason	Hig	hs	Career
7 -	- 1/18/22	Pt:	5 2	24 - 11/13/19
4	- 11/24/21	Rel	s8	3 - 12/29/17
9	- 1/18/22	Ast	s12	2 - 12/25/18
1 (2x) - 3/1/22	2 Stl	s	6 - 2/19/19
1 (2x) - 1/18/2	2Blk	s 2 (4:	x) - 1/25/20



#25 KYLE YOUNG

GRAD • F • 6-8 • 225 • CANTON, OHIO / JACKSON

PPG	RPG	MPG	BLK	STL	APG	FG%	3FG%	FT%
8.2	4.9	22.1	13	12	1.2	.519	.326	.797
One of the team's four contains				l c.		111:	h	C

- · Grabbed a career-high 14 rebs vs. Wisc
- · Career-high 18 pts twice this year, including at Illinois on Feb. 24
- · In his fifth year with the program

Season	. Highs	Caree
18 (2x) - 2/24/22	Pts	18 (4x) - 2/24/22
4 - 1/27/22	Asts	5 - 2/18/2
2 - 2/21/22	Blks	2 (9x) - 2/21/22
	18 (2x) - 2/24/22 14 - 12/11/21 4 - 1/27/22 2 (2x) - 1/16/22	Season Highs 18 (2x) - 2/24/22 Pts 18 - 12/11/21 Rebs 14 - 12/11/21 Asts 2 - 1/27/22 Stls 2 (2x) - 1/16/22 Stls 2 - 2/21/22 Blks



#2 CEDRIC RUSSELL

GRAD • G • 6-2 • 190 • ALEXANDRIA, LA. / PEABODY MAGNET/LOUISIANA PPG RPG MPG BLK STL APG FG% 3FG% FT% 4.4 0.7 12.6 0

- Topped 1,500 career pts vs. Minn (2/15)
- · Has made 292 career three-pointers • Transfer from Louisiana where he graduated with a sports management degree
- · Averaged 17.2 ppg last season at UL

	0.4	.444	.422	.5/1
Se	eason	Hig	hs	Career
				34 - 3/7/19
3	(2x) - 2/15/	22 Re l	bs 8	3 - 2/22/20
2	(2x) - 1/30/	22 As	ts	6 - 1/20/20
1 (4x) - 2/12/2	22 St l	ls	5 - 3/14/19
		BII	cs 1 (9x) - 2/29/20



#31 SETH TOWNS

GRAD • F • 6-8 • 230 • COLUMBUS, OHIO / NORTHLAND / HARVARD PPG RPG MPG BLK STL APG FG% 3FG% FT% 000. 000. 000 .000

- 0.0 0.0 0.0 0 • Transfer from Harvard who is in his second season with the program
- · Had back surgery in Sept. and will not play this season
- Ivy League Player of the Year in 2017-18

Season	Highs	Career
	Pts	
	Rebs1	
	Asts	6 - 2/3/18
	Stls	
		/ 3/13/21



#3 EUGENE BROWN III

SO · G · 6-6 · 195 · CONYERS, GA. / SOUTHWEST DEKALB

							3FG%	
3.4	2.5	16.5	6	5	0.5	.439	.233	.619

- · Has started the last 7 of last 8 games . Scored 10 pts and had 3 blks vs. Ind (2/21)
- Had a career-high 14 pts vs. IUPUI
- · Three and D guy
- · One of the team's better defenders

	0.5	.439	.233	.619
S	eason	Hig	hs	Career
14	1 - 1/18/22	Pt	s′	12 - 11/15/21
8	(2x) - 2/12/	'22 Re l	bs 8 (2	x) - 2/12/22
				3 - 3/1/22
3	- 2/21/22	Stl	s	3 - 2/21/22
12	- 2/21/22	RIL	rs 212	x) - 2/21/22



#32 E.J. LIDDELL

JR • F • 6-7 • 240 • BELLEVILLE, ILL. / WEST

PPG	RPG	MPG	BLK	STL	APG	FG%	3FG%	FT%
19.4	7.9	33.0	76	15	2.5	.495	.375	.762

- 33rd Buckeye with 1.000 career points and Season 500 career rebounds
- · Has 8 double-doubles on the year
- Eclipsed 1,000 career pts vs. Minn. (1/27) • 20+ pts 12 times this season
- 34 1/9/22 ..Pts.. 34 - 1/9/22 15 - 1/27/22 15 - 1/27/22 Rebs 7 - 1/2/22 Asts .7 - 1/2/223 - 12/5/21 Stls. .3 (2x) - 3/14/21 8 - 11/18/21 Riks 8 - 11/18/21

Highs

Career



#10 JUSTIN AHRENS

GRAD • G • 6-6 • 195 • VERSAILLES, OHIO / VERSAILLES

PPG	RPG	MPG	BLK	STL	APG	FG%	3FG%	FT%	ı
5.3	2.5	21.2	1	7	0.8	.354	.363	.750	ı
• One of fo	our team o	captains		S	eason	Hig	hs	Career	
0.11		· 40 ·	001111	47	11/22/21	Di	_ ^	0 2/20/40	

- · 6 threes away from Top 10 in OSU history
- · Has made multiple 3s 12 times this year
- . Team is 22-4 when he makes three or more threes in a game

Season	. Highs	Career
17 - 11/22/21	Pts	29 - 2/26/19
7 - 1/16/22	Rebs	7 (4x) - 1/16/22
3 (3x) - 11/24/21	Asts	3 (3x) - 11/24/21
2 - 11/22/21	Stls	2 (5x) - 11/22/21
1 - 11/30/21	Blks	2 (2x) - 3/19/21



#42 HARRISON HOOKFIN

SR • F • 6-6 • 195 • LEBANON, OHIO / LEBANON

	PPG	RPG	MPG	BLK	STL	APG	FG%	3FG%	FT%
	0.3	0.2	2.2	0	1	0.3	.500	.000	.000
,									

- Was put on scholarship at the start of the Spring 2022 semester
- . One of the most fit players on the team
- A biology major in his fourth year with the program

Season	Highs	Career
2 - 1/18/22	Pts	4 - 11/25/20
1 - 11/15/21	Rebs	3 - 12/30/20
1 (2x) - 2/15/22	Asts	.1 (2x) - 2/15/22
1 - 1/18/22	Stls	1 (2x) - 1/18/22



#14 JUSTICE SUEING

SR • F • 6-7 • 215 • HONOLULU, HAWAII / MATER DEI / CAL

					- ,				
	PPG	RPG	MPG	BLK	STL	APG	FG%	3FG%	FT%
	6.0	3.5	15.0	0	1	0.0	.385	.000	1.000
ı	• One of f	our toam o		I s	asenn	Hin	he	Career	

- The team's "Swiss Army Knife" because of his versatility at multiple positions

_	0.0	.303 .00	1.000
ı	Season	Highs	Career
	10 - 11/12/21	Pts	27 (2x) - 1/12/19
	4 - 11/12/21	Rebs	. 11 (2x) - 2/4/21
		Asts	6 - 2/28/19
	1 - 11/12/21	Stls	.5 (2x) - 1/27/21
		Blks	.2 (5x) - 1/27/21



#50 JOEY BRUNK

GRAD • C • 6-11 • 255 • INDIANAPOLIS, IND. / SOUTHPORT/BUTLER/INDIANA PPG RPG MPG BLK STL APG FG% 3FG% FT%

2.2 | 1.4 | 7.1 | 5 | 4 | 0.1 | .667 | .000 | .769 • Had 18 pts and 6 rebs in win over MSU (3/3)

· 4-year player -- played at Butler for Holtmann as a Fr. before transferring to Indiana · Played in all 32 games, making 31 starts, at Indiana as a redshirt-junior in 2019-20

3)	Season	Highs	Career
	18 - 3/3/22	Pts	20 - 1/9/19
а	6 (2x) - 3/6/22.	Rebs	14 - 12/21/19
t	3 - 11/15/21 2 - 3/3/22	Asts	4 (2x) - 11/25/19
	2 - 1/30/22	Blks	2 (3x) - 1/30/20



#22 MALAKI BRANHAM

FR • G • 6-5 • 180 • COLUMBUS, OHIO / ST. VINCENT-ST. MARY'S

	00 .	-	LOIMBO	J, UI 110	, , , , ,	IIIOLII		-111 5
PPG	RPG	MPG	BLK	STL	APG	FG%	3FG%	FT%
13.2	3.6	29.2	9	19	1.8	.491	.436	.818

- Has scored in double figures in the last 8 games
- Big Ten Freshman of the Year • Three-time Big Ten Freshman of the Week this season

Season	Highs	 	 С	a	r	ee	ı
35 - 1/2/22	Pts	 	 				
Season	Rebs	 	 				
5 - 1/9/22	Asts	 	 				
3 (2x) - 1/9/22	Stls	 	 				
2 - 2/21/22	Blks	 	 				



#55 JAMARI WHEELER

GRAD • G • 6-1 • 170 • LIVE OAK, FLA. / THE ROCK SCHOOL/PENN ST.

				-,				
PPG	RPG	MPG	BLK	STL	APG	FG%	3FG%	FT%
7.4	3.1	29.3	1	36	3.0	.477	.407	.879

- · Transfer from Penn State
- · Has missed just 1 game in his career
- Two-time Big Ten All-Defensive Team
- · Led B1G in steals per game the last 2 years

	Season	Highs	Career
	16 (2x) - 3/3/22	Pts	19 - 3/10/21
	8 - 1/9/22	Rebs	9 - 2/14/21
	8 - 12/5/21	Asts	9 - 3/10/19
,	5 - 1/9/22	Stls	6 - 12/17/17
		Blks	2 - 1/9/18



#23 ZED KEY

SO • F • 6-8 • 245 • BAY SHORE, N.Y. / LONG ISLAND LUTHERAN

	PPG	RPG	MPG	BLK	STL	APG	FG%	3FG%	FT%
П	8.1	5.4	20.1	24	6	0.5	.571	.000	.586
١.	 Notched 	second c	areer dou	ble-double	e with S	eason	Hig	jhs	Career

- 10 pts and 12 rebs at Rutgers (2/9) Had career-high 14 rebs at Neb (1/2)
- Game-winner on opening night vs. Akron
- 20 11/30/21 14 1/2/22 **Rebs** 14 - 1/2/22 ... **Asts** 2 (4x) - 1/2/22 2 (2x) - 1/2/22 2 (2x) - 2/15/22 . **Stls** 2 (2x) - 2/15/22 3 (2x) - 1/18/22 .Blks...... 3 (3x) - 1/18/22



CHRIS HOLTMANN

TAYLOR, 1994

Record at Ohio State

- 106-54 (5th season) Three-time Naismith National Coach of the
- Year Finalist (2015, 2018, 2021) · Big Ten Coach of the Year (2018)
- Big South Coach of the Year (2013) Big East Coach of the Year (2017)

220-139 (11th season) Has won 20+ games each of the last

- eight seasons
- 6 NCAA Tournament appearances

Overall Coaching Record

· His 87 wins over 1st 4 years were 3rdmost behind Thad Matta and Fred Taylor

BY CLASS

Graduates (6)

Joey Brunk Cedric Russell Jimmy Sotos Seth Towns Jamari Wheeler Kyle Young

Seniors (3)

Justin Ahrens Harrison Hookfin Justice Sueing

Juniors (1)

E.J. Liddell

Sophomores (2)

Eugene Brown III Zed Key

Freshman (3)

Malaki Branham Kalen Etzler Meechie Johnson, Jr.

BY STATE

Ohio (7)

Justin Ahrens
Malaki Branham
Kalen Etzler
Harrison Hookfin
Meechie Johnson, Jr.
Seth Towns
Kyle Young

Florida (1)

Jamari Wheeler

Georgia (1)

Eugene Brown III

Hawaii (1)

Justice Sueing

Illinois (2)

E.J. Liddell Jimmy Sotos

Indiana (1)

Joey Brunk

Louisiana (1)

Cedric Russell

New York (1)

Zed Key

2021-22 ROSTER BREAKDOWN

No.	Name	Pos.	Ht.	Wt.	CI.	Hometown	H.S./Last School
0	Meechie Johnson Jr.*	G	6-2	172	Fr.	Cleveland, Ohio	Garfield Heights
1	Jimmy Sotos*	G	6-3	200	Grad.	Elk Grove Village, III.	Conant / Bucknell
2	Cedric Russell	G	6-2	190	Grad.	Alexandria, La.	Peabody Magnet / Louisiana
3	Eugene Brown III*	G	6-6	195	So.	Conyers, Ga.	Southwest DeKalb
10	Justin Ahrens***	F	6-6	195	Sr.	Versailles, Ohio	Versailles
14	Justice Sueing*	F	6-6	210	R-Sr.	Honolulu, Hawaii	Mater Dei / California
22	Malaki Branham	G	6-5	180	Fr.	Columbus, Ohio	St. Vincent-St. Mary's
23	Zed Key*	F	6-8	245	So.	Bay Shore, N.Y.	Long Island Lutheran
24	Kalen Etzler	F	6-8	200	Fr.	Van Wert, Ohio	Crestview
25	Kyle Young****	F	6-8	225	Grad.	Canton, Ohio	Jackson
31	Seth Towns*	F	6-8	230	Grad.	Columbus, Ohio	Northland / Harvard
32	E.J. Liddell**	F	6-7	240	Jr.	Belleville, III.	West
42	Harrison Hookfin***	F	6-6	195	Sr.	Lebanon, Ohio	Lebanon
50	Joey Brunk	С	6-11	255	Grad.	Indianapolis, Ind.	Southport H.S. / Butler / Indiana
55	Jamari Wheeler	G	6-1	170	Grad.	Live Oak, Fla.	The Rock School / Penn State

^{*} denotes letters earned at Ohio State

SOCIAL MEDIA ROSTER

No.	Name	Twitter	Instagram	TikTok
0	Meechie Johnson Jr.	MeechieJohnson0	meechie.1	meechie.1
1	Jimmy Sotos	SotosShow4	jsotos1	jimmysotos4
2	Cedric Russell	CeddypDaChief	ceddyp0	ceddyp00
3	Eugene Brown III	eugenebrown3_	eugenebrown3_	eugenebrown3_
10	Justin Ahrens	ahrensjustin12	_justinahrens	
14	Justice Sueing	JusticeSueing	justicesueing	justicesueing
22	Malaki Branham	MalakiBranham	malakibranham_	malaki22
23	Zed Key	iamzedkey	iamzedkey	iamzedkey
24	Kalen Etzler	kalen_etzler24	kalenetzler	
25	Kyle Young	kyle_young25	kyle.young25	kyle.young25
31	Seth Towns	219setty	219setty	219setty
32	E.J. Liddell	EasyE2432	ejliddell	ejliddell
42	Harrison Hookfin	harrisonhookfin	harrisonhookfin	
50	Joey Brunk	JoeyBrunk	joeybrunk	joeybrunk
55	Jamari Wheeler	Jamariwheeler5	jamari_kingwheeler5	jamariwheeler5

COACHES AND STAFF

Chris Holtmann, Head Coach Ryan Pedon, Assistant Coach Jake Diebler, Assistant Coach Tony Skinn, Assistant Coach

David Egelhoff, Director of Basketball Operations Mike Netti, Special Assistant to the Head Coach Brad Watson, Athletic Trainer Quadrian Banks, Strength and Conditioning Coach Terence Dials, Director of Professional Development Kyle Davis, Video Coordinator Robbie Rucki, Program Assistant John McCausland, Program Assistant

PRONUNCIATION GUIDE

Players

Justin Ahrens	ARRNS
Kalen Etzler	KAY-lin
E.J. Liddell	lih-DELL
Malaki Branham	MAL-uh-kye BRAN-umm
Justice Sueing	SUE-ing
_	_

Coaches

Quadrian Banks	KWAY-dree-un
Jake Diebler	DEEB-ler

MAJORS

Justin Ahrens	Sport Industry
Malaki Branham	Sport Industry
Eugene Brown III	Business
Joey Brunk	Criminal Justice Administration
Kalen Etzler	University Exploration
Harrison Hookfin	Biology
Meechie Johnson Jr	Marketing
Zed Key	University Exploration
E.J. Liddell	Journalism
Cedric Russell	Sport Industry
Jimmy Sotos	Sport Management
Justice Sueing	Psychology
Seth Towns	Sport Management
Jamari Wheeler	Sports Coaching
Kyle Young	Sport Management

PLAYERS BY HEIGHT

Joey Brunk	6-11
Kalen Etzler, Zed Key, Seth Towns, Kyle Young	6-8
E.J. Liddell	6-7
Justin Ahrens, Eugene Brown III, Justice Sueing	6-6
Harrison Hookfin	
Malaki Branham	6-5
Jimmy Sotos	6-3
Meechie Johnson, Jr., Cedric Russell	6-2
lamari Wheeler	6-1

OHIO STATE AT THE BIG TEN TOURNAMENT

UNIVERSITY AT A GLANCE Name of SchoolThe Ohio State University Enrollment57,466 NicknameBuckeyes School Colors . Scarlet (PMS 200) & Gray (PMS 429) Mascot Brutus Buckeye Primary Arena Name Value City Arena (19,049) AffiliationNCAA Division I ConferenceBig Ten Conference PresidentDr. Kristina M. Johnson AD & Associate Vice PresidentEugene Smith Alma Mater, YearNotre Dame, 1977 Associate AD/SWAJanine Oman Ticket Office Phone 614-292-2624 or

......1-800-GO-BUCKS

BASKETBALL HISTORY First Year of Basketball......1898 All-Time Record (Years)*..... 1,749-1,124 (123rd season) NCAA Appearances30 NCAA Record51-29 (30) National Championships......1 (1960) National Runners-up4 NCAA Final Fours......10 NCAA Elite Eights.....14 NCAA SWEET 16s.....14 NIT Appearances9 NIT Record......19-8 NIT Championships2 NIT Runner-up.....1 Big Ten Conference Season109th All-Time Big Ten Regular Season Record*......837-740 Big Ten Championships20 Outright Big Ten Titles.....13 Big Ten Tournament Title Game Appearances 9 Big Ten Tournament Titles......4 *The NCAA vacated 113 games (82-31) between 1998-99 and 2001-02

BASKETBALL STAI	FF
Head Coach	Chris Holtmann
Alma Mater, Year	Taylor (Ind.), 1994
Assistant Coaches	Ryan Pedon (Wooster, 2000)
	Jake Diebler (Valparaiso, 2009)
To	ony Skinn (George Mason, 2006)
Director of Basketball O	perationsDavid Egelhoff
Director of Professional	DevelopmentTerence Dials
Special Assistant to the	Head CoachMike Netti
Coordinator, Recruiting 8	& OperationsKyle Davis
Graduate Assistant	Greg Oden
Program Assistant	Robbie Rucki
Program Assistant	John McCausland
Strength/Conditioning	Quadrian Banks
Athletic Trainer	Brad Watson
Team Physician	Dr. Grant Jones
Equipment Manager	Eric Buchanan
Athletic Academic Co	unselor Megan Leitnaker
Athletic Administrator.	Dan Cloran

RADIO INFORMATION				
Radio Station	97.1 FM The Fan			
Radio Contact Person	Skip Mosic			
Phone	614-460-3850			
Play-by-Play Announcer	Paul Keels			
Analyst	Ron Stokes			

ATHLETICS COMMUNIC	ATIONS
Men's Basketball Contact	Gary Petit
E-mail:	petit.38@osu.edu
E-mail:	614-292-3270
Cell:	740-516-4370
Twitter/Instagram:	@GPetitOSLI/netitam

BUCKEYES IN THE BIG TEN TOURNAMENT

- The Buckeyes are 30-16 all-time in Big Ten Tournament play since the event began in 1998
- Ohio State has won 27 of its last 39 Big Ten Tournament games, including 19 of the last 27.
- This is the second time OSU has been the No. 6 seed in the tournament. The Buckeyes were also No. 6 in 2015. That year, they beat Minnesota in the second round and lost to No. 3 seed Michigan State in the quarterfinals.
- · Ohio State has entered the tournament as the No. 1 seed five times (2000, 2006, 2007, 2010,
- The Buckeyes have four titles (2007, 2010, 2011, 2013) and nine title game appearances (2003, 2006, 2007, 2009, 2010, 2011, 2012, 2013, 2021).
- Ohio State, 14-6 in BTT openers
- OSU has been seeded higher in 26 BTT games all-time and is 22-4 in those games.
- · As the lower seed, the Buckeyes are 8-12 all-
- 10 of the Buckeyes' opening games in the last 17 years have been decided by six or fewer points. Ohio State is 9-1 in those games

LIDDELL EARNS FIRST TEAM ALL-BIG TEN HON-**ORS FOR 2ND CONSECUTIVE YEAR**

- E.J. Liddell had a great regular season and has been named first team All-Big Ten for the second consecutive season.
- · He is the 18th Buckeye to earn All-Big Ten honors multiple times and the first to be named first team All-Big Ten in back-to-back years since Jared Sullinger in 2011-12.
- Overall, he is the 16th Buckeye to earn first team honors in back-to-back years.
- · Liddell, who led the Big Ten in blocked shots through the regular season, was named to the All-Big Ten Defensive Team as voted on by the league's head coaches.

BRANHAM NAMED BIG TEN FRESHMAN OF THE YEAR

- · Malaki Branham burst on to the scene on Jan. 2 with 35 points in the win over Nebraska. Ever since, he has been one of the best players in the conference
- · Branham was named the Big Ten Freshman of the Year in addition to earning third team All-Big Ten honors as well as All-Freshman Team acco-
- Branham is the eighth Buckeye to be named the conference's Freshman of the Year. He joins Jim Jackson (1990), Greg Simpson (1993), Michael Redd (1998), Greg Oden (2007), William Buford (2009), Jared Sullinger (2011) and D'Angelo Russell (2015) as Buckeyes to be named Big Ten Freshman of the Year.
- Branham is also the first Buckeye rookie to earn All-Big Ten honors since Russell in 2015.
- · With Liddell and Branham's selections, Ohio State now has 76 total All-Big Ten honorees (27 forwards, 32 guards and 17 centers).

E.J. LIDDELL - DOING IT ALL

- E.J. Liddell has been one of the best players in the country this season.
- He is averaging 19.4 points, 7.9 rebounds, 2.6 blocks and 2.6 assists per game.
- · He is the only player in the country with averages of 19.0 ppg, 7.5 rpg, 2.5 bpg and 2.5 apq.
- · Only Jason Thompson of Rider, Chris Webber of Michigan and Tim Duncan of Wake Forest in 1996-97 have averaged those numbers for a full season since 1993.
- · He has been in double-figures in every game and has posted 12 games of 20 of more points.
- · He has blocked a shot in all but three games this season

- He has dished-out three or more assists in a game 16 times
- · He is fourth in the conference in points per game
- He leads the conference and 19th nationally in blocked shots per game at 2.6

LIDDELL CLIMBING THE BLOCKS LIST

• E.J. Liddell has climbed into the Top 10 in OSU history in career blocks. He has swatted 136 career shot which is tied for 7th in program history.

OSU Career Blocks List

6.	169	Jim Smith	1978-81
7.	136	Granville Waiters	1980-83
	136	E.J. Liddell	2020-22
9.	131	Lawrence Funderburke	1992-94
10.	128	Keita Bates-Diop	2015-18

1.000 POINTS, 500 REBOUNDS

- E.J. Liddell scored his 1,000th career point on Jan. 27 at Minnesota and grabbed his 500th career rebound on Feb. 27 at Maryland.
- He is now the 33rd Buckeye in program history with 1,000 career points and 500 career rebounds

OSU Career Scoring List

	1,240	E.J. Liddell	2020-22
	,	Ron Stokes	1982-85
35.	1,240	Kaleb Wesson	2018-20
34.	1,272	Keita Bates-Diop	2015-18
33.	1,282	Jared Sullinger	2011-12
32.	1,285	Clark Kellogg	1980-82

BRANHAM COMING OF AGE

- Freshman Malaki Branham showed signs very early on that he was going to be a special player.
- · His 35-point game at Nebraska on Jan. 2 was when he announced his presence. And he's played like a star ever since.
- · He took over at the end of regulation and overtime vs. Indiana on Feb. 21, finishing with a gamehigh 27 points on 9-of-13 shooting.
- In the win at No. 15 Illinois on Feb. 24, he was sensational, scoring a game-high 31 points on 10-of-14 shooting. 21 of his 31 points came after
- · Branham has scored in double figures each of the last eight games and is averaging 20.0 ppg in those games.
- · He has been named Big Ten Freshman of the Week three times this season.

BRANHAM WITH MULTIPLE 30-POINT GAMES

- Malaki Branham scored a season-high 35 points in the win at Nebraska on Jan. 2 and also had a game-high 31 points in the win at No. 15 Illinois on Feb. 24.
- He is one of just five freshman in the country with multiple 30-point games this season.
- · Branham is the only Power 5 freshman with multiple 30-point games on the road.
- He joins D'Angelo Russell and Michael Redd as the only freshmen in OSU history with multiple 30-point games.

20-WIN SEASONS

- The Buckeyes are one of just three Power 5 programs to win 20 games the last four years, joining Kansas and Oregon.
- Broadening it out to three other conferences, Houston and Memphis from the AAC, Creighton from the Big East and Gonzaga from the WCC have also won 20 games in each of the last four
- · Any way you look at it, the Buckeyes are in rare 20-win company

FIRST POINTS / FIRST SUBSTITUTION						STA	RTER	 S			
Opponent	1st Pts	How	Time	Орр	1st Sub	Time	1	2	3	4	5
Indianapolis	Ahrens	3-pointer	19:41	19:05	Brunk-Key	17:32	Wheeler	Johnson Jr.	Ahrens	Liddell	Key
AKRON	Key	Lay-in	18:30	19:35	Sueing-Key	1428	Wheeler	Johnson Jr.	Ahrens	Liddell	Key
NIAGARA	Key	FT	19:24	19:02	Johnson JrBranham	15:39	Wheeler	Branham	Ahrens	Liddell	Key
BOWLING GREEN	Wheeler	3-pointer	19:40	15:44	Brunk-Key	17:33	Wheeler	Branham	Ahrens	Liddell	Key
at Xavier	Liddell	Lay-in	17:24	19:46	Young-Key	16:54	Wheeler	Branham	Ahrens	Liddell	Key
vs. Seton Hall	Ahrens	3-pointer	19:25	19:47	Key-Brunk	16:13	Wheeler	Branham	Ahrens	Liddell	Brunk
vs. Florida	Liddell	Jumper	19:09	17:08	Johnson JrWheeler	14:59	Wheeler	Branham	Ahrens	Liddell	Brunk
DUKE	Key	Lay-in	17:40	18:43	Young-Key	14:55	Wheeler	Branham	Ahrens	Liddell	Key
at Penn State	Branham	3-pointer	19:41	18:45	Johnson JrBranham	16:24	Wheeler	Branham	Ahrens	Liddell	Key
TOWSON	Key	Jumper	19:06	18:46	Young-Liddell	16:21	Wheeler	Branham	Ahrens	Liddell	Key
WISCONSIN	Liddell	3-pointer	19:20	18:29	Young-Key	15:12	Wheeler	Branham	Ahrens	Liddell	Key
at Nebraska	Branham	3-pointer	18:18	17:58	Johnson JrBranham	14:25	Wheeler	Branham	Ahrens	Liddell	Key
at Indiana	Branham	Lay-in	18:42	19:55	Young-Key	17:12	Wheeler	Branham	Ahrens	Liddell	Key
NORTHWESTERN	Liddell	Jumper	19:34	19:17	Key-Young	14:37	Wheeler	Branham	Ahrens	Liddell	Young
at Wisconsin	Wheeler	Lay-in	18:31	19:43	Young-Key	18:31	Wheeler	Branham	Ahrens	Liddell	Key
PENN STATE	Liddell	Jumper	17:29	19:36	Young-Key	15:02	Wheeler	Branham	Ahrens	Liddell	Key
IUPUI	Key	Lay-in	19:08	15:49	Brunk-Key	15:49	Wheeler	Branham	Ahrens	Liddell	Key
at Minnesota	Liddell	Lay-in	18:31	19:32	Young-Key	15:30	Johnson Jr.	. Branham	Ahrens	Liddell	Key
at Purdue	Wheeler	Jumper	18:37	18:56	Brunk-Key	17:28	Wheeler	Johnson Jr.	Branham	Liddell	Key
MARYLAND	Wheeler	3-pointer	18:15	18:44	Young-Key	14:12	Wheeler	Johnson Jr.	Branham	Liddell	Key
at Rutgers	Key	Jumper	18:30	19:42	Ahrens-Wheeler	15:11	Wheeler	Johnson Jr.	Branham	Liddell	Key
at Michigan	Liddell	Jumper	17:06	17:59	Russell-Branham	16:41	Wheeler	Branham	Brown III	Liddell	Key
MINNESOTA	Key	Lay-in	19:33	19:15	Russell-Wheeler	17:40	Wheeler	Branham	Brown III	Liddell	Key
IOWA	Branham	Lay-in	19:11	18:26	Young-Key	17:15	Wheeler	Branham	Brown III	Liddell	Key
INDIANA	Key	Lay-in	17:44	18:02	Russell-Wheeler	16:10	Wheeler	Branham	Brown III	Liddell	Key
at Illinois	Branham	Jumper	18:40	19:47	Young-Liddell	16:56	Wheeler	Branham	Brown III	Liddell	Key
at Maryland	Liddell	Jumper	16:46	17:10	Young-Key	18:39	Wheeler	Branham	Brown III	Liddell	Key
NEBRÁSKA	Liddell	Jumper	19:32	19:18	Sotos-Wheeler	14:51	Wheeler	Branham	Brown III	Liddell	Young
MICHIGAN ST.	Branham	3-pointer	19:30	17:00	Ahrens-Brown III	14:22	Wheeler	Branham	Brown III	Liddell	Brunk
MICHIGAN	Ahrens	3-pointer	19:30	19:47	Brown III-Ahrens	13:22	Wheeler	Branham	Ahrens	Liddell	Brunk

LAST TIME OUT

Michigan 75 #23/23 Ohio State 69

Sunday, March 6 in Columbus, Ohio

RECAPPING THE MICHIGAN GAME

- Three Buckeyes scored in double figures, but Michigan came in and spoiled Senior Day as the Wolverines left town with a 75-69 victory.
- E.J. Liddell notched a double-double with 16 points and 13 rebounds. He also blocked three shots and had a pair of assists.
- Freshman Malaki Branham led the way with 18 points which marked his eighth consecutive game in double figures. Senior Justin Ahrens made four three-pointers and finished with 12 points while Jamari Wheeler added nine points and dished-out three assists.
- Michigan used a 14-1 run over a four-minute stretch in the second half to build a 56-44 lead. That run proved to be a bit too much for the Buckeyes to overcome. They rallied and cut the deficit to four on a handful of occasions in the final 10 minutes but never got to a one-possession game.
- The Wolverines, who were led by DeVante' Jones with 21 points and nine assists, shot 48 percent in the second half and made all 11 of its free throws.

PEDON NAMED HEAD COACH AT ILLINOIS STATE

- Ohio State assistant coach Ryan Pedon was named the head coach at Illinois State on March
 He held an introductory press conference on March 7.
- Pedon, who is in his fifth season as an assistant at Ohio State, will complete the season with the Buckeyes before starting his role at ISU.
- Pedon has been in collegiate basketball for 21 seasons including three as an assistant at Illinois.

FOUR WITH 16 OR MORE

- In the win over Michigan State, four Buckeyes scored 16 or more points (Branham 22, Liddell, 19, Brunk 18, Wheeler 16).
- That was just the fifth time that has happened in a game dating back to the start of the 2008-09

season and the first since March 4, 2017, against Indiana

 This was also the first time that four Buckeye starters finished with 16 or more points since Jan. 31, 2009 when Evan Turner (29), William Buford (24), Jon Diebler (21) and Jeremie Simmons (17) did it against Indiana.

BRANHAM EARNS THIRD B1G FRESHMAN OF THE WEEK HONOR

- Malaki Branham has been named the Big Ten Freshman of the Week three times this season.
- He earned the award in back-to-back weeks on Jan. 3 and Jan. 10 and then again on Feb. 28.
- He is the first Buckeye to earn Big Ten Freshman of the Week honors in back-to-back weeks since DeAngelo Russell won the award in the first two weeks of February in 2015. He is also the first to earn the award three times in the same season since Russell.

MILESTONE WATCH

Top-10 Career 3-pointers	Current Mark
Justin Ahrens	141 (needs 6)

600 Career ReboundsKyle Young

Current Mark
591 (needs 9)

300 Career 3-pointersCedric Russell

Current Mark
293 (needs 7)

9th in B1G Career Steals
Jamari Wheeler

Current Mark
227 (needs 4)

700 Career PointsJamari Wheeler

Current Mark
686 (needs 14)

FOUR WITH 16 OR MORE

- In the win over Michigan State on March 3, four Buckeye starters scored 16 or more points (Branham 22, Liddell, 18, Brunk 18, Wheeler 16).
- That was just the fifth time that has happened in a game dating back to the start of the 2008-09 season and the first since March 4, 2017, against Indiana
- This was also the first time that four Buckeye starters finished with 16 or more points since Jan. 31, 2009 when Evan Turner (29), William Buford (24), Jon Diebler (21) and Jeremie Simmons (17) did it against Indiana.

MISCELLANEOUS STATS GAMES STARTED Player 21-22 Career Streak Jamari Wheeler 28 111 Justice Sueing 92 79 Jimmy Sotos Kyle Young 2 67 Cedric Russell 60 E.J. Liddell 29 58 54 Joey Brunk 48 2 4 Seth Towns 45 Justin Ahrens 18 39 Malaki Branham 28 28 28 Zed Key Eugene Brown III 23 24 8 Johnson Jr.

GAMES SCORED IN DOUBLE-FIGURES					
Player	21-22	Career			
Cedric Russell	4	71			
Justice Sueing	1	64			
E.J. Liddell	29	59			
Seth Towns	-	47			
Jimmy Sotos	=	35			
Kyle Young	9	32			
Jamari Wheeler	5	19			
Joey Brunk	1	18			
Zed Key	11	16			
Malaki Branham	16	16			
Justin Ahrens	5	14			
Meechie Johnson Jr.	2	2			
Eugene Brown III	3	3			

20-POINT GAMES				
Player	21-22	Career		
Cedric Russell	-	19		
E.J. Liddell	11	19		
Seth Towns	-	14		
Justice Sueing	-	12		
Jimmy Sotos	-	6		
Malaki Branham	5	5		
Justin Ahrens	-	1		
Joey Brunk	-	1		
Zed Key	1	1		
30-P	OINT GAMES			

Player	21-22	Career
Seth Towns	-	2
Cedric Russell	-	2
Malaki Branham	2	2
E.J. Liddell	1	1

10-REBOUND GAMES				
Player	21-22	Career		
E.J. Liddell	8	13		
Justice Sueing	-	7		
Joey Brunk	-	6		
Seth Towns	-	5		
Kyle Young	1	5		
Zed Key	2	3		

DOUBLE-DOUBLES			
Player	21-22	Career	
E.J. Liddell	8	12	
Justice Sueing	-	5	
Seth Towns	-	4	
Kyle Young	-	3	
Joey Brunk	-	2	
Zed Key	1	2	
Jimmy Sotos	-	1	

	WINNING THE OPENING TIP	
Player		21-22
Zed Key		6-16
Kyle Young		1-0
Joey Brunk		1-3
E.J. Liddell		0-1

Player	Charges Drawn	3-Pt Plays	Dunks	Go-Ahead Threes
Justin Ahrens	-	1-1	-	11
Malaki Branham	-	1-1	10	9
Eugene Brown III	2	-	5	1
Joey Brunk	-	1-1	2	-
Meechie Johnson	Jr	1-1	-	3
Zed Key	-	1-3	17	-
E.J. Liddell	1	12-17	14	7
Cedric Russell	2	-	-	3
Jimmy Sotos	1	-	-	1
Jamari Wheeler	2	-	-	7
Kyle Young	6	9-10	5	2
Total Opponent	14 15	26-34 35-51	53	44

TEAM	CONFE	CONFERENCE		RALL	PF-PA	Н	Α	N	STRK
Wisconsin	15-5			.800	2129-1994	12-4	9-2	3-0	L1
Illinois	15-5	.750	22-8	.733	2286-2032	13-3	7-4	2-1	W3
Purdue	14-6	.700	25-6	.806	2503-2132	16-1	5-5	4-0	W1
lowa	12-8	.600	22-9	.710	2581-2202	15-3	6-6	1-0	L1
Ohio State	12-8	.600	19-10	.655	2146-1983	13-3	5-6	1-1	L1
Rutgers	12-8	.600	18-12	.600	2031-1956	14-3	4-9	0-0	W2
Michigan State	11-9	.550	20-11	.645	2236-2117	12-3	5-6	3-2	W1
Michigan	11-9	.550	17-13	.567	2195-2092	10-5	5-7	2-1	W1
Indiana	9-11	.450	18-12	.600	2143-1964	14-4	3-8	1-0	L2
Maryland	7-13	.350	15-16	.484	2198-2187	10-8	3-7	2-1	L1
Northwestern	7-13	.350	14-15	.483	2115-1987	10-6	3-8	1-1	W1
Penn State	7-13	.350	12-16	.429	1811-1827	10-5	1-10	1-1	L3
Minnesota	4-16	.200	13-16	.448	1959-2016	8-7	3-9	2-0	L4
Nebraska	4-16	.200	10-21	.323	2276-2442	7-12	3-8	0-1	W3

MAKING FOR GOOD TV

- Most television producers don't care who wins or losses the games, they just want an entraining contest that keeps the viewers attention.
 Well, the Buckeyes have certainly done their part this season.
- The Buckeyes have played four games this season that have been decided by a shot in the final seconds.
- OSU beat Akron on opening night with a lay-in at the horn by Zed Key.
- Meechie Johnson Jr. lifted the Buckeyes past No. 21 Seton Hall on a three-pointer with two seconds left in the first game of the Rocket Mortgage Fort Myers Tip-off.
- Two nights later, Florida turned the tables with a running, pull-up three-pointer at the buzzer to steal a 71-68 victory in the championship game.
- Jaden Ivey beat the Buckeyes at the horn for the second consecutive season as he hit a fade away three at the buzzer to give No. 6 Purdue an 81-78 win on Jan. 30.
- The Buckeyes have played a total of 10 games that have been one-possession games in the final 20 seconds.
- The games against Xavier (11/18), then No. 1 Duke (11/30), Nebraska (1/2), Rutgers (2/9), Indiana (2/21) and Illinois (2/24) were all one-possession games with less than 20 seconds to play.
- On the year, OSU is 5-3 in games decided by five points or less and 3-3 in one-possession games.

LIDDELL AWARD LISTS

- Sporting News All-America third team
- Karl Malone Power Forward of the Year Award Finalist
- Naismith Trophy Player of the Year Midseason Team
- Wooden Award Midseason Top 25 Watch List
- Lute Olson Midseason Watch List
- College Hoops Today Midseason All-American second team

WHEELER ONE OF THE B1G'S TOP THEFTS

- Jamari Wheeler has been one of the best defenders in the Big Ten for his entire career and he recently climbed into the Top 10 in conference history in career steals.
- Wheeler is currently 10th in Big Ten history with 227 career steals. 9th is Dee Brown of Illinois (2002-06) with 231.
- Wheeler has led the conference in steals per game each of the last two years and has been named to the conference's All-Defensive Team.

• Buckeye Aaron Craft (2010-14) has the most career steals in Big Ten history with 337.

AHRENS CLOSING IN ON OSU TOP-10

- Justin Ahrens has made 141 career three-pointers and is nearing the Top-10 in program history.
- He trails Sean Connolly (2001-03) and Neshaun Coleman (1996-99) for the tenth spot. They both made 147 three-pointers in their careers.

RECORD BY UNIFORM COLOR											
Home White	6-0										
Road Scarlet	3-3										
Clark Kellogg era Scarlet	2-3										
Jim Jackson era Gray	3-1										
Anthracite Gray	2-2										
Home White with script Buckeyes	3-1										

LIMITING THE GOPHERS

- In the win over Minnesota on Feb. 15, the Buckeyes allowed just 45 points and held the Golden Gophers to just a 30.8 shooting percentage, the lowest for a Buckeye opponent this season.
- The 45 points were the fewest allowed by Ohio State in a Big Ten game in exactly eight years to the day when it won at Illinois 48-39 on Feb. 15, 2014.

HASN'T HAPPENED RECENTLY

- E.J. Liddell scored 23 points, grabbed a career-high 15 rebounds and dished-out five assists in the win at Minnesota on Jan. 27.
- According to ESPN Stats and Info, he is the first Ohio State player in the last 25 seasons to record at least 20 points, 15 rebounds and 5 assists in a game.

DOMINATING MINNESOTA ON THE GLASS

- In the 75-64 win at Minnesota on Jan. 27, 2022, Ohio State out-rebounded Minnesota 48-22.
- The +26 margin on the board was the most in a game since out-rebounding Robert Morris by 28 (51-23) on Nov. 10, 2017.
- The +26 margin was the most in a Big Ten game since beating Northwestern on the glass 44-18 (+26) in a 75-73 win in Evanston on Feb. 29, 2012.
- The Buckeyes had 20 offensive rebounds against Minnesota, marking the first Big Ten game with at least 20 rebounds since also grabbing 20 at Minnesota in an 82-69 win on Feb. 6, 2011.

NATIONAL POLLS

ASSOCIATED PRESS (MARCH 7)

Rk.	Team (No. 1 Votes)	Rec.	Pts.
1	Gonzaga (52)	24-3	1514
2	Arizona (6)	28-3	1435
3	Baylor (3)	26-5	1402
4	Auburn	27-4	1331
5	Kentucky	25-6	1306
6	Kansas	25-6	1170
7	Duke	26-5	1100
8	Villanova	23-7	1096
9	Tennessee	23-7	967
	Purdue	25-6	967
11	Providence	24-4	951
12	Wisconsin	24-6	857
13	UCLA	23-6	737
14	Texas Tech	23-8	730
15	Arkansas	24-7	687
16	Illinois	22-8	612
17	Saint Mary's	24-6	506
18	Houston	26-5	502
19	Murray State	30-2	424
20	UConn	22-8	370
21	USC	25-6	279
22	Texas	21-10	216
23	Colorado State	24-4	194
24	lowa	22-9	189
25	North Carolina	23-8	56

Other opponents receiving votes: Ohio State 16, Seton Hall 9, Rutgers 8

ESPN/USA TODAY COACHES (MARCH 7)

Rk.	Team (No. 1 Votes)	Rec.	Pts.
1	Gonzaga (27)	24-3	790
2	Arizona (2)	28-3	744
3	Baylor (2)	26-5	706
4	Auburn (1)	27-4	704
5	Kentucky	25-6	676
6	Kansas	25-6	606
7	Duke	26-5	603
8	Villanova	23-7	548
9	Purdue	25-6	521
10	Providence	24-4	512
11	Tennessee	23-7	476
12	Wisconsin	24-6	460
13	UCLA	23-6	376
14	Texas Tech	23-8	361
15	Illinois	22-8	359
16	Arkansas	24-7	341
17	Saint Mary's	24-6	256
18	Houston	26-5	255
19	Murray State	30-2	223
20	UConn	22-8	216
21	USC	25-6	204
22	Texas	21-10	124
23	lowa	22-9	94
24	Colorado State	24-4	58
25	Ohio State	19-10	36
O46.	ar annananta rassirin	a vetee Co	on Hal

Other opponents receiving votes: Seton Hall 14, Michigan State 13, Rutgers 1

LIDDELL REACHES 1,000 POINTS

- Junior forward E.J. Liddell became the 60th Buckeye to score 1,000 career points during his 23-point effort at Minnesota on Jan. 27, 2022.
- He is the first Buckeye to reach 1,000 points since Duane Washington Jr., last season.
- Liddell began his career coming off the bench as a freshman and averaged 6.7 points per game.
- Last year, he started and played in 29 games, averaging 16.2 points and 6.7 rebounds. He earned first team All-Big Ten honors and had seven games of 20 or more points.

HOLTMANN EARNS WINS NO. 100 AS BUCK-EYES HEAD MAN

- Ohio State head coach Chris Holtmann earned his 100th win as Ohio State head coach on Jan. 27. 2022 in a 75-64 win at Minnesota.
- Holtmann has won 20 games in each of his seasons at Ohio State and is well on his way again this season.
- He has guided the Buckeyes to the NCAA Tournament three times and most certainly would have in 2020 before the COVID shutdown.
- He claimed his 200th overall victory as a head coach following a victory over Purdue in the Big Ten Tournament on March 12, 2021.
- In his first four years as Ohio State coach, his 87 combined wins were third-most behind Thad Matta and Fred Taylor.

STARTS AND STOPS

- The Buckeyes have had a tough time getting in any kind of rhythm during the conference season thanks to COVID and travel issues.
- On top of the 22-day break in December, which was the longest in-season break since 1944, the Buckeyes had two Big Ten games postponed -- Jan. 22 vs. Nebraska (COVID) and Feb. 3 vs. lowa (travel issues).
- That left the team with just three games in a three-week period and a 21-day break between Big Ten home games.

STARTING THEM YOUNG

- In the win at Minnesota on Jan. 27, Ohio State's starting back court consisted of a pair of freshmen in Meechie Johnson Jr. and Malaki Branham.
- That was the first time Ohio State started a pair of freshman in the back court since Jami Bosely and Damon Stringer started 15 games in the 1995-96 season. (Research by Adam Jardy of the Columbus Dispatch)
- Branham scored 11 points and tied a season-high with six rebounds while Johnson Jr. scored had three assists and zero rebounds as the starting point guard.

HOOKFIN EARNS WELL-DESERVED SCHOL-ARSHIP

- Forward Harrison Hookfin joined the program as a walk-on at the start of the 2018-19 season.
- The biology major has been on the hardest workers on the team and constantly pushes the rest of the team in workouts.
- Following the game on Jan. 16 vs. Penn State, head coach Chris Holtmann announced that Hookfin is now on scholarship, retro-active to the start of this season.
- A well-deserved honor for the Lebanon, Ohio native.

LIDDELL HAS RARE NIGHT VS. NORTHWESTERN

- After making just five combined shots in the first two games back from the three-week break, junior E.J. Liddell got back on track in a big way vs. Northwestern.
- He hit his first six shots of the game, including five three-pointers, and had 17 points in the first five minutes.
- Liddell finished the game with a career-high 34 points on a career-best 5-of-7 from long range. He also blocked five shots.
- He is the only player in college basketball over the last 15 years to score 30 points, hit five three-pointers and block five shots.
- He is also the only player in school history with five three-pointers and five blocks in the same game.

LONG BREAK BETWEEN GAMES

- The last two seasons playing amidst a global pandemic has brought about a number of firsts
- This season's 22-day break between games on Dec. 11 and Jan. 2 is Ohio State's longest stretch between games in the same season since the 1943 and 1944 seasons.
- The Buckeyes earned a spot in the NCAA
 East Regional each of those seasons and had
 extended breaks between the final game of
 the regular season and the first game of the
 regional.
- In 1944, OSU played on Feb. 24 vs. Indiana and then not again until it beat Kentucky 45-37 at Madison Square Garden on March 22. That was a 29-day break.
- In 1943, the Buckeyes had a 27-day break between Feb. 25 and March 24.

BRANHAM BREAKS OUT AT NEBRASKA

- Freshman Malaki Branham had a tough game against Wisconsin and couldn't wait to get back out on the court.
- It certainly showed against Nebraska on Jan.
 2, as the Columbus native poured in a season-high 35 points on 13-of-19 shooting and
 6-of-10 from long range
- The 35 points are the most by an OSU freshman in a Big Ten game and second only to Jared Sullinger who scored 40 vs. IUPUI as a freshman in 2010
- The 35 points also tie Keita Bates-Diop for the most by any OSU player in a Big Ten game since 2000
- Branham's six three-pointers tie an OSU freshman record for the most in a single game. He entered the night just 5-of-15 combined from long range on the season
- His 13 field goals are tied for the second-most by an OSU freshman in a game in program history
- The 35 points are also tied for the second-most in a game by any freshman in the country this season
- He also tied a season-high with six rebounds

LIDDELL NAMED B1G PLAYER OF THE WEEK

- Junior forward E.J. Liddell led the Buckeyes to wins over Towson and No. 22 Wisconsin and was named the Big Ten Player of the Week on Dec. 13.
- Liddell averaged 21.5 points, 8.0 rebounds, 3.5 assists and shot 63.6 percent from the floor. He was also 13-of-15 from the free throw line.
- In the runaway against Wisconsin, he had a game-high 28 points on a career-best 11-of-

- 16 shooting. He was also just one rebound away from a double-double, finishing with nine boards to go along with four assists and two blocks.
- This was the first Player of the Week honor for Liddell.
- The Buckeyes have had just one Player of the Week honoree each of the last three seasons

 Kaleb Wesson on 12/24/18, Kaleb Wesson on 11/18/19 and Duane Washington Jr. on 2/22/21.

OHIO STATE VS. THE AP TOP-10 AND TOP-5

- Ohio State is 78-140 (.358) all-time vs. teams in the AP Top-10
- The Buckeyes have won seven of the last 12 meetings vs. Top-10 ranked teams dating back to the start of the 2019-20 season
- Against just Top-5 teams, Ohio State is 42-73 (.365) all-time.
- The last win was a 71-66 victory over No. 1 ranked Duke on Nov. 30 of this season.
- The Buckeyes also split a pair of meetings with Top-5 Duke in 2011 and 2012

HOLTMANN INKS TOP-5 CLASS IN 2022

- Head coach may not smile a ton on the court during the games but off the court, when looking at his 2022 signing class, he can't help but smile.
- The five-player class includes four-star point guard Bruce Thornton, 6-6 four-star forward Brice Sensabaugh, four-star guard Roddy Gayle Jr., 6-11 four-star center Felix Okpara and one of the top guards in Ohio in Bowen Hardman.
- Thornton | G | 6-2, 205 | Alpharetta, Ga. a consensus four-star recruit is ranked No. 41 overall in the class. Tough, gritty point guard. Led Milton to the Class 7A state title last season and a top-3 preseason ranking this year.
- Sensabaugh I F I 6-6, 235 I Orlando, Fla.
 A four-star recruit and Top-75 prospect. Didn't play last year due to injury but is regarded as one of the top scorers in the class
- Gayle Jr. | G | 6-4, 195 | Niagara Falls, N.Y. a two-time first team All-Western New York honoree before transferring to Wasatch Academy where he averaged 10 ppg and helped Wasatch to its best season in program history.
- Okpara | C | 6-11, 215 | Lagos, Nigeria a consensus four-star recruit who is ranked No. 50 overall in the class. Long, athletic center who is one of the top shot-blockers in the class. Moved from Nigeria to the states in 2018.
- Hardman | G | 6-3, 175 | Cincinnati, Ohio a three-star recruit who is one of the best shooting guards in Ohio. Averaged over 15 ppg last season and shot nearly 40 percent from beyond the arc.

ONE-POINT GAMES

- The Buckeyes scored with less than a second remaining to beat Akron 67-66 on opening night.
- That was the 135th one-point game in program history and the Buckeyes are now 73-62 in those games.
- OSU has had just a single one-point game each of the last two seasons and then opened this year with a one-point game.
- Under Holtmann, the Buckeyes are 2-3 in onepoint contests.
- OSU has won its last two one-point games. In addition to the win over Akron, the Buckeyes beat No. 4 Michigan 68-67 in the semifinals of the Big Ten Tournament last season.



CHRIS HOLTMANN AT A GLANCE...

FULL NAME: Christopher Holtmann

BORN: Nov. 11, 1971

HOMETOWN: Nicholasville, Kentucky HIGH SCHOOL: Jessamine County ALMA MATER: Taylor, 1994

Ball State, 2000

FAMILY: Wife, Lori. Daughter, Nora

COACHING TIME LINE:

2017-Pres.: Ohio State (head coach) Butler (head coach) 2014-17: 2013-14: Butler (asst. coach) 2010-13: Gardner-Webb (head coach) 2008-10: Ohio (asst. coach) Gardner-Webb (asst. coach) 2003-08: 1999-03: Taylor (asst. coach) 1998-99: Geneva (asst. coach) 1997-98: Taylor (grad assistant)

Assisted Under: Paul Patterson (Taylor); Jeff Santarsiero (Geneva); Rick Scruggs (Gardner-Webb); John Groce (Ohio); Brandon Miller (Butler)

PLAYING CAREER:

Played at Bresica University in 1991 and 1992 and then transferred to Taylor (Ind.) University where he played his final two seasons in 1993 and 1994. As a senior, earned All-America honors while leading Taylor to a No. 1 ranking in the NAIA rankings.

EDUCATION:

- Bachelor's degree in psychology from Taylor in 1994
- Master's degree in Athletic Administration from Ball State in 2000

CHRIS HOLTMANN

HEAD COACH | 5TH SEASON at OSU | 11TH OVERALL

NOTING HOLTMANN...

- Three-time Naismith National Coach of the Year Finalist (2015, 2018, 2021)
- Two-time Jim Phelan National Coach of the Year Finalist (2014, 2017)
- Big Ten Coach of the Year (2018)
- Big South Coach of the Year (2013)
- Big East Coach of the Year (2017)
- Collegeinsider.com John McLendon National Coach of the Year (2017)
- USBWA District V Coach of the Year (2018)
- NAIA All-American (1994)
- Has won 20+ games each of the last eight seasons
- Holtmann teams have won an opening-round game in the NCAA Tournament in five of the last six years in which the NCAA Tournament was contested.
- In his first four years as Ohio State coach his 87 combined wins were third-most behind Thad Matta and Fred Taylor
- Recorded his 100th victory at Ohio State on Jan. 27, 2022 at Minnesota
- Became the 14th head coach in Ohio State history when he was named to the position June 9, 2017
- His 25 wins in his first season at Ohio State were the most for a first-year head coach in program history
- Career win No. 200 was an 87-78 overtime victory over Purdue in the Big Ten Tournament on March 12, 2021
- One of only two coaches in Butler history to lead the Bulldogs to the NCAA Tournament in each of his first three seasons, joining Brad Stevens
- Led Butler to 20+ wins and a NCAA Tournament appearance in each of his three
- Went to the Sweet 16 in 2017 with Butler after earning a No. 4 seed.
- Career win No. 100 was an 81-69 Butler victory over Vermont on Dec. 21, 2016
- Led Gardner-Webb to a school Division I record 21 victories in 2012-13, his final season, after taking over a program that won just eight games in 2009-10.
- In his last season at Gardner-Webb, he was named Big South Conference and NABC District 3 Coach of the Year

HOLTMANN VS. 2021-22 OPPONENTS

Akron	1	0	Minnesota	5	3
Bowling Green	1	0	Nebraska	6	1
Duke	1	0	Niagara	1	0
Florida	0	1	Northwestern	7	2
Illinois	5	4	Penn State	5	4
Indiana	8	4	Purdue	4	5
Iowa	4	4	Rutgers	6	2
IUPUI	2	0	Seton Hall	6	1
Kentucky	1	0	Towson	1	0
Maryland	4	4	Wisconsin	3	4
Michigan	6	5	Xavier	3	6
Michigan State	2	5			

HOTLMANN'S YEARLY RECORDS

Year	School	Record	Conf.	Postseason
2010-11	Gardner-Webb	11-21	6-12/9th	
2011-12	Gardner-Webb	12-20	6-12/9th	
2012-13	Gardner-Webb	21-13	11-5/2nd	CIT 1st Rd
2014-15	Butler	23-11	12-6/3rd	NCAA 3rd Rd
2015-16	Butler	22-11	10-8/4th	NCAA 2nd Rd
2016-17	Butler	25-9	12-6/2nd	NCAA Sweet 16
2017-18	Ohio State	25-9	15-3/2nd	NCAA 2nd Rd
2018-19	Ohio State	20-15	8-12/8th	NCAA 2nd Rd
2019-20	Ohio State	21-10	11-9/5th	Canceled
2020-21	Ohio State	21-10	12-8/5th	NCAA 1st Rd
2021-22	Ohio State	19-10	12-8	

Overall 220-139 115-89 (.613) (.564)

OVERALL	W	L	Pct.	
Ohio State (5th year)	106	54	.663	
Butler (3 years)	70	31	.693	
Gardner-Webb (3 years)	44	54	.449	
CONFERENCE	W	L	Pct.	
CONFERENCE Big Ten (5th year)	W 59	L 40	Pct. .596	
	•••	L 40 20		

HOLTMANN'S TEAMS

Most Points	144 vs. Citadel 11/14/15 (BUT)
	97 vs. VMI 1/2/11 (G-W)
Fewest Points	42 at Wofford 12/5/12 (G-W)
	37 vs. UT Martin 12/22/14 (BUT)
	37 vs. IUPUI 1/18/22 (OSU)
Largest victory	+73 vs. Citadel 11/14/15 (BUT)
Largest defeat	35 at Purdue 3/2/19 (OSU)
Longest winning streak	9 in 2019-20 (OSU)
Longest losing streak	9 in 2010-11 (G-W)
	8-7
	49-33
	33-40
	16-19
Home games	132-38
	58-79
Neutral site games	29-22
Overtime games	13-9
Conference Tournament g	ames 5-9
NCAA Tournament games	6-6

OHIO STATE GAME-BY-GAME BIG TEN TOURNAMENT STATISTICS

			OSU-OPP	S	core			Т	eam Sta	its												
Date	Opp (AP)	W/L	Seeds	Pts	Орр	FGM	FGA	FG%	ЗРМ	3PA	3 P %	FTM	FTA	FT%	Off	Def	Reb	Α	TO	PF	Stl	BS
3/5/1998	Indiana	L	11-6	71	78	27	64	.422	5	14	.357	12	19	.632	16	22	38	16	11	26	4	1
3/5/1999	Michigan-W			87	69	30	65	.462	5	15 24	.333	22	33	.667	17	27	44	19	13	26	3	7
<i>3/6/1999</i> 3/10/2000	Illinois-L Penn State	L	1-9	<i>77</i> 66	<i>79</i> 71	<i>27</i> 26	<i>66</i> 68	.409 .382	8 4	<i>24</i> 26	. <i>333</i> .154	<i>1</i> 5 10	<i>23</i> 14	.652 .714	<i>20</i> 21	<i>20</i> 20	<i>40</i> 41	<i>19</i> 17	<i>18</i> 14	<i>22</i> 16	<i>8</i> 10	<i>3</i> 0
3/9/2001	lowa-L	L	1-3	66	75	20 18	46	.391	3	10	.300	27	39	.692	10	26	36	10	16	31	4	7
3/8/2002	Michigan-W			<i>7</i> 5	68	26	54	.481	6	13	.462	17	22	.773	11	23	34	19	11	19	5	2
3/9/2002	Illinois(10)-W			94	88	30	53	.566	7	16	.438	27	36	.750	9	20	29	14	12	23	3	3
3/10/2002	Iowa-W			81	64	27	56	.482	9	22	.409	18	25	.720	7	21	28	17	8	19	3	3
3/13/2003	lowa	W	8-9	66	64	23	54	.426	4	14	.286	16	23	.696	13	20	33	14	10	17	3	6
3/14/2003	Wisconsin(18)	W	8-1	58	50	21	46	.457	5	9	.556	11	14	.786	8	25	33	10	11	17	6	3
3/15/2003 3/16/2003	Michigan St. Illinois(13)	W L	8-5 8-2	55 59	54 72	16 20	41 55	.390 .364	5 8	10 18	.500 .444	18 11	26 14	.692 .786	7 11	25 25	32 36	11 13	15 11	19 17	6 5	4
3/10/2003	Indiana	L	9-8	69	83	23	42	.548	5	14	.357	18	24	.750	6	19	25	12	14	21	5	2
3/10/2004	Penn State	W	8-11	72	69	24	59	.407	11	31	.355	13	21	.619	10	19	29	17	12	23	4	0
3/11/2005	Wisconsin(23)	Ľ	8-3	49	60	21	61	.344	2	20	.100	5	6	.833	10	26	36	11	11	16	6	2
3/10/2006	Penn State	W	1-8	63	56	22	55	.400	10	30	.333	9	15	.600	14	27	41	18	12	13	8	2
3/11/2006	Indiana	W	1-5	52	51	19	58	.328	5	27	.185	9	12	.750	12	31	43	13	11	15	4	3
3/12/2006	lowa(20)	L	1-2	60	67	22	53	.415	6	28	.214	10	17	.588	5	23	28	9	8	17	2	2
3/9/2007	Michigan	W	1-8	72	62	26	52	.500	4	13	.308	16	22	.727	6	19	25	12	5	18	2	1
3/10/2007	Purdue	W	1-5	63	52	23	64	.359	4	13	.308	13	21	.619	21	28	49	14	8	13	1	3
3/11/2007	Wisconsin(3)	W	1-2	66	49	25	56	.446	6	16	.375	10	15	.667	10	21	31	13	10	7	4	3
3/14/2008 3/13/2009	Michigan St.(19) Wisconsin	L W	5-4 5-4	60 61	67 57	23 19	55 38	.418 .500	5 5	18 11	.278 .455	9 18	14 27	.643 .667	11 4	25 25	36 29	13 11	11 11	19 18	8 6	6 2
3/13/2009	Michigan St.(7)	W	5- 4 5-1	82	70	25	36 47	.532	9	16	.563	23	29	.793	7	26	33	16	15	17	9	1
3/15/2009	Purdue(24)	L	5-3	61	65	22	51	.431	7	17	.412	10	14	.714	5	28	33	10	12	17	8	7
3/12/2010	Michigan	W	1-8	69	68	27	52	.519	7	12	.583	8	10	.800	7	16	23	15	11	15	5	1
3/13/2010	Illinois	W	1-5	88	81-20T	32	67	.478	9	25	.360	15	24	.625	11	30	41	13	18	13	13	4
3/14/2010	Minnesota	W	1-6	90	61	34	59	.576	12	22	.545	10	15	.667	12	25	37	16	10	18	8	5
3/11/2011	Northwestern	W	1-8	67	61-OT	19	59	.322	3	15	.200	26	32	.813	21	27	48	3	7	16	2	6
3/12/2011	Michigan	W	1-4	68	61	25	54	.463	5	14	.357	13	23	.565	12	27	39	11	9	13	4	2
3/13/2011	Penn State	W	1-6	71	60	26	51	.510	7	16	.438	12	20	.600	9	24	33	14	7	9	3	2
3/9/2012 3/10/2012	Purdue	W	3-6 3-2	88 77	71 55	37 31	61 63	.607 .492	4 5	16 14	.250 .357	10 10	14 14	.714 .714	7 13	32 24	39 37	16 14	7 11	15 17	4 6	1 2
3/10/2012	Michigan(10) Michigan St.(8)	L	3-2 3-1	64	68	25	63	.492	4	17	.235	10	15	.667	18	25	43	6	10	17	3	5
3/15/2013	Nebraska	W	2-10	71	50	26	44	.591	9	17	.529	10	14	.714	3	22	25	20	12	11	5	3
3/16/2013	Michigan St.(8)	W	2-3	61	58	24	57	.421	7	24	.292	6	12	.500	11	21	32	17	5	11	3	5
3/17/2013	Wisconsin(22)	W	2-4	50	43	20	52	.385	1	16	.063	9	12	.750	12	27	39	8	9	12	4	3
3/13/2014	Purdue	W	5-12	63	61	23	64	.359	1	14	.071	16	25	.640	20	23	43	9	12	16	6	7
3/14/2014	Nebraska	W	5-4	71	67	25	55	.455	4	18	.222	17	28	.607	14	29	43	12	15	21	7	2
3/15/2014	Michigan(8)	L	5-1	69	72	27	56	.482	7	19	.368	8	12	.667	9	22	31	17	11	18	7	3
3/12/2015	Minnesota	W	6-11	79 67	73 76	26 23	52 58	.500 .397	5 7	19 19	.263	22	28	.786 .700	11	24 26	35	17	15	16	6 6	3
3/13/2015 3/10/2016	Michigan St. PSU	W	6-3 7-10	79	76 75	23 24	55	.436	5	14	.368 0.357	14 26	20 39	0.667	12 15	26	38 41	16 9	12 12	18 18	5	8
3/11/2016	MSU(2)	L	7-10 7-2	54	81	23	54	.426	1	11	0.091	7	11	0.636	9	20	29	8	14	16	10	4
03/08/2017		Ĺ	11-14	57	66	18	45	.400	6	20	.300	15	28	.536	7	24	31	13	14	16	4	3
3/2/2018	Penn State	L	2-7	68	69	26	59	.441	8	23	.348	8	11	.727	11	22	33	16	8	18	4	7
3/14/2019	Indiana	W	8-9	79	75	28	62	.452	8	22	.364	15	18	.833	11	27	38	22	16	16	9	6
3/15/2019	Michigan State(6)	L	8-1	70	77	24	52	.462	12	26	.462	10	10	1.000	5	19	24	24	19	15	8	3
3/2020	CANCELLED	147	F 10	70	75	20	FC	F00	4	10	222	10	20	670		24	27	10	45	17	_	4
3/11/21	Minnesota Purdue(20)	W	5-13 5-4	79 87	75 78	28 30	56 66	.500	4	12 31	.333 .355	19 16	28 18	.679 .889	6 13	31 28	37 41	19 19	15 10	17 22	6 6	4 2
3/12/21 3/13/21	Michigan(4)	Wot W	5- 4 5-1	68	78 67	24	57	.455 .421	11 12	22	.535 .545	8	14	.571	10	20 27	37	9	13	19	0	7
3/14/21	Illinois(3)	Lot	5-2	88	91	29	65	.446	8	25	.320	22	30	.733	10	27	37	11	8	26	7	4
	talic vacated by NC		~ <i>L</i>	50	- 1		50	0	J	_0	.520			55	.0		٥,		J		,	•
	,						Offe	ensive [·]	Totals												Opp	
		Recor		Pts		FGM	FGA	FG%	3PM	3PA	3P%		FTA	FT%		Def		A	TO	PF		BS
		30-16			7 3,480	1,289	2,897	.445	320	948	.338		1,050	.694			1,836	717	596	911		177
		Per Gar	пе	8.8/	75.7	28.0	63.0	.445	7.0	20.6	.338	15.8	22.8	.694	12.4	27.5	39.9	15.6	13.0	19.8	6.1	3.8

 ${\it Games shaded in Gray played at United Center in Chicago}.$

Unshaded games played at Conseco/Bankers Life Fieldhouse, Indianapolis.

Underlined game played at Verizon Center, Washington Game in played at Madison Square Garden, New York

OPPONENT GAME-BY-GAME BIG TEN TOURNAMENT STATISTICS

			OSU-OPP	S	core				Tea	m Stat	s										OS	SU
Date	Opp (AP)	W/L	Seeds	Pts	Орр	FGM	FGA	FG%	ЗРМ	3PA	3 P %	FTM	FTA	FT%	Off	Def	Reb	Α	TO	PF	Stl	BS
3/5/1998	Indiana	L	11-6	71	78	24	51	.471	7	16	.438	23	33	.697	10	27	37	19	10	18	6	4
3/5/1999	Michigan- W			87	69	17	50	.340	5	17	.294	30	35	.857	10	24	34	11	20	22	11	5
3/6/1999	Illinois- L		4.0	77	79	26	51	.510	5	16	.313	22	30	.733	10	25	35	18	20	22	10	1
3/10/2000	Penn State	L	1-9	66	71	28	54	.519	7	16	.438	8	16	.500	10	25	35	19	15	16	4	6
3/9/2001	lowa- L			66	75 C0	19	50	.380	6	12	.500	31	45	.689	15	25	40	16	12	26	6	7
3/8/2002	Michigan-W			75 94	68 88	23 29	57 53	.404 .547	5 10	17 10	.294	17	20	.850	12	20 19	32 25	12 18	10 13	18 24	3	4 2
3/9/2002 3/10/2002	Illinois(10)-W			94 81	88 64	29 22	53 51	.547 .431	10 8	19 25	.526 .320	20 12	24 15	.833 .800	6 9	19 23	25 32	18 14	13 19	24 19	13	1
3/10/2002	lowa- W Iowa	W	8-9	66	64	25	52	.481	o 7	22	.320	7	14	.500	11	23	32	17	15	21	9	3
3/14/2003	Wisconsin(18)	W	8-1	58	50	18	53	.340	8	28	.286	6	12	.500	13	19	32	13	11	16	6	3
3/15/2003	Michigan St.	W	8-5	55	54	15	50	.300	7	21	.333	17	22	.773	11	24	35	10	13	23	7	3
3/16/2003	Illinois(13)	L	8-2	59	72	26	59	.441	8	19	.421	12	17	.706	12	27	39	16	9	17	4	3
3/11/2004	Indiana	L	9-8	69	83	28	54	.519	10	29	.345	17	18	.944	7	17	24	21	7	23	1	1
3/10/2005	Penn State	W	6-11	72	69	23	48	.479	5	11	.455	18	24	.750	9	28	37	15	19	17	8	2
3/11/2005	Wisconsin(23)	L	6-3	49	60	22	56	.393	2	12	.167	14	19	.737	11	30	41	8	9	10	6	1
3/10/2006	Penn State	W	1-8	63	56	25	64	.391	3	17	.176	3	6	.500	13	23	36	17	6	13	2	3
3/11/2006	Indiana	W	1-5	52	51	21	63	.333	5	22	.227	4	8	.500	13	29	42	11	10	15	3	4
3/12/2006	Iowa(20)	L	1-2	60	67	26	55	.473	7	17	.412	8	13	.615	10	31	41	18	11	16	6	3
3/9/2007	Michigan	W	1-8	72	62	18	55	.327	7	19	.368	19	24	.792	22	25	47	15	16	20	7	7
3/10/2007	Purdue	W	1-5	63	52	20	55	.364	5	18	.278	7	9	.778	9	24	33	15	10	15	7	8
3/11/2007	Wisconsin(3)	W	1-2	66	49	21	57	.368	4	23	.174	3	6	.500	15	24	39	15	17	17	11	6
3/14/2008	Michigan St.(19) L	5-4	60	67	22	60	.367	7	17	.412	16	22	.727	18	23	41	13	9	17	3	8
3/13/2009	Wisconsin	W	5-4	61	57	18	50	.360	7	22	.318	14	18	.778	9	20	29	11	7	18	3	4
3/14/2009	Michigan St.(7)	W	5-1	82	70	27	71	.380	3	21	.143	13	18	.722	20	19	39	7	10	23	4	6
3/15/2009	Purdue(24)	L	5-3	61	65	22	64	.344	8	25	.320	13	20	.65	18	26	44	15	7	13	6	5
3/12/2010	Michigan	W	1-8	69	68	24	49	.490	8	21	.381	12	14	.857	9	19	28	13	12	14	6	2
3/13/2010	Illinois	W	1-5	88	81-20T	31	75	.413	10	30	.333	9	10	.900	14	31	45	18	17	21	11	1
3/14/2010	Minnesota	W	1-6	90	61	22	52	.423	7	16	.438	10	16	.625	8	15	23	13	14	17	8	3
3/11/2011	Northwestern	W	1-8	67	61-OT	19	51	.373	7	21	.333	16	18	.889	6	21	27	7	5	23	4	7
3/12/2011	Michigan	W	1-4	68	61	22	59	.373	9	29	.310	8	10	.800	11	22	33	10	9	20	5	6
3/13/2011	Penn State	W	1-6	71	60	22	56	.393	7	18	.389	9	9	1.00	10	22	32	8	10	17	2	8
3/9/2012	Purdue	W	3-6	88	71	25	63	.397	12	26	.462	9	15	.600	9	19	28	14	5	12	1	6
3/10/2012	Michigan (10)	W	3-2 3-1	77 6.4	55 69	17 26	55 54	.309	4 9	25	.160	17 7	22 14	.773 .500	16 7	21	37	7 16	18 6	14 14	11 3	7 4
3/11/2012 3/15/2013	Michigan St.(8)	L W		64 71	68 50	26 21	54 51	.481 .412	3	21 19	.429 .158	5	8	.625	10	23 18	30 28	16 9	15	13	10	4
3/16/2013	Nebraska Michigan St.(8)	W	2-10 2-3	61	58	20	50	.400	6	14	.429	12	15	.800	12	25	37	10	12	14	9	4
3/17/2013	Wisconsin(22)	W	2-3 2-4	50	43	18	47	.383	3	18	.423	4	8	.500	5	23	28	11	8	12	6	1
3/13/2014	Purdue	W	5-12	63	61	24	58	.414	2	10	.200	11	16	.688	15	24	39	13	17	21	9	10
3/14/2014	Nebraska	W	5-4	71	67	22	60	.367	6	20	.300	17	20	.850	11	23	34	9	11	26	6	7
3/15/2014	Michigan(8)	L	5-1	69	72	25	47	.532	12	23	.522	10	19	.526	5	21	26	15	12	11	10	2
3/12/2015	Minnesota	W	6-11	79	73	28	60	.467	7	20	.350	10	14	.714	11	17	28	13	14	22	6	6
3/13/2015	Michigan St.	L	6-3	67	76	29	61	.475	7	21	.333	11	18	.611	11	28	39	23	8	20	6	5
03/10/2016	-	W	7-10	79	75	26	59	.441	9	22	.409	14	21	.667	10	23	33	10	11	27	7	7
03/11/2016	Michigan St. (2)) L	7-2	54	81	31	64	.484	8	23	.348	11	14	.786	14	26	40	17	8	15	4	6
03/08/2017	*Rutgers	L	11-14	57	66	23	62	.371	7	23	.304	13	19	.684	19	28	47	8	13	17	4	4
3/2/2018	Penn State	L	2-7	68	69	22	58	.379	9	19	.474	16	20	.800	14	25	39	14	9	15	4	7
3/14/2019	Indiana	W	8-9	79	75	27	62	.435	11	27	.407	10	15	.667	9	24	33	18	17	18	12	4
3/15/19	Michigan St. (6)) L	8-1	70	77	26	50	.520	7	17	.412	18	21	.857	6	21	27	20	11	16	6	1
3/2020	CANCELLED																				1	
3/11/21	Minnesota	W	5-13	79	75	28	77	.364	8	32	.250	11	17	.647	16	26	42	15	11	23	7	7
3/12/21	Purdue(20)	Wot	5-4	87	78	27	62	.435	9	26	.346	15	27	.556	13	22	35	16	9	15	4	7
3/13/21	Michigan(4)	W	5-1	68	67	20	57	.351	6	19	.316	21	23	.913	10	26	36	14	2	16	3	5
3/14/21	Illinois(3)	Lot	5-2	88	91	29	64	.453	9	21	.429	24	32	.750	13	29	42	15	10	23	5	2
Games in It	talic vacated by N	NCAA						. .														
		D		г.	•	F614	FC.4		sive Tot		200/	FT	F74	ETO/	0.55	ъ.			т.	DE	OSU	
		Record		Pts	Opp		FGA	FG%		3PA	3P%		FTA 043	FT%		Def		A	TO	PF OSE	Stl	
	-	30-16			3,480		2,946	.414		1,062	.337		943	.725		1,220	,	720	599	935	1	
		er Gan	ie	78.8	75.7	∠0.5	64.0	.414	۷.۲	23.1	.337	14.9	20.5	.725	13.0	26.5	39.5	15./	13.0	20.3	6.9	5.1

Games shaded in Gray played at United Center in Chicago.

Unshaded games played at Conseco/Bankers Life Fieldhouse, Indianapolis.

Underlined game played at Verizon Center, Washington
Game in reverse played at Madison Square Garden, New York

OHIO STATE BIG TEN TOURNAMENT RECORDS

OHIO STATE INDI	IVIDIAL DIG TEN TOLIDNAMENT DECORDS	ODDONIENT IND	WIDLIAL 1-CAME DIC TEN TOLIDNAMENT DECORDS
	IVIDUAL BIG TEN TOURNAMENT RECORDS		VIDUAL 1-GAME BIG TEN TOURNAMENT RECORDS
	32, Michael Redd vs. Illinois (3/6/99)		28, Drew Neitzel, Michigan State (3/14/08)
	32, Duane Washington Jr. vs. Illinois (3/14/21)		
ebounds	*19, Greg Oden vs. Purdue (3/10/07)		8, Trevion Williams, Purdue (3/12/21)
	18, Jared Sullinger vs. Northwestern (3/11/11)		12, Mike Davis, Illinois (3/13/10)
	*9, Greg Oden vs. Purdue (3/10/07)		12 (23), Trevion Williams, Purdue (3/12/21)
Def	11, LaQuinton Ross vs. Nebraska (3/14/14)		23 (12), Trevion Williams, Purdue (3/12/21)
G	12 (18), Evan Turner vs. Minnesota (3/14/10)	FG% (min 10)	714 (10-14), Jarrett Stephens, Penn State (3/10/00)
	12 (17), Jared Sullinger vs. Purdue (3/9/12)	3FG	8 (10), Devonte Green, Indiana (3/14/19)
	12 (21), Duane Washington Jr. vs. Illinois (3/14/21)	3FGA	12 (6), Drew Neitzel, Michigan St. (3/14/08)
GA	23 (9), Brent Darby vs. Illinois (3/16/03)		12 (4), Marcus Carr, Minnesota (3/11/21)
	706 (12-17), Jared Sullinger vs. Purdue (3/9/12)		800 (8-10), Devonte Green, Indiana (3/14/19);
FG	. ,,		(4-5), Sean Harrington, Illinois (3/16/03)
	14 (2), Scoonie Penn vs. Penn St. (3/10/00)	FT	
	800 (4-5), Andre Wesson vs. Michigan State (3/15/19)	11	9 (10), A.J. Guyton, Indiana (3/5/98)
	800 (4-5), Kyle Young vs. Purdue (3/12/21)		9 (10), Glen Worley, Iowa (3/9/01)
	*16 (18), Jared Sullinger vs. Northwestern (3/11/11)		9 (10), LaVell Blanchard, Michigan (3/8/02)
	*18 (16), Jared Sullinger vs. Northwestern (3/11/11)		13 (6), Kofi Cockburn, Illinois (314/21)
	923 (12-13), Brian Brown vs. Illinois (3/9/02)	FT% (Min 8)	900 (9-10), Louis Bullock, Michigan (3/5/99)
ssists	9, Shannon Scott vs. Michigan State (3/13/15);		.900 (9-10), A.J. Guyton, Indiana (3/5/98)
	Aaron Craft vs. Michigan State (3/16/13)		.900 (9-10), Glen Worley, Iowa (3/9/01)
locks	5, Othello Hunter vs. Michigan State (3/14/08)		.900 (9-10), LaVell Blanchard, Michigan (3/8/02)
	5, Brent Darby vs. Iowa (3/13/03)	Assists	11, Ryan Tapak, Indiana (3/11/04)
	*50, David Lighty and William Buford vs. Illinois (3/12/10)		5, A.J. Hammons, Purdue (3/13/14)
	Tournament single game record.		4, Demetri McCamey, Illinois (3/13/10); Chris Kramer, Purdue (3/15/
indicates big terr	Tournament single game record.		46, Mike Davis, Demetri McCamey, Illinois (3/13/10)
SII RIG TEN TO	URNAMENT TEAM HIGHS	Williates	
	94, vs. Illinois (3/9/02)	OPPONENT RIG	TEN TOURNAMENT TEAM HIGHS
	*37 (61), vs. Purdue (3/9/12)		91, Illinois (3/14/21)
	()		
	68 (26) vs. Penn State (3/10/00)		31 (75) Illinois (3/13/10); (64) Michigan State (3/11/16)
	607 (37-61) vs. Purdue (3/9/12)		77 (28) Minnesota (3/11/21)
FG	12 (26) vs. MSU (3/15/19); (22) vs. Minnesota (3/14/10)	FG%	547 (29-53), Illinois (3/9/02)
	12 (22) vs. Michigan (3/13/21)	3FG	12 (26), vs. Purdue (3/9/12); (23), Michigan (3/15/14)
FGA	31 (11) vs. Penn State (3/10/05); 31 (11) vs. Purdue (3/12/21)	3FGA	32 (8), Minnesota (3/11/21)
	583 (7-12) vs. Michigan (3/12/10)		526 (10-19), Illinois (3/9/02)
	27 (36) vs. Illinois (3/9/02)		31 (45), Iowa (3/9/01)
•	27 (39) vs. Iowa (3/9/01)		45 (31), Iowa (3/9/01)
TA.	. , , , , , , , , , , , , , , , , , , ,		
	39 (27) vs. Iowa (3/9/01); (26) vs. PSU (3/10/16)		944 (17-18), Indiana (3/11/04)
	1.000 (10-10) vs. MSU (3/15/19)		47, Michigan (3/9/07); Rutgers (3/8/17)
	49 vs. Purdue (3/10/07)		22, Purdue (3/10/07)
Off	21 vs. Northwestern (3/11/11); vs. Purdue (3/10/07);		31, Illinois (3/13/10); Iowa (3/12/06)
	vs. Penn State (3/10/00)	Fouls	27, Penn State (3/9/01)
Def	32 vs. Purdue (3/9/12)	Assists	23, Michigan State (3/13/15)
ouls	31 vs. Iowa (3/9/01)	Turnovers	20, Illinois (3/6/99); Michigan (3/5/99)
	22 vs. Indiana (3/14/19)	Blocks	
	18 vs. Illinois (3/6/99); vs. Illinois (3/13/10)		13, Illinois (3/13/10)
	10 vs. Furdue (3/13/14);	Stcuis	10, 11111013 (0/10/10)
	•	ODDONENT DIG	TEN TOURNAMENT TEAM LOWS
	13 vs. lowa (3/10/02)		
nuicates big len	Tournament single game record.		
			15 (50), Michigan State (3/15/03)
	URNAMENT TEAM LOWS		47 (18), Wisconsin (3/17/13); (25), Michigan (3/14/14)
oints	49 vs. Wisconsin (3/11/05)	FG%	300 (15-50), Michigan State (3/15/03)
G	16 (41) vs. Michigan State (3/15/03)	3FG	2 (10), Purdue (3/13/14); (12), Wisconsin (3/11/05)
	38 (19) vs. Wisconsin (3/13/09)		10 (2), Purdue (3/13/14)
	322 (19-59) vs. Northwestern (3/11/11)		
	1 (16) vs. Wisconsin (3/17/13); (14) vs. Purdue (3/13/14);		3 (6), Wisconsin (3/11/07); Penn State (3/10/06)
. •	(11) vs. Michigan State (3/11/16)		
ECA	, , , ,		
	9 (5) vs. Wisconsin (3/14/03)		500 (4-8), Wisconsin (3/17/13); several others
	063 (1-16) vs. Wisconsin (3/17/13)		23, Minnesota (3/14/10)
	5 (6) vs. Wisconsin (3/11/05)		5, Wisconsin (3/17/13); Michigan (3/15/14)
TA	6 (5) vs. Wisconsin (3/11/05)	Def	15, Minnesota (3/14/10)
·T%	500 (6-12) vs. Michigan State (3/16/13)	Fouls	10, Wisconsin (3/11/05)
	23 vs. Michigan (3/12/10)		
	3 vs. Nebraska (3/15/13)		Michigan State (3/11/12)
	16 vs. Michigan (3/12/10)	Turnovere	5, Northwestern (3/11/11); vs. Purdue (3/9/12)
	7 vs. Wisconsin (3/11/07)		0, Penn State (3/10/00); Penn State (3/10/05)
	3 vs. Northwestern (3/11/11)	Steals	1, Purdue (3/10/07)
	5 vs. Michigan State (3/16/13); Michigan (3/9/07)		
locks	1 several, last vs. vs. Michigan State (3/15/19)		

OHIO	STATE BY SEEI	D		OHIO STATE BY	LOCATION		OHIO STATE	BY OP	PONENT			
1 See	d 11-2	7 Seed	1-1	Chicago 12-6	Indianapolis	s 18-8	Illinois	1-2	Michigan	5-1	Purdue	4-1
2 See	ed 3-1	8 Seed	5-3	Washington 0-1	New York	0-1	Indiana	2-2	Minnesota	3-0	Rutgers	0-1
3 See	d 2-1	9 Seed	0-1				lowa	1-1	Nebraska	2-0	Wisconsin	4-1
5 See	ed 7-4	11 Seed	0-2				Maryland	0-0	Northwestern	1-0	Total	30-16
6 See	ed 1-1	Total	30-16				Michigan St.	3-5	Penn State	4-2		

2021-22 SEASON STATS

RECORD:	OVERALL	HOME	AWAY	NEUTRAL
ALL GAMES	19-10	13-3	5-6	1-1
CONFERENCE	12-8	7-3	5-5	0-0
NON-CONFERENCE	7-2	6-0	0-1	1-1

					Total		3-Poir	nt	F-Thro	w		Rebou	ınds									
<u>##</u>	Player	gp-gs	min	avg	fg-fga	fg%	3fg-fga	3fg%	ft-fta	ft%	off	def	tot	avg	pf	dq	а	to	blk	stl	pts	avg
32	E.J. Liddell	29-29	956	33.0	187-378	.495	42-112	.375	147-193	.762	68	162	230	7.9	73	2	75	68	76	15	563	19.4
22	Malaki Branham	29-28	848	29.2	139-283	.491	34-78	.436	72-88	.818	21	82	103	3.6	48	1	54	44	9	19	384	13.2
25	Kyle Young	25-2	552	22.1	70-135	.519	15-46	.326	51-64	.797	33	89	122	4.9	46	1	32	25	13	12	206	8.2
23	Zed Key	27-23	544	20.1	93-163	.571	0-0	.000	34-58	.586	50	95	145	5.4	64	0	15	27	24	6	220	8.1
55	Jamari Wheeler	28-28	819	29.3	71-149	.477	35-86	.407	29-33	.879	15	72	87	3.1	67	1	85	49	1	36	206	7.4
14	Justice Sueing	2-0	30	15.0	5-13	.385	0-4	.000	2-2	1.000	1	6	7	3.5	3	0	0	2	0	1	12	6.0
10	Justin Ahrens	29-18	614	21.2	46-130	.354	45-124	.363	18-24	.750	5	68	73	2.5	41	1	25	21	1	7	155	5.3
00	Meechie Johnson Jr.	24-5	429	17.9	35-115	.304	25-79	.316	14-19	.737	6	31	37	1.5	36	0	30	34	3	17	109	4.5
02	Cedric Russell	27-0	341	12.6	44-99	.444	27-64	.422	4-7	.571	0	18	18	0.7	20	0	11	14	0	4	119	4.4
03	Eugene Brown III	23-8	380	16.5	29-66	.439	7-30	.233	13-21	.619	19	39	58	2.5	35	0	13	12	6	5	78	3.4
50	Joey Brunk	26-4	185	7.1	24-36	.667	0-0	.000	10-13	.769	5	32	37	1.4	25	0	5	10	5	4	58	2.2
01	Jimmy Sotos	17-0	139	8.2	10-19	.526	6-10	.600	8-10	.800	1	12	13	0.8	15	0	25	5	2	2	34	2.0
42	Harrison Hookfin	6-0	13	2.2	1-2	.500	0-0	.000	0-0	.000	1	0	1	0.2	1	0	2	0	0	1	2	0.3
	Team										34	38	72					10				
	Total	29	5850		754-1588	.475	236-633	.373	402-532	.756	259	744	1003	34.6	474	6	372	321	140	129	2146	74.0
	Opponents	29	5850		709-1698	.418	204-599	.341	361-492	.734	301	631	932	32.1	503	-	338	296	77	176	1983	68.4

SCORING	2146	4000
		1983
Points per game	74.0	68.4
Scoring margin	+5.6	-
FIELD GOALS-ATT	754-1588	709-1698
Field goal pct	.475	.418
3 POINT FG-ATT	236-633	204-599
3-point FG pct	.373	.341
3-pt FG made per game	8.1	7.0
FREE THROWS-ATT	402-532	361-492
Free throw pct	.756	.734
F-Throws made per game	13.9	12.4
REBOUNDS	1003	932
Rebounds per game	34.6	32.1
Rebounding margin	+2.4	-
ASSISTS	372	338
Assists per game	12.8	11.7
TURNOVERS	321	296
Turnovers per game	11.1	10.2
Turnover margin	-0.9	-
Assist/turnover ratio	1.2	1.1
STEALS	129	176
Steals per game	4.4	6.1
BLOCKS	140	77
Blocks per game	4.8	2.7
ATTENDANCE	212412	147781
Home games-Avg/Game	16-13276	11-12798
Neutral site-Avg/Game	-	2-3500

Score by Periods	1st	2nd	OT	Totals
Ohio State	1004	1110	32	2146
Opponents	934	1036	13	1983

_	Date	Opponent		Score	Att.
	11/09/21	AKRON	W	67-66	11947
	11/12/21	NIAGARA	W	84-74	9749
1	11/15/21	BOWLING GREEN	W	89-58	9808
2	11/18/21	at Xavier	L	65-71	10379
3	11/22/21	vs #21 Seton Hall	W	79-76	3500
3	11/24/21	vs #23 Florida	L	68-71	3500
4	11/30/21	#1 DUKE	W	71-66	18809
*	12/05/21	at Penn St.	W	76-64	9128
	12/08/21	TOWSON	W	85-74	9472
*	12/11/21	#22 WISCONSIN	W	73-55	13856
*	01/02/22	at Nebraska	Wot	87-79	14478
*	01/06/22	at Indiana	L	51-67	14130
*	01/09/22	NORTHWESTERN	W	95-87	10620
*	01/13/22	at #13 Wisconsin	L	68-78	15571
*	01/16/22	PENN ST.	W	61-56	13565
	01/18/22	IUPUI	W	83-37	10666
*	01/27/22	at Minnesota	W	75-64	10179
*	01/30/22	at #6 Purdue	L	78-81	14804
*	02/06/22	MARYLAND	W	82-67	15912
*	02/09/22	at Rutgers	L	64-66	8019
*	02/12/22	at Michigan	W	68-57	12707
*	02/15/22	MINNESOTA	W	70-45	12360
*	02/19/22	IOWA	L	62-75	15876
*	02/21/22	INDIANA	Wot	80-69	13744
*	02/24/22	at #15 Illinois	W	86-83	15544
*	02/27/22	at Maryland	L	60-75	15842
*	03/01/22	NEBRASKA	L	70-78	12268
*	03/03/22	MICHIGAN ST.	W	80-69	14951
*	03/06/22	MICHIGAN	L	69-75	18809

^{* =} Conference game

1 = Rocket Mortgage Fort Myers Tip-off (Columbus, Ohio)

2 = Gavitt Tip-off Games

^{3 =} Rocket Mortgage Fort Myers Tip-off (Fort Myers, Fla.) 4 = Big Ten/ACC Challenge

2021-22 BIG TEN STATS

RECORD:	OVERALL	HOME	AWAY	NEUTRAL
ALL GAMES	12-8	7-3	5-5	0-0
CONFERENCE	12-8	7-3	5-5	0-0
NON-CONFERENCE	0-0	0-0	0-0	0-0

					Total		3-Poir	nt	F-Thro	W		Rebou	ınds									
<u>##</u>	Player	gp-gs	min	avg	fg-fga	fg%	3fg-fga	3fg%	ft-fta	ft%	off	def	tot	avg	pf	dq	а	to	blk	stl	pts	avg
32	E.J. Liddell	20-20	698	34.9	128-271	.472	30-81	.370	100-128	.781	45	117	162	8.1	51	1	50	40	49	13	386	19.3
22	Malaki Branham	20-20	652	32.6	115-220	.523	29-62	.468	66-82	.805	13	63	76	3.8	32	1	38	30	7	11	325	16.3
55	Jamari Wheeler	19-19	572	30.1	55-117	.470	26-67	.388	22-25	.880	11	54	65	3.4	46	0	55	37	1	23	158	8.3
25	Kyle Young	17-2	383	22.5	43-92	.467	9-31	.290	33-42	.786	27	55	82	4.8	33	0	20	19	9	7	128	7.5
23	Zed Key	18-16	344	19.1	52-96	.542	0-0	.000	18-33	.545	36	63	99	5.5	44	0	11	20	14	6	122	6.8
02	Cedric Russell	20-0	277	13.9	36-82	.439	19-51	.373	1-3	.333	0	14	14	0.7	18	0	9	14	0	3	92	4.6
10	Justin Ahrens	20-9	368	18.4	24-77	.312	23-73	.315	8-9	.889	3	44	47	2.4	26	1	12	12	0	4	79	4.0
00	Meechie Johnson Jr.	16-4	260	16.3	19-66	.288	15-44	.341	5-7	.714	3	21	24	1.5	21	0	19	18	3	11	58	3.6
03	Eugene Brown III	17-8	306	18.0	18-44	.409	3-19	.158	8-13	.615	12	30	42	2.5	32	0	9	9	6	4	47	2.8
50	Joey Brunk	17-2	125	7.4	19-27	.704	0-0	.000	7-9	.778	4	20	24	1.4	16	0	2	8	2	4	45	2.6
01	Jimmy Sotos	10-0	59	5.9	4-10	.400	3-5	.600	4-4	1.000	0	4	4	0.4	3	0	7	1	0	1	15	1.5
42	Harrison Hookfin	4-0	6	1.5	0-0	.000	0-0	.000	0-0	.000	0	0	0	0.0	1	0	1	0	0	0	0	0.0
	Team										24	27	51					7				
	Total	20	4050		513-1102	.466	157-433	.363	272-355	.766	178	512	690	34.5	323	3	233	215	91	87	1455	72.8
	Opponents	20	4050		502-1175	.427	146-419	.348	240-330	.727	199	446	645	32.2	330	-	255	186	56	115	1390	69.5

TEAM STATISTICS	OSU	OPP
SCORING	1455	1390
Points per game	72.8	69.5
Scoring margin	+3.3	-
FIELD GOALS-ATT	513-1102	502-1175
Field goal pct	.466	.427
3 POINT FG-ATT	157-433	146-419
3-point FG pct	.363	.348
3-pt FG made per game	7.9	7.3
FREE THROWS-ATT	272-355	240-330
Free throw pct	.766	.727
F-Throws made per game	13.6	12.0
REBOUNDS	690	645
Rebounds per game	34.5	32.2
Rebounding margin	+2.3	-
ASSISTS	233	255
Assists per game	11.7	12.8
TURNOVERS	215	186
Turnovers per game	10.8	9.3
Turnover margin	-1.4	-
Assist/turnover ratio	1.1	1.4
STEALS	87	115
Steals per game	4.4	5.8
BLOCKS	91	56
Blocks per game	4.6	2.8
ATTENDANCE	141961	130402
Home games-Avg/Game	10-14196	10-13040
Neutral site-Avg/Game	-	0-0

Score by Periods	1st	2nd	ОТ	Totals
Ohio State	689	734	32	1455
Opponents	652	725	13	1390

	Date	Opponent		Score	Att.
*	12/05/21	at Penn St.	W	76-64	9128
*	12/11/21	#22 WISCONSIN	W	73-55	13856
*	01/02/22	at Nebraska	Wot	87-79	14478
*	01/06/22	at Indiana	L	51-67	14130
*	01/09/22	NORTHWESTERN	W	95-87	10620
*	01/13/22	at #13 Wisconsin	L	68-78	15571
*	01/16/22	PENN ST.	W	61-56	13565
*	01/27/22	at Minnesota	W	75-64	10179
*	01/30/22	at #6 Purdue	L	78-81	14804
*	02/06/22	MARYLAND	W	82-67	15912
*	02/09/22	at Rutgers	L	64-66	8019
*	02/12/22	at Michigan	W	68-57	12707
*	02/15/22	MINNESOTA	W	70-45	12360
*	02/19/22	IOWA	L	62-75	15876
*	02/21/22	INDIANA	Wot	80-69	13744
*	02/24/22	at #15 Illinois	W	86-83	15544
*	02/27/22	at Maryland	L	60-75	15842
*	03/01/22	NEBRASKA	L	70-78	12268
*	03/03/22	MICHIGAN ST.	W	80-69	14951
*	03/06/22	MICHIGAN	L	69-75	18809

^{* =} Conference game
1 = Rocket Mortgage Fort Myers Tip-off (Columbus, Ohio)
2 = Gavitt Tip-off Games
3 = Rocket Mortgage Fort Myers Tip-off (Fort Myers, Fla.)
4 = Big Ten/ACC Challenge

2021-22 SCHEDULE / RESULTS

OVERALL: 19-10 / BIG TEN: 12-8 / HOME: 13-3 / ROAD: 5-6 / NEUTRAL: 1-1

OSU OPP Date Rank Rank Opponent W/L Score Record **OSU High Scorer OPP High Scorer High Rebounds High Assists** Attend. W 82-46 Eugene Brown III 15 Cory Miller Jr E.J. Liddell 9 E.J. Liddell 3 8,302 N1 Indianapolis (Exh.) 9 Zed Key Jimmy Sotos 3 **AKRON** 17 3 N9 17/17 W 67-66 1-0 E.J. Liddell 25 E.J. Liddell 11 11.947 Ali Ali Justin Ahrens 3 E.J. Liddell Malaki Branham 3 N12 17/17 NIAGARA W 84-74 2-0 E.J. Liddell 29 M. Hammond 22 Zed Kev 7 Jamari Wheeler 9,749 Kyle Young N15 BOWLING GREEN¹ 89-58 3-0 E.J. Liddell 13 9 9,808 19/17 W Chandler Turner 12 Zed Kev Jamari Wheeler 5 M. Johnson Jr 13 N18 19/17 at Xavier² L 65-71 3-1 E.J. Liddell 17 Paul Scruggs 14 E. Brown III 8 Jamari Wheeler 10,379 14 Jack Nunge N22 vs. Seton Hall³ W E.J. Liddell 28 Jared Rhoden 29 Kyle Young Jamari Wheeler 3.500 3 Kyle Young 23/24 vs. Florida³ L 4-2 E.J. Liddell 23 P. Fleming Jr 19 6 N24 68-71 3 3.500 Justin Ahrens Kyle Young 20 W 17 N30 1/1 DUKE4 71-66 5-2 Zed Key W. Moore Jr. E.J. Liddell 14 E.J. Liddell 6 18,809 D5 at Penn State* W 76-64 6-2, 1-0 Kyle Young 16 Jalen Pickett 23 Kyle Young 7 Jamari Wheeler 8 9,128 W 85-74 7-2, 1-0 18 19 9 9,472 **D8** 21/22 **TOWSON** Kyle Young Jason Gibson Zed Key Jamari Wheeler D11 22/17 WISCONSIN* W 73-55 8-2, 1-0 E.J. Liddell 28 Johnny Davis 24 Kyle Young 14 Jamari Wheeler 5 13,856 21/22 D18 15/15 21/21 Cancelled vs. Kentucky D21 14/13 **UT MARTIN** Cancelled D28 13/12 **NEW ORLEANS** Cancelled <u>J2</u> 13/12 W (ot) 87-79 9-2, 3-0 Malaki Branham 35 Bryce McGowens 18 Zed Key 14 E.J. Liddell 14,478 at Nebraska* J6 13/12 at Indiana* 51-67 9-3, 3-1 Malaki Branham 13 T. Jackson-Davis 27 E.J. Liddell 9 Jamari Wheeler 6 14,130 <u>J9</u> 13/12 NORTHWESTERN* W 95-87 10-3, 4-1 E.J. Liddell Ty Berry 23 Jamari Wheeler 8 Jamari Wheeler 6 10,620 J13 16/15 13/13 68-78 10-4, 4-2 18 25 8 15,571 at Wisconsin* E.J. Liddell **Brad Davison** Zed Key Jamari Wheeler 3 W 11-4, 5-2 19 Sam Sessoms 15 8 13,565 J16 16/15 PENN STATE* 56-61 E.J. Liddell E.J. Liddell E.J. Liddell 3 IUPUI W Eugene Brown III 14 12 9 J18 19/18 83-37 12-4 Bakari LaStrap E.J. Liddell 10 Jimmy Sotos 10,666 19/18 NEBRASKA* Postponed J22 75-64 13-4, 6-2 E.J. Liddell 23 Jamison Battle 15 E.J. Liddell 15 E.J. Liddell 5 10,179 J27 16/16 at Minnesota* W J30 16/16 6/6 at Purdue' L 78-81 13-5, 6-3 E.J. Liddell 20 Jaden Ivey 21 Malaki Branham 7 E.J. Liddell 3 14,804 Malaki Branham 20 F3 16/16 IOWA* Postponed W 14-5, 7-3 24 25 E.J. Liddell 11 15,912 F6 16/16 MARYLAND* 82-67 E.J. Liddell Donta Scott E.J. Liddell F9 16/16 at Rutgers* 64-66 14-6, 7-4 Malaki Branham 19 Geo Baker 25 Zed Key 12 E.J. Liddell 8,019 F12 16/16 W 68-57 15-6, 8-4 28 Eli Brooks 17 Eugene Brown III 8 12,707 at Michigan* E.J. Liddell Kyle Young F15 18/18 MINNESOTA* W 70-45 16-6, 9-4 16 12 10 Jamari Wheeler 3 12,360 E.J. Liddell Luke Loewe E.J. Liddell F19 18/18 IOWA* W 62-75 16-7, 9-5 Malaki Branham 22 Keegan Murray 24 Malaki Branham 8 Jamari Wheeler 3 15,876 8 E.J. Liddell Kyle Young 3 F21 22/19 INDIANA* W (ot) 80-69 17-7, 10-5 Malaki Branham 27 Xavier Johnson 16 E.J. Liddell Malaki Branham 3 13,744 F24 22/19 15/14 at Illinois* W 86-83 18-7, 11-5 Malaki Branham 31 A. Plummer 26 E.J. Liddell 7 Jamari Wheeler 15,544 F26 22/19 60-75 18-8, 11-6 Fatts Russell 27 6 Malaki Branham 15,842 at Maryland* Malaki Branham 13 E.J. Liddell Jamari Wheeler 6 M1 70-78 18-9, 11-7 14 3 12,268 23/23 **NEBRASKA*** E.J. Liddell 27 B. McGowens 26 E.J. Liddell Eugene Brown III W 8 23/23 MICHIGAN STATE* 80-69 19-9, 12-7 Malaki Branham 22 13 E.J. Liddell 14.951 М3 Gabe Brown Malaki Branham 69-75 21 13 M6 23/23 **MICHIGAN** 19-9, 12-8 Malaki Branham DeVante' Jones E.J. Liddell Jamari Wheeler 18,809

CAPS - home game

- * Big Ten game
- 1 Rocket Mortgage Fort Myers Tip-off (Columbus, Ohio)
- 2 Gavitt Games
- ${\bf 3}$ Rocket Mortgage Fort Myers Tip-off (Fort Myers, Fla.)
- 4 Big Ten/ACC Challenge
- 5 CBS Sports Classic (Las Vegas, Nev.)
- 6 Big Ten Tournament (Indianapolis, Ind.)

Rank = Associated Press / Coaches (at time of game)

OHIO STATE GAME-BY-GAME STATS

Opponent Date Score fg-fga pct 3fg-fga pct ft-fta pct off def tot avg pf a t/o blk stl pts a AKRON 11/09/21 67-66 W 26-60 .433 4-14 .286 11-16 .688 17 21 38 38.0 15 11 11 5 5 67 67 NIAGARA 11/12/21 84-74 W 27-50 .540 10-26 .385 20-30 .667 6 28 34 36.0 19 17 10 8 5 84 75 BOWLING GREEN 11/15/21 89-58 W 36-70 .514 12-32 .375 5-7 .714 13 30 43 38.3 12 27 12 2 8 89 80
NIAGARA 11/12/21 84-74 W 27-50 .540 10-26 .385 20-30 .667 6 28 34 36.0 19 17 10 8 5 84 75
BOWLING GREEN 11/15/21 89-58 W 36-70 .514 12-32 .375 5-7 .714 13 30 43 38.3 12 27 12 2 8 89 80
at Xavier 11/18/21 65-71 L 23-61 .377 8-21 .381 11-13 .846 11 24 35 37.5 18 15 13 9 3 65 76
vs #21 Seton Hall 11/22/21 79-76 W 23-48 .479 11-22 .500 22-25 .880 4 27 31 36.2 18 13 10 5 5 79 76
vs #23 Florida 11/24/21 68-71 L 25-47 .532 5-19 .263 13-20 .650 7 26 33 35.7 24 11 18 7 5 68 75
#1 DUKE 11/30/21 71-66 W 26-54 .481 8-20 .400 11-22 .500 7 33 40 36.3 14 13 12 4 2 71 74
at Penn St. 12/05/21 76-64 W 27-53 .509 12-27 .444 10-12 .833 5 23 28 35.2 17 17 13 3 8 76 74
TOWSON 12/08/21 85-74 W 27-47 .574 10-23 .435 21-25 .840 8 23 31 34.8 18 13 12 4 3 85 76
#22 WISCONSIN 12/11/21 73-55 W 29-58 .500 6-19 .316 9-13 .692 8 41 49 36.2 14 15 14 4 4 73 75
at Nebraska 01/02/22 87-79 Wot 30-63 .476 16-34 .471 11-14 .786 13 29 42 36.7 19 18 16 6 4 87 76
at Indiana 01/06/22 51-67 L 16-52 .308 8-27 .296 11-12 .917 5 28 33 36.4 13 12 15 3 7 51 74
NORTHWESTERN 01/09/22 95-87 W 29-51 .569 11-25 .440 26-27 .963 7 22 29 35.8 15 18 14 8 9 95 70
at #13 Wisconsin 01/13/22 68-78 L 30-60 .500 3-19 .158 5-10 .500 7 26 33 35.6 20 7 11 3 3 68 79
PENN ST. 01/16/22 61-56 W 17-44 .386 3-12 .250 24-36 .667 9 28 37 35.7 13 9 9 5 5 61 74
IUPUI 01/18/22 83-37 W 28-49 .571 11-23 .478 16-19 .842 8 20 28 35.2 13 19 8 5 6 83 75
at Minnesota 01/27/22 75-64 W 30-66 .455 7-27 .259 8-9 .889 20 28 48 36.0 16 20 6 5 1 75 75
at #6 Purdue 01/30/22 78-81 L 29-63 .460 9-29 .310 11-14 .786 12 20 32 35.8 22 16 6 4 6 78 75
MARYLAND 02/06/22 82-67 W 30-59 .508 11-26 .423 11-17 .647 7 29 36 35.8 13 17 6 1 2 82 75
at Rutgers 02/09/22 64-66 L 23-57 .404 10-18 .556 8-13 .615 14 18 32 35.6 13 11 8 4 5 64 75
at Michigan 02/12/22 68-57 W 24-48 .500 4-11 .364 16-18 .889 2 24 26 35.1 13 6 8 4 3 68 74
MINNESOTA 02/15/22 70-45 W 27-55 .491 10-23 .435 6-10 .600 7 29 36 35.2 14 11 10 5 3 70 74
IOWA 02/19/22 62-75 L 23-49 .469 2-11 .182 14-21 .667 12 19 31 35.0 17 7 14 7 7 62 74
INDIANA 02/21/22 80-69 Wot 26-54 .481 6-19 .316 22-28 .786 7 31 38 35.1 22 8 12 6 4 80 74
at #15 Illinois 02/24/22 86-83 W 27-52 .519 6-12 .500 26-32 .813 5 24 29 34.9 18 7 11 5 3 86 74
at Maryland 02/27/22 60-75 L 21-58 .362 8-28 .286 10-11 .909 12 20 32 34.8 20 6 11 5 2 60 74
NEBRASKA 03/01/22 70-78 L 22-57 .386 7-24 .292 19-24 .792 14 25 39 34.9 17 10 8 7 2 70 74
MICHIGAN ST. 03/03/22 80-69 W 29-53 .547 9-20 .450 13-16 .813 5 21 26 34.6 17 9 10 2 7 80 74
MICHIGAN 03/06/22 69-75 L 24-50 .480 9-22 .409 12-18 .667 7 27 34 34.6 10 9 13 4 2 69 74
Ohio State 2146 754-1588 .475 236-633 .373 402-532 .756 259 744 1003 34.6 474 372 321 140 129 2146 75
Opponents 1983 709-1698 .418 204-599 .341 361-492 .734 301 631 932 32.1 503 338 296 77 176 1983 6

OPPONENT GAME-BY-GAME STATS

				Total	I	3-Point	ers	Free th	rows		Rebou	ınds								
Opponent	Date	Score		fg-fga	pct	3fg-fga	pct	ft-fta	pct	off	def	tot	avg	pf	а	t/o	blk	stl	pts	avg
AKRON	11/09/21	67-66	W	25-58	.431	7-22	.318	9-12	.750	14	20	34	34.0	19	5	11	2	4	66	66.0
NIAGARA	11/12/21	84-74	W	24-56	.429	11-21	.524	15-20	.750	8	23	31	32.5	19	12	13	1	6	74	70.0
BOWLING GREEN	11/15/21	89-58	W	24-61	.393	7-21	.333	3-8	.375	11	21	32	32.3	13	7	18	4	4	58	66.0
at Xavier	11/18/21	65-71	L	26-65	.400	5-24	.208	14-17	.824	16	27	43	35.0	17	14	11	5	10	71	67.2
vs #21 Seton Hall	11/22/21	79-76	W	24-63	.381	5-23	.217	23-27	.852	14	22	36	35.2	17	4	8	4	6	76	69.0
vs #23 Florida	11/24/21	68-71	L	22-60	.367	4-14	.286	23-33	.697	16	19	35	35.2	20	8	11	2	13	71	69.3
#1 DUKE	11/30/21	71-66	W	25-65	.385	4-14	.286	12-16	.750	9	27	36	35.3	23	11	7	2	6	66	68.9
at Penn St.	12/05/21	76-64	W	23-51	.451	5-17	.294	13-15	.867	6	23	29	34.5	16	12	15	1	6	64	68.2
TOWSON	12/08/21	85-74	W	24-55	.436	12-28	.429	14-17	.824	8	13	21	33.0	24	14	10	1	9	74	68.9
#22 WISCONSIN	12/11/21	73-55	W	22-65	.338	6-26	.231	5-9	.556	5	23	28	32.5	19	7	8	5	7	55	67.5
at Nebraska	01/02/22	87-79	Wot	27-65	.415	8-23	.348	17-23	.739	11	23	34	32.6	16	13	8	0	9	79	68.5
at Indiana	01/06/22	51-67	L	25-61	.410	2-15	.133	15-18	.833	11	30	41	33.3	13	14	9	6	7	67	68.4
NORTHWESTERN	01/09/22	95-87	W	32-68	.471	10-24	.417	13-17	.765	16	16	32	33.2	19	19	12	3	7	87	69.8
at #13 Wisconsin	01/13/22	68-78	L	27-58	.466	10-23	.435	14-20	.700	7	26	33	33.2	14	16	9	0	6	78	70.4
PENN ST.	01/16/22	61-56	W	21-53	.396	6-22	.273	8-14	.571	7	23	30	33.0	25	8	10	4	5	56	69.5
IUPUI	01/18/22	83-37	W	13-40	.325	3-13	.231	8-12	.667	6	13	19	32.1	21	8	21	0	3	37	67.4
at Minnesota	01/27/22	75-64	W	24-55	.436	8-24	.333	8-11	.727	6	16	22	31.5	12	16	2	3	1	64	67.2
at #6 Purdue	01/30/22	78-81	L	29-60	.483	8-17	.471	15-26	.577	15	23	38	31.9	12	17	10	4	4	81	68.0
MARYLAND	02/06/22	82-67	W	23-59	.390	10-29	.345	11-16	.688	9	24	33	31.9	13	13	9	0	5	67	67.9
at Rutgers	02/09/22	64-66	L	25-47	.532	5-15	.333	11-14	.786	5	21	26	31.7	14	12	8	9	4	66	67.8
at Michigan	02/12/22	68-57	W	24-58	.414	4-17	.235	5-6	.833	10	22	32	31.7	18	16	11	2	3	57	67.3
MINNESOTA	02/15/22	70-45	W	16-52	.308	5-19	.263	8-11	.727	6	23	29	31.5	12	6	13	2	8	45	66.3
IOWA	02/19/22	62-75	L	27-64	.422	6-21	.286	15-21	.714	20	20	40	31.9	20	12	8	3	3	75	66.7
INDIANA	02/21/22	80-69	Wot	22-64	.344	6-19	.316	19-27	.704	15	23	38	32.2	21	12	11	4	6	69	66.8
at #15 Illinois	02/24/22	86-83	W	30-63	.476	12-25	.480	11-17	.647	12	18	30	32.1	22	15	11	0	7	83	67.4
at Maryland	02/27/22	60-75	L	26-56	.464	9-21	.429	14-18	.778	11	26	37	32.3	15	10	9	2	8	75	67.7
NEBRASKA	03/01/22	70-78	L	27-55	.491	9-23	.391	15-18	.833	4	24	28	32.1	20	12	4	1	5	78	68.1
MICHIGAN ST.	03/03/22	80-69	W	24-53	.453	9-18	.500	12-18	.667	10	20	30	32.0	15	11	13	3	3	69	68.1
MICHIGAN	03/06/22	69-75	L	28-68	.412	8-21	.381	11-11	1.000	13	22	35	32.1	14	14	6	4	11	75	68.4
Opponents	•	1983		709-1698	.418	204-599	.341	361-492	.734	301	631	932	32.1	503	338	296	77	176	1983	68.4
Ohio State		2146		754-1588	.475	236-633	.373	402-532	.756	259	744	1003	34.6	474	372	321	140	129	2146	74.0

INDIVIDUAL SUPERLATIVES

		OHIO STATE	OPPONENT		
Points	35	Malaki Branham at Nebraska (01/02/22)	29	Jared Rhoden vs #21 Seton Hall (11/22/21)	
FGs Made	13	Malaki Branham at Nebraska (01/02/22)	11	Johnny Davis vs #22 Wisconsin (12/11/21) Trayce Jackson-Davis at Indiana (01/06/22)	
FG Attempts	20	E.J. Liddell vs Northwestern (01/09/22)	22	Johnny Davis vs #22 Wisconsin (12/11/21)	
FG % (min 5 made)	.857 (6-7)	Three times	1.000 (6-6)	Clifford Omoruyi at Rutgers (02/09/22)	
3-Pt FGs Made	6	Malaki Branham at Nebraska (01/02/22)	8	Alfonso Plummer at #15 Illinois (02/24/22)	
3-Pt FG Attempts	10	Justin Ahrens vs Towson (12/08/21) Malaki Branham at Nebraska (01/02/22)	10	Three times	
3-Pt FG % (min 4 made)	1.000 (4-4)	Kyle Young at Penn St. (12/05/21)	.800 (8-10)	Alfonso Plummer at #15 Illinois (02/24/22)	
FTs Made	13	Malaki Branham vs Northwestern (01/09/22)	11	Jared Rhoden vs #21 Seton Hall (11/22/21)	
FT Attempts	14	Malaki Branham vs Northwestern (01/09/22)	13	Jared Rhoden vs #21 Seton Hall (11/22/21) Trayce Jackson-Davis vs Indiana (02/21/22)	
FT % (min 8 made)	1.000	E.J. Liddell Three times Malaki Branham One time	1.000 (10-10)	Xavier Johnson vs Indiana (02/21/22)	
Rebounds	15	E.J. Liddell at Minnesota (01/27/22)	14	Jack Nunge at Xavier (11/18/21)	
Assists	9	Jimmy Sotos vs IUPUI (01/18/22)	11	Alonzo Verge Jr. vs Nebraska (03/01/22)	
Steals	5	Jamari Wheeler vs Northwestern (01/09/22)	4	Four times	
Blocked Shots	8	E.J. Liddell at Xavier (11/18/21)	4	Trayce Jackson-Davis at Indiana (01/06/22)	
Turnovers	6	E.J. Liddell vs Towson (12/08/21)	6	Xavier Johnson vs Indiana (02/21/22)	
Fouls	5	Six times	5	11 times	
Minutes	43	E.J. Liddell vs. Indiana (0221/22)	40	Jalen Pickett at Penn St. (12/05/21) Jalen Pickett vs Penn St. (01/06/22)	

TEAM SUPERLATIVES

		OSU HIGH		OSU LOW	C	PPONENT HIGH	(OPPONENT LOW
Points	95	NORTHWESTERN (1/09/22)	51	at Indiana (01/06/22)	87	NORTHWESTERN (1/9/22)	37	IUPUI (01/18/22)
FGs Made	36	BOWLING GREEN (11/15/21)	16	at Indiana (01/06/22)	32	NORTHWESTERN (1/9/22)	13	IUPUI (01/18/22)
FG Attempts	70	BOWLING GREEN (11/15/21)	44	PENN ST. (01/16/22)	68	NORTHWESTERN (1/9/22) MICHIGAN (03/06/22)	40	IUPUI (01/18/22)
FG %	.574 (27-47)	TOWSON (12/08/21)	.308 (16-52)	at Indiana (01/06/22)	.532 (25-47)	at Rutgers (02/09/22)	.308 (16-52)	MINNESOTA (02/15/22)
Single Half FG %	.667 (18-27)	NORTHWESTERN (1/09/22) IUPUI (01/18/22)	.261 (6-23)	at Indiana (01/06/22) at Xavier (11/18/21)	.565 (13-23)	NORTHWESTERN (1/9/22)	.190 (4-21)	IUPUI (01/18/22)
3-PT FGs Made	16	at Nebraska (01/02/22)	2	IOWA (02/19/22)	12	TOWSON (12/08/21) at #15 Illinois (02/24/22)	2	at Indiana (01/06/22)
3-PT FG Attempts	34	at Nebraska (01/02/22)	11	at Michigan (02/12/22) IOWA (02/19/22)	29	MARYLAND (02/06/22)	13	IUPUI (01/18/22)
3 PT FG %	.556 (10-18)	at Rutgers (02/09/22)	.158 (3-19)	at #13 Wisconsin (01/13/22)	.524 (11-21)	NIAGARA (11/12/21)	.133 (2-15)	at Indiana (01/06/22)
FTs Made	26	NORTHWESTERN (1/09/22) at #15 Illinois (02/24/22)	5	BOWLING GREEN (11/15/21) at #13 Wisconsin (01/13/22)	23	vs #21 Seton Hall (11/22/21) vs #23 Florida (11/24/21)	3	BOWLING GREEN (11/15/21)
FT Attempts	36	PENN ST. (01/16/22)	7	BOWLING GREEN (11/15/21)	33	vs #23 Florida (11/24/21)	6	at Michigan (02/12/22)
FT %	.963 (26-27)	NORTHWESTERN (1/09/22)	.500	#1 DUKE (11/30/21) at #13 Wisconsin (01/13/22)	1.000 (11-11)	MICHIGAN (03/06/22)	.375 (3-8)	BOWLING GREEN (11/15/21)
Rebounds	49	#22 WISCONSIN (12/11/21)	26	at Michigan (02/12/22)	43	at Xavier (11/18/21)	19	IUPUI (01/18/22)
Assists	27	BOWLING GREEN (11/15/21)	6	at Michigan (02/12/22) at Maryland (02/27/22)	19	NORTHWESTERN (1/9/22)	4	vs #21 Seton Hall (11/22/21)
Steals	9	NORTHWESTERN (1/09/22)	1	at Minnesota (01/27/22)	13	vs #23 Florida (11/24/21)	1	at Minnesota (01/27/22)
Blocked Shots	9	at Xavier (11/18/21)	1	MARYLAND (02/06/22)	9	at Rutgers (02/09/22)	0	Five times
Turnovers	18	vs #23 Florida (11/24/21)	6	Three times	21	IUPUI (01/18/22)	2	at Minnesota (01/27/22)
Fouls	24	vs #23 Florida (11/24/21)	10	MICHIGAN (03/06/22)	25	PENN ST. (01/16/22)	12	at Minnesota (01/27/22) at #6 Purdue (01/30/22)
DQ's	1	Five times			2	TOWSON (12/08/21) PENN ST. (01/16/22)	1	Four times

POINTS - REBOUNDS - ASSISTS

			00	01	02	03	10	14	22
Opponent	Date	Score	,MEECHIE J	SOTOS,JIMM	RUSSELL,CE	III,EUGENE	AHRENS,JUS	SUEING,JUS	BRANHAM,MA
AKRON	11/09/21	67-66 v		DNP	0-0-0	2-1-1	7-1-3	2-3-0	7-6-3
NIAGARA	11/12/21	84-74 v	7-1-0	0-0-2	DNP	0-1-0	6-3-3	10-4-0	7-2-1
BOWLING GREEN	11/15/21	89-58 v		5-1-3	0-0-1	12-0-2	11-5-1	DNP	8-2-3
at Xavier vs #21 Seton Hall	11/18/21 11/22/21	65-71 79-76 v		DNP 6-2-1	DNP 0-1-0	0-8-1 DNP	3-0-1 17-4-0	DNP DNP	7-4-1 2-3-2
vs #21 Selon Hall vs #23 Florida	11/24/21	68-71		1-4-1	3-0-0	DNP	6-2-3	DNP	4-3-2
#1 DUKE	11/30/21	71-66 v	0-2-1	0-0-0	12-3-0	DNP	7-6-0	DNP	8-2-1
at Penn St.	12/05/21	76-64 v		DNP	3-0-0	DNP	9-4-1	DNP	11-1-2
TOWSON #22 WISCONSIN	12/08/21 12/11/21	85-74 v 73-55 v		0-0-2 0-0-0	0-0-0 7-1-1	3-2-0 0-1-0	16-2-1 5-4-1	DNP DNP	9-5-1 0-2-0
at Nebraska	01/02/22	87-79 v		3-1-2	3-0-1	2-1-1	5-2-1	DNP	35-6-1
at Indiana	01/06/22	51-67	. 7-2-1	DNP	0-0-0	0-4-0	6-3-1	DNP	13-5-3
NORTHWESTERN	01/09/22	95-87 v		DNP	9-0-2	0-0-0	0-3-1	DNP	24-4-5
at #13 Wisconsin PENN ST.	01/13/22 01/16/22	68-78 61-56 v		2-0-0 0-0-0	2-1-1 0-0-0	0-1-0 6-0-0	5-3-1 3-7-0	DNP DNP	10-5-1 8-4-2
IUPUI	01/18/22	83-37 v		7-2-9	12-0-1	14-4-0	3-3-1	DNP	7-0-2
at Minnesota	01/27/22	75-64 v		0-0-3	8-1-1	0-2-0	3-2-1	DNP	11-6-3
at #6 Purdue MARYLAND	01/30/22 02/06/22	78-81 82-67 v		DNP DNP	9-2-2 0-0-0	9-3-2 DNP	3-0-1 14-3-0	DNP DNP	20-7-1 8-4-1
at Rutgers	02/00/22	82-67 v 64-66 i		0-0-0	3-0-0	DNP	3-0-0	DNP	19-3-2
at Michigan	02/12/22	68-57 v	DNP	0-0-0	12-0-1	2-8-0	0-1-0	DNP	6-3-1
MINNEŠOTA	02/15/22	70-45 v		2-1-0	9-3-0	4-4-1	3-3-1	DNP	11-1-2
IOWA INDIANA	02/19/22 02/21/22	62-75 80-69 v		DNP DNP	4-1-0 0-1-0	2-0-0 10-6-0	0-1-0 0-0-0	DNP DNP	22-8-0 27-5-3
at #15 Illinois	02/24/22	86-83 v		DNP	6-0-0	0-3-0	5-2-0	DNP	31-2-1
at Maryland	02/27/22	60-75	2-0-0	DNP	12-1-0	2-3-1	0-3-0	DNP	13-2-3
NEBRASKA MICHIGAN ST.	03/01/22 03/03/22	70-78 80-69 v		8-2-2 DNP	2-1-0 3-1-0	6-4-3 2-0-0	3-3-2 0-1-0	DNP DNP	16-2-2 22-4-4
MICHIGAN ST.	03/03/22	80-69 v 69-75 i		0-0-0	0-1-0	2-0-0 2-2-1	12-2-1	DNP	18-2-1
			00	05	20	40	E0	EE	
Onnonent	Date	Score	23 KEY 7ED	25	32	42 HOOKEIN HA	50 BRUNK JOEY	55 WHEELER JA	
Opponent AKRON	Date 11/09/21	Score 67-66 v	KEY,ZED	YOUNG,KYLE	LIDDELL,EJ	HOOKFIN,HA	BRUNK,JOEY	WHEELER,JA	-
Opponent AKRON NIAGARA	Date 11/09/21 11/12/21	Score 67-66 v 84-74 v	KEY,ZED 14-5-0 11-7-1	YOUNG,KYLE DNP 5-7-1	LIDDELL,EJ 25-11-3 29-5-3	HOOKFIN,HA DNP DNP	BRUNK,JOEY 4-1-0 0-0-0	WHEELER,JA 2-2-1 9-2-6	-
AKRON NIAGARA BOWLING GREEN	11/09/21 11/12/21 11/15/21	67-66 v 84-74 v 89-58 v	KEY,ZED / 14-5-0 / 11-7-1 / 12-9-0	YOUNG,KYLE DNP 5-7-1 8-5-2	25-11-3 29-5-3 13-3-4	DNP DNP DNP 0-1-0	4-1-0 0-0-0 1-5-3	2-2-1 9-2-6 6-5-5	-
AKRON NIAGARA BOWLING GREEN at Xavier	11/09/21 11/12/21 11/15/21 11/18/21	67-66 v 84-74 v 89-58 v 65-71	KEY,ZED 14-5-0 11-7-1 12-9-0 6-2-1	YOUNG,KYLE DNP 5-7-1 8-5-2 12-6-1	25-11-3 29-5-3 13-3-4 17-7-1	HOOKFIN,HA DNP DNP 0-1-0 DNP	4-1-0 0-0-0 1-5-3 0-1-0	WHEELER,JA 2-2-1 9-2-6 6-5-5 6-5-6	-
AKRON NIAGARA BOWLING GREEN at Xavier vs #21 Seton Hall	11/09/21 11/12/21 11/15/21 11/18/21 11/22/21	67-66 v 84-74 v 89-58 v	KEY,ZED 14-5-0 11-7-1 12-9-0 6-2-1 6-2-1	YOUNG,KYLE DNP 5-7-1 8-5-2 12-6-1 12-8-3	25-11-3 29-5-3 13-3-4 17-7-1 28-6-1	HOOKFIN,HA DNP DNP 0-1-0 DNP DNP	4-1-0 0-0-0 1-5-3 0-1-0 0-1-0	2-2-1 9-2-6 6-5-5 6-5-6 0-2-3	-
AKRON NIAGARA BOWLING GREEN at Xavier vs #21 Seton Hall vs #23 Florida #1 DUKE	11/09/21 11/12/21 11/15/21 11/18/21 11/22/21 11/24/21 11/30/21	67-66 v 84-74 v 89-58 v 65-71 v 79-76 v 68-71 v 71-66 v	KEY,ZED 14-5-0 11-7-1 12-9-0 6-2-1 6-2-1 7-5-0 20-3-1	YOUNG,KYLE DNP 5-7-1 8-5-2 12-6-1 12-8-3 11-6-0 3-5-2	25-11-3 29-5-3 13-3-4 17-7-1 28-6-1 23-5-1 14-14-6	HOOKFIN,HA DNP DNP 0-1-0 DNP DNP DNP DNP DNP	4-1-0 0-0-0 1-5-3 0-1-0 0-1-0 4-2-0 0-0-0	2-2-1 9-2-6 6-5-5 6-5-6 0-2-3 7-1-2 7-3-2	-
AKRON NIAGARA BOWLING GREEN at Xavier vs #21 Seton Hall vs #23 Florida #1 DUKE at Penn St.	11/09/21 11/12/21 11/15/21 11/18/21 11/22/21 11/22/21 11/24/21 11/30/21 12/05/21	67-66 v 84-74 v 89-58 v 65-71 v 79-76 v 68-71 v 71-66 v 76-64 v	KEY,ZED 14-5-0 11-7-1 12-9-0 6-2-1 6-2-1 7-5-0 20-3-1 4-3-1	YOUNG,KYLE DNP 5-7-1 8-5-2 12-6-1 12-8-3 11-6-0 3-5-2 16-7-1	25-11-3 29-5-3 13-3-4 17-7-1 28-6-1 23-5-1 14-14-6 14-5-1	HOOKFIN,HA DNP DNP 0-1-0 DNP DNP DNP DNP DNP DNP	4-1-0 0-0-0 1-5-3 0-1-0 0-1-0 4-2-0 0-0-0 2-0-1	WHEELER,JA 2-2-1 9-2-6 6-5-5 6-5-6 0-2-3 7-1-2 7-3-2 9-5-8	-
AKRON NIAGARA BOWLING GREEN at Xavier vs #21 Seton Hall vs #23 Florida #1 DUKE at Penn St. TOWSON	11/09/21 11/12/21 11/15/21 11/18/21 11/22/21 11/22/21 11/24/21 11/30/21 12/05/21 12/08/21	67-66 v 84-74 v 89-58 v 65-71 v 79-76 v 68-71 v 71-66 v 76-64 v 85-74 v	KEY,ZED 14-5-0 11-7-1 12-9-0 6-2-1 6-2-1 7-5-0 20-3-1 4-3-1 13-9-0	YOUNG,KYLE DNP 5-7-1 8-5-2 12-6-1 12-8-3 11-6-0 3-5-2 16-7-1 18-2-1	25-11-3 29-5-3 13-3-4 17-7-1 28-6-1 23-5-1 14-14-6 14-5-1 15-7-3	HOOKFIN,HA DNP DNP 0-1-0 DNP DNP DNP DNP DNP DNP DNP DN	4-1-0 0-0-0 1-5-3 0-1-0 0-1-0 4-2-0 0-0-0 2-0-1 0-0-0	WHEELER,JA 2-2-1 9-2-6 6-5-5 6-5-6 0-2-3 7-1-2 7-3-2 9-5-8 8-2-5	-
AKRON NIAGARA BOWLING GREEN at Xavier vs #21 Seton Hall vs #23 Florida #1 DUKE at Penn St.	11/09/21 11/12/21 11/15/21 11/18/21 11/22/21 11/24/21 11/30/21 12/05/21 12/08/21 12/11/21 01/02/22	67-66 v 84-74 v 89-58 v 65-71 v 68-71 v 71-66 v 76-64 v 85-74 v 73-55 v 87-79 v	KEY,ZED 14-5-0 11-7-1 12-9-0 6-2-1 6-2-1 7-5-0 20-3-1 4-3-1 13-9-0 11-9-2 7-14-2	YOUNG,KYLE DNP 5-7-1 8-5-2 12-6-1 12-8-3 11-6-0 3-5-2 16-7-1 18-2-1 5-14-0 DNP	25-11-3 29-5-3 13-3-4 17-7-1 28-6-1 23-5-1 14-14-6 14-5-1 15-7-3 28-9-4 10-8-7	HOOKFIN,HA DNP DNP 0-1-0 DNP DNP DNP DNP DNP DNP DNP DN	4-1-0 0-0-0 1-5-3 0-1-0 0-1-0 4-2-0 0-0-0 2-0-1 0-0-0 0-0-0 0-1-0	2-2-1 9-2-6 6-5-5 6-5-6 0-2-3 7-1-2 7-3-2 9-5-8 8-2-5 9-5-5 16-7-1	-
AKRON NIAGARA BOWLING GREEN at Xavier vs #21 Seton Hall vs #23 Florida #1 DUKE at Penn St. TOWSON #22 WISCONSIN at Nebraska at Indiana	11/09/21 11/12/21 11/15/21 11/15/21 11/18/21 11/22/21 11/24/21 11/30/21 12/05/21 12/08/21 12/11/21 01/02/22 01/06/22	67-66 v 84-74 v 89-58 v 65-71 v 79-76 v 68-71 v 76-64 v 85-74 v 73-55 v 87-79 v 51-67	KEY,ZED 14-5-0 11-7-1 12-9-0 6-2-1 7-5-0 20-3-1 4-3-1 13-9-0 11-9-2 7-14-2 2-3-1	YOUNG,KYLE DNP 5-7-1 8-5-2 12-6-1 12-8-3 11-6-0 3-5-2 16-7-1 18-2-1 5-14-0 DNP 3-2-0	25-11-3 29-5-3 13-3-4 17-7-1 28-6-1 23-5-1 14-14-6 14-5-1 15-7-3 28-9-4 10-8-7 11-9-0	HOOKFIN,HA DNP DNP 0-1-0 DNP DNP DNP DNP DNP DNP DNP DN	4-1-0 0-0-0 1-5-3 0-1-0 0-1-0 4-2-0 0-0-0 2-0-1 0-0-0 0-1-0 6-2-0	2-2-1 9-2-6 6-5-5 6-5-6 0-2-3 7-1-2 7-3-2 9-5-8 8-2-5 9-5-5 16-7-1 3-2-6	-
AKRON NIAGARA BOWLING GREEN at Xavier vs #21 Seton Hall vs #23 Florida #1 DUKE at Penn St. TOWSON #22 WISCONSIN at Nebraska at Indiana NORTHWESTERN	11/09/21 11/12/21 11/15/21 11/15/21 11/18/21 11/22/21 11/24/21 11/30/21 12/05/21 12/08/21 12/11/21 01/02/22 01/06/22	67-66 V 84-74 V 89-58 V 65-71 T 79-76 V 68-71 T 71-66 V 76-64 V 85-74 V 73-55 V 87-79 V 51-67 S	KEY,ZED 14-5-0 11-7-1 12-9-0 6-2-1 7-5-0 20-3-1 4-3-1 13-9-0 11-9-2 7-14-2 2-3-1 8-3-0	YOUNG,KYLE DNP 5-7-1 8-5-2 12-6-1 12-8-3 11-6-0 3-5-2 16-7-1 18-2-1 5-14-0 DNP 3-2-0 6-2-2	25-11-3 29-5-3 13-3-4 17-7-1 28-6-1 23-5-1 14-14-6 14-5-1 15-7-3 28-9-4 10-8-7 11-9-0 34-4-2	HOOKFIN,HA DNP DNP 0-1-0 DNP	4-1-0 0-0-0 1-5-3 0-1-0 0-1-0 4-2-0 0-0-0 2-0-1 0-0-0 0-1-0 6-2-0 DNP	2-2-1 9-2-6 6-5-5 6-5-6 0-2-3 7-1-2 7-3-2 9-5-8 8-2-5 9-5-5 16-7-1 3-2-6 8-8-6	-
AKRON NIAGARA BOWLING GREEN at Xavier vs #21 Seton Hall vs #23 Florida #1 DUKE at Penn St. TOWSON #22 WISCONSIN at Nebraska at Indiana	11/09/21 11/12/21 11/15/21 11/15/21 11/18/21 11/22/21 11/24/21 11/30/21 12/05/21 12/08/21 12/11/21 01/02/22 01/06/22 01/09/22 01/13/22	67-66 v 84-74 v 89-58 v 65-71 v 79-76 v 68-71 v 71-66 v 76-64 v 85-74 v 73-55 v 87-79 v 51-67 95-87 v 68-78	KEY,ZED 14-5-0 11-7-1 12-9-0 6-2-1 7-5-0 20-3-1 4-3-1 13-9-0 11-9-2 7-14-2 2-3-1 8-3-0 10-8-0	YOUNG,KYLE DNP 5-7-1 8-5-2 12-6-1 12-8-3 11-6-0 3-5-2 16-7-1 18-2-1 5-14-0 DNP 3-2-0 6-2-2 10-5-0	25-11-3 29-5-3 13-3-4 17-7-1 28-6-1 23-5-1 14-14-6 14-5-1 15-7-3 28-9-4 10-8-7 11-9-0 34-4-2 18-6-1	HOOKFIN,HA DNP DNP 0-1-0 DNP	4-1-0 0-0-0 1-5-3 0-1-0 0-1-0 4-2-0 0-0-0 2-0-1 0-0-0 0-1-0 6-2-0 DNP DNP	2-2-1 9-2-6 6-5-5 6-5-6 0-2-3 7-1-2 7-3-2 9-5-8 8-2-5 9-5-5 16-7-1 3-2-6 8-8-6 11-1-3	-
AKRON NIAGARA BOWLING GREEN at Xavier vs #21 Seton Hall vs #23 Florida #1 DUKE at Penn St. TOWSON #22 WISCONSIN at Nebraska at Indiana NORTHWESTERN at #13 Wisconsin PENN ST. IUPUI	11/09/21 11/12/21 11/15/21 11/15/21 11/18/21 11/22/21 11/24/21 11/30/21 12/05/21 12/08/21 12/11/21 01/06/22 01/06/22 01/13/22 01/16/22 01/18/22	67-66 V 84-74 V 89-58 V 65-71 79-76 V 68-71 71-66 V 76-64 V 85-74 V 73-55 V 87-79 V 51-67 V 95-87 V 68-78 V 83-37 V	KEY,ZED 14-5-0 11-7-1 12-9-0 6-2-1 7-5-0 20-3-1 4-3-1 13-9-0 11-9-2 7-14-2 2-3-1 8-3-0 10-8-0 10-4-1 9-4-0	YOUNG,KYLE DNP 5-7-1 8-5-2 12-6-1 12-8-3 11-6-0 3-5-2 16-7-1 18-2-1 5-14-0 DNP 3-2-0 6-2-2 10-5-0 4-7-2 9-1-2	25-11-3 29-5-3 13-3-4 17-7-1 28-6-1 23-5-1 14-14-6 14-5-1 15-7-3 28-9-4 10-8-7 11-9-0 34-4-2 18-6-1 19-8-3 13-10-3	HOOKFIN,HA DNP DNP O-1-0 DNP	4-1-0 0-0-0 1-5-3 0-1-0 0-1-0 4-2-0 0-0-0 2-0-1 0-0-0 0-1-0 6-2-0 DNP DNP 2-0-0 4-3-0	2-2-1 9-2-6 6-5-5 6-5-6 0-2-3 7-1-2 7-3-2 9-5-8 8-2-5 9-5-5 16-7-1 3-2-6 8-8-6 11-1-3 9-4-1 3-0-0	-
AKRON NIAGARA BOWLING GREEN at Xavier vs #21 Seton Hall vs #23 Florida #1 DUKE at Penn St. TOWSON #22 WISCONSIN at Nebraska at Indiana NORTHWESTERN at #13 Wisconsin PENN ST. IUPUI at Minnesota	11/09/21 11/12/21 11/15/21 11/18/21 11/22/21 11/24/21 11/30/21 12/05/21 12/05/21 12/08/21 12/11/21 01/02/22 01/09/22 01/09/22 01/13/22 01/16/22 01/18/22	67-66 V 89-58 V 65-71 79-76 V 68-71 71-66 V 76-64 V 85-74 V 73-55 V 87-79 V 51-67 V 95-87 V 83-37 V 75-64 V	KEY,ZED 14-5-0 11-7-1 12-9-0 6-2-1 7-5-0 20-3-1 4-3-1 13-9-0 11-9-2 7-14-2 2-3-1 8-3-0 10-8-0 10-4-1 9-4-0 12-8-0	YOUNG,KYLE DNP 5-7-1 8-5-2 12-6-1 12-8-3 11-6-0 3-5-2 16-7-1 18-2-1 5-14-0 DNP 3-2-0 6-2-2 10-5-0 4-7-2 9-1-2 14-4-4	25-11-3 29-5-3 13-3-4 17-7-1 28-6-1 23-5-1 14-14-6 14-5-1 15-7-3 28-9-4 10-8-7 11-9-0 34-4-2 18-6-1 19-8-3 13-10-3 23-15-5	HOOKFIN,HA DNP DNP O-1-0 DNP	4-1-0 0-0-0 1-5-3 0-1-0 0-1-0 4-2-0 0-0-0 2-0-1 0-0-0 0-1-0 6-2-0 DNP DNP 2-0-0 4-3-0 1-1-0	2-2-1 9-2-6 6-5-5 6-5-6 0-2-3 7-1-2 7-3-2 9-5-8 8-2-5 9-5-5 16-7-1 3-2-6 8-8-6 11-1-3 9-4-1 3-0-0 DNP	-
AKRON NIAGARA BOWLING GREEN at Xavier vs #21 Seton Hall vs #23 Florida #1 DUKE at Penn St. TOWSON #22 WISCONSIN at Nebraska at Indiana NORTHWESTERN at #13 Wisconsin PENN ST. IUPUI at Minnesota at #6 Purdue	11/09/21 11/12/21 11/15/21 11/18/21 11/22/21 11/24/21 11/30/21 12/05/21 12/05/21 12/08/21 12/11/21 01/02/22 01/06/22 01/13/22 01/16/22 01/18/22 01/18/22 01/18/22 01/27/22	67-66 V 84-74 V 89-58 V 65-71 79-76 V 68-71 71-66 V 76-64 V 85-74 V 73-55 V 87-79 V 51-67 V 68-78 V 68-78 V 68-78 V 68-78 V 67-64 V 75-64 V	KEY,ZED 14-5-0 11-7-1 12-9-0 6-2-1 7-5-0 20-3-1 4-3-1 13-9-0 11-9-2 7-14-2 2-3-1 8-3-0 10-8-0 10-8-0 11-8-0 11-8-0 11-8-0 11-8-0 11-8-0 11-1-0	YOUNG,KYLE DNP 5-7-1 8-5-2 12-6-1 12-8-3 11-6-0 3-5-2 16-7-1 18-2-1 5-14-0 DNP 3-2-0 6-2-2 10-5-0 4-7-2 9-1-2 14-4-4 7-2-2	25-11-3 29-5-3 13-3-4 17-7-1 28-6-1 23-5-1 14-14-6 14-5-1 15-7-3 28-9-4 10-8-7 11-9-0 34-4-2 18-6-1 19-8-3 13-10-3 23-15-5 20-3-4	HOOKFIN,HA DNP DNP O-1-0 DNP	4-1-0 0-0-0 1-5-3 0-1-0 0-1-0 4-2-0 0-0-0 2-0-1 0-0-0 0-1-0 6-2-0 DNP DNP 2-0-0 4-3-0 1-1-0 4-3-1	2-2-1 9-2-6 6-5-5 6-5-6 0-2-3 7-1-2 7-3-2 9-5-8 8-2-5 9-5-5 16-7-1 3-2-6 8-8-6 11-1-3 9-4-1 3-0-0 DNP 2-3-2	-
AKRON NIAGARA BOWLING GREEN at Xavier vs #21 Seton Hall vs #23 Florida #1 DUKE at Penn St. TOWSON #22 WISCONSIN at Nebraska at Indiana NORTHWESTERN at #13 Wisconsin PENN ST. IUPUI at Minnesota	11/09/21 11/12/21 11/15/21 11/15/21 11/18/21 11/22/21 11/24/21 11/30/21 12/05/21 12/05/21 12/08/21 01/02/22 01/06/22 01/09/22 01/13/22 01/18/22 01/18/22 01/18/22 01/30/22 02/06/22	67-66 V 84-74 V 89-58 V 65-71 79-76 V 68-71 71-66 V 76-64 V 85-74 V 73-55 V 87-79 V 51-67 95-87 V 68-78 V 68-78 V 75-64 V 73-56 V 83-37 V 75-64 V 78-81 82-67 V 64-66	KEY,ZED 14-5-0 11-7-1 12-9-0 6-2-1 6-2-1 7-5-0 20-3-1 4-3-1 13-9-0 11-9-2 7-14-2 2-3-1 8-3-0 10-8-0 10-4-1 9-4-0 12-8-0 11-9-0 11-9-1	YOUNG,KYLE DNP 5-7-1 8-5-2 12-6-1 12-8-3 11-6-0 3-5-2 16-7-1 18-2-1 5-14-0 DNP 3-2-0 6-2-2 10-5-0 4-7-2 9-1-2 14-4-4 7-2-2 5-4-3 2-4-0	25-11-3 29-5-3 13-3-4 17-7-1 28-6-1 23-5-1 14-14-6 14-5-1 15-7-3 28-9-4 10-8-7 11-9-0 34-4-2 18-6-1 19-8-3 13-10-3 23-15-5 20-3-4 24-11-5 16-6-4	HOOKFIN,HA DNP DNP 0-1-0 DNP	4-1-0 0-0-0 1-5-3 0-1-0 0-1-0 4-2-0 0-0-0 2-0-1 0-0-0 0-1-0 6-2-0 DNP DNP 2-0-0 4-3-0 1-1-0 4-3-1 2-2-0 0-1-0	2-2-1 9-2-6 6-5-5 6-5-6 0-2-3 7-1-2 7-3-2 9-5-8 8-2-5 9-5-5 16-7-1 3-2-6 8-8-6 11-1-3 9-4-1 3-0-0 DNP 2-3-2 8-2-4 8-2-3	-
AKRON NIAGARA BOWLING GREEN at Xavier vs #21 Seton Hall vs #23 Florida #1 DUKE at Penn St. TOWSON #22 WISCONSIN at Nebraska at Indiana NORTHWESTERN at #13 Wisconsin PENN ST. IUPUI at Minnesota at #6 Purdue MARYLAND at Rutgers at Michigan	11/09/21 11/12/21 11/15/21 11/15/21 11/18/21 11/22/21 11/24/21 11/30/21 12/05/21 12/05/21 12/08/21 12/11/21 01/02/22 01/06/22 01/13/22 01/16/22 01/18/22 01/18/22 01/27/22 01/30/22 02/09/22	67-66 V 84-74 V 89-58 V 65-71 79-76 V 68-71 71-66 V 76-64 V 85-74 V 73-55 V 87-79 V 51-67 95-87 V 68-78 V 68-78 V 68-78 V 68-78 V 68-78 V 68-66 V 83-37 V 75-64 V 78-81 V 64-66 68-57 V	KEY,ZED 14-5-0 11-7-1 12-9-0 6-2-1 6-2-1 7-5-0 20-3-1 4-3-1 13-9-0 11-9-2 7-14-2 2-3-1 8-3-0 10-8-0 10-4-1 9-4-0 12-8-0 11-9-0 11-1-0 11-1-0 11-1-1	YOUNG,KYLE DNP 5-7-1 8-5-2 12-6-1 12-8-3 11-6-0 3-5-2 16-7-1 18-2-1 5-14-0 DNP 3-2-0 6-2-2 10-5-0 4-7-2 9-1-2 14-4-4 7-2-2 5-4-3 2-4-0 7-5-2	25-11-3 29-5-3 13-3-4 17-7-1 28-6-1 23-5-1 14-14-6 14-5-1 15-7-3 28-9-4 10-8-7 11-9-0 34-4-2 18-6-1 19-8-3 13-10-3 23-15-5 20-3-4 24-11-5 16-6-4 28-5-1	HOOKFIN,HA DNP DNP 0-1-0 DNP	4-1-0 0-0-0 1-5-3 0-1-0 0-1-0 4-2-0 0-0-0 2-0-1 0-0-0 0-1-0 6-2-0 DNP DNP 2-0-0 4-3-0 1-1-0 4-3-1 2-2-0 0-1-0 2-0-0	2-2-1 9-2-6 6-5-5 6-5-6 0-2-3 7-1-2 7-3-2 9-5-8 8-2-5 9-5-5 16-7-1 3-2-6 8-8-6 11-1-3 9-4-1 3-0-0 DNP 2-3-2 8-2-4 8-2-3 7-1-1	-
AKRON NIAGARA BOWLING GREEN at Xavier vs #21 Seton Hall vs #23 Florida #1 DUKE at Penn St. TOWSON #22 WISCONSIN at Nebraska at Indiana NORTHWESTERN at #13 Wisconsin PENN ST. IUPUI at Minnesota at #6 Purdue MARYLAND at Rutgers at Michigan MINNESOTA	11/09/21 11/12/21 11/15/21 11/15/21 11/18/21 11/22/21 11/22/21 11/24/21 11/30/21 12/05/21 12/05/21 12/08/21 12/11/21 01/02/22 01/06/22 01/09/22 01/13/22 01/16/22 01/18/22 01/18/22 01/27/22 01/30/22 02/06/22 02/09/22	67-66 V 84-74 V 89-58 V 65-71 V 79-76 V 76-64 V 73-55 V 87-79 V 51-67 V 75-64	KEY,ZED 14-5-0 11-7-1 12-9-0 6-2-1 6-2-1 7-5-0 20-3-1 4-3-1 13-9-0 11-9-2 7-14-2 2-3-1 8-3-0 10-8-0 10-4-1 9-4-0 12-8-0 11-9-0 11-9-1 14-7-0 10-12-1 4-1-0 9-7-1	YOUNG,KYLE DNP 5-7-1 8-5-2 12-6-1 12-8-3 11-6-0 3-5-2 16-7-1 18-2-1 5-14-0 DNP 3-2-0 6-2-2 10-5-0 4-7-2 9-1-2 14-4-4 7-2-2 5-4-3 2-4-0 7-5-2 3-2-0	25-11-3 29-5-3 13-3-4 17-7-1 28-6-1 23-5-1 14-14-6 14-5-1 15-7-3 28-9-4 10-8-7 11-9-0 34-4-2 18-6-1 19-8-3 13-10-3 23-15-5 20-3-4 24-11-5 16-6-4 28-5-1 16-10-2	HOOKFIN,HA DNP DNP 0-1-0 DNP	4-1-0 0-0-0 1-5-3 0-1-0 0-1-0 4-2-0 0-0-0 2-0-1 0-0-0 0-1-0 6-2-0 DNP DNP 2-0-0 4-3-0 1-1-0 4-3-1 2-2-0 0-1-0 2-0-0 0-1-0	2-2-1 9-2-6 6-5-5 6-5-6 0-2-3 7-1-2 7-3-2 9-5-8 8-2-5 9-5-5 16-7-1 3-2-6 8-8-6 11-1-3 9-4-1 3-0-0 DNP 2-3-2 8-2-4 8-2-3 7-1-1 13-3-3	-
AKRON NIAGARA BOWLING GREEN at Xavier vs #21 Seton Hall vs #23 Florida #1 DUKE at Penn St. TOWSON #22 WISCONSIN at Nebraska at Indiana NORTHWESTERN at #13 Wisconsin PENN ST. IUPUI at Minnesota at #6 Purdue MARYLAND at Rutgers at Michigan	11/09/21 11/12/21 11/15/21 11/15/21 11/18/21 11/22/21 11/24/21 11/30/21 12/05/21 12/05/21 12/08/21 12/11/21 01/02/22 01/06/22 01/13/22 01/16/22 01/18/22 01/18/22 01/27/22 01/30/22 02/09/22	67-66 V 84-74 V 89-58 V 65-71 79-76 V 68-71 71-66 V 76-64 V 85-74 V 73-55 V 87-79 V 51-67 95-87 V 68-78 V 68-78 V 68-78 V 68-78 V 68-78 V 68-66 V 83-37 V 75-64 V 78-81 V 64-66 68-57 V	KEY,ZED 14-5-0 11-7-1 12-9-0 6-2-1 6-2-1 7-5-0 20-3-1 4-3-1 13-9-0 11-9-2 7-14-2 2-3-1 8-3-0 10-8-0 10-8-0 10-4-1 9-4-0 12-8-0 11-9-0 11-9-1 14-7-0 10-12-1 4-1-0 9-7-1 6-5-0	YOUNG,KYLE DNP 5-7-1 8-5-2 12-6-1 12-8-3 11-6-0 3-5-2 16-7-1 18-2-1 5-14-0 DNP 3-2-0 6-2-2 10-5-0 4-7-2 9-1-2 14-4-4 7-2-2 5-4-3 2-4-0 7-5-2 3-2-0 10-5-3	25-11-3 29-5-3 13-3-4 17-7-1 28-6-1 23-5-1 14-14-6 14-5-1 15-7-3 28-9-4 10-8-7 11-9-0 34-4-2 18-6-1 19-8-3 13-10-3 23-15-5 20-3-4 24-11-5 16-6-4 28-5-1	HOOKFIN,HA DNP DNP 0-1-0 DNP	4-1-0 0-0-0 1-5-3 0-1-0 0-1-0 4-2-0 0-0-0 2-0-1 0-0-0 0-1-0 6-2-0 DNP DNP 2-0-0 4-3-0 1-1-0 4-3-1 2-2-0 0-1-0 2-0-0	2-2-1 9-2-6 6-5-5 6-5-6 0-2-3 7-1-2 7-3-2 9-5-8 8-2-5 9-5-5 16-7-1 3-2-6 8-8-6 11-1-3 9-4-1 3-0-0 DNP 2-3-2 8-2-4 8-2-3 7-1-1 13-3-3 3-2-3 8-3-1	
AKRON NIAGARA BOWLING GREEN at Xavier vs #21 Seton Hall vs #23 Florida #1 DUKE at Penn St. TOWSON #22 WISCONSIN at Nebraska at Indiana NORTHWESTERN at #13 Wisconsin PENN ST. IUPUI at Minnesota at #6 Purdue MARYLAND at Rutgers at Michigan MINNESOTA IOWA INDIANA at #15 Illinois	11/09/21 11/12/21 11/15/21 11/15/21 11/18/21 11/22/21 11/24/21 11/30/21 12/05/21 12/05/21 12/11/21 01/02/22 01/06/22 01/09/22 01/13/22 01/16/22 01/18/22 01/27/22 01/30/22 02/06/22 02/09/22 02/12/22 02/15/22 02/15/22 02/21/22 02/21/22	67-66 V 89-58 V 65-71 79-76 V 68-71 71-66 V 76-64 V 85-74 V 73-55 V 87-79 V 51-67 V 68-78 V 68-78 V 68-78 V 68-78 V 75-64 V 75	KEY,ZED 14-5-0 11-7-1 12-9-0 6-2-1 6-2-1 7-5-0 20-3-1 4-3-1 13-9-0 11-9-2 7-14-2 2-3-1 8-3-0 10-8-0 10-4-1 9-4-0 12-8-0 11-1-0 14-7-0 14-7-0 10-12-1 4-1-0 19-7-1 6-5-0 6-4-1 3-2-0	YOUNG,KYLE DNP 5-7-1 8-5-2 12-6-1 12-8-3 11-6-0 3-5-2 16-7-1 18-2-1 5-14-0 DNP 3-2-0 6-2-2 10-5-0 4-7-2 9-1-2 14-4-4 7-2-2 5-4-3 2-4-0 7-5-2 3-2-0 10-5-3 8-6-0 18-6-1	25-11-3 29-5-3 13-3-4 17-7-1 28-6-1 23-5-1 14-14-6 14-5-1 15-7-3 28-9-4 10-8-7 11-9-0 34-4-2 18-6-1 19-8-3 13-10-3 23-15-5 20-3-4 24-11-5 16-6-4 28-5-1 16-10-2 15-8-1 16-7-2 21-7-1	HOOKFIN,HA DNP DNP O-1-0 DNP	4-1-0 0-0-0 1-5-3 0-1-0 0-1-0 4-2-0 0-0-0 2-0-1 0-0-0 0-1-0 6-2-0 DNP DNP 2-0-0 4-3-0 1-1-0 4-3-1 2-2-0 0-1-0 2-0-0 0-0-0 0-1-0	2-2-1 9-2-6 6-5-5 6-5-6 0-2-3 7-1-2 7-3-2 9-5-8 8-2-5 9-5-5 16-7-1 3-2-6 8-8-6 11-1-3 9-4-1 3-0-0 DNP 2-3-2 8-2-4 8-2-3 7-1-1 13-3-3 3-2-3 8-3-1 2-3-3	-
AKRON NIAGARA BOWLING GREEN at Xavier vs #21 Seton Hall vs #23 Florida #1 DUKE at Penn St. TOWSON #22 WISCONSIN at Nebraska at Indiana NORTHWESTERN at #13 Wisconsin PENN ST. IUPUI at Minnesota at #6 Purdue MARYLAND at Rutgers at Michigan MINNESOTA IOWA INDIANA at #15 Illinois at Maryland	11/09/21 11/12/21 11/15/21 11/15/21 11/18/21 11/22/21 11/24/21 11/30/21 12/05/21 12/05/21 12/05/21 12/11/21 01/02/22 01/06/22 01/09/22 01/13/22 01/16/22 01/18/22 01/27/22 01/30/22 02/06/22 02/09/22 02/12/22 02/15/22 02/15/22 02/21/22 02/21/22	67-66 V 84-74 V 89-58 V 65-71 79-76 V 68-71 71-66 V 76-64 V 73-55 V 87-79 V 51-67 V 68-78 V 68-78 V 68-78 V 68-78 V 68-60 V 75-64 V 75-65 V 75-75 V 75	KEY,ZED 14-5-0 11-7-1 12-9-0 6-2-1 6-2-1 7-5-0 20-3-1 13-9-0 11-9-2 7-14-2 2-3-1 8-3-0 10-8-0 10-4-1 9-4-0 12-8-0 11-1-0 14-7-0 10-12-1 4-1-0 9-7-1 6-5-0 6-4-1 3-2-0 1-4-0	YOUNG,KYLE DNP 5-7-1 8-5-2 12-6-1 12-8-3 11-6-0 3-5-2 16-7-1 18-2-1 5-14-0 DNP 3-2-0 6-2-2 10-5-0 4-7-2 9-1-2 14-4-4 7-2-2 5-4-3 2-4-0 7-5-2 3-2-0 10-5-3 8-6-0 18-6-1 8-5-0	25-11-3 29-5-3 13-3-4 17-7-1 28-6-1 23-5-1 14-14-6 14-5-1 15-7-3 28-9-4 10-8-7 11-9-0 34-4-2 18-6-1 19-8-3 13-10-3 23-15-5 20-3-4 24-11-5 16-6-4 28-5-1 16-10-2 15-8-1 16-7-2 21-7-1 11-6-1	HOOKFIN,HA DNP DNP O-1-0 DNP	4-1-0 0-0-0 1-5-3 0-1-0 0-1-0 4-2-0 0-0-0 2-0-1 0-0-0 0-1-0 6-2-0 DNP DNP 2-0-0 4-3-0 1-1-0 4-3-1 2-2-0 0-1-0 0-0-0 0-0-0 0-1-0 0-0-0 0-0-0 0-1-0 0-0-0 0-1-0	2-2-1 9-2-6 6-5-5 6-5-6 0-2-3 7-1-2 7-3-2 9-5-8 8-2-5 9-5-5 16-7-1 3-2-6 8-8-6 11-1-3 9-4-1 3-0-0 DNP 2-3-2 8-2-4 8-2-3 7-1-1 13-3-3 3-2-3 8-3-1 2-3-3 11-6-1	-
AKRON NIAGARA BOWLING GREEN at Xavier vs #21 Seton Hall vs #23 Florida #1 DUKE at Penn St. TOWSON #22 WISCONSIN at Nebraska at Indiana NORTHWESTERN at #13 Wisconsin PENN ST. IUPUI at Minnesota at #6 Purdue MARYLAND at Rutgers at Michigan MINNESOTA IOWA INDIANA at #15 Illinois	11/09/21 11/12/21 11/15/21 11/15/21 11/18/21 11/22/21 11/24/21 11/30/21 12/05/21 12/05/21 12/11/21 01/02/22 01/06/22 01/09/22 01/13/22 01/16/22 01/18/22 01/27/22 01/30/22 02/06/22 02/09/22 02/12/22 02/15/22 02/15/22 02/21/22 02/21/22	67-66 V 89-58 V 65-71 79-76 V 68-71 71-66 V 76-64 V 85-74 V 73-55 V 87-79 V 51-67 V 68-78 V 68-78 V 68-78 V 68-78 V 75-64 V 75	KEY,ZED 14-5-0 11-7-1 12-9-0 6-2-1 6-2-1 7-5-0 20-3-1 4-3-1 13-9-0 11-9-2 7-14-2 2-3-1 8-3-0 10-8-0 10-4-1 9-4-0 12-8-0 1-1-0 14-7-0 10-12-1 4-1-0 10-12-1 4-1-0 10-12-1 4-1-0 10-12-1 10-12-	YOUNG,KYLE DNP 5-7-1 8-5-2 12-6-1 12-8-3 11-6-0 3-5-2 16-7-1 18-2-1 5-14-0 DNP 3-2-0 6-2-2 10-5-0 4-7-2 9-1-2 14-4-4 7-2-2 5-4-3 2-4-0 7-5-2 3-2-0 10-5-3 8-6-0 18-6-1	25-11-3 29-5-3 13-3-4 17-7-1 28-6-1 23-5-1 14-14-6 14-5-1 15-7-3 28-9-4 10-8-7 11-9-0 34-4-2 18-6-1 19-8-3 13-10-3 23-15-5 20-3-4 24-11-5 16-6-4 28-5-1 16-10-2 15-8-1 16-7-2 21-7-1	HOOKFIN,HA DNP DNP O-1-0 DNP	4-1-0 0-0-0 1-5-3 0-1-0 0-1-0 4-2-0 0-0-0 2-0-1 0-0-0 0-1-0 6-2-0 DNP DNP 2-0-0 4-3-0 1-1-0 4-3-1 2-2-0 0-1-0 2-0-0 0-0-0 0-1-0	2-2-1 9-2-6 6-5-5 6-5-6 0-2-3 7-1-2 7-3-2 9-5-8 8-2-5 9-5-5 16-7-1 3-2-6 8-8-6 11-1-3 9-4-1 3-0-0 DNP 2-3-2 8-2-4 8-2-3 7-1-1 13-3-3 3-2-3 8-3-1 2-3-3	-

GAME-BY-GAME TEAM COMPARISON

Opponent	1st	2nd	Score	Mar	Total FG	FG Pct	3-Pointers	3FG Pct	Free Throws	FT Pct	Rebo	unds	Assist	T/Over	Block	Steal	Fouls
AKRON	36/28	31/38	67-66	+1	26-60/25-58	.433/.431	4-14/7-22	.286/.318	11-16/9-12	.688/.750	38/34	+4	11/5	11/11	5/2	5/4	15/19
NIAGARA	42/41	42/33	84-74	+10	27-50/24-56	.540/.429	10-26/11-21	.385/.524	20-30/15-20	.667/.750	34/31	+3	17/12	10/13	8/1	5/6	19/19
BOWLING GREEN	41/18	48/40	89-58	+31	36-70/24-61	.514/.393	12-32/7-21	.375/.333	5-7/3-8	.714/.375	43/32	+11	27/7	12/18	2/4	8/4	12/13
Xavier	26/35	39/36	65-71	(6)	23-61/26-65	.377/.400	8-21/5-24	.381/.208	11-13/14-17	.846/.824	35/43	(8)	15/14	13/11	9/5	3/10	18/17
#21 Seton Hall	40/35	39/41	79-76	+3	23-48/24 - 63	.479/.381	11-22/5-23	.500/.217	22-25/23-27	.880/.852	31/36	(5)	13/4	10/8	5/4	5/6	18/17
#23 Florida	30/26	38/45	68-71	(3)	25-47/22-60	.532/.367	5-19/4-14	263/.286	13-20/23-33	.650/.697	33/35	(2)	11/8	18/11	7/2	5/13	24/20
#1 DUKE	30/43	41/23	71-66	+5	26-54/25-65	.481/.385	8-20/4 - 14	.400/.286	11-22/12-16	.500/.750	40/36	+4	13/11	12/7	4/2	2/6	14/23
Penn St.	41/30	35/34	76-64	+12	27-53/23-51	.509/.451	12-27/5-17	.444/.294	10-12/13-15	.833/.867	28/29	(1)	17/12	13/15	3/1	8/6	17/16
TOWSON	33/32	52/42	85-74	+11	27-47/24-55	574/.436	10-23/12-28	435/.429	21-25/14-17	.840/.824	31/21	+10	13/14	12/10	4/1	3/9	18/24
#22 WISCONSIN	34/29	39/26	73-55	+18	29-58/22-65	.500/.338	6-19/6 - 26	.316/.231	9-13/5-9	.692/.556	49/28	+21	15/7	14/8	4/5	4/7	14/19
Nebraska	34/32	38/40	87-79	+8	30-63/27 - 65	.476/.415	16-34/8-23	.471/.348	11-14/17-23	786/.739	42/34	+8	18/13	16/8	6/0	4/9	19/16
Indiana	30/33	21/34	51-67	(16)	16-52/25-61	.308/.410	8-27/2-15	.296/.133	11-12/15-18	.917/.833	33/41	(8)	12/14	15/9	3/6	7/7	13/13
NORTHWESTERN	51/39	44/48	95-87	+8	29-51/32-68	.569/.471	11-25/10-24	.440/.417	26-27/13-17	.963/.765	29/32	(3)	18/19	14/12	8/3	9/7	15/19
#13 Wisconsin	27/40	41/38	68-78	(10)	30-60/27-58	.500/.466	3-19/10-23	.158/.435	5-10/14-20	.500/.700	33/33	-	7/16	11/9	3/0	3/6	20/14
PENN ST.	27/22	34/34	61-56	+5	17-44/21-53	.386/.396	3-12/6-22	.250/.273	24-36/8-14	.667/.571	37/30	+7	9/8	9/10	5/4	5/5	13/25
IUPUI	37/24	46/13	83-37	+46	28-49/13-40	.571/.325	11-23/3-13	.478/.231	16-19/8-12	.842/.667	28/19	+9	19/8	8/21	5/0	6/3	13/21
Minnesota	32/30	43/34	75-64	+11	30-66/24-55	.455/.436	7-27/8-24	.259/.333	8-9/8-11	.889/.727	48/22	+26	20/16	6/2	5/3	1/1	16/12
#6 Purdue	30/39	48/42	78-81	(3)	29-63/29-60	.460/.483	9-29/8-17	.310/.471	11-14/15-26	.786/.577	32/38	(6)	16/17	6/10	4/4	6/4	22/12
MARYLAND	42/29	40/38	82-67	+15	30-59/23-59	.508/.390	11-26/10-29	.423/.345	11-17/11-16	.647/.688	36/33	+3	17/13	6/9	1/0	2/5	13/13
Rutgers	31/32	33/34	64-66	(2)	23-57/25 - 47	.404/.532	10-18/5-15	.556/.333	8-13/11-14	.615/.786	32/26	+6	11/12	8/8	4/9	5/4	13/14
Michigan	33/30	35/27	68-57	+11	24 - 48/24-58	.500/.414	4-11/4-17	.364/.235	16-18/5-6	.889/.833	26/32	(6)	6/16	8/11	4/2	3/3	13/18
MINNESOTA	23/25	47/20	70-45	+25	27-55/16-52	.491/.308	10-23/5-19	.435/.263	6-10/8-11	.600/.727	36/29	+7	11/6	10/13	5/2	3/8	14/12
IOWA	38/39	24/36	62-75	(13)	23-49/27 - 64	.469/.422	2-11/6-21	.182/.286	14-21/15-21	.667/.714	31/40	(9)	7/12	14/8	7/3	7/3	17/20
INDIANA	33/28	30/35	80-69	+11	26-54/22-64	.481/.344	6-19/6-19	.316/.316	22-28/19-27	.786/.704	38/38	-	8/12	12/11	6/4	4/6	22/21
#15 Ill inois	36/37	50/46	86-83	+3	27-52/30-63	.519/.476	6-12/12-25	.500/.480	26-32/11-17	813/.647	29/30	(1)	7/15	11/11	5/0	3/7	18/22
Maryland	28/32	32/43	60-75	(15)	21-58/26-56	.362/.464	8-28/9-21	.286/.429	10-11/14-18	.909/.778	32/37	(5)	6/10	11/9	5/2	2/8	20/15
NEBRASKA	39/43	31/35	70-78	(8)	22-57/27-55	.386/.491	7-24/9-23	.292/.391	19-24/15-18	.792/.833	39/28	+11	10/12	8/4	7/1	2/5	17/20
MICHIGAN ST.	43/33	37/36	80-69	+11	29-53/24-53	.547/.453	9-20/9-18	.450/.500	13-16/12-18	.813/.667	26/30	(4)	9/11	10/13	2/3	7/3	17/15
MICHIGAN	37/30	32/45	69-75	(6)	24-50/28 - 68	.480/.412	9-22/8-21	.409/.381	12-18/11-11	.667/1000	34/35	(1)	9/14	13/6	4/4	2/11	10/14

Note: Game totals are displayed in the format TEAM/OPPONENT for each category

ANALYSIS STATISTICS

				Larges	st Lead			Time	e Led	Pa	int	Off	TOs	2nd C	hance	Fastb	reak	Ве	nch
Date	Opponent	W/L	Score	OSU	Орр	Ties	LC	OSU	Орр	osu	Opp	osu	Орр	OSU	Opp	osu	Орр	osu	І Орр
11/9/21	AKRON	W	67-66	14	4	9	9	23:35	10:21	40	30	15	20	19	16	2	9	15	9
11/12/21	NIAGARA	W	84-74	12	6	4	6	30:22	6:07	28	22	18	12	9	8	10	2	22	11
11/15/21	BOWLING GREEN	W	89-54	42	-	-	-	39:40	-	46	26	20	8	13	12	8	8	39	37
11/18/21	at Xavier	L	65-71	-	11	-	-	-	39:46	28	38	4	10	12	9	8	12	26	32
11/22/21	vs. #21 Seton Hall	W	79-76	12	5	6	7	28:39	8:28	18	24	8	10	3	8	9	13	32	37
11/24/21	vs. #24 Florida	L	68-71	10	5	6	5	33:24	3:23	34	28	10	22	7	16	6	8	24	31
11/30/21	#1 DUKE	W	71-66	6	15	5	3	31:09	6:02	30	38	8	15	12	7	3	11	15	9
12/5/21	at Penn State	W	76-64	18	7	1	4	34:31	4:35	28	32	18	18	4	7	7	2	29	5
12/8/21	TOWSON	W	85-74	16	7	5	6	10:51	25:57	26	18	12	20	8	5	2	7	24	28
12/11/21	#22 WISCONSIN	W	73-55	23	8	2	2	30:19	7:06	32	24	9	11	11	2	14	8	20	10
1/2/22	at Nebraska	W	87-79 (ot)	8	5	11	8	30:06	8:08	28	38	6	14	12	12	5	5	14	25
1/6/22	at Indiana	L	51-67	8	17	6	16	11:45	26:29	10	38	10	16	2	9	7	17	16	18
1/9/22	NORTHWESTERN	W	95-87	15	-	1	-	39:17	-	32	30	10	16	12	17	8	0	23	13
1/13/22	at #13 Wisconsin	L	68-78	-	17	1	-	-	39:06	46	32	8	16	13	14	0	5	14	10
1/16/22	PENN STATE	W	61-56	10	6	1	1	31:58	6:00	22	24	10	12	7	8	2	0	12	11
1/18/22	IUPUI	W	83-37	46	-	-	-	39:08	-	32	14	31	6	15	4	0	2	48	20
1/27/22	at Minnesota	W	75-64	14	4	4	11	30:38	6:51	40	26	8	9	27	6	2	2	23	19
1/30/22	at #6 Purdue	L	78-81	4	20	3	2	4:37	32:47	30	42	16	11	11	18	12	14	32	33
2/6/22	MARYLAND	W	82-67	22	2	-	1	38:15	:29	32	22	7	9	10	13	8	5	21	6
2/9/22	at Rutgers	L	64-66	8	4	13	16	23:20	10:37	30	18	9	8	5	8	17	3	6	8
2/12/22	at Michigan	W	68-57	14	4	4	9	26:13	9:50	24	36	10	4	2	7	0	6	21	4
2/15/22	MINNESOTA	W	70-45	27	6	4	8	24:09	12:19	28	14	18	9	10	7	6	2	17	15
2/19/22	IOWA	L	62-75	11	13	8	9	18:25	17:04	34	36	10	16	11	18	3	6	14	25
2/21/22	INDIANA	W	80-69 (ot)	11	4	7	11	30:40	9:41	34	24	8	11	4	17	0	2	13	9
2/24/21	at #15 Illinois	W	86-83	16	13	1	1	19:41	19:52	22	34	9	17	12	17	0	6	29	17
2/27/22	at Maryland	L	60-75	2	18	3	4	1:46	34:32	22	28	7	18	6	17	7	6	22	2
3/1/22	NEBRÁSKA	L	70-78	7	11	4	3	8:28	28:52	24	30	7	8	17	4	1	10	13	22
3/3/22	MICHIGAN STATE	W	80-69	15	-	-	-	39:30	-	36	18	20	3	6	4	5	3	3	36
3/6/22	MICHIGAN	L	69-75	9	12	3	16	15:23	20:55	26	32	2	12	7	7	3	11	6	24

2021-22 HALF HIGHS AND LOWS										
	Ohio	State	Opponent							
	High	Low		High	Low					
1st Half	51 (1/9/22)	23 (2/15/22)	1st Half	43, 2x (3/1/22)	18 (11/15/21)					
2nd Half	52 (12/8/21)	21 (1/6/22)	2nd Half	48 (1/9/22)	13 (1/18/22)					

2021-22	2021-22 POINT DIFFERENTIALS														
Margin	1	2	3	5	6	8	10	11	12	13	15	16	18	31	46
Wins	1		2	2		2	1	5	1		2		1	1	1
Losses		1	2		6	1	1			1	1	1			

Under H	loltmann	21-22
1 point games	3-3	1-0
5 or fewer points	17-16	3-3
6-10 points	28-16	4-4
11-15 points	21-13	8-2
16-20 points	15-6	1-1
21+ points	24-3	2-0

OHIO STATE RECORD WHEN...

DAY	Under Holtmann	21-22
On Monday	8-0	3-0
On Tuesday	14-4	4-1
On Wednesday	16-8	1-2
On Thursday	15-10	3-3
On Friday	9-5	1-0
On Saturday	23-11	2-1
On Sunday	21-16	5-3

MONTH	Under Holtmann	21-22
In November	25-6	5-2
In December	25-5	3-0
In January	22-17	5-3
In February	25-13	5-3
In March	9-13	1-2

OVERTIME	Under Holtmann	21-22
At home	1-1	1-0
On road	2-0	1-0
Neutral site	1-3	0-0

HALVES	Under Holtman	21-22
Leading at halftime	86-13	16-2
Trailing at halftime	15-40	3-8
Tied at halftime	4-1	0-0

VS. RANKED	Under F	Holtmann	21-22
vs. ranked team at ho	me	9-6	2-0
vs. ranked team on ro	ad	7-11	1-2
vs. ranked team on neu	tral site	5-8	1-1

REBOUNDS Under F	loltmann	21-22
OSU has more rebounds	81-19	12-2
OSU has fewer rebounds	23-31	6-6
Rebounds are tied	2-3	1-1

ASSISTS	Under Holtmann	21-22
OSU has 15 or more	55-10	9-2
OSU has 20 or more	10-0	2-0
Allow 9 or fewer	28-10	5-1

TURNOVERS	Under Holtm	ann	21-22
OSU has 10 or fewer	3	31-13	8-3
OSU has fewer than	opponent 4	7-17	5-1
Force 15 or more	2	22-11	2-0

BLOCKS	Under Holtman	21-22
OSU has 5 or more	38-9	11-5
OSU has 0 blocks	3-4	0-0
Opponent has 5 or mo	re 16-18	1-3

STEALS	Under McGuff	20-21
OSU has 10 or more	7-0	0-0
OSU has 5 or more	64-31	8-4
Opponent has 10 or more	e 4-7	0-3
EXTRA POSSESSION		21-22
OSU has more rebounds	&	
fewer turnovers	43-10	6-0
OSU POINTS Un	der Holtmann	21-22
OSU scores 49 or fewer	0-2	0-0
OSU scores 50-59	1-14	0-1
OSU scores 60-69	18-24	3-7
OSU scores 70-79	41-11	6-2
OSU scores 80-89	32-3	9-0
OSU scores 90-99	12-0	1-0
OSU scores 100+	2-0	0-0
OPP POINTS Un	der Holtmann	21-22
Opponent scores 49 or fe	ewer 9-0	2-0
Opponent scores 50-59	29-0	4-0
Opponent scores 60-69	42-16	7-2
Opponent scores 70-79	19_25	4.7

SHOOTING %	Inder Holtmann	21-22
Opponent scores 100+	0-0	0-0
Opponent scores 90-9	9 0-4	0-0
Opponent scores 80-8	39 7-9	2-
Opponent scores 70-7	9 19-25	4-7
Opponent scores 60-6	9 42-16	7-2
Opponent scores 50-5	59 29-0	4-0
Opponent scores 49 or	r fewer 9-0	2-0

SHOOTING % Under	er Holtmann	21-22
OSU shoots 50% or better (FG	S) 43-5	11-2
OSU shoots 40% or better (3FG	G) 43-12	11-2
OSU shoots 80% or better (FT	37-13	9-2
Opp shoots under 40% (FG)	49-12	9-
Opp shoots under 30% (3FG)	41-15	7-4

3-PT FGS U	nder Holtmann	21-22
OSU makes 10 or more	41-9	10-
OSU makes 5 or fewer	21-18	3-2
Opponent makes 5 or fe	ewer 25-12	3-4

Jnder Holtmann	21-22
72-18	12-2
Г 31-32	7-7
	72-18

STARTING LINEOF 21	-22
Wheeler, Branham, Ahrens, Liddell, Key	9-3
Wheeler, Branham, Brown III, Liddell, Key	4-2
Wheeler, Johnson Jr., Ahrens, Liddell, Key	1-0
Wheeler, Branham, Ahrens, Liddell, Young	1-0
Johnson Jr., Branham, Ahrens, Liddell, Key	1-0
Wheeler, Branham, Brown III, Liddell, Brunk	1-0
Wheeler, Branham, Brown III, Liddell, Young	0-1
Wheeler, Branham, Ahrens, Liddell, Brunk	1-2
Wheeler Johnson Ir Branham Liddell Key	1_2

PLAYER	Career	21-22
E.J. Liddell Scores 10 or more points Scored 20 or more points Grabs 10 or more rebounds Records a double-double Makes multiple three-pointers Has 3 or more blocks Has 3 or more steals	38-22 15-5 9-4 8-4 12-5 13-5 2-1	19-10 9-3 6-2 6-2 7-3 8-5 1-0
Eugene Brown III Scores 5 or more points Makes multiple three-pointers Grabs 4 or more rebounds	5-3 3-0 7-5	4-2 2-0 4-3
Justice Sueing Scores 10 or more points Scores 20 or more points Makes multiple three-pointers Grabs 10 or more rebounds Records a double-double Has 3 or more steals Has 3 or more assists	13-4 0-1 2-3 5-0 4-0 3-0 4-2	1-0 0-0 0-0 0-0 0-0 0-0
Justin Ahrens Scores 10 or more points Makes 3 or more three-pointers Grabs 5 or more rebounds	12-2 22-4 4-4	4-1 6-1 3-0
Kyle Young Scores 10 or more points Grabs 10 or more rebounds Records a double-double Has 2 or more blocks Has 2 or more steals	25-7 4-1 3-0 7-2 6-2	5-4 1-0 0-0 1-0 2-0
Zed Key Scores 10 or more points Grabs 10 or more rebounds Records a double-double Has 2 or more blocks	14-2 2-1 1-1 9-2	9-2 1-1 0-1 5-1
Malaki Branham Scores 10 or more points Scores 20 or more points Has 3 or more assists Has 3 or more steals		8-8 5-2 6-2 1-1
Meechie Johnson Jr. Scores 10 or more points Made multiple three-pointers	1-1 8-2	1-1

Made multiple three-pointers

3 or more assists

3 or more steals

6-2

3-1

8-2

3-1

THE LAST TIME OHIO STATE...

SCORING

Team

100 Points Scored vs. Big Ten 120 Points Scored 50 or Fewer Points Scored vs. Big Ten

Half

50 Points Scored at Halftime vs. Bia Ten 50+ Points Scored in Both Halves 60 Points Scored at Halftime 50 Points Scored in Either Half vs. Bia Ten 60 Points Scored in Either Half

vs. Big Ten 10 or Fewer Pts Scored before Half 15 or Fewer Pts Scored before Half 20 or Fewer Pts Scored during a Half

vs. Big Ten 30+ point improvement 1st to 2nd half/W 30+ point improvement 1st to 2nd half/L

106. vs. Penn State (12/7/19) 106, vs. Penn State (12/7/19) 121, vs. George Mason (1/8/95) 50, at Northwestern (3/6/19) 50, at Northwestern (3/6/19)

50, vs. Northwestern (1/9/22) 51, vs. Northwestern (1/9/22) 52/50 vs. North Carolina A&T (11/12/10) 60, vs. Marshall (11/25/16) 50 (2nd), at No. 15 Illinois (2/24/22) 50 (2nd), at No. 15 Illinois (2/24/22) 60 (2nd), vs. Penn State (12/7/19) 60 (2nd) vs. Penn State (12/7/19) 9, vs. Michigan State (2/7/96) 9. vs. Michigan State (2/7/96) 20 (1st) at Wisconsin (2/9/20) 20 (1st) at Wisconsin (2/9/20)

+31 (22/53 W, 75-56) vs. Youngstown State (12/18/18) +31 (16/47 L, 73-67 OT) vs. Wisconsin (3/10/19)

Individual

40 Points by a Player vs. Big Ten 30 Points by a Player vs. Big Ten Double-Double in 1st Half Double-Double in 1st Half (Big Ten) Triple-Double (Pts./Rebs./Asts.) Double-Double (Pts./Asts.) vs. Big Ten

Double-Double off the bench Two Players with 20+ Points Two Freshmen with 20+ Points

2+ Double-Doubles, game

Back to Back Gms Two Players with 20 Pts

Three Players with 20 Points

Two Players with 25 Points

25 points in 1st half 25 points in either half vs. Big Ten 25+ pts in back to back games 25+ pts in 3 consecutive games

Player scored 20+ off the Bench

Player had 20+pts, 15+ Rebounds 5-Consecutive 20 pt. Games Scored 15+ consecutive pts in a game

Double Figures

Five Players in Double Figures

vs. Big Ten

Six Players in Double Figures

vs. Big Ten

Seven Players in Double Figures

Zero Players in Double Figures Five Starters in Double Figures

vs. Big Ten

Zero Starters in Double Figures

40, Jared Sullinger, vs. IUPUI (12/19/10) 42, Clark Kellogg, vs. Northwestern (1/15/81) 31, Malaki Branham at No. 15 Illinois (2/24/22) 31, Malaki Branham at No. 15 Illinois (2/24/22) Kaleh Wesson (11p/11r) vs. UMass Lowell (11/10/19) Jae'Sean Tate (13p/10r) vs. Wisconsin (2/23/17) JaQuan Lyle vs Rutgers (16p/12r/11a on 1/13/16) JaQuan Lyle (10p/11a) vs. Jackson St. (11/23/16) JaQuan Lyle (16p/12r/11a) vs. Rutgers (1/13/16) E.J. Liddell (23p/14r) vs. Oral Roberts (3/19/21) D. Washington Jr. (18p/10r) vs. Oral Roberts (3/19/21) Trevor Thompson (17p/17r) vs. Connecticut (12/10/16) Malaki Branham (31), E.J. Liddell (21) at No. 15 Illinois (2/24/22) D'Angelo Russell (23), Jae'Sean Tate (20) at Rutgers (2/8/15)

J. Sullinger (30), D. Thomas (22) vs. Purdue (3/9/12), J. Sullinger (24), D. Thomas (22) vs. Michigan (3/10/12) Keita Bates-Diop (24), Kam Williams (20), C.J. Jackson (20) SDSU (3/15/18) David Lighty (26) and Jared Sullinger (26), vs. Florida (11/16/10) D'Angelo Russell (25) at Minnesota (1/6/15)

Justin Ahrens (25-2nd/29 for game) vs. Iowa (2/26/19) Justin Ahrens (25-2nd/29 for game) vs. Iowa (2/26/19) E.J. Liddell (25) vs. Akron 11/9/21, (29) vs. Niagara 11/12/21 Keita Bates-Diop (27) at Iowa 1/4/18, (32) vs. MSU 1/7/18, (26) vs. Maryland 1/11/18 20, Duane Washington Jr. (20) vs. Purdue Fort Wayne (11/11/18) 23/15, E.J. Liddell at Minnesota (1/27/22) Deshaun Thomas (1/2-13/2013) 16 (half 2), JaQuan Lyle at Illinois (1/1/17)

at Wisconsin (1/13/22); E.J. Liddell (18), Jamari Wheeler (11) Zed Key (10), Kyle Young (10), Malaki Branham (10) at Wisconsin (1/13/22); E.J. Liddell (18), Jamari Wheeler (11) Zed Key (10), Kyle Young (10), Malaki Branham (10)

vs. Nebraska (1/14/20); A. Wesson (11), Young (10), K. Wesson (13), D.J. Carton (13), CJ Walker (18), E.J. Liddell (10)

vs. Nebraska (1/14/20); A. Wesson (11), Young (10), K. Wesson (13), D.J. Carton (13), CJ Walker (18), E.J. Liddell (10)

Bethune-Cookman (11/25/89) Jackson, Lee, Carter, Brown, Baker, Jent, Skelton

vs. Illinois (1/24/96)

at Creighton (11/15/16)

vs. Morehead State (12/2/20); Justice Sueing (11), Kyle Young (10), E.J. Liddell (16), Duane Washington Jr. (11), CJ Walker (11)

vs. No. 19 Michigan (3/1/20); A. Wesson (14), Muhammad (10), K. Wesson (14), CJ Walker (20), Washington Jr. (20)

FIELD GOALS 40 Field Goals

30 FGs in Back to Back games

in Overtime 20 or Fewer Field Goals vs. Big Ten 15 or Fewer Field Goals

Team made 10-Consecutive FGs

30 (50) Villanova (11/13/19); 30 (66) Stetson (11/18/19); 31 (58) vs. Purdue Fort Wayne (11/22/19) 30 (63), at Nebraska (1/2/22, 1ot) 17 (44), vs. Penn State (1/16/22) 17 (44), vs. Penn State (1/16/22) 15 (48), vs. West Virginia (12/29/19) Starters Made 1st 15 Field Goals Att. vs. N. Florida (11/29/13): Scott (3-3), A. Williams (4-4), Smith Jr. (2-2), Craft (3-3), Ross (3-3) vs. William & Mary (12/9/17); (6 2s/4 3s) 19:18-12:24

10, K. Wesson vs Youngstown State (12/18/18)

South Carolina (11, 12/17/11)

70 (36), vs. Bowling Green (11/15/21)

.714 (35-49), vs. Presbyterian (12/15/07)

.660 (31-47), at Wisconsin (12/2/17)

.653 (32-49), vs. Marquette (11/18/14)

.617 (37-60), UMass-Lowell (11/14/14) (11/29-12/14/13 vs. UNF (.692), vs. Maryland (.521),

.547 (29-53) vs. Michigan State (3/3/22)

.547 (29-53) vs. Michigan State (3/3/22)

.708 (17-24/2nd) vs. High Point (12/29/18)

10 (10), Jae'Sean Tate vs. Northeastern (11/19/17)

.266 (17-64), at Northwestern (3/6/19)

.783 (18-23/1st) at Wisconsin (12/2/17)

.600 (30-50), vs. No. 10 Villanova (11/13/19)

vs. CCSU (.527), vs. Bryant (.525), vs. NDSU (.529)

17, Deshaun Thomas vs. SC Upstate (6, 12/14/11) and

10 (14), Malaki Branham at No. 15 Illinois (2/24/22)

40 (67), vs. Robert Morris (11/10/17)

Individual

Made 10+ consecutive 2 pt FGs Made 15+ consecutive 2 pt. FGs

10 Field Goals Made

10 Field Goals and Free Throws Made

10/10, Kaleb Wesson at No. 15 Illinois (2/24/22) 37 (21), vs. Northwestern (1/29/11)

82 (45), vs. Marshall (11/25/16)

Field Goal Attempts

40 or Fewer Attempts 70 Attempts 80 Attempts

Field Goal Percentage

70+ Percent Shooting 60+ Percent Shooting vs. Big Ten Back to Back Games 60+ Pct. Shooting

Five-Consecutive gms 50+ FG Pct.

50+ Percent Shooting vs. Bia Ten 30 Percent Shooting or Less 70+ Percent Shooting (half). vs. Big Ten

Individual

THREE-POINTERS

Perfect from the field (min. 10 made)

10 3-Pointers 10 (23), vs. Minnesota (2/15/22) vs. Big Ten 10 (23), vs. Minnesota (2/15/22) 10 3-pointers in a half 12/18, (2) vs. Penn State (12/7/19) 15.3-Pointers 16/34, at Nebraska (1/2/22) Zero 3-Pointers 0/11, at Indiana (3/2/14) Eight Players with a Made 3-pointer vs. IUPUI (1/18/22)

Three Players with 4 Made 3s in a game

Equal 3s and 2s

More 3s than 2s

16/14 at Nebraska (1/2/22) 35 (14), vs. Purdue (1/19/21)

34 (16), at Nebraska (1/2/22)

9 (5), at Wisconsin (2/1/14)

K. Wesson (4-6), Muhammad (4-5),

Washington Jr. (4-6)

vs. Penn State (W, 106-74)

8/8 at Indiana (1/6/22)

Three-Point Attempts

35 or More Attempts 30 or More Attempts 10 or Fewer Attempts

FREE THROWS

Team 25 Made Free Throws

> vs. Big Ten 30 Made Free Throws Five or Fewer Made Free Throws vs. Bia Ten

20 Consecutive Made Free Throws Final 15 points scored from FT line Perfect from FT line (min 15 made)

26 (32) at No. 15 Illinois (2/24/22) 30 (37), vs. Penn State (12/7/19) 5 (10), at Wisconsin (1/13/22) 5 (10), at Wisconsin (1/13/22) 20 (26-27) vs. Northwestern (1/9/22) vs. Stanford (11/24/17) W 79-71 16-16 vs. Penn State (1/25/18)

26 (32) at No. 15 Illinois (2/24/22)

Attempts

10 or Fewer Free Throws Attempted 30 Free Throws Attempted vs. Big Ten 40 Free Throws Attempted

50 Free Throws Attempted

20 Consecutive Made FTs 30 Consecutive Made FTs 40 Consecutive Made FTs

10 (6), vs. Minnesota (2/15/22) 32 (26) at No. 15 Illinois (2/24/22) 32 (26) at No. 15 Illinois (2/24/22) 42 (31), vs. Syracuse (3/24/12) 51 (38) vs. Ohio (11/12/13)

Individual

45, CJ Walker (11/29/20 to 1/31/21) 45. CJ Walker (11/29/20 to 1/31/21) 45, CJ Walker (11/29/20 to 1/31/21)

20

THE LAST TIME OHIO STATE...

REBOUNDS

Team

50 Rebounds vs. Big Ten 60 Rebounds

Individual

15 Rebounds 20 Rehounds 25 Rebounds

Three Players with 10 Rebounds 12+ Rebounds before halftime

ASSISTS

Team

30 or More Assists 25 or More Assists vs. Big Ten Five or Fewer Assists

Individual

10 Assists 15 Assists

Consecutive games with 10 or more

3 consecutive games with 10 or more

Most assists in back to back games

Most assists in 3 consecutive games

TURNOVERS

Team

Five or Fewer Turnovers vs. Big Ten

STEALS

Team

15 or More vs. Big Ten 10 or More vs. Big Ten

10+ in consecutive games 10+ in 3 consecutive games

0 steals

Individual 5 Steals

3 Players 3 or more

BLOCKS 10+ Blocks Team vs. Big Ten

0 Blocked Shots vs. Bia Ten

6 players with at least 1 block 7 players with at least 1 block 3 players with at least 3 blocks

Individual

5 Blocks 10 Blocks

PLAYER USAGE Six Players Used

> Seven Players Used Playing 40 Minutes (non-OT) Playing 45 Minutes (OT) Played 50 Minutes (20T)

FOULS

Three Players Fouled Out

vs. Big Ten

51. vs. Robert Morris (11/10/17)

51, at Illinois (1/28/16) 61, vs. Marshall (11/25/16)

15, E.J. Liddell at Minnesota (1/27/22) 22, Herb Williams vs. Marshall (11/28/77)

30, Jerry Lucas (3/9/62)

Carter, Jent, Robinson, vs. Tenn. State (12/17/90) 12, Trevor Thompson vs. Youngstown St. (12/20/16)

30, vs. VMI (11/23/11)

27, vs. Bowling Green (11/15/21)

25, vs. Maryland (1/11/18) 4, Michigan State (2/23/16)

10, Keyshawn Woods vs. UCLA (12/22/18)

16, Shannon Scott vs. Sacred Heart (11/23/14) Shannon Scott: 14 vs. Marquette (11/18/14);

16 vs. Sacred Heart (11/23/14)

Shannon Scott: 11 vs UMass-Lowell (11/14/14): 14 vs. Marquette (11/18/14); 16 vs. Sacred

Heart (11/23/14) 30, Shannon Scott: 14 vs. Marquette (11/18/14);

. 16 vs. Sacred Heart (11/23/14)

41, Shannon Scott: 11 vs UMass-Lowell (11/14/14); 14 vs. Marquette (11/18/14); 16 vs.

Sacred Heart (11/23/14)

5 vs. Michigan State (1/5/19)

5 vs. Michigan State (1/5/19)

15. vs. Mercer (12/22/15)

17, vs. Michigan (2/5/05) 12, vs. Indiana (3/14/19) 12, vs. Indiana (3/14/19)

10 vs. Illinois (1/3/15); 10 at Minnesota (1/6/15) 10 vs High Point (12/10/14); 10 vs. Morehead St. (12/13/14); 18 vs. NC A&T (12/17/14)

vs. Michigan (2/16/16)

5, Jamari Wheeler vs. Northwestern (1/9/22)

Scott (3), Craft (3), Ravenel (3) vs. Minnesota (2/20/13)

10, at Wisconsin (1/12/17)

10, at Wisconsin (1/12/17)

vs. Houston (3/24/19)

vs. Maryland (1/18/19)

vs. Nebraska (1/14/20)

vs. North Carolina (12/20/14)

Thompson (3), Bell (3), Bates-Diop (3)

vs. Youngstown St. (12/20/16)

5. E.J. Liddell vs. Iowa (2/19/22)

11, Ken Johnson, vs. Iowa (2/9/00)

vs. Michigan State (2/21/10) vs. Akron (3/15/16)

Andre Wesson vs. Illinois (3/5/20)

Keita Bates-Diop at Indiana-OT (2/23/18)

David Lighty, William Buford vs. Illinois-2ot (3/13/10)

A. Wesson, K. Wesson, Muhammad, vs. Michigan State (1/5/19)

A. Wesson, K. Wesson, Muhammad, vs. Michigan State (1/5/19)

MARGIN OF VICTORY

40-Point Victory vs. Big Ten 30-Point Victory vs. Bia Ten

30+ Pt. Wins, Back-to-Back Home Games 80-48 (+32) vs. SEMO (12/17/19)

3 30-point Big Ten wins, season

50-Point Victory 60-Point Victory 70-Point Victory

80-Point Victory

Halftime/Deficits

20+ Point Lead at Halftime vs. Bia Ten 30-Point Lead at Halftime 30+ Deficit at Halftime

20+ Deficit at Halftime 10-Point Halftime Deficit Overcome 10-Point Deficit Overcome (any point)

20-Point Halftime Deficit Overcome

20-Point Deficit Overcome

15-19 Point Deficit Overcome

Ohio State Played a Ranked Opponent Ohio State Win

VS. RANKED OPPONENTS

Ohio State Loss Ohio State Played an AP No. 1-Ranked Team

Ohio State Win Ohio State Loss

Ohio State Played an AP Top 5 Team

Ohio State Win Ohio State Loss

Ohio State Played an AP Top 10 Team

Ohio State Win Ohio State Loss

OVERTIME Overtime Game

Ohio State Home Win Ohio State Home Loss Ohio State Neutral Win Ohio State Neutral Loss Ohio State Away Win Ohio State Away Loss

Double Overtime Game Ohio State Win

Ohio State Loss Triple Overtime Game Ohio State Win

Ohio State Loss

ONE-POINT GAMES

Ohio State Home Win Ohio State Home Loss Ohio State Neutral Win Ohio State Neutral Loss

Ohio State Away Win Ohio State Away Loss

OPENERS

Home Openers Ohio State Wir Ohio State Loss

Road Opener Ohio State Win Ohio State Loss Neutral Opener

Ohio State Win

Ohio State Loss

106-74 (+32) vs. Penn State (12/7/19)

107-61 (+46) vs. Purdue Fort Wayne (11/11/18)

102-62 (+40), vs. Northwestern (1/10/91)

83-37 (+61) vs. IUPUI (1/18/22) 90-54 (+36) vs. Nebraska (12/30/20)

vs. Northwestern (87-54), Nebraska (71-40), at Nebraska (79-45) in 2012 97-43 (+54) vs. High Point (12/10/14) 100-40, vs. UT Martin (12/27/10)

116-44, vs. Chicago State (11/30/91)

88-2, vs. Ohio (2/6/1903)

41-18 (+23), vs. Bowling Green (11/15/21) 49-26 (+23), at Wisconsin (12/2/17) 47-17 (+30), vs. Northeastern (11/19/17) 48-18 (-30) at Indiana (1/10/16)

45-21 (-24) at Penn State (2/15/18) -15, Duke (11/30/21), down 43-30, W 71-66 -11 at Iowa (2/4/21), down 61-50 14:29-

2nd W 89-85 -20, vs. Penn State (3/3/01)

-20, at No. 6 Purdue (1/30/22), down 52-32 14:35-2nd, L 78-81

-15, vs. Duke (11/30/21), 45-30 (19:36/2nd), W 71-66

86-83 at No. 15 Illinois (2/24/22) 78-81, at No. 6 Purdue (1/30/22)

71-66, vs. No. 1 Duke (11/30/21)

81-68, vs. No. 1 Indiana (2/10/13)

71-66, vs. No. 1 Duke (11/30/21) 91-88 ot. vs. No. 3 Illinois (3/14/21)

71-66, vs. No. 1 Duke (11/30/21)

78-81, at No. 6 Purdue (1/30/22)

80-69, Indiana (2/21/22) 73-67, Wisconsin (3/10/19)

87-78, vs. Purdue (3/12/21 1ot) 75-72, vs. Oral Roberts (3/19/21 1ot) 87-79, at Nebraska (1/2/22 1ot) 72-68, at Michigan State (1/7/14)

80-78, at Indiana (2/23/18 2ot) 74-72, vs. Siena (3/20/09)

93-92, vs. Purdue (3/5/81) 97-96, vs. Rutgers (12/30/78)

67-66, Akron (11/9/21)

58-57, Nebraska (2/18/17) 68-67, vs. No. 4 Michigan (3/13/21) 69-68 vs. Penn State (3/2/18) 71-70, at Penn State (2/28/17)

71-70, at Northwestern (12/26/20)

67-66, vs. Akron (11/9/21) 73-53, vs. Georgia Tech (12/16/03)

90-85, at Notre Dame (12/8/20) 65-71, at Xavier (11/18/21)

79-76, vs. Seton Hall (11/22/21)

Rocket Mortgage Fort Myers Tip-off, Fort Myers, Fla.

86-59, vs. No. 17 Gonzaga (11/23/17) Veterans Coliseum, Portland, Oregon

THE LAST TIME AN OPPONENT...

SCORING

Team

 Scored 100 Points
 100, at Maryland (1/16/15)

 in OT
 113, LSU (2-0T) (1/15/10)

 Scored 120 Points
 122, Indiana (2/2/59)

 Scored 50 or Fewer Points
 45, vs. Minnesota (2/15/22)

 By a Big Ten Opponent
 45, vs. Minnesota (2/15/22)

Half

50 Points Scored at Halftime 54. Indiana (3/4/17) 61, Illinois (2/17/88) 60 Points Scored at Halftime 50 Points Scored in Either Half 50 (2), Michigan State (1/5/19) 50 (2), Michigan State (1/5/19) By a Big Ten Opponent 60 Points Scored in Either Half 63 (2), Penn State (2/16/98) 15 or Fewer Pts Scored before Half 14, Stetson (11/18/19) 15, at Rutgers (1/14/18) By a Big Ten Opponent 20 (2), vs. Minnesota (2/15/22) 20 or Fewer Points Scored during a Half By a Big Ten Opponent 20 (2), vs. Minnesota (2/15/22)

Individual

40+ Points by a Player
30+ Points by a Player
30, Kevin Obanor, Oral Roberts (3/19/21 ot)
Triple-Double (Pts./Reb./Asts.)
Two Players with 20 Points
Fatts Russell (27), Eric Ayala (23),
at Maryland (2/27/22)

Three Players with 20 Points

Ty Berry (23), Pete Nance (20), Chase Audige (20)

Northwestern (1/9/22)

Two Players with 25 Points
Kevin Obanor (30), Max Abmas (29),
Oral Roberts (3/19/21 ot)
Player scored 20+ Points off the Bench
21, Jaden Ivey, No. 6 Purdue (1/30/22)

Double Figures

Five Players in Double Figures No. 15 Illinois (1/24/22); Plummer (26), Grandison (14), Cockburn (12), Frazier (12), Hawkins (10)

By Big Ten Opponent No. 15 Illinois (1/24/22); Plummer (26), Grandison (14), Cockburn (12), Frazier (12), Hawkins (10)

Six Players in Double Figures No. 3 Illinois (3/14/21); Cockburn (16), Frazier (10), Dosunmu (16), Curbelo (16), Bezhanishvili (12), Williams (13)

By Big Ten Opponent No. 3 Illinois (3/14/21); Cockburn (16), Frazier (10),

30 (63), at No. 15 Illinois (2/24/22)

Dosunmu (16), Curbelo (16), Bezhanishvili (12), Williams (13)

Zero Players in Double Figures

Louisiana-Monroe (12/27/13)

Zero Starters in Double Figures

Rutgers (2/13/20), OSU win 72-66

FIELD GOALS 30 Field Goals

By Big Ten Opponent 30 (63), at No. 15 Illinois (2/24/22)) in OT 31 (75), Illinois (2-OT) (3/13/10) 20 or Fewer Field Goals 13 (40), IUPUI (1/18/22) 20 (57), No. 4 Michigan (3/13/21) By Big Ten Opponent 19 (42), Indiana (2/1/20) 20 or Fewer FGs in back to back games 20 (60), Michigan (2/4/20) 19 (42), Indiana (2/1/20) By Big Ten Opponents 20 (60), Michigan (2/4/20) 13 (40), IUPUI (1/18/22) 15 or Fewer Field Goals 15 (53), at Illinois (2/15/14) By Big Ten Opponent 1-5 2-pt FGs made in a half 2 (17)-1st, at Cincinnati (11/7/18)

Field Goal Attempts

 40 or Fewer Attempts
 40 (13), IUPUI (1/18/22)

 70+ Attempts
 70 (25), Oral Roberts (3/19/21 ot)

 By Big Ten Opponent
 77 (28), vs. Minnesota (3/11/21)

 80 Attempts
 91 (36), George Mason (12/9/95)

 90 Attempts
 91 (36), George Mason (12/9/95)

Field Goal Percentage

.733 (33-45), Michigan State (2/7/04) 70 Percent Shooting 60 Percent Shooting .667 (34-51), at Michigan State (3/5/16) .667 (34-51), at Michigan State (3/5/16) by Big Ten Opponent 50 Percent Shooting .532 (25-47), at Rutgers (2/9/22) .532 (25-47), at Rutgers (2/9/22) by Big Ten Opponent Under 30 Pct. Shooting .283 (17-60), vs. Nebraska (12/30/20) by Big Ten Opponent .283 (17-60), vs. Nebraska (12/30/20) Consecutive Opps. Under 30 Pct. Shooting .275 (14-51) Western Carolina (11/21/16); .295 (18-61) Jackson State (11/23/16) Under 20 Pct. Shooting .185 (10-54) vs. La.-Monroe (12/27/13) .190 (4-21/2nd) IUPUI (1/18/22) OSU W 83-37 Under 20 Pct. Shooting/Half

THREE-POINTERS

10 3-Pointers 12 (25), at No. 15 Illinois (2/24/22)
By Big Ten Opponent 12 (25), at No. 15 Illinois (2/24/22)
17 3-Pointers 17 (35), UMBC (12/29/07)
Most By Big Ten Opponent 16 (26), Purdue (2/7/98)
Zero 3-Pointers 0/13, Minnesota (12/2/18)
By Big Ten Opponent 0/13, Minnesota (12/2/18)

More 3s than 2s 11/10, UMass Lowell (11/29/20)
Back to Back teams with more 3s than 2s 10/9 at No. 5 Louisville (12/2/14);
11/7 vs. Colgate (12/6/14)
Equal 3s and 2s 12 each, Towson (12/8/21)

Equal 3s and 2s 12 each, Towson (12/8/21) Back to Back to Back with 10+ 3-pointers 10 (31) at Michigan (2/4/20); 12 (32) at Wisconsin (2/9/20)

Three-Point Attempts

 40 or More Attempts
 43 (13) Citadel (11/19/17)

 30 or More Attempts
 35 (11) Oral Roberts (3/19/21 ot)

 By Big Ten Opponent
 32 (8) vs. Minnesota (3/11/21)

 25 or More Attempts
 25 (12) at No. 15 Illinois (2/24/22)

 By Big Ten Opponent
 25 (12) at No. 15 Illinois (2/24/22)

 10 or Fewer Attempts
 9, Jackson State (11/18/11)

 By Big Ten Opponent
 5, Michigan State (2/15/11)

FREE THROWS

Toom

 25 Free Throws Made
 30 (37), Michigan State (1/5/19)

 By Big Ten Opponent
 30 (37), Michigan State (1/5/19)

 30 Free Throws
 30 (37), Michigan State (1/5/19)

 5 or Fewer Made Free Throws
 5 (6), at Michigan (2/12/22)

 By Big Ten Opponent
 5 (6), at Michigan (2/12/22)

 Perfect from Foul Line (at least 10 made)
 11/11, Michigan (3/6/22)

 0 Free Throws
 0 (0) Wisconsin (1/29/13)

Attempts

5 (3), vs. Nebraska (1/14/20) 5 or Fewer Free Throws Attempted By Big Ten Opponent 5 (3), vs. Nebraska (1/14/20) 10 or Fewer Free Throws Attempted 6 (5), at Michigan (2/12/22) By Big Ten Opponent 6 (5), at Michigan (2/12/22) 30 Free Throws Attempted 33 (23), No. 23 Florida (11/24/21) By Big Ten Opponent 32 (24), No. 3 Illinois (3/14/21) 46, Wisconsin (2/6/02) 40 Free Throws Attempted By Big Ten Opponent 46, Wisconsin (2/6/02) 0 free throws attempted Wisconsin (1/29/13)

Individual

Perfect From Foul Line (min. 10 FTA)

20 Free Throws

10-10, Xavier Johnson, Indiana (2/21/22)

20 (22), Glenn Robinson, Purdue (2/23/94)

15 Free Throws

16 (18), Devin Harris, Wisconsin (2/14/04)

REBOUNDS

Team

50 Rebounds 53, vs. North Carolina (12/20/14) 15 or Fewer 14, Presbyterian (12/15/07) Individual

10+ Rebounds 10, DeVante' Jones, at Michigan (2/12/22) 15+ Rebounds 15, Bruno Fernando, Maryland (1/18/19)

ASSISTS

Team

Five or Fewer Assists 4, vs. No. 21 Seton Hall (11/22/21)

Individual 10 Assists

10 Assists11, Alonzo Verge Jr., Nebraska (3/1/22)By Big Ten Opponent11, Alonzo Verge Jr., Nebraska (3/1/22)15 Assists15, Tony Miller, Marquette (12/12/93)

TURNOVERS

Team

 Five or Fewer Turnovers
 4, vs. Nebraska (3/1/22)

 By Big Ten Opponent
 4, vs. Nebraska (3/1/22)

 25 Turnovers
 25, Mercer (12/22/15)

 By Big Ten Opponent
 27, Nebraska (1/21/12)

 30 Turnovers
 33, Denver (12/7/00)

Individual

10 Turnovers 10, Corey Hemphill, Tennessee Tech (11/24/98)

STEALS

Team

10 or More 13, vs. No. 23 Florida (1/1/24/21) By Big Ten Opponent 11, at Indiana (1/11/20)

Individual

5 Steals by a Player 5, Carlos Jurgens, Oral Roberts (3/19/21 ot) 5 Steals by 2 players 5, Jamari Wheeler, Josh Reaves, Penn State (2/7/19)

BLOCKS

10+ Team 12, Minnesota (1/8/17)
By Big Ten Opponent 12, Minnesota (1/8/17)
Zero Blocked Shots vs. Maryland (2/6/22)
By Big Ten Opponent vs. Maryland (2/6/22)
3 Consecutive Games 0 Blocks Mercer, SCSU, Minnesota (2015-16)

4 Consecutive Games 0 Blocks Mercer, SCSU, Minnesota, Illinois (2015-16)

THE LAST TIME AN OPPONENT...

Individual

5 Blocks

PLAYER USAGE

Six Players Used Seven Players Used

Playing 40 Minutes (non-OT)

FOULS

Three Players Fouled Out

Four Players Fouled Out

Five Players Fouled Out

MARGIN OF VICTORY

30-Point Victory 40-Point Victory By Big Ten Opponent

Halftime/Deficits

30-Point Lead at Halftime 20-Point Lead at Halftime By Big Ten Opponent Comeback Win down 10+ at half Comeback Win After Trailing by 10+ Trailed OSU by 25+ (any point) Trailed OSU by 35+ (any point) Trailed OSU by 40+ (any point)

Trailed OSU by 45+ (any point)

MISCELLANEOUS-Ohio State

30+ Ohio State Bench Points by Opponent 40+ Bench Points by Opponent 50+ Rench Points

60+ Points in the Paint 50+ Points in the Paint 10+ lead any point (Holtmann era)

vs. Big Ten OSU when down 10+ (Holtmann era)

vs. Bia Ten 20+ lead any point (Holtmann era)

30+/40+ lead any point (Holtmann era)

20+ Made FTs, Both Teams

10+ Players Score 10+ Offensive Rebounds-Ind.

10 Steals and 10 Blocks 10 Assists and 10 Blocks vs. Big Ten 10 Assists and 10 Steals

vs. Big Ten 10 Asts., 10 Steals, 10 Blocks 20 Assists and 10 Blocks 20 Assists and 10 Steals

vs. Big Ten 20 Asts., 10 Steals, 10 Blocks

vs. Big Ten 25+ Rebound Margin

25+Point Differential 1st to 2nd half 30+ FGs 10+ 3s 30 FTs in a game

10 Players with 10+ mins in a game 10 Players with 2+ Rebs in a game OSU more FT pts than 2-pt basket pts.

OSU player more assists than opponent

OSU player made 1st career FGA

OSU player 1st made career FGA (3 ptr)

OSU player outscores opp. in a half OSU player ties opp in total rebounds 5, Trayce Jackson-Davis, at Indiana (1/6/22)

Villanova (2/18/04) Northwestern (1/29/11)

Jamison Battle, at Minnesota (1/27/22)

F. Howard, D. Marek, S. Bourama-Syracuse (11/28/18)

Ndour, J. Smith, R. Johnson, Setty, Hall-Ohio (11/12/13)

Ndour, J. Smith, R. Johnson, Setty, Hall-Ohio (11/12/13)

86-51 (+35), at Purdue (3/2/19) 112-71 (+41), BYU (12/22/65)

111-64 (+47), Illinois (2/10/56)

48-18, Indiana (1/10/16)

48-20, at Purdue (3/2/19)

48-20, at Purdue (3/2/19) 12 (36-24) at Virginia (11/30/16) W 63-61

11 (21-10), 1st 13:14, vs. Iowa (2/19/21) W 75-62 27 (W 70-45), :50 (2) 70-43, vs. Minnesota (2/15/22) 46 (W 83-37), :20 (2) 83-37, IUPUI (1/18/22)

46 (W 83-37), :20 (2) 83-37, IUPUI (1/18/22) 46 (W 83-37), :20 (2) 83-37, IUPUI (1/18/22)

32, vs. No. 6 Purdue (1/30/22)

33, vs. No. 6 Purdue (1/30/22)

48, vs. IUPUI (1/18/22) 42, vs. Rutgers (2/13/20)

53 vs. Purdue Fort Wayne (11/11/18) 66 vs. Robert Morris (11/10/17)

66 vs. Robert Morris (11/10/17)

90-6 53-3

12-41 8-34

43-0 21-0/7-0

OSU (22-30), Illinois (24-32) Illinois (W. 91-88 ot 3/14/21)

10. vs. No. 6 Purdue (1/30/22)

11 (18 total), Jared Sullinger at NW (2/29/12) 10 (14 total), Terence Dials vs. UNH (12/28/04)

13/10 vs. Bryant (12/11/13) 17/11 vs. North Carolina (12/20/14) 13/13 vs. Michigan (2/6/07) 14/10 vs. Wisconsin (2/15/20)

14/10 vs. Wisconsin (2/15/20) 16/13/10 vs. Bryant (12/11/13) 22/11 vs. St. Francis, Pa. (11/28/09) 22/12 vs. Indiana (3/14/19)

22/12 vs. Indiana (3/14/19) 22/12/11 vs. St. Francis, Pa. (11/28/09) 35 (63-28) 15:31 (2) at Wisconsin (12/2/17) 26, (48-22) at Minnesota (1/27/22)

+28, vs. Minnesota (2/22/14) 18 pts 1st, 46 pts 2nd

31/14/30 vs. Penn State (12/7/19) 10, vs. IUPUI (1/18/22) 11 vs. Nebraska (12/30/20) 38 FTs (38-51), 13 2-pters (26 pts) vs. Ohio (11/12/13)

CJ Walker (6) vs. SEMO (5) (12/17/19) OSU player with assists equal to opponent D.J. Carton (5) vs. SEMO (5) (12/17/19) Zed Key (2 pt) vs. Illinois State 11/25/20,

Eugene Brown III (3 pt) vs. Illinois State 11/25/20 Meechie Johnson Jr. (3 pt) vs. Northwestern 1/13/21 Eugene Brown III (3 pt) vs. Illinois State 11/25/20 Meechie Johnson Jr. (3 pt) vs. Northwestern 1/13/21 D. Thomas (18 pts) vs. Nebraska (17) (1/2/13) (1st)

Jared Sulligner (18 rebs.), NW 18 rebs. at NW

(2/29/12)

OSU 0 bench points OSU More TOs than FGs

OSU Win when trailing at 5:00 (2nd half) at Nebraska (1/2/22), -3 (65-62), W 87-79 OSU Loss when leading at 5:00 (2nd half) at Rutgers (2/9/22), +4 (60-56), L 66-64

OSU started each half with a 12-0 run 2 OSU players outscore opponent

Back-to-Back Road Wins vs. AP Top 15

Back-to-Back Road Wins vs. AP Top 25

Back-to-Back Home Wins vs. AP Top 25

4-Consecutive Road Wins vs. AP Top 15

5-Consecutive Road Wins in the Big Ten

Two 25-pt wins vs. Top 10 in a season

OSU went on 20-0 run

Held Opponent Scoreless for 10+ Mins

vs. Big Ten

OSU with 0 Fast Break Points OSU with 0 pts. off opp. Turnovers **OSU Bench outscores Starters**

OSU Player was B1G POW OSU Player was B1G FOW

OSU Player was both B1G POW and FOW D'Angelo Russell (1/26/15)

at Maryland (2/11/17)

vs. Michigan State (2/11/12), 15 TOs, 14 FGs vs. La.-Monroe (12/27/13), 1st 12-0, 2nd 15-0 vs. La.-Monroe (12/27/13), 32 (Smith Jr.-17,

Ross-15), ULM 31 (OSU W 71-31) at No. 10 Wisconsin (W, 74-62) Jan. 23, 2021 at No. 8 Iowa (W, 88-85), Feb. 4, 2021

at No. 10 Wisconsin (W. 74-62) Jan. 23, 2021 at No. 8 Iowa (W, 88-85), Feb. 4, 2021 vs. No. 1 Duke (W, 71, 66, 11/30/21),

vs. No. 22 Wisconsin (W, 73-55, 12/11/21) at No. 15 Rutgers (W, 79-68) Jan. 9, 2021 at No. 14 Illinois (W, 87-81) Jan. 16, 2021 at No. 10 Wisconsin (W, 74-62) Jan. 23, 2021

at No. 8 Iowa (W, 88-85), Feb. 4, 2021 at No. 15 Rutgers (W, 79-68) Jan. 9, 2021 at No. 14 Illinois (W, 87-81) Jan. 16, 2021 at No. 10 Wisconsin (W, 74-62) Jan. 23, 2021 at No. 8 Iowa (W, 88-85), Feb. 4, 2021 at Maryland (W, 73-65), Feb. 8, 2021

vs. No. 10 Villanova (W, 76-51, 11/13/19); at No. 7 North Carolina (W, 74-49, 12/4/19) vs. Illinois State (11/25/20) (22-0 in 1st half over 13:36)

10:41 vs. Stetson (11/18/19) 16:37-5:57 of 1st half

11:31 vs. Illinois (2/4/18), last 10:11 (1st),

1st 1:20 (2nd) at No. 15 Illinois (2/24/22) vs. Providence (11/17/16) 47/43 vs. Nebraska (12/30/20) E.J. Liddell (12/13/21)

Malaki Branham (2/28/22)

MISCELLANEOUS-Opponent

0 Pts off Turnovers La.-Monroe (12/27/13) Big Ten Michigan State (3/16/13) More TOs than FGs IUPUI (1/18/22), 21 TOs, 13 FGs Minnesota (2/20/13), 24 TOs, 14 FGs Big Ten 2X more TOs than FGs Nebraska (1/21/12) 27 TOs, 13 FGs Both Teams 0 bench points Ohio State at Illinois (1/10/12) Both Teams 0 blocks 0 Fast Break Pts. Both Teams 0 Fast Break Pts. 0 Rench Points

More Bench Points than Starters

No player with more than 2 FGs

Ohio State vs. Illinois (2/4/18) vs. Penn State (1/16/22) Ohio State vs. Rutgers (3/8/17) Purdue (2/7/18) IUPUI (1/18/22), 20 bench/17 starters) La.-Monroe (12/27/13)

Both an OSU an OPP player with 10+ assists 12, Shannon Scott (OSU); 10, Austin Williams, NC A&T (12/17/14)



EXHIBITION GAME NOVEMBER 1, 2021

46

82

17/17 OHIO STATE Value City Arena (8,302) Columbus, Ohio

	_									
UINDY						0 D T	PF	TP	A T BS	
01 Tchoua 03 Bingham 23 Robinson	f f f	1	8 4 7	0 0 0 1 1 6	2 3 2 0 0	1 1 2 0 4 4 1 3 4	3 1 4	6 4 3	0 1 2	1 15 0 19 0 22
10 Montgomery	g	1	8	1 7	0 1	0 1 1	2	3	0 1 0	0 18
22 Miller Jr. 02 Tynes	g	5	7 4	0 0 0 1	1 3 0 2	0 2 2 0 3 3	1	11 0	1 4 0	1 21 0 15
04 Nicoson 05 Etherington		1	1	0 0	0 0	1 1 2	0	2		0 16 1 13
11 Hines 12 Peeters		1	2	1 2	0 0	0 2 2	0	3	0 0 0	0 6 0 13
14 Becher		2	3	0 0	0 0	2 0 2	1	4	0 1 0	0 13
15 Bomba 21 Steinfeld		0	2	0 0	0 0	0 1 1 2 4 6	1 2	0		0 4 0 14
24 Ambrose TFAM		2	4	0 1	0 0	0 0 0 3 2 5	0	4	0 0 0 0	0 11
Totals		18	56	5 21	5 12		18	46		3 200
osu		F	-	3FG	FT	ODT	PF	TP		S MP
10 Ahrens 23 Key	f f	5	8	2 7	0 0 2 2	0 1 1	1 2	6 12		2 23
32 Liddell	f	5	8	1 4	1 1	2 7 9	2	12	3 2 1	0 25
00 Johnson Jr. 55 Wheeler	g q	2	9	1 3	5 6	1 4 5 0 3 3	2	12 5		0 18 1 15
01 Sotos 02 Russell	,	0	2	0 2	0 0	0 2 2	2	0		1 16 0 18
03 Brown III		6	7	3 4	0 3	3 4 7	0	15	0 0 0	1 21
22 Branham 24 Etzler		3	9	2 5 0 1	2 2	0 1 1 1 2 3	1	10 2		0 20
42 Hookfin		2	2	0 0	1 2	0 1 1	0	5	0 0 0	0 6
50 Brunk TEAM		0	0	0 0	0 0	2 0 2 5 5	5	0	0 3 1	0 9
Totals	otals					17 33 50	18	82	18 13 7	5 200
1st		nd	To		FG%	3pFG9	6	FT%	•	

UIndy 25 21 46 32.1 23.8 41.7 41 41 Ohio State 82 44.8 32.4 68.8 Officials: Edwin Young, Donnie Eppley, Rob Riley

Off 2nd Time Largest **Points** Paint T/O Chance Break Bench In Lead Lead 22 UIndy 19 Ohio State 30 22 24 13 35 39:41 38



GAME 1 NOVEMBER 9, 2021

AKRON 66 17/17OHIO STATE 67 Value City Arena (11,947) Columbus, Ohio

AKR	ON (0-1)		F	G	31	G	F	Т	0	D	Т	PF	TP	Α	Т	BS	s	MP
24	Ali	f	6	11	2	4	3	3	1	2	3	3	17	2	2	0	1	33
25	Freeman	f	4	6	0	0	0	0	4	5	9	2	8	0	0	1	0	29
01	Walton	g	6	9	0	0	4	6	2	1	3	1	16	0	3	0	2	31
04	Trimble Jr.	g	2	8	1	6	0	0	0	1	1	2	5	0	0	0	1	30
13	Castaneda	g	4	8	3	7	0	0	1	4	5	4	11	2	2	0	0	27
02	Tribble		1	4	0	0	0	0	1	1	2	3	2	1	1	0	0	13
11	Clarke		1	5	1	2	2	2	0	3	3	0	5	0	1	0	0	16
21	Bandaogo		0	2	0	0	0	0	0	1	1	2	0	0	0	1	0	11
22	Dawson		1	5	0	3	0	1	1	1	2	2	2	0	2	0	0	10

TEAM		25		,	22	_	10	4	1	5	40		_	11	2		200
Totals		25	58	/	22	9	IZ	14	20	34	19	66	5	Ш	2	4	200
OSU (1-0)		F	G	31	-G	F	T	0	D	Т	PF	TP	Α	Т	BS	s	MP
23 Key	f	7	11	0	0	0	0	4	1	5	1	14	0	2	1	0	25
32 Liddell	f	10	19	1	4	4	8	7	4	11	5	25	3	1	3	1	30
00 Johnson Jr.	g	0	3	0	3	4	4	1	4	5	2	4	0	2	0	2	23
10 Ahrens	g	2	4	2	3	1	2	0	1	1	1	7	3	2	0	0	34
55 Wheeler	g	0	3	0	0	2	2	0	2	2	1	2	1	0	0	1	29
02 Russell		0	0	0	0	0	0	0	0	0	2	0	0	0	0	0	4
03 Brown III		1	2	0	1	0	0	1	0	1	0	2	1	0	0	0	10
14 Sueing		1	7	0	2	0	0	1	2	3	1	2	0	1	0	0	14
22 Branham		3	9	1	1	0	0	2	4	6	1	7	3	1	1	1	24
50 Brunk		2	2	0	0	0	0	0	1	1	1	4	0	0	0	0	7
TEAM								1	2	3				2			
Totals		26	60	4	14	11	16	17	21	38	15	67	11	11	5	5	200

FG% 3pFG% FT% 1st 2nd Total 38 Akron 28 66 43.1 31.8 75.0 36 31 67 43.3 28.6 68.6 Ohio State

Officials: Bo Boroski, Chris Beaver, Brian McNutt

	ln	Off	2nd	Fast		Time	Largest
Points	Paint	T/O	Chance	Break	Bench	In Lead	Lead
Akron	30	20	16	9	9	10:21	4
Ohio State	40	15	19	2	15	23:35	14



GAME 2 NOVEMBER NIAGARA

Value City Arena (9,749)

84

					•													
NIA	GARA (0-2)		F	G	31	G	F	Т	0	D	T	PF	TP	Α	Т	BS	S	MP
05	Cintron	f	5	8	3	3	4	6	2	4	6	3	17	2	1	1	3	33
22	lorio	f	6	11	3	6	3	3	1	5	6	2	18	1	1	0	1	26
02	Brown	g	1	4	0	1	0	0	0	2	2	0	2	0	1	0	0	16
10	Hammond	g	7	14	4	9	4	7	2	4	6	2	22	3	3	0	0	38
21	Thomasson	g	1	12	0	0	2	2	0	1	1	2	4	4	2	0	0	31
00	Roberts		2	5	1	2	0	0	1	1	2	0	5	1	1	0	1	20
12	Brown		0	0	0	0	0	0	0	0	0	2	0	0	0	0	0	7
13	Traore		1	1	0	0	2	2	1	1	2	2	4	0	0	0	0	9
15	Kuakumensa	h	0	0	0	0	0	0	0	0	0	2	0	1	0	0	0	4
33	Levnaic		0	0	0	0	0	0	0	1	1	1	0	0	0	0	0	8
34	Kratholm		1	1	0	0	0	0	0	4	4	3	2	0	1	0	1	8
	TEAM								1		1				3			
Tota	als		24	56	11	21	15	20	8	23	31	19	74	12	13	1	6	200

					'													
ost	J (2-0)		F	G	31	G	F	т	0	D	Т	PF	TP	Α	Т	BS	s	MP
23	Key	f	3	4	0	0	5	7	2	5	7	2	11	1	0	3	0	26
32	Liddell	f	9	15	3	6	8	12	1	4	5	3	29	3	5	4	1	28
10	Ahrens	g	2	6	2	6	0	0	0	3	3	3	6	3	1	0	0	29
22	Branham	g	3	6	1	1	0	0	0	2	2	4	7	1	1	1	1	18
55	Wheeler	g	2	3	2	3	3	4	0	2	2	1	9	6	0	0	2	33
00	Johnson Jr.		2	5	2	5	1	2	1	0	1	3	7	0	1	0	0	19
01	Sotos		0	1	0	1	0	0	0	0	0	0	0	2	0	0	0	3
03	Brown III		0	0	0	0	0	2	0	1	1	1	0	0	0	0	0	4
14	Sueing		4	6	0	2	2	2	0	4	4	2	10	0	1	0	1	16
25	Young		2	4	0	2	1	1	0	7	7	0	5	1	1	0	0	23
50	Brunk		0	0	0	0	0	0	0	0	0	0	0	0	0	0	0	1
	TEAM								2		2							
Tota	ıls		27	50	10	26	20	30	6	28	34	19	84	17	10	8	5	200

	1st	2nd	Total	FG%	3pFG%	FT%							
Niagara	41	33	74	42.9	52.4	75.0							
Ohio State	42	42	84	54.0	38.5	66.7							
Officials: John Floyd, Steve McJunkins, Bill Ek													

	ln	Off	2nd	Fast		Time	Largest
Points	Paint	T/O	Chance	Break	Bench	In Lead	Lead
Niagara	22	12	8	2	11	6:07	6
Ohio State	28	18	9	10	22	30:22	12



GAME 3

NOVEMBER 15, 2021 BOWLING GREEN 58 19/17 OHIO STATE 89

Value City Arena (9,808)

RGS	SU (1-2)		F	G	31	G	l e	т	0	D	т	PF	ΤP	Α	т	BS	ς	MP
11	Diggs	f	۱.	5	1	4	0.	0	0	0	0	1	3	0	0	0	0	18
20	Reece	f	5	8	0	1	1	5	3	3	6	Ιi	11	0	1	0	0	20
25	Plowden	f	0	6	0	2	0	0	0	1	1	1	0	0	2	1	0	16
01	Mills		2	5	1	1	0	0	1	2	3	Ι'n	5	1	0	1	0	20
		g	4	-	1		1 -	-	0	_	-		2	1	-	1	4	
55	Gordon	g	1	6	0	2	0	0		3	3	2	_	- 1	0	0	1	16
02	Fulcher		2	10	0	2	0	0	0	1	1	0	4	0	2	0	0	20
10	Young		2	4	0	1	0	0	1	3	4	1	4	1	4	1	1	24
12	Elsasser		1	2	1	1	0	0	0	0	0	0	3	0	0	0	0	6
13	Turner		5	8	2	3	0	0	1	6	7	0	12	1	1	1	0	22
15	Curtis		4	6	2	4	1	1	0	1	1	3	11	3	3	0	2	24
32	O'Neal		1	1	0	0	1	2	1	1	2	3	3	0	4	0	0	14
	TEAM								4		4				1			
Tota	ıls		24	61	7	21	3	8	11	21	32	13	58	7	18	4	4	200
osı	J (3-0)		F	G	31	-G	F	т	0	D	Т	PF	TP	Α	Т	BS	s	MP
23	Key	f	6	9	0	0	0	0	3	6	9	2	12	0	1	0	0	20
32	Liddell	f	6	8	1	3	0	0	2	1	3	0	13	4	2	0	0	20
10	Ahrens	g	3	4	3	4	2	3	0	5	5	0	11	1	2	0	0	18
22	Branham	ď	3	8	٥	3	2	2	2	Λ	2	l٥	8	3	2	Ω	1	21

32	Liddell	f	6	8	1	3	0	0	2	1	3	0	13	4	2	0	0	20
10	Ahrens	g	3	4	3	4	2	3	0	5	5	0	11	1	2	0	0	18
22	Branham	g	3	8	0	3	2	2	2	0	2	0	8	3	2	0	1	21
55	Wheeler	g	2	6	2	5	0	0	1	4	5	1	6	5	1	0	0	18
00	Johnson Jr.		5	12	3	8	0	0	0	1	1	3	13	3	3	0	4	25
01	Sotos		2	3	1	2	0	0	0	1	1	2	5	3	0	0	1	14
02	Russell		0	2	0	2	0	0	0	0	0	0	0	1	0	0	0	8
03	Brown III		5	9	2	5	0	0	0	0	0	1	12	2	1	0	0	22
25	Young		4	5	0	0	0	0	1	4	5	1	8	2	0	1	2	14
42	Hookfin		0	1	0	0	0	0	1	0	1	0	0	0	0	0	0	3
50	Brunk		0	3	0	0	1	2	1	4	5	2	1	3	0	1	0	17
	TEAM								2	4	6							
Tota	ıls		36	70	12	32	5	7	13	30	43	12	89	27	12	2	8	200

	1st	2nd	Total	FG%	3pFG%	FT%
Bowling Green	18	40	58	39.3	33.3	37.5
Ohio State	41	48	89	51.4	37.5	71.4
Officials: Farl V	Valto	ı Edw	in Young	Lewis Ga	rrison	

Points	In Paint	Off T/O	2nd Chance	Fast Break	Bench	Time Largest In Lead Lead
Bowling Green	26	8	12	8	37	
Ohio State	46	20	13	8	39	39:40 42



g

23 61

OSU (3-1)

Liddell

Ahrens

Wheeler

Young

Brunk

TEAM

Johnson Jr.

23 32 Key

22 55 Branham

00

03 Brown III

25

Totals

GAME 4

NOVEMBER 18, 2021 ^{19/17}OHIO STATE 65 **XAVIER 71** Cintas Center (10,379)

3FG FT | O D T | PF TP 0 1 2 3 3 3 1 0 0 0 17 1 2 8 0 32 3 7 7 14 0 0 1 1 2 3 4 7 3 3 2 6 17 1 3 0 2 0 2 0 0 0 0 0 3 11 2 5 5 12 1 2 2 3 3 6 0 0 0 0 1 1 1 3 4 1 4 5 2 3 3 1 2 0 0 6 2 0 2 28 36 6 0 1 1 3 3 0 0 0 4 3 6 0 0 0 2 0 0 5 5 0 0 4 4 8 0 6 6 0 1 1 0 0 1 1 0 1 11 12 0 0 0 0 0 0 0 0

8 21 11 13 11 24 35 18 65 15 13 9 3 200

XAVIER (3-0)		FG	3FG	FT	0 D T	PF TP	A T BS S MP
21 Hunter	f	1 6	0.3	2 2	1 4 5	0 4	0 2 0 0 22
22 Miles	f	1 1	0 0	0 0	0 0 0	4 2	0 0 1 0 9
01 Scruggs	g	5 13	0 2	4 5	1 5 6	3 14	4 3 0 1 34
03 Jones	g	2 7	1 2	2 2	6 6 12	0 7	3 3 2 2 36
10 Johnson	g	5 9	2 5	0 0	0 3 3	2 12	2 1 0 1 26
05 Kunkel		3 11	2 8	2 3	0 1 1	4 10	4 0 0 1 23
11 Odom		4 6	0 0	0 0	0 0 0	3 8	1 1 0 2 18
24 Nunge		5 12	0 4	4 5	6 8 14	1 14	0 0 2 3 32
TEAM					2 2		1
Totals		26 65	5 24	14 17	16 27 43	17 71	14 11 5 10200

FG% 3pFG% FT% 1st 2nd Total Ohio State 26 39 65 37.7 38.1 84.6 35 36 71 Xavier 40.0 20.8 82.4 Officials: Courtney Green, D.J. Carstensen, Bo Boroski

Off 2nd Fast Time Largest Paint T/O Chance Break Bench In Lead Lead Ohio State 28 4 10 12 8 12 11 Xavier 38 9 32 39:46



GAME 5

NOVEMBER 22, 2021 21/20SETON HALL 76 **OHIO STATE** 79

SHU (3-1) 3FG FT | O D 1 2 3 0 5 5 1 3 4 10 Yetna Rhoden 1 2 8 15 0 1 2 5 0 0 11 13 2 2 29 0 1 0 0 0 1 1 1 21 34 14 Obiagu 21 4 0 0 0 0 4 1 2 3 2 2 4 1 3 4 7 0 1 0 1 0 0 0 0 2 3 1 0 0 0 0 0 2 00 Richmond 4 0 17 10 22 Cale 5 6 3 4 0 0 01 Aiken 0 3 1 3 1 5 2 2 4 2 0 2 1 2 3 0 1 0 0 19 0 1 0 0 14 02 Jackson 5 7 5 7 Samuel Harris TEAM 4 5 23 23 27 14 22 36 17 76 24 63 4 8 4 6 200

Totals T | PF TP OSU (4-1) FG 3FG FT 0 D 1 5 6 0 1 1 0 4 4 0 3 3 0 2 2 0 1 1 0 2 2 0 1 1 0 2 2 8 17 0 0 32 Liddell 50 Brunk 2 5 0 0 1 1 3 0 29 0 0 0 0 7 10 10 0 0 2 3 0 0 0 0 2 2 1 2 0 0 2 28 0 8 5 8 17 0 0 0 2 Ahrens 5 1 0 2 q 0 1 0 0 2 4 1 1 0 1 2 4 1 2 2 0 1 3 1 0 1 22 Branham 4 0 5 2 2 18 55 24 Wheeler g Johnson Jr. 1 1 1 0 0 0 0 0 1 3 0 0 01 Sotos 2 0 6 18 02 Russell 0 0 6 0 0 0 0 6 Key 25 Young 2 5 1 2 7 8 3 5 8 2 12 3 0 1 1 TFAM 4 27 31 18 79 13 10 5 5 200 Totals..... 23 48 11 22 22 25

1st 2nd Total 35 41 76 FG% 3pFG% FT% Seton Hall 85.2 38.1 21.7 Ohio State 40 39 79 47.9 50.0 88.0 Officials: Lee Cassell, Wally Rutecki, Terry Wymer

Off 2nd Fast Time Largest Paint T/O Chance Break Bench **Points** In Lead Lead 24 10 Seton Hall 8 13 37 8:28 Ohio State 18 8 3 9 32 28:39 12



GAME 6

NOVEMBER 24, 2021 ^{23/24}FLORIDA **OHIO STATE** 68

Suncoast Credit Union Arena (3,500) Fort Myers, Fla.

FLA (5-0)		F	G	3F	G	F	T	0	D	Τ	PF	TP	Α	Τ	BS	S	MP
04 Duruji	f	3	9	1	1	1	2	3	0	3	3	8	0	1	0	1	24
12 Castleton	f	4	9	0	0	3	8	5	8	13	3	11	3	2	1	0	33
00 Jones	g	2	7	1	3	2	2	0	3	3	1	7	0	4	0	2	37
22 Appleby	g	2	10	1	3	3	4	0	1	1	2	8	2	1	0	1	29
23 McKissic	g	2	8	1	5	1	2	2	3	5	4	6	1	0	0	2	20
01 Felder		3	4	0	1	4	5	3	2	5	3	10	1	0	0	3	19
10 Kennedy		1	2	0	0	0	0	0	0	0	0	2	0	0	0	0	4
24 Fleming J		5	11	0	1	9	10	2	0	2	4	19	1	3	1	4	33
33 Jitoboh		0	0	0	0	0	0	0	0	0	0	0	0	0	0	0	1
TEAM								1	2	3							
Totals		22	60	4	14	23	33	16	19	35	20	71	8	11	2	132	200
OSU (4-2)			G	31	G	l p	т	0	D	Т	PF	TP	Α	Т	DC	ς	MP
000 (7 2)			•	J.	•				υ		FI	•••	_		bJ	•	1411
32 Liddell	f	7	11	1	1	8	12	1	4	5	3	23	1	5	5	0	33
	f c					٠.	•	_	_								
32 Liddell		7	11	1	1	8	12	1	4	5	3	23	1	5	5	0	33
32 Liddell 50 Brunk	C	7 2	11 2	1	1	8	12 0	1	4	5	3	23 4	1	5 1	5 1	0	33 6
32 Liddell 50 Brunk 10 Ahrens	c g	7 2 2	11 2 6	1 0 2	1 0 6	8 0 0	12 0 0	1 0 0	4 2 2	5 2 2	3 2 1	23 4 6	1 0 3	5 1 1	5 1 0	0 0 0	33 6 34
32 Liddell 50 Brunk 10 Ahrens 22 Branham	c g g	7 2 2 1	11 2 6 4	1 0 2 0	1 0 6 2	8 0 0 2	12 0 0 2	1 0 0 0	4 2 2 3	5 2 2 3	3 2 1 2	23 4 6 4	1 0 3 2	5 1 1 3	5 1 0 0	0 0 3	33 6 34 22
32 Liddell 50 Brunk 10 Ahrens 22 Branham 55 Wheeler	c g g	7 2 2 1	11 2 6 4 4	1 0 2 0 1	1 0 6 2	8 0 0 2 0	12 0 0 2 0	1 0 0 0 1	4 2 2 3 0	5 2 2 3 1	3 2 1 2 2	23 4 6 4 7	1 0 3 2 2	5 1 1 3 0	5 1 0 0	0 0 0 3 2	33 6 34 22 24
32 Liddell 50 Brunk 10 Ahrens 22 Branham 55 Wheeler 00 Johnson Jr.	c g g	7 2 2 1 3 1	11 2 6 4 4 7	1 0 2 0 1 0	1 0 6 2 2 5	8 0 0 2 0	12 0 0 2 0	1 0 0 0 1 1	4 2 2 3 0	5 2 2 3 1	3 2 1 2 2 1	23 4 6 4 7 2	1 0 3 2 2 2	5 1 1 3 0 3	5 1 0 0 0	0 0 0 3 2 0	33 6 34 22 24 22
32 Liddell 50 Brunk 10 Ahrens 22 Branham 55 Wheeler 00 Johnson Jr. 01 Sotos	c g g	7 2 2 1 3 1 0	11 2 6 4 4 7	1 0 2 0 1 0	1 0 6 2 2 5 0	8 0 0 2 0 0	12 0 0 2 0 0 2	1 0 0 0 1 1	4 2 2 3 0 0 3	5 2 2 3 1 1 4	3 2 1 2 2 1 4	23 4 6 4 7 2	1 0 3 2 2 2	5 1 3 0 3 3	5 1 0 0 0 0	0 0 0 3 2 0	33 6 34 22 24 22 20
32 Liddell 50 Brunk 10 Ahrens 22 Branham 55 Wheeler 00 Johnson Jr. 01 Sotos 02 Russell	c g g	7 2 2 1 3 1 0 1	11 2 6 4 4 7 1	1 0 2 0 1 0 0	1 0 6 2 5 0 1	8 0 0 2 0 0 1 0	12 0 0 2 0 0 2 0	1 0 0 0 1 1 1 0	4 2 2 3 0 0 3 0	5 2 2 3 1 1 4 0	3 2 1 2 2 1 4 0	23 4 6 4 7 2 1 3	1 0 3 2 2 2 1 0	5 1 3 0 3 0	5 1 0 0 0 0 0	0 0 3 2 0 0	33 6 34 22 24 22 20 6
32 Liddell 50 Brunk 10 Ahrens 22 Branham 55 Wheeler 00 Johnson Jr. 01 Sotos 02 Russell 23 Key	c g g	7 2 1 3 1 0 1 3	11 2 6 4 7 1 1 4	1 0 2 0 1 0 0 1	1 0 6 2 5 0 1	8 0 0 2 0 0 1 0	12 0 0 2 0 0 2 0	1 0 0 1 1 1 0	4 2 2 3 0 0 3 0 5	5 2 2 3 1 1 4 0 5	3 2 1 2 2 1 4 0 4	23 4 6 4 7 2 1 3 7	1 0 3 2 2 2 1 0	5 1 1 3 0 3 3 0 0	5 1 0 0 0 0 0 1	0 0 3 2 0 0 0	33 6 34 22 24 22 20 6 19
32 Liddell 50 Brunk 10 Ahrens 22 Branham 55 Wheeler 00 Johnson Jr. 01 Sotos 02 Russell 23 Key 25 Young	c g g	7 2 1 3 1 0 1 3	11 2 6 4 7 1 1 4	1 0 2 0 1 0 0 1 0	1 0 6 2 2 5 0 1 0 2	8 0 0 2 0 0 1 0 1	12 0 0 2 0 0 2 0 3 1	1 0 0 0 1 1 1 0 0 1 2	4 2 2 3 0 0 3 0 5 5 2	5 2 2 3 1 1 4 0 5 6 4	3 2 1 2 2 1 4 0 4	23 4 6 4 7 2 1 3 7	1 0 3 2 2 2 1 0 0	5 1 1 3 0 3 3 0 0	5 1 0 0 0 0 0 1 0	0 0 0 3 2 0 0 0 0	33 6 34 22 24 22 20 6 19

Florida 71 36.7 26 45 28.6 69.7 Ohio State 30 38 68 53.2 26.3 65.0 Officials: Patrick Evans, Terry Oglesbye, Terry Wymer

1st 2nd Total

Points	In Paint	Off T/O	2nd Chance	Fast Break	Bench	Time Largest In Lead Lead	
Florida	28	22	16	8	31	3:23 5	
Ohio State	34	10	7	6	24	33:24 10	

FG%

3pFG%

FT%



GAME 7

NOVEMBER 30, 2021 1/1DUKE 66 **OHIO STATE** 71

Value City Arena (18,809) Columbus, Ohio

DUKE (7-1)		FG	3FG	FT	0	DΤ	PF	TP	A 1	BS	SM	Р
00 Moore Jr.	f	7 15	0 2	3 5	2	6 8	4	17	5 1	0	2 3	4
05 Banchero	f	4 14	1 3	5 6	0	5 5	4	14	1 3	0	1 3	5
15 Williams	С	3 6	0 0	2 2	3	4 7	4	8	0 1	2	0 2	2
01 Keels	g	3 12	1 4	2 3	1	2 3	2	9	3 2	0	2 3	6
03 Roach	g	4 10	1 4	0 0	1	3 4	4	9	1 0	0 (0 3	5
12 John		2 3	0 0	0 0	1	2 3	5	4	1 0	0 (0 1	5
13 Baker		2 4	1 1	0 0	0	1 1	0	5	0 0	0 (1 2	21
21 Griffin		0 1	0 0	0 0	0	0 0	0	0	0 0	0 (0	2
TEAM					1	4 5						
Totals		25 65	4 14	12 16	9	27 36	23	66	11 7	2	6 20	0
OSU (5-2)		FG	3FG	FT	0	D T	PF	TP	A 1	BS	SM	Ρ
23 Key	f	8 15		4 6	1	2 3	2	20	1 0	0 (7
23 Key 32 Liddell	f f	8 15 5 10	1 3	3 7	1 3	2 3 11 14	2	14	1 0	-	0 3	6
							2			3	0 3	
32 Liddell	f	5 10	1 3	3 7	3	11 14 6 6 2 2	2 2 3	14 7 8	6 4	3	0 3	6
32 Liddell 10 Ahrens	f g	5 10 2 8 4 6 3 4	1 3 2 7 0 0 1 2	3 7 1 3	3	11 14 6 6 2 2 3 3	2	14 7	6 4	3 1 2 0	0 3 1 3 0 1	6
32 Liddell 10 Ahrens 22 Branham	f g g	5 10 2 8 4 6	1 3 2 7 0 0	3 7 1 3 0 0	3 0 0	11 14 6 6 2 2 3 3 2 2	2 2 3	14 7 8	6 4 0 0 1 2	3 1 2 0 5 0	0 3 1 3 0 1 1 2	6 5 9
32 Liddell 10 Ahrens 22 Branham 55 Wheeler	f g g	5 10 2 8 4 6 3 4	1 3 2 7 0 0 1 2	3 7 1 3 0 0 0 0	3 0 0 0	11 14 6 6 2 2 3 3	2 2 3 3	14 7 8 7	6 4 0 0 1 2 2 5	3 1 2 0 5 0 0	0 3 1 3 0 1 1 2 0 1	6 5 9
32 Liddell 10 Ahrens 22 Branham 55 Wheeler 00 Johnson Jr.	f g g	5 10 2 8 4 6 3 4 0 3	1 3 2 7 0 0 1 2 0 3	3 7 1 3 0 0 0 0 0 1	3 0 0 0	11 14 6 6 2 2 3 3 2 2	2 2 3 3 0	14 7 8 7 0	6 4 0 0 1 2 2 5 1 1	3 1 2 0 0 0 0 0	0 3 1 3 0 1 1 2 0 1 0	6 5 9 6
32 Liddell 10 Ahrens 22 Branham 55 Wheeler 00 Johnson Jr. 01 Sotos	f g g	5 10 2 8 4 6 3 4 0 3 0 0	1 3 2 7 0 0 1 2 0 3 0 0	3 7 1 3 0 0 0 0 0 1 0 0	3 0 0 0 0	11 14 6 6 2 2 3 3 2 2 0 0	2 2 3 3 0 0	14 7 8 7 0 0	6 4 0 0 1 2 2 5 1 1	3 1 2 0 0 0 0 0 0	0 3 1 3 0 1 1 2 0 1 0 0	6 5 9 6 2
32 Liddell 10 Ahrens 22 Branham 55 Wheeler 00 Johnson Jr. 01 Sotos 02 Russell 25 Young 50 Brunk	f g g	5 10 2 8 4 6 3 4 0 3 0 0 3 4	1 3 2 7 0 0 1 2 0 3 0 0 3 3	3 7 1 3 0 0 0 0 0 1 0 0 3 4	3 0 0 0 0 0 0 1	11 14 6 6 2 2 3 3 2 2 0 0 3 3 4 5 0 0	2 2 3 3 0 0	14 7 8 7 0 0 12	6 4 0 0 1 2 2 5 1 1 0 0	3 1 2 0 0 0 0 0 0 0 0	0 3 1 3 0 1 1 2 0 1 0 0	6 9 9 6 2 5
32 Liddell 10 Ahrens 22 Branham 55 Wheeler 00 Johnson Jr. 01 Sotos 02 Russell 25 Young	f g g	5 10 2 8 4 6 3 4 0 3 0 0 3 4 1 4	1 3 2 7 0 0 1 2 0 3 0 0 3 3 1 2	3 7 1 3 0 0 0 0 0 1 0 0 3 4 0 1	3 0 0 0 0 0 0	11 14 6 6 2 2 3 3 2 2 0 0 3 3 4 5	2 2 3 3 0 0 0	14 7 8 7 0 0 12 3	6 4 0 0 1 2 2 5 1 1 0 0 0 0 2 0	3 1 2 0 0 0 0 0 0 0 0	0 3 1 3 0 1 1 2 0 1 0 1 0 2	6 5 9 6 2 5 0

3pFG% 1st 2nd Total FG% Duke 43 23 66 38.5 28.6 75.0 Ohio State 30 41 48.1 40.0 50.0

Officials: Rol	Riley, Court	tney Green, Bo	Boroski
----------------	--------------	----------------	---------

	In	Off	2nd	Fast		Time	Largest
Points	Paint	T/O	Chance	Break	Bench	In Lead	Lead
Duke	38	15	7	11	9	31:09	15
Ohio State	30	8	12	3	15	6:02	6



OHIO STATE PENN STATE 64

Bryce Jordan Center (9,128) State College, Pa.

ost	J (6-2, 1-0)		F	G	31	-G	F	T	0	D	Τ	PF	ΤP	Α	T	BS	S	MP
23	Key	f	2	4	0	0	0	0	1	2	3	3	4	1	2	1	0	20
32	Liddell	f	4	9	0	2	6	8	2	3	5	4	14	1	4	1	3	31
10	Ahrens	g	3	8	3	8	0	0	0	4	4	2	9	1	1	0	1	30
22	Branham	g	5	9	1	3	0	0	0	1	1	1	11	2	1	0	0	27
55	Wheeler	g	4	10	1	6	0	0	1	4	5	1	9	8	1	0	3	37
00	Johnson Jr.		3	5	2	2	0	0	0	1	1	3	8	2	2	0	1	15
02	Russell		1	3	1	2	0	0	0	0	0	1	3	0	0	0	0	10
25	Young		4	4	4	4	4	4	1	6	7	2	16	1	1	1	0	23
50	Brunk		1	1	0	0	0	0	0	0	0	0	2	1	0	0	0	7
	TEAM									2	2				1			
Tota	ıls		27	53	12	27	10	12	5	23	28	17	76	17	13	3	8	200

PSU (4-4, 0-1)		F	G	3	FG	F	Т	0	D	Т	PF	ΤP	Α	T	BS	S	MP
01 Lundy	f	5	12	1	3	2	2	1	4	5	2	13	0	4	1	2	25
21 Harrar	f	6	9	0	0	0	2	3	9	12	3	12	1	1	0	1	26
03 Sessoms	g	2	7	1	2	0	0	0	3	3	2	5	4	3	0	0	28
11 Cornwall	g	1	5	0	2	4	4	0	0	0	0	6	3	0	0	2	32
22 Pickett	g	8	15	2	7	5	5	1	3	4	2	23	3	4	0	0	40
02 Dread		1	3	1	3	0	0	0	2	2	4	3	1	2	0	1	21
14 White		0	0	0	0	2	2	1	1	2	3	2	0	0	0	0	13
23 Johnson		0	0	0	0	0	0	0	0	0	0	0	0	1	0	0	15
TEAM									1	1							
Totals		23	51	5	17	13	15	6	23	29	16	64	12	15	1	6	200

	1st	2nd	Total	FG%	3pFG%	FT%
Ohio State	41	35	76	50.9	44.4	83.3
Penn State	30	34	64	45.1	29.4	86.7
Officials: Pran	don C	rua D	I Carete	ncon Larn	Ccirotto	

Officials: Brandon Cruz, D.J. Carstensen, Larry Scirotto

	In	Off	2nd	Fast		Time	Largest
Points	Paint	T/O	Chance	Break	Bench	In Lead	Lead
Ohio State	28	18	4	7	29	34:31	18
Penn State	32	18	7	2	5	4:35	7



GAME 9

DECEMBER 8, 2021 74 TOWSON ^{21/22}OHIO STATE 85

Value City Arena (9,472)

TOW (6-4)		F	3	3FG	F	т	0	D	Т	PF	TP	Α	Т	BS	s	MP
32 Thompson	f	1	3	0 0	0	0	1	3	4	4	2	1	0	1	1	27
55 Holden	f	5	9	3 4	3	3	1	1	2	5	16	1	4	0	2	29
00 Rizzuto	g	3	7	3 5	1	2	0	1	1	3	10	1	1	0	2	24
01 Nolan Jr.	g	1	8	0 5	5	5	0	0	0	3	7	10	0	0	3	37
25 Timberlake	g	4	12	1 5	2	2	1	3	4	2	11	1	2	0	0	32
10 Hicks		0	0	0 0	0	0	0	0	0	0	0	0	0	0	0	1
11 Gibson		7	11	4 8	1	1	0	3	3	0	19	0	1	0	0	23
12 Gray		2	4	1 1	2	2	0	1	1	2	7	0	0	0	1	15
13 Paar		1	1	0 0	0	2	1	1	2	5	2	0	1	0	0	12
TEAM							4		4				1			
Totals		24	55	12 28	14	17	8	13	21	24	74	14	10	1	9	200
OSU (7-2)		F0	3	3FG	F	т	0	D	Т	PF	TP	Α	Т	BS	s	MP
23 Key	f	5	6	0 0	3	4	1	8	9	2	13	0	1	2	0	27
32 Liddell	f	3	6	1 4	8	8	1	6	7	3	15	3	6	1	0	24
10 Ahrens	g	5	10	5 10	1	1	1	1	2	2	16	1	0	0	0	29
22 Branham	g	3	8	1 2	2	2	3	2	5	0	9	1	0	0	0	27
55 Wheeler	g	3	5	0 2	2	2	1	1	2	5	8	5	2	0	2	34
00 Johnson Jr.		1	2	0 1	1	2	0	1	1	2	3	0	1	0	0	14
01 Sotos		0	0	0 0	0	0	0	0	0	2	0	2	0	0	0	3
02 Russell		0	2	0 1	0	0	0	0	0	0	0	0	0	0	0	5
02 Russell 03 Brown III		0	2	0 1 1 1	0	0	0	0	0	0	0	0	0	0	0	5 10
		1 -	_		1 -	-	-	-	-	1 -	-	-	-	-	-	-
03 Brown III		1	1	1 1	0	0	1	1	2	1	3	0	1	0	0	10
03 Brown III 25 Young		1	1 7	1 1 2 2	0 4	0	1	1	2	1	3	0	1	0	0	10 23

	1st	2nd	Total	FG%	3pFG%	FT%
Towson	32	42	74	43.6	42.9	82.4
Ohio State	33	52	85	57.4	43.5	84.0
Officials: Edw	in You	ıng, Br	ian Dorse	ey, Paul Sze	elc	

Points	In Daint	Off		Fast			Largest
			Chance	вгеак			Lead
Towson	18	20	5	/	28	10:51	/
Ohio State	26	12	8	2	24	25.57	16



GAME 10

DECEMBER 11, 2021 22/17WISCONSIN 55 ^{21/22}OHIO STATE 73

Columbus Ohio

WIS	C (8-2,1-1)		F	G	3F	G	F	T	0	D	Τ	PF	TP	Α	Τ	BS	S	MP
05	Wahl	f	1	7	0	3	1	1	0	1	1	3	3	2	2	1	1	23
22	Crowl	f	0	3	0	2	0	0	1	1	2	3	0	0	3	0	0	23
01	Davis	g	11	22	2	7	0	0	1	6	7	4	24	3	1	0	3	38
23	Hepburn	g	2	8	1	5	0	0	0	3	3	1	5	1	1	0	1	33
34	Davison	g	4	12	3	6	2	2	0	5	5	3	13	0	1	0	0	28
00	Neath		0	1	0	0	0	0	0	1	1	0	0	1	0	0	0	6
02	Davis		1	2	0	0	0	1	1	1	2	0	2	0	0	1	1	16
20	Carlson		0	3	0	2	1	2	0	2	2	1	1	0	0	0	0	13
33	Vogt		3	6	0	0	1	3	0	2	2	4	7	0	0	3	1	17
35	llver		0	1	0	1	0	0	0	0	0	0	0	0	0	0	0	3
	TEAM								2	1	3							
Tota	ıls		22	65	6	26	5	9	5	23	28	19	55	7	8	5	7	200
	ıls																	
ost	J (8-2,2-0)		F	G	3F	G	' F	т	0	D	т	PF	TP	Α	T	BS	s	MP
OS L	J (8-2,2-0) Key	f	 F 5	G 7	3F	G	 F 1	T 3	0	D	T 9	PF	TP 11	A 2	T	BS		MP 23
OSU 23 32	lls J (8-2,2-0) Key Liddell	f f	F 5 11	G 7	3F 0	G 0 3	1 5	T 3	0	D 8 5	T 9	PF 1 1	TP 11 28	Α	T	BS	s	MP 23 31
OSU 23 32 10	J (8-2,2-0) Key Liddell Ahrens		5 11 1	G 7 16 4	3F	0 3 4	1 5 2	T 3 7 2	0	D 8 5 4	T 9 9 4	PF 1 1 2	TP 11 28 5	A 2	T	BS	S	MP 23 31 26
23 32 10 22	lls J (8-2,2-0) Key Liddell	f	5 11 1 0	7 16 4 2	3F 0	G 0 3	1 5	T 3	0 1 4	D 8 5 4 2	T 9 9 4 2	PF 1 1	TP 11 28	A 2 4	T 0 2	BS 1	S 0	MP 23 31
23 32 10 22 55	J (8-2,2-0) Key Liddell Ahrens	f g	5 11 1 0 4	G 7 16 4 2 9	3F 0 1 1 0	0 3 4 0 4	1 5 2	T 3 7 2 0 0	0 1 4 0	D 8 5 4 2 5	T 9 9 4 2 5	PF 1 1 2	TP 11 28 5 0	A 2 4 1 0 5	T 0 2 0 4 2	BS 1 2 0	S 0 1	MP 23 31 26 14 30
23 32 10 22	J (8-2,2-0) Key Liddell Ahrens Branham	f g g	5 11 1 0	7 16 4 2	3F 0 1 1	0 3 4 0	1 5 2 0	T 3 7 2 0	0 1 4 0 0	D 8 5 4 2	T 9 9 4 2	PF 1 1 2 1	TP 11 28 5	A 2 4 1 0	T 0 2 0 4	BS 1 2 0 0	S 0 1	MP 23 31 26 14
23 32 10 22 55	J (8-2,2-0) Key Liddell Ahrens Branham Wheeler	f g g	5 11 1 0 4	G 7 16 4 2 9	3F 0 1 1 0	0 3 4 0 4	1 5 2 0	T 3 7 2 0 0	0 1 4 0 0 0	D 8 5 4 2 5	T 9 9 4 2 5	PF 1 1 2 1	TP 11 28 5 0	A 2 4 1 0 5	T 0 2 0 4 2	BS 1 2 0 0 0	S 0 1	MP 23 31 26 14 30

Hookfin 50 Brunk TEAM Totals..... 29 58 6 19 9 13 8 41 49 14 73 15 14 4 4 200 1st 2nd Total FG% 3pFG% 26 33.8 23.1

Officials: Bill Ek, Donnie Eppley, Rob Riley

Ohio State 34 39 73

03 Brown III 25 Young 42

	In	Off	2nd	Fast		Time	Largest
Points	Paint	T/O	Chance	Break	Bench	In Lead	Lead
Wisconsin	24	11	2	8	10	7:06	8
Ohio State	32	9	11	14	20	30:19	23

50.0

31.6

69.2



GAME 11

JANUARY 2, 2022 13/12OHIO STATE 87 **NEBRASKA** 79

Pinnacle Bank Arena (14,478) Lincoln, Neb

OSL	J (9-2, 3-0)		F	G	31	G	F	T	0	D	Τ	PF	TP	Α	T	BS	S	MP
23	Key	f	3	5	0	0	1	2	6	8	14	2	7	2	1	1	0	35
32	Liddell	f	2	14	1	5	5	6	3	5	8	4	10	7	3	4	0	41
10	Ahrens	g	1	5	1	5	2	2	0	2	2	2	5	1	1	0	1	23
22	Branham	g	13	19	6	10	3	4	0	6	6	2	35	1	2	0	0	43
55	Wheeler	g	6	8	4	5	0	0	3	4	7	2	16	1	5	0	1	32
00	Johnson Jr.		2	5	2	4	0	0	0	1	1	3	6	2	2	0	2	20
01	Sotos		1	2	1	1	0	0	0	1	1	0	3	2	0	0	0	8
02	Russell		1	4	1	4	0	0	0	0	0	1	3	1	0	0	0	12
03	Brown III		1	1	0	0	0	0	1	0	1	1	2	1	1	1	0	6
50	Brunk		0	0	0	0	0	0	0	1	1	2	0	0	1	0	0	5
	TEAM									1	1							
	Totals		30	63	16	34	11	14	13	29	42	19	87	18	16	6	4	225

NEB (6-8, 0-3)		F	G	31	-G	F	Т	0	D	Т	PF	TP	Α	Т	BS	S	MP
11 Mayen	f	3	8	0	4	2	4	3	4	7	5	8	1	1	0	0	31
13 Walker	f	6	10	0	0	3	4	3	7	10	3	15	1	3	0	4	35
01 Verge Jr.	g	1	6	0	1	4	6	0	2	2	0	6	4	1	0	2	23
05 McGowens	g	6	19	2	6	4	4	2	3	5	1	18	2	1	0	1	38
30 Tominaga	g	2	5	1	4	2	2	0	0	0	1	7	1	0	0	0	17
00 Wilcher		5	8	3	4	0	0	1	0	1	2	13	1	0	0	0	34
10 Webster		2	6	2	3	2	3	0	3	3	1	8	2	1	0	0	31
14 Lakes		0	1	0	1	0	0	0	0	0	1	0	0	0	0	0	6
35 Andre		2	2	0	0	0	0	0	3	3	2	4	1	1	0	2	10
TEAM								2	1	3							
Totals		27	65	8	23	17	23	11	23	34	16	79	13	8	0	9	225

1st 2nd OT Total 3pFG% Ohio State 34 38 15 87 47.8 47.1 78.6 Nebraska 32 40 7 79 41.5 73.9 Officials: Don Daily, Lewis Garrison, Larry Scirotto

2nd Time Largest Points Paint T/O Chance Break Bench In Lead Lead 6 14 Ohio State 28 12 14 30:06 Nebraska 38 12 5 25 8:08



GAME 12

JANUARY 6, 2022 13/12 OHIO STATE 51 INDIANA 67

Simon Skjodt Assembly Hall (14,130) Bloomington, Ind.

OSU (9-3, 3-1) 23 Key f 32 Liddell f 10 Ahrens g 22 Branham g 50 Wheeler g 00 Johnson Jr. 02 Russell 03 Brown III 25 Young 50 Brunk TEAM Totals	FG 0 2 3 12 2 6 5 13 1 5 2 6 0 2 0 0 1 4 2 2	3FG 0 0 1 5 2 6 1 3 1 5 2 4 0 1 0 0 1 3 0 0	FT 2 2 4 4 4 0 0 0 2 2 0 0 1 2 0 0 0 0 0 0 2 2 1 11 12	O D T PF 0 3 3 3 2 2 7 9 1 0 3 3 3 1 0 5 5 1 0 2 2 1 1 1 2 1 0 0 0 0 0 1 3 4 2 1 1 2 2 0 2 2 1 1 5 28 33 13	TP A 2 1 11 0 6 1 13 3 3 6 7 1 0 0 0 0 3 0 6 0	1 1 0 2 15 0 3 2 1 32 1 1 0 1 28 8 1 0 0 34 6 3 0 1 34 1 1 0 1 18 0 1 0 0 4 0 0 0 0 10 0 2 1 0 17 0 1 0 1 8 1
TO(d)5	10 32	0 2/	11 12	3 20 33 13	31 12	2 15 3 / 200
IND (11-3, 2-2)	FG	3FG	FT	O D T PF	TP A	T BS S MP
12 Kopp f	2 6	0 3	0 0	0 4 4 0	4 1	
23 Jackson-Davis f	11 17	0 0	5 6	5 7 12 1	27 2	
25 Thompson f	3 7	0 1	5 5	2 5 7 1	11 2	
00 Johnson g	1 7	0 1	0 1	0 4 4 1	2 3	
45 Stewart g	2 8	1 5	0 0	0 3 3 4	5 2	
01 Phinisee	1 6	0 3	0 0	1 3 4 1	2 0	
02 Durr	1 1	0 0	2 2	1 0 1 1	4 0	
22 Geronimo	1 2	1 2	1 2	1 1 2 2	4 0	
32 Galloway	3 5	0 0	2 2	1 2 3 1	8 4	
53 Bates TEAM	0 2	0 0	0 0	0 0 0 1	0 0	00004
Totals	25 61	2 15	15 18	11 30 41 13	67 14	4 9 6 7 200
1st 2	nd To	tal	FG%	3pFG%	FT%	

	1st	2nd	Total	FG%	3pFG%	FT%
Ohio State	30	21	51	30.8	29.6	91.7
Indiana	33	34	67	41.0	13.3	83.3

Officials: Terry Oglesby, Keith Kimble, Bo Boroski

	In	Off	2nd	Fast		Time	Largest
Points	Paint	T/O	Chance	Break	Bench	In Lead	Lead
Ohio State	10	10	2	7	16	11:45	8
Indiana	38	16	9	17	18	26:29	17



GAME 13

JANUARY 9, 2022 NORTHWESTERN 51 ^{13/12}OHIO STATE 67

Value City Arena (10,620)

NW (8-	5, 1-3)		F	G	3F	G	F	Т	0	D	Т	PF	TP	Α	Т	BS	S	MP
22 Na	nce	f	7	12	3	5	3	4	3	3	6	4	20	3	3	1	1	31
31 Be	eran	f	0	6	0	2	0	0	1	1	2	5	0	1	1	1	1	21
00 Bu	iie	g	4	12	1	5	2	2	0	0	0	2	11	8	3	0	0	29
01 Au	ıdige	g	7	14	2	5	4	6	3	2	5	2	20	1	1	0	1	29
03 Be	erry	g	8	12	4	6	3	4	0	6	6	4	23	1	1	0	2	33
02 Gr	eer		0	1	0	1	0	0	0	0	0	1	0	0	0	0	0	11
05 Ro	per II		1	1	0	0	1	1	1	1	2	0	3	2	0	0	1	15
14 Sir	nmons		0	0	0	0	0	0	0	0	0	0	0	0	0	0	0	3
15 Yo	ung		4	7	0	0	0	0	5	0	5	1	8	1	3	0	1	16
21 Wi	lliams		1	3	0	0	0	0	1	1	2	0	2	2	0	1	0	12
TE	AM								2	2	4							
Totals			32	68	10	24	13	17	16	16	32	19	87	19	12	3	7 2	200
OSILIA	n_3 /L_1\		I E	G	31	-6	ı	т	٥	n	т	DE	TD	٨	т	RS	c	MD
	0-3, 4-1)	f	1 -	G 3	3F		F	-	0	D	T	PF	TP	A	-	BS 1	_	MP
25 Yo	ung	f	1	3	0	2	4	4	1	1	2	2	6	2	3	1	0	23
25 Yo 32 Lic	oung ddell	f	1 12	3 20	0 5	2 7	4 5	4	1	1	2	2	6 34	2	3	1 5	0	23 34
25 Yo 32 Lic 10 Ah	ddell irens	f g	1 12 0	3 20 5	0 5 0	2 7 5	4 5 0	4 5 0	1 0 0	1 4 3	2 4 3	2 3 0	6 34 0	2 2 1	3 2 1	1 5 0	0 0	23 34 21
25 Yo 32 Lic 10 Ah 22 Bra	oung ddell irens anham	f g g	1 12 0 5	3 20 5 8	0 5 0 1	2 7 5 3	4 5 0 13	4 5 0 14	1 0 0 1	1 4 3 3	2 4 3 4	2 3 0 1	6 34 0 24	2 2 1 5	3 2 1 2	1 5 0 1	0 0 0 3	23 34 21 34
25 Yo 32 Lio 10 Ah 22 Bra 55 Wh	oung ddell irens anham heeler	f g	1 12 0 5 2	3 20 5 8 4	0 5 0 1 0	2 7 5 3 2	4 5 0 13 4	4 5 0 14 4	1 0 0 1 1	1 4 3 3 7	2 4 3 4 8	2 3 0 1 3	6 34 0 24 8	2 2 1 5 6	3 2 1 2 3	1 5 0 1 0	0 0 0 3 5	23 34 21 34 34
25 Yo 32 Lic 10 Ah 22 Bra 55 Wh 00 Jol	oung ddell irens anham heeler hnson Jr.	f g g	1 12 0 5 2	3 20 5 8	0 5 0 1 0 2	2 7 5 3	4 5 0 13 4 0	4 5 0 14	1 0 0 1 1 0	1 4 3 7 2	2 4 3 4 8 2	2 3 0 1 3 2	6 34 0 24 8 6	2 2 1 5 6	3 2 1 2 3 1	1 5 0 1 0	0 0 0 3 5	23 34 21 34 34 34
25 Yo 32 Lic 10 Ah 22 Bra 55 Wh 00 Jol 02 Ru	oung ddell irens anham heeler hnson Jr.	f g g	1 12 0 5 2 2 3	3 20 5 8 4 3 4	0 5 0 1 0 2 3	2 7 5 3 2 4	4 5 0 13 4 0	4 5 0 14 4 0	1 0 0 1 1 0 0	1 4 3 7 2 0	2 4 3 4 8 2 0	2 3 0 1 3 2 2	6 34 0 24 8 6 9	2 2 1 5 6 0 2	3 2 1 2 3 1 0	1 5 0 1 0 0	0 0 0 3 5 1	23 34 21 34 34 34 15
25 Yo 32 Lic 10 Ah 22 Bra 55 Wh 00 Jol 02 Ru 03 Bra	oung ddell irens anham heeler hnson Jr. issell	f g g	1 12 0 5 2 2 3 0	3 20 5 8 4 3 4 0	0 5 0 1 0 2 3	2 7 5 3 2 4 0	4 5 0 13 4 0 0	4 5 0 14 4 0	1 0 0 1 1 0 0	1 4 3 7 2 0	2 4 3 4 8 2 0	2 3 0 1 3 2 2	6 34 0 24 8 6 9	2 2 1 5 6 0 2	3 2 1 2 3 1 0 0	1 5 0 1 0 0 1	0 0 0 3 5 1 0	23 34 21 34 34 35 15 4
25 You 32 Lico 10 Ah 22 Bra 55 Wh 00 Joi 002 Ru 003 Bra 23 Ke	oung ddell irens anham heeler hnson Jr. issell	f g g	1 12 0 5 2 2 3	3 20 5 8 4 3 4	0 5 0 1 0 2 3	2 7 5 3 2 4	4 5 0 13 4 0	4 5 0 14 4 0 0	1 0 0 1 1 0 0	1 4 3 7 2 0	2 4 3 4 8 2 0	2 3 0 1 3 2 2	6 34 0 24 8 6 9	2 2 1 5 6 0 2	3 2 1 2 3 1 0	1 5 0 1 0 0	0 0 0 3 5 1	23 34 21 34 34 34 15
25 You 32 Lico 10 Ah 22 Bra 55 Wh 00 Joi 002 Ru 003 Bra 23 Ke	oung ddell urens anham heeler hnson Jr. issell own III	f g g	1 12 0 5 2 2 3 0	3 20 5 8 4 3 4 0 4	0 5 0 1 0 2 3 0	2 7 5 3 2 2 4 0	4 5 0 13 4 0 0	4 5 0 14 4 0 0 0	1 0 0 1 1 0 0 0	1 4 3 7 2 0 0 2	2 4 3 4 8 2 0 0 3	2 3 0 1 3 2 2 0 2	6 34 0 24 8 6 9	2 2 1 5 6 0 2 0	3 2 1 2 3 1 0 0	1 5 0 1 0 0 0 1 0	0 0 0 3 5 1 0 0	23 34 21 34 34 35 15 4

	1st	2nd	Total	FG%	3pFG%	FT%
Northwestern	39	48	87	47.1	41.7	76.5
Ohio State	51	44	95	56.9	44.0	96.3

Officials: Donnie Eppley, Bert Smith, DJ Carstensen

	In	Off	2nd	Fast		Time Largest
Points	Paint	T/O	Chance	Break	Bench	In Lead Lead
Northwestern	30	16	17	0	13	
Ohio State	32	10	12	8	23	39:17 15



GAME 14

JANUARY 13, 2022 16/15 OHIO STATE 68 13/13 WISCONSIN 78

Kohl Center (15,571)

ost	J (10-4, 4-2)		F	G	31	-G	F	Ŧ	0	D	Τ	PF	TP	Α	Т	BS	S	MΡ
23	Key	f	5	8	0	0	0	3	2	6	8	1	10	0	1	1	0	21
32	Liddell	f	6	12	2	3	4	5	1	5	6	5	18	1	2	2	0	31
10	Ahrens	g	2	5	1	4	0	0	0	3	3	5	5	1	1	0	1	24
22	Branham	g	5	8	0	1	0	1	0	5	5	2	10	1	0	0	0	30
55	Wheeler	g	5	12	0	5	1	1	1	0	1	3	11	3	2	0	2	29
01	Sotos		1	2	0	1	0	0	0	0	0	0	2	0	1	0	0	10
02	Russell		1	2	0	1	0	0	0	1	1	0	2	1	1	0	0	15
03	Brown III		0	1	0	1	0	0	1	0	1	4	0	0	1	0	0	12
25	Young		5	10	0	3	0	0	1	4	5	0	10	0	2	0	0	28
	TEAM								1	2	3							
Tota	als		130	60	3	19	15	10	7	26	33	20	68	7	11	3	3	200

WIS	C (14-2, 5-1)		F	G	3	G	F	T	0	D	Т	PF	TP	Α	Т	BS	S	MP
05	Wahl	f	8	10	2	4	2	3	2	5	7	2	20	6	1	0	3	34
22	Crowl	f	4	6	1	2	0	1	2	5	7	1	9	3	0	0	1	25
01	Davis	g	4	18	1	5	5	6	2	7	9	2	14	2	4	0	1	34
23	Hepburn	g	0	3	0	2	0	0	0	2	2	2	0	1	3	0	0	28
34	Davison	g	7	12	4	6	7	8	0	3	3	2	25	1	1	0	0	37
00	Neath		1	2	1	1	0	0	0	0	0	0	3	0	0	0	0	Ę
02	Davis		0	1	0	0	0	0	0	0	0	0	0	0	0	0	0	3
04	Higginbotton	n	0	0	0	0	0	0	0	0	0	0	0	0	0	0	0	0+
11	Bowman II		1	1	1	1	0	2	0	0	0	2	3	0	0	0	0	12
14	Gilmore		0	2	0	2	0	0	0	0	0	0	0	1	0	0	0	7
20	Carlson		0	0	0	0	0	0	0	0	0	0	0	0	0	0	0	0+
33	Vogt		2	3	0	0	0	0	0	1	1	3	4	2	0	0	1	15
	TEAM								1	3	4							
Tota	ıls		27	58	10	23	14	20	7	26	33	14	78	16	9	0	6	200

	1st	2nd	Total	FG%	3pFG%	FT%
Ohio State	27	41	68	50.0	15.8	50.0
Wisconsin	40	38	78	46.6	43.5	70.0

Officials: Keith Kimble, Chris Beaver, Brian Dorsey

	ln	Off	2nd	Fast		Time	Largest
oints	Paint	T/O	Chance	Break	Bench	In Lead	Lead
hio State	46	8	13	0	14		
isconsin	32	16	14	5	10	39:06	17



GAME 15

JANUARY 16, 2022 PENN STATE 56 16/15 OHIO STATE 61

Value City Arena (13,565) Columbus, Ohio

PSU (8-7, 3-4) 05 Lee 21 Harrar 02 Dread 03 Sessoms 22 Pickett 13 Scott 14 White 23 Johnson TEAM Totals	f f g g	FG 4 9 1 3 1 4 6 12 4 11 2 2 1 6 2 6	3FG 1 5 0 0 1 3 2 4 1 3 0 0 0 2 1 5	FT 0 0 0 5 8 0 0 1 2 2 4 0 0 0 0 0 0 0 0 0 8 14	O D T 2 6 8 2 6 8 0 0 0 0 0 4 4 1 2 3 0 2 2 0 2 2 0 0 0 0 2 1 3 7 2330	PF TP 2 9 3 7 5 3 2 15 4 11 1 4 5 2 3 5	1 0 1 1 5 0 0	T BS 2 0 1 0 0 0 3 0 1 3 0 1 0 0 0 0 3 1 0 0 0 0 3 1	\$ MP 1 32 1 30 0 28 0 34 2 40 0 7 1 10 0 19
OSU (11-4, 5-2)		FG	3FG	6 14 FT		PF TP			5 200
23 Key 32 Liddell 10 Ahrens 22 Branham 55 Wheeler 01 Sotos 02 Russell 03 Brown III 25 Young 50 Brunk TEAM	f f g g	4 11 6 11 1 4 1 7 2 3 0 0 0 1 2 4 0 2 1 1	0 0 1 2 1 4 1 2 0 1 0 0 0 0 0 2 0 1 0 0	2 2 6 12 0 0 5 8 5 6 0 0 0 0 2 2 4 6 0 0	3 1 4 1 7 8 1 6 7 1 3 4 1 3 4 0 0 0 0 0 0 0 0 0 0 1 6 7 0 0 0 1 2 3	4 10 0 19 2 3 0 8 3 9 1 0 0 0 2 6 1 4 0 2	3 0 2 1 0 0 0	2 2 2 2 1 0 0 0 2 1 0 0 0 0 0 0 0 0 2 0	0 21 0 33 0 28 1 33 2 34 0 1 0 7 0 18 2 23 0 2
Totals									

	1st	2nd	Total	FG%	3pFG%	FT%
Penn State	22	34	56	39.6	27.3	57.1
Ohio State	27	34	61	38.6	25.0	66.7
Officials, Dais	- 11-1		- C	D.I. Caratan		

Officials: Brian McNutt, Eric Curry, DJ Carstensen

Points	In Paint	Off T/O	2nd Chance	Fast Break	Bench	Time In Lead	Largest Lead
Penn State	24	12	8	0	11	6:00	6
Ohio State	22	10	7	2	12	31:58	10



IUPUI (1-15)

GAME 16

JANUARY 18, 2022 IUPUI 37 ^{19/18}OHIO STATE 83

Value City Arena (10,666)

Columbus. Ohio

| FG | 3FG | FT | O D T | PF TP A T BS S MP

24	Carrasco	f	0	0	0	0	1	2	1	0	1	3	1	0	0	0	0	13
00	Maxwell	g	1	8	0	4	2	2	0	1	1	4	4	0	2	0	0	27
05	McClure	g	1	2	1	2	0	0	0	2	2	2	3	0	1	0	0	31
10	DePersia	g	3	8	2	4	1	1	1	5	6	4	9	2	2	0	1	34
25	Stanton III	g	0	4	0	0	0	0	0	0	0	3	0	2	2	0	0	21
04	LaStrap		4	8	0	1	4	4	0	1	1	1	12	1	2	0	0	30
12	Seay		0	4	0	1	0	0	0	1	1	0	0	1	2	0	0	10
23	Isitua		4	5	0	0	0	3	1	3	4	3	8	0	3	0	2	23
33	Pandev		0	1	0	1	0	0	1	0	1	1	0	2	1	0	0	11
	TEAM								2		2				6			
Tota	ls		13	40	3	13	8	12	6	13	19	21	37	8	21	0	3	200
ost	J (12-4)		F	G	31	G	F	т	0	D	Т	PF	TP	Α	Т	BS	s	MP
23	Key	f	3	5	0	0	3	4	2	2	4	2	9	0	0	3	0	18
32	Liddell	f	4	7	1	2	4	5	4	6	10	1	13	3	2	0	0	26
10	Ahrens	g	1	5	1	5	0	0	1	2	3	1	3	1	2	0	0	23

OSL	l (12-4)		F	G	31	G	F	T	0	D	Τ	PF	TP	Α	T	BS	S	MP
23	Key	f	3	5	0	0	3	4	2	2	4	2	9	0	0	3	0	18
32	Liddell	f	4	7	1	2	4	5	4	6	10	1	13	3	2	0	0	26
10	Ahrens	g	1	5	1	5	0	0	1	2	3	1	3	1	2	0	0	23
22	Branham	g	3	7	1	4	0	0	0	0	0	2	7	2	1	0	1	19
55	Wheeler	g	1	2	1	2	0	0	0	0	0	1	3	0	1	0	2	20
01	Sotos		2	2	1	1	2	2	0	2	2	4	7	9	0	1	0	20
02	Russell		4	7	4	5	0	0	0	0	0	0	12	1	0	0	1	21
03	Brown III		4	6	1	2	5	6	1	3	4	0	14	0	0	0	0	17
25	Young		4	5	1	2	0	0	0	1	1	1	9	2	0	0	1	19
42	Hookfin		1	1	0	0	0	0	0	0	0	0	2	1	0	0	1	4
50	Brunk		1	2	0	0	2	2	0	3	3	1	4	0	1	1	0	13
	TEAM									1	1				1			
Tota	ls		28	49	11	23	16	19	8	20	28	13	83	19	8	5	6	200

	1st	2nd	Total	FG%	3pFG%	FT%
IUPUI	24	13	37	32.5	23.1	66.7
Ohio State	37	46	83	57.1	47.8	84.2
Officials: Mich	ael Ki	itts Ir	Edwin Yo	nuna Rob k	Kueneman	

Points	In Paint	Off T/O	2nd Chance	Fast Break	Bench	Time Largest In Lead Lead
IUPUI	14	6	4	2	20	
Ohio State	32	31	15	Ο	48	39.08 46



GAME 17 JANUARY 27, 2022 16/16 OHIO STATE 75 MINNESOTA 64

Williams Arena (10,179)

osi	J (13-4, 6-2)		F	G	3	G	F	Т	0	D	Т	PF	TP	Α	Т	BS	S	MP
23	Key	f	6	9	0	0	0	0	3	5	8	2	12	0	1	1	0	20
32	Liddell	f	9	14	2	3	3	3	8	7	15	4	23	5	3	1	1	35
00	Johnson Jr.	g	1	7	1	6	0	0	0	5	5	3	3	3	1	1	0	30
10	Ahrens	g	1	5	1	5	0	0	0	2	2	0	3	1	0	0	0	15
22	Branham	g	5	14	1	4	0	0	4	2	6	1	11	3	0	1	0	32
01	Sotos		0	1	0	0	0	0	0	0	0	1	0	3	0	0	0	7
02	Russell		3	7	2	6	0	0	0	1	1	1	8	1	1	0	0	21
03	Brown III		0	2	0	1	0	0	0	2	2	2	0	0	0	0	0	15
25	Young		5	7	0	2	4	4	2	2	4	2	14	4	0	1	0	23
50	Brunk		0	0	0	0	1	2	1	0	1	0	1	0	0	0	0	2
	TEAM								2	2	4							
Tota	ıls		30	66	7	27	g	9	20	28	48	16	75	20	6	5	1	200

MIN	N (11-6, 2-6)		F	G	3	FG	F	т	0	D	Т	PF	TP	Α	Т	BS	s	MP
10	Battle	f	5	18	3	10	2	2	0	6	6	2	15	1	0	0	0	40
15	Daniels	f	1	2	0	0	0	0	1	0	1	3	2	1	2	1	0	11
00	Willis	g	5	9	1	5	1	2	0	3	3	1	12	7	0	1	1	38
12	Loewe	g	5	8	1	4	0	0	0	0	0	3	11	1	0	0	0	28
20	Stephens	g	1	5	1	3	2	2	1	2	3	0	5	3	0	0	0	34
22	Ogele		1	2	0	0	0	0	1	0	1	0	2	0	0	0	0	6
24	Sutherlin		4	8	1	1	3	5	1	3	4	1	12	1	0	0	0	26
42	Thompson		2	3	1	1	0	0	2	2	4	2	5	2	0	1	0	17
Tota	ıls		24	55	8	24	8	11	6	16	22	12	64	16	2	3	1	200

	151	ZIIU	lotai	FG /6	эргч∞	FI/0	
Ohio State	32	43	75	45.5	25.9	88.9	
Minnesota	30	34	64	43.6	33.3	72.7	
Off -1-1 D	147	и. г.		17 - 141 - 171 -	.1.1.		

Officials: Brooks Wells ,Earl Walton, Keith Kimble

	In	Off	2nd	Fast			Largest
Points	Paint	T/O	Chance	Break	Bench	In Lead	Lead
Ohio State	40	8	27	2	23	30:38	14
Minnesota	26	9	6	2	19	6:51	4



JANUARY 30, 2022 16/16OHIO STATE 78 6/6PURDUE 81

Mackey Arena (14,804)

OSU (13-5, 6-3)		FG	3FG	FT	ODT	PF	TP	Α	T BS	S MP	
23 Key	f	0 0	0 0	1 2	1 0 1	4	1	0	1 0	0 12	
32 Liddell	f	7 16	2 7	4 5	1 2 3	4	20	4	0 2	1 36	
00 Johnson Jr.	g	1 5	1 2	0 0	1 2 3	1	3	1 :	2 0	1 21	
22 Branham	g	7 10	2 3	4 5	0 7 7	3	20	1	0 0	0 31	
55 Wheeler	g	1 3	0 1	0 0	0 3 3	1	2	2	2 0	2 24	
02 Russell		4 8	1 5	0 0	0 2 2	1	9	2	0 0	1 13	
03 Brown III		3 5	1 3	2 2	2 1 3	2	9	2	0 0	0 20	
10 Ahrens		1 4	1 4	0 0	0 0 0	0	3	1	1 0	0 11	
25 Young		3 10	1 4	0 0	2 0 2	3	7	2	0 0	1 19	
50 Brunk		2 2	0 0	0 0	2 1 3	3	4	1	0 2	0 13	
TEAM					3 2 5						
Totals		29 63	9 29	11 14	12 20 32	22	78	16	6 4	6 200	
101013		123 00	3 23	1	12 20 02	122	, 0			0 2 0 0	
PUR (18-3, 7-3)		FG	3FG	FT	ODT	PF	TP		T BS		
	f		1					Α			
PUR (18-3, 7-3)	f c	 FG	3FG	FT	0 D T	PF	TP	A 2	T BS	S MP	
PUR (18-3, 7-3) 00 Gillis		FG 2 5	3FG 1 3	FT 2 2	ODT 5 6 11	PF 1	TP 7	A 2 0	T BS	S MP 1 28	
PUR (18-3, 7-3) 00 Gillis 15 Edey	c	FG 2 5 7 9	3FG 1 3 0 0	FT 2 2 6 11	O D T 5 6 11 3 0 3	PF 1 3	TP 7 20	A 2 0 5	T BS 2 0 2 1	S MP 1 28 0 21	
PUR (18-3, 7-3) 00 Gillis 15 Edey 02 Hunter Jr.	c g	FG 2 5 7 9 4 7	3FG 1 3 0 0 1 1	FT 2 2 6 11 1 2	O D T 5 6 11 3 0 3 1 2 3	PF 1 3 1	TP 7 20 10	A 2 0 5 0	T BS 2 0 2 1 2 0	S MP 1 28 0 21 1 31	
PUR (18-3, 7-3) 00 Gillis 15 Edey 02 Hunter Jr. 11 Thompson	c g g	FG 2 5 7 9 4 7 0 3	3FG 1 3 0 0 1 1 0 1	FT 2 2 6 11 1 2 0 0	O D T 5 6 11 3 0 3 1 2 3 0 1 1	PF	TP 7 20 10 0	A 2 0 5 0 4	T BS 2 0 2 1 2 0 0 0	S MP 1 28 0 21 1 31 0 18	
PUR (18-3, 7-3) 00 Gillis 15 Edey 02 Hunter Jr. 11 Thompson 55 Stefanovic	c g g	FG 2 5 7 9 4 7 0 3 3 7	3FG 1 3 0 0 1 1 0 1 2 5 0 0	FT 2 2 6 11 1 2 0 0 3 3	O D T 5 6 11 3 0 3 1 2 3 0 1 1 0 3 3	PF	TP 7 20 10 0 11	A 2 0 5 0 4 1	T BS 2 0 2 1 2 0 0 0 1 0	S MP 1 28 0 21 1 31 0 18 0 31	
PUR (18-3, 7-3) 00 Gillis 15 Edey 02 Hunter Jr. 11 Thompson 55 Stefanovic 03 Furst	c g g	FG 2 5 7 9 4 7 0 3 3 7 0 0	3FG 1 3 0 0 1 1 0 1 2 5 0 0	FT 2 2 6 11 1 2 0 0 3 3 0 0	O D T 5 6 11 3 0 3 1 2 3 0 1 1 0 3 3 0 1 1	PF	TP 7 20 10 0 11 0	A 2 0 5 0 4 1 2	T BS 2 0 2 1 2 0 0 0 1 0 0 0	S MP 1 28 0 21 1 31 0 18 0 31 0 12	
PUR (18-3, 7-3) 00 Gillis 15 Edey 02 Hunter Jr. 11 Thompson 55 Stefanovic 03 Furst 23 Ivey	c g g	FG 2 5 7 9 4 7 0 3 3 7 0 0 8 20	3FG 1 3 0 0 1 1 0 1 2 5 0 0 3 6	FT 2 2 6 11 1 2 0 0 3 3 0 0 2 3	O D T 5 6 11 3 0 3 1 2 3 0 1 1 0 3 3 0 1 1 1 2 3	PF	TP 7 20 10 0 11 0 21	A 2 0 5 0 4 1 2 0	T BS 2 0 2 1 2 0 0 0 1 0 0 0 2 1	S MP 1 28 0 21 1 31 0 18 0 31 0 12 0 31	
PUR (18-3, 7-3) 00 Gillis 15 Edey 02 Hunter Jr. 11 Thompson 55 Stefanovic 03 Furst 23 Ivey 25 Morton	c g g	FG 2 5 7 9 4 7 0 3 3 7 0 0 8 20 1 1	3FG 1 3 0 0 1 1 1 0 1 2 5 0 0 3 6 1 1	FT 2 2 6 11 1 2 0 0 0 3 3 0 0 0 2 3 0 0	O D T 5 6 11 3 0 3 1 2 3 0 1 1 0 3 3 0 1 1 1 2 3 0 0 0	PF	TP 7 20 10 0 11 0 21 3	A 2 0 5 0 4 1 2 0	T BS 2 0 2 1 2 0 0 0 1 0 0 0 2 1 0 0	S MP 1 28 0 21 1 31 0 18 0 31 0 12 0 31 0 9	

1st 2nd Total FG% 3pFG% Ohio State 30 48 78 46.0 31.0 78.6 47 1 39 42 81 48.3 57.7 Purdue Officials: Bo Boroski, DJ Carstensen, Paul Szelc

Off 2nd Fast Time Largest Paint T/O Chance Break Bench Points In Lead Lead Ohio State 30 11 12 14 32 4.37 32:47 20 Purdue 42 11 18 33



GAME 19

MARYLAND 67 16/16 OHIO STATE 82

7				1				·					, Ohi		(2)			
MAF	RY (11-12, 3-9)		F	G	_ 3F	G	F	т	0	D	Т	PF	TP	Α	Т	BS	s	MP
24	Scott	f	8	13	5	8	4	6	2	4	6	2	25	1	1	0	0	36
33	Wahab	С	4	7	0	0	2	2	2	1	3	3	10	1	1	0	0	20
04	Russell	g	5	15	1	6	1	2	0	6	6	2	12	5	2	0	1	33
05	Ayala	g	2	9	2	7	2	3	0	5	5	1	8	4	3	0	2	32
13	Hart	g	2	7	2	4	0	0	1	2	3	2	6	2	0	0	2	34
00	Dockery		0	1	0	1	0	0	0	0	0	0	0	0	0	0	0	1
10	Reese		2	4	0	1	2	3	3	2	5	3	6	0	2	0	0	17
11	Green		0	3	0	2	0	0	0	0	0	0	0	0	0	0	0	13
12	Dziuba		0	0	0	0	0	0	0	0	0	0	0	0	0	0	0	1
15	Wright		0	0	0	0	0	0	0	0	0	0	0	0	0	0	0	1
23	Martinez		0	0	0	0	0	0	0	1	1	0	0	0	0	0	0	12
. .	TEAM				40	~~		40	1	3	4	40	67	40	_	_	_	
Tota	ls		23	59	10	29	11	16	9	24	33	13	67	13	9	0	5	200
osu	J (14-5, 7-3)		F	G	3F	G	F	т	0	D	Т	PF	TP	Α	T	BS	S	MP
23	Key	f	6	7	0	0	2	4	2	5	7	2	14	0	0	0	0	21
32	Liddell	f	9	14	2	4	4	6	3	8	11	2	24	5	0	1	0	32
00	Johnson Jr.	g	2	6	1	4	2	2	0	2	2	2	7	4	2	0	0	23
22	Branham	g	3	12	2	4	0	0	0	4	4	0	8	1	2	0	0	33
55	Wheeler	g	3	5	2	4	0	0	0	2	2	4	8	4	2	0	0	32
02	Russell		0	1	0	1	0	0	0	0	0	1	0	0	0	0	1	10
10	Ahrens		4	7	4	7	2	3	0	3	3	0	14	0	0	0	0	22
25	Young		2	6	0	2	1	2	2	2	4	1	5	3	0	0	1	19
42	Hookfin		0	0	0	0	0	0	0	0	0	0	0	0	0	0	0	1
50	Brunk		1	1	0	0	0	0	0	2	2	1	2	0	0	0	0	7

FG% 3pFG% FT% Maryland 29 38 67 39.0 34.5 68.8 Ohio State 42 40 82 50.8 42.3 64.7

Officials: Roger Ayers, Keith Kimble, Larry Scirotto

TEAM

Totals...

Points	In Paint	Off T/O	2nd Chance	Fast Break	Bench	Time In Lead	Largest Lead
Maryland	22	9	13	5	6	:29	2
Ohio State	32	7	10	8	21	38:15	22



16/16 OHIO STATE

RUTGERS Jersey Mike's Arena (14,804)

66

osi	J (14-6, 7-4)		F	G	31	-G	F	Ŧ	0	D	Τ	PF	ΤP	Α	Т	BS	S	MP
23	Key	f	4	12	0	0	2	2	4	8	12	3	10	1	2	1	1	31
32	Liddell	f	6	13	1	2	3	6	4	2	6	0	16	4	1	1	2	35
00	Johnson Jr.	g	1	4	1	3	0	0	1	1	2	2	3	1	0	1	1	20
22	Branham	g	7	13	4	5	1	2	1	2	3	2	19	2	0	1	0	36
55	Wheeler	g	2	3	2	2	2	2	0	2	2	3	8	3	0	0	0	25
01	Sotos		0	0	0	0	0	0	0	0	0	0	0	0	0	0	0	2
02	Russell		1	3	1	3	0	0	0	0	0	0	3	0	0	0	0	9
10	Ahrens		1	3	1	2	0	0	0	0	0	1	3	0	1	0	0	11
25	Young		1	5	0	1	0	1	2	2	4	1	2	0	2	0	0	26
50	Brunk		0	1	0	0	0	0	1	0	1	1	0	0	0	0	1	5
	TEAM								1	1	2				2			
Tota	als		23	57	10	18	8	13	14	18	32	13	64	11	8	4	5	200

O D T PF TP
1 4 5 3 13
0 3 3 1 25
2 4 6 3 12
0 4 4 4 4 RUT (14-9, 8-5) FG 3FG FT | A T BS S MP 0 1 2 0 33 6 0 0 Omoruyi 9 14 4 8 2 5 1 8 00 Baker 3 7 6 0 2 0 6 3 1 0 0 1 1 4 1 2 04 Mulcahy McConnell 0 4 4 4 0 4 4 2 0 0 0 0 1 0 1 0 1 0 1 1 3 5 0 0 Harper Jr. 1 4 0 0 3 0 35 8 1 3 03 Mag 0 0 0 0 1 0 4 0 0 0 0 0 0 0 2 0 0 8 0 0 05 Hyatt Reibei 0 0 0 0 TEAM 25 47 5 15 11 14 5 21 26 14 66 12 8 9 4 200 Totals.....

1st 2nd Total FG% 3pFG% FT% Ohio State 31 33 64 40.4 55.6 61.5 Rutgers 32 34 66 53.2 33.3 78.6

Officials: Lewis Garrison, Lamont Simpson, Bo Boroski

	In	Off	2nd	Fast		Time	Largest
Points	Paint	T/O	Chance	Break	Bench	In Lead	Lead
Ohio State	30	9	5	17	6	10:37	4
Rutgers	18	8	8	3	8	23:20	8



GAME 21

FEBRUARY 12, 2022 16/16 OHIO STATE 68 **MICHIGAN 57**

Crisler Center (12, 707) Ann Arbor, Mich.

030 (13-0, 6-4)		1 '''	G	31	u			U	υ		FI	IF	м	•	כם	3	IAIL
23 Key	f	2	5	0	0	0	0	0	1	1	4	4	0	1	0	0	16
32 Liddell	f	8	17	1	5	11	11	0	5	5	2	28	1	0	3	0	36
03 Brown III	g	1	1	0	0	0	1	0	8	8	1	2	0	1	0	0	27
22 Branham	g	3	7	0	1	0	0	0	3	3	2	6	1	2	0	1	31
55 Wheeler	q	2	4	1	2	2	2	0	1	1	3	7	1	2	0	1	27
01 Sotos	-	0	0	0	0	0	0	0	0	0	0	0	0	0	0	0	1
02 Russell		5	8	2	2	0	0	0	0	0	0	12	1	1	0	1	24
10 Ahrens		0	1	0	1	0	0	0	1	1	0	0	0	0	0	0	10
25 Young		2	4	0	0	3	4	2	3	5	1	7	2	0	1	0	26
50 Brunk		1	1	0	0	0	0	0	0	0	0	2	0	0	0	0	2
TEAM									2	2				1			
Totals		24	48	4	11	16	18	2	24	26	13	68	6	8	4	3 :	200
								_						-	·	٠.	
)	F(3F	G		T	0	D	T	PF	TP	A	T			MP
MICH (13-10, 7-6) f			3F				0			PF 4	TP 9	A	T 2			
MICH (13-10, 7-6		F0	G		G	F	т	_	D	т						s	MP
MICH (13-10, 7-6 14 Diabate	f c	F (G 5	0	G	F 1	T	0	D	T	4	9	0	2	BS	S	MP 28
MICH (13-10, 7-6 14 Diabate 01 Dickinson	f c g	F 0 4 7	G 5 17	0	0 2	1 0	T 2	0	D 1 5	T 1 7	4	9	0	2	BS 1 0	S 0	MP 28 36
MICH (13-10, 7-6 14 Diabate 01 Dickinson 12 Jones	f c g	F0 4 7 3	G 5 17	0 0	0 2 3	1 0 2	2 0 2	0 2 5	D 1 5 5	T 1 7 10	4 4 3	9 14 8	0 0 8	2 3 2	BS 1 0 0	S 0 0	MP 28 36 32
MICH (13-10, 7-6 14 Diabate 01 Dickinson 12 Jones 22 Houstan	f c g	F(4 7 3	5 17 11 5	0 0 0 1	0 2 3 4	1 0 2 0	2 0 2 0	0 2 5 0	D 1 5 2	T 1 7 10 2	4 4 3 0	9 14 8 5	0 0 8 1	2 3 2 0	BS 1 0 0 0	S 0 0 1 0	MP 28 36 32 34
MICH (13-10, 7-6 14 Diabate 01 Dickinson 12 Jones 22 Houstan 55 Brooks	f c g	7 3 2 6	5 17 11 5 16	0 0 0 1 3	0 2 3 4 7	1 0 2 0 2	2 0 2 0 2	0 2 5 0 2	D 1 5 2 2	T 1 7 10 2 4	4 4 3 0 2	9 14 8 5 17	0 0 8 1 5	2 3 2 0 1	BS 1 0 0 0 0 0	S 0 0 1 0 1	MP 28 36 32 34 39
MICH (13-10, 7-6) 14 Diabate 01 Dickinson 12 Jones 22 Houstan 55 Brooks 02 Bufkin	f c g	F0 4 7 3 2 6	5 17 11 5 16 0	0 0 0 1 3	0 2 3 4 7	1 0 2 0 2 0	7 2 0 2 0 2	0 2 5 0 2	D 1 5 2 2 0	T 1 7 10 2 4 0	4 4 3 0 2 0	9 14 8 5 17 0	0 0 8 1 5	2 3 2 0 1 0	8S 1 0 0 0 0	S 0 0 1 0 1 0	MP 28 36 32 34 39
MICH (13-10, 7-6 14 Diabate 01 Dickinson 12 Jones 22 Houstan 55 Brooks 02 Bufkin 05 Williams II	f c g	7 3 2 6 0	G 5 17 11 5 16 0 1	0 0 0 1 3 0	G 0 2 3 4 7 0 1	1 0 2 0 2 0	T 2 0 2 0 2 0 0	0 2 5 0 2 0	D 1 5 5 2 2 0 1	T 1 7 10 2 4 0 1	4 4 3 0 2 0 2	9 14 8 5 17 0	0 0 8 1 5 0 2	2 3 2 0 1 0	BS 1 0 0 0 0 0 0 0 0 0	S 0 0 1 0 1 0 0	MP 28 36 32 34 39 1
MICH (13-10, 7-6 14 Diabate 01 Dickinson 12 Jones 22 Houstan 55 Brooks 05 Bufkin 05 Williams II 10 Collins	f c g	F(4 7 3 2 6 0 0 2	5 17 11 5 16 0 1 3	0 0 0 1 3 0 0	G 0 2 3 4 7 0 1 0	1 0 2 0 2 0 0	2 0 2 0 2 0 0 0	0 2 5 0 2 0 0	D 1 5 5 2 2 0 1 2	T 1 7 10 2 4 0 1 2	4 4 3 0 2 0 2 3	9 14 8 5 17 0 0 4	0 0 8 1 5 0 2	2 3 2 0 1 0 0 3	BS 1 0 0 0 0 0 0 1	S 0 0 1 0 1 0 1	MP 28 36 32 34 39 1 11 8

1st 2nd Total FT% 36.4 Ohio State 35 50.0 83.3 Michigan 30 27 57 41.4 23.5

Officials: Brandon Cruz, Paul Szelc, D.J. Carstensen

	ln	Off	2nd	Fast		Time	Largest
Points	Paint	T/O	Chance	Break	Bench	In Lead	Lead
Ohio State	24	10	2	0	21	26:13	14
Michigan	36	4	7	6	4	9:50	4

24 58 4 17 5 6 10 22 32 18 57 16 11 2 3 200



GAME 22

30 59 11 26 11 17 7 29 36 13 82 17 6 1 2 200

FEBRUARY 15, 2022 MINNESOTA 45 18/18 OHIO STATE 70

Columbus, Ohio

				_	-													
MIN	IN (12-11, 3-11)		F	G	3F	-G	F	т	0	D	Т	PF	TP	Α	Т	BS	s	MP
01	Curry	f	1	5	0	0	0	0	0	2	2	3	2	3	2	0	2	22
10	Battle	f	4	13	2	6	1	2	1	4	5	1	11	1	0	0	1	34
00	Willis	g	2	11	0	4	1	2	0	7	7	0	5	1	5	0	1	34
12	Loewe	g	5	9	2	5	0	0	1	2	3	1	12	0	1	0	1	33
20	Stephens	g	0	5	0	1	0	0	0	0	0	1	0	1	2	0	0	25
02	Thiam	,	0	1	0	1	0	0	0	0	0	0	0	0	0	0	0	3
15	Daniels		1	2	0	0	1	1	2	2	4	1	3	0	1	2	0	13
24	Sutherlin		1	3	0	0	5	6	0	5	5	2	7	0	1	0	3	23
25	Ramberg		0	0	0	0	0	0	0	0	0	0	0	0	0	0	0	2
42	Thompson		2	3	1	2	0	0	1	0	1	3	5	0	0	0	0	11
	TEAM								1	1	2				1			
Tota	als		16	52	5	19	8	11	6	23	29	12	45	6	13	2	8	200
osi	J (16-6, 9-4)		l F	G	31	-G	l F	т	0	D	т	PF	TP	Α	т	RS	s	MP
23	Key	f	4	7	0	0	1	2	2	5	7	0	9	1	0	2	2	23
32	Liddell	f	6	11	2	3	2	2	3	7	10	3	16	2	3	1	0	35
03	Brown III	g	2	4	0	1	0	2	0	4	4	2	4	1	0	0	0	28
22	Branham	g	4	7	2	2	1	2	0	1	1	2	11	2	3	1	0	30
	Man I	9	L		1 2	_	Ι,	_	١		,	١.	40	_	_		4	20

3 6 0 0 0 3 3 0 1 2 2 0 1 1 1 5 0 0 0 3 3 1 4 0 0 0 3 3 1 1 0 0 0 2 2 5 8 0 2 4 8 13 2 9 3 3 0 1 0 0 0 55 Wheeler 4 g 01 Sotos 02 Russell 0 0 0 0 23 0 0 0 0 0 0 3 3 0 2 2 0 0 0 1 0 0 0 11 0 0 1 0 17 1 0 0 0 2 1 4 Ahrens 3 2 3 25 Young 0 0 0 0 0 0 42 Hookfin 0 0 0 0 0 0 0 0 0 0 0 TFAM 10 23 6 10 7 29 36 14 70 Totals.....

1st 2nd Total FG% 3pFG% Minnesota 25 20 45 30.8 26.3 72.7 Ohio State 23 47 70 49.1 43.5 60.0 Officials: Terry Oglesby, Kelly Pfeifer, Donnie Eppley

	In	Off	2nd	Fast		Time Large	st
Points	Paint	T/O	Chance	Break	Bench	In Lead Lead	1
Minnesota	14	9	7	2	15	12:19 6	
Ohio State	28	18	10	6	17	24:09 27	



FEBRUARY 19, 2022 **IOWA** 75 18/18 OHIO STATE 62

Value City Arena (15,876) Columbus, Ohio

IOW	/A (18-8, 8-7)		F	G	3	FG	F	т	0	D	Т	PF	TP	Α	Т	BS	s	MP
00	Rebraca	f	2	3	0	0	1	2	2	3	5	4	5	0	3	0	0	16
15	Murray	f	10	17	2	5	2	3	3	2	5	3	24	2	0	1	0	36
22	McCaffery	f	2	8	0	1	3	5	4	1	5	0	7	2	1	1	0	20
03	Bohannon	g	3	9	2	7	2	3	1	0	1	2	10	1	0	0	1	30
11	Perkins	g	2	6	0	0	0	0	1	2	3	2	4	0	0	0	0	9
02	Toussaint		2	4	0	2	0	0	0	2	2	3	4	1	1	0	0	23
04	Ulis		1	3	0	0	5	6	2	2	4	2	7	2	1	0	0	17
20	Sandfort		0	0	0	0	0	0	0	0	0	0	0	0	1	0	0	1
24	Murray		4	13	1	5	2	2	3	5	8	1	11	2	1	1	2	27
30	McCaffery		1	1	1	1	0	0	1	2	3	3	3	2	0	0	0	21
	TEAM								3	1	4							
Tota	als		27	64	6	21	15	21	20	20	40	20	75	12	8	3	3	200

OSU (16-7, 9-5)		F	G	31	FG	F	T	0	D	Т	PF	TP	Α	T	BS	S	MP
23 Key	f	1	1	0	0	4	6	1	4	5	3	6	0	1	1	0	16
32 Liddell	f	6	13	1	2	2	5	3	5	8	3	15	1	3	5	1	35
03 Brown III	g	0	2	0	1	2	2	0	0	0	0	2	0	2	0	0	19
22 Branham	g	9	13	1	2	3	4	3	5	8	3	22	0	3	0	2	35
55 Wheeler	g	1	6	0	2	1	2	0	2	2	4	3	3	0	0	3	28
00 Johnson Jr.		0	2	0	2	0	0	0	0	0	1	0	0	1	0	0	12
02 Russell		2	6	0	2	0	0	0	1	1	0	4	0	0	0	0	19
10 Ahrens		0	0	0	0	0	0	0	1	1	0	0	0	1	0	0	10
25 Young		4	6	0	0	2	2	4	1	5	2	10	3	1	0	1	24
50 Brunk		0	0	0	0	0	0	0	0	0	1	0	0	0	0	0	2
TEAM								1		1				2			
Totals		23	49	2	11	14	21	12	19	31	17	62	7	14	6	7	200

FT% 39 36 42.2 28.6 71.4 Ohio State 38 24 62 46.9 18.2 66.7 Officials: Rob Riley Sr., Bill Ek, Chris Beaver

	In	Off	2nd	Fast		Time Largest
Points	Paint	T/O	Chance	Break	Bench	In Lead Lead
lowa	36	16	18	6	25	17:04 13
Ohio State	34	10	11	3	14	18:25 11



FEBRUAR INDIANA 69 ^{22/19}OHIO STATE 80

Value City Arena (13,744)

IND (16-10, 7-9)	FG	3FG	FT	ODT	PF TP	Α	Т	BS S	MP
12 Kopp f	2 8	1 5	2 2	2 1 3	2 7	1	2	0 0	30
23 Jackson-Davis f	3 9	0 0	7 13	4 5 9	3 13	2	1	1 0	38
25 Thompson f	6 12	1 2	0 0	2 7 9	2 13	1	2	3 2	40
00 Johnson g	3 12	0 3	10 10	1 2 3	5 16	4	6	0 2	39
45 Stewart g	4 9	3 4	0 0	1 2 3	4 11	1	0	0 0	31
02 Durr	0 1	0 0	0 0	0 0 0	2 0	0	0	0 0	9
03 Leal	0 1	0 1	0 2	0 1 1	1 0	2	0	0 1	10
22 Geronimo	1 1	0 0	0 0	0 0 0	1 2	0	0	0 0	3
53 Bates	3 11	1 4	0 0	2 3 5	1 7	1	0	0 1	25
TEAM				3 2 5					
Totals	22 64	6 19	19 27	15 23 38	21 69	12	11	4 6	225
OSU (17-7, 10-5)	FG	3FG	FT	0 D T	PF TP	Α	TI	BS S	MP
23 Key f	3 6	0 0	0 1	3 1 4	4 6	1	3	0 0	19

٠.	00 (17-7, 10-3)			•	J.	·				$\boldsymbol{\nu}$			• • • • • • • • • • • • • • • • • • • •	_	•	טט	•	1411	
23	Key	f	3	6	0	0	0	1	3	1	4	4	6	1	3	0	0	19	
32	Liddell	f	6	15	1	5	3	4	0	7	7	4	16	2	3	0	1	43	
03	Brown III	g	4	7	2	2	0	0	0	6	6	2	10	0	0	2	3	29	
22	Branham	g	9	13	1	2	8	8	0	5	5	2	27	3	2	2	0	40	
55	Wheeler	g	2	6	1	5	3	4	0	3	3	3	8	1	1	0	0	29	
00	Johnson Jr.		1	4	1	4	2	3	0	0	0	0	5	1	1	0	0	18	
02	Russell		0	0	0	0	0	0	0	1	1	2	0	0	1	0	0	11	
10	Ahrens		0	0	0	0	0	0	0	0	0	1	0	0	0	0	0	8	
25	Young		1	3	0	1	6	8	2	4	6	4	8	0	1	2	0	28	
	TEAM								2	4	6								
To	tals		26	54	6	19	22	28	7	31	38	22	80	8	12	6	4	225	

	1st	2nd	ΟI	l otal	FG%	3pFG%	FI%
Indiana	28	35	6	69	34.4	31.6	70.4
Ohio State	33	30	17	80	48.1	31.6	78.6
Officials, Dass	Daile	EIM	/ I &	1 a ma . C .	alu add a		

Officials: Don Daily, Earl Walton, Larry Scirotto

	In	Off	2nd	Fast		Time	Largest
Points	Paint	T/O	Chance	Break	Bench	In Lead	Lead
Indiana	24	11	17	2	9	9:41	4
Ohio State	34	8	4	0	13	30:40	11



GAME 25

FEBRUARY 24, 2022 22/19 OHIO STATE 86 15/14 ILLINOIS 83

State Farm Center (15,544)

OSU (18-7, 11-5)		F	G	31	G	F	T	0	D	Т	PF	TP	Α	T	BS	S	MP
23 Key	f	1	2	0	0	1	2	1	1	2	2	3	0	0	0	1	14
32 Liddell	f	7	15	1	2	6	7	1	5	7	3	21	1	1	4	0	35
03 Brown III	g	0	2	0	1	0	0	0	3	3	3	0	0	1	0	1	22
22 Branham	g	10	14	1	1	10	11	1	1	2	0	31	1	0	1	1	33
55 Wheeler	g	0	4	0	0	2	2	0	3	3	1	2	3	4	0	0	29
00 Johnson Jr.		0	2	0	2	0	0	0	1	1	1	0	1	0	0	0	12
02 Russell		2	5	1	2	1	2	0	0	0	3	6	0	2	0	0	14
10 Ahrens		1	1	1	1	2	2	0	2	2	1	5	0	1	0	0	10
25 Young		6	7	2	3	4	6	1	6	6	3	18	1	2	0	0	28
50 Brunk		0	0	0	0	0	0	0	1	1	1	0	0	0	0	0	3
TEAM								1	1	2							
Totals		27	52	6	12	26	32	5	24	29	18	86	7	11	5	3	200
ILL (19-8, 12-5)		l F	G	31	-G	F	т 1	o	D	т	PF	TP	Δ	т	RS	c	MP
	f	5	-		-	1 -		-		•			•••	•		_	
03 Grandison	f c	5	10	2	6	2	2	0 2	2	2	1	14	3	1 2	0	2	3
	c		-	2	6	2	2	0	2	2		14 12	3	1	0	2	31 24
03 Grandison 21 Cockburn 01 Frazier	c g	5	10 15	2	6	2	2	0	2	2	1 5	14	3	1	0	2	31 24 31
03 Grandison 21 Cockburn 01 Frazier 11 Plummer	c g g	5 4	10 15 8	2 0 1	6 0 4	2 2 3	2 4 4	0 2 1	1 2	2 3 3	1 5 2	14 12 12	3 0 4	1 2 2	0 0	2 1 1	31 24 31 29
03 Grandison 21 Cockburn 01 Frazier 11 Plummer	c g	5 4 9	10 15 8 15	2 0 1 8	6 0 4 10	2 2 3 0	2 4 4 0	0 2 1 0	2 1 2 3	2 3 3 3	1 5 2 2	14 12 12 26	3 0 4 2	1 2 2 2	0 0 0 0	2 1 1 0	31 24 31 29 26
03 Grandison 21 Cockburn 01 Frazier 11 Plummer 20 Williams 00 Podziemski	c g g	5 4 9 1	10 15 8 15 1	2 0 1 8 0	6 0 4 10 0	2 2 3 0 0	2 4 4 0 0	0 2 1 0 1	2 1 2 3 1	2 3 3 3 2	1 5 2 2 4 0	14 12 12 26 2	3 0 4 2	1 2 2 2 0	0 0 0 0 0	2 1 1 0 0	31 24 31 29 26
03 Grandison 21 Cockburn 01 Frazier 11 Plummer 20 Williams	c g g	5 4 9 1 0	10 15 8 15 1 0	2 0 1 8 0	6 0 4 10 0	2 2 3 0 0	2 4 4 0 0	0 2 1 0 1	2 1 2 3 1 0	2 3 3 3 2 0	1 5 2 2 4	14 12 12 26 2 0	3 0 4 2 0	1 2 2 2 0 0	0 0 0 0 0 0	2 1 1 0 0	31 24 31 29 26
03 Grandison 21 Cockburn 01 Frazier 11 Plummer 20 Williams 00 Podziemski 04 Payne	c g g	5 4 9 1 0	10 15 8 15 1 0	2 0 1 8 0 0	6 0 4 10 0 0	2 2 3 0 0 0	2 4 4 0 0 0	0 2 1 0 1 0	2 1 2 3 1 0 1	2 3 3 3 2 0 1	1 5 2 2 4 0 2	14 12 12 26 2 0 0	3 0 4 2 0 0	1 2 2 2 0 0	000000	2 1 1 0 0 0 0	31 24 31 29 26 1
03 Grandison 21 Cockburn 01 Frazier 11 Plummer 20 Williams 00 Podziemski 04 Payne 05 Curbelo 10 Goode	c g g	5 4 9 1 0 0 3	10 15 8 15 1 0 0 8	2 0 1 8 0 0 0	6 0 4 10 0 0 3	2 2 3 0 0 0 0	2 4 4 0 0 0 0	0 2 1 0 1 0 0	2 1 2 3 1 0 1 2	2 3 3 3 2 0 1 3	1 5 2 2 4 0 2	14 12 12 26 2 0 0 7	3 0 4 2 0 0 0 3	1 2 2 2 0 0 0 1	0000000	2 1 1 0 0 0 0	31 24 31 29 26 1
03 Grandison 21 Cockburn 01 Frazier 11 Plummer 20 Williams 00 Podziemski 04 Payne 05 Curbelo 10 Goode	c g g	5 4 9 1 0 0 3 0	10 15 8 15 1 0 0 8 1	2 0 1 8 0 0 0 1 0	6 0 4 10 0 0 3 1	2 3 0 0 0 0 0	2 4 4 0 0 0 0 0	0 2 1 0 1 0 0 1	2 1 2 3 1 0 1 2 3	2 3 3 2 0 1 3 3	1 5 2 2 4 0 2 1 0	14 12 12 26 2 0 0 7	3 0 4 2 0 0 0 3 1	1 2 2 2 0 0 0 1 0	0 0 0 0 0 0 0 0	2 1 1 0 0 0 0 0	3° 24° 29° 29° 29° 29° 29° 29° 29° 29° 29° 29

	1st	2nd	Total	FG%	3pFG%	FT%	
Ohio State	36	50	86	51.9	50.0	81.3	
llinois	37	46	83	47.6	48.0	64.7	

Officials: Brian Dorsey, Keith Kimble, D.J. Carstensen

	In	Off	2nd	Fast		Time	Largest
Points	Paint	T/O	Chance	Break	Bench	In Lead	Lead
Ohio State	22	9	12	0	29	19:41	16
Illinois	34	17	17	6	17	19-52	13



FEBRUARY 27, 2022 ^{22/19}OHIO STATE 60 **MARYLAND** 75

XFINITY Center (15,842)

osi	J (18-8, 11-6)		F	G	3	FG	F	T	0	D	Τ	PF	TP	Α	Τ	BS	S	MP
23	Key	f	0	4	0	0	1	2	2	2	4	4	1	0	1	2	0	11
32	Liddell	f	3	10	0	5	5	5	1	5	6	3	11	1	1	2	0	35
03	Brown III	g	1	6	0	4	0	0	2	1	3	1	2	1	1	1	0	17
22	Branham	g	4	13	1	6	4	4	0	2	2	2	13	3	2	0	0	34
55	Wheeler	g	4	5	3	3	0	0	3	3	6	1	11	1	1	0	0	25
00	Johnson Jr.		1	4	0	2	0	0	0	0	0	1	2	0	1	0	1	13
02	Russell		4	6	4	5	0	0	0	1	1	2	12	0	2	0	0	19
10	Ahrens		0	2	0	2	0	0	0	3	3	1	0	0	0	0	0	16
25	Young		4	8	0	1	0	0	3	2	5	4	8	0	1	0	1	28
50	Brunk		0	0	0	0	0	0	0	0	0	1	0	0	1	0	0	2
	TEAM								1	1	2							
Tota	ıls		21	58	8	28	10	11	12	20	32	20	60	6	11	5	2	200

MA	RY (14-15, 5	5-12)	F	G	31	FG	F	T	0	D	Τ	PF	TP	Α	T	BS	S	MP
24	Scott	f	5	8	1	2	3	3	5	4	9	1	14	2	1	1	3	37
33	Wahab	C	2	4	0	0	0	0	1	4	5	3	4	0	1	1	0	21
04	Russell	g	9	19	6	10	3	5	1	1	2	2	27	3	1	0	2	33
05	Ayala	g	8	17	2	5	5	5	0	6	6	1	23	2	0	0	3	35
13	Hart	g	2	4	0	2	1	1	0	2	2	3	5	2	2	0	0	24
10	Reese		0	0	0	0	0	0	3	2	5	3	0	1	3	0	0	13
11	Green		0	2	0	1	2	4	0	4	4	2	2	0	0	0	0	28
23	Martinez		0	2	0	1	0	0	0	3	3	0	0	0	0	0	0	9
	TEAM								1		1				1			
Tota	als		26	56	9	21	14	18	11	26	37	15	75	10	9	2	8	200

	1st	2nd	Total	FG%	3pFG%	FT%
Ohio State	28	32	60	36.2	28.6	90.9
Maryland	32	43	75	46.4	42.9	77.8

Officials: Rob Riley, Kelly Pfeifer, Paul Szelc

	In	Off	2nd	Fast		Time	Largest
Points	Paint	T/O	Chance	Break	Bench	In Lead	Lead
Ohio State	22	7	6	7	22	1:46	2
Maryland	28	18	17	6	2	34:32	18



A T BS S MP 2 2 7 13 0 0 1 2 0 0 30 2 1 1 0 38 1 2 3 2 40 Корр 2 8 1 5 1 3 2 3 2 5 4 2 1 3 9 6 12 0 0 1 2 4 5 9 2 7 9 13 13 23 25 Jackson-Davis f Thompson f 3 12 4 9 0 1 0 1 00 Johnson 0 3 10 10 2 3 16 4 6 0 2 39 q 1 2 3 0 0 0 0 1 1 45 Stewart 3 4 0 0 11 1 0 0 0 g 02 03 0 0 0 0 0 1 0 2 0 0 0 0 Durr 0 0 2 0 0 1 10 Leal Geronimo 0 0 0 0 0 0 2 3 5 1 0 0 1 25 53 Rates 3 11 1 4 TEAM 22 64 6 19 19 27 15 23 38 21 69 12 11 4 6 225 | FG | 3FG | FT | O D T | PF TP A T BS S MP OSU (18-9, 11-7)

25	Young	f	1	3	0	1	0	0	1	1	2	2	2	0	1	1	0	8
32	Liddell	f	7	17	2	6	11	13	5	9	14	3	27	1	2	6	1	39
03	Brown III	g	2	5	0	1	2	2	3	1	4	1	6	3	0	0	0	26
22	Branham	g	5	11	2	4	4	6	0	2	2	5	16	2	3	0	0	33
55	Wheeler	g	3	5	0	2	0	0	1	3	4	2	6	0	2	0	0	31
00	Johnson Jr.		0	2	0	2	0	0	0	0	0	0	0	0	0	0	0	2
01	Sotos		2	3	2	2	2	2	0	2	2	1	8	2	0	0	1	23
02	Russell		1	5	0	3	0	1	0	1	1	0	2	0	0	0	0	10
10	Ahrens		1	4	1	3	0	0	1	2	3	2	3	2	0	0	0	22
42	Hookfin		0	0	0	0	0	0	0	0	0	0	0	0	0	0	0	2
50	Brunk		0	2	0	0	0	0	0	1	1	1	0	0	0	0	0	4
	TEAM								3	3	6							
Tota	ıls		22	57	7	24	19	24	14	25	39	17	70	10	8	7	2	200

	1st	2nd	Total	FG%	3pFG%	FT%
Nebraska	43	35	78	49.1	39.1	83.3
Ohio State	39	31	70	38.6	29.2	79.2
Officials: Bria	n McN	lutt. Bo	Boroski	. DJ Carste	nsen	

Points	In Paint	Off T/O	2nd Chance	Fast Break	Bench	Time In Lead	Largest Lead
Nebraska	30	8	4	10	22	28:52	11
Ohio State	24	7	17	1	13	8:28	7



78

70

25

34 Marble

44

05 Christie

01 Brooks

02 Walker

10 Hauser

22 Sissoko

Brown

Akins

TEAM

Hoggard

GAME 28

MARCH 3, 2022 MICHIGAN STATE 69 ^{23/23}OHIO STATE 80 Value City Arena (14,951)

A T BS S MP
0 3 0 0 21
0 1 1 1 11
2 2 0 1 31
2 2 0 0 28 FT | O D T MSU (19-11, 10-9) FG 3FG 2 4 1 2 0 0 4 3 13 2 0 0 3 4 3 2 3 3 9 2 3 8 3 5 1 1 1 3 0 0 0 3 0 1 0 1 0 0 1 1 1 1 2 2 1 2 3 0 0 0 0 2 2 6 1 2 0 1 0 0 0 18 2 0 3 3 7 6 2 0 0 0 2 2 0 2 2 0 3 3 0 0 0 2 3 5 2 2 4 1 2 3 4 1 3 2 2 0 0 0 0 1 4 3 7 0 0 1 0 17 6 9 3 0 0 0 0 0 0 Bingham Jr. 2 2 1 2 3

Totals		24	53	9	18	12	18		20		15	69	11	13	3	3	200
OSU (19-9, 12-7)		F	G	31	FG	F	т	0	D	Т	PF	TP	Α	Т	BS	s	MP
32 Liddell	f	6	12	3	6	4	5	1	7	8	2	19	3	3	1	0	33
50 Brunk	С	7	10	0	0	4	5	0	6	6	4	18	0	2	0	2	32
03 Brown III	g	1	2	0	1	0	0	0	0	0	3	2	0	1	1	0	28
22 Branham	g	9	16	1	3	3	4	2	2	4	0	22	4	0	0	2	36
55 Wheeler	g	5	11	4	8	2	2	0	2	2	4	16	1	1	0	1	34
00 Johnson Jr.		0	1	0	1	0	0	0	1	1	1	0	1	2	0	2	15
02 Russell		1	1	1	1	0	0	0	1	1	1	3	0	1	0	0	13
10 Ahrens		0	0	0	0	0	0	0	1	1	2	0	0	0	0	0	9
TEAM								2	1	3							
Totals		29	53	9	20	13	16	5	21	26	17	80	9	10	2	7	200

1st 2nd Total 3pFG% Michigan State 33 36 69 45.3 50.0 66.7 Ohio State 43 37 80 54.7 45.0 Officials: Rob Kueneman, Brian Dorsey, Courtney Green

	In	Off	2nd	Fast		1	Larges
Points	Paint	T/O	Chance	Break	Bench	In Lead	Lead
Michigan State	18	3	4	3	36		
Ohio State	36	20	6	5	3	39:30	15



GAME 29 MARCH 6, 2022

75

69

^{23/23}OHIO STATE Value City Arena (18,809)

MICH (17-13, 11-9) O D T PF TP FT **A T BS S MP** 2 1 1 1 30 FG 3FG 4 3 7 1 2 3 0 1 1 14 2 21 11 0 0 Diabate 0 5 9 16 0 2 3 6 2 2 0 0 0 0 1 1 9 2 0 2 23 Johns Jr. 3 24 34 12 Jones 0 2 2 2 5 7 0 1 1 1 2 3 22 Houstan 0 10 0 3 0 0 32 1 3 1 2 3 4 5 5 0 0 4 4 Brooks 4 10 0 14 2 0 0 0 1 1 1 3 5 9 02 Bufkin 0 4 3 17 0 0 0 0 25 05 Williams II 2 4 0 0 0 0 1 0 1 0 1 1 Collins 0 0 0 0 1 0 44 Faulds 0 0 0 0 0 0 TEAM 5 9

Tota	als		28	68	8	21	11	11	13	22	35	14	75	14	6	4	11	200
osi	J (19-10, 12-8)	1	F	G	31	FG	F	Т	0	D	Т	PF	TP	Α	Т	BS	s	MP
32	Liddell	f	4	10	1	4	7	9	2	11	13	0	16	2	2	3	1	36
50	Brunk	С	4	6	0	0	0	0	0	6	6	0	8	0	2	0	0	25
10	Ahrens	g	4	9	4	8	0	0	1	1	2	3	12	1	2	0	0	33
22	Branham	g	6	11	1	3	5	7	0	2	2	2	18	1	3	0	1	33
55	Wheeler	g	3	6	3	4	0	0	0	2	2	1	9	3	1	0	0	35
00	Johnson Jr.		0	2	0	1	0	0	0	2	2	0	0	0	1	0	0	7
01	Sotos		0	0	0	0	0	0	0	0	0	0	0	0	0	0	0	1
02	Russell		0	2	0	1	0	0	0	1	1	1	0	0	0	0	0	9
03	Brown III		1	2	0	1	0	2	1	1	2	2	2	1	1	0	0	15
23	Key		2	2	0	0	0	0	3	1	4	1	4	1	1	1	0	6
	TEÁM																	
Tota	als		24	50	9	22	12	18	7	27	34	10	69	9	13	4	2	200

Michigan 30 45 75 41.2 38.1 100.0 Ohio State 37 32 69 48.0 40.9 66.7 Officials: Donnie Eppley, Bert Smith, Bo Boroski

	ln	Off	2nd	Fast		Time Larges	t
Points	Paint	T/O	Chance	Break	Bench	In Lead Lead	
Michigan	32	12	7	11	24	20:55 12	
Ohio State	26	2	7	3	6	15:23 9	



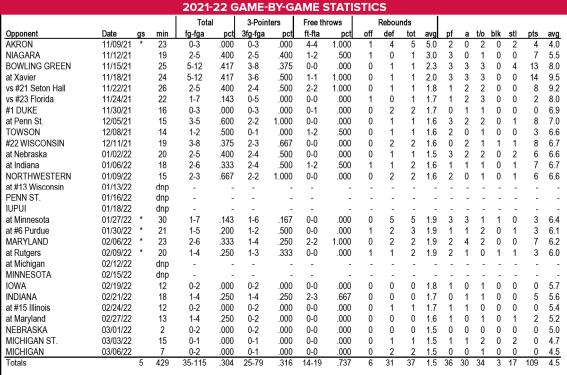
MEECHIE JOHNSON JR.

FRESHMAN GUARD • 6-2 • 172 CLEVELAND, OHIO **GARFIELD HEIGHTS**

- · Early enrollee last December who played in 17 games last year
- · Made the first shot he took in his career, which was a three-pointer
- Participated in Team USA U19 Training Camp this summer
- · Has the quickest first step on the team

JOHNSON, JR. IN 2021-22

- Made his first collegiate start in the season-opener vs. Akron (11/9)
- · Knocked down three three-pointers and finished with a then career-high 13 pts vs. Bowling Green (11/15)
- Had a career-high 14 pts and three assists at Xavier (11/18)
- Hit the game-winning three-pointer with 2 seconds remaining to beat Seton Hall (11/22)
- · Started his second collegiate game at Minnesota (1/27) and finished with three points, three assists and just one turnover



						CAI	REER ST	ATIS	STIC	S										
			Total	ļ	3-Point		F-Throw	s		Rebo	unds								Scori	ng
Season	gp-gs	min/avg	fg-fga	pct	fg-fga	pct	ft-fta	pct	off	def	tot	avg	pf	fo	ast	to	blk	stl	pts	avg
2020-21	17-0	98/5.8	7-18	.389	6-12	.500	1-6	.167	1	6	7	0.4	6	0	3	5	1	3	21	1.2
2021-22	24-5	429/17.9	35-115	.304	25-79	.316	14-19	.737	6	31	37	1.5	36	0	30	34	3	17	109	4.5
TOTAL	41-5	527/12.9	42-133	.316	31-91	.341	15-25	.600	7	37	44	1.1	42	0	33	39	4	20	130	3.2



Season 13, vs. BGSU (11/15/21) Career 13, vs. BGSU (11/15/21)

REBOUNDS

Season 5, 2x (last: at Minnesota, 1/27/22) Career 5, 2x (last: at Minnesota, 1/27/22)

Season 4. vs. Maryland (2/6/22) Career 4, vs. Maryland (2/6/22)

STEALS

Season 4, vs. BGSU (11/15/21) 4, vs. BGSU (11/15/21) Career

Season 1, 3x (last: at Rutgers, 2/9/22) Career 1, 4x (last: at Rutgers, 2/9/22)

FIELD GOALS

Season 5, 2x (last: at Xavier, 11/18/21) 5, 2x (last: at Xavier, 11/18/21)

FG ATTEMPTS

Season 12, 2x (last: at Xavier, 11/18/21) Career 12, 2x (last: at Xavier, 11/18/21)

Season 3, 2x (last: at Xavier, 11/18/21) Career 3, 2x (last: at Xavier, 11/18/21)

3-PT FG ATTS

Season 8, vs. BGSU (11/15/21) Career 8, vs. BGSU (11/15/21)

FREE THROWS

Season 4, vs. Akron (11/9/21) 4, vs. Akron (11/9/21) Career

FT ATTEMPTS

Season 4, vs. Akron (11/9/21) Career 4, vs. Akron (11/9/21)

MINUTES

Season 29:39, at Minnesota (1/27/22) 29:39, at Minnesota (1/27/22) Career

	ois	02/24/22		12	0-2	.000	0-2 .0	000 (-0	.000	0	1	1	1.7	1	1	0	0	0	0	5.4
at Maryland	d	02/27/22	2	13	1-4	.250	0-2 .0	000 0	-0	.000	0	0	0	1.6	1	0	1	0	1	2	5.2
NEBRASK.	A	03/01/22	2	2	0-2	.000	0-2 .0	000 0	-0	.000	0	0	0	1.5	0	0	0	0	0	0	5.0
MICHIGAN	IST.	03/03/22	2	15	0-1	.000	0-1 .0	000 0	-0	.000	0	1	1	1.5	1	1	2	0	2	0	4.7
MICHIGAN		03/06/22	2	7	0-2	.000	0-1 .0	000 0	-0	.000	0	2	2	1.5	0	0	1	0	0	0	4.5
Totals			5 4	429	35-115	.304	25-79 .3	316 14	-19	.737	6	31	37	1.5	36	30	34	3	17	109	4.5
						0.1	DEED C	TATI	TIC												
						C	REER S	IAII	SIIC	5											
		İ	Total		3-Poir	nt	F-Thro	ws		Rebou	nds								- 1	Scori	ng
Season	gp-gs	min/avg	Total fg-fga	pct					off	Rebou def	nds tot	avg	pf	fo	ast	to	o b	olk	stl	Scori pts	ng avg
Season 2020-21	gp-gs 17-0	min/avg 98/5.8		pct .389	fg-fga	рс	t ft-fta	pct				avg 0.4	pf 6	fo 0	ast 3		<u>o b</u> 5	olk 1	stl		•
		98/5.8	fg-fga		fg-fga 6-12	.500	t <u>ft-fta</u>	pct .167		def					ast 3		5	1 3	stl 3 17	pts	avg
2020-21	17-0	98/5.8	fg-fga 7-18	.389	fg-fga 6-12	.500	t <u>ft-fta</u>	pct .167	1	def 6	tot 7	0.4	6	0	3		5		1	1 3	1 3 21



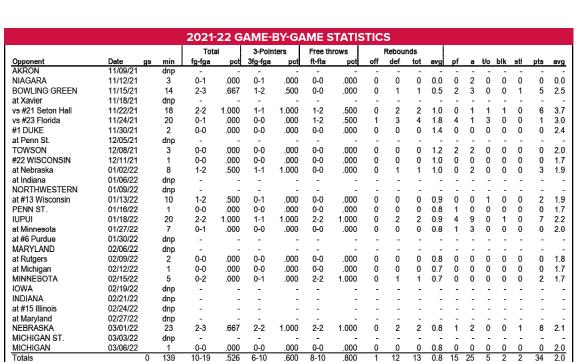
JIMMY SOTOS

GRADUATE
GUARD • 6-3 • 200
ELK GROVE VILLAGE, ILL.
CONANT / BUCKNELL

- Transfer from Bucknell who played in 12 games last year before suffering a shoulder injury
- · Led the Patriot League in assists as a sophomore
- · Has a tremendous following on Tik Tok (jimmysotos4)

SOTOS IN 2021-22

- Played well in the win over Seton Hall (11/22), scoring 6 pts on 2-of-2 shooting
- Dished-out a season-high nine assists and scored a then season-high seven points in the win over IUPUI (1/18)
- Knocked-down both of his three-point attempts and finished with a season-high eight points vs. Nebraska (3/1)



CAREER STATISTICS Total 3-Point F-Throws Rebounds Scorina ft-fta def pts avg min/avg fg-fga tot Season fg-fga avg fο ast tο 2017-18* 35-13 782/22.3 47-119 .395 24-61 .393 49-63 .778 10 89 99 2.8 0 79 59 167 4.8 2018-19* 31-30 945/30.5 83-207 .401 31-100 .310 56-72 .778 11 111 122 3.9 73 2 189 89 10 32 253 8.2 2019-20* 34-34 1095/32. 127-313 .406 56-151 .800 106 119 3.5 76 0 131 96 15 54 3 2 5 390 11.5 .371 80-100 13 2020-21 12-2 6-18 .333 5-15 .333 3-4 .750 3 8.0 15 13 6 20 1.7 117/9.8 2021-22 .526 6-10 .600 8-10 .800 13 8.0 0 25 2 2.0 17-0 139/8 2 10-19 12 15 .432 .440 4 18 22 0.8 30 38 11 TOTAL 29-2 256/8.8 16-37 11-25 11-14 .786 1.9 129-79 3078/23.9 273-676 404 122-337 196-249 .787 38 324 362 3 437 255 31 120 864

POINTS

Season 8, vs. Nebraska (3/1/22)

Career 24, vs. Hofstra (11/13/19)

REBOUNDS

Season 4, vs. Florida (11/24/21)

Career 8, vs. American (12/29/17)

ASSISTS

Season 9, vs. IUPUI (1/18/22)
Career 12, vs. UNLV (12/25/18)

STEALS

Season 1, 2x (last: vs. Nebraska, 3/1/22) Career 6, at Colgate (2/19/19)

BLOCK

Season 1, 2x (last: vs. IUPUI, 1/18/22)

Career 2, 4x (last: vs. Loyola, 1/25/20)

FIFI D GOAL

Season 2, 4x (last: vs. Nebraska, 3/1/22)

Career 9, vs. Canisius (11/13/18)

FG ATTEMPTS

Season 3, 2x (last: vs. Nebraska, 3/1/22)

Career 17, at Siena (12/21/19)

R-PT FGS

Season 2, vs. Nebraska (3/1/22) Career 5, vs. Canisius (11/13/18)

3-PT FG ATTS

Season 2, 2x (last: vs. Nebraska, 3/1/22)

Career 11, vs. Vermont (11/10/19)

FREE THROWS

Season 2, 3x (last: vs. Nebraska, 3/1/22)

Career 11, vs. Albany (12/7/19)

FT ATTEMPTS

Season 2, 5x (last: vs. Nebraska, 3/1/22)
Career 13, vs. Albany (12/7/19)

INUTES

Season 22:48, vs. Nebraska (3/1/22) Career 38:00, at Boston (3/8/20)

DOUBLE-DOUBLES (1)

 Date
 Team
 Pts / Reb

 12/25/18
 vs. UNLV
 14 / 12a



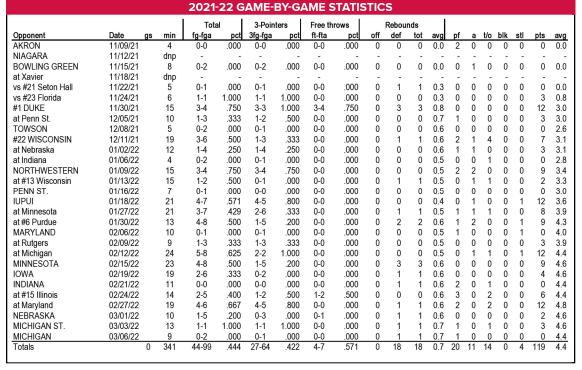
CEDRIC RUSSELL

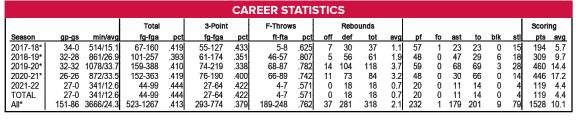
GRADUATE
GUARD • 6-2 • 190
ALEXANDRIA, LA.
PEABODY MAGNET / LOUISIANA

- \bullet Transfer from Louisiana where he played four seasons and scored over 1,300 pts
- A very good perimeter shooter who made 150 threes over the last 2 seasons
- Averaged 17.2 pts per game last year when he was named first team All-Sun Belt
- · Graduated with a degree in sports management



- Scored his first points as a Buckeye with a three-pointer against Florida (11/24)
- · Was 3-of-3 from deep and 3-of-4 from the line, including the game-sealing FTs vs. No. 1 Duke (11/30)
- Made three three-pointers and finished with nine points in the win over Northwestern (1/9)
- Went 4-for-5 from long range and finished with a season-high tying 12 points vs. IUPUI (1/18)
- Scored 12 points on 5-of-8 shooting including 2-of-2 from long range at Michigan (2/12)
- Eclipsed 1,500 career points with a nine-point effort in the win over Minnesota (2/15)
- Knocked-down 4-of-5 three-pointers and finished with 12 points at Maryland (2/27)







Season 12, 4x (last: at Maryland, 2/27/22)

Career 34, at Little Rock (3/7/19)

REBOUNDS

Season 3, 2x (last: vs. Minnesota, 2/15/22)

Career 8, at ULM (2/22/20)

ASSISTS

Season 2, 2x (last: at Purdue, 1/30/22)

Career 6, vs. South Alabama (1/2/20)

STEALS

Season 1, 4x (last: at Michigan, 2/12/22)

Career 5, vs. South Alabama (3/14/19)

BLOCKS

Season

Career 1, 9x, (last: at Little Rock, 2/29/20)

FIELD GOALS

Season 5, at Michigan (2/12/22)

Career 11, at Arkansas State (2/6/21)

FG ATTEMPTS

Season 8, 3x (last: vs. Minnesota, 2/15/22)

Career 22, vs. Louisiana Tech (12/12/20)

3-PT FG

Season 4, 2x (last: at Maryland, 2/27/22)

Career 7, at South Alabama (2/13/20)

3-PT FG ATTS

Season 6, at Minnesota (1/27/22)

Career 13, 3x (last: vs. Georgia St., 3/7/21)

FREE THROWS

Season 3, vs. Duke (11/30/21)

Career 9, 2x (last: vs. C. Carolina, 3/3/20)

FT ATTEMPTS

Season 4, vs. Duke (11/30/21)

Career 11, at Little Rock (3/7/19)

MINUTES

Season 24:26, at Michigan (2/12/22)

Career 40, 5x (last: vs. Little Rock, 1/9/21)



EUGENE BROWN III

SOPHOMORE
GUARD • 6-6 • 195
CONYERS, GA.
SOUTHWEST DEKALB

- · Played in 29 of 31 games last year as a true freshman
- · Is a "three and D" guy who shows up on the defensive end of the floor

Bucker

BROWN III IN 2021-22

- Made a pair of three-pointers and finished with a then career-high 12 pts vs. Bowling Green (11/15)
- Pulled-down a career-high 8 rebs at Xavier (11/18)
- Returned to the court after missing four games with a concussion and made his only shot attempt vs. Towson (12/8)
- · Had a huge block at the end of regulation to save the game and propel the team to an OT win at Nebraska (1/2)
- Scored six points in the win over Penn State (1/16)
- · Went 5-of-6 from the free throw line and finished with a team-high and career-high 14 points vs. IUPUI (1/18)
- Made the first start of his career and pulled-down a career-high tying eight rebounds in the win at Michigan (2/12)
- Had 10 points, six rebounds and career-highs of 2 blocks and three steals in the overtime win over Indiana (2/21)

2021-22 GAME-BY-GAME STATISTICS Total 3-Pointers Free throws Rebounds ft-fta Date 3fg-fga def to Opponent min fg-fga avg 11/09/21 AKRON .500 .000 .000 10 0-0 2.0 1-2 0-1 1.0 0 0 0 0 2 NIAGARA .000 .000 0 1.0 11/12/21 0-0 0-0 000 0-2 10 0 0 0 4 0 1 0 **BOWLING GREEN** 22 12 11/15/21 5_9 556 2-5 400 0-0 nnn Π n 0 0.7 1 2 1 0 0 4.7 at Xavier 11/18/21 11 0-4 .000 0-2 .000 0-0 .000 4 4 8 2.5 0 1 0 0 3.5 vs #21 Seton Hall 11/22/21 dnp vs #23 Florida 11/24/21 dnp #1 DUKE 11/30/21 dnp 12/05/21 at Penn St dnp 2 TOWSON 12/08/21 10 1-1 1.000 1-1 1.000 0-0 000 3.4 #22 WISCONSIN 12/11/21 10 0-0 .000 0-0 .000 0-0 .000 0 2.2 4 0 0 0 2.8 01/02/22 6 0-0 0-0 .000 2.0 2.7 at Nebraska 1-1 1.000 .000 at Indiana 01/06/22 10 0-0 .000 0-0 .000 0-0 .000 2.3 2 0 0 2.4 NORTHWESTERN 01/09/22 0-0 0-0 000 0-0 000 0 0 0 20 0 0 0 0 21 4 000 0 at #13 Wisconsin 01/13/22 12 0-1 000 0 - 1000 0-0 000 0 19 4 0 0 0 0 19 PENN ST. 01/16/22 18 2-4 .500 0-2 .000 2-2 1.000 n 0 n 1.7 2 0 0 0 0 6 2.3 **IUPUI** 01/18/22 17 4-6 .667 1-2 .500 5-6 .833 3 1.9 0 0 0 0 0 14 3.3 at Minnesota 01/27/22 15 0-2 .000 0-1 .000 0-0 .000 0 2 1.9 2 0 0 3.0 at #6 Purdue 01/30/22 20 3-5 600 1-3 .333 2-2 1.000 2 3 2.0 2 0 0 0 9 34 MARYI AND 02/06/22 dnp at Rutgers 02/09/22 dnp at Michigan 02/12/22 27 1-1 1.000 0-0 .000 0-1 .000 0 8 8 2.4 0 0 0 2 3.3 MINNESOTA 02/15/22 28 2.5 0 2-4 .500 0-1 000 0-2 000 3.4 19 0 2 **IOWA** 02/19/22 0-2 .000 0-1 .000 2-2 1.000 0 0 0 2.4 2 0 0 3.3 INDIANA 29 4-7 1.000 0-0 0 6 2.6 2 0 0 10 02/21/22 571 2-2 000 6 3 37 at #15 Illinois 02/24/22 22 0-2 0-0 000 0 2.6 3 0 0 .000 0-1 000 3 3 0 1 1 3.5 17 at Maryland 02/27/22 1-6 .167 0-4.000 0-0 .000 2 3 2.6 n 2 3.4 **NEBRASKA** 03/01/22 26 .400 0-1 2-2 1.000 3 4 2.7 3 0 0 0 6 2-5 .000 3.5 28 MICHIGAN ST. 03/03/22 1-2 .500 0-1 000 0-0 .000 0 0 0 2.5 3 0 0 2 3.5 1 MICHIGAN 03/06/22 15 1-2 .500 0-1 .000 0-2 .000 2.5 0 3.4 Totals 29-66 39 58 2.5 35 13-21 619 13 12 6

						CA	REER ST	ATIS	STIC	S										
			Total		3-Point		F-Throw	s		Rebo	unds							-	Scori	ng
Season	gp-gs	min/avg	fg-fga	pct	fg-fga	pct	ft-fta	pct	off	def	tot	avg	pf	fo	ast	to	blk	stl	pts	avg
2020-21	29-0	174/6.0	13-37	.351	7-25	.280	2-4	.500	9	28	37	1.3	10	0	6	4	4	3	35	1.2
2021-22	23-8	380/16.5	29-66	.439	7-30	.233	13-21	.619	19	39	58	2.5	35	0	13	12	6	5	78	3.4
TOTAL	52-8	554/10.7	42-103	.408	14-55	.255	15-25	.600	28	67	95	1.8	45	0	19	16	10	8	113	2.2

POINTS

Season 14, vs. IUPUI (1/18/22) Career 14, vs. IUPUI (1/18/22)

REBOUNDS

Season 8, 2x (last: at Michigan, 2/12/22)

Career 8, 2x (last: at Michigan, 2/12/22)

ASSISTS

Season 3, vs. Nebraska (3/1/22) Career 3, vs. Nebraska (3/1/22)

STEALS

Season 3, vs. Indiana (2/21/22) Career 3, vs. Indiana (2/21/22)

BLOCK

Season 2, vs. Indiana (2/21/22)

Career 2, 2x (last: vs. Indiana, 2/21/22)

FIELD GOALS

Season 5, vs. BGSU (11/15/21) Career 5, vs. BGSU (11/15/21)

FG ATTEMPTS

Season 9, vs. BGSU (11/15/21)

Career 9, vs. BGSU (11/15/21)

3-PT FGS

Season 2, 2x (last: vs. Indiana, 2/21/22)
Career 3, vs. UCLA (12/19/20)

3-PT FG ATTS

Season 5, vs. BGSU (11/15/21) Career 5, vs. BGSU (11/15/21)

FREE THROWS

Season 5, vs. IUPUI (1/18/22) Career 5, vs. IUPUI (1/18/22)

FT ATTEMPTS

Season 6, vs. IUPUI (1/18/22) Career 6, vs. IUPUI (1/18/22)

INUTES

Season 29:15, vs. Indiana (2/21/22) Career 29:15, vs. Indiana (2/21/22)



JUSTIN AHRENS

SENIOR
GUARD • 6-6 • 195
VERSAILLES, OHIO
VERSAILLES

- · One of the team's four captains
- · Considered the team's best shooter
- Has made 96 three-pointers over the last three seasons and is shooting over 40 percent from beyond the arc in his career

PUSTING 10

AHRENS IN 2021-22

- Dished out career-high tying three assists in each of the first two games of the season
- Was 5-of-8 from long range for 17 points and also had two steals in the win over Seton Hall (11/17)
- Made just 2-of-7 shots from deep vs. Duke (11/30) but grabbed a season-high six rebounds
- Had 16 points on 5-of-10 from beyond the arc vs. Towson (12/8)
- Tied a career-high with seven rebounds in the win over Penn State (1/16)
- Knocked-down 4-of-7 from long range and finished with 14 points vs. Maryland (2/6)
- Started on Senior Day vs. Michigan (3/6) and went 4-of-8 from distance to finish with 12 points

				2021-	22 G	AME-F	SY-GA	VINIE 2	IAIIS		>									
				Total	- 1	3-Point	ters	Free th	rows		Rebou	nds	- 1							
Opponent	Date	gs	min	fg-fga	pct	3fg-fga	pct	ft-fta	pct	off	def	tot	avg	pf	а	t/o	blk	sti	pts	avg
AKRON	11/09/21	ż	34	2-4	.500	2-3	.667	1-2	.500	0	1	1	1.0	1	3	2	0	0	7	7.0
NIAGARA	11/12/21	*	29	2-6	.333	2-6	.333	0-0	.000	0	3	3	2.0	3	3	1	0	0	6	6.5
BOWLING GREEN	11/15/21	*	18	3-4	.750	3-4	.750	2-3	.667	0	5	5	3.0	0	1	2	0	0	11	8.0
at Xavier	11/18/21	*	16	0-2	.000	0-2	.000	3-3	1.000	0	0	0	2.3	2	1	1	0	0	3	6.8
vs #21 Seton Hall	11/22/21	*	28	5-8	.625	5-8	.625	2-3	.667	0	4	4	2.6	3	0	0	0	2	17	8.8
vs #23 Florida	11/24/21	*	34	2-6	.333	2-6	.333	0-0	.000	0	2	2	2.5	1	3	1	0	0	6	8.3
#1 DUKE	11/30/21	*	35	2-8	.250	2-7	.286	1-3	.333	0	6	6	3.0	2	0	0	1	1	7	8.1
at Penn St.	12/05/21	*	30	3-8	.375	3-8	.375	0-0	.000	0	4	4	3.1	2	1	1	0	1	9	8.3
TOWSON	12/08/21	*	29	5-10	.500	5-10	.500	1-1	1.000	1	1	2	3.0	2	1	0	0	0	16	9.1
#22 WISCONSIN	12/11/21	*	26	1-4	.250	1-4	.250	2-2	1.000	0	4	4	3.1	2	1	0	0	0	5	8.7
at Nebraska	01/02/22	*	23	1-5	.200	1-5	.200	2-2	1.000	0	2	2	3.0	2	1	1	0	1	5	8.4
at Indiana	01/06/22	*	28	2-6	.333	2-6	.333	0-0	.000	0	3	3	3.0	1	1	1	0	1	6	8.2
NORTHWESTERN	01/09/22	*	21	0-5	.000	0-5	.000	0-0	.000	0	3	3	3.0	0	1	1	0	0	0	7.5
at #13 Wisconsin	01/13/22	*	24	2-5	.400	1-4	.250	0-0	.000	0	3	3	3.0	5	1	1	0	1	5	7.4
PENN ST.	01/16/22	*	28	1-4	.250	1-4	.250	0-0	.000	1	6	7	3.3	2	0	1	0	0	3	7.1
IUPUI	01/18/22	*	23	1-5	.200	1-5	.200	0-0	.000	1	2	3	3.3	1	1	2	0	0	3	6.8
at Minnesota	01/27/22	*	15	1-5	.200	1-5	.200	0-0	.000	0	2	2	3.2	0	1	0	0	0	3	6.6
at #6 Purdue	01/30/22		11	1-4	.250	1-4	.250	0-0	.000	0	0	0	3.0	0	1	1	0	0	3	6.4
MARYLAND	02/06/22		22	4-7	.571	4-7	.571	2-3	.667	0	3	3	3.0	0	0	0	0	0	14	6.8
at Rutgers	02/09/22		11	1-3	.333	1-2	.500	0-0	.000	0	0	0	2.9	1	0	1	0	0	3	6.6
at Michigan	02/12/22		10	0-1	.000	0-1	.000	0-0	.000	0	1	1	2.8	0	0	0	0	0	0	6.3
MINNESOTA	02/15/22		11	1-4	.250	1-4	.250	0-0	.000	0	3	3	2.8	1	1	0	0	0	3	6.1
IOWA	02/19/22		10	0-0	.000	0-0	.000	0-0	.000	0	1	1	2.7	0	0	1	0	0	0	5.9
INDIANA	02/21/22		8	0-0	.000	0-0	.000	0-0	.000	0	0	0	2.6	1	0	0	0	0	0	5.6
at #15 Illinois	02/24/22		10	1-1	1.000	1-1	1.000	2-2	1.000	0	2	2	2.6	1	0	1	0	0	5	5.6
at Maryland	02/27/22		16	0-2	.000	0-2	.000	0-0	.000	0	3	3	2.6	1	0	0	0	0	0	5.4
NEBRASKA	03/01/22		22	1-4	.250	1-3	.333	0-0	.000	1	2	3	2.6	2	2	0	0	0	3	5.3
MICHIGAN ST.	03/03/22		9	0-0	.000	0-0	.000	0-0	.000	0	1	1	2.5	2	0	0	0	0	0	5.1
MICHIGAN	03/06/22	*	33	4-9	.444	4-8	.500	0-0	.000	1	1	2	2.5	3	1	2	0	0	12	5.3
Totals		18	614	46-130	.354	45-124	.363	18-24	.750	5	68	73	2.5	41	25	21	1	7	155	5.3

2021-22 GAME-RY-GAME STATISTICS

						CA	REER ST	ATIS	STIC	:S										
		I	Total	1	3-Point	:	F-Throw	s		Rebo	ounds	İ						- 1	Scori	ng
Season	gp-gs	min/avg	fg-fga	pct	fg-fga	pct	ft-fta	pct	off	def	tot	avg	pf	fo	ast	to	blk	stl	pts	avg
2018-19	25-4	239/9.6	25-61	.410	19-49	.388	10-11	.909	4	40	44	1.8	23	0	8	14	5	6	79	3.2
2019-20	26-0	261/10.0	26-62	.419	23-57	.404	1-2	.500	8	27	35	1.3	22	0	6	11	1	2	76	2.9
2020-21	31-18	568/18.3	58-134	.433	54-127	.425	7-10	.700	6	53	59	1.9	38	1	11	11	7	16	177	5.7
2021-22	29-18	614/21.2	46-130	.354	45-124	.363	18-24	.750	5	68	73	2.5	41	1	25	21	1	7	155	5.3
TOTAL	111-40	1682/15.2	155-387	.401	141-357	.395	36-47	.766	23	188	211	1.9	124	2	50	57	14	31	487	4.4

POINTS

Season 17, vs. Seton Hall (11/22/21)

Career 29, vs. Iowa (2/26/19)

REBOUNDS

Season 7, vs. Penn State (1/16/22)

Career 7, 4x (last: vs. Penn State, 1/16/22)

ASSISTS

Season 3, 3x (last: vs. Florida, 11/24/21)

Career 3, 3x (last: vs. Florida, 11/24/21)

STEALS

Season 2, vs. Seton Hall (11/22/21)

Career 2, 5x (last: vs. Seton Hall, 11/22/21)

BLOCKS

Season 1, vs. Duke (11/30/21)

Career 2, 2x (last: vs. Oral Roberts, 3/19/21)

FIELD GOALS

Season 5, 2x (last: vs. Towson, 12/8/21)

Career 7, vs. lowa (2/26/19)

FG ATTEMPTS

Season 10, vs. Towson (12/8/21)
Career 11, vs. lowa (2/26/19)

3-PT FGS

Season 5, 2x (last: vs. Towson, 12/8/21)

Career 6, 2x (last: vs. Nebraska, 12/30/20)

3-PT FG ATTS

Season 10, vs. Towson (12/8/21)

Career 10, 2x (last: vs. Towson, 12/8/21)

FREE THROWS

Season 3, at Xavier (11/18/21)

Career 9, vs. lowa (2/26/19)

FT ATTEMPTS

Season 3, 5x (last: vs. Maryland, 2/6/22)

Career 9, vs. lowa (2/26/19)

MINUTES

Season 34:30, vs. Duke (11/30/21) Career 34:32, vs. Purdue (1/19/21)



JUSTICE SUEING

RS-SENIOR FORWARD • 6-7 • 215 HONOLULU, HAWAII MATER DEI / CAL

- · One of the team's four captains
- Julius Erving Small Forward of the Year Watch List
 The team's "Swiss Army Knife" because of his versatility at multiple positions
- Transfer from Cal who enters the season with over 1,200 pts and 94 games played

SUEING IN 2021-22

· Will miss an extended period of time with an abdominal injury



POINTS

Season 10, vs. Niagara (11/12/21)

Career 27, 2x (last: vs. Arizona, 1/12/19)

REBOUNDS

Season 4, vs. Niagara (11/12/21) Career 11, 2x (last: at lowa, 2/4/21)

ASSISTS

Season

Career 6, vs. Washington (2/28/19)

STEALS

Season 1, vs. Niagara (11/12/21)

Career 5, 2x (last: vs. Penn State, 1/27/21)

BLOCKS

Season

Career 2, 5x (last: vs. Penn State, 1/27/21)

FIELD GOALS

Season 4, vs. Niagara (11/12/21) Career 11, at Washington (1/11/18)

FG ATTEMPTS

Season 7, vs. Akron (11/9/21) Career 19, vs. Stanford (2/18/18)

3-PT FGS

Season

Career 4, 6x (last: vs. San Diego St., 12/28/18)

3-PT FG ATTS

Season 2, 2x (last: vs. Niagara, 11/12/21) Career 9, 2x (last: at UCLA, 1/25/18)

FREE THROWS

Season 2, vs. Niagara (11/12/21)

Career 9, 5x (last: vs. Illinois, 3/14/21)

FT ATTEMPTS

Season 2, vs. Niagara (11/12/21) Career 14, vs. Arizona (1/17/18)

Season 15:52, vs. Niagara (11/12/21)

Career 41:41, vs. Illinois (3/14/21)

DOUBLE-DOUBLES (5)

Date	Team	Pts / Reb
1/3/19	at USC	16 / 11
1/9/21	at Rutgers	12 / 10
1/27/21	Penn State	13 / 10
2/4/21	at Iowa	12 / 11
2/13/21	Indiana	16 / 10

			2021-2	22 G	AME-E	3Y-GA	ME S	STATIS	STIC	S									
			Total	-	3-Point	ers	Free th	rows		Rebou	nds								
Opponent	Date gs	min	fg-fga	pct	3fg-fga	pct	ft-fta	pct	off	def	tot	avg	pf	а	t/o	Ыk	stl	pts	avg
AKRON	11/09/21	14	1-7	.143	0-2	.000	0-0	.000	1	2	3	3.0	1	0	1	0	0	2	2.0
NIAGARA	11/12/21	16	4-6	.667	0-2	.000	2-2	1.000	0	4	4	3.5	2	0	1	0	1	10	6.0
BOWLING GREEN	11/15/21	dnp	-	-	-	-	-	-	-	-	-	-	-	-	-	-	-	-	-
at Xavier	11/18/21	dnp	-	-	-	-	-	-	-	-	-	-	-	-	-	-	-	-	-
vs #21 Seton Hall	11/22/21	dnp	-	-	-	-	-	-	-	-	-	-	-	-	-	-	-	-	-
vs #23 Florida	11/24/21	dnp	-	-	-	-	-	-	-	-	-	-	-	-	-	-	-	-	-
#1 DUKE	11/30/21	dnp	-	-	-	-	-	-	-	-	-	-	-	-	-	-	-	-	-
at Penn St.	12/05/21	dnp	-	-	-	-	-	-	-	-	-	-	-	-	-	-	-	-	-
TOWSON	12/08/21	dnp	-	-	-	-	-	-	-	-	-	-	-	-	-	-	-	-	-
#22 WISCONSIN	12/11/21	dnp	-	-	-	-	-	-	-	-	-	-	-	-	-	-	-	-	-
at Nebraska	01/02/22	dnp	-	-	-	-	-	-	-	-	-	-	-	-	-	-	-	-	-
at Indiana	01/06/22	dnp	-	-	-	-	-	-	-	-	-	-	-	-	-	-	-	-	-
NORTHWESTERN	01/09/22	dnp	-	-	-	-	-	-	-	-	-	-	-	-	-	-	-	-	-
at #13 Wisconsin	01/13/22	dnp	-	-	-	-	-	-	-	-	-	-	-	-	-	-	-	-	-
PENN ST.	01/16/22	dnp	-	-	-	-	-	-	-	-	-	-	-	-	-	-	-	-	-
IUPUI	01/18/22	dnp	-	-	-	-	-	-	-	-	-	-	-	-	-	-	-	-	-
at Minnesota	01/27/22	dnp	-	-	-	-	-	-	-	-	-	-	-	-	-	-	-	-	-
at #6 Purdue	01/30/22	dnp	-	-	-	-	-	-	-	-	-	-	-	-	-	-	-	-	-
MARYLAND	02/06/22	dnp	-	-	-	-	-	-	-	-	-	-	-	-	-	-	-	-	-
at Rutgers	02/09/22	dnp	-	-	-	-	-	-	-	-	-	-	-	-	-	-	-	-	-
at Michigan	02/12/22	dnp	-	-	-	-	-	-	-	-	-	-	-	-	-	-	-	-	-
MINNESOTA	02/15/22	dnp	-	-	-	-	-	-	-	-	-	-	-	-	-	-	-	-	-
IOWA	02/19/22	dnp	-	-	-	-	-	-	-	-	-	-	-	-	-	-	-	-	-
INDIANA	02/21/22	dnp	-	-	-	-	-	-	-	-	-	_	_	-	_	-	-	-	-
at #15 Illinois	02/24/22	dnp	-	-	-	-	-	-	-	-	-	-	-	-	_	-	-	-	-
at Maryland	02/27/22	dnp	-	-	-	-	-	-	-	-	-	-	-	-	-	-	-	-	-
NEBRÁSKA	03/01/22	dnp	-	-	-	-	-	-	-	-	-	-	-	-	-	-	-	-	-
MICHIGAN ST.	03/03/22	dnp	-	-	-	-	-	-	-	-	-	-	-	-	-	-	-	-	-
MICHIGAN	03/06/22	dnp	-	-	-	-	-	-	-	-	-	-	-	-	-	-	-	-	-
Totals	0	30	5-13	.385	0-4	.000	2-2	1.000	1	6	7	3.5	3	0	2	0	1	12	6.0

						CAF	REER S	TATIS	STIC	:s										
		1	Total		3-Point		F-Throv	zv.		Rebo	ounds								Scori	ing
Season	gp-gs	min/avg	fg-fga	pct	fg-fga	pct	ft-fta	pct	off	def	tot	avg	pf	fo	ast	to	blk	etl	pts	avg
2017-18*	32-31	1023/32.0	157-362	.434	42-135	.311	86-128	.672	48	124	172	5.4	75	1	44	68	15	75	442	13.8
2018-19*	31-30	1068/34.5	140-324	.432	35-116	.302	129-165	.782	46	140	186	6.0	78	1	60	53	15	52	444	14.3
2020-21	31-31	880/28.4	109-222	.491	22-61	.361	93-124	.750	48	122	170	5.5	75	3	46	56	6	29	333	10.7
2021-22	2-0	30/15.0	5-13	.385	0-4	.000	2-2	1.000	1	6	7	3.5	3	0	0	2	0	1	12	6.0
TOTAL	33-31	910/27.6	114-235	.485	22-65	.338	95-126	.754	49	128	177	5.4	78	3	46	58	6	30	345	10.5
All*	96-92	3001/31.3	411-921	.446	99-316	.313	310-419	.740	143	392	535	5.6	231	5	150	179	36	157	1231	12.8



MALAKI BRANHAM

FRESHMAN
GUARD • 6-5 • 180
COLUMBUS, OHIO
ST. VINCENT-ST. MARY'S

- · Has a very cerebral game -- is good in the midrange
- Ohio's Mr. Basketball as a senior in 2021 -- Two-time first team All-Ohio honoree
- Top 100 player in the class of 2021 -- Scored 37 pts in the state title game last March
- Asked Jimmy Jackson for permission to wear his retired No. 22

BRANHAM IN 2021-22

- Had seven points in his collegiate debut and assisted on the game-winning buzzer-beater against Akron (11/9)
- Made his first collegiate start vs. Niagara (Nov. 14) and had 7 points
- Scored in double figures for the first time with 11 points in the Big Ten opener at Penn State (12/5)
- Set an OSU freshman record for points in a Big Ten game, scoring 35 points in the overtime win at Nebraska (1/2) ... Tied an OSU freshman record by going 6-of-10 from long range vs. the Huskers
- Scored 24 points on 13-of-14 from the free throw line and also dished-out five assists vs. Northwestern (1/9)
- Sparked a 2nd half comeback that saw OSU erase a 20-point deficit at No. 6 Purdue (1/30) as he scored 11 of his team-high tying 20 points after halftime
- Took over down the stretch in the overtime win over Indiana (2/21), scoring a team-high 27 points, grabbing five rebounds and dishing-out three assists
- Was sensational in the win at No. 15 Illinois (2/24) as he scored a game-high 31 points on 10-of-14 shooting



POINTS

Season 35, at Nebraska (1/2/22)

REBOUNDS

Season 8, vs. lowa (2/19/22)

ASSISTS

Season 5, vs. Northwestern (1/9/22)

STEALS

Season 3, 2x (last: vs. Northwestern, 1/9/22)

BLOCKS

Season 2, vs. Indiana (2/21/22)

FIELD GOALS

Season 13, at Nebraska (1/2/22)

FG ATTEMPTS

Season 19, at Nebraska (1/2/22)

3-PT FGS

Season 6, at Nebraska (1/2/22)

3-PT FG ATTS

Season 10, at Nebraska (1/2/22)

FREE THROWS

Season 13, vs. Northwestern (1/9/22)

FT ATTEMPTS

Season 14, vs. Northwestern (1/9/22)

MINUTES

Season 42:07, at Nebraska (1/2/22)

				2021-2	-72 G															
				Total		3-Poin		Free th			Rebou		- 1							
Opponent	Date	gs	min	fg-fga	pct	3fg-fga	pct	ft-fta	pct	off	def	tot	avg	pf		t/o	blk	stl	pts	avg
AKRON	11/09/21	*	24	3-9	.333	1-1	1.000	0-0	.000	2	4	6	6.0	1	3	1	1	1	(7.0
NIAGARA	11/12/21		18	3-6	.500	1-1	1.000	0-0	.000	0	2	2	4.0	4	1	1	1	1	/	7.0
BOWLING GREEN	11/15/21		21	3-8	.375	0-3	.000	2-2	1.000	2	0	2	3.3	0	3	2	0	1	8	7.3
at Xavier	11/18/21		28	3-11	.273	1-2	.500	0-0	.000	1	3	4	3.5	2	1	2	0	0	7	7.3
vs #21 Seton Hall	11/22/21	*	18	1-4	.250	0-1	.000	0-0	.000	0	3	3	3.4	2	2	2	0	1	2	6.2
vs #23 Florida	11/24/21	*	22	1-4	.250	0-2	.000	2-2	1.000	0	3	3	3.3	2	2	3	0	3	4	5.8
#1 DUKE	11/30/21	*	19	4-6	.667	0-0	.000	0-0	.000	0	2	2	3.1	3	1	2	0	0	8	6.1
at Penn St.	12/05/21	*	27	5-9	.556	1-3	.333	0-0	.000	0	1	1	2.9	1	2	1	0	0	11	6.8
TOWSON	12/08/21	*	27	3-8	.375	1-2	.500	2-2	1.000	3	2	5	3.1	0	1	0	0	0	9	7.0
#22 WISCONSIN	12/11/21	*	14	0-2	.000	0-0	.000	0-0	.000	0	2	2	3.0	1	0	4	0	0	0	6.3
at Nebraska	01/02/22	*	43	13-19	.684	6-10	.600	3-4	.750	0	6	6	3.3	2	1	2	0	0	35	8.9
at Indiana	01/06/22	*	34	5-13	.385	1-3	.333	2-2	1.000	0	5	5	3.4	1	3	1	0	0	13	9.3
NORTHWESTERN	01/09/22	*	34	5-8	.625	1-3	.333	13-14	.929	1	3	4	3.5	1	5	2	1	3	24	10.4
at #13 Wisconsin	01/13/22	*	30	5-8	.625	0-1	.000	0-1	.000	0	5	5	3.6	2	1	0	0	0	10	10.4
PENN ST.	01/16/22	*	33	1-7	.143	1-2	.500	5-8	.625	1	3	4	3.6	0	2	0	0	1	8	10.2
IUPUI	01/18/22	*	19	3-7	.429	1-4	.250	0-0	.000	0	0	0	3.4	2	2	1	0	1	7	10.0
at Minnesota	01/27/22	*	32	5-14	.357	1-4	.250	0-0	.000	4	2	6	3.5	1	3	0	1	0	11	10.1
at #6 Purdue	01/30/22	ż	31	7-10	.700	2-3	.667	4-5	.800	0	7	7	3.7	3	1	0	0	0	20	10.6
MARYLAND	02/06/22	*	33	3-12	.250	2-4	.500	0-0	.000	0	4	4	3.7	0	1	2	0	0	8	10.5
at Rutgers	02/09/22	*	36	7-13	.538	4-5	.800	1-2	.500	1	2	3	3.7	2	2	0	1	0	19	10.9
at Michigan	02/12/22	*	31	3-7	.429	0-1	.000	0-0	.000	0	3	3	3.7	2	1	2	0	1	6	10.7
MINNESOTA	02/15/22	*	30	4-7	.571	2-2	1.000	1-2	.500	0	1	1	3.5	2	2	3	1	0	11	10.7
IOWA	02/19/22	*	35	9-13	.692	1-2	.500	3-4	.750	3	5	8	3.7	3	0	3	0	2	22	11.2
INDIANA	02/21/22	*	40	9-13	.692	1-2	.500	8-8	1.000	0	5	5	3.8	2	3	2	2	0	27	11.8
at #15 Illinois	02/24/22	*	33	10-14	.714	1-1	1.000	10-11	.909	1	1	2	3.7	0	1	0	1	1	31	12.6
at Maryland	02/27/22	*	34	4-13	.308	1-6	.167	4-4	1.000	0	2	2	3.7	2	3	2	0	0	13	12.6
NEBRASKA	03/01/22	*	33	5-11	.455	2-4	.500	4-6	.667	Ō	2	2	3.6	5	2	3	0	0	16	12.7
MICHIGAN ST.	03/03/22	*	36	9-16	.563	1-3	.333	3-4	.750	2	2	4	3.6	0	4	0	0	2	22	13.1
MICHIGAN	03/06/22	*	33	6-11	.545	1-3	.333	5-7	.714	0	2	2	3.6	2	1	3	0	1	18	13.2
Totals		28	848	139-283	.491	34-78	.436	72-88	.818	21	82	103	3.6	48	54	44	9	19	384	13.2

						CAI	REER ST	ATI	STIC	:s										
	Total 3-Point F-Throws Rebounds Scoring																			
Season	gp-gs	min/avg	fg-fga	pct	fg-fga	pct	ft-fta	pct	off	def	tot	avg	pf	fo	ast	to	blk	stl	pts	avg
2021-22 TOTAL	29-28 29-28	848/29.2 848/29.2	139-283 139-283	.491 .491	34-78 34-78	436 436	72-88 72-88	.818 .818	21 21	82 82	103 103	3.6 3.6	48 48	1	54 54	44 44	9	19 19	384 384	13.2 13.2



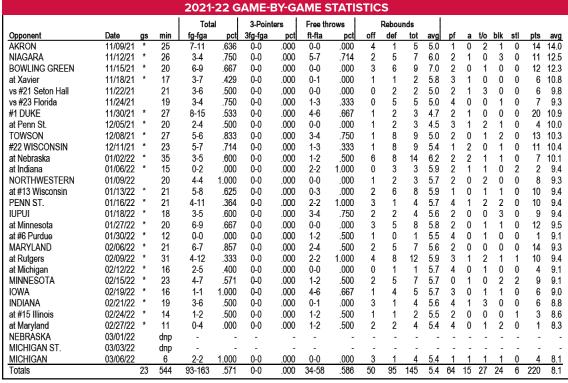
XEYSOPHOMORE
FORWARD • 6-8 • 245
BAY SHORE, N.Y.
LONG ISLAND LUTHERAN

· Big, physical player who seeks out contact

- Undersized in terms of height for a center but makes up for it in his physicalness and brute strength
- Played in every game last year as a true freshman
- Led the team as a freshman by shooting 61.6% from the floor (61-of-99)

KEY IN 2021-22

- Matched his career-high with 14 pts in the season-opening win over Akron (11/9)
- · Notched his second-consecutive double-figure game with 11 points and a career-high tying three blocks vs. Niagara (11/12)
- Scored a career-high 20 pts on 8-of-15 shooting in the win over No. 1 Duke (11/30)
- Pulled down a career-high 14 rebounds in the overtime win at Nebraska (1/2/22)
- Was 6-of-7 from the floor and scored 14 points vs. Maryland (2/6)
- Had his second career double-double with 10 points and a game-high 12 rebounds at Rutgers (2/9)



						CAF	REER ST	ATIS	STIC	S										
		- 1	Total		3-Point	1	F-Throw	s		Rebo	unds							- 1	Scori	ng
Season	gp-gs	min/avg	fg-fga	pct	fg-fga	pct	ft-fta	pct	off	def	tot	avg	pf	fo	ast	to	blk	stl	pts	avg
2020-21	31-1	366/11.8	61-99	.616	0-0	.000	38-69	.551	47	58	105	3.4	60	0	9	24	22	3	160	5.2
2021-22	27-23	544/20.1	93-163	.571	0-0	.000	34-58	.586	50	95	145	5.4	64	0	15	27	24	6	220	8.1
TOTAL	58-24	910/15.7	154-262	.588	0-0	.000	72-127	.567	97	153	250	4.3	124	0	24	51	46	9	380	6.6



Season 20, vs. Duke (11/30/21)

Career 20, vs. Duke (11/30/21)

REBOUNDS

Season 14, at Nebraska (1/2/22)

Career 14, at Nebraska (1/2/22)

ASSISTS

Season 2, 2x (last: at Nebraska, 1/2/22)

Career 2, 4x (last: at Nebraska, 1/2/22)

STEALS

Season 2, 2x (last: vs. Minnesota, 2/15/22)

Career 2, 2x (last: vs. Minnesota, 2/15/22)

BLOCKS

Season 3, 2x (last: vs. IUPUI, 1/18/22)

Career 3, 3x (last: vs. IUPUI, 1/18/22)

FIELD GOALS

Season 8, vs. Duke (11/30/21)

Career 8, vs. Duke (11/30/21)

FG ATTEMPTS

Season 15, vs. Duke (11/30/21) Career 15, vs. Duke (11/30/21)

3-PT FGS

Season -

Career -

3-PT FG ATTSSeason -**Career** -

FREE THROWS

Season 5, vs. Niagara (11/12/21)

Career 6, 2x (last: at Rutgers, 1/9/21)

FT ATTEMPTS

Season 7, vs. Niagara (11/12/21)

Career 9, 2x (last: at Rutgers, 1/9/21)

MINUTES

Season 34:24, at Nebraska (1/2/22) Career **34:24, at Nebraska (1/2/22)**

DOUBLE-DOUBLES (2)

 Date
 Team
 Pts / Reb

 12/13/20
 vs. Cleveland State
 12 / 10

 2/9/22
 at Rutgers
 10 / 12



KYLE YOUNG

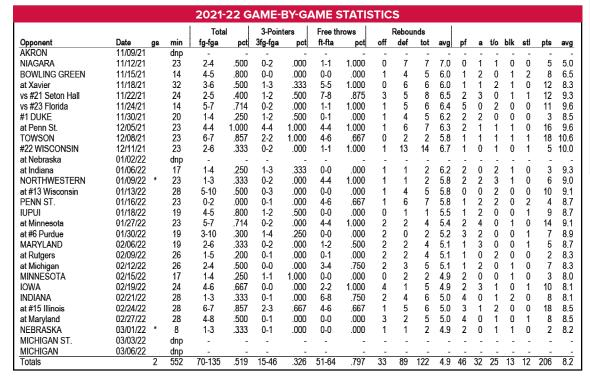
GRADUATE
FORWARD • 6-8 • 225
CANTON, OHIO
JACKSON

· One of the team's four captains

- Is in his fifth season with the program -- earned his bachelor's degree in sport industry in the spring of 2020 and is working on his masters in sport management
- Three-time Academic All-Big Ten honoree
- Worked extremely hard on his jump shot in the offseason

YOUNG IN 2021-22

- · Was a career-best 7-of-8 from the FT line and finished with 12 points and a game-high 8 rebounds against Seton Hall (11/22)
- Had a great shooting night at Penn State (12/5) as he was a career-best 4-of-4 from beyond the arc and from the line
- Made 6-of-7 shot attempts and tied a career-high with 18 points vs. Towson (12/8)
- Pulled down a career-high 14 rebounds in the win over Wisconsin (12/11)
- Made his first start of the season in the win over Northwestern (1/9)
- Scored 14 points and dished-out a season-high four assists at Minnesota (1/27)
- Knocked-down a pair of threes and tied his career-high with 18 points in the win at No. 15 Illinois (2/24)



						CA	REER ST	ATIS	STIC	:s										
		1	Total		3-Point	1	F-Throw	s		Rebo	ounds	1						- 1	Scori	ng
Season	gp-gs	min/avg	fg-fga	pot	fg-fga	pot	ft-fta	pct	off	def	tot	avg	pf	fo	ast	to	Ыk	stl	pts	avg
2017-18	25-0	216/8.6	19-43	.442	1-10	.100	5-11	.455	19	21	40	1.6	19	0	4	9	3	7	44	1.8
2018-19	31-14	636/20.5	78-116	.672	1-6	.167	28-48	.583	48	88	136	4.4	65	1	28	23	16	17	185	6.0
2019-20	25-25	571/22.8	72-123	.585	2-13	.154	42-64	.656	51	93	144	5.8	48	0	23	14	13	8	188	7.5
2020-21	27-26	708/26.2	88-162	.543	13-30	.433	44-52	.846	48	101	149	5.5	72	1	34	13	15	12	233	8.6
2021-22	25-2	552/22.1	70-135	.519	15-46	.326	51-64	.797	33	89	122	4.9	46	1	32	25	13	12	206	8.2
TOTAL	133-67	2683/20.2	327-579	.565	32-105	.305	170-239	.711	199	392	591	4.4	250	3	121	84	60	56	856	6.4



Season 18, 2x (last: at Illinois, 2/24/22)

Career 18, 4x (last: at Illinois, 2/24/22)

REBOUNDS

Season 14, vs. Wisconsin (12/11/21)

Career 14, vs. Wisconsin (12/11/21)

ASSISTS

Season 4, at Minnesota (1/27/22)

Career 5, at Penn State (2/18/21)

STEALS

Season 2, 2x (last: vs. Penn State, 1/16/22)

Career 2, 8x (last: vs. Penn State, 1/16/22)

BLOCK

Season 2, vs. Indiana (2/21/22)

Career 2, 9x (last: vs. Indiana, 2/21/22)

FIFLD GOALS

Season 6, 2x (last: at Illinois, 2/24/22)

Career 7, 3x (last: vs. Purdue (3/12/21)

FG ATTEMPTS

Season 10, 2x (last: at Purdue, 1/30/22)

Career 12, at Maryland (2/8/21)

3-PT FGS

Season 4, 2x (last: at Purdue, 1/30/22)

Career 4, 3x (last: at Purdue, 1/30/22)

3-PT FG ATTS

Season 4, at Penn State (12/5/21)

Career 5, vs. Purdue (3/12/21)

FREE THROWS

Season 7, vs. Seton Hall (11/22/21)
Career 7, vs. Seton Hall (11/22/21)

FT ATTEMPTS

Season 8, 2x (last: vs. Indiana, 2/21/22)

Career 9, vs. Syracuse (11/28/18)

MINUTES

Season 31:10, at Xavier (11/18/21)

Career 35:31, at Cincinnati (11/7/18)


DOUBLE-DOUBLES (3)

 Date
 Team
 Pts / Reb

 11/6/19
 Cincinnati
 14 / 13

 11/18/19
 Stetson
 15 / 10

 12/23/20
 Rutgers
 17 / 12



E.J. **LIDDELL**

JUNIOR FORWARD • 6-7 • 240 BELLEVILLE, ILL. WEST

- · One of the team's four captains
- Karl Malone Award Finalist
- Went through the NBA Draft process this summer
- First team All-Big Ten last season -- averaged 16.2 ppg and 6.7 rpg
- Has worked hard on improving his three-point shooting this offseason



- Was great in the season-opening win over Akron (11/9), notching a fifth double-double with 25 pts and 11 rebs
- Scored a then career-high 29 points on 9-of-15 shooting and had four blocks vs. Niagara (11/12)
- Scored a game-high 17 points and blocked a career-high 8 shots at Xavier (11/18)
- Posted 28 points on 10-of-10 from the FT line in the win over Seton Hall (11/22)
- Had 28 points on 11-of-16 shooting in the win over No. 22 Wisconsin (12/11)
- Made his first six shots from the field, including five from long range, and finished with a career-high 34 points in the win over Northwestern (1/9). Was also a career-best 5-of-7 from distance against the Wildcats
- Notched a double-double with 13 points and 10 rebounds against IUPUI (1/18)
- Hit a clutch game-tying three-pointer to help erase a 20-point deficit at No. 6 Purdue (1/30). Scored 14 of his team-high 20 points in the second half, including the team's final eight points
- Was a career-best 11-of-11 from the free throw line and led the Buckeyes with 28 points in the win at Michigan (2/12)
- · Scored 21 points, grabbed seven rebounds and blocked four shots in his return to Illinois (2/24) for the first time in front of fans
- · Was great against Nebraska (3/1), scoring 27 points, grabbing 14 rebounds and blocking 6 shots for his 7th double-double

				2021-2	22 G	AME-E	BY-GA	AME S	TATIS	TIC	S									
				Total		3-Point	ters	Free th	rows		Rebou	nds								
Opponent	Date	gs	min	fg-fga	pct	3fg-fga	pct	ft-fta	pct	off	def	tot	avg	pf	а	t/o	blk	stl	pts	avg
AKRON	11/09/21	*	30	10-19	.526	1-4	.250	4-8	.500	7	4	11	11.0	5	3	1	3	1	25	25.0
NIAGARA	11/12/21	*	28	9-15	.600	3-6	.500	8-12	.667	1	4	5	8.0	3	3	5	4	1	29	27.0
BOWLING GREEN	11/15/21	*	20	6-8	.750	1-3	.333	0-0	.000	2	1	3	6.3	0	4	2	0	0	13	22.3
at Xavier	11/18/21	*	32	7-14	.500	1-3	.333	2-3	.667	3	4	7	6.5	3	1	2	8	0	17	21.0
vs #21 Seton Hall	11/22/21	*	29	8-17	.471	2-5	.400	10-10	1.000	1	5	6	6.4	2	1	1	3	0	28	22.4
vs #23 Florida	11/24/21	*	33	7-11	.636	1-1	1.000	8-12	.667	1	4	5	6.2	3	1	5	5	0	23	22.5
#1 DUKE	11/30/21	*	36	5-10	.500	1-3	.333	3-7	.429	3	11	14	7.3	2	6	4	3	0	14	21.3
at Penn St.	12/05/21	*	31	4-9	.444	0-2	.000	6-8	.750	2	3	5	7.0	4	1	4	1	3	14	20.4
TOWSON	12/08/21	*	24	3-6	.500	1-4	.250	8-8	1.000	1	6	7	7.0	3	3	6	1	0	15	19.8
#22 WISCONSIN	12/11/21	*	31	11-16	.688	1-3	.333	5-7	.714	4	5	9	7.2	1	4	2	2	1	28	20.6
at Nebraska	01/02/22	*	41	2-14	.143	1-5	.200	5-6	.833	3	5	8	7.3	4	7	3	4	0	10	19.6
at Indiana	01/06/22	*	32	3-12	.250	1-5	.200	4-4	1.000	2	7	9	7.4	1	0	3	2	1	11	18.9
NORTHWESTERN	01/09/22	*	34	12-20	.600	5-7	.714	5-5	1.000	0	4	4	7.2	3	2	2	5	0	34	20.1
at #13 Wisconsin	01/13/22	*	31	6-12	.500	2-3	.667	4-5	.800	1	5	6	7.1	5	1	2	2	0	18	19.9
PENN ST.	01/16/22	*	33	6-11	.545	1-2	.500	6-12	.500	1	7	8	7.1	0	3	2	2	0	19	19.9
IUPUI	01/18/22	*	26	4-7	.571	1-2	.500	4-5	.800	4	6	10	7.3	1	3	2	0	0	13	19.4
at Minnesota	01/27/22	*	35	9-14	.643	2-3	.667	3-3	1.000	8	7	15	7.8	4	5	3	1	1	23	19.6
at #6 Purdue	01/30/22	*	36	7-16	.438	2-7	.286	4-5	.800	1	2	3	7.5	4	4	0	2	1	20	19.7
MARYLAND	02/06/22	*	32	9-14	.643	2-4	.500	4-6	.667	3	8	11	7.7	2	5	0	1	0	24	19.9
at Rutgers	02/09/22	*	35	6-13	.462	1-2	.500	3-6	.500	4	2	6	7.6	0	4	1	1	2	16	19.7
at Michigan	02/12/22	*	36	8-17	.471	1-5	.200	11-11	1.000	0	5	5	7.5	2	1	0	3	0	28	20.1
MINNESOTA	02/15/22	*	35	6-11	.545	2-3	.667	2-2	1.000	3	7	10	7.6	3	2	3	1	0	16	19.9
IOWA	02/19/22	*	35	6-13	.462	1-2	.500	2-5	.400	3	5	8	7.6	3	1	3	6	1	15	19.7
INDIANA	02/21/22	*	43	6-15	.400	1-5	.200	3-4	.750	0	7	7	7.6	4	2	3	0	1	16	19.5
at #15 Illinois	02/24/22	*	35	7-15	.467	1-2	.500	6-7	.857	1	6	7	7.6	3	1	1	4	0	21	19.6
at Maryland	02/27/22	*	35	3-10	.300	0-5	.000	5-5	1.000	1	5	6	7.5	3	1	1	2	0	11	19.3
NEBRÁSKA	03/01/22	*	39	7-17	.412	2-6	.333	11-13	.846	5	9	14	7.7	3	1	2	6	1	27	19.6
MICHIGAN ST.	03/03/22	*	33	6-12	.500	3-6	.500	4-5	.800	1	7	8	7.8	2	3	3	1	0	19	19.5
MICHIGAN	03/06/22	*	36	4-10	.400	1-4	.250	7-9	.778	2	11	13	7.9	0	2	2	3	1	16	19.4
Totals		29	956	187-378	.495	42-112	.375	147-193	.762	68	162	230	7.9	73	75	68	76	15	563	19.4

						CAR	REER ST	ATIS	STIC	S										
		1	Total	İ	3-Point		F-Throw	s		Rebo	ounds							- 1	Scori	ng
Season	gp-gs	min/avg	fg-fga	pct	fg-fga	pct	ft-fta	pct	off	def	tot	avg	pf	fo	ast	to	blk	stl	pts	avg
2019-20	31-0	516/16.6	71-154	.461	5-26	.192	61-85	.718	35	82	117	3.8	59	0	14	29	29	13	208	6.7
2020-21	29-29	848/29.2	158-333	.474	27-80	.338	126-169	.746	51	142	193	6.7	86	2	52	47	31	19	469	16.2
2021-22	29-29	956/33.0	187-378	.495	42-112	.375	147-193	.762	68	162	230	7.9	73	2	75	68	76	15	563	19.4
TOTAL	89-58	2320/26.1	416-865	.481	74-218	.339	334-447	.747	154	386	540	6.1	218	4	141	144	136	47	1240	13.9



Season 34, vs. Northwestern (1/9/22) Career 34, vs. Northwestern (1/9/22)

REBOUNDS

Season 15, at Minnesota (1/27/22)

Career 15, at Minnesota (1/27/22)

ASSISTS

Season 7, at Nebraska (1/2/22)

Career 7, at Nebraska (1/2/22)

STEALS

Season 3, at Penn State (12/5/21)

Career 3, 3x (last: at Penn State, 12/5/21)

BLOCKS

Season 8, at Xavier (11/18/21)

Career 8, at Xavier (11/18/21)

FIELD GOALS

Season 12, vs. Northwestern (1/9/22)

Career 12, vs. Northwestern (1/9/22)

FG ATTEMPTS

Season 20, vs. Northwestern (1/9/22)
Career 20, vs. Northwestern (1/9/22)

3-PT FGS

Season 5, vs. Northwestern (1/9/22)

Career 5, vs. Northwestern (1/9/22)

3-PT FG ATTS

Season 7, 2x (last: at Purdue, 1/30/22)

Career 7, 5x (last: at Purdue, 1/30/22)

FREE THROWS

Season 11, 2x (last: vs. Nebraska, 3/1/22)

Career 11, 2x (last: vs. Nebraska, 3/1/22)

FT ATTEMPTS

Season 13, vs. Nebraska (3/1/22) Career 13, vs. Nebraska (3/1/22)

MINUTES

Season 42:48, vs. Indiana (2/21/22)

Career 22:48, vs. Indiana (2/21/22)

DOUBLE-DOUBLES (12)

Team	Pts / Reb
Illinois	17 / 11
at Notre Dame	19 / 12
Michigan	23 / 10
vs. Oral Roberts	23 / 14
Akron	25 / 11
Duke	14 / 14
IUPUI	13 / 10
at Minnesota	23 / 15
Maryland	24 / 11
Minnesota	16 / 10
Nebraska	27 / 14
Michigan	16 / 13
	Illinois at Notre Dame Michigan vs. Oral Roberts Akron Duke IUPUI at Minnesota Maryland Minnesota



HARRISON HOOKFIN

SENIOR FORWARD • 6-6 • 195 LEBANON, OHIO LEBANON

- Was put on scholarship at the start of the Spring 2022 semester
- One of the most fit players on the team
- · A workout warrior
- · A biology major in his fourth year with the program

HOOKFIN IN 2021-22

- Made his season debut in the win over Bowling Green (11/15)
- Scored his first two points of the season vs. IUPUI (1/18)



			2021	·22 G	AME-E	3Y-GA	AME S	TATIS	TIC	s									
			Tota	al	3-Pointers		Free th	rows	Rebounds			- 1							
Opponent	Date gs		fg-fga	pct	3fg-fga	pct	ft-fta	pct	off	def	tot	avg	pf	а	t/o	blk	stl	pts	avg
AKRON	11/09/21	dnp	-	-	-	-	-	-	-	-	-	-	-	-	-	-	-	-	-
NIAGARA	11/12/21	dnp	-	-	-	-	-	-	-	-	-	-	-	-	-	-	-	-	-
BOWLING GREEN	11/15/21	3	0-1	.000	0-0	.000	0-0	.000	1	0	1	1.0	0	0	0	0	0	0	0.0
at Xavier	11/18/21	dnp	-	-	-	-	-	-	-	-	-	-	-	-	-	-	-	-	-
vs #21 Seton Hall	11/22/21	dnp	-	_	-	-	-	-	-	_	-	-	-	-	-	-	-	-	-
vs #23 Florida	11/24/21	dnp	-	-	-	-	-	-	-	-	-	-	-	-	-	-	-	-	-
#1 DUKE	11/30/21	dnp	-	-	-	-	-	-	-	-	-	-	-	-	-	-	-	-	-
at Penn St.	12/05/21	dnp	-	_	-	-	-	-	-	-	-	-	-	-	-	_	-	-	-
TOWSON	12/08/21	dnp	-	-	-	-	-	-	-	-	-	-	-	-	-	-	-	-	-
#22 WISCONSIN	12/11/21	1	0-0	.000	0-0	.000	0-0	.000	0	0	0	0.5	1	0	0	0	0	0	0.0
at Nebraska	01/02/22	dnp	-	-	-	-	-	-	-	-	-	-	-	_	-	-	-	-	-
at Indiana	01/06/22	dnp	-	-	-	-	-	-	-	-	-	-	-	-	-	-	-	-	-
NORTHWESTERN	01/09/22	dnp	-	-	-	-	-	-	-	-	-	-	-	-	-	-	-	-	-
at #13 Wisconsin	01/13/22	dnp	-	-	-	-	-	-	-	-	-	-	-	-	-	-	-	-	-
PENN ST.	01/16/22	dnp	-	-	-	-	-	-	-	-	-	-	-	-	-	-	-	-	-
IUPUI	01/18/22	4	1-1	1.000	0-0	.000	0-0	.000	0	0	0	0.3	0	1	0	0	1	2	0.7
at Minnesota	01/27/22	dnp	-	-	-	-	-	-	-	-	-	-	-	-	-	-	-	-	-
at #6 Purdue	01/30/22	dnp	-	-	-	-	-	-	-	-	-	-	-	-	-	-	-	-	-
MARYLAND	02/06/22	1	0-0	.000	0-0	.000	0-0	.000	0	0	0	0.3	0	0	0	0	0	0	0.5
at Rutgers	02/09/22	dnp	-	_	-	-	-	_	_	_	_	_	_	-	_	_	_	_	_
at Michigan	02/12/22	dnp	-	-	-	-	-	-	-	-	_	_	_	-	_	_	-	_	-
MINNEŠOTA	02/15/22	2	0-0	.000	0-0	.000	0-0	.000	0	0	0	0.2	0	1	0	0	0	0	0.4
IOWA	02/19/22	dnp	-	_	_	_	-	_	_	_	_	_	_	_	_	_	_	_	_
INDIANA	02/21/22	dnp	-	-	-	-	-	-	-	-	_	_	-	-	_	-	-	_	-
at #15 Illinois	02/24/22	dnp	-	-	-	-	-	-	_	_	_	_	_	-	-	_	_	_	_
at Maryland	02/27/22	dnp	-	_	_	_	-	_	_	_	_	_	_	_	_	_	_	_	_
NEBRASKA	03/01/22	2	0-0	.000	0-0	.000	0-0	.000	0	0	0	0.2	0	0	0	0	0	0	0.3
MICHIGAN ST.	03/03/22	dnp	-	-	-	-	-	-	-	-	-	-	-	-	-	-	-	-	-
MICHIGAN	03/06/22	dnp	-	_	-	-	-	_	-	-	-	_	-	-	_	_	-	-	-
Totals	0	13	1-2	.500	0-0	.000	0-0	.000	1	0	1	0.2	1	2	0	0	1	2	0.3

						CA	REER ST	ATIS	STIC	S													
		1	Total		3-Point		F-Throw	F-Throws			ws Rebour			Rebounds									ng
Season	gp-gs	min/avg	fg-fga	pct	fg-fga	pct	ft-fta	pct	off	def	tot	avg	pf	fo	ast	to	blk	stl	pts	avg			
2018-19	1-0	1/1.0	0-0	.000	0-0	.000	0-0	.000	0	1	1	1.0	0	0	0	0	0	0	0	0.0			
2019-20	8-0	21/2.6	1-5	.200	0-1	.000	0-0	.000	3	2	5	0.6	0	0	0	5	0	- 1	2	0.3			
2020-21	4-0	12/3.0	3-6	.500	0-1	.000	0-0	.000	2	2	4	1.0	4	0	0	1	0	0	6	1.5			
2021-22	6-0	13/2.2	1-2	.500	0-0	.000	0-0	.000	1	0	1	0.2	1	0	2	0	0	1	2	0.3			
TOTAL	19-0	47/2.5	5-13	.385	0-2	.000	0-0	.000	6	5	11	0.6	5	0	2	6	0	2	10	0.5			

POINTS

Season 2, vs. IUPUI (1/18/22)

Career 4, vs. Illinois St. (11/25/20)

REBOUNDS

Season 1, vs. BGSU (11/15/21) Career 3, vs. Nebraska (12/30/20)

ASSISTS

Season 1, 2x (last: vs. Minnesota, 2/15/22)

Career 1, 2x (last: vs. Minnesota, 2/15/22)

STEALS

Season 1, vs. IUPUI (1/18/22)

Career 1, 2x (last: vs. IUPUI, 1/18/22)

BLOCKS

Season Career --

FIELD GOALS
Season 1, vs. IUPUI (1/18/22)
Career 2, vs. Illinois St. (11/25/20)

FG ATTEMPTS

Season 1, 2x (last: vs. IUPUI, 1/18/22)

Career 3, 2x (last: vs. Illinois St., 11/25/20)

3-PT FGS

Season Career --

3-PT FG ATTS

Season

Career 1, 2x (last: vs. Nebraska, 12/30/20)

FREE THROWS

Season Career --

Career --

FT ATTEMPTS Season

Career --

MINUTES

Season 3:10, vs. BGSU (11/15/21)
Career 6:19, vs. Stetson (11/18/19)



JOEY BRUNK

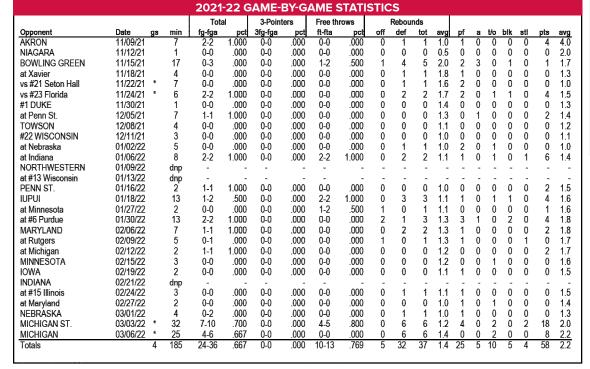
GRADUATE
CENTER • 6-11 • 255
INDIANAPOLIS, IND.
SOUTHPORT/BUTLER/INDIANA

• Four-year collegiate player -- played at Butler for Holtmann as a freshman before transferring to Indiana

- · Will provide a big presence inside, especially on the defensive end
- Played in all 32 games, making 31 starts, at Indiana as a redshirt-junior in 2019-20
- Didn't play in the 2020-21 season after undergoing back surgery in Dec. of 2020

BRUNK IN 2021-22

- Made his first start as a Buckeye in the win over Seton Hall (11/22)
- Scored a season-high six points in his first game back at Assembly Hall vs. the Hoosiers (1/6)
- Went 2-of-2 from the floor for four points and tied a career-high with a pair of blocks at No. 6 Purdue (1/30)
- Stepped up in a big spot vs. Michigan State (3/3), playing a career-high 32:50 and finished with season-highs of 18 points, 6 rebounds and two steals



						CAI	REER ST	ATIS	STIC	:s										
			Total		3-Point	F-Throws			Rebounds										Scori	ng
Season	gp-gs	min/avg	fg-fga	pct	fg-fga	pct	ft-fta	pct	off	def	tot	avg	pf	fo	ast	to	blk	sti	pts	avg
2016-17°	7-0	49/7.0	7-13	.538	0-2	.000	8-12	.667	0	7	7	1.0	8	0	1	3	1	1	22	3.1
2017-18*	20-0	109/5.5	11-21	.524	0-0	.000	3-6	.500	13	22	35	1.8	10	0	3	7	2	0	25	1.3
2018-19*	33-13	613/18.6	95-154	.617	1-3	.333	59-91	.648	47	71	118	3.6	49	0	32	32	6	5	250	7.6
2019-20*	32-31	623/19.5	97-186	.522	0-0	.000	25-56	.446	52	112	164	5.1	66	0	20	33	11	6	219	6.8
2021-22	26-4	185/7.1	24-36	.667	0-0	.000	10-13	.769	5	32	37	1.4	25	0	5	10	5	4	58	2.2
TOTAL	26-4	185/7.1	24-36	.667	0-0	.000	10-13	.769	5	32	37	1.4	25	0	5	10	5	4	58	2.2
All*	118-48	1579/13.4	234-410	.571	1-5	.200	105-178	.590	117	244	361	3.1	158	0	61	85	25	16	574	4.9



Season 18, vs. Michigan St. (3/3/22) Career 20, at Seton Hall (1/9/19)

REBOUNDS

Season 6, 2x (last: vs. Michigan, 3/6/22) Career 14, vs. Notre Dame (12/21/19)

ASSISTS

Season 3, vs. BGSU (11/15/21)

Career 4, 2x (last: vs. La. Tech, 11/25/19)

STEALS

Season 2, vs. Michigan St. (3/3/22)

Career 2, 3x (last: vs. Michigan St.,3/3/22)

BLOCK

Season 2, at Purdue (1/30/22)

Career 2, 3x (last: at Purdue, 1/30/22)

FIELD GOALS

Season 7, vs. Michigan St. (3/3/22)

Career 7, 5x (last: vs. Michigan St., 3/3/22)

FG ATTEMPTS

Season 10, vs. Michigan St. (3/3/22)

Career 12, vs.. Michigan State (1/23/20)

3-PT FG

Season

Career 1, at Seton Hall (1/9/19)

3-PT FG ATTS

Season

Career 2, vs. Northern Colorado (11/12/16)

FREE THROWS

Season 4, vs. Michigan St. (3/3/22)

Career 7, 3x (last: at Seton Hall, 1/9/19)

FT ATTEMPTS

Season 5, vs. Michigan St. (3/3/22)

Career 10, vs. Ole Miss (11/16/18)

INUTES

Season 32:50, vs. Michigan St. (3/3/22)

Career 33:50, vs. Michigan St. (3/3/22)

DOUBLE-DOUBLES (2)

 Date
 Team
 Pts / Reb

 1/9/19
 at Seton Hall
 20 / 12

 1/15/20
 at Rutgers
 10 / 10



JAMARI WHEELER

GRADUATE
GUARD • 6-1 • 170
LIVE OAK, FLA.
THE ROCK SCHOOL/PENN STATE

- Transfer from Penn State -- graduated with a degree in rehabilitation & human services
- Is a hounding defensive presence with great anticipation
- Two-time Big Ten All-Defensive Team (2020, 2021)
- Led the Big Ten in steals per game in each of the last two seasons
- · Has not missed a game in his career

WHEELER IN 2021-22

- Made a pair of threes and had six assists with zero turnovers in the win over Niagara (11/12)
- Was 3-of-4 shooting and scored six points vs. Florida (11/24)
- Enjoyed his return to Penn State (12/5), setting season-highs in points (9), assists (8), rebounds (5), steals (3) and minutes (37)
- Scored a season-high 16 points on a career-best 4-of-5 from long range in the overtime win at Nebraska (1/2)
- Had a great all-around game vs. Northwestern (1/9), scoring eight points, grabbing a game-high eight rebounds, notching a season-high five steals and dishing-out six assists
- Scored 13 points on 5-of-8 shooting in the win over Minnesota (2/15)
- Was 3-of-3 from long range and finished with 11 points at Maryland (2/27)

				2021-2	22 G	AME-I	BY-G <i>I</i>	AME S	TATIS	STIC	S									
				Total		3-Poin	ters	Free th	rows		Rebou	nds								
Opponent		gs	min	fg-fga	pct	3fg-fga	pct	ft-fta	pct	off	def	tot	avg	pf	а	t/o	blk	stl	pts	avg
AKRON	11/09/21	*	29	0-3	.000	0-0	.000	2-2	1.000	0	2	2	2.0	1	1	0	0	1	2	2.0
NIAGARA	11/12/21	*	33	2-3	.667	2-3	.667	3-4	.750	0	2	2	2.0	1	6	0	0	2	9	5.5
BOWLING GREEN	11/15/21	*	18	2-6	.333	2-5	.400	0-0	.000	1	4	5	3.0	1	5	1	0	0	6	5.7
at Xavier	11/18/21	*	36	2-5	.400	2-3	.667	0-0	.000	1	4	5	3.5	3	6	2	0	2	6	5.8
vs #21 Seton Hall	11/22/21	*	24	0-0	.000	0-0	.000	0-0	.000	0	2	2	3.2	4	3	1	0	1	0	4.6
vs #23 Florida	11/24/21	*	24	3-4	.750	1-2	.500	0-0	.000	1	0	1	2.8	2	2	0	0	2	7	5.0
#1 DUKE	11/30/21	*	29	3-4	.750	1-2	.500	0-0	.000	0	3	3	2.9	3	2	5	0	1	7	5.3
at Penn St.	12/05/21	*	37	4-10	.400	1-6	.167	0-0	.000	1	4	5	3.1	1	8	1	0	3	9	5.8
TOWSON	12/08/21	*	34	3-5	.600	0-2	.000	2-2	1.000	1	1	2	3.0	5	5	2	0	2	8	6.0
#22 WISCONSIN	12/11/21	*	30	4-9	.444	1-4	.250	0-0	.000	0	5	5	3.2	1	5	2	0	1	9	6.3
at Nebraska	01/02/22	*	32	6-8	.750	4-5	.800	0-0	.000	3	4	7	3.5	2	1	5	0	1	16	7.2
at Indiana	01/06/22	*	34	1-5	.200	1-5	.200	0-0	.000	0	2	2	3.4	2	6	3	0	1	3	6.8
NORTHWESTERN	01/09/22	*	34	2-4	.500	0-2	.000	4-4	1.000	1	7	8	3.8	3	6	3	0	5	8	6.9
at #13 Wisconsin	01/13/22	*	29	5-12	.417	0-5	.000	1-1	1.000	1	0	1	3.6	3	3	2	0	2	11	7.2
PENN ST.	01/16/22	*	34	2-3	.667	0-1	.000	5-6	.833	1	3	4	3.6	3	1	2	1	2	9	7.3
IUPUI	01/18/22	*	20	1-2	.500	1-2	.500	0-0	.000	0	0	0	3.4	1	0	1	0	2	3	7.1
at Minnesota	01/27/22		dnp	-	-	-	-	-	-	-	-	-	-	-	-	-	-	-	-	- 1
at #6 Purdue	01/30/22	*	24	1-3	.333	0-1	.000	0-0	.000	0	3	3	3.4	1	2	2	0	2	2	6.8
MARYLAND	02/06/22	*	32	3-5	.600	2-4	.500	0-0	.000	0	2	2	3.3	4	4	2	0	0	8	6.8
at Rutgers	02/09/22	*	25	2-3	.667	2-2	1.000	2-2	1.000	0	2	2	3.2	3	3	0	0	0	8	6.9
at Michigan	02/12/22	*	27	2-4	.500	1-2	.500	2-2	1.000	0	1	1	3.1	3	1	2	0	1	7	6.9
MINNESOTA	02/15/22	*	23	5-8	.625	3-6	.500	0-0	.000	0	3	3	3.1	4	3	3	0	1	13	7.2
IOWA	02/19/22	*	28	1-6	.167	0-2	.000	1-2	.500	0	2	2	3.0	4	3	0	0	3	3	7.0
INDIANA	02/21/22	*	29	2-6	.333	1-5	.200	3-4	.750	0	3	3	3.0	3	1	1	0	0	8	7.0
at #15 Illinois	02/24/22	*	29	0-4	.000	0-0	.000	2-2	1.000	0	3	3	3.0	1	3	4	0	0	2	6.8
at Maryland	02/27/22	*	25	4-5	.800	3-3	1.000	0-0	.000	3	3	6	3.2	1	1	1	0	0	11	7.0
NEBRASKA	03/01/22	*	31	3-5	.600	0-2	.000	0-0	.000	1	3	4	3.2	2	0	2	0	0	6	7.0
MICHIGAN ST.	03/03/22	*	34	5-11	.455	4-8	.500	2-2	1.000	0	2	2	3.1	4	1	1	0	1	16	7.3
MICHIGAN	03/06/22	*	35	3-6	.500	3-4	.750	0-0	.000	0	2	2	3.1	1	3	1	0	0	9	7.4
Totals	1	28	819	71-149	.477	35-86	.407	29-33	.879	15	72	87	3.1	67	85	49	1	36	206	7.4

CAREER STATISTICS																					
		Total		3-Point		3-Point		F-Throw	F-Throws		Rebounds									Scorii	ng
gp-gs	min/avg	fg-fga	pct	fg-fga	pct	ft-fta	pct	off	def	tot	avg	pf	fo	ast	to	blk	stl	pts	avg		
39-3	562/14.4	31-89	.348	4-28	.143	12-27	.444	30	42	72	1.8	68	2	56	36	3	52	78	2.0		
32-24	747/23.3	45-109	.413	6-33	.182	18-35	.514	39	68	107	3.3	91	3	89	43	2	47	114	3.6		
31-31	806/26.0	45-96	.469	14-36	.389	14-24	.583	25	66	91	2.9	80	1	99	54	5	48	118	3.8		
25-25	779/31.2	59-148	.399	30-84	.357	22-35	.629	20	86	106	4.2	58	2	88	44	0	44	170	6.8		
28-28	819/29.3	71-149	.477	35-86	.407	29-33	.879	15	72	87	3.1	67	1	85	49	1	36	206	7.4		
28-28	819/29.3	71-149	.477	35-86	.407	29-33	.879	15	72	87	3.1	67	1	85	49	1	36	206	7.4		
155-111	3713/24.0	251-591	.425	89-267	.333	95-154	.617	129	334	463	3.0	364	9	417	226	11	227	686	4.4		
	39-3 32-24 31-31 25-25 28-28 28-28	39-3 562/14.4 32-24 747/23.3 31-31 806/26.0 25-25 779/31.2 28-28 819/29.3 28-28 819/29.3	gp-gs min/avg fg-fga 39-3 562/14.4 31-89 32-24 747/23.3 45-109 31-31 806/26.0 45-96 25-25 779/31.2 59-148 28-28 819/29.3 71-149 28-28 819/29.3 71-149	gp-gs min/avg fg-fga pct 39-3 562/14.4 31-89 .348 32-24 747/23.3 45-109 .413 31-31 806/26.0 45-96 .469 25-25 779/31.2 59-148 .399 28-28 819/29.3 71-149 .477 28-28 819/29.3 71-149 .477	gp-gs min/avg fg-fga pct fg-fga 39-3 562/14.4 31-89 .348 4-28 32-24 747/23.3 45-109 .413 6-33 31-31 806/26.0 45-96 .469 14-36 25-25 779/31.2 59-148 .399 30-84 28-28 819/29.3 71-149 .477 35-86 28-28 819/29.3 71-149 .477 35-86	gp-gs min/avg fg-fga pct fg-fga pct 39-3 562/14.4 31-89 .348 4-28 .143 32-24 747/23.3 45-109 .413 6-33 .182 31-31 806/26.0 45-96 .469 14-36 .389 25-25 779/31.2 59-148 .399 30-84 .357 28-28 819/29.3 71-149 .477 35-86 .407 28-28 819/29.3 71-149 .477 35-86 .407	gp-gs min/avg fg-fga pct fg-fga pct ff-ftrow 39-3 562/14.4 31-89 .348 4-28 .143 12-27 32-24 747/23.3 45-109 .413 6-33 .182 18-35 31-31 806/26.0 45-96 .469 14-36 .389 14-24 25-25 779/31.2 59-148 .399 30-84 .357 22-35 28-28 819/29.3 71-149 .477 35-86 .407 29-33 28-28 819/29.3 71-149 .477 35-86 .407 29-33	gp-gs min/avg fg-fga pct fg-fga pct ff-fla pct pct ff-fla <td>gp-gs min/avg fg-fga pct pct fg-fga pct off 39-3 562/14.4 31-89 .484 4-28 .143 12-27 .444 30 31-31 806/26.0 45-109 .413 6-33 .182 118-25 .514 39 31-31 806/26.0 45-96 .469 14-36 .389 14-24 .583 25 25-25 779/31.2 59-148 .399 30-84 .357 22-35 .629 20 28-28 819/29.3 71-149 .477 35-86 .407 29-33 .879 15 28-28 819/29.3 71-149 .477 35-86 .407 29-33 .879<</td> <td>gp-gs min/avg fg-fga pct fg-fga pct fg-fga pct fg-fga pct ff-fla pct off def 39-3 562/14.4 31-89 .348 4-28 .143 12-27 .444 30 42 32-24 747/23.3 45-109 .413 6-33 .182 18-35 .514 39 68 31-31 806/26.0 .45-96 .469 14-36 .389 14-24 .583 25 .66 25-25 .779/31.2 59-148 .399 30-84 .357 22-35 .629 20 .86 28-28 819/29.3 .71-149 .477 .35-86 .407 .29-33 .879 .15 .72 28-28 819/29.3 .71-149 .477 .35-86 .407 .29-33 .879 .15 .72</td> <td>gp-gs min/avg Total fg-fga Jpct pct fg-fga pct fg-fga pct fg-fga pct ft-fta pct off def tot def tot 39-3 562/14.4 31-89 .348 4-28 .143 12-27 .444 30 42 72 32-24 747/23.3 45-109 .413 6-33 .182 18-35 .514 39 68 107 31-31 806/26.0 45-96 .469 14-36 .389 14-24 .583 25 66 91 25-25 779/31.2 59-148 .399 30-84 .357 22-35 .629 20 86 106 28-28 819/29.3 71-149 .477 35-86 .407 29-33 .879 15 72 87 28-28 819/29.3 71-149 .477 35-86 .407 29-33 .879 15 72 87</td> <td>gp-gs min/avg fg-fga pct fg-fga pct fg-fga pct ft-ftra pct off def tot avg 39-3 562/14.4 31-89 .348 4-28 .143 12-27 .444 30 42 72 1.8 32-24 747/23.3 45-109 .413 6-33 .182 18-35 .514 39 68 107 3.3 31-31 806/26.0 45-96 .469 14-36 .389 14-24 .583 25 66 91 2.9 25-25 779/31.2 59-148 .399 30-84 .357 22-35 .629 20 86 106 4.2 28-28 819/29.3 71-149 .477 35-86 .407 29-33 .879 15 72 87 3.1 28-28 819/29.3 71-149 .477 35-86 .407 29-33 .879 15 72 87 3.1 <td>gp-gs min/avg fg-fga pct fg-fga pct fg-fga pct ff-fhrows ned medium medium pct fg-fga pct ff-flata pct off def tot avg pf 39-3 562/14.4 31-89 .348 4-28 .143 12-27 .444 30 42 72 1.8 68 32-24 747/23.3 45-109 .413 6-33 .182 18-35 .514 39 68 107 3.3 91 31-31 806/26.0 .45-96 .469 14-36 .389 14-24 .583 25 66 91 2.9 80 25-25 779/31.2 59-148 .399 30-84 .357 22-35 .629 20 86 106 4.2 58 28-28 819/29.3 71-149 .477 35-86 .407 29-33 .879 15 72 87 3.1 67 <</td><td>gp-gs min/avg fg-fga pct off def tot avg pf fo 39-3 562/14.4 31-89 .348 4-28 .143 12-27 .444 30 42 72 1.8 68 2 32-24 747/23.3 45-109 .413 6-33 .182 18-35 .514 39 68 107 3.3 91 3 31-31 806/26.0 45-96 .469 14-36 .389 14-24 .583 25 66 91 2.9 80 1 25-25 779/31.2 59-148 .399 30-84 .357 22-35 .629 20 86 106 4.2 58</td><td>gp-gs min/avg Total fg-fga pct pct pct pct F-Throws fg-fga F-Throws pct pct pct pct Reb∪nds pct pct pct pct pct pct pct pct pct pct</td><td>gp-gs min/avg fg-fga pct off def tot avg pf fo ast to 39-3 562/14.4 31-89 .348 4-28 .143 12-27 .444 30 42 72 1.8 68 2 56 36 31-31 806/26.0 45-109 .413 6-33 .182 18-35 .514 39 68 107 3.3 91 3 89 43 25-25 779/31.2 59-148 .399 30-84 .357 22-35 .629 20 86 106 4.2 58 2 88 44 28-28 819/29.3 71-149 .477 35-86 <</td><td>gp-gs min/avg fg-fga pct fg-fga pct</td><td>gp-gs min/avg fg-fga pct fg-fga pct fg-fga pct ff-fhrows negrous Rebourds gp fg fo ast to blk stl 39-3 562/14.4 31-89 .348 4-28 .143 12-27 .444 30 42 72 1.8 68 2 56 36 3 52 32-24 747/23.3 45-109 .413 6-33 .182 18-35 5.14 39 68 107 3.3 91 3 89 43 2 47 31-31 806/26.0 45-96 .469 14-36 .389 14-24 .583 25 66 91 2.9 80 1 99 54 5 48 25-25 779/31.2 59-148 .399 30-84 .357 22-35 .629 20 86 106 4.2 58 2 88 44 0 44 28-28<!--</td--><td>gp-gs min/avg fg-fga pct fg-fga pct fg-fga pct ff-Throws Rebounds Rebounds rest to blk stl pts 39-3 562/14.4 31-89 .348 4-28 .143 12-27 .444 30 42 72 1.8 68 2 56 36 3 52 78 32-24 747/23.3 45-109 .413 6-33 .182 18-35 .514 39 68 107 3.3 91 3 89 43 2 47 114 31-31 806/26.0 45-96 .469 14-36 .389 14-24 .583 25 66 91 2.9 80 1 99 54 5 48 118 25-25 779/31.2 59-148 .399 30-84 .357 22-35 .629 20 86 106 .42 58 2 88 44 0 44<!--</td--></td></td></td>	gp-gs min/avg fg-fga pct pct fg-fga pct off 39-3 562/14.4 31-89 .484 4-28 .143 12-27 .444 30 31-31 806/26.0 45-109 .413 6-33 .182 118-25 .514 39 31-31 806/26.0 45-96 .469 14-36 .389 14-24 .583 25 25-25 779/31.2 59-148 .399 30-84 .357 22-35 .629 20 28-28 819/29.3 71-149 .477 35-86 .407 29-33 .879 15 28-28 819/29.3 71-149 .477 35-86 .407 29-33 .879<	gp-gs min/avg fg-fga pct fg-fga pct fg-fga pct fg-fga pct ff-fla pct off def 39-3 562/14.4 31-89 .348 4-28 .143 12-27 .444 30 42 32-24 747/23.3 45-109 .413 6-33 .182 18-35 .514 39 68 31-31 806/26.0 .45-96 .469 14-36 .389 14-24 .583 25 .66 25-25 .779/31.2 59-148 .399 30-84 .357 22-35 .629 20 .86 28-28 819/29.3 .71-149 .477 .35-86 .407 .29-33 .879 .15 .72 28-28 819/29.3 .71-149 .477 .35-86 .407 .29-33 .879 .15 .72	gp-gs min/avg Total fg-fga Jpct pct fg-fga pct fg-fga pct fg-fga pct ft-fta pct off def tot def tot 39-3 562/14.4 31-89 .348 4-28 .143 12-27 .444 30 42 72 32-24 747/23.3 45-109 .413 6-33 .182 18-35 .514 39 68 107 31-31 806/26.0 45-96 .469 14-36 .389 14-24 .583 25 66 91 25-25 779/31.2 59-148 .399 30-84 .357 22-35 .629 20 86 106 28-28 819/29.3 71-149 .477 35-86 .407 29-33 .879 15 72 87 28-28 819/29.3 71-149 .477 35-86 .407 29-33 .879 15 72 87	gp-gs min/avg fg-fga pct fg-fga pct fg-fga pct ft-ftra pct off def tot avg 39-3 562/14.4 31-89 .348 4-28 .143 12-27 .444 30 42 72 1.8 32-24 747/23.3 45-109 .413 6-33 .182 18-35 .514 39 68 107 3.3 31-31 806/26.0 45-96 .469 14-36 .389 14-24 .583 25 66 91 2.9 25-25 779/31.2 59-148 .399 30-84 .357 22-35 .629 20 86 106 4.2 28-28 819/29.3 71-149 .477 35-86 .407 29-33 .879 15 72 87 3.1 28-28 819/29.3 71-149 .477 35-86 .407 29-33 .879 15 72 87 3.1 <td>gp-gs min/avg fg-fga pct fg-fga pct fg-fga pct ff-fhrows ned medium medium pct fg-fga pct ff-flata pct off def tot avg pf 39-3 562/14.4 31-89 .348 4-28 .143 12-27 .444 30 42 72 1.8 68 32-24 747/23.3 45-109 .413 6-33 .182 18-35 .514 39 68 107 3.3 91 31-31 806/26.0 .45-96 .469 14-36 .389 14-24 .583 25 66 91 2.9 80 25-25 779/31.2 59-148 .399 30-84 .357 22-35 .629 20 86 106 4.2 58 28-28 819/29.3 71-149 .477 35-86 .407 29-33 .879 15 72 87 3.1 67 <</td> <td>gp-gs min/avg fg-fga pct off def tot avg pf fo 39-3 562/14.4 31-89 .348 4-28 .143 12-27 .444 30 42 72 1.8 68 2 32-24 747/23.3 45-109 .413 6-33 .182 18-35 .514 39 68 107 3.3 91 3 31-31 806/26.0 45-96 .469 14-36 .389 14-24 .583 25 66 91 2.9 80 1 25-25 779/31.2 59-148 .399 30-84 .357 22-35 .629 20 86 106 4.2 58</td> <td>gp-gs min/avg Total fg-fga pct pct pct pct F-Throws fg-fga F-Throws pct pct pct pct Reb∪nds pct pct pct pct pct pct pct pct pct pct</td> <td>gp-gs min/avg fg-fga pct off def tot avg pf fo ast to 39-3 562/14.4 31-89 .348 4-28 .143 12-27 .444 30 42 72 1.8 68 2 56 36 31-31 806/26.0 45-109 .413 6-33 .182 18-35 .514 39 68 107 3.3 91 3 89 43 25-25 779/31.2 59-148 .399 30-84 .357 22-35 .629 20 86 106 4.2 58 2 88 44 28-28 819/29.3 71-149 .477 35-86 <</td> <td>gp-gs min/avg fg-fga pct fg-fga pct</td> <td>gp-gs min/avg fg-fga pct fg-fga pct fg-fga pct ff-fhrows negrous Rebourds gp fg fo ast to blk stl 39-3 562/14.4 31-89 .348 4-28 .143 12-27 .444 30 42 72 1.8 68 2 56 36 3 52 32-24 747/23.3 45-109 .413 6-33 .182 18-35 5.14 39 68 107 3.3 91 3 89 43 2 47 31-31 806/26.0 45-96 .469 14-36 .389 14-24 .583 25 66 91 2.9 80 1 99 54 5 48 25-25 779/31.2 59-148 .399 30-84 .357 22-35 .629 20 86 106 4.2 58 2 88 44 0 44 28-28<!--</td--><td>gp-gs min/avg fg-fga pct fg-fga pct fg-fga pct ff-Throws Rebounds Rebounds rest to blk stl pts 39-3 562/14.4 31-89 .348 4-28 .143 12-27 .444 30 42 72 1.8 68 2 56 36 3 52 78 32-24 747/23.3 45-109 .413 6-33 .182 18-35 .514 39 68 107 3.3 91 3 89 43 2 47 114 31-31 806/26.0 45-96 .469 14-36 .389 14-24 .583 25 66 91 2.9 80 1 99 54 5 48 118 25-25 779/31.2 59-148 .399 30-84 .357 22-35 .629 20 86 106 .42 58 2 88 44 0 44<!--</td--></td></td>	gp-gs min/avg fg-fga pct fg-fga pct fg-fga pct ff-fhrows ned medium medium pct fg-fga pct ff-flata pct off def tot avg pf 39-3 562/14.4 31-89 .348 4-28 .143 12-27 .444 30 42 72 1.8 68 32-24 747/23.3 45-109 .413 6-33 .182 18-35 .514 39 68 107 3.3 91 31-31 806/26.0 .45-96 .469 14-36 .389 14-24 .583 25 66 91 2.9 80 25-25 779/31.2 59-148 .399 30-84 .357 22-35 .629 20 86 106 4.2 58 28-28 819/29.3 71-149 .477 35-86 .407 29-33 .879 15 72 87 3.1 67 <	gp-gs min/avg fg-fga pct off def tot avg pf fo 39-3 562/14.4 31-89 .348 4-28 .143 12-27 .444 30 42 72 1.8 68 2 32-24 747/23.3 45-109 .413 6-33 .182 18-35 .514 39 68 107 3.3 91 3 31-31 806/26.0 45-96 .469 14-36 .389 14-24 .583 25 66 91 2.9 80 1 25-25 779/31.2 59-148 .399 30-84 .357 22-35 .629 20 86 106 4.2 58	gp-gs min/avg Total fg-fga pct pct pct pct F-Throws fg-fga F-Throws pct pct pct pct Reb∪nds pct pct pct pct pct pct pct pct pct pct	gp-gs min/avg fg-fga pct off def tot avg pf fo ast to 39-3 562/14.4 31-89 .348 4-28 .143 12-27 .444 30 42 72 1.8 68 2 56 36 31-31 806/26.0 45-109 .413 6-33 .182 18-35 .514 39 68 107 3.3 91 3 89 43 25-25 779/31.2 59-148 .399 30-84 .357 22-35 .629 20 86 106 4.2 58 2 88 44 28-28 819/29.3 71-149 .477 35-86 <	gp-gs min/avg fg-fga pct fg-fga pct	gp-gs min/avg fg-fga pct fg-fga pct fg-fga pct ff-fhrows negrous Rebourds gp fg fo ast to blk stl 39-3 562/14.4 31-89 .348 4-28 .143 12-27 .444 30 42 72 1.8 68 2 56 36 3 52 32-24 747/23.3 45-109 .413 6-33 .182 18-35 5.14 39 68 107 3.3 91 3 89 43 2 47 31-31 806/26.0 45-96 .469 14-36 .389 14-24 .583 25 66 91 2.9 80 1 99 54 5 48 25-25 779/31.2 59-148 .399 30-84 .357 22-35 .629 20 86 106 4.2 58 2 88 44 0 44 28-28 </td <td>gp-gs min/avg fg-fga pct fg-fga pct fg-fga pct ff-Throws Rebounds Rebounds rest to blk stl pts 39-3 562/14.4 31-89 .348 4-28 .143 12-27 .444 30 42 72 1.8 68 2 56 36 3 52 78 32-24 747/23.3 45-109 .413 6-33 .182 18-35 .514 39 68 107 3.3 91 3 89 43 2 47 114 31-31 806/26.0 45-96 .469 14-36 .389 14-24 .583 25 66 91 2.9 80 1 99 54 5 48 118 25-25 779/31.2 59-148 .399 30-84 .357 22-35 .629 20 86 106 .42 58 2 88 44 0 44<!--</td--></td>	gp-gs min/avg fg-fga pct fg-fga pct fg-fga pct ff-Throws Rebounds Rebounds rest to blk stl pts 39-3 562/14.4 31-89 .348 4-28 .143 12-27 .444 30 42 72 1.8 68 2 56 36 3 52 78 32-24 747/23.3 45-109 .413 6-33 .182 18-35 .514 39 68 107 3.3 91 3 89 43 2 47 114 31-31 806/26.0 45-96 .469 14-36 .389 14-24 .583 25 66 91 2.9 80 1 99 54 5 48 118 25-25 779/31.2 59-148 .399 30-84 .357 22-35 .629 20 86 106 .42 58 2 88 44 0 44 </td		



Season 16, 2x (last: vs. Michigan St., 3/3/22)

Career 19, vs. Nebraska (3/10/21)

REBOUNDS

Season 8, vs. Northwestern (1/9/22)

Career 9, vs. Nebraska (2/14/21)

ASSISTS

Season 8, at Penn State (12/5/21)

Career 9, vs. Illinois (3/10/19)

STEALS

Season 5, vs. Northwestern (1/9/22)
Career 6, at George Mason (12/17/17)

BLOCKS

Season 1, vs. Penn State (1/16/22)

Career 2, at Indiana (1/9/18)

FIELD GOALS

Season 6, at Nebraska (1/2/22)
Career 6, 5x (last: at Nebraska, 1/2/22)

FG ATTEMPTS

Season 12, at Wisconsin (1/3/22)

Career 13, 2x (last: vs. Nebraska, 3/10/21)

3-PT FGS

Season 4, 2x (last: vs. Michigan St., 3/3/22)

Career 4, 3x (last: vs. Michigan St., 3/3/22)

3-PT FG ATTS

Season 8, vs. Michigan St. (3/3/22)

Career 9, vs. VMI (11/28/20)

FREE THROWS

Season 5, vs. Penn State (1/16/22)

Career 5, vs. Penn State (1/16/22)

FT ATTEMPTS

Season 6, vs. Penn State (1/16/22)

Career 6, 4x (last: vs. Penn State, 1/16/22)

MINUTES

Season 37:03, at Penn State (12/5/21)
Career 42:58, vs. Minnesota (3/14/19)