



GAME 27 | PENN STATE VS. OHIO STATE | FEBRUARY 24, 2022 | SCHOTTENSTEIN CENTER

2021-22 SCHEDULE

Date Opponent Time/Result

NOVEMBER				
9	LIU (B1G+)	W, 85-66		
11	RIDER (B1G+)	W, 83-69		
16	DELAWARE STATE (B1G+)	W, 120-51		
21	at Clemson (ACCN)	L, 64-67		
26	vs. St. John's^ (FloHoops)	W, 80-75		
27	vs. #13 Iowa State^ (FloHoops)	L, 59-93		
28	vs. Kent State^ (Flo Hoops)	L. 74-81		

DECEMBER

2	at Boston College (B1G/ACC Challenge) (A	CCN) L, 69-86
6	at #6 Indiana* (Big Ten Network)	L, 40-70
9	RUTGERS* (B1G+)	W, 52-48
12	YOUNGSTOWN STATE (B1G+)	W, 78-58
18	at Duquesne (ESPN+)	W, 68-60
22	TOWSON (B1G+)	Canceled

JANUARY

6	at #10 Maryland* (Big Ten Network)	L, 78-106
13	#11 MICHIGAN* (Big Ten Network)	L, 57-74
16	ILLINOIS* (B1G+)	W, 90-72
20	at Northwestern*	W, 63-59
23	at Wisconsin*	L, 57-69
25	#23 IOWA* (Big Ten Network)	L, 79-107
27	MICHIGAN STATE* (B1G+)	L, 58-79
30	#17 MARYLAND* (B1G+)	L, 71-82

FEBRUARY

3	at #RV Nebraska* (Big Ten Network)	L, 61-76
6	NORTHWESTERN* (B1G+)	L, 72-78
9	at Purdue* (B1G+)	L, 77-81
13	at Rutgers* (B1G+)	L, 62-71
17	#RV NEBRASKA* (B1G+)	W, 83-76
21	at Michigan State* (Big Ten Network)	W, 79-71
24	at #17 Ohio State* (B1G+)	6 p.m.
27	MINNESOTA* (B1G+)	2 p.m.

MARCH

2-6	Big Ten Tournament (Indianapolis)	TBD
18, 20	NCAA First Round	TBD
19, 21	NCAA Second Round	TBD
25, 26	NCAA Sweet 16	TBD
27, 28	NCAA Elite Eight	TBD
4/1, 3	NCAA Final Four	TBD

* Big Ten Opponent HOME GAMES IN CAPS All times Eastern Standard Time All games and tip times subject to change ^ Gulf Coast Showcase (Estero, Fla.)

PENN STATE LADY LIONS

(11-15, 5-11 BIG TEN)



NO. 17 OHIO STATE BUCKEYES

(20-5, 12-4 BIG TEN)



VIDEO | B1G+

RADIO | Penn State Sports Network - 93.3 FM & 1390 AM - Justin Antweil & Joe Putnam ONLINE | Links to live video, live audio and live stats available at GoPSUSports.com

OPENING TIP

- Penn State continues the final week of the regular season with a matchup at Ohio State.
- The Lady Lions hold a 37-32 lead in the all-time series.
- Penn State earned a 69-67 win over No. 15 Ohio State last season.
- The blue and white has won back-to-back games, including a 79-71 victory at Michigan State.
- Makenna Marisa scored 14 points in the fourth quarter to help the Lady Lions close out the win.
- Marisa tallied 32 points, including 14-of-15 at the free throw line, for her fifth 30-point game this
- With five 30-point games, Marisa has the third-most in a season at Penn State, behind only Kelly Mazzante (12 in 2001-02; 9 in 2002-03) and the fifth-most in a career at PSU.
- Marisa has 592 total points this season, already good for 13th in a season at PSU. She's on pace to become the 10th PSU player to reach 600 points in a season.
- Anna Camden contributed 10 points, seven rebounds and a career-best seven blocks at MSU.
- Camden became the first Lady Lion with seven blocks in a game since Talia East vs. Purdue in 2014.
- Niya Beverley had 12 points, including a key layup in the last minute to help seal the victory.
- Leilani Kapinus ranks second in the Big Ten in steals (54) and blocks (30).

LAST GAME STARTERS

THOI G	7-11//	OIM		
#4 Niya Beverley	PPG	RPG	APG	MPG
Sr./Sr. G 5-7	6.1	2.0	1.5	22.2
#5 Leilani Kapinus	PPG	RPG	APG	MPG
So./Fr. G 5-10	9.6	5.3	1.6	25.9
#11 Anna Camden	PPG	RPG	APG	MPG
Jr./Jr. F 6-3	6.4	5.2	1.0	23.4
#20 Makenna Marisa	PPG	RPG	APG	MPG
Jr./Jr. G 5-11	22.8	4.0	4.3	35.8
#25 Kelly Jekot	PPG	RPG	APG	MPG
Gr./Sr. G 6-0	4.0	2.2	1.3	18.4

STRATEGIC COMMUNICATIONS

WBB Primary Contact Office Phone Cell Phone	814-865-1757 814-777-7604
WBB Secondary Contact	

PENN STATE RESERVES

No.	Name	Pos.	Ht.	Cl./Elig.	PPG	RPG	APG	MPG
1	Ali Brigham	F	6-4	So./So.	8.8	4.4	1.1	19.2
3	Ymke Brouwer	F	6-0	Fr./Fr.	-	-	-	
10	Tova Sabel	G	5-10	So./So.	4.9	2.9	0.7	16.6
12	Kayla Thomas	F	6-3	Fr./Fr.	2.1	1.3	0.2	8.3
15	Maddie Burke	G	6-0	So./So.	2.8	1.7	1.0	14.2
22	Alli Campbell	G	6-0	So./So.	-	-	-	-
23	Shay Hagans	G	5-6	Jr./Jr.	6.6	2.3	1.9	23.9

PAGE 2 | GAME 27 | PENN STATE AT OHIO STATE

Marisa Added To Dawn Staley Award Watch List

- Junior Makenna Marisa was named to the Dawn Staley Award Watch List.
- She was also tabbed as a CoSIDA Academic All-District honoree.
- Marisa has scored at least 11 points in all 26 games this season and has 20+ points in 17 games, 12 25-point games and five 30-point games. Her five 30-point games are the most by a Penn State player since Kelly Mazzante in 2001-02 (12) and 2002-03 (9).
- She had 30 vs. Delaware State (11/16), 29 at Clemson (11/21), 25 vs. St. John's (11/26), a career-high 33 at Duquesne (12/18), 29 at Maryland (1/6), 25 vs. Illinois (1/16), 26 at Wisconsin (1/23), 32 vs. lowa (1/25), 27 at Nebraska (2/3), 25 vs. Northwestern (2/6), 31 at Purdue (2/9) and 32 at Michigan State (2/21).
- She has recorded a triple-double (30 points, 11 assists, 10 steals vs. Delaware State) and two double-doubles (25 points, 10 assists vs. Illinois).
- Makenna Marisa ranks second in the Big Ten in scoring (22.8 ppg), good for seventh in the country. In conference games, Marisa is averaging 23.5 points per game with five games coming against ranked opponents. Her 23.5 points per game against conference opponents are second in the Big Ten.
- Marisa's also averaging 21.5 points per game against ranked opponents this season.
- She sits second in the conference and fifth in the nation in total points (592). Marisa's ninth in the country in field goals made (205) and eighth in field goal attempts (466). She's 11th in the nation in free throws made (124). Marisa also holds seventh in the Big Ten in assists per game (4.3) and total assists (113).
- Marisa is tied fifth among DI players with 17 20-point games this season, tied third with 12 25-point games and tied sixth with five 30-point games this year.
- Marisa is one of two DI players with double-figures in all of their games this season (minimum 26 games).

Swats and Steals

- Penn State holds second the Big Ten in steals per game (9.9) and blocks per game (4.5).
 The Lady Lions leads the conference in total steals (257).
- Penn State has at least 10 steals in 13 different games this year, including a season-high 25 vs. Delaware State and 16 at Purdue, PSU's most since February 10, 2013 at Michigan State (17).
- Leilani Kapinus leads PSU with 54 steals followed by Shay Hagans' 49 and Marisa's 42.
- The Lady Lions also have eight games with at least six blocks, including a season-best 10 at Duquesne and 9 at Michigan State.
- Kapinus paces PSU with 30 blocks followed by Ali Brigham's 27 and Anna Camden's 26.
- Camden had a career-best seven blocks at Michigan State (2/21), the first Lady Lion with seven blocks in a game since Talia East vs. Purdue in 2014.
- Penn State is one of five Division I teams with three players recording 25 or more blocks this year, joining Gardner-Webb, Georgia Tech, Providence and South Carolina.
- Kapinus ranks second in the Big Ten in blocks per game (1.16), while Brigham sits fourth (1.12).

Kapinus Doing It All

- Freshman Leilani Kapinus recorded her first career double-double with 23 points and 12 rebounds at Rutgers (2/13). She tied career highs with four assists and five steals.
- Kapinus is PSU's first freshman with a double-double since Lauren Ebo (12 points, 12 rebounds vs. Nebraska, 3/2/18).
- Kapinus has 54 steals, including a career-high five at Northwestern and Rutgers, leading Big Ten freshmen and sitting 12th among Division I freshmen.
- The Wisconsin native has 30 blocks, which is good for second among Big Ten freshmen and 13th among all Division I freshmen.
- Kapinus is second in total steals and fourth in total blocks in the Big Ten.
- She's averaging 9.6 points, third among Big Ten freshmen, and 5.3 rebounds per contest, second among conference rookies, and led the team in rebounds in eight games.
- Against ranked opponents, Kapinus is averaging 11.0 points per game to go with nine blocks and eight steals.
- She had a career-high 23 points at Rutgers and 20 points vs. Youngstown State. She scored 17 vs. Michigan, 15 at Northwestern and 15 vs. Northwestern.

PENN STATE QUICK FACTS

University Information	n
Location	University Park, Pa.
Founded	1855
Enrollment	47,559
Nickname	Lady Lions
School Colors	Blue and White
Conference	Big Ten
President	Dr. Eric Barron
VP For Intercollegiate Athletics	Sandy Barbour
Senior Woman Administrator	Dr. Lauren Rhodes
Deputy AD (WBB Administrator)	Lynn Holleran
Facility (Capacity)Bryce Jo	rdan Center (15,104)
All-Time Record at BJC28	32-110 (27th season)

Basketball Staff

Head Coach	Carolyn Kieger (Marquette '06)
Peni	n State Record: 27-53 (3rd season)
Ca	reer Record: 126-118 (8th season)
Postseas	son Appearances - Three (3 NCAA)
Assistant Coach	Aaron Kallhoff (Bemidji State '03)
Assistant Coach	Myia Johnson (Rutgers '10)
Assistant Coach	Sarah Jenkins (Georgetown '05)
Director of Operation	onsPam Brown (Charlotte '06)
Dir. of Program Dev	velopmentMaryLynne Schaefer
	(Hartford '06)
Dir. of Video & Anal	ytics Eric Gracia (Texas-PA '13)
Graduate Manager	Amari Boyd (Penn State '19)
Athletic Trainer C	laire Peters (Northern Arizona '11)
Strength Coach	Rhian Davis (Florida '08)
SID	Paul Marboe (Penn State '15)

Program History

First Year of Women's Basketball	1965
All-Time Record975-53	35 (58th season)
All-Time Big Ten Record285-21	15 (30th season)
NCAA Tournament App./Last	25/2014
NCAA Tournament Record	32-25
NCAA Regional App./Last	13/2014
NCAA Final Four App./Last	One/2000
Big Ten Reg. Season Championships.	Eight
Big Ten Tournament Championships	Two

Team Information

2020-21 Record	9-15
	Home - 6-7
	Away - 3-7
	Neutral - 0-1
Big Ten Record (finish)	6-13 (11)
	Home - 3-7
	Away - 3-6
Letterwinners Returning/Lost	8/6
Starters Returning/Lost	4/1
Big Ten Tournament	First Round
Postseason	n/a

#UnleashThePRIDE

Wolliens basketball twitter@PeniistateWbb
Women's Basketball InstagrampennstateWBB
Women's Basketball Facebook Penn State Lady
Lion Basketball
Penn State Athletics Twitter@GoPSUSports
Penn State Athletics Websitegopsusports.com
Hashtags#UnleashThePRIDE
#WeAre

Stepping Up Against Ranked Teams

- In six games against ranked opponents this season, Makenna Marisa is averaging 21.5 points per game while shooting 46.2 percent from the field.
- · Her 21.5 points per game are second among Big Ten players who have played at least five games against ranked opponents.
- She tallied 11 points against No. 13 lowa State, 21 at No. 6 Indiana, 29 at No. 10 Maryland, 17 vs. No. 11 Michigan, 32 vs. No. 23 lowa and 19 vs. No. 17 Maryland. At Maryland, Marisa scored 24 of her 29 points in the second half, shooting 10-of-12 from the field.
- Leilani Kapinus is averaging 11.0 points against ranked opponents, including 12 at Maryland, 17 vs. Michigan and 14 vs. Maryland. She also has nine blocks and eight steals.

Non-Conference Success

- Penn State went 6-4 in non-conference play this season, its sixth straight season with a .500 or better record in non-conference play.
- The Lady Lions averaged 82.0 points per game overall, including 85.7 ppg in its non-conference wins and averaged a 22.5 margin of victory in their wins.

Strength of the Big Ten

- The February 21st AP Poll features five Big Ten teams: No. 6 Michigan, No. 10 Indiana, No. 13 Maryland, No. 17 Ohio State and No. 21 Iowa.
- The Lady Lions played 10 ranked opponents in 2020-21, the most among Big Ten schools, and earned a 69-67 win over No. 15 Ohio State on February 24, 2021.

THE OPPOSITION

Scouting Ohio State

- Ohio State is led by head coach Kevin McGuff in his 20th year of coaching and ninth as the leader of the Buckeyes.
- McGuff has a career record of 446-189.
- He has led Ohio State to four NCAA Tournament appearances, including back-to-back NCAA Sweet 16's in 2015-16 and 2016-17.
- Ohio State ranks fourth in the country, second in the Big Ten, averaging 80.8 points per game.
- The Buckeyes lead the nation in three-point field goal percentage (39.7) and lead the Big Ten with 8.9 three-pointers per game.
- Jacy Sheldon paces Ohio State with 20.2 points per game, good for 17th in the country, while Taylor Mikesell averages 19.2.
- Mikesell holds second in the country in three-pointers made (94), three-pointers per game (3.76) and three-point percentage (48.2).
- Ohio State allows 67.0 points per contest, ranking seventh in the Big Ten.

Against The Buckeyes

- Penn State will meet Ohio State for the 70th time in program history.
- The blue and white leads 37-32 in the all-time series, which has been decided by five or less points in three of the last five matchups.
- The Lady Lions earned a 69-67 victory over No. 15 Ohio State on February 24, 2021.
- Niya Beverley led PSU with 21 points. Makenna Marisa added 17 points and eight assists.

BYTH	IE NUMBER	5	Inside the series		
	Penn State	Ohio State	Overall:		Penn State Leads 37-32
Scoring Offense	71.5	80.8	Last Meeting:		W, 69-67; February 24, 2021
Scoring Defense	74.0	67.0	Current Streak:		W, 1
Scoring Margin	-2.5	+13.9	At Home:		20-10
Field Goal Pct.	43.9	47.0	At Ohio State:		13-15
Field Goal Pct. Defense	43.3	41.4	Neutral Site:		4-7
Free Throw Pct.	74.3	73.0			
3FG Made Per Game	6.8	8.9	Last Five Meetings:		
3FG Pct.	31.6	39.7	2/24/21	Н	W, 69-67
3FG Pct. Defense	36.9	31.0	1/4/21	Α	L, 69-82
Rebounding	33.0	36.0	1/12/20	Α	L, 70-80
Rebounding Allowed	38.8	36.3	2/6/19	Α	L, 73-78
Rebounding Margin	-5.8	-0.3	1/17/19	Н	L, 71-76 (OT)
Assists	14.3	16.6			
Steals	9.9	9.0			
Turnovers	15.7	13.8			

PAGE 4 | GAME 27 | PENN STATE AT OHIO STATE

Marisa Climbing Points List

- On a fourth quarter layup against lowa, junior guard Makenna Marisa reached the 1,000 career point mark.
- She became the 40th Lady Lion to score 1,000 career points.
- Marisa is the 21st Penn State player to reach 1,000 points before the end of their junior season.
- Marisa is one of six Big Ten underclassmen with 1,000 career points.
- She currently sits at 1,191 career points, 27th all-time at Penn State, in 80 career games.

Hagans Forcing Takeaways

- Junior guard Shay Hagans has been a force on the defensive end this season.
- She ranks fifth in the Big Ten in steals per game (1.88) and fourth in total steals (49).
- Hagans has recorded at least one steal in 23 games and has multiple steals in 15 games.
- The junior notched a career-high six steals against Youngstown State. She also recorded five steals against Delaware State and four in each game against Illinois and Wisconsin.

Multiple Contributors

- Penn State has six players averaging at least 6.2 points this season, led by Marisa's 22.8 average.
- Leilani Kapinus, owning two 20-point games, is averaging 9.6, while Ali Brigham is averaging 8.8 and reached the 20-point mark in two games.
- Shay Hagans is averaging 6.6 points per contest, Anna Camden is averaging 6.4 and Niya Beverley is averaging 6.1.
- Penn State has also balanced out its minutes with nine players averaging at least 14.2 minutes per game.

Record-Setting Night Vs. Delaware State

- Penn State achieved multiple records and milestones in its Delaware State game.
- The Lady Lions set a record for their most points in a game with 120, topping the previous record of 118, accomplished three times, last against Morgan state in 1993.
- The 120 points are the third-most by a Big Ten team.
- Penn State matched the program record for made field goals with 50, tying 50 vs. Morgan State in 1993
- The 50 field goals are tied for the third-most in Big Ten history.
- The Lady Lions tallied a program-record 37 assists, which also matched the Big Ten record set by Maryland in 2017 (vs. Loyola (Md.)).
- Penn State's 25 steals are the most in a game at the Bryce Jordan Center and are tied for eighth-most by a Big Ten team.
- The Lady Lions reached the 100-point mark for the 50th time in program history and had five players in double-figures (Makenna Marisa 30, Niya Beverley 17, Tova Sabel 17, Anna Camden 14, Shay Hagans 12).
- The Lady Lions scored 56 points in the first half and 64 in the second half.
- Penn State finished the game shooting 56.2 percent and was above 50 percent in each guarter.
- Marisa recorded a triple-double in Penn State's 120-51 win over Delaware State on November 16, notching 30 points, on 12-of-16 shooting, 11 assists and 10 steals against the Hornets. Her points, assists and steals totals were all career highs.
- Marisa's triple-double was Penn State's first since Suzie McConnell on January 3, 1988 (22 points, 13 rebounds, 10 assists in a 74-63 win vs. Western Kentucky).
- Marisa's triple-double is the 25th Points-Assists-Steals triple-double and 20th 30-point triple-double in NCAA Division I history. It's also the third 30-point triple-double and second Points-Assists-Steals triple-double in Big Ten history.
- Marisa was named Co-Big Ten Player of the Week on November 22. It was Marisa's first career Big Ten weekly honor.

MEDIA INFORMATION

KIEGER AVAILABILITY

Coach Kieger will be available for weekly media sessions in the BJC Green Room during the regular season. Interview requests outside of these availabilities should be arranged through Paul Marboe in the Strategic Communications office.

PLAYER INTERVIEWS

All student-athlete interviews must be arranged through Paul Marboe at least 72 hours in advance. Interviews will not be granted on game day prior to tip-off. Player phone numbers will not be released. Following games, requested Penn State student-athletes will be available in the BJC Green Room after home games and via Zoom after road games. The Penn State locker room is closed.

CREDENTIALS

Single game press credentials are issued to accredited members of the working media only. Requests for credentials should be directed to Paul Marboe at least one week in advance of each game. Press credentials can be picked up at the media entrance to the Bryce Jordan Center. The 2021-22 media entrance is located at the BJC Guest Entrance (formerly Founders Entrance).

PHOTOGRAPHERS

A photo pass must be issued to gain access courtside in the Bryce Jordan Center. Please contact Paul Marboe one week in advance for photo passes. Courtside photographers must follow NCAA guidelines.

RADIO NETWORKS

The Penn State Sports Network originates from the first row of Booth C23 in the press area. Visiting radio stations are located on the first row of Booth C21 in the press area. Visiting radio is provided Ethernet, POTS and ISDN connections.

PRESS ROW SEATING

The press seating area is located atop section 122 and 123 of the Bryce Jordan Center. Please allow several minutes when taking the elevator to the press room or media seating areas.

GAME NOTES

Game notes will be provided at least 24 hours in advance of each game. Penn State, Big Ten and opposing team game notes will be available in the Media Central Box folder. If you would like to receive game notes via email, please contact Paul Marboe in the Strategic Communications office.

NATIONAL POLLS

	AP TOP	25 (2	/21)	
Rank	Team	Record	Pts.	Prev.
1.	South Carolina (30) 25-1	750	1
2.	Stanford	23-3	720	2
3.	NC State	25-3	688	4
4.	Louisville	23-3	651	3
5.	Baylor	21-5	619	7
6.	Michigan	21-4	596	9
7.	UConn	19-5	517	10
8.	LSU	23-4	510	11
9.	Iowa State	22-4	508	6
10.	Indiana	19-5	485	5
11.	Texas	19-6	469	14
12.	Arizona	19-5	429	8
13.	Maryland	20-7	425	13
14.	Notre Dame	20-6	288	19
15.	Florida	20-7	287	17
16.	Tennessee	21-6	273	12
17.	Ohio State	20-5	238	18
18.	North Carolina	21-5	228	24
19.	BYU	23-2	226	20
20.	Oklahoma	20-6	212	15
21.	lowa	17-7	176	22
22,	Georgia Tech	19-8	117	16
23.	Virginia Tech	20-7	106	23
24.	FGCU	24-2	62	25
25.	Georgia	18-8	44	21

Others receiving votes: Oregon 44, Kansas 39, Princeton 16, UCF 8, Washington State 6, Villanova 5, Liberty 3, UNLV 2, Toledo 2, Dayton 1.

COACHES POLL (2/22)

Rank	Team	Record	Pts.	Prev.
1.	South Carolina	(31) 25-1	699	1
2.	Stanford (1)	23-3	767	2
3.	NC State	25-3	735	4
4.	Louisville	24-3	697	3
5.	Michigan	21-4	640	9
6.	Iowa State	22-4	612	<u>5</u>
7.	Baylor	21-5	604	10
8.	LSU	23-4	541	12
8.	UConn	19-5	541	11
10.	Indiana	19-6	513	6
11.	Arizona	19-5	481	7
12.	Texas	19-6	424	14
13.	Maryland	20-7	416	13
14.	Tennessee	21-6	385	8
15.	BYU	23-2	351	16
16.	Notre Dame	20-6	281	20
17.	Ohio State	20-5	241	19
18.	North Carolina	21-5	217	23
19.	Oklahoma	20-6	204	<u>15</u>
20.	Georgia	18-8	170	17
21.	Florida	20-7	159	21
22.	lowa	18-7	156	25
23.	FGCU	24-2	150	22
24.	Georgia Tech	19-8	110	18
25.	UCF	20-3	58	<u>NR</u>

Others receiving votes: Virginia Tech 53, Liberty 22, Ole Miss 14, Drexel 14, Oregon 12, Rhode Island 7, Washington State 6, Stony Brook 6, Utah 4, South Dakota State 4, South Florida 2, South Dakota 2, Nebraska 1, Gonzaga 1.

MISCELLANEOUS STATISTICS

Games Led Penn State in Scoring*
Marisa
Brigham3
Kapinus3
Games Led Penn State in Rebounds*
Kapinus9
Camden8
Brigham5
Marisa4
Beverley1
Hagans
JEKOL
Games Led Penn State in Assists*
Marisa
Hagans
Kapinus5
Jekot
Brigham2
Beverley1
Camden1
Sabel1
Games Double-Figure Scoring
Marisa
Kapinus14
Brigham9
Beverley6
Camden4
Hagans4
Jekot
Burke
DUIKE2
Games With 20 or more Points
Marisa
Brigham3
Beverley1
Kapinuś1
Games With 30 or more Points
Marisa5
Games With 10 or more Rebounds
Games With 10 or more Rebounds Brigham1
Games With 10 or more Rebounds Brigham
Games With 10 or more Rebounds Brigham1
Games With 10 or more Rebounds Brigham 1 Camden 1 Kapinus 1
Games With 10 or more Rebounds Brigham 1 Camden 1 Kapinus 1 Games With 5 or more Assists
Games With 10 or more Rebounds Brigham 1 Camden 1 Kapinus 1
Games With 10 or more Rebounds Brigham 1 Camden 1 Kapinus 1 Games With 5 or more Assists 1 Marisa 10
Games With 10 or more Rebounds Brigham 1 Camden 1 Kapinus 1 Games With 5 or more Assists 10 Marisa 10 Jekot 3
Games With 10 or more Rebounds Brigham 1 Camden 1 Kapinus 1 Games With 5 or more Assists 10 Marisa 10 Jekot 3 Brigham 1 Hagans 1
Games With 10 or more Rebounds Brigham 1 Camden 1 Kapinus 1 Games With 5 or more Assists 10 Marisa 10 Jekot 3 Brigham 1 Hagans 1 Games With 10 or more Assists
Games With 10 or more Rebounds Brigham 1 Camden 1 Kapinus 1 Games With 5 or more Assists 10 Marisa 10 Jekot 3 Brigham 1 Hagans 1
Games With 10 or more Rebounds 1 Brigham 1 Camden 1 Kapinus 1 Games With 5 or more Assists 10 Marisa 10 Jekot 3 Brigham 1 Hagans 1 Games With 10 or more Assists 1 Marisa 2
Games With 10 or more Rebounds Brigham 1 Camden 1 Kapinus 1 Games With 5 or more Assists 10 Marisa 1 Jekot 3 Brigham 1 Hagans 1 Games With 10 or more Assists 2 Games With 5 or more Steals 2
Games With 10 or more Rebounds 1 Brigham 1 Camden 1 Kapinus 1 Games With 5 or more Assists 10 Jekot 3 Brigham 1 Hagans 1 Games With 10 or more Assists 2 Games With 5 or more Steals 4 Hagans 2
Games With 10 or more Rebounds Brigham 1 Camden 1 Kapinus 1 Games With 5 or more Assists 10 Marisa 3 Brigham 1 Hagans 1 Games With 10 or more Assists 2 Games With 5 or more Steals 2 Hagans 2 Kapinus 2
Games With 10 or more Rebounds 1 Brigham 1 Camden 1 Kapinus 1 Games With 5 or more Assists 10 Jekot 3 Brigham 1 Hagans 1 Games With 10 or more Assists 2 Games With 5 or more Steals 4 Hagans 2
Games With 10 or more Rebounds Brigham 1 Camden 1 Kapinus 1 Games With 5 or more Assists 10 Marisa 3 Brigham 1 Hagans 1 Games With 10 or more Assists 2 Games With 5 or more Steals 2 Hagans 2 Kapinus 2
Games With 10 or more Rebounds 1 Brigham 1 Camden 1 Kapinus 1 Games With 5 or more Assists 10 Marisa 3 Brigham 1 Hagans 1 Games With 10 or more Assists 2 Marisa 2 Games With 5 or more Steals 2 Kapinus 2 Marisa 1
Games With 10 or more Rebounds 1 Brigham 1 Camden 1 Kapinus 1 Games With 5 or more Assists 10 Marisa 1 Hagans 1 Games With 10 or more Assists 2 Marisa 2 Kapinus 2 Marisa 1 Games With 10 or more Steals 1 Marisa 1
Games With 10 or more Rebounds 1 Brigham 1 Camden 1 Kapinus 1 Games With 5 or more Assists 10 Marisa 1 Brigham 1 Hagans 1 Games With 10 or more Assists 2 Marisa 2 Kapinus 2 Marisa 1 Games With 10 or more Steals 1 Marisa 1 Double-Doubles 1
Games With 10 or more Rebounds 1 Brigham 1 Camden 1 Kapinus 1 Games With 5 or more Assists 10 Marisa 1 Brigham 1 Hagans 1 Games With 10 or more Assists 2 Marisa 2 Kapinus 2 Marisa 1 Games With 10 or more Steals 1 Marisa 1 Double-Doubles 2 Marisa 2
Games With 10 or more Rebounds Brigham 1 Camden 1 Kapinus 1 Games With 5 or more Assists 10 Marisa 1 Jekot 3 Brigham 1 Hagans 1 Games With 10 or more Assists 2 Marisa 2 Kapinus 2 Marisa 1 Games With 10 or more Steals 1 Marisa 1 Double-Doubles 1 Marisa 2 Brigham 1
Games With 10 or more Rebounds 1 Brigham 1 Camden 1 Kapinus 1 Games With 5 or more Assists 3 Brigham 1 Hagans 1 Games With 10 or more Assists 2 Marisa 2 Kapinus 2 Kapinus 2 Marisa 1 Games With 10 or more Steals 1 Marisa 1 Double-Doubles 1 Marisa 2 Brigham 1 Camden 1
Games With 10 or more Rebounds Brigham 1 Camden 1 Kapinus 1 Games With 5 or more Assists 10 Marisa 1 Jekot 3 Brigham 1 Hagans 1 Games With 10 or more Assists 2 Marisa 2 Kapinus 2 Marisa 1 Games With 10 or more Steals 1 Marisa 1 Double-Doubles 1 Marisa 2 Brigham 1
Games With 10 or more Rebounds 1 Brigham 1 Camden 1 Kapinus 1 Games With 5 or more Assists 10 Marisa 1 Hagans 1 Games With 10 or more Assists 2 Marisa 2 Kapinus 2 Marisa 1 Games With 10 or more Steals 1 Marisa 1 Double-Doubles 1 Marisa 2 Brigham 1 Camden 1 Kapinus 1 Itaginus 1
Games With 10 or more Rebounds 1 Brigham 1 Camden 1 Kapinus 1 Games With 5 or more Assists 10 Marisa 1 Hagans 1 Games With 10 or more Assists 2 Marisa 2 Kapinus 2 Marisa 1 Games With 10 or more Steals 1 Marisa 1 Double-Doubles 1 Marisa 2 Brigham 1 Camden 1 Kapinus 1 Triple-Doubles 1
Games With 10 or more Rebounds 1 Brigham 1 Camden 1 Kapinus 1 Games With 5 or more Assists 10 Marisa 1 Hagans 1 Games With 10 or more Assists 2 Marisa 2 Kapinus 2 Marisa 1 Games With 10 or more Steals 1 Marisa 1 Double-Doubles 1 Marisa 2 Brigham 1 Camden 1 Kapinus 1 Itaginus 1
Games With 10 or more Rebounds 1 Brigham 1 Camden 1 Kapinus 1 Games With 5 or more Assists 10 Marisa 1 Hagans 1 Games With 10 or more Assists 2 Marisa 2 Kapinus 2 Marisa 1 Games With 10 or more Steals 1 Marisa 1 Double-Doubles 1 Marisa 2 Brigham 1 Camden 1 Kapinus 1 Triple-Doubles 1

PAGE 6 | GAME 27 | PENN STATE AT OHIO STATE

PENN STATE WHEN... LADY LIONS... Played at home 7-5 **By Time** Played on the road 3-8 Day Game (before 5 p.m. local) Played at a neutral location 1-2 Night Game 8-10 vs. Top 10 teams 0-2 By Month vs. Top 25 teams 0-6 November 4-3 December 3-2 Games decided by 3 points or less January 2-6 Games decided by 4-10 points 6-4 **February** 2-4 Games decided by 11-19 points 3-5 March 0-0 Games decided by 20 points or more 2-5 By Day Led at the half 8-4 Sunday 2-6 Trailed at the half 3-11 Monday 1-1 Was tied at the half 0-0 Tuesday 2-1 Went to overtime 0-0Wednesday 0-1Went to double overtime 4-5 Thursday Friday 1-0 Scored 90 or more points 2-0 Saturday 1-1 Scored 80-89 points 4-0 Scored 70-79 points 2-6 Vs. The Conferences Scored 60-69 points 2-4 ACC 0-2 Scored 50-59 points 1-4 Atlantic 10 1-0 Scored fewer than 50 points 0-1 **Big East** 1-0 Big Ten 5-11 Allowed 90 or more points 0-3 Big 12 0-1 Allowed 80-89 0-4CAA 0-0 Allowed 70-79 4-6 Horizon 1-0 Allowed 60-69 3-2 MAC 0-1 Allowed 50-59 3-0 MAAC 1-0 Allowed fewer than 50 points 1-0 MEAC 1-0 NEC 1-0 Shot 50% or more 3-1 Shot 40-49% 7-7 Shot 30-39% 1-7 Shot under 30% 0-0 Allowed 50% or more 0-5 Allowed 40-49% 4-8 Allowed 30-39% 6-2 Allowed under 30% 1-0 Shot better from the field 10-4 Shot same/worse from the field 1-11 Shot better from the FT line 7-6 Shot same/worse from the FT line 4-9 Outrebounded opponents 5-2 Was outrebounded 6-13 Tied opponent in rebounding 0-0 Committed fewer turnovers 7-6 Committed more turnovers 4-7 Turnovers are even 0-2 Committed 15 or more turnovers 7-10 Committed 14 or less turnovers 4-5 Records 7 or more steals 10-11 Records 6 or less steals 1-4 PSU wins the tip 7-6 Opponent wins the tip 4-9

BIG TEN STANDINGS (Through 2/22)

	Big Ten		Ove	erall
	W-L	Pct.	W-L	Pct.
Michigan	12-3	.800	21-4	.840
Indiana	11-3	.786	19-5	.792
Ohio State	12-4	.750	20-5	.800
Maryland	12-4	.750	20-7	.741
Iowa	11-4	.733	17-7	.708
Nebraska	9-7	.563	20-7	.741
Michigan State	8-7	.533	14-12	.538
Northwestern	7-7	.500	15-10	.600
Purdue	7-9	.438	16-11	.593
Minnesota	5-11	.313	12-16	.429
Penn State	5-11	.313	11-15	.423
Wisconsin	4-12	.250	7-19	.269
Rutgers	2-13	.133	9-18	.333
Illinois	1-11	.083	6-17	.261



This Week Around the B1G

Wednesday, February 23

Nebraska at Wisconsin7:30 p.m.
Thursday, February 24 Penn State at Ohio State 6 p.m.
Michigan State at Michigan.6 p.m.Iowa at Rutgerrs.8 p.m.Illinois at Minnesota.8 p.m.Purdue at Northwestern.8 p.m.
Friday, February 25 Indiana at Maryland8 p.m.

Sunday, February 27	
Wisconsin at Purdue	. 1 p.m.
Minnesota at Penn State	. 2 p.m.
Ohio State at Michigan State2:	30 p.m.
Rutgers at Illinois	.3 p.m.
Michigan at Iowa	4 p.m.
Northwestern at Nebraska4:	30 p.m.

B1G Media Services

Big Ten Weekly Release/Statistics

The Big Ten Conference women's basketball release, with standings and statistics, is available at www.bigten.org.

Big Ten Player of the Week

The Big Ten Conference announced Players of the Week every Monday during the regular season.

Big Ten Tournament

The 2022 Big Ten Women's Basketball

Tournament is scheduled for March 2-6 at Bankers Life Fieldhouse in Indianapolis, Ind. For media credential information, contact the Big Ten Conference office at (847) 696-1010 ext. 146.

THE LACT TIME

THE LAST TIME			
SCORING	251 25 (22) 25 11 22 22 22 22	FREE THROW SHOOTING	35 1 (40 40) 337 1 3 4 (40 40)
Player scored 20 points:	Makenna Marisa (32); at Michigan State, 2/21/22	Player made every shot from FT line (min. 10):	Makenna Marisa (10-10); at Northwestern, 1/20/22
Player scored 25 points: Player scored 30 points:	Makenna Marisa (32); at Michigan State, 2/21/22 Makenna Marisa (32); at Michigan State, 2/21/22	PSU shot 100% (min. 10 att.):	1.000 (14-14); at Northwestern, 1/20/2
Player scored 35 points:	Kamaria McDaniel (35); at Purdue, 1/26/20	PSU shot below 50% (min. 10 att.):	.462 (6-13); at Rutgers, 3/2/2
Player scored 40 points:	Kamaria McDaniel (40); Pittsburgh, 12/5/19	PSU made 30 free throws:	37; Saint Francis, 11/8/13
	Beverley (20), Makenna Marisa (20); Rider, 11/11/21	PSU made fewer than five FTs:	0; at Indiana, 12/6/2
Three players w/ 20 points: Ali Brigham (23), Niya		PSU attempted 40 free throws:	40; Pittsburgh, 12/5/19
	27) & Siyeh Frazier (25); at Michigan State, 3/1/20	PSU attempted fewer than five FTs:	0; at Indiana, 12/6/21
Player scored 25 points/3 consecutive games:	Makenna Marisa	REBOUNDS	
	2; 25, Northwestern, 2/6/22; 31, at Purdue, 2/9/22	Player had 15 rebounds:	Johnasia Cash (19); Nebraska, 2/4/2
Five in double figures:	Delaware State, 11/16/21		ikki Greene (20); at Cal State Northridge, 11/24/12
Makenna Marisa (30), Niya Beverley (17), Tova Six in double figures:	Sabel (17), Anna Camden (14), Shay Hagans (12) at Oakland, 11/18/10	Two players w/ 10-plus rebounds: at Syracuse, 12	2/6/20; Makenna Marisa (11) & Johnasia Cash (10)
	(16) , Maggie Lucas (13), Mia Nickson (10), Gizelle		tern, 12/31/15; Candice Agee (13), Peyton Whitted
ner zemiej (10), mier zamatas(10), zmajac staj	Studevent (10), Julia Trogele(10)	(13), Kaliyah Mitchell (11)	
Seven in double figures:	at Oakland, 11/18/10	PSU had 60 rebounds:	62; Northwestern, 12/31/15
Alex Bentley (15), Ariel Edwards (16), Zhaque Gray	(16), Maggie Lucas (13), Mia Nickson (10), Gizelle	PSU had 50 rebounds:	50; Nebraska, 2/4/21
	Studevent (10), Julia Trogele(10)	PSU had 20 or fewer rebounds:	18; Michigan State, 1/27/22
PSU scored 50 points in a half:	55 (2nd); Nebraska, 2/17/22	PSU had 25 offensive rebounds:	25; at Iowa, 2/18/21
PSU scored 55 points in a half:	55 (2nd); Nebraska, 2/17/22	PSU had 20 offensive rebounds:	20; Delaware State, 11/16/21
PSU scored 60 points in a half:	64 (2nd); Delaware State, 11/16/21	OPP had 20 or fewer rebounds:	20; at Indiana, 2/13/11
PSU scored 50 points in both halves: PSU scored 55 points in both halves:	56 (1st)/64 (2nd); Delaware State, 11/16/21 56 (1st)/64 (2nd); Delaware State, 11/16/21	BLOCKED SHOTS	
PSU scored 55 points in both naives:	19 (2nd); at Indiana, 12/6/21	Player blocked 5 shots:	Anna Camden (7); at Michigan State, 2/21/22
PSU scored fewer than 15 points in a half:	14 (1st); at Maryland, 2/23/14	Player blocked 6 shots:	Anna Camden (7); at Michigan State, 2/21/22
PSU scored 100 points:	120; Delaware State, 11/16/21	Player blocked 7 shots:	Anna Camden (7); at Michigan State, 2/21/22
PSU scored 100 points in Big Ten game:	120; Delaware State, 11/10/21 101; Illinois, 2/15/01	PSU blocked 10 or more shots:	10, vs. Youngstown State, 12/13/21
PSU scored 100 points in a home game:	120; Delaware State, 11/16/21	PSU blocked 0 shots:	at Minnesota, 1/10/21
PSU scored 90 points:	90; Illinois, 1/16/22	ASSISTS	
PSU scored fewer than 50 points in a game:	40; at Indiana, 12/6/21	Player had 10 assists:	Makenna Marisa (10); Illinois, 1/16/22
PSU scored fewer than 50 points in a Big Ten game		Player had 15 assists:	Alex Bentley (15); North Carolina, 11/30/11
PSU scored fewer than 40 points in a game:	39; at Rutgers, 2/6/20	Player had 10 assists/consecutive games:	Helen Darling
OPP scored 50 points in a half:	52 (1st)/55 (2nd); Iowa, 1/25/22		Auburn, 12/11/99 (11), vs. Clemson, 12/19/99 (10)
OPP scored 100 points:	107; Iowa, 1/25/22	PSU had 20 assists:	20; at Boston College, 12/2/21
OPP scored 100 points in Big Ten game: OPP scored fewer than 50 points in a game:	107; Iowa, 1/25/22 48; Rutgers, 12/9/21	PSU had 25 assists:	37; Delaware State, 11/16/21
OPP scored fewer than 50 points in a game.		PSU had 30 assists:	37; Delaware State, 11/16/21
OPP scored 40 or fewer points in a game:	40; Wisconsin, 1/17/13	PSU had fewer than 10 assists:	7; at Nebraska, 2/3/22
OPP scored 30 or fewer points in a game:	28; Virginia Tech, 12/6/11	PSU had fewer than 5 assists:	4; at St. Bonaventure, 12/12/15
OPP scored 20 or fewer points in a game:	16; at Fairleigh Dickinson, 3/6/71	STEALS	
FIELD GOAL SHOOTING		Player had 7 steals:	Makenna Marisa (10); Delaware State, 11/16/21
Player made every shot from the field (min. 7):	Amanda Brown (8-8); Michigan State, 1/25/07	Player had 10 steals:	Makenna Marisa (10); Delaware State, 11/16/21
PSU shot 50% or better in a game:	.592; Maryland, 1/30/22	PSU had 20 steals:	25; Delaware State, 11/16/21
PSU shot 55% or better in a game: PSU shot 50% or better in consecutive games: .50	.592; Maryland, 1/30/22 62 vs. Delaware State, 11/16/21 & .532 vs. Rider, 11/11/21	TURNOVERS	
PSU shot 55% or better in consecutive games:		PSU committed 20 or more:	24: Maryland, 1/30/22
100 shot 35% of better in consecutive games. 1.00.	5, vo. 1 voi ai v esterii, 5/2/70 et 1505, vo. Oillo Ottae, 5/5/70	PSU committed 30 or more:	38; Rutgers, 1/10/15
PSU shot 60% in a game:	.611; Illinois, 2/20/13	PSU committed 20 or more and won:	28; vs. N.C. Central, 11/30/19
PSU shot below 30% in a game:	.292; #24 Cal, 11/11/18	PSU committed 10 or fewer:	9; Michigan State, 1/27/22
PSU shot below 25% in a game:	.224; vs. Michigan State, 3/9/13	PSU committed 5 or fewer:	3; Wisconsin, 2/7/21
PSU shot below 35% in a game and won:	.333; at Towson, 11/5/19	PSU committed 10 or fewer in consecutive games	: at Illinois (10), 1/28/21; at Purdue (9), 1/31/21
PSU shot below 30% in a game and won:	.288; Wake Forest, 11/30/17		Nebraksa (9), 2/4/21, Wisconsin (3), 2/7/21
PSU shot 70% in a half:	.714 (2nd); Virginia Tech, 12/6/11	PSU committed 10 or fewer in three-straight gam	es: at Illinois (10), 1/28/21; at Purdue (9), 1/31/21
PSU shot 65% in a half:	.654 (2nd); Maryland, 1/30/22		Nebraksa (9), 2/4/21, Wisconsin (3), 2/7/21
PSU shot 60% in a half:	.654 (2nd); Maryland, 1/30/22	PSU committed 10 or fewer in four-straight game	s: at Illinois (10), 1/28/21; at Purdue (9), 1/31/21
PSU shot 55% in a half: PSU shot 55% in both halves:	.654 (2nd); Maryland, 1/30/22 .556 (1st) & .576 (2nd); Saint Francis, 11/30/20		Nebraksa (9), 2/4/21, Wisconsin (3), 2/7/21
PSU shot below 25% in a half:	.217 (1st); Rutgers, 2/28/21	OPP W Lor	
PSU shot below 20% in a half:	.182 (1st); at Northwestern, 1/19/20	OPP committed 25 or more:	37; Delaware State, 11/16/21
THREE-POINT SHOOTING		DOUBLE-DOUBLES	
Player made every shot from the field (min. 4):	Anna Camden (4-4); Fordham, 11/13/19	Points & rebounds:	Leilani Kapinus (23 p, 12 r); at Rutgers, 2/13/22
	Makanna Marisa (5); vs, Delaware State, 11/16/21	Points & rebounds/consecutive games:	Johnasia Casł 1/28/21 (14 p, 10 r); at Purdue, 1/31/21 (28 p, 12 r)
Player made 6 three-pointers in a game:	Maddie Burke (6); vs, Michigan State, 3/10/21	Minnesota 1/25/21 (22 p, 15 f); at filmois, 1	1/28/21 (14 p, 10 r); at Furdue, 1/31/21 (28 p, 12 r) Nebraska, 2/4/21 (27 p, 19 r
Player made 7 three-pointers in a game:	Maddie Burke (7); Maryland, 12/31/20	Points & rebounds/3 consecutive games:	Johnasia Cash
Player made 8 three-pointers in a game:	Maggie Lucas (8); at Nebraska, 3/3/13		1/28/21 (14 p, 10 r); at Purdue, 1/31/21 (28 p, 12 r)
Player made 4 three-pointers in a half:	Maddie Burke (4, 2nd); Illinois, 1/16/22	(1, , , , , , , , , , , , , , , , , , ,	Nebraska, 2/4/21 (27 p, 19 r
Player made 5 three-pointers in a half:	Maddie Burke (5, 1st); at Iowa, 2/18/21	Points & rebounds/4 consecutive games:	Johnasia Cash
Player made 6 three-pointers in a half:	Jaida Travascio-Green (6, 2nd); Drexel, 11/12/17	Minnesota 1/25/21 (22 p, 15 r); at Illinois, 1	1/28/21 (14 p, 10 r); at Purdue, 1/31/21 (28 p, 12 r)
Player attempted 10 three-pointers in a game:	Makenna Marisa (11); at Duquesne, 12/18/21		Nebraska, 2/4/21 (27 p, 19 r)
PSU made 10 three-pointers:	12; Nebraska, 2/17/22	Points & rebounds/5 consecutive games:	Angie Potthof
PSU did not make a three-pointer:	at Maryland (0-5), 2/23/15	vs. Northwestern, 1/31/97; at Illinois, 2/2/97	'; Michigan, 2/7/97; Indiana, 2/9/97; Iowa, 2/16/97
PSU attempted 20 three-pointers:	27: at Michigan State, 2/21/22		Michigan State, 2/21/97
PSU attempted 25 three-pointers:	27: at Michigan State, 2/21/22		
PSU attempted 30 three-pointers:	30: Nebraska, 2/17/22	CONTINUED	ON NEXT PAGE
PSU shot 60% 3FG (min. 5 att.):	.636 (7-11); at Northwestern, 2/17/16		

PAGE 8 | GAME 27 | PENN STATE AT OHIO STATE

11:1E 174(ST 1111V1E...

DOUBLE-DOUBLES CONT'D

Points & assists:

Makenna Marisa (25 p, 10 a); Illinois, 1/16/22

Points & assists/consecutive games:

Helen Darling

at La Salle, 12/8/99 (12 p, 12 a), vs. Auburn, 12/11/99 (10 p, 11 a)

Makenna Marisa (30 p, 11 a, 10 s); Delaware State, 11/16/21

Two players had double-doubles:

Coppin State, 11/25/20

Anna Camden (13 p, 10 r) & Kelly Jekot (11 p, 11 r)

Three players had double-doubles:

Ohio State, 2/20/12

Nikki Greene (25 p, 15 r), Mia Nickson (18 p, 15 r), Maggie Lucas (12 p, 10 r)

15 points & 15 rebounds:

Johnsia Cash (22 p, 16 r): Minnesota, 1/25/21

15 points & 15 rebounds: Johnasia Cash (22 p, 10 r); Minnesota, 1/25/21 20 points and 10 rebounds: Leilani Kapinus (23 p, 12 r); at Rutgers, 2/13/21

Triple-Double: Makenna Marisa (30 p, 11 a, 10 s); Delaware State, 11/16/21
Triple-Double with Steals: Makenna Marisa (30 p, 11 a, 10 s); Delaware State, 11/16/21
Triple-Double with 30+ points: Makenna Marisa (30 p, 11 a, 10 s); Delaware State, 11/16/21

MARGIN OF VICTORY

 PSU won by 20-30 points:
 vs. Youngstown State (20), 12/13/21

 PSU won by 31-40 points:
 Delaware State (69), 11/16/21

 PSU won by 41-50 points:
 Delaware State (69), 11/16/21

 PSU won by 51+ points:
 Delaware State (69), 11/16/21

 PSU won by 20-29 points in a Big Ten game:
 Wisconsin (24), 2/7/21

 PSU won by 30-39 points in a Big Ten game:
 Wisconsin (30), 1/16/17

 PSU won by 40+ points in a Big Ten game:
 Wisconsin (44), 1/17/13

PSU won consecutive Big Ten games by 20+ pts.:
Wisconsin (44), 1/17/13; Nebraska (22), 1/13/13; at Michigan State (21), 1/6/13

PSU lost by 20-29 points:

PSU lost by 30+ points:

PSU lost by 30+ points:

A Indiana (30), 12/6/21

PSU lost by 20-29 points in a Big Ten game:

PSU lost by 30+ points in a Big Ten game:

A Indiana (30), 12/6/21

A Indiana (30), 12/6/21

MISCELLANEOUS

Led PSU in points/rebounds/assists: Makenna Marisa (22 p, 6 r, 8 a); Nebraska, 2/17/22

Scored game-winning points w/ less than 10 seconds:

Makenna Marisa; Rhode Island, 12/3/20
Down 69-68; Hit layup at the buzzer
Hit game-winning field goal w/ less than 10 seconds:

Makenna Marisa; Rhode Island, 12/3/20

Down 69-68; Hit layup at the buzzer
Player played every minute:
Makenna Marisa (40); at Northwestern, 1/20/22
Player played more than 40 minutes:
Teniya Page (42); Ohio State, 1/17/19
Player scored 20+ points in a half:
Makenna Marisa (24); at Maryland, 1/6/22
Committed 10 or fewer fouls:
Maryland (9), 1/30/22
Committed 30 or more fouls:
at Indiana (33), 12/31/18

PSU rallied from a 10-pt. deficit to win: Nebraska, 2/17/22

Down 13 at 7:25 in 4th quarter -- won 83-76

PSU rallied from a 15-pt. deficit to win:

Providence, 11/8/18

Down 15 at 2:30 in 3rd quarter -- won 74-72

OPP rallied from a 10-pt. deficit to beat PSU:

Northwestern; 2/6/22

PSU led by 10 at 9:48 in 2nd quarter -- Northwestern won, 78-72
OPP rallied from a 15-pt. deficit to beat PSU:

George Mason, 11/24/19

PSU led by 15 at 8:29 in 3rd quarter -- George Mason won, 78-68
PSU had a 5-game winning streak: 11/10/17-11/20/17 (Five Games)
PSU had a 10-game winning streak: 12/9/12 - 1/27/13 (11 Games)
PSU had a 5-game losing streak: 12/23/22-2/13/22 (8 Games)
PSU went undefeated at home: 14-0; 2012-13 season
PSU sold out the BJC: Purdue, 2/29/04

2021-22 Penn State Women's Basketball Roster

No.	Name	Class/Elg.	Pos.	Ht.	Hometown	High School (Previous School)
1	Ali Brigham	So./So.	F	6-4	Franklin, Mass.	Franklin
3	Ymke Brouwer	Fr./Fr.	F	6-0	Zurich, Switzerland	United School of Sports
4	Niya Beverley	Sr.+/Sr.	G	5-7	Laurel, Md.	St. John's College H.S. (Wisconsin)
5	Leilani Kapinus	So./Fr.	G	5-10	Madison, Wis.	James Madison Memorial H.S.
10	Tova Sabel	So./So.	G	5-10	Stockholm, Sweden	Bromma Gymnasium
11	Anna Camden	Jr./Jr.	F	6-3	Downingtown, Pa.	The Shipley School
12	Kayla Thomas	Fr./Fr.	F	6-3	Beltsville, Md.	Emerge Christian Academy
15	Maddie Burke	So./So.	G	6-0	Doylestown, Pa.	Central Bucks West
20	Makenna Marisa	Jr./Jr.	G	5-11	McMurray, Pa.	Peters Township
22	Alli Campbell	So./So.	G	6-0	Altoona, Pa.	Bellwood-Antis (Notre Dame)
23	Shay Hagans	Jr./Jr.	G	5-6	Manassas, Va.	Osbourn Park
25	Kelly Jekot	Gr./Sr.	G	6-0	Enola, Pa.	Cumberland Valley (Villanova)

Head Coach: Carolyn Kieger (Marquette '06), 3rd season Assistant Coach: Aaron Kallhoff (Bemidji State '03), 1st season

Assistant Coach/Recruiting Coordinator: Myia Johnson (Rutgers '10), 3rd season

Assistant Coach: Sarah Jenkins (Georgetown '05), 1st season

Director of Basketball Operations: Pam Brown (Charlotte '06), 3rd season Director of Program Development: MaryLynne Schaefer (Hartford '09), 3rd season Director of Video and Analytics: Eric Gracia (Texas-Pan American, '13), 1st season Operations Assistant: Amari Boyd (Penn State '19)

Athletic Trainer: Claire Peters (Northern Arizona '11), 1st season Performance Enhancement Coach: Rhian Davis (Florida '08), 3rd season

PRONUNCIATIONS

Student-Athletes	
Kelly Jekot	Jay-cot
Ymke Brouwer	em-kay
Leilani Kapinus	Lay-lon-ee
Makenna Marisa	ma-REE-suh
Niya Beverley	NYE-a
Tova Sabel	Toe-va

Coaches Carolyn Kieger Myia Johnson

KEY-grr My-ah

HEAD COACH

CAROLYN KIEGER

Second Season • Marquette '06 Overall Career Record: 126-118 Penn State Record: 27-53

Penn State and Vice President of Athletics Sandy Barbour announced the selection of Carolyn Kieger as the sixth head coach of the women's basketball program on April 3, 2019. Kieger (pronounced KEY-grr), a 2019 Naismith Women's Coach of the Year Award semifinalist, enters her third season at the helm for the 2021-22 season.

In Kieger's second season in Happy Valley, she mentored three Nittany Lions to All-Big Ten honors. Freshman Maddie Burke was the consensus pick for the Big Ten Sixth Player of the Year and the All-Freshman team by the coaches and media. Burke was a unanimous selection All-Freshman team by the coaches and was Penn State's first selection to the All-Freshman Team since 2016.

Burke became the second Penn State player to earn Big Ten Sixth Player of the Year honors in program history. Along with Burke, Johnasia Cash earned Second Team All-Big Ten honors by the media and Honorable Mention All-Big Ten honors by the conference coaches. Makenna Marisa earned Honorable Mention All-Big Ten honors by the coaches and media.

Under Kieger's direction, the Lady Lions improved in nearly every offensive category from year one to year two. The youngest team in the Big Ten and ninth-youngest in the country in 2020-21, the Lady Lions increased their offensive output in points per game, assists per game, three-point field goal percentage, three-point field goals made per game and field goal percentage.

The Lady Lions battled 10 ranked teams, the most among Big Ten teams, during the 2020-21 season. Kieger led the Lady Lions to its first win over an AP ranked Top-15 team since 2016 with a 69-67 victory over No. 15 Ohio State on February 24.

In her first season leading the Lady Lions, Kieger coached Kamaria McDaniel to a First Team All-Big Ten selection as the conference's second-leading scorer with an average of 19.8 points per game, also a top-15 mark in the nation (13). She also developed an aggressive up-tempo offense thats speed got the Lady Lions to the charity stripe 555 times during the 2019-20 season.

Kieger, a 2006 Marquette graduate, came to Happy Valley after five years at the helm of her alma mater, posting a 99-64 overall record. During the past three seasons, Kieger led the Golden Eagles to sparkling 76-26 mark (43-11 in Big East), which included a pair of Big East regular-season championships and a Big East Tournament Championship. Marquette made three consecutive NCAA Tournament appearances for the first time in 20 years, advancing to the round of 32 the past two seasons.

Widely regarded as one of the nation's brightest and rising coaching stars, Kieger's first Marquette team in 2014-15 won nine games. She proceeded to lead the Golden Eagles to 14, 25, 24 and a program-record 27 victories over the next four seasons.

Kieger was named a semifinalist for the 2019 Naismith Women's Coach of the Year Award after leading the Golden Eagles to one of the best seasons in program history this past season. Marquette captured its second consecutive, but first-ever outright Big East regular-season title and a posted a school-best 27-8 record. The Golden Eagles were ranked in every Associated Press poll of the season for the first time in school history.



Marquette earned its third-straight NCAA Tournament berth in 2018-19, advancing to the second round for the second consecutive year. The Golden Eagles garnered a No. 5 seed and defeated Rice before dropping a two-point decision at No. 4 seed Texas A&M in the second round. The three consecutive NCAA Tournament appearances were Marquette's first since a three-year run from 1997-99.

Kieger mentored Allazia Blockton and Natisha Hiedeman to become Marquette's first Big East Players of the Year in 2017-18 and 2018-19, respectively. Kieger coached nine All-Big East selections in the last three seasons.

The 2017-18 campaign was another banner year as Kieger was named Big East Co-Coach of the Year after guiding the Golden Eagles to a program-record 15-3 conference mark and their first Big East regular season title. Kieger earned her first NCAA Tournament coaching victory with a first-round win over Dayton before falling at No. 1 seed Louisville.

Kieger coached Marquette to new heights in 2016-17 as the Golden Eagles won the Big East Tournament title for the first time in program history, while also earning a program-best No. 5 seed in the NCAA Tournament. She directed MU to the Big Dance for the first time since 2011. Kieger led Marquette to a 25-8 record in 2016-17, finishing with a 6-0 mark against teams ranked in the Top 25.

In her second year at the helm of the Golden Eagles, Kieger had the youngest program in NCAA Division I with eight freshmen on the roster in 2015-16, as MU improved its win total by five games. She made her collegiate head coaching debut on Nov. 15, 2014 against Green Bay and earned her first career victory on Nov. 17, 2014 when Marquette defeated Loyola-Chicago.

Prior to being named head coach at her alma mater, Kieger spent six seasons as an assistant coach at the University of Miami from 2008-14. Following graduation, she was at Miami as the coordinator of basketball operations (2006-07) and then served as director of operations at Marquette in 2007-08.

Kieger returned to Miami as an assistant coach in 2008-09 and was primarily responsible for guard development with the Hurricanes. She helped advance the skills of Miami guard Shenise Johnson, who

THE KIEGER FILE

BORN: Roseville, Minn.

UNDERGRADUATE: Marquette, 2006 - Bachelor's degree in broadcasting and electronic communications

PLAYING CAREER: Marquette's all-time assists leader. Only player in Marquette history with at least 1,200 career points, 400 career rebounds and 600 assists. Three-time All-Conference pick who averaged 10.3 points per game over her career.

NAMED PENN STATE HEAD COACH: April 3, 2019

COACHING CAREER:

Penn State, 2019-present - Head Coach

Marquette, 2014-19 - Head Coach

Miami, 2008-14 - Assistant Coach

Marquette, 2007-08 - Director of Operations

Miami, 2006-07 - Coordinator of Basketball Operations

HEAD COACHING CAREER RECORD:

Year	School	Record	Postseason
2014-15	Marquette	9-23	
2015-16	Marquette	14-16	
2016-17	Marquette	25-8	NCAA First Round
2017-18	Marquette	24-10	NCAA Second Round
2018-19	Marquette	27-8	NCAA Second Round
2019-20	Penn State	7-23	
2020-21	Penn State	9-15	
2021-22	Penn State	11-15	
Totals	Overall: 126-118		Penn State: 27-53

MILESTONE WINS

First career win as head coach: Nov. 17, 2014 - Marquette's 86-71 win over Loyola Chicago

First win at Penn State: Nov. 5, 2019 - 73-67 at Towson

100th career head coaching victory: Nov. 5, 2019 - 73-67 at Towson

First Big Ten win: Jan. 9, 2020 - 86-73 over Michigan State

First win vs. Top 25 opponent at Penn State: Feb. 24, 2021 - 69-67 win vs. #15 Ohio

State

earned All-America and ACC Player of the Year honors in 2010-11, while the squad was crowned ACC regular-season champions. She also helped guard Riquna Williams earn All-ACC first team accolades and finish as the ACC scoring leader with 21.7 points per game. Miami made three NCAA Tournament appearances and two in the WNIT during Kieger's last five seasons with the Hurricanes.

Kieger was a four-year starter at Marquette, a three-year captain and is MU's all-time assists leader. She is the only player in program history with at least 1,200 career points, 400 career rebounds and 600 assists. Kieger averaged 10.3 points per game during her career and was a second-team All-Big East selection in 2005-06, as well as, a second-team All-Conference USA selection for the 2003-04 and 2004-05 seasons.

During her senior campaign, Kieger was a finalist for the Nancy Lieberman Award, presented to the nation's top point guard. In addition to her athletic accomplishments, Kieger received the Big East Conference's Sportsmanship award as a senior.

A native of Roseville, Minnesota, Kieger graduated Cum Laude from Marquette with a bachelor's degree in broadcasting and electronic communications in 2006. She received the McCahill Award in 2007, presented to a graduated MU senior student-athlete who demonstrated the highest performance in scholarship, leadership and athletics.

1 Ali Brigham



23 vs. Rider (11/11/21)

13 vs. Rutgers (12/9/21)

 Season
 10 vs. St. John's (11/26/21)

 Career
 11 at Howard (12/13/20)*

 Big Ten
 8 vs. Michigan (1/13/22)

Big Ten 3 vs. Northwestern (2/6/22)

26 at VCU (1/27/21)*

6 vs. Rider (11/11/21)

6 vs. Rider (11/11/21)

2 - 4 times

2 - 5 times

2 - 2 times

3 - 3 times

4 vs. VCU (2/1/21)*

3 vs. Michigan (1/13/22)

Points Season

Career

Big Ten

Season

Career

Season

Career

Big Ten

Blocks

Season

Career

Big Ten

Field Goals Made

Rebounds

CAREER STATS

So./So. • Forward • 6-4
Franklin, Mass./Franklin High School
George Washington
Major: Liberal Arts

			Field G	oals	3-Poi	nt	F-Throws		Rebounds								Scoring			
SEASON	TEAM	GP-GS	MIN/AVG	FG-FGA	FG%	3FG-3FGA	3FG%	FT-FTA	FT%	OFF	DEF	TOT	AVG	PF-FO	Α	то	BLK	STL	PTS	AVG
2020-21	GWU	23-19	529/23.0	122-242	.504	1-10	.100	28-43	.651	50	57	107	4.7	42-1	18	53	26	13	273	11.9
2021-22	PSU	25-17	480/19.2	99-176	.563	0-1	.000	22-31	.710	49	60	109	4.4	67-2	27	56	27	13	220	8.8
TOTAL FO	R PSU	25-17	480/19.2	99-176	.563	0-1	.000	22-31	.710	49	60	109	4.4	67-2	27	56	27	13	220	8.8
TOTA	AL .	48-36	1009/21.0	221-418	.529	1-11	.091	50-74	.676	99	117	216	4.5	109-3	45	109	53	26	493	10.3

2021-22 GAME-BY-GAME STATS

				Tota	al	3-Pointe	ers	Free tl	hrows		Rebo	unds	5							
Opponent	Date	GS	MIN	FG-FGA	PCT	3FG-3FGA	PCT	FT-FTA	PCT	OFF	DEF	TOT	AVG	PF	Α	то	BLK	STL	PTS	AVG
LIU	11/09/2021	*	28:27	8-13	.615	0-0	.000	4-4	1.000	4	5	9	9.0	3	2	2	3	2	20	20.0
Rider	11/11/2021	*	28:15	11-13	.846	0-0	.000	1-2	.500	1	5	6	7.5	2	6	4	1	1	23	21.5
Delaware St.	11/16/2021	*	13:24	4-6	.667	0-0	.000	0-0	.000	1	0	1	5.3	1	0	3	1	0	8	17.0
at Clemson	11/21/2021	*	32:17	2-7	.286	0-0	.000	0-0	.000	0	6	6	5.5	2	0	3	1	1	4	13.8
vs St. John's (NY)	11/26/2021	*	24:56	8-12	.667	0-0	.000	3-6	.500	8	2	10	6.4	4	0	4	1	1	19	14.8
vs Iowa St.	11/27/2021	*	22:28	4-9	.444	0-0	.000	2-2	1.000	1	2	3	5.8	3	0	1	1	2	10	14.0
vs Kent St.	11/28/2021	*	15:47	1-6	.167	0-0	.000	0-0	.000	1	2	3	5.4	2	1	2	2	0	2	12.3
at Boston College	12/02/2021	*	28:49	9-15	.600	0-0	.000	0-0	.000	2	3	5	5.4	2	1	6	0	0	18	13.0
at Indiana	12/06/2021	*	26:05	4-10	.400	0-0	.000	0-0	.000	2	2	4	5.2	4	1	1	0	2	8	12.4
Rutgers	12/09/2021		21:47	6-10	.600	0-0	.000	1-3	.333	2	4	6	5.3	4	0	2	0	1	13	12.5
Youngstown St.	12/12/2021		09:35	4-5	.800	0-0	.000	0-0	.000	5	3	8	5.5	3	1	4	1	0	8	12.1
at Duquesne	12/18/2021		28:02	6-10	.600	0-0	.000	3-4	.750	3	4	7	5.7	4	3	2	3	0	15	12.3
Michigan	01/13/2022		23:42	4-7	.571	0-0	.000	3-4	.750	5	3	8	5.8	5	2	4	3	0	11	12.2
Illinois	01/16/2022	*	22:24	2-6	.333	0-0	.000	0-1	.000	1	4	5	5.8	0	2	1	1	0	4	11.6
at Northwestern	01/20/2022	*	18:02	4-6	.667	0-0	.000	1-1	1.000	3	2	5	5.7	3	2	2	0	0	9	11.5
at Wisconsin	01/23/2022	*	17:00	1-4	.250	0-0	.000	0-0	.000	1	2	3	5.6	3	0	4	1	0	2	10.9
Iowa	01/25/2022	*	14:30	2-3	.667	0-0	.000	0-0	.000	1	0	1	5.3	2	1	3	2	2	4	10.5
Michigan St.	01/27/2022	*	22:55	5-6	.833	0-0	.000	1-1	1.000	0	1	1	5.1	3	0	0	2	0	11	10.5
Maryland	01/30/2022	*	18:43	2-3	.667	0-0	.000	0-0	.000	0	2	2	4.9	2	1	0	0	0	4	10.2
at Nebraska	02/03/2022	*	13:35	3-5	.600	0-1	.000	0-0	.000	0	1	1	4.7	5	0	2	2	0	6	10.0
Northwestern	02/06/2022		20:34	4-7	.571	0-0	.000	0-0	.000	2	5	7	4.8	2	3	1	0	0	8	9.9
at Purdue	02/09/2022		04:23	1-2	.500	0-0	.000	2-2	1.000	1	1	2	4.7	2	0	1	0	1	4	9.6
at Rutgers	02/13/2022		12:13	3-8	.375	0-0	.000	1-1	1.000	4	0	4	4.7	4	0	3	0	0	7	9.5
Nebraska	02/17/2022	*	10:11	1-3	.333	0-0	.000	0-0	.000	1	1	2	4.5	1	0	1	2	0	2	9.2
at Michigan St.	02/21/2022		02:25	0-0	.000	0-0	.000	0-0	.000	0	0	0	4.4	1	1	0	0	0	0	8.8
Totals		17	480:29	99-176	.563	0-1	.000	22-31	.710	49	60	109	4.4	67	27	56	27	13	220	8.8

Player Averages

Games Played	Minutes/ game	Points/ game	FG Pct	3FG Pct	FT Pct	Rebounds/ game	Assists/ game	Turnovers/ game	Assist/Turnover ratio	Steals/ game	Blocks/ game
25	19.2	8.8	56.3	0.0	71.0	4.4	1.1	2.2	0.5	0.5	1.1

 Season
 11 vs. Rider (11/11/21)

 Career
 12 at VCU (1/27/21)*

 Big Ten
 6 vs. Rutgers (12/9/21)

3-Point Field Goals Made

Season --Career 1 at James Madison (12/9/20)* Big Ten --

Free Throws Made

 Season
 4 vs. LIU (11/9/21)

 Career
 6 at Saint Joseph's (1/24/21)*

 Big Ten
 3 vs. Michigan (1/13/22)

Minutes

 Season
 32 at Clemson (11/21/21)

 Career
 32 at Clemson (11/21/21)

 Big Ten
 26 at Indiana (12/6/21)

Career

10-point games	24 (9 at PSU)
20-point games	3 (2 at PSU)
Double-Doubles	1 (1 at PSU)

*At George Washington (2020-21)

- Tallied 11 points on five-of-six from the floor against Michigan State (1/27).
- Contributed 11 points, eight rebounds and three blocks off the bench against Michigan (1/13).
- Registered 15 points and seven rebounds off the bench at Duquesne (12/18).
- Recorded 13 points off the bench, including eight in the first quarter, against Rutgers (12/9).
- Collected a team-high 18 points on 9-of-15 shooting at Boston College (12/2)
- Notched her first career double-double with 19 points and 10 rebounds vs. St. John's (11/26).
- Posted 23 points on 11-of-13 shooting with six rebounds and a career-high six assists against Rider (11/11).
- Tallied 20 points, nine rebounds and three blocks in her Penn State debut vs. LIU (11/9).
- Became first Lady Lion to score 20+ points in each of the first two games of a season since Brianna Banks in 2015.
- Came to Penn State after playing the 2020-21 season at George Washington where she was named to the Atlantic 10 All-Rookie Team...Appeared in 23 games, including 19 starts...Led George Washington with 11.9 points per game and shot a team-high 50.4 percent from the field...Averaged 4.3 rebounds and blocked a team-best 26 shots...Reached double-figures in 10 games against A-10 opponents.
- Finished Franklin High School career as the program's all-time leading scorer (1,692) and rebounder (1,276).

3 Ymke BROUWER Fr./Fr. • Forward • 6-0 Zurich, Switzerland/United School of Sports Major: Division of Undergraduate Studies

CAREER STATS



2021-22 GAME-BY-GAME STATS

SEASON/CAREER HIGHS Points Season Career Big Ten Rebounds Season Career Big Ten Assists Season Career Big Ten Steals Season Career Big Ten Blocks Season Career Big Ten Field Goals Made <u>Seas</u>on Career Big Ten 3-Point Field Goals Made Season Career Big Ten Free Throws Made Season Career Big Ten Minutes Season Career Big Ten Career 10-point games 20-point games **Double-Doubles**

2021-22 NOTES

Played for GC Zürich, a member of the Swiss Basketball League...Was a three-year participant in the U-16 and U-18 European Championships with the Swiss National Team...Averaged 16.4 points, 7.3 rebounds and 2.4 assists per game while playing in the 2019 U18 European Championships...Was ranked as a four-star prospect by Blue Star Europe.

CAREER STATS

4 Niya BEVERLEY | Sr.+/Sr. • Guard • 5-7 Laurel, Md./St. John's College HS

Wisconsin

Grad Program: Human Resources



		Field G	oals	3-Poir	nt	F-Throws		Rebounds								Scoring				
SEASON	TEAM	GP-GS	MIN/AVG	FG-FGA	FG%	3FG-3FGA	3FG%	FT-FTA	FT%	OFF	DEF	TOT	AVG	PF-FO	Α	то	BLK	STL	PTS	AVG
2017-18	Wisc	30-29	931/31.0	55-153	.359	6-23	.261	23-45	.511	18	80	98	3.3	49-0	106	49	3	23	139	4.6
2018-19	Wisc	30-25	908/30.3	84-220	.382	21-59	.356	40-66	.606	11	63	74	2.5	37-0	102	53	3	20	229	7.6
2019-20	Wisc	30-21	846/28.2	81-235	.345	31-93	.333	42-57	.737	6	56	62	2.1	34-1	78	45	1	24	235	7.8
2020-21	PSU	19-14	598/31.5	64-140	.457	28-69	.406	19-31	.613	14	44	58	3.1	18-0	62	16	2	27	175	9.2
2021-22	PSU	20-10	444/22.2	46-95	.484	19-49	.388	11-14	.786	8	32	40	2.0	18-0	29	17	1	21	122	6.1
TOTAL FO	R PSU	39-24	1042/26.7	110-235	.468	47-118	.398	30-45	.667	22	76	98	2.5	36-0	91	33	3	48	297	7.6
TOTA	٨L	129-99	3727/28.9	330-843	.391	105-293	.358	135-213	.634	57	275	332	2.6	156-1	377	180	10	115	900	7.0

SEASON/CAREER HIGHS

Points

Season 20 vs. Rider (11/11/21) Career 21 vs. Ohio State (2/24/21) Big Ten 21 vs. Ohio State (2/24/21)

Rebounds

Season	6 vs. Rider (11/11/21)
Career	6 - 3 times
Big Ten	6 - 2 times

Assists

Season 5 vs. Delaware State (11/16/21) 9 vs. Purdue (12/31/18) Career 9 vs. Purdue (12/31/18)

Steals

<u>Season</u>	<u>3 - 2 πmes</u>
Career	5 at Nebraska (2/21/21)
Big Ten	5 at Nebraska (2/21/21)

Blocks

<u>Season i at Boston (</u>	Jollege (12/2/21)
Career	1 - 7 times
Big Ten	1 - 2 times

Field Goals Made

Season	8 vs. Rider (1	11/11/21	
Career	9 vs. Ohio State	(2/24/21)
Big Ten	9 vs. Ohio State	(2/24/21)

3-Point Field Goals Made

3 vs. Rider (11/11/21)
4 - 2 times
4 - 2 times

Free Throws Made

Season	2 - 3 times
Career	4 - 2 times
Big Ten	4 at Minnesota (12/28/18)

Minutes

Season	34 at Michigan St. (2/21/22)
Career	49 vs. Michigan (3/8/19)
Big Ten	49 vs. Michigan (3/8/19)

Career

10-point games	38 (15 at PSU)
20-point games	3 (3 at PSU)
Double-Doubles	

2021-22 GAME-BY-GAME STATS

				Tot	al	3-Point	ers	Free th	irows		Rebo	und	5							
Opponent	Date	GS	MIN	FG-FGA	PCT	3FG-3FGA	PCT	FT-FTA	PCT	OFF	DEF	тот	AVG	PF	Α	то	BLK	STL	PTS	AVG
LIU	11/09/2021	*	20:08	1-3	.333	1-2	.500	1-2	.500	1	2	3	3.0	1	2	1	0	2	4	4.0
Rider	11/11/2021	*	28:54	8-10	.800	3-5	.600	1-1	1.000	0	6	6	4.5	2	3	1	0	0	20	12.0
Delaware St.	11/16/2021	*	21:12	7-12	.583	2-6	.333	1-1	1.000	1	1	2	3.7	1	5	0	0	1	17	13.7
at Clemson	11/21/2021	*	29:49	3-9	.333	2-2	1.000	1-2	.500	0	5	5	4.0	1	0	2	0	1	9	12.5
vs St. John's (NY)	11/26/2021	*	17:00	2-3	.667	1-1	1.000	0-0	.000	1	2	3	3.8	0	1	0	0	1	5	11.0
vs Iowa St.	11/27/2021	*	16:57	0-3	.000	0-3	.000	0-0	.000	0	1	1	3.3	0	1	1	0	0	0	9.2
vs Kent St.	11/28/2021		26:16	6-6	1.000	1-1	1.000	1-1	1.000	0	5	5	3.6	2	0	1	0	0	14	9.9
at Boston College	12/02/2021	*	32:13	3-6	.500	2-5	.400	2-2	1.000	0	1	1	3.3	1	3	1	1	2	10	9.9
at Indiana	12/06/2021	*	25:59	0-3	.000	0-2	.000	0-0	.000	0	2	2	3.1	3	1	2	0	2	0	8.8
Rutgers	12/09/2021	*	23:53	0-2	.000	0-1	.000	0-0	.000	0	0	0	2.8	0	2	0	0	1	0	7.9
Youngstown St.	12/12/2021		08:37	0-0	.000	0-0	.000	0-0	.000	0	0	0	2.5	1	0	0	0	0	0	7.2
at Duquesne	12/18/2021		13:40	0-2	.000	0-1	.000	0-0	.000	0	1	1	2.4	1	0	1	0	0	0	6.6
at Maryland	01/06/2022		25:30	2-5	.400	0-0	.000	0-0	.000	2	0	2	2.4	2	3	1	0	1	4	6.4
Michigan St.	01/27/2022		07:09	0-1	.000	0-1	.000	0-0	.000	1	1	2	2.4	0	1	2	0	0	0	5.9
at Nebraska	02/03/2022		16:33	2-2	1.000	1-1	1.000	2-2	1.000	0	1	1	2.3	0	0	0	0	2	7	6.0
Northwestern	02/06/2022		07:50	0-2	.000	0-2	.000	0-0	.000	0	0	0	2.1	0	0	1	0	0	0	5.6
at Purdue	02/09/2022		30:03	3-6	.500	2-3	.667	0-0	.000	0	0	0	2.0	1	1	2	0	3	8	5.8
at Rutgers	02/13/2022		28:04	0-4	.000	0-3	.000	0-0	.000	0	0	0	1.9	1	2	0	0	1	0	5.4
Nebraska	02/17/2022		29:52	4-8	.500	2-5	.400	2-3	.667	2	2	4	2.0	1	2	0	0	3	12	5.8
at Michigan St.	02/21/2022	*	34:11	5-8	.625	2-5	.400	0-0	.000	0	2	2	2.0	0	2	1	0	1	12	6.1
Totals		10	443:50	46-95	.484	19-49	.388	11-14	.786	8	32	40	2.0	18	29	17	1	21	122	6.1

Player Averages

Games Played	Minutes/ game	Points/ game	FG Pct	3FG Pct	FT Pct	Rebounds/ game	Assists/ game	Turnovers/ game	Assist/Turnover ratio	Steals/ game	Blocks/ game
20	22.2	6.1	48.4	38.8	78.6	2.0	1.5	0.9	1.7	1.1	0.1

- Recorded 12 points, including a key layup in the final minutes, in a win at Michigan State (2/21).
- Contributed 12 points off the bench in a win over Nebraska (2/18).
- Collected 14 points on a perfect 6-for-6 shooting with five rebounds against Kent State (11/28).
- Posted 17 points on 7-of-12 shooting and recorded five assists against Delaware State (11/16).
- Notched 20 points on 8-of-10 shooting, while adding six rebounds and three assists, against Rider (11/11).
- Led the Big Ten and ranked second in the nation with a 3.88 assist-to-turnover ratio in 2020-21.
- Tallied nine double-figure efforts and two 20-point games last season.

5 Leilani KAPINUS |

So./Fr. • Guard• 5-10 Madison, Wis./James Madison HS Major: Kinesiology



SEASON/CAREER HIGHS

23 at Rutgers (2/13/22)

23 at Rutgers (2/13/22)

23 at Rutgers (2/13/22)

12 at Rutgers (2/13/22)

12 at Rutgers (2/13/22) 12 at Rutgers (2/13/22)

Points

Season

Career

Big Ten

Rebounds

<u>Season</u> Career

Assists Season

Career

Big Ten

Steals Season

Career

Big Ten

Blocks

CAREER STATS

			Field Goals GP-GS MIN/AVG FG-FGA FG%			3-Point F-Throws					Rebo	unds	;						Scoring	
SEASON	TEAM	GP-GS	MIN/AVG	FG-FGA	FG%	3FG-3FGA	3FG%	FT-FTA	FT%	OFF	DEF	тот	AVG	PF-FO	Α	то	BLK	STL	PTS	AVG
2021-22	PSU	26-26	674/25.9	96-215	.447	12-51	.235	46-70	.657	39	99	138	5.3	81-2	42	65	30	54	250	9.6
TOTA	۸L	26-26	674/25.9	96-215	.447	12-51	.235	46-70	.657	39	99	138	5.3	81-2	42	65	30	54	250	9.6

2021-22 GAME-BY-GAME STATS

				Tota	al	3-Point	ers	Free t	hrows		Rebo	ounds	6							
Opponent	Date	GS	MIN	FG-FGA	PCT	3FG-3FGA	PCT	FT-FTA	PCT	OFF	DEF	тот	AVG	PF	Α	то	BLK	STL	PTS	AVG
LIU	11/09/2021	*	20:41	2-4	.500	0-2	.000	1-2	.500	0	1	1	1.0	4	0	1	1	1	5	5.0
Rider	11/11/2021	*	19:27	1-3	.333	0-0	.000	2-2	1.000	2	6	8	4.5	0	3	2	0	3	4	4.5
Delaware St.	11/16/2021	*	16:47	2-3	.667	0-0	.000	0-0	.000	2	0	2	3.7	3	2	1	0	1	4	4.3
at Clemson	11/21/2021	*	23:55	3-8	.375	0-1	.000	0-0	.000	2	3	5	4.0	3	0	2	1	1	6	4.8
vs St. John's (NY)	11/26/2021	*	19:39	3-7	.429	0-2	.000	4-7	.571	0	3	3	3.8	3	2	2	1	1	10	5.8
vs Iowa St.	11/27/2021	*	22:22	3-8	.375	1-4	.250	2-2	1.000	1	4	5	4.0	3	1	1	1	0	9	6.3
vs Kent St.	11/28/2021	*	28:43	0-4	.000	0-2	.000	2-2	1.000	1	3	4	4.0	3	1	2	1	3	2	5.7
at Boston College	12/02/2021	*	21:46	4-7	.571	0-0	.000	0-0	.000	4	2	6	4.3	5	3	5	2	3	8	6.0
at Indiana	12/06/2021	*	27:53	2-8	.250	0-0	.000	0-0	.000	0	4	4	4.2	3	3	2	1	2	4	5.8
Rutgers	12/09/2021	*	20:31	0-2	.000	0-0	.000	0-0	.000	1	1	2	4.0	4	0	3	0	1	0	5.2
Youngstown St.	12/12/2021	*	28:18	9-14	.643	2-3	.667	0-0	.000	2	5	7	4.3	2	4	0	4	2	20	6.5
at Duquesne	12/18/2021	*	21:24	2-6	.333	0-1	.000	0-0	.000	1	6	7	4.5	4	1	1	1	1	4	6.3
at Maryland	01/06/2022	*	27:11	5-9	.556	1-4	.250	1-3	.333	2	2	4	4.5	4	1	5	1	2	12	6.8
Michigan	01/13/2022	*	33:14	6-13	.462	1-5	.200	4-8	.500	2	3	5	4.5	3	0	2	2	1	17	7.5
Illinois	01/16/2022	*	28:34	5-11	.455	1-3	.333	3-4	.750	1	3	4	4.5	1	1	2	2	2	14	7.9
at Northwestern	01/20/2022	*	34:33	6-11	.545	0-1	.000	3-3	1.000	2	6	8	4.7	3	1	5	1	5	15	8.4
at Wisconsin	01/23/2022	*	28:33	4-8	.500	1-3	.333	1-1	1.000	0	6	6	4.8	5	2	5	2	2	10	8.5
lowa	01/25/2022	*	29:40	4-9	.444	0-1	.000	2-3	.667	0	5	5	4.8	3	4	3	1	2	10	8.6
Michigan St.	01/27/2022	*	27:49	2-7	.286	0-0	.000	6-8	.750	1	6	7	4.9	2	3	0	1	1	10	8.6
Maryland	01/30/2022	*	31:42	5-10	.500	1-2	.500	3-6	.500	3	4	7	5.0	1	2	5	3	1	14	8.9
at Nebraska	02/03/2022	*	33:19	4-12	.333	1-5	.200	1-4	.250	1	1	2	4.9	4	0	3	0	2	10	9.0
Northwestern	02/06/2022	*	35:18	6-11	.545	1-3	.333	2-2	1.000	5	2	7	5.0	2	1	4	1	3	15	9.2
at Purdue	02/09/2022	*	25:20	3-9	.333	1-2	.500	0-0	.000	1	5	6	5.0	4	3	2	0	4	7	9.1
at Rutgers	02/13/2022	*	35:55	9-18	.500	1-4	.250	4-6	.667	4	8	12	5.3	4	4	1	1	5	23	9.7
Nebraska	02/17/2022	*	16:59	3-6	.500	0-2	.000	0-1	.000	0	5	5	5.3	4	0	3	1	3	6	9.6
at Michigan St.	02/21/2022	*	14:13	3-7	.429	0-1	.000	5-6	.833	1	5	6	5.3	4	0	3	1	2	11	9.6
Totals		26	673:44	96-215	.447	12-51	.235	46-70	.657	39	99	138	5.3	81	42	65	30	54	250	9.6

Player Averages

iames layed	Minutes/ game	Points/ game	FG Pct	3FG Pct	FT Pct	Rebounds/ game	Assists/ game	Turnovers/ game	Assist/Turnover ratio	Steals/ game	Blocks/ game
26	25.9	9.6	44.7	23.5	65.7	5.3	1.6	2.5	0.6	2.1	1.2

Field Goals Made Games

4 - 3 times

4 - 3 times

3 - 4 times

5 - 2 times

5 - 2 times

5 - 2 times

Season	9 - 2 times
Career	9 - 2 times
Big Ten	9 at Rutgers (2/13/22)

 Season
 4 vs. Youngstown St. (12/12/21)

 Career
 4 vs. Youngstown St. (12/12/21)

 Big Ten
 3 vs. Maryland (1/30/22)

3-Point Field Goals Made

<u>Season</u>	2 vs. Youngstown St. (12/12/21)
Career	2 vs. Youngstown St. (12/12/21)
Big Ten	1 - 5 times

Free Throws Made

Season 6 vs. Michigan State (1/27/22)
Career 6 vs. Michigan State (1/27/22)
Big Ten 6 vs. Michigan State (1/27/22)

Minutes

Season	35 - 2 times
Career	35 - 2 times
Big Ten	35 - 2 times

Career

10-point games	14
20-point games	2
Double-Doubles	1

- Earned PSU's first double-double by a freshman since Lauren Ebo in 2018 (12 points, 12 rebounds vs. Nebraska on 3/3/18) with 23 points and 12 rebounds, both career highs, at Rutgers (2/13). Tied career highs with four assists and five steals.
- Tallied 15 points, seven rebounds and three steals vs. Northwestern (2/6).
- Notched 14 points, seven rebounds and three blocks against Maryland (1/30) for her eighthstraight game in double-figures.
- Scored 10 points against Michigan State (1/27) and Nebraska (2/3).
- Recorded 15 points to go with eight rebounds and five steals, both career highs, at Northwestern (1/20).
- Posted 14 points, two blocks and two steals vs. Illinois (1/16).
- Had a Big Ten career-high 17 points against Michigan (1/13), adding two blocks.
- Tallied 12 points and four rebounds at Maryland (1/6).
- Earned first career 20-point game vs. Youngstown State (12/12), going 9-of-14 from the field. Added seven rebounds, four assists, four blocks and two steals, earning career highs in assists and blocks.
- Posted 10 points against St. John's (11/26), scoring all 10 in the fourth quarter.
- Missed 2020-21 season due to injury.

CAREER STATS

10 Tova SABEL

So./So. • Guard • 5-10 Stockholm, Sweden/Bromma Gymnasium Major: Liberal Arts



				Field G	oals	3-Poir	3-Point				Rebo	unds	;			Scoring				
SEASON	TEAM	GP-GS	MIN/AVG	FG-FGA	FG%	3FG-3FGA	3FG%	FT-FTA	FT%	OFF	DEF	TOT	AVG	PF-FO	Α	то	BLK	STL	PTS	AVG
2020-21	PSU	24-1	355/14.8	43-94	.457	22-48	.458	12-15	.800	12	38	50	2.1	27-0	18	33	0	9	120	5.0
2021-22	PSU	23-1	383/16.6	41-106	.387	13-48	.271	17-27	.630	27	39	66	2.9	33-0	17	26	2	15	112	4.9
TOT	AL	47-2	737/15.7	84-200	.420	35-96	.365	29-42	.690	39	77	116	2.5	60-0	35	59	2	24	232	4.9

SEASON/CAREER HIGHS

Points

<u>Season 17 vs. Delaware State (11/16/21)</u>
<u>Career 17 vs. Delaware State (11/16/21)</u>
Big Ten 15 vs. Indiana (1/7/21)

Rebounds

 Season
 6 - 2 times

 Career
 7 vs. Maryland (12/31/20)

 Big Ten
 7 vs. Maryland (12/31/20)

Assists

 Season
 4 vs. Youngstown St. (12/12/21)

 Career
 5 vs. Wisconsin (2/7/21)

 Big Ten
 5 vs. Wisconsin (2/7/21)

Steals

 Season
 4 vs. Delaware State (11/16/21)

 Career
 4 vs. Delaware State (11/16/21)

 Big Ten
 2 - 3 times

Blocks

 Season
 1 - 2 times

 Career
 1 - 2 times

 Big Ten
 1 at Wisconsin (1/23/22)

Field Goals Made

 Season
 7 vs. Delaware State (11/16/21)

 Career
 7 vs. Delaware State (11/16/21)

 Big Ten
 5 vs. Purdue (12/20/20)

3-Point Field Goals Made

Season	3 vs. lowa (1/25/22)
Career	5 at Syracuse (12/6/20)
Big Ten	3 - 2 times

Free Throws Made

 Season
 3 vs. LIU (11/9/21)

 Career
 4 vs. Indiana (1/7/21)

 Big Ten
 4 vs. Indiana (1/7/21)

Minutes

Season 32 vs. lowa (1/25/22) Career 33 vs. Maryland (12/31/20) Big Ten 33 vs. Maryland (12/31/20)

Career

10-point games	7
20-point games	
Double-Doubles	

2021-22 GAME-BY-GAME STATS

				Tota	al	3-Point	ers	Free tl	hrows		Rebo	und	5							
Opponent	Date	GS	MIN	FG-FGA	PCT	3FG-3FGA	PCT	FT-FTA	PCT	OFF	DEF	тот	AVG	PF	Α	то	BLK	STL	PTS	AVG
LIU	11/09/2021		18:52	2-4	.500	1-3	.333	3-4	.750	1	2	3	3.0	1	1	1	0	2	8	8.0
Rider	11/11/2021		15:18	1-4	.250	0-0	.000	0-2	.000	5	1	6	4.5	1	0	3	0	0	2	5.0
Delaware St.	11/16/2021		17:18	7-12	.583	2-5	.400	1-2	.500	2	3	5	4.7	3	3	2	0	4	17	9.0
at Clemson	11/21/2021		09:17	0-2	.000	0-1	.000	0-0	.000	1	1	2	4.0	0	0	0	0	0	0	6.8
vs St. John's (NY)	11/26/2021		21:57	1-3	.333	0-0	.000	0-0	.000	0	3	3	3.8	1	1	3	0	2	2	5.8
vs Iowa St.	11/27/2021		12:37	1-5	.200	1-3	.333	2-2	1.000	2	1	3	3.7	3	0	2	0	0	5	5.7
vs Kent St.	11/28/2021		13:46	1-2	.500	0-1	.000	0-0	.000	0	0	0	3.1	4	0	1	1	0	2	5.1
at Boston College	12/02/2021		12:40	2-4	.500	1-2	.500	0-0	.000	0	3	3	3.1	1	0	1	0	0	5	5.1
at Indiana	12/06/2021		03:57	0-1	.000	0-0	.000	0-0	.000	0	0	0	2.8	1	0	0	0	0	0	4.6
Rutgers	12/09/2021		15:12	3-4	.750	1-2	.500	3-4	.750	1	0	1	2.6	1	1	2	0	0	10	5.1
Youngstown St.	12/12/2021		28:15	3-12	.250	0-4	.000	1-2	.500	1	4	5	2.8	2	4	0	0	1	7	5.3
at Duquesne	12/18/2021		16:16	1-6	.167	0-3	.000	0-0	.000	0	2	2	2.8	2	0	2	0	3	2	5.0
at Maryland	01/06/2022		13:09	1-3	.333	1-3	.333	0-0	.000	0	2	2	2.7	1	1	1	0	0	3	4.8
Michigan	01/13/2022		20:32	1-6	.167	0-3	.000	0-2	.000	2	2	4	2.8	1	0	0	0	0	2	4.6
Illinois	01/16/2022		11:26	2-3	.667	1-1	1.000	0-0	.000	1	3	4	2.9	2	0	1	0	0	5	4.7
at Northwestern	01/20/2022		17:52	1-5	.200	0-2	.000	0-0	.000	2	1	3	2.9	0	2	0	0	1	2	4.5
at Wisconsin	01/23/2022		20:16	4-6	.667	0-0	.000	1-1	1.000	3	3	6	3.1	2	0	0	1	0	9	4.8
Iowa	01/25/2022		32:32	4-6	.667	3-5	.600	1-2	.500	2	2	4	3.1	2	1	2	0	2	12	5.2
Michigan St.	01/27/2022		21:50	1-5	.200	0-4	.000	2-2	1.000	0	1	1	3.0	3	1	0	0	0	4	5.1
Maryland	01/30/2022		11:23	1-2	.500	0-1	.000	1-2	.500	1	0	1	2.9	0	1	3	0	0	3	5.0
at Nebraska	02/03/2022		12:34	1-3	.333	1-1	1.000	0-0	.000	0	2	2	2.9	0	0	0	0	0	3	4.9
Northwestern	02/06/2022	*	30:59	3-7	.429	1-4	.250	2-2	1.000	3	2	5	3.0	1	0	2	0	0	9	5.1
at Purdue	02/09/2022		04:35	0-1	.000	0-0	.000	0-0	.000	0	1	1	2.9	1	1	0	0	0	0	4.9
Totals		1	382:34	41-106	.387	13-48	.271	17-27	.630	27	39	66	2.9	33	17	26	2	15	112	4.9

Player Averages

Games Played	Minutes/ game	Points/ game	FG Pct	3FG Pct	FT Pct	Rebounds/ game	Assists/ game	Turnovers/ game	Assist/Turnover ratio	Steals/ game	Blocks/ game
23	16.6	4.9	38.7	27.1	63.0	2.9	0.7	1.1	0.7	0.7	0.1

- Posted a season-high 12 points and three three-pointers against lowa (1/25).
- Tallied 10 points off the bench, including seven in the fourth quarter, against Rutgers (12/9).
- Scored a career-high 17 points, on 7-of-12 shooting, with five rebounds and a career-best three assists and four steals vs. Delaware State (11/16).
- Averaged 5.0 points and 2.1 rebounds per game in 2020-21.
- Recorded four double-figure games last season.
- Four-year member of the Swedish National Team...Named Most Valuable Player of the U19 European League in 2019...Scored 23 points in U-19 Swedish Championship game while playing as a 17-year-old...Guided Alvik Basket team to a 2020 Swedish Cup Championship, averaging 10.8 points, 4.7 rebounds, 1.6 assists and 1.2 steals per game with an 8.2 efficiency rating...Scored 44 points in a single game while playing with Alvik Basket in the European League...Voted five-time team MVP...Awarded Bromma Gymnasium's Idrottspremie award for the top athlete in the school in June 2020.

11 Anna CAMDEN

Jr./Jr. • Guard/Forward • 6-3 Downingtown, Pa/The Shipley School Major: Broadcast Journalism



CAREER STATS

				Field G	oals	3-Poi	3-Point F-Throws Rebounds						Scoring							
SEASON	TEAM	GP-GS	MIN/AVG	FG-FGA	FG%	3FG-3FGA	3FG%	FT-FTA	FT%	OFF	DEF	TOT	AVG	PF-FO	Α	то	BLK	STL	PTS	AVG
2019-20	PSU	30-8	492/16.4	52-136	.382	39-106	.368	5-6	.833	19	40	59	2.0	30-0	11	15	14	13	148	4.9
2020-21	PSU	24-23	584/24.3	72-181	.398	24-90	.267	18-21	.857	31	47	78	3.3	54-0	21	35	12	25	186	7.8
2021-22	PSU	26-17	609/23.4	66-165	.400	29-83	.349	5-9	.556	28	106	134	5.2	53-2	27	32	26	27	166	6.4
TOT	AL	80-48	1685/21.1	190-482	.394	92-279	.330	28-36	.778	78	193	271	3.4	137-2	59	82	52	65	500	6.3

2021-22 GAME-BY-GAME STATS

				Total	al	3-Point	ers	Free th	irows		Rebo	unds								
Opponent	Date	GS	MIN	FG-FGA	PCT	3FG-3FGA	PCT	FT-FTA	PCT	OFF	DEF	TOT	AVG	PF	Α	то	BLK	STL	PTS	AVG
LIU	11/09/2021	*	22:45	3-7	.429	2-4	.500	0-0	.000	2	4	6	6.0	2	2	0	0	3	8	8.0
Rider	11/11/2021	*	26:03	2-9	.222	0-2	.000	2-2	1.000	4	2	6	6.0	2	3	1	0	1	6	7.0
Delaware St.	11/16/2021	*	22:32	5-8	.625	3-5	.600	1-2	.500	4	4	8	6.7	1	3	2	0	0	14	9.3
at Clemson	11/21/2021	*	30:29	4-8	.500	1-3	.333	0-1	.000	0	4	4	6.0	2	0	3	0	1	9	9.3
vs St. John's (NY)	11/26/2021	*	24:25	0-2	.000	0-2	.000	0-0	.000	0	7	7	6.2	2	2	1	0	1	0	7.4
vs Iowa St.	11/27/2021	*	23:10	3-10	.300	1-6	.167	0-0	.000	0	1	1	5.3	2	0	0	1	0	7	7.3
vs Kent St.	11/28/2021		18:47	4-9	.444	2-4	.500	0-0	.000	0	2	2	4.9	0	0	0	1	1	10	7.7
at Boston College	12/02/2021		16:35	0-5	.000	0-4	.000	0-0	.000	1	2	3	4.6	1	1	1	0	0	0	6.8
at Indiana	12/06/2021	*	20:20	1-3	.333	1-3	.333	0-0	.000	1	2	3	4.4	1	0	1	1	0	3	6.3
Rutgers	12/09/2021	*	24:16	1-4	.250	0-2	.000	0-0	.000	1	7	8	4.8	0	1	1	1	3	2	5.9
Youngstown St.	12/12/2021	*	30:00	5-10	.500	3-4	.750	1-2	.500	1	9	10	5.3	2	2	3	2	0	14	6.6
at Duquesne	12/18/2021	*	23:41	2-4	.500	1-2	.500	0-0	.000	1	8	9	5.6	3	1	1	2	2	5	6.5
at Maryland	01/06/2022	*	22:14	3-8	.375	3-8	.375	0-0	.000	0	6	6	5.6	1	1	3	0	1	9	6.7
Michigan	01/13/2022	*	24:32	1-2	.500	0-0	.000	0-0	.000	1	4	5	5.6	4	0	3	2	4	2	6.4
Illinois	01/16/2022		20:04	4-9	.444	0-3	.000	0-0	.000	1	7	8	5.7	1	1	0	2	2	8	6.5
at Northwestern	01/20/2022		28:16	3-6	.500	2-4	.500	0-0	.000	1	5	6	5.8	1	0	2	1	1	8	6.6
at Wisconsin	01/23/2022		27:57	1-6	.167	1-2	.500	0-0	.000	2	6	8	5.9	1	2	2	0	1	3	6.4
Iowa	01/25/2022		19:47	3-6	.500	1-3	.333	0-0	.000	0	3	3	5.7	2	0	0	0	0	7	6.4
Michigan St.	01/27/2022		20:09	1-7	.143	0-4	.000	0-0	.000	1	1	2	5.5	1	0	0	0	0	2	6.2
Maryland	01/30/2022		19:05	2-2	1.000	1-1	1.000	0-0	.000	1	3	4	5.5	0	1	1	1	0	5	6.1
at Nebraska	02/03/2022		14:01	1-6	.167	0-2	.000	0-0	.000	0	3	3	5.3	5	1	1	1	1	2	5.9
Northwestern	02/06/2022	*	24:54	2-6	.333	1-2	.500	1-2	.500	0	6	6	5.4	3	3	1	1	2	6	5.9
at Purdue	02/09/2022	*	23:40	4-7	.571	0-1	.000	0-0	.000	1	0	1	5.2	4	0	1	0	1	8	6.0
at Rutgers	02/13/2022	*	24:20	3-5	.600	3-5	.600	0-0	.000	3	2	5	5.2	5	1	1	1	1	9	6.1
Nebraska	02/17/2022	*	22:36	4-8	.500	1-3	.333	0-0	.000	1	2	3	5.1	4	1	1	2	1	9	6.2
at Michigan St.	02/21/2022	*	34:07	4-8	.500	2-4	.500	0-0	.000	1	6	7	5.2	3	1	2	7	0	10	6.4
Totals		17	608:43	66-165	.400	29-83	.349	5-9	.556	28	106	134	5.2	53	27	32	26	27	166	6.4

Player Averages

Playe		game	FG Pct	Pct	FT Pct	game	game	game	ratio	game	game
:	6 23.4	6.4	40.0	34.9	55.6	5.2	1.0	1.2	0.8	1.0	1.0

SEASUN/CAREER HIGHS

Points	
Season	14 - 2 times
Career	18 at Iowa (2/18/21)
Big Ten	18 at Iowa (2/18/21)

Rebounds Season 10 vs. Youngstown St. (12/12/21) Career 10 - 2 times

DIG ICII	0 - 3 tillies
Assists	
Season	3 - 3 times
Career	3 - 5 times
Rig Ton	2 - 2 times

Steals Season 4 vs. Michigan (1/13/22)

Career 4 - 2 times Big Ten 4 - 2 times

Blocks Season 7 at Michigan St. (2/21/22) Carear 7 at Michigan St. (2/21/22)

<u>Career</u> 7 at Michigan St. (2/21/22) <u>Big Ten</u> 7 at Michigan St. (2/21/22)

Field Goals Made

Season	<u>5 - 2 πmes</u>
Career	8 at Iowa (2/18/21)
Big Ten	8 at Iowa (2/18/21)

3-Point Field Goals Made

Season	3 - 4 times
Career	4 - 3 times
Big Ten	4 at Rutgers (3/2/21)

Free Throws Made

Season	2 vs. Rider (11/11/21)
Career	4 vs. Purdue (12/20/20)
Big Ten	4 vs. Purdue (12/20/20)

Minutes

Season	34 at Michigan St. (2/21/22)
Career	35 - 2 times
Big Ten	35 at Iowa (2/18/21)

Career

10-point games	17
20-point games	
Double-Doubles	2

- Registered 10 points and a career-best seven blocks in a win at Michigan State (2/21). Her seven blocks were the most by a PSU player since Talia East against Purdue in 2014.
- Recorded her second career double-double with 14 points and 10 rebounds vs. Youngstown State (12/12).
- Tallied 14 points, eight rebounds and three assists against Delaware State (11/16).
- Averaged 7.8 points and 3.3 rebounds in 2020-21 while posting 10 double-figure games and one double-double.
- Was an Academic All-Big Ten selection in 2021.

12 Kayla THOMAS

Fr./Fr. • Forward • 6-3
Beltsville, Md./Emerge Christian Academy
Major: Liberal Arts



CAREER STATS

				Field G	ioals	3-Poi	nt	F-Thr	ows	1	Rebo	unds							Sco	ring
SEASON '	TEAM	GP-GS	MIN/AVG	FG-FGA	FG%	3FG-3FGA	3FG%	FT-FTA	FT%	OFF	DEF	тот	AVG	PF-FO	Α	то	BLK	STL	PTS	AVG
2021-22	PSU	15-0	125/8.3	13-29	.448	0-0	.000	5-6	.833	11	9	20	1.3	13-0	3	11	4	4	31	2.1
TOTA	\L	15-0	125/8.3	13-29	.448	0-0	.000	5-6	.833	11	9	20	1.3	13-0	3	11	4	4	31	2.1

2021-22 GAME-BY-GAME STATS

				Tot	al	3-Point	ers	Free th	nrows		Rebo	unds	5							
Opponent	Date	GS	MIN	FG-FGA	PCT	3FG-3FGA	PCT	FT-FTA	PCT	OFF	DEF	тот	AVG	PF	Α	то	BLK :	STL	PTS	AVG
LIU	11/09/2021		00:42	0-0	.000	0-0	.000	0-0	.000	0	0	0	0.0	0	0	0	0	0	0	0.0
Delaware St.	11/16/2021		14:13	2-7	.286	0-0	.000	0-0	.000	2	0	2	1.0	1	1	1	1	1	4	2.0
vs Iowa St.	11/27/2021		04:26	0-0	.000	0-0	.000	0-0	.000	1	0	1	1.0	0	0	1	0	0	0	1.3
at Indiana	12/06/2021		02:12	0-0	.000	0-0	.000	0-0	.000	0	0	0	0.8	0	0	1	0	0	0	1.0
Youngstown St.	12/12/2021		01:29	0-0	.000	0-0	.000	0-0	.000	0	0	0	0.6	0	0	0	0	0	0	0.8
at Maryland	01/06/2022		15:33	1-2	.500	0-0	.000	3-4	.750	1	0	1	0.7	0	0	1	0	0	5	1.5
Illinois	01/16/2022		06:42	1-3	.333	0-0	.000	0-0	.000	2	1	3	1.0	2	0	3	0	0	2	1.6
Iowa	01/25/2022		10:23	1-2	.500	0-0	.000	0-0	.000	0	1	1	1.0	2	1	1	0	1	2	1.6
Michigan St.	01/27/2022		01:14	0-1	.000	0-0	.000	0-0	.000	0	0	0	0.9	1	0	1	0	0	0	1.4
Maryland	01/30/2022		16:58	3-3	1.000	0-0	.000	0-0	.000	0	0	0	0.8	2	0	0	1	1	6	1.9
at Nebraska	02/03/2022		12:19	1-1	1.000	0-0	.000	0-0	.000	1	3	4	1.1	1	1	1	0	0	2	1.9
at Purdue	02/09/2022		13:32	3-6	.500	0-0	.000	2-2	1.000	2	1	3	1.3	1	0	0	1	0	8	2.4
at Rutgers	02/13/2022		08:04	0-1	.000	0-0	.000	0-0	.000	1	1	2	1.3	0	0	0	0	0	0	2.2
Nebraska	02/17/2022		15:19	1-3	.333	0-0	.000	0-0	.000	1	2	3	1.4	3	0	1	1	1	2	2.2
at Michigan St.	02/21/2022		02:03	0-0	.000	0-0	.000	0-0	.000	0	0	0	1.3	0	0	0	0	0	0	2.1
Totals		0	125:09	13-29	.448	0-0	.000	5-6	.833	11	9	20	1.3	13	3	11	4	4	31	2.1

Player Averages

Games Played	Minutes/ game	Points/ game	FG Pct	3FG Pct	FT Pct	Rebounds/ game	Assists/ game	Turnovers/ game	Assist/Turnover ratio	Steals/ game	Blocks/ game
15	8.3	2.1	44.8	0.0	83.3	1.3	0.2	0.7	0.3	0.3	0.3

BIG SEASON/CAREER HIGHS Points Season 8 at Purdue (2/9/22) Career 8 at Purdue (2/9/22) Big Ten 8 at Purdue (2/9/22) Rebounds Season 4 at Nebraska (2/3/22) Career 4 at Nebraska (2/3/22) Big Ten 4 at Nebraska (2/3/22) Assists Season 1 - 3 times Career 1 - 3 times Big Ten 1 - 2 times Steals 1 - 4 times Season Career 1 - 4 times Big Ten 1 - 3 times **Blocks** 1 - 4 times Season 1 - 3 times Career Big Ten 1 - 3 times Field Goals Made 3 - 2 times Season Career 3 - 2 times 3 - 2 times Big Ten 3-Point Field Goals Made Season Career Big Ten Free Throws Made Season 3 at Maryland (1/6/22) Career 3 at Maryland (1/6/22) Big Ten 3 at Maryland (1/6/22)

2021-22 NOTES

- Scored a season-high eight points and grabbed three rebounds at Purdue (2/9).
- Played three seasons at Emerge Christian Academy, leading her team to a 76-13 record and two
 district championships...Was the MVP of the 2020 She Got Game Classic Tournament...Ranked as
 the No. 9 post player and No. 72 overall prospect in the class by Girls Basketball Report...Played
 AAU ball for Maryland's Team Takeover in 2020 and Boo Williams Virginia from 2017-2019.

 Season
 16 vs. Maryland (1/30/22)

 Career
 16 vs. Maryland (1/30/22)

 Big Ten
 16 vs. Maryland (1/30/22)

Career
10-point games
20-point games
Double-Doubles

15 Maddie BURKE | So./So. • Guard • 6-0 Doylestown, Pa./Central Bucks West Major: Communications



SEASON/CAREER HIGHS

Da	:	
PU	ın	ILS

12 vs. Illinois (1/16/22) Career 24 vs. Maryland (12/31/20) Big Ten 24 vs. Maryland (12/31/20)

Season 5 at Michigan State (2/21/22) Career 8 - 2 times Big Ten 8 - 2 times

Season 5 vs. Delaware State (11/16/21) Career 5 vs. Delaware State (11/16/21) Big Ten 4 - 3 times

Steals

Season 3 vs. St. John's (11/26/21) Career 3 vs. St. John's (11/26/21) Big Ten 2 - 2 times

Blocks

Season 2 vs. Youngstown St. (12/12/21) Career 2 - 3 times Big Ten 2 - 2 times

Field Goals Made

Season	4 - 2 (11116)
Career	8 vs. Maryland (12/31/20)
Big Ten	8 vs. Maryland (12/31/20)

3-Point Field Goals Made

Season 3 vs. Nebraska (2/17/22) Career 7 vs. Maryland (12/31/20) Big Ten 7 vs. Maryland (12/31/20)

Free Throws Made

Season 3 vs. St. John's (11/26/21) Career 4 at Rutgers (2/28/21) Big Ten 4 at Rutgers (2/28/21)

Season 23 at Michigan State (2/21/22) Career 40 vs. Michigan St (3/10/21) Big Ten 37 vs. Minnesota (1/25/21)

Career

10
_
_

CAREER STATS

					Field G	oals	3-Poi	nt	F-Thr	ows		Rebo	unds							Sco	ring
SE	ASON	TEAM	GP-GS	MIN/AVG	FG-FGA	FG%	3FG-3FGA	3FG%	FT-FTA	FT%	OFF	DEF	TOT	AVG	PF-FO	Α	то	BLK	STL	PTS	AVG
20	20-21	PSU	24-11	631/26.3	72-203	.355	58-164	.354	11-11	1.000	19	65	84	3.5	55-2	27	31	11	9	213	8.9
20	21-22	PSU	26-0	370/14.2	28-100	.280	14-70	.200	4-5	.800	9	35	44	1.7	28-0	25	24	10	15	74	2.8
	TOT	AL	50-11	1001/20.0	100-303	.330	72-234	.308	15-16	.938	28	100	128	2.6	83-2	52	55	21	24	287	5.7

2021-22 GAME-BY-GAME STATS

				Tota	al	3-Point	ers	Free th	irows		Rebo	unds	5							
Opponent	Date	GS	MIN	FG-FGA	PCT	3FG-3FGA	PCT	FT-FTA	PCT	OFF	DEF	тот	AVG	PF	Α	то	BLK	STL	PTS	AVG
LIU	11/09/2021		16:43	0-5	.000	0-4	.000	0-0	.000	1	1	2	2.0	1	4	0	0	1	0	0.0
Rider	11/11/2021		16:29	1-3	.333	0-2	.000	1-2	.500	1	1	2	2.0	1	2	1	0	2	3	1.5
Delaware St.	11/16/2021		18:40	3-9	.333	0-2	.000	0-0	.000	2	2	4	2.7	1	5	1	1	2	6	3.0
at Clemson	11/21/2021		04:34	0-1	.000	0-0	.000	0-0	.000	0	0	0	2.0	1	0	0	0	0	0	2.3
vs St. John's (NY)	11/26/2021		20:23	3-6	.500	2-4	.500	3-3	1.000	0	3	3	2.2	4	1	2	1	3	11	4.0
vs Iowa St.	11/27/2021		22:50	4-10	.400	1-6	.167	0-0	.000	1	3	4	2.5	1	1	1	0	0	9	4.8
vs Kent St.	11/28/2021		13:42	0-2	.000	0-2	.000	0-0	.000	0	1	1	2.3	0	1	1	1	1	0	4.1
at Boston College	12/02/2021		12:51	1-5	.200	1-4	.250	0-0	.000	0	3	3	2.4	1	1	1	1	0	3	4.0
at Indiana	12/06/2021		21:31	1-5	.200	0-3	.000	0-0	.000	0	3	3	2.4	1	0	3	0	1	2	3.8
Rutgers	12/09/2021		13:01	0-3	.000	0-3	.000	0-0	.000	0	0	0	2.2	2	1	0	0	0	0	3.4
Youngstown St.	12/12/2021		21:30	3-8	.375	0-5	.000	0-0	.000	1	1	2	2.2	3	1	1	2	0	6	3.6
at Duquesne	12/18/2021		13:59	0-1	.000	0-1	.000	0-0	.000	2	2	4	2.3	1	0	1	0	0	0	3.3
at Maryland	01/06/2022		19:27	1-4	.250	1-4	.250	0-0	.000	0	1	1	2.2	1	0	3	0	0	3	3.3
Michigan	01/13/2022		09:46	0-1	.000	0-0	.000	0-0	.000	0	1	1	2.1	4	0	0	0	0	0	3.1
Illinois	01/16/2022		20:25	4-5	.800	4-5	.800	0-0	.000	0	0	0	2.0	1	1	1	1	2	12	3.7
at Northwestern	01/20/2022		13:03	1-4	.250	1-2	.500	0-0	.000	0	1	1	1.9	2	0	2	1	0	3	3.6
at Wisconsin	01/23/2022		14:12	1-3	.333	0-2	.000	0-0	.000	0	0	0	1.8	0	0	0	1	0	2	3.5
lowa	01/25/2022		07:49	0-4	.000	0-4	.000	0-0	.000	0	2	2	1.8	1	1	0	0	0	0	3.3
Michigan St.	01/27/2022		00:33	0-0	.000	0-0	.000	0-0	.000	0	0	0	1.7	1	0	0	0	0	0	3.2
Maryland	01/30/2022		10:11	0-0	.000	0-0	.000	0-0	.000	0	1	1	1.7	0	1	2	0	0	0	3.0
at Nebraska	02/03/2022		08:28	0-2	.000	0-2	.000	0-0	.000	0	2	2	1.7	0	1	1	0	0	0	2.9
Northwestern	02/06/2022		04:14	0-0	.000	0-0	.000	0-0	.000	0	0	0	1.6	0	1	0	0	0	0	2.7
at Purdue	02/09/2022		12:26	0-3	.000	0-2	.000	0-0	.000	0	1	1	1.6	0	1	2	0	2	0	2.6
at Rutgers	02/13/2022		07:28	0-1	.000	0-1	.000	0-0	.000	0	1	1	1.6	0	0	0	0	0	0	2.5
Nebraska	02/17/2022		22:26	3-7	.429	3-6	.500	0-0	.000	0	1	1	1.6	0	1	1	0	1	9	2.8
at Michigan St.	02/21/2022		23:38	2-8	.250	1-6	.167	0-0	.000	1	4	5	1.7	1	1	0	1	0	5	2.8
Totals		0	370:19	28-100	.280	14-70	.200	4-5	.800	9	35	44	1.7	28	25	24	10	15	74	2.8

Player Averages

Games Played	Minutes/ game	Points/ game	FG Pct	3FG Pct	FT Pct	Rebounds/ game	Assists/ game	Turnovers/ game	Assist/Turnover ratio	Steals/ game	Blocks/ game
26	14.2	2.8	28.0	20.0	80.0	1.7	1.0	0.9	1.0	0.6	0.4

- Posted 11 points and a team-high three steals vs. St. John's (11/26). Hit a go-ahead three with 4:17 remaining.
- Earned Big Ten Sixth Player of the Year and was named to the Big Ten All-Freshman team in 2020-
- Tied fifth among Division I freshmen with 58 three-pointers in 2020-21.
- Has drilled three or more three-pointers in 11 career games and six games with five or more treys.
- Tallied back-to-back 20-point games at Iowa (2/18/21) and Nebraska (2/21/21), going for six three-pointers in both contests, becoming the first Penn State freshman to have six or more three-pointers in back-to-back games since former two-time Big Ten Player of the Year and All-American Maggie Lucas '14.

20 Makenna MARISA | Jr./Jr. • Guard • 5-11 McMurray, Pa./Peter's Township

Major: Education



Season 33 at Duquesne (12/18/21) Career 33 at Duquesne (12/18/21)

Season 11 vs. Delaware State (11/16/21) Career 11 vs. Delaware State (11/16/21)

Season 10 vs. Delaware State (11/16/21) Career 10 vs. Delaware State (11/16/21)

11 at Syracuse (12/6/20)

10 at Iowa (2/18/21)

10 vs. Illinois (1/16/22)

2 vs. NWestern (2/2/20) 2 vs. NWestern (2/2/20)

7 - 3 times

1 - 6 times

Big Ten Rebounds Season

Career

Big Ten

Big Ten

Steals

Season

Career

Big Ten

CAREER STATS

				Field Go	als	3-Poir	nt	F-Thro	ws		Rebo	unds							Sco	ring
SEASON	TEAM	GP-GS	MIN/AVG	FG-FGA	FG%	3FG-3FGA	3FG%	FT-FTA	FT%	OFF	DEF	TOT	AVG	PF-FO	Α	то	BLK	STL	PTS	AVG
2019-20	PSU	30-29	979/32.6	95-280	.339	39-121	.322	48-57	.842	35	99	134	4.5	71-2	66	75	9	38	277	9.2
2020-21	PSU	24-24	765/31.9	120-312	.385	29-95	.305	53-64	.828	30	89	119	5.0	51-2	121	63	4	25	322	13.4
2021-22	PSU	26-26	932/35.8	205-466	.440	58-161	.360	124-146	.849	18	87	105	4.0	58-2	113	92	6	42	592	22.8
TOTA	AL.	80-79	2676/33.5	420-1058	.397	126-377	.334	225-267	.843	83	275	358	4.5	180-6	300	230	19	105	1191	14.9

2021-22 GAME-BY-GAME STATS

				Tota	1	3-Point	ers	Free th	rows		Rebo	ounds	;							
Opponent	Date	GS	MIN	FG-FGA	PCT	3FG-3FGA	PCT	FT-FTA	PCT	OFF	DEF	тот	AVG	PF	Α	то	BLK	STL	PTS	AVG
LIU	11/09/2021	*	31:41	7-16	.438	3-8	.375	2-2	1.000	0	6	6	6.0	1	6	3	0	0	19	19.0
Rider	11/11/2021	*	32:24	8-15	.533	4-8	.500	0-0	.000	0	2	2	4.0	0	2	4	0	1	20	19.5
Delaware St.	11/16/2021	*	26:41	12-16	.750	5-8	.625	1-1	1.000	0	5	5	4.3	2	11	1	0	10	30	23.0
at Clemson	11/21/2021	*	38:43	10-23	.435	3-6	.500	6-7	.857	2	3	5	4.5	1	8	5	0	1	29	24.5
vs St. John's (NY)	11/26/2021	*	38:01	10-23	.435	2-6	.333	3-4	.750	0	6	6	4.8	1	4	2	0	0	25	24.6
vs Iowa St.	11/27/2021	*	33:41	3-10	.300	0-5	.000	5-7	.714	0	5	5	4.8	2	2	0	0	1	11	22.3
vs Kent St.	11/28/2021	*	31:16	8-21	.381	2-7	.286	5-6	.833	1	2	3	4.6	4	5	2	0	0	23	22.4
at Boston College	12/02/2021	*	32:38	6-15	.400	0-2	.000	2-2	1.000	0	4	4	4.5	2	6	3	0	3	14	21.4
at Indiana	12/06/2021	*	37:15	10-22	.455	1-7	.143	0-0	.000	2	3	5	4.6	1	3	3	1	0	21	21.3
Rutgers	12/09/2021	*	37:17	6-17	.353	2-7	.286	2-4	.500	2	1	3	4.4	1	3	5	0	2	16	20.8
Youngstown St.	12/12/2021	*	30:39	5-10	.500	1-2	.500	1-2	.500	0	4	4	4.4	3	4	4	0	0	12	20.0
at Duquesne	12/18/2021	*	39:29	12-27	.444	3-11	.273	6-7	.857	0	3	3	4.3	3	4	4	0	2	33	21.1
at Maryland	01/06/2022	*	33:11	12-22	.545	4-8	.500	1-1	1.000	0	2	2	4.1	2	3	5	0	1	29	21.7
Michigan	01/13/2022	*	38:28	6-19	.316	2-6	.333	3-4	.750	5	2	7	4.3	0	2	5	0	2	17	21.4
Illinois	01/16/2022	*	36:33	8-16	.500	4-8	.500	5-5	1.000	0	5	5	4.3	2	10	4	0	2	25	21.6
at Northwestern	01/20/2022	*	40:00	4-18	.222	2-6	.333	10-10	1.000	0	7	7	4.5	2	1	3	0	2	20	21.5
at Wisconsin	01/23/2022	*	37:35	8-15	.533	4-6	.667	6-9	.667	0	2	2	4.4	4	1	8	1	1	26	21.8
Iowa	01/25/2022	*	38:39	9-18	.500	2-6	.333	12-14	.857	0	3	3	4.3	1	3	2	1	2	32	22.3
Michigan St.	01/27/2022	*	34:09	6-13	.462	2-5	.400	5-6	.833	0	1	1	4.1	3	1	3	1	1	19	22.2
Maryland	01/30/2022	*	38:01	8-13	.615	2-6	.333	1-2	.500	0	4	4	4.1	2	5	5	0	1	19	22.0
at Nebraska	02/03/2022	*	38:10	9-21	.429	1-5	.200	8-10	.800	0	1	1	4.0	5	3	3	1	2	27	22.2
Northwestern	02/06/2022	*	38:14	10-23	.435	1-5	.200	4-4	1.000	1	2	3	3.9	4	4	4	0	3	25	22.4
at Purdue	02/09/2022	*	37:05	9-24	.375	3-6	.500	10-11	.909	3	4	7	4.0	2	7	2	0	2	31	22.7
at Rutgers	02/13/2022	*	35:50	4-13	.308	1-3	.333	6-7	.857	0	3	3	4.0	5	1	4	0	2	15	22.4
Nebraska	02/17/2022	*	39:07	7-18	.389	2-8	.250	6-6	1.000	2	4	6	4.1	3	8	4	1	1	22	22.4
at Michigan St.	02/21/2022	*	37:02	8-18	.444	2-6	.333	14-15	.933	0	3	3	4.0	2	6	4	0	0	32	22.8
Totals		26	931:50	205-466	.440	58-161	.360	124-146	.849	18	87	105	4.0	58	113	92	6	42	592	22.8

Player Averages

26 35.8 22.8 44.0 36.0 84.9 4.0 4.3 3.5 1.2 1.6 0.2	Games Played	Minutes/ game	Points/ game	FG Pct	3FG Pct	FT Pct	Rebounds/ game	Assists/ game	Turnovers/ game	Assist/Turnover ratio	Steals/ game	Blocks/ game
	26	35.8	22.8	44.0	36.0	84.9	4.0	4.3	3.5	1.2	1.6	0.2

<u>3692011</u>	12 - 3 times
Career	12 - 4 times
Big Ten	12 - 2 times
_	

3-Point Field Goals Made

Season	5 vs. Delaware State (11/16/21)
Career	5 vs. Delaware State (11/16/21)
Big Ten	4 - 3 times

Free Throws Made

Season	14 at Michigan St. (2/21/22)
Career	14 at Michigan St. (2/21/22)
Big Ten	14 at Michigan St. (2/21/22)

Minutes

Season 40 at Northwestern (1/20/22) Career 40 at Northwestern (1/20/22) Big Ten 40 at Northwestern (1/20/22)

54
23
5
2
1

- Named to Dawn Staley Award Watch List (2/5).
- Scored her 1,000th career point against lowa (1/25), becoming the 40th Lady Lion to reach 1,000 points and the 21st to do so before the end of their junior season.
- Has five 30-point games this season, the third-most in a season at PSU, and is tied for fifth all-time at PSU with five career 30-point games.
- Notched 32 points, including 14 in the fourth quarter, and hit 14-of-15 free throws in a win at Michigan State (2/21).
- Registered 31 points, including 19 in the fourth quarter, at Purdue (2/9), while hitting 10 free throws.
- Posted 25 points, four assists and three steals vs. Northwestern (2/6).
- Poured in 27 points, including 8-of-10 from the free throw line, at Nebraska (2/3).
- Collected 32 points and hit a career-high 12 free throws against lowa for her third 30-point game this season.
- Posted 26 points, including four-of-six from three, at Wisconsin (1/23).
- Notched a double-double with 25 points, 10 assists against Illinois (1/16).
- Tallied a Big Ten career-high 29 points, including 24 in the second half (10-of-12), at No. 10 Maryland (1/6).
- Collected a career-high 33 points at Duquesne (12/18), adding four assists and two steals.
- Poured in 21 points at Indiana (12/6).
- Tallied a team-high 25 points in the win over St. John's (11/26).
- Marisa was named Co-Big Ten Player of the Week after her performances against Delaware State and Clemson.
- Notched a team-high 29 points and eight assists at Clemson (11/21) while grabbing five rebounds.
- Posted a triple-double against Delaware State (11/16) with 30 points (12-of-16), 11 assists and 10 steals, all career
- Earned Penn State's first triple-double since Suzie McConnell (January 3, 1988 vs. Western Kentucky).
- Had the 25th Point-Assists-Steals triple-double in NCAA Division I history and the 20th 30-point triple-double.
- Recorded the Big Ten's third 30-point triple-double and second Points-Assists-Steals triple-double.

22 Alli CAMPBELL

| So./So. • Guard • 6-0 | Altoona, Pa./Bellwood-Antis | Major: Liberal Arts



CAREER STATS

				Field G	ioals	3-Poir	nt	F-Thr	ows		Rebo	und	s						Sco	ring
SEASON	TEAM	GP-GS	MIN/AVG	FG-FGA	FG%	3FG-3FGA	3FG%	FT-FTA	FT%	OFF	DEF	тот	AVG	PF-FO	Α	то	BLK	STL	PTS	AVG
2020-21	ND	6-0	73/12.2	5-9	.556	1-3	.333	2-4	.500	2	8	10	1.7	5-0	2	2	4	2	13	2.2
TOTAL FO	OR PSU	0-0	0/0.0	0-0	.000	0-0	.000	0-0	.000	0	0	0	0.0	0-0	0	0	0	0	0	0.0
тот	ΔL	6-0	73/12.2	5-9	.556	1-3	.333	2-4	.500	2	8	10	1.7	5-0	2	2	4	2	13	2.2

2021-22 GAME-BY-GAME STATS

2021-22 NOTES

- Transferred from Notre Dame Saw action in six games as a freshman with the Irish, averaging 12.2 minutes per game....Shot 55.6 percent from the field, finishing with 13 points and 10 rebounds in rookie season.
- Played high school basketball at Bellwood-Antis... Named 2020 Naismith National High School All-America Team, 2019 USA Today Pennsylvania Player of the Year, 2019 Miss Pennsylvania Basketball and 2018 Pennsylvania Gatorade Player of the Year... Named three-time PIAA Class 2A Player of the Year and four-time All-State honoree from Bellwood-Antis High School... Finished high school career with 3,019 career points, 964 rebounds, 534 assists, 477 steals and 177 blocks... Was the all-time leading scorer in Blair County and District 6 history and the first male or female from Blair County to surpass the 3,000-point milestone... Led the Blue Devils to two state titles and was in pursuit of a third before the Covid-19 pandemic cut the 2020 season short... Invited to play in 2020 Jordan Brand Classic... Played AAU ball with Philly Belles, claiming the U17 Platinum title in Indianapolis... Named as one of 18 finalists for the 2018 USA Basketball Women's U17 World Cup Team... Ranked as the No. 27 overall player in the Class of 2020 and No. 8 player at her position.

SEASON/CAREER HIGHS Season Career 8 vs. Miami Ohio (11/29/20)* Big Ten Rebounds Season Career 3 - 2 times* Big Ten Assists Season 2 vs. Ohio (11/27/20)* Big Ten Steals Season 1 - 2 times* Career Big Ten Blocks Season 2 - 2 times* Career Big Ten Field Goals Made Season Career 3 vs. Miami Ohio (11/29/20)* Big Ten 3-Point Field Goals Made Season Career 1 vs. Miami Ohio (11/29/20)* Big Ten Free Throws Made Season 1 - 2 times* Career Big Ten Minutes Season Career 28 - 2 times* Big Ten 10-point games -- (-- at PSU) -- (-- at PSU) 20-point games Double-Doubles -- (-- at PSU)

*At Notre Dame (2020-21)

23 Shay HAGANS

Jr./Jr. • Guard • 5-6
Manassas, Va./Osbourn Park
Major: Communication Arts & Sciences



CAREER STATS

				Field G	oals	3-Poi	nt	F-Thre	ows		Rebo	unds							Sco	ring
SEASON	TEAM	GP-GS	MIN/AVG	FG-FGA	FG%	3FG-3FGA	3FG%	FT-FTA	FT%	OFF	DEF	TOT	AVG	PF-FO	Α	TO	BLK	STL	PTS	AVG
2019-20	PSU	30-13	733/24.4	58-165	.352	14-58	.241	27-41	.659	23	58	81	2.7	55-2	32	66	2	30	157	5.2
2020-21	PSU	24-19	622/25.9	62-146	.425	13-34	.382	31-38	.816	31	45	76	3.2	33-0	39	41	0	38	168	7.0
2021-22	PSU	26-15	622/23.9	71-146	.486	6-27	.222	23-31	.742	23	38	61	2.3	28-0	50	46	4	49	171	6.6
тот	٩L	80-47	1977/24.7	191-457	.418	33-119	.277	81-110	.736	77	141	218	2.7	116-2	121	153	6	117	496	6.2

2021-22 GAME-BY-GAME STATS

				Tota	al	3-Point	ers	Free th	rows		Rebo	unds	6							
Opponent	Date	GS	MIN	FG-FGA	PCT	3FG-3FGA	PCT	FT-FTA	PCT	OFF	DEF	тот	AVG	PF	Α	то	BLK	STL	PTS	AVG
LIU	11/09/2021		12:25	3-6	.500	1-2	.500	0-0	.000	2	1	3	3.0	0	1	2	0	2	7	7.0
Rider	11/11/2021		18:12	0-4	.000	0-1	.000	2-2	1.000	0	3	3	3.0	0	2	3	0	0	2	4.5
Delaware St.	11/16/2021		21:28	5-7	.714	0-0	.000	2-2	1.000	3	0	3	3.0	1	5	1	0	5	12	7.0
at Clemson	11/21/2021		14:23	0-0	.000	0-0	.000	1-2	.500	0	2	2	2.8	1	0	1	0	1	1	5.5
vs St. John's (NY)	11/26/2021		27:34	4-7	.571	0-1	.000	0-0	.000	1	0	1	2.4	1	2	2	0	2	8	6.0
vs Iowa St.	11/27/2021		19:36	2-6	.333	1-3	.333	0-0	.000	1	2	3	2.5	1	2	0	0	1	5	5.8
vs Kent St.	11/28/2021	*	33:25	6-7	.857	3-3	1.000	0-0	.000	0	1	1	2.3	2	5	1	0	1	15	7.1
at Boston College	12/02/2021	*	19:07	1-3	.333	1-2	.500	0-0	.000	0	0	0	2.0	0	1	2	0	0	3	6.6
at Indiana	12/06/2021		09:32	0-2	.000	0-1	.000	0-0	.000	0	0	0	1.8	1	0	1	0	0	0	5.9
Rutgers	12/09/2021		28:52	3-4	.750	0-1	.000	0-0	.000	0	0	0	1.6	0	3	0	0	1	6	5.9
Youngstown St.	12/12/2021	*	25:10	3-6	.500	0-2	.000	3-3	1.000	1	3	4	1.8	2	2	2	1	6	9	6.2
at Duquesne	12/18/2021	*	31:20	3-5	.600	0-0	.000	0-2	.000	0	3	3	1.9	1	3	2	0	1	6	6.2
at Maryland	01/06/2022	*	21:50	4-5	.800	0-1	.000	2-2	1.000	2	2	4	2.1	0	3	1	1	1	10	6.5
Michigan	01/13/2022	*	31:48	4-10	.400	0-2	.000	0-0	.000	0	1	1	2.0	3	2	2	0	3	8	6.6
Illinois	01/16/2022	*	31:15	8-11	.727	0-1	.000	1-3	.333	1	2	3	2.1	3	4	2	0	4	17	7.3
at Northwestern	01/20/2022	*	22:03	2-6	.333	0-1	.000	0-0	.000	2	2	4	2.2	3	2	5	0	2	4	7.1
at Wisconsin	01/23/2022	*	27:11	2-6	.333	0-1	.000	1-2	.500	1	0	1	2.1	0	2	2	1	4	5	6.9
Iowa	01/25/2022	*	21:35	1-6	.167	0-1	.000	2-2	1.000	2	1	3	2.2	0	2	5	0	2	4	6.8
Michigan St.	01/27/2022	*	32:14	3-6	.500	0-0	.000	3-3	1.000	0	1	1	2.1	0	0	3	0	2	9	6.9
Maryland	01/30/2022	*	17:10	2-5	.400	0-1	.000	0-0	.000	1	1	2	2.1	0	1	3	0	1	4	6.8
at Nebraska	02/03/2022	*	33:27	1-3	.333	0-0	.000	2-4	.500	3	5	8	2.4	1	0	0	0	1	4	6.6
Northwestern	02/06/2022		24:15	3-7	.429	0-0	.000	1-1	1.000	1	1	2	2.4	4	1	1	1	2	7	6.6
at Purdue	02/09/2022	*	27:04	4-5	.800	0-0	.000	1-1	1.000	0	0	0	2.3	1	2	2	0	2	9	6.7
at Rutgers	02/13/2022	*	26:30	2-4	.500	0-0	.000	0-0	.000	0	1	1	2.2	1	1	1	0	2	4	6.6
Nebraska	02/17/2022		19:14	3-8	.375	0-1	.000	2-2	1.000	2	2	4	2.3	1	2	1	0	1	8	6.7
at Michigan St.	02/21/2022		25:44	2-7	.286	0-2	.000	0-0	.000	0	4	4	2.3	1	2	1	0	2	4	6.6
Totals		15	622:24	71-146	.486	6-27	.222	23-31	.742	23	38	61	2.3	28	50	46	4	49	171	6.6

Player Averages

ļ	· .uyou	9	9				94	9	94		9	9
- 1	Plaved	game	game	ru ru	Pct	FIFCU	game	game	game	ratio	game	game
- 1	Games	Minutes/	Points/	EC Dot	3FG	ET Det	Rebounds/	Assists/	Turnovers/	Assist/Turnover	Steals/	Blocks/

21) 2021-22 NOTES

- Scored a season-high 17 points, on 8-of-11 from the field, four assists and four steals vs. Illinois (1/16)
- Recorded 10 points and four rebounds at No. 10 Maryland (1/6).
- Posted nine points and a career-high six steals against Youngstown State (12/12), swiping four steals in the fourth quarter.
- Tallied season-high 15 points on 6-of-7 shooting and hit all three three-point attempts vs. Kent State (11/28). Added five assists.
- Posted 12 points, five assists and five steals vs. Delaware State (11/16), tying career highs in assists and steals.
- Filled the box score in 2020-21, averaging 7.0 points, 3.2 rebounds, 1.6 assists and a team-high 1.6 steals per game.
- Tallied eight double-digit scoring efforts.

SEASON/CAREER HIGHS **Points** Season 17 vs. Illinois (1/16/22) Career 18 at Illinois (1/28/21) Big Ten 18 at Illinois (1/28/21) Rebounds 8 at Nebraska (2/3/22) Season 9 - 2 times Career Big Ten 9 - 2 times Assists Season 5 - 2 times 5 - 3 times Career Big Ten 5 vs. Michigan St. (3/10/21) Season 6 vs. Youngstown St. (12/12/21) Career 6 vs. Youngstown St. (12/12/21) 5 at Illinois (1/28/21) Big Ten Blocks Season 1 - 4 times Career 1 - 6 times Big Ten 1 - 4 times Field Goals Made 8 vs. Illinois (1/16/22) Season Career 8 vs. Illinois (1/16/22) Big Ten 8 vs. Illinois (1/16/22) 3-Point Field Goals Made Season 3 vs. Kent State (11/28/21)

3 - 4 times

3 - 2 times

33 - 2 times

15

Career

Big Ten

Career

Big Ten

Minutes

Season

10-point games

20-point games

Double-Doubles

Free Throws Made

Season 3 vs. Youngstown St. (12/12/21)

<u>Career 37 vs. Michigan St. (3/10/21)</u> <u>Big Ten 37 vs. MIchigan St. (3/10/21)</u>

6 at Illinois (1/28/21)

6 at Illinois (1/28/21)

TO BLK STL PTS AVG

25 Kelly JEKOT

CAREER STATS

Gr./Sr. • Guard • 6-0 Enola, Pa./Cumberland Valley

Villanova

Grad Program: Organization Development



				Field Go	Field Goals 3-Point F-Throws Rebounds											
SEASON	TEAM	GP-GS	MIN/AVG	FG-FGA	FG%	3FG-3FGA	3FG%	FT-FTA	FT%	OFF	DEF	TOT	AVG	PF-FO	Α	•
2016-17	VU	35-4	773/22.1	71-213	.333	30-102	.294	42-58	.724	37	86	123	3.5	37-0	50	
2017-18	VU	32-32	1047/32.7	133-322	.413	49-134	.366	48-59	.814	30	97	127	4.0	39-0	68	

тот	٩L	131-93	3629/27.7	447-1096	.408	184-518	.355	156-207	.754	125	380	505	3.9	157-0	243	171	53	65	1234	9.4
TOTAL FO	R PSU	34-27	772/22.7	86-219	.393	36-111	.324	36-46	.783	25	92	117	3.4	35-0	51	49	12	20	244	7.2
2021-22	PSU	25-18	461/18.4	36-92	.391	25-67	.373	4-7	.571	7	49	56	2.2	23-0	32	20	8	14	101	4.0
2020-21	PSU	9-9	312/34.6	50-127	.394	11-44	.250	32-39	.821	18	43	61	6.8	12-0	19	29	4	6	143	15.9
2018-19	VU	30-30	1037/34.6	157-342	.459	69-171	.404	30-44	.682	33	105	138	4.6	46-0	74	47	19	17	413	13.8
2017-18	VU	32-32	1047/32.7	133-322	.413	49-134	.366	48-59	.814	30	97	127	4.0	39-0	68	47	12	16	363	11.3
2010-17	VU	33-4	113/22.1	/1-213	.555	30-102	.294	42-30	./24	3/	00	123	5.5	37-0	30	20	10	12	214	0.1

SEASON/CAREER HIGHS

Points

 Season
 16 vs. Maryland (1/30/22)

 Career
 27 vs. St. Joe's (12/3/17)

 Big Ten
 23 vs. Maryland (12/31/20)

Rebounds

 Season
 7 at Michigan St. (2/21/22)

 Career
 11 - 2 times

 Big Ten
 10 vs. Maryland (12/31/20)

Δccicto

Season 6 at Northwesterrn (1/20/22)
Career 6 - 3 times
Big Ten 6 at Northwesterrn (1/20/22)

Steals

Season 3 vs. Michigan State (1/27/22) Career 3 vs. Michigan State (1/27/22) Big Ten 3 vs. Michigan State (1/27/22)

Blocks

 Season
 2 at Maryland (1/6/22)

 Career
 3 at Providence (1/6/19)

 Big Ten
 2 at Maryland (1/6/22)

Field Goals Made

 Season
 6 vs. Maryland (1/30/22)

 Career
 11 vs. St. Joe's (12/3/17)

 Big Ten
 7 at Ohio State (1/4/21)

3-Point Field Goals Made

Season	4 - 2 times
Career	7 vs. Duke (11/19/17)
Big Ten	4 - 2 times

Free Throws Made

 Season
 2 at Michigan St. (2/21/22)

 Career
 10 vs. Maryland (12/31/20)

 Big Ten
 10 vs. Maryland (12/31/20)

Minutes

 Season
 36 vs. Maryland (1/30/22)

 Career
 48 vs. Creighton (2/3/19)

 Big Ten
 38 vs. Indiana (1/7/21)

Career

at PSU
t PSU)

2021-22 GAME-BY-GAME STATS

				Tot	al	3-Point	ers	Free t	irows		Rebo	unds	5							
Opponent	Date	GS	MIN	FG-FGA	PCT	3FG-3FGA	PCT	FT-FTA	PCT				AVG	PF	Α	то	BLK	STL	PTS	AVG
LIU	11/09/2021		14:15	4-7	.571	3-6	.500	0-0	.000	0	1	1	1.0	0	1	0	0	0	11	11.0
Rider	11/11/2021		09:54	1-1	1.000	1-1	1.000	0-0	.000	0	1	1	1.0	1	0	0	0	0	3	7.0
Delaware St.	11/16/2021		11:45	2-2	1.000	1-1	1.000	0-0	.000	0	2	2	1.3	0	1	0	0	0	5	6.3
vs St. John's (NY)	11/26/2021		04:19	0-1	.000	0-1	.000	0-0	.000	0	0	0	1.0	0	0	0	0	0	0	4.8
vs Iowa St.	11/27/2021		08:43	1-4	.250	1-4	.250	0-0	.000	0	0	0	0.8	0	0	1	1	0	3	4.4
vs Kent St.	11/28/2021	*	03:01	0-0	.000	0-0	.000	0-0	.000	0	2	2	1.0	1	0	1	0	0	0	3.7
at Boston College	12/02/2021		15:10	3-5	.600	2-2	1.000	0-0	.000	0	0	0	0.9	2	2	0	0	3	8	4.3
at Indiana	12/06/2021		14:15	0-0	.000	0-0	.000	0-0	.000	0	0	0	0.8	1	2	3	0	1	0	3.8
Rutgers	12/09/2021	*	15:11	2-3	.667	1-2	.500	0-0	.000	0	2	2	0.9	0	0	0	0	0	5	3.9
Youngstown St.	12/12/2021	*	16:27	1-3	.333	0-1	.000	0-0	.000	1	1	2	1.0	2	0	0	0	0	2	3.7
at Duquesne	12/18/2021	*	12:09	1-2	.500	1-1	1.000	0-0	.000	1	0	1	1.0	1	1	0	1	0	3	3.6
at Maryland	01/06/2022	*	21:55	1-6	.167	1-5	.200	0-0	.000	1	2	3	1.2	2	1	0	2	0	3	3.6
Michigan	01/13/2022	*	17:59	0-2	.000	0-1	.000	0-0	.000	0	2	2	1.2	1	0	0	0	0	0	3.3
Illinois	01/16/2022	*	22:37	1-4	.250	1-1	1.000	0-0	.000	2	4	6	1.6	1	0	1	0	0	3	3.3
at Northwestern	01/20/2022	*	26:11	1-4	.250	0-3	.000	0-0	.000	0	6	6	1.9	0	6	0	1	0	2	3.2
at Wisconsin	01/23/2022	*	27:16	0-2	.000	0-2	.000	0-0	.000	0	1	1	1.8	1	0	2	1	1	0	3.0
Iowa	01/25/2022	*	25:05	3-7	.429	2-6	.333	0-0	.000	0	2	2	1.8	2	2	1	0	0	8	3.3
Michigan St.	01/27/2022	*	31:58	1-7	.143	1-5	.200	0-0	.000	0	2	2	1.8	2	5	0	1	3	3	3.3
Maryland	01/30/2022	*	36:47	6-11	.545	4-8	.500	0-0	.000	0	3	3	1.9	2	5	2	1	2	16	3.9
at Nebraska	02/03/2022	*	17:34	0-2	.000	0-2	.000	0-0	.000	1	3	4	2.0	0	1	3	0	0	0	3.8
Northwestern	02/06/2022	*	13:44	1-1	1.000	0-0	.000	0-0	.000	0	3	3	2.0	0	0	1	0	0	2	3.7
at Purdue	02/09/2022	*	21:52	1-4	.250	0-3	.000	0-0	.000	0	2	2	2.0	0	0	2	0	1	2	3.6
at Rutgers	02/13/2022	*	21:35	1-6	.167	1-4	.250	1-2	.500	0	1	1	2.0	1	1	2	0	0	4	3.6
Nebraska	02/17/2022	*	24:16	4-5	.800	4-5	.800	1-3	.333	0	3	3	2.0	0	2	1	0	2	13	4.0
at Michigan St.	02/21/2022	*	26:38	1-3	.333	1-3	.333	2-2	1.000	1	6	7	2.2	3	2	0	0	1	5	4.0
Totals		18	460:36	36-92	.391	25-67	.373	4-7	.571	7	49	56	2.2	23	32	20	8	14	101	4.0

Player Averages

Games Played	Minutes/ game	Points/ game	FG Pct	3FG Pct	FT Pct	Rebounds/ game	Assists/ game	Turnovers/ game	Assist/Turnover ratio	Steals/ game	Blocks/ game
25	18.4	4.0	39.1	37.3	57.1	2.2	1.3	0.8	1.6	0.6	0.3

- Nailed four threes and scored 13 points in a win over Nebraska (2/17).
- Tallied 16 points, including four three-pointers, and five assists vs. Maryland (1/30).
- Matched a career high with six assists at Northwestern (1/20).
- Recorded 11 points on four-of-seven from the floor vs. LIU (11/9).
- Earned CoSIDA Academic All-District, Academic All-Big Ten and Big Ten Sportsmanship Award honors in 2020-21.
- Scored in double figures in all nine games she played in 2020-21 before suffering a season-ending injury, including three double-doubles.
- Came to Penn State in January 2020 as a grad transfer from Villanova...Averaged 13.8 points per game while shooting 45.9 percent from the field in her final season at Villanova.

PAGE 24 | GAME 27 | PENN STATE AT OHIO STATE

GAME 1: PENN STATE VS. LIU

Official Basketball Box Score - Final LIU at Penn St. 11/08/21 Bryce Jordan Center, University Park, Pa. 2021-22 Women's Basketball NC44 LIU - 66 NO. Name 2 Kiara Bell 10 Erykah Russell 10 Erykah Russell 13 Kennedy Taylor 13 Kennedy Taylor 15 Brandy Thomas 21 Shyla Sanford 32 Tayra Eke 25 Danielle Gim 1 Emaia O'Brien 11 Dyamond Butler-V 23 Alexis Gray 0 Triphy Condens 4-15 2-5 4-6 7-14 1-2 1-2 5-20 0-4 4-8 9-16 4-7 0-0 25-65 7-18 Trinity Copeland

				FG	3P	FT	Re	bou	inds	Fo	uls	FB	40	то	ст	Blo	icks	+/-		Shooti	ng By Po	eriod
NO.	Name		Min	M-A	M-A	M-A	OR	DR	TOT	PF	FD	IP	AS	10	31	BS	BA	+/-	150	FG%	8-21	38.1
11	Anna Camden	F	22:45	3-7	2-4	0-0	2	4	6	2	3	8	2	0	3	0	-1	6		3PT%	4-11	36.4
1	Ali Brigham	С	28:27	8-13	0-0	4-4	4	5	9	3	2	20	2	2	2	3	-1	21		FT%	3-4	75
4	Niya Beverley	G	20:08	1-3	1-2	1-2	1	2	3	1	1	4	2	1	2	0	0	8	201	FG%	7-15	46.7
5	Leilani Kapinus	G	20:41	2-4	0-2	1-2	0	1	1	4	1	5	0	1	1	1	0	16		3PT%	1-4	25.0
20	Makenna Marisa	G	31:41	7-16	3-8	2-2	0	6	6	1	4	19	6	3	0	0	0	16		FT%	3-4	75
15	Maddie Burke		16:43	0-5	0-4	0-0	1	1	2	1	0	0	4	0	1	0	0	4	310	FG%	7-14	50.0
23	Shay Hagans		12:25	3-6	1-2	0-0	2	1	3	0	1	7	1	2	2	0	1	3	П	3PT%	1-7	14.3
0	Nyam Thornton		13:21	0-1	0-0	3-4	0	0	0	0	2	3	1	0	0	0	-1	-3		FT%	2-4	50
25	Kelly Jekot		14:15	4-7	3-6	0-0	0	1	1	0	0	11	1	0	0	0	0	10	ath	FG%	8-16	50.0
10	Tova Sabel		18:52	2-4	1-3	3-4	1	2	3	1	2	8	1	1	2	0	0	12	Г	3PT%	5.9	55.6
12	Kayla Thomas		00:42	0-0	0-0	0-0	0	0	0	0	0	0	0	0	0	0	0	2		FT%	6-6	100
Tea	m						0	1	1			0		1				ì	GM	1FG%	30-66	45.5
Tota	els			30-66	11-31	14-18	11	24	35	13	16	85	20	11	13	4	4	19	1	3PT%	11-31	35.5
				•	•	•							Te	chn	ical	Foul	s::Ni	ONE		FT%	14-18	77.8
																			_			

	LIU	PSU									
	_		Points from	LIU	PSU	Peri	nd b	v Pe	riod	Scr	orina
		21 (4 th 3:29)	Turnovers	9	18						TOT
Best Scoring Run	8(4 th 7:07)	9(1 st 2:31)	Paint	30	34	_				-	
Lead Changes		2	Second Chance	9	13	LIU	14	16	14	22	66
Times Tied		3	Fast Breaks	5	11	PSU	20	40	17	07	85
Time with Lead	00:14	36:51	Bench	29	29	PSU	23	18	17	2/	05



GAME 2: PENN STATE VS. RIDER

NC	'A4						21 B	yce Jo	er at er at erdan C 2 Won	Per	nn S	St. ersity								Atten	uration: 1: dance: 1,8
lider	- 69		Re	cord: 0-	-1										Offic	ials: F	elicia I	Grinter,	Nykesha Thom	pson, Adri	enne Gilmo
				FG	3P	FT	R	ebou	nds	Fo	uls					Blo	icks		Shooti	na Bv P	eriod
NO.	Name Min s.A. s.A. s.A. s.A. p.A. p.A. p.A. s.A. p.A. p.A.															BA	+/-	1st FG%	6-13	46.2%	
13	Raphaela Tou	ssaint	F 33:44	8-15	0-0	5-9	1	3	4	2	6	21	0	4	0	0	0	-17	3PT%	2-6	33.31
44	Victoria Toom	ey	C 20:42	1-5	0-0	2-2	2	4	6	4	1	4	3	1	2	0	0	-7	FT%	0-0	01
3	Amanda Mobi	ey	G 28:58	3-10	1-5	0-0	0	5	5	0	0	7	8	2	4	0	0	-14	2nd FG%	5-15	33.31
5	Maya Hyacier	nth		2-3	1-2	0-0	1	0	1	0	0			1	1	0	0	-9	3PT%	1-3	33.31
24	Makayla Fireb	augh	G 31:31	3-9	2-6	1-2	0	- 1	-1	1	1	9	2	3	1	0	0	-17	FT%	2-3	66.79
15	Anna Ekerster	dt	16:10	2-4	0-0	0-0	1	- 1	2	1	0	4	0	0	1	1	1	-4	3rd FG%	10-19	52.61
20	Lenaejha Evar	ns	19:27	4-5	2-2	3-3	1	3	4	1	2	13	0	0	1	0	0	-2	3PT%	3-7	42.91
55	Jessika Schiff	er	18:50	1-4	1-4	0-0	0	0	0	1	0	3	5	1	0	0	0	0	FT%	4-5	801
14	Sofie Bruintjes		05:41	0-1	0-0	0-0	0	0	0	1	0	0	0	1	0	0	0	-7	4th FG%	4-10	40.09
31	Emily Strunk		03:43	0-0	0-0	0-0	0	0	0	1	0	0	0	0	0	0	0	7	3PT%	2-4	50.03
10	Molly Lynch		01:20	1-1	1-1	0-0	0	0	0	0	0	3	0	0	0	0	0	0	FT%	5-8	62.51
Tean	m			•			1	0	-1			0		1					GM FG%	25-57	43.95
Tota	ıls			25-57	8-20	11-16	7	17	24	12	10	69	19	14	10	1	1	-14	3PT%	8-20	40.09
							_						_	_		_		_		11-16	68.81
enn	St 83		Re	cord: 2-						F	ata I			echn	ical			ONE		Ball Reb	ounds: 3
			Re	cord: 2-	O 3P M-A	FT	Re	ebou	nds TOT	Fou	uls FD	TP	AS	TO	ST	Blo		one	Dead	Ball Reb	ounds: 3.
	St 83 Name Anna Camder	1		FG	3P							TP 6				Blo	cks		Dead	Ball Reb	ounds: 3, eriod 55.61
NO.	Name		Min	FG M-A	3P M-A	M-A	OR	DR	тот	PF	FD 2		AS	то	ST	Blo	cks BA	+/-	Shooti 1 st FG%	Ball Reb ng By P 10-18	ounds: 3, eriod 55.61 40.01
NO.	. Name Anna Camder		Min F 26:03	FG M-A 2-9	3P M-A 0-2	M-A 2-2	or 4	DR 2	тот 6	PF 2	FD 2 2	6	AS 3	то	ST 1	Blo BS	cks BA	+/-	Shooti 1 st FG% 3PT%	ng By P 10-18 4-10	ounds: 3. eriod 55.61 40.01
NO. 11	Name Anna Camder Ali Brigham		Min F 26:03 C 28:15	FG M-A 2-9 11-13	3P M-A 0-2 0-0	M-A 2-2 1-2	0R 4 1	DR 2 5	тот 6 6	PF 2 2	FD 2 2	6 23	AS 3 6	TO 1 4	ST 1	Blo BS 0	cks BA 1	+/- 14 14	Dead Shooti 1st FG% 3PT% FT%	ng By P 10-18 4-10 0-2	ounds: 3, eriod 55.61 40.01 01 61.51
NO. 11 1 4	Anna Camder Ali Brigham Niya Beverley	s	Min F 26:03 C 28:15 G 28:54	FG M-A 2-9 11-13 8-10	3P M-A 0-2 0-0 3-5	M-A 2-2 1-2 1-1	0R 4 1 0	DR 2 5 6	6 6 6	2 2 2	2 2 1 2	6 23 20	3 6 3	1 4 1 2 4	ST 1 1 0	Blo BS 0 1	cks BA 1 0	+/- 14 14 20	Shooti 1st FG% 3PT% FT% 2nd FG%	ng By P 10-18 4-10 0-2 8-13	ounds: 3, eriod 55.61 40.01 01 61.51 100.01
NO. 11 1 4 5	Anna Camder Ali Brigham Niya Beverley Leilani Kapinus	s Isa	Min F 26:03 C 28:15 G 28:54 G 19:27	FG M-A 2-9 11-13 8-10 1-3	3P M-A 0-2 0-0 3-5 0-0	M-A 2-2 1-2 1-1 2-2	0R 4 1 0 2	DR 2 5 6	6 6 6 8	2 2 2 0	2 2 1 2	6 23 20 4	3 6 3	1 4 1 2	ST 1 1 0 3	Blo BS 0 1 0	cks BA 1 0 0	+/- 14 14 20	Shooti 1st FG% 3PT% FT% 2nd FG% 3PT%	ng By P 10-18 4-10 0-2 8-13 1-1	55.61 40.01 61.51 100.01
NO. 11 1 4 5 20	Anna Camder Ali Brigham Niya Beverley Leilani Kapinus Makenna Mar	s Isa	Min F 26:03 C 28:15 G 28:54 G 19:27 G 32:24	FG M-A 2-9 11-13 8-10 1-3 8-15	3P M-A 0-2 0-0 3-5 0-0 4-8	M-A 2-2 1-2 1-1 2-2 0-0 1-2 2-2	OR 4 1 0 2 0 1	DR 2 5 6 6 2	6 6 6 8 2	2 2 2 0 0	2 2 1 2	6 23 20 4 20 3	3 6 3 2 2 2	1 4 1 2 4 1 3	ST 1 1 0 3 1 2 0	Blo BS 0 1 0 0	Cks BA 1 0 0 0	+/- 14 14 20 11 22 0 2	Shooti 1st FG% 3PT% FT% 2nd FG% 3PT% FT%	Ball Reb ng By P 10-18 4-10 0-2 8-13 1-1 3-3	55.69 40.09 61.59 100.09 33.39
NO. 11 1 4 5 20 15	Anna Camder Ali Brigham Niya Beverley Leilani Kapinu Makenna Mar Maddle Burke	s Isa	Min F 26:03 C 28:15 G 28:54 G 19:27 G 32:24 16:29	FG M-A 2-9 11-13 8-10 1-3 8-15 1-3	3P M-A 0-2 0-0 3-5 0-0 4-8 0-2	M-A 2-2 1-2 1-1 2-2 0-0 1-2	0R 4 1 0 2 0 1	DR 2 5 6 6 2 1	TOT 6 6 6 8 2 2 2	2 2 2 0 0	2 2 1 2 1 2	6 23 20 4 20 3 2	3 6 3 2 2	TO 1 4 1 2 4 1 3 3	ST 1 0 3 1 2 0	Blo BS 0 1 0 0 0	Cks BA 1 0 0 0 0	+/- 14 14 20 11 22 0	Shooti 1st FG% 3PT% FT% 2nd FG% 3PT% FT% 3PT% 5T%	Ball Reb 10-18 4-10 0-2 8-13 1-1 3-3 5-15	55.61 40.01 61.51 100.01 33.31 0.01
NO. 11 1 4 5 20 15 23	Anna Camder Ali Brigham Niya Beverley Leilani Kapinu Makenna Mar Maddle Burke Shay Hagans	s Isa	Min F 26:03 C 28:15 G 28:54 G 19:27 G 32:24 16:29 18:12	FG M-A 2-9 11-13 8-10 1-3 8-15 1-3 0-4	3P M-A 0-2 0-0 3-5 0-0 4-8 0-2 0-1	M-A 2-2 1-2 1-1 2-2 0-0 1-2 2-2	OR 4 1 0 2 0 1	DR 2 5 6 6 2 1 3	TOT 6 6 6 8 2 2 3	2 2 2 0 0 1	2 2 1 2 1 2 1 2	6 23 20 4 20 3	3 6 3 2 2 2	1 4 1 2 4 1 3 3 0	ST 1 1 0 3 1 2 0	Blo BS 0 1 0 0 0 0	0 0 0 0 0 0	+/- 14 14 20 11 22 0 2 -1 -10	Dead Shooti 1st FG% 3PT% FT% 2nd FG% 3PT% FT% 3Pd FG% 3PT% 3Pd FG% 3PT%	Ball Reb ng By P 10-18 4-10 0-2 8-13 1-1 3-3 5-15 0-3	55.61 40.01 61.51 100.01 33.31 0.01
NO. 11 4 5 20 15 23 10	Anna Camder Ali Brigham Niya Beverley Leilani Kapinu Makenna Mar Maddie Burke Shay Hagans Tova Sabel	s isa	Min F 26:03 C 28:15 G 28:54 G 19:27 G 32:24 16:29 18:12 15:18	FG M-A 2-9 11-13 8-10 1-3 8-15 1-3 0-4 1-4	3P M-A 0-2 0-0 3-5 0-0 4-8 0-2 0-1 0-0	M-A 2-2 1-2 1-1 2-2 0-0 1-2 2-2 0-2	OR 4 1 0 2 0 1 0 5	DR 2 5 6 6 2 1 3 1	TOT 6 6 6 8 2 2 3 6	2 2 2 0 0 1 0	2 2 1 2 1 2 1 1	6 23 20 4 20 3 2	3 6 3 2 2 2 0	TO 1 4 1 2 4 1 3 3	ST 1 0 3 1 2 0	Blo BS 0 1 0 0 0 0 0	0 0 0 0 0 0 0 0 0 0 0 0 0 0 0 0 0 0 0	+/- 14 14 20 11 22 0 2 -1	Dead Shooti 1st FG% 3PT% FT% 2nd FG% 3PT% FT% 3rd FG% 3PT% FT%	Ball Reb ng By P 10-18 4-10 0-2 8-13 1-1 3-3 5-15 0-3 5-5	55.61 40.01 61.51 100.01 33.31 0.01 1001 62.51
NO. 11 1 4 5 20 15 23 10 25	Name Anna Camder Ali Brigham Niya Beverley Leilani Kapinu Makenna Mar Maddie Burke Shay Hagans Tova Sabel Kelly Jekot Nyam Thornto	s isa	Min F 26:03 C 28:15 G 28:54 G 19:27 G 32:24 16:29 18:12 15:18 09:54	FG M-A 2-9 11-13 8-10 1-3 8-15 1-3 0-4 1-4 1-1	3P M-A 0-2 0-0 3-5 0-0 4-8 0-2 0-1 0-0 1-1	M-A 2-2 1-2 1-1 2-2 0-0 1-2 2-2 0-2 0-0	OR 4 1 0 2 0 1 0 5	DR 2 5 6 6 2 1 3 1 1	TOT 6 6 6 8 2 2 3 6 1	2 2 2 0 0 1 0 1	2 2 1 2 1 2 1 1 0	6 23 20 4 20 3 2 2	3 6 3 2 2 0 0	1 4 1 2 4 1 3 3 0	ST 1 1 0 3 1 2 0 0 0 0	Blo BS 0 1 0 0 0 0 0 0	0 0 0 0 0 0	+/- 14 14 20 11 22 0 2 -1 -10	Dead Shooti 1st FG% 3PT% FT% 2nd FG% 3PT% FT% 3rd FG% 3PT% FT% 4th FG%	Ball Reb ng By P 10-18 4-10 0-2 8-13 1-1 3-3 5-15 0-3 5-5 10-16	55.61 40.01 61.51 100.01 33.31 0.01 62.51 60.01
NO. 11 4 5 20 15 23 10 25 0	Anna Camder Anna Camder Ali Brigham Niya Beverley Leilani Kapinu Makenna Mari Maddie Burke Shay Hagans Tova Sabel Kelly Jekot Nyam Thornto	s isa	Min F 26:03 C 28:15 G 28:54 G 19:27 G 32:24 16:29 18:12 15:18 09:54	FG M-A 2-9 11-13 8-10 1-3 8-15 1-3 0-4 1-4 1-1	3P M-A 0-2 0-0 3-5 0-0 4-8 0-2 0-1 0-0 1-1	M-A 2-2 1-2 1-1 2-2 0-0 1-2 2-2 0-2 0-0	0R 4 1 0 2 0 1 0 5 0	DR 2 5 6 6 2 1 3 1 1 0	TOT 6 6 6 8 2 2 3 6 1 0	PF 2 2 2 0 0 1 1 1 1 1 1	FD 2 2 1 2 1 2 1 1 0 0	6 23 20 4 20 3 2 2 3	3 6 3 2 2 0 0	1 4 1 2 4 1 3 3 0 0	ST 1 1 0 3 1 2 0 0 0 0	Blo BS 0 1 0 0 0 0 0	0 0 0 0 0 0	+/- 14 14 20 11 22 0 2 -1 -10	Dead Shooti 1st FG% 3PT% FT% 2nd FG% 3PT% FT% 3rd FG% 3PT% FT% 4th FG% 3PT%	ng By P 10-18 4-10 0-2 8-13 1-1 3-3 5-15 0-3 5-5 10-16 3-5	55.61 40.01 61.51 100.01 1001 33.31 0.01 1001 62.51 60.01 33.31
NO. 11 4 5 20 15 23 10 25 0	Anna Camder Anna Camder Ali Brigham Niya Beverley Leilani Kapinu Makenna Mari Maddie Burke Shay Hagans Tova Sabel Kelly Jekot Nyam Thornto	s isa	Min F 26:03 C 28:15 G 28:54 G 19:27 G 32:24 16:29 18:12 15:18 09:54	FG M-A 2-9 11-13 8-10 1-3 8-15 1-3 0-4 1-4 1-1 0-0	3P M-A 0-2 0-0 3-5 0-0 4-8 0-2 0-1 0-0 1-1	M-A 2-2 1-2 1-1 2-2 0-0 1-2 2-2 0-2 0-0 0-0	0R 4 1 0 2 0 1 0 5 0 0	DR 2 5 6 6 2 1 3 1 1 0 0	TOT 6 6 6 8 2 2 3 6 1 0 1	PF 2 2 2 0 0 1 1 1 1 1 1	FD 2 2 1 2 1 2 1 1 0 0	6 23 20 4 20 3 2 2 2 3 0	3 6 3 2 2 2 0 0 0 0	TO 1 4 1 2 4 1 3 3 0 0 0 19	ST 1 1 0 3 1 2 0 0 0 0 0	Blo BS 0 1 0 0 0 0 0 0 0 0 0 0 0 0 0 0 0 0 0	Cks BA 1 0 0 0 0 0 0 0 0 1	+/- 14 14 20 11 22 0 2 -1 -10 -2	Dead Shooti 1st FG% 3PT% FT% 2std FG% 3PT% FT% 3std FG% 3PT% 4sth FG% 3PT% FT%	ng By P 10-18 4-10 0-2 8-13 1-1 3-3 5-15 0-3 5-5 10-16 3-5 1-3	eriod 55.69 40.09 01 61.59 100.09 1009 33.39 0.09 1009 62.59 60.09 33.39 53.29
NO. 11 4 5 20 15 23 10 25 0	Anna Camder Anna Camder Ali Brigham Niya Beverley Leilani Kapinu Makenna Mari Maddie Burke Shay Hagans Tova Sabel Kelly Jekot Nyam Thornto	s isa	Min F 26:03 C 28:15 G 28:54 G 19:27 G 32:24 16:29 18:12 15:18 09:54	FG M-A 2-9 11-13 8-10 1-3 8-15 1-3 0-4 1-4 1-1 0-0	3P M-A 0-2 0-0 3-5 0-0 4-8 0-2 0-1 0-0 1-1	M-A 2-2 1-2 1-1 2-2 0-0 1-2 2-2 0-2 0-0 0-0	0R 4 1 0 2 0 1 0 5 0 0	DR 2 5 6 6 2 1 3 1 1 0 0	TOT 6 6 6 8 2 2 3 6 1 0 1	PF 2 2 2 0 0 1 1 1 1 1 1	FD 2 2 1 2 1 2 1 1 0 0	6 23 20 4 20 3 2 2 2 3 0	3 6 3 2 2 2 0 0 0 0	TO 1 4 1 2 4 1 3 3 0 0 0 19	ST 1 1 0 3 1 2 0 0 0 0 0	Blo BS 0 1 0 0 0 0 0 0 0 0 0 0 0 0 0 0 0 0 0	Cks BA 1 0 0 0 0 0 0 0 0 1	+/- 14 14 20 11 22 0 2 -1 -10 -2	Dead Shooti 1st FG% 3PT% FT% 2sd FG% 3PT% 5rd FG% 3PT% FT% 4sh FG% 3PT% FT% GM FG%	Ball Reb ng By P 10-18 4-10 0-2 8-13 1-1 3-3 5-15 0-3 5-5 10-16 3-5 1-3 3-3-62	ounds: 3, eriod 55.69 40.09 09 61.59 100.09
NO. 11 4 5 20 15 23 10 25 0	Anna Camder Anna Camder Ali Brigham Niya Beverley Leilani Kapinu Makenna Mari Maddie Burke Shay Hagans Tova Sabel Kelly Jekot Nyam Thornto	s sisa on	Min F 26:03 C 28:15 G 28:54 G 19:27 G 32:24 16:29 18:12 15:18 09:54	FG M-A 2-9 11-13 8-10 1-3 8-15 1-3 0-4 1-4 1-1 0-0	3P M-A 0-2 0-0 3-5 0-0 4-8 0-2 0-1 0-0 1-1	M-A 2-2 1-2 1-1 2-2 0-0 1-2 2-2 0-2 0-0 0-0	0R 4 1 0 2 0 1 0 5 0 0	DR 2 5 6 6 2 1 3 1 1 0 0	TOT 6 6 6 8 2 2 3 6 1 0 1	PF 2 2 2 0 0 1 1 1 1 1 1	FD 2 2 1 2 1 2 1 1 0 0	6 23 20 4 20 3 2 2 2 3 0	3 6 3 2 2 2 0 0 0 0	TO 1 4 1 2 4 1 3 3 0 0 0 19	ST 1 1 0 3 1 2 0 0 0 0 0	Blo BS 0 1 0 0 0 0 0 0 0 0 0 0 0 0 0 0 0 0 0	Cks BA 1 0 0 0 0 0 0 0 0 1	+/- 14 14 20 11 22 0 2 -1 -10 -2	Dead Shooti 1st F6% 3PT% FT% 2sd F6% 3PT% FT% 3sd F6% 3PT% 5FT% 4sh F6% 3PT% FT% GM F6% 3PT% FT% 5PT% 5PT%	Ball Reb ng By P 10-18 4-10 0-2 8-13 1-1 3-3 5-15 0-3 5-5 10-16 3-5 1-3 33-62 8-19	eriod 55.61 40.01 61.51 100.01 100.1 33.31 0.01 100.1 62.51 63.31 53.21 42.11 69.21
NO. 11 1 4 5 20 15 23 10 25 0 Team	Name Anna Camder Ali Brigham Niya Beverley Leilani Kapinu Makenna Mar Maddle Burke Shay Hagans Tova Sabel Kelly Jekot Nyam Thorntom	s s isa on	Min F 26:03 C 28:15 G 28:54 G 19:27 G 32:24 16:29 18:12 15:18 09:54 05:04	FG M-A 2-9 11-13 8-10 1-3 8-15 1-3 0-4 1-4 1-1 0-0	3P M-A 0-2 0-0 3-5 0-0 4-8 0-2 0-1 0-0 1-1 0-0 8-19	M-A 2-2 1-2 1-1 2-2 0-0 1-2 2-2 0-0 0-0 9-13	0R 4 1 0 2 0 1 0 5 0 0	DR 2 5 6 6 2 1 3 1 1 0 0 27	TOT 6 6 6 8 2 2 3 6 1 0 1 41	PF 2 2 2 0 0 1 1 1 1 1 1 1 1 1 1 1 1 1 1 1	FD 2 2 1 2 1 2 1 1 0 0 0 12	6 23 20 4 20 3 2 2 2 3 0 0	3 6 3 2 2 2 0 0 0 0	1 4 1 2 4 1 3 3 0 0 0 19	ST 1 1 0 3 1 2 0 0 0 0 0 8	Blo BS 0 1 0 0 0 0 0 0 0 0 T 1	0 0 0 0 0 0 0 0 1 Is::N	+/- 14 14 20 11 22 0 2 -1 -10 -2	Dead Shooti 1st F6% 3PT% FT% 2sd F6% 3PT% FT% 3sd F6% 3PT% 5FT% 4sh F6% 3PT% FT% GM F6% 3PT% FT% 5PT% 5PT%	Ball Reb 10-18 4-10 0-2 8-13 1-1 3-3 5-15 0-3 5-5 10-16 3-5 1-3 33-62 8-19 9-13	eriod 55.61 40.01 61.51 100.01 100.1 33.31 0.01 100.1 62.51 63.31 53.21 42.11 69.21
NO. 11 1 4 5 20 15 23 10 25 0 Tear	Name Anna Camder Ali Brigham Niya Beverley Leilani Kaginu Makenna Mari Maddie Burkes Shay Hagara Tova Sabel Kelly Jekot Nyam Thornto m	s s isa on RID 1 (1 st 9:25)	Min F 26:03 C 28:15 G 28:54 G 19:27 G 32:24 16:29 18:12 15:18 09:54 05:04	FG M-A 2-9 11-13 8-10 1-3 8-15 1-3 0-4 1-4 1-1 0-0	3P M-A 0-2 0-0 3-5 0-0 4-8 0-2 0-1 0-0 1-1 0-0 8-19	M-A 2-2 1-2 1-1 2-2 0-0 1-2 2-2 0-0 0-0 9-13	0R 4 1 0 2 0 1 0 5 0 0	DR 2 5 6 6 2 1 3 1 1 0 0 27	TOT 6 6 6 8 2 2 3 6 1 0 1 41 PS	PF 2 2 2 0 0 1 1 1 1 1 1 1 1 1 1 1 1 1 1 1	FD 2 2 1 2 1 2 1 1 0 0 0 12	6 23 20 4 20 3 2 2 2 3 0 0	3 6 3 3 2 2 2 0 0 0 T	1 4 1 2 4 1 3 3 0 0 0 19 ecchn	ST 1 1 0 3 1 2 0 0 0 0 0 8 sical	Blo BS 0 1 0 0 0 0 0 0 0 0 T Four	cks BA 1 0 0 0 0 0 0 0 0 0 1 Is::N	+/- 14 14 20 11 22 0 2 -1 -10 -2	Dead Shooti 1st F6% 3PT% FT% 2sd F6% 3PT% FT% 3sd F6% 3PT% 5FT% 4sh F6% 3PT% FT% GM F6% 3PT% FT% 5PT% 5PT%	Ball Reb 10-18 4-10 0-2 8-13 1-1 3-3 5-15 0-3 5-5 10-16 3-5 1-3 33-62 8-19 9-13	eriod 55.61 40.01 61.51 100.01 100.1 33.31 0.01 100.1 62.51 63.31 53.21 42.11 69.21
NO. 11 1 4 5 20 15 23 10 25 0 Team Tota	Name Anna Camder Anna Camder Al Erigham Niya Beverley Leilani Kapinua Makenna Mar Maddie Burke Shay Hagans Tova Sabel Keliy Jekot Nyam Thornito nisis	RID 1 (1 st 9:25) 10(3 rd 5:13)	Min F 26:03 C 28:54 G 28:54 G 19:27 G 32:24 16:29 18:12 15:18 09:54 05:04	FG M-A 2-9 11-13 8-10 1-3 8-15 1-3 0-4 1-4 1-1 0-0 33-62	3P M-A 0-2 0-0 3-5 0-0 4-8 0-2 0-1 0-0 1-1 0-0 8-19	M-A 2-2 1-2 1-1 2-2 0-0 1-2 2-2 0-2 0-0 0-0 0-0	OR 4 1 0 2 0 1 0 5 0 0 1 1 1 1 1 1 1 1 1 1 1 1 1 1	DR 2 5 6 6 2 1 3 1 1 0 0 27 RID 14 26	707 6 6 6 8 2 2 3 6 1 0 1 41	PF 2 2 2 2 0 0 1 1 1 1 1 1 1 1 1 1 1 1 1 1	FD 2 2 1 2 1 2 1 1 0 0 0 12	6 23 20 4 20 3 2 2 3 0 0 83	AS 3 6 3 3 2 2 2 0 0 0 0 To by P tt 2nd	1 4 1 2 4 1 3 3 0 0 0 19 eechn	ST 1 1 0 3 1 2 0 0 0 0 0 8 silcal	Blo BS 0 1 0 0 0 0 0 0 0 0 0 0 0 0 TO TO	Cks BA 1 0 0 0 0 0 0 1 Is::N	+/- 14 14 20 11 22 0 2 -1 -10 -2	Dead Shooti 1st F6% 3PT% FT% 2sd F6% 3PT% FT% 3sd F6% 3PT% 5FT% 4sh F6% 3PT% FT% GM F6% 3PT% FT% 5PT% 5PT%	Ball Reb 10-18 4-10 0-2 8-13 1-1 3-3 5-15 0-3 5-5 10-16 3-5 1-3 33-62 8-19 9-13	eriod 55.61 40.01 61.51 100.01 100.1 33.31 0.01 100.1 62.51 63.31 53.21 42.11 69.21
NO. 11 1 4 5 20 15 23 10 25 0 Tean Tota	Name Anna Camder Ali Brigham Niya Beverley Lellani Kaginua Makenna Mar Maddie Burke Shay Hagans Tova Sabel Kelly Jekot Nyan Thornto Name Issael Sessel Iead I Scoring Run I Changes	RID 1 (1 st 9:25) 10(3 rd 5:13)	Min F 26:03 C 28:15 G 28:54 G 19:27 G 32:24 16:29 18:12 15:18 09:54 05:04 PSU 19 (4th 3 8(1st 7:1)	FG M-A 2-9 11-13 8-10 1-3 8-15 1-3 0-4 1-4 1-1 0-0 33-62 FG 110) T FG	3P M-A 0-2 0-0 3-5 0-0 4-8 0-2 0-1 0-0 1-1 0-0 8-19	M-A 2-2 1-2 1-1 2-2 0-0 1-2 2-2 0-2 0-0 0-0 0-0 9-13	OR 4 1 0 2 0 1 0 5 0 0 1 1 1 1 1 1 1 1 1 1 1 1 1 1	DR 2 5 6 6 6 2 1 3 1 1 0 0 27 RID 14 26 6	70T 6 6 6 8 2 2 3 6 1 0 1 41 PS 18 44 11	PF 2 2 2 2 0 0 1 1 1 1 1 1 1 1 1 1 1 1 1 1	FD 2 2 1 2 1 2 1 1 0 0 0 12	6 23 20 4 20 3 2 2 3 0 0 83	AS 3 6 3 3 2 2 2 0 0 0 0 To by P tt 2nd	1 4 1 2 4 1 3 3 0 0 0 19 eechn	ST 1 1 0 3 1 2 0 0 0 0 0 8 sical	Blo BS 0 1 0 0 0 0 0 0 0 0 0 0 0 0 TO TO	Cks BA 1 0 0 0 0 0 0 1 Is::N	+/- 14 14 20 11 22 0 2 -1 -10 -2	Dead Shooti 1st F6% 3PT% FT% 2sd F6% 3PT% FT% 3sd F6% 3PT% 5FT% 4sh F6% 3PT% FT% GM F6% 3PT% FT% 5PT% 5PT%	Ball Reb 10-18 4-10 0-2 8-13 1-1 3-3 5-15 0-3 5-5 10-16 3-5 1-3 33-62 8-19 9-13	eriod 55.61 40.01 61.51 100.01 100.1 33.31 0.01 100.1 62.51 63.31 53.21 42.11 69.21
NO. 11 1 4 5 20 15 23 10 25 0 Team Tota Bigg Best Lead Time	Name Anna Camder Anna Camder Al Erigham Niya Beverley Leilani Kapinua Makenna Mar Maddie Burke Shay Hagans Tova Sabel Keliy Jekot Nyam Thornito nisis	RID 1 (1 st 9:25) 10(3 rd 5:13)	Min F 26:03 C 28:54 G 28:54 G 19:27 G 32:24 16:29 18:12 15:18 09:54 05:04	FG M-A 2-9 11-13 8-10 1-3 8-15 1-3 0-4 1-4 1-1 0-0 33-62 FF 17-12	3P M-A 0-2 0-0 3-5 0-0 4-8 0-2 0-1 0-0 1-1 0-0 8-19	M-A 2-2 1-2 1-1 2-2 0-0 1-2 2-2 0-2 0-0 0-0 0-0 9-13	OR 4 1 0 2 0 1 0 5 0 0 1 1 1 1 1 1 1 1 1 1 1 1 1 1	DR 2 5 6 6 2 1 3 1 1 0 0 27 RID 14 26	707 6 6 6 8 2 2 3 6 1 0 1 41	PF 2 2 2 0 0 1 1 1 1 1 1 1 1 1 1 1 1 1 1 1	FD 2 2 1 2 1 2 1 1 0 0 0 12	6 23 20 4 20 3 2 2 3 0 0 83	AS 3 6 3 3 2 2 2 0 0 0 0 To by P tt 2nd	1 4 1 2 4 1 3 3 0 0 0 19 eechnool	ST 1 1 0 3 1 2 0 0 0 0 0 8 mical 4th	Blo BS 0 1 0 0 0 0 0 0 0 0 0 0 0 0 0 0 0 0 0	Cks BA 1 0 0 0 0 0 0 0 1 Is::N	+/- 14 14 20 11 22 0 2 -1 -10 -2	Dead Shooti 1st F6% 3PT% FT% 2sd F6% 3PT% FT% 3sd F6% 3PT% 5FT% 4sh F6% 3PT% FT% GM F6% 3PT% FT% 5PT% 5PT%	Ball Reb 10-18 4-10 0-2 8-13 1-1 3-3 5-15 0-3 5-5 10-16 3-5 1-3 33-62 8-19 9-13	seriod 55.69 40.09 09 61.59 100.09 1009 33.39 0.09 1009 62.59 60.09 63.39 63.39 64.19 69.29



GAME 3: PENN STATE VS. DELAWARE STATE

			į.
N	C	44	
			9

Official Basketball Box Score - Final **Delaware St. at Penn St.** 16/21 Bryce Jordan Center, University Park, Pa. 2021-22 Women's Basketball

	ware St 51 Record: 0-3														s: Nata	tha Carny, Frank	< Steratore	, Gerda G			
elav	vare St 51		Re				_			_		_	_					_			
				FG	3P	FT			ınds		ouls	тв	ΛS	то	ет	Bk	cks	+/-		ing By P	
NO.	Name		Min	M-A	M-A	M-A	OR	DR	TOT	PF	FD		~		١٠.	BS	BA	.,-	1st FG%	7-13	53.8
20	Breazia Robinson	С	35:49	3-5	0-0	1-3	3	2	5	2	2	7	1	1	1	1	0	-58	3PT%	1-3	33.3
40	Unique Miller	С	29:42	4-5	0-0	0-2	2	5	7	1	4	8	2	4	2	0	0	-56	FT%	0-2	0
0	Sianny Sanchez-Oliver	G	33:10	3-14	0-1	0-0	0	3	3	4	5	6	4	8	2	0	1	-65	2 nd FG%	2-10	20.0
3	Alexis Moragne	G	35:01	5-10	0-1	2-2	1	6	7	0	2	12	2	9	0	0	0	-58	3PT%	0-2	0.0
14	Joy Watkins	G	38:30	5-18	2-6	4-5	2	0	2	0	3	16	1	9	0	0	2	-60	FT%	2-4	50
32	Rebekka Twine		27:48	0-1	0-1	2-2	0	1	1	1	1	2	0	4	0	0	0	-48	3rd FG%	6-18	33.3
Tear	n						5	2	7			0		2					3PT%	0-1	0.0
Tota	ls			20-53	2-9	9-14	13	19	32	8	17	51	10	37	5	1	3	-69	FT%	2-3	66.7
		_								-				Toch	nica	LEO	ule: N	ONE	4th FG%	5-12	41.7
														ecn	IIICa		uis. iv	OIVE	3PT%	1-3	33.3
																			FT%	5-5	100
																			GM FG%	20-53	37.7
																			3PT%	2-9	22.2
																			FT%	9 14	64.3
																			Dead	Ball Reb	ounds: 3
enn	St 120		Re	cord: 3																	
				FG	3P	F	F	Rebo	ounds	3 F	ouls	1	برا د	sto	\ e1	. BI	ocks	+/-	Shooti	ing By P	eriod
NO.	Name		Min	M-A	M-A	M-/	4 0	R D	R TO	r F	PF FC	۱'' اد	1^	9110	131	BS	BA	1-7-	1st FG%	10-17	58.8
11	Anna Camden	F	22:32	5-8	3-5	1-2	2 4	1 4	- 8	Т	1 1	14	3	3 2	0	0	0	41	3PT%	4-11	36.4
1	Ali Brigham	С	13:24	4-6	0-0	0-0	1	1 0	1	1	1 1	8	C	3	0	1	0	24	FT%	0-0	0'

Ç	St 120			FG FG	3P	ЕТ	ъ.	la a c	nds	F-						DI-	cks		01	ng By Pe	and a set
						FT						TP	AS	то	ST			+/-			
NO.	Name		Min	M-A	M-A	M-A	OR	DR	TOT	PF	FD				٠.	BS	BA		1st FG%	10-17	58.8%
11	Anna Camden	F	22:32	5-8	3-5	1-2	4	4	8	1	1	14	3	2	0	0	0	41	3PT%	4-11	36.4%
1	Ali Brigham	С	13:24	4-6	0-0	0-0	1	0	1	1	1	8	0	3	0	1	0	24	FT%	0-0	0%
4	Niya Beverley	G	21:12	7-12	2-6	1-1	1	1	2	1	1	17	5	0	1	0	0	44	2 nd FG%	12-20	60.0%
5	Leilani Kapinus	G	16:47	2-3	0-0	0-0	2	0	2	3	0	4	2	1	1	0	0	27	3PT%	5-7	71.49
20	Makenna Marisa	G	26:41	12-16	5-8	1-1	0	5	5	2	1	30	11	1	10	0	0	61	FT%	3-5	60%
23	Shay Hagans		21:28	5-7	0-0	2-2	3	0	3	1	1	12	5	1	5	0	0	31	3rd FG%	17-33	51.5%
0	Nyam Thornton		16:00	1-7	0-2	1-2	2	2	4	3	1	3	1	0	1	0	0	24	3PT%	1-5	20.0%
10	Tova Sabel		17:18	7-12	2-5	1-2	2	3	5	3	2	17	3	2	4	0	0	30	FT%	0-0	0%
15	Maddie Burke		18:40	3-9	0-2	0-0	2	2	4	1	0	6	5	1	2	1	0	21	4th FG%	11-19	57.9%
25	Kelly Jekot		11:45	2-2	1-1	0-0	0	2	2	0	0	5	1	0	0	0	0	18	3PT%	3-6	50.0%
12	Kayla Thomas		14:13	2-7	0-0	0-0	2	0	2	1	0	4	1	1	1	1	1	24	FT%	4-5	809
Tear	n						1	2	3			0		0					GM FG%	50-89	56.2%
Tota	ls			50-89	13-29	7-10	20	21	41	17	8	120	37	12	25	3	1	69	3PT% FT%	13-29 7-10	44.8% 70.0%
				_		-	_		_		_	Foul	e- Ni			Ball Rebo					

	DSU	PSU	1									
			1	Points from	DSU	PSU	Peri	nd h	v Po	riod	Sco	rina
		71 (4 th 2:05)		Turnovers	10	58						TOT
Best Scoring Run	4 (2 nd 5:02)	16 (2 nd 0:47)	ı	Paint	14	66			-			
Lead Changes			Second Chance	6	21	DSU	15	6	14	16	51	
Times Tied		5]	Fast Breaks	4	46	PSU	~4	32	25	20	120
Time with Lead	00:00	38:20	1	Bench	2	47	P30	24	32	33	29	120

GAME 4: PENN STATE AT CLEMSON



St 64			20ru: 3-1																		
			FG	3P	FT	Re	bou	ınds	Fo	uls	TP	AS	то	СТ	Blo	cks	+/-	Г	Shooti	ng By P	eriod
Name		Min	M-A	M-A	M-A	OR	DR	TOT	PF	FD	115	AS	10	31	BS	BA	+/-	15	FG%	8-17	47.1%
Anna Camden	F	30:28	4-8	1-3	0-1	0	4	4	2	1	9	0	3	1	0	0	6		3PT%	2-3	66.7%
Ali Brigham	С	32:17	2-7	0-0	0-0	0	6	6	2	0	4	0	3	1	1	0	-4		FT%	0-1	0%
Niya Beverley	G	29:49	3-9	2-2	1-2	0	5	5	1	1	9	0	2	1	0	3	2	2 ⁿ	d FG%	9-17	52.9%
Leilani Kapinus	G	23:56	3-8	0-1	0-0	2	3	5	3	1	6	0	2	1	1	1	5		3PT%	2-2	100.0%
Makenna Marisa	G	38:43	10-23	3-6	6-7	2	3	5	1	6	29	8	5	1	0	2	-5		FT%	0-2	0%
Shay Hagans		14:24	0-0	0-0	1-2	0	2	2	1	1	1	0	1	1	0	0	-1	3re	FG%	5-16	31.3%
Nyam Thornton		16:32	3-6	0-0	0-4	0	0	0	1	2	6	2	0	2	0	2	-8	Г	3PT%	2-3	66.7%
Tova Sabel		09:17	0-2	0-1	0-0	1	1	2	0	1	0	0	0	0	0	0	-5		FT%	2-2	100%
Maddie Burke		04:34	0-1	0-0	0-0	0	0	0	1	0	0	0	0	0	0	0	-5	ati	FG%	3-14	21.4%
n						7	7	14			0		0					1	3PT%	0-5	0.0%
ls			25-64	6-13	8-16	12	31	43	12	13	64	10	16	8	2	8	-3		FT%	6-11	54.5%
												Te	echn	ical	Foul	s::N	ONE	GI	II FG%	25-64	39.1%
																			3PT%	6-13	46.2%
																			FT%	8-16	50.0%

Clem	son - 67		Red	cord: 2-2	!															
				FG	3P	FT	Re	bou	ınds	Fo	uls	TP	•	то	ОТ.	Blo	cks	,	Shootii	ng By
NO.	Name		Min	M-A	M-A	M-A	OR	DR	TOT	PF	FD	IP	AS	10	51	BS	BA	+/-	1 st FG%	5-20
5	Amari Robinson	F	28:08	0-5	0-2	2-2	2	6	8	1	3	2	0	1	1	2	0	2	3PT%	2-8
40	Latrese Saine	F	17:00	1-3	0-0	0-0	0	0	0	0	1	2	0	2	2	2	0	-2	FT%	0-0
00	Delicia Washington	G	31:13	7-15	1-3	0-0	1	11	12	2	2	15	6	4	2	0	0	4	2 nd FG%	9-19
10	Gabby Elliott	G	33:59	8-21	2-9	1-2	4	4	8	3	1	19	0	6	3	1	1	6	3PT%	3-7
23	Kiara Lewis	G	33:15	4-9	2-5	1-2	1	2	3	1	3	11	2	0	1	1	1	0	FT%	0-0
2	Daisha Bradford		21:58	2-10	2-5	0-0	1	1	2	3	0	6	2	1	1	0	0	-6	3rd FG%	6-14
12	Hannah Hank		11:16	1-2	0-1	0-0	1	1	2	0	0	2	1	0	0	0	0	1	3PT%	1-3
4	Weronika Hipp		02:17	0-0	0-0	0-0	0	0	0	0	0	0	0	0	0	0	0	3	FT%	6-9
1	Eno Inyang		20:51	4-6	0-0	2-3	3	6	9	3	2	10	0	0	3	2	0	7	4th FG%	7-19
30	Madi Ott		00:03	0-1	0-1	0-0	0	0	0	0	0	0	0	0	0	0	0	0	3PT%	1-8
Tear	n						1	1	2			0		1					FT%	0-0
Tota	ls			27-72	7-26	6-9	14	32	46	13	12	67	11	15	13	8	2	3	GM FG%	27-7
					•		_			_		•	т	echr	nical	Fou	ls::N	ONE		7-26
																			ETTA:	

	PSU	CLE	Points from	DCII	CLE			_			
Biggest lead	10 (2 nd 6:44)	4 (4 th 3:54)	Turnovers	10	19						ring TOT
Best Scoring Run	7(1 st 0:00)	7(4 th 3:54)		28	34	-	ISt	2na	зга	4tn	101
Lead Changes	9	7(4 0.04)	Second Chance		21	PSU	18	20	14	12	64
Times Tied	5		Fast Breaks	9	13					15	
Time with Lead	29:56	06:41	Bench	7	18	CLE	12	21	19	15	67

GAME 5: PENN STATE VS. ST. JOHN'S

Official Basketball Box Score - Final St. John's (NY) at Penn St. 11/26/21 Hertz Arena, Estero 2021-22 Women's Basketball 8-18 3-10 1-1 6-15 5-10 2-2 4-14 1-7 3-4 8-18 2-8 6-8 26-65 11-35

				FG	3P	FT	Re	bou	nds	Fo	uls					Blo	icks		Shooti	ng B
NO.	Name		Min	M-A	M-A	M-A			тот		FD	TP	AS	то	ST	BS	ВА	+/-	1st FG%	9-1
11	Anna Camden	F	24:25	0-2	0-2	0-0	0	7	7	2	2	0	2	1	1	0	0	4	3PT%	2-
1	Ali Brigham	C	24:56	8-12	0-0	3-6	8	2	10	4	4	19	0	4	1	1	0	7	FT%	4-
4	Niya Beverley	G	17:00	2-3	1-1	0-0	1	2	3	0	1	5	1	0	1	0	0	4	2 nd FG%	4-1
5	Leilani Kapinus	G	19:39	3-7	0-2	4-7	0	3	3	3	4	10	2	2	1	1	0	1	3PT%	1-4
20	Makenna Marisa	G	38:01	10-23	2-6	3-4	0	6	6	1	4	25	4	2	0	0	3	3	FT%	14
15	Maddie Burke		20:23	3-6	2-4	3-3	0	3	3	4	1	11	1	2	3	1	0	3	and FG%	10-
10	Tova Sabel		21:57	1-3	0-0	0-0	0	3	3	1	1	2	1	3	2	0	0	10	3PT%	1-
23	Shay Hagans		27:34	4-7	0-1	0-0	1	0	1	1	1	8	2	2	2	0	1	2	FT%	24
0	Nyam Thornton		01:46	0-0	0-0	0-0	0	0	0	0	0	0	0	0	0	0	0	1	4th FG%	8-1
25	Kelly Jekot		04:19	0-1	0-1	0-0	0	0	0	0	0	0	0	0	0	0	0	-10	3PT%	16
Tean	n		•		•		1	0	1			0		0		•			FT%	6-1
Tota	ıls			31-64	5-17	13-20	11	26	37	16	18	80	13	16	11	3	4	5	GM FG%	31-
							_						_		_	_	_	dane	3PT%	5-1

	SJU	PSU	Points from	0 111	PSU			_		_	
Biggest lead	9 (2 nd 2:24)	12 (1st 2:14)	Turnovers	15	20						TOT
Best Scoring Run	8(2 nd 2:24)	13(3 rd 4:00)		24	46	-					
Lead Changes		8	Second Chance	14	11	SJU	20	19	12	24	75
Times Tied		5	Fast Breaks	6	8	PSU	24	10	23	22	80
Time with Lead	12:26	25:47	Bench	42	21	F-30	24	10	23	23	80



GAME 6: PENN STATE VS. IOWA STATE

NC44	4					(P	enn 1/27/21	St. a	Box So It low Arena, n's Bas	a St Estero								Game Ti Game Du Atte	
	-		_												o	official	sc Mari	Zentz, Maggie	Tieman, T	eresa T
Penn St	- 59		Re	cord: 4	-2 3P	FT		hour		Foul							_			
			Min	M-A	M-A	M-A		DOUR		PF F		AS	то	ST	BIG	BA	+/-		ng By P	
NO. Nan			Min F 23:10						101			0	-	_			_	1st FG%		22
	na Camden			3-10	1-6	0-0	0	1		2 1	7		0	0	1	0	-8	3PT%	2-11	18.
	Brigham		C 22:28	4-9	0-0	2-2	1	2	3	3 1	10		1	2	1	1	-33	FT%	0-0	
	a Beverley		G 16:57	0-3	0-3	0-0	0	1	1	0 0	0	1	1	0	0	0	-6	2 nd FG%	8-16	50.
	lani Kapinus		G 22:22	3-8	1-4	2-2	1	4	5	3 1	9	1 2	1	0	1	0	-18	3PT%	2-8	25.
	kenna Marisa	а	G 33:41	3-10	0-5	5-7	0		5		11		0	1	0	0	-34	FT%	0-0	
	/a Sabel		12:37	1-5	1-3	2-2	2	1	3	3 1	5	0	2	0	0	0	-18	3rd FG%	2-14	14.
	ay Hagans		19:36	2-6	1-3	0-0	1	2	3	1 1	5	2	0	1	0	1	-12	3PT%	0-6	0.
	ddie Burke		22:50	4-10	1-6	0-0	1	3	4	1 0	9	1	1	0	0	0	-25	FT%	7-8	87.
	am Thornton		13:10	0-0	0-0	0-0	0	1	1	1 0	0	1	2	0	0	0	-4	4th FG%	7-17	41.
	ly Jekot		08:43	1-4	1-4	0-0	0	0	0	0 0	3	0	1	0	1	0	-5	3PT%	2-9	22
	/la Thomas		04:26	0-0	0-0	0-0	1	0	1	0 1	0	0	1	0	0	0	-7	FT%	4-5	8
Team							0	0	0		0	1	0					GM FG%	21-65	32.
Totals				21-65	6-34	11-13	7	20	27	16 9	59	8	10	4	4	2	-34	3PT%	6-34	17.
												т	achr	ical	Fou	ls:·N	ONE	FT%	11-13	84.
owa St !	93		Re	cord: 6	-0 3P	FT	Re	boui	nds	Foul	s I	.]			Blo	ocks			Ball Rebi	
owa St !			Min			FT M-A		boui		Foul:		AS	то	ST	Blo	ocks BA	+/-			eriod
NO. Nan	me			FG	3P						TF		TO 2	ST			+/-	Shooti	ng By P	eriod 53
NO. Nan			Min	FG M-A	3P M-A	M-A	OR	DR	тот	PF FI	11			-	BS	ВА	+/- 17 30	Shooti 1 st FG%	ng By P	53 46
NO. Nan 31 Mor 11 Emi	me rgan Kane		Min F 17:25	FG M-A 3-4	3P M-A 0-0	M-A 5-6	OR 3	DR 4	тот 7	PF FI	11 9	1	2	0	BS 0	BA O		Shooti 1st FG% 3PT%	ng By Pi 8-15 6-13	53 46 10
NO. Nan 31 Mor 11 Emi 20 Aub	me rgan Kane iily Ryan		Min F 17:25 G 37:00	FG M-A 3-4 3-8	3P M-A 0-0 2-7	M-A 5-6 1-2	0R 3 0	DR 4 5	7 5	PF FI	11 9	10	2	0	0	BA 0 0	30	Shooti 1st FG% 3PT% FT%	ng By P 8-15 6-13 2-2	53: 46: 10 41:
NO. Nan 31 Mor 11 Emi 20 Aub 21 Lex	me rgan Kane iily Ryan orey Joens		Min F 17:25 G 37:00 G 40:00	FG M-A 3-4 3-8 7-12	3P M-A 0-0 2-7 7-11	M-A 5-6 1-2 0-0	OR 3 0 1	DR 4 5 10	7 5 11	PF FI 2 4 1 4 3 0	11 9 21	1010	2 0 2	0 1 1	0 0 0	0 0 1	30 34	Shooti 1 st FG% 3PT% FT% 2 nd FG%	ng By Po 8-15 6-13 2-2 7-17	53. 46. 10 41.
NO. Nan 31 Mor 11 Emi 20 Aub 21 Lex 24 Ash	rgan Kane rgan Kane iily Ryan orey Joens ri Donarski		Min F 17:25 G 37:00 G 40:00 G 35:48	FG M-A 3-4 3-8 7-12 4-12	3P M-A 0-0 2-7 7-11 4-10	M-A 5-6 1-2 0-0 0-0	OR 3 0 1	DR 4 5 10 2	7 5 11 3	2 4 1 4 3 0	11 9 21	101011	2 0 2 4	0 1 1 0	0 0 0 0	0 0 1	30 34 31	Shooti 1 st FG% 3PT% FT% 2 nd FG% 3PT% FT%	ng By Po 8-15 6-13 2-2 7-17 4-9 3-4	53.3 46.3 100 41.3 44.4
NO. Nan 31 Mor 11 Emi 20 Aub 21 Lexi 24 Ash 25 Bea	me rgan Kane iily Ryan brey Joens ti Donarski hley Joens		Min F 17:25 G 37:00 G 40:00 G 35:48 G 33:27	FG M-A 3-4 3-8 7-12 4-12 4-11	3P M-A 0-0 2-7 7-11 4-10 3-7	M-A 5-6 1-2 0-0 0-0 2-2	OR 3 0 1 1 2	DR 4 5 10 2 6	7 5 11 3 8	2 4 1 4 3 0 0 1 0 5	11 9 21 12 13	101011	2 0 2 4 1	0 1 1 0 0	0 0 0 0	0 0 1 0 3	30 34 31 32	Shooti 1st FG% 3PT% FT% 2nd FG% 3PT% FT% 3rd FG%	ng By Po 8-15 6-13 2-2 7-17 4-9 3-4 7-18	53.3 46.3 100 41.3 44.4 79 38.9
NO. Nan 31 Mor 11 Emi 20 Aub 21 Lex 24 Ash 25 Bea 15 Izzi	me rgan Kane nily Ryan orey Joens di Donarski nley Joens atriz Jordao		Min F 17:25 G 37:00 G 40:00 G 35:48 G 33:27 15:20	FG M-A 3-4 3-8 7-12 4-12 4-11 6-8	3P M-A 0-0 2-7 7-11 4-10 3-7 0-0	M-A 5-6 1-2 0-0 0-0 2-2 1-2	OR 3 0 1 1 2 2	DR 4 5 10 2 6 2	7 5 11 3 8 4	PF FI 2 4 1 4 3 0 0 1 0 5	11 9 21 12 13 4	1 10 1 1 2 4 3 4 3	2 0 2 4 1	0 1 1 0 0	0 0 0 0 0 2	BA 0 0 1 1 0 3 0	30 34 31 32 13	Shooti 1 st FG% 3PT% FT% 2 nd FG% 3PT% FT%	ng By Po 8-15 6-13 2-2 7-17 4-9 3-4	53.3 46.3 100 41.3 44.4 78 38.5 22.1
NO. Nan 31 Mor 11 Emi 20 Aub 21 Lex 24 Ash 25 Bea 15 Izzi 23 Mac	me rgan Kane iily Ryan orey Joens ii Donarski hley Joens atriz Jordao ii Zingaro		Min F 17:25 G 37:00 G 40:00 G 35:48 G 33:27 15:20 07:15	FG M-A 3-4 3-8 7-12 4-12 4-11 6-8 2-5	3P M-A 0-0 2-7 7-11 4-10 3-7 0-0 0-1	M-A 5-6 1-2 0-0 0-0 2-2 1-2 0-0	OR 3 0 1 1 2 2 2 2	DR 4 5 10 2 6 2 0	7 5 11 3 8 4 2	PF FI 2 4 1 4 3 0 0 1 0 5 1 1	11 9 21 12 13 4	1 1 10 10 1 1 4 4 4 4 4 1 1 0	2 0 2 4 1 1	0 1 1 0 0 1	0 0 0 0 0 2	BA 0 0 1 0 3 0 0 0	30 34 31 32 13 4	Shooti 1st FG% 3PT% FT% 2nd FG% 3PT% FT% 3PT% FT% 3rd FG% 3PT% FT%	ng By Pi 8-15 6-13 2-2 7-17 4-9 3-4 7-18 2-9 4-6	53. 46. 10 41. 44. 7 38. 22. 66.
NO. Nan 31 Mor 11 Emi 20 Aub 21 Lex 24 Ash 25 Bea 15 Izzi 23 Mac 32 Mag	rgan Kane rgan Kane illy Ryan orey Joens d Donarski nley Joens atriz Jordao i Zingaro ddie Frederici		Min F 17:25 G 37:00 G 40:00 G 35:48 G 33:27 15:20 07:15 06:33	FG M-A 3-4 3-8 7-12 4-12 4-11 6-8 2-5 2-6	3P M-A 0-0 2-7 7-11 4-10 3-7 0-0 0-1 1-3	M-A 5-6 1-2 0-0 0-0 2-2 1-2 0-0 0-0	OR 3 0 1 1 2 2 2 0	DR 4 5 10 2 6 2 0 0	7 5 11 3 8 4 2 0	PF FI 2 4 1 4 3 0 0 1 0 5 1 1 0 0	11 9 21 12 13 13 4 5 3	1 1 10 1 1 2 4 4 8 4 1 0 1	2 0 2 4 1 1 0 0	0 1 1 0 0 1 0	8S 0 0 0 0 0 2 0	BA 0 0 1 0 3 0 0	30 34 31 32 13 4 2	Shooti 1st FG% 3PT% FT% 2nd FG% 3PT% FT% 3rd FG% 3PT% FT% 4th FG%	ng By Pi 8-15 6-13 2-2 7-17 4-9 3-4 7-18 2-9 4-6 11-20	53.4 46.1 100 41.4 44.4 7! 38.1 22.1 66.1
NO. Nan 31 Mor 11 Emi 20 Aub 21 Lex 24 Ash 25 Bea 15 Izzi 23 Mac 32 Mag	me rgan Kane illy Ryan orey Joens ki Donarski nley Joens atriz Jordao I Zingaro ddie Fredericl ggie Vick		Min F 17:25 G 37:00 G 40:00 G 35:48 G 33:27 15:20 07:15 06:33 04:12	FG M-A 3-4 3-8 7-12 4-12 4-11 6-8 2-5 2-6 1-3	3P M-A 0-0 2-7 7-11 4-10 3-7 0-0 0-1 1-3 1-1	M-A 5-6 1-2 0-0 0-0 2-2 1-2 0-0 0-0 0-0	OR 3 0 1 1 2 2 2 0	DR 4 5 10 2 6 2 0 0	7 5 11 3 8 4 2 0 3	PF FI 2 4 1 4 3 0 0 1 0 5 1 1 0 0 0 0 2 1	11 9 21 12 13 13 4 5 3	1 1 10 1 1 2 4 4 4 5 1 0 1 1 0	2 0 2 4 1 1 0 0	0 1 1 0 0 1 0 1	8S 0 0 0 0 0 2 0 0	BA 0 0 1 0 3 0 0 0 0	30 34 31 32 13 4 2 3	Shooti 1st FG% 3PT% FT% 2nd FG% 3PT% FT% 3rd FG% 3PT% FT% 4th FG% 3PT%	ng By Pr 8-15 6-13 2-2 7-17 4-9 3-4 7-18 2-9 4-6 11-20 6-9	53.3 46.3 100 41.3 44.4 7! 38.9 22.3 66.3
NO. Nam 31 Mor 11 Emi 20 Aub 21 Lex 24 Ash 25 Bea 15 Izzi 23 Mac 32 Mac 12 Mar Team	me rgan Kane illy Ryan orey Joens ki Donarski nley Joens atriz Jordao I Zingaro ddie Fredericl ggie Vick		Min F 17:25 G 37:00 G 40:00 G 35:48 G 33:27 15:20 07:15 06:33 04:12	FG M-A 3-4 3-8 7-12 4-12 4-11 6-8 2-5 2-6 1-3 1-1	3P M-A 0-0 2-7 7-11 4-10 3-7 0-0 0-1 1-3 1-1 0-0	M-A 5-6 1-2 0-0 0-0 2-2 1-2 0-0 0-0 0-0	OR 3 0 1 1 2 2 2 0 2 1 0	DR 4 5 10 2 6 2 0 1 1 1 0	7 5 11 3 8 4 2 0 3 2	PF FI 2 4 1 4 3 0 0 1 0 5 1 1 0 0 0 0 2 1	11 9 21 12 13 4 5 3 2	1 1 10 10 1 1 2 4 4 8 4 1 0 1 1 0 0	2 0 2 4 1 1 0 0	0 1 1 0 0 1 0 1	8S 0 0 0 0 0 2 0 0	BA 0 0 1 0 3 0 0 0 0	30 34 31 32 13 4 2 3 4	Shooti 1st FG% 3PT% FT% 2nd FG% 3PT% FT% 3rd FG% 3PT% FT% 4th FG% 3PT% FT%	ng By Pr 8-15 6-13 2-2 7-17 4-9 3-4 7-18 2-9 4-6 11-20 6-9 0-0	53: 46: 10 41: 44: 7: 38: 22: 66: 55: 66:
NO. Nam 31 Mor 11 Emi 20 Aub 21 Lex 24 Ash 25 Bea 15 Izzi 23 Mac 32 Mac 12 Mar	me rgan Kane illy Ryan orey Joens ki Donarski nley Joens atriz Jordao I Zingaro ddie Fredericl ggie Vick		Min F 17:25 G 37:00 G 40:00 G 35:48 G 33:27 15:20 07:15 06:33 04:12	FG M-A 3-4 3-8 7-12 4-12 4-11 6-8 2-5 2-6 1-3	3P M-A 0-0 2-7 7-11 4-10 3-7 0-0 0-1 1-3 1-1 0-0	M-A 5-6 1-2 0-0 0-0 2-2 1-2 0-0 0-0 0-0	OR 3 0 1 1 2 2 2 0 2 1 0	DR 4 5 10 2 6 2 0 1 1 1	7 5 11 3 8 4 2 0 3 2 0	PF FI 2 4 1 4 3 0 0 1 0 5 1 1 0 0 0 0 2 1	11 9 21 12 13 4 5 3 2	1 1 10 10 1 1 2 4 4 8 4 1 0 0 0 0 0 0 0	2 0 2 4 1 1 0 0 0 0	0 1 1 0 0 1 0 1 0 0	8S 0 0 0 0 0 2 0 0 0 0	BA 0 0 1 0 3 0 0 0 0 0	30 34 31 32 13 4 2 3 4	Shooti 1st FG% 3PT% FT% 2nd FG% 3PT% FT% 3rd FG% 3PT% FT% 4th FG% 3PT%	ng By Pr 8-15 6-13 2-2 7-17 4-9 3-4 7-18 2-9 4-6 11-20 6-9	53: 46: 10 41: 44: 7: 38: 22: 66: 55: 66: 47.
NO. Nam 31 Mor 11 Emi 20 Aub 21 Lex 24 Ash 25 Bea 15 Izzi 23 Mac 32 Mac 12 Mar Team	me rgan Kane illy Ryan orey Joens ki Donarski nley Joens atriz Jordao I Zingaro ddie Fredericl ggie Vick		Min F 17:25 G 37:00 G 40:00 G 35:48 G 33:27 15:20 07:15 06:33 04:12	FG M-A 3-4 3-8 7-12 4-12 4-11 6-8 2-5 2-6 1-3 1-1	3P M-A 0-0 2-7 7-11 4-10 3-7 0-0 0-1 1-3 1-1 0-0	M-A 5-6 1-2 0-0 0-0 2-2 1-2 0-0 0-0 0-0	OR 3 0 1 1 2 2 2 0 2 1 0	DR 4 5 10 2 6 2 0 1 1 1 0	7 5 11 3 8 4 2 0 3 2 0	PF FI 2 4 1 4 3 0 0 1 0 5 1 1 0 0 0 0 2 1	11 9 21 12 13 4 5 3 2	1 1 10 10 1 1 2 4 4 8 4 1 0 0 0 0 0 0 0	2 0 2 4 1 1 0 0 0 0	0 1 1 0 0 1 0 1 0 0	8S 0 0 0 0 0 2 0 0 0 0	BA 0 0 1 0 3 0 0 0 0	30 34 31 32 13 4 2 3 4	Shooti 1st FG% 3PT% FT% 2nd FG% 3PT% FT% 3rd FG% 3PT% FT% 4th FG% 3PT% FT% GM FG%	ng By Pr 8-15 6-13 2-2 7-17 4-9 3-4 7-18 2-9 4-6 11-20 6-9 0-0 33-70 18-40	53: 46:: 10 41:: 44: 7: 38: 22:: 66: 55: 47: 45:
NO. Nam 31 Mor 11 Emi 20 Aub 21 Lex 24 Ash 25 Bea 15 Izzi 23 Mac 32 Mac 12 Mar Team	me rgan Kane illy Ryan orey Joens ki Donarski nley Joens atriz Jordao I Zingaro ddie Fredericl ggie Vick		Min F 17:25 G 37:00 G 40:00 G 35:48 G 33:27 15:20 07:15 06:33 04:12	FG M-A 3-4 3-8 7-12 4-12 4-11 6-8 2-5 2-6 1-3 1-1	3P M-A 0-0 2-7 7-11 4-10 3-7 0-0 0-1 1-3 1-1 0-0	M-A 5-6 1-2 0-0 0-0 2-2 1-2 0-0 0-0 0-0	OR 3 0 1 1 2 2 2 0 2 1 0	DR 4 5 10 2 6 2 0 1 1 1 0	7 5 11 3 8 4 2 0 3 2 0	PF FI 2 4 1 4 3 0 0 1 0 5 1 1 0 0 0 0 2 1	11 9 21 12 13 4 5 3 2	1 1 10 10 1 1 2 4 4 8 4 1 0 0 0 0 0 0 0	2 0 2 4 1 1 0 0 0 0	0 1 1 0 0 1 0 1 0 0	8S 0 0 0 0 0 2 0 0 0 0	BA 0 0 1 0 3 0 0 0 0 0	30 34 31 32 13 4 2 3 4	Shooti 1st FG% 3PT% FT% 2std FG% 3PT% FT% 3std FG% 3PT% FT% 4th FG% 3PT% FT% GM FG% 3PT% FT%	ng By Po 8-15 6-13 2-2 7-17 4-9 3-4 7-18 2-9 4-6 11-20 6-9 0-0 33-70 18-40 9-12	53. 46. 10 41. 44. 7. 38. 22. 66. 55. 66.
NO. Nam 31 Mor 11 Emi 20 Aub 21 Lex 24 Ash 25 Bea 15 Izzi 23 Mac 32 Mac 12 Mar Team	me rgan Kane illy Ryan orey Joens ki Donarski nley Joens atriz Jordao I Zingaro ddie Fredericl ggie Vick	k	Min F 17:25 G 37:00 G 40:00 G 35:48 G 33:27 15:20 07:15 06:33 04:12 03:00	FG M-A 3-4 3-8 7-12 4-12 4-11 6-8 2-5 2-6 1-3 1-1	3P M-A 0-0 2-7 7-11 4-10 3-7 0-0 0-1 1-3 1-1 0-0	M-A 5-6 1-2 0-0 0-0 2-2 1-2 0-0 0-0 0-0 0-0 0-0	OR 3 0 1 1 2 2 2 0 0 2 1 0 14	DR 4 5 10 2 6 2 0 0 1 1 1	7 5 11 3 8 4 2 0 3 2 0 45	PF FI 2 4 1 4 3 0 0 1 0 5 1 1 0 0 0 0 2 1	11 9 21 12 13 4 5 3 2	1 1 10 10 1 1 2 4 4 8 4 1 0 0 0 0 0 0 0	2 0 2 4 1 1 0 0 0 0	0 1 1 0 0 1 0 1 0 0	8S 0 0 0 0 0 2 0 0 0 0	BA 0 0 1 0 3 0 0 0 0 0	30 34 31 32 13 4 2 3 4	Shooti 1st FG% 3PT% FT% 2std FG% 3PT% FT% 3std FG% 3PT% FT% 4th FG% 3PT% FT% GM FG% 3PT% FT%	ng By Pr 8-15 6-13 2-2 7-17 4-9 3-4 7-18 2-9 4-6 11-20 6-9 0-0 33-70 18-40	53. 46. 10 41. 44. 7. 38. 22. 66. 55. 66.
NO. Nan 31 Mor 11 Emi 20 Aub 21 Lex 24 Ash 25 Bea 15 Izzi 23 Mag 32 Mag 12 Mar Team	me rgan Kane rigan Kane rigan Kane rigy Ryan rey Joens ki Donarski riley Joens atriz Jordao Zingaro didle Frederic ggie Vick ry Kate King	k PSU	Min F 17:25 G 37:00 G 40:00 G 35:48 G 33:27 15:20 07:15 06:33 04:12 03:00	FG M-A 3-4 3-8 7-12 4-12 4-11 6-8 2-5 2-6 1-3 1-1	3P M-A 0-0 2-7 7-11 4-10 3-7 0-0 0-1 1-3 1-1 0-0 18-40	M-A 5-6 1-2 0-0 0-0 2-2 1-2 0-0 0-0 0-0 0-0	OR 3 0 1 1 2 2 2 0 2 1 0 14	DR 4 5 10 2 6 2 0 0 1 1 1 0 31	7 5 11 3 8 4 2 0 3 2 0 45	PF FI 2 4 1 4 3 0 0 1 1 0 0 0 0 0 0 0 0 0 0 0 0 0 0 0	111 9 21 12 13 13 14 5 3 2 2 0 0 3 3 93	1 1 10 10 1 1 2 4 4 8 4 1 0 0 0 0 0 0 0	2 0 2 4 1 1 0 0 0 0 10	0 1 1 0 0 1 0 1 0 0	8S 0 0 0 0 0 0 0 0 0 0 0 0 0 0 0 0 0 0 0	BA 0 0 1 1 0 3 0 0 0 0 0 0 0 0 4 4 lis::N	30 34 31 32 13 4 2 3 4	Shooti 1st FG% 3PT% FT% 2std FG% 3PT% FT% 3std FG% 3PT% FT% 4th FG% 3PT% FT% GM FG% 3PT% FT%	ng By Po 8-15 6-13 2-2 7-17 4-9 3-4 7-18 2-9 4-6 11-20 6-9 0-0 33-70 18-40 9-12	53. 46. 10 41. 44. 7. 38. 22. 66. 55. 66.
NO. Nan 31 Mor 11 Emi 20 Aub 21 Lex 24 Ash 25 Bea 15 Izzi 23 Mac 32 Mac 12 Mar Team Totals	rgan Kane rgan rgan rgan rgan rgan rgan rgan rgan	PSU (1 st 9:41)	Min F 17:25 G 37:00 G 40:00 G 35:48 G 33:27 15:20 07:15 06:33 04:12 03:00	FG M-A 3-4 3-8 7-12 4-12 4-11 6-8 2-5 1-3 1-1 33-70	3P M-A 0-0 2-7 7-11 4-10 3-7 0-0 0-1 1-3 1-1 0-0	M-A 5-6 1-2 0-0 0-0 2-2 1-2 0-0 0-0 0-0 0-0	OR 3 0 1 1 2 2 2 0 2 1 1 0 14	DR 4 5 10 2 6 2 0 0 1 1 0 31	7 5 11 3 8 4 2 0 3 2 0 45 ISU	PF FI 2 4 1 4 3 0 0 1 1 0 0 0 0 0 0 0 0 0 0 0 0 0 0 0	111 9 21 12 13 13 4 5 3 2 2 0 0 3 93	1 1 10 10 1 1 1 1 1 1 1 1 1 1 1 1 1 1 1	2 0 2 4 1 1 0 0 0 0 10	0 1 1 0 0 1 0 1 0 0 1 0 0 4	8S 0 0 0 0 0 0 0 0 0 0 0 0 0 0 0 0 0 0 0	BA 0 0 1 1 0 3 0 0 0 0 0 0 0 0 4 4 lis::N	30 34 31 32 13 4 2 3 4	Shooti 1st FG% 3PT% FT% 2std FG% 3PT% FT% 3std FG% 3PT% FT% 4th FG% 3PT% FT% GM FG% 3PT% FT%	ng By Po 8-15 6-13 2-2 7-17 4-9 3-4 7-18 2-9 4-6 11-20 6-9 0-0 33-70 18-40 9-12	53. 46. 10 41. 44. 7. 38. 22. 66. 55. 66.
NO. Nan 31 Mor 11 Emi 20 Aub 21 Lex 24 Ash 25 Bea 15 Izzi 23 Mac 32 Mac 12 Mar Team Totals	rgan Kane rgan rgan rgan rgan rgan rgan rgan rgan	PSU (1 st 9:41)	Min F 17:25 G 37:00 G 40:00 G 35:48 G 33:27 15:20 07:15 06:33 04:12 03:00	FG M-A 3-4 3-8 7-12 4-12 4-11 6-8 2-5 1-3 1-1 33-70	3P M-A 0-0 2-7 7-11 4-10 3-7 0-0 0-1 1-3 1-1 0-0 18-40	M-A 5-6 1-2 0-0 0-0 2-2 1-2 0-0 0-0 0-0 0-0	OR 3 0 1 1 2 2 2 0 2 1 1 0 14	DR 4 5 10 2 6 2 0 0 1 1 1 0 31	7 5 11 3 8 4 2 0 3 2 0 45	PF FI 2 4 1 1 4 3 0 0 0 1 1 1 0 0 0 0 0 0 0 0 0 0 0 0 0	111 9 21 12 13 13 14 4 5 3 2 2 0 0 6 93	1 1 10 1 1 1 1 1 1 1 1 1 1 1 1 1 1 1 1	2 0 2 4 1 1 0 0 0 0 0 10 echr	0 1 1 0 0 1 0 1 0 1 0 4	85 0 0 0 0 0 0 0 0 0 0 0 0 0 7 7 7 8	BA 0 0 1 1 0 3 0 0 0 0 0 0 0 0 4 4 lis::N	30 34 31 32 13 4 2 3 4	Shooti 1st FG% 3PT% FT% 2std FG% 3PT% FT% 3std FG% 3PT% FT% 4th FG% 3PT% FT% GM FG% 3PT% FT%	ng By Po 8-15 6-13 2-2 7-17 4-9 3-4 7-18 2-9 4-6 11-20 6-9 0-0 33-70 18-40 9-12	53. 46. 10 41. 44. 7. 38. 22. 66. 55. 66.
NO. Nan 31 Mor 11 Emi 20 Aub 21 Lex 24 Ash 25 Bea 15 Izzi 23 Mac 32 Mac 12 Mar Team Totals	rgan Kane rgan rgan rgan rgan rgan rgan rgan rgan	PSU (1 st 9:41)	Min F 17:25 G 37:00 G 40:00 G 35:48 G 33:27 15:20 07:15 06:33 04:12 03:00 ISU 38 (4 th 1: 12(1 st 0:	FG MA 3-4 3-8 7-12 4-11 6-8 2-5 1-3 1-1 33-70	3P M-A 0-0 2-7 7-11 4-10 3-7 0-0 0-1 1-3 1-1 0-0	M-A 6 5-6 1-2 0-0 0-0 0-0 0-0 0-0 0-0 0-0 0-0 0-0 0	OR 3 0 1 1 2 2 2 0 2 1 1 0 14	DR 4 5 10 2 6 2 0 0 1 1 0 31	7 5 11 3 8 4 2 0 3 2 0 45 ISU	PF FI 2 4 1 4 3 0 0 1 1 0 0 0 0 0 0 0 0 0 0 0 0 0 0 0	111 9 21 12 13 13 14 4 5 3 2 2 0 0 6 93	1 1 10 1 1 1 1 1 1 1 1 1 1 1 1 1 1 1 1	2 0 2 4 1 1 0 0 0 0 10	0 1 1 0 0 1 0 1 0 0 1 0 0	88 0 0 0 0 0 0 0 0 0 0 0 0 0 0 0 0 0 0	BA 0 0 1 1 0 3 0 0 0 0 0 0 0 0 4 4 lis::N	30 34 31 32 13 4 2 3 4	Shooti 1st FG% 3PT% FT% 2std FG% 3PT% FT% 3std FG% 3PT% FT% 4th FG% 3PT% FT% GM FG% 3PT% FT%	ng By Po 8-15 6-13 2-2 7-17 4-9 3-4 7-18 2-9 4-6 11-20 6-9 0-0 33-70 18-40 9-12	53. 46. 10 41. 44. 7. 38. 22. 66. 55. 66.
NO. Nam 31 Mor 11 Emi 120 Aub 21 Lex 24 Ash 25 Bea 15 Izzi 23 Mac 32 Mar 12 Mar Team Totals Biggest I Best Sco	me rgan Kane rgan Kane rilly Ryan rorey Joens if Donarski nley Joens atriz, Jordao Zingaro ddie Frederich ggie Vick ry Kate King	PSU (1 st 9:41) (1 st 4:20)	Min F 17:25 G 37:00 G 40:00 G 35:48 G 33:27 15:20 07:15 06:33 04:12 03:00 ISU 38 (4 th 1: 12(1 st 0:)	FG MA 3-4 3-8 7-12 4-12 4-11 6-8 2-5 2-6 1-3 1-1 33-70 33-70	3P M-A 0-0 2-7 7-111 4-10 3-7 0-0 0-1 1-3 1-1 0-0 18-40 voints f	M-A 5-6 1-2 0-0 0-0 2-2 1-2 0-0 0-0 0-0 0-0 0-0 0-0 0-0 0-0 Change of the company	OR 3 0 1 1 2 2 2 0 2 1 0 0 14	DR 4 5 10 2 6 2 0 0 1 1 0 31	7 5 11 3 8 4 2 0 3 2 0 45 15 26	PF FI 2 4 1 1 4 3 0 0 0 1 1 1 0 0 0 0 0 0 0 0 0 0 0 0 0	111 99 21 12 13 13 14 5 3 3 2 2 0 0 3 9 9 3	1 1 10 10 1 1 1 1 1 1 1 1 1 1 1 1 1 1 1	2 0 2 4 1 1 0 0 0 0 0 10 echr	0 1 1 0 0 1 0 1 0 1 0 4	85 0 0 0 0 0 0 0 0 0 0 0 0 0 7 7 7 8	BA 0 0 1 1 0 3 0 0 0 0 0 0 0 0 4 4 lis::N	30 34 31 32 13 4 2 3 4	Shooti 1st FG% 3PT% FT% 2std FG% 3PT% FT% 3std FG% 3PT% FT% 4th FG% 3PT% FT% GM FG% 3PT% FT%	ng By Po 8-15 6-13 2-2 7-17 4-9 3-4 7-18 2-9 4-6 11-20 6-9 0-0 33-70 18-40 9-12	53.2 46.3 100 41.2 44.4 79 38.8 22.2 66.3 66.3 47.7 45.0 75.0



						Officia	Raske	nall E	lov Sor	oro - E	leal							Game T	ime: 5:00
							enn S												uration: 1
NC44							1/28/21 F											~	manne.
,						-	121-22 V	Ottien	a Dasin	ATOMI				Off	icials:	Mark	entz. Rocheli	Bennett, M	ichael Bar
Penn St 74		Re	cord: 4-	3														-	
			FG	3P	FT	Rel	ound	F	ouls	TP	AS	то	ST	Blo	cks	+/-	Shoo	ting By P	eriod
NO. Name		Min	M-A	M-A	M-A	OR			FD		-	-	-	BS	ВА		1st FG%	3-15	20.0
1 Ali Brigham	C	15:47	1-6	0-0	0-0	1	2 3	2	0	2	1	2	0	2	0	5	3PT%	0-6	0.0
5 Leilani Kapinus	G	28:43	0-4	0-2	2-2	1	3 4	3		2	1	2	3	1	1	-12	FT%	2-2	100
20 Makenna Marisa	G	31:16	8-21	2-7	5-6	1	2 3	4		23	5	2	0	0	0	-2	2 nd FG%	8-17	47.1
23 Shay Hagans	G	33:25	6-7	3-3	0-0	0	1 1	2	- 1	15	5	1	1	0	0	-8	3PT%	3-6	50.0
25 Kelly Jekot	G	03:01	0-0	0-0	0-0	0	2 2	1	0	0	0	1	0	0	0	-5	FT%	3-4	75
11 Anna Camden		18:47	4-9	2-4	0-0	0	2 2	C		10	0	0	1	1	0	-7	3rd FG%	8-13	61.5
15 Maddie Burke		13:42	0-2	0-2	0-0	0	1 1	C		0	1	1	1	1	0	-15	3PT9	2-3	66.7
Nyam Thornton		15:17	2-4	1-1	1-2	0	2 2	C	-	6	0	0	0	0	0	-1	FT%	1-1	100
10 Tova Sabel		13:46	1-2	0-1	0-0	0	0 0	4		2	0	1	0	1	0	6	4th FG%	9-16	56.3
4 Niya Beverley		26:16	6-6	1-1	1-1	0	5 5	2	- 1	14	0	1	0	0	0	4	3PT%	4-6	66.7
Team		26:16				0	0 0	ľ		0	ĺ	0	_	İ	0		3PT% FT%	4-6 3-4	
		26:16	6-6 28-61	9-21	9-11	0		ľ	1 1 3 12		13		6	6	1	-7	FT% GM FG%	3-4 28-61	75' 45.9'
Team		26:16				0	0 0	ľ		0	13	0	6	6	1		FT% GM FG% 3PT9	3-4 28-61 9-21	75' 45.9' 42.9'
Team		26:16				0	0 0	ľ		0	13	0	6	6	1	-7	FT% GM FG% 3PT% FT%	3-4 28-61 9-21 9-11	75' 45.9' 42.9' 81.8'
Team Totals			28-61	9-21		0	0 0	ľ		0	13	0	6	6	1	-7	FT% GM FG% 3PT% FT%	3-4 28-61 9-21	66.75 75 45.9 42.9 81.8 ounds: 1
Team Totals				9-21		0	0 0	11		74	13 Te	0 11 echr	6 iical	6 Fou	1 ls::N	-7 ONE	FT% GM FG% 3PT% FT% Dea	3-4 28-61 9-21 9-11 d Ball Reb	75' 45.9' 42.9' 81.8' ounds: 1
Team			28-61 cord: 5-	9-21	9-11	0 3	0 0	i 1	3 12	74	13	0 11 echr	6	6 Fou	1	-7	FT% GM FG% 3PT% FT% Dea	3-4 28-61 9-21 9-11	75' 45.9' 42.9' 81.8' ounds: 1
Team Totals Kent St 81	F	Re	28-61 cord: 5-	9-21	9-11 FT	0 3	0 0 20 2 boun	Is I	3 12	74	13 Te	0 11 echr	6 iical	6 Fou	1 ls::N	-7 ONE	FT% GM FG% 3PT9 FT% Dea	3-4 28-61 9-21 9-11 d Ball Reb ting By P 5-17	75' 45.9' 42.9' 81.8' ounds: 1 eriod 29.4'
Team Totals Kent St 81 NO. Name	F	Re	28-61 cord: 5- FG M-A	9-21 1 3P M-A	9-11 FT M-A	0 3	0 0 20 2 bound	Is I	3 12	0 74 TP	13 Te	0 11 echr	6 iical	6 Fou	1 ls::N	-7 ONE	FT% GM FG% 3PT9 FT% Dea	3-4 28-61 9-21 9-11 d Ball Reb ting By P 5-17	75' 45.9' 42.9' 81.8' ounds: 1 eriod 29.4' 42.9'
Team Totals Kent St 81 NO. Name 4 Nila Blackford		Re Min 28:29	28-61 cord: 5- FG M-A 6-15	9-21 1 3P M-A 0-2	9-11 FT M-A	0 3 8 0 8 5	0 0 20 2 bound	Is I	ouls F FD	0 74 TP	13 Te	0 11 echn	6 st	Fou Ble BS	1 Is::N	-7 ONE	FT% GM FG% 3PT9 FT% Dea Shoot 1st FG% 3PT9	3-4 28-61 5 9-21 9-11 d Ball Reb ting By P 5-17 3-7	75' 45.9' 42.9' 81.8' ounds: 1 eriod 29.4' 42.9' 83.3'
Team Totals Kent St - 81 NO. Name 4 Nila Blackford 44 Lindsey Thall	F	Re Min 28:29 35:54	28-61 cord: 5- FG M-A 6-15 5-13	9-21 1 3P M-A 0-2 1-7	9-11 FT M-A 1-2 5-6	0 3 8 0 0 8 5 4	0 0 20 2 bound DR T 9 1	Is Is	3 12 Fouls F FD 1 3 0 5	0 74 TP 13 16	13 Te	TO 3 2	6 sical	Fou Ble BS 0	1 ls::N	-7 ONE +/- 6 6	FT% GM FG% 3PT9 FT% Dea Shoot 1st FG% 3PT% FT%	3-4 28-61 9-21 9-11 d Ball Reb ting By P 5-17 3-7 5-6 6-17	75 45.9 42.9 81.8 ounds: 1 eriod 29.4 42.9 83.3 35.3
Team Totals Kent St 81 NO. Name 4 Nila Blackford 44 Lindsey Thall 5 Mariah Modkins	F G	Min 28:29 35:54 12:32	28-61 FG M-A 6-15 5-13 0-4	9-21 3P M-A 0-2 1-7 0-1	9-11 FT M-A 1-2 5-6 0-0	0 3 8 0 8 0 8	0 0 20 20 DR T 9 1 1 2	Is 1	Fouls 1 3 0 5 1 1	0 74 TP 13 16 0	13 Te	0 11 echr	6 strain of the first of the fi	Ble BS 0 0 0	1 Is::N	-7 ONE +/- 6 6 6 -9	FT% GM FG% 3PT% FT% Dea Shoot 1st FG% 3PT% FT% 2nd FG%	3-4 28-61 9-21 9-11 d Ball Reb ting By P 5-17 3-7 5-6 6-17	76' 45.9' 42.9' 81.8' ounds: 1 eriod 29.4' 42.9' 83.3' 35.3' 28.6'
Team Totals NO. Name 4 Nia Blackford 44 Lindsey Thall 5 Mariah Modkins 14 Katie Shumate	F G	Min 28:29 35:54 12:32 34:36	28-61 FG M-A 6-15 5-13 0-4 6-13	9-21 3P M-A 0-2 1-7 0-1 2-4	9-11 M-A 1-2 5-6 0-0 3-4	0 3 8 9 9 9 9 9 9 9 9 9 9 9 9 9 9 9 9 9 9	0 0 20 2 bound DR T 9 1 1 2	Is 11	Fouls F FD 1 3 0 5 1 1 1 3	0 74 13 16 0 17	13 Te	0 11 echnology 3 2 0 3	ST 0 0 1 0	Ble BS 0 0 0 0	1 Is::N	-7 ONE +/- 6 6 -9 10	FT% GM FG% 3PT9 FT% Dea Shoot 1st FG% 3PT9 FT% 2nd FG% 3PT9	3-4 28-61 9-21 9-11 d Ball Reb ting By P 5-17 3-7 5-6 6-17 2-7	75' 45.9' 42.9' 81.8' ounds: 1 eriod 29.4' 42.9' 83.3' 35.3' 28.6' 0'
Team Totals Kent St 81 NO. Name 4 Nia Blackford 4 Lindsey Thall 5 Mariah Modkins 14 Katie Shumate 32 Hannah Young	F G	Min 28:29 35:54 12:32 34:36 19:08	28-61 FG M-A 6-15 5-13 0-4 6-13 3-5	9-21 3P M-A 0-2 1-7 0-1 2-4 1-1	9-11 FT M-A 1-2 5-6 0-0 3-4 2-2	0 3 8 6 0 8 5 4 0 3 4	0 0 20 23 bound DR T 9 1 1 2 4 2	Is 11	Fouls F FD 1 3 0 5 1 1 1 3 3 1	0 74 TP 13 16 0 17 9	13 Te	0 11 echr	ST 0 0 1 0 0	6 Fou	1 Is::N BA 3 1 0 0	+/- 6 6 -9 10 5	FT% GM FG% 3PT') FT% Dea Shoot 1st FG% 3PT') FT% 2nd FG% 3PT') FT%	3-4 28-61 9-21 9-11 d Ball Reb ting By P 5-17 3-7 5-6 6-17 2-7 0-0 8-21	75' 45.9' 42.9' 81.8' ounds: 1 eriod 29.4' 42.9' 83.3' 35.3' 28.6' 0' 38.1'
Team Totals Kent St 81 NO. Name 4 Nia Blackford 44 Lindsey Thall 5 Mariah Modkins 14 Katie Shumate 32 Hannah Young 0 Casey Santor 0 Casey Santor	F G	Min 28:29 35:54 12:32 34:36 19:08 27:28	28-61 FG M-A 6-15 5-13 0-4 6-13 3-5 4-8	9-21 3P M-A 0-2 1-7 0-1 2-4 1-1 1-2	9-11 FT M-A 1-2 5-6 0-0 3-4 2-2 6-6	0 3 8 6 0 8 5 4 0 3 4 0	0 0 0 20 22 20 22 20 22 20 22 20 22 20 22 20 22 20 22 20 20	11 11 11 11 11 11 11 11 11 11 11 11 11	Fouls F FD 1 3 0 5 1 1 1 3 3 1 2 3	0 74 13 16 0 17 9 15	13 Te	0 11 TO 3 2 0 3 1	6 str 0 0 1 0 0 0 0	6 Fou BBS 0 0 0 0 0	1 ls::N	+/- 6 6 -9 10 5	FT% GM FG% 3PT% FT% Dea Shoot 1st FG% 3PT% FT% 2nd FG% 3PT% FT% 3rd FG% 3rd FG%	3-4 28-61 9-21 9-11 d Ball Reb ting By P 5-17 3-7 5-6 6-17 2-7 0-0 8-21	75' 45.9' 42.9' 81.8' ounds: 1
Team Totals NO. Name 4 Nia Blackford 4 Nia Blackford 4 Lindsey Thall 5 Mariah Modkins 14 Katie Shumate 32 Hannah Young 0 Casey Santoro 15 Bridget Dunn	F G	Re Min 28:29 35:54 12:32 34:36 19:08 27:28 14:17	28-61 FG M-A 6-15 5-13 0-4 6-13 3-5 4-8 4-7	9-21 3P M-A 0-2 1-7 0-1 2-4 1-1 1-2 2-4	9-11 M-A 1-2 5-6 0-0 3-4 2-2 6-6 0-0	0 3 8 6 0 8 5 4 0 3 4 0 1	0 0 0 20 22 20 22 20 22 20 22 20 22 20 22 20 22 20 22 20 20	Is 11	Fouls 1 3 12 1 3 3 1 1 2 3 3 1 1 0	0 74 13 16 0 17 9 15	13 Te	TO 3 2 0 3 1 1 1 1	6 str 0 0 1 0 0 0 2	6 Four Bld BS 0 0 0 0 0 0 1	1 Is::N	-7 ONE +/- 6 6 9 10 5 16 -2	FT% GM FG% 3PT') FT% Dea Shoot 1st FG% 3PT') FT% 2nd FG% 3PT') FT% 3rd FG% 3PT')	3-4 28-61 9-21 9-11 d Ball Reb ting By P 5-17 3-7 5-6 6-17 2-7 0-0 8-21 5-0-5	75' 45.9' 42.9' 81.8' ounds: 1 eriod 29.4' 42.9' 83.3' 28.6' 0' 38.1' 0.0'
Team Totals Kent St 81 NO. Name 4 Nia Blackford 44 Lindsey Thall 5 Mariah Modkins 14 Katle Shumate 32 Hannah Young 0 Casey Santor 15 Bridget Dunn 22 Abby Ogle	F G	Min 28:29 35:54 12:32 34:36 19:08 27:28 14:17 13:42	28-61 FG M-A 6-15 5-13 0-4 6-13 3-5 4-8 4-7 0-2	9-21 3P M-A 0-2 1-7 0-1 2-4 1-1 1-2 2-4 0-0	9-11 M-A 1-2 5-6 0-0 3-4 2-2 6-6 0-0 1-2	0 3 8 6 0 8 5 4 0 3 4 0 1 0	bound DR T 9 6 1 2 4 4 2 3 1 1 1	Is 11	Fouls FD 1 3 3 1 1 1 3 3 3 1 1 0 3 3 2 3 3 1 2 3 3 2	0 74 13 16 0 17 9 15 10 1	13 Te 4S 1 0 2 3 3 3 1 1	0 11 echn 3 2 0 3 1 1 1	6 sical 0 0 1 0 0 0 2 1	6 Four Bid BS 0 0 0 0 0 0 1 1 0	1	-7 ONE 4/- 6 6 6 -9 10 5 16 -2 4	FT% GM FG% 3PT') FT% Dea Shoot 1st FG% 3PT') FT% 2nd FG% 3PT') FT% 3rd FG% 3PT') FT%	3-4 28-61 9-21 9-11 d Ball Reb ting By P 5-17 3-7 5-6 6-17 2-7 0-0 8-21 0-5 5-6 9-14	75' 45.9' 42.9' 81.8' ounds: 1 eriod 29.4' 42.9' 83.3' 28.6' 0' 38.1' 0.0' 83.3' 64.3'
Totals NO. Name 4 Nia Blackford 44 Lindsey Thall 5 Mariah Modkins 14 Katie Shumate 32 Hannah Young 0 Casey Santoro 15 Bridget Dunn 22 Abby Ogle 20 Clare Kelly	F G	Re Min 28:29 35:54 12:32 34:36 19:08 27:28 14:17 13:42 13:44	28-61 FG M-A 6-15 5-13 0-4 6-13 3-5 4-8 4-7 0-2 0-2	9-21 3P M-A 0-2 1-7 0-1 2-4 1-1 1-2 2-4 0-0 0-1	9-11 M-A 1-2 5-6 0-0 3-4 2-2 6-6 0-0 1-2 0-0	0 3 8 6 0 8 5 4 0 3 4 0 1 0 0 0	0 0 0 0 0 0 0 0 0 0 0 0 0 0 0 0 0 0 0	Is 11	Fouls F FD 1 3 3 1 2 3 3 1 2 3 3 2 3 3 2 0 0 0	0 74 13 166 0 17 9 15 10 1	13 To 2 3 3 3 1 1 1	0 11 echn 3 2 0 3 1 1 1 1	6 sical 0 0 0 0 2 1 0 0	6 Fou	1 Is::N	-7 ONE 4/- 6 6 6 -9 10 5 16 -2 4 -1	F1% GM FG% 3PT') FT% Dea Shoo 1st FG% 3PT') F1% 2nd FG% 3PT') F1% 3rd FG% 3PT') F1% 4th FG%	3-4 28-61 9-21 9-11 d Ball Reb ting By P 5-17 3-7 5-6 6-17 2-7 0-0 8-21 0-5 5-6 9-14	75 45.9 81.8 ounds: 1 eriod 29.4 42.9 83.3 35.3 28.6 0 38.1 0.0 83.3 64.3
Totals NO. Name 4 Nila Blackford 4 Nila Blackford 4 Lindsey Thall 5 Mariah Modkins 14 Katle Shumate 32 Hannah Young 0 Casey Santor 15 Bridget Dunn 22 Abby Ogle 20 Clare Kelly 2 Annie Pavlansky	F G	Re Min 28:29 35:54 12:32 34:36 19:08 27:28 14:17 13:42 13:44	28-61 FG M-A 6-15 5-13 0-4 6-13 3-5 4-8 4-7 0-2 0-2	9-21 3P M-A 0-2 1-7 0-1 2-4 1-1 1-2 2-4 0-0 0-1 0-0	9-11 M-A 1-2 5-6 0-0 3-4 2-2 6-6 0-0 1-2 0-0	0 3 8 6 0 8 5 4 0 3 4 0 0 0 0 0 0 0 0 0 0 0 0 0 0 0 0	bound BR T 9 6 1 2 4 2 3 1 1 0 0 0	Is 11	Fouls F FD 1 3 3 1 2 3 3 1 2 3 3 2 3 3 2 0 0 0	0 74 13 16 0 17 9 15 10 1 0 0	13 To 2 3 3 3 1 1 1	TO 3 2 0 3 1 1 1 1 0 0 0	6 sical 0 0 0 0 2 1 0 0	6 Fou	1 Is::N	-7 ONE 4/- 6 6 6 -9 10 5 16 -2 4 -1	F1% GM FG% 3PT') FT% Dea Shoot 1st FG% 3PT') FT% 2nd FG% 3PT') FT% 3rd FG% 3PT') FT% 4th FG% 3PT')	3-4 28-61 9-21 9-11 d Ball Reb ting By P 5-17 3-7 5-6 6-17 2-7 0-0 8-21 0-5 5-6 9-14 5-2-3	75' 45.9' 81.8' ounds: 1 eriod 29.4' 42.9' 83.3' 28.6' 0' 38.1' 0.0' 83.3'

EV LIVESTATS

GAME 8: PENN STATE AT BOSTON COLLEGE

VC	AA,						Penr 2/02/2	St. 1 Conti	at B e Forus 2 Worn	osto n, Ch	on C	Coll it Hill,	ege		Offi	ciale:	Karar	Prestr	Tinen Co.		Game Du Atter	me: 6:00 Pl tration: 1:4 ndance: 83 ko-Stephen
enn	St 69		Re	cord: 4-											0	C1013.	144161	rroun	, 18801	30,14	100 0030	по осерны
				FG	3P	FT		oun		Fou		ΤР	AS	то	ST	Blo		+/-			ng By Pe	
	Name		Min	M-A	M-A	M-A	OR				D.	•	-			BS	BA		1 st FC		6-16	37.5%
1	Ali Brigham	С	28:49	9-15	0-0	0-0	2					18	1	6	0	0	1	-9		T%	2-6	33.3%
4	Niya Beverley	G	32:13	3-6	2-5	2-2	0					10	3	1	2	1	0	-23	FT		0-0	0%
5	Leilani Kapinus	G	21:46	4-7	0-0	0-0	4					8	3	5	3	2	0	-11	2 nd FC		8-16	50.0%
	Makenna Marisa	G	32:38	6-15	0-2	2-2	0					14	6	3	3	0	1	-10		T%	1-5	20.0%
23	Shay Hagans	G	19:07	1-3	1-2	0-0	0					3	1	2	0	0	0	-10		%	1-1	100%
0	Nyam Thornton		08:11	0-1	0-1	0-0	1					0	2	1	0	0	0	-3	3rd FC	1%	6-13	46.2%
10	Tova Sabel		12:40	2-4	1-2	0-0	0				-	5	0	1	0	0	0	-4	3F	T%	3-6	50.0%
11	Anna Camden		16:35	0-5	0-4	0-0	1					0	1	1	0	0	0	-5	FI	%	1-1	100%
	Maddie Burke		12:51	1-5	1-4	0-0	0	-				3	1	1	0	1	0	-4	4 th FC	1%	9-21	42.9%
25	Kelly Jekot		15:10	3-5	2-2	0-0	0			2		8	2	0	3	0	0	-6	3F	T%	1-5	20.0%
Гean	n						3	2	5			0		0					FI		2-2	100%
							-	_	,		_	٠								%		
Γota	ls			29-66	7-22	4-4	11	22 :	-	16	_	69	20	21	11	4	2	-17	GM FC		29-66	43.9%
Tota	Is			29-66	7-22	4-4	11	22 3	-	16	_	-			•••	_		-17 ONE	GM FC			
Tota	ls			29-66	7-22	4-4	11	22 :	-	16	_	-			•••	_			GM FC	1% T%	29-66	43.9%
	-					4-4	11	22 :	-	16	_	-			•••	_			GM FC 3F F1	1% T% %	29-66 7-22 4-4	43.9% 31.8% 100.0%
	n College - 86		Re	cord: 6-					33		9 6	-			•••	Foul	s::N		GM FC 3F F1	1% 'T% '% Dead E	29-66 7-22 4-4 Ball Rebo	43.9% 31.8% 100.0% bunds: 0, 0
osto	n College - 86			cord: 6-	3P	FT	R	ebou	33 inds	Fo	9 6	-			•••	Foul	s::N		GM FC 3F F1	1% T% Sead E	29-66 7-22 4-4 Ball Rebo	43.9% 31.8% 100.0% bunds: 0, 0
osto	n College - 86 Name		Min	cord: 6-	3P M-A	FT M-A	R	ebou	33 inds	Fo	uls	69 TP	AS	TO	st	Foul Blo BS	s::N	+/-	GM FC 3F F1 Sh 1st FC	1% T% % Dead E	29-66 7-22 4-4 Ball Rebo	43.9% 31.8% 100.0% bunds: 0, 0 eriod 47.1%
osto NO.	n College - 86 Name Jaelyn Batts	F	Min 27:20	FG M-A 7-8	3P M-A 0-0	FT M-A 2-2	R or	ebou DR 6	inds tot 12	Fo PF	uls FD	TP	AS 5	TO 4	ST 2	Blo BS 0	s::N	+/- 16	GM FC 3F F1 SH 1st FC 3F	1% T% % Dead E lootin l% T%	29-66 7-22 4-4 Ball Rebo ng By Pe 8-17 1-6	43.9% 31.8% 100.0% bunds: 0, 0 eriod 47.1% 16.7%
0sto NO. 3 13	n College - 86 Name Jaelyn Batts Taylor Soule	F	Min 27:20 29:51	FG M-A 7-8 0-7	3P M-A 0-0 0-0	FT M-A 2-2 4-4	R 0F 6	ebou 1 DR 6 4	33 rot 12 5	Fo PF 1	uls FD 1	TP 16 4	AS 5	TO 4 2	ST 2 2	Blo BS 0	cks BA 0	+/- 16 12	GM FC 3F F1 SH 1 ^{S1} FC 3F FT	1% T% Dead E nootin 1% T%	29-66 7-22 4-4 Ball Rebo By Pe 8-17 1-6 3-4	43.9% 31.8% 100.0% bunds: 0, 0 eriod 47.1% 16.7% 75%
NO. 3 13	n College - 86 Name Jaelyn Batts Taylor Soule Maria Gakdeng	FC	Min 27:20 29:51 17:34	FG M-A 7-8 0-7 3-4	3P M-A 0-0 0-0 0-0	FT M-A 2-2 4-4 0-0	R 0F 6 1 3	ebou 1 DR 6 4	33 rot 12 5 7	Fo PF 1 1	9 6 uls FD 1 4 0	TP 16 4 6	AS 5 5 0	TO 4 2	ST 2 2 1	Blo BS 0 0 2	cks BA 0 1	+/- 16 12 7	GM FC 3F F1 Sh 1st FC 3P FT 2 nd FC	1% (T%)ead E lootin 1% T% %	29-66 7-22 4-4 Ball Rebo 8-17 1-6 3-4 7-20	43.9% 31.8% 100.0% bunds: 0, 0 eriod 47.1% 16.7% 75% 35.0%
NO. 3 13 5	n College - 86 Name Jaelyn Batts Taylor Soule Maria Gakdeng Cameron Swartz	FOG	Min 27:20 29:51 17:34 32:57	7-8 0-7 3-4 11-24	3P M-A 0-0 0-0 0-0 2-7	FT M-A 2-2 4-4 0-0 5-6	R 0F 6 1 3 0	ebou DR 6 4 4	33 TOT 12 5 7 4	Fo PF 1 1 1 0	9 6 uls FD 1 4 0 5	TP 16 4 6 29	AS 5 5 0 2	TO 4 2 1 5	ST 2 2 1 2	Blo BS 0 0 2	ocks BA 0 1 1 2	+/- 16 12 7	GM FC 3F FT 1st FC 3P FT 2 nd FC 3F	1% (T% %) Dead E lootin 1% T% %	29-66 7-22 4-4 Ball Rebo 8-17 1-6 3-4 7-20 1-6	43.9% 31.8% 100.0% bunds: 0, t eriod 47.1% 16.7% 75% 35.0% 16.7%
NO. 3 13 5 1	n College - 86 Name Jaelyn Batts Taylor Soule Maria Gakdeng Cameron Swartz Marnelle Garraud	FC	Min 27:20 29:51 17:34 32:57 30:18	7-8 0-7 3-4 11-24 5-8	3P M-A 0-0 0-0 0-0 2-7 4-7	FT M-A 2-2 4-4 0-0 5-6 2-2	R 6 1 3 0	ebou 1 DR 6 4 4 4 4	33 Tot 12 5 7 4 2	Fo PF 1 1 1 0 3	9 6 uls FD 1 4 0 5 3	TP 16 4 6 29 16	AS 5 5 0 2 1	TO 4 2 1 5 3	ST 2 2 1 2 2	Blo BS 0 0 2 0	0 1 1 2	+/- 16 12 7 19	GM FC 3F FT SH 1st FC 3P FT 2nd FC 3F	1% (T% %) Dead E 100tin 1% T% % (T% (T%	29-66 7-22 4-4 Ball Rebo 8-17 1-6 3-4 7-20 1-6 2-2	43.9% 31.8% 100.0% bunds: 0, the riod 47.1% 16.7% 75% 35.0% 16.7% 100%
NO. 3 13 5 1 14 12	n College - 86 Name Jaelyn Batts Taylor Soule Maria Gakdeng Cameron Swartz Marnelle Garraud Ally VanTimmeren	FOG	Min 27:20 29:51 17:34 32:57 30:18 21:49	7-8 0-7 3-4 11-24 5-8 4-9	3P M-A 0-0 0-0 0-0 2-7 4-7 0-0	FT M-A 2-2 4-4 0-0 5-6 2-2 0-0	R 6 1 3 0 0 4	ebou 1 DR 6 4 4 4 2	33 TOT 12 5 7 4 2 5 5	Fo PF 1 1 1 0 3 2	9 € uls FD 1 4 0 5 3 1	TP 16 4 6 29 16 8	AS 5 5 0 2 1 2	TO 4 2 1 5 3 0	ST 2 2 1 2 2 2 2	Blo BS 0 0 2 0 0	0 1 1 2 0 0	+/- 16 12 7 19 19	GM FC 3F FT 1st FC 3P FT 2 nd FC 3F	1% (T% %) Dead E 100tin 1% T% % (T% (T%	29-66 7-22 4-4 Ball Rebo 8-17 1-6 3-4 7-20 1-6	43.9% 31.8% 100.0% bunds: 0, t eriod 47.1% 16.7% 75% 35.0% 16.7%
NO. 3 13 5 1 14 12 10	n College - 86 Name Jaelyn Batts Taylor Soule Maria Gakdeng Cameron Swartz Marnelle Garraud Ally VanTimmeren Makayla Dickons	FOG	Min 27:20 29:51 17:34 32:57 30:18 21:49 21:45	7-8 0-7 3-4 11-24 5-8 4-9	3P M-A 0-0 0-0 0-0 2-7 4-7 0-0 1-7	FT M-A 2-2 4-4 0-0 5-6 2-2 0-0 1-2	R 0F 6 1 3 0 0 4 2	ebou 1 DR 6 4 4 4 2 1	33 TOT 12 5 7 4 2 5 4	Fo PF 1 1 1 0 3 2	9 6 6 1 4 0 5 3 1 1	TP 16 4 6 29 16 8 4	AS 5 5 0 2 1 2 4	TO 4 2 1 5 3 0 1	ST 2 2 1 2 2 2 0	Blo BS 0 0 2 0 0 0	0 cks BA 0 1 1 2 0 0 0	+/- 16 12 7 19 19 9	GM FC 3F FT 1st FC 3F FT 2nd FC 3F FT 3rd FC	1% T% % Dead E lootin 1% T% 1% (T% 1% 1%	29-66 7-22 4-4 8all Rebo 8-17 1-6 3-4 7-20 1-6 2-2 10-19 5-8	43.9% 31.8% 100.0% bunds: 0, 1 eriod 47.1% 16.7% 75% 35.0% 16.7% 100% 52.6% 62.5%
3 13 5 1 14 12 10 2	n College - 86 Name Jaelyn Batts Taylor Soule Maria Gakdeng Cameron Swartz Marnelle Garraud Ally WanTimmeren Makayla Dickens Kaylah Ivey	FOG	Min 27:20 29:51 17:34 32:57 30:18 21:49 21:45 17:49	7-8 0-7 3-4 11-24 5-8 4-9 1-9 1-2	3P M-A 0-0 0-0 0-0 2-7 4-7 0-0 1-7 1-2	FT M-A 2-2 4-4 0-0 5-6 2-2 0-0 1-2 0-0	R 0FF 6 1 3 0 0 4 2 0 0	ebou 1 DR 6 4 4 4 2 1 2	12 5 7 4 2 5 4	Fo pF 1 1 1 0 3 2 0	9 6 6 9 6 9 6 9 9 6 9 9 9 9 9 9 9 9 9 9	TP 16 4 6 29 16 8 4 3	AS 5 5 0 2 1 2 4 1	TO 4 2 1 5 3 0 1 1 1	ST 2 2 1 2 2 0 1 1	Bio BS 0 0 2 0 0 0 0 0 0 0 0 0	0 1 1 2 0 0 0 0 0 0 0 0 0 0 0 0 0 0 0 0	+/- 16 12 7 19 19 9 0 2	GM FC 3F FT 1st FC 3F FT 2nd FC 3F FT 3rd FC	1% (T%) % Dead E 100tin 1% T% 1% (T%) 1%	29-66 7-22 4-4 Ball Rebo 8-17 1-6 3-4 7-20 1-6 2-2 10-19	43.9% 31.8% 100.0% bunds: 0, 1 eriod 47.1% 75% 35.0% 16.7% 100%
NO. 3 13 5 1 14 12 10 2 32	n College - 86 Name Jaelyn Batts Taylor Soule Maria Gakdeng Cameron Swartz Marnelle Garraud Ally VanTimmeren Makayla Dickens Kaylah Ivey Clara Ford	FOG	Min 27:20 29:51 17:34 32:57 30:18 21:49 21:45	7-8 0-7 3-4 11-24 5-8 4-9	3P M-A 0-0 0-0 0-0 2-7 4-7 0-0 1-7	FT M-A 2-2 4-4 0-0 5-6 2-2 0-0 1-2	R OFF 6 1 3 0 0 4 2 0 0 0	ebou 6 4 4 4 2 1 2 1 0	12 5 7 4 2 5 4 1 0	Fo PF 1 1 1 0 3 2	9 6 6 1 4 0 5 3 1 1	TP 16 4 6 29 16 8 4 3 0	AS 5 5 0 2 1 2 4	TO 4 2 1 5 3 0 1 1 0	ST 2 2 1 2 2 2 0	Blo BS 0 0 2 0 0 0	0 cks BA 0 1 1 2 0 0 0	+/- 16 12 7 19 19 9	GM FC 3F FT 1st FC 3F FT 2nd FC 3F FT 3rd FC	196 'T% '% Dead E cootin 196 T% '96 196 'T% '96 196 'T% '96 197 197 197 197 197 197 197 197 197 197	29-66 7-22 4-4 8all Rebo 8-17 1-6 3-4 7-20 1-6 2-2 10-19 5-8	43.9% 31.8% 100.0% bunds: 0, 1 eriod 47.1% 16.7% 75% 35.0% 16.7% 100% 52.6% 62.5%
NO. 3 13 5 1 14 12 10 2 32 Tean	n College - 86 Name Jaelyn Batts Taylor Soule Maria Gakdeng Cameron Swartz Marnelle Carraud Ally VanTimmeren Makayla Dickens Kaylah Ivey Clara Ford	FOG	Min 27:20 29:51 17:34 32:57 30:18 21:49 21:45 17:49	7-8 0-7 3-4 11-24 5-8 4-9 1-9 1-2 0-0	3P M-A 0-0 0-0 0-0 2-7 4-7 0-0 1-7 1-2 0-0	FT M-A 2-2 4-4 0-0 5-6 2-2 0-0 1-2 0-0 0-0	R OPP 6 1 3 0 0 4 2 0 0 0 1 1	ebou 1 DR 6 4 4 4 2 1 2 1 0 2	12 5 7 4 2 5 4 1 0 3	Fo PF 1 1 1 0 3 2 0 0	9 6 FD 1 4 0 5 3 1 1 1 0	TP 16 4 6 29 16 8 4 3 0 0	AS 5 5 0 2 1 1 2 4 1 0	TO 4 2 1 5 3 0 1 1 0 0	ST 2 2 1 2 2 0 1 0	Bio BS 0 0 0 0 0 0 0 0 0 0	0 cks 0 1 1 2 0 0 0 0 0 0 0 0 0 0 0 0 0 0 0 0	+/- 16 12 7 19 19 9 0 2 1	GM FC 3F FT Sh 1st FC 3P FT 2nd FC 3F FT 3rd FC 3rd FC 4th FC	196 'T% '% Dead E cootin 196 T% '96 196 'T% '96 196 'T% '96 197 197 197 197 197 197 197 197 197 197	29-66 7-22 4-4 8all Rebo 8-17 1-6 3-4 7-20 1-6 2-2 10-19 5-8 4-5	43.9% 31.8% 100.0% bunds: 0, 1 eriod 47.1% 16.7% 75% 35.0% 16.7% 100% 52.6% 62.5% 80%
NO. 3 13 5 1 14 12 10 2 32 Tean	n College - 86 Name Jaelyn Batts Taylor Soule Maria Gakdeng Cameron Swartz Marnelle Carraud Ally VanTimmeren Makayla Dickens Kaylah Ivey Clara Ford	FOG	Min 27:20 29:51 17:34 32:57 30:18 21:49 21:45 17:49	7-8 0-7 3-4 11-24 5-8 4-9 1-9 1-2	3P M-A 0-0 0-0 0-0 2-7 4-7 0-0 1-7 1-2	FT M-A 2-2 4-4 0-0 5-6 2-2 0-0 1-2 0-0	R OPP 6 1 3 0 0 4 2 0 0 0 1 1	ebou 1 DR 6 4 4 4 2 1 2 1 0 2	12 5 7 4 2 5 4 1 0	Fo pF 1 1 1 0 3 2 0	9 6 6 9 6 9 6 9 9 6 9 9 9 9 9 9 9 9 9 9	TP 16 4 6 29 16 8 4 3 0	AS 5 5 0 2 1 2 4 1	TO 4 2 1 5 3 0 1 1 0	ST 2 2 1 2 2 0 1 1	Bio BS 0 0 2 0 0 0 0 0 0 0 0 0	0 1 1 2 0 0 0 0 0 0 0 0 0 0 0 0 0 0 0 0	+/- 16 12 7 19 19 9 0 2	GM FC 3F FT 1st FC 3F FT 2nd FC 3F 3rd FC 3F FT 4th FC 3F	17% 17% 19% 190 ead E 1900tin 19% 19% 17% 19% 17% 19% 19%	29-66 7-22 4-4 Ball Rebo 8-17 1-6 3-4 7-20 1-6 2-2 10-19 5-8 4-5 7-15	43.9% 31.8% 100.0% bunds: 0, 1 eriod 47.1% 16.7% 75% 35.0% 16.7% 100% 52.6% 62.5% 80% 46.7%
NO. 3 13 5 1 14 12 10 2 32 Tean	n College - 86 Name Jaelyn Batts Taylor Soule Maria Gakdeng Cameron Swartz Marnelle Carraud Ally VanTimmeren Makayla Dickens Kaylah Ivey Clara Ford	FOG	Min 27:20 29:51 17:34 32:57 30:18 21:49 21:45 17:49	7-8 0-7 3-4 11-24 5-8 4-9 1-9 1-2 0-0	3P M-A 0-0 0-0 0-0 2-7 4-7 0-0 1-7 1-2 0-0	FT M-A 2-2 4-4 0-0 5-6 2-2 0-0 1-2 0-0 0-0	R OPP 6 1 3 0 0 4 4 2 0 0 0 1 1	ebou 1 DR 6 4 4 4 2 1 2 1 0 2	12 5 7 4 2 5 4 1 0 3	Fo PF 1 1 1 0 3 2 0 0	9 6 FD 1 4 0 5 3 1 1 1 0	TP 16 4 6 29 16 8 4 3 0 0	AS 5 5 0 2 1 1 2 4 1 1 0 20	TO 4 2 1 5 3 0 1 1 0 0 17	ST 2 2 1 2 2 0 1 0 12	Bid BS 0 0 2 0 0 0 0 0 0 0 0 0 0 0 0 0 0 0 0	0 1 1 2 0 0 0 0 0 0 0 4	+/- 16 12 7 19 19 9 0 2 1	GM FC 3F FT 1st FC 3F FT 2nd FC 3F 3rd FC 3F FT 4th FC 3F	196 1796 96 196 196 1796 1796 1796 1796	29-66 7-22 4-4 Ball Rebo 8-17 1-6 3-4 7-20 1-6 2-2 10-19 5-8 4-5 7-15 1-3	43.9% 31.8% 100.0% bunds: 0, 1 47.1% 16.7% 75% 35.0% 10.0% 52.6% 62.5% 80% 46.7% 33.3%
NO. 3 13 5 1 14 12 10 2 32	n College - 86 Name Jaelyn Batts Taylor Soule Maria Gakdeng Cameron Swartz Marnelle Carraud Ally VanTimmeren Makayla Dickens Kaylah Ivey Clara Ford	FOG	Min 27:20 29:51 17:34 32:57 30:18 21:49 21:45 17:49	7-8 0-7 3-4 11-24 5-8 4-9 1-9 1-2 0-0	3P M-A 0-0 0-0 0-0 2-7 4-7 0-0 1-7 1-2 0-0	FT M-A 2-2 4-4 0-0 5-6 2-2 0-0 1-2 0-0 0-0	R OPP 6 1 3 0 0 4 4 2 0 0 0 1 1	ebou 1 DR 6 4 4 4 2 1 2 1 0 2	12 5 7 4 2 5 4 1 0 3	Fo PF 1 1 1 0 3 2 0 0	9 6 FD 1 4 0 5 3 1 1 1 0	TP 16 4 6 29 16 8 4 3 0 0	AS 5 5 0 2 1 1 2 4 1 1 0 20	TO 4 2 1 5 3 0 1 1 0 0 17	ST 2 2 1 2 2 0 1 0 12	Bid BS 0 0 2 0 0 0 0 0 0 0 0 0 0 0 0 0 0 0 0	0 1 1 2 0 0 0 0 0 0 0 4	+/- 16 12 7 19 19 9 0 2 1	GM FC 3F FT Sh 1st FC 3F FT 2nd FC 3F FT 3rd FC 3F FT 4th FC 3F FT GM FC	196 1796 96 196 196 1796 1796 1796 1796	29-66 7-22 4-4 Ball Rebo 8-17 1-6 3-4 7-20 1-6 2-2 10-19 5-8 4-5 7-15 1-3 5-5	43.9% 31.8% 100.0% bunds: 0, the arrived 47.1% 16.7% 35.0% 10.0% 62.5% 80% 46.7% 33.3% 100%
NO. 3 13 5 1 14 12 10 2 32 Tean	n College - 86 Name Jaelyn Batts Taylor Soule Maria Gakdeng Cameron Swartz Marnelle Carraud Ally VanTimmeren Makayla Dickens Kaylah Ivey Clara Ford	FOG	Min 27:20 29:51 17:34 32:57 30:18 21:49 21:45 17:49	7-8 0-7 3-4 11-24 5-8 4-9 1-9 1-2 0-0	3P M-A 0-0 0-0 0-0 2-7 4-7 0-0 1-7 1-2 0-0	FT M-A 2-2 4-4 0-0 5-6 2-2 0-0 1-2 0-0 0-0	R OPP 6 1 3 0 0 4 4 2 0 0 0 1 1	ebou 1 DR 6 4 4 4 2 1 2 1 0 2	12 5 7 4 2 5 4 1 0 3	Fo PF 1 1 1 0 3 2 0 0	9 6 FD 1 4 0 5 3 1 1 1 0	TP 16 4 6 29 16 8 4 3 0 0	AS 5 5 0 2 1 1 2 4 1 1 0 20	TO 4 2 1 5 3 0 1 1 0 0 17	ST 2 2 1 2 2 0 1 0 12	Bid BS 0 0 2 0 0 0 0 0 0 0 0 0 0 0 0 0 0 0 0	0 1 1 2 0 0 0 0 0 0 0 4	+/- 16 12 7 19 19 9 0 2 1	GM FC 3F FT Sh 1st FC 3F FT 2nd FC 3F FT 3rd FC 3F FT 4th FC 3F FT GM FC	19% T7% Pead E T00tin 19% T7% % 19% T7% 19% 19% T7% 19% 19% 17% 19% 19% 17% 19% 19% 17% 19% 19% 17% 19% 19% 19% 19% 19% 19% 19% 19% 19% 19	29-66 7-22 4-4 Ball Rebo 8-17 1-6 3-4 7-20 1-6 2-2 10-19 5-8 4-5 7-15 1-3 5-5 32-71	43.9% 31.8% 100.0% bunds: 0, 1 eriod 47.1% 16.7% 75% 35.0% 16.7% 100% 52.6% 62.5% 80% 46.7% 33.3% 45.1%
NO. 3 13 5 1 14 12 10 2	n College - 86 Name Jaelyn Batts Taylor Soule Maria Gakdeng Cameron Swartz Marnelle Carraud Ally VanTimmeren Makayla Dickens Kaylah Ivey Clara Ford	FOG	Min 27:20 29:51 17:34 32:57 30:18 21:49 21:45 17:49	7-8 0-7 3-4 11-24 5-8 4-9 1-9 1-2 0-0	3P M-A 0-0 0-0 0-0 2-7 4-7 0-0 1-7 1-2 0-0	FT M-A 2-2 4-4 0-0 5-6 2-2 0-0 1-2 0-0 0-0	R OPP 6 1 3 0 0 4 4 2 0 0 0 1 1	ebou 1 DR 6 4 4 4 2 1 2 1 0 2	12 5 7 4 2 5 4 1 0 3	Fo PF 1 1 1 0 3 2 0 0	9 6 FD 1 4 0 5 3 1 1 1 0	TP 16 4 6 29 16 8 4 3 0 0	AS 5 5 0 2 1 1 2 4 1 1 0 20	TO 4 2 1 5 3 0 1 1 0 0 17	ST 2 2 1 2 2 0 1 0 12	Bid BS 0 0 2 0 0 0 0 0 0 0 0 0 0 0 0 0 0 0 0	0 1 1 2 0 0 0 0 0 0 0 4	+/- 16 12 7 19 19 9 0 2 1	GM FC SF 1st FC SP FT 2nd FC 3rd FC SF FT 3rd GM FC SF FT GM FC SF FT GM FC FT	19%	29-66 7-22 4-4 8all Rebo 1-6 3-4 7-20 1-6 2-2 10-19 5-8 4-5 7-15 1-3 5-5 32-71 8-23 14-16	43.9% 31.8% 100.0% bunds: 0, 1 eriod 47.1% 16.7% 75% 35.0% 16.7% 100% 62.5% 80% 46.7% 33.3% 100% 45.1% 34.8%
NO. 3 13 5 1 14 12 10 2 32 Team	n College - 86 Name Jaelyn Batts Taylor Soule Maria Gakdeng Cameron Swartz Marnelle Carraud Ally VanTimmeren Makayla Dickens Kaylah Ivey Clara Ford	FOG	Min 27:20 29:51 17:34 32:57 30:18 21:49 21:45 17:49	5-8 4-9 1-2 0-0 32-71	3P M-A 0-0 0-0 0-0 2-7 4-7 0-0 1-7 1-2 0-0	FT M-A 2-2 4-4 4-0 0-0 5-6 2-2 0-0 0-0 0-0 14-16	R OPP 6 1 3 0 0 4 4 2 0 0 0 1 1	ebou 1 DR 6 4 4 4 2 1 2 1 0 2	12 5 7 4 2 5 4 1 0 3 43	Fo pF 1 1 1 1 0 3 2 0 0 1	9 (c) (d) (d) (d) (d) (d) (d) (d) (d) (d) (d	TP 16 4 6 29 16 8 4 3 0 0 86	AS 5 5 0 2 1 1 2 4 1 0 20 Te	TO 4 2 1 5 3 0 1 1 0 0 17	ST 2 2 1 2 2 2 0 1 0 12 iical	Bio BS 0 0 2 0 0 0 0 0 0 0 0 0 0 0 0 0 0 0 0	8::N Cks BA O O O O O S::N	+/- 16 12 7 19 19 9 0 2 1	GM FC SF 1st FC SP FT 2nd FC 3rd FC SF FT 3rd GM FC SF FT GM FC SF FT GM FC FT	19%	29-66 7-22 4-4 8all Rebo 1-6 3-4 7-20 1-6 2-2 10-19 5-8 4-5 7-15 1-3 5-5 32-71 8-23 14-16	43.9% 31.8% 100.0% punds: 0, eriod 47.1% 16.7% 75% 35.0% 16.7% 35.0% 62.5% 80% 46.7% 33.3% 100% 45.1% 34.8% 87.5%
3 13 5 1 14 12 10 2 32 Team	n College - 86 Name Jaelyn Batts Taylor Soule Maria Gakdeng Cameron Swartz Marnelle Garraud Ally VanTimmeren Makayla Dickens Kaylah Ivey Citara Ford	FCGG	Min 27:20 29:51 17:34 32:57 30:18 21:49 21:45 17:49 00:37	7-8 0-7 3-4 11-24 5-8 4-9 1-9 1-2 0-0	3P M-A 0-0 0-0 0-0 2-7 4-7 0-0 1-7 1-2 0-0	FT M-A 2-2 4-4 0-0 5-6 2-2 0-0 1-2 0-0 0-0 14-16	R OPP 6 1 3 0 0 4 4 2 0 0 0 1 1	ebou 1 DR 6 4 4 4 2 1 2 1 0 2	12 5 7 4 2 5 4 1 0 3 43	Fo pF 1 1 1 0 3 2 0 0 1	9 (c) (d) (d) (d) (d) (d) (d) (d) (d) (d) (d	TP 16 4 6 29 16 8 4 3 0 0 86	AS 5 5 0 2 1 1 2 4 1 1 0 20	TO 4 2 1 5 3 0 1 1 0 0 17	ST 2 2 1 2 2 2 0 1 0 12 iical	Bio BS 0 0 2 0 0 0 0 0 0 0 0 0 0 0 0 0 0 0 0	8::N Cks BA O O O O O S::N	+/- 16 12 7 19 19 9 0 2 1	GM FC SF 1st FC SP FT 2nd FC 3rd FC SF FT 3rd GM FC SF FT GM FC SF FT GM FC FT	19%	29-66 7-22 4-4 8all Rebo 1-6 3-4 7-20 1-6 2-2 10-19 5-8 4-5 7-15 1-3 5-5 32-71 8-23 14-16	43.99 31.89 100.09 47.19 16.79 759 35.09 16.79 1009 52.69 80,79 33.39 46.79 33.39 45.19 34.89 87.59
0sto NO. 3 13 5 1 14 12 10 2 32 ean ota	n College - 86 Name Jaelyn Batts Taylor Soule Maria Gakdeng Guneron 6wartz Marrelle Garraud Alfy Van'immeren Makayla Dickens Kaylah Ivey Citara Ford	F C G G	Min 27:20 29:51 17:34 32:57 30:18 21:49 21:45 17:49 00:37	7-8 0-7 3-4 11-24 5-8 1-9 1-2 0-0	3P M-A 0-0 0-0 0-0 2-7 4-7 0-0 1-7 1-2 0-0	FT M-A 2-2 4-4 0-0 5-6 2-2 0-0 1-2 0-0 0-0 14-16	R OPP 6 1 3 0 0 4 4 2 0 0 0 1 1	ebou 1 DR 6 4 4 4 2 1 2 1 0 2	12 5 7 4 2 5 4 1 0 3 43	Fo PF 1 1 1 0 3 2 0 0 1	9 (c) (d) (d) (d) (d) (d) (d) (d) (d) (d) (d	TP 16 4 6 29 16 8 4 3 0 0 86	AS 5 5 0 2 1 1 2 4 1 0 20 Te	TO 4 2 1 5 3 0 1 1 0 0 17 echn	ST 2 2 1 2 2 2 0 1 1 0 12 ical	Blo BS O O O O O O O Foul	s::N ocks 0 1 1 2 0 0 0 0 4 s::N	+/- 16 12 7 19 19 9 0 2 1	GM FC SF 1st FC SP FT 2nd FC 3rd FC SF FT 3rd GM FC SF FT GM FC SF FT GM FC FT	19%	29-66 7-22 4-4 8all Rebo 1-6 3-4 7-20 1-6 2-2 10-19 5-8 4-5 7-15 1-3 5-5 32-71 8-23 14-16	43.9% 31.8% 100.0% punds: 0, eriod 47.1% 16.7% 75% 35.0% 16.7% 35.0% 62.5% 80% 46.7% 33.3% 100% 45.1% 34.8% 87.5%

	PSU	BC	Points from	PSU	вс	-				_	
Biggest lead	ot		Points from	P50	ВС	Peri	od b	у Ре	riod	Sco	oring
33		23 (4 th 8:23)	Turnovers	15	21		1st	2nd	3rd	4th	TOT
Best Scoring Run	7(2 nd 1:52)	6(2 nd 9:34)	Paint	42	32						
Lead Changes	-	0	Second Chance	10	15	PSU	14	18	16	21	69
Times Tied		1	Fast Breaks	11	7	BC	20	17	20	20	86
Time with Lead	00:00	39:31	Bench	16	15	ВС	20	17	29	20	00

PAGE 26 | GAME 27 | PENN STATE AT OHIO STATE

GAME 9: PENN STATE AT #6 INDIANA

| Page 12 | Page 13 | Page 14 | Page 14 | Page 14 | Page 15 | Page

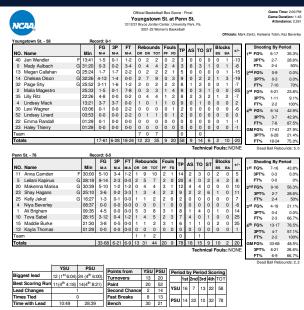
ET CENTRES SPEATS

GAME 10: PENN STATE VS. RUTGERS

NC	'A4							21 B	Rut	gers : lordan (22 Wor	at P	enn r, Uni	St.										uration: dance: 1
Rutge	ers - 48			Rec	ord: 4-	7 (0-2)									Off	iciats	Beve	irly Ro	berts, f	Vyke	esha Thomps	on, Micha	el McCor
_					FG	3P	FT	R	ehoi	ınds	Fo	uls					Blo	cks		П	Shootin	na By P	eriod
NO.	Name		N	Min	M-A	M-A	M-A	OR	DR	тот	PF	FD	TP	AS	то	ST	BS	BA	+/-	١,	st FG%	6-14	42.9
22	Tyla Singleton	1	F 17	7:04	6-10	0-0	0-0	0	5	5	5	1	12	1	3	2	0	0	5	Ш	3PT%	0-3	0.0
32	Osh Brown		F 37	7:18	4-6	0-0	2-4	5	5	10	2	4	10	3	4	1	0	0	-10	Ш	FT%	1-2	50
0	Lasha Petree		G 15	5:58	1-2	0-0	1-2	0	0	0	2	2	3	2	2	0	0	1	-5	,	and FG%	5-10	50.0
3	Shug Dickson	1	G 37	7:19	4-9	2-4	0-0	0	6	6	0	1	10	5	3	0	0	0	1	Ш	3PT%	0-1	0.0
14	Jailyn Mason		G 19	9:55	0-3	0-2	0-0	1	0	1	1	0	0	2	0	1	0	0	-3	Ш	FT%	1-4	25
12	Sakima Walki	er	23	3:58	5-10	0-0	1-2	1	4	5	0	1	11	0	3	3	1	0	-7	١,	rd FG%	5-11	45.5
5	Victoria Morris	s	06	6:19	0-0	0-0	0-0	0	0	0	1	1	0	3	1	1	0	0	2	۱ľ	3PT%	1-4	25.0
35	Savawni Lass	siter	18	8:36	0-5	0-5	0-2	1	2	3	3	1	0	0	2	1	0	0	1	Ш	FT%	1-2	50
15	Awa Sidibe		08	B:24	1-1	0-0	0-0	2	0	2	0	1	2	1	1	0	0	0	0	١.	th FG%	5-13	38 5
11	Stephanie Gu	ihon	02	2:02	0-0	0-0	0-0	1	0	1	0	0	0	0	0	0	0	0	-4	П	3PT%	1-5	20.0
20	Joiya Maddox		09	9:56	0-2	0-2	0-0	0	1	1	0	0	0	1	0	0	0	0	0	Ш	FT%	1.2	50
10	Erica Lafavett	le	03	3:11	0-0	0-0	0-0	0	0	0	1	0	0	0	0	0	0	0	0	L	3M FG%	21-48	43.5
Tean	n							0	1	1			0		3					Г	3PT%	2:13	15.4
	do				21-48	2-13	4-10	11	24		15	12	48	18	22	9	1	-	-4				40.0
Tota	St 52				21-40 ord: 5-		4-10			35 unds		uls		Т		ical	Fou	ls:N	-	L		4-10 Ball Rebi	ounds:
Penn					ord: 5-	5 (1-1)		R		unds	Fo		ΤP		TO		Fou		-	L	Dead I	Ball Rebi	ounds:
Penn	St 52	n		Rec	ord: 5-	5 (1-1) 3P	FT	R	ebo	unds	Fo	uls		Т		ical	Fou	ocks	-	 -	Dead I	Ball Reb	eriod 46.7
Penn NO.	St 52 Name		F 24	Rec	ord: 5- FG M-A	5 (1-1) 3P M-A	FT M-A	R	eboi DR	unds TOT	Fo	uls FD	TP	AS	то	ST	Fou Blo BS	ocks BA	one	 -	Shootin	ng By Po	eriod 46.7 20.0
NO.	St 52 Name Anna Camder	/	F 24	Rec Min 4:16	FG M-A	3P M-A 0-2	FT M-A 0-0	R or	eboi DR	unds TOT 8	Fo PF	uls FD	TP 2	AS 1	TO 1 0 3	ST 3	Fou Blo BS	BA 0	e/- 0	ľ	Shootin st FG% 3PT%	ng By Po 7-15 1-5	eriod 46.7 20.0
NO.	St 52 Name Anna Camder Niya Beverley	/ IS	F 24 G 23 G 20	Rec Min 4:16 3:53	FG M-A 1-4 0-2	3P M-A 0-2 0-1	FT M-A 0-0 0-0	R on 1	eboi DR 7	unds TOT 8	Fo PF 0	uls FD 0	TP 2 0	AS	TO 1 0	ST 3	Blo BS 1	BA 0 0	•/- 0 2	ľ	Shootin st FG% 3PT% FT%	ng By Pr 7-15 1-5 1-2	eriod 46.7 20.0 50 36.4
NO. 11 4 5	St 52 Name Anna Camder Niya Beverley Leilani Kapinu	/ IS	F 24 G 23 G 20 G 37	Rec Min 4:16 3:53 0:31	FG M-A 1-4 0-2 0-2	3P M-A 0-2 0-1 0-0	FT M-A 0-0 0-0 0-0	R of 1 0 1 2 0	eboi 7 0	unds TOT 8 0 2	F0 PF 0 0 4	uls FD 0 1	TP 2 0 0	1 2 0 3 0	TO 1 0 3 5	ST 3 1 1 2 0	Blc BS 1 0 0 0	DCKS BA 0 0	*/- 0 2 -9 2	ľ	Shootin st FG% 3PT% FT% and FG%	7-15 1-5 1-2 4-11	eriod 46.7 20.0 50 36.4 0.0
NO. 11 4 5 20	St 52 Name Anna Camder Niya Beverley Leilani Kapinu Makenna Mar	/ IS	F 26 G 23 G 20 G 37 G 15	Rec Min 4:16 3:53 0:31 7:17	nord: 5- FG M-A 1-4 0-2 0-2 6-17 2-3 6-10	3P M-A 0-2 0-1 0-0 2-7 1-2 0-0	FT M-A 0-0 0-0 0-0 2-4	R OF 1 0 1 2	P 0 1 1	8 0 2	F0 PF 0 0 4	uls FD 0 1 1	TP 2 0 0 16	1 2 0 3	TO 1 0 3 5	ST 3 1 1 2	Blo BS 1 0 0	0 0 0 0	*/- 0 2 -9 2	2	Shootingst FG% 3PT% FT% 2nd FG% 3PT%	7-15 1-5 1-2 4-11 0-3	eriod 46.7 20.0 50 36.4 0.0 33.3
NO. 11 4 5 20 25 1	St 52 Name Anna Camdei Niya Beverley Leilani Kapinu Makenna Mai Kaliy Jekot Ali Brigham Maddie Burkei	/ us risa	F 24 G 25 G 26 G 35 G 15 21	Rec Min 4:16 3:53 0:31 7:17 5:11 1:47 3:01	FG M-A 1-4 0-2 0-2 6-17 2-3 6-10 0-3	3P M-A 0-2 0-1 0-0 2-7 1-2 0-0 0-3	FT M-A 0-0 0-0 0-0 2-4 0-0 1-3 0-0	R 0F 1 0 1 2 0 2 0	7 0 1 1 2 4	0 2 3 2 6	F0 PF 0 0 4 1 0 4 2	0 1 1 5 0 4 0	TP 2 0 16 5 13 0	AS 1 2 0 3 0 0 1	TO 1 0 3 5 0 2	ST 3 1 1 2 0 1	Blc BS 1 0 0 0 0	0 0 0 0 0 1	*/- 0 2 -9 2 2 5	2	Shootingst FG% 3PT% FT% 2nd FG% 3PT% FT%	7-15 1-5 1-2 4-11 0-3 1-3	eriod 46.7 20.0 50 36.4 0.0 33.3 50.0
NO. 11 4 5 20 25 1 15 23	St 52 Name Anna Camde Anna Camde Niya Beverley Leilani Kapinu Makenna Mar Kelly Jekot Ali Brigham Maddle Burke Shay Hagans	/ us risa	F 24 G 23 G 26 G 35 G 15 21	Min 4:16 3:53 0:31 7:17 5:11 1:47 3:01 8:52	ord: 5- FG M-A 1-4 0-2 0-2 6-17 2-3 6-10 0-3 3-4	3P M-A 0-2 0-1 0-0 2-7 1-2 0-0 0-3 0-1	FT M-A 0-0 0-0 2-4 0-0 1-3 0-0 0-0	R 0F 1 0 1 2 0 2 0 0	7 0 1 1 2 4 0	8 0 2 3 2 6 0	F0 0 0 4 1 0 4 2	0 1 1 5 0 4 0	TP 2 0 0 16 5 13 0 6	1 2 0 3 0 0 1 3	TO 1 0 3 5 0 2 0	ST 3 1 1 2 0 1 0 1 1	Bic BS 1 0 0 0 0 0	0 0 0 0 0 0 1 0	•/- 0 2 -9 2 2 5 7	2	Shooting Sho	7-15 1-5 1-2 4-11 0-3 1-3 6-12	eriod 46.7 20.0 50 36.4 0.0 33.3 50.0 20.0
NO. 11 4 5 20 25 1 15 23 10	St 52 Name Anna Camdei Niya Beverley Leilani Kapinu Makenna Mai Kelly Jekot Ali Brigham Maddie Burke Shay Hagans Tova Sabel	/ us risa	F 24 G 23 G 26 G 35 G 15 21	Rec Min 4:16 3:53 0:31 7:17 5:11 1:47 3:01	FG M-A 1-4 0-2 0-2 6-17 2-3 6-10 0-3	3P M-A 0-2 0-1 0-0 2-7 1-2 0-0 0-3	FT M-A 0-0 0-0 0-0 2-4 0-0 1-3 0-0	R 0 1 0 1 2 0 2 0 0	7 0 1 1 2 4 0 0	3 2 6 0 1	F0 PF 0 0 4 1 0 4 2	0 1 1 5 0 4 0	TP 2 0 16 5 13 0 6 10	AS 1 2 0 3 0 0 1	TO 1 0 3 5 0 2 0 0 2	ST 3 1 1 2 0 1	Blc BS 1 0 0 0 0	0 0 0 0 0 1	*/- 0 2 -9 2 2 5	2	Shootingst FG% 3PT% FT% 2nd FG% 3PT% FT% 3PT% FT% 3PT% FT% 3PT%	7-15 1-5 1-2 4-11 0-3 1-3 6-12 1-5	eriod 46.7 20.0 50 36.4 0.0 33.3 50.0 100
NO. 11 4 5 20 25 1 15 23	St 52 Name Anna Camdei Niya Beverley Leilani Kapinu Makenna Mai Kelly Jekot Ali Brigham Maddie Burke Shay Hagans Tova Sabel	/ us risa	F 24 G 23 G 26 G 35 G 15 21	Min 4:16 3:53 0:31 7:17 5:11 1:47 3:01 8:52	ord: 5- FG M-A 1-4 0-2 0-2 6-17 2-3 6-10 0-3 3-4	3P M-A 0-2 0-1 0-0 2-7 1-2 0-0 0-3 0-1	FT M-A 0-0 0-0 2-4 0-0 1-3 0-0 0-0	R 0F 1 0 1 2 0 2 0 0	7 0 1 1 2 4 0	8 0 2 3 2 6 0	F0 0 0 4 1 0 4 2	0 1 1 5 0 4 0	TP 2 0 0 16 5 13 0 6	1 2 0 3 0 0 1 3	TO 1 0 3 5 0 2 0	ST 3 1 1 2 0 1 0 1 1	Bic BS 1 0 0 0 0 0	0 0 0 0 0 0 1 0	•/- 0 2 -9 2 2 5 7	2	Shootingst FG% 3PT% FT% 2nd FG% 3PT% FT% 3PT% FT% 5rd FG% 3PT% FT%	7-15 1-5 1-2 4-11 0-3 1-3 6-12 1-5 2-2	eriod 46.7 20.0 50.3 36.4 0.0 33.3 50.0 20.0 100
NO. 11 4 5 20 25 1 15 23 10	St 52 Name Anna Camdei Niya Beverley Leilani Kapiru. Makenna Mai Kelily Jekot Ali Brigham Maddie Burke Shay Hagans Tova Sabel	/ us risa	F 24 G 23 G 26 G 35 G 15 21	Rec 4:16 3:53 0:31 7:17 5:11 1:47 3:01 8:52 5:12	ord: 5- FG M-A 1-4 0-2 0-2 6-17 2-3 6-10 0-3 3-4	3P M-A 0-2 0-1 0-0 2-7 1-2 0-0 0-3 0-1	FT M-A 0-0 0-0 2-4 0-0 1-3 0-0 0-0 3-4	R 0 1 0 1 2 0 2 0 0	7 0 1 1 2 4 0 0	3 2 6 0 1	F0 0 0 4 1 0 4 2 0 1	0 1 1 5 0 4 0	TP 2 0 16 5 13 0 6 10	1 2 0 3 0 0 1 3	TO 1 0 3 5 0 2 0 0 2	ST 3 1 1 2 0 1 0 1 1	Bic BS 1 0 0 0 0 0	0 0 0 0 0 0 1 0	•/- 0 2 -9 2 2 5 7	2	Dead I Shootir I* FG% 3PT% FT% 2nd FG% 3PT% FT% 3PT% FT% 3PT% FT% 4nd FG% 4nd FG%	7-15 1-5 1-2 4-11 0-3 1-3 6-12 1-5 2-2 4-11	eriod 46.7 20.0 50.0 36.4 0.0 33.3 50.0 20.0 100 36.4 40.0
NO. 11 4 5 20 25 1 15 23 10 Tean	St 52 Name Anna Camdei Niya Beverley Leilani Kapiru. Makenna Mai Kelily Jekot Ali Brigham Maddie Burke Shay Hagans Tova Sabel	/ us risa	F 24 G 23 G 26 G 35 G 15 21	Rec 4:16 3:53 0:31 7:17 5:11 1:47 3:01 8:52 5:12	ord: 5- FG M-A 1-4 0-2 0-2 6-17 2-3 6-10 0-3 3-4 3-4	0-2 0-1 0-0 2-7 1-2 0-0 0-3 0-1 1-2	FT M-A 0-0 0-0 2-4 0-0 1-3 0-0 0-0 3-4	R 0F 1 0 1 2 0 2 0 0 1 0 0	7 0 1 1 2 4 0 0 0	### TOT 8 0 2 3 2 6 0 0 1 1 1	F0 0 0 4 1 0 4 2 0 1	0 1 1 5 0 4 0 0 4	TP 2 0 0 16 5 13 0 6 10 0	AS 1 2 0 3 0 0 1 3 1 11	TO 1 0 3 5 0 2 0 0 2 15	ST 3 1 1 2 0 1 1 0 1 0 9	Bic 88 1 0 0 0 0 0 0 0 0 0 0 0 0 0 0 0 0 0	0 0 0 0 0 0 1 0	+/- 0 2 -9 2 5 7 4 7	3	Dead I Shootir st FG% 3PT% FT% 2nd FG% 3PT% FT% 3PT% FT% 3PT% FT% 3PT% FT% 3PT% Sth FG% 3PT%	Ball Rebi ng By Pi 7-15 1-5 1-2 4-11 0-3 1-3 6-12 1-5 2-2 4-11 2-5	seriod 46.7 20.0 50.36.4 0.0 33.3 50.0 20.0 100 36.4 40.0
NO. 11 4 5 20 25 1 15 23 10 Tean	St 52 Name Anna Camdei Niya Beverley Leilani Kapiru. Makenna Mai Kelly Jekot Ali Brigham Maddie Burke Shay Hagans Tova Sabel	/ us risa	F 24 G 23 G 26 G 35 G 15 21	Rec 4:16 3:53 0:31 7:17 5:11 1:47 3:01 8:52 5:12	ord: 5- FG M-A 1-4 0-2 0-2 6-17 2-3 6-10 0-3 3-4 3-4	0-2 0-1 0-0 2-7 1-2 0-0 0-3 0-1 1-2	FT M-A 0-0 0-0 2-4 0-0 1-3 0-0 0-0 3-4	R 0F 1 0 1 2 0 2 0 0 1 0 0	7 0 1 1 2 4 0 0 0	### TOT 8 0 2 3 2 6 0 0 1 1 1	F0 0 0 4 1 0 4 2 0 1	0 1 1 5 0 4 0 0 4	TP 2 0 0 16 5 13 0 6 10 0	AS 1 2 0 3 0 0 1 3 1 11	TO 1 0 3 5 0 2 0 0 2 15	ST 3 1 1 2 0 1 1 0 1 0 9	Bic 88 1 0 0 0 0 0 0 0 0 0 0 0 0 0 0 0 0 0	0 0 0 0 0 0 1 0 0	+/- 0 2 -9 2 5 7 4 7	3	Dead I Shootin FT% 3PT% SM FG% 3PT%	Ball Rebi ng By Pi 7-15 1-5 1-2 4-11 0-3 1-3 6-12 1-5 2-2 4-11 2-5 2-4	20.0 50 36.4 0.0 33.3 50.0 20.0 100 36.4 40.0 50
NO. 11 4 5 20 25 1 15 23 10 Tean	St 52 Name Anna Camdei Niya Beverley Leilani Kapiru. Makenna Mai Kelly Jekot Ali Brigham Maddie Burke Shay Hagans Tova Sabel	/ us risa	F 24 G 23 G 26 G 35 G 15 21	Rec 4:16 3:53 0:31 7:17 5:11 1:47 3:01 8:52 5:12	ord: 5- FG M-A 1-4 0-2 0-2 6-17 2-3 6-10 0-3 3-4 3-4	0-2 0-1 0-0 2-7 1-2 0-0 0-3 0-1 1-2	FT M-A 0-0 0-0 2-4 0-0 1-3 0-0 0-0 3-4	R 0F 1 0 1 2 0 2 0 0 1 0 0	7 0 1 1 2 4 0 0 0	### TOT 8 0 2 3 2 6 0 0 1 1 1	F0 0 0 4 1 0 4 2 0 1	0 1 1 5 0 4 0 0 4	TP 2 0 0 16 5 13 0 6 10 0	AS 1 2 0 3 0 0 1 3 1 11	TO 1 0 3 5 0 2 0 0 2 15	ST 3 1 1 2 0 1 1 0 1 0 9	Bic 88 1 0 0 0 0 0 0 0 0 0 0 0 0 0 0 0 0 0	0 0 0 0 0 0 1 0 0	+/- 0 2 -9 2 5 7 4 7	3	Dead I Shooting I FG% 3PT% FT% FT% SPT% FT% 3PT% SMFG% SMFG%	Ball Rebi 7-15 1-5 1-2 4-11 0-3 1-3 6-12 1-5 2-2 4-11 2-5 2-4 21-49	20.0 50 36.4 0.0 33.3 50.0 20.0 100 36.4 40.0 50
NO. 11 4 5 20 25 1 15 23 10 Tean	St 52 Name Anna Camdei Niya Beverley Leilani Kapiru. Makenna Mai Kelly Jekot Ali Brigham Maddie Burke Shay Hagans Tova Sabel	/us risa	F 24 G 25 G 20 G 37 G 15 21 13 28	Rec Min 4:16 3:53 0:31 7:17 5:11 1:47 3:01 8:52 5:12	ord: 5- FG M-A 1-4 0-2 0-2 6-17 2-3 6-10 0-3 3-4 3-4	0-2 0-1 0-0 2-7 1-2 0-0 0-3 0-1 1-2	FT M-A 0-0 0-0 2-4 0-0 1-3 0-0 0-0 3-4	R 0F 1 0 1 2 0 2 0 0 1 0 0	7 0 1 1 2 4 0 0 0	### TOT 8 0 2 3 2 6 0 0 1 1 1	F0 0 0 4 1 0 4 2 0 1	0 1 1 5 0 4 0 0 4	TP 2 0 0 16 5 13 0 6 10 0	AS 1 2 0 3 0 0 1 3 1 11	TO 1 0 3 5 0 2 0 0 2 15	ST 3 1 1 2 0 1 1 0 1 0 9	Bic 88 1 0 0 0 0 0 0 0 0 0 0 0 0 0 0 0 0 0	0 0 0 0 0 0 1 0 0	+/- 0 2 -9 2 5 7 4 7	3	Dead I Shooting I Shoo	Ball Rebi 7-15 1-5 1-2 4-11 0-3 1-3 6-12 1-5 2-2 4-11 2-5 2-4 21-49 4-18	eriod 46.7 20.0 50 36.4 0.0 20.0 100 50 42.9 22.2 54.5
NO. 11 4 5 20 25 1 15 23 10 Tean	St 52 Name Anna Camdes Anna Camdes Niya Beverley Lellari Kaphu Makenna Man Kelly Jekot Ali Brigham Maddle Buke Shay Hagans Tova Sabel Tova Sabel	/ IS IS IS IS IS IS	F 24 G 23 G 26 G 31 E 21 13 28 15	Rec Min 4:16 3:53 0:31 7:17 5:11 1:47 3:01 8:52 5:12	FG MA 1-4 0-2 0-2 6-17 2-3 6-10 0-3 3-4 21-49	0-2 0-1 0-0 2-7 1-2 0-0 0-3 0-1 1-2	FT M-A 0-0 0-0 0-0 0-0 1-3 0-0 0-0 3-4	R 0F 1 0 1 2 0 2 0 1 0 1 7	7 0 1 1 2 4 0 0 0	### TOT 8 0 2 3 2 6 0 0 1 1 1	F0 0 0 4 1 0 4 2 0 1 1 12	uls FD 0 1 1 5 0 4 0 0 4	TP 2 0 0 16 5 13 0 6 10 0 52	AS 1 2 0 3 0 0 1 3 1 1 T	TO 1 0 3 5 0 2 0 0 2 2 15 echr	ST 3 1 1 2 0 1 0 1 0 9 silcal	Bic BS 1 0 0 0 0 0 0 0 0 0 0 0 0 0 0 0 0 0 0	0 0 0 0 0 0 1 0 0	+/- 0 2 -9 2 5 7 4 7	3	Dead I Shooting I Shoo	Ball Rebi ng By Pr 7-15 1-5 1-2 4-11 0-3 1-3 6-12 1-5 2-2 4-11 2-5 2-4 21-49 4-18 6-11	eriod 46.7 20.0 50 36.4 40.0 100 100 100 100 100 100 100 100 100
NO. 11 4 5 20 25 1 15 23 10 Tean	St 52 Name Anna Camdei Niya Beverley Leilani Kapiru. Makenna Mai Kelly Jekot Ali Brigham Maddie Burke Shay Hagans Tova Sabel	/us risa	F 24 G 23 G 26 G 31 E 21 13 28 15	Rec Min 4:16 3:53 0:31 7:17 5:11 1:47 3:01 8:52 5:12	FG M-A 1-4 0-2 0-2 6-17 2-3 6-10 0-3 3-4 3-4 21-49	5 (1-1) 3P M-A 0-2 0-1 0-0 2-7 1-2 0-0 0-3 0-1 1-2	FT M-A 0-0 0-0 0-0 0-0 1-3 0-0 0-0 3-4 6-11	R 0F 1 0 1 2 0 2 0 1 0 1 7	9 1 DR 7 0 1 1 2 4 0 0 0 1 16	3 2 6 0 0 1 1 23	F0 0 0 4 1 0 4 2 0 1 1 12	uls FD 0 1 1 5 0 4 0 0 4	TP 2 0 0 166 5 13 0 6 10 0 52	AS 1 2 0 3 0 0 1 3 1 1 T T	TO 1 0 3 5 0 2 0 0 2 2 15 echr	ST 3 1 1 2 0 1 1 0 9 nical	Bic 88 1 0 0 0 0 0 0 0 0 0 Tring	0 0 0 0 0 0 1 0 0	+/- 0 2 -9 2 5 7 4 7	3	Dead I Shooting I Shoo	Ball Rebi ng By Pr 7-15 1-5 1-2 4-11 0-3 1-3 6-12 1-5 2-2 4-11 2-5 2-4 21-49 4-18 6-11	eriod 46.7 20.0 50 36.4 40.0 100 100 100 100 100 100 100 100 100
NO. 11 4 5 20 25 1 15 23 10 Team	St 52 Name Anna Camdes Anna Camdes Niya Beverley Lellari Kaphu Makenna Man Kelly Jekot Ali Brigham Maddle Buke Shay Hagans Tova Sabel Tova Sabel	RUT	F 24 G 23 G 26 G 31 E 21 13 28 15	Rec Min 4:16 3:53 0:31 7:17 5:11 1:47 3:01 8:52 5:12	ord: 5- FG M-A 1-4 0-2 0-2 6-17 2-3 6-10 0-3 3-4 21-49	5 (1-1) 3P MA 0-2 0-1 0-0 2-7 1-2 0-0 0-3 0-1 1-2 4-18	FT M-A 0-0 0-0 0-0 0-0 1-3 0-0 0-0 3-4 6-11	R 0F 1 0 1 2 0 2 0 1 0 1 7	9 0 1 1 1 2 4 0 0 0 1 1 1 1 1 1 1 1 1 1 1 1 1 1 1 1	3 2 6 0 0 1 1 23	F0 PF 0 0 4 1 0 4 2 0 1	0 1 1 5 0 4 0 0 4 15	TP 2 0 0 16 5 13 0 6 10 0 52 od b	AS 1 2 0 3 0 0 1 3 1 1 1 T T	TO 1 0 3 5 0 2 0 0 2 2 15 echr	ST 3 1 1 2 0 1 0 0 1 0 0 0 0 0 0 0 0 0 0 0 0	Bic BS 1 0 0 0 0 0 0 0 0 1 Four TOT	0 0 0 0 0 0 1 0 0	+/- 0 2 -9 2 5 7 4 7	3	Dead I Shooting I Shoo	Ball Rebi ng By Pr 7-15 1-5 1-2 4-11 0-3 1-3 6-12 1-5 2-2 4-11 2-5 2-4 21-49 4-18 6-11	eriod 46.7 20.0 50 36.4 0.0 20.0 100 50 42.9 22.2 54.5
NO. 11 4 5 20 25 1 15 23 10 Team Tota	St - 52 Name Anna Camdei Niya Beverley Lellari Kapiru Makerna Ma Kelly Jekot Ali Brigham Maddie Burke Shay Hagars Tova Sabel n als	RUT	F 24 G 25 G 26 G 37 G 15 21 13 28 15 7 (3 ¹⁰	Rec Min 4:16 3:53 0:31 7:17 5:11 1:47 3:01 8:52 5:12	M-A 1-4 0-2 0-2 0-2 6-17 6-17 0-3 3-4 3-4 21-49	5 (1-1) 3P MA 0-2 0-1 0-0 2-7 1-2 0-0 0-3 0-1 1-2 4-18	FT M-A 0-0 0-0 0-0 0-0 1-3 0-0 0-0 3-4 6-11	R OFF	9 eboor 1 pre 7 0 1 1 1 2 4 0 0 0 1 1 1 1 1 1 1 1 1 1 1 1 1 1 1 1	8 0 2 3 2 6 0 0 1 1 23	F0 PF 0 0 4 1 0 4 2 0 1	uls FD 0 1 1 5 0 4 0 0 4	TP 2 0 0 166 5 13 0 6 10 0 52	AS 1 2 0 3 0 0 1 3 1 1 T T	TO 1 0 3 5 0 2 0 0 2 2 15 echr	ST 3 1 1 2 0 1 1 0 9 nical	Bic 88 1 0 0 0 0 0 0 0 0 0 Tring	0 0 0 0 0 0 1 0 0	+/- 0 2 -9 2 5 7 4 7	3	Dead I Shooting I Shoo	Ball Rebi ng By Pr 7-15 1-5 1-2 4-11 0-3 1-3 6-12 1-5 2-2 4-11 2-5 2-4 21-49 4-18 6-11	eriod 46.7 20.0 50 36.4 0.0 20.0 100 50 42.9 22.2 54.5
NO. 11 4 5 20 25 1 15 23 10 Team Tota Bigg Best Lead	St 52 Name Anna Camdei Anna Camdei Niya Beverley Lellani Kapinu Makenna Ma Kelly Jekoti Ali Brigham Maddie Burke Shay Hagans Tova Sabel n jest lead	RUT 4 (3 rd 7:01) 8(2 nd 3:09)	F 26 20 G 20 G 37 G 18 21 13 28 18 18 7 (3 ^{rc}	Rec Min 4:16 3:53 0:31 7:17 5:11 1:47 3:01 8:52 5:12	M-A 1-4 0-2 0-2 6-17 2-3 6-10 0-3 3-4 3-4 21-49 Po Tu Pa Se	5 (1-1) 3P M-A 0-2 0-1 0-0 2-7 1-2 0-0 0-3 0-1 1-2 4-18	FT M-A 0-0 0-0 0-0 0-0 1-3 0-0 0-0 3-4 6-11	R OFF	0 1 1 1 1 2 4 0 0 0 1 1 1 1 1 1 1 1 1 1 1 1 1 1 1 1	8 0 2 3 2 6 0 0 1 1 23 PSU 18 30	F0 PF 0 0 4 1 0 4 2 0 1	0 1 1 5 0 4 0 0 4 15	TP 2 0 0 16 5 13 0 6 10 0 52 od b	AS 1 2 0 3 0 0 1 3 1 1 1 T T	TO 1 0 3 5 0 2 0 0 2 2 15 echr	ST 3 1 1 2 0 1 0 0 1 0 0 0 0 0 0 0 0 0 0 0 0	Bic BS 1 0 0 0 0 0 0 0 0 1 Four TOT	0 0 0 0 0 0 1 0 0	+/- 0 2 -9 2 5 7 4 7	3	Dead I Shooting I Shoo	Ball Rebi ng By Pr 7-15 1-5 1-2 4-11 0-3 1-3 6-12 1-5 2-2 4-11 2-5 2-4 21-49 4-18 6-11	eriod 46.7 20.0 50 36.4 40.0 100 100 100 100 100 100 100 100 100



GAME 11: PENN STATE VS. YOUNGSTOWN STATE



GAME 12: PENN STATE AT DUQUESNE

NC	ZAA,					12/18/2	Pe	enn PMC (ketbai St. ai coper quesne	t Du	uque	esne Pitts	burgh,		Offic	ials: G	ieraldi	ne Smi	th-Was	hington, N	Game Do	me: 5:00 P uration: 1:5 dance: 1,13 Andrew Bi
enn	St 68		Re	ord: 7-			_			-									_			
	Name		Min	FG M-A	3P M-A	FT M-A		bou DR			uls	TP	AS	то	ST	Blo	cks BA	+/-		Shootii FG%	ng By P	eriod 35.3%
11	Anna Camden	F	23:41	2-4	1-2	0-0	1	8	9	3	0	5	1	1	2	2	n n	13	1=1	3PT%	1-8	12.5%
5	Leilani Kapinus	G	21:24	2-6	0-1	0-0	1	6	7	4	2	4	1	1	1	1	0	-2		FT%	1-4	25%
20	Makenna Marisa	G	39:29	12-27	3-11	6-7	0	3	3	3	7	33	4	4	2	0	1	6	eDr.	FG%	9-18	50.0%
23	Shay Hagans	G	31:20	3-5	0-0	0-2	0	3	3	1	2	6	3	2	1	0	0	7	2	3PT%	1-3	33.3%
25	Kelly Jekot	G	12:09	1-2	1-1	0-0	1	0	1	1	0	3	1	0	0	1	0	5		FT%	3-3	100%
4	Niya Beverley		13:40	0-2	0-1	0-0	0	1	1	1	0	0	0	1	0	0	0	-2	ord	FG%	10-14	71.4%
1	Ali Brigham		28:02	6-10	0-0	3-4	3	4	7	4	3	15	3	2	0	3	2	10	3	3PT%	3-4	75.0%
10	Tova Sabel		16:16	1-6	0-3	0-0	0	2	2	2	0	2	0	2	3	0	0	4		FT%	0-0	0%
15	Maddie Burke		13:59	0-1	0-1	0-0	2	2	4	1	0	0	0	1	0	0	0	-1	ath	FG%	2-14	14.3%
Геаг	m						1	0	1			0		0					4	3PT%	0-5	0.0%
Γota	nls			27-63	5-20	9-13	9	29	38	20	14	68	13	14	9	7	3	8		FT%	5-6	83.3%
													Te	chn	ical	Foul	le··N	ONE	GM	FG%	27-63	42.9%
													•		oui			0.12	·	3PT%	5-20	25.0%
																				FT%	9-13	69.2%
				ord 5	7															Deau	Duii Hoo	ounds: 2,
,-	esne - 60		Re	FG	7 3P	FT	R	ebou	nds	Fo	uls	тр	24	TO	ет	Blo	cks	1/-		Shootii	ng By P	
NO.	Name		Min	FG M-A	3P M-A	M-A	OF	DR	тот	PF	FD	TP	AS	то	ST	BS	ВА	+/-	1 st	Shootii	ng By P	eriod 53.8%
NO.	Name Laia Sole	С	Min 19:01	FG M-A 2-7	3P M-A 0-0	M-A 0-0	ог 0	DR 3	тот 3	PF 1	FD 0	4	3	1	0	BS 0	BA 1	-9	1 st	Shootii FG% 3PT%	ng By P 7-13 2-2	eriod 53.8% 100.0%
NO. 13 4	Name Laia Sole Megan McConnell	G	Min 19:01 38:33	FG M-A 2-7 2-10	3P M-A 0-0 1-3	M-A 0-0 2-2	0 2	3 9	тот 3 11	PF 1 2	0 3	4	3	1	0	0 0	1 2	-9 -6		Shootii FG% 3PT% FT%	7-13 2-2 2-2	53.8% 100.0%
NO. 13 4 11	Name Laia Sole Megan McConnell Halle Bovell	G	Min 19:01 38:33 17:32	FG M-A 2-7 2-10 0-2	3P M-A 0-0 1-3 0-0	M-A 0-0 2-2 0-0	0 2 2	3 9 1	3 11 3	1 2 0	0 3 2	4 7 0	3 6 0	1 1 5	0 3 0	0 0 0	1 2 0	-9 -6 1		Shootii FG% 3PT% FT%	7-13 2-2 2-2 5-16	53.8% 100.0% 100% 31.3%
NO. 13 4 11 21	Name Laia Sole Megan McConnell Halle Bovell Libby Bazelak	GGG	Min 19:01 38:33 17:32 32:56	FG M-A 2-7 2-10 0-2 3-6	3P M-A 0-0 1-3 0-0 1-2	M-A 0-0 2-2 0-0 2-4	0 2 2 0	3 9 1 3	3 11 3 3	PF 1 2 0 2	0 3 2 5	4 7 0 9	3 6 0	1 1 5 4	0 3 0 1	0 0 0 0	1 2 0 1	-9 -6 1 -18		Shootii FG% 3PT% FT% FG% 3PT%	7-13 2-2 2-2 5-16 2-4	53.8% 100.0% 100% 31.3% 50.0%
NO. 13 4 11 21 24	Name Laia Sole Megan McConnell Halle Bovell Libby Bazelak Tess Myers	G	Min 19:01 38:33 17:32 32:56 39:31	FG M-A 2-7 2-10 0-2 3-6 7-14	3P M-A 0-0 1-3 0-0 1-2 5-8	M-A 0-0 2-2 0-0 2-4 2-2	0 2 2 0 0	3 9 1 3 2	3 11 3 3 2	PF 1 2 0 2 1	0 3 2 5 1	4 7 0 9 21	3 6 0 1	1 1 5 4 0	0 3 0 1	0 0 0 0 0	1 2 0 1	-9 -6 1 -18 -5	2 ^{nc}	Shootii FG% 3PT% FT% FG% 3PT% FT%	7-13 2-2 2-2 5-16 2-4 4-6	53.8% 100.0% 100% 31.3% 50.0% 66.7%
NO. 13 4 11 21 24 23	Name Laia Sole Megan McConnell Halle Bovell Libby Bazelak Tess Myers Fatou Pouye	GGG	Min 19:01 38:33 17:32 32:56 39:31 26:09	FG M-A 2-7 2-10 0-2 3-6 7-14 5-12	3P M-A 0-0 1-3 0-0 1-2 5-8 0-2	M-A 0-0 2-2 0-0 2-4 2-2 2-4	0 2 2 0 0 2	3 9 1 3 2 5	3 11 3 3 2 7	PF 1 2 0 2 1 3	0 3 2 5 1 5	4 7 0 9 21 12	3 6 0 1 0	1 1 5 4 0 7	0 3 0 1 1	0 0 0 0 0 0	BA 1 2 0 1 1 1 1	-9 -6 1 -18 -5 -5	2 ^{nc}	Shootii FG% 3PT% FT% FG% 3PT% FT%	7-13 2-2 2-2 5-16 2-4 4-6 5-16	53.8% 100.0% 100% 31.3% 50.0% 66.7% 31.3%
NO. 13 4 11 21 24 23 31	Name Laia Sole Megan McConnell Halle Bovell Libby Bazelak Tess Myers Fatou Pouye Precious Johnson	GGG	Min 19:01 38:33 17:32 32:56 39:31 26:09 10:10	FG M-A 2-7 2-10 0-2 3-6 7-14 5-12 1-3	3P M-A 0-0 1-3 0-0 1-2 5-8 0-2 0-0	M-A 0-0 2-2 0-0 2-4 2-2 2-4 1-2	0 2 2 0 0 2	3 9 1 3 2 5 3	3 11 3 3 2 7 4	PF 1 2 0 2 1 3 3	0 3 2 5 1 5	4 7 0 9 21 12 3	3 6 0 1 0	1 1 5 4 0 7	0 3 0 1 1 1	0 0 0 0 0 1 1	BA 1 2 0 1 1 1 1 1 1	-9 -6 1 -18 -5 -5 -1	2 ^{nc}	Shootin FG% 3PT% FT% FG% 3PT% FT% FG% 3PT%	7-13 2-2 2-2 5-16 2-4 4-6 5-16 3-6	53.8% 100.0% 100% 31.3% 50.0% 66.7% 31.3% 50.0%
NO. 13 4 11 21 24 23 31 20	Name Laia Sole Megan McConnell Halle Bovell Libby Bazelak Tess Myers Fatou Pouye Precious Johnson Amaya Hamilton	GGG	Min 19:01 38:33 17:32 32:56 39:31 26:09	FG M-A 2-7 2-10 0-2 3-6 7-14 5-12	3P M-A 0-0 1-3 0-0 1-2 5-8 0-2	M-A 0-0 2-2 0-0 2-4 2-2 2-4	0 2 2 0 0 2 1 3	3 9 1 3 2 5 3	3 11 3 3 2 7 4 6	PF 1 2 0 2 1 3	0 3 2 5 1 5	4 7 0 9 21 12 3 4	3 6 0 1 0	1 1 5 4 0 7 1	0 3 0 1 1	0 0 0 0 0 0	BA 1 2 0 1 1 1 1	-9 -6 1 -18 -5 -5	2 ^{nc}	Shootin FG% 3PT% FT% FG% 3PT% FG% 3PT% FF%	7-13 2-2 2-2 5-16 2-4 4-6 5-16 3-6 2-6	53.8% 100.0% 100% 31.3% 50.0% 66.7% 31.3% 50.0% 33.3%
NO. 13 4 11 21 24 23 31 20	Name Laia Sole Megan McConnell Halle Bovell Libby Bazelak Tess Myers Fattou Pouye Precious Johnson Amaya Hamilton	GGG	Min 19:01 38:33 17:32 32:56 39:31 26:09 10:10	FG M-A 2-7 2-10 0-2 3-6 7-14 5-12 1-3 1-5	3P M-A 0-0 1-3 0-0 1-2 5-8 0-2 0-0 0-0	M-A 0-0 2-2 0-0 2-4 2-2 2-4 1-2 2-4	0 P 0 2 2 0 0 2 1 3 3 3	3 9 1 3 2 5 3 3	3 11 3 3 2 7 4 6	PF 1 2 0 2 1 3 3 2 2	5 1 5 1 3	4 7 0 9 21 12 3 4	3 6 0 1 0 1 2	1 1 5 4 0 7 1 1	0 3 0 1 1 1 0	BS 0 0 0 0 0 0 1 1 1 1	BA 1 2 0 1 1 1 1 1 0	-9 -6 1 -18 -5 -5 -1 3	2 ^{nc}	Shootii FG% 3PT% FT% FG% 3PT% FT% FG% 3PT% FT% FG%	7-13 2-2 2-2 5-16 2-4 4-6 5-16 3-6 2-6 4-14	53.8% 100.0% 100% 31.3% 50.0% 66.7% 31.3% 50.0% 33.3% 28.6%
NO. 13 4 11 21 24 23 31 20	Name Laia Sole Megan McConnell Halle Bovell Libby Bazelak Tess Myers Fattou Pouye Precious Johnson Amaya Hamilton	GGG	Min 19:01 38:33 17:32 32:56 39:31 26:09 10:10	FG M-A 2-7 2-10 0-2 3-6 7-14 5-12 1-3 1-5	3P M-A 0-0 1-3 0-0 1-2 5-8 0-2 0-0	M-A 0-0 2-2 0-0 2-4 2-2 2-4 1-2	0 P 0 2 2 0 0 2 1 3 3 3	3 9 1 3 2 5 3	3 11 3 3 2 7 4 6	PF 1 2 0 2 1 3 3 2 2	0 3 2 5 1 5	4 7 0 9 21 12 3 4	3 6 0 1 0 1 2 0	1 1 5 4 0 7 1 1 0	0 3 0 1 1 1 0 1	0 0 0 0 0 1 1 1	BA 1 2 0 1 1 1 1 1 0 7	-9 -6 1 -18 -5 -5 -1 3	2 ^{nc}	Shootii FG% 3PT% FT% FG% 3PT% FG% 3PT% FT% FG% 3PT%	7-13 2-2 2-2 5-16 2-4 4-6 5-16 3-6 2-6 4-14 0-3	53.8% 100.0% 100% 31.3% 50.0% 66.7% 31.3% 50.0% 33.3% 28.6%
NO. 13 4 11 21 24 23 31 20	Name Laia Sole Megan McConnell Halle Bovell Libby Bazelak Tess Myers Fattou Pouye Precious Johnson Amaya Hamilton	GGG	Min 19:01 38:33 17:32 32:56 39:31 26:09 10:10	FG M-A 2-7 2-10 0-2 3-6 7-14 5-12 1-3 1-5	3P M-A 0-0 1-3 0-0 1-2 5-8 0-2 0-0 0-0	M-A 0-0 2-2 0-0 2-4 2-2 2-4 1-2 2-4	0 P 0 2 2 0 0 2 1 3 3 3	3 9 1 3 2 5 3 3	3 11 3 3 2 7 4 6	PF 1 2 0 2 1 3 3 2 2	5 1 5 1 3	4 7 0 9 21 12 3 4	3 6 0 1 0 1 2 0	1 1 5 4 0 7 1 1 0	0 3 0 1 1 1 0 1	0 0 0 0 0 1 1 1	BA 1 2 0 1 1 1 1 1 0 7	-9 -6 1 -18 -5 -5 -1 3	2 ^{nc} 3 rd	Shootii FG% 3PT% FT% FG% 3PT% FT% FG% 3PT% FT% FG% 3PT% FF%	7-13 2-2 2-2 5-16 2-4 4-6 5-16 3-6 2-6 4-14 0-3 3-4	53.8% 100.0% 100% 31.3% 50.0% 66.7% 31.3% 50.0% 33.3% 28.6% 0.0% 75%
NO. 13 4 11 21 24 23 31 20	Name Laia Sole Megan McConnell Halle Bovell Libby Bazelak Tess Myers Fattou Pouye Precious Johnson Amaya Hamilton	GGG	Min 19:01 38:33 17:32 32:56 39:31 26:09 10:10	FG M-A 2-7 2-10 0-2 3-6 7-14 5-12 1-3 1-5	3P M-A 0-0 1-3 0-0 1-2 5-8 0-2 0-0 0-0	M-A 0-0 2-2 0-0 2-4 2-2 2-4 1-2 2-4	0 P 0 2 2 0 0 2 1 3 3 3	3 9 1 3 2 5 3 3	3 11 3 3 2 7 4 6	PF 1 2 0 2 1 3 3 2 2	5 1 5 1 3	4 7 0 9 21 12 3 4	3 6 0 1 0 1 2 0	1 1 5 4 0 7 1 1 0	0 3 0 1 1 1 0 1	0 0 0 0 0 1 1 1	BA 1 2 0 1 1 1 1 1 0 7	-9 -6 1 -18 -5 -5 -1 3	2 ^{nc} 3 rd	Shootii FG% 3PT% FT% FG% 3PT% FG% 3PT% FG% 3PT% FG%	7-13 2-2 2-2 5-16 2-4 4-6 5-16 3-6 2-6 4-14 0-3 3-4 21-59	53.8% 100.0% 100% 31.3% 50.0% 66.7% 31.3% 50.0% 33.3% 28.6% 0.0% 75%
NO. 13 4 11 21 24 23 31 20	Name Laia Sole Megan McConnell Halle Bovell Libby Bazelak Tess Myers Fattou Pouye Precious Johnson Amaya Hamilton	GGG	Min 19:01 38:33 17:32 32:56 39:31 26:09 10:10	FG M-A 2-7 2-10 0-2 3-6 7-14 5-12 1-3 1-5	3P M-A 0-0 1-3 0-0 1-2 5-8 0-2 0-0 0-0	M-A 0-0 2-2 0-0 2-4 2-2 2-4 1-2 2-4	0 P 0 2 2 0 0 2 1 3 3 3	3 9 1 3 2 5 3 3	3 11 3 3 2 7 4 6	PF 1 2 0 2 1 3 3 2 2	5 1 5 1 3	4 7 0 9 21 12 3 4	3 6 0 1 0 1 2 0	1 1 5 4 0 7 1 1 0	0 3 0 1 1 1 0 1	0 0 0 0 0 1 1 1	BA 1 2 0 1 1 1 1 1 0 7	-9 -6 1 -18 -5 -5 -1 3	2 ^{nc} 3 rd	Shootin FG% 3PT% FT% FG% 3PT% FG% 3PT% FG% 3PT% FG% 3PT% FG% 3PT%	7-13 2-2 2-2 5-16 2-4 4-6 5-16 3-6 2-6 4-14 0-3 3-4 21-59 7-15	53.8% 100.0% 100% 31.3% 50.0% 66.7% 31.3% 50.0% 33.3% 28.6% 0.0% 75% 35.6% 46.7%
NO. 13 4 11 21 24 23 31 20	Name Laia Sole Megan McConnell Halle Bovell Libby Bazelak Tess Myers Fattou Pouye Precious Johnson Amaya Hamilton	GGG	Min 19:01 38:33 17:32 32:56 39:31 26:09 10:10	FG M-A 2-7 2-10 0-2 3-6 7-14 5-12 1-3 1-5	3P M-A 0-0 1-3 0-0 1-2 5-8 0-2 0-0 0-0	M-A 0-0 2-2 0-0 2-4 2-2 2-4 1-2 2-4	0 P 0 2 2 0 0 2 1 3 3 3	3 9 1 3 2 5 3 3	3 11 3 3 2 7 4 6	PF 1 2 0 2 1 3 3 2 2	5 1 5 1 3	4 7 0 9 21 12 3 4	3 6 0 1 0 1 2 0	1 1 5 4 0 7 1 1 0	0 3 0 1 1 1 0 1	0 0 0 0 0 1 1 1	BA 1 2 0 1 1 1 1 1 0 7	-9 -6 1 -18 -5 -5 -1 3	2 ^{nc} 3 rd	Shootin FG% 3PT% FT% FG% 3PT% FG% 3PT% FG% 3PT% FG% 3PT% FG% 3PT% FG% 3PT% FT%	7-13 2-2 2-2 5-16 2-4 4-6 5-16 3-6 2-6 4-14 0-3 3-4 21-59 7-15 11-18	53.8% 100.0% 100% 31.3% 50.0% 66.7% 31.3% 50.0% 33.3% 28.6% 0.0% 75% 35.6% 46.7% 61.1%
NO. 13 4 11 21 24 23 31 20	Name Lais Sole Megan McConnell Halle Bovell Libby Bazelak Tess Myers Fatou Pouys Precious Johnson Amaya Hamilton n Is	GGG	Min 19:01 38:33 17:32 32:56 39:31 26:09 10:10 16:08	FG M-A 2-7 2-10 0-2 3-6 7-14 5-12 1-3 1-5	3P M-A 0-0 1-3 0-0 1-2 5-8 0-2 0-0 0-0 7-15	M-A 0-0 2-2 0-0 2-4 2-2 2-4 1-2 2-4	0 P 0 2 2 0 0 2 1 3 3 3	3 9 1 3 2 5 3 3 0	TOT 3 11 3 3 2 7 4 6 3 42	PF 1 2 0 2 1 3 3 2	5 1 5 1 3	4 7 0 9 21 12 3 4	3 6 0 1 0 1 2 0	1 1 5 4 0 7 1 1 0	0 3 0 1 1 1 0 1	0 0 0 0 0 1 1 1	BA 1 2 0 1 1 1 1 1 0 7	-9 -6 1 -18 -5 -5 -1 3	2 ^{nc} 3 rd	Shootin FG% 3PT% FT% FG% 3PT% FG% 3PT% FG% 3PT% FG% 3PT% FG% 3PT% FG% 3PT% FT%	7-13 2-2 2-2 5-16 2-4 4-6 5-16 3-6 2-6 4-14 0-3 3-4 21-59 7-15 11-18	53.8% 100.0% 100% 31.3% 50.0% 66.7% 31.3% 50.0% 33.3% 28.6% 0.0% 75% 35.6% 46.7%
NO. 13 4 11 21 24 23 31 20 Fear	Name Laia Sole Megan McConnell Halle Bovell Libby Bazelak Toss Myers Fatou Pouye Precious Johnson Amaya Hamilton n lis PSU	G G G	Min 19:01 38:33 17:32 32:56 39:31 26:09 10:10 16:08	FG M-A 2-7 2-10 0-2 3-6 7-14 5-12 1-3 1-5	3P M-A 0-0 1-3 0-0 1-2 5-8 0-2 0-0 0-0 7-15	M-A 0-0 2-2 0-0 2-4 2-2 2-4 1-2 2-4 11-18	0F 0 2 2 0 0 2 1 3	3 9 1 3 2 5 3 3 0 0 1 29 PSL	TOT 3 11 3 3 2 7 4 6 3 42	PF 1 2 0 2 1 3 3 2	FD 0 3 2 5 1 5 1 3 20	4 7 0 9 21 12 3 4 0 60	3 6 0 1 0 1 2 0	1 1 5 4 0 7 1 1 0 20	0 3 0 1 1 1 0 1	85 0 0 0 0 0 1 1 1 1	BA 1 2 0 1 1 1 1 1 0 7 1s::N	-9 -6 1 -18 -5 -5 -1 3	2 ^{nc} 3 rd	Shootin FG% 3PT% FT% FG% 3PT% FG% 3PT% FG% 3PT% FG% 3PT% FG% 3PT% FG% 3PT% FT%	7-13 2-2 2-2 5-16 2-4 4-6 5-16 3-6 2-6 4-14 0-3 3-4 21-59 7-15 11-18	53.8% 100.0% 100% 31.3% 50.0% 66.7% 31.3% 50.0% 33.3% 0.0% 75% 46.7% 61.1%
NO. 13 4 11 21 24 23 31 20 Tear	Name Lais Sole Megan McConnell Halle Bovell Libby Bazelak Tess Myers Fatou Pouye Precious Johnson Amaya Hamilton m pest lead 11 (3"3-3:16 11 (3"3-3:16	G G G G	Min 19:01 38:33 17:32 32:56 39:31 26:09 10:10 16:08	FG M-A 2-7 2-10 0-2 3-6 7-14 5-12 1-3 1-5 21-59	3P M-A 0-0 1-3 0-0 1-2 5-8 0-2 0-0 0-0 7-15	M-A 0-0 2-2 0-0 2-4 2-2 2-4 1-2 2-4 11-18	0F 0 2 2 0 0 2 1 3	3 9 1 3 2 5 3 3 0 0 1 1 2 5 3 7 9 9 1 1 1 1 1 1 1 1 1 1 1 1 1 1 1 1 1	TOT 3 111 3 3 2 7 4 6 6 3 42	PF 1 2 0 2 1 3 3 2 14	FD 0 3 2 5 1 5 1 3 20	4 7 0 9 21 12 3 4 0	3 6 0 1 0 1 2 0	1 1 5 4 0 7 1 1 0 20	0 3 0 1 1 1 0 1	85 0 0 0 0 0 1 1 1 1	BA 1 2 0 1 1 1 1 1 0 7 1s::N	-9 -6 1 -18 -5 -5 -1 3	2 ^{nc} 3 rd	Shootin FG% 3PT% FT% FG% 3PT% FG% 3PT% FG% 3PT% FG% 3PT% FG% 3PT% FG% 3PT% FT%	7-13 2-2 2-2 5-16 2-4 4-6 5-16 3-6 2-6 4-14 0-3 3-4 21-59 7-15 11-18	53.8% 100.0% 100% 31.3% 50.0% 66.7% 31.3% 50.0% 33.3% 0.0% 75% 46.7% 61.1%
NO. 13 4 11 21 24 23 31 20 Tear Tota	Name Lais Sole Megan McConnell Halle Bovell Libby Bazelak Tass Myers Fatou Pouyer Precious Johnson Amaya Hamilton n tils PSU gest lead 11 (3'd 3.10 S Cooring Run 11(2'd 146 S Cooring Run 11(2'd 146	G G G G	Min 19:01 38:33 17:32 32:56 39:31 26:09 10:10 16:08	FG M-A 2-7 2-10 0-2 3-6 7-14 5-12 1-3 1-5 21-59	3P M-A 0-0 1-3 0-0 1-2 5-8 0-2 0-0 0-0 7-15	M-A 0-0 2-2 0-0 2-4 2-2 2-4 1-2 2-4 11-18	0 P 0 2 2 0 0 0 2 1 3 3 3 13	3 9 1 3 2 5 3 3 2 5 3 3 0 1 1 2 5 4 1 1 2 9	TOT 3 111 3 3 2 7 4 6 6 3 42 10 6 24	PF 1 2 0 2 1 3 3 2 14	FD 0 3 2 5 1 5 1 3 20	4 7 0 9 21 12 3 4 0 60	3 6 0 1 1 2 0 13 Te	1 1 5 4 0 7 1 1 0 20 echn	0 3 0 1 1 1 1 0 1 7 nical	85 0 0 0 0 0 1 1 1 1	BA 1 2 0 1 1 1 1 1 0 7 7 Is::N	-9 -6 1 -18 -5 -5 -1 3	2 ^{nc} 3 rd	Shootin FG% 3PT% FT% FG% 3PT% FG% 3PT% FG% 3PT% FG% 3PT% FG% 3PT% FG% 3PT% FT%	7-13 2-2 2-2 5-16 2-4 4-6 5-16 3-6 2-6 4-14 0-3 3-4 21-59 7-15 11-18	53.8% 100.0% 100% 31.3% 50.0% 66.7% 31.3% 50.0% 33.3% 0.0% 75% 46.7% 61.1%
NO. 13 4 11 21 24 23 31 Tear Tota Bigg	Name Lais Sole Megan McConnell Halle Bovell Libby Bazelak Tess Myers Fatou Pouye Precious Johnson Amaya Hamilton m pest lead 11 (3"3-3:16 11 (3"3-3:16	G G G G	Min 19:01 38:33 17:32 32:56 39:31 26:09 10:10 16:08	FG M-A 2-7 2-10 0-2 3-6 7-14 5-12 1-3 1-5 21-59	3P M-A 0-0 1-3 0-0 1-2 5-8 0-2 0-0 0-0 7-15	M-A 0-0 2-2 0-0 2-4 2-2 2-4 1-2 2-4 11-18	0 P 0 2 2 0 0 0 2 1 3 3 3 13	3 9 1 3 2 5 3 3 0 0 1 1 2 5 3 7 9 9 1 1 1 1 1 1 1 1 1 1 1 1 1 1 1 1 1	TOT 3 111 3 3 2 7 4 6 6 3 42	PF 1 2 0 2 1 3 3 2 14	Per Per	4 7 0 9 21 12 3 4 0 60	3 6 0 1 0 1 2 0 13 Te	1 1 5 4 0 7 1 1 0 20 echn	0 3 0 1 1 1 1 0 1 7 nical	0 0 0 0 0 1 1 1 1 TO	BA 1 2 0 1 1 1 1 1 0 7 7 Is::N	-9 -6 1 -18 -5 -5 -1 3	2 ^{nc} 3 rd	Shootin FG% 3PT% FT% FG% 3PT% FG% 3PT% FG% 3PT% FG% 3PT% FG% 3PT% FG% 3PT% FT%	7-13 2-2 2-2 5-16 2-4 4-6 5-16 3-6 2-6 4-14 0-3 3-4 21-59 7-15 11-18	53.8% 100.0% 100% 31.3% 50.0% 66.7% 31.3% 50.0% 33.3% 0.0% 75% 46.7% 61.1%

GAME 13: PENN STATE AT #10 MARYLAND

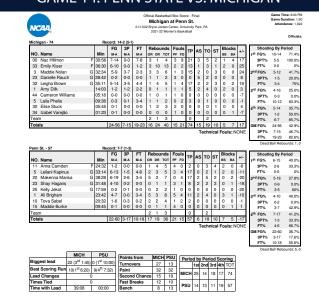
| Close | Busherborn | Box Store - Final | Penn St. at Maryland | Pe

NO.	Name	Min	M-A	M-A	M-A	OR	DR	TOT	PF	FD	IP	AS	10	31	BS	BA	+/-	1st FG%	12-22
10	Angel Reese F	22:35	6-14	0-0	3-4	8	6	14	1	2	15	2	1	1	2	2	26	3PT%	0.2
55	Chloe Bibby F	19:36	4-6	0-1	4-4	0	2	2	0	2	12	1	1	2	0	0	6	FT%	2-2
11	Katie Benzan G	27:29	3-7	2-5	0-0	0	0	0	2	2	8	4	2	4	0	-1	20	2 nd FG%	8-18
15	Ashley Owusu G	24:24	8-13	2-3	2-2	3	1	4	1	1	20	5	1	2	0	0	30	3PT%	4-7
30	Diamond Miller G	28:46	10-13	2-4	2-2	0	4	4	1	1	24	4	5	3	0	0	31	FT%	7-8
0	Shyanne Sellers	28:00	5-9	5-7	2-2	0	6	6	2	4	17	3	1	3	0	- 1	6	3rd FG%	11-18
2	Mimi Collins	31:14	3-7	0-0	2-2	0	2	2	1	1	8	2	0	1	1	0	28	3PT%	4-8
14	Taisiya Kozlova	11:21	0-2	0-2	0-0	0	1	1	0	0	0	0	1	0	0	0	-3	FT%	2-2
21	Emma Chardon	06:35	1-2	0-1	0-0	2	1	3	3	0	2	0	0	0	0	0	-4	4th FG%	9-15
Tea	m					2	2	4			0		0					3PT%	3-6
Tota	ils		40-73	11-23	15-16	15	25	40	11	13	106	21	12	16	3	4	28	FT%	4-4
												Te	chni	cal I	Foul	s::N	ONE	GM FG%	40-73
																		3PT%	11-23
																		FT%	15-16

	PSU	UMD	1		_	_						
Biggest lead		_			PSU	UMD	Perio	d b	y Pe	riod	Sco	ring
55		36 (4 th 9:13)		Turnovers	6	26		1st	2nd	3rd	4th	TOT
Best Scoring Run	6(3 rd 7:39)	10(1st 1:17)	ı	Paint	28	48						
Lead Changes		Ö	1	Second Chance	17	17	PSU	11	17	22	28	78
Times Tied	-	0	1	Fast Breaks	7	17	UMD	3	07	00	05	400
Time with Lead	00:00	39:24	1	Bench	15	27	UMD	20	21	20	25	106

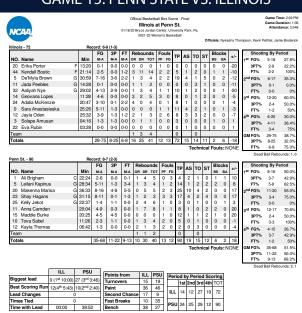


GAME 14: PENN STATE VS. MICHIGAN





GAME 15: PENN STATE VS. ILLINOIS



EV CENTRES SPORTS

GAME 16: PENN STATE AT NORTHWESTERN

NC	ZAA.					i	Pen 01/20	nn S	sketbal t. at I elsh-Ry 12 Worr	Nort	hwe	este Evans	rn			Offi	riste	Mark 7	Zantz '	Tiara Cou	Game Di Atte	me: 7:00 PM tration: 1:46 ndance: 939
Penn	St 63		Re	cord: 9-	7 (3-3)											0	ciuis.		Junia,	i ili ili Oi oi	so, oute re	OIIIIIGIEIGEN
	OL - 00		1	FG	3P	FT	R	ehoi	ınds	Fo	uls					Blo	rke			Shooti	ng By P	eriod
NO	Name		Min	M-A	M-A	M-A	1	R DR	TOT		FD	TP	AS	то	ST	BS	RΔ	+/-	1St	FG%	6-13	46.2%
1	Ali Brigham			4-6	0-0	1-1	3	2	5	3	1	9	2	2	0	0	2	0		3PT%	2-5	40.0%
5	Leilani Kapinu:			6-11	0-1	3-3	2	6	8	3	5	15	1	5	5	1	1	4		FT%	0-0	0%
	Makenna Mar			4-18	2-6	10-10	0	7	7	2	7	20	1	3	2	0	3	4	and	FG%	4-17	23.5%
23	Shay Hagans	G	22:03	2-6	0-1	0-0	2	2	4	3	0	4	2	5	2	0	1	-2	-	3PT%	2-8	25.0%
	Kelly Jekot	G		1-4	0-3	0-0	0		6	0	1	2	6	0	0	1	0	7		FT%	4-4	100%
	Anna Camden		28:15	3-6	2-4	0-0	1		6	1	0	8	0	2	1	1	0	-1	ord	FG%	6-19	31.6%
15	Maddie Burke		13:03	1-4	1-2	0-0	0	- 1	1	2	0	3	0	2	0	1	1	-5	3	3PT%	1-5	20.0%
10	Tova Sabel		17:52	1-5	0-2	0-0	2		3	0	0	2	2	0	1	0	0	13		SP 1%	1-1	100%
Tean					-		2		3	Ť	_	0	_	0	Ė		Ť		-th	FG%	6-11	54.5%
Tota				22-60	5-19	14-14	12		43	14	14	63	14	19	11	4	8	4	4	3PT%	0-11	
IOta	113			22-00	3-13	14-14	12	. 01	40	1.44	14	3				Foul	_			3P1% FT%	9-9	0.0%
													16	cnn	icai	roui	SIIV	JINE		IFG%	22-60	36.7%
																				FG%		
																			1.	ODTO/		
																				3PT%	5-19	26.3%
																				FT%	14-14	100.0%
North	western - 59		Re	cord: 11	-6 (3-3	1														FT%	14-14	
North	western - 59		Re	cord: 11	-6 (3-3 3P) FT	Re	bou	nds	Fou	uls I					Blo	cks			FT% Dead	14-14 Ball Reb	100.0% ounds: 0, 1
	western - 59		Re					bou			uls	TP	AS	то	ST	Blo	cks BA	+/-	ıst	FT% Dead	14-14	100.0% ounds: 0, 1
NO.	Name	w F	Min	FG M-A	3P	FT	OR			PF	FD	•••	AS			BS			1 st	FT% Dead Shooti	14-14 Ball Rebi	100.0% ounds: 0, 1
	Name Courtney Shar		Min 31:21	FG M-A 2-7	3P M-A 0-0	FT M-A 0-2	OR 5	DR 9	тот 14	PF 2	FD 3	4	1	1	1	BS 3	BA 1	-8	1 st	PT% Dead Shooti FG%	14-14 Ball Rebi	100.0% bunds: 0, 1 eriod 42.1%
NO .	Name Courtney Shar Jillian Brown	G	Min 31:21 32:11	FG M-A 2-7 1-7	3P M-A 0-0 1-6	FT M-A 0-2 0-0	OR 5	DR 9 3	14 4	PF 2 0	3 2	4	1	1 4	1 0	3 2	1 1	-8 2	ľ	PT% Dead Shooti FG% 3PT% FT%	14-14 Ball Rebi ng By P 8-19 2-6	100.0% bunds: 0, 1 eriod 42.1% 33.3% 0%
NO. 15 4 12	Name Courtney Shar Jillian Brown Veronica Burti	on G	Min 31:21 32:11 39:23	FG M-A 2-7 1-7 6-12	3P M-A 0-0 1-6 2-5	FT M-A 0-2 0-0 2-6	5 1 0	DR 9 3 3	тот 14	2 0 2	FD 3	4 3 16	1 3 7	1 4 2	1 0 5	3 2 2	1 1 1	-8 2 -2	ľ	Shooti FG% 3PT% FT%	14-14 Ball Rebo ng By P 8-19 2-6 0-1 4-15	100.0% bunds: 0, 1 eriod 42.1% 33.3% 0% 26.7%
NO. 15 4	Name Courtney Shar Jillian Brown	on G	Min 31:21 32:11 39:23 17:09	FG M-A 2-7 1-7	3P M-A 0-0 1-6	FT M-A 0-2 0-0	OR 5	DR 9 3	14 4 3	PF 2 0	3 2 5	4	1	1 4	1 0	3 2	1 1	-8 2	ľ	PT% Dead Shooti FG% 3PT% FT%	14-14 Ball Rebi ng By P 8-19 2-6 0-1	100.0% bunds: 0, 1 eriod 42.1% 33.3% 0%
NO. 15 4 12 21	Name Courtney Shar Jillian Brown Veronica Burti Melannie Dale Laya Hartman	on G sy G	Min 31:21 32:11 39:23 17:09	FG M-A 2-7 1-7 6-12 2-7	3P M-A 0-0 1-6 2-5 0-1	FT M-A 0-2 0-0 2-6 1-1 0-0	OR 5 1 0 1 2	9 3 3 1 2	14 4 3 2	2 0 2 1 3	3 2 5 1 0	4 3 16 5	1 3 7 0	1 4 2 1 3	1 0 5 0	3 2 2 0 1	1 1 1 0	-8 2 -2 -4 1	2 nd	Dead Shootil FG% 3PT% FT% 1FG% 3PT% FT% FFF%	14-14 Ball Rebi ng By Po 8-19 2-6 0-1 4-15 1-7 1-2	100.0% bunds: 0, 1 eriod 42.1% 33.3% 0% 26.7% 14.3% 50%
NO. 15 4 12 21 33 2	Name Courtney Shar Jillian Brown Veronica Burt Melannie Dale Laya Hartman Lauryn Satten	on G ey G n G white	Min 31:21 32:11 39:23 17:09 28:30 23:28	FG M-A 2-7 1-7 6-12 2-7 4-13 3-7	3P M-A 0-0 1-6 2-5 0-1 2-4 2-5	FT M-A 0-2 0-0 2-6 1-1 0-0 0-0	OR 5 1 0 1 2 0	9 3 3 1 2	14 4 3 2 4 2	PF 2 0 2 1 3 4	3 2 5 1 0	4 3 16 5 10 8	1 3 7 0 3 4	1 4 2 1	1 0 5 0 1 2	3 2 2 0 1	BA 1 1 1 0 0 0 1	-8 2 -2 -4 1	2 nd	PT% Dead Shooti FG% 3PT% FT% FG% 3PT% FG% FF% FG%	14-14 Ball Rebi ng By P 8-19 2-6 0-1 4-15 1-7 1-2 5-19	100.0% bunds: 0, 1 eriod 42.1% 33.3% 0% 26.7% 14.3% 50% 26.3%
NO. 15 4 12 21 33 2 10	Name Courtney Shar Jillian Brown Veronica Burt Melannie Dale Laya Hartman Lauryn Satten Caileigh Walsl	on G ey G n G white	Min 31:21 32:11 39:23 17:09 28:30 23:28 18:32	FG M-A 2-7 1-7 6-12 2-7 4-13 3-7 4-8	3P M-A 0-0 1-6 2-5 0-1 2-4 2-5 1-3	FT M-A 0-2 0-0 2-6 1-1 0-0 0-0 2-2	5 1 0 1 2 0 0	DR 9 3 3 1 2 2 2	14 4 3 2 4	PF 2 0 2 1 3 4 0	5 1 0 0	4 3 16 5 10 8 11	1 3 7 0 3	1 4 2 1 3 2 4	1 0 5 0 1 2	3 2 2 0 1 0	BA 1 1 1 0 0 0 1 0 0	-8 2 -2 -4 1 -2	2 nd	FT% Dead Shootil FG% 3PT% FT% FG% 3PT% FT% FG% 3PT%	14-14 Ball Rebo ng By P 8-19 2-6 0-1 4-15 1-7 1-2 5-19 3-5	100.0% bunds: 0, 1 eriod 42.1% 33.3% 0% 26.7% 14.3% 50% 26.3% 60.0%
NO. 15 4 12 21 33 2 10 20	Name Courtney Shar Jillian Brown Veronica Burte Melannie Dale Laya Hartman Lauryn Satten Caileigh Wals! Paige Mott	on G by G n G white	Min 31:21 32:11 39:23 17:09 28:30 23:28 18:32 08:49	FG M-A 2-7 1-7 6-12 2-7 4-13 3-7 4-8 1-4	3P M-A 0-0 1-6 2-5 0-1 2-4 2-5 1-3 0-0	FT M-A 0-2 0-0 2-6 1-1 0-0 0-0 2-2 0-0	OR 5 1 0 1 2 0 0 0 0	DR 9 3 3 1 2 2 2 2 2	14 4 3 2 4 2 2	PF 2 0 2 1 3 4 0 1	3 2 5 1 0 0 1 2	4 3 16 5 10 8 11 2	1 3 7 0 3 4 0	1 4 2 1 3 2 4 0	1 0 5 0 1 2 1 0	3 2 2 0 1 0 0	BA 1 1 1 0 0 1 0	-8 2 -2 -4 1 -2 1 -6	2 nd	FT% Dead Shootil FG% 3PT% FT% FG% 3PT% FT% FG% 3PT% FT% FG% FT%	14-14 Ball Rebo ng By P 8-19 2-6 0-1 4-15 1-7 1-2 5-19 3-5 0-2	100.0% punds: 0, 1 eriod 42.1% 33.3% 0% 26.7% 14.3% 50% 26.3% 60.0% 0%
NO. 15 4 12 21 33 2 10 20 1	Name Courtney Sha Jillian Brown Veronica Burth Melannie Dale Laya Hartmar Lauryn Satten Caileigh Wals! Paige Mott Kaylah Rainey	on G by G n G white	Min 31:21 32:11 39:23 17:09 28:30 23:28 18:32	FG M-A 2-7 1-7 6-12 2-7 4-13 3-7 4-8	3P M-A 0-0 1-6 2-5 0-1 2-4 2-5 1-3	FT M-A 0-2 0-0 2-6 1-1 0-0 0-0 2-2	OR 5 1 0 1 2 0 0 0 0 0	DR 9 3 3 1 2 2 2	TOT 14 4 3 2 4 2 2	PF 2 0 2 1 3 4 0	5 1 0 0	4 3 16 5 10 8 11	1 3 7 0 3 4 0	1 4 2 1 3 2 4	1 0 5 0 1 2	3 2 2 0 1 0	BA 1 1 1 0 0 0 1 0 0	-8 2 -2 -4 1 -2	2 nd	FT% Dead Shootil FG% 3PT% FT% 3PT% FG% 3PT% FG% 3PT% FG% FG% FG% FG%	14-14 Ball Rebo ng By P 8-19 2-6 0-1 4-15 1-7 1-2 5-19 3-5 0-2 6-12	100.0% bunds: 0, 1 ariod 42.1% 33.3% 0% 14.3% 50% 26.3% 60.0% 0% 50.0%
NO. 15 4 12 21 33 2 10 20 1 Tean	Name Courtney Shar Jillian Brown Veronica Burtv Melannie Dale Laya Hartman Lauryn Satten Caileigh Walst Faige Mott Kaylah Rainey	on G by G n G white	Min 31:21 32:11 39:23 17:09 28:30 23:28 18:32 08:49	FG M-A 2-7 1-7 6-12 2-7 4-13 3-7 4-8 1-4 0-0	3P M-A 0-0 1-6 2-5 0-1 2-4 2-5 1-3 0-0 0-0	FT M-A 0-2 0-0 2-6 1-1 0-0 0-0 2-2 0-0 0-0	OR 5 1 0 1 2 0 0 0 0 0 3	DR 9 3 3 1 2 2 2 2 0 1	TOT 14 4 3 2 4 2 2 2 0 4	2 0 2 1 3 4 0 1	FD 3 2 5 1 0 0 1 2 0	4 3 16 5 10 8 11 2 0	1 3 7 0 3 4 0 1	1 4 2 1 3 2 4 0 0	1 0 5 0 1 2 1 0	3 2 2 0 1 0 0 0	BA 1 1 1 0 0 1 0 0 0	-8 2 -2 -4 1 -2 1 -6 -2	2 nd	FT% Dead Shootii FG% 3PT% FT% 3PT% FG% 3PT% FG% 3PT% FG% 3PT% FG% 3PT%	14-14 Ball Rebo ng By P 8-19 2-6 0-1 4-15 1-7 1-2 5-19 3-5 0-2 6-12 2-6	100.0% bunds: 0, 1 ariod 42.1% 33.3% 0% 26.7% 14.3% 50% 60.0% 0% 50.0% 33.3%
NO. 15 4 12 21 33 2 10 20 1	Name Courtney Shar Jillian Brown Veronica Burtv Melannie Dale Laya Hartman Lauryn Satten Caileigh Walst Faige Mott Kaylah Rainey	on G by G n G white	Min 31:21 32:11 39:23 17:09 28:30 23:28 18:32 08:49	FG M-A 2-7 1-7 6-12 2-7 4-13 3-7 4-8 1-4	3P M-A 0-0 1-6 2-5 0-1 2-4 2-5 1-3 0-0	FT M-A 0-2 0-0 2-6 1-1 0-0 0-0 2-2 0-0	OR 5 1 0 1 2 0 0 0 0 0	DR 9 3 3 1 2 2 2 2 0 1	14 4 3 2 4 2 2 2 2	2 0 2 1 3 4 0 1	3 2 5 1 0 0 1 2	4 3 16 5 10 8 11 2	1 3 7 0 3 4 0 1 0	1 4 2 1 3 2 4 0 0 1	1 0 5 0 1 2 1 0 0	BS 3 2 2 0 1 0 0 0 0 0 8	BA 1 1 1 0 0 1 0 0 0 0	-8 2 -2 -4 1 -2 1 -6 -2	2 nd 3 rd	FT% Dead Shooti FG% 3PT% FT% 3PT% FG% 3PT% FG% 3PT% FG% 3PT% FG% 3PT% FG% 3PT% FG% 3PT%	14-14 Ball Rebi ng By P 8-19 2-6 0-1 4-15 1-7 1-2 5-19 3-5 0-2 6-12 2-6 4-6	100.0% punds: 0, 1 priod 42.1% 33.3% 0% 26.7% 14.3% 50% 26.3% 60.0% 0% 33.3% 66.7%
NO. 15 4 12 21 33 2 10 20 1 Tean	Name Courtney Shar Jillian Brown Veronica Burtv Melannie Dale Laya Hartman Lauryn Satten Caileigh Walst Faige Mott Kaylah Rainey	on G by G n G white	Min 31:21 32:11 39:23 17:09 28:30 23:28 18:32 08:49	FG M-A 2-7 1-7 6-12 2-7 4-13 3-7 4-8 1-4 0-0	3P M-A 0-0 1-6 2-5 0-1 2-4 2-5 1-3 0-0 0-0	FT M-A 0-2 0-0 2-6 1-1 0-0 0-0 2-2 0-0 0-0	OR 5 1 0 1 2 0 0 0 0 0 3	DR 9 3 3 1 2 2 2 2 0 1	TOT 14 4 3 2 4 2 2 2 0 4	2 0 2 1 3 4 0 1	FD 3 2 5 1 0 0 1 2 0	4 3 16 5 10 8 11 2 0	1 3 7 0 3 4 0 1 0	1 4 2 1 3 2 4 0 0 1	1 0 5 0 1 2 1 0 0	3 2 2 0 1 0 0 0	BA 1 1 1 0 0 1 0 0 0 0	-8 2 -2 -4 1 -2 1 -6 -2	2 nd 3 rd	FT% Dead Shootil FG% 3PT% FT% FG% 3PT% FG% 3PT% FG% 3PT% FG% 3PT% FG%	14-14 Ball Rebi ng By P. 8-19 2-6 0-1 4-15 1-7 1-2 5-19 3-5 0-2 6-12 2-6 4-6 23-65	100.0% punds: 0, 1 ariod 42.1% 33.3% 0% 26.7% 14.3% 50% 26.3% 60.0% 0% 50.0% 33.3% 66.7% 35.4%
NO. 15 4 12 21 33 2 10 20 1 Tean	Name Courtney Shar Jillian Brown Veronica Burtv Melannie Dale Laya Hartman Lauryn Satten Caileigh Walst Faige Mott Kaylah Rainey	on G by G n G white	Min 31:21 32:11 39:23 17:09 28:30 23:28 18:32 08:49	FG M-A 2-7 1-7 6-12 2-7 4-13 3-7 4-8 1-4 0-0	3P M-A 0-0 1-6 2-5 0-1 2-4 2-5 1-3 0-0 0-0	FT M-A 0-2 0-0 2-6 1-1 0-0 0-0 2-2 0-0 0-0	OR 5 1 0 1 2 0 0 0 0 0 3	DR 9 3 3 1 2 2 2 2 0 1	TOT 14 4 3 2 4 2 2 2 0 4	2 0 2 1 3 4 0 1	FD 3 2 5 1 0 0 1 2 0	4 3 16 5 10 8 11 2 0	1 3 7 0 3 4 0 1 0	1 4 2 1 3 2 4 0 0 1	1 0 5 0 1 2 1 0 0	BS 3 2 2 0 1 0 0 0 0 0 8	BA 1 1 1 0 0 1 0 0 0 0	-8 2 -2 -4 1 -2 1 -6 -2	2 nd 3 rd	FT% Dead Shooti FG% 3PT% FT% FG% 3PT% FT% FG% 3PT% FT% FG% 3PT% FF% FG% 3PT% FF%	14-14 Ball Rebo ng By P. 8-19 2-6 0-1 4-15 1-7 1-2 5-19 3-5 0-2 6-12 2-6 4-6 23-65 8-24	100.0% bunds: 0, 1 eriod 42.1% 33.3% 0% 26.7% 14.3% 50% 60.0% 0% 50.0% 33.3% 66.7% 33.3% 33.3%
NO. 15 4 12 21 33 2 10 20 1 Tean	Name Courtney Shar Jillian Brown Veronica Burtv Melannie Dale Laya Hartman Lauryn Satten Caileigh Walst Faige Mott Kaylah Rainey	on G by G n G white	Min 31:21 32:11 39:23 17:09 28:30 23:28 18:32 08:49	FG M-A 2-7 1-7 6-12 2-7 4-13 3-7 4-8 1-4 0-0	3P M-A 0-0 1-6 2-5 0-1 2-4 2-5 1-3 0-0 0-0	FT M-A 0-2 0-0 2-6 1-1 0-0 0-0 2-2 0-0 0-0	OR 5 1 0 1 2 0 0 0 0 0 3	DR 9 3 3 1 2 2 2 2 0 1	TOT 14 4 3 2 4 2 2 2 0 4	2 0 2 1 3 4 0 1	FD 3 2 5 1 0 0 1 2 0	4 3 16 5 10 8 11 2 0	1 3 7 0 3 4 0 1 0	1 4 2 1 3 2 4 0 0 1	1 0 5 0 1 2 1 0 0	BS 3 2 2 0 1 0 0 0 0 0 8	BA 1 1 1 0 0 1 0 0 0 0	-8 2 -2 -4 1 -2 1 -6 -2	2 nd 3 rd	FT% Dead Shootil FG% 3PT% FT% FF%	14-14 Ball Rebo ng By P. 8-19 2-6 0-1 4-15 1-7 1-2 5-19 3-5 0-2 6-12 2-6 4-6 23-65 8-24 5-11	100.0% punds: 0, 1 seriod 42.1% 33.3% 0% 26.7% 50% 26.3% 60.0% 0% 33.3% 66.7% 35.4% 45.5%
NO. 15 4 12 21 33 2 10 20 1 Tean	Name Courtney Shar Jillian Brown Veronica Burtv Melannie Dale Laya Hartman Lauryn Satten Caileigh Walst Faige Mott Kaylah Rainey	on G by G h G white	Min 31:21 32:11 39:23 6 17:09 6 28:30 23:28 18:32 08:49 00:37	FG M-A 2-7 1-7 6-12 2-7 4-13 3-7 4-8 1-4 0-0	3P M-A 0-0 1-6 2-5 0-1 2-4 2-5 1-3 0-0 0-0	FT M-A 0-2 0-0 2-6 1-1 0-0 0-0 2-2 0-0 0-0	OR 5 1 0 1 2 0 0 0 0 0 3	DR 9 3 3 1 2 2 2 2 0 1	TOT 14 4 3 2 4 2 2 2 0 4	2 0 2 1 3 4 0 1	FD 3 2 5 1 0 0 1 2 0	4 3 16 5 10 8 11 2 0	1 3 7 0 3 4 0 1 0	1 4 2 1 3 2 4 0 0 1	1 0 5 0 1 2 1 0 0	BS 3 2 2 0 1 0 0 0 0 0 8	BA 1 1 1 0 0 1 0 0 0 0	-8 2 -2 -4 1 -2 1 -6 -2	2 nd 3 rd	FT% Dead Shootil FG% 3PT% FT% FF%	14-14 Ball Rebo ng By P. 8-19 2-6 0-1 4-15 1-7 1-2 5-19 3-5 0-2 6-12 2-6 4-6 23-65 8-24 5-11	100.0% bunds: 0, 1 eriod 42.1% 33.3% 0% 26.7% 14.3% 50% 60.0% 0% 50.0% 33.3% 66.7% 33.3% 33.3%
NO. 15 4 12 21 33 2 10 20 1 Tean	Name Courtney Sha Jillian Brown Veronica Burt Melannie Dale Laya Hartman Lauryn Satten Caileigh Walsi Paige Mott Kaylah Rainey n	on G by G h G white h	Min 31:21 32:11 39:23 617:09 28:30 23:28 18:32 08:49 00:37	FG M-A 2-7 1-7 6-12 2-7 4-13 3-7 4-8 1-4 0-0	3P M-A 0-0 1-6 2-5 0-1 2-4 2-5 1-3 0-0 0-0	FT M-A 0-2 0-0 2-6 1-1 0-0 0-0 2-2 0-0 0-0	OR 5 1 0 1 2 0 0 0 0 3 12	DR 9 3 3 1 2 2 2 2 0 1	TOT 14 4 3 2 4 2 2 2 0 4	PF 2 0 2 1 3 4 0 1 1 1 14	FD 3 2 5 1 0 0 1 2 0 14	4 3 16 5 10 8 11 2 0 0 5 5 9	1 3 7 0 3 4 0 1 0	1 4 2 1 3 2 4 0 0 1 18	1 0 5 0 1 2 1 0 0	88 3 2 2 0 1 0 0 0 0 0 Foul	BA 1 1 1 0 0 1 0 0 0 0	-8 2 -2 -4 1 -2 1 -6 -2	2 nd 3 rd	FT% Dead Shootil FG% 3PT% FT% FF%	14-14 Ball Rebo ng By P. 8-19 2-6 0-1 4-15 1-7 1-2 5-19 3-5 0-2 6-12 2-6 4-6 23-65 8-24 5-11	100.0% punds: 0, 1 seriod 42.1% 33.3% 0% 26.7% 50% 26.3% 60.0% 0% 33.3% 66.7% 35.4% 45.5%
NO. 15 4 12 21 33 2 10 20 1 Tean	Name Courtney Sha Jillian Brown Veronica Burt Melannie Dale Laya Hartman Lauryn Satten Caileigh Walsi Paige Mott Kaylah Rainey n	on G by G h G white h	Min 31:21 32:11 39:23 6 17:09 6 28:30 23:28 18:32 08:49 00:37	FG M-A 2-7 1-7 6-12 2-7 4-13 3-7 4-8 1-4 0-0	3P M-A 0-0 1-6 2-5 0-1 2-4 2-5 1-3 0-0 0-0	FT M-A 0-2 0-0 2-6 1-1 0-0 0-0 2-2 0-0 0-0	OR 5 1 0 1 2 0 0 0 0 3 12	9 3 3 1 2 2 2 2 2 0 1	14 4 3 2 4 2 2 2 2 0 4 37	PF 2 0 2 1 3 4 0 1 1 1 14	FD 3 2 5 1 0 0 1 2 0 14	4 3 16 5 10 8 11 2 0 0 5 9	1 3 7 0 3 4 0 1 0 Te	1 4 2 1 3 2 4 0 0 1 1 18 echn	1 0 5 0 1 2 1 0 0	85 3 2 2 0 1 0 0 0 0 0 8 Foul	BA 1 1 1 0 0 1 0 0 0 0	-8 2 -2 -4 1 -2 1 -6 -2	2 nd 3 rd	FT% Dead Shootil FG% 3PT% FT% FF%	14-14 Ball Rebo ng By P. 8-19 2-6 0-1 4-15 1-7 1-2 5-19 3-5 0-2 6-12 2-6 4-6 23-65 8-24 5-11	100.0% punds: 0, 1 seriod 42.1% 33.3% 0% 26.7% 50% 26.3% 60.0% 0% 33.3% 66.7% 35.4% 45.5%
NO. 15 4 12 21 33 2 10 20 1 Team	Name Courtney Sha Jillian Brown Veronica Burth Melannie Dale Laya Hartman Lauryn Satten Calleigh Walsh Paige Mott Kaylah Rainey n Is	on G by G h G white h PSU 4 (1 st 5:18) 5	Min 31:21 32:11 39:23 617:09 28:30 23:28 18:32 08:49 00:37	FG M-A 2-7 1-7 6-12 2-7 4-13 3-7 4-8 1-4 0-0	3P M-A 0-0 1-6 2-5 0-1 2-4 2-5 1-3 0-0 0-0 8-24	FT M-A 0-2 0-0 2-6 1-1 0-0 0-0 2-2 0-0 0-0	OR 5 1 0 1 2 0 0 0 0 3 12	9 3 3 1 2 2 2 2 0 1 25	TOT 14 4 3 2 4 2 2 2 0 4 377	PF 2 0 2 1 3 4 0 1 1 1 14	FD 3 2 5 1 0 0 1 2 0 14	4 3 16 5 10 8 11 2 0 0 5 9	1 3 7 0 3 4 0 1 0 19 Te	1 4 2 1 3 2 4 0 0 1 18 echn	1 0 5 0 1 2 1 0 0 0 ical Scot	88 Foul	BA 1 1 1 0 0 1 0 0 0 0	-8 2 -2 -4 1 -2 1 -6 -2	2 nd 3 rd	FT% Dead Shootil FG% 3PT% FT% FF%	14-14 Ball Rebo ng By P. 8-19 2-6 0-1 4-15 1-7 1-2 5-19 3-5 0-2 6-12 2-6 4-6 23-65 8-24 5-11	100.0% punds: 0, 1 seriod 42.1% 33.3% 0% 26.7% 50% 26.3% 60.0% 0% 33.3% 66.7% 35.4% 45.5%
NO. 15 4 12 21 33 2 10 20 1 Team Tota Bigg Best	Name Courtney Sha Jillian Brown Veronica Burth Melannie Dale Laya Hartman Lauryn Satten Calleigh Walsh Paige Mott Kaylah Rainey n Is	on G by G h white h PSU 4 (1 st 5:18) 5	Min 31:21 32:11 32:11 32:13 317:29 32:28 18:32 08:49 00:37	FG M-A 2-7 1-7 6-12 2-7 4-13 3-7 4-8 1-4 0-0 23-65	3P M-A 0-0 1-6 2-5 0-1 2-4 2-5 1-3 0-0 0-0 8-24	FT M-A 0-2 0-0 2-6 1-1 0-0 0-0 2-2 0-0 0-0	OR 5 1 0 1 2 0 0 0 0 3 12	9 3 3 1 2 2 2 2 0 1 25	TOT 14 4 3 2 4 2 2 2 2 0 4 377	PF 2 0 2 1 3 4 0 1 1 1 14	FD 3 2 5 1 0 0 1 2 0 14	4 3 16 5 10 8 11 2 0 0 5 9	1 3 7 0 3 4 0 1 0 Te	1 4 2 1 3 2 4 0 0 1 1 18 echn	1 0 5 0 1 2 1 0 0	85 3 2 2 0 1 0 0 0 0 0 8 Foul	BA 1 1 1 0 0 1 0 0 0 0	-8 2 -2 -4 1 -2 1 -6 -2	2 nd 3 rd	FT% Dead Shootil FG% 3PT% FT% FF%	14-14 Ball Rebo ng By P. 8-19 2-6 0-1 4-15 1-7 1-2 5-19 3-5 0-2 6-12 2-6 4-6 23-65 8-24 5-11	100.0% punds: 0, 1 seriod 42.1% 33.3% 0% 26.7% 50% 26.3% 60.0% 0% 33.3% 66.7% 35.4% 45.5%
NO. 15 4 12 21 33 2 10 20 1 Team Tota Bigg Best Lead	Name Courtney Sha Jillian Brown Veronica Burt Melannie Dale Laya Hartman Lauryn Satten Calleigh Walsi Paige Mott Kaylah Rainey In In Insert Satten Insert Sa	PSU 4 (1st 5:18) 5 9(2st 2:59) 7	Min 31:21 32:11 32:11 32:13 317:29 32:28 18:32 08:49 00:37	FG M-A 2-7 1-7 6-12 2-7 4-13 3-7 4-8 1-4 0-0 23-65	3P M-A 0-0 1-6 2-5 0-1 2-4 2-5 1-3 0-0 0-0 8-24	FT M-A 0-2 0-0 2-6 1-1 0-0 0-0 0-0 0-0 5-11	OR 5 1 0 1 2 0 0 0 0 3 12	9 3 3 1 2 2 2 2 0 1 25 PSU 20 30	TOT 14 4 3 2 4 4 2 2 2 0 4 4 37 NWL 11 22	PF 2 0 2 1 3 4 0 1 1 1 14	FD 3 2 5 1 0 0 1 2 0 14	4 3 16 5 10 8 11 2 0 0 5 9	1 3 7 0 3 4 0 1 0 19 Te	1 4 2 1 3 2 4 0 0 1 18 echn	1 0 5 0 1 2 1 0 0 0 ical Scot	88 Foul	BA 1 1 1 0 0 1 0 0 0 0	-8 2 -2 -4 1 -2 1 -6 -2	2 nd 3 rd	FT% Dead Shootil FG% 3PT% FT% FF%	14-14 Ball Rebo ng By P. 8-19 2-6 0-1 4-15 1-7 1-2 5-19 3-5 0-2 6-12 2-6 4-6 23-65 8-24 5-11	100.0% punds: 0, 1 seriod 42.1% 33.3% 0% 26.7% 50% 26.3% 60.0% 0% 33.3% 66.7% 35.4% 45.5%

PAGE 28 | GAME 27 | PENN STATE AT OHIO STATE

GAME 17: PENN STATE AT WISCONSIN

| Color | Colo

Wisc	onsin - 69		Re	cord: 5	13 (2-6)															
NO.	Name		Min	FG M-A	3P M-A	FT M-A					ouls FD	TP	AS	то	ST	Blo	cks BA	+/-	Shoot 1st FG%	
2	Katie Nelson	G	40:00	7-10	4-6	6-6	3	3	6	2	4	24	3	3	3	0	1	12	3PT%	
3	Brooke Schramek	G	38:30	5-12	3-5	0-0	2	6	8	3	2	13	1	1	2	0	1	12	FT%	
5	Julie Pospisilova	G	39:26	9-17	2-6	3-4	0	2	2	2	4	23	3	4	2	0	1	12	2 nd FG%	
10	Halle Douglass	G	33:46	1-4	1-3	0-0	0	4	4	1	3	3	5	1	0	1	1	11	3PT%	
30	Sydney Hilliard	G	38:01	2-8	0-0	2-3	3	2	5	3	3	6	4	4	4	0	4	13	FT%	
40	Tara Stauffacher		07:03	0-1	0-1	0-0	1	0	1	1	0	0	0	2	0	0	0	-1	ard FG%	
14	Krystyna Ellew		02:33	0-2	0-1	0-0	0	1	- 1	0	0	0	0	1	0	0	0	-1	3PT%	
41	Sara Stapleton		00:41	0-0	0-0	0-0	0	0	0	0	0	0	0	0	0	0	0	2	FT%	
Tea	n						0	3	3			0		1					4th FG%	
Tota	ıls			24-54	10-22	11-13	9	21	30	12	16	69	16	17	11	1	8	12	3PT%	
													Te	chn	ical	Foul	s::N	ONE	FT%	
																			GM EGN	

	PSII	UW									
	F30	OW	Points from	PSII	uw	David		D.	-1-4	0	orina
Biggest lead	o (ord o-co)	12 (4th p-20)				Peri					
55			Turnovers	18	16		1st	2nd	3rd	4th	TOT
Best Scoring Run	Q(3rd 8-53)	0/3rd 3·10)	Paint	24	22	_	-			_	-
	0.00)	5(0 0.10)				PSU	47		40		57
Lead Changes		4	Second Chance	10	4	PSU	17	14	12	14	5/
Times Tied		6	Fast Breaks	10	10	uw		40	25	47	69
Time with Lead	17:54	18:54	Bench	14	0	Juw	11	16	25	17	69

EV ADMINS SOAKTS

GAME 18: PENN STATE VS. #23 IOWA

NC	дд					01/25/2	12 Bry		a at	Per	nn S	it. ersity		Pa.								ration: lance: 1
lowa -	107		Do.	cord: 13	LA (7.1	,										Offi	cials: I	Beverly	Rob	erts, Kevin	Pethtel, Na	nasha C
Own	- 101			FG	3P	FT	Re	bou	nds	Fo	uls	TP			ST	Blo	cks		Г	Shooti	ng By Po	eriod
NO.	Name		Min	M-A	M-A	M-A	OR	DR	TOT	PF	FD	IP	AS	то	81	BS	BA	+/-	15	t FG%	10-22	45.5
14	McKenna Wa		28:31	10-12	3-3	2-2	3	4	7	2	2	25	4	3	3	1	0	32	ı	3PT%	4-8	50.
	Monika Czina		26:39	12-18	0-0	0-1	1	8	9	2	3	24	1	0	0	0	2	21	L	FT%	1-1	10
	Kate Martin	G	30:37	0-3	0-0	0-2	4	3	7	3	2	0	5	2	0	2	0	12	2 ^r	nd FG%	9-17	52.
	Caitlin Clark	G	35:18	6-17	4-10		1	6	7	3	4	20	17	4	0	0	2	32		3PT%	5-7	71.
24	Gabbie Marsh Kylie Feuerba		29:44	4-8 3-4	4-8	0-0	1	2	3	0	1	12 7	3	1	0	0	0	30 13		FT%	4-4	10
	Addison O'Gr		09:37	3-4	0-0	2-2	2	0	2	1	1	8	2	0	0	0	0	4	3,	d FG%	12-16	75.
1	Tomi Taiwo	auy	09:37	2-3	1-2	0-0	0	1	1	0	1	5	1	0	1	0	0	-8	П	3PT%	2-4	50.0
3	Sydney Affolte	ar	05:29	0-1	0-1	0-0	0	1	1	1	0	0	1	2	0	0	0	1	١.	h FG%	12-18	66
	AJ Ediger	-	03:44	3-3	0-0	0-0	0	0	0	0	0	6	0	0	0	0	0	3	41	7 FG% 3PT%	12-18	33.
Tean						1	2	3	5	-	•	0	Ť	0	-	-	_	-		3P1%	2.0	10
Tota				43-73	13-25	8-12	14	30	44	15	15	107	37	16	5	3	4	28	G	M FG%	43-73	58.
														ohn			s:N		ľ	3PT%	13-25	52
														CIIII	icai	rou	5IV	OIVE	ı	FT%	8-12	66.
Penn				FG	3P	FT		bou			uls	TD	24	τo	ST	Blo		a/a	Г		ng By Po	
	Name		Min			FT M-A		bou DR			uls FD	TP	AS	то	ST	Blo	cks BA	+/-	15	Shootii	ng By Po 8-19	
NO.	Name Ali Brigham	C	Min 14:30	FG M-A 2-3	3P M-A 0-0	M-A 0-0	OR 1	DR 0	тот	PF 2	FD 0	4	1	3	2	88 2	BA O	-19	15	FG% 3PT%	8-19 0-4	42.
NO. 1 5	Name Ali Brigham Leilani Kapinu	s G	Min 14:30 29:40	FG M-A 2-3 4-9	3P M-A 0-0 0-1	M-A 0-0 2-3	0R 1 0	DR 0 5	тот 1 5	PF 2 3	FD 0 2	4	1 4	3	2	2 1	0 1	-19 -27	ľ	FG% 3PT% FT%	8-19 0-4 1-2	42 0. 5
NO. 1 5 20	Name Ali Brigham Leilani Kapinu Makenna Mar	s G isa G	Min 14:30 29:40 38:39	FG M-A 2-3 4-9 9-18	3P M-A 0-0 0-1 2-6	M-A 0-0 2-3 12-14	0R 1 0 0	DR 0 5 3	1 5 3	2 3 1	0 2 9	4 10 32	1 4 3	3 3 2	2 2 2	2 1 1	0 1 0	-19 -27 -30	ľ	FT%	8-19 0-4 1-2 9-16	42 0. 5
NO. 1 5 20 23	Name Ali Brigham Leilani Kapinu Makenna Mar Shay Hagans	s G isa G	Min 14:30 29:40 38:39 21:35	FG M-A 2-3 4-9 9-18 1-6	3P M-A 0-0 0-1 2-6 0-1	M-A 0-0 2-3 12-14 2-2	OR 1 0 0 2	DR 0 5 3	1 5 3	PF 2 3 1 0	0 2 9	4 10 32 4	1 4 3 2	3 2 5	2 2 2 2	2 1 1 0	0 1 0 2	-19 -27 -30 -8	ľ	FG% 3PT% FT% od FG% 3PT%	8-19 0-4 1-2 9-16 5-9	42. 0. 56. 56.
NO. 1 5 20 23 25	Name Ali Brigham Leilani Kapinu Makenna Mar Shay Hagans Kelly Jekot	s G isa G G	Min 14:30 29:40 38:39 21:35 25:05	FG M-A 2-3 4-9 9-18 1-6 3-7	3P M-A 0-0 0-1 2-6 0-1 2-6	M-A 0-0 2-3 12-14 2-2 0-0	OR 1 0 0 2 0	DR 0 5 3 1	1 5 3 3	PF 2 3 1 0 2	0 2 9 1	4 10 32 4 8	1 4 3 2 2	3 3 2 5 1	2 2 2 2 0	2 1 1 0 0	0 1 0 2 0	-19 -27 -30 -8 -22	2ª	3PT% FT% od FG% 3PT% FT%	8-19 0-4 1-2 9-16 5-9 7-9	42. 0. 56. 55. 77.
NO. 1 5 20 23 25 11	Name Ali Brigham Leilani Kapinu Makenna Mar Shay Hagans Kelly Jekot Anna Camder	s G isa G G	Min 14:30 29:40 38:39 21:35 25:05 19:47	FG M-A 2-3 4-9 9-18 1-6 3-7 3-6	3P M-A 0-0 0-1 2-6 0-1 2-6 1-3	M-A 0-0 2-3 12-14 2-2 0-0 0-0	OR 1 0 0 2 0 0	DR 0 5 3 1 2 3	1 5 3 3 2 3	PF 2 3 1 0 2 2	0 2 9 1 0	4 10 32 4 8 7	1 4 3 2 2 0	3 3 2 5 1	2 2 2 2 0 0	2 1 1 0 0	BA 0 1 0 2 0 0 0	-19 -27 -30 -8 -22 -16	2ª	FG% 3PT% FT% ad FG% 3PT% FT% d FG%	8-19 0-4 1-2 9-16 5-9 7-9 4-10	42. 0. 56. 56. 77. 40.
NO. 1 5 20 23 25 11	Name Ali Brigham Leilani Kapinu Makenna Mar Shay Hagans Kelly Jekot	s G isa G G	Min 14:30 29:40 38:39 21:35 25:05	FG M-A 2-3 4-9 9-18 1-6 3-7	3P M-A 0-0 0-1 2-6 0-1 2-6	M-A 0-0 2-3 12-14 2-2 0-0	OR 1 0 0 2 0	DR 0 5 3 1	1 5 3 3	PF 2 3 1 0 2	0 2 9 1	4 10 32 4 8	1 4 3 2 2	3 3 2 5 1	2 2 2 2 0	2 1 1 0 0	0 1 0 2 0	-19 -27 -30 -8 -22	2ª	FG% 3PT% FT% ad FG% 3PT% FT% d FG% 3PT%	8-19 0-4 1-2 9-16 5-9 7-9	42. 0. 5 56. 55. 77. 40. 50.
NO. 1 5 20 23 25 11 10 15	Name Ali Brigham Leilani Kapinu Makenna Mar Shay Hagans Kelly Jekot Anna Camder Tova Sabel	s Gisa G	Min 14:30 29:40 38:39 21:35 25:05 19:47 32:32	FG M-A 2-3 4-9 9-18 1-6 3-7 3-6 4-6	3P M-A 0-0 0-1 2-6 0-1 2-6 1-3 3-5	M-A 0-0 2-3 12-14 2-2 0-0 0-0 1-2	OR 1 0 0 2 0 0 2	DR 0 5 3 1 2 3 2	1 5 3 3 2 3 4	PF 2 3 1 0 2 2 2	PD 0 2 9 1 0 1 2	4 10 32 4 8 7	1 4 3 2 2 0 1	3 2 5 1 0 2	2 2 2 2 0 0	2 1 1 0 0 0	BA 0 1 0 2 0 0 0 0	-19 -27 -30 -8 -22 -16 -18	2 ^r	FG% 3PT% FT% ad FG% 3PT% FT% d FG% 3PT% FT%	8-19 0-4 1-2 9-16 5-9 7-9 4-10 1-2 3-4	42. 0. 56: 55: 77: 40: 50: 7
NO. 1 5 20 23 25 11 10 15	Name Ali Brigham Leilani Kapinu Makenna Mar Shay Hagans Kelly Jekot Anna Camder Tova Sabel Maddie Burke Kayla Thomas	s Gisa G	Min 14:30 29:40 38:39 21:35 25:05 19:47 32:32 07:49	FG M-A 2-3 4-9 9-18 1-6 3-7 3-6 4-6 0-4	3P M-A 0-0 0-1 2-6 0-1 2-6 1-3 3-5 0-4	M-A 0-0 2-3 12-14 2-2 0-0 0-0 1-2 0-0	OR 1 0 0 2 0 0 2 0	DR 0 5 3 1 2 3 2 2	1 5 3 3 2 3 4 2	PF 2 3 1 0 2 2 2 1	9 1 0 1 2 9	4 10 32 4 8 7 12 0	1 4 3 2 2 0 1	3 3 2 5 1 0 2	2 2 2 2 0 0 2	2 1 1 0 0 0 0	0 1 0 2 0 0 0	-19 -27 -30 -8 -22 -16 -18 -8	2 ^r	FG% 3PT% FT% ad FG% 3PT% FG% 3PT% FT%	8-19 0-4 1-2 9-16 5-9 7-9 4-10 1-2 3-4 6-16	42. 0. 56. 55. 77. 40. 50. 7.
NO. 1 5 20 23 25 11 10 15 12	Name Ali Brigham Leilani Kapinu Makenna Mar Shay Hagans Kelly Jekot Anna Camder Tova Sabel Maddie Burke Kayla Thomas	s Gisa G	Min 14:30 29:40 38:39 21:35 25:05 19:47 32:32 07:49	FG M-A 2-3 4-9 9-18 1-6 3-7 3-6 4-6 0-4	3P M-A 0-0 0-1 2-6 0-1 2-6 1-3 3-5 0-4	M-A 0-0 2-3 12-14 2-2 0-0 0-0 1-2 0-0	OR 1 0 0 2 0 0 0 0 0	DR 0 5 3 1 2 3 2 2 1	1 5 3 3 2 3 4 2	PF 2 3 1 0 2 2 2 1	9 1 0 1 2 9	4 10 32 4 8 7 12 0	1 4 3 2 2 0 1	3 2 5 1 0 2 0	2 2 2 2 0 0 2	2 1 1 0 0 0 0	0 1 0 2 0 0 0	-19 -27 -30 -8 -22 -16 -18 -8	2 ^r	FG% 3PT% FT% ad FG% 3PT% FT% d FG% 3PT% FT%	8-19 0-4 1-2 9-16 5-9 7-9 4-10 1-2 3-4	42. 0. 56. 55. 77. 40. 50. 7. 37. 18.
NO. 1 5 20 23 25 11 10 15 12 Tean	Name Ali Brigham Leilani Kapinu Makenna Mar Shay Hagans Kelly Jekot Anna Camder Tova Sabel Maddie Burke Kayla Thomas	s Gisa G	Min 14:30 29:40 38:39 21:35 25:05 19:47 32:32 07:49	FG M-A 2-3 4-9 9-18 1-6 3-7 3-6 4-6 0-4 1-2	3P M-A 0-0 0-1 2-6 0-1 2-6 1-3 3-5 0-4 0-0	M-A 0-0 2-3 12-14 2-2 0-0 0-0 1-2 0-0 0-0	OR 1 0 0 2 0 0 2 0 0 1	DR 0 5 3 1 2 3 2 2 1 0	TOT 1 5 3 3 2 3 4 2 1	PF 2 3 1 0 2 2 2 1 2	FD 0 2 9 1 0 1 2 0 0	4 10 32 4 8 7 12 0 2	1 4 3 2 2 0 1 1 1	3 2 5 1 0 2 0 1	2 2 2 2 0 0 2 0 1	88 2 1 1 0 0 0 0 0 0	BA 0 1 0 2 0 0 0 0 0 0	-19 -27 -30 -8 -22 -16 -18 -8 8	2 ^f 3 ^f 4 ^t	# FG% 3PT% FT% ad FG% 3PT% FT% d FG% 3PT% FT% # FG% 3PT% FT% M FG%	8-19 0-4 1-2 9-16 5-9 7-9 4-10 1-2 3-4 6-16 2-11 6-6 27-61	42. 0. 56. 55. 77. 40. 50. 7. 37. 18. 10.
NO. 1 5 20 23 25 11 10 15 12 Tean	Name Ali Brigham Leilani Kapinu Makenna Mar Shay Hagans Kelly Jekot Anna Camder Tova Sabel Maddie Burke Kayla Thomas	s Gisa G	Min 14:30 29:40 38:39 21:35 25:05 19:47 32:32 07:49	FG M-A 2-3 4-9 9-18 1-6 3-7 3-6 4-6 0-4 1-2	3P M-A 0-0 0-1 2-6 0-1 2-6 1-3 3-5 0-4 0-0	M-A 0-0 2-3 12-14 2-2 0-0 0-0 1-2 0-0 0-0	OR 1 0 0 2 0 0 2 0 0 1	DR 0 5 3 1 2 3 2 2 1 0	TOT 1 5 3 3 2 3 4 2 1	PF 2 3 1 0 2 2 2 1 2	FD 0 2 9 1 0 1 2 0 0	4 10 32 4 8 7 12 0 2	1 4 3 2 2 0 1 1 1	3 2 5 1 0 2 0 1	2 2 2 2 0 0 2 0 1	88 2 1 1 0 0 0 0 0 0	BA 0 1 0 2 0 0 0 0 0 0 0 3	-19 -27 -30 -8 -22 -16 -18 -8 8	2 ^f 3 ^f 4 ^t	# FG% 3PT% FT% d FG% 3PT% FT% d FG% 3PT% FT% # FG% 3PT% FT% M FG% 3PT% 3PT%	8-19 0-4 1-2 9-16 5-9 7-9 4-10 1-2 3-4 6-16 2-11 6-6 27-61 8-26	42 0. 56. 55. 77. 40. 50. 7 37. 18. 10 44. 30.
NO. 1 5 20 23 25 11 10 15 12 Tean	Name Ali Brigham Leilani Kapinu Makenna Mar Shay Hagans Kelly Jekot Anna Camder Tova Sabel Maddie Burke Kayla Thomas	s Gisa G	Min 14:30 29:40 38:39 21:35 25:05 19:47 32:32 07:49	FG M-A 2-3 4-9 9-18 1-6 3-7 3-6 4-6 0-4 1-2	3P M-A 0-0 0-1 2-6 0-1 2-6 1-3 3-5 0-4 0-0	M-A 0-0 2-3 12-14 2-2 0-0 0-0 1-2 0-0 0-0	OR 1 0 0 2 0 0 2 0 0 1	DR 0 5 3 1 2 3 2 2 1 0	TOT 1 5 3 3 2 3 4 2 1	PF 2 3 1 0 2 2 2 1 2	FD 0 2 9 1 0 1 2 0 0	4 10 32 4 8 7 12 0 2	1 4 3 2 2 0 1 1 1	3 2 5 1 0 2 0 1	2 2 2 2 0 0 2 0 1	88 2 1 1 0 0 0 0 0 0	BA 0 1 0 2 0 0 0 0 0 0 0 3	-19 -27 -30 -8 -22 -16 -18 -8 8	2 ^f 3 ^f 4 ^t	# FG% 3PT% FT% d FG% 3PT% FT% d FG% 3PT% FT% FT% # FG% 3PT% FT% M FG% 3PT% FT%	8-19 0-4 1-2 9-16 5-9 7-9 4-10 1-2 3-4 6-16 2-11 6-6 27-61 8-26 17-21	42. 0) 5 56: 55: 77: 40: 50: 7: 18: 10 44: 30: 81:
NO. 1 5 20 23 25 11 10 15 12 Tean	Name Ali Brigham Leilani Kapinu Makenna Mar Shay Hagans Kelly Jekot Anna Camder Tova Sabel Maddie Burke Kayla Thomas	s Gisa G	Min 14:30 29:40 38:39 21:35 25:05 19:47 32:32 07:49 10:23	FG MA 2-3 4-9 9-18 1-6 3-7 3-6 4-6 0-4 1-2	3P M-A 0-0 0-1 2-6 0-1 2-6 1-3 3-5 0-4 0-0	M-A 0-0 2-3 12-14 2-2 0-0 0-0 1-2 0-0 0-0	OR 1 0 0 2 0 0 2 0 0 1	DR 0 5 3 1 2 3 2 2 1 0	TOT 1 5 3 3 2 3 4 2 1	PF 2 3 1 0 2 2 2 1 2	FD 0 2 9 1 0 1 2 0 0	4 10 32 4 8 7 12 0 2	1 4 3 2 2 0 1 1 1	3 2 5 1 0 2 0 1	2 2 2 2 0 0 2 0 1	88 2 1 1 0 0 0 0 0 0	BA 0 1 0 2 0 0 0 0 0 0 0 3	-19 -27 -30 -8 -22 -16 -18 -8 8	2 ^f 3 ^f 4 ^t	# FG% 3PT% FT% d FG% 3PT% FT% d FG% 3PT% FT% FT% # FG% 3PT% FT% M FG% 3PT% FT%	8-19 0-4 1-2 9-16 5-9 7-9 4-10 1-2 3-4 6-16 2-11 6-6 27-61 8-26	42. 0) 5 56: 55: 77: 40: 50: 7: 18: 10 44: 30: 81:
NO. 1 5 20 23 25 11 10 15 12 Tean	Name Ali Brigham Leilani Kapinu Makenna Mar Shay Hagans Kelly Jekot Anna Camder Tova Sabel Maddie Burke Kayla Thomas n	s Gisa G	Min 14:30 29:40 38:39 21:35 25:05 19:47 32:32 07:49 10:23	FG M-A 2-3 4-9 9-18 1-6 3-7 3-6 4-6 0-4 1-2	3P M-A 0-0 0-1 2-6 0-1 2-6 1-3 3-5 0-4 0-0 8-26	M-A 0-0 2-3 12-14 2-2 0-0 0-0 1-2 0-0 0-0 17-21	OR 1 0 0 2 0 0 0 1 1 6	DR 0 5 3 1 2 2 2 1 0	1 5 3 3 2 3 4 2 1 1 25	PF 2 3 1 0 2 2 2 1 2 15	FD 0 2 9 1 0 1 2 0 0	4 10 32 4 8 7 12 0 2 0 79	1 4 3 2 2 0 1 1 1	3 3 2 5 1 0 2 0 1 0 17	2 2 2 2 2 0 0 2 0 1	88 2 1 1 0 0 0 0 0 0	8A 0 1 0 2 0 0 0 0 0 0	-19 -27 -30 -8 -22 -16 -18 -8 8	2 ^f 3 ^f 4 ^t	# FG% 3PT% FT% d FG% 3PT% FT% d FG% 3PT% FT% FT% # FG% 3PT% FT% M FG% 3PT% FT%	8-19 0-4 1-2 9-16 5-9 7-9 4-10 1-2 3-4 6-16 2-11 6-6 27-61 8-26 17-21	42. 0) 5 56: 55: 77: 40: 50: 7: 18: 10 44: 30: 81:
NO. 1 5 20 23 25 11 10 15 12 Team	Name Ali Brigham Leilani Kapinu Makenna Mar Shay Hagana Kelly Jekot Anna Camder Tova Sabel Maddie Burke Kayla Thomae nis	s G isa G G G I	Min 14:30 29:40 38:39 21:35 25:05 19:47 32:32 07:49 10:23	FG M-A 2-3 4-9 9-18 1-6 3-7 3-6 4-6 0-4 1-2 27-61	3P M-A 0-0 0-1 2-6 0-1 2-6 1-3 3-5 0-4 0-0 8-26	M-A 0-0 2-3 12-14 2-2 0-0 0-0 1-2 0-0 0-0 17-21	OR 1 0 0 2 0 0 0 1 1 6	DR 0 5 3 1 2 3 2 2 2 1 0 19	1 5 3 3 2 3 4 2 1 1 25	PF 2 3 1 0 2 2 2 1 2 15	FD 0 2 9 1 0 1 2 0 0	4 10 32 4 8 7 12 0 2 0 79	1 4 3 2 2 0 1 1 1 1 Te	3 3 2 5 1 0 2 0 1 0 17 echn	2 2 2 2 2 0 0 2 0 1	88 2 1 1 0 0 0 0 0 0 0 0 4 Foul	8A 0 1 0 2 0 0 0 0 0 0	-19 -27 -30 -8 -22 -16 -18 -8 8	2 ^f 3 ^f 4 ^t	# FG% 3PT% FT% d FG% 3PT% FT% d FG% 3PT% FT% FT% # FG% 3PT% FT% M FG% 3PT% FT%	8-19 0-4 1-2 9-16 5-9 7-9 4-10 1-2 3-4 6-16 2-11 6-6 27-61 8-26 17-21	42. 0) 5 56: 55: 77: 40: 50: 7: 18: 10 44: 30: 81:
NO. 1 5 20 23 25 11 10 15 12 Team Tota Bigg Best	Name All Brigham Lellani Kapinun Makenna Mar Shay Hagans Kelly Jekot Anna Camder Tova Sabel Maddie Burke Kayla Thomas n lest lead Scoring Run	IOWA 30 (4 th 6:20) 111(4 th 6:20)	Min 14:30 29:40 38:39 21:35 25:05 19:47 32:32 07:49 10:23	FG M-A 2-3 4-9 9-18 1-6 3-7 3-6 4-6 0-4 1-2 27-61	3P M-A 0-0 0-1 2-6 0-1 2-6 1-3 3-5 0-4 0-0 8-26	M-A 0-0 2-3 12-14 2-2 0-0 0-0 1-2 0-0 0-0 17-21	0R 1 0 0 2 0 0 2 0 0 1 1 6	DR 0 5 3 1 2 3 2 2 2 1 0 19	1 5 3 3 2 3 4 2 1 1 1 25	PF 2 3 1 0 2 2 2 1 2 15	FD 0 2 9 1 0 1 2 0 0 0	4 10 32 4 8 7 12 0 2 0 79	1 4 3 2 2 0 1 1 1 Te	3 3 2 5 1 0 2 0 1 1 7 ochn	2 2 2 2 2 0 0 0 2 0 1 1 11 ical	85 2 1 1 0 0 0 0 0 0 0 0 0 Foul	BA 0 1 0 2 0 0 0 0 0 0 0 3 Is::N	-19 -27 -30 -8 -22 -16 -18 -8 8	2 ^f 3 ^f 4 ^t	# FG% 3PT% FT% d FG% 3PT% FT% d FG% 3PT% FT% FT% # FG% 3PT% FT% M FG% 3PT% FT%	8-19 0-4 1-2 9-16 5-9 7-9 4-10 1-2 3-4 6-16 2-11 6-6 27-61 8-26 17-21	42. 0. 56. 55. 77. 40. 7 37. 18. 10 44. 30. 81.
NO. 1 5 20 23 25 11 10 15 12 Tean Tota	Name All Brigham Lellani Kapinu Makenna Mar Shay Hagans Kelly Jekot Anna Camder Tova Sabel Maddie Burke Kayla Thomas n Is sest lead Scoring Run I Changes	IOWA 30 (4 th 6.20) 0	Min 14:30 29:40 38:39 21:35 25:05 19:47 32:32 07:49 10:23	FG M-A 2-3 4-9 9-18 1-6 3-7 3-6 4-6 0-4 1-2 27-61	3P M-A 0-0 0-1 2-6 0-1 2-6 1-3 3-5 0-4 0-0 8-26	M-A 0-0 2-3 12-14 2-2 0-0 0-0 1-2 0-0 0-0 17-21 17-21	0R 1 0 0 2 0 0 2 0 0 1 1 6	DR 0 5 3 1 2 3 2 2 1 0 19	1 5 3 3 2 3 4 2 1 1 25 A PS	PF 2 3 1 0 2 2 2 1 2 1 5 15 15 15 15 15 15 15 15 15 15 15 15	FD 0 2 9 1 0 1 2 0 0 0	4 10 32 4 8 7 12 0 2 0 79	1 4 3 2 2 0 1 1 1 Te	3 3 2 5 1 0 2 0 1 1 7 ochn	2 2 2 2 2 0 0 0 2 0 1 1 11 ical	85 2 1 1 0 0 0 0 0 0 0 0 0 Foul	BA 0 1 0 2 0 0 0 0 0 0 0 3 ds::N	-19 -27 -30 -8 -22 -16 -18 -8 8	2 ^f 3 ^f 4 ^t	# FG% 3PT% FT% d FG% 3PT% FT% d FG% 3PT% FT% FT% # FG% 3PT% FT% M FG% 3PT% FT%	8-19 0-4 1-2 9-16 5-9 7-9 4-10 1-2 3-4 6-16 2-11 6-6 27-61 8-26 17-21	42. 0) 5 56: 55: 77: 40: 50: 7: 18: 10 44: 30: 81:
NO. 1 5 20 23 25 11 10 15 12 Team Total Bigg Best Lead Time	Name All Brigham Lellani Kapinun Makenna Mar Shay Hagans Kelly Jekot Anna Camder Tova Sabel Maddie Burke Kayla Thomas n lest lead Scoring Run	IOWA 30 (4 th 6:20) 111(4 th 6:20)	Min 14:30 29:40 38:39 21:35 25:05 19:47 32:32 07:49 10:23	FG M-A 2-3 4-9 9-18 1-6 3-7 3-6 4-6 0-4 1-2 27-61	3P M-A 0-0 0-1 2-6 0-1 2-6 1-3 3-5 0-4 0-0 8-26	M-A 0-0 2-3 12-14 2-2 0-0 0-0 1-2 0-0 0-0 17-21 17-21	0R 1 0 0 2 0 0 2 0 0 1 1 6	DR 0 5 3 1 2 3 2 2 2 1 0 19	1 5 3 3 2 3 4 2 1 1 25 A PS	PF 2 3 1 0 2 2 2 1 2 1 5 8 8 8 8 0	FD 0 2 9 1 0 1 2 0 0 15 IO	4 10 32 4 8 7 12 0 2 0 79	1 4 3 2 2 0 1 1 1 1 Te	3 3 2 5 1 0 2 0 1 1 7 chn	2 2 2 2 0 0 2 0 1 1 11 ical	85 2 1 1 0 0 0 0 0 0 0 0 0 0 0 0 0 0 0 0 0	BA 0 1 0 2 0 0 0 0 0 0 0 3 ds::N	-19 -27 -30 -8 -22 -16 -18 -8 8	2 ^f 3 ^f 4 ^t	# FG% 3PT% FT% d FG% 3PT% FT% d FG% 3PT% FT% FT% # FG% 3PT% FT% M FG% 3PT% FT%	8-19 0-4 1-2 9-16 5-9 7-9 4-10 1-2 3-4 6-16 2-11 6-6 27-61 8-26 17-21	42. 0) 5 56: 55: 77: 40: 50: 7: 18: 10 44: 30: 81:

ELIVESTATS

GAME 19: PENN STATE VS. MICHIGAN STATE

NC	AA,						Mic 2 Bry	higar ce Jord 021-22	n St	at enter,	Pen	n S rsity	t.	Pa.				0.00	T	Data: M	Game Du Attend	dance: 1,
Michie	gan St 79		Re	cord: 1	1-8 (5-3	n												Officia	asc IIm	Daley, M	ark Hescr	1, Kristen I
				FG	3P	FT	Re	eboun	nds	Fo	uls	TP	AS	то	ST	Blo	cks	+/-	- :	Shootii	ng By Pi	eriod
	Name		Min	M-A	M-A	M-A		DR 1			FD		2	2	31	BS	BA			FG%	7-18	38.91
4	Alisia Smith	F		5-9	0-0	2-2	4	2	6	1		12	1	1	1	0	1	-7		3PT%	2-5	40.01
	DeeDee Hagen			4-9	4-6	1-2	1	2	3	3	2	13	9	2	1	0	0	14		FT%	2-4	501
	Tamara Farquh			3-6	0-0	2-4	4		14	2	3	8	0	3	1	0	0	19	2 nd	FG%	8-16	50.01
	Matilda Ekh	G		6-12	3-7	0-0	0	2	2	4		15	4	3	1	1	0	17		3PT%	1-4	25.01
	Nia Clouden	G		5-10	3-6	3-3	1	4	5	3		16	5	6	1	0	2	17		FT%	3-4	759
	Taiyier Parks		23:01	7-10	0-0	1-3	3	5	8	1		15	1	1	0	3	2	29	3 rd	FG%	8-12	66.75
	Laurel Jacqmai	n	05:36	0-1	0-1	0-0	0	0	0	1	0	0	1	0	0	0	0	6		зрт%	5-8	62.59
	Jayla James		08:17	0-0	0-0	0-0	0	2	2	3	0	0	1	0	0	0	0	10		FT%	2-3	66.75
Tean	n						1	4	5			0		1					4 th	FG%	7-11	63.61
Tota	ls			30-57	10-20	9-14	14	31	45	18	16	79	22	17	5	4	5	21		3PT%	2-3	66.79
													Te	chn	ical	Foul	ls::N	ONE		FT%	2-3	66.75
																						52.61
																			GM	FG%	30-57	
																				FG% 3PT%	10-20	50.01
	St 58			cord: 9-	3P	FT		boun		For		ΤP	AS	то	ST	Blo		*/-		3PT% FT% Dead	10-20 9-14 Ball Rebo	50.0% 64.3% ounds: 3
NO.	Name		Min	FG M-A	3P M-A	FT M-A	OR	DR 1	тот	PF	FD	••	AS		ST	BS	ВА	+/-		3PT% FT% Dead	10-20 9-14 Ball Reb	50.01 64.31 ounds: 3 eriod 28.61
NO.	Name Ali Brigham	С	Min 22:55	FG M-A 5-6	3P M-A 0-0	FT M-A 1-1	OR O	DR T	тот	PF 3	FD	TP 11	0	0	0	BS 2		8	1 st	3PT% FT% Dead Shootin FG% 3PT%	10-20 9-14 Ball Rebo ng By Po 4-14 1-4	50.05 64.35 bunds: 3 eriod 28.65 25.05
NO. 1 5	Name Ali Brigham Leilani Kapinus	G	Min 22:55 27:49	FG M-A 5-6 2-7	3P M-A 0-0 0-0	FT M-A 1-1 6-8	0R 0	DR 1	1 7	PF 3 2	FD 3 4	11	0	0	0	BS 2 1	BA 0 1	8 -13	1st	3PT% FT% Dead Shootin FG% 3PT% FT%	10-20 9-14 Ball Rebo ng By Pr 4-14 1-4 2-4	50.01 64.31 bunds: 3 eriod 28.61 25.01 501
NO. 1 5 20	Name Ali Brigham Leilani Kapinus Makenna Maris	G ia G	Min 22:55 27:49 34:09	FG M-A 5-6 2-7 6-13	3P M-A 0-0 0-0 2-5	FT M-A 1-1 6-8 5-6	0R 0 1	DR 1	1 7 1	3 2 3	3 4 4	11 10 19	0 3 1	0 0 3	0 1 1	2 1 1	0 1 0	8 -13 -31	1st	3PT% FT% Dead Shootin FG% 3PT%	10-20 9-14 Ball Rebo ng By Po 4-14 1-4 2-4 5-13	50.01 64.31 bunds: 3 eriod 28.61 25.01 501
NO. 1 5 20 23	Name Ali Brigham Leilani Kapinus Makenna Maris Shay Hagans	G ia G	Min 22:55 27:49 34:09 32:14	FG M-A 5-6 2-7 6-13 3-6	3P M-A 0-0 0-0 2-5 0-0	FT M-A 1-1 6-8 5-6 3-3	OR 0 1 0	DR 1	1 7 1	9F 3 2 3 0	3 4 4 5	11 10 19 9	0 3 1 0	0 0 3 3	0 1 1 2	2 1 1 0	0 1 0 0	8 -13 -31 -12	1 st	3PT% FT% Dead Shootii FG% 3PT% FT% FG% 3PT%	10-20 9-14 Ball Rebo ng By Po 4-14 1-4 2-4 5-13 0-6	50.0% 64.3% ounds: 3 eriod 28.6% 25.0% 50% 38.5% 0.0%
NO. 1 5 20 23 25	Name Ali Brigham Leilani Kapinus Makenna Maris Shay Hagans Kelly Jekot	G ia G	Min 22:55 27:49 34:09 32:14 31:58	FG M-A 5-6 2-7 6-13 3-6 1-7	3P M-A 0-0 0-0 2-5 0-0 1-5	FT M-A 1-1 6-8 5-6 3-3 0-0	OR 0 1 0 0 0	DR 1 6 1 1 2	TOT 1 7 1 1 2	3 2 3 0 2	3 4 4 5	11 10 19 9	0 3 1 0 5	0 0 3 3 0	0 1 1 2 3	2 1 1 0	0 1 0 0 1	8 -13 -31 -12 -9	1 st	3PT% FT% Dead Shootin FG% 3PT% FT% FG% 3PT% FT%	10-20 9-14 Ball Rebo ng By Po 4-14 1-4 2-4 5-13 0-6 8-8	50.01 64.31 punds: 3 eriod 28.61 25.01 501 38.51 0.01
NO. 1 5 20 23 25 11	Name Ali Brigham Leilani Kapinus Makenna Maris Shay Hagans Kelly Jekot Anna Camden	G ia G	Min 22:55 27:49 34:09 32:14 31:58 20:09	FG M-A 5-6 2-7 6-13 3-6 1-7 1-7	3P M-A 0-0 0-0 2-5 0-0 1-5 0-4	FT M-A 1-1 6-8 5-6 3-3 0-0 0-0	OR 0 1 0 0 0 1 1	DR 1 6 1 1 2	TOT 1 7 1 1 2 2 2	3 2 3 0 2	FD 3 4 4 5 1 0	11 10 19 9 3	0 3 1 0 5	0 0 3 3 0	0 1 1 2 3	2 1 1 0 1 0	BA 0 1 0 0 1 1 2	8 -13 -31 -12 -9 -15	1 st	3PT% FT% Dead Shootin FG% 3PT% FG% 3PT% FT% FT%	10-20 9-14 Ball Rebo ng By Pr 4-14 1-4 2-4 5-13 0-6 8-8 5-12	50.0° 64.3° bunds: 3 eriod 28.6° 25.0° 50° 38.5° 0.0° 100° 41.7°
NO. 1 5 20 23 25 11 4	Name Ali Brigham Leilani Kapinus Makenna Maris Shay Hagans Kelly Jekot Anna Camden Niya Beverley	G ia G	Min 22:55 27:49 34:09 32:14 31:58 20:09 07:09	FG M-A 5-6 2-7 6-13 3-6 1-7 1-7 0-1	3P M-A 0-0 0-0 2-5 0-0 1-5 0-4 0-1	FT M-A 1-1 6-8 5-6 3-3 0-0 0-0 0-0	OR 0 1 0 0 0 1 1 1	DR 1 1 6 1 1 2 1	TOT 1 7 1 1 2 2 2 2	9F 3 2 3 0 2 1	5 1 0 0	11 10 19 9 3 2	0 3 1 0 5 0	0 0 3 3 0 0	0 1 1 2 3 0	2 1 1 0 1 0	BA 0 1 0 0 1 2 0	8 -13 -31 -12 -9 -15 -4	1 st 2 nd	3PT% FT% Dead Shootin FG% 3PT% FG% 3PT% FT% FG% 3PT%	10-20 9-14 Ball Rebo ng By Pr 4-14 1-4 2-4 5-13 0-6 8-8 5-12 0-2	50.0° 64.3° bunds: 3 eriod 28.6° 25.0° 50° 38.5° 0.0° 100° 41.7° 0.0°
NO. 1 5 20 23 25 11 4 10	Name Ali Brigham Leilani Kapinus Makenna Maris Shay Hagans Kelly Jekot Anna Camden Niya Beverley Tova Sabel	G ia G	Min 22:55 27:49 34:09 32:14 31:58 20:09 07:09 21:50	FG M-A 5-6 2-7 6-13 3-6 1-7 1-7 0-1 1-5	3P M-A 0-0 0-0 2-5 0-0 1-5 0-4 0-1 0-4	FT M-A 1-1 6-8 5-6 3-3 0-0 0-0 0-0 2-2	OR 0 1 0 0 0 1 1 1 0 0	DR 1 1 6 1 1 2 1 1	TOT 1 7 1 1 2 2 2 1 1	PF 3 2 3 0 2 1 0 3	5 1 0 1	11 10 19 9 3 2 0 4	0 3 1 0 5 0 1	0 0 3 3 0 0 2	0 1 1 2 3 0 0	2 1 1 0 1 0 0 0	BA 0 1 0 0 1 2 0 0 0	8 -13 -31 -12 -9 -15 -4 -24	1 st 2 nd 3 rd	3PT% FT% Dead Shootin FG% 3PT% FG% 3PT% FG% 3PT% FF%	10-20 9-14 Ball Rebo ng By Po 4-14 1-4 2-4 5-13 0-6 8-8 5-12 0-2 4-5	50.01 64.31 bunds: 3 eriod 28.61 25.01 501 38.51 0.01 41.71 0.01 801
NO. 1 5 20 23 25 11 4 10 12	Name Ali Brigham Leilani Kapinus Makenna Maris Shay Hagans Kelly Jekot Anna Camden Niya Beverley Tova Sabel Kayla Thomas	G ia G	Min 22:55 27:49 34:09 32:14 31:58 20:09 07:09 21:50 01:14	FG M-A 5-6 2-7 6-13 3-6 1-7 1-7 0-1 1-5 0-1	3P M-A 0-0 0-0 2-5 0-0 1-5 0-4 0-1 0-4 0-0	FT M-A 1-1 6-8 5-6 3-3 0-0 0-0 0-0 2-2 0-0	OR 0 1 0 0 1 1 1 0 0 0	DR 1 1 6 1 1 2 1 1 1 1 0	TOT 1 7 1 1 2 2 2 1 0	PF 3 2 3 0 2 1 0 3 1	FD 3 4 4 5 1 0 0 1 0 0	11 10 19 9 3 2 0 4 0	0 3 1 0 5 0 1 1	0 0 3 3 0 0 2 0	0 1 1 2 3 0 0 0	2 1 1 0 1 0 0 0	BA 0 1 0 0 1 2 0 0 0 0	8 -13 -31 -12 -9 -15 -4 -24 -4	1 st 2 nd 3 rd	3PT% FT% Dead Shootii FG% 3PT% FG% 3PT% FG% 3PT% FG% 5PT% FG%	10-20 9-14 Ball Rebo 4-14 1-4 2-4 5-13 0-6 8-8 5-12 0-2 4-5 5-14	50.01 64.31 bunds: 3 eriod 28.61 25.01 501 38.51 0.01 41.71 0.01 801
NO. 1 5 20 23 25 11 4 10 12 15	Name Ali Brigham Leilani Kapinus Makenna Maris Shay Hagans Kelly Jekot Anna Camden Niya Beverley Tova Sabel Kayla Thomas Maddie Burke	G ia G	Min 22:55 27:49 34:09 32:14 31:58 20:09 07:09 21:50	FG M-A 5-6 2-7 6-13 3-6 1-7 1-7 0-1 1-5	3P M-A 0-0 0-0 2-5 0-0 1-5 0-4 0-1 0-4	FT M-A 1-1 6-8 5-6 3-3 0-0 0-0 0-0 2-2	OR 0 1 0 0 1 1 1 0 0 0 0 0	DR 1 1 6 1 1 2 1 1 1 0 0	TOT 1 7 1 1 2 2 2 1 0 0 0	PF 3 2 3 0 2 1 0 3	5 1 0 0 1 0 0 0	11 10 19 9 3 2 0 4 0	0 3 1 0 5 0 1	0 0 3 3 0 0 2 0 1	0 1 1 2 3 0 0	2 1 1 0 1 0 0 0	BA 0 1 0 0 1 2 0 0 0	8 -13 -31 -12 -9 -15 -4 -24	1 st 2 nd 3 rd	3PT% FT% Dead Shootii FG% 3PT% FG% 3PT% FG% 3PT% FF% FG% 3PT%	10-20 9-14 Ball Rebo ng By Pr 4-14 1-4 2-4 5-13 0-6 8-8 5-12 0-2 4-5 5-14 2-7	50.09 64.39 bunds: 3 eriod 28.69 509 38.59 0.09 41.79 0.09 809 35.79 28.69
NO. 1 5 20 23 25 11 4 10 12 15 Tean	Name Ali Brigham Leilani Kapinus Makenna Maris Shay Hagans Kelly Jekot Anna Camden Niya Beverley Tova Sabel Kayla Thomas Maddie Burke	G ia G	Min 22:55 27:49 34:09 32:14 31:58 20:09 07:09 21:50 01:14	FG M-A 5-6 2-7 6-13 3-6 1-7 1-7 0-1 1-5 0-1 0-0	3P M-A 0-0 0-0 2-5 0-0 1-5 0-4 0-1 0-4 0-0 0-0	FT M-A 1-1 6-8 5-6 3-3 0-0 0-0 0-0 2-2 0-0 0-0	OR 0 1 0 0 0 1 1 1 0 0 0 0 0 0 0 0	DR 1 1 6 1 1 2 1 1 0 0	TOT 1 7 1 1 2 2 2 1 0 0 1	9F 3 2 3 0 2 1 0 3 1 1	5 1 0 0 1 0 0 0	11 10 19 9 3 2 0 4 0 0	0 3 1 0 5 0 1 1 0	0 0 3 3 0 0 2 0 1 0	0 1 1 2 3 0 0 0	2 1 1 0 1 0 0 0 0	BA 0 1 0 0 1 2 0 0 0 0	8 -13 -31 -12 -9 -15 -4 -24 -4 -1	1 st 2 nd 3 rd 4 th	3PT% FT% Dead Shootin FG% 3PT% FG% 3PT% FG% 3PT% FG% 3PT% FG% 3PT% FG% 3PT% FG%	10-20 9-14 Ball Rebo ng By Pr 4-14 1-4 2-4 5-13 0-6 8-8 5-12 0-2 4-5 5-14 2-7 3-3	50.0° 64.3° ounds: 3
NO. 1 5 20 23 25 11 4 10 12 15	Name Ali Brigham Leilani Kapinus Makenna Maris Shay Hagans Kelly Jekot Anna Camden Niya Beverley Tova Sabel Kayla Thomas Maddie Burke	G ia G	Min 22:55 27:49 34:09 32:14 31:58 20:09 07:09 21:50 01:14	FG M-A 5-6 2-7 6-13 3-6 1-7 1-7 0-1 1-5 0-1	3P M-A 0-0 0-0 2-5 0-0 1-5 0-4 0-1 0-4 0-0 0-0	FT M-A 1-1 6-8 5-6 3-3 0-0 0-0 0-0 2-2 0-0	OR 0 1 0 0 1 1 1 0 0 0 0 0	DR 1 1 6 1 1 2 1 1 0 0	TOT 1 7 1 1 2 2 2 1 0 0 0	PF 3 2 3 0 2 1 0 3 1	5 1 0 0 1 0 0 0	11 10 19 9 3 2 0 4 0	0 3 1 0 5 0 1 1 0 0	0 0 3 3 0 0 2 0 1 0	0 1 1 2 3 0 0 0 0	BS 2 1 1 0 1 0 0 0 0 0 0 0 5	BA 0 1 0 0 0 1 2 0 0 0 0 0 0 0	8 -13 -31 -12 -9 -15 -4 -24 -4 -1	1 st 2 nd 3 rd 4 th	3PT% FT% Dead Shootin FG% 3PT% FG% 3PT% FG% 3PT% FG% 3PT% FG% 3PT% FG% 5PT% FG%	10-20 9-14 Ball Rebo 4-14 1-4 2-4 5-13 0-6 8-8 5-12 0-2 4-5 5-14 2-7 3-3 19-53	50.0% 64.3% bunds: 3 28.6% 25.0% 50% 38.5% 0.0% 100% 41.7% 0.0% 80% 35.7% 28.6% 100% 35.8%
NO. 1 5 20 23 25 11 4 10 12 15 Tean	Name Ali Brigham Leilani Kapinus Makenna Maris Shay Hagans Kelly Jekot Anna Camden Niya Beverley Tova Sabel Kayla Thomas Maddie Burke	G ia G	Min 22:55 27:49 34:09 32:14 31:58 20:09 07:09 21:50 01:14	FG M-A 5-6 2-7 6-13 3-6 1-7 1-7 0-1 1-5 0-1 0-0	3P M-A 0-0 0-0 2-5 0-0 1-5 0-4 0-1 0-4 0-0 0-0	FT M-A 1-1 6-8 5-6 3-3 0-0 0-0 0-0 2-2 0-0 0-0	OR 0 1 0 0 0 1 1 1 0 0 0 0 0 0 0 0	DR 1 1 6 1 1 2 1 1 0 0	TOT 1 7 1 1 2 2 2 1 0 0 1	9F 3 2 3 0 2 1 0 3 1 1	5 1 0 0 1 0 0 0	11 10 19 9 3 2 0 4 0 0	0 3 1 0 5 0 1 1 0 0	0 0 3 3 0 0 2 0 1 0	0 1 1 2 3 0 0 0 0	BS 2 1 1 0 1 0 0 0 0 0 0 0 5	BA 0 1 0 0 0 1 2 0 0 0 0 0 0 0	8 -13 -31 -12 -9 -15 -4 -24 -4 -1	1 st 2 nd 3 rd 4 th	3PT% FT% Dead Shootii FG% 3PT% FT% FG% 3PT% FG% 3PT% FG% 3PT% FG% 3PT% FG% 3PT%	10-20 9-14 Ball Rebo ng By Pr 4-14 1-4 2-4 5-13 0-6 8-8 5-12 0-2 4-5 5-14 2-7 3-3 19-53 3-19	50.0% 64.3% bunds: 3 bunds: 3 28.6% 50% 38.5% 0.0% 41.7% 0.0% 80% 35.7% 28.6% 100% 35.8% 15.8%
NO. 1 5 20 23 25 11 4 10 12 15 Tean	Name Ali Brigham Leilani Kapinus Makenna Maris Shay Hagans Kelly Jekot Anna Camden Niya Beverley Tova Sabel Kayla Thomas Maddie Burke	G ia G	Min 22:55 27:49 34:09 32:14 31:58 20:09 07:09 21:50 01:14	FG M-A 5-6 2-7 6-13 3-6 1-7 1-7 0-1 1-5 0-1 0-0	3P M-A 0-0 0-0 2-5 0-0 1-5 0-4 0-1 0-4 0-0 0-0	FT M-A 1-1 6-8 5-6 3-3 0-0 0-0 0-0 2-2 0-0 0-0	OR 0 1 0 0 0 1 1 1 0 0 0 0 0 0 0 0	DR 1 1 6 1 1 2 1 1 0 0	TOT 1 7 1 1 2 2 2 1 0 0 1	9F 3 2 3 0 2 1 0 3 1 1	5 1 0 0 1 0 0 0	11 10 19 9 3 2 0 4 0 0	0 3 1 0 5 0 1 1 0 0	0 0 3 3 0 0 2 0 1 0	0 1 1 2 3 0 0 0 0	BS 2 1 1 0 1 0 0 0 0 0 0 0 5	BA 0 1 0 0 0 1 2 0 0 0 0 0 0 0	8 -13 -31 -12 -9 -15 -4 -24 -4 -1	1 st 2 nd 3 rd 4 th	3PT% FT% Dead Shootii F6% 3PT% F7% F6% 3PT% F7% F6% 3PT% F6% APT%	10-20 9-14 Ball Rebo ng By Pr 4-14 1-4 2-4 5-13 0-6 8-8 5-12 0-2 4-5 5-14 2-7 3-3 19-53 3-19 17-20	50.0% 64.3% bunds: 3 eriod 28.6% 25.0% 38.5% 0.0% 41.7% 0.0% 35.7% 28.6% 100% 35.7% 15.8% 85.0%
NO. 1 5 20 23 25 11 4 10 12 15 Tean	Name Ali Brigham Leilani Kapinus Makenna Maris Shay Hagans Kelly Jekot Anna Camden Niya Beverley Tova Sabel Kayla Thomas Maddie Burke	G G G G	Min 22:55 27:49 34:09 32:14 31:58 20:09 07:09 21:50 01:14 00:33	FG M-A 5-6 2-7 6-13 3-6 1-7 1-7 0-1 1-5 0-1 0-0	3P M-A 0-0 0-0 2-5 0-0 1-5 0-4 0-1 0-4 0-0 0-0	FT M-A 1-1 6-8 5-6 3-3 0-0 0-0 0-0 2-2 0-0 0-0	OR 0 1 0 0 0 1 1 1 0 0 0 0 0 0 0 0	DR 1 1 6 1 1 2 1 1 0 0	TOT 1 7 1 1 2 2 2 1 0 0 1	9F 3 2 3 0 2 1 0 3 1 1	5 1 0 0 1 0 0 0	11 10 19 9 3 2 0 4 0 0	0 3 1 0 5 0 1 1 0 0	0 0 3 3 0 0 2 0 1 0	0 1 1 2 3 0 0 0 0	BS 2 1 1 0 1 0 0 0 0 0 0 0 5	BA 0 1 0 0 0 1 2 0 0 0 0 0 0 0	8 -13 -31 -12 -9 -15 -4 -24 -4 -1	1 st 2 nd 3 rd 4 th	3PT% FT% Dead Shootii F6% 3PT% F7% F6% 3PT% F7% F6% 3PT% F6% APT%	10-20 9-14 Ball Rebo ng By Pr 4-14 1-4 2-4 5-13 0-6 8-8 5-12 0-2 4-5 5-14 2-7 3-3 19-53 3-19	50.09 64.39 punds: 3, eriod 28.69 25.09 38.59 0.09 41.79 0.09 809 35.79 28.69 1009 15.89 15.89 85.09
NO. 1 5 20 23 25 11 4 10 12 15 Team	Name Ali Brigham Leilani Kapinus Makenna Maris Shay Hagans Kelly Jekot Anna Camden Niya Beverley Tova Sabel Kayla Thomas Maddie Burke	G G G	Min 22:55 27:49 34:09 32:14 31:58 20:09 07:09 21:50 01:14 00:33	FG M-A 5-6 2-7 6-13 3-6 1-7 1-7 0-1 1-5 0-1 0-0	3P M-A 0-0 0-0 2-5 0-0 1-5 0-4 0-1 0-4 0-0 0-0	FT M-A 1-1 6-8 5-6 3-3 0-0 0-0 2-2 0-0 0-0 17-20	OR 0 1 0 0 0 1 1 1 0 0 0 0 3	DR 1 6 1 1 2 1 1 1 0 0 1 15	TOT 1 7 1 1 2 2 2 1 0 0 1	9F 3 2 3 0 2 1 0 3 1 1	FD 3 4 4 5 1 0 0 0 1 0 0 1 18	11 10 19 9 3 2 0 4 0 0 0	0 3 1 0 5 0 1 1 0 0	0 0 3 3 0 0 2 0 1 0 0	0 1 1 2 3 0 0 0 0 0	2 1 1 0 0 0 0 0 0 5	BA 0 1 0 0 0 1 2 0 0 0 0 0 4 ds::N	8 -13 -31 -12 -9 -15 -4 -24 -4 -1	1 st 2 nd 3 rd 4 th	3PT% FT% Dead Shootii F6% 3PT% F7% F6% 3PT% F7% F6% 3PT% F6% APT%	10-20 9-14 Ball Rebo ng By Pr 4-14 1-4 2-4 5-13 0-6 8-8 5-12 0-2 4-5 5-14 2-7 3-3 19-53 3-19 17-20	50.09 64.39 punds: 3, eriod 28.69 25.09 38.59 0.09 41.79 0.09 809 35.79 28.69 1009 15.89 15.89 85.09
NO. 1 5 20 23 25 11 4 10 12 15 Team	Name Ali Brigham Leilani Kapinus Makenna Maris Shay Hagans Kelly Jekot Anna Camden Niya Beverley Tova Sabel Kayla Thomas Maddie Burke	G G G	Min 22:55 27:49 34:09 32:14 31:58 20:09 07:09 21:50 01:14 00:33	FG M-A 5-6 2-7 6-13 3-6 1-7 1-7 0-1 1-5 0-1 0-0	3P M-A 0-0 0-0 2-5 0-0 1-5 0-4 0-1 0-4 0-0 0-0	FT M-A 1-1 6-8 5-6 3-3 0-0 0-0 2-2 0-0 0-0 17-20	OR 0 1 0 0 0 1 1 1 0 0 0 0 3	DR 1 6 1 1 2 1 1 1 0 0 1 15	1 7 1 1 2 2 2 1 0 0 0 1 18	9F 3 2 3 0 2 1 0 3 1 1	5 1 0 0 1 0 0 0	11 10 19 9 3 2 0 4 0 0 0 58	0 3 1 0 5 0 1 1 0 0	0 0 3 3 0 0 2 0 1 0 0 9	0 1 1 2 3 0 0 0 0 0 0	85 2 1 1 0 0 0 0 0 0 0 Foul	BA 0 1 0 0 1 2 0 0 0 0 0 4 Is::N	8 -13 -31 -12 -9 -15 -4 -24 -4 -1	1 st 2 nd 3 rd 4 th	3PT% FT% Dead Shootii F6% 3PT% F7% F6% 3PT% F7% F6% 3PT% F6% APT%	10-20 9-14 Ball Rebo ng By Pr 4-14 1-4 2-4 5-13 0-6 8-8 5-12 0-2 4-5 5-14 2-7 3-3 19-53 3-19 17-20	50.0% 64.3% bunds: 3 eriod 28.6% 25.0% 38.5% 0.0% 41.7% 0.0% 35.7% 28.6% 100% 35.7% 15.8% 85.0%
NO. 1 5 20 23 25 11 4 10 12 15 Tean Total	Name Aii Brigham Leilani Kapinus Makenna Maris Shay Hagans Kelly Jekot Anna Camden Niya Beverley Tova Sabel Kayla Thomas Maddie Burke n Is	G G G G MSU MSU M (4 th 0:09) (6	Min 22:55 27:49 34:09 32:14 31:58 20:09 07:09 21:50 01:14 00:33	FG M-A 5-6 2-7 6-13 3-6 1-7 0-1 1-5 0-1 0-0 19-53	3P M-A 0-0 0-0 0-2-5 0-0 1-5 0-4 0-1 0-4 0-0 0-0 0-0	FT M-A 1-1 6-8 5-6 3-3 0-0 0-0 2-2 0-0 0-0 17-20	OR 0 1 0 0 0 1 1 0 0 0 0 3	DR 1 1 6 1 1 2 1 1 0 0 1 15	1 7 1 1 2 2 2 1 0 0 0 1 18	9F 3 2 3 0 2 1 0 3 1 1 1	FD 3 4 4 5 5 1 0 0 0 1 0 0 0 Perio	11 10 19 9 3 2 0 4 0 0 0 0 58	0 3 1 0 5 0 1 1 0 0 0	0 0 3 3 0 0 2 0 1 0 0 9 sechn	0 1 1 2 3 0 0 0 0 0 0 7 ical	2 1 1 0 1 0 0 0 0 0 0 0 Foul	BA 0 1 0 0 1 2 0 0 0 0 0 4 Is::N	8 -13 -31 -12 -9 -15 -4 -24 -4 -1	1 st 2 nd 3 rd 4 th	3PT% FT% Dead Shootii F6% 3PT% F7% F6% 3PT% F7% F6% 3PT% F6% APT%	10-20 9-14 Ball Rebo ng By Pr 4-14 1-4 2-4 5-13 0-6 8-8 5-12 0-2 4-5 5-14 2-7 3-3 19-53 3-19 17-20	50.0% 64.3% bunds: 3 eriod 28.6% 25.0% 38.5% 0.0% 41.7% 0.0% 35.7% 28.6% 100% 35.7% 15.8% 85.0%
NO. 1 5 20 23 25 11 4 10 12 15 Tean Total	Name Aii Brigham Leilani Kapinus Makenna Maris Shay Hagans Kelly Jekot Anna Camden Niya Beverley Tova Sabel Kayla Thomas Maddie Burke n Is	G G G G MSU MSU M (4 th 0:09) (6	Min 22:55 27:49 34:09 32:14 31:58 20:09 07:09 21:50 01:14 00:33	FG M-A 5-6 2-7 6-13 3-6 1-7 1-7 0-1 1-5 0-1 0-0 19-53	3P M-A 0-0 0-0 2-5 0-0 1-5 0-4 0-1 0-4 0-0 0-0 3-19	FT M-A 1-1 6-8 5-6 3-3 0-0 0-0 2-2 0-0 0-0 17-20	OR 0 1 0 0 0 1 1 0 0 0 0 0 3	DR 1 1 6 1 1 1 2 1 1 1 0 0 0 1 1 15	1 7 1 1 2 2 2 1 0 0 1 1 18 PSU	9F 3 2 3 0 2 1 0 3 1 1 1	FD 3 4 4 5 1 0 0 0 1 0 0 1 18	11 10 19 9 3 2 0 4 0 0 0 58	0 3 1 0 5 0 1 1 0 0	0 0 3 3 0 0 2 0 1 0 0 9	0 1 1 2 3 0 0 0 0 0 0	85 2 1 1 0 0 0 0 0 0 0 Foul	BA 0 1 0 0 1 2 0 0 0 0 0 4 Is::N	8 -13 -31 -12 -9 -15 -4 -24 -4 -1	1 st 2 nd 3 rd 4 th	3PT% FT% Dead Shootii F6% 3PT% F7% F6% 3PT% F7% F6% 3PT% F6% APT%	10-20 9-14 Ball Rebo ng By Pr 4-14 1-4 2-4 5-13 0-6 8-8 5-12 0-2 4-5 5-14 2-7 3-3 19-53 3-19 17-20	50.0% 64.3% bunds: 3 eriod 28.6% 25.0% 38.5% 0.0% 41.7% 0.0% 35.7% 28.6% 100% 35.7% 15.8% 85.0%
NO. 1 5 20 23 25 11 4 10 12 15 Tean Total	Name All Brigham Lellani Kapinus Makerna Maris Shay Hagans Kelly Jekot Anna Camden Niya Beverley Tova Sabel Kayla Thomas Maddie Burke n Is	MSU (10(12) 30(2) (10(12) (10(12) 30(2) (10(12) (10(12) 30(2) (10(12) (10(Min 22:55 27:49 34:09 32:14 31:58 20:09 07:09 21:50 01:14 00:33	FG MAA 5-6 2-7 6-13 3-6 1-7 1-7 0-1 1-5 0-1 0-0 19-53	3P M-A 0-0 0-0 2-5 0-0 1-5 0-4 0-1 0-4 0-0 0-0 3-19	FT M-A 1-1 6-8 5-6 3-3 0-0 0-0 0-0 2-2 0-0 0-0 17-20 IT-20 Chance	0R 0 1 0 0 0 1 1 0 0 0 0 0 1 1 0 0 0 0 0	1 1 6 1 1 2 1 1 1 0 0 0 1 1 15 1 1 1 1 1 1 1 1 1 1	7 1 1 2 2 2 1 0 0 1 1 18 PSU 17 30	9F 3 2 3 0 2 1 0 3 1 1 16	FD 3 4 4 5 5 1 0 0 0 1 0 0 0 Perio	11 10 19 9 3 2 0 4 0 0 0 0 58	0 3 1 0 5 0 1 1 0 0 0	0 0 3 3 0 0 2 0 1 0 0 9 sechn	0 1 1 2 3 0 0 0 0 0 0 7 ical	2 1 1 0 1 0 0 0 0 0 0 0 Foul	BA 0 1 0 0 1 2 0 0 0 0 0 4 Is::N	8 -13 -31 -12 -9 -15 -4 -24 -4 -1	1 st 2 nd 3 rd 4 th	3PT% FT% Dead Shootii F6% 3PT% F7% F6% 3PT% F7% F6% 3PT% F6% APT%	10-20 9-14 Ball Rebo ng By Pr 4-14 1-4 2-4 5-13 0-6 8-8 5-12 0-2 4-5 5-14 2-7 3-3 19-53 3-19 17-20	50.09 64.39 punds: 3, eriod 28.69 25.09 38.59 0.09 41.79 0.09 809 35.79 28.69 1009 15.89 15.89 85.09

GAME 20: PENN STATE VS. #17 MARYLAND

NC	'ДД						M /22 Bry	al Bask laryla vce Jor 1021-22	and a	at F	enr r, Univ	n St		Pa.							Game Du Attend	lance: 2,6
Maryl	and - 82		Re	cord: 15	6 (7-3)											0	fficials	Tiara	a Cruse, Br	ruce Morris	s, Angel K
				FG	3P	FT		boun			uls	TP	AS	то	ST		cks	+/-			ng By Pe	
_	Name		Min	M-A	M-A	M-A		DR 1			FD		_	_		BS	BA		1 st	FG%	12-24	50.09
10	Angel Reese	F		7-12	0-0	2-4	3	1	4	3	2	16	2	1	1	1	1	12		3PT%	1-6	16.75
55	Chloe Bibby	F	36:04	7-15	2-3	1-2	6		10	0	2	17	1	2	2	0	1	7		FT%	2-2	1009
1	Diamond Mille			7-16	1-6	4-6	3	3	6	2	3	19	4	4	3	1	2	12	2 ^{nc}	d FG%	8-18	44.49
11	Katie Benzan	G		3-7	2-6	0-0	0	3	3	4	1	8	3	0	2	0	0	9		3PT%	3-5	60.09
15	Ashley Owusi	J G		1-5	0-1	0-0	0	2	2	2	0	2	1	4	2	0	0	8		FT%	2-2	1009
2	Mimi Collins		21:51	7-12	0-0	0-0	4	0	4	0	0	14	0	1	1	0	1	2	3rd	FG%	7-16	43.89
0	Shyanne Selle	ers	29:19	3-8	0-3	0-0	2	1	3	1	1	6	9	0	5	0	1	5	1	3PT%	1-4	25.09
Tean							3	0	3			0		0						FT%	1-2	509
Tota	ıls			35-75	5-19	7-12	21	14	35	12	9	82	20	12	16	2	6	11	4 th	FG%	8-17	47.19
													T	echr	ical	Fou	ls::N	ONE		3PT%	0-4	0.09
																				FT%	2-6	33.39
																			CN	A FG%	35-75	46.79
																			GIN	3PT%	5-19	
																			Giv	FT%	7-12	58.35
	C1 74		p.		44 (0.7															FT%		26.39 58.39 ounds: 4,
Penn	St 71		Re	cord: 9-			Pol	houn	de	Eou	ule					Blo	cke			FT% Dead	7-12 Ball Rebo	58.39 ounds: 4
			Re	FG	11 (3-7 3P	FT M-A	Rei	boun		Foi	uls	TP	AS	то	ST	Blo	cks	+/-		FT% Dead	7-12	58.39 ounds: 4
NO.	Name		Min	FG M-A	3P M-A	FT M-A	OR	DR 1	гот	PF	FD					BS	BA			FT% Dead Shootii	7-12 Ball Rebo ng By Pe 6-11	58.39 punds: 4, eriod 54.59
NO.	Name Ali Brigham	C	Min 18:43	FG M-A 2-3	3P M-A 0-0	FT M-A 0-0	OR O	DR 1	гот 2	PF 2	FD 0	4	1	0	0	BS 0	BA	-4		PT% Dead Shootii FG% 3PT%	7-12 Ball Rebo ng By Pe 6-11 2-4	58.35 bunds: 4 eriod 54.55 50.05
NO. 1 5	Name Ali Brigham Leilani Kapinus	s G	Min 18:43 31:42	FG M-A 2-3 5-10	3P M-A 0-0 1-2	FT M-A 0-0 3-6	0 3	DR 1	гот 2 7	PF 2 1	0 5	4	1 2	0	0	0 3	0 1	-4 3	1 st	Shootii FG% 3PT% FT%	7-12 Ball Rebo ng By Pe 6-11 2-4 0-0	58.35 bunds: 4 eriod 54.55 50.05
NO. 1 5 20	Name Ali Brigham Leilani Kapinus Makenna Mari	s G isa G	Min 18:43 31:42 38:01	FG M-A 2-3 5-10 8-13	3P M-A 0-0 1-2 2-6	FT M-A 0-0 3-6 1-2	0 3 0	DR 1	2 7 4	2 1 2	0 5 2	4 14 19	1 2 5	0 5 5	0 1 1	0 3 0	0 1 0	-4 3 -15	1 st	Shootii FG% 3PT% FT%	7-12 Ball Rebo ng By Pe 6-11 2-4 0-0 6-12	58.35 bunds: 4 eriod 54.55 50.05 50.05
NO. 1 5 20 23	Name Ali Brigham Leilani Kapinus Makenna Mari Shay Hagans	s G isa G	Min 18:43 31:42 38:01 17:10	FG M-A 2-3 5-10 8-13 2-5	3P M-A 0-0 1-2 2-6 0-1	FT M-A 0-0 3-6 1-2 0-0	0 3 0 1	DR 1 2 4 4 1	7 4 2	2 1 2 0	0 5 2 0	4 14 19 4	1 2 5 1	0 5 5 3	0 1 1 1 1	0 3 0 0	0 1 0 0	-4 3 -15 -4	1 st	Shootii FG% 3PT% FT% d FG% 3PT%	7-12 Ball Rebo ng By Pe 6-11 2-4 0-0 6-12 1-4	58.39 bunds: 4 eriod 54.59 50.09 50.09 25.09
NO. 1 5 20 23 25	Name Ali Brigham Leilani Kapinus Makenna Mari Shay Hagans Kelly Jekot	s G isa G	Min 18:43 31:42 38:01 17:10 36:47	FG M-A 2-3 5-10 8-13 2-5 6-11	3P M-A 0-0 1-2 2-6 0-1 4-8	FT M-A 0-0 3-6 1-2 0-0 0-0	0 3 0 1 0	DR 1 2 4 4 1 3	2 7 4 2 3	2 1 2 0 2	0 5 2 0	4 14 19 4 16	1 2 5 1 5	0 5 5 3 2	0 1 1 1 2	0 3 0 0	0 1 0 0 1	-4 3 -15 -4 -7	1 st	Dead Shootin FG% 3PT% FT% d FG% 3PT% FT% FT%	7-12 Ball Rebo 6-11 2-4 0-0 6-12 1-4 2-4	58.35 bunds: 4 eriod 54.55 50.05 05 25.05 50.05
NO. 1 5 20 23 25 10	Name Ali Brigham Leilani Kapinus Makenna Mari Shay Hagans Kelly Jekot Tova Sabel	s G isa G G	Min 18:43 31:42 38:01 17:10 36:47 11:23	FG M-A 2-3 5-10 8-13 2-5 6-11 1-2	3P M-A 0-0 1-2 2-6 0-1 4-8 0-1	FT M-A 0-0 3-6 1-2 0-0 0-0 1-2	0 3 0 1 0	DR 1 2 4 4 1 3 0	2 7 4 2 3 1	2 1 2 0 2	0 5 2 0 1	4 14 19 4 16 3	1 2 5 1 5 1	0 5 5 3 2	0 1 1 1 2 0	0 3 0 0 1	BA 0 1 0 0 1 1 0 0	-4 3 -15 -4 -7 -15	1 st	Dead Shootin FG% 3PT% FT% 4 FG% 3PT% FT% 5 FG%	7-12 Ball Rebo ng By Pe 6-11 2-4 0-0 6-12 1-4 2-4 9-14	58.3° bunds: 4 beriod 54.5° 50.0° 0° 50.0° 25.0° 64.3°
NO. 1 5 20 23 25 10	Name Ali Brigham Leilani Kapinus Makenna Mari Shay Hagans Kelly Jekot Tova Sabel Anna Camden	s G isa G G	Min 18:43 31:42 38:01 17:10 36:47 11:23 19:05	FG M-A 2-3 5-10 8-13 2-5 6-11 1-2 2-2	3P M-A 0-0 1-2 2-6 0-1 4-8 0-1 1-1	FT M-A 0-0 3-6 1-2 0-0 0-0 1-2 0-0	0 3 0 1 0 1	DR 1 2 4 4 1 3 0 3	2 7 4 2 3 1	2 1 2 0 2 0	0 5 2 0 1 2	4 14 19 4 16 3 5	1 2 5 1 5 1	0 5 5 3 2 3	0 1 1 1 2 0 0	0 3 0 0 1	BA 0 1 0 0 1 0 0 0 0 0 0	-4 3 -15 -4 -7 -15 5	1 st	Dead Shooting FG% 3PT% FT% d FG% 3PT% FT% d FG% 3PT% SPT%	7-12 Ball Rebc ng By Pe 6-11 2-4 0-0 6-12 1-4 2-4 9-14 4-6	58.3° bunds: 4 seriod 54.5° 50.0° 50.0° 50.0° 50° 64.3° 66.7° 66.7° 66.7° 66.7° 68.3° 66.7° 68.3° 66.7° 68.3° 66.7° 68.3° 66.7° 68.3
NO. 1 5 20 23 25 10 11 12	Name Ali Brigham Leilani Kapinus Makenna Mari Shay Hagans Kelly Jekot Tova Sabel Anna Camden Kayla Thomas	s G isa G G	Min 18:43 31:42 38:01 17:10 36:47 11:23 19:05 16:58	FG M-A 2-3 5-10 8-13 2-5 6-11 1-2 2-2 3-3	3P M-A 0-0 1-2 2-6 0-1 4-8 0-1 1-1 0-0	FT M-A 0-0 3-6 1-2 0-0 0-0 1-2 0-0 0-0	OR 0 3 0 1 0 1 1 1 0 0	DR 1 2 4 4 1 3 0 3 0	7 4 2 3 1 4 0	PF 2 1 2 0 2 0 0 2 2	0 5 2 0 1 2 1	4 14 19 4 16 3 5 6	1 2 5 1 5 1 0	0 5 5 3 2 3 1	0 1 1 1 2 0 0	0 3 0 0 1 0 1	BA 0 1 0 0 1 0 0 0 0 0 0 0	-4 3 -15 -4 -7 -15 5	1 st 2 ^{no}	Dead Shootile FG% SPT% FT% SPT% FT% SPT% FT% SPT% FT% SPT% FT% SPT% FF% SPT% FF%	7-12 Ball Rebc ng By Pe 6-11 2-4 0-0 6-12 1-4 2-4 9-14 4-6 1-2	58.39 bunds: 4, eriod 54.59 50.09 50.09 25.09 64.39 66.79 509
NO. 1 5 20 23 25 10 11 12 15	Name Ali Brigham Leilani Kapinu: Makenna Mari Shay Hagans Kelly Jekot Tova Sabel Anna Camden Kayla Thomas Maddie Burke	s G isa G G	Min 18:43 31:42 38:01 17:10 36:47 11:23 19:05	FG M-A 2-3 5-10 8-13 2-5 6-11 1-2 2-2	3P M-A 0-0 1-2 2-6 0-1 4-8 0-1 1-1	FT M-A 0-0 3-6 1-2 0-0 0-0 1-2 0-0	OR 0 3 0 1 0 1 1 0 0 0	DR 1 2 4 4 4 1 3 0 3 0 1 1	7 4 2 3 1 4 0 1	2 1 2 0 2 0	0 5 2 0 1 2	4 14 19 4 16 3 5 6 0	1 2 5 1 5 1	0 5 5 3 2 3 1 0 2	0 1 1 1 2 0 0	0 3 0 0 1	BA 0 1 0 0 1 0 0 0 0 0 0	-4 3 -15 -4 -7 -15 5	1 st 2 ^{no}	FT% Dead Shootil FG% 3PT% FT% 3PT% FT% 3PT% FF% 3PT% FF% 3PT% FF% FG% 3PT%	7-12 Ball Rebc ng By Pe 6-11 2-4 0-0 6-12 1-4 2-4 9-14 4-6 1-2 8-12	58.39 bunds: 4, eriod 54.59 50.09 50.09 50.09 64.39 66.79 50.9
NO. 1 5 20 23 25 10 11 12 15 Tear	Name Ali Brigham Leilani Kapinus Makenna Mari Shay Hagans Kelly Jekot Tova Sabel Anna Camden Kayla Thomas Maddie Burke	s G isa G G	Min 18:43 31:42 38:01 17:10 36:47 11:23 19:05 16:58	FG M-A 2-3 5-10 8-13 2-5 6-11 1-2 2-2 3-3 0-0	3P M-A 0-0 1-2 2-6 0-1 4-8 0-1 1-1 0-0 0-0	FT M-A 0-0 3-6 1-2 0-0 0-0 1-2 0-0 0-0 0-0	OR 0 3 0 1 0 1 1 0 0 0 0	DR 1 2 4 4 1 3 0 3 0 1 2	7 4 2 3 1 4 0 1 2	PF 2 1 2 0 2 0 0 2 0 0	0 5 2 0 1 2 1 1 0	4 14 19 4 16 3 5 6 0	1 2 5 1 5 1 1 0	0 5 5 3 2 3 1 0 2	0 1 1 1 2 0 0 1	0 3 0 0 1 0 1 1	BA 0 1 0 0 1 0 0 0 0 0 0	-4 3 -15 -4 -7 -15 5 -9	1 st 2 ^{no}	PT% Dead Shooting FG% 3PT% FT% FG% 3PT% FT% FG% 3PT% FG% 3PT% FG% 3PT% FG% 3PT%	7-12 Ball Rebo ng By Pe 6-11 2-4 0-0 6-12 1-4 2-4 9-14 4-6 1-2 8-12 1-5	58.3° bunds: 4 eriod 54.5° 50.0° 50.0° 50.0° 64.3° 66.7° 50° 66.7° 50° 60.0° 50° 60.0° 50° 66.7° 50° 66.7° 50° 50° 50° 50° 50° 50° 50° 50° 50° 50
NO. 1 5 20 23 25 10 11 12 15	Name Ali Brigham Leilani Kapinus Makenna Mari Shay Hagans Kelly Jekot Tova Sabel Anna Camden Kayla Thomas Maddie Burke	s G isa G G	Min 18:43 31:42 38:01 17:10 36:47 11:23 19:05 16:58	FG M-A 2-3 5-10 8-13 2-5 6-11 1-2 2-2 3-3	3P M-A 0-0 1-2 2-6 0-1 4-8 0-1 1-1 0-0	FT M-A 0-0 3-6 1-2 0-0 0-0 1-2 0-0 0-0	OR 0 3 0 1 0 1 1 0 0 0 0	DR 1 2 4 4 1 3 0 3 0 1 2	7 4 2 3 1 4 0 1	PF 2 1 2 0 2 0 0 2 0 0	0 5 2 0 1 2 1 1 0	4 14 19 4 16 3 5 6 0	1 2 5 1 5 1 1 0 1	0 5 5 3 2 3 1 0 2 3	0 1 1 1 2 0 0 1 0	BS 0 3 0 0 1 1 0 1 1 0 6	BA 0 1 0 0 1 0 0 0 0 0 0 0 2	-4 3 -15 -4 -7 -15 5 -9 -9	1 st 2 ^{nc} 3 rd	FT% Dead Shooting FG% 3PT% FT% 3PT% FG% 3PT% FT% 3PT% FT% 3PT% FT% 3PT% FT% 3PT% FT% 3PT% FT%	7-12 Ball Rebo ng By Pe 6-11 2-4 0-0 6-12 1-4 2-4 9-14 4-6 1-2 8-12 1-5 2-4	58.3° bunds: 4 eriod 54.5° 50.0° 50.0° 50.0° 64.3° 66.7° 50° 50° 50° 50° 50° 50° 50° 50° 50° 50
NO. 1 5 20 23 25 10 11 12 15 Tear	Name Ali Brigham Leilani Kapinus Makenna Mari Shay Hagans Kelly Jekot Tova Sabel Anna Camden Kayla Thomas Maddie Burke	s G isa G G	Min 18:43 31:42 38:01 17:10 36:47 11:23 19:05 16:58	FG M-A 2-3 5-10 8-13 2-5 6-11 1-2 2-2 3-3 0-0	3P M-A 0-0 1-2 2-6 0-1 4-8 0-1 1-1 0-0 0-0	FT M-A 0-0 3-6 1-2 0-0 0-0 1-2 0-0 0-0 0-0	OR 0 3 0 1 0 1 1 0 0 0 0	DR 1 2 4 4 1 3 0 3 0 1 2	7 4 2 3 1 4 0 1 2	PF 2 1 2 0 2 0 0 2 0 0	0 5 2 0 1 2 1 1 0	4 14 19 4 16 3 5 6 0	1 2 5 1 5 1 1 0 1	0 5 5 3 2 3 1 0 2 3	0 1 1 1 2 0 0 1 0	BS 0 3 0 0 1 1 0 1 1 0 6	BA 0 1 0 0 1 0 0 0 0 0 0 0 2	-4 3 -15 -4 -7 -15 5 -9	1 st 2 ^{nc} 3 rd	FT% Dead Shootil FG% 3PT% FT% 3PT% FT% FG% 3PT% FT% FG% 3PT% FT% FF% FF% AFG%	7-12 Ball Rebo 6-11 2-4 0-0 6-12 1-4 2-4 9-14 4-6 1-2 8-12 1-5 2-4 29-49	58.3° bunds: 4 bunds: 4 bunds: 4 54.5° 50.0° 50.0° 50.0° 50.0° 64.3° 66.7° 50° 50° 50° 50° 50° 50° 50° 50° 50° 50
NO. 1 5 20 23 25 10 11 12 15 Tear	Name Ali Brigham Leilani Kapinus Makenna Mari Shay Hagans Kelly Jekot Tova Sabel Anna Camden Kayla Thomas Maddie Burke	s G isa G G	Min 18:43 31:42 38:01 17:10 36:47 11:23 19:05 16:58	FG M-A 2-3 5-10 8-13 2-5 6-11 1-2 2-2 3-3 0-0	3P M-A 0-0 1-2 2-6 0-1 4-8 0-1 1-1 0-0 0-0	FT M-A 0-0 3-6 1-2 0-0 0-0 1-2 0-0 0-0 0-0	OR 0 3 0 1 0 1 1 0 0 0 0	DR 1 2 4 4 1 3 0 3 0 1 2	7 4 2 3 1 4 0 1 2	PF 2 1 2 0 2 0 0 2 0 0	0 5 2 0 1 2 1 1 0	4 14 19 4 16 3 5 6 0	1 2 5 1 5 1 1 0 1	0 5 5 3 2 3 1 0 2 3	0 1 1 1 2 0 0 1 0	BS 0 3 0 0 1 1 0 1 1 0 6	BA 0 1 0 0 1 0 0 0 0 0 0 0 2	-4 3 -15 -4 -7 -15 5 -9 -9	1 st 2 ^{nc} 3 rd	FT% Dead Shootil FG% 3PT% FT%	7-12 Ball Rebo 6-11 2-4 0-0 6-12 1-4 2-4 9-14 4-6 1-2 8-12 1-5 2-4 29-49 8-19	58.3° bunds: 4 bunds: 4 bunds: 4 bunds: 4 bunds: 4 bunds: 4 bunds: 50.0° bunds: 50.
NO. 1 5 20 23 25 10 11 12 15 Tear	Name Ali Brigham Leilani Kapinus Makenna Mari Shay Hagans Kelly Jekot Tova Sabel Anna Camden Kayla Thomas Maddie Burke	s G isa G G	Min 18:43 31:42 38:01 17:10 36:47 11:23 19:05 16:58	FG M-A 2-3 5-10 8-13 2-5 6-11 1-2 2-2 3-3 0-0	3P M-A 0-0 1-2 2-6 0-1 4-8 0-1 1-1 0-0 0-0	FT M-A 0-0 3-6 1-2 0-0 0-0 1-2 0-0 0-0 0-0	OR 0 3 0 1 0 1 1 0 0 0 0	DR 1 2 4 4 1 3 0 3 0 1 2	7 4 2 3 1 4 0 1 2	PF 2 1 2 0 2 0 0 2 0 0	0 5 2 0 1 2 1 1 0	4 14 19 4 16 3 5 6 0	1 2 5 1 5 1 1 0 1	0 5 5 3 2 3 1 0 2 3	0 1 1 1 2 0 0 1 0	BS 0 3 0 0 1 1 0 1 1 0 6	BA 0 1 0 0 1 0 0 0 0 0 0 0 2	-4 3 -15 -4 -7 -15 5 -9 -9	1 st 2 ^{nc} 3 rd	FT% Dead Shootili FG% 3PT% FT% 4 FG% 3PT% FT% 5 FG% 3PT% FF%	7-12 Ball Rebo 6-11 2-4 0-0 6-12 1-4 2-4 9-14 4-6 1-2 8-12 1-5 2-4 29-49 8-19 5-10	58.39 punds: 4, seriod 54.59 50.09 59.29 66.79 50.09
NO. 1 5 20 23 25 10 11 12 15 Tear	Name Ali Brigham Leilani Kapinus Makenna Mari Shay Hagans Kelly Jekot Tova Sabel Anna Camden Kayla Thomas Maddie Burke	s Gisa G	Min 18:43 31:42 38:01 17:10 36:47 11:23 19:05 16:58 10:11	FG M-A 2-3 5-10 8-13 2-5 6-11 1-2 2-2 3-3 0-0	3P M-A 0-0 1-2 2-6 0-1 4-8 0-1 1-1 0-0 0-0	FT M-A 0-0 3-6 1-2 0-0 0-0 1-2 0-0 0-0 0-0	OR 0 3 0 1 0 1 1 0 0 0 0	DR 1 2 4 4 1 3 0 3 0 1 2	7 4 2 3 1 4 0 1 2	PF 2 1 2 0 2 0 0 2 0 0	0 5 2 0 1 2 1 1 0	4 14 19 4 16 3 5 6 0	1 2 5 1 5 1 1 0 1	0 5 5 3 2 3 1 0 2 3	0 1 1 1 2 0 0 1 0	BS 0 3 0 0 1 1 0 1 1 0 6	BA 0 1 0 0 1 0 0 0 0 0 0 0 2	-4 3 -15 -4 -7 -15 5 -9 -9	1 st 2 ^{nc} 3 rd	FT% Dead Shootili FG% 3PT% FT% 4 FG% 3PT% FT% 5 FG% 3PT% FF%	7-12 Ball Rebo 6-11 2-4 0-0 6-12 1-4 2-4 9-14 4-6 1-2 8-12 1-5 2-4 29-49 8-19	58.39 punds: 4, seriod 54.59 50.09 59.29 66.79 50.09
NO. 1 5 20 23 25 10 11 12 15 Tearr	Name Ali Brigham Leilani Kapinu: Makenna Mari Shay Hagans Kelly Jekot Tova Sabel Anna Camden Kayla Thomas Maddie Burke Tolas	s Gisa G	Min 18:43 31:42 38:01 17:10 36:47 11:23 19:05 16:58 10:11	FG M-A 2-3 5-10 8-13 2-5 6-11 1-2 2-2 3-3 0-0	3P M-A 0-0 1-2 2-6 0-1 4-8 0-1 1-1 0-0 0-0	FT M-A 0-0 3-6 1-2 0-0 0-0 1-2 0-0 0-0 0-0 0-0	OR 0 3 0 1 0 1 1 0 0 0 0 6	DR 1 2 4 4 1 3 0 3 0 1 2	7 4 2 3 1 4 0 1 2	PF 2 1 2 0 2 0 0 2 0 9	FD 0 5 2 0 1 2 1 1 0 12	4 14 19 4 16 3 5 6 0 0 71	1 2 5 1 5 1 1 0 1 T	0 5 5 3 2 3 1 0 2 3 24	0 1 1 1 2 0 0 1 0 0	8S 0 3 0 0 1 0 1 1 0 Fou	BA 0 1 0 0 0 1 0 0 0 0 0 0 0 0 0 0 0 0 0	-4 3 -15 -4 -7 -15 5 -9 -9	1 st 2 ^{nc} 3 rd	FT% Dead Shootili FG% 3PT% FT% 4 FG% 3PT% FT% 5 FG% 3PT% FF%	7-12 Ball Rebo 6-11 2-4 0-0 6-12 1-4 2-4 9-14 4-6 1-2 8-12 1-5 2-4 29-49 8-19 5-10	58.39 punds: 4, seriod 54.59 50.09 59.29 66.79 50.09
NO. 1 5 20 23 25 10 11 12 15 Tearr	Name Ali Brigham Leilani Kapinu: Makenna Mari Shay Hagans Kelly Jekot Tova Sabel Anna Camden Kayla Thomas Maddie Burke Tolas	s Gisa G	Min 18:43 31:42 38:01 17:10 36:47 11:23 19:05 16:58 10:11	FG M-A 2-3 5-10 8-13 2-5 6-11 1-2 2-2 3-3 0-0	3P M-A 0-0 1-2 2-6 0-1 4-8 0-1 1-1 0-0 0-0	FT M-A 0-0 3-6 1-2 0-0 0-0 1-2 0-0 0-0 5-10	OR 0 3 0 1 0 1 1 0 0 0 0 6	DR 1 2 4 4 4 1 3 0 3 0 1 1 2 20 :	7 4 2 3 1 4 0 1 2 2 6	PF 2 1 2 0 2 0 0 2 0 9	FD 0 5 2 0 1 2 1 1 0 12	4 14 19 4 16 3 5 6 0 71	1 2 5 1 5 1 1 0 1 1 To	0 5 5 3 2 3 1 0 2 3 24 echr	0 1 1 1 2 0 0 1 0 1 0	85 0 3 0 0 1 0 1 1 0 Fou	BA 0 1 0 0 1 0 0 0 0 0 0 0 0 1 0 0 0 0 0 0 0 0 0 0 0 0 0	-4 3 -15 -4 -7 -15 5 -9 -9	1 st 2 ^{nc} 3 rd	FT% Dead Shootili FG% 3PT% FT% 4 FG% 3PT% FT% 5 FG% 3PT% FF%	7-12 Ball Rebo 6-11 2-4 0-0 6-12 1-4 2-4 9-14 4-6 1-2 8-12 1-5 2-4 29-49 8-19 5-10	58.35 bunds: 4 54.55 50.05 50.05 50.05 50.05 64.35 66.75 50.05 50.05 50.25 42.15 50.05
NO. 1 5 20 23 25 10 11 12 15 Tear Tota	Name Ali Brigham Leilani Kapinu: Makenna Mari Shay Hagans Kelly Jekot Tova Sabel Anna Camden Kayla Thomas Maddie Burke Tolas	S G G G G UMD 19 (2 nd 0:01)	Min 18:43 31:42 38:01 17:10 36:47 11:23 19:05 16:58 10:11	FG M-A 2-3 5-10 8-13 2-5 6-11 1-2 2-2 3-3 0-0 29-49	3P M-A 0-0 1-2 2-6 0-1 4-8 0-1 1-1 0-0 0-0	FT M-A 0-0 3-6 1-2 0-0 0-0 1-2 0-0 0-0 5-10	OR 0 3 0 1 0 1 1 0 0 0 0 6	DR 1 2 4 4 1 3 0 3 0 1 2 20 JMD	7 4 2 3 1 4 0 1 2 26 PSL	PF 2 1 2 0 2 0 0 2 0 9	Per 0 0 5 2 0 1 1 2 1 1 1 0 0 Per	4 14 19 4 16 3 5 6 0 0 71	1 2 5 1 5 1 1 0 1 T T T T T T T T T T T T T T T T	0 5 5 3 2 3 1 0 2 3 24 echr	0 1 1 1 2 0 0 1 0 1 0 6	85 0 3 0 0 1 0 1 1 0 Fou	BA 0 1 0 0 0 1 0 0 0 0 0 0 0 0 0 0 0 0 0	-4 3 -15 -4 -7 -15 5 -9 -9	1 st 2 ^{nc} 3 rd	FT% Dead Shootili FG% 3PT% FT% 4 FG% 3PT% FT% 5 FG% 3PT% FF%	7-12 Ball Rebo 6-11 2-4 0-0 6-12 1-4 2-4 9-14 4-6 1-2 8-12 1-5 2-4 29-49 8-19 5-10	58.39 punds: 4, seriod 54.59 50.09 59.29 66.79 50.09
NO. 1 5 20 23 25 10 11 12 15 Tear Tota Bigg	Name Ali Brigham Leilani Kapinu: Makenna Mari Shay Hagans Kelly Jekot Tova Sabet Tova Sabet Maddie Burke Maddie Burke Maddie Burke Materia	S G G G G UMD 19 (2 nd 0:01)	Min 18:43 31:42 38:01 17:10 36:47 11:23 19:05 16:58 10:11	FG M-A 2-3 5-10 8-13 2-5 6-11 1-2 2-2 3-3 0-0 29-49	3P M-A 0-0 1-2 2-6 0-1 4-8 0-1 1-1 0-0 0-0 8-19	FT M-A 0-0 3-6 1-2 0-0 0-0 1-2 0-0 0-0 5-10	OR 0 3 0 1 1 0 0 1 1 1 0 0 0 6	DR 1 2 4 4 1 3 0 1 2 20 1 UMD 23	7 4 2 3 1 4 0 1 2 26 PSL	PF 2 1 2 0 2 0 0 2 0 9	FD 0 5 2 0 1 2 1 1 0 12	4 14 19 4 16 3 5 6 0 0 71	1 2 5 1 5 1 1 0 1 T T T T T T T T T T T T T T T T	0 5 5 3 2 3 1 0 2 3 24 echr	0 1 1 1 2 0 0 1 0 1 0 6	85 0 3 0 0 1 0 1 1 0 Fou	BA 0 1 0 0 0 1 0 0 0 0 0 0 0 0 0 0 0 0 0	-4 3 -15 -4 -7 -15 5 -9 -9	1 st 2 ^{nc} 3 rd	FT% Dead Shootili FG% 3PT% FT% 4 FG% 3PT% FT% 5 FG% 3PT% FF%	7-12 Ball Rebo 6-11 2-4 0-0 6-12 1-4 2-4 9-14 4-6 1-2 8-12 1-5 2-4 29-49 8-19 5-10	58.39 punds: 4, seriod 54.59 50.09 59.29 66.79 50.09
NO. 1 5 20 23 25 10 11 12 15 Tear Tota	Name All Brigham Leilani Kapinun Makenna Man Shay Hagans Kelly Jekot Tova Sabel Anna Camden Kayla Thomas Maddie Burke n lis	S G G G G G G G G G G G G G G G G G G G	Min 18:43 31:42 38:01 17:10 36:47 11:23 19:05 16:58 10:11	FG M-A 2-3 5-10 8-13 2-5 6-11 1-2 2-2 3-3 0-0 29-49	3P M-A 0-0 1-2 2-6 0-1 4-8 0-1 1-1 0-0 0-0 8-19	FT M-A 0-0 3-6 1-2 0-0 0-0 1-2 0-0 0-0 5-10 from	OR 0 3 0 1 1 0 0 1 1 1 0 0 0 6	DR 1 2 4 4 1 3 0 1 2 2 20 UMDD 23 42	7 4 2 3 1 4 0 1 2 26 PSL 16 36	PF 2 1 2 0 2 0 0 2 0 9	Per 0 0 5 2 0 1 1 2 1 1 1 0 0 Per	4 14 19 4 16 3 5 6 0 0 71	1 2 5 1 5 1 1 0 1 1 To by P st 2n 7 2 2	0 5 5 3 2 3 1 0 2 3 24 echr	0 1 1 1 2 0 0 1 0 1 0 6 iical	85 0 3 0 0 0 1 1 0 0 1 1 0 0 6 Four 6 TO 6 8 8 2 1 8 2 1 1 1 1 1 1 1 1 1 1 1 1 1 1	BA 0 1 0 0 0 1 0 0 0 0 0 0 0 0 0 0 0 0 0	-4 3 -15 -4 -7 -15 5 -9 -9	1 st 2 ^{nc} 3 rd	FT% Dead Shootili FG% 3PT% FT% 4 FG% 3PT% FT% 5 FG% 3PT% FF%	7-12 Ball Rebo 6-11 2-4 0-0 6-12 1-4 2-4 9-14 4-6 1-2 8-12 1-5 2-4 29-49 8-19 5-10	58.35 bunds: 4 54.55 50.05 50.05 50.05 50.05 64.35 66.75 50.05 50.05 50.25 42.15 50.05

EY CENTUS SPORTS

GAME 21: PENN STATE AT NEBRASKA

Official Basketball Box Score - Fina Penn St. at Nebraska 62:03:22 Pinnacle Bank Arena, Lincoln Nebraska vs Penn State NC44 8-19 1-6 3-3 5-12 3-7 1-2 7-21 2-6 3-3 8-15 1-6 6-10 28-67 7-25

EVALUATE SPARTS

GAME 22: PENN STATE VS. NORTHWESTERN

NC	744						Nort 2 Brys	hwe	sten	n a	. Univ	nn :	St.	Pa.							Game Ti Game Du Attend	aration: 3
	western - 78		n-	cord: 1													Offic	ials: K	win	Pethtel, Tiara	a Cruse, A	shlee Go
voiui	iwestern - 78		- ne	FG.	3P	FT	D,	bou	ndo	E	ouls					Die	cks		г	Shootii	na By Pe	oriod
NO	Name		Min	M.A	M.A	M-A		DR		PF		TP	AS	то	ST	BIG BS	RA	+/-	١.	at FG%	8-15	53.3
	Courtney Shav	w 1		2-6	0-0	0-0	4	6	10	1	0	4	1	1	0	0	1	11	ľ	3PT%	1-3	33.3
2	Lauryn Sattery			4-8	3-6	1-2	0	2	2	0	1	12	4	2	1	1	0	10		FT%	1-2	50
	Jillian Brown			3-6	2-5	6-8	0	4	4	2	5	14	2	1	1	0	0	7		nd FG%	8-16	50.0
	Veronica Burto			6-12	1-2	9-12	1	2	3	1	8	22	8	3	4	0	1	10	ľ	3PT%	3.7	42.9
	Lava Hartman			5-10	3-4	0-0	1	3	4	3	0	13	1	3	1	0	0	5	П	FT%	0-0	0
	Caileigh Walsh		14:55	1-5	1-3	0-0	0	3	3	1	1	3	1	0	1	2	1	-12	ı.	rd FG%	5-14	35.7
	Melannie Dale		12:13	5-6	0-0	0-0	1	0	1	2	0	10	0	2	1	0	0	-4	3	3PT%	3.5	60.0
1	Kaylah Rainey		06:59	0-2	0-1	0-0	0	0	0	1	1	0	0	2	0	0	0	-2	П	FT%	56	83.3
	Anna Morris		07:05	0-0	0-0	0-0	0	0	0	0	0	0	2	2	1	0	0	5	н	th FG%	5-10	
Tean	m						2	2	4	Ť	-	0	Ē	0	Ė	-	Ť		4			50.0
Tota				26-55	10-21	16-22		22	31	11	16	78	19	16	10	3	3	6	П	3PT% FT%	3-6 10-14	50.0 71.4
TOta	115			20-00	10-21	10-22	. 0	22	31		10	70							ı.	FI%	26-55	47.3
													16	ecnr	ncai	rou	ls::N	ONE	·	3PT%		47.3
																			П		10-21	
Penn	St 72		Re	cord: 9			D-1		- 4-	-	te					DI-	-1		L		16-22 Ball Rebo	ounds:
				FG	3P	FT		bour			uls	TP	AS	то	ST		cks	+/-	I.	Dead	Ball Rebo	ounds: 3
	. Name		Min				OR	bour DR	тот	PF	FD	:				Blo BS	ocks BA	+/-	Į.	Dead	Ball Rebo	eriod 64.7
NO.	. Name Anna Camden		Min 24:54	FG M-A	3P M-A	FT M-A	OR O	DR		PF 3		6	3	1	2	BS	ВА		[Shootii	Ball Rebo	eriod 64.7 66.7
NO.	. Name		Min F 24:54 3 35:17	FG M-A 2-6	3P M-A 1-2	FT M-A 1-2	OR	DR 6	тот 6	PF	FD 0	:				BS 1	BA 0	+/- 4 -13	ľ	Shootii st FG% 3PT%	Ball Rebo ng By Po 11-17 2-3	64.7 66.7
NO. 11 5	. Name Anna Camden Leilani Kapinu	s (Min F 24:54 3 35:17 3 30:59	FG M-A 2-6 6-11	3P M-A 1-2 1-3	FT M-A 1-2 2-2	0R 0 5	6 2	тот 6 7	9F 3 2	0 2	6	3	1 4	2	BS 1 1	0 0	-13	ľ	Shootii st FG% 3PT% FT%	ng By Pe 11-17 2-3 4-4	64.7 66.7 100 36.4
NO. 11 5 10	Name Anna Camden Leilani Kapinus Tova Sabel	s (Min F 24:54 3 35:17 3 30:59 3 38:14	FG M-A 2-6 6-11 3-7	3P M-A 1-2 1-3 1-4	FT M-A 1-2 2-2 2-2	0R 5 3	DR 6 2 2	6 7 5	3 2 1	0 2 2	6 15 9	3 1 0	1 4 2	2 3 0	1 1 0	0 0 0	-13 -3	ľ	Shootin st FG% 3PT% FT%	ng By Pe 11-17 2-3 4-4 4-11	eriod 64.7 66.7 100 36.4 0.0
NO. 11 5 10 20	Name Anna Camden Leilani Kapinus Tova Sabel Makenna Mari	s ((sa (Min F 24:54 3 35:17 3 30:59 3 38:14	FG M-A 2-6 6-11 3-7 10-23	3P M-A 1-2 1-3 1-4 1-5	FT M-A 1-2 2-2 2-2 4-4	0R 5 3	DR 6 2 2 2	6 7 5 3	3 2 1 4	0 2 2 4	6 15 9 25	3 1 0 4	1 4 2 4	2 3 0 3	1 1 0 0	0 0 0 2	-13 -3 -5	2	Dead Shootingst FG% 3PT% FT% and FG% 3PT% FT%	Ball Rebo 11-17 2-3 4-4 4-11 0-4 3-4	eriod 64.7 66.7 100 36.4 0.0 75
NO. 11 5 10 20 25	Name Anna Camden Leilani Kapinus Tova Sabel Makenna Mari Kelly Jekot	s ((sa (Min F 24:54 G 35:17 G 30:59 G 38:14 G 13:44	FG M-A 2-6 6-11 3-7 10-23 1-1	3P M-A 1-2 1-3 1-4 1-5 0-0	FT M-A 1-2 2-2 2-2 4-4 0-0	0 5 3 1	6 2 2 2 3	6 7 5 3	3 2 1 4 0	0 2 2 4 0	6 15 9 25 2	3 1 0 4 0	1 4 2 4 1	2 3 0 3 0	1 1 0 0	0 0 0 2 0	-13 -3 -5 -4	2	Shooting FG% 3PT% FG% 3PT% FG% 3PT% FG% 3PT% FG% 3PT% FG% 3PT% FT%	ng By Pe 11-17 2-3 4-4 4-11 0-4	eriod 64.7 66.7 100 36.4 0.0 75
NO. 11 5 10 20 25 1	Name Anna Camden Leilani Kapinus Tova Sabel Makenna Mari Kelly Jekot Ali Brigham	s ((sa (Min F 24:54 3 35:17 3 30:59 3 38:14 3 13:44 20:34	FG M-A 2-6 6-11 3-7 10-23 1-1 4-7	3P M-A 1-2 1-3 1-4 1-5 0-0 0-0	FT M-A 1-2 2-2 2-2 4-4 0-0 0-0	0R 0 5 3 1 0 2	DR 6 2 2 2 3 5	6 7 5 3 3 7	3 2 1 4 0 2	0 2 2 4 0	6 15 9 25 2 8	3 1 0 4 0 3	1 4 2 4 1 1	2 3 0 3 0 0	1 1 0 0 0	0 0 0 2 0	-13 -3 -5 -4 0	2	Dead Shootingst FG% 3PT% FT% and FG% 3PT% FT% grd FG%	ng By Pe 11-17 2-3 4-4 4-11 0-4 3-4 9-19	64.7 66.7 100 36.4 0.0 75 47.4
NO. 11 5 10 20 25 1 23 4	Name Anna Camden Leilani Kapinus Tova Sabel Makenna Mari Kelly Jekot Ali Brigham Shay Hagans	s ((sa (Min F 24:54 3 35:17 3 30:59 3 38:14 3 13:44 20:34 24:15	FG M-A 2-6 6-11 3-7 10-23 1-1 4-7 3-7	3P M-A 1-2 1-3 1-4 1-5 0-0 0-0	FT M-A 1-2 2-2 2-2 4-4 0-0 0-0 1-1	OR 0 5 3 1 0 2 1	6 2 2 2 3 5	TOT 6 7 5 3 3 7 2	3 2 1 4 0 2 4	0 2 2 4 0 1	6 15 9 25 2 8 7	3 1 0 4 0 3	1 4 2 4 1 1 1	2 3 0 3 0 0	8S 1 1 0 0 0 0	0 0 0 2 0 1	-13 -3 -5 -4 0 -5	3	Dead Shooti ## FG% 3PT% FT% ### FG% 3PT% FT% ### FG% 3PT% FT%	Ball Rebo ng By Pe 11-17 2-3 4-4 4-11 0-4 3-4 9-19 2-5	eriod 64.7 66.7 100 36.4 0.0 75 47.4 40.0
NO. 11 5 10 20 25 1 23 4	Name Anna Camden Leilani Kapinus Tova Sabel Makenna Mari Keliy Jekot Ali Brigham Shay Hagans Niya Beverley Maddie Burke	s ((sa (Min F 24:54 3 35:17 3 30:59 3 38:14 20:34 24:15 07:49	FG M-A 2-6 6-11 3-7 10-23 1-1 4-7 3-7 0-2	3P M-A 1-2 1-3 1-4 1-5 0-0 0-0 0-2	FT M-A 1-2 2-2 2-2 4-4 0-0 0-0 1-1 0-0	0 5 3 1 0 2 1 0	6 2 2 2 3 5 1	TOT 6 7 5 3 3 7 2 0	9F 3 2 1 4 0 2 4 0	0 2 2 4 0 1 2	6 15 9 25 2 8 7	3 1 0 4 0 3 1	1 4 2 4 1 1 1 1 1	2 3 0 3 0 0 2	1 1 0 0 0 0 1	0 0 0 2 0 1 0	-13 -5 -5 -4 0 -5 -3	3	Shootings FG% 3PT% FT% and FG% 3PT% FT% grd FG% 3PT%	Ball Rebo ng By Pe 11-17 2-3 4-4 4-11 0-4 3-4 9-19 2-5 3-3	64.7 66.7 100 36.4 0.0 78 47.4 40.0 100 29.4
NO. 11 5 10 20 25 1 23 4 15	Name Anna Camden Leilani Kapinus Tova Sabel Makenna Mari Kelly Jekot Ali Brigham Shay Hagans Niya Beverley Maddie Burke	s ((sa (Min F 24:54 3 35:17 3 30:59 3 38:14 20:34 24:15 07:49	FG M-A 2-6 6-11 3-7 10-23 1-1 4-7 3-7 0-2	3P M-A 1-2 1-3 1-4 1-5 0-0 0-0 0-2	FT M-A 1-2 2-2 2-2 4-4 0-0 0-0 1-1 0-0	OR 0 5 3 1 0 2 1 0 0 0	DR 6 2 2 2 3 5 1 0 0	TOT 6 7 5 3 3 7 2 0 0 0 2	9F 3 2 1 4 0 2 4 0	0 2 2 4 0 1 2	6 15 9 25 2 8 7 0	3 1 0 4 0 3 1	1 4 2 4 1 1 1 1 0	2 3 0 3 0 0 2	1 1 0 0 0 0 1	0 0 0 2 0 1 0	-13 -5 -5 -4 0 -5 -3	3	Dead Shootii st FG% 3PT% FT% and FG% 3PT% FT% grd FG% 3PT% FT% grd FG% 3PT% FT%	ng By Pe 11-17 2-3 4-4 4-11 0-4 3-4 9-19 2-5 3-3 5-17	eriod 64.7 66.7 100 36.4 0.0 75 47.4 40.0 100 29.4
NO. 11 5 10 20 25 1 23 4 15 Tean	Name Anna Camden Leilani Kapinus Tova Sabel Makenna Mari Kelly Jekot Ali Brigham Shay Hagans Niya Beverley Maddie Burke	s ((sa (Min F 24:54 3 35:17 3 30:59 3 38:14 20:34 24:15 07:49	FG M-A 2-6 6-11 3-7 10-23 1-1 4-7 3-7 0-2 0-0	3P M-A 1-2 1-3 1-4 1-5 0-0 0-0 0-0 0-2 0-0	FT M-A 1-2 2-2 2-2 4-4 0-0 0-0 1-1 0-0 0-0	OR 0 5 3 1 0 2 1 0 0 0	DR 6 2 2 2 3 5 1 0 0 2	TOT 6 7 5 3 3 7 2 0 0 0 2	PF 3 2 1 4 0 2 4 0 0	FD 0 2 2 4 0 1 2 0 0	6 15 9 25 2 8 7 0	3 1 0 4 0 3 1 0 1	1 4 2 4 1 1 1 1 0 1	2 3 0 3 0 0 2 0 0	8S 1 1 0 0 0 0 1 0 0	BA 0 0 0 2 0 1 0 0 0	-13 -3 -5 -4 0 -5 -3 -1	3	Dead Shootii st FG% 3PT% FT% and FG% 3PT% FT% grd FG% 3PT% FT% grd FG% 3PT% FT% sth FG% 3PT%	Ball Rebo ng By Pe 11-17 2-3 4-4 4-11 0-4 3-4 9-19 2-5 3-3 5-17 0-4	eriod 64.7 66.7 100 36.4 0.0 75 47.4 40.0 100 29.4 0.0
NO. 11 5 10 20 25 1 23 4 15 Tean	Name Anna Camden Leilani Kapinus Tova Sabel Makenna Mari Kelly Jekot Ali Brigham Shay Hagans Niya Beverley Maddie Burke	s ((sa (Min F 24:54 3 35:17 3 30:59 3 38:14 20:34 24:15 07:49	FG M-A 2-6 6-11 3-7 10-23 1-1 4-7 3-7 0-2 0-0	3P M-A 1-2 1-3 1-4 1-5 0-0 0-0 0-0 0-2 0-0	FT M-A 1-2 2-2 2-2 4-4 0-0 0-0 1-1 0-0 0-0	OR 0 5 3 1 0 2 1 0 0 0	DR 6 2 2 2 3 5 1 0 0 2	TOT 6 7 5 3 3 7 2 0 0 0 2	PF 3 2 1 4 0 2 4 0 0	FD 0 2 2 4 0 1 2 0 0	6 15 9 25 2 8 7 0	3 1 0 4 0 3 1 0 1	1 4 2 4 1 1 1 1 0 1	2 3 0 3 0 0 2 0 0	8S 1 1 0 0 0 0 1 0 0	0 0 0 2 0 1 0 0	-13 -3 -5 -4 0 -5 -3 -1	3	Dead Shootin FF% 3PT% FF% 3PT% FF% 3PT% 3PT% FF% 4th FG% 3PT% FT%	Ball Rebo ng By Pr 11-17 2-3 4-4 4-11 0-4 3-4 9-19 2-5 3-3 5-17 0-4 0-0	eriod 64.7 66.7 100 36.4 0.0 75 47.4 40.0 100 29.4 0.0 0.0
NO. 11 5 10 20 25 1 23 4 15 Tean	Name Anna Camden Leilani Kapinus Tova Sabel Makenna Mari Kelly Jekot Ali Brigham Shay Hagans Niya Beverley Maddie Burke	s ((sa (Min F 24:54 3 35:17 3 30:59 3 38:14 20:34 24:15 07:49	FG M-A 2-6 6-11 3-7 10-23 1-1 4-7 3-7 0-2 0-0	3P M-A 1-2 1-3 1-4 1-5 0-0 0-0 0-0 0-2 0-0	FT M-A 1-2 2-2 2-2 4-4 0-0 0-0 1-1 0-0 0-0	OR 0 5 3 1 0 2 1 0 0 0	DR 6 2 2 2 3 5 1 0 0 2	TOT 6 7 5 3 3 7 2 0 0 0 2	PF 3 2 1 4 0 2 4 0 0	FD 0 2 2 4 0 1 2 0 0	6 15 9 25 2 8 7 0	3 1 0 4 0 3 1 0 1	1 4 2 4 1 1 1 1 0 1	2 3 0 3 0 0 2 0 0	8S 1 1 0 0 0 0 1 0 0	BA 0 0 0 2 0 1 0 0 0	-13 -3 -5 -4 0 -5 -3 -1	3	Dead Shooting FG% 3PT% FT% and FG% 3PT% FT% grd FG% 3PT% FT% 3PT% FF% 3PT% SM FG% SM FG%	Ball Rebo ng By Pr 11-17 2-3 4-4 4-11 0-4 3-4 9-19 2-5 3-3 5-17 0-4 0-0 29-64	eriod 64.7 66.7 100 36.4 0.0 75 47.4 40.0 100 29.4 0.0 0.0 0.0 0.0 0.0 0.0 0.0 0.0 0.0 0
NO. 11 5 10 20 25 1 23 4 15 Tean	Name Anna Camden Leilani Kapinus Tova Sabel Makenna Mari Kelly Jekot Ali Brigham Shay Hagans Niya Beverley Maddie Burke	s ((sa (Min F 24:54 3 35:17 3 30:59 3 38:14 20:34 24:15 07:49	FG M-A 2-6 6-11 3-7 10-23 1-1 4-7 3-7 0-2 0-0	3P M-A 1-2 1-3 1-4 1-5 0-0 0-0 0-0 0-2 0-0	FT M-A 1-2 2-2 2-2 4-4 0-0 0-0 1-1 0-0 0-0	OR 0 5 3 1 0 2 1 0 0 0	DR 6 2 2 2 3 5 1 0 0 2	TOT 6 7 5 3 3 7 2 0 0 0 2	PF 3 2 1 4 0 2 4 0 0	FD 0 2 2 4 0 1 2 0 0	6 15 9 25 2 8 7 0	3 1 0 4 0 3 1 0 1	1 4 2 4 1 1 1 1 0 1	2 3 0 3 0 0 2 0 0	8S 1 1 0 0 0 0 1 0 0	BA 0 0 0 2 0 1 0 0 0	-13 -3 -5 -4 0 -5 -3 -1	3	Dead Shootii S	9-19 2-5 3-3 5-17 0-4 4-16	64.7 64.7 100 36.4 40.0 100 29.4 45.3 25.0 90.9
NO. 11 5 10 20 25 1 23 4 15 Tear	Name Anna Camden Leilani Kapinur Tova Sabel Makenna Mari Kelly Jekot Ali Brigham Shay Hagans Niya Beverley Maddle Burke m	s (Min F 24:54 3 35:17 3 30:59 3 38:14 3 13:44 20:34 24:15 07:49 04:14	FG M-A 2-6 6-11 3-7 10-23 1-1 4-7 3-7 0-2 0-0	3P M-A 1-2 1-3 1-4 1-5 0-0 0-0 0-0 0-2 0-0	FT M-A 1-2 2-2 2-2 4-4 0-0 0-0 1-1 0-0 0-0	OR 0 5 3 1 0 2 1 0 0 0 12	DR 6 2 2 2 3 5 1 0 0 2	TOT 6 7 5 3 3 7 2 0 0 0 2	9F 3 2 1 4 0 2 4 0 0	FD 0 2 2 4 0 1 2 0 0	6 15 9 25 2 8 7 0 0 72	3 1 0 4 0 3 1 0 1	1 4 2 4 1 1 1 1 0 1 1 16 echr	2 3 0 3 0 0 2 0 0	88 1 1 0 0 0 0 1 0 0	BA 0 0 0 0 2 0 1 0 0 0 0 3 3 ls::N	-13 -3 -5 -4 0 -5 -3 -1	3	Dead Shootii S	Ball Rebo ng By Pe 11-17 2-3 4-4 4-11 0-4 3-4 9-19 2-5 3-3 5-17 0-4 0-0 29-64 4-16 10-11	64.7 64.7 100 36.4 40.0 100 29.4 45.3 25.0 90.9
NO. 11 5 10 20 25 1 23 4 15 Tear	Name Anna Camden Leilani Kapinur Tova Sabel Makenna Mari Kelly Jekot Ali Brigham Shay Hagans Niya Beverley Maddle Burke m	s (Min F 24:54 3 35:17 3 30:59 3 38:14 20:34 20:34 24:15 07:49 04:14	FG M-A 2-6 6-11 3-7 10-23 1-1 4-7 3-7 0-2 0-0	3P M-A 1-2 1-3 1-4 1-5 0-0 0-0 0-2 0-0 4-16	FT M-A 1-2 2-2 2-2 4-4 0-0 0-0 1-1 0-0 0-0	OR 0 5 3 1 0 2 1 0 0 0 12	DR 6 2 2 2 3 5 1 0 0 2 23	TOT 6 7 5 3 3 7 2 0 0 0 2 35	9F 3 2 1 4 0 2 4 0 0	FD 0 2 2 4 0 1 2 0 0	6 15 9 25 2 8 7 0 0 0 72	3 1 0 4 0 3 1 0 1	1 4 2 4 1 1 1 1 0 1 1 16 echr	2 3 0 3 0 0 2 0 0	88 1 1 0 0 0 0 1 0 0 7 Fou	BA 0 0 0 0 2 0 1 0 0 0 0 0 0 0 0 0 0 0 0 0	-13 -3 -5 -4 0 -5 -3 -1	3	Dead Shootii S	Ball Rebo ng By Pe 11-17 2-3 4-4 4-11 0-4 3-4 9-19 2-5 3-3 5-17 0-4 0-0 29-64 4-16 10-11	64.7 64.7 100 36.4 40.0 100 29.4 45.3 25.0 90.9
NO. 11 5 10 20 25 1 23 4 15 Team	Name Anna Camden Anna Camden Leilani Kapinux Tova Sabel Makenna Mari Kelly Jekot Ali Brigham Shay Hagans Niya Beverley Maddie Burke Till Jest lead	NOR 9 (3 rd 6:28)	Min F 24:54 3 35:17 3 30:59 3 38:14 3 13:44 20:34 24:15 07:49 04:14	FG M-A 2-6 6-11 3-7 10-23 1-1 4-7 0-2 0-0	3P M-A 1-2 1-3 1-4 1-5 0-0 0-0 0-2 0-0 4-16	FT M-A 1-2 2-2 2-2 4-4 0-0 0-0 1-1 0-0 0-0	OR 0 5 3 1 0 2 1 0 0 0 112	DR 6 2 2 2 3 5 1 0 0 2 23	7 5 3 3 7 2 0 0 0 2 35 PSU	PF 3 2 1 4 0 2 4 0 0 0	Peri	6 15 9 25 2 8 7 0 0 72	3 1 0 4 0 3 1 0 1 1 Te	1 4 2 4 1 1 1 1 1 1 1 1 1 1 1 1 1 1 1 1	2 3 0 3 0 0 2 0 0 10	88 1 1 0 0 0 0 1 0 0 0 7 7 8 7	BA 0 0 0 0 2 0 1 0 0 0 0 0 0 0 0 0 0 0 0 0	-13 -3 -5 -4 0 -5 -3 -1	3	Dead Shootii S	Ball Rebo ng By Pe 11-17 2-3 4-4 4-11 0-4 3-4 9-19 2-5 3-3 5-17 0-4 0-0 29-64 4-16 10-11	64.7 64.7 100 36.4 40.0 100 29.4 45.3 25.0 90.9
NO. 11 5 10 20 25 1 23 4 15 Team Tota	Name Anna Camden Anna Camden Leilani Kapinux Tova Sabel Makenna Mari Kelly Jekot Ali Brigham Shay Hagans Niya Beverley Maddie Burke Till Jest lead	NOR 9 (3 rd 6:28)	Min F 24:54 3 35:17 3 30:59 3 38:14 3 13:44 20:34 24:15 07:49 04:14 PSU 11 (1 st 4:	FG M-A 2-6 6-11 3-7 10-23 1-1 4-7 3-7 0-2 0-0 29-64	3P M-A 1-2 1-3 1-4 1-5 0-0 0-0 0-0 0-2 0-0 4-16	FT M-A 1-2 2-2 2-2 4-4 0-0 0-0 1-1 0-0 0-0	OR 0 5 3 1 0 2 1 0 0 0 12	DR 6 2 2 2 3 5 1 0 0 2 23	7 5 3 3 7 2 0 0 2 35 PSU	PF 3 2 1 4 0 2 4 0 0 0	FD 0 2 2 4 0 1 2 0 0	6 15 9 25 2 8 7 0 0 72	3 1 0 4 0 3 1 0 1 1 Te	1 4 2 4 1 1 1 1 1 1 1 1 1 1 1 1 1 1 1 1	2 3 0 3 0 0 2 0 0 10	88 1 1 0 0 0 0 1 0 0 0 0 7 1 0 0 0 0 0 0 0	BA 0 0 0 0 2 0 1 0 0 0 0 0 0 0 0 0 0 0 0 0	-13 -3 -5 -4 0 -5 -3 -1	3	Dead Shootii S	Ball Rebo ng By Pe 11-17 2-3 4-4 4-11 0-4 3-4 9-19 2-5 3-3 5-17 0-4 0-0 29-64 4-16 10-11	64.7 64.7 100 36.4 40.0 100 29.4 45.3 25.0 90.9
NO. 11 5 10 20 25 1 23 4 15 Tean Tota Bigg	Name Anna Camden Anna Camden Leilani Kapinun Tova Sabel Makenna Mari Kelly Jekot Ali Brigham Shay Hagara Niya Beverley Maddie Burke m	NOR 9 (3 rd 6.28) 11(4 th 5.24)	Min F 24:54 3 35:17 3 30:59 3 38:14 20:34 24:15 07:49 04:14 PSU 11 (1 st 4: 14(1 st 4:	FG M-A 2-6 6-11 3-7 10-23 1-1 4-7 3-7 0-2 0-0 29-64 [18]	3P M-A 1-2 1-3 1-4 1-5 0-0 0-0 0-0 0-2 0-0 4-16	FT M-A 1-2 2-2 2-2 4-4 0-0 0-0 1-1 0-0 0-0 10-11	OR 0 5 3 1 0 2 1 0 0 0 12	DR 6 2 2 2 3 5 1 0 0 2 23 IOR 19 20	7 5 3 3 7 2 0 0 0 2 35 PSU 17 44	9F 3 2 1 4 0 2 4 0 0	Peri	6 15 9 25 2 8 7 0 0 72	3 1 0 4 0 3 1 0 1 1 13 Te	1 4 2 4 1 1 1 1 1 1 1 1 1 1 1 1 1 1 1 1	2 3 0 3 0 0 2 0 0 10 10 10 10 10 12 10 10 10 10 10 10 10 10 10 10 10 10 10	88 1 1 0 0 0 0 0 1 0 0 0 0 1 0 0 0 0 0 0 0	BA 0 0 0 0 0 2 0 1 0 0 0 0 0 0 0 0 0 0 0 0	-13 -3 -5 -4 0 -5 -3 -1	3	Dead Shootii S	Ball Rebo ng By Pe 11-17 2-3 4-4 4-11 0-4 3-4 9-19 2-5 3-3 5-17 0-4 0-0 29-64 4-16 10-11	64.7 64.7 100 36.4 40.0 100 29.4 45.3 25.0 90.9



NC	CAA,						P 209/2	enn 2 Mac	ketbali St. i skey Ar 2 Wome	at F	Purc	lue Lafa					Offici	ials: Gi	na Cross, Mark	Game Du Attend	dance: 2,
enn	St 77		Re	cord: 9-	14 (3-1	0)															,
				FG	3P	FT	Re	bou	nds	Fo	uls				~~	Blo	cks		Shooti	ing By P	eriod
NO.	. Name		Min	M-A	M-A	M-A	OR	DR	TOT	PF	FD	TP	AS	то	ST	BS	BA	+/-	1st FG%	8-18	44.45
11	Anna Camden	F		4-7	0-1	0-0	1	0	1	4	0	8	0	1	1	0	0	-4	3PT%	2-4	50.0
5	Leilani Kapinus	G	25:19	3-9	1-2	0-0	1	5	6	4	1	7	3	2	4	0	2	-10	FT%	4-4	100
20	Makenna Marisa	G	37:05	9-24	3-6	10-11	3	4	7	2	8	31	7	2	2	0	1	2	2 nd FG%	4-11	36.4
23	Shay Hagans	G	27:04	4-5	0-0	1-1	0	0	0	1	2	9	2	2	2	0	0	-9	3PT%	1-2	50.0
25	Kelly Jekot	G	21:53	1-4	0-3	0-0	0	2	2	0	0	2	0	2	1	0	0	-3	FT%	2-2	100
1	Ali Brigham		04:23	1-2	0-0	2-2	1	1	2	2	1	4	0	1	1	0	0	4	3rd FG%	5-19	26.3
4	Niya Beverley		30:03	3-6	2-3	0-0	0	0	0	1	0	8	1	2	3	0	0	5	3PT%	1-4	25.0
10	Tova Sabel		04:35	0-1	0-0	0-0	0	1	1	1	0	0	1	0	0	0	0	5	FT%	1-1	100
15	Maddie Burke		12:26	0-3	0-2	0-0	0	1	1	0	0	0	1	2	2	0	0	-3	4th FG%	11-19	57.9
12	Kayla Thomas		13:32	3-6	0-0	2-2	2	1	3	1	1	8	0	0	0	1	1	-7	3PT%	2-7	28.6
Tear	m		•	•	•	•	2	2	4			0		0					FT%	8-9	88.9
Tota	als			28-67	6-17	15-16	10	17	27	16	13	77	15	14	16	1	4	-4	GM FG%	28-67	41.8
													Te	echn	ical	Fou	ls::N	ONE	3PT% FT% Dead	6-17 15-16 Ball Reb	93.8
Purdi	ue - 81		Re	cord: 1	I-10 (5	8) FT	Re	hou	nds	Fo	uls								FT% Dead	15-16 Ball Rebi	
	ue - 81 . Name		Re				Re	bou	nds TOT		uls FD	TP	AS	TO	ST		ls::N	e/-	FT% Dead	15-16	93.8 ounds: ' eriod
		F		FG	3P	FT						TP				Blo	icks		FT% Dead Shooti	15-16 Ball Rebi	93.8 ounds: eriod 46.2
NO.	. Name	F	Min	FG M-A	3P M-A	FT M-A	OR	DR	тот	PF	FD		AS	то	ST	Blo	icks BA	+/-	FT% Dead Shooti	15-16 Ball Rebi ing By Pi 6-13	93.8 ounds: eriod 46.2 0.0
NO. 35 5	. Name Rickie Woltman		Min 26:47	FG M-A 6-10	3P M-A 0-0	FT M-A 6-7	3 0 2	DR 8	тот 11	9F 3 2	7 2 1	18 9 2	0 2 4	TO 1 1 4	ST 0	Blo BS	cks BA	+/-	FT% Dead Shooti 1st FG% 3PT%	15-16 Ball Rebi ing By Pi 6-13 0-2	93.8 ounds: eriod 46.2 0.0 50
NO. 35 5	. Name Rickie Woltman Cassidy Hardin	G	Min 26:47 26:13	FG M-A 6-10 3-4	3P M-A 0-0 2-3	FT M-A 6-7 1-2 0-0 2-2	0R 3 0	DR 8 5	тот 11 5	9F 3	7 2	18	0 2 4 7	TO 1 1 4 2	ST 0 0	Blo BS 1	BA 1	+/- 1 13 -1 15	FT% Dead Shooti 1st FG% 3PT% FT%	15-16 Ball Rebi ing By Pi 6-13 0-2 1-2	93.8 ounds: 1 eriod 46.2 0.0 50 53.8
NO. 35 5 10	. Name Rickie Woltman Cassidy Hardin Jeanae Terry	G	Min 26:47 26:13 23:45	FG M-A 6-10 3-4 1-2	3P M-A 0-0 2-3 0-0	FT M-A 6-7 1-2 0-0	3 0 2	8 5 2	11 5 4	9F 3 2	7 2 1	18 9 2 12 20	0 2 4 7 3	TO 1 1 4	0 0 1 1	BIO BS 1 0 2	BA 1 0 0	+/- 1 13 -1 15 5	FT% Dead Shooti 1st FG% 3PT% FT% 2nd FG%	15-16 Ball Rebi ing By Pi 6-13 0-2 1-2 7-13	93.8 ounds: eriod 46.2 0.0 50 53.8 60.0
NO. 35 5 10 23	. Name Rickie Woltman Cassidy Hardin Jeanae Terry Abbey Ellis	G G	Min 26:47 26:13 23:45 34:14	FG M-A 6-10 3-4 1-2 5-11	3P M-A 0-0 2-3 0-0 0-3	FT M-A 6-7 1-2 0-0 2-2	0R 0 2 2	DR 8 5 2 1 5	11 5 4 3 7	9F 3 2 2 2 1	7 2 1 2	18 9 2 12	0 2 4 7	TO 1 1 4 2 6 4	ST 0 0 1 1 1 3	Blo BS 1 0 2	BA 1 0 0	+/- 1 13 -1 15	FT% Dead Shooti 1st FG% 3PT% FT% 2nd FG% 3PT%	15-16 Ball Rebi ing By Pi 6-13 0-2 1-2 7-13 3-5	93.8 ounds: 1 eriod 46.2 0.0 50 53.8 60.0
NO. 35 5 10 23 33	Name Rickie Woltman Cassidy Hardin Jeanae Terry Abbey Ellis Madison Layden	G G	Min 26:47 26:13 23:45 34:14 35:18	FG M-A 6-10 3-4 1-2 5-11 8-16	3P M-A 0-0 2-3 0-0 0-3 2-6	FT M-A 6-7 1-2 0-0 2-2 2-2	OR 3 0 2 2 2	DR 8 5 2 1 5	11 5 4 3 7	9F 3 2 2 2 1	7 2 1 2	18 9 2 12 20	0 2 4 7 3	1 1 4 2 6	0 0 1 1	BIO BS 1 0 2 0	0 0 0	+/- 1 13 -1 15 5	FT% Dead Shooti 1st FG% 3PT% FT% 2nd FG% 3PT% FT%	15-16 Ball Rebi ing By Pi 6-13 0-2 1-2 7-13 3-5 4-4	93.8 ounds: 1 eriod 46.2 0.0 50 53.8 60.0 100 50.0
NO. 35 5 10 23 33 3 0	. Name Rickie Woltman Cassidy Hardin Jeanae Terry Abbey Ellis Madison Layden Jayla Smith	G G	Min 26:47 26:13 23:45 34:14 35:18 23:45	FG M-A 6-10 3-4 1-2 5-11 8-16 2-6	3P M-A 0-0 2-3 0-0 0-3 2-6 1-3	FT M-A 6-7 1-2 0-0 2-2 2-2 3-3	OR 3 0 2 2 2 0	DR 8 5 2 1 5	11 5 4 3 7	9F 3 2 2 2 1	7 2 1 2 1 3	18 9 2 12 20 8	0 2 4 7 3 2	TO 1 1 4 2 6 4	ST 0 0 1 1 1 3	Blo BS 1 0 2 0 1	0 0 0 0	+/- 1 13 -1 15 5	FT% Dead Shooti 1st FG% 3PT% FT% 2nd FG% 3PT% FT% 3rd FG%	15-16 Ball Rebing By Pi 6-13 0-2 1-2 7-13 3-5 4-4 9-18	93.8 ounds: eriod 46.2 0.0 53.8 60.0 100 50.0
NO. 35 5 10 23 33 3 0	. Name Rickie Woltman Cassidy Hardin Jeanae Terry Abbey Ellis Madison Layden Jayla Smith Brooke Moore Ava Learn	G G	Min 26:47 26:13 23:45 34:14 35:18 23:45 16:57	FG M-A 6-10 3-4 1-2 5-11 8-16 2-6 5-9	3P M-A 0-0 2-3 0-0 0-3 2-6 1-3 0-1	FT M-A 6-7 1-2 0-0 2-2 2-2 3-3 0-0	OR 3 0 2 2 2 0 0	DR 8 5 2 1 5 3 2	11 5 4 3 7 3 2	2 2 2 1 1	7 2 1 2 1 3 0	18 9 2 12 20 8 10	0 2 4 7 3 2	1 1 4 2 6 4 2	O 0 1 1 1 3 0	Blo BS 1 0 2 0 1 0	1 0 0 0 0 0	+/- 1 13 -1 15 5 -2 -12	FT% Dead Shooti 1st FG% 3PT% FT% 2nd FG% 3PT% 5T% 3rd FG% 3PT%	15-16 Ball Rebi ing By Pi 6-13 0-2 1-2 7-13 3-5 4-4 9-18 0-5	93.8 ounds: 1 ounds:
NO. 35 5 10 23 33 3 0 14	Name Rickie Woltman Cassidy Hardin Jeanae Terry Abbey Ellis Madison Layden Jayla Smith Brooke Moore Ava Learn	G G	Min 26:47 26:13 23:45 34:14 35:18 23:45 16:57	FG M-A 6-10 3-4 1-2 5-11 8-16 2-6 5-9	3P M-A 0-0 2-3 0-0 0-3 2-6 1-3 0-1	FT M-A 6-7 1-2 0-0 2-2 2-2 3-3 0-0	OR 3 0 2 2 2 0 0 2	DR 8 5 2 1 5 3 2 2 0	11 5 4 3 7 3 2 4	PF 3 2 2 2 1 1 0 2	7 2 1 2 1 3 0	18 9 2 12 20 8 10 2	0 2 4 7 3 2	1 1 4 2 6 4 2 2	O 0 1 1 1 3 0	Blo BS 1 0 2 0 1 0	1 0 0 0 0 0	+/- 1 13 -1 15 5 -2 -12	FT% Dead Shooti 1st FG% 3PT% FT% 2nd FG% 3PT% FT% 3rd FG% 3PT% FT%	15-16 Ball Rebi ing By Pi 6-13 0-2 1-2 7-13 3-5 4-4 9-18 0-5 5-5	93.8 ounds: 1 ounds:
NO. 35 5 10 23 33 3 0 14 Tear	Name Rickie Woltman Cassidy Hardin Jeanae Terry Abbey Ellis Madison Layden Jayla Smith Brooke Moore Ava Learn	G G	Min 26:47 26:13 23:45 34:14 35:18 23:45 16:57	FG M-A 6-10 3-4 1-2 5-11 8-16 2-6 5-9 1-1	3P M-A 0-0 2-3 0-0 0-3 2-6 1-3 0-1 0-0	FT M-A 6-7 1-2 0-0 2-2 2-2 3-3 0-0 0-0	OR 3 0 2 2 2 0 0 2	DR 8 5 2 1 5 3 2 2 0	111 5 4 3 7 3 2 4 1	PF 3 2 2 2 1 1 0 2	7 2 1 2 1 3 0	18 9 2 12 20 8 10 2	0 2 4 7 3 2 1 1 1	TO 1 1 4 2 6 4 2 2 2 2 24	ST 0 0 1 1 1 3 0 0 0	Blo BS 1 0 2 0 1 0 0 0 0	1 0 0 0 0 0 0 0 0 1	+/- 1 13 -1 15 5 -2 -12 1	FT% Dead Shooti 1st FG% 3PT% FT% 2nd FG% 3PT% FT% 3rd FG% 3PT% FT% 4th FG%	15-16 Ball Rebi ing By Pi 6-13 0-2 1-2 7-13 3-5 4-4 9-18 0-5 5-5 9-15	93.8 ounds: eriod 46.2 0.0 53.8 60.0 100 50.0 60.0 50.0
NO. 35 5 10 23 33 3 0 14 Tear	Name Rickie Woltman Cassidy Hardin Jeanae Terry Abbey Ellis Madison Layden Jayla Smith Brooke Moore Ava Learn	G G	Min 26:47 26:13 23:45 34:14 35:18 23:45 16:57	FG M-A 6-10 3-4 1-2 5-11 8-16 2-6 5-9 1-1	3P M-A 0-0 2-3 0-0 0-3 2-6 1-3 0-1 0-0	FT M-A 6-7 1-2 0-0 2-2 2-2 3-3 0-0 0-0	OR 3 0 2 2 2 0 0 2	DR 8 5 2 1 5 3 2 2 0	111 5 4 3 7 3 2 4 1	PF 3 2 2 2 1 1 0 2	7 2 1 2 1 3 0	18 9 2 12 20 8 10 2	0 2 4 7 3 2 1 1 1	TO 1 1 4 2 6 4 2 2 2 2 24	ST 0 0 1 1 1 3 0 0 0	Blo BS 1 0 2 0 1 0 0 0 0	1 0 0 0 0 0 0 0 0 1	+/- 1 13 -1 15 5 -2 -12 1	FT% Dead Shooti 1st FG% 3PT% FT% 2nd FG% 3PT% 5T% 3rd FG% 3PT% FT% 4th FG% 3PT% 5T% 5PT%	15-16 Ball Rebi ing By Pi 6-13 0-2 1-2 7-13 3-5 4-4 9-18 0-5 5-5 9-15 2-4	93.8 eriod 46.2 0.0 50.0 100 60.0 50.0 80
NO. 35 5 10 23 33 3 0 14 Tear	Name Rickie Woltman Cassidy Hardin Jeanae Terry Abbey Ellis Madison Layden Jayla Smith Brooke Moore Ava Learn	G G	Min 26:47 26:13 23:45 34:14 35:18 23:45 16:57	FG M-A 6-10 3-4 1-2 5-11 8-16 2-6 5-9 1-1	3P M-A 0-0 2-3 0-0 0-3 2-6 1-3 0-1 0-0	FT M-A 6-7 1-2 0-0 2-2 2-2 3-3 0-0 0-0	OR 3 0 2 2 2 0 0 2	DR 8 5 2 1 5 3 2 2 0	111 5 4 3 7 3 2 4 1	PF 3 2 2 2 1 1 0 2	7 2 1 2 1 3 0	18 9 2 12 20 8 10 2	0 2 4 7 3 2 1 1 1	TO 1 1 4 2 6 4 2 2 2 2 24	ST 0 0 1 1 1 3 0 0 0	Blo BS 1 0 2 0 1 0 0 0 0	1 0 0 0 0 0 0 0 0 1	+/- 1 13 -1 15 5 -2 -12 1	FT% Doad Shooti 1st FG% 3PT% FT% 2nd FG% 3PT% FT% 3rd FG% 3PT% FT% 4th FG% 3PT%	15-16 Ball Rebi ing By Pi 6-13 0-2 1-2 7-13 3-5 4-4 9-18 0-5 5-5 9-15 2-4 4-5	93.8 ounds: eriod 46.2 0.0 50.0 50.0 50.0 50.0 50.0 50.0 50.
NO. 35 5 10 23 33 3 0 14 Tear	Name Rickie Woltman Cassidy Hardin Jeanae Terry Abbey Ellis Madison Layden Jayla Smith Brooke Moore Ava Learn	G G	Min 26:47 26:13 23:45 34:14 35:18 23:45 16:57	FG M-A 6-10 3-4 1-2 5-11 8-16 2-6 5-9 1-1	3P M-A 0-0 2-3 0-0 0-3 2-6 1-3 0-1 0-0	FT M-A 6-7 1-2 0-0 2-2 2-2 3-3 0-0 0-0	OR 3 0 2 2 2 0 0 2	DR 8 5 2 1 5 3 2 2 0	111 5 4 3 7 3 2 4 1	PF 3 2 2 2 1 1 0 2	7 2 1 2 1 3 0	18 9 2 12 20 8 10 2	0 2 4 7 3 2 1 1 1	TO 1 1 4 2 6 4 2 2 2 24	ST 0 0 1 1 1 3 0 0 0	Blo BS 1 0 2 0 1 0 0 0 0	1 0 0 0 0 0 0 0 0 1	+/- 1 13 -1 15 5 -2 -12 1	FT% Dead Shooti 1st FG% 3PT% FT% 2nd FG% 3PT% FT% 3rd FG% 3PT% FT% 4th FG% 3PT% FT% GM FG%	15-16 Ball Rebi ng By Pi 6-13 0-2 1-2 7-13 3-5 4-4 9-18 0-5 5-5 9-15 2-4 4-5 31-59	93.8 ounds: 1 ounds:
NO. 35 5 10 23 33 3 0 14 Tear	Name Rickie Woltman Cassidy Hardin Jeanae Terry Abbey Ellis Madison Layden Jayla Smith Brooke Moore Ava Learn	G G	Min 26:47 26:13 23:45 34:14 35:18 23:45 16:57	FG M-A 6-10 3-4 1-2 5-11 8-16 2-6 5-9 1-1	3P M-A 0-0 2-3 0-0 0-3 2-6 1-3 0-1 0-0	FT M-A 6-7 1-2 0-0 2-2 2-2 3-3 0-0 0-0	OR 3 0 2 2 2 0 0 2	DR 8 5 2 1 5 3 2 2 0	111 5 4 3 7 3 2 4 1	PF 3 2 2 2 1 1 0 2	7 2 1 2 1 3 0	18 9 2 12 20 8 10 2	0 2 4 7 3 2 1 1 1	TO 1 1 4 2 6 4 2 2 2 24	ST 0 0 1 1 1 3 0 0 0	Blo BS 1 0 2 0 1 0 0 0 0	1 0 0 0 0 0 0 0 0 1	+/- 1 13 -1 15 5 -2 -12 1	FT% Dead Shooti 1st FG% 3PT% FT% 2nd FG% 3PT% FT% 3rd FG% 3PT% FT% 4th FG% 3PT% FT% GMFG% 3PT% FT%	15-16 Ball Rebring By Pr 6-13 0-2 1-2 7-13 3-5 4-4 9-18 0-5 5-5 9-15 2-4 4-5 31-59 5-16	93.8 93.8 93.8 93.8 93.8 93.8 93.8 93.8
NO. 35 5 10 23 33 3 0 14 Tear	Name Rickie Woltman Cassidy Hardin Jeanae Terry Abbey Ellis Madison Layden Jayla Smith Brooke Moore Ava Learn	G G G G	Min 26:47 26:13 23:45 34:14 35:18 23:45 16:57	FG M-A 6-10 3-4 1-2 5-11 8-16 2-6 5-9 1-1 31-59	3P M-A 0-0 2-3 0-0 0-3 2-6 1-3 0-1 0-0 5-16	FT M-A 6-7 1-2 0-0 2-2 2-2 3-3 0-0 0-0	OR 3 0 2 2 2 2 0 0 2 1 12	DR 8 5 2 1 5 3 2 2 0 28	TOT 11 5 4 3 7 3 2 4 1 1 40	9F 3 2 2 2 1 1 0 2	7 2 1 2 1 3 0 0	18 9 2 12 20 8 10 2 0 81	0 2 4 7 3 2 1 1 Te	1 1 4 2 6 4 2 2 2 2 24	ST 0 0 1 1 1 3 0 0 0 6 ical	Blo BS 1 0 2 0 1 0 0 0 4 Fou	0 0 0 0 0 0 0 1 Is::N	+/- 1 13 -1 15 5 -2 -12 1	FT% Dead Shooti 1st FG% 3PT% FT% 2nd FG% 3PT% FT% 3rd FG% 3PT% FT% 4th FG% 3PT% FT% GMFG% 3PT% FT%	15-16 Ball Rebring By Pr 6-13 0-2 1-2 7-13 3-5 4-4 9-18 0-5 5-5 9-15 2-4 4-5 31-59 5-16 14-16	93.8 93.8 93.8 93.8 93.8 93.8 93.8 93.8
NO. 35 5 10 23 33 3 0 14 Tear Tota	Name Rickie Woltman Cassidy Hardin Jaenae Terry Abbey Ells Madison Layden Jayla Smith Brooke Moore Ava Learn m als	G G G G	Min 26:47 26:13 23:45 34:14 35:18 23:45 16:57 13:01	FG M-A 6-10 3-4 1-2 5-11 8-16 2-6 5-9 1-1 31-59	3P M-A 0-0 2-3 0-0 0-3 2-6 1-3 0-1 0-0 5-16	FT M-A 6-7 1-2 0-0 2-2 2-2 3-3 0-0 0-0	OR 3 0 2 2 2 0 0 2 1 12	DR 8 5 2 1 5 3 2 2 0 28	TOT 11 5 4 3 7 3 2 4 1 40 PUR	9F 3 2 2 2 1 1 0 2	7 2 1 2 1 3 0 0	18 9 2 12 20 8 10 2 0 81	AS 0 2 4 7 3 2 1 1 1 20 Te	1 1 4 2 6 4 2 2 2 2 24 echn	ST 0 0 1 1 1 3 0 0 0 6 ical	Blo BS 1 0 2 0 1 0 0 0 4 Four	BA 1 0 0 0 0 0 0 0 1 1 Is::N	+/- 1 13 -1 15 5 -2 -12 1	FT% Dead Shooti 1st FG% 3PT% FT% 2nd FG% 3PT% FT% 3rd FG% 3PT% FT% 4th FG% 3PT% FT% GMFG% 3PT% FT%	15-16 Ball Rebring By Pr 6-13 0-2 1-2 7-13 3-5 4-4 9-18 0-5 5-5 9-15 2-4 4-5 31-59 5-16 14-16	93.8 93.8 93.8 93.8 93.8 93.8 93.8 93.8
NO. 35 5 10 23 33 3 0 14 Tear Tota	Name Rickie Woltman Cassidy Hardin Jeanes Terry Abbey Elis Madson Layden Jayla Smith Brooke Moore Ava Learn m gest lead g (1 ⁸⁰ 0	G G G G	Min 26:47 26:13 23:45 34:14 35:18 23:45 16:57 13:01	FG M-A 6-10 3-4 1-2 5-11 8-16 2-6 5-9 1-1 31-59	3P M-A 0-0 2-3 0-0 0-3 2-6 1-3 0-1 0-0 5-16	FT M-A 6-7 1-2 0-0 2-2 2-2 3-3 0-0 0-0	OR 3 0 2 2 2 0 0 2 1 12	DR 8 5 2 1 5 3 2 2 0 28	TOT 11 5 4 3 7 3 2 4 1 1 40 PUR 18	9F 3 2 2 2 1 1 0 2	7 2 1 2 1 3 0 0	18 9 2 12 20 8 10 2 0 81	AS 0 2 4 7 3 2 1 1 1 20 Te	1 1 4 2 6 4 2 2 2 2 24	ST 0 0 1 1 1 3 0 0 0 6 ical	Blo BS 1 0 2 0 1 0 0 0 4 Fou	BA 1 0 0 0 0 0 0 0 1 1 Is::N	+/- 1 13 -1 15 5 -2 -12 1	FT% Dead Shooti 1st FG% 3PT% FT% 2nd FG% 3PT% FT% 3rd FG% 3PT% FT% 4th FG% 3PT% FT% GMFG% 3PT% FT%	15-16 Ball Rebring By Pr 6-13 0-2 1-2 7-13 3-5 4-4 9-18 0-5 5-5 9-15 2-4 4-5 31-59 5-16 14-16	93.8 eriod 46.2 0.0 50.0 53.8 60.0 100 50.0 60.0 50.0 80.0 52.8 31.3 87.5 87.5 67.5 67.5 67.5 67.5 67.5 67.5 67.5 6
NO. 35 5 10 23 33 0 14 Tear Tota	Name Rickie Woltman Cassidy Hardin Jeanue Terry Abbey Elis Madson Layden Jayla Smith Brooke Moore Ava Leam m als PSI gest lead 9 (1 st 0 8 (9 (1 st 0 8 (1 st 0	G G G G	Min 26:47 26:13 23:45 34:14 35:18 23:45 16:57 13:01	FG M-A 6-10 3-4 1-2 5-11 8-16 2-6 5-9 1-1 31-59	3P M-A 0-0 2-3 0-0 0-3 2-6 1-3 0-1 0-0 5-16	FT M-A 6-7 1-2 0-0 2-2 2-2 3-3 0-0 0-0 14-16	OR 3 0 2 2 2 0 0 0 2 1 12	DR 8 5 2 1 5 3 2 2 0 28 ST 19 40	TOT 11 5 4 3 7 7 3 2 4 1 1 40 PUR 18 32	3 2 2 2 1 1 0 2	7 2 1 2 1 3 0 0	18 9 2 12 20 8 10 2 0 81	AS 0 2 4 7 3 2 1 1 1 20 Te	1 1 4 2 6 4 2 2 2 2 24 echn	ST 0 0 1 1 1 3 0 0 0 6 ical	Blo BS 1 0 2 0 1 0 0 0 4 Four	BA 1 0 0 0 0 0 0 0 1 1 Is::N	+/- 1 13 -1 15 5 -2 -12 1	FT% Dead Shooti 1st FG% 3PT% FT% 2nd FG% 3PT% FT% 3rd FG% 3PT% FT% 4th FG% 3PT% FT% GMFG% 3PT% FT%	15-16 Ball Rebring By Pr 6-13 0-2 1-2 7-13 3-5 4-4 9-18 0-5 5-5 9-15 2-4 4-5 31-59 5-16 14-16	93.8 eriod 46.2 0.0 50.0 53.8 60.0 100 50.0 60.0 50.0 80.0 52.8 31.3 87.5 87.5 67.5 67.5 67.5 67.5 67.5 67.5 67.5 6
NO. 35 5 10 23 33 3 0 14 Tear Tota	Name Rickie Wottman Cassidy Hardin Jeana Terry Abbey Elis Madson Layden Jayla Smith Brooke Moore Ava Learn m als PST gest lead 9 (1 st 0, 10 st 10, 10	G G G G G G G G G G G G G G G G G G G	Min 26:47 26:13 23:45 34:14 35:18 23:45 16:57 13:01	FG M-A 6-10 3-4 1-2 5-11 5-11 31-59 P. 77 P. S.	3P M-A 0-0 2-3 0-0 0-3 2-6 1-3 0-1 0-0 5-16	FT M-A 6-7 1-2 0-0 2-2 2-2 3-3 0-0 0-0 14-16	OR 3 0 2 2 2 0 0 2 1 12	DR 8 5 2 1 1 5 3 2 2 2 0 28 ST 19 440 8	TOT 11 5 4 3 7 7 3 2 4 1 1 40 PUR 18 32 15	3 2 2 2 1 1 0 2	7 2 1 2 1 3 0 0 Peri	18 9 2 12 20 8 10 2 0 81 1st	AS 0 2 4 7 3 2 1 1 1 20 Te	1 1 4 2 6 4 2 2 2 24 echn	ST 0 0 1 1 1 3 0 0 0 6 ical	Blo BS 1 0 2 0 1 0 0 0 0 Four Four TOT	BA 1 0 0 0 0 0 0 0 1 1 Is::N	+/- 1 13 -1 15 5 -2 -12 1	FT% Dead Shooti 1st FG% 3PT% FT% 2nd FG% 3PT% FT% 3rd FG% 3PT% FT% 4th FG% 3PT% FT% GMFG% 3PT% FT%	15-16 Ball Rebring By Pr 6-13 0-2 1-2 7-13 3-5 4-4 9-18 0-5 5-5 9-15 2-4 4-5 31-59 5-16 14-16	93.8 eriod 46.2 0.0 50.0 53.8 60.0 100 50.0 60.0 50.0 80.0 52.8 31.3 87.5 87.5 67.5 67.5 67.5 67.5 67.5 67.5 67.5 6
NO. 35 5 10 23 33 3 0 14 Tear Tota	Name Rickie Woltman Cassidy Hardin Jeanue Terry Abbey Elis Madson Layden Jayla Smith Brooke Moore Ava Leam m als PSI gest lead 9 (1 st 0 8 (9 (1 st 0 8 (1 st 0	G G G G G G G G G G G G G G G G G G G	Min 26:47 26:13 23:45 34:14 35:18 23:45 16:57 13:01	FG M-A 6-10 3-4 1-2 5-11 5-11 31-59 P. 77 P. P. S. F.	3P M-A 0-0 2-3 0-0 0-3 2-6 1-3 0-1 0-0 5-16	FT M-A 6-7 1-2 0-0 2-2 2-2 3-3 0-0 0-0 14-16	OR 3 0 2 2 2 0 0 2 1 12	DR 8 5 2 1 5 3 2 2 0 28 ST 19 40	TOT 11 5 4 3 7 7 3 2 4 1 1 40 PUR 18 32	3 2 2 1 1 0 2	7 2 1 2 1 3 0 0 Peri	18 9 2 12 20 8 10 2 0 81 1st	AS 0 2 4 7 3 2 1 1 1 20 Te	1 1 4 2 6 4 2 2 2 24 echn	ST 0 0 1 1 1 3 0 0 0 6 ical	Blo BS 1 0 2 0 1 0 0 0 0 Four Four TOT	BA 1 0 0 0 0 0 0 0 1 1 Is::N	+/- 1 13 -1 15 5 -2 -12 1	FT% Dead Shooti 1st FG% 3PT% FT% 2nd FG% 3PT% FT% 3rd FG% 3PT% FT% 4th FG% 3PT% FT% GMFG% 3PT% FT%	15-16 Ball Rebring By Pr 6-13 0-2 1-2 7-13 3-5 4-4 9-18 0-5 5-5 9-15 2-4 4-5 31-59 5-16 14-16	93. eriod 46. 5 53. 60. 10 60. 50. 8 52. 31. 87.

GAME 24: PENN STATE AT RUTGERS

NC	ZAA						P 3/22 J	enn lersey	St. a Mike's Wome	t Ru Arena	tger Pisca	r s staway		~					Notacia T		ration: 2 lance: 1,5
lonn	St 62		P.	cord: 9-	15 (2.1	14\								Off	licials	: Can	neron	Inouye,	Nykesha Thom	pson, Dem	ioya Willa
CIIII	31 02		ne	FG	3P	FT	Do	bour	nde	Fou	le	_				Rio	cks		Shooti	na By Pe	prind
NΟ	Name		Min	M-A	M-A	M-A				PF I	~ IT	PA	AS 1	го	ST	BS	BA	+/-	1st FG%	6-13	46.2
11	Anna Camder) F		3-5	3-5	0-0	3	2	5			9	1	1	1	1	0	-1	3PT%	0-2	0.0
5	Leilani Kapinu			9-18	1-4	4-6	4	8	12	-	4 2			1	5	1	2	2	FT%	4-4	100
20	Makenna Mar			4-13	1-3	6-7	0	3	3		4 1			4	2	0	1	-9	and FG%	6-15	40.0
23	Shay Hagans	G		2-4	0-0	0-0	0	1	1		0 4			1	2	0	0	4	3PT%	4-6	66.7
25	Kelly Jekot	G		1-6	1-4	1-2	0	1	1		1 4			2	0	0	1	-5	3P1% FT%	9-6 2-2	100
1	Ali Brigham	G	12:13	3-8	0-0	1-1	4	0	4		1 7			3	0	0	0	-11			
4	Niya Beverley		28:04	0-4	0-0	0-0	0	0	0		0 0			0	1	0	1	-15	3rd FG%	5-15	33.3
15	Maddie Burke		07:28	0-4	0-3	0-0	0	1			1 (- 1	-	-	-	0	-15	3PT%	1-6	16.7
														0	0	0	1		FT%	4-6	66.7
12	Kayla Thomas	5	08:04	0-1	0-0	0-0	1	1	2	0	0 (0	0	0		-2	4th FG%	5-17	29.4
Гeаr							2	1	3		(_	1					3PT%	1-6	16.7
Γota	ıls			22-60	6-20	12-16	14	18	32	21 .	3 6	2 1	10	13	11	2	6	-9	FT%	2-4	50
													Tec	chni	cal	Foul	ls::N	ONE	GM FG%	22-60	36.7
																			3PT%	6-20	30.0
utge	ers - 71		Re	cord: 8-	17 (1-1 3P	12) FT	Re	ebour	nds	Fou	ls -	-n.l.	•0	T0	OT	Blo	ocks			12-16 Ball Rebo	ounds:
	ers - 71 Name		Re						nds TOT		ls FD	P A	AS 1	то	ST	Blo	ocks BA	+/-	Dead	Ball Rebo	ounds: 2
		F	Min	FG	3P	FT				PF	FD I			TO	ST 1			+/-	Dead	Ball Rebo	ounds: 2 eriod 46.7
NO.	Name	F	Min 19:13	FG M-A	3P M-A	FT M-A	OR	DR	тот	PF 3	0 :	2			•	BS	ВА	+/- -9 15	Shooti 1 st FG%	ng By Pe	eriod 46.7 66.7
NO.	Name Tyia Singleton		Min 19:13 36:29	FG M-A 1-3	3P M-A 0-0	FT M-A 0-0	OR 1	DR 4	тот 5	3 1	0 : 10 2	2	1	2	1	BS 0	BA		Shooti 1 st FG% 3PT%	ng By Pe 7-15 4-6	eriod 46.7 66.7
NO. 22 32	Name Tyia Singleton Osh Brown	F	Min 19:13 36:29 36:29	FG M-A 1-3 4-10	3P M-A 0-0 0-0	FT M-A 0-0 12-15	0R 1 6	DR 4 5	тот 5 11	3 1 4	0 : 10 2 3 1	2	1 1	2	1	0 1	0 0	15	Shooti 1 st FG% 3PT% FT%	ng By Pe 7-15 4-6 3-4	eriod 46.7 66.7 75
NO. 22 32 0	Name Tyia Singleton Osh Brown Lasha Petree	F G G	Min 19:13 36:29 36:29 17:40	FG M-A 1-3 4-10 5-8	3P M-A 0-0 0-0 3-4	FT M-A 0-0 12-15 4-4	0R 1 6 2	DR 4 5 2	5 11 4	3 1 4 0	0 : 10 2 3 1 0 :	2017	1 1 2	2 5 3	1 3 0	0 1 2	0 0 0	15 6	Shooti 1st FG% 3PT% FT% 2nd FG%	ng By Pe 7-15 4-6 3-4 4-13	eriod 46.7 66.7 75 30.8 33.3
NO. 22 32 0 14	Name Tyia Singleton Osh Brown Lasha Petree Jailyn Mason	F G G iter G	Min 19:13 36:29 36:29 17:40	FG M-A 1-3 4-10 5-8 1-4	3P M-A 0-0 0-0 3-4 1-3	FT M-A 0-0 12-15 4-4 0-0	0R 1 6 2 0	DR 4 5 2 1	5 11 4 1	3 1 4 0 4	0 : 10 2 3 1 0 : 3 1	2 20 17 3	1 1 2 2 2	2 5 3 1	1 3 0	0 1 2 0	0 0 0 0	15 6 -3	Shooti 1st FG% 3PT% FT% 2nd FG% 3PT%	ng By Pe 7-15 4-6 3-4 4-13 1-3	eriod 46.7 66.7 75 30.8 33.3 0
NO. 22 32 0 14 35	Name Tyia Singleton Osh Brown Lasha Petree Jailyn Mason Sayawni Lass	F G G iter G	Min 19:13 36:29 36:29 17:40 30:26	FG M-A 1-3 4-10 5-8 1-4 3-6	3P M-A 0-0 0-0 3-4 1-3 3-5	FT M-A 0-0 12-15 4-4 0-0 2-2	0R 1 6 2 0	DR 4 5 2 1 2	5 11 4 1 2	3 1 4 0 4	0 : 10 2 3 1 0 : 3 1 4 1	2017	1 1 2 2 2 2	2 5 3 1	1 3 0 0 1	0 1 2 0 0	0 0 0 0 0	15 6 -3 8	Shooti 1st FG% 3PT% FT% 2nd FG% 3PT% FT%	ng By Pe 7-15 4-6 3-4 4-13 1-3 0-2	eriod 46.7 66.7 75 30.8 33.3 0 25.0
NO. 22 32 0 14 35 5	Name Tyia Singleton Osh Brown Lasha Petree Jailyn Mason Sayawni Lass Victoria Morris	F G G iter G	Min 19:13 36:29 36:29 17:40 30:26 17:02	FG M-A 1-3 4-10 5-8 1-4 3-6 2-8	3P M-A 0-0 0-0 3-4 1-3 3-5 2-2	FT M-A 0-0 12-15 4-4 0-0 2-2 6-8	0R 1 6 2 0 0	DR 4 5 2 1 2 2	5 11 4 1 2 2	3 1 4 0 4 1	0 : 10 2 3 1 0 : 3 1 4 1	2 20 17 3 11	1 1 2 2 2 1	2 5 3 1 1 1	1 3 0 0 1	0 1 2 0 0	0 0 0 0 0 0	15 6 -3 8 20	Dead Shooti 1st FG% 3PT% FT% 2nd FG% 3PT% FT% 3rd FG% 3PT%	Pall Rebo ng By Pe 7-15 4-6 3-4 4-13 1-3 0-2 2-8 0-1	eriod 46.7 66.7 75 30.8 33.3 0 25.0
NO. 22 32 0 14 35 5	Name Tyia Singleton Osh Brown Lasha Petree Jailyn Mason Sayawni Lass Victoria Morris Awa Sidibe	F G G iter G	Min 19:13 36:29 36:29 17:40 30:26 17:02 13:59	FG M-A 1-3 4-10 5-8 1-4 3-6 2-8 1-1	3P M-A 0-0 0-0 3-4 1-3 3-5 2-2 0-0	FT M-A 0-0 12-15 4-4 0-0 2-2 6-8 0-0	0R 1 6 2 0 0 0	DR 4 5 2 1 2 2 1	5 11 4 1 2 2	3 1 4 0 4 1 0	0 : 10 2 3 1 0 : 3 1 4 1 0 :	2 20 17 3 11 12 2	1 1 2 2 2 1 0 2	2 5 3 1 1 1 0	1 3 0 0 1 1	0 1 2 0 0 0	0 0 0 0 0 1	15 6 -3 8 20 0	Dead Shooti 1st FG% 3PT% FT% 2nd FG% 3PT% FT% 3rd FG% 3PT% FT%	Pall Rebo ng By Po 7-15 4-6 3-4 4-13 1-3 0-2 2-8 0-1 9-10	eriod 46.7 66.7 75 30.8 33.3 0 25.0 90
NO. 22 32 0 14 35 5 15 3	Name Tyia Singleton Osh Brown Lasha Petree Jailyn Mason Sayawni Lass Victoria Morris Awa Sidibe Shug Dickson	F G G iter G	Min 19:13 36:29 36:29 17:40 30:26 17:02 13:59 17:41	FG M-A 1-3 4-10 5-8 1-4 3-6 2-8 1-1 1-7	3P M-A 0-0 0-0 3-4 1-3 3-5 2-2 0-0 0-3	FT M-A 0-0 12-15 4-4 0-0 2-2 6-8 0-0 0-0	0R 1 6 2 0 0 0 1 1	DR 4 5 2 1 2 2 1 3	5 11 4 1 2 2 2 4	3 1 4 0 4 1 0	0 : 10 2 3 1 1 0 : 3 1 4 1 1 0 : 1 0 : 1 0 1 1 0 1 1 1 0 1 1 1 1	2 20 17 3 11 12 2 2	1 1 2 2 2 2 1 0 2	2 5 3 1 1 1 0 2	1 3 0 0 1 1 1	0 1 2 0 0 0 1 0	0 0 0 0 0 1 0	15 6 -3 8 20 0	Dead Shooti 1st FG% 3PT% FT% 2nd FG% 3PT% FT% 3rd FG% 3PT% FT% 4th FG%	ng By Pe 7-15 4-6 3-4 4-13 1-3 0-2 2-8 0-1 9-10 6-13	eriod 46.7 66.7 75 30.8 33.3 0 25.0 0.0 90 46.2
NO. 22 32 0 14 35 5 15 3 1 54	Name Tyla Singleton Osh Brown Lasha Petree Jailyn Mason Sayawni Lass Victoria Morris Awa Sidibe Shug Dickson Destiny Marsl Chyna Cornw	F G G iter G	Min 19:13 36:29 36:29 17:40 30:26 17:02 13:59 17:41 00:57	FG M-A 1-3 4-10 5-8 1-4 3-6 2-8 1-1 1-7 0-0	3P M-A 0-0 0-0 3-4 1-3 3-5 2-2 0-0 0-3 0-0	FT M-A 0-0 12-15 4-4 0-0 2-2 6-8 0-0 0-0	0R 1 6 2 0 0 0 1 1	DR 4 5 2 1 2 2 1 3 0	5 11 4 1 2 2 2 4 0	3 1 4 0 4 1 0 0	0 : 110 2 3 1 1 1 1 1 1 1 1 1 1 1 1 1 1 1 1 1 1	2 20 17 3 11 12 2	1 1 2 2 2 2 1 0 2	2 5 3 1 1 1 0 2 0	1 3 0 0 1 1 1 1	0 1 2 0 0 0 1 0 0 0 0	BA 0 0 0 0 0 1 0 0	15 6 -3 8 20 0 0	Dead Shooti 1st FG% 3PT% FT% 2nd FG% 3PT% FT% 3rd FG% 3PT% FT% 4th FG% 3PT%	Pall Rebo 7-15 4-6 3-4 4-13 1-3 0-2 2-8 0-1 9-10 6-13 4-7	eriod 46.7 66.7 75 30.8 33.3 0 25.0 0.0 90 46.2 57.1
NO. 22 32 0 14 35 5 15 3 1 54	Name Tyla Singleton Osh Brown Lasha Petree Jailyn Mason Sayawni Lass Victoria Morris Awa Sidibe Shug Dickson Destiny Marsi Chyna Cornwn	F G G iter G	Min 19:13 36:29 36:29 17:40 30:26 17:02 13:59 17:41 00:57	FG M-A 1-3 4-10 5-8 1-4 3-6 2-8 1-1 1-7 0-0 1-2	3P M-A 0-0 0-0 3-4 1-3 3-5 2-2 0-0 0-3 0-0	FT M-A 0-0 12-15 4-4 0-0 2-2 6-8 0-0 0-0 0-0	0R 1 6 2 0 0 0 1 1 0 0 2	DR 4 5 2 1 2 2 1 3 0 1 5	5 11 4 1 2 2 2 4 0 1	3 1 4 0 4 1 0 0 0	0 : 10 2 3 1 0 : 3 1 4 1 0 : 0 :	2 20 17 3 3 11 12 2 2 0 2	1 1 2 2 2 2 1 0 2 0 0	2 5 3 1 1 1 0 2 0 0	1 3 0 0 1 1 1 1 0	8S 0 1 2 0 0 0 1 0 0 2	0 0 0 0 0 1 0 0 0	15 6 -3 8 20 0 0 2 6	Dead Shooti 1st FG% 3PT% FT% 2nd FG% 3PT% FT% 3rd FG% 3PT% FT% 4th FG% 3PT% FT%	Ball Rebo ng By Pe 7-15 4-6 3-4 4-13 1-3 0-2 2-8 0-1 9-10 6-13 4-7 12-13	eriod 46.7 66.7 75 30.8 33.3 0 25.0 0.0 90 46.2 57.1
NO. 22 32 0 14 35 5 15 3 1 54	Name Tyla Singleton Osh Brown Lasha Petree Jailyn Mason Sayawni Lass Victoria Morris Awa Sidibe Shug Dickson Destiny Marsi Chyna Cornwn	F G G iter G	Min 19:13 36:29 36:29 17:40 30:26 17:02 13:59 17:41 00:57	FG M-A 1-3 4-10 5-8 1-4 3-6 2-8 1-1 1-7 0-0	3P M-A 0-0 0-0 3-4 1-3 3-5 2-2 0-0 0-3 0-0	FT M-A 0-0 12-15 4-4 0-0 2-2 6-8 0-0 0-0	0R 1 6 2 0 0 0 1 1 0	DR 4 5 2 1 2 2 1 3 0 1 5	5 11 4 1 2 2 2 4 0 1	3 1 4 0 4 1 0 0	0 : 10 2 3 1 0 : 3 1 4 1 0 : 0 :	2 20 17 3 3 11 12 2 2 0 2	1 1 2 2 2 1 0 2 0 0	2 5 3 1 1 1 0 2 0 0	1 3 0 0 1 1 1 1 0 0	8S 0 1 2 0 0 0 1 0 0 2	BA 0 0 0 0 0 1 0 0 1	15 6 -3 8 20 0 0 2 6	Dead Shooti 1st FG% 3PT% FT% 2nd FG% 3PT% FF% 3rd FG% 3PT% FT% 4th FG% 3PT% FT% GM FG%	Pall Rebo ng By Pe 7-15 4-6 3-4 4-13 1-3 0-2 2-8 0-1 9-10 6-13 4-7 12-13 19-49	eriod 46.7 66.7 75 30.8 33.3 0 25.0 90 46.2 57.1 92.3
NO. 22 32 0 14 35 5 15 3 1 54	Name Tyla Singleton Osh Brown Lasha Petree Jailyn Mason Sayawni Lass Victoria Morris Awa Sidibe Shug Dickson Destiny Marsi Chyna Cornwn	F G G iter G	Min 19:13 36:29 36:29 17:40 30:26 17:02 13:59 17:41 00:57	FG M-A 1-3 4-10 5-8 1-4 3-6 2-8 1-1 1-7 0-0 1-2	3P M-A 0-0 0-0 3-4 1-3 3-5 2-2 0-0 0-3 0-0	FT M-A 0-0 12-15 4-4 0-0 2-2 6-8 0-0 0-0 0-0	0R 1 6 2 0 0 0 1 1 0 0 2	DR 4 5 2 1 2 2 1 3 0 1 5	5 11 4 1 2 2 2 4 0 1	3 1 4 0 4 1 0 0 0	0 : 10 2 3 1 0 : 3 1 4 1 0 : 0 :	2 20 17 3 3 11 12 2 2 0 2	1 1 2 2 2 1 0 2 0 0	2 5 3 1 1 1 0 2 0 0	1 3 0 0 1 1 1 1 0 0	8S 0 1 2 0 0 0 1 0 0 2	0 0 0 0 0 1 0 0 0	15 6 -3 8 20 0 0 2 6	Dead Shooti 1st FG% 3PT% FT% 2nd FG% 3PT% FT% 3rd FG% 3PT% 4th FG% 3PT% FT% GM FG% 3PT%	Ball Rebo 7-15 4-6 3-4 4-13 1-3 0-2 2-8 0-1 9-10 6-13 4-7 12-13 19-49 9-17	eriod 46.7 75 30.8 33.3 0 25.0 90 46.2 57.1 92.3 38.8 52.9
NO. 22 32 0 14 35 5 15 3 1 54 Tear	Name Tyla Singleton Osh Brown Lasha Petree Jailyn Mason Sayawni Lass Victoria Morris Awa Sidibe Shug Dickson Destiny Marsi Chyna Cornwn	F G G iter G	Min 19:13 36:29 36:29 17:40 30:26 17:02 13:59 17:41 00:57	FG M-A 1-3 4-10 5-8 1-4 3-6 2-8 1-1 1-7 0-0 1-2	3P M-A 0-0 0-0 3-4 1-3 3-5 2-2 0-0 0-3 0-0	FT M-A 0-0 12-15 4-4 0-0 2-2 6-8 0-0 0-0 0-0	0R 1 6 2 0 0 0 1 1 0 0 2	DR 4 5 2 1 2 2 1 3 0 1 5	5 11 4 1 2 2 2 4 0 1	3 1 4 0 4 1 0 0 0	0 : 10 2 3 1 0 : 3 1 4 1 0 : 0 :	2 20 17 3 3 11 12 2 2 0 2	1 1 2 2 2 1 0 2 0 0	2 5 3 1 1 1 0 2 0 0	1 3 0 0 1 1 1 1 0 0	8S 0 1 2 0 0 0 1 0 0 2	BA 0 0 0 0 0 1 0 0 1	15 6 -3 8 20 0 0 2 6	Dead Shooti 1st FG% 3P1% FT% 2nd FG% 3P1% FT% 3rd FG% 3P1% 4th FG% 3P1% FT% GM FG% 3P1% FT% FT%	Ball Rebo 7-15 4-6 3-4 4-13 1-3 0-2 2-8 0-1 9-10 6-13 4-7 12-13 19-49 9-17 24-29	eriod 46.7 75 30.8 33.3 0 25.0 0.0 90 46.2 57.1 92.3 38.8 52.9 82.8
NO. 22 32 0 14 35 5 15 3 1 54 Tear	Name Tyla Singleton Osh Brown Lasha Petree Jailyn Mason Sayawni Lass Victoria Morris Awa Sidibe Shug Dickson Destiny Marsi Chyna Cornwn	F G G iter G	Min 19:13 36:29 36:29 17:40 30:26 17:02 13:59 17:41 00:57 10:04	FG M-A 1-3 4-10 5-8 1-4 3-6 2-8 1-1 1-7 0-0 1-2	3P M-A 0-0 0-0 3-4 1-3 3-5 2-2 0-0 0-3 0-0 0-0	FT M-A 0-0 12-15 4-4 0-0 2-2 6-8 0-0 0-0 0-0 0-0	0R 1 6 2 0 0 0 1 1 0 0 2	DR 4 5 2 1 2 2 1 3 0 1 5 26	5 11 4 1 2 2 2 4 0 1 7 39	3 1 4 0 4 1 0 0 0 0 0	0 : 10 2 3 1 0 : 3 1 4 1 0 : 0 :	2 20 17 3 3 11 12 2 2 0 2	1 1 2 2 2 1 0 2 0 0	2 5 3 1 1 1 0 2 0 0	1 3 0 0 1 1 1 1 0 0	8S 0 1 2 0 0 0 1 0 0 2	BA 0 0 0 0 0 1 0 0 1	15 6 -3 8 20 0 0 2 6	Dead Shooti 1st FG% 3P1% FT% 2nd FG% 3P1% FT% 3rd FG% 3P1% 4th FG% 3P1% FT% GM FG% 3P1% FT% FT%	Ball Rebo 7-15 4-6 3-4 4-13 1-3 0-2 2-8 0-1 9-10 6-13 4-7 12-13 19-49 9-17	eriod 46.7 66.7 75 30.8 33.3 0 25.0 0.0 90 46.2 57.1 92.3 38.8 52.9 82.8
NO. 22 32 0 14 35 5 15 3 1 54 Tear	Name Tyia Singleton Osh Brown Lasha Petree Jailyn Mason Sayawni Lass Victoria Morris Awa Sidibe Shug Dickson Destiny Marsl Chyna Cornwn	F G G G G G G G G G G G G G G G G G G G	Min 19:13 36:29 36:29 17:40 30:26 17:02 13:59 17:41 00:57 10:04	FG M-A 1-3 4-10 5-8 1-4 3-6 2-8 1-1 1-7 0-0 1-2	3P M-A 0-0 0-0 3-4 1-3 3-5 2-2 0-0 0-3 0-0 0-0	FT M-A 0-0 12-15 4-4 0-0 2-2 6-8 0-0 0-0 0-0 0-0 24-29	0R 1 6 2 0 0 0 1 1 0 0 2	DR 4 5 2 1 2 2 1 3 0 1 5 26	TOT 5 11 4 1 2 2 2 4 0 1 7 39 RU	3 1 4 0 4 1 0 0 0 0 0 13 1	0 : 10 2 3 1 1 0 0 3 1 1 0 0 1 1 1 1 1 1 1 1 1 1	2 2 2 0 17 3 3 11 12 2 2 2 2 0 0 7 1 1 1 1 1 1 1 1 1 1 1 1 1 1 1 1 1	1 1 2 2 2 2 1 0 0 2 0 0 Tech	2 5 3 1 1 1 0 2 0 0 1 1 16	1 3 0 0 1 1 1 1 1 0 0 0 8 ical	8S 0 1 2 0 0 0 1 0 0 2 Foul	BA 0 0 0 0 0 0 0 1 0 0 0 1 1 2 Is::N	15 6 -3 8 20 0 0 2 6	Dead Shooti 1st FG% 3P1% FT% 2nd FG% 3P1% FT% 3rd FG% 3P1% 4th FG% 3P1% FT% GM FG% 3P1% FT% FT%	Ball Rebo 7-15 4-6 3-4 4-13 1-3 0-2 2-8 0-1 9-10 6-13 4-7 12-13 19-49 9-17 24-29	eriod 46.7 66.7 75 30.8 33.3 0 25.0 0.0 90 46.2 57.1 92.3 38.8 52.9 82.8
NO. 22 32 0 14 35 5 15 3 1 54 Tear Tota	Name Tyia Singleton Osh Brown Lasha Petree Jaliyn Mason Sayawni Lass Victoria Morris Awa Sidibe Destiny Marsi Chyna Cornw n Iss	F G G G iter G s all lell PSU 8 (4 th 8:50) 1	Min 19:13 36:29 36:29 17:40 30:26 17:02 13:59 17:41 00:57 10:04	FG M-A 1-3 4-10 5-8 1-4 3-6 2-8 1-1 1-7 0-0 1-2 19-49	3P M-A 0-0 0-0 3-4 1-3 3-5 2-2 0-0 0-3 0-0 0-0	FT M-A 0-0 12-15 4-4 0-0 2-2 6-8 0-0 0-0 0-0 0-0 24-29	0R 1 6 2 0 0 0 1 1 0 0 2	DR 4 5 2 1 2 2 1 3 0 1 5 26 PSU 18	TOT 5 11 4 1 1 2 2 2 4 0 0 1 7 39 RU 16	3 1 4 0 4 1 0 0 0 0	0 : 10 2 3 1 1 0 0 3 1 1 0 0 1 1 1 1 1 1 1 1 1 1	2 2 2 0 17 3 3 11 12 2 2 2 2 0 0 7 1 1 1 1 1 1 1 1 1 1 1 1 1 1 1 1 1	1 1 2 2 2 2 1 0 0 0 Tec	2 5 3 1 1 1 0 2 0 0 1 1 16	1 3 0 0 1 1 1 1 1 0 0 0 8 ical	8S 0 1 2 0 0 0 1 0 0 2 Foul	BA 0 0 0 0 0 0 0 1 0 0 0 1 1 2 Is::N	15 6 -3 8 20 0 0 2 6	Dead Shooti 1st FG% 3P1% FT% 2nd FG% 3P1% FT% 3rd FG% 3P1% 4th FG% 3P1% FT% GM FG% 3P1% FT% FT%	Ball Rebo 7-15 4-6 3-4 4-13 1-3 0-2 2-8 0-1 9-10 6-13 4-7 12-13 19-49 9-17 24-29	eriod 46.7 66.7 75 30.8 33.3 0 25.0 0.0 90 46.2 57.1 92.3 38.8 52.9 82.8
NO. 22 32 0 14 35 5 15 3 1 54 Tear Tota	Name Tyia Singleton Osh Brown Lasha Petree Jailyn Mason Sayawni Lass Victoria Morria Awa Sidibe Shug Dickson Destiny Marsl Chyna Cornw n Isl	F G G G G S S S S S S S S S S S S S S S	Min 19:13 36:29 36:29 17:40 30:26 17:02 13:59 17:41 00:57 10:04	FG M-A 1-3 4-10 5-8 1-4 3-6 2-8 1-1 1-7 0-0 1-2 19-49	3P M-A 0-0 0-0 3-4 1-3 3-5 2-2 0-0 0-3 0-0 0-0 9-17	FT M-A 0-0 12-15 4-4 0-0 2-2 6-8 0-0 0-0 0-0 0-0 24-29	0R 1 6 2 0 0 0 1 1 0 0 2 13	DR 4 5 2 1 2 2 1 3 0 1 5 26 PSU 18 32	TOT 5 11 4 1 1 2 2 2 4 0 0 1 7 39 RU 16 18	9F 3 3 1 4 0 0 4 1 0 0 0 0 0 13 :	00 :: 10 2: 33 11: 00 :: 33 14 11: 11 :: 11 :: 121 7	2 2 2 17 33 11 12 2 2 2 2 0 0 171 1 1 1 1 1 1 1 1 1 1 1 1 1 1 1 1	1 1 2 2 2 2 1 0 0 2 0 0 Technology Pe 2nd	2 5 3 1 1 1 0 2 0 0 1 1 16	1 3 0 0 1 1 1 1 0 0 0 8 cal	8S 0 1 2 0 0 0 1 0 0 0 2 6 Foul	BA 0 0 0 0 0 0 1 0 0 0 1 1 2 Is::N	15 6 -3 8 20 0 0 2 6	Dead Shooti 1st FG% 3P1% FT% 2nd FG% 3P1% FT% 3rd FG% 3P1% 4th FG% 3P1% FT% GM FG% 3P1% FT% FT%	Ball Rebo 7-15 4-6 3-4 4-13 1-3 0-2 2-8 0-1 9-10 6-13 4-7 12-13 19-49 9-17 24-29	eriod 46.7 66.7 75 30.8 33.3 0 25.0 0.0 90 46.2 57.1 92.3 38.8 52.9 82.8
NO. 22 32 0 14 35 5 15 3 1 54 Tear Tota	Name Tyia Singleton Osh Brown Lasha Petree Jailyn Mason Sayawri Lass Victoria Morris Awa Sidibe Shug Dickson Destiny Marst On Is Is Scoring Run I Changes	F G G G G G G G G G G G G G G G G G G G	Min 19:13 36:29 36:29 17:40 30:26 17:02 13:59 17:41 00:57 10:04	FG M-A 1-3 4-10 5-8 1-4 3-6 2-8 1-1 1-7 0-0 1-2 19-49	3P M-A 0-0 0-0 3-4 1-3 3-5 2-2 0-0 0-3 0-0 0-0 9-17	FT M-A 0-0 12-15 4-4 0-0 2-2 6-8 0-0 0-0 0-0 24-29 24-29	0R 1 6 2 0 0 0 1 1 0 0 2 13	DR 4 5 2 1 2 2 1 3 0 1 5 26 PSU 18 32 14	5 11 4 1 2 2 2 4 0 1 7 39 RU 16 18 10	PF 3 3 1 4 0 0 4 1 0 0 0 0 0 13 3 3	0 : 10 2 3 1 1 0 0 3 1 1 0 0 1 1 1 1 1 1 1 1 1 1	2 2 2 0 17 3 3 11 12 2 2 2 2 0 0 7 1 1 1 1 1 1 1 1 1 1 1 1 1 1 1 1 1	1 1 2 2 2 2 1 0 0 2 0 0 Tech	2 5 3 1 1 1 0 2 0 0 1 1 16	1 3 0 0 1 1 1 1 1 0 0 0 8 ical	8S 0 1 2 0 0 0 1 0 0 2 6 Foul	BA 0 0 0 0 0 0 1 0 0 0 1 1 2 Is::N	15 6 -3 8 20 0 0 2 6	Dead Shooti 1st FG% 3P1% FT% 2nd FG% 3P1% FT% 3rd FG% 3P1% 4th FG% 3P1% FT% GM FG% 3P1% FT% FT%	Ball Rebo 7-15 4-6 3-4 4-13 1-3 0-2 2-8 0-1 9-10 6-13 4-7 12-13 19-49 9-17 24-29	eriod 46.7 66.7 75 30.8 33.3 0 25.0 0.0 90 46.2 57.1 92.3 38.8 52.9 82.8
NO. 22 32 0 14 35 5 15 3 1 54 Tear Tota Bigg	Name Tyia Singleton Osh Brown Lasha Petree Jailyn Mason Sayawni Lass Victoria Morria Awa Sidibe Shug Dickson Destiny Marsl Chyna Cornw n Isl	F G G G G S S S S S S S S S S S S S S S	Min 19:13 36:29 36:29 17:40 30:26 17:02 13:59 17:41 00:57 10:04	FG M-A 1-3 4-10 5-8 1-4 2-8 1-1 1-7 0-0 1-2 19-49	3P M-A 0-0 0-0 3-4 1-3 3-5 2-2 0-0 0-3 0-0 0-0 9-17	FT M-A 0-0 12-15 4-4 0-0 2-2 6-8 0-0 0-0 0-0 0-0 24-29 s from vers	0R 1 6 2 0 0 0 1 1 0 0 2 13	DR 4 5 2 1 2 2 1 3 0 1 5 26 PSU 18 32	TOT 5 11 4 1 1 2 2 2 4 0 0 1 7 39 RU 16 18	3 1 4 0 4 1 0 0 0 0 0	00 :: 110 22 33 1 1 1 1 1 1 1 1 1 1 1 1 1 1 1 1 1	2 2 2 17 33 11 12 2 2 2 2 0 0 171 1 1 1 1 1 1 1 1 1 1 1 1 1 1 1 1	1 1 2 2 2 2 1 0 0 2 0 0 Technology Pe 2nd	2 5 3 1 1 1 0 2 0 0 1 1 16	1 3 0 0 1 1 1 1 1 0 0 0 8 ical	8S 0 1 2 0 0 0 1 0 0 2 6 Foul	BA 0 0 0 0 0 0 1 0 0 0 1 1 2 Is::N	15 6 -3 8 20 0 0 2 6	Dead Shooti 1st FG% 3P1% FT% 2nd FG% 3P1% FT% 3rd FG% 3P1% 4th FG% 3P1% FT% GM FG% 3P1% FT% FT%	Ball Rebo 7-15 4-6 3-4 4-13 1-3 0-2 2-8 0-1 9-10 6-13 4-7 12-13 19-49 9-17 24-29	46.7 75 30.8 33.3 0 25.0 0.0 90 46.2 57.1 38.8 52.9 82.8

PAGE 30 | GAME 27 | PENN STATE AT OHIO STATE

GAME 25: PENN STATE VS. NEBRASKA

Official Basketball Box Score - Fi Nebraska at Penn St. NC44 8-20 3-10 1-2 8-16 0-0 1-1 10-20 2-4 2-2 5-14 0-6 5-7 31-70 5-20 9-12

	St 83		_	FG	3P	FT	n.		ınds	F-						DI.	cks			Shootin	-
NO.	Name		Min	M-A	M-A	M-A					FD	TP	AS	то	ST	BS	BA	+/-		FG%	R.
11	Anna Camden	F	22:36		1-3	0-0	1	2	3	4	0	9	1	1	1	2	0	13		3PT%	2
1	Ali Brigham	С	10:11	1-3	0-0	0-0	1	1	2	1	0	2	0	1	0	2	0	-3		FT%	2
5	Leilani Kapinus	G	16:59	3-6	0-2	0-1	0	5	5	4	3	6	0	3	3	1	0	-7	2 nd	FG%	5
20	Makenna Marisa	G	39:07	7-18	2-8	6-6	2	4	6	3	4	22	8	4	1	1	0	9		3PT%	2
25	Kelly Jekot	G	24:16	4-5	4-5	1-3	0	3	3	0	1	13	2	1	2	0	0	8		FT%	2
12	Kayla Thomas		15:19	1-3	0-0	0-0	1	2	3	3	0	2	0	1	1	1	0	-12	3rd	FG%	8
4	Niya Beverley		29:52	4-8	2-5	2-3	2	2	4	1	2	12	2	0	3	0	0	8	Г	3PT%	4
23	Shay Hagans		19:14	3-8	0-1	2-2	2	2	4	1	2	8	2	1	1	0	0	19		FT%	4
15	Maddie Burke		22:26	3-7	3-6	0-0	0	1	1	0	0	9	1	1	1	0	0	0	ath	FG%	12
rean	n			•	•		3	1	4			0		0						3PT%	4
Γota	ls			30-66	12-30	11-15	12	23	35	17	12	83	16	13	13	7	0	7		FT%	3
				•	•		_			_			т.	anhn	lool	Earl	le::N	ONE	СМ	FG%	30

GAME 27: PENN STATE AT OHIO STATE

	NEB	PSU	Points from	MED	PSU	-		_			
Biggest lead	re render co	a cetta a cer		PED		Peri	oa r	у Ре	riod	Sco	ring
55	13 (2 nd 2:14)			17	12		1st	2nd	3rd	4th	TOT
Best Scoring Run	6(2 nd 2:14)	15(4th 6:01)	Paint	44	30						
Lead Changes	2		Second Chance	19	15	NEB	20	17	24	15	76
Times Tied	2		Fast Breaks	15	21	PSU			04	~	83
Time with I ead	31:44	07:03	Rench	10	31	PSU	14	14	24	31	63

EV ALDRESS SACRETS

GAME 26: PENN STATE AT MICHIGAN STATE

Penn St. at Michigan St.

Officials: Mark Zentz, Brian Garland, Natasha Came

Penn	St 79		Re	cord: 1	1-15 (5	-11)															
				FG	3P	FT	Re	ebou	nds	Fo	uls	f	••	то	^	Blo	cks	.,	Shooti	ng By Pe	eriod
NO.	Name		Min	M-A	M-A	M-A	OR	DR	TOT	PF	FD	IP	AS	10	51	BS	BA	+/-	1st FG%	7-15	46.7%
11	Anna Camden	F	34:07	4-8	2-4	0-0	1	6	7	3	0	10	1	2	0	7	0	6	3PT%	5-10	50.0%
4	Niya Beverley	G	34:11	5-8	2-5	0-0	0	2	2	0	1	12	2	1	1	0	0	9	FT%	10-10	100%
5	Leilani Kapinus	G	14:13	3-7	0-1	5-6	1	5	6	4	3	11	0	3	2	1	0	6	2 nd FG%	5-13	38.5%
20	Makenna Marisa	G	37:02	8-18	2-6	14-15	0	3	3	2	8	32	6	4	0	0	0	7	3PT%	1-5	20.0%
25	Kelly Jekot	G	26:38	1-3	1-3	2-2	1	6	7	3	1	5	2	0	1	0	0	4	FT%	2-2	100%
23	Shay Hagans		25:44	2-7	0-2	0-0	0	4	4	1	3	4	2	1	2	0	0	9	3rd FG%	6-18	33.3%
	Maddie Burke		23:37	2-8	1-6	0-0	1	4	5	1	0	5	1	0	0	1	1	-4	3PT%	1-7	14.3%
1	Ali Brigham		02:25	0-0	0-0	0-0	0	0	0	1	0	0	1	0	0	0	0	3	FT%	0-0	0%
12	Kavla Thomas		02:03	0-0	0-0	0-0	0	0	0	0	0	0	0	0	0	0	0	0	4th FG%	7-13	53.8%
Tear	n						2	1	3			0		0					3PT%	1-5	20.0%
Tota				25.50	8-27	21-23	6	31	37	15	16	79	15	_	6	9	1	8	FT%	9-11	81.8%
1016	10			20-00	0-21	21-20	٥	JI	Ji	10	10	13				-			GM FG%	25-59	42.4%
													- 1	echr	ııcal	rou	is: N	UNE	3PT%	8-27	29.6%
																			FT%	21-23	91.3%

NO. Name

4 Alisia Smith

0 DeeDee Hagemann

2 Tamara Farquhar

11 Mailda Ekh 43.89 3PT% FT% 40.0% 75% 40.0% 33.3% 50% 30.0% 25.0% 33.3% 38.9% 44.4% 83.3% 37.7% 37.5% 66.7% F 17:38 G 31:10 G 33:45 G 35:39 2nd FG% 3PT% FT% 3rd FG% 3PT% FT% 4th FG% 3PT% FT% GM FG% 3PT% FT% 6-15 2-6 1-2 6-20 1-4 1-3 7-18 4-9 5-6 26-69 9-24 10-15 24 Nia Clouden 20 Jayla James 14 Taiyier Parks 23 Brooklyn Rewers 21 Laurel Jacqmain

26-69 9-24 10-15 15 26 41 16 15 71 21 12 4 1 9 -8

 Points from
 PSU MSU

 Turnovers
 23 3

 Paint
 28 22

 Second Chance
 4 20

 Fast Breaks
 26 9

 Bench
 9 11
 PSU MSU
 Biggest lead
 14 (2 nd 6:16)
 2 (1 st 9:15)

 Best Scoring Run
 7 (1 st 0:36)
 7 (3 rd 5:19)
 1st 2nd 3rd 4th TOT
PSU 29 13 13 24 79 Lead Changes Times Tied

GAME 28: PENN STATE VS. MINNESOTA

NCAA Statistics

Penn St. - 2021-22 Women's Basketball Ranking Summary thru games 02/21/2022

	National	Conference				Conference	e
sists (348 ranked)	Rank	Rank	Value	National Leader	Value	Leader	Value
Assist Turnover Ratio (348 ranked)	125	9	0.91	Creighton	1.63	Iowa	1.26
Assists (348 ranked)	77	9	372	Creighton	562	Iowa	479
Assists Per Game (348 ranked)	90	8	14.3	Creighton	20.8	Iowa	19.2
Blocked Shots (348 ranked)	31	2	118	South Carolina	215	Northwestern	130
Blocked Shots Per Game (348 ranked)	35	2	4.5	South Carolina	8.3	Northwestern	5.2
Defensive Rebounds per Game (30 ranked)				Troy	31.9	Iowa	29.8
Fewest Fouls (345 ranked)	180	8	410	Delaware St.	245	Illinois	364
Fewest Turnovers (348 ranked)	210	10	409	Colorado St.	248	Indiana	323
Field-Goal Percentage (348 ranked)	47	7	43.9	lowa	49.8	Iowa	49.8
Field-Goal Percentage Defense (348 ranked)	317	13	43.3	South Carolina	32.6	Nebraska	37.4
Free Throw Attempts (348 ranked)	248	13	358	Troy	647	Maryland	517
Free Throws Made (348 ranked)	210	12	266	Troy	479	Maryland	390
Free-Throw Percentage (348 ranked)	67	7	74.3	lowa	84.7	lowa	84.7
Offensive Rebounds per Game (30 ranked)				Troy	19.0	Maryland	15.2
Personal Fouls Per Game (348 ranked)	118	3	15.8	Colorado St.	11.3	Maryland	15.1
Rebound Margin (348 ranked)	315	13	-5.8	South Carolina	17.8	Michigan	10.9
Rebounds (348 ranked)	249	12	859	Troy	1,376	Nebraska	1,163
Rebounds Per Game (348 ranked)	320	13	33.04	Troy	50.96	Nebraska	43.07
Scoring Defense (348 ranked)	336	14	74.0	Albany (NY)	48.3	Rutgers	59.3
Scoring Margin (348 ranked)	239	11	-2.5	FGCU	22.0	Nebraska	16.0
Scoring Offense (348 ranked)	56	8	71.5	DePaul	88.3	Iowa	84.6
Steals (348 ranked)	32	1	257	San Diego	354	Penn St.	257
Steals Per Game (348 ranked)	43	2	9.9	Grand Canyon	13.4	Northwestern	10.1
Three Pt FG Defense (348 ranked)	343	14	36.9	Binghamton	23.2	Nebraska	26.7
Three-Point Field Goals Attempted (148 ranked)	62	4	561	FGCU	961	Nebraska	649
Three-Point Field Goals Made (348 ranked)	76	8	177	FGCU	311	Minnesota	233
Three-Point Field Goals Per Game (348 ranked)	89	8	6.8	FGCU	12.0	Ohio St.	8.9
Three-Point Field-Goal Percentage (348 ranked)	140	11	31.6	Ohio St.	39.7	Ohio St.	39.7
Turnover Margin (348 ranked)	136	5	1.15	SFA	8.77	Maryland	5.56
Turnovers Forced (348 ranked)	136	4	16.88	Niagara	25.48	Ohio St.	18.96
Turnovers Per Game (348 ranked)	171	11	15.7	Colorado St.	9.9	Indiana	12.9
Won-Lost Percentage (348 ranked)	231	11	42.3	South Carolina	96.2	Michigan	84.0

PAGE 32 | GAME 27 | PENN STATE AT OHIO STATE

Charlesia	Diamer	National (Conference	Value	National London	Value	Conference	Malus
Statistic	Player	Rank	Rank	value	National Leader	Value	Leader	Value
Assist Turnover Ratio (250 ranked)	Makenna Marisa	230	17	1.23	Clair Steele, Lehigh	3.89	Veronica Burton, Northwestern	3.11
Assists (149 ranked)	Makenna Marisa	62	7	113	Caitlin Clark, Iowa	205	Caitlin Clark, Iowa	205
Assists Per Game (250 ranked)	Makenna Marisa	84	7	4.3	Caitlin Clark, Iowa	8.2	Caitlin Clark, Iowa	8.2
Blocked Shots (140 ranked)	Leilani Kapinus	128	2	30	Tamari Key, Tennessee	99	Caileigh Walsh, Northwestern	38
Blocked Shots Per Game (248 ranked)	Leilani Kapinus	165	2	1.15	Lucy Cochrane, Portland	3.87	Caileigh Walsh, Northwestern	1.58
	Ali Brigham	191	6	1.08				
	Anna Camden	216	10	1.00				
Defensive Rebounds per Game (29 ranked)					Aijha Blackwell, Missouri	10.7	Kendall Bostic, Illinois	8.3
Double Doubles (44 ranked)					Aneesah Morrow, DePaul	24	Angel Reese, Maryland	15
Field Goal Attempts (148 ranked)	Makenna Marisa	8	2	466	Dyaisha Fair, Buffalo	530	Caitlin Clark, Iowa	504
Field Goals Made (145 ranked)	Makenna Marisa	9	3	205	Ayoka Lee, Kansas St.	252	Caitlin Clark, Iowa	226
Field-Goal Percentage (250 ranked)	Makenna Marisa	152	9	44.0	Celena Taborn, Butler	68.5	Monika Czinano, Iowa	65.5
Final Points (197 ranked)	Makenna Marisa	5	2	592	Caitlin Clark, Iowa	673	Caitlin Clark, Iowa	673
Free Throw Attempts (150 ranked)	Makenna Marisa	30	6	146	Cierra Hooks, Ohio	204	Angel Reese, Maryland	184
Free Throws Made (148 ranked)	Makenna Marisa	11	4	124	Caitlin Clark, Iowa	157	Caitlin Clark, Iowa	157
Free-Throw Percentage (250 ranked)	Makenna Marisa	45	4	84.9	Haley Cavinder, Fresno St.	97.8	Nia Clouden, Michigan St.	88.2
Minutes Played (150 ranked)	Makenna Marisa	24	3	931:50	Katie Nelson, Wisconsin	991:40	Katie Nelson, Wisconsin	991:40
Minutes Played Per Game (150 ranked)	Makenna Marisa	48	5	35.84	Anna DeWolfe, Fordham	38.50	Katie Nelson, Wisconsin	38.14
Offensive Rebounds per Game (30 ranked)					Aneesah Morrow, DePaul	5.8	Angel Reese, Maryland	5.4
Points Per Game (250 ranked)	Makenna Marisa	7	2	22.8	Caitlin Clark, Iowa	26.9	Caitlin Clark, Iowa	26.9
Rebounds (149 ranked)					Aneesah Morrow, DePaul	401	Angel Reese, Maryland	284
Rebounds Per Game (250 ranked)					Aneesah Morrow, DePaul	13.8	Kendall Bostic, Illinois	11.7
Steals (146 ranked)	Leilani Kapinus	74	2	54	Veronica Burton, Northwestern	104	Veronica Burton, Northwestern	104
	Shay Hagans	111	4	49				
Steals Per Game (245 ranked)	Leilani Kapinus	108	3	2.08	Veronica Burton, Northwestern	4.16	Veronica Burton, Northwestern	4.16
	Shay Hagans	157	5	1.88				
Three-Point Field Goals Attempted (149 ranked)	Makenna Marisa	65	7	161	Taylor Robertson, Oklahoma		Caitlin Clark, Iowa	214
Three-Point Field Goals Made (144 ranked)	Makenna Marisa	56	8	58	Taylor Robertson, Oklahoma	98	Taylor Mikesell, Ohio St.	94
Three-Point Field Goals Per Game (250 ranked)	Makenna Marisa	85	10	2.23	Taylor Robertson, Oklahoma	3.77	Taylor Mikesell, Ohio St.	3.76
Three-Point Field-Goal Percentage (158 ranked	Makenna Marisa	92	11	36.0	Tess Amundsen, CSUN	50.5	Taylor Mikesell, Ohio St.	48.2
Triple Doubles (6 ranked)	Makenna Marisa	6	3	1	Caitlin Clark, Iowa	5	Caitlin Clark, Iowa	5



2021-22 Penn St. Women's Basketball Season Schedule/Results & Leaders All games

Page 1/1 as of Feb 22, 2022

Game Records

Record	Overall	Home	Away	Neutral
ALL GAMES	11-15	7-5	3-8	1-2
CONFERENCE	5-11	3-5	2-6	0-0
NON-CONFERENCE	6-4	4-0	1-2	1-2

Team Results

Date	Opponent		Score	Att.	High Points	High Rebounds
11/09/2021	LIU	W	85-66	1797	(20) BRIGHAM, Ali	(9) BRIGHAM, Ali
11/11/2021	Rider	W	83-69	1839		(8) KAPINUS, Leilani
11/16/2021	Delaware St.	W	120-51	1879		(8) CAMDEN, Anna
11/21/2021	at Clemson	L	64-67	805		(6) BRIGHAM, Ali
11/26/2021	vs St. John's (NY)	w	80-75	250	, ,	(10) BRIGHAM, Ali
11/27/2021	vs Iowa St.	L	59-93	200		(5) MARISA, Makenna
		-			,	(5) KAPINUS, Leilani
11/28/2021	vs Kent St.	L	74-81	178	(23) MARISA, Makenna	(5) BEVERLEY, Niya
12/02/2021	at Boston College	L	69-86	833		(6) KAPINUS, Leilani
12/06/2021	at Indiana	L	40-70	3224	(21) MARISA, Makenna	(5) MARISA, Makenna
12/09/2021	Rutgers	W	52-48	1881	(16) MARISA, Makenna	(8) CAMDEN, Anna
12/12/2021	Youngstown St.	W	78-58	2261	(20) KAPINUS, Leilani	(10) CAMDEN, Anna
12/18/2021	at Duquesne	W	68-60	1139	(33) MARISA, Makenna	(9) CAMDEN, Anna
01/06/2022	at Maryland	L	78-106	4174	(29) MARISA, Makenna	(6) CAMDEN, Anna
01/13/2022	Michigan	L	57-74	1622	(17) MARISA, Makenna	(8) BRIGHAM, Ali
	'				(17) KAPINUS, Leilani	
01/16/2022	Illinois	W	90-72	2048	(25) MARISA, Makenna	(8) CAMDEN, Anna
01/20/2022	at Northwestern	W	63-59	939	(20) MARISA, Makenna	(8) KAPINUS, Leilani
01/23/2022	at Wisconsin	L	57-69	3189	(26) MARISA, Makenna	(8) CAMDEN, Anna
01/25/2022	lowa	L	79-107	1669	(32) MARISA, Makenna	(5) KAPINUS, Leilani
01/27/2022	Michigan St.	L	58-79	1551	(19) MARISA, Makenna	(7) KAPINUS, Leilani
01/30/2022	Maryland	L	71-82	2678	(19) MARISA, Makenna	(7) KAPINUS, Leilani
02/03/2022	at Nebraska	L	61-76	3839	(27) MARISA, Makenna	(8) HAGANS, Shay
02/06/2022	Northwestern	L	72-78	3401	(25) MARISA, Makenna	(7) BRIGHAM, Ali
						(7) KAPINUS, Leilani
02/09/2022	at Purdue	L	77-81	2902	(31) MARISA, Makenna	(7) MARISA, Makenna
02/13/2022	at Rutgers	L	62-71	1933	(23) KAPINUS, Leilani	(12) KAPINUS, Leilani
02/17/2022	Nebraska	W	83-76	1801	, ,	(6) MARISA, Makenna
02/21/2022	at Michigan St.	W	79-71	2985	(32) MARISA, Makenna	(7) JEKOT, Kelly
						(7) CAMDEN, Anna

Attendance Summary

	Games	Attend	Avg/Game
Home	12	24427	2036
Away	11	25962	2360
Neutral	3	628	209
Total	26	51017	1962

PAGE 34 | GAME 27 | PENN STATE AT OHIO STATE



2021-22 Penn St. Women's Basketball **Team Game-by-Game** All games

Page 1/1 as of Feb 22, 2022

				Total		3-Pointe	ers	Free th	rows		Rebo	ounds								
Opponent	Date	Score		FG-FGA	PCT	3FG-3FGA	PCT	FT-FTA	PCT	OFF	DEF	TOT	AVG	PF	Α	то	BLK	STL	PTS	AVG
LIU	11/09/2021	85-66	W	30-66	.455	11-31	.355	14-18	.778	11	24	35	35.0	13	20	11	4	13	85	85.0
Rider	11/11/2021	83-69	W	33-62	.532	8-19	.421	9-13	.692	14	27	41	38.0	10	21	19	1	8	83	84.0
Delaware St.	11/16/2021	120-51	W	50-89	.562	13-29	.448	7-10	.700	20	21	41	39.0	17	37	12	3	25	120	96.0
at Clemson	11/21/2021	64-67	L	25-64	.391	6-13	.462	8-16	.500	12	31	43	40.0	12	10	16	2	8	64	88.0
vs St. John's (NY)	11/26/2021	80-75	W	31-64	.484	5-17	.294	13-20	.650	11	26	37	39.4	16	13	16	3	11	80	86.4
vs Iowa St.	11/27/2021	59-93	L	21-65	.323	6-34	.176	11-13	.846	7	20	27	37.3	16	8	10	4	4	59	81.8
vs Kent St.	11/28/2021	74-81	L	28-61	.459	9-21	.429	9-11	.818	3	20	23	35.3	18	13	11	6	6	74	80.7
at Boston College	12/02/2021	69-86	L	29-66	.439	7-22	.318	4-4	1.000	11	22	33	35.0	16	20	21	4	11	69	79.3
at Indiana	12/06/2021	40-70	L	19-56	.339	2-16	.125	0-0	.000	5	19	24	33.8	17	10	22	3	8	40	74.9
Rutgers	12/09/2021	52-48	W	21-49	.429	4-18	.222	6-11	.545	7	16	23	32.7	12	11	15	1	9	52	72.6
Youngstown St.	12/12/2021	78-58	W	33-68	.485	6-21	.286	6-9	.667	13	31	44	33.7	20	18	15	10	9	78	73.1
at Duquesne	12/18/2021	68-60	W	27-63	.429	5-20	.250	9-13	.692	9	29	38	34.1	20	13	14	7	9	68	72.7
at Maryland	01/06/2022	78-106	L	30-64	.469	11-33	.333	7-10	.700	10	19	29	33.7	13	13	20	4	6	78	73.1
Michigan	01/13/2022	57-74	L	22-60	.367	3-17	.176	10-18	.556	17	19	36	33.9	21	6	18	7	10	57	71.9
Illinois	01/16/2022	90-72	W	35-68	.515	11-22	.500	9-13	.692	10	30	40	34.3	13	19	15	6	12	90	73.1
at Northwestern	01/20/2022	63-59	W	22-60	.367	5-19	.263	14-14	1.000	12	31	43	34.8	14	14	19	4	11	63	72.5
at Wisconsin	01/23/2022	57-69	L	21-50	.420	6-16	.375	9-13	.692	9	22	31	34.6	16	7	23	8	9	57	71.6
lowa	01/25/2022	79-107	L	27-61	.443	8-26	.308	17-21	.810	6	19	25	34.1	15	15	17	4	11	79	72.0
Michigan St.	01/27/2022	58-79	L	19-53	.358	3-19	.158	17-20	.850	3	15	18	33.2	16	11	9	5	7	58	71.3
Maryland	01/30/2022	71-82	L	29-49	.592	8-19	.421	5-10	.500	6	20	26	32.9	9	17	24	6	6	71	71.3
at Nebraska	02/03/2022	61-76	L	22-57	.386	4-19	.211	13-20	.650	9	27	36	33.0	21	7	15	4	8	61	70.8
Northwestern	02/06/2022	72-78	L	29-64	.453	4-16	.250	10-11	.909	12	23	35	33.1	16	13	16	3	10	72	70.8
at Purdue	02/09/2022	77-81	L	28-67	.418	6-17	.353	15-16	.938	10	17	27	32.8	16	15	14	1	16	77	71.1
at Rutgers	02/13/2022	62-71	L	22-60	.367	6-20	.300	12-16	.750	14	18	32	32.8	21	10	13	2	11	62	70.7
Nebraska	02/17/2022	83-76	W	30-66	.455	12-30	.400	11-15	.733	12	23	35	32.9	17	16	13	7	13	83	71.2
at Michigan St.	02/21/2022	79-71	W	25-59	.424	8-27	.296	21-23	.913	6	31	37	33.0	15	15	11	9	6	79	71.5
Total		1859		708-1611	.439	177-561	.316	266-358	.743	259	600	859	33.0	410	372	409	118	257	1859	71.5
Opponents		1925		710-1638	.433	206-559	.369	299-409	.731	343	667	1010	38.8	333	465	439	81	215	1925	74.0

Penn St. Averages

Games Played	Points/ game	FG Pct	3FG Pct	FT Pct	Rebounds/ game	Assists/ game	Turnovers/ game	Assist/Turnover ratio	Steals/ game	Blocks/ game
26	71.5	43.9	31.6	74.3	33.0	14.3	15.7	0.9	9.9	4.5



2021-22 Penn St. Women's Basketball **Team High/Low Analysis All games**

Page 1/4 as of Feb 22, 2022

- Game Highs

Penn St Game Highs			
POINTS	120		Delaware St. (11/16/2021)
	90		Illinois (01/16/2022)
	85		LIU (11/09/2021)
	83		Nebraska (02/17/2022)
	83		Rider (11/11/2021)
FIELD GOALS MADE	50		Delaware St. (11/16/2021)
	35		Illinois (01/16/2022)
FIELD GOAL ATTEMPTS	89		Delaware St. (11/16/2021)
	68		Illinois (01/16/2022)
	68		Youngstown St. (12/12/2021)
FIELD GOAL PERCENTAGE	.592	(29-49)	Maryland (01/30/2022)
	.562	(50-89)	Delaware St. (11/16/2021)
3 PT FG MADE	13		Delaware St. (11/16/2021)
	12		Nebraska (02/17/2022)
3 PT FG ATTEMPTS	34		vs Iowa St. (N) (11/27/2021)
	33		at Maryland (01/06/2022)
3 PT FG PERCENTAGE	.500	(11-22)	Illinois (01/16/2022)
	.462	(6-13)	at Clemson (11/21/2021)
FREE THROWS MADE	21		at Michigan St. (02/21/2022)
	17		Michigan St. (01/27/2022)
	17		Iowa (01/25/2022)
FREE THROW ATTEMPTS	23		at Michigan St. (02/21/2022)
	21		lowa (01/25/2022)
FREE THROW PERCENTAGE	1.000	` '	i i
	1.000	(4-4)	at Boston College (12/02/2021)
REBOUNDS	44		Youngstown St. (12/12/2021)
	43		at Northwestern (01/20/2022)
	43		at Clemson (11/21/2021)
ASSISTS	37		Delaware St. (11/16/2021)
	21		Rider (11/11/2021)
STEALS	25		Delaware St. (11/16/2021)
	16		at Purdue (02/09/2022)
BLOCKED SHOTS	10		Youngstown St. (12/12/2021)
	9		at Michigan St. (02/21/2022)
TURNOVERS	24		Maryland (01/30/2022)
	23		at Wisconsin (01/23/2022)
FOULS	21		at Rutgers (02/13/2022)
	21		at Nebraska (02/03/2022)
	21		Michigan (01/13/2022)

PAGE 36 | GAME 27 | PENN STATE AT OHIO STATE



2021-22 Penn St. Women's Basketball **Player Highs Analysis** All games

Page 1/4 as of Feb 22, 2022

Penn St. - Individual Game Highs

Penn St Individual Game Highs			
POINTS	33		Makenna Marisa at Duquesne (12/18/2021)
	32		Makenna Marisa at Michigan St. (02/21/2022)
	32		Makenna Marisa vs Iowa (01/25/2022)
	31		Makenna Marisa at Purdue (02/09/2022)
	30		Makenna Marisa vs Delaware St. (11/16/2021)
FIELD GOALS MADE	12		Makenna Marisa at Maryland (01/06/2022)
TILL GORLO PIAGE	12		Makenna Marisa at Duquesne (12/18/2021)
	12		Makenna Marisa vs Delaware St. (11/16/2021)
FIELD GOAL ATTEMPTS	27		
FIELD GOAL ATTEMPTS	1		Makenna Marisa at Duquesne (12/18/2021)
	24	(6.6)	Makenna Marisa at Purdue (02/09/2022)
FIELD GOAL PERCENTAGE (min 5 made)	1.000	(6-6)	Niya Beverley vs Kent St. (N) (11/28/2021)
	.857	(6-7)	Shay Hagans vs Kent St. (N) (11/28/2021)
3 PT FG MADE	5		Makenna Marisa vs Delaware St. (11/16/2021)
	4		Kelly Jekot vs Nebraska (02/17/2022)
	4		Kelly Jekot vs Maryland (01/30/2022)
	4		Makenna Marisa at Wisconsin (01/23/2022)
	4		Makenna Marisa vs Illinois (01/16/2022)
	4		Maddie Burke vs Illinois (01/16/2022)
	4		Makenna Marisa at Maryland (01/06/2022)
	4		Makenna Marisa vs Rider (11/11/2021)
3 PT FG ATTEMPTS	11		Makenna Marisa at Duquesne (12/18/2021)
	8		Makenna Marisa vs Nebraska (02/17/2022)
	8		Kelly Jekot vs Maryland (01/30/2022)
	8		Makenna Marisa vs Illinois (01/16/2022)
	8		Anna Camden at Maryland (01/06/2022)
	8		Makenna Marisa at Maryland (01/06/2022)
	8		Makenna Marisa vs Delaware St. (11/16/2021)
	8		Makenna Marisa vs Rider (11/11/2021)
	8		Makenna Marisa vs LIU (11/09/2021)
3 PT FG PERCENTAGE (min 2 made)	1.000	(3-3)	Shay Hagans vs Kent St. (N) (11/28/2021)
3 F F F G F ERCENTAGE (IIIII 2 IIIaue)	1.000	(2-2)	Kelly Jekot at Boston College (12/02/2021)
	1.000	(2-2)	
FREE TUROWS MARK		(2-2)	Niya Beverley at Clemson (11/21/2021)
FREE THROWS MADE	14		Makenna Marisa at Michigan St. (02/21/2022)
	12		Makenna Marisa vs Iowa (01/25/2022)
FREE THROW ATTEMPTS	15		Makenna Marisa at Michigan St. (02/21/2022)
	14		Makenna Marisa vs Iowa (01/25/2022)
FREE THROW PERCENTAGE (min 3 made)	1.000	(10-10)	Makenna Marisa at Northwestern (01/20/2022)
	1.000	(6-6)	Makenna Marisa vs Nebraska (02/17/2022)
	1.000	(5-5)	Makenna Marisa vs Illinois (01/16/2022)
	1.000	(4-4)	Makenna Marisa vs Northwestern (02/06/2022)
	1.000	(4-4)	Ali Brigham vs LIU (11/09/2021)
	1.000	(3-3)	Shay Hagans vs Michigan St. (01/27/2022)
	1.000	(3-3)	Leilani Kapinus at Northwestern (01/20/2022)
	1.000	(3-3)	Shay Hagans vs Youngstown St. (12/12/2021)
	1.000	(3-3)	Maddie Burke vs St. John's (NY) (N) (11/26/2021)
REBOUNDS	12		Leilani Kapinus at Rutgers (02/13/2022)
	10		Anna Camden vs Youngstown St. (12/12/2021)
	10		Ali Brigham vs St. John's (NY) (N) (11/26/2021)
ASSISTS	11		Makenna Marisa vs Delaware St. (11/16/2021)
	10		Makenna Marisa vs Illinois (01/16/2022)
STEALS	10		Makenna Marisa vs Delaware St. (11/16/2021)
o i anao	6		Shay Hagans vs Youngstown St. (12/12/2021)
BLOCKED SHOTS	7		Anna Camden at Michigan St. (02/21/2022)
BLOCKED SHOTS			
	4		Leilani Kapinus vs Youngstown St. (12/12/2021)



2021-22 Penn St. Women's Basketball Points-rebounds-assists All games

Page 1/1 as of Feb 22, 2022

0	Data	C		0	1	4	5	10	11	12	15	20	23	25
Opponent	Date	Score		THORNTON,N	BRIGHAM,AL	BEVERLEY,N	KAPINUS,LE	SABEL,TOVA	CAMDEN,ANN	THOMAS,KAY	BURKE,MADD	MARISA, MAK	HAGANS,SHA	JEKOT,KELL
LIU	11/09/2021	85-66	W	3-0-1	20-9-2	4-3-2	5-1-0	8-3-1	8-6-2	0-0-0	0-2-4	19-6-6	7-3-1	11-1-1
Rider	11/11/2021	83-69	W	0-0-0	23-6-6	20-6-3	4-8-3	2-6-0	6-6-3	DNP	3-2-2	20-2-2	2-3-2	3-1-0
Delaware St.	11/16/2021	120-51	W	3-4-1	8-1-0	17-2-5	4-2-2	17-5-3	14-8-3	4-2-1	6-4-5	30-5-11	12-3-5	5-2-1
at Clemson	11/21/2021	64-67	L	6-0-2	4-6-0	9-5-0	6-5-0	0-2-0	9-4-0	DNP	0-0-0	29-5-8	1-2-0	DNP
vs St. John's (NY)	11/26/2021	80-75	W	0-0-0	19-10-0	5-3-1	10-3-2	2-3-1	0-7-2	DNP	11-3-1	25-6-4	8-1-2	0-0-0
vs Iowa St.	11/27/2021	59-93	L	0-1-1	10-3-0	0-1-1	9-5-1	5-3-0	7-1-0	0-1-0	9-4-1	11-5-2	5-3-2	3-0-0
vs Kent St.	11/28/2021	74-81	L	6-2-0	2-3-1	14-5-0	2-4-1	2-0-0	10-2-0	DNP	0-1-1	23-3-5	15-1-5	0-2-0
at Boston College	12/02/2021	69-86	L	0-3-2	18-5-1	10-1-3	8-6-3	5-3-0	0-3-1	DNP	3-3-1	14-4-6	3-0-1	8-0-2
at Indiana	12/06/2021	40-70	L	2-1-0	8-4-1	0-2-1	4-4-3	0-0-0	3-3-0	0-0-0	2-3-0	21-5-3	0-0-0	0-0-2
Rutgers	12/09/2021	52-48	W	DNP	13-6-0	0-0-2	0-2-0	10-1-1	2-8-1	DNP	0-0-1	16-3-3	6-0-3	5-2-0
Youngstown St.	12/12/2021	78-58	W	DNP	8-8-1	0-0-0	20-7-4	7-5-4	14-10-2	0-0-0	6-2-1	12-4-4	9-4-2	2-2-0
at Duquesne	12/18/2021	68-60	W	DNP	15-7-3	0-1-0	4-7-1	2-2-0	5-9-1	DNP	0-4-0	33-3-4	6-3-3	3-1-1
at Maryland	01/06/2022	78-106	L	DNP	DNP	4-2-3	12-4-1	3-2-1	9-6-1	5-1-0	3-1-0	29-2-3	10-4-3	3-3-1
Michigan	01/13/2022	57-74	L	DNP	11-8-2	DNP	17-5-0	2-4-0	2-5-0	DNP	0-1-0	17-7-2	8-1-2	0-2-0
Illinois	01/16/2022	90-72	W	DNP	4-5-2	DNP	14-4-1	5-4-0	8-8-1	2-3-0	12-0-1	25-5-10	17-3-4	3-6-0
at Northwestern	01/20/2022	63-59	W	DNP	9-5-2	DNP	15-8-1	2-3-2	8-6-0	DNP	3-1-0	20-7-1	4-4-2	2-6-6
at Wisconsin	01/23/2022	57-69	L	DNP	2-3-0	DNP	10-6-2	9-6-0	3-8-2	DNP	2-0-0	26-2-1	5-1-2	0-1-0
Iowa	01/25/2022	79-107	L	DNP	4-1-1	DNP	10-5-4	12-4-1	7-3-0	2-1-1	0-2-1	32-3-3	4-3-2	8-2-2
Michigan St.	01/27/2022	58-79	L	DNP	11-1-0	0-2-1	10-7-3	4-1-1	2-2-0	0-0-0	0-0-0	19-1-1	9-1-0	3-2-5
Maryland	01/30/2022	71-82	L	DNP	4-2-1	DNP	14-7-2	3-1-1	5-4-1	6-0-0	0-1-1	19-4-5	4-2-1	16-3-5
at Nebraska	02/03/2022	61-76	L	DNP	6-1-0	7-1-0	10-2-0	3-2-0	2-3-1	2-4-1	0-2-1	27-1-3	4-8-0	0-4-1
Northwestern	02/06/2022	72-78	L	DNP	8-7-3	0-0-0	15-7-1	9-5-0	6-6-3	DNP	0-0-1	25-3-4	7-2-1	2-3-0
at Purdue	02/09/2022	77-81	L	DNP	4-2-0	8-0-1	7-6-3	0-1-1	8-1-0	8-3-0	0-1-1	31-7-7	9-0-2	2-2-0
at Rutgers	02/13/2022	62-71	L	DNP	7-4-0	0-0-2	23-12-4	DNP	9-5-1	0-2-0	0-1-0	15-3-1	4-1-1	4-1-1
Nebraska	02/17/2022	83-76	W	DNP	2-2-0	12-4-2	6-5-0	DNP	9-3-1	2-3-0	9-1-1	22-6-8	8-4-2	13-3-2
at Michigan St.	02/21/2022	79-71	W	DNP	0-0-1	12-2-2	11-6-0	DNP	10-7-1	0-0-0	5-5-1	32-3-6	4-4-2	5-7-2

PAGE 38 | GAME 27 | PENN STATE AT OHIO STATE



2021-22 Penn St. Women's Basketball Combined Team Statistics All games

Page 1/1 as of Feb 22, 2022

 Game Records

 Record
 Overall
 Home
 Away
 Neutral

 ALL GAMES
 11·15
 7·5
 3·8
 1·2

 CONFERENCE
 5·11
 3·5
 2·6
 0·0

 NON-CONFERENCE
 6·4
 4·0
 1·2
 1·2

,	Score by Periods						
	Team	1st	2nd	3rd	4th	ОТ	тот
	Penn St.	447	446	453	513	0	1859
	Opponents	477	422	507	519	0	1925
1							

Team Box Score

NI.	Diamen				Total		3-Poi	nt	F-Thre	ow		Reb	ounds									
NO.	Player	GP-GS	MIN	AVG	FG-FGA	FG%	3FG-3FGA	3FG%	FT-FTA	FT%	OFF	DEF	TOT	AVG	PF	DQ	Α	то	BLK	STL	PTS	AVG
20	MARISA, Makenna	26-26	931:50	35.8	205-466	.440	58-161	.360	124-146	.849	18	87	105	4.0	58	2	113	92	6	42	592	22.8
5	KAPINUS, Leilani	26-26	673:44	25.9	96-215	.447	12-51	.235	46-70	.657	39	99	138	5.3	81	2	42	65	30	54	250	9.6
1	BRIGHAM, Ali	25-17	480:29	19.2	99-176	.563	0-1	.000	22-31	.710	49	60	109	4.4	67	2	27	56	27	13	220	8.8
23	HAGANS, Shay	26-15	622:24	23.9	71-146	.486	6-27	.222	23-31	.742	23	38	61	2.3	28	0	50	46	4	49	171	6.6
11	CAMDEN, Anna	26-17	608:43	23.4	66-165	.400	29-83	.349	5-9	.556	28	106	134	5.2	53	2	27	32	26	27	166	6.4
4	BEVERLEY, Niya	20-10	443:50	22.2	46-95	.484	19-49	.388	11-14	.786	8	32	40	2.0	18	0	29	17	1	21	122	6.1
10	SABEL, Tova	23-1	382:34	16.6	41-106	.387	13-48	.271	17-27	.630	27	39	66	2.9	33	0	17	26	2	15	112	4.9
25	JEKOT, Kelly	25-18	460:36	18.4	36-92	.391	25-67	.373	4-7	.571	7	49	56	2.2	23	0	32	20	8	14	101	4.0
15	BURKE, Maddie	26-0	370:19	14.2	28-100	.280	14-70	.200	4-5	.800	9	35	44	1.7	28	0	25	24	10	15	74	2.8
0	THORNTON, Nyam	9-0	100:22	11.2	7-21	.333	1-4	.250	5-12	.417	3	8	11	1.2	8	0	7	5	0	3	20	2.2
12	THOMAS, Kayla	15-0	125:09	8.3	13-29	.448	0-0	.000	5-6	.833	11	9	20	1.3	13	0	3	11	4	4	31	2.1
Tea	m										37	38	75					15				
Tot	al	26	5200		708-1611	.439	177-561	.316	266-358	.743	259	600	859	33.0	410	8	372	409	118	257	1859	71.5
Op	ponents	26	5200		710-1638	.433	206-559	.369	299-409	.731	343	667	1010	38.8	333	2	465	439	81	215	1925	74.0

Team Statistics

	PSU	OP
Scoring	1859	1925
Points per game	71.5	74.0
Scoring margin	-2.5	
Field goals-att	708-1611	710-1638
Field goal pct	.439	.433
3 point fg-att	177-561	206-559
3-point FG pct	.316	.369
3-pt FG made per game	6.8	7.9
Free throws-att	266-358	299-409
Free throw pct	.743	.73
F-Throws made per game	10.2	11.5
Rebounds	859	1010
Rebounds per game	33.0	38.
Rebounding margin	-5.8	
Assists	372	46
Assists per game	14.3	17.9
Turnovers	409	439
Turnovers per game	15.7	16.9
Turnover margin	+1.2	
Assist/turnover ratio	0.9	1.3
Steals	257	21
Steals per game	9.9	8.3
Blocks	118	8:
Blocks per game	4.5	3.
Winning streak	2	
Home win streak	1	
Attendance	24427	2596
Home games-Avg/Game	12-2036	11-236
Neutral site-Avg/Game	-	3-20

Team Results

Date	Opponent		Score	Att.
11/09/2021	LIU	W	85-66	1797
11/11/2021	Rider	W	83-69	1839
11/16/2021	Delaware St.	w	120-51	1879
11/21/2021	at Clemson	L	64-67	805
11/26/2021	vs St. John's (NY)	w	80-75	250
11/27/2021	vs Iowa St.	L	59-93	200
11/28/2021	vs Kent St.	L	74-81	178
12/02/2021	at Boston College	L	69-86	833
12/06/2021	at Indiana	L	40-70	3224
12/09/2021	Rutgers	W	52-48	1881
12/12/2021	Youngstown St.	w	78-58	2261
12/18/2021	at Duquesne	W	68-60	1139
01/06/2022	at Maryland	L	78-106	4174
01/13/2022	Michigan	L	57-74	1622
01/16/2022	Illinois	W	90-72	2048
01/20/2022	at Northwestern	W	63-59	939
01/23/2022	at Wisconsin	L	57-69	3189
01/25/2022	Iowa	L	79-107	1669
01/27/2022	Michigan St.	L	58-79	1551
01/30/2022	Maryland	L	71-82	2678
02/03/2022	at Nebraska	L	61-76	3839
02/06/2022	Northwestern	L	72-78	3401
02/09/2022	at Purdue	L	77-81	2902
02/13/2022	at Rutgers	L	62-71	1933
02/17/2022	Nebraska	W	83-76	1801
02/21/2022	at Michigan St.	W	79-71	2985



2021-22 Penn St. Women's Basketball **Combined Team Statistics** In Conference games

Opponents

Page 1/1 as of Feb 22, 2022

0

318

TOT

1079

1219

Game Records

Record	Overall	Home	Away	Neutral
ALL GAMES	5-11	3-5	2-6	0-0
CONFERENCE	5-11	3-5	2-6	0-0
NON-CONFERENCE	0-0	0-0	0-0	0-0

Score by Periods						
Team	1st	2nd	3rd	4th	ОТ	Γ
Penn St.	274	244	270	291	0	Γ

272

323

306

Team Box Score

	III BOX SCORE				Tota	1	3-Poi	nt	F-Thre	ow		Rebo	unds									
No.	Player	GP-GS	MIN	AVG		-	3FG-3FGA				OFF				PF	DQ	Α	то	BLK	STL	PTS	AVG
20	MARISA, Makenna	16-16	596:36	37.3	124-290	.428	35-98	.357	93-108	.861	15	47	62	3.9	39	2	61	64	6	24	376	23.5
5	KAPINUS, Leilani	16-16	450:42	28.2	67-151	.444	9-36	.250	35-55	.636	24	66	90	5.6	51	1	25	48	18	38	178	11.1
23	HAGANS, Shay	16-11	399:44	25.0	44-95	.463	0-13	.000	15-20	.750	15	23	38	2.4	19	0	27	30	3	30	103	6.4
1	BRIGHAM, Ali	15-9	248:29	16.6	42-80	.525	0-1	.000	9-13	.692	23	28	51	3.4	41	2	13	25	13	6	93	6.2
11	CAMDEN, Anna	16-9	370:17	23.1	38-93	.409	16-47	.340	1-2	.500	15	63	78	4.9	36	2	13	20	20	18	93	5.8
10	SABEL, Tova	13-1	216:18	16.6	22-52	.423	8-26	.308	10-15	.667	15	19	34	2.6	15	0	8	11	1	3	62	4.8
4	BEVERLEY, Niya	10-3	229:04	22.9	16-41	.390	7-23	.304	4-5	.800	5	8	13	1.3	8	0	14	9	0	14	43	4.3
25	JEKOT, Kelly	16-15	364:53	22.8	23-67	.343	16-50	.320	4-7	.571	5	42	47	2.9	16	0	27	18	6	11	66	4.1
12	THOMAS, Kayla	11-0	104:19	9.5	11-22	.500	0-0	.000	5-6	.833	8	9	17	1.5	12	0	2	9	3	3	27	2.5
15	BURKE, Maddie	16-0	208:37	13.0	13-50	.260	10-40	.250	0-0	.000	1	18	19	1.2	14	0	9	15	4	6	36	2.3
0	THORNTON, Nyam	1-0	11:01	11.0	1-2	.500	0-0	.000	0-0	.000	0	1	1	1.0	1	0	0	2	0	0	2	2.0
Tea	im										22	25	47					13				
Tot	tal	16	3200		401-943	.425	101-334	.302	176-231	.762	148	349	497	31.1	252	7	199	264	74	153	1079	67.4
Op	ponents	16	3200		456-996	.458	125-323	.387	182-247	.737	215	408	623	38.9	213	2	312	261	53	142	1219	76.2

Team Statistics

	PSU	OPF
Scoring	1079	1219
Points per game	67.4	76.2
Scoring margin	-8.8	-
Field goals-att	401-943	456-996
Field goal pct	.425	.458
3 point fg-att	101-334	125-323
3-point FG pct	.302	.387
3-pt FG made per game	6.3	7.8
Free throws-att	176-231	182-247
Free throw pct	.762	.737
F-Throws made per game	11.0	11.4
Rebounds	497	623
Rebounds per game	31.1	38.9
Rebounding margin	-7.9	
Assists	199	312
Assists per game	12.4	19.5
Turnovers	264	261
Turnovers per game	16.5	16.3
Turnover margin	-0.2	
Assist/turnover ratio	0.8	1.2
Steals	153	142
Steals per game	9.6	8.9
Blocks	74	53
Blocks per game	4.6	3.3
Winning streak	2	
Home win streak	1	
Attendance	16651	23185
Home games-Avg/Game	8-2081	8-2898
Neutral site-Avg/Game	-	0-0

Team Results

ream kesuits				
Date	Opponent		Score	Att.
12/06/2021	at Indiana	L	40-70	3224
12/09/2021	Rutgers	W	52-48	1881
01/06/2022	at Maryland	L	78-106	4174
01/13/2022	Michigan	L	57-74	1622
01/16/2022	Illinois	W	90-72	2048
01/20/2022	at Northwestern	W	63-59	939
01/23/2022	at Wisconsin	L	57-69	3189
01/25/2022	Iowa	L	79-107	1669
01/27/2022	Michigan St.	L	58-79	1551
01/30/2022	Maryland	L	71-82	2678
02/03/2022	at Nebraska	L	61-76	3839
02/06/2022	Northwestern	L	72-78	3401
02/09/2022	at Purdue	L	77-81	2902
02/13/2022	at Rutgers	L	62-71	1933
02/17/2022	Nebraska	W	83-76	1801
02/21/2022	at Michigan St.	W	79-71	2985

PAGE 40 | GAME 27 | PENN STATE AT OHIO STATE



1 | ALI BRIGHAM F | So./So. | 6-4 Franklin, Mass.



3 | YMKE BROUWERF | Fr./Fr. | 6-0 *Zurich, Switzerland*



4 | NIYA BEVERLEYG | Sr+./Sr. | 5-7 *Laurel, Md*.



5 | LEILANI KAPINUSG | So./Fr. | 5-10 *Madison, Wis*.



10 | TOVA SABEL G | So./So. | 5-10 Stockholm, Sweden



11 | ANNA CAMDEN F | JR./Jr. | 6-3 Downingtown, Pa.



F | Fr./Fr. | 6-3 Beltsville, Md.



15 | MADDIE BURKE G | So./So. | 6-0 Doylestown, Pa.



20 | MAKENNA MARISAG | Jr./Jr. | 5-11 *McMurray, Pa*.



22 | ALI CAMPBELLG | So./So. | 6-0 *Altoona, Pa*.



23 | SHAY HAGANSG | Jr./Jr. | 5-6 *Manassas, Va.*



25 | KELLY JEKOTG | Gr./Sr. | 6-0 *Enola, Pa*.



Head Coach
Third Season
Marquette '06



AARON KALLHOFF

Assistant Coach
First Season
Bemidji State'03



MYIA JOHNSON

Assistant Coach
Third Season
Rutgers'10



Assistant Coach First Season Georgetown '05