



2012 PENN STATE MEN'S VOLLEYBALL

Susan Bedsworth, Asst. Dir. of Athletic Communications • Work: 814-865-1757 • Cell: 814-308-2273 • Fax: 814-863-3165 27-Time EIVA Champions • 1994 & 2008 NCAA National Collegiate Champions

No. 7 Penn State Nittany Lions

April 13



Penn State at BYU 9 p.m. • Provo, Utah George Albert Smith Fieldhouse

April 14

Penn State at BYU 9 p.m. • Provo, Utah George Albert Smith Fieldhouse



Nittany Lion Preview

The Nittany Lions improved to 20-3 overall and remain undefeated in EIVA action at 13-0 after defeating Sacred Heart and Harvard at home in Rec Hall on April 6-7. Penn State clinched its 28th overall EIVA Championship title with the win against Harvard.

Redshirt freshman Nick Goodell (Ambridge, Pa.) led Penn State with 4.12 kills per set, while redshirt senior Joe Sunder (Greensburg, Pa.) had 3.75. Redshirt senior Edgardo Goas (San Juan, Puerto Rico) dished out 11.50 assists per set and junior Nick Turko (Lewisberry, Pa.) had a team-best 0.57 aces per set. Sunder and Goodell were both leaders on defense with 2.00 digs per set, while redshirt freshman Connor Curry (Newport Beach, Calif.) had 1.62. Freshman Aaron Russell (Ellicott City, Md.) averaged a team-high 1.38 blocks per set.

For the weekend Penn State hit .340 and averaged 13.25 kills per set, 12.50 assists per set, 1.12 aces per set, 9.00 digs per set and 2.56 blocks per set.

Penn State vs. BYU

Penn State owns a slight edge in the series with BYU at 9-8. The Nittany Lions series began in 1990 and the squads last met in 2010. Penn State has only won once in the last five meetings, all of which have been in neutral territory. The Cougars and Nittany Lions last met on March 12, 2010 with the Cougars winning, 3-1. Penn State's last win came in Springfield, Mass. on Feb. 5, 2005, 3-2.

Last five meetings:

3/12/10, N	L, 30-26, 33-31, 25-30, 24-30
3/13/09, N	L, 30-21, 27-30, 24-30, 30-28, 11-15
1/26/07, N	L, 22-30, 23-30, 18-30
2/5/05, N	W, 20-30, 23-30, 30-21, 30-25, 15-10
1/6/05, N	L, 30-27, 30-28, 27-30, 24-30, 11-15

Scouting the Cougars

BYU is currently ranked fourth in the nation in the AVCA poll. The Cougars are 20-6 overall and 16-5 in MPSF play. The Cougars have won four of their last six matches, including a 3-2 win against No. 3 UCLA, both a 3-0 sweep and a 3-1 victory against No. 12 CS-Northridge and a 3-0 win against No. 9 LBSU.

2012 Schedule

January

14	at No. 8 Ohio State	W, 3-0
20	at No. 14 Loyola	W, 3-0
21	at No. 9 Lewis	L, 3-1
Ken a	and Dave Dunlap Invitational (at C	hio State)
27	vs. No. 4 Stanford	W, 3-1
28	vs. No. 12 Pacific	W, 3-1

February

3	vs. Mount Olive	W, 3-0
4	vs. Cal-Baptist	W, 3-0
10	vs. Rutgers-Newark*	W, 3-0
11	vs. NJIT*	W, 3-0
17	at Harvard*	W, 3-0
18	at Sacred Heart*	W, 3-0
24	vs. Princeton*	W, 3-0
25	vs. George Mason*	W, 3-0

March

3	vs. No. 9 Ohio State	W, 3-2
8	at No. 10 Pepperdine	L, 3-2
9	at No. 4 USC	L, 3-0
17	at Saint Francis*	W, 3-0
23	at NJIT*	W, 3-1
24	at Rutgers-Newark*	W, 3-0
30	at Princeton*	W, 3-2
31	at George Mason*	W, 3-1

April

6	vs. Sacred Heart*	W, 3-0
7	vs. Harvard*	W, 3-2
13	at No. 4 BYU	9 p.m.
14	at No. 4 BYU	9 p.m.
21	vs. Saint Francis*	7 p.m.
26	EIVA Semifinals	TBA
28	FIVA Championship	TBA

May

3	NCAA Semifinals	Los Angeles, Calif.
5	NCAA Finals	Los Angeles, Calif.

Home matches played at Rec Hall in **bold** • All times ET and subject to change • * Indicates EIVA match



Quick Facts

ine un	<u>iversity</u>

Location:	.University Park, Pa. 16802
Founded:	1855
Enrollment:	44,112
Colors:	Blue & White
Nickname:	Nittany Lions
Conference:	Big Ten
President:	Dr. Rodney Erickson
Director of Athletics:	Tim Curley
Acting Director of Athletics:	Dr. Dave Joyner
Facility (capacity):	Rec Hall (5,812)

Volleyball Staff

Head Coach:	Mark Pavlik (18th season)
Alma Mater:	Penn State, 1982
Overall Record (Yrs/Pct):	414/120 (.775)
School Record:	same
Asst. Coaches:	Colin McMillan (5th season)
	Jay Hosack (3rd season)
Office Phone: (814	8) 863-7475 or (814) 863-7474
Office Fax:	(814) 865-1746
Office Address:	235 Rec Hall

Season in Review

2011 Record:
Home: 15-2
Neutral: 2-1
Conference record (finish):10-0 (1st)
Home: 5-0
Final AVCA Ranking:
Postseason Play:NCAA National Semifinal
National Semifinal:lost 3-1 to No. 3 Ohio State

The History

First Year of Volleyball:	1977
All-Time Record (Years):	897-258-9
All-Time EIVA Record:	236-11
EIVA Win Pct.:	955 (96%)
EIVA/ECVL Championships	27
EIVA Championship Titles	23
NCAA Tournament Appearances	26
NCAA National Titles1	994 & 2008

2012 Penn State Roster

<u>No.</u>	<u>Name</u>	<u>Yr.</u>	Pos.	<u>Ht.</u>	Hometown/High School
1	Taylor Hammond	Fr.	S	6-4	Mission Viejo, Calif./Santa Margarita Catholic
2	Tor Covello	Sr.	S	6-4	Yardley, Pa./Pennsbury
3	Connor Curry	RS-Fr.	L	6-0	Newport Beach, Calif./Newport Harbor
4	Nick Goodell	RS-Fr.	ОН	6-4	Ambridge, Pa./Ambridge
5	Kyle Mars	Jr.	ОН	6-3	Rochester, N.Y./Gates-Chili
7	Edgardo Goas	Sr.	S	6-5	San Juan, Puerto Rico/Colegio Marista
8	Aaron Russell	Fr.	M	6-9	Ellicott City, Md./Centennial
9	Peter Russell	So.	ОН	6-5	Ellicott City, Md./Centennial
10	Nick Turko	Jr.	MH	6-5	Lewisberry, Pa./Red Land
11	Jace Olsen	So.	ОН	6-7	Manhattan Beach, Calif./Mira Costa
12	Ian Hendries	Jr.	MH	6-8	Cardiff, Calif./La Costa Canyon
13	Tom Comfort	Jr.	Opp.	6-6	Orchard Park, N.Y./Orchard Park
14	Ryan Wolf	Sr.	ОН	6-3	York, Pa./Central York
15	Scott Kegerreis	RS-So.	ОН	6-6	Honeybrook, Pa./Twin Valley
16	Kyle Gregan	Fr.	MH	6-8	Pittsburgh, Pa./North Allegheny
17	Joe Sunder	Sr.	ОН	6-7	Greensburg, Pa./Hempfield
18	Matt Seifert	Fr.	MH	6-9	Reading, Pa./Exeter Township Senior
	1 2 3 4 5 7 8 9 10 11 12 13 14 15 16	2 Tor Covello 3 Connor Curry 4 Nick Goodell 5 Kyle Mars 7 Edgardo Goas 8 Aaron Russell 9 Peter Russell 10 Nick Turko 11 Jace Olsen 12 Ian Hendries 13 Tom Comfort 14 Ryan Wolf 15 Scott Kegerreis 16 Kyle Gregan 17 Joe Sunder	1 Taylor Hammond Fr. 2 Tor Covello Sr. 3 Connor Curry RS-Fr. 4 Nick Goodell RS-Fr. 5 Kyle Mars Jr. 7 Edgardo Goas Sr. 8 Aaron Russell Fr. 9 Peter Russell So. 10 Nick Turko Jr. 11 Jace Olsen So. 12 Ian Hendries Jr. 13 Tom Comfort Jr. 14 Ryan Wolf Sr. 15 Scott Kegerreis RS-So. 16 Kyle Gregan Fr. 17 Joe Sunder Sr.	1 Taylor Hammond Fr. S 2 Tor Covello Sr. S 3 Connor Curry RS-Fr. L 4 Nick Goodell RS-Fr. OH 5 Kyle Mars Jr. OH 7 Edgardo Goas Sr. S 8 Aaron Russell Fr. M 9 Peter Russell So. OH 10 Nick Turko Jr. MH 11 Jace Olsen So. OH 12 Ian Hendries Jr. MH 13 Tom Comfort Jr. Opp. 14 Ryan Wolf Sr. OH 15 Scott Kegerreis RS-So. OH 16 Kyle Gregan Fr. MH 17 Joe Sunder Sr. OH	1 Taylor Hammond Fr. S 6-4 2 Tor Covello Sr. S 6-4 3 Connor Curry RS-Fr. L 6-0 4 Nick Goodell RS-Fr. OH 6-4 5 Kyle Mars Jr. OH 6-3 7 Edgardo Goas Sr. S 6-5 8 Aaron Russell Fr. M 6-9 9 Peter Russell So. OH 6-5 10 Nick Turko Jr. MH 6-5 11 Jace Olsen So. OH 6-7 12 Ian Hendries Jr. MH 6-8 13 Tom Comfort Jr. Opp. 6-6 14 Ryan Wolf Sr. OH 6-6 15 Scott Kegerreis RS-So. OH 6-6 16 Kyle Gregan Fr. MH 6-8 17 Joe Sunder Sr. OH 6-6

Head Coach:	Mark Pavlik (Penn State, 1982), 18th year
Assistant Coaches:	Jay Hosack (UC Santa Cruz, 1997) 3rd year
	Colin McMillan (Ohio State, 2000), 4th year
Trainer:	Kelly Saxton (East Carolina, 2006), 3rd year

Weekly Recap

The Nittany Lions are 20-3 overall and 13-0 in league play after defeating Sacred Heart, 3-0, and Harvard, 3-2, last weekend. Redshirt freshman Nick Goodell led Penn State with 33 kills, while redshirt senior Joe Sunder posted 30. Redshirt senior setter Edgardo Goas paced the offense with 92 assists, while junior Nick Turko posted a team-best four aces. Sunder and Goodell tied for first on the team with 16 digs and redshirt freshman Connor Curry recorded 13. Freshman Aaron Russell was a wall at the net with 11 total blocks.

What's Next?

The Nittany Lions close out the regular season on April 21 at home. Penn State hosts Saint Francis on Senior Night at 7 p.m.

The Statistical Story

Here are season numbers for Penn State and its weekend opponent.

	Penn State	BYU
Hitting %	.329	.324
Kills per set	13.34	13.45
Assists per set	12.37	12.82
Aces per set	1.60	0.89
Digs per set	8.48	9.05
Blocks per set	2.13	3.30



AVCA Div. I-II Men's Coaches Poll

April 9, 2012

2	0	1	2

3

7

10

Rank	<u>School</u>	Pts.	<u>LW</u>	Record
1	USC (15)	239	20-4	1
2	UC Irvine	217	20-5	2
3	UCLA (1)	208	21-6	3
4	BYU	194	21-6	4
5	Stanford	181	18-6	5
6	Pepperdine	149	14-12	6
7	Penn State	137	20-3	7
8	LBSU	125	14-13	8
9	Lewis	120	21-6	9
10	Ohio State	98	18-8	10
11	CS-Northridge	70	11-16	12
12	UC San Diego	61	8-18	11
13	Pacific	37	7-19	13
14	Loyola	30	17-11	15
15	Harvard	26	17-4	NR

Others Receiving Votes: UCSB 19; Hawaii 6

Volleyball Magazine

April 10, 2012

		-,
<u>Rank</u>	<u>School</u>	Pts.
1	USC (10)	100
2	UCLA	87
3	BYU	77
4	UC Irvine	75
5	Stanford	59
6	Penn State	49
7	Pepperdine	38
8	Ohio State	30
9	Lewis	22
10	LBSU	10

Others Receiving Votes: Harvard

Goodell Named EIVA Offensive Player of the Week

Redshirt freshman Nick Goodell was named the EIVA Offensive Player of the Week on April 9. This is the third honor of the season for Goodell. Goodell aided Penn State to two wins against Sacred Heart and Harvard. Penn State clinched its 28th EIVA title with the win against Harvard. He totaled a team-high 33 kills on .443 hitting for the weekend. Goodell also tied for first on the team with 16 digs and was second on the team in both aces and block.

Penn State Wins EIVA Regular Season Title

The Nittany Lions claimed their 28th EVA title since 1976 with a 3-2 win against Harvard on April 7. The Nittany Lions secured the No. 1 seed and will serve as hosts for the EIVA Championship on April 26-28. Penn State remained undefeated in EIVA play with the win at 13-0.

Russell and Curry Sweep EIVA Weeky Awards

Freshmen Aaron Russell and Connor Curry were named the EIVA Offensive and Defensive Players of the Week, respectively, on April 2. The pair guided Penn State to wins against Princeton and George Mason. Russell registered a .686 hitting percentage for the weekend after pounding 26 kills with only two errors in 35 swings. He averaged 2.89 kills per set, while also contributing seven total blocks for 31.5 points. Curry was Penn State's starting libero in both matches. He posted a careerhigh 21 digs and had zero reception errors in 36 attempts against Princeton. Against George Mason, Curry tied for first on the team with 11 digs and had zero reception errors in 13 attempts. He averaged 3.56 digs per set for the weekend.

Curry Picks Up EIVA Defensive Player of the Week Honors

Redshirt freshman Connor Curry was named the EIVA Defensive Player of the Week on March 26. It was the third honor of his career. Curry was the starting libero for the Nittany Lions against both NJIT and Rutgers-Newark on March 23-24. Curry led the team in digs with 18, averaging 2.57 digs per set. His effective passing aided Penn State to a .339 hitting percentage for the week. Against NJIT, Curry matched his personal best with 13 digs, and he had zero reception errors in 16 attempts. Against Rutgers-Newark, Curry was second on the team in digs with five and had only two reception errors in 10 attempts.

Sunder Garners EIVA Offensive Player of the Week Laurels

<u>LW</u> Redshirt senior Joe Sunder earned EIVA Offensive Player of the Week honors on March 19. Sunder helped Penn State remain undefeated in EIVA player with a 3-0 win at Saint Francis on March 17. He posted a team-best 13 kills on .500 hitting, while also tallying a squad-best five digs. He totaled 16 points for the match after also serving three aces. Sunder averaged 4.33 kills, 1.00 aces, 1.67 digs and 5.33 points per set.

Curry Selected EIVA Defensive Player of the Week

Redshirt freshman Connor Curry was named the EIVA Defensive Player of the Week on March 12. It was his second honor of the season. Curry aided the Nittany Lions in battles against two top 15 teams, including No. 10 Pepperdine on March 8 and No. 4 USC on March 9. Against the Waves, Curry was second on the team with seven digs and had zero reception errors in 35 attempts. Against the Trojans, Curry had a team-high 10 digs and just one error in 20 reception attempts. He averaged 2.12 digs per set in the two matches.

Goas Named EIVA Offensive Player of the Week

Redshirt senior Edgardo Goas was named the EIVA Offensive Player of the Week on Feb. 27. It was the first conference honor of the season for Goas.

Goas led the Nittany Lions to two wins against EIVA foes Princeton and George Mason. He averaged 11.17 assists per set and guided Penn State to a .389 hitting percentage for the weekend. In addition, three of his primary hitters had hitting percentages of .364 or higher.



By The Numbers...

by The Humbers	
Overall	20-3
At home	9-0
On the road	9-3
On a neutral court	2-0
Non-conference matches	7-3
Against ranked D1 opponents	5-3
Against unranked D1 opponents	
Against EIVA opponents	
Against MIVA opponents	
Against MPSF opponents	
In front of a crowd of 2,000+	
By Individual Set	
Three sets	13-1
Four Sets	
Five Sets	
Sets over 25 points	
Fifth sets over 15 points	
When	0 0
Winning 1-0	15-1
Winning 2-0	
Losing 1-0	
Losing 2-0	
On TV	
On Radio	
	9-0
By Kills Leading in kills	20.1
Trailing in kills	
Tied in kills	0-0
By Digs	10.0
Leading in digs	
Trailing in digs	
Tied in digs	1-0
By Hitting Percentage	40.0
Leading/tied in hitting pct.	
Trailing in hitting pct	
Hitting .400 or above	
Hitting .300399	
Hitting .200299	
Hitting .100199	
Hitting below .100	
Holding opponents below .200	
Holding opponents to .100 or below	4-0
By Blocks	
Leading in blocks	
Trailing in blocks	
Tied in blocks	1-0
By Day of the Week	
Tuesday/Wednesday/Thursday	
Friday	
Saturday/Sunday	11-1
By the Players	
Two or more players with double-digit kills	
Two or more players with double-digit digs	
The team has 10 or more blocks	4-0

Goodell & Curry Nab EIVA Weekly Awards

Redshirt freshmen Nick Goodell and Connor Curry were named the EIVA Offensive and Defensive Players of the Week, respectively, on Feb. 20. The pair guided Penn State to wins against Harvard and Sacred Heart. Goodell hit .750 against Harvard with 15 kills on 20 errorless swings before tallying eight kills on .429 hitting. Curry

<u>EIV</u>	A Standings	<u>s</u>
School	Conference	<u>Overall</u>
Penn State	13-0	20-3
Harvard	9-4	17-4
George Mason	6-5	10-13
Saint Francis	7-6	12-14
NJIT	4-5	10-14
Princeton	5-7	9-9
Sacred Heart	2-11	5-21
Rutgers-Newark	1-10	9-13

was the starting libero in both matches. He averaged 3.67 digs per set, posting nine digs vs. Harvard and a career-high 13 vs. SHU.

Russell Tabbed EIVA Offensive Player of the Week

Sophomore Peter Russell was named the EIVA Offensive Player of the Week on Feb. 6. Russell started both matches of the weekend at outside hitter. Against the Trojans, Russell posted a team-high nine kills on 14 errorless swings for a .643 hitting percentage. He also tallied an ace and two blocks. The following night against the Lancers, Russell tied for first on the team with eight kills with three digs and a block. For the weekend, Russell had a team-high 17 kills, averaging 2.83 kills per set on .474 hitting. He also contributed five digs and three blocks.

Mike Anderson Penn State Player of the Game

In honor of All-American Matt Anderson's father Mike Anderson, who passed away unexpectedly in 2010, the Penn State volleyball family has chosen to honor one Nittany Lion at the conclusion of each match in honor of Mike.

2/3 - Peter Russell	2/24 - Edgardo Goas
2/4 - Nick Goodell	2/25 - Joe Sunder
2/10 - Aaron Russell	3/3 - Nick Goodell
2/11 - Peter Russell	3/6 - Joe Sunder
	3/7 - Nick Goodell

Goas Named Primetime Performer of the Week

Redshirt senior setter Edgardo Goas was named a Primetime Performer of the Week for men's volleyball. Goas was one of 16 honorees across 21 Division I sports. Goas guided the Nittany Lions to 3-1 victories against No.4 Stanford and No. 12 Pacific on the Ken and Dave Dunlap Invitational hosted by Ohio State on Feb. 27-28. As the starting setter in both matches, Goas paced the Penn State offense to a .377 hitting percentage for the weekend and averaged 13.50 assists per set. His five primary hitters had .333 attack percentages or better. Goas also contributed defensively with 1.62 digs per set and 0.50 blocks per set.

Goodell Earns EIVA Offensive Player of the Week Laurels

Redshirt freshman Nick Goodell (Ambridge, Pa.) was named the EIVA Player of the Week on Jan. 30. This is the first honor of Goodell's career.

Goodell was integral to Penn State's wins against No.4 Stanford and No. 12 Pacific at the Ken and Dave Dunlap Invitational hosted by Ohio State on Jan. 27-28. Against the Cardinal, Goodell played three sets tallying 10 kills on .333 hitting and contributed two blocks. The following night against the Tigers, Goodell made his first start. Goodell led the team with 17 kills on .382 hitting. He also had a team-high three aces, as well as six digs and five blocks. For the weekend, Goodell was second on the team with 27 kills and had a .364 hitting percentage. He was also second on the squad with seven total blocks.

Season Opening Record

The Nittany Lions opened the 2012 season in Columbus, Ohio with a 3-0 sweep of the defending national champion Ohio State Buckeyes. Under head coach Mark Pavlik the Nittany Lions improved to 10-8 in season openers since 1995.



Nittany Lion Individual Season Bests							
<u>Player</u>	Hitting Pct.	<u>Assists</u>	<u>Kills</u>	<u>Aces</u>	<u>Digs</u>	Blocks	<u>Points</u>
Tor Covello	N/A	13 (NJIT)	1 (Mt. Olive)	1 (Mt. Olive)	2 (RN)	1 (Mt. Olive)	2.5 (Mt. Olive)
Connor Curry	N/A	4 (Pepperdine)	N/A	N/A	21 (Princeton)	N/A	N/A
Nick Goodell	.750 (Harvard)	1 (3x)	22 (Harvard)	3 (4x)	8 (2x)	6 (SHU)	24.5 (Harvard)
Kyle Mars	N/A	1 (Mt. Olive)	3 (2x)	N/A	N/A	2 (RN)	4.0 (RN)
Edgardo Goas	.857 (OSU)	66 (Princeton)	6 (OSU)	3 (2x)	9 (GMU)	5 (GMU)	7.5 (GMU)
Aaron Russell	1.000 (SFU)	3 (NJIT)	10 (Loyola)	2 (3x)	5 (NJIT)	8 (SHU)	16.5 (Princeton)
Peter Russell	.643 (2x)	1 (2x)	15 (Pacific)	1 (8x)	9 (Harvard)	4 (OSU)	17.0 (Pacific)
Nick Turko	.750 (RN)	1 (3x)	10 (2x)	5 (OSU)	4 (GMU)	5 (3x)	14.5 (2x)
Jace Olsen	.500 (GMU)	1 (4x)	12 (GMU)	2 (Mt. Olive)	10 (OSU)	4 (SHU)	12.0 (GMU)
Ian Hendries	N/A	2 (RN)	3 (RN)	N/A	1 (3x)	3 (RN)	4.5 (RN)
Tom Comfort	.600 (RN)	1 (4x)	12 (OSU)	2 (SHU)	4 (2x)	4 (RN)	13.5 (OSU)
Ryan Wolf	N/A	N/A	2 (NJIT)	N/A	3 (GMU)	N/A	2.0 (NJIT)
Scott Kegerreis	N/A	N/A	3 (NJIT)	N/A	N/A	1 (Mt. Olive)	3.0 (NJIT)
Kyle Gregan	N/A	N/A	1 (Mt. Olive)	N/A	N/A	1 (RN)	1.0 (Mt. Olive)
Joe Sunder	.667 (NJIT)	4 (OSU)	25 (Princeton)	3 (SFU)	13 (OSU)	4 (SHU)	26.0 (Princeton)

Penn	State in the	Polls
	<u>AVCA</u>	VB Magazine
Preseason	7	5
Jan. 9	7	5
Jan. 16/17	6	5
Jan. 23/24	8	7
Jan. 30/31	5	5
Feb. 6/7	5	5
Feb. 13/14	5	5
Feb. 20/21	5	5
Feb. 24/25	6	4
Mar. 5/6	6	3
Mar. 12/13	8	6
Mar. 19/20	8	6
Mar. 26/27	8	6
Apr. 2/3	7	6
Apr. 9-10	7	6

Penn State Newcomers

The Nittany Lions welcome the addition of four newcomers to this year's squad, including 6-4 setter Taylor Hammond, 6-9 middle hitter Aaron Russell, 6-8 middle hitter Kyle Gregan and 6-9 middle hitter Matt Seifert. In addition, redshirt freshmen Connor Curry (6-0, Libero) and Nick Goodell (6-4, Outside Hitter) will also have the opportunity to see time on the court this season.

Season-Opening Change

For the first time in five years, the Nittany Lion men's volleyball team will not open its season at the Hawaiian Outrigger Invitational in Honolulu, Hawaii. Penn State heads to Ohio State on Jan. 14 to take on the Buckeyes, who are 1-2 so far this season. The Nittany Lions last opened their season at Ohio State in both 2001 and 2002.

Record Watch!

Two Nittany Lions are making their way up the Penn State Career Records charts. Redshirt seniors Joe Sunder and Edgardo Goas are working on etching their names in the record books as two of the top players in Nittany Lion history.

Rank 1 2 3 4 5 6 7	Kills 2,089 1,839 1,693 1,457 1,417 1,362 1,336	Name Ivan Contreras Carlos Guerra Ramon Hernandez Zeljko Koljesar Joe Sunder Tony Mazzullo Matt Proper	Year 1994-97 2000-03 1991-94 2000-03 2009-present 1997-99 2003-06
Rank 1 2 3 4 5	Aces 207 130 126 108 102 100	Name Max Holt Zeljko Koljesar Carlos Guerra Matt Proper Joe Sunder Will Price	Year 2006-09 2000-03 2000-03 2003-06 2009-present 2008-10
Rank 1 2 3 4	Assists 6,364 4,998 4,993 4,760	Name Jose Quinones Edgardo Goas Dan O'Dell Dan Pollock	<u>Year</u> 1999-02 2009-present 2003-06 1996-99



Career Milestones

Several Nittany Lions are nearing career milestones in 2012:

Edgardo Goas

Has 4,998 assists. Needs two to reach 5,000.
Has 78 aces. Needs 22 to reach 100.

Tom Comfort

• Has 427 kills. Needs 73 to reach 500.

Ian Hendries

• Has 112 total blocks. Needs 88 to reach 200.

Joe Sunder

- Has 1,417 kills. Needs 83 to reach 1,500.
- Has 102 aces. Needs 48 to reach 150.

Nick Turko

- Has 186 total blocks. Needs 14 to reach 200.
 Has 80 aces. Needs 20 to reach 100.

Jace Olsen

• Has 264 kills. Needs 36 to reach 300.

Career Leaders

Below are the career leaders in each statistical category:

Kills

2,089 Ivan Contreras, 1994-97 1,839 Carlos Guerra, 2000-03

Hitting Percentage

.523 Keith Kowal, 2002-05 .501 Max Lipsitz, 2007-10

Digs

1,260 Dennis Del Valle, 2008-11 909 Ricky Mattei, 2001-04

Total Blocks

527 Keith Kowal, 2002-05 504 Max Lipsitz, 2007-10

Assists

6,364 Jose Quinones, 1999-02 4,998 Edgardo Goas, 2008-present

Aces

207 Max Holt, 2006-09 130 Zeljko Koljesar, 2000-03

Penn State in the top 10 EIVA Stats (as of April 8, 2012)

Category	All Matches	Rank (leader)
Hitting Pct	329	1st
Aaron Russell		
Joe Sunder	350	6th
Nick Goodell	337	8th
Opp. Hitting Pct	200	1st
Assists Per Set	12.37	1st
Edgardo Goas	11.44	1st
Kills Per Set	13.34	1st
Joe Sunder	3.63	4th
Nick Goodell	3.28	9th
Blocks Per Set	2.13	4th (SFU - 2.92)
Aaron Russell	1.03	6th
Service Aces Per Set	t1.60	1st
Nick Turko	0.51	3rd
Joe Sunder	0.32	6th
Nick Goodell	0.28	10th
Digs Per Set	8.48	4th (NJIT - 9.65)
Connor Curry	2.20	4th
Joe Sunder	1.84	10th

Penn State in the top 50 National Stats (as of April 8, 2012)

i cimi otate ii	i the top o	o Hational O	ato (ao oi April o, zo iz)	
Category	All Match	<u>es</u> <u>Rank</u>	Leader	<u>Stats</u>
Hitting Pct	329	4th	UC Irvine	353
Joe Sunder	350	7th	W. Dunlap, UCLA	485
Nick Goodell	337	10th		
Peter Russell	257	36th		
Assists Per Set	12.37	4th	Stanford	13.11
Edgardo Goas	11.44	2nd	E. Barry, Stanford	11.88
Kills Per Set	13.34	3rd	Stanford	13.83
Joe Sunder	3.63	14th	S. Sangrey, OSU	4.86
Nick Goodell	3.28	31st		
Blocks Per Set	2.13	22nd	BYU	3.25
Aaron Russell	1.03	27th	R. Feathers, USC	1.68
Service Aces Per	Set1.59	2nd	UC Irvine	1.71
Nick Turko	0.51	3rd		0.54
Joe Sunder	0.32	15th		
Nick Goodell	0.28	28th		
Digs Per Set	8.48	20th	Grand Canyon	10.27
Connor Curry	2.20	19th	P. Jasaitis, Loyola-Chi	2.72
Joe Sunder	1.84	39th		

Men's Volleyball Debuts at No. 7 in AVCA Div. I-II Preseason Coaches Poll

The Penn State men's volleyball team debuts in the 2012 AVCA Division I-II Preseason Coaches Poll at No. 7. The Nittany Lions face eight teams in 2012 that are ranked in this year's preseason poll, including No. 8 Ohio State, No. 10 Loyola, No. 13 Lewis, No. 4 Stanford, No. 15 Pacific, No. 9 Pepperdine, No. 5 USC and No. 1 BYU.

Two Nittany Lions Named Off The Block Preseason All-Americans

Two members of the Penn State men's volleyball team were named to the Off the Block Preseason All-America Teams for Division I-II. Seniors Edgardo Goas and Joe Sunder were each selected. Penn State was one of five teams with multiple Preseason All-Americans selected. BYU, Stanford, UCLA and USC each had three players honored as First or Second Team honorees.



2012 Honors

Edgardo Goas

Off the Block Preseason All-America Primetime Performer of the Week (1/31) Mike Anderson Player of the Game (2/24) EIVA Offensive Player of the Week (2/27)

Joe Sunder

Off the Block Preseason All-America Mike Anderson Player of the Game (2/25, 4/6) EIVA Offensive Player of the Week (3/19)

Peter Russell

EIVA Offensive Player of the Week (2/6) Mike Anderson Player of the Game (2/3, 2/11)

Nick Goodell

EIVA Offensive Player of the Week (1/30, 2/18, 4/9)

Mike Anderson Player of the Game (2/4, 3/3, 4/7)

Aaron Russell

Mike Anderson Player of the Game (2/10) EIVA Offensive Player of the Week (4/2)

Connor Curry

EIVA Defensive Player of the Week (2/20, 3/12, 3/26, 4/2)

		Ma	atch-	-Bv-	Match	Start	ina Li	neu	os	
<u>Date</u>			Score	Setter	Орр.	OH	<u>OH</u>	MB	<u>MB</u>	L
1/14	Ohio St.	W	3-0	Goas	Comfort	Olsen	Sunder	Turko	A. Russell	Curry
1/20	Loyola	W	3-0	Goas	Comfort	Olsen	Sunder	Turko	A. Russell	Curry
1/21	Lewis	L	3-1	Goas	Comfort	Olsen	Sunder	Turko	A. Russell	Curry
1/27	Stanford	W	3-1	Goas	Comfort	Olsen	Sunder	Turko	A. Russell	Curry
1/28	Pacific	W	3-1	Goas	Goodell	P. Russell	Sunder	Turko	A. Russell	Curry
2/3	Mt. Olive	W	3-0	Goas	Goodell	P. Russell,	Olsen	Turko	A. Russell	Curry
2/4	CBU	W	3-0	Goas	Goodell	P. Russell	Sunder	Turko	A. Russell	Curry
2/10	RNU	W	3-0	Goas	Goodell	P. Russell	Sunder	Turko	A. Russell	Curry
2/11	NJIT	W	3-0	Goas	Goodell	P. Russell	Sunder	Turko	A. Russell	Curry
2/17	Harvard	W	3-0	Goas	Goodell	P. Russell	Sunder	Turko	A. Russell	Curry
2/18	SHU	W	3-0	Goas	Goodell	P. Russell	Sunder	Turko	A. Russell	Curry
2/24	Princetor	ηW	3-0	Goas	Goodell	P. Russell	Sunder	Turko	A. Russell	Curry
2/25	GMU	W	3-0	Goas	Goodell	P. Russell	Sunder	Turko	A. Russell	Curry
3/3	OSU	W	3-2	Goas	Goodell	P. Russell	Sunder	Turko	A. Russell	Curry
3/8	PU	L	3-2	Goas	Goodell	P. Russell	Sunder	Turko	A. Russell	Curry
3/9	USC	L	3-0	Goas	Comfort	P. Russell	Sunder	Turko	A. Russell	Curry
3/17	SFU	W	3-0	Goas	Goodell	Olsen	Sunder	Turko	A. Russell	Curry
3/23	NJIT	W	3-1	Goas	Goodell	P. Russell	Sunder	Turko	A. Russell	Curry
3/24	RNU	W	3-0	Goas	Goodell	P. Russell	Sunder	Turko	Hendries	Curry
3/30	Princetor	ηW	3-2	Goas	Goodell	P. Russell	Sunder	Turko	A. Russell	Curry
3/31	GMU	W	3-1	Goas	Goodell	P. Russell	Sunder	Turko	A. Russell	Curry
4/6	SHU	W	3-0	Goas	Goodell	Olsen	Sunder	Turko	A. Russell	Curry
4/7	Harvard	W	3-2	Goas	Goodell	Olsen	Sunder	Turko	A. Russell	Curry

Nittany Lion Team Highs

Hitting Pct.

• .544 (44-7-68) vs. Mt. Olive (2/3)

Kills

• 77 at Princeton (3/30)

Assists

70 at Princeton (3/30)

Aces

• 9, 2x, last at Saint Francis (3/17)

Dias

• 44, 2x, last vs. Harvard (4/7)

Solo Blocks

• 4 vs. Cal-Baptist (2/4)

Block Assists

• 31 vs. Sacred Heart (4/6)

Total Blocks

• 15.5 vs. Sacred Heart (4/6)

Points

• 90.5 at Princeton (3/30)



2012 Schedule and Results

Date	Opponent	W/L	Score	Set Scores	Site	Att.	Record	Time
1/14	at Ohio State	W	3-0	25-22, 25-23, 25-17	Columbus, Ohio	1,084	1-0	1:24
1/20	at Loyola	W	3-0	25-21, 25-21, 26-24	Chicago, III.	1,827	2-0	1:36
1/21	at Lewis	L	3-1	23-25, 25-22, 19-25, 20-25	Romeoville, III.	1,310	2-1	1:48
1/27	vs. Stanford	W	3-1	26-24, 16-25, 25-17, 25-17	Columbus, Ohio	-	3-1	1:33
1/28	vs. Pacific	W	3-1	23-25, 25-17, 25-23, 25-17	Columbus, Ohio	-	4-1	1:40
2/3	vs. Mt. Olive	W	3-0	25-20, 25-6, 25-12	University Park, Pa.	1,331	5-1	1:09
2/4	vs. Cal-Baptist	W	3-0	25-19, 25-11, 25-17	University Park, Pa.	1,402	6-1	1:11
2/10	vs. Rutgers-Newark	W	3-0	25-17, 25-14, 25-19	University Park, Pa.	852	7-1	1:05
2/11	vs. NJIT	W	3-0	25-15, 25-15, 25-23	University Park, Pa.	621	8-1	1:14
2/17	at Harvard	W	3-0	25-20, 25-13, 25-17	Cambridge, Mass.	323	9-1	0:57
2/18	at Sacred Heart	W	3-0	25-15, 25-20, 25-15	Fairfield, Conn.	1078	10-1	1:12
2/24	vs. Princeton	W	3-0	25-18, 25-15, 25-18	University Park, Pa.	365	11-1	1:16
2/25	vs. George Mason	W	3-0	25-13, 25-22, 25-20	University Park, Pa.	513	12-1	1:17
3/3	vs. Ohio State	W	3-2	25-17, 25-19, 27-29, 22-25, 15-13	University Park, Pa.	1,825	13-1	2:09
3/8	at Pepperdine	L	3-2	26-24, 20-25, 21-25, 25-20, 10-15	Malibu, Calif.	352	13-2	2:02
3/9	at USC	L	3-0	19-25, 15-25, 20-25	Los Angeles, Calif.	750	13-3	1:12
3/17	at Saint Francis	W	3-0	25-18, 25-21, 25-17	Loretto, Pa.	450	14-3	1:05
3/23	at NJIT	W	3-1	25-15, 25-21, 22-25, 25-20	Newark, N.J.	-	15-3	
3/24	at Rutgers-Newark	W	3-0	25-9, 25-20, 25-23	Newark, N.J.	118	16-3	1:06
3/30	at Princeton	W	3-2	23-25, 25-22, 23-25, 37-35, 15-12	Princeton, N.J.	265	17-3	2:26
3/31	at George Mason	W	3-1	21-25, 25-19, 25-16, 25-20	Fairfax, Va.	982	18-3	1:47
4/6	vs. Sacred Heart	W	3-0	25-19, 25-22, 25-15	University Park, Pa.	375	19-3	1:19
4/7	vs. Harvard	W	3-2	20-25, 21-25, 25-13, 25-21, 15-10	University Park, Pa.	328	20-3	2:00



Individual Player Match-By-Match Highs

Date	Opponent	Kills	Attacks	Assists	Digs	Total Blocks
1/14	at Ohio State	Comfort - 12	Sunder - 24	Goas - 40	Olsen - 10	Turko - 5
1/20	at Loyola	Olsen - 11 Sunder - 11	Sunder - 21	Goas - 38	Curry - 7	Goas - 6
1/21	at Lewis	Sunder - 15	Sunder - 28	Goas - 40	Sunder - 7	A. Russell - 2
1/27	vs. Stanford	Sunder - 17	Sunder - 25	Goas - 49	Sunder - 7	A. Russell - 6
1/28	vs. Pacific	Goodell - 17	Goodell - 34	Goas - 59	Curry - 9	Turko - 5
					•	Goodell - 5
2/3	vs. Mt. Olive	P. Russell - 9	P. Russell - 14	Goas - 24	Curry - 7	A. Russell - 4
2/4	vs. Cal-Baptist	Goodell - 8 P. Russell - 8	P. Russell - 17	Goas - 30	Goodell - 7	A. Russell - 5
2/10	vs. Rutgers-Newark	c Comfort - 7	Comfort - 10	Goas - 17	Curry - 8	A. Russell - 3
2/11	vs. NJIT	P. Russell - 9	Comfort - 15	Goas - 25	Curry - 5	Turko - 2
		Comfort - 9				Goas - 2
						Hendries - 2
2/17	at Harvard	Goodell - 15	Goodell - 20	Goas - 38	Curry - 9	Goas - 2
						A. Russell - 2
2/18	at Sacred Heart	Sunder - 9	Sunder - 21	Goas - 30	Curry - 13	A. Russell - 4
2/24	vs. Princeton	Goodell - 10	Goodell - 17	Goas - 37	Curry - 5	Goas, A. Russell - 1
		Sunder - 10			Goas - 5	P. Russell, Turko - 1
						Sunder, Hendries - 1
						Comfort - 1
2/25	vs. George Mason	Goodell - 13 Sunder - 13	Goodell - 26	Goas - 30	Goas - 9	A. Russell - 5
3/3	vs. Ohio State	Goodell - 20	Goodell - 42	Goas - 54	Sunder - 13	A. Russell - 5
3/8	at Pepperdine	Sunder - 21	Sunder - 32	Goas - 56	Sunder - 9	Turko - 5
3/9	at USC	Comfort - 9	Sunder - 29	Goas - 29	Curry - 10	Hendries - 2
3/17	at Saint Francis	Sunder - 13	Goodell - 21	Goas - 31	Sunder - 5	Turko - 4
3/23	at NJIT	Sunder - 19	Sunder - 34	Goas - 46	Curry - 13	A. Russell - 4
3/24	at Rutgers-Newark	Sunder - 11	Sunder - 19	Goas - 27	Goas - 8	Turko - 4
	· ·					Comfort - 4
3/30	at Princeton	Sunder - 25	Sunder - 47	Goas - 66	Curry - 21	Goodell, A. Russell - 1
						Goas, P. Russell - 1
3/31	at George Mason	A. Russell - 12	Sunder - 24	Goas - 46	Sunder - 11	Goas - 5
		Olsen - 12			Curry - 11	A. Russell - 5
4/6	vs. Sacred Heart	Sunder - 13	Sunder - 22	Goas - 33	Goodell - 8	A. Russell - 8
4/7	vs. Harvard	Goodell - 22	Goodell - 42	Goas - 59	Sunder - 11	A. Russell - 3
Totals (ii	ncluding ties)	Sunder - 12	Sunder - 11	Goas - 23	Curry - 12	A. Russell - 15
		Goodell - 7	Goodell - 7		Sunder - 6	Turko - 7
		Comfort - 4	Comfort - 2		Goas - 3	Goas - 6
		P. Russell - 3	P. Russell - 2		Goodell - 2	Hendries - 3
		Olsen - 2			Olsen - 1	Comfor - 1
		A. Russell - 1				P. Russell - 2
						Goodell - 2
						Sunder - 1



Team Match-By-Match State Comparison

Date	Opponent	<u>Sets</u>	Kills	Hitting %	Aces	Digs	Total Team Blocks	Total Points Scored*
1/14	at Ohio State	3	41/28	.236/.152	7/1	32/26	9.5/8.5	57.5/37.5
1/20	at Loyola	3	43/31	.346/.224	3/2	25/18	8.0/12.5	54.0/45.5
1/21	at Lewis	4	42/50	.213/.429	9/3	27/26	2.5/10,0	53.5/63.0
1/27	vs. Stanford	4	54/48	.361/.309	5/2	24/27	9.0/7.5	68.0/57.5
1/28	vs. Pacific	4	64/52	.391/.305	7/4	41/39	9.5/5.5	80.5/61.5
2/3	vs. Mt. Olive	3	41/20	.507/.016	7/0	21/12	11.5/3.0	59.5/23.0
2/4	vs. Cal-Baptist	3	38/18	.397/068	4/3	27/21	10.0/2.5	52.0/23.5
2/10	vs. Rutgers-Newark	< 3	35/29	.475/.127	5/3	20/17	7.5/2.0	47.5/34.0
2/11	vs. NJIT	3	42/27	.486/.182	6/2	21/15	4.0/1.0	52.0/30.0
2/17	at Harvard	3	44/26	.544/.227	6/2	26/13	3.0/0.0	53.0/28.0
2/18	at Sacred Heart	3	37/25	.289/.060	3/1	42/26	7.5/5.5	47.5/31.5
2/24	vs. Princeton	3	46/27	.462/.234	7/0	19/19	3.5/6.0	56.5/33.0
2/25	vs. George Mason	3	37/28	.316/.037	5/1	26/23	10.5/7.0	52.5/36.0
3/3	vs. Ohio State	5	67/53	.273/.262	6/3	44/47	8.5/13.0	81.5/69.0
3/8	at Pepperdine	5	65/46	.273/.367	7/4	26/28	6.0/18.5	78.0/68.5
3/9	at USC	3	40/32	.069/.295	4/2	38/37	14.0/5.0	39.0/58.0
3/17	at Saint Francis	3	37/27	.315/.152	9/1	20/15	7.0/7.0	53.0/35.0
3/23	at NJIT	4	53/39	.300/.132	4/2	37/29	7.0/9.5	64.0/50.5
3/24	at Rutgers-Newark	3	38/28	.397/.101	7/7	26/20	9.5/4.0	54.5/39.0
3/30	at Princeton	5	77/62	.227/.299	7/2	43/33	6.5/15.5	90.5/79.5
3/31	at George Mason	4	55/42	.376/.194	5/5	38/33	9.0/8.0	69.0/55.0
4/6	vs. Sacred Heart	3	39/27	.380/.085	2/4	28/18	15.5/4.5	56.5/35.5
4/7	vs. Harvard	5	67/45	.319/.221	7/3	44/41	5.0/7.5	79.0/55.5

^{*} indicates total points scored by a team (kills, aces, blocks), not the cumulative total game scores, which also take into account opponent errors



	2012 Penn State Superlative	e <u>s</u>
Three sets	Individual	Team
	15 - Nick Goodell at Harvard (2/17)	
Attacks:	29 - Joe Sunder at USC (3/9)	
Attack Percentage*:	750 (15-0-20) - Nick Goodell at Harvard (2/17)	544 (44-7-68) - at Harvard (2/17)
Assists:	41 - Èdgardo Goas at Loyola (1/20)	42 - vs. Princeton (2/24)
	4 - 2x, last, N. Turko at Rutgers-Newark (3/24)	
Digs:	13 - Connor Curry at Sacred Heart (2/18)	
Rlock Assists	2 - 2x, last, P. Russell at Rutgers-Newark (3/24)	31 - vs. Sacred Heart (4/6)
Total Blocks:	8 - Aaron Russell vs. Sacred Heart (4/6)	15.5 - vs. Sacred Heart (4/6)
Four sets	Individual	Team
Attacks:	34 - 2x. last. J. Sunder at NJIT (3/23)	
Attack Percentage*:	647 (12-1-17) - A. Russell at George Mason (3/31)	391 (64-14-128) - vs. Pacific (1/28)
Assists:	59 - Edgardo Goas vs. Pacific (1/28)	
Aces:	3 - 3x, last, Egardo Goas at George Mason (3/31)	
Digs:	13 - Connor Curry at NJIT (3/23)	
	6 - Aaron Russell vs. Stanford (1/27)	
Total Blocks:	6 - Aaron Russell vs. Stanford (1/27)	9.5- vs. Pacific (1/28)
Five sets	Individual	Team
Kills:	25 - Joe Sunder at Princeton (3/30)	
	47 - Joe Sunder at Princeton (3/30)	
Attack Percentage*:	481 (17-4-27) - Joe Sunder vs. Harvard (4/7)	
Assists:	66 - Edgardo Goas at Princeton (3/30)	70 - at Princeton (3/30)
Aces:	5 - Nick Turko vs. Ohio State (3/3)	7 - 3x, last vs. Harvard (4/7)
Digs:	21 - Connor Curry at Princeton (3/30)	
SOIO BIOCKS:	5 - Nick Turko at Pepperdine (3/8)	
Total Blocks:	5 - 2x, last, N. Turko at Pepperdine (#/8)	
	2012 Opponent Superlative	<u>s</u>
Three sets		
	<u>Individual</u>	<u>Team</u>
Kills:	<u>Individual</u> 14 - Tony Ciarelli, USC (3/9)	<u>Team</u> 32 - USC (3/9)
Kills: Attacks: Attack Percentage*:		
Kills: Attacks: Attack Percentage*: Assists:		
Kills:	Individual	Team 32 - USC (3/9) 100 - Sacred Heart (2/18) 295 (40-12-95) - USC (3/9) 38 - USC (3/9) 7 - Rutgers-Newark (3/24) 37 - USC (3/9) 4 - Ohio State (1/14) 22 - USC (3/9) 14.0 - USC (3/9) Team 52 - Pacific (1/28) 118 - Pacific (1/28)
Kills:	Individual	Team 32 - USC (3/9) 100 - Sacred Heart (2/18) 295 (40-12-95) - USC (3/9) 38 - USC (3/9) 7 - Rutgers-Newark (3/24) 37 - USC (3/9) 4 - Ohio State (1/14) 22 - USC (3/9) 14.0 - USC (3/9) Team 52 - Pacific (1/28) 118 - Pacific (1/28) 429 (50-11-91) - at Lewis (1/21)
Kills:	Individual	Team 32 - USC (3/9)
Kills:	Individual	Team 32 - USC (3/9) 100 - Sacred Heart (2/18) 295 (40-12-95) - USC (3/9) 38 - USC (3/9) 7 - Rutgers-Newark (3/24) 37 - USC (3/9) 4 - Ohio State (1/14) 22 - USC (3/9) 14.0 - USC (3/9) Team 52 - Pacific (1/28) 429 (50-11-91) - at Lewis (1/21) 50 - Pacific (1/28) 5 - at George Mason (3/31) 39 - Pacific (1/28)
Kills:	Individual	Team 32 - USC (3/9)
Kills: Attacks: Attack Percentage*: Assists: Aces: Digs: Solo Blocks: Block Assists: Total Blocks: Four sets Kills: Attacks: Attack Percentage*: Assists: Aces: Digs: Solo Blocks: Block Assists:	Individual	Team 32 - USC (3/9) 100 - Sacred Heart (2/18) 295 (40-12-95) - USC (3/9) 38 - USC (3/9) 7 - Rutgers-Newark (3/24) 37 - USC (3/9) 4 - Ohio State (1/14) 22 - USC (3/9) 14.0 - USC (3/9) Team 52 - Pacific (1/28) 118 - Pacific (1/28) 429 (50-11-91) - at Lewis (1/21) 50 - Pacific (1/28) 5 - at George Mason (3/31) 39 - Pacific (1/28) 4 - NJIT (3/23) 16 - at George Mason (3/31)
Kills: Attacks: Attack Percentage*: Assists: Aces: Digs: Solo Blocks: Block Assists: Total Blocks: Four sets Kills: Attacks: Attack Percentage*: Assists: Aces: Digs: Solo Blocks: Block Assists: Total Blocks:	Individual	Team 32 - USC (3/9)
Kills:	Individual	Team 32 - USC (3/9)
Kills:	Individual	Team 32 - USC (3/9) 100 - Sacred Heart (2/18) 295 (40-12-95) - USC (3/9) 38 - USC (3/9) 7 - Rutgers-Newark (3/24) 37 - USC (3/9) 4 - Ohio State (1/14) 22 - USC (3/9) 14.0 - USC (3/9) Team 52 - Pacific (1/28) 118 - Pacific (1/28) 118 - Pacific (1/28) 429 (50-11-91) - at Lewis (1/21) 50 - Pacific (1/28) 5 - at George Mason (3/31) 39 - Pacific (1/28) 4 - NJIT (3/23) 16 - at George Mason (3/31) 10.0 - at Lewis (1/21) Team 62 - Princeton (3/30)
Kills:	Individual .14 - Tony Ciarelli, USC (3/9)	Team 32 - USC (3/9) 100 - Sacred Heart (2/18) 295 (40-12-95) - USC (3/9) 38 - USC (3/9) 7 - Rutgers-Newark (3/24) 37 - USC (3/9) 4 - Ohio State (1/14) 22 - USC (3/9) 14.0 - USC (3/9) Team 52 - Pacific (1/28) 118 - Pacific (1/28) 118 - Pacific (1/28) 429 (50-11-91) - at Lewis (1/21) 50 - Pacific (1/28) 5 - at George Mason (3/31) 39 - Pacific (1/28) 4 - NJIT (3/23) 16 - at George Mason (3/31) 10.0 - at Lewis (1/21) Team 62 - Princeton (3/30)
Kills:	Individual	Team 32 - USC (3/9) 100 - Sacred Heart (2/18) 295 (40-12-95) - USC (3/9) 38 - USC (3/9) 7 - Rutgers-Newark (3/24) 37 - USC (3/9) 4 - Ohio State (1/14) 22 - USC (3/9) 14.0 - USC (3/9) Team 52 - Pacific (1/28) 118 - Pacific (1/28) 118 - Pacific (1/28) 429 (50-11-91) - at Lewis (1/21) 50 - Pacific (1/28) 5 - at George Mason (3/31) 39 - Pacific (1/28) 4 - NJIT (3/23) 16 - at George Mason (3/31) 10.0 - at Lewis (1/21) Team 62 - Princeton (3/30) 137 - Princeton (3/30) 367 (46-13-90) - Pepperdine (3/8)
Kills:	Individual .14 - Tony Ciarelli, USC (3/9)	Team 32 - USC (3/9) 100 - Sacred Heart (2/18) 295 (40-12-95) - USC (3/9) 38 - USC (3/9) 7 - Rutgers-Newark (3/24) 37 - USC (3/9) 4 - Ohio State (1/14) 22 - USC (3/9) 14.0 - USC (3/9) Team 52 - Pacific (1/28) 118 - Pacific (1/28) 118 - Pacific (1/28) 429 (50-11-91) - at Lewis (1/21) 50 - Pacific (1/28) 429 (50-11-91) - at Lewis (1/21) 50 - Pacific (1/28) 4 - NJIT (3/23) 16 - at George Mason (3/31) 10.0 - at Lewis (1/21) Team 62 - Princeton (3/30) 137 - Princeton (3/30) 367 (46-13-90) - Pepperdine (3/8) 59 - Princeton (3/30)
Kills:	Individual .14 - Tony Ciarelli, USC (3/9)	Team 32 - USC (3/9) 100 - Sacred Heart (2/18) 295 (40-12-95) - USC (3/9) 38 - USC (3/9) 7 - Rutgers-Newark (3/24) 37 - USC (3/9) 4 - Ohio State (1/14) 22 - USC (3/9) 14.0 - USC (3/9) Team 52 - Pacific (1/28) 118 - Pacific (1/28) 118 - Pacific (1/28) 429 (50-11-91) - at Lewis (1/21) 50 - Pacific (1/28) 5 - at George Mason (3/31) 39 - Pacific (1/28) 4 - NJIT (3/23) 16 - at George Mason (3/31) 10.0 - at Lewis (1/21) Team 62 - Princeton (3/30) 137 - Princeton (3/30) 367 (46-13-90) - Pepperdine (3/8) 59 - Princeton (3/30) 4 - Pepperdine (3/8)
Kills:	Individual 14 - Tony Ciarelli, USC (3/9) 35 - Nick Hunt, Sacred Heart (2/18) 583 - Nick Madden, Harvard (2/17) 31 - Micah Christenson, USC (3/9) 3 - 3x, last, E. Mackenzie, Sacred Heart (4/6) 9 - Micah Christenson, USC (3/9) 2 - 2x, last, E. Daliege, Loyola (1/20) 6 - Micah Christenson, USC (3/9) 6 - X, last, M. Christenson, USC (3/9) Individual 14 - 2x, last, Andrew Dentler, George Mason (3/31) 35 - Andrew Dentler, George Mason (3/31) 667 (9-1-12) - Christian Ahlin, Pacific (1/28) 48 - Patrick Tunnell, Pacific (1/28) 4 - Michael Kunhael, George Mason (3/31) 16 - Javier Caceres, Pacific (1/28) 2 - 2x, last, K. Van Oss, NJIT (3/23) 6 - Hunter Stevens, George Mason (3/31) 7.5 - Matt Gallik, Lewis (1/21) Individual 25 - Cody Kessel, Princeton (3/30) 60 - Cody Kessel, Princeton (3/30) 667 (8-0-12) - Matt Pollock, Pepperdine (3/8) 56 - Scott Liljestrom, Princeton (3/30) 2 - Matt Tarantino, Pepperdine (3/8) 13 - 2x, last, C. Gibbons, Harvard (4/7) 3 - Peter Heinen, Ohio State (3/3)	Team 32 - USC (3/9) 100 - Sacred Heart (2/18) 295 (40-12-95) - USC (3/9) 38 - USC (3/9) 7 - Rutgers-Newark (3/24) 37 - USC (3/9) 4 - Ohio State (1/14) 22 - USC (3/9) 14.0 - USC (3/9) 14.0 - USC (3/9) Team 52 - Pacific (1/28) 118 - Pacific (1/28) 429 (50-11-91) - at Lewis (1/21) 50 - Pacific (1/28) 5 - at George Mason (3/31) 39 - Pacific (1/28) 4 - NJIT (3/23) 16 - at George Mason (3/31) 10.0 - at Lewis (1/21) Team 62 - Princeton (3/30) 137 - Princeton (3/30) 367 (46-13-90) - Pepperdine (3/8) 59 - Princeton (3/30) 4 - Pepperdine (3/8) 59 - Princeton (3/30) 4 - Pepperdine (3/8) 47 - Ohio State (3/3) 6 - Ohio State (3/3)
Kills:	Individual 14 - Tony Ciarelli, USC (3/9) 35 - Nick Hunt, Sacred Heart (2/18) 583 - Nick Madden, Harvard (2/17) 31 - Micah Christenson, USC (3/9) 3 - 3x, last, E. Mackenzie, Sacred Heart (4/6) 9 - Micah Christenson, USC (3/9) 2 - 2x, last, E. Daliege, Loyola (1/20) 6 - Micah Christenson, USC (3/9) 6 - Micah Christenson, USC (3/9) 6 - 2x, last, M. Christenson, USC (3/9) Individual 14 - 2x, last, Andrew Dentler, George Mason (3/31) 35 - Andrew Dentler, George Mason (3/31) 667 (9-1-12) - Christian Ahlin, Pacific (1/28) 48 - Patrick Tunnell, Pacific (1/28) 49 - Hunter Kvidahl, George Mason (3/31) 16 - Javier Caceres, Pacific (1/28) 2 - 2x, last, K. Van Oss, NJIT (3/23) 6 - Hunter Stevens, George Mason (3/31) 7.5 - Matt Gallik, Lewis (1/21) Individual 25 - Cody Kessel, Princeton (3/30) 60 - Cody Kessel, Princeton (3/30) 667 (8-0-12) - Matt Pollock, Pepperdine (3/8) 56 - Scott Liljestrom, Princeton (3/30) 2 - Matt Tarantino, Pepperdine (3/8) 13 - 2x, last, C. Gibbons, Harvard (4/7)	Team 32 - USC (3/9) 100 - Sacred Heart (2/18) 295 (40-12-95) - USC (3/9) 38 - USC (3/9) 7 - Rutgers-Newark (3/24) 37 - USC (3/9) 4 - Ohio State (1/14) 22 - USC (3/9) 14.0 - USC (3/9) 14.0 - USC (3/9) Team 52 - Pacific (1/28) 118 - Pacific (1/28) 429 (50-11-91) - at Lewis (1/21) 50 - Pacific (1/28) 4 - NJIT (3/23) 5 - at George Mason (3/31) 39 - Pacific (1/28) 4 - NJIT (3/23) 16 - at George Mason (3/31) 10.0 - at Lewis (1/21) Team 62 - Princeton (3/30) 137 - Princeton (3/30) 367 (46-13-90) - Pepperdine (3/8) 59 - Princeton (3/30) 4 - Pepperdine (3/8) 47 - Ohio State (3/3) 6 - Ohio State (3/3) 6 - Ohio State (3/3)







Posted eight assists, one ace and a block against Mount Olive (2/3) ... registered 10 assists and two digs vs. Rutgers-Newark (2/10) ... had 13 assists vs. NJIT (2/11).


0010 CEACON LUCUC	
2012 SEASON HIGHS	
Kills:	N/A
Attacks:	N/A
Hitting Percentage:	
Assists:	
Aces:	
Digs:	
Blocks:	
CAREER HIGHS	
Kills:	N/A
Attacks:	
Hitting Percentage:	
Assists:	N/4
Aces:	N/4
Digs:	
Blocks:	

2012 SEASON HIGHS	
Kills:	1 vs. Mt. Olive (2/3)
Attacks:	1 vs. Mt. Olive (2/3)
Hitting Percentage:	N/A
	13 vs. NJIT (2/11)
	1 vs. Mt. Olive (2.3)
Digs:	2 vs. Rutgers-Newark (2/10)
Blocks:	1 vs. Mt. Olive (2/3)
CAREER HIGHS	
Kills:	
	N/A
Assists:	
Aces:	
	4 at Saint Francis (3/19/10)
Blocks:	2, 3x, last at Saint Francis (3/19/10)





EIVA Defensive Player of the Week (2/20, 3/12, 3/26, 4/2) ... made collegiate debut at Ohio State (1/14) and posted seven digs ... tallied seven digs at Loyola (1/20) ... recorded nine digs vs. Pacific (1/28) ... had seven digs vs. Mount Olive (2/3) ... registered a team-best eight digs vs. Rutgers-Newark (2/10) ... led the team with nine digs vs. Harvard (2/17) ... had a matchhigh 13 digs at Sacred Heart (2/18) ... had a team-high five digs vs. Princeton (2/24) ... second on the team with 10 digs vs. Ohio State (3/3) ... had 10 digs at USC (3/9) ... recorded 13 digs at NJIT (3/23) ... posted 21 digs at Princeton (3/30) ... tallied 11 digs at George Mason (3/31).



EIVA Offensive Player of the Week (1/30, 2/20, 4/9) ... Mike Anderson Player of the Game (2/4, 3/3, 4/7) ... made collegiate debut at Loyola (1/20) ... registered 10 kills at Lewis (1/21) ... had 10 kills vs. Stanford (1/27) ... put down 17 kills on .382 hitting with five blocks vs. Pacific (1/28) ... had five kills on nine errorless swings and a team-high three aces vs. Rutgers-Newark (2/10) ... had 15 kills on 20 errorless swings for a .750 hitting percentage vs. Harvard (2/17) ... led the team with 10 kills against Princeton (2/24) ... had a team-high 13 kills and three aces against George Mason (2/25) ... led the team with 20 kills vs. Ohio State (3/3) ... had 11 kills at NJIT (3/23) .. second on the team with 11 kills and six blocks and first on the team with eight digs vs. Sacred Heart (4/6) ... had a match-high 22 kills vs. Harvard (4/7).

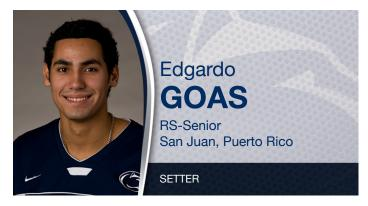
N/A
N/A
N/A
4 at Pepperdine (3/8)
N/Á
21 at Princeton (3/30)
N/Á
N/A
N/A
N/A
4 at Pepperdine (3/8//12)
N/Á
21 at Princeton (3/30/12)
N/A

2012 SEASON HIGHS	
Kills:	
Attacks:	42, 2x, last vs. Harvard (4/7)
	1, 3x, last at George Mason(3/31)
	3, 4x, last vs. George Mason (2/25)
	8, 2x, last vs. Harvard (4/7)
	6 vs. Sacred Heart (4/6)
	` ´
CAREER HIGHS	
Kills:	
Attacks:	42, 2x, last vs. Harvard (4/7/12)
	750 (15-0-20) at Harvard (2/17/12)
	. 1, 3x, last at George Mason(3/31/12)
Aces:	Av Joet vo Coorgo Mason (2/25/12)
, 10001	5, 4x, last vs. George Mason (2/25/12)





Had a kill and a block vs. Mount Olive (2/3) \dots posted three kills and two blocks vs. Rutgers-Newark (2/10) \dots had three kills vs. NJIT (2/11).



EIVA Offensive Player of the Week (2/27) ... Primetime Performer of the Week (1/31) ... Off the Block Preseason All-American ... Mike Anderson Player of the Game (2/24) ... had 38 assists and four blocks while leading Penn State to a .346 hitting percentage at Loyola (1/20) ... had 49 assists as Penn State hit .361 vs. Stanford (1/27) ... had two kills, 59 assists and paced Penn State to .391 hitting vs. Pacific (1/28) ... tallied 24 assists while guiding Penn State to a .507 hitting percentage vs. Mount Olive (2/3) ... recorded 30 assists as Penn State hit .397 vs. Cal-Baptist (2/4) ... paced Penn State to a .475 hitting percentage against Rutgers-Newark (2/10) ... had 25 asssts and guided PSU to a .486 hitting percentage vs. NJIT (2/11) ... guided Penn State to a .544 hitting percentage at Harvard (2/17). ... had 37 assists, three aces and tied for team lead with five digs vs. Princeton (2/24) ... had 30 assists and a team-best nine digs vs. George Mason (2/25) ... had six kills on seven errorless swings, 54 assists and eight digs vs. Ohio State (3/3) ... had 46 assists at NJIT (3/23) ... led the team with eight digs at Rutgers-Newark (3/24) ... had give blocks, three aces and 46 assists as Penn State hit .376 at George Mason (3/31) ... tallied 59 assists vs. Harvard (4/7).

2012 SEASON HIGHS	
Kills:	
Attacks:	8 vs. Rutgers-Newark (2/10)
	250 (3-1-8) vs. Rutgers-Newark (2/10)
Assists:	1 vs. Mt. Olive (2/3)
	N/Á
	N/A
	2 vs. Rutgers-Newark (2/10)
	,
CAREER HIGHS	
Kills:	4 at Springfield (1/23/10)
Attacks:	10 at Springfield (1/23/10)
Hitting Percentage:25	50 (3-1-8) vs. Rutgers-Newark (2/10/12)
Assists:	
	N/Á
Digs:	1, 2x, last vs. Ohio State (3/21/10)
	2 vs. Rutgers-Newark (2/10/12)

Attacks:	
	5 at George Mason (3/31)
Attacks:	
Blocks:	8 at George Mason (4/17/10)





Mike Anderson Player of the Game (2/10) ... EIVA Offensive Player of the Week (4/2) ... made collegiate debut at Ohio State with four blocks (1/14) ... had 10 kills on 16 errorless swings (.625) at Loyola (1/20) ... tallied six kills and six blocks vs. Stanford (1/27) ... had nine kills vs. Pacific (1/28) ... had seven kills in nine errorless swings (.778) with six blocks vs. Mount Olive (2/3) ... had seven blocks vs. Cal-Baptist (2/4) ... had five kills on five errorless swings vs. Rutgers-Newark (2/1) ... had seven kills on nine errorless swings at Harvard (2/17) ... posted four blocks at Sacred Heart (2/18) ... posted a team-best five blocks vs. George Mason (2/25) ... had a team-high five blocks vs. Ohio State (3/3) ... had eight kills in eight errorless swings at Saint Francis (3/17) ... posted four blocks at NJIT (3/23) ... second on the team with 14 kills on .722 hitting at Princeton (3/30) ... had 12 kills on .647 hitting with five blocks at George Mason (3/31) ... had a match-high eight blocks vs. Sacred Heart (4/6).



EIVA Offensive Player of the Week (2/6) ... Mike Anderson Player of the Game (2/3, 2/11) ... had 15 kills on .393 hitting vs. Pacific (1/28) ... had nine kills on 14 errorless swings (.643) against Mount Olive (2/3) ... had eight kills vs. Cal-Baptist (2/4) ... posted nine kills on 14 errorless swings vs. NJIT (2/11) ... tallied eight kills on .462 hitting at Harvard (2/17) ... had 11 kills, eight digs and four blocks vs. Ohio State (3/3) ... posted nine digs vs. Harvard (4/7).

2012 SEASON HIGHS	
Kills:	
	22 vs. Ohio State (3/3)
Hitting Percentage:	1.000 (8-0-8) at Saint Francis (3/17)
Assists:	3 at NJIT (3/23)
	2, 3x, last at USC (3/9)
Digs:	5 at NJIT (3/23)
Blocks:	8 vs. Sacred Heart (4/6)
CAREER HIGHS	
	22 vs. Ohio State (3/3/12)
	1.000 (8-0-8) at Saint Francis (3/17/12)
	3 at NJIT (3/23/12)
	5 at NJIT (3/23/12)
Blocks:	8 vs. Sacred Heart (4/6/12)

2012 SEASON HIGHS	
Kills:	
Attacks:	
Hitting Percentage:	643 (9-0-14), 2x, last vs. NJIT (2/11)
Assists:	
Aces:	
Blocks:	4 vs. Ohio State (3/3)
CAREER HIGHS	
Kills:	
Attacks:	29 vs. Ohio State (3/3/12)
Hitting Percentage:	.643 (9-0-14), 2x, last vs. NJIT (2/11/12)
Aces:	
Digs:	
Placket	4 vs. Ohio State (3/3/12)





Had five blocks at Ohio State (1/14) ... had six kills in nine errorless swings at Lewis (1/21) ... posted 10 kills vs. Pacific with five blocks (1/28) ... had five kills on nine errorless swings at Harvard (2/17) ... had six kills, five aces and three blocks vs. Ohio State (3/3) ... led the team with five blocks at Pepperdine (3/8) ... had a team-best four aces and four blocks at Saint Francis (3/17) ... posted seven kills in eight swings with four aces and four blocks at Rutgers-Newark (3/24) ... had eight kills on .438 hitting with three blocks at George Mason (3/31) ... third on the team with 10 kills vs. Harvard (4/7).



Tallied 10 kills at Ohio State (1/14) ... posted 11 kills at Loyola (1/20) ... recorded seven kills on .417 hitting vs. Mount Olive (2/3) ... posted 12 kills on .500 hitting at George Mason (3/31) ... had seven kills and four blocks vs. Sacred Heart (4/6).

012 SEASON HIGHS (ills:
.ces:
Digs:4 at George Mason (3/31)
Blocks:5, 3x, last at Pepperdine (3/8)
CAREER HIGHS (ills:13 vs. Rutgers-Newark (2/11/11) ttacks:18, 4x, last vs. UCSB (3/11/11) litting Percentage:1.000 (7-0-7) vs. Princeton (5/1/10)
ssists:1, 10x, last at Rutgers-Newark (3/24/12)
.ces:
bigs:4 at George Mason (3/31/12) Blocks:7 vs. Lees McRae (2/19/11)
100 to 10

2012 SEASON HIGHS	
Kills:	12 at George Mason (3/31)
Attacks:	22 at George Mason (3/31)
Hitting Percentage:	500 (12-1-22) at George Mason (3/31)
Assists:	
Aces:	2 vs. Mt. Olive (2/3)
Digs:	
Blocks:	2 vs. Ohio State (1/14)
CAREER HIGHS	
Kills:	15 vs. Loyola-Chicago (1/28/11)
Attacks:	29 at LBSU (3/12/11)
Hitting Percentage:	545 (15-3-22) vs. Loyola (1/28/11)
Assists:	5 vs. Springfield (1/22/11)
Aces:	3, 4x, last vs. George Mason (4/2/11)
Digs:	
Blocks:	4, 2x, last at Springfield (3/5/11)





Posted three blocks vs. Mount Olive (2/3) ... had two solo blocks vs. NJIT (2/11) ... had two blocks at USC (3/9) ... put up four blocks vs. Sacred Heart (4/6).



Tallied 12 kills on .409 hitting with three blocks at Ohio State (1/14) ... had seven kills at Loyola (1/20) ... registered three blocks vs. Mount Olive (2/3) ... led the team with seven kills on .600 hitting vs. Rutgers-Newark (2/10) ... had nine kills on .533 hitting vs. NJIT (2/11) ... tallied two aces and two blocks at Sacred Heart (2/18) ... posted five kills vs. Princeton (2/24) .. had eight kills at Pepperdine (3/8) ... had a team-best nine kills at USC (3/9) ... posted six kills and four blocks at Rutgers-Newark (3/24) ... pounded 11 kills at Princeton (3/30).

Attacks:	
Digs: Blocks: CAREER HIGHS	
Attacks:	

2012 SEASON HIGHS Kills:
Attacks: 27 at Princeton (3/30)
Hitting Percentage:600 (7-1-10) vs. Rutgers-Newark (2/10)
Assists:
Aces:
Digs:
Blocks: 4 at Rutgers-Newark (3/24)
CAREER HIGHS
Kills:
Attacks:
Hitting Percentage:600 (7-1-10) vs. Rutgers-Newark (2/10/12)
Assists:
Assists:
Assists:





Had two digs vs. Rutgers-Newark (2/10) ... posted two kills against NJIT (2/11) ... had three digs vs. George Mason (2/25) ... had a kill, a dig and a block vs. Ohio State (3/3).



Had three kills vs. NJIT (2/11).

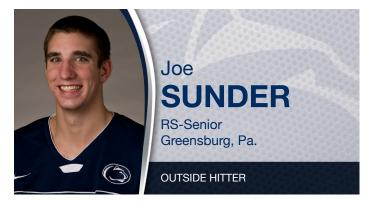
2012 SEASON HIGHS	
	2 vs. NJIT (2/11)
Attacks:	6 at NJIT (3/23)
Hitting Percentage:	N/A
	N/A
	N/A
Digs:	3 vs. George Mason (2/25)
Blocks:	1 vs. Ohio State (3/3)
CAREER HIGHS	
	15 vs. Lees MCRae (2/19/11)
Attacks:	32 vs. Lees McRae (2/19/11)
Hitting Percentage:	667 (6-0-9) at Rutgers-Newark (3/26/11)
	2, 4x, last vs. CS-Northridge (5/6/10)
Aces:	
	12 at Ball State (4/1/10)
Blocks:	6 vs. Lees McRae (2/19/11)

2012 SEASON HIGHS	
Kills:	3 vs. NJIT (2/11)
	5 vs. NJIT (2/11)
	N/Á
Assists:	N/A
	N/A
Digs:	N/A
	1 vs. Mt. Olive (2/3)
	` ´
CAREER HIGHS	
Kills:	14, 2x, last vs. CS_Northridge (2/5/11)
Attacks:	27, 2x, last vs. CS_Northridge (2/5/11)
Hitting Percentage:	417 (14-4-24) vs. Loyola (1/28/11)
Assists:	2 vs. Rutgers-Newark (2/11/11)
	3 vs. Loyola (1/28/11)
	3. 2x. last vs. CS-Northridge (2/5/11)





Made career debut vs. Mount Olive with one kill (2/3) ... had a block vs. Rutgers-Newark (2/10).



EIVA Offensive Player of the Week (3/19) ... Mike Anderson Player of the Game (2/25, 4/6) ... Off the Block Preseason All-American ... had 11 kills, six digs and three blocks at Ohio State (1/14) ... tallied 11 kills at Loyola (1/20) ... posted 15 kills at Lewis (1/210 ... had 17 kills on .640 hitting vs. Stanford (1/27) ... put down 11 kills vs. Pacific (1/28) ... had eight kills on .467 hitting with two blocks vs. Cal-Baptist (2/4) ... had seven kils vs. NJIT (2/11) ... recorded seven kills and two aces at Harvard (2/17) ... had a team-best nine kills and was second on the team with 10 digs at Sacred Heart (2/18) ... posted 10 kills vs. Princeton (2/24) ... had 13 kills and five digs vs. George Mason (2/25) ... second on the team with 15 kills and led the team with 13 digs vs. Ohio State (3/3) ... had a team-best 21 kills and nine digs at Pepperdine (3/8) ... posted a team-high 13 kills, five digs and three aces at Saint Francis (3/17) ... tallied 19 kills at NJIT (3/23) ... led the Lions with 11 kills at NJIT (3/24) ... led the team with 25 kills at Princeton (3/30) ... posted nine kills and 11 digs at George Mason (3/31) ... had a team-high 13 kills and five blocks vs. Sacred Heart (4/6) ... second on the team with 17 kills and led the squad with 11 digs vs. Harvard (4/7).

2012 SEASON HIGHS	
Kills:	1 vs. Mt. Olive (2/3)
	1 vs. Mt. Olive (2/3)
Hitting Percentage:	N/A
	N/A
	N/A
	N/A
Blocks:	1 vs. Rutgers-Newark (2/10)
CAREER HIGHS	
Kills:	1 vs. Mt. Olive (2/3/12)
Kills: Attacks:	1 vs. Mt. Olive (2/3/12)
Kills:	1 vs. Mt. Olive (2/3/12) N/A
Kills: Attacks: Hitting Percentage: Assists:	1 vs. Mt. Olive (2/3/12) N/A N/A
Kills: Attacks: Hitting Percentage: Assists: Aces:	1 vs. Mt. Olive (2/3/12)
Kills:	1 vs. Mt. Olive (2/3/12) N/A N/A

2012 SEASON HIGHS	
Kills:	
Attacks:	
Hitting Percentage:	643 (10-1-14) vs. Princeton (2/24)
Assists:	4 vs. Ohio State (3/3)
Aces:	3 at Saint Francis (3/17)
Blocks:	5 vs. Sacred Heart (4/6)
CAREER HIGHS	
Kills:	33 at Hawaii (1/14/11)
Attacks:	57 vs. Loyola (1/28/11)
Hitting Percentage:7	789 (15-0-19) vs. Springfield (4/29/10)
	4 vs. Ohio State (3/3/12)
	.4, 2x, last vs. Saint Francis (1/15/10)
Digs:	
Blocks:	7 at IPFW (4/2/10)





2011 SEASON HIGHS	
Kills:	N/A
Attacks:	N/A
Hitting Percentage:	
Assists:	
Aces:	
Digs:	
Blocks:	
CAREER HIGHS	
Kills:	N/A
Attacks:	N/A
Hitting Percentage:	N/A
Assists:	
Aces:	
Digs:	N/A
Blocks:	N/A