

2014-15 **@PENNSTATEMBB** NOTES

GoPSUsports.com f /pennstatebasketball @PennStateMBB







CONTACT: Alissa Clendenen | | 814-863-3163 (o) | 814-777-5126 (c) | @GoPSUAlissaC

PENN STATE vs. NEBRASKA

Saturday, Feb. 7, 2015 | 4 p.m. | Bryce Jordan Center | University Park, Pa.

SCHEDULE/RESULTS						
DATE		OPPONENT	TV	TIME/RESULT		
N14	Fri.	MORGAN STATE	BTN+	W, 61-48		
N16	Sun.	FORDHAM	BTN	W, 73-54		
N20	Thu.	vs. Charlotte ¹	ESPNU	L, 106-97 (2ot)		
N21	Fri.	vs. Cornell ¹	ESPN3	W, 72-71		
N23	Sun.	Southern California ¹	ESPN3	W, 63-61		
N25	Tue.	AKRON ²	ESPN3	W, 78-72		
N28	Fri.	at Bucknell		W, 88-80		
D3	Wed.	VIRGINIA TECH ³	ESPNU	W, 61-58		
D6	Sat.	at Marshall	CBSS	W, 73-69		
D10	Wed.	DUQUESNE	BTN	W, 64-62		
D14	Sun.	GEORGE WASHINGTON	ESPN3	W, 64-51		
D20	Sat.	DREXEL (PPL Center)	ESPN3	W, 73-68		
D22	Mon.	DARTMOUTH	BTN+	W, 69-49		
D31	Wed.	at No. 4 Wisconsin	BTN	L, 89-72		
J3	Sat.	at Rutgers	ESPN2	L, 50-46		
J6	Tue.	MICHIGAN	BTN	L, 73-64		
J13	Tue.	at Indiana	BTN	L, 76-73		
J17	Sat.	PURDUE	ESPNU	L, 84-77 (ot)		
J21	Wed.	at Michigan State	BTN	L, 66-60		
J24	Sat.	RUTGERS	ESPNU	W, 79-51		
J28	Wed.	MINNESOTA	BTN	W, 63-58		
J31	Sat.	at Illinois	BTN	L, 60-58		
F4	Wed.	at No. 17 Maryland	BTN	L, 64-58		
F7	Sat.	NEBRASKA	ESPNU	4 p.m.		
F11	Wed.	at No. 20 Ohio State	BTN	7 p.m.		
F14	Sat.	No. 17 MARYLAND	BTN	8:30 p.m.		
F18	Wed.	No. 5 WISCONSIN	BTN	7 p.m.		
F21	Sat.	at Northwestern	ESPNU	3 p.m.		
F28	Sat.	IOWA	ESPNU	6 p.m.		
M4	Wed.	No. 20 OHIO STATE	BTN	6 p.m.		
M8	Sun.	at Minnesota	CBS/BT	N TBA		

B1G TOURNAMENT - Chicago, III. (United Center)

M11	Wed.	First Round
M12	Thu.	Second Round
M13	Fri.	Quarterfinals
M14	Sat.	Semifinals
M15	Sun.	Final

1 - Charleston Classic (Charleston, S.C.)

2 - Charleston Classic (University Park, Pa.)

3 - B1G/ACC Challenge (University Park, Pa.)

SINGLE PLAYS

Home Michigan Indiana Purdue Michigan State Nebraska Illinois

Northwestern

GAME 24

PENN STATE NITTANY LIONS 2014-15 Record:

Last Game

Head Coach

Top Players

Career Record

Record @ PSU



L, 64-58 at Maryland

Patrick Chambers

94-96/6th season

52-68/4th season

D.J. Newbill (21.3 ppg, 4.9 rpg, 3.1 apg)

Brandon Taylor (9.9 ppg, 5.9 rpg, 0.8 bpg)

NEBRASKA **HUSKERS** 2014-15 Record: 13-9, 5-5 Big Ten

GAMEDAY

@PennStateMBB

Last Game W, 76-60 vs. Northwestern

Tim Miles **Head Coach** 329-260/20th season Career Record Record @ School 46-40/3rd season

Top Players

Terran Petteway (19.0 ppg, 2.7 apg) Shavon Shields (16.0 ppg, 6.3 rpg) TV Clay Matvick (play-by-play) Sean Harrington (analysis) Radio Penn State Sports Network Steve Jones (play-by-play) Dick Jerardi (analysis) Sirius / XM 126 / 196 Series NEB leads, 5-4 **Live Stats** GoPSUsports.com

OUICK HITS

SETTING THE SCENE | The Nittany Lions, winners of two of their last four games, return to the Bryce Jordan Center to face Nebraska at 4 p.m. Saturday on ESPNU.

Penn State is coming off a 64-58 road loss to No. 17/16 Maryland, their first of four games vs. Top 25-ranked teams over a twoweek span. The last seven of the team's losses have been decided by an average of 5.3 points with two one-possession decisions.

SCORING DEFENSE | In seven of 10 Big Ten games, Penn State has held its opponent under their season scoring average, including each of last five by average of 11.5 points. The Nittany Lions have not allowed more than 66 points in their last five games.

NEBRASKA | The Huskers are 13-9 on the season and 5-5 in the Big Ten after defeating Northwestern Tuesday. Nebraska is 0-4 on the road in Big Ten play. Penn State trails in the all-time series 4-5 after the teams split regular-season meetings last season. [MORE: Page 2]

THON HOOPS | Saturday vs. Nebraska is THON Hoops Day. Nearly 70 families will participate in an in-game ceremony and a special postgame event. These families include children who are either undergoing or have undergone pediatric cancer treatment.

Twitter

HEY DJ, THAT'S MY DJ | Senior guard D.J. Newbill, the top scorer among Power 5 conference players and fifth in Division I, has paced Penn State throughout season with 21.5 ppg. The No. 5 scorer all-time at PSU, he is seven points away from 4th-place and 10 away from being just second player in program history to reach 500 points in three-consecutive seasons. [MORE: 17-18]

UP NEXT | The Nittany Lions prepare for three-consecutive games vs. Top 25 foes beginning at 7 p.m. Wednesday at No. 20 Ohio State. Penn State swept the Buckeyes last season. [MORE: Page 4]

POSSIBLE STARTERS



Shep GARNER Fr. | G 9.3 ppg, 2.3 apg, 2.6 rpg



D.J. NEWBILL Sr. | G 21.3 ppg, 4.9 rpg, 3.1 apg



Geno THORPE So 1 G 8.1 ppg, 2.3 rpg, 1.0 spg



Ross TRAVIS Sr. | F 4.7 ppg, 6.4 rpg



Donovon JACK Sr. | F 4.6 ppg, 3.4 rpg

TABLE OF CONTENTS

Schedule, Results & Main Storylines1	Devin Foster11	Brandon Taylor19	Records Watch25
Gameday Info2	Shep Garner12	Geno Thorpe20	2014-15 Statistics & Leaders26
Notes and Media Info3-6	Donovon Jack13	Ross Travis21	2014-15 Big Ten Stats & Starters27
Roster, Breakdown & Headshots7-8	John Johnson14	Isaiah Washington22	Highs & Lows28
PLAYER NOTES9-22	Kevin Montminy15	Alan Wisniewski23	Specialty Stats/Charting PSU29
Payton Banks9	Julian Moore16	HEAD COACH PATRICK CHAMBERS24	The Last Time30
Jordan Dickerson10	D.J. Newbill17-18	STATISTICS25-30	BOX SCORES31-38

GAMEDAY INFO

THE MATCHUP

SCOUTING NEBRASKA

- The Huskers are 13-9 on the season and 5-5 in the Big Ten after defeating Northwestern, 76-60, Tuesday. They have lost two of their last three games and are 0-4 on the road in league play this season.
- In the win over Northwestern, Nebraska shot 63 percent from the floor for the best shooting effort from the field in five seasons and highest shooting percentage against a conference opponent in 16 seasons.
- Terran Petteway led three Huskers in double figures against Northwestern with 28 points - his 11th 20-point game of the season - seven rebounds and four assists. Petteway leads the team and is third in the Big Ten in scoring with 18.7 ppg.
- Shavon Shields also averages in double-figures, posting 16.0 ppg to go with a team-leading 6.3 rpg.
- Nebraska has averaged 15.5 assists per game in the last two games after averaging 9.9 in the first 20 games. They also are averaging 16.0 turnovers, compared to 13.3 on the season.

SERIES HISTORY

- Nebraska leads the all-time series 5-4 with all but three of nine meetings taking place once the Huskers were in the Big Ten. Penn State was 2-1 prior to being league foes; 2-4 since.
- The Nittany Lions are 3-1 on their home court vs. the Huskers, including a win last season. The team split regular-season meetings a year ago with each winning at home.
- Three of the last four meetings in the series have been decided by six points or fewer.

14-15 NITTANY LIONS VS. NEBRASKA

Nine players on the current roster have faced the Huskers in their career. D.J. Newbill is the leading scorer through four matchups with 15.3 ppg. He has tallied a personal-best 17 points twice in the series, which stand as the fourth-most points scored against Nebraska in the all-time series. Donovon Jack is the leading rebounder with 5.7 per game in three meetings.

PLAYER	GP-GS	PPG	RPG	MISC	PTS HIGH
D.J. Newbill	4-4	15.3	4.0	2.0 apg	17(2x), last at NEB 2/20/14
J. Johnson	2-0	9.0	2.0	3 assts	13, vs NEB 1/23/14
B. Taylor	4-4	6.0	2.8	2 steals	11, vs NEB 1/23/14
R. Travis	6-4	5.3	5.3	45 FG%	8 (2x), last at NEB 2/20/14
D. Jack	3-2	4.3	5.7	2 blocks	7, vs NEB 1/23/14
A. Wisniewsk	i 3-0	2.7	3.0	7 OffRbs	6, at NEB 2/9/13
G. Thorpe	2-0	2.0	1.5	2-2 FTs	4, at NEB 2/20/14
K. Montminy	4-0	0.8	0.0	3 pts	3, vs NEB 1/19/13
J. Dickerson	2-0	0.0	3.0	2.0 bpg	

LAST TIME VS. THE HUSKERS

LINCOLN (**Feb. 20, 2014**) - Terran Petteway scored 26 points to lead five Nebraska players in double figures, and the Cornhuskers defeated Penn State 80-67. D.J. Newbill and Tim Frazier scored 17 points each for Penn State has lost four of its last five after winning three in a row.

Nebraska has won four straight conference games for the first time since 1998-99 and matched its victory total of last season. The Huskers are over .500 in the Big Ten for the first time since joining the league in 2011.

THREE MORE NOTABALE GAMES

Jan. 23, 2014 (PSU, 58-54): Led by D.J. Newbill's 16 points, four Penn State players posted double-figure scoring efforts as the Lions snapped a six-game losing streak with a 58-54 win over Nebraska at the Bryce Jordan Center.

Jan. 11, 2012 (NEB, 70-58) : Tim Frazier tallied a career-high 30 points, but Nebraska used 10-0 and 8-0 runs in the first half to build an early lead and take a 70-58 win for the Cornhuskers' first Big Ten victory.

March 21, 1995 (PSU, 65-59): The Nittany Lions used Rahsaan Carlton's 19 points to top Nebraska 65-59 in the NIT Second Round in Lincoln, Neb. The teams were tied at 36 at halftime, but three Lion players put up double-digits for the win. Penn State went on to finish third in the NIT that year, its second of four trips to Madison Square Garden.

NITTANY LIONS IN THE B1G	
First Season	1992-93
Regular-Season Record	117-269 (23rd Season)
Home Record	81-111
Road Record	
Openers	7-16 (Home Openers: 8-15)
Most Wins (season)	12-6 (1996); 2nd place finish
.500+ Seasons	5, last 2010-11
Last Year	6-12 (10th)
Best Start	4-0, 1995-96
Longest Win Streak	4 (2x), 1996 & 2009
Longest Home Win Streak	9 (1 season), 1996,
	12 (2 seasons) 1995 & 1996
Most Road Wins	3 (8x), last 2014
Longest Road Win Streak	2 (3x), last 2010
B1G Tournament Record	9-17

	AT A GLANCE						
#	PLAYER	GP-GS	PPG	RPG	MISC	SEASON NOTES	
0	Payton Banks (6-6, 220, F, R-Fr.)	20-0	2.1	1.2	33% 3FG	Career-high 9 pts vs Minnesota; All but four FGs from 3-range (9/12)	
1	John Johnson (6-1, 185, G, Sr.)	16-0	7.4	1.7	43% FG	As of 1/12, suspended from team; Scored 10+ in 5 gms	
2	D.J. Newbill (6-4, 205, G, Sr.)	23-23	21.3	4.9	3.0 apg	No. 5 Div I/Top power5 in scoring; D-D vs MINN; No. 5 in PSU career pts $$	
3	Devin Foster (6-2, 205, G, Jr.)	9-0	3.4	2.0	75% FG	Averaging 5.2 ppg last 5 gms; Sportscenter Top play at MSU	
5	Donovon Jack (6-9, 210, F Jr.)	22-11	4.6	3.5	0.9 bpg	12-13 FTs in last 7 gms; No. 8 PSU career blocks (76)	
10	Brandon Taylor (6-6, 225, F, Jr.)	21-20	9.9	5.9	0.8 bpg	2nd in scoring, rebounds, blocks	
13	Geno Thorpe (6-3, 180, G, So.)	23-6	8.1	2.3	87% FT	Started last 5 games; Career-high 19 pts vs. Duquesne, 10+ in 7 gms	
14	Kevin Montminy (6-3, 185, G, Sr.)	3-0	0.0	0.0		Nominee for NABC Good Works Team, 4.0 GPA last 6 semesters	
21	Isaiah Washington (6-3, 160, G, Fr.)	1-0	1.0	0.0	1-2 FTs	Scored first PSU point on FT vs. Fordham	
32	Jordan Dickerson (7-1, 245, C, Jr.)	23-9	2.4	3.1	1.4 bpg	3 in a row multi-block games; Career-high 6 blocks vs. GW	
33	Shep Garner (6-1, 185, G, Fr.)	23-23	9.3	2.6	2.3 apg	2nd on team in assists/3rd in scoring; 10+ in 12 career games	
34	Alan Wisniewski (6-10, 235, F, Sr.)	6-0	0.0	0.8		Spells big men when in foul trouble	
43	Ross Travis (6-6, 225,F, Sr.)	23-22	4.6	6.4	16 steals	8th in B1G rebounding; Had season-high14 pts @ Bucknell, Indiana	
44	Julian Moore (6-10, 235, C, R-Fr.)	22-0	1.4	1.3	5 blocks	Career-high 10 pts at Illinois; Averaging 3.6 ppg in last five games	

TALE	OF T	HE TAPE		
PENN	STATE	NEBR	ASKA	
AVG	B1G	STAT (14-15)	AVG	B1G
69.0	65.0	Points Per Game	63.7	59.0
66.0	67.1	Opponent Points Per Game	61.1	60.6
43.6	43.6	Field-Goal Percentage	43.3	43.6
40.6	44.7	Opponent Field-Goal Percentage	39.0	40.1
6.4	6.1	3-pointers Per Game	5.5	5.3
32.4	31.8	3-point Field Goal Percentage	30.4	29.9
32.9	37.0	Opponent 3-point Field Goal %	31.0	33.3
70.2	70.8	Free-Throw Percentage	72.2	69.8
35.5	30.7	Rebounds Per Game	32.9	29.8
34.4	32.4	Opponent Rebounds Per Game	34.6	33.6
10.1	10.0	Assists Per Game	10.4	10.3
12.9	12.5	Turnovers Per Game	13.3	11.2
6.2	6.5	Steals Per Game	6.0	5.4
3.8	2.7	Blocks Per Game	3.2	2.7

B1G STANDI	B1G STANDINGS (thru 2/5 games)							
	0vei	rall	Confe	rence				
	W-L	%	W-L	%				
Wisconsin	20-2	.909	8-1	.889				
Maryland	19-4	.826	7-3	.700				
Purdue	15-8	.652	7-3	.700				
Michigan State	15-7	.682	6-3	.667				
Ohio State	17-6	.739	6-4	.600				
Indiana	16-7	.696	6-4	.600				
lowa	14-8	.636	5-4	.556				
Michigan	13-10	.565	6-5	.545				
Illinois	15-8	.652	5-5	.500				
Nebraska	13-9	.591	5-5	.500				
Minnesota	14-9	.609	3-7	.300				
PENN STATE	14-9	.609	2-8	.200				
Rutgers	10-14	.417	2-9	.182				
Northwestern	10-12	.455	1-8	.111				

ALL-IIIVIE VO.	INEDIU	
TEAM	RECORD	LAST
Illinois	13-28	ILL, 60-58 (1/31/15)
Indiana	10-35	IU, 76-73 (1/13/2015)
lowa	13-26	IOWA, 82-70 (2/15/2014)
Maryland	8-10	MD, 64-58 (2/4/2015)
Michigan	12-31	MICH, 73-64 (1/6/2015)
Michigan State	7-34	MSU, 66-60 (1/21/15)
Minnesota	11-32	PSU, 63-58 (1/28/2015)
Nebraska	4-5	NEB, 80-67 (2/20/2014)
Northwestern	28-15	PSU, 59-32 (3/6/2014)
Ohio State	15-32	PSU, 65-63 (2/27/2014)
Purdue	12-31	PUR, 84-77 1/17/2015)
Rutgers	38-30	PSU, 79-51 (1/24/2015)
Wisconsin	10-32	WIS, 89-72 (12/31/2014)

ALL-TIME VC THE D1C

THIC WEEK IN THE DIC

I LIIO MEI	EK IN THE DIG	
Tue, Feb. 3	- /#25 Indiana at #5/4 Wisconsin	WIS, 92-78
	Northwestern at Nebraska	NEB, 76-60
	Rutgers at Illinois	ILL, 66-54
Wed, Feb. 4	#20/20 Ohio State at Purdue	PUR, 60-58
	Penn State at #17/16 Maryland	UMD, 64-58
Thu, Feb. 5	lowa at Michigan	IOWA, 72-54
Sat, Feb. 7	Illinois at Michigan State, Noon	ESPN
	Purdue at Minnesota, 3 p.m.	BTN
<u></u>	Nebraska at Penn State, 4 p.m.	ESPNU
	Northwestern at #5/4 Wisconsin, 5:30	p.m. BTN
Sun, Feb. 8	Michigan at - /#25 Indiana, 1 p.m.	CBS Sports
	#17/16 Maryland at Iowa, 3:15 p.m.	BTN
	#20/20 Ohio State at Rutgers, 5:30 p.r	n. BTN

TEAM NOTABLES

NATIONAL POLLS

AP.	TOP 25 (Feb. 2)		
1	Kentucky (65)	21-0	1,625
2	Gonzaga	22-1	1,503
3	Virginia	19-1	1,470
4	Duke	18-3	1,416
5	Wisconsin	19-2	1,381
6	Arizona	20-2	1,338
7	Villanova	19-2	1,209
8	Kansas	18-3	1,177
9	Louisville	18-3	1,114
10	Notre Dame	20-3	1,072
11	Iowa State	16-4	892
12	North Carolina	17-5	861
13	Utah	17-4	824
14	Northern Iowa	20-2	792
15	West Virginia	18-3	779
16	Wichita St	19-3	678
17	Maryland	18-4	508
18	Va. Commonwealth	17-4	479
19	Baylor	16-5	420
20	Ohio State	17-5	358
21	Oklahoma	14-7	312
22	Butler	16-6	250
23	SMU	18-4	221
24	Georgetown	15-6	162
25	Texas	14-7	106
Λth	ore rocojuina votos:		19.11 10 Cotor

Others receiving votes: Texas A&M 40, Seton Hall 22, Arkansas 21, San Diego St 18, Indiana 18, Colorado St 11, Dayton 9, Xavier 8, Tulsa 8, Stephen F. Austin 5, Providence 3, Stanford 3, Temple 2, Murray St 2, Oklahoma St 2, Louisiana Tech 2, Valparaiso 1, Michigan St 1, Rhode Island 1, Georgia 1

USA TODAY COACHES POLL (Feb. 2)					
21-0	799				
22-1	749				
19-1	709				
19-2	703				
18-3	691				
20-2	650				
19-2	595				
18-3	560				
18-3	549				
20-3	530				
17-4	417				
18-3	408				
17-5	399				
16-4	396				
20-2	374				
18-4	319				
19-3	316				
17-4	214				
16-5	207				
17-5	173				
14-7	138				
16-6	94				
18-4	68				
15-6	57				
16-6	49				
	21-0 22-1 19-1 19-1 19-2 18-3 20-2 19-2 18-3 18-3 20-3 17-4 18-3 17-5 16-4 20-2 18-4 19-3 17-4 16-5 17-5 14-7 16-6 18-4 15-6				

Others receiving votes: Arkansas 39, Colorado St 37, Texas 37, Dayton 27, San Diego St 25, Texas A&M 16, Wyoming 10, Providence 9, Tulsa 8, Seton Hall 7, Stephen F. Austin 7, TCU 5, Michi-

gan St 5, Stanford 2, LSU 1, Valparaiso 1

RATINGS PERCENTAGE INDEX

SOURCE	RANK	SOS
ESPN	94	140
KenPom	97	107
RealTime	98	115

SOURCE	RANK	SOS
Yahoo	100	114
NCAA	100	
as of 2/2		



WELCOME. ISAAC!

Following Penn State's win over Dartmouth Dec. 22, head coach Patrick Chambers added a top recruit who signed a letter of intent to join the Nittany Lions for life.

Isaac Bennett, a native of Hollidaysburg, Pa., was presented with a No. 1 jersey and a Certificate of Relentlessness in the postgame ceremony.

Bennett has a non-cancerous, but aggressive brain tumor and signed with Penn State through the Friends of Jaclyn program, which places children battling brain tumors with college and high school sports teams.

For more information about the program, visit: www.friendsofjaclyn.org

SCORING DEFENSE | In seven of 10 Big Ten games, Penn State has held its opponent under their season scoring average, including each of last five by average of 11.5 points. The Nittany Lions have not allowed more than 66 points in their last five games.

14 WINS | It took Penn State 21 games to reach 14 wins on the season, the fewest games since 2008-09 since the Nittany Lions got to 14 wins in the span of 19 games. It took 28 games a year ago.

SHARE THE LOVE | In Penn State's win over Minnesota Jan. 28, nine players saw action and all tallied at least three points. Four players produced or tied career highs in scoring, while the defense posted a season high in steals and helped limit the Gophers to 19.5 points below their season average. [MORE: Page 36]

40 MINUTES | Patrick Chambers said after the Rutgers game Jan. 24 was the first time the Nittany Lions had played 40 full minutes of Penn State basketball. It resulted in 51 percent shooting, a season-high 18 assists, 10 3-pointers and the six-largest win over a Big Ten team in program history. [MORE: Page 36]

ONE-POSSESSION GAMES | Six games this season have been separated by one possession with Penn State winning the first four before falling to Indiana, 76-73, Jan. 13 and Illinois, 60-58, Saturday. A year ago, the Lions had eight games decided by three points or fewer in the regular season. They lost each of the first five and won the last three, giving them a seven-game win streak in regular-season, one-possession games.

FIVE-POINT GAMES | Through 23 games, Penn State has had 10 decided by five points or fewer, winning each of the first six and the last vs. Minnesota (63-58) to stand at 7-3. The three losses have been separated by four (Rutgers), three (Indiana) and two (Illinois) points. Last season, the Lions were 4-8 in regular-season games decided by the same margin. Six of the team's seven Big Ten losses were decided by an average of fewer than five points (4.8)

OFFENSIVE OUTPUT | The Lions currently are producing 69.0 ppg overall and 65.0 in conference play, which are among the top marks of the last 15 years. Penn State ended 2013-14 with averages of 70.9 ppg overall and 65.3 ppg in league games.

TOP 10 POINTS PER GAME - BIG TEN ERA

Season	PPG	B1G PPG	DIFF
2000-01	76.8	73.8	-3.0
1995-96	74.8	69.9	-4.9
1999-00	73.5	73.8	+0.3
1997-98	72.9	72.1	-0.8
1994-95	71.3	68.4	-2.9

Season	PPG	B1G PPG	DIFF
1993-94	70.9	68.4	-2.5
2013-14	70.9	65.3	-5.6
2014-15	69.0	65.0	-4.0
1998-99	69.2	70.4	+1.2
2005-06	67.4	63.8	-3.6

Despite falling to Wisconsin, 89-72, New Year's Eve in Madison, the team shot 53.7 percent from the field (29-54), the highest clip vs. a B1G opponent since 2011 and the seventh-best against a conference foe in 15 years. D.J. Newbill powered PSU with 29 points to make Penn State just the second team to score 70 or more points vs. Wisconsin this season, joining Duke.

FIELD-GOAL DEFENSE | Penn State's opponents are scoring on 40.6 percent of their total shots and 32.9 percent of 3-point attempts, defensive marks which stand as fourth and sixth all-time since 1965 (among full-season figures). [Page 137 of Media Guide]

BENCH MOB | The PSU bench - which has dubbed itself the Bench Mob - is averaging 20.5 ppg this season, up from 14.7 ppg last season, and has outscored the opponent's bench in 12 games. Reserve players have combined to score more than 30 points in four games this season: Duquesne (35), Michigan (33), Marshall (32) and Dartmouth (31). [MORE: Page 28]

WIN STREAK | Wisconsin snapped Penn State's 10-game winning streak, which was the longest for a PSU team since the 1995-96 squad opened the year going 13-0. The longest single-season win streak in program history was 15 games (1952).

NON-CONFERENCE WINS | The 12 non-conference wins were the most for the Nittany Lions in program history, breaking the previous high of 11 set during the 2008-09 season. In the Big Ten era, Penn State was undefeated in conference play in 1995-96 (9-0) and had one-loss seasons in 2000-01 (9-1) and 1994-95 (8-1).

COMEBACKS | The Lions have battled back from second-half deficits of 14 (Akron), 13 (Cornell), 8 (Virginia Tech) and 6 (Southern California) in wins this season. They trailed Rutgers by 14 Jan. 3 and came to within one late in the second half, and were down 12 to Indiana before closing it to three, but were not able to complete either comeback.

CHARLESTON CLASSIC | The two wins at the Charleston Classic stand as the first multi-win performance at a neutral-site, regular-season tournament for Penn State since the 2000 ECAC Holiday Classic.

PLAYER SPOTLIGHTS

D.J. NEWBILL | needs just seven points to take over the No. 4 spot in career scoring at Penn State and 10 points to reach 500 for the third-consecutive season. Only one other player - Nittany Lion all-time leading scorer Talor Battle - has reached 500 points three seasons in a row. He has 1,598 career points at Penn State. [More: Page 17-18]

Newbill also was named one of 30 candidates for the Senior CLASS Award, presented annually to the one four-year student-athlete with exceptional accomplishments in all four areas of classroom, community, character and competition. Newbill is one of just two players from the Big Ten among the candidate pool, joining Wisconsin's Frank Kaminsky. [MORE: http://bit.ly/NewbillSrCLASSAward]

Newbill is averaging 21.3 ppg, tops in Division I among Power 5 conferences and fifth overall. It also is the third-highest season scoring average all-time at Penn State, among full-season figures, and is the greatest clip since 1963. He is averaging 18.2 ppg over his three seasons with Penn State, a career scoring average which is second among 1,000-point scorers, behind only Jesse Arnelle (1952-55; 21.0 ppg; 2,138 points). [MORE: Page 25]

BRANDON TAYLOR | missed two games with a mild knee sprain, but returned to the court off the bnech at Maryland. He is second on the team in scoring with 9.9 points per game. Over the four games before injury, Taylor averaged 9.2 ppg in the first half alone and was shooting 53 percent from behind the arc. He had nine points, all of 3-pointers, in his return vs. the Terps. Taylor produced the team's first double-double of the season and the first of his career with 14 points and 11 rebounds in win vs. Drexel Dec. 20. [MORE: Page 18]

SHEP GARNER | is third on the team in scoring (9.3 ppg) and second in assists (2.3 apg) as a freshman. He has scored 10+ in all but 10 games this season, and has seen increased assist and rebound numers when limited in scoring. He has tied his career-high 14 points four times, most recently at Illinois [More: Page 12]

GENO THORPE | has started each of the last five games and six this season. In the last five games, he is second on the team in assists (2.4 apg) and seven steals, while averaging 6.8 ppg. Thorpe was the top scorer off the bench with 8.4 points per game as a reserve.

Thorpe has produced and then topped career highs twice this season. He leads the team and is third in the Big Ten with 87 percent free-throw shooting. He is 73-84 from the line overall and 24-26 (92 percent) in league action. [MORE: Page 20]

JORDAN DICKERSON | has blocked multiple shots in eight of the last 13 games, including a career-high six in the win over George Washington Dec. 14. He leads the team with 34 and is ninth in the Big Ten with 1.4 per game. Dickerson has 62 blocks in 45 PSU career games; he needs six to move into the Top 10. [MORE: Page 10]

DEVIN FOSTER | finished the Minnesota game Jan. 28 with eight points and was perfect from the field (3-3) and free throw line (2-2). Foster saw action in just two non-conference games while getting up to speed after transferring from a junior college this semester. Over the last six games, Foster is fifth on the team in scoring with 4.8 ppg and 2.5 rebounds in 18.8 minutes. [MORE: Page 11]

DONOVON JACK is 12-13 from the free-throw line in the last eight games combined and is averaging 4.8 ppg during the stretch. [MORE: Page 13]

ROSS TRAVIS is ninth in the Big Ten in rebounding with 6.4 per game after leading the team in 11 games this season. Travis is fifth all-time at Penn State with 750 boards and with his career average produced this season, will end up in the Top 3. [More: Page 20]

CAREER STARTS PLAYER 10-11 11-12 12-13 13-14 14-15 TOT Strk **Gms Played** D.J. Newbill DNP 31 34 23 120 88 120 (88 PSU) 43 R. Travis 16 27 26 22 91 120 87 10 B. Taylor -- -- 18 30 20 68 27 74 D. Jack -- -- --3 23 23 23 33 S. Garner 23 32 J. Dickerson -- --16 71 (45 PSU) 5 G. Thorpe -- -- --55 76 (37 PSU) J. Johnson

CAREER DOUBLE-DOUBLES

Penn State is 7-7 when one of the current players finishes with a double-double and 1-0 this season. Brandon Taylor secured the first one of the season and the first one of his career vs. Drexel.

D.J. NEWBILL (2-1)

Pts/Rbs . Game	.Result
23/2 vs. Duquesne, 12/29/12 V	V, 84-74
18/11 vs. Wagner, 11/9/13 V	V, 74-62
17/10 at Purdue, 1/18/14	L, 65-64
12/11 vs Minnesota, 1/28/15 V	V, 63-58

BRANDON TAYLOR (1-0)

Pts/Rbs . GameResul
14/11 vs. Drexel, 12/20/14 W. 73-68

ROSS TRAVIS (3-6)

Pts/kbs . GameKesuit
11/10 vs. Akron, 11/18/12 L, 86-60
14/10 vs. Army, 12/8/12 W, 78-70
11/10 @ Michigan, 2/17/13 L, 79-71
15/12 vs. Michigan, 2/27/13 W, 84-78
12/11 vs. Michigan, 3/14/13 L, 83-66
11/13 vs. Longwood, 11/24/13 W, 93-67
17/13 vs. Mississippi, 11/30/13 L, 79-76
15/12 vs. Princeton, 12/14/13 L, 81-79 (ot)
18/13 vs. Minnesota, 1/8/14 L, 68-65

BEFORE & AFTER

LAST TIME OUT

* at previous school

COLLEGE PARK, Md. (AP) - Despite double figure scoring performances from D.J. Newbill and Geno Thorpe, Penn State men's basketball came up short in a close 64-58 loss on the road at No. 17 Maryland Wednesday evening.

The Nittany Lions (14-9, 2-8) and the Terrapins (19-4, 7-3 Big Ten) were tied with 4:59 left before Maryland pulled away with a late rally to capture the win.

With Maryland leading 57-52, PSU battled to within one before Wells made two foul shots with 39.3 seconds remaining. Then, after a Penn State miss, Wells grabbed the rebound and added another free throw to clinch it.

Maryland improved to 4-0 this season following a defeat. The Terrapins were coming off an 80-56 loss at Ohio State. [Recap, Notes & Box: Page 38]

The Nittany Lions prepare for three-consecutive games vs. Top 25 foes beginning at 7 p.m. Wednesday at No. 20 Ohio State. Penn State swept the Buckeyes last season, edging them in overtime in Columbus, 71-70, and on senior night in the BJC, 65-63.

Ohio State is 17-6 on the season and 6-4 in Big Ten play with a Sunday matchup against Rutgers on tap in Piscataway. The Buckeyes are 15-1 in Value City Arena this season with the lone loss coming to lowa in the Big Ten opener.

Following the matchup with OSU, Penn State will face No. 17 Maryland for the second time in 10 days, hosting the Terps on Valentine's Day. The Lions will then welcome No. 5 Wisconsin to the BJC Feb. 18.

D.J. NEWBILL

21.4 POINTS PER GAME

- 1st among NCAA Power 5 players | No. 5 in NCAA Div I
- Average is No. 3 all-time at PSU; Highest since 1963
- No. 3 in DI total points (490) | No. 4 in Made FGs (167)
- 13 20+ point games | 33 Career
- 37 pts vs Purdue | 14th most in NCAA 1st B1G | 8th-most all-time at PSU, most since 1965 | BJC arena record

1,598 PSU **CAREER POINTS**

- No. 5 all-time
- Holds 3-year player record
- 18.2 ppg No. 2 career avg all-time

1.891 NCAA **CAREER POINTS**

No. 9 among active DI players

SEASON NOTES

PENN STATE AND THE BIG TEN TAKE NYC

The Big Ten Conference announced a four-year men's basketball and men's hockey doubleheader series in Madison Square Garden, set to begin in 2016 with Penn State vs. Michigan Jan. 30. Big Ten men's basketball and hockey programs will play regular-season games in late January or early February in 2016 through 2019.

Additionally, the 2018 Big Ten Tournament will take place in MSG, scheduled for Feb. 28-March 4 with all 14 conference programs competing for the Big Ten's automatic berth to the NCAA Tournament. The 2018 event will be held one week earlier than previous tournaments, ending seven days before NCAA Tournament Selection Sunday.

THROWBACK UNIS

Penn State wore new throwback uniforms at Bucknell Nov. 28 and. vs. Virginia Tech Dec. 3, going 2-0. The unis are black and pink, honoring the school's original school colors established in 1887. The color pairing lasted just 2.5 years. Problems arose when the pink faded to white after several weeks of exposure to the sun. The students then opted for blue, rather than black, and white. The official announcement of the new choice was made on March 18, 1890.

PLAYER LEADERSHIP

The team elected four captains prior to the start of the season -- D.J. Newbill, who is in his third season as a captain, along with two-time captain Ross Travis, Brandon Taylor and Kevin Montminy. Those four, along with Alan Wisniewski, make up Patrick Chambers' Leadership Council, which the staff relies on for decision making, providing guidance and helping everyone be the best possible teammate.

CHAMBERS BEGINS YEAR FOUR

The 2014-15 season marks the fourth in University Park for head coach Patrick Chambers. The Philly native has seen his win total, both overall and in the power-packed Big Ten, climb each season as he racked up a sweep of Top 25-ranked Ohio State, a road win at Indiana and his first PSU postseason appearance last season.

ROOKIES LOOK TO MAKE IMPACT

Three new faces join the veteran core of Nittany Lions. Devin Foster, a junior college transfer, along with freshmen Shep Garner and Isaiah Washington as Penn State rookies. Garner (Chester, Pa.) and Washington (Williamsport, Pa.) bring the number of Pennsylvania natives on the roster to eight, including four from the Philadelphia area.

MONTMINY EARNS SCHOLARSHIP

Kevin Montminy was awarded a scholarship for the 2014-15 season, Patrick Chambers announced in early August. A three-year walk-on, Montminy has seen action in 40 career games over the last three seasons with 24 total points and 10 rebounds. With a 4.0 grade-point average in each of the last five semesters, Montminy is a Big Ten Distinguished Scholar, Academic All-Big Ten honoree and the team's Academic Award recipient.

CHARLESTON CLASSIC

The Nittany Lions are slated to take part in the 2014 Charleston Classic, Nov. 20-23 in Charleston, S.C. They will open play in the tourney by taking on Charlotte at 5 p.m. Thursday, Nov. 20 on ESPNU and then will face either South Carolina or Cornell on the second day of the three-day event. The remaining teams in the field include Akron, Drexel, Miami (Fla.), and Southern California.

OFFSEASON TRAINING

The Nittany Lions made headlines with their extensive offseason-training regimen. Strength coach Brandon Spayd designed a three-part workout challenge for team members called the Yoke Zone Challenge. Players pushed cars, crawled through sandpits and completed a number of demanding stations in an obstacle course setting. Kevin Montminy and Jordan Dickerson were the top pair among players completed the entire course each week.

Patrick Chambers and his staff also brought in The Program, a leadership development and team building program created and executed by former military personnel. Players completed two days of extensive mental and physical tasks designed to build better leaders and more cohesive teams.

CHAMBERS ADDS ANOTHER FORMER PLAYER TO STAFF

D.J. Irving, a four-year member of the men's basketball team at Boston University, joined the Penn State staff as a graduate manager for the 2014-15 season. He replaced Andrew Jones, who is an assistant coach with the Oklahoma City Thunder's D-League team. Irving is the fourth player coached by Chambers to join his staff. Assistant coach Dwayne Anderson and Ross Condon, director of operations, both played at Villanova with Chambers as an assistant and associate head coach. Irving came into the fold at Boston University and fellow PSU graduate manager Nicholas Colella played two seasons for Chambers as a Lion.

PENN STATE OPENS THE 119TH SEASON

Penn State is competing in its 119th season on the hardwood and its 23rd as a member of the Big Ten conference. The Lions began play in 1897 with a pair of contests vs. Bucknell, which returns to the schedule for the third year in a row. The Lions have made 13 postseason appearances in the last 26 years (4 NCAA, 8 NIT, 1 CBI) and a total of 20 (9 NCAA, 10 NIT, 1 CBI) overall.

PENN STATE'S 2014-15 RECORD WHEN

At home	9-2
On road	2-6
Neutral	3-1
Leading at the half	12-1
Trailing at the half	2-8
Tied at halftime	
Leading with 5:00 to play	12-1
Trailing with 5:00 to play	1-8
Tied with 5:00 to play	1-0
Shoot 50% or above from field	2-1
Shoot less than 50% from field	12-8
Opp. shoots 50% or above	0-2
Opp. shoots less than 50%	14-7
DCII outshoots onn	12 1
PSU outshoots opp. Opp. outshoots PSU	12-1 2-7
Both teams shoot same from floor	0-1
PSU outrebounds opp.	11-2
Opp. outrebounds PSU Rebounds are equal	2-7
Reboullus are equal	1-0
PSU has more turnovers	6-2
Opp. has more turnovers	5-4
Turnovers are equal	3-3
Game decided by 1-5 pts	7-3
Game decided by 6-10 pts	2-5
Game decided by 11-15 pts	2-0
Game decided by 16+ pts	3-1
PSU scores fewer than 60 pts	0-3
PSU scores 60-69 pts	7-2
PSU scores 70-79 pts	6-3
PSU scores 80+ pts	1-1
Opponent scores fewer than 60 pts	7-1
Opponent scores 60-69 pts	5-2
Opponent scores 70-79 pts	2-2
Opponent scores 80+ pts	1-3
In overtime(s)	0-2
In single overtime	0-1
In double quartime	0-1
One PSU player scores 10+ Two PSU players score 10+	3-4
Three PSU players score 10+	6-2
Four PSU players score 10+	4-1
Five PSU players score 10+	0-1
Wears white	7-2
Wears gray	3-0
Wears blue	2-7
Wears pink and black	2-0
	6-1
In November In December	6-1
In January	2-6
In February	0-1
In March	

MEDIA INFORMATION

PENN STATE IN THE B1G & NCAA (thru 2/4 games)

Total	B1G	NCAA (Top 100)
60.9	9th	
69.0	10th	
66.1	13th	
+2.9	10th	
43.6	9th	
40.6	7th	88th
148	10th	
6.4	10th	
32.4	10th	
32.9	9th	
70.2	9th	
334	6th	
476	5th	
816	7th	82nd
35.5	7th	
+1.0	9th	
3.7	8th	
10.1	14th	
0.78	14th	
12.9	11th	
6.2	5th	
	60.9 69.0 66.1 +2.9 43.6 40.6 148 6.4 32.4 32.9 70.2 334 476 816 35.5 +1.0 3.7 10.1 0.78 12.9	60.9 9th 69.0 10th 66.1 13th +2.9 10th 43.6 9th 40.6 7th 148 10th 6.4 10th 32.4 10th 32.9 9th 70.2 9th 334 6th 476 5th 816 7th 35.5 7th +1.0 9th 3.7 8th 10.1 14th 0.78 14th

>> .	J. Dickerson D.J. Newbill	STAT Blocks PG Total Blocks	TOTAL 1.43	B1G	(Top 100)
			1.43	O+h	
>>	D.I. Nawbill	Total Blocks		9th	
>>	D I Moudill	iotal blocks	33	8th	
	D.J. NEWDIII	Total Points	490	1st	3rd
		Points PG	21.3	1st	5th
		Total FGs	167	1st	4th
		FG Pct	45.8	6th	
		FTs Made	120	3rd	16th
		FTs Atts	159	1st	11th
		Total Steals	33	10th	
		Steals PG	1.43	9th	
		MinutesPG	37:02	1st	16th
>>	Brandon Taylor	DefRbsPG	4.7	7th	
		Total Rbs	123	16th	
>> (Geno Thorpe	FT Pct	86.9	3rd	29th
		FTs Made	73	11th	
>>	Ross Travis	Rbs PG	6.4	8th	
		OffRbsPG	2.0	13th	
		DefRbsPG	4.4	13th	
		Total Rbs	147	6th	

CHAMBERS INKS THREE FOR 2015

"We are ecstatic about the direction of our program. The diversity of this class is something that really excites me. Our staff has worked so hard over the past three years, especially in the Philly and DC areas, to get our program to this level." - Patrick Chambers

Patrick Chambers and his staff inked the best recruiting class in the program's history with the signing of three elite high school players National Letters of Intent. The trio is rated as the No. 28 class in the nation by 247 Sports, marking the first Top 30 group to head to Penn State.

Josh Reaves (Fairfax, Va./Oak Hill Academy), Mike Watkins (Philadelphia, Pa./The Phelps School) and Deividas Zemgulas (Kaunas, Lithuania/ St. Mary Ryken (Md.)) will join the Nittany Lions for the 2015-16 season.

Reaves and Watkins are both ranked among the Top 100 players in the country by ESPN with Reaves holding the No. 81 spot and Watkins coming in at No. 89.

Josh REAVES | 6-4 | 185 | G | Fairfax, Va.

- · Ranked No. 71 in 2015 ESPN Top 100 recruits
- · ESPN four-star recruit
- · Earned First Team All-Met honors at Paul VI Catholic High
- Played three seasons at Paul VI, leading team to Washington Catholic Athletic Conference title as a junior
- · Transferred to Oak Hill Academy (Va.) for senior season
- · Played with AAU team "Team Takeover"

Chambers on Reaves: "Josh is a high-level player whose versatility on the floor makes him a guy who I expect to be a stat sheet stuffer for us. His athleticism and speed make him an excellent defender, which allows him to get out in transition and attack the rim — where he is at his best!"

Mike WATKINS | 6-8 | 225 | F | Philadelphia, Pa.

- · Ranked No. 89 in 2015 ESPN Top 100 recruits
- · ESPN four-star recruit
- Played three seasons Math, Civics & Science Charter, leading team to PIAA Class A championship game
- · Transferred to Phelps School for senior season
- · Played with AAU team "Team Philly"
- · Sixth player from the Philadelphia-area brought in by Patrick Chambers in the last 3.5 years

Chambers on Watkins: "Mike is an elite athlete who will provide us another rim protector. He excels at running the floor in transition and is a phenomenal finisher. It's great to have another Philly product in our program."

Deividas ZEMGULIS | 6-6 | 220 | F | Kaunas, Lithuania

- Goes by "Davis"
- Played with Lithuanian U16 team at the European Championships in August 2013 before coming to the U.S. as exchange student
- · ESPN three-star recruit
- Helped St. Mary Ryken (Leonardtown, Md.) to appearance in the Washington Catholic Athletic Conference quarterfinals in 2014
- Scored more than 13 points per game in 29 contests at St. Mary Ryken
- · Played with AAU club team "Threat 220"

Chambers on Zemgulis: "Davis brings us a bigger wing who is a premier three-point shooter with unlimited range. His competiveness and toughness are things our staff loves about him. His high basketball IQ will help us from day one."

PENN STATE BASKETBALL SHOW



The "Penn State Basketball Show," Coach Patrick Chambers' weekly call-in radio show, broadcasts live from Damon's Grill in State College beginning Thursday, Dec. 4.

Hosted by Steve Jones, the "Penn State Basketball Show" will air live from the clubhouse at Damon's (1031 E. College Ave.) Thursday nights from 6:05 to 7:00 p.m. Fans are encouraged to ask questions of the coach live and in-person or by calling 1-800-52LIONS (525-4667). Questions will also be taken via twitter at @PennStateMBB. The show can be heard on more than 40 radio stations on the Penn State Sports Network and online at GoPSUsports.com.

MEDIA INFORMATION

Penn State will hold in-person press conferences with head coach Patrick Chambers at 2:30 p.m. primarily on Mondays (with some exceptions) and teleconferences at 11 a.m. on most Fridays throughout the year.

Penn State players will be available immediately following most Monday press conferences for 15-20 minutes prior to practice and at selected times throughout the week.

Coach Chambers will also be available Monday mornings at 10:48 a.m. (ET) via the BIG TEN TELECONFERENCE, beginning Jan 5, 2015.

AVAILABILITY SCHEDULE

Press Conferences	Chambers Teleconference
2:30 p.m., BJC Green Room	11 a.m., # available upon request
Monday, Feb. 9	Friday, Feb. 6
Monday, Feb. 16	Friday, Feb. 13
Thursday, Feb. 26	Friday, Feb. 20
Monday, March 2	Friday, Feb. 27
Monday, March 9	Friday, March 6

LOOKING AHEAD

CATUDDAY

Nittany Lions at Illinois, 1 p.m. ET/Noon CT, State Farm Center, BTN	Chambers on B1G teleconference, 10:48 a.m. ET; Weekly availability, 2:30 p.m., BJC
4 - WEDNESDAY Nittany Lions at Maryland, 8:30 p.m., Xfinity Center, BTN	5 - THURSDAY PSUMBB Radio Show @ Damon's, 6-7 p.m.
6 - FRIDAY Patrick Chambers teleconference @ 11 a.m.	7 - SATURDAY Nittany Lions vs. Nebraska, 4 p.m., ESPNU THON Hoops Day

2014-15 ROSTER / BREAKDOWN

NUMERICAL

		•					
NO.	NAME	POS.	ELG.	HGT.	WGT.	HOMETOWN	HIGH SCHOOL / LAST SCHOOL
0	Payton Banks	F	RS FR	6-6	220	Orange, Calif.	Lutheran
1	John Johnson	G	SR	6-1	185	Philadelphia, Pa.	Life Center Academy (N.J.) (Pittsburgh)
2	D.J. Newbill	G	SR	6-4	210	Philadelphia, Pa.	Strawberry Mansion HS (So. Miss.)
3	Devin Foster	G	JR	6-2	205	Dayton, Ohio	Jefferson Township (Vincennes JC)
5	Donovon Jack	F	JR	6-9	210	Reading, Pa.	Berks Catholic
10	Brandon Taylor	F	JR	6-6	225	Tabernacle, N.J.	Trenton Catholic
13	Geno Thorpe	G	S0	6-3	180	Pittsburgh, Pa.	Shaler
14	Kevin Montminy	G	SR	6-3	185	Centre Hall, Pa.	Penns Valley Area
21	Isaiah Washington	G	FR	6-3	160	Williamsport, Pa.	Williamsport
32	Jordan Dickerson	C	JR	7-1	245	Brooklyn, N.Y.	IMG Academy/Abraham Lincoln (SMU)
33	Shep Garner	G	FR	6-1	185	Chester, Pa.	Roman Catholic
34	Alan Wisniewski	F	SR	6-10	235	Sterling Heights, Mich.	Bishop Foley Catholic
43	Ross Travis	F	SR	6-7	235	Chaska, Minn.	Chaska HS
44	Julian Moore	F	RS FR	6-10	235	Philadelphia, Pa.	Germantown Academy

COACHING STAFF

Head Coach: Patrick Chambers (4th at PSU, 6th overall, Philadelphia University '94) Associate Head Coaches: Keith Urgo (Fairfield, '02) & Brian Daly (Saint Joseph's' 92)

Assistant Coaches: Dwayne Anderson (Villanova '07)

Director of Basketball Operations: Ross Condon (Villanova '07) **Director of Player Development:** Ryan Devlin (Pittsburgh '05)

Strength Coach: Brandon Spayd (Juniata College '10) Athletic Trainer: Jon Salazer (Penn State '93)

PLAYERS BY MAJOR

0	Payton BanksIntegrative Arts	i
32	Jordan DickersonCommunication Arts & Sciences	S
3	Devin Foster Health Policy & Administration	1
33	Shep GarnerCommunication Arts & Sciences	s
5	Donovon JackKinesiology - Fitness Studies	s
1	John JohnsonCommunication Arts & Sciences	S
14	Kevin MontminyFinance (undergraduate) & Accounting (graduate))
44	Julian MooreInformation Systems & Technology	/
2	D.J. NewbillCommunication Arts & Sciences	S
10	Brandon Taylor Broadcast Journalism	1
13	Geno ThorpeCommunication Arts & Sciences	S
43	Ross Travis Telecommunications	ŝ
21	Isaiah Washington Health Policy & Administration	1
34	Alan WisniewskiIndustrial Engineering	J

PLAYERS BY HEIGHT

32	Jordan Dickerson	7-1
44	Julian Moore	6-10
34	Alan Wisniewski	6-10
5	Donovon Jack	6-9
43	Ross Travis	6-7
0	Payton Banks	6-6
10	Brandon Taylor	6-6
2	D.J. Newbill	6-4
14	Kevin Montminy	6-3
13	Geno Thorpe	6-3
21	Isaiah Washington	6-3
3	Devin Foster	
33	Shep Garner	6-1
1	John Johnson	6-1

BY ELIGIBILITY BY STATE

SENIORS (5)

OLINIO (U)		
1	John JohnsonG	
2	D.J. NewbillG	
14	Kevin MontminyG	
34	Alan Wisniewski F	
43	Ross Travis F	
HINDOO (4)		

JUNIORS (4)

3	Devin FosterG
5	Donovon Jack F
10	Brandon Taylor F
25	Jordan Dickerson C

SOPHOMORES (1)

13 Geno ThorpeG

FRESHMEN (4)

0	Payton Banks F
21	Isaiah Washington . G
33	Shep GarnerG
44	Iulian Moore F

CALIFORNIA (1)

Payton Banks

PENNSYLVANIA (8) John Johnson

2	D.J. Newbill
5	Donovon Jack
13	Geno Thorpe

Kevin Montminy 14 Isaiah Washington 21

Shep Garner 33 Julian Moore

MICHIGAN (1)

Alan Wisniewski

MINNESOTA (1)

Ross Travis

NEW JERSEY (1)

Brandon Taylor

NEW YORK (1)

25 Jordan Dickerson

OHIO (1)

Devin Foster

PRONUNCIATIONS

ALAN WISNIEWSKI

WIZ-new-SKI

KEVIN MONTMINY

MONT-minny

QUICK FACTS

Patrick Chambers

THE UNIVERSITY

Name	The Pennsylvania State University
Location	University Park, Pa. 16802
Founded	1855
Enrollment	43,831 (38,205 undergrad)
Nickname	Nittany Lions
Calana	Blue & White
	Big Ten Conference
Division	NCAA Division I
Home Court (capacity):	Bryce Jordan Center (15,261)
President	Dr. Eric Barron
Athletic Director	Sandy Barbour
Ticket Office Phone	1-800-NITTANY

BASKETBALL HISTORY

First Year of Basketball:	1897
No. of Seasons	119th
All-Time Record	1,401 - 1,115
Big Ten Record	117-269 (23rd season)
Record In BJC	182-110(18th season)
NCAA Tourney Years (Record)	9 (9-11); Last: 2011
NIT Years (Record)	10 (22-9); Last: 2009 Champs
CBI Years (Record)	1 (1-1); Last: 2014

COACHING STAFF Head Coach

Alma Mater	Philadelphia Univ. '94
Overall Record (yrs)	94-96 (6th year)
Record at Penn State	52-68 (4th year)
Basketball Office	814-865-5494
Contact	814-863-3163 (SID)
Associate Head Coaches	Keith Urgo (Fairfield '02)
	Brian Daly (Saint Joseph's '92)
Assistant Coach	Dwayne Anderson (Villanova '09)
Director of Basketball Ops	Ross Condon (Villanova '07)

Director of Player Development	Ryan Devlin
Athletic Trainer	Jon Salazer
Strength & Conditioning Coach	Brandon Spayd

2014-15 TEAM

Letterwinners Returning/Lost	
Starters Returning/Lost	4/1
2013-14	16-18 (H: 10-8; A: 5-8; N: 1-2)
2014 Big Ten Finish	10th 6-12
2014 Big Ten Tournament	0-1, L, 63-56 vs (7) Minnesota

ATHLETIC COMMUNICATIONS Assoc. Dir. Athletic Comm./MBB Contact: Alissa Clendenen

A330C. DII. AUHEUC COIIII	IN INIDID COIILACL. Alissa Cicilacticii
E-Mail	akc16@psu.edu
Office	814-863-3163
Cell	814-777-5126
Twitter:	@PennStateMBB & @GoPSUAlissaC
MBB Secondary Contact	Arielle Sargent
E-Mail	ans26@psu.edu
Cell	814-321-8286

Athletic Media Relations Office	814-865-1757
Bryce Jordan Center Press Row	814-863-3294
Website	GoPSUsports.com
Address	101 D Bryce Jordan Center,
	niversity Park PA 16802-7101

TV / RADIO ROSTER



Payton BANKSR-Fr. | F | 6-6 | 220
Orange, Calif.



John JOHNSON Sr. | G | 6-1 | 185 Philadelphia, Pa.



D.J. NEWBILLSr. | G | 6-4 | 210
Philadelphia, Pa.



Devin FOSTERJr. | G | 6-2 | 205

Dayton, Ohio



Donovon JACKJr. | F | 6-9 | 210
Reading, Pa.



Brandon TAYLORJr. | F | 6-6 | 225
Tabernacle, N.J.



Geno THORPESo. | G | 6-3 | 180
Pittsburgh, Pa.




Kevin MONTMINY
Sr. | G | 6-3 | 185
Centre Hall, Pa.



Isaiah WASHINGTON Fr. | G | 6-3 | 160 Williamsport, Pa.



Jordan DICKERSON Jr. | C | 7-1 | 245 Brooklyn, N.Y.



Shep GARNER Fr. | G | 6-1 | 185 Chester, Pa.



Alan WISNIEWSKI Sr. | F | 6-10 | 235 Sterling Hgts., Mich.



Ross TRAVISSr. | F | 6-7 | 235
Chaska, Minn.



Julian MOORER-Fr. | F | 6-10 | 235
Philadelphia, Pa.



Patrick CHAMBERS Head Coach Fourth Season



Keith URGOAssociate Head Coach
Fourth Season



Brian DALY Associate Head Coach Fourth Season



Dwayne ANDERSON Assistant Coach Second Season



Ross CONDONDirector of Operations
Fourth Season



Ryan DEVLINDir. of Player Development
Second Season



Jon SALAZER Athletic Trainer 18th Season



Brandon SPAYD Strength Coach Second Season



Dr. Greg BILLYTeam Physician
Fourth Season



Dave CAPORALETTI
On-Campus Recruiting Coord.
Fourth Season



PAYTON BANKS

Forward | 6-6/220 | R - Freshman | Orange, Calif. | Lutheran HS | Major: Integrative Arts

AS A REDSHIRT FRESHMAN (2014-15)

- Has seen action in 20 games this season, including each of the last 16
- Has tallied points in 10 of the last 15 games
- · All but four fields goals are from behind arc
- Hit a trio of treys vs. Minnesota (1/28/15), ending with a career-high nine points and three rebounds
- Drained a pair of 3-pointers on only two shots of the day vs. Purdue (1/17/15)
- Scored career-high 7 points in 15 minutes vs. Drexel (12/20) ... Was 2-2 from floor with one trey
- Played three minutes vs. George Washington (12/14), tallying a 3-pointer on only shot attempt on the day
- Produced first career block, two steals and a 2-2 showing from FT line in 6 minutes vs. Duquesne (12/10)
- Hit first career FG at Marshall (12/6), draining a 3-pointer at the 6:37 mark of the first half to give the Lions a 19-17 lead ... The team would not trail again
- Saw first career action in first half vs. Fordham (11/16) and has taken the court in seven games this season
- Scored first career point on a free throw vs. the Rams (11/16)

AS A FRESHMAN (2013-14)

- Redshirted the 2013-14 season to gain experience and has four seasons of eligibility remaining
- · Did not see any game action

PRIOR TO PENN STATE

- Rated three-star recruit by Scout.com and 247Sports
- Was a two-time First Team All-CIF Southern Section Division 1AA and Second Team All-Orange County selection
- Averaged 17.9 points, 7.4 rebounds, 1.7 steals and 1.5 assists per game as a senior
- Recorded 466 points and made 33 3-pointers during his senior season
- Scored 20 or more points in 10 games

Full bio page 7 of media guide

CAREER HIGHS

Points	
Career9	, vs. Minnesota (1/28/15)
B1G9	
Rebounds	
Career5,	us Virginia Toch (12/2/14)
B1G 3 (2x), las	t vs. Minnesota (1/28/15)
Assists Career	
Blocks	
Career1,	vs. Duquesne (12/10/14)
B1G	
Steals	0 (42)(44)

StealsCareer......2, vs. Duquesne (12/10/14)

Minutes	
Career	15 (2x), last vs. Minnesota (1/28/15)

Field Goals - Made	
Career	3, vs. Minnesota (1/28/15)
R1C	2 vs Minnocota (1/29/15)

3-Point Field Goals - Ma	ade
Career	3, vs. Minnesota (1/28/15)
R1G	3 vs Minnesota (1/28/15)

D10,	vs. Willinesota (1/20/15)
Free Throws - Made	

Free Throws - Attempted	
Career	3, vs. Drexel (12/20/14)
R1C	, , , , , , , , , , , , , , , , , , , ,

2014-15 GAME-BY-GAME

Орро	nent	Min	FG	3FG	FT	0-D-R	PF	A	T0	В	S	Pts		
11/14	1/14 Morgan St. Did Not Play													
11/16	Fordham	6	0-1	0-0	1-2	0-0-0	0	0	0	0	0	1		
11/20	Charlotte	3	0-1	0-1	0-0	0-1-1	-	-	-	-	1	0		
11/21	vs. Cornell	4	0-1	0-1	0-0	0-0-0	0	0	0	0	0	0		
11/23	vs. USC	3	0-2	0-2	0-0	0-0-0	1	0	0	0	0	0		
11/25	25 Akron Did Not Play 28 @Bucknell Did Not Play													
11/28	@Bucknell													
12/3	Va. Tech	12	0-2	0-2	0-1	1-4-5	1	0	0	0	0	0		
12/6	@Marshall	4	1-1	1-1	0-0	0-0-0	1	0	1	0	0	3		
12/10	Duquesne	6	0-2	0-1	2-2	1-2-3	0	0	1	1	2	2		
12/14	Geo. Wash.	2	1-1	1-1	0-0	0-2-2	2	0	0	0	0	3		
12/20	Drexel	15	2-2	1-1	2-3	0-0-0	1	0	0	0	0	7		
12/22	Dartmouth	9	0-1	0-1	1-2	0-0-0	1	1	0	0	0	1		
12/31	@Wisconsir	ո 4	0-0	0-0	0-0	0-0-0	0	0	0	0	0	0		
1/3	@Rutgers	9	1-1	0-0	0-0	0-1-1	0	0	1	0	0	2		
1/6	Michigan	2	0-0	0-0	0-0	0-0-0	0	0	0	0	0	0		
1/13	@Indiana	13	0-2	0-2	0-0	0-2-2	3	0	0	0	0	0		
1/17	Purdue	14	2-2	2-2	0-0	1-0-1	1	1	2	0	0	6		
1/21	at Mich. St.	10	0-1	0-1	0-0	0-0-0	2	0	0	0	0	0		
1/24	Rutgers	12	2-7	1-3	0-0	1-2-3	0	0	1	0	0	5		
1/28	Minnesota	15	3-6	3-6	0-0	0-3-3	1	0	1	0	0	9		
1/31	at Illinois	12	0-2	0-2	0-0	0-2-2	3	0	2	0	0	0		
2/4	@Maryland	12	1-4	0-1	0-0	1-0-1	0	0	0	0	1	2		
2/7	Nebraska													
2/11	at Ohio St.													
2/14	Maryland													
2/18	Wisconsin													
2/21	@N'western	l												
2/28	Iowa													
3/4	Ohio St.													
3/8	@Minnesot	a												

_						
n	ЛΒ	11/C/	r	DEED	CTAT	ISTICS
ĸ	Δ \mathbf{N}	1 M >		KFFK	SIAII	1

					IOIAL			3-POINI				KEROUNDS													
YEAR	GP	GS	MIN	AVG	FG	FGA	PCT	FG	FGA	PCT	FT	FTA	PCT	0	FF DE	F TOTAL	AVG	PF	F0	Α	TO	BLK	STL	POINTS	AVG
2014-15	20	0	167	8.4	13	39	.333	9	28	.321	6	10	.600	5	19	24	1.2	17	0	2	9	1	4	41	2.1

DEDALIND

BIG TEN STATISTICS					TOTAL 3-POINT					REBOUNDS																	
YEAR	GP	GS	MIN	AVG	FG	FGA PCT	FG	FGA	PCT	F1	i i	FTA	PCT		OFF.	DEF	TOTAL	AVG	PF	F0	Α	TO	BLK	STL	POINTS	AVG	
2014-15	10	0	103	10.3	9	25 .360	6	17	.353	0	()	.000		3	10	13	1.3	10	0	1	7	0	1	24	2.4	



JORDAN DICKERSON

Center | 7-1/250 | Junior | Brooklyn, N.Y. | IMG Academy (SMU) | Major: Communications

AS A JUNIOR (2014-15)

- Has seen action in all 23 games, starting nine ... 16 total starts at Penn State
- Has had multiple blocks in nine of last 14 games and leads the team with 34 ... 1.4 blocks per game is 9th in B1G
- Produced career high in back-to-back games with 6 points at Illinois, adding team-leading 6 rebounds and 3 blocks
- Tied career high in scoring with 6 points vs. Minnesota (1/28/15), while adding three blocks
- Came up with career-high six blocks vs. George Washington, adding to six boards and two dunks
- Pulled down career-high eight boards vs. the Hokies (12/3) ... Had a second-half dunk for lone two points
- Posted four blocks in win vs. Akron (11/25/14), one off career high, and gradded a season-high six rebounds
- Tallied two blocks in the season opener vs. Morgan State (11/14), 10th multi-block game of career

AS A SOPHOMORE (2013-14)

- Saw action in each of the last 22 games of the season, tallying a total of 33 points and 29 blocks
- Started each of the final seven games of the season ...
 Made first career start vs. Ohio State (2/27/14), ending
 night with one thunderous dunk and career-high tying
 four rebounds in 21 minutes of action
- Saw first PSU action against Mount St. Mary's (12/22/13), tallying two blocks in eight minutes of action
- Transferred to Penn State in June of 2013 and was cleared Dec. 20, 2013 by the NCAA to begin play immediately for the Nittany Lions
- Penn State submitted a Legislative Relief Waiver to the NCAA requesting it waive the year in residence requirement that generally applies to transfers in basketball

CAREER HIGHS

2, at Wisconsin (12/31/14)
6, vs. George Washington (12/14/14) 5, at Ohio State (1/29/14)

	(11,7) last 131
Minutes	
Career	24 (2x), last at Illinois (1/31/15)

Field Goals - Made	
Career	.3, at Northwestern (3/6/14)

Field Goals - Attempted		
Career	5, at Northwest	ern (3/6/14

D10	, at Northwestern (5/0/14)
3-Point Field Goals - Made	

B1G	
3-Point Field Goals - Attempted	

Free Throws - Made	2
Career	2 (5x)*, last at Illinois (1/31/15)
B1G	2 (3x), last at Illinois (1/31/15)

Free Throws	Attempted
Career	4 (2x), last vs. Minnesota (1/28/15)
B1G	4 (2x), last vs. Minnesota (1/28/15)

* at SMU

2014-15 GAME-BY-GAME

Oppon	nent	Min	FG	3FG	FT	O-D-R	PF	A	T0	В	S	Pts
11/14 N	Morgan St.	15	2-3	0-0	0-1	0-2-2	3	1	2	2	0	4
11/16 F	ordham	13	0-2	0-0	3-4	1-2-3	4	0	0	0	0	3
11/20 (Charlotte	9	1-2	0-0	0-0	1-2-3	4	0	0	0	0	2
11/21 v	rs. Cornell	10	0-3	0-0	1-2	1-1-2	1	0	1	0	0	1
11/23 v	rs. USC	10	1-1	0-0	1-2	0-1-1	3	0	1	0	0	3
11/25 A	Akron	16	1-4	0-0	0-0	2-4-6	3	0	0	4	0	2
11/28 @	@Bucknell	7	0-0	0-0	0-0	0-2-2	3	0	2	1	0	0
12/3 V	/a. Tech	16*	1-1	0-0	0-2	2-6-8	2	0	2	1	0	2
12/6	@Marshall	17*	0-1	0-1	1-2	1-1-2	4	0	0	0	0	1
12/10 [Duquesne	19*	2-3	0-0	1-2	0-3-3	3	0	1	2	0	5
12/14 0	Geo. Wash.	24*	2-2	0-0	0-0	2-4-6	2	0	0	6	0	4
12/20 D	Orexel	18*	2-3	0-0	0-0	3-3-6	3	0	0	2	0	4
12/22 D	Dartmouth	13*	1-1	0-0	0-0	0-4-4	4	0	0	0	1	2
12/31 @	@Wisconsin	16*	1-2	0-0	0-0	1-2-3	4	2	0	0	0	2
1/3	@Rutgers	20*	0-1	0-0	0-0	2-1-3	3	0	1	1	0	0
1/6 N	Michigan	19*	1-4	0-0	0-0	0-0-0	1	0	0	2	0	2
1/13 @	@Indiana	16	1-1	0-0	0-0	2-1-3	4	0	0	2	0	2
1/17 P	Purdue	24	0-0	0-0	0-0	0-1-1	5	0	3	2	1	0
1/21 @	@Mich. St.	9	0-0	0-0	2-2	0-0-0	4	0	1	0	0	2
1/24 F	Rutgers	2	0-1	0-0	0-0	0-0-0	1	0	0	0	0	0
1/28 N	Minnesota	16	2-2	0-0	2-4	1-2-3	0	0	0	3	1	6
1/31 @	@Illinois	24	2-3	0-0	2-3	3-3-6	3	0	0	3	0	6
2/4 @	@Maryland	21	1-2	0-0	0-0	1-3-4	4	0	1	2	1	2
2/7 N	Nebraska											
2/11 @	@Ohio St.											
2/14 N	Maryland											
2/18 V	Wisconsin											
2/21 @	@N'western											
2/28 l	owa											
3/4 (Ohio St.											
3/8 @	@Minnesota											

Full bio page 8-9 of media guide

DICKER	SONS' CA	RFFR	STATISTICS

DICILLIA	· • • • • • • • • • • • • • • • • • • •	CHILL																							
						TOTAL			3-P0IN	Γ			R	EBOUN	DS										
YEAR	GP	GS	MIN	AVG	FG	FGA	PCT	FG	FGA	PCT	FT	FTA	PCT	0FF	DEF	TOT	AVG	PF	F0	Α	TO	BLK	STL	PTS	AVG
2012-13*	26	0	92	3.5	4	11	.364	0	0	.000	5	7	.714	7	16	23	0.9	13	0	3	5	9	0	13	0.5
2013-14	22	7	285	13.0	13	26	.500	0	1	.000	7	11	.636	18	25	43	2.0	51	1	0	14	29	3	33	1.5
2014-15	23	9	354	15.4	21	42	.500	0	1	.000	13	24	.542	23	48	71	3.1	68	1	1	15	33	4	55	2.4
PSU	45	16	639	14.2	34	68	.500	0	2	.000	20	35	.571	41	73	114	2.5	119	2	1	29	62	7	88	2.0
TOTAL*	71	16	731	10.3	38	79	.481	0	2	.000	25	42	.595	48	89	137	1.9	132	2	4	34	71	7	101	1.4
at SMU			•••••																					•••••	***************************************

BIGTENS	TATIST	ICS				TOTAL		3-POIN	T			R	EBOUNI	DS											
YEAR	GP	GS	MIN	AVG	FG	FGA	PCT	FG	FGA	PCT	FT	FTA	PCT	OFF	DEF	TOTAL	AVG	PF	F0	Α	TO	BLK	STL	POINTS	AVG
2013-14	18	4	227	12.6	11	20	.550	0	0	.000	3	6	.500	15	18	33	1.8	45	1	0	12	23	2	25	1.4
2014-15	10	3	167	16.7	8	16	.500	0	0	.000	6	9	.667	10	13	23	2.3	29	1	0	6	15	3	22	2.2
TOTAL	28	7	394	14.1	19	36	.528	0	0	.000	9	15	.600	25	31	56	2.0	74	2	0	18	38	5	47	1.7



DEVIN FOSTER

Guard | 6-2/205 | Junior | Dayton, Ohio | Jefferson Twp. (Vincennes JC) Major: Health Policy & Administration

CAREER NOTE: Transferred to Penn State in Summer 2014 after a two-year junior college career at Vincennes University (Ind.)

AS A JUNIOR (2015-15)

- Has seen action in nine games this season, including each of last six
- Averaging 3.4 ppg, 2.0 rpg on the season
- Last 6 games: 5.0 ppg, 2.5 rpg, 12-16 FGs, 5-5 FTs
- Scored 8 points vs. Minnesota (1/28/15), going 3-3 from field and 2-2 from free throw line
- Had a career game at Michigan State (1/21/15), posting personal bests in nine categories, including 6 points, 5 rebounds and 2 assists ... Rebounds and assists were tied for the team lead.
- Was No. 3 on Sportscenter top plays for layup at Michigan State, while falling to the floor
- Scored first PSU career field goal vs. Purdue (1/17/15) and converted on the and-1 for three points ... Also tallied first steal
- Played nine minutes vs. Dartmouth (12/22/14), tallying first career points on a pair of FTs while also grabbing 3 rebounds
- Saw first PSU career action vs. Fordham (11/16/14)

AT VINCENNES (2013-14, 2012-13)

- Earned Second Team JUCO All-America honors
- Led the Trail Blazers to a 34-3 record and a third-place finish in the 2014 NJCAA Division I Tournament
- Tallied 12.2 points and 4.8 assists per game with an assist-to-turnover ratio of 3.1
- Shot 39 percent from behind the arc, ending the season with 59 3-pointers and an average of 1.6 per contest
- Helped Trailblazers to a 33-4 record and an appearance in the semifinals of the 2013 NJCAA Division I Tournament

Full bio page 10 of media quide

CAREER HIGHS

8, vs. Minnesota (1/28/15) 8, vs. Minnesota (1/28/15)

Minutes	
B1G	22, at Michigan State (1/21/15)

Field Goals - Mad	e
Career	3, vs. Minnesota (1/28/15)
D1C	2 vs Minnosota (1/20/15)

Field Goals - Attempted	
Career	4, at Maryland (2/4/15)
B1G	

3-Point Field Goals - Atte

Career	1, vs Rutgers (1/24/15)
B1G	

Opponent	Min	FG	3FG	FT	O-D-R	PF	Α	TO	В	S	Pts
11/14 Morgan St		Di	d Not P	lay							
11/16 Fordham	3	0-0	0-0	0-0	0-0-0	0	0	0	0	0	0
11/20 Charlotte		Di	d Not P	lay							
11/21 vs. Cornell		Di	d Not P	lay							.
11/23 vs. USC		Di	d Not P	lay							<u>.</u>
11/25 Akron		Di	d Not P	lay							
11/28 @Bucknell		Di	d Not P	lay							.
12/3 Va. Tech		Di	d Not P	lay							.
12/6 @Marshall		Di	d Not P	lay							
12/10 Duquesne		Di	d Not P	lay							<u>.</u>
12/14 Geo. Wash.		Di	d Not P	lay							<u>.</u>
12/20 Drexel		Di	d Not P	lay							.
12/22 Dartmouth	ı 9	0-0	0-0	2-2	0-3-3	0	0	2	0	0	2
12/31 @Wisconsi	n 1	0-0	0-0	0-0	0-0-0	0	0	0	0	0	0
1/3 @Rutgers		Di	d Not P	lay							<u>.</u>
1/6 Michigan		Di	d Not P	lay							<u>.</u>
1/13 @Indiana		Di	d Not P	lay							<u>.</u>
1/17 Purdue	4	1-1	0-0	1-1	0-0-0	0	0	0	0	1	3
1/21 @ Mich. St	. 22	2-2	0-0	2-2	3-2-5	0	2	0	0	1	6
1/24 Rutgers	15	2-3	0-1	0-0	1-1-2	2	1	1	0	0	4
1/28 Minnesota	23	3-3	0-0	2-2	1-1-2	1	1	2	0	0	8
1/31 @ Illinois	27	1-3	0-0	0-0	1-3-4	2	0	3	0	1	2
2/4 @Marylan	d 22	3-4	0-0	0-0	1-1-2	1	1	1	0	0	6
2/7 Nebraska											
2/11 @Ohio St.											<u>.</u>
2/14 Maryland											<u>.</u>
2/18 Wisconsin											<u>.</u>
2/21 @N'wester	n										<u>.</u>
2/28 lowa											
3/4 Ohio St.											
3/8 @Minneso	ta										

FOSTER:	S' CAR	EER S	TATIS	TICS																					
						TOTAL			3-POIN	Γ				RI	EBOUN	DS									
YEAR	GP	GS	MIN	AVG	FG	FGA	PCT	FG	FGA	PCT	FT	FTA	PCT	OFF	DEF	TOT	AVG	PF	F0	Α	TO	BLK	STL	PTS	AVG
2014-15	9	0	126	14.0	12	16	.750	0	1	.000	7	7	1.000	7	11	18	2.0	6	0	5	9	0	3	31	3.4
BIG TEN S	TATIST	ICS				TOTAL		3-POIN	Т			R	EBOUNE	os											
YEAR	GP	GS	MIN	AVG	FG	FGA	PCT	FG	FGA	PCT	FT	FTA	PCT	OFF	DEF	TOTAL	AVG	PF	F0	Α	TO	BLK	STL	POINTS	AVG
2014-15	7	0	114	16.3	12	16	.750	0	1	.000	5	5	1.000	7	8	15	2.1	6	0	5	7	0	3	29	4.1



SHEP GARNER

Guard | 6-1/185 | Freshman | Chester, Pa. | Roman Catholic | Major: Communications

AS A FRESHMAN (2014-15)

- Has started all 23 games, averaging 9.3 ppg, 2.6 rpg, 2.3 apg
- Has at least one 3-pointer in all but three games this season and multiple treys in 11 games
- In Big Ten games, scoring 9.8 ppg in six road contests, compared to 6.8 ppg in the four home games
- Shooting 72 percent (28-39) from the FT line
- Scored career-high 14 points for the fourth time this season at Illinois (1/31/15)
- Shot 75 percent from 3-range vs. Rutgers (1/24/15), hitting three to finish with 13 points and career-high tying 4 assists
- Tied career high and shared the team lead with 14 points at Indiana (1/13/15)
- Ended first career Big Ten game at Wisconsin (12/31/14) with 11 points
- Produced career-high four assists in back-to-back games, vs.
 Duquesne (12/10) and Marshall (12/6)
- Returned to double figures vs. Virginia Tech (12/3), going 4-4 from the FT line and hitting at least four FGs for the fifth time this season
- Limited to 5 points vs. Akron (11/25/14), but posted early career highs in rebounds (3), assists (3), steals (2)
- Hit four-consecutive 3-point field goals in the first half vs. USC (11/23), ending night with 13 points
- Had 10 points and two steals vs. Cornell (11/21/), none more important than the theft on the inbounds pass to set up Newbill's game-winning layup at the buzzer
- Hit all 7 FT attempts in 20T loss to Charlotte (11/20)
- Scored 14 points in the season opener vs. Morgan State (11/14), shooting 67 percent
- Became the first freshman to start in the season opener since Trey Lewis in 2011

TOTAL

Full bio page 11 of media quide

CAREER HIGHS

Assists Career .4 (4x), last vs. Rutgers (1/24/15) B1G .4 (2x), last vs. Rutgers (1/24/15)

ocks eer....... 1 (2x), last vs. George Washington (12/14/14)

Steals	
Career	2 (6x), last vs. Minnesota (1/28/15)
B1G	2 (4x), last vs. Minnesota (1/28/15

Field Goals - Made	
Career	6 (2x), last at Indiana (1/13/15
B1G	6, at Indiana (1/13/15

Field Goals - Attempted Career......16, at Ind

Curcul	10, at illulalia (1/13/13)
B1G	16, at Indiana (1/13/15)

3-Point Field Goals - Made

Career	
B1G	3, vs. Rutgers (1/24/15)

3-Point Field Goals - Attempted

Career	10, at Indiana (1/13/15)
B1G	10, at Indiana (1/13/15)

Free Throws - Made

2 DOINT

Career	7, vs. Charlotte (11/20/14)
B1G	1, at Rutgers (1/3/15)

Free Throws - Attempted

Career	
B1G	

2014-15 GAME-BY-GAME

Opponent	Min	FG	3FG	FT	O-D-R	PF	Α	T0	В	S	Pts
11/14 Morgan St.	29*	6-9	2-5	0-0	0-2-2	1	2	3	0	1	14
11/16 Fordham	23*	4-8	4-8	0-0	0-1-1	2	2	2	0	0	12
11/20 Charlotte	39*	3-11	1-6	7-7	0-3-3	4	2	1	0	1	14
11/21 vs. Cornell	19*	4-7	2-3	0-0	0-0-0	0	0	2	0	2	10
11/23 vs. USC	32*	4-7	4-6	1-2	0-1-1	1	2	1	0	0	13
11/25 Akron	23*	2-11	1-4	0-0	2-1-3	1	3	3	0	2	5
11/28 @Bucknell	22*	3-4	2-3	0-0	0-1-1	2	2	1	0	0	8
12/3 Va. Tech	25*	4-10	1-6	4-4	1-1-2	1	2	3	0	1	13
12/6 @Marshall	26*	0-2	0-2	3-4	1-5-6	2	4	1	0	0	3
12/10 Duquesne	37*	5-10	3-8	0-0	0-4-4	0	4	0	1	0	13
12/14 Geo. Wash.	25*	4-11	2-7	0-0	0-3-3	0	2	2	1	1	10
12/20 Drexel	28*	2-5	1-2	3-4	0-4-4	2	3	1	0	1	8
12/22 Dartmouth	17*	1-3	1-3	0-0	1-2-3	2	2	1	0	0	3
12/31 @Wisconsin	26*	5-8	1-2	0-0	0-0-0	5	2	1	0	0	11
1/3 @Rutgers	29*	3-10	1-7	1-2	1-4-5	2	1	2	0	0	5
1/6 Michigan	22*	2-3	2-3	0-0	0-2-2	4	3	1	0	2	6
1/13 @Indiana	30*	6-16	2-10	0-0	1-3-4	1	2	2	0	1	14
1/17 Purdue	35*	1-9	1-6	2-2	2-2-4	2	4	2	0	0	5
1/21 @ Mich. St.	29*	3-7	2-5	1-4	1-3-4	4	2	1	0	2	9
1/24 Rutgers	28*	5-8	3-4	0-0	0-0-0	1	4	1	0	2	13
1/28 Minnesota	30*	1-4	0-2	1-2	1-1-2	2	3	3	0	2	3
1/31 @Illinois	33*	5-10	1-6	3-3	0-2-2	2	1	3	0	1	14
2/4 @Maryland	32*	2-9	0-5	2-5	0-4-4	1	1	4	0	0	6
2/7 Nebraska											<u>.</u>
2/11 @Ohio St.											
2/14 Maryland											
2/18 Wisconsin											
2/21 @N'western											
2/28 lowa											
3/4 Ohio St.											
3/8 @Minnesot	a										·····

GARNERS' CAREER STATISTICS	
----------------------------	--

						IVIAL			3-1 OIN					1/1	יוטטעו	כשו										
YEAR	GP	GS	MIN	AVG	FG	FGA	PCT	FG	FGA	PCT	FT	FTA	PCT	OFF	DEF	TOT	AVG	PF	F0	Α	TO	BLK	STL	PTS	AVG	
2014-15	23	23	639	27.8	75	182	.412	37	113	.327	28	39	.718	11	49	60	2.6	42	1	53	41	2	19	215	9.3	
RIG TEN S	TATICT	ıcs				ΤΩΤΛΙ	,	2_DAIN	т			D	EBUINI	nc												

DEDALINDO

DIG I LIV 3	IKIIJI	IC3				IUIAL		D-LOIM				n	EDUUNI) S											
YEAR	GP	GS	MIN	AVG	FG	FGA	PCT	FG	FGA	PCT	FT	FTA	PCT	OFF	DEF	TOTAL	AVG	PF	F0	Α	TO	BLK	STL	POINTS	AVG
2014-15	10	10	294	29.4	33	84	.393	13	50	.260	10	18	.556	6	21	27	2.7	24	1	23	20	0	10	89	8.9



DONOVON JACK

Forward | 6-9/210 | Junior | Reading, Pa. | Berks Catholic | Major: Kinesiology

AS A JUNIOR (2014-15)

- Entered the Top 10 in career blocks at Penn State with a single stop vs. Fordham (11/16) ... Now in eighth place with 76 for career [Block Chart: Page 24]
- Has seen action in all 23 games, making 12 starts
- Combined 12-13 from the FT line in the last eight games
- Shooting 80 percent from charity stripe in Big Ten play
- Had six points, with 4-4 showing from FT line, and put up season-high four blocks vs. Minnesota (1/28/15) ... Moved into eighth all-time in PSU career blocks with performance against the Gophers
- Went 4-4 from the field vs. Michigan (1/6/15) and hit lone free throw attempt for nine points ... Also had four rebounds ... First time in 50 games played without a personal foul vs. the Wolverines
- Well-rounded performance vs. Drexel (12/20/14) with 8 points, 7 rebounds and 2 blocks
- Produced fourth career double-digit scoring outing with 11 vs. Duquesne (12/10), shooting 3-4 from field and 5-6 from FT line
- Had a 30-second span late in the game at Marshall (12/6) with a put-back, defensive rebound and two FTs to help secure win
- Came off the bench vs. Virginia Tech and posted seven boards and four points
- Has been strong in second half of games this season
- Had a huge second half vs. USC (11/23), picking up seven of eight rebounds to go with with eight total points ... No two points were bigger than a tip-in with 2:22 to play to give Penn State a four-point lead, 58-54

Full bio page 12-14 of media quide

CAREER HIGHS

Points Career
Rebounds Career
Assists 4, at Northwestern (3/6/14) B1G 4, at Northwestern (3/6/14)
Blocks
Steals Career
Minutes Career
Field Goals - Made Career
Field Goals - Attempted Career
3-Point Field Goals - Made Career
3-Point Field Goals - Attempted Career
Free Throws - Made Career
Free Throws - Attempted

2014-15 GAME-BY-GAME

Opponent	Min	FG	3FG	FT	O-D-R	PF	A	T0	В	S	Pts
11/14 Morgan St.	17*	1-4	0-0	1-2	1-3-4	3	1	3	1	2	3
11/16 Fordham	19*	0-0	0-0	0-0	0-4-4	2	0	0	1	0	0
11/20 Charlotte	10*	2-5	0-0	0-1	2-0-2	4	0	0	1	0	4
11/21 vs. Cornell	20*	0-1	0-0	0-0	0-3-3	3	1	0	1	1	0
11/23 vs. USC	23*	4-8	0-2	0-0	3-5-8	3	0	2	2	1	8
11/25 Akron	12*	1-1	0-0	2-2	0-1-1	3	0	0	1	1	4
11/28 @Bucknell	19*	2-4	0-1	1-2	2-1-3	5	0	0	0	1	5
12/3 Va. Tech	16	2-5	0-2	0-0	1-6-7	4	0	1	0	0	4
12/6 @Marshall	17	2-6	0-0	2-2	2-2-4	3	2	0	1	1	6
12/10 Duquesne	12	3-4	0-0	5-6	2-1-3	3	1	1	0	1	11
12/14 Geo. Wash.	8	1-2	0-0	0-0	2-1-3	5	0	1	2	0	2
12/20 Drexel	18	3-5	0-0	2-2	2-5-7	5	0	1	2	0	8
12/22 Dartmouth	21	3-6	0-0	0-0	2-1-3	3	1	0	1	0	6
12/31 @Wisconsii	n 10	2-2	0-0	0-2	0-1-1	3	1	0	0	1	4
1/3 @Rutgers	18	1-3	0-1	0-0	1-3-4	4	0	0	0	0	2
1/6 Michigan	21	4-4	0-0	1-1	1-3-4	0	1	0	1	0	9
1/13 @Indiana	14*	3-3	0-0	4-4	3-1-4	3	2	2	0	0	10
1/17 Purdue	17*	2-3	0-0	1-2	1-1-2	5	0	3	0	1	5
1/21 at Mich. St.	12	0-1	0-0	2-2	1-1-2	2	0	1	0	0	2
1/24 Rutgers	10	1-3	1-2	0-0	2-1-3	4	0	1	1	1	3
1/28 Minnesota	18*	1-4	0-1	4-4	1-1-2	1	0	0	4	0	6
1/31 at Illinois	10*	0-0	0-0	0-0	1-3-4	2	0	2	0	2	0
2/4 @Maryland	13*	1-2	1-1	0-0	0-0-0	4	0	0	1	1	3
2/7 Nebraska											······
2/11 at Ohio St.											
2/14 Maryland											
2/18 Wisconsin											······
2/21 @N'westerr	1										······
2/28 lowa											
3/4 Ohio St.											
3/8 @Minnesot	a										

JACK'S CAREER STATISTICS

					TOTAL		3-POINT				F	KEBOUN	DS												
YEAR	GP	GS	MIN	AVG	FG	FGA	PCT	FG	FGA	PCT	FT	FTA	PCT	OFF	DEF	TOT	AVG	PF	F0	Α	TO	BLK	STL	PTS	AVG
2012-13	17	0	112	6.6	11	23	.478	1	2	.500	6	9	.667	5	12	17	1.0	17	0	0	7	3	2	29	1.7
2013-14	34	27	672	19.8	81	180	.450	19	63	.302	30	51	.588	47	81	128	3.8	113	6	27	16	53	14	211	6.2
2014-15	23	12	355	15.4	39	76	.513	2	10	.200	25	32	.781	30	48	78	3.4	74	4	10	18	20	15	105	4.6
TOTAL	74	39	1139	15.4	131	279	.470	22	75	.293	61	92	.663	82	141	223	3.0	204	10	37	41	76	31	345	4.7

7, at lowa (2/15/14)

. 4 (2x), last vs. Minnesota (1/28/15)

BIG TEN S	TATIST	ICS				TOTAL	:	3-POIN	Т			R	EBOUNE	os											
YEAR	GP	GS	MIN	AVG	FG	FGA	PCT	FG	FGA	PCT	FT	FTA	PCT	OFF	DEF	TOTAL	AVG	PF	F0	Α	TO	BLK	STL	POINTS	AVG
2012-13	8	0	56	7.0	3	11	.273	1	2	.500	2	2	1.000	2	4	6	0.8	9	0	0	5	1	0	9	1.1
2013-14	18	14	354	19.7	43	105	.410	10	41	.244	13	24	.542	33	43	76	4.2	60	3	19	7	21	10	109	6.1
2014-15	10	5	143	14.3	15	25	.600	2	5	.400	12	15	.800	11	15	26	2.6	28	1	4	9	7	7	44	4.4
TOTAL	36	19	553	15.4	61	141	.433	13	48	.271	27	41	.659	46	62	108	3.0	97	4	23	21	29	17	162	4.5



JOHN JOHNSON

Guard | 6-1/185 | Senior | Philadelphia, Pa. | Life Center Academy (Pittsburgh) Major: Communications

Announced Jan. 12: Johnson has been suspended from the team for because of conduct not consistent with team standards and values. He remains a part of the program, but will not participate in team activities during the suspension.

AS A SENIOR (2014-15)

- Saw action in the first 16 games this season, averaging 7.4 ppg and 1.7 rpg
- Made multiple 3-pointers for the third time this season vs.
 Michigan (1/6/15), finishing with a career-high tying four 3-pointers and 16 points
- Tied a season high with 17 points at Marshall (12/6) with a career-high tying five rebounds in just 22 minutes
- Tallied season-high 17 points vs. Cornell, with 13 of them coming in the second half ... Nailed a 3-pointer with :04 on the clock to make it a one-point game, 71-70 Cornell
- Only 3 points scored vs. Charlotte (11/20) were on the game-tying 3-pointer with 3 seconds remaining in regulation to force the first of two overtimes
- Took 11 FT attempts vs. Fordham (11/16/14), tied for the most of any player in the Big Ten to start the season

AS A JUNIOR (2013-14)

- Played in 21 contests with an average of 6.9 points per game
- Started in the final two games of the season, the first vs.
 Hampton (3/19/14) in first round of CBI action, ending night with two points
- One of the first players off the bench in first 19 games once becoming eligible
- Led team in scoring in two games, including his first appearance as a Nittany Lion against Mount St. Mary's (12/22/13) with 20 points
- Sat out the first half of the season before becoming eligible

Full bio page 15-17 of media quide

* at Pitt

CAREER HIGHS (* Pitt statistics,

CAREER HIGHS (* Pitt sta	tistics)
Points Career	
Rebounds Career	
Assists Career	
Blocks Career	
Steals Career	
Minutes Career	
Field Goals - Made Career8, M B1G8	
Field Goals - Attempted Career	
3-Point Field Goals - Made Career	
3-Point Field Goals - Attemp Career	ast vs. Nebraska (1/23/14)

Free Throws - Made

Free Throws - Attempted

2014-15 GAME-BY-GAME

Opponent I	Win	FG	3FG	FT	0-D-R	PF	Α	T0	В	S	Pts
11/14 Morgan St.	23	1-3	0-0	4-4	0-2-2	1	1	2	0	0	6
11/16 Fordham	25	2-8	0-2	7-11	0-2-2	0	3	1	0	2	11
11/20 Charlotte	19	1-4	1-3	0-0	0-1-1	3	4	3	0	1	3
11/21 vs. Cornell	25	6-9	1-3	4-4	0-3-3	3	1	0	0	0	17
11/23 vs. USC	15	0-1	0-0	0-0	1-1-2	1	0	2	0	1	0
11/25 Akron	22	3-5	0-0	2-4	0-2-2	0	0	0	0	0	8
11/28 @Bucknell	22	1-3	1-2	4-4	0-2-2	1	1	0	0	1	8
12/3 Va. Tech	23	2-4	0-1	1-2	0-1-1	2	1	1	0	0	5
12/6 @Marshall	22	4-7	2-3	7-12	2-3-5	0	0	2	0	1	17
12/10 Duquesne	12	1-2	0-0	0-1	0-0-0	1	0	2	0	0	2
12/14 Geo. Wash.	20	0-3	0-3	0-0	0-1-1	0	0	2	0	0	2
12/20 Drexel	14	1-3	0-2	1-2	0-0-0	3	1	2	0	0	3
12/22 Dartmouth	22	2-5	2-3	4-5	0-0-0	2	0	0	0	0	10
12/31 @Wisconsin	16	2-4	1-2	0-0	1-2-3	2	2	0	0	0	5
1/3 @Rutgers	23	2-5	1-3	3-4	0-1-1	0	2	1	0	2	8
1/6 Michigan	27	5-11	4-8	2-2	1-0-1	3	3	1	0	1	16
1/13 @Indiana		Di	d Not P	lay							
1/17 Purdue		Di	d Not P	lay							
1/21 at Mich. St.		Di	d Not P	lay							
1/24 Rutgers		Di	d Not P	lay							
1/28 Minnesota		Di	d Not P	lay							
1/31 at Illinois		Di	d Not P	lay							
2/4 @Maryland		Di	d Not P	lay							
2/7 Nebraska											
2/11 at Ohio St.											
2/14 Maryland											
2/18 Wisconsin											
2/21 @N'western											
2/28 lowa											
3/4 Ohio St.											
3/8 @Minnesota											

JOHNSON'S CAREER STATISTICS

					TOTAL		3-POINT	•			R	EBOUNI	DS												
YEAR	GP	GS	MIN	AVG	FG	FGA	PCT	FG	FGA	PCT	FT	FTA	PCT	OFF	DEF	TOT	AVG	PF	F0	Α	TO	BLK	STL	PTS	AVG
2011-12*	39	2	550	14.1	53	132	.402	33	86	.384	25	30	.833	4	21	25	0.6	54	2	46	35	0	12	164	4.2
2013-14	21	2	429	20.4	51	135	.378	21	66	.318	17	22	.773	4	31	35	1.7	42	1	12	26	1	6	140	6.7
2014-15	16	0	330	20.6	33	77	.429	13	35	.371	39	55	.709	6	21	27	1.7	20	0	23	17	0	11	118	7.4
PSU	37	2	759	20.5	84	212	.396	34	101	.337	56	77	.727	10	52	62	1.7	62	1	35	43	1	17	258	7.0
TOTAL*	76	4	1309	17.2	137	344	.398	67	187	.358	81	107	.757	14	73	87	1.1	116	3	81	78	1	29	422	5.6

BIG TEN S	TATIST	ICS				TOTAL		3-POIN	T			R	EBOUNI	DS											
YEAR	GP	GS	MIN	AVG	FG	FGA	PCT	FG	FGA	PCT	FT	FTA	PCT	0FF	DEF	TOTAL	AVG	PF	FO	Α	TO	BLK	STL	POINTS	AVG
2013-14	17	0	341	20.1	38	108	.352	16	57	.281	15	19	.789	4	28	32	1.9	33	1	10	21	1	5	107	6.3
2014-15	3	0	66	22.0	9	20	.450	6	13	.462	5	6	.833	2	3	5	1.7	5	0	7	2	0	3	29	9.7
TOTAL	20	0	407	20.4	47	128	.367	22	70	.314	20	25	.800	6	31	37	1.9	38	1	17	23	1	8	136	6.8



KEVIN MONTMINY

Guard | 6-3/185 | Senior | Centre Hall, Pa. | Penns Valley Major: MAAC Program -- Finance (Bachelor's) / Accounting (Master's)

CAREER NOTE: Earned a scholarship prior to the 2014-15 season after spending three seasons as a walk-on.

AS A SENIOR (2014-15)

- Has taken the court in three games this season, most recently vs. Rutgers (1/24/15)
- Grabbed a rebound vs. Scarlet Knights
- · Earned sixth-consecutive semester with 4.0 GPA
- Nominated for the NABC Good Works Team, a prestigious community service award
- Serves as president of the student chapter of Coaches vs. Cancer Penn State

AS A JUNIOR (2013-14)

- Big Ten Distinguished Scholar and Academic All-Big Ten selection
- Earned team's Scholastic Achievement Award
- Took the court in four Big Ten games, including three of the final five regular-season league contests

Full bio page 18-20 of media guide

CAREER HIGHS

Points Career	
Rebounds Career	
Blocks Career	
Steals Career	
Minutes 12, vs. Northwestern (1/10/1 B1G	
Field Goals - Made 2, vs. lowa (2/14/1816	
Field Goals - Attempted Career	
3-Point Field Goals - Made Gareer	
3-Point Field Goals - Attempted Career	
Free Throws - Made Career	

2014-15 GAME-BY-GAME

Opponen	t l	Win	FG	3FG	FT	O-D-R	PF	A	T0	В	S	Pts
11/14 Mor	gan St.		Di	d Not P	lay							
11/16 Ford	ham		Di	d Not P	lay							
11/20 Char	lotte		Di	d Not P	lay							
11/21 vs. C	ornell		Di	d Not P	lay							
11/23 vs. U	SC		Di	d Not P	lay							
11/25 Akro	n		Di	d Not P	lay							
11/28 @Bu	cknell		Di	d Not P	lay							
12/3 Va. T	ech		Di	d Not P	lay							
12/6 @Ma	ershall		Di	d Not P	lay							
12/10 Duq	uesne		Di	d Not P	lay							
12/14 Geo.	Wash.		Di	d Not P	lay							
12/20 Drex	el		Di	d Not P	lay							
12/22 Dart	mouth	1	0-1	0-0	0-0	0-0-0	0	0	0	0	0	0
12/31 @Wi	sconsin	0+	0-0	0-0	0-0	0-0-0	0	0	0	0	0	0
1/3 @Ru	tgers			d Not P								
1/6 Mich	igan											
1/13 @Ind	liana											
1/17 Purd	ue		Di	d Not P	lay							
1/21 at M	ich. St.		Di	d Not P	lay							
1/24 Rutg	ers	1	0-1	0-0	0-2	1-0-1	0	0	0	0	0	0
1/28 Mini				d Not P								
1/31 at III	inois		Di	d Not P	lay							
2/4 @Ma	aryland		Di	d Not P	lay							
***************************************	raska											
	nio St.											
	yland											
2/18 Wisc	onsin											
***************************************	western											
2/28 lowa												
3/4 Ohio												
3/8 @Mi	nnesota											

MONTM	INY'S	CARE	ER ST	atisti	CS																				
					TOTAL		3-POINT				R	EBOUN	DS												
YEAR	GP	GS	MIN	AVG	FG	FGA	PCT	FG	FGA	PCT	FT	FTA	PCT	OFF	DEF	TOT	AVG	PF	F0	Α	TO	BLK	STL	PTS	AVG
2011-12	9	0	10	1.1	1	2	.500	0	1	.000	0	0	.000	1	0	1	0.1	0	0	0	0	0	0	2	0.2
2012-13	23	0	71	3.1	7	15	.467	4	11	.364	2	5	.400	4	4	8	0.3	15	1	0	2	1	2	20	0.9
2013-14	8	0	14	1.8	1	1	1.000	0	0	.000	0	0	.000	1	0	1	0.1	2	0	0	0	0	0	2	0.3
2014-15	3	0	2	0.7	0	2	.000	0	0	.000	0	2	.000	1	0	1	0.3	0	0	0	0	0	0	0	0.0
TOTAL	43	0	97	2.3	9	20	.450	4	12	.333	2	7	.286	7	4	11	0.3	17	1	0	2	1	2	24	0.6
-																									•

......... 3, vs. Duquesne (12/29/12) .1 (2x), last at Minnesota (3/2/13)

BIG TEN S	TATIST	ICS				TOTAL	3	3-POIN	T			R	EBOUNI	DS											
YEAR	GP	GS	MIN	AVG	FG	FGA	PCT	FG	FGA	PCT	FT	FTA	PCT	OFF	DEF	TOTAL	AVG	PF	F0	Α	TO	BLK	STL	POINTS	AVG
2011-12	5	5	1.0	0	0	1	.000	0	1	.000	0	0	.000	0	0	0	0.0	0	0	0	0	0	0	0	0.0
2012-13	15	0	57	3.8	6	10	.600	3	7	.429	1	2	.500	3	2	5	0.3	14	1	0	2	1	2	16	1.1
2013-14	4	0	6	1.5	0	0	.000	0	0	.000	0	0	.000	0	0	0	0.0	0	0	0	0	0	0	0	0.0
2014-15	2	0	1	0.5	0	1	.000	0	0	.000	0	2	.000	1	0	1	0.5	0	0	0	0	0	0	0	0.0
TOTAL	26	0	69	2.7	6	12	.500	3	8	.375	1	4	.250	4	2	6	0.2	14	1	0	2	1	2	16	0.6



JULIAN MOORE

Forward | 6-10/235 | R-Freshman | Philadelphia, Pa. | Germantown Academy Major: Information Systems & Technology

AS A REDSHIRT FRESHAMN (2014-15)

- Has seen action in 22 games this season, tallying a total of 31 points, 29 rebounds and 5 blocks
- Had career game at Illinois (1/31/15), finishing with 10 points, four rebounds and a 2-2 showing from FT line
- Produced four points in seven minutes vs. Minnesota (1/28/15), tying career high
- Grabbed career-high five rebounds in career-high 22 minutes of play vs. Rutgers (1/24/15)
- Produced first Big Ten block at Indiana (1/13/15)
- Saw first career Big Ten action at Wisconsin (12/31/14), tallying personal-best tying 4 points on 2-2 shooting

AS A FRESHAMN (2013-14)

- Received a medical hardship waiver for the 2013-14 season and has four seasons of eligibility remaining
- Broke nose prior to the Dec. 14, 2013, Princeton game and was unable to compete for the remainder of the season because of various complications stemming from the injury
- Has added nearly 20 pounds of muscle to his frame and has worked tirelessly in the gym and weight room throughout the summer

Full bio page 21-22 of media quide

CAREER HIGHS

	40 (111) (4/04/45)
816	10, at Illinois (1/31/15)
Rebounds	(
	6, vs. Longwood (11/24/13)
B1G	5, vs. Rutgers (1/24/15)
Assists	
	1, at Penn (11/16/13)
B1G	
Blocks	
Career1 ((8x), last at Indiana (1/13/15)
B1G	1, at Indiana (1/13/15)
Steals	
Career1	(4x), last at Indiana (1/13/15)
Minutes	
	22, vs. Rutgers (1/24/15)
	22, vs. Rutgers (1/24/15)
D10	22, vs. natgers (1/24/15)
Field Goals - Made	
Career	4 at Illinois (1/31/15)
B1G	
Field Goals - Attempted	4, at Illinois (1/31/15)
Field Goals - Attempted Career	
Field Goals - Attempted Career	4, at Illinois (1/31/15)
Field Goals - Attempted Career	
Field Goals - Attempted Career	
Field Goals - Attempted Career	
Field Goals - Attempted Career	
B1G	
Field Goals - Attempted Career	
Field Goals - Attempted Career	
Field Goals - Attempted Career	
B1G	
Field Goals - Attempted Career	
Free Throws - Made Career	
Free Throws - Made Career	
Free Throws - Made Career	
Free Throws - Attempted Career	
B1G	

2014-15 GAME-BY-GAME

		-	•								
Opponent 1	Min	FG	3FG	FT	O-D-R	PF	A	T0	В	S	Pts
11/14 Morgan St.	8	0-0	0-0	0-1	1-3-4	0	0	1	0	0	0
11/16 Fordham	15	2-3	0-0	0-1	0-2-2	0	0	0	1	0	4
11/20 Charlotte	4	0-0	0-0	0-0	0-1-1	2	0	1	0	0	0
11/21 vs. Cornell	1	0-1	0-0	0-0	0-0-0	0	0	0	0	0	0
11/23 vs. USC	4	0-0	0-0	0-0	0-0-0	0	0	0	1	0	0
11/25 Akron	2	0-1	0-0	0-0	1-0-1	0	0	1	0	0	0
11/28 @Bucknell	7	1-1	0-0	0-0	0-0-0	1	0	1	0	1	2
12/3 Va. Tech	2	0-0	0-0	0-0	0-1-1	0	0	0	1	0	0
12/6 @Marshall	5	1-1	0-0	0-0	0-2-2	2	0	0	0	0	2
12/10 Duquesne	6	0-0	0-0	1-3	0-2-2	3	0	0	0	0	1
12/14 Geo. Wash.	4	0-1	0-0	0-0	0-1-1	0	0	0	1	0	0
12/20 Drexel	3	0-0	0-0	0-0	0-0-0	0	0	0	0	0	(
12/22 Dartmouth	6	0-0	0-0	0-0	0-1-1	0	0	0	0	0	(
12/31 @Wisconsin	8	2-2	0-0	0-0	1-1-2	1	0	0	0	0	4
1/3 @Rutgers	3	0-0	0-0	0-0	0-0-0	0	0	0	0	0	(
1/6 Michigan		D	id Not P	lay							
1/13 @Indiana	9	0-0	0-0	0-2	1-0-1	3	0	0	1	1	0
1/17 Purdue	2	0-0	0-0	0-0	0-0-0	0	0	0	0	0	(
1/21 at Mich. St.	6	1-2	0-0	0-0	0-1-1	2	0	1	0	0	2
1/24 Rutgers	22	1-2	0-0	0-0	1-4-5	0	0	3	0	0	2
1/28 Minnesota	7	2-2	0-0	0-0	1-0-1	2	0	0	0	0	4
1/31 at Illinois	22	4-7	0-0	2-2	3-1-4	1	0	2	0	0	10
2/4 @Maryland	1	0-0	0-0	0-0	0-0-0	1	0	0	0	0	(
2/7 Nebraska											
2/11 at Ohio St.											
2/14 Maryland											
2/18 Wisconsin											
2/21 @N'western											
2/28 lowa											
3/4 Ohio St.											
3/8 @Minnesota											

MOORE'S CAREER STATISTICS

					TOTAL		3-POINT	•			R	REBOUN	DS												
YEAR	GP	GS	MIN	AVG	FG	FGA	PCT	FG	FGA	PCT	FT	FTA	PCT	0FF	DEF	TOT	AVG	PF	F0	Α	TO	BLK	STL	PTS	AVG
2013-14*	7	0	68	9.7	2	6	.333	0	0	.000	4	4	1.000	1	10	11	1.6	12	1	1	0	3	2	8	1.1
2014-15	22	0	147	6.7	14	23	.609	0	0	.000	3	9	.333	9	20	29	1.3	18	0	0	10	5	2	31	1.4
TOTAL	29	0	215	7.4	16	29	.552	0	0	.000	7	13	.538	10	30	40	1.4	30	1	1	10	8	4	39	1.3

*received medical hardship waiver

BIG TEN S	TATIST	ICS				TOTAL		3-POIN	Г			R	EBOUNI	os											
YEAR	GP	GS	MIN	AVG	FG	FGA	PCT	FG	FGA	PCT	FT	FTA	PCT	OFF	DEF	TOTAL	AVG	PF	F0	Α	TO	BLK	STL	POINTS	AVG
2014-15	9	0	80	8.9	10	15	.667	0	0	.000	2	4	.500	7	7	14	1.6	10	0	0	6	1	1	22	2.4



D.J. **NEWBILL**

Guard | 6-4/210 | Senior | Philadelphia, Pa. | Strawberry Mansion HS (So. Miss.) Major: Communications

CAREER HONORS

2014-15: Senior CLASS Award candidate | B1G Player of the Week (Dec. 1)

2013-14: Second Team All-Big Ten (Coaches & Media) | B1G Player of the Week (Feb. 3) | Barclays Center Classic all-tourney team

2012-13: Honorable Mention All-Big Ten

2010-11 (at So. Miss): Conference USA All-Freshman Team

CAREER NOTES

- Owns No. 5 spot in career scoring at Penn State (1,598 points) in just his third season in the program ... Needs seven points to move into fourth place with Pete Lisicky (1,605; 1995-98) [MORE: Page 24]
- Averaging 18.2 ppg over three seasons at Penn State, a career averages which is second all-time among 1,000-point
- Has the PSU record for most points by a three-year player
- Has the 9th-most career points (1,891; including So. Miss.) of any active Division I player
- With seven more points, Newbill will take over the No. 4 spot at Penn State and with 10 more points, Newbill will reach 500 points and become just the second PSU player to do so in three-consecutive seasons, joining Talor Battle.

2014-15 HIGHLIGHTS

- Averaging 21.4 ppg, 4.8 rpg and 3.0 apg through 22 games ... 21.4 ppg is tops among players in the Big Ten, 5th in NCAA Div I (first among Power 5 conference schools)
- Season ppg (21.4) is tied with Mark DuMars for the third-highest all-time and is the highest average since 1963 when Earl Hoffman finished the year with 21.7 ppg.
- Has the third-most points (490) and fourth-most FGs (167) of any DI player
- Scored 20-plus points in 13 games this season, including eight of the last 13 games (six vs. Big Ten) ... Two 30-plus point games
- First double-double of season, fourth career, vs. Minnesota with 12 points, 11 rebounds ... Led team in points, rebounds and assists (5)
- 37 points vs. Purdue stand as BJC record, single-game record vs. Big Ten, 8th-most points in a game all-time and most since 1965
- Moved into No. 9 in PSU career scoring with 12 points at Indiana (1/13/15) ... Had a team season-high six assists vs. the Hoosiers

NEWDULIC CAREER CTATICTICS

continued on page 18

CAREER HIGHS

	37, vs. Purdue (1/17/15) 37, vs. Purdue (1/17/15)
	12, vs. Duquesne (12/29/12) 11, vs. Minnesota (1/28/15)
Blocks	

	. 1 (9x), last at Nebraska (2/20/14)
Steals	

Career	4 (3x), last vs. Cornell (11/21/14)
	4, at Indiana (1/23/13)

Minutes	
Career	50, vs. Charlotte (11/20/14)
B1G	43, at Ohio State (1/29/14)

Field Goals - Made		
Career	.14, vs.	Charlotte (11/20/14)
B1G	13.	vs. Purdue (1/17/15)

Field Goals - Attempted

Career	33, vs. Charlotte (11/20/14)
B1G23	(2x), last vs. Purdue (1/17/15)

3-Point Field Goals - Made

Career	4 (2x), last vs. Cornell (11/21/14)
B1G	3 (5x), last at MInnesota (3/9/14)

3-Point Field Goals - Attempted

Career	11, vs. Charlotte (11/20/14)
B1G	7 (2x), last at Nebraska (2/20/14)

Free Throws - Made

Career	12 (2x), last vs. Akron (11/25/14)
B1G	11 (2x), last Ohio State (2/27/14)

Free Throws - Attempted

Career	16, vs. Duquesne (12/29/12)
B1G15	5, vs. Michigan State (1/16/13)

Opponent	Min	FG	3FG	FT	O-D-R	PF	A	T0	В	S	Pts
11/14 Morgan St.	36*	4-10	2-3	7-8	1-6-7	1	3	4	0	0	17
11/16 Fordham	32*	7-15	2-4	2-2	1-2-3	1	5	1	0	1	18
11/20 Charlotte	50*	14-33	4-11	3-5	2-6-8	4	1	2	0	2	35
11/21 vs. Cornell	39*	9-16	4-5	4-4	2-4-6	3	2	2	0	4	26
11/23 vs. USC	39*	8-17	2-4	4-4	2-2-4	4	4	2	0	1	22
11/25 Akron	39*	8-12	1-3	12-15	0-5-5	3	5	3	0	1	29
11/28 @Bucknell	36*	9-17	1-2	9-12	1-5-6	1	2	3	0	1	28
12/3 Va. Tech	37*	6-14	1-4	5-9	1-3-4	1	1	2	0	1	18
12/6 @Marshall	36*	5-11	0-3	7-9	3-4-7	4	4	4	0	3	17
12/10 Duquesne	38*	5-17	1-6	0-0	2-3-5	2	2	3	0	0	11
12/14 Geo. Wash.	39*	6-17	1-5	7-7	2-1-3	3	4	2	0	2	20
12/20 Drexel	37*	5-7	1-1	9-12	0-2-2	0	4	1	0	1	20
12/22 Dartmouth	30*	7-12	2-5	1-2	0-2-2	1	4	2	0	1	17
12/31 @Wisconsi	n 38*	11-18	2-3	5-8	0-2-2	2	1	3	0	2	29
1/3 @Rutgers	36*	4-17	1-6	5-9	1-4-5	1	4	1	0	3	14
1/6 Michigan	34*	7-12	1-4	5-9	2-4-6	4	1	4	0	1	20
1/13 @Indiana	37*	5-15	0-4	2-3	0-5-5	2	6	1	0	1	12
1/17 Purdue	39*	13-23	1-4	10-11	0-3-3	1	4	2	0	0	37
1/21 at Mich. St.	37*	10-22	2-6	5-8	0-2-2	3	2	5	0	1	27
1/24 Rutgers	35*	8-12	2-4	5-5	1-3-4	0	3	0	0	2	23
1/28 Minnesota	37*	4-15	0-3	4-5	2-9-11	1	5	6	1	3	12
1/31 at Illinois	31*	6-14	3-6	5-6	1-4-5	2	0	4	0	1	20
2/4 @Maryland	1 37*	6-19	2-7	4-6	2-5-7	2	5	1	0	0	18
2/7 Nebraska											
2/11 at Ohio St.											
2/14 Maryland											
2/18 Wisconsin											
2/21 @N'westerr	1										
2/28 lowa											
3/4 Ohio St.											
3/8 @Minnesot	a										

NEMRIL	NEMRILE, S CAKEEK STATISTICS																								
						TOTAL			3-POIN	T		REBOUNDS													
YEAR	GP	GS	MIN	AVG	FG	FGA	PCT	FG	FGA	PCT	FT	FTA	PCT	OFF	DEF	TOT	AVG	PF	F0	Α	TO	BLK	STL	PTS	AVG
2010-11*	32	32	977	30.5	100	187	.535	6	14	.429	87	126	.690	97	102	199	6.2	89	2	52	60	3	24	293	9.2
2012-13	31	31	1133	36.5	175	432	.405	20	75	.267	134	196	.684	48	107	155	5.0	90	2	125	120	8	36	504	16.3
2013-14	34	34	1171	34.4	209	462	.452	46	141	.326	140	186	.753	61	106	167	4.9	96	3	58	72	11	27	604	17.8
2014-15	23	23	852	37.0	167	365	.458	36	103	.350	120	159	.755	26	86	112	4.9	46	0	72	58	1	33	490	21.3
PSU	88	88	3156	35.9	551	1259	.438	102	319	.320	394	541	.728	135	299	434	4.9	232	5	255	250	20	96	1598	18.2
TOTAL*	120	120	4133	34.4	651	1446	.450	108	333	.324	481	667	.721	232	401	633	5.3	321	7	307	310	23	120	1891	15.8
* at So Miss																									

BIG TEN S	TATIST	ICS				TOTAL		3-POIN	T			R	EBOUNI	DS											
YEAR	GP	GS	MIN	AVG	FG	FGA	PCT	FG	FGA	PCT	FT	FTA	PCT	OFF	DEF	TOTAL	AVG	PF	F0	Α	TO	BLK	STL	POINTS	AVG
2012-13	18	18	666	37.0	102	264	.386	13	45	.289	78	110	.709	25	50	75	4.2	54	1	75	73	5	24	295	16.4
2013-14	18	18	613	34.1	106	244	.434	23	75	.307	71	93	.763	28	43	71	3.9	51	1	23	36	4	12	306	17.0
2014-15	10	10	364	36.4	74	167	.443	14	47	.298	50	70	.714	9	41	50	5.0	18	0	31	27	1	15	212	21.2
TOTAL	46	46	1643	35.7	282	675	.418	50	167	.299	199	273	.729	62	134	196	4.3	123	2	129	136	10	51	813	17.7

D.J. NEWBILL, CONT.

- Tallied then-Big Ten career-high 29 pts in loss at Wisconsin
- Moved into Top 10 in career scoring with 17 vs. Dartmouth (12/22/14)
- Limited to 18 points vs. Virginia Tech 12/3) with 13 coming in second half ... After trailing by 8, scored go-ahead layup at 9:32 to put Lions on top for good
- Named B1G Player of the Week (12/1) after producing 28.5 ppg in wins over Akron and at Bucknell
- Finished the Charleston Classic with 83 total points (27.7 ppg), setting a tournament record for the three-game span
- Shot 50 percent from 3-point range and 47 percent from the field throughout tourney
- Had 26 points vs. Cornell (11/21), including the game-winning bucket at the buzzer, andc areer-high tying four steals
- Scored 35 points in 20T loss to Charlotte (11/20), the fourth-most points scored by a Division I player to date this season and the most among Big Ten players
- The 35 points also are the most since Joe Crispin tallied 35 vs. lowa Jan. 6, 2001 ... Took 33 field-goal attempts in the process, the second-most attempts in program history (second only to Gene Harris' 37 vs. Holy Cross in 1962)
- Started his 100th career game vs. the 49ers ... Has started every game of his career (105)

Full bio page 23-26 of media quide

CAREER DOUBLE-DOUBLES

Pts/Rbs Game

23/12 vs. Duquesne, 12/29/12
 18/11 vs. Wagner, 11/9/13
 17/10 at Purdue, 1/18/14
 12/11 vs. Minnesota, 1/28/15

MISCELLANEOUS

Career 20-Pt Games: 29, last vs. Michigan (20; 1/6/15) Career 30-Pt Games: 2, vs. Purdue (37; 1/17/15)



BRANDON TAYLOR

Forward | 6-6/225 | Junior | Tabernacle, N.J. | Trenton Catholic | Major: Broadcast Journalism

AS A JUNIOR (2014-15)

- Has started 20 of 21 games with 9.9 ppg and 5.9 rpg to credit ... Missed two games with knee injury before coming back off the bench at Maryland
- Currently second on the team in scoring, rebounds and blocks
- Needs two blocks to enter the Top 10 in career blocks at Penn State
- Has scored in double-figures in seven of the last 11 games played
- Has shot 52 percent from 3-range in last four games
- Went 3-3 from behind the arc vs. Purdue (1/17/15)
- Tallied 11 points, five rebounds and a career-high four assists at Indiana (1/13/15)
- Produced the team's first double-double of the season and the first of his career with 14 points, 11 rebounds vs. Drexel (12/20/14)
- Shared the team lead in scoring with 17-point showing at Marshall (12/6/14)
- Had a team-high eight boards and four blocks at Bucknell (11/28/14)
- Averaged 10.7 ppg and 5.3 rpg through three Charleston Classic games
- Had 19 points and team-high tying 9 rebounds vs. Charlotte (11/20/14)
- Shot 5-6 from the field vs. Fordham (11/16) for 11 pts

CAREER DOUBLE-DOUBLES

Pts/Rbs	Game
14/11	vs. Drexel, 12/20/14

Full bio page 27-29 of media quide

TAVI ADIC CADEED CTATICTICS

CAREER HIGHS

Points	
Career2	
B1G	. 19, at Ohio State (1/29/14)
Rebounds	
Career	11. vs. Drexel (12/20/14)
B1G	10, vs. Wisconsin (3/2/14)
Assists	4 . 1 1: (4 (42 (45)
Career	
B1G	4, at Indiana (1/13/15)
Blocks	
Career 4 (3x)	last at Rucknell (11/28/14)
B1G	
DIG	+, Willinesota (1/0/14)
Steals	
Career	
B1G	2, at Ohio State (1/29/14)
Minutes	
Career40 (2x), I	
B1G	. 37, at Ohio State (1/29/14)
Field Goals - Made	0 1/11/24/12
Career	
B1G	/, at Ohio State (1/29/14)
Field Goals - Attempted	
Career1	6 vs Longwood (11/24/13)
B1G	15 at Indiana (1/13/15)
DIG	15, at iliulalia (1/15/15)
3-Point Field Goals - Made	.
Career	5, vs. Longwood (11/24/13)
B1G	4, at Ohio State (1/29/14)
3-Point Field Goals - Atter	npted
Career	11, vs. Akron (11/25/14)
B1G	8, vs. Ohio State (1/26/13)
Free Throws Made	
Free Throws - Made Career6, vs	Michigan State (12/21/12)
B1G6, vs	
D100, VS	. Michigan State (12/31/13)
Free Throws - Attempted	
Career	2x). last vs. Purdue (2/2/14)
B1G6 (
J . J 0 (2/// 1032 13:1 uluuc (2/2/17)

11/14 Morgan St. 31* 2-10 0-3 0-0 3-6-9 4 1 1 1 0 4 11/16 Fordham 21* 5-6 1-2 0-0 0-6-6 3 1 3 0 0 0 11 11/20 Charlotte 40* 6-15 4-10 3-5 1-8-9 5 0 1 1 2 0 8 11/21 vs. Cornell 24* 4-9 0-4 0-0 1-5-6 4 0 0 1 2 0 8 11/23 vs. USC 26* 2-8 1-6 0-2 0-2-2 4 2 4 1 0 5 5 11/25 Akron 32* 5-13 4-11 0-0 2-5-7 2 3 2 3 0 14 11/28 @Bucknell 34* 5-11 1-3 1-2 4-4-8 3 1 2 4 2 12 12 12/3 Va. Tech 25* 2-7 1-3 2-3 1-6-7 3 0 2 2 2 1 7 7 12/6 @Marshall 33* 7-16 3-9 0-1 0-4-4 3 1 4 0 2 17 12/10 Duquesne 17* 0-5 0-2 0-0 0-1-1 3 1 2 0 2 17 12/10 Drexel 30* 5-13 4-9 0-0 0-11-11 2 0 3 0 0 14 12/22 Dartmouth 29* 3-11 1-5 3-4 1-7-8 1 1 1 4 2 1 10 12/31 @Wisconsin 29* 3-11 2-9 2-2 0-7-7 4 0 1 0 0 0 1 10 1/4	Opponent	Min	FG	3FG	FT	0-D-R	PF	Α	T0	В	S	Pts
11/20 Charlotte	11/14 Morgan St.	31*	2-10	0-3	0-0	3-6-9	4	1	1	1	0	4
11/21 vs. Cornell 24* 4-9 0-4 0-0 1-5-6 4 0 1 2 0 8 11/23 vs. USC 26* 2-8 1-6 0-2 0-2-2 4 2 4 1 0 5 5 11/25 Akron 32* 5-13 4-11 0-0 2-5-7 2 3 2 3 0 14 11/28 @Bucknell 34* 5-11 1-3 1-2 4-4-8 3 1 2 4 2 12 12 12/3 Va. Tech 25* 2-7 1-3 2-3 1-6-7 3 0 2 2 1 7 12/6 @Marshall 33* 7-16 3-9 0-1 0-4-4 3 1 4 0 2 17 12/10 Duquesne 17* 0-5 0-2 0-0 0-1-1 3 1 2 0 2 0 2 17 12/10 Duquesne 17* 0-5 0-2 0-0 0-1-1 3 1 2 0 2 0 2 17 12/10 Drexel 30* 5-13 4-9 0-0 0-11-11 2 0 3 0 0 14 12/22 Dartmouth 29* 3-11 1-5 3-4 1-7-8 1 1 4 2 1 10 12/31 @Wisconsin 29* 3-11 2-9 2-2 0-7-7 4 0 1 0 0 0 2 1/3 1/3 @Midiana 28* 5-15 1-6 0-0 2-3-5 2 0 1 1 0 0 1 10 1/4 1/3 1/4	11/16 Fordham	21*	5-6	1-2	0-0	0-6-6	3	1	3	0	0	11
11/23 vs. USC 26* 2-8 1-6 0-2 0-2-2 4 2 4 1 0 5 11/25 Akron 32* 5-13 4-11 0-0 2-5-7 2 3 2 3 0 14 11/28 @Bucknell 34* 5-11 1-3 1-2 4-4-8 3 1 2 4 2 12 12/3 Va. Tech 25* 2-7 1-3 2-3 1-6-7 3 0 2 2 1 7 12/10 @Marshall 33* 7-16 3-9 0-1 0-4-4 3 1 4 0 2 17 12/10 Duquesne 17* 0-5 0-2 0-0 0-1-1 3 1 2 0 2 0 12/14 Geo. Wash 30* 7-13 3-6 0-0 3-5-8 2 1 2 0 2 17 12/20 Drexel 30* 5-13 4-9 0-0 0-11-11 2 0 3 0 0 14 12/22 Dartmouth 29* 3-11 1-5 3-4 1-7-8 1 1 4 2 1 10 12/31 @Wisconsin 29* 1-7 0-3 0-0 2-0-2 1 0 1 0 0 2 1/3 @Rutgers 29* 3-11 2-9 2-2 0-7-7 4 0 1 0 1 0 1 1/6 Michigan 34* 1-10 0-3 0-0 2-3-5 2 0 1 1 0 0 2 1/13 @Indiana 28* 5-15 1-6 0-0 2-3-5 0 4 1 0 0 0 11 1/17 Purdue 29* 3-8 3-3 0-1 1-3-4 3 0 1 1 1 0 0 11 1/17 Purdue 29* 3-8 3-3 0-1 1-3-4 3 0 1 1 1 0 0 10 1/24 Rutgers 26* 6-10 2-5 2-2 1-5-6 1 4 1 0 0 0 16 1/28 Minnesota Did Not Play - Injury 1/31 at Illinois Did Not Play - Injury 1/31 at Illinois Did Not Play - Injury 1/32 4 Maryland 18 3-7 3-6 0-0 0-3-3 1 0 1 0 0 0 9 1/34 Wisconsin 2/18 Wisconsin 2/21 0-4	11/20 Charlotte	40*	6-15	4-10	3-5	1-8-9	5	0	1	1	0	19
11/25 Akron 32* 5-13	11/21 vs. Cornell	24*	4-9	0-4	0-0	1-5-6	4	0	1	2	0	8
11/28	11/23 vs. USC	26*	2-8	1-6	0-2	0-2-2	4	2	4	1	0	5
12/3	11/25 Akron	32*	5-13	4-11	0-0	2-5-7	2	3	2	3	0	14
12/6	11/28 @Bucknell	34*	5-11	1-3	1-2	4-4-8	3	1	2	4	2	12
12/10 Duquesne 17* 0-5 0-2 0-0 0-1-1 3 1 2 0 2 0 12/14 Geo.Wash. 30* 7-13 3-6 0-0 3-5-8 2 1 2 0 2 17 12/20 Drexel 30* 5-13 4-9 0-0 0-11-11 2 0 3 0 0 14 12/22 Dartmouth 29* 3-11 1-5 3-4 1-7-8 1 1 4 2 1 10 12/31 @Wisconsin 29* 3-11 2-9 2-2 0-7-7 4 0 1 0 0 2 1/3 @Rutgers 29* 3-11 2-9 2-2 0-7-7 4 0 1 0 1 10 1/6 Michigan 34* 1-10 0-3 0-0 2-3-5 2 0 1 1 0 0 1 1/13 @Indiana 28* 5-15 1-6 0-0 2-3-5 0 4 1 0 0 1 1/14 Purdue 29* 3-8 3-3 0-1 1-3-4 3 0 1 1 1 0 0 11 1/15 Rutgers 26* 6-10 2-5 2-2 1-5-6 1 1 1 0 0 16 1/28 Minnesota Did Not Play - Injury 1/31 at Illinois Did Not Play - Injury 1/32 Allimois Did Not Play - Injury 1/34 @Maryland 18 3-7 3-6 0-0 0-3-3 1 0 1 0 0 0 9 1/35 Wisconsin 271 Maryland 2/18 Wisconsin 2/21 @M'western 2/28 lowa	12/3 Va. Tech	25*	2-7	1-3	2-3	1-6-7	3	0	2	2	1	7
12/14 Geo. Wash. 30* 7-13 3-6 0-0 3-5-8 2 1 2 0 2 0 2 17 12/20 Drexel 30* 5-13 4-9 0-0 0-11-11 2 0 3 3 0 0 14 12/21 Dartmouth 29* 3-11 1-5 3-4 1-7-8 1 1 1 4 2 0 0 0 0 0 12/31 @Wisconsin 29* 1-7 0-3 0-0 2-0-2 1 0 1 0 0 0 0 2 1/3 @Rutgers 29* 3-11 2-9 2-2 0-7-7 4 0 1 0 1 0 0 1 10 1/6 Michigan 34* 1-10 0-3 0-0 2-3-5 2 0 0 1 1 0 0 0 1 1/17 Purdue 29* 3-8 3-3 0-1 1-3-4 3 0 0 1 1 0 0 0 11 1/17 Purdue 29* 3-8 3-3 0-1 1-3-4 3 0 0 1 1 1 0 0 0 11 1/18 Rutgers 26* 6-10 2-5 2-2 1-5-6 1 1 1 0 0 0 0 16 1/28 Minnesota Did Not Play - Injury 1/31 at Illinois Did Not Play - Injury 2/4 @Maryland 18 3-7 3-6 0-0 0-3-3 1 0 0 1 0 0 0 0 1/7 Nebraska 2/11 at Ohio St. 2/18 Wisconsin 2/21 @Wiwestern 2/28 lowa	12/6 @Marshall	33*	7-16	3-9	0-1	0-4-4	3	1	4	0	2	17
12/20 Drexel 30* 5-13 4-9 0-0 0-11-11 2 0 3 0 0 14 12/22 Dartmouth 29* 3-11 1-5 3-4 1-7-8 1 1 0 4 2 1 10 12/31 @Wisconsin 29* 3-11 2-9 2-2 0-7-7 4 0 1 0 0 1 10 1/3 @Rutgers 29* 3-11 2-9 2-2 0-7-7 4 0 1 0 0 1 10 1/6 Michigan 34* 1-10 0-3 0-0 2-3-5 2 0 1 1 0 0 1 1/13 @Indiana 28* 5-15 1-6 0-0 2-3-5 0 4 1 0 0 0 11 1/17 Purdue 29* 3-8 3-3 0-1 1-3-4 3 0 1 1 1 0 0 11 1/14 Rutgers 26* 6-10 2-5 2-2 1-5-6 1 1 1 0 0 16 1/28 Minnesota Did Not Play - Injury 1/31 at Illinois Did Not Play - Injury 1/31 at Minsesta 24* 3-6 0-0 0-3-3 1 0 1 0 0 0 9 1/3 Agenta 24* 3-6 0-0 0-3-3 1 0 1 0 0 0 0 1/4 @Maryland 18 3-7 3-6 0-0 0-3-3 1 0 1 0 0 0 0 1/4 Maryland 2/18 Wisconsin 2/21 @M'western 2/28 lowa	12/10 Duquesne	17*	0-5	0-2	0-0	0-1-1	3	1	2	0	2	0
1/2 Dartmouth 29* 3-11 1-5 3-4 1-7-8 1 1 4 2 1 10 12/31 @Wisconsin 29* 1-7 0-3 0-0 2-0-2 1 0 1 0 0 2 1/3 @Rutgers 29* 3-11 2-9 2-2 0-7-7 4 0 1 0 1 0 1 1/6 Michigan 34* 1-10 0-3 0-0 2-3-5 2 0 1 1 0 0 2 1/13 @Indiana 28* 5-15 1-6 0-0 2-3-5 0 4 1 0 0 0 11 1/17 Purdue 29* 3-8 3-3 0-1 1-3-4 3 0 1 1 1 0 0 11 1/17 Purdue 29* 3-8 3-8 3-7 1-2 0-5-5 1 1 1 1 0 0 0 10 1/24 Rutgers 26* 6-10 2-5 2-2 1-5-6 1 4 1 0 0 0 16 1/28 Minnesota Did Not Play - Injury 1/31 at Illinois Did Not Play - Injury 1/31 at Illinois Did Not Play - Injury 1/31 at Ohio St. 2-2 2-3 2-3 2-3 2-3 2-3 2-3 2-3 2-3 2-3 1/34 Wisconsin 2/34 Wisconsin 1/35 Wisconsin 2/34 Wisconsin 2/34 0-3 2-3	12/14 Geo. Wash.	30*	7-13	3-6	0-0	3-5-8	2	1	2	0	2	17
12/31 @Wisconsin 29* 1-7 0-3 0-0 2-0-2 1 0 1 0 0 0 2	12/20 Drexel	30*	5-13	4-9	0-0	0-11-11	2	0	3	0	0	14
1/3	12/22 Dartmouth	29*	3-11	1-5	3-4	1-7-8	1	1	4	2	1	10
1/6 Michigan 34* 1-10 0-3 0-0 2-3-5 2 0 1 1 0 2 1/13 @Indiana 28* 5-15 1-6 0-0 2-3-5 0 4 1 0 0 11 1/17 Purdue 29* 3-8 3-3 0-1 1-3-4 3 0 1 1 1 9 1/21 at Mich. St. 33* 3-8 3-7 1-2 0-5-5 1 1 1 0 0 10 1/24 Rutgers 26* 6-10 2-5 2-2 1-5-6 1 4 1 0 0 16 1/28 Minnesota Did Not Play - Injury	12/31 @Wisconsin	29*	1-7	0-3	0-0	2-0-2	1	0	1	0	0	2
1/13	1/3 @Rutgers	29*	3-11	2-9	2-2	0-7-7	4	0	1	0	1	10
Nebraska September Septe	1/6 Michigan	34*	1-10	0-3	0-0	2-3-5	2	0	1	1	0	2
1/21 at Mich. St. 33* 3-8 3-7 1-2 0-5-5 1 1 1 0 0 10 1/24 Rutgers 26* 6-10 2-5 2-2 1-5-6 1 4 1 0 0 16 1/28 Minnesota Did Not Play - Injury 1/31 at Illinois Did Not Play - Injury 1/32 @Maryland 18 3-7 3-6 0-0 0-3-3 1 0 1 0 0 0 9 1/34 Mebraska 2/11 at Ohio St. 2/14 Maryland 1/35 Wisconsin 2/21 @N'western 2/28 lowa	1/13 @Indiana	28*	5-15	1-6	0-0	2-3-5	0	4	1	0	0	11
Nebraska Nebraska	1/17 Purdue	29*	3-8	3-3	0-1	1-3-4	3	0	1	1	1	9
1/28 Minnesota Did Not Play - Injury	1/21 at Mich. St.	33*	3-8	3-7	1-2	0-5-5	1	1	1	0	0	10
1/31 at Illinois Did Not Play - Injury 2/4 @Maryland 18 3-7 3-6 0-0 0-3-3 1 0 1 0 0 9 2/7 Nebraska 2/11 at Ohio St. 8 <td>1/24 Rutgers</td> <td>26*</td> <td>6-10</td> <td>2-5</td> <td>2-2</td> <td>1-5-6</td> <td>1</td> <td>4</td> <td>1</td> <td>0</td> <td>0</td> <td>16</td>	1/24 Rutgers	26*	6-10	2-5	2-2	1-5-6	1	4	1	0	0	16
2/4 @Maryland 18 3-7 3-6 0-0 0-3-3 1 0 1 0 0 9 2/7 Nebraska 2/11 at Ohio St. 2/14 Maryland 2/18 Wisconsin 2/21 @N'western 2/28 lowa	1/28 Minnesota		Did	Not Pl	ay - Ir	njury						
2/7 Nebraska 2/11 at Ohio St. 2/14 Maryland 2/18 Wisconsin 2/21 @N'western 2/28 lowa	1/31 at Illinois		Did	Not Pl	ay - Ir	njury						
2/11 at Ohio St. 2/14 Maryland 2/18 Wisconsin 2/21 @N'western 2/28 lowa	2/4 @Maryland	18	3-7	3-6	0-0	0-3-3	1	0	1	0	0	9
2/14 Maryland 2/18 Wisconsin 2/21 @N'western 2/28 lowa	2/7 Nebraska											
2/18 Wisconsin 2/21 @N'western 2/28 Iowa	2/11 at Ohio St.											
2/21 @N'western 2/28 lowa	2/14 Maryland											
2/28 lowa	2/18 Wisconsin											
	2/21 @N'western											
3/4 Ohio St.	2/28 lowa											
	3/4 Ohio St.											
3/8 @Minnesota	3/8 @Minnesot	a										

IAYLUK	S CAK	EEK S	SIIAIIS	IICS																					
					TOTAL		3-P0IN1	Γ			R	EBOUNI	DS												
YEAR	GP	GS	MIN	AVG	FG	FGA	PCT	FG	FGA	PCT	FT	FTA	PCT	OFF	DEF	TOT	AVG	PF	F0	Α	TO	BLK	STL	PTS	AVG
2012-13	31	18	626	20.2	61	175	.349	32	112	.286	11	16	.688	27	75	102	3.3	84	4	8	31	13	9	165	5.3
2013-14	34	30	848	24.9	105	266	.395	46	143	.322	57	65	.877	41	126	167	4.9	98	4	19	33	36	5	313	9.2
2014-15	21	20	596	28.4	78	213	.366	37	115	.322	14	24	.583	24	99	123	5.9	52	1	21	39	17	12	207	9.9
TOTAL	86	68	2070	24.1	244	654	.373	115	370	.311	82	105	.781	92	300	392	4.6	234	9	48	103	66	26	685	8.0
•••••																									······································

BIG TEN S	TATIST	ICS				TOTAL	3	3-POIN	Γ			R	EBOUNI	os											
YEAR	GP	GS	MIN	AVG	FG	FGA	PCT	FG	FGA	PCT	FT	FTA	PCT	OFF	DEF	TOTAL	AVG	PF	F0	Α	TO	BLK	STL	POINTS	AVG
2012-13	18	10	353	19.6	28	101	.277	15	67	.224	1	3	.333	16	41	57	3.2	49	3	4	18	7	6	72	4.0
2013-14	18	14	434	24.1	47	128	.367	22	68	.324	29	33	.879	25	53	78	4.3	47	1	9	24	16	4	145	8.1
2014-15	8	7	224	28.0	25	76	.329	14	42	.333	5	7	.714	8	29	37	4.6	13	0	9	8	2	2	69	8.6
TOTAL	44	31	1011	23.0	100	305	.328	51	177	.288	35	43	.814	49	123	172	3.9	109	4	22	50	25	12	286	6.5



) THORPE

Guard | 6-3/180 | Sophomore | Pittsburgh, Pa. | Shaler | Major: Communications

2014-15 HIGHLIGHTS

- Has seen action in all 23 games, making six starts, at Rutgers (1/3/15) and each of the last five games
- Averaging 8.1 ppg and 2.3 rpg ... Was top scorer off the bench prior to appearance in starting lineup
- Shooting 87 percent from the FT line (73-84), which stands as third in the B1G ... Has shot 100 percent from the charity stripe in 13 games this season, most recently at Maryland (2/4/15; 2-2) ... Has hit 33 of last 37 shots
- Shooting 92 percent from FT line in B1G play, hitting 24 of 26 attempts
- Drained multiple 3-pointers for first time in career vs. Minnesota; finished with nine points, four assists and career-high tying three steals
- Produced double figures for eighth time this season with 10 at Indiana (1/13/15)
- Had 11 points at Wisconsin (12/31/14), a Big Ten career high
- Tallied career-high and team-leading 19 points with 11-14 shooting from FT line and personal-best 4 rebounds in win over Duquesne (12/10/14)
- Played career-high 30 minutes at Bucknell (11/28/14), scoring in double-figures in back-to-back games for the firset time in his career
- Hit all three shot attempts vs. Akron (11/25/14), finishing with 10 points
- Scored then-career high 14 points in 20T loss to Charlotte (11/20), off strength of 9-10 FT shooting
- Missed first FT of the season vs. 49ers, dropping average to 93 percent (13-14)
- Tallied then-career-high 11 points in win over Morgan State (11/14/14), going 4-7 from the field

Full bio page 30-31 of media quide

CAREER HIGHS

Points 19, vs. Duguesne (12/10/14) Rebounds ..4 (4x), last vs. Dartmouth (12/22/14) Career... ...4, vs. Indiana (1/11/14) **Assists** ..5, vs. Rutgers (1/24/15) ..5, vs. Rutgers (1/24/15) Career B1G....

. 3 (4x), last vs. Minnesota (1/28/15) . 3 (4x), last vs. Minnesota (1/28/15)

Minutes

........... 30, at Bucknell (11/28/14)

Field Goals - Made

... 4 (3x), last at Indiana (1/13/15)4, at Indiana (1/13/15)

Field Goals - Attempted

9, vs. Duquesne (12/10/14)

3-Point Field Goals - Made

Career......2, vs. Minnesota (1/28/15) ... 2, vs. Minnesota (1/28/15)

3-Point Field Goals - Attempted

......3, vs. Cornell (11/21/14) 2 (3x), last vs. Minnesota (1/28/15)

Free Throws - Made

. 11, vs. Duquesne (12/10/14) 4 (3x), last vs. Rutgers (1/24/15)

Free Throws - Attempted

Opponent	Min	FG	3FG	FT	O-D-R	PF	Α	T0	В	S	Pts
11/14 Morgan St.	19	4-7	1-2	2-2	2-0-2	4	0	1	0	2	11
11/16 Fordham	16	1-5	0-2	2-2	1-2-3	0	1	3	0	2	4
11/20 Charlotte	30	2-4	1-2	9-10	0-2-2	3	2	0	0	1	14
11/21 vs. Cornell	28	1-5	0-3	4-4	0-3-3	3	2	2	1	2	6
11/23 vs. USC	21	3-7	0-1	0-0	3-1-4	2	2	1	0	0	6
11/25 Akron	21	3-3	1-1	3-5	0-2-2	0	1	2	0	0	10
11/28 @Bucknell	30	3-7	1-1	5-6	2-2-4	3	0	1	0	0	12
12/3 Va. Tech	17	1-5	0-2	4-4	1-1-2	1	0	3	0	1	6
12/6 @Marshall	17	2-6	0-0	0-0	0-3-3	2	2	1	0	0	4
12/10 Duquesne	28	4-9	0-2	11-14	4-0-4	4	0	1	0	1	19
12/14 Geo. Wash.	25	3-9	0-2	2-2	1-0-1	4	1	2	0	0	8
12/20 Drexel	21	1-3	0-1	2-2	0-0-0	4	1	4	0	2	4
12/22 Dartmouth	21	3-5	1-1	5-7	1-3-4	2	1	1	0	1	12
12/31 @Wisconsin	23	3-6	1-2	4-4	0-2-2	2	0	1	0	0	11
1/3 @Rutgers	14*	1-3	0-1	0-0	0-1-1	4	1	4	0	0	2
1/6 Michigan	23	2-6	0-2	4-4	0-2-2	4	2	1	0	1	8
1/13 @Indiana	21	4-6	1-2	1-1	0-2-2	2	0	3	0	3	10
1/17 Purdue	19	1-3	1-3	2-2	0-0-0	4	0	2	0	0	5
1/21 at Mich. St.	12*	1-2	0-0	0-0	0-0-0	4	0	0	0	1	2
1/24 Rutgers	28*	2-6	1-1	4-4	1-2-3	2	5	0	0	3	9
1/28 Minnesota	28*	2-6	2-2	3-4	1-3-4	2	4	1	1	3	9
1/31 at Illinois	31*	0-4	0-2	4-5	1-2-3	1	3	1	0	0	4
2/4 @Maryland	18*	4-7	0-2	2-2	1-0-1	5	0	1	0	0	10
2/7 Nebraska											
2/11 at Ohio St.											
2/14 Maryland											
2/18 Wisconsin											
2/21 @N'western											
2/28 lowa											
3/4 Ohio St.											
3/8 @Minnesota	a										

THORPE	'S CAF	REER	STATIS	STICS																					
						TOTAL			3-POIN	Γ				RI	BOUN	IDS									
YEAR	GP	GS	MIN	AVG	FG	FGA	PCT	FG	FGA	PCT	FT	FTA	PCT	0FF	DEF	TOT	AVG	PF	FO	Α	TO	BLK	STL	PTS	AVG
2013-14	32	3	379	11.8	31	57	.544	3	10	.300	38	55	.691	13	39	52	1.6	42	0	17	20	0	16	103	3.2
2014-15	23	6	511	22.2	51	124	.411	11	37	.297	73	84	.869	21	31	52	2.3	65	1	28	36	2	23	186	8.1
TOTAL	55	9	890	16.2	82	181	.453	14	47	.298	111	139	.799	34	70	104	1.9	107	1	45	56	2	39	289	5.3
DIC TEN C	TATICT	ıcc				TOTAL		DOIN					EDAIINI												

BIG TEN S	TATIST	ICS				TOTAL	3	3-POIN	T			R	EBOUNI	DS											
YEAR	GP	GS	MIN	AVG	FG	FGA	PCT	FG	FGA	PCT	FT	FTA	PCT	OFF	DEF	TOTAL	AVG	PF	F0	Α	TO	BLK	STL	POINTS	AVG
2013-14	16	3	188	11.8	14	25	.560	1	4	.250	18	29	.621	6	20	26	1.6	22	0	9	11	0	10	47	2.9
2014-15	10	6	217	21.7	20	49	.408	6	17	.353	24	26	.923	4	14	18	1.8	30	1	15	14	1	11	70	7.0
TOTAL	26	9	405	15.6	34	74	.459	7	21	.333	42	55	.764	10	34	44	1.7	52	1	24	25	1	21	117	4.5



ROSS TRAVIS

Forward | 6-7/235 | Senior | Chaska, Minn. | Chaska | Major: Telecommunications

AS A SENIOR (2014-15)

- Ranked No. 5 among all-time career rebounders at Penn State and should finish among the Top 3 ... Has career boards 750 and needs five to tie Jamelle Cornley and Geary Claxton for No. 4. [More: Page 24]
- Has started 22 of 23 games with 4.6 ppg and 6.4 rpg
- Leads the team and is eighth in the Big Ten with 6.4 rpg
- Grabbed 12 rebounds vs. Purdue (1/17/15), the teamhigh for the season and one off career high
- Tied season high with 14 points at Indiana (1/13/15) on a career-high 7 made field goals ... Also had a Big Ten season-high 8 boards vs. the Hoosiers.
- Came up with season-high 10 rebounds vs. George Washington (12/14) and Virginia Tech (12/3)
- Of the 10 boards vs. the Hokies, had six off the offensive glass
- Set a season high in scoring with 14 points at Bucknell (11/28), finishing 6-7 from field ... Shot 5-5 from field and 2-2 from 3-point range in first half
- Has had 9 rebounds in four of the last six games
- Tacked on 6 points and team-high tying 4 assists vs. Charlotte (11/20/14)
- Put in steady effort vs. Fordham (11/16) with 8 pts, 9 rbds
- Among the top rebounders in the B1G after finishing fourth last season with 7.0 per game

Full bio page 32-35 of media quide

TDAVIC'CADEED CTATICTICS

DOUBLE - DOUBLES

Pts/Rbs	Game	Pts/Rbs	Game
11/10	vs. Akron, 11/18/12	11/13vs. Longwood	, 11/24/13
14/10	vs. Army, 12/8/12	17/13vs. Mississippi	, 11/30/13
11/10	@ Michigan, 2/17/13	15/12vs. Princeton	, 12/14/13
15/12	vs. Michigan, 2/27/13	18/13 vs. Minneso	ota, 1/8/14
12/11	vs. Michigan, 3/14/13		

CAREER HIGHS

Points 20, vs. Marshall (12/7/13) B1G 18, vs. Minnesota (1/8/14)
Rebounds Career
Assists Career
Blocks 3, vs. Indiana (3/8/12) B1G 3, vs. Indiana (3/8/12)
Steals
Minutes Career
Field Goals - Made Career
Field Goals - Attempted Career
3-Point Field Goals - Made Career
3-Point Field Goals - Attempted Career
Free Throws - Made 9 (2x), last Marshall (12/7/13) B1G
Free Throws - Attempted Career

2011 15 07		٠.	6 7111								
Opponent	Min	FG	3FG	FT	0-D-R	PF	A	TO	В	S	Pts
11/14 Morgan St.	22*	1-2	0-0	0-5	4-1-5	0	1	1	0	0	2
11/16 Fordham	22*	4-5	0-0	0-1	3-6-9	3	1	4	0	2	8
11/20 Charlotte	40*	3-7	0-1	0-0	5-4-9	5	4	3	0	2	6
11/21 vs. Cornell	30*	2-5	0-2	0-3	5-4-9	2	1	2	0	0	4
11/23 vs. USC	27*	3-8	0-1	0-0	1-5-6	0	0	2	1	0	6
11/25 Akron	33*	3-7	0-0	0-0	3-6-9	1	1	1	1	0	6
11/28 @Bucknell	23*	6-7	2-3	0-0	0-5-5	4	0	3	0	0	14
12/3 Va. Tech	27*	2-6	1-4	1-5	6-4-10	3	0	3	0	0	6
12/6 @Marshall	23*	1-4	0-1	1-2	1-8-9	5	0	0	0	0	3
12/10 Duquesne	25*	0-1	0-0	0-0	1-5-6	1	0	0	1	0	0
12/14 Geo. Wash.	23*	0-3	0-0	0-0	5-5-10	2	1	1	1	0	0
12/20 Drexel	16*	2-6	0-1	1-2	0-4-4	2	0	0	0	2	5
12/22 Dartmouth	21*	3-4	0-1	0-2	2-3-5	1	3	1	1	1	6
12/31 @Wisconsin	30*	2-5	0-0	0-0	0-5-5	3	1	3	0	2	4
1/3 @Rutgers	19	0-1	0-0	0-0	1-4-5	2	0	0	0	0	0
1/6 Michigan	18*	0-3	0-0	1-2	0-2-2	2	1	1	0	0	1
1/13 @Indiana	32*	7-8	0-0	0-1	2-6-8	0	0	0	0	2	14
1/17 Purdue	39*	3-7	0-0	1-2	4-8-12	4	0	2	0	2	7
1/21 at Mich. St.	30*	0-2	0-0	0-2	2-3-5	2	0	2	0	2	0
1/24 Rutgers	19*	2-4	0-0	0-2	0-4-4	3	1	0	0	0	4
1/28 Minnesota	26*	3-8	0-0	0-0	0-4-4	2	1	1	0	1	6
1/31 at Illinois	10*	1-2	0-0	0-0	0-1-1	4	0	2	0	0	2
2/4 @Maryland	28*	1-3	0-0	0-0	0-5-5	1	1	1	-	-	2
2/7 Nebraska											
2/11 at Ohio St.											
2/14 Maryland											
2/18 Wisconsin											
2/21 @N'western											
2/28 lowa											
3/4 Ohio St.											
3/8 @Minnesota	a										

IKAVIS	CAKE	CK 21	HICHA	C																					
					TOTAL		3-POINT	•			R	EBOUNI	DS												
YEAR	GP	GS	MIN	AVG	FG	FGA	PCT	FG	FGA	PCT	FT	FTA	PCT	OFF	DEF	TOT	AVG	PF	F0	Α	TO	BLK	STL	PTS	AVG
2011-12	32	16	574	17.9	57	127	.449	4	24	.167	24	50	.480	57	78	135	4.2	69	3	13	24	8	16	142	4.4
2012-13	31	27	972	31.4	78	222	.351	5	40	.125	56	84	.667	67	162	229	7.4	82	4	20	43	12	20	217	7.0
2013-14	34	26	999	29.4	100	228	.439	9	30	.300	75	109	.688	64	175	239	7.0	77	2	33	51	12	19	284	8.4
2014-15	23	22	582	25.3	49	108	.454	3	14	.214	5	29	.172	45	102	147	6.4	52	2	17	33	5	16	106	4.6
TOTAL	120	91	3127	26.1	284	685	.415	21	108	.194	160	272	.588	233	517	750	6.3	280	11	83	151	37	71	749	6.2

BIG TEN S	STATIST	ICS				TOTAL	3	3-POIN	T			R	EBOUNI	DS											
YEAR	GP	GS	MIN	AVG	FG	FGA	PCT	FG	FGA	PCT	FT	FTA	PCT	OFF	DEF	TOTAL	AVG	PF	F0	Α	TO	BLK	STL	POINTS	AVG
2011-12	18	8	322	17.9	27	60	.450	0	4	.000	16	24	.667	31	35	66	3.7	37	2	7	10	1	7	70	3.9
2012-13	18	15	561	31.2	40	122	.328	3	19	.158	31	45	.689	33	96	129	7.2	45	3	13	21	8	13	114	6.3
2013-14	18	12	505	28.1	44	106	.415	2	8	.250	31	45	.689	29	82	111	6.2	38	1	16	18	8	10	121	6.7
2014-15	10	9	250	25.0	19	43	.442	0	0	.000	2	9	.222	9	42	51	5.1	23	0	5	12	0	9	40	4.0
TOTAL	64	44	1638	25.6	130	331	.393	5	31	.161	80	123	.650	102	255	357	5.6	143	6	41	61	17	39	345	5.4



ISAIAH WASHINGTON

Guard | 6-3/160 | Freshman | Williamsport, Minn. | Williamsport Major: Health Policy & Administration

CAREER HIGHS

AS A FRESHMAN

 Saw first career action vs. Fordham (11/16), tallying first PSU point off a free throw in the second half

PRIOR TO PENN STATE

- Finished career at Williamsport ranked first all time in steals, made/attempted free throws and is in the Top 5 of games played
- Averaged 22 points per game as a senior after putting up 16.6 ppg during his junior season at Williamsport in 2012-13, guiding the Millionaires to a 23-3 record
- Earned a District 2/4-AAAA crown before advancing to the second round of the PIAA Class AAAA playoffs
- Started all four seasons for coach Allen Taylor's squad, ending his career as a two-time all-state selection
- Was a former AAU teammate of PSU redshirt-freshman Julian Moore, spending several seasons with We R 1

Points Rebounds Career B1G... Assists Career B1G. **Blocks** Career. B1G.. Steals Career. B1G. Minutes Career. Field Goals - Made Career. B1G.... Field Goals - Attempted 3-Point Field Goals - Made 3-Point Field Goals - Attempted Free Throws - Made B1G.. Free Throws - Attempted

2014-15 GAME-BY-GAME

Opponent	Min	FG	3FG	FT	O-D-R	PF	A	T0	В	S	Pts
11/14 Morgan St.		Dic	l Not P	lay							
11/16 Fordham	3	0-0	0-0	1-2	0-0-0	0	0	0	0	0	1
11/20 Charlotte		Dic	l Not P	lay							
11/21 vs. Cornell		Dic	l Not P	lay							
11/23 vs. USC		Dic	l Not P	lay							
11/25 Akron		Dic	l Not P	lay							
11/28 @Bucknell		Dic	l Not P	lay							
12/3 Va. Tech		Dic	l Not P	lay							
12/6 @Marshall		Dic	l Not P	lay							
12/10 Duquesne		Dic	l Not P	lay							
12/14 Geo. Wash.		Dic	l Not P	lay							
12/20 Drexel		Dic	l Not P	lay							
12/22 Dartmouth	1	Dic	l Not P	lay							
12/31 @Wisconsi	n	Dic	l Not P	lay							
1/3 @Rutgers		Dic	l Not P	lay							
1/6 Michigan		Dic	l Not P	lay							
1/13 @Indiana		Dic	l Not P	lay							
1/17 Purdue		Dic	l Not P	lay							
1/21 at Mich. St		Dic	l Not P	lay							
1/24 Rutgers		Dic	l Not P	lay							
1/28 Minnesota		Dic	l Not P	lay							
1/31 at Illinois		Dic	l Not P	lay							
2/4 @Maryland	d	Dic	l Not P	lay							
2/7 Nebraska											
2/11 at Ohio St.											
2/14 Maryland											
2/18 Wisconsin											
2/21 @N'westeri	1										
2/28 Iowa											
3/4 Ohio St.											
3/8 @Minneso	ta										

WASHIN	WASHINGTON'S CAREER STATISTICS																								
					TOTAL		3-POINT	'			R	EBOUNI	DS												
YEAR	GP	GS	MIN	AVG	FG	FGA	PCT	FG	FGA	PCT	FT	FTA	PCT	OFF	DEF	TOT	AVG	PF	F0	Α	TO	BLK	STL	PTS	AVG
2014-15	1	0	3	3.0	0	0	.000	0	0	.000	1	2	.500	0	0	0	0.0	0	0	0	0	0	0	1	1.0
•																									

BIG TEN STATISTICS TOTAL 3-POINT REBOUNDS

YEAR GP GS MIN AVG FG FGA PCT FG FGA PCT FT FTA PCT OFF DEF TOTAL AVG PF FO A TO BLK STL POINTS AVG 2014-15



ALAN WISNIEWSKI

Forward | 6-10/235 | Senior | Sterling Heights, Mich. | Bishop Foley Catholic Major: Industrial Engineering

AS A SENIOR (2014-15)

- Has seen action in six games this season, often spelling Donovon Jack or Jordan Dickerson when in foul trouble
- Taken court in two Big Ten games, at Wisconsin and vs. Rutgers

AS A JUNIOR (2013-14)

- Saw action in 20 game last season and 10 Big Ten contests, scoring on lone shot attempts vs. Marshall (12/7/13), Princeton (12/14/13) and Nebraska (2/20/14)
- Took the court in four of the last five regular-season games
- Knocked back two free throws vs. Indiana (1/11/14), his first B1G points of season

AS A SOPHOMORE (2012-13)

- Played in 12 games on the season, 11 in Big Ten play, and saw action in seven of the Lions' last nine games
- Saw the first significant action of his career playing 17 minutes while posting career highs of six points and eight rebounds at Nebraska (2/9), his first points and rebounds in a PSU uniform

AS A REDSHIRT FRESHMAN (2011-12)

• Saw limited action in six games but continued to be a hard working and positive presence in practice

AS A FRESHMAN (2010-11)

• Hit the weight room and added nearly 30 pounds of muscle to his frame during a redshirt season

CAREER HIGHS

Free Throws - Made

B1G.

Points
Career
B1G 6, at Nebraska (2/9/13)
Rebounds
Career
B1G
Assists
Career1 (2x), last at Michigan State (2/6/14)
B1G 1, at Michigan State (2/6/14)
Blocks
Career2, vs. Wagner (11/9/13)
B1G
DIG I (2X), last at Northwestern (3///13)
Minutes
Career
B1G
DTG 17, dt (Veblaska (2/3/13)
Field Goals - Made
Career
B1G
Field Cools Attomated
Field Goals - Attempted
Career 3 (2x), last vs. Monmouth (11/26/13)
B1G 3, at Nebraska (2/9/13)
3-Point Field Goals - Made
Career
B1G
3-Point Field Goals - Attempted
Career
R1G

2014-15 GAME-BY-GAME

0ppc	nent	Min	FG	3FG	FT	O-D-R	PF	A	T0	В	S	Pts
11/14	Morgan St.	0+	0-0	0-0	0-0	0-0-0	0	0	0	0	0	0
11/16	Fordham	2	0-0	0-0	0-0	0-2-2	0	0	0	0	0	0
11/20	Charlotte	6	0-0	0-0	0-0	2-0-2	0	0	0	0	0	0
11/21	vs. Cornell		Di	d Not P	lay							
11/23	vs. USC		Di	d Not P	lay							
11/25	Akron		Di	d Not P	lay							
11/28	@Bucknell		Di	d Not P	lay							
12/3	Va. Tech		Di	d Not P	lay							
12/6	@Marshall		Di	d Not P	lay							
12/10	Duquesne		Di	d Not P	lay							
12/14	Geo. Wash.		Di	d Not P	lay							
12/20	Drexel		Di	d Not P	lay							
12/22	Dartmouth	1	0-0	0-0	0-0	0-1-1	0	0	0	0	0	0
12/31	@Wisconsir	n 0+	0-0	0-0	0-0	0-0-0	0	0	0	0	0	0
1/3	@Rutgers			d Not P								
1/6	Michigan			d Not P								
1/13	@Indiana		Di	d Not P	lay							
1/17	Purdue		Di	d Not P	lay							
1/21	at Mich. St.		Di	d Not P	lay							
1/24	Rutgers	2	0-0	0-0	0-0	0-0-0	1	0	0	0	0	0
1/28	Minnesota		Di	d Not P	lay							
1/31	at Illinois		Di	d Not P	lay							
2/4	@Maryland	l	Di	d Not P	lay							
2/7	Nebraska											
2/11	at Ohio St.											
2/14	Maryland											
2/18	Wisconsin											
2/21	@N'western	l										
	Iowa											
3/4	Ohio St.											
3/8	@Minnesot	a										

WISNIEWSKI'S CAREER STATISTICS 3-POINT **REBOUNDS** TOTAL YEAR **PCT** AVG MIN FG FGA AVG 2011-12 0.7 0.0 0 .0000 .000 .000 0 0 0.0 0 2012-13 12 0 41 3.4 .000 .333 0.7 0 0.6 .667 2013-14 20 88 4.4 0 .000 19 12 0.6 0 .571 0 14 1.0 23 0 0 .667 0 2014-15 0 11 1.8 0 .000 0 0 .000 0 0 .000 0.8 0 0.0 TOTAL 144 3.3 6 10 .600 .000 15 .467 19 32

.... 2 (2x), last vs. Indiana (1/11/14) 2 (2x), last vs. Indiana (1/11/14)

7, at Nebraska (2/9/13)

7, at Nebraska (2/9/13)

BIG TEN S	STATIST	ICS				TOTAL	3	3-POIN	T			R	EBOUNI	DS											
YEAR	GP	GS	MIN	AVG	FG	FGA	PCT	FG	FGA	PCT	FT	FTA	PCT	OFF	DEF	TOTAL	AVG	PF	F0	Α	TO	BLK	STL	POINTS	AVG
2011-12	3	0	3	1.0	0	0	.000	0	0	.000	0	0	.000	0	0	0	0.0	1	0	0	0	0	0	0	0.0
2012-13	10	0	38	3.8	2	3	.667	0	0	.000	3	9	.333	6	2	8	0.8	8	0	0	2	2	0	7	0.7
2013-14	10	0	28	2.8	1	1	1.000	0	0	.000	2	2	1.000	1	4	5	0.5	7	0	1	1	0	0	4	0.4
2014-15	2	0	2	1.0	0	0	.000	0	0	.000	0	0	.000	0	0	0	0.0	1	0	0	0	0	0	0	0.0
TOTAL	25	0	71	2.8	3	4	.750	0	0	.000	5	11	.455	7	6	13	0.5	17	0	1	3	2	0	11	0.4

PATRICK CHAMBERS, HEAD COACH

Fourth Season | Philadelphia '94 | Career Record: 94-96 | PSU Record: 52-68 Newtown Square, Pa. | Wife: Courtney | Children: Grace, Caitlyn & Ryan



Over the last three seasons, Patrick Chambers has reinvigorated Penn State basketball. Since being named the 12th head coach in program history June 6, 2011, the Philly native quickly energized his players and staff, as well as the Penn State fan base with his passion, enthusiasm and his team's all-out style of play.

He has seen his team's win total, both overall and in the power-packed Big Ten, climb each season, racking up a sweep of Top 25-ranked Ohio State and a road win at Indiana last season. In both victory and defeat, Chambers' teams are heralded for their work ethic, perseverance and relentless attitude.

During his time with the Nittany Lions, Chambers has guided three players to a combined five All-Big Ten honors, including Tim Frazier's first-team nod in 2011. Frazier ended his career as the all-time leader in assists at Penn State — a record Chambers holds to this date at his alma mater Philadelphia — before going on to earn a spot on the Boston Celtics training camp roster.

To Penn State students, Chambers is known around campus for his infectious energy. He ordered up a pair of golf carts and began making spur-of-the-moment trips around the University Park campus distributing t-shirts. In his first few years, he visited amusement parks, pep rallies, student groups, and classes and threw out first pitches. Chambers even went as far as to go behind the counter to serve free Big Macs to students at State College's downtown McDonald's and donned a Penn State football jersey and helmet to fire up the famed "Nittanyville" student campout.

The youngest of 12 children (nine boys, three girls) from a Philadelphia Irish Catholic family so large it ate dinner in shifts, Chambers' route to Penn State was anything but usual and stands as a testament to the values of family, faith and attitude, which he holds dear. It was a path shaped by 2011 Naismith Hall of Fame inductee Herb Magee, Philadelphia high school coaching legend Dan Dougherty and highly successful Villanova coach Jay Wright. It was also shaped by a life altering attack that nearly claimed his life 10 years prior to his accepting the Nittany Lion post.

Chambers rise in coaching has been meteoric. He served as a part-time assistant at Episcopal Academy (HS), Director of Operations at Villanova, assistant coach at Villanova, associate head coach on Jay Wright's 2009 NCAA Final Four team and head coach at Boston University in a short seven years prior to leading a Big Ten program. The dizzying pace is reflective of his no holds barred approach to every day.

1 NCAA, 2 CBI

COACHING HISTORY

94-96

.495

40-67

TOTALS

6 Years

ROSION OF	VIVERSITY					
Year	Record	Pct.	Conf.	Pct.	Finish	Postseason
2009-10	21-14	.600	11-5	.688	4th/2nd in Tourn.	CBI Semifinals
2010-11	21-14	.600	12-4	.750	2nd/Won Tourn.	NCAA 2nd Round
TOTALS	47-78	600	23-9	719		•

PENN STATE Finish Year Record Pct. Conf. Pct. Postseason 2011-12 12-20 4-14 .222 t-11th .111 2012-13 10-21 322 2-16 12th 2013-14 16-18 .470 6-12 333 t-10th **CBI Quarterfinals** 2014-15 12-1 919 0-0 .000 **TOTALS** 52-68 .433 14-50 .219

.374

1 Tournament Title

CHAMBERS VS. OPPONENTS

Akron 1-1	Michigan1-
Albany 4-0	Michigan State0-
Army 1-0	Minnesota1-
Binghampton 4-0	Mississippi0-
Boston College 1-1	Monmouth1-
Bucknell3-2	Morehead State 1-
Canisius1-0	Morgan State1-
Charlotte0-1	Mount St. Mary's3-
Connecticut0-1	Nebraska2-
Cornell3-0	Nevada1-
Dartmouth1-0	New Hampshire5-
Dayton 0-1	N.C. State 0-
Delaware1-0	Northeastern 1-
Delaware State1-0	Northwestern2-
Duquesne3-1	Ohio State2-
Drexel1-0	Oregon State1-
Fordham 1-0	Penn2-
George Washington 2-1	Pittsburgh0-
Georgia Tech0-1	Princeton 0-
Hampton1-1	Providence1-
Hartford6-1	Purdue 2-:
Harvard0-2	Quinnipiac0-
Illinois1-4	Radford1-
Indiana2-7	Rutgers 1-
lona0-1	Saint Francis1-
lowa1-4	St. John's 1-0
Kansas0-1	Saint Joseph's1-
Kansas State0-1	Siena0-
Kentucky0-2	Soutern California1-
Lafayette0-1	South Florida1-
La Salle1-2	Stony Brook4-
LIU1-0	UMBC3-
Longwood1-0	VCU
Maine2-2	Vermont2-:
Marist2-0	Villanova0-
Marshall2-0	Virginia Tech 1-
Maryland 0-1	Wagner1-
Massachusetts 0-1	Wisconsin0-
	Youngstown State 1-
24	roungstown state 1-1

DYK PATRICK CHAMBERS ...

- Has four of his former student-athletes on staff: Dwayne Anderson (asst. coach), Ross Condon (Dir. of Ops), Nick Collela and D.J. Irving (grad. managers).
- Has been on coaching staffs that have made six NCAA Tournament appearances (17 games) in his 10 seasons in collegiate coaching.
- Is the youngest of 12 children
- Has 3 of 11 siblings who graduated from Penn State.
- Spent 10 years as a highly-successful salesman and part owner of his family's printing business in Philadelphia.
- Was in collegiate coaching just five years before earning his first head coaching position at Boston University.
- Played in college for 2011 Naismith
 Hall of Fame inductee Herb Magee, also
 known as "The Shot Doctor."
- Helped lead Villanova to five straight NCAA Tournament appearances and the 2009 Final Four.
- Was instrumental in recruiting the No.
 3 ranked recruiting class in the nation according to ESPN.com to Villanova in 2000.
- Has an older brother, Tim, who was the 1984 lvy League Player of the Year in football and led Penn to three-straight lvy League titles. He is now a writer, producer and director and released the film "Mighy Macs" about the Immaculata women's 1972 NCAA championship team.
- Has an older brother, Paul, who was a three-year starter at point guard for the Penn Quakers.

RECORDS WATCH

CAR	CAREER SCORING										
	PTS	FGM	FTM								
1.	2,213	722	452Talor Battle, 2008-11								
2.	2,138	738	662Jesse Arnelle, 1952-55								
3.	1,986	615	448 Joe Crispin, 1998-2001								
4.	1,605	525	223Pete Lisicky, 1995-98								
5.	*1,598	551	394 D.J. Newbill, 2013-present								
6.	1,579	644	269 Jamelle Cornley, 2006-09								
7.	1,570	661	229DeRon Hayes, 1990-93								
8.	1,543	508	453Tim Frazier, 2010-14								
9.	1,542	545	378 Geary Claxton, 2005-08								
10.	1,459	532	223Tom Hovasse, 1986-89								
11.	1,372	539	288 Jarrett Stephens, 1996-2000								
12.	1,369	413	337Titus Ivory, 1997-2001								
13.	1,342	367	447Freddie Barnes, 1989-92								
14.	1,329	489	351Ed Fogell, 1986-90								
15.	1,310	406	477John Amaechi, 1993-95								
16.	1,288	500	287 Calvin Booth, 1995-1999								
17.	1,256	389	284 Dan Earl, 1993-1999								
18.	1,244	442	262Monroe Brown, 1989-92								
19.	1,184	521	142Ron Brown, 1972-74								
20.	1,165	485	185 Carver Clinton, 1964-66								
21.	1,139	431	277 Mark DuMars, 1959-61								
22.	1,091	430	231 Bob Weiss, 1963-65								
23.	1,090	419	252Jeff Persson, 1966-68								
24.	1,058	377	303 Gyasi Cline-Heard, 1998-01								
25.	1,057	429	199 Steve Kuhn, 1977-80								
CAR	CAREER SCORING AVERAGE										

	PPG	PTS	GMS	
1.	21.0	2,138	102	Jesse Arnelle, 1952-55
2.	18.2	1,580	87	Newbill, D.J., 2013-present
3.	17.8	1,139	64	Mark DuMars, 1959-61
4.	16.5	2,213	134	Talor Battle, 2008-11

71 Carver Clinton, 16.4

CAREER FREE THROWS - MADE												
	FTM	FTA	%									
1.	662	992	66.7 Jesse Arnelle, 1952-55									
2.	*477	687	69.4 John Amaechi, 1993-95									
3.	453	585	77.4Tim Frazier, 2010-14									
4.	452	634	71.3Talor Battle, 2008-11									
5.	448	506	88.5 Joe Crispin, 1998-2001									
6.	447	554	80.7Freddie Barnes, 1989-92									
7.	394	541	72.8 D.J. Newbill, 2013-present									
8.	378	581	65.1 Geary Claxton, 2005-08									
9.	351	465	75.5Ed Fogell, 1986-90									
10.	337	403	83.6Titus Ivory, 1997-2001									

CAREER FREE THROWS - ATTEMPTED												
	FTA	FTM	%									
1.	992	662	66.7Jesse Arnelle, 1952-55									
2.	*687	477	69.4 John Amaechi, 1993-95									
3.	634	452	71.3Talor Battle, 2008-11									
4.	585	453	77.4Tim Frazier, 2010-14									
5.	581	378	65.1 Geary Claxton, 2005-08									
6.	554	447	80.7Freddie Barnes, 1989-92									
7.	541	394	72.8 D.J. Newbill, 2013-present									
8.	506	448	88.5 Joe Crispin, 1998-2001									
9.	496	303	61.1 Gyasi Cline-Heard, 1998-2001									
10.	465	351	75.5Ed Fogell, 1986-90									

^{*3-}year player record

5.

16.4

1,165

SEASON SCORING AVERAGE

	PPG	PLAYER	SEASON
1.	26.1	Jesse Arnelle	1954
2.	21.7	Earl Hoffman	1963
3.	21.3	D.J. Newbill	2015
		Mark Dumars	1960
5.	21.1	Jesse Arnelle	1954
6.	20.2	Talor Battle	2011
7.	19.5	Joe Crispin	2001
8.	18.9	Jesse Arnelle	1952
9.	18.8	Tim Frazier	2012
10.	18.8	Jarrett Stephens	2000

SINGLE-GAME POINTS

	PTS.	FGN	FTM
1.	46	17	12 Gene Harris, Holy Cross, 1962
2.	44	20	4 Jesse Arnelle, Bucknell, 1955
3.	41	17	7 Jesse Arnelle, Rutgers, 1955
4.	40	15	10 Jesse Arnelle, Georgetown, 1952
	40	11	18Jesse Arnelle, Temple, 1955
6.	38	10	18Jesse Arnelle, Syracuse, 1955
	38	17	4Bob Weiss, Duke, 1965
8.	37	13	10 D.J. Newbill, Purdue, 2015#

BJC Record PSU Record vs. Big Ten Most by Big Ten player in 2014-15

SINGLE-GAME FIELD GOAL ATTEMPTS

	FGA	
1.	37	Gene Harris, Holy Cross, 1962
2.	33	D.J. Newbill, Charlotte, 2014
3.	31	Jesse Arnelle, Bucknell, 1955
	31	Bob Weiss, Duke, 1965
	31	Ron Brown, Army, 1972

CAREER REBOUNDS

	RBD	RPG	
1.	1,238	12.3	Jesse Arnelle, 1952-55
2.	912	8.3	Mike Lang, 1980-83
3.	762	11.0	Gene Harris, 1960-62
4.	755	7.4	Geary Claxton, 2005-08
	755	6.2	Jamelle Cornley, 2006-09
6.	750	6.3	Ross Travis, 2012-present
6. 7.	750 745		Ross Travis, 2012-present John Amaechi, 1993-95
••		8.9	' '
7.	745	8.9 10.3	John Amaechi, 1993-95
7. 8.	745 734	8.9 10.3 6.4	John Amaechi, 1993-95 Carver Clinton, 1964-66

CAREER BLOCKS

	BLK	BPG	
1.	428	3.8Calvin Booth, 1995-	-99
2.	191	2.3John Amaechi, 1993-	-95
3.	110	1.4 Jan Jagla, 2002-	-04
4.	107	0.8G. Cline-Heard, 1998-20	01
5.	99	0.9Carvin Jefferson, 1976-	-79
6.	90	0.7 Ed Fogell, 1986-	-90
7.	80	0.6Jeff Brooks, 2008-	-11
8.	76	0.9 Donovon Jack, 2013-prese	nt
9.	74	0.7Geary Claxton, 2005-	-08
10.	68	0.7Frank Brickowki, 1978-	-81
	66	0.8Brandon Taylor, 2013-pres	ent
	62	1.4 Jordan Dickerson, 2014-pres	ent

SCORING

D.J. Newbill has 1,598 points in his third and final season wearing the Blue and White and ranks No. 5 all-time in career scoring. He also holds the record for scoring among three-year players, passing John Amaechi's 1,310 points with 17 at Marshall Dec. 6.

With seven more points, Newbill will take over the No. 4 spot at Penn State. With 10 more points, Newbill will reach 500 points and become just the second PSU player to do so in three-consecutive seasons, joining Talor Battle.

REBOUNDS

Ross Travis, who has led the Nittany Lions in rebounding each of the last two seasons and is among the top returning rebounders in the Big Ten, entered the Top 5 in career boards at Penn State. He curently has 750 and owns the No. 5 spot.

By producing the average of his last two seasons (7.2), Travis will entrench himself in the No. 3 spot all-time.

BLOCKS

Donovon Jack entered Penn State's Top 10 with one block vs. Fordham (11/16). He is now ranked No. 8 and has 76 with all but three coming after his freshman season. His 53 blocks as a sophomore are the eighth-most in a single season and the most since the 1998-99 season. Only Calvin Booth, who owns positions 1-4, and John Amaechi (spots 5-7) rank above Jack.

Brandon Taylor needs two blocks to enter the Top 10 at Penn State. He is second on the team this season with 17 (0.9 per game).

Jordan Dickerson has 33 blocks this season and is averaging 1.4 per game, which ranks ninth in the Big Ten. Last season, Dickerson produced 29 blocks in the 22 games he was eligible to compete last season, an average of 1.3 per game. That average would have placed him among the Top 10 in the Big Ten last season had he reached the minimum number of games to be ranked.

2014-15 STATISTICS

OVERALL STATS

					Total		3-Poir	nt	F-Thro	w		Rebou	ınds									
##	Player	gp-gs	min	avg	fg-fga	fg%	3fg-fga	3fg%	ft-fta	ft%	off	def	tot	avg	pf	dq	а	to	blk	stl	pts	avg
02	Newbill, D.J.	23-23	852	37.0	167-365	.458	36-103	.350	120-159	.755	26	86	112	4.9	46	0	72	58	1	33	490	21.3
10	Taylor, Brandon	21-20	596	28.4	78-213	.366	37-115	.322	14-24	.583	24	99	123	5.9	52	1	21	39	17	12	207	9.9
33	Garner, Shep	23-23	639	27.8	75-182	.412	37-113	.327	28-39	.718	11	49	60	2.6	42	1	53	41	2	19	215	9.3
13	Thorpe, Geno	23-6	511	22.2	51-124	.411	11-37	.297	73-84	.869	21	31	52	2.3	65	1	28	36	2	23	186	8.1
01	Johnson, John	16-0	330	20.6	33-77	.429	13-35	.371	39-55	.709	6	21	27	1.7	20	0	23	17	0	11	118	7.4
43	Travis, Ross	23-22	582	25.3	49-108	.454	3-14	.214	5-29	.172	45	102	147	6.4	52	2	17	33	5	16	106	4.6
05	Jack, Donovon	23-12	355	15.4	39-76	.513	2-10	.200	25-32	.781	30	48	78	3.4	74	4	10	18	20	15	105	4.6
03	Foster, Devin	9-0	126	14.0	12-16	.750	0-1	.000	7-7	1.000	7	11	18	2.0	6	0	5	9	0	3	31	3.4
32	Dickerson, Jordan	23-9	354	15.4	21-42	.500	0-1	.000	13-24	.542	23	48	71	3.1	68	1	1	15	33	4	55	2.4
00	Banks, Payton	20-0	167	8.4	13-39	.333	9-28	.321	6-10	.600	5	19	24	1.2	17	0	2	9	1	4	41	2.1
44	Moore, Julian	22-0	147	6.7	14-23	.609	0-0	.000	3-9	.333	9	20	29	1.3	18	0	0	10	5	2	31	1.4
21	Washington, Isaiah	1-0	3	3.0	0-0	.000	0-0	.000	1-2	.500	0	0	0	0.0	0	0	0	0	0	0	1	1.0
14	Montminy, Kevin	3-0	2	0.7	0-2	.000	0-0	.000	0-2	.000	1	0	1	0.3	0	0	0	0	0	0	0	0.0
34	Wisniewski, Alan	6-0	11	1.8	0-0	.000	0-0	.000	0-0	.000	2	3	5	8.0	1	0	0	0	0	0	0	0.0
	Team										37	32	69		1			12				
	Total	23	4675		552-1267	.436	148-457	.324	334-476	.702	247	569	816	35.5	462	10	232	297	86	142	1586	69.0
	Opponents	23	4675		520-1281	.406	139-423	.329	341-505	.675	260	532	792	34.4	434	-	256	292	81	130	1520	66.1

TEAM STATS

TEAM STATISTICS	PSU	OPP
SCORING	1586	1520
Points per game	69.0	66.1
Scoring margin	+2.9	-
FIELD GOALS-ATT	552-1267	520-1281
Field goal pct	.436	.406
3 POINT FG-ATT	148-457	139-423
3-point FG pct	.324	.329
3-pt FG made per game	6.4	6.0
FREE THROWS-ATT	334-476	341-505
Free throw pct	.702	.675
F-Throws made per game	14.5	14.8
REBOUNDS	816	792
Rebounds per game	35.5	34.4
Rebounding margin	+1.0	_
ASSISTS	232	256
Assists per game	10.1	11.1
TURNOVERS	297	292
Turnovers per game	12.9	12.7
Turnover margin	-0.2	
Assist/turnover ratio	0.8	0.9
STEALS	142	130
Steals per game	6.2	5.7
BLOCKS	86	81
Blocks per game	3.7	3.5
ATTENDANCE	81393	103564
	11-7399	8-11864
Home games-Avg/Game	11-7399	4-2163
Neutral site-Avg/Game	-	4-2103

Score by Periods	1st	2nd	OT	OT2	Totals
Penn State	742	820	17	7	1586
Opponents	695	785	24	16	1520

DATE	OPPONENT	RESULT	PTS. LEADER	RBS. LEADER	ASSISTS LEADER
11/14	Morgan State	W, 61-48	Newbill (17)	Taylor (9)	Newbill (3)
11/16	Fordham	W, 73-54	Newbill (18)	Travis (9)	Newbill (5)
11/20	vs Charlotte	L, 106-97 (2ot)	Newbill (35)	Travis/Taylor (9)	Travis/Johnson (4)
11/21	vs Cornell	W, 72-71	Newbill (26)	Travis (9)	NewbillThorpe (2)
11/23	vs Southern Cal.	W, 63-61	Newbill (22)	Jack (8)	Newbill (4)
11/25	Akron	W, 78-72	Newbill (29)	Travis (9)	Newbill (5)
11/28	at Bucknell	W, 88-80	Newbill (28)	Taylor (8)	Newbill/Garner (2)
12/3	Virginia Tech	W, 61-58	Newbill (18)	Travis (10)	Garner (2)
12/6	at Marshall	W, 73-69	Newbill/Johnson/Taylor (17)	Travis (9)	Newbill/Garner (4)
12/10	Duquesne	W, 64-62	Thorpe (19)	Travis (6)	Garner (4)
12/14	Geo. Washington	W, 64-51	Newbill (20)	Travis (10)	Newbill (4)
12/20	vs. Drexel	W, 73-68	Newbill (20)	Taylor (11)	Newbill (4)
12/22	Dartmouth	W, 69-49	Newbill (17)	Taylor (8)	Newbill (4)
12/31	at Wisconsin	L, 89-72	Newbill (29)	Travis (5)	Garner/Johnson (2)
1/3	at Rutgers	L, 50-46	Newbill (14)	Taylor (7)	Newbill (4)
1/6	Michigan	L, 73-64	Newbill (20)	Newbill (6)	Garner/Johnson (3)
1/13	at Indiana	L, 76-73	Garner/Travis (14)	Travis (8)	Newbill (6)
1/17	Purdue	L, 84-77 (ot)	Newbill (37)	Travis (12)	Newbill/Garner (4)
1/21	at Michigan St.	L, 66-60	Newbill (27)	Taylor/Travis/Foster (5)	Newbill/Garner/Foster (2
1/24	Rutgers	W, 79-51	Newbill (23)	Taylor (6)	Thorpe (5)
1/28	Minnesota	W, 63-58	Newbill (12)	Newbill (11)	Newbill (5)
1/31	at Illinois	L, 60-58	Newbill (20)	Dickerson (6)	Thorpe (3)
2/4	at Maryland	L, 64-58	Newbill (18)	Newbill (5)	Newbill (5)
2/7	Nebraska				
2/11	at Ohio St.				
2/14	Maryland				
2/18	Wisconsin				
2/21	at N'western				
2/28	lowa				
3/4	Ohio St.				
3/8	at MInnesota				

OWN/SHARE TEAM LEAD

POINTS: Newbill (21), Garner (1), Johnson (1), Taylor (1), Thorpe (1), Travis (1) **REBOUNDS:** Travis (12), Taylor (8), Newbill (3), Dickerson (1), Foster (1), Jack (1) **ASSISTS:** Newbill (15), Garner (8), Johnson (3), Thorpe (3), Foster (1), Travis (1)

2014-15 STATISTICS

BIG TEN STATS

					Total		3-Poi	nt	F-Thro	w		Rebou	nds									
##	Player	gp-gs	min	avg	fg-fga	fg%	3fg-fga	3fg%	ft-fta	ft%	off	def	tot	avg	pf	dq	а	to	blk	stl	pts	avg
02	Newbill, D.J.	10-10	364	36.4	74-167	.443	14-47	.298	50-70	.714	9	41	50	5.0	18	0	31	27	1	15	212	21.2
01	Johnson, John	3-0	66	22.0	9-20	.450	6-13	.462	5-6	.833	2	3	5	1.7	5	0	7	2	0	3	29	9.7
33	Garner, Shep	10-10	294	29.4	33-84	.393	13-50	.260	10-18	.556	6	21	27	2.7	24	1	23	20	0	10	89	8.9
10	Taylor, Brandon	8-7	224	28.0	25-76	.329	14-42	.333	5-7	.714	8	29	37	4.6	13	0	9	8	2	2	69	8.6
13	Thorpe, Geno	10-6	217	21.7	20-49	.408	6-17	.353	24-26	.923	4	14	18	1.8	30	1	15	14	1	11	70	7.0
05	Jack, Donovon	10-5	143	14.3	15-25	.600	2-5	.400	12-15	.800	11	15	26	2.6	28	1	4	9	7	7	44	4.4
03	Foster, Devin	7-0	114	16.3	12-16	.750	0-1	.000	5-5	1.000	7	8	15	2.1	6	0	5	7	0	3	29	4.1
43	Travis, Ross	10-9	250	25.0	19-43	.442	0-0	.000	2-9	.222	9	42	51	5.1	23	0	5	12	0	9	40	4.0
44	Moore, Julian	9-0	80	8.9	10-15	.667	0-0	.000	2-4	.500	7	7	14	1.6	10	0	0	6	1	1	22	2.4
00	Banks, Payton	10-0	103	10.3	9-25	.360	6-17	.353	0-0	.000	3	10	13	1.3	10	0	1	7	0	1	24	2.4
32	Dickerson, Jordan	10-3	167	16.7	8-16	.500	0-0	.000	6-9	.667	10	13	23	2.3	29	1	0	6	15	3	22	2.2
34	Wisniewski, Alan	2-0	2	1.0	0-0	.000	0-0	.000	0-0	.000	0	0	0	0.0	1	0	0	0	0	0	0	0.0
14	Montminy, Kevin	2-0	1	0.5	0-1	.000	0-0	.000	0-2	.000	1	0	1	0.5	0	0	0	0	0	0	0	0.0
	Team										19	8	27		1			7				
	Total	10	2025		234-537	.436	61-192	.318	121-171	.708	96	211	307	30.7	198	4	100	125	27	65	650	65.0
	Opponents	10	2025		233-521	.447	61-165	.370	144-213	.676	97	227	324	32.4	161	-	126	134	35	56	671	67.1

BIG TEN TEAM STATS

TEAM STATISTICS	PSU	OPP
SCORING	650	671
Points per game	65.0	67.1
Scoring margin	-2.1	07.1
FIELD GOALS-ATT	234-537	233-521
	.436	447
Field goal pct 3 POINT FG-ATT	61-192	61-165
3-point FG pct	.318	.370
3-pt FG made per game	6.1	6.1
FREE THROWS-ATT	121-171	144-213
Free throw pct	.708	.676
F-Throws made per game	12.1	14.4
REBOUNDS	307	324
Rebounds per game	30.7	32.4
Rebounding margin	-1.7	-
ASSISTS	100	126
Assists per game	10.0	12.6
TURNOVERS	125	134
Turnovers per game	12.5	13.4
Turnover margin	+0.9	-
Assist/turnover ratio	0.8	0.9
STEALS	65	56
Steals per game	6.5	5.6
BLOCKS	27	35
Blocks per game	2.7	3.5
ATTENDANCE	28672	85498
Home games-Avg/Game	4-7168	6-14250
Neutral site-Avg/Game	-	0-0
•		

Score by Periods	1st	2nd	OT	Totals
Penn State	308	332	10	650
Opponents	313	341	17	671

DATE	OPPONENT	G	G	F/G	F	F/C	RECORD W/
11/14	Morgan State	Garner	Newbill	Taylor	Travis	Jack	1-0
11/16	Fordham	Garner	Newbill	Taylor	Travis	Jack	2-0
11/20	vs Charlotte	Garner	Newbill	Taylor	Travis	Jack	2-1
11/21	vs Cornell	Garner	Newbill	Taylor	Travis	Jack	3-1
11/23	vs Southern Cal	Garner	Newbill	Taylor	Travis	Jack	4-1
11/25	Akron	Garner	Newbill	Taylor	Travis	Jack	5-1
11/28	at Bucknell	Garner	Newbill	Taylor	Travis	Jack	6-1
12/3	Virginia Tech	Garner	Newbill	Taylor	Travis	Dickerson	1-0
12/6	at Marshall	Garner	Newbill	Taylor	Travis	Dickerson	2-0
12/10	Duquesne	Garner	Newbill	Taylor	Travis	Dickerson	3-0
12/14	Geo. Washington	Garner	Newbill	Taylor	Travis	Dickerson	4-0
12/20	Drexel	Garner	Newbill	Taylor	Travis	Dickerson	5-0
12/22	Dartmouth	Garner	Newbill	Taylor	Travis	Dickerson	6-0
12/31	at Wisconsin	Garner	Newbill	Taylor	Travis	Dickerson	6-1
1/3	at Rutgers	Garner	Newbill	Thorpe	Taylor	Dickerson	0-1
1/6	Michigan	Garner	Newbill	Taylor	Travis	Dickerson	6-2
1/13	at Indiana	Garner	Newbill	Taylor	Travis	Jack	6-2
1/17	Purdue	Garner	Newbill	Taylor	Travis	Jack	6-3
1/21	at Michigan St.	Garner	Newbill	Thorpe	Travis	Taylor	0-1
1/24	Rutgers	Garner	Newbill	Thorpe	Travis	Taylor	1-1
1/28	Minnesota	Garner	Newbill	Thorpe	Travis	Jack	1-0
1/31	at Illinois	Garner	Newbill	Thorpe	Travis	Jack	1-1
<u>2</u> /4	at Maryland	Garner	Newbill	Thorpe	Travis	Jack	1-2
<u>2</u> /7	Nebraska						
2/11	at Ohio St.						
2/14	Maryland						
2/18	Wisconsin						
2/21	at N'western						
2/28	lowa						
3/4	Ohio St.						

Bold indicates new lineup combination

SEASON HIGHS & LOWS

PENN STATE TOTALS

HIGHS		
POINTS	97	vs Charlotte (11/20/14)
FG MADE	32	vs Charlotte (11/20/14)
FG ATTEMPTS	82	vs Charlotte (11/20/14)
FG PCT.	.556 (30-54)	at Bucknell (11/28/14)
3FG MADE	11	vs Charlotte (11/20/14)
3FG ATTEMPTS	34	vs Charlotte (11/20/14)
3FG PCT.	.533 (8-15)	at Bucknell (11/28/14)
FT MADE	22	vs Charlotte (11/20/14)
FT ATTEMPTS	32	at Marshall (12/6/14)
FT PCT.	1.00 (9-9)	GEO. WASHINGTON (12/14/14)
	.842 (16-19)	at Illinois (1/31/15)
REBOUNDS	47	VIRGINIA TECH (12/3/14)
ASSISTS	18	RUTGERS (1/24/15)
STEALS	10	MINNESOTA (1/28/15)
BLOCKS	11	GEO. WASHINGTON (12/14/14)
TURNOVERS	19	at Illinois (1/31/15)
FOULS	34	vs Charlotte (11/20/14)

LOWS		
POINTS	46	at Rutgers (1/3/15)
FG MADE	15	at Rutgers (1/3/15)
FG ATTEMPTS	45	at Illinois (1/31/15)
FG PCT.	.288 (15-52)	at Rutgers (1/3/15)
3FG MADE	4	at Illinois (1/31/15)
	4	at Indiana (1/13/15)
	4	DUQUESNE (12/10/14)
	4	VIRGINIA TECH (12/3/14)
3FG ATTEMPTS	12	at Wisconsin (12/31/14)
3FG PCT.	.167 (4-24)	at Indiana (1/13/15)
	.167 (4-24)	VIRGINIA TECH (12/3/14)
FT MADE	6	vs USC (11/23/14)
FT ATTEMPTS	9	GEO. WASHINGTON (12/14/14)
FT PCT.	.567 (17-30)	VIRGINIA TECH (12/3/14)
REBOUNDS	22	at Wisconsin (12/31/14)
ASSISTS	4	at Illinois (1/31/15)
	4	VIRGINIA TECH (12/3/14)
STEALS	3	at Maryland (1/4/15)
	3	vs USC (11/23/14)
BLOCKS	0	at Michigan State (1/21/15)
	0	at Wisconsin (12/31/14)
TURNOVERS	9	RUTGERS (1/24/15)
	9	at Indiana (1/13/15)
	9	at Wisconsin (12/31/14)
FOULS	12	MINNESOTA (1/28/15)

PLAYER HIGI	HS	
POINTS	37	Newbill, D.J. vs. Purdue (1/17/15)
FG MADE	14	Newbill, D.J. vs Charlotte (11/20/14)
FG ATTEMPTS	33	Newbill, D.J. vs Charlotte (11/20/14)
FG PCT (min 5)	.857 (7-8)	Travis, Ross at Indiana (1/13/15)
	.857 (6-7)	Travis, Ross at Bucknell (11/28/14)
3FG MADE	4, 8x , last	Johnson, John vs Michigan (1/6/15)
3FG ATTEMPTS	11	Taylor, Brandon vs Akron (11/25/14)
	11	Newbill, D.J. vs Charlotte (11/20/14)
3FG PCT (min 2)	1.000 (3-3	Taylor, Brandon (1/17/15)
	1.000 (2-2	Banks, Payton vs Purdue (1/17/15)
	.800 (4-5)	Newbill, D.J. vs Cornell (11/21/14)
FT MADE	12	Newbill, D.J. vs Akron (11/25/14)
FT ATTEMPTS	15	Newbill, D.J. vs Akron (11/25/14)
FT PCT (min 5)	1.000 (9-9	Newbill, D.J. vs. Geo. Wash. (12/14/14)
	1.000 (7-7	Garner, Shep vs Charlotte (11/20/14)
	1.000 (5-5	Newbill, D.J. vs Rutgers (1/24/15)
REBOUNDS	12	Travis, Ross (1/17/15)
ASSISTS	6	Newbill, D.J. at Indiana (1/13/15)
	5	Thorpe, Geno vs Rutgers (1/24/15)
	5	Newbill, D.J. vs Akron (11/25/14)
	5	Newbill, D.J. vs Fordham (11/16/14)
STEALS	4	Newbill, D.J. vs Cornell (11/21/14)
BLOCKS	6	Dickerson, Jordan vs. Geo. Wash. (12/14/14)
TURNOVERS	5	Newbill, D.J. at Michigan State (1/21/15)
MINUTES	50	Newbill, D.J. vs Charlotte (11/20/14)

OPPONENT TOTALS

HIGHS		
POINTS	106	vs Charlotte (11/20/14)
FG MADE	32	vs Charlotte (11/20/14)
FG ATTEMPTS	66	vs USC (11/23/14)
FG PCT.	.638 (30-47)	at Wisconsin (12/31/14)
3FG MADE	10	PURDUE (1/17/15)
	10	at Bucknell (11/28/14)
3FG ATTEMPTS	27	FORDHAM (11/16/14)
3FG PCT.	.625 (10-16)	at Bucknell (11/28/14)
FT MADE	33	vs Charlotte (11/20/14)
FT ATTEMPTS	46	vs Charlotte (11/20/14)
FT PCT.	.955 (21-22)	vs Cornell (11/21/14)
REBOUNDS	51	vs USC (11/23/14)
ASSISTS	18	PURDUE (1/17/15)
STEALS	8	PURDUE (1/17/15)
	8	VIRGINIA TECH (12/3/14)
	8	FORDHAM (11/16/14)
	8	MORGAN STATE (11/14/14)
BLOCKS	6	GEO. WASHINGTON (12/14/14)
	6	AKRON (11/25/14)
	6	FORDHAM (11/16/14)
TURNOVERS	17	FORDHAM (11/16/14)
FOULS	24	at Bucknell (11/28/14)
	24	vs Charlotte (11/20/14)

LOWS		
POINTS	48	MORGAN STATE (11/14/14)
FG MADE	15	at Rutgers (1/3/15)
FG ATTEMPTS	45	MICHIGAN (1/6/15)
FG PCT.	.273 (18-66)	vs USC (11/23/14)
3FG MADE	0	GEO. WASHINGTON (12/14/14)
3FG ATTEMPTS	8	GEO. WASHINGTON (12/14/14)
3FG PCT.	.000 (0-8)	GEO. WASHINGTON (12/14/14)
FT MADE	4	VIRGINIA TECH (12/3/14)
FT ATTEMPTS	8	MINNESOTA (1/28/15)
FT PCT.	.286 (4-14)	VIRGINIA TECH (12/3/14)
REBOUNDS	25	at Wisconsin (12/31/14)
ASSISTS	6	at Rutgers (1/3/15)
STEALS	1	at Rutgers (1/3/15)
BLOCKS	1	at Indiana (1/13/15)
	1	MICHIGAN (1/6/15)
	1	vs Drexel (12/20/14)
	1	DUQUESNE (12/10/14)
	1	VIRGINIA TECH (12/3/14)
	1	vs Charlotte (11/20/14)
TURNOVERS	8	VIRGINIA TECH (12/3/14)
FOULS	12	at Maryland (1/4/15)

PLAYER HIGI	HS	
POINTS	27	Hill, Malcolm at Illinois (1/31/15)
FG MADE	10	Hill, Malcolm at Illinois (1/31/15)
FG ATTEMPTS	15	Robotham, Noah vs Akron (11/25/14)
	15	Reinhardt, Katin vs USC (11/23/14)
	15	Thorne Jr., Mike vs Charlotte (11/20/14)
FG PCT (min 5)	.857 (6-7)	Graham, Jon at Maryland (1/4/15)
	.800 (8-10)	Wells, Dez at Maryland (1/4/15)
3FG MADE	6	Stephens, Kendall vs Purdue (1/17/15)
3FG ATTEMPTS	12	Stephens, Kendall vs Purdue (1/17/15)
	12	Lee, Damion vs Drexel (12/20/14)
3FG PCT. (min 2)	1.000 (2-2)	Dawkins, Aubrey vs Michigan (1/6/15)
	1.000 (2-2)	LeVert, Caris vs Michigan (1/6/15)
	1.000 (2-2)	Jackson, Traevon at Wisconsin (12/31/14)
	1.000 (2-2)	Manning, Tamron at Marshall (12/6/14)
FT MADE	12	Cancer, Galal vs Cornell (11/21/14)
FT ATTEMPTS	12	Cancer, Galal vs Cornell (11/21/14)
	12	Thorne Jr, Mike vs Charlotte (11/20/14)
FT PCT (min 5)	1.000 (12-1	2) Cancer, Galal vs Cornell (11/21/14)
	1.000 (11-1	1) Ogbueze, Braxton vs Charlotte (11/20/14)
	1.000 (7-7)	Walton Jr., Derrick vs Michigan (1/6/15)
	1.000 (6-6)	Robinson, Stanford at Indiana (1/13/15)
	1.000 (6-6)	Daniels, Bishop at Rutgers (1/3/15)
	1.000 (6-6)	Jackson, Traevon at Wisconsin (12/31/14)
	1.000 (5-5)	Garino, Patrico vs. Geo. Wash. (12/14/14)
	1.000 (5-5)	Hatter, Robert vs Cornell (11/21/14)
	1.000 (5-5)	Benkovic, Ivan vs Charlotte (11/20/14)
REBOUNDS	16	Thorne Jr., Mike vs Charlotte (11/20/14)
ASSISTS	7	Octeus, Jon vs Purdue (1/17/15)
STEALS	5	Nunn, Kendrick at Illinois (1/31/15)
	5	Pretlow, Donte vs Morgan State (11/14/14)
BLOCKS	4	Larsen, Kevin vs. Geo. Wash. (12/14/14)
TURNOVERS	7	Hammons, A.J. vs Purdue (1/17/15)

CHARTING PSU

SPECIALTY STATS										
		P	DINTS OFF							
Opponent	T/0	2ndCh	Paint	FastB	Bench	Ties	Leads	WL	Score	Leads overcome
Morgan State	17	5	26	9	21	2	1	W	61-48	trailed by 8 1st-11:12
Fordham	17	6	28	10	24	1	2	W	73-54	trailed by 5 1st-16:22
vs Charlotte	15	15	28	8	19	3	4	L	97-106	lost 5 1st-12:32
vs Cornell	10	17	30	4	24	6	2	W	72-71	trailed by 13 1st-05:11
vs USC	14	10	28	4	9	1	5	W	63-61	trailed by 6 2nd-10:30
Akron	7	6	30	15	20	2	2	W	78-72	trailed by 14 1st-06:30
at Bucknell	15	11	30	2	21	0	0	W	88-80	did not trail
Virginia Tech	8	16	30	0	15	2	2	W	61-58	trailed by 8 2nd-11:39
at Marshall	11	12	28	6	32	2	2	W	73-69	trailed by 6 1st-16:19
Duquesne	12	11	26	4	35	2	4	W	64-62	trailed by 4 1st-18:49
George Washingto	n 9	8	26	6	13	1	3	W	64-51	trailed by 7 1st-14:57
Drexel	16	4	30	4	22	0	1	W	73-68	trailed by 21st-19:08
Dartmouth	17	9	24	10	31	1	1	W	69-49	trailed by 21st-15:48
at Wisconsin	10	12	34	4	24	2	4	L	72-89	lost 3 1st-08:59
at Rutgers	16	6	18	4	12	0	0	L	46-50	never led
Michigan	11	5	24	6	33	2	1	L	64-73	lost 4 1st-07:17
at Indiana	11	15	46	13	12	2	3	L	73-76	lost 4 1st-18:47
vs Purdue	19	10	28	8	14	5	5	L	77-84 (ot)	lost 9 1st - 00:40
at Michigan State	15	5	16	4	12	7	0	L	60-66	never led
Rutgers	21	14	28	15	14	2	2	W	79-51	trailed by 6 1st-17:07
Minnesota	23	15	28	8	27	2	5	W	63-58	trailed by 3 1st-14:11
at Illinois	9	9	26	4	18	6	8	L	58-60	lost 3 2nd-10:37
at Maryland	13	7	22	4	19	6	6	L	58-64	lost 4 1st-10:10
Totals	316	228	634	152	471	57	63			
Average/Game	13.7	9.9	27.6	6.6	20.5	2.5	2.7			
Opponent	348	240	586	124	447	43	57			
Average/Game	15.1	10.4	25.5	5.4	19.4	1.9	2.5			

POINT DIFFERENTIAL			
MARGIN	W	L	
1	1		
2	2	1	
3	1	1	
4	1	1	
5	2		
6	1	2	
7	-	1	
8	1		
9		2	
13	2		
17	-	1	
19	1		
20	1		
28	1		

BEN	CH S	CORING
TEAM	PSU	OPP
Morgan State	21	16
Fordham	24	12
vs Charlotte	19	34
vs Cornell	24	11
vs USC	9	15
Akron	20	19
at Bucknell	21	20
Virginia Tech	15	30
at Marshall	32	37
Duquesne	35	33
George Washington	13	6
vs Drexel	22	23
Dartmouth	31	11
at Wisconsin	24	9
at Rutgers	12	13
Michigan	33	18
at Indiana	12	15
Purdue	14	28
at Michigan State	12	22
Rutgers	14	17
Minnesota	27	18
at Illinois	18	17
at Maryland	19	23
Penn State bench leads:	9-3	

THE LAST TIME PENN STATE ...

TEAM WON/LOST	
BEAT TOP 25 TEAM	2/27/14 vs. No. 22 Ohio State (65-63)
BEAT TOP 25 TEAM ROAD	1/29/14 at No. 24 Ohio State (71-70(ot))
BEAT TOP 10 TEAM	2/1/09 at No. 9 Michigan State (72-68)
BEAT TOP 5 TEAM	2/27/13 vs. No. 4 Michigan (84-78)
BEAT A BIG TEN TEAM by 20+	1/24/15 vs. Rutgers (28, 79-51)
WON IN OVERTIME	1/29/14 at No. 24 Ohio State (71-70(ot))
LOST IN OVERTIME	1/17/15 vs Purdue (84-77 (ot))
PLAYED DOUBLE OVERTIME	11/20/14 vs. Charlotte (L, 106-97 (2ot))
CAME FROM 10+DOWN TO WIN	11/25/14 vs Akron (78-72) (-14)
WON BIG TEN ROAD	3/6/14 at Northwestern (59-32)
WON Top 25 BIG TEN ROAD	1/29/14 at No. 24 Ohio State (71-70(ot))
WON NON-CONFERENCE ROAD	12/6/14 at Marshall (73-69)
WON NON-CONFERENCE NEUTRAL	11/23/14 vs. Southern California (63-61), Charleston Classic
LOST BIG TEN AT HOME	1/17/14 vs Purdue (84-77 (ot))
LOST NON-CONFERENCE AT BJC	11/13/14 vs. Bucknell (90-80)
LOST NON-CONFERENCE AT HOME	12/14/13 vs. Princeton (71-69(ot)) - at Rec Hall
TEAM SCORING	
SCORED 100+	12/19/09 vs. Gardner-Webb (104)
ALLOWED 100+	11/20/14 vs. Charlotte (106)
SCORED 90+	11/20/14 vs. Charlotte (97)
ALLOWED 90+	11/20/14 vs. Charlotte (106)
SCORED 80+	11/28/14 at Bucknell (88)
SCORED 80+ IN BIG TEN	2/27/13 vs. No. 4 Michigan (84)
CONSECUTIVE GAMES SCORING 80+	
3, 11/24 vs. Long	gwood (93), 11/26 vs. Monmouth (84), 11/29 vs. St. John's (89)
SCORED UNDER 50	1/3/15 at Rutgers (46)

CONSECUTIVE CANNES SCONING OUT	
3, 11/24 vs. Longwood (93), 11/26 vs. Monmouth (84), 11/29 vs. St. John's (89)
SCORED UNDER 50	1/3/15 at Rutgers (46)
SCORED UNDER 40	3/11/11 at BTT v. Wisconsin (36)
SCORED 60+ IN A HALF	12/19/09 vs. Gardner-Webb (60 2nd)
SCORED 50+ IN A HALF	12/22/13 vs Mount St. Mary's (55, 2nd half)
BENCH SCORED 50+	12/7/05 vs. UMKC (50)
OPP SCORED 45 OR LESS	3/6/14 at Northwestern (32)
CONSECUTIVE OPP BELOW 45	2009 atTemple (45) & UMBC (42)
OPP SCORED 40 OR LESS	3/6/14 at Northwestern (32)
CONSECUTIVE OPP BELOW 40	2007 vs. Princeton (38) & Denver (39)
OPP SCORED 10 OR LESS IN HALF	12/15/07 Denver (10)

NOTING THE BJC

(arena records: page 155 of team guide)

RECORD IN BJC:

182-111 (18th Season) (62%) (292 games)

OPENED: Jan. 11, 1996 vs. Minnesota (W, 76-51)

CAPACITY: 15,261

MOST CONTESTS IN A SEASON: 20 (2008-09)

100TH WIN: 56-55 over Hartford, Dec. 6, 2006

LONGEST WIN STREAK: 14; 1/11/96 - 12/27/97 SEASON HOME WINS RECORD: 17-3 (2008-09) SEASON BEST START: 8-0, 2007-08 & 1996 TOP SEASON WIN MARKS:

17-3 (2008-09); 13-4 (2007-08); 13-4 (1999-2000); 13-5 (2010-11);

12-2 (1997-98); **TOP SEASON WIN PERCENTAGES:**

100.0, 8-0 (1996) .862, 17-3 (2008-09) .857, 12-2 (1997-98) TOP 10 CROWDS:

1. 15,472 vs. Purdue, 2/1/1997 2. 15,464 vs. Indiana, 1/26/1997 3. 15,455 vs. Ohio State, 3/1/1999

4. 15,435 vs. Ohio State, 2/27/1999 5. 15,420 vs. Indiana, 1/8/2000

6. 15,403 vs. No. 1 Ohio State 3/1/2011 7. 15,389 vs. Northwestern, 2/15/1997

8. 15,377 vs. Michigan State, 2/24/2001 9. 15,355 vs. Indiana, 1/31/1999

10. 15, 232 vs. Indiana, 2/3/2001

TEAM SHOOTING

SHOT 60%+ FG	11/25/09 vs. Sacred Heart (63.8%)
SHOT 60%+ FG IN BIG TEN	1/3/06 vs Northwestern (64.0%)
SHOT 50%+ FG IN BIG TEN	1/24/15 vs. Rutgers (29-57, 50.9%)
SHOT 70% IN HALF	12/30/06 vs. VMI (26-37, 70.3%)
SHOT UNDER 30%	1/3/15 at Rutgers (15-52, 28.8%)
SHOT 70%+ FROM 3PT	12/28/05 vs. St. Francis (9-12, 75.0%)
SHOT 60%+ FROM 3PT	11/28/10 vs. Furman (12-19, 63.2%)
SHOT 50%+ FROM 3PT	11/28/14 at Bucknell (8-15, 53.3%)
SHOT 95%+ FROM FT	3/13/11 vs Ohio State (9-9, 100%)
SHOT 85%+ FROM FT	3/13/14 vs. Minnesota (13-14, 92.9%)
SHOT 50% OR LESS FT	1/3/12 at Wisconsin (0-1, 0.0%)
OPP SHOT 60%+ FG	12/31/14 at Wisconsin (63.8%)
OPP SHOT BELOW 30% FG	11/16/14 vs. Fordham (29.3%)
OPP SHOT 0.0% 3FG	12/14/14 vs. George Washington (0-8)

TEAM REBOUNDING

50+ REBOUNDS	12/29/12 vs. Duquesne (50)
45+ REBOUNDS	12/3/14 vs. Virginia Tech (47)
20+ OFFENSIVE REBS	12/7/11 vs. Lafayette (20)
20 OR LESS REBOUNDS	2/29/12 at Purdue (17)
OPP LESS THAN 20 REBS	1/19/11 vs. Purdue (19)

TEAM STEALS, ASSISTS, TURNOVERS, BLOCKS

15+ STEALS	11/12/11 vs. Hartford (15)
10+ STEALS	1/28/15 vs. Minnesota (10)
30+ ASSISTS	12/30/06 vs. VMI (36)
20+ ASSISTS	12/7/13, vs. Marshall (20)
5 OR FEWER TURNOVERS	11/29/13 vs. St. John's (4), 1/23/14 vs. Nebraska (5)
20 + TURNOVERS	12/10/11 at Duquesne (23)
OPP 25+ TURNOVERS	11/12/11 vs. Hartford (26)
10+ BLOCKS	12/11/13 at Duquense (13)
10 PLAYERS 10+ MINUTES	12/19/09 vs. Gardner-Webb (10)

INDIVIDUAL SCORING

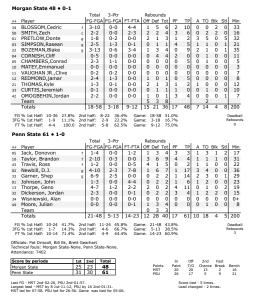
PLAYER 40+ POINTS	Jesse Arnelle (40) vs. Temple, 1/29/1955
PLAYER 35+ POINTS	D.J. Newbill (37) vs. Purdue, 1/17/2015 (BJC Record)
PLAYER 30+ POINTS	D.J. Newbill (35) vs. Charlotte, 11/20/14
3 PLAYERS 20+ POINTS	Claxton, Cornley, Hassell vs. VMI, 12/30/06
2 PLAYERS 20+ POINTS	Tim Frazier (24), D.J. Newbill (24) vs. Princeton (12/14/13)
6+ PLAYERS 10+ POINTS	1/13/15 at Indiana (6)
5+ PLAYERS 10+ POINTS	1/13/15 at Indiana (6)
	12/22/13 vs. Mount St. Marv's (5)

INDIVIDUAL, MISC.

PLAYER 20+ REBOUNDS	A. Johnson (20) vs. Sacred Heart, 11/27/04
PLAYER 15+ REBOUNDS	Geary Claxton (15) atPurdue, 2/18/06
PLAYER 10+ ASSISTS	Tim Frazier (13) at Duquesne, 12/11/13
PLAYER 5+ STEALS	Jermaine Marshall (5) vs. UNH , 12/23/12
PLAYER 5+ BLOCKS	Jordan Dickerson (5) at Ohio State (1/29/14)
PLAYER 6+ THREES	Talor Battle (6) atMichigan State (2/1/09)

Game 1: Penn State 61, Morgan State 48

Nov. 14, 2014 @ Bryce Jordan Center, University Park, Pa.



UNIVERSITY PARK, Pa. - Behind a trio of double-digit scorers, Penn State men's basketball (1-0) earned a 61-48 season-opening victory against Morgan State (0-1) Friday evening at the Bryce Jordan Center. Senior D.J. Newbill (Philadelphia, Pa.) scored 17 points, while freshman Shep Garner (Chester, Pa.) added 14.

Morgan State was led by Cedric Blossom's 10 points and Blake Bozeman's 9. The Bears shot just 18 of 58 from the field and were only 3 of 18 on their 3-point attempts.

Tied at 4-4 in the opening half, Morgan State used a 12-4 run to go up by as many as eight, 16-8, with 9:41 remaining in the frame. Penn State rallied back with a 12-2 stretch to lift the Nittany Lions on top, 21-18, with six minutes left in the period. The Bears answered with a 5-2 strike to keep the frame knotted, 23-23, but PSU regrouped with an 8-2 run to go up by as many as six, 31-25, heading into the intermission.

Garner came out firing to start the second half with his first 3-pointer for a nine-point Penn State lead. Bolstering the lead to as many as 16 in the second half, the Nittany Lions did not let the advantage dip below 10 as PSU powered to a 61-48 win.

POSTGAME NOTES

- Penn State has now won its last 10 season openers. Having not lost a season-opening contest since 2004, the win also marks the fourth consecutive for head coach Patrick Chambers.
- Penn State moves to 89-30 all-time in season openers and 79-10 in yearly home openers.
- The Nittany Lions improve their advantage to 5-0 in all-time series against Morgan State.
- Penn State moves to 13-1 all-time against current squads in the Mid-Eastern Athletic Conference.
- Shep Garner made his first collegiate start for the Nittany Lions against
 Morgan State. Garner is the first true freshman to start in a season
 opener since Trey Lewis in 2011, who made his rookie debut for the
 Nittany Lions Nov. 12, 2011 vs. Hartford. Both Garner (14) and Lewis
 (17) recorded double figure scoring in their debut outings for PSU.
- D.J. Newbill hit the court for his 66th consecutive start in the Blue and White, as he's started every single contest since arriving on campus as a sophomore transfer.
- With 17 points, Newbill recorded his 10th consecutive double-digit scoring outing, having posted double figures in every game since notching 22 against lowa Feb. 15, 2014.
- With 1,125 career points, Newbill needs just 14 more points to move to No. 20 on the Penn State all-time career scoring list.
- Geno Thorpe set a career-high mark with 11 points against Morgan State breaking his previous high (9) that he set last season against Ohio State (2/27/14).

Game 2: Penn State 73, Fordham 54

Nov. 16, 2014 @ Bryce Jordan Center, University Park, Pa.

30 RMOOMES, Ryan r 3-6 l-0 2-2 3 5 8 3 6 0 0 3 3 3 8 S S S S S S S S S S S S S S S S
43 SENGFELDER, Chris
02 ZARKOVIC, Nemanja 9 3-9 2-3 6-8 1 1 1 1 4 2 2 0 1 9 PASCHALL, Eric 9 3-10 1:5 0 0 0 1 5 0 0 0 1 20 SMITH, Bryan 9 1:5 1-4 0 0 1 5 1 0
08 PASCHALL_FIRC 9 3-10 1-5
24 SMITH, Bryan
00 ANDERSON, Antwoine 0-0 0-0 1-2 1 1 2 0 4 0 0 4 0 0 0 0 1 0 4 0 0 1 0 1 0 4 0 0 1 0 1 0 1 0 1 0 1 0 1 0 1 0 1 0 1 0 1 0 1 0 1 0
01 THOMAS, Mandell 3-12 2-7 0-1 1 4 5 3 8 1 1 0 1 12 SEVERE, Jon 0-5 0-3 0-0 0 0 0 1 0 0 3 0 2 3 0 2 3 4 5 1 3 0 0 2 5 1 5 1 5 1 5 1 5 1 5 1 5 1 5 1 5 1 5
10 SEVERE, Jon
44 SUAREZ, Manny 55 BATTEE-ASTON, Dekeb 75 Dem 170-181 170-58 8-27 12-19 14 23 37 23 54 9 17 6 8 20 170-181 170-58 8-27 12-19 14 23 37 23 54 9 17 6 8 20 170-58 181-181 6-30 20,0% 2nd half: 11-28 39.3% Game: 17-58 20.3% Robert 17-181 181-181 6-30 20,0% 2nd half: 11-28 39.3% Game: 18-28 20.3% Robert 17-181 181-181 6-30 72.0% 2nd half: 6-13 53.5% Game: 12-58 20.3% Robert 17-181 181-181 6-30 72.0% 2nd half: 6-13 53.5% Game: 12-58 20.3% Robert 17-181 181-181 6-30 72.0% 2nd half: 6-13 53.5% Game: 12-58 20.3% Robert 17-181 181-181 6-30 72.0% 2nd half: 6-13 53.5% Game: 12-58 20.3% Robert 17-181 181-181 6-30 72.0% 2nd half: 6-13 53.5% Game: 12-58 20.3% Robert 17-181 181-181 6-30 72.0% 2nd half: 6-13 53.5% Game: 12-58 20.3% Robert 17-181 181-181 6-30 72.0% 2nd half: 6-13 53.5% Game: 12-58 20.3% Robert 17-181 181-181 6-30 72.0% 2nd half: 6-13 53.5% Game: 12-58 20.3% Robert 17-181 181-181 6-30 72.0% Robert 17-181 181-181 8-30 8-30 8-30 8-30 8-30 8-30 8-30 8-30
55 BATTEF-ÅSTON, Dekeb 0-0 0-0 0-0 0-0 0 2 2 0 0 1 0 0 0 0 Team Totals 117-58 8-27 12-19 14 23 37 2 3-4 9 17 6 8 21 FG% 1st Half: 6-30 20.0% 2nd half: 11-28 39-3% Game: 12-39 3-39 6 18-20 FG% 1st Half: 3-13 2.31/60 2nd half: 5-14 35-7% Game: 12-9 29-3% Bob Rebo FFW 1st Half: 6-3 75.0% 2nd half: 6-14 35-7% Game: 12-9 22-6% Rebo
Team
Totals 17-58 8-27 12-19 14 23 37 23 54 9 17 6 8 24 25 25 25 25 25 25 25
RG % 1st Half: 6-30 20,0% 2nd half: 1-28 39,5% Game: 17-38 23-3% Dea RG % 1st Half: 3-13 23,1% 2nd half: 5-14 33,7% Game: 8-27 29,0% Reb FT % 1st Half: 6-6 7 25,0% 2nd half: 6-11 54,5% Game: 12-19 63,2%
Total 3-Ptr Rehounds
33 Garner, Shep 9 4-8 4-8 0-0 0 1 1 2 12 2 2 0 0 2 0 0 Banks, Payton 0-1 0-0 1-2 0 0 0 0 1 0 0 0 0
01 Johnson, John 2-8 0-2 7-11 0 2 2 0 11 3 1 0 2 2
03 Foster, Devin 0-0 0-0 0-0 0 0 0 0 0 0 0 0
13 Thorpe, Geno 1-5 0-2 2-2 1 2 3 3 4 1 3 0 2
21 Washington, Isajah 0-0 0-0 1-2 0 0 0 0 1 0 0 0 0
32 Dickerson, Jordan 0-2 0-0 3-4 1 2 3 4 3 0 0 0 0 1
34 Wisniewski, Alan 0-0 0-0 0-0 0 2 2 0 0 0 0 0 0
44 Moore, Julian 2-3 0-0 0-1 0 2 2 0 4 0 0 1 0
Team 3 2 5

UNIVERSITY PARK, Pa. - Four Nittany Lions scored in double figures as Penn State men's basketball (2-0) powered to a 73-54 victory against Fordham (1-1) Sunday evening at the Bryce Jordan Center. Senior D.J. Newbill scored 18 points, freshman Shep Garner added 12 on four 3-pointers. junior Brandon Taylor and senior John Johnson each scored 11 as the Nittany Lions sank 25 of 53 field-goal attempts and seven of 18 3-pointers. The Lions held the Rams to 17-of-55 shooting, including just 8-of-26 3-pointers.

Nemanja Zarkovic scored 14 points for Fordham and Chris Sengfelder added 10.

The Nittany Lions won the rebounding battle (40-37) and held the Rams' Eric Paschall to just seven points. Paschall, who scored 31 against New York Institute of Technology Friday night, fouled out with 12:56 remaining. Senior Ross Travis had nine rebounds and eight points.

Tied up at 10-10 in the first half after some early back-and-forth action, senior John Johnson sparked a 6-0 run with a three-point play that lifted the Nittany Lions ahead by as many as six, 16-10. The Rams cut off the streak with a free throw, but Penn State surged ahead with eight more unanswered points capped off with a dunk by Newbill to stretch the advantage to double-digits, 24-11.

POSTGAME NOTES

- PSU limited Fordham to 29.3 percent shooting from the field marking the first time that the Nittany Lions have held a team to less than 30 percent from the field since Dec. 23, 2012 against New Hampshire (22.6%).
- Four Nittany Lions recorded double-figure scoring in the win including, D.J. Newbill (18), Shep Garner (12), John Johnson (11) and Brandon Taylor (11).
- Penn State's four-guard rotation of Newbill, Garner, Thorpe and Johnson combined for 62 percent of the Nittany Lions' offense scoring 45 of 73 total points.
- The Penn State victory extended the Nittany Lion winning streak to six straight when playing on Nov. 16, as PSU moved to 7-1 all-time on the day.
- Penn State improved to 3-2 in the all-time series against the Rams in the first meeting between the two teams since 1973. The Nittany Lions also move to 1-1 at home in the series against Fordham.
- The Nittany Lions move to 113-77 all-time against Atlantic 10 teams.
 Penn State has two games remaining against A-10 opponents including Duquesne (Dec. 10) and George Washington (Dec. 14).
- With 1,141 career points, Newbill moved into 20th place all-time, passing Mark DuMars (1,139; 1959-61). He now needs 24 to move into a tie for 19th place with Carver Clinton (1964-66).
- With one block, Jack broke into Penn State's all-time Top 10 in the category. With 58 blocks he's tied for 10th on the record list with Tom Hovasse (1986-89).

Game 3: Charlotte 106, Penn State (97)

Nov. 20, 2014 @ Charleston Classic, TD Arena (Charleston, S.C.)

			Total	3-Ptr			ooun	ds							
::	Player		FG-FGA	FG-FGA	FT-FTA	Off	Def	Tot	PF	TP	Α	TO	Blk	Stl	Mir
05	Jack, Donovon	f	2-5	0-0	0-1	2	0	2	4	4	0	0	1	0	10
10	Taylor, Brandon	f	6-15	4-10	3-5	1	8	9	5	19	0	1	1	0	40
43	Travis, Ross	f	3-7	0-1	0-0	5	4	9	5	6	4	3	0	2	40-
02	Newbill, D.J.	9	14-33	4-11	3-5	2	6	8	4	35	1	2	0	2	50
33	Garner, Shep	g	3-11	1-6	7-7	0	3	3	4	14	2	1	0	1	39
00	Banks, Payton		0-1	0-1	0-0	0	1	1	0	0	0	0	0	1	3
01	Johnson, John		1-4	1-3	0-0	1	1	2	3	3	4	3	0	1	19
13	Thorpe, Geno		2-4	1-2	9-10	0	2	2	3	14	2	0	0	1	30
32	Dickerson, Jordan		1-2	0-0	0-0	1	2	3	4	2	0	0	0	0	9
34	Wisniewski, Alan		0-0	0-0	0-0	2	0	2	0	0	0	0	0	0	6
44	Moore, Julian		0-0	0-0	0-0	0	1	1	2	0	0	1	0	0	4
	Team					3	1	4				1			
	Totals		32-82	11-34	22-28	17	29	46	34	97	13	12	2	8	250
3FC	3 % 1st Half: 13-33 39.4% 5 % 1st Half: 4-11 36.4% T % 1st Half: 4-5 80.0%	2nd	i half: 14 i half: 6- i half: 15	18 33.3	% OT:	5-1 1-5 3-5	. 2	3.3% 0.0% 0.0%	6 6	ame: ame: ame:	11-	34		% R	Deadb ebour 3
ch	arlotte 106 • 2-0														
CII	anotte 100 • 2-0		Total	3-Ptr		Dol	nun	de							
	Player			FG-FGA	l		Def		PF	TP		то	DII.	Stl	Mir
22	CLAYTON, Willie	-	1-6	0-0	0-1	5	1	6	5	2	1	3	O IK	0	18
21	THORNE JR., Mike	f	9-15	0-0	5-12	3	13	16	3	23	0	1	0	0	43
12		С	7-11	1-3	11-11	0	2	2	2	26	3	2	0	0	37
01	OGBUEZE, Braxton WILLIAMS, Terrence	9	4-7	2-3	3-4	0	2	2	5	13	4	3	0	2	26
15	HENRY, Pierria	9	2-9	0-3	4-5	1	6	7	5	13	5	2	0	0	20
15	DORN, Torin	9	3-7	3-5	3-4	1	3	4	1	12	1	3	0	1	33
02	WOODS, Kevshawn		4-7	2-3	1-2	0	2	2	0	11	0	1	0	1	37
11	BENKOVIC, Ivan		1-2	1-2	5-5	0	1	1	3	8	1	0	0	1	11
20	BLAKLEY, Cameron		1-1	0-0	1-2	0	2	2	0	3	0	0	1	0	16
20	Team		1-1	0-0	1-2	1	4	5	U	٦	U	U	1	۷	16
_	Totals		32-65	9-19	33-46	11	36	47	24	106	15	15	1	5	250
3FC	5 % 1st Half: 15-26 57.7% 5 % 1st Half: 6-8 75.0% T % 1st Half: 4-8 50.0%	2nd	52-65 half: 11 half: 3- half: 18	-26 42.3 -10 30.0	% OT:	6-1 0-1 11-1	3 4	6.29 0.09	6 G	ame: ame: ame:	32- 9-1	65	49.29 47.49	% E	Deadb Deadb Debour 6
Tecl Atte	cials: Mark Whitehead, Doug S hnical fouls: Penn State-None. endance: 2517	. Cha	arlotte-No	ne.											
		1st 34	2nd OT 49 7	0T2 7	Total 97		Point	s	In Paint	Of		2nd hanc	Fa e Br	est eak	Bench
		40	49 7		106		PSU		28	15	5	15		В	19
	nione 4	τU	¬⊃ /	10	100		CHA		30	16	5	9		2	34
Cha															

CHARLESTON, S.C. (AP) - Led by a career-high 35 points from senior D.J. Newbill, Penn State men's basketball (2-1) fell short in a 106-97, double overtime loss to Charlotte (2-0) on the road in the Charleston Classic Thursday evening at TD Arena. The Nittany Lions rallied back from behind by as many as 17 points in the second half to send the game into two overtimes.

Four Nittany Lions posted double digit scoring, led by Newbill's career-high mark. Newbill is the first Nittany Lion to notch 35 points since Pete Lisicky put up the tally against Penn in 1996. Junior Brandon Taylor finished second on the squad with 19 points, including 11 in the first half.

Sophomore Geno Thorpe finished third on the team with a career-high 14 points, while freshman Shep Garner rounded out the group with 12 points. Senior Ross Travis and Taylor led the team with nine rebounds apiece.

This one looked like a runaway with Charlotte up 63-46 with 11:46 left in regulation. But Penn State used a 37-20 run to the buzzer and tied the game on senior John Johnson's 3-pointer with 1.6 seconds left.

Penn State had a chance to win in the first overtime, but Newbill's drive to the basket with the game tied at 90-all was blocked by Cameron Blakley. Ogbueze got the 49ers going in the second extra session. Thorne added two foul shots and a jam and Charlotte was up 97-93.

- Penn State erased a 17-point deficit in the second half to force the game into overtime (83-83) with a clutch three-pointer from John Johnson with two seconds remaining.
- A second overtime was forced (90-90), marking the first double-overtime game for Penn State since March 7, 2009 vs. Iowa (Iowa, 75-67).
- With a career-high 35 points, senior D.J. Newbill notched his first career 30-point game. The 35 points stand as the most by a Penn State player since Joe Crispin tallied 35 vs. Iowa Jan. 6, 2001.
- Newbill used 33 field-goal attempts in the process, the second-most in program history behind only Gene Harris' 37 vs. Holy Cross in 1962
- Newbill has 1,178 career points, which vaults him into 19th place on the Penn State all-time list. He needs just six more points to match Ron Brown (1972-74) for 18th all-time.
- Sophomore Geno Thorpe finished third on the team with a career-high 14 points, marking the second time this season he's reach double figure scoring.
- Senior John Johnson scored his only three points of the game with a clutch 3-pointer with two seconds remaining in regulation to send the contest into overtime.

Game 4: Penn State 72, Cornell 71

Penn State 72 • 3-1

Nov. 21, 2014 @ Charleston Classic, TD Arena (Charleston, S.C.)

		Total	3-Ptr		Do.	ooun	de							
	Pri .		IFG-FGA					PF	TP	١.		Blk		Min
**	Player	0-1	0-0	0-0		3	3	3	0	1	0	1	3u	20
05	Jack, Donovon f			0-0	0	5	6	4	8	0	1	2	0	
10	Taylor, Brandon f	4-9 2-5	0-4	0-0	1 5	4	9	2			2	0	0	24 30
43	Travis, Ross f			4-4	2	4	6	3	4	1 2	2	0	4	
02	Newbill, D.J. 9	9-16	4-5					0	26					39
33	Garner, Shep 9	4-7	2-3	0-0	0	0	0		10	0	2	0	2	19
00	Banks, Payton	0-1	0-1	0-0	0	0	0	0	0	0	0	0	0	4
01	Johnson, John	6-9	1-3	4-4	0		3		17	1		0		25
13	Thorpe, Geno	1-5	0-3	4-4	2	1	3	1	6	2	2	1	2	28
32	Dickerson, Jordan	0-3	0-0	1-2	1	1	2	1	1	0	1	0	0	10
44	Moore, Julian	0-1	0-0	0-0	0	0	0	0	0	0	0	0	0	1
	Team				2	3	5				2			
	Totals	26-57	7-21	13-17	13	24	37	17	72	7	12	4	9	200
3FC	6 % 1st Half: 3-12 25.0% 2n		7-28 60.7 1-9 44.4 5-8 75.0	1% Gan	ne:	26-57 7-21 13-17	33	.6% .3% .5%						eadball ebounds 2
		Total	3-Ptr		D of	ooun	de							
	Player		FG-FGA	I		Def		PF	TP	١.	то	Blk	CHI	Min
	Onuorah, David f	0-1	0-0	0-0	0	5	5	4	0	0	0	1	0	20
00	Miller, Shonn f	7-12	1-3	0-0	1	2	3	2	15	0	3	2	2	34
32		4-12	4-8	5-5	0	2	2	0	17	1	1	0	0	30
05				2-3	0	7	7	1	11	6	3	0	0	36
		4-11 2-7	1-6		2	1	3	2	17	2	2	0	2	36
23	Cancer, Galal g Smith, Darryl	0-0	0-0	12-12	0	0	0	0	0	0	1	0	0	
01	LaMore, Dave				3		4	2		0			0	0
		3-6	0-0	0-0	- 3	1			6		1	1		15
										-				
12	Abdur-Ra'oof, Jordan	0-0	0-0	0-0	0	0	0	0	0	0	0	0	0	1
12 20	Abdur-Ra'oof, Jordan Bathurst, Wil	0-0	0-0	0-0	0	0	0	0	0	0	0	0	0	2
12 20 25	Abdur-Ra'oof, Jordan Bathurst, Wil Fallas, JoJo	0-0 1-2	0-0 1-2	0-0 2-2	0	0	0	0	0	0	0	0	0	2 16
12 20 25 35	Abdur-Ra'oof, Jordan Bathurst, Wil Fallas, JoJo Tomic, Ned	0-0 1-2 0-1	0-0 1-2 0-0	0-0 2-2 0-0	0 1 0	0 1 0	0 2 0	0 1 2	5	0 1 0	0 0 0	0	0	16 7
12 20 25 35	Abdur-Ra'oof, Jordan Bathurst, Wil Fallas, JoJo Tomic, Ned Giddens, Deion	0-0 1-2	0-0 1-2	0-0 2-2	0 1 0 0	0 1 0 0	0 2 0 0	0	0	0	0 0 0 1	0	0	2 16
12 20 25 35	Abdur-Ra'oof, Jordan Bathurst, Wil Fallas, JoJo Tomic, Ned Giddens, Deion Team	0-0 1-2 0-1 0-0	0-0 1-2 0-0 0-0	0-0 2-2 0-0 0-0	0 1 0 0	0 1 0 0	0 2 0 0 2	0 1 2 0	0 5 0	0 1 0 0	0 0 0 1 0	0 0 0	0 0 0	16 7 3
12 20 25 35	Abdur-Ra'oof, Jordan Bathurst, Wil Fallas, JoJo Tomic, Ned Giddens, Deion	0-0 1-2 0-1	0-0 1-2 0-0	0-0 2-2 0-0	0 1 0 0	0 1 0 0	0 2 0 0	0 1 2 0	5	0 1 0 0	0 0 0 1	0	0	16 7
25 35 50 FG 3FG Office Tech	Abdur-Ra'oof, Jordan Bathurst, Wil Fallas, JoJo Tomic, Ned Giddens, Deion Team Totals 5% 1st Half: 13-30 43.3% 2n 5% 1st Half: 5-11 45.5% 2n	0-0 1-2 0-1 0-0 21-52 d half: 8- d half: 3- d half: 15	0-0 1-2 0-0 0-0 8-21 -22 36.4 -10 30.0 5-16 93.8	0-0 2-2 0-0 0-0 21-22	0 1 0 0 1 8	0 1 0 0 1 20	0 0 0 2 28 40 38	0 1 2 0 14 .4% .1%	0 5 0	0 1 0 0	0 0 0 1 0	0 0 0	0 0 0	16 7 3
12 20 25 35 50 FO 3FO Tech	Abdur-Ra'oof, Jordan Bathurst, Will Fallas, Jolo Tomic, Ned Giddens, Delon Team Totals Vel. 11-13-30 43-3% 26 % 1st Half: 13-30 43-3% 26 % 1st Half: 6-6 100.0 20 cials: Tony Greene, John Hamptonical flouis: Penn State-None. Cordance:	0-0 1-2 0-1 0-0 21-52 d half: 8- d half: 3- d half: 15 n, Kelly Se	0-0 1-2 0-0 0-0 8-21 -22 36.4 -10 30.0 5-16 93.8	0-0 2-2 0-0 0-0 21-22	0 1 0 0 1 8	0 1 0 0 1 20 21-52 8-21	0 0 0 2 28 40 38	0 1 2 0 14 .4% .1%	0 5 0 0	0 1 0 0	0 0 0 1 0 1 13	0 0 0 0	0 0 0 0	2 16 7 3 200 Deadball ebounds
12 20 25 35 50 FO 3FO FI Office Atte	Abdur-Ra'oof, Jordan Bathurst, Wil Fallas, JoJo Tomic, Ned Giddens, Delon Team Totals We 1st Half: 13-30 43.3% 2n % 1st Half: 5-11 45.5% 2n % 1st Half: 6-6 100.0 2n ials: Tony Greene, John Hampton mical fouls: Pens State-None. Condance:	0-0 1-2 0-1 0-0 21-52 d half: 8 d half: 3 d half: 15 n, Kelly Se	0-0 1-2 0-0 0-0 8-21 -22 36.4 -10 30.6 -16 93.8	0-0 2-2 0-0 0-0 21-22	0 1 0 0 1 8	0 1 0 0 1 20 21-52 8-21 21-22	0 2 0 0 2 28 40 38 95	0 1 2 0 14 .4% .1% .5%	71	0 1 0 0	0 0 0 1 0 1 13	0 0 0 0	0 0 0 0 4	2 16 7 3 200 Deadball ebounds 0
12 20 25 35 50 FO 3FO FI Office Atte	Abdur-Ra'oof, Jordan Bathurst, Will Fallas, Jolo Tomic, Ned Giddens, Delon Team Totals Totals %, 1st Half: 13-30 43.3%, 2n %, 1st Half: 5-11 45.5%, 2n %, 1st Half: 6-6 100.0 2n cials: Tony Greene, John Hamptonincal flouis: Penn State-None. Condance: ree by periods 1st	0-0 1-2 0-1 0-0 21-52 d half: 8-3 d half: 3-3 d half: 15-5 h, Kelly Sernell-None	0-0 1-2 0-0 0-0 8-21 -22 36.4 -10 30.0 5-16 93.8	0-0 2-2 0-0 0-0 21-22	0 1 0 0 1 8	0 1 0 0 1 20 21-52 8-21	0 2 0 0 2 28 40 38 95	0 1 2 0 14 .4% .1%	71	0 1 0 0	0 0 0 1 0 1 13	0 0 0 0	0 0 0 0 4	2 16 7 3 200 Deadball ebounds

Charleston, S.C. (AP) - D.J. Newbill had 26 points including the driving layup as the buzzer sounded to lift Penn State to a 72-71 victory over Cornell at the Charleston Classic on Friday night.

Last FG - PSU 2nd-00:00, COR 2nd-00:44. Largest lead - PSU by 2 1st-17:38, COR by 13 1st-05:11. PSU led for 00:07. COR led for 32:39. Game was tied for 07:10.

The Big Red (2-3) were up 71-70 with four seconds left but threw the inbounds pass into the backcourt to beat the five-second clock. Geno Thorpe picked it up and passed to Newbill on the left side. Newbill dribbled the baseline and went up for the winning shot before time ran out.

It was the first lead for Penn State (3-1) since going up 4-2 less than three minutes into the game.

John Johnson had 17 points, including a high arcing 3-pointer with 4.5 seconds left that drew the Nittany Lions to 71-70.

Galal Cancer and Robert Hatter had 17 points each for Cornell, which faces Drexel for seventh place game Sunday.

It was a dramatic change of fortune for the Nittany Lions in Charleston. They rallied from 17 points down against Charlotte on Thursday night only to fall 106-97 in double overtime.

POSTGAME NOTES

- Penn State trailed by as many as 13 before erasing an 11-point second-half deficit to earn the win with a buzzer-beating layup from D.J.
- The 13-point deficit is the largest comeback for a win since the Nittany Lions overcame a 13-point disadvantage to defeat Indiana on the road, 66-65, Feb. 12, 2014.
- · Penn State led for all of :07 in the entire contest. The game-winning bucket was its first advantage since the 17:38 mark in the first half.
- The game featured seven ties and three lead changes. Cornell led for 32:39 of the game
- Penn State moves to 6-5 all-time against the Big Red, while head coach Patrick Chambers moves to 3-0 against Cornell in his career at both Penn State and Boston University.
- · With 26 points, D.J. Newbill recorded his second-consecutive 20-plus point outing this season and 22nd of his career.
- · Newbill tallied 15 first-half points going 3-3 from 3-point range and 4-8 from the field. He finished the evening 4-5 from the 3-point line.
- John Johnson set a season-high mark with 17 points, shooting 6-9 from the field and 4-4 from the free-throw line.
- Thirteen of Johnson's 17 points came in the second half, including a 3-pointer with :04 on the clock to make it a one-point game, 71-70
- · Shep Garner put up double-figure scoring (10) for the fourth consecutive game of his career.
- · With two steals, his final steal of the evening led to Newbill's game-winning buzzer-beater.

Game 5: Penn State 72, Cornell 71

Nov. 23, 2014 @ Charleston Classic, TD Arena (Charleston, S.C.)

	Player		EG-EGA	EG-EGA	FT-FTA	Off	Dof	Tot	DE	TP		то	DIL	cul	Min
20	Clark, Darion	f	2-8	0-0	2-5	5	3	8	1	6	1	3	0	0	29
12	Jovanovic, Nikola	f	3-7	0-1	3-5	3	4	7	3	9	0	3	3	0	25
11	Reinhardt, Katin	g	4-15	4-10	2-2	0	3	3	2	14	4	2	0	0	35
11	McLaughlin, Jordan	9	4-12	2-4	2-4	3	3	6	0	12	4	3	0	3	34
30	Stewart, Elijah	9	2-7	1-6	0-0	0	2	2	1	5	1	0	1	1	26
12	Jacobs, Julian	9	1-3	0-1	0-0	2	1	3	3	2	0	1	1	Ô	20
14	Gavrilovic, Strahinj		2-10	0-0	9-10	6	4	10	4	13	1	0	0	2	21
24	Marquetti, Malik		0-4	0-0	0-1	2	0	2	'n	0	0	1	0	1	10
24	Team		0-4	0-0	0-1	8		10	U	۰	U	-	0	-1	10
	Totals		18-66	7-22	18-27	29	22	51	14	61	11	13	5	7	200
3FC	5 % 1st Half: 10-34 29.4% 5 % 1st Half: 3-10 30.0% 6 % 1st Half: 7-10 70.0%	2nd	half: 8- half: 4- half: 11		% Gan	ne: 1 ne: ne: 1	7-22	31	.8%						leadball ebounds 5
_			Total	3-Ptr		Rel	ooun	ds							
	Plaver		FG-FGA	FG-FGA	FT-FTA	Off	Def	Tot	PF	TP	Α	то	Blk	Stil	Min
)5	Jack, Donovon	f	4-8	0-2	0-0	3	5	8	3	8	0	2	2	1	23
0	Taylor, Brandon	f	2-8	1-6	0-2	0	2	2	4	5	2	4	1	0	26
13	Travis, Ross	f	3-8	0-1	0-0	1	5	6	0	6	0	2	1	0	27
12	Newbill, D.J.	g	8-17	2-4	4-4	2	2	4	4	22	4	2	0	1	39
13		g	4-7	4-6	1-2	0	1	- 1	1	13	2	1	0	0	32
10		,	0-2	0-2	0-0	0	0	0	1	0	0	0	0	0	3
1	Johnson, John		0-1	0-0	0-0	1	1	2	1	0	0	2	0	1	15
3	Thorpe, Geno		3-7	0-1	0-0	3	1	4	2	6	2	1	0	0	21
12	Dickerson, Jordan		1-1	0-0	1-2	0	1	1	3	3	0	1	0	0	10
14	Moore, Julian		0-0	0-0	0-0	0	0	0	0	0	0	0	1	0	4
	Team					4	5	9							
	Totals		25-59	7-22	6-10	14	23	37	19	63	10	15	5	3	200
3FC F	6 % 1st Half: 13-26 50.0% 6 % 1st Half: 5-13 38.5% f % 1st Half: 0-0 0.0% cials: Ted Valentine, John Ham	2nd 2nd pto	I half: 2 I half: 6- n, Mark W	-33 36.4 -9 22.2 -10 60.0 hitehead	% Gan	ne: 2 ne: ne:	7-22	31	.8%						eadball ebounds 2
scc		st	2nd To	otal			Poin	_	In Paint	Ot T/		2nd	Fa		Bench
JS		0		51			USC		20	1/		.nance		tak	Bench 15
Pen	n State 3	1	32 6	53			PSU		28	1		10		1	9
	FG - USC 2nd-00:25, PSU 2nd-01 est lead - USC by 6 2nd-10:30, PS									core ti					

Charleston, S.C. (AP) - If Penn State wanted to close the Charleston Classic with a victory, coach Pat Chambers knew D.J. Newbill would have to make the biggest plays.

Newbill came through with 16 of his 22 points in the second half in the Nittany Lions' 63-61 win over Southern Cal in Sunday's fifth place game. He finished the three games with 83 points to set the tournament scoring mark, surpassing the 78 scored by St. Joseph's Carl Jones in 2011.

Penn State opened 4-1 for the third time in Chambers' four sea-

After the Trojans (2-3) built a 49-43 lead with just under 10 minutes left, Newbill scored 10 of Penn State's next 13 points in their go-ahead run. His second 3-pointer put the Nittany Lions ahead to stay at 56-54.

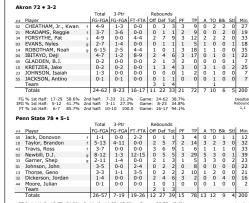
Southern Cal was still within 62-60 on Jordan McLaughlin's foul shot with 1.3 seconds left. But Shep Garner made a foul shot with 0.7 seconds left to provide the final point.

POSTGAME NOTES

- The two wins at the 2014 Charleston Classic mark the first time Penn State has won at least two games at a neutral site tournament since the 2000 ECAC Holiday Classic at Madison Square Garden. The Nittany Lions knocked off Princeton, 65-52, Dec. 26 and Hofstra, 74-71, Dec. 27 before going on to the NCAA Sweet 16 that season.
- The Nittany Lions limited the Trojans to 27.3 percent from the field marking the second time this season Penn State has held a team to less than 30 percent from the field.
- · PSU matched a season-high mark with seven team 3-pointers, marking the second-consecutive game the Nittany Lions have reached the mark.
- · The Nittany Lions did not attempt a free-throw until the 7:57 mark of the second half. USC had a 22-0 advantage in free-throw attempts to that point and finished with a 27-10 margin.
- With 83 points across all three games of the Charleston Classic, D.J. Newbill now holds the scoring record for the most points in tournament history. The previous record was held by Saint Joseph's Carl Jones (2011) with 78 points.
- Newbill averaged 27.7 points, 6.0 rebounds, 2.3 assists and 2.3 steals over the last three games, while shooting 50 percent from 3-point range, 47 percent from the field and 85 percent from the free-throw
- Shep Garner registered 12 points in the first half, shooting 4-5 from both the field and 3-point range. He concluded the night ranked second on the team in scoring with 13 points.

Game 6: Penn State 78, Akron 72

Nov. 25, 2014 @ Bryce Jordan Center, University Park, Pa.



Officials: Brian Dorsey, Chris Beaver, Glenn Mayborg Technical fouls: Akron-JOHNSON, Isaiah. Penn State-Thorpe, Geno.

26-57

Score by periods	1st	2nd	Total		In	Off	2nd	Fast	
Akron	45	27	72	Points	Paint 22	T/O	Chance	Break	Benci 19
Penn State	32	46	78	AKRON PSU	30	7	11 6	15	20
ast FG - AKRON 2nd-00:1 argest lead - AKRON by 1- AKRON led for 26:54. PSU	4 1st-06:30, Pt	SU by					l - 3 times iged - 3 ti		

200

UNIVERSITY PARK, Pa. (AP) -- Patrick Chambers made it clear to his Penn State players that their first 20 minutes of play against Akron Tuesday night were not acceptable.

His players made it clear in the second half that they heard him. D.J. Newbill scored 29 points, Penn State outscored Akron by 19 points in the second half and the Nittany Lions defeated the Zips 78-72.

Brandon Taylor was 4 of 11 from 3-point range and added 14 for the Lions, who trailed 45-32 at the half. Geno Thorpe scored 10 points. Penn State (5-1) opened the second half by holding Akron (3-2) scoreless for 6:19 and built a 47-45 lead off a 15-0 run.

Deji Ibitayo scored 17 points and Noah Robotham 16 for the Zips, but Akron's second-half shooting woes opened the door for the Nittany Lions.

The Zips, who shot 58.6 percent from the field in the first half, went 6 of 29 in the second (21.2 percent). Penn State was 14 of 22 and shot 45.6 percent overall.

The Lions also got four blocked shots from Jordan Dickerson and three more from Taylor as Penn State increased its pressure on Akron around the rim.

- Penn State trailed 45-32 at the half, but came out of the break scoring 16 unanswered points and took a 48-45 lead with 13:55 left in regula-
- The game featured three ties and three lead changes with Penn State taking the lead for good with 8:56 to play (56-54).
- · After allowing Akron to shoot 17-of-29 (58.6 percent) in the first half, the Nittany Lions held the Zips to 7-of-33 (21.2 percent) shooting in the second half.
- The Nittany Lions have battled back from deficits of 14 (Akron), 6 (Southern California) and 13 (Cornell) in its three-game winning streak.
- Penn State had a 46-27 advantage in the second half. The Lions are outscoring opponents 236-191 (+45) in the second frame through six games this season, opposed to being outscored 198-194 (-4) in the first period.
- Penn State improved to 5-2 all-time against Akron and 3-0 in games played at home.
- With a game-high 29 points, D.J. Newbill moved into 17th place on Penn State's career scoring list with 1,255 points.
- · Newbill posted his fourth-consecutive 20-plus scoring outing and 24th of his career.
- Brandon Taylor had 14 pts, third double-figure scoring game of season.
- · Four of Taylor's five field goals were from 3-point range.
- · With nine rebounds, Travis moved into 13th place on Penn State's alltime rebounding list with 650 for his career.
- · Dickerson posted a career-high tying six rebounds ... He also totaled a season-high four blocks, one off his career high.

Game 7: Penn State 88, Bucknell 80

Nov. 28, 2014 @ Sojka Pavilion (Lewisburg, Pa.)

Pe	nn State 88 • 6-1														
			Total	3-Ptr		Rel	oour	ıds							
22	Player		FG-FGA	FG-FGA			Def			TP			Blk		
05	Jack, Donovon	f	2-4	0-1	1-2	2	1	3	5	5	0	0	0	1	19
10	Taylor, Brandon	f	5-11	1-3	1-2	4	4	8	3	12	1	2	3	2	34
43	Travis, Ross	f	6-7	2-3	0-0	0	5	5	4	14	0	3	0	0	23
02	Newbill, D.J.	9	9-17	1-2	9-12	1	5	6	1	28	2	3	0	1	36
33	Garner, Shep	9	3-4	2-3	0-0	0	1	1	2	8	2	1	0	0	22
01	Johnson, John		1-3	1-2	4-4	0	2	2	1	7	1	0	0	1	22
13	Thorpe, Geno		3-7	1-1	5-6	2	2	4	3	12	0	1	0	0	30
32	Dickerson, Jordan		0-0	0-0	0-0	0	2	2	3	0	0	2	1	0	7
44	Moore, Julian		1-1	0-0	0-0	0	0	0	1	2	0	1	0	1	7
	Team					0	1	1							
	Totals		30-54	8-15	20-26	9	23	32	23	88	6	13	4	6	200
3FC FT	6 % 1st Half: 15-28 53.6% 6 % 1st Half: 6-7 85.7% 6 % 1st Half: 3-4 75.0%	2nd		-26 57.7 -8 25.0 -22 77.3	1% Gan		8-15	53	.6% .3% .9%						Deadba teboun 2
3FC FT	5 % 1st Half: 6-7 85.7%	2nd	half: 2	-8 25.0	1% Gan	ne: z	8-15	53	.3%						teboun
3FC FT	5 % 1st Half: 6-7 85.7% F % 1st Half: 3-4 75.0%	2nd	half: 2 half: 17	-8 25.0 -22 77.3	1% Gan 1% Gan	ne: 2	8-15 20-26	53 5 76	.3% .9%	TP	A	то	Blk	R	teboun 2
Bu	G % 1st Half: 6-7 85.7% T % 1st Half: 3-4 75.0% Icknell 80 • 2-5	2nd	half: 2 half: 17	-8 25.0 -22 77.3 3-Ptr	1% Gan 1% Gan	ne: 2	8-15 0-26 ooun Def	53 5 76 ids Tot	.3% .9% PF	TP 5	A 3	TO 3	2	R	Mir
Bu	6 % 1st Half: 6-7 85.7% 7 % 1st Half: 3-4 75.0% 1cknell 80 • 2-5	2nd	half: 2 half: 17 Total FG-FGA	-8 25.0 -22 77.3 3-Ptr FG-FGA	9% Gan 9% Gan	ne: ne: 2 Rel	8-15 10-26 50un Def 4	53 5 76 ids Tot 5	.3% .9% PF 2 2	5 14	3	3		Stl 0	Mir 23 26
3F0 F1 Bu 50	6 % 1st Half: 6-7 75.0% 1st Half: 3-4 75.0% 1scknell 80 • 2-5 Player Hoffman, Dom	2nd 2nd	half: 2 half: 17 Total FG-FGA 2-6	-8 25.0 -22 77.3 3-Ptr FG-FGA 0-0	9% Gan 9% Gan FT-FTA 1-2	Rel Off 1 0	8-15 0-26 0our Def 4 1	53 5 76 ids Tot 5	PF 2 2 3	5 14 18	0 2	0 2	2 2 0	Sti 0 1	Mir 23 26 34
3F0 F1 Bu 50 20	5 % 1st Half: 6-7 85.7% 7 % 1st Half: 3-4 75.0% 1st Half: 8-7 85.7% 1st Half: 8-7 85.7%	f c	Total FG-FGA 2-6 5-7	-8 25.0 -22 77.3 3-Ptr FG-FGA 0-0 0-0	FT-FTA 1-2 4-8 2-2 1-1	Rel Off 1 0 0	8-15 00-26 00un Def 4 1 2	53 5 76 1ds Tot 5 2 2	.3% .9% PF 2 2 3 4	5 14 18 14	3 0 2 2	3 0 2 2	2 2 0 0	Stl 0 1 0 2	Mir 23 26 34 29
3F0 F1 Bu 50 20	5 % 1st Half: 6-7 85.7% 7 % 1st Half: 3-4 75.0% cknell 80 • 2-5 Player Hoffman, Dom Foulland, Nana Azzinaro, John	f c	Total FG-FGA 2-6 5-7 6-11	-8 25.0 -22 77.3 3-Ptr FG-FGA 0-0 0-0 4-7	FT-FTA 1-2 4-8 2-2	Rel Off 1 0 0	8-15 0-26 Def 4 1 2 1	53 5 76 1ds Tot 5 2 2 1	.3% .9% PF 2 2 3 4 4	5 14 18 14 9	3 0 2 2 2	3 0 2 2 3	2 2 0 0	Stl 0 1 0 2 0	Mir 23 26 34 29
3F0 F1 Bu 50 20 05 14	5 % 1st Half: 6-7 85.7% 75.0% cknell 80 • 2-5 Player Hoffman, Dom Foulland, Nana Azzinaro, John Hass, Chris	f c q	Total FG-FGA 2-6 5-7 6-11 5-11	-8 25.0 -22 77.3 3-Ptr FG-FGA 0-0 0-0 4-7 3-4	FT-FTA 1-2 4-8 2-2 1-1 4-4 0-0	Rel Off 1 0 0 0	8-15 00-26 00un Def 4 1 2	53 5 76 1ds Tot 5 2 2 1 0 2	PF 2 2 3 4 4 2	5 14 18 14 9 2	3 0 2 2 2 2	3 0 2 2	2 2 0 0	Stl 0 1 0 2 0 0 0	Mir 23 26 34 29
3F0 F1 Bu 50 20 05 14 32	3 % 1st Half: 6-7 85.7% T % 1st Half: 3-4 75.0% ccknell 80 • 2-5 Player Hoffman, Dom Foulland, Nana Azzinaro, John Hass, Chris	f c q	Total FG-FGA 2-6 5-7 6-11 5-11 2-2	3-Ptr FG-FGA 0-0 0-0 4-7 3-4 1-1	FT-FTA 1-2 4-8 2-2 1-1 4-4	Rel Off 1 0 0	8-15 0-26 Def 4 1 2 1	53 5 76 1ds Tot 5 2 2 1 0 2	.3% .9% PF 2 2 3 4 4	5 14 18 14 9 2	3 0 2 2 2 1 0	3 0 2 2 3	2 2 0 0	Stl 0 1 0 2 0 0 0 0	Mir 23 26 34 29
3F0 F1 Bu 50 20 05 14 32 00	3% 1st Half: 6-7 85.7% 75.0% cknell 80 • 2-5 Player Hoffman, Dom Foulland, Nana Azzinaro, John Hass, Chris Frazier, Ryan MacLeay, D.J.	f c q	Total FG-FGA 2-6 5-7 6-11 5-11 2-2 1-3 0-0 0-2	3-Ptr FG-FGA 0-0 0-0 4-7 3-4 1-1 0-0	FT-FTA 1-2 4-8 2-2 1-1 4-4 0-0	Rel Off 1 0 0 0	00un Def 4 1 2 1 0	53 5 76 1ds Tot 5 2 2 1 0 2 0	PF 2 2 3 4 4 2	5 14 18 14 9 2 0	3 0 2 2 2 1 0 2	3 0 2 2 3 0 0	2 0 0 0 0 0	Stl 0 1 0 2 0 0 0 1 1	teboun 2
3F0 F1 Bu 50 20 05 14 32 00 02	5 % 1st Half: 6-7 F% 1st Half: 3-4 F% 1st Half	f c q	Total FG-FGA 2-6 5-7 6-11 5-11 2-2 1-3 0-0	-8 25.0 -22 77.3 3-Ptr FG-FGA 0-0 0-0 4-7 3-4 1-1 0-0 0-0	FT-FTA 1-2 4-8 2-2 1-1 4-4 0-0 0-0	Rel Off 1 0 0 0 0 0	000un 00	53 576 576 576 576 576 576 576 576 576 576	PF 2 2 3 4 4 2 2 1 1	5 14 18 14 9 2 0 0	3 0 2 2 2 1 0 2 3	3 0 2 2 3 0 0 1 2	2 0 0 0 0 0	Sti 0 1 0 2 0 0 0 1 0 0 0 0 1 0 0	Mir 23 26 34 29 17 8 3
3F0 F1 Bu 50 20 05 14 32 00 02 03	3 % 1st Half: 6-7 85.7% TS % 1st Half: 3-4 75.0% Cknell 80 • 2-5 Player Hoffman, Dom Foulland, Nana Azzinaro, John Hass, Chris Frazier, Ryan MacLeay, D.J. Brown, Stephen Kaspar, Steven	f c q	Total FG-FGA 2-6 5-7 6-11 5-11 2-2 1-3 0-0 0-2	-8 25.0 -22 77.3 3-Ptr FG-FGA 0-0 0-0 4-7 3-4 1-1 0-0 0-0 0-0	FT-FTA 1-2 4-8 2-2 1-1 4-4 0-0 0-0 0-1	Rel Off 1 0 0 0 0 0	000un Def 4 1 2 1 0 2 0	53 5 76 1ds Tot 5 2 2 1 0 2 0	PF 2 2 3 4 4 2 2 1	5 14 18 14 9 2 0	3 0 2 2 2 1 0 2	3 0 2 2 3 0 0	2 0 0 0 0 0	Stl 0 1 0 2 0 0 0 1 1	Mir 23 26 34 29 17 8 3
## 50 20 05 14 32 00 02 03 12	"s is that": 6-7 85.7% "is is that": 3-75.0% ccknell 80 • 2-5 Player Hoffman, Dom Foulland, Nana Azzinaro, John Hass, Chris Frazier, Ryan MacLeay, D.J. Brown, Stephen Kaspar, Steven Show, J.C.	f c q	Total FG-FGA 2-6 5-7 6-11 5-11 2-2 1-3 0-0 0-2 3-5	-8 25.0 -22 77.3 3-Ptr FG-FGA 0-0 0-0 4-7 3-4 1-1 0-0 0-0 0-0 2-4	FT-FTA 1-2 4-8 2-2 1-1 4-4 0-0 0-1 2-2	Rel Off 1 1 0 0 0 0 0 1 0 2 0 0	8-15 20-26 20-26 20-26 4 1 2 1 0 2 0 0 1 6 1	53 5 76 6 76 6 76 7 76 7 76 7 76 7 76 7 76	PF 2 2 3 4 4 2 2 1 1	5 14 18 14 9 2 0 0	3 0 2 2 2 1 0 2 3	3 0 2 2 3 0 0 1 2	2 0 0 0 0 0	Sti 0 1 0 2 0 0 0 1 0 0 0 0 1 0 0	Mir 23 26 34 29 17 8 3
## 50 20 05 14 32 00 02 03 12 22	5% 1st Half: 6-7 85.7% (r) 1st Half: 3-7 5.0% (cknell 80 • 2-5 Player Hoffman, Dom Foulland, Nana Azzinaro, John Hass, Chris Frazier, Ryan MacLeay, D.J. Brown, Stephen Kaspar, Steven Show, J.C. Starkey, Cory	f c q	Total FG-FGA 2-6 5-7 6-11 5-11 2-2 1-3 0-0 0-2 3-5 1-4	3-Ptr FG-FGA 0-0 0-0 4-7 3-4 1-1 0-0 0-0 2-4 0-0 0-0	FT-FTA 1-2 4-8 2-2 1-1 4-4 0-0 0-1 2-2 4-4 0-0	Rel Off 1 0 0 0 0 0 1 0 2	00 Def 4 1 2 1 0 2 0 0 1 6	53 5 76 6 76 76 5 2 2 1 1 0 2 0 1 1 8	PF 2 2 3 4 4 2 2 1 1 3	5 14 18 14 9 2 0 0 10 6	3 0 2 2 2 1 0 2 3 1	3 0 2 2 3 0 0 1 2	2 2 0 0 0 0 0 0	Stl 0 1 0 0 0 0 1 0 0 0 0	Mirr 23 26 34 29 17 8 3 14 24 16 6

Lewisburg, Pa. (AP) - D.J. Newbill had 28 points and Penn State pulled away late for an 88-80 victory over Bucknell on Friday. The Nittany Lions (6-1) never trailed but never led by more than 12.

: Bill McCarthy, Jeff Janosik, Bernard Clint al fouls: Penn State-None. Bucknell-None. nce: 4257 est crowd in Sojka Pavilion history

Last FG - PSU 2nd-01:25, BUCKNELL 2nd-00:08. Largest lead - PSU by 12 1st-06:18, BUCKNELL None. PSU led for 38:57. BUCKNELL led for 00:00. Game was tied for 00:28.

1st 2nd Total 39 49 88 33 47 80

Bucknell (2-5) tied the game once, at 66-all, with 6:19 to play. Penn State answered with a 12-4 run and held steady from there with Newbill scoring six of the Nittany Lions' last 10 points to secure the win.

Ross Travis added 14 points, and Brandon Taylor and Geno Thorpe had 12 apiece. Penn State was 8 of 15 from 3-point range and 30 of 54 from the field.

The Bison used a 16-6 run to pull even late in the second half, but Chris Hass and John Azzinaro turned the ball over on consecutive possessions to halt the momentum.

Haas cut the deficit to 83-78 on a 3-poiner with 1:07 left and the Bison would get no closer. Penn State led 39-33 at halftime, and Newbill scored 21 of his 28 in the second half. Taylor's 3-pointer with 6:18 left in the first half gave Penn State its largest lead at 31-19. The Bison answered with nine straight points.

POSTGAME NOTES

- · With the 88-80 win on the road at Bucknell, Penn State improves to 6-1on the year, marking the second consecutive year PSU has opened the year with a 6-1 mark under head coach Patrick Chambers.
- The Nittany Lions are 3-1 away from the Bryce Jordan Center and 1-0 after their first true road game. The team has won their first true away game in each of the last two seasons.
- · The win also extends the current Nittany Lion winning streak to four straight, marking the third consecutive season PSU has put together a four-game winning streak.
- The Nittany Lions went 30-54 from the field for a season-high 56 percent mark in the win. Penn State also made 20 of 26 attempts from the free throw line for a season-high 77 percent from the charity stripe.
- In the first half alone, Penn State shot 86 percent from the 3-point line, nailing six three's, while also shooting 54 percent from the field in the opening half.
- Penn State made eight 3-pointers for a season-high mark during requlation games. Eight treys also marks the fourth-consecutive game the Nittany Lions have netted at least seven 3's. Penn State finished the night 8-15 (53%) from 3-point range marking the first time PSU has shot 50 percent from three since 2/27/13 against Michigan (10-20, 50%).
- · Ross Travis set a season-high in scoring with 14 points, finishing the evening 6-7 from the field. He reached the mark early in the first half with 12 points, shooting 5-5 from the field and 2-2 from three-point range heading into the intermission.
- D.J. Newbill had a game-high 28 points for his fifth-consecutive 20-plus scoring outing and 25th of his career.
- With 1,283 career points, Newbill moves up to No. 16 on the Penn State all-time scoring list, passing Dan Earl (1993-99). He needs just five more points to match Calvin Booth (1995-1999) for No. 15th all-time.

Game 8: Penn State 61, Virginia Tech 58

Dec. 3, 2014 @ Bryce Jordan Center (University Park, Pa.)

			Total	3-Ptr			oun	ds							
	Player		FG-FGA	FG-FGA	FT-FTA	Off	Def	Tot	PF	TP	Α	то	Blk	Stl	Min
00	Shane Henry	f	2-5	0-0	0-0	1	2	3	1	4	0	0	0	1	8
13	Ahmed Hill	f	2-8	1-3	1-2	1	8	9	4	6	2	2	0	0	34
01	Malik Muller	q	0-5	0-1	0-0	0	2	2	3	0	2	0	0	1	16
10	Justin Bibbs	q	5-12	3-5	3-5	1	4	5	5	16	1	0	0	2	37
11	Devin Wilson	g	1-6	0-1	0-0	2	2	4	2	2	3	3	0	3	28
02	Joey van Zegeren		9-14	0-0	0-7	4	6	10	5	18	0	2	0	1	22
03	Adam Smith		2-8	0-4	0-0	0	0	0	2	4	1	0	0	0	30
21	Satchel Pierce		1-3	0-0	0-0	0	1	1	2	2	0	1	1	0	8
23	Jalen Hudson		3-4	0-0	0-0	0	0	0	0	6	2	0	0	0	15
25	Will Johnston		0-0	0-0	0-0	0	0	0	1	0	0	0	0	0	2
	Team					3	1	4							
	Totals		25-65	4-14	4-14	12	26	38	25	58	11	8	- 1	8	200
3FI	3 % 1st Half: 13-35 37.1% 3 % 1st Half: 1-7 14.3% 7 % 1st Half: 0-8 0.0%	2nd	half: 3	-30 40.0 -7 42.9 -6 66.7	1% Gan		5-65 1-14 1-14	38	1.5% 1.6% 1.6%	301			•		Deadball sebounds 5,2
3Fi	5 % 1st Half: 1-7 14.3%	2nd	half: 3	-7 42.9	1% Gan	ne: 4	1-14	38 28 28	.5%	301		Ü	•		Deadball ebounds
3Fi F	5 % 1st Half: 1-7 14.3% T % 1st Half: 0-8 0.0%	2nd	half: 3 half: 4	-7 42.9 -6 66.7	1% Gan 1% Gan	ne: «	1-14 1-14	38 28 28	1.5% 1.6% 1.6%	тр			Blk	R	Deadball ebounds 5,2
Pe	3 % 1st Half: 1-7 14.3% T % 1st Half: 0-8 0.0% Inn State 61 • 7-1	2nd	half: 3 half: 4	-7 42.9 -6 66.7 3-Ptr	% Gan % Gan FT-FTA 2-3	Ret	1-14 1-14 ioun Def	38 28 28 ds Tot	1.5% 1.6% 1.6%	TP 7	A 0	TO 2	Blk 2	Sti 1	Deadball bebounds 5,2 Min 25
3F(F Pe	G % 1st Half: 1-7 14.3% T % 1st Half: 0-8 0.0% Inn State 61 • 7-1	2nd 2nd	half: 3 half: 4 Total FG-FGA	-7 42.9 -6 66.7 3-Ptr FG-FGA	% Gan % Gan	Reb	1-14 1-14 ioun Def	38 28 28 ds Tot	.5% .6% .6%	ТР	A	TO 2 3	Blk	Sti	Deadball ebounds 5,2
3F F Pe ## 10 43	5 % 1st Half: 1-7 14.3% 1 % 1st Half: 0-8 0.0% Inn State 61 • 7-1 Player Taylor, Brandon Travis, Ross Dickerson, Jordan	2nd 2nd	Total FG-FGA	-7 42.9 -6 66.7 3-Ptr FG-FGA 1-3	% Gan % Gan FT-FTA 2-3	Reb Off 1 6	1-14 1-14 10un Def 6 4	38 28 28 ds Tot 7 10 8	.5% .6% .6%	TP 7 6 2	A 0 0	TO 2 3 2	Blk 2 0 1	Sti 1 0 0	Min 25 27
3F F Pe ## 10 43 32	5 % 1st Half: 1-7 14.3% T % 1st Half: 0-8 0.0% INN State 61 ● 7-1 Player Taylor, Brandon Travis, Ross	2nd 2nd	Total FG-FGA 2-7 2-6	3-Ptr FG-FGA 1-3	% Gan % Gan FT-FTA 2-3 1-5	Ret Off	1-14 1-14 ioun Def 6 4	38 28 28 ds Tot 7	.5% .6% .6%	TP 7 6	A 0 0	TO 2 3	Blk 2 0	Sti 1	Min 25 27
3F F Pe 10 43 32 02	5 % 1st Half: 1-7 14.3% 1 % 1st Half: 0-8 0.0% Inn State 61 • 7-1 Player Taylor, Brandon Travis, Ross Dickerson, Jordan	f f c	Total FG-FGA 2-7 2-6 1-1	3-Ptr FG-FGA 1-3 1-4 0-0	% Gan % Gan FT-FTA 2-3 1-5 0-2	Ret Off 1 6 2 1 1 1	1-14 1-14 10un Def 6 4 6 3	38 28 28 ds Tot 7 10 8 4 2	.5% .6% .6% .7 2 1	TP 7 6 2 18 13	A 0 0 0 1 2	TO 2 3 2 2 3	Blk 2 0 1 0 0	Sti 1 0 0 1 1 1	Min 25 27 16 37 25
3F F Pe 10 43 32 02 33	3 % 1st Haif: 1-7 14.3% T % 1st Haif: 0-8 0.0% Inn State 61 ● 7-1 Player Taylor, Brandon Travis, Ross Dickerson, Jordan Newbill, D.J.	f f c g	Total FG-FGA 2-7 2-6 1-1 6-14	3-Ptr FG-FGA 1-3 1-4 0-0 1-4	% Gan % Gan FT-FTA 2-3 1-5 0-2 5-9	Ret Off 1 6 2 1	1-14 1-14 10un Def 6 4 6 3	38 28 28 ds Tot 7 10 8 4	.5% .6% .6% .7 .6%	TP 7 6 2 18 13 0	A 0 0 0	TO 2 3 2 2 2	Blk 2 0 1 0	Stl 1 0 0 1	Min 25 27 16 37
3F F Pe ## 10 43 32 02 33 00	3 % 1st Half: 1-7 14.3% 7 % 1st Half: 0-8 0.0% nn State 61 • 7-1 Player Taylor, Brandon Travis, Ross Dickerson, Jordan Newbill, D.J. Garner, Shep	f f c g	Total FG-FGA 2-7 2-6 1-1 6-14 4-10	3-Ptr FG-FGA 1-3 1-4 0-0 1-4 1-6	FT-FTA 2-3 1-5 0-2 5-9 4-4	Ret Off 1 6 2 1 1 1	1-14 1-14 10un Def 6 4 6 3	ds Tot 7 10 8 4 2 5	.5% .6% .6% .7 2 1	TP 7 6 2 18 13 0 5	A 0 0 0 1 2	TO 2 3 2 2 3	Blk 2 0 1 0 0	Sti 1 0 0 1 1 1	Min 25 27 16 37 25
3F) F Pe 10 43 32 02 33 00 01	3% 1st Half: 1-7 14.3% r% 1st Half: 0-8 0.0% nn State 61 • 7-1 Player Taylor, Brandon Travis, Ross Dickerson, Jordan Newbill, D.J. Garner, Shep Banks, Payton	f f c g	Total FG-FGA 2-7 2-6 1-1 6-14 4-10 0-2	3-Ptr FG-FGA 1-3 1-4 0-0 1-4 1-6 0-2	FT-FTA 2-3 1-5 0-2 5-9 4-4 0-1	Ret Off 1 6 2 1 1 1 1	1-14 1-14 10un Def 6 4 6 3 1 4	ds Tot 7 10 8 4 2 5 1 7	.5% .6% .6%	TP 7 6 2 18 13 0 5	A 0 0 0 1 2 0 1	TO 2 3 2 2 3 0 1 1 1	Blk 2 0 1 0 0 0 0	Stl 1 0 0 1 1 1 0 0	Min 25 27 16 37 25 12
3F) F Pe 10 43 32 02 33 00 01 05	3 % 1st Half: 1-7 14.3% The 1st Half: 0-8 0.0% IND State 61 • 7-1 Player Taylor, Brandon Travis, Ross Dickerson, Jordan Newbill, D.J. Garner, Shep Banks, Payton Johnson, John	f f c g	Total FG-FGA 2-7 2-6 1-1 6-14 4-10 0-2 2-4	3-Ptr FG-FGA 1-3 1-4 0-0 1-4 1-6 0-2 0-1	FT-FTA 2-3 1-5 0-2 5-9 4-4 0-1 1-2	Ret Off 1 6 2 1 1 0	1-14 1-14 10um Def 6 4 6 3 1 4	ds Tot 7 10 8 4 2 5	.5% .6% .6%	TP 7 6 2 18 13 0 5	A 0 0 0 1 2 0	TO 2 3 2 2 3 0 1	Blk 2 0 1 0 0 0 0 0	Sti 1 0 0 1 1 1 0 0 0	Min 25 27 16 37 25 12 23
3F(F) F F F F F F F F F F F F F F F F F F	5 % 1st Half: 1-7 14.3% r% 1st Half: 0-8 0.0% nn State 61 • 7-1 Player Taylor, Brandon Travis, Ross Dickerson, Jordan Newbill, D.J. Garner, Shep Banks, Payton Johnson, John Jack, Donovon	f f c g	Total FG-FGA 2-7 2-6 1-1 6-14 4-10 0-2 2-4 2-5	3-Ptr FG-FGA 1-3 1-4 0-0 1-6 0-2 0-1 0-2	% Gan FT-FTA 2-3 1-5 0-2 5-9 4-4 0-1 1-2 0-0	Ret Off 1 6 2 1 1 1 0 1	1-14 1-14 100un Def 6 4 6 3 1 4 1 6	ds Tot 7 10 8 4 2 5 1 7	PF 3 3 2 1 1 1 2 4	TP 7 6 2 18 13 0 5	A 0 0 0 1 2 0 1	TO 2 3 2 2 3 0 1 1 1	Blk 2 0 1 0 0 0 0 0 0 0	Sti 1 0 0 1 1 0 0 0 0	Min 25 27 16 37 25 12 23 16
3Fr F Pe ## 10 43 32 02	"Si siz Half": 1-7 14.3% "Ni siz Half": 0-8 0.0% nn State 61 • 7-1 Player Taylor, Brandon Travis, Ross Dickerson, Jordan Newbill, D.J. Garner, Shep Banks, Payton Johnson, John Jack, Donovon Thorpe, Geno	f f c g	Total FG-FGA 2-7 2-6 1-1 6-14 4-10 0-2 2-4 2-5 1-5	3-Ptr FG-FGA 1-3 1-4 0-0 1-6 0-2 0-1 0-2 0-2 0-0	% Gan FT-FTA 2-3 1-5 0-2 5-9 4-4 0-1 1-2 0-0 4-4	Ret Off 1 6 2 1 1 1 0 1 1 1 0 0 0	1-14 1-14 100un Def 6 4 6 3 1 4 1 6	ds Tot 7 10 8 4 2 5 1 7 2	PF 3 3 2 1 1 1 2 4 1 0	TP 7 6 2 18 13 0 5 4 6	A 0 0 0 1 2 0 1 0 0	TO 2 3 2 2 3 0 1 1 3	Blk 2 0 1 0 0 0 0 0 0 0 0	Stl 1 0 0 1 1 0 0 0 1 1	Min 25 27 16 37 25 12 23 16 17 2

Officials: D.J. Carstensen, Pat Driscoll, Larry Scirotto Technical fouls: Virginia Tech-None. Penn State-None.

FG % 1st Half: 9-25 36.0% 2nd half: 11-29 37.9% Game: 20-54 37.0% 3FG % 1st Half: 3-12 25.0% 2nd half: 1-12 8.3% Game: 4-24 16.7% FT % 1st Half: 9-13 65.2% 2nd half: 8-17 47.1% Game: 17-30 56.7%

Points Paint T/O Chance Break VT 40 15 15 9 PSU 30 8 16 0	core by periods
	irginia Tech
	Penn State
Score tied - 3 tin	Penn State ast FG - VT 2nd-00:05. PSU :

UNIVERSITY PARK, Pa. (AP) - Patrick Chambers was eager to point out that Penn State's defense played a huge role in the Nittany Lions' 61-58 ACC-Big Ten Challenge victory over Virginia Tech Wednesday night. D.J. Newbill scored 18 points and Shep Garner added 13 for Penn State (7-1), but the Lions crafted a 47-38 edge in rebounding. They were led by 10 from Ross Travis, eight from Jordan Dickerson and seven each from Brandon Taylor and Donovon Jack.

Penn State limited the Hokies (4-3) to 38.5 percent shooting from the field and 28.6 from 3-point range during the back-andforth game in which a 16-2 second-half run turned momentum in Penn State's favor. It was the fourth one-possession game Penn State has played this season.

Joey van Zegeren scored 18 points for the Hokies and Justin Bibbs added 16. But Tech hit only 4 of 14 free throws and 4 of 14 3-pointers. The Hokies (4-3) led by as many as eight points early in the second half but Penn State's Newbill scored 13 second-half points after a 1-of-5 first-half shooting performance.

POSTGAME NOTES

- The Penn State victory extends the Nittany Lions winning streak to five in a row, putting PSU out to its best start (7-1) under head coach Patrick Chambers and for the program since the 2008-09 campaign.
- · Eight different Nittany Lions contributed at least two points in the win, led by D.J. Newbill and Shep Garner, who each recorded double figure scoring.
- · Powered by a 16-2 run in the second half, Penn State came from behind by as many eight, marking the fourth time this season the Nittany Lions have come back from down by more than six to win (14 vs. Akron, 6 vs. USC and 13 vs. Cornell).
- · Penn State trailed by as many as seven in the first half (17-10, 10:38), before closing out the opening frame with nine unanswered points to enter the intermission with a three-point lead, 30-27.
- · Penn State out-rebounded Virginia Tech 47-38, posting a season-high mark on the boards and the most since Dec. 7, 2013 vs. Marshall.
- · Penn State wore its throwback uniform for the second time this season, improving to 2-0. The pink and black jerseys honor the original schools colors of the University, which were established in 1887.
- Penn State moves to 6-8 in its 14th Challenge appearance, winning its first since 2011.
- With 1,301 career points, Newbill moves into the No. 15 spot on the Penn State all-time scoring list. He needs nine more points to match John Amaechi (1,310: 1993-95) for No. 14 and for the record among players to spend just three years of action at Penn State.

Game 9: Penn State 73, Marshall 69

Penn State 73 • 8-1

Dec. 6, 2014 @ Henderson Center (Huntington, W. Va.)

## Player		Total	3-Ptr			oun								
Total Company		FG-FGA	FG-FGA	FT-FTA	Off	Def	Tot	PF	TP	Α	то	Blk	Stl	Min
10 Taylor, Brandon	f	7-16	3-9	0-1	0	4	4	3	17	1	4	0	2	33
43 Travis, Ross	f	1-4	0-1	1-2	1	8	9	5	3	0	0	0	0	23
32 Dickerson, Jordan	c	0-1	0-1	1-2	1	1	2	4	1	0	0	0	0	17
02 Newbill, D.J.	a	5-11	0-3	7-9	3	4	7	4	17	4	4	0	3	36
33 Garner, Shep	9	0-2	0-2	3-4	1	5	6	2	3	4	1	0	0	26
oo Banks, Payton		1-1	1-1	0-0	0	0	0	1	3	0	1	0	0	4
01 Johnson, John		4-7	2-3	7-12	2	3	5	0	17	0	2	0	1	22
os Jack, Donovon		2-6	0-0	2-2	2	2	4	3	6	2	0	1	1	17
13 Thorpe, Geno		2-6	0-0	0-0	0	3	3	2	4	2	1	0	0	17
44 Moore, Julian		1-1	0-0	0-0	0	2	2	2	2	0	0	0	0	5
Team					1	3	4				1			
Totals		23-55	6-20	21-32	11	35	46	26	73	13	14	1	7	200
FT % 1st Half: 2-2 100.0	2nc	I half: 19	-30 63.3	l% Gan	ne: 2	1-32	65	.6%						6
Marshall 69 • 3-5														
		Total	3-Ptr			oun								
## Player		FG-FGA	FG-FGA	FT-FTA	Off	Def	Tot		TP			Blk		
ss Player os SANE, Cheikh	f	FG-FGA 0-3	FG-FGA 0-1	1-3	Off	Def 2	Tot 3	2	1	0	1	0	0	19
ss Player 05 SANE, Cheikh 25 TAYLOR, Ryan	f f	FG-FGA 0-3 3-9	FG-FGA 0-1 0-2	1-3 4-7	Off 1	Def 2 6	Tot 3	2	1 10	0	1 5	0	0	19
ss Player 05 SANE, Cheikh 25 TAYLOR, Ryan 21 NIKOLIC, Aleksa		FG-FGA 0-3 3-9 4-11	FG-FGA 0-1 0-2 1-4	1-3 4-7 1-2	Off 1 1 0	Def 2 6 3	Tot 3 7 3	2 4 4	1 10 10	1 2	1 5 2	0	0	28 29
ss Player 05 SANE, Cheikh 25 TAYLOR, Ryan 21 NIKOLIC, Aleksa 23 EDMONDS, Justin	f g	FG-FGA 0-3 3-9 4-11 1-4	0-1 0-2 1-4 1-3	1-3 4-7 1-2 3-5	Off 1 1 0 1	Def 2 6 3	Tot 3 7 3	2 4 4 5	1 10 10 6	0 1 2	1 5 2	0 0 0	0 0	19 28 29 15
## Player S SANE, Cheikh TAYLOR, Ryan NIKOLIC, Aleksa EDMONDS, Justin LOOP, Austin	f g	FG-FGA 0-3 3-9 4-11 1-4 2-5	FG-FGA 0-1 0-2 1-4 1-3 1-4	1-3 4-7 1-2 3-5 0-0	Off 1 1 0 1 0	Def 2 6 3 1	Tot 3 7 3 2 1	2 4 4 5 4	1 10 10 6 5	0 1 2 1	1 5 2 1 0	0 0 0 0	0 0 0	19 28 29 15 23
## Player S SANE, Cheikh TAYLOR, Ryan NIKOLIC, Aleksa DOWNDS, Justin LOOP, Austin JOHNSON, Jay	f g	FG-FGA 0-3 3-9 4-11 1-4 2-5 5-11	FG-FGA 0-1 0-2 1-4 1-3 1-4 2-7	1-3 4-7 1-2 3-5 0-0 7-10	Off 1 1 0 1 0 1	Def 2 6 3 1 1	Tot 3 7 3 2 1	2 4 4 5 4	1 10 10 6 5 19	0 1 2 1 1	1 5 2 1 0	0 0 0 0 1	0 0 0	19 28 29 15 23 29
ss Player 5 SANE, Cheikh TAYLOR, Ryan NIKOLIC, Aleksa EDMONDS, Justin LOOP, Austin JOHNSON, Jay BOYKINS, Devince	f g	FG-FGA 0-3 3-9 4-11 1-4 2-5 5-11 0-1	FG-FGA 0-1 0-2 1-4 1-3 1-4 2-7 0-1	1-3 4-7 1-2 3-5 0-0 7-10 2-4	Off 1 1 0 1 0 1 0	Def 2 6 3 1 1 0	Tot 3 7 3 2 1 2	2 4 4 5 4 4 1	1 10 10 6 5 19 2	0 1 2 1 1 0	1 5 2 1 0 1	0 0 0 0 1 1	0 0 0 0 0	19 28 29 15 23 29
ss Player S SANE, Cheikh TAYLOR, Ryan NIKOLIC, Aleksa EDMONDS, Justin JOHNSON, Jay SOYKINS, Devince KAMBOLA, JP	f g	FG-FGA 0-3 3-9 4-11 1-4 2-5 5-11 0-1 2-5	FG-FGA 0-1 0-2 1-4 1-3 1-4 2-7 0-1 0-1	1-3 4-7 1-2 3-5 0-0 7-10 2-4 0-0	Off 1 0 1 0 1 2 2	Def 2 6 3 1 1 1 0 6	Tot 3 7 3 2 1 2 2 8	2 4 4 5 4 4 1 1	1 10 10 6 5 19 2	0 1 2 1 1 0 1	1 5 2 1 0 1 0	0 0 0 0 1 1 0 2	0 0 0 0 0 0 2	19 28 29 15 23 29 13
ss Player S SANE, Cheikh TAYLOR, Ryan NIKOLIC, Aleksa BOMONDS, Justin LOOP, Austin JOHNSON, John	f g	FG-FGA 0-3 3-9 4-11 1-4 2-5 5-11 0-1	FG-FGA 0-1 0-2 1-4 1-3 1-4 2-7 0-1	1-3 4-7 1-2 3-5 0-0 7-10 2-4	Off 1 0 1 0 1 2 2	Def 2 6 3 1 1 1 0 6 3	Tot 3 7 3 2 1 2 2 8 3	2 4 4 5 4 4 1	1 10 10 6 5 19 2	0 1 2 1 1 0	1 5 2 1 0 1	0 0 0 0 1 1	0 0 0 0 0	19 28 29 15 23 29 13 29
ss Player 5 SANE, Cheikh 5 TAYLOR, Ryan 1 NIKOLIC, Aleksa 2 EDMONDS, Justin 3 JOHNSON, Jay 15 BOYKINS, Devince 1 KAMBOLA, JP	f g	FG-FGA 0-3 3-9 4-11 1-4 2-5 5-11 0-1 2-5	FG-FGA 0-1 0-2 1-4 1-3 1-4 2-7 0-1 0-1	1-3 4-7 1-2 3-5 0-0 7-10 2-4 0-0	Off 1 0 1 0 1 2 2	Def 2 6 3 1 1 1 0 6	Tot 3 7 3 2 1 2 2 8	2 4 4 5 4 4 1 1	1 10 10 6 5 19 2	0 1 2 1 1 0 1	1 5 2 1 0 1 0	0 0 0 0 1 1 0 2	0 0 0 0 0 0 2	19 28 29 15 23 29 13 22 22

MAR: #23 Edmonds fouled out with 38.4 seconds left in the 2nd PSU: #43 Travis fouled out with 17.7 seconds left in the 2nd.

Last FG - PSU 2nd-00:49, MAR 2nd-00:05. Largest lead - PSU by 13 2nd-17:17, MAR by 6 1st-16:19. PSU led for 27:19. MAR led for 08:45. Game was tied for 03:53.

HUNTINGTON, W. Va. (AP) - D.J. Newbill, John Johnson and Brandon Taylor each scored 17 points, leading Penn State to a 73-69 win over Marshall on Saturday night. Penn State (8-1) is off to its best start since going 9-1 in the 2000-01 season. Newbill added seven rebounds with four assists and Ross Travis grabbed nine boards.

The Nittany Lions opened the second half with a quick 6-0 run, pushing their lead to 13 after Newbill's three-point play and a split pair of free throws from Jordan Dickerson. Marshall stormed back to pull within one after Jay Johnson's free throws with 1:12 left. Donovan Jack followed with a putback and hit two free throws after Johnson's missed 3-pointer to withstand the rally.

Johnson led Marshall with 19 points. Tamron Manning scored 12 while Ryan Taylor and Aleksa Nikolic had 10 points apiece.

- The Nittany Lions improved to 8-1 on the season with the win over Marshall, securing the program's best start since the 2000-01 Sweet 16
- Penn State has now won six-consecutive games, its longest streak since the 2007-08 campaign. The six-game streak is the longest active winning stretch among all 14 Big Ten teams.
- Penn State has won two true road games in 2014-15 and is 4-1 in games played away from the Bryce Jordan Center.
- The Lions have played in four games decided by five points or fewer so far this season, winning all of them.
- The Lions are 6-0 when leading at the half and with 5:00 remaining on the clock this season.
- D.J. Newbill, Brandon Taylor and John Johnson all tallied 17 points in the win. It is the fourth time this season three players have scored in dou-
- Payton Banks hit his first FG of his Penn State career, a 3-pointer at the 6:37 mark of the first half to give the Lions a 19-17 lead. The team would not trail again.
- Marshall's last lead of the game was at 7:52 of the first half (17-16).
- The Penn State bench produced a season-high 32 points, led by Johnson's 17. All 10 players to see action for PSU tallied at least one point.
- With 17 points, D.J. Newbill now has 1,318 career points at Penn State, taking over the point-scoring record for players to spend just three years in the Blue and White, as well as the No. 14 spot all-time from John Amaechi (1,310; 1993-95). Newbill needs 11 to move into 13th-place with Ed Fogell (1,329; 1986-90).
- Newbill has led, or shared the team lead in points in all nine games this season.

Game 10: Penn State 64, Duquesne 62

Dec. 10, 2014 @ Bryce Jordan Center (University Park, Pa.)

Du	quesne 62 • 3-3														
			Total	3-Ptr			bour								
22	Player		FG-FGA	FG-FGA	FT-FTA	Off	Def	Tot	PF	TP	Α	TO	Blk	Stl	Min
05	POWELL, TySean	f	4-7	0-0	3-6	3	1	4	4	11	0	0	0	0	22
33		f	1-4	0-2	0-0	1	2	3	5	2	0	4	0	0	30
01	COLTER, Derrick	,	2-5	1-1	0-0	0	0	0	2	5	4	1	0	0	28
22	MASON, Micah	,	2-9	1-7	0-0	1	4	5	2	5	0	2	0	0	28
23	JONES, Jeremiah	,	2-6	1-2	1-2	1	5	6	2	6	2	0	0	2	23
02	JAMES, Eric		1-3	0-1	1-2	0	2	2	1	3	0	1	0	2	15
03	McKOY, Dominique		0-1	0-0	1-2	0	1	1	2	1	1	1	0	0	10
35	STEVENS, Jordan		7-17	1-6	3-4	0	1	1	0	18	3	1	0	1	26
54	LEWIS, Darius		4-4	0-0	1-3	3	5	8	4	9	0	0	0	0	14
55	ROBINSON, Jordan		0-1	0-0	2-2	2	1	3	3	2	0	1	1	0	4
	Team					2	3	5							
	Totals		23-57	4-19	12-21	13	25	38	25	62	10	11	1	5	200
3FG	% 1st Half: 3-9 33.3% 2r	nd		-27 48.1 -10 10.0 -9 77.8	1% Gan	ne:	23-57 4-19 12-21	21	.4% .1% '.1%						ebouni 6

Pe	nn State 64 • 9-1														
			Total	3-Ptr		Ret	ooun	ds							
22	Player		FG-FGA	FG-FGA	FT-FTA	Off	Def	Tot	PF	TP	Α	TO	Blk	Stl	Min
10	Taylor, Brandon	f	0-5	0-2	0-0	0	1	1	3	0	1	2	0	2	17
43	Travis, Ross	f	0-1	0-0	0-0	1	5	6	1	0	0	0	1	0	25
32	Dickerson, Jordan	c	2-3	0-0	1-2	0	3	3	3	5	0	1	2	0	19
02	Newbill, D.J.	g	5-17	1-6	0-0	2	3	5	2	11	2	3	0	0	38
33	Garner, Shep	g	5-10	3-8	0-0	0	4	4	0	13	4	0	1	0	37
00	Banks, Payton		0-2	0-1	2-2	1	2	3	0	2	0	1	1	2	6
01	Johnson, John		1-2	0-0	0-1	0	0	0	1	2	0	2	0	0	12
05	Jack, Donovon		3-4	0-0	5-6	2	1	3	3	11	1	1	0	1	12
13	Thorpe, Geno		4-9	0-2	11-14	4	0	4	4	19	0	1	0	1	28
44	Moore, Julian		0-0	0-0	1-3	0	2	2	3	1	0	0	0	0	6
	Team					1	1	2							
	Totals		20-53	4-19	20-28	11	22	33	20	64	8	11	5	6	200
3FC	6 % 1st Half: 11-27 40.7% 6 % 1st Half: 2-9 22.2% 7 % 1st Half: 5-10 50.0%	2nd	half: 2	-26 34.6 -10 20.0 -18 83.3	0% Gan		0-53 4-19 10-28	21	.7% .1% .4%						Deadbal ebound 5,2

Officials: Terry Wymer, Rob Riley, Brian Dorsey Technical fouls: Duquesne-None. Penn State-None.

Score by periods	1st	2nd	Total		In	Off	2nd	Fast	
Duquesne	28	34	62	Points	Paint	T/O	Chance	Break	
Penn State	29	35	64	DUQ PSU	30	15	9 11	8	

UNIVERSITY PARK, Pa. (AP) - Penn State has gotten off to its best start in more than a decade because it's been able to finish.

The Nittany Lions took the lead late in the first half and never trailed in the second en route to a 64-62 victory over Duquesne Wednesday night. Their seventh straight victory is the longest streak since 2007-08 and is the longest active streak among Big Ten teams.

Geno Thorpe scored a career-high 19 points, freshman Shep Garner added 13 and Penn State upped its record to 9-1, its best start since the Lions' 2000-01 Sweet 16 season.

The Dukes (3-3), who were led by 18 points from Jordan Stevens and 11 from TySean Powell, took a potential game-winning shot at the final buzzer, but Micah Mason's 3-pointer fell short.

D.J. Newbill and Donovon Jack each added 11 for Penn State. and Jack made good on four free throws in the final two minutes.

Penn State, after a 5-of-10 first-half performance at the free throw line, sank 15 of 18 in the final 20 minutes. Penn State led by 10 early in the second half but Powell and Stevens teamed up for an 8-2 Duguesne run to close to 46-42, and Duguesne got to within 52-51 when Darius Lewis made good on a three-point play.

- Penn State matches its best start, 9-1, since the 2000-01 team also started 9-1. That team finished 21-12 and made an appearance in the NCAA Tournament Sweet Sixteen.
- · Penn State has now won seven straight games, its most since winning seven in a row in 2007-08 and the longest active streak among Big Ten teams.
- · The Lions have had five games decided by five or fewer points and four by just one possession. They have won all of them this season and have been victorious in each of their last seven games decided by three or fewer points, dating back to last season.
- The Nittany Lions held Duquesne to just 4-of-19 from beyond the arc (21.1 percent). The Dukes came into the game shooting 45.8 percent collectively from 3-point range.
- The 35 bench points for Penn State are the most since posting 44 vs. Central Connecticut State on Nov. 22, 2010.
- The Nittany Lions, who led by just one (29-28) at the midpoint, started the second half on an 11-2 run to take a 40-30 lead at the 15:59 mark in the second half.
- Penn State improved to 27-19 all-time against Duquesne.
- Geno Thorpe scored 19 points, a career high. His previous best was 14 against Charlotte on Nov. 20, 2014.
- Shep Garner had 13 points in the game and has now scored in double figures seven times in 10 games this season.
- · Garner posted four assists, tying his personal best, which he also did at Marshall (Dec. 6, 2014).

Game 11: Penn State 64, Geo. Wash. 51

Dec. 14, 2014 @ Bryce Jordan Center (University Park, Pa.)

			Total	3-Ptr			ooun								
00	Player			FG-FGA						TP			Blk		
21	LARSEN, Kevin	f	7-14	0-0	1-5	7	6	13	1	15	2	2	4	0	37
34	KOPRIVA, John	f	2-3	0-0	1-2	1	0	1	0	5	0	1	1	0	22
11	SAVAGE, Kethan	g	1-7	0-1	5-6	1	1	2	2	7	1	2	0	0	27
13	GARINO, Patricio	g	5-12	0-1	5-5	1	5	6	4	15	2	2	1	4	36
22	McDONALD, Joe	g	1-5	0-0	1-3	0	4	4	3	3	2	3	0	0	32
03	JORGENSEN, Paul		0-1	0-1	0-0	0	0	0	0	0	1	0	0	0	6
04	SWAN, Anthony		0-0	0-0	0-0	0	0	0	0	0	0	0	0	0	0+
05	GRIFFIN, Nick		0-3	0-3	0-0	0	0	0	0	0	0	0	0	0	12
12	WATANABE, Yuta		1-7	0-2	2-2	2	3	5	0	4	0	1	0	0	21
15	BRYANT, Darian		1-1	0-0	0-0	1	0	1	2	2	0	0	0	0	6
20	McCOY, Ryan		0-0	0-0	0-0	0	0	0	1	0	0	0	0	0	1
45			0-0	0-0	0-0	0	0	0	0	0	0	0	0	0	0+
	Team					2	1	3							
	Totals		18-53	0-8	15-23	15	20	35	13	51	8	11	6	4	200
3F(G % 1st Half: 11-29 37.9% G % 1st Half: 0-3 0.0% T % 1st Half: 6-11 54.5%	2nc	half: 0	-24 29.2 I-5 0.0 -12 75.0	1% Gar	ne: 1 ne: ne: 1	0-8		1.0% 1.0% i.2%						Deadball lebounds 4,1
3F0 F	5 % 1st Half: 0-3 0.0%	2nc	I half: 0 I half: 9-	1-5 0.0 -12 75.0	1% Gar	ne: ne: 1	0-8 .5-23	65	.0%	- ,					ebounds
3F0 F	G % 1st Half: 0-3 0.0% T % 1st Half: 6-11 54.5%	2nc	I half: 0 I half: 9- Total	1-5 0.0 -12 75.0 3-Ptr	I% Gar I% Gar	ne: ne: 1 Reb	0-8 5-23 ooun	65 ds	i.2%	- ,					ebounds
3Fi F	G % 1st Half: 0-3 0.0% T % 1st Half: 6-11 54.5%	2nc	I half: 0 I half: 9- Total	1-5 0.0 -12 75.0	I% Gar I% Gar	ne: ne: 1 Reb	0-8 5-23 ooun	65 ds	i.2%	TP	A	то	Blk	R	ebounds 4,1
Pe	3 % 1st Half: 0-3 0.0% T % 1st Half: 6-11 54.5% enn State 64 • 10-1	2nc	I half: 0 I half: 9- Total	1-5 0.0 -12 75.0 3-Ptr	I% Gar I% Gar	ne: ne: 1 Reb	0-8 .5-23 ooun Def	65 ds	PF 2	TP 17	A 1	TO 2	Blk 0	R	ebounds 4,1
3F6 F Pe	5 % 1st Half: 0-3 0.0% T % 1st Half: 6-11 54.5% enn State 64 • 10-1	2nc 2nc	I half: 0 I half: 9- Total FG-FGA	3-Ptr	% Gar 1% Gar FT-FTA	ne: 1 Ret	0-8 5-23 ooun Def	ds Tot	1.0% i.2%					StI	4,1 Min
3F6 F Pe ## 10 43	3 % 1st Half: 0-3 0.0% T % 1st Half: 6-11 54.5% Inn State 64 ● 10-1 Player Taylor, Brandon	2nc 2nc	Total FG-FGA 7-13 0-3 2-2	3-Ptr FG-FGA	% Gar % Gar FT-FTA 0-0	Ret Off 3 5	0-8 .5-2: boun Def 5 4	ds Tot 8	PF 2 2 2 2	17 0 4	1 1 0	2 1 0	0 1 6	Stl 2 0 0	Min 30 23 24
3F(F Pe ## 10 43 32	3 % 1st Half: 0-3 0.0% 7 % 1st Half: 6-11 54.5% IND State 64 ● 10-1 Player Taylor, Brandon Travis, Ross	2nd 2nd	Total FG-FGA 7-13 0-3	3-Ptr FG-FGA 3-6 0-0	% Gar % Gar FT-FTA 0-0 0-0	Ret Off	0-8 .5-23 boun Def 5 5 4	ds Tot 8 10 6	PF 2 2	17 0	1	2	0	Stl 2	Min 30 23
3F0 F	3 % 1st Half: 0-3 0.0% T % 1st Half: 6-11 54.5% enn State 64 • 10-1 Player Taylor, Brandon Travis, Ross Dickerson, Jordan	2nd 2nd f f	Total FG-FGA 7-13 0-3 2-2	3-Ptr FG-FGA 3-6 0-0 0-0	FT-FTA 0-0 0-0 0-0	Ret Off 3 5	0-8 5-23 bound Def 5 4 1 3	ds Tot 8 10 6 3	PF 2 2 2 3 0	17 0 4 20 10	1 0 4 2	2 1 0	0 1 6	Stl 2 0 0 2 1	Min 30 23 24
3Fr F Pe 10 43 32 02 33	3 % 1st Half: 0-3 0.0% T % 1st Half: 6-11 54.5% Inn State 64 ◆ 10-1 Player Taylor, Brandon Travis, Ross Dickerson, Jordan Newbill, D.J.	f f c g	Total FG-FGA 7-13 0-3 2-2 6-17	3-Ptr FG-FGA 3-6 0-0 1-5	FT-FTA 0-0 0-0 0-0 7-7	Ret Off 3 5 2 0 0	0-8 .5-23 boun Def 5 5 4	ds Tot 8 10 6 3 3	PF 2 2 2 3 0 2	17 0 4 20 10 3	1 1 0 4 2	2 1 0 2	0 1 6 0 1	Stl 2 0 0 2 1 0	Min 30 23 24 39 25 2
3F(F Pe 10 43 32 02	3 % 1st Half: 0-3 0.0% T % 1st Half: 6-11 54.5% Inn State 64 ◆ 10-1 Player Taylor, Brandon Travis, Ross Dickerson, Jordan Newbill, D.J. Garner, Shep	f f c g	Total FG-FGA 7-13 0-3 2-2 6-17 4-11	3-Ptr FG-FGA 3-6 0-0 0-0 1-5 2-7	FT-FTA 0-0 0-0 0-0 7-7 0-0	Ret Off 3 5 2 2 0 0 0 0	0-8 5-23 bound Def 5 4 1 3	ds Tot 8 10 6 3 3 2	PF 2 2 2 3 0 2 0	17 0 4 20 10 3	1 0 4 2	2 1 0 2 2	0 1 6 0 1 0	Stl 2 0 0 2 1	Min 30 23 24 39 25
3F6 F Pe 10 43 32 02 33 00	3 % 1st Helf: 0-3 0.0% T % 1st Helf: 6-11 54.5% Hnn State 64 • 10-1 Player Taylor, Brandon Travis, Ross Dickerson, Jordan Newbill, D.J. Garner, Shep Banks, Payton	f f c g	Total FG-FGA 7-13 0-3 2-2 6-17 4-11 1-1	3-Ptr FG-FGA 3-6 0-0 0-0 1-5 2-7 1-1	FT-FTA 0-0 0-0 0-0 7-7 0-0 0-0	Ret Off 3 5 2 0 0	0-8 5-23 50um Def 5 4 1 3 2	ds Tot 8 10 6 3 3	PF 2 2 2 3 0 2 0 5	17 0 4 20 10 3	1 1 0 4 2	2 1 0 2 2 0 0	0 1 6 0 1	Stl 2 0 0 2 1 0	Min 30 23 24 39 25 2 20 8
3F6 F Pe 10 43 32 02 33 00 01	3 % 1st Helf: 0-3 0.0% T % 1st Helf: 6-11 54.5% Inn State 64 * 10-1 Player Taylor, Brandon Travis, Ross Dickerson, Jordan Newbill, D.J. Garner, Shep Banks, Payton Johnson, John	f f c g	Total FG-FGA 7-13 0-3 2-2 6-17 4-11 1-1 0-3	3-Ptr FG-FGA 3-6 0-0 0-0 1-5 2-7 1-1 0-3	% Gar % Gar FT-FTA 0-0 0-0 0-0 7-7 0-0 0-0 0-0	Ret Off 3 5 2 2 0 0 0 0	0-8 5-23 5 00un Def 5 4 1 3 2	ds Tot 8 10 6 3 3 2	PF 2 2 2 3 0 2 0	17 0 4 20 10 3 0 2 8	1 0 4 2 0 2	2 1 0 2 2 0 0	0 1 6 0 1 0	Stl 2 0 0 2 1 0 2	Min 30 23 24 39 25 2
3F6 F Pe 10 43 32 02 33 00 01 05	3% 1st Haff: 0-3 0.0% "No 1st Haff: 6-1 54.5% IND State 64 * 10-1 Player Taylor, Brandon Travis, Ross Dickerson, Jordan Newbill, D.J. Garmer, Shep Banks, Payton Johnson, John Jack, Donovon Thorpe, Geno	f f c g	Total FG-FGA 7-13 0-3 2-2 6-17 4-11 1-1 0-3 1-2	3-Ptr FG-FGA 3-0-0 0-0 1-5 2-7 1-1 0-3 0-0	% Gar % Gar FT-FTA O-0 O-0 O-0 O-0 O-0 O-0 O-0 O-0 O-0 O-0	Ret Off 3 5 2 0 0 0	0-8 5-2: 00un Def 5 4 1 3 2 1	ds Tot 8 10 6 3 3 2 1	PF 2 2 2 3 0 2 0 5	17 0 4 20 10 3	1 0 4 2 0 2	2 1 0 2 2 0 0	0 1 6 0 1 0 0 2	Stl 2 0 0 2 1 0 2 0 0	Min 30 23 24 39 25 2 20 8
## 10 43 32 02 33 00 01 05 13	3 % 1st Helf: 0-3 0.0% The 1st Helf: 6-11 54.5% The 1st Helf: 6-11 54.5	f f c g	Total FG-FGA 7-13 0-3 2-2 6-17 4-11 1-1 0-3 1-2 3-9	3-Ptr FG-FGA 3-6 0-0 0-0 1-5 2-7 1-1 0-3 0-0 0-2	FT-FTA 0-0 0-0 0-0 7-7 0-0 0-0 0-0 0-0 0-0 2-2	Ret Off 3 5 2 2 0 0 0 0 2 1	0-8 5-2: Dourn Def 5 5 4 1 3 2 1 0	8 10 6 3 3 2 1 3 1	PF 2 2 2 3 0 2 0 5 4	17 0 4 20 10 3 0 2 8	1 0 4 2 0 2 0 1	2 1 0 2 2 0 0 1 2	0 1 6 0 1 0 0 2	Stl 2 0 0 2 1 0 2 0 0 0	Min 30 23 24 39 25 2 20 8 25

ials: DJ Carstensen, Buddy Mayborg, Earl Walton nical fouls: George Washington-None. Penn State-None

FG % 1st Half: 12-35 34.3% 2nd half: 12-27 44.4% Game: 24-62 38.7% 3FG % 1st Half: 5-13 38.5% 2nd half: 2-11 18.2% Game: 7-24 29.2% FT % 1st Half: 5-5 10.0.0 2nd half: 4-4 10.0.0 Game: 9-9 10.0.0

Points Paint T/O Chance
n State 34 30 64 GW 34 11 17 PSU 26 9 8

UNIVERSITY PARK, Pa. (AP) - A solid defensive effort enabled Penn State to inch closer to its coach's season-long goal of playing a complete, 40-minute game on Sunday. DJ. Newbill scored 20 points, Brandon Taylor added 17, and Penn State defeated GW 64-51 for its eighth straight win. The Nittany Lions (10-1), who also got 10 points from Shep Garner, shot 38.7 percent (18 of 53) from the field and were 9 of 9 from the free throw line. But six blocks from Jordan Dickerson - out of 11 total blocks - and 10 rebounds from Ross Travis helped shut down a Colonials team that averaged nearly 74 points

George Washington (6-3), which was led by 15 points each from Kevin Larsen and Patricio Garino, consistently shot from under the basket but made good on only 18 of 53 shots for 34 percent. The Colonials failed to score on eight 3-point shots and were just 15 of 23 from the free throw line.

Penn State's start is its best since the 1995-96 team jumped to a 13-0 record and ultimately advanced to the NCAA Tournament. The Nittany Lions outrebounded GW 40-35. Its 16 offensive rebounds, many of which came late in the second half, enabled Penn State to kick the ball out to the backcourt and kill time while holding leads that ranged from 10 to 15 points down the stretch.

POSTGAME NOTES

- Penn State extends its winning streak to eight in a row with the win against George Washington to move to 10-1 on the year, marking the best start for the Nittany Lions since the 1995-96 season. The streak also is the longest for the Nittany Lions since the 1995-96 season (13).
- Having posted wins in its last eight non-conference games, Penn State's 10 non-conference wins are also the most for PSU since the 2008-09 season (11).
- PSU's eight-game winning stretch is the longest among all 14 Big Ten
- The Nittany Lions registered a season-high mark with 11 blocks in the win, marking the most for PSU since posting 13 against Duguesne in
- · Penn State grabbed a season-high 16 offensive rebounds, posting a 40-35 advantage against GW on the glass.
- GW did not hit a 3-point field goal in the game, going 0-8 from behind the arc. The last time Penn State held an opponent without a trey was Feb. 5, 2013 vs. Purdue.
- · Penn State held the Colonials to 34 percent shooting on the game, its fourth opponent to shoot below 35 percent this season, and to a stifling 29 percent in the second half.
- · Improving to 20-11 all-time against the Colonials, Penn State has won eight of the last 10 games in the series, having claimed a win in the first meeting between the two teams since 1991.
- The Nittany Lions also improve to 6-0 at home, having won its last 11 non-conference games in the Bryce Jordan Center.

Game 12: Penn State 73, Drexel 68

Dec. 20, 2014 @ PPL Center (Allentown, Pa.)

			Total	3-Ptr			ooun								
	Player		FG-FGA	FG-FGA	FT-FTA	Off	Def	Tot	PF	TP	Α	TO	Blk	Stl	Mi
15	Bah, Mohamed	f	5-8	0-0	0-0	4	4	8	1	10	0	3	0	1	3
24	Williams, Rodney	f	0-4	0-0	1-2	3	5	8	4	1	0	2	1	0	1
11	Allen, Tavon	9	5-10	3-4	2-2	0	0	0	4	15	1	2	0	1	2
13	London, Rashann	9	3-7	0-2	0-0	0	5	5	2	6	2	2	0	1	
14	Lee, Damion	q	3-15	2-12	5-6	1	4	5	4	13	3	1	0	1	3
01	Wilson, Freddie	Û	1-4	1-3	1-2	0	1	1	0	4	2	0	0	1	2
02	Mojica, Sammy		5-10	2-5	2-5	1	2	3	5	14	1	0	0	1	2
55	Myles, Tyshawn		2-2	0-0	1-2	1	2	3	5	5	0	0	0	0	1
	Team					1	0	1							
	Totals		24-60	8-26	12-19	11	23	34	25	68	9	10	1	6	20
3FG FT	% 1st Half: 3-12 25.0% 2	2nd	half: 7-	14 35.7 11 63.6	% Gan	ne: 1	12-19	30	.8%						ebou
3FG FT Per	i % 1st Half: 3-12 25.0% 2 c % 1st Half: 5-8 62.5% 2 nn State 73 ● 11-1	2nd	half: 5- half: 7-	14 35.7 11 63.6 3-Ptr	% Gan % Gan	ne: 1	8-26 12-19 Doun	30 63 ds	.8% .2%	Tol		T0	DIII	R	ebou 3
3FG FT Per	i % 1st Half: 3-12 25.0% 2 % 1st Half: 5-8 62.5% 2 nn State 73 • 11-1	2nd 2nd	half: 5- half: 7- Total FG-FGA	14 35.7 11 63.6 3-Ptr FG-FGA	% Gan	ne: 1 ne: 1 Ret	8-26 12-19 ooun Def	30 63 ds Tot	.8% .2%	TP	A		Blk	Sti	ebou 3
3FG FT Per	% 1st Half: 3-12 25.0% 2 % 1st Half: 5-8 62.5% 2 nn State 73 ● 11-1 Player Taylor, Brandon	2nd 2nd	half: 5- half: 7- Total FG-FGA 5-13	3-Ptr FG-FGA 4-9	% Gan	Ret	8-26 12-19 boun Def	30 63 ds Tot	.8% .2%	14	0	3	0	Stl 0	M 3
3FG FT Per ## 10 43	i% 1st Half: 3-12 25.0% 2 62.5	2nd 2nd f	Total FG-FGA 5-13 2-6	3-Ptr FG-FGA 4-9 0-1	FT-FTA 0-0 1-2	Ret	8-26 12-19 boun Def 11 4	30 63 ds Tot 11 4	.8% .2% PF 2	14 5	0	3	0	Sti 0 2	M 3
3FG FT Per ## 10 43 32	 1% 1st Half: 3-12 25.0% 2 % 1st Half: 5-8 62.5% 2 1% 1st Half: 5-8 62.5% 2 1mn State 73 • 11-1 Player Taylor, Brandon Travis, Ross Dickerson, Jordan 	f f c	Total FG-FGA 5-13 2-6 2-3	3-Ptr FG-FGA 4-9 0-1 0-0	FT-FTA 0-0 1-2 0-0	Ret Off 0 0	8-26 12-19 boun Def 11 4 3	30 63 ds Tot 11 4 6	PF 2 2 3	14 5 4	0	0	0 0 2	Sti 0 2 0	M 3
3FG FT Per 10 43 32 02	1% 1st Half: 3-12 25.0% 2 % 1st Half: 3-16 62.5% 2 nn State 73 ◆ 11-1 Player Taylor, Brandon Travis, Ross Dickerson, Jordan Newbill, D.J.	f f c	Total FG-FGA 5-13 2-6 2-3 5-7	3-Ptr FG-FGA 4-9 0-1 0-0 1-1	FT-FTA 0-0 1-2 0-0 9-12	Ret Off 0 0 3	8-26 12-19 boun Def 11 4 3	30 63 ds Tot 11 4 6	PF 2 2 3 0	14 5 4 20	0 0 0 4	3 0 0	0 0 2 0	Stl 0 2 0 1	M 3 1 1 3
3FG FT Per 10 43 32 02 33	1% 1st Half: 3-12 25.0% 1% 1st Half: 5-8 62.5% 1 nn State 73 • 11-1 Player Taylor, Brandon Travis, Ross Dickerson, Jordan Newbill, D.J. Garner, Shep	f f c	Total FG-FGA 5-13 2-6 2-3 5-7 2-5	3-Ptr FG-FGA 4-9 0-1 0-0 1-1 1-2	FT-FTA 0-0 1-2 0-0 9-12 3-4	Ret Off 0 0 3 0	8-26 12-19 Def 11 4 3 2	30 63 Tot 11 4 6 2 4	PF 2 2 3 0 2	14 5 4 20 8	0 0 0 4 3	3 0 0 1	0 0 2 0 0	Stl 0 2 0 1 1	M 3 1 1 3 2
3FG FT Per 10 43 32 02 33 00	% 1st Half: 3-12 25.0%; 5 1st Half: 5-8 62.5%; 5 nn State 73 • 11-1 Player Taylor, Brandon Travis, Ross Dickerson, Jordan Newbill, D.J. Garner, Shep Banks, Payton	f f c	Total FG-FGA 5-13 2-6 2-3 5-7 2-5 2-2	3-Ptr FG-FGA 4-9 0-1 0-0 1-1 1-2 1-1	FT-FTA 0-0 1-2 0-0 9-12 3-4 2-3	Ret Off 0 0 3 0 0	8-26 12-19 boun Def 11 4 3 2 4 0	30 63 ds Tot 11 4 6 2 4 0	PF 2 2 3 0 2 1	14 5 4 20 8 7	0 0 0 4 3	3 0 0 1 1	0 0 2 0 0	Stl 0 2 0 1 1 0	M 3 1 1 3 2
## 10 43 32 02 33 00 01	% 1st Half: 3-12 25.0%; % 1st Half: 5-8 62.5%; 2nn State 73 ● 11-1 Player Taylor, Brandon Travis, Ross Dickerson, Jordan Newbill, D.J. Garner, Shep Banks, Payton Johnson, John	f f c	Total FG-FGA 5-13 2-6 2-3 5-7 2-5 2-2 1-3	3-Ptr FG-FGA 4-9 0-1 0-0 1-1 1-2 1-1 0-2	FT-FTA 0-0 1-2 0-0 9-12 3-4 2-3 1-2	Ret Off 0 0 3 0 0	8-26 12-19 boun Def 11 4 3 2 4 0 0	30 63 Tot 11 4 6 2 4 0 0	PF 2 2 3 0 2 1 3	14 5 4 20 8 7 3	0 0 0 4 3 0	3 0 0 1 1 0 2	0 0 2 0 0 0	Stl 0 2 0 1 1 0 0 0	M 3 1 1 3 2 1 1
## 10 43 32 02 33 00 01 05	% ist Half: 3-12 25,0%; 2 nn State 73 • 11-1 Player Taylor, Brandon Travis, Ross Dickerson, Jordan Newblill, D.J. Garner, Shep Banks, Payton Johnson, John Jack, Donovon	f f c	Total FG-FGA 5-13 2-6 2-3 5-7 2-5 2-2 1-3 3-5	3-Ptr FG-FGA 4-9 0-1 0-0 1-1 1-2 1-1 0-2 0-0	FT-FTA 0-0 1-2 0-0 9-12 3-4 2-3 1-2 2-2	Ret Off 0 0 3 0 0 0	8-26 12-19 Def 11 4 3 2 4 0 0 5	30 63 Tot 11 4 6 2 4 0 0 7	PF 2 2 3 0 2 1	14 5 4 20 8 7 3	0 0 0 4 3 0 1	3 0 0 1 1 0 2	0 0 2 0 0 0 0	Sti 0 2 0 1 1 1 0 0 0 0	M 3 1 1 3 2 1 1 1 1
## 10 43 32 02 33 00 01 05 13	% 1st Half: 3-12 25.0%; in State 73 • 11-1 Player Taylor, Brandon Travis, Ross Dickerson, Jordan Newbill, D.J. Garner, Shep Banks, Payton Johnson, John Jack, Donovon Thorpe, Geno	f f c	Total FG-FGA 5-13 2-6 2-3 5-7 2-5 2-2 1-3 3-5 1-3	3-Ptr FG-FGA 4-9 0-1 0-0 1-1 1-2 1-1 0-2 0-0 0-1	FT-FTA 0-0 1-2 0-0 9-12 3-4 2-3 1-2 2-2 2-2	Ret Off 0 0 3 0 0 0 0	8-26 12-19 bound Def 11 4 3 2 4 0 0 5 0	30 63 ds Tot 11 4 6 2 4 0 0 7	PF 2 2 3 0 2 1 3 5	14 5 4 20 8 7 3 8 4	0 0 0 4 3 0 1 0	3 0 0 1 1 0 2 1 4	0 0 2 0 0 0 0 0	Stl 0 2 0 1 1 0 0 0 2 2	3 1 1 3 2 1 1 1 1 2
## 10 43 32 02 33 00 01 05	% ist Half: 3-12 25,0%; 2 nn State 73 • 11-1 Player Taylor, Brandon Travis, Ross Dickerson, Jordan Newblill, D.J. Garner, Shep Banks, Payton Johnson, John Jack, Donovon	f f c	Total FG-FGA 5-13 2-6 2-3 5-7 2-5 2-2 1-3 3-5	3-Ptr FG-FGA 4-9 0-1 0-0 1-1 1-2 1-1 0-2 0-0	FT-FTA 0-0 1-2 0-0 9-12 3-4 2-3 1-2 2-2	Ret Off 0 0 3 0 0 0	8-26 12-19 Def 11 4 3 2 4 0 0 5	30 63 Tot 11 4 6 2 4 0 0 7	PF 2 2 3 0 2 1 3 5 4	14 5 4 20 8 7 3	0 0 0 4 3 0 1	3 0 0 1 1 0 2	0 0 2 0 0 0 0	Sti 0 2 0 1 1 1 0 0 0 0	M 3 1 1 3 2 1 1 1 2
3FG FT	% 1st Half: 3-12 25.0% 2 % 1st Half: 5-8 62.5% 2	2nd	half: 5- half: 7-	14 35.7 11 63.6	% Gan	ne: 1	8-26 12-19	30	.8%						
## 10 43 32 02 33 00 01	% 1st Half: 3-12 25.0%; % 1st Half: 5-8 62.5%; 2nn State 73 ● 11-1 Player Taylor, Brandon Travis, Ross Dickerson, Jordan Newbill, D.J. Garner, Shep Banks, Payton Johnson, John	f f c	Total FG-FGA 5-13 2-6 2-3 5-7 2-5 2-2 1-3	3-Ptr FG-FGA 4-9 0-1 0-0 1-1 1-2 1-1 0-2	FT-FTA 0-0 1-2 0-0 9-12 3-4 2-3 1-2	Ret Off 0 0 3 0 0	8-26 12-19 boun Def 11 4 3 2 4 0 0	30 63 Tot 11 4 6 2 4 0 0	PF 2 2 3 0 2 1 3	14 5 4 20 8 7 3	0 0 0 4 3 0	3 0 0 1 1 0 2	0 0 2 0 0 0	Stl 0 2 0 1 1 0 0 0	M 3 1 1 3 2 2 1 1 1 1
## 10 43 32 02 33 00 01 05	% ist Half: 3-12 25,0%; 2 nn State 73 • 11-1 Player Taylor, Brandon Travis, Ross Dickerson, Jordan Newblill, D.J. Garner, Shep Banks, Payton Johnson, John Jack, Donovon	f f c	Total FG-FGA 5-13 2-6 2-3 5-7 2-5 2-2 1-3 3-5	3-Ptr FG-FGA 4-9 0-1 0-0 1-1 1-2 1-1 0-2 0-0	FT-FTA 0-0 1-2 0-0 9-12 3-4 2-3 1-2 2-2	Ret Off 0 0 3 0 0 0	8-26 12-19 Def 11 4 3 2 4 0 0 5	30 63 Tot 11 4 6 2 4 0 0 7	PF 2 2 3 0 2 1 3 5	14 5 4 20 8 7 3	0 0 0 4 3 0 1	3 0 0 1 1 0 2	0 0 2 0 0 0 0	Sti 0 2 0 1 1 1 0 0 0 0	M 3 1 1 3 2 1 1 1 1
## 10 43 32 02 33 00 01 05 13	% 1st Half: 3-12 25.0%; in State 73 • 11-1 Player Taylor, Brandon Travis, Ross Dickerson, Jordan Newbill, D.J. Garner, Shep Banks, Payton Johnson, John Jack, Donovon Thorpe, Geno	f f c	Total FG-FGA 5-13 2-6 2-3 5-7 2-5 2-2 1-3 3-5 1-3	3-Ptr FG-FGA 4-9 0-1 0-0 1-1 1-2 1-1 0-2 0-0 0-1	FT-FTA 0-0 1-2 0-0 9-12 3-4 2-3 1-2 2-2 2-2	Ret Off 0 0 3 0 0 0 0	8-26 12-19 bound Def 11 4 3 2 4 0 0 5 0	30 63 ds Tot 11 4 6 2 4 0 0 7	PF 2 2 3 0 2 1 3 5 4	14 5 4 20 8 7 3 8 4	0 0 0 4 3 0 1 0	3 0 0 1 1 0 2 1 4	0 0 2 0 0 0 0 0	Stl 0 2 0 1 1 0 0 0 2 2	M 3 1 1 3 2 1 1 1 2
## 10 43 32 02 33 00 01 05 13	*% ist Haif: 3-12 250% : nn State 73 • 11-1 Player Taylor, Brandon Travis, Rose Dickerson, Jordan Newbill, D.J. Garner, Shep Banks, Payton Johnson, John Jack, Donovon Thorpe, Geno Moore, Julian	f f c	Total FG-FGA 5-13 2-6 2-3 5-7 2-5 2-2 1-3 3-5 1-3	3-Ptr FG-FGA 4-9 0-1 0-0 1-1 1-2 1-1 0-2 0-0 0-1	FT-FTA 0-0 1-2 0-0 9-12 3-4 2-3 1-2 2-2 2-2	Ret Off 0 0 3 0 0 0 0 2 0	8-26 12-19 000un Def 11 4 3 2 4 0 0 5 0	30 63 ds Tot 11 4 6 2 4 0 0 7 0	PF 2 2 3 0 2 1 3 5 4	14 5 4 20 8 7 3 8 4	0 0 0 4 3 0 1 0	3 0 0 1 1 0 2 1 4	0 0 2 0 0 0 0 0	Stl 0 2 0 1 1 0 0 0 2 2	M 3 1 1 3 2 1 1 1 1

Score by periods	1st	2nd	Total		In	Off	2nd	Fast	
Drexel	28	40	68	Points	Paint	T/O	Chance	Break	В
Penn State	36	37	73	DREXEL PSU	24 30	17 16	10 4	4	
ast FG - DREXEL 2nd-00:01 argest lead - DREXEL by 2 DREXEL led for 01:50, PSU I	1st-19:08, PS	U by 2					- 0 times ged - 1 ti		

ALLENTOWN, Pa. (AP) - D.J. Newbill scored 20 points, Brandon Taylor had 14 and 11 rebounds and Penn State won its ninthstraight game 73-68 over Drexel on Saturday at the PPL Center.

The Nittany Lions (11-1) made 7 of 8 free throws in the final minute to hold off the Dragons (2-8), who lost their fourth straight. Tavon Allen had 15 points for Drexel with Sammy Mojica adding 14 off the bench, Damion Lee getting 13 and Mohamed Bah 10.

Penn State led 58-38 on a Newbill jumper with 7:23 left before Drexel made a final run. Allen hit the first of two straight 3-pointers at 6:58 and Freddie Wilson followed with a third to fuel a 15-0 run that cut it to 58-53 with 4:13 left.

Newbill hit two free throws, Donovon Jack had a tip-in and the Dragons never got closer until a 3 by Rashann London with 1 second

The Dragons got within 40-35 early in the second half before a Newbill layup and four free throws pushed Penn State ahead 46-35. That was the start of a 14-1 run that gave Penn State a 55-36 lead with nine minutes left.

Penn State finished 20 of 27 from the foul line to 12 of 19 for the Dragons, who shot 40 percent from the field while the Nittany Lions were at 49 percent. The rebounding battle was even but Drexel had an 11-5 advantage in offensive boards.

- The Nittany Lions improve to 11-1 on the season, continuing their best start since the 1995-96 season (13-0) and extending their winning streak to nine games.
- The 11 non-conference wins tie the program record set in the 2008-09 season (11-2).
- The nine-game win streak is the longest since the 13-0 start to the 1995-96 season and is the longest active streak among all Big Ten teams. · Penn State is the first Big Ten team to 11 wins and stands atop the stand-
- ings with a 91.7 win percentage.
- As a team, Penn State shot 48.9 percent from the field, its second-highest showing this season (55.6 vs. Bucknell).
- Drexel attempted 47 field goals, a season low by a Penn State opponent.
- The Dragons' Damion Lee entered the game averaging 20.7 points per game, but was held to 13 points (4 in first half) on 33 percent shooting
- Penn State has had six games decided by five or fewer points this season. It has won all of them after going 4-8 in similar games a year ago.
- The Nittany Lions improve to 5-0 all-time vs. Drexel with a win in the first meeting between the teams since 1992. It was the first neutral-site meeting in the series.
- · Brandon Taylor finished with 14 points and 11 rebounds for his first career double-double and the first for a PSU player this season. The 11 rebounds are a career high.

Game 13: Penn State 69, Dartmouth 49

Dec. 22, 2014 @ Bryce Jordan Center (University Park, Pa.)

Da	rtmouth 49 • 5-	6														
				Total	3-Ptr		Re	bour	nds							
	Player			FG-FGA	FG-FGA	FT-FTA	Off	Def	Tot	PF	TP	Α	TO	Blk	StI	Min
03	Boehm, Connor		f	4-6	0-0	0-0	1	2	3	0	8	0	2	0	0	28
23	Golden, John		f	1-3	0-2	1-2	1	2	3	2	3	1	1	0	1	24
12	Maldunas, Gabas		c	2-7	0-0	5-6	1	3	4	1	9	0	2	2	1	23
11	Mitola, Alex		g	5-11	1-7	2-2	0	1	1	1	13	1	2	0	1	34
22	Wright, Miles		g	2-8	0-3	1-4	1	2	3	5	5	0	0	0	2	16
00	Carpenter, Tommy			1-5	0-1	0-2	1	2	3	1	2	3	0	1	0	9
01	Smith, Cameron			1-1	0-0	0-0	0	1 2	1	1	2	0	0	0	0	5 7
02	Ngwudo, Ike			0-1	0-0	0-0	0	2	2	2	0	0	0	0	0	
04	Johnson, Taylor			2-5	1-3	0-0	1	0	1	2	5	0	1	0	0	10
10	Gill, Malik			0-2	0-2	0-0	1	2	3	1	0	3	2	0	0	11
15	Crescenzi, Kevin			0-3	0-2	0-0	0	2	2	3	0	0	0	0	0	18
21	Dickinson, Wesley			1-1	0-0	0-0	0	0	0	1	2	0	0	0	0	7
24	Wolf, Alex			0-0	0-0	0-0	0	0	0	0	0	0	0	0	0	1
44	Harrison, Cole			0-1	0-0	0-0	0	1	1	1	0	0	0	0	1	7
	Team						1	2	3				1			
	Totals			19-54	2-20	9-16	8	22	30	21	49	8	11	3	6	200
FC	% 1st Half: 7-24	29.2%	2nr	half: 12	-30 40 0	1% Gan	ne:	19-5	1 35	2%						Seadbal
3FG	% 1st Half: 0-9	0.0%	2nd	half: 2	-11 18.2	% Gan	ne:	2-20	10	.0%					R	ebound
F	% 1st Half: 2-4	50.0%	2nd	half: 7	-12 58.3	1% Gan	ne:	9-16	56	.3%						4
Pο	nn State 69 • 12	-1														
re	iii state os • 12	1		Total	3-Ptr		Do	bour	odc.							
				TOTAL				ooul	ius ,							

			Total	3-Ptr		Reb	ooun	ıds							
	Player		FG-FGA	FG-FGA	FT-FTA	Off	Def	Tot	PF	TP	Α	то	Blk	StI	Min
10	Taylor, Brandon	f	3-11	1-5	3-4	1	7	8	1	10	1	4	2	1	29
43	Travis, Ross	f	3-4	0-1	0-2	2	3	5	1	6	3	1	1	1	2:
32	Dickerson, Jordan	С	1-1	0-0	0-0	0	4	4	4	2	0	0	0	1	13
02	Newbill, D.J.	9	7-12	2-5	1-2	0	2	2	1	17	4	2	0	1	30
33	Garner, Shep	g	1-3	1-3	0-0	1	2	3	2	3	2	1	0	0	17
00	Banks, Payton		0-1	0-1	1-2	0	0	0	1	1	1	0	0	0	9
01	Johnson, John		2-5	2-3	4-5	0	0	0	0	10	2	0	0	0	22
03	Foster, Devin		0-0	0-0	2-2	0	3	3	0	2	0	2	0	0	9
05	Jack, Donovon		3-6	0-0	0-0	2	1	3	3	6	1	0	1	0	2:
13	Thorpe, Geno		3-5	1-1	5-7	1	3	4	2	12	1	1	0	1	2:
14	Montminy, Kevin		0-1	0-0	0-0	0	0	0	0	0	0	0	0	0	
34	Wisniewski, Alan		0-0	0-0	0-0	0	1	1	0	0	0	0	0	0	
44	Moore, Julian		0-0	0-0	0-0	0	1	1	0	0	0	0	0	0	- 6
	Team					1	3	4							
	Totals		23-49	7-19	16-24	8	30	38	15	69	15	11	4	5	20
3FG	% 1st Half: 15-26 57.7% % 1st Half: 4-10 40.0%	2nd	half: 3	-23 34.8 -9 33.3	% Gan		7-19	36	.9%						Deadt tebou

Officials: Lamont Simpson, Evon Burroughs, Courtney Green Technical fouls: Dartmouth-None. Penn State-None.

	Points			2nd 1	1st	core by periods
		49	49	33	16	
	DART	60	69	28	41	
	PSU					

UNIVERSITY PARK, Pa. (AP) - D.J. Newbill scored 17 points, Geno Thorpe added 12 and Penn State defeated Dartmouth 69-49 Monday for its 10th straight win and a school-record 12th non-conference victory.

John Johnson and Brandon Taylor each added 10 points for Penn State (12-1), which held Dartmouth to 19 of 54 from the field and 2 of 20 from 3-point range. The Nittany Lions shot 47 percent from the field and had a 38-30 edge in rebounding. Alex Mitola had 13 points and Gabas Maldunas had nine to lead Dartmouth (5-6).

Dartmouth opened the second half with more energy, outscoring the Lions 15-11 over the initial 7 1/2 minutes. But the Big Green struggled to stay consistent and remained cold from long range as well as at the foul line. Penn State led by 25 with 10:30 remaining but Maldunas was good on four free throws and Malik Gill lobbed a pass over the basket that Wesley Dickinson slammed through to close Dartmouth's deficit to 60-42. Newbill followed with a driving layup, got the ball from Ross Travis on a team and fed Travis for an easy slam and a 64-42 advantage.

POSTGAME NOTES

- The win against Dartmouth marked the 12th non-conference victory of the season, a program-best mark for Penn State.
- The Nittany Lions extended their winning streak to 10 in a row with a
 victory against the Big Green. The winning streak is the longest since the
 1995-96 season when PSU opened the season 13-0. The 12-1 start also is
 the best mark since the 1995-96 campaign.
- The 10-game win streak is the longest among all 14 Big Ten teams. Penn State is the first conference team to reach 12 wins this season.
- Penn State limited Dartmouth to a season-low 16 first-half points marking the fewest amount of points allowed in the first half since Northwestern scored 15 on March 16, 2014. The 69-49 final score also marks the first time the Nittany Lions have recorded a 20-point margin of victory since defeating the Wildcats 59-32 in 2014.
- The Nittany Lion bench contributed 31 points in the win, led by double figure scoring from John Johnson (10) and Geno Thorpe (12). Having recorded more than 20 points in nine games this season, the Nittany Lion bench is averaging 22.0 ppg this season. Non-starters produced 15.1 ppg a year ago.
- Along with Johnson and Thorpe, D.J. Newbill and Brandon Taylor posted double figures with 17 and 10, respectively, marking the fifth time this season the Nittany Lions have had four record double digit scoring.
- Penn State improves to 7-0 in the Bryce Jordan Center, marking the most consecutive victories at home for the Nittany Lions since 2007-08, when PSU recorded eight in a row from Nov. 12 – Dec. 31, 2007. They have won each of their last 12 non-conference games in the BJC.
- A season-high tying 13 players saw action for the Nittany Lions with 10 of them tallying points. Thirteen players also took the court opening weekend vs. Fordham.

Game 14: No. 4 Wisconsin 89, Penn State 72

Dec. 31, 2014 @ Kohl Center (Madison, Wis.)

			Total	3-Ptr			oun								
22	Player		FG-FGA	FG-FGA	FT-FTA	Off	Def	Tot	PF	TP	Α	TO	Blk	Stl	Min
10	Taylor, Brandon	f	1-7	0-3	0-0	2	0	2	1	2	0	1	0	0	29
43	Travis, Ross	f	2-5	0-0	0-0	0	5	5	3	4	1	3	0	2	29
32	Dickerson, Jordan	c	1-2	0-0	0-0	1	2	3	4	2	0	0	0	0	16
02	Newbill, D.J.	9	11-18	2-3	5-8	0	2	2	2	29	1	3	0	2	38
33	Garner, Shep	g	5-8	1-2	0-0	0	0	0	5	11	2	1	0	0	26
00	Banks, Payton		0-0	0-0	0-0	0	0	0	0	0	0	0	0	0	4
01	Johnson, John		2-4	1-2	0-0	1	2	3	2	5	2	0	0	0	16
03	Foster, Devin		0-0	0-0	0-0	0	0	0	0	0	0	0	0	0	1
05	Jack, Donovon		2-2	0-0	0-2	0	1	1	3	4	1	0	0	1	10
13	Thorpe, Geno		3-6	1-2	4-4	0	2	2	2	11	0	1	0	0	23
14	Montminy, Kevin		0-0	0-0	0-0	0	0	0	0	0	0	0	0	0	0+
34	Wisniewski, Alan		0-0	0-0	0-0	0	0	0	0	0	0	0	0	0	0+
44	Moore, Julian		2-2	0-0	0-0	1	1	2	1	4	0	0	0	0	8
	Team					2	0	2							
	Totals		29-54	5-12	9-14	7	15	22	23	72	7	9	0	5	200
E/	5 % 1st Half: 16-25 64.09		half: 13	-29 44.8	on Car	ne: 2	0 5/		.7%						eadball
	% 1st Half: 2-6 33.39			-6 50.0			5-12		.7%						ebound:
-	F % 1st Half: 2-3 66.79		1 half: 7	-11 63.6	% Gan		9-14		396						3

Wi	sconsin 89 • 13-1, 1-0	•													
			Total	3-Ptr			ooun								
::	Player		FG-FGA	FG-FGA	FT-FTA	Off	Def	Tot	PF	TP	Α	TO	Blk	Stl	Min
10	Hayes, Nigel	f	7-9	2-3	5-6	1	1	2	1	21	3	1	1	0	31
15	Dekker, Sam	f	7-10	1-3	2-3	2	3	5	2	17	1	0	0	0	29
44	Kaminsky, Frank	c	7-13	0-2	4-4	2	12	14	1	18	2	2	0	1	33
12	Jackson, Traevon	g	4-6	2-2	6-6	0	2	2	2	16	1	3	1	2	31
21	Gasser, Josh	g	2-3	1-2	3-4	0	0	0	4	8	0	1	0	1	31
02	Smith, Jordan		0-0	0-0	0-0	0	0	0	0	0	0	0	0	0	1
03	Showalter, Zak		0-0	0-0	1-2	0	0	0	0	1	0	0	0	0	2
04	Ferris, Matt		0-0	0-0	0-0	0	0	0	0	0	0	0	1	0	1
05	Moesch, Aaron		0-0	0-0	0-0	0	0	0	0	0	0	0	0	0	1
13	Dukan, Duje		2-4	0-1	2-3	0	0	0	0	6	2	2	0	0	17
24	Koenig, Bronson		1-1	0-0	0-0	0	0	0	2	2	0	0	0	0	15
30	Brown, Vitto		0-1	0-0	0-0	0	2	2	1	0	0	0	0	0	7
35	Dearring, Riley		0-0	0-0	0-0	0	0	0	0	0	0	0	0	0	1
	Team					0	0	0							
	Totals		30-47	6-13	23-28	5	20	25	13	89	9	9	3	4	200
3FG	6 % 1st Half: 16-27 59.3% 6 % 1st Half: 3-9 33.3% 7 % 1st Half: 8-10 80.0%	2nd		-20 70.0 -4 75.0 -18 83.3	9% Gan	ne: 3 ne: ne: 2	6-13	46	.8% .2% .1%						Peadball ebounds 2

Officials: Gene Steratore, Lamont Simpson, Lewis Garrison Technical fouls: Penn State-None. Wisconsin-None.

core by periods	1st	2nd	Total		In	Off	2nd	Fast
enn State	36	36	72	Points PSU	Paint 34	T/O	Chance 12	Break
Wisconsin	43	46	89	WIS	36	16	8	0

MADISON, Wis. (AP) - Frank Kaminsky had 18 points and 14 rebounds, Nigel Hayes scored 21 points and No. 4 Wisconsin shot a blistering 63 percent from the field to beat Penn State 89-72 on Wednesday. The Badgers (13-1) won their sixth straight with Kaminsky leading a balanced attack. The preseason All-American had secured his sixth double-double of the season by midway through the second half with Wisconsin comfortably ahead by double digits

D.J. Newbill scored 29 points for Penn State (12-2), which had its 10-game winning streak snapped. The Big Ten's leading scorer was 5-of-11 shooting in the second half after going 6 of 7 in the first. Wisconsin's athletic frontcourt asserted control after halftime, with Kaminsky and Hayes getting to the basket at will.Forward Sam Dekker scored 17 after shooting 7 of 10 from the field.

The Nittany Lions withered on both ends of the court to start the second half, when Wisconsin went on an 8-2 run to take a 51-38 lead with 17:03 left on Traevon Jackson's 3-pointer. It was in sharp contrast to the opening 20 minutes, when Penn State stayed stepfor-step for much of the time with Wisconsin.

POSTGAME NOTES

- The Nittany Lions scored more points against Wisconsin than any other team this season. As one of two teams to score 70 points against the Badgers, only Duke has been able to put up at least 70 points.
- The Penn State bench tallied 28 points, led by 11 points from Geno Thorpe. The PSU bench is averaging 22.0 ppg this season, up from 15.1 ppg in non-conference games last season.
- Penn State shot 53.7 percent from the field (29-54) against the Badgers, marking a season-best for the Nittany Lions. PSU opened the game shooting 64 percent in the first half alone.
- Three Nittany Lions recorded double figures, led by D.J. Newbill, who put up a team-high 29 points.
- Penn State's 10-game winning streak came to an end as the Nittany Lions move to 12-2 on the year with the loss.
- Penn State moves to 2-1 in true road games this season and 7-16 in Big Ten openers.
- The Badgers also move to 32-10 in the all-time series against the Nittany Lions
- D.J. Newbill led the team in scoring with 29, including 15 first-half points, going 6-7 from the field in the opening frame ... His 29 points is his eighth 20-point scoring outing of the season.
- With 1,415 career points, he ranks 10th all-time on the Penn State alltime list. He needs 44 points to points to match Tom Hovassee (1986-89) for ninth all-time at 1.459.
- Ross Travis finished with five rebounds to take over the No. 10 spot alltime with 704 career rebounds.

Game 15: Rutgers 50, Penn State 46

Jan. 3, 2015 @ The RAC (Piscataway, N.J.)

Pei	nn State 46 • 12-3, 0-	2													
			Total	3-Ptr			bour	ıds .							
22	Player		FG-FGA	FG-FGA	FT-FTA	Off	Def	Tot	PF	TP	Α	TO	Blk	Stl	Min
10	Taylor, Brandon	f	3-11	2-9	2-2	0	7	7	4	10	0	1	0	1	29
32	Dickerson, Jordan	С		0-0	0-0	2	1	3	3	0	0	1	1	0	20
02	Newbill, D.J.	g	4-17	1-6	5-9	1	4	5	1	14	4	1	0	3	36
13	Thorpe, Geno	g	1-3	0-1	0-0	0	1	1	4	2	1	4	0	0	14
33	Garner, Shep	g	3-10	1-7	1-2	1	4	5	2	8	1	2	0	0	29
00	Banks, Payton		1-1	0-0	0-0	0	1	1	0	2	0	1	0	0	9
)1	Johnson, John		2-5	1-3	3-4	0	1	1	0	8	2	1	0	2	23
)5	Jack, Donovon		1-3	0-1	0-0	1	3	4	4	2	0	0	0	1	18
43	Travis, Ross		0-1	0-0	0-0	1	4	5	2	0	0	0	0	0	19
44	Moore, Julian		0-0	0-0	0-0	0	0	0	0	0	0	0	0	0	3
	Team					2	2	4				1			
	Totals		15-52	5-27	11-17	8	28	36	20	46	8	12	1	7	200
FG	% 1st Half: 5-26 19.2%	2nd	half: 10	-26 38.5	% Gan	ne: :	15-52	2 28	.8%						Deadball
	% 1st Half: 1-12 8.3%			15 26.7			5-27		.5%					R	ebound:
FT	% 1st Half: 8-11 72.7%	2nd	i half: 3	-6 50.0	1% Gan	ne:	11-17	7 64	.7%						3
Ru	tgers 50 • 9-6, 1-1														
			Total	3-Ptr		Re	bour	ıds							
22	Player		FG-FGA	FG-FGA	FT-FTA	Off	Def	Tot	PF	TP	Α	TO	Blk	Stl	
10	ETOU, Junior	f	1-4	0-0	2-3	2	5	7	3	4	0	1	1	0	32

11	JACK, Kadeem	f	5-13	0-1	2-7	5	6	11	2	12	2	3	0	0	36
35	LEWIS, Greg	с	1-3	0-0	4-6	4	3	7	3	6	1	1	3	0	26
04	MACK, Myles	g	3-10	2-8	2-3	1	6	7	1	10	1	3	0	0	37
05	WILLIAMS, Mike	9	2-7	1-3	0-0	0	2	2	2	5	1	0	0	0	18
02	DANIELS, Bishop		1-9	0-1	6-6	0	4	4	3	8	1	4	2	1	30
22	FOREMAN, D.J.		1-3	0-0	1-2	1	2	3	1	3	0	0	0	0	10
33	BATIE, Khalil		0-0	0-0	0-0	0	0	0	0	0	0	0	0	0	1
40	DOORSON, Shaquille		1-1	0-0	0-1	0	1	1	1	2	0	1	2	0	10
	Team					0	2	2							
	Totals		15-50	3-13	17-28	13	31	44	16	50	6	13	8	1	200
3F0	G % 1st Half: 11-25 44.0% G % 1st Half: 2-7 28.6% T % 1st Half: 6-9 66.7% cials: Pat Driscoll. DJ Carstens	2nd 2nd	half: 1 half: 11		7% Gan	ne: 1 ne: 1	3-13	23	1.0% 1.1% 1.7%						Deadbal ebound 5,1
Tec	hnical fouls: Penn State-None. endance: 7158														

Score by periods	1st	2nd	Total		In	Off	2nd	Fast	
Penn State	19	27	46	Points	Paint 18	T/0	Chance	Break 4	-
Rutgers	30	20	50	RUTGER	18	7	12	4	

PISCATAWAY, N.J. (AP) - Despite trailing by as many as 14 in the first half and 11 at halftime, Penn State men's basketball rallied within one in the final minute of play, but could not complete the comeback in a 50-46 setback on the road at Rutgers.

D.J. Newbill scored 14 for the Nittany Lions (12-3, 0-2), who have dropped two straight. It was the second-lowest scoring output this season for Newbill, who entered the game with Big Ten-leading 21.9 average.

Myles Mack had 10 points and seven rebounds for the Scarlet Knights (9-6, 1-1 Big Ten), who gained their first Big Ten victory since joining the conference this season. Rutgers led the entire game and had its biggest advantage at 30-16 near the end of the first half. Penn State got within one twice, at 45-44 and 47-46. Mack hit two foul shots to put Rutgers up 49-46 with 27.0 to play.

Newbill missed a 3-pointer and Jack was fouled on the rebound. He made 1 of 2 free throws with 9.8 seconds remaining to clinch it. The Nittany Lions return home to the Bryce Jordan Center Tuesday, Jan. 6 to host Michigan in its Big Ten home opener.

- D.J. Newbill and Brandon Taylor led the offense with double digit scoring.
 Newbill led all scorers with a game-high 14 points.
- Through 15 games, Penn State has had seven decided by five points or fewer, having won all but tonight's matchup against the Scarlet Knights.
- PSU limited the Scarlet Knights to 16 percent from the field in the second half (4-25), while also holding Rutgers to 17 percent from behind the arc (1-6)
- Despite trailing by as many as 14 in the first half and 11 at the intermission, Penn State rallied within one, 47-46, in the final minute of play, but could not complete the comeback in a 50-46 setback to the Scarlet Knights.
- In the 67th meeting between the two teams, Penn State moved to 37-30 all-time in the series against Rutgers.
- The Scarlet Knights also maintain a 21-13 edge at home in the RAC.
- D.J. Newbill overcame a slow offensive first half to finish with a gamehigh 14 points. He's recorded double-figure scoring in all 15 games this season.
- With 1,429 career points, Newbill remains 10th all-time on the PSU career scoring list, just 30 points away from matching Tom Hovassee (1986-89) for 9th.
- Newbill also finished tied for second on the squad with five rebounds.
- Geno Thorpe entered the starting lineup for the first time this season and fourth of his career
- Brandon Taylor finished second on the team with 10 points, marking his ninth double figure scoring outing of the season.
- Taylor also led the team in rebounding with seven boards.

Game 16: Michigan 73, Penn State 64

Jan. 6, 2015 @ Bryce Jordan Center (University Park, Pa.)

Mic	chigan 73 • 9-6, 2-1													
	- :	Total	3-Ptr			oun								
	Player	FG-FGA	FG-FGA	FT-FTA	Off		Tot		TP	A		Blk	Stl	Min
32	Doyle, Ricky f	3-5	0-0	2-2	0	3	3	2	8	0	2	0	1	3:
02	Albrecht, Spike g	0-4	0-2	0-0	0	2	2	1	0	6	2	0	0	3:
10	Walton Jr., Derrick g	2-7	1-3	7-7	0	6	6	0	12	3	4	0	1	31
21	Irvin, Zak g	6-9	2-4	3-5	3	6	9	2	17	2	3	0	1	3
23	LeVert, Caris g	6-8	2-2	4-5	0	4	4	3	18	2	3	1	1	2
03	Chatman, Kameron	2-5	1-1	0-0	1	0	1	0	5	0	0	0	0	
12	Abdur-Rahkman, M-A	1-1	1-1	0-0	0	0	0	1	3	1	1	0	0	-
24	Dawkins, Aubrey	3-4	2-2	0-0	0	2	2	2	8	0	0	0	0	10
34	Donnal, Mark	0-1	0-0	0-0	0	0	0	1	0	0	0	0	0	
44	Bielfeldt, Max	1-1	0-0	0-0	0	1	1	2	2	0	0	0	0	
	Team				2	1	3							
	Totals	24-45	9-15	16-19	6	25	31	14	73	14	15	1	4	20
3FG FT	% 1st Half: 6-7 85.7% 2n	d half: 12 d half: 3 d half: 10	3-8 37.5	% Gan	ne: 2 ne: 1	9-15	60	.3% .0% .2%						Deadl lebou 1
rei	IIII State 64 • 12-4, 0-3	Total	3-Ptr		Dol	nun	de							
	Diaman		FG-FGA	FT FTA		Def		PF	TP		то.	Blk	StI	Mi
	Player Taylor, Brandon f	1-10	0-3	0-0	2	3	5	2	2	0		1	0	34
10 43	Taylor, Brandon f Travis, Ross f	0-3	0-3	1-2	0	2	2	2	1	1	1	0	0	1
32	Dickerson, Jordan c	1-4	0-0	0-0	0	0	0	1	2	0	0	2	0	11
02		7-12	1-4	5-9	2	4	6	4	20	1	4	0	1	3.
33		2-3	2-3	0-0	0	2	2	4	6	3	1	0	2	2
00	Banks, Payton	0-0	0-0	0-0	0	0	0	0	0	0	0	0	0	-
01	Johnson, John	5-11	4-8	2-2	1	0	1	3	16	3	1	0	1	2
	Jack, Donovon	4-4	0-0	1-1	1	3	4	0	9	1	0	1	0	2
13	Thorpe, Geno	2-6	0-2	4-4	0	2	- 2	4	8	2	1	Ô	1	2
13	Team	- 0	0.2		3	1	4		_	-	1		-	
	Totals	22-53	7-20	13-18	9	17	26	20	64	11	10	4	5	20
3FG FT	% 1st Half: 3-9 33.3% 2n % 1st Half: 8-8 100.0 2n	d half: 5	-11 36.4 -10 50.0	1% Gan	ne: 2 ne: ne: 1	7-20	35	.0%						Deadl lebou 2
Tech	ials: Brian Dorsey, Tim Clougher inical fouls: Michigan-None. Penn indance: 5342	State-No						In	0		2nd		ect	
	re by periods 1st		73			Point	ts	In Paint	T/		2nd hanc			Beno
	n State 29		64			MICH		18	1	6	9	-	В	18
	n State 29 FG - MICH 2nd-00:40, PSU 2nd-00:3		04			PSU		24	1	1	5		5	33

UNIVERSITY PARK, Pa. (AP) - D.J. Newbill scored 20 points and John Johnson added 16, but the Penn State men's basketball team fell to Michigan 73-64, Tuesday night at the Bryce Jordan Center.

The Wolverines' Caris LeVert scored 18 points, while Zak Irvin added 17 and Michigan converted on free throws down the stretch to hold off the Nittany Lions. Michigan also had a 31-26 rebounding edge on Penn State as Irvin pulled down nine.

It was the Big Ten home opener for Penn State, which fell to 0-3 in conference play and 12-4 overall. Michigan (9-6, 2-1 Big Ten), relied on 3-point shooting from Irvin, LeVert and Aubrey Dawkins who each had two as the Wolverines were 9 of 13 from 3-point range and 24 of 45 overall.

Each team was stale offensively to open the second half, but Penn State rallied with a 12-2 run that featured slams from Donovon Jack and Jordan Dickerson, and a Newbill 3-pointer and a nifty drive through the lane to tie the game at 53 at the 7:36 mark.

POSTGAME NOTES

- The Nittany Lions had an eight-game Bryce Jordan Center winning streak snapped, dating back to the CBI last season. They opened the year 7-0 on their home floor.
- Penn State earned its first lead of the game following a 14-4 run during a seven-minute stretch in the first half to go up 21-17 after trailing 13-7.
- The Lions went on another lengthy run, this time 12-2 during a four minute stretch midway through the second half, tying the contest at 53 after being down 51-41.
- With D.J. Newbill's 20 points and John Johnson's 16, the Lions have now had at least a pair of players in double-digits in each game this season.
- In the teams' 43rd all-time meeting Penn State now moves to 12-31 vs.
 Michigan and 1-6 under head coach Patrick Chambers.
- The Nittany Lions are now 7-12 at home vs. the Wolverines.
- D.J. Newbill finished the contest with 20 points, his ninth game with 20plus points this season and 29th on his career . . . He now has scored in double-digits in all of Penn State's 16 games this season.
- Newbill remains in 10th place in all-time career scoring at Penn State, now with 1,449 points. He needs 10 to reach the No. 8 spot with Tom Hovasse (1,459; 1986-89).
- He also led the team in rebounding with six, the first time he has led the team on the boards this season.
- John Johnson equaled his career best for 3-pointers made with four; he previously hit four treys at Illinois, Jan. 4, 2014.
- Johnson tallied 16 points, one off his season high, and the fifth time with double-digits this season.
- Donvovon Jack recorded his 70th career block making him the ninth Nittany Lion to swat 70 or more shots in a career.
- Jack needs four blocks to move into No. 8 all-time at Penn State with Geary Claxton (74; 2005-08).

BOX SCORES

Game 17: Indiana 76, Penn State 73

Jan. 13, 2015 @ Assembly Hall (Bloomington, Ind.)

Penn State 73 • 12-5, 0-4 B1G

			Total	3-Ptr		Reb	oun	ıds							
**	Player		FG-FGA	FG-FGA	FT-FTA	Off I	Def	Tot	PF	TP	A	TO	Blk	Stl	Min
05	Jack, Donovon	f	3-3	0-0	4-4	3	1	4	3	10	2	2	0	0	14
10	Taylor, Brandon	f	5-15	1-6	0-0	2	3	5	0	11	4	1	0	0	28
43	Travis, Ross	f	7-8	0-0	0-1	2	6	8	0	14	0	0	0	2	32
02	Newbill, D.J.	g	5-15	0-4	2-3	0	5	5	2	12	6	1	0	1	37
33	Garner, Shep	g	6-16	2-10	0-0	1	3	4	1	14	2	2	0	1	30
00	Banks, Payton		0-2	0-2	0-0	0	2	2	3	0	0	0	0	0	13
13	Thorpe, Geno		4-6	1-2	1-1	0	2	2	2	10	0	3	0	3	21
32	Dickerson, Jordan		1-1	0-0	0-0	2	1	3	4	2	0	0	2	0	16
44	Moore, Julian		0-0	0-0	0-2	1	0	1	3	0	0	0	1	1	9
	Team					2	1	3							
	Totals		31-66	4-24	7-11	13	24	37	18	73	14	9	3	8	200
3FC	% 1st Half: 2-13 15.4% 2	no	half: 2-	-33 48.5 -11 18.2 -6 83.3	% Gan		1-66 1-24 7-11	16	.0% .7% .6%						Deadball ebound 2,1

Indiana 76 • 13-4, 3-1 B1G

	•		Total	3-Ptr		Re	boun	ds							
	Player		FG-FGA	FG-FGA	FT-FTA	Off	Def	Tot	PF	TP	Α	TO	Blk	Stl	Min
05	Williams, Troy	f	7-12	0-0	1-1	0	4	4	2	15	2	2	0	0	32
30	Hartman, Collin	f	2-6	2-4	2-2	2	3	5	4	8	3	3	0	0	23
01	Blackmon Jr., James	9	4-12	2-6	1-2	0	6	6	1	11	1	2	0	1	29
04	Johnson, Robert	g	7-11	4-6	2-4	0	2	2	0	20	1	0	0	2	28
11	Ferrell, Kevin (Yogi)	g	3-8	1-5	0-0	1	2	3	2	7	6	2	0	0	37
02	Zeisloft, Nick		0-0	0-0	0-0	0	0	0	1	0	0	0	0	0	9
03	Hoetzel, Max		0-0	0-0	2-4	0	1	1	0	2	0	0	0	0	7
10	Burton, Ryan		0-0	0-0	0-0	3	0	3	2	0	1	0	0	0	5
22	Robinson, Stanford		3-6	0-0	6-6	0	4	4	2	12	1	0	1	0	17
25	Holt, Emmitt		0-0	0-0	1-2	0	0	0	2	1	1	0	0	1	13
	Team					0	2	2							
	Totals		26-55	9-21	15-21	6	24	30	16	76	16	9	1	4	200
3FC	6 % 1st Half: 13-28 46.4% 6 % 1st Half: 3-11 27.3% 6 % 1st Half: 10-13 76.9%	2nd	half: 6	-27 48.1 -10 60.0 -8 62.5	% Gan	ne:	26-55 9-21 15-21	42	.3% .9% .4%						Deadball ebound 4

Officials: Mark Whitehead, Eric Curry, Chris Beaver Technical fouls: Penn State-None. Indiana-None. Attendance: 17472

Attendance: 17472

Score by periods	1st	2nd	Total
Penn State	34	39	73
Indiana	39	37	76

BLOOMINGTON, Ind. (AP) - Penn State was led by Ross Travis and Shep Garner, who each had 14, but a late charge from Indiana was enough to hold off the Nittany Lions 76-73 on Tuesday.

The Hoosiers (13-4, 3-1 Big Ten) have won two straight but had to survive a replay review on Brandon Taylor's 3-pointer that would have forced overtime. Officials determined the shot came after the buzzer.

It was not quite enough to snap a four-game losing streak, but Penn State (12-5, 0-4) certainly had a chance. The Nittany Lions cut a 12-point deficit to 76-73 on Travis' basket with 53.1 seconds to go. After a defensive stop, they took possession on a jump ball with 14.6 seconds left. But D.J. Newbill's contested 3 from the left wing was off and after Taylor grabbed the rebound, raced to the arc and made the shot, the refs waved it off.

POSTGAME NOTES

- The Nittany Lions starting lineup of D.J. Newbill, Donovon Jack, Brandon Taylor, Shep Garner and Ross Travis took the court for the eighth time this season (6-2). All five starters finished in double-figure scoring.
- Geno Thorpe posted 10 points, making him the sixth Nittany Lion with double figure scoring, marking the first time PSU has had six in double figures since 12/19/2009 vs. Gardner Webb.
- Penn State scored 18 of its 39 first-half points in the paint, finishing the game with a season-high 46 points in the paint. The mark is the highest since 3/2/14 vs. Wisconsin when the Nittany Lions tallied 50.
- The Nittany Lions have had five one-possession games this season with this standing as the first loss. They won each of their last three games decided by three points or fewer last season for a seven-game streak.
- Eight games this season have been decided by five or fewer points with Penn State winning the first six in non-conference play and dropping the last two to Big Ten teams.
- PSU picked up eight steals against the Hoosiers, marking the fourth time this season the Nittany Lions have recorded at least eight steals.
- D.J. Newbill finished second on the team with 12 points, scoring 10 in the first half alone for his 17th consecutive double-figure scoring outing of the season.
- With 1,461 career points, Newbill moved into ninth on the Penn State career scoring list. He needs 81 more points to match Geary Claxton (2005-08) for eighth all-time.
- Ross Travis finished tied for first on the team with a season-high tying 14 points. It is the first time he has led or shared the lead in the team in scoring since Dec. 7, 2013 when he tallied 20 points vs. Marshall.
- Travis led the team with eight rebounds, including six on the defensive glass. He has led the team in rebounding in 10 of 17 games this season.

Game 18: Purdue 84, Penn State 77 (ot)

Jan. 17, 2015 @ Bryce Jordan Center (University Park, Pa.)

FG % Ist Half: 11-29 37.9% 2nd half: 14-26 53.8% OT: 3-3 100.0 Game: 28-58 48.3% Deadball 576 % Ist Half: 1-10 10.0% 2nd half: 9-15 60.0% OT: 0-0 0.0% Game: 10-25 40.0% Rebounds 10-25 40.0% Rebounds

Pe	nn State 77 • 12-6, 0-	5													
			Total	3-Ptr		Reb									
22	Player		FG-FGA	FG-FGA	FT-FTA	Off I	Def	Tot	PF	TP	Α	TO	Blk	Stl	Min
05	Jack, Donovon	f	2-3	0-0	1-2	1	1	2	5	5	0	3	0	1	17
10	Taylor, Brandon	f	3-8	3-3	0-1	1	3	4	3	9	0	1	1	1	29
43	Travis, Ross	f	3-7	0-0	1-2	4	8	12	4	7	0	2	0	2	39
02	Newbill, D.J.	g	13-23	1-4	10-11	0	3	3	1	37	4	2	0	1	42
33	Garner, Shep	g	1-9	1-6	2-2	2	2	4	2	5	4	2	0	0	35
00	Banks, Payton		2-2	2-2	0-0	1	0	1	1	6	1	2	0	0	14
03	Foster, Devin		1-1	0-0	1-1	0	0	0	0	3	0	0	0	1	4
13	Thorpe, Geno		1-3	1-3	2-2	0	0	0	4	5	0	2	0	0	19
32	Dickerson, Jordan		0-0	0-0	0-0	0	1	1	5	0	0	3	2	1	24
44	Moore, Julian		0-0	0-0	0-0	0	0	0	0	0	0	0	0	0	2
	Team					3	1	4							
	Totals		26-56	8-18	17-21	12	19	31	25	77	9	17	3	7	225
3FG	6 % 1st Half: 12-20 60.0% 6 % 1st Half: 4-8 50.0% 7 % 1st Half: 6-7 85.7%	2nd	half: 4	-26 42.3 -7 57.1 -9 77.8	% OT:	3-10 0-3 4-5		0.09 0.09 0.09	6	Game: Game: Game:	26- 8-: 17-	18	46.49 44.49 81.09	6 R	Deadball tebounds 0

Officials: Glenn Mayborg, Rob Riley, John Gaffney Technical fouls: Purdue-None. Penn State-None. Attendance: 8949 Flagrant 1 Foul on PSU #13 at 12:03 1st Half

 Score by periods
 1st
 2nd
 0T
 Total

 Purdue
 25
 42
 17
 84

 Penn State
 34
 33
 10
 77

day afternoon at the Bryce Jordan Center.

Last FG - PURDLE OT-00:38, PSU OT-00:30. PSU DT-00:30. PSU

Newbill's effort stands as the eighth-most points in a Penn State game all-time and is the most since 1965. Purdue's Kendall Stephens scored 22 points, including a game-tying 3-pointer that sent the game to overtime.

The Boilermakers (11-7, 3-2 Big Ten) trailed throughout the second half, save for one tie, but Stephens' shot from the left corner knotted the score before Purdue outscored Penn State (12-6, 0-5) 17-10 in overtime.

In overtime, Hammons drained a 6-footer and Octeus and Hammons each converted a pair of free throws to give the Boilermakers a 73-67 lead. In the interim, Penn State's Donovon Jack and Jordan Dickerson fouled out and Newbill missed a pair of short, open looks.

- D.J. Newbill led all scorers with a career-high 37 points, setting the record for single-game points by a Penn State player in the Big Ten, passing Joe Crispin's 35 against lowa Jan. 6, 2001. The 37 points stand as the eighthmost scored all-time and the most since 1965 when Bob Weiss tallied 38 vs. Duke.
- With 1,498 total points, Newbill needs 44 points to match Geary Claxton (2005-08) for eighth all-time on the Penn State career scoring list.
- Penn State shot 60 percent from the field in the first half and 50 percent from three-point range, marking the fourth half this season PSU has shot 60 percent or better in a half.
- Devin Foster scored his first career field goal, finishing with career-high three points.
- Ross Travis finished one shy of a career-high mark with a team-high 12 rebounds, grabbing eight in the first half alone.
- With 731 career rebounds, Travis moves into eighth place on the Penn State all-time list, passing Calvin Booth (1995-99). He needs just three more to move into seventh, matching Carver Clinton (1964-66).
- With a team-high two blocks, Jordan Dickerson has blocked multiple shots in five of the last eight games, including a career-high six in the win over George Washington Dec. 14th.

Game 19: Michigan State 66, Penn State 60

Jan. 21, 2015 @ Breslin Center (East Lansing, Mich.)

			Total	3-Ptr			oun								
22	Player		FG-FGA	FG-FGA	FT-FTA	Off	Def '	Tot	PF	TP	Α	TO	Blk	Stl	Min
02	Newbill, D.J.	٠	10-22	2-6	5-8	0	2	2	3	27	2	5	0	1	37
10	Taylor, Brandon	٠	3-8	3-7	1-2	0	5	5	1	10	1	1	0	0	33
13	Thorpe, Geno	٠	1-2	0-0	0-0	0	0	0	4	2	0	0	0	1	12
33	Garner, Shep	٠	3-7	2-5	1-4	1	3	4	4	9	2	1	0	2	29
43	Travis, Ross	٠	0-2	0-0	0-2	2	3	5	2	0	0	2	0	2	30
nn	Banks, Payton		0-1	0-1	0-0	0	0	0	2	0	0	0	0	0	10
03	Foster, Devin		2-2	0-0	2-2	3	2	5	0	6	2	ō	0	1	22
05	Jack, Donovon		0-1	0-0	2-2	1	1	2	2	2	0	1	0	0	12
32	Dickerson, Jordan		0-0	0-0	2-2	0	0	0	4	2	0	1	0	ő	9
44			1-2	0-0	0-0	0	1	1	2	2	0	1	0	0	6
	Team					1	1	2	1		-	1	_	- 1	-
_	Totals	Т	20-47	7-19	13-22	8	18	26	25	60	7	13	0	7	200
3FC FT	6 % 1st Half: 3-13 23.1% 2	nd	half: 4 half: 6	-19 57.9 I-6 66.7 -10 60.0	% Gan	ne: 2 ne: 7 ne: 1	7-19	36	.8%						Deadba ebouni 5
	,	-	Total	3-Ptr		Reh	oun	ds							
	Plaver		FG-FGA	FG-FGA	FT-FTA	Off	Def	Tot	PF	TP	Α	то	Blk	Stil	Min
02			0-1	0-0	0-0	0	2	2	3	0	0	3	0	0	11
20			4-10	1-4	1-4	1	5	6	1	10	2	0	0	2	32
22			4-9	0-0	4-6	5	5	10	1	12	2	3	3	2	35
34	Schilling, Gavin		4-9	0-0	3-4	6	4	10	2	11	1	1	1	1	21
45			4-8	0-2	3-5	0	5	5	4	11	4	3	0	0	25
00			0-0	0-0	2-2	1	1	2	1	2	0	0	0	0	2
03	Ellis III. Alvin		0-2	0-1	0-0	0	0	0	0	0	0	1	0	0	5
05	Forbes, Bryn		3-7	3-6	0-0	0	1	1	1	9	1	2	0	0	28
10	Costello, Matt		4-8	0-0	2-2	2	0	2	4	10	3	0	1	0	19
11			0-0	0-0	1-2	0	0	0	3	1	3	0	0	0	22
	Team					1	0	1	-	-1	-	-	_	- 1	
	Totals	П	23-54	4-13	16-25	16	23	39	20	66	16	13	5	5	200
3FG	6 % 1st Half: 1-8 12.5% 2	nd	half: 3	I-30 46.7 I-5 60.0 -11 45.5	1% Gan	ne: 2 ne: 4 ne: 1	1-13 6-25	30	.8%						Deadba ebound 6
Offic	cials: Brian Dorsey, Bill Ek, Kelly nnical fouls: Penn State-Travis, I t.			. Michigar	State-Co	stello	,								
Offic Tech Mat	nnical fouls: Penn State-Travis,			. Michigar	State-Co	stello	,								
Offic Tech Mati Atte	nnical fouls: Penn State-Travis, i t. ndance: 14797	Ro	ss; TEAM		State-Co	stello	,		In.	0		2nd		urt.	
Offic Tech Matt Atte	nnical fouls: Penn State-Travis, i t. ndance: 14797	Ro	ss; TEAM	. Michigar	State-Co		Point	s	In Paint	Of T/ 11	0 0	2nd Thance	e Bn	ist nak	Bench

EAST LANSING, Mich. (AP) - Despite a game-high 27 points from D.J. Newbill, Michigan State slipped past Penn State in a 66-60 decision on the road in East Lansing Wednesday evening.

Newbill, the nation's No. 4 scorer, had 18 of his 27 points in the second half and nearly gave the Nittany Lions (12-7, 0-6) their first win since Dec. 22.

Branden Dawson had 12 points, 10 rebounds and three blocked shots to help Michigan State outlast Penn State. Gavin Schilling added 11 points and 10 rebounds for the Spartans (13-6, 4-2 Big Ten). Denzel Valentine scored 11 points and Travis Trice and Matt Costello 10 each.

The Nittany Lions battled back from an eight-point first half deficit to tie the game at 37-37 in the opening part of the second half. Despite keeping it tight, a technical foul on frustrated Penn State coach Patrick Chambers helped Michigan State pull away when the game was tied for the final time at 51. A short jumper from Valentine with 4:04 left gave the Spartans the lead for good at 53-51.

POSTGAME NOTES

- D.J. Newbill and Brandon Taylor paced the offense with double figure scoring, led by a game-high 27 points from Newbill.
- Eight different Nittany Lions contributed at least two points, with a total
 of 10 seeing time on the court.
- The Nittany Lions trailed by as many as eight, but tied up the game seven times in the second half alone. They were never able to take the lead.
- The last five games have been decided by an average of fewer than six points (5.8), with two being separated by three and four points (Rutgers, Indiana).
- Penn State committed just three turnovers in the opening frame while converting eight points off of eight MSU miscues in the first half.
- The Nittany Lions shot 42.6 percent from the floor for the game and 57.9 percent in the second half.
- After shooting 23 percent from behind the arc in the first half, the Nittany Lions improved to 67 percent in the second half, going 4-for-6 from 3-point range.
- Big Ten leading scorer D.J. Newbill posted his 19th consecutive double digit scoring outing, leading the team with 27 points.
- With 27 points, he has recorded 20-plus scoring 11 times this season, including in four of the last six games.
- With 1,525 career points, Newbill remains in sole possession of ninth place on the Penn State scoring list. He needs just 17 more points to match Geary Claxton (2005-08) for eighth all-time. He is one of nine players score at least 1,500 points in their Penn State career.
- Newbill has tallied 64 points in his last two games (37 vs. Purdue).
- Devin Foster came off the bench for a career-high night, seeing 22 minutes on the court.
- Foster posted a career-high six points by going 2-2 from the floor and 2-2 from the free throw line
- Foster shared the team highs in rebounds (5) and assists (2).

BOX SCORES

Game 20: Penn State 79, Rutgers 51

Jan. 24, 2015 @ Bryce Jordan Center (University Park, Pa.)

er IE, Malick K, Kadeem IS, Greg IIELS, Bishop K, Myles RO, Kerwin LIAMS, Mike LIAMS, Mike LIAMS, Mike LIAMS, Mike LIAMS, Mike IEHAN, D.J. E, Jalen IE, Khalii IS II 11-21 52.4 II 15-20.0 II thalf: 11-21 52.4 II 15-20.0 II 16-20.0 I	% 2nd % 2nd % 2nd	0-0 8-12 2-3 1-4 3-11 1-2 2-5 0-0 3-8 1-1 0-2 0-0 21-48 1 half: 1 1 half: 1 1 half: 1	2-8 25.0 1-4 25.0 3-Ptr	0-1 2-3 0-0 0-0 2-2 0-0 1-2 0-0 1-4 0-0 0-2 6-14 9% Gan Gan		1 3 3 1 3 1 5 0 1 1 0 20 20 20 3-14	Tot 3 3 3 3 1 4 1 5 0 3 1 0 3 1 28 4 4 23 42	PF 2 1 3 1 3 0 0 0 2 1 0 2 2 1 15 8 1 1 1 1 1 1 1 1 1 1 1 1 1 1 1 1	TP 0 19 4 3 8 2 6 0 7 7 2 0 0 0 51	A 1 2 1 1 3 0 1 0 1 0 1 1 1 1 1	TO 3 3 0 2 2 2 2 1 1 1 0 1 0	Bik 0 1 0 0 0 0 0 1 0 0 0 0 0 0 0 0 0 0 0	1 1 1 0 0 0 0 0 0 1 0 0	Mir 26 31 19 14 32 5 25 4 21 4 6 13 200 Deadb
IE, Malick K, Kadeem 15, Greg 11ELS, Bishop K, Myles NO, Kerwin LIAMS, Mike LIAMS, Mike LIAMS, Mike LIAMS, Mike EMAN, D.J. E, Jalen 1E, Khalil MSCON, Shaquille M 1st Half: 11-21 52.4 tt Half: 5-10 50.0 tate 79 • 13-7, er	9 9 9 2no 9 2no 1-6	0-0 8-12 2-3 1-4 3-11 1-2 2-5 0-0 3-8 1-1 0-2 0-0 21-48 1 half: 1 1 half: 1 1 half: 1	0-0 1-2 0-0 1-2 0-4 0-0 1-3 0-0 0-1 0-0 0-1 0-0 3-13 0-27 37.0 2-8 25.0 1-4 25.0	0-1 2-3 0-0 0-0 2-2 0-0 1-2 0-0 1-4 0-0 0-2 6-14 9% Gan Gan	2 0 0 0 0 1 0 0 0 2 0 0 2 1 8 nee: 2	1 3 3 1 3 1 5 0 1 1 0 20 20 20 3-14	3 3 3 1 4 1 5 0 3 1 0 3 1 28	2 1 3 1 3 0 0 0 2 1 0 2	0 19 4 3 8 2 6 0 7 2 0	1 2 1 3 0 1 0 1 0 1 1	3 0 2 2 2 1 1 1 0 1	0 1 0 0 0 0 1 0 0 0	1 1 1 0 0 0 0 0 0 1 0 0	26 31 19 14 32 5 4 21 4 6 13 200 Deadb
K, Kadeem IS, Greg IIELS, Bishop IIELS, Bishop IIELS, Bishop IIELS, Bishop IELS, Bishop IIELS, Bishop IIELS, Mike ILAMS, Mike IIIEL, Khali IIIEL, Khali IIIIEL, IIIIEL IIIIEL IIIIEL IIIIIIIIIIIIIIIIII	9 9 9 2no 9 2no 1-6	8-12 2-3 1-4 3-11 1-2 2-5 0-0 3-8 1-1 0-2 0-0 21-48 1 half: 11 1 h	1-2 0-0 1-2 0-4 0-0 1-3 0-0 0-1 0-0 0-1 0-0 3-13 3-2-7 37.4 25.6 3-Ptr FG-FGA	2-3 0-0 0-0 2-2 0-0 1-2 0-0 1-4 0-0 0-2 6-14	0 0 0 1 0 0 0 2 0 0 2 1 8	3 3 1 3 1 5 0 1 1 0 1 0 1 0 20 20 3-14	3 3 1 4 1 5 0 3 1 0 3 1 28 43 23 42	1 3 1 3 0 0 0 2 1 0 2	19 4 3 8 2 6 0 7 2 0	2 1 3 0 1 0 1 0 1	3 0 2 2 2 1 1 0 1 0	1 0 0 0 0 1 0 0 0	1 0 0 0 0 0 1 0	31 19 14 32 5 25 4 21 4 6 13
riS, Greg IIELS, Bishop K, Myles S00, Kerwin LIAMS, Mike ICH, Stephen EHAN, D.J. E, Jalen IE, Khalii NRSON, Shaquille M Isls tt Half: 11-21 52.4 tt Half: 11-5 20.0 tt Half: 5-10 50.0 tate 79 • 13-7, er	c 9 9 9 2ne % 2ne 1-6	2-3 1-4 3-11 1-2 2-5 0-0 3-8 1-1 0-2 0-0 21-48 i half: 1 i half: 1 i half: 5	0-0 1-2 0-4 0-0 1-3 0-0 0-1 0-0 3-13 3-13 3-14 25.6	0-0 0-0 2-2 0-0 1-2 0-0 1-4 0-0 0-0 0-2 6-14	0 0 0 0 0 0 2 0 0 2 1 8	3 1 3 1 5 0 1 1 0 1 0 20 20 21 14 3-13 3-14	3 1 4 1 5 0 3 1 0 3 1 28 43 23 42	3 1 3 0 0 0 2 1 0 2 15 .8%	4 3 8 2 6 0 7 2 0	1 3 0 1 0 1 0 1	0 2 2 2 1 1 1 0 1	0 0 0 0 1 0 0 0	1 0 0 0 0 0 1 0 1	19 14 32 25 21 21 20 20 Deadb
IIELS, Bishop K.K. Myles PRO, Kerwin LLAMS, Mike JCH, Stephen EHMAN, D.J. E. Jalen EHMAN, D.J. E. Jalen EHMAN, D.J. E. Hall: 11-21 52.4 kt Half: 11-21 52.4 kt Half: 5-10 50.0 kt Half:	9 9 9 9 9 9 9 9 9 9 9 9 9 9 9 9 9 9 9	1-4 3-11 1-2 2-5 0-0 3-8 1-1 0-2 0-0 21-48 1 half: 10 1 half: 11 1 half: 11 1 half: 11 1 half: 11 1 half: 11	1-2 0-4 0-0 1-3 0-0 0-1 0-0 0-1 0-0 3-13 0-27 37.0 2-8 25.0 1-4 25.0	0-0 2-2 0-0 1-2 0-0 1-4 0-0 0-0 0-2 6-14	0 1 0 0 0 2 0 0 2 1 8	1 3 1 5 0 1 1 0 1 0 20 20	1 4 1 5 0 3 1 0 3 1 28 43 23 42	1 3 0 0 0 2 1 0 2	3 8 2 6 0 7 2 0	1 3 0 1 0 1 0 1	2 2 2 1 1 1 0 1	0 0 0 1 0 0 0 0	0 0 0 0 0 1 0 1	25 25 21 21 21 20 20 20 20 20 20 20 20 20 20 20 20 20
IX, Myles IX, Myles IXO, Kerwin LIAMS, Mike ICH, Stephen EMAN, D.J. E, Jalen IE, Khalii MRSON, Shaquille M Isls thalf: 11-21 52.4 thalf: 1-5 20.0 thalf: 5-10 50.0 tate 79 • 13-7, er or, Brandon	9 9 9 9 9 9 9 9 9 9 9 9 9 9 9 9 9 9 9	3-11 1-2 2-5 0-0 3-8 1-1 0-2 0-0 21-48 half: 10 1 half: 5 1 half: 5	0-4 0-0 1-3 0-0 0-1 0-0 0-1 0-0 3-13 0-27 37.0 2-8 25.0 1-4 25.0	2-2 0-0 1-2 0-0 1-4 0-0 0-2 6-14	1 0 0 0 2 0 0 2 1 8 ne: 2 ne: 6	3 1 5 0 1 1 0 20 20 21-48 3-13 5-14	4 1 5 0 3 1 0 3 1 28	3 0 0 0 2 1 0 2	8 2 6 0 7 2 0	3 0 1 0 1 0 1	2 2 1 1 1 0 1	0 0 1 0 0 0 0	0 0 0 0 1 0 1	32 25 21 21 200 Deadb
IX, Myles IX, Myles IXO, Kerwin LIAMS, Mike ICH, Stephen EMAN, D.J. E, Jalen IE, Khalii MRSON, Shaquille M Isls thalf: 11-21 52.4 thalf: 1-5 20.0 thalf: 5-10 50.0 tate 79 • 13-7, er or, Brandon	9 9 9 9 9 9 9 9 9 9 9 9 9 9 9 9 9 9 9	1-2 2-5 0-0 3-8 1-1 0-2 0-0 21-48 5 half: 10 1 half: 11 5 half: 11 5 half: 11 7 Total	0-0 1-3 0-0 0-1 0-0 0-1 0-0 1 3-13 0-27 37.0 2-8 25.0 1-4 25.0	0-0 1-2 0-0 1-4 0-0 0-0 0-2 6-14	0 0 0 2 0 0 2 1 8 ne: 2 ne: 3	1 5 0 1 1 0 20 20 21-48 3-13 5-14	4 1 5 0 3 1 0 3 1 28	0 0 0 2 1 0 2	8 2 6 0 7 2 0	0 1 0 1 0 1	2 2 1 1 1 0 1	0 1 0 0 0 0 0	0 0 0 1 0 0 1 0 5	21 21 21 20 13 200 Deadb
NRO, Kerwin LIAMS, Mike LICH, Stephen EMAN, D.J. E, Jalen EE, Jalen EE, Khall NRSON, Shaquille m bis It Half: 11-21 52.4 It Half: 1-5 20.0 It Half: 1-5 20.0 It Half: 90 13-7, er	% 2nd % 2nd % 2nd 1-6	2-5 0-0 3-8 1-1 0-2 0-0 21-48 1 half: 10 1 half: 11 1 half: 1	1-3 0-0 0-1 0-0 0-1 0-0 3-13 3-27 37.0 2-8 25.0 1-4 25.0 3-Ptr	1-2 0-0 1-4 0-0 0-0 0-2 6-14 9% Gan	0 0 2 0 0 2 1 8	5 0 1 0 1 0 20 20 3-13 5-14	5 0 3 1 0 3 1 28 43 23 42	0 0 2 1 0 2 15 .8%	6 0 7 2 0	1 0 1 0 1 1	1 1 0 1 0	0 0 0 0	0 0 1 0 1 0	25 21 21 20 13 200 Deadb
LIAMS, Mike ICH, Stephen EMAN, D.J. E, Jalen IER, Khalil DRSON, Shaquille mils st Half: 11-21 52.4 t Half: 15 20.0 tate 79 • 13-7, er or, Brandon	% 2nd % 2nd % 2nd	0-0 3-8 1-1 0-2 0-0 21-48 1 half: 10 1 half: 1 1 half: 1 Total	0-0 0-1 0-0 0-1 0-0 3-13 0-27 37.0 2-8 25.0 1-4 25.0 3-Ptr FG-FGA	0-0 1-4 0-0 0-0 0-2 6-14 1% Garn 1% Garn	0 2 0 0 2 1 8	0 1 1 0 1 0 20 20 1-48 3-13 5-14	0 3 1 0 3 1 28 43 23 42	0 2 1 0 2 15 .8%	6 0 7 2 0	0 1 0 1 1	1 1 0 1 0	0 0 0 0	0 0 1 0 1 0	25 21 21 20 13 200 Deadb
I.CH, Stephen EMAN, D.J. IE, Jalen IE, Khalil RNSON, Shaquille M ols It Half: 11-21 52.4 It Half: 1-5 20.0 It Half: 1-5 05.0 It Half: 7-10 50.0 It Half: 5-10 50.0	% 2nd % 2nd % 2nd	3-8 1-1 0-2 0-0 21-48 1 half: 10 1 half: 11 1 half: 11 1 half: 11 1 half: 11	0-1 0-0 0-1 0-0 3-13 0-27 37.0 2-8 25.0 1-4 25.0 3-Ptr	1-4 0-0 0-0 0-2 6-14 9% Gan 9% Gan 9% Gan	2 0 0 2 1 8 ne: 2 ne: 3	1 0 1 0 20 20 1-48 3-13 5-14	3 1 0 3 1 28 43 23 42	2 1 0 2 15 .8% .1%	7 2 0 0	1 0 1	1 0 1 0	0 0 0	1 0 1 0	21 6 13 200 Deadb
EMAN, D.J. DE, Jalen IE, Khalii RSON, Shaquille m bils Lt Half: 11-21 52.4 Lt Half: 1-5 20.0 Ltate 79 • 13-7, er lor, Brandon	% 2nd % 2nd % 2nd	3-8 1-1 0-2 0-0 21-48 1 half: 10 1 half: 11 1 half: 11 1 half: 11 1 half: 11	0-1 0-0 0-1 0-0 3-13 0-27 37.0 2-8 25.0 1-4 25.0 3-Ptr	1-4 0-0 0-0 0-2 6-14 9% Gan 9% Gan 9% Gan	2 0 0 2 1 8 ne: 2 ne: 3	1 0 1 0 20 1-48 3-13 5-14	3 1 0 3 1 28 43 23 42	2 1 0 2 15 .8% .1%	7 2 0 0	1 0 1	1 0 1 0	0 0	1 0 1 0	200 Deadb
IE, Jalen IE, Khalil RSON, Shaquille m als it Half: 11-21 52.4 it Half: 1-5 20.0 it Half: 5-10 50.0 tate 79 • 13-7, er lor, Brandon	% 2nd % 2nd % 2nd	1-1 0-2 0-0 21-48 1 half: 10 1 half: 11 1 half: 11 Total FG-FGA	0-1 0-0 3-13 0-27 37.0 2-8 25.0 1-4 25.0 3-Ptr	0-0 0-2 6-14 6% Gan 9% Gan 9% Gan	0 0 2 1 8 ne: 2 ne: 3	0 1 0 20 1-48 3-13 5-14	1 0 3 1 28 43 23 42	1 0 2 15 .8% .1%	2 0 0	1	0 1 0	0	0 1 0	200 Deadb
IÉ, Khalil NRSON, Shaquille m nls sis it Half: 11-21 52.4 it Half: 5-10 50.0 tate 79 • 13-7, er lor, Brandon	% 2nd % 2nd % 2nd	0-0 21-48 I half: 10 I half: 1 I half: Total FG-FGA	0-0 3-13 0-27 37.0 2-8 25.0 1-4 25.0 3-Ptr	0-2 6-14 9% Gan 9% Gan	2 1 8 ne: 2 ne: 3 ne: 6	1 0 20 1-48 3-13 5-14	3 1 28 43 23 42	15 .8% .1%	0	1	Ō	Ö	5	200 Deadb
DRSON, Shaquille m sils sils sils sils sils sils sils si	% 2nd % 2nd % 2nd	0-0 21-48 I half: 10 I half: 1 I half: Total FG-FGA	0-0 3-13 0-27 37.0 2-8 25.0 1-4 25.0 3-Ptr	0-2 6-14 9% Gan 9% Gan	2 1 8 ne: 2 ne: 3 ne: 6	1 0 20 1-48 3-13 5-14	3 1 28 43 23 42	15 .8% .1%	ō	1	Ō	Ö	5	200 Deadb
m als sit Half: 11-21 52.4 th Half: 1-5 20.0 th Half: 5-10 50.0 tate 79 • 13-7, er	% 2nd % 2nd % 2nd	21-48 I half: 10 I half: I half: Total FG-FGA	3-13 0-27 37.0 2-8 25.0 1-4 25.0 3-Ptr	6-14 9% Gan 9% Gan 9% Gan	1 8 ne: 2 ne: 3	0 20 1-48 3-13 5-14	1 28 43 23 42	15 .8%	-	_			5	200 Deadb
als thaif: 11-21 52.4 thaif: 1-5 20.0 thaif: 5-10 50.0 tate 79 • 13-7, er	% 2nd % 2nd 1-6	half: 10 half: 1 half:	0-27 37.0 2-8 25.0 1-4 25.0 3-Ptr	1% Gan 1% Gan 1% Gan	8 ne: 2 ne: 3 ne: 6	20 1-48 3-13 5-14	43 23 42	.8%	51	12	16	2		Deadb
tit Half: 11-21 52.4 tit Half: 1-5 20.0 tit Half: 5-10 50.0 tate 79 • 13-7, er	% 2nd % 2nd 1-6	half: 10 half: 1 half:	0-27 37.0 2-8 25.0 1-4 25.0 3-Ptr	1% Gan 1% Gan 1% Gan	ne: 2 ne: 3 ne: 6	1-48 3-13 5-14	43 23 42	.8%	321		10	-		Deadt
er lor, Brandon		FG-FGA	FG-FGA	FT-FTA	Reb									
or, Brandon		FG-FGA	FG-FGA	FT-FTA										
or, Brandon					Off	Def '		PF	TP	^	то	DII	CHI	Mi
				2.2						4		O IK	0	
ris, Ross	f	6-10	2-5	2-2	1	5	6	1	16		1		0	20
	f	2-4	0-0	0-2	0	4	4	3	4	1	0	0	2	19
rbill, D.J.	9	8-12	2-4	5-5	1		4		23		0	0		3!
rpe, Geno	9	2-6	1-1	4-4	1	2	3	2	9	5	0	0	3	28
ner, Shep	9	5-8	3-4	0-0	0	0		1	13	4	1	0	2	21
ks, Payton		2-7	1-3	0-0	1	2	3	0	5	0	1	0	0	12
er, Devin		2-3	0-1	0-0	1	1	2	2	4	1	1	0	0	15
, Donovon		1-3	1-2	0-0	2	1	3	4	3	0	1	1	1	10
														-
														- 2
														1
		1-2	0-0	0-0				0	2	0		0	0	22
								_	_	-			_	-
m ils it Half: 14-29 48.3 it Half: 7-12 58.3	% 2nd	29-57 half: 1:	10-20 5-28 53.6 3-8 37.5	11-15 % Gan	1 10 ne: 2 ne: 1	0 22 9-57 0-20	1 32 50 50	15 .9%		_	9	1	8	20 Dead teboo
		State-Non	ie.	hs				In			2nd			
			E1 7			Point		Paint						Benc 17
	1st 28	23											2 .5	
	t Half: 14-29 48.3 t Half: 7-12 58.3 t Half: 6-8 75.0 amont Simpson, Ler fouls: Rutgers-None	erson, Jordan niewski, Alan re, Julian n lis t Half: 14-29 48.3% 2n t Half: 7-12 58.3% 2n t Half: 67.50% 2n amont Simpson, Lewis Gar fouls: Rutgers-None. Penn 5 ti 8281	erson', Jordan 0-1	erson, Jordan 0-1 0-0 0-0 0-0 0-0 0-0 0-0 0-0 0-0 0-0	erson, Jordan 0-1 0-0 0-0 0-0 me, Julian 1-2 0-0 0-0 0-0 me, Julian 1-2 0-0 0-0 0-0 is separated by the separate separat	erson, Jordan 0-1 0-0 0-0 0 re, Julian 1-2 0-0 0-0 1 is 12-0-0 0-0 1 is 12-0-0 0-0 1 is 12-0-0 1-15 1 is 12-0-0 0-0 1 is 12-0-0 1-15 1 is 12-0-0 0-0 0 is 12-0-0 0 is 12-0-	erson, Jordan 0-1 0-0 0-0 0 0 0 0 0 0 0 0 0 0 0 0 0 0	erson, Jordan 0-1 0-0 0-0 0 0 0 0 0 0 0 0 0 0 0 0 0 0	erson, Jordan 0-1 0-0 0 0 0 0 0 0 1	erson, Jordan 0-1 0-0 0-0 0 0 0 1 0 1 0 1 0 1 0 1 0 0 1 0 0 0 0	erson, Jordan	erson, Jordan 0-1 0-0 0-0 0 0 1 0 0 0 0 0 0	erson, Jordan 0-1 0-0 0-0 0 0 0 1 0 0 0 0 0 0 0 0 0 0	erson, Jordan 0-1 0-0 0-0 0 0 1 0 0 0 0 0 0 0 0 0 0 0

UNIVERSITY PARK, Pa. (AP) - D.J. Newbill scored 23 points and Brandon Taylor 16 to lead Penn State to a 79-51 win over Rutgers on Saturday for its first Big Ten Conference victory of the season.

The Nittany Lions (13-7, 1-6 Big Ten), losers of six straight games, never trailed after taking a 16-15 lead with just over 10 minutes to play in the opening half. The 28-point spread was Penn State's largest margin of victory since December 2011 against Mount St. Mary's (29).

Shep Garner added 13 points for Penn State, including three 3-pointers. Penn State shot 10 of 20 from 3-point range and its first 12 points of the game were on 3-pointers.

Rutgers (10-11, 2-6) was led by 19 points from Kadeem Jack, the only Scarlet Knight in double figures. Rutgers shot just 10 of 27 in the second half after going 11 of 21 in the first half. The Knights were 3 of 13 from 3-point range.

Penn State forced 16 Rutgers turnovers while committing just nine of its own, and also owned a 32-28 edge in rebounding.

POSTGAME NOTES

- Penn State's 28-point margin of victory is tied for the sixth-largest win against a Big Ten team in program history and is the largest at home since defeating Northwestern by 38, 83-45, on Jan. 22, 1998.
- The win is the first 20-point Big Ten victory since the Nittany Lions defeated Northwestern 59-32 (27) March 6, 2014 on the road in Evanston.
 The win also marks the most recent 20-point margin of victory at home against a conference team since PSU topped Purdue 65-45 (20) January 5, 2012.
- PSU totaled 41 first-half points, marking a season high total for the Nittany Lions in Big Ten play this year. The first half tally also marks the first time Penn State has reached the number in Big Ten action since January 11, 2014 and the first half vs. Indiana (41-37).
- The Nittany Lions tallied a Big Ten season-high 10 3-pointers, marking the first time PSU has notched double-digit treys since February 27, 2013 against Michigan. In the opening half alone, Penn State shot 75 percent from 3-point range, sinking 6-of-8 attempts.
- Penn State hit 50 percent of its 3-point attempts on the game for the first time in Big Ten play this season. The Lions season-best performance was 53.3 percent (8-15) at Bucknell.
- Penn State shot above 50 percent from the field for the third time this
 season and the first time in the Bryce Jordan Center. The Lions finished
 50.9 percent from the field (29-57) for the highest shooting percentage
 at home vs. league teams since also hitting 50.9 percent of shots vs.
 Northwestern Feb. 25, 2012.
- Nine players tallied points for the Nittany Lions, including three in double figures. Penn State is 6-1 on the season with three players top 10 points.
- The Nittany Lions converted a season-high 21 points off of 16 Scarlet Knight turnovers.
- Penn State totaled a season-high 18 assists, while also matching a season-low mark with just nine turnovers.
- Penn State wore its alternate gray uniforms for the third time this season, improving to 3-0 in them.

Game 21: Penn State 63, Minnesota 58

Jan. 28, 2015 @ Bryce Jordan Center (University Park, Pa.)

			Total	3-Ptr			oun								
	Player		FG-FGA	FG-FGA	FT-FTA	Off	Def	Tot	PF	TP	Α	TO	Blk	Stl	Mir
15	Walker, Maurice	f	4-10	0-0	1-1	1	3	4	4	9	0	5	1	0	24
24		f	2-6	1-3	2-2	1	0	1	4	7	1	2	0	0	19
01	Hollins, Andre	q	6-10	4-8	1-1	0	3	3	2	17	1	3	0	1	37
04	Mathieu, DeAndre	g	1-7	0-3	1-2	1	1	2	2	3	3	0	0	3	35
11		q	2-10	0-4	0-0	0	4	4	0	4	3	4	1	2	30
	Mason, Nate		2-8	1-3	0-0	0	1	1	2	5	1	1	0	2	18
21	Konate, Bakary		0-0	0-0	1-2	0	0	0	1	1	0	0	0	0	- 2
	Buggs, Charles		3-5	0-1	0-0	2	3	5	1	6	1	0	1	0	21
55			3-3	0-0	0-0	1	4	5	2	6	3	0	1	0	14
	Team					3	0	3							
	Totals		23-59	6-22	6-8	9	19	28	18	58	13	15	4	8	200
FI	5 % 1st Half: 3-10 30.0% F % 1st Half: 2-3 66.7% nn State 63 • 14-7, 2-	2nd		-12 25.0 -5 80.0		ne:	6-8		.3% .0%					К	eboui 3
			Total	3-Ptr		Ret	oun	ds							
	Player		FG-FGA	FG-FGA	FT-FTA	Off	Def	Tot	PF	TP	Α	TO	Blk	StI	Mir
05	Jack, Donovon	f	1-4	0-1	4-4	1	1	2	1	6	0	0	4	0	18
43	Travis, Ross	f	3-8	0-0	0-0	0	4	4	2	6	1	1	0	1	26
	Newbill, D.J.	a	4-15	0-3	4-5	2	9	11	1	12	5	6	1	3	37
02															
	Thorpe, Geno	9	2-6	2-2	3-4	1	3	4	2	9	4	1	1	3	28
13			2-6 1-4			1	1	2	2	9	4	3	1	2	30
13 33 00	Thorpe, Geno Garner, Shep Banks, Payton	9	2-6 1-4 3-6	2-2	3-4 1-2 0-0	1 1 0	3	2	2	9 3 9	4 3 0	3	1 0 0	2 0	30
13 33 00 03	Thorpe, Geno Garner, Shep Banks, Payton Foster, Devin	9	2-6 1-4 3-6 3-3	2-2 0-2 3-6 0-0	3-4 1-2 0-0 2-2	1 1 0 1	1 3 1	3	1	9 3 9 8	4 3 0 1	1 2	1 0 0	2 0 0	30 15 23
13 33 00 03 32	Thorpe, Geno Garner, Shep Banks, Payton Foster, Devin Dickerson, Jordan	9	2-6 1-4 3-6 3-3 2-2	2-2 0-2 3-6 0-0 0-0	3-4 1-2 0-0 2-2 2-4	1 1 0 1	1 3 1 2	2 3 2 3	2 1 1 0	9 3 9 8 6	4 3 0 1	3 1 2 0	1 0 0 0 3	2 0 0	30 15 23 16
13 33 00 03 32	Thorpe, Geno Garner, Shep Banks, Payton Foster, Devin Dickerson, Jordan Moore, Julian	9	2-6 1-4 3-6 3-3	2-2 0-2 3-6 0-0	3-4 1-2 0-0 2-2	1 0 1 1	1 3 1 2 0	2 2 3 1	1	9 3 9 8	4 3 0 1	3 1 2 0 0	1 0 0	2 0 0	30 15 23 16
13 33 00 03 32	Thorpe, Geno Garner, Shep Banks, Payton Foster, Devin Dickerson, Jordan Moore, Julian Team	9	2-6 1-4 3-6 3-3 2-2 2-2	2-2 0-2 3-6 0-0 0-0	3-4 1-2 0-0 2-2 2-4 0-0	1 0 1 1 1 3	1 3 1 2 0 1	2 3 2 3 1 4	1 1 0 2	9 3 9 8 6 4	4 3 0 1 0 0	3 1 2 0 0 2	1 0 0 0 3 0	2 0 0 1	30 15 23 16
33 00 03 32 44 FG 3FG	Thorpe, Geno Garner, Shep Banks, Payton Foster, Devin Dickerson, Jordan Moore, Julian Team Totals %6 1st Half: 11-27 40.7% %6 1st Half: 5-9 55.6% %6 1st Half: 6-6 100.0	g q 2nc 2nc 2nc	2-6 1-4 3-6 3-3 2-2 2-2 21-50 Shalf: 10 Shalf: 10	2-2 0-2 3-6 0-0 0-0 0-0 5-14 -23 43.5 -5 0.0 -15 66.7	3-4 1-2 0-0 2-2 2-4 0-0 16-21	1 0 1 1	1 3 1 2 0 1 25	2 3 2 3 1 4 36	2 1 1 0 2 12 .0%	9 3 9 8 6 4	4 3 0 1 0 0	3 1 2 0 0	1 0 0 0 3	2 0 0 1 0	28 30 15 23 16 7 200 eadb ebour 4,1
13 33 00 03 32 44 FG 3FG FI Offici Atte	Thorpe, Geno Garner, Shep Banks, Payton Foster, Devin Dickerson, Jordan Moore, Julian Team Totals %% 1st Haff: 11-27 40.7% % 1st Haff: 5-9 55.6% % 1st Haff: 6-5 100.0 hinical folis: Minnesota-None. indiance: 6100	2nd 2nd 2nd 2nd 2nd Penri	2-6 1-4 3-6 3-3 2-2 2-2 2-2 21-50 d half: 10 d half: 10 half: 10 half: 10 half: 10 half: 10 half: 10 half: 10	2-2 0-2 3-6 0-0 0-0 0-0 5-14 1-23 43.5 1-5 0.0 1-15 66.7	3-4 1-2 0-0 2-2 2-4 0-0 16-21	1 1 0 1 1 1 3 11	1 3 1 2 0 1 25	2 3 2 3 1 4 36 36 35 76	2 1 1 0 2 12 .0%	9 3 9 8 6 4	4 3 0 1 0 0 14	3 1 2 0 0 2	1 0 0 0 3 0	2 0 0 1 0	30 15 23 16 7 200 eadb

UNIVERSITY PARK, Pa. (AP) - D.J. Newbill scored 12 points, Jordan Dickerson blocked a shot with 4 seconds left and Penn State held off a late Minnesota rally to defeat the Gophers 63-58 Wednesday night.

Penn State (14-7, 2-6 Big Ten) led by 10 points at the half but the Gophers (13-9, 2-7) shot their way back into a 46-45 lead before Devin Foster gave the Lions a lead they would hold for their second straight conference victory.

Geno Thorpe and Payton Banks each scored nine for the Lions, who shot 42 percent from the field and were 16 of 21 from the free throw line.

Minnesota's Andre Hollins scored 17 points but no other teammates were in double figures and the Gophers were outrebounded by Penn State 36-28.

Hollins' 3-pointer gave Minnesota its only lead of the half.

Elliott Eliason became active under the basket for Minnesota and his second layup made it 57-54, but Penn State's Dickerson put Penn State up 60-54 with a short bank shot and one of two foul shots one possession later.

- All nine Nittany Lions to play in the game scored at least three points, led by D.J. Newbill, who recorded a team-high 12 points.
- Penn State limited the Golden Gophers to just 58 total points. Minnesota entered the matchup averaging 77.5 ppg.
- The Nittany Lions entered the game averaging just over 10 assists per game, but produced 14 vs. the Gophers. Penn State has had an average of 16.0 assists per game over the last two contests.
- Penn State finished with a season-high 10 steals for the first time since nabbing 11 in the win at Indiana 2/12/14. Both Newbill and Geno Thorpe led the way with three apiece.
- PSU won the advantage on the glass, outrebounding the Gophers 36-28.
 Minnesota entered the night with an average of 35 rebounds per game.
 The Lions are 11-1 when outrebounding their opponent this season.
- Four players produced or tied career highs in points on the night: Payton Banks (9), Devin Foster (8), Jordan Dickerson (6) and Julian Moore (4).
- The Nittany Lions outscored the Golden Gophers 27-18 from the bench.
 The PSU bench is averaging 20.7 ppg this season, up from 14.7 last year,
 having outscored the opponent's bench in three Big Ten games this season and 11 overall.
- Penn State is 9-2 in the Bryce Jordan Center this season.
- The Nittany Lions improve to 14-7 on the year and 2-6 in Big Ten play, having won its last two conference games.
- The Nittany Lions put an end to a five-game losing streak against Minnesota, moving Penn State to 11-32 in the all-time series. Posted his first double-double of the season and fourth of his career with 12 points and a Big Ten-career high 11 rebounds. It was the senior guard's first double-double since tallying 17 points and 10 rebounds vs. Purdue last season (1/18/14).
- With 1,560 career points, Newbill remains in seventh in the Penn State record book. He needs 10 more points to match DeRon Hayes (1990-93) for sixth all-time

Game 22: Illinois 60, Penn State 58

Jan. 31, 2015 @ State Farm Center (Champaign, Ill.)

			Total	3-Ptr			oun								
12	Player		FG-FGA	FG-FGA		Off		Tot		TP	A		Blk		Min
05	Jack, Donovon	f	0-0	0-0	0-0	1	3	4	2	0	0	2	0	2	10
13	Travis, Ross	f	1-2	0-0	0-0	0	1	1	4	2	0	2	0	0	10
)2	Newbill, D.J.	9	6-14	3-6	5-6	1	4	5	2	20	0	4	0	1	31
3	Thorpe, Geno	g	0-4	0-2	4-5	1	2	3	1	4	3	1	0	0	31
33	Garner, Shep	g	5-10	1-6	3-3	0	2	5 2 2	2	14	1	3	0	1	33
00	Banks, Payton		0-2	0-2	0-0	0	2	2	3	0	0	2	0	0	12
)3	Foster, Devin		1-3	0-0	0-0	1	3	4	2	2	0	3	0	1	27
32	Dickerson, Jordan		2-3	0-0	2-3	3	3	6	3	6	0	0	3	0	24
14	Moore, Julian		4-7	0-0	2-2	3	1	4	1	10	0	2	0	0	22
	Team					1	0	1							
	Totals		19-45	4-16	16-19	11	21	32	20	58	4	19	3	5	200
FT	% 1st Half: 1-9 11.1%	2nd	half: 3 half: 9	1-23 43.5 1-7 42.9 1-11 81.8	9% Gan	ne: 1	4-16 6-19	25 84	.0%						
SFG FT	6 % 1st Half: 1-9 11.1% : 6 % 1st Half: 7-8 87.5% : 6 inois 60 ● 14-8, 4-5	2nd	half: 3 half: 9	-7 42.9 -11 81.8	9% Gan 9% Gan	ne: 1	4-16 6-19	25 84 ds	.0% .2%	тр		TO	RIL	R	eboun 1,1
SFG FT	6 % 1st Half: 1-9 11.1% 6 % 1st Half: 7-8 87.5% 5 mois 60 • 14-8, 4-5 Player	2nd 2nd	half: 3 half: 9 Total FG-FGA	3-Ptr	9% Gan 9% Gan	ne: 1 ne: 1 Reb	4-16 6-19 oun	25 84 ds Tot	.0% .2%	TP			Blk	Sti	eboun 1,1 Min
IIIi	inois 60 • 14-8, 4-5 Player Black, Leron	2nd 2nd	half: 3 half: 9 Total FG-FGA 0-4	3-Ptr FG-FGA	9% Gan 9% Gan FT-FTA 0-0	Ret	4-16 6-19 oound Def	ds Tot	.0% .2% PF 3	0	0	2	0	Sti 0	Min 22
IIIi	% 1st Half: 1-9 11.1% % 1st Half: 7-8 87.5%: inois 60 • 14-8, 4-5 Player Black, Leron Egwu, Nnanna	2nd 2nd f	half: 3 half: 9 Total FG-FGA	3-Ptr	9% Gan 9% Gan	ne: 1 ne: 1 Reb	4-16 6-19 oun	25 84 ds Tot 7	.0% .2% PF 3 4	0	0	2		Sti 0 4	Min 22
3FG FT IIIi ## 12 32 01	% 1st Half: 1-9 11.1% % 1st Half: 7-8 87.5% inois 60 ● 14-8, 4-5 Player Black, Leron Egwu, Nnanna Tate, Jaylon	f f g	Total FG-FGA 0-4 1-4 1-4	3-Ptr FG-FGA 0-0 0-0 0-0	FT-FTA 0-0 2-5 0-0	Ret Off 1 3	4-16 6-19 ound Def 6 2 0	25 84 ds Tot 7 5	.0% .2% PF 3 4 2	0 4 2	0 2 5	3 2	0	Sti 0 4	Min 22 28 32
3FG FT Elli 12 32 31 21	% 1st Helf: 1-9 11.1% % 1st Helf: 7-8 87.5% mois 60 • 14-8, 4-5 Player Black, Leron Egwu, Nnanna Tate, Jaylon Hill, Malcolm	f f g g	Total FG-FGA 0-4 1-4	3-Ptr FG-FGA 0-0	FT-FTA 0-0 2-5	Ret Off	4-16 6-19 ooun Def	25 84 ds Tot 7	.0% .2% PF 3 4	0	0	2	0	Sti 0 4	Min 22 28 32 37
3FG FT IIIi ## 12 32 01 221 225	9% 1st Hair: 1-9 11.1% 7% 1st Hair: 7-8 87.5% inois 60 • 14-8, 4-5 Player Black, Leron Egwu, Nnanna Tate, Jaylon Hill, Malcolm Nunn, Kendrick	f f g	Total FG-FGA 0-4 1-4 10-15	3-Ptr FG-FGA 0-0 0-0 4-5	FT-FTA 0-0 2-5 0-0 3-4	Reb Off 1 3 0 2	4-16 6-19 Def 6 2 0 2	25 84 ds Tot 7 5 0 4 0	.0% .2% PF 3 4 2 2	0 4 2 27	0 2 5 1 4	2 3 2 0	0 0 0 0	Stl 0 4 1 1	Min 22 28 32 37 34
3FG FT IIIi 112 132 001 221 225 003	% 1st Helf: 1-9 11.1% % 1st Helf: 7-8 87.5% mois 60 • 14-8, 4-5 Player Black, Leron Egwu, Nnanna Tate, Jaylon Hill, Malcolm	f f g g	Total FG-FGA 0-4 1-4 10-15 2-14	3-Ptr FG-FGA 0-0 0-0 4-5 1-6	FT-FTA 0-0 2-5 0-0 3-4 5-6	Ret Off 1 3 0 2 0	4-16 6-19 bound Def 6 2 0 2	25 84 ds Tot 7 5 0 4 0 2 2	PF 3 4 2 2 3	0 4 2 27 10	0 2 5	2 3 2 0 3	0 0 0	Stl 0 4 1 1 5	Min 22 28 32 37 34
3FG FT	9% 1st Half: 1-9 11.1% % 1st Half: 7-8 8.4-5% nois 60 • 14-8, 4-5 Player Black, Leron Egwu, Nnanna Tate, Jaylon Hill, Malcolm Nunn, Kendrick Starks, Ahmad	f f g g	Total FG-FGA 0-4 1-4 10-15 2-14 3-6	3-Ptr FG-FGA 0-0 0-0 4-5 1-6 3-4	FT-FTA 0-0 2-5 0-0 3-4 5-6 0-0	Ret Off 1 3 0 2 0 1	4-16 6-19 0 ound Def 6 2 0 2 0	25 84 ds Tot 7 5 0 4 0 2	PF 3 4 2 2 3 2	0 4 2 27 10 9	0 2 5 1 4 0	2 3 2 0 3 0	0 0 0 0 1	Stl 0 4 1 1 5 0	Min 22 28 32 37 34 21
3FG FT IIII 12 12 12 12 12 13 12 13 12 13 12 13 12 13 13 13 13 13 13 13 13 13 13 13 13 13	, % 1st Haif: 1-9 11.1% % 1st Haif: 7-8 87.5%; nois 60 • 14-8, 4-5 Player Black, Leron Egwu, Nnanna Tate, Jaylon Hill, Malcolm Nunn, Kendrick Starks, Ahmad Morgan, Maverick	f f g g	Total FG-FGA 0-4 1-4 10-15 2-14 3-6 2-5	3-Ptr FG-FGA 0-0 0-0 4-5 1-6 3-4 0-0	FT-FTA 0-0 2-5 0-0 3-4 5-6 0-0 2-2	Ret Off 1 3 0 2 0	4-16 6-19 Def 6 2 0 2 0 1	25 84 ds Tot 7 5 0 4 0 2 2	PF 3 4 2 2 3 2 1	0 4 2 27 10 9	0 2 5 1 4 0	2 3 2 0 3 0 0	0 0 0 0 1	Stl 0 4 1 1 5 0 1	Min 22 28 32 37 34 21
3FG FT IIII 12 12 12 12 12 13 22 13 23 22 23 22 23 22 23 22 23 23 24 25 26 26 27 28 28 28 28 28 28 28 28 28 28 28 28 28	5% 1st Half: 1-9 11.1% Fo 1st Half: 7-8 87.5% Inois 60 • 14-8, 4-5 Player Black, Leron Egwu, Nnanna Tate, Jaylon Hill, Malcolm Nunn, Kendrick Starks, Ahmad Morgan, Maverick Colbert, Austin	f f g g	Total FG-FGA 0-4 1-4 10-15 2-14 3-6 2-5	3-Ptr FG-FGA 0-0 0-0 4-5 1-6 3-4 0-0	FT-FTA 0-0 2-5 0-0 3-4 5-6 0-0 2-2	Ret Off 1 3 0 2 0 1 1	4-16 6-19 0 Def 6 2 0 2 0 1 1 1	25 84 ds Tot 7 5 0 4 0 2 2 2 4	PF 3 4 2 2 3 2 1	0 4 2 27 10 9	0 2 5 1 4 0 1	2 3 2 0 3 0 0	0 0 0 0 1	Stil 0 4 1 1 5 0 1 0 0	Min 22 28 32 37 34 21 17
3FG FT IIIi 12 32 01 22 23 22 33 22 33 22 31	% ist Half: 1-9 11.1% (% ist Half: 7-8 87.5%) mois 60 • 14-8, 4-5 Player Black, Leron Egwu, Nnanna Tate, Jaylon Hill, Malcolink Starks, Ahmad Morgan, Maverick Colbert, Austin Team Team	f f g g	Total FG-FGA 0-4 1-4 10-15 2-14 3-6 2-5 1-1	3-Ptr FG-FGA 0-0 0-0 4-5 1-6 3-4 0-0 0-0 8-15	FT-FTA 0-0 2-5 0-0 3-4 5-6 0-0 2-2 0-0	Ret Off 1 3 0 2 0 1 1 1 1 2 11	4-16 6-19 bounn Def 6 2 0 2 0 1 1 1 2	ds Tot 7 5 0 4 0 2 2 4 26	PF 3 4 2 2 3 2 1 0	0 4 2 27 10 9 6 2	0 2 5 1 4 0 1	2 3 2 0 3 0 0 0 0 3	0 0 0 0 1 0 1	Stl 0 4 1 1 5 0 1 1 0 0 1 1 2	Min 22 28 32 37 34 21 17 9
IIII IIII IIII IIII IIII IIII IIII IIII IIII	% ist half: 1-9 11.1% (% ist half: 7-8 87.5%). nois 60 • 14-8, 4-5 Player Black, Leron Egyeu, Nnanna Tate, Jaylon Hill, Malcolm Nunn, Kendrick Starks, Ahmad Morgan, Maverick Colbert, Austin Team Totals We ist half: 9-25 36.0%.	f f g g	Total FG-FGA 0-4 1-4 10-15 2-14 3-6 2-5 1-1 20-53 half: 11	3-Ptr FG-FGA 0-0 0-0 4-5 1-6 3-4 0-0 0-0 8-15	FT-FTA 0-0 2-5 0-0 3-4 5-6 0-0 2-2 0-0	Ret Off 1 3 0 2 0 1 1 1 2	4-16 6-19 00unn Def 6 2 0 2 0 1 1 1 2 15 0-53	ds Tot 7 5 0 4 0 2 2 2 4 26	PF 3 4 2 2 3 2 1 0	0 4 2 27 10 9 6 2	0 2 5 1 4 0 1	2 3 2 0 3 0 0 0 0 3	0 0 0 0 1 0 1	Stil 0 4 1 1 5 0 1 1 0 1 1 2	Min 22 28 32 37 34 21

CHAMPAIGN, ILL. (AP) - D.J. Newbill led Penn State with 20 points, but the Nittany Lions fell to Illinois 60-58 in a game that came down to the very last play.

In Off 2nd Fast
Points Paint T/O Chance Break Bench
PSU 26 9 9 4 18
ILL 14 15 5 8 17

Illinois forward Malcolm Hill scored 27 points Saturday including two on a layup with four seconds left in the game to put Illinois up by two. Newbill raced down the court and drove to the basket but couldn't convert on the layup as time expired.

Shep Garner added 14 for Penn State. Julian Moore posted a career-high 10 points for the Nittany Lions, having entered the game averaging just 1.1 points a game.

The biggest lead of the afternoon was eight, in the first five minutes for Illinois. Kendrick Nunn added 10 points for Illinois. Leron Black had a game-high seven rebounds.

Penn State outrebounded Illinois 32-26, while making 42% of their shots and holding Illinois to 38% shooting. Illinois -- if you take away its 8-of-15 3-point shooting -- shot just 31.6 percent from the field.

The Nittany Lions will play their second straight on the road, traveling to Maryland on Wednesday.

POSTGAME NOTES

- Three Nittany Lions recorded double figure scoring, featuring a teamhigh 20 points from D.J. Newbill and a career-high 10 points for Julian Moore.
- Six games this season have been separated by one possession with PSU winning the first four before falling short in the last two (Indiana and Illinois). In Big Ten play, six of the team's seven Big Ten losses have been decided by an average of 4.8 points.
- Through 22 games, Penn State has had a total of 10 games decided by five points or fewer, having won the most recent close call earlier this week against Minnesota (63-58).
- Penn State limited Illinois to 60 total points, which is 13.5 points below the Illini's 73.5 ppg average entering the game.
- Penn State outrebounded the Illini 32-26, including a 21-15 margin on the defensive glass. Penn State is 11-2 when outrebounding its opponent this season.
- The Nittany Lions scored 26 points in the paint to Illinois' 14. On the year, Penn State entered the game averaging 27.9 points in the paint.
- Penn State shot 11 percent from behind the arc in the first half before improving to 43 percent in the second half.
- With 1,580 points, D.J. Newbill broke into the Top 5 on the Penn State all-time career scoring list, passing Jamelle Cornely (2006-09). He needs 25 more points to match Pete Lisicky (1995-98) for fourth (1,605).
- Led the team with 20 points, marking his 13th 20-plus scoring outing the season. Newbill has recorded at least 20 points in six of nine Big Ten matchups this season, including four of the last five games.
- Julian Moores scored equal to nearly half his season point total entering the game (21) with a career-high 10 points against the Illini, marking his first double figure scoring outing of his career.
- Shep Garner, finished second on the team with 14 points. In Big Ten games, Garner's averaging 11.2 ppg in five road contests, compared to to 6.8 ppg in the four home games.

BOX SCORES

Game 23: Maryland 64, Penn State 58

Feb. 4, 2015 @ Xfinity Center (College Park, Md.)

Per	nn State 58 • 14-9, 2-	8													
			Total	3-Ptr			oun								
22	Player		FG-FGA	FG-FGA	FT-FTA	Off	Def	Tot	PF	TP	Α	TO	Blk	Stl	Min
05	Jack, Donovon	f	1-2	1-1	0-0	0	0	0	4	3	0	0	1	1	13
43	Travis, Ross	f	1-3	0-0	0-0	0	5	5	1	2	1	1	0	0	28
02	Newbill, D.J.	a	6-19	2-7	4-6	2	5	7	2	18	5	1	0	0	37
13	Thorpe, Geno	g	4-7	0-2	2-2	1	0	1	5	10	0	1	0	0	18
33	Garner, Shep	a	2-9	0-5	2-5	0	4	4	1	6	1	4	0	0	32
00	Banks, Payton		1-4	0-1	0-0	1	0	1	0	2	0	0	0	1	12
03	Foster, Devin		3-4	0-0	0-0	1	1	2	1	6	1	1	0	0	22
10	Taylor, Brandon		3-7	3-6	0-0	0	3	3	1	9	0	1	0	0	16
32	Dickerson, Jordan		1-2	0-0	0-0	1	3	4	4	2	0	- 1	2	- 1	21
44	Moore, Julian		0-0	0-0	0-0	0	0	0	1	0	0	0	0	0	1
	Team					1	1	2				1			
_	Totals		22-57	6-22	8-13	7	22	29	20	58	8	11	3	3	200
3FG	% 1st Half: 12-29 41.4% % 1st Half: 2-13 15.4% % 1st Half: 2-3 66.7%	2nd	half: 10 half: 4 half: 6	-9 44.4	l% Gar	ne: 2 ne: i	5-22	27	3.6% 7.3% 1.5%						Deadba leboun 3,2
Ma	ryland Terrapins 64 •	19	-4, 7-3 Total	3-Ptr		Rel	noun	ds							
	Player			FG-FGA	FT-FTA	Off	Def	Tot	PF	TP	Α	то	RIL	SH	Min
10	Jake Lavman	f	5-12	0-1	0-0	1	8	9	2	10	1	- 2	1	1	33
44	Dez Wells	f	8-10	2-2	5-6	0	7	7	2	23	0	5	1	0	31
35	Damonte Dodd	ċ	1-2	0-0	2-4	1	2	3	2	4	0	1	1	0	15
02	Melo Trimble	0	0-5	0-0	4-5	0	2	2	2	4	8	1	0	2	35
11	Jared Nickens	9	0-1	0-1	0-0	0	1	1	ő	0	0	Ô	0	0	14
01	Evan Smotrycz	9	2-7	1-4	0-0	2	2	4	0	5	0	3	0	1	19
05	Dion Wiley		1-4	0-2	0-0	0	1	1	1	2	0	0	0	0	11
20	Richaud Pack		0-4	0-3	0-0	2	2	4	0	0	0	2	0	1	22
25	Ion Graham		6-7	0-0	4-7	2	4	6	3	16	n	1	1	0	20
23	Team		0-7	0-0	4-7	1	0	1	,	10	٠		-	0	20
	Totals	_	23-52	3-15	15-24	9	29	38	12	64	9	15	4	5	200
	% 1st Half: 12-28 42.9%			-24 45 8		ne: 2		-		,					Deadha
	% 1st Half: 2-10 20.0%			-5 20.0		ne:			0.0%						eboun
FT	% 1st Half: 3-6 50.0%	2nd		-18 66.		ne: 1			2.5%						5,1
ore.	ials: Larry Scirotto, Brian Do		Kelly Dfe	ifor											
Tech	nnical fouls: Penn State-None ndance: 14195				ne.										
Sco	re by periods	Lst	2nd To	otal					In	Off		2nd		ist	
Pen		28		8			Poin	ts	Paint 22	T/0	-	Chanc 7		eak 4	Bench
Mar	yland Terrapins	29	35 6	54			UMD		22 36	13 18		8		4 5	19 23
Large	FG - PSU 2nd-01:05, UMD 2nd-0 est lead - PSU by 4 1st-10:10, UN led for 12:01, UMD led for 21:42	4D by	8 2nd-15							ore ties				5.	

COLLEGE PARK, Md. (AP) - Despite double figure scoring performances from D.J. Newbill and Geno Thorpe, Penn State men's basketball came up short in a close 64-58 loss on the road at No. 17 Maryland Wednesday evening.

The Nittany Lions (14-9, 2-8) and the Terrapins (19-4, 7-3 Big Ten) were tied with 4:59 left before Maryland pulled away with a late rally to capture the win.

With Maryland leading 57-52, PSU battled to within one before Wells made two foul shots with 39.3 seconds remaining. Then, after a Penn State miss, Wells grabbed the rebound and added another free throw to clinch it.

Maryland improved to 4-0 this season following a defeat. The Terrapins were coming off an 80-56 loss at Ohio State.

- Nine different Nittany Lions scored at least two points, led by D.J. Newbill
 and Geno Thorpe, who both tallied double figure scoring. Newbill led the
 way with 18 points, while Thorpe followed with 10.
- Despite 13 lead changes and seven ties, PSU held the lead for 12:01, before the 17th-ranked Terps edged the Nittany Lions, 64-58.
- Penn State limited Maryland's leading scorer Melo Trimble to just four points, holding him scoreless from both the field (0-5) and from threepoint range (0-2). Trimble entered the game averaging 15.7 ppg, which ranked eighth in the Big Ten standings.
- While the Nittany Lions entered the intermission shooting 15 percent (2-13) from behind the arc, PSU improved to 44 percent (4-9) in the second half, led by a pair of treys from both Newbill and Brandon Taylor.
- Including Maryland, Penn State has held its opponent under their season scoring averaging in seven of 10 Big Ten games, including each of the last five. The Terps totaled 64 points, having entering tonight's matchup averaging 68.4 ppg.
- D.J. Newbill led the team in points (18), rebounds (7) and assists (5). He
 has led the team in all three categories twice this season and for the second time in three games. He also did so vs. Minnesota (12, 11 and 5).
- With 1,598 points, Newbill is in sole possession of fifth place on the PSU career scoring list. He needs just seven more points to match Pete Lisicky (1995-98) for fourth all-time.
- With 490 points on the year, Newbill is 10 points shy of becoming the second player in program history to reach 500 points in three consecutive seasons.
- Geno Thorpe finished second on the team with 10 points in his fifth consecutive start for the Nittany Lions.
- His 10 points also marks his ninth double figure scoring performance of the season.
- Sinking both of his free throw attempts against the Terps, Thorpe has shot 100 percent from the charity strip in 13 games this season, making 33 of his last 37 shots. His 87 percent (73-84) mark from the free throw line ranks first on the team and third in the conference standings.