6 NCAA CHAMPIONSHIPS • 16 CONFERENCE CHAMPIONSHIPS • 40 ALL-AMERICANS • 25 OLYMPIANS • 86 NHL BADGERS

GAMES 15-16

#12 WISCONSIN BADGERS

VS

RV PENN STATE NITTANY LIONS

8-6-0 6-4-0 0-1-0 BIG TEN (19 POINTS



Head Coach: Tony Granato Record at Wisconsin: 70-78-12 (5th Season) Overall Record: 70-78-12 (5th Season)



Head Coach: Guy Gadowsky **Record at PSU:** 152-127-23 (9th Season) **Overall:** 325-325-60 (21st Season)

THURSDAY, JAN. 21 . 5 P.M. (CT) . UNIVERSITY PARK, PA. . PEGULA ICE ARENA (5,704) . BIG TEN NETWORK+

FRIDAY, JAN. 22 • 5 P.M. (CT) • UNIVERSITY PARK, PA. • PEGULA ICE ARENA (5,704) • BIG TEN NETWORK+

WISCONSIN VISITS PENN STATE IN BATTLE OF HOT TEAMS

- Wisconsin men's hockey (8-6-0, 6-4-0-0-1-0 Big Ten) returns to Big Ten play this week with games Thursday and Friday at Penn State (7-7-0, 5-7-0-1-0-0 Big Ten). Both games are set for 5 p.m. CT starts.
- Catch the action streaming on Big Ten Network+ (BTNPlus.com) and on the Badger Radio Network, including 1310 WIBA in the Madison area.
- Wisconsin posted a home sweep over Arizona State, winning 4-0 and 5-2 last Saturday and Sunday. The Badgers were scheduled to play a Friday-Saturday series, but Friday's game was postponed and moved to Sunday due to health and safety concerns in the ASU program.
- Wisconsin enters the PSU series winners in four of its last five games, while Penn State owns victories in seven of its last nine contests.
- The Badgers are slated to play a 28-game season that includes 24 Big Ten Conference contests and four home games against Arizona State as part of ASU's Big Ten schedule agreement to play four games at each Conference school.
- Wisconsin will call LaBahn Arena its home as long as fan restrictions are in place due to COVID-19. Opened in 2012, the Badgers use the facility for practice, while the Badger women's program plays its games in the building. The ice surface is 200-by-90 feet, seven feet less in width than UW's regular home arena, the Kohl Center. The arena holds 2,273 fans, while the Kohl Center seats 15,359 for bockey.

KEY NOTES TO CONSIDER

- Nine different goal scorers accounted for the nine goals the Badgers scored last weekend against Arizona State.
- Senior forward Linus Weissbach and sophomore forward Cole Caufield share the Big Ten scoring lead with 17 points each. Weissbach boasts seven goals and 10 assists, while Caufield has eight goals and nine assists.
- Caufield leads all players in just Big Ten action with his seven goals and 14 points in 10 games. His 1.40 points-per-game scoring average also leads the Conference. Caufield won the Big Ten scoring title last year. Weissbach shares second in Big Ten play with 12 points on five goals and seven helpers.
- The duo has helped Wisconsin a 3.50 goals-per-game scoring average to rank second in the Big Ten.
- Cole Caufield, 2019 15th overall pick of the Montreal Canadiens, has points in six consecutive games (four

goals, five assists) for the second time this season to match his career high point streak.

Sophomore defenseman Mike Vorlicky scored his first career

game-winning goal on Sunday

against Arizona State.

- Weissbach, a 2017 seven-round Buffalo Sabres draft pick, has points in four-straight games (two goals, three assists) and in five of the last six.
- Though he only had to stop 11 shots, freshman goaltender Cameron Rowe recorded his first career shutout last Saturday against Arizona State.
- He had played over four consecutive shutout periods and 99 minutes, 07 seconds before allowing a powerplay goal to Arizona State on Sunday.
- The weekend against ASU marked the first time Rowe started consecutive games as a Badger.
- Rowe is 3-1-0 with a 1.22 goals-agianst average and .952 save percentage in three starts and five appearances.
- Senior goaltender Robbie Beydoun owns starts in 11 of Wisconsin's 14 games and is 5-5-0 with a 3.34

BY THE NUMBERS

10

Wisconsin boasts 10 NHL draft picks on its 2020–21 roster. That ranks fifth among all NCAA schools. UW boasts a pair of first-round picks in sophomore forwards Dylan Holloway and Cole Caufield.

5-1-0

The Badgers are 5-1-0 with Dylan Holloway in the lineup. That coincides with UW having its full copliment of players, including senior alternate captains Tarek Baker and Ty Pelton-Byce, as well as junior forwards Dominick Mersch and Roman Ahcan, who all missed games due to COVID protocols

11-3-0

Wisconsin and Penn State have combined for an 11-3-0 record since the Nittany Lions defeated Michigan on Dec. 3. UW is 4-1-0 since that game, while PSU is 7-2-0.

2020-23	1 SCOREBOAR	D
Nov. 13	at #20 Notre Dame	W, 2-0
Nov. 14	at #20 Notre Dame	W, 5-3
NOV. 19	#6 MICHIGAN	L, 5-2
NOV. 20	#6 MICHIGAN	L, 2-1 (OT)
NOV. 23	#15 PENN STATE	W, 6-3
NOV. 24	#15 PENN STATE	W, 7-3
NOV. 28	RV ARIZONA STATE	L, 8-5
NOV. 29	RV ARIZONA STATE	L, 3-1
Dec. 3	at #13/14 Ohio State	L, 4-2
Dec. 4	at #13/14 Ohio State	W, 3-1
Dec. 8	at Michigan State	ppd
Dec. 9	at Michigan State	ppd
JAN. 9	#1 MINNESOTA	W, 3-1
JAN. 10	#1 MINNESOTA	L, 5-3
JAN. 15	RV ARIZONA STATE	ppd
JAN. 16	RV ARIZONA STATE	W, 4-0
JAN. 17	RV ARIZONA STATE	W, 5-2
Jan. 21	at Penn State (THURS)) 5 p.m.
Jan. 22	at Penn State (FRI)	5 p.m.
JAN. 29	MICHIGAN STATE	7 P.M.
JAN. 30	MICHIGAN STATE	3 P.M.
Feb. 5	at Minnesota	7 p.m.
Feb. 6	at Minnesota	7 p.m.
Feb. 13	at Michigan (SAT)	1 p.m.
Feb. 14	at Michigan (SUN)	4 p.m.
FEB. 19	NOTRE DAME	7 P.M.
FEB. 20	NOTRE DAME	4 P.M.
FEB. 26	OHIO STATE	7 P.M.
FEB. 27	OHIO STATE	TBA
March 5	at Michigan State	
March 6	at Michigan State	
March 18 March 19 March 20	Big Ten Tournament B1G Quarterfinals B1G Semifinals B1G Championship	
March 26-28	NCAA Regionals East: Bridgeport, Conr	n.

March 26-28 NCAA Regionals

East: Bridgeport, Conn.

Midwest: Fargo, N.D.

Northeast: Manchester, N.H.

West: Loveland, Colo.

April 8 & 10 NCAA Frozen Four (PPG Paints Arena, Pittsburgh)

Home games listed in CAPS. All times are Central. * - Overtimes

Home games in **BOLD CAPS**

ON THE AIR

THURS-FRI:

■ Online: Bigtennetwork+

RADIO: BADGER SPORTS NETWORK 1310 WIBA

■ Online: TuneIn.com/TuneIn app

SOCIAL MEDIA: #ONWISCONSIN

■ Twitter:	@BadgerMHockey
■ Instagram:	@badgermhockey
■ Facebook:	/WisconsinMensHockey

WISCONSIN HISTORY

Six-Time NCAA Champions 1973, 1977, 1981, 1983, 1990, 2006

Three-Time WCHA Regular-Season Champions (MacNaughton Cup) 1977, 1990, 2000

12-Time WCHA Playoff Champions (Broadmoor Trophy)

1970, 1972, 1973, 1977, 1978, 1982, 1983, 1988, 1990, 1995, 1998, 2013

Inaugural Big Ten Tournament Champions 2014

Five-Time Big Ten Champions (unofficial) (Competed 1969–81)

1972, 1973, 1974, 1977, 1978 86 Badgers in the NHL

25 Badger Olympians

40 Badger All-Americans

QUICK FACTS

Location: Madison, WI 53711

Population: 252,551 Founded: 1848

Enrollment: 43,198
Nickname: Badgers

Colors: Cardinal and White

National Affiliation: NCAA Division I

Conference: Big Ten

Chancellor: Rebecca Blank
Director of Athletics: Barry Alvarez

Website: UWBadgers.com

TEAM INFORMATION

National Affiliation: NCAA Division I

Conference: Big Ten

Lettermen Returning: 18 Lettermen Lost: 9

Newcomers: 7

Captains: Ty Emberson

Assistant Captain: Tarek Baker, Tyler Inamoto,

Ty Pelton-Byce

Top Returners

Cole Caufield, So., F, 19 g, 17 a, 7 ppg Roman Ahcan, Jr., F, 14 g, 11 a, 4 gwg Ty Pelton-Byce, Sr., F, 9 g, 15 a Ty Emberson, Jr., D, 1 g, 8 a

HOCKEY STAFF

Head Coach: Tony Granato (Wisconsin, '17) **Record at Wisconsin:** 70-78-12 (5th season)

Division I Record: Same

Assoc. Head Coach: Mark Osiecki (Wisconsin, '94)
Assoc. Head Coach: Mark Strobel (Wisconsin, '96)

Volunteer Coach: Brad Winchester (Wisconsin, '03)

Equipment Manager: Nate LaPoint **Office Phone:** 608-265-4346

Email: nsl@athletics.wisc.edu

Director of Hockey Operations: Shane Connelly

Asst. Hockey Operations/Video: Emily Engel Strength Coach: Jim Snider

Athletic Trainer: Andy Hrodey
Administrative Assistant: Jayne Lindauer

KOHL CENTER INFORMATION

Ice Sheet: Bob Johnson Rink Capacity: 15,359 Rink Size: 200' x 97'

Largest Crowd: 15,359 (4X, last vs. Ohio State, 2/9/19)

Record at Kohl Center: 229-157-46 Press Box Phone: 608-265-4336

- goals-against average, .904 save percentage and one shutout
- Beydoun, a transfer from Michigan Tech, made a career-high 49 saves in UW's 6-3 victory against Penn State on Nov. 23. Beydoun's previous careerbest save performance came on Jan. 18, 2019, when he stopped 39 shots outdoors at Bemidji State in a 4-3 overtime setback.
- UW's 11 shots allowed to Arizona State marked its first game allowing shots against in the teens since allowing 17 in a 5-3 victory over Michigan State on Dec. 7, 2018, at the Kohl Center.
- The 11 shots against were the fewest allowed by the Badgers since Oct. 21, 2017, in a 4-0 victory over Northern Michigan at the Resch Center in Green Bay.

OFFENSE FROM DEFENSE

- UW's defensemen scored three of the team's nine goals last weekend against Arizona State after having scored just one goal this season up to that point. Only senior Josh Ess had a goal from the blue line before Ess, senior Tyler Inamoto and sophomore Mike Vorlicky scored in the series.
- Vorlicky's goal, the third of the game for UW on Sunday, marked his first career game-winning tally. His only other college goal was Feb. 14, 2020, against this week's opponent, Penn State.
- Senior defenseman Tyler Inamoto tallied his first goal of the season last night, scoring for the first time in 14 games dating back to UW's final regularseason series last year at Ohio State. Inamoto also recorded an assist for his third career multi-point game.
- Inamoto, a 2017 fifth-round pick of the Florida Panthers, leads all Badger rear guards with five points.
- Senior forward Jason Dhooghe scored a short-handed goal on Sunday against ASU, giving him his second goal and third point of the season. The two goals are the most he's had in a season, while the three points match his career best from 20 games played during the 2018-19 campaign. He has played in 10 games this year.
- Junior forward Jack Gorniak opened the scoring last Saturday with his fourth goal of the season to match his career-high of four goals set his freshman season. Gorniak's goal proved to be his first career game-winning goal. The 2018 Montreal Canadiens fourth-round draft pick shares fourth on the team with nine points. He had two goals and seven points in 28 games played last year.
- Gorniak had four goals and 15 points in 37 contests as a freshman.
- Linus Weissbach recorded his team-leading sixth multi-point game of the season on Sunday. He leads the current Badgers all-time with 23 multi-point efforts.
- Senior forward Linus Weissbach was named Hockey Commissioners' Association National Player of the Month for November after leading the country with five goals and 10 points. Those numbers include a game-winning tally, a pair of game-opening goals and a power-play marker.
- Wisconsin owns the first goal in nine of 14 contests this year, going 6-3-0 in those games.
- The Badgers are 7-1-0 when leading after the first period and 8-0-0 when leading after two periods.

SHORT-HANDED GOALS

 Sophomore forward Owen Lindmark's short-handed, empty-net goal against Minnesota tied him for



Wisconsin will wear jersey patches all season honoring the late Rob Andringa. The Madison, Wisconsin, native served as a stick kid for the Badgers in the early 1980s, was a member of UW's 1990 NCAA Championship, helped broadcast Badger games on TV and on the radio and was among the program's greatest supporters. He passed away from colon cancer on May 29 at the age of 51.

the national lead with two short-handed goals this season.

- Lindmark is UW's current leader with four career short-handed goals.
- Lindmark, a 2019 fifth-round draft pick of the Florida Panthers, ranks third on the Badgers with 10 points on three goals and seven points.

FRESHMAN PHENOMS

- Freshman forward Sam Stange scored his fifth goal of the season against then-No. 1 Minnesota and is tied with Ohio State rookie Travis Treloar for the most among Big Ten freshman. That ties him for eighth in the nation among first-year players.
- Freshman defenseman Anthony Kehrer leads the Badgers at plus-10. UW's last defenseman to finish a season as a double-digit plus player was Josh Ess his freshman season when he finished plus-10.

SPECIAL TEAMS

- The Badger power play scored for the second time in eight games, going 2-for-3 last Sunday against Arizona State.
- Despite the stretch, UW is still 4-for-18 on the power play during that stretch for a respectable 22.2 percent succes rate.
- UW's special teams rank among the best in the Big Ten with its power play ranking second at 26.3 percent (10-for-34) and its penalty kill second at 80.5 percent (33-for-41).

BROTHER TO BROTHER

- Junior forward Brock Caufield scored his sixth goal of the season on Sunday into an empty net, making it five times this season that both Brock and Cole Caufield scored goals in the same games. Cole leads the Badgers with eight goals.
- Cole and Brock share second and fifth among Big Ten goal scorers, respectively.

SHOT BLOCKS

 Senior defenseman Tyler Inamoto is third in the country with 39 blocks and fourth in the nation with a 2.79 blocks-per-game mark.

2

Opened: 1998

THE MATCHUP: PENN STATE

HISTORY: PENN STATE

Overall: UW trails 15-20-3 (.434)

In Madison9-7-2
In University Park6-10-1
Neutral1-2-0
Playoffs0-1-0
Overtime1-2-2
Largest win7-1, 12/6/13
Largest loss 0-6, 3/4/17
Last Five3-2-0
Last 105-5-0
Longest win streak5 games
12/6/13-3/21/14
Avg. goals for3.18
Avg. goals against3.66

Date	SiteRes	sult
F-24-13	MadisonW	5 - 0
F-25-13	MadisonL	2 - 3*
D-6-13	MadisonW	7 - 1
D-7-13	MadisonW	4 - 3
M-7-14	University ParkW	4 - 2
M-8-14	University ParkW	3 - 2*
M-21-14	St. PaulB10W	2 - 1
D-5-14	MadisonL	2 - 5
D-6-14	MadisonL	2 - 4
F-6-15	University ParkL	2 - 5
F-7-15	University ParkL	1 - 4
J-15-16	University ParkL	3 - 4 *
J-16-16	University ParkL	1 - 4
M-4-16	MadisonL	1 - 2
M-5-16	MadisonW	4 - 3
M-17-16	St. PaulB10L	2 - 5
F-10-17	MadisonL	3 - 6
F-11-17	MadisonL	2 - 5 7 - 4
M-3-17	University ParkW	
M-4-17	University ParkL	0-6
M-18-17	DetroitBTL	1 - 2**
J-5-18	University ParkL	1 - 5
J-6-18	University ParkT	3 - 3*
J-26-18	MadisonW	4 - 2
J-27-18	MadisonT	4 - 4*
N-30-18	MadisonT	3 - 3*
D-1-18	MadisonW	8 - 5
F-22-19	University ParkL	2-8
F-23-19	University ParkW	7 - 3
M-8-19	University ParkW	4 - 3*
M-9-19	University ParkL	2 - 6 3 - 4*
M-10-19	University ParkL	
O-31-19	University ParkL	1-6 2-4
N-1-19	University ParkL	_
F-14-20	MadisonW	4-3
F-15-20	Madison MadisonW	2-3
N-23-20 N-24-20	MadisonW	6-3 7-3
N-24-20 38 games		
აಠ games	12	1-139

SERIES HISTORY: PENN STATE

- Wisconsin trails 15-20-3 in the all-time series and is set to play in the 39th and 40th meetings in the series.
- The Badgers have lost four straight in the series played at Pegula Ice Arena.
- When the teams met earlier this year, sophomore forward Cole Caufield posted a four-goal weekend, including his second career hat trick in the series finale on Nov. 24.
- Freshman forward Sam Stange recorded the first three goals of his career in the previous series this season on Nov. 23-24. He scored the first two goals of his career in the first game.
- Freshman defenseman Anthony Kehrer posted a pair of two-assist games when UW met PSU in November. Those four points account for all four of Kehrer's points through 14 games this season.
- Junior defenseman Josh Ess has five goals and nine points in 17 games against Penn State. The five goals nearly make up half of Ess' 11 career goals, while nine eight points are nearly one-third of his career total of 28 points in 119 career contests.
- In 30 of 38 games in the all-time series between Wisconsin and Penn State, at least one team has scored four goals in the game
- UW freshman forward Matthieu De St. Phalle was teammates last year with Penn State freshman defenseman Jimmy Dowd on the USHL's Chicago Steel.

BADGERS VS. PENN STATE

NAME	GP	G	Α	PTS
Linus Weissbach	15	6	9	15
Tarek Baker	17	5	8	13
Josh Ess	17	5	4	9
Jack Gorniak	13	3	4	7
Cole Caufield	6	5	1	6
Brock Caufield	13	4	2	6
Roman Ahcan	12	0	6	6
Dominick Mersch	11	1	3	4
Anthony Kehrer	2	0	4	4
Tyler Inamoto	16	0	4	4
Sam Stange	2	3	0	3
Dylan Holloway	3	2	1	3
Ty Pelton-Byce	4	1	2	3
Jason Dhooghe	8	0	3	3
Mike Vorlicky	6	1	1	2
Ryder Donovan	6	0	2	2
M. De St. Phalle	2	0	1	1
Owen Lindmark	6	0	1	1
Ty Emberson	13	0	1	1
Shay Donovan	2	0	0	0
Jesper Peltonen	7	0	0	0

Robbie Beydoun, 2-0-0, 3.00 GAA, .933 save %

RECORD WHEN		
	2019-20 2	2020-21
Home games Road games Neutral site Non-conference Ranked opponents NCAA Playoffs	10-8-0 4-12-2 0-0-0 7-3-0 11-11-1 0-0-0	5-5-0 3-1-0 0-0-0 2-2-0 6-4-0 0-0-0
Scoring first Opponent scores first Ahead after one period Trailing after one period Tied after one period Ahead after two periods Trailing after two periods Tied after two periods	10-3-1 4-17-1 5-2-0 2-12-1 7-6-1 10-1-0 0-18-2 4-1-0	6-3-0 2-3-0 7-1-0 0-2-0 1-3-0 8-0-0 0-5-0 0-1-0
Scoring on the pp	8-10-1	6-2-0
Scoreless on the pp	6-10-1	2-4-0
Allowing a ppg	6-10-2	4-3-0
Opponent scoreless on pp	8-10-0	4-3-0
10 or fewer penalties	14-19-2	8-6-0
More than 10 penalties	0-1-0	0-0-0
Badgers-more penalties	6-9-2	5-3-0
Opponent-more penalties	8-8-0	1-2-0
Penalties are even	0-3-0	2-1-0
In one-goal games	5-4-0	0-1-0
In two-goal games	3-6-0	4-3-0
In overtime games	0-3-2	0-1-0
Scoring ≥ 4 goals Scoring ≤ 3 goals Allowing ≥ 4 goals Allowing ≤ 3 goals Scoring ≤ 3 goals Scoring ≤ 2 goals Allowing ≥ 3 goals Allowing ≥ 3 goals Allowing ≤ 2 goals	9-3-0 5-17-2 3-16-0 11-4-2 14-5-2 0-15-0 5-19-2 9-1-0	5-1-0 3-5-0 0-3-0 8-2-0 7-2-0 1-4-0 3-5-0 5-1-0
Having 10-19 shots on goal	0-0-0	0-0-0
Having 20-29 shots on goal	6-6-0	4-3-0
Having 30-39 shots on goal	5-11-2	4-3-0
Having 40-49 shots on goal	3-3-0	0-0-0
Having 50+ shots on goal	0-0-0	0-0-0
Allowing 10-19 shots	0-0-0	1-0-0
Allowing 20-29 shots	7-7-1	2-2-0
Allowing 30-39 shots	7-8-1	3-4-0
Allowing 40-49 shots	0-5-0	1-0-0
Allowing 50+ shots	0-0-0	1-0-0
Shootouts (conference games)	1-0	0-0
3v3 overtime	1-0	0-1
Outshooting opponent	8-8-1	3-3-0
Badgers outshot	6-9-1	5-3-0
Shots are even	0-3-0	0-0-0
First game of a series	8-9-0	4-3-0
Second game of a series	5-10-2	4-3-0
Games following a win	5-8-1	4-3-0
Games following a loss	8-10-1	3-3-0
Games following a tie	1-1-0	0-0-0
Thursday games Friday games Saturday games Sunday games Monday games Tuesday games Wednesday games	0-1-0 7-10-0 7-8-2 0-1-0 0-0-0 0-0-0	0-2-0 2-1-0 3-1-0 1-2-0 1-0-0
NHL rinks (200' x 85')	4-9-1	3-1-0
Larger rinks	10-9-1	5-5-0
Smaller rinks	0-0-0	0-0-0
October November December January February March April	4-3-0 3-4-1 0-3-0 3-4-0 4-4-1 0-2-0 0-0-0	4-4-0 1-1-0 3-1-0

THE LAST TIME...

Hat Tricks

UW hat trick: 11/24/20 - Cole Caufield vs. Penn State
UW natural hat trick: 2/19/00 - Dany Heatley at Alaska Anchorage
UW defenseman hat trick: 11/27/10 - Justin Schultz vs. Michigan State
Opp. hat trick: 11/14/20 - Colin Theisen at Notre Dame
UW player scored 4 goals: 1/8/05 - Ryan MacMurchy at St. Cloud State
UW player scored 5 goals: 1/27/78 - Mark Johnson vs. Michigan Tech

Shutouts

UW shut out an Opp.: 1/16/21 - UW 4, Arizona State 0 UW shut out an Opp. at home: 1/16/21 - UW 4, Arizona State 0 UW shut out an Opp. on road: 11/13/20 - UW 2, Notre Dame 0 UW was shut out: 1/17/20 - UW 0, Michigan State 4 UW was shut out at home: 1/17/20 - UW 0, Michigan State 4

Overtimes

Overtime game: 11/20/20 - UW 1, Michigan 2 UW won overtime game: 3/2/19 - UW 4, Michigan 3 UW won overtime home game: 3/2/19 - UW 4, Michigan 3 UW won overtime road game: 2/4/17 - UW 4, Michigan State 3 Opp. won overtime game: 11/15/19 - Notre Dame 5, UW 4 Overtime tie: 2/29/20 - UW 3, Ohio State 3

Sweeps

UW swept 2-game series: 1/16-17/21, Arizona State
UW swept 2-game home series: 1/16-17/21, Arizona State
UW swept 2-game road series: 11/13-14/20, at Notre Dame
Opp. swept 2-game series: 11/28-29/20, Arizona State
Opp. swept 2-game UW home series: 11/28-29/20, Arizona State
Opp. swept 2-game UW road series: 3/6-7/20, at Ohio State

Comebacks

UW trailed by 2 goals and won: 1/24/20 at Notre Dame (trailed 2-0 in 1st period, won 6-4)
UW trailed by 3 goals and won: 2/6/04 vs. North Dakota (trailed 3-0 in 2nd period, won 4-3 in OT)
UW trailed by 2 goals and tied:11/23/19 vs. Minnesota (trailed 3-1 in 3rd period, tied 3-3)
UW trailed by 3 goals and tied: 2/29/20 vs. Ohio State

(trailed 3-0 in 2nd period, tied 3-3 in OT)
UW led by 2 goals and lost: 12/7/19, vs. Michigan State

(Led 3-1 in 2nd period, lost 5-4)
UW led by 3 goals and lost: 12/4/15 at Michigan

(Led 3-0 in 2nd period, lost 6-4)
UW led by 2 goals and tied: 11/24/18 - UW 2, at Michigan 2
(Led 2-0 in 2nd period, tied 2-2)

Goals

UW scored 3 goals in a period: 1/16/21 vs. Arizona State (1st) UW scored 4 goals in a period: 1/11/20 vs. Ohio State (2nd) UW scored 5 goals in a period: 12/9/16 at Michigan (2nd) UW scored 6 goals in a period: 10/12/19 at Merrimack (2nd)

Power-Play Goals

UW scored 3 PPG: 10/12/19 vs. Merrimack (3-for-6) UW scored 4 PPG: 10/8/16 vs. Northern Michigan (4-for-8) UW scored 5 PPG: 11/8/08 vs. Michigan Tech (5-for-7) UW allowed 3 PPG: 1/27/19 vs. Minnesota (3-for-5) UW allowed 4 PPG: 3/2/18 at Michigan (4-for-5) UW allowed 5 PPG: 10/26/18 vs. Michigan Tech (5-for-8)

Short-Handed Goals

UW scored SHG: 1/9/21, vs. Minnesota (Lindmark) UW allowed SHG: 3/6/20 Ohio State, (Preston)

Individual Scoring Games

Four-point game: Owen Lindmark (2-2=4) vs. Arizona State (11/28/20) Five-point game: Roman Ahcan (3-2=5) vs. Arizona State (2/21/20) Six-point game: Steve Reinprecht (1-5=6) vs. UNO (12/27/99)

Shots

UW 50+ shots: 3/2/18 at Michigan (53) UW 60+ shots: 2/26/10 at Michigan Tech (63)

Goaltenders

UW goaltender assist: 1/24/20 - Jack Berry vs. Notre Dame UW goaltender made 50 saves: 1/16/16 - Matt Jurusik at Penn State

Penalty Shots

UW attempted penalty shot: 1/17/20 - Tarek Baker attempted on John Lethemon vs. Michigan State (3rd Period)

UW scored on penalty shot: 1/19/18 - Trent Frederic scored on Cale Morris vs. Notre Dame (1st period)

Opp. attempted penalty shot:

Home: 1/27/18 - Brandon Biro vs. Penn State scored on Jack Berry (2nd period)

Away: 12/2/17 - Jack Ramsey vs. Minnesota failed on Jack Berry (1st period)

LAST BADGERS' GOALS

Player	Date	Opponent	GP Since
Ahcan	11/20/20	Michigan	6
Baker	1/9/21	Minnesota	3
B. Caufield	1/17/21	Arizona State	Last
C. Caufield	1/17/21	Arizona State	Last
De St. Phalle			14
Dhooghe	1/17/21	Arizona State	Last
R. Donovan	11/14/20	at Notre Dame	11
S. Donovan			8
Emberson	2/1/20	Minnesota	24
Ess	1/16/21	Arizona State	1
Gorniak	1/16/21	Arizona State	1
Holloway	11/14/20	at Notre Dame	4
Inamoto	1/16/21	Arizona State	1
Kehrer			14
Lindmark	1/9/21	Minnesota	3
Mersch	11/24/20	Penn State	4
Pelton-Byce	1/16/21	Arizona State	1
Peltonen			32
Stange	1/10/21	Minnesota	2
Vorlicky	1/17/21	Arizona State	Last
Weissbach	1/16/21	Arizona State	1

MULTI-GOAL GAMES

		Career	17-18	18-19	19-20	20-21
1.	Cole Caufield	6			5	1
	Roman Ahcan	3		0	3	0
3.	Linus Weissbach	2	2	0	0	0
4.	Owen Lindmark	1			0	1
	Brock Caufield	1		1	0	0
	Josh Ess	1	0	1	0	0

MULTI-POINT GAMES

	Career	17-18	18-19	19-20	20-21
1. Linus Weissbach	23	6	7	4	6
2. Cole Caufield	13			10	3
3. Tarek Baker	11	3	6	0	2
4. Roman Ahcan	9		1	6	2
5. Owen Lindmark	7			5	2
6. Jack Gorniak	6		3	1	2
Ty Pelton-Byce	6			5	1
8. Brock Caufield	4		2	0	2
9. Ty Emberson	3		2	1	0
Dominick Mersch	3		2	0	1
Tyler Inamoto	3	0	1	1	1
11. Sam Stange	2				2
Anthony Kehrer	2				2
Dylan Holloway	2			1	1
15. Mike Vorlicky	1			1	0
Josh Ess	1	0	0	1	0
Jesper Peltonen	1		0	0	1

2020-21 POLL HISTORY

DATE	USA TODAY	USCHO	PWF
Preseason	RV	RV	
Nov. 16	13	14	
Nov. 23	15	14	
Nov. 30	RV	14	
Dec. 7	13	12	
Dec. 14	14	14	
Dec. 21	15	13	
Dec. 28	15	14	
Jan. 4	14	12	
Jan. 11	14	12	
Jan. 18	12	12	

2020-21 BIG TEN **PRESEASON COACHES POLL**

1. Minnesota; 2. Michigan; 3. Notre Dame/Ohio State; 5. Wisconsin; 6. Michigan State; 7. Penn State

2020-21 PRESEASON ALL-BIG TEN

FIRST TEAM	
Player, Pos.	School
Sammy Walker, F	Minnesota
Alex Limoges, F	Penn State
Cole Caufield, F	Wisconsin
Cameron York, D	Michigan
Dennis Cesana, D	Michigan State
Strauss Mann, G	Michigan

SECOND TEAM

Player, Pos.	School
Johnny Beecher, F	Michigan
Mitch Lewandowski, F	Michigan State
Brannon McManus, F	Minnesota
Jackson LaCombe, D	Minnesota
Spencer Stastney, D	Notre Dame
Tommy Nappier, G	Ohio State

HONORABLE MENTION

Player, Pos.	School
Ben Meyers, F	Minnesota
Quinn Preston, F	Ohio State
Gustaf Westlund, F	Ohio State
Dylan Holloway, F	Wisconsin
Owen Power, D	Michigan
Matt Hellickson, D	Notre Dame
Ty Emberson, D	Wisconsin

WISCONSIN HONORS

HCA National Player of the Month

Linus Weissbach, F	November
BIG TEN STARS OF THE WEEK	
Robbie Beydoun, G	11/17 (2nd)
Cole Caufield, F	11/25 (1st)
Cameron Rowe, G	12/8 (2nd)
Cameron Rowe, G	1/19 (3rd)

2020-21 BIG TEN STANDINGS

		Co	nfer	ence				Ove	erall			
Rk	Team	Pts	GP	W-L-T	OW-L	. SW	PCT.	GF-GA	GP	Record	PCT.	GF-GA
1	Minnesota	27	12	9-3-0	0-0	0	.750	36- 19	14	11-3-0	.786	46-24
2	Wisconsin	19	10	6-4-0	0-1	0	.600	34- 27	14	8-6-0	.571	49-40
3	Notre Dame	18	10	5-4-1	0-1	1	.550	22-21	14	7-6-1	.536	38-40
4	Michigan	17	12	6-6-0	1-0	0	.500	39-30	14	8-6-0	.571	50-31
5	Penn State	14	12	5-7-0	1-0	0	.417	35-44	14	7-7-0	.500	43-50
6	Ohio State	13	12	4-8-0	0-1	0	.333	25-38	14	4- 9- 1	.321	31-45
7	Michigan State	12	12	4-7-1	2-1	0	.375	24-36	14	5-7-2	.429	27-37

USCHO.COM POLL - JAN. 18

Rk.	School (First-place votes)									
1	Boston College (34)									
2	Minnesota State (3)									
3	North Dakota (1)									
4	Minnesota (2)									
5	Bowling Green									
6	St. Cloud State									
7	Minnesota Duluth									
8t	Massachusetts									
	Michigan									
10	Quinnipiac									
11	Omaha									
12	Wisconsin									
13	Northeastern									
14	Clarkson									
15	UMass Lowell									
16	Notre Dame									
17	Robert Morris									
18	Providence									
19	Denver									
20	AIC									

Receiving votes: Boston University, Michigan Tech, Lake Superior State, Penn State, St. Lawrence, Michigan State, Connecticut, Canisius

USA TODAY/USA HOCKEY MAGAZINE POLL - JAN. 18

Rk.	School (First-place votes)							
1	Boston College (28)							
2	Minnesota State (3)							
3	North Dakota (2)							
4	Minnesota (1)							
5	Bowling Green							
6	St. Cloud State							
7	Minnesota Duluth							
8	Massachusetts							
9	Michigan							
10	Quinnipiac							
11	Omaha							
12	Wisconsin							
13	Northeastern							
14	Clarkson							
15	5 Denver							
	g votes: Notre Dame, UMass Lowell, Tech, Robert Morris, AIC, Boston							


BIG TEN BY THE NUMBERS

210 1211 21 11121101122110	
By Average Height	
6'0.85" – Minnesota	
6'0.71" - Michigan	
6'0.33" - Ohio State	
6'0.15" – Penn State	
5'11.73" – Michigan State	
5'11.67" – Arizona State	
5'11.60" - Wisconsin	
5'11.57" – Notre Dame	
By Average Weight	
192.78 - Minnesota	
189.74 - Penn State	
188.44 - Ohio State	
187.60 - Wisconsin	
185.54 – Michigan State, Michigan	
185.36 - Notre Dame	
184.52 – Arizona State	
By Average Age as of 10/1/20	
21.86 – Arizona State	
21.79 - Ohio State	
21.68 - Penn State	
21.61 - Notre Dame	
21.57 – Michigan State	
21.15 - Wisconsin	
21.04 - Minnesota	
21.03 - Michigan	

Players by Class								
	FR	SO	JR	SR	Total			
Michigan	10	6	8	4	28			
Michigan State	9	3	6	8	26			
Minnesota	4	11	7	5	27			
Notre Dame	5	8	9	6	28			
Ohio State	6	11	4	6	27			
Penn State	8	6	4	9	27			
Wisconsin	6	6	6	7	25			
Arizona State	6	6	6	9	27			

WISCONSIN HOCKEY 2020-21

University, Lake Superior State, Providence



THE GRANATO FILE

■ Career Record (Fourth Season): 70-78-12

• Record at Wisconsin:	70-78-12 (Fifth Season)
Big Ten Record:	42-49-10 (Fifth Season)
Birthdate:	July 25, 1964
Hometown:	Downers Grove, IIII.
Alma Mater:	Wisconsin, 2017
Playing Experience:	Wisconsin, 1983-87
• Family:	Wife Linda,
sons Michael, Nicholas and	d Dominic, daughter Gabriella.

GRANATO'S RESUME

Years	Position
2016-present	Head Coach, University of Wisconsin
2018	Head Coach, U.S. Olympic Team
2014-16	Assistant Coach, Detroit (NHL)
2014	Assistant Coach, U.S. Olympic Team
2009-14	Assistant Coach, Pittsburgh (NHL)
2002-09	Head Coach, Colorado (NHL)]
2002	Assistant Coach, Colorado (NHL)
1996-2001	Player, San Jose Sharks (NHL)
1990-96	Player, Los Angeles Kings (NHL)
1988-90	Player, New York Rangers (NHL)
1988	Player, U.S. Olympic Team
1987-88	Player, Colorado Rangers (NHL)
1983-87	Player, University of Wisconsin (WCHA)
1983-87	Player, University of Wisconsin (WCHA)

HEAD COACH TONY GRANATO

■ 2017 BIG TEN COACH OF THE YEAR

isconsin hockey, under the direction of Tony Granato.

- Wisconsin's fifth head coach since 1966, upon his hiring in 2016
- 2020 U.S. Hockey Hall of Fame indutee
- Led the Badgers to a 20-15-1 record in his first season
- Named the 2017 Big Ten Coach of the Year and a finalist for national coach of the year
- 2017 team reached the Big Ten Tournament championship game and finished second overall in the conference
- Six Wisconsin players received All-Big Ten honors in 2017, including Big Ten Freshman of the Year Trent Frederic and sophomore captain Luke Kunin named second-team All-American
- 2018 U.S. Olympic Team Head Coach, finished seventh in the 2018 Olympic Winter Games in PyeongChang, South Korea
- 13 NHL seasons as either a head coach or assistant coach
- 13-year NHL playing career.
- 72-33-17 during his first head coaching stint with the Colorado Avalanche, including winning Northwest Division title in 2002-03
- Owns a 102-78-17 coaching record with the Avalanche when including his 2008-09 season at the helm of Colorado
- Five seasons as assistant coach with Pittsburgh Penguins (2009-14) where he collected at least 101 points in each of his seasons and won a league-best 36 games during the 48-game campaign in 2012-13. The run included three division titles.
- Teams Granato served as head or assistant coach posted winning records in 12 of his 13 seasons in the NHI
- Served as an assistant coach for the 2014 U.S. Olympic Team, coaching former Badgers Ryan McDonagh, Joe Pavelski, Derek Stepan and Ryan Suter, among other of the world's star skaters. The team finished fourth.
- Four-time 30-goal scorer in the NHL
- Picked in the sixth round, 120th overall by the New York Rangers in the 1982 draft
- Put up 36 goals as a rookie, which still stands as New York's record for rookie goal scoring
 His 63-point effort that season got him a spot
- His 63-point effort that season got him a spot on the 1988–89 NHL All-Rookie Team
- Skated for the New York Rangers, Los Angeles Kings and San Jose Sharks during his 13-year playing career
- Helped the Kings reach the 1993 Stanley Cup Final, playing alongside Wayne Gretzky. He tallied six goals and 17 points in 24 playoff games during the run. That same year, he recorded a career-high with 82 points (37 goals, 45 assists), one season after posting a career-high 39 goals.
- Returned to the ice after the following season after a serious injury and a trade to San Jose and played in the 1997 NHL All-Star Game

- Won Bill Masterton Memorial Trophy in 1997 for his dedication to hockey
- Member of Team USA at the 1988 Olympic Winter Games, and tied for second on the team with eight points, including seven assists for the seventh-place Americans. The seven assists are tied for third all-time for Team USA at one single Olympics. His three assists in a game on Feb. 13, 1988 against Austria are tied for second on the all-time list, one off the team single-game record
- Seven appearances at a major international event for Team USA.
- Played for the Americans at the 1983 and 1984 International Ice Hockey Federation World Junior Championships, skated at the 1985, '86 and '87 IIHF World Championships, and for Team USA at the 1991 Canada Cup.
- Two-time All-American for the Badgers
- Finalist for the 1987 Hobey Baker Memorial Award after his 73-point senior season
- Badgers' captain during 1986-87
- Named the WCHA Student-Athlete of the Year and the team's Spike Carlson MVP award winner
- Member of the UW Athletics Hall of Fame
- Finished his Badger career as the school's fourth-leading scorer with 220 points, ranking third with 100 career goals.
- Brother and former UW associate head coach, Don, skated for the Badgers (1987–91)
- Second brother, Rob, also skated for UW (1992–94), as did cousin Kevin (1997–2001)
- Sister, Cammi, is in the Hockey Hall of Fame as one of the greatest women's hockey players in history. She was recruited to play soccer at Wisconsin before Badger women's hockey began, but instead went on to star with the Providence women's hockey program in the early 1990s. She dropped the ceremonial first puck before the inaugural game of Wisconsin women's hockey in 1999 at the Kohl Center.
- Tony and his wife, Linda, reside in Madison. They are the parents of four grown children, including Michael, Nicholas, Dominic and Gabriella.
- Completed his degree during his first year as UW head coach, graduating in 2017 with a bachelor's degree in human development and family studies.

GRANATO'S NHL COACHING CAREER

Year	Team	Position	Record	Post-Season
2002-03	Colorado Avalanche	Head Coach	32-11-4-4	Northwest Division Champions
2003-04	Colorado Avalanche	Head Coach	40-22-13-7	Western Conference Semifinals
2004-05	Colorado Avalanche	Assistant Coach	NHL	Lockout - No Season
2005-06	Colorado Avalanche	Assistant Coach	43-30-0-9	Western Conference Semifinals
2006-07	Colorado Avalanche	Assistant Coach	44-31-0-7	Did not qualify
2007-08	Colorado Avalanche	Assistant Coach	44-31-0-7	Western Conference Semifinals
2008-09	Colorado Avalanche	Head Coach	32-45-0-5	Did not qualify
2009-10	Pittsburgh Penguins	Assistant Coach	47-28-0-7	Eastern Conference Semifinals
2010-11	Pittsburgh Penguins	Assistant Coach	49-25-0-8	Eastern Conference Quarterfinals
2011-12	Pittsburgh Penguins	Assistant Coach	51-25-0-6	Eastern Conference Quarterfinals
2012-13	Pittsburgh Penguins	Assistant Coach	36-12-0-0	Eastern Conference Finals
2013-14	Pittsburgh Penguins	Assistant Coach	51-24-0-7	Eastern Conference Semifinals
2014-15	Detroit Red Wings	Assistant Coach	43-25-0-14	Eastern Conference Quarterfinals
2015-16	Detroit Red Wings	Assistant Coach	41-30-0-11	Eastern Conference Quarterfinals
Head coach	ing total (3 seasons)		104-78-17-1	6
NHL coachii	ng totals (13 years Head	l and Assistant)	553-339-17-	209

ROSTER

ALPHABETICAL

No.	Name, Pos.	NHL	S/C	Ht.	Wt.	Yr.	Age	Hometown (High School/Last School)
13	Roman Ahcan**, F		L	5-9	175	Jr.	21	Savage, Minn. (Cedar Rapids, USHL)
16	Tarek Baker***, F		L	5-10	190	Sr.	23	Verona, Wis. (Sioux City, USHL)
30	Robbie Beydoun, G		L	6-0	185	Gr.	24	Plymouth, Mich. (Michigan Tech)
19	Brock Caufield**, F		R	5-9	181	Jr.	21	Stevens Point, Wis. (Green Bay, USHL)
8	Cole Caufield*, F	MTL	R	5-7	165	So.	19	Stevens Point, Wis. (USA Hockey NTDP)
15	Mathieu De Saint Phalle, F		R	5-9	160	Fr.	20	Lake Forest, III. (Chicago, USHL)
23	Jason Dhooghe***, F		L	5-7	165	Sr.	23	Aurora, III. (Green Bay, USHL)
27	Ryder Donovan*, F	VGK	R	6-3	203	So.	19	Duluth, Minn. (Duluth East H.S.)
28	Shay Donovan*, D		R	6-3	190	So.	22	Duluth, Minn. (Wilkes-Barre/Scranton, NAHL)
21	Ty Emberson**, D	ARZ	R	6-1	198	Jr.	20	Eau Claire, Wis. (USA Hockey NTDP)
20	Josh Ess***, D	CHI	L	5-11	187	Sr.	21	Lakeville, Minn. (Lakeville South H.S.)
29	Ben Garrity, G		L	6-2	184	Fr.	20	Rosemount, Minn. (Minot, NAHL)
11	Jack Gorniak**, F	MTL	L	5-11	187	Jr.	21	West Salem, Wis. (West Salem/Bangor H.S.)
4	Dylan Holloway*, F	EDM	L	6-1	203	So.	19	Bragg Creek, Alberta (Okotoks Oilers, AJHL)
5	Tyler Inamoto***, D	FLA	L	6-2	198	Sr.	21	Barrington, III. (USA Hockey NTDP)
24	Anthony Kehrer, D		R	5-11	196	Fr.	18	Winnipeg, Manitoba (Sioux City, USHL)
26	Luke LaMaster, D		R	6-0	187	Fr.	20	Duluth, Minn. (Sioux City, USHL)
18	Owen Lindmark*, F	FLA	R	6-0	190	So.	19	Naperville, III. (USA Hockey NTDP)
25	Dominick Mersch**, F		L	6-0	193	Jr.	21	Park Ridge, III. (Lincoln, USHL)
17	Ty Pelton-Byce*, F		L	6-2	195	Sr.	24	Madison, Wis. (Harvard)
14	Jesper Peltonen**, D		L	5-11	179	Jr.	22	Helsinki, Finland (Omaha, USHL)
31	Cameron Rowe, G		L	6-3	212	Fr.	19	Wilmette, III. (Des Moines, USHL)
3	Sam Stange, F	DET	R	6-1	200	Fr.	19	Eau Claire, Wis. (Sioux City, USHL)
7	Mike Vorlicky*, D		R	6-1	190	So.	20	Edina. Minn. (Edina High School)
9	Linus Weissbach***, F	BUF	L	5-9	177	Sr.	22	Gothenburg, Sweden (Tri-City, USHL)
*	−letters earned ^ −age a	as of 10	1/20					

Numerical

No.	Name	NHL	S/C	Ht.	Wt.	Yr.	Age	Hometown (High School/Last School)
3	Sam Stange, F	DET	R	6-1	200	Fr.	19	Eau Claire, Wis. (Sioux City, USHL)
4	Dylan Holloway*, F	EDM	L	6-1	203	So.	19	Bragg Creek, Alberta (Okotoks Oilers, AJHL)
5	Tyler Inamoto***, D	FLA	L	6-2	198	Sr.	21	Barrington, III. (USA Hockey NTDP)
7	Mike Vorlicky*, D		R	6-1	190	So.	20	Edina. Minn. (Edina High School)
8	Cole Caufield*, F	MTL	R	5-7	165	So.	19	Stevens Point, Wis. (USA Hockey NTDP)
9	Linus Weissbach***, F	BUF	L	5-9	177	Sr.	22	Gothenburg, Sweden (Tri-City, USHL)
11	Jack Gorniak**, F	MTL	L	5-11	187	Jr.	21	West Salem, Wis. (West Salem/Bangor H.S.)
13	Roman Ahcan**, F		L	5-9	175	Jr.	21	Savage, Minn. (Cedar Rapids, USHL)
14	Jesper Peltonen**, D		L	5-11	179	Jr.	22	Helsinki, Finland (Omaha, USHL)
15	Mathieu De Saint Phalle, F		R	5-9	160	Fr.	20	Lake Forest, III. (Chicago, USHL)
16	Tarek Baker***, F		L	5-10	190	Sr.	23	Verona, Wis. (Sioux City, USHL)
17	Ty Pelton-Byce*, F		L	6-2	195	Sr.	24	Madison, Wis. (Harvard)
18	Owen Lindmark*, F	FLA	R	6-0	190	So.	19	Naperville, III. (USA Hockey NTDP)
19	Brock Caufield**, F		R	5-9	181	Jr.	21	Stevens Point, Wis. (Green Bay, USHL)
20	Josh Ess***, D	CHI	L	5-11	187	Sr.	21	Lakeville, Minn. (Lakeville South H.S.)
21	Ty Emberson**, D	ARZ	R	6-1	198	Jr.	20	Eau Claire, Wis. (USA Hockey NTDP)
23	Jason Dhooghe***, F		L	5-7	165	Sr.	23	Aurora, III. (Green Bay, USHL)
24	Anthony Kehrer, D		R	5-11	196	Fr.	18	Winnipeg, Manitoba (Sioux City, USHL)
25	Dominick Mersch**, F		L	6-0	193	Jr.	21	Park Ridge, III. (Lincoln, USHL)
26	Luke LaMaster, D		R	6-0	187	Fr.	20	Duluth, Minn. (Sioux City, USHL)
27	Ryder Donovan*, F	VGK	R	6-3	203	So.	19	Duluth, Minn. (Duluth East H.S.)
28	Shay Donovan*, D		R	6-3	190	So.	22	Duluth, Minn. (Wilkes-Barre/Scranton, NAHL)
29	Ben Garrity, G		L	6-2	184	Fr.	20	Rosemount, Minn. (Minot, NAHL)
30	Robbie Beydoun, G		L	6-0	185	Gr.	24	Plymouth, Mich. (Michigan Tech)
31	Cameron Rowe, G		L	6-3	212	Fr.	19	Wilmette, III. (Des Moines, USHL)
*	−letters earned ^ −age a	s of 10/	/1/20					

STAFF

Head Coach	Tony Granato
Associate Head Coach	
Associate Head Coach	
Volunteer Assistant Coach	Brad Winchester
Strength Coach	Jim Snider
Director of Hockey Operations	Shane Connelly
Equipment Manager	Nate LaPoint
Athletic Trainer	Andv Hrodev
Program Assistant	Jayne Lindauer
Brand Communications	Paul Capobianco
Marketing	Allison Minisce
Tickets	Andy Zywicki
Event Management	Lindsay Lubeck
Video Services	

PRONUNCIATION GUIDE

Ahcan	Uh-SHAHN
Beydoun	BAY-Dune
De St. Phalle	DEE-SAINT-FAL
Dhooghe	DOO-gee
Kehrer	
Jesper	YEHS-puhr
Peltonen	PEHL-toh-nihn
Weissbach	WIGHS-bahk

NHL CONNECTIONS

Dylan Holloway - Father, Bruce, played a pair of games for the Vancouver Canucks during the 1984–85 season.

Dominick Mersch - Brother of former Badger Michael Mersch, who has played for the Los Angeles Kings and is now in the Dallas Stars organization. **Ty Pelton-Byce** - Father, John Byce, played parts of three seasons with the Boston Bruins. Also won the 1990 NCAA title and played in the 1990 Stanley Cup Final in the same season.

Jesper Peltonen - Father, Ville, played nearly 400 NHL games over eight seasons with San Jose, Nashville and Florida.

FAMILY CONNECTIONS

Roman Ahcan - His dad, Tim, played hockey at Gustavus Adolphus. His brother Jack skated for St. Cloud State and is in the Boston Bruins system.

Brock and Cole Caufield - Their dad, Paul, played hockey for UW-Stevens Point and is in its hall of fame as a three-time NCAA champ and the school's all-time leading scorer.

Matthieu De St. Phalle - His father, Jacques, played on Wisconsin's 1983 NCAA Championship team.

Ty Emberson - His grandfather, Denny Zacho, played hockey and baseball for Minnesota.

Dominck Mersch - His brother, Michael, played for UW from 2010–14, and was a second-team All-American his senior year. His late father, Michael, played college hockey at Illinois-Chicago.

Ty Pelton-Byce - His dad, John Byce, had a hat trick to help Wisconsin win the 1990 NCAA Championship against Colgate, and finished his career with 77 goals and 165 points in 169 career games for UW. Hiis mom, Alicia Pelton, was a triple jumper at Wisconsin and went on to play professional basketball in Sweden.

Jesper Peltonen - His father, Ville, is a four-time Olympian with a silver medal and three bronze medals, and owns 13 international medals playing for Finland. His sister, Emmi, competed for Finland at the 2018 Olympics in figure skating. His grandfather, Esa Peltonen, skated in four Olympics between 1968 and 1980 and is a member of the Finnish Hockey Hall of Fame.

BADGER CONNECTIONS

- All of Wisconsin's coaching staff, as well as its director of hockey operations, are graduates of the University of Wisconsin. That includes head coach Tony Granato, associate head coaches Mark Osiecki and Mark Strobel, volunteer assistant coach Brad Winchester and operations director Shane Connelly. No other program in the nation has alumni as its head coach and associate/assistant coaches.
- Osiecki won the 1990 NCAA title as a Badger defenseman and was an assistant coach for the team's 2006 NCAA title. He assisted the team during its run to the 2010 NCAA title game, as well.
- Connelly was a goaltender on the 2006 NCAA championship team.

PATHWAY TO THE NHL

■ The NHL began its 2021 campaign this week and here's a list of Badgers who were announced as making opening-day rosters.

BADGERS IN THE NHL

Cameron Hughes

Ben Street

Peter Tischke

Alex Turcotte

Player	at UW	Pos.	NHL Team
Craig Smith	2009-11	F	Boston
Trent Frederic	2016-18	F	Boston
Jake McCabe (A)	2011-14	D	Buffalo
Jake Gardiner	2008-11	D	Carolina
Wyatt Kalynuk (Taxi)	2017-20	D	Chicago
Joe Pavelski	2004-06	F	Dallas
Kyle Turris	2007-08	F	Edmonton
Ryan Suter (A)	2003-04	D	Minnesota
Luke Kunin	2015-17	F	Nashville
K'Andre Miller (Debut)	2018-20	D	NY Rangers
Brendan Smith	2007-10	D	NY Rangers
Derek Stepan	2008-10	F	Ottawa
Brian Elliott	2003-07	G	Philadelphia
Ryan McDonagh (A)	2007-10	D	Tampa Bay
Justin Schultz	2009-12	D	Washington

Wisconsin has produced 14 Stanley Cup champion skaters, more than any other NCAA school in the country.

2014-18

2005-10

2015-19

2019-20

D

Boston

New Jersey

Los Angeles

Colorado


- 86 Badgers have skated in the NHL all-time, including some of the greats of the game.
 Chris Chelios Curtis Joseph
 Mike Richter Scott Mellanby
 Gary Suter Brian Rafalski
 Dany Heatley Jim Carey
- Bob Johnson won both an NCAA title (1973, '77, '81) and Stanley Cup (1991) championship as head coach.
- Wisconsin has had six first-round NHL draft picks in the last five years. There were 10 first-rounders at Wisconsin in the previous 36 years.

CURRENT NHL DRAFT PICKS

PLAYER	TEAM	YEAR	RD	PICK
Dylan Holloway	Edmonton Oilers	2020	1st	14th
Cole Caufield	Montreal Canadiens	2019	1st	15th
Ty Emberson	Arizona Coyotes	2018	3rd	73rd
Sam Stange	Detroit Red Wings	2020	4th	97th
Ryder Donovan	Vegas Golden Knights	2019	4th	110th
Jack Gorniak	Montreal Canadiens	2018	4th	123rd
Tyler Inamoto	Florida Panthers	2017	5th	133rd
Owen Lindmark	Florida Panthers	2019	5th	137th
Linus Weissbach	Buffalo Sabres	2017	7th	192nd
Josh Ess	Chicago Blackhwaks	2017	7th	215th

BADGERS AND THE NHL

- Sophomore forward Dylan Holloway became the 16th all-time Badger drafted in the first round of the NHL draft when the Edmonton Oilers picked him 14th overall in early October. He is the fourth Badger in three years picked in the first round (K'Andre Miller, Alex Turcotte, Cole Caufield) and the sixth in five drafts (Luke Kunin, Trent Frederic).
- UW boasts 10 NHL draft picks on its roster, including freshman forward Sam Stange, who gave UW two draft picks in the 2020 NHL Draft. Stange went at No. 97 in the fourth round to the Detroit Red Wings.
- UW boasts 171 NHL draft picks all-time and have had at least one player drafted in each draft since 1970 except for 1983 and 1997.
- Eight Badgers selected in 1982 are the most for one year.
- Former Wisconsin captain Ryan McDonagh became the 14th Badger to get his name engraved on the Stanley Cup as a player when he helped the Tampa Bay Lightning to the 2020 Stanley Cup. That is the most among NCAA schools.



- All time, a Badger is on the Cup 21 times as a player, also the most of any NCAA school.
- McDonagh's Lightning defeated Joe Pavelski's Dallas Stars to win the Cup.





AMERICA'S COLLEGE HOCKEY CAPITAL




"Badger" Bob Johnson led the Badgers to their first three NCAA titles before moving on to coach in the NHL for the Calgary Flames and the Pittsburgh Penguins. He directed both teams to the Stanley Cup Final, leading Calgary there in 1986 and Pittsburgh to the title in 1991. Johnson also coached the 1976 U.S. Olympic Team. He was inducted into the Hockey Hall of Fame in 1992. The rink at the Kohl Center is named in his honor.



A 1983 NCAA champion at Wisconsin, Chris Chelios is a three-time Stanley Cup champion and a 2013 inductee into the Hockey Hall of Fame. The second-oldest player in NHL history, the longest-tenured American of all-time, and the NHL record-holder for most playoff games played, he won three Norris Trophies as the NHL's best defenseman. His NHL career included stops with Montreal, Chicago, Detroit and Atlanta. He played in four Olympics, captaining Team USA on three occasions, and served as assistant coach at the 2018 Olympics under current UW head coach Tony Granato.



Defenseman Ryan Suter is in his 16th NHL season, now playing as an alternate captain for the Minnesota Wild after skating his first seven years with the Nashville Predators. A three-time NHL All-Star, Suter was alternate captain for Team USA at the 2010 and 2014 Olympics. Part of Team USA's first gold medal-winning world junior team in 2004, he is part of one of the great families in Wisconsin hockey history with his dad, Bob, winning gold with the 1980 U.S. Olympic Team. His uncle Gary won the 1986 Calder Trophy, the 1989 Stanley Cup, was a two-time Olympian and played 17 seasons in the NHL.



■ More than 10 million fans have come to watch home Wisconsin men's hockey games since the start of the modern era in 1963.

- Wisconsin has led the country in attendance in 38 of the last 50 seasons.
- Wisconsin's six NCAA titles since the 1969-70 season, when it joined its first conference, are the most in NCAA Division I.
- Wisconsin goaltender Marc Behrend is the only player in NCAA history twice named the Frozen Four Most Outstanding Player (1981, 1983).
- A total of 14 different Wisconsin Badgers have won the Stanley Cup as players, more than any other school in the nation (Adam Burish, Chris Chelios, Davis Drewiske, Bruce Driver, Brian Engblom, Sean Hill, Dave Maley, Ryan McDonagh, Brian Rafalski, Steve Reinprecht, Mike Richter, Justin Schultz, Paul Stanton, Gary Suter). A 15th, Wayne Thomas, was a goaltender for Montreal in 1973, but didn't make the cut.
- Three Badgers have coached U.S. Olympic Teams including "Badger" Bob Johnson in 1976, his son Mark Johnson in 2010 (women's) and Tony Granato in 2018.
- Wisconsin's contributions to hockey in the United States also includes 1980 U.S. Olympic leading scorer and gold medalist Mark Johnson; three-time U.S. Olympic captain and four-time Olympian Chris Chelios; Bob (1980 gold medal), Gary (2002 silver) and Ryan Suter (2010 silver); 1996 World Cup of Hockey MVP Mike Richter; and sled hockey coaching legend Jeff Sauer, among others.
- Four of the five gold medals won by the United States at the World Junior Championships have been led by Badgers with Mike Eaves serving as head coach of the first American team to win in 2004, and Derek Stepan (2010), Jake McCabe (2013) and Luke Kunin (2017) captaining three other championship squads. Cole Caufield and Alex Turcotte shared alternate captain duties for Team's USA gold medal in 2021.
- Hockey Hall of Fame member Chris Chelios is the longest tenured American hockey player in the history of the NHL.
- A total of 85 Badgers have played in the NHL representing every current franchise except for the Vegas Golden Knights, who started play in the 2017–18 season.
- Eleven of Wisconsin's 85 NHL players reached the top level of hockey after going undrafted.
- A goaltender from Wisconsin has played in every NHL season starting with the 1988–89 campaign, and all but two seasons since the start of the 1983–84 season.
- The Wisconsin men's and women's hockey teams have combined to capture 11 NCAA titles.







Curtis Joseph, a 2002 Olympic gold medalist, ranks among the top seven goaltenders in NHL history in victories.



DATE	OPPONENT	TIME (CT)	TV	RADIO	STREAMING RADIO	STREAMING VIDEO
N 13	at Notre Dame	6 p.m.	NBCSN	1310 WIBA	Tuneln.com	NBCSports.com
N 14	at Notre Dame	6 p.m.	NHL	1070 The Game	TuneIn.com	NBCSports.com
N 19	MICHIGAN	6 P.M.	FSW	1310 WIBA	TuneIn.com	BTN+
N 20	MICHIGAN	6 P.M.	FSW	1310 WIBA	Tuneln.com	BTN+
N 23	PENN STATE	5 P.M.	BTN	1310 WIBA	Tuneln.com	Foxsports.com
N 24	PENN STATE	5 P.M.	BTN	1310 WIBA	TuneIn.com	Foxsports.com
N 28	ARIZONA STATE	7 P.M.	FSW/RDS	1310 WIBA	TuneIn.com	BTN+
N 29	ARIZONA STATE	4 P.M.	FSW/RDS/TSN2	1070 The Game	TuneIn.com	BTN+
D 3	at Ohio State	4:30 p.m.		1310 WIBA	TuneIn.com	BTN+
D 4	at Ohio State	4:30 p.m.	ESPNU	1070 The Game	TuneIn.com	ESPN App
J 9	MINNESOTA	4 P.M.	FSW	1310 WIBA	TuneIn.com	BTN+
J 10	MINNESOTA	4 P.M.	FSW	1310 WIBA	TuneIn.com	BTN+
J 16	ARIZONA STATE	7 P.M.	FSW	1070 WTSO	TuneIn.com	BTN+
J 17	ARIZONA STATE	7 P.M.	FSW	1070 WTSO	TuneIn.com	BTN+
J 21	at Penn State	5 p.m.		1310 WIBA	TuneIn.com	BTN+
J 22	at Penn State	5 p.m.		1310 WIBA	TuneIn.com	BTN+
J 29	MICHIGAN STATE	7 P.M.	FSW+	1310 WIBA	TuneIn.com	BTN+
J 30	MICHIGAN STATE	3 P.M.	FSW+		TuneIn.com	BTN+
F 5	at Minnesota	7 p.m.	FSW+		TuneIn.com	BTN+
F 6	at Minnesota	7 p.m.	FSW+		TuneIn.com	BTN+
F 13	at Michigan	1 p.m.	BTN			
F 14	at Michigan	4 p.m.				
F 19	NOTRE DAME	7 P.M.	FSW+		TuneIn.com	BTN+
F 20	NOTRE DAME	4 P.M.	FSW		TuneIn.com	BTN+
F 26	OHIO STATE	7 P.M.	FSW		TuneIn.com	BTN+
F 27	OHIO STATE	TBD	FSW		Tuneln.com	BTN+
M 5	at Michigan State					
M 6	at Michigan State					
M 18-20	Big Ten Tournament	TBA				
M 26-28	NCAA Regionals	TBA				
A 8 & 10	NCAA Frozen Four	TBA				
	(Pittsburgh)					

FSW - Fox Sports Wisconsin; BTN - Big Ten Network; NBCSN - NBC Sports Network; NHL - NHL Network; ESPNU - ESPNU

BADGERS PUSH FOR CHANGE

Wisconsin student-athletes have an addition to their uniforms across all sports during the 2020-21 season — the school's iconic crest logo with the central "W" changed from its traditional white to black. The men's hockey team will wear it on their helmets.

An initiative started by Wisconsin's student-athletes of color, the Black Crest is displayed in a show of solidarity between UW's student-athletes and the athletic department as well as minority students across campus. The Black Crest also symbolizes student-athletes' efforts to enhance the campus experience for all students of color by providing additional resources and creating a platform for their voices to be heard.

Among the initiatives of recent months:

- An on-campus rally for unity and equality organized by student-athletes in September
- Creation of an Equity & Diversity Council made up of alumni that is built to assist with UW Athletics' Diversity and Inclusion Strategic Plan
- Big Ten voter registration initiative featuring educational outreach for all Badgers teams neared 100 percent registration rate across population of 800-plus student-athletes
- Partnering with 100 Black Men of Madison to raise funds for technical solutions to assure
 3,000 limited-income families have academic success in the current virtual school setting

Hockey Game Box Score (Final) Wisconsin vs #20 Notre Dame (Nov 13, 2020 at Notre Dame, Ind.)

Wisconsin (1-0-0, 1-0-0 B1G) vs. Notre Dame (0-1-0, 0-1-0 B1G)
Date: Nov 13, 2020 • Location: Notre Dame, Ind. • Arena: Compton Family Arena
Attendance: • Start time: 7:06 PM • End time: 9:11 PM • Total time: 2:05

	Prd	Time	Team		Sco					As	sist	s		Vis. on				ne on ic		Goals	by Per	iod			
L.	1st	13:05	UW	EV	Linu	ıs W	eissba	ch/1				ton-Byce/1		9,17,8,2	0,2	4	20,1	3,2,24,	14	Team	1	2	3	Tot	
												aufield/1								UW	1	1	0	2	
١.	2nd	12:09	UW	PP	Dyla	an H	ollowa	y/1				Weissbach/1		4,9,13,8	,17		2,20	,14,24		ND	0	0	0	0	
										Ro	oma	n Ahcan/1													
																				Shots	by Per	iod			
								TEAN	SUM	MA	RY									Team	1	2	3	Tot	
#	Wise	consin		1	2	3	Tot	+/-			#	Notre Dame		1	2	3	Tot	+/-		UW	10	8	4	22	
3	Sam	Stange		1	0	1	2	0			2	Nate Clurman		1	0	0	1	-1		ND	6	9	10	25	
4	Dyla	n Hollov	vay	1	2	0	3	0			4	Nick Leiverman	n	1	2	1	4	0							
5	Tyle	r Inamot	to o	1	0	0	1	0			5	Matt Hellickson		1	0	0	1	0		Powe	r Play (Soals	-Att	(Sh)	
7	Mik	e Vorlick	V	0	0	0	0	0			8	Matt Steeves		0	0	0	0	0		Prd	, .	UW		,,	ND
8	Cole	Caufield	i	1	1	2	4	+1			9	Grant Silianoff		1	1	2	4	0		1st		0-0 (0-0 (0)
9	Linu	s Weissb	oach	1	0	0	1	+1			10	Cam Burke		1	1	0	2	0		2nd		1-1 (3)		0-1(0)
11	Jack	Gorniak		1	0	0	1	0			12	Ryder Rolston		0	0	2	2	0		3rd		0-1 (3)		0-1(0)
13	Rom	nan Ahca	ın	0	0	0	0	0			13	Colin Theisen		0	1	0	1	-1		Total		1-2	(6)		0-2 (0)
14	Jesp	er Pelto	nen	0	1	0	1	0			14	Jesse Lansdell		Ó	1	1	2	-1							
15	M. E	De St. Ph	alle	1	1	0	2	0			15	Michael Grahar	m	0	0	0	0	0			ties-M			Prd	
16	Tare	k Baker		0	0	0	0	0			16	Alex Steeves		Ó	0	0	0	0		Prd		UW			ND
17	Tv P	elton-By	ce	0	0	1	1	+1			17	Pierce Crawford	d	Ó	0	1	1	0		1st		0-0			0-0
18	Owe	en Lindm	ark	0	0	0	0	0			19	Landon Slagger	t	0	0	0	0	0		2nd		1-2			1-2
19	Broo	ck Caufie	ld	1	0	0	1	0			20	Jake Pivonka		Ó	2	2	4	-1		3rd Total		2-4			1-2 2-4
20	Josh	Ess		1	0	0	1	+1			21	Max Ellis		Ó	1	0	1	0		TOTAL		2-4	•		2-4
21	Tv F	mbersor	1	0	1	0	1	0			24	Spencer Stastn	PV	0	0	1	1	-1		Three	ctore				
24		hony Keh		ō	1	0	1	+1			25	Solag Bakich	-,	1	0	0	1	ō			us Weis	char	h		
25	Don	ninick M	ersch	0	1	0	1	0			26	Zach Plucinski		0	0	0	0	0			bie Be				
27	Rvd	er Donov	/an	1	0	0	1	0			27	Trevor lanicke		0	0	0	0	0			an Holl				
29		Garrity			lnp							TEAM		0	0	0	0	0							
31		neron Ro	we	d	lnp						30	Rvan Bischel		d	np					Officia	als:				
	Tota	als		10	8	4	22	+5			33	Nick Sanford			np					Refer	ee:Bria	n Aar	on		
					-							Totals		6		10	25	-5		Refer	ee:Bria	n Des	Rosi	ers	
														-	-			-		Linesr	nan:Ju:	stin C	orne	ell	
																				Linesr	nan:Ni	ck Hu	iff		
												GOALT	ENL	DEKS											
##	Wis	consin			Dec		Min	GA	1	2	3	Saves	##	Notre	Dar	ne			Dec	Min	GA	1	2	3	Save
30	Rob	bie Bey	doun		W		59:56	0	6	9	10	25	1	Dylan	St.	Cyr			L	57:31	2	9	7	4	21
	EMI	PTY NET	г				0:04	0	0	0	0	0		EMPT	ΥN	ΕŤ				2:29	0	0	0	0	
								-	-	Ī	-	-										-	-	-	
												PENALTY	SUN	IMARY											
rd	Play				[eam	N	1 in Offe	nse				me	Prd					Tea		inOffense				me	

Win-Robbie Beydoun (1-0-0). Loss-Dylan St. Cyr (0-1-0).

Hockey Game Box Score (Final) #6 Michigan vs #14 Wisconsin (Nov 19, 2020 at Madison, Wis.)

Michigan (3-0-0, 1-0-0-0 B1G) vs. Wisconsin (2-1-0, 2-1-0-0 B1G)
Date: Nov 19, 2020 • Location: Madison, Wis. • Arena: LaBahn Arena
Attendance: • Start time: 6:02 pm • End time: 8:10 pm • Total time: 2:08

			Team		Sco	ored	by			Assi	sts	Vis.	on i	ice	Hon	ne or	ı ice	Goals	by	Per	iod	ı	
1.	1st	18:50	UW	EV	Jos	h Es	s/1				elton-Byce/2	4,17,23	3,20,	19	20,1	7,8,9	,24	Team	1	2	3	Tot	
											Weissbach/3							MICH	0			5	
2.	2nd	14:38	MICH	EV	Mic	hael	Past	ujov	/2		nas Bordeleau/3 Granowicz/1	21,34,7	71,20	.4	11,20.	18,24.	27	UW	1	0	1	2	
3.	2nd	18:18	MICH	PP	Bre	ndar	n Bri	sson	/1	Thon	nas Bordeleau/4	19,34,4	1,23,	17	7,16	,8,21		Shots	hv	Dar	inc		
										Cam	York/3							Team					
4.	2nd	19:56	MICH	EV	Eric	Cio	colin	i/2		Matt	y Beniers/2	9,10,	13,	7,22	13,3	,19,2	21,5	MICH					
										Kent	Johnson/5											28	
5.	3rd	01:01	UW	PP	Lini	us W	eissl	bach	/2	Cole	Caufield/3	19,1	7,20	,23	9,8,	13,16	,19	UW	5	18	5	28	
										Tare	k Baker/2							_					
6.	3rd	03:58	MICH	PP	Joh	nny	Beed	her/	1	Jimn	ny Lambert/1	17,23,	19,34	.4	20,2	4,18	,16					ils-A	Att (Sh)
										Bren	dan Brisson/3							Prd 1st		MIC 0-0	H		0-0 (0)
7.	3rd	19:00	MICH	ΕN	Mic	hael	Past	ujov	/3	Nola	n Moyle/1	21,27,2	22,34	.7	13,16.	24,3,8	.20	2nd		1-1 (0-0 (0)
																		3rd		1-3			1-2 (2)
							1	EAN	1 SU	MMARY	1							Total		2-4			1-3 (6)
#	Michi	iaan		6	Α	Di	Sh	٠,-	BI	#	Wisconsin		А	Di	Sh	_ /_	RI	Total		2-4	(3)		1-3 (0)
4		York			1	0	0	0		3	Sam Stange	0				-2	0					tes l	by Prd
6		Sumn	ners		0	0	2	0	0	5	Tyler Inamoto	0				-1		Prd		MIC			uw
7		Blank			ő	Ö	ō	+2		7	Mike Vorlicky	ő				Ô	ó	1st		0-0			0-0
8		Becke			0	0	4	0	0	8	Cole Caufield	0		0		0	0	2nd		1-2			1-2
9		Ciccoli		1	0	0	3	+1	1	9	Linus Weissbac					+1	0	3rd		2-4			3-6
		tv Beni			1	0		+1			Jack Gorniak	. 0				-1	0	Total		3-6	0		4-8
		t Johns		0	1	0	2	+1			Roman Ahcan	0				-2	1	Three	ctor				
		b Trus			0	0	4	0	2		Jesper Peltoner					0	2	1. Nor		٥.			
		nny Bee		1		Ö	3	-1	õ		M. De St. Phalle					0	0	2. Nor					
		ndan Bi			1	2	1	-1	1		Tarek Baker	0		0	3	-1	0	3. Nor					
		ton Per			ō	õ	1	ō	2		Tv Pelton-Byce					+1	1	5. 110.					
		nael Pa			0	0	3	+2			Owen Lindmark					-1		Officia	ls:				
		n Powe		0		0	0	+2			Brock Caufield	. 0				-1	1						
23	limn	nv Lan	hert	0	1	2	1		2		losh Ess	1	0	0	3	-1	0						
		e Morga		0	0	0	2	0	1	21	Tv Emberson	ō		2		-1	3						
		n Movi			1	2	1		0		Jason Dhooghe					0	0						
		mas Bo		0	2	0	4	+2			Anthony Kehrei					-1	5						
			n Wyh	0	0	0	1				Dominick Merso		0	0	3	0	0						
		Grano			1	0	0				Ryder Donovan					-1	0						
1		Portillo		-		-	-		-		Ben Garrity				-	-	-						
_	Tota			5		6	34	+1	15		Cameron Rowe		dnp										
											Totals		4		28	-11	22						
												_		-									

GOALTENDERS

- **	# WICHIYAH	Dec	MIII	GA	_ 1			Saves		F# WISCUIISIII	Dec	MIII	GA	_ 1			Saves
3	1 Strauss Mann	W	59:37	2	4	18	4	26	3	30 Robbie Beydoun	L	59:20	4	10	11	8	29
	EMPTY NET		0:23	0	0	0	0	0		EMPTY NET		0:40	1	0	0	0	0

PENALTY SUMMARY

Prd	Player	Team I	MinOffense	Time		Prd	Player	Team	MiOffense	Time	
2nd	Jimmy Lambert	MICH	2.Hooking	00:32	PP	3rd	Nolan Moyle	MICH	2.Boarding	09:23	PP
2nd	Tyler Inamoto	UW	2.Interference	17:40	PP	3rd	Roman Ahcan	UW	2.Tripping	10:34	PP
3rd	Brendan Brisson	MICH	2.Cross-Checking	00:18	PP	3rd	Ryder Donovan	UW	2.Cth Roughing	12:39	PP
3rd	Ty Emberson	UW	2.Roughing	03:43	PP						

Win-Strauss Mann (3-0-0). Loss-Robbie Beydoun (2-1-0).

Hockey Game Box Score (Final) Wisconsin vs #20 Notre Dame (Nov 14, 2020 at Notre Dame, Ind.)

Wisconsin (2-0-0, 2-0-0 B1G) vs. Notre Dame (0-2-0, 0-2-0 B1G)
Date: Nov 14, 2020 • Location: Notre Dame, Ind. • Arena: Compton Family Arena
Attendance: • Start time: 7:06 PM • Fnd time: 9:16 PM • Total time: 2:10

2. 2nd 03:54 UW EV Ryder Donovarl 1		Prd Time Team		Sco					Assi			Vis. o				ne or		Goa	ls b	y Pe	riod		
2. 2nd 03:54 UW EV Ryder Donovan/1 3. 2nd 14:37 ND PP Colin Theisen/1 4. 2nd 16:17 ND EV Colin Theisen/2 6. 3rd 07:57 ND EV Colin Theisen/2 7. 3rd 10:33 UW EV Brock Caufield/1 8. 3rd 12:15 UW EV Brock Caufield/1 9. 3rd 12:15 UW EV Ryder Donovan/2 10. 3rd 10:33 UW EV Dylan Holloway/2 10. 3rd 10:33 UW EV Dylan Holloway/2 10. 3rd 10:33 UW EV Dylan Holloway/2 10. 3rd 10:33 UW EV Ryder Donovan/2 10. 3rd 10:33 UW EV Dylan Holloway/2 10. 3rd 10:33 UW EV Ryder Donovan/2 10. 3rd 10:33 UW EV Dylan Holloway/2 10. 3rd 10:33 UW EV Dylan Holloway/2 10. 3rd 10:33 UW EV Dylan Holloway/2 10. 3rd 10:33 UW EV Ryder Donovan/2 10. 3rd 10:34 UW Ryder Ryder Donovan/2 10. 3rd 10:34 UW Ryder Ry	í.	1st 16:56 UW	PP	Ty P	elto	n-By	/ce/1	L				17,8,1	3,9	,4	2,24	,14,2	20		n :			Tot	
3. 2nd 14:37 ND PP Colin Theisen/1 Michael Graham/1 16,14,27,7 13,15,16,24,10 Alex Steeves/1 Alex Steeves/2 3,16,21,7,19 13,16,15,4,15 Alex Steeves/1 14,17,7,8,9 13,16,15,4,15 Alex Steeves/2 14,17,7,8,9 13,16,15,4,15 Alex Steeves/1 14,17,7,8,																		UW		1 2	2	5	
3. 2nd 14:37 ND PP Colin Theisery1 4. 2nd 16:17 ND EV Colin Theisery2 5. 2nd 19:21 UW EV Brock Caufield/1 6. 3rd 07:57 ND EV Colin Theisery3 7. 3rd 10:33 UW EV Dylan Holloway/2 8. 3rd 12:15 UW EV Ryder Donovary2 7. 3rd 10:33 UW EV Dylan Holloway/2 8. 3rd 12:15 UW EV Ryder Donovary2 8. 3rd 12:15 UW EV Ryder Donovary2 9 TEAM SUMMARY ## Wisconsin G A Pi Sh+/- Bl 3 Ack Germak/2 1 Dylan Holloway 1 0 0 0 1 1 0 3 Ack Germak/2 2 Dylan Holloway 2 1 0 0 0 1 1 0 3 Ack Germak/2 3 Ecole Caufield 0 1 0 0 2 0 0 0 0 0 0 0 0 0 0 0 0 0 0 0	2.	2nd 03:54 UW	ΕV	Ryde	er D	ono	van/	1				27,11,18	,5,21		16,19,	5,13,2	9	ND		0 2	1	3	
4. 2nd 16:17 ND EV Colin Theisen/2					_									_									
4. 2nd 16:17 ND EV Colin Theisen/2 Alex Steeves/2 3,16,21,7,19 13,16,15,4,5 Team 12 3 See Steeves/2 3,16,21,7,19 13,16,15,4,5 Team 2 3 See Steeves/2 3,16,21,7,19 13,16,15,4,5 Team 2 3 See Steeves/2 3,16,21,7,19 13,16,15,4,5 Team 2 3 ND 14 9 9 See Steeves/2 1,10 15,19,24,7 15,10 15,26,13 See Steeves/2 1,10 15,19,24,7 15,10 15,26,13 See Steeves/2 1,10 1,10 14,17,8,9 13,16,15,5,4 See Steeves/2 1,1,17,8,9 13,16,15,5,4 See Steeves/2 1,1,17,8,9 13,16,15,5,4 See Steeves/2 1,1,17,8,9 13,16,15,5,4 Steeves/2 1,1,17,18,9 13,16,15,5,4 Steeves/2 1,1,17,18,18,12,17,17,19 13,16,15,15,4 Steeves/2 1,1,17,18,18,12,17,19 13,16,15,15,4 Steeves/2 1,17,18,24,20 Steeves/2	3.	2nd 14:37 ND	PP	Colir	n Tr	neise	n/1				1	16,14	27,	7	13,15,	16,24,	10	Sho	ts b	v Pe	riod		
Matt Hellickson/1																						Tot	
5. 2nd 19:21 UW EV Brock Caufield/1 Dominick Mersch/1 16.25,19247 15,101,628,13 Tarek Bakerr 1 Tarek Bakerr 2 Superior Research 2 Superior Researc	4.	2nd 16:17 ND	EV	Colir	n Tr	ieise	n/2					3,16,2	1,7	,19	13,1	6,15	,4,5	UW		7 8	10	25	
6. 3rd 07:57 ND EV Colin Theisen/3 7. 3rd 10:33 UW EV Dylan Holloway/2 7. 3rd 10:33 UW EV Dylan Holloway/2 8. 3rd 12:15 UW EV Ryder Donovan/2 8. 3rd 12:15 UW EV Ryder Donovan/2 9 Wisconsin 9 3 Sam Stange	_	0 1 40 04 1881																ND	1.	4 9	9	32	
6. 3rd 07:57 ND EV Colin Theisen/3 September Statistics 1,177,8,9 13,16,15,5,4 13,177,8,9 13,16,15,5,4 13,177,8,9 13,16,15,5,4 13,177,8,9 13,16,15,5,4 13,177,8,9 13,16,15,5,4 13,177,8,9 13,16,15,5,4 13,177,8,9 13,16,15,5,4 13,177,8,9 13,16,15,5,4 13,177,8,9 13,16,15,5,4 13,177,8,9 13,16,15,5,4 13,177,8,9 13,16,15,5,4 13,177,8,9 13,16,15,5,4 13,177,8,9 13,16,15,5,4 13,177,8,9 13,16,15,5,4 13,177,8,9 13,16,15,5,4 13,177,8,9 13,16,15,5,4 13,177,8,9 13,16,15,5,4 13,177,8,9	٥	2nd 19:21 UW	E۷	Broc	K C	aurie	2IG/1				/1	16,25,19	,24,7		15,10,	16,26,	13						
3. 3 W EV Dylan Holloway/2 Speincer Stastmey/1 1,77,78		0 1 07 57 110			-													Pow	er F	Play	Goa	ls-A	tt (S
7. 3rd 10:33 UW EV Dylan Holloway/2 Tyler Inamoto/1 4, 81,31,21,5 27,16,24,202 Owen Lindmark/4 8, 81,31,21,5 27,16,24,202 Total 1-1,4 (4, 9, 13,12) Owen Lindmark/4 8, 81,31,21,5 27,16,24,202 Total 1-1,4 (4, 9, 13,12) Owen Lindmark/4 8, 81,31,21,5 27,16,24,202 Total 1-1,4 (4, 9, 13,12) Owen Lindmark/4 8, 81,31,21,5 27,16,24,202 Total 1-1,4 (4, 9, 13,12) Owen Lindmark/4 8, 81,31,21,5 27,16,24,202 Total 1-1,4 (4, 9, 13,12) Owen Lindmark/4 8, 81,31,21,5 27,16,24,202 Total 1-1,4 (4, 9, 13,12) Owen Lindmark/4 8, 81,31,21,5 27,16,24,202 Total 1-1,4 (4, 9, 13,12) Owen Lindmark/4 8, 81,31,21,5 27,16,24,202 Total 1-1,4 (4, 9, 13,12) Owen Lindmark/4 8, 81,31,21,5 27,16,24,202 Total 1-1,4 (4, 9, 13,12) Owen Lindmark/4 8, 81,31,21,5 27,16,24,202 Total 1-1,4 (4, 9, 13,12) Owen Lindmark/4 8, 81,31,21,5 27,16,24,202 Total 1-1,4 (4, 9, 13,12) Owen Lindmark/4 8, 81,31,21,5 27,16,24,202 Total 1-1,4 (4, 9, 13,12) Owen Lindmark/4 8, 81,31,21,5 27,16,24,202 Total 1-1,4 (4, 9, 13,12) Owen Lindmark/4 8, 81,31,21,5 27,16,24,202 Total 1-1,4 (4, 9, 13,12) Owen Lindmark/4 8, 81,31,21,5 27,16,24,202 Total 1-1,4 (4, 9, 13,12) Owen Lindmark/4 8, 81,31,21,5 27,16,24,202 Total 1-1,4 (4, 9, 13,12) Owen Lindmark/4 8, 81,31,21,5 27,16,24,202 Total 1-1,4 (4, 9, 13,12) Owen Lindmark/4 8, 81,31,21,5 27,16,24,202 Total 1-1,4 (4, 9, 13,12) Owen Lindmark/4 8, 81,31,21,5 27,16,24,202 Total 1-1,4 (4, 9, 13,12) Owen Lindmark/4 8, 81,31,21,5 27,16,24,202 Total 1-1,4 (4, 9, 13,12) Owen Lindmark/4 8, 13,12,13,13,13,13,13,13,13,13,13,13,13,13,13,	٥	3rd U/:5/ ND	E۷	Colli	1 Ir	ieise	n/3					14,1/	7,8	,9	13,1	6,15	,5,4						ND
8. 3rd 12:15 UW EV Ryder Donovan/2	, .	2rd 10:22 HW	EV	Dida	n H	امالما		2				4013	21	-	27 10	24.20	2	1st		1-2	(3)	_	0-1 (
## Wisconsin G A Pi Sh +/- Bi ## Note Dame G A Pi Sh +/- Bi 1-4 (4)																							1-1 (
## Wisconsin G A Pi Sh +/- Bi 3 Sam Stange 0 0 0 0 1 -1 10 2 Nate Clurman 0 0 0 1 -2 3 2 Nate Clurman 0 0 0 1 -2 3 2 Nate Clurman 0 0 0 1 -2 3 2 Nate Clurman 0 0 0 1 -2 3 2 Nate Clurman 0 0 0 1 -2 3 2 Nate Clurman 0 0 0 0 1 -2 3 2 Nate Clurman 0 0 0 0 1 -2 3 2 Nate Clurman 0 0 0 0 1 -2 3 2 Nate Clurman 0 0 0 0 1 -2 3 2 Nate Clurman 0 0 0 0 1 -2 3 2 Nate Clurman 0 0 0 0 1 -2 3 2 Nate Clurman 0 0 0 0 1 -2 3 2 Nate Clurman 0 0 0 0 0 0 0 0 0 0 0 0 0 0 0 0 0 0 0	5	3ru 12:15 UW	EV	Ryde	er L	ono	vany	2			-	18,11,27	,14,/		2,21,2	4,17,2	0						0-0 (
## Wisconsin									Jack	GUITIIak/2								Tota	al	1-4	(4)		1-2 (
## Wisconsin						,	EAN	4 6111	им л р	v								D	- 141 -				n
Sem Stange			_			-				-		_										es c	ND
3 Samfus Stangle 0 0 0 1 -1 0 2 1 1 0 4 Nick Leivermann 0 0 0 1 1 -2 3 2 2 2 3 1 1 -2 4 1 1 1 1 1 1 1 1 1 1 1 1 1 1 1 1 1 1																						_	2-4
5 Tyler Inamoto 0 1 2 2 0 + 2 4 5 Matt Hellickson 0 1 0 0 2 + 1 1 7 Total 4-9 Total 4-9 Total 4-9 Mike Vorlicky 0 0 0 0 0 0 0 0 0 0 0 0 0 0 0 0 0 0 0																							1-2
7 Mike Vorlicky 0 0 0 0 0 0 0 9 Grant Sillanoff 0 0 0 0 0 1 1 0 1 1 1 1 1 1 1 1 1 2 1 1 1 1																		3rd		2-	4		3-17
8 Cle Caufield 0 1 0 2 0 0 1 0 2 0 0 1 10 cms 2 cms 1 1 meets are: 11 meets are: 12 meet																		Tota	al	4-	8		6-23
2									_	Oranic Sinan	OH												
11 Jack Gorniak																							
13 Roman Ahcan																						c .	
14 Jesper Peltonen																							
15 M. De St. Phalle 0 0 0 0 0 0 0 0 16 Alex Steeves 0 3 0 5 + 1 0 0 0 0 0 16 Tarek Baker 0 1 0 1 0 2 1 1 19 Pierce Terrorford 0 0 0 1 + 1 1 1 Referees Bran Az 17 Pierce Terrorford 0 0 0 1 + 1 1 Referees Bran Az 17 Pierce Terrorford 0 0 0 1 + 1 1 Referees Bran Az 17 Pierce Terrorford 0 0 0 1 + 1 1 10 1 10 10																		J. D	yıcıı	HOIN	Jway		
16 Tarek Baker 0 1 0 1 0 2 17 Pierec Carwford 0 0 0 1 - 1 1 RefereesBran Az 27 Y Petton-Byce 1 0 0 2 - 1 1 19 Landon Slaggert 0 0 0 2 - 1 1 RefereesBran Az 18 Owen Lindmark 0 2 0 2 + 2 1 20 Jake Pivonka 0 0 2 2 - 1 1 19 Brock Cardfeld 1 0 0 1 0 1 2 Max Ellis 0 0 0 2 - 1 1 20 Josh Ess 0 0 4 0 0 24 5 Max Ellis 0 0 0 2 - 1 0 21 Ty Emberson 0 0 0 2 + 1 7 2 Max Ellis 0 0 0 2 - 1 0 22 Ty Emberson 0 0 0 2 + 1 7 2 3 Saves ## Wilsonsin Dec Min GA 1 2 3 Saves Min																		Offic	ials				
12 Ty Pelton-Byce																		Refe	ree:	Briar	n Aar	on	
18 Owen Lindmark																		Lines	sma	n:Jus	tin C	corn	ell
19 Brock Caufield 1 0 0 1 0 1 2 1																-1	1	Lines	sma	n:Nic	k Hu	ff .	
20 Josh Ess 0 0 0 4 0 0 24 Spencer Stastne 0 1 0 2 2 3			1		0						-	0	0			-1	0						
21 Ty Emberson 0 0 0 2 1 7 25 Solog Bakich 0 0 0 2 1 0 2 4 1 0 2 4 1 1 0 2 4 1 0 0 4 1 0 2 4 1 0 0 4 1 0 2 4 1 0 0 4 0 2 1 0 2 1 0 2 1 0 2 2 1 0 2 0 0 0 0 0 0 0 0			0	ō	0	4	0	0			stne	. 0	1	ō		-2	3						
24 Anthony Kehrer 0 0 2 1 +1 1 26 Zach Flucinski 0 0 0 2 1 -1 0 27 Tevero Janaicke 0 0 0 3 3 -1 1 27 Ryder Donovan 2 0 0 3 4 2 0 27 Tevero Janaicke 0 0 0 0 3 3 -1 1 2 28 Agree Donovan 2 0 0 0 3 4 2 0 29 Charlie Raith 0 0 0 0 0 -1 0 7 Team 0 0 0 0 0 0 1 3 7 Team 0 0 0 0 0 0 0 1 3 7 Team 0 0 0 0 0 0 0 1 3 7 Team 0 0 0 0 0 0 0 1 3 7 Team 0 0 0 0 0 0 0 1 3 7 Team 0 0 0 0 0 0 0 1 3 7 Team 0 0 0 0 0 0 0 1 3 7 Team 0 0 0 0 0 0 0 1 3 7 Team 0 0 0 0 0 0 0 1 3 7 Team 0 0 0 0 0 0 0 1 3 7 Team 0 0 0 0 0 0 0 1 3 7 Team 0 0 0 0 0 0 0 1 3 7 Team 0 0 0 0 0 0 0 0 0 0 0 0 0 0 0 0 0 0 0	21	Tv Emberson	0	0	0	2	+1	7					0	0	2	-1	0						
27 Ryder Donovan 2 0 0 3 4 2 0 7 Team 0 0 0 0 0 1 1 0 0 1 1 Team 0 0 0 0 0 0 0 0 1 Team 0 0 0 0 0 0 0 1 Team 0 0 0 0 0 0 0 0 0 0 1 Team 0 0 0 0 0 0 0 0 0 0 0 0 0 0 0 0 0 0					2																		
T Team 0 0 0 0 0 1 3 25 Ben Garrity dnp 31 Cameron Rowe (25	Dominick Mersch	0	1	0	0	+1	0	27	Trevor Janie	cke	0	0	0	3	-1	1						
29 Ben Garrity dnp 33 Nick Sanford dnp 1 Totals 3 6 23 32 -10 20 30 Cameron Rowe (27	Ryder Donovan							29		h												
31 Cameron Rowe 1					0	0	0	1						0	0	0	1						
Totals 5 9 8 25 +1 20			d	Inp					33		d												
## Wisconsin Dec Min GA 1 2 3 Saves ## Notre Dame Dec Min GA 1 2 3 Saves ## Notre Dame Dec Min GA 1 3 Saves ## Notre Dame Dec Min GA 1 3 Saves ## Notre Dame Dec Min GA 1 3 Saves ## Notre Dame Dec Min GA 1 3 Saves ## Notre Dame Dec Min GA 1 3 Saves ## Notre Dame Dec Min GA 1 3 Saves ## Notre Dame Dec Min GA 1 3 Saves ## Notre Dame Dec Min GA 1 3 Saves ## Notre Dame Dec Min GA 1 3 Saves ## Notre Dame Dec Min GA 1 3 Saves ## Notre Dame Dec Min GA 1 3 Saves ## Notre Dame Dec Min GA 1 3 Saves ## Notre Dame Dec Min GA 1 3 Saves ## Notre Dame Dec Min GA 1 3 Saves ## Notre Dame Dec Min GA 1 3 Saves ## Notre Dame Dec Min GA 1 3 Saves ## Notre Dame Dec Min GA 1 3 Saves ## Notre Dame De			- (Totals		3	6	23	32	-10	20						
## Wisconsin Dec Min GA 1 2 3 Saves ## Notre Dame Dec Min GA 1 2 3 Saves ## Notre Dame Dec Min GA 1 2 30 Robbie Beydoun W 59:50 3 14 7 8 29 1 Dylan St. Cyr L 52:25 5 6 6		Totals	5	9	8	25	+1	20															
## Wisconsin Dec Min GA 1 2 3 Saves ## Notre Dame Dec Min GA 1 2 3 Saves ## Notre Dame Dec Min GA 1 2 30 Robbie Beydoun W 59:50 3 14 7 8 29 1 Dylan St. Cyr L 52:25 5 6 6																							
30 Robbie Beydoun W 59:50 3 14 7 8 29 1 Dylan St. Cyr L 52:25 5 6 6										GOALT	EN	DERS											
	##	Wisconsin		Dec	-	Min	GA	1		Saves	##	Notre	Dan	ne .			Dec	Min	GA	1	2	3	Sav
	20	Robbie Beydoun		W	59	:50	3	14	7 8	3 29	1	Dyla	n S	t. C	yr		L	52:25	5	6	6	5	1
EMPTY NET 0:10 0 0 0 0 0 30 Rvan Bischel 7:10 0 0 0	JU					.10	n	0	0 0	0	30							7:10	0	0	0	3	
EMPTY NET 0:25 0 0 0		EMPTY NET																					

Win-Robbie Beydoun (2-0-0). Loss-Dylan St. Cyr (0-2-0).

Hockey Game Box Score (Final) #6 Michigan vs #14 Wisconsin (Nov 20, 2020 at Madison, Wis.)

9rd Player
3rd Colin Theisen
3rd Colin Theisen
3rd Roman Ahcan
3rd Michael Graham
3rd Linus Weissbach

Michigan (4-0-0, 1-0-1-0 B1G) vs. Wisconsin (2-2-0, 2-1-0-1 B1G)
Date: Nov 20, 2020 • Location: Madison, Wis. • Arena: LaBahn Arena
Attendance: • Start time: 6:02 pm • End time: 8:23 pm • Total time: 2:21

Prd Time Tear		Scor						ssis			s. on i			e on i		Goals			
. 2nd 01:51 UW	PP	Roma	an A	hcan	/1				Baker/3	34	,4,12,0	5 _	13,1	6,8,19	,9	Team	1 2	3 0	Γ Tot
									Caufield/4							MICH	0 1	. 0	1 2
. 2nd 13:59 MICH	I EV	Nick	Grai	nowi	cz/2				Beniers/3	71,1	10,13,7,2	2	18,23,	27,21,5		UW	0 1	. 0 (1
							K	ent	Johnson/6										-
. OT 04:33 MICH	EV.	Thom	nas E	Borde	eleau	ارا	0	wer	Power/3	34	,22,9		9,8,2	24		Shots	hy De	riod	
																Team			Tot.
				TE	MA	SUI	4M/	ARY								MICH		14	
# Michigan	G		n: .	Sh +	,	n.		#	Wisconsin			ъ:	CI.	+/- B		UW	8 7		1 23
			0	<u>5n +</u>		2			Sam Stange		G A	-0		+/- B		UVV	8 /	, ,	23
Jack Summers	0		0	2		3			Tyler Inamoto		0 0	0		-1 4					-Att (S
Nick Blankenbur			0		+1	0		7	Mike Vorlicky		0 0	0		0 :		Prd		CH	UW
Jack Becker			0	5	0	0		8	Cole Caufield		0 1	0		-1 (1st		(0)	0-1 (3
Eric Ciccolini			0		+1	0			Linus Weissback	h	0 0	0		-1 (2nd		(1)	1-2 (2
0 Matty Beniers			0	2 .		1			Jack Gorniak		0 0	0		0 2		3rd		(3)	0-2 (3
2 Dakota Raabe			0	1		1			Roman Ahcan		1 0	0		0 (OT		(0)	0-0 (0
3 Kent Johnson			2		+1	0			Jesper Peltonen		0 0	0			2	Total	0-2	2 (4)	1-5 (8
5 Jacob Truscott			0	1	0	1		15	M. De St. Phalle	e	0 0	0		0 (
7 Johnny Beecher	0	0	0	0	0	0		16	Tarek Baker		0 1	4	- 3	0 ()	Penan		iinute: CH	s by Pro UW
9 Brendan Brisson	0	0	2	4	0	0		18	Owen Lindmark	(0 0	0	0	-1	l			-2	0-0
0 Keaton Pehrson	0	0	0	2	0	2		19	Brock Caufield		0 0	0	2	0 ()	1st 2nd		-2 -4	1-2
1 Michael Pastuiov	0	0	0	2	0	1		20	Josh Ess		0 0	0	1	0 :	L	3rd		-4	1-2
2 Owen Power	0	1	4	1 -	+2	2		21	Ty Emberson		0 0	0	2	-1 3	3	OT		-4	0-0
3 Jimmy Lambert	0	0	0	2	0	0			Jason Dhooghe		0 0	0	0	-1 2	5	Total		10	2-4
5 Luke Morgan	0	0	0	2	0	1			Anthony Kehrer		0 0	0	0	-1 3	2	iotai	5-	10	2-4
7 Nolan Movle			0	3	0	Ô			Dominick Merso		0 0	Ô			5	Three	ctare.		
4 Thomas Bordele			2			1			Luke LaMaster		0 0	0		0 0		1. Non			
1 Nick Granowicz	1		0			0			Ryder Donovan		0 0	0		-1 (2. Non			
Erik Portillo	-	0		-	1.1	0			Ben Garrity		0 0			-1 '	,	3. Non			
Totals	2	3 1	LO	36	+8 1	15			Cameron Rowe		dnp					J. 11011	_		
Totals	-	, ,		50	10 .			31	Totals	_	1 2	4	23	-8 2	-	Official	ls:		
									TOLAIS		1 2	4	23	-0 2	L	Refere	e:Coli	n Kront	forst
																Refere	e:Dav	id Marc	otte
																Linesm	an:Jo	nathan	Sladek
																Linesm	an:Da	n Cohe	en
									GOALTEN	DE	RS								
# Michigan	De	ec I	Min	GA	1	2	3	от	Saves ##	≠ Wi	isconsin			Dec	Mi	n GA	1	2 3 0	T Saves
1 Strauss Mann	V		1:33	1	8		7				obbie I		oun		64:3				4 34
									PENALTY SU		44 DV								
ad Blasses		eam I		· · · ·				-						T				Ti	
rd Player st Owen Power		eam i		Slashi					me Pr 0:33 PP 3rd		layer arek Ba	kor		UW		Offense Ibowina		7in 07:	
nd Brendan Brisson		ICH		Hookir					1:41 PP 3rd		homas		eleau	MICH		ace-Off	Violatio		07 PP
nd Tarek Baker		W		Trippir							ent loh			MICH		rippina			44 PP
nd Owen Power		ICH		Hookir					:23 PP										

Win-Strauss Mann (4-0-0). Loss-Robbie Beydoun (2-2-0). MICH Timeout with :06 left in 3rd period

Hockey Game Box Score (Final) #15 Penn State vs #14 Wisconsin (Nov 23, 2020 at Madison, Wis.)

Penn State (0-3-0, 0-3-0-0 B1G) vs. Wisconsin (3-2-0, 3-1-0-1 B1G)
Date: Nov 23, 2020 • Location: Madison, Wis. • Arena: LaBahn Arena
Attendance: • Start time: 5:08 pm • End time: 7:22 pm • Total time: 2:14

Prd Time Team			ored				Assi	sts	Vis. c			Hon				by Perio		
1st 08:02 PSU			all, Ke				-		21,3,						Team	1 2 3	3 To	t
2. 1st 09:30 UW			m St					an Ahcan/2	6,5,2						PSU	1 1	1 3	3
3. 1st 14:31 UW	E١	Jac	k Go	rniak	:/1			r Donovan/1	3,15,9	9,27	,17	11,18,	27,24,	20	UW	2 1 3	3 (5
								n Lindmark/3										
1. 2nd 04:54 UW	E١	' Sa	m St	ange	/2			Ess/1	18,3,27,	25,17		3,20,2	4,16,1	3	Shots	by Perio	d	
								ony Kehrer/1							Team	1 2 3		t
5. 2nd 05:09 PSU	E١	Do	herty	, Tin	1/1			qes, Alex/1	17,9,	18,2	7,3	8,21	,5,9,	19	PSU	20 24 1		
								ps, Clayton/1							UW	7 2 1	1 20	5
5. 3rd 05:13 UW			ock C					Weissbach/4	22,5,10,			19,9			• • • •	,		•
7. 3rd 07:16 UW			le Ca					an Ahcan/4	20,18			8,13			Dowe	r Play Go	ala	A++ (Ch)
3. 3rd 10:40 UW	E١	Lin	us W	eisst	ach/	3		k Caufield/1	6,7,19	9,20	,21	9,19	,24,8	3,20	Prd	PSU	ais-	UW
								ony Kehrer/2							1st	0-2 (2	1	0-0 (0)
9. 3rd 19:08 PSU	E١	Mc	Mena	ımin,	Con	nor/1		Kevin/1	19,21	,20,	6,7	11,28,	18,14,	7	2nd	0-1 (5	í	0-0 (0)
							Talvi	tie, Aarne/1							3rd	0-0 (0		1-3 (5)
															Total	0-3 (7		1-3 (5)
				Т	EAM	SUM	IMAR	1								-	•	
# Penn State	G	Α	Pi	Sh	+/-	ы	#	Wisconsin	G	Α	Pi	Sh	+/-	ы		ties-Min	utes	
3 DeNaples, Paul	0		4	2	0	1	3	Sam Stange	2	0	0	4	+2		Prd	PSU		UW
5 Berger, Christian	0	0	0	4	-2		5	Tyler Inamoto	0	0	0	1		1	1st	0-0		2-4
6 Dowd Jr., Jimmy	0	0	0	2	-1	0	7	Mike Vorlicky	0	0	2	0	-1	3	2nd 3rd	1-2 3-6		2-4 0-0
7 Bell, Evan	0	0	0	1	+1	2	8	Cole Caufield	1	0	0	2	+1	1	Total	4-8		4-8
9 Limoges, Alex	0	1	0	5	0	0	9	Linus Weissbac	h 1	1	0	2	+1	0	iotai	4-0		4-0
10 Sarlo, Christian	0	0	0	1	-2	0	11	Jack Gorniak	1	0	0	2	-1	0	Three	ctarc.		
11 McLane, Chase	0	0	0	2	0	1	13	Roman Ahcan	0	2	0	0	+2	0	1. Non			
12 Hampton, Bobby	0	0	0	3	0	0	14	Jesper Peltoner	n 0	0	0	1	-1	3	2. Non			
13 Lamppa, Xander	0	0	0	2	0	0	15	M. De St. Phall	e 0	0	2	0	0	0	3. Non	ie		
15 Johnson, Kenny	0	0	0	0	-1	0	16	Tarek Baker	0	0	0	0	+2	2				
17 Doherty, Tim	1	0	2	4	-1	0	18	Owen Lindmark	< 0	1	0	2	-1	2	Officia			
18 Phillips, Clayton	0	1	0	4	0	3	19	Brock Caufield	1	1	0	2	+1	0		e:Ian Mc		
19 McMenamin, Con	1	0	0	4	+1	3	20	Josh Ess	0	1	0		+3	2		e:Brian A		
20 Talvitie, Aarne	0	1	0	1	+1	0	21	Ty Emberson	0	0	0	2	0	3		nan:Jonat		
21 Wall, Kevin	1	1	0	8	+1	0		Jason Dhooghe	. 0	0	2	0	0	1	Linesm	nan:Nick I	Brads	shaw
22 Stevens, Alex	0	0	2	3	-1	2	24	Anthony Kehre	r 0	2	2	1	+3	0				
25 Westcott, Jared	0		0	1	-3	1		Dominick Mers		0	0		0	0				
27 Sternschein, Sa	0	0	0	4		1	27	Ryder Donovar	n 0	1	0	0	0	1				
29 MacEachern, Co	0	0	0	1	-2	0	28	Shay Donovan	0	0	0	0	-1	0				
31 Souliere, Liam							29	Ben Garrity	- (
Totals	3	4	8	52	-10	18	31	Cameron Rowe		Inp								
								Totals	6		8	20	+1	20				

## Penn State	Dec	Min	GA	1	2	3	Saves	## Wisconsin	Dec	Min	GA	1 2	. 3	Saves
35 Autio, Oskar	L	59:59	6	5	1	8	14	30 Robbie Beydoun	W	60:00	3	19 23	7	49
EMPTY NET		0:01	0	0	0	0	0							

PENALTY SUMMARY

Prd	Player	Team N	MinOffense	Time		Prd	Player	Team	MiOffense	Time	
1st	Mike Vorlicky	UW	2.Holding	03:27	PP	2nd	M. De St. Phalle	UW	2.Charging	08:16	PP
1st	Anthony Kehrer	UW	2.Cross-Checking	10:45	PP	3rd	DeNaples, Paul	PSU	2.Interference	00:38	PP
2nd	Doherty, Tim	PSU	2.Roughing	08:16		3rd	DeNaples, Paul	PSU	2.Boarding	06:35	PP
2nd	lason Dhooghe	UW	2.Roughing	08:16		3rd	Stevens, Alex	PSU	2. High Sticking	11:45	PP

Win-Robbie Beydoun (3-2-0). Loss-Autio, Oskar (0-2-0). Timeout UW with 10:37 left in 3rd period

Hockey Game Box Score (Final) Arizona State vs #15 Wisconsin (Nov 28, 2020 at Madison, Wis.)

Arizona State (1-3-1) vs. Wisconsin (4-3-0, 4-2-0-0-1-0)
Date: Nov 28, 2020 • Location: Madison, Wis. • Arena: LaBahn Arena
Attendance: • Start time: 7:04 pm • End time: 09:08 • Total time: 2:04

	Prd	Time	Team		Sco	red	hv			Assis	ete	Vis. o	n ic		Hom	e or	ice	Goals	hv	Peri	hoi		
1		02:35		ΕV	Broc			14/3			e St. Phalle/2	17.4.23			19.1			Team				Tot	
		06:09						operu	id/1		n Sandhu/1	28,19,60			15,27,			ASU	2	3	3	8	
	250	00.03	,,,,,,		· idea		110	pere	u, 1		O'Reilly/1	20,10,00	,,,,,,,,,,,,,,,,,,,,,,,,,,,,,,,,,,,,,,,	_	10,21,	-0,0,2		UW	2	0	3	5	
3.	1st	13:06	UW	SH	Owe	n Li	ndm	ark/1	1	-	,, -	17.39.61	8 13		18.1	4.24	.11	UVV	_	U	3	3	
4.		13:46								Matth	new Kopperud/2				20,11,			Shots	hv	Dor	iod		
										Jacob	Wilson/1							Team				Tot	
5.		01:41						hez/1			O'Reilly/2	61,13,39			3,11,2			ASU				37	
6.	2nd	10:03	ASU	EV	Dem	etri	os K	oum	ontzis		new Kopperud/3	23,28	,19,	8,3	19,7	9,8,	14	UW				38	
											s Sanchez/1							011		12	13	30	
		10:28			Tann						s Sanchez/2	8,61,3						Dowe	- DI		-	le_A	tt (Sh
8.	3rd	03:21	ASU	EV	Benj	i Ec	kerle	e/1			Judson/2	11,22,60),29,1	8	18,9	8,5,	21	Prd		ASI		13-A	UW
		05:23				_					furray/1							1st	- ()-1 (()-1 (3)
9.	3ra	05:23	UW	ΕV	Jack	Go	rniak	(/2			er Peltonen/1 n Lindmark/3	3,8,29	9,11,	,18	11,14,	18,26,	/	2nd)-O ()-1 (1)
10	244	08:47	LINA	EV	0		ndm	ark/2	,	- Ower	1 Linumark/3	4,17,28	20.61		18,11,	20.04		3rd	()-0 (0)	()-1 (2)
		15:56						oach/			n Lindmark/4	22,60,19		-	9,5,8,1			Total	-	0-1	(1)	()-3 (6)
11	Jiu	13.30	OW	LA	Lillu	3 441	CISSE	Jacin	,		Inamoto/3	22,00,10	,20,2		0,0,0,1	0,13,2		Penal	tion			h	. Ded
12	3rd	16:54	ΔSII	SH	Willie	e Kr	nierir	m/1			Eckerle/1	29,11	22	17	8 19	3 11	9	Prd	ties	ASI		es u	UW
	. J. u	10.5	,,,,,,	٥.,		C 111		, _			d Gourlev/1	,	,,	.,	0,10	5,11	,,,	1st	_	1-2		_	1-2
13	3rd	18:57	ASU	EN	Willie	e Kr	nierir	m/2			an Sandhu/2	29.61.22	2.60.1	9	19,8	24.9	9.11	2nd		1-2			0-0
										Jacob	Wilson/2							3rd		1-2	2		0-0
																		Total		3-6	5		1-2
							Т	EAM	SUM	MARY	1							Three	star	s:			
#		na State			Α			+/-		#	Wisconsin		Α		Sh	+/-		1. Nor					
3		do Jans		0	0	0	1	+1	1	3	Sam Stange	0	0	0	4	-3	0	2. Nor					
4		b Wilso		0	2	0	4	-1		5	Tyler Inamoto	0	1	0	2	0	1	Nor	e				
8		ner Hic		1	0	0	2	0	1	7	Mike Vorlicky	0	0	0	0	0	0	000					
9		n Dhoo		0		0	1	0	0	8	Cole Caufield	0	0	0	6	-3	0	Officia Refere		nem.	Do	chm	
		nael Ma		0	0	0	1	+1	0	9	Linus Weissbac	h 1	0	0	5	-2 -2	0	Refere					ai a
		ji Ecker is Gran		0	1	0	1	+1	2		Jack Gorniak Jesper Peltoner		1	0	2	-2	2	Linesn					h
		b Sem		0	0	0	1	-2	3		M. De St. Phalle		1	0	3	+1	1	Linesn	nan:	Dan	Co	hen	
		Murray		0	1	0	3	0	0		Owen Lindmark		2	0	3	+2	2						
		lan San		0	2	2	1		0		Brock Caufield	1	0	0	5	-3	0						
		c Judson		0	1	0	1		1		losh Ess	0	0	2	0	-2	0						
		netrios		2		0	3	+1	0		Ty Emberson	0	0	0	1	0	2						
		Pietro)		0	Õ	0	1	-1	0		Jason Dhooghe		Õ	ō	3	0	0						
28	Mat	thew K	opper	1	2	0	1	+1	0	24	Anthony Kehrei	r 0	0	0	1	-2	1						
29	Willi	ie Knier	rim	2	0	0	2	+2	0	26	Luke LaMaster	0	0	0	0	+2							
39	Rya	n O'Rei	lly	0	2	4	5	0	0	27	Ryder Donovan	0	0	0	0	-2							
		od Gou		0	1	0	2		0		Shay Donovan	0	0	0	0	-1	0						
	lam	es San	chez	1	2	0	3	+1	0	29	Ben Garrity	- 1											
30	Eva	n Debro		d	np						Totals	5	5	2	38	-15	12						
30	Eva	in Robb			np	6		+1	_		Totals	5	5	2	38	-15	12						

GOALTENDERS

34 Cole Brady	W	60:00	5	9 12	12	33	30 Robbie Beydoun		30:28	5	12	6	0	18
							31 Cameron Rowe	L	28:02	2	0	0	11	11
							EMPTY NET		1:30	1	0	0	0	0

PENALTY SUMMARY

Prd	Player	Team N	4inOffense	Time		Prd	Player	Team	MiOffense	Time
1st	Josh Ess	UW	2.Interference	11:40	PP	2nd	Ryan O'Reilly	ASU	2.Slashing	11:35 PP
1st	Ryan O'Reilly	ASU	2.Boarding	14:59	PP	3rd	Jordan Sandhu	ASU	2.Charging	15:56 PP

Win-Cole Brady (1-1-1). Loss-Cameron Rowe (0-1-0). Timeout UW 2:12 left in 3rd Period

Hockey Game Box Score (Final) #15 Penn State vs #14 Wisconsin (Nov 24, 2020 at Madison, Wis.)

Penn State (0-4-0, 0-4-0-0 B1G) vs. Wisconsin (4-2-0, 4-2-0-1 B1G)
Date: Nov 24, 2020 • Location: Madison, Wis. • Arena: LaBahn Arena
Attendance: • Start time: 5:08 pm • End time: 7:28 pm • Total time: 2:20

	Time Team			ored				Assi		Vis. c			Hom			Goals				
1. 1st	06:43 UW	EV	Lin	us W	eisst	bach,	4		c Caufield/2	18,16,2	5,20,2	1	9,19	,14,7	,8	Team				
									ony Kehrer/3							PSU		1 2		
2. 1st	09:06 UW	EV	Dor	minic	k Me	ersch	/1		n Dhooghe/1	5,16,25	12,13		25,23,	15,7,1	4	UW	3	1 3	3 7	
									e St. Phalle/1											
3. 1st	17:01 UW	PP	Col	e Ca	ufiel	d/2			k Baker/4	28,7,	16,2	9	8,16	,9,13	,19	Shots	by F	erio	d	
									Weissbach/5							Team				
4. 2nd	04:21 PSU	EV	Lim	noges	s, Ale	ex/1			Jr., Jimmy/1	9,6,2	7,17	,18	13,1	6,21	3,5	PSU	10	15 13	38	
	40.56.100		_						schein, Sam/1							UW	15	8 4	27	
	18:56 UW			ek B					Gorniak/3	9,17,20			16,1	1,24	20					
5. 3rd	00:26 UW	EV	Sar	n Sta	ange	/3			k Baker/5	16,5,19	,20,21		3,16,1	3,24,2	J	Powe	r Pla	v Go	als-A	tt (Sh
	04 40 100	m (Inamoto/2	0.40		07		7.0		Prd		PSU	u.5 A	uw.
	01:19 UW 08:49 PSU			e Ca					ony Kehrer/4	3,18,9						1st	0	1 (1) 1	-1 (4)
	09:54 PSU					nder,			cott, Jared/2 schein, Sam/2	13,25						2nd		-2 (4)-2 (2)
9. 3ra	09:54 PSU	PP	Phil	IIIps,	Clay	ton/	1		ges, Alex/2	18,27,9	17,20		20,2	5,24	,18	3rd		-2 (1		0-0 (0)
10 200	17:57 UW	EN	Cal	e Ca	ufial	414			inick Mersch/2	10 5 00	20.25	112	0 25	21 2	2 5	Total	1	-5 (6) 1	1-3 (6)
10. 31u	17.37 UW	EIV	CUI	e Ca	unen	u/4		DOIII	IIIICK MEISCH/2	10,3,29	,20,23	,13	0,23	,21,2	3,3					
						EAM	ı cıı	MMARY	,							Penal Prd		Mini PSU	ites b	y Pra UW
					-											1st		2-4		1-2
	State		A			+/-		#	Wisconsin		A		Sh			2nd		1-2		2-4
	laples, Paul		0	0	3	-1	1	<u>3</u>	Sam Stange	1	0	0	2	0	0	3rd		0-0		2-4
	ger, Christian		0	0	1	-3	0		Tyler Inamoto	0	1	0		-1		Total		3-6		5-10
	d Jr., Jimmy Evan		0	0	0	+2	0	7	Mike Vorlicky Cole Caufield	0	0	0	0	+3	1					
	ges, Alex	0	1	0	2	-1	1	9	Linus Weisshar		1	0			1	Three		::		
	npton, Bobby		0	0	2	-1	0		lack Gorniak	0	1	0		+1		1. Nor 2. Nor				
	ippa. Xander	1	0	2	1	-1	0		Roman Ahcan	0	0	2	4	+1	1	2. Nor 3. Nor				
	II. Mason	0	0	0	1	-4	2		Jesper Peltone		0	0	0	+2	3	3. NOI	e			
	erty, Tim	0	0	0	1	-1	0		M. De St. Phal		1	0	1	+1	0	Officia	ls:			
	ips, Clayton	1		0	3	-2	1		Tarek Baker	1	2	2	3	+1	2	Refere		n McC	ambr	idae
	lenamin, Con	Ô	0	0	3	-1	1		Owen Lindmar		o o	0	0	+1	1	Refere				-5-
	itie. Aarne		0	4	2	-3	0		Brock Caufield		1	0		+1	1	Linesn				
21 Wall		0	0	ó	7	-2	0		Josh Ess	0	Ô	0	ō	+2	2	Linesn	nan:1	lick E	Bradsh	aw
	ens, Alex	0		0	3	ō	1		Ty Emberson	0	0	2	0	-1	4					
	uette, Tyler		ō	0	0	-1	0		Jason Dhooghe		1	0	1		2					
	tcott, Jared		1	0	2	-1	0		Anthony Kehre		2	0	0		6					
	nschein, Sa	ō	2	ō	5	-1	ō		Dominick Mers		1	2	1		ō					
	tton, Tyler	0	0	0	1	-1	0	27	Ryder Donova	n 0	0	2	2	0	0					
29 Mac	Eachern, Co	0	0	0	1	-1	1	28	Shay Donovan	0	0	0	0	0	0					
	o, Oskar	- (Ben Garrity	- (
Tota	ils	3	5	6	38	-21	8	31	Cameron Rowe		inp				_					
									Totals	7	11	10	27	+1	22					

GOALTENDERS

## Penn State	Dec	Min	GA	1	2	3	Saves	## Wisconsin	Dec	Min	GA	1	2	3	Saves
31 Souliere, Liam	L	58:56	6	12	7	1	20	30 Robbie Beydoun	W	60:00	3	10	14	11	35
EMPTY NET		1.04	- 1	0	0	0	0								

PENALTY SUMMARY

Pru	Player	ream	minoriense	rime		PIC	Player	ream	Mioriense	rime	
1st	Lamppa, Xander	PSU	2.Slashing	16:21	PP	2nc	Ty Emberson	UW	2.Interference	13:02	PP
1st	Dominick Mersch	UW	2.Tripping	17:19	PP	2nc	Ryder Donovan	UW	2.Boarding	17:51	PP
1st	Talvitie, Aarne	PSU	2.Slashing	18:01	PP	3rd	Tarek Baker	UW	2.Tripping	09:23	PP
2nd	Talvitie, Aarne	PSU	2.Interference	06:38	PP	3rd	Roman Ahcan	UW	2.Roughing	12:54	PP

Win-Robbie Beydoun (4-2-0). Loss-Souliere, Liam (0-2-0).

Hockey Game Box Score (Final) Arizona State vs #15 Wisconsin (Nov 29, 2020 at Madison, Wis.)

Arizona State (2-3-1) vs. Wisconsin (4-4-0, 4-2-0-0-1-0)
Date: Nov 29, 2020 • Location: Madison, Wis. • Arena: LaBahn Arena
Attendance: • Start time: 4:04 pm • End time: 5:54 pm • Total time: 1:50

	Prd Time Team		Sco					Ass							ne on i		oals					
	1st 06:18 ASU	ΕV	Matt	hew	Ko	peru	ıd/2			Jansons/1	28,	3,8,1	1,29	18,9	,8,7,14		eam			3		
	4 1 43 53 460									ebrouwer/1							SU	2		0	3	
	1st 17:57 ASU	ΕV	Jax I	Murr	ay/.	1				ckerle/2	18,6	0,29,2	2,11	7,8,	9,14,19	U	W	0	1	0	1	
	0 1 00 04 1111			٥.				Jarr	DO	Gourley/2												
	2nd 03:21 UW		Sam									,28,9			,11,8,5	S	hots	s by	Per	riod		
١.	2nd 09:59 ASU	ΕV	Jax I	Murr	ay/.	2		Jaco	י מכ	Wilson/3	18,2	9,11,60	1,4	8,9,	3,7,14		eam	1	2	3	Tot	
					т	EAM	SUM	MAR	Y								SU W		11	4	28	
#	Arizona State	G	Α	Ρi	Sh	+/-	ы	#		Visconsin		G A	Pi	Sh	+/- B							
3	Gvido Jansons	0	1	0	1	+1	1	3		Sam Stange		1 (6	0 (, Б	owe	r P	av (Goa	ls-A	tt (Sh
1	Jacob Wilson	0	1	0	1	0	1	5	Т	yler Inamoto		0 0	0	3	+1 2		rd		ÁS	U		υw
3	Tanner Hickey	0	0	0	1	0	2	7		like Vorlicky		0 0			-3 (st		0-1			0-0 (0)
	Sean Dhooghe		0	0	0	-1		8		Cole Caufield		0 0			-2		nd		0-0			0-0 (0)
	Michael Mancinel		0	0	1	-1	1	9		inus Weissbac	h	0 0			-3 (rd		0-2	(2)		0-1 (1
	Benji Eckerle		1	0	2					ack Gorniak		0 0			+1 2		otal		0-3	(2)	(0-1 (1)
	Chris Grando	0	0	0	0	0	1			esper Peltoner		0 0			-3							v Prd
	Jacob Semik	0	0	0	3	0	2			De St. Phalle		0 0			0 (ena 'rd	itie	AS		es d	UW
	Jax Murray	2	0	0	3	+2	0			Owen Lindmark	(0 0			-1		st		0-			1-2
	Jordan Sandhu	0	0	0	0	0	1			Brock Caufield		0 0			-1 2		nd		0-			0-0
	Jack Judson	0	0	0	1	+1	0			osh Ess		0 0			0 :		rd		1-			2-4
	Demetrios Koum		0	0	0	0	0			y Emberson		0 0			+1	. 1	otal		1-			3-6
	PJ (Pietro) Marro	0	0	0	3	0	0			ason Dhooghe		0 0			0 (_		
	Matthew Kopper	1	0	0	3	0	0			Anthony Kehrer	r	0 0			0 2		hree	sta	rs:			
	Willie Knierim	0	0	2	1		0			uke LaMaster		0 0			0 (. No	ne				
	Evan Debrouwer		1	0	0	0	0			Ryder Donovan	1	0 0			0 :		. No					
	Ryan O'Reilly	0	0	0	5	0	0			Shay Donovan		0 0	2	0	0 :	. 3	. No	ne				
	Jarrod Gourley	0		0	1					Ben Garrity		(
	James Sanchez		0	0	2	0	0	3		Cameron Rowe		dng					fficia					
	Justin Robbins	- 1							Т	otals .		1 (6	29	-10 1		efen					ara
<u> 34</u>	Cole Brady		Inp														efen inesi					h
	Totals	3	5	2	28	+1	11										inesi					
										GOALTEN	IDE	RS										
#	Arizona State		Dec	м	lin	GA	1		3	Saves ##	≠ Wi	scons	in		De	с м	in	GA	1	2	3	Saves
0	Evan Debrouwer		W	60:	00	1	12 :	12 4	4	28 30	Ro	obbie	Bey	dour	ı L	60:	00	3	11	10	4	25
										PENALTY SU	JMM	IARY										
	l Player		Гeam						Tim			layer				MiOff					me	
st			JW		Hook							am St			UW	2.Sla					5:44	
rd	Willie Knierim	1	ASU	2.1	Hook	ring			14:	16 PP 3rd	d Si	am St	ange		UW	2.Elb	owing	1		18	3:16	PP

Hockey Game Box Score (Final) #14 Wisconsin vs #13 Ohio State (Dec 03, 2020 at Columbus, Ohio)

Wisconsin (4-5-0, 4-3-0-0-1-0) vs. Ohio State (2-3-0, 1-3-0-0-1-0) Date: Dec 03, 2020 • Location: Columbus, Ohio • Arena: Value City Arena Attendance: • Start time: 5:30 pm • End time: 7:26 pm • Total time: 1:56

Prd Time Team		Sco	red	bv			Assi	sts	Vis. o	n ic	e	Hon	ne oi	ı ice	Goals	by Per	iod		
1. 1st 03:50 OSU					lund/	3	Kami	l Sadlocha/1	11.18.1			29.11.			Team				
					,		Tate	Singleton/2							UW	0 2	0	2	
2. 1st 06:55 OSU	EV	Trav	/is T	reloa	r/2			O'Connell/2	3.24.26	14.20)	94.24	4.17.1	6	OSU	4 0	0	4	
							Mark	Cheremeta							050			-	
3. 1st 15:36 OSU	EV	Quir	nn Pi	resto	n/2		Layto	on Ahac/1	14,8,	18,7	,19	16,4	,9,17	7,94	Shote	bv Per	ind		
							Travi	s Treloar/3							Team				
4. 1st 17:19 OSU	PP	Gran	nt G	abrie	ele/3		Gust	af Westlund/1	21,5,	18		61,16	94,29.	17	UW	9 15			
							Mark	Cheremeta/2							OSU	17 7			
5. 2nd 13:41 UW	EV	Jaso	n D	hood	he/1		M. D	e St. Phalle/3	23,15,2	7,7,14	1	94,65.	16,17,	24	050	1/ /	/	31	
6. 2nd 14:49 UW	EV	Cole	Cau	ufield	1/5		Linus	Weissbach/6	3,8,2	1,9,5	5	9,13	,4,6:	1,29	_		_		
																r Play			
				т	EAM	SU	MMARY	1							Prd 1st	0-0			OSU 1-1 (4)
# Wisconsin							#	Ohio State	G	Α	Di	Sh	_ /_	RI	2nd	0-0			0-1 (1)
						1	2	lames Margone		0	-0	0	+1	1	3rd	0-1			0-1 (0)
5 Tyler Inamoto	0	0	o	2	+1	4	3	Collin Peters	0	0	2	2	0	1	Total	0-2			1-3 (5)
7 Mike Vorlicky	ő	Ö	2	3	Ô	o	4	Layton Ahac	ő	1	ō	2	+1	2			,		
8 Cole Caufield	1	0	0	6	0	0	8	Eugene Fadvey		0	0	0	0	3		lties-Mi			
9 Linus Weisshach	ô	1	0	4	+1	0	9	Dominic Vidoli	0	0	0	0	0	1	Prd	UV			osu
11 Jack Gorniak	0	0	2	3	-1	0	11	Kamil Sadlocha	0	1	2	2	+1	0	1st	2			0-0
14 Jesner Peltonen	0	0	0	3	-2	1	12	Austin Poolev	0	0	0	2	0	0	2nd 3rd	0-1			1-2 1-2
15 M. De St. Phalle	0	1	0	1	+1	0		Tate Singleton	0	1	0	2	0	1	Total	3-			1-2 2-4
18 Owen Lindmark	0	0	0	2	-2	1	16	Quinn Preston	1	0	0	4	+1	1	TOLAI	3-1	ь		2-4
19 Brock Caufield	0	0	0	2	-1	2		Mark Chereme	ta 0	2	0	2	+1	0	Three	stars.			
20 Josh Ess	0	0	2	0	-1	1	18	Michael Gildon	0	0	0	0	0	0	1. No				
21 Ty Emberson	0	0	0	2	-1	3	24	Ryan O'Connel	0 1	1	0	2	0	0	2. No	ne			
23 Jason Dhooghe	1	0	0	1	+1	0	29	Gustaf Westlur	d 1	1	0	4	0	1	3. No	ne			
24 Anthony Kehrer	0	0	0	1	0	0	61	Grant Gabriele	1	0	0	1	0	2					
26 Luke LaMaster	0	0	0	1	-1	0	65	CJ Regula	0	0	0	2	-1	1	Officia				
27 Ryder Donovan	0	0	0	2	+1	0	71	Patrick Guzzo	0	0	0	1	0	0		e:Colin			
28 Shay Donovan	0	0	0	0	0	0		Ryan Dickinsor		0	0	0	0	0		ee:Brett			
29 Ben Garrity	- (94	Travis Treloar	1	1	0	5	+1	0					Morrison
Totals						13		Ryan Snowden		inp					Linesr	nan:Nicl	noia	s Bra	adsnaw
							31	Evan Moyse	- (
								Totals	4	8	4	31	+5	14					
								GOALTEN	IDER	5									

##	WISCONSIN	Dec	Min	GA	1_	2	3	Saves	##	Unio State	Dec	Min	GA	_ 1	_ 2	3	Saves
30	Robbie Beydoun	L	20:00	4	13	0	0	13	37	Tommy Nappier	W	59:20	2	9	13	15	37
31	Cameron Rowe		37:10	0	0	7	7	14		EMPTY NET		0:40	0	0	0	0	0
	EMPTY NET		2:50	0	0	0	0	0									

PENALTY SUMMARY

Prd	Player	Team N	4inOffense	Time		Prd	Player	Team	MiOffense	Time	
1st	Jack Gorniak	UW	2.Hooking	16:39	PP	3rd	Mike Vorlicky	UW	2.Boarding	13:25	PP
1st	Josh Ess	UW	2.Boarding	16:39	PP	3rd	Kamil Sadlocha	OSU	2.Tripping	16:03	PP
204	Collin Reters	OCII	2 High Sticking	10.20	DD						

Win-Tommy Nappier (2-3-0). Loss-Robbie Beydoun (4-3-0).

Hockey Game Box Score (Final) #14 Wisconsin vs #13 Ohio State (Dec 04, 2020 at Columbus, Ohio)

Wisconsin (5-5-0, 5-3-0-0-1-0) vs. Ohio State (2-4-0, 2-4-0-0-1-0) Date: Dec 04, 2020 • Location: Columbus, Ohio • Arena: Value City Arena Attendance: • Start time: 5:32 pm • End time: 7:44 pm • Total time: 2:12

 Prd Time
 Team
 Scored by

 1. 1st 05:42 UW
 EV Cole Caufield/6

2.	2nd 08:50 OSU	EV	Tra	vis T	reloa	ar/3		Mark	Cheremeta/4	21,8,	14,9	,19	94,1	7,16	4,9	OSU	0 1 0	1
3.	2nd 13:09 UW	PP	Bro	ck C	aufie	eld/4		Jack	Gorniak/4	19,8,9	9,11	,3	12,6	1,24	71			
								Cole	Caufield/5							Shots	by Period	
4.	3rd 06:13 UW	PP	Jac	k Go	rnial	(/3		Cole	Caufield/6	11,9,	3,8,	19	12,6	1,16	.11		1 2 3	Tot
								Broc	k Caufield/3							UW		30
																	10 11 9	
					1	EAM	SU	MMAR	1							050	10 14 17	41
#	Wisconsin	G	Α	Pi	Sh	+/-	ы	#	Ohio State	G	Α	Pi	Sh	+/-	ы	Power	Play Goal	s-Att (Sh)
3	Sam Stange	0	0	0	1	0	1	2	James Maroone	y 0	0	0	0	-1	3	Prd	ÚW	osu
5	Tyler Inamoto	0		0	1	0	0	3	Collin Peters	0	0	0	3	0	0	1st	0-0 (0)	0-0 (0)
7	Mike Vorlicky	0	0	2	2	0	1	4	Layton Ahac	0	0	0	0	+1	0	2nd	1-1 (3)	0-0 (2)
8	Cole Caufield	1	2	0	9	0	1	8	Eugene Fadyeye	e 0	0	2	0	0	1	3rd	1-1 (3)	0-2 (4)
9	Linus Weissbach	0	0	0	4	0	2	9	Dominic Vidoli	0	0	0	1	+1	0	Total	2-2 (6)	0-2 (6)
	Jack Gorniak	1	2	2	2	+1	1		Kamil Sadlocha	0	0	2	4	0	1			
	Jesper Peltonen	0	1	0	1	0	1		Austin Pooley	0	0	0	1	0	0	Penan	ties-Minute UW	es by Pra OSU
	M. De St. Phalle	0		0	1	0	0		Tate Singleton	0	0	2	3	0	0	1st	0-0	0-0
	Owen Lindmark	0	0	0	2	0	2		Quinn Preston	0	0	0	4	0	1	2nd	3-17	2-4
	Brock Caufield	1		0	2	-1	1		Mark Cheremeta		1	0	2	0	0	3rd	1-2	1-2
	Josh Ess	0	0	0	0	0	2		Michael Gildon	0	0	0	2	0	0	Total	4-19	3-6
	Ty Emberson	0		0	0	0	4		Ryan O'Connell	0	0	0	4	0	1			
	Jason Dhooghe	0	0	0	1	0	1		Gustaf Westlund		0	0	11	0	1	Three	stars:	
	Anthony Kehrer	0		0	1	0	0		Grant Gabriele	0	0	0	3	-1	2	1. Non		
	Luke LaMaster	0	0	0	1	0	0		CJ Regula	0	0	0	1	0	1	Non		
	Ryder Donovan		0	15	2	0	0		Patrick Guzzo	0	0	0	0	0	0	Non	e	
	Shay Donovan	0		0	0	0	0		Ryan Dickinson	0	0	0	0	0	0			
	Ben Garrity	- (Travis Treloar	1		0	2	0	0	Official		
30	Robbie Beydoun		Inp						Ryan Snowden		Inp						e:Colin Kroi	
	Totals	3	6	19	30	0	17	31	Evan Moyse	- 1							e:Brett Des	rosiers an Morrison
									Totals	1	1	6	41	0	11		ian:Jonnath ian:Nicholas	
																Linesii	ian. inclioids	o Diausilaw
									COALTEN	DED								

GOALTENDERS

## Wisconsin	Dec	Min	GA	1	2	3	Saves	## Ohio State	Dec	Min	GA	1	2	3	Saves
31 Cameron Rowe	W	59:57	1	10	13	17	40	37 Tommy Nappier	L	57:19	3	9	10	8	27
EMPTY NET		0:03	0	0	0	0	0	EMPTY NET		2:41	0	0	0	0	0

PENALTY SUMMARY

Prd	Player	Team M	linOffense	Time		Prd	Player	Team	MiOffense	Time	
2nd	Tate Singleton	OSU	2.Roughing	06:14		2nd	Ryder Donovan	UW	10.Game Misconduct		
2nd	Mike Vorlicky	UW	2.Roughing	06:14		3rd	Kamil Sadlocha	OSU	2.Hooking	04:53	PP
2nd	Eugene Fadyeyev	OSU	2.Tripping	11:29	PP	3rd	Jack Gorniak	UW	2.Slashing	10:18	PP
2nd	Ryder Donovan	UW	5.Checking From Behin	16:15	PP						

Win-Cameron Rowe (1-1-0). Loss-Tommy Nappier (2-4-0).

Hockey Game Box Score (Final) #1 Minnesota vs #12 Wisconsin (Jan 09, 2021 at Madison, Wis.)

Minnesota (10-1-0, 8-1-0-0-0-0) vs. Wisconsin (6-5-0, 6-3-0-0-1-0)
Date: Jan 09, 2021 • Location: Madison, Wis. • Arena: LaBahn Arena
Attendance: • Start time: 4:04 pm • End time: 6:03 pm • Total time: 1:59

	Prd Time Team	1	Sc	ored	by			Assi	sts	Vis. o	n ic	:e	Hom	e or	ice	Goals	by P	eriod		
1.	2nd 05:13 UW	EV	Lin	us W	eisst	oach/	6	Tare	k Baker/6	39,22,2,	55,27	7	9,16	8,24	,14	Team	1 :	2 3	Tot	
								Cole	Caufield/7							MINN		0 1	1	
2.	3rd 01:59 UW	EV	Tar	rek B	aker	/2		Sam	Stange/1	4,55,19,	58,18	3	16,2	5,5,3	,21	UW	0	1 2	3	
								Ty E	mberson/1								-		-	
3.	3rd 07:50 MINN	PP	Sai	mpo	Rant	a/8		Ben	Mevers/7	58,39,6.	22.24		25,1	9.5.2	1	Chat	s by P			
								Mike	Koster/5							Team				
4.	3rd 19:06 UW	EN	Ow	ren L	indm	ark/:	3	-		7,6,9,39	58,2	7	18,2	0,14	19	MINN		8 17		
																UW	8 1			
					т	EAM	SU	MMAR	1							OW	0 1	J 4	22	
#	Minnesota	G			Sh			#	Wisconsin		Α		Sh						ls-Att (Si	h)
2	Jackson LaComb	0		0	1	-1	0	3	Sam Stange	0	1	0	3	+1	0	Prd	M	INN	UW	
3	Robbie Stucker	0	0	0	2	0	0	4	Dylan Holloway		0	0	2	0	1	1st		L (4)	0-1 (2	
4	Ben Brinkman	0	0	0	0	-1	1	5	Tyler Inamoto	0	0	2	1	+1	2	2nd		(0)	0-1 (1	
6	Mike Koster	0	1	0	3	-1	2	7	Mike Vorlicky	0	0	2	0	0	2	3rd		3 (5)	0-0 (0	
7	Brannon McMan	0	0	0	3	-1	1	8	Cole Caufield	0	1	0	1	+1	0	Total	1-	4 (9)	0-2 (3)
9	Sammy Walker	0	0	0	2	-1	2	9	Linus Weissback		0	0	1	+1	0	_				
	Jonny Sorenson	0	0	0	1	0	0	11	Jack Gorniak	0	0	0	1	0	0			inut INN	es by Pro	
13		0	0	2	1	0	0		Roman Ahcan	0	0	0	1	0	1	Prd 1st		-2	1-2	_
	Brock Faber	0	0	0	0	0	1		Jesper Peltonen		0	0	0	+2	1	2nd		-2	0-0	
	Mason Nevers	0	0	0	0	-1	0		M. De St. Phalle		0	0	0	0	0	3rd)-0	3-6	
	Scott Reedy	0	0	0	2	-1	2		Tarek Baker	1	1	0	3	+2	0	Total		-4	4-8	
	Bryce Brodzinski	0	0	0	3	-1	0		Ty Pelton-Byce	0	0	0	1	0	1	1000				
	Ryan Johnson	0	0	0	1	0	1		Owen Lindmark		0	2	5	+1	2	Three	stars:			
	Jaxon Nelson	0	0	0	3	0	0		Brock Caufield	0	0	0	1	+1	1	1. No	ne			
25	Jack Perbix	0	0	2	1	0	0		Josh Ess	0	0	0	1	+1	1	2. No	ne			
	Blake McLaughli	0	0	0	4	-2	1		Ty Emberson	0	1	0	1	+1	1	3. No	ne			
	Ben Meyers	0	1	0	3	-2	0		Anthony Kehrer		0	2	0	+1	0					
	Matt Staudacher	0	0	0	0		1		Dominick Merso		0	0	0	+1	1	Officia		_		
58	Sampo Ranta	1	0	0	6	-2	1		Ryder Donovan	0	0	0	0	0	0				hmara	
1	Justen Close								Ben Garrity	- (Sitarski	
31	Jared Moe		dnp				_	31	Cameron Rowe		np				_				Shikowsk	
	Totals	1	2	4	36	-16	13		Totals	3	4	8	22	+1	14	Lines	man:Jo	mnati	ian Morris	OII
									GOALTEN	DERS										

#	# Minnesota	Dec	Min	GA	1	2	3	Saves	##	Wisconsin	Dec	Min	GA	1	2 3	Saves
4	5 Jack LaFontaine	L	58:34	2	8	9	2	19	30	Robbie Beydoun	W	60:00	1	11	8 16	35
	EMPTY NET		1:26	1	0	0	0	0								

PENALTY SUMMARY Prd Player

Prd	Player	Team	MinOffense	Time		Prd	Player	Team	MiOffense	Time	
1st	Cullen Munson	MINN	2.Slashing	03:14	PP	3rd	Anthony Kehrer	UW	2.Charging	02:10	PP
1st	Tyler Inamoto	UW	2.Tripping	08:23	PP	3rd	Owen Lindmark	UW	2.Hooking	07:19	PP
2nd	Jack Perbix	MINN	2.Hooking	09:34	PP	3rd	Mike Vorlicky	UW	2.Cross-Checking	17:48	PP
2na	Jack Perbix	MINN	2.Hooking	09:34	PP	3ra	MIKE VORICKY	UW	2.Cross-Cnecking		17:48

Win-Robbie Beydoun (5-4-0). Loss-Jack LaFontaine (9-1-0).

Hockey Game Box Score (Final) #1 Minnesota vs #12 Wisconsin (Jan 10, 2021 at Madison, Wis.)

Minnesota (11-1-0, 9-1-0 0-0-0) vs. Wisconsin (6-6-0, 6-4-0 0-0-0)
Date: Jan 10, 2021 • Location: Madison, Wis. • Arena: LaBahn Arena
Attendance: • Start time: 4:04 pm • End time: 6:02 pm • Total time: 1:58

	Prd Time Team		Sco					Assi			Vis. o			Hom				ls by	y Per	iod		
1.	1st 01:21 MINN	ΕV	Sam	ımy	Wal	ker/	4	Brock	k Faber/1		9,27,18,	14,2	3	19,4	,20,	7,13	Tear	n 1	1 2	3	Tot	
								Blake	McLaughlin/	4							MIN	N 1	1 2	2	- 5	
2.	1st 13:41 UW	EV	Sam	St	ange	/5		Rom	an Ahcan/4		18,55,	6,5	8,9	3,13,1	6,24,1	4	UW		1 1	1	3	
								Jespe	er Peltonen/3											-	-	
3.	2nd 11:58 UW	EV	Broo	k C	aufie	eld/5		Rom	an Ahcan/5		4,6,21	.25	5.13	19.4.1	3.24.1	4	Cha	to be	y Per	ind		
								Jespe	er Peltonen/4										y Pei L2			
4.	2nd 14:00 MINN	EV	Blak	e M	1cLau	ahlir	1/3	Sami	my Walker/4		27,18	6.9	.23	11.7.1	5.18.2	0						
						-			Johnson/5			,					MIN		3 9			
5.	2nd 17:02 MINN	FV	lonr	ıv s	oren	son/	4		Johnson/6		11.22.23	24	2	11,1	7.8.3	21.5	UW	12	2 7	13	32	
				., -		,			e Brodzinski/3					,-	. , - ,	,-						
6	3rd 02:35 MINN	PP	Ren	Me	vers	15			son LaCombe		39 2 9	7	58	25,1	8 20	24					s-A	tt (SI
٠.	510 02.55 111111	• • •	Den		, ,	_			non McManus		33,2,3	,,,	50	25,2	0,20	,	Prd		MIN			UW
7	3rd 04:12 UW	EV	Cole	· C =	ufial	4/7			elton-Byce/3		2,4,27	۵	1Ω	8.17	9.2	1 1/1	1st		0-1			0-1 (3
· ·	310 04.12 OW	LV	COIC	Ca	unci	۵,,			Weissbach/7		2,7,21	,,,	10	0,1,	, 5,2-	7,17	2nd		0-1			0-1 (1
Ω	3rd 17:43 MINN	EV	Bruc	o B	trodz	incki	11		n Nelson/3		22.24.11	14	22	5,20	17 1	2 1 2	3rd		1-1	(1)		0-1 (0
Ο.	JIG 17.45 HINN	LV	Diye		n ouz	IIIJKI	, ¬	Juxo	ii iveisony s		22,24,11	,14,	20	3,20	, 1 / , 0	,,15	Tota	31	1-3	(5)	()-3 (4
					- 1	EAN	SUI	MMARY	,								Don	altio	e-Mi	nut	ae h	v Pro
#	Minnesota	G	Α	n:	Sh		DI.	#	Wisconsin		G	A	Pi	c.	+/-	ы	Prd		MIN		65 L	UW
2	Jackson LaComb	0	1	0		7/-	1	3			1	0	0	3		0	1st		2-4	1		1-2
3	Robbie Stucker	0	0	0	1	0		4	Sam Stange Dylan Hollow			0	0	4	+1	1	2nd		1-2			1-2
	Ben Brinkman	0	0	0	1	-2		5	Tyler Inamot		0	0	0	1	-2	1	3rd		0-0)		1-2
		0	0	0	0		1	7			0		2	1	-2	2	Tota	al	3-6	5		3-6
	Mike Koster			0		-1			Mike Vorlicky			0		7								
7	Brannon McMan	0	1		1			8	Cole Caufielo		1	0	2		-1	1		e sta	ars:			
9	Sammy Walker	1	1	0	4	0	1	9	Linus Weissb			1	0		+1	1	1. N					
	Jonny Sorenson	1	0	0	1	+2	1		Jack Gorniak		0	0	0	0	-2	0	2. N					
	Cullen Munson	0	0	0	0		0		Roman Ahca		0	2	0	2	0	0	3. N	one				
	Brock Faber	0	1	2	0	+2			Jesper Peltor			2	0	2	+3	1						
	Mason Nevers	0	0	2	0	0	1		M. De St. Ph			0	2	1	-1			ials:	Barry	Doc	hm	
	Nathan Burke	0	0	0	1	-1	1		Tarek Baker		0	0	0	2	+1	0			Jonat			
	Bryce Brodzinski	1	1	0		+2			Ty Pelton-By			1	0	0	-1	1						kowsł
	Ryan Johnson	0	2	0	1	+4	2		Owen Lindm			0	0	1	-1	0						Morris
	Jaxon Nelson	0	1	0	3		0		Brock Caufie	ld	1	0	0	2	0	0	Line	Siliai	1.3011	iacii	all i	101113
	Jack Perbix	0	0	0	1	-1	0		Josh Ess		0	0	0	1	-3	1						
	Blake McLaughli	1	1	0		+1			Ty Embersor		0	0	0	0		1						
	Ben Meyers	1	0	0	2	0	1		Jason Dhoog		0	0	0	0	0							
	Matt Staudacher	0	0	0	0	-1			Anthony Keh				0	1		1						
	Sampo Ranta	0	0	2	1	-1	2		Dominick Me	ersc		0	0	1	0	0						
	Justen Close	- 1							Ben Garrity		- (
31	Jared Moe		Inp	_				31	Cameron Ro	we		np										
	Totals	5	9	6	24	+5	20		Totals		3	6	6	32	-5	11						
									GOALT	EN	DERS											
##	Minnesota		Dec		Min	GA	1	2 3	Saves		Wisco					Dec	Min	GA	1		3	Save
45	Jack LaFontaine		W	59	9:13	3	11	6 12	29	30	Robb	oie	Bev	dour	1	L	57:49	5	7	7	5	1
	EMPTY NET				1:47	0	0	0 0			EMP						2:11	0	0	0	0	-
									PENALTY	su	MMAF	RΥ										
n	Diaman		-		-04-			-		n	d Di				-		4:06			_		

 Team MinOffense

 MINN 2.Slashing

 UW 2.High Sticking

 MINN 2.Hooking
 Win-Jack LaFontaine (10-1-0). Loss-Robbie Beydoun (5-5-0).

Hockey Game Box Score (Final) Arizona State vs #12 Wisconsin (Jan 16, 2021 at Madison, Wis.)

Arizona State (5-10-2 Independent) vs. Wisconsin (7-6-0, 6-4-0-0-1-0) Date: Jan 16, 2021 • Location: Madison, Wis. • Arena: LaBahn Arena Attendance: • Start time: 7:04 • End time: 9:00 • Total time: 1:56

Pr	d Time	Team	Scored by	Assists	Vis. on ice	Home on ice	Goals	by I	Per	iod	
. 1s	t 02:37	UW E	V Jack Gorniak/4	Owen Lindmark/6	2,15,37,18,25	11,18,15,5,21	Team	1	2	3	Tot
				M. De St. Phalle/4			ASU	0	0	0	
. 1s	t 07:02	UW E	EV Josh Ess/2	Dylan Holloway/1	17,3,25,18,37	20,4,13,19,7	UW	3	1	0	4
				Mike Vorlicky/1							
. 1s	t 16:21	UW E	V Ty Pelton-Byce/2	Linus Weissbach/8	2,3,9,10,11	17,9,5,21,8	Shots	hv	Per	hoi	
				Tyler Inamoto/4							Tot
. 2n	d 17:02	UW E	EV Tyler Inamoto/1	Cole Caufield/8	8,17,19,28,23	5,9,8,24,17	ASU		5		11
				Linus Weissbach/9							
							UW	10	12	8	30
			TEAM SUN	1MARY			Power	· DI:		203	le_AH

					т	EAM	SU	MAR	Y							Dower	Play Goals	A++ /Ch\
#	Arizona State	G	Α	Pi	Sh	+/-	ы	#	Wisconsin	G	Α	Pi	Sh	+/-	ы	Prd	ASU	UW
2	Connor Stuart	0	0	0	0	-2	0	3	Sam Stange	0	0	0	0	0	1	1st	0-0 (0)	0-0 (0)
3	Gvido Jansons	0	0	0	0	-2	0	4	Dylan Holloway	0	1	0	3	+1	0	2nd	0-1(1)	0-0 (0)
7	Johnny Walker	0	0	0	2	0	0	5	Tyler Inamoto	1	1	0	4	+3	4	3rd	0-2(1)	0-2 (0)
8	Tanner Hickey	0	0	0	0	-1	2	7	Mike Vorlicky	0	1	0	0	+1	3	Total	0-3 (2)	0-2 (0)
9	Sean Dhooghe	0	0	2	2	-1	0	8	Cole Caufield	0	1	0	1	+2	0			
10	Michael Mancinel	0	0	0	0	-1	1	9	Linus Weissbach	0	2	2	0	+2	0		ies-Minute	
11		ō	0	2	1	-1	1	11	Jack Gorniak	1	0	0	3	+1	1	Prd	ASU	UW
13	Chris Grando	0	0	0	0	0	1	13	Roman Ahcan	0	0	4	1	+1	0	1st	0-0	0-0
15	Carson Kosobud	0	0	0	0	-1	2	14	Jesper Peltonen	0	0	0	- 1	0	2	2nd 3rd	1-2 1-2	1-2
17	Jacob Semik	0	0	0	0	-2	3		M. De St. Phalle	0	1	0	0	+1	0	Total	1-2 2-4	2-4 3-6
18	Jax Murray	ō	0	0	1	-2	0	16	Tarek Baker	0	0	0	2	0	1	TOTAL	2-4	3-0
	Jordan Sandhu	0	0	0	0	-1	0	17	Tv Pelton-Byce	1	0	0	4	+2	0	Three s	tarc.	
21	Peter Zhona	ō	0	0	0	0	0		Owen Lindmark	0	1	0	2		0	1. None		
	lack ludson	0	0	0	1	0	3	19	Brock Caufield	0	0	0	2	+1	2	2. None		
23	Demetrios Koum	0	0	0	2	-1	2		losh Ess	1	0	0	3	+1	0	3. None		
	P1 Marrocco	0	0	0	0	-2	2		Tv Emberson	0	0	0	0	+2	1	5. 110110	-	
28	Matthew Kopper	0	0	0	2	-1	0		Anthony Kehrer	0	0	0	0	+1	2	Officials	5:	
	Dominic Garcia	0	0	0	0	-2	0		Dominick Mersch	0	0	0	3	0	0	Referee	:Sean Fern	andez
	lames Sanchez	0	0	0	0	õ	0		Ryder Donovan	0	0	n	1	0	0	Referee	:Tony Czec	h
	Bronson Moore	,					•		Ben Garrity	,	Ü		-			Linesm	an:Bill Hand	ock
	Totals	0	0	4	11	-20	17		Robbie Bevdoun	,	Inp					Linesm	an:Matt Ger	lach
	Totals	0	0	7	11	20	1,	30	Totals	4	8	6	30	+2	17			
									10000	*	3	0	50					

	GUA	LILIADERS							
3	Saves	## Wisconsin	Dec	Min	GA	1	2	3	Sa
^	<u></u>	21 Camaran Dawa	14/	60.00	0	2	Е	4	

## Arizona State	Dec	Min	GA	1	2	3	Saves	## Wisconsin	Dec	Min	GA	1	2	3	Saves
31 Justin Robbins	L	16:21	3	6	0	0	6	31 Cameron Rowe	W	60:00	0	2	5	4	11
30 Evan DeBrouwer		43:37	1	1	11	8	20								
EMPTY NET		0:02	0	0	0	0	0								

PENALTY	SUMMA

Prd	Player	Team N	4inOffense	Time		Prd	Player	Team	MiOffense	Time	
2nd	Roman Ahcan	UW	2.Roughing The Goalie	13:06	PP	3rd	Linus Weissbach	UW	2.Tripping	08:49	
2nd	Benji Eckerle	ASU	2.Holding	19:56	PP	3rd	Roman Ahcan	UW	2.Cross-Checking	14:10	PP
2nd	Coan Dhoonbo	ACII	2 Tripping	00:10	DD				-		

Win-Cameron Rowe (2-1-0). Loss-Justin Robbins (1-1-0).

Hockey Game Box Score (Final) Arizona State vs #12 Wisconsin (Jan 17, 2021 at Madison, Wis.)

 Prd Time
 Team
 Scored by
 Assists
 Vis. on ice
 Home on ice
 Goals by Period

 1. 1st 07:57 ASU
 PP James Sanchez/4
 Johnny Walker/5
 61,9,23,17,7
 18,21,5,17
 Team
 1 2 3 Tot

Arizona State (5-11-2) vs. Wisconsin (8-6-0, 6-4-0 0-1-0)
Date: Jan 17, 2021 • Location: Madison, Wis. • Arena: LaBahn Arena
Attendance: • Start time: 6:34 pm • End time: 8:36 • Total time: 2:02

							Demetrios Koumontz	2						ASU	1 0 1	2
2. 1st 10:12 UW	PP	Lin	us W	eissl	bach,	7	Dylan Holloway/2	11,3,8	3,17		9,4,1	7,8,	13	UW	2 1 2	5
							Ty Pelton-Byce/4									-
3. 1st 10:49 UW	PP	Col	le Ca	ufiel	d/8		Dylan Holloway/3	19,25	,17,	8	8,4,9	,13,	17	Shots	by Period	
							Linus Weissbach/10								1 2 3	Tot
4. 2nd 15:41 UW	EV	Mik	ce Vo	rlick	y/1		Ty Pelton-Byce/5	15,11	,7,1	3,8	7,17	8,9,	24		10 3 12	
							Cole Caufield/9									
5. 3rd 07:23 ASU	EV	Mic	chael	Man	cinel	li/4	Sean Dhooghe/1	10,9,15,	22,19	3	19,1	4,13	,7,4	UW	15 10 9	34
5. 3rd 18:37 UW	EN	Jas	on D	hoo	he/2	2		23,17,6	1,10,9	3.7	23,21,	14,18.	19	_		
7. 3rd 19:14 UW	EN	Bro	ock C	aufie	eld/6		Owen Lindmark/7	17,10,6	1,23,9	9,7	19,18,	14,23,	21	Power Prd	Play Goal	s-Att (Sh) UW
				1	EAM	SU	MMARY							1st 2nd	1-2 (4) 0-1 (2)	2-2 (3) 0-1 (1)
# Arizona State	G	А	Pi	Sh	+/-	ы	# Wisconsin	G	Α	Pi	Sh	+/-	ы	3rd	0-1 (5)	0-0 (0)
2 Connor Stuart	0	0	0	0	0	0	3 Sam Stange	0	0	0	0	0	2	Total	1-4 (11)	2-3 (4)
3 Gvido Jansons	0	0	15	0	0	0	4 Dylan Holloway	/ 0	2	0	4	-1	0			
7 Johnny Walker	0	1	0	2	-3	0	4 Dylan Holloway 5 Tyler Inamoto	0	0	0	2	0	2		ies-Minute	
B Tanner Hickey	0	0	0	2	-1	2	7 Mike Vorlicky	1	0	0	2	0	1	Prd	ASU	UW
9 Sean Dhooghe	0	1	0	2	-1	1	8 Cole Caufield	1	1	0	3	+1	0	1st 2nd	3-6 1-2	4-8 0-0
10 Michael Mancinel	1	0	2	4	-1	1	9 Linus Weissbac	h 1	1	0	4	+1	0	3rd	2-15	3-17
11 Benji Eckerle	0	0	0	2	-1	1	11 Jack Gorniak	0	0	0	1	0	1	Total	6-23	7-25
13 Chris Grando	0	0	0	1	-1		13 Roman Ahcan	0	0	17	2	-1	0	Total	0-23	7-23
15 Carson Kosobud	0	0	0	0	0	0	14 Jesper Peltoner		0	0	1	+1	3	Three s	tars:	
17 Jacob Semik	0	0	0	2	-2	2	15 M. De St. Phalle		0	0	0	0	0	1. None	2	
18 Jax Murray	0	0	0	1	0	1	16 Tarek Baker	0	0	4	2	0	0	2. None		
19 Jordan Sandhu	0	0	0	0	+1		17 Ty Pelton-Byce		2	0	2		1	None	2	
21 Peter Zhong	0	0	0	0	0	0	18 Owen Lindmark		1	0	0	+2	1			
22 Jack Judson	0	0	2	2	+1	1	19 Brock Caufield	1	0	0	2		1	Officials		
23 Demetrios Koum	0	1	0	2	-2	1	20 Josh Ess	0	0	0	4	0	1		:Sean Ferr	
25 PJ Marrocco	0	0	0	2	0	0	21 Ty Emberson	0	0	0	2	+2			e:Tony Cze	
37 Dominic Garcia	0	0	0	1	0	0	23 Jason Dhooghe		0	0	2	+2	0		an:Biii Han an:Matt Ge	
61 James Sanchez	1	0	0	2	-2	1	24 Anthony Kehre		0	0	0	+1	2	Linesm	ani.matt Ge	ilacii
T Team	0	0	4	0	0	0	25 Dominick Merse		0	2	1	0	0			
31 Justin Robbins	- (T Team	0	0	2	0	0	0			
33 Bronson Moore		inp					29 Ben Garrity		Inp							
Totals	2	3	23	25	-12	12	30 Robbie Beydou									
							Totals	5	7	25	34	+1	15			

GOALTENDERS

## Arizona State	Dec	Min	GA	1	2	3	Saves	## Wisconsin	Dec	Min	GA	1	2	3	Saves
30 Evan DeBrouwer	L	58:53	3	13	9	7	29	31 Cameron Rowe	W	59:59	2	9	3	11	23
EMPTY NET		1.07	2	Ω	Ω	Ω	0	EMPTY NET		0.01	Ω	Ω	Ω	Ω	Ω

PENALTY SUMMARY

Prd	Player		linOffense	Time		Prd	Player	Team	MiOffense	Time	
1st	Team		2.Too Many Players On	05:52	PP	2nd	Michael Mancinelli	ASU	2.Boarding	09:13	
1st	Tarek Baker	UW	2.Cross-Checking	06:06	PP	3rd	Roman Ahcan	UW	5.Contact To The Hea	07:23	
1st	Jack Judson	ASU	2.Slashing	08:29	PP	3rd	Roman Ahcan	UW	10.Game Misconduct	07:23	
1st	Team	ASU	2.Delay Of Game	10:39		3rd	Gvido Jansons	ASU	5.Grasping The Facen	120:00	
1st	Tarek Baker	UW	2.Cross-Checking	10:39		3rd	Gvido Jansons	ASU	10.Game Misconduct	20:00	
1st	Team	ASU	2.Bench	10:39	PP	3rd	Dominick Mersch	UW	2.Roughing	20:00	
	Dames Abase	LIMA	2 Telepine	10.26	DD.						

Win-Cameron Rowe (3-1-0). Loss-Evan DeBrouwer (3-8-1).

Wisconsin Men's Hockey Wisconsin Combined Team Statistics (as of Jan 18, 2021) All games

	Date	Opponent		Score	Att.
*	Nov 13	at #20 Notre Dame	W	2-0	0
*	Nov 14	at #20 Notre Dame	W	5-3	0
*	Nov 19	#6 MICHIGAN	L	2-5	0
*	Nov 20	#6 MICHIGAN	Lot	1-2	0
*	Nov 23	#15 PENN STATE	W	6-3	0
*	Nov 24	#15 PENN STATE	W	7-3	0
	Nov 28	ARIZONA STATE	L	5-8	0
	Nov 29	ARIZONA STATE	L	1-3	0
*	Dec 03	at #13 Ohio State	L	2-4	0
*	Dec 04	at #13 Ohio State	W	3-1	0
*	Jan 09	#1 MINNESOTA	W	3-1	0
*	Jan 10	#1 MINNESOTA	L	3-5	0
	Jan 16	ARIZONA STATE	W	4-0	0
	Jan 17	ARIZONA STATE	W	5-2	0
Ţ	EAM STA	TISTICS	UW	1	OPP
S	HOT STA	TISTICS			
	Goals-Sho	t attempts	49-399)	40-450
	Shot pct.	•	.123	}	.089

TEAM STATISTICS	UW	OPP
SHOT STATISTICS		
Goals-Shot attempts	49-399	40-450
Shot pct.	.123	.089
Goals/Game	3.5	2.9
Shots/Game	28.5	32.1
POWER PLAYS		
Goals-Power Plays	10-38	8-41
Conversion Percent	.263	.195
Shot Attempts	64	66
Shot Percent	.156	.121
GOAL BREAKDOWN		
Power Play	10	8
Short-handed	3	1
Empty net	4	2
Penalty	0	0
Unassisted	5	1
Overtime	0	1
Shootout	0	0
Delayed Penalty	0	0
PENALTIES		
Number	49	45
Minutes	120	112
Penalties/Game	3.5	3.2
Pen minutes/Game	8.6	8.0
FACEOFFS (W-L)	422-404	404-422
Faceoff W-L Pct.	.511	.489
SHOOTOUTS (Made-Att)	0-0	0-0

_											
	cord:	Ove	****		Hon			Away		<u>Neutra</u>	
	GAMES	8-6-	-		5-5-			3-1-0		0-0-0	
	NFERENCE	6-4	-		3-3-	-		3-1-0		0-0-0	
NO	N-CONFERENCE	2-2	-0		2-2-	U		0-0-0		0-0-0	
##	Player		gp	g	а	pts	sh	sh%	pen-min	pp	sh
8	Cole Caufield		14	8	9	17	65	.123	1-2	3	0
9	Linus Weissbach		14	7	10	17	35	.200	2-4	2	0
18	Owen Lindmark		14	3	7	10	20	.150	2-4	0	2
19	Brock Caufield		14	6	3	9	28	.214	0-0	1	0
11	Jack Gorniak		14	4	5	9	21	.190	2-4	1	0
16	Tarek Baker		10	2	6	8	19	.105	5-10	0	1
17	Ty Pelton-Byce		7	2	5	7	10	.200	0-0	1	0
3	Sam Stange		14	5	1	6	34	.147	2-4	0	0
13	Roman Ahcan		10	1	5	6	16	.062	9-29	1	0
4	Dylan Holloway		6	2	3	5	18	.111	0-0	1	0
5	Tyler Inamoto		14	1	4	5	24	.042	3-6	0	0
24	Anthony Kehrer		14	0	4	4	9	.000	3-6	0	0
14	Jesper Peltonen		14	0	4	4	14	.000	0-0	0	0
15	M. De St. Phalle		14	0	4	4	13	.000	2-4	0	0
23	Jason Dhooghe		10	2	1	3	8	.250	1-2	0	0
27	Ryder Donovan		12	2	1	3	11	.182	4-19	0	0
20	Josh Ess		14	2	1	3	19	.105	2-4	0	0
25	Dominick Mersch		10	1	2	3	10	.100	1-2	0	0
7	Mike Vorlicky		14	1	1	2	8	.125	5-10	0	0
21	Ty Emberson		14	0	1	1	15	.000	2-4	0	0
28	Shay Donovan		6	0	0	0	0	.000	1-2	0	0
26	Luke LaMaster		5	0	0	0	2	.000	0-0	0	0
TM	Team		8	0	0	0	0	.000	1-2	0	0
	Total		14	49	77	126	399	.123	49-120	10	3
	Opponents		14	40	70	110	450	.089	45-112	8	1
##	Goalie	gp		min	ga	ga	aavg	saves	save%	w-l-t	
31	Cameron Rowe	5		245:08	5		1.22	99	.952	3-1-0	
30	Robbie Beydoun	11		591:56	33	;	3.34	311	.904	5-5-0)
TM	EMPTY NET	8		7:29	2		-	0	.000	0-0-0	
	Total	14		844:33	40		2.84	410	.911	8-6-0	-
	Opponents	14		844:33	49	;	3.48 350		.877	6-8-0)

Attendance Summary				UW		Opponent
Total				0		0
Dates/Avg Per Date				10/0		4/0
Neutral Site #/Avg				0/0		
Goals by Period	1st	2nd	3rd	ОТ	Total	
Wisconsin	17	14	18	0	49	
Opponents	11	15	13	1	40	
Shots by Period	1st	2nd	3rd	ОТ	Total	
Wisconsin	139	141	118	1	399	
Opponents	157	142	146	5	450	
Saves by Period	1st	2nd	3rd	ОТ	Total	
Wisconsin	146	127	133	4	410	
Opponents	122	127	100	1	350	

Wisconsin Men's Hockey Wisconsin Team Game-by-Game Comparison (as of Jan 18, 2021) All games

				Shots		Pena	lties	Pow	er P	lays
Date	Opponent	Score	Goals	Assists	Shots	Pen-Min	Pen-Min	G-Ch		G-Ch
Nov 13	at Notre Dame	2-0	2/0	4/0	22 / 25	2-4 /	2-4	1-2	/	0-2
Nov 14	at Notre Dame	5-3	5/3	9/6	25 / 32	4-8 /	6-23	1-4	/	1-2
Nov 19	MICHIGAN	2-5	2/5	4 / 10	28 / 34	4-8 /	3-6	1-3	/	2-4
Nov 20	MICHIGAN	1-2	1/2	2/3	23 / 36	2-4 /	5-10	1-5	/	0-2
Nov 23	PENN STATE	6-3	6/3	9 / 4	20 / 52	4-8 /	4-8	1-3	/	0-3
Nov 24	PENN STATE	7-3	7/3	11/5	27 / 38	5-10 /	3-6	1-3	/	1-5
Nov 28	ARIZONA STATE	5-8	5/8	5 / 14	38 / 37	1-2 /	3-6	0-3	/	0-1
Nov 29	ARIZONA STATE	1-3	1/3	0/5	29 / 28	3-6 /	1-2	0-1	/	0-3
Dec 03	at Ohio State	2-4	2/4	2/8	39 / 31	3-6 /	2-4	0-2	/	1-3
Dec 04	at Ohio State	3-1	3 / 1	6/1	30 / 41	4-19 /	3-6	2-2	/	0-2
Jan 09	MINNESOTA	3-1	3 / 1	4/2	22 / 36	4-8 /	2-4	0-2	/	1-4
Jan 10	MINNESOTA	3-5	3/5	6/9	32 / 24	3-6 /	3-6	0-3	/	1-3
Jan 16	ARIZONA STATE	4-0	4 / 0	8/0	30 / 11	3-6 /	2-4	0-2	/	0-3
Jan 17	ARIZONA STATE	5-2	5/2	7/3	34 / 25	7-25 /	6-23	2-3	/	1-4
Totals	_	49-40	49 / 40	77 / 70	399 / 450	49-120 /	45-112	10-38	/	8-41

Note: Game totals are displayed in the format TEAM/OPPONENT for each category

Wisconsin Men's Hockey Wisconsin Game-by-Game Goals-Assists-Points (as of Jan 18, 2021) All games

			3	4	5	7	8	9	11	13	14	15	16
Opponent	Date	Score	STANGE,SAM	HOLLOWAY,D	INAMOTO,TY	VORLICKY,MI	CAUFIELD,CO	WEISSBACH,	GORNIAK,JA	AHCAN,ROM	PELTONEN,J	PHALLE,M DE	BAKER,TARE
at ND	Nov 13	2-0 W	0 - 0 - 0	1 - 0 - 1	0 - 0 - 0	0 - 0 - 0	0 - 1 - 1	1 - 1 - 2	0 - 0 - 0	0 - 1 - 1	0 - 0 - 0	0 - 0 - 0	0 - 0 - 0
at ND	Nov 14	5-3 W	0 - 0 - 0	1 - 0 - 1	0 - 1 - 1	0 - 0 - 0	0 - 1 - 1	0 - 1 - 1	0 - 2 - 2	0 - 0 - 0	0 - 0 - 0	0 - 0 - 0	0 - 1 - 1
MICH	Nov 19	2-5 L	0 - 0 - 0	DNP	0 - 0 - 0	0 - 0 - 0	0 - 1 - 1	1 - 1 - 2	0 - 0 - 0	0 - 0 - 0	0 - 0 - 0	0 - 0 - 0	0 - 1 - 1
MICH	Nov 20	1-2 L	0 - 0 - 0	DNP	0 - 0 - 0	0 - 0 - 0	0 - 1 - 1	0 - 0 - 0	0 - 0 - 0	1 - 0 - 1	0 - 0 - 0	0 - 0 - 0	0 - 1 - 1
PSU	Nov 23	6-3 W	2 - 0 - 2	DNP	0 - 0 - 0	0 - 0 - 0	1 - 0 - 1	1 - 1 - 2	1 - 0 - 1	0 - 2 - 2	0 - 0 - 0	0 - 0 - 0	0 - 0 - 0
PSU	Nov 24	7-3 W	1 - 0 - 1	DNP	0 - 1 - 1	0 - 0 - 0	3 - 0 - 3	1 - 1 - 2	0 - 1 - 1	0 - 0 - 0	0 - 0 - 0	0 - 1 - 1	1 - 2 - 3
ASU	Nov 28	5-8 L	0 - 0 - 0	DNP	0 - 1 - 1	0 - 0 - 0	0 - 0 - 0	1 - 0 - 1	1 - 0 - 1	DNP	0 - 1 - 1	0 - 1 - 1	DNP
ASU	Nov 29	1-3 L	1 - 0 - 1	DNP	0 - 0 - 0	0 - 0 - 0	0 - 0 - 0	0 - 0 - 0	0 - 0 - 0	DNP	0 - 0 - 0	0 - 0 - 0	DNP
at OSU	Dec 03	2-4 L	0 - 0 - 0	DNP	0 - 0 - 0	0 - 0 - 0	1 - 0 - 1	0 - 1 - 1	0 - 0 - 0	DNP	0 - 0 - 0	0 - 1 - 1	DNP
at OSU	Dec 04	3-1 W	0 - 0 - 0	DNP	0 - 0 - 0	0 - 0 - 0	1 - 2 - 3	0 - 0 - 0	1 - 2 - 3	DNP	0 - 1 - 1	0 - 0 - 0	DNP
MINN	Jan 09	3-1 W	0 - 1 - 1	0 - 0 - 0	0 - 0 - 0	0 - 0 - 0	0 - 1 - 1	1 - 0 - 1	0 - 0 - 0	0 - 0 - 0	0 - 0 - 0	0 - 0 - 0	1 - 1 - 2
MINN	Jan 10	3-5 L	1 - 0 - 1	0 - 0 - 0	0 - 0 - 0	0 - 0 - 0	1 - 0 - 1	0 - 1 - 1	0 - 0 - 0	0 - 2 - 2	0 - 2 - 2	0 - 0 - 0	0 - 0 - 0
ASU	Jan 16	4-0 W	0 - 0 - 0	0 - 1 - 1	1 - 1 - 2	0 - 1 - 1	0 - 1 - 1	0 - 2 - 2	1 - 0 - 1	0 - 0 - 0	0 - 0 - 0	0 - 1 - 1	0 - 0 - 0
ASU	Jan 17	5-2 W	0 - 0 - 0	0 - 2 - 2	0 - 0 - 0	1 - 0 - 1	1 - 1 - 2	1 - 1 - 2	0 - 0 - 0	0 - 0 - 0	0 - 0 - 0	0 - 0 - 0	0 - 0 - 0

			17	18	19	20	21	23	24	25	26	27	28
Opponent	Date	Score	PELTON-BYC	LINDMARK,O	CAUFIELD,BR	ESS,JOSH	EMBERSON,T	DHOOGHE,JA	KEHRER,ANT	MERSCH,DO	LAMASTER,L	DONOVAN,RY	DONOVAN,SH
at ND	Nov 13	2-0 V	<i>I</i> 0 - 1 - 1	0 - 0 - 0	0 - 0 - 0	0 - 0 - 0	0 - 0 - 0	DNP	0 - 0 - 0	0 - 0 - 0	DNP	0 - 0 - 0	DNP
at ND	Nov 14	5-3 V	<i>l</i> 1 - 0 - 1	0 - 2 - 2	1 - 0 - 1	0 - 0 - 0	0 - 0 - 0	DNP	0 - 0 - 0	0 - 1 - 1	DNP	2 - 0 - 2	DNP
MICH	Nov 19	2-5 L	0 - 1 - 1	0 - 0 - 0	0 - 0 - 0	1 - 0 - 1	0 - 0 - 0	0 - 0 - 0	0 - 0 - 0	0 - 0 - 0	DNP	0 - 0 - 0	DNP
MICH	Nov 20	1-2 L	DNP	0 - 0 - 0	0 - 0 - 0	0 - 0 - 0	0 - 0 - 0	0 - 0 - 0	0 - 0 - 0	0 - 0 - 0	0 - 0 - 0	0 - 0 - 0	DNP
PSU	Nov 23	6-3 W	/ DNP	0 - 1 - 1	1 - 1 - 2	0 - 1 - 1	0 - 0 - 0	0 - 0 - 0	0 - 2 - 2	0 - 0 - 0	DNP	0 - 1 - 1	0 - 0 - 0
PSU	Nov 24	7-3 W	/ DNP	0 - 0 - 0	0 - 1 - 1	0 - 0 - 0	0 - 0 - 0	0 - 1 - 1	0 - 2 - 2	1 - 1 - 2	DNP	0 - 0 - 0	0 - 0 - 0
ASU	Nov 28	5-8 L	DNP	2 - 2 - 4	1 - 0 - 1	0 - 0 - 0	0 - 0 - 0	0 - 0 - 0	0 - 0 - 0	DNP	0 - 0 - 0	0 - 0 - 0	0 - 0 - 0
ASU	Nov 29	1-3 L	DNP	0 - 0 - 0	0 - 0 - 0	0 - 0 - 0	0 - 0 - 0	0 - 0 - 0	0 - 0 - 0	DNP	0 - 0 - 0	0 - 0 - 0	0 - 0 - 0
at OSU	Dec 03	2-4 L	DNP	0 - 0 - 0	0 - 0 - 0	0 - 0 - 0	0 - 0 - 0	1 - 0 - 1	0 - 0 - 0	DNP	0 - 0 - 0	0 - 0 - 0	0 - 0 - 0
at OSU	Dec 04	3-1 W	/ DNP	0 - 0 - 0	1 - 1 - 2	0 - 0 - 0	0 - 0 - 0	0 - 0 - 0	0 - 0 - 0	DNP	0 - 0 - 0	0 - 0 - 0	0 - 0 - 0
MINN	Jan 09	3-1 W	0 - 0 - 0	1 - 0 - 1	0 - 0 - 0	0 - 0 - 0	0 - 1 - 1	DNP	0 - 0 - 0	0 - 0 - 0	DNP	0 - 0 - 0	DNP
MINN	Jan 10	3-5 L	0 - 1 - 1	0 - 0 - 0	1 - 0 - 1	0 - 0 - 0	0 - 0 - 0	0 - 0 - 0	0 - 0 - 0	0 - 0 - 0	DNP	DNP	DNP
ASU	Jan 16	4-0 V	<i>l</i> 1 - 0 - 1	0 - 1 - 1	0 - 0 - 0	1 - 0 - 1	0 - 0 - 0	DNP	0 - 0 - 0	0 - 0 - 0	DNP	0 - 0 - 0	DNP
ASU	Jan 17	5-2 W	0 - 2 - 2	0 - 1 - 1	1 - 0 - 1	0 - 0 - 0	0 - 0 - 0	1 - 0 - 1	0 - 0 - 0	0 - 0 - 0	DNP	DNP	DNP

Wisconsin Men's Hockey Wisconsin Game-by-Game Goals-Assists-Points (as of Jan 18, 2021) All games

				30	31
Opponent	Date	Score		BEYDOUN,RO	ROWE,CAME
at ND	Nov 13	2-0	W	0 - 0 - 0	DNP
at ND	Nov 14	5-3	W	0 - 0 - 0	DNP
MICH	Nov 19	2-5	L	0 - 0 - 0	DNP
MICH	Nov 20	1-2	L	0 - 0 - 0	DNP
PSU	Nov 23	6-3	W	0 - 0 - 0	DNP
PSU	Nov 24	7-3	W	0 - 0 - 0	DNP
ASU	Nov 28	5-8	L	0 - 0 - 0	0 - 0 - 0
ASU	Nov 29	1-3	L	0 - 0 - 0	DNP
at OSU	Dec 03	2-4	L	0 - 0 - 0	0 - 0 - 0
at OSU	Dec 04	3-1	W	DNP	0 - 0 - 0
MINN	Jan 09	3-1	W	0 - 0 - 0	DNP
MINN	Jan 10	3-5	L	0 - 0 - 0	DNP
ASU	Jan 16	4-0	W	DNP	0 - 0 - 0
ASU	Jan 17	5-2	W	DNP	0 - 0 - 0

Wisconsin Men's Hockey Wisconsin Individual Season/Career Statistics (as of Jan 18, 2021) All games

SEASON CAREER

##	Player	gp	g	а	pts	sh	sh%	+/-	pen-min	рр	sh	fg	gw	gt	ot	ht	ua	gp	g	а	pts	sh	sh%	+/-	pen-min	рр	sh	fg g	jw	gt	ot	ht u	<u>a</u>
8	Cole Caufield	14	8	9	17	65	.123	+1	1-2	3	0	1	0	0	0	1	0	50	27	26	53	205	.132	-2	4-8	10	0	3	2	0	0	2	1
9	Linus Weissbach	14	7	10	17	35	.200	+4	2-4	2	0	3	1	0	0	0	0	110	29	61	90	226	.128	-4	23-65	9	0	6	3	0	1	0 (0
18	Owen Lindmark	14	3	7	10	20	.150	+1	2-4	0	2	0	0	0	0	0	3	50	9	18	27	64	.141	+7	6-12	0	4	2	2	0	0	0	3
19	Brock Caufield	14	6	3	9	28	.214	-2	0-0	1	0	1	2	0	0	0	0	82	14	10	24	113	.124	-3	2-4	1	0	3	3	0	0	0 (0
11	Jack Gorniak	14	4	5	9	21	.190	-1	2-4	1	0	1	1	0	0	0	0	79	10	21	31	118	.085	-16	14-28	1	0	3	1	0	0	0	1
16	Tarek Baker	10	2	6	8	19	.105	+5	5-10	0	1	0	2	0	0	0	0	120	23	36	59	256	.090	-6	48-107	0	2	1	4	0	0	0	2
17	Ty Pelton-Byce	7	2	5	7	10	.200	+3	0-0	1	0	1	0	0	0	0	0	39	11	20	31	61	.180	+5	3-6	2	0	3	1	0	0	0	0
3	Sam Stange	14	5	1	6	34	.147	-3	2-4	0	0	0	0	0	0	0	1	14	5	1	6	34	.147	-3	2-4	0	0	0	0	0	0	0	1
13	Roman Ahcan	10	1	5	6	16	.062	+1	9-29	1	0	1	0	0	0	0	0	80	21	25	46	187	.112	+9	42-130	2	2	2	6	0	0	1	1
4	Dylan Holloway	6	2	3	5	18	.111	+1	0-0	1	0	0	1	0	0	0	0	41	10	12	22	102	.098	-2	19-49	2	0	0	2	0	0	0 (0
5	Tyler Inamoto	14	1	4	5	24	.042	+3	3-6	0	0	0	0	0	0	0	0	120	5	18	23	114	.044	-18	55-140	0	0	0	0	1	0	0 (0
24	Anthony Kehrer	14	0	4	4	9	.000	⊦10	3-6	0	0	0	0	0	0	0	0	14	0	4	4	9	.000	+10	3-6	0	0	0	0	0	0	0 (0
14	Jesper Peltonen	14	0	4	4	14	.000	+2	0-0	0	0	0	0	0	0	0	0	34	0	5	5	19	.000	-5	0-0	0	0	0	0	0	0	0 (0
15	M. De St. Phalle	14	0	4	4	13	.000	+3	2-4	0	0	0	0	0	0	0	0	14	0	4	4	13	.000	+3	2-4	0	0	0	0	0	0	0 (0
23	Jason Dhooghe	10	2	1	3	8	.250	+3	1-2	0	0	0	0	0	0	0	1	52	3	5	8	48	.062	-4	8-16	0	0	0	0	0	0	0	1
27	Ryder Donovan	12	2	1	3	11	.182	-1	4-19	0	0	0	0	0	0	0	0	44	4	4	8	34	.118	-9	16-43	0	0	1	0	0	0	0 (0
20	Josh Ess	14	2	1	3	19	.105	+1	2-4	0	0	1	0	0	0	0	0	119	11	17	28	136	.081	+10	16-32	0	0	3	2	0	0	0 (0
25	Dominick Mersch	10	1	2	3	10	.100	+3	2-4	0	0	0	0	0	0	0	0	75	5	11	16	89	.056	-5	25-61	0	0	3	0	0	0	0 (0
7	Mike Vorlicky	14	1	1	2	8	.125	-2	5-10	0	0	0	1	0	0	0	0	46	2	5	7	29	.069	-3	11-22	0	0	1	1	0	0	0	1
21	Ty Emberson	14	0	1	1	15	.000	+2	2-4	0	0	0	0	0	0	0	0	84	5	17	22	111	.045	-1	17-67	1	0	1	0	0	0	0 (0
28	Shay Donovan	6	0	0	0	0	.000	-2	1-2	0	0	0	0	0	0	0	0	8	0	0	0	2	.000	-2	1-2	0	0	0	0	0	0	0 (0
26	Luke LaMaster	5	0	0	0	2	.000	+1	0-0	0	0	0	0	0	0	0	0	5	0	0	0	2	.000	+1	0-0	0	0	0	0	0	0	0 (0
	Total	14	49	77	126			⊦33	49-120	10	3	9	8	0	0	1	5																
	Opponents	14	40	70	110	450	.089	-	45-112	8	1	5	6	0	1	1	1																
##	Goalie	gp-gs		m					ves po		W	I	t	sho	pp	sh	en	gp-g		minu				saves		W	1	t	sho	pp	sh	en	
31	Cameron Rowe		5-3		245:08	5			99 .95		3	1	0	1	1	1	0	5-3		245			1.22	99		3	1	0	1	1	1	0	
30	Robbie Beydoun		<u>1-11</u>		91:56				311 .90		5	5	0	1	7	0	0	11-1	1	591	:56	33	3.34	311	.904	5	5	0	1	7	0	0	
	Total		4-0		344:33	40	2.84		410 .91		8	6	0	2	8	1	2																
	Opponents	1	4-0	3	344:33	49	3.48	,	350 .87	7	6	8	0	0	10	3	4																