



2012 PENN STATE MEN'S VOLLEYBALL

Susan Bedsworth, Asst. Dir. of Athletic Communications • Work: 814-865-1757 • Cell: 814-308-2273 • Fax: 814-863-3165 27-Time EIVA Champions • 1994 & 2008 NCAA National Collegiate Champions

No. 7 Penn State Nittany Lions



April 6

Penn State vs. Sacred Heart 7 p.m. • University Park, Pa. Rec Hall



April 7

Penn State vs. Harvard 2 p.m. • University Park, Pa. Rec Hall



Nittany Lion Preview

The Nittany Lions improved to 18-3 overall and remain undefeated in EIVA action at 11-0 after defeating Princeton and George Mason on the road on March 30-31.

Redshirt senior Joe Sunder (Greensburg, Pa.) led Penn State with 3.67 kills per set, while freshman Aaron Russell (Ellicott City, Md.) had 2.89 kills per set. Redshirt senior Edgardo Goas (San Juan, Puerto Rico) dished out 12.44 assists per set, and matched junior Nick Turko (Lewisberry, Pa.) 0.44 aces per set. Redshirt freshman Connor Curry (Newport Beach, Calif.) registered 3.56 digs per set and Russell and Goas led the team in blocks with 0.78 per set.

For the weekend Penn State hit .287 and averaged 14.67 kills per set, 13.33 assists per set, 1.33 aces per set, 9.00 digs per set and 1.72 blocks per set.

Penn State vs. Sacred Heart

The Nittany Lions are 3-0 all-time against the Pioneers. The squads met earlier this season on Feb. 18 with Penn State earning a 3-0 win. Prior to that, there had been an eight year hiatus with the teams' last meeting in 2004. Penn State won both matches, including an EIVA Quarterfinal win on April 24.

Last three meetings:

2/18/12, A	W, 25-15, 25-20, 25-15
4/24/04, H	W, 30-23, 30-23, 30-18
3/19/04, H	W, 30-24, 30-23, 30-23

Scouting the Pioneers

Sacred Heart is 5-18 overall and 2-9 in the EIVA. The Pioneers are currently ranked seventh in the conference. Sacred Heart snapped an 11-match losing streak on March 31 with a 3-1 victory against Rutgers-Newark.

Penn State vs. Harvard

The Nittany Lions own a 4-0 series record with the Crimson. Penn State visited Harvard earlier this season earning a 3-0 sweep. This weekend will be Harvard's first visit to Penn State since 2009 when the Nittany Lions won, 3-0, on Feb. 13.

Last three meetings:

2/17/12, A	W, 25-20, 25-13, 25-17
2/13/09, H	W, 30-13, 30-13, 30-20
4/22/00, H	W, 15-5, 15-6, 15-2

Scouting the Crimson

Harvard sits at second place behind the Nittany Lions in the conference with a 16-3 overall record and an 8-2 record in league play. The Crimson's two conference losses came at the hands of George Mason on Feb. 10 and Penn State on Feb. 17. After a loss at Pepperdine on March 12, Harvard has won its last four matches. The Crimson takes on Saint Francis on April 6 before coming to Penn State.

2012 Schedule

January

14	at No. 8 Ohio State	W, 3-0
20	at No. 14 Loyola	W, 3-0
21	at No. 9 Lewis	L, 3-1
Ken a	and Dave Dunlap Invitational (at O	hio State)
27	vs. No. 4 Stanford	W, 3-1
28	vs. No. 12 Pacific	W, 3-1

February

3	vs. Mount Olive	W, 3-0
4	vs. Cal-Baptist	W, 3-0
10	vs. Rutgers-Newark*	W, 3-0
11	vs. NJIT*	W, 3-0
17	at Harvard*	W, 3-0
18	at Sacred Heart*	W, 3-0
24	vs. Princeton*	W, 3-0
25	vs. George Mason*	W, 3-0

March

3	vs. No. 9 Ohio State	W, 3-2
8	at No. 10 Pepperdine	L, 3-2
9	at No. 4 USC	L, 3-0
17	at Saint Francis*	W, 3-0
23	at NJIT*	W, 3-1
24	at Rutgers-Newark*	W, 3-0
30	at Princeton*	W, 3-2
31	at George Mason*	W, 3-1

April

6	vs. Sacred Heart	/ p.m.
7	vs. Harvard*	2 p.m.
13	at BYU	9 p.m.
14	at BYU	9 p.m.
21	vs. Saint Francis*	7 p.m.
26	EIVA Semifinals	TBA
28	EIVA Championship	TBA

May

3	NCAA Semifinals	Los Angeles, Calif.
5	NCAA Finals	Los Angeles, Calif.

Home matches played at Rec Hall in **bold •** All times ET and subject to change • * Indicates EIVA match



Quick Facts

The University

Location:	University Park, Pa. 16802
Founded:	1855
Enrollment:	44,112
Colors:	Blue & White
Nickname:	Nittany Lions
Conference:	Big Ten
President:	e e
President: Director of Athletics:	Dr. Rodney Erickson
	Dr. Rodney Erickson Tim Curley

Volleyball Staff

Head Coach:	Mark Pavlik (18th season)
Alma Mater:	Penn State, 1982
Overall Record (Yrs/Pct):	414/120 (.775)
School Record:	same
Asst. Coaches:	Colin McMillan (5th season)
	Jay Hosack (3rd season)
Office Phone: (814) 8	63-7475 or (814) 863-7474
Office Fax:	(814) 865-1746
Office Address:	235 Rec Hall

Season in Review

2011 Record:
Home: 15-2
Neutral: 2-1
Conference record (finish):10-0 (1st)
Home: 5-0
Final AVCA Ranking:
Postseason Play:NCAA National Semifinal
National Semifinal:lost 3-1 to No. 3 Ohio State

The History

First Year of Volleyball:	1977
All-Time Record (Years):	897-258-9
All-Time EIVA Record:	236-11
EIVA Win Pct.:	955 (96%)
EIVA/ECVL Championships	27
EIVA Championship Titles	23
NCAA Tournament Appearances	26
NCAA National Titles	1994 & 2008

2012 Penn State Roster

<u>No.</u>	<u>Name</u>	Yr.	Pos.	<u>Ht.</u>	Hometown/High School
1	Taylor Hammond	Fr.	S	6-4	Mission Viejo, Calif./Santa Margarita Catholic
2	Tor Covello	Sr.	S	6-4	Yardley, Pa./Pennsbury
3	Connor Curry	RS-Fr.	L	6-0	Newport Beach, Calif./Newport Harbor
4	Nick Goodell	RS-Fr.	ОН	6-4	Ambridge, Pa./Ambridge
5	Kyle Mars	Jr.	ОН	6-3	Rochester, N.Y./Gates-Chili
7	Edgardo Goas	Sr.	S	6-5	San Juan, Puerto Rico/Colegio Marista
8	Aaron Russell	Fr.	M	6-9	Ellicott City, Md./Centennial
9	Peter Russell	So.	ОН	6-5	Ellicott City, Md./Centennial
10	Nick Turko	Jr.	MH	6-5	Lewisberry, Pa./Red Land
11	Jace Olsen	So.	ОН	6-7	Manhattan Beach, Calif./Mira Costa
12	Ian Hendries	Jr.	MH	6-8	Cardiff, Calif./La Costa Canyon
13	Tom Comfort	Jr.	Opp.	6-6	Orchard Park, N.Y./Orchard Park
14	Ryan Wolf	Sr.	ОН	6-3	York, Pa./Central York
15	Scott Kegerreis	RS-So.	ОН	6-6	Honeybrook, Pa./Twin Valley
16	Kyle Gregan	Fr.	MH	6-8	Pittsburgh, Pa./North Allegheny
17	Joe Sunder	Sr.	ОН	6-7	Greensburg, Pa./Hempfield
18	Matt Seifert	Fr.	MH	6-9	Reading, Pa./Exeter Township Senior

Head Coach:	Mark Pavlik (Penn State, 1982), 18th year
Assistant Coaches:	Jay Hosack (UC Santa Cruz, 1997) 3rd year
	Colin McMillan (Ohio State, 2000), 4th year
Trainer:	Kelly Saxton (East Carolina, 2006), 3rd year

Weekly Recap

The Nittany Lions are 18-3 overall and 11-0 in league play after defeating Princeton, 3-2, and George Mason, 3-1, last weekend. Redshirt senior Joe Sunder had a team-best 34 kills, while freshman Aaron Russell tallied 26. Redshirt senior Edgardo Goas posted 112 assists, and matched junior Nick Turko with four aces each. Redshirt freshman Connor Curry was dependable on defense with 32 digs, including a career-high 21 at Princeton. Aaron Russell and Goas led the team in blocks with seven apiece.

What's Next?

Penn State is back on the road on April 13-14 with back-to-back matches at BYU. Action is set for 9 p.m. ET both nights.

The Statistical Story

Here are season numbers for Penn State and its weekend opponents.

	Penn State	Sacred Heart	Harvard
Hitting %	.328	.174	.313
Kills per set	13.35	11.59	12.81
Assists per set	12.35	10.70	11.37
Aces per set	1.65	1.17	1.29
Digs per set	8.42	8.49	8.51
Blocks per set	2.09	1.75	2.17



AVCA Div. I-II Men's Coaches Poll

April 2, 2012

2	0	1	2

Rank	School	Pts.	<u>LW</u>	Record
1	USC (10)	258	18-4	2
2	UC Irvine (4)	247	19-4	1
3	UCLA (1)	240	20-5	3
4	BYU (1)	223	20-5	4
5	Stanford	199	15-6	5
6	Pepperdine	164	13-11	7
7	Penn State	152	18-3	8
8	LBSU	141	13-12	9
9	Lewis	131	19-6	6
10	Ohio State	123	16-8	10
11	UC San Diego	72	8-16	13
12	CS-Northridge	61	10-15	12
13	Pacific	60	7-16	11
14	Hawaii	27	7-18	14
15	Loyola-Chicago	25	16-11	NR

Others Receiving Votes: Harvard 22; UCSB 11; Ball State 3

Volleyball Magazine

April 3, 2012

Rank	<u>School</u>	<u>Pts</u> .	<u>LW</u>
1	USC (9)	98	2
2	UCLA (1)	84	3
3	UC Irvine	82	1
4	BYU	74	4
5	Stanford	58	5
6	Penn State	52	6
7	Pepperdine	37	8
8	Ohio State	25	10
9	Lewis	18	7
10	LBSU	17	9

Others Receiving Votes: Harvard, Loyola, UC

San Diego

Russell and Curry Sweep EIVA Weeky Awards

Freshmen Aaron Russell and Connor Curry were named the EIVA Offensive and Defensive Players of the Week, respectively, on April 2. The pair guided Penn State to wins against Princeton and George Mason. Russell registered a .686 hitting percentage for the weekend after pounding 26 kills with only two errors in 35 swings. He averaged 2.89 kills per set, while also contributing seven total blocks for 31.5 points. Curry was Penn State's starting libero in both matches. He posted a careerhigh 21 digs and had zero reception errors in 36 attempts against Princeton. Against George Mason, Curry tied for first on the team with 11 digs and had zero reception errors in 13 attempts. He averaged 3.56 digs per set for the weekend.

Curry Picks Up EIVA Defensive Player of the Week Honors

Redshirt freshman Connor Curry was named the EIVA Defensive Player of the Week on March 26. It was the third honor of his career. Curry was the starting libero for the Nittany Lions against both NJIT and Rutgers-Newark on March 23-24. Curry led the team in digs with 18, averaging 2.57 digs per set. His effective passing aided Penn State to a .339 hitting percentage for the week. Against NJIT, Curry matched his personal best with 13 digs, and he had zero reception errors in 16 attempts. Against Rutgers-Newark, Curry was second on the team in digs with five and had only two reception errors in 10 attempts.

Sunder Garners EIVA Offensive Player of the Week Laurels

Redshirt senior Joe Sunder earned EIVA Offensive Player of the Week honors on March 19. Sunder helped Penn State remain undefeated in EIVA player with a 3-0 win at Saint Francis on March 17. He posted a team-best 13 kills on .500 hitting, while also tallying a squad-best five digs. He totaled 16 points for the match after also serving three aces. Sunder averaged 4.33 kills, 1.00 aces, 1.67 digs and 5.33 points per set.

Curry Selected EIVA Defensive Player of the Week

Redshirt freshman Connor Curry was named the EIVA Defensive Player of the Week on March 12. It was his second honor of the season. Curry aided the Nittany Lions in battles against two top 15 teams, including No. 10 Pepperdine on March 8 and No. 4 USC on March 9. Against the Waves, Curry was second on the team with seven digs and had zero reception errors in 35 attempts. Against the Trojans, Curry had a team-high 10 digs and just one error in 20 reception attempts. He averaged 2.12 digs per set in the two matches.

Goas Named EIVA Offensive Player of the Week

Redshirt senior Edgardo Goas was named the EIVA Offensive Player of the Week on Feb. 27. It was the first conference honor of the season for Goas.

Goas led the Nittany Lions to two wins against EIVA foes Princeton and George Mason. He averaged 11.17 assists per set and guided Penn State to a .389 hitting percentage for the weekend. In addition, three of his primary hitters had hitting percentages of .364 or higher.

Mike Anderson Penn State Player of the Game

In honor of All-American Matt Anderson's father Mike Anderson, who passed away unexpectedly in 2010, the Penn State volleyball family has chosen to honor one Nittany Lion at the conclusion of each match in honor of Mike.

2/3 - Peter Russell2/24 - Edgardo Goas2/4 - Nick Goodell2/25 - Joe Sunder2/10 - Aaron Russell3/3 - Nick Goodell2/11 - Peter Russell

Goodell & Curry Nab EIVA Weekly Awards

Redshirt freshmen Nick Goodell and Connor Curry were named the EIVA Offensive and Defensive Players of the Week, respectively, on Feb. 20. The pair guided Penn State to wins against Harvard and Sacred Heart. Goodell hit .750 against Harvard with 15 kills on 20 errorless swings before tallying eight kills on .429 hitting. Curry was the starting libero in both matches. He averaged 3.67 digs per set, posting nine digs vs. Harvard and a career-high 13 vs. SHU.



By The Numbers...

Overall 18-6 At home 7-0 On the road 9-5 On a neutral court 2-0 Non-conference matches 7-5 Against ranked D1 opponents 5-5 Against EIVA opponents 11- Against MPSF opponents 3- In front of a crowd of 2,000+ 0-0 By Individual Set 12- Three sets 12- Four Sets 4- Five Sets 2- Sets over 25 points 4- Fifth sets over 15 points 0-0 When Winning 1-0 14- Winning 2-0 13- Losing 1-0 3- Losing 2-0 0- On TV 1- On Radio 7- By Kills 1- Leading in kills 18- Trailing in kills 18- Trailing in digs 3- Tied in digs 1- By Digs 1- Leading field in hitting pct 1-<	by The Humbers	
On the road		
On a neutral court		
Non-conference matches	On the road	9-3
Against ranked D1 opponents	On a neutral court	2-0
Against unranked D1 opponents	Non-conference matches	7-3
Against EIVA opponents	Against ranked D1 opponents	5-3
Against MIVA opponents	Against unranked D1 opponents	9-0
Against MPSF opponents	Against EIVA opponents	11-0
In front of a crowd of 2,000+	Against MIVA opponents	3-
By Individual Set Three sets 12-Four Sets 4-Five Sets 2-Sets over 25 points 4-Fifth sets over 15 points 0-6 When Winning 1-0 14-Winning 2-0 13-Give Sets 13-Give Sets 14-Winning 2-0 14-Winning 2-0 13-Give Sets 13-Give Sets 14-Winning 2-0 13-Give Sets 14-Winning 2-0 13-Give Sets 14-Winning Sets 14-Winning Sets 14-Winning Sets 14-Winning Sets 15-Give Sets	Against MPSF opponents	3-2
Three sets	In front of a crowd of 2,000+	0-0
Four Sets	By Individual Set	
Five Sets	Three sets	12-
Sets over 25 points 4- Fifth sets over 15 points 0-0 When Winning 1-0	Four Sets	4-
Fifth sets over 15 points	Five Sets	2-
When Winning 1-0 14- Winning 2-0 13-0 Losing 1-0 3-2 Losing 2-0 0- On TV 1-0 On Radio 7-0 By Kills 18- Leading in kills 0-2 Tied in kills 0-6 By Digs 14-2 Leading in digs 14-4 Trailing in digs 1-0 By Hitting Percentage 1-0 Leading/tied in hitting pct 17-0 Trailing in hitting pct 1-7-0 Hitting .400 or above 5-0 Hitting .300399 9-0 Hitting .200299 4-2 Hitting below .100 0-1 Holding opponents below .200 10-0 Holding opponents to .100 or below .3-0 3-0 By Blocks 1-0 Leading in blocks 13-0 Trailing in blocks 1-0 By Day of the Week 1-0 Tuesday/Wednesday/Thursday 0-7 Friday 8-7	Sets over 25 points	4-
When Winning 1-0 14- Winning 2-0 13-0 Losing 1-0 3-2 Losing 2-0 0- On TV 1-0 On Radio 7-0 By Kills 18- Leading in kills 0-2 Tied in kills 0-6 By Digs 14-2 Leading in digs 14-4 Trailing in digs 1-0 By Hitting Percentage 1-0 Leading/tied in hitting pct 17-0 Trailing in hitting pct 1-7-0 Hitting .400 or above 5-0 Hitting .300399 9-0 Hitting .200299 4-2 Hitting below .100 0-1 Holding opponents below .200 10-0 Holding opponents to .100 or below .3-0 3-0 By Blocks 1-0 Leading in blocks 13-0 Trailing in blocks 1-0 By Day of the Week 1-0 Tuesday/Wednesday/Thursday 0-7 Friday 8-7		
Winning 2-0 13-0 Losing 1-0 3-2 Losing 2-0 0-0 On TV 1-0 On Radio 7-6 By Kills 18- Leading in kills 0-2 Tied in kills 0-6 By Digs 14-2 Leading in digs 3- Tied in digs 3- Tied in digs 1-6 By Hitting Percentage 1-6 Leading/tied in hitting pct 1-7 Trailing in hitting pct 1-7 Hitting .400 or above 5-6 Hitting .200299 4-2 Hitting below .100 0-6 Holding opponents below .200 10-6 Holding opponents to .100 or below 3-6 By Blocks 1-6 Leading in blocks 13-6 Trailing in blocks 1-6 Trailing in blocks 1-6 By Day of the Week 1-6 Tuesday/Wednesday/Thursday 0-7 Friday 8-7 Saturday/Sunday 10-1 By the Players 10-1	•	
Winning 2-0 13-0 Losing 1-0 3-2 Losing 2-0 0-0 On TV 1-0 On Radio 7-6 By Kills 18- Leading in kills 0-2 Tied in kills 0-6 By Digs 14-2 Leading in digs 3- Tied in digs 3- Tied in digs 1-6 By Hitting Percentage 1-6 Leading/tied in hitting pct 1-7 Trailing in hitting pct 1-7 Hitting .400 or above 5-6 Hitting .200299 4-2 Hitting below .100 0-6 Holding opponents below .200 10-6 Holding opponents to .100 or below 3-6 By Blocks 1-6 Leading in blocks 13-6 Trailing in blocks 1-6 Trailing in blocks 1-6 By Day of the Week 1-6 Tuesday/Wednesday/Thursday 0-7 Friday 8-7 Saturday/Sunday 10-1 By the Players 10-1	Winning 1-0	14-
Losing 1-0		
Losing 2-0		
On TV		
On Radio 7-6 By Kills Leading in kills 18-7 Trailing in kills 0-6 By Digs Leading in digs 14-2 Trailing in digs 3-7 Tied in digs 1-6 By Hitting Percentage Leading/tied in hitting pct 1-7 Trailing in hitting pct 1-7 Trailing in hitting pct 1-7 Hitting .400 or above 5-6 Hitting .300399 9-6 Hitting .100199 9-6 Hitting .100199 0-6 Holding opponents below .200 10-6 Holding opponents below .200 10-6 Holding opponents to .100 or below 3-6 By Blocks Leading in blocks 13-6 Trailing in blocks 13-6 Trailing in blocks 13-6 By Day of the Week Tuesday/Wednesday/Thursday 0-Friday 8-Saturday/Sunday 10- By the Players Two or more players with double-digit kills10-		
By Kills Leading in kills		
Leading in kills		
Trailing in kills	-	18-
Tied in kills		
By Digs Leading in digs	_	
Leading in digs		
Trailing in digs		14-2
Tied in digs		
By Hitting Percentage Leading/tied in hitting pct		
Leading/tied in hitting pct	•	
Trailing in hitting pct		17-0
Hitting .400 or above		
Hitting .300399		
Hitting .200299		
Hitting .100199	<u> </u>	
Hitting below .100	_	
Holding opponents below .200	_	
Holding opponents to .100 or below		
By Blocks Leading in blocks		
Leading in blocks		
Trailing in blocks	-	13-0
Tied in blocks		
By Day of the Week Tuesday/Wednesday/Thursday0- Friday8- Saturday/Sunday10- By the Players Two or more players with double-digit kills10-		
Tuesday/Wednesday/Thursday0- Friday8- Saturday/Sunday10- By the Players Two or more players with double-digit kills10-		
Friday		0-
Saturday/Sunday10- By the Players Two or more players with double-digit kills10-		
By the Players Two or more players with double-digit kills10-		
Two or more players with double-digit kills10-		10-
-	•	s 10-1
TWO OF THOSE players with double-didit dids3-0	Two or more players with double-digit dig	

The team has 10 or more blocks3-0

Russell Tabbed EIVA Offensive Player of the Week

Sophomore Peter Russell was named the EIVA Offensive Player of the Week on Feb. 6. Russell started both matches of the weekend at outside hitter. Against the Trojans, Russell posted a team-high nine kills on 14 errorless swings for a .643 hitting percentage. He also tallied an ace and two blocks. The following night against the

EIVA Standings					
School	Conference	<u>Overall</u>			
Penn State	11-0	18-3			
Harvard	8-2	16-3			
Saint Francis	6-5	11-13			
NJIT	4-4	10-13			
George Mason	4-5	8-14			
Princeton	5-7	7-9			
Sacred Heart	2-9	5-18			
Rutgers-Newark	1-9	9-12			

Lancers, Russell tied for first on the team with eight kills with three digs and a block. For the weekend, Russell had a team-high 17 kills, averaging 2.83 kills per set on .474 hitting. He also contributed five digs and three blocks.

Goas Named Primetime Performer of the Week

Redshirt senior setter Edgardo Goas was named a Primetime Performer of the Week for men's volleyball. Goas was one of 16 honorees across 21 Division I sports. Goas guided the Nittany Lions to 3-1 victories against No.4 Stanford and No. 12 Pacific on the Ken and Dave Dunlap Invitational hosted by Ohio State on Feb. 27-28. As the starting setter in both matches, Goas paced the Penn State offense to a .377 hitting percentage for the weekend and averaged 13.50 assists per set. His five primary hitters had .333 attack percentages or better. Goas also contributed defensively with 1.62 digs per set and 0.50 blocks per set.

Goodell Earns EIVA Offensive Player of the Week Laurels

Redshirt freshman Nick Goodell (Ambridge, Pa.) was named the EIVA Player of the Week on Jan. 30. This is the first honor of Goodell's career.

Goodell was integral to Penn State's wins against No.4 Stanford and No. 12 Pacific at the Ken and Dave Dunlap Invitational hosted by Ohio State on Jan. 27-28. Against the Cardinal, Goodell played three sets tallying 10 kills on .333 hitting and contributed two blocks. The following night against the Tigers, Goodell made his first start. Goodell led the team with 17 kills on .382 hitting. He also had a team-high three aces, as well as six digs and five blocks. For the weekend, Goodell was second on the team with 27 kills and had a .364 hitting percentage. He was also second on the squad with seven total blocks.

Season Opening Record

The Nittany Lions opened the 2012 season in Columbus, Ohio with a 3-0 sweep of the defending national champion Ohio State Buckeyes. Under head coach Mark Pavlik the Nittany Lions improved to 10-8 in season openers since 1995.

Penn State Newcomers

The Nittany Lions welcome the addition of four newcomers to this year's squad, including 6-4 setter Taylor Hammond, 6-9 middle hitter Aaron Russell, 6-8 middle hitter Kyle Gregan and 6-9 middle hitter Matt Seifert. In addition, redshirt freshmen Connor Curry (6-0, Libero) and Nick Goodell (6-4, Outside Hitter) will also have the opportunity to see time on the court this season.

Season-Opening Change

For the first time in five years, the Nittany Lion men's volleyball team will not open its season at the Hawaiian Outrigger Invitational in Honolulu, Hawaii. Penn State heads to Ohio State on Jan. 14 to take on the Buckeyes, who are 1-2 so far this season. The Nittany Lions last opened their season at Ohio State in both 2001 and 2002.



Nittany Lion Individual Season Bests							
<u>Player</u>	Hitting Pct.	<u>Assists</u>	<u>Kills</u>	<u>Aces</u>	<u>Digs</u>	Blocks	<u>Points</u>
Tor Covello	N/A	13 (NJIT)	1 (Mt. Olive)	1 (Mt. Olive)	2 (RN)	1 (Mt. Olive)	2.5 (Mt. Olive)
Connor Curry	N/A	4 (Pepperdine)	N/A	N/A	21 (Princeton)	N/A	N/A
Nick Goodell	.750 (Harvard)	1 (3x)	20 (OSU)	3 (4x)	7 (2x)	5 (Pacific)	22.5 (Pacific)
Kyle Mars	N/A	1 (Mt. Olive)	3 (2x)	N/A	N/A	2 (RN)	4.0 (RN)
Edgardo Goas	.857 (OSU)	66 (Princeton)	6 (OSU)	3 (2x)	9 (GMU)	5 (GMU)	7.5 (GMU)
Aaron Russell	1.000 (SFU)	3 (NJIT)	10 (Loyola)	2 (3x)	5 (NJIT)	7 (Cal-Baptis	t) 16.5 (Princeton)
Peter Russell	.643 (2x)	1 (2x)	15 (Pacific)	1 (8x)	8 (OSU)	4 (OSU)	17.0 (Pacific)
Nick Turko	.750 (RN)	1 (2x)	10 (Pacific)	5 (OSU)	4 (GMU)	5 (3x)	14.5 (Pepperdine)
Jace Olsen	.500 (GMU)	1 (4x)	12 (GMU)	2 (Mt. Olive)	10 (OSU)	2 (OSU)	12.0 (GMU)
Ian Hendries	N/A	2 (RN)	3 (RN)	N/A	1 (3x)	3 (RN)	4.5 (RN)
Tom Comfort	.600 (RN)	1 (4x)	12 (OSU)	2 (SHU)	4 (2x)	4 (RN)	13.5 (OSU)
Ryan Wolf	N/A	N/A	2 (NJIT)	N/A	3 (GMU)	N/A	2.0 (NJIT)
Scott Kegerreis	N/A	N/A	3 (NJIT)	N/A	N/A	1 (Mt. Olive)	3.0 (NJIT)
Kyle Gregan	N/A	N/A	1 (Mt. Olive)	N/A	N/A	1 (RN)	1.0 (Mt. Olive)
Joe Sunder	.667 (NJIT)	4 (OSU)	25 (Princeton)	3 (SFU)	13 (OSU)	3 (3x)	26.0 (Princeton)

Penn S	tate in the	e Polls
	AVCA	VB Magazine
Preseason	7	5
Jan. 9	7	5
Jan. 16/17	6	5
Jan. 23/24	8	7
Jan. 30/31	5	5
Feb. 6/7	5	5
Feb. 13/14	5	5
Feb. 20/21	5	5
Feb. 24/25	6	4
Mar. 5/6	6	3
Mar. 12/13	8	6
Mar. 19/20	8	6
Mar. 26/27	8	6
Apr. 2/3	7	6

Men's Volleyball Debuts at No. 7 in AVCA Div. I-II Preseason Coaches Poll

The Penn State men's volleyball team debuts in the 2012 AVCA Division I-II Preseason Coaches Poll at No. 7. The Nittany Lions face eight teams in 2012 that are ranked in this year's preseason poll, including No. 8 Ohio State, No. 10 Loyola, No. 13 Lewis, No. 4 Stanford, No. 15 Pacific, No. 9 Pepperdine, No. 5 USC and No. 1 BYU.

Two Nittany Lions Named Off The Block Preseason All-Americans

Two members of the Penn State men's volleyball team were named to the Off the Block Preseason All-America Teams for Division I-II. Seniors Edgardo Goas and Joe Sunder were each selected. Penn State was one of five teams with multiple Preseason All-Americans selected. BYU, Stanford, UCLA and USC each had three players honored as First or Second Team honorees.

Record Watch!

Two Nittany Lions are making their way up the Penn State Career Records charts. Redshirt seniors Joe Sunder and Edgardo Goas are working on etching their names in the record books as two of the top players in Nittany Lion history.

Rank 1 2 3 4 5 6 7	Kills 2,089 1,839 1,693 1,457 1,387 1,362 1,336	Name Ivan Contreras Carlos Guerra Ramon Hernandez Zeljko Koljesar Joe Sunder Tony Mazzullo Matt Proper	Year 1994-97 2000-03 1991-94 2000-03 2009-present 1997-99 2003-06
Rank 1 2 3 4 5 6	Aces 207 130 126 108 101 100	Name Max Holt Zeljko Koljesar Carlos Guerra Matt Proper Joe Sunder Will Price	Year 2006-09 2000-03 2000-03 2003-06 2009-present 2008-10
Rank 1 2 3 4	Assists 6,364 4,993 4,906 4,760	Name Jose Quinones Dan O'Dell Edgardo Goas Dan Pollock	<u>Year</u> 1999-02 2003-06 2009-present 1996-99



Career Milestones

Several Nittany Lions are nearing career milestones in 2012:

Edgardo Goas

Has 4,906 assists. Needs 94 to reach 5,000.
Has 78 aces. Needs 22 to reach 100.

Tom Comfort

• Has 427 kills. Needs 73 to reach 500.

Ian Hendries

• Has 108 total blocks. Needs 92 to reach 200.

Joe Sunder

Has 1,387 kills. Needs 113 to reach 1,500.Has 101 aces. Needs 49 to reach 150.

Nick Turko

Has 183 total blocks. Needs 17 to reach 200.
Has 76 aces. Needs 24 to reach 100.

Jace Olsen

• Has 253 kills. Needs 47 to reach 300.

Career Leaders

Below are the career leaders in each statistical category:

Kills

2,089 Ivan Contreras, 1994-97 1,839 Carlos Guerra, 2000-03

Hitting Percentage

.523 Keith Kowal, 2002-05 .501 Max Lipsitz, 2007-10

Digs

1,260 Dennis Del Valle, 2008-11 909 Ricky Mattei, 2001-04

Total Blocks

527 Keith Kowal, 2002-05 504 Max Lipsitz, 2007-10

Assists

6,364 Jose Quinones, 1999-02 4,993 Dan O'Dell, 2003-06

Aces

207 Max Holt, 2006-09 130 Zeljko Koljesar, 2000-03

Penn State in the top 10 EIVA Stats (as of April 2, 2012)

Category	All Match	nes Rank (leader)
Hitting Pct	328	1st
Aaron Russell	419	1st
Joe Sunder	339	6th
Opp. Hitting Pct	204	1st
Assists Per Set	12.35	1st
Edgardo Goas	11.44	1st
Kills Per Set	13.35	1st
Joe Sunder	3.61	4th
Nick Goodell	3.16	10th
Blocks Per Set	2.09	5th (SFU - 2.85)
Service Aces Per S	et 1.65	1st
Nick Turko	0.51	2nd
Joe Sunder	0.34	5th
Digs Per Set	8.42	5th (NJIT - 9.59)
Connor Curry	2.26	4th
Joe Sunder	1.82	10th

Penn State in the top 30 National Stats (as of March 26, 2012)

i cimi otate n	i the top o	o itational o	tato (ao or maron 20,	2012)
Category	All Match	<u>es</u> <u>Rank</u>	Leader	<u>Stats</u>
Hitting Pct	328	5th	UC Irvine	363
Joe Sunder	339	7th	W. Dunlap, UCLA	479
Nick Goodell	320	15th		
Peter Russell	272	22nd		
Assists Per Set	12.35	5th	UC Irvine	13.07
Edgardo Goas	11.44	2nd	E. Barry, Stanford	11.84
Kills Per Set	13.35	4th	UC Irvine	13.82
Joe Sunder	3.61	14th	S. Sangrey, OSU	4.85
Nick Goodell	3.16	33rd		
Blocks Per Set	2.09	25th	BYU	3.33
Aaron Russell	0.99	29th	R. Feathers, USC	1.66
Service Aces Per	Set1.64	2nd	UC Irvine	1.78
Nick Turko	0.51	2nd	C. Clark, UC Irvine	0.56
Joe Sunder	0.34	13th		
Nick Goodell	0.27	31st		
Digs Per Set	8.42	21st	Grand Canyon	10.05
Connor Curry	2.26	14th	P. Jasaitis, Loyola-Chi	2.76



2012 Honors

Edgardo Goas

Off the Block Preseason All-America Primetime Performer of the Week (1/31) Mike Anderson Player of the Game (2/24) EIVA Offensive Player of the Week (2/27)

Joe Sunder

Off the Block Preseason All-America Mike Anderson Player of the Game (2/25) EIVA Offensive Player of the Week (3/19)

Peter Russell

EIVA Offensive Player of the Week (2/6) Mike Anderson Player of the Game (2/3, 2/11)

Nick Goodell

EIVA Offensive Player of the Week (1/30, 2/18) Mike Anderson Player of the Game (2/4, 3/3)

Aaron Russell

Mike Anderson Player of the Game (2/10) EIVA Offensive Player of the Week (4/2)

Connor Curry

EIVA Defensive Player of the Week (2/20, 3/12, 3/26, 4/2)

	Į.	Ma	atch-	-By-	Match	Starti	ing Li	neu	os	
<u>Date</u>	Opp.	W/L	<u>Score</u>	Setter	Орр.	<u>OH</u>	<u>OH</u>	MB	MB	L
1/14	Ohio St.	W	3-0	Goas	Comfort	Olsen	Sunder	Turko	A. Russell	Curry
1/20	Loyola	W	3-0	Goas	Comfort	Olsen	Sunder	Turko	A. Russell	Curry
1/21	Lewis	L	3-1	Goas	Comfort	Olsen	Sunder	Turko	A. Russell	Curry
1/27	Stanford	W	3-1	Goas	Comfort	Olsen	Sunder	Turko	A. Russell	Curry
1/28	Pacific	W	3-1	Goas	Goodell	P. Russell	Sunder	Turko	A. Russell	Curry
2/3	Mt. Olive	W	3-0	Goas	Goodell	P. Russell,	Olsen	Turko	A. Russell	Curry
2/4	CBU	W	3-0	Goas	Goodell	P. Russell	Sunder	Turko	A. Russell	Curry
2/10	RNU	W	3-0	Goas	Goodell	P. Russell	Sunder	Turko	A. Russell	Curry
2/11	NJIT	W	3-0	Goas	Goodell	P. Russell	Sunder	Turko	A. Russell	Curry
2/17	Harvard	W	3-0	Goas	Goodell	P. Russell	Sunder	Turko	A. Russell	Curry
2/18	SHU	W	3-0	Goas	Goodell	P. Russell	Sunder	Turko	A. Russell	Curry
2/24	Princetor	٦W	3-0	Goas	Goodell	P. Russell	Sunder	Turko	A. Russell	Curry
2/25	GMU	W	3-0	Goas	Goodell	P. Russell	Sunder	Turko	A. Russell	Curry
3/3	OSU	W	3-2	Goas	Goodell	P. Russell	Sunder	Turko	A. Russell	Curry
3/8	PU	L	3-2	Goas	Goodell	P. Russell	Sunder	Turko	A. Russell	Curry
3/9	USC	L	3-0	Goas	Comfort	P. Russell	Sunder	Turko	A. Russell	Curry
3/17	SFU	W	3-0	Goas	Goodell	Olsen	Sunder	Turko	A. Russell	Curry
3/23	NJIT	W	3-1	Goas	Goodell	P. Russell	Sunder	Turko	A. Russell	Curry
3/24	RNU	W	3-0	Goas	Goodell	P. Russell	Sunder	Turko	Hendries	Curry
3/30	Princetor	٦W	3-2	Goas	Goodell	P. Russell	Sunder	Turko	A. Russell	Curry
3/31	GMU	W	301	Goas	Goodell	P. Russell	Sunder	Turko	A. Russell	Curry

Nittany Lion Team Highs

Hitting Pct.

• .544 (44-7-68) vs. Mt. Olive (2/3)

Kills

• 77 at Princeton (3/30)

Assists

• 70 at Princeton (3/30)

Aces

• 9, 2x, last at Saint Francis (3/17)

Digs

• 44 vs. Ohio State (3/3)

Solo Blocks

• 4 vs. Cal-Baptist (2/4)

Block Assists

• 19 vs. Pacific (1/28)

Total Blocks

• 11.5 vs. Mt. Olive (2/3)

Points

• 90.5 at Princeton (3/30)



2012 Schedule and Results

Date	Opponent	W/L	Score	Set Scores	Site	Att.	Record	Time
1/14	at Ohio State	W	3-0	25-22, 25-23, 25-17	Columbus, Ohio	1,084	1-0	1:24
1/20	at Loyola	W	3-0	25-21, 25-21, 26-24	Chicago, III.	1,827	2-0	1:36
1/21	at Lewis	L	3-1	23-25, 25-22, 19-25, 20-25	Romeoville, III.	1,310	2-1	1:48
1/27	vs. Stanford	W	3-1	26-24, 16-25, 25-17, 25-17	Columbus, Ohio	-	3-1	1:33
1/28	vs. Pacific	W	3-1	23-25, 25-17, 25-23, 25-17	Columbus, Ohio	-	4-1	1:40
2/3	vs. Mt. Olive	W	3-0	25-20, 25-6, 25-12	University Park, Pa.	1,331	5-1	1:09
2/4	vs. Cal-Baptist	W	3-0	25-19, 25-11, 25-17	University Park, Pa.	1,402	6-1	1:11
2/10	vs. Rutgers-Newark	W	3-0	25-17, 25-14, 25-19	University Park, Pa.	852	7-1	1:05
2/11	vs. NJIT	W	3-0	25-15, 25-15, 25-23	University Park, Pa.	621	8-1	1:14
2/17	at Harvard	W	3-0	25-20, 25-13, 25-17	Cambridge, Mass.	323	9-1	0:57
2/18	at Sacred Heart	W	3-0	25-15, 25-20, 25-15	Fairfield, Conn.	1078	10-1	1:12
2/24	vs. Princeton	W	3-0	25-18, 25-15, 25-18	University Park, Pa.	365	11-1	1:16
2/25	vs. George Mason	W	3-0	25-13, 25-22, 25-20	University Park, Pa.	513	12-1	1:17
3/3	vs. Ohio State	W	3-2	25-17, 25-19, 27-29, 22-25, 15-13	University Park, Pa.	1,825	13-1	2:09
3/8	at Pepperdine	L	3-2	26-24, 20-25, 21-25, 25-20, 10-15	Malibu, Calif.	352	13-2	2:02
3/9	at USC	L	3-0	19-25, 15-25, 20-25	Los Angeles, Calif.	750	13-3	1:12
3/17	at Saint Francis	W	3-0	25-18, 25-21, 25-17	Loretto, Pa.	450	14-3	1:05
3/23	at NJIT	W	3-1	25-15, 25-21, 22-25, 25-20	Newark, N.J.	-	15-3	
3/24	at Rutgers-Newark	W	3-0	25-9, 25-20, 25-23	Newark, N.J.	118	16-3	1:06
3/30	at Princeton	W	3-2	23-25, 25-22, 23-25, 37-35, 15-12	Princeton, N.J.	265	17-3	2:26
3/31	at George Mason	W	3-1	21-25, 25-19, 25-16, 25-20	Fairfax, Va.	982	18-3	1:47



Individual Player Match-By-Match Highs

1/14	Date	Opponent	Kills	Attacks	Assists	Digs	Total Blocks
Number - 11 Number - 15 Number - 16 Number - 17 Number - 16 Number - 17 Number - 18 Number - 17 Number - 18	1/14	at Ohio State	Comfort - 12	Sunder - 24	Goas - 40	Olsen - 10	Turko - 5
Number - 11 Number - 15 Number - 16 Number - 17 Number - 16 Number - 17 Number - 18 Number - 17 Number - 18	1/20	at Loyola	Olsen - 11	Sunder - 21	Goas - 38	Curry - 7	Goas - 6
1/27		-	Sunder - 11			-	
1/28 vs. Pacific Goodell - 17 Goodell - 34 Goas - 59 Curry - 9 Turko - 5 2/3 vs. Mt. Olive P. Russell - 9 P. Russell - 14 Goas - 24 Curry - 7 A. Russell - 4 2/4 vs. Cal-Baptist Goodell - 8 P. Russell - 17 Goas - 30 Goodell - 7 A. Russell - 5 2/10 vs. Rutgers-Newark Comfort - 7 Comfort - 10 Goas - 17 Curry - 8 A. Russell - 3 2/11 vs. NJIT P. Russell - 9 Comfort - 15 Goas - 25 Curry - 5 Turko - 2 2/17 at Harvard Goodell - 15 Goodell - 20 Goas - 38 Curry - 9 Goas - 2 2/18 at Sacred Heart Sunder - 9 Sunder - 21 Goas - 30 Curry - 13 A. Russell - 2 2/24 vs. Princeton Goodell - 10 Goodell - 17 Goas - 37 Curry - 5 Goas, A. Russell - 1 2/25 vs. George Mason Goodell - 13 Goodell - 20 Goas - 37 Curry - 5 Goas, A. Russell - 1 2/25 vs. George Mason Goodell - 13	1/21	at Lewis	Sunder - 15	Sunder - 28	Goas - 40	Sunder - 7	A. Russell - 2
Content	1/27	vs. Stanford	Sunder - 17	Sunder - 25	Goas - 49	Sunder - 7	A. Russell - 6
2/3 vs. Mt. Olive P. Russell - 9 (Goodell - 8 P. Russell - 17 (Goods - 30) P. Russell - 17 (Goodell - 7 (Goodell - 7 (Goodell - 7 (Goodell - 5 P. Russell - 5 P. Russell - 5 P. Russell - 17 (Goodell - 7 (G	1/28	vs. Pacific	Goodell - 17	Goodell - 34	Goas - 59	Curry - 9	Turko - 5
2/4 vs. Cal-Baptist Goodell - 8 P. Russell - 8 P. Russell - 8 P. Russell - 8 P. Russell - 7 Comfort - 7 Comfort - 7 Comfort - 9 P. Russell - 17 Comfort - 15 Comfort - 15 Comfort - 15 Comfort - 9 Goas - 17 Comfort - 15 Comfort - 16 Comfort - 17 Comfort - 17 Comfort - 17 Comfort - 17 Comfort - 18 Comfort							Goodell - 5
P. Russell - 8 2/10 vs. Rutgers-Newark Comfort - 7 Comfort - 10 Goas - 17 Curry - 8 A. Russell - 3 2/11 vs. NJIT P. Russell - 9 Comfort - 15 Goas - 25 Curry - 5 Turko - 2 Goas - 2	2/3	vs. Mt. Olive	P. Russell - 9	P. Russell - 14	Goas - 24	Curry - 7	A. Russell - 4
2/10 vs. Rutgers-Newark Comfort - 7 Comfort - 10 Goas - 17 Curry - 8 A. Russell - 3	2/4	vs. Cal-Baptist	Goodell - 8	P. Russell - 17	Goas - 30	Goodell - 7	A. Russell - 5
Vs. NJIT			P. Russell - 8				
Comfort - 9	2/10	vs. Rutgers-Newark	c Comfort - 7	Comfort - 10	Goas - 17	Curry - 8	A. Russell - 3
Part	2/11	vs. NJIT	P. Russell - 9	Comfort - 15	Goas - 25	Curry - 5	Turko - 2
A Russell - 2			Comfort - 9				Goas - 2
A. Russell - 2 2/18 at Sacred Heart Sunder - 9 Sunder - 21 Goas - 30 Curry - 13 A. Russell - 4 2/24 vs. Princeton Goodell - 10 Goodell - 17 Goas - 37 Curry - 5 Goas, A. Russell - 1 Goas - 5 P. Russell, Turko - 1 Sunder, Hendries - 1 Comfort - 1 Sunder, Hendries - 1 Comfort - 1 Comfort - 1							Hendries - 2
2/18	2/17	at Harvard	Goodell - 15	Goodell - 20	Goas - 38	Curry - 9	Goas - 2
Value						-	A. Russell - 2
Sunder - 10	2/18	at Sacred Heart	Sunder - 9	Sunder - 21	Goas - 30	Curry - 13	A. Russell - 4
Sunder, Hendries - 1 Comfort - 1	2/24	vs. Princeton	Goodell - 10	Goodell - 17	Goas - 37	Curry - 5	Goas, A. Russell - 1
Comfort - 1 2/25 vs. George Mason Goodell - 13 Goodell - 26 Goas - 30 Goas - 9 A. Russell - 5			Sunder - 10			Goas - 5	P. Russell, Turko - 1
2/25 vs. George Mason Goodell - 13 Goodell - 26 Goas - 30 Goas - 9 A. Russell - 5							Sunder, Hendries - 1
Sunder - 13 Sunder - 13 Sunder - 13 A. Russell - 5							Comfort - 1
3/3 vs. Ohio State Goodell - 20 Goodell - 42 Goas - 54 Sunder - 13 A. Russell - 5	2/25	vs. George Mason	Goodell - 13	Goodell - 26	Goas - 30	Goas - 9	A. Russell - 5
3/8 at Pepperdine Sunder - 21 Sunder - 32 Goas - 56 Sunder - 9 Turko - 5 3/9 at USC Comfort - 9 Sunder - 29 Goas - 29 Curry - 10 Hendries - 2 3/17 at Saint Francis Sunder - 13 Goodell - 21 Goas - 31 Sunder - 5 Turko - 4 3/23 at NJIT Sunder - 19 Sunder - 34 Goas - 46 Curry - 13 A. Russell - 4 3/24 at Rutgers-Newark Sunder - 11 Sunder - 19 Goas - 27 Goas - 8 Turko - 4 Comfort - 4 3/30 at Princeton Sunder - 25 Sunder - 47 Goas - 66 Curry - 21 Goodell, A. Russell - 1 3/31 at George Mason A. Russell - 12 Sunder - 24 Goas - 46 Sunder - 11 Goas - 5 Totals (including ties) Sunder - 11 Sunder - 10 Goas - 21 Curry - 12 A. Russell - 13 Goodell - 6 Goodell - 6 Goas - 3 Goas - 3 Goas - 6 P. Russell - 3 P. Russell - 2 Goodell - 1 Hendrie		_	Sunder - 13				
3/9 at USC Comfort - 9 Sunder - 29 Goas - 29 Curry - 10 Hendries - 2	3/3	vs. Ohio State	Goodell - 20	Goodell - 42	Goas - 54	Sunder - 13	A. Russell - 5
3/17 at Saint Francis Sunder - 13 Goodell - 21 Goas - 31 Sunder - 5 Turko - 4 3/23 at NJIT Sunder - 19 Sunder - 34 Goas - 46 Curry - 13 A. Russell - 4 3/24 at Rutgers-Newark Sunder - 11 Sunder - 19 Goas - 27 Goas - 8 Turko - 4 3/30 at Princeton Sunder - 25 Sunder - 47 Goas - 66 Curry - 21 Goodell, A. Russell - 1 3/31 at George Mason A. Russell - 12 Sunder - 24 Goas - 46 Sunder - 11 Goas - 5 Totals (including ties) Sunder - 11 Sunder - 10 Goas - 21 Curry - 12 A. Russell - 13 Goodell - 6 Goodell - 6 Goodell - 6 Sunder - 5 Turko - 7 Comfort - 4 Comfort - 2 Goas - 3 Goas - 6 P. Russell - 3 P. Russell - 2 Goodell - 1 Hendries - 3 Hendries - 3 Comfort - 2 Goodell - 1 Comfort - 2 Russell - 10 Goas - 3 Goas - 6 Goodell - 1 Hendries - 3 Comfort - 2 Comfort - 2 Russell - 3 P. Russell - 2 Goodell - 1 Comfort - 3 Curry - 12 A. Russell - 13 Curry - 13 A. Russell - 14 Curry - 14 A. Russell - 14 Curry - 15 A. Russell - 14 Curry - 16 A. Russell - 14 Curry - 17 A. Russell - 14 Curry - 18	3/8	at Pepperdine	Sunder - 21	Sunder - 32	Goas - 56	Sunder - 9	Turko - 5
3/23 at NJIT Sunder - 19 Sunder - 34 Goas - 46 Curry - 13 A. Russell - 4 3/24 at Rutgers-Newark Sunder - 11 Sunder - 19 Goas - 27 Goas - 8 Turko - 4 3/30 at Princeton Sunder - 25 Sunder - 47 Goas - 66 Curry - 21 Goodell, A. Russell - 1 3/31 at George Mason A. Russell - 12 Sunder - 24 Goas - 46 Sunder - 11 Goas - 5 Curry - 11 A. Russell - 5 Curry - 11 A. Russell - 5 Totals (including ties) Sunder - 11 Sunder - 10 Goas - 21 Curry - 12 A. Russell - 13 Goodell - 6 Goodell - 6 Sunder - 5 Turko - 7 Comfort - 4 Comfort - 2 Goas - 3 Goas - 6 P. Russell - 3 P. Russell - 2 Goodell - 1 Hendries - 3	3/9	at USC	Comfort - 9	Sunder - 29	Goas - 29	Curry - 10	Hendries - 2
3/24 at Rutgers-Newark Sunder - 11 Sunder - 19 Goas - 27 Goas - 8 Turko - 4 3/30 at Princeton Sunder - 25 Sunder - 47 Goas - 66 Curry - 21 Goodell, A. Russell - 1 3/31 at George Mason A. Russell - 12 Sunder - 24 Goas - 46 Sunder - 11 Goas - 5 Curry - 11 A. Russell - 5 Curry - 11 A. Russell - 5 Totals (including ties) Sunder - 11 Sunder - 10 Goas - 21 Curry - 12 A. Russell - 13 Goodell - 6 Goodell - 6 Sunder - 5 Turko - 7 Comfort - 4 Comfort - 2 Goas - 3 Goas - 6 P. Russell - 3 P. Russell - 2 Goodell - 1 Hendries - 3	3/17	at Saint Francis	Sunder - 13	Goodell - 21	Goas - 31	Sunder - 5	Turko - 4
Comfort - 4 3/30 at Princeton Sunder - 25 Sunder - 47 Goas - 66 Curry - 21 Goodell, A. Russell - 1 Goas, P. Russell - 1	3/23	at NJIT	Sunder - 19	Sunder - 34	Goas - 46	Curry - 13	A. Russell - 4
3/30 at Princeton Sunder - 25 Sunder - 47 Goas - 66 Curry - 21 Goodell, A. Russell - 1 3/31 at George Mason A. Russell - 12 Sunder - 24 Goas - 46 Sunder - 11 Goas - 5 Totals (including ties) Sunder - 11 Sunder - 10 Goas - 21 Curry - 12 A. Russell - 13 Goodell - 6 Goodell - 6 Sunder - 5 Turko - 7 Comfort - 4 Comfort - 2 Goas - 3 Goas - 6 P. Russell - 3 P. Russell - 2 Goodell - 1 Hendries - 3	3/24	at Rutgers-Newark	Sunder - 11	Sunder - 19	Goas - 27	Goas - 8	Turko - 4
Sunder - 12 Sunder - 24 Goas - 46 Sunder - 11 Goas - 5							Comfort - 4
Sunder - 12 Sunder - 24 Goas - 46 Sunder - 11 Goas - 5	3/30	at Princeton	Sunder - 25	Sunder - 47	Goas - 66	Curry - 21	Goodell, A. Russell - 1
Olsen - 12 Curry - 11 A. Russell - 5							Goas, P. Russell - 1
Totals (including ties) Sunder - 11 Sunder - 10 Goas - 21 Curry - 12 A. Russell - 13 Goodell - 6 Goodell - 6 Sunder - 5 Turko - 7 Comfort - 4 Comfort - 2 Goas - 3 Goas - 6 P. Russell - 3 P. Russell - 2 Goodell - 1 Hendries - 3	3/31	at George Mason	A. Russell - 12	Sunder - 24	Goas - 46	Sunder - 11	Goas - 5
Goodell - 6 Goodell - 6 Sunder - 5 Turko - 7 Comfort - 4 Comfort - 2 Goas - 3 Goas - 6 P. Russell - 3 P. Russell - 2 Goodell - 1 Hendries - 3			Olsen - 12			Curry - 11	A. Russell - 5
Comfort - 4 Comfort - 2 Goas - 3 Goas - 6 P. Russell - 3 P. Russell - 2 Goodell - 1 Hendries - 3	Totals (in	ncluding ties)	Sunder - 11	Sunder - 10	Goas - 21	Curry - 12	A. Russell - 13
P. Russell - 2 Goodell - 1 Hendries - 3			Goodell - 6	Goodell - 6		Sunder - 5	Turko - 7
			Comfort - 4	Comfort - 2		Goas - 3	Goas - 6
Olsen - 2 Olsen - 1 Comfor - 1			P. Russell - 3	P. Russell - 2		Goodell - 1	Hendries - 3
			Olsen - 2			Olsen - 1	Comfor - 1
A. Russell - 1 P. Russell - 2			A. Russell - 1				P. Russell - 2
Goodell - 2							Goodell - 2
Sunder - 1							Sunder - 1



Team Match-By-Match State Comparison

Date	Opponent	<u>Sets</u>	<u>Kills</u>	Hitting %	Aces	<u>Digs</u>	Total Team Blocks	Total Points Scored*
1/14	at Ohio State	3	41/28	.236/.152	7/1	32/26	9.5/8.5	57.5/37.5
1/20	at Loyola	3	43/31	.346/.224	3/2	25/18	8.0/12.5	54.0/45.5
1/21	at Lewis	4	42/50	.213/.429	9/3	27/26	2.5/10,0	53.5/63.0
1/27	vs. Stanford	4	54/48	.361/.309	5/2	24/27	9.0/7.5	68.0/57.5
1/28	vs. Pacific	4	64/52	.391/.305	7/4	41/39	9.5/5.5	80.5/61.5
2/3	vs. Mt. Olive	3	41/20	.507/.016	7/0	21/12	11.5/3.0	59.5/23.0
2/4	vs. Cal-Baptist	3	38/18	.397/068	4/3	27/21	10.0/2.5	52.0/23.5
2/10	vs. Rutgers-Newark	3	35/29	.475/.127	5/3	20/17	7.5/2.0	47.5/34.0
2/11	vs. NJIT	3	42/27	.486/.182	6/2	21/15	4.0/1.0	52.0/30.0
2/17	at Harvard	3	44/26	.544/.227	6/2	26/13	3.0/0.0	53.0/28.0
2/18	at Sacred Heart	3	37/25	.289/.060	3/1	42/26	7.5/5.5	47.5/31.5
2/24	vs. Princeton	3	46/27	.462/.234	7/0	19/19	3.5/6.0	56.5/33.0
2/25	vs. George Mason	3	37/28	.316/.037	5/1	26/23	10.5/7.0	52.5/36.0
3/3	vs. Ohio State	5	67/53	.273/.262	6/3	44/47	8.5/13.0	81.5/69.0
3/8	at Pepperdine	5	65/46	.273/.367	7/4	26/28	6.0/18.5	78.0/68.5
3/9	at USC	3	40/32	.069/.295	4/2	38/37	14.0/5.0	39.0/58.0
3/17	at Saint Francis	3	37/27	.315/.152	9/1	20/15	7.0/7.0	53.0/35.0
3/23	at NJIT	4	53/39	.300/.132	4/2	37/29	7.0/9.5	64.0/50.5
3/24	at Rutgers-Newark	3	38/28	.397/.101	7/7	26/20	9.5/4.0	54.5/39.0
3/30	at Princeton	5	77/62	.227/.299	7/2	43/33	6.5/15.5	90.5/79.5
3/31	at George Mason	4	55/42	.376/.194	5/5	38/33	9.0/8.0	69.0/55.0

^{*} indicates total points scored by a team (kills, aces, blocks), not the cumulative total game scores, which also take into account opponent errors



	<u>2012 Penn State Superlative</u>	2012 Penn State Superlatives				
Three sets	Individual					
	15 - Nick Goodell at Harvard (2/17)					
Attacks:	29 - Joe Sunder at USC (3/9)	102 - at USC (3/9				
Attack Percentage*:	750 (15-0-20) - Nick Goodell at Harvard (2/17)					
Assists:	41 - Edgardo Goas at Loyola (1/20)	42 - vs. Princeton (2/24				
Aces:	4 - 2x, last, N. Turko at Rutgers-Newark (3/24)	9 - at Saint Francis (3/17)				
Digs:	13 - Connor Curry at Sacred Heart (2/18)	42 - at Sacred Heart (2/18)				
	2 - 2x, last, P. Russell at Rutgers-Newark (3/24)					
Block Assists:	5 - 2x, last, A. Russell vs. Cal-Baptist (2/4)	17 - 2x, last, vs. Mt. Olive (2/3)				
Total Blocks:	5 - 2x, last, A. Russell vs. George Mason (2/25)	10.5 - vs. George Mason (2/25)				
Four sets	Individual	Team				
	19 - Joe Sunder at NJIT (3/23)					
	34 - 2x, last, J. Sunder at NJIT (3/23)					
Attack Percentage*:	647 (12-1-17) - A. Russell at George Mason (3/31)	391 (64-14-128) - vs. Pacific (1/28				
Assists:	59 - Edgardo Goas vs. Pacific (1/28)					
Aces:	3 - 3x, last, Egardo Goas at George Mason (3/31)	9 - at Lewis (1/21				
	13 - Connor Curry at NJIT (3/23)					
	1 - 5x, last, A. Russell at George Mason (3/31)					
	6 - Aaron Russell vs. Stanford (1/27)					
Total Blocks:	6 - Aaron Russell vs. Stanford (1/27)					
Electrical and a	to distribute	_				
	Individual25 - Joe Sunder at Princeton (3/30)					
Attacks:	47 - Joe Sunder at Princeton (3/30)					
Attack Percentage :	469 (21-6-32) - Joe Sunder at Pepperdine (3/8)	273 (67-26-150) - 2X, last at Pepperdine (3/8)				
	66 - Edgardo Goas at Princeton (3/30)					
Aces:	5 - Nick Turko vs. Ohio State (3/3)					
Digs:	21 - Connor Curry at Princeton (3/30)					
SOIO BIOCKS:	1 - 4x, last, A. Russell, P. Russell, Goas at Princeton (3/30)	3 - at Princeton (3/30)				
BIOCK ASSISTS:	5 - Nick Turko at Pepperdine (3/8)					
TOTAL DIOCKS	5 - 2x, last, N. Turko at Feppelulile (#/o)					
	2012 Opponent Superlatives	<u>8</u>				
Three cots	Individual	Toom				
Kille:	14 - Tony Ciarelli, USC (3/9)	32 LISC (3/0)				
Attacks:	14 - 1011y Clarelli, 030 (3/9)					
	35 - Nick Hunt Sacred Heart (2/18)	100 - Sacred Heart (2/18)				
Attack Percentage*	35 - Nick Hunt, Sacred Heart (2/18)	100 - Sacred Heart (2/18)				
Attack Percentage*:	583 - Nick Madden, Harvard (2/17)	100 - Sacred Heart (2/18) 295 (40-12-95) - USC (3/9)				
Attack Percentage*:	583 - Nick Madden, Harvard (2/17)31 - Micah Christenson, USC (3/9)	100 - Sacred Heart (2/18) 295 (40-12-95) - USC (3/9) 38 - USC (3/9)				
Attack Percentage*: Assists: Aces:	583 - Nick Madden, Harvard (2/17)31 - Micah Christenson, USC (3/9)3 - 2x, last, A. Pappas, Rutgers-Newark (3/24)					
Attack Percentage*: Assists: Aces: Digs:	583 - Nick Madden, Harvard (2/17)31 - Micah Christenson, USC (3/9)3 - 2x, last, A. Pappas, Rutgers-Newark (3/24)9 - Micah Christenson, USC (3/9)					
Attack Percentage*: Assists: Aces: Digs: Solo Blocks:	583 - Nick Madden, Harvard (2/17)31 - Micah Christenson, USC (3/9)3 - 2x, last, A. Pappas, Rutgers-Newark (3/24)9 - Micah Christenson, USC (3/9)					
Attack Percentage*: Assists: Aces: Digs: Solo Blocks: Block Assists:	583 - Nick Madden, Harvard (2/17)					
Attack Percentage*: Assists: Aces: Digs: Solo Blocks: Block Assists:	583 - Nick Madden, Harvard (2/17)31 - Micah Christenson, USC (3/9)3 - 2x, last, A. Pappas, Rutgers-Newark (3/24)9 - Micah Christenson, USC (3/9)					
Attack Percentage*: Assists: Digs: Solo Blocks: Block Assists: Total Blocks: Four sets	583 - Nick Madden, Harvard (2/17)31 - Micah Christenson, USC (3/9)3 - 2x, last, A. Pappas, Rutgers-Newark (3/24)9 - Micah Christenson, USC (3/9)2 - 2x, last, E. Daliege, Loyola (1/20)					
Attack Percentage*: Assists: Aces: Digs: Solo Blocks: Block Assists: Total Blocks: Four sets Kills:	583 - Nick Madden, Harvard (2/17)31 - Micah Christenson, USC (3/9)3 - 2x, last, A. Pappas, Rutgers-Newark (3/24)9 - Micah Christenson, USC (3/9)2 - 2x, last, E. Daliege, Loyola (1/20)6 - Micah Christenson, USC (3/9)6 - 2x, last, M. Christenson, USC (3/9)					
Attack Percentage*: Assists:	583 - Nick Madden, Harvard (2/17)					
Attack Percentage*: Assists:	583 - Nick Madden, Harvard (2/17)					
Attack Percentage*: Assists:	583 - Nick Madden, Harvard (2/17)					
Attack Percentage*: Assists:						
Attack Percentage*: Assists:						
Attack Percentage*: Assists:						
Attack Percentage*: Assists:						
Attack Percentage*: Assists:						
Attack Percentage*: Assists:						
Attack Percentage*: Assists:						
Attack Percentage*: Assists:						
Attack Percentage*: Assists:						
Attack Percentage*: Assists:						
Attack Percentage*: Assists:						
Attack Percentage*: Assists:						
Attack Percentage*: Assists:						
Attack Percentage*: Assists:						







Posted eight assists, one ace and a block against Mount Olive (2/3) ... registered 10 assists and two digs vs. Rutgers-Newark (2/10) ... had 13 assists vs. NJIT (2/11).


0010 CEACON LUCUC	
2012 SEASON HIGHS	
Kills:	N/A
Attacks:	N/A
Hitting Percentage:	
Assists:	
Aces:	
Digs:	
Blocks:	
CAREER HIGHS	
Kills:	N/A
Attacks:	
Hitting Percentage:	
Assists:	N/A
Aces:	N/A
Digs:	
Blocks:	

2012 SEASON HIGHS	
Kills:	1 vs. Mt. Olive (2/3)
Attacks:	1 vs. Mt. Olive (2/3)
Hitting Percentage:	N/A
	13 vs. NJIT (2/11)
	1 vs. Mt. Olive (2.3)
Digs:	2 vs. Rutgers-Newark (2/10)
Blocks:	1 vs. Mt. Olive (2/3)
CAREER HIGHS	
Kills:	
	N/A
Assists:	
Aces:	
	4 at Saint Francis (3/19/10)
Blocks:	2, 3x, last at Saint Francis (3/19/10)





EIVA Defensive Player of the Week (2/20, 3/12, 3/26, 4/2) ... made collegiate debut at Ohio State (1/14) and posted seven digs ... tallied seven digs at Loyola (1/20) ... recorded nine digs vs. Pacific (1/28) ... had seven digs vs. Mount Olive (2/3) ... registered a team-best eight digs vs. Rutgers-Newark (2/10) ... led the team with nine digs vs. Harvard (2/17) ... had a matchhigh 13 digs at Sacred Heart (2/18) ... had a team-high five digs vs. Princeton (2/24) ... second on the team with 10 digs vs. Ohio State (3/3) ... had 10 digs at USC (3/9) ... recorded 13 digs at NJIT (3/23) ... posted 21 digs at Princeton (3/30) ... tallied 11 digs at George Mason (3/31).



EIVA Offensive Player of the Week (1/30, 2/20) ... Mike Anderson Player of the Game (2/4, 3/3) ... made collegiate debut at Loyola (1/20) ... registered 10 kills at Lewis (1/21) ... had 10 kills vs. Stanford (1/27) ... put down 17 kills on .382 hitting with five blocks vs. Pacific (1/28) ... had five kills on nine errorless swings and a team-high three aces vs. Rutgers-Newark (2/10) ... had 15 kills on 20 errorless swings for a .750 hitting percentage vs. Harvard (2/17) ... led the team with 10 kills against Princeton (2/24) ... had a team-high 13 kills and three aces against George Mason (2/25) ... led the team with 20 kills vs. Ohio State (3/3) ... had 11 kills at NJIT (3/23).

2012 SEASON HIGHS	
Kills:	N/A
Attacks:	
Hitting Percentage:	N/A
Assists:	
Aces:	
Digs:	
Blocks:	
CAREER HIGHS	
Kills:	N/A
Attacks:	
Hitting Percentage:	
Assists:	
Aces:	
Digs:	
Blocks:	
	• • • • • • • • • • • • • • • • • • • •

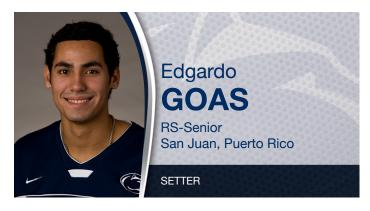
2012 SEASON HIGHS	
Kills:	
Attacks:	
Hitting Percentage:	
	1, 3x, last at George Mason(3/31)
	3, 4x, last vs. George Mason (2/25)
	7, 2x, last at George Mason (3/31)
	5 vs. Pacific (1/28)
	, ,
CAREER HIGHS	
Kills:	20 vs. Ohio State (3/3/12)
Attacks:	42 vs. Ohio State (3/3/12)
Hitting Percentage:	
Assists:	1, 3x, last at George Mason (3/31/12)
Aces:	3, 4x, last vs. George Mason (2/25/12)
Digs:	7, 2x, last at George Mason (3/31/12)

Blocks: 5 vs. Pacific (1/28/12)





Had a kill and a block vs. Mount Olive (2/3) \dots posted three kills and two blocks vs. Rutgers-Newark (2/10) \dots had three kills vs. NJIT (2/11).



EIVA Offensive Player of the Week (2/27) ... Primetime Performer of the Week (1/31) ... Off the Block Preseason All-American ... Mike Anderson Player of the Game (2/24) ... had 38 assists and four blocks while leading Penn State to a .346 hitting percentage at Loyola (1/20) ... had 49 assists as Penn State hit .361 vs. Stanford (1/27) ... had two kills, 59 assists and paced Penn State to .391 hitting vs. Pacific (1/28) ... tallied 24 assists while guiding Penn State to a .507 hitting percentage vs. Mount Olive (2/3) ... recorded 30 assists as Penn State hit .397 vs. Cal-Baptist (2/4) ... paced Penn State to a .475 hitting percentage against Rutgers-Newark (2/10) ... had 25 asssts and guided PSU to a .486 hitting percentage vs. NJIT (2/11) ... guided Penn State to a .544 hitting percentage at Harvard (2/17). ... had 37 assists, three aces and tied for team lead with five digs vs. Princeton (2/24) ... had 30 assists and a team-best nine digs vs. George Mason (2/25) ... had six kills on seven errorless swings, 54 assists and eight digs vs. Ohio State (3/3) ... had 46 assists at NJIT (3/23) ... led the team with eight digs at Rutgers-Newark (3/24) ... had give blocks, three aces and 46 assists as Penn State hit .376 at George Mason (3/31).

2012 SEASON HIGHS	
Kills:	1)
Attacks:8 vs. Rutgers-Newark (2/1)	O)
Hitting Percentage:250 (3-1-8) vs. Rutgers-Newark (2/10	
Assists:	,
Aces:	
Digs:	
Blocks:2 vs. Rutgers-Newark (2/1)	
,	,
CAREER HIGHS	
Kills:	0)
Attacks: 10 at Springfield (1/23/10	
Hitting Percentage:250 (3-1-8) vs. Rutgers-Newark (2/10/1	
Assists:	
Aces:	
Digs: 1, 2x, last vs. Ohio State (3/21/1)	
Blocks:2 vs. Rutgers-Newark (2/10/1)	
2 vs. Hatgers Newark (2/10/1/	-)

Attacks:	
Attacks:	





Mike Anderson Player of the Game (2/10) ... EIVA Offensive Player of the Week (4/2) ... made collegiate debut at Ohio State with four blocks (1/14) ... had 10 kills on 16 errorless swings (.625) at Loyola (1/20) ... tallied six kills and six blocks vs. Stanford (1/27) ... had nine kills vs. Pacific (1/28) ... had seven kills in nine errorless swings (.778) with six blocks vs. Mount Olive (2/3) ... had seven blocks vs. Cal-Baptist (2/4) ... had five kills on five errorless swings vs. Rutgers-Newark (2/1) ... had seven kills on nine errorless swings at Harvard (2/17) ... posted four blocks at Sacred Heart (2/18) ... posted a team-best five blocks vs. George Mason (2/25) ... had a team-high five blocks vs. Ohio State (3/3) ... had eight kills in eight errorless swings at Saint Francis (3/17) ... posted four blocks at NJIT (3/23) ... second on the team with 14 kills on .722 hitting at Princeton (3/30) ... had 12 kills on .647 hitting with five blocks at George Mason (3/31).



EIVA Offensive Player of the Week (2/6) ... Mike Anderson Player of the Game (2/3, 2/11) ... had 15 kills on .393 hitting vs. Pacific (1/28) ... had nine kills on 14 errorless swings (.643) against Mount Olive (2/3) ... had eight kills vs. Cal-Baptist (2/4) ... posted nine kills on 14 errorless swings vs. NJIT (2/11) ... tallied eight kills on .462 hitting at Harvard (2/17) ... had 11 kills, eight digs and four blocks vs. Ohio State (3/3).

2012 SEASON HIGHS	
Kills:	14 at Princeton (3/30)
Attacks:	22 vs. Ohio State (3/3)
Hitting Percentage: 1.000 (8-	
Assists:	
Aces:	
Digs:	
Blocks:	
CAREER HIGHS	
Kills:	14 at Princeton (3/30/12)
Attacks:	
Hitting Percentage: 1.000 (8-0-8	
Assists:	
Aces:	
Digs:	
Blocks:	

2012 SEASON HIGHS	
Kills:	
	643 (9-0-14), 2x, last vs. NJIT (2/11)
Aces:	
Digs:	
Blocks:	
	, ,
CAREER HIGHS	
	15 vo. Docific (1/20/12)
	· · · · · · · · · · · · · · · · · · ·
Assists:	
Assists: Aces: Digs: Blocks: CAREER HIGHS Kills: Attacks: Hitting Percentage: Assists: Aces: Digs:	





Had five blocks at Ohio State (1/14) ... had six kills in nine errorless swings at Lewis (1/21) ... posted 10 kills vs. Pacific with five blocks (1/28) ... had five kills on nine errorless swings at Harvard (2/17) ... had six kills, five aces and three blocks vs. Ohio State (3/3) ... led the team with five blocks at Pepperdine (3/8) ... had a team-best four aces and four blocks at Saint Francis (3/17) ... posted seven kills in eight swings with four aces and four blocks at Rutgers-Newark (3/24) ... had eight kills on .438 hitting with three blocks at George Mason (3/31).



Tallied 10 kills at Ohio State (1/14) ... posted 11 kills at Loyola (1/20) ... recorded seven kills on .417 hitting vs. Mount Olive (2/3) ... posted 12 kills on .500 hitting at George Mason (3/31).

2012 SEASON HIGHS	
Kills:	10 vs. Pacific (1/28)
Attacks:	17 at Pepperdine (3/8)
Hitting Percentage: 75	50 (7-1-8), 2x, last at Rutgers-Newark (3/24)
Assists:	1, 2x, last at Rutgers-Newark (3/24)
	5 vs. Ohio State (3/3)
Digs:	4 at George Mason (3/31)
	5, 3x, last at Pepperdine (3/8)
CAREER HIGHS	
Kills:	13 vs. Rutgers-Newark (2/11/11)
Attacks:	18, 4x, last vs. UCSB (3/11/11)
Hitting Percentage:	1.000 (7-0-7) vs. Princeton (5/1/10)
Assists:1	, 10x, last at Rutgers-Newark (3/24/12)
Aces:	5 vs. Ohio State (3/3/12)
Disco	4 . 0
	4 at George Mason (3/31/12)7 vs. Lees McRae (2/19/11)

2012 SEASON HIGHS	
Kills:	12 at George Mason (3/31)
Attacks:	22 at George Mason (3/31)
Hitting Percentage:	500 (12-1-22) at George Mason (3/31)
Assists:	
	2 vs. Mt. Olive (2/3)
Digs:	
	2 vs. Ohio State (1/14)
	` ,
CAREER HIGHS	
Kills:	15 vs. Loyola-Chicago (1/28/11)
	15 vs. Loyola-Chicago (1/28/11) 29 at LBSU (3/12/11)
Attacks:	
Attacks: Hitting Percentage:	29 at LBŠU (3/12/11)
Attacks:	
Attacks:	





Posted three blocks vs. Mount Olive (2/3) \dots had two solo blocks vs. NJIT (2/11) \dots had two blocks at USC (3/9).



Tallied 12 kills on .409 hitting with three blocks at Ohio State (1/14) ... had seven kills at Loyola (1/20) ... registered three blocks vs. Mount Olive (2/3) ... led the team with seven kills on .600 hitting vs. Rutgers-Newark (2/10) ... had nine kills on .533 hitting vs. NJIT (2/11) ... tallied two aces and two blocks at Sacred Heart (2/18) ... posted five kills vs. Princeton (2/24) .. had eight kills at Pepperdine (3/8) ... had a team-best nine kills at USC (3/9) ... posted six kills and four blocks at Rutgers-Newark (3/24) ... pounded 11 kills at Princeton (3/30).

Attacks:	
Attacks:	

2012 SEASON HIGHS	
Attacks:	
Hitting Percentage:	600 (7-1-10) vs. Rutgers-Newark (2/10)
Assists:	1, 4x, last at Rutgers-Newark (3/24)
Aces:	2 at Sacred Heart (2/18)
Digs:	4, 2x, last at Rutgers -Newark (3/24)
Blocks:	4 at Rutgers-Newark (3/24)
CAREER HIGHS	
Kills:	21 at Hawaii (1/8/10)
	43 at UCLA (3/9/11)
Hitting Percentage:6	00 (7-1-10) vs. Rutgers-Newark (2/10/12)
Assists:	1, 8x, last at Rutgers-Newark (3/24/12)
Aces:	
Digs:	10 vs. Lees McRae (2/19/11)
	5 at George Mason (2/26/11)





Had two digs vs. Rutgers-Newark (2/10) ... posted two kills against NJIT (2/11) ... had three digs vs. George Mason (2/25) ... had a kill, a dig and a block vs. Ohio State (3/3).



Had three kills vs. NJIT (2/11).

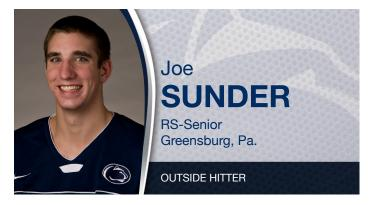
2012 SEASON HIGHS	
	2 vs. NJIT (2/11)
Attacks:	6 at NJIT (3/23)
Hitting Percentage:	N/A
	N/A
	N/A
Digs:	3 vs. George Mason (2/25)
Blocks:	1 vs. Ohio State (3/3)
CAREER HIGHS	
	15 vs. Lees MCRae (2/19/11)
Attacks:	32 vs. Lees McRae (2/19/11)
Hitting Percentage:	667 (6-0-9) at Rutgers-Newark (3/26/11)
	2, 4x, last vs. CS-Northridge (5/6/10)
Aces:	
	12 at Ball State (4/1/10)
Blocks:	6 vs. Lees McRae (2/19/11)

2012 SEASON HIGHS	
Kills:	3 vs. NJIT (2/11)
	5 vs. NJIT (2/11)
	N/Á
Assists:	N/A
	N/A
Digs:	N/A
	1 vs. Mt. Olive (2/3)
	, ,
CAREER HIGHS	
Kills:	14, 2x, last vs. CS_Northridge (2/5/11)
Attacks:	27, 2x, last vs. CS_Northridge (2/5/11)
Hitting Percentage:	417 (14-4-24) vs. Loyola (1/28/11)
Assists:	2 vs. Rutgers-Newark (2/11/11)
	3 vs. Loyola (1/28/11)
	3. 2x. last vs. CS-Northridge (2/5/11)





Made career debut vs. Mount Olive with one kill (2/3) ... had a block vs. Rutgers-Newark (2/10).



EIVA Offensive Player of the Week (3/19) ... Mike Anderson Player of the Game (2/25) ... Off the Block Preseason All-American ... had 11 kills, six digs and three blocks at Ohio State (1/14) ... tallied 11 kills at Loyola (1/20) ... posted 15 kills at Lewis (1/210 ... had 17 kills on .640 hitting vs. Stanford (1/27) ... put down 11 kills vs. Pacific (1/28) ... had eight kills on .467 hitting with two blocks vs. Cal-Baptist (2/4) ... had seven kils vs. NJIT (2/11) ... recorded seven kills and two aces at Harvard (2/17) ... had a team-best nine kills and was second on the team with 10 digs at Sacred Heart (2/18) ... posted 10 kills vs. Princeton (2/24) ... had 13 kills and five digs vs. George Mason (2/25) ... second on the team with 15 kills and led the team with 13 digs vs. Ohio State (3/3) ... had a team-best 21 kills and nine digs at Pepperdine (3/8) ... posted a team-high 13 kills, five digs and three aces at Saint Francis (3/17) ... tallied 19 kills at NJIT (3/23) ... led the Lions with 11 kills at NJIT (3/24) ... led the team with 25 kills at Princeton (3/30) ... posted nine kills and 11 digs at George Mason (3/31).

2012 SEASON HIGHS	
	1 vs. Mt. Olive (2/3)
	1 vs. Mt. Olive (2/3)
	N/A
	N/A
	N/A
	N/A
Blocks:	1 vs. Rutgers-Newark (2/10)
CAREER HIGHS	
Kills:	1 vs. Mt. Olive (2/3/12)
	1 vs. Mt. Olive (2/3/12)
Hitting Percentage:	N/A
Assists:	N/A
	N/A
	N/A
Blocks:	1 vs. Rutgers-Newark (2/10/12)

2012 SEASON HIGHS	
Kills:	
Attacks:	
Hitting Percentage:	
Assists:	4 vs. Ohio State (3/3)
Aces:	3 at Saint Francis (3/17)
Digs:	
Blocks:	3, 3x, last at Rutgers-Newark (3/24)
CAREER HIGHS	
Kills:	33 at Hawaii (1/14/11)
Attacks:	57 vs. Loyola (1/28/11)
Hitting Percentage:	789 (15-0-19) vs. Springfield (4/29/10)
	4 vs. Ohio State (3/3/12)
	4, 2x, last vs. Saint Francis (1/15/10)
Digs:	
Blocks:	7 at IPFW (4/2/10)





2011 SEASON HIGHS	
Kills:	N/A
Attacks:	N/A
Hitting Percentage:	
Assists:	
Aces:	
Digs:	
Blocks:	
CAREER HIGHS	
Kills:	N/A
Attacks:	N/A
Hitting Percentage:	N/A
Assists:	
Aces:	
Digs:	N/A
Blocks:	